MARCHAES

2023 Virginia Tech Softball Game Notes

Game Info

Where to Watch

May 10-13 ACC Championship South Bend, Ind.

ACCN

INFORMATION

Louisville Cardinals

35-17

NUMBERS TO KNOW

3

• Three different Hokie starters have not made an error on the season and each have over 40 putouts: 1B Jayme Bailey and outfielders Kelsey Brown and Bre Peck. Tech is 21-6 when not making an error this season and have a .968 fielding %



• Fourteen different Hokies have at least one home run on the season so far, as the Hokies have a nation-leading 92 home runs total. Five different players have double digit home runs, with Bre Peck leading the team with 15

LOUISVILLE SERIES HISTORY

total.

Louisville Series	VT leads 14-9
Last Five	VT leads 5-0
VT Ranked	VT leads 9-2
First Meeting VT W, 1-0	
Last MeetingV	⁻ W, 7-4, 2022 (Blacksburg)

PLAYERS TO WATCH



earned her first top-

son, giving up only

one run and six hits against the Tigers in the win. She also

got the win against Liberty, striking out

three and giving up

no earned runs in 3

LAST TIME OUT

innings pitched

25 win against Clem-

• Kylie Aldridge has been one of the Hokies hottest hitters over the last five games, hitting .455 in 11 at bats. She went 2-for-3 in the win over Liberty, hitting her fifth home run of the season against the Flames.



• The No. 21 Virginia Tech Hokies responded from tied 5-5 in the sixth inning to complete the win, securing a 7-5 victory over the Flames last Wednesday.

We dires day.
Freshman Lyndsey Grein (9-4) picked up the victory out of the bullpen for Virginia Tech (36-17). The right-hander went three innings, giving up two runs, zero earned, on two hits, allowing four walks and striking out three. Emma Lemley made the start for the Hokies, going four innings and giving up three runs on four hits.

• At the plate, the Hokies were paced by Kylie Aldridge, who went 2-for-3 on the day with a home run and two RBI. Addy Greene hit her 12th home run of the season, adding a walk and an RBI. Senior Morgan Overaitis also helped out for Virginia Tech, hitting a two-RBI double which proved to be the game-winner in the top of the seventh.

PI	PROBABLE LINEUP									
#	Name	BA	н	R	RBI	HR				
21	Kelsey Brown (LF)	.435	37	21	4	0				
97	Cameron Fagan (2B)	.335	54	34	36	10				
6	Addy Greene (RF)	.299	44	35	29	12				
90	Emma Ritter (CF)	.365	61	45	39	12				
2	Jayme Bailey (1B)	.331	51	35	39	12				
88	Bre Peck (DP)	.319	44	38	40	15				
8	Kelsey Bennett (3B)	.242	31	12	26	7				
44	Rachel Castine (SS)	.226	12	5	15	2				
11	Kylie Aldridge (C)	.192	14	14	12	5				
		ERA	IP	Κ	BB	W-L				
27	Emma Lemley (P)	3.37	193.0	262	42 1	9-10				

Schedule

FEBRU			
9	vs. East Carolina#	Wilmington, N.C.	W, 8-0 (5)
9	at UNCW#	Wilmington, N.C.	W, 5-1
10	at UNCW#	Wilmington, N.C.	W, 6-0
10	vs. East Carolina	Wilmington, N.C.	W, 4-2
11	vs. Purdue Fort Wayne#	Wilmington, N.C.	W, 9-0 (5)
17	vs. Oklahoma State\$	Clearwater, Fla.	L, 10-9
17	vs. Nebraska\$	Clearwater, Fla.	W, 6-4
18	vs. UCLA\$	Clearwater, Fla.	L, 8-4
18	vs. Arizona\$	Clearwater, Fla.	L, 6-2
19	vs. USF\$	Clearwater, Fla.	W, 4-1
24	vs. Abilene Christian%	Austin, Texas	W, 11-0 (5)
24	at Texas%	Austin, Texas	W, 6-5 (8)
25	vs. Texas Southern%	Austin, Texas	W, 8-0 (5)
25	at Texas%	Austin, Texas	L, 8-2
26	vs. Abilene Christian	Austin, Texas	W, 4-1
MARC	U		
MARC 3	N.C. STATE*	Blacksburg, Va.	W, 7-0
4	N.C. STATE*	Blacksburg, Va.	W, 7-0 W, 7-3
5	N.C. STATE*	Blacksburg, Va.	W, 10-1 (6)
7	MOUNT ST. MARY'S (DH)		6-5 & 10-2 (5)
8	at Gardner-Webb	Boiling Springs, N.C.	W, 15-3 (5)
10	at North Carolina*	Chapel Hill, N.C.	W, 15-5 (5) W, 4-1
11	at North Carolina (DH)*	Chapel Hill, N.C.	L 4-0. W 3-1
15	at App State	Boone, N.C.	Canceled.
18	at Georgia Tech*	Atlanta, Ga.	W, 7-4
18	at Georgia Tech*	Atlanta, Ga.	W, 7-4 W, 8-2
19	at Georgia Tech*	Atlanta, Ga.	W, 8-2 W, 5-1
19 22	CHARLOTTE	Blacksburg, Va.	L, 3-2
22	CHATTANOOGA	Blacksburg, Va.	W, 12-7
24	CHATTANOOGA (DH)	Blacksburg, Va.	W, 12-7 W, 4-1 & 9-5
23	LIBERTY	Blacksburg, Va.	W, 4-1 & 9-5 W, 9-5
		Diacito Dai g, Fai	,
APRIL			
APRIL 1	DUKE*	Blacksburg, Va.	L, 7-1
			L, 7-1 L, 5-1
1	DUKE*	Blacksburg, Va.	L, 5-1
1 2	DUKE* DUKE*	Blacksburg, Va. Blacksburg, Va.	L, 5-1 W, 13-9
1 2 2	DUKE* DUKE* DUKE*	Blacksburg, Va. Blacksburg, Va.	L, 5-1 W, 13-9 , 10-2, W, 11-1
1 2 2 4	DUKE* DUKE* DUKE* LONGWOOD (DH)	Blacksburg, Va. Blacksburg, Va. Blacksburg, Va. W	L, 5-1 W, 13-9
1 2 2 4 6	DUKE* DUKE* DUKE* LONGWOOD (DH) at Virginia*	Blacksburg, Va. Blacksburg, Va. Blacksburg, Va. W Charlottesville, Va.	L, 5-1 W, 13-9 , 10-2, W, 11-1 W, 9-8 (8)
1 2 2 4 6 7	DUKE* DUKE* DUKE* LONGWOOD (DH) at Virginia* at Virginia*	Blacksburg, Va. Blacksburg, Va. Blacksburg, Va. W Charlottesville, Va. Charlottesville, Va.	L, 5-1 W, 13-9 , 10-2, W, 11-1 W, 9-8 (8) L, 6-5 (8)
1 2 2 4 6 7 8	DUKE* DUKE* DUKE* LONGWOOD (DH) at Virginia* at Virginia* at Virginia*	Blacksburg, Va. Blacksburg, Va. Blacksburg, Va. Warlottesville, Va. Charlottesville, Va. Charlottesville, Va.	L , 5-1 W , 13-9 10-2, W, 11-1 W, 9-8 (8) L, 6-5 (8) W, 7-0
1 2 4 6 7 8 11	DUKE* DUKE* DUKE* LONGWOOD (DH) at Virginia* at Virginia* at Virginia*	Blacksburg, Va. Blacksburg, Va. Blacksburg, Va. W Charlottesville, Va. Charlottesville, Va. Blacksburg, Va.	L, 5-1 W, 13-9 J, 10-2, W, 11-1 W, 9-8 (8) L, 6-5 (8) W, 7-0 L, 11-0 (5)
1 2 4 6 7 8 11 14	DUKE* DUKE* DUKE* LONGWOOD (DH) at Virginia* at Virginia* at Virginia* tENNESSEE at Notre Dame*	Blacksburg, Va. Blacksburg, Va. Blacksburg, Va. Charlottesville, Va. Charlottesville, Va. Charlottesville, Va. Blacksburg, Va. South Bend, Ind.	L, 5-1 W, 13-9 J, 10-2, W, 11-1 W, 9-8 (8) L, 6-5 (8) W, 7-0 L, 11-0 (5) L, 6-1
1 2 4 6 7 8 11 14 15	DUKE* DUKE* DUKE* LONGWOOD (DH) at Virginia* at Virginia* at Virginia* at Notre Dame* at Notre Dame*	Blacksburg, Va. Blacksburg, Va. Blacksburg, Va. Charlottesville, Va. Charlottesville, Va. Charlottesville, Va. Blacksburg, Va. South Bend, Ind.	L, 5-1 W, 13-9 J, 10-2, W, 11-1 W, 9-8 (8) L, 6-5 (8) W, 7-0 L, 11-0 (5) L, 6-1 W, 8-7
1 2 4 6 7 8 11 14 15 15	DUKE* DUKE* DUKE* LONGWOOD (DH) at Virginia* at Virginia* at Virginia* TENNESSEE at Notre Dame* at Notre Dame* at Notre Dame*	Blacksburg, Va. Blacksburg, Va. Blacksburg, Va. Charlottesville, Va. Charlottesville, Va. Charlottesville, Va. Blacksburg, Va. South Bend, Ind. South Bend, Ind.	L, 5-1 W, 13-9 J, 10-2, W, 11-1 W, 9-8 (8) L, 6-5 (8) W, 7-0 L, 11-0 (5) L, 6-1 W, 8-7 L, 11-3 (5) W, 12-1 (5)
1 2 4 6 7 8 11 14 15 15 15 18	DUKE* DUKE* DUKE* LONGWOOD (DH) at Virginia* at Virginia* at Virginia* TENNESSEE at Notre Dame* at Notre Dame* at Notre Dame* RADFORD	Blacksburg, Va. Blacksburg, Va. Blacksburg, Va. Charlottesville, Va. Charlottesville, Va. Blacksburg, Va. South Bend, Ind. South Bend, Ind. Blacksburg, Va. Blacksburg, Va.	L, 5-1 W, 13-9 J, 10-2, W, 11-1 W, 9-8 (8) L, 6-5 (8) W, 7-0 L, 11-0 (5) L, 6-1 W, 8-7 L, 11-3 (5)
1 2 4 6 7 8 11 14 15 15 18 20	DUKE* DUKE* DUKE* LONGWOOD (DH) at Virginia* at Virginia* at Virginia* TENNESSEE at Notre Dame* at Notre Dame* at Notre Dame* RADFORD FLORIDA STATE*	Blacksburg, Va. Blacksburg, Va. Blacksburg, Va. Charlottesville, Va. Charlottesville, Va. Charlottesville, Va. Blacksburg, Va. South Bend, Ind. South Bend, Ind. Blacksburg, Va.	L, 5-1 W, 13-9 y, 10-2, W, 11-1 W, 9-8 (8) L, 6-5 (8) W, 7-0 L, 11-0 (5) L, 6-1 W, 8-7 L, 11-3 (5) W, 12-1 (5) L, 4-1
1 2 4 6 7 8 11 14 15 15 18 20 21	DUKE* DUKE* DUKE* LONGWOOD (DH) at Virginia* at Virginia* at Virginia* at Virginia* at Notre Dame* at Notre Dame* at Notre Dame* RADFORD FLORIDA STATE* FLORIDA STATE*	Blacksburg, Va. Blacksburg, Va. Blacksburg, Va. Charlottesville, Va. Charlottesville, Va. Charlottesville, Va. Blacksburg, Va. South Bend, Ind. South Bend, Ind. Blacksburg, Va. Blacksburg, Va.	L, 5-1 W, 13-9 V, 10-2, W, 11-1 W, 9-8 (8) L, 6-5 (8) W, 7-0 L, 11-0 (5) U, 6-1 W, 8-7 L, 11-3 (5) U, 12-1 (5) L, 4-1 L, 6-3
1 2 4 6 7 8 11 14 15 15 15 18 20 21 22	DUKE* DUKE* DUKE* LONGWOOD (DH) at Virginia* at Virginia* at Virginia* TENNESSEE at Notre Dame* at Notre Dame* at Notre Dame* at Notre Dame* RADFORD FLORIDA STATE* FLORIDA STATE*	Blacksburg, Va. Blacksburg, Va. Blacksburg, Va. Charlottesville, Va. Charlottesville, Va. Blacksburg, Va. South Bend, Ind. South Bend, Ind. South Bend, Ind. Blacksburg, Va. Blacksburg, Va. Blacksburg, Va. Blacksburg, Va. Blacksburg, Va.	L, 5-1 W, 13-9 J, 10-2, W, 11-1 W, 9-8 (8) L, 6-5 (8) W, 7-0 L, 10-10(5) L, 6-1 W, 8-7 L, 11-3 (5) W, 12-1 (5) L, 4-1 L, 6-3 L, 16-7 (5)
1 2 4 6 7 8 11 14 15 15 15 18 20 21 22 25	DUKE* DUKE* DUKE* LONGWOOD (DH) at Virginia* at Virginia* at Virginia* TENNESSEE at Notre Dame* at Notre Dame* at Notre Dame* RADFORD FLORIDA STATE* FLORIDA STATE* FLORIDA STATE* at Marshall	Blacksburg, Va. Blacksburg, Va. Blacksburg, Va. Charlottesville, Va. Charlottesville, Va. Charlottesville, Va. Blacksburg, Va. Blacksburg, Va. Blacksburg, Va. Blacksburg, Va. Blacksburg, Va. Blacksburg, Va. Blacksburg, Va.	$\begin{array}{c} \textbf{L}, \textbf{5-1} \\ \textbf{W}, \textbf{13-9} \\ \textbf{W}, \textbf{13-9} \\ \textbf{W}, \textbf{9-8} (8) \\ \textbf{L}, 6-5 (8) \\ \textbf{W}, 7-0 \\ \textbf{L}, \textbf{11-0} (5) \\ \textbf{L}, 6-1 \\ \textbf{W}, \textbf{8-7} \\ \textbf{L}, \textbf{11-3} (5) \\ \textbf{W}, \textbf{12-1} (5) \\ \textbf{U}, \textbf{12-1} (5) \\ \textbf{L}, \textbf{4-1} \\ \textbf{L}, \textbf{6-3} \\ \textbf{L}, \textbf{16-7} (5) \\ \textbf{L}, 2-1 \\ \textbf{W}, 5-4 \end{array}$
1 2 4 6 7 8 11 14 15 15 18 20 21 22 22 25 28	DUKE* DUKE* DUKE* LONGWOOD (DH) at Virginia* at Virginia* at Virginia* TENNESSEE at Notre Dame* at Notre Dame* at Notre Dame* at Notre Dame* RADFORD FLORIDA STATE* FLORIDA STATE* FLORIDA STATE* At Marshall at Marshall at Marshall	Blacksburg, Va. Blacksburg, Va. Blacksburg, Va. Charlottesville, Va. Charlottesville, Va. Blacksburg, Va. South Bend, Ind. South Bend, Ind. South Bend, Ind. Blacksburg, Va. Blacksburg, Va. Blacksburg, Va. Blacksburg, Va. Blacksburg, Va.	L, 5-1 W, 13-9 V, 10-2, W, 11-1 W, 9-8 (8) L, 6-5 (8) W, 7-0 L, 11-0 (5) L, 6-1 W, 8-7 L, 11-3 (5) W, 12-1 (5) L, 4-1 L, 6-3 L, 16-7 (5) L, 2-1
1 2 4 6 7 8 11 14 15 15 18 20 21 22 25 28 29	DUKE* DUKE* DUKE* LONGWOOD (DH) at Virginia* at Virginia* TENNESSEE at Notre Dame* at Notre Dame* at Notre Dame* at Notre Dame* BLORIDA STATE* FLORIDA STATE* FLORIDA STATE* FLORIDA STATE* at Marshall CLEMSON*	Blacksburg, Va. Blacksburg, Va. Blacksburg, Va. Charlottesville, Va. Charlottesville, Va. Charlottesville, Va. Blacksburg, Va. South Bend, Ind. South Bend, Ind. South Bend, Ind. Blacksburg, Va. Blacksburg, Va. Blacksburg, Va. Blacksburg, Va. Blacksburg, Va. Blacksburg, Va.	L, 5-1 W, 13-9 J, 10-2, W, 11-1 W, 9-8 (8) L, 6-5 (8) W, 7-0 L, 11-0 (5) L, 6-1 W, 8-7 L, 11-3 (5) L, 4-1 L, 6-3 L, 16-7 (5) L, 2-1 W, 5-4 W, 3-1
1 2 2 4 6 7 7 8 11 14 15 15 15 18 20 21 22 25 28 29 30 MAY 1	DUKE* DUKE* DUKE* LONGWOOD (DH) at Virginia* at Virginia* TENNESSEE at Notre Dame* at Notre Dame* at Notre Dame* at Notre Dame* RADFORD FLORIDA STATE* FLORIDA STATE* FLORIDA STATE* FLORIDA STATE* ATMSTATE* FLORIDA STATE* FLORIDA STATE* FLORIDA STATE* FLORIDA STATE* GLEMSON* CLEMSON*	Blacksburg, Va. Blacksburg, Va. Blacksburg, Va. Charlottesville, Va. Charlottesville, Va. Charlottesville, Va. Blacksburg, Va. South Bend, Ind. South Bend, Ind. South Bend, Ind. Blacksburg, Va. Blacksburg, Va. Blacksburg, Va. Blacksburg, Va. Blacksburg, Va. Blacksburg, Va. Blacksburg, Va.	L, 5-1 W, 13-9 J, 10-2, W, 11-1 W, 9-8 (8) L, 6-5 (8) U, 7-0 L, 11-0 (5) L, 6-1 W, 8-7 L, 11-3 (5) U, 12-1 (5) L, 4-1 L, 6-3 L, 16-7 (5) L, 2-1 W, 5-4 W, 3-1 L, 5-4
1 2 2 4 6 6 7 8 11 14 15 15 15 18 20 21 22 25 28 29 30 MAY 1	DUKE* DUKE* DUKE* LONGWOOD (DH) at Virginia* at Virginia* at Virginia* TENNESSEE at Notre Dame* at Notre Dame* at Notre Dame* at Notre Dame* RADFORD FLORIDA STATE* FLORIDA STATE* FLORIDA STATE* FLORIDA STATE* FLORIDA STATE* At Marshall CLEMSON* CLEMSON*	Blacksburg, Va. Blacksburg, Va. Blacksburg, Va. Charlottesville, Va. Charlottesville, Va. Charlottesville, Va. Blacksburg, Va.	L, 5-1 W, 13-9 Y, 10-2, W, 11-1 W, 9-8 (8) L, 6-5 (8) L, 6-7 (8) L, 11-0 (5) L, 6-1 W, 8-7 L, 11-3 (5) U, 12-1 (5) L, 4-1 L, 6-3 L, 16-7 (5) L, 2-1 W, 5-4 W, 3-1 L, 5-4
1 2 2 4 6 7 7 8 11 14 15 15 15 18 20 21 22 25 28 29 30 MAY 1	DUKE* DUKE* DUKE* LONGWOOD (DH) at Virginia* at Virginia* TENNESSEE at Notre Dame* at Notre Dame* at Notre Dame* at Notre Dame* RADFORD FLORIDA STATE* FLORIDA STATE* FLORIDA STATE* FLORIDA STATE* ATMSTATE* FLORIDA STATE* FLORIDA STATE* FLORIDA STATE* FLORIDA STATE* GLEMSON* CLEMSON*	Blacksburg, Va. Blacksburg, Va. Blacksburg, Va. Charlottesville, Va. Charlottesville, Va. Charlottesville, Va. Blacksburg, Va. South Bend, Ind. South Bend, Ind. South Bend, Ind. Blacksburg, Va. Blacksburg, Va. Blacksburg, Va. Blacksburg, Va. Blacksburg, Va. Blacksburg, Va. Blacksburg, Va.	L, 5-1 W, 13-9 J, 10-2, W, 11-1 W, 9-8 (8) L, 6-5 (8) U, 7-0 L, 11-0 (5) L, 6-1 W, 8-7 L, 11-3 (5) U, 12-1 (5) L, 4-1 L, 6-3 L, 16-7 (5) L, 2-1 W, 5-4 W, 3-1 L, 5-4

 $\label{eq:Caps} = \mathsf{home} \mid \mathsf{at} = \mathsf{road} \mid \mathsf{vs}, = \mathsf{neutral site} \mid * = \mathsf{ACC} \mathsf{conference} \mathsf{game} \mid \mathsf{DH} = \mathsf{doubleheader} \\ \texttt{\# UNCW TOURNAMENT} \mid $ \mathsf{TAXACT} \mathsf{CLEARWATER} \mathsf{INVITATIONAL} \mid \% \mathsf{LONE} \mathsf{STAR} \mathsf{STATE} \mathsf{INVITATIONAL} \mid \% \mathsf{CAP} \mathsf{STAR} \mathsf{STATE} \mathsf{INVITATIONAL} \mid \% \mathsf{CAP} \mathsf{STAR} \mathsf{STATE} \mathsf{STAR} \mathsf{STATE} \mathsf{STATE} \mathsf{STAR} \mathsf{STATE} \mathsf{STAR} \mathsf{STATE} \mathsf{STAR} \mathsf{STATE} \mathsf{STAR} \mathsf{STA$

RANKINGS = USA TODAY/NFCA COACHES' POLL / ESPN.COM/USA SOFTBALL POLL

VIRGINIA TECH CONTACT

Bree Williams Assistant Director, Strategic Communications Phone: (513) 594-2278 Email: bwilliams17@vt.edu

@HokiesSoftball

@HokiesSoftball

NFCA Week 13 Top 25 Poll May 9 | Opponents in italics

ivitay	o popolicito inita	iics		
Tear	m (1st place votes)	Record	Points	Last
1	Oklahoma (32)	49-1	800	1
2	UCLA	50-4	768	2
3	Florida State	47-8	735	3
4	Tennessee	41-8	685	4
5	Washington	37-11	646	9
6	Duke	43-9	614	8
7	Stanford	39-12	588	6
8	Oklahoma State	41-13	559	7
9	Clemson	45-8	545	10
10	Texas	40-12-1	534	5
11	LSU	40-14	445	15
12	Arkansas	38-16	428	12
13	Georgia	39-12	417	11
14	Alabama	38-17	398	14
15	Baylor	39-15	336	20
16	Auburn	39-16	324	17
17	Oregon	35-14	264	13
18	Florida	35-19	224	16
19	Northwestern	35-11	216	19
20	Wichita State	43-9	203	18
21	Utah	34-13	185	24
22	Kentucky	30-19-1	143	23
23	Virginia Tech	36-17	132	21
24	Central Arkansas	39-9	121	22
25	Boston University	48-8	30	RV

Receiving Votes: Texas A&M (22), Louisiana (19), Marshall (18).

USA Softball Week 13 Top 25 Poll May 9 | Opponents in italics

Tear	m (1st place votes)	Record	Points	Last
1	Oklahoma (25)	49-1	625	1
2	UCLA	50-4	599	2
3	Florida State	47-8	574	3
4	Tennessee	41-8	544	4
5	Washington	37-11	490	9
6	Stanford	39-12	460	7
7	Texas	40-12-1	450	5
8	Oklahoma State	41-13	435	6
9	Duke	43-9	418	11
10	Clemson	45-8	401	8
11	Georgia	39-12	388	10
12	Arkansas	38-16	326	12
13	Alabama	38-17	321	14
14	LSU	40-14	309	16
15	Auburn	39-16	282	15
16	Baylor	39-15	239	21
17	Utah	34-13	234	20
18	Oregon	35-14	207	13
19	Northwestern	35-11	206	18
20	Wichita State	43-9	148	19
21	Florida	35-19	133	17
22	Virginia Tech	35-17	111	22
23	Texas A&M	33-18	71	23
24	Louisiana	43-13	64	24
25	Central Arkansas	39-9	43	25

GENERAL INFORMATION

University Name	
Location	Blacksburg, Va.
Founded	
Enrollment	
President	Dr. Timothy Sands
Director of Athletics	Whit Babcock
Nickname	Hokies
Mascot	Hokie Bird
Colors	Chicago Maroon and Burnt Orange
Affilliation	
Conference	Atlantic Coast
Home Field	Tech Softball Park (TSP)
Capacity	

INFORMATION

2022 Record	
2022 Conference Record / Finish	
Starters Returning / Lost	
Newcomers	8

_

Staff	
Head Coach (Alma Mater)	
Virginia Tech Record / Years	151-40 / Fifth season
Overall Record / Years	230-77 / Seventh season
Assistant Coach	Doug Gillis (Northwood)
Assistant Coach	Mike Lewis (Missouri-Kansas City)
Student Assistant Coach	Mackenzie Lawter (Virginia Tech '22)
Director of Operations	Bill Old (Randolph-Macon)
Athletic Trainer	Kristen Matthis (Pitt, UCF)
Strength & Conditioning	Kelly Murphy (Cornell, Columbia)

ROSTER

nus	IEK						
No.	Name	Yr.	B/T	Pos.	Ht.	Hometown	High School / Previous School
2	Jayme Bailey	Sr.	R/R	UT	5-5	Scott Depot, W.Va	. Hurricane
5	Jenna Pearson	R-So.	R/R	UT	5-8	North Stafford, Va.	North Stafford
6	Addy Greene	Jr.	L/R	OF	5-9	Suffolk, Va.	Nansemond-Suffolk Academy
7	Teagan Thrunk	Fr.	R/R	IF	5-8	Point Pleasant, N.J	. Point Pleasant Borough
8	Kelsey Bennett	Sr.	R/R	IF	5-5	Buford, Ga.	Buford
10	Megan Furr	Fr.	L/L	OF	5-7	Centreville, Va.	Westfield
11	Kylie Aldridge	Fr.	L/R	С	5-11	Fayetteville, N.C.	Gray's Creek
12	Shanan Hester	Gr.	R/R	UT	5-6	Wendell, N.C.	Roanoke College / Corinth Holders
13	Payton List	Fr.	R/R	Р	5-11	Beaver, Pa.	Beaver Area
14	Emma Jackson	Fr.	R/R	OF	5-8	Chincoteague, Va.	Chincoteague
15	Emma Yates	Jr.	R/R	С	5-6	Fairfax Station, Va.	South County
16	Meredith Slaw	Sr.	L/R	IF	5-11	Warsaw, Va.	Rappahannock
17	Molly Jacobson	R-So.	R/R	Р	6-0	Waukee, Iowa	Waukee
18	Lyndsey Grein	Fr.	R/R	Р	5-7	Mokena, III.	Lincoln-Way Central
19	Madison Hanson	Jr.	R/R	IF	5-11	Smithfield, Va.	Isle of Wight Academy
20	Trinity Martin	Fr.	L/R	OF	5-8	Nathalie, Va.	Halifax County
21	Kelsey Brown	Sr.	L/R	OF	5-6	Haymarket, Va.	Battlefield / JMU
22	Maija Louko	Jr.	R/R	IF	5-7	Reston, Va.	South Lakes
24	Morgan Overaitis	Sr.	L/R	OF	5-4	Canton, Mich.	Salem / Michigan
27	Emma Lemley	So.	R/R	Р	5-6	Forest, Va.	Jefferson Forest
28	Grace Chavez	Sr.	R/R	С	5-9	Las Vegas, Nev.	West Career & Technical Academy
44	Rachel Castine	So.	R/R	UT	5-9	Chesapeake, Va.	Greenbrier Christian Academy
88	Bre Peck	So.	R/R	UT	5-10	Royersford, Pa.	Spring-Ford
90	Emma Ritter	Jr.	R/R	OF	5-9	Perryville, Md.	John Carroll
97	Cameron Fagan	Jr.	L/R	IF	5-8	Dunnellon, Fla.	Dunnellon

¥

Receiving Votes: Kentucky (29), Louisville (10), Minnesota (6), UCF (6), Arizona (1), Arizona State (1), California (1), Missouri (1).

Louisville





2022 Regular Season ACC Standings

Team Virginia Tech Duke Florida State Notre Dame Clemson Virginia Georgia Tech Louisville Syracuse	OverallACC Pct. 40-6 21-2.913 40-7 19-3 .864 49-5 19-5 .792 37-14 14-10.583 27-23 13-11 .542 36-15 11-13.458 27-24 10-14.417 24-20 7-15 .318
Syracuse	24-20 7-15 .318
NC State	33-22 7-17 .292
North Carolina	23-28 6-18 .250
Boston College	20-27 6-18 .250
Pitt	14-27 2-20 .091

2023 Predicted Order of Finish

1. Florida State 2. Virginia Tech 3. Clemson 4. Duke 5. Notre Dame 6. Georgia Tech 7. Louisville 8. Virginia 9. Syracuse 10. NC State 11. North Carolina 12. Boston College 13. Pitt

2023 All-ACC Preseason Team

INF

Karina Gaskins, Notre Dame, Jr **Cameron Fagan, Virginia Tech, Jr.** Mack Leonard, Florida State, Gr. Alia Logoleo, Clemson, R-Jr. Devin Flaherty, Florida State, Sr.

OF

Kaley Mudge, Florida State, Sr. Emma Ritter, Virginia Tech, Jr. McKenzie Clark, Clemson, Jr. Leaa Hanks, Notre Dame, Sr.

С

Emma Kauf, Georgia Tech, Sr.

Ρ

Katheryn Sandercock, FSU, R-Sr. Valerie Cagle, Clemson, R-Jr. **Emma Lemley, Virginia Tech, So.**

DP (Tie)

Kalei Harding, Florida St., Jr. Meredith Slaw, Virginia Tech, Sr.

ACC CHAMPIONSHIP HISTORY

• Virginia Tech advanced to the semifinals of the ACC Championship a season ago, defeating Syracuse 2-1 in the opening round but falling to No. 15 Clemson in the semifinals

• That marked the second straight season the Hokies fell to the Tigers in the semifinals, falling to Clemson 2-0 in 2021 in the semifinals

• The Hokies last made the championship game in 2012, falling to Georgia Tech in the final. Tech last won the Championship in 2008, defeating NC

State 2-0 to win the ACC Championship

OPENING MATCHUP

• The Hokies and Cardinals have very similar overall records, with Tech coming in at 36-17 and Louisville with a 35-17 record

• The Cardinals have the edge in ACC play, posting a 16-7 conference record, while the Hokies finished 14-10 in ACC play to earn the five seed • Louisville has wins over then-No. 23 Missouri, No.

25 UCF and No. 15 Duke

COMEBACK KIDS

• The Hokies completed their second comeback win over a top-25 team, scoring five runs in the bottom of the seventh to take the 5-4 win over No. 6 Clemson

• Cameron Fagan's three-run home run was the first walk-off home run for the Hokies this season coming from behind

• Earlier this year, Tech came back from down 5-2 in the top of the seventh against No. 9/13 Texas, getting a two-run home run off the bat of Kelsey Bennett and a solo shot from Emma Jackson to tie the game up at 5-5

• The Hokies would win that game 6-5 in eight innings, as Cameron Fagan had the game-winning RBI

GUTSY WIN

• Lyndsey Grein earned her first top-25 win in the circle over the weekend, throwing a complete game in the game two victory over No. 6 Clemson to clinch the series.

She gave up only one run and six hits against the Tigers in the win. She struck out five on the day and held the Tigers to only two extra base hits.
On the weekend, the freshman had 10 strikeouts

in her 10 innings pitched.

TOTAL BASES LEADER

Jayme Bailey is now tied for the lead in career total bases with 408 over her five-year career
She is tied with Megan Evans (2002-05) and is set to break that record this week with one more base
Kelsey Bennett isn't far behind Bailey, recording 404 total bases over her five-year career as well
The two seniors should end their Hokie careers in the top two of total bases in Virginia Tech softball history

BROWN BITS

• Since making her return during the Duke series, Kelsey Brown has been leading the Hokies at the plate with a .553 batting average heading into the FSU series

In her 11 games played, the senior has 21 hits, including two doubles and one RBI. Her slugging percentage sits at .605 and she has 23 total bases
Brown has also been getting it done on the base paths, scoring 13 runs and going a perfect 5-for-5 in stolen bases

CASTINE IN THE MIX

• Rachel Castine has made the start at either shortstop or catcher the last five games for the Hokies as they head into the weekend with Florida State, including the start at catcher Tuesday evening against Radford

• Over those five games, Castine has two hits and three RBI, all coming in the series against Notre Dame.

Castine had an RBI triple in game one against the Irish and added a two-RBI single in game three
The sophomore has also walked three times in her seven at bats to lead the team, registering a .500 on base percentage

ACC PLAYER OF THE WEEK

• Kelsey Brown was named the Co-ACC Player of the Week, the league announced on April 11. The senior earned the award for the first time in her career after leading the Hokies at the plate last week.

• The outfielder hit .700 as the leadoff hitter with 14 hits in 20 at bats. She also added two doubles, an RBI and nine runs scored with an .800 slugging percentage.

• She is also leading the team with a .463 batting average this season and is a perfect 13-for-13 in stolen bases.

TOUGH OUT

As of May 9, Emma Ritter is ranked first in the ACC and 4th nationally as the toughest to strikeout.
She has only four strikeouts in 167 at bats, recording a .365 batting average with 61 hits, including 10 doubles, two triples and three 12 home runs, adding 39 RBI

• Ritter is building off of the 2022 season, in which she struck out only six times in 165 at bats.

LEMLEY SHUTOUTS

• Emma Lemley recorded her fourth shutout of the season against Virginia, earning her 19th win of the season with the Hokies 7-0 showing over the Cavaliers

 Along with the shutout of Virginia, the sophomore has thrown one against East Carolina, UNCW and NC State

• Lemley has 229 strikeouts on the season and also adds three saves to her 19 wins. She leads the team with a .223 opponent batting average

BIG BATS

• The Hokies exploded for 21 runs against Long-

HOKIES IN THE POLLS

NFCA	USA Softball	Softball America	DI Softball
P 11	11	11	13
W1 8	9	8	11
W2 10	12	16	15
W3 10	13	16	17
W4 11	13	15	16
W5 13	15	16	16
W6 11	14	15	16
W7 12	T16	20	19
W8 13	17	20	18
W9 14	17	22	20
W10 18	22	NR	NR
W11 21	24	NR	NR
W12 21	22	25	NR
W13 23	22	24	NR

Multiple Hit Games	2	3		5+	Total
90 Emma Ritter	11	3 2 1	1	-	15
97 Cameron Fagan	13	2	-	-	15
2 Jayme Bailey	12	1	-	-	13
88 Bre Peck	12	1	-	-	13
21 Kelsey Brown	7	3	1	-	11
6 Addy Greene	7	1	-	-	8
8 Kelsey Bennett	4	-	1	-	5
7 Teagan Thrunk	3 3 2	1	-	-	4
11 Kylie Aldridge	3	-	-	-	3
24 Morgan Overaitis	2	-	-	-	2
14 Emma Jackson	1	-	-	-	5 4 3 2 1
44 Rachel Castine	1	-	-	-	1
28 Grace Chavez	1	-	-	-	1
19 Madison Hanson	1	-	-	-	1
TEAM	78	12	3	0	93
Hitting Streaks		gest			_
90 Emma Ritter		5		6	
2 Jayme Bailey		Э		-	
97 Cameron Fagan		3		4	
6 Addy Greene		7		6	
21 Kelsey Brown	(5		5	
14 Emma Jackson		5		-	
19 Madison Hanson		4		1	
88 Bre Peck		4		1	
8 Kelsey Bennett		4		4	
44 Rachel Castine	4	4		-	
7 Teagan Thrunk	:	3		-	
28 Grace Chavez	:	3		-	
11 Kylie Aldridge	:	2		1	
24 Morgan Overaitis		4 3 2 2 1		1	
16 Meredith Slaw	:	1		-	
16 Meredith Slaw 15 Emma Yates		1 1 1		- 1 1	

Multiple RBI Games	2	3	4	5+	Total
2 Jayme Bailey	6	5	1	-	12
97 Cameron Fagan	7	3	-	-	10
90 Emma Ritter	6	-	3	1	10
88 Bre Peck	2	4	2	1	9
8 Kelsey Bennett	6	-	-	1	7
6 Addy Greene	2	2	2	-	6
7 Teagan Thrunk	4	-	1	-	5
44 Rachel Castine	5	-	-	-	5
11 Kylie Aldridge	2	1	-	-	3
14 Emma Jackson	1	1	-	-	2
19 Madison Hanson	1	1	-	-	2
28 Grace Chavez	2	-	-	-	2
24 Morgan Overaitis	1	-	-	-	1
21 Kelsey Brown	1	-	-	-	1
TEAM	46	17	9	3	75

Reached Base Streaks	Longest	Current
97 Cameron Fagan	17	5
90 Emma Ritter	16	7
2 Jayme Bailey	13	-
21 Kalaas Duassa	10	10

21 Kelsey Brown	12	12
6 Addy Greene	12	12
88 Bre Peck	11	1
14 Emma Jackson	6	-
8 Kelsey Bennett	5	4
28 Grace Chavez	4	-
19 Madison Hanson	4	3
44 Rachel Castine	4	2
16 Meredith Slaw	3	-
20 Trinity Martin	3	3
24 Morgan Overaitis	3	1
7 Teagan Thrunk	3	-
11 Kylie Aldridge	3	1
10 Megan Furr	2	2
15 Emma Yates	1	1
22 Maija Louko	1	1

wood, sweeping the Lancers in two run-rule victories. • Emma Ritter had a big night in both games, leading the team with six RBI between the two games. In game one, the junior went 4-for-4 with three doubles, tying the Virginia Tech single-game record. She followed that up with her 10th home run of the season in game two, bringing in two more runs • Cameron Fagan had a home run in each game, recording four RBI on the night. Rachel Castine was also in the mix, with three hits on the night and three RBI. Emma Yates recorded her first hit of the season, adding an RBI

ZOOMIN'

• The Hokies stole eight bases between the two games against Longwood, with six in game two which is a season-high.

On the season, Tech has 39 stolen bases as Emma Ritter is a perfect 14-for-14 and Kelsey Brown is 10-for-10
Brown was also back in the mix against Longwood, recording four hits, two of which on a bunt. The senior also scored five runs in her two games played.

RITTER RAKES

• Emma Ritter hit .400 over the four games played for the Hokies (3/28 - 4/2), bumping her overall batting average to .373 on the season

The outfielder had four hits, including one double and adding two home runs in the final game of the series against Duke to help lead the Hokies to the win
She finished with four RBI and a 1.100 slugging percentage, adding three walks and a .571 on base percentage.

• Ritter was also 2-for-2 on the weekend in stolen bases, adding to her perfect 12-for-12 in stolen bases

FIRST OF THE SEASON

Both Meredith Slaw and Rachel Castine hit their first home runs of the season in the series against Duke.
Slaw hit her first in game two against the Blue Devils, knocking the ball over the left field fence in a pinchhit opportunity. Slaw ended her 2022 season with nine home runs and a .353 batting average
Castine's first home run of the season in game three against Duke sparked the comeback for the Hokies. The sophomore got the start at shortstop and hit a home run in her first at bat of the game, as the Hokies

came back from a 5-0 deficit to win 13-8.

THE RISE OF ADDY GREENE

• Addy Greene has solidified herself in the Hokies lineup this season, after starting in less than half of Tech's games a season ago.

• Greene has started in 31 of 32 games this season heading into the Duke weekend, and is tied for first on the team in home runs with 10, compared to a season ago with only two home runs.

• She is third on the team in batting average with a .322 and is third on the team in RBI with 24, both a significant progression from last season.

• The right fielder has a .724 slugging percentage and 28 hits, compared to only 18 hits through all of last season.

SPREADING THE LOVE

All three of Virginia Tech's pitchers earned a win in the circle against Chattanooga, as Emma Lemley, Lyndsey Grein and Molly Jacobson all went 1-0
Following the weekend Lemley was 15-2 on the year, with Grein moving to 6-2 and Jacobson moving to 3-1. Lemley also earned her second save of the season in the game one win

• The Hokies staff combined for 253 strikeouts through March 27 and rank first in the conference and second nationally with a 7.23 strikeout-to-walk

ratio. They have also thrown six shutouts on the year.

WHERE THEY RANK

• As of May 9, Emma Lemley ranks at the top of the NCAA and ACC in several different categories so far this season

• She is first in the conference and third nationally with 262 strikeouts. Lemley also leads the ACC in strikeouts per seven innings

• The Hokies pitching staff also leads the conference with a 4.37 strikeout-to-walk ratio, which ranks seventh in the NCAA

Offensively, Emma Ritter ranks first in the ACC and fourth nationally in toughest to strikeout

STOP US IF YOU'VE HEARD IT...

• The Hokies continue to launch the long ball, hitting 15 home runs over six games (3/7-3/11)

• Twelve different Hokies have recorded a home run this season, with the majority of Tech's starting line up now with a home run

• On the other end, the Tech pitching staff has only given up 24 home runs through the 180.1 innings pitched

ACC PITCHER OF THE WEEK (3x)

• For the third straight week, Lemley was named ACC Pitcher of the Week on March 14, her sixth career weekly honor.

• This is the first time since Keely Rochard in 2020 that a pitcher has earned the award for three straight weeks.

• Lemley recorded wins over Mount St. Mary's and two wins over North Carolina.

• She struck out 22 Tar Heels in her 14 innings of work.

• On the weekend, Lemley finished with a .44 ERA

with 26 strikeouts in her two appearances.

ALL ABOUT THE BATS

• The Hokie offense continued to shine in their ACC opening series, finishing the three games played with a .325 batting average, compared to a .134 put up by NC State

• Tech recorded 25 hits, including eight extra base hits, scoring 24 runs and posting an on base percentage of .597

• Five different Hokies recorded a home run, adding to the season total of 33. Greene hit two home runs and led the way with five RBI.

• As of Monday, March 6, the Hokies were second in NCAA Division I with 1.83 home runs per game

2023 HONORS & AWARDS

Preseason

Cameron Fagan, Preseason All-ACC Team Cameron Fagan, Extra Innings Top 100 Emma Lemley, Softball America Preseason All-American

Emma Lemley, D1 Softball Preseason Top 100 Emma Lemley, Softball America Top 100 Emma Lemley, Softball America Top 100 Emma Lemley, Extra Innings Top 100 Emma Lemley, VSA Softball Player of the Year Top 50 Watch Lit Top 50 Watch List

Emma Ritter, Softball America Preseason All-American

Emma Ritter, D1 Softball Preseason Top 100 Emma Ritter, Softball America Top 100 Emma Ritter, Extra Innings Top 100 Emma Ritter, Preseason All-ACC Team Emma Ritter, USA Softball Player of the Year Top

50 Watch List Meredith Slaw, Preseason All-ACC Team

2022 HONORS & AWARDS

Postseason Kelsey Bennett, All-ACC Third Team Kelsey Brown, All-ACC Third Team Cameron Fagan, All-ACC Second Team Cameron Fagan, NFCA First Team All-Mid Atlantic Region

Cameron Fagan, VaSID All-State First Team Mackenzie Lawter, All-ACC Second Team Mackenzie Lawter, NFCA Second Team All-Mid Atlantic Region

Emma Lemley, ACC Freshman of the Year Emma Lemley, All-ACC First Team Emma Lemley, ACC All-Freshman Team Emma Lemley, NFCA Second Team All-Mid

Atlantic Region Atlantic Region Emma Lemley, VaSID Freshman of the Year Emma Lemley, VaSID All-State First Team Morgan Overaitis, All-ACC Second Team Bre Peck, All-ACC Second Team Bre Peck, ACC All-Freshman Team Bre Peck, NFCA First Team All-Mid Atlantic

Region Bre Peck, VaSID All-State First Team

Emma Ritter, All-ACC First Team Emma Ritter, NFCA First Team All-Mid Atlantic Region

Emma Ritter, NFCA Third Team All-American Emma Ritter, VaSID Player of the Year Emma Ritter, VaSID All-State First Team Keely Rochard, ACC Pitcher of the Year Keely Rochard, First Team All-ACC Keely Rochard, NFCA First Team All-Mid Atlantic

Region Keely Rochard, NFCA First Team All-American Keely Rochard, VaSID Pitcher of the Year Keely Rochard, VASID All-State First Team Meredith Slaw, All-ACC First Team Meredith Slaw, NFCA First Team All-Mid Atlantic

Region Meredth Slaw, VaSID All-State First Team Darby Trull, All-ACC Third Team Darby Trull, NFCA Third Team All-Mid Atlantic Region

Inseason

Keely Rochard, ACC Pitcher of the Week (2/14), (4/5)

Emma Lemley, ACC Pitcher of the Week (3/9), (3/29), (4/26) Meredith Slaw, ACC Player of the Week (4/12)

Keely Rochard, USA Softball Collegiate Player of the Year Top-10 Finalist

Emma Lemley, Schutt Sports/NFCA Freshman of the Year Top-3 Finalist

ACTION JACKSON

 Freshman Emma Jackson made an impact on the Hokies weekend in Texas, coming up clutch with the game-tying home run against Texas, her first career home run in her first career start as DP · She followed that up with a three-run home run in

the run rule win over Texas Southern the following day As the DP over the weekend, Jackson hit .333 with four hits, scoring three runs and tallying four RBI

RECORD WATCH

• Jayme Bailey and Kelsey Bennett are both closing in on obtaining career records at Virginia Tech softball Bennett is five home runs from setting a new career record in home runs. She is at 44 and Megan Evans (2002-05) holds the current record with 50 She is now the new career record holder in runs batted in, with 167, taking over Evans' record of 161 · Bailey is two triples away and Kelsey Brown is three triples from the career record of 12 from Bronwyn Blair (1998-01) and Bailey is two doubles away from Michelle Meadows (1997-00) with 48

HOKIE HOMERS

• The Hokies hit at least one home run in every game in Texas, hitting three against Texas and Texas Southern for a total of 27 as of Feb 27 to lead the NCAA • The Hokie lineup hit 10 home runs total throughout the weekend down in Clearwater

• Five of those home runs were recorded in game one against No. 5 Oklahoma State, all hit by different players throughout the game

· Madison Hanson, Bre Peck, Jayme Bailey, and Kelsey Bennett all hit two home runs while in Clearwater Pinch hitting was key for Hokies in Clearwater as Madison Hanson and Morgan Overaitis both came in to hit significant home runs

HOW ABOUT HANSON

 Junior Madison Hanson had a career weekend at the plate, recording a .333 batting average and four RBI for the Hokies in Clearwater

- Hanson hit a clutch pinch-hit two-run home run
- against Oklahoma State, her first career home run She continued her weekend as designated player where she hit another home run during the win

against Nebraska The junior also contributed an important RBI against No. 2 UCLA

 Hanson ended the weekend with a 1.000 slugging percentage

LEMLEY Ks

• Emma Lemley set a new career-high, 17 strikeouts, against No. 10 Arizona

• Lemley also pitched a solid game in the win against USF recording 15 strikeouts, giving up one run and no walks

• The sophomore has now racked up 143 strikeouts, which ranks first in the ACC and second nationally

BAILEY'S BAT

· Jayme Bailey went 10-for-14 on opening weekend to kick off her fifth year as a Hokie

 Throughout the weekend, she recorded one double, one triple and one home run

She contributed five RBI and three runs

· Bailey led the team with a .741 batting average on the weekend and also stole two bases

STAFF DEBUT

• The Hokie pitching staff consisting of Grein, Jacobson, Lemley and Peck worked together to average a 0.23 ERA on opening weekend

• The four pitchers only allowed four walks and three runs the entire weekend

 Newcomer Lyndsey Grein pitched the most innings for the staff with 14, striking out 11, nine of them against UNC Wilmington, a regional team a season ago

• Molly Jacobson and utility player Bre Peck also made their pitching debuts this season where they combined to toss a shutout against Purdue Fort Wayne • This is Peck's first season on the pitching staff, playing primarily at 3rd base last season. Peck was the Pennsylvania Gatorade Player of the Year in 2019

and has a perfect game in the state guarterfinals on her resume

ROSTER RUNDOWN

• The Hokies return eight starters, including All-American Emma Ritter, as well as ACC Freshman of the Year Emma Lemley.

 Other returners include utility Jayme Bailey, infielder Kelsey Bennett, designated player Meredith Slaw, outfielder Kelsey Brown, utility Bre Peck and infielder Cameron Fagan

• Tech lost three starters from 2022, including All-American pitcher Keely Rochard, catcher Mackenzie Lawter (who returns this year as a Student Assistant Coach) and outfielder Darby Trull • The Hokies welcome eight newcomers to the 2023 roster, with seven freshman and one transfer ready to

make an impact

FRESH FACES

 The Hokies welcome seven freshman and one grad transfer to the 2023 roster

• Teagan Thrunk, an infielder from New Jersey, was ranked the 58th best player in the 2022 signing class, a First Team All-American infielder by Extra Innings Softball and a PGF All-American. She finished her senior year with a .532 batting average with 42 hits, five triples and seven home runs, as well as a 1.091 slugging percentage

• A catcher out of North Carolina, Kylie Aldridge was a 2022 Extra Innings Softball High School All-American, as well the 3A East State Player of the Year in 2021. As a senior, posted a .520 batting average with 27 RBI, 34 hits, a .630 OBP and a 1.496 OPS

· Lyndsey Grein will see some time in the circle, joining the Hokies from Mokena, Illinois. She recorded a 1.25 ERA as a senior with 197 strikeouts in 2022. Grein helped her team to a second-place finish at the 2021 State Championship, totaling 292 strikeouts on the season. At the plate, she finished with a .427 batting average with 28 RBL

• Megan Furr (Centreville, Va.), Payton List (Beaver, Pa.), Emma Jackson (Chincoteague, Va.) and Trinity Martin (Nathalie, Va.) join the Hokies for their freshman season and look to make an impact

· Shanan Hester joins the Hokies after a four-year career at Roanoke College. She played in 125 games over the course over her career, hitting over .300 each season. She was named NFCA All-Region and ODAC

MACK IS BACK

ment.

• Head coach Pete D'Amour and Virginia Tech softball announced in Septmeber that All-ACC catcher, Mackenzie Lawter, will be returning as a student assistant coach for the 2022-23 season.

A key component behind the plate for the Hokies, Lawter finished up her fifth year of eligibility during the 2022 season. Following her senior season, the catcher was named to the All-ACC Second Team, as well as NFCA Mid-Atlantic Region Second Team.
At the 2022 Blacksburg Regional, Lawter played a big role in advancing the Hokies to Super Regionals. She hit a two-run home run to bring in the game-winning run over Miami (OH) in an elimination game. The next day, Lawter hit the go-ahead three-run home run against No. 15 Kentucky in

game seven to put the Hokies in position to close out the Regional with a win.
Lawter will work with all aspects of the program this season. She will graduate from Virginia Tech in May 2023 with a Master's in Reputation Manage-

USA SOFTBALL TOP 50 WATCH LIST

Emma Lemley and Emma Ritter earned a spot on the USA Softball Top 50 Watch List for Player of the Year for the first time in their respective careers.
The Top 50 Watch List highlights athletes from 26 universities and nine athletic conferences from across the country. The ACC is represented with six athletes.

• The Top 25 finalists for Player of the Year will be announced on May 3, followed by the Top 10 on

May 3 and Top 3 on May 17. The Player of the Year will be announced prior to the NCAA Women's College World Series.

IN THE POLLS

• The Hokies entered the 2023 season ranked No. 11 in both the USA Softball preseason poll and the NFCA poll

• On April 25, 2022 the Virginia Tech Softball team achieved their highest-ever national ranking, coming in at No. 2 after taking the ACC series at Florida State

• On March 7, 2022 the Hokies were ranked No. 1 in the NCAA RPI after the three-game sweep against Clemson. Tech then spent three straight weeks at No. 1

• The Hokies finished their historic season ranked No. 9 in the final polls

MORE D'AMOUR

• D'Amour is back for his fifth season after leading the Hokies to their second straight Super Regional appearance

• The Virginia Tech skipper has a .791 win percentage with a 151-40 record since his arrival at Virginia Tech

• For the second straight season, D'Amour and his staff were honored with the NFCA Mid-Atlantic Staff of the Year award

• D'Amour is the 2022 ACC Coach of the Year, producing a conference high 11 All-ACC team members

BEST ACC START

Tech's 13-0 start in conference games during the 2022 season is the league's best start since Florida State began league play 10-0 back in 2018.
The Hokies 13 straight ACC wins tied the 13 consecutive league contests the team won during a stretch of the 2014 season.

• Tech hadn't started undefeated through 13 games in conference play since joining the ACC

NATIONAL STAGE

• Emma Lemley was invited to join the USA National Softball team to compete in the 2022 Canada Cup

• Lemley helped the National Team earn gold at the Canada Cup, pitching the first game of the tournament, throwing three innings and recording 7 strikeouts.

SERIES SWEEPS

The Hokies did not drop a single ACC series in 2022, securing the ACC Regular Season Title
Tech only fell in two ACC games of the 23, taking

losses to Florida State and Virginia • Tech swept Clemson for the first time in school history by outscoring the Tigers 14-3 over the three games played

• To put that in perspective, Clemson was not swept at all in 2021 in ACC play, posting a 29-5 record with six sweeps

HISTORIC NO-NOs

• The back-to-back no-hitters against Longwood (3/22/22) were the first-ever time the Hokies' no-hit both games of a doubleheader since the program's inception in 1995.

• Tech pitchers had not tossed no-hitters in consecutive games in over 20 years, dating all the way back to May 7 and May 11, 2000 in shutouts vs. St. Bonaventure and Dayton.

• Rosenberry and Lemley, who both threw their first career no-hitters, joined a group of 11 other

STARTERS SUMMARY

				Ро	sitio	n							I	Batti	ng O	rder			
р	с	1b	2b	3b	SS	lf	cf	rf	of	dh	1st	2nd	3rd	4th	5th	6th	7th	8th	<u>9th</u>
			52								2	46	1		2		1		
						27	20	2		3	29	1		13	5	4			
		51									1	2	6	24	10	6	1	1	
		2	1	1		2		44		1		1	22	4	12	11	1		
	1			48										1	1	5	35	7	
2				2			31			11		1	7	6	13	16	3		
	43																3	11	29
					40										1		1	21	17
29																			
	9			2	13												5	13	6
						22	2				20				1				1
17																			
						2				12			2	4	5	2	1		
										9			1	1	1	4	2		
								7		2	1	2	1		2	3			
										8			8						
										7			5			2			
5																			
	· · · · · · · · · · · · · · · · · · ·	· · · · · · · · · · · · · · · · · · ·	$\begin{array}{cccccccccccccccccccccccccccccccccccc$	$\begin{array}{cccccccccccccccccccccccccccccccccccc$							

pitchers in Hokies history that have thrown no-hitters, including teammate Keely Rochard. • With Rochard's no-hitter against UCF (4/3/22), it marked the third no-hitter in five games for the Hokies, all by different pitchers

D'AMOUR VS. TOP 25

• Tech coach Pete D'Amour is 24-23 versus the NFCA/ USA Today and USA Softball/ESPN.com Top 25 polls since his arrival to Tech with a win over No. 9/13 Texas, No. 13/13 Duke, and two wins over No. 6 Clemson this season

HOKIE HISTORY

• Tech had yet another historic season in 2022, finished the year with 46 wins and hosting a Regional and a Super Regional for the first time in program history

• The Hokies also set a record in ACC Play, going 21-2 on the way to a Regular Season Title, the best conference winning percentage in school history

Below are the most wins in school history.

Year	Wins	Overall Record	Postseason
1999	54	54-16 (14-2 A-10)	L, A-10 title game
2008	49	49-19 (16-5 ACC)	WCWS (OKC)
2007	49	49-16 (15-5 ACC)	Regionals (Columbus)
2019	47	47-11 (20-4 ACC)	Regionals (Lexington)
2022	46	46-10 (21-2 ACC)	Supers (Blacksburg)

2005	44	44-25 (4-13 ACC)	Regionals (Knoxville)
2012	42	42-21 (12-8 ACC)	Regionals (Knoxville)
2002	42	42-18 (12-8 BIG EAST)	L, BIG EAST title game
2000	41	41-22 (12-4 A-10)	L, A-10 title game

ALL FOR ARTHUR



Arthur Erwin is 6 ½ years old and Hokie Softball's biggest fan. Arthur and his parents (Abbey and Zach Erwin) attended a game in March 2022.
Coach D'Amour saw Arthur in the stands and went up to introduce himself and gave Arthur an autographed ball from Keely Rochard.
Following the game, Arthur was invited on the field to take a photo with the team and from there, Arthur attended every softball game he could, including the ACC Tournament in Pittsburgh.

• Arthur loves all Hokie sports, but softball is his favorite. He will send the team videos of encouragement before games.

• Arthur was diagnosed with cerebral palsy and is thankful for C.A.T.S.- Children's Assistive Technology Service, which is a non-profit in Virginia that accepts donations of gently used pediatric adaptive equipment, cleans and refurbishes it,

TECH SOFTBALL PARK

and provides it to children with disabilities that need it at no cost.

• CATS has provided Arthur with tens of thousands of dollars' worth of equipment as he has grown up. More info and to donate: https://atdevicesforkids.org/

• Twice a year, Arthur goes to UVA for intensive therapy sessions that last anywhere from 2-4 weeks. While at UVA, he insists on wearing Hokie gear the entire time and you will often find him walking or biking through the hallway of the

children's hospital yelling "Let's Go Hokies"

BY THE NUMBERS

• The Hokies had their best season as far as attendance in 2022, posting a regular season total of 8,933. The capacity for Tech Softball Park is 1,024 and Tech had three sellouts throughout the regular season

• During the Blacksburg Regional and Super Regional, that number total rose to 14,945. Temporary bleachers were set up in TSP, increasing capacity to 1,987.

Attendance at Tech Softball Park has steadily increased since 2014



QUICK FACTS

Surface Dimensions (LF-CF-RF) First Game Seasons in Use Record at TSP vs. Ranked Teams Grass outfield, dirt infield 200-220-200 March 25, 1998, W, 8-6 (8 Inn.) vs. Charlotte 26th Season 321-153 Games: 474 21-41 Games: 62

UNDER D'AMOUR

59-23
38-19
21-4
7-11

The Virginia Tech softball team has the luxury of playing and practicing in some of the finest facilities on the East Coast. Using the Tech Softball Park, Softball Indoor Facility and a state-of-the-art weight room, the Hokies train in terrific facilities designed to help them win championships. Combined with a new locker room and one of the best scoreboard and video boards in the country, the Hokies have it all when it comes to what they need to win.

Tech Softball Park, which was completed in the fall of 1997, has dimensions of 200 feet down the lines and 220 feet to center field. In January of 2008, an additional 746 permanent seats were installed, bringing the capacity up from 336 to 1,024. The new bleachers match the ones that were already in place and now extend down to the end of both dugouts.

Thanks to an anonymous donation, TSP now has seatbacks in the section behind home plate, which was completed in fall 2017.

RESULTS									
Date	Opponent		Score	Inns	Overall		e Pitcher of record	Attend	Time
Feb 9, 2023	vs East Carolina	W	8-0	5	1-0-0	0-0-0	E. Lemley (W 1-0)	100	1:31
Feb 9, 2023	at UNCW	W	5-1	7	2-0-0	0-0-0	L. Grein (W 1-0)	310	1:42
Feb 10, 2023	at UNCW	W	6-0	7	3-0-0	0-0-0	E. Lemley (W 2-0)	170	1:50
Feb 10, 2023	vs East Carolina	W	4-2	7	4-0-0	0-0-0	L. Grein (W 2-0)	100	1:41
Feb 11, 2023	vs Purdue - Fort Wayne	W	9-0	5	5-0-0	0-0-0	B. Peck (W 1-0)	100	1:20
Feb 17, 2023	vs #3 Oklahoma State	L	9-10	7	5-1-0	0-0-0	M. Jacobson (L 0-1)	5444	2:50
Feb. 17, 23	vs NEBRASKA	W	6-4	7	6-1-0	0-0-0	E. Lemley (W 3-0)	5444	2:14
Feb 18, 2023	vs #2 UCLA	L	4-8	7	6-2-0	0-0-0	B. Peck (L 1-1)	5632	2:17
Feb 18, 2023	vs #10 Arizona	L	2-6	7	6-3-0	0-0-0	E. Lemley (L 3-1)	5632	1:57
Feb 19, 2023	vs South Florida	W	4-1	7	7-3-0	0-0-0	E. Lemley (W 4-1)	5147	2:12
Feb 24, 2023	vs Abilene Christian	W	11-0	5	8-3-0	0-0-0	L. Grein (W 3-0)	0	1:47
Feb 24, 2023	at #9 Texas	W	6-5	(8)	9-3-0	0-0-0	E. Lemley (W 5-1)	1386	2:27
Feb 25, 2023	vs Texas Southern	W	8-0	5	10-3-0	0-0-0	M. Jacobson (W 1-1)	0	1:12
Feb 25, 2023	at #9 Texas	L	2-8	7	10-4-0	0-0-0	L. Grein (L 3-1)	1780	2:04
Feb 26, 2023	vs Abilene Christian	W	4-1	7	11-4-0	0-0-0	E. Lemley (W 6-1)	0	2:03
* Mar 03, 2023	NC STATE	W	7-0	7	12-4-0	1-0-0	E. Lemley (W 7-1)	215	1:50
* Mar 04, 2023	NC STATE	W	7-3	7	13-4-0	2-0-0	E. Lemley (W 8-1)	714	1:53
* Mar 05, 2023	NC STATE	W	10-1	6	14-4-0	3-0-0	E. Lemley (W 9-1)	678	1:48
Mar 07, 2023	MOUNT ST. MARY'S-1	W	6-5	7	15-4-0	3-0-0	L. Grein (W 4-1)	161	1:57
Mar 07, 2023	MOUNT ST. MARY'S-2	W	10-2	5	16-4-0	3-0-0	E. Lemley (W 10-1)	161	1:47
Mar 08, 2023	at Gardner-Webb	W	15-3	5	17-4-0	3-0-0	L. Grein (W 5-1)	50	1:59
* Mar 10, 2023	at North Carolina	W	4-1	7	18-4-0	4-0-0	E. Lemley (W 11-1)	402	2:34
* Mar 11, 2023	at North Carolina-1	L	0-4	7	18-5-0	4-1-0	L. Grein (L 5-2)	365	2:39
* Mar 11, 2023	at North Carolina-2	W	3-1	7	19-5-0	5-1-0	E. Lemley (W 12-1)	430	2:26
* Mar 18, 2023	at Georgia Tech-1	W	7-4	7	20-5-0	6-1-0	E. Lemley (W 13-1)	325	2:21
* Mar 18, 2023	at Georgia Tech-2	W	8-2	7	21-5-0	7-1-0	M. Jacobson (W 2-1)	390	2:10
* Mar 19, 2023	at Georgia Tech	W	5-1	7	22-5-0	8-1-0	E. Lemley (W 14-1)	327	1:58
Mar 22, 2023	CHARLOTTE	L	2-3	7	22-6-0	8-1-0	E. Lemley (L 14-2)	384	2:00
Mar 24, 2023	CHATTANOOGA	W	12-7 4-1	7	23-6-0	8-1-0	L. Grein (W 6-2)	627	2:31
Mar 25, 2023	CHATTANOOGA-1 CHATTANOOGA-2	W	4-1 9-5	7 7	24-6-0 25-6-0	8-1-0 8-1-0	E. Lemley (W 15-2)	679 679	2:08 2:10
Mar 25, 2023 Mar 28, 2023	LIBERTY	W	9-5	7	26-6-0	8-1-0	M. Jacobson (W 3-1) E. Lemley (W 16-2)	317	2:34
* Apr 01, 2023	#13 DUKE	L	1-7	7	26-7-0	8-2-0	E. Lemley (L 16-3)	672	2:34
* Apr 01, 2023	#13 DUKE-1	L	1-5	7	26-8-0	8-3-0	L. Grein (L 6-3)	712	2:07
* Apr 02, 2023	#13 DUKE-2	W	13-8	7	27-8-0	9-3-0	E. Lemley (W 17-3)	712	2:35
Apr 02, 2023	LONGWOOD-1	W	10-2	6	28-8-0	9-3-0	L. Grein (W 7-3)	515	1:51
Apr 04, 2023	LONGWOOD-2	W	11-1	5	29-8-0	9-3-0	M. Jacobson (W 4-1)	515	1:28
* Apr 06, 2023	at Virginia	W	9-8	(8)	30-8-0	10-3-0	E. Lemley (W 18-3)	894	3:11
* Apr 07, 2023	at Virginia	L	5-6	(8)	30-9-0	10-4-0	M. Jacobson (L 4-2)	1083	3:24
* Apr 08, 2023	at Virginia	w	7-0	7	31-9-0	11-4-0	E. Lemley (W 19-3)	1201	2:26
Apr 11, 2023	#7 TENNESSEE	L	0-11	5	31-10-0	11-4-0	E. Lemley (L 19-4)	1470	1:42
* Apr 14, 2023	at Notre Dame	L	1-6	7	31-11-0	11-5-0	E. Lemley (L 19-5)	419	2:01
* Apr 15, 2023	at Notre Dame-1	w	8-7	7	32-11-0	12-5-0	M. Jacobson (W 5-2)	347	2:15
* Apr 15, 2023	at Notre Dame-2	L	3-11	5	32-12-0	12-6-0	E. Lemley (L 19-6)	503	2:22
Apr 18, 2023	RADFORD	w	12-1	5	33-12-0	12-6-0	M. Jacobson (W 6-2)	434	1:32
* Apr 20, 2023	#5 FLORIDA STATE	L	1-4	7	33-13-0	12-7-0	E. Lemley (L 19-7)	986	2:23
* Apr 21, 2023	#5 FLORIDA STATE	L	3-6	7	33-14-0	12-8-0	E. Lemley (L 19-8)	1430	3:02
* Apr 22, 2023	#5 FLORIDA STATE	L	7-16	5	33-15-0	12-9-0	E. Lemley (L 19-9)	1310	2:03
Apr 25, 2023	at Marshall	L	1-2	7	33-16-0	12-9-0	E. Lemley (L 19-10)	1064	2:01
* Apr 28, 2023	#6 CLEMSON	W	5-4	7	34-16-0	13-9-0	M. Jacobson (W 7-2)	1490	2:10
* Apr 29, 2023	#6 CLEMSON	W	3-1	7	35-16-0	14-9-0	L. Grein (W 8-3)	1490	1:57
* Apr 30, 2023	#6 CLEMSON	L	4-5	7	35-17-0	14-10-0	L. Grein (L 8-4)	711	2:20
May 03, 2023	at Liberty	W	7-5	7	36-17-0	14-10-0	L. Grein (W 9-4)	1133	2:27

() extra inning game

THE LAST TIME VIRGINIA TECH..

Recorded 10+ hits in a game	10 vs. Liberty (5/3/23)
Recorded 15+ hits in a game	15 at Virginia (4/8/23)
Scored 10+ runs in a game	12 vs. Radford (4/18/23)
Scored 15+ runs in a game	15 at Gardner-Webb (3/8/23)
Drew eight walks or more in a game	15 vs Chattanooga (3/24/23)
Stole five or more bases in a game	6 vs. Longwood (4/4/23)
Hit just 3 home runs in a game	3 vs. Radford (4/18/23)
Hit just 4 home runs in a game	4 at Notre Dame (4/14/23)
Hit 4+ home runs in a game	7 vs. Gardner-Webb (3/8/23)
Had 3+ players with 3+ hits in a game	Fagan - 3, Peck -3, Bennett - 3, Slaw - 3, at No. 2/3 FSU (4/9/22)
Turned a triple play	No. 1 Florida State, L, 12-5 [5] [1] (3/10/17)
Highest ranked opponent defeated	No. 2/3 FSU, 23-9, (4/9/22)
Defeated ranked opponent at home	No. 6 Clemson (4/29/23)
Highest ranked opponent defeated at home	No. 6, 2x, last vs. Clemson (4/29/16)
Defeated ranked opponent on the road	No. 9/13 Texas, 6-5 (8), (2/24/23)
Highest ranked opponent defeated on the road	No. 2/3 FSU, 23-9, (4/9/22)
Defeated ranked opponent at neutral site	vs. No. 19 Kentucky, 6-1, in Leesburg, Fla. (2/13/22)
Highest ranked opponent defeated at neutral site	No. 4 Michigan, 6-2, at Gainesville, Fla. (2/20/99)
Defeated a top-10 team	No. 6 Clemson, 3-1, (4/29/23)
Won a run-rule game	vs. Radford, 12-1 [5 inn.] (4/18/23)
Lost a run-rule game	vs. No. 5 Florida State, 16-7 [5 inn.] (4/22/23)
Won an extra-inning game	at Virginia, 9-8 [8 inn.] (4/6/23)
Lost an extra-inning game	at Virginia, 6-5 [8] (4/7/23)
Was no-hit by	Alexa Romero, vs. Syracuse, L, 2-0 (3/9/18)

THE LAST TIME A TECH PLAYER..

Recorded five hits in a game Caroline Schoenewald, vs. Lamar (2/8/18) Recorded four hits in a game Kelsey Bennett at Virgina (4/8/23) Drove in 5+ runs in a game 5. Emma Ritter vs. Radford (4/18/23) 4, Jayme Bailey at NC State (3/14/21) Scored 4+ runs in a game Emma Ritter vs. Radford (4/18/23) Hit a grand slam Hit 2+ home runs in a game 2, Bre Peck at Notre Dame (4/15/23) 6 inn. & 7 inn. Bre Peck at Georgia Tech (3/18/23) Player hit back-to-back home runs Players hit back-to-back home runs Cameron Fagan and Addy Greene at Notre Dame [1st inn] (4/15/23) Players hit back-to-back-to-back home runs 3rd inn. J. Bailey, K. Bennett and M. Overaitis vs. Radford [2] (3/17/21) Hit for the cycle Never Had 2+ doubles in a game 2, Kelsey Brown at Virginia (4/8/23) Had 2+ triples in a game 2, Courtney Brinkman at ETSU (4/25/02) Drew 4+ walks in a game 4, Kylie Aldridge vs Chattanooga (3/24/23) Stole 3+ bases in a game 3, Kelsey Brown vs. Georgia Tech [2] (4/17/21) Had a walk-off home run Cameron Fagan vs. No. 6 Clemson (3/5/23) Had a walk-off grand slam Betty Rose vs. Cornell, 8-4 (3/20/12) Had a walk-off hit Emma Ritter vs. Longwood, 10-2 [5 inn.] (4/4/23)

THE LAST TIME A TECH PLAYER..

Struck out 15+ batters	17 Emma Lemley vs. Arizona (2/18/23)
Struck out 10+ batters	12, Emma Lemley vs. Chattanooga (3/25/23)
Threw a no-hitter	Keely Rochard vs. Saint Francis (5/20/22)
Threw a 7-inning no-hitter	Keely Rochard vs. Saint Francis (5/20/22)
Threw a 7-plus-inning no hitter	Angela Tincher vs. Florida State (5/10/08)
Threw a perfect game	Keely Rochard vs. No. 20/17 JMU [5 Inn.] (4/10/19)
Threw a 7-plus-inning perfect game	Angela Tincher vs. Florida State [8 Inn.] (3/24/07)

THE LONGEST TECH GAMES..

Virginia Tech 3, Florida State 2; First Round of 2005 ACC Championship (College Park, Md.)
Virginia Tech 3, Marshall 2; 2013 NCAA Tournament (Lexington, Ky.)
BC 2, VT 1; 2003 (Chestnut Hill), VT 1, Louisville 0; 2005 NCAAs (Knoxville), Arizona 4, VT 3; 2008 (Tucson)
3 times, last: UCF 5, VT 4; 2022 (UCF)9
10 times; last: Virginia Tech 6, Pitt 3; 2015 (Pittsburgh, Pa.)
29 times; last: Virginia Tech 6, No. 2/3 FSU 3 (4/8/22)



The answer leads all the way back to 1896 when Virginia Agricultural and Mechanical College changed its name to Virginia Polytechnic Institute. With the change came the necessity for writing a new cheer and a contest for such a purpose was held by the student body.

Senior O.M. Stull won first prize for his "Hokie" yell which is still used today. Later, when asked if "Hokie" had any special meaning, Stull explained the word was solely the product of his imagination and was used only as an attention-getter for his yell. It soon became a nickname for all Tech teams and for those people loyal to Tech athletics.

The official university school colors - Chicago Maroon and Burnt Orange - also were introduced in 1896. The colors were chosen by a committee because they made a 'unique combination' not worn elsewhere at the time. The official definition of "Hokie" is "a loyal Virginia Tech Fan".

'19 CLASS OF ACC COACHES

 The Atlantic Coast Conference entered 2019 with five new softball head coaches from its then-12 member institutions, including Louisville's Holly Aprile, NC State's Jennifer Patrick-Swift, Pitt's Jodi Hermanek, Syracuse's Shannon Doepking and Virginia Tech's Pete D'Amour.

· Previously, Aprile was the head coach at Pitt, Patrick-Swift was the head coach at St. Francis, Hermanek was the head coach at Ohio, Doepking was the head coach at Dartmouth and D'Amour was the head coach at Kennesaw State.

Name	Team	Overall	Win. %
Pete D'Amour	Virginia Tech	104-28	.788
Jennifer Patrick-Swift	NC State	76-58	.567
Holly Aprile	Louisville	66-64-1	.508
Shannon Doepking	Syracuse	52-66	.441
Jodi Hermanek	Pitt	38-82	.317

SOFTBALL INDOOR FACILITY

• The facility, which is attached to Rector Field House (track & field) and immediately adjacent to Tech Softball Park, opened the fall of 2018 and provides the Hokies with an indoor infield for practice during inclement weather, along with four cages for hitting and pitching practice.

• The one-story building also features two coaches rooms, an equipment room, a team room, a film room, a mudroom and team facilities. The facility will be available to the program year-round and will have uses for practice, team events and gameday necessities. The new facility will encompass more than 16,000 square feet.

• The facility was designed by Cannon Designs and was built by Branch Associates of Salem, Virginia. This project was a part of a larger plan that vastly improved Rector Field House (track & field) and all of the adjacent athletics facilities. Total cost was roughly \$18 million.



D'AMOUR'S RECORD WHEN		
Total:	266-95	
Conference:	106-36	
Nonconference:	157-58	
Home:	104-39	
Away:	97-36	
Neutral:	65-19	
Day:	193-66	
Night:	73-28	
1-Run games:	45-30	
2-Run games:	31-15	
5+Run games:	134-29	
Extra innings:	14-10	
Shutouts:	88-17	
Scoring 0-2 runs:	192-52	
Scoring 3-5 runs:	83-32	
Scoring 6-9 runs:	116-7	
Scoring 10+ runs:	51-0	
Opponent 0-2 runs:	193-12	
Opponent 3-5 runs:	59-34	
Opponent 6-9 runs:	13-36	
Opponent 10+ runs:	0-12	
Scored in 1st inning:	125-14	
Scores first:	217-25	
Opp. scores first:	47-68	
After 4 leading:	204-13	
After 4 trailing:	21-68	
After 4 tied:	33-14	
After 5 leading:	202-10	
After 5 trailing:	13-68	
After 5 tied:	23-11	
After 6 leading:	184-7	
After 6 trailing:	8-68	
After 6 tied:	16-8	
Hit 0 home runs:	74-55	
Hit 1 home run:	65-30	
Hit 2+ home runs:	116-7	
Opponent 0 home runs:	181-35	
Opponent 1 home run:	60-28	
Opponent 2+ HRs:	28-32	
Made 0 errors:	136-35	
Made 1 error:	77-28	
Made 2+ errors:	49-32	
Opp. made 0 errors:	81-35	
Opp. made 1 error:	93-32	
Opp. made 2+ errors:	94-25	
Out-hit opponent:	232-15	
Out-hit by opponent:	22-70	
Hits are tied:	11-9	

VZ/	Games	s Sumi	mary	for Vi	VT So rgin All g	ia Te	ech (a	s of Ma	ay 08,	2023)
Score by innings Virginia Tech Opponents	1 42 39	2 33 5 22 2		5 52 41	6 48 18	7 27 23	8 5 4	Total 318 210		
Non- H A vs	rd when Overall Conference Conference ome games way games Neutral site Day games light games Left starter ight starter	36 14 1 1 2 2	-17 -10 2-7 5-8 3-6 8-3 9-9 7-8 9-3 -14				After 	4 leadi traili 5 leadi traili ti 6 leadi traili ti	ng ed ng ed ng ng	25-2 5-15 6-0 20-2 5-12 3-0 22-1 2-13 2-0
1- 2- 5+	Run games Run games Run games tra innings Shutouts	1	5-5 5-0 6-6 2-1 7-2		On		1 . 2+ h	ome ru home r ome ru ome ru	un ns	6-6 6-9 24-2 16-3
	ng 0-2 runs 3-5 runs 6-9 runs	0 1 1	-10 0-5 7-2		ΟÞ		1 Made	home r 2+ H e 0 erro	un Rs ors	13-6 7-8 21-6
Oppone 	10+ runs nt 0-2 runs 3-5 runs 6-9 runs 10+ runs	2	9-0 2-1 0-5 4-7 0-4				 . made	1 err 2+ errc e 0 errc 1 err 2+ errc	ors ors or	7-5 8-6 7-5 15-9 14-3
Opp. s	n 1st inning cored in 1st Scores first scores first	1	6-1 1-8 7-2 -15				hit by	oppone oppone s are ti	nt	27-1 6-16 3-0
Record when tear Runs 0 1 W-L 0-2 0-5	2	3 2-2	4 5-2	5 3-1	6 4-		7 5-1	8 4-0	9 4-1	10+ 9-0
Record when opp Runs 0 1 W-L 7-0 11-0	2	r es: 3 2-1	4 3-2	5 5-2	6 0-		7 2-1	8 2-2	9 0-0	10+ 0-4
Record when lead Inn. 1 2 W-L 14-1 16-2	3 2 21-2 2	4 25-2	5 20-2	6 22-1		• Tee		• •		the squa
Record when trail Inn. 1 2 W-L 5-8 5-9	3 6-12 5	4 5-15	5 5-12	6 2-13		on t	he tea	m, mak	ing up	nost play 48 perce r spot, tw
Record when tied Inn. 1 2 W-L 17-8 15-6	3	4 6-0	5 3-0	6 2-0				than o ylvania	• •	yer, is No wo.

GAMES SUMMARY

VT Softball

STATES

Virgin	ia (12)			
#5	Jenna Pearson	#6	Addy Greene	
#10	Megan Furr	#14	Emma Jackson	
#15	Emma Yates	#16	Meredith Slaw	
#19	Madison Hanson	#20	Trinity Martin	
#21	Kelsey Brown	#22	Maija Louko	
#27	Emma Lemley	#44	Rachel Castine	

on the squad who repre-

most players (12) are from

up 48 percent.

lar spot, two other states layer, is North Carolina h two.

STATES

<u>North</u>	Carolina (2)		
#11	Kylie Aldridge	#12 Sha	anan Hester
Penns	ylvania (2)		
#13	Payton List	#88 Bre	Peck
	<u>ersey (1)</u> Teagan Thrunk	<u>Florida</u> #97	
<u>lowa (</u> #17	<u>1)</u> Molly Jacobson	<u>Marylaı</u> #90	
<u>Michig</u> #24		<u>Nevada</u> #28	
<u>Illinois</u> #18	<u>(1)</u> Lyndsey Grein	<u>West Vi</u> #2	<u>rginia (1)</u> Jayme Bailey
Georg	i <u>a (1)</u>		

#8 Kelsey Bennett



WHEN THE LONG BALL... • If a player under Coach D'Amour hits a home run, the outcome is likely over. D'Amour is 65-30 when there is one homer and 116-7 if two or more.

TEAM/INDIVIDUAL HIGHS

		Batting			Batting
	15 - 15 - 15 - 15 - 5 - 1 - 7 - 34 - 15 - 9 -	Batting at Virginia (Apr 06, 2023) at Gardner-Webb (Mar 08, 2023) vs Liberty (Mar 28, 2023) at Virginia (Apr 05, 2023) at Gardner-Webb (Mar 08, 2023) vs Abiene Christian (Feb 24, 2023 at Austin, TX) vs Liberty (Mar 28, 2023) (9 times) at Gardner-Webb (Mar 08, 2023) at Gardner-Webb (Mar 08, 2023) at Gardner-Webb (Mar 08, 2023) vs Chattanoga (Mar 24, 2023) vs Chattanoga (Mar 24, 2023) vs Chattanoga (Mar 24, 2023) vs Chattanoga (Mar 24, 2023)	At bats: Runs scored: Hits: RBIs: Doubles: Triples: Total bases: Walks: Walks:	3 4 4 5 5 5 3 1 2 10 4	- (5 times) - (9 times) - Emma Ritter vs Longwood (Apr 04, 2023) - Kelsey Brown at Virginia (Apr 06, 2023) - Kelsey Bennett vs Chattanooga (Mar 24, 2023) - Bre Peck at Virginia (Apr 06, 2023) - Brema Ritter vs Longwood (Apr 14, 2023) - Emma Ritter vs Longwood (Apr 04, 2023) - (9 times) - (5 times) - Bre Peck at Notre Dame (Apr 15, 2023) - Kylie Aldridge vs Chattanooga (Mar 24, 2023)
Sac hits: Sac flies: Stolen bases: Hit by pitch:	1 - 2 - 6 - 2 -	(6 times) test (Ha to (2023) vs Chatanooga (Mar 25, 2023) vs Longwood (Apr 04, 2023) at Gardner-Webb (Mar 08, 2023) vs Chatanooga (Mar 25, 2023)	Strikeouts: Sac hits: Sac files: Stolen bases:	1 1 2 2	Morgan Overaitis at Georgia Tech (Mar 19, 2023) (6 times) (18 times) Kelsey Brown vs Mount St. Mary's (Mar 07, 2023) Cameron Fagan vs Longwood (Apr 04, 2023) Kelsey Brown at Marshall (Apr 25, 2023)
Caught stealing: Runners LOB: Hit into DP:	1 - 12 -	at Vrginia (Apr 06, 2023) (5 times) at Vrginia (Apr 06, 2023) (18 times)	Hit by pitch: Caught stealing: Runners LOB:	1 1	(18 times) - (5 times) - Jayme Balley at Virginia (Apr 06, 2023) Fielding
		Fielding			·
Errors:	24 - 11 - 11 - 3 -	at Texas (Feb 24, 2023) at Virginia (Apr 06, 2023) vs Longwood (Apr 04, 2023) at Virginia (Apr 07, 2023) (4 times)	Putouts: Assists: Errors: Passed balls:	6 2	 Kylie Aldridge vs Arizona (Feb 18, 2023 at Clearwater, Fla.) Kelsey Bennett vs Longwood (Apr 04, 2023) (4 times) (5 times) Pitching
Passed balls: DPs turned:		(5 times) vs Purdue - Fort Wayne (Feb 11, 2023 at Wilmington, N.C.)	Innings pitched:		 Emma Lemley at Texas (Feb 24, 2023) Emma Lemley at Virginia (Apr 06, 2023)
Runs allowed:	8.0 - 16 - 11 - 11 -	Pitching at Texas (Feb 24, 2023) at Virginia (Apr 06, 2023) vs Florida State (Apr 22, 2023) vs Tennessee (Apr 11, 2023) at Notre Dame (Apr 15, 2023) vs Florida State (Apr 22, 2023)	Runs allowed: Earned runs: Walks allowed: Strikeouts: Hits allowed: Doubles allowed: Triples allowed:	9 6 17 12 3 1	Lyndsey Grein vs Oklahoma State (Feb 17, 2023 at Clearwater, FL) Lyndsey Grein vs Oklahoma State (Feb 17, 2023 at Clearwater, FL) Emma Lemley vs Clemson (Apr 28, 2023) Emma Lemley vs Clemson (Apr 28, 2023) Emma Lemley vs Duke (Apr 02, 2023) (4 times) Lyndsey Grein at UNCW (Feb 9, 2023) Emma Lemley vs Duke (Apr 02, 2023)
Walks allowed: Strikeouts: Hits allowed:	6 - 17 - 15 -	vs Clemson (Apr 28, 2023) vs Arizona (Feb 18, 2023 at Clearwater, Fla.) vs Oklahoma State (Feb 17, 2023 at Clearwater, FL) vs UCLA (Feb 18, 2023 at Clearwater, Fla.)	Homers allowed: Wild pitches: Hit batters:	3 2	- (5 times) - (4 times) - Emma Lemley vs Tennessee (Apr 11, 2023)
Doubles allowed: Triples allowed:	5 - 5 - 1 -	vs Tennessee (Apr 11, 2023) vs Florida State (Apr 22, 2023) at UNCW (Feb 9, 2023)			
Homers allowed:		vs Duke (Apr 02, 2023) (6 times)			

OPPONENT TEAM/INDIVIDUAL HIGHS

Batting

Batting

2

At bats:	35 - at Virginia (Apr 06, 2023)	At bats: 5 - K. Goldberg at Virginia (Apr 06, 2023)
	16 - vs Florida State (Apr 22, 2023)	5 - J. Hylton at Virginia (Apr 06, 2023)
	15 - vs Oklahoma State (Feb 17, 2023 at Clearwater, FL)	5 - J. Hylton at Virginia (Apr 07, 2023)
11103.	15 - vs UCLA (Feb 18, 2023 at Clearwater, Fla.)	Runs scored: 3 - (5 times)
DDT-		Hits: 4 - PUNI, Z vs Tennessee (Apr 11, 2023)
	14 - vs Florida State (Apr 22, 2023)	RBIs: 5 - V.Martinez at Texas (Feb 25, 2023)
Doubles:	5 - vs Tennessee (Apr 11, 2023)	Doubles: 3 - PUNI, Z vs Tennessee (Apr 11, 2023)
	5 - vs Florida State (Apr 22, 2023)	Triples: 1 - Gamache, J at UNCW (Feb 9, 2023)
Triples:	 at UNCW (Feb 9, 2023) 	1 - D. Davis vs Duke (Apr 02, 2023)
	1 - vs Duke (Apr 02, 2023)	
Home runs:	3 - (6 times)	
Total bases:	27 - vs Oklahoma State (Feb 17, 2023 at Clearwater, FL)	Total bases: 8 - K. Naomi vs Oklahoma State (Feb 17, 2023 at Clearwater, FL)
Walks:	6 - vs Clemson (Apr 28, 2023)	Walks: 2 - (9 times)
		Strikeouts: 3 - (13 times)
Strikeouts:	17 - vs Arizona (Feb 18, 2023 at Clearwater, Fla.)	Sac hits: 1 - (19 times)
Sac hits:	2 - (7 times)	Sac flies: 1 - (8 times)
Sac flies:	1 - (8 times)	Stolen bases: 2 - C. Snead at North Carolina (Mar 11, 2023)
Stolen bases:	5 - at North Carolina (Mar 11, 2023)	2 - D. Jennings vs Duke (Apr 02, 2023)
Hit by pitch:	2 - vs Tennessee (Apr 11, 2023)	2 - MILLOY, K vs Tennessee (Apr 11, 2023)
Caught stealing:	1 - (7 times)	Hit by pitch: 1 - (9 times)
Runners LOB:		
Hit into DP:	2 - vs Purdue - Fort Wayne (Feb 11, 2023 at Wilmington, N.C.)	Runners LOB: 5 - MADREY, KK at Liberty (May 03, 2023)
	Fielding	Fielding
Dutoutor	24 - at Texas (Feb 24, 2023)	Putouts: 13 - Gaskins at Notre Dame (Apr 15, 2023)
Putouts:		
	24 - at Virginia (Apr 06, 2023)	Assists: 6 - Caneda vs NEBRASKA (Feb. 17, 23 at Clearwater, Fla.)
	24 - at Virginia (Apr 07, 2023)	6 - C. Hoffler vs Charlotte (Mar 22, 2023)
Assists:	14 - at Notre Dame (Apr 15, 2023)	Errors: 1 - (62 times)
Errors:	3 - (4 times)	Passed balls: 1 - (7 times)
Passed balls:	1 - (7 times)	
DPs turned:	1 - (18 times)	Pitching
		Invisor sitehad, 20, (0 times)
	Pitching	Innings pitched: 7.0 - (9 times)
		Runs allowed: 11 - White, R. vs Abilene Christian (Feb 24, 2023 at Austin, TX)
Innings pitched:	8.0 - at Texas (Feb 24, 2023)	Earned runs: 10 - White, R. vs Abilene Christian (Feb 24, 2023 at Austin, TX)
3.1	8.0 - at Virginia (Apr 06, 2023)	Walks allowed: 11 - Parrott vs Chattanooga (Mar 24, 2023)
	8.0 - at Virginia (Apr 07, 2023)	Strikeouts: 7 - B. Neleman at Georgia Tech (Mar 18, 2023)
Runs allowed:		7 - J. Wright vs Duke (Apr 02, 2023)
		Hits allowed: 10 - (4 times)
Earned runs:	15 - at Gardner-Webb (Mar 08, 2023)	Doubles allowed: 5 - White, R. vs Abilene Christian (Feb 24, 2023 at Austin, TX)
Walks allowed:	15 - vs Chattanooga (Mar 24, 2023)	Triples allowed: 1 - (9 times)
Strikeouts:	9 - vs UCLA (Feb 18, 2023 at Clearwater, Fla.)	Homers allowed: 3 - (8 times)
	9 - at Georgia Tech (Mar 18, 2023)	Wild pitches: 2 - J. Wright vs Duke (Apr 02, 2023)
Hits allowed:		
	15 - at Virginia (Apr 06, 2023)	Hit batters: 2 - Long vs Chattanooga (Mar 25, 2023)
Doubles allowed:	5 - vs Abilene Christian (Feb 24, 2023 at Austin, TX)	2 - E. Bigham at Virginia (Apr 06, 2023)
boubles allowed.	5 - vs Liberty (Mar 28, 2023)	
Triales allow 1		
Triples allowed:	1 - (9 times)	
Homers allowed:	7 - at Gardner-Webb (Mar 08, 2023)	
Wild pitches:	2 - vs Chattanooga (Mar 25, 2023)	
	2 - vs Duke (Apr 02, 2023)	
	2 - vs Longwood (Apr 04, 2023)	
		T

TEAM GAME-BY-GAME BATTING

Date	Opponent	ab	r	h	rbi	2b	3b	hr	tb	bb	ibb	sb	cs	hbp s	sac	sf	gdp	k	ро	а	е	lob	avg
Feb 9	vs East Carolina	23	8	11	8	2	0	1	16	2	0	1	0	1	0	1	0	1	15	4	0	7	.478
Feb 9	at UNCW	29	5	9	4	3	0	2	18	3	0	2	1	0	0	0	0	5	21	6	0	6	.385
Feb 10	at UNCW	32	6	10	6	3	0	2	19	2	0	1	0	1	0	0	0	2	21	4	0	8	.357
Feb 10	vs East Carolina	26	4	7	2	0	1	0	9	4	0	0	0	0	0	1	0	2	21	8	2	6	.336
Feb 11	vs Purdue - Fort Wayne	23	9	9	9	1	1	3	21	4	0	1	0	0	0	0	0	2	15	10	1	3	.346
Feb 17	vs Oklahoma State	35	9	14	9	2	0	5	31	1	0	0	0	0	0	0	0	3	19	10	0	6	.357
Feb. 17	vs NEBRASKA	32	6	10	4	1	0	3	20	3	0	0	1	0	0	0	0	1	21	8	0	8	.350
Feb 18	vs UCLA	27	4	5	4	1	0	1	9	1	0	0	0	1	0	1	1	9	18	8	1	5	.330
Feb 18	vs Arizona	25	2	3	1	0	0	1	6	1	0	0	0	0	0	0	0	6	21	1	0	3	.310
Feb 19	vs South Florida	24	4	7	4	Ó	0	0	7	3	0	2	0	Ó	0	1	Ó	3	21	1	0	6	.308
Feb 24	vs Abilene Christian	24	11	10	11	5	Ō	1	18	7	Õ	1	Õ	Ō	1	1	Õ	2	15	5	Ō	7	.317
Feb 24	at Texas	32	6	7	6	Õ	Õ	3	16	Ö	Õ	2	Õ	Õ	0	Ö	Õ	5	24	9	2	3	.307
Feb 25	vs Texas Southern	21	8	9	8	ŏ	1	3	20	1	ŏ	1	ŏ	ŏ	ŏ	ŏ	ŏ	1	15	ğ	Ō	ž	.314
Feb 25	at Texas	27	2	7	2	2	Ó	1	12	1	ŏ	Ó	ŏ	ĭ	ŏ	Õ	ŏ	1	18	5	ĭ	6	.311
Feb 26	vs Abilene Christian	22	4	4	3	Õ	ŏ	1	7	5	ŏ	3	ŏ	1	ŏ	1	ŏ	1	21	1	ò	7	.303
*Mar 03	NC STATE	26	7	9	4	Ő	1	Ó	11	2	Ő	Ő	Ő	Ó	1	1	Ő	1	21	2	Ő	5	.306
*Mar 04	NC STATE	20	7	8	7	0	0	4	20	2	0	1	0	0	0	0	0	4	21	6	0	4	.305
*Mar 05	NC STATE	24	10	8	10	1	0	2	15	4	0	1	0	0	1	0	0	3	18	2	0	2	.305
	MOUNT ST. MARY'S	24	6	6	4	2	1	2	16	4	0	1	0	0	0	1	0	1	21	4	1	5	.307
Mar 07					-						•	•	-	-	-		0	1					
Mar 07	MOUNT ST. MARY'S	26	10	10	10	2	0	3	21	2	0	3	0	0	0	0	•	3	15	1	2	4	.308
Mar 08	at Gardner-Webb	27	15	13	15	0	0		34	6	0	2	0	2	0	0	1	1	15	9	2	5	.317
*Mar 10	at North Carolina	27	4	7	4	2	0	3	18	4	0	1	0	1	0	0	1	2	21	8	0	7	.314
*Mar 11	at North Carolina	24	0	3	0	0	0	0	3	1	0	0	0	0	0	0	0	5	18	5	1	4	.306
*Mar 11	at North Carolina	31	3	7	2	1	0	0	8	2	0	0	0	0	0	0	0	3	21	6	2	9	.303
*Mar 18	at Georgia Tech	28	7	7	7	3	0	1	13	4	0	1	0	0	0	0	0	5	21	7	0	4	.300
*Mar 18	at Georgia Tech	29	8	8	8	0	0	5	23	4	0	0	0	1	0	0	0	9	21	7	0	5	.299
*Mar 19	at Georgia Tech	26	5	6	5	0	1	3	17	4	0	1	0	0	0	1	0	6	21	3	0	5	.297
Mar 22	CHARLOTTE	22	2	1	2	0	0	1	4	2	0	0	0	0	0	0	1	5	21	3	0	1	.289
Mar 24	CHATTANOOGA	24	12	7	12	4	1	0	13	15	0	1	0	0	0	0	0	3	21	4	1	9	.289
Mar 25	CHATTANOOGA	24	4	7	4	0	0	1	10	5	0	2	0	0	0	0	1	5	21	5	0	7	.290
Mar 25	CHATTANOOGA	21	9	5	8	0	0	2	11	6	0	1	0	2	0	2	0	6	21	9	3	4	.288
Mar 28	LIBERTY	32	9	15	9	5	0	2	26	3	0	1	0	1	0	0	0	2	21	4	1	9	.295
*Apr 01	DUKE	22	1	1	1	0	0	1	4	4	0	0	0	0	0	0	0	4	21	2	1	4	.289
*Apr 02	DUKE	24	1	3	1	0	0	1	6	0	0	1	0	0	0	0	0	7	21	6	2	2	.284
*Apr 02	DUKE	27	13	9	10	1	Ó	4	22	5	0	0	Ó	Ó	1	Ó	Ó	6	21	7	0	2	.286
Apr 04	LONGWOOD	28	10	14	10	3	0	1	20	2	0	2	1	1	0	0	Ó	1	18	7	1	6	.292
Apr 04	LONGWOOD	24	11	11	9	Õ	Õ	2	17	6	Õ	6	Ö	Ò	Õ	Õ	ŏ	2	15	11	Ó	7	.296
*Apr 06	at Virginia	37	9	15	9	2	Õ	2	23	5	Õ	1	Õ	Ž	Õ	1	Ŏ	8	24	5	1	12	.300
*Apr 07	at Virginia	31	5		5	Ō	ŏ	1	11	6	õ	1	ŏ	1	õ	ò	ŏ	6	21	11	3	.5	.299
*Apr 08	at Virginia	31	7	12	7	3	Õ	2	21	5	Õ	Ö	Õ	1	1	1	Õ	4	21	8	2	11	.301
Apr 11	TENNESSEE	16	Ó	1	Ó	õ	õ	0	1	1	õ	ŏ	õ	ò	Ö	0	õ	6	15	ő	1	2	.298
*Apr 14	at Notre Dame	27	1	7	1	ŏ	1	Ő	9	1	Ő	1	1	1	ŏ	Ő	1	ŏ	18	5	Ó	7	.297
*Apr 15	at Notre Dame	28	8	9	8	2	ò	4	23	1	ŏ	ò	Ö	Ö	1	1	Ó	2	21	10	ŏ	2	.298
*Apr 15	at Notre Dame	22	3	6	3	1	0	0	7	3	0	Ő	0	0	0	0	Ő	1	14	1	0	7	.297
Apr 18	RADFORD	22	12	11	11	3	0	3	23	5	0	1	0	0	0	0	0	0	14	2	0	4	.297
		23				0	0	0			0	0	0	0	0	1	0	1	21	10	3		
*Apr 20	FLORIDA STATE	28	1	7 6	1	1	0	-	7	2	-	-	-			1	-	3	21		3	9 9	.300 .298
*Apr 21	FLORIDA STATE					1	•	0	7	5	0	1	0	0	0	1	0			7			
*Apr 22	FLORIDA STATE	23	7	7	7	2	1	2	17	1	0	0	0	0	0	0	0	3	15	2	2	2	.298
Apr 25	at Marshall	26	1	6	1	0	0	1	9	2	0	2	0	0	0	0	0	4	18	2	0	6	.297
*Apr 28	CLEMSON	29	5	10	5	0	0	2	16	0	0	0	0	0	0	0	1	4	21	5	0	4	.298
*Apr 29	CLEMSON	25	3	7	3	0	0	0	7	0	0	1	1	0	0	0	1	1	21	10	1	4	.297
*Apr 30	CLEMSON	27	4	8	3	1	0	1	12	2	0	1	0	0	0	1	0	4	21	4	2	5	.297
May 03	at Liberty	30	7	10	7	2	0	2	18	3	0	0	0	0	0	1	1	2	21	7	2	6	.298
Totals		1399	318	417	297	61	9	92	772	167	0	48	5	18	6	18	9	177	1029	302	44	292	.298

TEAM GAME-BY-GAME PITCHING

Date	Opponent	ip	h	r	er	bb	so	2b	3b	hr	wp	bk	hbp	dp	ibb	score	w-l	sv	era
Feb 9	vs East Carolina	5.0	4	0	0	1	7	0	0	0	0	0	1	0	0	8-0	1-0	0	0.00
Feb 9	at UNCW	7.0	4	1	1	1	9	1	1	0	0	0	0	0	0	5-1	2-0	0	0.58
Feb 10	at UNCW	7.0	1	0	0	0	9	0	0	0	0	0	0	0	0	6-0	3-0	0	0.37
Feb 10	vs East Carolina	7.0	1	2	0	2	2	0	0	0	0	0	0	0	0	4-2	4-0	0	0.27
Feb 11	vs Purdue - Fort Wayne	5.0	5	0	0	0	1	0	0	0	0	0	0	2	0	9-0	5-0	0	0.23
Feb 17	vs Oklahoma State	6.1	15	10	10	3	4	3	0	3	0	0	0	1	0	9-10	5-1	0	2.06
Feb. 17	vs NEBRASKA	7.0	10	4	4	0	5	0	0	2	0	0	0	0	0	6-4	6-1	0	2.37
Feb 18	vs UCLA	6.0	15	8	6	1	7	2	0	1	0	0	0	0	0	4-8	6-2	0	2.92
Feb 18	vs Arizona	7.0	7	6	6	2	17	3	0	2	1	0	0	0	0	2-6	6-3	0	3.30
Feb 19	vs South Florida	7.0	7	1	1	0	15	1	0	0	1	0	0	0	0	4-1	7-3	0	3.05
Feb 24	vs Abilene Christian	5.0	1	0	0	1	7	0	0	0	0	0	0	0	0	11-0	8-3	0	2.83
Feb 24	at Texas	8.0	7	5	4	1	7	1	0	2	2	0	0	0	0	6-5	9-3	0	2.90
Feb 25	vs Texas Southern	5.0	3	0	0	0	1	0	0	0	0	0	0	1	0	8-0	10-3	0	2.72
Feb 25	at Texas	6.0	11	8	6	2	4	1	0	1	1	0	0	0	0	2-8	10-4	0	3.01
Feb 26	vs Abilene Christian	7.0	2	1	1	2	15	0	0	0	0	0	0	0	0	4-1	11-4	0	2.86
*Mar 03	NC STATE	7.0	2	0	0	1	10	0	0	0	1	0	0	0	0	7-0	12-4	0	2.67
*Mar 04	NC STATE	7.0	4	3	3	1	9	0	0	1	0	0	1	1	0	7-3	13-4	0	2.69
*Mar 05	NC STATE	6.0	3	1	1	1	9	Ō	Ō	1	Õ	Ō	0	0	Ō	10-1	14-4	Õ	2.61
Mar 07	MOUNT ST. MARY'S	7.0	7	5	3	3	11	Õ	Õ	2	1	Õ	Õ	Õ	Õ	6-5	15-4	Õ	2.63
Mar 07	MOUNT ST. MARY'S	5.0	6	2	1	Õ	11	1	Õ	0	Ó	Ő	Õ	Õ	Õ	10-2	16-4	Õ	2.58
Mar 08	at Gardner-Webb	5.0	4	3	1	1	3	1	Ó	Ó	1	0	Ó	0	Ó	15-3	17-4	0	2.54
*Mar 10	at North Carolina	7.0	6	1	1	2	10	1	Õ	1	Ó	Ō	Õ	Õ	Ō	4-1	18-4	Õ	2.46
*Mar 11	at North Carolina	6.0	10	4	4	2	3	1	Õ	1	1	Õ	Õ	Õ	Õ	0-4	18-5	Õ	2.55
*Mar 11	at North Carolina	7.0	5	1	Ó	1	12	Ó	Õ	Ó	Ó	Õ	Õ	1	Õ	3-1	19-5	Õ	2.44
*Mar 18	at Georgia Tech	7.0	11	4	4	Ö	6	1	Õ	3	Õ	Õ	Õ	Ö	Õ	7-4	20-5	Õ	2.50
*Mar 18	at Georgia Tech	7.0	5	2	2	Õ	4	Ó	Õ	Õ	1	Õ	Ő	Õ	Õ	8-2	21-5	1	2.48
*Mar 19	at Georgia Tech	7.0	1	1	1	Õ	11	Õ	Õ	1	0	Õ	Õ	Õ	Õ	5-1	22-5	1	2.42
Mar 22	CHARLOTTE	7.0	4	3	3	1	14	Õ	Õ	3	Õ	Õ	Ő	Õ	Õ	2-3	22-6	1	2.45
Mar 24	CHATTANOOGA	7.0	12	7	4	2	12	Õ	Õ	1	1	Õ	Õ	1	Õ	12-7	23-6	2	2.50
Mar 25	CHATTANOOGA	7.0	4	1	1	3	12	Õ	Õ	Ó	Ö	Õ	Ő	Ó	Õ	4-1	24-6	2	2.45
Mar 25	CHATTANOOGA	7.0	11	5	5	1	6	Õ	Õ	1	1	Õ	ŏ	1	Õ	9-5	25-6	2	2.54
Mar 28	LIBERTY	7.0	6	5	4	3	8	1	Õ	1	Ö	Õ	Ő	Ó	Õ	9-5	26-6	2	2.59
*Apr 01	DUKE	7.0	8	7	6	2	6	1	Õ	2	1	Õ	1	Õ	Õ	1-7	26-7	2	2.70
*Apr 02	DUKE	7.0	8	5	5	2	5	2	ŏ	2	1	ŏ	Ó	ŏ	ŏ	1-5	26-8	2	2.77
*Apr 02	DUKE	7.0	12	8	8	Ō	7	3	1	2	ò	ŏ	ŏ	ŏ	ŏ	13-8	27-8	2	2.93
Apr 04	LONGWOOD	6.0	5	2	2	1	5	1	0	1	Ő	Ő	Ő	1	Ő	10-2	28-8	2	2.92
Apr 04	LONGWOOD	5.0	4	1	1	Ö	2	0	ŏ	1	Õ	ŏ	Ő	Ö	ŏ	11-1	29-8	2	2.88
*Apr 06	at Virginia	8.0	9	8	7	2	8	ŏ	Ő	3	Ő	Ő	1	Ő	ŏ	9-8	30-8	2	2.99
*Apr 07	at Virginia	7.0	10	6	4	4	5	1	ŏ	ŏ	2	Õ	Ö	Õ	ŏ	5-6	30-9	2	3.02
*Apr 08	at Virginia	7.0	2	Ő	0	1	5	0	Ő	Ő	1	Ő	1	Ő	Õ	7-0	31-9	2	2.94
Apr 11	TENNESSEE	5.0	11	11	11	4	5	5	ŏ	1	Ö	Õ	2	Õ	ŏ	0-11	31-10	2	3.17
*Apr 14	at Notre Dame	6.0	11	6	6	0	7	1	Ő	2	Ő	Ő	Ō	1	ŏ	1-6	31-11	2	3.25
*Apr 15	at Notre Dame	7.0	14	7	7	3	3	1	0	1	0	ŏ	0	1	ŏ	8-7	32-11	3	3.35
*Apr 15	at Notre Dame	4.2	12	11	11	4	2	3	0	2	2	0	1	0	0	3-11	32-12	3	3.56
Apr 13 Apr 18	RADFORD	4.2 5.0	3	1	1	4	8	0	0	1	0	0	0	0	0	12-1	33-12	3	3.50
*Apr 20	FLORIDA STATE	7.0	9	4	3	2	4	3	0	0	1	0	0	0	0	1-4	33-12	3	3.52
*Apr 20	FLORIDA STATE	7.0	10	6	5	2	4	2	0	0	1	0	0	1	0	3-6	33-14	3	3.55
*Apr 22	FLORIDA STATE	5.0	12	16	11	4	4	5	0	1	0	0	1	0	0	7-16	33-14	3	3.74
Apr 25	at Marshall	6.0	5	2	2	4	4 9	1	0	1	0	0	0	1	0	1-10	33-15	3	3.74
*Apr 28	CLEMSON	7.0	5	4	4	6	8	0	0	3	0	0	0	0	0	5-4	34-16	3	3.72
*Apr 29	CLEMSON	7.0	5 6	4	4	3	0 5	1	0	3 1	1	0	0	1	0	5-4 3-1	34-16	3 3	3.66
*Apr 29	CLEMSON	7.0	12	5	4	3 1	10	1	0	3	0	0	0	1	0	4-5	35-16	3	3.60
May 03	at Liberty	7.0	6	5 5	4	5	7	2	0	ა 1	2	0	0	1	0	4-5 7-5	36-17	3	3.67
Totals	at LIDEILY	343.0	368	210	179	5 87	380	51	2	55	24	0	9	16	0	318-210	36-17	3	3.65
10(015		545.0	500	210	113	01	300	51	2	55	24	0	9	10	0	510-210	30-17	5	5.05

¥

OPPONENT GAME-BY-GAME BATTING

Date	Opponent	ab	r	h	rbi	<u>2b</u>	3b	hr	tb	bb		sb	cs	hbp :		sf	gdp	k	po	a	e	lob	avg
Feb 9	vs East Carolina	19	0	4	0	0	0	0	4	1	0	0	0	1	0	0	0	(12	3	1	6	.211
Feb 9	at UNCW	25	1	4	1	1	1	0	7	1	0	0	0	0	0	0	0	9	21	9	2	4	.182
Feb 10	at UNCW	22	0	1	0	0	0	0	1	0	0	0	0	0	0	0	0	9	21	8	1	1	.136
Feb 10	vs East Carolina	22	2	1	0	0	0	0	1	2	0	0	0	0	2	1	0	2	21	5	1	4	.114
Feb 11	vs Purdue - Fort Wayne	19	0	5	0	0	0	0	5	0	0	0	0	0	0	0	0	1	15	2	1	4	.140
Feb 17	vs Oklahoma State	32	10	15	10	3	0	3	27	3	0	0	0	0	1	0	0	4	21	12	2	7	.216
Feb. 17	vs NEBRASKA	30	4	10	4	0	0	2	16	0	0	0	0	0	0	1	0	5	21	10	2	6	.237
Feb 18	vs UCLA	33	8	15	8	2	0	1	20	1	0	2	0	0	0	0	0	7	21	7	3	8	.272
Feb 18	vs Arizona	29	6	7	6	3	0	2	16	2	0	0	0	0	0	0	0	17	21	8	1	4	.268
Feb 19	vs South Florida	28	1	7	1	1	0	0	8	0	0	2	0	0	0	0	0	15	18	4	1	6	.266
Feb 24	vs Abilene Christian	16	0	1	0	0	0	0	1	1	0	0	0	0	0	0	0	7	15	9	2	2	.255
Feb 24	at Texas	33	5	7	5	1	0	2	14	1	0	1	0	0	0	0	0	7	24	9	2	6	.250
Feb 25	vs Texas Southern	17	0	3	0	0	0	0	3	0	0	0	0	0	0	0	1	1	12	4	0	2	.246
Feb 25	at Texas	28	8	11	7	1	0	1	15	2	0	1	1	0	0	1	0	4	21	13	0	5	.258
Feb 26	vs Abilene Christian	22	1	2	1	0	0	0	2	2	0	0	0	0	0	1	0	15	18	4	2	3	.248
*Mar 03	NC STATE	23	0	2	0	0	0	0	2	1	0	0	0	0	0	0	0	10	18	7	3	3	.239
*Mar 04	NC STATE	24	3	4	3	0	0	1	7	1	0	0	0	1	0	0	1	9	18	4	1	2	.235
*Mar 05	NC STATE	20	1	3	1	0	0	1	6	1	0	0	1	0	0	0	0	9	17	5	0	2	.231
Mar 07	MOUNT ST. MARY'S	28	5	7	5	0	0	2	13	3	0	1	0	0	1	0	0	11	18	4	1	6	.232
Mar 07	MOUNT ST. MARY'S	22	2	6	1	1	0	0	7	0	0	0	1	0	0	0	0	11	14	4	2	5	.234
Mar 08	at Gardner-Webb	20	3	4	1	1	0	0	5	1	0	0	0	0	0	0	0	3	15	6	1	3	.232
*Mar 10	at North Carolina	24	1	6	1	1	0	1	10	2	0	1	0	0	2	0	0	10	21	6	1	6	.233
*Mar 11	at North Carolina	28	4	10	4	1	0	1	14	2	0	5	1	0	0	0	0	3	21	6	1	8	.239
*Mar 11	at North Carolina	23	1	5	1	0	0	0	5	1	0	2	0	0	2	0	0	12	21	8	3	4	.239
*Mar 18	at Georgia Tech	30	4	11	4	1	0	3	21	0	0	0	0	0	2	0	0	6	21	3	1	7	.245
*Mar 18	at Georgia Tech	25	2	5	2	0	0	0	5	0	0	0	1	0	0	0	0	4	21	6	1	2	.243
*Mar 19	at Georgia Tech	22	1	1	1	0	0	1	4	0	0	0	0	0	0	0	0	11	21	6	0	0	.236
Mar 22	CHARLÕTTE	24	3	4	3	0	0	3	13	1	0	0	0	0	1	0	0	14	21	11	1	2	.234
Mar 24	CHATTANOOGA	32	7	12	7	0	0	1	15	2	0	2	0	0	0	1	1	12	18	5	2	7	.240
Mar 25	CHATTANOOGA	25	1	4	1	0	0	0	4	3	0	1	0	0	0	0	0	12	18	6	0	6	.238
Mar 25	CHATTANOOGA	34	5	11	5	0	0	1	14	1	0	0	0	0	0	0	0	6	18	4	2	9	.241
Mar 28	LIBERTY	28	5	6	5	1	0	1	10	3	0	0	0	0	0	0	0	8	18	8	1	5	.240
*Apr 01	DUKE	29	7	8	7	1	0	2	15	2	0	0	0	1	0	1	0	6	21	5	0	5	.242
*Apr 02	DUKE	28	5	8	4	2	0	2	16	2	0	2	0	0	2	0	0	5	21	10	0	6	.243
*Apr 02	DUKE	33	8	12	8	3	1	2	23	0	0	0	0	0	0	0	0	7	18	5	2	4	.247
Apr 04	LONGWOOD	22	2	5	1	1	0	1	9	1	0	0	1	0	0	0	0	5	15	4	2	3	.247
Apr 04	LONGWOOD	19	1	4	1	0	0	1	7	0	0	0	0	0	0	0	0	2	12	2	2	3	.246
*Apr 06	at Virginia	35	8	9	7	0	0	3	18	2	0	2	0	1	0	0	0	8	24	6	0	6	.247
*Apr 07	at Virginia	31	6	10	3	1	0	0	11	4	0	0	0	0	1	1	0	5	24	10	0	10	.249
*Apr 08	at Virginia	25	0	2	0	0	0	0	2	1	0	0	0	1	0	0	0	5	21	8	0	6	.245
Apr 11	TENNESSEE	25	11	11	11	5	0	1	19	4	0	2	0	2	0	1	0	5	15	3	0	6	.250
*Apr 14	at Notre Dame	28	6	11	6	1	0	2	18	0	0	3	0	0	0	0	0	7	21	6	1	4	.253
*Apr 15	at Notre Dame	29	7	14	7	1	0	1	18	3	0	0	0	0	2	0	0	3	21	14	1	6	.259
*Apr 15	at Notre Dame	24	11	12	11	3	0	2	21	4	0	1	0	1	2	0	0	2	15	3	2	6	.264
Apr 18	RADFORD	18	1	3	1	0	0	1	6	1	0	1	0	0	0	0	0	8	12	3	3	3	.263
*Apr 20	FLORIDA STATE	31	4	9	3	3	0	0	12	2	0	2	0	0	0	0	0	4	21	8	1	8	.264
*Apr 21	FLORIDA STATE	31	6	10	6	2	0	0	12	3	0	3	1	0	0	0	1	4	21	7	1	7	.265
*Apr 22	FLORIDA STATE	29	16	12	14	5	0	1	20	4	0	1	0	1	0	0	0	4	15	7	1	3	.268
Apr 25	at Marshall	20	2	5	2	1	0	1	9	1	0	1	0	0	1	0	0	9	21	10	1	2	.268
*Apr 28	CLEMSON	26	4	5	4	0	0	3	14	6	0	1	0	0	0	0	0	8	20	13	0	7	.267
*Apr 29	CLEMSON	27	1	6	1	1	0	1	10	3	0	0	0	0	0	0	1	5	18	4	1	8	.266
*Apr 30	CLEMSON	33	5	12	5	1	0	3	22	1	0	0	0	0	0	0	0	10	21	5	1	8	.268
<u>May 03</u>	at Liberty	28	5	6	5	2	0	1	11	5	0	0	0	0	0	0	1	7	21	8	1	7	.267
Totals		1378	210	368	195	51	2	55	588	87	0	37	1	9	19	8	6	380	999	347	62	263	.267

¥

OPPONENT GAME-BY-GAME PITCHING

Date Feb 9	Opponent	ip 4.0	<u>h</u> 11	r 8	er 7	<u>bb</u> 2	so	2b 2	3b 0	hr 1	wp	bk 0	hbp	dp	ibb 0	score 0-8	w-I 0-1	sv	era 12.25
Feb 9	vs East Carolina at UNCW	4.0 7.0	9	o 5	-	2		2	0	2	0	0	0	0	0	1-5	0-1	0	6.36
Feb 9 Feb 10	at UNCW	7.0	10	6	3 5	2	5 2	3	0	2	0	0	1	0	0	0-6	0-2	0	5.83
Feb 10	vs East Carolina	7.0	7	4	2	4	2	0	1	0	0	0	0	1	0	2-4	0-3	0	4.76
Feb 10	vs Purdue - Fort Wayne	5.0	9	9	2	4	2	1	1	3	0	0	0	1	0	0-9	0-4	0	6.07
Feb 17	vs Oklahoma State	7.0	14	9	9	1	3	2	0	5	0	0	0	1	0	10-9	1-5	0	6.62
Feb. 17	vs NEBRASKA	7.0	14	9	9 4	3	1	1	0	3	0	0	0	0	0	4-6	1-5	0	6.20
Feb 18	vs UCLA	7.0		4	2	1	9	1	0	1	1	0	1	1	0	4-0 8-4	2-6	0	5.63
Feb 18	vs OCLA vs Arizona	7.0	5 3	2	1	1	9 6	0	0	1	0	0	0	0	0	6-4 6-2	2-0 3-6	0	5.05
Feb 18	vs South Florida	6.0	7	4	3	3	3	0	0	0	0	0	0	0	0	1-4	3-0	0	4.92
Feb 19 Feb 24	vs Abilene Christian	5.0	10		10	7	2	5	0	1	1	0	0	0	0	0-11	3-7	0	4.92 5.58
Feb 24 Feb 24	at Texas	8.0	7	11 6	3	0	5	0	0	3	0	0	0	1	0	5-6	3-8	0	5.27
Feb 24 Feb 25		4.0	9	8	8	1	1	0	1	3	0	0	0	0	0	0-8	3-9	0	5.70
Feb 25	vs Texas Southern	4.0	9	2	2	1	1	2	0	1	0	0	1	0	0	8-2	4-10	0	5.41
Feb 25 Feb 26	at Texas	7.0 6.0	4	2 4	2			2	0		-	0	1	0	0	0-2 1-4		0	5.29
	vs Abilene Christian					5	1	-	-	1	1 0		-		0		4-11	-	
*Mar 03	NC State	6.0	9 8	7 7	5	2	1	0	1	0 4	0	0	0	0	0	0-7 3-7	4-12	0	5.32
*Mar 04	NC State	6.0			7	2	4	0	0		•			0			4-13	0	5.48
*Mar 05	NC State	5.2	8	10	10	4	3	1	0	2	1	0	0	0	0	1-10	4-14	0	5.83
Mar 07	Mount St. Mary's	6.0	6	6	4	4	1	2	1	2	1	0	0	0	0	5-6	4-15	0	5.77
Mar 07	Mount St. Mary's	4.2	10	10	4	2	3	2	0	3	0	0	0	0	0	2-10	4-16	0	5.78
Mar 08	at Gardner-Webb	5.0	13	15	15	6	1	0	0	7	0	0	2	1	0	3-15	4-17	0	6.38
*Mar 10	at North Carolina	7.0	7	4	4	4	2	2	0	3	0	0	1	1	0	1-4	4-18	0	6.25
*Mar 11	at North Carolina	7.0	3	0	0	1	5	0	0	0	0	0	0	0	0	4-0	5-18	0	5.94
*Mar 11	at North Carolina	7.0	7	3	0	2	3	1	0	0	0	0	0	0	0	1-3	5-19	0	5.66
*Mar 18	at Georgia Tech	7.0	7	7	7	4	5	3	0	1	0	0	0	0	0	4-7	5-20	0	5.72
*Mar 18	at Georgia Tech	7.0	8	8	7	4	9	0	0	5	0	0	1	0	0	2-8	5-21	0	5.78
*Mar 19	at Georgia Tech	7.0	6	5	5	4	6	0	1	3	0	0	0	0	0	1-5	5-22	0	5.75
Mar 22	Charlotte	7.0	1	2	2	2	5	0	0	1	0	0	0	1	0	3-2	6-22	0	5.60
Mar 24	Chattanooga	6.0	7	12	11	15	3	4	1	0	0	0	0	1	0	7-12	6-23	0	5.84
Mar 25	Chattanooga	6.0	7	4 9	4	5	5	0	0	1	0	0	0	1	0	1-4	6-24	0	5.80
Mar 25	Chattanooga	6.0	5	9	7	6	6	0	0	2	2	0	2	0	0	5-9	6-25	0	5.87
Mar 28	Liberty	6.0	15	9	9	3	2	5	0	2	0	0	1	1	0 0	5-9	6-26	0	6.01
*Apr 01	Duke	7.0	1	1	1	4	4	0	0	1	0	0	0	0	0	7-1 5-1	7-26	1	5.84
*Apr 02	Duke	7.0	3	1	1	0	-	0	0		0	0	-	0		÷ .	8-26	1	5.68
*Apr 02	Duke	6.0	9	13	10	5	6	1	0 0	4	2	0	0	0 0	0	8-13	8-27	1	5.85
Apr 04	Longwood	5.0	14 11	10	10	2	1	3 0	-		-	0	0	0	0 0	2-10 1-11	8-28 8-29	1	6.03
Apr 04		4.0		11 9	9 9	6	2	2	0 0	2 2	2 0	0	2	1	-		8-30	1	6.20
*Apr 06	at Virginia	8.0 8.0	15 8	9 5	9 5	5 6	0 6	2	0	2	1	0	2	1	0 0	8-9 6-5	9-30	1	6.25 6.19
*Apr 07	at Virginia	0.0 7.0	12	5 7	5	5	4	3	0		0	0	1	0	0	0-5	9-30	1	
*Apr 08	at Virginia	7.0 5.0	12	0	0	1	4	0	0	2 0	0	0	0	0	0	11-0	10-31	1	6.21 6.09
Apr 11	Tennessee at Notre Dame	7.0	7	1	1	1	0	0	1	0	0	0	1	1	0	6-1	11-31	1	5.96
*Apr 14 *Apr 15	at Notre Dame	7.0	9	8	8	1	2	2	0	4	0	0	0	0	0	7-8	11-31	1	6.01
*Apr 15			9	0 3	3		1	1			0		0		0			1	
*Apr 15	at Notre Dame	5.0 4.0	-	3 12		3 5	0	3	0	0 3	0	0	0	0	0	11-3	12-32	1	5.98
Apr 18	Radford		11		11		-	-	-	0	-	0	0	-	-	1-12	12-33	1	6.17
*Apr 20	Florida State	7.0	7	1	1	2	1	0	0 0	0	0	0	0	0	0	4-1	13-33	2	6.04
*Apr 21	Florida State	7.0	6	3	2	5	3		1		0	-	-	0	0	6-3	14-33	-	5.95
*Apr 22	Florida State	5.0	7	7	1	1	3	2	•	2	1	0	0	0	0	16-7	15-33	3	5.87
Apr 25	at Marshall	7.0	6	1	1	2	4	0	0	1	1	0	0	1	0	2-1	16-33	3	5.76
*Apr 28	Clemson	6.2	10	5	5	0	4	0	0	2	1	0	0	1	0	4-5	16-34	3	5.75
*Apr 29	Clemson	6.0	7	3	1	0	1	0	0	0	0	0	0	1	0	1-3	16-35	3	5.66
*Apr 30	Clemson	7.0	8	4	3	2	4	1	0	1	0	0	0	0	0	5-4	17-35	4	5.60
May 03	at Liberty	7.0	10		7	3	177	2	0	2	0	0	0	1	0	5-7	17-36	4	5.63
Totals		333.0	417	318	268	167	177	61	9	92	16	0	18	18	0	210-318	17-36	4	5.63

GAME-BY-GAME LEADERS

			GA	ME-BA-G	AME LEAD	EKS			
Opponent	Date	Hits	Runs	BB	RBI	HR	SB	Ks	IP
East Carolina	2/9/23	3- Thrunk	2 - (2 players)	1 - (2 players)	3 - Peck	1 - Peck	1 - Thrunk	7 - Lemley	5.0 - Lemley
UNCW	2/9/23	2 - (2 players)	1 - (5 players)	2 - Aldridge	2 - (2 players)	1 - (2 players)	1 - (2 players)	9 - Grein	7.0 - Grein
UNCW	2/10/23	2 - (4 players)	2 - (2 players)	1 - (2 players)	3 - Bailey	1 - (2 players)	1 - Bailey	9 - Lemley	7.0 - Lemley
East Carolina	2/10/23	2 - Bailey	1 - (4 players)	2 - Aldridge	1 - (2 players)	None	None	2 - Grein	7.0 - Grein
Purdue Fort Wayne	2/11/23	3 - (2 players)	3 - Ritter	1- (2 players)	4 - Greene	2 - Greene	1 - Ritter	1 - Peck	3.0 - Peck
No. 5 Oklahoma State	2/17/23	3 - (players)	2 - Greene	1 - Aldridge	3 - Bailey	1- 5 players	None	3 - Grein	4.0 - Grein
RV Nebraska	2/17/23	3 - Fagan	2 - Fagan	1 - (3 players)	1 - (4 players)	1 - (3 players)	None	5 - Lemley	7.0 - Lemley
No. 2 UCLA	2/18/23	1 - (5 players)	1 - (4 players)	1 - Fagan	2 - Bailey	1 - Bailey	None	6 - Grein	5.1 - Grein
No. 10 Arizona	2/18/23	1 - (4 players)	1 - (2 players)	1 - Peck	1 - Overaitis	1 - Overaitis	None	17 - Lemley	7.0 - Lemley
USF	2/19/23	2 - Fagan	1 - (4 players)	1 - (3 players)	1 - 4 players	None	1 - (2 players)	15 - Lemley	7.0 - Lemley
Abilene Christian	2/24/23	2 - Thrunk	2 - (3 players)	1 - (7 players)	4 - Thrunk	1 - Thrunk	1 - Ritter	7 - Grein	5.0 - Grein
No. 9 Texas	2/24/23	1 - (7 players)	1 - (6 players)	None	2 - (2 players)	1 - (3 players)	1 - (2 players)	7 - Lemley	8.0 - Lemley
Texas Southern	2/25/23	2 - (2 players)	2 - (2 players)	1 - Fagan	3 - Jackson	1 - (3 players)	1 - Brown	1 - Jacobson	5.0 - Jacobson
No. 9 Texas	2/25/23	2 - (3 players)	1 - (2 players)	1 - Jackson	1 - (2 players)	1 - Bennett	None	4 - Grein	6.0 - Grein
Abilene Christian	2/26/23	2 - Greene	2 - Thrunk	2 - Overaitis	2 - Greene	1 - Greene	1 - (3 players)	15 - Lemley	7.0 - Lemley
NC State	3/3/23	2- Bailey	2 - (2 players)	1 - (2 players)	2 - Bennett	None	None	10 - Lemley	7.0 - Lemley
NC State	3/4/23	2 - (2 players)	2 - (2 players)	1 - (2 players)	4 - Greene	2 - Greene	1 - Brown	5 - Lemley	4.0 - Grein
NC State	3/5/23	3 - Ritter	2 - (2 players)	1 - (4 players)	3 - Fagan	1 - (2 players)	1 - Ritter	9 - Lemley	6.0 - Lemley
Mount St. Mary's	3/7/23	2 - Hanson	2 - Greene	2 - Greene	3 - Hanson	1 - (2 players)	1 - Ritter	11 - Grein	7.0 - Lemley
Mount St. Mary's	3/7/23	2 - (3 players)	2 - (3 players)	1 - (2 players)	3 - Bailey	1 - (3 players)	2 - Brown	7 - Jacobson	3.0 - Jacobson
Gardner-Webb	3/8/23	2 - (3 players)	3 - Ritter	1 - (6 players)	3 - RBI	1 - (7 players)	1 - (2 players)	2 - Jacobson	3.0 - Grein
North Carolina	3/10/23	2 - Bailey	1 - (4 players)	1 - (4 players)	2 - Ritter	1 - (3 players)	1 - Ritter	10 - Lemley	7.0 - Lemley
North Carolina	3/11/23	1 - (3 players)	None	1 - (1 player)	None	None	None	3 - Grein	6.0 - Grein
North Carolina	3/11/23	1 - (7 players)	1 - (3 players)	1 - (2 players)	1 - (2 players)	None	None	12 - Lemley	7.0 - Lemley
Georgia Tech	3/18/23	2 - Ritter	2 - (2 players)	1 - (4 players)	4 - Ritter	1 - Fagan	1 - Peck	6 - Lemley	7.0 - Lemley
Georgia Tech	3/18/23	2 - (3 players)	2 - (2 players)	1 - (4 players)	4 - Peck	2 - Peck	None	3 - Jacobson	5.2 - Jacobson
Georgia Tech	3/19/23	1 - (6 players)	1 (5 players)	1 - (4 players)	2 - (2 players)	1 - (3 players)	1 - Fagan	11 - Lemley	7.0 - Lemley
Charlotte	3/22/23	1 - Bailey	1 - (2 players)	2 - Fagan	2 - Bailey	1 - Bailey	None	14 - Lemley	7.0 - Lemley
Chattanooga	3/24/23	2 - (2 players)	2 - (3 players)	4 - Aldridge	5 - Bennett	None	1 - Ritter	7 - Lemley	4.0 - Grein
Chattanooga	3/25/23	2 - (2 players)	1 - (4 players)	2 - Greene	2 - Chavez	1 - Chavez	1 - (2 players)	12 - Lemley	7.0 - Lemley
Chattanooga	3/25/23	2 - Peck	2 - (2 players)	2 - Chavez	4 - Peck	1 - (2 players)	1 - Peck	4 - Jacobson	6.0 - Jacobson
Liberty	3/28/23	2 - (6 players)	2 - (4 players)	1 - (3 players)	3 - Greene	1 - (2 players)	1 - Ritter	8 - Lemley	7.0 - Lemley
No. 13 Duke	4/1/23	1 -Bailey	1 - Bailey	1 - (4 players)	1 - Bailey	1 - Bailey	None	6 - Lemley	7.0 - Lemley
No. 13 Duke	4/2/23	1 - (3 players)	1 - Slaw	None	1 - Slaw	1 - Slaw	1 - Ritter	5 - Grein	6.2 - Grein
No. 13 Duke	4/2/23	2 - (3 players)	3 - (2 players)	2 - Ritter	4 - Ritter	2 - Ritter	None	7 - Lemley	7.0 - Lemley
Longwood	4/4/23	4 - Ritter	3 - (2 players)	1 - (2 players)	4 - Ritter	1 - Fagan	1 - (2 players)	5 - Grein	6.0 - Grein
Longwood	4/4/23	2 - (3 players)	3 - Fagan	1 - (6 players)	2 - (3 players)	1 - (2 players)	2 - Fagan	2 - Jacobson	5.0 - Jacobson
Virginia	4/6/23	4 - Brown	2 - (3 players)	2 - (2 players)	5 - Peck	1 - (2 players)	1 - Brown	8 - Lemley	8.0 - Lemley
Virginia	4/7/23	3 - Brown	2 - Ritter	2 - Ritter	4 - Bailey	1 - Bailey	1 - Brown	3 - Grein	4.1 - Grein
Virginia	4/8/23	4 - Bennett	2 - Bennett	2 - Aldridge	3 - Aldridge	1 - (2 players)	None	5 - Lemley	7.0 - Lemley
No. 7 Tennessee	4/11/23	1 - Fagan	None	1 - Peck	None	None	None	3 - Lemley	2.2 - Grein
Notre Dame	4/14/23	3 - Brown	1 - Bailey	1 - Castine	1 - Castine	None	1 - Brown	7 - Lemley	6.0 Lemley
Notre Dame	4/15/23	3 - Peck	3 - Peck	1 - Thrunk	3 - Peck	2 - Peck	None	2 - Lemley	4.0 - Jacobson
Notre Dame Radford	4/15/23	2 - Greene	1 - (3 players)	1 - (3 players)	2 - Castine	None	None	2 - Lemley	4.0 - Lemley 2.0 - (2 players)
	4/18/23	2 - (4 players)	3 - Fagan	2 - Greene	5 - Ritter	1 (3 players)	1 - Brown	3 - (2 players)	
No. 5 Florida State	4/20/23 4/21/23	3 - Fagan	1 - Fagan 1 - (3 players)	2 - Greene	1 - Peck	None None	None	4 - Lemley 3 - Grein	7.0 - Lemley 6.0 - Grein
No. 5 Florida State No. 5 Florida State	4/21/23	2 - (3 players)	2 - Bailey	1 - (5 players) 1 - Brown	1 - (3 players) 3 - Bailey	1 - (2 players)	1 - Ritter None	3 - Grein 3 - Lemley	2.1 - Grein
Marshall	4/22/23	2 - (2 players)	1 - Aldridge	1 - brown 1 - (2 players)	1 - Aldridge	1 - Aldridge	2 - Brown	9 - Lemley	
No. 6 Clemson	4/25/23 4/28/23	1- (6 players) 2 - (2 players)	1 - (5 players)	None	3 - Fagan	1 - Aldridge 1 - (2 players)	2 - Brown None	9 - Lemley 7 - Lemley	6.0 - Lemley 6.2 - Lemley
No. 6 Clemson	4/28/23	2 - (2 players) 2 - Fagan	1 - (3 players) 1 - (3 players)	None	1 - (3 players)	None	1 - Brown	5 - Grein	7.0 - Grein
No. 6 Clemson	4/29/23	2 - (2 players)	1 - (4 players)	1 - (2 players)	2 - Castine	1 - Castine	1 - Ritter	5 - (2 players)	3.2 - Lemley
Liberty	4/30/23 5/3/23	2 - Aldridge	2 - (2 players)	1 - (3 players)	2 - (2 players)	1 - (2 players)	None	4 - (Lemley)	4.0 - Lemley
LISCITY	5,5,25	2 /		· (5 players)		· (2 players)	None	r (Lenney)	The Lennicy

+

				GAME-I	BY-GAME	STARTE	RS				
Opponent	Date	Р	С	1B	2B	3B	SS	LF	CF	RF	DP
East Carolina	2/9/23	Lemley	Bennett	Bailey	Fagan	Peck	Thrunk	Brown	Ritter	Overaitis	Slaw
UNCW	2/9/23	Grein	Aldridge	Bailey	Fagan	Peck	Castine	Brown	Ritter	Greene	Chavez
UNCW	2/10/23	Lemley	Aldridge	Bailey	Fagan	Bennett	Thrunk	Ritter	Peck	Overaitis	Slaw
East Carolina	2/10/23	Grein	Aldridge	Bailey	Fagan	Castine	Thrunk	Ritter	Peck	Overaitis	Greene
Purdue Fort Wayne	2/11/23	Peck	Aldridge	Bailey	Fagan	Greene	Thrunk	Brown	Ritter	Overaitis	Slaw
No. 5 Oklahoma State		Grein	Aldridge	Bailey	Fagan	Bennett	Thrunk	Ritter	Peck	Greene	Slaw
RV Nebraska	2/17/23	Lemley	Aldridge	Bailey	Fagan	Bennett	Thrunk	Ritter	Peck	Greene	Hanson
No. 2 UCLA	2/18/23	Peck	Aldridge	Bailey	Fagan	Bennett	Thrunk	Brown	Ritter	Greene	Hanson
No. 10 Arizona	2/18/23	Lemley	Aldridge	Bailey	Fagan	Bennett	Thrunk	Ritter	Peck	Greene	Hanson
USF	2/19/23	Lemley	Castine	Bailey	Fagan	Bennett	Thrunk	Ritter	Peck	Greene	Hanson
Abilene Christian	2/24/23	Grein	Aldridge	Bailey	Fagan	Bennett	Thrunk	Riter	Peck	Greene	Overaitis
No. 9 Texas	2/24/23	Lemley	Aldridge	Bailey	Fagan	Bennett	Thrunk	Ritter	Peck	Greene	Jackson
Texas Southern	2/25/23	Jacobson	Aldridge	Bailey	Fagan	Bennet	Thrunk	Brown	Ritter	Greene	Jackson
No. 9 Texas	2/25/23	Grein	Aldridge	Bailey	Fagan	Bennett	Thrunk	Greene	Ritter	Overaitis	Jackson
Abilene Christian	2/25/23	Lemley	Castine	Bailey	Fagan	Bennett	Thrunk	Greene	Ritter	Overaitis	Jackson
NC State	3/3/23	Lemley	Castine	Bailey	Fagan	Bennett	Thrunk	Ritter	Peck	Greene	Jackson
NC State	3/4/23	Grein	Castine	Bailey	Fagan	Bennett	Thrunk Thrunk	Ritter	Peck	Greene	Jackson
NC State	3/5/23 3/7/23	Lemley	Castine	Bailey	Fagan	Bennett		Ritter	Peck	Greene	Hanson
Mount St. Mary's Mount St. Mary's	3/7/23	Grein Jacobson	Aldridge Aldridge	Bailey Bailey	Fagan Greene	Bennett Castine	Thrunk Thrunk	Ritter Jackson	Peck Brown	Greene Overaitis	Hanson Slaw
Gardner-Webb	3/8/23	Grein	Aldridge	Bailey		Bennett	Thrunk	Jackson	Ritter	Greene	Hanson
North Carolina	3/0/23	Lemley	Aldridge	Bailey	Fagan Fagan	Bennett	Thrunk	Ritter	Peck	Greene	Jackson
North Carolina	3/10/23	Grein	Aldridge	Bailey	Fagan	Bennett	Thrunk	Ritter	Peck	Greene	Jackson
North Carolina	3/11/23	Lemley	Castine	Bailey	Fagan	Bennett	Thrunk	Ritter	Peck	Greene	Jackson
Georgia Tech	3/18/23	Lemley	Aldridge	Bailey	Fagan	Bennett	Thunk	Ritter	Peck	Greene	Jackson
Georgia Tech	3/18/23	Jacobson	Aldridge	Bailey	Fagan	Bennett	Thrunk	Ritter	Peck	Greene	Jackson
Georgia Tech	3/19/23	Lemley	Aldridge	Bailey	Fagan	Bennett	Thrunk	Ritter	Peck	Greene	Overaitis
Charlotte	3/23/23	Lemley	Aldridge	Bailey	Fagan	Bennett	Thrunk	Ritter	Peck	Greene	Slaw
Chattanooga	3/25/23	Grein	Aldridge	Bailey	Fagan	Bennett	Thrunk	Ritter	Peck	Greene	Jackson
Chattanooga	3/26/23	Lemley	Aldridge	Bailey	Fagan	Bennett	Thrunk	Ritter	Peck	Greene	Chavez
Chattanooga	3/26/23	Jacobson	Aldridge	Bailey	Fagan	Bennet	Thrunk	Ritter	Peck	Greene	Chavez
Liberty	3/28/23	Lemley	Aldridge	Bailey	Fagan	Bennett	Thrunk	Ritter	Peck	Greene	Chavez
No. 13 Duke	4/1/23	Lemley	Aldridge	Bailey	Fagan	Bennett	Thrunk	Ritter	Peck	Greene	Chavez
No. 13 Duke	4/2/13	Grein	Aldridge	Bailey	Fagan	Bennett	Thrunk	Ritter	Peck	Greene	Chavez
No. 13 Duke	4/2/23	Lemley	Aldridge	Bailey	Fagan	Bennett	Castine	Brown	Ritter	Greene	Chavez
Longwood	4/4/23	Grein	Aldridge	Bailey	Fagan	Bennett	Castine	Ritter	Peck	Greene	Chavez
Longwood	4/4/23	Jacobson	Aldridge	Bailey	Fagan	Bennett	Castine	Brown	Ritter	Greene	Slaw
Virginia	4/6/23	Lemley	Aldridge	Bailey	Fagan	Bennett	Castine	Brown	Ritter	Greene	Peck
Virginia	4/7/23	Grein	Aldridge	Bailey	Fagan	Bennett	Castine	Brown	Ritter	Greene	Peck
Virginia	4/8/23	Lemley	Aldridge	Bailey	Fagan	Bennett	Thrunk	Brown	Ritter	Greene	Peck
No. 7 Tennessee	4/11/23	Lemley	Aldridge	Bailey	Fagan	Bennett	Castine	Brown	Ritter	Greene	Peck
Notre Dame	4/14/23	Lemley	Aldridge	Bailey	Fagan	Bennett	Castine	Brown	Ritter	Greene	Peck
Notre Dame	4/15/23	Grein	Castine	Bailey	Fagan	Bennett	Thrunk	Brown	Ritter	Greene	Peck
Notre Dame	4/15/23	Lemley	Castine	Bailey	Fagan	Bennett	Thrunk	Brown	Ritter	Greene	Peck
Radford	4/18/23	Grein	Castine	Bailey	Fagan	Bennett	Thrunk	Brown	Ritter	Greene	Peck
No. 5 Florida State	4/20/23	Lemley	Aldridge	Bailey	Fagan	Bennett	Castine	Brown	Ritter	Greene	Peck
No. 5 Florida State	4/21/23	Grein	Aldridge	Bailey	Fagan	Bennett	Castine	Brown	Ritter	Greene	Peck
No. 5 Florida State	4/22/23	Lemley	Aldridge	Bailey	Fagan	Bennett	Thrunk	Ritter	Brown	Greene	Peck
Marshall	4/25/23	Lemley	Aldridge	Bailey	Fagan	Bennett	Thrunk	Brown	Peck	Greene	Ritter
No. 6 Clemson	4/28/23	Lemley	Aldridge	Bailey	Fagan	Bennett	Thrunk	Brown	Peck	Greene	Ritter
No. 6 Clemson	4/29/23	Grein	Aldridge	Bailey	Fagan	Bennett	Castine	Brown	Peck	Greene	Ritter
No. 6 Clemson	4/30/23	Lemley	Aldridge	Greene	Fagan	Bennett	Castine	Brown	Peck	Ritter	Hanson
Liberty	5/3/22	Lemley	Aldridge	Greene	Fagan	Bennett	Castine	Brown	Peck	Ritter	Hanson

RECORD vs. OPPONENTS Akron Akron Alabama

Arizona Arizona State

Army Auburn Austin Peay Belmont

DePaul Detroit Mercy

Illinois Iowa IUPUI

Jacksonville Jacksonville State JMU

Liberty Lipscomb LIU Brooklyn Louisville Marist Marshall Miami (OH) Michigan State Middle Tennessee Minnesota Missouri

Morehead State Mount St. Mary's Nebraska

NC State North Carolina North Carolina A&T North Florida

North Fiolida Northwestern Notre Dame Ohio State Oklahoma State Omaha-Nebraska

Niagara North Florida Northern Iowa

Pitt Purdue Purdue Fort Wayne

Syracuse Tennessee Tennessee Tech

Texas Southern Texas State UAB

UCF UCLA UNC Greensboro UNCW USC Upstate USF

Virginia Weber State Wichita State

Wisconsin

UConn UCF

Missouri

Kennesaw State Kentucky Lamar Liberty

Belmont Bethune-Cookman Binghamton Boston College



Pete D'AMOUR (Duh-more)

- Fifth season at Virginia Tech 2019 & 2022 ACC Coach of the Year
- 7th as a head coach in Division I Led Kennesaw State to its first
- NCAA Regional apperance Went to five super regionals and
- three Women's CWS at Missouri

The D'Amour File

PERSONAL

BORN: Jan. 7, 1980 HOMETOWN: Monrovia, Maryland FAMILY: Wife, Anna. Son, Reaux COACHING RECORD AT VIRGINIA TECH: 151-40 (5th year) CAREER HEAD COACHING RECORD: 230-77 (.749)

EDUCATION

Missouri - Bachelor's Degree in General Studies Missouri - Master's Degree in Sports Psychology JOINED TECH STAFF: May 31, 2018 YEARS OF COLLEGIATE HEAD COACHING: 7 YEARS OF COLLEGIATE COACHING: 16

COACHING HISTORY

Virginia Tech (Head Coach) 2019-2017-18 Kennesaw State (Head Coach) 2015-16 Missouri (Associate Head Coach) 2009-14 Missouri (Assistant Coach)

2007-08 Missouri (Volunteer Assistant Coach)

PLAYING HISTORY

Played SS and P in men's fastpitch for seven seasons MVP of the 2007 NSA World Series Played baseball at Texas A&M-Corpus Christi & Frostburg State

POSTSEASON EXPERIENCE

- 2019 (Regional Lexington, Ky.) VT 2021 (Supers - Los Angeles, Calif.) 2022 (Supers - Blacksburg, Va.)
- KSU 2018 (Regional - Tallahassee, Fla.) 2017 (NISC Semifinals - Lynchburg, Tenn.)

Missouri 2016 (Supers - Ann Arbor, Mich.) 2015 (Supers - Los Angeles, Calif.) 2014 (Regional - Columbia, Mo.) 2013 (Supers - Columbia, Mo.) 2012 (Supers - Columbia, Mo.) 2011 (WCWS - Oklahoma City, Okla.) 2010 (WCWS - Oklahoma City, Okla.) 2009 (WCWS - Oklahoma City, Okla.) D'Amour and his staff were recognized with the NFCA Mid-Atlan-tic Staff of the Year after yet another historic season in 2022. The staff also earned the award following the 2019 and 2021 seasons.

The Hokies advanced to the Super Regionals for the second straight season and hosted a Regional and a Super Regional for the first time in school history in D'Amour's fourth season at the helm. Tech also earned its second ACC Regular Season Title in four seasons, posting a 21-2 record in conference play, the best winning percentage in school history.

Virginia Tech had a conference-high 11 members on the All-ACC Reams, including D'Amour being named Coach of the Year, Keely Rochard named Pitcher of the Year and Emma Lemley named Freshman of the Year. Rochard was also tabbed a Top-10 Finalist for USA Softball Player of the Year, while Lemley was a Top-3 Finalist for Schutt Sports/NFCA Freshman of the Year.

Under D'Amour, Rochard was named a First Team All-American for the second straight season and Emma Ritter earned a spot on the Third Team, marking the first time two Hokies have been honored as All-Americans in the same season. Tech finished the year with a 46-10 overall record, including 14 wins over Top-25 ranked opponents. D'Amour also notched his 200th career win in 2022

D'Amour led the Hokies to their second ever appearance in the NCAA Super Regionals during the 2021 campaign, doing so in just his second full season. Selected for the NCAA Tournament in both full seasons as head coach, D'Amour's Hokies were the No. 2 seed at the 2021 Tempe Regional with national No. 15 seed Arizona State as the group's favorite. Tech emerged from the four-team regional undefeated under D'Amour's guidance, the first time in school history that the Hokies swept an NCAA Regional.

2021 was not just a historic year for the Hokies, but for D'Amour as well as he became the fastest head coach in program history to reach 100 wins, doing so in just 127 games. Under D'Amour's tutelage, pitcher Keely Rochard became Tech's third NFCA All-American ever and just the second to earn first-team honors. D'Amour and his wife Anna also welcomed their first son, Reaux, to the world prior to the NCAA Tournament.

In his second season leading the Hokies. Coach Pete D'Amour led the team to a 21-4 record and was in first place in the ACC when the season ended. He helped guide the team to an impressive 3-2 record at the St. Pete/Clearwater Elite Invitational against five top-25 opponents, including wins over #14 Minnesota and #17 South Carolina. D'Amour guided the progression of pitcher Keely Rochard, who was one of the nation's top pitchers in 2020, and also helped the Hokies' offense to the highest scoring in the ACC.

Guiding Virginia Tech to one of the biggest turnarounds in NCAA softball history, Pete D'Amour led the Hokies in his first year to a 24-game win improvement in 2019 after posting a 47-11 record, including a 20-4 mark in ACC play.

The 47 wins were the fourth most in school history while the 20 ACC wins were the most in program history. On Tech's way to 20 league wins, it earned an ACC regular-season title and a Coastal Division crown after being picked 10th in the ACC preseason poll. By doing so, it also earned the Hokies their first trip to the NCAA Tournament since 2015, winning two games at the Lexing-ton Regional to pick up their first NCAA win since 2014.

No stranger to success, D'Amour, out of the new 11 Power Five head coaches in 2019, picked up the most wins of the group. The 2019 ACC Coach of the Year earned the nod to mark just Tech's second time winning it, while a school-record five Hokies made an All-ACC first team. Under D'Amour's direction, pitcher Carrie Eberle was named ACC Pitcher of the Year and third baseman Kelsey Bennett was tabbed Freshman of the Year.

He also tutored two Softball America All-Americans in outfielders Emma Strouth and Darby Trull, who both hit over .400 and tallied 60-plus putouts, as well as a school-record seven NFCA All-Region (Mid-Atlantic) selections and a school-record eight VaSID all-staters. D'Amour also was tabbed VaSID Coach of the Year

Under his watch, Tech became ranked during the season, some-thing that hadn't been done since 2015, and got up to as high as No. 19 in the ESPN.com/USA Softball poll and No. 22 in the USA Today/NFCA poll. The Hokies were ranked for 11 consecutive weeks in the ESPN.com/USA Softball poll, breaking the program record set in 2007 of 10 weeks.

Tech took big strides at the plate in '19, resetting over 20 individual and team school records, including batting average (.334) and home runs (97), just to name a few. The Hokies led the ACC in batting average and home runs per game (1.67), while also getting it done in the circle with shutouts (22). D'Amour had the Hokies ready to play against in-state rival Virginia in the Commonwealth Clash presented by Virginia529, sweeping the Cavaliers 3-0 and not allowing a runner to touch third base or home plate in the series, a first in program history, for three shutout wins.

D'Amour joined the Hokies after two seasons as the head coach at Kennesaw State, where he led the Owls to a 79-37 record and two postseason appearances. Before taking over the Kennesaw State program in 2017, he earned a reputation as one of the nation's premier recruiters during his 10-year tenure as assistant coach at the University of Missouri, a perennial NCAA tournament participant.

Boston College Bradley Brigham Young Bucknell Campbell Central Michigan Charleston Southern Charlotte Chattanooga Clemson Coastal Carolina College of Charleston Dartmouth DePaul Derrau Detroit Mercy Duke East Carolina East Tennessee State Eastern Illinois Evansville Florida A&M Florida Gulf Coast Florida State Fort Wayne Gardner-Webb George Mason George Washington Georgia State Georgia State Georgia Tech Hofstra Hofstra Illinois Purdue Fort Wayne Quinnipiac Radford Rutgers Saint Francis (Pa) Samford South Carolina South Carolina South Carolina State Southeast Missouri State St. Louis Stetson Stony Brook Syracuse



JAYME **BAILEY** (JAY-me)

Senior | 5-5 U | R/R

Hurricane HS Scott Depot, W.Va.

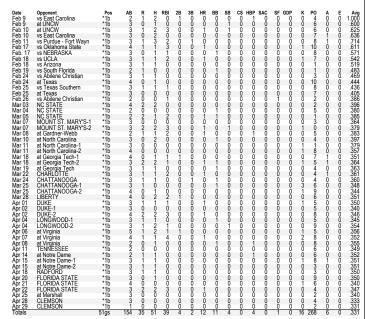
Major: Public Relations

2021 NFCA All Mid-Atlantic First Team 2021 Second-Team All-ACC 2021 VaSID First Team All-State 2x Preseason All-ACC 2020 VaSID First-Team All-State 2019 VaSID Second-Team All-State JWOS All-Freshman Team Second-Team NFCA All-Region (Mid-Atlantic) Schutt Sports/NFCA National Freshman of the Year Top 25 2019 First Team All-ACC ACC All-Freshmen Team 2018-19 ACC Academic Honor Roll

CAREER HIGHS

Hits	3, 5x, last vs. Purdue Fort Wayne (2/11/23)
Runs	4 at NC State (3/14/21)
RBIs	4, 4x, last at Virginia (4/7/23)
HRs	2 at Virginia (3/6/20)
Walks	2, 4x, last vs. Virginia [1] (4/12/19)
Stolen Bases	1, 13x, last vs. Longwood (4/4/23)
Hitting Streak	11 games (3/10/19 - 3/27/19)

2023 GAME-BY-GAME STATS



On base pct. .388 • Slugging pct. .617



Hits

Runs RBIs HRs Walks

Stolen Bases Hitting Streak

JENNA PEARSON

Redshirt Sophomore | 5-8 U | R/R

North Stafford HS North Stafford, Va. 5


Major: Computer Science

1, 9x, last at Clemson (4/28/23)

2023 GAME-BY-GAME STATS

Date	Opponent	Pos	AB	R	н	RBI	2B	3B	HR	BB	SB	CS	HBP	SAC	SF	GDP	к	PO	Α	F	Avg
Feb 10	at UNCW	pr	0	ö	ö	0	-0	ō	0	-ō	ō	Ō	0	Ō	Ö	0	Ö	Ō	Ö	ō	.000
Feb 18	vs Arizona	pr pr/of	0	0	0	0	0	0	0	0	0	0	0	0	0	0	0	0	0	0	.000
Feb 25	vs Texas Southern	pr/of	0	0	0	0	0	0	0	0	0	0	0	0	0	0	0	0	0	0	.000
Feb 26	vs Abilene Christian	pr	0	0	0	0	0	0	0	0	0	0	0	0	0	0	0	0	0	0	.000
Mar 03	NC STATE	pr	0	0	0	0	0	0	0	0	0	0	0	0	0	0	0	0	0	0	.000
Mar 04	NC STATE	pr	0	0	0	0	0	0	0	0	0	0	0	0	0	0	0	0	0	0	.000
Mar 05	NC STATE	pr	0	1	0	0	0	0	0	0	0	0	0	0	0	0	0	0	0	0	.000
Mar 07	MOUNT ST. MARY'S-2	pr pr/of	0	1	0	0	0	0	0	0	0	0	0	0	0	0	0	0	0	0	.000
Mar 08	at Gardner-Webb	pr/of	1	1	0	0	0	0	0	0	0	0	0	0	0	0	0	0	0	0	.000
Mar 18	at Georgia Tech-2	pr	0	1	0	0	0	0	0	0	0	0	0	0	0	0	0	0	0	0	.000
Mar 25	CHATTĂNOOGA-2	pr	0	0	0	0	0	0	0	0	0	0	0	0	0	0	0	0	0	0	.000
Apr 01	DUKE	pr	0	0	0	0	0	0	0	0	0	0	0	0	0	0	0	0	0	0	.000
Apr 02	DUKE-2	pr	0	1	0	0	0	0	0	0	0	0	0	0	0	0	0	0	0	0	.000
Apr 04	LONGWOOD-2	pr	0	1	0	0	0	0	0	0	0	0	0	0	0	0	0	0	0	0	.000
Apr 06	at Virginia	pr	0	0	0	0	0	0	0	0	0	0	0	0	0	0	0	0	0	0	.000
Apr 07	at Virginia	pr	0	0	0	0	0	0	0	0	0	0	0	0	0	0	0	0	0	0	.000
Apr 15 Apr 28	at Notre Dame-2	pr	0	0	0	0	0	0	0	0	0	0	0	0	0	0	0	0	0	0	.000
Apr 28	CLEMSON	pr	0	1	0	0	0	0	0	0	0	0	0	0	0	0	0	0	0	0	.000
Apr 30	CLEMSON	pr	0	0	0	0	0	0	0	0	0	0	0	0	0	0	0	0	0	0	.000
Totals		Ogs	1	7	0	0	0	0	0	0	0	0	0	0	0	0	0	0	0	0	.000

On base pct. .000 • Slugging pct. .000



ADDY GREENE

Nansemond-Suffolk Academy Suffolk, Va.

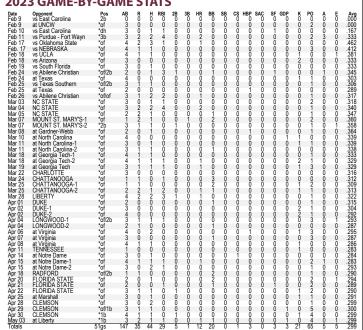


Major: Human Nutrition, Foods and Exercise

CAREER HIGHS

Hits 3, 3x, last vs. Oklahoma State (2/17/23) Runs 3 at Pitt (3/25/22) RBIs 4, 3x, last vs. NC State (3/4/23) HRs 2, 2x, last vs. NC State (3/4/23) Walks 3 vs. Chattanooga (3/24/23) Stolen Bases 1, 6x, last vs. East Tennessee State (3/9/22) 7 games (2/26/23 - 3/8/23) **Hitting Streak**

2023 GAME-BY-GAME STATS



On base pct. .387 • Slugging pct. .592



CAREER HIGHS

Hits Runs RBIs HRs Walks Stolen Bases **Hitting Streak**

TEAGAN THRUNK (Tee-gan)

Freshman | 5-8 IF | R/R

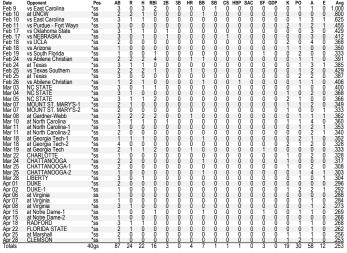
Point Pleasant Borough HS

Point Pleasant, N.J.

Major: Human Nutrition Foods and Exercise

> 3 vs. East Carolina (2/9/23) 2, 6x, last vs. Chattanooga (3/24/23) 4 vs. Abilene Christian (2/24/23) 1, 4x, last at Georgia Tech (3/19/23) 1, 7x, last at Notre Dame (4/15/23) 1 vs. East Carolina (2/9/23) 3 games, 2x, last (2/24/23 -2/25/23)

2023 GAME-BY-GAME STATS



On base pct. .306 • Slugging pct. .425

20



KELSEY BENNETT

Senior | 5-5 IF | R/R

Buford HS Buford, Ga.

Major: Public Relations

2022 All-ACC Third Team 2022 Preseason All-ACC 2022 Preseason All-ACC 2022 Extra Inning Softball Extra Elite 100 2021 NFCA All Mid-Atlantic Second Team 2021 Second Team All-ACC 2021 JWOS Third Team All-Act 2021 JWOS Third Team All-American 3x Preseason All-ACC 2x Softball America Top 100 Players 2019 VaSID Rookie of the Year 2x VaSID First-Team All-State JWOS All-Freshman Team Schutt Sports/NFCA National Freshman of the Year Top 10 ACC Freshman Team 2x ACC Co-Player of the Week (3/5/19) & (4/2/19)

CAREER HIGHS

Hits	4, 2x last at Virginia (4/8/23)
Runs	3, 5x, last at Florida State (4/9/22)
RBIs	7 at NC State (3/14/21)
HRs	3 at NC State (3/14/21)
Walks	3 at Pitt (3/23/19)
Stolen Bases	1, 3x, last vs. Missouri (2/12/22)
Hitting Streak	8 games (3/20/19 - 3/31/19)

2023 GAME-BY-GAME STATS

Date Feb 9	Opponent vs East Carolina	Pos *c	АВ 2	R 0	H	RBI 1	2B	3B 0	HR 0	BB	SB 0	сз н 0	BP S/	AC 0	SF	GDP 0	К 1	P0 7	A 0	E 0	Avg
Feb 10	at UNCW	*3b	1	ŏ		Ó		ŏ	ŏ	ŏ	ŏ	ŏ	ŏ	ŏ	ó	ŏ	Ó	1	ŏ	ŏ	.000
Feb 17	vs Oklahoma State	*3b	4	1	0	1	0	Õ	1	Ō	Õ	Õ	Õ	Õ	Õ	Õ	Ō	Ó	Õ	Õ	.286
Feb. 17	vs NEBRASKA	*3b	4	1	1	1	0	0	1	0	0	0	0	0	0	0	1	0	3	0	.273
Feb 18	vs UCLA	*3b	3	0	0	0	Õ	0	Q	0	0	0	0	0	0	0	- 1	0	1	0	.214
Feb 18	vs Arizona	*3b	3	0	0	0	0	0	0	Ó	0	0	0	0	0	0	0	0	1	0	.176
Feb 19	vs South Florida	*3b	2	0	1	1	0	0	0	1	0	Q	0	0	0	Q	0	1	0	0	.211
Feb 24 Feb 24	vs Abilene Christian at Texas	*3b *3b	3	U	1	2	ő	0	1	0	0	0	0	0	0	0	0	0	2	0	.227
Feb 24 Feb 25	vs Texas Southern	*3b	2	4	Ó	ő	ő	ő	ó	0	ŏ	Ő	ŏ	ő	Ő	ŏ	Ő	ó	2	ó	.240
Feb 25	at Texas	*3b	3	1	2	1	ő	ŏ	1	0	ŏ	ő	ŏ	ŏ	0	ŏ	ő	ő	1	ŏ	267
Feb 26	vs Abilene Christian	*3b	3	ó	ó	ó	ŏ	ŏ	ó	ŏ	ŏ	ŏ	ŏ	ŏ	ŏ	ŏ	ŏ	ŏ	ó	ŏ	.242
Mar 03	NC STATE	*3b	ž	ŏ	ĭ	ž	ŏ	ŏ	ŏ	ŏ	ŏ	ŏ	ŏ	ŏ	ĭ	ŏ	ŏ	ĭ	ĭ	ŏ	.257
Mar 04	NC STATE	*3b		Õ	Ó	ō	Õ	Õ	Õ	Õ	Õ	Õ	Õ	Õ	Ó	Õ	Ō	Ó	3	Õ	237
Mar 05	NC STATE	*3b	3	Õ	Õ	Õ	0	Õ	0	Ō	Õ	Õ	Õ	Õ	Õ	Õ	Ō	1	0	Õ	.225
Mar 07	MOUNT ST. MARY'S-1	*3b	3	0	0	0	0	0	0	0	0	0	0	0	0	0	0	0	0	1	.209
Mar 08	at Gardner-Webb	*3b	3	Õ	1	0	Õ	0	Õ	0	Õ	0	0	0	0	0	0	0	4	0	.217
Mar 10	at North Carolina	*3b	23	0	1	0	1	0	Q	1	0	0	0	0	0	0	Q	0	1	Q	.229
Mar 11	at North Carolina-1	*3b		0	0	0	0	0	0	0	0	0	0	0	0	0	1	0	1	0	.216
Mar 11 Mar 18	at North Carolina-2	*3b *3b	3	0	1	0	0	0	0	0	0	0	0	0	0	0	0	1	1	0	.222
Mar 18	at Georgia Tech-1 at Georgia Tech-2	*3b	2	1	1	1	ő	ŏ	1	1	ő	Ő	ő	ő	ň	ő	6	ő	1	ŏ	214
Mar 19	at Georgia Tech	*3b		- 1	1	ó	ŏ	1	ó	- 1	ŏ	ő	ŏ	ŏ	ő	ŏ	ő	ő	ó	ŏ	.233
Mar 22	CHARLOTTE	*3b	22	ó	ó	ŏ	ŏ	ó	ŏ	ó	ŏ	ŏ	ŏ	ŏ	ŏ	1	ŏ	ŏ	ŏ	ŏ	.226
Mar 24	CHATTANOOGA	*3b	3	ŏ	2	5	2	ŏ	ŏ	1	ŏ	ŏ	ŏ	ŏ	ŏ	ò	ő	ŏ	1	ŏ	.246
Mar 25	CHATTANOOGA-1	*3b	3	ŏ	ĩ	ŏ	ō	ŏ	ŏ	Ó	ŏ	ŏ	ŏ	ŏ	ŏ	ŏ	ŏ	ŏ	Ó	ŏ	.250
Mar 25	CHATTANOOGA-2	*3b	1	1	0	0	0	0	0	1	0	0	1	0	0	0	1	1	2	0	.246
Mar 28	LIBERTY	*3b	4	0	2	1	0	0	0	0	0	0	0	0	0	0	0	0	2	0	.260
Apr 01	DUKE	*3b	2	0	0	0	0	0	Q	1	0	0	Q	Q	0	0	Q	1	Q	0	.253
Apr 02	DUKE-1	*3b *3b	2	0	0	0	0	0	0	0	0	0	0	0	0	0	1	1	1	0	.247
Apr 02	DÚKE-2 LONGWOOD-1	*3b	3	0	1	0		0	0		0	0	0	0	0	0	0	0	3	0	.237
Apr 04 Apr 04	LONGWOOD-1	*3b	3		ó	ö	0	ő	ö	0	ŏ	0	Ň	Ň	ő	ŏ	Ő	ő	6	ö	.241
Apr 04 Apr 06	at Virginia	*3b	2	1	1	2	ŏ	Ő	1	2	Ő	0	0	Ő	1	0	0	1		ő	.233
Apr 07	at Virginia	*3b	22	ó	ó	ő	ŏ	ŏ	ó	1	ŏ	ŏ	1	ŏ	ò	ŏ	ŏ	ó	0	2	.233
Apr 08	at Virginia	*3b	4		4	ĭ	ĭ	ŏ	ĭ	Ó	ŏ	ŏ	Ó	ŏ	ŏ	ŏ	ŏ	ĭ	5	õ	.266
Apr 11	TENNESSEE	*3b	- i	2	Ó	Ó	Ó	ŏ	Ó	ŏ	ŏ	ŏ	ŏ	ŏ	ŏ	ŏ	ĭ	Ó	ĭ	ŏ	.263
Apr 14	at Notre Dame	*3b	3	0	0	0	0	0	0	0	0	0	0	0	0	0	0	1	1	0	.255
Apr 15	at Notre Dame-1	*3b	3	0	1	2	1	0	0	0	0	0	0	0	0	0	0	1	1	0	.257
Apr 15	at Notre Dame-2	*3b	2	0	0	0	0	0	0	1	0	0	0	0	0	0	0	1	0	0	.252
Apr 18	RADFORD	*3b	3	0	1	2	1	0	0	0	0	0	0	0	0	0	0	0	0	0	.255
Apr 20	FLORIDA STATE	*3b		0	0	0	0	0	0	0	0	0	0	0		0	0	0	2	0	.248
Apr 21 Apr 22	FLORIDA STATE FLORIDA STATE	*3b *3b	22	0	0	0	0	0	0	0	0	0	0	0	0	0	0	0	0	1	.243
Apr 25	at Marshall	*3b	3	0	0	ő	0	0	0	0	ő	0	0	0	0	0	0	2	0	0	.239
Apr 28	CLEMSON	*3b	3	ŏ	1	ő	ő	ŏ	ő	ő	ő	ő	ő	ŏ	ŏ	ő	ŏ	1	ő	ő	.235
Apr 29	CLEMSON	*3b	3	ŏ	1	1	ŏ	ŏ	ŏ	ŏ	ŏ	ŏ	ŏ	ŏ	ŏ	ŏ	ŏ	ò	4	1	.238
Apr 30	CLEMSON	*3b	Ž	ĭ	1	Ó	Ō	ŏ	Ō	ĭ	ŏ	ŏ	ŏ	ŏ	ŏ	ŏ	ŏ	Ž	Ź	Ó	242
May 03	at Liberty	*3b	4	Ó	1	Õ	Ō	Õ	Õ	Ó	Õ	Ó	Õ	0	Õ	Õ	1	0	2	Õ	.242
Totals		49gs	128	12	31	26	7	1	7	13	0	0	2	0	3	1	10	28	62	7	.242

On base pct. .315 • Slugging pct. .477



MEGAN FURR

Freshman | 5-7 OF | L/L

Westfield HS Centreville, Va.

Major: Business - Undecided

CAREER HIGHS

Hits Runs RBIs HRs Walks **Stolen Bases Hitting Streak**

2023 GAME-BY-GAME STATS



On base pct. 1.000 • Slugging pct. .000



KYLIE ALDRIDGE (All-dridge)

Freshman | 5-11 C|L/R



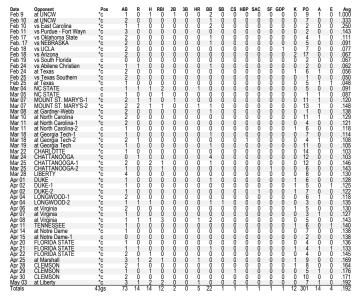
Major: Public Health

CAREER HIGHS

Hits Runs RBIs HRs Walks Stolen Bases **Hitting Streak**

2, 3x, last at Liberty (5/3/23) 2 vs. Mount St. Mary's (3/7/23) 3 at Virginia (4/8/23) 1, 5x, last at Liberty (5/3/23) 4 vs. Chattanooga (3/24/23) 1 vs. Longwood (4/4/23)

2023 GAME-BY-GAME STATS



On base pct. .381 • Slugging pct. .425



SHANAN HESTER (Shannon)

Graduate | 5-6 U | R/R

Corinth Holders HS / Roanoke College Wendell, N.C.



Major: Natural Resources

1 at Gardner-Webb (3/8/23)

Stolen Bases **Hitting Streak**

CAREER HIGHS

Hits

Runs

RBIs

HRs

Walks

2023 GAME-BY-GAME STATS



On base pct. .000 • Slugging pct. .000



PAYTON LIST

Freshman | 5-11 RHP | R/R

Beaver HS Beaver, Pa.

Major: Wildlife Conservation





EMMA JACKSON

Freshman | 5-8 OF | R/R

Chincoteague, Va.

Chincoteague HS

Major: University Studies


CAREER HIGHS

Hits Runs RBIs HRs Walks Stolen Bases Hitting Streak

2 vs. Mount St. Mary's (3/7/23) 2, 2x, last vs. Liberty (3/28/23) 3 vs. Texas Southern (2/25/23) 1, 4x, last vs. North Carolina (3/10/23) 1, 4x, last vs. Chattanooga (3/24/23)

4 games (2/24/23 - 2/25/23)

2023 GAME-BY-GAME STATS



On base pct. .327 • Slugging pct. .556

CAREER HIGHS

Innings (High) Strikeouts (High) Hits (Low) Runs (Low) Earned Runs (Low) Walks (Low)

16



EMMA **YATES**

Junior | 5-6 C | R/R



Major: Criminology

South County HS Fairfax Station, Va.

CAREER HIGHS

Hits Runs RBIs HRs Walks Stolen Bases Hitting Streak

1, 2x, last vs. Longwood (4/4/23)

1, 2x, last vs. Longwood (4/4/23)

1, 10x, last vs East Carolina (2/9/23

1 at Pitt (3/25/22)

2023 GAME-BY-GAME STATS

Date Feb 9	Opponent vs East Carolina	Pos pr	AB 0	R 1	H	rbi 0	2B 0	3B 0	HR Û	BB 0	SB 0	cs 0	HBP 0	SAC	SF 0	GDP 0	к 0	РО 0	A 0	Ē	Avg .000
Feb 10	at UNCW	ċ	1	0	0	0	0	0	0	0	0	0	0	0	0	0	0	2	0	0	.000
Mar 08	at Gardner-Webb	ph	1	0	0	0	0	0	0	0	0	0	0	0	0	0	0	0	0	0	.000
Apr 04	LONGWOOD-2	ph	1	0	1	1	0	0	0	0	0	0	0	0	0	0	0	0	0	0	.333
Apr 18	RADFORD	ċ	0	0	0	0	0	0	0	0	0	0	0	0	0	0	0	3	0	0	
Totals		0gs	3	1	1	1	0	0	0	0	0	0	0	0	0	0	0	5	0	0	.333

On base pct. .333 • Slugging pct. .333



MEREDITH SLAW

Senior | 5-11 IF | L/R

Rappahannock HS

Rappahannock HS Warsaw, Va.

Major: Accounting & Information Systems

2023 Presason All-ACC Team 2022 NFCA Mid-Atlantic Region First Team 2022 All-ACC First Team 2022 All-ACC Academic Team 2022 VaSID First Team 2022 ACC Player of the Week (4/12)

CAREER HIGHS

Hits	3, 6x, last at Boston College (4/29/22)
Runs	2, 3x, last vs. Virginia (4/16/22)
RBIs	4, 7x, last vs. Kentucky (5/21/22)
HRs	2, 2x, last vs. Virginia (4/16/22)
Walks	3 at Kennesaw State [1] (2/13/21)
Stolen Bases	1 vs. Dartmouth (2/21/20)
Hitting Streak	12 games (3/25/22 - 4/23/22)

2023 GAME-BY-GAME STATS

Date	Opponent	Pos	AB	R	н	RBI	2B	3B	HR	BB	SB	cs	HBP	SAC	SF	GDP	к	PO	Α	Е	Ava
Feb 9	vs East Carolina	*dh	2	1	1	0	0	Ő	0	0	Õ	õ	0	0	0	0	ö	Ö	ô	õ	.500
Feb 10	at UNCW	*dh	3	Ó	Ó	Õ	Ō	Õ	Ō	Õ	Ō	Ō	1	Õ	Õ	Ō	Õ	Ō	Õ	Õ	.200
Feb 11	vs Purdue - Fort Wayn	*dh	3	0	0	0	0	0	0	0	0	0	0	0	0	0	0	0	0	0	.125
Feb 17	vs Oklahoma State	*dh/ph	4	0	0	0	0	0	0	0	0	0	0	0	0	0	0	0	0	0	.083
Feb 18	vs UCLA	ph	1	0	0	0	0	0	0	0	0	0	0	0	0	0	1	0	0	0	.077
Feb 18	vs Arizona	ph	1	0	0	0	0	0	0	0	0	0	0	0	0	0	0	0	0	0	.071
Feb 19	vs South Florida	ph	1	0	Q	Q	Q	0	Q	0	Q	0	Q	Q	0	Q	Q	Q	Q	0	.067
Feb 24	vs Abilene Christian	1b	0	0	0	0	0	0	0	1	0	0	0	0	0	0	0	2	0	0	.067
Feb 25	at Texas	ph	1	Q	Q	0	Q	Q	Q	0	Q	0	0	0	0	0	0	Q	Q	Q	.062
Feb 26	vs Abilene Christian	ph	0	0	0	0	U	0	0	1	0	0	0	0	0	0	0	U	0	0	.062
Mar 05	NC STATE	ph	1	Ŭ	U U	Ŭ,	Ŭ	Ŭ,	Ŭ	0	U U	U U	Ŭ,	U U	U U	U U	U U	Ŭ	Ŭ,	Ŭ,	.059
Mar 07	MOUNT ST. MARY'S-1	ph *dh	0	0	0	0	0	0	0	1	0	0	0	0	0	0	0	U	0	0	.059
Mar 07 Mar 08	MOUNT ST. MARY'S-2 at Gardner-Webb	ran ph/1b	3	Ŭ	1	1	1	Ŭ,	Ŭ	0	U U	U U	Ŭ,	U U	U U	U U	U U	U 2	Ŭ,	Ŭ,	.100
Mar 08 Mar 18			U	U	U	0	U	U	U		U	U	0	U U	U	0	U	3	U	U U	.095
Mar 19	at Georgia Tech-1 at Georgia Tech	ph ph	- 1	Ň	Ň	Ň	Ň	Ň	Ň	Ň	Ň	Ň	Ň	Ň	Ň	Ň	Ň	Ň	Ň	Ň	.095
Mar 22	CHARLOTTE	*dh	2	0	0	0	0	0	0	0	0	0	0	0	0	0	0	0	0	0	.080
Mar 24	CHATTANOOGA	ph	1	Ň	Ň	Ň	Ň	Ň	Ň	Ň	Ň	Ň	Ň	Ň	Ň	Ň	1	Ň	Ň	Ň	.080
Mar 25	CHATTANOOGA-2	ph	- 1	0	0	ŏ	0	0	0	0	0	0	ŏ	0	ŏ	ő	- 1	0	0	0	.074
Apr 02	DUKE-1	ph	1	1	1	1	ň	ň	1	ň	ň	ň	ŏ	ň	ň	ň	0	ň	ň	ň	.107
Apr 02	DUKE-2	ph	ó	ó	ó	ó	ň	ň	ó	1	ň	ň	ŏ	ŏ	ŏ	ő	ň	ň	ň	ň	.107
Apr 04	LONGWOOD-1	ph	ĭ	ŏ	ŏ	ŏ	ŏ	ŏ	ŏ	ó	ŏ	ŏ	ŏ	ŏ	ŏ	ŏ	ŏ	ň	ŏ	ŏ	.103
Apr 04	LONGWOOD-2	*dh	3	ŏ	ĭ	ĭ	ŏ	ŏ	ŏ	ŏ	ŏ	ŏ	ŏ	ŏ	ŏ	ŏ	ĭ	ŏ	ŏ	ŏ	.125
Apr 06	at Virginia	ph	1	Õ	Ó	Ó	Ō	Õ	Ō	Õ	Ō	Ō	Õ	Õ	Ō	Ō	1	Ō	Õ	Õ	.121
Apr 11	TENNESSEE	ph	1	0	0	0	0	0	0	0	0	0	0	0	0	0	0	0	0	0	.118
Apr 15	at Notre Dame-2	bh	1	Õ	Ō	Õ	Ō	Õ	Ō	Õ	Ō	Ō	Õ	Õ	Ō	Ō	Ō	Ō	Õ	Õ	.114
Apr 18	RADFORD	bh	1	0	0	0	0	0	0	0	0	0	0	0	0	0	0	0	0	0	.111
Apr 28	CLEMSON	ph	1	0	0	0	0	0	0	0	0	0	0	0	0	1	0	0	0	0	.108
Totals		7as	37	2	4	3	1	0	1	5	0	0	1	0	0	1	5	5	0	0	.108

On base pct. .233 • Slugging pct. .216



MOLLY JACOBSON

6.0 vs. Chattanooga (3/25/23)

7 vs. Mount St. Mary's (3/7/23)

3 vs. Texas Southern (2/25/23)

0 vs. Texas Southern (2/25/23)

0 vs. Texas Southern (2/25/23)

0, 3x, last vs. Longwood (4/423)

100 vs. Chattanooga (3/25/23)

R-Sophomore | 6-0 P | R/R

Major: Criminology

Waukee HS

Waukee, Iowa

LYNDSEY GREIN (Grine)

Freshman | 5-7 RHP | R/R

Mokena, III.

18

Major: Consumer Studies

Lincoln-Way Central HS

CAREER HIGHS

Innings (High) Strikeouts (High) Hits (Low) (Min. 5 IP) 1, 2x, Runs (Low) (Min. 5 IP) Earned Runs (Low) (Min. 5 IP) Walks (Low) (Min. 5 IP) Number of Pitches (High)

7.0, 4x, last vs. Clemson (4/28/23) 11 vs. Mount St. Mary's (3/7/23) 1, 2x, last vs. Abilene Christian (2/24/23) 0 vs. Abilene Christian (2/24/23) 0, 2x, last vs. ACU (2/24/23) 0 vs. UCLA (2/18/23) h) 129 vs. Mount St. Mary's (3/7/23)

2023 GAME-BY-GAME STATS

Date	Opponent	Pos	AB	R	н	RBI	2B	3B	HR	BB	SB	CS	HBP	SAC	SF	GDP	ĸ	PO	A	E	Avg	
Feb 9	at UNCW	*p	0	0	0	0	0	0	0	0	0	0	0	0	0	0	0	0	2	0	Avg .000	
Feb 10	vs East Carolina	*p	0	0	0	0	0	0	0	0	0	0	0	0	0	0	0	1	0	0	.000	
Feb 17	vs Oklahoma State	*p	0	0	0	0	0	0	0	0	0	0	0	0	0	0	0	0	1	0	.000	
Feb 18	vs UCLA	p	0	0	0	0	0	0	0	0	0	0	0	0	0	0	0	0	2	0	.000	
Feb 24	vs Abilene Christian	*p	0	0	0	0	0	0	0	0	0	0	0	0	0	0	0	0	1	0	.000	
Mar 07	MOUNT ST. MARY'S-1	*p	0	0	0	0	0	0	0	0	0	0	0	0	0	0	0	0	1	0	.000	
Mar 11	at North Carolina-1	*p	0	0	0	0	0	0	0	0	0	0	0	0	0	0	0	0	1	0	.000	
Mar 24	CHATTANOOGA	*p	0	0	0	0	0	0	0	0	0	0	0	0	0	0	0	0	1	0	.000	
Apr 02	DUKE-1	*p	0	0	0	0	0	0	0	0	0	0	0	0	0	0	0	0	1	0	.000	
Apr 11	TENNESSEE	p	0	0	0	0	0	0	0	0	0	0	0	0	0	0	0	0	1	0	.000	
Apr 15	at Notre Dame-1	*p	0	0	0	0	0	0	0	0	0	0	0	0	0	0	0	0	1	0	.000	
Apr 21	FLORIDA STATE	*p	0	0	0	0	0	0	0	0	0	0	0	0	0	0	0	1	0	1	.000	
Apr 29	CLEMSON	*p	0	0	0	0	0	0	0	0	0	0	0	0	0	0	0	0	1	0	.000	
May 03 Totals	at Liberty	р	0	0	0	0	0	0	0	0	0	0	0	0	0	0	0	0	2	0	.000	
Totals		11nc	0	0	0	0	0	0	0	0	0	0	0	0	0	0	0	2	15	- 1 -	000	

On base pct. .000 • Slugging pct. .000

			#	18 L	ynds	ey G	rein -	22 ap	peara	nces	i (All g	games	;)						
Date Feb 9	Opponent at UNCW	GS	IР 7.0	н 4	R 1	er 1	вв 1	so 9	2B 1	3B 1	hr O	WP 0	вк 0	HBP 0	IBB 0	Score 5-1	W-L 1-0	Sv 0	ERA NP 1.00 105
Feb 10 Feb 17	vs East Carolina vs Oklahoma State	*	7.0 4.0	11	2	9	23	2	0	0	0	0	0	0	0	4-2 9-10	2-0 2-0	0	0.50 79 3.89 93
Feb 18 Feb 24	vs UCLA vs Abilene Christian	*	5.1 5.0	7	20	2	0	6	1	0	1	0	0	0	0	4-8 11-0	2-0 3-0	0	3.60 104 2.96 70
Feb 25 Mar 04	at Texas NC STATE	÷	6.0 4.0	11	3	3	1	4	0	0	1	0	0	1	Ö	2-8 7-3	3-1 3-1	Ö	3.67 94 3.83 72
Mar 07 Mar 08	MOUNT ST. MARY'S-1 at Gardner-Webb at North Carolina-1	÷	7.0 3.0 6.0	3	3	1	1	11	0	0	2 0	1	0	0	Ö	6-5 15-3 0-4	4-1 5-1 5-2	Ö	3.71 129 3.62 - 3.74 100
Mar 11 Mar 24 Apr 02	CHATTANOOGA DUKE-1	:	4.0	10	7	4	1	5	Ó	Ő	1	ģ	Ő	Ö	ŏ	12-7 1-5	6-2 6-3	Ő	3.74 100 3.96 91 3.66 104
Apr 02 Apr 04 Apr 07	LONGWOOD-1 at Virginia	:	6.0 4.1	5	2	2	1	5	1	Ő	1	ģ	ŏ	ŏ	ŏ	10-2	7-3	Ö	3.55 90
Apr 11 Apr 15	TENNESSEE at Notre Dame-1		2.2	57	3	3	22	1	20	ŏ	0 1	Õ	ŏ	ŏ	ŏ	0-11	7-3	ŏ	3.86 51 4.31 39
Apr 18 Apr 21	RADFORD FLORIDA STATE	;	2.0	2	1	1	02	3	Ŭ 2	Ŏ	1	Ŏ	Ŏ	Ŏ	ŏ	12-1 3-6	7-3	Ŏ	4.29 33 4.15 106
Apr 22 Apr 29	FLORIDA STATE CLEMSON		2.1 7.0	3	4	4 1	23	1 5	1	Ŏ	Ŭ 1	Ŭ 1	Ŏ	ŏ	ŏ	7-16 3-1	7-3	Ŏ	4.36 35 4.11 119
Apr 30 May 03	CLEMSON at Liberty		3.0 3.0	6 2	4	3	0	5 3	1	0	2	0	0	0	0	4-5 7-5	8-4 9-4	0	4.20 59 4.08 69
Totals		17	103.0	121	75	60	39	89	16	1	16	10	0	1	0	135-116	9-4	0	4.08 -

#17 Molly Jacobson - 17 appearances (All games)

Feb 11	vs Purdue - Fort Wavn		2.0	3	ö	0	Ő	ŏ	Õ	Õ	0	0	0	0	0	9-0	0-0	Ö	0.00	20
Feb 17	vs Oklahoma State		2.1	4	1	1	0	1	2	0	0	0	0	0	0	9-10	0-1	0	1.62	34
Feb 25	vs Texas Southern	*	5.0	3	0	Q	Q	1	0	0	Q	0	Q	Q	Q	8-0	1-1	Q	0.75	59
Mar 07	MOUNT ST. MARY'S-2	*	3.0	6	2	1	0	7	1	0	0	0	0	0	0	10-2	1-1	0	1.14	65
Mar 08	at Gardner-Webb		2.0	1	0	0	0	2	0	0	0	0	0	0	0	15-3	1-1	0	0.98	
Mar 18	at Georgia Tech-2	*	5.2	- 5	2	2	0	3	0	0	0	1	0	0	0	8-2	2-1	0	1.40	82
Mar 25	CHATTĂNOOGA-2	*	6.0	11	- 5	- 5	1	4	0	0	1	1	0	0	0	9-5	3-1	0	2.42	100
Apr 02	DUKE-1		0.1	4	4	4	0	0	1	0	2	0	0	0	0	1-5	3-1	0	3.46	16
Apr 04 Apr 07	LONGWOOD-2	*	5.0	4	- 1	1	0	2	0	0	1	0	0	0	0	11-1	4-1	0	3.13	51
Apr 07	at Virginia		2.2	4	1	0	0	2	1	0	0	0	0	0	0	5-6	4-2	0	2.88	29
Apr 11	TENNESSEE		1.0	2	- 1	1	0	1	1	0	0	0	0	0	0	0-11	4-2	0	3.00	20
Apr 15	at Notre Dame-1		4.0	7	1	1	0	1	1	0	0	0	0	0	0	8-7	5-2	0	2.87	42
Apr 15	at Notre Dame-2		0.2	4	6	6	- 3	0	1	0	0	0	0	- 1	0	3-11	5-2	0	3.88	40
Apr 18	RADFORD		2.0	1	0	0	0	2	0	0	0	0	0	0	0	12-1	6-2	0	3.70	29
Apr 22	FLORIDA STATE		1.0	2	- 5	0	1	0	1	0	1	0	0	0	0	7-16	6-2	Q	3.61	25
Apr 28	CLEMSON		0.1	0	0	0	0	1	0	0	0	0	0	0	0	5-4	7-2	0	3.58	4
Apr 30	CLEMSON		0.1	0	0	0	0	0	0	0	0	0	0	0	0	4-5	7-2	0	3.55	4
Totals		5	43.1	61	29	22	5	27	9	0	- 5	2	0	1	0	124-89	7-2	0	3.55	-

CAREER HIGHS

Strikeouts (High)

Hits (Low) (Min. 5 IP)

Walks (Low) (Min. 5 IP)

vs Oklahoma State vs Texas Southern

at Gardner-Webb DUKE-1 LONGWOOD-2 at Virginia at Notre Dame-1 RADFORD FLORIDA STATE 2 pct. .000 • Slugging pct. .000

Feb Feb Mar Apr Apr Apr

Number of Pitches (High)

2023 GAME-BY-GAME STATS

Innings (High)



MADISON HANSON

Junior | 5-11 IF | R/R

Smithfield, Va.

IF | R/R Isle of Wight Academy



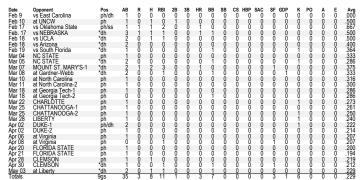
Major: Agriculture and Life Sciences

CAREER HIGHS

Hits Runs RBIs HRs Walks Stolen Bases Hitting Streak 2, 2x, last vs. Mount St. Mary's (3/7/23) 1, 4x, last vs. Mount St. Mary's (3/7/23) 3 vs. Mount St. Mary's (3/7/23) 1, 3x, last vs. Mount St. Mary's (3/7/23) 1, 11x, last at Liberty (5/3/23)

4 games (2/10/23 - 2/18/23)

2023 GAME-BY-GAME STATS



On base pct. .333 • Slugging pct. .514



CAREER HIGHS

Hits

Runs

RBIs

HRs

Walks

Stolen Bases

Hitting Streak

TRINITY MARTIN

Freshman | 5-8 OF | L/R

Nathalie, Va.

OF | L/R Halifax County HS 20

Major: Human Development

1 vs. Abilene Christian (2/24/23) 1, 3x, last vs. Chattanooga(3/25/23) 1 at Gardner-Webb (3/8/23)

1, 2x, last vs. Longwood (4/4/23)

2023 GAME-BY-GAME STATS

Date Feb 18	Opponent vs UCLA	Pos	AB 0	R 1	H 0	RBI 0	2B 0	3B 0	HR 0	BB 0	SB 0	cs 0	нвр 0	SAC	SF 0	GDP 0	к 0	РО 0	A 0	E 0	Avg .000	
Feb 24	vs Abilene Christian	of	1	1	1	0	0	0	0	0	0	0	0	0	0	0	0	0	0	0	1.000	
Mar 07	MOUNT ST. MARY'S-1	pr	0	0	0	0	0	0	0	0	0	0	0	0	0	0	0	0	0	0	1.000	
Mar 08	at Gardner-Webb	ph/of	0	0	0	1	0	0	0	1	0	0	0	0	0	0	0	0	0	0	1.000	
Mar 11	at North Carolina-2	pr	0	0	0	0	0	0	0	0	0	0	0	0	0	0	0	0	0	0	1.000	
Mar 25	CHATTANOOGA-1	pr	0	0	0	0	0	0	0	0	0	0	0	0	0	0	0	0	0	0	1.000	
Mar 25 Mar 28	CHATTANOOGA-2	pr	0	1	0	0	0	0	0	0	0	0	0	0	0	0	0	0	0	0	1.000	
Mar 28	LIBERTY	pr	0	0	0	0	0	0	0	0	0	0	0	0	0	0	0	0	0	0	1.000	
Apr 04	LONGWOOD-2	ph	0	0	0	0	0	0	0	1	0	0	0	0	0	0	0	0	0	0	1.000	
Apr 15	at Notre Dame-1	pr	0	0	0	0	0	0	0	0	0	0	0	0	0	0	0	0	0	0	1.000	
Totals		Oas	1	3	1	1	0	0	0	2	0	0	0	0	0	0	0	0	0	0	1.000	

On base pct. 1.000 · Slugging pct. 1.000



KELSEY BROWN

Senior | 5-6 OF | L/R

Battlefield HS / JMU Haymarket, Va.

Major: Business Administration

2022 All-ACC Third Team 2022 All-ACC Academic Team 2022 Preseason All-ACC 2022 Extra Inning Softball Extra Elite 100 2021 NFCA All Mid-Atlantic First Team 2021 Second-Team All-ACC 2021 VaSID First Team All-State 2020 VaSID Second Team All-State

CAREER HIGHS

4 at Virginia (4/6/23)
3, 4x, last vs. Longwood (4/4/23)
4, 2x, last vs. North Carolina (3/18/22)
1, 2x, last vs. North Carolina (3/18/22)
2 vs. No. 13/14 Florida State (2/21/21)
3 vs. Georgia Tech [2] (4/17/21)
14 games (2/21/20 – 3/11/20)

2023 GAME-BY-GAME STATS

Date	Opponent	Pos	AB	R	H	RBI	2B	3B	HR	BB	SB			SAC		GDP	ĸ	PO	A	E	Avg
Feb 9	vs East Carolina	*of	2	Ó	1	2	Q	Q	Q	Q	Q	Q	Q	Q	Q	Q	Q	0	Q	Q	.500
Feb 9	at UNCW	*of	3	1	0	0	0	0	0	0	1	0	0	0	0	0	1	0	1	0	.200
Feb 10	at UNCW	of	3	Q	Q	Q	Q	Q	Q	Q	Q	Q	Q	Ŭ,	Q	Ŭ,	Q	- 1	Q	Q	.125
Feb 10	vs East Carolina	pr/of	U	0	U.	U.	0	0	0	0	0	0	0	U.	0	0	0	1	0	0	.125
Feb 11	vs Purdue - Fort Wayn	*of	0	0	0	0	0	0	0	0	0	0	0	0	0	0	0	1	0	0	.125
Feb 17	vs Oklahoma State	of	Ŭ,	0	Q	Q	0	0	0	0	0	0	Q	0	0	Q	0	0	0	0	.125
Feb 18	vs UCLA	*of	0	0	0	0	0	0	0	0	0	0	0	0	0	0	0	0	0	0	.125
Feb 18	vs Arizona	ph	1	0	0	Q	0	0	0	0	Q	0	0	0	0	Q	0	0	0	0	.111
Feb 19	vs South Florida	pr/dh	1	0	1	0	0	0	0	0	1	0	0	0	0	0	0	0	0	0	.200
Feb 24	vs Abilene Christian	of	Ŭ,	0	Q	Q	Q	0	0	0	Q	0	Q	1	0	0	Q	0	0	0	.200
Feb 24	at Texas	pr	U	0	U,	0	0	0	0	0	1	0	0	0	0	0	0	0	0	0	.200
Feb 25	vs Texas Southern	*of	2	0	1	0	0	0	0	0	1	0	0	0	0	0	0	1	0	0	.250
Feb 25	at Texas	pr	Q	Q	Q	Q	Q	Q	0	Q	0	Q	Q	Q	0	Q	Q	Q	Q	Q	.250
Feb 26	vs Abilene Christian	pr/of	1	1	0	0	0	0	0	0	1	0	0	0	0	0	0	0	0	0	.231
Mar 03	NC STATE	pr	Q	1	0	Q	Q	Q	Q	Q	0	Q	Q	Q	Q	Q	Q	Q	Q	Q	.231
Mar 04	NC STATE	pr/dh	1	2	1	0	0	0	0	0	1	0	0	0	0	0	0	0	0	0	.286
Mar 05	NC STATE	ph	1	Q	Q	Q	Q	Q	0	Q	0	0	Q	Q	0	Q	Q	Ó	Q	Q	.267
Mar 07	MOUNT ST. MARY'S-2	*of	4	1	2	1	Û	0	0	0	2	0	0	0	0	0	0	1	0	0	.316
Mar 08	at Gardner-Webb	pr	0	0	0	0	0	0	0	0	1	0	0	0	0	0	0	0	0	0	.316
Apr 02	DUKE-2	*of	3	1	Q	Q	Q	Q	0	Q	0	Q	Q	Q	0	Q	1	0	0	Q	.273
Apr 04	LONGWOOD-1	pr/of	3	3	2	0	0	0	0	0	0	0	0	0	0	0	0	3	0	0	.320
Apr 04	LONGWOOD-2	*of	3	2	2	Q	Q	Q	0	Q	1	Q	Q	Q	Q	Q	Q	1	Q	Q	.357
Apr 06	at Virginia	*of	4	- 2	4	0	0	0	0	0	1	0	0	0	0	0	0	2	0	0	.438
Apr 07	at Virginia	*of	5	1	3	Q	0	Q	0	Q	1	Q	Q	Q	Q	Q	Q	0	Q	Q	.459
Apr 08	at Virginia	*of	5	1	3	1	2	0	0	0	0	0	0	0	0	0	0	3	0	0	.476
Apr 11	TENNESSEE	*of	2	0	0	0	0	0	0	0	0	0	0	0	0	0	0	1	0	0	.455
Apr 14	at Notre Dame	*of	4	Q	3	Q	Q	Q	0	Q	1	Q	Q	0	0	Q	Q	2	1	Q	.479
Apr 15	at Notre Dame-1	*of	- 3	0	1	0	0	0	0	0	0	0	0	1	0	0	0	2	0	0	.471
Apr 15	at Notre Dame-2	*of	3	1	1	Q	Q	Q	0	Q	0	Q	Q	Q	Q	Q	Q	2	Q	Q	.463
Apr 18	RADFORD	*of	3	2	2	0	0	0	0	0	1	0	0	0	0	0	0	2	0	0	.474
Apr 20	FLORIDA STATE	*of	4	Ó	2	Q	Q	Q	0	Q	0	Q	Q	Q	0	Q	Q	4	Q	Q	.475
Apr 21	FLORIDA STATE	*of	4	1	2	Ū.	Û	0	0	0	0	0	0	0	0	0	0	6	0	0	.477
Apr 22	FLORIDA STATE	*of	2	0	0	0	0	0	0	1	0	0	0	0	0	0	- 1	2	0	0	.463
Apr 25	at Marshall	*of	3	Q	- 1	Q	Q	Q	0	- 1	2	Q	Q	Q	Q	Q	Ó	2	Q	Q	.457
Apr 28	CLEMSON	*of	4	0	1	0	0	0	0	0	0	0	0	0	0	0	1	2	0	0	.446
Apr 29	CLEMSON	*of	3	1	1	Q	Q	Q	0	Q	1	Q	Q	Q	0	Q	Q	Q	Q	Q	.442
Apr 30	CLEMSON	*of	4	0	2	0	0	0	0	0	0	0	0	0	0	0	0	1	0	0	.444
May 03	at Liberty	*of	4	0		0	0	0	0	0	0	0	0	0	0	0	0	1	0	0	.435
Totals		24gs	85	21	37	4	2	0	0	2	17	0	0	2	0	0	4	41	2	0	.435

On base pct. .448 • Slugging pct. .459

21

CAREER HIGHS

Hits Runs RBIs HRs Walks Stolen Bases Hitting Streak

1, 31x, last vs. Radford (4/18/23)

1, 2x, last vs. Radford (4/18/23) 1, 4x, last vs. South Florida (2/19/23)

MAIJA LOUKO (MAI-ah LOO-koh)

Junior | 5-7 IF | R/R

Reston, Va.

Technology

South Lakes HS

Major: Business Information

2023 GAME-BY-GAME STATS

Date Feb 9	Opponent at UNCW	Pos	AB	R 0	н 0	RBI 0	2B 0	3B ()	HR 0	BB	SB	cs 0	HBP 0	SAC	SF 0	GDP 0	к 0	PO 0	A 0	E 0	Avg .000
Feb 9 Feb 17	vs Oklahoma State	pr	0	1		0	0	0	0	0	0	0	0	0		0	0	0	0	ő	.000
Feb 17 Feb 18	vs UCLA	pr pr	Ň		0	Ň	Ň	Ň	Ň	Ň	U N	N.	Ň	U N	0	Ň	N N	Ň	Ň	Ň	.000
Feb 10	vs South Florida		0	1	Ő	0	0	0	0	0	1	0	0	ő	0	0	0	0	0	ő	.000
		pr	U U		U	U U	U	U U	U	U		U U	U	U	U U	v v	U	U	U	U	.000
Feb 24	vs Abilene Christian	pr	0	1	Ŭ	Ŭ,	0	Ŭ	U U	0	Ŭ	U U	U U	Ŭ	U U	Ŭ,	Ŭ	Ŭ	Ŭ	Ú.	.000
Feb 25	at Texas	pr	U U	Ų	U	0	0	U	U	U	0	0	0	0	0	0	U	0	0	0	.000
Mar 05	NC STATE	pr	Q	1	Q	Q	Q	Q	Q	Q	Q	Q	Q	Q	Q	Q	Q	Q	Q	Q	.000
Mar 07	MOUNT ST. MARY'S-2	pr	0	0	0	0	0	0	0	0	0	0	0	0	0	0	0	0	0	0	.000
Mar 08	at Gardner-Webb	pr/ph	1	1	Ū.	Ū.	0	Û	Ū.	Ū.	Ū	Q	Ū.	0	Q	Ū.	Q	Ū.	Ū.	Ū.	.000
Mar 10	at North Carolina	pr	0	0	0	0	0	0	0	0	0	0	0	0	0	0	0	0	0	0	.000
Mar 11	at North Carolina-2	pr	0	0	0	0	0	0	0	0	0	0	0	0	0	0	0	0	0	0	.000
Mar 18	at Georgia Tech-2	pr	0	0	0	0	0	0	0	0	0	0	0	0	0	0	0	0	0	0	.000
Mar 19	at Georgia Tech	pr	0	0	0	0	0	0	0	0	0	0	0	0	0	0	0	0	0	0	.000
Mar 22	CHARLÖTTE	pr	0	0	0	0	0	0	0	0	0	0	0	0	0	0	0	0	0	0	.000
Mar 24	CHATTANOOGA	pr	0	1	0	0	0	0	0	0	0	0	0	0	0	0	0	0	0	0	.000
Mar 25	CHATTANOOGA-1	pr	Õ	Ó	Õ	Õ	Õ	Õ	Õ	Õ	Ō	Õ	Õ	Ō	Õ	Õ	Õ	Õ	Õ	Ő	.000
Mar 25	CHATTANOOGA-2	br	Õ	1	Õ	Õ	Õ	Ō	Õ	Õ	Ō	Õ	Õ	Ō	Õ	Õ	Õ	Õ	Õ	Ō	.000
Mar 28	LIBERTY	pr	Õ	Ó	Õ	Õ	Õ	Õ	Õ	Õ	Ō	Õ	Õ	Ō	Ō	Õ	Õ	Õ	Õ	Õ	.000
Apr 02	DUKE-2	pr	õ	1	Õ	Õ	õ	Õ	õ	Õ	Õ	Õ	Õ	õ	Õ	Õ	Õ	Õ	Õ	Õ	.000
Apr 04	LONGWOOD-2	pr/dh	ĭ	ó	ň	ŏ	ŏ	ň	ŏ	ŏ	ň	ň	ŏ	ŏ	ň	ŏ	ĭ	ŏ	ŏ	ŏ	.000
Apr 06	at Virginia	priori	ó	1	ň	ŏ	ň	ň	ň	ň	ň	ŏ	ň	ň	ŏ	ŏ	ó	ň	ň	ň	.000
Apr 07	at Virginia	pr	ŏ	ó	ŏ	ŏ	ŏ	ň	ŏ	ŏ	ň	ň	ŏ	ŏ	ň	ŏ	ň	ŏ	ŏ	ŏ	.000
Apr 08	at Virginia	pr	ň	1	ň	ŏ	ň	ň	ň	ň	ň	ŏ	ň	ň	ŏ	ŏ	ň	ň	ň	ŏ	.000
Apr 14	at Notre Dame	pr	ŏ	ó	ň	ŏ	ŏ	ň	ŏ	ŏ	ň	ň	ŏ	ŏ	ň	ŏ	ň	ň	ŏ	ŏ	.000
Apr 15	at Notre Dame-1	pr	0	1	0	Ň	Ň	0	0	0	0	0	Ň	0	0	0	0	0	Ň	0	.000
Apr 18	RADFORD	pr/dh	Ň	- 1	Ň	Ň	Ň	ň	Ň	ĭ	Ň	Ň	Ň	ŏ	Ň	Ň	ň	Ň	Ň	ŏ	.000
Apr 21	FLORIDA STATE		Ň		ő	Ň	Ň	0	Ň		0	0	Ň	0	0	0	0	0	Ň	ŏ	.000
Apr 20	CLEMSON	pr	0	0	Ő	Š.	v v	0	0	v v	0	0	v v	0	0	0	0	0	0	ő	.000
Apr 28		pr	U U	U U	U	U U	U	U U	U	U	U	U U	U	U	U U	v v	U	U	U	U	.000
Apr 29	CLEMSON	pr	0	Ŭ	Ŭ	Ŭ,	0	Ŭ	U U	0	Ŭ	U U	U U	Ŭ	U U	Ŭ,	Ŭ	Ŭ	Ŭ	Ú.	.000
Apr 30	CLEMSON	pr	0	Ú.	0	0 0	Q	Q	Q	Q	Q	Q	Q	0	Q	Q	Q	Q	Q	Ŋ	.000
May 03	at Liberty	pr	0	10	0	<u> </u>	0	0	0	<u> </u>	<u> </u>	0	0	0	0	0	<u> </u>	0	0	0	.000
Totals		Ogs	2	12	0	0	0	0	0	1	1	0	0	0	0	0	1	0	0	0	.000

On base pct. .333 • Slugging pct. .000



27



2022 All-ACC Second Team 2022 All-ACC Academic Team

MORGAN **OVERAITIS** (Over-EYE-tis)

Salem HS / Michigan Canton, Mich.

Senior | 5-4

OF | L/R

Major: Public Health



EMMA LEMLEY

Sophomore | 5-6 RHP | R/R

Jefferson Forest HS

Forest, Va.

Major: Sports Media & Analytics

2023 USA Softball Top 50 Watch List for Player of the Year 2023 Preseason All-ACC Team 2022 NFCA/Schutt Sports National Freshman of the Year Top 3 Finalist 2022 NFCA Mid-Atlantic Region Second Team 2022 All-ACC Academic Team 2022 ALF-CF cademic Team 2022 ALF-CF reshman of the Year 2022 ALF-Freshman Team 2022 VaSID Freshman of the Year 2022 VaSID First Team 2022 VaSID First Team 2022 VaSID First Team 2022 VaSID First Team

CAREER HIGHS

Innings	8.0, 2x, last at Virginia (4/6/23)
Strikeouts	17 vs. Arizona (2/18/23)
Hits (Low) (Min. 5 IP)	0 at Longwood [Game 1] (3/22/22)
Runs (Low) (Min. 5 IP)	0, 10x, last at Virginia(4/8/23)
Earned Runs (Low) (Min. 5 II	P) 0, 11x, last at Virginia (4/8/23)
Walks (Low) (Min. 5 IP)	0, 11x, last at Notre Dame (4/14/23)
Number of Pitches (High)	152 at Virginia (4/6/23)

2023 GAME-BY-GAME STATS

Date Feb 9 Feb 19 Feb 24 Mar 04 Mar 10 Mar 18 Mar 19 Mar 24 Mar 25 Mar 28 Apr 01 Apr 06 Apr 08 Apr 14 Apr 20	Opponent vs East Carolina at UNCW vs South Florida at Texas NC STATE at North Carolina at Georgia Tech- CHATTANOGA CHATTANOGA1 LIBERTY DUKE at Virginia at Virginia at Virginia st Virginia st Virginia st Virginia st Virginia	Pos * p * p * p * p * p * p * p * p * p * p	AB 000000000000000000000000000000000000	R 000000000000000000000000000000000000	H 0 0 0 0 0 0 0 0 0 0 0 0 0 0 0 0 0 0 0	RBI 0 0 0 0 0 0 0 0 0 0 0 0 0 0 0 0 0 0 0	2B 0 0 0 0 0 0 0 0 0 0 0 0 0 0 0 0 0 0 0	3B 0 0 0 0 0 0 0 0 0 0 0 0 0 0 0 0 0 0 0	HR 000000000000000000000000000000000000	BB 0 0 0 0 0 0 0 0 0 0 0 0 0 0 0 0 0 0	SB 000000000000000000000000000000000000	CS 000000000000000000000000000000000000	HBP 0 0 0 0 0 0 0 0 0 0 0 0 0 0 0 0 0 0 0	SAC 0 0 0 0 0 0 0 0 0 0 0 0 0 0 0 0 0 0 0	SF 000000000000000000000000000000000000	GDP 0 0 0 0 0 0 0 0 0 0 0 0 0 0 0 0 0 0 0	×0000000000000000000000000000000000000	PO 0 0 0 0 0 0 0 0 0 0 0 0 0 0 0 0 0 0 0	A1114012112111111		Avg .000 .000 .000 .000 .000 .000 .000 .0
		*p *p 15gs	0 0 0	00000	0000	0000	0000	0000	0000	0000	0000	0000	0000	0000	0000	0000	0000	1 0 0 3	1 1 21	0000	

On base pct. .000 • Slugging pct. .000

#27 Emma Lemley - 37 a nces (All Opposet vs East Carolina at UNCW vs NEBRASKA vs South Florida at Texas vs Aolahene Christian NG STATE NG STATE NG STATE NG STATE MOUNT ST. MARYS-2 at North Carolina-2 at Georgia Tech-1 at Georgia Tech-2 at Georgia Tech-2 at Georgia Tech-2 chart TANOOGA-2 CHATTANOOGA-2 LIBERTY DUKE _ GS Н 4 ER 0 BB so
 Date

 9

 Feb 107

 Feb 117

 Feb 118

 Feb 124

 Feb 244

 Feb 244

 Mar 04

 Mar 057

 Mar 101

 Mar 11

 Mar 12

 Mar 24

 Mar 24

 Mar 24

 Mar 24

 Apr 01

 Apr 06

 Apr 115

 Apr 21

 Apr 22

 Apr 22

 Apr 22

 Apr 22

 Apr 22

 Apr 22
 0.00 1.47 2.69 2.33 2.56 2.33 7.0 17 15 15 10 5 7.0 8.0 7.0 3.0 2 0 6.0 10 12 6 7.0 11 LIBERT DUKE DUKE-2 at Virginia at Virginia TENNESSEE 7.0 120 at Notre Dame at Notre Dame-1 at Notre Dame-2 AT NOUS DELLA RADFORD FLORIDA STATE FLORIDA STATE FLORIDA STATE of Marshall 1.0 at Marshall CLEMSON 6.0 6.2 3.2 5

CAREER HIGHS Hits Runs RBIs HRs Walks Stolen Bases **Hitting Streak**

3, 2x, last vs. Miami OH (2/26/22) 2, 8x, last vs. Abilene Christian (2/24/23) 3, 3x, last vs. Liberty (5/3/22) 1, 10, last at Gardner-Webb (2/18/23) 2, 2x, last vs. Abilene Christian (2/26/23) 1, 6x, last vs. Syracuse [Game 1] (3/11/22) 6 games, 2x, last (4/24/22 - 5/12/22)

2023 GAME-BY-GAME STATS

Date Feb 9	Opponent vs East Carolina	Pos *of	AB	R 2	н 2	RBI 0	2B	3B 0	HR 0	BB	SB	CS 0	HBP 0	SAC	SF	GDP 0	к 0	PO 1	A	E	Avg .667
Feb 10	at UNCW	*of	ŭ	ő	õ	ŏ	ó	ŏ	ŏ	ŏ	ŏ	ŏ	ŏ	ŏ	ŏ	ŏ	ŏ	ó	ŏ	ŏ	.286
Feb 10	vs East Carolina	*of	2	ň	ň	ň	ň	ň	ŏ	1	ň	ŏ	ŏ	ň	ň	ŏ	ň	1	ň	ŏ	222
Feb 11	vs Purdue - Fort Wayn	*of	2	ŏ	ŏ	ĭ	ŏ	ŏ	ŏ	1	ŏ	ŏ	ŏ	ň	ŏ	ŏ	ŏ	ó	ŏ	ŏ	.222
Feb 17	vs Oklahoma State	ph	ĩ	ŏ	ŏ	ó	ŏ	ŏ	ŏ	ó	ŏ	ŏ	ŏ	ŏ	ŏ	ŏ	ĭ	ŏ	ŏ	ŏ	.167
Feb. 17	vs NEBRASKA	ph	1	ŏ	ŏ	ŏ	ŏ	ŏ	ŏ	ŏ	ŏ	ŏ	ŏ	ŏ	ŏ	ŏ	ó	ŏ	ŏ	ŏ	.154
Feb 18	vs UCLA	ph	- i	ň	ň	ŏ	ň	ň	ŏ	ŏ	ň	ŏ	ŏ	ň	ň	ŏ	ĭ	ň	ŏ	ŏ	.143
Feb 18	vs Arizona	ph	1	ĭ	ĭ	ĭ	ň	ň	ĭ	ŏ	ň	ŏ	ŏ	ň	ň	ŏ	ó	ŏ	ŏ	ň	200
Feb 19	vs South Florida	ph	1	ó	ó	ó	ŏ	ŏ	ó	ŏ	ŏ	ŏ	ŏ	ŏ	ŏ	ŏ	ŏ	ŏ	ŏ	ŏ	.200
Feb 24	vs Abilene Christian	*dh	3	ž	ĭ	ĭ	ŏ	ŏ	ŏ	ĭ	ŏ	ŏ	ŏ	ŏ	ŏ	ŏ	ĭ	ŏ	ŏ	ŏ	.211
Feb 25	at Texas	*of	3	õ	ż	1	ž	ŏ	ŏ	Ó	ŏ	ŏ	ŏ	ŏ	ŏ	ŏ	ó	ž	ŏ	ŏ	.273
Feb 26	vs Abilene Christian	*of	1	Õ	ō	Ó	0	Õ	Õ	2	Ō	Õ	Õ	Ō	Õ	Õ	Ō	ō	Õ	Ō	.261
Mar 04	NC STATE	ph	1	Õ	Õ	Õ	Õ	Õ	Õ	ō	Õ	Õ	Õ	Õ	Õ	Õ	Õ	Õ	Õ	Õ	.250
Mar 05	NC STATE	bh	1	Õ	1	Õ	1	Õ	Õ	Õ	Ō	Õ	Õ	Ō	Õ	Õ	Ō	Õ	Õ	Ō	.280
Mar 07	MOUNT ST. MARY'S-1	ph	1	Ō	Ó	Õ	Ó	Õ	Õ	Õ	Õ	Õ	Õ	Ō	Õ	Õ	Ō	Õ	Õ	0	.269
Mar 07	MOUNT ST. MARY'S-2	*of	3	1	0	0	Ó	0	0	0	Ó	0	0	0	0	0	1	0	0	0	.241
Mar 08	at Gardner-Webb	ph	1	1	1	1	0	0	1	0	0	0	0	0	0	0	0	0	0	0	.267
Mar 11	at North Carolina-2	ph	1	0	0	0	Ó	0	0	0	Ó	0	0	0	0	0	0	0	0	0	258
Mar 18	at Georgia Tech-1	ph/dh	2	0	0	0	0	0	0	0	0	0	0	0	0	0	1	0	0	0	.242
Mar 19	at Georgia Tech	*dh	4	0	0	0	Ó	0	0	0	Ó	0	0	0	0	0	4	0	0	0	.216
Apr 02	DUKE-1	ph	1	0	0	0	0	0	0	0	0	0	0	0	0	0	0	0	0		.211
Apr 02	DUKE-2	ph	1	0	0	0	0	0	0	0	0	0	0	0	0	0	0	0	0	0	.205
Apr 04	LONGWOOD-1	of	2	0	0	0	0	0	0	0	0	0	0	0	0	0	0	0	0	0	.195
Apr 07	at Virginia	ph	1	0	0	0	0	0	0	0	0	0	0	0	0	0	0	0	0	0	.190
Apr 11	TENNESSEE	ph	1	0	0	0	0	0	0	0	0	0	0	0	0	0	0	0	0	0	.186
Apr 14	at Notre Dame	ph	1	0	0	0	0	0	0	0	0	0	0	0	0	0	0	0	0	0	.182
Apr 18	RADFORD	of	0	0	0	0	0	0	0	0	0	0	0	0	0	0	0	0	0	0	.182
Apr 28	CLEMSON	ph	1	0	1	0	0	0	0	0	0	0	0	0	0	0	0	0	0	0	.200
Apr 29	CLEMSON	of/dh	2	1	0	1	0	0	0	0	0	0	0	0	0	0	0	0	0	0	.191
Apr 30	CLEMSON	ph	1	0	0	0	0	0	0	0	0	0	0	0	0	0	0	0	0	0	.188
May 03	at Liberty	pr/dh	1	0	1	2	1	0	0	0	0	0	0	0	0	0	0	0	0	0	.204
Totals		9qs	49	8	10	8	5	0	2	5	0	0	0	0	0	0	- 9	4	0	0	.204

On base pct. .278 · Slugging pct. .429





GRACE CHAVEZ (SHAW-vez)

West Career & Techincal Academy

Senior | 5-9 C | R/R



Las Vegas, Nev. Major: English

CAREER HIGHS

Hits	2, 8x, last vs. Liberty (3/28/23)
Runs	2, 2x, last at George Washington (3/10/20)
RBIs	3, 3x, last vs. No. 13/14 Florida State [2] (2/20/21)
HRs	2 at George Washington (3/10/20)
Walks	2, 3x, last vs. Chattanooga (3/25/23)
Stolen Bases	
Hitting Streak	11 games (3/16/19 - 4/6/19)

2023 GAME-BY-GAME STATS

Date Feb 9	Opponent vs East Carolina	Pos ph	AB	R 0	H	RBI	2B	3B	HR	BB	SB	CS 0	HBP	SAC	SF	GDP	ĸ	PO	A	E	Avg 1.000
Feb 9	at UNCW	*dh	4	ŏ	Ó	ŏ	ŏ	ň	ŏ	ŏ	ŏ	ŏ	ŏ	ŏ	ŏ	ŏ	2	ő	ŏ	ŏ	.200
Feb 18	vs UCLA	ph	ó	ő	ŏ	ĭ	ŏ	ŏ	ŏ	ŏ	ŏ	ŏ	ŏ	ŏ	ĭ	ŏ	õ	ŏ	ŏ	ŏ	.200
Feb 19	vs South Florida	ph	ĭ	ŏ	ŏ	Ó	ŏ	ŏ	ŏ	ŏ	ŏ	ŏ	ŏ	ŏ	Ó	ŏ	ŏ	ŏ	ŏ	ŏ	.167
Feb 24	at Texas	ph	1	1	1	2	Õ	Õ	1	Õ	Õ	Õ	õ	Õ	Õ	Õ	Õ	õ	Õ	Õ	.286
Feb 25	at Texas	ph	1	Ó	Ó	ō	Õ	Ō	Ó	Õ	Õ	Õ	Õ	Õ	Ō	Õ	Õ	Ō	Õ	Ō	.250
Mar 07	MOUNT ST. MARY'S-1	ph	Ó	Õ	Õ	Õ	Õ	Õ	Õ	1	Õ	Õ	õ	Õ	Õ	Õ	Õ	õ	Õ	Õ	.250
Mar 07	MOUNT ST. MARY'S-2	ph	1	Õ	Õ	Ō	Õ	Ō	Õ	Ó	Õ	Õ	Õ	Õ	Ō	Õ	Õ	Ō	Õ	Ō	.222
Mar 08	at Gardner-Webb	ph	1	1	1	1	0	0	1	0	0	0	0	0	0	0	0	0	0	0	.300
Mar 10	at North Carolina	ph	0	0	0	0	0	0	0	0	0	0	0	0	0	0	0	0	0	0	.300
Mar 11	at North Carolina-1	ph	1	0	1	0	0	0	0	0	0	0	0	0	0	0	0	0	0	0	.364
Mar 18	at Georgia Tech-1	ph	1	0	0	0	0	0	0	0	0	0	0	0	0	0	1	0	0	0	.333
Mar 18	at Georgia Tech-2	ph	1	0	0	0	0	0	0	0	0	0	0	0	0	0	1	0	0	0	.308
Mar 24	CHATTĂNOOGA	ph	1	0	1	0	1	0	0	0	0	0	0	0	0	0	0	0	0	0	.357
Mar 25	CHATTANOOGA-1	*dh	2	1	- 1	2	0	0	1	1	0	0	0	0	0	0	0	0	0	0	.375
Mar 25	CHATTANOOGA-2	*dh	0	0	0	1	0	0	0	2	0	0	0	0	1	0	0	0	0	0	.375
Mar 28	LIBERTY	*dh	2	1	2	0	- 1	0	0	1	0	0	0	0	0	0	0	0	0	0	.444
Apr 01	DUKE	*dh	3	0	0	0	0	0	0	0	0	0	0	0	0	0	1	0	0	0	.381
Apr 02	DUKE-1	*dh	1	0	0	0	0	0	0	0	0	0	0	0	0	0	0	0	0	0	.364
Apr 02	DUKE-2	*dh	2	0	1	0	0	0	0	0	0	0	0	0	0	0	1	0	0	0	.375
Apr 04	LONGWOOD-1	*dh	1	0	1	0	0	0	0	0	0	0	0	0	0	0	0	0	0	0	.400
Apr 06	at Virginia	ph	1	0	1	0	0	0	0	0	0	0	0	0	0	0	0	0	0	0	.423
Apr 07	at Virginia	ph	1	0	0	0	0	0	0	0	0	0	0	0	0	0	- 1	0	0	0	.407
Apr 11	TENNESSEE	ph	1	0	0	0	0	0	0	0	0	0	0	0	0	0	0	0	0	0	.393
Apr 14	at Notre Dame	ph	1	0	0	0	0	0	0	0	0	0	0	0	0	0	0	0	0	0	.379
Apr 15	at Notre Dame-1	ph	1	0	0	0	0	0	0	0	0	0	0	0	0	0	0	0	0	0	.367
Apr 20	FLORIDA STATE	ph	1	Ú	0	0	0	0	0	0	0	0	0	0	0	0	0	0	0	0	.355
Apr 29	CLEMSON	ph	1	0	0	0	0	0	0	0	0	0	0	0	0	0	0	0	0	0	.344
Totals		8ins	32	4	11	7	2	0	- 3	5	0	0	0	0	2	0	7	0	0	0	344

On base pct. .410 • Slugging pct. .688



CAREER HIGHS

Hits

Runs

RBIs

HRs

Walks

Stolen Bases Hitting Streak

RACHEL **CASTINE** (Cas-TEEN)

Sophomore | 5-7 U | R/R

Greenbrier Christian Academy Chesapeake, Va.



Major: Psychology

2 vs. Longwood (4/4/23) 2 at Longwood [Game 2] (3/22/22) 3 at Longwood [Game 2] (3/22/22) 1, 3x, last vs. Clemson (4/28/23) 1, 10x, last at Liberty (5/3/23)

4 games, 2x, last (3/11/23 - 4/4/23)

2023 GAME-BY-GAME STATS

Date 9 Febb 19 Febb 19 Febb 24 Febb 24 Feb 24 Feb 24 Mara 04 Mara 05 Mara 05 Mara 05 Mara 07 Mara 07 Apr 04 Apr 07 Apr 11 Apr 06 Apr 15 Apr 15 Apr 15 Apr 15 Apr 15 Apr 21 Apr 23 Apr 29 Apr 29 Apr 29 Apr 29	Deponent at UNCW vs East Carolina vs South Florida vs Abilene Christian vs Evas South Florida vs Tata Christian VC STATE NC STATE NC STATE NC STATE NC STATE LONGWOOD-1 LONGWOOD-2 at Virginia at Virginia et Norte Dame-1 at Norte Dame-1 at Norte Dame-1 to Norte Dame-1 at Norte Dame-1 CORLDA STATE et Damba StaTE et DataStaTE CLENSON	Pos *Ssb *C C C C C C C C C C C C C C C C C C C	AB 2 3 1 1 0 2 3 0 0 0 2 1 1 2 2 3 2 5 4 1 1 2 2 2 1 1 3 3 1 2 3 1 2 2 3 2 5 4 1 2 2 2 1 1 3 3 1 2 3 1 2 3 1 2 3 1 2 3 1 1 2 3 1 1 2 3 1 1 2 3 1 1 2 3 1 1 1 1	R1100000000000000000000000000000000000	H110000001011210101000001	RBI 0 0 0 0 0 0 0 0 0 0 0 0 0 0 0 0 0 0 0	28 1 0 0 0 0 0 0 0 0 0 0 0 0 0	3B 0 0 0 0 0 0 0 0 0 0 0 0 0 0 0 0 0 0 0	H0000000000000000000000000000000000000	BB 00000000000000000000000000000000000	SB 000000000000000000000000000000000000	CS 0 0 0 0 0 0 0 0 0 0 0 0 0 0 0 0 0 0 0		SAC 0 0 0 0 0 0 0 0 0 0 0 0 0 0 0 0 0 0 0	SF 0 0 0 0 0 0 0 0 0 0 0 0 0 0 0 0 0 0 0	GDP 0 0 0 0 0 0 0 0 0 0 0 0 0 0 0 0 0 0 0	к011 1000 00000000000000000000000000000	$\begin{array}{c} \textbf{PO} \\ 1 \\ 0 \\ 13 \\ 5 \\ 1 \\ 15 \\ 10 \\ 4 \\ 9 \\ 0 \\ 1 \\ 5 \\ 2 \\ 0 \\ 0 \\ 4 \\ 3 \\ 1 \\ 0 \\ 3 \\ 2 \\ 4 \\ 1 \\ 1 \\ 0 \\ 1 \\ 2 \\ \end{array}$	A 1 1 0 0 0 0 0 0 0 0 0 0 0 0 0 0 0 0 0	E 0 0 0 0 0 0 0 0 0 0 0 0 0 0 0 0 0 0 0	Avg 500 400 333 286 222 167 167 214 200 235 263 318 333 275 275 278 263 282 275 259 234 223 234 223
Apr 29	CLEMSON	*SS	2 3 1 53	0 1 5	0 1 0 12	0 2 1	000	000	0 1 2		0000	0000	0000	0000	0	0000		1 2 1 89	1 1 29	0	.224
,				÷	-	-			-	-	-	-	-	-			-				

On base pct. .323 • Slugging pct. .396



BRE PECK

Sophomore | 5-10 U | R/R

> Spring-Ford HS Royersford, Pa.



Major: University Studies

2022 NFCA Mid-Atlantic Region First Team 2022 All-ACC Second Team 2022 ACC All-Freshman Team 2022 VaSID First Team

CAREER HIGHS

Hits Runs RBIs HRs Walks Stolen Bases **Hitting Streak**

Innings (High)

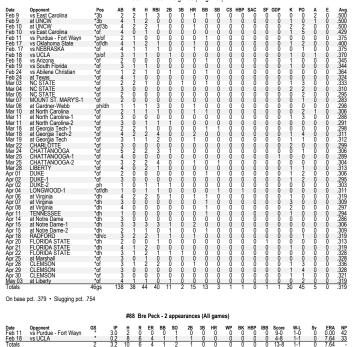
Strikeouts (High)

4 at UCF (4/4/22) 3, 3x, last at Notre Dame (4/15/23) 5 at Virginia (4/6/23) 2, 2x, last vs. Georgia Tech (3/18/22) 1, 23x, last at Notre Dame (4/15/23) 1, 6x, last vs. Longwood (3/25/23/22) 6 games (5/3/22 - 5/21/22)

3.0 vs Purdue Fort Wayne (2/11/23) 1, 2x, last vs. UCLA (2/11/23)

Hits (Low) (Min. 5 IP) Runs (Low) (Min. 5 IP) Earned Runs (Low) (Min. 5 IP) Walks (Low) (Min. 5 IP) Number of Pitches (High) 42 vs. Purdue Fort Wayne (2/11/23)

2023 GAME-BY-GAME STATS





EMMA RITTER

Junior | 5-9 OF | R/R

John Carroll HS Perryville, Md.

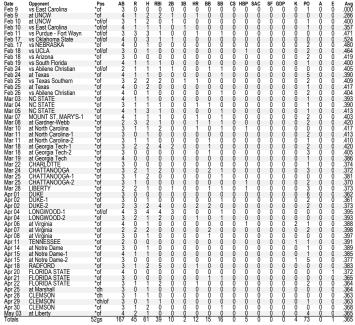
Major: Agribusiness Management

2023 USA Softball Top 50 Watch List for Player of the Year 2023 Preseason All-ACC Team 2022 NFCA Third Team All-American 2022 NFCA Mid-Atlantic Region First Team 2022 All-ACC First Team 2022 All-ACC First Team 2022 VaSID Player of the Year 2022 VaSID First Team

CAREER HIGHS

Hits	4 vs. Longwood (4/4/23)
Runs	3, 6x, last vs. Longwood (4/4/23)
RBIs	5 vs. Radford (4/18/23)
HRs	2, 2x, last vs. Duke (4/2/23)
Walks	2, 7x, last at Virginia (4/7/23)
Stolen Bases	2, 6x, last vs. Saint Francis (5/20/22)
Hitting Streak	14 games (2/19/23 - 3/11/23)

2023 GAME-BY-GAME STATS



On base pct. .433 • Slugging pct. .665



CAMERON FAGAN (Faye-gin)

Junior | 5-8 IF | L/R

Dunnellon HS Dunnellon, Fla.



Major: Agribusiness Management

2023 Preseason All-ACC Team 2022 NFCA Mid-Atlantic Region First Team 2022 All-ACC Second Team 2022 VaSID First Team 2022 Preseason All-ACC NFCA All Mid-Atlantic First Team Second-Team All-ACC ACC All-Freshman Schutt Sports/NFCA Division I Freshman of the Year Top 30 2021 VaSID First Team All-State

CAREER HIGHS

Hits	4, 3x, last at Liberty (4/12/22)
Runs	3, 7x, last vs. Radford (4/18/23)
RBIs	3, 4x, last vs. Clemson (4/28/23)
HRs	1, 21x, last vs. Clemson (4/28/23)
Walks	2, 7x, last at Virginia (4/6/23)
Stolen Bases	2, 3x, last vs. Longwood (4/4/23)
Hitting Streak	14 games (3/13/21 - 5/1/21)

2023 GAME-BY-GAME STATS

		-		-															-	
Date	Opponent	Pos	AB	Ŗ	H	RBI	2B	3B	HR	BB	SB		HBP SA			K	PO	A	E	Avg
Feb 9	vs East Carolina	*2b	2	1	0	0	0	0	0	1	0	0) (0	0	1	0	0	.00Ŭ
Feb 9	at UNCW	*2b	4	1	2	2	0	0	1	0	0	0	0	0 0	0	1	3	0	0	.333
Feb 10	at UNCW	*2h	4	0	2	2	1	0	0	0	0	0	0	0 0	0	0	1	3	0	400
Feb 10	vs East Carolina	*2b	3	ŏ	õ	ō	Ó	ŏ	ŏ	ĭ	ŏ	ŏ		õ õ	ŏ	ŏ	2	3	ŏ	.308
	vs Purdue - Fort Wayn	*2b	4	2	4	4	4	ŏ	ő	2	ŏ	ŏ		5 õ	ŏ	ŏ	4	4	ŏ	.357
Feb 11	vs Purdue - Fort wayn	20		4						2						Ŭ,				.35/
Feb 17	vs Oklahoma State	*2b *2b	4	1	1	0	Q	Q	Q	Q	Q	Q	0	000	0	Ő	3	3	0	.333
Feb. 17	vs NEBRASKA	*2b	4	Ź	3	0	0	0	0	0	0	0				0	- 2			.409
Feb 18	vs UCLA	*2b	3	0	0	0	0	0	0	1	0	0		0 C	0	1	2	0	0	.360
Feb 18	vs Arizona	*2b	3	0	1	0	0	0	0	0	0	0	0	0 0	0	0	0	0	0	.357
Feb 19	vs South Florida	*2b	3	Õ	2	1	Õ	Õ	Ō	Õ	Õ	Ō	Õ	ōŌ	Õ	Õ	1	Ō	Õ	.387
Feb 24	vs Abilene Christian	*2b	ž	ŏ	õ	ó	ŏ	ŏ	ŏ	ŏ	ŏ	ŏ		õ õ	ŏ	ŏ	- i	ŏ	ŏ	.353
Feb 24	at Texas	*2b	, A	ŏ	1	1	ŏ	ŏ	ŏ	ŏ	ŏ	ŏ		õ õ	ŏ	3	ó	1	ŏ	.342
Feb 24		20	4			- 1				U U						0				.342
Feb 25	vs Texas Southern	*2b	2	1	1	1	0	0	0	1	0	0		0 0		Ų	Q	4	0	.350
Feb 25	at Texas	*2b	4	0	0	0	0	0	0	0	0	0) (0	1	1	1	0	.318
Feb 26	vs Abilene Christian	*2b	2	0	0	0	0	0	0	1	1	0	0	D 0	0	0	0	0	0	.304
Mar 03	NC STATE	*2b	3	0	1	0	0	0	Ó	0	0	0	0	1 0	0	0	1	1	0	.306
Mar 04	NC STATE	*2b	Ā	Õ	2	Õ	Õ	Õ	Õ	Õ	Õ	Õ	Ō	j õ	Õ	1	ż	1	Õ	.321
Mar 05	NC STATE	*2b	3	ĭ	1	3	ŏ	ŏ	Ĭ	ŏ	ŏ	ŏ	ŏ	í ő	ŏ	Ó	1	1	ŏ	.321
Mar 07	MOUNT ST. MARY'S-1	*26	4	ó	- 1	ő	1	ŏ	ó	ŏ	ŏ	ŏ	0	ίŏ	ŏ	0	- 1	ó	ŏ	.317
Mar 00	WOUNT ST. WART S-T	*2b *2b	4	2	2	2	ó	ŏ	1	ŏ	ŏ	ŏ		i ö	ŏ	Ö	ó	2	ŏ	.333
Mar 08	at Gardner-Webb	20	3							ų			U U			Ŭ,				.333
Mar 10	at North Carolina	*2b	3	0	0	0	0	0	0	1	0	0		0 0	0	0	3	0	0	.318
Mar 11	at North Carolina-1	*2b	2	0	0	0	0	0	0	1	0	0) (0	0	6	1	0	.309
Mar 11	at North Carolina-2	*2b	4	0	1	0	0	0	0	0	0	0		D 0	0	0	0	2	1	.306
Mar 18	at Georgia Tech-1	*2b	4	1	1	2	0	0	1	0	0	0	0	0 0	0	1	2	1	0	.303
Mar 18	at Georgia Tech-2	*2b	Å	ó	ż	1	ŏ	ŏ	ó	ŏ	ŏ	ŏ		õ õ	ŏ	ó	3	ż	ŏ	.312
Mar 19	at Georgia Tech	*2b	3	ŏ	1	ó	ŏ	ŏ	ŏ	ĭ	ĭ	ŏ		õ õ	ŏ	ŏ	1	2	ŏ	.313
Mar 22	CHARLOTTE	*2b	4	4	ó	ŏ	ŏ	ŏ	ő		ó	ŏ		5 õ	ŏ	ŏ	2	Ó	ŏ	.310
		20	1			Ų				2							4	Ų		
Mar 24	CHATTANOOGA	*2b	3	1	0	1	0	0	0	2	0	0		0 0	0	0	1	1	1	.299
Mar 25	CHATTANOOGA-1	*2b	3	0	1	1	0	0	0	0	1	0) (0	0	0	1	0	.300
Mar 25	CHATTANOOGA-2	*2b	3	1	1	0	0	0	0	1	0	0		D 0	0	0	1	3	2	.301
Mar 28	LIBERTY	*2b	3	2	2	2	1	0	1	1	0	0	0	0 0	0	0	1	1	0	.312
Apr 01	DUKE	*2b	ž	õ	õ	ō	Ó	ŏ	Ó	Ó	ŏ	ŏ		δŏ	ŏ	ŏ	ó	1	ĭ	.303
Apr 02	DUKE-1	*2b	2	ŏ	1	ŏ	ŏ	ŏ	ŏ	ŏ	ŏ	ŏ		ŏŏ	ŏ	ŏ	- ă	- 4	Ó	.304
Apr 02	DUKE-2	*2b	3	3	2	1	ŏ	ŏ	ŏ	4	ŏ	ŏ	ŏ	i ö	ő	4	1	- 1	ő	.304
Apr 02	LONGWOOD-1	*20	3	0	4		ŏ	ő	4		ŏ	1		5 0	ő	ó	ó	0	ő	.314
Apr 04	LONGWOOD-1	*2b	1		1	4				- !										.321
Apr 04	LONGWOOD-2	*2b	2	3	2	- 2	0	0	1	1	2	0		0 0	0	0	2	2	0	.333
Apr 06	at Virginia	*2b	3	2	2	1	0	0	0	2	0	0) O	0	1	3	3	1	.342
Apr 07	at Virginia	*2b	4	1	1	0	0	0	0	1	0	0		D 0	0	0	2	3	0	.339
Apr 08	at Virginia	*2b	4	0	1	1	0	0	0	0	0	0	0	1 0	0	0	4	1	0	.336
Apr 11	TENNESSEE	*2b	2	ŏ	1	ó	ŏ	ŏ	ŏ	ŏ	ŏ	ŏ		i ŏ	ŏ	ĭ	Ó	3	ŏ	.339
Apr 14	at Notre Dame	*2b	4	ŏ	ó	ŏ	ŏ	ŏ	ŏ	ŏ	ŏ	ŏ		ŏ ŏ	1	ó	ŏ	1	ŏ	.328
Apr 14		*2b	4	4	4	4	ŏ	ő	1	ő	ŏ	ő		j õ	ó	ŏ	4	3	Ő	.326
Apr 15	at Notre Dame-1		4		1												1	3		.320
Apr 15	at Notre Dame-2	*2b	3	0	0	0	0	0	0	0	0	0		0 0		0	0	1	0	.318
Apr 18	RADFORD	*2b	2	- 3	2	3	1	0	1	1	0	0) (0	0	0	0	0	.328
Apr 20	FLORIDA STATE	*2b	4	1	3	0	0	0	0	0	0	0	0	D 0	0	0	1	3	0	.341
Anr 21	FLORIDA STATE FLORIDA STATE	*2b *2b	3	Ó		1	1	Õ	Ō	1	Õ	Õ		ŌŌ	Õ	Õ	1		Õ	.348 .340
Apr 22	FLORIDA STATE	*2h	3	ĭ	2	1	Ó	ŏ	ŏ	Ó	ŏ	ŏ	0	ŏŏ	0	ĭ	ó	2	ŏ	340
Apr 25	at Marshall	*2b	2	Ó	ŏ	ó	ŏ	ŏ	ŏ	ĭ	ŏ	ŏ		õ õ	ŏ	Ó	1	ŏ	ŏ	.336
Apr 28	CLEMSON	*2b	4	1	1	3	ŏ	ő	1	Ó	ŏ	ŏ		5 0	ő	ŏ	ó	4	ő	.333
Apr 20		20	4					0									2	4		
Apr 29	CLEMSON	*2b	3	0	2	0	0		0	0	0	0		0 0	0	0	3	3	0	.340
Apr 30	CLEMSON	*2b	4	0	1	0	0	0	0	0	0	0	0		0	0	1	- 1	2	.338
May 03	at Liberty	*2b	4	0	1	0	0	0	0	0	0	0	0	0 0	0	0	2	1	0	.335
Totals		52gs	161	34	54	36	6	0	10	25	5	1	0	3 0	1	12	68	74	- 8	.335

On base pct. .425 • Slugging pct. .559

NCAA STATS

Batting Average (295 ranked)	51	6	0.298	Oklahoma	0.368	Duke	0.325
Double Plays per Game (295 ranked)	113	7	0.30	Mount St. Mary's	0.59	Clemson	0.51
Doubles (295 ranked)	102	6	61	Florida St.	102	Florida St.	102
Doubles per Game (295 ranked)	147	7	1.15	UNI	1.92	Florida St.	1.85
Earned Run Average (295 ranked)	164	9	3.65	Oklahoma	0.87	Clemson	1.35
Fielding Percentage (295 ranked)	74	5	0.968	Oklahoma	0.988	Clemson	0.982
Hit Batters (295 ranked)	5	1	9	Delaware St.	6	Virginia Tech	9
Home Runs per game (295 ranked)	2	1	1.74	Oklahoma	1.82	Virginia Tech	1.74
On Base Percentage (295 ranked)	61	6	0.376	Oklahoma	0.462	Clemson	0.416
Scoring (295 ranked)	21	5	6.00	Oklahoma	8.16	Florida St.	6.36
Shutouts (270 ranked)	111	6	7	Oklahoma	29	Clemson	18
Slugging Percentage (295 ranked)	8	1	0.552	Oklahoma	0.664	Virginia Tech	0.552
Stolen Bases per Game (295 ranked)	160	10	0.91	Alabama St.	3.53	Florida St.	2.00
Strikeout-to-Walk Ratio (295 ranked)	7	1	4.37	Auburn	5.70	Virginia Tech	4.37
Total Stolen Bases (30 ranked)				Grambling	174	Florida St.	110
Triple Plays (1 ranked)				5 teams tied	1		
Triples per Game (292 ranked)	134	6	0.17	UC Santa Barbara	0.56	Louisville	0.38
WL Percentage (295 ranked)	42	4	0.679	Oklahoma	0.980	Florida St.	0.855
Walks (28 ranked)				UNC Greensboro	252	Florida St.	219

Batting Average (150 ranked)					Sydney McKinney, Wichita St.	0.527	Valerie Cagle, Clemson	0.468
Caught Stealing By (25 ranked)					Jordy van der Werf, Bradley	23	Maddy Carpe, Boston College Carlli Kloss, Notre Dame	13
Doubles (28 ranked)		İ			4 players tied	19	Yvonne Whaley, Pittsburgh	17
Doubles Per Game (147 ranked)					Yvonne Whaley, Pittsburgh	0.40	Yvonne Whaley, Pittsburgh	0.40
Earned Run Average (150 ranked)					NiJaree Canady, Stanford	0.52	Makenna Reid, Florida St.	1.04
Hit Batters (15 ranked)	Lyndsey Grein	1	1	1	14 players tied	1	Lyndsey Grein, Virginia Tech Molly Grube, Virginia Micaela Kastor, Notre Dame	1
Hit by Pitch per Game (146 ranked)					Evette Morgan, Stetson	0.40	Bailey Drapola, Pittsburgh	0.31
Hits (150 ranked)	Emma Ritter	60	7	61	Sydney McKinney, Wichita St.	97	Valerie Cagle, Clemson	73
Hits Allowed Per Seven Innings (150 ranked)					Ashley Rogers, Tennessee	2.79	Makenna Reid, Florida St.	3.13
Home Runs (244 ranked)	Bre Peck	27	4	15	Taryn Kern, Indiana	22	Taylor Roby, Louisville	22
	Jayme Bailey	71	10		Taylor Roby, Louisville	22		
	Addy Greene	71	10	12				
	Emma Ritter Cameron Fagan	71 140	10 19	12 10				
Home Runs Per Game (147 ranked)	Bre Peck	28	4		Kiki Milloy, Tennessee	0.42	Taylor Roby, Louisville	0.42
Home Runs Fer Game (147 Tanked)	Jayme Bailey	105	4	0.31	Riki Milloy, Termessee	0.43	Taylor Roby, Louisville	0.42
	Addy Greene	108	14	0.23				
	Emma Ritter	108	14	0.23				
Innings Pitched (30 ranked)	Emma Lemley	14	1	193.0	Brianna Pratt, Miami (OH)	225.0	Emma Lemley, Virginia Tech	193.0
On Base Percentage (149 ranked)					Erin Coffel, Kentucky	0.634	Valerie Cagle, Clemson	0.554
RBIs (29 ranked)					Autumn Owen, Marshall	70	Taylor Roby, Louisville	55
Runs Batted In Per Game (150 ranked)	Bre Peck	124	11	0.83	Mya Dodge, UNI	1.46	Taylor Roby, Louisville	1.06
Runs per Game (149 ranked)	Emma Ritter Bre Peck	78 132	8 14	0.87 0.79	Kiki Milloy, Tennessee	1.45	Korbe Otis, Louisville	1.17
Sacrifice Bunts per game (143 ranked)					Lealani Ricks, Howard	0.37	Jin Sileo, Georgia Tech	0.18
Sacrifice Flies (125 ranked)	Kelsey Bennett	125	5	3	Gisele Tapia, Duke	10	Gisele Tapia, Duke	10
	Addy Greene	125	5	3				
	Teagan Thrunk	125	5	3				
Saves (28 ranked)					Keira Bucher, Maryland	11	Kathryn Sandercock, Florida St.	7
Shutouts (27 ranked)					Tori Kniesche, South Dakota St.	13	Valerie Cagle, Clemson	7
Slugging Percentage (300 ranked)	Bre Peck	36	3		Skylar Wallace, Florida	1.030	Valerie Cagle, Clemson	0.917
	Emma Ritter	104	12	0.665				
	Jayme Bailey Addy Greene	184 243	21 26	0.617				
Stolen Bases (98 ranked)	Addy Greene	243	20	0.592	Chelie Senini, Nevada	40	Devyn Flaherty, Florida St.	26
Stolen Bases Per Game (150 ranked)					Chelie Senini, Nevada		Devyn Flaherty, Florida St.	0.49
Strikeout-to-Walk Ratio (150 ranked)	Emma Lemley	19	2	6.04	Shelby Lowe, Auburn		Kathryn Sandercock, Florida St.	
Strikeouts (148 ranked)	Emma Lemley	3			Montana Fouts, Alabama		Emma Lemley, Virginia Tech	262
Strikeouts Per Seven Innings (150 ranked)	Emma Lemley	17	1		NiJaree Canady, Stanford		Emma Lemley, Virginia Tech	9.5
Total Bases (139 ranked)	Emma Lemiey	30	4		Valerie Cagle, Clemson		Valerie Cagle, Clemson	9.5
Total Bases (139 ranked)	Bre Peck	64	4 9	104		143	Valerie Cagle, Clernson	143
	Jayme Bailey	123	14	95				
Toughest to Strike Out (149 ranked)	Emma Ritter	4	1	41.8	Abi Chipps, Indiana St.	101.0	Emma Ritter, Virginia Tech	41.8
Triples (22 ranked)					Caitlin Coker, Boston U.		Korbe Otis, Louisville	7
Triples Per Game (149 ranked)					Melkayla Irvis, Florida A&M Venice Sanders, Alabama A&M		Korbe Otis, Louisville	0.13
Victories (49 ranked)	Emma Lemley	24	3	19	Megan Faraimo, UCLA	28	Valerie Cagle, Clemson	22
Walks Allowed Per Seven Innings (150 ranked		87	4		Sydney Campbell, Oakland		Kathryn Sandercock, Florida St.	0.61
Walks Per Game (150 ranked)	1				Erin Coffel, Kentucky		Karina Gaskins, Notre Dame	0.87

4

SEASON STATS



Game 54

VT Softball Overall Statistics for Virginia Tech (as of May 03, 2023) (All games Sorted by Batting avg)

Record: 36-17 Home: 15-8 Away: 13-6 Neutral: 8-3 Conference: 14-10

	1		ı																			
Player		gp-gs	ab	r	h		3b			tb	slg%		· ·	50 g		ob%			sb-att	ро	а	e fld%
21 Kelsey Brown		38-24	85	21	37	2		0	4	39	.459	2	0	4	0	.448	0		17-17	41	2	0 1.000
90 Emma Ritter	.365	52-52	167	45	61	10	21	2	39	111	.665		5	4	0	.433	0	0	16-16	73	0	1 .986
28 Grace Chavez	.344	28-8	32	4	11	2	0	3	7	22	.688	5	0	7	0	.410	2	0	0-0	0	0	0 .000
97 Cameron Fagan	.335	52-52	161	34	54	6	0 1	0	36	90	.559	25	0	12	1	.425	0	3	5-6	68	74	8 .947
2 Jayme Bailey	.331	51-51	154	35	51	4	21	2	39	95	.617	11	4	16	0	.388	1	0	4-4	268	6	0 1.000
88 Bre Peck	.319	48-46	138	38	44	11	21	5	40	104	.754	13	1	30	1	.379	1	0	3-4	45	5	0 1.000
6 Addy Greene	.299	52-51	147	35	44	5	11	2	29	87	.592	20	3	21	3	.387	3	0	0-1	65	5	5 .933
14 Emma Jackson	.267	27-14	45	14	12	1	0	4	10	25	.556	4	0	12	0	.327	0	0	0-0	2	0	1 .667
7 Teagan Thrunk	.253	42-40	87	24	22	3	0	4	16	37	.425	7	1	19	0	.306	3	0	1-2	30	58	12 .880
8 Kelsey Bennett	.242	49-49	128	12	31	7	1	7	26	61	.477	13	2	10	1	.315	3	0	0-0	28	62	7 .928
19 Madison Hanson	.229	28-9	35	3	8	1	0	3	11	18	.514	7	0	6	1	.333	3	0	0-0	0	0	0 .000
44 Rachel Castine	.226	28-24	53	5	12	1	1	2	15	21	.396	8	0	9	0	.323	1	0	0-0	89	29	4 .967
24 Morgan Overaitis	.204	31-9	49	8	10	5	0	2	8	21	.429	5	0	9	0	.278	0	0	0-0	4	0	0 1.000
11 Kylie Aldridge	.192	48-43	73	14	14	2	0	5	12	31	.425	22	1	12	1	.381	1	1	1-2	301	14	4 .987
16 Meredith Slaw	.108	28-7	37	2	4	1	0	1	3	8	.216	5	1	5	1	.233	0	0	0-0	5	0	0 1.000
20 Trinity Martin	1.000	10-0	1	3	1	0	0	0	1	1	1.000	2	0	0	0	1.000	0	0	0-0	0	0	0 .000
15 Emma Yates	.333	5-0	3	1	1	0	0	0	1	1	.333	0	0	0	0	.333	0	0	0-0	5	0	0 1.000
22 Maija Louko	.000	31-0	2	12	0	0	0	0	0	0	.000	1	0	1	0	.333	0	0	1-1	0	0	0 .000
5 Jenna Pearson	.000	19-0	1	7	0	0	0	0	0	0	.000	0	0	0	0	.000	0	0	0-0	0	0	0 .000
12 Shanan Hester	.000	4-0	1	1	0	0	0	0	0	0	.000	0	0	0	0	.000	0	0	0-0	0	0	0 .000
10 Megan Furr	.000	2-0	0	0	0	0	0	0	0	0	.000	2	0	0	0	1.000	0	0	0-0	0	0	0 .000
17 Molly Jacobson	.000	17-5	0	0	0	0	0	0	0	0	.000	0	0	0	0	.000	0	0	0-0	0	11	1 .917
18 Lyndsey Grein	.000	22-17	0	0	0	0	0	0	0	0	.000	0	0	0	0	.000	0	0	0-0	2	15	1 .944
27 Emma Lemley	.000	37-29	0	0	0	0	0	0	0	0	.000	0	0	0	0	.000	0	0	0-0	3	21	0 1.000
Totals	.298	53	1399	318	417	61	9 9	92	297	772	.552	167	18	177	9	.376	18	6	48-53	1029	302	44 .968
Opponents	.267	53	1378	210	368	51	2 !	55	195	588	.427	87	9	380	6	.313	8	19	37-44	999	347	62 .956

LOB - Team (292), Opp (263). DPs turned - Team (16), Opp (18).

(All games Sorted by Earned run avg)

Player	era	w-l	app gs	cg	sho	sv	ip	h	r	er	bb	so	2b	3b	hr	b/avg	wp	hp	bk :	fa	sha
27 Emma Lemley	3.37	19-10	37 29	23	4/0	3	193.0	176	100	93	42	262	25	1	34	.236	12	7	0	4	8
17 Molly Jacobson	3.55	7-2	17 5	2	1/1	0	43.1	61	29	22	5	27	9	0	5	.332	2	1	0	0	6
18 Lyndsey Grein	4.08	9-4	22 17	8	1/0	0	103.0	121	75	60	39	89	16	1	16	.283	10	1	0	4	5
88 Bre Peck	7.64	1-1	22	0	0/1	0	3.2	10	6	4	1	2	1	0	0	.476	0	0	0	0	0
Totals	3.65	36-17	53 53	33	7/1	3	343.0	368	210	179	87	380	51	2	55	.267	24	9	0	8	19
Opponents	5.63	17-36	53 53	14	2/1	4	333.0	417	318	268	167	177	61	9	92	.298	16	18	0	18	6

PB - Team (5), R. Castine 3, E. Yates 1, K. Aldridge 1, Opp (7). SBA/ATT - K. Aldridge (30-36), E. Lemley (19-20), L. Grein (13-17), R. Castine (6-6), M. Jacobson (4-6), B. Peck (1-1), E. Yates (1-1).

Player	c	ро	а	е	fld%	dp	sba	csb	sba%	pb	ci
2 Jayme Bailey	274	268	6	0	1.000	12	0	0	.000	0	0
88 Bre Peck	50	45	5	0	1.000	0	1	0	1.000	0	0
21 Kelsey Brown	43	41	2	0	1.000	1	0	0	.000	0	0
27 Emma Lemley	24	3	21	0	1.000	0	19	1	.950	0	0
16 Meredith Slaw	5	5	0	0	1.000	0	0	0	.000	0	0
15 Emma Yates	5	5	0	0	1.000	0	1	0	1.000	1	0
24 Morgan Overaitis	4	4	0	0	1.000	0	0	0	.000	0	0
11 Kylie Aldridge	319	301	14	4	.987	0	30	6	.833	1	0
90 Emma Ritter	74	73	0	1	.986	0	0	0	.000	0	0
44 Rachel Castine	122	89	29	4	.967	1	6	0	1.000	3	0
97 Cameron Fagan	150	68	74	8	.947	10	0	0	.000	0	0
18 Lyndsey Grein	18	2	15	1	.944	0	13	4	.765	0	0
6 Addy Greene	75	65	5	5	.933	4	0	0	.000	0	0
8 Kelsey Bennett	97	28	62	7	.928	5	0	0	.000	0	0
17 Molly Jacobson	12	0	11	1	.917	0	4	2	.667	0	0
7 Teagan Thrunk	100	30	58	12	.880	5	0	0	.000	0	0
14 Emma Jackson	3	2	0	1	.667	0	0	0	.000	0	0
5 Jenna Pearson	0	0	0	0	.000	0	0	0	.000	0	0
28 Grace Chavez	0	0	0	0	.000	0	0	0	.000	0	0
10 Megan Furr	0	0	0	0	.000	0	0	0	.000	0	0
19 Madison Hanson	0	0	0	0	.000	0	0	0	.000	0	0
20 Trinity Martin	0	0	0	0	.000	0	0	0	.000	0	0
22 Maija Louko	0	0	0	0	.000	0	0	0	.000	0	0
12 Shanan Hester	0	0	0	0	.000	0	0	0	.000	0	0
Totals	1375	1029	302	44	.968	16	37	7	.841	5	0

Louisville







Jenna PEARSON U | 5-8 | R-So. Scott Depot, W.Va. North Stafford, Va.



Addy GREENE OF | 5-9 | Jr.



Teagan THRUNK IF | 5-8 | Fr. Suffolk, Va. Point Pleasant, N.J. Tee-gan



Kelsey BENNETT IF | 5-5 | Sr. Buford, Ga.



OF | 5-7 | Fr. Centreville, Va.



Kylie ALDRIDGE C | 5-11 | Fr. Fayetteville, N.C. All-dridge





Shanan Hester UT | 5-6 | Gr. Wendell, N.C. Shanan (Shannon)



P | 5-11 | Fr. Beaver, Pa.



Emma JACKSON OF | 5-8 | Fr. Chincoteague, Va.



Emma YATES C | 5-6 | Jr. Fairfax Station, Va.



Meredith SLAW Molly JACOBSON IF | 5-11 | Sr. Warsaw, Va.



P | 6-0 | R-So. Waukee, Iowa



Lyndsey GREIN P | 5-7 | Fr. Mokena, III. Grein (rhymes w/ pine)



Madison HANSON IF | 5-11 | Jr. Smithfield, Va.



Trinity MARTIN OF | 5-8 | Fr. Nathalie, Va.



Kelsey BROWN OF | 5-6 | Sr. Haymarket, Va.



Maija LOUKO Morgan OVERAITIS IF | 5-7 | Jr. Reston, Va. MAI-ah LOO-koh



OF | 5-4 | Sr. Canton, Mich. OH-ver-EYE-tis



P | 5-6 | So. Forest, Va.



Grace CHAVEZ C | 5-9 | Sr. Las Vegas, Nev. SHAW-vez



Rachel CASTINE U | 5-9 | So. Chesapeake, Va. Cas-TEEN



Bre PECK U | 5-10 | So. Royersford, Pa.



Emma RITTER OF | 5-9 | Jr. Perryville, Md.











Pete D'AMOUR Head Coach Fifth Season Duh-More



Doug GILLIS Assistant Coach **Fifth Season**



Mike LEWIS Mackenzie LAWTER Assistant Coach Third Season



Student Assistant Coach **First Season**