R

2023 Virginia Tech Softball Game Notes

Cameron Fagan

led the Hokies at the plate last week,

hitting .583 over four

games. She recorded

seven hits, including

two doubles and a

home run, tallying five RBI and scoring a run. She also had

two walks and a perfect fielding %

Game Info

Where to Watch

ACCNX

April 28-30 vs. Clemson Blacksburg, Va.

INFORMATION

No. 21/24 Virginia Tech **Hokies** Record. 16 Streak 14 Head Coach Pete D'Amour Record at Tech (Years)184-56 (5th)

No. 6/6 Clemson

Timono	
Tigers	
Record	
Streak	L1
Head Coach	John Rittman
Record at Clemson (Years)	149-39 (4th)

NUMBERS TO KNOW

• The Hokie RBI race continues, as Jayme Bailey recorded three RBI over the weekend against FSU to retake the lead with 39. Three other Hokies have over 30 RBI with Emma Ritter and Bre Peck each with 38 and Cameron Fagan adding 33

-



 Tech continues to launch the long ball, now with 87 on the season so far to lead the NCAA. The Hokies added two more over the weekend, as Jayme Bailey and Emma Ritter each hit their 12th home run of the season, coming against Florida State

CLEMSON SERIES HISTORY

Clemson Series.	
Last Five	
In Blacksburg	First Meeting
First Meeting	Clemson W, 8-1, 2021 (Clemson)
Last Meeting	Clemson W, 4-1, 2022 (Pittsburgh)

PLAYERS TO WATCH



 Lyndsey Grein had a good outing in game two against Florida State, making the start and going six innings for the Hokies. She gave up only two runs, striking out three and walking two for the Hokies, facing 26 batters.

LAST TIME OUT

• The Hokies fell to Marshall 2-1 Tuesday afternoon. A two-run home run would be the difference-maker to lead the Thundering Herd over the Hokies.

• Lemley (19-10) went six innings, giving up two runs, both of them earned, on five hits and walk-ing one for Virginia Tech (33-16). She struck out

Freshman Kylie Aldridge led the way offensively for the Hokies, going 2-for-3 in the ballgame with a home run and an RBI.

• A two-run home run from Autumn Owens in the first inning gave Marshall the lead and ultimately the win, although the Hokie outhit Marshall at a 6-5 clip

Kelsey Brown stole two bases for the Hokies in the game, moving her total to a perfect 16-for-16 in stolen bases this season

PROBABLE LINEUP

P1	PRODADLE LINEUP						
#	Name	BA	н	R	RBI	HR	
21	Kelsey Brown (LF)	.457	32	20	4	0	
97	Cameron Fagan (2B)	.336	49	33	33	9	
6	Addy Greene (RF)	.291	39	31	28	11	
90	Emma Ritter (CF)	.364	56	41	38	12	
2	Jayme Bailey (1B)	.340	51	35	39	12	
88	Bre Peck (DP)	.328	41	36	38	14	
8	Kelsey Bennett (3B)	.233	27	11	25	7	
7	Teagan Thrunk (SS)	.256	22	24	16	4	
11	Kylie Aldridge (C)	.169	11	12	10	4	
		ERA	IP	Κ	BB	W-L	
27	Emma Lemley (P)	3.33	178.2	246	34 1	9-10	

Schedule

EERD	UARY		
9	vs. East Carolina#	Wilmington, N.C.	W, 8-0 (5)
9	at UNCW#	Wilmington, N.C.	W, 8-0 (3) W, 5-1
10	at UNCW#	Wilmington, N.C.	W, 5-0
10			
	vs. East Carolina	Wilmington, N.C.	W, 4-2
11	vs. Purdue Fort Wayne#	Wilmington, N.C.	W, 9-0 (5)
17	vs. Oklahoma State\$	Clearwater, Fla.	L, 10-9
17	vs. Nebraska\$	Clearwater, Fla.	W, 6-4
18	vs. UCLA\$	Clearwater, Fla.	L, 8-4
18	vs. Arizona\$	Clearwater, Fla.	L, 6-2
19	vs. USF\$	Clearwater, Fla.	W, 4-1
24	vs. Abilene Christian%	Austin, Texas	W, 11-0 (5)
24	at Texas%	Austin, Texas	W, 6-5 (8)
25	vs. Texas Southern%	Austin, Texas	W, 8-0 (5)
25	at Texas%	Austin, Texas	L, 8-2
26	vs. Abilene Christian	Austin, Texas	W, 4-1
MAR			
3	N.C. STATE*	Blacksburg, Va.	W, 7-0
4	N.C. STATE*	Blacksburg, Va.	W, 7-3
5	N.C. STATE*	Blacksburg, Va.	W, 10-1 (6)
7	MOUNT ST. MARY'S (DH)		, 6-5 & 10-2 (5)
8	at Gardner-Webb	Boiling Springs, N.C.	W, 15-3 (5)
10	at North Carolina*	Chapel Hill, N.C.	W, 4-1
11	at North Carolina (DH)*	Chapel Hill, N.C.	L 4-0, W 3-1
15	at App State	Boone, N.C.	Canceled.
18	at Georgia Tech*	Atlanta, Ga.	W, 7-4
18	at Georgia Tech*	Atlanta, Ga.	W, 8-2
19	at Georgia Tech*	Atlanta, Ga.	W. 5-1
22	CHARLOTTE	Blacksburg, Va.	L, 3-2
24	CHATTANOOGA	Blacksburg, Va.	W, 12-7
24 25	CHATTANOOGA CHATTANOOGA (DH)	Blacksburg, Va. Blacksburg, Va.	W, 12-7 W, 4-1 & 9-5
24 25 28	CHATTANOOGA CHATTANOOGA (DH) LIBERTY L	Blacksburg, Va. Blacksburg, Va. Blacksburg, Va.	W, 12-7 W, 4-1 & 9-5 W, 9-5
24 25 28 APRII 1	CHATTANOOGA CHATTANOOGA (DH) LIBERTY DUKE*	Blacksburg, Va. Blacksburg, Va. Blacksburg, Va. Blacksburg, Va.	W, 12-7 W, 4-1 & 9-5 W, 9-5 L, 7-1
24 25 28 APRII 1 2	CHATTANOOGA CHATTANOOGA (DH) LIBERTY DUKE* DUKE*	Blacksburg, Va. Blacksburg, Va. Blacksburg, Va. Blacksburg, Va. Blacksburg, Va.	W, 12-7 W, 4-1 & 9-5 W, 9-5 L, 7-1 L, 5-1
24 25 28 APRII 1 2 2	CHATTANOOGA CHATTANOOGA (DH) LIBERTY DUKE* DUKE* DUKE* DUKE*	Blacksburg, Va. Blacksburg, Va. Blacksburg, Va. Blacksburg, Va. Blacksburg, Va. Blacksburg, Va.	W, 12-7 W, 4-1 & 9-5 W, 9-5 L, 7-1 L, 5-1 W, 13-9
24 25 28 APRII 1 2	CHATTANOOGA CHATTANOOGA (DH) LIBERTY DUKE* DUKE* DUKE* LOKE* LONGWOOD (DH)	Blacksburg, Va. Blacksburg, Va. Blacksburg, Va. Blacksburg, Va. Blacksburg, Va. Blacksburg, Va. Blacksburg, Va. W	W, 12-7 W, 4-1 & 9-5 W, 9-5 L, 7-1 L, 5-1 W, 13-9 J, 10-2, W, 11-1
24 25 28 APRII 1 2 2	CHATTANOOGA CHATTANOOGA (DH) LIBERTY DUKE* DUKE* DUKE* DUKE*	Blacksburg, Va. Blacksburg, Va. Blacksburg, Va. Blacksburg, Va. Blacksburg, Va. Blacksburg, Va.	W, 12-7 W, 4-1 & 9-5 W, 9-5 L, 7-1 L, 5-1 W, 13-9
24 25 28 APRI 1 2 2 4	CHATTANOOGA CHATTANOOGA (DH) LIBERTY DUKE* DUKE* DUKE* LOKE* LONGWOOD (DH)	Blacksburg, Va. Blacksburg, Va. Blacksburg, Va. Blacksburg, Va. Blacksburg, Va. Blacksburg, Va. Blacksburg, Va. W	W, 12-7 W, 4-1 & 9-5 W, 9-5 L, 7-1 L, 5-1 W, 13-9 J, 10-2, W, 11-1
24 25 28 APRII 1 2 2 4 6	CHATTANOOGA CHATTANOOGA (DH) LIBERTY DUKE* DUKE* DUKE* LONGWOOD (DH) at Virginia*	Blacksburg, Va. Blacksburg, Va. Blacksburg, Va. Blacksburg, Va. Blacksburg, Va. Blacksburg, Va. Blacksburg, Va. Karlottesville, Va.	W, 12-7 W, 4-1 & 9-5 W, 9-5 L, 7-1 L, 5-1 W, 13-9 J, 10-2, W, 11-1 W, 9-8 (8)
24 25 28 APRII 1 2 2 4 6 7	CHATTANOOGA CHATTANOOGA (DH) LIBERTY DUKE* DUKE* DUKE* LONGWOOD (DH) at Virginia*	Blacksburg, Va. Blacksburg, Va. Blacksburg, Va. Blacksburg, Va. Blacksburg, Va. Blacksburg, Va. Blacksburg, Va. Charlottesville, Va. Charlottesville, Va.	W, 12-7 W, 4-1 & 9-5 W, 9-5 L, 7-1 L, 5-1 W, 13-9 J, 10-2, W, 11-1 W, 9-8 (8) L, 6-5 (8)
24 25 28 APRII 1 2 2 4 6 7 8	CHATTANOOGA CHATTANOOGA (DH) LIBERTY DUKE* DUKE* DUKE* LONGWOOD (DH) at Virginia* at Virginia*	Blacksburg, Va. Blacksburg, Va. Blacksburg, Va. Blacksburg, Va. Blacksburg, Va. Blacksburg, Va. Blacksburg, Va. Charlottesville, Va. Charlottesville, Va. Blacksburg, Va.	W, 12-7 W, 4-1 & 9-5 W, 9-5 L, 7-1 L, 5-1 W, 13-9 Y, 10-2, W, 11-1 W, 9-8 (8) L, 6-5 (8) W, 7-0 L, 11-0 (5)
24 25 28 APRII 1 2 2 4 6 7 8 11 14	CHATTANOOGA CHATTANOOGA (DH) LIBERTY DUKE* DUKE* DUKE* LONGWOOD (DH) at Virginia* at Virginia* at Virginia* at Virginia* at Virginia* at Virginia* at Virginia*	Blacksburg, Va. Blacksburg, Va. Blacksburg, Va. Blacksburg, Va. Blacksburg, Va. Blacksburg, Va. Blacksburg, Va. Blacksburg, Va. Charlottesville, Va. Charlottesville, Va. Blacksburg, Va. South Bend, Ind.	W, 12-7 W, 4-1 & 9-5 W, 9-5 W, 9-5 L, 7-1 L, 5-1 W, 13-9 J, 10-2, W, 11-1 W, 9-8 (8) L, 6-5 (8) W, 7-0 L, 11-0 (5) L, 6-1
24 25 28 APRII 1 2 2 4 6 7 8 8 11 14 15	CHATTANOOGA CHATTANOOGA (DH) LIBERTY DUKE* DUKE* DUKE* DUKE* LONGWOOD (DH) at Virginia* at Virginia* at Virginia* at Vorginia* at Notre Dame* at Notre Dame*	Blacksburg, Va. Blacksburg, Va. Blacksburg, Va. Blacksburg, Va. Blacksburg, Va. Blacksburg, Va. Blacksburg, Va. Charlottesville, Va. Charlottesville, Va. Charlottesville, Va. South Bend, Ind. South Bend, Ind.	W, 12-7 W, 4-1 & 9-5 W, 9-5 W, 9-5 V, 9-8 (8) L, 6-5 (8) W, 7-0 L, 11-0 (5) L, 6-1 W, 8-7
24 25 28 APRII 1 2 2 4 6 7 8 8 11 14 15 15	CHATTANOOGA CHATTANOOGA (DH) LIBERTY DUKE* DUKE* DUKE* LONGWOOD (DH) at Virginia* at Virginia* at Virginia* at Virginia* at Virginia* at Notre Dame" at Notre Dame" at Notre Dame*	Blacksburg, Va. Blacksburg, Va. Blacksburg, Va. Blacksburg, Va. Blacksburg, Va. Blacksburg, Va. Blacksburg, Va. Charlottesville, Va. Charlottesville, Va. Charlottesville, Va. South Bend, Ind. South Bend, Ind.	W, 12-7 W, 4-1 & 9-5 W, 9-5 V, 9-5 V, 9-8 (8) L, 6-5 (8) W, 7-0 L, 11-0 (5) L, 6-1 W, 8-7 L, 11-3 (5)
24 25 28 APRII 1 2 2 4 6 7 8 11 14 15 15 15 18	CHATTANOOGA CHATTANOOGA (DH) LIBERTY DUKE* DUKE* DUKE* DUKE* LONGWOOD (DH) at Virginia* at Virginia* at Virginia* at Virginia* at Virginia* at Notre Dame* at Notre Dame* at Notre Dame*	Blacksburg, Va. Blacksburg, Va. Blacksburg, Va. Blacksburg, Va. Blacksburg, Va. Blacksburg, Va. Blacksburg, Va. Charlottesville, Va. Charlottesville, Va. Blacksburg, Va. South Bend, Ind. South Bend, Ind. South Bend, Ind. Blacksburg, Va.	W, 12-7 W, 4-1 & 9-5 W, 9-5 W, 9-5 L, 7-1 L, 5-1 W, 13-9 J, 10-2, W, 11-1 W, 9-8 (8) L, 6-5 (8) W, 7-0 L, 11-0 (5) L, 6-1 W, 8-7 L, 11-3 (5) W, 12-1 (5)
24 25 28 APRII 1 2 2 4 6 7 8 11 14 15 15 18 20	CHATTANOOGA CHATTANOOGA (DH) LIBERTY DUKE* DUKE* DUKE* DUKE* LONGWOOD (DH) at Virginia* at Virginia* at Virginia* at Virginia* at Notre Dame* at Notre Dame* at Notre Dame* RADFORD FLORIDA STATE*	Blacksburg, Va. Blacksburg, Va. Blacksburg, Va. Blacksburg, Va. Blacksburg, Va. Blacksburg, Va. Blacksburg, Va. Charlottesville, Va. Charlottesville, Va. Charlottesville, Va. Blacksburg, Va. Blacksburg, Va. Blacksburg, Va.	W, 12-7 W, 4-1 & 9-5 W, 9-5 W, 9-5 L, 5-1 W, 13-9 Y, 10-2, W, 11-1 W, 9-8 (8) L, 6-5 (8) W, 7-0 L, 11-3 (5) W, 12-1 (5) L, 4-1
24 25 28 APRII 1 2 2 4 6 7 8 8 11 14 15 15 18 20 21	CHATTANOOGA CHATTANOOGA (DH) LIBERTY DUKE* DUKE* DUKE* LONGWOOD (DH) at Virginia* at Virginia* at Virginia* at Virginia* at Notre Dame* at Notre Dame* at Notre Dame* at Notre Dame* ADFORD FLORIDA STATE* FLORIDA STATE*	Blacksburg, Va. Blacksburg, Va. Blacksburg, Va. Blacksburg, Va. Blacksburg, Va. Blacksburg, Va. Blacksburg, Va. Charlottesville, Va. Charlottesville, Va. Charlottesville, Va. Blacksburg, Va. Blacksburg, Va. Blacksburg, Va. Blacksburg, Va.	W, 12-7 W, 4-1 & 9-5 W, 9-5 W, 9-5 V, 10-2, W, 11-1 W, 9-8 (8) L, 6-5 (8) W, 7-0 L, 11-0 (5) L, 6-1 W, 8-7 L, 11-3 (5) W, 12-1 (5) L, 4-1 L, 6-3
24 25 28 APRII 1 2 2 4 6 7 8 11 15 15 18 20 21 22	CHATTANOOGA CHATTANOOGA (DH) LIBERTY DUKE* DUKE* DUKE* LONGWOOD (DH) at Virginia* at Virginia* at Virginia* at Virginia* TENNESSEE at Notre Dame* at Notre Dame* at Notre Dame* at Notre Dame* ADFORD FLORIDA STATE* FLORIDA STATE*	Blacksburg, Va. Blacksburg, Va. Blacksburg, Va. Blacksburg, Va. Blacksburg, Va. Blacksburg, Va. Blacksburg, Va. Charlottesville, Va. Charlottesville, Va. Charlottesville, Va. Blacksburg, Va. Blacksburg, Va. Blacksburg, Va. Blacksburg, Va. Blacksburg, Va.	W, 12-7 W, 4-1 & 9-5 W, 9-5 W, 9-5 L, 7-1 L, 5-1 W, 13-9 J, 10-2, W, 11-1 W, 9-8 (8) L, 6-5 (8) W, 7-0 L, 11-0 (5) L, 6-1 W, 87 L, 11-3 (5) U, 12-1 (5) L, 4-1 L, 6-3 L, 16-7 (5)
24 25 28 APRII 1 2 2 4 6 7 8 11 15 15 15 18 20 21 22 25	CHATTANOOGA CHATTANOOGA (DH) LIBERTY DUKE* DUKE* DUKE* DUKE* LONGWOOD (DH) at Virginia* at Virginia* at Virginia* at Virginia* at Virginia* at Notre Dame* at Notre Dame* at Notre Dame* at Notre Dame* at Notre Dame* FLORIDA STATE* FLORIDA STATE* FLORIDA STATE* FLORIDA STATE*	Blacksburg, Va. Blacksburg, Va. Blacksburg, Va. Blacksburg, Va. Blacksburg, Va. Blacksburg, Va. Blacksburg, Va. Charlottesville, Va. Charlottesville, Va. Charlottesville, Va. Blacksburg, Va. Blacksburg, Va. Blacksburg, Va. Blacksburg, Va. Blacksburg, Va. Blacksburg, Va. Blacksburg, Va.	W, 12-7 W, 4-1 & 9-5 W, 9-5 W, 9-5 V, 9-8 V, 10-2, W, 11-1 W, 9-8 (8) U, 6-5 (8) W, 7-0 L, 11-0 (5) U, 6-1 W, 8-7 L, 11-3 (5) L, 4-1 L, 6-7 (5) L, 2-1
24 25 28 APRII 1 2 2 4 6 7 8 11 14 15 15 18 20 21 22 25 28	CHATTANOOGA CHATTANOOGA (DH) LIBERTY DUKE* DUKE* DUKE* DUKE* LONGWOOD (DH) at Virginia* at Virginia* at Virginia* at Virginia* at Vorte Dame* at Notre Dame* at Notre Dame* at Notre Dame* at Notre Dame* FLORIDA STATE* FLORIDA STATE* FLORIDA STATE* FLORIDA STATE* At Marshall CLEMSON*	Blacksburg, Va. Blacksburg, Va. Blacksburg, Va. Blacksburg, Va. Blacksburg, Va. Blacksburg, Va. Blacksburg, Va. Charlottesville, Va. Charlottesville, Va. Charlottesville, Va. Charlottesville, Va. Blacksburg, Va. Blacksburg, Va. Blacksburg, Va. Blacksburg, Va. Blacksburg, Va. Blacksburg, Va.	W, 12-7 W, 4-1 & 9-5 W, 9-5 W, 9-5 V, 10-2, W, 11-1 W, 9-8 (8) L, 6-5 (8) W, 7-0 L, 11-0 (5) W, 10-2 L, 11-3 (5) W, 12-1 (5) L, 4-1 L, 6-3 L, 16-7 (5) L, 2-1 GPM
24 25 28 APRII 1 2 2 4 6 7 8 11 15 15 18 20 21 22 25 28 29	CHATTANOOGA CHATTANOOGA (DH) LIBERTY DUKE* DUKE* DUKE* LONGWOOD (DH) at Virginia* at Virginia* at Virginia* at Virginia* at Notre Dame* at Notre Dame* at Notre Dame* at Notre Dame* ADFORD FLORIDA STATE* FLORIDA STATE* FLORIDA STATE* at Marshall CLEMSON*	Blacksburg, Va. Blacksburg, Va. Blacksburg, Va. Blacksburg, Va. Blacksburg, Va. Blacksburg, Va. Blacksburg, Va. Charlottesville, Va. Charlottesville, Va. Charlottesville, Va. Charlottesville, Va. Blacksburg, Va. Blacksburg, Va. Blacksburg, Va. Blacksburg, Va. Blacksburg, Va. Blacksburg, Va. Blacksburg, Va. Blacksburg, Va.	W, 12-7 W, 4-1 & 9-5 W, 9-5 W, 9-5 V, 10-2, W, 11-1 W, 13-9 V, 10-2, W, 11-1 W, 9-8 (8) L, 6-5 (8) W, 7-0 L, 11-0 (5) L, 6-1 W, 8-7 L, 11-3 (5) W, 12-1 (5) L, 4-1 L, 6-3 L, 16-7 (5) L, 2-1 6PM 2PM
24 25 28 APRII 1 2 2 4 6 7 8 11 14 15 15 18 20 21 22 25 28 29 30	CHATTANOOGA CHATTANOOGA (DH) LIBERTY DUKE* DUKE* DUKE* DUKE* LONGWOOD (DH) at Virginia* at Virginia* at Virginia* at Virginia* at Vorte Dame* at Notre Dame* at Notre Dame* at Notre Dame* at Notre Dame* FLORIDA STATE* FLORIDA STATE* FLORIDA STATE* FLORIDA STATE* At Marshall CLEMSON*	Blacksburg, Va. Blacksburg, Va. Blacksburg, Va. Blacksburg, Va. Blacksburg, Va. Blacksburg, Va. Blacksburg, Va. Charlottesville, Va. Charlottesville, Va. Charlottesville, Va. Charlottesville, Va. Blacksburg, Va. Blacksburg, Va. Blacksburg, Va. Blacksburg, Va. Blacksburg, Va. Blacksburg, Va.	W, 12-7 W, 4-1 & 9-5 W, 9-5 W, 9-5 V, 10-2, W, 11-1 W, 9-8 (8) L, 6-5 (8) W, 7-0 L, 11-0 (5) W, 10-2 L, 11-3 (5) W, 12-1 (5) L, 4-1 L, 6-3 L, 16-7 (5) L, 2-1 GPM
24 25 28 APRII 1 2 2 4 6 7 8 11 15 15 18 20 21 22 25 28 29	CHATTANOOGA CHATTANOOGA (DH) LIBERTY DUKE* DUKE* DUKE* LONGWOOD (DH) at Virginia* at Virginia* at Virginia* at Virginia* at Notre Dame* at Notre Dame* at Notre Dame* at Notre Dame* ADFORD FLORIDA STATE* FLORIDA STATE* FLORIDA STATE* at Marshall CLEMSON*	Blacksburg, Va. Blacksburg, Va. Blacksburg, Va. Blacksburg, Va. Blacksburg, Va. Blacksburg, Va. Blacksburg, Va. Charlottesville, Va. Charlottesville, Va. Charlottesville, Va. Charlottesville, Va. Blacksburg, Va. Blacksburg, Va. Blacksburg, Va. Blacksburg, Va. Blacksburg, Va. Blacksburg, Va. Blacksburg, Va. Blacksburg, Va.	W, 12-7 W, 4-1 & 9-5 W, 9-5 W, 9-5 V, 10-2, W, 11-1 W, 13-9 V, 10-2, W, 11-1 W, 9-8 (8) L, 6-5 (8) W, 7-0 L, 11-0 (5) L, 6-1 W, 8-7 L, 11-3 (5) W, 12-1 (5) L, 4-1 L, 6-3 L, 16-7 (5) L, 2-1 6PM 2PM
24 25 28 APRII 1 2 2 4 6 7 8 11 14 15 15 18 20 21 22 25 28 29 30 MAY	CHATTANOOGA CHATTANOOGA (DH) LIBERTY DUKE* DUKE* DUKE* DUKE* LONGWOOD (DH) at Virginia* at Virginia* at Virginia* at Virginia* at Virginia* at Notre Dame* at Notre Dame* a	Blacksburg, Va. Blacksburg, Va.	W, 12-7 W, 4-1 & 9-5 W, 9-5 W, 9-5 L, 7-1 L, 5-1 W, 13-9 J, 10-2, W, 11-1 W, 9-8 (8) L, 6-5 (8) W, 7-0 L, 11-0 (5) L, 6-1 W, 8-7 L, 11-3 (5) U, 12-1 (5) L, 4-1 L, 6-3 L, 16-7 (5) L, 2-1 6PM 2PM Noon
24 25 28 APRII 1 2 2 4 6 7 8 11 14 15 15 18 20 21 22 25 28 29 30	CHATTANOOGA CHATTANOOGA (DH) LIBERTY DUKE* DUKE* DUKE* LONGWOOD (DH) at Virginia* at Virginia* at Virginia* at Virginia* at Notre Dame* at Notre Dame* at Notre Dame* at Notre Dame* ADFORD FLORIDA STATE* FLORIDA STATE* FLORIDA STATE* at Marshall CLEMSON*	Blacksburg, Va. Blacksburg, Va. Blacksburg, Va. Blacksburg, Va. Blacksburg, Va. Blacksburg, Va. Blacksburg, Va. Charlottesville, Va. Charlottesville, Va. Charlottesville, Va. Charlottesville, Va. Blacksburg, Va. Blacksburg, Va. Blacksburg, Va. Blacksburg, Va. Blacksburg, Va. Blacksburg, Va. Blacksburg, Va. Blacksburg, Va.	W, 12-7 W, 4-1 & 9-5 W, 9-5 W, 9-5 V, 10-2, W, 11-1 W, 13-9 V, 10-2, W, 11-1 W, 9-8 (8) L, 6-5 (8) W, 7-0 L, 11-0 (5) L, 6-1 W, 8-7 L, 11-3 (5) W, 12-1 (5) L, 4-1 L, 6-3 L, 16-7 (5) L, 2-1 6PM 2PM

 $\label{eq:Caps} Caps = home \mid at = road \mid vs, = neutral site \mid * = ACC conference game \mid DH = doubleheader \\ \# UNCW TOURNAMENT \mid $ TAXACT CLEARWATER INVITATIONAL \mid % LONE STAR STATE \\ \end{tabular}$ INVITATIONAL | POSTSEASON

RANKINGS = USA TODAY/NFCA COACHES' POLL / ESPN.COM/USA SOFTBALL POLL

VIRGINIA TECH CONTACT

Bree Williams Assistant Director, Strategic Communications Phone: (513) 594-2278 Email: bwilliams17@vt.edu

@HokiesSoftball



NFCA Week 11 Top 25 Poll April 25 | *Opponents in italics*

дрп	April 25 Opponents in italies			
Tear	n (1st place votes)	Record	Points	Last
1	Oklahoma (32)	42-1	800	1
2	UCLA	43-4	767	2
3	Tennessee	37-5	734	4
4	Florida State	<i>39-</i> 8	698	5
5	Texas	39-9-1	659	7
6	Clemson	44-5	641	6
7	Oklahoma State	<i>39-</i> 8	603	3
8	Duke	40-8	545	10
9	Stanford	34-10	543	8
10	Washington	33-10	511	9
11	Georgia	37-10	478	12
12	Arkansas	34-13	453	11
13	LSU	37-11	367	15
T14	Florida	32-13	352	13
T14	Oregon	31-11	352	17
16	Alabama	34-15	310	14
17	Auburn	35-14	307	19
18	Baylor	34-13	268	16
19	Wichita State	40-8	189	23
20	Kentucky	27-15-1	183	20
21	Virginia Tech	33-15	175	18
22	Northwestern	30-10	170	21
23	Utah	30-10	133	22
24	Central Arkansas	33-9	56	24
25	Texas A&M	29-17	46	25

Receiving Votes: Boston University (28), California (13), Arizona (8), Louisiana (6), Louisville (2), Boise State (1), Nebraska (1), Notre Dame (1).

USA So	oftball Week 11 Top 25 Poll	
April 25	Opponents in italics	

Теа	m (1st place votes)	Record	Points	Last
1	Oklahoma (25)	42-1	625	1
2	UCLA	43-4	598	2
3	Tennessee	37-5	571	4
4	Florida State	39-8	548	5
5	Texas	39-9-1	517	7
6	Clemson	44-5	491	6
7	Oklahoma State	39-8	483	3
8	Stanford	34-10	415	8
9	Duke	40-8	414	10
10	Washington	40-8	411	9
11	Georgia	37-10	386	11
12	Arkansas	34-13	347	12
13	Oregon	31-11	281	16
14	LSU	37-11	277	15
15	Florida	32-12	247	14
16	Alabama	34-15	242	13
17	Auburn	35-14	239	21
18	Northwestern	30-10	216	17
19	Utah	30-10	196	18
20	Baylor	34-13	156	19
21	Wichita State	40-8	132	23
22	Kentucky	27-15-1	111	20
23	Texas A&M	29-17	58	24
24	Virginia Tech	33-15	49	22
25	Louisiana	36-13	47	25

Receiving Votes: Central Arkansas (29), California (16), Arizona (8), Arizona State (7), South Carolina (4), Louisville (2), Missouri (1).

GENERAL INFORMATION

GENERAL INFORMATION	
University Name	Virginia Tech
Location	Blacksburg, Va.
Founded	
Enrollment	
President	Dr. Timothy Sands
Director of Athletics	
Nickname	Hokies
Mascot	Hokie Bird
Colors	Chicago Maroon and Burnt Orange
Affilliation	
Conference	Atlantic Coast
Home Field	Tech Softball Park (TSP)
Capacity	

INFORMATION

2022 Record	
2022 Conference Record / Finish	21-2 / 1st in ACC
Starters Returning / Lost	
Newcomers	8

_

Staff	
Head Coach (Alma Mater)	Pete D'Amour (Missouri)
Virginia Tech Record / Years	151-40 / Fifth season
Overall Record / Years	
Assistant Coach	Doug Gillis (Northwood)
Assistant Coach	Mike Lewis (Missouri-Kansas City)
Student Assistant Coach	Mackenzie Lawter (Virginia Tech '22)
Director of Operations	Bill Old (Randolph-Macon)
Athletic Trainer	Kristen Matthis (Pitt, UCF)
Strength & Conditioning	Kelly Murphy (Cornell, Columbia)

ROSTER

IEK						
Name	Yr.	B/T	Pos.	Ht.	Hometown	High School / Previous School
Jayme Bailey	Sr.	R/R	UT	5-5	Scott Depot, W.Va	. Hurricane
Jenna Pearson	R-So.	R/R	UT	5-8	North Stafford, Va	. North Stafford
Addy Greene	Jr.	L/R	OF	5-9	Suffolk, Va.	Nansemond-Suffolk Academy
Teagan Thrunk	Fr.	R/R		5-8	Point Pleasant, N	 Point Pleasant Borough
Kelsey Bennett	Sr.	R/R	IF	5-5	Buford, Ga.	Buford
Megan Furr	Fr.	L/L	OF	5-7	Centreville, Va.	Westfield
Kylie Aldridge	Fr.	L/R	С	5-11	Fayetteville, N.C.	Gray's Creek
Shanan Hester	Gr.	R/R	UT	5-6	Wendell, N.C.	Roanoke College / Corinth Holders
Payton List	Fr.	R/R	Р	5-11	Beaver, Pa.	Beaver Area
Emma Jackson	Fr.	R/R	OF	5-8	Chincoteague, Va.	Chincoteague
Emma Yates	Jr.	R/R	С	5-6	Fairfax Station, Va	South County
Meredith Slaw	Sr.	L/R	IF	5-11	Warsaw, Va.	Rappahannock
Molly Jacobson	R-So.	R/R	Р	6-0	Waukee, Iowa	Waukee
Lyndsey Grein	Fr.			5-7	Mokena, III.	Lincoln-Way Central
Madison Hanson	Jr.	R/R	IF	5-11	Smithfield, Va.	Isle of Wight Academy
Trinity Martin	Fr.	L/R	OF	5-8	Nathalie, Va.	Halifax County
Kelsey Brown	Sr.	L/R	OF	5-6	Haymarket, Va.	Battlefield / JMU
Maija Louko	Jr.	R/R	IF	5-7	Reston, Va.	South Lakes
Morgan Overaitis	Sr.	L/R	OF	5-4	Canton, Mich.	Salem / Michigan
Emma Lemley	So.	R/R	Р	5-6	Forest, Va.	Jefferson Forest
Grace Chavez	Sr.	R/R	С	5-9	Las Vegas, Nev.	West Career & Technical Academy
Rachel Castine	So.	R/R	UT	5-9	Chesapeake, Va.	Greenbrier Christian Academy
Bre Peck	So.	R/R	UT	5-10	Royersford, Pa.	Spring-Ford
Emma Ritter	Jr.	R/R	OF	5-9	Perryville, Md.	John Carroll
Cameron Fagan	Jr.	L/R	IF	5-8	Dunnellon, Fla.	Dunnellon
	Name Jayme Bailey Jenna Pearson Addy Greene Teagan Thrunk Kelsey Bennett Megan Furr Kylie Aldridge Shanan Hester Payton List Emma Jackson Emma Yates Meredith Slaw Molly Jacobson Lyndsey Grein Madison Hanson Trinity Martin Kelsey Brown Maija Louko Morgan Overaitis Emma Lemley Grace Chavez Rachel Castine Bre Peck Emma Ritter	NameYr.Jayme BaileySr.Jenna PearsonR-So.Addy GreeneJr.Teagan ThrunkFr.Kelsey BennettSr.Megan FurrFr.Kylie AldridgeFr.Shanan HesterGr.Payton ListFr.Emma JacksonFr.Emma YatesJr.Meredith SlawSr.Molly JacobsonR-So.Lyndsey GreinFr.Trinity MartinFr.Kelsey BrownSr.Maija LoukoJr.Morgan OveraitisSr.Emma LemleySo.Grace ChavezSr.Rachel CastineSo.Bre PeckSo.Emma RitterJr.	NameYr.B/TJayme BaileySr.R/RJenna PearsonR-So.R/RAddy GreeneJr.L/RTeagan ThrunkFr.R/RKelsey BennettSr.R/RMegan FurrFr.L/LKylie AldridgeFr.L/RShanan HesterGr.R/RPayton ListFr.R/REmma JacksonFr.R/RMeredith SlawSr.L/RMolly JacobsonR-So.R/RLyndsey GreinFr.R/RTrinity MartinFr.L/RMorgan OveraitisSr.L/RMorgan OveraitisSr.L/RRachel CastineSo.R/RBre PeckSo.R/REmma RitterJr.R/R	NameYr.B/TPos.Jayme BaileySr.R/RUTJenna PearsonR-So.R/RUTAddy GreeneJr.L/ROFTeagan ThrunkFr.R/RIFMegan FurrFr.L/ROFKylie AldridgeFr.L/RCShanan HesterGr.R/RUTPayton ListFr.L/RCShanan HesterGr.R/RUTPayton ListFr.R/ROFEmma JacksonFr.R/ROFEmma YatesJr.R/RCMeredith SlawSr.L/RIFMolly JacobsonR-So.R/RPLyndsey GreinFr.R/RPMadison HansonJr.R/RIFTrinity MartinFr.L/ROFKelsey BrownSr.L/ROFMorgan OveraitisSr.L/ROFEmma LemleySo.R/RPGrace ChavezSr.R/RCRachel CastineSo.R/RUTBre PeckSo.R/RUTEmma RitterJr.R/ROF	Name Yr. B/T Pos. Ht. Jayme Bailey Sr. R/R UT 5-5 Jenna Pearson R-So. R/R UT 5-8 Addy Greene Jr. L/R OF 5-9 Teagan Thrunk Fr. R/R IF 5-8 Kelsey Bennett Sr. R/R IF 5-7 Megan Furr Fr. L/L OF 5-7 Kylie Aldridge Fr. L/R C 5-11 Shanan Hester Gr. R/R UT 5-6 Payton List Fr. R/R OF 5-8 Emma Jackson Fr. R/R OF 5-8 Emma Yates Jr. R/R P 5-11 Molly Jacobson R-So. R/R P 5-7 Madison Hanson Jr. R/R IF 5-11 Trinity Martin Fr. L/R OF 5-8 Kelsey Brown Sr.	NameYr.B/TPos.Ht.HometownJayme BaileySr.R/RUT5-5Scott Depot, W.VaJenna PearsonR-So.R/RUT5-8North Stafford, VaAddy GreeneJr.L/ROF5-9Suffolk, Va.Teagan ThrunkFr.R/RIF5-8Point Pleasant, N.J.Kelsey BennettSr.R/RIF5-5Buford, Ga.Megan FurrFr.L/RC5-11Fayetteville, Va.Kylie AldridgeFr.L/RC5-11Fayetteville, N.C.Shanan HesterGr.R/RUT5-6Wendell, N.C.Payton ListFr.R/RP5-11Beaver, Pa.Emma JacksonFr.R/ROF5-8Chincoteague, Va.Meredith SlawSr.L/RIF5-11Warsaw, Va.Molly JacobsonR-So.R/RP6-0Waukee, IowaLyndsey GreinFr.R/RP5-7Mokena, Ill.Madison HansonJr.R/RIF5-71Smithfield, Va.Trinity MartinFr.L/ROF5-8Nathalie, Va.Morgan OveraitisSr.L/ROF5-6Haymarket, Va.Morgan OveraitisSr.L/ROF5-7Reston, Va.Morgan OveraitisSr.L/ROF5-9Las Vegas, Nev.Rachel CastineSo.R/RP5-0Forest, Va.Grace Chavez

¥





2022 Regular Season ACC Standings

Team Virginia Tech	OverallACC Pct. 40-6 21-2.913
Duke	40-7 19-3 .864
Florida State	49-5 19-5 .792
Notre Dame	39-9 16-5 .762
Clemson	37-14 14-10.583
Virginia	27-23 13-11.542
Georgia Tech	36-15 11-13.458
Louisville	27-24 10-14.417
Syracuse	24-20 7-15 .318
NC State	33-22 7-17 .292
North Carolina	23-28 6-18 .250
Boston College	20-27 6-18 .250
Pitt	14-27 2-20 .091

2023 Predicted Order of Finish

1. Florida State 2. Virginia Tech 3. Clemson 4. Duke 5. Notre Dame 6. Georgia Tech 7. Louisville 8. Virginia 9. Syracuse 10. NC State 11. North Carolina 12. Boston College 13. Pitt

2023 All-ACC Preseason Team

INF

Karina Gaskins, Notre Dame, Jr **Cameron Fagan, Virginia Tech, Jr.** Mack Leonard, Florida State, Gr. Alia Logoleo, Clemson, R-Jr. Devin Flaherty, Florida State, Sr.

OF

Kaley Mudge, Florida State, Sr. Emma Ritter, Virginia Tech, Jr. McKenzie Clark, Clemson, Jr. Leaa Hanks, Notre Dame, Sr.

С

Emma Kauf, Georgia Tech, Sr.

Ρ

Katheryn Sandercock, FSU, R-Sr. Valerie Cagle, Clemson, R-Jr. **Emma Lemley, Virginia Tech, So.**

DP (Tie)

Kalei Harding, Florida St., Jr. Meredith Slaw, Virginia Tech, Sr.

TOTAL BASES LEADER

Jayme Bailey is now tied for the lead in career total bases with 408 over her five-year career
She is tied with Megan Evans (2002-05) and is set to break that record this weekend with one more base

Kelsey Bennett isn't far behind Bailey, recording
400 total bases over her five-year career as well
The two seniors should end their Hokie careers in

the top two of total bases in Virginia Tech softball history

JAYME BAILEY HOMECOMING

• Senior Jayme Bailey returns to her home state this week as the Hokies travel to Huntington,

W.Va. to take on Marshall in a midweek • Bailey is from Scott Depot, W.Va., which is

approximately 40 minutes from Huntington, and went to Hurricane High School

• While at Hurricane, Bailey was a four-time WVSSAC AAA state champion and a four-time First-Team All-State selection

BROWN BITS

• Since making her return during the Duke series, Kelsey Brown has been leading the Hokies at the plate with a .553 batting average heading into the FSU series

In her 11 games played, the senior has 21 hits, including two doubles and one RBI. Her slugging percentage sits at .605 and she has 23 total bases
Brown has also been getting it done on the base paths, scoring 13 runs and going a perfect 5-for-5 in stolen bases

CASTINE IN THE MIX

• Rachel Castine has made the start at either shortstop or catcher the last five games for the Hokies as they head into the weekend with Florida State, including the start at catcher Tuesday evening against Radford

• Over those five games, Castine has two hits and three RBI, all coming in the series against Notre Dame.

Castine had an RBI triple in game one against the Irish and added a two-RBI single in game three
The sophomore has also walked three times in her seven at bats to lead the team, registering a .500 on base percentage

ACC PLAYER OF THE WEEK

• Kelsey Brown was named the Co-ACC Player of the Week, the league announced on April 11. The senior earned the award for the first time in her career after leading the Hokies at the plate last week.

• The outfielder hit .700 as the leadoff hitter with 14 hits in 20 at bats. She also added two doubles, an RBI and nine runs scored with an .800 slugging percentage.

• She is also leading the team with a .463 batting average this season and is a perfect 13-for-13 in stolen bases.

TOUGH OUT

As of April 26, Emma Ritter is ranked first in the ACC and 6th nationally as the toughest to strikeout.
She has only four strikeouts in 154 at bats, recording a .364 batting average with 56 hits, including 10 doubles, two triples and three 12 home runs, adding 38 RBI.

• Ritter is building off of the 2022 season, in which she struck out only six times in 165 at bats.

LEMLEY SHUTOUTS

• Emma Lemley recorded her fourth shutout of the season against Virginia, earning her 19th win of the season with the Hokies 7-0 showing over the Cavaliers

 Along with the shutout of Virginia, the sophomore has thrown one against East Carolina, UNCW and NC State

• Lemley has 229 strikeouts on the season and also adds three saves to her 19 wins. She leads the team with a .223 opponent batting average

BIG BATS

• The Hokies exploded for 21 runs against Longwood, sweeping the Lancers in two run-rule victories.

Emma Ritter had a big night in both games, leading the team with six RBI between the two games.
In game one, the junior went 4-for-4 with three doubles, tying the Virginia Tech single-game record.
She followed that up with her 10th home run of the season in game two, bringing in two more runs
Cameron Fagan had a home run in each game, recording four RBI on the night. Rachel Castine was also in the mix, with three hits on the night and three RBI. Emma Yates recorded her first hit of the season, adding an RBI

ZOOMIN'

• The Hokies stole eight bases between the two games against Longwood, with six in game two which is a season-high.

• On the season, Tech has 39 stolen bases as Emma Ritter is a perfect 14-for-14 and Kelsey Brown is 10-for-10

• Brown was also back in the mix against Longwood, recording four hits, two of which on a bunt. The senior also scored five runs in her two games played.

RITTER RAKES

• Emma Ritter hit .400 over the four games played for the Hokies (3/28 - 4/2), bumping her overall batting average to .373 on the season

• The outfielder had four hits, including one double and adding two home runs in the final game of the series against Duke to help lead the Hokies to the win

• She finished with four RBI and a 1.100 slugging percentage, adding three walks and a .571 on base percentage.

• Ritter was also 2-for-2 on the weekend in stolen bases, adding to her perfect 12-for-12 in stolen bases

HOKIES IN THE POLLS

NFCA	USA Softball	Softball America	DI Softball
P 11	11	11	13
W1 8	9	8	11
W2 10	12	16	15
W3 10	13	16	17
W4 11	13	15	16
W5 13	15	16	16
W6 11	14	15	16
W7 12	T16	20	19
W8 13	17	20	18
W9 14	17	22	20
W10 18	22	NR	NR
W11 21	24	NR	NR

Multiple Hit Games	2	3	4	5+	Total
97 Cameron Fagan	12	2	-	-	14
90 Emma Ritter	10	3	1	-	14
2 Jayme Bailey	12	1	-	-	13
88 Bre Peck	11	1	-	-	12
21 Kelsey Brown	6	3	1	-	10
6 Addy Greene	6	1	-	-	7
8 Kelsey Bennett	4	-	1	-	5
7 Teagan Thrunk	3 2	1	-	-	5 4 2 2 1
11 Kylie Aldridge	2	-	-	-	2
24 Morgan Overaitis	2	-	-	-	2
14 Emma Jackson	1	-	-	-	
44 Rachel Castine	1	-	-	-	1
28 Grace Chavez	1	-	-	-	1
19 Madison Hanson	1	-	-	-	1
TEAM	72	12	3	0	87
Hitting Streaks	Lo	ngest	Сι	irren	<u>t</u>
90 Emma Ritter	Lo	15	Cı	<mark>irren</mark> 2	<u>t</u>
90 Emma Ritter 2 Jayme Bailey	Lo	15 9	Cı		<u>t</u>
90 Emma Ritter 2 Jayme Bailey 97 Cameron Fagan	Lo	15 9 8	Cı	2 - -	<u>t</u>
90 Emma Ritter 2 Jayme Bailey 97 Cameron Fagan 6 Addy Greene	Lo	15 9 8 7	Cı	2 - -	<u>t</u>
90 Emma Ritter 2 Jayme Bailey 97 Cameron Fagan 6 Addy Greene 21 Kelsey Brown	Lo	15 9 8 7 6	<u>C</u> ı		<u>t</u>
90 Emma Ritter 2 Jayme Bailey 97 Cameron Fagan 6 Addy Greene 21 Kelsey Brown 14 Emma Jackson	Lo	15 9 8 7 6 5	<u>Cı</u>	2 - -	<u>t</u>
90 Emma Ritter 2 Jayme Bailey 97 Cameron Fagan 6 Addy Greene 21 Kelsey Brown 14 Emma Jackson 19 Madison Hanson	Lo	15 9 8 7 6 5 4	Cı	2 - 2 1 -	<u>t</u>
90 Emma Ritter 2 Jayme Bailey 97 Cameron Fagan 6 Addy Greene 21 Kelsey Brown 14 Emma Jackson 19 Madison Hanson 88 Bre Peck	Lo	15 9 8 7 6 5 4 4	Cı	2 - -	<u>t</u>
90 Emma Ritter 2 Jayme Bailey 97 Cameron Fagan 6 Addy Greene 21 Kelsey Brown 14 Emma Jackson 19 Madison Hanson 88 Bre Peck 44 Rachel Castine	Lo	15 9 7 6 5 4 4 4	<u>C</u>	2 - 2 1 -	<u>t</u>
90 Emma Ritter 2 Jayme Bailey 97 Cameron Fagan 6 Addy Greene 21 Kelsey Brown 14 Emma Jackson 19 Madison Hanson 88 Bre Peck 44 Rachel Castine 8 Kelsey Bennett	<u>Lo</u>	15 9 7 6 5 4 4 4	<u><u> </u></u>	2 - 2 1 -	<u>t</u>
90 Emma Ritter 2 Jayme Bailey 97 Cameron Fagan 6 Addy Greene 21 Kelsey Brown 14 Emma Jackson 19 Madison Hanson 88 Bre Peck 44 Rachel Castine 8 Kelsey Bennett 28 Grace Chavez	<u>Lo</u>	15 9 7 6 5 4 4 4	Cı	2 - 2 1 -	<u>t</u>
90 Emma Ritter 2 Jayme Bailey 97 Cameron Fagan 6 Addy Greene 21 Kelsey Brown 14 Emma Jackson 19 Madison Hanson 88 Bre Peck 44 Rachel Castine 8 Kelsey Bennett 28 Grace Chavez 7 Teagan Thrunk	<u>Lo</u>	15 9 7 6 5 4 4 4	Cı	2 - 2 1 - 3 - -	<u>t</u>
90 Emma Ritter 2 Jayme Bailey 97 Cameron Fagan 6 Addy Greene 21 Kelsey Brown 14 Emma Jackson 19 Madison Hanson 88 Bre Peck 44 Rachel Castine 8 Kelsey Bennett 28 Grace Chavez 7 Teagan Thrunk 11 Kylie Aldridge	<u>Lo</u>	15 9 7 6 5 4 4 4	Cı	2 - 2 1 -	<u>t</u>
90 Emma Ritter 2 Jayme Bailey 97 Cameron Fagan 6 Addy Greene 21 Kelsey Brown 14 Emma Jackson 19 Madison Hanson 88 Bre Peck 44 Rachel Castine 8 Kelsey Bennett 28 Grace Chavez 7 Teagan Thrunk 11 Kylie Aldridge 24 Morgan Overaitis	<u>Lo</u>	15 9 7 6 5 4 4 4	<u>C</u>	2 - 2 1 - 3 - -	<u>t</u>
90 Emma Ritter 2 Jayme Bailey 97 Cameron Fagan 6 Addy Greene 21 Kelsey Brown 14 Emma Jackson 19 Madison Hanson 88 Bre Peck 44 Rachel Castine 8 Kelsey Bennett 28 Grace Chavez 7 Teagan Thrunk 11 Kylie Aldridge	Lo	15 9 8 7 6 5 4 4	Cı	2 - 2 1 - 3 - -	<u>t</u>

Multiple RBI Games	2	3	4	5+	Total
2 Jayme Bailey	6	5	1	-	12
90 Emma Ritter	6	-	3	1	10
97 Cameron Fagan	7	2	-	-	9
88 Bre Peck	1	4	2	1	8
8 Kelsey Bennett	6	-	-	1	7
6 Addy Greene	2	2	2	-	6
7 Teagan Thrunk	4	-	1	-	5
44 Rachel Castine	4	-	-	-	4
28 Grace Chavez	2	-	-	-	2
11 Kylie Aldridge	1	1	-	-	2
19 Madison Hanson	1	1	-	-	2
14 Emma Jackson	1	1	-	-	2
21 Kelsey Brown	1	-	-	-	1
TEAM	42	16	9	3	70

1

1

15 Emma Yates

Reached Base Streaks	Longest	Current
97 Cameron Fagan	17	1
90 Emma Ritter	16	3
2 Jayme Bailey	13	-
88 Bre Peck	11	3
6 Addy Greene	9	8
21 Kelsey Brown	8	8
14 Emma Jackson	6	-
8 Kelsey Bennett	5	-
28 Grace Chavez	4	-
19 Madison Hanson	4	-
44 Rachel Castine	4	-
20 Trinity Martin	3	3
16 Meredith Slaw	3	-
7 Teagan Thrunk	3	-
11 Kylie Aldridge	3	3
24 Morgan Overaitis	3	-
10 Megan Furr	2	2
15 Emma Yates	1	1
22 Maija Louko	1	1

FIRST OF THE SEASON

Both Meredith Slaw and Rachel Castine hit their first home runs of the season in the series against Duke.
Slaw hit her first in game two against the Blue Devils, knocking the ball over the left field fence in a pinchhit opportunity. Slaw ended her 2022 season with nine home runs and a .353 batting average
Castine's first home run of the season in game three against Duke sparked the comeback for the Hokies. The sophomore got the start at shortstop and hit a home run in her first at bat of the game, as the Hokies

came back from a 5-0 deficit to win 13-8.

THE RISE OF ADDY GREENE

• Addy Greene has solidified herself in the Hokies lineup this season, after starting in less than half of Tech's games a season ago.

• Greene has started in 31 of 32 games this season heading into the Duke weekend, and is tied for first on the team in home runs with 10, compared to a season ago with only two home runs.

• She is third on the team in batting average with a .322 and is third on the team in RBI with 24, both a significant progression from last season.

• The right fielder has a .724 slugging percentage and 28 hits, compared to only 18 hits through all of last season.

SPREADING THE LOVE

All three of Virginia Tech's pitchers earned a win in the circle against Chattanooga, as Emma Lemley, Lyndsey Grein and Molly Jacobson all went 1-0
Following the weekend Lemley was 15-2 on the year, with Grein moving to 6-2 and Jacobson moving to 3-1. Lemley also earned her second save of the season in the game one win

• The Hokies staff combined for 253 strikeouts through March 27 and rank first in the conference and second nationally with a 7.23 strikeout-to-walk ratio. They

have also thrown six shutouts on the year.

WHERE THEY RANK

• As of April 26, Emma Lemley ranks at the top of the NCAA and ACC in several different categories so far this season

• She is first in the conference and second nationally with 246 strikeouts. Lemley also leads the ACC in strikeout-to-walk ratio and strikeouts per seven

innings • The Hokies pitching staff also leads the conference

with a 4.86 strikeout-to-walk ratio, which ranks fourth in the NCAA

• Offensively, Emma Ritter ranks first in the ACC and sixth nationally in toughest to strikeout

STOP US IF YOU'VE HEARD IT ...

• The Hokies continue to launch the long ball, hitting 15 home runs over six games (3/7-3/11)

• Twelve different Hokies have recorded a home run this season, with the majority of Tech's starting line up now with a home run

• On the other end, the Tech pitching staff has only given up 24 home runs through the 180.1 innings pitched

ACC PITCHER OF THE WEEK (3x)

• For the third straight week, Lemley was named ACC Pitcher of the Week on March 14, her sixth career weekly honor.

• This is the first time since Keely Rochard in 2020 that a pitcher has earned the award for three straight weeks.

• Lemley recorded wins over Mount St. Mary's and two wins over North Carolina.

She struck out 22 Tar Heels in her 14 innings of work.
On the weekend, Lemley finished with a .44 ERA with 26 strikeouts in her two appearances.

ALL ABOUT THE BATS

• The Hokie offense continued to shine in their ACC opening series, finishing the three games played with a .325 batting average, compared to a .134 put up by NC State

• Tech recorded 25 hits, including eight extra base hits, scoring 24 runs and posting an on base percentage of .597

• Five different Hokies recorded a home run, adding to the season total of 33. Greene hit two home runs and led the way with five RBI.

• As of Monday, March 6, the Hokies were second in NCAA Division I with 1.83 home runs per game

COMEBACK KIDS

• The Hokie bats have come up big in two games this season, working from behind to tie the game up via the long ball

• Most recently, Tech came back from down 5-2 in the top of the seventh against No. 9/13 Texas, getting a two-run home run off the bat of Kelsey Bennett and a solo shot from Emma Jackson to tie the game up at 5-5

The Hokies would win that game 6-5 in eight innings, as Cameron Fagan had the game-winning RBI
Tech also came back from a six-run deficit to tie the game in the top of the seventh against No. 5 Oklahoma State. Jayme Bailey, Kelsey Bennett and Bre Peck all had home runs to help the cause

ACTION JACKSON

• Freshman Emma Jackson made an impact on the Hokies weekend in Texas, coming up clutch with the game-tying home run against Texas, her first career home run in her first career start as DP

• She followed that up with a three-run home run in the run rule win over Texas Southern the following day

• As the DP over the weekend, Jackson hit .333 with four hits, scoring three runs and tallying four RBI

RECORD WATCH

Jayme Bailey and Kelsey Bennett are both closing in on obtaining career records at Virginia Tech softball
Bennett is five home runs from setting a new career record in home runs. She is at 44 and Megan Evans (2002-05) holds the current record with 50
She is now the new career record holder in runs batted in, with 166, taking over Evans' record of 161
Bailey is two triples away and Kelsey Brown is three triples from the career record of 12 from Bronwyn Blair (1998-01) and Bailey is two doubles away from Michelle Meadows (1997-00) with 48

2023 HONORS & AWARDS

Preseason

Cameron Fagan, Preseason All-ACC Team Cameron Fagan, Extra Innings Top 100 Emma Lemley, Softball America Preseason All-American

Emma Lemley, D1 Softball Preseason Top 100 Emma Lemley, Softball America Top 100 Emma Lemley, Softball America Top 100 Emma Lemley, Extra Innings Top 100 Emma Lemley, VSA Softball Player of the Year Top 50 Watch Lit Top 50 Watch List

Emma Ritter, Softball America Preseason All-American

Emma Ritter, D1 Softball Preseason Top 100

Emma Ritter, Softball America Top 100

Emma Ritter, Extra Innings Top 100 Emma Ritter, Preseason All-ACC Team Emma Ritter, USA Softball Player of the Year Top 50 Watch List

Meredith Slaw, Preseason All-ACC Team

2022 HONORS & AWARDS

Postseason Kelsey Bennett, All-ACC Third Team Kelsey Brown, All-ACC Third Team Cameron Fagan, All-ACC Second Team Cameron Fagan, NFCA First Team All-Mid Atlantic Region

Cameron Fagan, VaSID All-State First Team Mackenzie Lawter, All-ACC Second Team Mackenzie Lawter, NFCA Second Team All-Mid Atlantic Region

Emma Lemley, ACC Freshman of the Year Emma Lemley, All-ACC First Team Emma Lemley, ACC All-Freshman Team Emma Lemley, NFCA Second Team All-Mid

Atlantic Region Atlantic Region Emma Lemley, VaSID Freshman of the Year Emma Lemley, VaSID All-State First Team Morgan Overaitis, All-ACC Second Team Bre Peck, All-ACC Second Team Bre Peck, ACC All-Freshman Team Bre Peck, NFCA First Team All-Mid Atlantic

Region

Bre Peck, VaSID All-State First Team Emma Ritter, All-ACC First Team Emma Ritter, NFCA First Team All-Mid Atlantic

Region Emma Ritter, NFCA Third Team All-American Emma Ritter, VaSID Player of the Year Emma Ritter, VaSID All-State First Team

Keely Rochard, ACC Pitcher of the Year Keely Rochard, First Team All-ACC Keely Rochard, NFCA First Team All-Mid Atlantic Region

Keely Rochard, NFCA First Team All-American Keely Rochard, VaSID Pitcher of the Year Keely Rochard, VaSID All-State First Team Meredith Slaw, All-ACC First Team Meredith Slaw, NFCA First Team All-Mid Atlantic Region

Meredth Slaw, VaSID All-State First Team Darby Trull, All-ACC Third Team Darby Trull, NFCA Third Team All-Mid Atlantic Region

Inseason

Keely Rochard, ACC Pitcher of the Week (2/14), (4/5)

Emma Lemley, ACC Pitcher of the Week (3/9), (3/29), (4/26) Meredith Slaw, ACC Player of the Week (4/12)

Keely Rochard, USA Softball Collegiate Player of the Year Top-10 Finalist

Emma Lemley, Schutt Sports/NFCA Freshman of the Year Top-3 Finalist

HOKIE HOMERS

• The Hokies hit at least one home run in every game in Texas, hitting three against Texas and Texas Southern for a total of 27 as of Feb 27 to lead the NCAA • The Hokie lineup hit 10 home runs total throughout the weekend down in Clearwater

• Five of those home runs were recorded in game one against No. 5 Oklahoma State, all hit by different players throughout the game

 Madison Hanson, Bre Peck, Jayme Bailey, and Kelsey Bennett all hit two home runs while in Clearwater • Pinch hitting was key for Hokies in Clearwater as Madison Hanson and Morgan Overaitis both came in to hit significant home runs

HOW ABOUT HANSON

· Junior Madison Hanson had a career weekend at the plate, recording a .333 batting average and four RBI for the Hokies in Clearwater

· Hanson hit a clutch pinch-hit two-run home run against Oklahoma State, her first career home run • She continued her weekend as designated player

where she hit another home run during the win against Nebraska

 The junior also contributed an important RBI against No. 2 UCLA

• Hanson ended the weekend with a 1.000 slugging percentage

LEMLEY Ks

· Emma Lemley set a new career-high, 17 strikeouts, against No. 10 Arizona

· Lemley also pitched a solid game in the win against USF recording 15 strikeouts, giving up one run and no walks

 The sophomore has now racked up 143 strikeouts, which ranks first in the ACC and second nationally

BAILEY'S BAT

· Jayme Bailey went 10-for-14 on opening weekend to kick off her fifth year as a Hokie

 Throughout the weekend, she recorded one double, one triple and one home run

She contributed five RBI and three runs

 Bailey led the team with a .741 batting average on the weekend and also stole two bases

STAFF DEBUT

· The Hokie pitching staff consisting of Grein, Jacobson, Lemley and Peck worked together to average a 0.23 ERA on opening weekend

• The four pitchers only allowed four walks and three runs the entire weekend

 Newcomer Lyndsey Grein pitched the most innings for the staff with 14, striking out 11, nine of them against UNC Wilmington, a regional team a season ago

 Molly Jacobson and utility player Bre Peck also made their pitching debuts this season where they combined to toss a shutout against Purdue Fort Wayne

 This is Peck's first season on the pitching staff, playing primarily at 3rd base last season. Peck was the Pennsylvania Gatorade Player of the Year in 2019 and has a perfect game in the state quarterfinals on her resume

ROSTER RUNDOWN

• The Hokies return eight starters, including All-Ameri-

can Emma Ritter, as well as ACC Freshman of the Year Emma Lemley.

 Other returners include utility Jayme Bailey, infielder Kelsey Bennett, designated player Meredith Slaw, outfielder Kelsey Brown, utility Bre Peck and infielder Cameron Fagan

 Tech lost three starters from 2022, including All-American pitcher Keely Rochard, catcher Mackenzie Lawter (who returns this year as a Student Assistant Coach) and outfielder Darby Trull

 The Hokies welcome eight newcomers to the 2023 roster, with seven freshman and one transfer ready to make an impact

FRESH FACES

• The Hokies welcome seven freshman and one grad transfer to the 2023 roster

• Teagan Thrunk, an infielder from New Jersey, was ranked the 58th best player in the 2022 signing class, a First Team All-American infielder by Extra Innings Softball and a PGF All-American. She finished her senior year with a .532 batting average with 42 hits, five triples and seven home runs, as well as a 1.091 slugging percentage

• A catcher out of North Carolina, Kylie Aldridge was a 2022 Extra Innings Softball High School All-American, as well the 3A East State Player of the Year in 2021. As a senior, posted a .520 batting average with 27 RBI, 34 hits, a .630 OBP and a 1.496 OPS

· Lyndsey Grein will see some time in the circle, joining the Hokies from Mokena, Illinois. She recorded a 1.25 ERA as a senior with 197 strikeouts in 2022. Grein helped her team to a second-place finish at the 2021 State Championship, totaling 292 strikeouts on the season. At the plate, she finished with a .427 batting average with 28 RBL

• Megan Furr (Centreville, Va.), Payton List (Beaver, Pa.), Emma Jackson (Chincoteague, Va.) and Trinity Martin (Nathalie, Va.) join the Hokies for their freshman season and look to make an impact

 Shanan Hester joins the Hokies after a four-year career at Roanoke College. She played in 125 games over the course over her career, hitting over .300 each season. She was named NFCA All-Region and ODAC All-Tournament after a successful senior season

MACK IS BACK

• Head coach Pete D'Amour and Virginia Tech softball announced in Septmeber that All-ACC catcher, Mackenzie Lawter, will be returning as a student assistant coach for the 2022-23 season.

· A key component behind the plate for the Hokies, Lawter finished up her fifth year of eligibility during the 2022 season. Following her senior season, the catcher was named to the All-ACC Second Team, as well as NFCA Mid-Atlantic Region Second Team. • At the 2022 Blacksburg Regional, Lawter played a big role in advancing the Hokies to Super Regionals. She hit a two-run home run to bring in the game-winning run over Miami (OH) in an elimination game. The next day, Lawter hit the go-ahead three-run home run against No. 15 Kentucky in game seven to put the Hokies in position to close out the Regional with a win.

· Lawter will work with all aspects of the program this season. She will graduate from Virginia Tech in May 2023 with a Master's in Reputation Management.

USA SOFTBALL TOP 50 WATCH LIST

• Emma Lemley and Emma Ritter earned a spot on the USA Softball Top 50 Watch List for Player of the Year for the first time in their respective careers. • The Top 50 Watch List highlights athletes from 26 universities and nine athletic conferences from across the country. The ACC is represented with six athletes.

• The Top 25 finalists for Player of the Year will be announced on May 3, followed by the Top 10 on May 3 and Top 3 on May 17. The Player of the Year will be announced prior to the NCAA Women's College World Series.

IN THE POLLS

• The Hokies entered the 2023 season ranked No. 11 in both the USA Softball preseason poll and the NFCA poll

• On April 25, 2022 the Virginia Tech Softball team achieved their highest-ever national ranking, coming in at No. 2 after taking the ACC series at Florida State

• On March 7, 2022 the Hokies were ranked No. 1 in the NCAA RPI after the three-game sweep against Clemson. Tech then spent three straight weeks at No. 1

• The Hokies finished their historic season ranked No. 9 in the final polls

MORE D'AMOUR

• D'Amour is back for his fifth season after leading the Hokies to their second straight Super Regional appearance

• The Virginia Tech skipper has a .791 win percentage with a 151-40 record since his arrival at Virginia

Tech

• For the second straight season, D'Amour and his staff were honored with the NFCA Mid-Atlantic Staff of the Year award

• D'Amour is the 2022 ACC Coach of the Year, producing a conference high 11 All-ACC team members

REGULAR SEASON CHAMPS

The Hokies clinched their second ACC Regular Season Championship, run-ruling Boston College 9-0 to officially clinch the championship.
Tech last won the regular season in 2019, finishing 20-4 in the Coastal Division. The Hokies clinched the 2019 championship at Boston College as well with a sweep of the Eagles.
The 21-2 record in ACC play is the highest winning percentage in conference play in school history.

BEST ACC START

Tech's 13-0 start in conference games during the 2022 season is the league's best start since Florida State began league play 10-0 back in 2018.
The Hokies 13 straight ACC wins tied the 13 consecutive league contests the team won during a stretch of the 2014 season.

• Tech hadn't started undefeated through 13 games in conference play since joining the ACC

NATIONAL STAGE

• Emma Lemley was invited to join the USA National Softball team to compete in the 2022 Canada Cup

• Lemley helped the National Team earn gold at the Canada Cup, pitching the first game of the tournament, throwing three innings and recording 7 strikeouts.

SERIES SWEEPS

The Hokies did not drop a single ACC series in 2022, securing the ACC Regular Season Title
Tech only fell in two ACC games of the 23, taking losses to Florida State and Virginia
Tech swept Clemson for the first time in school history by outscoring the Tigers 14-3 over the three games played

• To put that in perspective, Clemson was not swept at all in 2021 in ACC play, posting a 29-5 record with six sweeps

EMMA²

• Emma Lemley and Emma Ritter have been racking up the preseason accolades this year for the Hokies

Along with making the preseason All-ACC team and the Top 50 Watch List for Collegiate Player of the Year, the two were also recognized by D1 Softball, Extra Innings and Softball America
Lemley ranked No. 36 and Ritter ranked No. 38 on the Softball America Top 100 Players List
On the D100 Player rankings, Lemley earned the No. 30 spot, while Ritter was No. 42

• The Extra Elite 100 Player Rankings saw Lemley at No. 36, Ritter at No. 49 and Cameron Fagan at No. 68

HISTORIC NO-NOs

• The back-to-back no-hitters against Longwood (3/22/22) were the first-ever time the Hokies' no-hit both games of a doubleheader since the program's inception in 1995.

• Tech pitchers had not tossed no-hitters in consecutive games in over 20 years, dating all the way back to May 7 and May 11, 2000 in shutouts vs. St. Bonaventure and Dayton.

STARTERS SUMMARY

				Ро	sitio	n							I	Batti	ng O	rder			
р	с	1b	2b	3b	SS	lf	cf	rf	of	dh	1st	2nd	3rd	4th	5th	6th	7th	8th	9th
		49									1	2	6	22	10	6	1	1	
			48								2	42	1		2		1		
						27	20			1	29	1		11	4	3			
			1	1		2		42		1		1	18	4	12	11	1		
	1			44										1	1	5	31	7	
2				2			27			11		1	7	6	10	15	3		
					39										1		1	21	16
	39																3	9	27
26																			
	9			2	10												5	11	5
						18	2				16				1				1
16																			
						2				12			2	4	5	2	1		
								7		2	1	2	1		2	3			
										8			8						
										7			5			2			
										7			1	1	1	2	2		
5																			
	· · · · · · · · · · · · · · · · · · ·	· · · · · · · · · · · · · · · · · · ·	 49 . 1 . 1 . 39 	$\begin{array}{cccccccccccccccccccccccccccccccccccc$	c 1b 2b 3b . 49 . . . 49 . . . 49 48 48 	p c $1b$ $2b$ $3b$ ss . 49 48 48 48	\mathbf{p} \mathbf{c} $\mathbf{1b}$ $\mathbf{2b}$ $\mathbf{3b}$ \mathbf{ss} \mathbf{lf} \cdot	\mathbf{p} \mathbf{c} $\mathbf{1b}$ $\mathbf{2b}$ $\mathbf{3b}$ \mathbf{ss} \mathbf{lf} \mathbf{cf} \cdot <	\mathbf{p} \mathbf{c} $\mathbf{1b}$ $\mathbf{2b}$ $\mathbf{3b}$ \mathbf{ss} \mathbf{lf} \mathbf{cf} \mathbf{rf} \cdot 49 \cdot	\mathbf{p} \mathbf{c} $\mathbf{1b}$ $\mathbf{2b}$ $\mathbf{3b}$ \mathbf{ss} $\mathbf{1f}$ \mathbf{cf} \mathbf{nf} \mathbf{off} <td>$\mathbf{p}$$\mathbf{c}$$\mathbf{1b}$$\mathbf{2b}$$\mathbf{3b}$$\mathbf{ss}$$\mathbf{1f}$$\mathbf{cf}$$\mathbf{of}$$\mathbf{of}$$\mathbf{dh}$<t< td=""><td>$\mathbf{p}$$\mathbf{c}$$\mathbf{1b}$$\mathbf{2b}$$\mathbf{3b}$$\mathbf{ss}$$\mathbf{lf}$$\mathbf{cf}$$\mathbf{of}$$\mathbf{dh}$$\mathbf{1st}$11<td< td=""><td>pc1b2b3bsslfcfrfofdh1st$2$49</td></td<><td>$\mathbf{p}$$\mathbf{c}$$\mathbf{1b}$$\mathbf{2b}$$\mathbf{3b}$$\mathbf{ss}$$\mathbf{if}$$\mathbf{cf}$$\mathbf{of}$$\mathbf{dh}$$\mathbf{1s}$$\mathbf{1c}$$\mathbf{3c}$$\cdot$</td><td>pc1b2b3bsslfcfofofdh1s23rd4th49112.0.2212.24.1</td><td>pc1b2b3bssIfcfrfdhdh1s$\cdot -$3rd4th5th<t< td=""><td>pttt</td><td>v102030sovi</td><td>v102030soiivi</td></t<></td></td></t<></td>	\mathbf{p} \mathbf{c} $\mathbf{1b}$ $\mathbf{2b}$ $\mathbf{3b}$ \mathbf{ss} $\mathbf{1f}$ \mathbf{cf} \mathbf{of} \mathbf{of} \mathbf{dh} <t< td=""><td>$\mathbf{p}$$\mathbf{c}$$\mathbf{1b}$$\mathbf{2b}$$\mathbf{3b}$$\mathbf{ss}$$\mathbf{lf}$$\mathbf{cf}$$\mathbf{of}$$\mathbf{dh}$$\mathbf{1st}$11<td< td=""><td>pc1b2b3bsslfcfrfofdh1st$2$49</td></td<><td>$\mathbf{p}$$\mathbf{c}$$\mathbf{1b}$$\mathbf{2b}$$\mathbf{3b}$$\mathbf{ss}$$\mathbf{if}$$\mathbf{cf}$$\mathbf{of}$$\mathbf{dh}$$\mathbf{1s}$$\mathbf{1c}$$\mathbf{3c}$$\cdot$</td><td>pc1b2b3bsslfcfofofdh1s23rd4th49112.0.2212.24.1</td><td>pc1b2b3bssIfcfrfdhdh1s$\cdot -$3rd4th5th<t< td=""><td>pttt</td><td>v102030sovi</td><td>v102030soiivi</td></t<></td></td></t<>	\mathbf{p} \mathbf{c} $\mathbf{1b}$ $\mathbf{2b}$ $\mathbf{3b}$ \mathbf{ss} \mathbf{lf} \mathbf{cf} \mathbf{of} \mathbf{dh} $\mathbf{1st}$ 11 <td< td=""><td>pc1b2b3bsslfcfrfofdh1st$2$49</td></td<> <td>$\mathbf{p}$$\mathbf{c}$$\mathbf{1b}$$\mathbf{2b}$$\mathbf{3b}$$\mathbf{ss}$$\mathbf{if}$$\mathbf{cf}$$\mathbf{of}$$\mathbf{dh}$$\mathbf{1s}$$\mathbf{1c}$$\mathbf{3c}$$\cdot$</td> <td>pc1b2b3bsslfcfofofdh1s23rd4th49112.0.2212.24.1</td> <td>pc1b2b3bssIfcfrfdhdh1s$\cdot -$3rd4th5th<t< td=""><td>pttt</td><td>v102030sovi</td><td>v102030soiivi</td></t<></td>	pc1b2b3bsslfcfrfofdh1st 2 49	\mathbf{p} \mathbf{c} $\mathbf{1b}$ $\mathbf{2b}$ $\mathbf{3b}$ \mathbf{ss} \mathbf{if} \mathbf{cf} \mathbf{of} \mathbf{dh} $\mathbf{1s}$ $\mathbf{1c}$ $\mathbf{3c}$ \cdot	pc1b2b3bsslfcfofofdh1s23rd4th49112.0.2212.24.1	pc1b2b3bssIfcfrfdhdh1s $\cdot - $ 3rd4th5th <t< td=""><td>pttt</td><td>v102030sovi</td><td>v102030soiivi</td></t<>	pttt	v102030sovi	v102030soiivi

 Rosenberry and Lemley, who both threw their first career no-hitters, joined a group of 11 other pitchers in Hokies history that have thrown no-hitters, including teammate Keely Rochard.

• With Rochard's no-hitter against UCF (4/3/22), it marked the third no-hitter in five games for the Hokies, all by different pitchers

D'AMOUR VS. TOP 25

• Tech coach Pete D'Amour is 22-22 versus the NFCA USA Today and USA Softball/ESPN.com Top 25 polls since his arrival to Tech with a win over No. 9/13 Texas and No. 13/13 Duke so far this season

HOKIE HISTORY

• Tech had yet another historic season in 2022, finished the year with 46 wins and hosting a Regional and a Super Regional for the first time in program history

• The Hokies also set a record in ACC Play, going 21-2 on the way to a Regular Season Title, the best conference winning percentage in school history

Below are the most wins in school history.

Year	Wins	Overall Record	Postseason
1999	54	54-16 (14-2 A-10)	L, A-10 title game
2008	49	49-19 (16-5 ACC)	WCWS (OKC)
2007	49	49-16 (15-5 ACC)	Regionals (Columbus)
2019	47	47-11 (20-4 ACC)	Regionals (Lexington)

2022	46	46-10 (21-2 ACC)	Supers (Blacksburg)
2005	44	44-25 (4-13 ACC)	Regionals (Knoxville)
2012	42	42-21 (12-8 ACC)	Regionals (Knoxville)
2002	42	42-18 (12-8 BIG EAST)	L, BIG EAST title game
2000	41	41-22 (12-4 A-10)	L, A-10 title game

ALL FOR ARTHUR



• Arthur Erwin is 6 1/2 years old and Hokie Softball's biggest fan. Arthur and his parents (Abbey and Zach Erwin) attended a game in March 2022. Coach D'Amour saw Arthur in the stands and went up to introduce himself and gave Arthur an autographed ball from Keely Rochard. • Following the game, Arthur was invited on the field to take a photo with the team and from there, Arthur attended every softball game he could, including the ACC Tournament in Pittsburah.

• Arthur loves all Hokie sports, but softball is his favorite. He will send the team videos of encouragement before games.

 Arthur was diagnosed with cerebral palsy and is thankful for C.A.T.S.- Children's Assistive Technology Service, which is a non-profit in Virginia that accepts donations of gently used pediatric

TECH SOFTBALL PARK

adaptive equipment, cleans and refurbishes it, and provides it to children with disabilities that need it at no cost.

• CATS has provided Arthur with tens of thousands of dollars' worth of equipment as he has grown up. More info and to donate: https://atdevicesforkids.org/

• Twice a year, Arthur goes to UVA for intensive therapy sessions that last anywhere from 2-4 weeks. While at UVA, he insists on wearing Hokie gear the entire time and you will often find him walking or biking through the hallway of the

children's hospital yelling "Let's Go Hokies"

BY THE NUMBERS

• The Hokies had their best season as far as attendance in 2022, posting a regular season total of 8,933. The capacity for Tech Softball Park is 1,024 and Tech had three sellouts throughout the regular season

• During the Blacksburg Regional and Super Regional, that number total rose to 14,945. Temporary bleachers were set up in TSP, increasing capacity to 1,987.

 Attendance at Tech Softball Park has steadily increased since 2014



QUICK FACTS

Surface **Dimensions (LF-CF-RF)** First Game Seasons in Use Record at TSP vs. Ranked Teams

Grass outfield, dirt infield 200-220-200 March 25, 1998, W, 8-6 (8 Inn.) vs. Charlotte 26th Season 319-152 Games: 471 19-40 Games: 59

UNDER D'AMOUR

At ISP	57-22
ACC Record at home	36-18
vs. Nonconference at home	21-4
vs. Ranked Teams at home	5-10

The Virginia Tech softball team has the luxury of playing and practicing in some of the finest facilities on the East Coast. Using the Tech Softball Park, Softball Indoor Facility and a state-of-the-art weight room, the Hokies train in terrific facilities designed to help them win championships. Combined with a new locker room and one of the best scoreboard and video boards in the country, the Hokies have it all when it comes to what they need to win.

Tech Softball Park, which was completed in the fall of 1997, has dimensions of 200 feet down the lines and 220 feet to center field. In January of 2008, an additional 746 permanent seats were installed, bringing the capacity up from 336 to 1,024. The new bleachers match the ones that were already in place and now extend down to the end of both dugouts.

Thanks to an anonymous donation, TSP now has seatbacks in the section behind home plate, which was completed in fall 2017.

RESULTS

Date	Opponent		Score	Inns	Overall	Conference	e Pitcher of record	Attend	Time
Feb 9, 2023	vs East Carolina	W	8-0	5	1-0-0	0-0-0	E. Lemley (W 1-0)	100	1:31
Feb 9, 2023	at UNCW	w	5-1	7	2-0-0	0-0-0	L. Grein (W 1-0)	310	1:42
Feb 10, 2023	at UNCW	w	6-0	7	3-0-0	0-0-0	E. Lemley (W 2-0)	170	1:50
Feb 10, 2023	vs East Carolina	w	4-2	7	4-0-0	0-0-0	L. Grein (W 2-0)	100	1:41
Feb 11, 2023	vs Purdue - Fort Wayne	w	9-0	5	5-0-0	0-0-0	B. Peck (W 1-0)	100	1:20
Feb 17, 2023	vs #3 Oklahoma State	L	9-10	7	5-1-0	0-0-0	M. Jacobson (L 0-1)	5444	2:50
Feb. 17, 23	vs NEBRASKA	w	6-4	7	6-1-0	0-0-0	E. Lemley (W 3-0)	5444	2:14
Feb 18, 2023	vs #2 UCLA	L	4-8	7	6-2-0	0-0-0	B. Peck (L 1-1)	5632	2:17
Feb 18, 2023	vs #10 Arizona	L	2-6	7	6-3-0	0-0-0	E. Lemley (L 3-1)	5632	1:57
Feb 19, 2023	vs South Florida	w	4-1	7	7-3-0	0-0-0	E. Lemley (W 4-1)	5147	2:12
Feb 24, 2023	vs Abilene Christian	W	11-0	5	8-3-0	0-0-0	L. Grein (W 3-0)	0	1:47
Feb 24, 2023	at #9 Texas	W	6-5	(8)	9-3-0	0-0-0	E. Lemley (W 5-1)	1386	2:27
Feb 25, 2023	vs Texas Southern	W	8-0	5	10-3-0	0-0-0	M. Jacobson (W 1-1)	0	1:12
Feb 25, 2023	at #9 Texas	L	2-8	7	10-4-0	0-0-0	L. Grein (L 3-1)	1780	2:04
Feb 26, 2023	vs Abilene Christian	w	4-1	7	11-4-0	0-0-0	E. Lemley (W 6-1)	0	2:03
* Mar 03, 2023	NC STATE	w	7-0	, 7	12-4-0	1-0-0	E. Lemley (W 7-1)	215	1:50
* Mar 04, 2023	NC STATE	w	7-3	7	13-4-0	2-0-0	E. Lemley (W 8-1)	714	1:53
* Mar 05, 2023	NC STATE	w	10-1	6	14-4-0	3-0-0	E. Lemley (W 9-1)	678	1:48
Mar 07, 2023	MOUNT ST. MARY'S-1	w	6-5	7	15-4-0	3-0-0	L. Grein (W 4-1)	161	1:57
Mar 07, 2023	MOUNT ST. MARY'S-2	w	10-2	5	16-4-0	3-0-0	E. Lemley (W 10-1)	161	1:47
Mar 08, 2023	at Gardner-Webb	W	15-3	5	17-4-0	3-0-0	L. Grein (W 5-1)	50	1:59
* Mar 10, 2023	at North Carolina	w	4-1	7	17 4 0	4-0-0	E. Lemley (W 11-1)	402	2:34
* Mar 11, 2023	at North Carolina-1	L	0-4	7	18-5-0	4-0-0	L. Grein (L 5-2)	365	2:34
* Mar 11, 2023	at North Carolina-1	W	3-1	7	19-5-0	5-1-0	E. Lemley (W 12-1)	430	2:29
* Mar 18, 2023	at Georgia Tech-1	W	7-4	7	20-5-0	6-1-0	E. Lemley (W 12-1)	325	2:20
* Mar 18, 2023	at Georgia Tech-2	W	8-2	7	20-5-0	7-1-0	M. Jacobson (W 2-1)	390	2:21
* Mar 19, 2023	at Georgia Tech	W	5-1	7	22-5-0	8-1-0	E. Lemley (W 14-1)	390	1:58
Mar 22, 2023	CHARLOTTE	VV L	2-3	7	22-5-0	8-1-0	E. Lemley (W 14-1) E. Lemley (L 14-2)	327	2:00
Mar 24, 2023	CHARLOTTE	W	12-7	7	22-0-0	8-1-0	L. Grein (W 6-2)	627	2:31
Mar 25, 2023	CHATTANOOGA-1	W	4-1	7	23-0-0	8-1-0	E. Lemley (W 15-2)	679	2:08
Mar 25, 2023	CHATTANOOGA-1 CHATTANOOGA-2	W	9-5	7	24-0-0	8-1-0	M. Jacobson (W 3-1)	679	2:10
Mar 28, 2023	LIBERTY		9-5 9-5	7	26-6-0	8-1-0		317	2:34
	#13 DUKE	w		7			E. Lemley (W 16-2)		
* Apr 01, 2023		L	1-7 1-5		26-7-0	8-2-0	E. Lemley (L 16-3)	672	2:30
* Apr 02, 2023	#13 DUKE-1	L	13-8	7 7	26-8-0 27-8-0	8-3-0 9-3-0	L. Grein (L 6-3)	712 712	2:07
* Apr 02, 2023 Apr 04, 2023	#13 DUKE-2	W	10-2		27-8-0		E. Lemley (W 17-3)	515	2:35 1:51
	LONGWOOD-1	W		6			L. Grein (W 7-3)		
Apr 04, 2023	LONGWOOD-2	W	11-1	5	29-8-0	9-3-0	M. Jacobson (W 4-1)	515	1:28
* Apr 06, 2023	at Virginia	w	9-8	(8)	30-8-0	10-3-0	E. Lemley (W 18-3)	894	3:11
* Apr 07, 2023	at Virginia	L	5-6	(8)	30-9-0	10-4-0	M. Jacobson (L 4-2)	1083	3:24
* Apr 08, 2023	at Virginia	W	7-0	7	31-9-0	11-4-0	E. Lemley (W 19-3)	1201	2:26
Apr 11, 2023	#7 TENNESSEE	L	0-11	5	31-10-0	11-4-0	E. Lemley (L 19-4)	1470	1:42
* Apr 14, 2023	at Notre Dame	L	1-6	7	31-11-0	11-5-0	E. Lemley (L 19-5)	419	2:01
* Apr 15, 2023	at Notre Dame-1	W	8-7	7	32-11-0	12-5-0	M. Jacobson (W 5-2)	347	2:15
* Apr 15, 2023	at Notre Dame-2	L	3-11	5	32-12-0	12-6-0	E. Lemley (L 19-6)	503	2:22
Apr 18, 2023		W	12-1	5	33-12-0	12-6-0	M. Jacobson (W 6-2)	434	1:32
* Apr 20, 2023	#5 FLORIDA STATE	L	1-4	7	33-13-0	12-7-0	E. Lemley (L 19-7)	986	2:23
* Apr 21, 2023	#5 FLORIDA STATE	L	3-6	7	33-14-0	12-8-0	E. Lemley (L 19-8)	1430	3:02
* Apr 22, 2023	#5 FLORIDA STATE	L	7-16	5	33-15-0	12-9-0	E. Lemley (L 19-9)	1310	2:03
Apr 25, 2023	at Marshall	L	1-2	7	33-16-0	12-9-0	E. Lemley (L 19-10)	1064	2:01

4

() extra inning game

THE LAST TIME VIRGINIA TECH..

Recorded 10+ hits in a game	11 vs. Radford (4/18/23)
Recorded 15+ hits in a game	15 at Virginai (4/8/23)
Scored 10+ runs in a game	12 vs. Radford (4/18/23)
Scored 15+ runs in a game	15 at Gardner-Webb (3/8/23)
Drew eight walks or more in a game	15 vs Chattanooga (3/24/23)
Stole five or more bases in a game	6 vs. Longwood (4/4/23)
Hit just 3 home runs in a game	3 vs. Radford (4/18/23)
Hit just 4 home runs in a game	4 at Notre Dame (4/14/23)
Hit 4+ home runs in a game	7 vs. Gardner-Webb (3/8/23)
Had 3+ players with 3+ hits in a game	Fagan - 3, Peck -3, Bennett - 3, Slaw - 3, at No. 2/3 FSU (4/9/22)
Turned a triple play	No. 1 Florida State, L, 12-5 [5] [1] (3/10/17)
Highest ranked opponent defeated	No. 2/3 FSU, 23-9, (4/9/22)
Defeated ranked opponent at home	No. 13 Duke (4/2/23)
Highest ranked opponent defeated at home	No. 6 JMU, 2-1 (4/6/16)
Defeated ranked opponent on the road	No. 9/13 Texas, 6-5 (8), (2/24/23)
Highest ranked opponent defeated on the road	No. 2/3 FSU, 23-9, (4/9/22)
Defeated ranked opponent at neutral site	vs. No. 19 Kentucky, 6-1, in Leesburg, Fla. (2/13/22)
Highest ranked opponent defeated at neutral site	No. 4 Michigan, 6-2, at Gainesville, Fla. (2/20/99)
Defeated a top-10 team	No. 9/13 Texas, 6-5 (8), (5/24/23)
Won a run-rule game	vs. Radford, 12-1 [5 inn.] (4/18/23)
Lost a run-rule game	vs. No. 5 Florida State, 16-7 [5 inn.] (4/22/23)
Won an extra-inning game	at Virginia, 9-8 [8 inn.] (4/6/23)
Lost an extra-inning game	at Virginia, 6-5 [8] (4/7/23)
Was no-hit by	Alexa Romero, vs. Syracuse, L, 2-0 (3/9/18)

THE LAST TIME A TECH PLAYER..

Recorded five hits in a game Caroline Schoenewald, vs. Lamar (2/8/18) Recorded four hits in a game Kelsey Bennett at Virgina (4/8/23) Drove in 5+ runs in a game 5. Emma Ritter vs. Radford (4/18/23) Scored 4+ runs in a game 4. Javme Bailev at NC State (3/14/21) Emma Ritter vs. Radford (4/18/23) Hit a grand slam Hit 2+ home runs in a game 2, Bre Peck at Notre Dame (4/15/23) 6 inn. & 7 inn. Bre Peck at Georgia Tech (3/18/23) Player hit back-to-back home runs Players hit back-to-back home runs Cameron Fagan and Addy Greene at Notre Dame [1st inn] (4/15/23) Players hit back-to-back-to-back home runs 3rd inn. J. Bailey, K. Bennett and M. Overaitis vs. Radford [2] (3/17/21) Hit for the cycle Never Had 2+ doubles in a game 2, Kelsey Brown at Virginia (4/8/23) Had 2+ triples in a game 2, Courtney Brinkman at ETSU (4/25/02) Drew 4+ walks in a game 4, Kylie Aldridge vs Chattanooga (3/24/23) Stole 3+ bases in a game 3, Kelsey Brown vs. Georgia Tech [2] (4/17/21) Had a walk-off home run Cameron Fagan vs. NC State (3/5/23) Had a walk-off grand slam Betty Rose vs. Cornell, 8-4 (3/20/12) Had a walk-off hit Emma Ritter vs. Longwood, 10-2 [5 inn.] (4/4/23)

THE LAST TIME A TECH PLAYER..

Struck out 15+ batters	17 Emma Lemley vs. Arizona (2/18/23)
Struck out 10+ batters	12, Emma Lemley vs. Chattanooga (3/25/23)
Threw a no-hitter	Keely Rochard vs. Saint Francis (5/20/22)
Threw a 7-inning no-hitter	Keely Rochard vs. Saint Francis (5/20/22)
Threw a 7-plus-inning no hitter	Angela Tincher vs. Florida State (5/10/08)
Threw a perfect game	Keely Rochard vs. No. 20/17 JMU [5 Inn.] (4/10/19)
Threw a 7-plus-inning perfect game	Angela Tincher vs. Florida State [8 Inn.] (3/24/07)

THE LONGEST TECH GAMES..

14 Innings	Virginia Tech 3, Florida State 2; First Round of 2005 ACC Championship (College Park, Md.)
13 Innings	Virginia Tech 3, Marshall 2; 2013 NCAA Tournament (Lexington, Ky.)
12 Innings	BC 2, VT 1; 2003 (Chestnut Hill), VT 1, Louisville 0; 2005 NCAAs (Knoxville), Arizona 4, VT 3; 2008 (Tucson)
11 Innings	3 times, last: UCF 5, VT 4; 2022 (UCF)9
10 Innings	10 times; last: Virginia Tech 6, Pitt 3; 2015 (Pittsburgh, Pa.)
9 Innings	29 times; last: Virginia Tech 6, No. 2/3 FSU 3 (4/8/22)

What's a Hokie?



The answer leads all the way back to 1896 when Virginia Agricultural and Mechanical College changed its name to Virginia Polytechnic Institute. With the change came the necessity for writing a new cheer and a contest for such a purpose was held by the student body.

Senior O.M. Stull won first prize for his "Hokie" yell which is still used today. Later, when asked if "Hokie" had any special meaning, Stull explained the word was solely the product of his imagination and was used only as an attention-getter for his yell. It soon became a nickname for all Tech teams and for those people loyal to Tech athletics.

The official university school colors - Chicago Maroon and Burnt Orange - also were introduced in 1896. The colors were chosen by a committee because they made a 'unique combination' not worn elsewhere at the time. The official definition of "Hokie" is "a loyal Virginia Tech Fan".

'19 CLASS OF ACC COACHES

 The Atlantic Coast Conference entered 2019 with five new softball head coaches from its then-12 member institutions, including Louisville's Holly Aprile, NC State's Jennifer Patrick-Swift, Pitt's Jodi Hermanek, Syracuse's Shannon Doepking and Virginia Tech's Pete D'Amour.

· Previously, Aprile was the head coach at Pitt, Patrick-Swift was the head coach at St. Francis, Hermanek was the head coach at Ohio, Doepking was the head coach at Dartmouth and D'Amour was the head coach at Kennesaw State.

Name	Team	Overall	Win. %
Pete D'Amour	Virginia Tech	104-28	.788
Jennifer Patrick-Swift	NC State	76-58	.567
Holly Aprile	Louisville	66-64-1	.508
Shannon Doepking	Syracuse	52-66	.441
Jodi Hermanek	Pitt	38-82	.317

SOFTBALL INDOOR FACILITY

• The facility, which is attached to Rector Field House (track & field) and immediately adjacent to Tech Softball Park, opened the fall of 2018 and provides the Hokies with an indoor infield for practice during inclement weather, along with four cages for hitting and pitching practice.

• The one-story building also features two coaches rooms, an equipment room, a team room, a film room, a mudroom and team facilities. The facility will be available to the program year-round and will have uses for practice, team events and gameday necessities. The new facility will encompass more than 16,000 square feet.

• The facility was designed by Cannon Designs and was built by Branch Associates of Salem, Virginia. This project was a part of a larger plan that vastly improved Rector Field House (track & field) and all of the adjacent athletics facilities. Total cost was roughly \$18 million.



Clemson

D'AMOUR'S RECORD WHEN	
Total:	263-93
Conference:	104-35
Nonconference:	156-58
Home:	102-38
Away:	96-36
Neutral:	65-19
Day:	191-65
Night:	72-28
1-Run games:	44-29
2-Run games:	29-15
5+Run games:	134-29
Extra innings:	14-10
Shutouts:	88-17
Scoring 0-2 runs:	192-52
Scoring 3-5 runs:	81-31
Scoring 6-9 runs:	115-7
Scoring 10+ runs:	51-0
Opponent 0-2 runs:	192-12
Opponent 3-5 runs:	57-33
Opponent 6-9 runs:	13-36
Opponent 10+ runs:	0-12
Scored in 1st inning:	125-14
Scores first:	216-25
Opp. scores first:	45-67
After 4 leading:	203-12
After 4 trailing:	18-68
After 4 tied:	33-14
After 5 leading:	201-9
After 5 trailing:	11-68
After 5 tied:	23-11
After 6 leading:	183-7
After 6 trailing:	7-67
After 6 tied:	15-8
Hit 0 home runs:	73-55
Hit 1 home run:	65-29
Hit 2+ home runs:	114-7
Opponent 0 home runs:	181-35
Opponent 1 home run:	58-28
Opponent 2+ HRs:	27-31
Made 0 errors:	135-35
Made 1 error:	76-28
Made 2+ errors:	48-31
Opp. made 0 errors:	80-35
Opp. made 1 error:	91-31
Opp. made 2+ errors:	94-25
Out-hit opponent:	229-15
Out-hit by opponent:	22-69
Hits are tied:	11-9



WHEN THE LONG BALL... • If a player under Coach D'Amour hits a home run, the outcome is likely over. D'Amour is 65-29 when there is one homer and 114-7 if two or more.

GAMES SUMMARY



	Game	es Su	ımm	ary f	or V	VT S irgin All g	ia T	ech (a	as of Apr 2	7, 2023)
Score by innings Virginia Tech Opponents	1 42 37		3 52 26	4 54 34	5 50 35	6 46 15	7 20 23	8 5 4	Total 299 195	
Non-Co Hon Awa Ne Da Nig vs Le	when Overa onferenco onferenco e game outral sit ay game ht game ft starte	ll e e s s e s s r	33-1 12- 21- 13- 12- 8- 26- 7- 8- 25-1	9 7 7 6 3 8 8 3				After	4 leading trailing tied 5 leading trailing tied 6 leading trailing tied	24-1 3-15 6-0 19-1 3-12 3-0 21-1 1-12 1-0

		Non-C	onferen onferen ne gam	ce	12-9 21-7 13-7				traili ti 5 leadi	eđ
		Aw Ne	ay gam eutral s ay gam	ite	12-6 8-3 26-8				traili ti 6 leadi	ng ed
		Nig vs Le	ht gam eft star ht star	les ter	7-8 8-3 25-13				traili	nğ
		1-Ř 2-R 5+R	un gam un gam un gam	es es	4-4 3-0 16-6			1	ome ru home r ome ru	un
		Exti	ra innin Shutou	uts	2-1 7-2 0-10			1	ome ru home r 2+ H	un
			. 3-5 ru . 6-9 ru 10+ ru	ns ns	8-4 16-2 9-0			Mad	e 0 erro 1 err 2+ erro	ors or
	Oŗ		: 0-2 ru 3-5 ru 6-9 ru 10+ ru	ns ns	21-1 8-4 4-7 0-4			p. mad	e 0 erro 1 err 2+ erro	ors
				lst rst	16-1 10-8 26-2 7-14			-hit by	oppone oppone s are ti	nt
Record Runs W-L	i when 0 0-2	team 1 0-5	scores 2 0-3	3 1-2	4 5-1	5 2-1	6 4-0	7 4-1	8 4-0	9 4-1
Record Runs W-L	I when 0 7-0	oppor 1 10-0	ent sc 2 4-1	ores: 3 2-1	4 2-2	5 4-1	6 0-4	7 2-1	8 2-2	9 0-0
Record Inn. W-L	l when 1 14-1	leadir 2 16-1	3	r: 4 24-1	5 19-1	6 21-1	• Te		THEY 25 play	
Record Inn. W-L	l when 1 4-8	trailin 2 4-9	ig afte 3 4-12	r: 4 3-15	5 3-12	6 1-12	• Vi on	irginia i the tea	s where m, maki most p	ing up
Record Inn. W-L	1 when 1 15-7	tied a 2 13-6	fter: 3 8-3	4 6-0	5 3-0	6 1-0	wit	h more	than or ylvania	ne plag

STATES

Virginia (12)											
#5 Jenna Pearson #6 Addy Greene											
#10	Megan Furr	#14	Emma Jackson								
#15	Emma Yates	#16	Meredith Slaw								
#19	Madison Hanson	#20	Trinity Martin								
#21	Kelsey Brown	#22	Maija Louko								
#27	Emma Lemley	#44	Rachel Castine								

layers on the squad who repre-

5-6 6-8 22-2

16-3

11-6 6-7

20-6 6-5 7-5

6-5 13-8 14-3

24-1 6-15 3-0

10+ 9-0

10+ 0-4

ere the most players (12) are from aking up 48 percent.

popular spot, two other states one player, is North Carolina nia with two.

STATES

5.17	120		
<u>North</u>	Carolina (2)		
#11	Kylie Aldridge	#12 Sh	anan Hester
Penns	sylvania (2)		
#13	Payton List	#88 Br	e Peck
New J	ersey (1)	<u>Florida</u>	<u>a (1)</u>
#7	Teagan Thrunk	#97	Cameron Fagan
lowa ((1)	Maryla	and (1)
#17	Molly Jacobson		Emma Ritter
Michi	gan (1)	Nevad	<u>a (1)</u>
#24	Morgan Overaitis	#28	Grace Chavez
Illinoi	5 (1)	West V	/irginia (1)
	Lyndsey Grein	#2	
_			
Geord	ia (1)		

Georgia (T) #8 Kelsey Bennett

General

TEAM/INDIVIDUAL HIGHS

	Batting	Batting
At bats: Runs scored: Hits: RBIs: Doubles:	37 - at Kirginia (Apr 06, 2023) 15 - at Gardner-Webb (Mar 08, 2023) 15 - st Sidrdner-Webb (Mar 08, 2023) 15 - at Gardner-Webb (Mar 08, 2023) 15 - at Gardner-Webb (Mar 08, 2023) 15 - st Gardner-Webb (Mar 08, 2023) 15 - st Gardner-Webb (Mar 08, 2023) 15 - st Gardner-Webb (Mar 08, 2023)	At bats: 5 - (5 times) Runs scored: 3 - (9 times) Hits: 4 - Erma Ritter vs Longwood (Apr 04, 2023) 4 - Kelsey Brown at Virginia (Apr 06, 2023) 4 - Kelsey Bennett at Virginia (Apr 08, 2023) RBIs: 5 - Kelsey Bennett vs Chattanooga (Mar 24, 2023) 5 - Bre Peck at Virginia (Apr 06, 2023)
Triples: Home runs: Total bases: Walks: Strikeouts: Sac hits:	5 - vs Liberty (Mar 28, 2023) 1 - (9 times) 7 - at Gardner-Webb (Mar 08, 2023) 34 - at Gardner-Webb (Mar 08, 2023) 15 - vs Chattanooga (Mar 24, 2023) 9 - vs UCLA (Feb 18, 2023 at Clearwater, Fla.) 9 - at Georgia Tech (Mar 18, 2023) 1 - (6 times)	5 - Emma Ritter vs Radford (Apr 18, 2023) Doubles: 3 - Emma Ritter vs Longwood (Apr 04, 2023) Triples: 1 (9 times) 1 Home runs: 2 (5 times) 1 Total bases: 10 - Bre Peck at Notre Dame (Apr 15, 2023) Walks: 4 - Kyriea Adridge vs Chattanooga (Mar 24, 2023) Strikeouts: 4 - Morgan Overaitis at Georgia Tech (Mar 19, 2023)
Sac flies: Stolen bases: Hit by pitch: Caught stealing: Runners LOB:	2 - vs Chattánooga (Mar 25, 2023) 6 - vs Longwood (Apr 04, 2023) 2 - at Gardner-Webb (Mar 06, 2023) 2 - vs Chattanooga (Mar 25, 2023) 2 - at Virginia (Apr 06, 2023) 1 - (4 times) 2 - at Virginia (Apr 06, 2023)	Sac Ints: 1 - (b times) Sac files: 1 - (16 times) Stolen bases: 2 - Kelsey Brown vs Mount St. Mary's (Mar 07, 2023) 2 - Cameron Fagan vs Longwood (Apr 04, 2023) 2 - Kelsey Brown at Marshall (Apr 25, 2023) Hit by pitch: 1 - (18 times) Caught stealing: 1 - (4 times) Runners LOB: 6 - Jayme Bailey at Virginia (Apr 06, 2023)
Hit into DP:	1 - (15 times) Fielding	Fielding
Errors:	24 - at Texas (Feb 24, 2023) 24 - at Virginia (Apr 06, 2023) 11 - vs Longwood (Apr 04, 2023) 11 - at Virginia (Apr 07, 2023) 3 - (4 times)	Putouts: 17 - Kylie Aldridge vs Arizona (Feb 18, 2023 at Clearwater, Fla.) Assists: 6 - Kelsey Bennett vs Longwood (Apr 04, 2023) Errors: 2 - Cameron Fagan vs Chattanooga (Mar 25, 2023) 2 - Kelsey Bennett at Virginia (Apr 07, 2023) 2 - Kelsey Bennett at Virginia (Apr 08, 2023) 2 - Teagan Thrunk at Virginia (Apr 08, 2023) Passed balls: 1
Passed balls: DPs turned:	1 - (5 times) 2 - vs Purdue - Fort Wayne (Feb 11, 2023 at Wilmington, N.C.)	Pitching
	Pitching	Innings pitched: 8.0 - Emma Lemley at Texas (Feb 24, 2023) 8.0 - Emma Lemley at Virginia (Apr 06, 2023)
Innings pitched: Runs allowed: Earned runs:	8.0 - at Texas (Feb 24, 2023) 8.0 - at Virginia (Apr 06, 2023) 16 - vs Forinda State (Apr 22, 2023) 11 - vs Tennessee (Apr 11, 2023) 11 - at Notre Dame (Apr 15, 2023) 11 - vs Tennida State (Apr 22, 2023)	Runs allowed: 9 - Lyndsey Grein vs Oklahoma State (Feb 17, 2023 at Clearwater, FL) Earned runs: 9 - Lyndsey Grein vs Oklahoma State (Feb 17, 2023 at Clearwater, FL) Walks allowed: 4 - Lyndsey Grein at Virginia (Apr 07, 2023) Strikeouts: 17 - Emma Lemley vs Arizona (Feb 18, 2023) Hits allowed: 12 - Emma Lemley vs Duke (Apr 02, 2023) Doubles allowed: 3 - (4 times)
Walks allowed: Strikeouts: Hits allowed:	4 - (4 times) vs Arizona (Feb 18, 2023 at Clearwater, Fla.) vs Oklahoma State (Feb 17, 2023 at Clearwater, FL) 5 - vs UCLA (Feb 18, 2023 at Clearwater, Fla.)	Triples allowed: 1 - Lyndsey Grein at UNCW (Feb 9, 2023) 1 - Emma Lemley vs Duke (Apr 02, 2023) Homers allowed: 3 - (4 times) Wild pitches: 2 - Emma Lemley at Texas (Feb 24, 2023)
Doubles allowed: Triples allowed:	5 - vs Tennessee (Apr 11, 2023) 5 - vs Florida State (Apr 22, 2023) 1 - at UNCW (Feb 9, 2023)	2 - Lyndsey Grein at Virginia (Apr 07, 2023) 2 - Emma Lemley at Notre Dame (Apr 15, 2023) Hit batters: 2 - Emma Lemley vs Tennessee (Apr 11, 2023)
Homers allowed:	1 - vs Duke (Apr 02, 2023) 3 - (4 times)	· · · · · · · · · · · · · · · · · · ·

OPPONENT TEAM/INDIVIDUAL HIGHS

Batting

Batting

	batting		
Runs scored: Hits:	 at Virginia (Apr 06, 2023) vs Florida State (Apr 22, 2023) vs Oklahoma State (Feb 17, 2023 at Clearwater, FL) vs UCLA (Feb 18, 2023 at Clearwater, Fla.) 	At bats: Runs scored: Hits:	 J. Hylton at Virginia (Apr 06, 2023) K. Goldberg at Virginia (Apr 06, 2023) J. Hylton at Virginia (Apr 07, 2023) (5 times) PUNI, Z vs Tennessee (Apr 11, 2023)
RBIs: Doubles:	5 - vs Tennessee (Apr 11, 2023)	RBIs: Doubles:	 Ford, Z vs reinessee (Ap 11, 2023) V.Martinez at Texas (Feb 25, 2023) PUNI, Z vs Tennessee (Apr 11, 2023)
Triples:	5 - vs Florida State (Apr 22, 2023) 1 - at UNCW (Feb 9, 2023)	Triples:	1 - Gamache,J at UNCW (Feb 9, 2023) 1 - D. Davis vs Duke (Apr 02, 2023)
Home runs:	1 - vs Duke (Apr 02, 2023) 3 - (4 times)	Home runs: Total bases:	 K. Naomi vs Oklahoma State (Feb 17, 2023 at Clearwater, FL) K. Naomi vs Oklahoma State (Feb 17, 2023 at Clearwater, FL)
Total bases: Walks:	 27 - vs Oklahoma State (Feb 17, 2023 at Clearwater, FL) 4 - (4 times) 	Walks:	2 - (7 times)
Strikeouts:	17 - vs Arizona (Feb 18, 2023 at Clearwater, Fla.)	Strikeouts: Sac hits:	3 - (12 times) 1 - (19 times)
Sac hits:	2 - (7 times)	Sac flies:	1 - (8 times)
Sac flies:	1 - (8 times)	Stolen bases:	 C. Snead at North Carolina (Mar 11, 2023)
Stolen bases: Hit by pitch:	5 - at North Carolina (Mar 11, 2023) 2 - vs Tennessee (Apr 11, 2023)		 2 - D. Jennings vs Duke (Apr 02, 2023) 2 - MILLOY, K vs Tennessee (Apr 11, 2023)
Caught stealing:	1 - (7 times)	Hit by pitch:	1 - (9 times)
Runners LOB:	10 - at Virginia (Apr 07, 2023)	Caught stealing:	1 - (7 times)
Hit into DP:	2 - vs Purdue - Fort Wayne (Feb 11, 2023 at Wilmington, N.C.)	Runners LOB:	 4 - Settlemyre at North Carolina (Mar 11, 2023) 4 - Coltharp vs Chattanooga (Mar 24, 2023)
	Fielding		4 - TAYLOR, K vs Tennessee (Apr 11, 2023)
Putouts:			Fielding
	24 - at Virginia (Apr 06, 2023)	Dutautau	12 Contrine of Nation Dense (April 15, 2022)
Assista	24 - at Virginia (Apr 07, 2023) 14 - at Notre Dame (Apr 15, 2023)	Putouts: Assists:	 Gaskins at Notre Dame (Apr 15, 2023) Caneda vs NEBRASKA (Feb. 17, 23 at Clearwater, Fla.)
Errors:	3 - (4 times)	n3330.	6 - C. Hoffler vs Charlotte (Mar 22, 2023)
Passed balls:	1 - (7 times)	Errors:	1 - (59 times)
DPs turned:	1 - (15 times)	Passed balls:	1 - (7 times)
	Pitching		Pitching
Innings pitched:	8.0 - at Texas (Feb 24, 2023)		7.0 - (8 times)
	8.0 - at Virginia (Apr 06, 2023)	Runs allowed: Earned runs:	 White, R. vs Abilene Christian (Feb 24, 2023 at Austin, TX) White, R. vs Abilene Christian (Feb 24, 2023 at Austin, TX)
	8.0 - at Virginia (Apr 07, 2023)	Walks allowed:	
Runs allowed: Earned runs:	15 - at Gardner-Webb (Mar 08, 2023) 15 - at Gardner-Webb (Mar 08, 2023)	Strikeouts:	7 - B. Neleman at Georgia Tech (Mar 18, 2023)
Walks allowed:			7 - J. Wright vs Duke (Apr 02, 2023)
Strikeouts:	9 - vs UCLA (Feb 18, 2023 at Clearwater, Fla.)	Hits allowed:	 L. Kilfoyl vs Oklahoma State (Feb 17, 2023 at Clearwater, FL) White B vs Abilana Christian (Feb 24, 2023 at Austin TV)
	9 - at Georgia Tech (Mar 18, 2023)	Doubles allowed:	 White, R. vs Abilene Christian (Feb 24, 2023 at Austin, TX) White, R. vs Abilene Christian (Feb 24, 2023 at Austin, TX)
Hits allowed:		Triples allowed:	1 - (9 times)
Doubles allowed:	15 - at Virginia (Apr 06, 2023)	Homers allowed:	3 - (8 times)
Doubles allowed:	 5 - vs Abilene Christian (Feb 24, 2023 at Austin, TX) 5 - vs Liberty (Mar 28, 2023) 	Wild pitches:	2 - J. Wright vs Duke (Apr 02, 2023)
Triples allowed:	1 - (9 times)	Hit batters:	 Long vs Chattanooga (Mar 25, 2023) E. Bigham at Virginia (Apr 06, 2023)
Homers allowed:	7 - at Gardner-Webb (Mar 08, 2023)		
Wild pitches:	2 - vs Chattanooga (Mar 25, 2023)		
	2 - vs Duke (Apr 02, 2023)	•	
	2 - vs Longwood (Apr 04, 2023)	L	
		Ţ	
		· · · · · · · · · · · · · · · · · · ·	

TEAM GAME-BY-GAME BATTING

Date	Opponent	ab	r	h	rbi	2b	3b	hr	tb	bb	ibb	sb	CS	hbp	sac	sf	gdp	k	ро	а	е	lob	avg
Feb 9	vs East Carolina	23	8	11	8	2	0	1	16	2	0	1	0	1	0	1	0	1	15	4	0	7	.478
Feb 9	at UNCW	29	5	9	4	3	0	2	18	3	0	2	1	0	0	0	0	5	21	6	0	6	.385
Feb 10	at UNCW	32	6	10	6	3	0	2	19	2	0	1	0	1	0	0	0	2	21	4	0	8	.357
Feb 10	vs East Carolina	26	4	7	2	0	1	0	9	4	0	0	0	0	0	1	0	2	21	8	2	6	.336
Feb 11	vs Purdue - Fort Wayne	23	9	9	9	1	1	3	21	4	0	1	0	0	0	0	0	2	15	10	1	3	.346
Feb 17	vs Oklahoma State	35	9	14	9	2	0	5	31	1	0	0	0	0	0	0	0	3	19	10	0	6	.357
Feb. 17	vs NEBRASKA	32	6	10	4	1	0	3	20	3	0	0	1	0	0	0	0	1	21	8	0	8	.350
Feb 18	vs UCLA	27	4	5	4	1	0	1	9	1	0	0	0	1	0	1	1	9	18	8	1	5	.330
Feb 18	vs Arizona	25	2	3	1	0	0	1	6	1	0	0	0	0	0	0	0	6	21	1	0	3	.310
Feb 19	vs South Florida	24	4	7	4	0	0	0	7	3	0	2	0	0	0	1	0	3	21	1	0	6	.308
Feb 24	vs Abilene Christian	24	11	10	11	5	0	1	18	7	0	1	0	0	1	1	0	2	15	5	0	7	.317
Feb 24	at Texas	32	6	7	6	0	0	3	16	0	0	2	0	0	0	0	0	5	24	9	2	3	.307
Feb 25	vs Texas Southern	21	8	9	8	0	1	3	20	1	0	1	0	0	0	0	0	1	15	9	0	2	.314
Feb 25	at Texas	27	2	7	2	2	0	1	12	1	0	0	0	1	0	0	0	1	18	5	1	6	.311
Feb 26	vs Abilene Christian	22	4	4	3	0	0	1	7	5	0	3	0	1	0	1	0	1	21	1	0	7	.303
*Mar 03	NC STATE	26	7	9	4	0	1	0	11	2	0	0	0	0	1	1	0	1	21	2	0	5	.306
*Mar 04	NC STATE	27	7	8	7	0	0	4	20	2	0	1	0	0	0	0	0	4	21	6	0	4	.305
*Mar 05	NC STATE	24	10	8	10	1	0	2	15	4	0	1	0	0	1	0	0	3	18	2	0	2	.307
Mar 07	MOUNT ST. MARY'S	24	6	6	4	2	1	2	16	4	0	1	0	0	0	1	0	1	21	4	1	5	.304
Mar 07	MOUNT ST. MARY'S	26	10	10	10	2	0	3	21	2	0	3	0	0	0	0	0	3	15	1	2	4	.308
Mar 08	at Gardner-Webb	27	15	13	15	0	0	7	34	6	0	2	0	2	0	0	1	1	15	9	2	5	.317
*Mar 10	at North Carolina	27	4	7	4	2	0	3	18	4	0	1	0	1	0	0	1	2	21	8	0	7	.314
*Mar 11	at North Carolina	24	0	3	0	0	0	0	3	1	0	0	0	0	0	0	0	5	18	5	1	4	.306
*Mar 11	at North Carolina	31	3	7	2	1	0	0	8	2	0	0	0	0	0	0	0	3	21	6	2	9	.303
*Mar 18	at Georgia Tech	28	7	7	7	3	0	1	13	4	0	1	0	0	0	0	0	5	21	7	0	4	.300
*Mar 18	at Georgia Tech	29	8	8	8	0	0	5	23	4	0	0	0	1	0	0	0	9	21	7	0	5	.299
*Mar 19	at Georgia Tech	26	5	6	5	0	1	3	17	4	0	1	0	0	0	1	0	6	21	3	0	5	.297
Mar 22	CHARLOTTE	22	2	1	2	0	0	1	4	2	0	0	0	0	0	0	1	5	21	3	0	1	.289
Mar 24	CHATTANOOGA	24	12	7	12	4	1	0	13	15	0	1	0	0	0	0	0	3	21	4	1	9	.289
Mar 25	CHATTANOOGA	24	4	7	4	0	0	1	10	5	0	2	0	0	0	0	1	5	21	5	0	7	.290
Mar 25	CHATTANOOGA	21	9	5	8	0	0	2	11	6	0	1	0	2	0	2	0	6	21	9	3	4	.288
Mar 28	LIBERTY	32	9	15	9	5	0	2	26	3	0	1	0	1	0	0	0	2	21	4	1	9	.295
*Apr 01	DUKE	22	1	1	1	0	0	1	4	4	0	0	0	0	0	0	0	4	21	2	1	4	.289
*Apr 02	DUKE	24	1	3	1	0	0	1	6	0	0	1	0	0	0	0	0	7	21	6	2	2	.284
*Apr 02	DUKE	27	13	9	10	1	0	4	22	5	0	0	0	0	1	0	0	6	21	7	0	2	.286
Apr 04	LONGWOOD	28	10	14	10	3	0	1	20	2	0	2	1	1	0	0	0	1	18	7	1	6	.292
Apr 04	LONGWOOD	24	11	11	9	0	0	2	17	6	0	6	0	0	0	0	0	2	15	11	0	7	.296
*Apr 06	at Virginia	37	9	15	9	2	0	2	23	5	0	1	0	2	0	1	0	8	24	5	1	12	.300
*Apr 07	at Virginia	31	5	8	5	0	0	1	11	6	0	1	0	1	0	0	0	6	21	11	3	9	.299
*Apr 08	at Virginia	31	7	12	7	3	0	2	21	5	0	0	0	1	1	1	0	4	21	8	2	11	.301
Apr 11	TENNESSEE	16	0	1	0	0	0	0	1	1	0	0	0	0	0	0	0	6	15	6	1	2	.298
*Apr 14	at Notre Dame	27	1	7	1	0	1	0	9	1	0	1	1	1	0	0	1	0	18	5	0	7	.297
*Apr 15	at Notre Dame	28	8	9	8	2	0	4	23	1	0	0	0	0	1	1	0	2	21	10	0	2	.298
*Apr 15	at Notre Dame	22	3	6	3	1	0	0	7	3	0	0	0	0	0	0	0	1	14	1	0	7	.297
Apr 18	RADFORD	23	12	11	11	3	0	3	23	5	0	1	0	0	0	0	0	0	15	2	0	4	.301
*Apr 20	FLORIDA STATE	28	1	7	1	0	0	0	7	2	0	0	0	0	0	1	0	1	21	10	3	9	.300
*Apr 21	FLORIDA STATE	27	3	6	3	1	0	0	7	5	0	1	0	0	0	1	0	3	21	7	3	9	.298
*Apr 22	FLORIDA STATE	23	7	7	7	2	1	2	17	1	0	0	0	0	0	0	0	3	15	2	2	2	.298
Apr 25	at Marshall	26	1	6	1	0	0	1	9	2	0	2	0	0	0	0	0	4	18	2	0	6	.297
Totals		1288	299	382	279	58	9	87	719	162	0	46	4	18	6	16	6	166	945	276	39	273	.297

+

TEAM GAME-BY-GAME PITCHING

Date	Opponent	ip	h	r	er	bb	so	2b	3b	hr	wp	bk	hbp	dp	ibb	score	w-l	sv	era
Feb 9	vs East Carolina	5.0	4	0	0	1	7	0	0	0	0	0	1	0	0	8-0	1-0	0	0.00
Feb 9	at UNCW	7.0	4	1	1	1	9	1	1	0	0	0	0	0	0	5-1	2-0	0	0.58
Feb 10	at UNCW	7.0	1	0	0	0	9	0	0	0	0	0	0	0	0	6-0	3-0	0	0.37
Feb 10	vs East Carolina	7.0	1	2	0	2	2	0	0	0	0	0	0	0	0	4-2	4-0	0	0.27
Feb 11	vs Purdue - Fort Wayne	5.0	5	0	0	0	1	0	0	0	0	0	0	2	0	9-0	5-0	0	0.23
Feb 17	vs Oklahoma State	6.1	15	10	10	3	4	3	0	3	0	0	0	1	0	9-10	5-1	0	2.06
Feb. 17	vs NEBRASKA	7.0	10	4	4	0	5	0	0	2	0	0	0	0	0	6-4	6-1	0	2.37
Feb 18	vs UCLA	6.0	15	8	6	1	7	2	0	1	0	0	0	0	0	4-8	6-2	0	2.92
Feb 18	vs Arizona	7.0	7	6	6	2	17	3	0	2	1	0	0	0	0	2-6	6-3	0	3.30
Feb 19	vs South Florida	7.0	7	1	1	0	15	1	0	0	1	0	0	0	0	4-1	7-3	0	3.05
Feb 24	vs Abilene Christian	5.0	1	0	0	1	7	0	0	0	0	0	0	0	0	11-0	8-3	0	2.83
Feb 24	at Texas	8.0	7	5	4	1	7	1	0	2	2	0	0	0	0	6-5	9-3	0	2.90
Feb 25	vs Texas Southern	5.0	3	0	0	0	1	0	0	0	0	0	0	1	0	8-0	10-3	0	2.72
Feb 25	at Texas	6.0	11	8	6	2	4	1	0	1	1	0	0	0	0	2-8	10-4	0	3.01
Feb 26	vs Abilene Christian	7.0	2	1	1	2	15	0	0	0	0	0	0	0	0	4-1	11-4	0	2.86
*Mar 03	NC STATE	7.0	2	0	0	1	10	0	0	0	1	0	0	0	0	7-0	12-4	0	2.67
*Mar 04	NC STATE	7.0	4	3	3	1	9	0	0	1	0	0	1	1	0	7-3	13-4	0	2.69
*Mar 05	NC STATE	6.0	3	1	1	1	9	0	0	1	0	0	0	0	0	10-1	14-4	0	2.61
Mar 07	MOUNT ST. MARY'S	7.0	7	5	3	3	11	0	0	2	1	0	0	0	0	6-5	15-4	0	2.63
Mar 07	MOUNT ST. MARY'S	5.0	6	2	1	0	11	1	0	0	0	0	0	0	0	10-2	16-4	0	2.58
Mar 08	at Gardner-Webb	5.0	4	3	1	1	3	1	0	0	1	0	0	0	0	15-3	17-4	0	2.54
*Mar 10	at North Carolina	7.0	6	1	1	2	10	1	0	1	0	0	0	0	0	4-1	18-4	0	2.46
*Mar 11	at North Carolina	6.0	10	4	4	2	3	1	0	1	1	0	0	0	0	0-4	18-5	0	2.55
*Mar 11	at North Carolina	7.0	5	1	0	1	12	0	0	0	0	0	0	1	0	3-1	19-5	0	2.44
*Mar 18	at Georgia Tech	7.0	11	4	4	0	6	1	0	3	0	0	0	0	0	7-4	20-5	0	2.50
*Mar 18	at Georgia Tech	7.0	5	2	2	0	4	0	0	0	1	0	0	0	0	8-2	21-5	1	2.48
*Mar 19	at Georgia Tech	7.0	1	1	1	0	11	0	0	1	0	0	0	0	0	5-1	22-5	1	2.42
Mar 22	CHARLOTTE	7.0	4	3	3	1	14	0	0	3	0	0	0	0	0	2-3	22-6	1	2.45
Mar 24	CHATTANOOGA	7.0	12	7	4	2	12	0	0	1	1	0	0	1	0	12-7	23-6	2	2.50
Mar 25	CHATTANOOGA	7.0	4	1	1	3	12	0	0	0	0	0	0	0	0	4-1	24-6	2	2.45
Mar 25	CHATTANOOGA	7.0	11	5	5	1	6	0	0	1	1	0	0	1	0	9-5	25-6	2	2.54
Mar 28	LIBERTY	7.0	6	5	4	3	8	1	0	1	0	0	0	0	0	9-5	26-6	2	2.59
*Apr 01	DUKE	7.0	8	7	6	2	6	1	0	2	1	0	1	0	0	1-7	26-7	2	2.70
*Apr 02	DUKE	7.0	8	5	5	2	5	2	0	2	1	0	0	0	0	1-5	26-8	2	2.77
*Apr 02	DUKE	7.0	12	8	8	0	7	3	1	2	0	0	0	0	0	13-8	27-8	2	2.93
Apr 04	LONGWOOD	6.0	5	2	2	1	5	1	0	1	0	0	0	1	0	10-2	28-8	2	2.92
Apr 04	LONGWOOD	5.0	4	1	1	0	2	0	0	1	0	0	0	0	0	11-1	29-8	2	2.88
*Apr 06	at Virginia	8.0	9	8	7	2	8	0	0	3	0	0	1	0	0	9-8	30-8	2	2.99
*Apr 07	at Virginia	7.0	10	6	4	4	5	1	0	0	2	0	0	0	0	5-6	30-9	2	3.02
*Apr 08	at Virginia	7.0	2	0	0	1	5	0	0	0	1	0	1	0	0	7-0	31-9	2	2.94
Apr 11	TENNESSEE	5.0	11	11	11	4	5	5	0	1	0	0	2	0	0	0-11	31-10	2	3.17
*Apr 14	at Notre Dame	6.0	11	6	6	0	7	1	0	2	0	0	0	1	0	1-6	31-11	2	3.25
*Apr 15	at Notre Dame	7.0	14	7	7	3	3	1	0	1	0	0	0	1	0	8-7	32-11	3	3.35
*Apr 15	at Notre Dame	4.2	12	11	11	4	2	3	0	2	2	0	1	0	0	3-11	32-12	3	3.56
Apr 18	RADFORD	5.0	3	1	1	1	8	0	0	1	0	0	0	0	0	12-1	33-12	3	3.52
*Apr 20	FLORIDA STATE	7.0	9	4	3	2	4	3	0	0	1	0	0	0	0	1-4	33-13	3	3.51
*Apr 21	FLORIDA STATE	7.0	10	6	5	3	4	2	0	0	1	0	0	1	0	3-6	33-14	3	3.55
*Apr 22	FLORIDA STATE	5.0	12	16	11	4	4	5	0	1	0	0	1	0	0	7-16	33-15	3	3.74
Apr 25	at Marshall	6.0	5	2	2	1	9	1	0	1	0	0	0	1	0	1-2	33-16	3	3.71
Totals		315.0	339	195	167	72	350	47	2	47	21	0	9	13		299-195	33-16	3	3.71
						_			_			-	-	-	-				

*

OPPONENT GAME-BY-GAME BATTING

Date	Opponent	ab	r	h	rbi	2b	3b	hr	tb	bb	ibb	sb	cs	hbp	sac	sf	gdp	k	ро	а	е	lob	avg
Feb 9	vs East Carolina	19	0	4	0	0	0	0	4	1	0	0	0	1	0	0	0	7	12	3	1	6	.211
Feb 9	at UNCW	25	1	4	1	1	1	0	7	1	0	0	0	0	0	0	0	9	21	9	2	4	.182
Feb 10	at UNCW	22	0	1	0	0	0	0	1	0	0	0	0	0	0	0	0	9	21	8	1	1	.136
Feb 10	vs East Carolina	22	2	1	0	0	0	0	1	2	0	0	0	0	2	1	0	2	21	5	1	4	.114
Feb 11	vs Purdue - Fort Wayne	19	0	5	0	0	0	0	5	0	0	0	0	0	0	0	0	1	15	2	1	4	.140
Feb 17	vs Oklahoma State	32	10	15	10	3	0	3	27	3	0	0	0	0	1	0	0	4	21	12	2	7	.216
Feb. 17	vs NEBRASKA	30	4	10	4	0	0	2	16	0	0	0	0	0	0	1	0	5	21	10	2	6	.237
Feb 18	vs UCLA	33	8	15	8	2	0	1	20	1	0	2	0	0	0	0	0	7	21	7	3	8	.272
Feb 18	vs Arizona	29	6	7	6	3	0	2	16	2	0	0	0	0	0	0	0	17	21	8	1	4	.268
Feb 19	vs South Florida	28	1	7	1	1	0	0	8	0	0	2	0	0	0	0	0	15	18	4	1	6	.266
Feb 24	vs Abilene Christian	16	0	1	0	0	0	0	1	1	0	0	0	0	0	0	0	7	15	9	2	2	.255
Feb 24	at Texas	33	5	7	5	1	0	2	14	1	0	1	0	0	0	0	0	7	24	9	2	6	.250
Feb 25	vs Texas Southern	17	0	3	0	0	0	0	3	0	0	0	0	0	0	0	1	1	12	4	0	2	.246
Feb 25	at Texas	28	8	11	7	1	0	1	15	2	0	1	1	0	0	1	0	4	21	13	0	5	.258
Feb 26	vs Abilene Christian	22	1	2	1	0	0	0	2	2	0	0	0	0	0	1	0	15	18	4	2	3	.248
*Mar 03	NC STATE	23	0	2	0	0	0	0	2	1	0	0	0	0	0	0	0	10	18	7	3	3	.239
*Mar 04	NC STATE	24	3	4	3	0	0	1	7	1	0	0	0	1	0	0	1	9	18	4	1	2	.235
*Mar 05	NC STATE	20	1	3	1	0	0	1	6	1	0	0	1	0	0	0	0	9	17	5	0	2	.231
Mar 07	MOUNT ST. MARY'S	28	5	7	5	0	0	2	13	3	0	1	0	0	1	0	0	11	18	4	1	6	.232
Mar 07	MOUNT ST. MARY'S	22	2	6	1	1	0	0	7	0	0	0	1	0	0	0	0	11	14	4	2	5	.234
Mar 08	at Gardner-Webb	20	3	4	1	1	0	0	5	1	0	0	0	0	0	0	0	3	15	6	1	3	.232
*Mar 10	at North Carolina	24	1	6	1	1	0	1	10	2	0	1	0	0	2	0	0	10	21	6	1	6	.233
*Mar 11	at North Carolina	28	4	10	4	1	0	1	14	2	0	5	1	0	0	0	0	3	21	6	1	8	.239
*Mar 11	at North Carolina	23	1	5	1	0	0	0	5	1	0	2	0	0	2	0	0	12	21	8	3	4	.239
*Mar 18	at Georgia Tech	30	4	11	4	1	0	3	21	0	0	0	0	0	2	0	0	6	21	3	1	7	.245
*Mar 18	at Georgia Tech	25	2	5	2	0	0	0	5	0	0	0	1	0	0	0	0	4	21	6	1	2	.243
*Mar 19	at Georgia Tech	22	1	1	1	0	0	1	4	0	0	0	0	0	0	0	0	11	21	6	0	0	.236
Mar 22	CHARLOTTE	24	3	4	3	0	0	3	13	1	0	0	0	0	1	0	0	14	21	11	1	2	.234
Mar 24	CHATTANOOGA	32	7	12	7	0	0	1	15	2	0	2	0	0	0	1	1	12	18	5	2	7	.240
Mar 25	CHATTANOOGA	25	1	4	1	0	0	0	4	3	0	1	0	0	0	0	0	12	18	6	0	6	.238
Mar 25	CHATTANOOGA	34	5	11	5	0	0	1	14	1	0	0	0	0	0	0	0	6	18	4	2	9	.241
Mar 28	LIBERTY	28	5	6	5	1	0	1	10	3	0	0	0	0	0	0	0	8	18	8	1	5	.240
*Apr 01	DUKE	29	7	8	7	1	0	2	15	2	0	0	0	1	0	1	0	6	21	5	0	5	.242
*Apr 02	DUKE	28	5	8	4	2	0	2	16	2	0	2	0	0	2	0	0	5	21	10	0	6	.243
*Apr 02	DUKE	33	8	12	8	3	1	2	23	0	0	0	0	0	0	0	0	7	18	5	2	4	.247
Apr 04	LONGWOOD	22	2	5	1	1	0	1	9	1	0	0	1	0	0	0	0	5	15	4	2	3	.247
Apr 04	LONGWOOD	19	1	4	1	0	0	1	7	0	0	0	0	0	0	0	0	2	12	2	2	3	.246
*Apr 06	at Virginia	35	8	9	7	0	0	3	18	2	0	2	0	1	0	0	0	8	24	6	0	6	.247
*Apr 07	at Virginia	31	6	10	3	1	0	0	11	4	0	0	0	0	1	1	0	5	24	10	0	10	.249
*Apr 08	at Virginia	25	0	2	0	0	0	0	2	1	0	0	0	1	0	0	0	5	21	8	0	6	.245
Apr 11	TENNESSEE	25	11	11	11	5	0	1	19	4	0	2	0	2	0	1	0	5	15	3	0	6	.250
*Apr 14	at Notre Dame	28	6	11	6	1	0	2	18	0	0	3	0	0	0	0	0	7	21	6	1	4	.253
*Apr 15	at Notre Dame	29	7	14	7	1	0	1	18	3	0	0	0	0	2	0	0	3	21	14	1	6	.259
*Apr 15	at Notre Dame	24	11	12	11	3	0	2	21	4	0	1	0	1	2	0	0	2	15	3	2	6	.264
Apr 18	RADFORD	18	1	3	1	0	0	1	6	1	0	1	0	0	0	0	0	8	12	3	3	3	.263
*Apr 20	FLORIDA STATE	31	4	9	3	3	0	0	12	2	0	2	0	0	0	0	0	4	21	8	1	8	.264
*Apr 21	FLORIDA STATE	31	6	10	6	2	0	0	12	3	0	3	1	0	0	0	1	4	21	7	1	7	.265
*Apr 22	FLORIDA STATE	29	16	12	14	5	0	1	20	4	0	1	0	1	0	0	0	4	15	7	1	3	.268
Apr 25	at Marshall	20	2	5	2	1	0	1	9	1	0	1	0	0	1	0	0	9	21	10	1	2	.268
Totals		1264	195	339	180	47		47	531	72	0		7			8	4		919	317		233	.268

+

OPPONENT GAME-BY-GAME PITCHING

Feb 9vs East Carolina40118721201001000 <th< th=""><th>Date</th><th>Opponent</th><th>ір</th><th>h</th><th>r</th><th>er</th><th>bb</th><th>so</th><th>2b</th><th>3b</th><th>hr</th><th>wp</th><th>bk</th><th>hbp</th><th>dp</th><th>ibb</th><th>score</th><th>w-l</th><th>sv</th><th>era</th></th<>	Date	Opponent	ір	h	r	er	bb	so	2b	3b	hr	wp	bk	hbp	dp	ibb	score	w-l	sv	era
Feb 10vs East Carolina7.01065223020011000.60.308.7Feb 10vs Cklahoma Slate7.0142113000100.40.60.7Feb 17vs Cklahoma Slate7.0164211010101.00.90.50.60.7Feb 18vs ClCLA7.01064210101010101.000.80.80.60.7Feb 18vs South Florida6.074333300000001.00.84.26.05.07Feb 24vs South Florida6.074333300110001.001.43.805.27Feb 25vs Texas Southern4.0988110130010001.44.1105.27Feb 25vs Texas Southern4.097521001000000000000000000000	Feb 9	vs East Carolina		11	8	7	2	1	2	0	1	0	0	1	0	0	0-8	0-1	0	
Feb 10 vs Eart Carolina 7.0 7 4 2 4 2 0 1 0 0 1 0 2.4 0 5 0 0 0 1 0 2.4 0 5 0 0 1 0 0 0 1 0 0 0 1 0 0 0 1 0 0 0 1 1 0 0 0 1 1 0<	Feb 9	at UNCW	7.0	9	5	3	3	5	3	0	2	0	0	0	0	0	1-5	0-2	0	6.36
reball vs Oklahoma State 7.0 14 9 9 4 2 1 1 3 0 0 1 0 0.9 0.5 0 6.62 Feb 17 vs NEBRASKA 7.0 10 6 4 3 1 1 0 3 0 <t< td=""><td>Feb 10</td><td>at UNCW</td><td>7.0</td><td>10</td><td>6</td><td>5</td><td>2</td><td>2</td><td>3</td><td>0</td><td>2</td><td>0</td><td>0</td><td>1</td><td>0</td><td>0</td><td>0-6</td><td>0-3</td><td>0</td><td>5.83</td></t<>	Feb 10	at UNCW	7.0	10	6	5	2	2	3	0	2	0	0	1	0	0	0-6	0-3	0	5.83
Feb 17 vs Oklahomo State 7.0 14 9 9 1 3 2 0 5 0 0 1 0 1.5 0 6.62 Feb 17 vs NEBRASKA 7.0 10 6 2 9 1 0 1 1 0 1 1 0 6.20 Feb 18 vs Arizona 7.0 3 2 1 1 0 0 1 0 1 0 0 1 0 0 1 0 0 0 0 0 0 0 0 1 0 0 0 1 0 0 0 0	Feb 10	vs East Carolina	7.0	7	4	2	4	2	0	1	0	0	0	0	1	0	2-4	0-4	0	4.76
Feb. 17 vs NEBRASKA 7.0 10 6 4 3 1 1 0 3 0 0 0 0 4.4 1.6 0 5.20 Feb 18 vs Arzona 7.0 5 4 2 1 0 1 1 0 1 0	Feb 11	vs Purdue - Fort Wayne	5.0	9	9	9	4	2	1	1	3	0	0	0	1	0	0-9	0-5	0	6.07
Feb 18 vs UCLA 7.0 5 4 2 1 9 1 0 1 1 0 8.4 2.6 0 5.63 Feb 18 vs Arizona 7.0 3 2 1 1 6 0 <td>Feb 17</td> <td>vs Oklahoma State</td> <td>7.0</td> <td>14</td> <td>9</td> <td>9</td> <td>1</td> <td>3</td> <td>2</td> <td>0</td> <td>5</td> <td>0</td> <td>0</td> <td>0</td> <td>1</td> <td>0</td> <td>10-9</td> <td>1-5</td> <td>0</td> <td>6.62</td>	Feb 17	vs Oklahoma State	7.0	14	9	9	1	3	2	0	5	0	0	0	1	0	10-9	1-5	0	6.62
Feb 18 vs Arizona 7.0 3 2 1 1 6 0		vs NEBRASKA	7.0	10	6	4	3	1	1	0	3	0	0	0	0	0	4-6	1-6	0	6.20
Feb 19 vs South Florida 6.0 7 4 3 3 3 0 0 0 0 0 0 1 4 3.7 0 4.92 Feb 24 vs Abilene Christian 5.0 10 11 10 7 2 5 0 1 1 0	Feb 18	vs UCLA	7.0	5	4	2	1	9	1	0	1	1	0	1	1	0	8-4	2-6	0	5.63
Feb 24 vs Ablene Christian 5.0 10 11 00 7 2 5 0 1 1 0 <t< td=""><td>Feb 18</td><td>vs Arizona</td><td>7.0</td><td>3</td><td>2</td><td>1</td><td>1</td><td>6</td><td>0</td><td>0</td><td>1</td><td>0</td><td>0</td><td>0</td><td>0</td><td>0</td><td>6-2</td><td>3-6</td><td>0</td><td>5.07</td></t<>	Feb 18	vs Arizona	7.0	3	2	1	1	6	0	0	1	0	0	0	0	0	6-2	3-6	0	5.07
Feb 24 at Texas 8.0 7 6 3 0 5 0 0 3 0 0 1 0 1.0 5.6 3.9. 0 5.27 Feb 25 at Texas 7.0 7 2 1 1 0 0 0 0 0.0 <td>Feb 19</td> <td>vs South Florida</td> <td>6.0</td> <td>7</td> <td>4</td> <td>3</td> <td>3</td> <td>3</td> <td>0</td> <td>0</td> <td>0</td> <td>0</td> <td>0</td> <td>0</td> <td>0</td> <td>0</td> <td>1-4</td> <td>3-7</td> <td>0</td> <td>4.92</td>	Feb 19	vs South Florida	6.0	7	4	3	3	3	0	0	0	0	0	0	0	0	1-4	3-7	0	4.92
Feb 25 vs Texas Southern 4.0 9 8 8 1 1 0 1 3 0 0 0 0 0.8 3.10 0 5.70 Feb 25 at Texas 7.0 7 2 2 1 1 0 1 0 0 0 0 0.4 4.11 0 5.32 Mar 03 NC State 6.0 9 7 5 2 1 0 1 0 0 0 0 0 0.77 4.12 0 5.32 Mar 04 NC State 6.0 6 6 4 4 1 2 1 0 0 0 0 0 1.1 1.1 0.1	Feb 24	vs Abilene Christian	5.0	10	11	10	7	2	5	0	1	1	0	0	0	0	0-11	3-8	0	5.58
Feb 25 at Texas 7.0 7 2 2 1 1 2 0 1 0 0 8-2 4-10 0 5/41 Feb 26 vs Abliene Christian 6.0 4 4 3 5 1 0 0 1 1 0	Feb 24	at Texas	8.0	7	6	3	0	5	0	0	3	0	0	0	1	0	5-6	3-9	0	5.27
Feb 26 vs Abilene Christian 6.0 4 4 3 5 1 0 0 1 0 0 1 0 0 1 0<	Feb 25	vs Texas Southern	4.0	9	8	8	1	1	0	1	3	0	0	0	0	0	0-8	3-10	0	5.70
Mar 03 NC State 6.0 9 7 5 2 1 0 1 0	Feb 25	at Texas	7.0	7	2	2	1	1	2	0	1	0	0	1	0	0	8-2	4-10	0	5.41
*Mar 04 NC State 6.0 8 7 7 2 4 0 0 4 0 0 0 3.7 4.13 0 5.48 *Mar 05 NC State 5.2 8 10 10 4 3 1 0 2 1 0 0 0 0 1.41 4.13 0 5.77 Mar 07 Mount St. Mary's 4.2 10 0 4 4 2 1 0 0 0 0 2.10 3.15 4.16 0 5.77 Mar 08 at Gardner-Webb 5.0 13 15 15 6 1 0 0 0 0 0 0 1 0 3.15 4.17 0 6.38 *Mar 11 at North Carolina 7.0 7 7 4 4 2 2 0 0 0 0 0 0 0 4.418 0 2.11 0 5.34 4 9 0 0 0 1 0 2.20	Feb 26	vs Abilene Christian	6.0	4	4	3	5	1	0	0	1	1	0	1	0	0	1-4	4-11	0	5.29
*Mar 05 NC State 5.2 8 10 10 4 3 1 0 2 1 0 0 0 1-10 4-14 0 5.83 Mar 07 Mount St. Mary's 6.0 6 6 4 4 1 2 1 0 0 0 0 5-6 4-15 0 5.78 Mar 07 Mount St. Mary's 4.2 10 10 4 2 3 2 0 3 0 0 10 14.14 0 5.78 Mar 10 at North Carolina 7.0 7 4 4 2 2 0 3 0 0 1 1 0 1.4 4.18 0 6.25 *Mar 11 at North Carolina 7.0 7 7 4 5 3 0 1 0 0 0 0 1.4 4.18 0 6.25 *Mar 18 at Georgia Tech 7.0 7 7 7 4 5 3 0 1 0	*Mar 03	NC State	6.0	9	7	5	2	1	0	1	0	0	0	0	0	0	0-7	4-12	0	5.32
Mar 07 Mount St. Mary's 6.0 6 6 4 4 1 2 1 0 0 0 5-6 4-15 0 5.77 Mar 07 Mount St. Mary's 4.2 10 0 4 2 3 2 0 3 0 0 0 0 2.10 4-16 0 5.77 Mar 08 at Gardner-Webb 5.0 13 15 15 6 1 0 10 0 </td <td>*Mar 04</td> <td>NC State</td> <td>6.0</td> <td>8</td> <td>7</td> <td>7</td> <td>2</td> <td>4</td> <td>0</td> <td>0</td> <td>4</td> <td>0</td> <td>0</td> <td>0</td> <td>0</td> <td>0</td> <td>3-7</td> <td>4-13</td> <td>0</td> <td>5.48</td>	*Mar 04	NC State	6.0	8	7	7	2	4	0	0	4	0	0	0	0	0	3-7	4-13	0	5.48
Mar 07 Mount St. Mary's 4.2 10 10 4 2 3 2 0 3 0 0 0 0 2.10 4.16 0 5.78 Mar 08 at Gardner-Webb 5.0 13 15 15 6 1 0 0 7 0 0 2 1 0 3.15 4.17 0 6.38 Mar 10 at North Carolina 7.0 7 4 4 2 2 0	*Mar 05	NC State	5.2	8	10	10	4	3	1	0	2	1	0	0	0	0	1-10	4-14	0	5.83
Mar 08 at Gardner-Webb 5.0 13 15 6 1 0 7 0 0 2 1 0 3.15 4.17 0 6.38 Mar 10 at North Carolina 7.0 7 4 4 4 2 2 0 3 0 0 1 1 0 1.4 4.18 0 6.25 Mar 11 at North Carolina 7.0 7 7 4 5 3 0 <th< td=""><td>Mar 07</td><td>Mount St. Mary's</td><td>6.0</td><td>6</td><td>6</td><td>4</td><td>4</td><td>1</td><td>2</td><td>1</td><td>2</td><td>1</td><td>0</td><td>0</td><td>0</td><td>0</td><td>5-6</td><td>4-15</td><td>0</td><td>5.77</td></th<>	Mar 07	Mount St. Mary's	6.0	6	6	4	4	1	2	1	2	1	0	0	0	0	5-6	4-15	0	5.77
Mar 10 at North Carolina 7.0 7 4 4 4 2 2 0 3 0 0 1 1 0 1.4 4.18 0 6.25 *Mar 11 at North Carolina 7.0 7 3 0 2 3 1 0 0 0 0 0 4.0 5.18 0 5.94 *Mar 11 at Georgia Tech 7.0 7 7 7 4 5 3 0 0 0 0 0 4.7 5.20 0 5.72 *Mar 13 at Georgia Tech 7.0 6 5 5 4 6 0 1 3 0 0 0 4.7 5.22 0 5.75 Mar 22 Charlotte 7.0 1 2 2 2 5 0 0 1 0 7.4 6.0 5 0 0 0 0 1 0 7.52 0 5.75 Mar 22 Charlotte 7.0 1 1 15 <td>Mar 07</td> <td>Mount St. Mary's</td> <td>4.2</td> <td>10</td> <td>10</td> <td>4</td> <td>2</td> <td>3</td> <td>2</td> <td>0</td> <td>3</td> <td>0</td> <td>0</td> <td>0</td> <td>0</td> <td>0</td> <td>2-10</td> <td>4-16</td> <td>0</td> <td>5.78</td>	Mar 07	Mount St. Mary's	4.2	10	10	4	2	3	2	0	3	0	0	0	0	0	2-10	4-16	0	5.78
*Mar 11 at North Carolina 7.0 3 0 0 1 5 0<	Mar 08	at Gardner-Webb	5.0	13	15	15	6	1	0	0	7	0	0	2	1	0	3-15	4-17	0	6.38
*Mar 11 at North Carolina 7.0 7 3 0 2 3 1 0 0 0 0 0 1-3 5-19 0 5.66 *Mar 18 at Georgia Tech 7.0 7 7 7 4 5 3 0 1 0 0 0 4-7 5-20 0 5.72 *Mar 18 at Georgia Tech 7.0 6 5 5 4 6 0 1 3 0 0 0 2.8 5-21 0 5.75 Mar 22 Charlotte 7.0 1 2 2 5 0 0 1 0 0 1.0 0 2.8 5-21 0 5.75 Mar 25 Charlotte 7.0 1 2 2 5 0 0 1 0 7.12 6.23 0 5.80 Mar 25 Chattanooga 6.0 7 4 4 5 5 0 0 1 0 7.2 6.26 0 6.01	*Mar 10	at North Carolina	7.0	7	4	4	4	2	2	0	3	0	0	1	1	0	1-4	4-18	0	6.25
*Mar 18 at Georgia Tech 7.0 7 7 7 4 5 3 0 1 0 0 0 4 7 5-20 0 5-72 *Mar 18 at Georgia Tech 7.0 8 8 7 4 9 0 0 5 0 0 1 0 0 2.8 5-21 0 5.78 *Mar 19 at Georgia Tech 7.0 6 5 5 4 6 0 1 0 0 0 1 0 3.2 6.22 0 5.60 Mar 22 Chattanooga 6.0 7 12 11 15 3 4 1 0 0 0 1 0 7.2 6.22 0 5.60 Mar 25 Chattanooga 6.0 7 12 11 15 3 4 0 0 1 0 0 0 0 0 0 5.9 6.25 0 5.84 Mar 28 Liberty 6.0 15 9	*Mar 11	at North Carolina	7.0	3	0	0	1	5	0	0	0	0	0	0	0	0	4-0	5-18	0	5.94
*Mar 18 at Georgia Tech 7.0 8 8 7 4 9 0 0 5 0 0 1 0 0 2.8 5-21 0 5.78 *Mar 19 at Georgia Tech 7.0 6 5 5 4 6 0 1 3 0 0 0 0 1.5 5-22 0 5.75 Mar 22 Charlotte 7.0 1 2 2 2 5 0 0 1 0 0 1 0 3.2 6-22 0 5.86 Mar 25 Chattanooga 6.0 7 1 1 1 3 4 1 0 0 0 1 0 7.12 6.25 0 5.87 Mar 25 Chattanooga 6.0 15 9 9 3 2 5 0 2 0 0 1 0 7.1 7.26 1 5.87 Mar 28 Liberty 6.0 15 9 9 3 2 5 </td <td>*Mar 11</td> <td>at North Carolina</td> <td>7.0</td> <td>7</td> <td>3</td> <td>0</td> <td>2</td> <td>3</td> <td>1</td> <td>0</td> <td>0</td> <td>0</td> <td>0</td> <td>0</td> <td>0</td> <td>0</td> <td>1-3</td> <td>5-19</td> <td>0</td> <td>5.66</td>	*Mar 11	at North Carolina	7.0	7	3	0	2	3	1	0	0	0	0	0	0	0	1-3	5-19	0	5.66
*Mar 19 at Georgia Tech 7.0 6 5 5 4 6 0 1 3 0 0 0 1 1.5 5-22 0 5.75 Mar 22 Charlotte 7.0 1 2 2 2 5 0 0 1 0 0.3-2 6-22 0 5.60 Mar 24 Chattanooga 6.0 7 4 4 5 5 0 0 1 0 0.7-12 6-23 0 5.84 Mar 25 Chattanooga 6.0 5 9 7 6 6 0 0 2 0 0 5.9 6-25 0 5.87 Mar 28 Liberty 6.0 15 9 9 3 2 5 0 2 0 0 0 0 7.1 7.26 1 5.87 Mar 20 Duke 7.0 1 1 4 4 0 0 1 0 0 0 0 7.1 7.26 1 5.85 <td>*Mar 18</td> <td>at Georgia Tech</td> <td>7.0</td> <td>7</td> <td>7</td> <td>7</td> <td>4</td> <td>5</td> <td>3</td> <td>0</td> <td>1</td> <td>0</td> <td>0</td> <td>0</td> <td>0</td> <td>0</td> <td>4-7</td> <td>5-20</td> <td>0</td> <td>5.72</td>	*Mar 18	at Georgia Tech	7.0	7	7	7	4	5	3	0	1	0	0	0	0	0	4-7	5-20	0	5.72
Mar 22 Charlotte 7.0 1 2 2 2 5 0 0 1 0 3.2 6.22 0 5.60 Mar 24 Chattanooga 6.0 7 12 11 15 3 4 1 0 0 0 1 0 7.12 6-23 0 5.84 Mar 25 Chattanooga 6.0 7 4 4 5 5 0 0 1 0 0 1.4 6-24 0 5.80 Mar 25 Chattanooga 6.0 15 9 9 3 2 5 0 2 0 0 5.9 6.25 0 5.87 Mar 28 Liberty 6.0 15 9 9 3 2 5 0 2 0 0 0 0 0 5.9 6.26 0 6.01 *Apr 01 Duke 7.0 1 1 1 4 4 0 0 1 0 0 0 0 0 <td< td=""><td>*Mar 18</td><td>at Georgia Tech</td><td>7.0</td><td>8</td><td>8</td><td>7</td><td>4</td><td>9</td><td>0</td><td>0</td><td>5</td><td>0</td><td>0</td><td>1</td><td>0</td><td>0</td><td>2-8</td><td>5-21</td><td>0</td><td>5.78</td></td<>	*Mar 18	at Georgia Tech	7.0	8	8	7	4	9	0	0	5	0	0	1	0	0	2-8	5-21	0	5.78
Mar 24 Chattanooga 6.0 7 12 11 15 3 4 1 0 0 0 1 0 7-12 6-23 0 5.84 Mar 25 Chattanooga 6.0 7 4 4 5 5 0 0 1 0 0 1 0 1.4 6-24 0 5.80 Mar 25 Chattanooga 6.0 5 9 7 6 6 0 0 2 0 0 1 0 5.9 6-25 0 5.87 Mar 28 Liberty 6.0 15 9 9 3 2 5 0 2 0 0 1 1 0 5.87 Mar 20 Duke 7.0 1 1 1 4 4 0 0 1 0 0 0 0 0 0 7.1 7.26 1 5.84 Mar 20 Duke 7.0 3 1 1 0 1 0 0 0	*Mar 19	at Georgia Tech	7.0	6	5	5	4	6	0	1	3	0	0	0	0	0	1-5	5-22	0	5.75
Mar 25 Chattanooga 6.0 7 4 4 5 5 0 0 1 0 1 0 1.4 6.24 0 5.80 Mar 25 Chattanooga 6.0 5 9 7 6 6 0 0 2 2 0 0 5.9 6.25 0 5.87 Mar 28 Liberty 6.0 15 9 9 3 2 5 0 2 0 0 1 1 0 5.9 6.26 0 6.01 *Apr 01 Duke 7.0 1 1 1 4 4 0 0 1 0 <td>Mar 22</td> <td>Charlotte</td> <td>7.0</td> <td>1</td> <td>2</td> <td>2</td> <td>2</td> <td>5</td> <td>0</td> <td>0</td> <td>1</td> <td>0</td> <td>0</td> <td>0</td> <td>1</td> <td>0</td> <td>3-2</td> <td>6-22</td> <td>0</td> <td>5.60</td>	Mar 22	Charlotte	7.0	1	2	2	2	5	0	0	1	0	0	0	1	0	3-2	6-22	0	5.60
Mar 25 Chattanooga 6.0 5 9 7 6 6 0 2 2 0 2 0 5-9 6-25 0 5.87 Mar 28 Liberty 6.0 15 9 9 3 2 5 0 2 0 0 1 1 0 5-9 6-26 0 6.01 *Apr 01 Duke 7.0 1 1 1 4 4 0 0 1 0 <t< td=""><td>Mar 24</td><td>Chattanooga</td><td>6.0</td><td>7</td><td>12</td><td>11</td><td>15</td><td>3</td><td>4</td><td>1</td><td>0</td><td>0</td><td>0</td><td>0</td><td>1</td><td>0</td><td>7-12</td><td>6-23</td><td>0</td><td>5.84</td></t<>	Mar 24	Chattanooga	6.0	7	12	11	15	3	4	1	0	0	0	0	1	0	7-12	6-23	0	5.84
Mar 28 Liberty 6.0 15 9 9 3 2 5 0 2 0 0 1 1 0 5-9 6-26 0 6.01 *Apr 01 Duke 7.0 1 1 1 4 4 0 0 1 0	Mar 25	Chattanooga	6.0	7	4	4	5	5	0	0	1	0	0	0	1	0	1-4	6-24	0	5.80
*Apr 01Duke7.01114400100007.17.2615.84*Apr 02Duke7.0311070010000005.18.2615.68*Apr 02Duke6.091310561042000008.138.2715.85Apr 04Longwood5.014101021301101000000008.138.2715.85Apr 04Longwood4.011119620022000<	Mar 25	Chattanooga	6.0	5	9	7	6	6	0	0	2	2	0	2	0	0	5-9	6-25	0	5.87
*Apr 02 Duke 7.0 3 1 1 0 7 0 0 1 0 0 0 5-1 8-26 1 5.68 *Apr 02 Duke 6.0 9 13 10 5 6 1 0 4 2 0 0 0 8-13 8-27 1 5.85 Apr 04 Longwood 5.0 14 10 10 2 1 3 0 1 1 0 1 0 0 2-10 8-28 1 6.03 Apr 04 Longwood 4.0 11 11 9 6 2 0 0 2 1 0 1 0 1 10 0 2.10 8-28 1 6.20 *Apr 06 at Virginia 8.0 15 9 9 5 8 2 0 2 0 0 0 1.1 1 0 6.20 1 6.20 *Apr 07 at Virginia 8.0 8 5 5 <	Mar 28	Liberty	6.0	15	9	9	3	2	5	0	2	0	0	1	1	0	5-9	6-26	0	6.01
*Apr 02Duke6.0913105610420008-138-2715.85Apr 04Longwood5.014101021301101002-108-2816.03Apr 04Longwood4.01111962002200001-118-2916.20*Apr 06at Virginia8.0159958202002108-98-3016.25*Apr 07at Virginia8.08556600110006-59-3016.19*Apr 08at Virginia7.0127754302000001-010-3116.21Apr 11Tennessee5.010016000000000001-1315.96*Apr 14at Notre Dame7.07111001000000000000016.01*Apr 15at Notre Dame7.0711220	*Apr 01	Duke	7.0	1	1	1	4	4	0	0	1	0	0	0	0	0	7-1	7-26	1	5.84
Apr 04Longwood5.014101021301101002-108-2816.03Apr 04Longwood4.01111962002200001-118-2916.20*Apr 06at Virginia8.0159958202002108-98-3016.25*Apr 07at Virginia8.085566001101106.59-3016.25*Apr 08at Virginia7.01277543020010000-79-3116.21*Apr 11Tennessee5.0100160000000001-0016.19*Apr 14at Notre Dame7.07111001000 <td>*Apr 02</td> <td>Duke</td> <td>7.0</td> <td>3</td> <td>1</td> <td>1</td> <td>0</td> <td>7</td> <td>0</td> <td>0</td> <td>1</td> <td>0</td> <td>0</td> <td>0</td> <td>0</td> <td>0</td> <td>5-1</td> <td>8-26</td> <td>1</td> <td>5.68</td>	*Apr 02	Duke	7.0	3	1	1	0	7	0	0	1	0	0	0	0	0	5-1	8-26	1	5.68
Apr 04Longwood4.0111196200220001-118-2916.20*Apr 06at Virginia8.0159958202002108-98-3016.25*Apr 07at Virginia8.085566001101106-59-3016.19*Apr 08at Virginia7.0127754302001000-79-3116.21Apr 11Tennessee5.010016000000001-118.2916.29*Apr 14at Notre Dame7.07754302001001-116.01*Apr 15at Notre Dame7.071110010000000001-1312.3216.01*Apr 15at Notre Dame7.07112204000001-1312.3215.98Apr 15at Notre Dame5.0633311000000 <td>*Apr 02</td> <td>Duke</td> <td>6.0</td> <td>9</td> <td>13</td> <td>10</td> <td>5</td> <td>6</td> <td>1</td> <td>0</td> <td>4</td> <td>2</td> <td>0</td> <td>0</td> <td>0</td> <td>0</td> <td>8-13</td> <td>8-27</td> <td>1</td> <td>5.85</td>	*Apr 02	Duke	6.0	9	13	10	5	6	1	0	4	2	0	0	0	0	8-13	8-27	1	5.85
*Apr 06 at Virginia 8.0 15 9 9 5 8 2 0 2 1 0 8-9 8-30 1 6.25 *Apr 07 at Virginia 8.0 8 5 5 6 6 0 0 1 1 0 1 1 0 6-5 9-30 1 6.19 *Apr 08 at Virginia 7.0 12 7 7 5 4 3 0 2 0 0 0 0-7 9-31 1 6.21 Apr 11 Tennessee 5.0 1 0 0 1 6 0 0 0 0 0 11 0 0 11-0 10-31 1 6.21 *Apr 14 at Notre Dame 7.0 7 1 1 1 0 0 1 1 0	Apr 04	Longwood	5.0	14	10	10	2	1	3	0	1	1	0	1	0	0	2-10	8-28	1	6.03
*Apr 07 at Virginia 8.0 8 5 5 6 6 0 0 1 1 0 1 1 0 6-5 9-30 1 6.19 *Apr 08 at Virginia 7.0 12 7 7 5 4 3 0 2 0 0 1 0 6-5 9-30 1 6.19 *Apr 08 at Virginia 7.0 12 7 7 5 4 3 0 2 0 0 1 0 0 -7 9-31 1 6.21 Apr 11 Tennessee 5.0 1 0 0 1 0	Apr 04	Longwood		11	11	9	6	2	0	0	2	2	0	0	0	0	1-11	8-29	1	6.20
*Apr 08 at Virginia 7.0 12 7 7 5 4 3 0 2 0 0 1 0 0 0-7 9-31 1 6.21 Apr 11 Tennessee 5.0 1 0 0 1 6 0 0 0 0 0 0 11-0 10-31 1 6.09 *Apr 14 at Notre Dame 7.0 7 1 1 1 0 0 1 0 0 1 1 0 0 1 1 0 0 1 1 0 0 1 1 0 0 1 1 0 0 1 1 0 0 1 1 0 0 1 1 0 0 1 1 0 0 1 1 0 0 1 1 0	*Apr 06	at Virginia	8.0	15	9	9	5	8	2	0	2	0	0	2	1	0	8-9	8-30	1	6.25
Apr 11 Tennessee 5.0 1 0 0 1 6 0 0 0 0 0 0 1 1 6.09 *Apr 14 at Notre Dame 7.0 7 1 1 1 0 0 1 0 0 1 1 0 0 1 1 0 0 1 1 0 0 1 1 0 0 1 1 0 0 1 1 0 0 1 1 0 0 1 1 0 0 1 1 0 0 1 1 0 0 1 1 0 0 1 1 0 0 1 1 0 0 1 1 0 </td <td>*Apr 07</td> <td>at Virginia</td> <td>8.0</td> <td>8</td> <td>5</td> <td>5</td> <td>6</td> <td>6</td> <td>0</td> <td>0</td> <td>1</td> <td>1</td> <td>0</td> <td>1</td> <td>1</td> <td>0</td> <td>6-5</td> <td>9-30</td> <td>1</td> <td>6.19</td>	*Apr 07	at Virginia	8.0	8	5	5	6	6	0	0	1	1	0	1	1	0	6-5	9-30	1	6.19
*Apr 14 at Notre Dame 7.0 7 1 1 1 0 0 1 1 0 6-1 11-31 1 5.96 *Apr 15 at Notre Dame 7.0 9 8 8 1 2 2 0 4 0 0 0 0 7.8 11-32 1 6.01 *Apr 15 at Notre Dame 5.0 6 3 3 1 1 0 0 0 0 0 11-33 12-32 1 5.98 Apr 18 Radford 4.0 11 12 11 5 0 3 0 0 0 0 0 11-12 12-32 1 5.98 Apr 18 Radford 4.0 11 12 11 5 0 3 0 0 0 0 0 11-12 12-33 1 6.17 *Apr 20 Florida State 7.0 7 1 1 2 1 0 0 0 0 0 0 0 0	*Apr 08	at Virginia	7.0	12	7	7	5	4	3	0	2	0	0	1	0	0	0-7	9-31	1	6.21
*Apr 15 at Notre Dame 7.0 9 8 8 1 2 2 0 4 0 0 0 0 7.8 11-32 1 6.01 *Apr 15 at Notre Dame 5.0 6 3 3 3 1 1 0 0 0 0 0 11-32 1 6.01 *Apr 15 at Notre Dame 5.0 6 3 3 3 1 1 0 0 0 0 0 11-32 1 5.98 Apr 18 Radford 4.0 11 12 11 5 0 3 0 3 0 0 0 0 0 11-32 1 6.17 *Apr 20 Florida State 7.0 7 1 1 2 1 0	Apr 11	Tennessee	5.0	1	0	0	1	6	0	0	0	0	0	0	0	0	11-0	10-31	1	6.09
*Apr 15 at Notre Dame 5.0 6 3 3 1 1 0 0 0 0 0 0 11-3 12-32 1 5.98 Apr 18 Radford 4.0 11 12 11 5 0 3 0 3 0 0 0 0 11-12 12-33 1 6.17 *Apr 20 Florida State 7.0 7 1 1 2 1 0 0 0 0 0 0 11-12 12-33 1 6.17	*Apr 14	at Notre Dame	7.0	7	1	1	1	0	0	1	0	0	0	1	1	0	6-1	11-31	1	5.96
Apr 18 Radford 4.0 11 12 11 5 0 3 0 0 0 0 1-12 12-33 1 6.17 *Apr 20 Florida State 7.0 7 1 1 2 1 0 0 0 0 0 4-1 13-33 2 6.04	*Apr 15	at Notre Dame	7.0	9	8	8	1	2	2	0	4	0	0	0	0	0	7-8	11-32	1	6.01
*Apr 20 Florida State 7.0 7 1 1 2 1 0 0 0 0 0 0 0 4-1 13-33 2 6.04	*Apr 15	at Notre Dame	5.0	6	3	3	3	1	1	0	0	0	0	0	0	0	11-3	12-32	1	5.98
	Apr 18	Radford	4.0	11	12	11	5	0	3	0	3	0	0	0	0	0	1-12	12-33	1	6.17
*Apr 21 Florida State 7.0 6 3 2 5 3 1 0 0 0 0 0 0 6-3 14-33 3 5.95	*Apr 20	Florida State	7.0	7	1	1	2	1	0	0	0	0	0	0	0	0	4-1	13-33	2	6.04
	*Apr 21	Florida State	7.0	6	3	2	5	3	1	0	0	0	0	0	0	0	6-3	14-33	3	5.95
*Apr 22 Florida State 5.0 7 7 1 1 3 2 1 2 1 0 0 0 16-7 15-33 3 5.87	*Apr 22	Florida State	5.0	7	7	1	1	3	2	1	2	1	0	0	0	0	16-7	15-33	3	5.87
Apr 25 at Marshall 7.0 6 1 1 2 4 0 0 1 1 0 0 1 0 2-1 16-33 3 5.76	Apr 25	at Marshall	7.0		1	1				0	· ·	1	0					16-33	3	5.76
Totals 306.1 382 299 252 162 166 58 9 87 15 0 18 15 0 195-299 16-33 3 5.76	Totals		306.1	382	299	252	162	166	58	9	87	15	0	18	15	0	195-299	16-33	3	5.76

Clemson

GAME-BY-GAME LEADERS

			GA			ENJ			
Opponent	Date	Hits	Runs	BB	RBI	HR	SB	Ks	IP
East Carolina	2/9/23	3- Thrunk	2 - (2 players)	1 - (2 players)	3 - Peck	1 - Peck	1 - Thrunk	7 - Lemley	5.0 - Lemley
UNCW	2/9/23	2 - (2 players)	1 - (5 players)	2 - Aldridge	2 - (2 players)	1 - (2 players)	1 - (2 players)	9 - Grein	7.0 - Grein
UNCW	2/10/23	2 - (4 players)	2 - (2 players)	1 - (2 players)	3 - Bailey	1 - (2 players)	1 - Bailey	9 - Lemley	7.0 - Lemley
East Carolina	2/10/23	2 - Bailey	1 - (4 players)	2 - Aldridge	1 - (2 players)	None	None	2 - Grein	7.0 - Grein
Purdue Fort Wayne	2/11/23	3 - (2 players)	3 - Ritter	1- (2 players)	4 - Greene	2 - Greene	1 - Ritter	1 - Peck	3.0 - Peck
No. 5 Oklahoma State	2/17/23	3 - (players)	2 - Greene	1 - Aldridge	3 - Bailey	1-5 players	None	3 - Grein	4.0 - Grein
RV Nebraska	2/17/23	3 - Fagan	2 - Fagan	1 - (3 players)	1 - (4 players)	1 - (3 players)	None	5 - Lemley	7.0 - Lemley
No. 2 UCLA	2/18/23	1 - (5 players)	1 - (4 players)	1 - Fagan	2 - Bailey	1 - Bailey	None	6 - Grein	5.1 - Grein
No. 10 Arizona	2/18/23	1 - (4 players)	1 - (2 players)	1 - Peck	1 - Overaitis	1 - Overaitis	None	17 - Lemley	7.0 - Lemley
USF	2/19/23	2 - Fagan	1 - (4 players)	1 - (3 players)	1 - 4 players	None	1 - (2 players)	15 - Lemley	7.0 - Lemley
Abilene Christian	2/24/23	2 - Thrunk	2 - (3 players)	1 - (7 players)	4 - Thrunk	1 - Thrunk	1 - Ritter	7 - Grein	5.0 - Grein
No. 9 Texas	2/24/23	1 - (7 players)	1 - (6 players)	None	2 - (2 players)	1 - (3 players)	1 - (2 players)	7 - Lemley	8.0 - Lemley
Texas Southern	2/25/23	2 - (2 players)	2 - (2 players)	1 - Fagan	3 - Jackson	1 - (3 players)	1 - Brown	1 - Jacobson	5.0 - Jacobson
No. 9 Texas	2/25/23	2 - (3 players)	1 - (2 players)	1 - Jackson	1 - (2 players)	1 - Bennett	None	4 - Grein	6.0 - Grein
Abilene Christian	2/26/23	2 - Greene	2 - Thrunk	2 - Overaitis	2 - Greene	1 - Greene	1 - (3 players)	15 - Lemley	7.0 - Lemley
NC State	3/3/23	2- Bailey	2 - (2 players)	1 - (2 players)	2 - Bennett	None	None	10 - Lemley	7.0 - Lemley
NC State	3/4/23	2 - (2 players)	2 - (2 players)	1 - (2 players)	4 - Greene	2 - Greene	1 - Brown	5 - Lemley	4.0 - Grein
NC State	3/5/23	3 - Ritter	2 - (2 players)	1 - (4 players)	3 - Fagan	1 - (2 players)	1 - Ritter	9 - Lemley	6.0 - Lemley
Mount St. Mary's	3/7/23	2 - Hanson	2 - Greene	2 - Greene	3 - Hanson	1 - (2 players)	1 - Ritter	11 - Grein	7.0 - Lemley
Mount St. Mary's	3/7/23	2 - (3 players)	2 - (3 players)	1 - (2 players)	3 - Bailey	1 - (3 players)	2 - Brown	7 - Jacobson	3.0 - Jacobson
Gardner-Webb	3/8/23	2 - (3 players)	3 - Ritter	1 - (6 players)	3 - RBI	1 - (7 players)	1 - (2 players)	2 - Jacobson	3.0 - Grein
North Carolina	3/10/23	2 - Bailey	1 - (4 players)	1 - (4 players)	2 - Ritter	1 - (3 players)	1 - Ritter	10 - Lemley	7.0 - Lemley
North Carolina	3/11/23	1 - (3 players)	None	1 - (1 player)	None	None	None	3 - Grein	6.0 - Grein
North Carolina	3/11/23	1 - (7 players)	1 - (3 players)	1 - (2 players)	1 - (2 players)	None	None	12 - Lemley	7.0 - Lemley
Georgia Tech	3/18/23	2 - Ritter	2 - (2 players)	1 - (4 players)	4 - Ritter	1 - Fagan	1 - Peck	6 - Lemley	7.0 - Lemley
Georgia Tech	3/18/23	2 - (3 players)	2 - (2 players)	1 - (4 players)	4 - Peck	2 - Peck	None	3 - Jacobson	5.2 - Jacobson
Georgia Tech	3/19/23	1 - (6 players)	1 (5 players)	1 - (4 players)	2 - (2 players)	1 - (3 players)	1 - Fagan	11 - Lemley	7.0 - Lemley
Charlotte	3/22/23	1 - Bailey	1 - (2 players)	2 - Fagan	2 - Bailey	1 - Bailey	None	14 - Lemley	7.0 - Lemley
Chattanooga	3/24/23	2 - (2 players)	2 - (3 players)	4 - Aldridge	5 - Bennett	None	1 - Ritter	7 - Lemley	4.0 - Grein
Chattanooga	3/25/23	2 - (2 players)	1 - (4 players)	2 - Greene	2 - Chavez	1 - Chavez	1 - (2 players)	12 - Lemley	7.0 - Lemley
Chattanooga	3/25/23	2 - Peck	2 - (2 players)	2 - Chavez	4 - Peck	1 - (2 players)	1 - Peck	4 - Jacobson	6.0 - Jacobson
Liberty	3/28/23	2 - (6 players)	2 - (4 players)	1 - (3 players)	3 - Greene	1 - (2 players)	1 - Ritter	8 - Lemley	7.0 - Lemley
No. 13 Duke	4/1/23	1 -Bailey	1 - Bailey	1 - (4 players)	1 - Bailey	1 - Bailey	None	6 - Lemley	7.0 - Lemley
No. 13 Duke	4/2/23	1 - (3 players)	1 - Slaw	None	1 - Slaw	1 - Slaw	1 - Ritter	5 - Grein	6.2 - Grein
No. 13 Duke	4/2/23	2 - (3 players)	3 - (2 players)	2 - Ritter	4 - Ritter	2 - Ritter	None	7 - Lemley	7.0 - Lemley
Longwood	4/4/23	4 - Ritter	3 - (2 players)	1 - (2 players)	4 - Ritter	1 - Fagan	1 - (2 players)	5 - Grein	6.0 - Grein
Longwood	4/4/23	2 - (3 players)	3 - Fagan	1 - (6 players)	2 - (3 players)	1 - (2 players)	2 - Fagan	2 - Jacobson	5.0 - Jacobson
Virginia	4/6/23	4 - Brown	2 - (3 players)	2 - (2 players)	5 - Peck	1 - (2 players)	1 - Brown	8 - Lemley	8.0 - Lemley
Virginia	4/7/23	3 - Brown	2 - Ritter	2 - Ritter	4 - Bailey	1 - Bailey	1 - Brown	3 - Grein	4.1 - Grein
Virginia	4/8/23	4 - Bennett	2 - Bennett	2 - Aldridge	3 - Aldridge	1 - (2 players)	None	5 - Lemley	7.0 - Lemley
No. 7 Tennessee	4/11/23	1 - Fagan	None	1 - Peck	None	None	None	3 - Lemley	2.2 - Grein
Notre Dame	4/14/23	3 - Brown	1 - Bailey	1 - Castine	1 - Castine	None	1 - Brown	7 - Lemley	6.0 Lemley
Notre Dame	4/15/23	3 - Peck	3 - Peck	1 - Thrunk	3 - Peck	2 - Peck	None	2 - Lemley	4.0 - Jacobson
Notre Dame	4/15/23	2 - Greene	1 - (3 players)		2 - Castine	None	None	2 - Lemley	4.0 - Lemley
Radford	4/18/23	2 - (4 players)	3 - Fagan	2 - Greene	5 - Ritter	1 (3 players) None	1 - Brown None	3 - (2 players)	2.0 - (2 players)
No. 5 Florida State No. 5 Florida State	4/20/23 4/21/23	3 - Fagan	1 - Fagan	2 - Greene	1 - Peck	None	1 - Ritter	4 - Lemley 3 - Grein	7.0 - Lemley
No. 5 Florida State	4/21/23	2 - (3 players) 2 - (2 players)	1 - (3 players) 2 - Bailey	1 - (5 players) 1 - Brown	1 - (3 players) 3 - Bailey	1 - (2 players)	None	3 - Grein 3 - Lemley	6.0 - Grein 2.1 - Grein
Marshall	4/22/23		1 - Aldridge		1 - Aldridge	1 - (2 players) 1 - Aldridge	2 - Brown	9 - Lemley	6.0 - Lemley
iviai SI Idil	H/2J/23	1- (6 players)	i - Alunuge	1 - (2 players)	i - Alunuge	i - Alunuge	Z - DIOWII	9 - Lenney	0.0 - Lenney

+

				GAME-	BY-GAME		RS				
Opponent	Date	Р	С	1B	2B	3B	SS	LF	CF	RF	DP
East Carolina	2/9/23	Lemley	Bennett	Bailey	Fagan	Peck	Thrunk	Brown	Ritter	Overaitis	Slaw
UNCW	2/9/23	Grein	Aldridge	Bailey	Fagan	Peck	Castine	Brown	Ritter	Greene	Chavez
UNCW	2/10/23	Lemley	Aldridge	Bailey	Fagan	Bennett	Thrunk	Ritter	Peck	Overaitis	Slaw
East Carolina	2/10/23	Grein	Aldridge	Bailey	Fagan	Castine	Thrunk	Ritter	Peck	Overaitis	Greene
Purdue Fort Wayne	2/11/23	Peck	Aldridge	Bailey	Fagan	Greene	Thrunk	Brown	Ritter	Overaitis	Slaw
No. 5 Oklahoma State	2/17/23	Grein	Aldridge	Bailey	Fagan	Bennett	Thrunk	Ritter	Peck	Greene	Slaw
RV Nebraska	2/17/23	Lemley	Aldridge	Bailey	Fagan	Bennett	Thrunk	Ritter	Peck	Greene	Hanson
No. 2 UCLA	2/18/23	Peck	Aldridge	Bailey	Fagan	Bennett	Thrunk	Brown	Ritter	Greene	Hanson
No. 10 Arizona	2/18/23	Lemley	Aldridge	Bailey	Fagan	Bennett	Thrunk	Ritter	Peck	Greene	Hanson
USF	2/19/23	Lemley	Castine	Bailey	Fagan	Bennett	Thrunk	Ritter	Peck	Greene	Hanson
Abilene Christian	2/24/23	Grein	Aldridge	Bailey	Fagan	Bennett	Thrunk	Riter	Peck	Greene	Overaitis
No. 9 Texas	2/24/23	Lemley	Aldridge	Bailey	Fagan	Bennett	Thrunk	Ritter	Peck	Greene	Jackson
Texas Southern	2/25/23	Jacobson	Aldridge	Bailey	Fagan	Bennet	Thrunk	Brown	Ritter	Greene	Jackson
No. 9 Texas	2/25/23	Grein	Aldridge	Bailey	Fagan	Bennett	Thrunk	Greene	Ritter	Overaitis	Jackson
Abilene Christian	2/25/23	Lemley	Castine	Bailey	Fagan	Bennett	Thrunk	Greene	Ritter	Overaitis	Jackson
NC State	3/3/23	Lemley	Castine	Bailey	Fagan	Bennett	Thrunk	Ritter	Peck	Greene	Jackson
NC State	3/4/23	Grein	Castine	Bailey	Fagan	Bennett	Thrunk	Ritter	Peck	Greene	Jackson
NC State	3/5/23	Lemley	Castine	Bailey	Fagan	Bennett	Thrunk	Ritter	Peck	Greene	Hanson
Mount St. Mary's	3/7/23	Grein	Aldridge	Bailey	Fagan	Bennett	Thrunk	Ritter	Peck	Greene	Hanson
Mount St. Mary's	3/7/23	Jacobson	Aldridge	Bailey	Greene	Castine	Thrunk	Jackson	Brown	Overaitis	Slaw
Gardner-Webb	3/8/23	Grein	Aldridge	Bailey	Fagan	Bennett	Thrunk	Jackson	Ritter	Greene	Hanson
North Carolina	3/10/23	Lemley	Aldridge	Bailey	Fagan	Bennett	Thrunk	Ritter	Peck	Greene	Jackson
North Carolina	3/11/23	Grein	Aldridge	Bailey	Fagan	Bennett	Thrunk	Ritter	Peck	Greene	Jackson
North Carolina	3/11/23	Lemley	Castine	Bailey	Fagan	Bennett	Thrunk	Ritter	Peck	Greene	Jackson
Georgia Tech	3/18/23	Lemley	Aldridge	Bailey	Fagan	Bennett	Thunk	Ritter	Peck	Greene	Jackson
Georgia Tech	3/18/23	Jacobson	Aldridge	Bailey	Fagan	Bennett	Thrunk	Ritter	Peck	Greene	Jackson
Georgia Tech	3/19/23	Lemley	Aldridge	Bailey	Fagan	Bennett	Thrunk	Ritter	Peck	Greene	Overaitis
Charlotte	3/23/23	Lemley	Aldridge	Bailey	Fagan	Bennett	Thrunk	Ritter	Peck	Greene	Slaw
Chattanooga	3/25/23	Grein	Aldridge	Bailey	Fagan	Bennett	Thrunk	Ritter	Peck	Greene	Jackson
Chattanooga	3/26/23	Lemley	Aldridge	Bailey	Fagan	Bennett	Thrunk	Ritter	Peck	Greene	Chavez
Chattanooga	3/26/23	Jacobson	Aldridge	Bailey	Fagan	Bennet	Thrunk	Ritter	Peck	Greene	Chavez
Liberty	3/28/23	Lemley	Aldridge	Bailey	Fagan	Bennett	Thrunk	Ritter	Peck	Greene	Chavez
No. 13 Duke	4/1/23	Lemley	Aldridge	Bailey	Fagan	Bennett	Thrunk	Ritter	Peck	Greene	Chavez
No. 13 Duke	4/2/13	Grein	Aldridge	Bailey	Fagan	Bennett	Thrunk	Ritter	Peck	Greene	Chavez
No. 13 Duke	4/2/23	Lemley	Aldridge	Bailey	Fagan	Bennett	Castine	Brown	Ritter	Greene	Chavez
Longwood	4/4/23	Grein	Aldridge	Bailey	Fagan	Bennett	Castine	Ritter	Peck	Greene	Chavez
Longwood	4/4/23	Jacobson	Aldridge	Bailey	Fagan	Bennett	Castine	Brown	Ritter	Greene	Slaw
Virginia	4/6/23	Lemley	Aldridge	Bailey	Fagan	Bennett	Castine	Brown	Ritter	Greene	Peck
Virginia	4/7/23	Grein	Aldridge	Bailey	Fagan	Bennett	Castine	Brown	Ritter	Greene	Peck
Virginia	4/8/23	Lemley	Aldridge	Bailey	Fagan	Bennett	Thrunk	Brown	Ritter	Greene	Peck
No. 7 Tennessee	4/11/23	Lemley	Aldridge	Bailey	Fagan	Bennett	Castine	Brown	Ritter	Greene	Peck
Notre Dame	4/14/23	Lemley	Aldridge	Bailey	Fagan	Bennett	Castine	Brown	Ritter	Greene	Peck
Notre Dame	4/15/23	Grein	Castine	Bailey	Fagan	Bennett	Thrunk	Brown	Ritter	Greene	Peck
Notre Dame	4/15/23	Lemley	Castine	Bailey	Fagan	Bennett	Thrunk	Brown	Ritter	Greene	Peck
Radford	4/18/23	Grein	Castine	Bailey	Fagan	Bennett	Thrunk	Brown	Ritter	Greene	Peck
No. 5 Florida State	4/20/23	Lemley	Aldridge	Bailey	Fagan	Bennett	Castine	Brown	Ritter	Greene	Peck
No. 5 Florida State	4/21/23	Grein	Aldridge	Bailey	Fagan	Bennett	Castine	Brown	Ritter	Greene	Peck
No. 5 Florida State	4/22/23	Lemley	Aldridge	Bailey	Fagan	Bennett	Thrunk	Ritter	Brown	Greene	Peck
Marshall	4/25/23	Lemley	Aldridge	Bailey	Fagan	Bennett	Thrunk	Brown	Peck	Greene	Ritter

RECORD vs. OPPONENTS Akron Akron Alabama

Arizona Arizona State

Army Auburn Austin Peay Belmont

Belmont Bethune-Cookman Binghamton Boston College

Boston College Bradley Brigham Young Bucknell Campbell Central Michigan Charleston Southern Charlotte Chattanooga Clemson Coastal Carolina College of Charleston Dartmouth DePaul

DePaul Detroit Mercy

Derrau Detroit Mercy Duke East Carolina East Tennessee State Eastern Illinois Evansville Florida A&M Florida Gulf Coast Florida State Fort Wayne Gardner-Webb George Mason George Washington Georgia State Georgia State Georgia Tech Hofstra Hofstra Illinois

Jacksonville Jacksonville State JMU

Liberty Lipscomb LIU Brooklyn Louisville Marist Marshall Miami (OH) Michigan State Middle Tennessee Minnesota Missouri

Morehead State Mount St. Mary's Nebraska

NC State North Carolina North Carolina A&T North Florida

North Fiolida Northwestern Notre Dame Ohio State Oklahoma State Omaha-Nebraska

Niagara North Florida Northern Iowa

Pitt Purdue Purdue Fort Wayne

Purdue Fort Wayne Quinnipiac Radford Rutgers Saint Francis (Pa) Samford South Carolina South Carolina South Carolina State Southeast Missouri State St. Louis Stetson Stony Brook Styracuse

Syracuse Tennessee Tennessee Tech

Texas Southern Texas State UAB

UCF UCLA UNC Greensboro UNCW USC Upstate USF

Virginia Weber State Wichita State

Wisconsin

UConn UCF

Missouri

Kennesaw State Kentucky Lamar Liberty

Illinois Iowa IUPUI

2



Pete D'AMOUR (Duh-more)

- Fifth season at Virginia Tech 2019 & 2022 ACC Coach of the Year
- 7th as a head coach in Division I Led Kennesaw State to its first
- NCAA Regional apperance Went to five super regionals and
- three Women's CWS at Missouri

The D'Amour File

PERSONAL

BORN: Jan. 7, 1980 HOMETOWN: Monrovia, Maryland FAMILY: Wife, Anna. Son, Reaux COACHING RECORD AT VIRGINIA TECH: 151-40 (5th year) CAREER HEAD COACHING RECORD: 230-77 (.749)

EDUCATION

Missouri - Bachelor's Degree in General Studies Missouri - Master's Degree in Sports Psychology JOINED TECH STAFF: May 31, 2018 YEARS OF COLLEGIATE HEAD COACHING: 6 YEARS OF COLLEGIATE COACHING: 15

COACHING HISTORY

Virginia Tech (Head Coach) 2019-2017-18 Kennesaw State (Head Coach) 2015-16 Missouri (Associate Head Coach) 2009-14 Missouri (Assistant Coach)

2007-08 Missouri (Volunteer Assistant Coach)

PLAYING HISTORY

Played SS and P in men's fastpitch for seven seasons MVP of the 2007 NSA World Series Played baseball at Texas A&M-Corpus Christi & Frostburg State

POSTSEASON EXPERIENCE

- 2019 (Regional Lexington, Ky.) VT 2021 (Supers - Los Angeles, Calif.) 2022 (Supers - Blacksburg, Va.)
- KSU 2018 (Regional - Tallahassee, Fla.) 2017 (NISC Semifinals - Lynchburg, Tenn.)

Missouri 2016 (Supers - Ann Arbor, Mich.) 2015 (Supers - Los Angeles, Calif.) 2014 (Regional - Columbia, Mo.) 2013 (Supers - Columbia, Mo.) 2012 (Supers - Columbia, Mo.) 2011 (WCWS - Oklahoma City, Okla.) 2010 (WCWS - Oklahoma City, Okla.) 2009 (WCWS - Oklahoma City, Okla.) D'Amour and his staff were recognized with the NFCA Mid-Atlan-tic Staff of the Year after yet another historic season in 2022. The staff also earned the award following the 2019 and 2021 seasons.

The Hokies advanced to the Super Regionals for the second straight season and hosted a Regional and a Super Regional for the first time in school history in D'Amour's fourth season at the helm. Tech also earned its second ACC Regular Season Title in four seasons, posting a 21-2 record in conference play, the best winning percentage in school history.

Virginia Tech had a conference-high 11 members on the All-ACC Reams, including D'Amour being named Coach of the Year, Keely Rochard named Pitcher of the Year and Emma Lemley named Freshman of the Year. Rochard was also tabbed a Top-10 Finalist for USA Softball Player of the Year, while Lemley was a Top-3 Finalist for Schutt Sports/NFCA Freshman of the Year.

Under D'Amour, Rochard was named a First Team All-American for the second straight season and Emma Ritter earned a spot on the Third Team, marking the first time two Hokies have been honored as All-Americans in the same season. Tech finished the year with a 46-10 overall record, including 14 wins over Top-25 ranked opponents. D'Amour also notched his 200th career win in 2022

D'Amour led the Hokies to their second ever appearance in the NCAA Super Regionals during the 2021 campaign, doing so in just his second full season. Selected for the NCAA Tournament in both full seasons as head coach, D'Amour's Hokies were the No. 2 seed at the 2021 Tempe Regional with national No. 15 seed Arizona State as the group's favorite. Tech emerged from the four-team regional undefeated under D'Amour's guidance, the first time in school history that the Hokies swept an NCAA Regional.

2021 was not just a historic year for the Hokies, but for D'Amour as well as he became the fastest head coach in program history to reach 100 wins, doing so in just 127 games. Under D'Amour's tutelage, pitcher Keely Rochard became Tech's third NFCA All-American ever and just the second to earn first-team honors. D'Amour and his wife Anna also welcomed their first son, Reaux, to the world prior to the NCAA Tournament.

In his second season leading the Hokies. Coach Pete D'Amour led the team to a 21-4 record and was in first place in the ACC when the season ended. He helped guide the team to an impressive 3-2 record at the St. Pete/Clearwater Elite Invitational against five top-25 opponents, including wins over #14 Minnesota and #17 South Carolina. D'Amour guided the progression of pitcher Keely Rochard, who was one of the nation's top pitchers in 2020, and also helped the Hokies' offense to the highest scoring in the ACC.

Guiding Virginia Tech to one of the biggest turnarounds in NCAA softball history, Pete D'Amour led the Hokies in his first year to a 24-game win improvement in 2019 after posting a 47-11 record, including a 20-4 mark in ACC play.

The 47 wins were the fourth most in school history while the 20 ACC wins were the most in program history. On Tech's way to 20 league wins, it earned an ACC regular-season title and a Coastal Division crown after being picked 10th in the ACC preseason poll. By doing so, it also earned the Hokies their first trip to the NCAA Tournament since 2015, winning two games at the Lexing-ton Regional to pick up their first NCAA win since 2014.

No stranger to success, D'Amour, out of the new 11 Power Five head coaches in 2019, picked up the most wins of the group. The 2019 ACC Coach of the Year earned the nod to mark just Tech's second time winning it, while a school-record five Hokies made an All-ACC first team. Under D'Amour's direction, pitcher Carrie Eberle was named ACC Pitcher of the Year and third baseman Kelsey Bennett was tabbed Freshman of the Year.

He also tutored two Softball America All-Americans in outfielders Emma Strouth and Darby Trull, who both hit over .400 and tallied 60-plus putouts, as well as a school-record seven NFCA All-Region (Mid-Atlantic) selections and a school-record eight VaSID all-staters. D'Amour also was tabbed VaSID Coach of the Year

Under his watch, Tech became ranked during the season, some-thing that hadn't been done since 2015, and got up to as high as No. 19 in the ESPN.com/USA Softball poll and No. 22 in the USA Today/NFCA poll. The Hokies were ranked for 11 consecutive weeks in the ESPN.com/USA Softball poll, breaking the program record set in 2007 of 10 weeks.

Tech took big strides at the plate in '19, resetting over 20 individual and team school records, including batting average (.334) and home runs (97), just to name a few. The Hokies led the ACC in batting average and home runs per game (1.67), while also getting it done in the circle with shutouts (22). D'Amour had the Hokies ready to play against in-state rival Virginia in the Commonwealth Clash presented by Virginia529, sweeping the Cavaliers 3-0 and not allowing a runner to touch third base or home plate in the series, a first in program history, for three shutout wins.

D'Amour joined the Hokies after two seasons as the head coach at Kennesaw State, where he led the Owls to a 79-37 record and two postseason appearances. Before taking over the Kennesaw State program in 2017, he earned a reputation as one of the nation's premier recruiters during his 10-year tenure as assistant coach at the University of Missouri, a perennial NCAA tournament participant.



JAYME **BAILEY** (JAY-me)

Senior | 5-5 U | R/R

Hurricane HS Scott Depot, W.Va.

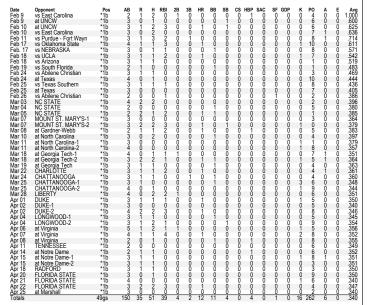
Major: Public Relations

2021 NFCA All Mid-Atlantic First Team 2021 Second-Team All-ACC 2021 VaSID First Team All-State 2x Preseason All-ACC 2020 VaSID First-Team All-State 2019 VaSID Second-Team All-State JWOS All-Freshman Team Second-Team NFCA All-Region (Mid-Atlantic) Schutt Sports/NFCA National Freshman of the Year Top 25 2019 First Team All-ACC ACC All-Freshmen Team 2018-19 ACC Academic Honor Roll

CAREER HIGHS

3, 5x, last vs. Purdue Fort Wayne (2/11/23)
4 at NC State (3/14/21)
4, 4x, last at Virginia (4/7/23)
2 at Virginia (3/6/20)
2, 4x, last vs. Virginia [1] (4/12/19)
1, 13x, last vs. Longwood (4/4/23)
11 games (3/10/19 - 3/27/19)

2023 GAME-BY-GAME STATS



On base pct. .398 · Slugging pct. .633



CAREER HIGHS

Stolen Bases Hitting Streak

Hits Runs

RBIs HRs Walks

JENNA PEARSON

Redshirt Sophomore | 5-8 U | R/R

' North Stafford HS North Stafford, Va.




Major: Computer Science

1, 8x, last at Longwood (4/4/23)

2023 GAME-BY-GAME STATS

				_																	
Date Feb 10	Opponent at UNCW	Pos pr	AB 0	R 0	H 0	rbi 0	2B 0	3B 0	hr O	вв	SB 0	cs 0	нвр О	SAC	SF 0	GDP 0	к 0	РО 0	A 0	E 0	Avg .000
Feb 18 Feb 25	vs Arizona vs Texas Southern	pr pr/of	0	8	0	0	0	0	0	0	0	0	0	0	0	0	0	0	0	0	.000
Feb 26 Mar 03	vs Abilene Christian NC STATE	pr pr	0	0	0	0	0	0	0	0	0	0	0	0	0	0	0	0	0	0	.000
Mar 04 Mar 05	NC STATE NC STATE	pr	ŏ	Ŏ	Ő	ğ	Ő	ŏ	ğ	Ő	ğ	ŏ	ŏ	ğ	Ő	ŏ	ŏ	Ŏ	Ő	ŏ	.000
Mar 07	MOUNT ST. MARY'S-2	pr pr pr/of	Ŏ	1	Q	Q	Ő	Ŏ	Ŏ	Ő	Ő	Ő	Ő	ğ	Ő	ŏ	Q	Ő	Ő	Ő	.000
Mar 08 Mar 18	at Gardner-Webb at Georgia Tech-2	pr/of pr	1	1	0	0	0	0	0	0	0	0	0	0	0	0	0	0	0	0	.000
Mar 25 Apr 01	CHATTĂNOOGA-2 DUKE	pr pr	0	0	0	0	0	0	0	0	0	0	0	0	0	0	0	0	0	0	.000
Apr 02 Apr 04	DUKE-2 LONGWOOD-2	pr	ŏ	1	ŏ	ŏ	Ŏ	ŏ	ŏ	Ŏ	ŏ	ŏ	ŏ	ŏ	Ŏ	ŏ	ŏ	ŏ	ŏ	ŏ	.000
Apr 06	at Virginia	pr pr	ŏ	ò	ŏ	ŏ	Ő	ŏ	ŏ	Ő	ŏ	ŏ	ŏ	ŏ	Ő	ŏ	ŏ	ŏ	ŏ	ŏ	.000
Apr 15	at Virginia at Notre Dame-2	pr pr	0	0	0	0	0	0	0	0	0	0	0	0	0	0	0	0	0	0	.000 .000 .000
Totals		Ogs	1	6	0	0	0	0	0	0	0	0	0	0	0	0	0	0	0	0	.000

On base pct. .000 • Slugging pct. .000



ADDY GREENE

Nansemond-Suffolk Academy Suffolk, Va.

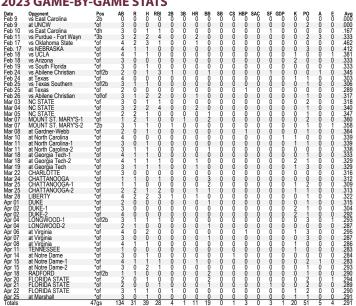


Major: Human Nutrition, Foods and Exercise

CAREER HIGHS

Hits 3, 3x, last vs. Oklahoma State (2/17/23) Runs 3 at Pitt (3/25/22) RBIs 4, 3x, last vs. NC State (3/4/23) HRs 2, 2x, last vs. NC State (3/4/23) Walks 3 vs. Chattanooga (3/24/23) Stolen Bases 1, 6x, last vs. East Tennessee State (3/9/22) **Hitting Streak** 7 games (2/26/23 - 3/8/23)

2023 GAME-BY-GAME STATS



On base pct. .384 • Slugging pct. .582

CAREER HIGHS

Hits Runs RBIs HRs Walks Stolen Bases **Hitting Streak**

TEAGAN THRUNK (Tee-gan)

Freshman | 5-8 IF | R/R

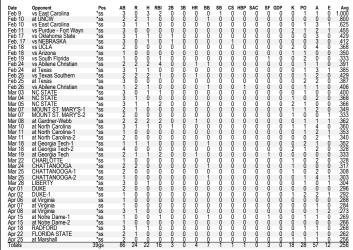
Point Pleasant Borough HS Point Pleasant, N.J.



Major: Human Nutrition Foods and Exercise

> 3 vs. East Carolina (2/9/23) 2, 6x, last vs. Chattanooga (3/24/23) 4 vs. Abilene Christian (2/24/23) 1, 4x, last at Georgia Tech (3/19/23) 1, 7x, last at Notre Dame (4/15/23) 1 vs. East Carolina (2/9/23) 3 games, 2x, last (2/24/23 -2/25/23)

2023 GAME-BY-GAME STATS



On base pct. .309 • Slugging pct. .430



KELSEY BENNETT

Senior | 5-5 IF | R/R

Buford HS Buford, Ga.

Major: Public Relations

2022 All-ACC Third Team 2022 Preseason All-ACC 2022 Preseason All-ACC 2022 Extra Inning Softball Extra Elite 100 2021 NFCA All Mid-Atlantic Second Team 2021 Second Team All-ACC 2021 JWOS Third Team All-Act 2021 JWOS Third Team All-American 3x Preseason All-ACC 2x Softball America Top 100 Players 2019 VaSID Rookie of the Year 2x VaSID First-Team All-State JWOS All-Freshman Team Schutt Sports/NFCA National Freshman of the Year Top 10 ACC Freshman Team 2x ACC Co-Player of the Week (3/5/19) & (4/2/19)

CAREER HIGHS

Hits	4, 2x last at Virginia (4/8/23)
Runs	3, 5x, last at Florida State (4/9/22)
RBIs	7 at NC State (3/14/21)
HRs	3 at NC State (3/14/21)
Walks	3 at Pitt (3/23/19)
Stolen Bases	1, 3x, last vs. Missouri (2/12/22)
Hitting Streak	8 games (3/20/19 - 3/31/19)

2023 GAME-BY-GAME STATS

Date	Opponent	Pos	AB	Ŗ	H	RBI	2B	3B	HŖ	BB	SB	сş	нвр	SAC	SĘ	GDP	Ķ	PQ	A	E	Avg .000
Feb 9 Feb 10	vs East Carolina at UNCW	*c *3b	2	0	0	1	0	0	0	0	0	0	0	0	1	0	1	7	0	0	.000
Feb 10 Feb 17	vs Oklahoma State	*3b	4	1	0	1	ő	ő	1	ő	ŏ	ő	ö	ŏ	Ö	ŏ	ŭ	ó	ő	ŏ	.000
Feb. 17	vs NEBRASKA	*3b	4	1	1	1	ő	ŏ	1	ő	ő	ő	ŏ	ŏ	ő	ŏ	1	ő	3	ő	.273
Feb 18	vs UCLA	*3b	3	ó	ò	ó	ŏ	ŏ	ó	ŏ	ŏ	ŏ	ŏ	ŏ	ŏ	ŏ	1	ŏ	ĭ	ŏ	.214
Feb 18	vs Arizona	*3b	3	ŏ	ŏ	ŏ	ŏ	ŏ	ŏ	ŏ	ŏ	ŏ	ŏ	ŏ	ŏ	ŏ	Ó	ŏ	1	ŏ	.176
Feb 19	vs South Florida	*3b	2	0	1	1	0	0	0	1	0	0	0	0	0	0	0	1	0	0	.211
Feb 24	vs Abilene Christian	*3b	3	0	1	2	1	0	0	0	0	0	0	0	0	0	1	0	2	0	.227
Feb 24	at Texas	*3b	3	1	1	2	0	0	1	0	0	0	0	0	0	0	0	1	0	1	.240
Feb 25	vs Texas Southern	*3b	2	0	0	0	0	0	0	0	0	0	0	0	0	0	0	0	2	0	.222
Feb 25 Feb 26	at Texas vs Abilene Christian	*3b *3b	3	1	2	1	0	0	1	0	0	0	0	0	0	0	0	0	1	0	.267
Mar 03	NC STATE	*3b	2	0	1	2	0	0	0	0	0	0	0	0	1	0	0	0	0	0	.242
Mar 04	NC STATE	*3b	3	ŏ	ó	0	0	Ő	ŏ	0	ő	0	ő	0	0	0	0	ó	3	ő	.237
Mar 05	NC STATE	*3b	2	ŏ	ŏ	ŏ	ŏ	ŏ	ŏ	ŏ	ŏ	ŏ	ŏ	ŏ	ŏ	ŏ	ŏ	1	ŏ	ŏ	.225
Mar 07	MOUNT ST. MARY'S-1	*3b	3	õ	ŏ	ŏ	ŏ	ŏ	ŏ	ŏ	ŏ	ŏ	ŏ	ŏ	ŏ	ŏ	ŏ	Ó	ŏ	1	209
Mar 08	at Gardner-Webb	*3b	3	õ	1	Õ	Õ	Õ	Õ	Õ	Õ	Õ	Õ	Õ	Õ	Õ	Õ	Õ	4	Ó	.217
Mar 10	at North Carolina	*3b	2	0	1	0	1	0	0	1	0	0	0	0	0	0	0	0	1	0	.229
Mar 11	at North Carolina-1	*3b	3	Õ	0	0	0	0	0	0	0	0	0	0	0	0	1	0	1	0	.216
Mar 11	at North Carolina-2	*3b	3	Q	1	0	0	0	0	0	0	0	0	Q	0	Q	Q	1	1	0	.222
Mar 18	at Georgia Tech-1	*3b	Ž	0	Q	Q	0	0	Q	Q	0	0	0	0	0	0	1	0	2	0	.214
Mar 18	at Georgia Tech-2	*3b	2	1	1	1	0	0	1	1	0	0	0	0	0	0	0	0	1	0	.224
Mar 19 Mar 22	at Georgia Tech CHARLOTTE	*3b *3b	22	6	0	ő	ő	6	ő	ó	ő	ŭ	ő	ŏ	ő	1	Ň	ŏ	ŭ	ő	.233
Mar 24	CHATTANOOGA	*3b	3	ŏ	2	5	2	ŏ	ŏ	1	ŏ	ő	ŏ	ő	ő	ó	ő	ŏ	1	ő	.246
Mar 25	CHATTANOOGA-1	*3b	3	ŏ	1	ŏ	Ó	ŏ	ŏ	ó	ŏ	ŏ	ŏ	ŏ	ŏ	ŏ	ň	ŏ	ó	ŏ	.250
Mar 25	CHATTANOOGA-2	*3b	ĭ	ĭ	ò	ŏ	ŏ	ŏ	ŏ	ĭ	ŏ	ŏ	ĭ	ŏ	ŏ	ŏ	ĭ	ĭ	ž	ŏ	.246
Mar 28	LIBERTY	*3b	4	Ó	Ž	1	Ō	Õ	Õ	Ó	Õ	Ō	Ó	Õ	Õ	Õ	Ó	Ó	2	Õ	.260
Apr 01	DUKE	*3b	2	0	0	0	0	0	0	1	0	0	0	0	0	0	0	1	0	0	.253
Apr 02	DUKE-1	*3b	2	0	0	0	0	0	0	0	0	0	0	Q	0	Q	1	1	1	0	.247
Apr 02	DUKE-2	*3b		0	0	0	0	0	0	0	0	0	0	0	0	0	0	0	3	0	.237
Apr 04 Apr 04	LONGWOOD-1 LONGWOOD-2	*3b *3b	3	1	1	0	0	0	0	0	0	0	0	0	0	0	0	0	1	0	.241
Apr 04 Apr 06	at Virginia	*3b		1	1	2	0	0	1	2	0	0	0	0	1	0	0	1	Ő	0	.233
Apr 07	at Virginia	*3b	2	ó	ó	6	ő	ŏ	ó	- 1	ŏ	ŏ	1	ŏ	ó	ŏ	ŏ	ó	3	2	.239 .233
Apr 08	at Virginia	*3b	4		4	1	1	ŏ	1	ó	ŏ	ŏ	Ó	ŏ	ŏ	ŏ	ŏ	1	5	ō	.266
Apr 11	TENNESSEE	*3b	- i	2 0	Ó	Ó	Ó	ŏ	Ó	ŏ	ŏ	ŏ	ŏ	ŏ	ŏ	ŏ	ĭ	Ó	ĭ	ŏ	263
Apr 14	at Notre Dame	*3b	3	õ	Õ	Õ	Õ	Õ	Õ	Õ	Õ	Õ	Õ	Õ	Õ	Õ	Ó	1	1	Õ	.255 .257
Apr 15	at Notre Dame-1	*3b	3	Õ	1	Ž	1	0	0	0	0	0	0	0	0	0	0	1	1	0	.257
Apr 15	at Notre Dame-2	*3b	2	0	0	0	0	0	0	1	0	0	0	0	0	0	0	1	0	0	.252
Apr 18	RADFORD	*3b	3	0	1	2	1	0	Q	0	0	0	0	0	0	0	0	0	Q	0	.255
Apr 20	FLORIDA STATE	*3b	3	0	0	0	0	0	0	0	0	0	0	0	0	0	0	0	2	0	.248
Apr 21 Apr 22	FLORIDA STATE FLORIDA STATE	*3b *3b	2	0	0	0	0	0	0	0	0	0	0	Ő	0	0	0	0	0	1	.243
Apr 22 Apr 25	at Marshall	*3b	4	0	0	0	0	0	0	0	0	0	0	0	0	0	0	2	0	6	233
Totals	at maranan	45gs	116 1	ĭ	27	25	7	Ť	7	12	ŏ	ŏ	- 2	ŏ	3	<u> </u>	9	25	54	6	.233
											•		-	•						-	

On base pct. .308 • Slugging pct. .491



MEGAN FURR

Freshman | 5-7 OF | L/L

Westfield HS Centreville, Va.

Major: Business - Undecided


CAREER HIGHS

Hits Runs RBIs HRs Walks **Stolen Bases Hitting Streak**

2023 GAME-BY-GAME STATS



On base pct. 1.000 • Slugging pct. .000



KYLIE ALDRIDGE (All-dridge)

Freshman | 5-11 C|L/R



SHANAN HESTER (Shannon)

Graduate | 5-6 U | R/R

Corinth Holders HS / Roanoke College Wendell, N.C.




1 at Gardner-Webb (3/8/23)

Major: Natural Resources

CAREER HIGHS

Hits Runs RBIs HRs Walks Stolen Bases **Hitting Streak**

2023 GAME-BY-GAME STATS

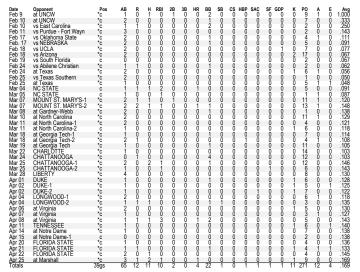


On base pct. .000 • Slugging pct. .000

CAREER HIGHS

Hits Runs RBIs HRs Walks Stolen Bases **Hitting Streak** 2, 2x, last vs. Marshall (4/25/23) 2 vs. Mount St. Mary's (3/7/23) 3 at Virginia (4/8/23) 1, 4x, last at Marshall (4/25/23) 4 vs. Chattanooga (3/24/23) 1 vs. Longwood (4/4/23)

2023 GAME-BY-GAME STATS



On base pct. .382 • Slugging pct. .385



PAYTON LIST

Freshman | 5-11 RHP | R/R

Beaver HS Beaver, Pa.

Major: Wildlife Conservation



EMMA JACKSON

Freshman | 5-8 OF | R/R

Chincoteague, Va.

Chincoteague HS

Major: University Studies


CAREER HIGHS

Hits Runs RBIs HRs Walks Stolen Bases Hitting Streak

2 vs. Mount St. Mary's (3/7/23) 2, 2x, last vs. Liberty (3/28/23) 3 vs. Texas Southern (2/25/23) 1, 4x, last vs. North Carolina (3/10/23) 1, 4x, last vs. Chattanooga (3/24/23)

4 games (2/24/23 - 2/25/23)

2023 GAME-BY-GAME STATS



On base pct. .327 • Slugging pct. .556

CAREER HIGHS

Innings (High) Strikeouts (High) Hits (Low) Runs (Low) Earned Runs (Low) Walks (Low)

16



EMMA **YATES**

Junior | 5-6 C | R/R



Major: Criminology

South County HS Fairfax Station, Va.

CAREER HIGHS

Hits Runs RBIs HRs Walks Stolen Bases Hitting Streak 1, 2x, last vs. Longwood (4/4/23) 1, 10x, last vs East Carolina (2/9/23 1, 2x, last vs. Longwood (4/4/23)

1 at Pitt (3/25/22)

2023 GAME-BY-GAME STATS

On base pct. .333 • Slugging pct. .333



MEREDITH SLAW

Senior | 5-11 IF | L/R

Rappahannock HS

Rappahannock HS Warsaw, Va.

Major: Accounting & Information Systems

2023 Presason All-ACC Team 2022 NFCA Mid-Atlantic Region First Team 2022 All-ACC First Team 2022 All-ACC Academic Team 2022 VaSID First Team 2022 ACC Player of the Week (4/12)

CAREER HIGHS

Hits	3, 6x, last at Boston College (4/29/22)
Runs	2, 3x, last vs. Virginia (4/16/22)
RBIs	4, 7x, last vs. Kentucky (5/21/22)
HRs	2, 2x, last vs. Virginia (4/16/22)
Walks	3 at Kennesaw State [1] (2/13/21)
Stolen Bases	1 vs. Dartmouth (2/21/20)
Hitting Streak	12 games (3/25/22 - 4/23/22)

2023 GAME-BY-GAME STATS

Date	Opponent	Pos	AB	R	н	RBI	2B	3B	HR	BB	SB	CS	HBP	SAC	SF	GDP	к	PO	А	Е	Ava
Feb 9	vs East Carolina	*dh	2	1	1	0	0	0	0	-0	0	Õ	0	0	0	0	0	Ō	Ö	ō	.50Ŭ
Feb 10	at UNCW	*dh	3	0	0	0	0	0	0	0	0	0	1	0	0	0	0	0	0	0	.200
Feb 11	vs Purdue - Fort Wayn	*dh	3	0	0	0	0	0	0	0	0	0	0	0	0	0	0	0	0	0	.125
Feb 17	vs Oklahoma State	*dh/ph	4	0	0	0	0	0	0	0	0	0	0	0	0	0	0	0	0	0	.083
Feb 18	vs UCLA	ph	1	0	0	0	0	0	0	0	0	0	0	0	0	0	1	0	0	0	.077
Feb 18	vs Arizona	ph	1	0	0	0	0	0	0	0	0	0	0	0	0	0	0	0	0	0	.071
Feb 19	vs South Florida	ph	1	Q	Q	0	Q	Q	Q	0	Q	0	Q	Q	Q	0	Q	Q	Q	Q	.067
Feb 24	vs Abilene Christian	1b	0	0	0	0	0	0	0	1	0	0	0	0	0	0	0	2	0	0	.067
Feb 25	at Texas	ph	1	Q	Q	0	Q	Q	Q	0	Q	0	Q	0	0	0	Q	Q	Q	Q	.062
Feb 26	vs Abilene Christian	ph	0	0	0	0	0	0	0	1	0	0	0	0	0	0	0	0	0	0	.062
Mar 05	NC STATE	ph	1	Ŭ	U U	Ŭ,	Ŭ	U U	Ŭ	0	U U	U U	0	U U	U U	U U	U U	Ŭ	Ŭ,	U U	.059
Mar 07	MOUNT ST. MARY'S-1	ph *dh	0	0	0	0	0	0	0	1	0	0	0	0	0	0	0	U	0	0	.059
Mar 07 Mar 08	MOUNT ST. MARY'S-2		3	Ŭ	0	1	1	U U	Ŭ	0	U U	U U	0	U U	U U	U U	Ö	U 2	Ŭ,	U U	.100
Mar 08 Mar 18	at Gardner-Webb	ph/1b	U	U	U	0	U	U U	U		U	U	U	U U	U	0	U	3	U	U	.100
Mar 16 Mar 19	at Georgia Tech-1 at Georgia Tech	ph		U N	0	N N	U U	U N	U U	U N	U N	U N	U N	U U	N N	U U	ŏ	U U	N N	U N	.095
Mar 22	CHARLOTTE	*dh	2	0	0	0	0	0	0	0	0	0	0	0	0	0	0	0	0	0	.080
Mar 24	CHATTANOOGA	ph	1	Ň	Ő	Ň	Ň	Ň	Ň	Ň	Ň	Ň	Ň	Ň	Ň	Ň	1	Ň	Ň	Ň	.080
Mar 25	CHATTANOOGA-2	ph	- 1	0	0	ŏ	0	ň	0	0	0	0	0	0	ŏ	ő	1	0	0	0	.074
Apr 02	DUKE-1	ph	- 1	1	1	1	ň	ň	1	ň	ň	ň	ň	ň	ň	ň	6	ň	ň	ň	.107
Apr 02	DUKE-2	ph	ó	ó	ó	ó	ň	ň	ó	1	ň	ň	ň	ŏ	ŏ	ő	ň	ň	ň	ň	.107
Apr 04	LONGWOOD-1	ph	ĭ	ŏ	ŏ	ŏ	ŏ	ŏ	ň	ó	ŏ	ŏ	ŏ	ŏ	ŏ	ŏ	ŏ	ň	ŏ	ŏ	.103
Apr 04	LONGWOOD-2	*dh	3	ŏ	ĭ	ĭ	ŏ	ŏ	ŏ	ŏ	ŏ	ŏ	ŏ	ŏ	ŏ	ŏ	ĭ	ŏ	ŏ	ŏ	.125
Apr 06	at Virginia	ph	Ĭ	ŏ	Ó	Ó	ŏ	ŏ	ŏ	ŏ	ŏ	ŏ	ŏ	ŏ	ŏ	ŏ	1	ŏ	ŏ	ŏ	.121
Apr 11	TENNESSEE	ph	1	Õ	õ	õ	õ	õ	Õ	õ	õ	õ	õ	õ	õ	õ	Ó	õ	õ	Õ	.118
Apr 15	at Notre Dame-2	bh	1	Õ	Ō	Õ	Ō	Õ	Ō	Õ	Ō	Ō	Ō	Õ	Ō	Ō	Õ	Ō	Õ	Õ	.114
Apr 18	RADFORD	ph	1	0	0	0	0	0	0	0	0	0	0	0	0	0	0	0	0	0	.111
Totals		7gs	36	2	4	3	1	0	1	5	0	0	1	0	0	0	5	5	0	0	.111

On base pct. .238 • Slugging pct. .222



MOLLY JACOBSON

R-Sophomore | 6-0 P | R/R

Major: Criminology

Waukee HS

Waukee, Iowa

LYNDSEY GREIN (Grine)

Freshman | 5-7 RHP | R/R

Mokena, III.

Major: Consumer Studies

Lincoln-Way Central HS

CAREER HIGHS


7. Innings (High) Strikeouts (High) Hits (Low) (Min. 5 IP) 1, Runs (Low) (Min. 5 IP) Earned Runs (Low) (Min. 5 Walks (Low) (Min. 5 IP) Number of Pitches (High)

.0, 3x	, last vs. Mount St. Mary's (3/7/23)
	11 vs. Mount St. Mary's (3/7/23)
, 2x, l	ast vs. Abilene Christian (2/24/23)
	0 vs. Abilene Christian (2/24/23)
5 IP)	0, 2x, last vs. ACU (2/24/23)
	0 vs. UCLA (2/18/23)
)	129 vs. Mount St. Mary's (3/7/23)

2023 GAME-BY-GAME STATS

Date Feb 9	Opponent at UNCW	Pos *p	AB 0	R 0	H	RBI 0	2B 0	3B 0	HR 0	BB	SB 0	cs 0	HBP 0	SAC	SF 0	GDP 0	ĸ	PO 0	A 2	E 0	Avg .000
Feb 10	vs East Carolina	*p	0	0	0	0	0	0	0	0	0	0	0	0	0	0	0	1	0	0	.000
Feb 17	vs Oklahoma State	*p	0	0	0	0	0	0	0	0	0	0	0	0	0	0	0	0	1	0	.000
Feb 18	vs UCLA	р	0	Ō	Ō	Q	Q	Q	Q	Q	Q	Q	Q	Q	Q	Q	õ	Q	2	0	.000
Feb 24	vs Abilene Christian	*p	Q	Q	Q	Q	Q	Q	Q	Q	Q	õ	Q	Q	õ	Q	Õ	Q	1	0	.000
Mar 07	MOUNT ST. MARY'S-1	*p	0	0	0	0	0	0	0	0	0	0	0	0	0	0	0	0	1	0	.000
Mar 11	at North Carolina-1	*р	0	0	0	0	0	0	0	0	0	0	0	0	0	0	0	0	1	0	.000
Mar 24	CHATTANOOGA	*р	0	0	0	0	0	0	0	0	0	0	0	0	0	0	0	0	1	0	.000
Apr 02	DUKE-1	*p	0	Q	0	0	Q	0	0	0	0	0	0	0	0	0	Q	0	1	Q	.000
Apr 11	TENNESSEE	р	0	0	0	0	0	0	0	0	0	0	0	0	0	0	0	0	1	0	.000
Apr 15	at Notre Dame-1	*р	0	0	0	0	0	0	0	0	0	0	0	0	0	0	0	0	1	0	.000
Apr 21 Totals	FLORIDA STATE	*p	0	0	0	0	0	0	0	0	0	0		0	0		0	1	0	1	.000
l otals		10gs	0	0	U	0	0	0	0	0	0	0	0	0	0	0	0	2	12	1	.000

On base pct. .000 • Slugging pct. .000



CAREER HIGHS Innings (High)

Strikeouts (High) Hits (Low) (Min. 5 IP) Runs (Low) (Min. 5 IP) Earned Runs (Low) (Min. 5 IP) Walks (Low) (Min. 5 IP) Number of Pitches (High)

6.0 vs. Chattanooga (3/25/23) 7 vs. Mount St. Mary's (3/7/23) 3 vs. Texas Southern (2/25/23) 0 vs. Texas Southern (2/25/23) 0 vs. Texas Southern (2/25/23) 0, 3x, last vs. Longwood (4/423) 100 vs. Chattanooga (3/25/23)

2023 GAME-BY-GAME STATS

Date Feb 17 Feb 25 Mar 08 Apr 02 Apr 04 Apr 07 Apr 15 Apr 18 <u>Apr 22</u>	Opponent vs Oklahoma State vs Texas Southern at Gardner-Webb DUKE-1 LONGWOOD-2 at Virginia at Nofre Dame-1 RADFORD FLORIDA STATE	Pos p *p p p p p p p	AB 0 0 0 0 0 0 0 0 0	R0000000000000000000000000000000000000	HOOOOOOOOO	RBI 0 0 0 0 0 0 0 0 0	2B 0 0 0 0 0 0 0 0 0	3B 0 0 0 0 0 0 0 0	HR 0 0 0 0 0 0 0 0 0 0 0 0 0 0 0 0 0 0 0	BB 0 0 0 0 0 0 0 0	SB 0 0 0 0 0 0 0 0	CS 000000000000000000000000000000000000	HBP 0 0 0 0 0 0 0 0 0	SAC 0 0 0 0 0 0 0 0 0 0	SF 0 0 0 0 0 0 0 0 0 0	GDP 0 0 0 0 0 0 0 0 0 0	K 0 0 0 0 0 0 0 0 0 0 0 0 0 0 0 0 0 0 0	PO 0 0 0 0 0 0 0 0 0	A 2 1 1 1 1 2 1	E0000000000000000000000000000000000000	Avg .000 .000 .000 .000 .000 .000 .000
Totals	TEONDITOTITE	2gs	Ŏ	Ŏ	Ŏ	Ŏ	Ŏ	Ŏ	Ŏ	Ŏ	Ŏ	Ŏ	ŏ	Ŏ	Ŏ	Ŏ	Ŏ	Ŏ	11	1	.000

On base pct. .000 • Slugging pct. .000

GS NP 20 34 59 65 82 100 16 51 29 20 42 40 29 25 vs Purdue - Fort Wayn Feb 11 Feb 17 Feb 25 Mar 07 Mar 08 Mar 25 Apr 04 Apr 02 Apr 04 Apr 07 Apr 15 Apr 15 Apr 15 Apr 22 0.00 1.62 0.75 1.14 0.98 1.40 2.42 3.46 3.13 2.88 3.00 2.87 3.88 3.70 9-0 9-10 8-0 10-2 15-3 8-2 9-5 11-5 15-6 0-11 8-7 3-11 12-1 vs Texas Southern MOUNT ST. MARY'S-2 at Gardner-Webb at Georgia Tech-2 CHATTANOOGA-2 DUKE-1 LONGWOOD-2 2-1 3-1 3-1 4-2 5-2 5-2 5-2 0.1 5.0 2.2 1.0 at Virginia TENNESSEE at Notre Dame at Notre Dame me-1 me-2 TATE



MADISON HANSON

Junior | 5-11 IF | R/R

Smithfield, Va.

Q

Major: Agriculture and Life Sciences

CAREER HIGHS

Hits Runs RBIs HRs Walks **Stolen Bases Hitting Streak** 2, 2x, last vs. Mount St. Mary's (3/7/23) 1, 4x, last vs. Mount St. Mary's (3/7/23) 3 vs. Mount St. Mary's (3/7/23) 1, 3x, last vs. Mount St. Mary's (3/7/23) 1, 9x, last at Georgia Tech (3/18/23)

4 games (2/10/23 - 2/18/23)

2023 GAME-BY-GAME STATS

Date Feb 9	Opponent vs East Carolina	Pos ph/dh	AB 1	R	H	RBI	2B	3B	HR 0	BB	SB	CS	HBP	SAC	SF	GDP	K	PO	A	E	Avg .000
Feb 10	at UNCW		-	0	1	0	1	0	0	0	0	0	0	0	0	0	0	0	0	0	.500
Feb 10	vs Oklahoma State	ph ph/ss	- 1	1	- 1	N,	4	Ň	1	N N	Ň	Ň	N N	Ň	Ň	Ň	Ň	Ň	Ň	Ň	.667
			-	-	-	4	0	0		0	0	0	0	0	0	0	0	0	0	0	
Feb. 17	vs NEBRASKA	*dh	3		1		U N	U.			v v	v v	v v	v v	U N	V.	U U	v v	v v	v v	.500
Feb 18	vs UCLA	*dh	4	U U			U U	U U	U U	U	U U	U U	0	U U	U U	U	Ŭ	U U	U U	U U	.500
Feb 18	vs Arizona	*dh	2	U U	Ŭ	Ŭ,	Ŭ,	Ŭ	U U	Ų	Ŭ,	Ŭ,	U U	U U	U U	Ŭ,	Ų	U U	Ŭ	Ŭ,	.400
Feb 19	vs South Florida	*dh	1	0	Ŭ	0	0	U	0	1	0	0	0	0	0	0	1	0	0	0	.364
Mar 04	NC STATE	ph *dh	1	Q	Q	Q	Q	Q	Q	Q	Q	Q	Q	Q	Q	Q	Q	Q	Q	Q	.333
Mar 05	NC STATE		2	0	0	0	0	0	0	1	0	0	0	0	0	0	1	0	0	0	.286
Mar 07	MOUNT ST. MARY'S-1	*dh	2	1	2	3	0	0	1	0	0	0	0	0	- 1	0	0	0	0	0	.375
Mar 08	at Gardner-Webb	*dh	2	0	0	1	0	0	0	1	0	0	0	0	0	1	0	0	0	0	.333
Mar 10	at North Carolina	ph	1	0	0	0	0	0	0	0	0	0	0	0	0	0	0	0	0	0	.316
Mar 11	at North Carolina-2	ph	1	0	0	0	0	0	0	0	0	0	0	0	0	0	0	0	0	0	.300
Mar 18	at Georgia Tech-1	bh	1	0	0	0	0	0	0	0	0	0	0	0	0	0	0	0	0	0	.286
Mar 18	at Georgia Tech-2	ph	0	0	0	0	0	0	0	1	0	0	0	0	0	0	0	0	0	0	.286
Mar 22	CHARLÕTTE	bh	1	0	0	0	0	0	0	0	0	0	0	0	0	0	1	0	0	0	.273
Mar 25	CHATTANOOGA-1	bh	1	0	0	0	0	0	0	0	0	0	0	0	0	0	0	0	0	0	.261
Mar 25	CHATTANOOGA-2	ph	1	0	0	0	0	0	0	0	0	0	0	0	0	0	1	0	0	0	.250
Mar 28	LIBERTY	bh	1	0	0	0	0	0	0	0	0	0	0	0	0	0	1	0	0	0	.240
Apr 02	DUKE-1	ph/dh	2	0	0	0	0	0	0	0	0	0	0	0	0	0	1	0	0	0	.222
Apr 02	DÜKE-2	ph	1	Õ	Õ	Õ	Õ	Õ	Õ	Õ	Õ	Ō	Õ	Õ	Õ	Õ	Ó	Õ	Õ	Õ	.214
Apr 06	at Virginia	ph	1	0	0	0	0	0	0	0	0	0	0	0	0	0	0	0	0	0	.207
Apr 08	at Virginia	bh	Ó	Õ	Õ	1	Õ	Õ	Õ	Õ	Õ	Ō	Õ	Õ	1	Õ	Õ	Õ	Õ	Õ	.207
Apr 20	FLORIDA STATE	ph	1	õ	Ō	Ó	Õ	Õ	Õ	õ	Ő	Ō	Õ	Õ	Ó	Õ	Õ	õ	õ	õ	.200
Apr 21	FLORIDA STATE	ph	1	Ő	ŏ	ŏ	ŏ	ŏ	ŏ	ŏ	ŏ	ŏ	ŏ	ŏ	ŏ	ŏ	ŏ	ŏ	ŏ	Ő	.194
Totals		705	31	ž	ő	ă	1	ň	ž	5	ň	ň	ŏ	ň	2	Ĭ	6	ŏ	ň	ŏ	10/

On base pct. .289 • Slugging pct. .516



CAREER HIGHS

Hits

Runs

RBIs

HRs

Walks

Stolen Bases

Hitting Streak

TRINITY MARTIN

Freshman | 5-8 OF | L/R

Nathalie, Va.

Halifax County HS

2(

Major: Human Development

1 vs. Abilene Christian (2/24/23) 1, 3x, last vs. Chattanooga(3/25/23) 1 at Gardner-Webb (3/8/23)

1, 2x, last vs. Longwood (4/4/23)

2023 GAME-BY-GAME STATS

Date	Opponent	Pos	AB	R	н	RBI	2B	3B	HR	BB	SB	CS	HBP	SAC	SF	GDP	к	PO	А	Е	Avg	
Feb 18	vs UCLA	pr	0	1	0	0	0	0	0	0	0	0	0	0	0	0	0	0	0	0	.00Ŏ	
Feb 18 Feb 24	vs Abilene Christian	of	1	1	1	0	0	0	0	0	0	0	0	0	0	0	0	0	0	0	1.000	
Mar 07	MOUNT ST. MARY'S-1	pr	0	0	0	0	0	0	0	0	0	0	0	0	0	0	0	0	0	0	1.000	
Mar 08	at Gardner-Webb	ph/of	0	0	0	1	0	0	0	1	0	0	0	0	0	0	0	0	0	0	1.000	
Mar 11	at North Carolina-2	pr	0	0	0	0	0	0	0	0	0	0	0	0	0	0	0	0	0	0	1.000	
Mar 25	CHATTANOOGA-1	pr	0	0	0	0	0	0	0	0	0	0	0	0	0	0	0	0	0	0	1.000	
Mar 25 Mar 28	CHATTANOOGA-2	pr	0	1	0	0	0	0	0	0	0	0	0	0	0	0	0	0	0	0	1.000	
Mar 28	LIBERTY	pr	0	0	0	0	0	0	0	0	0	0	0	0	0	0	0	0	0	0	1.000	
Apr 04	LONGWOOD-2	ph	0	0	0	0	0	0	0	1	0	0	0	0	0	0	0	0	0	0	1.000	
Apr 15	at Notre Dame-1	pr	0	0	0	0	0	0	0	0	0	0	0	0	0	0	0	0	0	0	1.000	
Totals		Oas	1	3	1	1	0	0	0	2	0	0	0	0	0	0	0	0	0	0	1 000	

On base pct. 1.000 · Slugging pct. 1.000



KELSEY BROWN

Senior | 5-6 OF | L/R

Battlefield HS / JMU Haymarket, Va.

Major: Business Administration

2022 All-ACC Third Team 2022 All-ACC Academic Team 2022 Preseason All-ACC 2022 Extra Inning Softball Extra Elite 100 2021 NFCA All Mid-Atlantic First Team 2021 Second-Team All-ACC 2021 VaSID First Team All-State 2020 VaSID Second Team All-State

CAREER HIGHS

Hits	4 at Virginia (4/6/23)
Runs	3, 4x, last vs. Longwood (4/4/23)
RBIs	4, 2x, last vs. North Carolina (3/18/22)
HRs	1, 2x, last vs. North Carolina (3/18/22)
Walks	2 vs. No. 13/14 Florida State (2/21/21)
Stolen Bases	3 vs. Georgia Tech [2] (4/17/21)
Hitting Streak	14 games (2/21/20 – 3/11/20)
RBIs HRs Walks Stolen Bases	4, 2x, last vs. North Carolina (3/18/22) 1, 2x, last vs. North Carolina (3/18/22) 2 vs. No. 13/14 Florida State (2/21/21) 3 vs. Georgia Tech [2] (4/17/21)

2023 GAME-BY-GAME STATS

Date Feb 9 Feb 10 Feb 10 Feb 11 Feb 17 Feb 18 Feb 18 Feb 18 Feb 18 Feb 24 Feb 24 Feb 24 Feb 25 Feb 25 Feb 26 Mar 03 Mar 04	Opport ye East Carolina at UNCW vs East Carolina vs Purdue - Fort Wayn vs Oktahoma State vs Arizona vs South Florida vs Abilene Christian at Texas vs Abilene Christian NC STATE	Pos *of of pr/of *of of ph pr of pr pr/of pr pr/of pr pr/of	AB 23 30 00 11 00 20 10 10	R0100000000000000000000000000000000000	H1000000100010001	RBI 2 0 0 0 0 0 0 0 0 0 0 0 0 0 0 0 0 0 0	2B 0 0 0 0 0 0 0 0 0 0 0 0 0 0 0 0 0 0 0	3B 0 0 0 0 0 0 0 0 0 0 0 0 0 0 0 0 0 0 0	HR 000000000000000000000000000000000000	BB 0 0 0 0 0 0 0 0 0 0 0 0 0 0 0 0 0 0	SB 0 0 0 0 0 0 0 1 0 1 0 1 0 1	cs 000000000000000000000000000000000000		SAC 0 0 0 0 0 0 0 0 0 0 0 0 0 0 0 0 0 0 0	SF 000000000000000000000000000000000000	GDP 0 0 0 0 0 0 0 0 0 0 0 0 0 0 0 0 0 0 0	K 0 0 0 0 0 0 0 0 0 0 0 0 0 0 0 0 0 0 0	PO 0 1 1 1 0 0 0 0 0 0 1 0 0 0 0 0 0 0 0 0	A0100000000000000000000000000000000000		Avg 500 200 125 125 125 125 125 125 125 125 125 125
Mar 05	NC STATE	ph	1	2	1	0	0	0	0	0	1	0	0	0	0	0	0	0	0	0	.267
Mar 07 Mar 08	MOUNT ST. MARY'S-2 at Gardner-Webb	*of	4	1	2	1	Ō	Õ	Ő	Ō	2	Ő	Õ	Ő	Ő	Ō	Õ	1	Ő	Õ	.316
Apr 02	DUKE-2	pr *of	3	1	Ő	ŏ	Ő	Ő	ő	Ő	ó	Ő	0	Ő	Ő	Ő	1	ő	ő	ŏ	273
Apr 04	LONGWOOD-1	pr/of	3	3	2	0	0	0	0	0	0	0	0	0	0	0	0	3	0	0	.320
Apr 04 Apr 06	LONGWOOD-2 at Virginia	*of *of	3	2	2	U U	Ŭ	N	U U	Ŭ	1	Ň	0	Ŭ	Ň	Ŭ	U N	2	0	0	.357 .438
Apr 07	at Virginia	*of	5	Ĩ	3	ŏ	ŏ	ŏ	ŏ	ŏ	1	ŏ	ŏ	ŏ	ŏ	ŏ	ŏ	ō	ŏ	ŏ	.459
Apr 08	at Virģinia	*of	5	- 1	3	- 1	2	0	0	0	0	0	0	0	0	0	0	3	0	0	.476
Apr 11	TENNESSEE at Notre Dame	*of	2	0	0	0	0	0	0	0	0	0	0	0	0	0	0	1	0	0	.455
Apr 14 Apr 15	at Notre Dame-1	*of *of	4	Ň	1	Ň	Ň	ő	0	Ő	ó	ŏ	Ő	1	0	Ő	Ň	2	ó	0	.479
Apr 15	at Notre Dame-2	*of	3	ĭ	1	ŏ	ŏ	ŏ	ŏ	ŏ	ŏ	ŏ	ŏ	Ó	ŏ	ŏ	ŏ	2	Õ	ŏ	.463
Apr 18	RADFORD	*of	3	2	2	0	0	0	0	0	1	0	0	0	0	0	0	2	0	0	.474
Apr 20 Apr 21	FLORIDA STATE	*of *of	4	0	2	0	0	0	0	0	0	0	0	0	0	0	0	4	0	0	.475
Apr 22	FLORIDA STATE	*of	2	ó	6	ő	0	0	ő	1	ő	ő	0	0	ő	0	1	2	0	0	.463
Apr 25 Totals	at Marshall	*of	3	ŏ	Ĭ.	ŏ	ŏ	ŏ	ŏ	1	ž	ŏ	ŏ	ŏ	ŏ	ŏ	Ó	2	ŏ	ŏ	.457
Totals		20gs	70	20	32	4	2	0	0	2	16	0	0	2	0	0	3	37	2	0	.457

On base pct. .472 • Slugging pct. .486



21

MAIJA LOUKO (MAI-ah LOO-koh)

Junior | 5-7 IF | R/R

South Lakes HS

Reston, Va.

Major: Business Information Technology

CAREER HIGHS

Hits Runs RBIs HRs Walks Stolen Bases Hitting Streak

1, 31x, last vs. Radford (4/18/23)

1, 2x, last vs. Radford (4/18/23) 1, 4x, last vs. South Florida (2/19/23)

2023 GAME-BY-GAME STATS

Date Feb 9	Opponent at UNCW	Pos	AB	R	Н	RBI	2B	3B	HR 0	BB	SB	cs	HBP S	AC	SF	GDP	к 0	РО 0	A	E	Avg .000
Feb 17	vs Oklahoma State	pr	0	1	0	0	0	0	0	0	0	0	0	0	0	0	0	0	0	0	.000
Feb 18	vs UCLA	pr pr	Ň	6	Ň	Ň	Ň	Ň	Ň	Ň	Ň	Ň	Ň	Ň	Ň	Ň	Ň	Ň	Ň	Ň	.000
Feb 19	vs South Florida	pr	0	1	0	0	0	0	Ň	Ň	1	0	Ň	Ő	0	Ň	0	0	Ň	Ň	.000
Feb 19	vs Abilene Christian		0	-	0	0	0	0	0	0		0	0	0	0	Ň	0	0	0	0	.000
Feb 24	at Texas	pr	0		0	0	v v	0	0	v v	0	0	0	0	0	Š.	0	0	N N	0	.000
	NC STATE	pr	U U	0	U U	U U	U	U U	U	U	U	0	U U	U	U	U U	U U	U U	U	U	
Mar 05 Mar 07	MOUNT ST. MARY'S-2	pr	N N		0	N N	U U	U N	U N	Ň	U N	U N	Ň	Ň	Ň	Ň	U N	N N	U N	U U	.000
Mar 08	at Gardner-Webb	pr	0	0	0	0	0	0	0	v v	0	0	0	0	0	N N	0	0	N N	0	.000
Mar 06 Mar 10	at Gardner-webb	pr/ph			Ő	U U	0	U U	0	0	0	0	v v	0	U U	v v	U U	U U	U	U O	.000
	at North Carolina-2	pr	U U	U	U U	U U	U	U U	U	U	U	0	U U	U	U	U U	U U	U U	U	U	
Mar 11 Mar 18	at Georgia Tech-2	pr	N N	U N	ő	N N	N N	N N	Ň	N N	U N	N N	Ň	0	Ň	Ň	N N	N N	N N	N N	.000
	at Georgia Tech-2	pr	U U	Ŭ	U.	U U	U	U U	U U	U U	U U	U U	U U	U U	U U	v v	U U	U U	U	U	
Mar 19 Mar 22	at Georgia Tech	pr	U U	U U	Ŭ,	U U	U U	Ŭ	U U	U U	Ŭ,	U U	Ŭ,	Ŭ,	Ŭ,	Ŭ,	Ŭ	U U	U U	Ŭ,	.000
	CHARLÖTTE	pr	U U	U	0	U U	U U	U U	U U	U U	U	U U	U U	0	U U	U U	U U	U U	U U	U	.000
Mar 24	CHATTANOOGA	pr	U U	1	U U	U U	Ŭ	Ŭ	U U	0	Ŭ	0	Ŭ,	Ŭ	Ŭ,	Ŭ,	Ŭ	U U	U U	Ŭ	.000
Mar 25	CHATTANOOGA-1	pr	Ŭ,	U	Ŭ,	V V	Ŭ,	Ŭ,	Ŭ,	Ŭ,	U U	U U	V.	Ŭ,	U U	V.	Ŭ,	Ŭ,	U U	Ŭ	.000
Mar 25	CHATTANOOGA-2	pr	U U	1	U U	U U	Ŭ	Ŭ	U U	0	Ŭ	0	Ŭ,	Ŭ	Ŭ,	Ŭ,	Ŭ	U U	U U	Ŭ	.000
Mar 28	LIBERTY	pr	U U	U	U	U U	Ű	Ŭ	U	U U	U	0	U U	0	U U	U U	Ŭ	U U	U	U	.000
Apr 02	DUKE-2	pr	Ų	1	Ŭ	0	0	Ŭ	U	U	Ŭ	U U	U	Ŭ	Ŭ	0	Ų	U	0	0	.000
Apr 04	LONGWOOD-2	pr/dh	1	0	0	0	0	0	0	0	0	0	0	0	0	0	1	0	0	0	.000
Apr 06	at Virginia	pr	0	1	Q	0	Q	Q	Q	Q	Q	Q	0	Q	Q	0	Q	0	Q	Q	.000
Apr 07	at Virginia	pr	U	U	U	0	0	U	U	U	U	0	0	U	U	0	U	0	0	U	.000
Apr 08	at Virginia	pr	0	1	0	0	Ŭ,	0	0	0	0	0	0	Û	0	0	0	0	0	0	.000
Apr 14	at Notre Dame	pr	0	0	0	0	0	0	0	0	0	0	0	0	0	0	0	0	0	0	.000
Apr 15	at Notre Dame-1	pr	Q	1	Q	Q	Q	Q	Q	Q	Q	Q	Q	Ŭ,	Q	Q	Q	Q	Q	Q	.000
Apr 18	RADFORD	pr/dh	0	1	0	0	Q	Û	Ŭ,	1	Ŭ,	0	0	0	0	0	Û	0	0	0	.000
Apr 21	FLORIDA STATE	pr	0	0	0	0	0	0	0	0	0	0	0	Ú	0	0	0	0	0	0	.000
Totals		Ogs	2	12	0	0	0	0	0	1	1	0	0	0	0	0	1	0	0	0	.000

On base pct. .333 • Slugging pct. .000

27



2022 All-ACC Second Team 2022 All-ACC Academic Team

MORGAN **OVERAITIS** (Over-EYE-tis)

Salem HS / Michigan Canton, Mich.

Senior | 5-4

OF | L/R

Major: Public Health



EMMA LEMLEY

Sophomore | 5-6 RHP | R/R

Jefferson Forest HS

Forest, Va.

Major: Sports Media & Analytics

2023 USA Softball Top 50 Watch List for Player of the Year 2023 Preseason All-ACC Team 2022 NFCA/Schutt Sports National Freshman of the Year Top 3 Finalist 2022 NFCA Mid-Atlantic Region Second Team 2022 All-ACC Academic Team 2022 ALF-CF cademic Team 2022 ALF-CF reshman of the Year 2022 ALF-Freshman Team 2022 VaSID Freshman of the Year 2022 VaSID First Team 2022 VaSID First Team 2022 VaSID First Team 2022 VaSID First Team

CAREER HIGHS

Innings	8.0, 2x, last at Virginia (4/6/23)
Strikeouts	17 vs. Arizona (2/18/23)
Hits (Low) (Min. 5 IP)	0 at Longwood [Game 1] (3/22/22)
Runs (Low) (Min. 5 IP)	0, 10x, last at Virginia(4/8/23)
Earned Runs (Low) (Min. 5 IF	P) 0, 11x, last at Virginia (4/8/23)
Walks (Low) (Min. 5 IP)	0, 11x, last at Notre Dame (4/14/23)
Number of Pitches (High)	152 at Virginia (4/6/23)

2023 GAME-BY-GAME STATS

D.t.	A	D	AB	R	н	RBI	2B	3B	HR	BB	SB	cs	HBP	~ • •	SF	GDP	к	PO		F	
Date	Opponent	Pos	AB	ĸ	н	кы		38	нк	вв	58	US.	нвр	SAC	55		Ň	PU	Ą	E	Avg
Feb 9	vs East Carolina	*p	Ų	U	Ų	U	0	0	Ū.	U.	Ų	Ų	U.	0	0	0	U.	U.	1	U	.00Ō
Feb 10	at UNCW	*p	0	0	0	0	0	0	0	0	0	0	0	0	0	0	0	0	1	0	.000
Feb 19	vs South Florida	*p	0	0	0	0	0	0	0	0	0	0	0	0	0	0	0	0	1	0	.000
Feb 24	at Texas	*p	0	0	0	0	0	0	0	0	0	0	0	0	0	0	0	0	4	0	.000
Mar 04	NC STATE	p	0	0	0	0	0	0	0	0	0	0	0	0	0	0	0	1	0	0	.000
Mar 10	at North Carolina	*p	0	0	0	0	0	0	0	0	0	0	0	0	0	0	0	0	1	0	.000
Mar 18	at Georgia Tech-1	*p	0	0	0	0	0	0	0	0	0	0	0	0	0	0	0	0	2	0	.000
Mar 19	at Georgia Tech	*p	0	0	0	0	0	0	0	0	0	0	0	0	0	0	0	0	1	0	.000
Mar 24	CHATTĂNOOGA	p	0	0	0	0	0	0	0	0	0	0	0	0	0	0	0	0	1	0	.000
Mar 25	CHATTANOOGA-1	*p	0	0	0	0	0	0	0	0	0	0	0	0	0	0	0	1	2	0	.000
Mar 28	LIBERTY	*p	0	0	0	0	0	0	0	0	0	0	0	0	0	0	0	0	1	0	.000
Apr 01	DUKE	*p	0	0	0	0	0	0	0	0	0	0	0	0	0	0	0	0	1	0	.000
Apr 06	at Virginia	*p	0	0	0	0	0	0	0	0	0	0	0	0	0	0	0	0	1	0	.000
Apr 08	at Virginia	*p	0	0	0	0	0	0	0	0	0	0	0	0	0	0	0	0	1	0	.000
Apr 14	at Notre Dame	*p	0	0	0	0	0	0	0	0	0	0	0	0	0	0	0	1	1	0	.000
Apr 20	FLORIDA STATE	*p	0	0	0	0	0	0	0	0	0	0	0	0	0	0	0	0	1	0	.000
Apr 25	at Marshall	*p	0	0	0	0	0	0	0	0	0	0	0	0	0	0	0	0	1	0	.000
Totals		15gs	0	0	0	0	0	0	0	0	0	0	0	0	0	0	0	3	21	0	.000

nces (All

On base pct. .000 • Slugging pct. .000

#27 Emma Lemley - 34 ap

Opposent vs East Carolina at UNCW vs NEBRASKA vs STATE NC STATE At Gorgia Tech-1 at Gorgia Tech-2 the Chart NC GARCONCGA-2 LIBERTY DUKE STATE NC STATE er 0 GS н 4 BB so Date Feb Opponent vs East Carolina Score 8-0 6-0 4 4 2-4-1 6-5 1 7-3 10-2 4 4-1 1 3-4 4 5-1 3 12-7 4 5-1 3 12-7 4 9-5 7 13-8 0 0 -11 1 1-6 8-7 1 12-1 4 3-14 7 -16 8-7 1 12-1 4 -1 - 1 -1 - 1 -1 - 4 -1 - 1 -1 - 4 -1 - 1 -1 - 4 -1 - 1 -1 - 4 -1 - 1 -1 - 4 -1 - 4 -1 - 1 -1 - 4 -1 - 4 -1 - 1 -1 - 4 -1 - 1 -1 - 4 0.00 1.47 2.69 2.33 2.56 2.33 Febb 10 7 Febb 10 7 Febb 18 Feb 1944 Feb 1944 Feb 263 Mar 044 Mar 104 Mar 118 Mar 125 Mar 255 Mar 255 Mar 256 Mar 05 Mar 256 Mar 256 Mar 256 Mar 256 Mar 257 Apr 068 Apr 011 Apr 251 Apr 261 Apr 272 Apr 261 Apr 272 Apr 261 Apr 272 A 7.07.07.0 17 15 15 10 5 8.0 7.0 6.0 7.0 7.0 7.0 7.0 10 12 6 7.0 11 14 LIBERT DUKE DUKE-2 at Virginia at Virginia TENNESSEE 7.0 12 at Notre Dame-1 at Notre Dame-2 11 1.1 AT NOUS DOWN RADFORD FLORIDA STATE FLORIDA STATE FLORIDA STATE 1.0 7.0 1.0 <u>6.0</u> 78.2 161

CAREER HIGHS Hits Runs RBIs HRs Walks Stolen Bases

Hitting Streak

3, 2x, last vs. Miami OH (2/26/22) 2, 8x, last vs. Abilene Christian (2/24/23) 3, 3x, last vs. Liberty (5/3/22) 1, 10, last at Gardner-Webb (2/18/23) 2, 2x, last vs. Abilene Christian (2/26/23) 1, 6x, last vs. Syracuse [Game 1] (3/11/22) 6 games, 2x, last (4/24/22 - 5/12/22)

2023 GAME-BY-GAME STATS

Date	Opponent	Pos	AB	R	Н	RBI	2B	3B	HR	BB	SB		HBP	SAC	SF	GDP	ĸ	PO	A	E	Avg
Feb 9	vs East Carolina	*of	3	2	2	0	1	0	0	0	0	0	0	0	0	0	0	1	0	0	.667
Feb 10	at UNCW	*of	4	Û	Q	Ū.	Q	Q	Ū.	0	Q	Q	Q	Û	Q	Ū.	Q	0	Q	0	.286
Eeb 10	vs East Carolina	*of	2	Q	Q	Q	Q	Q	Q	1	Q	Q	Q	Q	Q	Q	Q	1	Q	Q	.222
Feb 11	vs Purdue - Fort Wayn	*of	2	Û	Q	1	Q	Q	Ū.	1	Q	Q	Q	Û	Q	Ū.	0	Q	Q	0	.182
Feb 17	vs Oklahoma State	ph	1	0	0	0	0	0	0	0	0	0	0	0	0	0	1	0	0	0	.167
Feb. 17	vs NEBRASKA	ph	1	0	0	0	0	0	0	0	0	0	0	0	0	0	0	0	0	0	.154
Feb 18	vs UCLA	ph	1	0	0	0	0	0	0	0	0	0	0	0	0	0	1	0	0	0	.143
Feb 18	vs Arizona	ph	1	1	1	1	0	0	1	0	0	0	0	0	0	0	0	0	0	0	.200
Feb 19	vs South Florida	ph	1	0	0	0	0	0	0	0	0	0	0	0	0	0	0	0	0	0	.188
Feb 24	vs Abilene Christian	*dh	3	2	1	1	0	0	0	1	0	0	0	0	0	0	1	0	0	0	.211
Feb 25	at Texas	*of	3	0	2	1	2	0	0	0	0	0	0	0	0	0	0	2	0	0	.273
Feb 26	vs Abilene Christian	*of	1	0	0	0	0	0	0	2	0	0	0	0	0	0	0	0	0	0	.261
Mar 04	NC STATE	ph	1	0	0	0	0	0	0	0	0	0	0	0	0	0	0	0	0	0	.250
Mar 05	NC STATE	ph ph	1	0	1	0	1	0	0	0	0	0	0	0	0	0	0	0	0	0	.280
Mar 07	MOUNT ST. MARY'S-1	ph	1	0	0	0	0	0	0	0	0	0	0	0	0	0	0	0	0	0	.269
Mar 07	MOUNT ST. MARY'S-2	*of	3	1	0	0	0	0	0	0	0	0	0	0	0	0	1	0	0	0	.241
Mar 08	at Gardner-Webb	ph	1	1	1	1	0	0	1	0	0	0	0	0	0	0	0	0	0	0	.267
Mar 11	at North Carolina-2	ph	1	0	0	0	0	0	0	0	0	0	0	0	0	0	0	0	0	0	.258
Mar 18	at Georgia Tech-1	ph/dh	2	0	0	0	0	0	0	0	0	0	0	0	0	0	1	0	0	0	.242
Mar 19	at Georgia Tech	*dh	4	0	0	0	0	0	0	0	0	0	0	0	0	0	4	0	0	0	.216 .211
Apr 02	DUKE-1	ph	1	0	0	0	0	0	0	0	0	0	0	0	0	0	0	0	0	0	.211
Apr 02	DUKE-2	ph	1	0	0	0	0	0	0	0	0	0	0	0	0	0	0	0	0	0	.205
Apr 04	LONGWOOD-1	of	2	0	0	0	0	0	0	0	0	0	0	0	0	0	0	0	0	0	.195
Apr 07	at Virginia	ph	1	0	0	0	0	0	0	0	0	0	0	0	0	0	0	0	0	0	.190
Apr 11	TENNESSEE	ph	1	0	0	0	0	0	0	0	0	0	0	0	0	0	0	0	0	0	.186
Apr 14	at Notre Dame	ph	1	0	0	0	0	0	0	0	0	0	0	0	0	0	0	0	0	0	.182
Apr 18	RADFORD	of	0	0	0	0	0	0	0	0	0	0	0	0	0	0	0	0	0	0	.182
Totals		9gs	44	7	8	5	4	0	2	5	0	0	0	0	0	0	9	4	0	0	.182

On base pct. .265 • Slugging pct. .409



GRACE CHAVEZ (SHAW-vez)

West Career & Techincal Academy

Senior | 5-9 C | R/R



Las Vegas, Nev. Major: English

CAREER HIGHS

Hits	2, 8x, last vs. Liberty (3/28/23)
Runs	2, 2x, last at George Washington (3/10/20)
RBIs	3, 3x, last vs. No. 13/14 Florida State [2] (2/20/21)
HRs	2 at George Washington (3/10/20)
Walks	2, 3x, last vs. Chattanooga (3/25/23)
Stolen Bases	
Hitting Streak	11 games (3/16/19 - 4/6/19)

2023 GAME-BY-GAME STATS

Date Feb 9	Opponent vs East Carolina	Pos	AB	R 0	H	RBI	2B 0	3B 0	HR 0	BB	SB 0	CS 0	HBP 0	SAC	SF	GDP	к 0	PO	A 0	E	Avg 1.000
Feb 9 Feb 9	at UNCW	ph *dh		Ň	4	U N	Ň	U N	Ň	Ň	Ň	Ň	U N	Ň	Ň	Ň	2	Ň	Ň	Ň	.200
Feb 18	vs UCLA	ph		0	0	1	0	0	0	0	0	0	0	0	1	0	6	0	0	0	.200
Feb 10	vs South Florida	ph	1	Ň	Ň	6	Ň	Ň	Ň	Ň	Ň	Ň	Ň	Ň		Ň	ŏ	Ň	Ň	Ň	.200
Feb 24	at Texas	ph	1	1	1	2	ň	0	1	0	0	ŏ	0	ŏ	0	ŏ	0	0	ň	0	.286
Feb 25	at Texas	ph	1	6	6	6	ň	ň	6	ň	ň	ň	ň	Ň	ň	Ň	ň	ň	ň	ň	.250
Mar 07	MOUNT ST. MARY'S-1	ph		ň	ň	ŏ	ŏ	ň	ŏ	1	ŏ	ŏ	ŏ	ŏ	ň	ŏ	ŏ	ő	ň	ň	.250
Mar 07	MOUNT ST. MARY'S-2	ph	1	ň	ň	ň	ň	ň	ň	6	ň	ň	ň	Ň	ň	Ň	ň	ň	ň	ň	.222
Mar 08	at Gardner-Webb	ph	1	1	1	1	ň	ň	1	ő	ň	ŏ	ň	ŏ	ň	ŏ	ň	ň	ň	ň	.300
Mar 10	at North Carolina	ph	ó	ó	ó	ó	ŏ	ŏ	ó	ŏ	ŏ	ŏ	ŏ	ŏ	ŏ	ŏ	ŏ	ŏ	ŏ	ŏ	.300
Mar 11	at North Carolina-1	ph	ĭ	ŏ	ĭ	ŏ	ŏ	ŏ	ŏ	ŏ	ŏ	ŏ	ŏ	ŏ	ŏ	ŏ	ŏ	ŏ	ŏ	ŏ	.364
Mar 18	at Georgia Tech-1	ph	1	ŏ	Ó	ŏ	ŏ	ŏ	ŏ	ŏ	ŏ	ŏ	ŏ	ŏ	ŏ	ŏ	Ĭ	ŏ	ŏ	ŏ	.333
Mar 18	at Georgia Tech-2	ph	1	õ	õ	õ	õ	õ	õ	Õ	õ	õ	õ	õ	õ	õ	1	õ	õ	õ	.308
Mar 24	CHATTANOOGA	bh	1	Õ	1	Ō	1	Ō	Ō	Õ	Õ	Ō	Ō	Õ	Ō	Õ	Ó	Ō	Ō	Ō	.357
Mar 25	CHATTANOOGA-1	*ḋh	2	1	1	2	0	0	1	1	0	0	0	0	0	0	0	0	0	0	.375
Mar 25	CHATTANOOGA-2	*dh	0	0	0	1	0	0	0	2	0	0	0	0	1	0	0	0	0	0	.375
Mar 28	LIBERTY	*dh	2	1	2	0	1	0	0	1	0	0	0	0	0	0	0	0	0	0	.444
Apr 01	DUKE	*dh	3	0	0	0	0	0	0	0	0	0	0	0	0	0	1	0	0	0	.381
Apr 02	DUKE-1	*dh	1	0	0	0	0	0	0	0	0	0	0	0	0	0	0	0	0	0	.364
Apr 02	DUKE-2	*dh	2	0	1	0	0	0	0	0	0	0	0	0	0	0	1	0	0	0	.375
Apr 04	LONGWOOD-1	*dh	1	0	1	0	0	0	0	0	0	0	0	0	0	0	0	0	0	0	.400
Apr 06	at Virginia	ph	1	0	1	0	0	0	0	0	0	0	0	0	0	0	0	0	0	0	.423
Apr 07	at Virğinia	ph	1	0	0	0	0	0	0	0	0	0	0	0	0	0	- 1	0	0	0	.407
Apr 11	TENNESSEE	ph	1	Q	Q	Q	Õ	Q	Q	Q	Q	Q	Q	Q	Q	Q	Q	Q	Q	Q	.393
Apr 14	at Notre Dame	ph	1	0	0	0	0	0	0	0	0	0	0	0	0	0	0	0	0	0	.379
Apr 15	at Notre Dame-1	ph	1	Q	Q	Q	Õ	Q	Q	Q	Q	Q	Q	Q	Q	Q	Q	Q	Q	Q	.367
Apr 20	FLORIDA STATE	ph	1	0	0	0	0	0	0	0	0	0	0	0	0	0	0	0	0	0	.355
Totals		8gs	31	4	11	- /	2	0	3	5	0	0	0	0	2	0	- 7	0	0	0	.355

On base pct. .421 • Slugging pct. .710



CAREER HIGHS

Hits

Runs

RBIs

HRs

Walks

Stolen Bases Hitting Streak

RACHEL **CASTINE** (Cas-TEEN)

Sophomore | 5-7 U | R/R

Greenbrier Christian Academy Chesapeake, Va.



Major: Psychology

2 vs. Longwood (4/4/23) 2 at Longwood [Game 2] (3/22/22) 3 at Longwood [Game 2] (3/22/22) 1, 2x, last vs. Duke (4/2/23) 1, 9x, last vs. Radford (4/18/23)

4 games, 2x, last (3/11/23 - 4/4/23)

2023 GAME-BY-GAME STATS

Date Feb 9	Opponent at UNCW	Pos *SS	AB 2	R 1	Н 1	RBI	2B 1	3B 0	HR	BB 1	SB	cs	HBP	SAC	SF	GDP 0	ĸ	P0 1	A 1	E	Avg .500
Feb 10	vs East Carolina	*3b	3	1	1	ŏ	Ó	ŏ	ŏ	ó	ŏ	ŏ	ŏ	ŏ	ŏ	ŏ	ĭ	Ó	1	Ĭ	.400
Feb 19	vs South Florida	*c	1	Ó	Ó	Õ	Õ	Õ	Õ	Õ	Õ	Õ	ō	Õ	Õ	Õ	1	13	Ó	Ó	.333
Feb 24	vs Abilene Christian	c	1	Õ	Õ	Ō	Ō	Ō	Õ	Õ	Ō	Ō	Ō	Õ	Ō	Õ	Ó	5	Ō	Õ	.286
Feb 25	vs Texas Southern	č	Ó	Õ	Õ	Õ	Ō	Õ	Õ	Õ	Õ	Õ	Õ	Õ	Õ	Õ	Ō	1	Õ	Õ	.286
Feb 26	vs Abilene Christian	*c	2	0	0	0	0	0	0	0	0	0	0	0	0	0	1	15	0	0	.222
Mar 03	NC STATE	*c	3	Õ	Õ	Õ	Ō	Õ	Õ	Õ	Õ	Õ	Õ	Õ	Õ	Õ	Ó	10	Õ	Õ	.167
Mar 04	NC STATE	*c	0	0	0	0	0	0	0	0	0	0	0	0	0	0	0	4	0	0	.167
Mar 05	NC STATE	*c	0	0	0	0	0	0	0	0	0	0	0	0	0	0	0	9	0	0	.167
Mar 07	MOUNT ST. MARY'S-2	*3b	2	0	1	2	0	0	0	1	0	0	0	0	0	0	0	0	0	0	.214
Mar 08	at Gardner-Webb	С	1	0	0	0	0	0	0	0	0	0	0	0	0	0	0	1	1	0	.200
Mar 11	at North Carolina-2	*c	2	0	1	0	0	0	0	0	0	0	0	0	0	0	0	5	1	0	.235
Apr 02	DUKE-2	*ss	2	1	- 1	1	0	0	- 1	1	0	0	0	0	0	0	0	2	3	0	.263
Apr 04	LONGWOOD-1	*ss	3	0	2	2	0	0	0	0	0	0	0	0	0	0	0	0	5	0	.318
Apr 04	LONGWOOD-2	*ss	2	0	- 1	2	0	0	0	1	0	0	0	0	0	0	0	0	2	0	.333
Apr 06	at Virginia	*ss/c	5	0	0	0	0	0	0	0	0	0	0	0	0	0	0	4	1	0	.276
Apr 07	at Virginia	*ss/c	4	0	1	1	0	0	0	0	0	0	0	0	0	0	0	- 3	2	1	.273
Apr 11	TENNESSEE	*ss	1	0	0	0	0	0	0	0	0	0	0	0	0	0	0	1	1	0	.265
Apr 14	at Notre Dame	*ss	2	0	1	1	0	1	0	1	0	0	0	0	0	0	0	0	1	0	.278
Apr 15	at Notre Dame-1	*c	2	0	0	0	0	0	0	0	0	0	0	0	0	0	1	- 3	0	0	.263
Apr 15	at Notre Dame-2	*c	1	0	1	2	0	0	0	- 1	0	0	0	0	0	0	0	2	0	0	.282
Apr 18	RADFORD	*c/dh	1	0	Q	Q	Q	Q	Q	1	Q	Q	Q	Q	Q	Q	0	4	0	0	.275
Apr 20	FLORIDA STATE	*ss	3	Q	0	0	0	Q	Q	Q	0	Q	0	Q	0	0	- 1	- 1	4	1	.256
Apr 21	FLORIDA STATE	*ss	3	0	0	1	0	0	0	0	0	0	0	0	0	0	0	1	3	0	.239
Apr 25	at Marshall	ph		0	0	0	0	0	0	0	0	0	0	0	0	0	_1_	0	_0	0	.234
Totals		21gs	47	3	11	12	1	1	1	7	0	0	0	0	0	0	6	85	26	3	.234

On base pct. .333 • Slugging pct. .362



BRE PECK

Sophomore | 5-10 U | R/R

> Spring-Ford HS Royersford, Pa.



2022 NFCA Mid-Atlantic Region First Team 2022 All-ACC Second Team 2022 ACC All-Freshman Team 2022 VaSID First Team

CAREER HIGHS

Hits Runs RBIs HRs Walks Stolen Bases Hitting Streak

Innings (High)

Strikeouts (High)

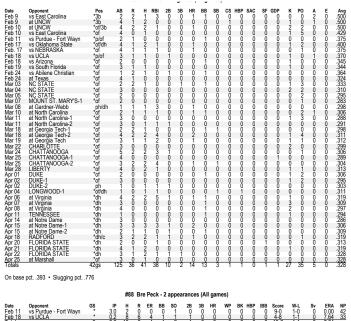
Hits (Low) (Min. 5 IP)

4 at UCF (4/4/22) 3, 3x, last at Notre Dame (4/15/23) 5 at Virginia (4/6/23) 2, 2x, last vs. Georgia Tech (3/18/22) 1, 23x, last at Notre Dame (4/15/23) 1, 6x, last vs. Longwood (3/25/23/22) 6 games (5/3/22 - 5/21/22)

3.0 vs Purdue Fort Wayne (2/11/23) 1, 2x, last vs. UCLA (2/11/23)

Runs (Low) (Min. 5 IP) Earned Runs (Low) (Min. 5 IP) Walks (Low) (Min. 5 IP) Number of Pitches (High) 42 vs. Purdue Fort Wayne (2/11/23)

2023 GAME-BY-GAME STATS





EMMA RITTER

Junior | 5-9 OF | R/R

John Carroll HS Perryville, Md.

Major: Agribusiness Management

2023 USA Softball Top 50 Watch List for Player of the Year 2023 Preseason All-ACC Team 2022 NFCA Third Team All-American 2022 NFCA Mid-Atlantic Region First Team 2022 All-ACC First Team 2022 All-ACC First Team 2022 VaSID Player of the Year 2022 VaSID First Team

CAREER HIGHS

Hits	4 vs. Longwood (4/4/23)
Runs	3, 6x, last vs. Longwood (4/4/23)
RBIs	5 vs. Radford (4/18/23)
HRs	2, 2x, last vs. Duke (4/2/23)
Walks	2, 7x, last at Virginia (4/7/23)
Stolen Bases	2, 6x, last vs. Saint Francis (5/20/22)
Hitting Streak	14 games (2/19/23 - 3/11/23)

2023 GAME-BY-GAME STATS

Feb 9 vs.East Carolina *of 3 0
Feb 10 at UNCW *ofor 3 1 2 0 1 0 0 0 0 0 0 1 0
Feb 10 vs:East Carolina *0ford 4 1 1 0 1 0 </td
Feb 11 vs Purdue - Fort Wayn *oford 3 3 1 0 1 0 1 0 </td
Feb 17 vs Okjahoma State /// vs Okjahoma State // vs Okjahoma St
Feb 18 vs UCLA *offord 3 0 1 0
Feb 18 vs UCLA *offord 3 0 1 0
Feb 18 vs Arizona *of 3 0
Feb 19 vs South Florida *of 4 1 1 0
Feb 24 at Ress *offor 2 1 1 1 0 0 1 0
Feb 24 at Texas •or 4 1 0
Feb 25 at Texas Southern of 3 2 2 0 1 1 0 0 0 0 2 0 0 4 Feb 25 at Texas orf 4 0 2 0 1 1 0
Feb 25 at Texas *of 4 0 2 0 0 0 0 0 0 1 0 0 44 Peb 25 stablene Christian *of 4 0 1 0 0 0 0 0 0 0 0 0 0 0 0 0 0 0 0 1 0 0 44 Mar 03 NCSTATE *of 4 1 0
Feb 26 vs Abliene Christian *of 4 0 1 0<
MarG3 NC STATE *of 4 1 0
Mar 04 NC STATE of 3 1 1 0 1 1 0 0 1 0 0 1 0 0 0 0 1 0 0 0 0 0 1 0 0 0 0 0 0 0 0 1 0
Naros NCSTATE *of 4 1 3 1 0 0 0 1 0 0 1 0 0 1 0 0 1 0 0 1 0 0 1 0 0 1 0 <
March 7 MOUNTST. MARYS-1 of 4 1 1 0 1 0 0 0 0 0 0 2 0 4.33 March 8 at Gamber Webb of 3 2 0 0 1 0<
Marûða atGardner-Webb **of 2 3 2 1 0 0 1 1 1 0 0 0 0 0 0 2 0 0 420 Mar10 atNorth Carolina *of 3 1 1 2 0 0 1 0 1 0 1 0 0 0 0 0 0 420 Mar11 atNorth Carolina * of 3 0 1 0 0 0 0 0 0 0 0 0 0 431
Mar 10 at North Carolina *of 3 1 1 2 0 1 0 1 0
Mar 11 at North Carolina-1 *of 3 0 1 0 0 0 0 0 0 0 0 0 0 0 0 2 0 0 413
Mar 18 at Georgia Tech-1 *of 3 2 2 4 2 0 0 1 0 0 0 0 0 0 0 2 0 0 .420
Mar 18 at Georgia Tech-2 *of 3 0 0 0 0 0 0 1 0 0 0 0 0 0 0 0 3 0 0 405
Mar 19 at Georgia Tech *of 4 0 0 0 0 0 0 0 0 0 0 0 0 0 0 0 0 0 0
Mar 22 CHARLOTTE *of 3 0 0 0 0 0 0 0 0 0 0 0 0 0 0 1 0 0 374
Mar 24 CHATTANOOGA *of 3 2 1 2 0 0 0 2 1 0 0 0 0 0 3 0 0 372
Mar 25 CHATTANOOGA-1 *of 3 1 2 0 0 0 0 0 1 0 0 0 0 0 0 0 381
Mar 25 CHATTANOOGA-2 *of 3 1 0 0 0 0 0 0 0 1 0 0 0 2 0 0 370
Mar 28 LIBERTY *of 2 2 1 0 1 0 0 1 1 0 1 0 0 0 3 0 0 373
Apr 01 DUKE
AprO1 DUKE *of 3 0
Apro2 DUKE-2 *of 2 3 2 4 0 0 2 2 0 0 0 0 0 0 0 2 0 0 .373
Äpr04 LÖNGWOOD-1 *ot/of 4 3 4 4 3 0 0 0 1 0 0 0 0 0 0 0 0 395
Apr 04 LONGWOOD-2 *of 3 2 1 2 0 0 1 0 1 0 0 0 0 0 0 0 0 393
Apr 06 at Virginia *of 4 0 1 0 0 0 0 0 0 0 1 0 0 0 2 1 0 0 .388
Apr 0.7 at Virginia *of 2 2 2 0 0 0 0 2 0 0 0 0 0 2 0 0 398
Apr 08 at Virginia* of 3 0 1 0 0 0 1 0 0 0 0 0 0 0 0 0 0 0 397
Apr 11 TENNESSEE *of 2 0 0 0 0 0 0 0 0 0 0 0 1 1 0 0 .391
Apr 14 at Notre Dame *of 3 0 1 0 0 0 0 0 0 0 0 0 0 0 1 0 0 389
Apr 15 at Notre Dame-1 *of 4 1 1 0 0 0 0 0 0 0 0 0 0 0 0 1 0 0 385
Apr 15 at Notre Dame-2 *of 3 0 0 0 0 0 0 0 0 0 0 0 0 0 1 5 0 0 377
Apr 18 RADFORD *of 3 1 2 5 0 0 1 0 0 0 0 0 0 0 0 0 0 0 383
Apr 20 FLORIDA STATE of 4 0 0 0 0 0 0 0 0 0 0 0 0 0 0 0 0 1 372
Apr 21 FLORIDA STATE *of 3 0 0 0 0 0 1 1 0 0 0 0 0 0 0 365 Apr 22 FLORIDA STATE *of 3 1 1 2 0 0 1 0 0 0 0 0 0 0 0 0 2 0 0 .365
Apr22 FLORIDA STATE 01 3 1 2 0 0 1 0 0 0 0 0 0 0 2 0 0 .364 Apr25 at Marshall *dh 3 0 1 0 0 0 0 0 0 0 0 0 0 0 0 0 0 0 0 344
Apr 25 at Marshall *dh 3 0 1 0 0 0 0 0 0 0 0 0 0 0 0 364 Totals 48qs 154 41 56 38 10 2 12 15 15 0 5 0 0 0 4 68 0 1 .364

On base pct. .437 • Slugging pct. .688



CAMERON FAGAN (Faye-gin)

Junior | 5-8 IF | L/R

Dunnellon HS Dunnellon, Fla.



Major: Agribusiness Management

2023 Preseason All-ACC Team 2022 NFCA Mid-Atlantic Region First Team 2022 All-ACC Second Team 2022 VaSID First Team 2022 Preseason All-ACC NFCA All Mid-Atlantic First Team Second-Team All-ACC ACC All-Freshman Schutt Sports/NFCA Division I Freshman of the Year Top 30 2021 VaSID First Team All-State

CAREER HIGHS

Hits	4, 3x, last at Liberty (4/12/22)
Runs	3, 7x, last vs. Radford (4/18/23)
RBIs	3, 3x, last vs. Radford (4/18/23)
HRs	1, 20x, last vs. Radford (4/18/23)
Walks	2, 7x, last at Virginia (4/6/23)
Stolen Bases	2, 3x, last vs. Longwood (4/4/23)
Hitting Streak	14 games (3/13/21 - 5/1/21)

2023 GAME-BY-GAME STATS

		-		-															_	
Date	Opponent	Pos	AB	Ŗ	H,	RBI	2B	3B	HR	BB	SB	CS HB		SF		ĸ	PO	A	Ē	Avg
Feb 9	vs East Carolina	*2b	2	1	0	0	0	0	Q	1	0		0 0	0	0	ò	1	0	0	.00Ŏ
Feb 9	at UNCW	*2b	4	1	2	2	0	0	1	0	0		0 0	0	0	1	3	0	0	.333
Feb 10	at UNCW	*2b	4	0	2	2	1	0	0	0	0		0 0	0	0	0	1	3	0	.400
Feb 10	vs East Carolina	*2b	3	0	0	0	0	0	0	1	0		0 0	0	0	0	2	3	0	.308
Feb 11	vs Purdue - Fort Wayn	*2b	1	2	1	1	1	0	Ó	2	0	0	0 0	0	0	0	1	4	0	.357
Feb 17	vs Oklahoma State	*2b	Å	1	1	ó	Ó	ŏ	ŏ	õ	ŏ			ŏ	ŏ		3			333
Feb. 17	vs NEBRASKA	*2b *2b	Ā	2	3	0	ŏ	ŏ	ň	ŏ	ŏ	ŏ		ŏ	ŏ	8	32	3	8	.333
Feb 18	vs UCLA	*2b	3	õ	ŏ	ŏ	ŏ	ŏ	ŏ	ĭ	ŏ		ŏŏ	ŏ	ŏ	ĭ	2	õ	ŏ	.360
Feb 18	vs Arizona	*2b	2	ŏ	1	ő	ŏ	ŏ	0	ó	ŏ		ŏŏ	ŏ	ŏ	ó	ő	ŏ	ŏ	.357
Feb 10	vs South Florida	*2b	2	Ő	2	4	ŏ	ő	Ő	ő	ő		ŏŏ	Ő	Ő	Ő	4	ŏ	Ő	.387
		20	3		2	0				0										.307
Feb 24	vs Abilene Christian	*2b	3	0	Ų	Ų	0	0	0		0		0 0	0	0	0	1	0	0	.353
Feb 24	at Texas	*2b	4	0	1	1	0	0	0	0	0		0 0	0	0	3	0	1	0	.342
Feb 25	vs Texas Southern	*2b	2	1	1	1	0	0	0	1	0		0 0	0	0	0	0	4	0	.350
Feb 25	at Texas	*2b	4	0	0	0	0	0	0	0	0		0 0	0	0	1	1	1	0	.318
Feb 26	vs Abilene Christian	*2b	2	0	0	0	0	0	0	1	1	0	0 0	0	0	0	0	0	0	.304
Mar 03	NC STATE	*2b	3	0	1	0	0	0	Ó	0	0	0	0 1	0	0	0	1	1	0	.306
Mar 04	NC STATE	*2Ď	Ă	ŏ	ż	ŏ	ŏ	ŏ	ŏ	ŏ	ŏ		ŏò	ŏ	ŏ	ĭ	ż	- i	ŏ	.321
Mar 05	NC STATE	*2b	3	ĭ	1	3	ŏ	ŏ	1	ŏ	ŏ		ŏ ĭ	ŏ	ŏ	Ó	1	1	ŏ	.321
Mar 07	MOUNT ST. MARY'S-1	*2b	4	ó	- 1	ő	1	ŏ	ó	ŏ	ŏ		ŏŏ	ŏ	ŏ	ŏ	- 1	ò	ŏ	217
Mar 08	at Gardner-Webb	*2b		2	2	2	4	ŏ	1	Ň	ŏ		ŏŏ	ŏ	ŏ	ŏ	ó	2	ŏ	.317 .333
Mar 10		*2b	2	ő	ő	ó	ŏ	ő	ő	4	ő		0 0	ŏ	ŏ	ő	3	ó	ő	.318
	at North Carolina		3																	
Mar 11	at North Carolina-1	*2b	2	0	0	0	0	0	0	1	0		0 0	0	0	0	6	1	0	.309
Mar 11	at North Carolina-2	*2b	4	0	1	0	0	0	0	0	0		0 0	0	0	0	0	2	1	.306
Mar 18	at Georgia Tech-1	*2b	4	1	1	2	0	0	1	0	0		0 0	0	0	1	2	1	0	.303
Mar 18	at Georgia Tech-2	*2b	4	0	2	1	0	0	0	0	0	0	0 0	0	0	0	3	2	0	.312
Mar 19	at Georgia Tech	*2b	3	0	1	0	0	0	Ó	1	1	0	0 0	0	0	0	1	2	0	.313
Mar 22	CHARLOTTE	*2b	1	1	Ó	Õ	Õ	Õ	Õ	2	Ó	Õ	οõ	Õ	Õ	Õ	2	0	Õ	.310
Mar 24	CHATTANOOGA	*2b	3	- i	ŏ	ĭ	ŏ	ŏ	ŏ	2	ŏ		ŏŏ	ŏ	ŏ	ŏ	ĩ	ĭ	ĭ	.299
Mar 25	CHATTANOOGA-1	*2b	3	ó	1	- 1	ŏ	ŏ	ŏ	ō	1		ŏŏ	ŏ	ŏ	ŏ	ó	- 1	ò	.300
Mar 25	CHATTANOOGA-2	*2b	2	1	- 1	ó	ŏ	ŏ	ő	1	ó		ŏŏ	ŏ	ő	ŏ	1	3	2	.301
Mar 28	LIBERTY	*2b	3	2	2	2	4	ő	4		ő		0 0	ő	Ő	ő	-	3	ő	.312
Mar 20		20							1											.312
Apr 01	DUKE	*2b	3	0	0	0	0	0	0	0	0		0 0	0	0	0	0	1	1	.303
Apr 02	DUKE-1	*2b	3	Q	1	0	Q	0	0	0	0		0 0	0	Q	0	3	1	Q	.304
Apr 02	DUKE-2	*2b	3	3	2	1	0	0	0	1	0		0 0	0	0	1	1	1	0	.314
Apr 04	LONGWOOD-1	*2b	1	1	1	2	0	0	1	1	0		0 0	0	0	0	0	0	0	.321
Apr 04	LONGWOOD-2	*2b	2	3	2	2	0	0	1	1	2	0	0 0	0	0	0	2	2	0	.333
Apr 06	at Virginia	*2b	3	2	2	1	0	0	0	2	0	0	0 0	0	0	1	3	3	1	.342
Apr 07	at Virginia	*2b	- Ā	1	1	Ó	Õ	Õ	Ō	1	Õ	Õ	õ õ	Õ	Ō	Ó	2	3	Ó	339
Apr 08	at Virginia	*2Ď	Å	ó	- i	ĭ	ŏ	ŏ	ŏ	ó	ŏ		ŏ ĭ	ŏ	ŏ	ŏ	ā	ĭ	ŏ	.336
Apr 11	TENNESSEE	*2b	2	ŏ	1	Ó	ŏ	ŏ	ŏ	ŏ	ŏ		ŏó	ŏ	ŏ	ĭ	ō	3	ŏ	.339
Apr 14	at Notre Dame	*2b	4	ŏ	ó	ő	ŏ	ŏ	0	ŏ	ŏ		ŏŏ	ŏ	1	ó	ŏ	1	ŏ	.328
Apr 14		*2b	4	4	4	4		ő	4		ő			ŏ						.326
Apr 15	at Notre Dame-1	20	4				0		1	0			0 0		0	0	1	3	0	.320
Apr 15	at Notre Dame-2	*2b	3	0	0	Ŭ	Q	0	Ū,	Q	0		0 0	0	0	0	0	1	0	.318
Apr 18	RADFORD	*2b	2	- 3	2	- 3	1	0	- 1	- 1	0		0 0	0	0	0	0	0	0	.328
Apr 20	FLORIDA STATE	*2b	4	1	3	0	0	0	0	0	0		0 0	0	0	0	1	3	0	.341
Apr 21	FLORIDA STATE	*2b *2b	3	0	2	1	1	0	0	1	0		0 0	0	0	0	1	2	0	.348
Apr 22	FLORIDA STATE	*2b		1	0	1	0	0	0	0	0	0	0 0	0	0	1	0	ō	0	.340
Apr 25	at Marshall	*2b	2	0	0	0	0	0	0	1	0	0	0 0	0	0	0	1	0	0	.336
Totals		48gs	146	33	49	33	6	Ő	9	25	5	1	0 3	Ő	1	12	62	65	6	.336
		30		20			•	•			•	-							•	

On base pct. .433 • Slugging pct. .562

NCAA STATS

Batting Average (295 ranked)	50	6	0.297	Oklahoma	0.372	Notre Dame	0.328
Double Plays per Game (295 ranked)	150	7	0.27	McNeese	0.59	Clemson	0.50
Doubles (295 ranked)	69	6	58	Florida St.	88	Florida St.	88
Doubles per Game (295 ranked)	127	6	1.18	Oklahoma	1.98	Florida St.	1.83
Earned Run Average (295 ranked)	170	9	3.71	Oklahoma	0.83	Clemson	1.23
Fielding Percentage (295 ranked)	62	4	0.969	Oklahoma	0.988	Clemson	0.982
Hit Batters (295 ranked)	10	1	9	Alcorn	4	Virginia Tech	9
Home Runs per game (295 ranked)	2	1	1.78	Oklahoma	1.86	Virginia Tech	1.78
On Base Percentage (295 ranked)	54	6	0.379	Oklahoma	0.460	Clemson	0.421
Scoring (295 ranked)	21	4	6.10	Oklahoma	8.26	Notre Dame	6.47
Shutouts (264 ranked)	95	6	7	Oklahoma	26	Clemson	18
Slugging Percentage (295 ranked)	7	1	0.558	Oklahoma	0.679	Virginia Tech	0.558
Stolen Bases per Game (295 ranked)	150	11	0.94	Grambling	3.60	Florida St.	2.17
Strikeout-to-Walk Ratio (295 ranked)	4	1	4.86	Auburn	6.52	Virginia Tech	4.86
Total Stolen Bases (30 ranked)				Grambling	169	Florida St.	104
Triple Plays (1 ranked)				5 teams tied	1		
Triples per Game (289 ranked)	121	5	0.18	UC Santa Barbara	0.62	Louisville	0.39
WL Percentage (295 ranked)	51	6	0.673	Oklahoma	0.977	Clemson	0.880
Walks (29 ranked)				UNC Greensboro	217	Florida St.	203

Batting Average (150 ranked)	1	I I		4	Ashley Trierweiler, Santa Clara	0.537	Valerie Cagle, Clemson	0.490
Caught Stealing By (21 ranked)				J	lordy van der Werf, Bradley	21	Carlli Kloss, Notre Dame	12
Doubles (18 ranked)				F	aith Hegh, Western Ky.	18	Yvonne Whaley, Pittsburgh	17
Doubles Per Game (147 ranked)					vonne Whaley, Pittsburgh		Yvonne Whaley, Pittsburgh	0.46
Earned Run Average (150 ranked)					NiJaree Canady, Stanford		Brooke McCubbin, Clemson	0.84
Hit Batters (15 ranked)	Lyndsey Grein	1	1		4 players tied		Lyndsey Grein, Virginia Tech Micaela Kastor, Notre Dame	1
Hit by Pitch per Game (143 ranked)	1	1		L	indsay Mayo, Niagara	0.41	Bailey Drapola, Pittsburgh	0.31
Hits (138 ranked)	Emma Ritter Jayme Bailey	44 120	6 14	56 S	Sydney McKinney, Wichita St.	89	Valerie Cagle, Clemson	71
Hits Allowed Per Seven Innings (150 ranked)		1		1	ViJaree Canady, Stanford	2.39	Makenna Reid, Florida St.	3.14
Home Runs (239 ranked)	Bre Peck Jayme Bailey Emma Ritter Addy Greene Cameron Fagan Kelsey Bennett	24 44 44 65 125 239	4 7 7 10 19 32	12 12 11 9	players tied	19	Taylor Roby, Louisville	19
Home Runs Per Game (149 ranked)	Bre Peck Emma Ritter Jayme Bailey Addy Greene	29 74 82 107	5 9 10 12	0.25 0.24	(iki Milloy, Tennessee	0.44	Taylor Roby, Louisville	0.41
Innings Pitched (29 ranked)	Emma Lemley	6	1	178.2	Karlie Keeney, Liberty	196.2	Emma Lemley, Virginia Tech	178.2
On Base Percentage (150 ranked)		1		ļ.	Ashley Trierweiler, Santa Clara	0.635	Valerie Cagle, Clemson	0.575
RBIs (28 ranked)	1	1		۲	Kristin Fifield, Grand Canyon	66	Valerie Cagle, Clemson	53
Runs Batted In Per Game (150 ranked)	Bre Peck	107	10	0.86	/ya Dodge, UNI	1.56	Taylor Roby, Louisville	1.09
Runs per Game (150 ranked)	Emma Ritter Bre Peck	85 114	7 11	0.85 H 0.82	Kiki Milloy, Tennessee	1.51	Korbe Otis, Louisville	1.22
Sacrifice Bunts per game (146 ranked)				E	Brooklyn Wallace, Alabama A&M	0.37	Jin Sileo, Georgia Tech	0.19
Sacrifice Flies (97 ranked)	Kelsey Bennett Addy Greene Teagan Thrunk	97 97 97	3 3 3	3	Gisele Tapia, Duke	10	Gisele Tapia, Duke	10
Saves (43 ranked)	Emma Lemley	43	4	3 4	Keira Bucher, Maryland	11	Kathryn Sandercock, Florida St.	7
Shutouts (30 ranked)					ori Kniesche, South Dakota St. Divia Lackie, South Alabama	11 11	Valerie Cagle, Clemson	7
Slugging Percentage (300 ranked)	Bre Peck Emma Ritter Jayme Bailey Addy Greene	34 81 152 265	3 10 19 28	0.688 0.633	Kelsey Hall, Boise St.	1.071	Valerie Cagle, Clemson	0.972
Stolen Bases (88 ranked)				۲	Kaytlyn Moore, Grambling	43	Devyn Flaherty, Florida St.	25
Stolen Bases Per Game (149 ranked)				N	/lihyia Davis, Louisiana	1.03	Devyn Flaherty, Florida St.	0.54
Strikeout-to-Walk Ratio (150 ranked)	Emma Lemley	13	1		Shelby Lowe, Auburn	11.00	Emma Lemley, Virginia Tech	7.24
Strikeouts (147 ranked)	Emma Lemley	2	1	246 N	Nontana Fouts, Alabama	262	Emma Lemley, Virginia Tech	246
Strikeouts Per Seven Innings (150 ranked)	Emma Lemley	19	1		liJaree Canady, Stanford	11.7	Emma Lemley, Virginia Tech	9.6
Total Bases (145 ranked)	Emma Ritter Bre Peck Jayme Bailey	20 44 54	3 7 9	97	/alerie Cagle, Clemson	141	Valerie Cagle, Clemson	141
Toughest to Strike Out (150 ranked)	Emma Ritter	6	1	38.5	Abi Chipps, Indiana St.	87.0	Emma Ritter, Virginia Tech	38.5
Triples (18 ranked)				0	Caitlin Coker, Boston U.	9	Korbe Otis, Louisville	7
Triples Per Game (143 ranked)				5	Skylar Wallace, Florida	0.19	Korbe Otis, Louisville	0.15
Victories (44 ranked)	Emma Lemley	11	2		legan Faraimo, UCLA sabella Smith, Campbell	24 24	Valerie Cagle, Clemson	22
Walks Allowed Per Seven Innings (149 ranked) Emma Lemley	60	4	1.33 E	Emily Raubuch, Morgan St.	0.66	Kathryn Sandercock, Florida St.	0.72
Walks Per Game (149 ranked)				E	Erin Coffel, Kentucky	1.23	Karina Gaskins, Notre Dame	0.91

4

VT Softball Overall Statistics for Virginia Tech (as of Apr 25, 2023) (All games Sorted by Batting avg)

Record: 33-16 Home: 13-7 Away: 12-6 Neutral: 8-3 Conference: 12-9

	1		ı																	ı		
Player		gp-gs	ab	r	h	2b			rbi		slg%		· ·	so g					sb-att	ро	а	e fld%
21 Kelsey Brown		34-20	70	20	32	2	0	0	4	34	.486	2	0	3	0	.472	0		16-16	37	2	0 1.000
90 Emma Ritter	.364	48-48	154	41	56	10	2 :	12	38	106	.688	15	5	4	0	.437	0	0	15-15	68	0	1 .986
28 Grace Chavez	.355	27-8	31	4	11	2	0	3	7	22	.710	5	0	7	0	.421	2	0	0-0	0	0	0 .000
2 Jayme Bailey	.340	49-49	150	35	51	4	2 :	12	39	95	.633	11	4	16	0	.398	1	0	4-4	262	6	0 1.000
97 Cameron Fagan	.336	48-48	146	33	49	6	0	9	33	82	.562	25	0	12	1	.433	0	3	5-6	62	65	6 .955
88 Bre Peck	.328	44-42	125	36	41	10	2 :	14	38	97	.776	13	1	27	1	.393	1	0	3-4	35	5	0 1.000
6 Addy Greene	.291	48-47	134	31	39	4	1 :	11	28	78	.582	19	3	20	1	.384	3	0	0-1	51	5	4 .933
14 Emma Jackson	.267	27-14	45	14	12	1	0	4	10	25	.556	4	0	12	0	.327	0	0	0-0	2	0	1 .667
7 Teagan Thrunk	.256	41-39	86	24	22	3	0	4	16	37	.430	7	1	18	0	.309	3	0	1-2	28	57	12 .876
44 Rachel Castine	.234	25-21	47	3	11	1	1	1	12	17	.362	7	0	6	0	.333	0	0	0-0	85	26	3 .974
8 Kelsey Bennett	.233	45-45	116	11	27	7	1	7	25	57	.491	12	2	9	1	.308	3	0	0-0	25	54	6 .929
19 Madison Hanson	.194	25-7	31	3	6	1	0	3	9	16	.516	5	0	6	1	.289	2	0	0-0	0	0	0 .000
24 Morgan Overaitis	.182	27-9	44	7	8	4	0	2	5	18	.409	5	0	9	0	.265	0	0	0-0	4	0	0 1.000
11 Kylie Aldridge	.169	44-39	65	12	11	2	0	4	10	25	.385	22	1	11	1	.382	1	1	1-1	271	12	4 .986
16 Meredith Slaw	.111	27-7	36	2	4	1	0	1	3	8	.222	5	1	5	0	.238	0	0	0-0	5	0	0 1.000
20 Trinity Martin	1.000	10-0	1	3	1	0	0	0	1	1	1.000	2	0	0	0	1.000	0	0	0-0	0	0	0 .000
15 Emma Yates	.333	5-0	3	1	1	0	0	0	1	1	.333	0	0	0	0	.333	0	0	0-0	5	0	0 1.000
22 Maija Louko	.000	27-0	2	12	0	0	0	0	0	0	.000	1	0	1	0	.333	0	0	1-1	0	0	0 .000
5 Jenna Pearson	.000	17-0	1	6	0	0	0	0	0	0	.000	0	0	0	0	.000	0	0	0-0	0	0	0 .000
12 Shanan Hester	.000	3-0	1	1	0	0	0	0	0	0	.000	0	0	0	0	.000	0	0	0-0	0	0	0 .000
10 Megan Furr	.000	2-0	0	0	0	0	0	0	0	0	.000	2	0	0	0	1.000	0	0	0-0	0	0	0 .000
17 Molly Jacobson	.000	15-5	0	0	0	0	0	0	0	0	.000	0	0	0	0	.000	0	0	0-0	0	11	1 .917
18 Lyndsey Grein	.000	19-16	0	0	0	0	0	0	0	0	.000	0	0	0	0	.000	0	0	0-0	2	12	1 .933
27 Emma Lemley	.000	34-26	0	0	0	0	0	0	0	0	.000	0	0	0	0	.000	0	0	0-0	3	21	0 1.000
Totals	.297	49	1288	299	382	58	9	87	279	719	.558	162	18	166	6	.379	16	6	46-50	945	276	39 .969
Opponents	.268	49	1264	195	339	47	2	47	180	531	.420	72	9	350	4	.310	8	19	36-43	919	317	59 .954

LOB - Team (273), Opp (233). DPs turned - Team (13), Opp (15).

(All games Sorted by Earned run avg)

Player	era	w-l	app gs	cg	sho	sv	ip	h	r	er	bb	so	2b	3b	hr	b/avg	wp	hp	bk s	fa	sha
27 Emma Lemley	3.33	19-10	34 26	23	4/0	3	178.2	161	92	85	34	246	24	1	29	.233	12	7	0	4	8
17 Molly Jacobson	3.61	6-2	15 5	2	1/1	0	42.2	61	29	22	5	26	9	0	5	.335	2	1	0	0	6
18 Lyndsey Grein	4.36	7-3	19 16	7	1/0	0	90.0	107	68	56	32	76	13	1	13	.288	7	1	0	4	5
88 Bre Peck	7.64	1-1	22	0	0/1	0	3.2	10	6	4	1	2	1	0	0	.476	0	0	0	0	0
Totals	3.71	33-16	49 49	32	7/1	3	315.0	339	195	167	72	350	47	2	47	.268	21	9	0	8	19
Opponents	5.76	16-33	49 49	12	2/1	3	306.1	382	299	252	162	166	58	9	87	.297	15	18	0	16	6

PB - Team (5), R. Castine 3, E. Yates 1, K. Aldridge 1, Opp (7). SBA/ATT - K. Aldridge (29-35), E. Lemley (18-19), L. Grein (13-17), R. Castine (6-6), M. Jacobson (4-6), B. Peck (1-1), E. Yates (1-1).

Player	c	ро	а	е	fld%	dp	sba	csb	sba%	pb	ci
2 Jayme Bailey	268	262	6	0	1.000	12	0	0	.000	0	0
88 Bre Peck	40	35	5	0	1.000	0	1	0	1.000	0	0
21 Kelsey Brown	39	37	2	0	1.000	1	0	0	.000	0	0
27 Emma Lemley	24	3	21	0	1.000	0	18	1	.947	0	0
16 Meredith Slaw	5	5	0	0	1.000	0	0	0	.000	0	0
15 Emma Yates	5	5	0	0	1.000	0	1	0	1.000	1	0
24 Morgan Overaitis	4	4	0	0	1.000	0	0	0	.000	0	0
11 Kylie Aldridge	287	271	12	4	.986	0	29	6	.829	1	0
90 Emma Ritter	69	68	0	1	.986	0	0	0	.000	0	0
44 Rachel Castine	114	85	26	3	.974	1	6	0	1.000	3	0
97 Cameron Fagan	133	62	65	6	.955	8	0	0	.000	0	0
6 Addy Greene	60	51	5	4	.933	1	0	0	.000	0	0
18 Lyndsey Grein	15	2	12	1	.933	0	13	4	.765	0	0
8 Kelsey Bennett	85	25	54	6	.929	3	0	0	.000	0	0
17 Molly Jacobson	12	0	11	1	.917	0	4	2	.667	0	0
7 Teagan Thrunk	97	28	57	12	.876	5	0	0	.000	0	0
14 Emma Jackson	3	2	0	1	.667	0	0	0	.000	0	0
5 Jenna Pearson	0	0	0	0	.000	0	0	0	.000	0	0
28 Grace Chavez	0	0	0	0	.000	0	0	0	.000	0	0
10 Megan Furr	0	0	0	0	.000	0	0	0	.000	0	0
19 Madison Hanson	0	0	0	0	.000	0	0	0	.000	0	0
20 Trinity Martin	0	0	0	0	.000	0	0	0	.000	0	0
22 Maija Louko	0	0	0	0	.000	0	0	0	.000	0	0
12 Shanan Hester	0	0	0	0	.000	0	0	0	.000	0	0
Totals	1260	945	276	39	.969	13	36	7	.837	5	0

Clemson



Jayme BAILEY U | 5-5 | Sr. JAY-me



Jenna PEARSON U | 5-8 | R-So. Scott Depot, W.Va. North Stafford, Va.



Addy GREENE OF | 5-9 | Jr.



Teagan THRUNK IF | 5-8 | Fr. Suffolk, Va. Point Pleasant, N.J. Tee-gan



Kelsey BENNETT IF | 5-5 | Sr. Buford, Ga.



OF | 5-7 | Fr. Centreville, Va.



Kylie ALDRIDGE C | 5-11 | Fr. Fayetteville, N.C. All-dridge





Shanan Hester UT | 5-6 | Gr. Wendell, N.C. Shanan (Shannon)



P | 5-11 | Fr. Beaver, Pa.



Emma JACKSON OF | 5-8 | Fr. Chincoteague, Va.



Emma YATES C | 5-6 | Jr. Fairfax Station, Va.



IF | 5-11 | Sr. Warsaw, Va.

Meredith SLAW Molly JACOBSON

P | 6-0 | R-So. Waukee, Iowa



Lyndsey GREIN P | 5-7 | Fr. Mokena, III. Grein (rhymes w/ pine)



Madison HANSON IF | 5-11 | Jr. Smithfield, Va.



Trinity MARTIN OF | 5-8 | Fr. Nathalie, Va.



Kelsey BROWN OF | 5-6 | Sr. Haymarket, Va.



Maija LOUKO Morgan OVERAITIS IF | 5-7 | Jr. Reston, Va. MAI-ah LOO-koh



OF | 5-4 | Sr. Canton, Mich. OH-ver-EYE-tis



P | 5-6 | So. Forest, Va.



Grace CHAVEZ C | 5-9 | Sr. Las Vegas, Nev. SHAW-vez



Rachel CASTINE U | 5-9 | So. Chesapeake, Va. **Cas-TEEN**



Bre PECK U | 5-10 | So. Royersford, Pa.



Emma RITTER OF | 5-9 | Jr. Perryville, Md.



Cameron FAGAN







Pete D'AMOUR Head Coach Fifth Season Duh-More



Doug GILLIS Assistant Coach **Fifth Season**



Mike LEWIS Mackenzie LAWTER Assistant Coach Third Season



Student Assistant Coach **First Season**