
ARGINIA TECH

13 NCAA APPEARANCES / 13 NIT APPEARANCES (2 CHAMPIONSHIPS) / 18 ALL-ACC SELECTIONS / 10 ALL-AMERICANS / 20 NBA DRAFT PICKS



G 13 Darius Maddox F 25 Justyn Mutts

6-7 220 Sr.

6-9

235

Gr.

F 21 Grant Basile



KEY STORYLINES

THE SERIES

- Tech and Miami split the season series in 2021-22 with each side winning on the road.
- The Hurricanes lead the all-time series, 25-20. The first game of the series was played on Jan. 10, 2001 in Blacksburg.
- Tech has won six of the previous nine head-to-head meetings. The previous four games have been decided by a combined 10 points.
- Tech is 7-12 all-time against Miami in Coral Gables, including a 71-70 decision last season on the strength of Darius Maddox's gamewinning 3-pointer with 12 seconds remaining in regulation.

HOKIE HEADLINES

Millville, N.J.

Pewaukee, Wis,

12.8 7.6

14 8

58

- Tech torched the 3-point line against Syracuse, specifically in the first half, en route to a 85-70 victory.
- Grant Basile scored over
 20 points for the second
 straight game, finishing
 with a game-high 25 points.
 It was his fifth game of at
 least 20 points as a Hokie.
- Hunter Cattoor joined Basile in the 20-point club, connecting on 6 of 10 from deep. He's shooting 55% (11-20) from long range over the last two games.
- Tech assisted on 26 of its 32 made field goals – a program record for an ACC game. The Hokies' 26 assists were more than the Orange's 23 FGM.

Averaged	6 double-doubles 24.5 ppg last week
	21

CLIMBING THE LADDER

 Hunter Cattoor is currently seventh all-time in career 3-pointers made in VT history. He became the ninth Hokie to reach 200 for his career at Boston College.

Seasons	Name	3FG
2005-09	A.D. Vassallo	267
2007-11	Malcolm	264
	Delaney	
1986-89	Wally	257
	Lancaster	
2014-18	Justin Bibbs	254
1999-	Brian Chase	239
2003		
2014-19	Ahmed Hill	230
2019-pr.	Hunter	216
	Cattoor	
2000-05	Carlos Dixon	215
2003-07	Zabian	210
	Dowdell	
2010-14	Jarell Eddie	192

2022-23 SCHEDULE

REC	ORD		<u>13-8</u>
ΑС	Ĩ		3-7
NON-C	ONFERENCE		10-1
HOME			10-2
AWAY			0-6
NEUTR	AL		3-0
Date	Opponent	TV	Time/Result
11/7	Delaware State	ACCNX	W, 95-57
11/10	Lehigh	ACCN	W, 78-52
11/13	William & Mary	RSN	W, 94-77
11/17	Old Dominion ¹	ESPN2	W, 75-71
11/18	Penn State ¹	ESPN2	W, 61-59
11/20	at College of Charleston ¹	ESPN2	L, 75-77
11/25	Charleston Southern	ACCN	W, 69-64
11/28	Minnesota ²	ESPN2	W, 67-57
12/4	#18 North Carolina *	ACCN	W, 80-72
12/7	Dayton	ACCN	W, 77-49
12/11	Oklahoma State ³	ESPN2	W, 70-65
12/17	Grambling State	RSN	W. 74-48
12/21	at Boston College *	ACCN	L, 65-70 (OT)
12/31	at Wake Forest *	RSN	L, 75-77
1/4	Clemson *	ESPNU	L, 65-68
1/7	NG State *	RSN	L, 69-73
1/11	at Syracuse *	RSN	L, 72-82
1/18	at #10 Virginia *	ESPNU	L. 68-78
1/21	at #19 Clemson *	ESPN2	L, 50-51
1/23	Duke *	ESPN	W, 78-75
1/28	Syracuse *	ACCN	W, 85-70
1/31	at #23 Miami *	ESPNU	7 PM
2/4	Virginia *	ESPN2	12 PM
2/8	Boston College *	ACCN	7 PM
2/11	at Notre Dame *	RSN	2 PM
2/15	at Georgia Tech *	ACCN	7 PM
2/18	Pitt *	ACCN	5 PM
2/21	Miami *	TBD	7 PM
2/25	at Duke *	ESPN	6/8 PM
2/28	at Louisville *	ACCN	9 PM
3/4	Florida State *	ESPN/2	TBD
3/7-11	ACC Tournament ⁴	ESPN	_

All Times Eastern

* - ACC Game 1 - Shriners Children's Charleston Classic (Charleston, S.C.)

1 - Shriners Ghilleren S Gharleston Glassic (Gharleston, S.G.

2 - ACC/Big Ten Challenge (Blacksburg, Va.) 3 - Basketball Hall of Fame Invitational (Brooklyn, N.Y.)

- 4 New York Life ACC Tournament (Greensboro, N.C.)
- 4 New Tork Life AGG Tournament (Greensboro, N.C.)



CONTACT INFO

Brian Cox | Phone: (540) 250-0624 Email: bcox90@vt.edu Associate AD, Creative Communications

Will Copeland | Phone: (757) 814-0930 Email: cwill99@vt.edu Assistant Director, Creative Communications

QUICK FACTS

THE BASICS

University Name: Virginia Tech Location: Blacksburg, Va. Founded : 1872 Enrollment: 37,000 President: Dr. Tim Sands Director of Athletics: Whit Babcock Nickname: Hokies Mascot: Hokie Bird Colors: Chicago Maroon and Burnt Orange Affiliation: NCAA Division I Conference: Atlantic Coast (18th Season)

FACILITY FACTS

CASSELL COLISEUM Capacity: 8,925 Record in Arena: 645-210 (.754) Largest Crowd: 11,500 (vs. Purdue; Dec. 3, 1966)

TEAM INFORMATION

2021-22 Record: 23-13 Home/Away/Neutral: 11-4/7-6/5-3 Conference Record: 11-9 Home/Away: 6-4/5-5 Conference Finish: 7th Conference Tournament: Champion Starters Returning/Lost: 2/3 Letterwinners Returning/Lost: 6/6 Newcomers: 9

Total seasons: 115 First season: 1908-09 All-Time Record: 1,531-1,264 All-Time ACC Record: 141-176 All-Time ACC Tournament Record: 14-17 ACC Championship Game Appearances (Titles): 1 (1 - 2022) NCAA Tournament Appearances (Last): 13 (2022) All-Time NCAA Record: 8-13



MEDIA INFORMATION

CREDENTIALS

Outlets interested in obtaining credentials to cover Virginia Tech basketball home games must apply for credentials via: media.hokiesports.com/credentials.

You may also email: bcox90@vt.edu.

All credentials for Virginia Tech home games this season will be issued on a single-game basis, and media seating is extremely limited.

INTERVIEW POLICY

During ACC play, Mike Young conducts weekly media press conferences, via Zoom. To request the Zoom link for a particular week, please email Brian Cox (bcox90@vt.edu).

Gamedays: Coach Mike Young and select players will be available to the media following a 10-minute cooling off period after the game. For home games, interviews of Coach Young and players will be conducted in-person in the Cassell Coliseum media center.

Non-Gamedays: All coach and player interview requests need to be arranged through the Virginia Tech Creative Communications Office - contact Brian Cox (c: 540-250-0624; e: bccx90@wt.edu). Players and coaches should not be contacted directly under any circumstances.



2022-23 VIRGINIA TECH NUMERICAL ROSTER

No.	Name	CI.	Pos.	Ht.	Wt.	Hometown	Previous School
0	Hunter Cattoor	Sr.	G	6-3	200	Orlando, Fla.	Bishop Moore
1	Rodney Rice	Fr.	G	6-4	195	Clinton, Md.	DeMatha Catholic
2	MJ Collins	Fr.	G	6-4	190	Clover, S.C.	Combine Academy
3	Sean Pedulla	So.	G	6-1	195	Edmond, Okla.	Edmond Memorial
4	Darren Buchanan Jr.	Fr.	F	6-7	235	Washington, D.C.	Woodrow Wilson
5	Patrick Wessler	Fr.	С	7-0	245	Matthews, N.C.	Combine Academy
10	Camden Johnson	So.	G	6-1	185	Waxhaw, N.C.	Metrolina Christian Academy
11	John Camden	r-Fr.	F	6-8	215	Downingtown, Pa.	Memphis
13	Darius Maddox	Jr.	G	6-5	180	Bowie, Md.	Oak Hill Academy
14	Owyn Dawyot	Fr.	G	6-2	190	Roanoke, Va.	Cave Spring
15	Lynn Kidd	Jr.	С	6-10	235	Gainesville, Fla.	Clemson
21	Grant Basile	Gr.	F	6-9	235	Pewaukee, Wis.	Wright State
25	Justyn Mutts	Sr.	F	6-7	220	Millville, N.J.	Delaware
33	Michael Ward	Fr.	G	6-2	175	Bethesda, Md.	Walt Whitman
34	Mylyjael Poteat	Jr.	F	6-9	265	Reidsville, N.C.	Rice

COACHING & SUPPORT STAFF

Head Coach: Mike Young (Emory & Henry, 1986) Record at VT: 67-44 (4th Year) Overall Record: 366-288 (21st Year) Associate Head Coach: Mike Jones (2nd Year) Assistant Coach: Christian Webster (7th Year) Assistant Coach: Kevin Giltner (4th Year) Chief of Staff: Stephanie Ballein (4th Year) Special Assistant for Recruiting: Matt Olinger (4th Year) Director of Player Personnel: Ryan Nadeu (5th Year) Special Assistant to the Head Coach: Ace Custis (4th Year) Strength & Conditioning: David Jackson (15th Year) Athletic Trainer: Hisham Ziyout (4th Year)

PRONUNCIATION GUIDE

Hunter Cattoor	cuh-TOUR
Sean Pedulla	puh-DOOL-uh
Darren Buchanan Jr.	DARE-in BUH-can-in
Patrick Wessler	WES-lerr
Darius Maddox	Mad-DOCKS
Owyn Dawyot	Doy-YACHT
Grant Basile	buh-ZILLY
Justyn Mutts	JUST-in
Mylyjael Poteat	Muh-LIE-juhl POH-teet

	ROSTER BY CLASS				
Freshmen (7)	Sophomores (2)	Juniors (3)	Seniors (3)		
Darren Buchanan Jr.	Camden Johnson	Lynn Kidd	Grant Basile ²		
John Camden*	Sean Pedulla	Darius Maddox	Hunter Cattoor		
MJ Collins		Mylyjael Poteat	Justyn Mutte		
Owyn Dawyot					
Rodney Rice					
Michael Ward					
Patrick Wessler					
* = Redshirt ^ = Graduate Student					



BY THE NUMBERS



Tech's **11 3-pointers** made in the first half against Syracuse tied a **program record** for most 3-pointers made in the first half since joining the ACC. It's happened three prior times.



The Hokies' **85 points** were the most they have scored in an ACC game since their 85-72 win at Florida State on Jan. 29, 2022. That win at FSU also improved Tech to 3-7 in ACC play.



Justyn Mutts has recorded 37 assists over the last five games, including a season-high nine at Syracuse. In ACC-only games, Mutts is averaging 5.6 assists per game – third-best in the league.

NOTEWORTHY

TAKE ONE DOWN, PASS IT AROUND

- The Hokies set a new program best for assists in an ACC game, dishing out 26 dimes on 32 field goals made Saturday night. Virginia Tech last bested the 26 assists mark in any game on Nov. 20, 2019 against Delaware State (29).
- Tech had two players Justyn Mutts and Hunter Cattoor – with eight assists. The last time two players reached that mark in the same game was against Syracuse on Jan.
 26, 2019 when Justin Robinson and Nickeil Alexander-Walker both had eight.
- Mutts flirted with his second career tripledouble, falling just two assists shy (11p, 12r, 8a). Ironically, his first triple-double came against Syracuse last season when he had 12 points, 14 boards and 11 assists. Mutts was deemed by Cattoor as a "cheat code" to attacking a 2-3 zone following Tech's win.

BASILE PLAYING LIKE A BOSS

- Grant Basile had his second 25+ point performance against Syracuse this season. At Syracuse on Jan. 11, the Wright State transfer had 26 points.
- Over his last five games, Basile is averaging 20.0 points and 7.2 rebounds per game.
- In three of those games, he's eclipsed double-digit field goals made and knocked down at least one trey in all five contests.
- He's scored at least 20 points in two straight games, becoming the first Tech player since Sean Pedulla did so against Lehigh and William & Mary this season. It was the first time a Tech player scored back-to-back 20+ points against an ACC foe since Keve Aluma dropped 20 and 24 against Syracuse and Virginia last season, respectively.

COLLINS RINGING THE BELL

- MJ Collins may be playing with as much confidence on the team as anyone. The freshman from Clover, South Carolina tallied a season-high 11 points, all in the first half, in a season-high 35 minutes of action against the Orange.
- Collins knocked down a season-high three treys on five attempts. Over his last four games, Collins has converted 8 of 18 from beyond the arc (44.4%). Conversely, he was shooting 20.8% (5-24) from three prior to the Virginia game on Jan. 18.

CLOSE CALLS IN ACC PLAY

 Five of the Hokies' seven losses in ACC play have come by single digits. The other two games (at Syracuse and at Virginia) were 10-point decisions.

Opponent	Score	Margin
at Boston College	65-70	-5
at Wake Forest	75-77	-2
Clemson	65-68	-3
NC State	69-73	-4
at Syracuse	72-82	-10
at Virginia	68-78	-10
at Clemson	50-51	-1

- Hunter Cattoor missed four of the games above (at Wake Forest-at Syracuse) after fracturing the radius in his left arm at Boston College.
- In the rematch with Syracuse and with Cattoor guarding Joe Girard III for most of the night, the Orange's leading scorer was held to seven points (tied for his lowest in ACC play) and over 10 points below his season average. He also only managed eight shot attempts. Girard III had 24 points and 20 shot attempts in the season's first meeting.

VALUE THE BALL

- An emphasis in Coach Young's system is valuing the basketball, thus limiting turnovers.
- Through 21 games, the Hokies are averaging 10.4 turnovers per game, which ranks 15th in the country.
- Tech ranks 16th nationally in assist/turnover ratio (1.47).

TRACKING THE TREY

- Coach Young's last four teams at Wofford all finished inside the top 10, nationally, in 3-point field-goal percentage.
- With three Hokies shooting over 40% from three, Tech made a big jump in this category in 2021-22.

Season	School	3FG%	Rank
2022-23	Virginia Tech	35.1	121st
2021-22	Virginia Tech	39.2	3rd
2020-21	Virginia Tech	35.4	95th
2019-20	Virginia Tech	35.2	81st
2018-19	Wofford	41.4	2nd
2017-18	Wofford	41.3	5th
2016-17	Wofford	40.3	7th
2015-16	Wofford	40.8	8th

'DULLA TURNING HEADS

• Sean Pedulla reached double-figure scoring

in each of his first 18 games of the season. Pedulla was the first Hokie to do that since Erick Green scored double figures in all 32 games of the 2012-13 season.

 Below is a chart of the sophomores in the country who have increased their points per game from a season ago by double digits. Pedulla is 10th overall and the only Power 5 plaver.

Player	School	21-22	22-23	Change
Brandin Podziemski	Santa Clara	1.4	19.0	+17.6
Ty Johnson	UC Davis	0.9	16.0	+15.1
Bryce Hopkins	Providence	2.1	16.5	+14.4
Javon Small	East Carolina	2.0	15.8	+13.8
Davon Barnes	Texas Southern	2.1	15.8	+13.7
Zhuric Phelps	SMU	3.8	17.1	+13.3
Curtis Jones	Buffalo	2.5	15.3	+12.8
Noah Reynolds	Wyoming	2.9	15.6	+12.7
Ansley Almonor	Fairleigh Dickinson	3.5	14.2	+10.7
Sean Pedulla	Virginia Tech	5.4	15.5	+10.1

BASILE AMONG ACTIVE SCORING LEADERS

- Grant Basile eclipsed the 1,400 career point mark at Boston College. He is 79th in the country among active career scoring leaders and 11th in the ACC.
- Fourteen players in the ACC have at least 1,400 career points.

FIVE STRAIGHT TICKETS PUNCHED

 The Hokies are among the nation's leaders in active NCAA Tournament appearances. With their program record fifth straight appearance locked up in 2022, they own the eighth-longest active streak. It's the secondlongest among ACC programs.

Streak	Conference
32	Big 12
24	Big Ten
23	WCC
11	ACC
9	BIG EAST
7	Big Ten
6	Big Ten
5	ACC
	32 24 23 11 9 7 6

• A pretty remarkable turnaround for a program that prior to 2017 had only gone to

the NCAA Tournament once (2007) in 20 years.

TRIO OF TRANSFERS

- Tech landed Grant Basile (Wright State), John Camden (Memphis) and Mylyjael Poteat (Rice) out of the transfer portal in the offseason.
- Basile is the favorite to replace two-time All-ACC honoree Keve Aluma at the five position for the Hokies. The 6-foot-9 forward is versatile and has 3-point range, which will once again provide VT the opportunity to space the floor with all five starters having the green light from three.
- Camden will add depth at the wing, playing the three and the four positions for Tech. At 6-foot-8, Camden gives VT the option to play big when he slides over to the three position. He will be another sharpshooter to add to the Hokies' already potent outside attack.
- Poteat has perhaps been the biggest surprise among the transfers. His footwork and hands have drawn praise from Coach Young over the summer. He will primarily play at the five position for Tech.

DEPTH ON THE FRONT LINE

- As opposed to last year, the Hokies should have significant depth in the frontcourt this season.
- "We're deeper on the front line than we've ever been," Young said at ACC Tipoff in Charlotte.
 "We were thin as nickel soup last year in the frontcourt after Mutts and Aluma. But I am comfortable with Darren Buchanan, John Camden. ... And ... Mylyjael and Lynn Kidd ... are going to help our team big, strong, athletic people. Lynn Kidd's an amazing athlete. Mylyjael Poteat is just a physical person that can run. He's got exceptional hands."

SIZING US UP

- Entering the 2022-23 season, Tech will feature seven scholarship players at 6-foot-7 or taller.
- That figure ties for the second-most since the start of the Seth Greenberg era. ~ h/t David Cuppingham

Season	# of players 6-7 or taller	Players
2003-04	5	Calloway, Matthews, McCandies, Dixon, Collins
2004-05	7	Witherspoon, Washington, Krabbendam, Calloway, Dixon, Collins, Tucker
2005-06	8	Witherspoon, Washington, Krabbendam, Vinson, Calloway, Collins, Diakite, Tucker
2006-07	7	Washington, Krabbendam, Vinson, Witcher, Collins, Diakite, Tucker
2007-08	5	Allen, Washington, Vinson, Witcher, Diakite
2008-09	6	Allen, Davila, Vinson, Witcher, Diakite, Swindle
2009-10	6	Allen, Raines, Davila, Witcher, Atkins, Swindle
2010-11	6	Allen, Chaney, Raines, Davila, Atkins, Eddie
2011-12	6	Van Zegeren, Raines, Davila, Finney-Smith, Eddie, Barksdale
2012-13	5	Van Zegeren, Raines, Eddie, Wood, Barksdale
2013-14	7	Van Zegeren, Raines, Kirby, Eddie, Thompson, Wood, Barksdale
2014-15	3	Henry, Van Zegeren, Pierce
2015-16	5	Henry, Pierce, Hamilton, Blackshear Jr., LeDay
2016-17	2	Sy, LeDay
2017-18	2	Fullard, Blackshear Jr.
2018-19	1	Blackshear Jr.
2019-20	3	Nolley, Ojiako, Johnson
2020-21	5	Ojiako, Aluma, N'Guessan, Pemsl, Mutts
2021-22	6	N'Guessan, Haynes, Kidd, Ojiako, Aluma, Mutts
2022-23	7	Kidd, Basile, Poteat, Camden, Buchanan Jr., Wessler, Mutts

BASILE THE PERFECT FIT

- More than 50 schools reached out to Grant Basile when he went into the transfer portal last spring. After his latest outing a 23-point, 10-rebound performance against Dayton, Basile continues to deliver at a high rate for the Hokies.
- "He's just the perfect fit to go along with the other four starters that we have and the rest of the team," Sean Pedulla said. "Just a completely unselfish guy, a very team-oriented guy. And like the rest of us, he gets excited when other people play well and we're all excited when he plays well. Just a great overall fit."



STANDINGS

	TEAM	OVERALL	ACC	PCT
1.	Clemson	18-4	10-1	.818
2.	Virginia	16-3	8-2	.842
3.	Pitt	15-7	8-3	.682
4.	North Carolina	15-6	7-3	.714
5.	NC State	17-5	7-4	.773
6.	Miami	16-5	7-4	.762
7.	Duke	15-6	6-4	.714
8.	Wake Forest	14-8	6-5	.636
9.	Syracuse	13-9	6-5	.591
10.	Florida State	7-15	5-6	.318
11.	Boston College	10-12	4-7	.455
12.	Virginia Tech	13-8	3-7	.619
13.	Notre Dame	10-12	2-9	.455
14.	Georgia Tech	8-13	1-10	.381
15.	Louisville	2-19	0-10	.095

PREDICTED ORDER OF FINISH

	TEAM (FIRST-PLACE VOTES)	POINTS
1.	North Carolina (90)	1504
2.	Duke (2)	1339
3.	Virginia (6)	1310
4.	Miami (2)	1138
5.	Florida State	1064
6.	Notre Dame	971
7.	Virginia Tech (1)	921
8.	Syracuse	700
9.	Wake Forest	672
10.	NC State	548
11.	Clemson	528
12.	Louisville	477
13.	Boston College	368
14.	Pitt	320
15.	Georgia Tech	260

PRESEASON ALL-ACC TEAM

<u>First Team</u> Armando Bacot, North Carolina Isaiah Wong, Miami Caleb Love, North Carolina Terquavion Smith, NC State Jeremy Roach, Duke

Second Team Jayden Gardner, Virginia Dereck Lively II, Duke Justyn Mutts, Virginia Tech PJ Hall, Clemson RJ Davis, North Carolina

PRESEASON ACC PLAYER OF THE YEAR

Armando Bacot, North Carolina

PRESEASON ACC FRESHMAN OF THE YEAR

Dereck Lively II, Duke



TEAM COMPARISON

VT	Stat	UM
73.4	Points Per Game	77.7
66.3	Opponents Points Per Game	69.5
+7.1	Scoring Margin	+8.1
35.3	Rebounds Per Game	35.0
+1.7	Rebounding Margin	+1.4
.468	FG Percentage	.478
.421	FG Percentage Defense	.428
.351	3FG Percentage	.356
.319	3FG Percentage Defense	.319
8.0	3FG Made Per Game	7.6
.727	FT Percentage	.761
15.2	Assists Per Game	14.9
10.4	Turnovers Per Game	11.6

ELITE COMPANY

• Tech's Mike Young joined an elite group of head coaches who have won an ACC tournament title within the first three seasons at their respective school.

Coach	School	Year (#)
Vic Bubas	Duke	1960 (1)
Jim Valvano	NC State	1983 (3)
Press Maravich	NC State	1965 (1)
Terry Holland	Virginia	1976 (2)
Bill Guthridge	North Carolina	1998 (1)
Jim Larrañaga	Miami	2013 (2)
Mike Young	Virginia Tech	2022 (3)

• With the win against Duke, Young improved to 6-0 in conference tournament championship games. His six titles are as many as Michigan State's Tom Izzo and one more than Syracuse's Jim Boeheim.

RAVE REVIEWS FOR POTEAT

- Junior forward Mylyjael Poteat has been a pleasant surprise for Coach Young.
- "He's got unbelievable hands," Young said of Poteat. "Much, much better feet. I liked him coming out of high school and I called him three or four times. ... He's gonna help us win. He's big and he's physical and he's not afraid of contact. He knows who he is as a player, and I think that's a benefit of playing college basketball for two years."

NO CEILING

- Although the Hokies feature nine new faces in 2022-23, Justyn Mutts believes this group can be even better than last year.
- "There is no ceiling. I think our team is so diverse and so talented and so dynamic that if we really start to click the way I feel we can, it'll be scary. Just the way we defend, the way we can make shots, the way we can get to the basket or space it out or our pace of offense. I think once we really start clicking on all cylinders with the relationships that we have as people off the court, it'll be a lot of fun."

1-800-TRIFECTA

 Tech's trio of Hunter Cattoor, Darius Maddox and Sean Pedulla all shot above 40% from three last season (min. 30 makes).

Player	3FGM - 3FGA	3FG%
Hunter Cattoor	83-199	41.7
Darius Maddox	40-79	50.6
Sean Pedulla	34-76	44.7

- Cattoor's 83 makes led all Hokies and were tied for the fourth-most threes made in a single season in program history.
- Cattoor is also seventh all-time in career 3-pointers made at VT with 216. The record is held by A.D. Vassallo at 267.
- As a team, the Hokies buried 319 treys in 2021-22 – the second-most in a single season in Tech history.
- Two of the Hokies' three best single-season marks have come under Coach Young.

Season	3FG	3FG%
2018-19	327	39.4
2021-22	319	39.2
2019-20	315	35.2

J-MUTTY: THE ULTIMATE SCHOLAR

- Justyn Mutts, the ACC's Skip Prosser Award winner last season, embarks on his 11th semester in college – having already earned a bachelor's degree and two master's degrees.
- He's currently enrolled in human development – his second undergraduate program.

DO IT FOR THE CITY

- Justyn Mutts has his sights set on a third consecutive trip to the Big Dance in March. However, getting there isn't the end goal.
- "I've never won a game in March Madness," Mutts said. "That's definitely a huge thing for me this year. We need multiple wins [in the NCAAs], just for the city. Blacksburg, they deserve it [for] the love that they show us."

DEPENDABLE DEFENDERS

- Hunter Cattoor almost always draws the assignment of guarding the opposing team's best guard or wing.
- He's come a long way in that department, as Coach Young has gone on record of saying "he couldn't guard me" when Cattoor first arrived in Blacksburg.
- Combined with Justyn Mutts, who is as good of a defender as Young has ever coached, the Hokies have two elite leaders on the defensive side of the ball.



SPECIALTY STAT TRACKER

Opponent	Off TOs	Paint	2nd Chance	FB	Bench
Delaware State	18	28	16	8	19
Lehigh	16	40	4	2	17
William & Mary	14	24	14	6	21
Old Dominion	6	28	8	2	19
Penn State	8	40	11	2	10
at College of Charleston	15	44	9	7	5
Charleston Southern	14	40	8	8	11
Minnesota	13	40	13	2	15
North Carolina	10	42	8	10	12
Dayton	10	36	7	2	14
Oklahoma State	19	24	10	7	12
Grambling State	23	24	9	3	15
at Boston College	6	42	7	6	1
at Wake Forest	7	34	15	4	18
Clemson	11	18	9	4	8
NC State	15	36	11	8	15
at Syracuse	15	46	8	12	12
at Virginia	8	22	6	5	12
at Clemson	18	24	2	7	16
Duke	8	30	7	7	10
Syracuse	24	34	9	6	12
at Miami					
Virginia					
Boston College					
at Notre Dame					
at Georgia Tech					
Pitt					
Miami					
at Duke					
at Louisville					
Florida State					
Total +/-	+28	+100	-30	-22	-149
Season Highs	24	46	16	12	21

FAST BREAK

Tech has registered **two** wins over Top-5 programs under head coach Mike Young - most recently an 81-73 win over No. 3 Villanova on Nov. 28, 2020.

SCHOOL RECORDS

INDIVIDUAL

INDIVIDUAL	
Games Played (Season)	36, by 5 players
Games Started (Season)	36, by 5 players
Games Played (Career)	136, Malcolm Delaney (2007-11)
Games Started (Career)	126, Dell Curry (1982-86);
Sumes Started (Career)	Bobby Beecher (1982-86)
Consecutive Starts	
	123, Ace Custis (1993-97)
Minutes Played (Game)	55, by 3 players
Minutes Played (Season)	1,300, Malcolm Delaney (2010-11), 34 games
Minutes Played (Highest Season Average)	38.6, Jay Purcell (1991-92), 28 games
Minutes Played (Career)	4,688, Malcolm Delaney (2007-11)
Minutes Played (Highest Career Average)	35.1, Dale Solomon, 1978-82
Points (Overall Game)	52, Allan Bristow vs. George Washington
· · · ·	(2-21-73)
Points (ACC Game)	37, Malcolm Delaney vs. Clemson (1-29-09)
Points (ACC Tournament Game)	32, Jalen Hudson vs. Wake Forest (3-10-15)
Points (NCAA Tournament)	29, Glen Combs vs. Indiana (3-17-67)
Points (NIT)	33, A.D. Vasallo vs. Duquesne (3-18-09)
Points (Season)	801, Erick Green (2012-13), 32 games
Points (ACC Season)	469, Erick Green (2012-13), 18 games
Points (Season Average)	26.6, Bimbo Coles (1988-89), 27 games
Points (Double-Figure Games, Season)	34, Dell Curry (1983-84), 35 games
Points (Career)	2,484, Bimbo Coles (1986-90)
Points (Career Average)	23.1. Allan Bristow (1970-73)
Points (Double-Figure Games, Career)	115, Dell Curry (1982-86)
Field Goals Made (Game)	22, Allan Bristow vs. George Washington
	(2-21-73)
7 Deintens Marta (Canaa)	
3-Pointers Made (Game)	9, Hunter Cattoor at Florida State (1-29-22);
	Justin Robinson vs. Syracuse (1-26-19)
Field Goals Made (Season)	305, Dell Curry (1985-86), 30 games
3-Pointers Made (Season)	106, Wally Lancaster (1987-88), 29 games
Field Goals Made (Career)	1,021, Dell Curry (1982-86)
3-Pointers Made (Career)	267, A.D. Vasallo (2005-09)
Free Throws Made (Game)	20, by 3 players
Free Throws Made (Season)	230, Malcolm Delaney (2009-10), 33 games
Free Throws Made (Career)	721, Malcolm Delaney (2007-11)
	· · · · · · · · · · · · · · · · · · ·
Rebounds (Game)	36, Chris Smith vs. Washington & Lee (1-9-59)
Rebounds (Season)	495, Chris Smith (1959-60), 26 games
Rebounds (Career)	1,508, Chris Smith (1957-61)
Assists (Game)	12, by 3 players
Assists (Season)	192, Dave Sensibaugh (1975-76), 28 games
Assists (Career)	547, Bimbo Coles (1986-90)
Steals (Game)	8, by 3 players
Steals (Season)	94, Jamon Gordon (2006-07), 34 games
Steals (Career)	295, Dell Curry (1982-86)
Blocks (Game)	9, Roy Brow vs. James Madison (12-6-86); vs.
	Baptist College (12-12-87)
Blocks (Season)	100, Roy Brow (1987-88), 28 games
Blocks (Career)	251, Roy Brow (1984-88)
TEAM	
Points (Game)	141, vs. Southern Miss (2-6-88)
Points (Season)	2,646, 1987-88, 29 games
Field Goals Made (Game)	52, vs. VMI (2-20-59)
Field Goals Made (Season)	1,058, 1983-84, 35 games
FG Percentage (Game)	.722 (39-54), vs. Syracuse (1-28-76)
FG Percentage (Season)	.517 (1,030-1,993), 1981-82
3-Pointers Made (Game)	21, vs. Delaware State (11-20-19)
3-Pointers Made (Season)	327, 2018-19, 35 games
3FG Percentage (Game)	.720 (18-25), at Florida State (1-29-22)
3FG Percentage (Season)	.403 (290-720), 2016-17
Rebounds (Game)	83, vs. VMI (2-19-61)
Assists (Game)	36, vs. The Citadel (11-12-17)
Steals (Game)	21, at Clemson (2-8-06)
Blocks (Game)	15 (2x), last vs. VMI (12-9-09)

2022-23 HONORS WATCH



Justyn Mutts ACC Preseason Voting

• Second-Team All-ACC

Naismith Memorial Basketball Hall of Fame • Karl Malone Award Watch List

Shriners Children's Charleston Classic

• All-Tournament Team

ACC Player of the Week

• Dec. 5 (21.5 ppg, 10.0 rpg, 65.5 FG%)

Sean Pedulla

- Basketball Hall of Fame Invitational
- MVP vs. Oklahoma State (16p, 5r, 4a)



GLUE GUY

• Jon Rothstein voted Justyn Mutts as one of his top-10 "glue guys" heading into the 2022-23 season.



WINNINGEST STRETCH IN PROGRAM HISTORY

• Tech has racked up 143 wins over the last seven seasons, which is tied for the winningest stretch in program history.



- Between 1979 and 1986, VT also recorded 143 wins.
- The Hokies will need 23 wins or more in 2022-23 to break the best eight-season stretch in program history.

Season	Head Coach	Record
2015-16	Buzz Williams	20-15
2016-17	Buzz Williams	22-11
2017-18	Buzz Williams	21-12
2018-19	Buzz Williams	26-9
2019-20	Mike Young	16-16
2020-21	Mike Young	15-7
2021-22	Mike Young	23-12
2022-23	Mike Young	13-8

• Five of those seven seasons have resulted in an NCAA tournament appearance.

LEADING AT THE BREAK

- Over the last three seasons, Tech is 44-9 when leading at halftime.
- The Hokies are 56-14 in the Mike Young era when up at half.

NATIONAL POLLS

ASSOCIATED PRESS POLL

Updated: January 30

opual	eu. Januar y 50		
Rank	School	Record	Points
1	Purdue (62)	21-1	1550
2	Tennessee	18-3	1443
3	Houston	20-2	1415
4	Alabama	18-3	1312
5	Arizona	19-3	1310
6	Virginia	16-3	1258
7	Kansas State	18-3	1190
8	Kansas	17-4	1034
9	UCLA	17-4	993
10	Texas	17-4	939
11	Baylor	16-5	905
12	Gonzaga	18-4	837
<u>13</u>	lowa State	15-5	832
14	Marquette	17-5	769
<u>15</u>	TCU	16-5	752
16	Xavier	17-5	689
17	Providence	17-5	438
<u>18</u>	Saint Mary's	19-4	419
19	Florida Atlantic	21-1	392
20	Clemson	18-4	340
<u>21</u>	Indiana	15-6	250
22	San Diego State	17-4	170
23	Miami	16-5	146
24	UConn	16-6	131
25	Auburn	16-5	117

Receiving Votes: Missouri 74, Charleston 68, Illinois 56, Creighton 51, New Mexico 47, North Carolina 47, NC State 39, Boise State 31, Duke 24, Rutgers 17, Texas A&M 16, Northwestern 13, Memphis 10, Pittsburgh 9, Arkansas 9, Nevada 2, West Virginia 2, Oral Roberts 2, Saint Louis 1, USC 1

Dropped from Rankings: Charleston 18, New Mexico 25

USA TODAY COACHES' POLL

Updated:	January	23
----------	---------	----

Rank	School	Record	Points
1	Purdue (24)	19-1	792
2	Alabama (8)	17-2	771
3	Houston	18-2	684
<u> </u>	Tennessee	16-3	648
<u>4</u> 5		17-2	
	Kansas State		636
6	Virginia	15-3	623
7	UCLA	17-3	584
8	Arizona	17-3	574
9	Kansas	16-3	568
10	Texas	16-3	493
<u>11</u>	TCU	15-4	446
12	Xavier	16-4	441
<u>13</u>	Iowa State	14-4	405
<u>14</u>	Gonzaga	17-4	366
15	Marquette	16-5	306
16	Auburn	16-3	290
17	Baylor	14-5	256
18	Charleston	21-1	203
19	Miami	15-4	201
20	UConn	16-5	191
21	Providence	15-5	155
22	Saint Mary's	18-4	139
23	Clemson	16-4	129
24	Florida Atlantic	19-1	104
25	Duke	14-5	71

Receiving Votes: Indiana 47, New Mexico 46, Rutgers 39, Illinois 37, San Diego State 33, Michigan State 21, Kentucky 19, Wisconsin 17, Kent State 13, NC State 13, North Carolina 9, Texas A&M 8, Missouri 8, Creighton 5, Seattle U 4, Oral Roberts 2, Wake Forest 2, UC Santa Barbara 1

Dropped from Rankings: Illinois 23, Arkansas 25

TRACKING TECH

Preseason 11/14 11/21 11/28 12/5 12/12 12/19 12/26 1/2 1/9 1/16 1/23 1/30 2/6 2/13 2/20 2/27 3/6 3/13 Final	AP RV RV RV 24 21 RV RV - - - - - - - - - -	Coaches RV RV RV T23 20 RV RV - - - - - - - - - - - - -
Ratings Tracke ESPN.com BPI KenPom.com Massey NCAA NET Rar Sagarin Virginia Tech's Duke North Carolina Oklahoma Stat Penn State	nkings " Best" N	44 50 51 51 51



NOTEWORTHY

WHERE ARE THEY NOW?

- The Hokies lost 54.5% of their scoring from a year ago.
- Below is a rundown of where the letterwinners lost are now.

Name	Points	Current Team
Keve Aluma	567	Niigata (Japan)
Nahiem Alleyne	346	UConn
Storm Murphy	288	Medipolis SC Jena
		(Germany)
David N'Guessan	132	Kansas State
John Ojiako	47	George Mason
Jalen Haynes	7	ETSU
Ben Varga	3	No longer
		playing basketball

MUTTS DISHING IT OUT WITH THE BEST OF THEM

- Justyn Mutts was among the nation's leaders in assists from the forward position last season.
- He tied for fourth in the country with 124 assists. Ironically, the person he tied was the No. 1 pick in the 2022 NBA Draft.

Name	Assists	Team
Tosan Evbuomwan	142	Princeton
Kyle Rode	140	Liberty
Jalen Slawson	125	Furman
Justyn Mutts	124	Virginia Tech
Paolo Banchero	124	Duke

50TH ANNIVERSARY OF '73 NIT Championship team

- The 2022-23 season marks the 50th anniversary of the 1973 NIT championship team.
- It was the first postseason championship in program history.
- The Hokies captured the tournament by winning four games by a combined five points at Madison Square Garden in New York City.

Score	Date
W, 65-63	3/18/73
W, 77-76	3/22/73
W, 74-73	3/24/73
W, 92-91 (OT)	3/25/73
	W, 65-63 W, 77-76 W, 74-73

 Bobby Stevens drained the game-winning basket as time expired to lift the Hokies over Notre Dame in the final.

DANCIN' IN BACK-TO-BACK SEASONS

- In previous seasons in Virginia Tech history, the fastest head coach to make the NCAA Tournament was in Year Three. Those Hokies were Howie Shannon, Charlie Moir and Buzz Williams.
- Therefore, with Mike Young doing so in Year Two, he became the fastest Tech coach to make The Dance.
- The Hokies have also never had a head coach lead them to the NCAA Tournament in two of their first three seasons.
- Mike Young becomes just the third head coach in program history to register multiple trips to the NCAA Tournament, joining Charlie Moir and Buzz Williams.
- Here's a rundown of the head coaches who have guided Tech to the NCAA Tournament.

Head Coach	NCAAT Years	# of App.
Charlie Moir	1979, 1980, 1985,	4
	1986	
Buzz Williams	2017, 2018, 2019	3
Mike Young	2021, 2022	2
Don DeVoe	1976	1
Bill Foster	1996	1
Seth Greenberg	2007	1
Howie Shannon	1967	1

HOKIE CENSUS

- Tech has 15 players on the squad who represent nine states and Washington, D.C.
- Maryland and North Carolina lead the way

with three players apiece, followed by Florida (two).

50 SPOT


- Tech shot over 50 percent in a game five times during the 2020-21 season - going 5-0.
- Since Young got to Blacksburg, the Hokies are 30-3 in contests shooting 50 percent or greater - only losses: vs. BYU (11/27/19), vs. Miami (1/26/22), at College of Charleston (11/20/22).
- Since the 2010-11 season, Tech is 101-14 when shooting 50 percent or better.

RANKED WINS BECOMIN' COMMON

- Tech had four ranked wins in 2020-21, tying the most-ever in school history (set 2017-18).
- The Hokies notched their first two of the 2021-22 season in Brooklyn against No. 25 North Carolina in the ACC semifinals and No.
 7 Duke in the championship game.
- Tech's 80-72 win over No. 18 North Carolina on Dec. 4 was the Hokies' first ranked win of the 2022-23 season.

ONE BIG FAMILY

- The camaraderie between the VT men's and women's basketball teams as described by Hunter Cattoor:
- "I'd say it's like a whole big family there. We play and practice in the same facility, so we see them every day, whether that's working out on our own time or during lift and practice. We see them all around. We're saying hey to them. I know Coach Brooks is doing a great job over there with that team. But I look at them as family. ... I think it's great for both programs to be together and support each other and want each other to do well."



CASSELL COLISEUM - RENDERING OF PROPOSED \$75 MILLION-PLUS RENOVATION OF VIRGINIA TECH'S HOME VENUE

REACH FOR EXCELLENCE

- Virginia Tech announced on April 20, 2021 a \$400 million fundraising campaign to propel Hokie sports to the forefront of the Atlantic Coast Conference, prepare generations of student-athletes for success in life, and raise the university's profile nationwide.
- The campaign will leverage the momentum of recent successes on the field and in fundraising, such as adding about 10,000 more Hokie Club members in the past five years and opening the Student-Athlete Performance Center, thanks to a record gift. Still, leaders acknowledged that the athletics enterprise needs an infusion of revenue in order to compete at the top of the ACC.
- The budget increase will support athletics in three primary areas: facilities, coaching, and the student-athlete experience.



- The Reach for Excellence campaign has five main pillars, which are:
 - A football enhancement fund to build a program that consistently competes at the top of the ACC, by allotting \$30 million over time for recruiting, assistant coaches' salaries, quality-control coaches, player development, and capital needs.
 - Renovations to improve Cassell Coliseum, with at least \$50 million to be raised privately.
 - The Drive for 25 initiative to increase Hokie Club membership to 25,000 and raise \$20 million annually for student-

athlete scholarships.

- Striving for comprehensive excellence for all sports by providing operating expenses, facility improvements, nutritional and strength and conditioning programs, and more.
- Increasing the number of student-athlete scholarship endowments to expand capacity to support students and broaden reach in recruiting.
- When it's filled with nearly 10,000 fans cheering the Hokies to victory in the last seconds of a basketball game, Cassell Coliseum is an amazing sight. But when it's empty, the home of Virginia Tech basketball, volleyball, and wrestling shows its age. Built in the early 1960s, the Coliseum is due for an extensive renovation.
- Plans call for a completely redesigned experience, including:
 - A new glass entrance along Washington Street
 - Extended concourse areas along both sides to allow fans easier access to different sections of the coliseum
 - The addition of high-end premium seating areas, including club seating and luxury suites on both sides
- This much-needed \$75 million-plus project, helped by at least \$50 million in private support, would create one of the best home venues in the ACC.



"HOKIE TRACKS"

"I think we have always had that standard. I think coming into the year, we wanted to be the best team that we could possibly be and achieve the most that we could achieve. I think throughout the year, we hit ups and downs, but at the end of the day, we never wavered from what our goal was. So, once we won the ACC championship, obviously, it may have been a big shock for everyone else, but for us, it wasn't a shock of that we couldn't have won it. I felt like since Day 1 we felt like we could have won it. I think the standard is trying to win each day, and whatever happens past that happens."

- Hunter Cattoor on last year's success raising the standard

"I think we've got a really good culture. We've got good guys on the team that when things start going south, I can look to my left and my right and see guys that I trust, guys I believe in. If it's a big shot, I've got guys that I trust with those big shots" - Justyn Mutts on the Hokies' composure when the game gets tight

"That guy came back for a reason. He didn't come back to sit on his laurels and piddlepaddle around. He came back to win." - Mike Young on Justyn Mutts

2022-23 RANKING SUMMARY

Statistic		National Conference		Value National Leader		Value Conference	
	Rank	Rank				Leader	
Assist/Turnover Ratio (352 ranked)	16	2	1.47	Virginia	1.78	Virginia	1.78
Assists Per Game (352 ranked)	51	2	15.2	Xavier	20.7	Virginia	16.4
Bench Points per game (352 ranked)	332	12	13.05	Fla. Atlantic	38.18	Georgia Tech	21.71
Blocks Per Game (352 ranked)	146	11	3.4	Utah Valley	6.4	Syracuse	5.5
Effective FG pct (352 ranked)	65	4	0.536	Gonzaga	0.581	Wake Forest	0.547
Fastbreak Points (352 ranked)	325	13	5.62	TCU	20.90	NC State	16.68
Field Goal Percentage (352 ranked)	60	3	46.8	Gonzaga	51.8	Miami (FL)	47.8
Field Goal Percentage Defense (352 ranked)	110	6	42.1	Tennessee	34.5	Clemson	39.4
Fouls Per Game (352 ranked)	94	7	15.7	'Colgate	12.8	Notre Dame	13.5
Free Throw Attempts Per Game (352 ranked)	328	13	14.3	UTRGV	27.0	North Carolina	a 24.8
Free Throw Percentage (352 ranked)	132	10	72.7	Villanova	83.2	Clemson	79.3
Free Throws Made Per Game (352 ranked)	315	13	10.4	UTRGV	19.0	North Carolina	a 18.4
Rebound Margin (352 ranked)	163	5	1.7	Purdue	11.1	Duke	9.1
Rebounds (Defensive) Per Game (352 ranked)	85	4	26.33	Alabama	31.76	North Carolina	28.76
Rebounds (Offensive) Per Game (352 ranked)	260	9	9.00	Saint Peter's	14.19	Duke	13.57
Rebounds Per Game (352 ranked)	170	7	35.33	Alabama	45.33	Duke	39.67
Scoring Defense (352 ranked)	86	3	66.3	Tennessee	54.5	Virginia	60.1
Scoring Margin (352 ranked)	91	7	7.1	Houston	20.5	Virginia	10.5
Scoring Offense (352 ranked)	142	8	73.4	Gonzaga	86.3	NC State	79.3
Steals Per Game (352 ranked)	305	13	5.3	Missouri	11.2	NC State	8.3
Three Point Attempts Per Game (352 ranked)	134	5	22.8	Col. of Charleston	30.8	Pittsburgh	26.1
Three Point Percentage (352 ranked)	121	7	35.1	Utah St.	41.8	Virginia	38.2
Three Point Percentage Defense (352 ranked)	104	4	31.9	Tennessee	22.0	Duke	30.2
Three Pointers Per Game (352 ranked)	112	5	8.0	Chattanooga	11.5	Notre Dame	9.3
Turnover Margin (352 ranked)	112	4	1.2	Missouri	6.8	NC State	4.0
Turnovers Forced Per Game (352 ranked)	276	12	11.62	SFA	19.27	NC State	13.91
Turnovers Per Game (352 ranked)	15	4	10.4	Penn St.	8.7	Notre Dame	9.1
Winning Percentage (351 ranked)	115	9	61.9	Fla. Atlantic	95.5	Virginia	84.2

GAMES STARTED

	Streak	22-23	Career	ACC
Hunter Cattoor	4	17	58	29
Rodney Rice	-	-	-	
MJ Collins	1	3	3	3
Sean Pedulla	21	21	21	10
Darren Buchanan	Jr	-	-	-
Patrick Wessler	-	-	-	
Camden Johnson	-	-	-	
John Camden	-	-	-	_
Darius Maddox	-	19	19	8
<u>Owyn Dawyot</u>	-	-	-	-
Lynn Kidd	-	5	5	3
Grant Basile	17	20	76	10
Justyn Mutts	20	20	127	43
Michael Ward	-	-	-	-
<u>Mylyjael Poteat</u>	-	-	3	



NON-CONFERENCE BREAKDOWN

Team	NET	Result
Delaware State	352	W, 95-57
Lehigh	317	W, 78-52
William & Mary	279	W, 94-77
Old Dominion	130	W, 75-71
Penn State	41	W, 61-59
College of Charleston	53	L, 75-77
Charleston Southern	298	W, 69-64
Minnesota	240	W, 67-57
Dayton	112	W, 77-49
Oklahoma State	46	W, 70-65
Grambling State	128	W, 74-48



Hunter Cattoor is ninth all-time at VT in career 3-pointers made with 216.



SEASON BREAKDOWN

TECH'S RECORD WHEN...

	2022-23
Overall	13-8
ACC	3-7
At home	10-2
On the road	0-6
At neutral sites	3-0
After a win	10-2
After a loss	2-6
In overtime	0-1
vs. ranked opponents	<u>1-2</u> 8-2
Winning the opening tip Losing the opening tip	<u> </u>
Decided by 1-4 points or OT	3-6
Decided by 5-10 points	<u> </u>
Decided by 5-10 points	2-0
Decided by 11 20 points Decided by 21+ points	
Leading at half	13-3
Tied at half	0-1
Trailing at half	0-4
VT shoots 50% or better	7-1
VT shoots 40-49.9%	5-5
VT shoots less than 40%	1-2
VT out-shoots opponent	11-3
Opp. out-shoots VT	2-5
Opp. shoots 40% or better	8-6
Opp. shoots less than 40%	5-2
VT out-rebounds opponent	
Opp. out-rebounds VT	5-4
Rebounds are tied	2-1
VT has more FT attempts	8-0
Opp. has more FT attempts	<u>4-8</u> 8-3
VT makes more 3-pointers Opp. makes more 3-pointers	3-3
VT wins turnover battle	<u> </u>
Opp. wins turnover battle	2-3
Turnovers are tied	2-1
VT scores 100+	0-0
VT scores 90-99 points	2-0
VT scores 80-89 points	
VT scores 70-79 points	6-3
VT scores 60-69 points	3-4
VT scores 50-59 points	0-1
VT scores < 50 points	0-0
Opp. scores > 99 points	0-0
Opp. scores 90-99 points	0-0
Opp. scores 80-89 points	0-1
Opp. scores 70-79 points	
Opp. scores 60-69 points	2-1
Opp. scores 50-59 points	<u>4-1</u> 2-0
Opp. scores < 50 points	<u> </u>
Playing on Monday Playing on Tuesday	0-0
Playing on Wednesday	1-4
Playing on Thursday	
Playing on Friday	2-0
Playing on Saturday	2-3
Playing on Sunday	3-1
In November	7-1
In December	4-2
In January	2-5
In February	0-0
In March Playing during the day	
Dlawing during the day	
Playing during the day	5-1
Plaving at night	8-7
Playing at night Wearing White	<u>8-7</u> 9-2
Playing at night Wearing White Wearing Maroon	<u>8-7</u> <u>9-2</u> <u>0-3</u>
Playing at night Wearing White	<u>8-7</u> <u>9-2</u> <u>0-3</u>

STARTING LINEUPS

W/L	
1-0	Sean Pedulla, Hunter Cattoor, Darius Maddox, Grant Basile, Lynn Kidd
9-4	Sean Pedulla, Hunter Cattoor, Darius Maddox, Justyn Mutts, Grant Basile
1-0	Sean Pedulla, Hunter Cattoor, Darius Maddox, Justyn Mutts, Lynn Kidd
0-2	Sean Pedulla, Darius Maddox, Justyn Mutts, Grant Basile, Lynn Kidd
0-2	Sean Pedulla, MJ Collins, Darius Maddox, Justyn Mutts, Lynn Kidd
1-0	Sean Pedulla, Hunter Cattoor, Justyn Mutts, Grant Basile, Lynn Kidd

Sean Pedulla, Hunter Cattoor, Justyn Mutts, Grant Basile, Lynn Kidd Sean Pedulla, Hunter Cattoor, MJ Collins, Justyn Mutts, Grant Basile

Margin of Victory/Defeat

1-0

	1	2	3	4	5	6	7	8	9	10	11-19	20+
Wins	-	1	1	1	2	-	-	1	-	1	2	4
Losses	1	2	1	1	1	-	-	-	-	2	-	-

Most First Half Points

57 vs. William & Mary (11/13/22) Virginia Tech Opponents 43 by Syracuse (1/11/23)

Fewest First Half Points

Virginia Tech 22 vs. NC State (1/7/23) 21 by Dayton (12/7/22) Opponents

Largest Halftime Lead

Virginia Tech 25 vs. Delaware State (11/7/22) Opponents 14 by NC State (1/7/23)

MISCELLANEOUS

How 1st Points Wer	re Scored	Rebounds Leader		Block
Layup	8	Grant Basile	6	Grant
3FG	7	Hunter Cattoor	1	John
Jumper	3	Lynn Kidd	3	Hunt
Dunk	1	Darius Maddox	1	Lynn
Free Throw	2	Justyn Mutts	14	Dariu
Tip-in	-	Sean Pedulla	2	Justy
		Mylyjael Poteat	2	Sean
Scored VT's 1st	Points			Mylyj
Grant Basile	7	Assists Leader		
Hunter Cattoor	3	Grant Basile	3	10+ F
MJ Collins	1	Hunter Cattoor	1	Grant
Lynn Kidd	2	MJ Collins	1	Hunte
Darius Maddox	1	Darius Maddox	1	MJ C
Justyn Mutts	4	Justyn Mutts	12	Lynn
Sean Pedulla	3	Sean Pedulla	9	Dariu
				Justy
First Off VT Ber	ich	Steals Leader		Sean
Grant Basile	1	Grant Basile	3	
John Camden	1	Hunter Cattoor	3	20+ I
MJ Collins	13	MJ Collins	2	Grant
Lynn Kidd	9	Darius Maddox	3	Hunte
Mylyjael Poteat	7	Justyn Mutts	10	Justy
Rodney Rice	1	Sean Pedulla	10	Sean
		Mylyjael Poteat	2	
Points Leader		Rodney Rice	1	30+ I
Grant Basile	8			Grant
Hunter Cattoor	2			
Darius Maddox	1			10+ F
Justyn Mutts	4			Grant
Sean Pedulla	10			Lynn

Most Second Half Points

Virginia Tech Opponents	47 vs. NC State (1/7/23) 46 by Old Dominion (11/17/22)
Fewest Second H	alf Points
Virginia Tech	19 at Clemson (1/21/23)
Opponents	23 by Grambling State (12/17/22)

Largest Margin of Victory

Largest Margin o	i victory
Virginia Tech	38 vs. Delaware State (11/7/22)
Opponents	10 (2x) last by Virginia (1/18/23)

ds Leader		Blocks Leader		15+ Rebounds	
asile	6	Grant Basile	13	-	-
Cattoor	1	John Camden	1		
dd	3	Hunter Cattoor	1	20+ Rebounds	
1addox	1	Lynn Kidd	4	-	-
Mutts	14	Darius Maddox	2		
edulla	2	Justyn Mutts	4	5+ Assists	
l Poteat	2	Sean Pedulla	3	Grant Basile	1
		Mylyjael Poteat	2	Hunter Cattoor	2
Leader				Justyn Mutts	10
asile	3	10+ Points		Sean Pedulla	7
Cattoor	1	Grant Basile	16		
ns	1	Hunter Cattoor	8	10+ Assists	
1addox	1	MJ Collins	1	-	-
Mutts	12	Lynn Kidd	4		
dulla	9	Darius Maddox	10	5+ Steals	
		Justyn Mutts	15	Justyn Mutts	1
eader		Sean Pedulla	19		
asile	3			5+ Blocks	
Cattoor	3	20+ Points		-	-
ns	2	Grant Basile	5		
1addox	3	Hunter Cattoor	2	Double-Doubles	
Mutts	10	Justyn Mutts	2	Grant Basile	3
dulla	10	Sean Pedulla	3	Justyn Mutts	6
l Poteat	2				
Rice	1	30+ Points		Triple-Doubles	
		Grant Basile	1	-	-
		10+ Rebounds			
		Grant Basile	3		
		Lynn Kidd	1		
		Justyn Mutts	6		

THE LAST TIME

LAST TIME VIRGINIA TECH...

LAGT TIME VIROINIA TEGA	· · · · · ·
Scored 100+ points and won	100-64, vs. Delaware State, 11/20/19
Scored 100+ points and lost	100-104 (20T), vs. Maryland, 2/27/10
Played in OT	65-70 (OT), at Boston College, 12/21/22
Played in consecutive OTs	82-77 (OT), vs. UAB, 11/28/15;
	79-81 (OT), vs. Northwestern, 12/1/15
Played in 20T	79-77 (20T), vs. North Carolina, 1/22/20
Played in 30T	95-102 (30T), vs. Miami (Fla.), 2/19/20
Scored 100+ points	100-64, vs. Delaware State, 11/20/19
Scored 90-99 points	94-77, vs. William & Mary, 11/13/22
Scored 80-89 points	85-70, vs. Syracuse, 1/28/23
Scored 70-79 points	78-75, vs. Duke, 1/23/23
Scored 60-69 points	68-78, at #10 Virginia, 1/18/23
Scored 50-59 points	50-51, at #19 Clemson, 1/21/23
Scored 40-49 points	47-24, at #23 NC State, 2/2/19
Scored 30-39 points	39-65, at #19 Virginia, 1/4/20
Scored 20-29 points	27-40, at McGuire Hospital, 2/2/46
Scored 10-19 points	16-45, at Virginia, 1/30/39
Scored less than 10 points	9-29, vs. North Carolina, 1/12/35
Allowed 100+ points	95-102 (30T), vs. Miami (Fla.), 1/19/20
Allowed 90-99 points	77-90, vs. BYU, 11/27/19
Allowed 80-89 points	72-82, at Syracuse, 1/11/23
Allowed 70-79 points	85-70, vs. Syracuse, 1/28/23
Allowed 60-69 points	65-68, vs. Clemson, 1/4/23
Allowed 50-59 points	50-51, at #19 Clemson, 1/21/23
Allowed 40-49 points	74-48, vs. Grambling State, 12/17/22
Allowed 30-39 points	65-39, vs. Radford, 11/15/21
Allowed 20-29 points	47-24, at #23 NC State, 2/2/19
Allowed 10-19 points	60-19, vs. Lynchburg, 1/9/46
Allowed less than 10 points	28-9, vs. Hampden-Sydney, 1/17/1923
Scored at least 60 points in a half	66, 2nd Half, vs. The Citadel, 11/12/17
Largest margin of victory	83 points, vs. Randolph-Macon (87-4), 1/10/1911
Largest margin of victory in ACC	38 points, vs. Wake Forest (84-46), 2/27/21
Defeated a ranked opponent on the road	47-24, at #23 NC State, 2/2/19
Defeated a ranked opponent at home	80-72, vs. #18 North Carolina, 12/4/22
Defeated a ranked opponent on a neutral court	82-67, vs. #7 Duke, 3/12/22
Defeated a defending national champion	65-51, vs. #8 Virginia, 1/30/21
Held opponent without a double-figure scorer	65-39, vs. Radford, 11/15/21
Failed to have a double-figure scorer	41-57, vs. Temple, 2/25/96
Had 5 or more players score in double figures	5, at #10 Virginia, 1/18/23
Had 6 or more players score in double figures	vs. Cornell, 12/8/21
Had 7 or more players score in double figures	vs. Cornell, 12/8/21
Did not make a 3FG	at Providence, 2/1/03
Opponent did not make a 3FG	vs. Virginia, 2/14/22
Did not shoot a FT in the first half	vs. #3 Villanova, 11/28/20
Did not shoot a FT in the second half	at #10 Virginia, 1/18/23
Opponent did not shoot a FT	vs. Merrimack, 11/21/21
Held an opponent under 10 points in a half	9 points, vs. Eastern Michigan (1H), 12/22/11
Held an opponent under 20 points in a half	
· · · · · ·	17 points, vs. Pitt (1H), 2/7/22
Had double-figure blocked shots	17 points, vs. Pitt (1H), 2/7/22 10, 84-46, vs. Wake Forest, 2/27/21
· · · · · ·	17 points, vs. Pitt (1H), 2/7/22 10, 84-46, vs. Wake Forest, 2/27/21 10 points, vs. Grambling State, 12/17/22
Had double-figure blocked shots Came back from a double-figure deficit to win Lost a double-digit lead	17 points, vs. Pitt (1H), 2/7/22 10, 84-46, vs. Wake Forest, 2/27/21
Had double-figure blocked shots Came back from a double-figure deficit to win	17 points, vs. Pitt (1H), 2/7/22 10, 84-46, vs. Wake Forest, 2/27/21 10 points, vs. Grambling State, 12/17/22 11 points, at Boston College, 1/22/22
Had double-figure blocked shots Came back from a double-figure deficit to win Lost a double-digit lead Led by 20 or more points at halftime	17 points, vs. Pitt (1H), 2/7/22 10, 84-46, vs. Wake Forest, 2/27/21 10 points, vs. Grambling State, 12/17/22 11 points, at Boston College, 1/22/22 21 points, vs. Dayton, 12/7/22
Had double-figure blocked shots Came back from a double-figure deficit to win Lost a double-digit lead Led by 20 or more points at halftime Had 20-29 assists in a game	17 points, vs. Pitt (1H), 2/7/22 10, 84-46, vs. Wake Forest, 2/27/21 10 points, vs. Grambling State, 12/17/22 11 points, at Boston College, 1/22/22 21 points, vs. Dayton, 12/7/22 21, at Miami, 2/26/22
Had double-figure blocked shots Came back from a double-figure deficit to win Lost a double-digit lead Led by 20 or more points at halftime Had 20-29 assists in a game Had 30 or more assists	17 points, vs. Pitt (1H), 2/7/22 10, 84-46, vs. Wake Forest, 2/27/21 10 points, vs. Grambling State, 12/17/22 11 points, at Boston College, 1/22/22 21 points, vs. Dayton, 12/7/22 21, at Miami, 2/26/22 36, vs. The Citadel, 11/12/17
Had double-figure blocked shots Came back from a double-figure deficit to win Lost a double-digit lead Led by 20 or more points at halftime Had 20-29 assists in a game Had 30 or more assists Held a team under 20 percent from the floor	17 points, vs. Pitt (1H), 2/7/22 10, 84-46, vs. Wake Forest, 2/27/21 10 points, vs. Grambling State, 12/17/22 11 points, at Boston College, 1/22/22 21 points, vs. Dayton, 12/7/22 21, at Miami, 2/26/22 36, vs. The Citadel, 11/12/17 16.7%, at No. 23/22 NC State, 2/2/19
Had double-figure blocked shots Came back from a double-figure deficit to win Lost a double-digit lead Led by 20 or more points at halftime Had 20-29 assists in a game Had 30 or more assists Held a team under 20 percent from the floor Held a team under three made FGs in a half	17 points, vs. Pitt (1H), 2/7/22 10, 84-46, vs. Wake Forest, 2/27/21 10 points, vs. Grambling State, 12/17/22 11 points, at Boston College, 1/22/22 21 points, vs. Dayton, 12/7/22 21, at Miami, 2/26/22 36, vs. The Citadel, 11/12/17 16.7%, at No. 23/22 NC State, 2/2/19 2 FG, vs. Notre Dame, 1/10/21

WHAT'S A HOKIE?

The answer leads all the way back to 1896 when Virginia Agricultural and Mechanical College changed its name to Virginia Polytechnic Institute. With the change came the necessity for writing a new cheer and a contest for such a purpose was held by the student body.

Senior O.M. Stull won first prize for his "Hokie" yell which is still used today. Later, when asked if "Hokie" had any special meaning, Stull explained the word was solely the product of



his imagination and was used only as an attention-getter for his yell. It soon became a nickname for all Tech teams and for those people loyal to Tech athletics.

The official university school colors -Chicago Maroon and Burnt Orange - also were introduced in 1896. The colors were chosen by a committee because they made a 'unique combination' not worn elsewhere at the time. The official definition of "Hokie" is "a loyal Virginia Tech Fan."



OUR NAME

When referring to our name, we ask that you use Virginia Tech, Hokies or Tech - and not 'Vah Tech.' Thank you!

THE LAST TIME

LAST TIME A VIRGINIA TECH PLAYER...

Recorded a double-double	Justyn Mutts (11 pts./12 rebs.), vs. Syracuse, 1/28/23
Recorded a triple-double	Justyn Mutts (12 pts./14 rebs./11 ast.), vs. Syracuse, 2/12/22
Two Tech players recorded double-doubles in same game	Keve Aluma (14 pts./12 rebs.) & Justyn Mutts (14 pts./11 rebs.),
	at Notre Dame, 1/27/21
Two Tech players recorded double-doubles in consecutive games	vs. North Carolina (ACC Tournament), 3/13/09;
	vs. Duquesne (NIT), 3/18/09
Had five or more steals	Justyn Mutts (6), vs. Oklahoma State, 12/11/22
Had 10 or more assists in a game	Justyn Mutts (11), vs. Syracuse, 2/12/22
Had 20 or more rebounds in a game	Jeff Allen (21), vs. Longwood, 12/14/08
Two Tech players with double-figure rebounds	Grant Basile (10) and Lynn Kidd (10), vs. Delaware State, 11/7/22
Two Tech players had five or more assists	Justyn Mutts (8) & Hunter Cattoor (8), vs. Syracuse, 1/28/23
Three Tech players had five or more assists	Justyn Mutts (8), Hunter Cattoor (8) & Grant Basile (5),
	vs. Syracuse, 1/28/23
Four Tech players had five or more assists	Kerry Blackshear Jr. (8), Devin Wilson (7), Justin Robinson (7) &
	Chris Clarke (5), vs. The Citadel, 11/12/17
Three Tech players made five or more 3FG	Nahiem Alleyne (5), Jalen Cone (5) & Isaiah Wilkins (5),
	vs. Delaware State, 11/20/19
Eight or more Tech players made a 3FG	8 players, at Pitt, 2/5/22
Two Tech players scored 20 or more points	Grant Basile (25) & Hunter Cattoor (20), vs. Syracuse, 1/28/23
Three Tech players scored 20 or more points	Nickeil Alexander-Walker (25), Ahmed Hill (23) & Justin Robinson (23),
	vs. #23 Purdue, 11/18/18
Two Tech players scored 20 or more points in consecutive games	Nickeil Alexander-Walker & Kerry Blackshear Jr., 11/10/17 & 11/12/17
Tech freshman scored 20 or more points in a game	Sean Pedulla (20), at Florida State, 1/29/22
Three Tech freshmen scored in double figures in a game	Hunter Cattoor (14), Jalen Cone (11) & Lander Nolley II (10),
	vs. North Carolina, 3/10/20
Four Tech freshmen scored in double figures in a game	Landers Nolley II (21), Tyrece Radford (21), Jalen Cone (15) &
T	Nahiem Alleyne (10), at Wake Forest, 1/14/20
Tech player scored 30-39 points in a game	Grant Basile (30), vs. Delaware State, 11/7/22
Tech player scored 40-49 points in a game	Dorenzo Hudson (41), vs. Seton Hall, 1/2/10
Tech player scored 50+ points in a game	Bimbo Coles (51), vs. Southern Miss, 2/6/88
Tech player had consecutive double-doubles	Justyn Mutts, 11/17/22, 11/18/22
Tech player had three consecutive double-doubles	Keve Aluma, 1/27/21, 1/30/21, 2/3/21
Tech freshman had consecutive double-doubles	Kerry Blackshear Jr., 12/13/15, 12/19/15
Tech allowed a triple-double	Dennis Smith Jr. (27 pts./11 rebs./11 ast.), at NC State, 1/4/17
Tech had a walk-on score double figures	Christian Beyer (13), vs. Alabama A&M, 12/14/14



2022-23 VIRGINIA TECH MEN'S BASKETBALL / HOKIESPORTS.COM / @HOKIESMBB



CAREER RECORDS

Overall Record	366-288
Conference Games	205-157
Non-Conference Games	157-130
Conference Tournament	24-14
NCAA Tournament	1-7
Overtime Games	20-17
One-Point Games	12-15
vs. AP Top 25	8-27

vs. CURRENT ACC HEAD COACHES

Coach	All	VT	Wofford
Earl Grant	0-2	0-2	-
Brad Brownell	4-5	4-3	0-2
Jon Scheyer	1-0	1-0	-
Leonard Hamilton	1-1	1-1	-
Josh Pastner	3-3	2-2	1-1
Kenny Payne	-	-	-
Jim Larrañaga	4-4	3-3	1-1
Kevin Keatts	2-2	2-2	-
Hubert Davis	2-2	2-2	-
Mike Brey	4-2	4-1	0-1
Jeff Capel III	3-1	3-1	-
Jim Boeheim	3-3	3-3	-
Tony Bennett	2-5	2-4	0-1
Steve Forbes	8-5	2-2	6-3
Total	37-35	29-26	8-9

vs. Coach Young

Earl Grant	2-0 at BC
Brad Brownell	5-4 at Clemson
Jon Scheyer	0-1 at Duke
Leonard Hamilton	1-1 at Florida State
Josh Pastner	3-3 at Georgia Tech
Kenny Payne	0-0 at Louisville
Jim Larrañaga	0-1 at GMU; 4-3 at Miami
Kevin Keatts	2-2 at NC State
Hubert Davis	2-2 at UNC
Mike Brey	2-4 at Notre Dame
Jeff Capel III	1-3 at Pitt
Jim Boeheim	3-3 at Syracuse
Tony Bennett	5-2 at UVA
Steve Forbes	3-6 at ETSU; 2-2 at Wake

► COACH YOUNG: CAREER BREAKDOWN

Season	School	Ove	erall	Confe	erence	Finish	Postseason	Ranking	RPI/NET
2002-03	Wofford	14-15	.483	8-8	.500	T6th	-	-/-	219
2002-03	Wofford	9-20	.310	4-12	.250	T10th	-	-/-	273
2003-04	Wofford	14-14	.500	7-9	.438	8th	-	-/-	225
2005-06	Wofford	11-18	.379	6-9	.400	9th	-		223
2006-07	Wofford	10-20	.333	5-13	.278	T9th	-	-/-	295
2007-08	Wofford	16-16	.500	8-12	.400	8th	-		191
2008-09	Wofford	16-14	.533	12-8	.600	4th	-	-/-	177
2009-10	Wofford	26-9	.743	15-3	.833	1st	NCAA First Round	-/-	73
2010-11	Wofford	21-13	.618	14-4	.778	T1st	NCAA First Round	-/-	105
2011-12	Wofford	19-14	.576	12-6	.667	T2nd	CBI	-/-	178
2012-13	Wofford	13-19	.406	7-11	.389	T8th	-	-/-	253
2013-14	Wofford	20-13	.606	11-5	.688	T3rd	NCAA First Round	-/-	152
2014-15	Wofford	28-7	.800	16-2	.889	1st	NCAA First Round	RV/-	49
2015-16	Wofford	15-17	.469	11-7	.611	T3rd	-	-/-	202
2016-17	Wofford	16-17	.485	10-8	.556	T4th	-	-/-	189
2017-18	Wofford	21-13	.618	11-7	.611	T4th	CIT	-/-	141
2018-19	Wofford	30-5	.857	18-0	1.000	1st	NCAA Second Round	19/18	14
Totals	17 Seasons 2	99-244	.551 1	75-124	.585				
2019-20	Virginia Tech	16-16	.500	7-13	.350	T10th	-	-/-	92
2020-21	Virginia Tech	15-7	.682	9-4	.692	3rd	NCAA First Round	25/RV	51
2021-22	Virginia Tech	23-13	.639	11-9	.550	7th	NCAA Tournament	RV/RV	27
2022-23	Virginia Tech	13-8	.619	3-7	.300	-	-	-/-	51
Totals	4 Seasons	67-44	.604	30-33	.476				
Overall	21 Soncons 7	66 200		205 157	EEE				

Overall 21 Seasons 366-288 .560 205-157 .566

► THE YOUNG FILE

Born	5/1/1963
Hometown	Radford, Virginia
Wife	Margaret
Children	Cooper, Davis
Education	Emory & Henry, 1986
Joined Tech Staff	4/7/2019
Years as College Head C	ioach 20
Years as College Coach	35
Years as College Coach	35

Coaching Career

<u>1986-88</u>	Assistant Coach, Emory & Henry
<u>1988-89</u>	Assistant Coach, Radford
<u>1989-02</u>	Assistant Coach, Wofford
2002-19	Head Coach, Wofford
<u>2019-pr.</u>	Head Coach, Virginia Tech

► ACCOMPLISHMENTS

Seven NCAA Tournaments 2022, 2021, 2019, 2015, 2014, 2011, 2010

One ACC Tournament Championship 2022

Five SoCon Tournament Championships 2019, 2015, 2014, 2011, 2010

Four SoCon Regular-Season Titles 2019, 2015, 2011, 2010

Two-time National Coach of the Year 2019 (Sporting News), 2010 (Hugh Durham)

Three AP All-America Selections Fletcher Magee (2018-19), Karl Cochran (2014-15), Noah Dahlman (2009-10)

O HUNTER CATTOOR



<u>JEAJUN</u>	GAREER DEJIJ
POINTS Season Career	22 vs. William & Mary (11/13/22) 31 vs. Duke (3/12/22)
REBOUNDS Season Career	7 vs. CSU (11/25/22) 9 vs. Radford (11/15/21)
ASSISTS Season Career	8 vs. Syracuse (1/28/23) 8 vs. Syracuse (1/28/23)
BLOCKS Season Career	2 vs. Delaware State (11/7/22) 3 vs. Wake Forest (2/27/21)
STEALS Season Career	4 vs. Penn State (11/18/22) 4 vs. Penn State (11/18/22)
MINUTES Season Career	40 vs. Duke (1/23/23) 40 vs. Duke (1/23/23)
FIELD GOAI Season Career	.s MADE 7 (2x), last at CofC (11/20/22) 11 vs. Duke (3/12/22)
FIELD GOAI Season Career	S ATTEMPTED 13 at CofC (11/20/22) 16 vs. Duke (3/12/22)
3-PT. FIELD Season Career	GOALS MADE 6 (2x), last vs. Syracuse (1/28/23) 9 at Florida State (1/29/22)
3-PT. FIELD Season Career	SOALS ATTEMPTED 10 (3x), last vs. Syracuse (1/28/23) 11 at Florida State (1/29/22)
FREE THRO Season Career	WS MADE 7 vs. Oklahoma State (12/11/22) 7 vs. Oklahoma State (12/11/22)
FREE THRO Season Career	WS ATTEMPTED 8 vs. Oklahoma State (12/11/22) 8 (2x), last vs. Oklahoma St. (12/11/22)

CAREER STATS

SENIOR Guard 6-3 200 M.A. in Education, Liberal Arts and Human Sciences
Orlando, Florida Bishop Moore

- 2022 ACC Tournament MVP; 31 points vs. Duke in title game. Last name pronounced: cuh-TOUR
- MVP of Basketball Hall of Fame Shootout vs. St. Bonaventure.
- One of Tech's top threats from three.
- Had 12 games of hitting three or more 3FGs in back-to-back seasons (2020-22).
- Reached double-figure scoring 17 times as a junior.
- Erupted for nine 3-pointers (tied single-game program record) at Florida State, which was the turning point in the Hokies' 2021-22 season.
- Originally committed to Wofford, but signed with the Hokies after Virginia Tech's hiring of Mike Young.
- Four-year letterwinner at Bishop Moore High School.
- Scored 1,420 points in high school. Was a 3-star recruit (247 Sports).
- Also played quarterback on Bishop Moore's football team.
- Wants to coach basketball when playing career is over.

2022-23 GAME-BY-GAME STATS

OPPONENT	DATE	ST	MIN	FG-FGA	PCT	3FG-FGA	PCT	FT-FTA	PCT	OFF	DEF	TOT	PF	Α	T/0	BLK	STL	PTS
Delaware State	11/7/22	*	26	2-6	.333	1-4	.250	1-2	.500	1	2	3	0	2	0	2	0	6
Lehigh	11/10/22	*	29	2-4	.500	1-3	.333	1-2	.500	0	1	1	1	4	1	0	0	6
William & Mary	11/13/22	*	30	7-11	.636	6-10	.600	2-2	1.000	0	3	3	1	3	0	0	0	22
vs. Old Dominion	11/17/22	*	30	3-7	.429	2-4	.500	2-2	1.000	0	3	3	3	0	0	0	0	10
vs. Penn State	11/18/22	*	38	1-6	.167	1-5	.200	0-0	.000	0	4	4	1	1	0	0	4	3
at College of Charleston	11/20/22	*	38	7-13	.538	3-7	.429	0-2	.000	0	5	5	1	1	2	0	2	17
Charleston Southern	11/25/22	*	33	2-10	.200	2-6	.333	2-2	1.000	2	5	7	3	4	1	0	0	8
Minnesota	11/28/22	*	32	2-6	.333	2-4	.500	0-0	.000	0	6	6	1	1	2	0	0	6
North Carolina	12/4/22	*	29	5-7	.714	3-4	.750	0-1	.000	0	3	3	3	1	0	0	0	13
Dayton	12/7/22	*	33	3-8	.375	1-6	.167	0-0	.000	0	3	3	1	0	0	0	1	7
vs. Oklahoma State	12/11/22	*	35	1-5	.200	0-3	.000	7-8	.875	0	6	6	1	1	1	0	3	9
Grambling State	12/17/22	*	26	4-8	.500	4-8	.500	1-2	.500	0	4	4	2	1	0	0	0	13
at Boston College	12/21/22	*	30	2-5	.400	1-3	.333	0-0	.000	0	5	5	3	1	2	0	1	5
at Wake Forest	12/31/22							DNP										
Clemson	1/4/23							DNP										
NC State	1/7/23							DNP										
at Syracuse	1/11/23							DNP										
at Virginia	1/18/23	*	34	4-8	.500	3-6	.500	0-0	.000	1	5	6	2	5	1	0	0	11
at Clemson	1/21/23	*	37	2-8	.250	2-7	.286	0-0	.000	0	4	4	0	3	2	0	1	6
Duke	1/23/23	*	40	5-10	.500	5-10	.500	0-1	.000	0	2	2	0	0	0	0	2	15
Syracuse	1/28/23	*	36	6-10	.600	6-10	.600	2-2	1.000	0	3	3	2	8	2	0	1	20
at Miami	1/31/23																	
Virginia	2/4/23																	
Boston College	2/8/23																	
at Notre Dame	2/11/23																	
at Georgia Tech	2/15/23																	
Pitt	2/18/23																	
Miami	2/21/23																	
at Duke	2/25/23																	
at Louisville	2/28/23																	
Florida State	3/4/23																	

This Season	Career
8	46
2	5
2	10
7	31
12	38
9	56
-	-
7	46
4	30
	8 2 2 7 12



	GP-GS	MIN	AVG	FG-FGA	FG%	3FG-FGA	3FG%	FT-FTA	FT%	OFF-DEF-TOT	AVG	PF-FO	AST	то	BLK	STL	PTS	AVG
2019-20	31-3	629	20.3	69-165	.418	51-127	.402	14-22	.636	4-73-77	2.5	44-0	35	16	4	31	203	6.5
2020-21	22-2	489	22.2	57-125	.456	39-90	.433	34-43	.791	2-39-41	1.9	34-1	30	26	11	20	187	8.5
2021-22	36-36	1183	32.9	121-278	.435	83-199	.417	36-50	.720	12-131-143	4.0	80-0	73	36	6	39	361	10.0
2022-23	17-17	555	32.6	58-132	.439	43-100	.430	18-26	.692	4-64-68	4.0	25-0	36	14	2	15	177	10.4
TOTAL	106-58	2856	26.9	305-700	.436	216-516	.419	102-141	.723	22-307-329	3.1	183-1	174	92	23	105	928	8.8

1 RODNEY RICE



<u>JEAJUN/</u>	<u>LAKEEK DEJIJ</u>
Paints Season Career	2 at Syracuse (1/11/23) 2 at Syracuse (1/11/23)
REBOUNDS Season Career	4 at Syracuse (1/11/23) 4 at Syracuse (1/11/23)
Assists Season Career	1 at Syracuse (1/11/23) 1 at Syracuse (1/11/23)
BLOCKS Season Career	:
STEALS Season Career	3 at Syracuse (1/11/23) 3 at Syracuse (1/11/23)
MINUTES Season Career	29 at Syracuse (1/11/23) 29 at Syracuse (1/11/23)
FIELD GOAL Season Career	S MADE 1 at Syracuse (1/11/23) 1 at Syracuse (1/11/23)
FIELD GOAL Season Career	S ATTEMPTED 9 at Syracuse (1/11/23) 9 at Syracuse (1/11/23)
3-PT. FIELD Season Career	GOALS MADE - -
3-PT. FIELD Season Career	GOALS ATTEMPTED 5 at Syracuse (1/11/23) 5 at Syracuse (1/11/23)
FREE THRO Season Career	WS MADE - -

FREE THROWS ATTEMPTED

Season -

Career

CAREER STATS

FRESHMAN Guard	6-4 195 Communication
Clinton, Maryland	DeMatha Catholic

•

- Suffered a broken finger in his right hand at the end of the Jan. 14 practice and will be out indefinitely.
- Three-year letterwinner at DeMatha where he played one season under the direction of current Tech associate head coach Mike Jones.
- All-Met First Team selection in 2021-22 after leading the Stags in scoring.
- Averaged 18.5 points per game across a three-year career at DeMatha.
- Four-star recruit ranked 45th overall, third in Maryland and eighth at his position by ESPN.
- Chose the Hokies over Louisville, Alabama, Notre Dame, Georgetown and Maryland.
- Father, Rodney Rice Sr., played basketball at Richmond and led the Spiders to the Sweet 16 of the 1988 NCAA Tournament.

2022-23 GAME-BY-GAME STATS

OPPONENT	DATE	ST	MIN	FG-FGA	PCT	3FG-FGA	PCT	FT-FTA	PCT	OFF	DEF	тот	PF	Α	т/о	BLK	STL	PTS
Delaware State	11/7/22							DNP										
Lehigh	11/10/22							DNP										
William & Mary	11/13/22							DNP										
vs. Old Dominion	11/17/22							DNP										
vs. Penn State	11/18/22							DNP										
at College of Charleston	11/20/22							DNP										
Charleston Southern	11/25/22							DNP										-
Minnesota	11/28/22							DNP										
North Carolina	12/4/22							DNP										
Dayton	12/7/22							DNP										
vs. Oklahoma State	12/11/22							DNP										
Grambling State	12/17/22							DNP										-
at Boston College	12/21/22							DNP										
at Wake Forest	12/31/22							DNP										
Clemson	1/4/23							DNP										
NC State	1/7/23							DNP										-
at Syracuse	1/11/23		29	1-9	.111	0-5	.000	0-0	.000	1	3	4	3	1	2	0	3	2
at Virginia	1/18/23							DNP										
at Clemson	1/21/23							DNP										
Duke	1/23/23							DNP										
Syracuse	1/28/23							DNP										
at Miami	1/31/23																	
Virginia	2/4/23																	
Boston College	2/8/23																	
at Notre Dame	2/11/23																	
at Georgia Tech	2/15/23																	
Pitt	2/18/23																	
Miami	2/21/23																	
at Duke	2/25/23																	
at Louisville	2/28/23																	
Florida State	3/4/23																	

	This Season
Scored 10+ Points	-
Scored 20+ Points	-
Led Tech in Scoring	-
Made multiple 3FGs	-
Led Tech in 3FGM	-
Shot over 40% from 3	-
Had a Double-Double	-
Had Multiple Assists	-
Had Multiple Steals	1



	GP-GS	MIN	AVG	FG-FGA	FG%	3FG-FGA	3FG%	FT-FTA	FT%	OFF-DEF-TOT	AVG	PF-FO	AST	то	BLK	STL	PTS	AVG
2022-23	1-0	29	29.0	1-9	.111	0-5	.000	0-0	.000	1-3-4	4.0	3-0	1	2	0	3	2	2.0
TOTAL	1-0	29	29.0	1-9	.111	0-5	.000	0-0	.000	1-3-4	4.0	3-0	1	2	0	3	2	2.0

2 MJ COLLINS



SEASON/CAREER B

<u>JEHJUN</u>	GAREER DESIS	
POINTS	11,00 Surgeouse (1/20/27)	
Season Career	11 vs. Syracuse (1/28/23) 11 vs. Syracuse (1/28/23)	
REBOUNDS		
Season Career	8 vs. UNC (12/4/22) 8 vs. UNC (12/4/22)	
ASSISTS	7 (7.1) look ve NC State (1/7/27)	
Season Career	3 (3x), last vs. NC State (1/7/23) 3 (3x), last vs. NC State (1/7/23)	
BLOCKS Season		
Career	:	
STEALS		
Season Career	2 vs. Syracuse (1/28/23) 2 vs. Syracuse (1/28/23)	
MINUTES		
Season Career	35 vs. Syracuse (1/28/23) 35 vs. Syracuse (1/28/23)	
FIELD GOA		
Season Career	4 vs. Syracuse (1/28/23) 4 vs. Syracuse (1/28/23)	
	LS ATTEMPTED	
Season Career	7 (3x), last vs. UNC (12/4/22) 7 (3x), last vs. UNC (12/4/22)	
	GOALS MADE	
Season Career	3 vs. Syracuse (1/28/23) 3 vs. Syracuse (1/28/23)	
	GOALS ATTEMPTED	
Season Career	5 vs. Syracuse (1/28/23) 5 vs. Syracuse (1/28/23)	
FREE THRO		
Season Career	3 vs. UNC (12/4/22) 3 vs. UNC (12/4/22)	
	WS ATTEMPTED	
Season Career	4 vs. UNC (12/4/22) 4 vs. UNC (12/4/22)	

CAREER STATS

FRESHMAN Guard 6-	-4 190 Communicatior
Clover, South Carolina	a Combine Academy

- A two-year letterwinner at Westminster Catawba before transferring to Combine Academy for his senior season.
- Combine ended the season ranked No. 20 in the country with a 25-5 record and a state championship in 2021-22.

n

- All-state, all-conference and the Male Athlete of the Year after averaging 23 points per game as a junior.
- Coached by Sim Frazier while playing for Team Curry in the summer of 2021.
 - Rated the 181st-best prospect in the 2022 class on 247Sports.
- Tabbed the second-best player in the state of South Carolina and the 27th-best combo guard nationally, according to 247Sports.
- Four-star recruit and ranked 22nd at his position by ESPN.
- Chose the Hokies over Clemson, Oklahoma, Providence, South Florida and East Tennessee State.
- His sister, Reneazia, won three state championships in track.

2022-23 GAME-BY-GAME STATS

OPPONENT	DATE	ST	MIN	FG-FGA	PCT	3FG-FGA	PCT	FT-FTA	PCT	OFF	DEF	TOT	PF	Α	T/0	BLK	STL	PTS
Delaware State	11/7/22		23	2-7	.286	0-2	.000	0-0	.000	0	2	2	0	2	1	0	1	4
Lehigh	11/10/22		24	2-5	.400	1-3	.333	0-0	.000	0	0	0	1	1	0	0	1	5
William & Mary	11/13/22		16	2-7	.286	1-3	.333	2-2	1.000	0	0	0	4	0	0	0	0	7
vs. Old Dominion	11/17/22		19	1-2	.500	0-0	.000	0-0	.000	0	1	1	1	2	0	0	0	2
vs. Penn State	11/18/22		16	0-2	.000	0-2	.000	2-2	1.000	1	3	4	2	1	0	0	0	2
at College of Charleston	11/20/22		25	2-6	.333	0-3	.000	1-1	1.000	1	3	4	3	2	1	0	0	5
Charleston Southern	11/25/22		16	0-2	.000	0-1	.000	0-0	.000	0	1	1	0	0	0	0	0	0
Minnesota	11/28/22		21	1-2	.500	1-2	.500	0-0	.000	0	3	3	1	2	0	0	0	3
North Carolina	12/4/22		21	2-7	.286	1-4	.250	3-4	.750	5	3	8	3	1	0	0	0	8
Dayton	12/7/22		22	1-4	.250	0-2	.000	0-0	.000	0	2	2	0	3	0	0	0	2
vs. Oklahoma State	12/11/22		14	1-3	.333	0-2	.000	0-0	.000	0	1	1	0	0	0	0	0	2
Grambling State	12/17/22		22	2-3	.667	0-1	.000	0-1	.000	0	2	2	1	3	2	0	1	4
at Boston College	12/21/22		21	0-2	.000	0-1	.000	0-0	.000	0	5	5	0	1	1	0	0	0
at Wake Forest	12/31/22		28	1-4	.250	1-2	.500	0-0	.000	0	3	3	4	1	1	0	0	3
Clemson	1/4/23		9	0-1	.000	0-0	.000	0-0	.000	0	2	2	0	0	1	0	0	0
NC State	1/7/23	*	28	3-5	.600	0-1	.000	0-0	.000	1	1	2	0	3	0	0	0	6
at Syracuse	1/11/23	*	21	0-3	.000	0-1	.000	0-0	.000	1	1	2	1	0	0	0	0	0
at Virginia	1/18/23		19	3-5	.600	2-3	.667	0-0	.000	1	3	4	0	0	0	0	0	8
at Clemson	1/21/23		28	2-3	.667	2-2	1.000	0-0	.000	0	1	1	1	0	0	0	1	6
Duke	1/23/23		22	2-4	.500	1-2	.500	1-2	.500	1	4	5	3	1	1	0	0	6
Syracuse	1/28/23	*	35	4-6	.667	3-5	.600	0-0	.000	1	0	1	4	0	2	0	2	11
at Miami	1/31/23																	
Virginia	2/4/23																	
Boston College	2/8/23																	
at Notre Dame	2/11/23																	
at Georgia Tech	2/15/23																	
Pitt	2/18/23																	
Miami	2/21/23																	
at Duke	2/25/23																	
at Louisville	2/28/23																	
Florida State	3/4/23																	

	This Season
Scored 10+ Points	1
Scored 20+ Points	-
Led Tech in Scoring	-
Made multiple 3FGs	3
Led Tech in 3FGM	2
Shot over 40% from 3	6
Had a Double-Double	-
Had Multiple Assists	7
Had Multiple Steals	1



	GP-GS	MIN	AVG	FG-FGA	FG%	3FG-FGA	3FG%	FT-FTA	FT%	OFF-DEF-TOT	AVG	PF-FO	AST	то	BLK	STL	PTS	AVG
2022-23	21-3	450	21.4	31-83	.373	13-42	.310	9-12	.750	12-41-53	2.5	29-0	23	10	0	6	84	4.0
TOTAL	21-3	450	21.4	31-83	.373	13-42	.310	9-12	.750	12-41-53	2.5	29-0	23	10	0	6	84	4.0

3 SEAN PEDULLA



<u>SEASUN/</u>	CAREER BESTS
POINTS Season Career	22 vs. William & Mary (11/13/22) 22 vs. William & Mary (11/13/22)
REBOUNDS Season Career	7 at Clemson (1/21/23) 7 at Clemson (1/21/23)
Assists Season Career	8 vs. Delaware State (11/7/22) 8 vs. Delaware State (11/7/22)
BLOCKS Season Career	1 (4x), last at Virginia (1/18/23) 1 (5x), last at Virginia (1/18/23)
STEALS Season Career	4 at Clemson (1/21/23) 4 at Clemson (1/21/23)
MINUTES Season Career	44 at Boston College (12/21/22) 44 at Boston College (12/21/22)
FIELD GOAL Season Career	S MADE 9 vs. Lehigh (11/10/22) 9 vs. Lehigh (11/10/22)
FIELD GOAL Season Career	S ATTEMPTED 18 (3x), last at Clemson (1/21/23) 18 (3x), last at Clemson (1/21/23)
3-PT. FIELD Season Career	GOALS MADE 5 vs. Delaware State (11/7/22) 6 at Florida State (1/29/22)
3-PT. FIELD Season Career	GOALS ATTEMPTED 11 at Syracuse (1/11/23) 11 at Syracuse (1/11/23)
FREE THRO Season Career	NS MADE 7 vs. Grambling (12/17/22) 10 vs. Texas (3/18/22)
FREE THRO Season Career	NS ATTEMPTED 9 vs. Grambling (12/17/22) 10 vs. Texas (3/18/22)
CAREER S	TATS

C

SOPHOMORE Guard	6-1 195 Sports Media and Analytics
Edmond, Oklahoma	Edmond Memorial

- Will take over the reins at point guard following the Last name pronounced: puh-DOOL-uh graduation of Storm Murphy.
- Solid sharpshooter from downtown shot over 40% from three 18 times as a freshman.
- Posted a career-high 20 points at Florida State, which was the turning point in the Hokies' 2021-22 season. He drilled 6 of 7 from long range in that game.
- Guided Edmond Memorial to three state tournaments.
- Two-time all-state selection and COAC Offensive Player of the Year that averaged 17.6 points a game • as a senior.
- Rated the 165th-best prospect in the 2021 class on 247Sports.
- Tabbed the second-best player in the state of Oklahoma and the 25th-best point guard nationally, according to 247Sports.
- Chose the Hokies over Minnesota and Oklahoma State.
- One of Dominic and Bernadette Pedulla's nine children. His siblings JJ, Edmund and Claire won state • championships in high school basketball, while Brendan won a state championship in rugby.

2022-23 GAME-BY-GAME STATS

OPPONENT	DATE	ST	MIN	FG-FGA	PCT	3FG-FGA	PCT	FT-FTA	PCT	OFF	DEF	тот	PF	Α	т/о	BLK	STL	PTS
Delaware State	11/7/22	*	29	5-12	.417	5-8	.625	3-4	.750	0	4	4	1	8	2	0	1	18
Lehigh	11/10/22	*	33	9-17	.529	1-5	.200	1-1	1.000	0	3	3	0	2	0	1	0	20
William & Mary	11/13/22	*	36	7-11	.636	4-7	.571	4-4	1.000	1	3	4	2	4	1	1	1	22
vs. Old Dominion	11/17/22	*	34	7-15	.467	2-5	.400	2-5	.400	0	4	4	2	7	1	0	0	18
vs. Penn State	11/18/22	*	38	5-13	.385	0-6	.000	0-0	.000	0	1	1	1	3	1	0	3	10
at College of Charleston	11/20/22	*	34	7-15	.467	1-5	.200	2-2	1.000	0	3	3	3	3	4	0	2	17
Charleston Southern	11/25/22	*	37	6-10	.600	1-2	.500	2-3	.667	0	4	4	1	3	1	0	0	15
Minnesota	11/28/22	*	35	8-13	.615	1-3	.333	0-0	.000	1	3	4	2	2	1	0	0	17
North Carolina	12/4/22	*	36	5-14	.357	1-5	.200	3-4	.750	0	4	4	4	4	2	0	0	14
Dayton	12/7/22	*	27	8-13	.615	2-5	.400	1-1	1.000	0	1	1	5	2	1	0	2	19
vs. Oklahoma State	12/11/22	*	39	6-16	.375	2-4	.500	2-3	.667	1	4	5	3	4	1	0	1	16
Grambling State	12/17/22	*	33	5-12	.417	4-8	.500	7-9	.778	1	4	5	1	6	3	0	2	21
at Boston College	12/21/22	*	44	7-16	.438	1-5	.200	3-3	1.000	1	1	2	5	5	4	0	0	18
at Wake Forest	12/31/22	*	38	6-18	.333	1-9	.111	5-5	1.000	1	3	4	4	7	3	0	3	18
Clemson	1/4/23	*	37	5-18	.278	4-9	.444	0-0	.000	0	5	5	4	4	3	1	0	14
NC State	1/7/23	*	40	5-13	.385	1-3	.333	8-8	1.000	1	4	5	4	4	4	0	1	19
at Syracuse	1/11/23	*	40	3-15	.200	2-11	.182	2-2	1.000	0	6	6	3	7	2	0	2	10
at Virginia	1/18/23	*	40	4-9	.444	2-6	.333	0-0	.000	0	1	1	4	3	2	1	2	10
at Clemson	1/21/23	*	35	2-13	.154	1-7	.143	2-2	1.000	1	6	7	2	2	3	0	4	7
Duke	1/23/23	*	39	4-8	.500	3-5	.600	5-5	1.000	0	2	2	1	5	2	0	2	16
Syracuse	1/28/23	*	17	1-4	.250	1-3	.333	3-4	.750	0	3	3	4	2	2	0	2	6
at Miami	1/31/23																	
Virginia	2/4/23																	
Boston College	2/8/23																	
at Notre Dame	2/11/23																	
at Georgia Tech	2/15/23																	
Pitt	2/18/23																	
Miami	2/21/23																	
at Duke	2/25/23																	
at Louisville	2/28/23																	
Florida State	3/4/23																	

	This Season	Career
Scored 10+ Points	19	24
Scored 20+ Points	3	4
Led Tech in Scoring	10	11
Made 3+ 3FGs	5	9
Led Tech in 3FGM	5	9
Shot over 40% from 3	9	27
Had a Double-Double	-	-
Had Multiple Assists	21	34
Had Multiple Steals	10	13



	GP-GS	MIN	AVG	FG-FGA	FG%	3FG-FGA	3FG%	FT-FTA	FT%	OFF-DEF-TOT	AVG	PF-FO	AST	то	BLK	STL	PTS	AVG
2021-22	36-0	467	13.0	62-145	.428	34-76	.447	36-40	.900	6-36-42	1.2	54-2	47	31	1	21	194	5.4
2022-23	21-21	740	35.2	115-275	.418	40-121	.331	55-65	.846	8-69-77	3.7	56-2	87	43	4	28	325	15.5
TOTAL	57-21	1207	21.2	177-420	.421	74-197	.376	91-105	.867	14-105-119	2.1	110-4	134	74	5	49	519	9.1

4 DARREN BUCHANAN JR.



SEASON/CAREER BESTS

POINTS Season - Career -
REBOUNDS Season - Career -
ASSISTS Season - Career -
BLOCKS Season - Career -
STEALS Season - Career -
MINUTES Season - Career -
F TELD GOALS MADE Season - Career -
F IELD GOALS ATTEMPTED Season - Career -
3-PT. FIELD GOALS MADE Season - Career -
3-PT. FIELD GOALS ATTEMPTED Season - Career -
FREE THROWS MADE

FREE THRUWS MAU Season -Career -

FREE THROWS ATTEMPTED Season -

Career

Cureer	

• Will redshirt the 2022-23 season.

Name pronounced: DARE-in BUH-can-in

- A four-year letterwinner at Woodrow Wilson in
- Washington, D.C.
- 2022 D.C. Gatorade Player of the Year and All-Met Player of the Year.
 Two-time DCIAA Player of the Year and two-time DCIAA champion.
- Two-time all-state first team selection, All-Met first team as a senior (joining teammate Rodney Rice) and two-time DCIAA first team.

FRESHMAN Forward | 6-7 | 235 | Communication

Washington, D.C. | Woodrow Wilson

- Averaged 17 points, 10 rebounds, four assists and three steals during his four-year career at Woodrow Wilson.
- Coached by Osman Bangura and Angelo Hernandez while playing for Team Durant on the Nike EYBL circuit for three years.
- Tabbed the second-best player in Washington, D.C., and the 47th-best small forward nationally, according to 247Sports; Three-star recruit according to multiple outlets.
- Chose the Hokies over Georgetown, Rutgers, George Mason and George Washington.
- Related to former NFL tight end Vernon Davis.

2022-23 GAME-BY-GAME STATS

OPPONENT	DATE	ST	MIN	FG-FGA	PCT	3FG-FGA	PCT	FT-FTA	PCT	OFF	DEF	тот	PF	A	T/0	BLK	STL	PT
Delaware State	11/7/22							DNP										
Lehigh	11/10/22							DNP										
William & Mary	11/13/22							DNP										
vs. Old Dominion	11/17/22							DNP										
vs. Penn State	11/18/22							DNP										
at College of Charleston	11/20/22							DNP										
Charleston Southern	11/25/22							DNP										
Minnesota	11/28/22							DNP										
North Carolina	12/4/22							DNP										
Dayton	12/7/22							DNP										
vs. Oklahoma State	12/11/22							DNP										
Grambling State	12/17/22							DNP										
at Boston College	12/21/22							DNP										
at Wake Forest	12/31/22							DNP										
Clemson	1/4/23							DNP										
NC State	1/7/23							DNP										
at Syracuse	1/11/23							DNP										
at Virginia	1/18/23							DNP										
at Clemson	1/21/23							DNP										
Duke	1/23/23							DNP										
Syracuse	1/28/23							DNP										
at Miami	1/31/23																	
Virginia	2/4/23																	
Boston College	2/8/23																	
at Notre Dame	2/11/23																	
at Georgia Tech	2/15/23																	
Pitt	2/18/23																	
Miami	2/21/23																	
at Duke	2/25/23																	
at Louisville	2/28/23																	
Florida State	3/4/23																	

This Concor

PRODUCTION TRACKER

	i his Season
Scored 10+ Points	-
Had 5+ Rebounds	-
Had Multiple Blocks	-
Led Tech in Blocks	-
Had Multiple Steals	-
Shot over 50% from the floor	-
Played 10+ Minutes	-
Shot 5+ Free Throws	-
Had Multiple Dunks	-



CAREER STATS

	GP-GS	MIN	AVG	FG-FGA	FG%	3FG-FGA	3FG%	FT-FTA	FT%	OFF-DEF-TOT	AVG	PF-FO	AST	то	BLK	STL	PTS	AVG
2022-23																		
TOTAL																		

5 PATRICK WESSLER



SEASON/CAREER BESTS

POINTS Season	
Career	-
REBOUNDS)
Season	-
Career	-
ASSISTS	
Season	-
Career	-
BLOCKS	
Season	-
Career	-
STEALS	
Season	-
Career	-
MINUTES	
Season	-
Career	-
FIELD GOA	LS MADE
Season	-
Career	-
	LS ATTEMPTED
Season	-
Career	-
3-PT. FIELD) GOALS MADE
Season	-
Career	-
3-PT. FIELD) GOALS ATTEMPTED
3-PT. FIELI Season Career) GOALS ATTEMPTED -

FREE THROWS MADE

Season -Career -

FREE THROWS ATTEMPTED

Season -Career -

Career

CAREER STATS

FRESHMAN Center 7-0 245 Business Marketing
Matthews, North Carolina Combine Academy

• Will redshirt the 2022-23 season.

Last name pronounced: WES-lerr

- Invited to the Allen Iverson 24K Showcase game in Memphis.
 Played his final two seasons at Combine Academy where he guided the program to a state championship in 2021-22.
- Averaged 18 points, 14 rebounds and 2.3 blocks as a senior, while Combine ended the season ranked No. 20 in the country with a 25-5 record.
- Named 2020-21 HoopState Network Sixth Man of the Year.
- Played his freshman and sophomore seasons at David W. Butler High School in Matthews, N.C.
- Southwestern 4A Conference Player of the Year.
- Competed for CC Elite on the AAU circuit.
 Bated the 148th-best prospect in the 2022 class by 247Sr
- Rated the 148th-best prospect in the 2022 class by 247Sports; Tabbed the third-best player in the state of North Carolina and the 24th-best center nationally, according to 247Sports.
- Chose the Hokies over Providence, Southern Cal, NC State and Ole Miss.

2022-23 GAME-BY-GAME STATS

OPPONENT	DATE	ST	MIN	FG-FGA	PCT	3FG-FGA	PCT	FT-FTA	PCT	OFF	DEF	TOT	PF	Α	т/о	BLK	STL	PTS
Delaware State	11/7/22							DNP										
Lehigh	11/10/22							DNP										
William & Mary	11/13/22							DNP										
vs. Old Dominion	11/17/22							DNP										
vs. Penn State	11/18/22							DNP										
at College of Charleston	11/20/22							DNP										-
Charleston Southern	11/25/22							DNP										
Minnesota	11/28/22							DNP										
North Carolina	12/4/22							DNP										
Dayton	12/7/22							DNP										
vs. Oklahoma State	12/11/22							DNP										-
Grambling State	12/17/22							DNP										
at Boston College	12/21/22							DNP										
at Wake Forest	12/31/22							DNP										
Clemson	1/4/23							DNP										
NC State	1/7/23							DNP										
at Syracuse	1/11/23							DNP										
at Virginia	1/18/23							DNP										
at Clemson	1/21/23							DNP										
Duke	1/23/23							DNP										
Syracuse	1/28/23							DNP										
at Miami	1/31/23																	-
Virginia	2/4/23																	
Boston College	2/8/23																	
at Notre Dame	2/11/23																	
at Georgia Tech	2/15/23																	
Pitt	2/18/23																	-
Miami	2/21/23																	-
at Duke	2/25/23																	
at Louisville	2/28/23																	
Florida State	3/4/23																	

PRODUCTION TRACKER

	This Season
Scored 10+ Points	-
Had 5+ Rebounds	-
Had Multiple Blocks	-
Led Tech in Blocks	-
Had Multiple Steals	-
Shot over 50% from the floor	-
Played 10+ Minutes	-
Shot 5+ Free Throws	-
Had Multiple Dunks	-



GP-GS MIN AVG FG-FGA FG% 3FG-FGA 3FG% FT-FTA FT% OFF-DEF-TOT AVG PF-FO AST TO BLK STL PTS AVG

TOTAL

10 CAMDEN JOHNSON



SEASON/CAREER BESTS POINTS

Season	-
Career	3 vs. Merrimack (11/21/21)

REBOUNDS Season Career	1 (3x), last vs. Dayton (12/7/22) 1 (4x), last vs. Dayton (12/7/22)
Assists Season Career	1 (4x), last vs. Grambling (12/17/22) 1 (5x), last vs. Grambling (12/17/22)
BLOCKS Season Career	:
steals Season Career	- 1 (2x), last vs. Louisville (3/1/22)
MINUTES Season Career	8 vs. Delaware State (11/7/22) 8 vs. Delaware State (11/7/22)
FTELD GOAL Season Career	S MADE - 1 vs. Merrimack (11/21/21)
FIELD GOAL Season Career	S ATTEMPTED 1 vs. Minnesota (11/28/22) 1 (4x), last vs. Minnesota (11/28/22)
3-PT. FIELD Season Career	GOALS MADE - 1 vs. Merrimack (11/21/21)
3-PT. FIELD	GOALS ATTEMPTED

Season

Career 1 (2x), last vs. St. Bona. (12/17/21)

FREE THROWS MADE

Season -Career -

FREE THROWS ATTEMPTED

Season -

Career

CAREER STATS

SOPHOMORE Guard | 6-1 | 185 | Business Finance Waxhaw, North Carolina | Metrolina Christian Academy

- Recruited as a preferred walk-on.
- Earned full scholarship on Jan. 14, 2023.
- Averaged 14 points, 6.6 rebounds, 3.2 assists and 2.3 steals per game his senior season at Metrolina.
- Parents, Joey and Cindy Johnson, both attended Virginia Tech.

2022-23 GAME-BY-GAME STATS

OPPONENT	DATE	ST	MIN	FG-FGA	PCT	3FG-FGA	PCT	FT-FTA	PCT	OFF	DEF	TOT	PF	Α	T/0	BLK	STL	PTS
Delaware State	11/7/22		8	0-0	.000	0-0	.000	0-0	.000	1	0	1	1	1	0	0	0	C
Lehigh	11/10/22		2	0-0	.000	0-0	.000	0-0	.000	0	1	1	0	0	0	0	0	C
William & Mary	11/13/22		2	0-0	.000	0-0	.000	0-0	.000	0	0	0	0	1	0	0	0	C
vs. Old Dominion	11/17/22							DNP										
vs. Penn State	11/18/22							DNP										
at College of Charleston	11/20/22							DNP										
Charleston Southern	11/25/22							DNP										
Minnesota	11/28/22		2	0-1	.000	0-0	.000	0-0	.000	0	0	0	0	0	0	0	0	0
North Carolina	12/4/22							DNP										
Dayton	12/7/22		2	0-0	.000	0-0	.000	0-0	.000	0	1	1	0	1	1	0	0	0
vs. Oklahoma State	12/11/22							DNP										
Grambling State	12/17/22		4	0-0	.000	0-0	.000	0-0	.000	0	0	0	1	1	0	0	0	0
at Boston College	12/21/22							DNP										
at Wake Forest	12/31/22							DNP										
Clemson	1/4/23							DNP										
NC State	1/7/23							DNP										
at Syracuse	1/11/23							DNP										
at Virginia	1/18/23							DNP										
at Clemson	1/21/23							DNP										
Duke	1/23/23							DNP										
Syracuse	1/28/23							DNP										
at Miami	1/31/23																	
Virginia	2/4/23																	
Boston College	2/8/23																	
at Notre Dame	2/11/23																	
at Georgia Tech	2/15/23																	
Pitt	2/18/23																	
Miami	2/21/23																	
at Duke	2/25/23																	
at Louisville	2/28/23																	
Florida State	3/4/23																	

	This Season	Career
Scored 5+ Points	-	-
Scored 10+ Points	-	-
Made Multiple 3FGs	-	-
Made 3+ 3FGs	-	-
Led Tech in 3FGM	-	-
Shot over 40% from 3	-	1
Played 5+ Minutes	1	1
Had Multiple Assists	-	-
Had Multiple Steals	-	-



	GP-GS	MIN	AVG	FG-FGA	FG%	3FG-FGA	3FG%	FT-FTA	FT%	OFF-DEF-TOT	AVG	PF-FO	AST	то	BLK	STL	PTS	AVG
2021-22	10-0	17	1.7	1-3	.333	1-2	.500	0-0	.000	0-2-2	0.2	1-0	1	0	0	2	3	0.3
2022-23	6-0	20	3.3	0-1	.000	0-0	.000	0-0	.000	1-2-3	0.5	2-0	4	1	0	0	0	0.0
TOTAL	16-0	37	2.3	1-4	.250	1-2	.500	0-0	.000	1-4-5	0.3	3-0	5	1	0	2	3	0.2

11 JOHN CAMDEN



SEASUN/	CAREER BESTS	
POINTS Season Career	8 vs. Syracuse (1/28/23) 8 vs. Syracuse (1/28/23)	
REBOUNDS Season Career	6 vs. Syracuse (1/28/23) 6 vs. Syracuse (1/28/23)	
Assists Season Career	3 vs. Syracuse (1/28/23) 3 vs. Syracuse (1/28/23)	
BLOCKS Season Career	1 (2x), last at Virginia (1/18/23) 1 (2x), last at Virginia (1/18/23)	
STEALS Season Career	:	
MINUTES Season Career	27 vs. Syracuse (1/28/23) 27 vs. Syracuse (1/28/23)	
FTELD GOAL Season Career	S MADE 3 vs. Syracuse (1/28/23) 3 vs. Syracuse (1/28/23)	
FIELD GOAL Season Career	8 ATTEMPTED 8 vs. Syracuse (1/28/23) 8 vs. Syracuse (1/28/23)	
3-PT. FIELD Season Career	GOALS MADE 2 vs. Delaware State (11/7/22) 2 vs. Delaware State (11/7/22)	
3-PT. FIELD Season Career	GOALS ATTEMPTED 5 vs. Syracuse (1/28/23) 5 vs. Syracuse (1/28/23)	
FREE THROW Season Career	VS MADE 3 at Wake Forest (12/31/22) 3 at Wake Forest (12/31/22)	
FREE THRON Season Career	VS ATTEMPTED 5 at Wake Forest (12/31/22) 5 at Wake Forest (12/31/22)	

CAREER STATS

R-FRESHMAN Forward	6-8	215	Business Management
Downingtown, Pennsylv	/ania	Mem	nphis

- Will be a versatile wing for Coach Young, who can play the 3 and the 4.
- Transferred from Memphis; battled a right foot injury most of freshman season.
- Chose the Hokies over LSU during the transfer process.
- Played senior season at Brewster Academy in Wolfeboro, N.H.
- Was rated a four-star recruit and the 90th-ranked player in the nation by Rivals.
- Averaged 15.8 points per game as a junior at Archbishop Carroll (Pa.) in 2019-20.
- Father, Tex, graduated from Virginia Tech in 1993.
- Sisters, Meg and Heather, played lacrosse at Ohio State and Drexel, respectively.
- Other older sister, Anna, plays basketball at Penn State.

2022-23 GAME-BY-GAME STATS

OPPONENT	DATE	ST	MIN	FG-FGA	PCT	3FG-FGA	PCT	FT-FTA	PCT	OFF	DEF	тот	PF	A	T/0	BLK	STL	PTS
Delaware State	11/7/22		19	2-4	.500	2-4	.500	0-0	.000	0	2	2	3	0	0	0	0	6
Lehigh	11/10/22		8	0-0	.000	0-0	.000	0-0	.000	0	1	1	2	0	0	0	0	C
William & Mary	11/13/22		9	1-4	.250	0-3	.000	0-0	.000	1	0	1	2	0	1	0	0	2
vs. Old Dominion	11/17/22		2	0-0	.000	0-0	.000	0-0	.000	0	1	1	0	0	0	0	0	0
vs. Penn State	11/18/22							DNP										
at College of Charleston	11/20/22		1	0-0	.000	0-0	.000	0-0	.000	0	0	0	0	0	0	0	0	0
Charleston Southern	11/25/22							DNP										
Minnesota	11/28/22							DNP										
North Carolina	12/4/22							DNP										-
Dayton	12/7/22		3	0-1	.000	0-1	.000	0-0	.000	0	0	0	0	0	0	0	0	0
vs. Oklahoma State	12/11/22							DNP										
Grambling State	12/17/22		5	0-1	.000	0-1	.000	0-0	.000	0	1	1	0	0	0	0	0	0
at Boston College	12/21/22		0	0-0	.000	0-0	.000	0-0	.000	0	0	0	0	0	0	0	0	0
at Wake Forest	12/31/22		15	1-3	.333	1-3	.333	3-5	.600	0	1	1	1	0	0	1	0	6
Clemson	1/4/23		10	0-3	.000	0-1	.000	0-0	.000	1	1	2	1	0	0	0	0	0
NC State	1/7/23		14	0-2	.000	0-2	.000	0-0	.000	0	1	1	1	0	0	0	0	0
at Syracuse	1/11/23							DNP										
at Virginia	1/18/23		1	0-0	.000	0-0	.000	0-0	.000	0	0	0	0	0	0	1	0	0
at Clemson	1/21/23							DNP										
Duke	1/23/23							DNP										
Syracuse	1/28/23		27	3-8	.375	1-5	.200	1-2	.500	3	3	6	1	3	0	0	0	8
at Miami	1/31/23																	
Virginia	2/4/23																	
Boston College	2/8/23																	
at Notre Dame	2/11/23																	
at Georgia Tech	2/15/23																	
Pitt	2/18/23																	
Miami	2/21/23																	
at Duke	2/25/23																	
at Louisville	2/28/23								_									
Florida State	3/4/23																	

	This Season	Career
Scored 5+ Points	3	3
Scored 10+ Points	-	-
Made Multiple 3FGs	1	1
Made 3+ 3FGs	-	-
Led Tech in 3FGM	-	-
Shot over 40% from 3	1	1
Played 5+ Minutes	7	7
Had Multiple Assists	1	1
Had Multiple Steals	-	-



	GP-GS	MIN	AVG	FG-FGA	FG%	3FG-FGA	3FG%	FT-FTA	FT%	OFF-DEF-TOT	AVG	PF-FO	AST	то	BLK	STL	PTS	AVG
2021-22	1-0	1	1.0	0-0	.000	0-0	.000	0-0	.000	0-1-1	1.0	0-0	0	0	0	0	0	0.0
2022-23	13-0	114	8.8	7-26	.269	4-20	.200	4-7	.571	5-11-16	1.2	11-0	3	1	2	0	22	1.7
TOTAL	14-0	115	8.2	7-26	.269	4-20	.200	4-7	.571	5-12-17	1.2	11-0	3	1	2	0	22	1.6

13 DARIUS MADDOX



JLAJUN/	GARLER DEUTU	2022-0
Points Season Career	16 vs. NC State (1/7/23) 20 vs. North Carolina (3/11/22)	OPPONEN Delaware S Lehigh William & M
REBOUNDS Season Career	8 at Boston College (12/21/22) 8 at Boston College (12/21/22)	vs. Old Don vs. Penn Sta at College of Charleston
ASSISTS Season Career	3 (3x), last vs. Clemson (1/4/23) 4 vs. Miami (1/26/22)	Minnesota North Carol Dayton vs. Oklahon
BLOCKS Season Career	2 at Syracuse (1/11/23) 2 (3x), last at Syracuse (1/11/23)	Grambling at Boston C at Wake Fo Clemson
STEALS Season Career	2 (2x), last vs. Clemson (1/4/23) 3 at Florida State (1/29/22)	NC State at Syracuse at Virginia at Clemson Duke
MINUTES Season Career	40 at Boston College (12/21/22) 40 at Boston College (12/21/22)	Syracuse at Miami Virginia Boston Coll
FIELD GOAL Season Career	5 MADE 5 (7x), last at Virginia (1/18/23) 7 vs. North Carolina (3/11/22)	at Notre Da at Georgia Pitt Miami
FIELD GOAL Season Career	S ATTEMPTED 15 at Boston College (12/21/22) 15 at Boston College (12/21/22)	at Duke at Louisville Florida Stat
3-PT. FIELD Season Career	GOALS MADE 4 vs. NC State (1/7/23) 4 (2x), last vs. NC State (1/7/23)	
3-PT. FIELD Season Career	GOALS ATTEMPTED 6 (2x), last vs. NC State (1/7/23) 6 (2x), last vs. NC State (1/7/23)	PRODU Scored 10
FREE THRON Season Career	NS MADE 4 vs. Delaware State (11/7/22) 4 (3x), last vs. Delaware St. (11/7/22)	Scored 20 Led Tech Made 3+ 3 Led Tech
FREE THRON Season Career	NS ATTEMPTED 5 vs. Delaware State (11/7/22) 5 vs. Delaware State (11/7/22)	Shot over Had a Do Had Multi Had Multi
CADEED 61	ГЛТС	

CAREER STATS

JUNIOR Guard | 6-5 | 180 | Sports Media and Analytics Bowie, Maryland | Oak Hill Academy

• Potential to have a breakout season.

- 2022 ACC All-Tournament Second Team; dropped career-high 20 points vs. UNC in semis.
- Two game-winning 3-pointers in four games: at Miami and vs. Clemson.
- Dropped in a career-high 14 points on 4-of-8 shooting vs. Cornell; also set or tied career highs in rebounds (four), minutes played (23), field goals made (four) and free throws made (four).
- Appeared in 11 games in 2020-21, recording a season-high nine points vs. Coppin State (12/19/20).
- Rated 84th overall and the 14th-best shooting guard on 247 Sports.
- Chose the Hokies over Cincinnati, Creighton, Georgetown and Seton Hall.

2022-23 GAME-BY-GAME STATS

OPPONENT	DATE	ST	MIN	FG-FGA	PCT	3FG-FGA	PCT	FT-FTA	PCT	OFF	DEF	тот	PF	Α	T/0	BLK	STL	PTS
Delaware State	11/7/22	*	27	5-8	.625	0-1	.000	4-5	.800	0	3	3	0	0	0	0	1	1
Lehigh	11/10/22	*	24	3-7	.429	0-3	.000	2-2	1.000	0	4	4	0	0	0	0	0	
William & Mary	11/13/22	*	31	5-9	.556	2-2	1.000	2-2	1.000	1	1	2	1	3	0	0	1	14
vs. Old Dominion	11/17/22	*	35	4-11	.364	2-5	.400	2-2	1.000	0	2	2	2	2	0	0	0	12
vs. Penn State	11/18/22	*	33	5-8	.625	1-2	.500	0-0	.000	3	2	5	1	1	1	0	0	1
at College of Charleston	11/20/22	*	22	4-9	.444	0-4	.000	0-0	.000	1	1	2	4	0	1	0	1	6
Charleston Southern	11/25/22	*	34	5-13	.385	1-4	.250	1-2	.500	2	0	2	3	0	2	0	0	12
Minnesota	11/28/22	*	30	1-7	.143	0-2	.000	2-2	1.000	3	1	4	1	2	1	1	0	4
North Carolina	12/4/22	*	37	1-6	.167	0-2	.000	0-0	.000	0	4	4	4	2	1	0	1	2
Dayton	12/7/22	*	31	5-13	.385	2-5	.400	0-0	.000	1	4	5	1	3	1	0	1	12
vs. Oklahoma State	12/11/22	*	33	3-9	.333	1-3	.333	0-0	.000	3	0	3	2	0	2	1	0	7
Grambling State	12/17/22	*	34	3-9	.333	1-4	.250	0-0	.000	2	1	3	1	1	0	1	1	7
at Boston College	12/21/22	*	40	4-15	.267	2-6	.333	0-0	.000	5	3	8	2	0	1	0	0	10
at Wake Forest	12/31/22	*	25	2-6	.333	0-1	.000	1-1	1.000	0	2	2	2	1	0	0	2	5
Clemson	1/4/23	*	36	4-11	.364	1-5	.200	2-2	1.000	2	2	4	1	3	1	0	2	1
NC State	1/7/23	*	38	5-12	.417	4-6	.667	2-2	1.000	0	2	2	4	1	0	1	0	16
at Syracuse	1/11/23	*	30	0-3	.000	0-1	.000	3-4	.750	1	0	1	1	2	0	2	1	3
at Virginia	1/18/23	*	25	5-9	.556	3-4	.750	0-0	.000	0	4	4	3	1	0	1	0	13
at Clemson	1/21/23	*	20	0-6	.000	0-2	.000	0-0	.000	2	1	3	2	0	1	0	0	C
Duke	1/23/23		6	0-0	.000	0-0	.000	0-0	.000	0	0	0	0	0	0	0	0	C
Syracuse	1/28/23							DNP										
at Miami	1/31/23																	
Virginia	2/4/23																	
Boston College	2/8/23																	
at Notre Dame	2/11/23																	
at Georgia Tech	2/15/23																	
Pitt	2/18/23																	
Miami	2/21/23																	
at Duke	2/25/23																	
at Louisville	2/28/23																	
Florida State	3/4/23																	

This Season	Career
10	18
-	1
1	3
2	8
4	9
6	29
-	-
7	11
2	3
	10 - 1 2 4



	GP-GS	MIN	AVG	FG-FGA	FG%	3FG-FGA	3FG%	FT-FTA	FT%	OFF-DEF-TOT	AVG	PF-FO	AST	то	BLK	STL	PTS	AVG
2020-21	11-0	35	3.2	3-11	.273	3-7	.429	0-0	.000	2-0-2	0.2	3-0	3	1	1	0	9	0.8
2021-22	36-0	612	17.0	82-160	.513	40-79	.506	26-33	.788	17-52-69	1.9	42-0	19	20	8	11	230	6.4
2022-23	20-19	590	29.5	64-171	.374	20-62	.323	21-24	.875	26-37-63	3.2	35-0	22	12	7	11	169	8.5
TOTAL	67-19	1237	18.5	149-342	.436	63-148	.426	47-57	.825	45-89-134	2.0	80-0	44	33	16	22	408	6.1

14 OWYN DAWYOT



SEASON/CAREER BESTS POINTS Season 2 vs. Davton (12/7/22) 2 vs. Dayton (12/7/22) Career REBOUNDS 1 vs. William & Mary (11/13/22) Season 1 vs. William & Mary (11/13/22) Career ASSISTS Season -Career BLOCKS Season -Career STEALS Season . Career -MINUTES 2 vs. Dayton (12/7/22) Season 2 vs. Dayton (12/7/22) Career FIELD GOALS MADE Season 1 vs. Dayton (12/7/22) 1 vs. Dayton (12/7/22) Career FIELD GOALS ATTEMPTED Season 1 (2x), last vs. Dayton (12/7/22) 1 (2x), last vs. Dayton (12/7/22) Career **3-PT. FIELD GOALS MADE** Season -Career **3-PT. FIELD GOALS ATTEMPTED** Season 1 vs. William & Mary (11/13/22) Career 1 vs. William & Mary (11/13/22) FREE THROWS MADE Season Career -**FREE THROWS ATTEMPTED** Season Career

CAREER STATS

FRESHMAN Guard 6-2 190 Sports Media and Analytics
Roanoke, Virginia Cave Spring

• Recruited as a preferred walk-on.

Name pronounced: OWE-in DOY-yacht

- VHSCA Class 3 State Co-Player of the Year as a senior.
 Led Cave Spring to the 2022 VHSL Class 3 state title, knocking down the game-winning free throw for a 76-75 victory over Petersburg.
- Scored a game-high 29 points in that state final.
- Averaged 16.2 points, 4.5 rebounds, 2.1 assists, and 2.3 steals per game in 2021-22.
- Earned First-Team All-District, First-Team All-Region and First-Team All-State as a senior.
- Transferred from Salem to Cave Spring for his senior season.
- Set the Cave Spring record for wins in a season with 29 during the 2021-22 campaign.
- Grandfather, Peter Dawyot, played football at Virginia Tech.

2022-23 GAME-BY-GAME STATS

OPPONENT	DATE	ST	MIN	FG-FGA	PCT	3FG-FGA	PCT	FT-FTA	PCT	OFF	DEF	TOT	PF	Α	T/0	BLK	STL	PTS
Delaware State	11/7/22		1	0-0	.000	0-0	.000	0-0	.000	0	0	0	0	0	0	0	0	C
Lehigh	11/10/22							DNP										
William & Mary	11/13/22		1	0-1	.000	0-1	.000	0-0	.000	0	1	1	0	0	0	0	0	0
vs. Old Dominion	11/17/22							DNP										
vs. Penn State	11/18/22							DNP										
at College of Charleston	11/20/22							DNP										
Charleston Southern	11/25/22							DNP										
Minnesota	11/28/22							DNP										
North Carolina	12/4/22							DNP										
Dayton	12/7/22		2	1-1	1.000	0-0	.000	0-0	.000	0	0	0	1	0	0	0	0	2
vs. Oklahoma State	12/11/22							DNP										
Grambling State	12/17/22		1	0-0	.000	0-0	.000	0-0	.000	0	0	0	0	0	0	0	0	0
at Boston College	12/21/22							DNP										
at Wake Forest	12/31/22							DNP										
Clemson	1/4/23							DNP										
NC State	1/7/23							DNP										
at Syracuse	1/11/23							DNP										-
at Virginia	1/18/23							DNP										
at Clemson	1/21/23							DNP										
Duke	1/23/23							DNP										
Syracuse	1/28/23							DNP										
at Miami	1/31/23																	-
Virginia	2/4/23																	
Boston College	2/8/23																	
at Notre Dame	2/11/23																	
at Georgia Tech	2/15/23																	
Pitt	2/18/23																	
Miami	2/21/23																	-
at Duke	2/25/23																	
at Louisville	2/28/23																	
Florida State	3/4/23																	

	This Season
Scored 5+ Points	-
Scored 10+ Points	-
Made Multiple 3FGs	-
Made 3+ 3FGs	-
Led Tech in 3FGM	-
Shot over 40% from 3	-
Played 5+ Minutes	-
Had Multiple Assists	-
Had Multiple Steals	-



	GP-GS	MIN	AVG	FG-FGA	FG%	3FG-FGA	3FG%	FT-FTA	FT%	OFF-DEF-TOT	AVG	PF-FO	AST	то	BLK	STL	PTS	AVG
2022-23	4-0	5	1.3	1-2	.500	0-1	.000	0-0	.000	0-1-1	0.3	1-0	0	0	0	0	2	0.5
TOTAL	4-0	5	1.3	1-2	.500	0-1	.000	0-0	.000	0-1-1	0.3	1-0	0	0	0	0	2	0.5

15 LYNN KIDD



<u>season/</u>	CAREER BESTS
POINTS Season Career	14 vs. NC State (1/7/23) 14 vs. NC State (1/7/23)
REBOUNDS Season Career	10 vs. Delaware State (11/7/22) 10 vs. Delaware State (11/7/22)
ASSISTS Season Career	3 vs. Delaware State (11/7/22) 3 vs. Delaware State (11/7/22)
BLOCKS Season Career	2 (2x), last vs. Grambling (12/17/22) 2 (3x), last vs. Grambling (12/17/22)
STEALS Season Career	1 (2x), last vs. Grambling (12/17/22) 1 (2x), last vs. Grambling (12/17/22)
MINUTES Season Career	24 vs. Delaware State (11/7/22) 24 vs. Delaware State (11/7/22)
FIELD GOAL Season Career	S MADE 7 vs. NC State (1/7/23) 7 vs. NC State (1/7/23)
FIELD GOAL Season Career	S ATTEMPTED 9 vs. CSU (11/25/22) 9 vs. CSU (11/25/22)
3-PT. FIELD Season Career	GOALS MADE - -
3-PT. FIELD Season Career	GOALS ATTEMPTED - -
FREE THRON Season Career	NS MADE 3 at Wake Forest (12/31/22) 3 at Wake Forest (12/31/22)
FREE THRON Season	NS ATTEMPTED 5 (2x), last at Clemson (1/21/23)

5 (2x), last at Clemson (1/21/23)

13.4 51-79

8.9 56-93

.646

.602

0-0

0-0

282

340

CAREE

2022-23 21-5

TOTAL 38-5

Career

_	CAREEN	SIAIS															
		GP-GS	MIN	AVG	FG-FGA	FG%	3FG-FGA	3FG%	FT-FTA	FT%	OFF-DEF-TOT	AVG	PF-FO	AST	то	BLK	STL
	2020-21	7-0	33	4.7	2-6	.333	0-0	.000	4-4	1.000	4-3-7	1.0	6-0	1	2	2	0
	2021-22	10-0	25	2.5	3-8	.375	0-0	.000	1-1	1.000	6-5-11	1.1	0-0	0	3	2	0

14-24

19-29

.000.

.000

JUNIOR Center | 6-10 | 235 | Sociology Gainesville, Florida | Clemson

- Look for increased production in his second season as a Hokie. •
- Played in seven games, totaling eight points in 33 minutes of action as a freshman at Clemson.
- Reclassified from the 2021 recruiting class to 2020.
- No. 77 overall prospect on ESPN's Top-100 list of high school juniors; four-star recruit.
- Chose Clemson over Virginia Tech, Miami, Wake Forest, Auburn and Florida during his initial recruitment.

2022-23 GAME-BY-GAME STATS

OPPONENT	DATE	ST	MIN	FG-FGA	PCT	3FG-FGA	PCT	FT-FTA	PCT	OFF	DEF	тот	PF	A	T/0	BLK	STL	PTS
Delaware State	11/7/22	*	24	3-4	.750	0-0	.000	2-2	1.000	4	6	10	1	3	2	0	0	8
Lehigh	11/10/22		12	3-5	.600	0-0	.000	0-0	.000	0	2	2	1	1	1	0	0	6
William & Mary	11/13/22		17	2-2	1.000	0-0	.000	2-2	1.000	2	2	4	1	0	0	0	0	6
vs. Old Dominion	11/17/22	*	12	2-5	.400	0-0	.000	1-2	.500	0	1	1	2	0	0	0	0	5
vs. Penn State	11/18/22		3	1-1	1.000	0-0	.000	0-0	.000	0	0	0	2	0	1	0	0	2
at College of Charleston	11/20/22		3	0-0	.000	0-0	.000	0-0	.000	0	1	1	1	0	1	0	0	0
Charleston Southern	11/25/22		15	5-9	.556	0-0	.000	1-1	1.000	5	3	8	1	1	0	1	0	11
Minnesota	11/28/22		16	2-3	.667	0-0	.000	0-0	.000	0	3	3	1	0	0	0	0	4
North Carolina	12/4/22		6	2-2	1.000	0-0	.000	0-0	.000	1	0	1	1	0	0	0	0	4
Dayton	12/7/22		13	3-5	.600	0-0	.000	0-0	.000	0	2	2	4	2	0	2	1	6
vs. Oklahoma State	12/11/22		10	1-2	.500	0-0	.000	0-0	.000	1	1	2	2	0	2	0	0	2
Grambling State	12/17/22		18	3-3	1.000	0-0	.000	1-3	.333	1	2	3	1	2	1	2	1	7
at Boston College	12/21/22		11	0-1	.000	0-0	.000	0-0	.000	0	4	4	1	1	1	1	0	0
at Wake Forest	12/31/22	*	18	2-5	.400	0-0	.000	3-5	.600	2	6	8	2	0	0	0	0	7
Clemson	1/4/23	*	18	2-5	.400	0-0	.000	0-0	.000	4	5	9	3	0	1	1	0	4
NC State	1/7/23		14	7-8	.875	0-0	.000	0-0	.000	1	4	5	2	0	1	0	0	14
at Syracuse	1/11/23		13	4-5	.800	0-0	.000	2-4	.500	0	6	6	1	0	1	1	0	10
at Virginia	1/18/23		15	2-2	1.000	0-0	.000	0-0	.000	0	4	4	0	0	1	0	0	4
at Clemson	1/21/23		15	4-6	.667	0-0	.000	2-5	.400	0	3	3	4	0	1	1	0	10
Duke	1/23/23	*	20	2-5	.400	0-0	.000	0-0	.000	2	2	4	2	2	0	0	0	4
Syracuse	1/28/23		10	1-1	1.000	0-0	.000	0-0	.000	0	2	2	1	0	0	1	0	2
at Miami	1/31/23																	
Virginia	2/4/23																	
Boston College	2/8/23																	
at Notre Dame	2/11/23																	
at Georgia Tech	2/15/23																	
Pitt	2/18/23																	
Miami	2/21/23																	
at Duke	2/25/23																	
at Louisville	2/28/23																	
Florida State	3/4/23																	

PRODUCTION TRACKER

	This Season	Career
Scored 10+ Points	4	4
Had 10+ Rebounds	1	1
Had Multiple Blocks	2	3
Led Tech in Blocks	4	4
Had Multiple Steals	-	-
Shot over 50% from the floor	15	18
Played 10+ Minutes	18	19
Shot 5+ Free Throws	2	2
Had Multiple Dunks	3	3

This C



14

19

10

14

.583

.655

23-59-82

33-67-100

3.9

2.6

34-0

40-0

12

13

PTS

8

7

116

131 3.4

2

2

AVG

1.1

0.7

5.5

21 GRANT BASILE



SEASON/	CAREER BESTS	2022-23 GAI
POINTS		OPPONENT
Season	30 vs. Delaware State (11/7/22)	Delaware State
-	37 at Marshall (11/12/21)	Lehigh
Career	57 at Marshall (11/12/21)	William & Mary
REBOUNDS		vs. Old Dominion
		vs. Penn State
Season	10 (3x), last at Syracuse (1/11/23)	at College of Charleston
Career	16 at NC State (12/21/21)	Charleston Southern
		Minnesota
ASSISTS		North Carolina
Season	5 vs. Syracuse (1/28/23)	Dayton
Career	5 vs. Syracuse (1/28/23)	vs. Oklahoma State
		Grambling State
BLOCKS		at Boston College
Season	4 (2x), last vs. Dayton (12/7/22)	at Wake Forest
Career	4 (6x), last vs. Dayton (12/7/22)	Clemson
	· · · · · · · · · · · · · · · · · · ·	NC State
STEALS		at Syracuse
Season	2 vs. UNC (12/4/22)	at Virginia
Career	5 vs. Cleveland State (1/28/22)	at Clemson
Career		Duke
MINUTES		Syracuse
Season	37 vs. Duke (1/23/23)	at Miami
	40 at Robert Morris (1/13/22)	Virginia
Career	40 at Robert Morris (1/15/22)	Boston College
FIELD GOAI	e Mant	at Notre Dame
		at Georgia Tech
Season	12 (2x), last at Syracuse (1/11/23)	Pitt
Career	13 vs. Robert Morris (1/29/21)	Miami
		at Duke
	IS ATTEMPTED	at Louisville
Season	23 vs. Syracuse (1/28/23)	Florida State
Career	25 vs. Youngstown St. (2/24/22)	
3-PT. FIELD	GOALS MADE	
Season	6 vs. Delaware State (11/7/22)	
Career	6 vs. Delaware State (11/7/22)	
	GOALS ATTEMPTED	PRODUCTIO
	9 (3x), last vs. Syracuse (1/28/23)	PRODUCTIO
3-PT. FIELD	GOALS ATTEMPTED	
3-PT. FIELD Season	9 (3x), last vs. Syracuse (1/28/23)	Scored 10+ Points
3-PT. FIELD Season	9 (3x), last vs. Syracuse (1/28/23) 9 (4x), last vs. Syracuse (1/28/23)	Scored 10+ Points Scored 20+ Points
3-PT. FIELI Season Career	9 (3x), last vs. Syracuse (1/28/23) 9 (4x), last vs. Syracuse (1/28/23)	Scored 10+ Points Scored 20+ Points Led Tech in Scorin
3-PT. FIELD Season Career	9 (3x), last vs. Syracuse (1/28/23) 9 (4x), last vs. Syracuse (1/28/23) 9 (4x), last vs. Syracuse (1/28/23) WS MADE 4 (3x), last vs. Clemson (1/4/23)	Scored 10+ Points Scored 20+ Points Led Tech in Scorin Had 10+ Rebounds
3-PT. FIELD Season Career FREE THRO Season	9 (3x), last vs. Syracuse (1/28/23) 9 (4x), last vs. Syracuse (1/28/23) 9 (4x), last vs. Syracuse (1/28/23)	Scored 10+ Points Scored 20+ Points Led Tech in Scorin
3-PT. FIELD Season Career FREE THRO Season Career	9 (3x), last vs. Syracuse (1/28/23) 9 (4x), last vs. Syracuse (1/28/23) 9 (4x), last vs. Syracuse (1/28/23) WS MADE 4 (3x), last vs. Clemson (1/4/23)	Scored 10+ Points Scored 20+ Points Led Tech in Scorin Had 10+ Rebounds
3-PT. FIELD Season Career FREE THRO Season Career FREE THRO	9 (3x), last vs. Syracuse (1/28/23) 9 (4x), last vs. Syracuse (1/28/23) WS MADE 4 (3x), last vs. Clemson (1/4/23) 12 (2x), last at Marshall (11/12/21) WS ATTEMPTED	Scored 10+ Points Scored 20+ Points Led Tech in Scorin Had 10+ Rebounds Led Tech in Rebou
3-PT. FIELD Season Career FREE THRO Season Career	9 (3x), last vs. Syracuse (1/28/23) 9 (4x), last vs. Syracuse (1/28/23) 9 (4x), last vs. Syracuse (1/28/23) WS MADE 4 (3x), last vs. Clemson (1/4/23) 12 (2x), last at Marshall (11/12/21)	Scored 10+ Points Scored 20+ Points Led Tech in Scorin Had 10+ Rebounds Led Tech in Rebou Had a Double-Dou

CAREER STATS

GRADUATE STUDENT Forward | 6-9 | 235 | Agricultural and Life Sciences Pewaukee, Wisconsin | Wright State

Versatile forward who will play the 4 and the 5. ٠ •

Last name pronounced: buh-ZILLY

Two-time All-Horizon League second team selection.


- Tallied 1,228 career points and 616 career rebounds.
- Averaged 12.9 points and 6.5 rebounds per game for his career as a Raider.
- Recorded 16 career double-doubles, including 11 in his final season at Wright State. •
- . Tallied 18.4 points per game in 2021-22.
- Connected on 47.6% of his 3-point attempts in 2020-21.
- Earned his bachelor's degree in accounting in December 2021.
- · Chose the Hokies over Notre Dame, Wisconsin and Iowa State.
- Currently working on his master's degree from Virginia Tech's OMALS program.

ME-BY-GAME STATS

OPPONENT	DATE	ST	MIN	FG-FGA	PCT	3FG-FGA	PCT	FT-FTA	PCT	OFF	DEF	тот	PF	Α	T/0	BLK	STL	PTS
Delaware State	11/7/22	*	25	12-16	.750	6-9	.667	0-0	.000	2	8	10	1	1	4	1	1	30
Lehigh	11/10/22	*	25	3-7	.429	1-3	.333	4-4	1.000	1	7	8	1	2	3	1	0	1
William & Mary	11/13/22	*	20	5-8	.625	3-6	.500	0-0	.000	0	2	2	2	1	1	3	1	13
vs. Old Dominion	11/17/22		26	4-9	.444	3-7	.429	4-6	.667	2	2	4	1	0	1	2	0	15
vs. Penn State	11/18/22	*	26	7-11	.636	1-3	.333	2-3	.667	0	4	4	2	3	1	3	1	17
at College of Charleston	11/20/22	*	30	5-12	.417	2-7	.286	0-0	.000	1	4	5	0	4	3	1	0	12
Charleston Southern	11/25/22	*	24	2-6	.333	2-6	.333	0-0	.000	0	2	2	0	1	2	2	0	e
Minnesota	11/28/22	*	29	3-7	.429	1-3	.333	2-2	1.000	0	8	8	4	3	3	4	0	9
North Carolina	12/4/22	*	29	4-9	.444	1-3	.333	3-4	.750	0	4	4	2	4	1	0	2	12
Dayton	12/7/22	*	31	9-17	.529	4-9	.444	1-2	.500	2	8	10	2	1	1	4	0	23
vs. Oklahoma State	12/11/22	*	28	4-12	.333	2-5	.400	3-5	.600	1	4	5	3	2	0	2	1	13
Grambling State	12/17/22	*	22	3-5	.600	0-2	.000	1-2	.500	2	3	5	1	3	1	0	0	7
at Boston College	12/21/22	*	29	5-9	.556	1-4	.250	2-4	.500	3	3	6	1	0	1	0	1	13
at Wake Forest	12/31/22	*	19	3-7	.429	1-3	.333	2-2	1.000	1	1	2	4	0	3	0	0	g
Clemson	1/4/23	*	30	5-15	.333	3-6	.500	4-4	1.000	1	6	7	3	0	1	0	0	17
NC State	1/7/23	*	22	1-8	.125	0-5	.000	2-4	.500	0	3	3	4	1	1	1	0	4
at Syracuse	1/11/23	*	27	12-17	.706	1-1	1.000	1-1	1.000	5	5	10	4	0	1	0	0	26
at Virginia	1/18/23	*	25	4-11	.364	2-6	.333	2-2	1.000	1	1	2	3	2	2	1	1	12
at Clemson	1/21/23	*	27	5-10	.500	1-3	.333	2-3	.667	0	8	8	2	1	1	1	1	13
Duke	1/23/23	*	37	10-15	.667	1-2	.500	3-4	.750	1	7	8	3	2	3	2	0	24
Syracuse	1/28/23	*	34	11-23	.478	2-9	.222	1-3	.333	4	4	8	2	5	3	1	1	25
at Miami	1/31/23																	
Virginia	2/4/23																	
Boston College	2/8/23																	
at Notre Dame	2/11/23																	
at Georgia Tech	2/15/23																	
Pitt	2/18/23																	-
Miami	2/21/23																	
at Duke	2/25/23																	
at Louisville	2/28/23																	
Florida State	3/4/23																	

N TRACKER

	This Season	Career
Scored 10+ Points	16	74
Scored 20+ Points	5	28
Led Tech in Scoring	8	8
Had 10+ Rebounds	3	22
Led Tech in Rebounding	6	6
Had a Double-Double	3	19
Shot over 50% from the floor	9	67
Made 3+ 3FGs	5	10
Shot 5+ Free Throws	2	29



	GP-GS	MIN	AVG	FG-FGA	FG%	3FG-FGA	3FG%	FT-FTA	FT%	OFF-DEF-TOT	AVG	PF-FO	AST	то	BLK	STL	PTS	AVG
2018-19	3-0	18	6.0	1-2	.500	0-0	.000	2-6	.333	1-2-3	1.0	5-0	0	2	0	1	4	1.3
2019-20	32-5	458	14.3	74-151	.490	3-21	.143	48-69	.696	44-93-137	4.3	63-1	25	48	29	11	199	6.2
2020-21	24-15	649	27.0	137-222	.617	20-42	.476	67-101	.663	52-117-169	7.0	52-1	41	43	39	13	361	15.0
2021-22	36-36	1172	32.6	247-496	.498	39-138	.283	131-167	.784	93-214-307	8.5	101-4	72	107	59	34	664	18.4
2022-23	21-20	570	27.1	117-234	.500	38-102	.373	39-55	.709	27-94-121	5.8	45-0	36	37	29	10	311	14.8
TOTAL	116-76	2835	24.4	576-1105	.521	100-303	.330	287-398	.721	217-520-737	6.4	266-6	174	237	156	69	1539	13.3

25 JUSTYN MUTTS



SEASON/CAREER BESTS

Puints Season Career	27 vs. UNC (12/4/22) 30 at Hofstra (1/23/20)
REBOUNDS Season Career	12 (2x), last vs. Syracuse (1/28/23) 16 vs. UMES (11/29/19)
Assists Season Career	9 at Syracuse (1/11/23) 11 vs. Syracuse (2/12/22)
BLOCKS Season Career	3 (2x), last at Wake (12/31/22) 4 (4x), last at Miami (2/26/22)
STEALS Season Career	6 vs. Oklahoma State (12/11/22) 6 vs. Oklahoma State (12/11/22)
MINUTES Season Career	41 at Boston College (12/21/22) 41 at Boston College (12/21/22)

FIELD GOALS MADE

Season	12 vs. UNC (12/4/22)
Career	14 at Hofstra (1/23/20)

FIELD GOALS ATTEMPTED

Season	17 at Boston College (12/21/22)
Career	17 (2x), last at BC (12/21/22)

3-PT. FIELD GOALS MADE

3-PT. FIELD GOALS ATTEMPTED

Season	3 (4x), last vs. Clemson (1/4/23)
Career	5 (3x), last vs. North Carolina (3/11/21)

FREE THROWS MADE

Season 5 vs. CSU (11/25/22) 8 vs. UMES (11/29/19) Career

FREE THROWS ATTEMPTED

Season	7 (2x), last vs. CSU (11/25/22)
Career	8 (3x), last vs. Columbia (12/2/19)

CAREER STATS

SENIOR Forward | 6-7 | 220 | Human Development (2nd undergrad degree) Millville, New Jersey | Delaware

Preseason All-ACC Second Team.

First name pronounced: JUST-in

2021-22 Skip Prosser Award winner.

- Started all 36 games he played in last season.
- Reached double-figure scoring 17 times in his second season as a Hokie. •
- ACC All-Academic Team member in 2020-21.
- At Delaware, led the Blue Hens in rebounding and was fifth in the CAA in rebounds per game with 8.4 in 2019-20.
- Second on the team in points per game (12.2) and turned in 11 double-doubles the third most in the CAA.
- Had 19 double-digit scoring outings and 13 double-figure rebounding efforts in 2019-20.
- Sat out the 2018-19 season due to NCAA transfer policy.
- As a freshman at High Point, Big South All-Freshman Team honoree.
- Chose the Hokies over Mississippi State and Houston.
- Earned his master's degree from Virginia Tech's OMALS program in May 2021 and his second graduate degree in educational psychology in May 2022.

2022-23 GAME-BY-GAME STATS

OPPONENT	DATE	ST	MIN	FG-FGA	PCT	3FG-FGA	РСТ	FT-FTA	PCT	OFF	DEF	тот	PF	A	T/0	BLK	STL	PTS
Delaware State	11/7/22							DNP										
Lehigh	11/10/22	*	31	6-7	.857	1-1	1.000	3-7	.429	1	10	11	1	5	0	1	2	16
William & Mary	11/13/22	*	24	1-2	.500	0-0	.000	0-0	.000	1	3	4	4	6	4	1	1	2
vs. Old Dominion	11/17/22	*	36	4-7	.571	1-2	.500	2-2	1.000	1	9	10	1	2	3	1	1	11
vs. Penn State	11/18/22	*	38	5-12	.417	0-1	.000	0-2	.000	2	10	12	2	5	4	0	1	10
at College of Charleston	11/20/22	*	39	8-11	.727	0-1	.000	0-0	.000	2	7	9	0	2	1	0	2	16
Charleston Southern	11/25/22	*	36	6-11	.545	0-2	.000	5-7	.714	3	6	9	3	5	1	1	1	17
Minnesota	11/28/22	*	24	7-13	.538	0-0	.000	2-4	.500	3	6	9	3	2	5	3	2	16
North Carolina	12/4/22	*	38	12-16	.750	1-1	1.000	2-2	1.000	2	9	11	2	4	5	0	1	27
Dayton	12/7/22	*	22	0-0	.000	0-0	.000	2-2	1.000	0	5	5	2	1	0	0	0	2
vs. Oklahoma State	12/11/22	*	26	5-8	.625	2-3	.667	1-2	.500	1	3	4	4	4	4	0	6	13
Grambling State	12/17/22	*	23	4-7	.571	2-3	.667	1-3	.333	0	3	3	3	2	2	0	2	11
at Boston College	12/21/22	*	41	9-17	.529	0-1	.000	0-0	.000	2	6	8	2	3	5	2	2	18
at Wake Forest	12/31/22	*	39	8-12	.667	2-3	.667	0-0	.000	1	10	11	4	5	5	3	0	18
Clemson	1/4/23	*	35	3-12	.250	1-3	.333	4-4	1.000	3	6	9	3	4	3	0	1	11
NC State	1/7/23	*	38	3-5	.600	0-1	.000	3-5	.600	3	5	8	4	3	5	2	4	9
at Syracuse	1/11/23	*	38	9-15	.600	0-0	.000	3-3	1.000	1	3	4	4	9	4	0	2	21
at Virginia	1/18/23	*	39	5-11	.455	0-2	.000	0-0	.000	2	4	6	1	7	1	0	0	10
at Clemson	1/21/23	*	34	3-6	.500	0-1	.000	2-2	1.000	1	4	5	3	7	4	0	2	8
Duke	1/23/23	*	30	4-6	.667	0-0	.000	1-5	.200	1	1	2	4	6	2	0	1	9
Syracuse	1/28/23	*	37	5-7	.714	0-0	.000	1-2	.500	2	10	12	2	8	4	0	1	11
at Miami	1/31/23																	
Virginia	2/4/23																	
Boston College	2/8/23																	
at Notre Dame	2/11/23																	
at Georgia Tech	2/15/23																	
Pitt	2/18/23																	
Miami	2/21/23																	
at Duke	2/25/23																	
at Louisville	2/28/23																	
Florida State	3/4/23																	

	This Season	Career
Scored 10+ Points	15	65
Scored 20+ Points	2	11
Led Tech in Scoring	4	10
Had 10+ Rebounds	6	30
Led Tech in Rebounding	14	39
Had a Double-Double	6	22
Shot over 50% from the floor	16	89
Made 3+ 3FGs	-	2
Shot 5+ Free Throws	4	25



	GP-GS	MIN	AVG	FG-FGA	FG%	3FG-FGA	3FG%	FT-FTA	FT%	OFF-DEF-TOT	AVG	PF-FO	AST	то	BLK	STL	PTS	AVG
2017-18	28-18	568	20.3	71-132	.538	0-1	.000	26-47	.553	38-74-112	4.0	86-2	39	42	32	30	168	6.0
2019-20	33-32	1046	31.7	162-301	.538	2-18	.111	75-102	.735	66-210-276	8.4	110-7	72	82	34	44	401	12.2
2020-21	22-21	651	29.6	83-162	.512	15-45	.333	27-53	.509	37-104-141	6.4	62-2	49	51	17	13	208	9.5
2021-22	36-36	1075	29.9	146-272	.537	16-48	.333	56-83	.675	83-181-264	7.3	96-0	123	97	34	43	364	10.1
2022-23	20-20	668	33.4	107-185	.578	10-25	.400	32-52	.615	32-120-152	7.6	52-0	90	62	14	32	256	12.8
TOTAL	139-127	4008	28.8	569-1052	.541	43-137	.314	216-337	.641	256-689-945	6.8	406-11	373	334	131	162	1397	10.1

33 MICHAEL WARD



Real of the second seco	
SEASON/	CAREER BESTS
Points Season Career	:
REBOUNDS Season Career	-
Assists Season Career	-
BLOCKS Season Career	-
STEALS Season Career	-
MINUTES Season Career	2 vs. Dayton (12/7/22) 2 vs. Dayton (12/7/22)
FIELD GOAL Season Career	S MADE - -
FIELD GOAL Season Career	S ATTEMPTED - -
3-PT. FIELD Season Career	GOALS MADE - -
3-PT. FIELD Season Career	GOALS ATTEMPTED - -
FREE THRO Season Career	NS MADE - -

FREE THROWS ATTEMPTED

Season -Career -

curcer

CAREER STATS

FRESHMAN Guard	6-2	175	Business
Bethesda, Maryland	d Wa	alt WI	nitman

- Recruited as a preferred walk-on.
- Averaged 15.1 points, 5.7 rebounds, 1.9 assists, and 1.4 steals per game for Whitman in 2021-22.
 Shot 38% from 3-point range (57-149) and helped lead the Vikings to a 13-9 overall record and a
- berth in the 4A West Regional semifinals.
- Named First-Team 4A South Division and to the Montgomery County 4A South All-Division Team.

2022-23 GAME-BY-GAME STATS

OPPONENT	DATE	ST	MIN	FG-FGA	PCT	3FG-FGA	PCT	FT-FTA	PCT	OFF	DEF	тот	PF	Α	T/0	BLK	STL	PTS
Delaware State	11/7/22		1	0-0	.000	0-0	.000	0-0	.000	0	0	0	0	0	0	0	0	0
Lehigh	11/10/22							DNP										
William & Mary	11/13/22		1	0-0	.000	0-0	.000	0-0	.000	0	0	0	0	0	0	0	0	0
vs. Old Dominion	11/17/22							DNP										
vs. Penn State	11/18/22							DNP										-
at College of Charleston	11/20/22							DNP										
Charleston Southern	11/25/22							DNP										
Minnesota	11/28/22							DNP										
North Carolina	12/4/22							DNP										
Dayton	12/7/22		2	0-0	.000	0-0	.000	0-0	.000	0	0	0	0	0	0	0	0	0
vs. Oklahoma State	12/11/22							DNP										
Grambling State	12/17/22		1	0-0	.000	0-0	.000	0-0	.000	0	0	0	0	0	1	0	0	0
at Boston College	12/21/22							DNP										
at Wake Forest	12/31/22							DNP										
Clemson	1/4/23							DNP										
NC State	1/7/23							DNP										
at Syracuse	1/11/23							DNP										
at Virginia	1/18/23							DNP										
at Clemson	1/21/23							DNP										
Duke	1/23/23							DNP										
Syracuse	1/28/23							DNP										
at Miami	1/31/23																	
Virginia	2/4/23																	
Boston College	2/8/23																	
at Notre Dame	2/11/23																	
at Georgia Tech	2/15/23																	
Pitt	2/18/23																	
Miami	2/21/23																	
at Duke	2/25/23																	
at Louisville	2/28/23																	
Florida State	3/4/23																	

	This Season
Scored 5+ Points	-
Scored 10+ Points	-
Made Multiple 3FGs	-
Made 3+ 3FGs	-
Led Tech in 3FGM	-
Shot over 40% from 3	-
Played 5+ Minutes	-
Had Multiple Assists	-
Had Multiple Steals	-



	GP-GS	MIN	AVG	FG-FGA	FG%	3FG-FGA	3FG%	FT-FTA	FT%	OFF-DEF-TOT	AVG	PF-FO	AST	то	BLK	STL	PTS	AVG
2022-23	4-0	5	1.3	0-0	.000	0-0	.000	0-0	.000	0-0-0	0.0	0-0	0	1	0	0	0	0.0
TOTAL	4-0	5	1.3	0-0	.000	0-0	.000	0-0	.000	0-0-0	0.0	0-0	0	1	0	0	0	0.0

34 MYLYJAEL POTEAT



SEASON/	<u>CAREER BESTS</u>
POINTS Season Career	9 (2x), last at Wake (12/31/22) 18 vs. UAB (1/8/22)
REBOUNDS Season Career	6 vs. Oklahoma State (12/11/22) 11 vs. Ohio (3/19/22)
Assists Season Career	1 (6x), last at Virginia (1/18/23) 3 vs. Jarvis Christian (2/8/22)
BLOCKS Season Career	1 (4x), last vs. Clemson (1/4/23) 1 (15x), last vs. Clemson (1/4/23)
STEALS Season Career	1 (4x), last vs. Clemson (1/4/23) 2 at Western Kentucky (2/13/21)
MINUTES Season Career	25 vs. Clemson (1/4/23) 25 vs. Clemson (1/4/23)
FIELD GOA Season Career	L S MADE 4 (2x), last at Wake (12/31/22) 7 at Western Kentucky (1/13/22)
FIELD GOA Season Career	L S ATTEMPTED 6 vs. Lehigh (11/10/22) 10 at Western Kentucky (1/13/22)
3-PT. FIELI Season Career	GOALS MADE - -
3-PT. FIELI Season Career	Goals Attempted - 1 at UAB (1/23/21)
FREE THRO Season Career	WS MADE 6 vs. Oklahoma State (12/11/22) 9 at Louisiana Tech (1/27/22)
FREE THRO Season Career	WS ATTEMPTED 7 (2x), last vs. Clemson (1/4/23) 10 at Louisiana Tech (1/27/22)
CAREER S	TATS

CAREER STATS

JUNIOR Forward	6-9	265	Sociology
Reidsville, North	Caroli	na R	ice

- Has drawn high praise from Coach Young since arriving **Name pronounced: muh-LIE-juhl POH-teet** in Blacksburg credits his footwork and hands.
- Tallied 311 career points and 172 career rebounds.
- Averaged 6.8 points and 3.7 rebounds per game for his career as an Owl.
- Recorded a pair of double-doubles in 2021-22.
- Connected on 70.2% (87-124) of his attempts from the floor in two seasons at Rice.
- One of five players to play all 33 games for the Owls in 2021-22.
- His 62.0 field-goal percentage was the seventh-highest in a season in program history in 2021-22.
- Reached double-figure scoring 14 times in 2021-22, leading the Owls in scoring and rebounding five times.

2022-23 GAME-BY-GAME STATS

OPPONENT	DATE	ST	MIN	FG-FGA	PCT	3FG-FGA	PCT	FT-FTA	PCT	OFF	DEF	TOT	PF	Α	T/0	BLK	STL	PTS
Delaware State	11/7/22		17	2-3	.667	0-0	.000	5-7	.714	3	1	4	3	1	1	1	1	9
Lehigh	11/10/22		12	3-6	.500	0-0	.000	0-0	.000	2	1	3	0	0	0	1	0	(
William & Mary	11/13/22		13	3-4	.750	0-0	.000	0-0	.000	2	2	4	1	1	0	0	0	e
vs. Old Dominion	11/17/22		6	0-0	.000	0-0	.000	2-2	1.000	1	1	2	3	0	0	0	1	2
vs. Penn State	11/18/22		8	2-5	.400	0-0	.000	2-2	1.000	0	1	1	1	0	1	1	0	e
at College of Charleston	11/20/22		8	0-0	.000	0-0	.000	0-0	.000	0	0	0	3	0	0	0	0	C
Charleston Southern	11/25/22		5	0-0	.000	0-0	.000	0-0	.000	0	1	1	0	0	0	0	0	C
Minnesota	11/28/22		11	4-5	.800	0-0	.000	0-0	.000	1	0	1	4	0	1	0	0	٤
North Carolina	12/4/22		4	0-0	.000	0-0	.000	0-0	.000	0	1	1	2	0	0	0	0	C
Dayton	12/7/22		12	1-1	1.000	0-0	.000	2-2	1.000	0	1	1	2	0	1	0	0	4
vs. Oklahoma State	12/11/22		15	1-2	.500	0-0	.000	6-6	1.000	2	4	6	3	1	0	0	0	8
Grambling State	12/17/22		11	2-3	.667	0-0	.000	0-0	.000	1	2	3	0	0	3	0	1	4
at Boston College	12/21/22		9	0-1	.000	0-0	.000	1-2	.500	2	1	3	0	1	0	0	0	1
at Wake Forest	12/31/22		18	4-4	1.000	0-0	.000	1-1	1.000	2	3	5	3	0	1	0	0	g
Clemson	1/4/23		25	2-2	1.000	0-0	.000	4-7	.571	1	3	4	2	1	1	1	1	8
NC State	1/7/23		6	0-0	.000	0-0	.000	1-2	.500	0	0	0	2	0	0	0	0	1
at Syracuse	1/11/23		2	0-0	.000	0-0	.000	0-0	.000	0	0	0	3	0	1	0	0	0
at Virginia	1/18/23		2	0-0	.000	0-0	.000	0-0	.000	0	0	0	0	1	0	0	0	0
at Clemson	1/21/23		4	0-0	.000	0-0	.000	0-0	.000	0	0	0	1	0	1	0	0	0
Duke	1/23/23		6	1-1	1.000	0-0	.000	2-2	1.000	0	1	1	3	0	2	0	0	4
Syracuse	1/28/23		4	1-1	1.000	0-0	.000	0-2	.000	0	0	0	1	0	0	0	0	2
at Miami	1/31/23																	
Virginia	2/4/23																	
Boston College	2/8/23																	
at Notre Dame	2/11/23																	
at Georgia Tech	2/15/23																	
Pitt	2/18/23																	
Miami	2/21/23																	
at Duke	2/25/23																	
at Louisville	2/28/23																	
Florida State	3/4/23																	

	This Season	Career
Scored 10+ Points	-	16
Had 10+ Rebounds	-	2
Had Multiple Blocks	-	-
Led Tech in Blocks	1	1
Had Multiple Steals	-	1
Shot over 50% from the floor	11	39
Played 10+ Minutes	9	43
Shot 5+ Free Throws	3	8
Had Multiple Dunks	2	2



	GP-GS	MIN	AVG	FG-FGA	FG%	3FG-FGA	3FG%	FT-FTA	FT%	OFF-DEF-TOT	AVG	PF-FO	AST	то	BLK	STL	PTS	AVG
2020-21	13-0	131	10.1	19-29	.655	0-1	.000	20-25	.800	11-24-35	2.7	25-0	6	15	4	3	58	4.5
2021-22	33-3	456	13.8	93-150	.620	0-0	.000	67-99	.677	58-79-137	4.2	67-1	12	40	8	4	253	7.7
2022-23	21-0	197	9.4	26-38	.684	0-0	.000	26-35	.743	17-23-40	1.9	37-0	6	13	4	4	78	3.7
TOTAL	67-3	758	11.3	138-217	.636	0-1	.000	113-159	.711	86-126-212	3.2	129-1	24	68	16	11	389	5.8

COMBINED TEAM STATS

Game Records					Score by Periods				
Record	Overall	Home	Away	Neutral	Team	1st	2nd	ОТ	тот
ALL GAMES	13-8	10-2	0-6	3-0	Virginia Tech	803	733	6	1542
CONFERENCE	3-7	3-2	0-5	0-0	virginia rech			0	
NON-CONFERENCE	10-1	7-0	0-1	3-0	Opponents	646	735	11	1392

Теа	m Box Score																					
No	Player				Tota	l	3-Poir	nt	F-Thre	w		Rebo	ounds									
NO.	Flayer	GP-GS	MIN	AVG	FG-FGA	FG%	3FG-3FGA	3FG%	FT-FTA	FT%	OFF	DEF	тот	AVG	PF	DQ	Α	то	BLK	STL	PTS	AVG
3	PEDULLA, Sean	21-21	738:57	35.2	115-276	.417	40-121	.331	55-65	.846	8	69	77	3.7	56	2	87	43	4	28	325	15.5
21	BASILE, Grant	21-20	569:31	27.1	117-234	.500	38-102	.373	39-55	.709	27	94	121	5.8	45	0	36	37	29	10	311	14.8
25	MUTTS, Justyn	20-20	665:38	33.3	107-185	.578	10-25	.400	32-52	.615	32	120	152	7.6	52	0	90	62	14	32	256	12.8
0	CATTOOR, Hunter	17-17	553:41	32.6	58-132	.439	43-100	.430	18-26	.692	4	64	68	4.0	25	0	36	14	2	15	177	10.4
13	MADDOX, Darius	20-19	590:23	29.5	64-171	.374	20-62	.323	21-24	.875	26	37	63	3.2	35	0	22	12	7	11	169	8.5
15	KIDD, Lynn	21-5	282:19	13.4	51-79	.646	0-0	.000	14-24	.583	23	59	82	3.9	34	0	12	14	10	2	116	5.5
2	COLLINS, MJ	21-3	448:36	21.4	31-83	.373	13-42	.310	9-12	.750	12	41	53	2.5	29	0	23	10	0	6	84	4.0
34	POTEAT, Mylyjael	21-0	201:31	9.6	26-38	.684	0-0	.000	26-35	.743	17	23	40	1.9	37	0	6	13	4	4	78	3.7
1	RICE, Rodney	1-0	29:44	29.7	1-9	.111	0-5	.000	0-0	.000	1	3	4	4.0	3	0	1	2	0	3	2	2.0
11	CAMDEN, John	13-0	113:46	8.8	7-26	.269	4-20	.200	4-7	.571	5	11	16	1.2	11	0	3	1	2	0	22	1.7
14	DAWYOT, Owyn	4-0	05:10	1.3	1-2	.500	0-1	.000	0-0	.000	0	1	1	0.3	1	0	0	0	0	0	2	0.5
10	JOHNSON, Camden	6-0	20:36	3.4	0-1	.000	0-0	.000	0-0	.000	1	2	3	0.5	2	0	4	1	0	0	0	0.0
33	WARD, Michael	4-0	05:10	1.3	0-0	.000	0-0	.000	0-0	.000	0	0	0	0.0	0	0	0	1	0	0	0	0.0
Теа	am										33	29	62					8				
Tot	tal	21	4225		578-1236	.468	168-478	.351	218-300	.727	189	553	742	35.3	330	2	320	218	72	111	1542	73.4
Op	ponents	21	4225		516-1225	.421	140-439	.319	220-309	.712	199	508	707	33.7	327	2	243	244	71	119	1392	66.3

Team Statistics

	VT	OPP
Scoring	1542	1392
Points per game	73.4	66.3
Scoring margin	+7.1	-
Field goals-att	578-1236	516-1225
Field goal pct	.468	.421
3 point fg-att	168-478	140-439
3-point FG pct	.351	.319
3-pt FG made per game	8.0	6.7
Free throws-att	218-300	220-309
Free throw pct	.727	.712
F-Throws made per game	10.4	10.5
Rebounds	742	707
Rebounds per game	35.3	33.7
Rebounding margin	+1.7	-
Assists	320	243
Assists per game	15.2	11.6
Turnovers	218	244
Turnovers per game	10.4	11.6
Turnover margin	+1.2	-
Assist/turnover ratio	1.5	1.0
Steals	111	119
Steals per game	5.3	5.7
Blocks	72	71
Blocks per game	3.4	3.4
Winning streak	2	-
Home win streak	2	-
Attendance	98699	57913
Home games-Avg/Game	12-8225	6-9652
Neutral site-Avg/Game		3-1395

Team Results Date Score Att. Opponent 11/07/2022 W 95-57 7899 Delaware St. 11/10/2022 Lehigh W 78-52 7541 William & Mary 94-77 11/13/2022 W 7936 11/17/2022 vs Old Dominion W 75-71 2155 11/18/2022 vs Penn St. W 61-59 2030 11/20/2022 at Col. of Charleston L 75-77 5405 11/25/2022 Charleston So. W 69-64 8925 11/28/2022 Minnesota W 67-57 7870 12/04/2022 North Carolina W 80-72 8925 77-49 12/07/2022 Dayton W 7702 12/11/2022 vs Oklahoma St. W 70-65 0 Grambling 12/17/2022 W 74-48 7587 12/21/2022 at Boston College Lot 65-70 4012 12/31/2022 at Wake Forest 75-77 8709 L 01/04/2023 65-68 7539 Clemson L 69-73 01/07/2023 NC State L 8925 01/11/2023 at Syracuse 72-82 16158 L 01/18/2023 at Virginia L 68-78 14629 01/21/2023 at Clemson L 50-51 9000 01/23/2023 Duke W 78-75 8925 01/28/2023 Syracuse W 85-70 8925

COMBINED TEAM STATS (ACC-ONLY)

Game Records					Score by Periods				
Record	Overall	Home	Away	Neutral	Team	1st	2nd	ОТ	тот
ALL GAMES	3-7	3-2	0-5	0-0	Virginia Tech	355	346	-	707
CONFERENCE	3-7	3-2	0-5	0-0	virginia rech			6	
NON-CONFERENCE	0-0	0-0	0-0	0-0	Opponents	335	370	11	716

Team Box Score

No	Diavor				Tota	I	3-Poir	nt	F-Thre	w		Rebo	ounds	5								
NO.	Player	GP-GS	MIN	AVG	FG-FGA	FG%	3FG-3FGA	3FG%	FT-FTA	FT%	OFF	DEF	тот	AVG	PF	DQ	Α	то	BLK	STL	PTS	AVG
21	BASILE, Grant	10-10	279:38	28.0	60-124	.484	13-42	.310	22-31	.710	16	42	58	5.8	28	0	15	17	6	6	155	15.5
25	MUTTS, Justyn	10-10	367:42	36.8	61-107	.570	4-12	.333	16-23	.696	18	58	76	7.6	29	0	56	38	7	14	142	14.2
3	PEDULLA, Sean	10-10	365:28	36.5	42-129	.326	17-63	.270	31-33	.939	4	35	39	3.9	35	1	43	27	2	16	132	13.2
0	CATTOOR, Hunter	6-6	205:47	34.3	24-48	.500	20-40	.500	2-4	.500	1	22	23	3.8	10	0	18	7	0	5	70	11.7
13	MADDOX, Darius	9-8	256:51	28.5	21-68	.309	10-27	.370	8-9	.889	10	18	28	3.1	19	0	10	4	4	6	60	6.7
15	KIDD, Lynn	10-3	140:38	14.1	26-40	.650	0-0	.000	7-14	.500	10	36	46	4.6	17	0	3	6	5	0	59	5.9
2	COLLINS, MJ	10-3	231:09	23.1	17-40	.425	10-21	.476	4-6	.667	10	23	33	3.3	16	0	7	6	0	3	48	4.8
34	POTEAT, Mylyjael	10-0	80:38	8.1	8-9	.889	0-0	.000	9-16	.563	5	9	14	1.4	17	0	3	6	1	1	25	2.5
11	CAMDEN, John	6-0	67:26	11.2	4-16	.250	2-11	.182	4-7	.571	4	6	10	1.7	4	0	3	0	2	0	14	2.3
1	RICE, Rodney	1-0	29:44	29.7	1-9	.111	0-5	.000	0-0	.000	1	3	4	4.0	3	0	1	2	0	3	2	2.0
Теа	im										15	9	24					6				
Tot	al	10	2025		264-590	.447	76-221	.344	103-143	.720	94	261	355	35.5	178	1	159	119	27	54	707	70.7
Ор	ponents	10	2025		251-569	.441	66-206	.320	148-194	.763	84	251	335	33.5	158	1	120	107	38	65	716	71.6

Team Statistics

	VT	OPP
Scoring	707	716
Points per game	70.7	71.6
Scoring margin	-0.9	-
Field goals-att	264-590	251-569
Field goal pct	.447	.441
3 point fg-att	76-221	66-206
3-point FG pct	.344	.320
3-pt FG made per game	7.6	6.6
Free throws-att	103-143	148-194
Free throw pct	.720	.763
F-Throws made per game	10.3	14.8
Rebounds	355	335
Rebounds per game	35.5	33.5
Rebounding margin	+2.0	-
Assists	159	120
Assists per game	15.9	12.0
Turnovers	119	107
Turnovers per game	11.9	10.7
Turnover margin	-1.2	-
Assist/turnover ratio	1.3	1.1
Steals	54	65
Steals per game	5.4	6.5
Blocks	27	38
Blocks per game	2.7	3.8
Winning streak	2	-
Home win streak	2	-
Attendance	43239	52508
Home games-Avg/Game	5-8648	5-10502
Neutral site-Avg/Game	-	0-0

Team Results Date Score Att. Opponent 12/04/2022 W 80-72 8925 North Carolina 12/21/2022 at Boston College Lot 65-70 4012 12/31/2022 at Wake Forest L 75-77 8709 01/04/2023 Clemson L 65-68 7539 NC State 01/07/2023 L 69-73 8925 01/11/2023 L 72-82 16158 at Syracuse 01/18/2023 at Virginia L 68-78 14629 L 9000 01/21/2023 at Clemson 50-51 01/23/2023 Duke W 78-75 8925 W 85-70 01/28/2023 8925

Syracuse

TEAM GAME-BY-GAME

				Total		3-Pointe	ers	Free th	rows	s Rebounds										
Opponent	Date	Score		FG-FGA	РСТ	3FG-3FGA	РСТ	FT-FTA	РСТ	OFF	DEF	тот	AVG	PF	Α	то	BLK	STL	PTS	AVG
Delaware St.	11/07/2022	95-57	W	33-60	.550	14-28	.500	15-20	.750	11	31	42	42.0	10	18	10	4	5	95	95.0
Lehigh	11/10/2022	78-52	W	31-58	.534	5-18	.278	11-16	.688	5	31	36	39.0	7	15	5	4	3	78	86.5
William & Mary	11/13/2022	94-77	W	33-59	.559	16-32	.500	12-12	1.000	9	19	28	35.3	18	19	7	5	4	94	89.0
vs Old Dominion	11/17/2022	75-71	W	25-56	.446	10-23	.435	15-21	.714	6	26	32	34.5	15	13	6	3	2	75	85.5
vs Penn St.	11/18/2022	61-59	W	26-58	.448	3-19	.158	6-9	.667	8	26	34	34.4	12	14	9	4	9	61	80.6
at Col. of Charleston	11/20/2022	75-77	L	33-66	.500	6-27	.222	3-5	.600	8	25	33	34.2	15	12	13	1	7	75	79.7
Charleston So.	11/25/2022	69-64	W	26-61	.426	6-21	.286	11-15	.733	14	23	37	34.6	11	14	7	4	1	69	78.1
Minnesota	11/28/2022	67-57	W	28-57	.491	5-14	.357	6-8	.750	11	31	42	35.5	17	12	14	8	2	67	76.8
North Carolina	12/04/2022	80-72	W	31-61	.508	7-19	.368	11-15	.733	10	29	39	35.9	21	16	10	0	4	80	77.1
Dayton	12/07/2022	77-49	W	31-63	.492	9-28	.321	6-7	.857	5	30	35	35.8	18	13	5	6	5	77	77.1
vs Oklahoma St.	12/11/2022	70-65	W	22-57	.386	7-20	.350	19-24	.792	11	26	37	35.9	18	12	10	3	11	70	76.5
Grambling	12/17/2022	74-48	W	26-51	.510	11-27	.407	11-20	.550	7	24	31	35.5	11	19	13	3	8	74	76.3
at Boston College	12/21/2022	65-70	Lot	27-66	.409	5-20	.250	6-9	.667	16	29	45	36.2	14	12	15	3	4	65	75.4
at Wake Forest	12/31/2022	75-77	L	27-59	.458	6-21	.286	15-19	.789	9	30	39	36.4	24	14	13	4	5	75	75.4
Clemson	01/04/2023	65-68	L	21-67	.313	9-24	.375	14-17	.824	12	30	42	36.8	17	12	11	3	4	65	74.7
NC State	01/07/2023	69-73	L	24-53	.453	5-18	.278	16-21	.762	6	23	29	36.3	21	12	11	4	5	69	74.3
at Syracuse	01/11/2023	72-82	L	29-67	.433	3-19	.158	11-14	.786	12	24	36	36.3	20	19	11	3	8	72	74.2
at Virginia	01/18/2023	68-78	L	27-55	.491	12-27	.444	2-2	1.000	5	22	27	35.8	13	19	8	4	3	68	73.8
at Clemson	01/21/2023	50-51	L	18-53	.340	6-22	.273	8-12	.667	7	27	34	35.7	15	13	14	2	9	50	72.6
Duke	01/23/2023	78-75	W	28-49	.571	10-19	.526	12-19	.632	5	22	27	35.3	16	16	11	2	5	78	72.9
Syracuse	01/28/2023	85-70	W	32-60	.533	13-32	.406	8-15	.533	12	25	37	35.3	17	26	15	2	7	85	73.4
Total		1542		578-1236	.468	168-478	.351	218-300	.727	189	553	742	35.3	330	320	218	72	111	1542	73.4
Opponents		1392		516-1225	.421	140-439	.319	220-309	.712	199	508	707	33.7	327	243	244	71	119	1392	66.3

Virginia Tech Averages

Games Played	Points/ game	FG Pct	3FG Pct	FT Pct	Rebounds/ game	Assists/ game	Turnovers/ game	Assist/Turnover ratio	Steals/ game	Blocks/ game
21	73.4	46.8	35.1	72.7	35.3	15.2	10.4	1.5	5.3	3.4

OPPONENTS GAME-BY-GAME

				Total		3-Point	ers	Free thr	ows		Rebo	ounds								
Opponent	Date	Score		FG-FGA	РСТ	3FG-3FGA	РСТ	FT-FTA	РСТ	OFF	DEF	тот	AVG	PF	Α	то	BLK	STL	PTS	AVG
Delaware St.	11/07/2022	95-57	W	24-62	.387	4-16	.250	5-7	.714	7	17	24	24.0	18	9	12	2	5	57	57.0
Lehigh	11/10/2022	78-52	W	23-63	.365	5-21	.238	1-2	.500	9	23	32	28.0	17	12	11	1	4	52	54.5
William & Mary	11/13/2022	94-77	W	29-58	.500	11-22	.500	8-12	.667	10	17	27	27.7	15	12	12	2	3	77	62.0
vs Old Dominion	11/17/2022	75-71	W	29-71	.408	6-19	.316	7-12	.583	18	28	46	32.3	16	10	7	6	4	71	64.3
vs Penn St.	11/18/2022	61-59	W	23-56	.411	11-30	.367	2-4	.500	8	26	34	32.6	12	15	14	0	6	59	63.2
at Col. of Charleston	11/20/2022	75-77	L	30-59	.508	8-23	.348	9-12	.750	6	27	33	32.7	14	11	14	3	9	77	65.5
Charleston So.	11/25/2022	69-64	W	26-60	.433	8-22	.364	4-8	.500	14	24	38	33.4	14	12	10	2	2	64	65.3
Minnesota	11/28/2022	67-57	W	22-60	.367	6-23	.261	7-14	.500	8	19	27	32.6	14	11	9	6	7	57	64.3
North Carolina	12/04/2022	80-72	W	24-51	.471	3-17	.176	21-27	.778	4	21	25	31.8	17	6	10	5	5	72	65.1
Dayton	12/07/2022	77-49	W	18-60	.300	3-15	.200	10-17	.588	15	27	42	32.8	11	7	12	3	1	49	63.5
vs Oklahoma St.	12/11/2022	70-65	W	22-55	.400	7-24	.292	14-19	.737	11	27	38	33.3	21	14	17	7	6	65	63.6
Grambling	12/17/2022	74-48	W	19-52	.365	5-18	.278	5-8	.625	9	22	31	33.1	17	10	19	1	7	48	62.3
at Boston College	12/21/2022	65-70	Lot	29-72	.403	3-19	.158	9-12	.750	17	23	40	33.6	14	12	9	3	7	70	62.9
at Wake Forest	12/31/2022	75-77	L	23-63	.365	11-28	.393	20-26	.769	14	24	38	33.9	16	12	7	2	5	77	63.9
Clemson	01/04/2023	65-68	L	22-53	.415	9-23	.391	15-18	.833	2	34	36	34.1	21	11	14	4	5	68	64.2
NC State	01/07/2023	69-73	L	24-58	.414	5-21	.238	20-25	.800	12	26	38	34.3	18	7	11	3	7	73	64.8
at Syracuse	01/11/2023	72-82	L	30-59	.508	8-16	.500	14-22	.636	9	28	37	34.5	16	15	12	6	7	82	65.8
at Virginia	01/18/2023	68-78	L	29-57	.509	8-23	.348	12-13	.923	7	23	30	34.2	9	19	5	5	7	78	66.4
at Clemson	01/21/2023	50-51	L	18-47	.383	3-18	.167	12-15	.800	4	31	35	34.3	14	8	17	4	10	51	65.6
Duke	01/23/2023	78-75	W	29-60	.483	9-23	.391	8-12	.667	9	21	30	34.1	17	17	7	3	4	75	66.1
Syracuse	01/28/2023	85-70	W	23-49	.469	7-18	.389	17-24	.708	6	20	26	33.7	16	13	15	3	8	70	66.3
Total		1392		516-1225	.421	140-439	.319	220-309	.712	199	508	707	33.7	327	243	244	71	119	1392	66.3
Virginia Tech		1542		578-1236	.468	168-478	.351	218-300	.727	189	553	742	35.3	330	320	218	72	111	1542	73.4

Opponents Averages

Games Played	Points/ game	FG Pct	3FG Pct	FT Pct	Rebounds/ game	Assists/ game	Turnovers/ game	Assist/Turnover ratio	Steals/ game	Blocks/ game
21	66.3	42.1	31.9	71.2	33.7	11.6	11.6	1.0	5.7	3.4

TEAM CATEGORY LEADERS

Points

##	Player	G	Pts	Pts/G
3	Pedulla, Sean	21	325	15.5
21	Basile, Grant	21	311	14.8
25	Mutts, Justyn	20	256	12.8
0	Cattoor, Hunter	17	177	10.4
13	Maddox, Darius	20	169	8.5
15	Kidd, Lynn	21	116	5.5
2	Collins, MJ	21	84	4.0
34	Poteat, Mylyjael	21	78	3.7
11	Camden, John	13	22	1.7
1	Rice, Rodney	1	2	2.0
14	Dawyot, Owyn	4	2	0.5

Field Goal Percentage

##	Player	FG	Att	Pct
34	Poteat, Mylyjael	26	38	.684
15	Kidd, Lynn	51	79	.646
25	Mutts, Justyn	107	185	.578
21	Basile, Grant	117	234	.500
14	Dawyot, Owyn	1	2	.500
0	Cattoor, Hunter	58	132	.439
3	Pedulla, Sean	115	276	.417
13	Maddox, Darius	64	171	.374
2	Collins, MJ	31	83	.373
11	Camden, John	7	26	.269
1	Rice, Rodney	1	9	.111

3-Point FG Percentage

##	Player	3FG	Att	Pct
0	Cattoor, Hunter	43	100	.430
25	Mutts, Justyn	10	25	.400
21	Basile, Grant	38	102	.373
3	Pedulla, Sean	40	121	.331
13	Maddox, Darius	20	62	.323
2	Collins, MJ	13	42	.310
11	Camden, John	4	20	.200

Scoring Average

##	Player	G	Pts	Pts/G
3	Pedulla, Sean	21	325	15.5
21	Basile, Grant	21	311	14.8
25	Mutts, Justyn	20	256	12.8
0	Cattoor, Hunter	17	177	10.4
13	Maddox, Darius	20	169	8.5
15	Kidd, Lynn	21	116	5.5
2	Collins, MJ	21	84	4.0
34	Poteat, Mylyjael	21	78	3.7
1	Rice, Rodney	1	2	2.0
11	Camden, John	13	22	1.7
14	Dawyot, Owyn	4	2	0.5

Field Goal Attempts

##	Player	G	Att	Att/G
3	Pedulla, Sean	21	276	13.1
21	Basile, Grant	21	234	11.1
25	Mutts, Justyn	20	185	9.3
13	Maddox, Darius	20	171	8.6
0	Cattoor, Hunter	17	132	7.8

Field Goals Made

##	Player	G	Made	Made/G
21	Basile, Grant	21	117	5.6
3	Pedulla, Sean	21	115	5.5
25	Mutts, Justyn	20	107	5.4
13	Maddox, Darius	20	64	3.2
0	Cattoor, Hunter	17	58	3.4

3-Point FG Attempts

##	Player	G	Att	Att/G
3	Pedulla, Sean	21	121	5.8
21	Basile, Grant	21	102	4.9
0	Cattoor, Hunter	17	100	5.9
13	Maddox, Darius	20	62	3.1
2	Collins, MJ	21	42	2.0

3-Point FG Made

##	Player	G	Made	Made/G
0	Cattoor, Hunter	17	43	2.5
3	Pedulla, Sean	21	40	1.9
21	Basile, Grant	21	38	1.8
13	Maddox, Darius	20	20	1.0
2	Collins, MJ	21	13	0.6

TEAM CATEGORY LEADERS

Free Throw Percentage

##	Player	Made	Att	Pct
13	Maddox, Darius	21	24	.875
3	Pedulla, Sean	55	65	.846
2	Collins, MJ	9	12	.750
34	Poteat, Mylyjael	26	35	.743
21	Basile, Grant	39	55	.709
0	Cattoor, Hunter	18	26	.692
25	Mutts, Justyn	32	52	.615
15	Kidd, Lynn	14	24	.583
11	Camden, John	4	7	.571

Free Throw Attempts

##	Player	G	Att	Att/G
3	Pedulla, Sean	21	65	3.1
21	Basile, Grant	21	55	2.6
25	Mutts, Justyn	20	52	2.6
34	Poteat, Mylyjael	21	35	1.7
0	Cattoor, Hunter	17	26	1.5

Free Throws Made

##	Player	G	Made	Made/G
3	Pedulla, Sean	21	55	2.6
21	Basile, Grant	21	39	1.9
25	Mutts, Justyn	20	32	1.6
34	Poteat, Mylyjael	21	26	1.2
13	Maddox, Darius	20	21	1.1

Rebounds

##	Player	G	Reb	Reb/G
25	Mutts, Justyn	20	152	7.6
21	Basile, Grant	21	121	5.8
15	Kidd, Lynn	21	82	3.9
3	Pedulla, Sean	21	77	3.7
0	Cattoor, Hunter	17	68	4.0

Rebounds Average

##	Player	G	Reb	Reb/G
25	Mutts, Justyn	20	152	7.6
21	Basile, Grant	21	121	5.8
0	Cattoor, Hunter	17	68	4.0
1	Rice, Rodney	1	4	4.0
15	Kidd, Lynn	21	82	3.9

Offensive Rebounds

##	Player	G	OReb	OReb/G
25	Mutts, Justyn	20	32	1.6
21	Basile, Grant	21	27	1.3
13	Maddox, Darius	20	26	1.3
15	Kidd, Lynn	21	23	1.1
34	Poteat, Mylyjael	21	17	0.8

Defensive Rebounds

##	Player	G	DReb	DReb/G
25	Mutts, Justyn	20	120	6.0
21	Basile, Grant	21	94	4.5
3	Pedulla, Sean	21	69	3.3
0	Cattoor, Hunter	17	64	3.8
15	Kidd, Lynn	21	59	2.8

Assists

##	Player	G	Ast	Ast/G
25	Mutts, Justyn	20	90	4.5
3	Pedulla, Sean	21	87	4.1
21	Basile, Grant	21	36	1.7
0	Cattoor, Hunter	17	36	2.1
2	Collins, MJ	21	23	1.1

Steals

##	Player	G	Stl	Stl/G
25	Mutts, Justyn	20	32	1.6
3	Pedulla, Sean	21	28	1.3
0	Cattoor, Hunter	17	15	0.9
13	Maddox, Darius	20	11	0.6
21	Basile, Grant	21	10	0.5

Blocked Shots

##	Player	G	Blk	Blk/G
21	Basile, Grant	21	29	1.4
25	Mutts, Justyn	20	14	0.7
15	Kidd, Lynn	21	10	0.5
13	Maddox, Darius	20	7	0.4
3	Pedulla, Sean	21	4	0.2

Minutes

##	Player	G	Min	Min/G
3	Pedulla, Sean	21	739	35:11
25	Mutts, Justyn	20	666	33:17
13	Maddox, Darius	20	590	29:31
21	Basile, Grant	21	570	27:07
0	Cattoor, Hunter	17	554	32:34

TEAM CATEGORY LEADERS

Fouls				
##	Player	G	PF	PF/G
3	Pedulla, Sean	21	56	2.7
25	Mutts, Justyn	20	52	2.6
21	Basile, Grant	21	45	2.1
34	Poteat, Mylyjael	21	37	1.8
13	Maddox, Darius	20	35	1.8

Turi	Turnovers				
##	Player	G	то	TO/G	
25	Mutts, Justyn	20	62	3.1	
3	Pedulla, Sean	21	43	2.0	
21	Basile, Grant	21	37	1.8	
0	Cattoor, Hunter	17	14	0.8	
15	Kidd, Lynn	21	14	0.7	

Foul Outs

##	Player	G	FO
3	Pedulla, Sean	21	2

VIRGINIA TECH MEN'S BASKETBALL

TEAM GAME HIGHS

Virginia Tech - Game Highs			
POINTS	95		Delaware St. (11/07/2022)
	94		William & Mary (11/13/2022)
	85		Syracuse (01/28/2023)
	80		North Carolina (12/04/2022)
	78		Duke (01/23/2023)
	78		Lehigh (11/10/2022)
FIELD GOALS MADE	33		at Col. of Charleston (11/20/2022)
	33		William & Mary (11/13/2022)
	33		Delaware St. (11/07/2022)
FIELD GOAL ATTEMPTS	67		at Syracuse (01/11/2023)
	67		Clemson (01/04/2023)
FIELD GOAL PERCENTAGE	.571	(28-49)	Duke (01/23/2023)
	.559	(33-59)	William & Mary (11/13/2022)
3 PT FG MADE	16		William & Mary (11/13/2022)
	14		Delaware St. (11/07/2022)
3 PT FG ATTEMPTS	32		Syracuse (01/28/2023)
	32		William & Mary (11/13/2022)
3 PT FG PERCENTAGE	.526	(10-19)	Duke (01/23/2023)
	.500	(16-32)	William & Mary (11/13/2022)
	.500	(14-28)	Delaware St. (11/07/2022)
FREE THROWS MADE	19		vs Oklahoma St. (N) (12/11/2022)
	16		NC State (01/07/2023)
FREE THROW ATTEMPTS	24		vs Oklahoma St. (N) (12/11/2022)
	21		NC State (01/07/2023)
	21		vs Old Dominion (N) (11/17/2022)
FREE THROW PERCENTAGE	1.000	(12-12)	William & Mary (11/13/2022)
	1.000	(2-2)	at Virginia (01/18/2023)
REBOUNDS	45		at Boston College (12/21/2022)
	42		Clemson (01/04/2023)
	42		Minnesota (11/28/2022)
	42		Delaware St. (11/07/2022)
ASSISTS	26		Syracuse (01/28/2023)
	19		at Virginia (01/18/2023)
	19		at Syracuse (01/11/2023)
	19		Grambling (12/17/2022)
	19		William & Mary (11/13/2022)
STEALS	11		vs Oklahoma St. (N) (12/11/2022)
	9		at Clemson (01/21/2023)
	9		vs Penn St. (N) (11/18/2022)
BLOCKED SHOTS	8		Minnesota (11/28/2022)
	6		Dayton (12/07/2022)
TURNOVERS	15		Syracuse (01/28/2023)
	15		at Boston College (12/21/2022)
FOULS	24		at Wake Forest (12/31/2022)
	21		NC State (01/07/2023)
	21		North Carolina (12/04/2022)

OPPONENT GAME HIGHS

Opponent - Game Highs			
POINTS	82		at Syracuse (01/11/2023)
	78		at Virginia (01/18/2023)
	77		at Wake Forest (12/31/2022)
	77		at Col. of Charleston (11/20/2022)
	77		William & Mary (11/13/2022)
FIELD GOALS MADE	30		at Syracuse (01/11/2023)
	30		at Col. of Charleston (11/20/2022)
FIELD GOAL ATTEMPTS	72		at Boston College (12/21/2022)
	71		vs Old Dominion (N) (11/17/2022)
FIELD GOAL PERCENTAGE	.509	(29-57)	at Virginia (01/18/2023)
	.508	(30-59)	at Syracuse (01/11/2023)
	.508	(30-59)	at Col. of Charleston (11/20/2022)
3 PT FG MADE	11		at Wake Forest (12/31/2022)
	11		vs Penn St. (N) (11/18/2022)
	11		William & Mary (11/13/2022)
3 PT FG ATTEMPTS	30		vs Penn St. (N) (11/18/2022)
	28		at Wake Forest (12/31/2022)
3 PT FG PERCENTAGE	.500	(11-22)	William & Mary (11/13/2022)
	.500	(8-16)	at Syracuse (01/11/2023)
FREE THROWS MADE	21		North Carolina (12/04/2022)
	20		NC State (01/07/2023)
	20		at Wake Forest (12/31/2022)
FREE THROW ATTEMPTS	27		North Carolina (12/04/2022)
	26		at Wake Forest (12/31/2022)
FREE THROW PERCENTAGE	.923	(12-13)	at Virginia (01/18/2023)
	.833	(15-18)	Clemson (01/04/2023)
REBOUNDS	46		vs Old Dominion (N) (11/17/2022)
	42		Dayton (12/07/2022)
ASSISTS	19		at Virginia (01/18/2023)
	17		Duke (01/23/2023)
STEALS	10		at Clemson (01/21/2023)
	9		at Col. of Charleston (11/20/2022)
BLOCKED SHOTS	7		vs Oklahoma St. (N) (12/11/2022)
	6		at Syracuse (01/11/2023)
	6		Minnesota (11/28/2022)
	6		vs Old Dominion (N) (11/17/2022)
TURNOVERS	19		Grambling (12/17/2022)
	17		at Clemson (01/21/2023)
	17		vs Oklahoma St. (N) (12/11/2022)
FOULS	21		Clemson (01/04/2023)
	21		vs Oklahoma St. (N) (12/11/2022)

TEAM GAME LOWS

ginia Tech - Game Lows			
INTS	50		at Clemson (01/21/2023)
	61		vs Penn St. (N) (11/18/2022)
	65		Clemson (01/04/2023)
	65		at Boston College (12/21/2022)
	67		Minnesota (11/28/2022)
LD GOALS MADE	18		at Clemson (01/21/2023)
	21		Clemson (01/04/2023)
LD GOAL ATTEMPTS	49		Duke (01/23/2023)
	51		Grambling (12/17/2022)
LD GOAL PERCENTAGE	.313	(21-67)	Clemson (01/04/2023)
	.340	(18-53)	at Clemson (01/21/2023)
T FG MADE	3		at Syracuse (01/11/2023)
	3		vs Penn St. (N) (11/18/2022)
T FG ATTEMPTS	14		Minnesota (11/28/2022)
	18		NC State (01/07/2023)
	18		Lehigh (11/10/2022)
T FG PERCENTAGE	.158	(3-19)	at Syracuse (01/11/2023)
	.158	(3-19)	vs Penn St. (N) (11/18/2022)
EE THROWS MADE	2		at Virginia (01/18/2023)
	3		at Col. of Charleston (11/20/2022)
EE THROW ATTEMPTS	2		at Virginia (01/18/2023)
	5		at Col. of Charleston (11/20/2022)
EE THROW PERCENTAGE	.533	(8-15)	Syracuse (01/28/2023)
	.550	(11-20)	Grambling (12/17/2022)
BOUNDS	27		Duke (01/23/2023)
	27		at Virginia (01/18/2023)
SISTS	12		NC State (01/07/2023)
	12		Clemson (01/04/2023)
	12		at Boston College (12/21/2022)
	12		vs Oklahoma St. (N) (12/11/2022)
	12		Minnesota (11/28/2022)
	12		at Col. of Charleston (11/20/2022)
EALS	1		Charleston So. (11/25/2022)
	2		Minnesota (11/28/2022)
	2		vs Old Dominion (N) (11/17/2022)
DCKED SHOTS	0		North Carolina (12/04/2022)
	1		at Col. of Charleston (11/20/2022)
RNOVERS	5		Dayton (12/07/2022)
	5		Lehigh (11/10/2022)
ULS	7		Lehigh (11/10/2022)
	10		Delaware St. (11/07/2022)

OPPONENT GAME LOWS

Opponent - Game Lows			
POINTS	48		Grambling (12/17/2022)
	49		Dayton (12/07/2022)
	51		at Clemson (01/21/2023)
	52		Lehigh (11/10/2022)
	57		Minnesota (11/28/2022)
	57		Delaware St. (11/07/2022)
FIELD GOALS MADE	18		at Clemson (01/21/2023)
	18		Dayton (12/07/2022)
FIELD GOAL ATTEMPTS	47		at Clemson (01/21/2023)
	49		Syracuse (01/28/2023)
FIELD GOAL PERCENTAGE	.300	(18-60)	Dayton (12/07/2022)
	.365	(23-63)	
	.365	(23-63)	
	.365		
3 PT FG MADE	3		at Clemson (01/21/2023)
	3		at Boston College (12/21/2022)
	3		Dayton (12/07/2022)
	3		North Carolina (12/04/2022)
3 PT FG ATTEMPTS	15		Dayton (12/07/2022)
	16		at Syracuse (01/11/2023)
	16		Delaware St. (11/07/2022)
3 PT FG PERCENTAGE	.158	(3-19)	at Boston College (12/21/2022)
	.167		at Clemson (01/21/2023)
FREE THROWS MADE	1	. ,	Lehigh (11/10/2022)
	2		vs Penn St. (N) (11/18/2022)
FREE THROW ATTEMPTS	2		Lehigh (11/10/2022)
	4		vs Penn St. (N) (11/18/2022)
FREE THROW PERCENTAGE	.500	(7-14)	Minnesota (11/28/2022)
	.500	(4-8)	Charleston So. (11/25/2022)
	.500	(2-4)	vs Penn St. (N) (11/18/2022)
	.500	(1-2)	Lehigh (11/10/2022)
REBOUNDS	24		Delaware St. (11/07/2022)
	25		North Carolina (12/04/2022)
ASSISTS	6		North Carolina (12/04/2022)
	7		NC State (01/07/2023)
	7		Dayton (12/07/2022)
STEALS	1		Dayton (12/07/2022)
	2		Charleston So. (11/25/2022)
BLOCKED SHOTS	0		vs Penn St. (N) (11/18/2022)
	1		Grambling (12/17/2022)
	1		Lehigh (11/10/2022)
TURNOVERS	5		at Virginia (01/18/2023)
	7		Duke (01/23/2023)
	7		at Wake Forest (12/31/2022)
	7		vs Old Dominion (N) (11/17/2022)
FOULS	9		at Virginia (01/18/2023)
	11		Dayton (12/07/2022)

GAME 2: LEHIGH

GAME 1: DELAWARE STATE

Citicial Baskeball Box Score - Final Game Time: 900 PM Delaware State at Virginia Tech 110722 Cassel Coleum: Backbag, Va. 2022 23 Merrs Baskebal Otticials: Jamie Lucke, Jerry Heater, Chase Staw																					
Delav	vare State - 57		Re	cord: 0-1	1												0			ny nealer,	onuse one
				FG	3P	FT			inds	Fo		ΤР	AS	то	ST	Blo		+/-		ing By P	
	Name		Min	M-A	M-A	M-A		DR			FD		-	-	-	BS	BA		1 st FG%	13-32	40.6%
23	Brandon Stone	С	26:42	7-13	1-3	0-0	3	5	8	0	1	15	0	2	1	0	1	-24	3PT%	3-9	33.3%
24	Raymond Somerville			3-8	0-0	2-2	1	3	4	1	2	8	2	1	0	1	0	-18	FT%	2-3	66.7%
3	Martaz Robinson	G	26:43	1-7	0-3	1-2	0	3	3	4	4	3	4	1	0	0	0	-37	2 nd FG%	11-30	36.7%
5	Jevinn Muniz	G	25:00	2-5	1-2	0-0	0	2	2	1	0	5	0	2	1	0	0	-21	3PT%	1-7	14.3%
11	Khyrie Staten	G	32:30	7-15	2-6	0-0	0	0	0	1	1	16	1	2	2	1	2	-35	FT%	3-4	75%
15	Aaron Lemon-Warre	en	12:32	0-1	0-0	2-2	0	1	1	2	1	2	0	1	1	0	0	-3	GM FG%	24-62	38.7%
20	Cameron Stitt		12:59	2-6	0-1	0-1	2	2	4	1	1	4	0	0	0	0	0	-19	3PT%	4-16	25.0%
2	Corey Perkins		15:03	1-3	0-1	0-0	0	0	0	2	0	2	2	2	0	0	0	-5	FT%	5-7	71.4%
4	Kyle Johnson		08:46	0-2	0-0	0-0	0	0	0	0	0	0	0	0	0	0	0	-17	Dead	Ball Reb	ounds: 2,
25	O'Koye Parker		02:39	0-0	0-0	0-0	0	0	0	1	0	0	0	1	0	0	0	-7			
22	Cory Barnes		05:33	0-0	0-0	0-0	0	1	1	3	0	0	0	0	0	0	0	-6			
10	Ronald Lucas		07:09	1-2	0-0	0-0	0	0	0	2	0	2	0	0	0	0	1	2			
Tear	n						1	0	1			0		0							
Tota	1-																				
Technical Fouls::NONE																					
	nia Tech - 95		Re	24-62		5-7			24 oound		10	57 s	1	echr	nical	Fou			Shoot	ina By P	eriod
'irgir			Re	cord: 1-0)		r	Reb		Is F		s T	т	echr		Fou	ls::N	IONE	Shooti 1 st FG%	ing By Po 20-32	
'irgir	nia Tech - 95	F		cord: 1-0 FG	3P	F		Reb OR I	ound	IS F	oul:	s Ti	T AS	echr	nical	Fou	ls::N	IONE			62.5%
irgir NO. 21	nia Tech - 95 Name	F	Min 29:04	FG M-A	3P M-A	F1 M-J		Reb OR I	oound	IS F DT P	Foul:	<mark>s</mark> ті) 31	T AS 0 1	echr	nical ST	Fou Ble BS	Is::N ocks BA	ONE	1 st FG%	20-32	62.5% 62.5%
'irgir NO. 21	nia Tech - 95 Name Grant Basile		Min	Cord: 1-0 FG M-A 12-16	3P M-A 6-9	F1 M-J	r a. (Ret or 1	DR TC 8 1	IS F DT P 0	F FI	s D TI 0 30	T AS 0 1 3	echr 6 TC 4	ST	Fou Ble BS	Is::N ocks BA	+/- 30	1 st FG% 3PT% FT%	20-32 10-16	62.5% 62.5% 66.7%
^r irgir NO. 21 15	nia Tech - 95 Name Grant Basile Lynn Kidd	С	Min 29:04 22:47	FG M-A 12-16 3-4	3P M-A 6-9 0-0	F1 M-J 0-1 2-3	r A (2 2	Reb on 2 4	0000000 DR TC 8 11 6 11	Is F от р 0 -	Foul:	s TI D 31 8 8 6 6	T AS 0 1 3 2	echr	ST 0 1 0	Fou BS 1 0	Is::N ocks BA 1 0	+/- 30 22	1 st FG% 3PT%	20-32 10-16 6-9	62.5% 62.5% 66.7% 46.4%
NO. 21 15 0 3	nia Tech - 95 Name Grant Basile Lynn Kidd Hunter Cattoor	C G	Min 29:04 22:47 25:22	FG M-A 12-16 3-4 2-6	3P M-A 6-9 0-0 1-4	F1 M-J 0-0 2-3 1-3	r A (2 2 4	Ret on 1 2 4 1	000000 017 TC 8 11 6 11 2 3	Is F ot P 0 ' 8 ()	Foul: FFI 1 0 1 3 0 6 1 2	s TI D 31 8 8 6 6 2 11	T AS	echr	ST 0 1 0 0	Fou Blo BS 1 0 2	Is::N BA 1 0 1	+/- 30 22 29	1 st FG% 3PT% FT% 2 nd FG%	20-32 10-16 6-9 13-28	62.5% 62.5% 66.7% 46.4% 33.3%
NO. 21 15 0 3	nia Tech - 95 Name Grant Basile Lynn Kidd Hunter Cattoor Sean Pedulla	C G G	Min 29:04 22:47 25:22 28:11	FG M-A 12-16 3-4 2-6 5-12	3P M-A 6-9 0-0 1-4 5-8	F1 M-J 0-0 2-3 1-3 3-4	r a. () 2 2 4 5	Reb 0R 2 4 1 0	0000000 000 TC 8 10 6 10 2 3 4 4	Is F ot P 0 ' 8 (8 (F FI F FI 1 0 1 3 0 6 1 2 0 2	s TI D 31 8 8 6 6 2 14 2 14	T AS	echr 4 2 0 2	5 ST	Fou Blo BS 1 0 2 0	Is::N BA 1 0 1 0	+/- 30 22 29 36	1 st FG% 3PT% FT% 2 nd FG% 3PT% FT%	20-32 10-16 6-9 13-28 4-12 9-11	62.5% 62.5% 66.7% 46.4% 33.3% 81.8%
NO. 21 15 0 3 13 2	hia Tech - 95 Name Grant Basile Lynn Kidd Hunter Cattoor Sean Pedulla Darius Maddox MJ Collins	C G G	Min 29:04 22:47 25:22 28:11 26:20	FG M-A 12-16 3-4 2-6 5-12 5-8	3P M-A 6-9 0-0 1-4 5-8 0-1	FT M-J 0-0 2-3 1-3 3-4 4-3	r a 2 2 4 5 0	Reb 0R 2 4 1 0 0	000000 000 TC 8 11 6 11 2 3 4 4 3 3	Is F pt P 0 ' 8 (0 8 (0 8 (0 2 (0	Foul: F FI 1 0 1 3 0 6 1 2 0 2 0 0	s TI D 31 3 8 6 6 2 11 2 1- 1 4	T AS 0 1 3 2 3 8 4 0 2	echr 4 2 0 2 0	0 ST 1 0 1 1	Fou BS 1 0 2 0 0	DCKS BA 1 0 1 0 0	+/- 30 22 29 36 28	1 st FG% 3PT% FT% 2 nd FG% 3PT%	20-32 10-16 6-9 13-28 4-12	62.5% 62.5% 66.7% 46.4% 33.3% 81.8% 55.0%
NO. 21 15 0 3 13 2 34	nia Tech - 95 Name Grant Basile Lynn Kidd Hunter Cattoor Sean Pedulla Darius Maddox	C G G	Min 29:04 22:47 25:22 28:11 26:20 22:25	FG M-A 12-16 3-4 2-6 5-12 5-8 2-7	3P M-A 6-9 0-0 1-4 5-8 0-1 0-2	FT M-J 2-2 1-2 3-4 4-5 0-0	r (1) 22 22 24 41 55 00 77	Reb 0R 2 4 1 0 0	000000 000 TC 8 10 6 10 2 3 4 4 3 3 2 2	Is F or P 0 ' 8 (0 1 1 8 (0 2 (0 4 3	Foul: F Ft 1 0 1 3 0 6 1 2 0 2 0 2 3 5	s TI D 31 B 8 B 6 C 11 C 14 D 4 S 9	T AS 0 1 3 2 3 8 4 0 2 1	echr 4 2 0 2 0 1	5 ST	Fou BS 1 0 2 0 0 0	Is::N BA 1 0 1 0 0 0	+/- 30 22 29 36 28 23	1 st FG% 3PT% FT% 2 nd FG% 3PT% FT% GM FG%	20-32 10-16 6-9 13-28 4-12 9-11 33-60	62.5% 62.5% 66.7% 46.4% 33.3% 81.8% 55.0% 50.0%
/irgir 21 15 0 3 13 2 34	Name Grant Basile Lynn Kidd Hunter Cattoor Sean Pedulla Darius Maddox MJ Collins Mylyjael Poteat	C G G	Min 29:04 22:47 25:22 28:11 26:20 22:25 16:37	FG M-A 12-16 3-4 2-6 5-12 5-8 2-7 2-3	3P M-A 6-9 0-0 1-4 5-8 0-1 0-2 0-0	F1 M-J 0-0 2-3 1-3 3-4 4-5 0-0 5-1	T 4 0 22 22 44 55 00 77 00	Ret 2 4 1 0 0 0 3 0	000000 007 TO 8 10 6 10 2 3 4 4 3 3 2 2 2 2 1 4	IS F P 0 ' 3 (4 ' 3 (4 ' 3 (4 ' 4 ' 3 (4 ' 3 (4 ' 3 (4 ' 3 (4 ' 3 (4 ' 3 (4 ' 3 (6 ' 1 ' 1 ' 1 ' 1 ' 1 ' 1 ' 1 ' 1	Foul: F FI 1 0 1 3 0 6 1 2 0 2 0 2 0 0 3 5 3 0	s TI D 31 3 8 6 6 2 11 2 14 3 9 0 6	T AS	echr 4 2 0 2 0 1 1	D ST 1 0 1 1 1 1 1 1	Fou BS 1 0 2 0 0 0 1	Is::N BA 1 0 1 0 0 0 0 0	+/- 30 22 29 36 28 23 8	1 st FG% 3PT% FT% 2 nd FG% 3PT% FT% GM FG% 3PT% FT%	20-32 10-16 6-9 13-28 4-12 9-11 33-60 14-28 15-20	62.5% 62.5% 66.7% 46.4% 33.3% 81.8% 55.0% 50.0% 75.0%
/irgir 21 15 0 3 13 2 34 11 10	Name Grant Basile Lynn Kidd Hunter Cattoor Sean Pedulla Darius Maddox My Collins My Lyael Poteat John Camden Camden Johnson	C G G	Min 29:04 22:47 25:22 28:11 26:20 22:25 16:37 18:16	Cord: 1-C FG M-A 12-16 3-4 2-6 5-12 5-8 2-7 2-3 2-4	3P M-A 6-9 0-0 1-4 5-8 0-1 0-2 0-0 2-4	F1 M-J 2-2 1-2 3-4 4-3 0-0 5-2 0-0	r a () 2 2 2 2 4 4 5 5 0 7 7 0 0	Reb 0 R 2 4 1 0 0 0 3 0 1	000000 000 TO 8 10 2 3 4 4 3 3 2 2 1 4 2 2	Is F PT P 0 ' 3 () 4 ' 3 () 4 () 2 () 4 () 2 ()	Foul: FFI 1 0 1 3 0 6 1 2 0 2 0 0 3 5 3 0 1 0	s TI b b c c c c c c c c	As 0 1 3 2 3 8 4 0 1 1 0 1 1	echr 4 2 0 2 0 1 1 0	Discal	Fou BS 1 0 2 0 0 0 1 0	Is::N BA 1 0 1 0 0 0 0 0	+/- 30 22 29 36 28 23 8 10	1 st FG% 3PT% FT% 2 nd FG% 3PT% FT% GM FG% 3PT% FT%	20-32 10-16 6-9 13-28 4-12 9-11 33-60 14-28	62.5% 62.5% 66.7% 46.4% 33.3% 81.8% 55.0% 50.0% 75.0%
/irgir NO. 21 15 0 3 13 2 34 11 10 14	nia Tech - 95 Name Grant Basile Lynn Kidd Hunter Cattoor Sean Pedulla Darius Maddox MJ Collins Mylyjael Poteat John Camden	C G G	Min 29:04 22:47 25:22 28:11 26:20 22:25 16:37 18:16 08:18	Cord: 1-C FG M-A 12-16 3-4 2-6 5-12 5-8 2-7 2-3 2-4 0-0	3P M-A 6-9 0-0 1-4 5-8 0-1 0-2 0-0 2-4 0-0	F1 M-J 2-5 1-5 3-4 4-5 5-7 0-0 0-0	r a () 22 22 44 55 00 77 00 00	Ret 2 4 1 0 0 0 3 0 1 0	000000 000 TO 8 11 2 3 4 4 3 3 2 2 1 4 2 2 0 1	IS F PT P 0 * 3 () 4 * 3 () 4 * 2 () 4 * 2 * 2 *	Foul: FFI 1 0 1 3 0 6 1 2 0 2 0 2 0 0 3 5 3 0 1 0 0 0 0 0	s TI b 1 1 1 1 1 1 1 1	AS AS 3 2 3 2 1 0 1 0 1 0 1 0 1 0	TC TC C C C C C C C 	ical 1 0 1 1 1 1 0 0 0 0 0 0 0 0	Fou Bla BS 1 0 2 0 0 0 0 1 0 0 0 0 0 0 0	IS::N BA 1 0 1 0 0 0 0 0 0 0 0 0 0 0 0 0	+/- 30 22 29 36 28 23 8 10 6	1 st FG% 3PT% FT% 2 nd FG% 3PT% FT% GM FG% 3PT% FT%	20-32 10-16 6-9 13-28 4-12 9-11 33-60 14-28 15-20	62.5% 62.5% 66.7% 46.4% 33.3% 81.8% 55.0% 50.0% 75.0%
7irgir NO. 21 15 0 3 13 2 34 11 10 14	hia Tech - 95 Name Grant Basile Lynn Kidd Hunter Cattoor Sean Pedulla Darius Maddox MJ Collins Mytyjael Poteat John Camden Camden Johnson Owyn Dawyot Michael Ward	C G G	Min 29:04 22:47 25:22 28:11 26:20 22:25 16:37 18:16 08:18 01:20	FG M-A 12-16 3-4 2-6 5-12 5-8 2-7 2-3 2-4 0-0 0-0	3P M-A 6-9 0-0 1-4 5-8 0-1 0-2 0-0 2-4 0-0 0-0 0-0	F1 M-J 1-2 3-4 4-3 -4 -5 -7 0-1 0-1 0-1 0-1	T (1) (1) (1) (1) (1) (1) (1) (1)	Ret 2 4 1 0 0 0 3 0 1 0	000000 000 TO 8 10 2 3 4 4 3 3 2 2 1 4 2 2 0 1 0 0	IS F PT P 0 ' 3 (4 ' 3 (2 (4 ' 2 (4 ' 2 (1 ' 2 (1 ' 1 ' 2 (1 ' 1 ' 2 (1 ' 1 ' 2 (1 ' 2 () ' 2 () ' 2 () ' 2 () ' 2 () ') ' () ' ' ' ' ' ' ' ' ' ' ' ' ' ' ' ' ' ' '	Foul: FF1 0 1 3 0 6 1 2 0 2 0 2 0 0 3 5 3 0 1 0 0 0	s TI b 1 1 1 1 1 1 1 1	Ass 0 1 3 2 3 2 1 3 2 1 0 1 0 1 0 0 0 0	E TC 4 2 0 1 1 0 0 0 0	ical I	Fou Bli BS 1 0 2 0 0 0 0 1 0 0 0 0 0 0 0 0 0 0 0 0	Is::N BA 1 0 1 0 0 0 0 0 0 0 0 0 0	+/- 30 22 29 36 28 23 8 10 6 -1	1 st FG% 3PT% FT% 2 nd FG% 3PT% FT% GM FG% 3PT% FT%	20-32 10-16 6-9 13-28 4-12 9-11 33-60 14-28 15-20	62.5% 62.5% 66.7% 46.4% 33.3% 81.8% 55.0% 50.0% 75.0%
/irgir 21 15 0 3 13 2 34 11 10 14 33 Tear	Ia Tech - 95 Name Grant Basile Lynn Kidd Hunter Cattoor Sean Padulla Darius Maddox MJ Collins Mylyjael Poteat John Camden Camden Johnson Owyn Dawyot Michael Ward n	C G G	Min 29:04 22:47 25:22 28:11 26:20 22:25 16:37 18:16 08:18 01:20	FG M-A 12-16 3-4 2-6 5-12 5-8 2-7 2-3 2-4 0-0 0-0 0-0 0-0	3P M-A 6-9 0-0 1-4 5-8 0-1 0-2 0-0 2-4 0-0 2-4 0-0 0-0 0-0 0-0	F1 M-J 0-1 2-3 1-3 3	r (1) 22 22 22 44 55 00 77 00 00 00 00	Reb 000 2 4 1 0 0 0 3 0 1 0 0 0 0 0	DR TO 8 10 2 3 3 3 2 2 1 4 2 2 1 4 2 2 1 4 2 2 0 1 0 0 3 3	IS F PT P 0 * 0 3 (0 4 * 1 3 (0 2 (1 4 (1) 2 (1) 4 (1) 2 (1) 1 (1)	Foul: F FC 1 0 1 3 0 6 1 2 0 2 0 2 0 0 3 5 3 0 1 0 0 0 0 0 0 0	s TI D 31 3 8 6 6 2 14 2 14 3 9 9 6 0 6 0 0 0 0 0 0 0 0 0 0 0 0 0	Ass 2 3 3 4 0 1 0 1 0 1 0 1 0 1 0 0	5 TC 4 2 0 2 0 1 1 1 0 0 0 0 0 0	ST 1 0 1 1 1 0 0 0 0 0 0 0 0 0 0 0 0 0 0 0	Fou BI BS 1 0 2 0 0 0 1 0 0 0 1 0 0 0 0 0 0	Is::N BA 1 0 1 0 0 0 0 0 0 0 0 0 0 0 0 0 0 0	+/- 30 22 29 36 28 23 8 10 6 -1 -1 -1	1 st FG% 3PT% FT% 2 nd FG% 3PT% FT% GM FG% 3PT% FT%	20-32 10-16 6-9 13-28 4-12 9-11 33-60 14-28 15-20	62.5% 62.5% 66.7% 46.4% 33.3% 81.8% 55.0% 50.0% 75.0%
rirgir 21 15 0 3 13 2 34 11 10 14 33	Ia Tech - 95 Name Grant Basile Lymn Kidd Hunter Cattoor Sean Pedulla Darius Maddox Mytyjaal Poteat Udom Camden Camden Johnson Owyn Dawyot Michael Ward n Is	C G G	Min 29:04 22:47 25:22 28:11 26:20 22:25 16:37 18:16 08:18 01:20	Cord: 1-C FG M-A 12-16 3-4 2-6 5-12 5-8 2-7 2-3 2-4 0-0 0-0 0-0 0-0 33-60	3P M-A 6-9 0-0 1-4 5-8 0-1 0-2 0-0 2-4 0-0 0-0 0-0	F1 M-J 1-2 3-4 4-3 -4 -5 -7 0-1 0-1 0-1 0-1	r (1) 22 22 22 44 55 00 77 00 00 00 00	Reb 000 2 4 1 0 0 0 3 0 1 0 0 0 0 0	Bound 0R TO 8 10 2 3 4 4 3 3 2 2 1 4 2 2 1 4 2 2 1 4 2 2 0 1 0 0 0 0	IS F PT P 0 * 0 3 (0 4 * 1 3 (0 2 (1 4 (1) 2 (1) 4 (1) 2 (1) 1 (1)	Foul: FF1 0 1 3 0 6 1 2 0 2 0 2 0 0 3 5 3 0 1 0 0 0	s TI D 31 3 8 5 6 2 14 2 14 3 9 0 4 5 9 0 6 0 0 0 0 0 0 0 0 0 0 0 0 0 0	AS AS AS AS AS AS AS AS AS AS	i TC 4 2 0 2 0 1 1 0 0 0 0 0 0 0 0 0	ST 1 0 1 1 1 1 1 0 0 0 0 0 0 0 0 0 0 0 0 0 0 0 0 0 0	Fou BI BS 1 0 2 0 0 0 0 1 0 0 0 0 0 0 0 1 4	Is::N BA 1 0 1 0 0 0 0 0 0 0 0 0 0 0 0 0 0 0 0	+/- 30 22 29 36 28 23 8 10 6 -1	1 st FG% 3PT% FT% 2 nd FG% 3PT% FT% GM FG% 3PT% FT%	20-32 10-16 6-9 13-28 4-12 9-11 33-60 14-28 15-20	62.5% 62.5% 66.7% 46.4% 33.3% 81.8% 55.0% 50.0% 75.0%

	DSU	Hokies	Points from	DSIL	Hokies	Period by Period Scoring					
Biggest lead	4 (1St 10.00)	40 (2 nd 10:39)		500		Period b					
	· /	· · · · ·	Turnovers	11	18		1st	2nd	TOT		
Best Scoring Run	5(2 nd 7:59)	10(2 nd 17:32)	Paint	26	28						
Lead Changes		1	Second Chance	15	16	DSU	31	26	57		
Times Tied		1	Fast Breaks	4	8	Hokies	56	39	95		
Time with Lead	01:56	37:14	Bench	10	19	nokies	30	39	95		
						-					

NC	ад						Le	al Bask high 2 Casse 2022-1	at V	irgir seum,	ia Te Blacks	ech	a.				Officia	ls: Ted Valentin		uration: dance: 7
.ehig	h - 52		Re	cord: 0-																
				FG	3P	FT	Rel	bound	is I	Foul	TF	AS	то	ST	Blo	cks	+/-		ng By Pe	eriod
NO.	Name		Min	M-A	M-A	M-A		DR T		PF F		73	10	51	BS	BA		1 st FG%	11-30	36.7
35	Dominic Paro	lin (21:39	5-9	0-1	0-0	3	2	5	2 (10	0	2	0	0	0	-17	3PT%	2-11	18.2
42	JT Tan	0	14:12	1-3	0-0	0-0	0	0		3 (2	0	1	0	0	1	1	FT%	1-2	50
5	Evan Taylor	C	3 23:13	2-9	0-3	0-0	1	4	5	3 (4	0	0	0	0	0	-6	2nd FG%	12-33	36.4
13	Keith Higgins	Jr. C	3 24:17	4-9	1-4	0-0	0	3 3	3	1 1	9	2	0	1	0	0	-15	3PT%	3-10	30.0
22	Tyler Whitney	-Sidney C	3 24:41	3-7	1-2	1-2	1	3 .	4	1 2	8	1	2	3	0	0	-16	FT%	0-0	0
0	Jakob Alamud	dun	25:49	6-12	2-6	0-0	0	4	4	1 (14	1	1	0	0	0	-8	GM FG%	23-63	36.5
32	Henri Adiassa	1	10:31	1-3	0-0	0-0	0	0 1	D	2 (2	0	2	0	0	0	-10	3PT%	5-21	23.8
55	Jalin Sinclair		24:20	0-5	0-2	0-0	0	2	2	3 1	0	7	3	0	0	2	-15	FT%	1-2	50.0
4	Reed Fenton		08:21	1-2	1-2	0-0	0	2	2	1 1	3	0	0	0	0	0	-13	Dead	Ball Rebo	ounde: 1
2	Jake Betlow		10:06	0-0	0-0	0-0	0	1 1		0 0		0	0	0	0	0	-5	0.690	San nebu	ourrus: I
23	Bube Momah		06:31	0-3	0-0	0-0	1			0 1	0	0	0	0	1	1	-14			
25	Ben Knostma	n	03:03	0-0	0-0	0-0	0			0 1	0	1	0	0	0	0	-4			
20	Jayshen Saig		01:59	0-0	0-0	0-0	0	-		0 0		0	0	0	0	0	-4			
20	Burke Chebuh		01:18	0-0	0-1	0-0	0	-		0 0		0	0	0	0	0	-4			
21		idi	01.10	0-1	0.1	0.0		-	0	0 0		0		U	0	0	**			
Tean				00.00	5.04	1.0	3		4		0	10	0							
Tota			Re	23-63		1-2				17 7	0	12	11	4 nical	1 Fou	4 I s: :N	-26 ONE			
Tota	ls		Re			1-2 FT	9		12 1	17 7 Fou	52	1	11 Fech	nical			ONE		ng By Pe	eriod
Tota /irgin	ls		Re	cord: 2-	0	1 1	9 R	23 3 ebou	12 1	Fou	52		11 Fech	nical		Is::N		Shooti 1 st FG%	ng By Po 16-29	
Tota /irgin	lls nia Tech - 78		Min 24:47	cord: 2-	0 3P	FT	9 R	23 3 ebou	nds	Fou	52	7 P AS 1 2	11 Techi S TC	nical ST	Blo	IS::N	ONE +/- 12			55.2
Tota /irgin NO. 21	lls nia Tech - 78 Name	F	Min 24:47	FG M-A	0 3P M-A	FT M-A	9 R 0i	23 3 ebou	nds TOT	Fou	52 IS FD 4 1	P AS	11 Techi S TC	nical ST	Blo	DCKS BA	ONE +/-	1 st FG%	16-29	55.2 33.3
NO. 21 25	l s hia Tech - 78 Name Grant Basile	F	Min 24:47 30:44	Cord: 2- FG M-A 3-7	0 3P M-A 1-3	FT M-A 4-4	9 R 0i	23 3 ebou 3 DR 7 10	nds 101 12 1	Fou PF	152 152 152 152 152	7 P AS 1 2	11 Techi S TC 3 0	nical ST	Blo BS	DCKS BA	ONE +/- 12	1 st FG% 3PT%	16-29 3-9	55.2 33.3 80
NO. 21 25	hia Tech - 78 Name Grant Basile Justyn Mutts	F	Min 24:47 30:44 29:19	FG M-A 3-7 6-7	0 3P M-A 1-3 1-1	FT M-A 4-4 3-7	9 R 01 1	23 3 ebou 7 10 1	nds 10 10 11	Fou PF	152 FD 4 1 7 1 2 0	P AS 1 2 6 5	11 Tech 5 TC 3 0 1	nical ST 0 2	Blo BS 1	DCks BA 0 0	+/- 12 20	1 st FG% 3PT% FT%	16-29 3-9 8-10	55.2 33.3 80 51.7
NO. 21 25 0 3	hia Tech - 78 Name Grant Basile Justyn Mutts Hunter Cattoo	r C	Min 24:47 30:44 29:19 32:12	FG M-A 3-7 6-7 2-4	0 M-A 1-3 1-1 1-3	FT M-A 4-4 3-7 1-2	9 8 01 1 1 0	23 3 ebour 7 10 1 3	nds TOT 8 11 1	Fou PF 1 1	152 152 152 152 152 152 152 152 152 152	P As 1 2 6 5 3 4	11 Fech 5 TC 3 0 1 0	o ST	Blo BS 1 1 0	DCKS BA 0 0 0	+/- 12 20 17	1 st FG% 3PT% FT% 2 nd FG%	16-29 3-9 8-10 15-29	55.2 33.3 80 51.7 22.2
NO. 21 25 0 3 13	hia Tech - 78 Name Grant Basile Justyn Mutts Hunter Cattoo Sean Pedulla	r C	Min 24:47 30:44 29:19 32:12	FG M-A 3-7 6-7 2-4 9-17	0 3P M-A 1-3 1-1 1-3 1-5	FT M-A 4-4 3-7 1-2 1-1	9 8 01 1 1 0 0 0	23 3 ebou 3 DR 7 10 1 3 4	nds TOT 8 11 1 3	Fol PF 1 1 1 0	115 T FD T 4 1 7 1 2 1 2 2 1 4	P AS 1 2 6 5 6 4 0 2	11 Fech 5 TC 3 0 1 0	0 ST	Bk BS 1 1 0 1	DCks BA 0 0 0 0	+/- 12 20 17 24	1 st FG% 3PT% FT% 2 nd FG% 3PT%	16-29 3-9 8-10 15-29 2-9	55.2 33.3 80 51.7 22.2 50
NO. 21 25 0 3 13 2	hia Tech - 78 Name Grant Basile Justyn Mutts Hunter Cattoo Sean Pedulla Darius Maddo	r C	Min 24:47 30:44 29:19 32:12 24:18	FG M-A 3-7 6-7 2-4 9-17 3-7	0 3P M-A 1-3 1-1 1-3 1-5 0-3	FT M-A 4-4 3-7 1-2 1-1 2-2	9 8 0 1 1 0 0 0 0 0	23 3 ebour 3 DR 7 10 1 3 4 0	nds TOT 8 11 1 3 4	Fou PF 1 1 1 0 0	11s FD 4 1 7 1 2 2 1 4 0 1	P As 1 2 6 5 6 4 0 2 3 0	11 Fech S TC 3 0 1 0 0 0	0 ST	Blo BS 1 1 0 1 0	0 0 0 0 0 0 0 0 0	+/- 12 20 17 24 14	1 st FG% 3PT% FT% 2 nd FG% 3PT% FT%	16-29 3-9 8-10 15-29 2-9 3-6	55.2 33.3 80 51.7 22.2 50 53.4
NO. 21 25 0 3 13 2 15	Is nia Tech - 78 Name Grant Basile Justyn Mutts Hunter Cattoo Sean Pedulla Darius Maddo MJ Collins	r G G X G	Min 24:47 30:44 29:19 32:12 24:18 24:02	FG M-A 3-7 6-7 2-4 9-17 3-7 2-5	0 3P M-A 1-3 1-1 1-3 1-5 0-3 1-3	FT M-A 4-4 3-7 1-2 1-1 2-2 0-0	9 R 01 1 1 0 0 0 0 0	23 3 ebour 7 10 1 3 4 0 2	nds TOT 8 11 1 3 4 0	Fot PF 1 1 1 1 0 0 1	Is T 4 1 7 1 2 2 1 4 0 4	P AS 1 2 6 5 6 4 0 2 3 0 5 1	11 Techi S TC 3 0 1 0 0 0 1 1	0 ST 0 2 0 0 0 0 1	Blo BS 1 1 0 1 0 0 0	DCks BA 0 0 0 0 0 0 0 0	+/- 12 20 17 24 14 9	1 st FG% 3PT% FT% 2 nd FG% 3PT% FT% GM FG%	16-29 3-9 8-10 15-29 2-9 3-6 31-58	55.2 33.3 80 51.7 22.2 50 53.4 27.8
NO. 21 25 0 3 13 2 15 34	Is ia Tech - 78 Name Grant Basile Justyn Mutts Hunter Cattoo Sean Pedulla Darius Maddo MJ Collins Lynn Kidd Mylyjael Potea	r C C IX C	Min 24:47 30:44 29:19 32:12 24:18 24:02 12:00 12:29	Cord: 2-4 FG M-A 3-7 6-7 2-4 9-17 3-7 2-5 3-5 3-5 3-6	0 3P M-A 1-3 1-1 1-3 1-5 0-3 1-3 0-0 0-0 0-0	FT M-A 4-4 3-7 1-2 1-1 2-2 0-0 0-0 0-0	9 8 01 1 1 1 0 0 0 0 0 0 0 2	23 3 ebour 7 10 1 3 4 0 2 1	nds TOT 8 11 1 3 4 0 2	Fol PF 1 1 1 1 0 0 1 1 1 0	IIS FD 4 1 7 1 2 2 1 4 0 9 0 0	P AS 1 2 6 5 6 4 0 2 3 0 5 1 6 1 6 1 6 1 6 0	11 Techi 3 0 1 0 0 1 0 1 0 0 1 0	0 ST 0 2 0 0 0 0 1 0 0 0	Bk BS 1 1 1 0 1 0 0 0 0 1	DCks BA 0 0 0 0 0 0 0 0 0 0 0 0 0 0	+/- 12 20 17 24 14 9 15 5	1 st FG% 3PT% FT% 2 nd FG% 3PT% FT% GM FG% 3PT% FT%	16-29 3-9 8-10 15-29 2-9 3-6 31-58 5-18 11-16	55.2 33.3 80 51.7 22.2 50 53.4 27.8 68.8
Virgin NO. 21 25 0 3 13 2 15 34 11	Is nia Tech - 78 Name Grant Basile Justyn Mutts Hunter Cattoo Sean Pedulla Darius Maddo MJ Collins Lynn Kidd Mylyjael Poter John Camden	r C C IX C at	Min 24:47 30:44 29:19 32:12 24:18 24:02 12:00 12:29 08:10	Cord: 2-4 FG M-A 3-7 6-7 2-4 9-17 3-7 2-5 3-5 3-5 3-6 0-0	0 3P M-A 1-3 1-1 1-3 1-5 0-3 1-3 0-0 0-0 0-0 0-0	FT 4-4 3-7 1-2 1-1 2-2 0-0 0-0 0-0 0-0 0-0	9 8 01 1 1 1 0 0 0 0 0 0 0 0 0 0 0 0 0	23 3 ebour 7 10 1 3 4 0 2 1 1	nds TOT 8 11 1 3 4 0 2 3 1	Fol PF 1 1 1 1 0 0 1 1 1 0 2	IIS FD 7 1 2 2 2 2 1 1 1 0 1 0 1 0 1 0	P As 1 2 6 5 3 4 0 2 3 0 5 1 5 1 5 0 0 0	11 Techn 3 0 1 0	ST 0 2 0 0 1 0 0	Blo BS 1 1 0 1 0 0 0 1 0 0	DCks BA 0 0 0 0 0 0 0 0 0 0 0 0 0 0 0 0 0 0	<pre>>>>>>>>>>>>>>>>>>>>>>>>>>>>>>>>>>>></pre>	1 st FG% 3PT% FT% 2 nd FG% 3PT% FT% GM FG% 3PT% FT%	16-29 3-9 8-10 15-29 2-9 3-6 31-58 5-18	55.2 33.3 80 51.7 22.2 50 53.4 27.8 68.8
Virgin NO. 21 25 0 3 13 2 15 34 11 10	Is Name Grant Basile Justyn Mutts Justyn Mutts Basile Justyn Mutts Sean Pedulla Darius Maddo MJ Collins Lynn Kidd Mylyjael Potes John Camden Camden John	r C C IX C at	Min 24:47 30:44 29:19 32:12 24:18 24:02 12:00 12:29	Cord: 2-4 FG M-A 3-7 6-7 2-4 9-17 3-7 2-5 3-5 3-5 3-6	0 3P M-A 1-3 1-1 1-3 1-5 0-3 1-3 0-0 0-0 0-0	FT M-A 4-4 3-7 1-2 1-1 2-2 0-0 0-0 0-0	9 8 0 1 1 1 0 0 0 0 0 0 0 0 0 0 0 0 0	23 3 ebour 3 DR 7 10 1 3 4 0 2 1 1 1 1	nds TOT 8 11 1 3 4 0 2 3 1 1 1 1 3 4 0 2 3 1 1 1 1 1 1 1 1 1 1 1 1 1	Fol PF 1 1 1 1 0 0 1 1 1 0	Is T FD 1 7 1 2 2 1 1 0 1 1 1 0 1 0 1 0 1	P As 1 2 6 5 6 4 0 2 3 0 5 1 6 1 6 1 0 0 0 0 0 0 0 0	11 Techn S TCC 3 0 1 0 0 1 0 0 1 0 0 0 0 0 0 0 0 0 0 0 0 0	0 ST 0 2 0 0 0 0 1 0 0 0	Bk BS 1 1 1 0 1 0 0 0 0 1	DCks BA 0 0 0 0 0 0 0 0 0 0 0 0 0 0	+/- 12 20 17 24 14 9 15 5	1 st FG% 3PT% FT% 2 nd FG% 3PT% FT% GM FG% 3PT% FT%	16-29 3-9 8-10 15-29 2-9 3-6 31-58 5-18 11-16	55.2 33.3 80 51.7 22.2 50 53.4 27.8 68.8
Virgin NO. 21 25 0 3 13 2 15 34 11 10 Tean	Is iaia Tech - 78 Mame Grant Basile Justyn Mutts Justyn Mutts Justyn Mutts Justyn Mutts Justyn Mutts Justyn Mutts Mutter Cattoo Sean Pedulla Darius Maddo MJ Collins Lynn Kidd Mylyjael Potes John Camden Camden John m	r C C IX C at	Min 24:47 30:44 29:19 32:12 24:18 24:02 12:00 12:29 08:10	FG M-A 3-7 6-7 2-4 9-17 3-7 2-5 3-5 3-6 0-0 0-0	0 3P M·A 1-3 1-1 1-3 1-5 0-3 1-3 0-0 0-0 0-0 0-0 0-0 0-0	FT M-A 4-4 3-7 1-2 1-1 2-2 0-0 0-0 0-0 0-0 0-0 0-0 0-0	9 8 0 1 1 1 0 0 0 0 0 0 0 0 0 0 0 0 0	23 3 ebou a DR 7 10 1 3 4 0 2 1 1 1 1 1 1 1 1 1 1 1 1 1	nds TOT 8 11 1 3 4 0 2 3 1 1 2	Fol PF 1 1 1 1 0 0 1 1 1 0 2 0	Is T FD T 4 1 7 1 2 2 11 2 0 1 11 1 0 1 0 1 11 1 11 1 11 1 11 1	P As 1 2 6 5 6 4 0 2 3 0 5 1 6 1 6 0 0 0 0 0 0 0 0 0 0 0	11 Techn 3 0 1 0 0 0 1 0 0 0 0 0 0 0 0 0 0 0 0 0 0 0 0 0 0 0 0 0 0 0 0 0	ST 0 2 0 0 0 1 0 0 0 0	Blo BS 1 1 0 1 0 0 0 0 1 0 0 0	Docks BA 0 0 0 0 0 0 0 0 0 0 0 0 0 0 0 0 0 0	+/- 12 20 17 24 14 9 15 5 10 4	1 st FG% 3PT% FT% 2 nd FG% 3PT% FT% GM FG% 3PT% FT%	16-29 3-9 8-10 15-29 2-9 3-6 31-58 5-18 11-16	55.2 33.3 80 51.7 22.2 50 53.4 27.8 68.8
Virgin NO. 21 25 0 3 13 2 15 34 11 10	Is iaia Tech - 78 Mame Grant Basile Justyn Mutts Justyn Mutts Justyn Mutts Justyn Mutts Justyn Mutts Justyn Mutts Mutter Cattoo Sean Pedulla Darius Maddo MJ Collins Lynn Kidd Mylyjael Potes John Camden Camden John m	r C C IX C at	Min 24:47 30:44 29:19 32:12 24:18 24:02 12:00 12:29 08:10	Cord: 2-4 FG M-A 3-7 6-7 2-4 9-17 3-7 2-5 3-5 3-5 3-6 0-0	0 3P M·A 1-3 1-1 1-3 1-5 0-3 1-3 0-0 0-0 0-0 0-0 0-0 0-0	FT M-A 4-4 3-7 1-2 1-1 2-2 0-0 0-0 0-0 0-0 0-0 0-0 0-0	9 8 0 1 1 1 0 0 0 0 0 0 0 0 0 0 0 0 0	23 3 ebou a DR 7 10 1 3 4 0 2 1 1 1 1 1 1 1 1 1 1 1 1 1	nds TOT 8 11 1 3 4 0 2 3 1 1 1 1 3 4 0 2 3 1 1 1 1 1 1 1 1 1 1 1 1 1	Fol PF 1 1 1 1 0 0 1 1 1 0 2 0	Is T FD T 4 1 7 1 2 2 11 2 0 1 11 1 0 1 0 1 11 1 11 1 11 1 11 1	P AS 1 2 6 5 4 0 2 3 0 2 3 0 1 5 1 5 1 5 1 5 0 0 0 0 0 0 0 0 0 0 0 0 0 0 0	11 Techn S TC I I I I I I I I I I I I I I I I I I I I I I I I I I I I I I I I I I I I I I I I I I I <thi< th=""> I<td>ST 0 2 0</td><td>Bld BS 1 1 1 0 1 0 0 0 1 0 0 1 0 0</td><td>Dis::N Docks BA 0 0 0 0 0 0 0 0 0 0 0 0 0 0 0 0 0 0</td><td>+/- 12 20 17 24 14 9 15 5 10 4 26</td><td>1st FG% 3PT% FT% 2nd FG% 3PT% FT% GM FG% 3PT% FT%</td><td>16-29 3-9 8-10 15-29 2-9 3-6 31-58 5-18 11-16</td><td>55.2 33.3 80 51.7 22.2 50 53.4 27.8 68.8</td></thi<>	ST 0 2 0	Bld BS 1 1 1 0 1 0 0 0 1 0 0 1 0 0	Dis::N Docks BA 0 0 0 0 0 0 0 0 0 0 0 0 0 0 0 0 0 0	+/- 12 20 17 24 14 9 15 5 10 4 26	1 st FG% 3PT% FT% 2 nd FG% 3PT% FT% GM FG% 3PT% FT%	16-29 3-9 8-10 15-29 2-9 3-6 31-58 5-18 11-16	55.2 33.3 80 51.7 22.2 50 53.4 27.8 68.8
Virgin NO. 21 25 0 3 13 2 15 34 11 10 Tean	Is iaia Tech - 78 Mame Grant Basile Justyn Mutts Justyn Mutts Justyn Mutts Justyn Mutts Justyn Mutts Justyn Mutts Mutter Cattoo Sean Pedulla Darius Maddo MJ Collins Lynn Kidd Mylyjael Potes John Camden Camden John m	r C C IX C at Ison	Min 24:47 30:44 29:19 32:12 24:18 24:02 12:00 12:29 08:10 01:59	Cord: 2- FG M-A 3-7 6-7 2-4 9-17 3-7 2-5 3-5 3-6 0-0 0-0 31-58	0 3P M·A 1-3 1-1 1-3 1-5 0-3 1-3 0-0 0-0 0-0 0-0 0-0 0-0	FT M-A 4-4 3-7 1-2 1-1 2-2 0-0 0-0 0-0 0-0 0-0 0-0 0-0	9 8 0 1 1 1 0 0 0 0 0 0 0 0 0 0 0 0 0	23 3 ebou a DR 7 10 1 3 4 0 2 1 1 1 1 1 1 1 1 1 1 1 1 1	nds TOT 8 11 1 3 4 0 2 3 1 1 2	Fol PF 1 1 1 1 0 0 1 1 1 0 2 0	Is T FD T 4 1 7 1 2 2 11 2 0 1 11 1 0 1 0 1 11 1 11 1 11 1 11 1	P AS 1 2 6 5 4 0 2 3 0 2 3 0 1 5 1 5 1 5 1 5 0 0 0 0 0 0 0 0 0 0 0 0 0 0 0	11 Techn S TC I I I I I I I I I I I I I I I I I I I I I I I I I I I I I I I I I I I I I I I I I I I <thi< th=""> I<td>ST 0 2 0</td><td>Bld BS 1 1 1 0 1 0 0 0 1 0 0 1 0 0</td><td>Docks BA 0 0 0 0 0 0 0 0 0 0 0 0 0 0 0 0 0 0</td><td>+/- 12 20 17 24 14 9 15 5 10 4 26</td><td>1st FG% 3PT% FT% 2nd FG% 3PT% FT% GM FG% 3PT% FT%</td><td>16-29 3-9 8-10 15-29 2-9 3-6 31-58 5-18 11-16</td><td>55.2 33.3 80 51.7 22.2 50 53.4 27.8 68.8</td></thi<>	ST 0 2 0	Bld BS 1 1 1 0 1 0 0 0 1 0 0 1 0 0	Docks BA 0 0 0 0 0 0 0 0 0 0 0 0 0 0 0 0 0 0	+/- 12 20 17 24 14 9 15 5 10 4 26	1 st FG% 3PT% FT% 2 nd FG% 3PT% FT% GM FG% 3PT% FT%	16-29 3-9 8-10 15-29 2-9 3-6 31-58 5-18 11-16	55.2 33.3 80 51.7 22.2 50 53.4 27.8 68.8
Virgin NO. 21 25 0 3 3 2 13 2 13 34 11 10 Tean Tota	Is iia Tech - 78 Name Grant Basile Justyn Mutts Hurter Cattoo Sean Pedulla Darius Maddo MJ Collins Lynn Kidd Mytyjaal Potet John Camden John Camden Is	r C C ix C at ison	Min 24:47 30:44 29:19 32:12 24:18 24:02 12:00 12:29 08:10 01:59 Hoki	Cord: 2- FG M-A 3-7 6-7 2-4 9-17 3-7 2-5 3-5 3-5 3-6 0-0 0-0 31-58 es 0-51	0 3P M-A 1-3 1-1 1-3 1-5 0-3 1-3 0-0 0-0 0-0 0-0 5-18 Points	FT M-A 4-4 3-7 1-2 1-1 2-2 0-0 0-0 0-0 0-0 0-0 0-0 11-16 \$ from	9 9 8 6 1 1 1 1 0 0 0 0 0 0 0 0 0 0 0 0 0	23 3 20 22 3 20 20 20 20 20 20 20 20 20 20 20 20 20	nds TOT 8 11 1 3 4 0 2 3 1 1 2 36 1 Ho	For PF 1 1 1 1 0 0 1 1 0 2 0 7	Is T FD T 2 2 11 2 12 2 11 1 11 1 11 1 11 1 11 1 11 1 11 1 11 1 11 1 11 1 11 1 11 1	P AS 1 2 6 5 4 0 2 3 0 2 3 0 1 5 1 5 1 5 1 5 0 0 0 0 0 0 0 0 0 0 0 0 0 0 0	11 Techn 3 0 1 0 0 0 1 0 0 0 1 0 0 <td>ST 0 2 0 0 2 0 0 1 0 0 0 0 0 0 0 0 0 0 0 0 0 0 0 0 0</td> <td>Bld BS 1 1 0 1 0 0 0 1 0 0 1 5 0 8 7 7 8 7 8 7 8 7 8 7 8 7 8 7 8 7 8 7</td> <td>Ils::N</td> <td>+/- 12 20 17 24 14 9 15 5 10 4 26</td> <td>1st FG% 3PT% FT% 2nd FG% 3PT% FT% GM FG% 3PT% FT%</td> <td>16-29 3-9 8-10 15-29 2-9 3-6 31-58 5-18 11-16</td> <td>55.2 33.3 80 51.7 22.2 50 53.4 27.8 68.8</td>	ST 0 2 0 0 2 0 0 1 0 0 0 0 0 0 0 0 0 0 0 0 0 0 0 0 0	Bld BS 1 1 0 1 0 0 0 1 0 0 1 5 0 8 7 7 8 7 8 7 8 7 8 7 8 7 8 7 8 7 8 7	Ils::N	+/- 12 20 17 24 14 9 15 5 10 4 26	1 st FG% 3PT% FT% 2 nd FG% 3PT% FT% GM FG% 3PT% FT%	16-29 3-9 8-10 15-29 2-9 3-6 31-58 5-18 11-16	55.2 33.3 80 51.7 22.2 50 53.4 27.8 68.8
Virgin NO. 21 25 0 3 13 2 15 34 11 10 Tean Tota Bigg	Is iia Tech - 78 Name Grant Basile Justyn Mutts Hunter Cattoo Sean Pedulla Darius Maddo MJ Collins Lynn Kidd MJ Collins Lynn Kidd MJ Collins Lynn Kidd MJ Collins Lynn Kidd MJ Collins Is Is Is Is Is	r C c x C at ison <u>LEH</u> 0 (1 st 20:00)	Min 24:47 30:44 29:19 32:12 24:18 24:02 12:00 12:29 08:10 01:59 08:10 01:59 Hoki 26 (2 nd	Cord: 2- FG M-A 3-7 6-7 2-4 9-17 3-7 2-5 3-5 3-6 0-0 0-0 31-58 es 0:15)	0 3P M-A 1-3 1-1 1-3 1-5 0-3 1-3 0-0 0-0 0-0 0-0 0-0 5-18	FT M-A 4-4 3-7 1-2 1-1 2-2 0-0 0-0 0-0 0-0 0-0 0-0 11-16 \$ from	9 9 8 6 1 1 1 1 0 0 0 0 0 0 0 0 0 0 0 0 0	23 3 28 00 3 0R 7 10 1 3 4 0 2 1 1 1 1 31 LEF 5	nds TOT 8 11 1 3 4 0 2 3 1 1 2 36 1 Ho	Fol PF 1 1 1 1 0 0 1 1 0 2 0 7	Is T FD T 2 2 11 2 12 2 11 1 11 1 11 1 11 1 11 1 11 1 11 1 11 1 11 1 11 1 11 1 11 1	P AS 11 2 26 5 36 4 00 2 33 0 55 1 35 1 35 1 36 0 37 0 38 15	11 Techn 3 0 1 0 0 0 1 0 0 0 1 0 0 <td>ST 0 2 0</td> <td>Bld BS 1 1 0 1 0 0 0 1 0 0 1 0 0 4 Fou</td> <td>Ils::N</td> <td>+/- 12 20 17 24 14 9 15 5 10 4 26</td> <td>1st FG% 3PT% FT% 2nd FG% 3PT% FT% GM FG% 3PT% FT%</td> <td>16-29 3-9 8-10 15-29 2-9 3-6 31-58 5-18 11-16</td> <td>55.2 33.3 80 51.7 22.2 50 53.4 27.8 68.8</td>	ST 0 2 0	Bld BS 1 1 0 1 0 0 0 1 0 0 1 0 0 4 Fou	Ils::N	+/- 12 20 17 24 14 9 15 5 10 4 26	1 st FG% 3PT% FT% 2 nd FG% 3PT% FT% GM FG% 3PT% FT%	16-29 3-9 8-10 15-29 2-9 3-6 31-58 5-18 11-16	55.2 33.3 80 51.7 22.2 50 53.4 27.8 68.8
Virgin NO. 21 25 0 3 13 2 15 34 11 10 Tean Tota Bigg	Is iia Tech - 78 Name Grant Basile Justyn Mutts Hunter Cattoo Sean Pedulla Darius Maddo MJ Collins Lynn Kidd MJ Collins Lynn Kidd MJ Collins Lynn Kidd MJ Collins Lynn Kidd MJ Collins Is Is Is Is Is	r C c x C at i ison LEH 0 (1 st 20:00)	Min 24:47 30:44 29:19 32:12 24:18 24:02 12:00 12:29 08:10 01:59 Hoki	Cord: 2- FG M-A 3-7 6-7 2-4 9-17 3-7 2-5 3-5 3-6 0-0 0-0 31-58 es 0:15)	0 3P M-A 1-3 1-1 1-3 1-5 0-3 1-3 0-0 0-0 0-0 0-0 5-18 Points	FT M-A 4-4 3-7 1-2 1-1 2-2 0-0 0-0 0-0 0-0 0-0 0-0 11-16 \$ from	9 9 8 6 1 1 1 1 0 0 0 0 0 0 0 0 0 0 0 0 0	23 3 20 22 3 20 20 20 20 20 20 20 20 20 20 20 20 20	nds TOT 8 11 1 3 4 0 2 3 1 1 2 36 1 Ho	For PF 1 1 1 1 0 0 1 1 0 2 0 7	Is T FD T 4 1 7 1 2 2 2 2 1 4 0 1 0 1 0 1 117 7	P AS 1 2 6 5 3 4 0 2 3 0 5 1 5 1 5 1 5 0 0 0 0 0 0 0 0 0 1 1 1 1 1 1 1 1 1 1 1 2 1 1 2 1 1 1 2 1 1 2 1 1 2 1 1 1 2 1 1 1 1 1 1 1 1 1 1 1 1 1	11 Techn 3 0 1 0 0 1 0 0 1 0 <td>ST 0 2 0</td> <td>Bla BS 1 1 0 0 1 0 0 1 0 0 1 0 0 1 0 0 4 Fou Scool d T</td> <td>Is::N BA 0 0 0 0 0 0 0 0 0 0 0 0 1 1 1 is::N ring</td> <td>+/- 12 20 17 24 14 9 15 5 10 4 26</td> <td>1st FG% 3PT% FT% 2nd FG% 3PT% FT% GM FG% 3PT% FT%</td> <td>16-29 3-9 8-10 15-29 2-9 3-6 31-58 5-18 11-16</td> <td>55.2 33.3 80 51.7 22.2 50 53.4 27.8 68.8</td>	ST 0 2 0	Bla BS 1 1 0 0 1 0 0 1 0 0 1 0 0 1 0 0 4 Fou Scool d T	Is::N BA 0 0 0 0 0 0 0 0 0 0 0 0 1 1 1 is::N ring	+/- 12 20 17 24 14 9 15 5 10 4 26	1 st FG% 3PT% FT% 2 nd FG% 3PT% FT% GM FG% 3PT% FT%	16-29 3-9 8-10 15-29 2-9 3-6 31-58 5-18 11-16	55.2 33.3 80 51.7 22.2 50 53.4 27.8 68.8
Virgin NO. 21 25 0 3 13 2 15 34 11 10 Tean Bigg Best	Is iia Tech - 78 Name Grant Basile Justyn Mutts Hunter Cattoo Sean Pedulla Darius Maddo MJ Collins Lynn Kidd MJ Collins Lynn Kidd MJ Collins Lynn Kidd MJ Collins Lynn Kidd MJ Collins Is Is Is Is Is	r C c x C at ison <u>LEH</u> 0 (1 st 20:00)	Min 24:47 30:44 29:19 32:12 24:18 24:02 12:00 12:29 08:10 01:59 Hoki 26 (2 nd 10(1 st 3	Cord: 2-1 FG M-A 3-7 6-7 2-4 9-17 3-7 2-5 3-5 3-5 3-5 3-5 3-5 3-5 0-0 0-0 0-0 0-0 0-0 0-0 0-1 5 8:33)	0 3P M-A 1-3 1-1 1-3 1-5 0-3 1-3 0-0 0-0 0-0 0-0 5-18 Points Turno	FT M-A 4-4 3-7 1-2 1-1 2-2 0-0 0-0 0-0 0-0 0-0 0-0 0-0 0-0 111-10 s from vers	9 8 0 0 0 0 0 0 0 0 0 0 0 0 0	eboun a DR 7 10 1 3 4 0 2 1 1 1 31 LEF 5 26	nds TOT 8 11 1 3 4 0 2 3 1 1 2 36 1 Ho	For PF 1 1 1 1 0 0 1 1 1 0 2 0 7 7	Is T FD T 4 1 7 1 2 2 2 2 1 4 0 1 0 1 0 1 117 7	P AS 11 2 26 5 36 4 00 2 33 0 55 1 35 1 36 1 37 0 38 15	11 Techn 3 0 1 0 0 0 1 0 0 0 1 0 0 0 0 0 0 0 0 0 0 0 0 0 0 0 0 0 0 0 0 0 <td>ST 0 2 0</td> <td>Bla BS 1 1 0 0 1 0 0 1 0 0 1 0 0 1 0 0 4 Fou Scool d T</td> <td>ils::N BA 0 0 0 0 0 0 0 0 0 0 1 1 s::N ring</td> <td>+/- 12 20 17 24 14 9 15 5 10 4 26</td> <td>1st FG% 3PT% FT% 2nd FG% 3PT% FT% GM FG% 3PT% FT%</td> <td>16-29 3-9 8-10 15-29 2-9 3-6 31-58 5-18 11-16</td> <td>55.2 33.3 80 51.7 22.2 50 53.4 27.8 68.8</td>	ST 0 2 0	Bla BS 1 1 0 0 1 0 0 1 0 0 1 0 0 1 0 0 4 Fou Scool d T	ils::N BA 0 0 0 0 0 0 0 0 0 0 1 1 s::N ring	+/- 12 20 17 24 14 9 15 5 10 4 26	1 st FG% 3PT% FT% 2 nd FG% 3PT% FT% GM FG% 3PT% FT%	16-29 3-9 8-10 15-29 2-9 3-6 31-58 5-18 11-16	55.2 33.3 80 51.7 22.2 50 53.4 27.8 68.8
NO. 21 25 0 3 13 2 15 34 11 10 Tean Bigg Best	Is Is Tech - 78 Name Grant Basile Justyn Mutts Hunter Cattoo Sean Pedulla Darius Maddo Mylyjael Pote John Camden Is Is Is Scoring Run	r C x C x C t t t son LEH 0 (1 st 20:00) 7(2 nd 15:55)	Min 24:47 30:44 29:19 32:12 24:18 24:02 12:00 12:29 08:10 01:59 Hoki 26 (2 nd 10(1 st 3)	cord: 24 FG M-A 3-7 6-7 2-4 9-17 3-7 2-5 3-5 3-5 3-5 3-5 3-5 3-5 3-5 3-5 3-5 3	0 3P M-A 1-3 1-1 1-3 1-5 0-3 1-3 0-0 0-0 0-0 0-0 0-0 5-18 Points Turno Paint	FT M-A 4-4 3-7 1-2 2-2 0-0 0-0 0-0 0-0 0-0 0-0 0-0 0-0 0	9 8 0 1 1 1 0 0 0 0 0 0 0 0 0 0 0 0 0	eboun a DR 7 10 1 3 4 0 2 1 1 1 31 LEF 5 26	nds TOT 8 11 1 3 4 0 2 3 1 1 2 36 1 Ho	Fou PF 1 1 1 1 0 0 1 1 0 2 0 7 kies 16 40	Is T FD T 4 1 7 1 2 2 1 4 0 4 1 4 0 4 1 4 0 4 1 4 0 4 1 4 1 4 1 4 1 4 1 4 1 4 1 4 1 4 1 4 1 1 1 1 1 1 1 1 1 1 1 1 1 1 1 1 1 1 1 1 1 1 1 1 1 1 1 1	P AS 1 2 6 5 3 4 0 2 3 0 5 1 5 1 5 1 5 0 0 0 0 0 0 0 0 0 1 1 1 1 1 1 1 1 1 1 1 2 1 1 2 1 1 1 2 1 1 2 1 1 2 1 1 1 2 1 1 1 1 1 1 1 1 1 1 1 1 1	11 Fech 3 0 1 0 0 1 0 <td>ST 0 2 0</td> <td>Bld BS 1 1 0 1 0 0 0 1 0 0 5 0 7 Fou</td> <td>Is::N BA 0 0 0 0 0 0 0 0 0 0 0 0 1 1 1 is::N ring</td> <td>+/- 12 20 17 24 14 9 15 5 10 4 26</td> <td>1st FG% 3PT% FT% 2nd FG% 3PT% FT% GM FG% 3PT% FT%</td> <td>16-29 3-9 8-10 15-29 2-9 3-6 31-58 5-18 11-16</td> <td>55.2' 33.3' 80' 51.7' 22.2' 50' 53.4' 27.8' 68.8'</td>	ST 0 2 0	Bld BS 1 1 0 1 0 0 0 1 0 0 5 0 7 Fou	Is::N BA 0 0 0 0 0 0 0 0 0 0 0 0 1 1 1 is::N ring	+/- 12 20 17 24 14 9 15 5 10 4 26	1 st FG% 3PT% FT% 2 nd FG% 3PT% FT% GM FG% 3PT% FT%	16-29 3-9 8-10 15-29 2-9 3-6 31-58 5-18 11-16	55.2' 33.3' 80' 51.7' 22.2' 50' 53.4' 27.8' 68.8'

GAME 4: OLD DOMINION

Official Baskeball Box Score - Final William and Mary vt Virginia Tech 11/1/32 C282 02 Mer's Baskebal William and Mary - 77 Record: 1-2 Officials: R													ils: Ro	ger Ayı		Game Du Attend	me: 6:00 PM ration: 1:50 lance: 7,936 Leslie Jones				
	FG 3P FT Rebounds Fouls TD AS TO ST Blocks													+/-		Shooti	ng By Pe	eriod			
NO.	Name	Mir	M-A	M-A	M-A	OR	DR	тот	PF	FD	115	Ą	10	31	BS	BA	+/*	150	FG%	14-32	43.8%
5	Noah Collier	F 13:5	5 1-2	0-0	2-3	1	2	3	4	3	4	2	2	0	2	0	4		3PT%	5-13	38.5%
35	Ben Wight	F 30:4	2 5-12	0-0	0-0	5	1	6	1	1	10	0	2	0	0	2	-27		FT%	2-3	66.7%
12	Tyler Rice 0	G 06:2	3 1-2	1-2	0-0	0	0	0	4	0	3	0	2	0	0	0	-14	2 ⁿ	FG%	15-26	57.7%
21	Gabe Dorsey 0	G 24:1	2 5-7	4-6	0-0	1	3	4	1	2	14	0	1	1	0	0	-6		3PT%	6-9	66.7%
24	Chris Mullins 0	G 27:0	4 1-5	0-1	4-4	0	3	3	2	3	6	3	1	2	0	1	-13		FT%	6-9	66.7%
11	Jack Karasinski	25:3	1 2-5	0-2	0-1	0	1	1	1	5	4	1	1	0	0	1	-15	GN	IFG%	29-58	50.0%
0	Anders Nelson	31:3	9 10-15	4-7	1-2	1	2	3	2	2	25	6	2	0	0	1	-5		3PT%	11-22	50.0%
4	Matteus Case	14:4	6 1-4	1-3	0-0	0	2	2	0	0	3	0	0	0	0	0	-13		FT%	8-12	66.7%
15	Miguel Ayesa	06:4	3 0-1	0-0	0-0	0	1	1	0	0	0	0	0	0	0	0	-3		Dead	Ball Rebo	unds: 3, 0
2	Chase Lowe	13:5	7 2-3	0-0	1-2	1	1	2	0	2	5	0	1	0	0	0	-1				
1	Jake Milkereit	01:5	B 1-1	1-1	0-0	0	0	0	0	0	3	0	0	0	0	0	2				
33	Charlie Williams	01:5	B 0-1	0-0	0-0	0	1	1	0	0	0	0	0	0	0	0	2				
25	Miles Hicks	01:1	2 0-0	0-0	0-0	0	0	0	0	0	0	0	0	0	0	0	4				
Tear	n					1	0	1			0		0								
Tota	ls		29-58	11-22	8-12	10	17	27	15	18	77	12	12	3	2	5	-17				

5	11-22	8-12	10	17	27	15	18	11	12	12	з	2	5	-17	
									Т	echn	ical	Fou	ls::N	ONE	

													16	ecnn	lical	Fou	Is::N	ONE			
/irgi	nia Tech - 94		Re	cord: 3	-0																
				FG	3P	FT	Re	bou	inds	Fo	uls	τn	AS	τ0	ст	Blo	cks	+/-	Shooti	ing By P	eriod
NO.	Name		Min	M-A	M-A	M-A	OR	DR	тот	PF	FD	IP	AS	10	51	BS	ва	+/-	1 st FG%	21-32	65.6%
21	Grant Basile	F	19:58	5-8	3-6	0-0	0	2	2	2	0	13	1	1	1	3	0	15	3PT%	11-16	68.8%
25	Justyn Mutts	F	24:37	1-2	0-0	0-0	1	3	4	4	4	2	6	4	1	1	0	28	FT%	4-4	100%
0	Hunter Cattoor	G	29:18	7-11	6-10	2-2	0	3	3	1	3	22	3	0	0	0	0	29	2 nd FG%	12-27	44.4%
3	Sean Pedulla	G	35:58	7-11	4-7	4-4	1	3	4	2	4	22	4	1	1	1	0	19	3PT%	5-16	31.39
13	Darius Maddox	G	30:54	5-9	2-2	2-2	1	1	2	1	1	14	3	0	1	0	1	19	FT%	8-8	1009
2	MJ Collins		16:08	2-7	1-3	2-2	0	0	0	4	1	7	0	0	0	0	1	0	GM FG%	33-59	55.99
15	Lynn Kidd		16:48	2-2	0-0	2-2	2	2	4	1	1	6	0	0	0	0	0	5	3PT%	16-32	50.09
11	John Camden		08:43	1-4	0-3	0-0	1	0	1	2	0	2	0	1	0	0	0	-13	FT%	12-12	100.09
34	Mylyjael Poteat		13:14	3-4	0-0	0-0	2	2	4	1	1	6	1	0	0	0	0	-7	Dead	Ball Reb	ounds: 0,
10	Camden Johnson		01:58	0-0	0-0	0-0	0	0	0	0	0	0	1	0	0	0	0	-2			
14	Owyn Dawyot		01:12	0-1	0-1	0-0	0	1	1	0	0	0	0	0	0	0	0	-4			
33	Michael Ward		01:12	0-0	0-0	0-0	0	0	0	0	0	0	0	0	0	0	0	-4			
Tea	m						1	2	3			0		0							
Tota	als			33-59	16-32	12-12	9	19	28	18	15	94	19	7	4	5	2	17			

33-59 16-32 12-12 9 19 28 18 15 94 19 7 4 5 2 17 Technical Fouls::NORE

	Tribe	Hokies							
				Tribe	Hokies	Period by	/ Per	iod Se	coring
	. ()	28 (2 nd 15:20)	Turnovers	17	14			2nd	TOT
Best Scoring Run	6(1st 9:11)	14(1st 17:07)	Paint	26	24				
Lead Changes		0	Second Chance	10	14	Tribe	35	42	77
Times Tied		0	Fast Breaks	2	6	Hokies	57	37	94
Time with Lead	00:00	39:10	Bench	40	21	nokies	5/	3/	94

NCAA								D Aren inion v				-					_				
Old Dominion - 71		Re	cord: 2-	2											0	fficial	s: Ted	Valent	ine, Ron G	iroover, Jo	ihn Hamp
			FG	3P	FT	Reb	oour	nds	Fou	ls					Blo	cks	1		Shooti	ng By Pe	eriod
NO. Name		Min	M-A	M-A	M-A	OR	DR	тот	PF	FD	TP	AS	то	ST	BS	BA	+/-	150	FG%	10-35	28.69
12 Ben Stanley	F	28:19	4-14	0-4	0-0	2	5	7	2	1	8	0	0	0	0	0	5		3PT%	1-7	14.39
23 Dericko Williams	F	25:27	1-9	0-0	2-2	5	1	6	3	2	4	1	0	0	3	2	0		FT%	4-8	50%
0 Mekhi Long	G	31:57	4-10	1-3	1-2	4	7	11	1	2	10	1	1	0	1	1	2	2 ^{ne}	FG%	19-36	52.89
3 Imo Essien	G	20:21	2-4	2-2	0-0	1	2	3	2	1	6	2	1	2	0	0	-5	-	3PT%	5-12	41.79
11 Tyreek Scott-Grays	on G	31:50	3-8	1-3	1-2	0	5	5	4	2	8	2	3	0	0	0	-8		FT%	3-4	759
25 Faizon Fields		12:33	3-5	0-0	0-2	1	2	3	0	2	6	0	0	1	1	0	-6	GN	FG%	29-71	40.89
2 Chaunce Jenkins		30:57	10-15	1-3	3-4	2	4	6	1	3	24	4	0	1	1	0	-7		3PT%	6-19	31.69
22 Charles Smith IV		16:20	2-5	1-4	0-0	1	1	2	3	2	5	0	2	0	0	0	1		FT%	7-12	58.39
10 D'Angelo Stines		02:16	0-1	0-0	0-0	0	0	0	0	0	0	0	0	0	0	0	-2	_	Dead	Ball Rebo	unds: 3,
Team						2	1	3			0		0								
Totals			29-71	6-19	7-12	18	28	46	16	15	71	10	7	4	6	3	-4				
												Te	echn	ical	Foul	s::N	ONE				
Virginia Tech - 75		Re	cord: 4-	0																	
			FG	3P	FT	R	ebou	unds	Fo	uls	ΤР	AS	-	ST	Blo	cks	+/-		Shooti	ng By Pe	eriod
NO. Name		Min	M-A	M-A	M-A	OR	DR	тот	PF	FD	IP	AS	10	SI	BS	ва	+/-	1 st	FG%	15-31	48.49
25 Justyn Mutts	F	35:31	4-7	1-2	2-2	1	9	10	1	1	11	2	3	1	1	1	4		3PT%	6-13	46.2%
15 Lynn Kidd	С	12:11	2-5	0-0	1-2	0	1	1	2	1	5	0	0	0	0	1	-2		FT%	3-4	75%
0 Hunter Cattoor	G	30:09	3-7	2-4	2-2	0	3	3	3	2	10	0	0	0	0	1	0	2 ^{ne}	FG%	10-25	40.0%
3 Sean Pedulla	G	34:10	7-15																		40.09
13 Darius Maddox			7-15	2-5	2-5	0	4	4	2	5	18	7	1	0	0	1	7		3PT%	4-10	
	G	34:04	7-15 4-11	2-5 2-5	2-5 2-2	0		4	2 2	5 1	12	7	1	0	0	1	7		3PT% FT%	4-10 12-17	
21 Grant Basile	G	25:46					2				12 15							GN			70.69
34 Mylyjael Poteat	G	25:46 06:32	4-11	2-5	2-2	0	2	2	2	1	12	2	0	0	0	1	2 4 2	GN	FT%	12-17	70.69
34 Mylyjael Poteat 2 MJ Collins	G	25:46 06:32 19:39	4-11 4-9 0-0 1-2	2-5 3-7 0-0 0-0	2-2 4-6	0 2 1 0	2 2 1	2 4 2 1	2 1 3 1	1 4 2 0	12 15 2 2	2 0 0 2	0 1 0 0	0 0 1 0	0 2 0 0	1 1 0 0	2 4 2 7	GN	FT% FG%	12-17 25-56	70.69 44.69 43.59
34 Mylyjael Poteat	G	25:46 06:32	4-11 4-9 0-0	2-5 3-7 0-0	2-2 4-6 2-2	0 2 1	2 2 1	2 4 2	2 1 3	1 4 2	12 15 2	2 0 0	0 1 0	001	0 2 0	1 1 0	2 4 2	GN	FT% FG% 3PT% FT%	12-17 25-56 10-23	70.69 44.69 43.59 71.49
34 Mylyjael Poteat 2 MJ Collins	G	25:46 06:32 19:39	4-11 4-9 0-0 1-2	2-5 3-7 0-0 0-0	2-2 4-6 2-2 0-0	0 2 1 0	2 2 1	2 4 2 1	2 1 3 1	1 4 2 0	12 15 2 2 0	2 0 0 2	0 1 0 0	0 0 1 0	0 2 0 0	1 1 0 0	2 4 2 7	GN	FT% FG% 3PT% FT%	12-17 25-56 10-23 15-21	70.69 44.69 43.59 71.49
 Mylyjael Poteat MJ Collins John Camden 	G	25:46 06:32 19:39	4-11 4-9 0-0 1-2	2-5 3-7 0-0 0-0 0-0	2-2 4-6 2-2 0-0 0-0	0 2 1 0 0 2	2 2 1 1 1 2	2 4 2 1 1 4	2 1 3 1 0	1 4 2 0	12 15 2 2 0	2 0 0 2	0 1 0 0	0 0 1 0	0 2 0 0	1 1 0 0	2 4 2 7	GN	FT% FG% 3PT% FT%	12-17 25-56 10-23 15-21	70.69 44.69 43.59 71.49
34 Mylyjael Poteat 2 MJ Collins 11 John Camden Team	G	25:46 06:32 19:39	4-11 4-9 0-0 1-2 0-0	2-5 3-7 0-0 0-0 0-0	2-2 4-6 2-2 0-0 0-0	0 2 1 0 0 2	2 2 1 1 1 2	2 4 2 1 1 4	2 1 3 1 0	1 4 2 0 0	12 15 2 2 0	2 0 2 0 13	0 1 0 0 0 1 6	0 0 1 0 0	0 2 0 0 0	1 1 0 0 0	2 4 2 7 -4		FT% FG% 3PT% FT%	12-17 25-56 10-23 15-21	70.69 44.69 43.59 71.49
34 Mylyjael Poteat 2 MJ Collins 11 John Camden Team		25:46 06:32 19:39 01:58	4-11 4-9 0-0 1-2 0-0 25-56	2-5 3-7 0-0 0-0 0-0 10-23	2-2 4-6 2-2 0-0 0-0 15-21	0 2 1 0 2 6	2 1 1 2 2 26	2 4 2 1 1 4 32	2 1 3 1 0 15	1 4 2 0 0	12 15 2 2 0	2 0 2 0 13	0 1 0 0 0 1 6	0 0 1 0 0	0 2 0 0 0 3	1 1 0 0 0	2 4 2 7 -4		FT% FG% 3PT% FT%	12-17 25-56 10-23 15-21	70.69 44.69 43.59 71.49
34 Mylyjael Poteat 2 MJ Collins 11 John Camden Team Totals	00	25:46 06:32 19:39 01:58 VPI	4-11 4-9 0-0 1-2 0-0 25-56	2-5 3-7 0-0 0-0 10-23	2-2 4-6 2-2 0-0 0-0 15-21	0 2 1 0 2 6	2 1 1 2 26	2 4 2 1 1 4 32	2 1 3 1 0	1 4 2 0 0	12 15 2 0 0 75	2 0 2 0 13	0 1 0 0 1 6 echn	0 0 1 0 0 2	0 2 0 0 0 3	1 1 0 0 0 6 s::N	2 4 2 7 -4		FT% FG% 3PT% FT%	12-17 25-56 10-23 15-21	70.69 44.69 43.59 71.49
34 Mylyjael Poteat 2 MJ Collins 11 John Camden Team Totals Biggest lead 1 (1 ^{st.}	DU 14:53) 2	25:46 06:32 19:39 01:58 VPI 20 (1 st 1	4-11 4-9 0-0 1-2 0-0 25-56	2-5 3-7 0-0 0-0 10-23 Points	2-2 4-6 2-2 0-0 0-0 15-21	0 2 1 0 2 6	2 1 1 2 26 0000	2 4 2 1 1 4 32 VP 6	2 1 3 1 0	1 4 2 0 0	12 15 2 0 0 75	2 0 2 0 13	0 1 0 0 1 6 echn	0 0 1 0 0 2 ical	0 2 0 0 0 3 Foul	1 1 0 0 0 6 s::N	2 4 2 7 -4		FT% FG% 3PT% FT%	12-17 25-56 10-23 15-21	70.69 44.69 43.59 71.49
34 Mylyjael Poteat 2 MJ Collins 11 John Camden Team Totals Biggest lead 1 (1 st Best Scoring Run 6(1 st)	DU 14:53) 2 0:24) 8	25:46 06:32 19:39 01:58 VPI	4-11 4-9 0-0 1-2 0-0 25-56 (35)	2-5 3-7 0-0 0-0 10-23 Points Turnov Paint	2-2 4-6 2-2 0-0 0-0 15-21 from	0 2 1 0 2 6	2 1 1 2 26 26 0DU 10 34	2 4 2 1 1 32 VP 6 28	2 1 3 1 0	1 4 2 0 0	12 15 2 0 0 75	2 0 2 13 Te	0 1 0 0 1 6 echn	0 1 0 2 ical	0 2 0 0 0 3 Foul	1 1 0 0 0 6 s::N	2 4 2 7 -4		FT% FG% 3PT% FT%	12-17 25-56 10-23 15-21	70.69 44.69 43.59 71.49
34 Mylyjael Poteat 2 MJ Collins 11 John Camden Team Totals Biggest lead Lead Changes	DU 14:53) 2 0:24) 4 2	25:46 06:32 19:39 01:58 VPI 20 (1 st 1	4-11 4-9 0-0 1-2 0-0 25-56 F 53) F 53) F	2-5 3-7 0-0 0-0 10-23 Points Points Paint Second	2-2 4-6 2-2 0-0 0-0 15-21 from ers	0 2 1 0 2 6	2 1 1 2 26 26 0 0 0 0 0 0 0 0 0 0 0 0 0 0 0 0	2 4 2 1 1 4 32 VP 6 28 8	2 1 3 1 0	1 4 2 0 0 16	12 15 2 0 0 75	2 0 2 13 Te 15t	0 1 0 0 1 6 echn erioc 2n	0 1 0 2 ical	0 2 0 0 3 Foul	1 1 0 0 0 6 s::N	2 4 2 7 -4		FT% FG% 3PT% FT%	12-17 25-56 10-23 15-21	70.69 44.69 43.59 71.49
34 Mylyjael Poteat 2 MJ Collins 11 John Camden Team Totals Biggest lead 1 (1 st Best Scoring Run 6(1 st)	DU 14:53) 2 0:24) 1 2 1	25:46 06:32 19:39 01:58 VPI 20 (1 st 1	4-11 4-9 0-0 1-2 0-0 25-56 53) F S F	2-5 3-7 0-0 0-0 10-23 Points Turnov Paint	2-2 4-6 2-2 0-0 0-0 15-21 from ers	0 2 1 0 2 6	2 1 1 2 26 26 0DU 10 34	2 4 2 1 1 32 VP 6 28	2 1 3 1 0 15	1 4 2 0 0 16	12 15 2 0 0 75 od 1	2 0 2 13 Te 15t	0 1 0 0 1 6 echn erioc 2n	0 0 1 0 0 2 ical ical	0 2 0 0 3 Foul	1 1 0 0 0 6 s::N	2 4 2 7 -4		FT% FG% 3PT% FT%	12-17 25-56 10-23 15-21	70.69 44.69 43.59 71.49

Official Basketball Box Score - Final Old Dominion at Virginia Tech

Game Time: 2:00 PM Game Duration: 1:59

GAME 5: PENN STATE

NC	TAA,						Pe	nn \$	isketba St. at TD Are State v	Virg ma, C	gini Tharle	a Te	ch							Game Du	ne: 12:00 Pl uration: 1:4
Penn	St 59		Re	ord: 4-1	I (0-1)											'	Officia	ls: Joł	n Higgins, Olanc	tis Poole, J	John Gaffne
NO.	Name		Min	FG M-A	3P M-A	FT M-A	1	ebou DR	unds TOT		uls FD	TP	AS	то	ST	Blo	BA	+/-	Shooti 1 st FG%	ng By Pe 11-28	eriod 39.3%
1	Seth Lundy	F	33:49	1-5	0-2	2-4	2	7	9	3	3	4	3	0	0	0	0	3	3PT%	5-14	35.7%
4	Caleb Dorsev	F	06:03	0-1	0-1	0-0	0	1	1	0	0	0	0	1	0	0	0	-8	FT%	2-2	100%
10	Andrew Funk	G	36:37	8-16	5-11	0-0	0	1	1	1	0	21	1	1	1	0	1	0	2nd FG%	12-28	42.9%
11	Camren Wynter	G	17:19	1-4	0-1	0-0	0	1	1	0	0	2	0	4	1	0	0	-3	3PT%	6-16	37.5%
22	Jalen Pickett	G	38:57	4-10	1-2	0-0	1	6	7	3	5	9	8	4	3	0	0	0	FT%	0-2	0%
3	Kebba Njie		06:00	1-3	0-0	0-0	0	1	1	1	1	2	1	0	0	0	2	-8	GM FG%	23-56	41.1%
2	Myles Dread		30:02	5-11	5-11	0-0	2	2	4	2	0	15	0	1	1	0	1	3	3PT%	11-30	36.7%
23	Dallion Johnson		14:53	1-4	0-2	0-0	0	2	2	1	2	2	1	1	0	0	0	-7	FT%	2-4	50.0%
12	Evan Mahaffey		16:20	2-2	0-0	0-0	3	2	5	1	1	4	1	2	0	0	0	10	Dead	Ball Rebo	ounds: 1, I
Tear	n						0	3	3			0		0							
Tota	lls			23-56	11-30	2-4	8	26	34	12	12	59	15	14	6	0	4	-2			
													Т	echr	ical	Fou	ls::N	ONE			
Virgi	nia Tech - 61		Re	ord: 5-0																	
				FG	3P	FT		bou		Fo		ΤР	AS	то	ST		cks	+/-		ng By Pe	
	Name		Min	M-A	M-A	M-A		DR			FD					BS	BA		1 st FG%	16-36	44.4%
21	Grant Basile	F	26:35	7-11	1-3	2-3	0	4	4	2	3	17	3	1	1	3	0	2	3PT%	3-15	20.0%
25	Justyn Mutts	F	37:55	5-12	0-1	0-2	2	10	12	2	5	10	5	4	1	0	0	3	FT%	2-2	100%
0	Hunter Cattoor	G	38:04	1-6	1-5	0-0	0	4	4	1	1	3	1	0	4	0	0	-4	2 nd FG%	10-22	45.5%
3	Sean Pedulla	G	37:55	5-13	0-6	0-0	0	1	1	1	1	10	3	1	3	0	0	3	3PT%	0-4	0.0%
13	Darius Maddox	G	33:11	5-8	1-2	0-0	3	2	5	1	0	11	1	1	0	0	0	4	FT%	4-7	57.1%
2	MJ Collins		15:45	0-2	0-2	2-2	1	3	4	2	1	2	1	0	0	0	0	1	GM FG%	26-58	44.8%
	Mylyjael Poteat		07:50	2-5	0-0	2-2	0	1	1	1	1	6	0	1	0	1	0	2	3PT%	3-19	15.8%
34			02:45	1-1	0-0	0-0	0	0	0	2	0	2	0	1	0	0	0	-1	FT%	6-9	66.7%
34 15	Lynn Kidd		02.40																		
15 Tear	n		02.40				2	1	3			0		0					Dead	Ball Rebo	ounds: 1, I
15	n		02.40	26-58	3-19	6-9	2 8	1 26	3 34	12	12	0 61	14	9	9	4	0	2	Dead	Ball Rebo	ounds: 1,

	PSU	VPI	-						
	130		Points from	PSU	VPI	Period	by D	ariad C	Cooring
Biggest lead	0 (1st 20.00)	16 (1st 10:01)				Fellou		_	
	- (• (• • •)	Turnovers	9	8		1st	2nd	TOT
Best Scoring Run	7(1st 5:29)	12(1st 10:01)	Paint	24	40				
Lead Changes		0	Second Chance	11	11	PSU	29	30	59
Times Tied		0	Fast Breaks	12	2	VPI	37	24	61
Time with Lead	00:00	39:48	Bench	23	10	VPI	3/	24	61

GAME 6: COLLEGE OF CHARLESTON

NCAA					Virg	inia 11/	al Ba Tec 20/22 inia Te	h at	Col ena, C	of harle	Cha ston, st	rles	ton		Offi	icials:	-lohn H	iggins, Jeffe	G	Game Du Attend	ne: 3:30 Pf ration: 1:5 ance: 5,10
Virginia Tech - 75		Ree	ord: 5-1	1											-			-990,000	.,		
Virginia recii - 75		ne	FG	3P	FT	Po	bou	nde	Fou	ıle					Blo	cke		Sho	otin	g By Pe	riod
NO. Name		Min	M-A	M-A	M-A			тот	PF		тр	AS	то	ST	BS	BA	+/-	1 st FG		14-35	40.0%
21 Grant Basile	F	29:58	5-12	2-7	0-0	1	4	5	0	2	12	4	3	0	1	1	9	3PT	%	2-14	14.3%
25 Justyn Mutts	F	38:40	8-11	0-1	0-0	2	7	9	0	3	16	2	1	2	0	1	0	FT9	6	0-2	0%
0 Hunter Cattoo	or G	38:07	7-13	3-7	0-2	0	5	5	1	3	17	1	2	2	0	0	-3	2nd FG	6	19-31	61.3%
3 Sean Pedulla	G	33:14	7-15	1-5	2-2	0	3	3	3	3	17	3	4	2	0	1	7	3PT	%	4-13	30.8%
13 Darius Maddo	ox G	22:15	4-9	0-4	0-0	1	1	2	4	0	8	0	1	1	0	0	-1	FT9	6	3-3	100%
34 Mylyjael Pote	at	08:39	0-0	0-0	0-0	0	0	0	3	1	0	0	0	0	0	0	-8	GM FG	6	33-66	50.0%
2 MJ Collins		25:04	2-6	0-3	1-1	1	3	4	3	2	5	2	1	0	0	0	-7	3PT		6-27	22.2%
11 John Camder	ı	01:03	0-0	0-0	0-0	0	0	0	0	0	0	0	0	0	0	0	-2	FT9	6	3-5	60.0%
15 Lvnn Kidd		03:00	0-0	0-0	0-0	0	1	1	1	0	0	0	1	0	0	0	-5	De	ad B	all Rebo	unds: 0, 0
Team						3	1	4			0		0								
Totals			33-66	6-27	3-5	8	25	33	16	14	75	12	13	7	1	3	-2				
					• •	-															
											rec		ant	Juis	Gua	ch 1 ^s	9:31				
Col. of Charleston - 7	77	Re	cord: 5-1			1-			1-		rec			Juis			9:31				
	π		FG	3P	FT		ebou		Fo		те	AS	то		Blo	cks				g By Pe	
NO. Name		Min	FG M-A	3P M-A	M-A	OR	DR	тот	PF	FD	тр	AS	то	ST	Blo	CKS BA	+/-	1 st FG	%	13-27	48.1%
NO. Name 35 Babacar Faye) F	Min 20:54	FG M-A 3-5	3P M-A 0-1	м-а 2-4	оя 2	DR 6	тот 8	PF 1	FD 2	тр 8	AS 0	то 2	ST 0	Blo BS	cks BA 0	+/-	1 st FG 3PT	% %	13-27 3-13	48.1% 23.1%
NO. Name 35 Babacar Faye 2 Reyne Smith	F G	Min 20:54 20:43	FG M-A 3-5 3-7	3P M-A 0-1 2-6	M-A 2-4 2-2	0R 2 0	DR 6 1	тот 8 1	PF 1 1	FD 2 5	TP 8 10	AS 0	TO 2 0	ST 0	Blo BS 1 0	cks BA 0 0	+/- 3 9	1 st FG9 3PT FT9	% %	13-27 3-13 6-8	48.1% 23.1% 75%
NO. Name 35 Babacar Faye 2 Reyne Smith 3 Dalton Bolon	F G G	Min 20:54 20:43 21:00	FG M-A 3-5 3-7 1-6	3P M-A 0-1 2-6 0-3	M-A 2-4 2-2 4-4	0R 2 0 1	DR 6 1 2	тот 8 1 3	PF 1 1 1 1	FD 2 5 2	TP 8 10 6	AS 0 1	TO 2 0 2	ST 0 2	Blo BS 1 0 0	cks BA 0 0	+/- 3 9 -3	1 st FG 3PT FT% 2 nd FG	% % %	13-27 3-13 6-8 17-32	48.1% 23.1% 75% 53.1%
NO. Name 35 Babacar Faye 2 Reyne Smith 3 Dalton Bolon 11 Ryan Larson	F G G G	Min 20:54 20:43 21:00 31:58	FG M-A 3-5 3-7 1-6 5-9	3P M-A 0-1 2-6 0-3 2-3	M-A 2-2 4-4 0-0	OR 2 0 1	DR 6 1 2 1	тот 8 1 3 2	PF 1 1 3	FD 2 5 2 0	TP 8 10 6 12	AS 0 1 1 3	TO 2 0 2 3	ST 0 2 1	Blo BS 1 0 0 0	Cks BA 0 0 0 0	+/- 3 9 -3 2	1 st FG 3PT FT9 2 nd FG9 3PT	% % % %	13-27 3-13 6-8 17-32 5-10	48.1% 23.1% 75% 53.1% 50.0%
NO. Name 35 Babacar Faye 2 Reyne Smith 3 Dalton Bolon 11 Ryan Larson 21 Jaylon Scott	F G G G G	Min 20:54 20:43 21:00 31:58 24:39	FG M-A 3-5 3-7 1-6 5-9 0-2	3P M-A 0-1 2-6 0-3 2-3 0-1	M-A 2-2 4-4 0-0 1-2	OR 2 0 1 1 1	DR 6 1 2 1 3	тот 8 1 3 2 4	PF 1 1 1 3 2	FD 2 5 2 0 2	TP 8 10 6 12 1	AS 0 1 1 3 1	TO 2 0 2 3 3	ST 0 2 1	Blo BS 1 0 0 0 2	cks BA 0 0 0 0 0	+/- 3 9 -3 2 -13	1 st FG9 3PT FT9 2 nd FG9 3PT FT9	% % % %	13-27 3-13 6-8 17-32 5-10 3-4	48.1% 23.1% 75% 53.1% 50.0% 75%
NO. Name 35 Babacar Faye 2 Reyne Smith 3 Dalton Bolon 11 Ryan Larson 21 Jaylon Scott 5 Raekwon Hor	F G G G G ton	Min 20:54 20:43 21:00 31:58 24:39 24:26	FG M-A 3-5 3-7 1-6 5-9 0-2 1-3	3P M-A 0-1 2-6 0-3 2-3 0-1 0-2	M-A 2-2 4-4 0-0 1-2 0-0	0R 2 0 1 1 1 1 0	DR 6 1 2 1 3 2	TOT 8 1 3 2 4 2	PF 1 1 1 3 2 3	FD 2 5 2 0 2 2 2 2	TP 8 10 6 12 1 2	AS 0 1 1 3 1 1	TO 2 0 2 3 3 1	ST 0 2 1 1 1	Blo BS 1 0 0 0 2 0	cks BA 0 0 0 0 0 0 0	+/- 3 9 -3 2 -13 7	1 st FG9 3PT FT9 2 nd FG9 3PT FT9 GM FG9	% % % %	13-27 3-13 6-8 17-32 5-10 3-4 30-59	48.1% 23.1% 75% 53.1% 50.0% 75% 50.8%
NO. Name 35 Babacar Faye 2 Reyne Smith 3 Dalton Bolon 11 Ryan Larson 21 Jaylon Scott 5 Raekwon Hor 15 Pat Robinson	F G G G G ton	Min 20:54 20:43 21:00 31:58 24:39 24:26 20:51	FG M-A 3-5 3-7 1-6 5-9 0-2 1-3 7-9	3P M-A 0-1 2-6 0-3 2-3 0-1 0-2 0-1	M-A 2-2 4-4 0-0 1-2 0-0 0-0	0R 2 0 1 1 1 0 0 0	DR 6 1 2 1 3 2 3	тот 8 1 3 2 4 2 3	PF 1 1 1 3 2 3 0	FD 2 5 2 0 2 2 1	TP 8 10 6 12 1 2 14	AS 0 1 1 3 1 1 3	TO 2 0 2 3 3 1 0	ST 0 2 1 1 1 0	Blo BS 1 0 0 2 0 0 0	cks BA 0 0 0 0 0 0 0 0	+/- 3 9 -3 2 -13 7 2	1 st FG9 3PT FT9 2 nd FG9 3PT FT9 GM FG9 3PT	% % % % %	13-27 3-13 6-8 17-32 5-10 3-4 30-59 8-23	48.1% 23.1% 75% 53.1% 50.0% 75% 50.8% 34.8%
NO. Name 35 Babacar Faye 2 Reyne Smith 3 Datton Bolon 11 Ryan Larson 21 Jaylon Scott 5 Raekwon Hor 15 Pat Robinson 25 Ben Burnham	e F G G G G ton	Min 20:54 20:43 21:00 31:58 24:39 24:26 20:51 13:07	FG M-A 3-5 3-7 1-6 5-9 0-2 1-3 7-9 4-5	3P M-A 0-1 2-6 0-3 2-3 0-1 0-2 0-1 1-2	M-A 2-4 4-4 0-0 1-2 0-0 0-0 0-0 0-0	OR 2 0 1 1 1 1 0 0 0 0	DR 6 1 2 1 3 2 3 2 2	TOT 8 1 3 2 4 2 3 2 2	PF 1 1 1 3 2 3 0 0 0	FD 2 5 2 0 2 2 1 0	TP 8 10 6 12 1 2 14 9	AS 0 1 1 3 1 1 3 0	TO 2 3 3 1 0 0	ST 0 2 1 1 1 0 0	Blo BS 1 0 0 0 2 0 0 0 0 0 0	cks BA 0 0 0 0 0 0 0 0 0 0 0	+/- 3 9 -3 2 -13 7 2 -2	1 st FG9 3PT FT9 2 nd FG9 3PT FT9 GM FG9	% % % % %	13-27 3-13 6-8 17-32 5-10 3-4 30-59	48.1% 23.1% 75% 53.1% 50.0% 75% 50.8%
NO. Name 35 Babacar Faye 2 Reyne Smith 3 Dalton Bolon 11 Ryan Larson 21 Jaylon Scott 5 Raekwon Hor 15 Pat Robinson 25 Ben Burnham 42 Charles Lamp	e F G G G G ton	Min 20:54 20:43 21:00 31:58 24:39 24:26 20:51 13:07 02:26	FG M-A 3-5 3-7 1-6 5-9 0-2 1-3 7-9 4-5 0-0	3P M-A 0-1 2-6 0-3 2-3 0-1 0-2 0-1 1-2 0-0	M-A 2-4 2-2 4-4 0-0 1-2 0-0 0-0 0-0 0-0 0-0	OR 2 0 1 1 1 1 0 0 0 0 0 0	DR 6 1 2 1 3 2 3 2 3 2 0	TOT 8 1 3 2 4 2 3 2 3 2 0	PF 1 1 1 3 2 3 0 0 1	FD 2 5 2 0 2 2 1 0 0 0 0	TP 8 10 6 12 1 2 14 9 0	AS 0 1 1 3 1 3 0 0 0	TO 2 3 3 1 0 2 2 3	ST 0 2 1 1 1 0 0 1	Blo BS 1 0 0 0 2 0 0 0 0 0 0 0 0 0	cks BA 0 0 0 0 0 0 0 0 0 0 0 0	+/- 3 9 -3 2 -13 7 2 -2 3	1 st FG9 3PT FT9 2 nd FG9 3PT FT9 GM FG9 3PT FT9	NG 196 6 NG 196 6 196 6	13-27 3-13 6-8 17-32 5-10 3-4 30-59 8-23 9-12	48.1% 23.1% 75% 53.1% 50.0% 75% 50.8% 34.8% 75.0%
NO. Name 35 Babacar Faye 2 Reyne Smith 3 Dalton Bolon 11 Ryan Larson 21 Jaylon Scott 5 Raekwon Hor 15 Pat Robinson 25 Ben Burnham 42 Charles Lamp 10 Ante Brzovic	e F G G G G ton	Min 20:54 20:43 21:00 31:58 24:39 24:26 20:51 13:07	FG M-A 3-5 3-7 1-6 5-9 0-2 1-3 7-9 4-5	3P M-A 0-1 2-6 0-3 2-3 0-1 0-2 0-1 1-2	M-A 2-4 4-4 0-0 1-2 0-0 0-0 0-0 0-0	0R 2 0 1 1 1 1 0 0 0 0 0 0 0 0 0	DR 6 1 2 1 3 2 3 2 0 5	TOT 8 1 3 2 4 2 3 2 0 5	PF 1 1 1 3 2 3 0 0 0	FD 2 5 2 0 2 2 1 0	TP 8 10 6 12 1 2 14 9 0 15	AS 0 1 1 3 1 1 3 0	TO 2 3 3 1 0 0 2 1	ST 0 2 1 1 1 0 0	Blo BS 1 0 0 0 2 0 0 0 0 0 0	cks BA 0 0 0 0 0 0 0 0 0 0 0	+/- 3 9 -3 2 -13 7 2 -2	1 st FG9 3PT FT9 2 nd FG9 3PT FT9 GM FG9 3PT FT9	NG 196 6 NG 196 6 196 6	13-27 3-13 6-8 17-32 5-10 3-4 30-59 8-23 9-12	48.1% 23.1% 75% 53.1% 50.0% 75% 50.8% 34.8% 75.0%
NO. Name 35 Babacar Faye 2 Reyne Smith 3 Dalton Bolon 11 Ryan Larson 21 Jaylon Scott 5 Raekwon Hor 15 Pat Robinson 25 Ben Burnham 42 Charles Lamp 10 Ante Brzovic Team Team	e F G G G G ton	Min 20:54 20:43 21:00 31:58 24:39 24:26 20:51 13:07 02:26	FG M-A 3-5 3-7 1-6 5-9 0-2 1-3 7-9 4-5 0-0 6-13	3P M-A 0-1 2-6 0-3 2-3 0-1 0-2 0-1 1-2 0-0 3-4	M-A 2-4 4-4 0-0 1-2 0-0 0-0 0-0 0-0 0-0 0-0 0-0	0R 2 0 1 1 1 1 0 0 0 0 0 0 1	DR 6 1 2 1 3 2 3 2 0 5 2	TOT 8 1 3 2 4 2 3 2 0 5 3	PF 1 1 1 3 2 3 0 0 1 2	FD 2 5 2 0 2 2 1 0 0 1	TP 8 10 6 12 1 2 14 9 0 15 0	AS 0 1 1 3 1 1 3 0 0 0 1	TO 2 3 3 1 0 0 2 1 0 0 2 1	ST 0 2 1 1 1 0 0 1 3	Blo BS 1 0 0 2 0 0 0 0 0 0 0 0 0	cks BA 0 0 0 0 0 0 0 0 0 0 0 1	+/- 3 9 -3 2 -13 7 2 -2 3 2	1 st FG9 3PT FT9 2 nd FG9 3PT FT9 GM FG9 3PT FT9	NG 196 6 NG 196 6 196 6	13-27 3-13 6-8 17-32 5-10 3-4 30-59 8-23 9-12	48.1% 23.1% 75% 53.1% 50.0% 75% 50.8% 34.8% 75.0%
NO. Name 35 Babacar Faye 2 Reyne Smith 3 Dalton Bolon 11 Ryan Larson 21 Jaylon Scott 5 Raekwon Hor 15 Pat Robinson 25 Ben Burnham 42 Charles Lamp 10 Ante Brzovic	e F G G G G ton	Min 20:54 20:43 21:00 31:58 24:39 24:26 20:51 13:07 02:26	FG M-A 3-5 3-7 1-6 5-9 0-2 1-3 7-9 4-5 0-0 6-13	3P M-A 0-1 2-6 0-3 2-3 0-1 0-2 0-1 1-2 0-0	M-A 2-4 2-2 4-4 0-0 1-2 0-0 0-0 0-0 0-0 0-0	0R 2 0 1 1 1 1 0 0 0 0 0 0 0 0 0	DR 6 1 2 1 3 2 3 2 0 5	TOT 8 1 3 2 4 2 3 2 0 5	PF 1 1 1 3 2 3 0 0 1	FD 2 5 2 0 2 2 1 0 0 1	TP 8 10 6 12 1 2 14 9 0 15	AS 0 1 1 3 1 3 0 0 0	TO 2 3 3 1 0 0 2 1	ST 0 2 1 1 1 0 0 1	Blo BS 1 0 0 0 2 0 0 0 0 0 0 0 0 0	cks BA 0 0 0 0 0 0 0 0 0 0 0 0	+/- 3 9 -3 2 -13 7 2 -2 3	1 st FG9 3PT FT9 2 nd FG9 3PT FT9 GM FG9 3PT FT9	NG 196 6 NG 196 6 196 6	13-27 3-13 6-8 17-32 5-10 3-4 30-59 8-23 9-12	48.1% 23.1% 75% 53.1% 50.0% 75% 50.8% 34.8% 75.0%
NO. Name 35 Babacar Faye 2 Reyne Smith 3 Dalton Bolon 11 Ryan Larson 21 Jaylon Scott 5 Raekwon Hor 15 Pat Robinson 25 Ben Burnham 42 Charles Lamp 10 Ante Brzovic Team Team	e F G G G G ton	Min 20:54 20:43 21:00 31:58 24:39 24:26 20:51 13:07 02:26	FG M-A 3-5 3-7 1-6 5-9 0-2 1-3 7-9 4-5 0-0 6-13	3P M-A 0-1 2-6 0-3 2-3 0-1 0-2 0-1 1-2 0-0 3-4	M-A 2-4 4-4 0-0 1-2 0-0 0-0 0-0 0-0 0-0 0-0 0-0	0R 2 0 1 1 1 1 0 0 0 0 0 0 1	DR 6 1 2 1 3 2 3 2 0 5 2	TOT 8 1 3 2 4 2 3 2 0 5 3	PF 1 1 1 3 2 3 0 0 1 2	FD 2 5 2 0 2 2 1 0 0 1	TP 8 10 6 12 1 2 14 9 0 15 0	AS 0 1 1 3 1 1 3 0 0 0 1 1	TO 2 0 2 3 3 1 0 0 2 1 0 1 4	ST 0 2 1 1 1 0 0 1 3 9	Bloo BS 1 0 0 0 2 0 0 0 0 0 0 0 0 0 0 3	cks BA 0 0 0 0 0 0 0 0 0 0 0 1	+/- 3 9 -3 2 -13 7 2 -2 3 2 2	1 st FG9 3PT FT9 2 nd FG9 3PT FT9 GM FG9 3PT FT9	NG 196 6 NG 196 6 196 6	13-27 3-13 6-8 17-32 5-10 3-4 30-59 8-23 9-12	48.1% 23.1% 75% 53.1% 50.0% 75% 50.8% 34.8% 75.0%
NO. Name 35 Babacar Faye 2 Reyne Smith 3 Dalton Bolon 11 Ryan Larson 21 Jaylon Scott 5 Raekwon Hor 15 Pat Robinson 25 Ben Burnham 42 Charles Lamp 10 Ante Brzovic Team Team	e F G G G G ton	Min 20:54 20:43 21:00 31:58 24:39 24:26 20:51 13:07 02:26	FG M-A 3-5 3-7 1-6 5-9 0-2 1-3 7-9 4-5 0-0 6-13 30-59	3P M-A 0-1 2-6 0-3 2-3 0-1 0-2 0-1 1-2 0-0 3-4 8-23	M-A 2-4 2-2 4-4 0-0 1-2 0-0 0-0 0-0 0-0 0-0 0-0 0-0 9-12	0R 2 0 1 1 1 1 0 0 0 0 0 0 0 0 1 6	DR 6 1 2 1 3 2 3 2 3 2 0 5 2 2 27	TOT 8 1 3 2 4 2 3 2 0 5 3 33	PF 1 1 1 3 2 3 0 0 1 2 14	FD 2 5 2 0 2 2 1 0 0 1 15	TP 8 10 6 12 14 9 0 15 0 77	AS 0 1 1 3 1 1 3 0 0 1 1 11 T	TO 2 3 3 1 0 2 1 0 2 1 0 14 echr	ST 0 2 1 1 1 1 0 0 1 3 9 9	Bloo BS 1 0 0 0 2 0 0 0 0 0 0 0 0 0 5 Foul	Cks BA 0 0 0 0 0 0 0 0 0 0 0 0 0 1 1 1 1 1	+/- 3 9 -3 2 -13 7 2 -2 3 2 2	1 st FG9 3PT FT9 2 nd FG9 3PT FT9 GM FG9 3PT FT9	NG 196 6 NG 196 6 196 6	13-27 3-13 6-8 17-32 5-10 3-4 30-59 8-23 9-12	48.1% 23.1% 75% 53.1% 50.0% 75% 50.8% 34.8%
NO. Name 35 Babacar Faye 2 Reyne Smith 3 Dalton Bolon 11 Ryan Larson 21 Jaylon Scott 5 Raekwon Hor 15 Pat Robinson 25 Ben Burnham 42 Charles Lamp 10 Ante Brzovic Team Team	e F G G G ton III	Min 20:54 20:43 21:00 31:58 24:39 24:26 20:51 13:07 02:26 19:56	FG M-A 3-5 3-7 1-6 5-9 0-2 1-3 7-9 4-5 0-0 6-13 30-59 C	3P M-A 0-1 2-6 0-3 2-3 0-1 0-2 0-1 1-2 0-0 3-4 8-23 Points	M-A 2-4 2-2 4-4 0-0 1-2 0-0 0-0 0-0 0-0 0-0 0-0 9-12 9-12	0R 2 0 1 1 1 1 0 0 0 0 0 0 0 0 1 6	DR 6 1 2 1 3 2 3 2 0 5 2 2 27 V	TOT 8 1 3 2 4 2 3 2 0 5 3 3 3 3 9 1 C	PF 1 1 1 1 3 2 3 0 0 1 2 1 1 4 COC	FD 2 5 2 0 2 2 1 0 0 1 15	TP 8 10 6 12 14 9 0 15 0 77	AS 0 1 1 3 1 1 3 0 0 1 1 1 1 3 0 0 1 1 1 3 1 1 1 3 0 0 1 1 1 3 1 1 1 3 1 1 1 3 1 1 1 3 1 1 1 3 1 1 1 3 1 1 1 3 1 1 1 3 1 1 1 3 1 1 1 3 1 1 1 1 3 1 1 1 1 1 1 3 1 1 1 1 1 1 1 1 1 1 1 1 1	TO 2 0 2 3 1 0 0 2 1 0 14 Peri	ST 0 2 1 1 1 0 0 1 3 9 9 iical	Blo BS 1 0 0 0 0 0 0 0 0 0 0 0 0 0	Cks BA 0 0 0 0 0 0 0 0 0 0 0 1 1 1 1 1	+/- 3 9 -3 2 -13 7 2 -2 3 2 2	1 st FG9 3PT FT9 2 nd FG9 3PT FT9 GM FG9 3PT FT9	NG 196 6 NG 196 6 196 6	13-27 3-13 6-8 17-32 5-10 3-4 30-59 8-23 9-12	48.1% 23.1% 75% 53.1% 50.0% 75% 50.8% 34.8% 75.0%
NO. Name 35 Babacar Faye 2 Reyne Smäh 3 Dalton Bolon 11 Ryan Larson 21 Jaylon Scott 5 Raekwon Hor 15 Pat Robinson 25 Ben Burnham 42 Charles Lamp 10 Ante Brzovic Team Totals Biggest lead	F G G G G G G G G ton III bten VPI 8 (2 nd 8:17)	Min 20:54 20:43 21:00 31:58 24:39 24:26 20:51 13:07 02:26 19:56 CO 13:(1 st)	FG M-A 3-5 3-7 1-6 5-9 0-2 1-3 7-9 4-5 0-0 6-13 30-59 C 8:41)	3P M-A 0-1 2-6 0-3 2-3 0-1 0-2 0-1 1-2 0-0 3-4 8-23	M-A 2-4 2-2 4-4 0-0 1-2 0-0 0-0 0-0 0-0 0-0 0-0 9-12 9-12	0R 2 0 1 1 1 1 0 0 0 0 0 0 0 0 1 6	DR 6 1 2 1 3 2 3 2 3 2 0 5 2 2 27	TOT 8 1 3 2 4 2 3 2 0 5 3 33 PI C	PF 1 1 1 1 2 3 0 0 1 2 1 1 2 1 1 2 1 1 1 1 1 3 2 3 0 0 1 1 2 3 0 0 1 1 1 1 2 3 0 0 1 1 1 1 2 3 0 0 0 1 1 1 1 2 3 0 0 1 1 1 1 2 3 0 0 1 1 1 1 1 2 1 1 1 1 2 1 1 1 1 2 1 1 1 1 1 2 1 1 1 1 1 1 1 1 1 1 1 1 1	FD 2 5 2 0 2 2 1 0 0 1 15	TP 8 10 6 12 14 9 0 15 0 77	AS 0 1 1 3 1 1 3 0 0 1 1 11 T	TO 2 0 2 3 1 0 0 2 1 0 14 Peri	ST 0 2 1 1 1 1 0 0 1 3 9 9	Bloo BS 1 0 0 0 2 0 0 0 0 0 0 0 0 0 5 Foul	Cks BA 0 0 0 0 0 0 0 0 0 0 0 1 1 1 1 1	+/- 3 9 -3 2 -13 7 2 -2 3 2 2 2	1 st FG9 3PT FT9 2 nd FG9 3PT FT9 GM FG9 3PT FT9	NG 196 6 NG 196 6 196 6	13-27 3-13 6-8 17-32 5-10 3-4 30-59 8-23 9-12	48.1% 23.1% 75% 53.1% 50.0% 75% 50.8% 34.8% 75.0%
NO. Name 35 Babacar Faye 2 Reyne Smith 3 Dalton Bolon 11 Ryan Larson 21 Jaylon Scott 5 Ratekwon Hör 15 Pat Robinson 25 Ben Bumham 42 Charles Lamy 10 Ante Brzovic Team Totals Biggest lead Best Scoring Run	F G G G G G G G G ton III bten VPI 8 (2 nd 8:17)	Min 20:54 20:43 21:00 31:58 24:39 24:26 20:51 13:07 02:26 19:56 CO 13:(1 st)	FG M-A 3-5 3-7 1-6 5-9 0-2 1-3 7-9 4-5 0-0 6-13 30-59 C 8:41) 3:41)	3P M-A 0-1 2-6 0-3 2-3 0-1 0-2 0-1 1-2 0-0 3-4 8-23 8-23	M-A 2-4 2-2 4-4 0-0 1-2 0-0 0-0 0-0 0-0 0-0 0-0 0-0 9-12 9-12 \$ fror vers	0R 2 0 1 1 1 1 0 0 0 0 0 0 1 6	DR 6 1 2 1 3 2 3 2 0 5 5 2 27 27 V 1 4	TOT 8 1 3 2 4 2 3 2 0 5 3 3 3 9 1 C 5 4 2 4 2 3 2 0 5 3 3 3 3 3 3 3 3 3 3 3 3 3	PF 1 1 1 1 3 2 3 0 0 1 2 1 1 4 COC	FD 2 5 2 0 2 2 1 0 0 1 15	TP 8 10 6 12 14 9 0 15 0 77	AS 0 1 1 3 1 1 3 0 0 1 1 1 1 3 0 0 1 1 1 3 1 1 1 3 0 0 1 1 1 3 1 1 1 3 1 1 1 3 1 1 1 3 1 1 1 3 1 1 1 3 1 1 1 3 1 1 1 3 1 1 1 3 1 1 1 3 1 1 1 1 3 1 1 1 1 1 1 3 1 1 1 1 1 1 1 1 1 1 1 1 1	TO 2 0 2 3 3 1 0 2 1 0 2 1 0 14 Peri st 2	ST 0 2 1 1 1 0 0 1 3 9 9 iical	Blo BS 1 0 0 0 0 0 0 0 0 0 0 0 0 0	Cks BA 0 0 0 0 0 0 0 0 0 0 0 0 0 1 1 1 1 1 1	+/- 3 9 -3 2 -13 7 2 -2 3 2 2 2	1 st FG9 3PT FT9 2 nd FG9 3PT FT9 GM FG9 3PT FT9	NG 196 6 NG 196 6 196 6	13-27 3-13 6-8 17-32 5-10 3-4 30-59 8-23 9-12	48.1% 23.1% 75% 53.1% 50.0% 75% 50.8% 34.8% 75.0%
35 Babacar Faye 2 Reyne Smith 3 Dalton Bolon 11 Ryan Larson 21 Jaylon Scott 5 Raekwon Hor 15 Pat Robinson 25 Ben Bumham 42 Charles Lamp 10 Ante Brzovic Team Totals Biggest lead	F G G G G G G G G G G G ton III Ill VPI 8 (2 nd 8:17) 11(2 nd 14:23)	Min 20:54 20:43 21:00 31:58 24:39 24:26 20:51 13:07 02:26 19:56 CO 13:(1 st)	FG M-A 3-5 3-7 1-6 5-9 0-2 1-3 7-9 4-5 0-0 6-13 30-59 C B:41) 3:41)	3P M-A 0-1 2-6 0-3 2-3 0-1 0-2 0-1 1-2 0-0 3-4 8-23 8-23 Points Turno Paint	M-A 2-4 2-2 4-4 0-0 1-2 0-0 0-0 0-0 0-0 0-0 0-0 0-0 0-0 9-12 9-12 s fror vers	0R 2 0 1 1 1 0 0 0 0 0 0 0 0 1 6 8	DR 6 1 2 1 3 2 3 2 0 5 5 2 27 27 V 1 4	TOT 8 1 3 2 4 2 3 3 2 0 5 3 3 3 3 9 1 C	PF 1 1 1 1 2 3 0 0 1 2 1 1 1 2 3 0 0 1 2 1 1 1 3 2 3 0 0 1 1 2 3 0 0 1 1 1 2 3 0 0 0 1 1 1 2 3 0 0 0 1 1 1 2 3 0 0 0 1 1 1 2 3 0 0 0 1 1 1 2 3 0 0 0 1 1 1 1 2 3 0 0 0 1 1 1 1 2 3 0 0 0 1 1 1 1 1 2 3 0 0 0 1 1 1 1 1 2 1 1 1 1 1 1 1 1 1 1 1 1 1	FD 2 5 2 0 2 2 1 0 0 1 15	TP 8 10 6 12 1 2 14 9 0 15 0 77 erio	AS 0 1 1 3 1 1 3 0 0 1 1 1 3 0 0 1 1 3 1 1 3 0 0 1 1 3 0 0 1 1 3 0 0 1 1 3 1 1 3 0 0 1 1 3 1 1 3 0 0 1 1 3 1 1 3 1 1 1 3 0 0 1 1 1 3 1 1 1 3 1 1 1 3 1 1 1 3 1 1 1 3 1 1 1 3 0 0 1 1 1 1 3 1 1 1 1 3 0 0 1 1 1 1 1 1 1 1 1 1 1 1 1	TO 2 0 2 3 3 1 0 0 2 1 0 14 echr Peri st 2 0 0 1 1 0 0 0 1 0 0 0 0 0 0 0 0 0 0 0 0 0	ST 0 2 1 1 1 1 0 0 1 3 9 9 iical od S nd	Bloo BS 1 0 0 0 0 0 0 0 0 0 0 0 0 0	cks BA 0 0 0 0 0 0 0 0 0 0 0 0 0 0 0 0 0 0 0 0 0 0 1 Iss::No	+/- 3 9 -3 2 -13 7 2 -2 3 2 2 2	1 st FG9 3PT FT9 2 nd FG9 3PT FT9 GM FG9 3PT FT9	NG 196 6 NG 196 6 196 6	13-27 3-13 6-8 17-32 5-10 3-4 30-59 8-23 9-12	48.1% 23.1% 75% 53.1% 50.0% 75% 50.8% 34.8% 75.0%

GAME 7: CHARLESTON SOUTHERN

NC	ZAA.				c	Charl	esto	n S 2 Cas	sketba outh sell Col 2-23 Me	ern seum	at \	/irgi	nia 1	Fech	ı		ficial	e- Tari	falariti	a Tonu	Game Du Attend	ne: 8:00 P) ration: 1:5 ance: 8,92
Charl	eston Southern - 64		Re	ord: 2-3														3. 100	- urunun	,		
				FG	3P	FT	Ret	oou		Fou	ls	тр	AS	то	ST	Blo	cks	+/-		Shooti	ng By Pe	riod
NO.	Name		Min	M-A	M-A	M-A	OR	DR	-	PF F	Ð				51		BA		1 st	FG%	12-28	42.9%
1	Kalib Clinton	F	14:23	1-4	0-0	1-2	2	1	3	4	2	3	0	0	1	0	0	-17		3PT%	6-13	46.2%
14	Taje' Kelly	F	29:02	7-13	0-0	2-4	3	6	9	1	4	16	1	3	1	0	3	1		FT%	3-4	75%
4	Tyeree Bryan	G	32:34	4-6	3-3	0-0	0	1	1	1	1	11	3	1	0	0	0	2	2nd	FG%	14-32	43.8%
13	Tahlik Chavez	G	35:39	4-10	4-9	0-0	0	3	3	0	1	12	1	1	0	0	0	-1		3PT%	2-9	22.2%
22	RJ Johnson	G	14:51	0-4	0-1	0-0	0	0	0	0	0	0	1	2	0	0	0	-8		FT%	1-4	25%
12	Claudell Harris Jr.		29:30	8-16	0-7	1-2	0	7	7	1	2	17	4	2	0	0	0	-1	GM	FG%	26-60	43.3%
24	Reginald Duhart Jr.		14:15	0-2	0-0	0-0	2	0	2	2	0	0	2	0	0	2	1	2		3PT%	8-22	36.4%
21	Imajae Dodd		10:58	1-3	0-0	0-0	1	2	3	2	1	2	0	1	0	0	0	-6		FT%	4-8	50.0%
55	Tres Berry		18:48	1-2	1-2	0-0	0	1	1	3	0	3	0	0	0	0	0	3	_			unds:0.0
							0			3	U	3										
Tea	n		10.40	1-2	1	0.0	6	3	9	3	0	0	0	0	÷ 1			Ū		Dead	Ball Hebo	unds: 0, C
Tea			10.40	26-60	8-22		6	· ·	9	3 14 1	-		12	-	2	2	4	-5		Dead	Ball Hebc	iunas: 0, c
Tear Tota					8-22		6	3	9		-	0	12	0			4			Dead	Ball Hebo	unds: 0, 0
Tear Tota	ls			26-60	8-22		6	3 24	9	14 1	-	0	12 Te	0 10 echn	ical	Foul	4	-5 ONE	_		ng By Pe	
Tear Tota /irgi	ls			26-60	8-22	4-8	6 14 R	3 24	9 38 unds	14 1 Fo	11	0	12 Te	0	ical	Foul	4 s::N	-5	1 st			
Tear Tota /irgi	nia Tech - 69	F	Ree	26-60 cord: 6-1	8-22 3P	4-8	6 14 R	3 24 ebo	9 38 unds	14 1 Fo	l1	0	12 Te	0 10 echn	ical	Foul	4 s::N	-5 ONE	1 st	Shooti	ng By Pe	riod
Tear Tota 'irgin NO.	nia Tech - 69 Name	F	Re	26-60 cord: 6-1 FG M-A	8-22 3P M-A	4-8 FT M-A	6 14 0F	3 24 ebo	9 38 unds	14 Fo	uls FD	0 64 TP	12 Te	0 10 echn	ical ST	Foul Blo BS	4 s::N cks BA	-5 ONE +/-	1 st	Shooti FG%	ng By Pe 15-30	riod 50.0%
Tear Tota /irgin NO. 21	nia Tech - 69 Name Grant Basile		Rec Min 24:15	26-60 cord: 6-1 FG M-A 2-6	8-22 3P M-A 2-6	4-8 FT M-A 0-0	6 14 0F 0	3 24 ebo 8 DF 2	9 38 unds 1 TOT 2	14 1 PF 0	uls FD 0	0 64 TP 6	12 Te AS 1	0 10 echn TO 2	ST 0	Foul Blo BS 2	4 s::N cks BA 0	-5 ONE +/-	ŀ	Shooti FG% 3PT%	ng By Pe 15-30 5-13	riod 50.0% 38.5%
Tear Tota /irgin NO. 21 25	nia Tech - 69 Name Grant Basile Justyn Mutts	F	Rec Min 24:15 35:46	26-60 cord: 6-1 FG M-A 2-6 6-11	8-22 3P M-A 2-6 0-2	4-8 FT M-A 0-0 5-7	6 14 0F 0 3	3 24 ebo 1 DF 2 6	9 38 unds 1 TOT 2 9	14 1 PF 0 3	uls FD 0 6	0 64 TP 6 17	12 12 AS 1 5	0 10 echn 2 1	ST 0 1	Foul Blo BS 2 1	4 s::N bcks BA 0 1	-5 ONE +/- -8 5	ŀ	Shooti FG% 3PT% FT%	ng By Pe 15-30 5-13 2-2	riod 50.0% 38.5% 100%
Tear Tota /irgin 21 25 0	nia Tech - 69 Name Grant Basile Justyn Mutts Hunter Cattoor	F	Rev Min 24:15 35:46 33:31	26-60 FG M-A 2-6 6-11 2-10	8-22 3P M-A 2-6 0-2 2-6	4-8 FT M-A 0-0 5-7 2-2	6 14 0F 0 3 2	3 24 ebo 1 DF 2 6 5	9 38 unds TOT 2 9 7	14 PF 0 3 3	uls FD 0 6 1	0 64 TP 6 17 8	12 12 AS 1 5 4	0 10 echn 2 1 1	0 1 0	Foul Blc BS 2 1 0	4 s::N BA 0 1 0	-5 ONE +/- -8 5 3	ŀ	Shooti FG% 3PT% FT% FG%	ng By Pe 15-30 5-13 2-2 11-31	riod 50.0% 38.5% 100% 35.5%
Tear Tota /irgin 21 25 0 3	nia Tech - 69 Name Grant Basile Justyn Mutts Hunter Cattoor Sean Pedulla	F G G	Rev Min 24:15 35:46 33:31 36:46	26-60 FG M-A 2-6 6-11 2-10 6-10	8-22 3P M-A 2-6 0-2 2-6 1-2	4-8 FT M-A 0-0 5-7 2-2 2-3	6 14 0F 0 3 2 0	3 24 ebo 3 DF 2 6 5 4	9 38 38 100 2 9 7 4	14 1 PF 0 3 3 1	uls FD 0 6 1 4	0 64 17 8 15	12 12 AS 1 5 4 3	0 10 echn 2 1 1 1	ST 0 1 0 0	Foul BIC BS 2 1 0 0	4 s::N BA 0 1 0 0	-5 ONE +/- -8 5 3 6	2 nd	Shooti FG% 3PT% FT% FG% 3PT%	ng By Pe 15-30 5-13 2-2 11-31 1-8	riod 50.0% 38.5% 100% 35.5% 12.5%
Tear Tota /irgii NO. 21 25 0 3 13	nia Tech - 69 Name Grant Basile Justyn Mutts Hunter Cattoor Sean Pedulla Darius Maddox	F G G	Rev <u>Min</u> 24:15 35:46 33:31 36:46 34:06	26-60 FG M-A 2-6 6-11 2-10 6-10 5-13	8-22 3P M-A 2-6 0-2 2-6 1-2 1-4	FT M-A 0-0 5-7 2-2 2-3 1-2	6 14 0F 0 3 2 0 2	3 24 ebo 3 DF 2 6 5 4 0	9 38 100 100 100 100 100 100 100 100 100 10	14 1 PF 0 3 3 1 3	uls FD 0 6 1 4 1	0 64 7P 6 17 8 15 12	12 12 AS 1 5 4 3 0	0 10 echn 2 1 1 1 2	ST 0 1 0 0 0	Foul BS 2 1 0 0 0	4 s::N BA 0 1 0 1 0	-5 ONE +/- -8 5 3 6 7	2 nd	Shooti FG% 3PT% FG% 3PT% FT%	ng By Pe 15-30 5-13 2-2 11-31 1-8 9-13	riod 50.0% 38.5% 100% 35.5% 12.5% 69.2%
7 Tear Tota NO. 21 25 0 3 13 2	is is Name Grant Basile Justyn Mutts Hunter Cattoor Sean Pedulla Darius Maddox MJ Collins	F G G	Ret 24:15 35:46 33:31 36:46 34:06 15:41	26-60 FG M-A 2-6 6-11 2-10 6-10 5-13 0-2	8-22 3P M-A 2-6 0-2 2-6 1-2 1-4 0-1	FT M-A 0-0 5-7 2-2 2-3 1-2 0-0	6 14 0F 0 3 2 0 2 0 2 0	3 24 24 24 2 6 5 4 0 1	9 38 38 38 107 2 9 7 4 2 1	Fo PF 0 3 3 1 3 0	uls FD 0 6 1 4 1 0	0 64 7P 6 17 8 15 12	12 12 AS 1 5 4 3 0 0	0 10 echn 2 1 1 1 2 0	ST 0 1 0 0 0 0	Foul BS 2 1 0 0 0 0	4 s::N BA 0 1 0 0 1 0 0	-5 ONE +/- -8 5 3 6 7 0	2 nd	Shooti FG% 3PT% FG% 3PT% FG% FG%	ng By Pe 15-30 5-13 2-2 11-31 1-8 9-13 26-61	riod 50.0% 38.5% 100% 35.5% 12.5% 69.2% 42.6%
Tear Tota NO. 21 25 0 3 13 2 15	is nia Tech - 69 Name Grant Basile Justyn Mutts Hunter Cattoor Sean Pedulla Darius Maddox MJ Collins Lynn Kidd Mylyjael Poteat	F G G	Rev 24:15 35:46 33:31 36:46 34:06 15:41 14:21	26-60 FG M-A 2-6 6-11 2-10 6-10 5-13 0-2 5-9	8-22 3P M-A 2-6 0-2 2-6 1-2 1-4 0-1 0-0	FT M-A 0-0 5-7 2-2 2-3 1-2 0-0 1-1	6 14 0F 0 3 2 0 2 0 5	3 24 24 24 26 5 4 0 1 3	9 38 38 100 2 9 7 4 2 1 8	14 Fo PF 0 3 1 3 0 1	uls FD 0 6 1 4 1 0 2	0 64 7 6 17 8 15 12 0 11	12 12 AS 1 5 4 3 0 0 1	0 10 echn 2 1 1 1 2 0 0	ST 0 1 0 0 0 0 0	Blo BS 2 1 0 0 0 1	4 4 6 6 6 6 7 7 7 7 7 7 7 7 7 7 7 7 7	-5 ONE +/- -8 5 3 6 7 0 13	2 nd	Shooti FG% 3PT% FG% 3PT% FG% 3PT% FG% 3PT% FT%	ng By Pe 15-30 5-13 2-2 11-31 1-8 9-13 26-61 6-21	riod 50.0% 38.5% 100% 35.5% 12.5% 69.2% 42.6% 28.6% 73.3%

26-61 6-21 11-15 14 23 37 11 14 69 14 7 1 4 2 5 Technical Fouls::NONE

	CSU	Hokies							
Biggest lead	0 (48144.00)	a (18t = aa)		CSU	Hokies	Period by	/ Per	iod S	coring
	6 (1 st 14:28)	- (-)	Turnovers	9	14		1st	2nd	TOT
Best Scoring Run	7(1st 14:28)	8(1st 7:28)	Paint	26	40				
Lead Changes	10	Ó	Second Chance	13	8	CSU	33	31	64
Times Tied	1:	3	Fast Breaks	3	8	Hokies	37	32	69
Time with Lead	06:52	24:50	Bench	22	11	nonies	37	32	09

GAME 8: MINNESOTA

NCAA							Minr	neso 2 Cas	ota a	t Vii liseun	n, Bla	core - I nia T acksbu atball	ech						_		Game Du Attend	me: 7:01 F uration: 1: Jance: 7,8
Vinnesota - 5	7		Rec	cord: 4-	.a											0	Officia	is: Ron	Groo	wer, Jeffer	y Anderso	n, A.J. De
innicoota o				FG	3P	FT	Re	bou	nds	Fo	uls	тр	AS	то	ST	Blo	cks			Shooti	ng By P	eriod
NO. Name			Min	M-A	M-A	M-A	OR	DR	тот	PF	FD	IP	AS	10	51	BS	BA	+/-	150	FG%	12-30	40.0%
3 Dawso	on Garcia	F	27:33	2-9	1-3	0-0	1	1	2	2	1	5	1	0	2	1	1	-17		3PT%	3-12	25.0%
10 Jamiso	on Battle	F	34:33	2-10	2-7	0-0	0	1	1	2	2	6	2	2	0	0	0	-17		FT%	0-1	0%
42 Treytor		С	06:53	0-1	0-0	0-0	1	1	2	1	0	0	1	0	0	0	1	-1	2 ^{ne}	d FG%	10-30	33.39
		G	19:08	2-4	0-1	2-2	0	0	0	2	1	6	1	2	0	1	1	4		3PT%	3-11	27.39
		G	33:54	6-14	1-4	0-1	1	2	3	1	4	13	5	2	4	0	1	-18		FT%	7-13	53.89
	en Carrington		26:19	1-5	1-5	0-0	0	5	5	2	0	3	0	1	0	0	0	-7	GN	M FG%	22-60	36.7%
	l Payne		27:05	5-8	0-0	3-7	1	5	6	1	6	13	1	0	1	3	3	-3		3PT%	6-23	26.19
0 Taurus	s Samuels		06:06	0-2	0-0	0-0	0	0	0	0	0	0	0	0	0	0	0	8		FT%	7-14	50.0%
1 Joshua	a Ola-Joseph		18:29	4-7	1-3	2-4	1	3	4	3	3	11	0	0	0	1	1	1		Dead	Ball Reb	ounds: 4,
Team							3	1	4			0		2								
				22-60	6-23	7-14	8	19	27	14	17	57	11	9	7	6	8					
Totals /irginia Tech	- 67		Rec	cord: 7-	4		Ţ						т	echr	ical	Fou	ls::N	-10 ONE	_			
/irginia Tech	- 67			FG	-1 3P	FT	Rel	boui	nds	For	JIS	ТР	T AS		ical ST	Fou Blo	ls::N		151		ng By P	
/irginia Tech NO. Name		F	Min	FG M-A	-1 3P M-A	FT M-A	Rel	boui	nds TOT	Fo	J IS FD		AS	то	ST	Blo BS	Is::N ocks BA	ONE	1 st	FG%	15-26	57.79
/irginia Tech NO. Name 21 Grant I	Basile	F	Min 28:27	FG M-A 3-7	-1 3P M-A 1-3	FT M-A 2-2	Rel OR 0	boui DR 8	nds TOT 8	For PF	JIS FD 4	9	AS 3	то 3	ST 0	Fou Blo BS 4	Is::N ocks BA 1	+/-	1 st			57.7% 42.9%
/irginia Tech NO. Name 21 Grant I 25 Justyn	Basile 1 Mutts	F	Min 28:27 24:08	FG M-A	1 3P M-A 1-3 0-0	FT M-A	Rel	boui	nds TOT	Fo	JIS FD 4 3	9 16	AS	TO 3 5	ST	Blo BS	Is::N ocks BA	+/- 10 13		FG% 3PT% FT%	15-26 3-7 6-8	57.7% 42.9% 75%
Virginia Tech NO. Name 21 Grant I 25 Justyn 0 Hunter	Basile Mutts r Cattoor	FG	Min 28:27 24:08 31:07	FG M-A 3-7 7-13	-1 3P M-A 1-3	FT M-A 2-2 2-4 0-0	Rel or 0 3	boui DR 8 6 6	nds TOT 8 9	For PF 4 3 1	JIS FD 4 3 2	9 16 6	AS 3 2 1	TO 3 5 2	ST 0 2 0	Fou Blo BS 4 3 0	Is::N BA 1 2 1	+/- 10 13 18		FG% 3PT% FT% FG%	15-26 3-7 6-8 13-31	57.79 42.99 759 41.99
Virginia Tech NO. Name 21 Grant I 25 Justyn 0 Hunter 3 Sean F	Basile n Mutts r Cattoor Pedulla	F	Min 28:27 24:08	FG M-A 3-7 7-13 2-6	-1 3P M-A 1-3 0-0 2-4	FT M-A 2-2 2-4 0-0 0-0	Rel 0R 0 3 0 1	boui DR 8 6	nds TOT 8 9 6	For PF 4 3	JIS FD 4 3 2 3	9 16	AS 3 2	TO 3 5	ST 0 2	Fou Blo BS 4 3	Is::N ocks BA 1 2	+/- 10 13		FG% 3PT% FT%	15-26 3-7 6-8	57.79 42.99 759 41.99 28.69
Virginia Tech NO. Name 21 Grant I 25 Justyn 0 Hunter 3 Sean F	Basile n Mutts r Cattoor Pedulla Maddox	F G G	Min 28:27 24:08 31:07 35:32	FG M-A 3-7 7-13 2-6 8-13	-1 3P M-A 1-3 0-0 2-4 1-3	FT M-A 2-2 2-4 0-0	Rel or 0 3 0	boui DR 8 6 6 3	nds TOT 8 9 6 4	For PF 4 3 1 2	JIS FD 4 3 2	9 16 6 17	AS 3 2 1 2	TO 3 5 2 1	ST 0 2 0 0	Fou Blo BS 4 3 0 0	IS::N OCKS BA 1 2 1 0	+/- 10 13 18 8	2 ⁿⁱ	⁴ FG% 3PT% FT% ^d FG% 3PT% FT%	15-26 3-7 6-8 13-31 2-7 0-0	57.79 42.99 759 41.99 28.69 09
Virginia Tech NO. Name 21 Grant I 25 Justyn 0 Hunter 3 Sean F 13 Darius	Basile n Mutts r Cattoor Pedulla Maddox ollins	F G G	Min 28:27 24:08 31:07 35:32 30:17	Cord: 7- FG M-A 3-7 7-13 2-6 8-13 1-7	1 3P M-A 1-3 0-0 2-4 1-3 0-2	FT M-A 2-2 2-4 0-0 0-0 2-2	Rel 0R 0 3 0 1 3	boui DR 8 6 6 3 1	nds TOT 8 9 6 4 4	For PF 4 3 1 2 1	JIS FD 4 3 2 3 2	9 16 6 17 4	AS 3 2 1 2 2	TO 3 5 2 1	ST 0 2 0 0 0	Blo B 4 3 0 1	Is::N Cks BA 1 2 1 0 1	+/- 10 13 18 8 9	2 ⁿⁱ	FG% 3PT% FT% FG% 3PT%	15-26 3-7 6-8 13-31 2-7	57.79 42.99 759 41.99 28.69 09 49.19
/irginia Tech 21 Grant I 25 Justyn 0 Hunter 3 Sean F 13 Darius 2 MJ Co 15 Lynn K	Basile n Mutts r Cattoor Pedulla Maddox ollins	F G G	Min 28:27 24:08 31:07 35:32 30:17 20:48	Cord: 7- FG M-A 3-7 7-13 2-6 8-13 1-7 1-2	1 3P M-A 1-3 0-0 2-4 1-3 0-2 1-2	FT M-A 2-2 2-4 0-0 0-0 2-2 0-0	Rel 0 3 0 1 3 0	bour DR 6 6 3 1 3	nds TOT 8 9 6 4 4 3	For PF 4 3 1 2 1 1	JIS FD 4 3 2 3 2 0	9 16 6 17 4 3	AS 3 2 1 2 2 2	TO 3 5 2 1 1 0	ST 0 2 0 0 0 0	Fou Blo BS 4 3 0 0 1 0	Is::N BA 1 2 1 0 1 0	+/- 10 13 18 8 9 2	2 ⁿⁱ	FG% 3PT% FT% 4 FG% 3PT% FT% M FG%	15-26 3-7 6-8 13-31 2-7 0-0 28-57	57.79 42.99 759 41.99 28.69 09 49.19 35.79
Virginia Tech NO. Name 21 Grant I 25 Justyn 0 Hunter 3 Sean F 13 Darius 2 MJ Co 15 Lynn K 34 Mylyja	Basile Mutts r Cattoor Pedulla Maddox ollins Kidd	F G G	Min 28:27 24:08 31:07 35:32 30:17 20:48 16:08	FG M·A 3-7 7-13 2-6 8-13 1-7 1-2 2-3	1 3P M-A 1-3 0-0 2-4 1-3 0-2 1-2 0-0	FT M-A 2-2 2-4 0-0 0-0 2-2 0-0 0-0	Rel 0R 0 3 0 1 3 0 0	boui DR 8 6 3 1 3 3	nds TOT 8 9 6 4 4 3 3	For PF 4 3 1 2 1 1 1 1	JIS FD 4 3 2 3 2 0 0	9 16 6 17 4 3 4	AS 3 2 1 2 2 2 0	TO 3 5 2 1 1 0 0	ST 0 2 0 0 0 0 0	Blo BS 4 3 0 1 0 1 0 0	Is::N BA 1 2 1 0 1 0 1 0	+/- 10 13 18 8 9 2 -1	2 ⁿⁱ	FG% 3PT% FT% FG% 3PT% FT% MFG% 3PT% FT%	15-26 3-7 6-8 13-31 2-7 0-0 28-57 5-14 6-8	57.79 42.99 759 41.99 28.69 09 49.19 35.79 75.09
Virginia Tech NO. Name 21 Grant I 25 Justyn 0 Hunter 3 Sean F 13 Darius 2 MJ Co 15 Lynn K 34 Mylyja	Basile Mutts Cattoor Pedulla Maddox Jilins Gidd Jel Poteat	F G G	Min 28:27 24:08 31:07 35:32 30:17 20:48 16:08 11:17	FG M-A 3-7 7-13 2-6 8-13 1-7 1-2 2-3 4-5	1 3P M-A 1-3 0-0 2-4 1-3 0-2 1-2 0-0 0-0 0-0	FT M-A 2-2 2-4 0-0 0-0 2-2 0-0 0-0 0-0 0-0	Rel 0R 0 3 0 1 3 0 0 0 1	bour DR 6 6 3 1 3 3 0	nds TOT 8 9 6 4 3 3 1	For PF 4 3 1 2 1 1 1 4	FD 4 3 2 3 2 0 0 0 0	9 16 6 17 4 3 4 8	AS 3 2 1 2 2 2 0 0	TO 3 5 2 1 1 0 0 1	ST 0 2 0 0 0 0 0 0 0 0	Fou BIO BS 4 3 0 0 1 0 0 1 0 0 0	IS::N OCKS BA 1 2 1 0 1 0 1 0 1 0 1 0	+/- 10 13 18 8 9 2 -1 -2	2 ⁿⁱ	FG% 3PT% FT% FG% 3PT% FT% MFG% 3PT% FT%	15-26 3-7 6-8 13-31 2-7 0-0 28-57 5-14 6-8	57.79 42.99 759 41.99 28.69 09 49.19 35.79 75.09
Virginia Tech NO. Name 21 Grant I 25 Justyn 0 Hunter 3 Sean F 13 Darius 2 MJ Co 15 Lynn K 34 Mylyja 10 Camde	Basile Mutts Cattoor Pedulla Maddox Jilins Gidd Jel Poteat	F G G	Min 28:27 24:08 31:07 35:32 30:17 20:48 16:08 11:17	FG M-A 3-7 7-13 2-6 8-13 1-7 1-2 2-3 4-5	1 3P M-A 1-3 0-0 2-4 1-3 0-2 1-2 0-0 0-0 0-0 0-0	FT M-A 2-2 2-4 0-0 0-0 2-2 0-0 0-0 0-0 0-0	Rel OR 0 3 0 1 3 0 1 3 0 1 3 0 1 3 0 3 3 0 1 3 0 3 0 1 3 0 3 0 1 3 0 3 0 3 0 3 0 3 0 1 3 0 3 0 1 3 0 0 3 0 3 0 3 0 3 0 3 0 3 0 3 0 3 0 3 0 3 0 3 0 3 0 3 3 0 3 0 3 0 3 0 3 0 3 0 3 0 3 0 0 0 0 0 0 0 0 0 0 0 0 0	bour DR 6 6 3 1 3 3 0	nds TOT 8 9 6 4 4 3 3 1 0	For PF 4 3 1 2 1 1 1 1 4 0	FD 4 3 2 3 2 0 0 0 0	9 16 6 17 4 3 4 8 0	AS 3 2 1 2 2 2 0 0	TO 3 5 2 1 1 0 0 1 0	ST 0 2 0 0 0 0 0 0 0 0	Fou BIO BS 4 3 0 0 1 0 0 1 0 0 0	IS::N OCKS BA 1 2 1 0 1 0 1 0 1 0 1 0	+/- 10 13 18 8 9 2 -1 -2	2 ⁿⁱ	FG% 3PT% FT% FG% 3PT% FT% MFG% 3PT% FT%	15-26 3-7 6-8 13-31 2-7 0-0 28-57 5-14 6-8	57.79 42.99 759 41.99 28.69 09 49.19 35.79 75.09
Virginia Tech NO. Name 21 Grant I 25 Justyn 0 Hunter 3 Sean F 13 Darius 2 MJ Co 15 Lynn K 34 Mylyja 10 Camde Team	Basile Mutts Cattoor Pedulla Maddox Jilins Gidd Jel Poteat	F G G	Min 28:27 24:08 31:07 35:32 30:17 20:48 16:08 11:17	Cord: 7- FG M-A 3-7 7-13 2-6 8-13 1-7 1-2 2-3 4-5 0-1	1 3P M-A 1-3 0-0 2-4 1-3 0-2 1-2 0-0 0-0 0-0 0-0	FT M-A 2-2 2-4 0-0 0-0 2-2 0-0 0-0 0-0 0-0 0-0	Rel OR 0 3 0 1 3 0 1 3 0 1 3 0 1 3 0 3 3 0 1 3 0 3 0 1 3 0 3 0 1 3 0 3 0 3 0 3 0 3 0 1 3 0 3 0 1 3 0 0 3 0 3 0 3 0 3 0 3 0 3 0 3 0 3 0 3 0 3 0 3 0 3 0 3 3 0 3 0 3 0 3 0 3 0 3 0 3 0 3 0 0 0 0 0 0 0 0 0 0 0 0 0	bour DR 8 6 6 3 1 3 3 0 0 0	nds TOT 8 9 6 4 4 3 3 1 0 4	For PF 4 3 1 2 1 1 1 1 4 0	JIS FD 4 3 2 3 2 0 0 0 0 0 0	9 16 6 17 4 3 4 8 0 0	AS 3 2 1 2 2 2 0 0 0 0 12	TO 3 5 2 1 1 0 0 1 0 1 1 1 4	ST 0 2 0 0 0 0 0 0 0 0 0 0 2	Blo Blo BS 4 3 0 1 0 0 0 0 0 8	Is::N bcks BA 1 2 1 0 1 0 1 0 1 0 0 6	+/- 10 13 18 8 9 2 -1 -2 -7	2 ⁿⁱ	FG% 3PT% FT% FG% 3PT% FT% MFG% 3PT% FT%	15-26 3-7 6-8 13-31 2-7 0-0 28-57 5-14 6-8	57.79 42.99 759 41.99 28.69 09 49.19 35.79 75.09
Virginia Tech NO. Name 21 Grant I 25 Justyn 0 Hunter 3 Sean F 13 Darius 2 MJ Co 15 Lynn K 34 Mylyja 10 Camde Team	Basile Mutts Cattoor Pedulla Maddox Jilins Gidd Jel Poteat	F G G	Min 28:27 24:08 31:07 35:32 30:17 20:48 16:08 11:17	согd: 7- FG M-A 3-7 7-13 2-6 8-13 1-7 1-2 2-3 4-5 0-1 28-57	1 3P M-A 1-3 0-0 2-4 1-3 0-2 1-2 0-0 0-0 0-0 0-0 7 5-14	FT M-A 2-2 2-4 0-0 0-0 2-2 0-0 0-0 0-0 0-0 0-0 0-0 0-0	Rel 0R 0 3 0 1 3 0 1 0 1 0 3 11 11	bound DR 8 6 6 3 1 3 3 0 0 1 31	nds TOT 8 9 6 4 4 3 3 1 0 4 42	For PF 4 3 1 2 1 1 1 4 0 17	JIS FD 4 3 2 3 2 0 0 0 0 0 0 14	9 16 6 17 4 3 4 8 0 0 67	AS 3 2 1 2 2 0 0 0 0 12 T	TO 3 5 2 1 1 0 0 1 0 1 14 echr	ST 0 2 0 0 0 0 0 0 0 0 0 0 0 2 1 2	Blo BS 4 3 0 1 0 0 0 0 0 8 Fou	Is::N BA 1 2 1 0 1 0 1 0 1 0 0 1 8 ::N	+/- 10 13 18 8 9 2 -1 -2 -7 10	2 ⁿⁱ	FG% 3PT% FT% FG% 3PT% FT% MFG% 3PT% FT%	15-26 3-7 6-8 13-31 2-7 0-0 28-57 5-14 6-8	57.79 42.99 759 41.99 28.69 09 49.19 35.79 75.09
Virginia Tech NO. Name 21 Grant I 25 Justyn 0 Hunter 3 Sean F 13 Darius 2 MJ Co 15 Lynn K 34 Mylyja 10 Camde Team	Basile Mutts Cattoor Pedulla Maddox Jilins Gidd el Poteat en Johnson MIN	FGGG	Min 28:27 24:08 31:07 35:32 30:17 20:48 16:08 11:17 02:16 Hokie	20rd: 7- FG M-A 3-7 7-13 2-6 8-13 1-7 1-2 2-3 4-5 0-1 28-57 28-57	1 3P M-A 1-3 0-0 2-4 1-3 0-2 1-2 0-0 0-0 0-0 0-0 7 5-14 Points	FT M-A 2-2 2-4 0-0 0-0 2-2 0-0 0-0 0-0 0-0 0-0 0-0 0-0	Rel 0R 0 3 0 1 3 0 1 0 1 0 3 11 11	DR 8 6 6 3 1 3 0 0 1 31 MI	nds TOT 8 9 6 4 4 3 1 0 4 42 N H	For PF 4 3 1 2 1 1 1 4 0 17 okie	JIS FD 4 3 2 3 2 0 0 0 0 0 0 14	9 16 6 17 4 3 4 8 0 0	AS 3 2 1 2 2 0 0 0 0 12 T	TO 3 5 2 1 1 0 0 1 1 1 1 4 echr y Per	ST 0 2 0 0 0 0 0 0 0 0 0 0 0 0 0	Fou Blo BS 4 3 0 0 1 0 0 0 0 0 0 8 Fou Scol	Is::N BA 1 2 1 0 1 0 1 0 0 1 0 0 0 6 Is::N	+/- 10 13 18 8 9 2 -1 -2 -7 10	2 ⁿⁱ	FG% 3PT% FT% FG% 3PT% FT% MFG% 3PT% FT%	15-26 3-7 6-8 13-31 2-7 0-0 28-57 5-14 6-8	57.79 42.99 759 41.99 28.69 09 49.19 35.79 75.09
Virginia Tech NO. Name 21 Grant I 25 Justyn 0 Hunter 3 Sean F 13 Darius 2 MJ Co 15 Lynn K 10 Camde Team Totals Biggest lea	Basile Mutts Cattoor Pedulla Maddox Mins Gdd el Poteat en Johnson d 2 (1 st 19:40)	F G G G	Min 28:27 24:08 31:07 35:32 30:17 20:48 16:08 11:17 02:16 Hokie	20rd: 7- FG M-A 3-7 7-13 2-6 8-13 1-7 1-2 2-3 4-5 0-1 28-57 1:52)	1 3P M-A 1-3 0-0 2-4 1-3 0-2 1-2 0-0 0-0 0-0 0-0 7 5-14	FT M-A 2-2 2-4 0-0 0-0 2-2 0-0 0-0 0-0 0-0 0-0 0-0 0-0	Rel 0R 0 3 0 1 3 0 1 0 1 0 3 11 11	bound DR 8 6 6 3 1 3 3 0 0 1 31	nds TOT 8 9 6 4 4 3 1 0 4 42 N H	For PF 4 3 1 2 1 1 1 4 0 17	JIS FD 4 3 2 3 2 0 0 0 0 0 0 14	9 16 6 17 4 3 4 8 0 0 67 Peri	AS 3 2 1 2 2 0 0 0 0 12 T od by	TO 3 5 2 1 1 0 1 1 0 1 1 1 1 1 4 Performed and a second	ST 0 2 0 0 0 0 0 0 0 0 0 0 0 0 0	Fou Blo BS 4 3 0 1 0 0 1 0 0 0 0 0 0 5 5 5 5 5 5 5 5 5 5 5 5 5	Is::N BA 1 2 1 0 1 0 1 0 1 0 0 1 5 .:N ring OT	+/- 10 13 18 8 9 2 -1 -2 -7 10	2 ⁿⁱ	FG% 3PT% FT% FG% 3PT% FT% MFG% 3PT% FT%	15-26 3-7 6-8 13-31 2-7 0-0 28-57 5-14 6-8	57.79 42.99 759 41.99 28.69 09 49.19 35.79 75.09
Virginia Tech NO. Name 21 Grant I 25 Justyn 0 Hunter 3 Sean F 13 Darius 2 MJ Co 15 Lynn K 34 Mylyja 10 Camde Team Totals	Basile Mutts Cotatoor Pedulla Maddox Millins Gidd el Poteat en Johnson MIN d 2 (1 ^{at} 19:40) vg Run 7 (2 ^{ad} 0:39)	F G G G	Min 28:27 24:08 31:07 35:32 30:17 20:48 16:08 11:17 02:16	Sord: 7- FG M-A 3-7 7-13 2-6 8-13 1-7 1-2 2-3 4-5 0-1 28-57 552) 558)	1 3P M-A 1-3 0-0 2-4 1-3 0-2 1-2 0-0 0-0 0-0 0-0 7 5-14 Points Turno	FT M-A 2-2 2-4 0-0 0-0 2-2 0-0 0-0 0-0 0-0 0-0	Rel OR 0 3 0 1 3 0 1 0 3 11 11	DR 8 6 3 1 3 0 0 1 31 MI	nds TOT 8 9 6 4 4 3 1 0 4 42 N H	For PF 4 3 1 2 1 1 1 4 0 17 0 0 0 13	JIS FD 4 3 2 3 2 0 0 0 0 0 0 14	9 16 6 17 4 3 4 8 0 0 67	AS 3 2 1 2 2 0 0 0 0 12 T od by	TO 3 5 2 1 1 0 0 1 1 1 1 4 echr y Per	ST 0 2 0 0 0 0 0 0 0 0 0 0 0 0 0	Fou Blo BS 4 3 0 1 0 0 1 0 0 0 0 0 0 5 5 5 5 5 5 5 5 5 5 5 5 5	Is::N BA 1 2 1 0 1 0 1 0 0 1 0 0 0 6 Is::N	+/- 10 13 18 8 9 2 -1 -2 -7 10	2 ⁿⁱ	FG% 3PT% FT% FG% 3PT% FT% MFG% 3PT% FT%	15-26 3-7 6-8 13-31 2-7 0-0 28-57 5-14 6-8	57.79 42.99 759 41.99 28.69 09 49.19 35.79 75.09
Virginia Tech NO. Name 21 Grant I 25 Justyn 0 Hunter 3 Sean F 13 Darius 2 MJ Co 15 Lynn K 34 Mylyja 10 Camde Team Totals Biggest leas Best Scorin	Basile Mutts Cotatoor Pedulla Maddox Millins Gidd el Poteat en Johnson MIN d 2 (1 ^{at} 19:40) vg Run 7 (2 ^{ad} 0:39)	F G G G 1	Min 28:27 24:08 31:07 35:32 30:17 20:48 16:08 11:17 02:16	Cord: 7- FG M-A 3-7 7-13 2-6 8-13 1-7 1-2 2-3 4-5 0-1 28-57 8 58	1 3P M-A 1-3 0-0 2-4 1-3 0-2 1-2 0-0 0-0 0-0 0-0 0-0 7 5-14 Points Turnov Paint	FT M-A 2-2 2-4 0-0 0-0 2-2 0-0 0-0 0-0 0-0 0-0 0-0 0-0	Rel OR 0 3 0 1 3 0 1 0 3 11 11 11 11 11 11 11 11 11	DR 8 6 3 1 3 0 0 1 31 MI	nds TOT 8 9 6 4 4 3 1 0 4 42 N H	For PF 4 3 1 2 1 1 1 4 0 17 17 okie 13 40	JIS FD 4 3 2 3 2 0 0 0 0 0 0 14	9 16 6 17 4 3 4 8 0 0 67 Peri	AS 3 2 1 2 2 0 0 0 0 12 T od by	TO 3 5 2 1 1 0 1 1 0 1 1 1 1 1 4 Performed and a second	ST 0 2 0 0 0 0 0 0 0 0 0 0 0 0 0	Blo BS 4 3 0 0 1 0 0 0 0 8 Fou Scol 1 1 T	Is::N BA 1 2 1 0 1 0 1 0 1 0 0 1 5 .:N ring OT	+/- 10 13 18 8 9 2 -1 -2 -7 10	2 ⁿⁱ	FG% 3PT% FT% FG% 3PT% FT% MFG% 3PT% FT%	15-26 3-7 6-8 13-31 2-7 0-0 28-57 5-14 6-8	eriod 57.7% 42.9% 75% 28.6% 0% 49.1% 35.7% 75.0% 0% 49.1% 35.7% 75.0%

GAME 10: DAYTON

GAME 9: NORTH CAROLINA

NC	'AA					Nor	th (Carc	iketba blina iell Coli -23 Me	at \ iseum	/irg	inia sksbu	Tec	h						Game Du	me: 3:00 Pi iration: 2:0 lance: 8,92
			_												0	fficial	s: Ted	Valenti	ine, Doug Sirmor	ns, Clarenc	e Armstron
North	Carolina - 72		не	Cord: 5-	4 (0-1) 3P	FT	D -	bou		E.	uls	-	-			Blo	-1		Chaoti	ing By Pe	and and
NO.	Name		Min	M-A	M-A	M-A		DR		-	FD	ΤР	AS	то	ST	BS	BA	+/-	1 st FG%	9-23	39.1%
32	Pete Nance	F	36:18	6-13	1-3	5-6	1	9	10	2	4	18	0	4	0	0	0	-3	3PT%	1-9	11.1%
1	Leaky Black	G	24:43	1-3	0-1	0-0	0	1	1	3	1	2	1	0	0	2	0	-14	FT%	8-12	66.7%
2	Caleb Love	Ğ	31:27	5-10	2-5	6-9	0	3	3	3	6	18	2	3	1	1	õ	-1	2nd FG%	15-28	53.6%
4	RJ Davis	G	35:28	6-11	0-4	6-7	0	4	4	4	6	18	1	2	2	1	0	-3	3PT%	2-8	25.0%
14	Puff Johnson	G	12:16	0-2	0-1	0-0	0	0	0	1	0	0	0	0	1	0	0	-8	FT%	13-15	86.7%
0	Seth Trimble		22:48	3-3	0-0	0-0	1	2	3	1	1	6	1	0	1	1	0	-4	GM EG%	24-51	47.1%
24	Tyler Nickel		25:00	3-5	0-1	2-3	1	1	2	1	2	8	1	0	0	0	0	1	3PT%	3-17	17.6%
3	Dontrez Styles	3	08:18	0-3	0-2	0-0	1	0	1	1	0	0	0	1	0	0	0	-3	FT%	21-27	77.8%
22	Justin McKoy		02:20	0-1	0-0	2-2	0	0	0	0	1	2	0	0	0	0	0	-4	Dead	Ball Rebo	ounds: 0
21	Will Shaver		01:22	0-0	0-0	0-0	0	0	0	1	0	0	0	0	0	0	0	-1			
Tear	n						0	1	1			0		0							
Tota	ls			24-51	3-17	21-27	4	21	25	17	21	72	6	10	5	5	0	-8			
													Т	echn	ical	Fou	ls::N	ONE			
/irgir	nia Tech - 80		Re	Cord: 8-	1 (1-0) 3P	FT			inds	5	ouls	-		1		DI	ocks		Cheat	ing By Pe	
	Name		Min	M-A	3P M-A	M-A	OR		TOT			ΤР	AS	то	ST	BIG	BA	+/-	1st FG%		51.6%
21	Grant Basile	F	29:24	4-9	1-3	3-4	0	4	4	2	4	12	4	1	2	0	0	2	1** FG% 3PT%	16-31 3-6	51.6%
25	Justyn Mutts	F	38:13	12-16	1-1	2-2	2	9	11	2	5	27	4	5	1	0	0	10	5P1%	2-5	40%
0	Hunter Cattoor		29:12	5-7	3-4	0-1	0	3	3	3	2	13	4	0	0	0	1	7	2 nd FG%	15-30	50.0%
3	Sean Pedulla	G	35:16	5-14	1-5	3-4	0	4	4	4	2	14	4	2	0	0	1	5			
13	Darius Maddo:		36:34	1-6	0-2	0-0	0	4	4	4	4	2	2	1	1	0	1	10	3PT% FT%	4-13 9-10	30.89 909
2	MJ Collins	x G	21:03	2-7	1-4	3-4	5	3	8	3	2	8	1	0	0	0	2	3	FT% GM EG%	9-10 31-61	50.8%
34	Mylyjael Potea	at	04:18	0-0	0-0	0-0	0	1	1	2	0	0	0	0	0	0	0	4	GM FG% 3PT%	31-61 7-19	36.8%
	Lynn Kidd	u.	06:00	2-2	0-0	0-0	1	0	1	1	1	4	0	0	0	0	0	-1	5P1%	11-15	73.3%
Tear			00.00	2.2	0.0	0-0	2	1	3		-	0	0	1	0	0	0	-1		Ball Rebo	
Tota				31-61	7-19	11-15	10	29	39	21	17	80	16	10	4	0	5	8	Deau	Dun Hebt	rumu5. 1,
. 510				0.01	1. 10		10	20	50	1		50					-	ONE			
	r			_										sonn	icai	· Ju	10.IV	ONE			
		Heels	Hoki	es	Doin	te from		LL o		Joki	00	-									

	Heels	Hokies							
-			Points from	Heels	Hokies	Period b	v Per	iod S	corina
	· (·)	18 (2 nd 13:19)	Turnovers	14	10		1st	2nd	TOT
Best Scoring Run	8(2 nd 6:56)	8(1st 14:12)	Paint	32	42				
Lead Changes		1	Second Chance	4	8	Heels	27	45	72
Times Tied		1	Fast Breaks	12	10	Hokies	37	43	80
Time with Lead	01:26	36:50	Bench	16	12	nokies	37	43	80

NC	аа						Da	ytor 2 Case	sketba 1 at \ sel Col -23 Me	/irg	inia 1, Blar	Tec	h				0#	cials: F	Roger Ayers, Le		aration: Jance: 7
Dayto	on - 49		Re	cord: 5-	5												0111	ciais. r	iugei Ayers, Le	e Gassell,	non alo
				FG	3P	FT	R	ebou	Inds	Fo	uls	ΤР	AS	то	ST	Blo	cks	+/-	Shooti	ing By P	eriod
NO.	Name		Min	M-A	M-A	M-A	OF	DR	тот	PF	FD	IP	AS	10	51	BS	BA	+/-	1 st FG%	9-37	24.3
2	Toumani Cam		26:18	2-9	1-2	4-4	2	3	5	0	2	9	1	0	0	1	1	-16	3PT%	1-10	10.0
	DaRon Holme		28:13	5-15	0-0	3-4	7	3	10	1	8	13	0	2	0	1	4	-18	FT%	2-3	66.7
	Mustapha Am		24:00	2-6	1-4	0-0	1	3	4	3	1	5	1	1	0	0	0	-15	2 nd FG%	9-23	39.1
	R.J. Blakney	1		2-4	0-1	1-1	2	3	5	1	1	5	2	1	0	0	0	-12	3PT%	2-5	40.0
	Mike Sharavja	amts C		3-12	0-3	0-1	1	4	5	1	1	6	2	1	0	0	0	-19	FT%	8-14	57.1
4	Koby Brea		18:53	2-5	1-3	0-0	0	5	5	0	0	5	0	1	0	0	0	-22	GM FG%	18-60	30.0
	Richard Amae		10:54	0-2	0-0	0-0	0	0	0	4	0	0	0	2	0	1	0	-10	3PT%	3-15	20.0
	Kaleb Washin	gton	15:55	1-2	0-0	1-3	0	1	1	0	2	3	0	2	1	0	1	-13	FT%	10-17	58.8
	Zimi Nwokeji		14:35	1-5	0-2	1-4	1	3	4	1	3	3	1	2	0	0	0	-12	Dead	Ball Reb	ounds: «
			01:34	0-0	0-0	0-0	0	0	0	0	0	0	0	0	0	0	0	-2			
-	Atticus Schule	ər	00:36	0-0	0-0	0-0	0	0	0	0	0	0	0	0	0	0	0	-1			
Tean	n						1	2	3			0		0							
Tota	ils			18-60	3-15	10-17	15	27	42	11	18	49	7	12	1	3	6	-28			
/irgin	nia Tech - 77		Re	cord: 9-	1 3P	FT	Re	bour	nds	Fou	ıls						ls::N		Shooti	ing By P	eriod
	nia Tech - 77 Name		Re Min		3P M-A	FT M-A			nds TOT		JIS FD	тр	T AS		ical ST		-	0NE +/-	Shooti 1 st FG%	ing By P 18-32	
			Min 5 30:58	FG M-A 9-17	ЗР м-а 4-9	м-а 1-2	OR 2	DR 8	тот 10	PF 2	FD 3	23		TO	ST 0	Blo BS 4	BA 1	+/- 24	1 st FG% 3PT%	18-32 5-15	56.3 33.3
NO. 21	Name Grant Basile Justyn Mutts		Min F 30:58 F 21:21	FG M-A 9-17 0-0	3P M-A 4-9 0-0	M-A 1-2 2-2	0R 2 0	DR 8 5	тот 10 5	PF 2 2	FD 3 3	23 2	AS 1	TO 1 0	ST 0 0	Blo BS 4	BA 1 0	+/- 24 5	1 st FG%	18-32	56.3 33.3
NO. 21 25 0	Name Grant Basile Justyn Mutts Hunter Cattoo	or (Min F 30:58 F 21:21 G 32:36	FG M-A 9-17 0-0 3-8	3P M-A 4-9 0-0 1-6	M-A 1-2 2-2 0-0	0R 2 0	DR 8 5 3	тот 10 5 3	PF 2 2 1	FD 3 3	23 2 7	AS 1 1 0	TO 1 0	ST 0 1	Blo BS 4 0	0Cks BA 1 0 0	+/- 24 5 28	1 st FG% 3PT%	18-32 5-15	56.3 33.3 100
NO. 21 25 0 3	Name Grant Basile Justyn Mutts Hunter Cattoo Sean Pedulla	or (Min F 30:58 F 21:21 G 32:36 G 27:47	FG M-A 9-17 0-0 3-8 8-13	3P M-A 4-9 0-0 1-6 2-5	M-A 1-2 2-2 0-0 1-1	0R 2 0 0	DR 8 5 3 1	тот 10 5 3 1	PF 2 2 1 5	FD 3 1 3	23 2 7 19	AS 1 1 0 2	TO 1 0 1	ST 0 1 2	Blo BS 4 0 0 0	BA 1 0 0 0	+/- 24 5 28 20	1 st FG% 3PT% FT%	18-32 5-15 1-1	56.3 33.3 100 41.9
NO. 21 25 0 3 13	Name Grant Basile Justyn Mutts Hunter Cattoo Sean Pedulla Darius Maddo	or (Min F 30:58 F 21:21 G 32:36 G 27:47 G 31:30	FG M-A 9-17 0-0 3-8 8-13 5-13	3P M-A 4-9 0-0 1-6 2-5 2-5	M-A 1-2 2-2 0-0 1-1 0-0	0R 2 0 0 0 1	DR 8 5 3 1 4	TOT 10 5 3 1 5	PF 2 2 1 5 1	FD 3 3 1 3 0	23 2 7 19 12	AS 1 1 2 3	TO 1 0 1 1	ST 0 1 2 1	Blo BS 4 0 0 0 0	0 BA 1 0 0 0 1	+/- 24 5 28 20 15	1 st FG% 3PT% FT% 2 nd FG%	18-32 5-15 1-1 13-31	56.3 33.3 100 41.9 30.8
NO. 21 25 0 3 13 2	Name Grant Basile Justyn Mutts Hunter Cattoo Sean Pedulla Darius Maddo MJ Collins	or (Min F 30:58 F 21:21 G 32:36 G 27:47 G 31:30 21:56	FG M-A 9-17 0-0 3-8 8-13 5-13 1-4	3P M-A 4-9 0-0 1-6 2-5 2-5 2-5 0-2	M-A 1-2 2-2 0-0 1-1 0-0 0-0	OR 2 0 0 0 1 0	DR 8 5 3 1 4 2	TOT 10 5 3 1 5 2	PF 2 2 1 5 1 0	FD 3 1 3 0 0	23 2 7 19 12 2	AS 1 1 2 3 3	TO 1 0 1 1 1 0	ST 0 1 2 1 0	Blo BS 4 0 0 0 0 0 0	BA 1 0 0 0 1 0	+/- 24 5 28 20 15 13	1 st FG% 3PT% FT% 2 nd FG% 3PT% FT% GM FG%	18-32 5-15 1-1 13-31 4-13 5-6 31-63	56.3 33.3 100 41.9 30.8 83.3 49.2
NO. 21 25 0 3 13 2 15	Name Grant Basile Justyn Mutts Hunter Cattoo Sean Pedulla Darius Maddo MJ Collins Lynn Kidd	or (()x (Min F 30:58 F 21:21 G 32:36 G 27:47 G 31:30 21:56 13:16	FG M-A 9-17 0-0 3-8 8-13 5-13 1-4 3-5	3P M-A 4-9 0-0 1-6 2-5 2-5 0-2 0-2 0-0	M-A 1-2 2-2 0-0 1-1 0-0 0-0 0-0	OR 2 0 0 0 1 0 0 0	DR 8 5 3 1 4 2 2	TOT 10 5 3 1 5 2 2	PF 2 2 1 5 1 0 4	FD 3 1 3 0 0 0	23 2 7 19 12 2 6	AS 1 1 2 3 3 2	TO 1 0 1 1 1 0 0	ST 0 1 2 1 0 1	Blo BS 4 0 0 0 0 0 2	0 Cks BA 1 0 0 0 1 0 1 0	+/- 24 5 28 20 15 13 15	1 st FG% 3PT% FT% 2 nd FG% 3PT% GM FG% 3PT%	18-32 5-15 1-1 13-31 4-13 5-6 31-63 9-28	56.3 33.3 100 41.9 30.8 83.3 49.2 32.1
NO. 21 25 0 3 13 2 15 34	Name Grant Basile Justyn Mutts Hunter Cattoo Sean Pedulla Darius Maddo MJ Collins Lynn Kidd Mylyjael Potea	or () () () at	Min F 30:58 F 21:21 3 32:36 3 27:47 3 31:30 21:56 13:16 12:15	FG M-A 9-17 0-0 3-8 8-13 5-13 1-4 3-5 1-1	3P M-A 4-9 0-0 1-6 2-5 2-5 2-5 0-2 0-0 0-0	M-A 1-2 2-2 0-0 1-1 0-0 0-0 0-0 2-2	OR 2 0 0 0 1 0 0 0 0 0	DR 8 5 3 1 4 2 2 1	TOT 10 5 3 1 5 2 2 2 1	PF 2 2 1 5 1 0 4 2	FD 3 1 3 0 0 0 1	23 2 7 19 12 2 6 4	AS 1 1 2 3 3 2 0	TO 1 0 1 1 0 0 0 1	ST 0 1 2 1 0 1 0	Blo BS 4 0 0 0 0 0 2 0	0 BA 1 0 0 1 0 1 0 1 0 1 0 1 0 1 0 1 0 1 0 1 0 0 1 0 0 1 0 0 0 1 0 0 0 0 0 0 0 0 0 0 0 0 0	+/- 24 5 28 20 15 13 15 10	1 st FG% 3PT% FT% 2 nd FG% 3PT% FT% GM FG% 3PT% FT%	18-32 5-15 1-1 13-31 4-13 5-6 31-63 9-28 6-7	56.3 33.3 100 41.9 30.8 83.3 49.2 32.1 85.7
NO. 21 25 0 3 13 2 15 34 11	Name Grant Basile Justyn Mutts Hunter Cattoo Sean Pedulla Darius Maddo MJ Collins Lynn Kidd Mylyjael Potez John Camden	or () () () () () () () () () () () () ()	Min F 30:58 F 21:21 3 32:36 3 27:47 3 31:30 21:56 13:16 12:15 03:03	FG M-A 9-17 0-0 3-8 8-13 5-13 1-4 3-5 1-1 0-1	3P M-A 4-9 0-0 1-6 2-5 2-5 0-2 0-0 0-0 0-0 0-1	M-A 1-2 2-2 0-0 1-1 0-0 0-0 0-0 0-0 2-2 0-0	OR 2 0 0 0 1 0 0 0 0 0 0 0	DR 8 5 3 1 4 2 2 1 0	TOT 10 5 3 1 5 2 2 2 1 0	PF 2 2 1 5 1 0 4 2 0	FD 3 3 1 3 0 0 0 0 1 0	23 2 7 19 12 2 6 4 0	AS 1 1 0 2 3 2 0 0	TO 1 0 1 1 1 0 0 0 1 0	ST 0 1 2 1 0 1 0 1 0 0	Blo BS 4 0 0 0 0 0 2 0 0 0	0 BA 1 0 0 0 1 0 1 0 1 0 0 0 1 0 0 0 1 0 0 0 0 0 0 0 0 0 0 0 0 0	+/- 24 5 28 20 15 13 15 10 4	1 st FG% 3PT% FT% 2 nd FG% 3PT% FT% GM FG% 3PT% FT%	18-32 5-15 1-1 13-31 4-13 5-6 31-63 9-28	56.3 33.3 100 41.9 30.8 83.3 49.2 32.1 85.7
NO. 21 25 0 3 13 2 15 34 11 10	Name Grant Basile Justyn Mutts Hunter Cattoo Sean Pedulla Darius Maddo MJ Collins Lynn Kidd Mylyjael Potea John Camden John	or () ox (at n on	Min F 30:58 F 21:21 3 32:36 3 27:47 3 31:30 21:56 13:16 12:15 03:03 02:10	FG M-A 9-17 0-0 3-8 8-13 5-13 1-4 3-5 1-1 0-1 0-0	3P M-A 4-9 0-0 1-6 2-5 2-5 0-2 0-0 0-0 0-0 0-1 0-0	M-A 1-2 2-2 0-0 1-1 0-0 0-0 0-0 2-2 0-0 0-0 0-0	OR 2 0 0 1 0 0 0 0 0 0 0 0 0	DR 8 5 3 1 4 2 2 1 0 1	TOT 10 5 3 1 5 2 2 1 0 1	PF 2 2 1 5 1 0 4 2 0 0 0	FD 3 1 3 0 0 0 1 0 0	23 2 7 19 12 2 6 4 0 0	AS 1 1 2 3 2 0 0 1	TO 1 0 1 1 0 0 1 0 1 0 1 0 1	ST 0 1 2 1 0 1 0 1 0 0 0 0	Blo BS 4 0 0 0 0 0 0 2 0 0 0 0 0 0 0 0	DCKS BA 1 0 0 0 1 0 1 0 1 0 0 0	+/- 24 5 28 20 15 13 15 10 4 2	1 st FG% 3PT% FT% 2 nd FG% 3PT% FT% GM FG% 3PT% FT%	18-32 5-15 1-1 13-31 4-13 5-6 31-63 9-28 6-7	56.3 33.3 100 41.9 30.8 83.3 49.2 32.1 85.7
NO. 21 25 0 3 13 2 15 34 11 10 14	Name Grant Basile Justyn Mutts Hunter Cattoo Sean Pedulla Darius Maddo MJ Collins Lynn Kidd Mylyjael Pote: John Camdern Camden John Owyn Dawyol	or () ox (at n son t	Min F 30:58 F 21:21 3 32:36 3 27:47 3 31:30 21:56 13:16 12:15 03:03 02:10 01:34	FG M-A 9-17 0-0 3-8 8-13 5-13 1-4 3-5 1-1 0-1 0-1 0-0 1-1	3P M-A 4-9 0-0 1-6 2-5 2-5 0-2 0-0 0-0 0-0 0-1 0-0 0-0 0-0	M-A 1-2 2-2 0-0 1-1 0-0 0-0 0-0 2-2 0-0 0-0 0-0 0-0	OR 2 0 0 1 0 0 0 0 0 0 0 0 0 0 0	DR 8 5 3 1 4 2 2 1 0 1 0	TOT 10 5 3 1 5 2 2 1 0 1 0 1 0	PF 2 2 1 5 1 0 4 2 0 0 1	FD 3 3 1 3 0 0 0 0 1 0 0 0 0 0 0 0 0 0 0 0	23 2 7 19 12 2 6 4 0 2	AS 1 1 0 2 3 2 0 0 1 0	TO 1 0 1 1 0 0 1 0 1 0 1 0 1 0	ST 0 1 2 1 0 1 0 0 0 0 0 0 0	Blo BS 4 0 0 0 0 0 0 2 0 0 0 0 0 0 0 0 0 0 0	DCKS BA 1 0 0 0 1 0 1 0 0 0 0 0 0	+/- 24 5 28 20 15 13 15 10 4 2 2	1 st FG% 3PT% FT% 2 nd FG% 3PT% FT% GM FG% 3PT% FT%	18-32 5-15 1-1 13-31 4-13 5-6 31-63 9-28 6-7	56.3 33.3 100 41.9 30.8 83.3 49.2 32.1 85.7
NO. 21 25 0 3 13 2 15 34 11 10 14 33	Name Grant Basile Justyn Mutts Hunter Cattoo Sean Pedulla Darius Maddo MJ Collins Lynn Kidd Mylyjael Potes John Camden John Camden John Owyn Dawyol Michael Ward	or () ox (at n son t	Min F 30:58 F 21:21 3 32:36 3 27:47 3 31:30 21:56 13:16 12:15 03:03 02:10	FG M-A 9-17 0-0 3-8 8-13 5-13 1-4 3-5 1-1 0-1 0-0	3P M-A 4-9 0-0 1-6 2-5 2-5 0-2 0-0 0-0 0-0 0-1 0-0	M-A 1-2 2-2 0-0 1-1 0-0 0-0 0-0 2-2 0-0 0-0 0-0	OR 2 0 0 0 1 0 0 0 0 0 0 0 0 0 0 0 0 0 0 0	DR 8 5 3 1 4 2 2 1 0 1 0 0 0	TOT 10 5 3 1 5 2 2 1 0 1 0 1 0 0 0	PF 2 2 1 5 1 0 4 2 0 0 0	FD 3 1 3 0 0 0 1 0 0	23 2 7 19 12 2 6 4 0 0 2 0	AS 1 1 2 3 2 0 0 1	TO 1 0 1 1 0 0 1 1 0 0 1 0 1 0 0 1 0	ST 0 1 2 1 0 1 0 1 0 0 0 0	Blo BS 4 0 0 0 0 0 0 2 0 0 0 0 0 0 0 0	DCKS BA 1 0 0 0 1 0 1 0 1 0 0 0	+/- 24 5 28 20 15 13 15 10 4 2	1 st FG% 3PT% FT% 2 nd FG% 3PT% FT% GM FG% 3PT% FT%	18-32 5-15 1-1 13-31 4-13 5-6 31-63 9-28 6-7	56.3 33.3 100 41.9 30.8 83.3 49.2 32.1 85.7
NO. 21 25 0 3 13 2 15 34 11 10 14 33 Tean	Name Grant Basile Justyn Mutts Hunter Cattoo Sean Pedulla Darius Maddo MJ Collins Lynn Kidd Mylyjael Potea John Camden Owyn Dawyol Michael Ward	or () ox (at n son t	Min F 30:58 F 21:21 3 32:36 3 27:47 3 31:30 21:56 13:16 12:15 03:03 02:10 01:34	FG M-A 9-17 0-0 3-8 8-13 5-13 1-4 3-5 1-1 0-1 0-1 0-0 1-1 0-0	3P M-A 4-9 0-0 1-6 2-5 2-5 0-2 0-0 0-0 0-0 0-1 0-0 0-0 0-0 0-0	M-A 1-2 2-2 0-0 1-1 0-0 0-0 0-0 2-2 0-0 0-0 0-0 0-0	OR 2 0 0 0 1 0 0 0 0 0 0 0 0 0 0 2	DR 8 5 3 1 4 2 2 1 0 1 0 0 3	TOT 10 5 3 1 5 2 2 1 0 1 0 1 0 5 5 5 5 5 5 5 5 5 5 5 5 5	PF 2 2 1 5 1 0 4 2 0 0 1 0	FD 3 1 3 0 0 0 1 0 0 0 0 0 0 0 0 0 0 0 0 0	23 2 7 19 12 2 6 4 0 2 0 0	AS 1 1 2 3 2 0 0 1 0 0 0 1 0 0	TO 1 0 1 1 1 0 0 1 1 0 1 0 1 0 0 0 0	ST 0 0 1 2 1 0 1 0 0 0 0 0 0 0 0	Blo BS 4 0 0 0 0 0 0 0 0 0 0 0 0 0 0 0 0 0 0	bocks BA 1 0 0 0 1 0 0 1 0 0 0 0 0 0 0 0 0 0	+/- 24 5 28 20 15 13 15 10 4 2 2 2	1 st FG% 3PT% FT% 2 nd FG% 3PT% FT% GM FG% 3PT% FT%	18-32 5-15 1-1 13-31 4-13 5-6 31-63 9-28 6-7	56.3 33.3 100 41.9 30.8 83.3 49.2 32.1 85.7
NO. 21 25 0 3 13 2 15 34 11 10 14 33	Name Grant Basile Justyn Mutts Hunter Cattoo Sean Pedulla Darius Maddo MJ Collins Lynn Kidd Mylyjael Potea John Camden Owyn Dawyol Michael Ward	or () ox (at n son t	Min F 30:58 F 21:21 3 32:36 3 27:47 3 31:30 21:56 13:16 12:15 03:03 02:10 01:34	FG M-A 9-17 0-0 3-8 8-13 5-13 1-4 3-5 1-1 0-1 0-1 0-0 1-1	3P M-A 4-9 0-0 1-6 2-5 2-5 0-2 0-0 0-0 0-1 0-0 0-0 0-0 0-0 0-0	M-A 1-2 2-2 0-0 1-1 0-0 0-0 0-0 2-2 0-0 0-0 0-0 0-0	OR 2 0 0 0 1 0 0 0 0 0 0 0 0 0 0 2	DR 8 5 3 1 4 2 2 1 0 1 0 0 0	TOT 10 5 3 1 5 2 2 1 0 1 0 1 0 0 0	PF 2 2 1 5 1 0 4 2 0 0 1 0 1 0	FD 3 3 1 3 0 0 0 0 1 0 0 0 0 0 0 0 0 0 0 0	23 2 7 19 12 2 6 4 0 0 2 0	AS 1 1 0 2 3 2 0 0 1 0 0 1 1 3 1 1 1 1 1 1 1 1 1 1 1 1 1	TO 1 0 1 1 0 0 1 0 1 0 1 0 0 0 0 5	ST 0 0 1 2 1 0 1 0 0 0 0 0 0 0 5	Blo BS 4 0 0 0 0 0 0 0 0 0 0 0 0 0 0 0 0 0 0	BA 1 0 0 1 0 1 0 1 0 0 0 0 0 0 0 0 0 0 0 0 0	+/- 24 5 28 20 15 13 15 10 4 2 2 2 28	1 st FG% 3PT% FT% 2 nd FG% 3PT% FT% GM FG% 3PT% FT%	18-32 5-15 1-1 13-31 4-13 5-6 31-63 9-28 6-7	56.3 33.3 100 41.9 30.8 83.3 49.2 32.1 85.7
NO. 21 25 0 3 13 2 15 34 11 10 14 33 Tean	Name Grant Basile Justyn Mutts Hunter Cattoo Sean Pedulla Darius Maddo MJ Collins Lynn Kidd Mylyjael Potea John Camden Owyn Dawyol Michael Ward	or () ox (at n nson t l	Min F 30:58 F 21:21 3 32:36 3 27:47 3 31:30 21:56 13:16 13:16 12:15 03:03 02:10 01:34 01:34	FG M-A 9-17 0-0 3-8 8-13 5-13 1-4 3-5 1-1 0-1 0-0 1-1 0-0 31-63	3P M-A 4-9 0-0 1-6 2-5 2-5 0-2 0-0 0-0 0-0 0-1 0-0 0-0 0-0 0-0	M-A 1-2 2-2 0-0 1-1 0-0 0-0 0-0 2-2 0-0 0-0 0-0 0-0	OR 2 0 0 0 1 0 0 0 0 0 0 0 0 0 0 2	DR 8 5 3 1 4 2 2 1 0 1 0 0 3	TOT 10 5 3 1 5 2 2 1 0 1 0 1 0 5 5 5 5 5 5 5 5 5 5 5 5 5	PF 2 2 1 5 1 0 4 2 0 0 1 0	FD 3 1 3 0 0 0 1 0 0 0 0 0 0 0 0 0 0 0 0 0	23 2 7 19 12 2 6 4 0 2 0 0	AS 1 1 0 2 3 2 0 0 1 0 0 1 1 3 1 1 1 1 1 1 1 1 1 1 1 1 1	TO 1 0 1 1 0 0 1 0 1 0 1 0 0 0 0 5	ST 0 0 1 2 1 0 1 0 0 0 0 0 0 0 5	Blo BS 4 0 0 0 0 0 0 0 0 0 0 0 0 0 0 0 0 0 0	bocks BA 1 0 0 0 1 0 0 1 0 0 0 0 0 0 0 0 0 0	+/- 24 5 28 20 15 13 15 10 4 2 2 2 28	1 st FG% 3PT% FT% 2 nd FG% 3PT% FT% GM FG% 3PT% FT%	18-32 5-15 1-1 13-31 4-13 5-6 31-63 9-28 6-7	56.3 33.3 100 41.9 30.8 83.3 49.2 32.1 85.7
NO. 21 25 0 3 13 2 15 34 11 10 14 33 Tean Tota	Name Grant Basile Justyn Mutts Sean Pedulla Darius Maddo MJ Collins Lynn Kidd Mylyjael Potes John Camden Camden John Owyn Dawyol Michael Ward n	or ()))))))))))))))))))	Min F 30:58 F 21:21 3 32:36 3 27:47 3 31:30 21:56 13:16 13:16 12:15 03:03 02:10 01:34 01:34 Hoki	FG M-A 9-17 0-0 3-8 8-13 5-13 1-4 3-5 1-1 0-1 0-0 1-1 0-0 1-1 0-0 31-63 ************************************	3P M-A 4-9 0-0 1-6 2-5 2-5 0-2 0-0 0-0 0-0 0-1 0-0 0-0 0-0 0-0	M-A 1-2 2-2 0-0 1-1 0-0 0-0 0-0 2-2 0-0 0-0 0-0 0-0	OR 2 0 0 0 1 0 0 0 0 0 0 0 0 0 0 2 5	DR 8 5 3 1 4 2 2 1 0 1 0 0 3 30	TOT 10 5 3 1 5 2 2 1 0 1 0 1 0 5 5 5 5 5 5 5 5 5 5 5 5 5	PF 2 2 1 5 1 0 4 2 0 0 1 1 8 1 8	FD 3 3 1 3 0 0 0 1 0 0 0 0 1 1 1 1 1 1 1 1 1 1 1 1 1	23 2 7 19 12 2 6 4 0 2 0 0 77	AS 1 1 0 2 3 2 0 0 1 0 0 1 1 1 T	TO 1 0 1 1 0 0 1 1 0 0 1 0 1 0 0 5 eechn	ST 0 0 1 2 1 0 1 0 0 0 0 0 0 0 0 5 ical	Blo BS 4 0 0 0 0 0 0 2 0 0 0 0 0 0 0 0 0 0 0 5 0 0 0 0	Decks BA 1 0 0 0 1 0 0 1 0 0 0 0 0 0 0 0 0 0 1 8 ::N	+/- 24 5 28 20 15 13 15 10 4 2 2 2 2 2 28 ONE	1 st FG% 3PT% FT% 2 nd FG% 3PT% FT% GM FG% 3PT% FT%	18-32 5-15 1-1 13-31 4-13 5-6 31-63 9-28 6-7	56.3 33.3 100 41.9 30.8 83.3 49.2 32.1 85.7
NO. 21 25 0 3 13 2 15 34 11 10 14 33 Tean Tota	Name Grant Basile Justyn Mutts Hunter Cattoo Sean Pedulla Darius Maddo My Jaal Potei John Canden Camden John Owyn Dawyol Michael Ward n Is Sest lead	or () xx () at hson t Flyers 6 (1 st 15:18)	Min F 30:58 F 21:21 3 32:36 3 27:47 3 31:30 21:56 13:16 13:16 12:15 03:03 02:10 01:34 01:34 Hoki	FG M-A 9-17 0-0 3-8 8-13 5-13 1-4 3-5 1-1 0-1 0-1 0-1 0-1 0-0 1-1 0-0 31-63	3P M-A 4-9 0-0 1-6 2-5 2-5 0-2 0-0 0-0 0-1 0-0 0-0 0-0 0-0 9-28	M-A 1-2 2-2 0-0 1-1 0-0 0-0 0-0 0-0 0-0 0-0	OR 2 0 0 0 1 0 0 0 0 0 0 0 0 0 0 2 5	DR 8 5 3 1 4 2 2 1 0 1 0 0 3 30	ToT 10 5 3 1 5 2 2 1 0 1 0 1 0 5 35 ers H	PF 2 2 1 5 1 0 4 2 0 0 1 1 8 1 8	FD 3 3 1 3 0 0 0 1 0 0 0 1 11 es	23 2 7 19 12 2 6 4 0 2 0 0 77	AS 1 1 0 2 3 2 0 0 1 0 0 1 1 1 T	TO 1 0 1 1 0 0 1 1 0 0 1 0 1 0 0 5 eechn	ST 0 0 1 2 1 0 1 0 0 0 0 0 0 5 ical	Blo BS 4 0 0 0 0 0 0 0 0 0 0 0 0 0 0 0 0 0 0	BA 1 0 0 1 0 1 0 1 0 0 0 0 0 0 0 0 0 0 0 0 0	+/- 24 5 28 20 15 13 15 10 4 2 2 2 2 2 28 ONE	1 st FG% 3PT% FT% 2 nd FG% 3PT% FT% GM FG% 3PT% FT%	18-32 5-15 1-1 13-31 4-13 5-6 31-63 9-28 6-7	56.3 33.3 100 41.9 30.8 83.3 49.2 32.1 85.7
NO. 21 25 0 3 13 2 15 34 11 10 14 33 Tean Bigg	Name Grant Basile Justyn Mutts Hunter Cattoo Sean Pedulla Darius Maddo My Jaal Potei John Canden Camden John Owyn Dawyol Michael Ward n Is Sest lead	or ())))) ()) ())) ())))) ()))) ())) ()))) ()))) ()))) ()))) ()))) ()))) ()))) ()))) ()))) ())) ())) () (Min F 30:58 F 21:21 3 32:36 3 27:47 3 31:30 21:56 13:16 13:16 12:15 03:03 02:10 01:34 01:34 Hoki	FG M-A 9-17 0-0 3-8 8-13 5-13 1-4 3-5 1-1 0-1 0-0 1-1 0-0 1-1 0-0 31-63 ss):20)	3P M-A 4-9 0-0 1-6 2-5 2-5 0-2 0-0 0-0 0-0 0-0 0-0 0-0 0-0 0-0 9-28 Points	M-A 1-2 2-2 0-0 1-1 0-0 0-0 0-0 0-0 0-0 0-0	OR 2 0 0 0 1 0 0 0 0 0 0 0 0 0 0 2 5	DR 8 5 3 1 4 2 1 0 1 0 3 30 Fly	Tor Tor 10 5 3 1 5 2 2 1 0 1 0 1 0 5 35 5 5 5 5 5 5 5 5 5 5 5 5 5	PF 2 2 1 5 1 0 4 2 0 0 1 1 8 18	FD 3 3 1 3 0 0 0 1 1 0 0 0 1 1 1 es	23 2 7 19 12 2 6 4 0 0 2 0 0 777	AS 1 1 0 2 3 2 0 0 1 0 0 1 1 1 1 0 1 1 0 1 1 0 1 1 0 1 1 0 1 0 1 0 1 1 1 0 1 1 1 1 1 1 1 1 1 1 1 1 1	TO 1 0 1 1 0 1 0 1 0 1 0 1 0 1 0 0 5 5 6 6 7 1 1 0 1 1 0 0 1 1 0 0 1 1 0 0 1 1 0 0 1 1 0 0 1 1 0 0 1 1 0 0 1 0 1 0 0 1 0 0 1 0 0 1 0 0 0 1 0 0 0 1 0 0 0 0 0 0 0 0 0 0 0 0 0	ST 0 1 2 1 0 1 0 1 0 0 0 0 0 5 ical	Blo BS 4 0 0 0 0 0 0 0 0 0 0 0 0 0 0 0 0 0 0	BA BA 1 0 0 0 1 0 0 1 0 0 0 0 0 0 0 0 0 1 5 1 0 0 0 1 0 0 0 1 0 0 1 0 0 1 0 0 0 1 0 0 0 1 0 0 0 1 0 0 0 1 0 0 0 0 1 0 0 0 0 1 0 0 0 0 0 1 0 0 0 0 0 0 0 0 0 0 0 0 0	+/- 24 5 28 20 15 13 15 10 4 2 2 2 2 2 28 ONE	1 st FG% 3PT% FT% 2 nd FG% 3PT% FT% GM FG% 3PT% FT%	18-32 5-15 1-1 13-31 4-13 5-6 31-63 9-28 6-7	56.3 33.3 100 41.9 30.8 83.3 49.2 32.1 85.7
NO. 21 25 0 3 13 2 15 34 11 10 14 33 Tean Tota Bigg Best	Name Grant Basile Justyn Mutts Hunter Cattoo Sean Pedulla Darius Maddo My Jaal Potei John Canden Camden John Owyn Dawyol Michael Ward n Is Sest lead	or () xx () at hson t Flyers 6 (1 st 15:18)	Min 90:58 21:21 32:36 32:37 31:30 21:56 13:16 12:15 03:30 01:34 01:34 01:34 01:34 16(1 st 0	FG M-A 9-17 0-0 3-8 8-13 5-13 1-4 3-5 1-1 0-1 0-0 1-1 0-0 31-63 31-63 85):20)	3P M-A 4-9 0-0 1-6 2-5 2-5 0-2 0-0 0-0 0-0 0-0 0-0 0-0 0-0 0-0 0-0	M-A 1-2 2-2 0-0 1-1 0-0 0-0 0-0 0-0 0-0 0-0	OR 2 0 0 0 0 1 0 0 0 0 0 0 0 0 0 0 0 2 5	DR 8 5 3 1 4 2 2 1 0 1 0 0 3 30 Fly 5 3 30	Tor Tor 10 5 3 1 5 2 2 1 0 1 0 1 0 5 35 6 0 0 0 0 0 0 0 0 0 0 0 0 0	PF 2 2 1 5 1 0 4 2 0 0 1 1 8 1 1 1 1 1 1 1 1 1 1 1 1 1 1 1	FD 3 3 1 3 0 0 0 1 1 0 0 0 1 1 1 es	23 2 7 19 12 2 6 4 0 0 2 0 0 777	AS 1 1 0 2 3 2 0 0 1 0 0 1 1 1 T	TO 1 0 1 1 0 1 0 1 0 1 0 1 0 0 5 5 6 6 7 7 7 7 7 7 7 7 7 7 7 7 7	ST 0 1 2 1 0 1 0 1 0 0 0 0 0 5 ical	Blo BS 4 0 0 0 0 0 0 0 0 0 0 0 0 0 0 0 0 0 0	Decks BA 1 0 0 0 1 0 1 0 0 0 0 0 0 0 0 0 0 0 0	+/- 24 5 28 20 15 13 15 10 4 2 2 2 2 2 28 ONE	1 st FG% 3PT% FT% 2 nd FG% 3PT% FT% GM FG% 3PT% FT%	18-32 5-15 1-1 13-31 4-13 5-6 31-63 9-28 6-7	56.3 33.3 100 41.9 30.8 83.3 49.2 32.1 85.7
NO. 21 25 0 3 13 2 15 34 11 10 14 33 Tean Tota Bigg Best Lead	Name Grant Basile Justyn Mutts Hurter Cattoo Sean Pedulla Darlus Maddo MJ Collins Uynn Kidd Mylyjael Potes John Camden John Owyn Dawyd Michael Ward m Is sest lead Scoring Run	or ()))))))) ()) () ()	Min F 30:58 F 21:21 3 32:36 27:47 3 1:30 21:56 13:16 12:15 03:03 02:10 01:34 01:34 Hokia 28 (2 nd) 16(1 st 0	FG M-A 9-17 0-0 3-8 8-13 5-13 1-4 3-5 1-1 0-1 0-1 0-1 0-1 0-1 0-1 0-1 31-63 8 5:220 (49)	3P M-A 4-9 0-0 1-6 2-5 2-5 0-2 0-0 0-0 0-0 0-0 0-0 0-0 0-0	M-A 1-2 2-2 0-0 1-1 0-0 0-0 0-0 0-0 0-0 0-0	OR 2 0 0 0 0 0 0 0 0 0 0 0 0 0	DR 8 5 3 1 4 2 2 1 0 1 0 0 3 30 Fly 5 3 30	Tor Tor 10 5 3 1 5 2 2 1 0 1 5 2 2 1 0 1 0 5 3 3 5 2 2 2 1 0 5 5 2 2 2 1 0 5 5 5 2 2 2 1 5 5 5 5 5 5 5 5 5 5 5 5 5	PF 2 2 1 5 1 0 4 2 0 0 1 0 1 8 1 0 1 0 3 6	FD 3 3 1 3 0 0 0 1 1 0 0 0 1 1 1 es	23 2 7 19 12 2 6 4 0 2 0 0 2 0 77 Per	AS 1 1 0 2 3 2 0 0 1 0 0 1 1 1 1 0 1 1 0 1 1 0 1 1 0 1 1 0 1 0 1 0 1 1 1 0 1 1 1 1 1 1 1 1 1 1 1 1 1	TO 1 0 0 1 1 0 0 1 1 0 0 1 1 0 0 5 1 5 1 1 0 0 1 1 0 0 1 1 0 0 1 1 0 0 1 1 0 0 1 1 0 0 0 1 1 0 0 0 1 1 0 0 0 1 1 0 0 0 0 1 1 0 0 0 0 1 1 0 0 0 0 1 1 0 0 0 0 0 0 0 0 0 0 0 0 0	ST 0 1 2 1 0 1 0 0 0 0 0 0 0 0 0 0 0 0 1 2 1 0 0 0 0 0 0 0 0 0 1 2 1 0 0 0 1 2 1 0 0 0 1 2 1 0 0 0 0 0 0 0 0 0 0 0 0 0	Blo BS 4 0 0 0 0 0 0 0 0 0 0 0 0 0 0 0 0 0 0	BA BA 1 0 0 0 1 0 0 1 0 0 0 0 0 0 0 0 0 1 5 1 0 0 0 1 0 0 0 1 0 0 1 0 0 1 0 0 0 1 0 0 0 1 0 0 0 1 0 0 0 0 1 0 0 0 0 1 0 0 0 0 0 1 0 0 0 0 0 1 0 0 0 0 0 0 0 0 0 0 0 0 0	+/- 24 5 28 20 15 13 15 10 4 2 2 2 2 2 28 ONE	1 st FG% 3PT% FT% 2 nd FG% 3PT% FT% GM FG% 3PT% FT%	18-32 5-15 1-1 13-31 4-13 5-6 31-63 9-28 6-7	56.3 33.3 100 41.9 30.8 83.3 49.2 32.1 85.7

GAME 12: GRAMBLING STATE

мсал

GAME 11: OKLAHO	IMA STATE
-----------------	-----------

	oma St 65		Re	cord: 6-	4	Ok	lah 2/11/3	oma 22 Ba	sketba a St. : rclays tball Ha	at V Cente	irgi r, Bro	nia xoklyr	Tech	ı			o	fficials	s: Kipp K		Game Du	ne: 2:00 PN ration: 2:09 , Bart Lenco
				FG	3P	FT	Re	bou	inds	Fo	uls	-	AS	T 0	ст	Blo	cks	+/-		Shootii	ng By Pe	riod
NO.	Name		Min	M-A	M-A	M-A	OR	DR	тот	PF	FD	IP	AS	10	51	BS	ва	+/-	1 st	FG%	11-29	37.9%
22	Kalib Boone	F	27:13	6-10	0-0	3-4	3	4	7	3	4	15	0	2	1	4	1	-3		ЗРТ%	3-12	25.0%
33	Moussa Cisse	С	29:30	3-5	0-0	6-9	1	6	7	4	5	12	1	2	0	1	0	1		FT%	0-0	0%
0	Avery Anderson, III	G	28:24	5-9	3-5	2-2	0	2	2	2	3	15	4	5	3	1	0	-4	2nd	FG%	11-26	42.3%
1	Bryce Thompson	G	28:10	2-9	0-4	0-0	0	1	1	4	0	4	4	4	0	0	1	4		ЗРТ%	4-12	33.3%
51	John-Michael Wright	G	28:26	1-5	1-4	0-0	3	3	6	2	2	3	3	0	1	0	1	0		FT%	14-19	73.7%
5	Caleb Asberry		24:43	2-8	2-8	2-2	0	3	3	3	2	8	2	1	0	0	0	-13	GM	FG%	22-55	40.0%
23	Tyreek Smith		15:41	1-4	0-0	0-0	1	2	3	1	1	2	0	0	0	1	0	-3		3PT%	7-24	29.2%
2	Chris Harris Jr.		09:48	1-2	0-1	0-0	1	3	4	2	1	2	0	0	1	0	0	-4		FT%	14-19	73.7%
13	Quion Williams		02:16	0-0	0-0	0-0	0	1	1	0	0	0	0	0	0	0	0	-1		Dead	Ball Rebo	unds: 1, 0
4	Woody Newton		05:49	1-3	1-2	1-2	1	2	3	0	0	4	0	2	0	0	0	-2				
Tear	n						1	0	1			0		1								
Tota	le			22-55	7-24	14-19	11	27	38	21	18	65	14	17	6	7	3	-5				

8 65 14 17 6 7 3 -5 Technical Fouls::NONE

/irgi	nia Tech - 70	Re	cord: 10)-1																
			FG	3P	FT	Re	bou	inds	Fo	uls	TD		TO	CT	Blo	ocks		Shooti	ng By Pe	riod
NO	Name	Min	M-A	M-A	M-A	OR	DR	тот	PF	FD	IP	AS	10	SI	BS	BA	+/-	1 st FG%	13-31	41.9%
21	Grant Basile F	27:45	4-12	2-5	3-5	1	4	5	3	4	13	2	0	1	2	1	5	3PT%	4-14	28.6%
25	Justyn Mutts F	26:06	5-8	2-3	1-2	1	3	4	4	2	13	4	4	6	0	1	-2	FT%	4-5	80%
0	Hunter Cattoor G	35:05	1-5	0-3	7-8	0	6	6	1	6	9	1	1	3	0	0	1	2 nd FG%	9-26	34.6%
3	Sean Pedulla G	39:05	6-16	2-4	2-3	1	4	5	3	6	16	4	1	1	0	3	5	3PT%	3-6	50.0%
13	Darius Maddox G	32:48	3-9	1-3	0-0	3	0	3	2	0	7	0	2	0	1	1	5	FT%	15-19	78.9%
34	Mylyjael Poteat	15:21	1-2	0-0	6-6	2	4	6	3	3	8	1	0	0	0	0	4	GM FG%	22-57	38.6%
2	MJ Collins	13:47	1-3	0-2	0-0	0	1	1	0	0	2	0	0	0	0	0	4	3PT%	7-20	35.0%
15	Lynn Kidd	10:03	1-2	0-0	0-0	1	1	2	2	0	2	0	2	0	0	1	3	FT%	19-24	79.2%
Теа	n	•		. —	. —	2	3	5			0		0				. –	Dead	Ball Rebo	unds: 2, 0
Tota	als		22-57	7-20	19-24	11	26	37	18	21	70	12	10	11	3	7	5			

Technical Fouls::NONE

	OSU	VT							
				OSU	VT	Period	by Pe	eriod S	Scorina
Biggest lead	5 (2 nd 11:25)	12 (1 st 7:18)	Turnovers	14	19		1st	2nd	TOT
Best Scoring Run	8(1 st 4:40)	9(1st 7:18)	Paint	28	24				
Lead Changes	3		Second Chance	11	10	osu	25	40	65
Times Tied	8		Fast Breaks	8	7	VT	34	36	70
Time with Lead	08:52	26:46	Bench	16	12	VI	34	30	70
Game Notes-2022 Backet	thall Hall of Earne I	auitational Come	2 MM/D: A Coop Dedullo ().	frainia T	aab) 🔺	-			

Gram	bling - 48		ne	cord: 6-	3P	FT	-		inds	1 -		-	-	_	-	- 1			_				
	Name		Min	FG M-A	3P M-A	FI M-A		DOL	Inas TOT	PF	OUIS	ΤР	A	ST		БΤ	Blo	BA	+/-		Shootii FG%	1g By Po 9-22	40.9
4	Carte'are Gor	rdon F		4-8	2-2	M-A 2-2	1	3	4	5		12		2 4	-	0	0	0	-4	1=1	PG%	9-22 4-8	40.9
4	Jonathan Aku			3-5	0-0	0-0	0	3	4	0		6		0 2		~	0	0	-4		SP1% FT%	4-8 3-6	50.0
00	Virshon Cotto			3-5	0-0	0-0	0	3	3	1		2		2 4		0	0	0	-14			10-30	
1	Cameron Chr			4-6	1-2	1-2	3	3	6	3		2		2 4		1	0	0	-14	2"0	FG%		33.3
10	Shawndarius			2-7	1-2	0-0	0	7	7	2		5		2 3		0	0	1	-15		3PT% FT%	1-10 2-2	10.0
11	Jourdan Smit		20:34	2-5	1-2	0-0	0	1	1	2		5		0 1		0	1	1	-18		FT%	2-2	36.5
32	Malik Lamin		19:46	1-3	0-1	0-0	1	1	2	1		2				2	0	1	-25	GM	3PT%	19-52 5-18	27.8
2	Zahad Munfor	d	18:29	1-5	0-3	0-0	0	1	1	0	-	2		0 1		2	0	0	-20		5P1%	5-16	62.5
	Quintin Murre		08:25	1-2	0-0	2-2	1	0	1	2		4		1 0		0	0	0	-6	_		Ball Reb	
	Joshua Phillip		05:36	0-2	0-1	0-0	1	0	1	1		0		1 0		0	0	0	-7		Dead	ball neor	unus: a
25	William Reyn		03:18	0-2	0-1	0-0	0	0	0	0	-	0				1	0	0	-,				
3	Justin Warren		01:04	0-0	0-0	0-0	0	0	0	0		0				0	0	0	0				
Tear			01.04	0.0	0.0	0-0	2	0	2	0	0	0	ť			0	0	0	0				
Tota				19-52	5-18	5-8	9	22	31	17	7 10	48	1	0 1	_	7	1	3	-26				
TULA	115			19:02	3-10	0.0	9	22	31					_	_	_		-					
											т	ech	nic	al Fo	uls	:Go	rdon	1 2 nd	16:24				
Virgir	nia Tech - 74		Re	cord: 1																			
				FG	3P	FI	·		oun		Foul	- I I	ΓP	AS	ю	sт		ocks	+/-		Shootin	ng By Po	eriod
	Name		Min	M-A	M-A	М		ORI		OT	PF F	D		-		51	BS	BA		1 st	FG%	12-28	42.9
21	Grant Basile	F		3-5	0-2	1-5	- 1	-		5			7	3	1	0	0	0	11		3PT%	7-16	43.8
	Justyn Mutts	F		4-7	2-3	1-3		0	3	3			11	2	2	2	0	0	11		FT%	3-7	42.9
	Hunter Cattoo		25:16	4-8	4-8	1-5				4	2		13	1	0	0	0	0	14	2nd	FG%	14-23	60.9
3	Sean Pedulla	G	32:39	5-12	4-8	7-	-			5			21	6	3	2	0	0	24		3PT%	4-11	36.4
	Darius Maddo	x G	33:50	3-9	1-4	0-1	-	-		3			7	1	0	1	1	0	17		FT%	8-13	61.5
	Lynn Kidd		18:22	3-3	0-0	1-3				3			7	2	1	1	2	0	28	GM	IFG%	26-51	51.0
	MJ Collins		22:12	2-3	0-1	0-	· .	-	-	2	1 :	· .	4	3	2	1	0	0	25		3PT%	11-27	40.7
	Mylyjael Poter		11:03	2-3	0-0	0-1			-	3	-	-	4	0	3	1	0	1	2		FT%	11-20	55.0
11	John Camden		05:07	0-1	0-1	0-				1			0	0	0	0	0	0	0		Dead I	Ball Reb	ounds: 5
	Camden John		03:55	0-0	0-0	0-0				0			0	1	0	0	0	0	-2				
	Owyn Dawyo	t	01:04	0-0	0-0	0-1				0	0		0	0	0	0	0	0	0				
	Michael Ward		01:04	0-0	0-0	0-				0	0 1		0	0	1	0	0	0	0				
Tear							_			2		_	0		0								
Tota	ls			26-51	11-27	11-3	20	7 :	24 3	31	11 1	6 7	74	19	13	8	3	1	26				
												Тес	chr	ical F	ou	ls:N	Autts	2 nd	16:24				
		Tigers	Hok	ies								-											
Dian	est lead		-		Point			٦		sH	okies	S F	Per	iod b	yР	eric	d So	corir	g				
		10 (1 st 10:49)	~ `	~ ~ /	Turn		5		8		23	11			15	st 2	2nd	TO	Г				
	Scoring Run	8(1 st 16:48)	16(1 st	3:10)	Paint				22		24	ЦГ	ть		2	-	23	48					
	d Changes	2			Seco	nd C	han	се	12		9		11	gers	2	5	23	40					
Time	es Tied	2	2		Fast	Brea	ks	T	5	I	3	J٢	ц	kies	3	4	40	74					
Time	e with Lead	12:59	24:	21	Benc	h			13	1	15		по	KIES	3	4	40	/4	1				

Official Basketball Box Score - Final Grambling at Virginia Tech

Game Time: 4:00 PM Game Duration: 1:51 Attendance: 7.587

GAME 14: WAKE FOREST

GAME 13: BOSTON COLLEGE

NC	aa,					Vir	gini	ia Te	asketba ech a . Conte @E	t Be	n, Ch	on C	olleg								Game Du	me: 6:30 F aration: 2: dance: 4,0
/irair	nia Tech - 65		Rec	ord: 11-	.2 (1.1)												Offici	als: R	oger Ayers	, Brian	O'Conne	I, Matt Pott
ngn				FG	3P	FT	De	bou	nde	Fo	ıle					Blo	cke		SI	nootir	ng By Po	ariod
NO.	Name		Min	M-A	M-A	M-A			тот		FD	TP	AS	то	ST	BS	BA	+/-	1 st FC		12-27	44.4%
21	Grant Basile	F	29:01	5-9	1-4	2-4	3	3	6	1	2	13	0	1	1	0	0	-1	3F	•т%	1-10	10.0%
25	Justyn Mutts	F	41:09	9-17	0-1	0-0	2	6	8	2	2	18	3	5	2	2	1	-7	FT	F%	5-6	83.3%
0	Hunter Cattoor	G	29:54	2-5	1-3	0-0	0	5	5	3	3	5	1	2	1	0	0	-5	2nd FC	3%	12-29	41.4%
3	Sean Pedulla	G	43:36	7-16	1-5	3-3	1	1	2	5	4	18	5	4	0	0	0	-1	36	PT%	4-7	57.1%
13	Darius Maddox	G	39:47	4-15	2-6	0-0	5	3	8	2	0	10	0	1	0	0	1	-7	FI	F%	1-3	33.3%
2	MJ Collins		21:42	0-2	0-1	0-0	0	5	5	0	1	0	1	1	0	0	0	0	OT FO	3%	3-10	30.0%
15	Lynn Kidd		10:35	0-1	0-0	0-0	0	4	4	1	1	0	1	1	0	1	1	4	3F	•т%	0-3	0.0%
34	Mylyjael Poteat		09:15	0-1	0-0	1-2	2	1	3	0	1	1	1	0	0	0	0	-6	FT	۳%	0-0	0%
11	John Camden		00:01	0-0	0-0	0-0	0	0	0	0	0	0	0	0	0	0	0	-2	GM FC	3%	27-66	40.9%
												0		0	_				0.0	•Т%	5-20	25.0%
Tear	n						3	1	4			0							31			
Tear Tota	ls			27-66	5-20	6-9	3 16	1 29	4 45	14	14	65	12 Te	15	4 ical	3 Fou	3 Is::N	-5 ONE	FI	۳%	6-9	66.7%
Tear Tota			Rec	27-66 cord: 7-6 FG		6-9	16	29	- ·		14 uls	65	Te	15 echn	ical	Fou		ONE	F	T% Dead I	6-9	66.7% ounds: 3,
Tear Tota Bosto	ls		Rec	ord: 7-6	6 (1-1)		16 R	29 ebo	45					15 echn		Fou	ls::N		F	Dead I	6-9 Ball Rebi	66.7% ounds: 3, eriod
Tear Tota	lls nn College - 70	F		ord: 7-6 FG	5 (1-1) 3P	FT	16 R	29 ebo	45 unds	Fo	uls	65	Te	15 echn	ical	Fou	ls::N	ONE	FT (Sł 1 st FC	Dead I	6-9 Ball Rebo	66.7% ounds: 3, eriod 35.5%
Tear Tota Bosto	n College - 70 Name	F	Min	FG M-A	5 (1-1) 3P M-A	FT M-A	16 R OF	29 eboi	45 unds	Fc	uls FD	65 TP	Te	15 echn	ical ST	Fou Blo BS	IS::N ocks BA)NE	F1 (1 st F(3F	Dead I Dead I nootin 3%	6-9 Ball Rebi ng By Pi 11-31	66.7% ounds: 3, eriod 35.5% 16.7%
Tear Tota Bosto NO.	Is n College - 70 Name T.J. Bickerstaff		Min 15:22	FG M-A 2-3	6 (1-1) 3P M-A 0-0	FT M-A 0-0	16 R 0F 4	29 eboi 0	45 unds TOT 4	Fc PF 3	uls FD 0	65 TP 4	Te AS 1	15 echn TO 2	ical ST 0	Blc BS 0	IS::N ICKS BA	+/-	F1 (1 st F(3F	P% Dead nootin 3% PT% P%	6-9 Ball Rebo ng By Pr 11-31 2-12	66.7% ounds: 3, eriod 35.5% 16.7% 100%
Tear Tota Bosto NO. 1 10	n College - 70 Name T.J. Bickerstaff Prince Aligbe	F	Min 15:22 20:39	FG M-A 2-3 2-8	3P M-A 0-0 1-3	FT M-A 0-0 0-0	16 R 0F 4 1	29 ebou DR 0 3	45 unds TOT 4 4	Fc PF 3	uls FD 0	65 TP 4 5	Te AS 1 1	15 echn TO 2 1	ical ST 0	Fou Blo BS 0 0	IS::N BA 0 0	+/- -2 -5	F1 SH 1 st F0 3F F1 2 nd F0	P% Dead nootin 3% PT% P%	6-9 Ball Rebo 11-31 2-12 1-1	66.7% ounds: 3, eriod 35.5% 16.7% 100% 45.5%
Tear Tota Bosto NO. 1 10 5	ls in College - 70 Name T.J. Bickerstaff Prince Aligbe DeMarr Langford Jr.	F	Min 15:22 20:39 40:38	FG M-A 2-3 2-8 3-9	3P M-A 0-0 1-3 0-0	FT M-A 0-0 2-2	16 R OF 4 1 5	29 ebox 1 DR 0 3 1	45 unds TOT 4 4 6	Fc PF 3 1 2	uls FD 0 2	65 TP 4 5 8	Te AS 1 1 1	15 echn 2 1 2	ical ST 0 1	Fou Blo BS 0 1	Is::N BA 0 0 0	+/- -2 -5 -4	F1 SH 1 st F0 3F F1 2 nd F0 3F	P% Dead Dootin 3% PT% F% 3%	6-9 Ball Rebo 11-31 2-12 1-1 15-33	66.7% punds: 3, eriod 35.5% 16.7% 100% 45.5% 0.0%
Tear Tota Bosto NO. 1 10 5 11	Is n College - 70 Name T.J. Bickerstaff Prince Aligbe DeMarr Langford Jr. Makai Ashton-Langford Jr.	F G G	Min 15:22 20:39 40:38 36:18	FG M-A 2-3 2-8 3-9 8-15	3P M-A 0-0 1-3 0-0 2-6	FT M-A 0-0 2-2 3-4	16 R 0F 4 1 5 1	29 ebou 0 3 1 6	45 unds ToT 4 4 6 7	Fc PF 3 1 2 1	uls FD 0 2 5	65 TP 4 5 8 21	Te AS 1 1 1 1	15 echn 2 1 2 2	ical ST 0 1 1	Bio BS 0 1 2	Is::N BA 0 0 0 0	+/- -2 -5 -4 12	F1 SH 1 st F0 3F F1 2 nd F0 3F	1% Dead I Dootin 3% 7% 7% 3% 7% 7%	6-9 Ball Reb 11-31 2-12 1-1 15-33 0-6	66.7% bunds: 3, eriod 35.5% 16.7% 100% 45.5% 0.0% 80%
Tear Tota Bosto NO. 1 10 5 11 45	Is n College - 70 Name T.J. Bickerstaff Prince Aligbe DeMarr Langford Makai Ashton-Langford Mason Madsen	F G G	Min 15:22 20:39 40:38 36:18 15:36	FG M-A 2-3 2-8 3-9 8-15 1-3	(1-1) 3P M-A 0-0 1-3 0-0 2-6 0-2	FT M-A 0-0 2-2 3-4 0-1	16 R OF 4 1 5 1 0	29 ebox 0 3 1 6 3	45 unds TOT 4 4 6 7 3	Fc PF 3 1 2 1 0	uls FD 0 2 5 2	65 TP 4 5 8 21 2	AS 1 1 1 1 0	15 echn 2 1 2 2 0	ical ST 0 1 1 1	Foul BS 0 1 2 0	0 0 0 0 0 0 0 0 0 0 0 0 0 0 0 0 0 0 0	+/- -2 -5 -4 12 8	FT SH 1 st F(3F FT 2 nd F(3F FT :OT F(1% Dead I Dootin 3% 7% 7% 3% 7% 7%	6-9 Ball Rebo 11-31 2-12 1-1 15-33 0-6 4-5	66.7% bunds: 3, eriod 35.5% 16.7% 100% 45.5% 0.0% 80% 37.5%
Tear Tota Bosto NO. 1 10 5 11 45 3	Is n College - 70 Name T.J. Bickerstaff Prince Aligbe DeMarr Langford Jr. Makai Ashton-Langford Mason Madsen Jaeden Zackery	F G G	Min 15:22 20:39 40:38 36:18 15:36 36:39	FG M-A 2-3 2-8 3-9 8-15 1-3 2-7	3P M-A 0-0 1-3 0-0 2-6 0-2 0-1	FT M-A 0-0 0-0 2-2 3-4 0-1 2-2	16 R 0F 4 1 5 1 0 2	29 ebou 0 3 1 6 3 3	45 unds ToT 4 4 6 7 3 5	Fc PF 3 1 2 1 0 3	UIS FD 0 2 5 2 3	65 TP 4 5 8 21 2 6	AS 1 1 1 1 5	15 echn 2 1 2 2 0 0	ical ST 0 1 1 1 2	Fou BS 0 0 1 2 0 0	0 0 0 0 0 0 0 0 0 0 0 0 0 0	+/- -2 -5 -4 12 8 3	FT Si 1 st F(3F FT 2 nd F(3F FT :OT F(3F	1% Dead I Dootin 3% 7% 3% 7% 3%	6-9 Ball Rebo 11-31 2-12 1-1 15-33 0-6 4-5 3-8	66.7% bunds: 3, astronomic 3,
Tear Tota Bosto NO. 1 10 5 11 45 3 24 21 00	Is In College - 70 Name T.J. Bickerstaff Prince Algbe DeMarr Langford Jr. Makai Ashton-Langford Mason Madsen Jaeden Zackery CJ Penha Devin McGlockton Chas Keley III	F G G	Min 15:22 20:39 40:38 36:18 15:36 36:39 22:08 30:50 06:03	FG M-A 2-3 2-8 3-9 8-15 1-3 2-7 3-7 8-16 0-4	3P M-A 0-0 1-3 0-0 2-6 0-2 0-1 0-3 0-1 0-3	FT M-A 0-0 2-2 3-4 0-1 2-2 0-0 2-3 0-0	16 R OF 4 1 5 1 0 2 0 3 0	29 ebou DR 0 3 1 6 3 3 2 4 0	45 TOT 4 4 6 7 3 5 2 7 0	Fc PF 3 1 2 1 0 3 0 4 0	UIS FD 0 2 5 2 3 0 2 0 2 0	65 4 5 8 21 2 6 6 6 18 0	AS 1 1 1 1 1 0 5 1 2 0	15 echn 2 1 2 2 0 0 1 1 1 0	ical ST 0 1 1 1 2 0 2 0	Bic BS 0 0 1 2 0 0 0 0 0 0 0 0 0 0 0 0 0	BA 0 0 0 0 0 0 0 0 0 1 2 0	+/- -2 -5 -4 12 8 3 4 11 -4	FT SH 1 st FC 3F FT 2 nd FC 3F ST FT GM FC	1% Dead 3% 7% 5% 3% 7% 5% 97% 5% 97% 5% 3%	6-9 Ball Rebo 11-31 2-12 1-1 15-33 0-6 4-5 3-8 1-1 4-6 29-72	66.7% punds: 3, 35.5% 16.7% 100% 45.5% 0.0% 80% 37.5% 100.0% 66.7% 40.3%
Tear Tota Bosto NO. 1 10 5 11 45 3 24 24 21	Is In College - 70 Name T.J. Bickerstaff Prince Algbe DeMart Langford Jr. Makai Ashton-Langford Mason Madson Jaeden Zackery CJ Penha Devin McGlockton	F G G	Min 15:22 20:39 40:38 36:18 15:36 36:39 22:08 30:50	FG M-A 2-3 2-8 3-9 8-15 1-3 2-7 3-7 8-16	3P M-A 0-0 1-3 0-0 2-6 0-2 0-1 0-3 0-1	FT M-A 0-0 2-2 3-4 0-1 2-2 0-0 2-3	16 R OF 4 1 5 1 0 2 0 3	29 eboo DR 0 3 1 6 3 3 2 4	45 tot 4 4 6 7 3 5 2 7 0 0	Fc PF 3 1 2 1 0 3 0 4	uls FD 0 2 5 2 3 0 2	65 4 5 8 21 2 6 6 18 0 0	AS 1 1 1 1 1 5 1 2	15 echn 2 1 2 2 0 0 1 1 1 0 0	ical ST 0 1 1 1 2 0 2	Bio BS 0 0 1 2 0 0 0 0 0 0	0 0 0 0 0 0 0 0 0 0 0 0 0 1 2	+/- -2 -5 -4 12 8 3 4 11	FT SH 1 st FC 3F FT 2 nd FC 3F ST FT GM FC 3F GM FC	1% Dead 3% PT% 1% 3% PT% 1% 3% PT% 1% 3% PT%	6-9 Ball Rebo 11-31 2-12 1-1 15-33 0-6 4-5 3-8 1-1 4-6 29-72 3-19	66.7% punds: 3, 35.5% 16.7% 100% 45.5% 0.0% 80% 37.5% 100.0% 66.7% 40.3% 15.8%
Tear Tota Bosto NO. 1 10 5 11 45 3 24 21 00	Is In College - 70 Name T.J. Bickerstaff Prince Aligbe DeMarr Langford Jr. Makai Ashton-Langford Jaeden Zackery CJ Penha Devin McGlockton Chas Keley III Armani Mighty	F G G	Min 15:22 20:39 40:38 36:18 15:36 36:39 22:08 30:50 06:03	FG M-A 2-3 2-8 3-9 8-15 1-3 2-7 3-7 8-16 0-4 0-0	3P M-A 0-0 1-3 0-0 2-6 0-2 0-1 0-3 0-1 0-3 0-1 0-3 0-0	FT M-A 0-0 2-2 3-4 0-1 2-2 0-0 2-3 0-0 0-0 0-0	16 R OF 4 1 5 1 0 2 0 3 0 0 1	29 eboo DR 0 3 1 6 3 3 2 4 0 0 1 1	45 TOT 4 4 6 7 3 5 2 7 0 0 2	Fc PF 3 1 2 1 0 3 0 4 0	UIS FD 0 2 5 2 3 0 2 0 2 0	65 TP 4 5 8 21 2 6 6 6 18 0 0 0	AS 1 1 1 1 1 0 5 1 2 0	15 echn 2 1 2 2 0 0 1 1 1 0	ical ST 0 1 1 1 2 0 2 0	Bic Bic Bic Bic Bic Bic Bic Bic Bic Bic Bic Bic Bic C D D D D D D D D	BA 0 0 0 0 0 0 0 0 0 1 2 0	+/- -2 -5 -4 12 8 3 4 11 -4 2	FT SH 1 st FC 3F FT 2 nd FC 3F SOTF(3F GM FC 3F GM FC	1% Dead 3% PT% 1% 3% PT% 1% 3% PT% 1% 1% 1%	6-9 Ball Rebo 11-31 2-12 1-1 15-33 0-6 4-5 3-8 1-1 4-6 29-72 3-19 9-12	66.7% bunds: 3, 35.5% 16.7% 100% 45.5% 0.0% 80% 37.5% 100.0% 66.7% 40.3% 15.8% 75.0%
Tear Tota Bosto 1 10 5 11 45 3 24 21 00 2	Is n College - 70 Name T.J. Bickerstaff DeMart Langford Jr. Makai Ashton-Langford Masaon Madsen Jaeden Zackery C.J Penha Devin McGlockton Chas Keley III Arman Mighty n	F G G	Min 15:22 20:39 40:38 36:18 15:36 36:39 22:08 30:50 06:03	FG M-A 2-3 2-8 3-9 8-15 1-3 2-7 3-7 8-16 0-4 0-0	3P M-A 0-0 1-3 0-0 2-6 0-2 0-1 0-3 0-1 0-3	FT M-A 0-0 2-2 3-4 0-1 2-2 0-0 2-3 0-0 0-0 0-0	16 R OF 4 1 5 1 0 2 0 3 0 0 1	29 eboo DR 0 3 1 6 3 3 2 4 0 0 1 1	45 TOT 4 4 6 7 3 5 2 7 0 0 2	Fc PF 3 1 2 1 0 3 0 4 0	uls FD 0 2 5 2 3 0 2 0 0 0	65 4 5 8 21 2 6 6 18 0 0	AS 1 1 1 1 1 0 5 1 2 0	15 echn 2 1 2 2 0 0 1 1 1 0 0	ical ST 0 1 1 1 2 0 2 0	Bic Bic Bic Bic Bic Bic Bic Bic Bic Bic Bic Bic Bic C D D D D D D D D	BA 0 0 0 0 0 0 0 0 0 1 2 0	+/- -2 -5 -4 12 8 3 4 11 -4	FT SH 1 st FC 3F FT 2 nd FC 3F SOTF(3F GM FC 3F GM FC	1% Dead 3% PT% 1% 3% PT% 1% 3% PT% 1% 1% 1%	6-9 Ball Rebo 11-31 2-12 1-1 15-33 0-6 4-5 3-8 1-1 4-6 29-72 3-19 9-12	66.7% bunds: 3, astronom 35.5% 16.7% 100% 45.5% 0.0% 80% 37.5% 100.0% 66.7%
Tear Tota Bosto NO. 1 10 5 11 45 3 24 21 00 2 Tear	Is n College - 70 Name T.J. Bickerstaff DeMart Langford Jr. Makai Ashton-Langford Masaon Madsen Jaeden Zackery C.J Penha Devin McGlockton Chas Keley III Arman Mighty n	F G G	Min 15:22 20:39 40:38 36:18 15:36 36:39 22:08 30:50 06:03	FG M-A 2-3 2-8 3-9 8-15 1-3 2-7 3-7 8-16 0-4 0-0	3P M-A 0-0 1-3 0-0 2-6 0-2 0-1 0-3 0-1 0-3 0-1 0-3 0-0	FT M-A 0-0 2-2 3-4 0-1 2-2 0-0 2-3 0-0 0-0 0-0	16 R OF 4 1 5 1 0 2 0 3 0 0 1	29 eboo DR 0 3 1 6 3 3 2 4 0 0 1 1	45 TOT 4 4 6 7 3 5 2 7 0 0 2	Fc PF 3 1 2 1 0 3 0 4 0 0	uls FD 0 2 5 2 3 0 2 0 0 0	65 TP 4 5 8 21 2 6 6 6 18 0 0 0	AS 1 1 1 1 1 0 5 1 2 0 0 1 1 2 1 1 2 0 0 1 1 2 0 0 1 1 2 0 0 1 1 1 2 0 0 1 1 1 1 1 1 1 1 1 1 1 1 1	15 echn 2 1 2 2 0 0 1 1 1 0 0 0 9	ical ST 0 0 1 1 1 2 0 2 0 0 0 7	Bio Bio 0 0 1 2 0 0 0 0 0 0 0 0	BA 0 0 0 0 0 0 0 0 0 0 0 0 0	+/- -2 -5 -4 12 8 3 4 11 -4 2 5	FT SH 1 st FC 3F FT 2 nd FC 3F SOTF(3F GM FC 3F GM FC	1% Dead 3% PT% 1% 3% PT% 1% 3% PT% 1% 1% 1%	6-9 Ball Rebo 11-31 2-12 1-1 15-33 0-6 4-5 3-8 1-1 4-6 29-72 3-19 9-12	66.7% bunds: 3, 35.5% 16.7% 100% 45.5% 0.0% 80% 37.5% 100.0% 66.7% 40.3% 15.8% 75.0%

	VI.	BC	Points from	VT	BC	1-		-		. 1
Biggest lead	a unit a an	a cond a con		VI		Peri	iod b	y Per	iod So	coring
	8 (1 st 6:33)	· (-)	Turnovers	6	15		1st	2nd	OT1	TOT
Best Scoring Run	11(2 nd 0:49)	8(2 nd 4:19)	Paint	42	36		~			05
Lead Changes	1	0	Second Chance	7	13	VT	30	29	6	65
Times Tied	8	3	Fast Breaks	6	9	BC	25	34		70
Time with Lead	20:42	16:17	Bench	1	30	вс	25	34		70

			_													Off	licials	Roge	≄r Aye	ers, Jamie L	uckie, Bill (Covingt
Virgin	nia Tech - 75		Re	cord: 11 FG	3 (1-2)	FT	-	bou		Foi	. 1	_							1 –	0		
NO	Name		Min	FG M-A	3P M-A	FI M-A		DOU		PF		ΤР	AS	то	ST	BIO	BA	+/-	15		ng By Pe 12-30	40.0
-	Grant Basile	F		3-7	1-3	2-2	1	1	2	4	2	9	0	3	0	0	0	8	ł ľ'	3PT%	4-13	30.8
	Justyn Mutts	F		8-12	2-3	0-0	1	10	11	4		18	5	5	0	3	0	-7		FT%	10-11	90.9
	Lynn Kidd	C		2-5	0-0	3-5	2	6	8	2	4	7	0	0	0	0	1	1	21	nd FG%	15-29	51.7
	Sean Pedulla	G	38:03	6-18	1-9	5-5	1	3	4	4	4	18	7	3	3	0	1	4	١Ē	3PT%	2-8	25.0
13	Darius Maddox	x G	25:34	2-6	0-1	1-1	0	2	2	2	1	5	1	0	2	0	0	0		FT%	5-8	62.5
2	MJ Collins		27:36	1-4	1-2	0-0	0	3	3	4	0	3	1	1	0	0	0	1	G	M FG%	27-59	45.8
	Mylyjael Potea	at	17:35	4-4	0-0	1-1	2	3	5	3	1	9	0	1	0	0	0	-9		3PT%	6-21	28.6
34																						
	John Camden		14:58	1-3	1-3	3-5	0	1	1	1	2	6	0	0	0	1	0	-8		FT%	15-19	78.9
	John Camden		14:58	1-3	1-3	3-5	0	1	1	1	2	6 0	0	0	0	1	0	-8	╎└		15-19 Ball Rebo	
11	John Camden n		14:58		1-3 6-21			1 1 30	3		16	0 75	14	0 13	5	4	0 2 Ila 1 ^s	-2	L ;			
11 Tean Total	John Camden n			27-59 cord: 10	6-21	15-19	9	1 30	3 39	24	16 T	0 75 ech	14 nica	0 13 Fou	5 uls:F	4 Pedul	2 Ila 1 ^s	-2 ¹ 4:26		Dead	Ball Rebo	ounds:
11 Tean Total Wake	John Camden m IIs			27-59	6-21	15-19	2 9	1 30 ebo	3	24 Fo	16 T	0 75	14	0 13 Fou	5	4 Pedul	2	-2		Dead		
11 Tean Total Wake NO.	John Camden n Ils Forest - 77	F	Re	27-59 cord: 10	6-21)-4 (2-1) 3P	15-19 FT	2 9	1 30 ebo	3 39 unds	24 Fo	16 T uls	0 75 ech	14 nica	0 13 Fou	5 uls:F	4 Pedul Blo	2 Ila 1 ^s ocks	-2 ¹ 4:26		Dead Shooti	Ball Rebo	ounds: (
11 Tean Total Wake NO. 11	John Camden n IIs Forest - 77 Name		Re Min 27:49	27-59 cord: 10 FG M-A	6-21)-4 (2-1) 3P M-A	15-19 FT м-А	2 9 8 0F	1 30 ebo a DR 2	3 39 unds TOT	24 Fo	16 T uls FD	0 75 ech	14 nica	0 13 Fou	5 uls:F	4 edul Blo BS	2 Ila 1 ^s ocks BA	-2 ¹ 4:26 +/-		Dead Shooti st FG%	ng By Pe 12-33	eriod 36.4
11 Tean Total Wake NO. 11 33	John Camden n IIs Forest - 77 Name Andrew Carr	h C	Re Min 27:49 31:10	27-59 cord: 10 FG M-A 5-16	6-21 3P M-A 2-5	15-19 FT M-A 2-2	2 9 0F 5 3	1 30 ebo a DR 2	3 39 unds ToT 7	24 Fo PF 2	16 T uls FD 2	0 75 ech TP 14	14 nica AS	0 13 Fou TO 1	5 uls:F ST 1	4 Pedul Blc BS 1	2 Ila 1 ^s ocks BA 2	-2 t4:26 +/-	1 ^s	Dead Shooti st FG% 3PT%	ng By Pe 12-33 5-14	eriod 36.4 35.7 81.8
11 Tean Total Wake NO. 11 33 1	John Camden n Ils Forest - 77 Name Andrew Carr Matthew Marsi	h C G	Re Min 27:49 31:10 40:00	27-59 FG M-A 5-16 3-3	6-21 3P M-A 2-5 0-0	15-19 FT M-A 2-2 2-5	2 9 0F 5 3	1 30 ebo 8 DR 2 4	3 39 unds ToT 7 7 7	24 Fo PF 2 2	16 T FD 2 3	0 75 ech 14 8	14 nica AS 1 0	0 13 Fou 10	5 JIS:F ST 1 0	4 Pedul BIC BS 1 0	2 lla 1 ^s ocks BA 2 0	-2 t4:26 +/-	1 ^s	Dead Shootii st FG% 3PT% FT%	ng By Pe 12-33 5-14 9-11	eriod 36.4 35.7 81.8 36.7
11 Tean Tota Wake NO. 11 33 1 2	John Camden n IIS Forest - 77 Name Andrew Carr Matthew Marsl Tyree Appleby	h C G reth G	Re Min 27:49 31:10 40:00 33:42	27-59 cord: 10 FG M-A 5-16 3-3 5-10	6-21 3P M-A 2-5 0-0 4-6	15-19 FT M-A 2-2 2-5 10-13	2 9 0F 5 3 1	1 30 ebo 2 4 0 7	3 39 unds ToT 7 7 7 1	24 PF 2 2 2	16 T FD 2 3 9	0 75 ech 14 8 24	14 nica AS 1 0 7	0 13 Fou 1 0 5	5 JIS:F ST 1 0 2	4 Pedul BIC BS 1 0 0	2 lla 1 ^s ocks BA 2 0 0	-2 4:26 +/- -6 8 2	1 ^s	Dead Shootin st FG% 3PT% FT% nd FG%	ng By Pe 12-33 5-14 9-11 11-30	eriod 36.4 35.7 81.8 36.7 42.9
11 Tean Total NO. 11 33 1 2 30 4	John Camden n Ils Forest - 77 Name Andrew Carr Matthew Marsl Tyree Appleby Cameron Hildr Damari Monsa Daivien William	h C Greth G anto G nson	Re 27:49 31:10 40:00 33:42 18:01 21:50	27-59 FG M-A 5-16 3-3 5-10 3-11	6-21 3P M-A 2-5 0-0 4-6 0-2	15-19 FT M-A 2-2 2-5 10-13 2-2	2 9 0F 0F 5 3 1 1	1 30 ebo 3 DR 2 4 0 7 3	3 39 Junds TOT 7 7 7 1 8	24 Fo PF 2 2 2 3	16 T FD 2 3 9 5	0 75 ech 14 8 24 8	14 nica AS 1 0 7 4	0 13 Fou 1 0 5 1	5 JIS:F	4 Pedul BIC BS 1 0 0 0	2 lla 1 ^s ocks BA 2 0 0 2	-2 4:26 +/- -6 8 2 10	1 ^s 2 ^r	Dead Shootii st FG% 3PT% FT% and FG% 3PT%	ng By Pe 12-33 5-14 9-11 11-30 6-14	eriod 36.4 35.7 81.8 36.7 42.9 73.3
11 Tean Tota NO. 11 33 1 2 30 4 20	John Camden n Is Forest - 77 Name Andrew Carr Matthew Marsi Tyree Appleby Cameron Hildr Damari Monsa Daivien William	h C Greth G anto G nson	Re 27:49 31:10 40:00 33:42 18:01 21:50 08:23	27-59 FG M-A 5-16 3-3 5-10 3-11 2-7 4-9 0-0	6-21 3P M-A 2-5 0-0 4-6 0-2 1-5 4-8 0-0	15-19 FT M-A 2-2 2-5 10-13 2-2 4-4 0-0 0-0	2 9 0F 5 3 1 1 0 0 1	1 30 ebo 3 DR 2 4 0 7 3	3 39 1005 107 7 7 7 1 8 3 3 3 1	24 F0 PF 2 2 2 3 3 1 1	16 T PD 2 3 9 5 2 1 0	0 75 ech 14 8 24 8 9 12 0	14 nica AS 1 0 7 4 0 0 0	0 13 Fou 1 0 5 1 0 0 0	5 st 1 0 2 0 0 0 0	4 Pedul BIC BS 1 0 0 0 0 0 1	2 Ila 1 ^s 0 BA 2 0 0 2 0 0 0 0 0	-2 +/- -6 8 2 10 -5 -4 -6	1 ^s 2 ^r	Dead Shootii st FG% 3PT% FT% and FG% 3PT% FT%	ng By Pe 12-33 5-14 9-11 11-30 6-14 11-15	eriod 36.4 35.7 81.8 36.7 42.9 73.3 36.5 39.3
11 Tean Tota NO. 11 33 1 2 30 4 20	John Camden n Ils Forest - 77 Name Andrew Carr Matthew Marsl Tyree Appleby Cameron Hildr Damari Monsa Daivien William	h C Greth G anto G nson	Re 27:49 31:10 40:00 33:42 18:01 21:50	27-59 FG M-A 5-16 3-3 5-10 3-11 2-7 4-9	6-21 3P M-A 2-5 0-0 4-6 0-2 1-5 4-8	15-19 FT M-A 2-2 2-5 10-13 2-2 4-4 0-0	2 9 0F 5 3 1 1 0 0	1 30 ebo 3 DR 2 4 0 7 3 3	3 39 ToT 7 7 1 8 3 3 1 5	24 F0 PF 2 2 2 3 3 1	16 FD 2 3 9 5 2 1	0 75 ech 14 8 24 8 9 12	14 nica AS 1 0 7 4 0 0	0 13 Fou 1 0 5 1 0 0	5 uls:F ST 1 0 2 2 0 0	4 Pedul BIC BS 1 0 0 0 0 0 0	2 lla 1 ^s BA 2 0 2 0 2 0 0	-2 +/- -6 8 2 10 -5 -4	1 ^s 2 ^r	Dead Shootin st FG% 3PT% FT% and FG% 3PT% FT% iM FG%	Ball Rebo 12-33 5-14 9-11 11-30 6-14 11-15 23-63	eriod 36.4 35.7 81.8 36.7 42.9 73.3 36.5
11 Tean Tota NO. 11 33 1 2 30 4 20	John Camden n IIS Forest - 77 Name Andrew Carr Matthew Marsi Tyree Appleby Cameron Hildr Damari Monsa Daiviner William Davion Bradfon Bobi Klintman	h C Greth G anto G nson	Re 27:49 31:10 40:00 33:42 18:01 21:50 08:23	27-59 FG M-A 5-16 3-3 5-10 3-11 2-7 4-9 0-0 1-7	6-21 3P M-A 2-5 0-0 4-6 0-2 1-5 4-8 0-0	15-19 FT M-A 2-2 2-5 10-13 2-2 4-4 0-0 0-0 0-0	2 9 0F 5 3 1 1 0 0 1 1 2	1 30 ebo 2 DR 2 4 0 7 3 3 0 4	3 39 1005 107 7 7 7 1 8 3 3 3 1	24 Fo PF 2 2 2 3 3 1 1 2	16 T PD 2 3 9 5 2 1 0	0 75 ech 14 8 24 8 9 12 0	14 nica AS 1 0 7 4 0 0 0	0 13 Fou 1 0 5 1 0 0 0	5 st 1 0 2 2 0 0 0	4 Pedul BIC BS 1 0 0 0 0 0 1	2 Ila 1 ^s 0 BA 2 0 0 2 0 0 0 0 0	-2 +/- -6 8 2 10 -5 -4 -6	1 ^s 2 ^r	Dead Shootii st FG% 3PT% FT% and FG% 3PT% FT% SM FG% 3PT% FT%	Ball Rebo 12-33 5-14 9-11 11-30 6-14 11-15 23-63 11-28	eriod 36.4 35.7 81.8 36.7 42.9 73.3 36.5 39.3 76.9

Biggest lead 8 (1 st 12:12) 11 (2 nd 13:35) Turno Best Scoring Run 8(1 st 15:55) 10(1 st 7:59) Paint		12	-			
Best Scoring Run 8(1st 15:55) 10(1st 7:59) Paint				1st	2nd	TOT
	34	18			07	75
Lead Changes 8 Second	nd Chance 15	20	VT	38	37	75
Times Tied 6 Fast I	Breaks 4	4	WAKE	38	39	77
Time with Lead 12:22 23:11 Benc	h 18	14	WAKE	30	39	

GAME 15: CLEMSON

	200 - 68		Re	cord: 12	-3 (4-0	01/	Clen 04/23	nso Cass	ketbal n at ¹ ell Coli: 23 Mer	Virg	inia Blac	Te ksbur	ch		0	fficials	s: Bria	n O'Co	innell, Tor		Game Du Attend	ne: 9:10 PM ration: 2:06 ance: 7,539 n Clougherty
				FG	3P	FT	Re	bou	nds	Fo	uls	тр	AS	70	ст	Blo	cks	+/-	S	hootii	ng By Pe	riod
NO.	Name		Min	M-A	M-A	M-A	OR	DR	тот	PF	FD	IP	AS	10	51	BS	BA	+/-	1 st F	G%	10-25	40.0%
4	Ian Schieffelin	F	16:17	1-4	0-1	0-1	1	3	4	2	3	2	0	1	0	0	0	2	3	PT%	4-11	36.4%
5	Hunter Tyson	F	40:00	4-12	3-10	2-2	0	14	14	2	3	13	2	0	0	0	0	3	F	Т%	5-6	83.3%
24	PJ Hall	F	24:46	4-8	2-3	3-4	0	3	3	4	4	13	0	2	1	1	0	1	2 nd F	G%	12-28	42.9%
1	Chase Hunter	G	23:24	3-8	0-2	6-6	0	2	2	2	4	12	4	2	2	0	0	10	3	РТ%	5-12	41.7%
11	Brevin Galloway	G	35:24	4-9	2-4	1-1	0	2	2	2	1	11	3	2	0	1	1	-2	F	Т%	10-12	83.3%
2	Dillon Hunter		05:18	0-2	0-0	0-0	0	1	1	0	0	0	0	1	0	0	1	-3	GM F	G%	22-53	41.5%
10	Ben Middlebrooks		16:25	1-3	0-0	2-2	0	2	2	2	1	4	0	0	2	0	1	4	3	РТ%	9-23	39.1%
0	Josh Beadle		20:01	1-1	0-0	1-2	0	2	2	2	1	3	1	2	0	0	0	-2	F	Т%	15-18	83.3%
22	RJ Godfrey		16:23	4-5	2-3	0-0	1	5	6	5	0	10	1	4	0	2	0	7		Dead	Ball Rebo	unds: 2, 0
21	Chauncey Wiggins		02:02	0-1	0-0	0-0	0	0	0	0	0	0	0	0	0	0	0	-5				
Tear	n						0	0	0			0		0								
Tota	ls			22-53	9-23	15-18	2	34	36	21	17	68	11	14	5	4	3	3				

22-53 9-23 15-18 2 34 36 21 17 68 11 14 5 4 3 3 Technical Fouls: NONE

Virgir	nia Tech - 65	Re	cord: 11	1-4 (1-3	9																
			FG	3P	FT	Re	bou	nds	Fo	uls	TD		то	ст	Blo	cks			Shooti	ng By Pe	riod
NO.	Name	Min	M-A	M-A	M-A	OR	DR	тот	PF	FD	IP	AS	10	51	BS	BA	+/-	1*	t FG%	12-34	35.3%
21	Grant Basile F	30:34	5-15	3-6	4-4	1	6	7	3	6	17	0	1	0	0	0	1		3PT%	4-12	33.3%
25	Justyn Mutts F	35:13	3-12	1-3	4-4	3	6	9	3	3	11	4	3	1	0	2	-7		FT%	4-7	57.1%
15	Lynn Kidd C	18:35	2-5	0-0	0-0	4	5	9	3	0	4	0	1	0	1	0	-13	2r	d FG%	9-33	27.3%
3	Sean Pedulla G	36:37	5-18	4-9	0-0	0	5	5	4	5	14	4	3	0	1	1	-3		3PT%	5-12	41.7%
13	Darius Maddox G	35:24	4-11	1-5	2-2	2	2	4	1	1	11	3	1	2	0	0	2		FT%	10-10	100%
11	John Camden	09:55	0-3	0-1	0-0	1	1	2	1	2	0	0	0	0	0	0	4	G	M FG%	21-67	31.3%
34	Mylyjael Poteat	24:14	2-2	0-0	4-7	1	3	4	2	4	8	1	1	1	1	0	4		3PT%	9-24	37.5%
2	MJ Collins	09:28	0-1	0-0	0-0	0	2	2	0	0	0	0	1	0	0	1	-3		FT%	14-17	82.4%
Tear	n					0	0	0			0		0					_	Dead	Ball Rebo	unds: 3, 0
Tota	ls		21-67	9-24	14-17	12	30	42	17	21	65	12	11	4	3	4	-3				

Technical Fouls::NONE

	Tigers	Hokies							
	3			Tigers	Hokies	Period b	/ Per	iod S	coring
Biggest lead	8 (1 st 8:55)	5 (2 nd 18:20)	Turnovers	11	11			2nd	TOT
Best Scoring Run	7(1st 12:11)	9(1 st 0:00)	Paint	20	18	_			
Lead Changes		5	Second Chance	4	9	Tigers	29	39	68
Times Tied		7	Fast Breaks	8	4	Hokies	32	33	65
Time with Lead	23:17	12:35	Bench	17	8	nokies	32	33	60

GAME 16: NC STATE

| tato - 72 | | Po | cord: 1 | 2.1 /2.2 | n

 |
 |
 | | | | |
 | | | Offici | als: Br
 | ert Smi | th, To | ommy Morri | ssey, Jem | el Spearn |
|---|--|---|--|--
--

--
---|---
---|--|--|--
--
---|---|---|--|--|---|--|---
---|---|
| tate - 75 | | ne | | |

 | Re
 | bou
 | shn | Fo | ule | |
 | | | Blo | rks
 | | | Shooti | na By Pe | riod |
| . Name | | Min | M-A | M-A | M-A

 |
 |
 | | | | TP | AS
 | то | ST | BS | BA
 | +/- | 15 | | 15-33 | 45.5 |
| Ebenezer Dowu | Jona F | 23:29 | 1-1 | 0-0 | 0-0

 | 1
 | 3
 | 4 | 1 | 0 | 2 | 0
 | 0 | 0 | 1 | 0
 | 10 | 1 | 3PT% | 4-13 | 30.8 |
| Greg Gantt | F | 37:09 | 0-2 | 0-2 | 1-2

 | 4
 | 5
 | 9 | 4 | 2 | 1 | 1
 | 1 | 2 | 1 | 0
 | 8 | | FT% | 2-3 | 66.7 |
| | th G | 38:49 | 6-19 | 2-9 | 8-10

 | 1
 | 4
 | 5 | 1 | 8 | 22 | 3
 | 2 | 3 | 0 | 2
 | 4 | 2 ⁿ | d FG% | 9-25 | 36.0 |
| Jarkel Joiner | G | 28:22 | 6-13 | 1-4 | 8-10

 | 2
 | 6
 | 8 | 3 | 6 | 21 | 0
 | 0 | 1 | 0 | 1
 | 2 | - | 3PT% | 1-8 | 12.5 |
| Casey Morsell | G | 35:20 | 5-8 | 2-3 | 3-3

 | 1
 | 2
 | 3 | 4 | 2 | 15 | 2
 | 3 | 1 | 1 | 1
 | 6 | | FT% | 18-22 | 81.8 |
| D.J. Burns Jr. | | 16:21 | 5-11 | 0-0 | 0-0

 | 1
 | 2
 | 3 | 4 | 1 | 10 | 1
 | 4 | 0 | 0 | 0
 | -6 | GI | M FG% | 24-58 | 41.4 |
| LJ Thomas | | 10:15 | 1-2 | 0-1 | 0-0

 | 1
 | 2
 | 3 | 0 | 1 | 2 | 0
 | 1 | 0 | 0 | 0
 | -1 | | 3PT% | 5-21 | 23.8 |
| Ernest Ross | | 02:51 | 0-1 | 0-1 | 0-0

 | 0
 | 0
 | 0 | 0 | 0 | 0 | 0
 | 0 | 0 | 0 | 0
 | -4 | | FT% | 20-25 | 80.0 |
| Breon Pass | | 07:24 | 0-1 | 0-1 | 0-0

 | 0
 | 2
 | 2 | 1 | 1 | 0 | 0
 | 0 | 0 | 0 | 0
 | 1 | _ | Dead | Ball Rebo | unds: 3 |
| m | | • | | |

 | 1
 | 0
 | 1 | | | 0 | |
 | 0 | | |
 | | | | | |
| als | | | 24-58 | 5-21 | 20-25

 | 12
 | 26
 | 38 | 18 | 21 | 73 | 7
 | 11 | 7 | 3 | 4
 | 4 | | | | |
| | | | | |

 |
 |
 | | | | |
 | | Ical | Foul | ou MI
 | | | | | |
| | | - | | |

 |
 |
 | | | | | 16
 | cuu | icai | i oui | 5
 | | | | | |
| nia Tech - 69 | | Re | cord: 1 | |

 | Pe
 | hou
 | ndo | Fo | ula | |
 | | | | -
 | | _ | Shooti | na Pu Pa | riod |
| | | | FG | 3P | FT

 |
 | bou
 | | Fo | | ТР | AS
 | то | | Blo | cks
 | +/- | | | ng By Pe | |
| . Name | - | Min | FG
M-A | 3P
M-A | FT
M-A

 | OR
 | DR
 | тот | PF | FD | | AS
 | то | ST | Blo | cks
BA
 | +/- | 1 ^{\$} | t FG% | 9-24 | 37.5 |
| . Name
Grant Basile | F | Min
21:47 | FG
M-A
1-8 | 3P
M-A
0-5 | FT
M-A
2-4

 | OR
0
 | DR
3
 | тот
3 | PF
4 | FD
2 | 4 | AS
1
 | TO | ST
0 | Blo
BS | BA
3
 | +/-
3 | 1 ^s | t FG%
3PT% | 9-24
1-8 | 37.5
12.5 |
| . Name
Grant Basile
Justyn Mutts | F | Min
21:47
38:03 | FG
M-A
1-8
3-5 | 3P
M-A
0-5
0-1 | FT
M-A
2-4
3-5

 | 0R
0
3
 | DR
3
5
 | тот
3
8 | PF
4
4 | FD
2
4 | 4 | AS
1
3
 | TO
1
5 | ST
0
4 | Blo
BS
1
2 | BA
3
0
 | +/-
3
-4 | ľ | t FG%
3PT%
FT% | 9-24
1-8
3-4 | 37.5
12.5
75 |
| . Name
Grant Basile
Justyn Mutts
MJ Collins | F | Min
21:47
38:03
28:15 | FG
M-A
1-8
3-5
3-5 | 3P
M-A
0-5
0-1
0-1 | FT
M-A
2-4
3-5
0-0

 | 0R
0
3
1
 | DR
3
5
1
 | тот
3
8
2 | PF
4
4
0 | FD
2
4
0 | 4
9
6 | AS
1
3
3
 | TO
1
5
0 | ST
0
4
0 | Blc
BS
1
2
0 | BA
3
0
0
 | +/-
3
-4
0 | ľ | IT FG%
3PT%
FT% | 9-24
1-8
3-4
15-29 | 37.5
12.5
75
51.7 |
| . Name
Grant Basile
Justyn Mutts
MJ Collins
Sean Pedulla | F
G
G | Min
21:47
38:03
28:15
40:00 | FG
M-A
1-8
3-5
3-5
5-13 | 3P
M-A
0-5
0-1
0-1
1-3 | FT
M-A
2-4
3-5
0-0
8-8

 | OR
0
3
1
 | DR
3
5
1
4
 | тот
3
8
2
5 | PF 4 4 0 4 | FD
2
4
0
7 | 4
9
6
19 | AS
1
3
4
 | TO
1
5
0
4 | ST
0
4
0 | Blc
BS
1
2
0
0 | BA
3
0
0
0
 | +/-
3
-4
0
-4 | ľ | ^{at} FG%
3PT%
FT%
^{ad} FG%
3PT% | 9-24
1-8
3-4
15-29
4-10 | 37.5
12.5
75
51.7
40.0 |
| . Name
Grant Basile
Justyn Mutts
MJ Collins
Sean Pedulla
Darius Maddox | F | Min
21:47
38:03
28:15
40:00
38:03 | FG
M-A
1-8
3-5
3-5 | 3P
M-A
0-5
0-1
0-1 | FT
M-A
2-4
3-5
0-0

 | 0R
0
3
1
 | DR
3
5
1
 | тот
3
8
2 | PF
4
4
0 | FD
2
4
0 | 4
9
6 | AS
1
3
4
1
 | TO
1
5
0 | ST
0
4
0
1 | Blo
BS
1
2
0
0
1 |
BA
3
0
0
0
0 | +/-
3
-4
0
-4
-5 | 2 ⁿ | ¹⁴ FG%
3PT%
FT%
¹⁴ FG%
3PT%
FT% | 9-24
1-8
3-4
15-29
4-10
13-17 | 37.5
12.5
75
51.7
40.0
76.5 |
| . Name
Grant Basile
Justyn Mutts
MJ Collins
Sean Pedulla
Darius Maddox
Lynn Kidd | F
G
G | Min
21:47
38:03
28:15
40:00
38:03
14:05 | FG
M-A
1-8
3-5
3-5
5-13
5-12
7-8 | 3P
M-A
0-5
0-1
0-1
1-3
4-6
0-0 | FT
M-A
2-4
3-5
0-0
8-8
2-2

 | 0R
0
3
1
1
0
1
 | DR
3
5
1
4
2
 | TOT
3
8
2
5
2 | PF 4 4 0 4 4 2 | FD
2
4
0
7
1 | 4
9
6
19
16 | AS
1
3
4
1
0
 | TO
1
5
0
4
0
1 | ST
0
4
0
1
0
0 | Blc
BS
1
2
0
0
1
0 |
BA
3
0
0
0
0
0
0 | +/-
3
-4
0
-4
-5
-3 | 2 ⁿ | * FG%
3PT%
FT%
d FG%
3PT%
FT%
M FG% | 9-24
1-8
3-4
15-29
4-10
13-17
24-53 | 37.5
12.5
75
51.7
40.0
76.5
45.3 |
| . Name
Grant Basile
Justyn Mutts
MJ Collins
Sean Pedulla
Darius Maddox
Lynn Kidd
John Camden | F
G
G | Min
21:47
38:03
28:15
40:00
38:03
14:05
13:44 | FG
M-A
1-8
3-5
3-5
5-13
5-12 | 3P
M-A
0-5
0-1
0-1
1-3
4-6 | FT
M-A
2-4
3-5
0-0
8-8
2-2
0-0

 | OR
0
3
1
1
0
1
0
 | DR
3
5
1
4
2
4
1
 | TOT
3
8
2
5
2
5
1 | PF 4 4 0 4 4 2 1 | FD 2 4 0 7 1 1 | 4
9
6
19
16
14 | AS
1
3
4
1
0
0
 | TO
1
5
0
4
0
1
0 | ST
0
4
0
1
0
0
0 | Bic
BS
1
2
0
0
1
0
0 |
BA
3
0
0
0
0 | +/-
3
-4
0
-4
-5
-3
-4 | 2 ⁿ | * FG%
3PT%
FT%
d FG%
3PT%
FT%
M FG%
3PT% | 9-24
1-8
3-4
15-29
4-10
13-17
24-53
5-18 | 37.5
12.5
75
51.7
40.0
76.5
45.3
27.8 |
| Name
Grant Basile
Justyn Mutts
MJ Collins
Sean Pedulla
Darius Maddox
Lynn Kidd
John Camden
Mylyjael Poteat | F
G
G | Min
21:47
38:03
28:15
40:00
38:03
14:05 | FG
M-A
1-8
3-5
3-5
5-13
5-12
7-8
0-2 | 3P
M-A
0-5
0-1
0-1
1-3
4-6
0-0
0-2 | FT
M-A
2-4
3-5
0-0
8-8
2-2
0-0
0-0
0-0

 | 0R
0
3
1
1
0
1
 | DR
3
5
1
4
2
4
 | TOT
3
8
2
5
2
5
5 | PF 4 4 0 4 4 2 | FD 2 4 0 7 1 1 1 1 | 4
9
6
19
16
14
0 | AS
1
3
4
1
0
 | TO
1
5
0
4
0
1 | ST
0
4
0
1
0
0 | Blc
BS
1
2
0
0
1
0 |
Cks
BA
3
0
0
0
0
0
0
0
0 | +/-
3
-4
0
-4
-5
-3 | 2 ⁿ | * FG%
3PT%
FT%
** FG%
3PT%
FT%
3PT%
FT% | 9-24
1-8
3-4
15-29
4-10
13-17
24-53
5-18
16-21 | 37.5
12.5
75
51.7
40.0
76.5
45.3
27.8
76.2 |
| Name
Grant Basile
Justyn Mutts
MJ Collins
Sean Pedulla
Darius Maddox
Lynn Kidd
John Camden
Mylyjael Poteat
m | F
G
G | Min
21:47
38:03
28:15
40:00
38:03
14:05
13:44 | FG
M-A
1-8
3-5
3-5
5-13
5-12
7-8
0-2
0-0 | 3P
M-A
0-5
0-1
1-3
4-6
0-0
0-2
0-0 | FT
M-A
2-4
3-5
0-0
8-8
2-2
0-0
0-0
0-0
1-2

 | OR
0
3
1
1
0
1
0
0
0
0
 | DR
3
5
1
4
2
4
1
0
3
 | TOT
3
8
2
5
2
5
1
0
3 | PF 4 4 0 4 4 2 1 2 | FD 2 4 0 7 1 1 2 2 | 4
9
6
19
16
14
0
1
0 | AS 1 3 4 1 0 0 0
 | TO
1
5
0
4
0
1
0
0
0
0 | ST
0
4
0
1
0
0
0
0 | Blc
BS
1
2
0
0
1
0
0
0
0
0 |
BA
3
0
0
0
0
0
0
0
0
0 | +/-
3
-4
0
-4
-5
-3
-4
-3 | 2 ⁿ | * FG%
3PT%
FT%
** FG%
3PT%
FT%
3PT%
FT% | 9-24
1-8
3-4
15-29
4-10
13-17
24-53
5-18 | 37.5'
12.5'
75'
51.7'
40.0'
76.5'
45.3'
27.8'
76.2' |
| Name
Grant Basile
Justyn Mutts
MJ Collins
Sean Pedulla
Darius Maddox
Lynn Kidd
John Camden
Mylyjael Poteat | F
G
G | Min
21:47
38:03
28:15
40:00
38:03
14:05
13:44 | FG
M-A
1-8
3-5
3-5
5-13
5-12
7-8
0-2 | 3P
M-A
0-5
0-1
1-3
4-6
0-0
0-2
0-0 | FT
M-A
2-4
3-5
0-0
8-8
2-2
0-0
0-0
0-0

 | OR
0
3
1
1
0
1
0
0
0
 | DR
3
5
1
4
2
4
1
0
 | TOT
3
8
2
5
2
5
1
0 | PF 4 4 0 4 4 2 1 | FD 2 4 0 7 1 1 2 2 | 4
9
6
19
16
14
0
1 | AS
1
3
4
1
0
0
0
12
 | TO
1
5
0
4
0
1
0
0
0
0
11 | ST
0
4
0
1
0
0
0
0
0
0
5 | Blc
BS
1
2
0
0
1
0
0
0
0
0
0 |
CKS
BA
3
0
0
0
0
0
0
0
0
0
0
3 | +/-
3
-4
0
-4
-5
-3
-4
-3
-4
-4 | 2 ⁿ | * FG%
3PT%
FT%
** FG%
3PT%
FT%
3PT%
FT% | 9-24
1-8
3-4
15-29
4-10
13-17
24-53
5-18
16-21 | 37.5'
12.5'
75'
51.7'
40.0'
76.5'
45.3'
27.8'
76.2' |
| Name
Grant Basile
Justyn Mutts
MJ Collins
Sean Pedulla
Darius Maddox
Lynn Kidd
John Camden
Mylyjael Poteat
m | G
G
G | Min
21:47
38:03
28:15
40:00
38:03
14:05
13:44 | FG
M-A
1-8
3-5
3-5
5-13
5-12
7-8
0-2
0-0 | 3P
M-A
0-5
0-1
1-3
4-6
0-0
0-2
0-0 | FT
M-A
2-4
3-5
0-0
8-8
2-2
0-0
0-0
0-0
1-2

 | OR
0
3
1
1
0
1
0
0
0
0
 | DR
3
5
1
4
2
4
1
0
3
 | TOT
3
8
2
5
2
5
1
0
3 | PF 4 4 0 4 4 2 1 2 | FD 2 4 0 7 1 1 2 2 | 4
9
6
19
16
14
0
1
0 | AS
1
3
4
1
0
0
0
12
 | TO
1
5
0
4
0
1
0
0
0
0
11 | ST
0
4
0
1
0
0
0
0
0
0
5 | Blc
BS
1
2
0
0
1
0
0
0
0
0
0 |
BA
3
0
0
0
0
0
0
0
0
0 | +/-
3
-4
0
-4
-5
-3
-4
-3
-4
-4 | 2 ⁿ | * FG%
3PT%
FT%
** FG%
3PT%
FT%
3PT%
FT% | 9-24
1-8
3-4
15-29
4-10
13-17
24-53
5-18
16-21 | 37.8
12.8
51.7
40.0
76.5
27.8
76.2 |
| Name
Grant Basile
Justyn Mutts
MJ Collins
Sean Pedulla
Darius Maddox
Lynn Kidd
John Camden
Mylyjael Poteat
m | F
G
G | Min
21:47
38:03
28:15
40:00
38:03
14:05
13:44 | FG
M-A
1-8
3-5
3-5
5-13
5-12
7-8
0-2
0-0
24-53 | 3P
M-A
0-5
0-1
1-3
4-6
0-0
0-2
0-0 | FT
M-A
2-4
3-5
0-0
8-8
2-2
0-0
0-0
1-2
16-21

 | OR
0
3
1
1
0
1
0
0
0
0
6
 | DR
3
5
1
4
2
4
1
0
3
 | TOT
3
8
2
5
2
5
1
0
3
29 | PF
4
4
4
4
2
1
2
21 | FD 2
4 0
7 1
1 1
2
18 | 4
9
6
19
16
14
0
1
0
69 | AS
1
3
4
1
0
0
0
12
Te
 | TO
1
5
0
4
0
1
0
0
0
11
echn | ST
0
4
0
1
0
0
0
0
0
5
5 | Blc
BS
1
2
0
0
1
0
0
0
0
0
0 |
BA
3
0
0
0
0
0
0
0
0
0
0
0
0
0 | +/-
3
-4
0
-4
-5
-3
-4
-3
-4
-4 | 2 ⁿ | * FG%
3PT%
FT%
** FG%
3PT%
FT%
3PT%
FT% | 9-24
1-8
3-4
15-29
4-10
13-17
24-53
5-18
16-21 | 37.5
12.5
75
51.7
40.0
76.5
45.3
27.8
76.2 |
| Name
Grant Basile
Justyn Mutts
MJ Collins
Sean Pedulla
Darius Maddox
Lynn Kidd
John Camden
Mylyjael Poteat
m | G
G
G | Min
21:47
38:03
28:15
40:00
38:03
14:05
13:44
06:03 | FG
M-A
1-8
3-5
3-5
5-13
5-12
7-8
0-2
0-0
24-53 | 3P
M-A
0-5
0-1
0-1
1-3
4-6
0-0
0-2
0-0
0-2
0-0 | FT
M-A
2-4
3-5
0-0
8-8
2-2
0-0
0-0
1-2
16-21

 | OR
0
3
1
1
0
1
0
0
0
0
6
 | DR
3
5
1
4
2
4
1
0
3
23
 | TOT
3
8
2
5
2
5
1
0
3
29 | PF
4
4
4
4
2
1
2
21 | FD 2
4 0
7 1
1 1
2
18 | 4
9
6
19
16
14
0
1
0
69 | AS
1
3
4
1
0
0
0
12
Te
 | TO
1
5
0
4
0
1
0
0
0
11
echn | ST
0
4
0
1
0
0
0
0
0
5
5 | Blo
BS
1
2
0
0
1
0
0
0
0
0
4
Foul |
BA
3
0
0
0
0
0
0
0
0
0
0
0
0
0 | +/-
3
-4
0
-4
-5
-3
-4
-3
-4
-4 | 2 ⁿ | * FG%
3PT%
FT%
** FG%
3PT%
FT%
3PT%
FT% | 9-24
1-8
3-4
15-29
4-10
13-17
24-53
5-18
16-21 | 3
1
4
7
4
2
7 |
| | Greg Gantt
Terquavion Smi
Jarkel Joiner
Casey Morsell
D.J. Burns Jr.
LJ Thomas
Ernest Ross | Itate - 73
Name
Ebenezer Dowuona F
Greg Gantt F
Terquavion Smith G
Jarkel Joiner G
Casey Morsell G
D.J. Burns Jr.
LJ Thomas
Ernest Ross
Broon Pass
m | tate - 73 Re Name Min Ebenezer Dowuona F 23:29 Greg Gantt F 37:09 prequavion Smith G 38:49 Jarkel Joiner G 28:22 Casey Morsell G 35:20 D.J. Burns Jr. 16:21 Li Thomas 10:15 Broon Pass 07:24 m m | tate - 73 Record: 1 Name Min Max Ebenezer Dowuona F (23) F (23) Greg Gantt F (37) 90 2 Terquavion Simith G (34) 6-19 Jarkel Joiner G (28) 2-80 Casey Morsel G (35) 5-81 Junma Jr. 16:21 5-11 Lu Thomas 10:15 1-2 F-10 Broon Pass 07-24 0-1 m M M M M M M M | Record: 13-4 (3-3) Name Min #A #A Ebenezer Dowuona F 23-23 1-1 0-0 Grag Gantt F 37:09 0-2 0-2 1-4 0-0 Terquavion Smith G 38:49 6-19 2-9 1-4 1-0 1-4 1-4 2-3 1-1 0-0 1-4 1-4 2-3 1-4 1-4 Casey Moreal 6 5-50 5-8 2-3 1-4 1-5 1-1 0-1 1-1 <t< td=""><td>Image Image <th< td=""><td>Name Min FG 3P FT Record: 13-4 (3-3) Name Min Ma Ma Ma Name Debnezer Dowuona F 23-29 1-1 0-0 0-0 1 Greg Gantt F 37-29 0-2 0-2 1-2 4 Terquavion Smith G 3849 6-19 2-9 8-10 1 Jarkel Joiner G 28222 6-13 1-4 8-10 1 Casey Morsel G 352-0 5-8 2-3 3-3 1 J.J Ihumas 10-15 1-2 0-1 0-0 1 1-0 0-0 1 Ly Thomas 10-15 1-2 0-1 0-0 0 1 1-0 0 0 1 Breon Pass 07-24 -1 0-1 0-0 0 0 m m</td><td>Name Min FG PF T Rebout Name Min FG PF FI Rebout Bebenzer Dowuona F 23:29 1-1 0-0 0-0 1 3 Greg Gantt F 23:29 1-1 0-0 0-0 1 3 Terquavion Smith G 38:49 6-19 2.9 8-10 1 4 Jarkel Joiner G 28:22 6-13 1-4 8-10 2 6 Casey Morseli G 5 5-8 2-3 3-3 1 2 6 Casey Morseli G 52:0 5-8 2-3 3-3 1 2 6 Dub Jums /r. 16:21 5-11 0-0 0-1 2 2 Li Thomas 10:15 1-2 0-1 0-0 0 0 Breen Pass 07:24 1-1 0-1 0-0 0 0</td><td>Name Nin Fa State Fa <</td><td>Image: Name FG Second: 134-(5-3) FT Rebounds FO Name In Ma Ma Ma Name Name</td><td>Name Min FG 3P T Record: 13-4 6-30 Lase 73 Record: 13-4 6-33 F Rebounds F 202 3 Meris Based Name Min FA MA N Reform F FO Greg Gantt F 3709 0-2 0-2 1.4 5 9 4 2 Jarkel Joiner G 282-26 1-14 8-10 1 4 5 1 8 Casey Morse G 282-26 1-3 1.4 8-10 2 6 8 3 6 2 2.5 1.4 8-10 1.4 8.4 4 3.4 2 8.4 1.4 3.4 2 8.4 1.4 3.4 2 8.4 1.4 3.4 2 8.4 1.4 1.4 1.4 1.4 1.4 1.4 1.4 1.4 1.4 1.4 1.4 1.4 1.4 1.4 1.4 1.4</td><td>Name Min FG PF Rebord Source Four <thf< td=""><td>Becord: 13-4 (3-3) tate - 73 Record: 13-4 (3-3) Name Maine FG P T Rebord: To P AS Later Colspan="2">Colspan="2">Colspan="2">Colspan="2">Colspan="2">Colspan="2">Colspan="2">Colspan="2">Colspan="2">Colspan="2">Colspan="2">Colspan="2">Colspan="2">Colspan="2" Colspan="2" Colspan="2" Colspan="2" Colspan="2" Colspan="2" Colspan="2" Colspan="2" Colspan="2" Colspan="2" Colspan="2"</td><td>Name Min FG SP A Model PI A FO SP A TO Resource SP A TO Resource SP A TO Resource SP A TO C D <thd< th=""> D D <thd< th=""></thd<></thd<></td><td>Name Min FG 3P FT Rebounds Fouls TP TP TP TP TP TP TP TP</td><td>Distribution Distribution Distrin< Distribution Distrin<</td><td>Name Min FG SP FT Rebord TO TO</td><td>Name Name Name Pic 3P FT Resort: 134-15-35 Pic 1 0 0 1 1 0 0 1 0 1 0 1 0 1 0 1 0 1 0 1 0 1 0 1 0 1 0 1 0 1 0 1 0 1 0 1 0 1 0 1 0 1 0 1 1 0 1 0 1 0 1 0 1 0 1 0 1 0 1 0 1 0 1 0 1 0 1 0 1 0 1 <</td><td>Name Min FG Pa To Pa To State State To State State To State State</td><td>Diritizio Castello Cas</td><td>Mare Mare FG 3P FT Record: 13-(2) Partial Found Partial Partial State Attraction Stat</td></thf<></td></th<></td></t<> | Image Image <th< td=""><td>Name Min FG 3P FT Record: 13-4 (3-3) Name Min Ma Ma Ma Name Debnezer Dowuona F 23-29 1-1 0-0 0-0 1 Greg Gantt F 37-29 0-2 0-2 1-2 4 Terquavion Smith G 3849 6-19 2-9 8-10 1 Jarkel Joiner G 28222 6-13 1-4 8-10 1 Casey Morsel G 352-0 5-8 2-3 3-3 1 J.J Ihumas 10-15 1-2 0-1 0-0 1 1-0 0-0 1 Ly Thomas 10-15 1-2 0-1 0-0 0 1 1-0 0 0 1 Breon Pass 07-24 -1 0-1 0-0 0 0 m m</td><td>Name Min FG PF T Rebout Name Min FG PF FI Rebout Bebenzer Dowuona F 23:29 1-1 0-0 0-0 1 3 Greg Gantt F 23:29 1-1 0-0 0-0 1 3 Terquavion Smith G 38:49 6-19 2.9 8-10 1 4 Jarkel Joiner G 28:22 6-13 1-4 8-10 2 6 Casey Morseli G 5 5-8 2-3 3-3 1 2 6 Casey Morseli G 52:0 5-8 2-3 3-3 1 2 6 Dub Jums /r. 16:21 5-11 0-0 0-1 2 2 Li Thomas 10:15 1-2 0-1 0-0 0 0 Breen Pass 07:24 1-1 0-1 0-0 0 0</td><td>Name Nin Fa State Fa <</td><td>Image: Name FG Second: 134-(5-3) FT Rebounds FO Name In Ma Ma Ma Name Name</td><td>Name Min FG 3P T Record: 13-4 6-30 Lase 73 Record: 13-4 6-33 F Rebounds F 202 3 Meris Based Name Min FA MA N Reform F FO Greg Gantt F 3709 0-2 0-2 1.4 5 9 4 2 Jarkel Joiner G 282-26 1-14 8-10 1 4 5 1 8 Casey Morse G 282-26 1-3 1.4 8-10 2 6 8 3 6 2 2.5 1.4 8-10 1.4 8.4 4 3.4 2 8.4 1.4 3.4 2 8.4 1.4 3.4 2 8.4 1.4 3.4 2 8.4 1.4 1.4 1.4 1.4 1.4 1.4 1.4 1.4 1.4 1.4 1.4 1.4 1.4 1.4 1.4 1.4</td><td>Name Min FG PF Rebord Source Four <thf< td=""><td>Becord: 13-4 (3-3) tate - 73 Record: 13-4 (3-3) Name Maine FG P T Rebord: To P AS Later Colspan="2">Colspan="2">Colspan="2">Colspan="2">Colspan="2">Colspan="2">Colspan="2">Colspan="2">Colspan="2">Colspan="2">Colspan="2">Colspan="2">Colspan="2">Colspan="2" Colspan="2" Colspan="2" Colspan="2" Colspan="2" Colspan="2" Colspan="2" Colspan="2" Colspan="2" Colspan="2" Colspan="2"</td><td>Name Min FG SP A Model PI A FO SP A TO Resource SP A TO Resource SP A TO Resource SP A TO C D <thd< th=""> D D <thd< th=""></thd<></thd<></td><td>Name Min FG 3P FT Rebounds Fouls TP TP TP TP TP TP TP TP</td><td>Distribution Distribution Distrin< Distribution Distrin<</td><td>Name Min FG SP FT Rebord TO TO</td><td>Name Name Name Pic 3P FT Resort: 134-15-35 Pic 1 0 0 1 1 0 0 1 0 1 0 1 0 1 0 1 0 1 0 1 0 1 0 1 0 1 0 1 0 1 0 1 0 1 0 1 0 1 0 1 0 1 0 1 1 0 1 0 1 0 1 0 1 0 1 0 1 0 1 0 1 0 1 0 1 0 1 0 1 0 1 <</td><td>Name Min FG Pa To Pa To State State To State State To State State</td><td>Diritizio Castello Cas</td><td>Mare Mare FG 3P FT Record: 13-(2) Partial Found Partial Partial State Attraction Stat</td></thf<></td></th<> | Name Min FG 3P FT Record: 13-4 (3-3) Name Min Ma Ma Ma Name Debnezer Dowuona F 23-29 1-1 0-0 0-0 1 Greg Gantt F 37-29 0-2 0-2 1-2 4 Terquavion Smith G 3849 6-19 2-9 8-10 1 Jarkel Joiner G 28222 6-13 1-4 8-10 1 Casey Morsel G 352-0 5-8 2-3 3-3 1 J.J Ihumas 10-15 1-2 0-1 0-0 1 1-0 0-0 1 Ly Thomas 10-15 1-2 0-1 0-0 0 1 1-0 0 0 1 Breon Pass 07-24 -1 0-1 0-0 0 0 m m | Name Min FG PF T Rebout Name Min FG PF FI Rebout Bebenzer Dowuona F 23:29 1-1 0-0 0-0 1 3 Greg Gantt F 23:29 1-1 0-0 0-0 1 3 Terquavion Smith G 38:49 6-19 2.9 8-10 1 4 Jarkel Joiner G 28:22 6-13 1-4 8-10 2 6 Casey Morseli G 5 5-8 2-3 3-3 1 2 6 Casey Morseli G 52:0 5-8 2-3 3-3 1 2 6 Dub Jums /r. 16:21 5-11 0-0 0-1 2 2 Li Thomas 10:15 1-2 0-1 0-0 0 0 Breen Pass 07:24 1-1 0-1 0-0 0 0 | Name Nin Fa State Fa < | Image: Name FG Second: 134-(5-3) FT Rebounds FO Name In Ma Ma Ma Name Name | Name Min FG 3P T Record: 13-4 6-30 Lase 73 Record: 13-4 6-33 F Rebounds F 202 3 Meris Based Name Min FA MA N Reform F FO Greg Gantt F 3709 0-2 0-2 1.4 5 9 4 2 Jarkel Joiner G 282-26 1-14 8-10 1 4 5 1 8 Casey Morse G 282-26 1-3 1.4 8-10 2 6 8 3 6 2 2.5 1.4 8-10 1.4 8.4 4 3.4 2 8.4 1.4 3.4 2 8.4 1.4 3.4 2 8.4 1.4 3.4 2 8.4 1.4 1.4 1.4 1.4 1.4 1.4 1.4 1.4 1.4 1.4 1.4 1.4 1.4 1.4 1.4 1.4 | Name Min FG PF Rebord Source Four Four <thf< td=""><td>Becord: 13-4 (3-3) tate - 73 Record: 13-4 (3-3) Name Maine FG P T Rebord: To P AS Later Colspan="2">Colspan="2">Colspan="2">Colspan="2">Colspan="2">Colspan="2">Colspan="2">Colspan="2">Colspan="2">Colspan="2">Colspan="2">Colspan="2">Colspan="2">Colspan="2" Colspan="2" Colspan="2" Colspan="2" Colspan="2" Colspan="2" Colspan="2" Colspan="2" Colspan="2" Colspan="2" Colspan="2"</td><td>Name Min FG SP A Model PI A FO SP A TO Resource SP A TO Resource SP A TO Resource SP A TO C D <thd< th=""> D D <thd< th=""></thd<></thd<></td><td>Name Min FG 3P FT Rebounds Fouls TP TP TP TP TP TP TP TP</td><td>Distribution Distribution Distrin< Distribution Distrin<</td><td>Name Min FG SP FT Rebord TO TO</td><td>Name Name Name Pic 3P FT Resort: 134-15-35 Pic 1 0 0 1 1 0 0 1 0 1 0 1 0 1 0 1 0 1 0 1 0 1 0 1 0 1 0 1 0 1 0 1 0 1 0 1 0 1 0 1 0 1 0 1 1 0 1 0 1 0 1 0 1 0 1 0 1 0 1 0 1 0 1 0 1 0 1 0 1 0 1 <</td><td>Name Min FG Pa To Pa To State State To State State To State State</td><td>Diritizio Castello Cas</td><td>Mare Mare FG 3P FT Record: 13-(2) Partial Found Partial Partial State Attraction Stat</td></thf<> | Becord: 13-4 (3-3) tate - 73 Record: 13-4 (3-3) Name Maine FG P T Rebord: To P AS Later Colspan="2">Colspan="2">Colspan="2">Colspan="2">Colspan="2">Colspan="2">Colspan="2">Colspan="2">Colspan="2">Colspan="2">Colspan="2">Colspan="2">Colspan="2">Colspan="2" Colspan="2" Colspan="2" Colspan="2" Colspan="2" Colspan="2" Colspan="2" Colspan="2" Colspan="2" Colspan="2" Colspan="2" | Name Min FG SP A Model PI A FO SP A TO Resource SP A TO Resource SP A TO Resource SP A TO C D <thd< th=""> D D <thd< th=""></thd<></thd<> | Name Min FG 3P FT Rebounds Fouls TP TP TP TP TP TP TP TP | Distribution Distribution Distrin< Distribution Distrin< | Name Min FG SP FT Rebord TO TO | Name Name Name Pic 3P FT Resort: 134-15-35 Pic 1 0 0 1 1 0 0 1 0 1 0 1 0 1 0 1 0 1 0 1 0 1 0 1 0 1 0 1 0 1 0 1 0 1 0 1 0 1 0 1 0 1 0 1 1 0 1 0 1 0 1 0 1 0 1 0 1 0 1 0 1 0 1 0 1 0 1 0 1 0 1 < | Name Min FG Pa To Pa To State State To State State To State State | Diritizio Castello Cas | Mare Mare FG 3P FT Record: 13-(2) Partial Found Partial Partial State Attraction Stat |

1	Раск	HOKIES	Points from	Pack	Hokies	Period by	/ Per	ind S	oring
Biggest lead	14 (1 st 0:37)	0 (1 st 20:00)	Turnovers	20	15		_		TOT
Best Scoring Run	8(1st 16:55)	8(2 nd 0:47)	Paint	28	36				
Lead Changes	(0	Second Chance	13	11	Pack	36	37	73
Times Tied	(0	Fast Breaks	16	8	Hokies	22	47	69
Time with Lead	39:45	00:00	Bench	12	15	nokies	22	47	69

GAME 18: VIRGINIA

GAME 17: SYRACUSE

NC	ад					v	irgi /11/2	nia 3 JM	iketbal Tecl A Wirel -23 Me	h at	Sy	racu , Syra	se					Official	s: Ted Valenting	Game D Attend	ime: 7:00 PM uration: 1:49 ance: 16,158
Virgin	nia Tech - 72		Re	cord: 11	-6 (1-5)												o mean		, 200 043.	<i>au</i> , <i>no bua</i> ta
				FG	3P	FT	Re	bou	inds	Fo	uls	тр		-	ST	Blo	cks		Shoot	ing By P	eriod
NO.	Name		Min	M-A	M-A	M-A	OR	DR	тот	PF	FD	IP	AS	то	51	BS	BA	+/-	1 st FG%	15-29	51.7%
21	Grant Basile	F	F 27:07	12-17	1-1	1-1	5	5	10	4	4	26	0	1	0	0	2	5	3PT%	2-9	22.2%
25	Justyn Mutts	F	37:44	9-15	0-0	3-3	1	3	4	4	2	21	9	4	2	0	1	-8	FT%	5-8	62.5%
2	MJ Collins	G	3 20:21	0-3	0-1	0-0	1	1	2	1	0	0	0	0	0	0	1	0	2 nd FG%	14-38	36.8%
3	Sean Pedulla	0	G 40:00	3-15	2-11	2-2	0	6	6	3	5	10	7	2	2	0	0	-10	3PT%	1-10	10.0%
13	Darius Maddo	x G	3 29:56	0-3	0-1	3-4	1	0	1	1	2	3	2	0	1	2	2	-14	FT%	6-6	100%
1	Rodney Rice		29:43	1-9	0-5	0-0	1	3	4	3	1	2	1	2	3	0	0	-6	GM FG%	29-67	43.3%
15	Lynn Kidd		12:54	4-5	0-0	2-4	0	6	6	1	2	10	0	1	0	1	0	-11	3PT%	3-19	15.8%
34	Mylyjael Pote	at	02:15	0-0	0-0	0-0	0	0	0	3	0	0	0	1	0	0	0	-6	FT%	11-14	78.6%
Tear	n						3	0	3			0		0					Dead	Ball Reb	ounds: 1, 0
Tota	ils			29-67	3-19	11-14	12	24	36	20	16	72	19	11	8	3	6	-10			
													Te	echn	ical	Fou	ls::N	ONE			
Svrac	use - 82		Re	cord: 11	-6 (4-2)															
				FG	3P	FT	Re	bou	unds	Fo	uls	ТР		-	~-	Blo	ocks		Shoot	ing By P	eriod
NO.	Name		Min	M-A	M-A	M-A	OR	DR	тот	PF	FD	IP	AS	10	ST	BS	BA	+/-	1 st FG%	17-31	54.8%
0	Chris Bell	F	F 09:17	2-4	2-3	0-0	0	2	2	2	0	6	0	2	0	0	0	-1	3PT%	5-10	50.0%
13	Benny William	ns F	08:03	0-1	0-1	1-2	1	1	2	0	1	1	0	1	0	1	0	-2	FT%	4-5	80%
14	Jesse Edward	ds C	34:57	4-10	0-0	5-7	1	8	9	4	7	13	6	3	1	2	1	8	2 nd FG%	13-28	46.4%
3	Judah Mintz	0	34:33	4-9	0-1	4-6	0	2	2	1	5	12	3	2	1	0	2	7	- 3PT%	3-6	50.0%
11	Joseph Girard	3111 0	37:40	10-20	3-7	1-4	0	1	1	3	3	24	3	2	2	0	0	10	FT%	10-17	58.8%
55	Mounir Hima		05:03	0-0	0-0	0-0	0	2	2	3	0	0	0	0	0	1	0	2	GM FG%	30-59	50.8%
1	Maliq Brown		33:52	5-7	0-0	1-1	5	7	12	1	2	11	2	1	2	1	0	13	3PT%	8-16	50.0%
5	Justin Taylor		28:48	3-6	2-3	2-2	0	2	2	2	2	10	0	0	0	1	0	10	FT%	14-22	63.6%
10	Symir Torrend	ce	07:47	2-2	1-1	0-0	0	1	1	0	0	5	1	1	1	0	0	3	Dead	Ball Reb	ounds: 4, 0
Tear	n						2	2	4			0		0							
Tota	ls			30-59	8-16	14-22	9	28	37	16	20	82	15	12	7	6	3	10			
													Te	echn	ical	Fou	ls::N	ONE			
		VT	SY	R							-										
Digo	est lead		-		-	ts from	1		-	SYR	F	Perio	d by	Peri	iod S	Scor	ing				
		- (/	22 (2 nd	- /		overs			5	9	ΙT		15	st 2	2nd	TC	DT				
_	Scoring Run		8(2 nd 1	2:37)	Pain			_	-	36	ΙΓ	νт	3	7	35	7	2				
	l Changes		5			ond Cha				13	ιL		3	'	50	_ ^	۷				
	es Tied		2			Breaks	5			11		SYR	4	3	39	8	2				
Time	e with Lead	06:47	32:3	33	Bend	ch		1	2	26			1	-		<u>~</u>	- 1				

NCAA					01/18	Virg	l Bask jinia ohn Pau inia vs '	Tec ul Jone	h a es Ar	t Vi rena,	rgin Charl	ia ottesvi								Game Di Attend	me: 7:00 F aration: 1: ance: 14,6
Virginia Tech - 68		Re	cord: 11	1-7 (1-6)												Offic	ials: B	ert Smith,	Brian O	Connell,	lohn Gaffn
			FG	3P	FT	Reb	ooun	ds	Fou	uls	ΤР	AS	то	ST	Blo	cks	+/-	S	Shootir	ng By P	eriod
NO. Name		Min	M-A	M-A	M-A	ORI	DR T	тот	PF	FD	IP	AS	10	51	BS	BA	+/-	1 st F	G%	12-23	52.2%
21 Grant Basile	F		4-11	2-6	2-2			2	3	2	12	2	2	1	1	1	2	3	BPT%	5-9	55.6%
25 Justyn Mutts	F	39:05	5-11	0-2	0-0	2	4	6	1	3	10	7	1	0	0	1	-12	F	-T%	2-2	100%
0 Hunter Cattoo	r G	34:04	4-8	3-6	0-0	1	5	6	2	1	11	5	1	0	0	2	-7	2 nd F	G%	15-32	46.9%
3 Sean Pedulla	G	40:00	4-9	2-6	0-0	0	1	1	4	3	10	3	2	2	1	0	-10	3	BPT%	7-18	38.9%
13 Darius Maddo	x G	25:30	5-9	3-4	0-0	0	4	4	3	0	13	1	0	0	1	0	-9	F	T%	0-0	0%
2 MJ Collins		19:05	3-5	2-3	0-0	1	3	4	0	0	8	0	0	0	0	1	-6	GM F	G%	27-55	49.1%
15 Lynn Kidd		14:17	2-2	0-0	0-0	0	4	4	0	0	4	0	1	0	0	0	-9	3	BPT%	12-27	44.4%
34 Mylyjael Potes	at	01:54	0-0	0-0	0-0	0	0	0	0	0	0	1	0	0	0	0	-1	F	-T%	2-2	100.0%
11 John Camden	1	01:21	0-0	0-0	0-0	0	0	0	0	0	0	0	0	0	1	0	2		Dead I	Ball Reb	ounds: 0,
Team						0	0	0			0		1								
Totals			27-55	12-27	7 2-2	5 3	22 2	27	13	9	68	19	8	3	4	5	-10				
/irginia - 78		Re	cord: 14	1-3 (6-2)	12-21	5.		21	13	U		Т	echn				IONE				
			FG	1-3 (6-2) 3P	FT	Re	bour	nds	Fo	uls	ТР	T(echn TO	ical	Fou	ls::N		s		ng By P	
Virginia - 78 NO. Name	aar E	Min	FG M-A	1-3 (6-2) ЗР м-а	FT M-A	Re	bour	nds TOT	Fo	uls FD		AS	то	st	Fou Blo BS	Is::N ocks BA	ione	S 1 st F	G%	17-31	54.8%
NO. Name 1 Jayden Gardr		Min 21:43	FG M-A 5-6	H-3 (6-2) 3P M-A 0-0	FT M-A 2-3	Re or	bour DR	nds TOT 4	Fo PF 3	uls FD 2	12	AS 1	то 2	ST	Fou Blo BS 0	Is::N DCks BA 0	+/- 5	5 1 st F 3	FG% BPT%	17-31 3-11	54.8% 27.3%
NO. Name 1 Jayden Gardr 5 Ben Vander P	'las F	Min 21:43 29:33	FG M-A 5-6 4-11	3P M-A 0-0 2-7	FT M-A 2-3 0-0	Re or 1	bour DR 3 6	nds TOT 4 7	Fo PF 3	FD 2 2	12 10	AS 1 3	TO 2 1	ST	Fou Blo BS 0 0	IS::N DCKS BA 0 0	+/- 5	S 1 st F 3 F	FG% SPT% FT%	17-31 3-11 3-3	54.8% 27.3% 100%
NO. Name 1 Jayden Gardr 5 Ben Vander P 0 Kihei Clark	las F G	Min 21:43 29:33 35:48	FG M-A 5-6 4-11 7-14	3P M-A 0-0 2-7 2-5	FT M-A 2-3 0-0 4-4	Re or 1 1 0	bour DR 3 6 2	nds TOT 4 7 2	Fo PF 3 1 0	001s FD 2 2 4	12 10 20	AS 1 3 5	TO 2 1	ST 1 1	Fou Blo BS 0 1	DCKS BA 0 2	+/- 5 1 12	5 1 st F 3 F 2 nd F	FG% 8PT% FT% FG%	17-31 3-11 3-3 12-26	54.8% 27.3% 100% 46.2%
NO. Name 1 Jayden Gardr 5 Ben Vander P 0 Kihei Clark 2 Reece Beekm	llas F G nan G	Min 21:43 29:33 35:48 34:41	FG M-A 5-6 4-11 7-14 4-10	3P M-A 0-0 2-7 2-5 1-3	FT M-A 2-3 0-0 4-4 2-2	Re or 1 1 0	bour DR 3 6 2 2	nds TOT 4 7 2 3	Fo PF 3 1 0	001s FD 2 2 4 2	12 10 20 11	AS 1 3 5 7	2 1 1 0	ST 1 1 1	Fou BIC BS 0 1 1	DCks BA 0 2 1	+/- 5 1 12 16	1 st F 3 F 2 nd F 3	FG% 3PT% FT% FG% 3PT%	17-31 3-11 3-3 12-26 5-12	54.8% 27.3% 100% 46.2% 41.7%
NO. Name 1 Jayden Gardr 5 Ben Vander P 0 Kihei Clark 2 Reece Beekm 4 Armaan Frank	llas F G nan G	Min 21:43 29:33 35:48 34:41 32:44	FG M-A 5-6 4-11 7-14 4-10 6-9	-3 (6-2) 3P M-A 0-0 2-7 2-5 1-3 2-3	FT M-A 2-3 0-0 4-4 2-2 1-1	Re or 1 1 0 1 0	bour 0R 3 6 2 2 5	nds TOT 4 7 2 3 5	Fo PF 3 1 0 1	Uls FD 2 2 4 2 1	12 10 20 11	AS 1 3 5 7 1	TO 2 1 1 0 0	ST 1 1 1 1 0	Fou BS 0 1 1 0	DCKS BA 0 2 1	+/- 5 1 12 16 8	1 st F 3 F 2 nd F 3 F	FG% 3PT% FT% FG% 3PT% FT%	17-31 3-11 3-3 12-26 5-12 9-10	54.8% 27.3% 100% 46.2% 41.7% 90%
NO. Name 1 Jayden Gardr 5 Ben Vander P 0 Kihei Clark 2 Reece Beekm	las F G nan G klin G	Min 21:43 29:33 35:48 34:41	FG M-A 5-6 4-11 7-14 4-10	3P M-A 0-0 2-7 2-5 1-3	FT M-A 2-3 0-0 4-4 2-2	Re or 1 1 0	bour DR 3 6 2 2	nds TOT 4 7 2 3	Fo PF 3 1 0	001s FD 2 2 4 2	12 10 20 11	AS 1 3 5 7	2 1 1 0	ST 1 1 1	Fou BIC BS 0 1 1	DCks BA 0 2 1	+/- 5 1 12 16	S 1 st F 3 F 2 nd F 3 F GM F	FG% 3PT% FT% FG% 3PT% FT%	17-31 3-11 3-3 12-26 5-12	54.8% 27.3% 100% 46.2% 41.7% 90% 50.9%
NO. Name 1 Jayden Gardr 5 Ben Vander P 0 Kihei Clark 2 Reece Beekr 4 Armaan Frank 13 Ryan Dunn	Yas F G nan G klin G	Min 21:43 29:33 35:48 34:41 32:44 24:24	FG M-A 5-6 4-11 7-14 4-10 6-9 1-4	-3 (6-2) 3P M-A 0-0 2-7 2-5 1-3 2-3 0-3	FT M-A 2-3 0-0 4-4 2-2 1-1 1-1	Re or 1 1 0 1 0 1	bour DR 3 6 2 2 5 5 2	nds TOT 4 7 2 3 5 3	Fo PF 3 1 0 1 1 1	Uls FD 2 4 2 1	12 10 20 11 15 3	AS 1 3 5 7 1 1	TO 2 1 1 0 0 1	ST 1 1 1 1 2	Foul BS 0 1 1 0 3	DCks BA 0 2 1 1 0	+/- 5 1 12 16 8 15	S 1 st F 2 nd F 3 F GM F 3 3	FG% 3PT% FT% FG% 3PT% FT% FG%	17-31 3-11 3-3 12-26 5-12 9-10 29-57	54.8% 27.3% 100% 46.2% 41.7% 90% 50.9% 34.8%
NO. Name 1 Jayden Gardr 5 Ben Vander P 0 Kihei Clark 2 Reece Beekm 4 Armaan Frank 13 Ryan Dunn 11 Isaac McKnee	Yas F G nan G klin G	Min 21:43 29:33 35:48 34:41 32:44 24:24 16:47	FG M-A 5-6 4-11 7-14 4-10 6-9 1-4 2-3	H-3 (6-2) 3P M-A 0-0 2-7 2-5 1-3 2-3 0-3 1-2	FT M-A 2-3 0-0 4-4 2-2 1-1 1-1 2-2	Re or 1 1 1 0 1 0 1 0	DR 3 6 2 2 5 2 1	nds TOT 4 7 2 3 5 3 1	Fo PF 3 1 0 1 1 1 2	Uls FD 2 4 2 4 1 1	12 10 20 11 15 3 7	AS 1 3 5 7 1 1 1	TO 2 1 1 0 0 1 0	ST 1 1 1 1 2 0	Foul Blo BS 0 1 1 0 3 0	DCKS BA 0 2 1 1 0 0 0	+/- 5 1 12 16 8 15 -6	S 1 st F 2 nd F 3 F GM F 3 3	FG% 3PT% FT% FG% 3PT% FG% 3PT% FT%	17-31 3-11 3-3 12-26 5-12 9-10 29-57 8-23 12-13	54.8% 27.3% 100% 46.2% 41.7% 90% 50.9% 34.8% 92.3%
NO. Name 1 Jayden Gardr 5 Ben Vander P 0 Kihei Clark 2 Reece Beekm 4 Armaan Franh 13 Ryan Dunn 11 Isaac McKnee 21 Kadin Shedric	Yas F G nan G klin G	Min 21:43 29:33 35:48 34:41 32:44 24:24 16:47	FG M-A 5-6 4-11 7-14 4-10 6-9 1-4 2-3	H-3 (6-2) 3P M-A 0-0 2-7 2-5 1-3 2-3 0-3 1-2	FT M-A 2-3 0-0 4-4 2-2 1-1 1-1 2-2	Re OR 1 1 1 0 1 0 1 0 1 0 0 0	bour DR 3 6 2 2 5 2 1 1 1	nds TOT 4 7 2 3 5 3 1 1	Fo PF 3 1 0 1 1 1 2	Uls FD 2 4 2 4 1 1	12 10 20 11 15 3 7 0	AS 1 3 5 7 1 1 1	TO 2 1 1 0 0 1 0 0	ST 1 1 1 1 2 0	Foul Blo BS 0 1 1 0 3 0	DCKS BA 0 2 1 1 0 0 0	+/- 5 1 12 16 8 15 -6	S 1 st F 2 nd F 3 F GM F 3 3	FG% 3PT% FT% FG% 3PT% FG% 3PT% FT%	17-31 3-11 3-3 12-26 5-12 9-10 29-57 8-23 12-13	54.8% 27.3% 100% 46.2% 41.7% 90% 50.9% 34.8% 92.3%
NO. Name 1 Jayden Gardr 5 Ben Vander P 0 Kihei Clark 2 Reece Beekm 4 Armaan Franh 13 Ryan Dunn 11 Isaac McKnee 21 Kadin Shedric Team	Yas F G nan G klin G	Min 21:43 29:33 35:48 34:41 32:44 24:24 16:47	FG M-A 5-6 4-11 7-14 4-10 6-9 1-4 2-3 0-0	I-3 (6-2) 3P M-A 0-0 2-7 2-5 1-3 2-3 0-3 1-2 0-0	FT M-A 2-3 0-0 4-4 2-2 1-1 1-1 2-2 0-0	Re or 1 1 0 1 0 1 0 0 3	bour DR 3 6 2 2 5 2 1 1 1	nds TOT 4 7 2 3 5 3 1 1 1 4	Fo PF 3 1 1 1 2 0	FD 2 2 4 2 1 1 1 0	12 10 20 11 15 3 7 0 0	AS 1 3 5 7 1 1 1 1 0 19	TO 2 1 1 0 0 1 0 0 0 5	ST 1 1 1 1 2 0 1 7	Fou Blc BS 0 0 1 1 0 3 0 0 0 5	BA 0 0 2 1 1 0 0 0 2 4	+/- 5 1 12 16 8 15 -6 -1	S 1 st F 3 F 2 nd F 3 F GM F 3 F	FG% 3PT% FT% FG% 3PT% FG% 3PT% FT%	17-31 3-11 3-3 12-26 5-12 9-10 29-57 8-23 12-13	54.8% 27.3% 100% 46.2% 41.7% 90% 50.9% 34.8% 92.3%
NO. Name 1 Jayden Gardr 5 Ben Vander P 0 Kihei Clark 2 Reece Beekm 4 Armaan Franh 13 Ryan Dunn 11 Isaac McKnee 21 Kadin Shedric Team	Yas F G nan G klin G	Min 21:43 29:33 35:48 34:41 32:44 24:24 16:47	FG M-A 5-6 4-11 7-14 4-10 6-9 1-4 2-3 0-0 29-57	-3 (6-2) 3P M-A 0-0 2-7 2-5 1-3 2-3 0-3 1-2 0-0 8-23	FT M-A 2-3 0-0 4-4 2-2 1-1 1-1 2-2 0-0 12-13	Re OR 1 1 1 0 1 0 1 0 3 7	bour DR 3 6 2 2 5 2 1 1 1 23	nds <u>Tot</u> 4 7 2 3 5 3 1 1 4 30	Fo PF 3 1 0 1 1 1 2 0 9	Puls FD 2 2 4 2 1 1 1 0	12 10 20 11 15 3 7 0 0 7 8	AS 1 3 5 7 1 1 1 0 19 Te	TO 2 1 1 0 0 1 0 0 0 5 sechn	ST 1 1 1 1 1 2 0 1 1 7 7	Foul Blc BS 0 0 1 1 1 0 3 0 0 0 5 Foul	Is::N	+/- 5 1 12 16 8 15 -6 -1	S 1 st F 3 F 2 nd F 3 F GM F 3 F	FG% 3PT% FT% FG% 3PT% FG% 3PT% FT%	17-31 3-11 3-3 12-26 5-12 9-10 29-57 8-23 12-13	54.8% 27.3% 100% 46.2% 41.7% 90% 50.9% 34.8% 92.3%
NO. Name 1 Jayden Gardr 5 Ben Vander P 0 Kihei Clark 2 Reece Beekr 4 Armaan Frank 13 Ryan Dunn 11 Isaac McKnee 21 Kadin Shedhic Tearn Totals Biggest lead	Mas F G nan G klin G ely k VAT 2 (1 st 7:57) 1.	Min 21:43 29:33 35:48 34:41 32:44 24:24 16:47 04:20	FG M-A 5-6 4-11 7-14 4-10 6-9 1-4 2-3 0-0 29-57	I-3 (6-2) 3P M-A 0-0 2-7 2-5 1-3 2-3 0-3 1-2 0-0	FT M-A 2-3 0-0 4-4 2-2 1-1 1-1 2-2 0-0 12-13 from	Re OR 1 1 1 0 1 0 1 0 3 7	bour DR 3 6 2 2 5 2 1 1 1	nds TOT 4 7 2 3 5 3 1 1 4	Fo PF 3 1 0 1 1 1 2 0 9	Puls FD 2 2 4 2 1 1 1 0	12 10 20 11 15 3 7 0 0 7 8	AS 1 3 5 7 1 1 1 1 1 1 1 1 1 0 To by P	TO 2 1 1 0 0 1 0 0 5 5 echn	ST 1 1 1 1 1 2 0 1 1 7 iical	Foul Blc BS 0 0 1 1 1 0 3 0 0 0 5 Foul orin	Is::N BA 0 0 2 1 1 0 0 0 4 Is::N g	+/- 5 1 12 16 8 15 -6 -1	S 1 st F 3 F 2 nd F 3 F GM F 3 F	FG% 3PT% FT% FG% 3PT% FG% 3PT% FT%	17-31 3-11 3-3 12-26 5-12 9-10 29-57 8-23 12-13	54.8% 27.3% 100% 46.2% 41.7% 90% 50.9% 34.8% 92.3%
NO. Name 1 Jayden Gardr 5 Ben Vander P 0 Kihei Clark 2 Reece Beekr 4 Armaan Frank 13 Ryan Dunn 11 Isaac Medric Team Totals	Mas F G nan G klin G ely k VAT 2 (1 st 7:57) 1.	Min 21:43 29:33 35:48 34:41 32:44 24:24 16:47 04:20	FG M-A 5-6 4-11 7-14 4-10 6-9 1-4 2-3 0-0 29-57 29-57	-3 (6-2) 3P M-A 0-0 2-7 2-5 1-3 2-3 0-3 1-2 0-0 8-23 Points	FT M-A 2-3 0-0 4-4 2-2 1-1 1-1 2-2 0-0 12-13 from	Re OR 1 1 1 0 1 0 1 0 3 7	bour DR 3 6 2 2 1 1 1 23 VAT	nds TOT 4 7 2 3 5 3 1 1 4 30 UV	Fo PF 3 1 0 1 1 1 2 0 9 9	Per	12 10 20 11 15 3 7 0 0 78	AS 1 3 5 7 1 1 1 1 1 1 9 To by P 1st	TO 2 1 1 0 0 1 0 0 5 sechn eriog	ST 1 1 1 1 1 2 0 1 1 7 iical d Sc d	Fou Blc BS 0 0 1 1 1 0 3 0 0 5 Fou orin	Is::N BA 0 0 2 1 1 0 0 0 4 Is::N g	+/- 5 1 12 16 8 15 -6 -1	S 1 st F 3 F 2 nd F 3 F GM F 3 F	FG% 3PT% FT% FG% 3PT% FG% 3PT% FT%	17-31 3-11 3-3 12-26 5-12 9-10 29-57 8-23 12-13	54.8% 27.3% 100% 46.2% 41.7% 90% 50.9% 34.8% 92.3%
NO. Name 1 Jayden Gardr 5 Ben Vander P 0 Kihel Clark 2 Reece Beekr 4 Armaan Frant 11 Isaac McKnet 21 Kadin Shedric Team Totals Biggest lead Best Scoring Run Lead Changes	Mas F G nan G klin G ely k VAT 2 (1 st 7:57) 1.	Min 21:43 29:33 35:48 34:41 32:44 24:24 16:47 04:20 UVA 4 (2 nd 3	FG M-A 5-6 4-11 7-14 4-10 6-9 1-4 2-3 0-0 29-57 (52) 46)	I-3 (6-2) 3Р №-А 0-0 2-7 2-5 1-3 2-3 0-3 1-2 0-0 8-23 8-23 Роіпts	FT M-A 2-3 0-0 4-4 2-2 1-1 1-1 2-2 0-0 12-13 from rers	Re or 1 1 0 1 0 1 0 0 3 7	bour DR 3 6 2 2 5 2 1 1 1 23 VAT 8 22 6	nds TOT 4 7 2 3 5 3 1 1 4 30 UV/ 13 36 11	Fo PF 3 1 0 1 1 1 2 0 9 9	Puls FD 2 2 4 2 1 1 1 0	12 10 20 11 15 3 7 0 0 78	AS 1 3 5 7 1 1 1 1 1 1 1 1 1 0 To by P	TO 2 1 1 0 0 1 0 0 5 5 echn	ST 1 1 1 1 1 2 0 1 1 7 iical d Sc d	Foul Blc BS 0 0 1 1 1 0 3 0 0 0 5 Foul orin	Is::N BA 0 0 2 1 1 0 0 0 4 Is::N g	+/- 5 1 12 16 8 15 -6 -1	S 1 st F 3 F 2 nd F 3 F GM F 3 F	FG% 3PT% FT% FG% 3PT% FG% 3PT% FT%	17-31 3-11 3-3 12-26 5-12 9-10 29-57 8-23 12-13	54.8% 27.3% 100% 46.2% 41.7% 90% 50.9% 34.8% 92.3%
No. Name Jayden Gardr Jayden Gardr Sen Vander P Kihei Clark Recece Beekt Armaan Frant Ryan Dunn It Isaac McKnet Z1 Kadin Shedric Team Totals Biggest lead Best Scoring Run	Tas F G nan G G olin G ely k VAT 2 (1 st 7:57) 1: 11(1 st 7:57) 5	Min 21:43 29:33 35:48 34:41 32:44 24:24 16:47 04:20 UVA 4 (2 nd 3	FG M-A 5-6 4-11 7-14 4-10 6-9 1-4 2-3 0-0 29-57 (52) 46)	1-3 (6-2) 3P M-A 0-0 2-7 2-5 1-3 2-3 0-3 1-2 0-0 8-23 8-23 Points Furnov Paint	FT M-A 2-3 0-0 4-4 2-2 1-1 1-1 2-2 0-0 12-13 from rers	Re or 1 1 0 1 0 1 0 0 3 7	bour DR 3 6 2 2 2 1 1 1 23 VAT 8 22	nds TOT 4 7 2 3 5 3 1 1 4 30 UV/ 13 36	Fo PF 3 1 0 1 1 1 2 0 9 9	Per	12 10 20 11 15 3 7 0 0 7 8 7 7 0 0 7 8	AS 1 3 5 7 1 1 1 1 1 1 1 9 To by P 1st	TO 2 1 1 0 0 1 0 0 5 sechn eriog	ST 1 1 1 1 1 1 2 0 1 7 iical d Sc d 7	Fou Blc BS 0 0 1 1 1 0 3 0 0 5 Fou orin	Is::N BA 0 0 2 1 1 0 0 0 4 Is::N g	+/- 5 1 12 16 8 15 -6 -1	S 1 st F 3 F 2 nd F 3 F GM F 3 F	FG% 3PT% FT% FG% 3PT% FG% 3PT% FT%	17-31 3-11 3-3 12-26 5-12 9-10 29-57 8-23 12-13	54.8% 27.3%

GAME 19: CLEMSON

	Por	ord: 11	9 (1.7			1/23 L	ttlejohn	Colis	eum,	Clem					0	fficials	: Roger Ayers,	Attend	ration: 2:1 ance: 9,00 ns, Jeff Pc
		FG	3P	FT	Re	ebou	nds	Fo	uls		••			Blo	cks		Shooti	ng By Pe	riod
	Min	M-A	M-A	M-A	OR	DR	тот	PF	FD	IP	AS	10	SI	BS	BA	+/-	1 st FG%	12-28	42.9%
F	26:42	5-10	1-3	2-3	0	8	8	2	3	13	1	1	1	1	1	3	3PT%	4-11	36.4%
F	33:14	3-6	0-1	2-2	1	4	5	3	4	8	7	4	2	0	1	0	FT%	3-3	100%
G	36:43	2-8	2-7	0-0	0	4	4	0	1	6	3	2	1	0	0	-2	2nd FG%	6-25	24.0%
G	35:40	2-14	1-7	2-2	1	6	7	2	2	7	2	3	4	0	1	0	3PT%	2-11	18.2%
G	19:52	0-6	0-2	0-0	2	1	3	2	0	0	0	1	0	0	0	-4	FT%	5-9	55.6%
	27:45	2-3	2-2	0-0	0	1	1	1	1	6	0	0	1	0	0	3	GM FG%	18-53	34.0%
	15:11	4-6	0-0	2-5	0	3	3	4	3	10	0	1	0	1	1	0	3PT%	6-22	27.3%
	04:53	0-0	0-0	0-0	0	0	0	1	0	0	0	1	0	0	0	-5	FT%	8-12	66.7%
					3	0	3			0		1					Dead	Ball Rebo	unds: 1, 0
		18-53	6-22	8-12	7	27	34	15	14	50	13	14	9	2	4	-1			
	G G	Min F 26:42 F 33:14 G 36:43 G 35:40 G 19:52 27:45 15:11 04:53	FG Min M-A F 26:42 5-10 G 36:33:14 3-6 G 35:40 2-14 G 19:52 0-6 27:45 2-3 15:11 4-6 04:53 0-0	FG 3P Min M-A M-A F 26:42 5:10 1:3 F 36:43 2:8 2:7 G 35:40 2:14 1:7 G 35:40 2:14 1:7 G 35:40 2:14 1:7 G 19:52 0:6 0:2 27:45 2:3 2:2 15:11 4:6 0:0 04:53 0:0 0:0 0:0 0:0 0:0	Beconstructure Fig. SP G SP Istal Min Max Max	0.12 FG 3P FT P FG 3P FT P FT P Min Wa M Ma 00 Ava Ma 00 F 2042 5:10 1:3 2:3 0 F 33:14 36 0:1 2:2 0 0 G 35:40 2:4 1:7 2:2 0:0 0 G 35:40 2:4 1:7 2:2 0:0 0 15:11 46 0:4 0:4 0:4 0:0 0:453 0:0 0:0 0:0 0:0 0:0 0:0	Field 30 97 Record: 1 <th1< th=""> 1 1 <!--</td--><td>Image: block of the state of the</td><td>Min FG PF Resource FG PG PG</td><td>FC 37 FO 80 7 Reburdte Fouls 80 1 FC 38 14 Ma Ma Na <</td><td>Field Field Second 1:1:5 Condition 1:1:5< Conditio 1:1:5<<</td><td>National Stratter Str</td><td>Min Ma Ma</td><td>Min FG PI Resource Form Form Sa To Sa F2322 Starts Sa 20 3 4 1 1 1 1 1 1 1 1 1 4 2 3 13 1 1 1 1 4 2 3 13 1 1 1 4 2 3 13 1 1 1 4 2 3 13 1 1 1 4 2 3 13 1 1 1 4 2 3 13 1 1 1 4 2 3 3 1 1 1 4 2 3 4 3 1 1 1 4 2 3 4 1 1 1 1 1 1 1 1 1 1 1 1 1 1 1 1 1 1</td><td>Form Form <th< td=""><td>Min Ka Ma Ma</td><td>Min Ko Bit Horizotta Horizotta</td><td>Min Ko Bit Min Ko Bit Foul Fou</td><td>Virginia Jech at Clemson <thjech at="" clemson<="" th=""> Jech at Clemson</thjech></td></th<></td></th1<>	Image: block of the state of the	Min FG PF Resource FG PG PG	FC 37 FO 80 7 Reburdte Fouls 80 1 FC 38 14 Ma Ma Na <	Field Field Second 1:1:5 Condition 1:1:5< Conditio 1:1:5<<	National Stratter Str	Min Ma Ma	Min FG PI Resource Form Form Sa To Sa F2322 Starts Sa 20 3 4 1 1 1 1 1 1 1 1 1 4 2 3 13 1 1 1 1 4 2 3 13 1 1 1 4 2 3 13 1 1 1 4 2 3 13 1 1 1 4 2 3 13 1 1 1 4 2 3 13 1 1 1 4 2 3 3 1 1 1 4 2 3 4 3 1 1 1 4 2 3 4 1 1 1 1 1 1 1 1 1 1 1 1 1 1 1 1 1 1	Form Form <th< td=""><td>Min Ka Ma Ma</td><td>Min Ko Bit Horizotta Horizotta</td><td>Min Ko Bit Min Ko Bit Foul Fou</td><td>Virginia Jech at Clemson <thjech at="" clemson<="" th=""> Jech at Clemson</thjech></td></th<>	Min Ka Ma Ma	Min Ko Bit Horizotta Horizotta	Min Ko Bit Min Ko Bit Foul Fou	Virginia Jech at Clemson Jech at Clemson <thjech at="" clemson<="" th=""> Jech at Clemson</thjech>

Jiem	SON - 51		ne	cora: 16	-4 (0-1)															
				FG	3P	FT	Re	bou	nds	Fo	uls	то		то	ст	Blo	cks	+/-	Shoot	ing By Pe	eriod
NO.	Name		Min	M-A	M-A	M-A	OR	DR	тот	PF	FD		AS	10	31	BS	BA	+/*	1 st FG%	9-27	33.3%
4	Ian Schieffelin	F	29:46	1-6	0-2	4-4	1	3	4	3	4	6	1	2	1	1	1	7	3PT%	2-9	22.2%
5	Hunter Tyson	F	37:28	4-10	2-7	2-2	0	10	10	1	1	12	1	3	1	0	0	-2	FT%	6-8	75%
24	PJ Hall	F	31:02	7-15	1-3	5-6	0	8	8	2	6	20	0	3	3	1	1	12	2 nd FG%	9-20	45.0%
0	Josh Beadle	G	15:21	0-1	0-1	0-0	0	2	2	3	0	0	1	2	0	1	0	-9	3PT%	1-9	11.1%
11	Brevin Galloway	G	28:41	1-4	0-3	1-2	0	0	0	1	3	3	3	3	2	0	0	-1	FT%	6-7	85.7%
22	RJ Godfrey		10:14	2-3	0-0	0-0	1	1	2	0	0	4	0	1	0	1	0	-6	GM FG%	18-47	38.3%
10	Ben Middlebrooks		08:58	0-2	0-0	0-0	1	3	4	2	0	0	0	3	0	0	0	-11	3PT%	3-18	16.7%
21	Chauncey Wiggins		15:26	0-1	0-0	0-0	0	0	0	0	0	0	1	0	2	0	0	8	FT%	12-15	80.0%
2	Dillon Hunter		23:04	3-5	0-2	0-1	0	3	3	2	1	6	1	0	1	0	0	7	Dead	Ball Rebo	unds: 1, I
Tear	n						1	1	2			0		0							
Tota	ls			18-47	3-18	12-15	4	31	35	14	15	51	8	17	10	4	2	1			

18-47 3-18 12-15 4 31 35 14 15 51 8 17 10 4 2 1 Technical Fouls:NONE

	VTU	CLE			CLE				
Biggest lead		et	Points from			Period	by P	eriod S	Scoring
	7 (2 nd 19:09)	/	Turnovers	18	17		1st	2nd	TOT
Best Scoring Run	8(1 st 1:34)	8(2 nd 8:44)	Paint	24	22			40	50
Lead Changes	5		Second Chance	2	4	VTU	31	19	50
Times Tied	4		Fast Breaks	7	7	CLE	26	25	51
Time with Lead	15:12	17:42	Bench	16	10	ULE	20	25	51

GAME 20: DUKE

NCAA							D1	I Baske Jke at Cassell 2022-23	Virg Colise	j inia um, Bl	Tec acksbu	h							Game Du Attend	me: 7:00 F uration: 2: dance: 8,9
																Offici	als: Kç	Kissinger, Keith	Kimble, T	erry Ogles
Duke - 75			Rec	FG	-6 (5-4) 3P	FT	Rel	bound	le E	ouls					Blo	cke		Shooti	ng By P	oriod
NO. Name		M	lin	M-A	M-A	M-A	OR		-	F FD		AS	то	ST	BS	RA	+/-	1st FG%	16-32	50.0%
0 Dario Whit	bead		.24	4-6	2-2	0-0	0	0 0			10	1	2	0	0	0	0	3PT%	3-10	30.0%
25 Mark Mitch			:59	3-6	1-2	1-2	0	1 1			8	2	2	0	1	0	2	FT%	3-3	100%
15 Ryan Your			:30	4-6	0-0	0-0	2	6 8			8	1	1	1	0	0	1	and FG%	13-28	46.4%
30 Kyle Filipo			:53	9-17	4-8	7-9	3	7 1			29	2	1	2	1	2	5	2.00 T G 78	6-13	46.2%
5 Tyrese Pro		G 31		4-12	2-6	0-0	2	2 4			10	7	1	1	1	0	8	5P1%	5-9	40.27
1 Dereck Liv			:30	2-3	0-0	0-0	1	1 2			4	0	0	0	0	0	-4	GM EG%	29-60	48.39
3 Jeremy Ro			:18	3-9	0-4	0-1	0	2 2			6	3	0	0	0	0	-7	3PT%	29-00 9-23	40.37
13 Jacob Gra		09		0-1	0-1	0-0	0	1 1			0	1	0	0	0	0	-17	FT%	8-12	66.79
2 Javlen Bla			:52	0-0	0-0	0-0	0	0 0			0	0	0	0	0	0	-3		Ball Reb	
Team	.63	04	.02	0-0	0-0	0.0	1	1 2			0	0	0	0	0	0	-5	Dead	ball neor	ounds: 3,
												17	7	4		-				
			Rec	29-60		8-12	9	21 3	0 17		75 Tech		'		3 oach	2 1 2 nd	-3 16:24			
/irginia Tech - 78		м		FG	2-8 (2-7) 3P	FT	R	ebou	nds	Fou	Tech	nical	Fou	Is:R	oach	ocks			ng By P	
/irginia Tech - 78 NO. Name	0	M	in	FG M-A	2-8 (2-7) 3P M-A	FT M-A	R	eboui R DR	nds TOT	Foul PF F	Tech	nical AS	Fou	Is:R	Blo	DCks	+/-	1 st FG%	17-25	68.0%
/irginia Tech - 78 NO. Name 21 Grant Basi	-	F 37:	in :29	FG	2-8 (2-7) 3P	FT	R	ebour R DR 7	nds TOT 8	Foul PF F	Tech	AS	Fou 5 TO 3	Is:R	oach Ble BS 2	DCks BA	+/-			68.0% 70.0%
/irginia Tech - 78 NO. Name 21 Grant Basi 25 Justyn Mu	ts	F 37: F 29:	in :29 :33	FG M-A 10-15	-8 (2-7) 3P M-A 1-2	FT M-A 3-4	R 01 1	ebour R DR 7 1	nds TOT 8 2	Foul PF F 3 4	Tech Is TI 4 24 4 9	AS	Fou	Is:R	Blo	DCks	+/- -2 -5	1 st FG% 3PT% FT%	17-25 7-10	68.0% 70.0% 50%
/irginia Tech - 78 NO. Name 21 Grant Basi	ts	F 37: F 29:	in :29 :33 :19	FG M-A 10-15 4-6	2-8 (2-7) 3P M-A 1-2 0-0	FT M-A 3-4 1-5	R oi 1	ebour R DR 7 1 2	nds TOT 8 2 4	Foul PF F 3 - 4 - 2 -	Tech	nical AS 1 2 6 2	Fou 5 TC 3 2	0 ST	oach Bla BS 2 0	DCks BA 0 2	+/-	1 st FG% 3PT% FT% 2 nd FG%	17-25 7-10 4-8 11-24	68.09 70.09 509 45.89
Virginia Tech - 78 NO. Name 21 Grant Basi 25 Justyn Mur 15 Lynn Kidd	oor	F 37: F 29: C 20: G 40:	in :29 :33 :19 :00	FG M-A 10-15 4-6 2-5	2-8 (2-7) 3P M-A 1-2 0-0 0-0	FT M-A 3-4 1-5 0-0	R 01 1 1 2	ebour R DR 7 1 2 2	nds TOT 8 2 4 2	Foul 9F F 3 - 4 - 2 0	Tech Is TI 4 24 4 9 0 4	AS	Fou 5 TC 3 2 0	Is:R	oach Blo BS 2 0 0	0 2 0 0 0 0 0 0 0 0 0 0 0 0 0 0 0 0 0 0	+/- -2 -5 2	1 st FG% 3PT% FT%	17-25 7-10 4-8	68.09 70.09 509 45.89
Virginia Tech - 78 NO. Name 21 Grant Basi 25 Justyn Mu 15 Lynn Kidd 0 Hunter Cat	oor	F 37: F 29: C 20: G 40:	in :29 :33 :19 :00 :47	FG M-A 10-15 4-6 2-5 5-10		FT M-A 3-4 1-5 0-0 0-1	R 01 1 2 0	ebour 7 1 2 2	nds TOT 8 2 4 2 2	Foul PF F 3 - 4 - 2 - 0 - 1 -	Tech 15 TI 4 24 4 9 0 4 4 15 2 16	AS	Fou 5 TC 3 2 0 0	Is:R 0 1 0 2 2	oach Bla BS 2 0 0 0	0 0 0 0 0 0 0 1	+/- -2 -5 2 3	1 st FG% 3PT% FT% 2 nd FG% 3PT% FT%	17-25 7-10 4-8 11-24 3-9 8-11	68.09 70.09 509 45.89 33.39 72.79
Virginia Tech - 78 NO. Name 21 Grant Basi 25 Justyn Mid 15 Lynn Kidd 0 Hunter Cat 3 Sean Pedu 2 MJ Collins	oor i	F 37: F 29: C 20: G 40: G 38:	in :29 :33 :19 :00 :47 :45	FG M-A 10-15 4-6 2-5 5-10 4-8	2-8 (2-7) 3P M-A 1-2 0-0 0-0 5-10 3-5	FT M-A 3-4 1-5 0-0 0-1 5-5	R 01 1 2 0 0 0	ebour R DR 7 1 2 2 2 2 4	nds TOT 8 2 4 2 2 5	Foul 9F F 3 4 2 1 0 4 3 3	Tech 15 TI 4 24 4 9 0 4 4 15	nical AS 4 2 6 2 5 0 5 5	Fou 5 TC 3 2 0 2	0 5T 0 1 0 2	0ach Bla BS 2 0 0 0 0 0	0 2 0 0 2 0 0	+/- -2 -5 2 3	1 st FG% 3PT% FT% 2 nd FG% 3PT%	17-25 7-10 4-8 11-24 3-9	68.09 70.09 509 45.89 33.39 72.79 57.19
Virginia Tech - 78 NO. Name 21 Grant Basi 25 Justyn Mut 15 Lynn Kidd 0 Hunter Cat 3 Sean Pedu 2 MJ Collins	oor (la (F 37: F 29: C 20: G 40: G 38: 21:	in :29 :33 :19 :00 :47 :45 :56	FG M-A 10-15 4-6 2-5 5-10 4-8 2-4		FT M-A 3-4 1-5 0-0 0-1 5-5 1-2	R 01 1 1 2 0 0 0	ebour 7 1 2 2 4 1	nds TOT 8 2 4 2 2 5 1	Foul PF F 3 4 2 1 0 4 3 3	Tech Is TI 4 24 4 9 0 4 4 15 2 16 2 6	AS	Fou 5 TC 3 2 0 0 2 1	Is:R	oach Bla BS 2 0 0 0 0 0 0 0 0	0 2 0 0 0 0 1 0	+/- -2 -5 2 3 1 10	1 st FG% 3PT% FT% 2 nd FG% 3PT% FT% GM FG%	17-25 7-10 4-8 11-24 3-9 8-11 28-49	68.09 70.09 509 45.89 33.39 72.79 57.19 52.69
Virginia Tech - 78 NO. Name 21 Grant Basi 25 Justyn Mur 15 Lynn Kidd 0 Hunter Cat 3 Sean Pedu 2 MJ Collins 4 Mylyjael Pi 13 Darius Mar	oor (la (F 37: F 29: C 20: G 40: G 38: 21: 05:	in :29 :33 :19 :00 :47 :45 :56	FG M-A 10-15 4-6 2-5 5-10 4-8 2-4 1-1		FT M-A 3-4 1-5 0-0 0-1 5-5 1-2 2-2	R 01 1 2 0 0 1 0 0	ebour 7 1 2 2 2 4 1 0	nds TOT 8 2 4 2 2 5 1	Foul PF F 3 4 2 1 0 4 3 3	Tech Is TI 4 24 4 9 0 4 4 15 2 16 2 6 1 4	AS	Fou 5 TC 3 2 0 2 1 2	Is:R	oach Bid BS 2 0 0 0 0 0 0 0 0 0 0 0 0 0	0 0 0 0 0 0 0 1 0 0 0 0 0 0 0 0 0 0	+/- -2 -5 2 3 1 10 6	1 st FG% 3PT% FT% 2 nd FG% 3PT% FT% GM FG% 3PT% FT%	17-25 7-10 4-8 11-24 3-9 8-11 28-49 10-19	68.09 70.09 509 45.89 33.39 72.79 57.19 52.69 63.29
Virginia Tech - 78 NO. Name 21 Grant Basi 25 Justyn Mu 15 Lynn Kidd 0 Hunter Cat 3 Sean Pedu 2 MJ Collins 34 Mylyael Pi 13 Darius Mar Team	oor (la (F 37: F 29: C 20: G 40: G 38: 21: 05:	in :29 :33 :19 :00 :47 :45 :56 :11	FG M-A 10-15 4-6 2-5 5-10 4-8 2-4 1-1		FT M-A 3-4 1-5 0-0 0-1 5-5 1-2 2-2	R 01 1 1 2 0 0 0 0 0 0 0 0 0 0 0 0 0 0	ebour R DR 7 1 2 2 4 1 0 3	nds TOT 8 2 4 2 5 1 0 3	Foul PF F 3 4 2 1 0 4 3 3	Tech Is TI 4 24 4 9 0 4 4 15 2 16 2 6 1 4 0 0 0	nical P AS 6 2 6 0 5 1 0 0	Fou 3 2 0 0 2 1 2 0 1 2 0 1 2 0 1	Is:R	oach Bid BS 2 0 0 0 0 0 0 0 0 0 0 0 0 0	0 0 0 0 0 0 0 1 0 0 0 0 0 0 0 0 0 0	+/- -2 -5 2 3 1 10 6	1 st FG% 3PT% FT% 2 nd FG% 3PT% FT% GM FG% 3PT% FT%	17-25 7-10 4-8 11-24 3-9 8-11 28-49 10-19 12-19	68.09 70.09 509 45.89 33.39 72.79 57.19 52.69 63.29
25 Justyn Mur 15 Lynn Kidd 0 Hunter Cat 3 Sean Pedu 2 MJ Collins 34 Mylyjael Pe 13 Darius Mar	oor (la (F 37: F 29: C 20: G 40: G 38: 21: 05:	in :29 :33 :19 :00 :47 :45 :56 :11	FG M-A 10-15 4-6 2-5 5-10 4-8 2-4 1-1 0-0	8-8 (2-7) 3P M-A 1-2 0-0 0-0 5-10 3-5 1-2 0-0 0-0 0-0	FT M-A 3-4 1-5 0-0 0-1 5-5 1-2 2-2 0-0	R 01 1 1 2 0 0 0 0 0 0 0 0 0 0 0 0 0 0	ebour R DR 7 1 2 2 4 1 0 3	nds TOT 8 2 4 2 5 1 0 3	Foul PF F 3 - 4 - 2 - 1 - 3 - 3 - 3 - 0 - 1 - 3 - 0 - 1 - 3 - 0 - 1 - 3 - 0 - 1 - 1 - 1 - 1 - 1 - 1 - 1 - 1	Tech Is TI 4 24 4 9 0 4 4 15 2 16 2 6 1 4 0 0 0	AS	Fou Fou 3 2 0 0 2 1 2 0 1 1 1 1 1	ST 0 1 0 2 2 0 0 0 5	0ach Bla BS 2 0 0 0 0 0 0 0 0 0 0 0 0 0	BA 0 2 0 0 1 0 0 0 0 0 3	+/- -2 -5 2 3 1 10 6 0	1 st FG% 3PT% FT% 2 nd FG% 3PT% FT% GM FG% 3PT% FT%	17-25 7-10 4-8 11-24 3-9 8-11 28-49 10-19 12-19	68.09 70.09 509 45.89 33.39 72.79 57.19 52.69 63.29
Virginia Tech - 78 NO. Name 21 Grant Basi 25 Justyn Mut 5 Lynn Kidd 0 Hunter Cat 3 Sean Pedu 2 MJ Collins 34 Mylyjael Pi 13 Darius Mar Team	oor (la (F 37: F 29: C 20: G 40: G 38: 21: 05: 06:	in 29 33 19 00 47 45 56 11	FG M-A 10-15 4-6 2-5 5-10 4-8 2-4 1-1 0-0 28-49		FT M-A 3-4 1-5 0-0 0-1 5-5 1-2 2-2 0-0 12-1	R 01 1 2 0 0 0 0 0 0 0 0 0 0 0 0 0 0 0 0	ebour R DR 7 1 2 2 4 1 0 3 22	nds ToT 8 2 4 2 2 5 1 0 3 2 27	Foul PF F 3 4 2 1 0 4 1 2 3 7 0 1 16 1	Tech Is D T 4 24 4 9 0 4 4 15 2 6 1 4 0 0 0 0 7 78	AS AS AS AS AS AS AS AS AS AS AS AS AS A	5 TC 3 2 0 0 2 1 2 0 1 1 5 111 s 111	ST 0 1 0 1 0 2 2 2 0 0 0 0 5 5	0ach Bld BS 2 0 0 0 0 0 0 0 0 0 0 0 0 0 0 0 7 5 0	0 2 1 2 1 2 1 2 1 2 1 2 1 2 1 2 1 2 1 2	+/- -2 -5 2 3 1 10 6 0	1 st FG% 3PT% FT% 2 nd FG% 3PT% FT% GM FG% 3PT% FT%	17-25 7-10 4-8 11-24 3-9 8-11 28-49 10-19 12-19	68.09 70.09 509 45.89 33.39 72.79 57.19 52.69 63.29
Virginia Tech - 78 NO. Name 21 Grant Basi 25 Justyn Mu 15 Lynn Kidd 0 Hunter Cat 3 Sean Pedu 2 MJ Collins 4 Mykjael Pi 13 Darius Mar Team Totals	teat Duke	F 37: F 29: C 20: G 40: G 38: 21: 05: 06: He	in :29 :33 :19 :00 :47 :45 :56 :11	FG M-A 10-15 4-6 2-5 5-10 4-8 2-4 1-1 0-0 28-49 S		FT M-A 3-4 1-5 0-0 0-1 5-5 1-2 2-2 2-2 0-0 12-1	R 01 1 2 0 0 0 0 0 0 0 0 0 0 0 0 0 0 0 0	ebour R DR 7 1 2 2 4 1 0 3 22 Duke	nds TOT 8 2 4 2 5 1 0 3 27 Hokia	Foul PF F 3 4 2 1 0 4 1 2 3 7 0 1 16 1	Tech Is TI 4 24 4 9 0 4 4 15 2 16 2 6 1 4 0 0 0	AS AS AS AS AS AS AS AS AS AS AS AS AS A	5 TO 3 2 0 0 2 1 2 0 1 5 111 7 Per	ST 0 1 0 2 2 0 0 0 0 5 5 iical	0ach Bla BS 2 0 0 0 0 0 0 0 0 0 0 0 0 0 0 0 0 0 0	2 2 nd 0 2 0 2 0 0 1 0 0 0 1 0 0 0 1 1 1 3 1 5::N	+/- -2 -5 2 3 1 10 6 0	1 st FG% 3PT% FT% 2 nd FG% 3PT% FT% GM FG% 3PT% FT%	17-25 7-10 4-8 11-24 3-9 8-11 28-49 10-19 12-19	68.09 70.09 509 45.89 33.39 72.79 57.19 52.69 63.29
Virginia Tech - 78 NO. Name 21 Grant Basi 25 Justyn Mu 15 Lynn Kidd 0 Hunter Cat 3 Sean Pedu 2 MJ Collins 34 Mylyjael Pi 13 Darius Mar Team Totals Biggest lead	teat Idox Duke 7 (1 st 18:41)	F 37: F 29: C 20: G 40: G 38: 21: 05: 06: Ho 13 (1	in :29 :33 :19 :00 :47 :45 :56 :11 okie: 1 st 2:	Cord: 12 FG 10-15 4-6 2-5 5-10 4-8 2-4 1-1 0-0 28-49 28-49		FT M-A 3-4 1-5 0-0 0-1 5-5 1-2 2-2 2-2 0-0 12-1	R 01 1 2 0 0 0 0 0 0 0 0 0 0 0 0 0 0 0 0	ebour 7 1 2 2 4 1 0 3 22 4 1 0 3 22 8	nds ToT 8 2 4 2 5 1 0 3 27 Hokia 8	Foul PF F 3 4 2 1 0 4 1 2 3 7 0 1 16 1	Tech Is D T 4 24 4 9 0 4 4 15 2 6 1 4 0 0 0 0 7 78	AS AS AS AS AS AS AS AS AS AS AS AS AS A	5 TC 3 2 0 0 2 1 2 0 1 1 5 111 s 111	ST 0 1 0 2 2 2 0 0 0 0 5 5	0ach Bla BS 2 0 0 0 0 0 0 0 0 0 0 0 0 0 0 0 0 0 0	0 2 1 2 1 2 1 2 1 2 1 2 1 2 1 2 1 2 1 2	+/- -2 -5 2 3 1 10 6 0	1 st FG% 3PT% FT% 2 nd FG% 3PT% FT% GM FG% 3PT% FT%	17-25 7-10 4-8 11-24 3-9 8-11 28-49 10-19 12-19	68.09 70.09 509 45.89 33.39 72.79 57.19 52.69 63.29
Virginia Tech - 78 NO. Name 21 Grant Basi 25 Justyn Mu 15 Lynn Kidd 0 Hunter Cat 3 Sean Pedu 2 MJ Collins 3 Mylyjael Pi 13 Darius Mar Team Totals Biggest lead Best Scoring R	teat Idox 7 (1 st 18:41) Duke 9(2 nd 18:37)	F 377 F 290 2 200 2 200 2 200 2 200 200	in :29 :33 :19 :00 :47 :45 :56 :11 okie: 1 st 2:	Cord: 12 FG M-A 10-15 4-6 2-5 5-10 4-8 2-4 1-1 0-0 28-49 28-49 5 5 (6) 1 1 18)		FT M-A 3-4 1-5 0-0 0-1 5-5 1-2 2-2 2-2 2-2 0-0 12-1 from /ers	R ol 1 1 2 0 0 0 0 0 0 0 9 5	ebour R DR 7 1 2 2 4 1 0 3 22 Duke	nds TOT 8 2 4 2 5 1 0 3 27 Hokia	Foul PF F 3 4 2 1 0 4 1 2 3 7 0 1 16 1	Tech Is D T 4 24 4 9 0 4 4 15 2 6 1 4 0 0 0 0 7 78	Ass Ass 2 6 2 5 0 5 5 1 0 0 0 0 5 5 1 0 0 0 0 0 0 0 0	5 TO 3 2 0 0 2 1 2 0 1 5 111 7 Per	ST 0 1 0 2 2 0 0 0 0 5 5 iical	Bit BS 2 0 0 0 0 0 0 0 0 0 0 0 0 0 0 0	2 2 nd 0 2 0 2 0 0 1 0 0 0 1 0 0 0 1 1 1 3 1 5::N	+/- -2 -5 2 3 1 10 6 0	1 st FG% 3PT% FT% 2 nd FG% 3PT% FT% GM FG% 3PT% FT%	17-25 7-10 4-8 11-24 3-9 8-11 28-49 10-19 12-19	68.09 70.09 509 45.89 33.39 72.79 57.19 52.69 63.29
Virginia Tech - 78 NO. Name 21 Grant Basi 25 Justyn Mu 15 Lynn Kidd 0 Hunter Cat 3 Sean Pedu 2 MJ Collins 34 Mylyjael Pi 13 Darius Mar Team Totals Biggest lead	teat dox 7 (1 st 18:41) n 9(2 nd 18:37)	F 37: F 29: C 20: G 40: G 38: 21: 05: 06: Ho 13 (1	in :29 :33 :19 :00 :47 :45 :56 :11 okie: 1 st 2:	Source FG M-A 10-15 4-6 2-5 5-10 4-8 2-4 1-1 0-0 28-49 S F 5:06) 1 11 5		FT M-A 3-4 1-5 5-5 1-2 2-2 2-2 0-0 12-1 12-1 from /ers	R ol 1 1 2 0 0 0 0 0 0 0 9 5	ebour R DR 7 1 2 2 4 1 0 3 22 Duke 8 34	nds ToT 8 2 4 2 5 1 0 3 27 Hoki 8 30	Foul PF F 3 4 2 1 0 4 1 2 3 7 0 1 16 1	Is TI 10 TI 4 24 4 2 4 15 2 16 1 4 0 0 0 0 0 0 0 0 0 0 0 7 Period 1	As As As As As As As As As As	Fou Fou 3 2 0 0 2 1 2 0 1 2 0 1 2 1 2 0 1 1 2 0 1 2 1 2 0 1 1 2 0 0 1 1 2 0 0 0 1 1 1 1 1 1 1 1 1 1 1 1 1	ST 0 1 0 1 0 2 2 0 0 0 0 5 iical iical	oach Bld BS 2 0 0 0 0 0 0 0 0 0 0 0 0 0	DCKS BA 0 2 0 0 1 0 0 1 0 0 0 1 0 0 0 1 0 0 0 1 0 0 0 0 1 0	+/- -2 -5 2 3 1 10 6 0	1 st FG% 3PT% FT% 2 nd FG% 3PT% FT% GM FG% 3PT% FT%	17-25 7-10 4-8 11-24 3-9 8-11 28-49 10-19 12-19	68.0% 70.0% 50% 45.8% 33.3% 72.7% 57.1% 52.6% 63.2%

GAME 21: SYRACUSE

GAME 22: MIAMI

GAME 21: SYRACUSE	GAME 22: MIAMI
Oficial Baskeball Box Sone - Final Game Three: 730 PM Syracues a Virginia Tech 9 (1992) 2000 Microsoft Machine View 4 Mic	
Officials: Janie Luckie, Clarence Ametiong, Jeffery Clark Syracuse - 70 Record: 13-9 (6-5) Record: 13-	
NO. Name Min is.a is.a or.a or.a <tho.a< th=""> or.a or.a <t< th=""><th></th></t<></tho.a<>	
Virginia Tech - 85 Record: 134 (8-7) NO. Name Min MA MA MA No No Foul s Foul s Foul s Foul s Foul s Foul s To ST Biocks +/ If Biocks	
Cuse Hokies Period by Period Scoring Biggest lead 1 (1 ⁴¹ (5.22) 22 (2 ²⁶ (16.16)) Turnovers 14 24 Best Scoring Run 5(2 ^{e1} 11.01) 9(1 ⁴¹ 13.00) Scond Chance 3 9 Fast Breaks 4 6 Time with Lead 00:40 37:47 Bench 22 12 10 Hokies 52 33 85	
GAME 23: VIRGINIA	GAME 24: BOSTON COLLEGE

VIRGINIA TECH MEN'S BASKETBALL



HUNTER CATTOOR SR. • G • 6-3 • 200 ORLANDO, FLA. BISHOP MOORE



PATRICK WESSLER FR. • C • 7-0 • 245 MATTHEWS, N.C. COMBINE ACADEMY



RODNEY RICE FR. • G • 6-4 • 195 Clinton, MD. Dematha catholic



CAMDEN JOHNSON SO. • G • 6-1 • 185 WAXHAW, N.C. METROLINA CHRISTIAN ACADEMY



LYNN KIDD JR. • C • 6-10 • 235 GAINESVILLE, FLA. CLEMSON



MIKE YOUNG Head Coach 4TH SEASON



GRANT BASILE GR. • F • 6-9 • 235 PEWAUKEE, WIS. WRIGHT STATE



MIKE JONES Associate head coach 2ND SEASON



MJ COLLINS FR. • G • 6-4 • 190 CLOVER, S.C. COMBINE ACADEMY



SEAN PEDULLA SO. • G • 6-1 • 195 EDMOND, OKLA. EDMOND MEMORIAL



DARIUS MADDOX JR. • G • 6-5 • 180 BOWIE, MD. OAK HILL ACADEMY



DARREN BUCHANAN JR. FR. • F • 6-7 • 235 WASHINGTON, D.C. WOODROW WILSON



OWYN DAWYOT FR. • G • 6-2 • 190 ROANOKE, VA. CAVE SPRING



JOHN CAMDEN

R-FR. • F • 6-8 • 215

DOWNINGTOWN. PA.

BREWSTER ACADEMY

JUSTYN MUTTS SR. • F • 6-7 • 220 MILLVILLE, N.J. DELAWARE



MICHAEL WARD FR. • G • 6-2 • 175 BETHESDA, MD. WALT WHITMAN



CHRISTIAN WEBSTER Assistant coach 7TH SEASON



MYLYJAEL POTEAT JR. • F • 6-9 • 265 REIDSVILLE, N.C. RICE



KEVIN GILTNER Assistant Coach 4TH Season