R

2022 Virginia Tech Softball Game Notes

Game Info

Where to Watch

April 20 at Tennessee Knoxville, Tenn.

INFORMATION

No. 3/3 Virginia Tech	
Hokies	
Record	
Streak	W1
Head Coach	Pete D'Amour
Record at Tech (Years)	137-36 (4th)

No. 15/14 Tennessee

Volunteers		
Record		30-12
Streak		W4
Head Coach	Karen V	Veekly
Record at Virginia (Years)	. 979-312-2	(21st)

NUMBERS TO KNOW

Over the last seven games, Meredith Slaw has hit five home runs for the Hokies, including two on Saturday to lead the Hokies to the 5-4 extra-inning win over Virginia. Slaw had

4 RBI that game, including a solo shot to tie it up in the eighth. Senior Keely Rochard became the second player in school history to reach 1,000 career strikeouts. She reached the milestone last Tuesday, needing only three more heading

into the game at Liberty. Rochard struck out the final batter of the game to reach 1,000.

TENNESSEE SERIES HISTORY

Tennessee Series Last Five	
In Knoxville	Tenn. leads 5-2
First Meeting	
Tech Ranked Tennessee Ranked	
Tech Ranked	Tech leads 2-1



 Meredith Slaw continues to be clutch at the plate for the Hokies. She hit .600 over the Virginia series with six hits, including two home runs and five RBI. Slaw had four of the five RBI in the game three win over UVA.



PROBABLE LINEUP

Cameron Fagan hit .625 over four games last week, including going 4-for-4 against Liberty with a home run. She posted

two RBI with a .875 slugging and .625 on base percentage. She

led the team with 10

hits and also had a

double.

# Name	Name BA				HR
97 Cameron Fagan (2B)	.392	51	30	17	3
4 Darby Trull (CF)	.333	24	18	13	2
8 Kelsey Bennett (SS)	.333	39	12	22	4
90 Emma Ritter (LF)	.427	47	34	31	5
16 Meredith Slaw (DP)	.406	26	8	26	8
88 Bre Peck (3B)	.346	36	26	26	8
24 Morgan Overaitis (RF).347	17	10	11	2
2 Jayme Bailey (1B)	.248	27	19	20	5
18 Mackenzie Lawter (c).221	19	15	15	5
	ERA	IP	Κ	BB	W-L
3 Keely Rochard (P)	1.50	139.2	228	36	18-2

LAST TIME OUT

· The Hokies clinched a point in the Commonwealth Clash this past weekend, taking two games of three from Virginia. The Hokies took game one 5-1 and game three 5-4 in eight innings. Game two was a 5-3 Virginia win. • Keely Rochard got the win in both games for Keely Rochard got the win in both games for the Hokies, striking out 20 in her 15 innings pitched. Cameron Fagan led the way offensive-ly in game one, going 2-for-4 on the day with a double and an RBI
Meredith Slaw was the hero in game three, posting four RBI, including a two-run single to tie the game up in the fifth and a solo home run to tie the game back up in the eighth and set up for the walk-off.

Schedule

FEBR	UARY		
11	vs. Wisconsin#	Leesburg, Fla.	W, 5-4
11	vs. No. RV/24 Northwestern#	Leesburg, Fla.	W, 3-2
12	vs. Michigan State#	Leesburg, Fla.	W, 5-1
12	vs. No. 11/12 Missouri#	Leesburg, Fla.	W, 4-3
13	vs. No. 19/20 Kentucky#	Leesburg, Fla.	W, 6-1 (6)
18	at No. 2/2 Alabama\$	Tuscaloosa, Ala.	L, 1-0
18	vs. Middle Tennessee\$	Tuscaloosa, Ala.	W, 3-2
19	vs. Evansville\$	Tuscaloosa, Ala.	W, 5-1
19	at No. 2/2 Alabama\$	Tuscaloosa, Ala.	L. 2-0
20	vs. Evansville\$	Tuscaloosa, Ala.	W, 5-0
	at Radford	Radford, Va.	
23 25	vs. Ohio State%		Postponed.
		Columbia, S.C.	W, 1-0 (9)
26	vs. Miami (OH)%	Columbia, S.C.	W, 8-0 (5)
26	at South Carolina%	Columbia, S.C.	W, 5-3
27	vs. Troy%	Columbia, S.C.	No contest.
MAD			
MARC		Charlette NLC	1.5.2
2	at Charlotte	Charlotte, N.C.	L, 5-2
4	at No. 14/9 Clemson*	Clemson, S.C.	W, 6-1
5	at No. 14/9 Clemson*	Clemson, S.C.	W, 4-0
6	at No. 14/9 Clemson*	Clemson, S.C.	12 PM
8	at Presbyterian	Clinton, S.C.	Canceled.
9	EAST TENNESSEE STATE	Blacksburg, Va.	W, 18-2 (5)
11	SYRACUSE*	Blacksburg, Va.	W, 13-1
12	SYRACUSE*	Blacksburg, Va.	W, 8-1
13	SYRACUSE*	Blacksburg, Va.	W, 6-1
15	at Gardner-Webb (DH)	Boiling Springs, S.C.	Canceled
18	NORTH CAROLINA*	Blacksburg, Va.	W, 10-0 (5)
19	NORTH CAROLINA*	Blacksburg, Va.	W, 8-5
20	NORTH CAROLINA	Blacksburg, Va.	W, 9-1 (5)
22	at Longwood (DH)	Farmville, Va.	W, 5-0, 13-0 (5)
25	at Pittsburgh*	Pittsburgh, Pa.	W, 12-5 (5)
25	at Pittsburgh*	Pittsburgh, Pa.	W, 7-2
26	at Pittsburgh*	Pittsburgh, Pa.	Canceled.
	, and the second s	,	
APRIL	-		
3	at No. 22/20 UCF (DH)	Orlando, Fla.	W, 1-0, 7-0
4	at No. 22/20 UCF	Orlando, Fla.	L, 5-4 (11)
8	at Florida State*	Tallahassee, Fla.	W, 6-3 (9)
9	at Florida State*	Tallahassee, Fla.	W, 23-9
10	at Florida State*	Tallahassee, Fla.	L, 8-6
12	at Liberty	Lynchburg, Va.	W, 8-1
14	VIRGINIA*	Blacksburg, Va.	W, 5-1
15	VIRGINIA*	Blacksburg, Va.	L, 5-3
16	VIRGINIA*	Blacksburg, Va.	W, 5-4 (8)
20	at Tennessee	Knoxville, Tenn.	7 PM
22	LOUISVILLE*	Blacksburg, Va.	6 PM
22	LOUISVILLE*	Blacksburg, Va.	2 PM
23	LOUISVILLE*	Blacksburg, Va.	12 PM
29		Chestnut Hill, Mass.	4 PM
29 30	at Boston College* at Boston College*	Chestnut Hill, Mass.	4 PM 1 PM
30	at boston conege	chestriut mill, Mass.	I PIVI
MAY			
1	at Boston College*	Chestnut Hill, Mass	12 PM
3	LIBERTY	Blacksburg, Va.	5 PM
3	RADFORD		6 PM
4 11-14		Blacksburg, Va.	0 PM
11-14	ACC Championship	Pittsburgh, Pa.	
CAPS = H	OME AT = ROAD VS. = NEUTRAL SITE * =	ACC CONFERENCE GAME DH =	= DOUBLEHEADER

NORTHERN LIGHTS/SOUTHERN NIGHTS TOURNAMENT | \$ EASTON BAMA BASH | % SOUTH CAROLINA TOURNAMENT

RANKINGS = USA TODAY/NFCA COACHES' POLL / ESPN.COM/USA SOFTBALL POLL

VIRGINIA TECH CONTACT

Bree Williams Assistant Director, Strategic Communications Phone: (513) 594-2278 Email: bwilliams17@vt.edu

@HokiesSoftball

@HokiesSoftball

NFCA Week 10 Top 25 Poll April 19 | *Opponents in italics*

7.pri		unes		
Tear	n (1st place votes)	Record	Points	Last
1	Oklahoma (32)	38-1	800	1
2	Alabama	36-6	747	3
3	Virginia Tech	32-6	745	2
4	UCLA	32-5	694	5
5	Florida State	39-5	682	4
6	Oklahoma State	34-7	641	6
7	Arkansas	32-8	601	7
8	Florida	34-9	566	9
9	Kentucky	29-11	536	8
10	Northwestern	30-6	524	10
11	Washington	25-11	449	11
12	Duke	34-5	447	12
13	Arizona State	31-5	432	13
14	Georgia	35-9	366	14
15	Tennessee	29-12	361	15
16	Texas	31-12-1	310	18
17	Clemson	33-11	307	16
18	Auburn	32-9	243	19
19	Oregon	25-13	208	17
20	UCF	37-10	205	20
21	LSU	27-16	155	21
22	Notre Dame	31-9	98	23
23	Michigan	26-13	85	22
24	Arizona	23-15	61	25
25	Nebraska	33-9	57	RV

Receiving Votes: Stanford (24), USC Upstate (15), Oregon State (13), Louisiana (10), USF (9), *Missouri (5)*, Mississippi State (3), San Diego State (1)

USA Softball Week 10 Top 25 Poll	
April 19 Opponents in italics	

Tear	m (1st place votes)	Record	Points	Last
1	Oklahoma (25)	38-1	625	1
2	Alabama	36-6	595	2
3	Virginia Tech	32-6	566	3
4	UCLA	32-5	541	5
5	Florida State	39-5	535	4
6	Arkansas	32-8	498	6
7	Oklahoma State	34-7	453	7
8	Northwestern	30-6	449	8
9	Florida	34-9	421	9
10	Arizona State	31-5	413	T10
11	Duke	34-5	373	T10
12	Kentucky	29-11	332	12
13	Georgia	35-9	306	13
14	Tennessee	29-12	298	14
15	Washington	25-11	293	15
16	Texas	31-12-2	254	18
17	Clemson	33-11	231	16
18	Auburn	32-9	177	19
19	UCF	37-10	175	20
20	Oregon	25-13	122	17
21	LSU	27-16	93	23
22	Michigan	26-13	72	22
23	Oregon State	31-12	66	21
24	Nebraska	33-9	61	RV
25	Notre Dame	31-9	25	25

Receiving Votes: Stanford (36), Arizona (26), South Florida (22), San Diego State (11), Mississippi State (10), Louisiana (9), *Missouri (9)*, Illinois (8), USC Upstate (3)

GENERAL INFORMATION

GENERAL IN ORMANON	
University Name	Virginia Tech
Location	Blacksburg, Va.
Founded	
Enrollment	
President	Dr. Timothy Sands
Director of Athletics	Whit Babcock
Nickname	Hokies
Mascot	Hokie Bird
Colors	Chicago Maroon and Burnt Orange
Affilliation	NCAA Division I
Conference	Atlantic Coast
Home Field	Tech Softball Park (TSP)
Capacity	

INFORMATION

2021 Record	
2021 Conference Record / Finish	23-11 / 4th in ACC
Starters Returning / Lost	
Newcomers	

_

Staff	
Head Coach (Alma Mater)	
Virginia Tech Record / Years	
Overall Record / Years	
Assistant Coach	Doug Gillis (Northwood)
Assistant Coach	Mike Lewis (Missouri-Kansas City)
Volunteer Assistant Coach	Easton Herring (Newman, Wichita State)
Director of Operations	
Athletic Trainer	Kristen Matthis (Pitt, UCF)
Strength & Conditioning	Kelly Murphy (Cornell, Columbia)

ROSTER

Kos	STER						
No.	Name	Yr.	B/T	Pos.	Ht.	Hometown	High School / Previous School
2	Jayme Bailey	Jr.	R/R	U	5-5	Scott Depot, W.Va	. Hurricane
3	Keely Rochard	Sr.	R/R	Р	5-8	Williamsburg, Va.	Warhill
4	Darby Trull	Gr.	L/L	OF	5-3	Fort Mill, S.C.	Nation Ford
5	Jenna Pearson	R-Fr.	R/R	U	5-8	North Stafford, Va	. North Stafford
6	Addy Greene	So.	L/R	IF	5-9	Suffolk, Va.	Nansemond-Suffolk Academy
8	Kelsey Bennett	Jr.	R/R	IF	5-5	Buford, Ga.	Buford
9	Catie Hopkins	Fr.	R/R	IF	5-11	Woodbridge, Va.	Charles J. Colgan
10	Mackenzie Osborne	So.	R/R	Р	5-9	Richlands, Va.	Richlands
12	Alexa Milius	Jr.	R/R	U	5-2	,	. Thomaston / Central Connecticut St.
15	Emma Yates	So.	R/R	С	5-6	Fairfax Station, Va	. South County
16	Meredith Slaw	Jr.	L/R	IF	5-11	Warsaw, Va.	Rappahannock
17	Molly Jacobson	So.	R/R	Р	6-0	Waukee, Iowa	Waukee
18	Mackenzie Lawter	Sr.	R/R	С	5-5	South Boston, Va.	Halifax County
19	Maddie Rountree	So.	R/R	IF	5-11	Smithfield, Va.	Isle of Wight Academy
20	Maddy Federico	So.	R/R	OF	5-6	Midlothian, Va.	Manchester
21	Kelsey Brown	Jr.	L/R	OF	5-6	Haymarket, Va.	Battlefield / JMU
22	Maija Louko	So.	R/R	IF	5-7	Reston, Va.	South Lakes
23	Ari Wright	Fr.	R/R	U	5-3	Canton, Ga.	Creekview
24	M organ Overaitis	Jr.	L/R	IF	5-4	Canton, Mich.	Salem / Michigan
25	Ally Repko	Gr.	L/R	IF	5-6	Broadway, Va.	Broadway / Elon
27	Emma Lemley	Fr.	R/R	Р	5-6	Forest, Va.	Jefferson Forest
28	Grace Chavez	Jr.	R/R	С	5-9	Las Vegas, Nev.	West Career & Technical Academy
31	Kayleigh Addington	Sr.	R/R	С	5-7	Lexington, Va.	Rockbridge
34	Ivy Rosenberry	So.	R/R	Р	5-8	Winchester, Va.	James Wood
44	Rachel Castine	Fr.	R/R	U	5-9	Chesapeake, Va.	Greenbrier Christian Academy
72	Alison Carter	Fr.	L/L	U	5-8	Stafford, Va.	North Stafford
88	Bre Peck	Fr.	R/R	U	5-10	Royersford, Pa.	Spring-Ford
90	Emma Ritter	So.	R/R	OF	5-9	Perryville, Md.	John Carroll
97	Cameron Fagan	So.	L/R	IF	5-8	Dunnellon, Fla.	Dunnellon

2021 ACC Standings

Team	Overall ACC Pct.
Clemson	44-8 29-5 .846
Florida State	49-13-126-5-1.786
Duke	44-12 26-10 .786
Virginia Tech	37-15 23-11.712
Notre Dame	33-15 20-10 .688
Louisville	21-28-115-21-1 .430
NC State	26-25 15-22 .510
Syracuse	20-24 12-20 .455
Georgia Tech	20-26 11-19 .435
North Carolina	14-26 10-19 .350
Pitt	17-29 12-24 .370
Virginia	15-33 10-27 .313
Boston College	13-32 8-24 .289

2022 ACC Softball Preseason Coaches Poll

Florida State - 137 (8 First-Place Votes) Clemson - 128 (2 First-Place Votes) **Virginia Tech - 126 (2 First-Place Votes)** Duke - 119 (1 First-Place Vote) Notre Dame - 99 Louisville - 86 Georgia Tech - 72 North Carolina - 63 NC State - 57 Virginia - 36 Pitt - 35 Syracuse - 29 Boston College - 27

2021 Preseason All-ACC Softball Team

Valerie Cagle, Clemson, R-So., P McKenzie Clark, Clemson, So., OF Deja Davis, Duke, Sr., UTL Jameson Kavel, Duke, Gr., INF Kathryn Sandercock, Florida State, Sr., P Sydney Sherrill, Florida State, Gr., INF Tricia Awald, Georgia Tech, Gr., INF Emma Kauf, Georgia Tech, Jr., C Carmyn Greenwood, Louisville, Gr., OF Abby Sweet, Notre Dame, Gr., OF Kelsey Bennett, Virginia Tech, Jr., INF Kelsey Brown, Virginia Tech, Jr., OF Cameron Fagan, Virginia Tech, So., INF Keely Rochard, Virginia Tech, Sr., P

GREENSBORO, N.C. – Florida State has been voted the preseason favorite to win the 2022 ACC softball title by the league's 13 head coaches.

The Seminoles, who advanced to their 11th NCAA Women's College World Series last season and played for the national championship, received eight firstplace votes and tallied 137 points.

Clemson collected two first-place votes and 128 points to finish second in the voting, while Virginia Tech earned 126 points with two first-place votes to occupy third. Duke was fourth with 119 points and the remaining first-place vote, while Notre Dame rounded out the top five with 99 points.

Virginia Tech leads the league with four representatives on the Preseason All-ACC team, while Clemson, Duke, Florida State and Georgia Tech each have two selections.

RANKED MATCHUPS

• This is the Hokies 15th game so far this season against an opponent ranked in the top 25 in either the NFCA/USA Today poll or the USA Softball/ ESPN.com poll

Tech is 10-4 in ranked matchups with wins over then-RV/24 Northwestern, No. 11/12 Missouri, No. 19/20 Kentucky, No. 14/9 Clemson (3), No. 22/20 UCF (2) and No. 2/3 Florida State (2)
Virginia Tech currently sits at No. 3 in this week's

RPI, behind only Oklahoma and Alabama

LAWTER WALK-OFF

• Senior catcher Mackenzie Lawter had her second walk-off hit of the season on Saturday, hitting a single up the middle to score Maddy Federico in the eighth inning to clinch the series against Virginia

• This is Lawter's second walk-off this season, with the first being a walk-off hit against Ohio State on Feb. 25 to lead the Hokies to a 1-0 win over the

Buckeyes in nine innings

1KEELY

• Senior Keely Rochard recorded her 1,000th career strikeout last Tuesday in the No. 2/3 Hokies 8-1 win over Liberty.

• She becomes the second player in school history to achieve the milestone. Rochard came on in the sixth to relieve starter Emma Lemley.

• She struck out three, allowing one hit in her 2.0 innings pitched. She also received her fourth save of the season.

4-FOR-FAGAN

• Cameron Fagan went 4-for-4 at Liberty, including a home run, her third of the season.

She finished her day with an RBI and scored two runs to help lead the Hokies to the 8-1 win.
This is Fagan's second game going 4-for-4 this season, with the first being Michigan State on Feb. 12.

SLAW STATS

• Meredith Slaw had an outstanding weekend in Tallahassee for the Hokies as the DP, going 7-for-10 against No. 2/3 Florida State.

• In game one, she hit two home runs, the first of which was a two-run shot that tied the game at 2-2 and the second took the lead at 3-2.

• In game two, Slaw also hit a home run and a double to add to the Hokies record-setting 23 runs scored against the Seminoles.

• Slaw finished her weekend with a single in game three. Over her three games played, the junior posted 7 RBI with a 1.700 slugging %. She also scored three runs over the weekend.

CLUTCH GENE

• The Hokies battled from behind in games one and three of the Florida State series with some help from clutch hitting. Darby Trull came through big in both games, hitting a three-run home run in the top of the ninth in game one to clinch the victory for Hokies.

• In game three, Trull doubled in the top of the fourth with two outs to tie the game up at 2-2.

• Addy Greene also came up huge for Tech, hitting an inside the park grand slam in the sixth of game three to put the Hokies up 6-3.

KEELZ DEALZ

Keely Rochard went 2-0 in Tallahassee, receiving both wins against No. 2/3 Florida State.
In the game one win, Rochard struck out 14 and

allowed just one earned run on five hits against the Seminoles.

• She came on in relief in game two, receiving the win and striking out five, allowing just two hits in her 4.0 innings of work.

PITCHER OF THE WEEK (x2)

• Keely Rochard was named Pitcher of the Week on April 5 after striking out 14 batters en route to her first no-hitter of the season against UCF. She had a perfect game through 5.1 innings before allowing the only baserunner of the game for the Knights with a one-out walk in the sixth inning.

• The Williamsburg, Virginia, native struck out the side in the fourth and recorded at least two strikeouts in every inning but the first

• For the second time in her Hokie career, freshman Emma Lemley was named ACC Pitcher of the Week on March 29. Lemley earned Co-Pitcher of the Week after going 2-0 on the week, including the first no-hitter of her career against Longwood.

• The right-hander got the start in game one against Longwood, going the distance and striking out 13 along the way to her first career no-hitter. She walked only two batters in the 5-0 Hokie win.

HISTORIC NO-NOs

• The back-to-back no-hitters against Longwood were the first ever time the Hokies' no-hit both games of a doubleheader since the program's inception in 1995.

• Tech pitchers had not tossed no-hitters in consecutive games in over 20 years, dating all the way back to May 7 and May 11, 2000 in shutouts vs. St. Bonaventure and Dayton.

• Rosenberry and Lemley, who both threw their first career no-hitters, now join a group of 11 other pitchers in Hokies history that have thrown no-hitters, including teammate Keely Rochard.

• With Rochard's no-hitter against UCF, that marked the third no-hitter in five games for the Hokies, all by different pitchers

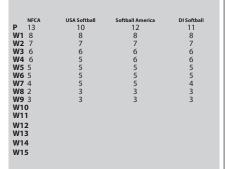
HOT BATS

From March 20 - March 26, the Hokies were hitting .371 as a team, compared to .122 from opponents.
During the 5-0 stretch, Tech had seven home runs, two triples and 10 doubles, posting 41 RBI.

• Emma Ritter and Cameron Fagan were solid at the plate, both hitting over .400

• Ritter put up seven RBI in 15 at bats, hitting two

HOKIES IN THE POLLS



Multiple Hit Games	2	3	4	5+	Total
97 Cameron Fagan	11	3	2	-	16
90 Emma Ritter	13	3	-	-	16
8 Kelsey Bennett	8	3	-	-	11
88 Bre Peck	7	2	1	-	10
16 Meredith Slaw	3	3	-	-	6
21 Kelsey Brown	4	2	-	-	6
4 Darby Trull	5	1	-	-	6
2 Jayme Bailey	4	-	-	-	4
24 Morgan Overaitis	2	1	-	-	3
6 Addy Greene	2	1	-	-	3
12 Alexa Milius	1	1	-	-	2
18 Mackenzie Lawter	2	-	-	-	2
25 Ally Repko	1	-	-	-	1
TEAM	63	20	3	0	86
Hitting Streaks	Long	est	Curr	ent	

16 Meredith Slaw	10	10	
4 Darby Trull	8	-	
97 Cameron Fagan	8	4	
90 Emma Ritter	7	6	
2 Jayme Bailey	7	-	
6 Addy Greene	6	-	
8 Kelsey Bennett	6	2	
21 Kelsey Brown	5	-	
88 Bre Peck	5	-	
24 Morgan Overaitis	4	2	
18 Mackenzie Lawter	3	1	
12 Alexa Milius	2	1	
44 Rachel Castine	2	-	
28 Grace Chavez	1	-	
25 Ally Repko	1	-	
15 Emma Yates	1	-	
31 Kayleigh Addington	1	1	
19 Maddie Rountree	1	-	

Multiple RBI Games	2	3	4	5+	Total
90 Emma Ritter	4	2	2	-	8
16 Meredith Slaw	3	2	3	-	8
2 Jayme Bailey	2	2	1	-	5
88 Bre Peck	3	1	1	-	5
18 Mackenzie Lawter	4	1	-	-	5
24 Morgan Overaitis	3	1	-	-	4
4 Darby Trull	4	-	-	-	4
6 Addy Greene	3	-	1	-	4
97 Cameron Fagan	2	1	1	-	4
8 Kelsey Bennett	1	2	1	-	4
12 Alexa Milius	1	1	1	-	3
21 Kelsey Brown	1	-	1	-	2
25 Ally Repko	1	-	-	-	1
44 Rachel Castine	-	1	-	-	1
28 Grace Chavez	1	-	-	-	1
TEAM	33	14	12	0	59

Reached Base Streaks	Longest	Current
90 Emma Ritter	21	21
16 Meredith Slaw	10	10
88 Bre Peck	10	-
97 Cameron Fagan	9	4
8 Kelsey Bennett	8	2
18 Mackenzie Lawter	8	1
4 Darby Trull	8	-
2 Jayme Bailey	7	-
6 Addy Greene	6	-
24 Morgan Overaitis	6	2
12 Alexa Milius	5	2
21 Kelsey Brown	5	-
44 Rachel Castine	3	1
20 Maddy Federico	2	2
19 Maddie Rountree	2	1
25 Ally Repko	1	-
28 Grace Chavez	1	-
31 Kayleigh Addington	1	1
15 Emma Yates	1	1

home runs

• Fagan posted a triple and a double over 13 at bats, chipping in two RBI.

OFFENSE ROLLING

• Virginia Tech racked up 68 runs on 90 hits in its first three ACC series. Of those 90 hits, 26 were multi-base hits, including 12 home runs.

• Jayme Bailey, Kelsey Brown and Emma Ritter have all connected on grand slams while Bre Peck recorded a multi-home run game in the Hokies' 6-1 win over Syracuse on March 13.

• Tech has seen 13 different players record at least one hit in the team's first three conference series.

STINGY PITCHING

• The Hokies' pitchers only gave up 11 earned runs over the team's first three ACC series, including two shutouts.

• Outside of allowing five runs in the second game of its series against North Carolina, Tech has allowed no more than one earned run in its other eight league games.

Rochard, Lemley and Rosenberry have also com-

bined for 25 1-2-3 innings in that span.

BEST ACC START

• Tech's 13-0 start in conference games is the league's best start since Florida State began league play 10-0 back in 2018.

• The Hokies' 13 straight ACC wins tied the 13 consecutive league contests the team won during a stretch of the 2014 season.

• Tech hasn't started undefeated through 13 games in conference play since joining the ACC

DEBUT IN BLACKSBURG

• The Hokies hit .448 over four games to open the home slate in Blacksburg, including 12 home runs over the four wins

• Tech put up a .905 slugging percentage with nine extra base hits plus the 12 home runs

Opponents only hit .145 against Hokie pitchers with five extra base hits

• Bre Peck led the team with a .636 batting average with two home runs, two doubles and a 1.364 slugging percentage

Mackenzie Lawter also hit two home runs over the week, now tied for the team-lead with Bre Peck, with four total

D'AMOUR GETS 200

Head coach Pete D'Amour reached career-win 200 on March 11 as the Hokies run-ruled Syracuse 13-1.
D'Amour became the fastest coach in school history to reach 100 wins at Virginia Tech a season ago, also in a win over Syracuse.

PITCHER OF THE WEEK (3/9)

For the first time in her career, Emma Lemley was named the ACC Pitcher of the Week on March 9
The right-hander went 1-0, shutting out then-No.

14/9 Clemson, while also earning a save in the 4-2 win

over the Tigers.

• She gave up just three hits in her 7.0 innings pitched, striking out 10 Clemson batters with no walks.

• In the game three win, Lemley came on in the seventh, striking out two, giving up one run to earn the save.

• She ended her time at Clemson with a 0.88 ERA and a .138 batting average against, facing the Tigers for 8.0 innings, with 12 strikeouts and one earned run.

LEMLEY SHUTOUT

• The 4-0 shutout against then-No. 14/9 Clemson was Tech's first shutout over a top-10 ranked team since 2008

The last time was against No. 6 Michigan in the Super Regionals on May 25. The Hokies beat the Wolverines 1-0 to force an elimination game
Freshman Emma Lemley threw the complete game shutout against Clemson, going the distance and giving up just three hits and zero walks, striking out 10

CLUTCH LONG BALL

• The Hokies home run ball was clutch during the Clemson series, with game one and three being decided by one swing of the bat

In game one, the game was scoreless heading into the fourth inning. The Hokies loaded the bases with freshman Bre Peck drawing the walk to put Tech up 1-0. From there, Jayme Bailey took the first pitch to dead centerfield to give Tech the 5-0 advantage
Game three was also scoreless heading into the sixth inning when Morgan Overaitis took an 0-2

count to center field for a three-run advantage

SERIES SWEEP

• The Hokies picked up where they left off in ACC play during the 2021 season, with the last ACC series being a series sweep against Syracuse April 30 – May 2 • Tech swept Clemson for the first time in school history by outscoring the Tigers 14-3 over the three games played

• To put that in perspective, Clemson was not swept at all last season in ACC play, posting a 29-5 record with six sweeps

RITTER RAKES

Emma Ritter continued to impress at the plate for the Hokies at the Carolina Classic, playing in all three complete games and posting a .400 batting average.
In 10 at bats, she had four hits, including her first home run of the season, with 5 RBI. Her .700 slugging percentage led the Hokie starters, as well as her two stolen bases.

• Her two-run home run against South Carolina proved to be the difference in the Hokies 5-3 win over South Carolina, as she also added an RBI in the seventh to clinch the win.

DUAL THREAT

• Senior Keely Rochard and freshman Emma Lemley have been lethal in the circle for the Hokies, putting

2022 HONORS & AWARDS

Inseason

Keely Rochard, ACC Pitcher of the Week (2/14), (4/5)

Emma Lemley, ACC Pitcher of the Week (3/9), (3/29)

Meredith Slaw, ACC Player of the Week (4/12)

Preseason

Kelsey Bennett, Preseason All-ACC Team Kelsey Brown, Preseason All-ACC Team Cameron Fagan, Preseason All-ACC Team Keely Rochard, Preseason All-ACC Team Keely Rochard, USA Softball Collegiate Player of

the Year Watch List Keely Rochard, D1 Softball ACC Preseason Pitcher of the Year

Keely Rochard, D1 Softball Preseason All-American

Emma Lemley, D1 Softball ACC Preseason Freshman of the Year

Emma Lemley, D1 Softball Top 75 Impact

Freshmen

Keely Rochard, Softball America Preseason Top 100 players

Keely Rochard, Softball America Preseason First Team All-American

Kelsey Bennett, Softball America Preseason Top 100 players

Keely Rochard, Extra Inning Softball Extra Elite 100

Kelsey Bennett, Extra Inning Softball Extra Elite 100

Kelsey Brown, Extra Inning Softball Extra Elite 100

2021 HONORS & AWARDS

Postseason

Coaching Staff, NFCA Mid-Atlantic Staff of the Year

Keely Rochard, NFCA First Team All-American Keely Rochard, ACC All-Tournament Team Keely Rochard, ACC Pitcher of the Year Keely Rochard, First Team All-ACC Jayme Bailey, Second Team All-ACC Kelsey Bennett, Second Team All-ACC Kelsey Brown, Second Team All-ACC Cameron Fagan, Second Team All-ACC Cameron Fagan, ACC All-Freshman Team Keely Rochard, NFCA First Team All-Mid-Atlantic

Jayme Bailey, NFCA First Team All-Mid-Atlantic Kelsey Brown, NFCA First Team All-Mid-Atlantic Cameron Fagan, NFCA First Team All-Mid-Atlantic

Kelsey Bennett, NFCA Second Team All-Mid-Atlantic

Inseason

Cameron Fagan, Schutt Sports/NFCA Division I Freshman of the Year Top 30 Keely Rochard, USA Softball Collegiate Player of

the Year Top 25 Finalist Keely Rochard, ACC Pitcher of the Week (March

Keely Rochard, ACC Pitcher of the Week (March

24)

Keely Rochard, NFCA Pitcher of the Week (March 23)

Keely Rochard, NFCA Pitcher of the Week (Feb. 23)

Preseason Jayme Bailey, Preseason All-ACC Team Kelsey Bennett, Preseason All-ACC Team Keely Rochard, Preseason All-ACC Team Keely Rochard, JWOS Preseason First Team

All-Ámerican Keely Rochard, USA Softball Collegiate Player of the Year Watchlist

Keely Rochard, D1Softball Preseason Second Team All-American

Kelsey Bennett, Softball America Top-25 Sophomores

Keely Rochard, Softball America Top-25 Juniors Keely Rochard, D1Softball Preseason ACC Pitcher of the Year

Kelsey Bennett, Softball America Top 100 Players

Keely Rochard, Softball America Top 100

up impressive numbers at the Easton Bama Bash. Rochard ended her weekend with a 0.50 ERA and 27 strikeouts, including striking out 11 Alabama batters. She gave up only one earned run on four hits. · Lemley was equally as impressive, going 2-1 on the weekend with a 1.20 ERA. She threw 11.2 innings, racking up 21 strikeouts and giving up only two earned runs in her three appearances.

· She currently leads the ACC in strikeouts per seven innings with 12.8.

TOP TEN HOKIES

 Virginia Tech was ranked No. 2 by USA Today/NFCA on April 12, its highest ranking in school history. • The Hokies were previously ranked 4th in Weeks 8, topping the 2008 team whose highest ranking was No. 8

• Tech also received its highest preseason ranking in school history, entering the 2022 season as the No. 10 team by ESPN.com/USA Softball.

ACC PITCHER OF THE WEEK (2/14)

• For the ninth time in her career, Keely Rochard was named the ACC Pitcher of the Week on 2/14 • The senior ace went 3-0 in her weekend debut with wins over RV Northwestern, then-No. 11 Mizzou and then-No. 19 Kentucky. She also received the save in the Hokies 5-4 win over Wisconsin

 Racking up 34 strikeouts on the weekend, Rochard finished with a 1.38 ERA, giving up only four walks in 20.1 innings pitched. In four appearances, the righthander posted a .181 batting average against

• In the 3-2 win over Northwestern, Rochard went the distance, giving up only one earned run on three hits, striking out 15.

 She followed that up with another double-digit strikeout performance against Mizzou, tallying 11 with only two earned runs. Against Kentucky, Rochard threw five innings of scoreless softball, giving up only one run in the sixth off four hits, striking out eight

BENNETT DOING BENNETT THINGS

• Kelsey Bennett picked up where she left off in 2021, hitting .615 in her opening weekend in 13 at bats

 The junior posted eight hits, including two doubles, with two RBI and two runs scored

 She finished her weekend with a .769 slugging percentage as well as a .688 on base percentage

LEMLEY DEBUT

• Freshman Emma Lemley impressed in her freshman debut, getting the 5-4 win over Wisconsin in the season opener

• Against the Badgers, the right-hander threw 6.2 innings, striking out 16 and giving up only one earned one run on one hit

 She also received the win in the 5-1 victory over Michigan State, throwing four scoreless innings,

giving up two hits and striking out seven

· Lemley finished her weekend debut with a 0.66 ERA with a 0.79 batting average against. She gave up three hits and four runs over her 10.2 innings pitched

CONSISTENT CAM

 Cameron Fagan recorded at least one hit in every game at the Northern Lights/Southern Nights Tournament last weekend

 Against Michigan State, the sophomore went 4-for-4 with an RBI

 She also had a multi-hit game against Mizzou with two and scored a crucial run in the Hokies 4-3 victory

RACKING UP THE Ks

• The Virginia Tech pitchers combined for 62 total strikeouts opening weekend, compared to only 17 by opponents

· Rochard led the way with 34 total over 20.1 innings. Lemley also added 23 in 10.2 innings.

 Mackenzie Osborne came on in relief against Michigan State and had five strikeouts over three innings • As a whole, the Hokie pitching staff had a 1.24 ERA and a .149 batting average against after opening weekend

RETURNING THE CORE

• All of the Hokies Super Regional lineup returns for the 2022 season including All-American Keely Rochard, as well as All-ACC members Jayme Bailey, Kelsey Bennett, Kelsey Brown and Cameron Fagan · Seniors Mackenzie Lawter and Darby Trull, as well as junior Meredith Slaw and sophomores Addy Greene and Emma Ritter had solid falls for the Hokies and will see time in the starting lineup

• The Hokie freshmen class will also see playing time this year as pitcher Emma Lemley will look to provide Rochard relief in the circle. Bre Peck, Ariana Wright and Rachel Castine will also see time in the lineup for the Hokies

 Sophomores Mackenzie Osborne and Ivy Rosenberry also return in the circle for Virginia Tech and will see time on the rubber

IMPACT FRESHMAN

• Emma Lemley was named a Top 75 Impact Freshman by D1 Softball heading into the 2022 season • The pitcher was also named the preseason ACC Pitcher of the Year by D1 Softball

• The Forest, Va. native was a USSSA All-American, three-time USA Softball State Champion and a twotime member of the All-Seminole District Team. She has a 20-strikeout game and a perfect game on

her resume, as well as a 0.80 ERA in high school, averaging two strikeouts per inning. The freshman held a 0.90 in travel ball, playing for Starz Gold.

· Lemley was ranked the No. 30 overall recruit in the

class of 2021 by Extra Inning Softball

ROCHARD RETURNS

• First Team All-American Keely Rochard returns for her final season in 2022, coming off a 2021 campaign in which she was named ACC Pitcher of the Year and became just the third All-American in school history She finished the season in the top three of NCAA Division I in strikeouts (348), shutouts (13) and wins (29) for the second straight season

• During the NCAA Tournament, Rochard went 4-2 in her six starts, holding opponents to a .196 batting average in 37.0 innings. She posted 49 strikeouts and became the first pitcher in Hokies history to go undefeated (3-0) at the NCAA Regionals

BATTLE TESTED

 The 2022 schedule features 10 NCAA Tournament teams from a season ago, including five of the 16 national seeds and National Championship Runner-Up Florida State

• "The 2022 schedule is as ambitious of a schedule as we've ever had. We'll be testing ourselves from the jump so hopefully we're in a good position to be prepared at the end of the season. Our players are working hard, we'll be ready to go in February," - Head coach Pete D'Amour

PLAYER OF THE YEAR WATCH LIST

 Keely Rochard was named to the 2022 USA Softball Collegiate Player of the Year Watch List on Jan. 26

• The senior is among 50 student-athletes on the preseason watch list, making an appearance for the second straight season

• The watch list is highlighted by 21 pitchers and 29 position players with athletes representing 27 different universities from across the country · A total of seven athletic conferences are represented, with the SEC accounting for nine schools represented, followed by the Pac-12 and ACC with five schools apiece.

PRESEASON ALL-ACC

• A conference-high four Hokies were named to the Preseason All-ACC team, the conference announced on Jan. 26

 Senior Keely Rochard, juniors Kelsey Brown and Kelsey Bennett, as well as sophomore Cameron Fagan were the Tech honorees

 This is Rochard and Bennett's third time making the preseason team, while Brown and Fagan earn the honor for the first time

• The Hokies were ranked third in the ACC Coaches Poll, behind just Clemson and Florida State

• Tech received 126 votes, including two first-place votes, while Clemson received 128 votes (two first-place votes) and FSU tallied 137 (eight firstplace votes)

NATIONAL STAGE

 Rochard was invited to participate in the 2022 USA Softball Women's National Team Selection Trials, USA Softball announced in November • Tryouts took place in Vero beach, Fla. from January 1-6. She joined a 45-member invitee list that included present and former athletes from seven athletic conferences, including four from the ACC • "Being invited to the USA Women's National Team tryout is a tremendous honor for Keely. She's put the work in, keeps improving and is a great ambassador for our softball program," head coach Pete D'Amour said. "I know she'll represent herself and Virginia Tech in the best light possible. We're excited for her."

ALL THE ACCOLADES

• The Hokies racjed up the preseason recognitions heading into the 2022 season, including the conference-high Preseason All-ACC Team members • D1 Softball named Keely Rochard the ACC Preseason Pitcher of the Year, as well as a Preseason All-American

• Emma Lemley also earned some preseason honors, receiving ACC Preseason Freshman of the Year and a spot on the Top 75 Impact Freshmen

list from D1 Softball

• On the Softball America Preseason Top 100 Players list, Rochard earned the No. 5 spot and Kelsey Bennett came in at the No. 56 spot • Rochard (No. 8), Bennett (No. 70) and Kelsey

Brown (No. 78) were all named to the Extra Inning Softball Extra Elite 100 top players list

WHERE THEY RANKED

•Tech ended the 2021 season leading the ACC in several different categories:

- o Hits 414
- o Scoring 5.5 runs per game
- o Strikeout-to-walk ratio 4.56 (6th nationally)
- o Strikeouts per seven innings 8.18
- o Triples 15

o WHIP - 0.93

D'AMOUR HOLDS OWN VS. TOP 25

• Tech coach Pete D'Amour is 20-14 versus the NFCA/USA Today and USA Softball/ESPN.com Top 25 polls since his arrival to Tech

• Last season, he was 7-5, winning two series against the two top-25 foes of then-No. 13/14 Florida State and then-No. 12/14 Duke.

 D'Amour's squad also took down No. 2/2 UCLA in game one of the Los Angeles Super Regional,

the Hokies highest ranked win in school history

WHERE THEY LEFT OFF

• The Hokies finished the 2021 season at the LA Super Regional, their best finish to a season in recent memory

• Tech advanced to the Super Regional round for

					2	2022	2 ST	ART	ERS	SUN	ЛМА	ARY									
Player	GS	р	С	1b	2b	3b	SS	lf	cf	rf	of	dh	1st	2nd	3rd	4th	5th	6th	7th	8th	9th
18 Mackenzie Law	37		37											2			1		2	24	8
97 Cameron Faga	37				37								15	22							
8 Kelsey Bennett	36						36								10	1	20		4	1	
2 Jayme Bailey	36			31				2		3					10		2	5	13	6	
90 Emma Ritter	36							7	8	21				1		23	4	4	3	1	
88 Bre Peck	33					33								4		1	4	18	2	4	
4 Darby Trull	30								30				1	4			2		2		21
21 Kelsey Brown	28							28					22								6
3 Keely Rochard	21	21																			
6 Addy Greene	18			3	1			1		5		8		3	8			4	3		
16 Meredith Slaw	17			4								13			3	5	5	2	2		
27 Emma Lemley	15	15																			
24 Morgan Overait	13									9		4		2	3	1		4	1	1	1
12 Alexa Milius	8					5						3			3			1	3	1	
25 Ally Repko	8											8			1	7					
44 Rachel Castine	4						2					2							3		1
15 Emma Yates	1		1																		1
34 Ivy Rosenberry	1	1																			
10 Mackenzie Osb	1	1	·	•	•	•		•	J.	•	•	•	.		•		•	•	•	•	

6

the second time in program history, first since 2008, and did so in D'Amour's second full season at the helm in Blacksburg

• Under D'Amour, Tech reached the NCAA Regionals in 2019 before the pandemic canceled the second half of the 2020 season when the Hokies sported a 21-4 record

• Rochard ended her season with 348 strikeouts, the fifth-most in a single season in school history

• "I've been fortunate enough to be around some really good teams in my career and this is the closest I've been to the World Series, certainly as a head coach, since 2011, the last time we got there at Missouri. It's my second year here. Nothing to hang our heads on, we just need to build on it." – Head Coach Pete D'Amour following the 2021 season.

GET THAT DUB

• Tech pitcher Keely Rochard was one of the best in the circle in 2021 and was especially good at getting the win as well.

• The Williamsburg, Virginia native finished third in the country in wins, owning 29 on the year.

Name (School)	INN	w	L	РСТ
Gabbie Plain (Washington)	237.1	32	5	.865
Kassidy Wilbur (Stephen F. Austin)	233.2	30	6	.833
Keely Rochard (Virginia Tech)	244.0	29	10	.744
Valerie Cagle (Clemson)	216.2	28	7	.800

BROWN SPOTLESS ON BASES

 Kelsey Brown was a perfect 31 for 31 on stolen bases during the 2021 season

• No Hokie had finished a season with as many stolen bases without being thrown out.

• In her two seasons at Virginia Tech, Brown is 49-51 on stolen bases.

• She finished second in the ACC in total stolen bases, with her 31 landing her 11th nationally. She posted .60 stolen bases per game, which ranked

her third in the ACC and 30th nationally

ROCHARD VERSUS THE BEST

• Keely Rochard has seen her fair share of ranked foes, with 20 to be exact.

• In those games, the senior is 16-9, defeating seven ranked opponents already this season

• In the 2021 Duke series, she held the nationally-ranked and ACC Champion Blue Devils, who averaged the most runs a game (6) in the ACC coming into their series, to just one run in the first game, three in the second game and three in the fourth – all well below their average.

• She also took down No. 2 UCLA in game one of the Los Angeles Super Regional, throwing a three-hitter and allowing just two runs to the 2019 National Champions. Rochard recorded 12 strikeouts in that game, her 15th double-digit strikeout game of the season

THEY'RE BACK

Along with Rochard returning for the 2022 season, two key components in the Hokie defense also return for their final season
A starter in centerfield for 50 games, Darby Trull

TECH SOFTBALL PARK

looks to close out a great Hokie career in 2022. She went .375 at the plate in Tempe, scoring three runs and knocking in another on the weekend • Trull had 45 putouts in center with a .962 fielding percentage on 53 chances in 2021

• Mackenzie Lawter has been the Hokies starting catcher the past three seasons, starting behind the plate in 42 of them a season ago. She posted an RBI in game one at the UCLA Super Regional

RELIABLE IN THE CIRCLE

• Keely Rochard was one of the most reliable arms in the country a season ago, starting in 38 games which was a national and conference-high for the 2021 season

• Rochard saw wins in 29 games, boasting a .744 winning percentage at the end of last season

Name (School)	Starts
Keely Rochard (Virginia Tech)	38
Gabby Plain (Washington)	37
Autumn Moffat-Korth (BYU)	36
Emily Goodin (Indiana)	35

FAGAN FIREPOWER

• Fagan made a splash as a freshman, earning NFCA First Team All-Mid-Atlantic honors, as well as being named to the Schutt/Sports NFCA Division I Freshman of the Year Top 30



QUICK FACTS

Surface Dimensions (LF-CF-RF) First Game Seasons in Use Record at TSP vs. Ranked Teams Grass outfield, dirt infield 200-220-200 March 25, 1998, W, 8-6 (8 Inn.) vs. Charlotte 24th Season 288-141 (.671) Games: 429 18-33 (.353) Games: 51

UNDER D'AMOUR

At TSP45-18ACC Record at home29-17vs. Nonconference at home16-1vs. Ranked Teams at home1-1

The Virginia Tech softball team has the luxury of playing and practicing in some of the finest facilities on the East Coast. Using the Tech Softball Park, Softball Indoor Facility and a state-of-the-art weight room, the Hokies train in terrific facilities designed to help them win championships. Combined with a new locker room and one of the best scoreboard and video boards in the country, the Hokies have it all when it comes to what they need to win.

Tech Softball Park, which was completed in the fall of 1997, has dimensions of 200 feet down the lines and 220 feet to center field. In January of 2008, an additional 746 permanent seats were installed, bringing the capacity up from 336 to 1,024. The new bleachers match the ones that were already in place and now extend down to the end of both dugouts.

Thanks to an anonymous donation, TSP now has seatbacks in the section behind home plate, which was completed in fall 2017.

2022 RESULTS

Date	Opponent		Score	Inns	Overall	Conference	e Pitcher of record	Attend	Time
Feb 11, 2022	vs Wisconsin	w	5-4	7	1-0-0	0-0-0	E. Lemley (W 1-0)	0	
Feb 11, 2022	vs Northwestern	w	3-2	7	2-0-0	0-0-0	K. Rochard (W 1-0)	0	2:05
Feb 12, 2022	vs Michigan State	w	5-1	7	3-0-0	0-0-0	E. Lemley (W 2-0)	0	2:12
Feb 12, 2022	vs #11 Missouri	w	4-3	7	4-0-0	0-0-0	K. Rochard (W 2-0)	0	2:20
# Feb 13, 2022	vs #19 Kentucky	w	6-1	7	5-0-0	0-0-0	K. Rochard (W 2-0)	150	3:30
Feb 18, 2022	at #2 Alabama	L	0-1	7	5-1-0	0-0-0	K. Rochard (L 3-1)	0	1:58
Feb 18, 2022	vs Middle Tennessee	w	3-2	7	6-1-0	0-0-0	E. Lemley (W 3-0)	0	1:53
Feb 19, 2022	vs Evansville	W	5-1	7	7-1-0	0-0-0	K. Rochard (W 4-1)	0	1:33
Feb 19, 2022	at #2 Alabama	L	0-2	7	7-2-0	0-0-0	E. Lemley (L 3-1)	3940	1:59
Feb 20, 2022	vs Evansville	W	5-0	7	8-2-0	0-0-0	E. Lemley (W 4-1)	0	1:26
CFeb 25, 2022	vs Ohio State	W	1-0	(9)	9-2-0	0-0-0	K. Rochard (W 5-1)	214	2:07
CFeb 26, 2022	vs Miami	W	8-0	5	10-2-0	0-0-0	E. Lemley (W 5-1)	212	1:34
CFeb 26, 2022	at South Carolina	W	5-3	7	11-2-0	0-0-0	K. Rochard (W 6-1)	1752	2:26
Mar 02, 2022	at Charlotte	L	2-5	7	11-3-0	0-0-0	K. Rochard (L 6-2)	207	2hrs
* Mar 04, 2022	at #14 Clemson	W	6-1	7	12-3-0	1-0-0	K. Rochard (W 7-2)	1616	2:38
* Mar 05, 2022	at #14 Clemson	W	4-0	7	13-3-0	2-0-0	E. Lemley (W 6-1)	1616	2:15
* Mar 06, 2022	at #14 Clemson	w	4-2	7	14-3-0	3-0-0	K. Rochard (W 8-2)	1616	2:35
Mar 09, 2022	EAST TENNESSEE STATE	W	18-2	5	15-3-0	3-0-0	M. Osborne (W 1-0)	212	2:03
* Mar 11, 2022	SYRACUSE-1	W	13-1	5	16-3-0	4-0-0	K. Rochard (W 9-2)	319	1:54
* Mar 11, 2022	SYRACUSE-2	W	8-1	7	17-3-0	5-0-0	E. Lemley (W 7-1)	273	2:13
* Mar 13, 2022	SYRACUSE	W	6-1	7	18-3-0	6-0-0	K. Rochard (W 10-2)	210	2:00
* Mar 18, 2022	NORTH CAROLINA	W	10-0	5	19-3-0	7-0-0	K. Rochard (W 11-2)	285	1:46
* Mar 19, 2022	NORTH CAROLINA	W	8-5	7	20-3-0	8-0-0	E. Lemley (W 8-1)	825	2:32
* Mar 20, 2022	NORTH CAROLINA	W	9-1	5	21-3-0	9-0-0	K. Rochard (W 12-2)	475	1:39
Mar 22, 2022	at Longwood Universtiy-1	W	5-0	7	22-3-0	9-0-0	E. Lemley (W 9-1)	-	146
Mar 22, 2022	at Longwood Universtiy-2	W	13-0	5	23-3-0	9-0-0	Rosenberry (W 1-0)	493	1:49
* Mar 25, 2022	at Pittsburgh-1	W	12-3	5	24-3-0	10-0-0	K. Rochard (W 13-2)	35	1:55
* Mar 25, 2022	at Pittsburgh-2	W	7-2	7	25-3-0	11-0-0	E. Lemley (W 10-1)	150	1:47
Apr 03, 2022	at #22 UCF	W	1-0	7	26-3-0	11-0-0	K. Rochard (W 14-2)	953	1:47
Apr 03, 2022	at #22 UCF	W	7-0	7	27-3-0	11-0-0	E. Lemley (W 11-1)	953	2:18
Apr 04, 2022	at #22 UCF	L	4-5	(11)	27-4-0	11-0-0	E. Lemley (L 11-2)	448	3:18
* Apr 08, 2022	at #3 Florida State	W	6-3	(9)	28-4-0	12-0-0	K. Rochard (W 15-2)	1403	2:56
* Apr 09, 2022	at #3 Florida State	W	23-9	7	29-4-0	13-0-0	K. Rochard (W 16-2)	1731	3:12
* Apr 10, 2022	at #3 Florida State	L	6-8	7	29-5-0	13-1-0	E. Lemley (L 11-3)	1262	2:20
Apr 12, 2022	at Liberty	W	8-1	7	30-5-0	13-1-0	E. Lemley (W 12-3)	1114	2:43
* Apr 14, 2022	VIRGINIA	W	5-1	7	31-5-0	14-1-0	K. Rochard (W 17-2)	830	2:07
* Apr 15, 2022	VIRGINIA	L	3-5	7	31-6-0	14-2-0	E. Lemley (L 12-4)	1024	2:39
* Apr 16, 2022	VIRGINIA	W	5-4	(8)	32-6-0	15-2-0	K. Rochard (W 18-2)	1024	2:49

¥

() extra inning game

THE LAST TIME VIRGINIA TECH..

Recorded 10+ hits in a game	12 vs. Virginia (4/16/22)
Recorded 15+ hits in a game	21 at No. 2/3 FSU (4/9/22)
Scored 10+ runs in a game	23 at No. 2/3 FSU (4/9/22)
Scored 15+ runs in a game	23 at No. 2/3 FSU (4/9/22)
Drew eight walks or more in a game	8 vs. Dartmouth (2/21/20)
Stole five or more bases in a game	5 vs. Pitt [2] (3/20/21)
Hit just 3 home runs in a game	3 at No. 2/3 FSU (4/9/22)
Hit just 4 home runs in a game	4 at Liberty (4/12/22)
Hit 4+ home runs in a game	6 vs. East Tennessee State (3/9/22)
Had 3+ players with 3+ hits in a game	Fagan - 3, Peck -3, Bennett - 3, Slaw - 3, at No. 2/3 FSU (4/9/22)
Turned a triple play	No. 1 Florida State, L, 12-5 [5] [1] (3/10/17)
Highest ranked opponent defeated	No. 2/3 FSU, 23-9, (4/9/22)
Defeated ranked opponent at home	No. 20/17 JMU, 12-0 [5] (4/10/19)
Highest ranked opponent defeated at home	No. 6 JMU, 2-1 (4/6/16)
Defeated ranked opponent on the road	No. 2/3 FSU, 23-9, (4/9/22)
Highest ranked opponent defeated on the road	No 2/3 FSU, 23-9, (4/9/22)
Defeated ranked opponent at neutral site	vs. No. 19 Kentucky, 6-1, in Leesburg, Fla. (2/13/22)
Highest ranked opponent defeated at neutral site	No. 4 Michigan, 6-2, at Gainesville, Fla. (2/20/99)
Defeated a top-10 team	No. 2/3 FSU, 23-9, (4/9/22)
Won a run-rule game	at Pitt [Game 1] (3/25/22)
Lost a run-rule game	at NC State [1], 8-0 [5 inn.] (3/13/21)
Won an extra-inning game	vs. Virginia, 5-4 [8 inn.] (4/16/22)
Lost an extra-inning game	at UCF [11] (4/4/22)
Was no-hit by	Alexa Romero, vs. Syracuse, L, 2-0 (3/9/18)

THE LAST TIME A TECH PLAYER..

Recorded five hits in a game Caroline Schoenewald, vs. Lamar (2/8/18) Recorded four hits in a game Cameron Fagan at Liberty (4/12/11) Drove in 5+ runs in a game 7. Kelsev Bennett at NC State (3/14/21) 4, Jayme Bailey at NC State (3/14/21) Scored 4+ runs in a game Addy Greene vs. No. 2/3 FSU (4/10/22) Hit a grand slam Hit 2+ home runs in a game 2, Meredith Slaw vs. Virginia (4/16/22) 5 inn. & 8 inn. Meredith Slaw at No. 2/3 FSU (4/8/22) Player hit back-to-back home runs Players hit back-to-back home runs Makcenzie Lawter and Cameron Fagan at Liberty [7th inn] (4/12/22) Players hit back-to-back-to-back home runs 3rd inn. J. Bailey, K. Bennett and M. Overaitis vs. Radford [2] (3/17/21) Hit for the cycle Never Had 2+ doubles in a game 2, Jayme Bailey at No. 22/20 UCF [Game 2] (4/3/22) Had 2+ triples in a game 2, Courtney Brinkman at ETSU (4/25/02) Drew 4+ walks in a game 4, Courtney Liddle vs. Miami (3/10/12) Stole 3+ bases in a game 3, Kelsey Brown vs. Georgia Tech [2] (4/17/21) Had a walk-off home run Bre Peck vs. Middle Tennessee State (2/18/22) Had a walk-off grand slam Betty Rose vs. Cornell, 8-4 (3/20/12) Mackenzie Lawter vs. Virginia, 5-4 [8 inn.] (4/16/22) Had a walk-off hit

THE LAST TIME A TECH PLAYER..

17, Keely Rochard vs. Syracuse (3/13/22)
12, Keely Rochard vs. Virginia (4/14/22)
Keely Rochard at No. 22/20 UCF [Game 1] (4/3/22)
Keely Rochard at No. 22/20 UCF [Game 1] (4/3/22)
Angela Tincher vs. Florida State (5/10/08)
Keely Rochard vs. No. 20/17 JMU [5 Inn.] (4/10/19)
Angela Tincher vs. Florida State [8 Inn.] (3/24/07)

THE LONGEST TECH GAMES..

14 Innings	Virginia Tech 3, Florida State 2; First Round of 2005 ACC Championship (College Park, Md.)
13 Innings	Virginia Tech 3, Marshall 2; 2013 NCAA Tournament (Lexington, Ky.)
12 Innings	BC 2, VT 1; 2003 (Chestnut Hill), VT 1, Louisville 0; 2005 NCAAs (Knoxville), Arizona 4, VT 3; 2008 (Tucson)
11 Innings	3 times, last: UCF 5, VT 4; 2022 (UCF)9
10 Innings	10 times; last: Virginia Tech 6, Pitt 3; 2015 (Pittsburgh, Pa.)
9 Innings	29 times; last: Virginia Tech 6, No. 2/3 FSU 3 (4/8/22)

What's a Hokie?



The answer leads all the way back to 1896 when Virginia Agricultural and Mechanical College changed its name to Virginia Polytechnic Institute. With the change came the necessity for writing a new cheer and a contest for such a purpose was held by the student body.

Senior O.M. Stull won first prize for his "Hokie" yell which is still used today. Later, when asked if "Hokie" had any special meaning, Stull explained the word was solely the product of his imagination and was used only as an attention-getter for his yell. It soon became a nickname for all Tech teams and for those people loyal to Tech athletics.

The official university school colors - Chicago Maroon and Burnt Orange - also were introduced in 1896. The colors were chosen by a committee because they made a 'unique combination' not worn elsewhere at the time. The official definition of "Hokie" is "a loyal Virginia Tech Fan".

'19 CLASS OF ACC COACHES

 The Atlantic Coast Conference entered 2019 with five new softball head coaches from its then-12 member institutions, including Louisville's Holly Aprile, NC State's Jennifer Patrick-Swift, Pitt's Jodi Hermanek, Syracuse's Shannon Doepking and Virginia Tech's Pete D'Amour.

· Previously, Aprile was the head coach at Pitt, Patrick-Swift was the head coach at St. Francis, Hermanek was the head coach at Ohio, Doepking was the head coach at Dartmouth and D'Amour was the head coach at Kennesaw State.

Name	Team	Overall	Win. %
Pete D'Amour	Virginia Tech	104-28	.788
Jennifer Patrick-Swift	NC State	76-58	.567
Holly Aprile	Louisville	66-64-1	.508
Shannon Doepking	Syracuse	52-66	.441
Jodi Hermanek	Pitt	38-82	.317

SOFTBALL INDOOR FACILITY

• The facility, which is attached to Rector Field House (track & field) and immediately adjacent to Tech Softball Park, opened the fall 2018 and provides the Hokies with an indoor infield for practice during inclement weather, along with four cages for hitting and pitching practice.

· The one-story building also features two coaches rooms, an equipment room, a team room, a film room, a mudroom and team facilities. The facility will be available to the program year-round and will have uses for practice, team events and gameday necessities. The new facility will encompass more than 16,000 square feet.

• The facility was designed by Cannon Designs and was built by Branch Associates of Salem, Virginia. This project was a part of a larger plan that vastly improved Rector Field House (track & field) and all of the adjacent athletics facilities. Total cost was roughly \$18 million.



D'AMOUR'S RECORD WHEN						202	2 GAN		IMM/					
Total:	216-73					202		123 30						
Conference:	86-26													
Nonconference:	127-47			Record	when									
Home:	80-28			INCCOLO I G	Over		32-6			After	4 leadi	na	25-0	
Away:	80-30			С	onferer		15-2				traili		4-3	
Neutral:	56-15				onferer		17-4				ti		3-3	
Day:	159-53				ne garr		9-1				5 leadi		18-0	
Night:	57-20				ay gam		13-5 10-0				traili		1-5 6-1	
1-Run games:	36-24				eutral s ay gam		24-4				ti 6 leadi		21-0	
2-Run games:	24-15				ght gam		8-2				traili	5	1-5	
5+Run games:	114-21				eft star		9-0				ti		3-1	
Extra innings:	12-9			vs Rig	ht star	ter	23-6							
Shutouts:	76-15				un gam		7-2			Hit 0 h	iome ru	ins	10-4	
Scoring 0-2 runs:	189-40				un gam		2-3				home r		11-2	
Scoring 3-5 runs:	66-27				un gam ra innir		17-0 3-1			2+ n	iome ru	ins	11-0	
Scoring 6-9 runs:	93-5				Shutoi		9-2		Onnon	ent 0 h	iome ru	ins	24-2	
Scoring 10+ runs:	41-0				onacos	400	52				home r		5-1	
Opponent 0-2 runs:	163-11			Scoring	j 0-2 rι	ins	2-3				2+ H	Rs	3-3	
Opponent 3-5 runs:	44-26				. 3-5 ru		13-2				_			
Opponent 6-9 runs:	9-29				. 6-9 ru		11-1				e 0 erro		15-2	
Opponent 10+ runs:	0-7				10+ rı	ins	6-0				1 eri 2+ erro		14-4 3-0	
Scored in 1st inning:	101-12		0	pponent	t 0-2 ri	ins	24-2				Z+ ent	515	3-0	
Scores first:	179-23		0		. 3-5 ru		7-3		Op	p. mad	e 0 erro	ors	5-4	
Opp. scores first:	34-51				. 6-9 rı	ins	1-1				1 er		13-1	
After 4 leading:	167-10				10+ rı	ins	0-0				2+ erro	ors	14-1	
After 4 trailing:	14-51		C		4 - 4 3		11 2			о L.:ь			22.4	
After 4 tied:	26-13			ored in Dp. sco			11-2 3-3				oppone		32-4 0-2	
After 5 leading:	159-8		C		cores fi		23-2		Out		s are ti		0-2	
After 5 trailing:	9-51				cores fi		9-4				.s are a	cu	00	
After 5 tied:	20-11			••										
After 6 leading:	146-5			n team										
After 6 trailing:	6-52	Runs	0	_1	2	_3_	_4	5	6	7	8	,9	10+	
After 6 tied:	14-8	W-L	0-2	2-0	0-1	2-1	3-1	8-0	4-1	2-0	4-0	1-0	6-0	
Hit 0 home runs:	65-46	Record	d wher	1 oppol	nont cr	oraci								
Hit 1 home run:	54-20	Runs	0	1	2	3	4	5	6	7	8	9	10+	
Hit 2+ home runs:	86-5	W-L	9-0	10-1	5-1	4-0	2-0	1-3	0-0	0-0	0-1	1-0	0-0	
Opponent 0 home runs:	158-29													
Opponent 1 home run:	42-22			ı leadir			-	~						
Opponent 2+ HRs:	19-22	Inn.	1 9-2	2 14-0	3 19-0	4 25-0	5 18-0	6 21-0						
Made 0 errors:	107-29	W-L	9-2	14-0	19-0	25-0	18-0	21-0						
Made 1 error:	66-22	Recor	d wher	n trailir	ng afte	r:					layers on	the squ	ad who r	e
Made 2+ errors:	39-23	Inn.	1	2	3	4	5	6		1 states	- الج من		(1 F)	
Opp. made 0 errors:	66-28	W-L	2-2	2-4	1-4	4-3	1-5	1-5	5				vers (15) a	r
Opp. made 1 error:	75-21	_			-						aking up	•		
Opp. made 2+ errors:	77-23			ו tied a		4	-	~					ne only of	
Out-hit opponent:	193-14	Inn. W-L	1 21-2	2 16-2	3 12-2	4 3-3	5 6-1	6 3-1		with more	e than on	e player	, is Georg	Jİ
Out-hit by opponent:	14-50	vv-L	21-2	10-2	12-2	5-5	0-1	2-1	two.					
Hits are tied:	8-9													



WHEN THE LONG BALL... • If a player under Coach D'Amour hits a home run, the outcome is likely over. D'Amour is 53-19 when there is one homer and 84-5 if two or more.

STATES

Virginia	a (18)		
#3	Keely Rochard	#5	Jenna Pearson
#6	Addy Greene	#9	Catie Hopkins
#10	Mackenzie Osborne	#15	Emma Yates
#16	Meredith Slaw	#18	Mackenzie Lawte
#19	Maddie Rountree	#20	Maddy Federico
#21	Kelsey Brown	#22	Maija Louko
#25	Ally Repko	#27	Emma Lemley
#31	Kayleigh Addington	#34	Ivy Rosenberry
#44	Rachel Castine	#72	Alison Carter

1

Jenna Pearson	
Catie Hopkins	
Emma Yates	
Mackenzie Lawter	
Maddy Federico	
Maija Louko	
Emma Lemley	
Ivy Rosenberry	
Alison Carter	

- vho repre-
- (15) are from
- nly other Georgia with

STATES

Georg	ia (2)		
#8	Kelsey Bennett	#23 Ari	ana Wright
<u>Conne</u> #12	<u>ecticut (1)</u> Alexa Milius	<u>Florida</u> #97	(1) Cameron Fagan
<u>lowa (</u> #17		<u>Maryla</u> #90	
Michig	gan (1)	Nevada	a (1)
#24	Morgan Overaitis	#28	Grace Chavez
South	Carolina (1)	Pennsy	<u>Ivania (1)</u>
#4	Darby Trull	#88	Bre Peck

West Virginia (1) #2 Jayme Bailey

2

2

2022 TEAM/INDIVIDUAL HIGHS

						Batting
		Batting				
			At bats:			(4 times)
At bats:		at UCF (Apr 04, 2022)	Runs scored:			(10 times)
Runs scored:		at Florida State (Apr 09, 2022)	Hits:			 Cameron Fagan vs Michigan State (Feb 12, 2022 at Leesburg, Fla.)
Hits:	21 -	at Florida State (Apr 09, 2022)			4 -	Bre Peck at UCF (Apr 04, 2022)
RBIs:	22 -	at Florida State (Apr 09, 2022)				Cameron Fagan at Liberty (Apr 12, 2022)
Doubles:	5 -	at Longwood University (Mar 22, 2022)	RBIs:			(12 times)
Triples:		vs Syracuse (Mar 11, 2022)	Doubles:		2 -	
		at Longwood University (Mar 22, 2022)				Jayme Bailey at UCF (Apr 03, 2022)
		at Florida State (Apr 09, 2022)	Triples:			(15 times)
Home runs:		vs East Tennessee State (Mar 09, 2022)	Home runs:		2 -	
Total bases:		vs East Tennessee State (Mar 09, 2022)				Meredith Slaw at Florida State (Apr 08, 2022)
TULAI DASES.						Meredith Slaw vs Virginia (Apr 16, 2022)
		at Florida State (Apr 09, 2022)	Total bases:		9 -	
Walks:		at Florida State (Apr 09, 2022)				 Meredith Slaw vs Virginia (Apr 16, 2022)
Strikeouts:		at Alabama (Feb 18, 2022)	Walks:			· (5 times)
Sac hits:		(4 times)	Strikeouts:			Mackenzie Lawter at UCF (Apr 04, 2022)
Sac flies:	1 -	(7 times)	Sac hits:			· (4 times)
Stolen bases:	3 -	(4 times)	Sac flies:			· (8 times)
Hit by pitch:	2 -	(4 times)	Stolen bases:			· (5 times)
Caught stealing:	2 -	at UCF (Apr 03, 2022)	Hit by pitch:			· (11 times)
Runners LOB:		at UCF (Apr 03, 2022)	Caught stealing:			· (8 times)
Hit into DP:		at Alabama (Feb 19, 2022)	Runners LOB:			Emma Ritter at Clemson (Mar 06, 2022)
	-				5 -	Jayme Bailey at UCF (Apr 04, 2022)
		Fielding				
		. It is a set of the s				Fielding
Putouts:	31 -	at UCF (Apr 04, 2022)	Putouts:	11	a _	Mackenzie Lawter vs Syracuse (Mar 13, 2022)
Assists:		vs Middle Tennessee (Feb 18, 2022 at Tuscaloosa, AL)	Assists:			· (15 times)
Errors:		vs Wisconsin (Feb 11, 2022 at Leesburg, Fla.)	Errors:			Cameron Fagan vs Wisconsin (Feb 11, 2022 at Leesburg, Fla.)
Passed balls:		vs North Carolina (Mar 19, 2022)	Enois.			Cameron Fagan at Clemson (Mar 06, 2022)
DPs turned:		at Clemson (Mar 04, 2022)	Passed balls:			Mackenzie Lawter vs North Carolina (Mar 19, 2022)
Dra turneu.	1		rasseu balls.		2 -	Mackenzie Lawter vs North Carolina (Mar 19, 2022)
		Pitching				Pitching
Innings pitched:	10.1 -	at UCF (Apr 04, 2022)	Innings pitched:			Keely Rochard vs Ohio State (Feb 25, 2022 at Columbia, S.C.)
Runs allowed:		at Florida State (Apr 09, 2022)		9.0	u -	Keely Rochard at Florida State (Apr 08, 2022)
Earned runs:		at Florida State (Apr 09, 2022)	Runs allowed:			Keely Rochard at Florida State (Apr 10, 2022)
Walks allowed:		vs Wisconsin (Feb 11, 2022 at Leesburg, Fla.)	Earned runs:		5 -	
Strikeouts:		vs Ohio State (Feb 25, 2022 at Columbia, S.C.)				Keely Rochard at Florida State (Apr 10, 2022)
Suikeouts.		vs Syracuse (Mar 13, 2022)			5 -	
Hits allowed:		at UCF (Apr 04, 2022)	Walks allowed:			Emma Lemley vs Wisconsin (Feb 11, 2022 at Leesburg, Fla.)
			Strikeouts:			Keely Rochard vs Ohio State (Feb 25, 2022 at Columbia, S.C.)
Doubles allowed:		at Alabama (Feb 19, 2022)	100.000			Keely Rochard vs Syracuse (Mar 13, 2022)
		vs Syracuse (Mar 11, 2022)	Hits allowed:			Emma Lemley vs Virginia (Apr 15, 2022)
		at Florida State (Apr 10, 2022)	~			Keely Rochard vs Virginia (Apr 16, 2022)
Triples allowed:		(5 times)	Doubles allowed:			Emma Lemley at Alabama (Feb 19, 2022)
Homers allowed:		(4 times)			3 -	
Wild pitches:		vs Middle Tennessee (Feb 18, 2022 at Tuscaloosa, AL)	The second second			Keely Rochard at Florida State (Apr 10, 2022)
Hit batters:	2 -	at Clemson (Mar 06, 2022)	Triples allowed:			(5 times)
	2 -	vs Syracuse (Mar 13, 2022)	Homers allowed:		<u> </u>	(5 times)

2022 OPPONENT TEAM/INDIVIDUAL HIGHS

Batting

Batting

		Dutting	Batting
At bats:	40	 at UCF (Apr 04, 2022) 	
Runs scored:	9	 at Florida State (Apr 09, 2022) 	At bats: 5 - J. Cody at UCF (Apr 04, 2022)
Hits:	9		5 - S. Doherty at UCF (Apr 04, 2022)
	9	 vs Virginia (Apr 15, 2022) 	5 - K. Searcy at UCF (Apr 04, 2022)
		 vs Virginia (Apr 16, 2022) 	Runs scored: 2 - (6 times)
RBIs:		- at Florida State (Apr 09, 2022)	Hits: 2 - (19 times)
110101	8	- at Florida State (Apr 10, 2022)	RBIs: 4 - Harding, K. at Florida State (Apr 09, 2022)
Doubles:	3		Doubles: 2 - T. Greene vs North Carolina (Mar 20, 2022)
Doubles.		- vs Syracuse (Mar 11, 2022)	Triples: 1 - (5 times)
	3		Home runs: 1 - (18 times)
Triples:	1		Total bases: 6 - Shipman at Alabama (Feb 19, 2022)
Home runs:	2		6 - A. Griffin at UCF (Apr 04, 2022)
			Walks: 2 - (8 times)
Total bases:			Strikeouts: 4 - J. Cody at UCF (Apr 04, 2022)
		 vs Virginia (Apr 15, 2022) 	Sachistist - (11 times)
		- vs Virginia (Apr 16, 2022)	Sachies: 1 - (4 times)
Walks:		 vs Wisconsin (Feb 11, 2022 at Leesburg, Fla.) 	
Strikeouts:		 vs Ohio State (Feb 25, 2022 at Columbia, S.C.) 	
		 vs Syracuse (Mar 13, 2022) 	Hit by pitch: 1 - (15 times)
Sac hits:		 vs Virginia (Apr 15, 2022) 	Caught stealing: 1 - (7 times)
Sac flies:		- (4 times)	Runners LOB: 6 - Cagle, V at Clemson (Mar 04, 2022)
Stolen bases:	3	 vs Northwestern (Feb 11, 2022 at Leesburg, Fla.) 	
	3	 at Florida State (Apr 08, 2022) 	Fielding
Hit by pitch:	2	 at Clemson (Mar 06, 2022) 	
	2	 vs Syracuse (Mar 13, 2022) 	Putouts: 15 - S. Doherty at UCF (Apr 04, 2022)
Caught stealing:		 at Florida State (Apr 08, 2022) 	Assists: 6 - M. Macario at UCF (Apr 04, 2022)
Runners LOB:		- at Clemson (Mar 06, 2022)	Errors: 2 - Russ,S at Clemson (Mar 05, 2022)
Hit into DP:		- at Clemson (Mar 04, 2022)	2 - J. Molina at UCF (Apr 03, 2022)
		- at Liberty (Apr 12, 2022)	2 - Flaherty, D. at Florida State (Apr 09, 2022)
	-		Passed balls: 1 - (4 times)
		Fielding	
			Pitching
Putouts:	33	 at UCF (Apr 04, 2022) 	-
Assists:	14	- at UCF (Apr 04, 2022)	Innings pitched: 9.0 - Handley vs Ohio State (Feb 25, 2022 at Columbia, S.C.)
Errors:		- at Florida State (Apr 09, 2022)	Runs allowed: 11 - Leonard, M. at Florida State (Apr 09, 2022)
Passed balls:		- (4 times)	Earned runs: 9 - Leonard, M. at Florida State (Apr 09, 2022)
DPs turned:		- at Alabama (Feb 19, 2022)	Walks allowed: 5 - Betenbaugh at South Carolina (Feb 26, 2022)
bi s tuineu.	2		5 - BACKSTROM, S at Longwood University (Mar 22, 2022)
		Pitching	Strikeouts: 11 - Fouts at Alabama (Feb 18, 2022)
		ricening	Hits allowed: 10 - H. George vs North Carolina (Mar 19, 2022)
Innings nitchod	11.0	- at UCF (Apr 04, 2022)	10° - R. George vs North Carolina (Mar 19, 2022) 10° - D. Drogemull at Pittsburgh (Mar 25, 2022)
Runs allowed:			
		- at Florida State (Apr 09, 2022)	
Earned runs:		- at Florida State (Apr 09, 2022)	Triples allowed: 2 - K. Oliver vs Syracuse (Mar 11, 2022)
Walks allowed:		- at Florida State (Apr 09, 2022)	2 - BACKSTROM, S at Longwood University (Mar 22, 2022)
Strikeouts:		- at Alabama (Feb 18, 2022)	Homers allowed: 3 - A. Adams vs Syracuse (Mar 13, 2022)
Hits allowed:			3 - Sandercock K at Florida State (Apr 08, 2022)
Doubles allowed:		 at Longwood University (Mar 22, 2022) 	3 - KEENEY, K. at Liberty (Apr 12, 2022)
Triples allowed:		 vs Syracuse (Mar 11, 2022) 	Wild pitches: 2 - K. Oliver vs Syracuse (Mar 11, 2022)
		 at Longwood University (Mar 22, 2022) 	2 - Wilson, E. at Florida State (Apr 09, 2022)
		 at Florida State (Apr 09, 2022) 	Hit batters: 2 - JUSTMAN vs Wisconsin (Feb 11, 2022 at Leesburg, Fla.)
Homers allowed:	6	 vs East Tennessee State (Mar 09, 2022) 	2 - A. Adams vs Syracuse (Mar 11, 2022)
			Ţ
			•

2022 TEAM GAME-BY-GAME BATTING

Date	Opponent	ah	r	h	rbi	2b	3b	hr	tb	bb	ibb	sb	CS	hhn	620	sf	adp	k	no		0	lob	21/0
Feb 11	vs Wisconsin	<u>ab</u> 27	5	7	5	<u></u> 1	<u> </u>	1	13	1	0	2	0	hbp 2	<u>sac</u> 1	0	gdp 1	3	<u>po</u> 21	<u>a</u> 2	<u>е</u> 3	5	<u>avg</u> .259
Feb 11	vs Northwestern	23	3	6	3	2	1	0	10	3	0	2	1	0	0	1	0	4	21	7	1	6	.260
Feb 12	vs Michigan State	32	5	11	5	1	1	0	14	1	0	2	0	0	0	0	0	2	21	6	0	7	.200
Feb 12	vs Missouri	27	4	9	3	2	0	0	11	2	0	1	0	0	1	0	0	7	21	1	1	8	.303
Feb 12	vs Kentucky	23	4	6	6	1	0	1	10	4	0	0	1	2	0	0	0	1	18	2	0	5	.295
Feb 18	at Alabama	23	0	3	0	0	0	0	3	0	0	0	0	0	0	0	0	11	18	3	1	3	.269
Feb 18	vs Middle Tennessee	24	3	5	3	0	1	1	10	1	0	2	0	0	0	0	1	2	21	10	1	3	.209
Feb 19	vs Evansville	23	5	5	5	0	0	0	5	3	0	2	0	0	0	0	0	2	21	5	0	4	.200
Feb 19 Feb 19	at Alabama	24	5 0	5 9	0	0	0	0	9	3 1	0	0	0	0	0	0	1	7	18	3	1	4	.254
	vs Evansville				5	1	1	1		0		3			0	0	0			5		5	.263
Feb 20 Feb 25	vs Ohio State	28 31	5 1	7	5 1	1	0	0	13 5	1	0 0	3 1	0	0 0	1	0	0	3 6	21 27	5 5	0 0	5 5	.262
			1			•	1			•		1	0				1				1		
Feb 26	vs Miami	22	8	11	8	1		0	14	2	0		0	0	0	0	•	2	15	0		4	.265
Feb 26	at South Carolina	27	5	7	4	0	0	2	13	5	0	2	1	0	1	0	0	5	21	3	1	7	.265
Mar 02	at Charlotte	30	2	9	2	1	0	0	10	0	0	2	1	0	0	1	0	6	18	6	1	8	.268
*Mar 04	at Clemson	30	6	11	6	0	0	1	14	4	0	0	0	0	0	0	1	5	21	9	1	7	.275
*Mar 05	at Clemson	30	4	11	4	1	0	0	12	2	0	2	0	0	0	0	0	3	21	3	1	7	.281
*Mar 06	at Clemson	31	4	7	4	1	0	1	11	3	0	1	0	0	0	0	0	4	21	6	2	9	.278
Mar 09	EAST TENNESSEE ST	30	18	17	18	1	1	6	38	3	0	3	0	0	0	1	0	1	15	5	0	4	.295
*Mar 11	SYRACUSE	23	13	12	13	2	0	1	17	3	0	2	0	2	0	1	0	4	15	5	0	4	.305
*Mar 11	SYRACUSE	27	8	10	7	2	2	1	19	3	0	2	0	0	0	0	0	3	21	5	1	5	.309
*Mar 13	SYRACUSE	25	6	8	6	1	0	4	21	2	0	1	1	0	0	0	0	3	21	3	0	3	.309
*Mar 18	NORTH CAROLINA	21	10	9	9	1	1	1	15	4	0	1	0	0	0	1	0	3	15	3	0	4	.313
*Mar 19	NORTH CAROLINA	30	8	12	7	2	0	2	20	4	0	0	0	0	0	0	0	3	21	1	0	8	.318
*Mar 20	NORTH CAROLINA	25	9	10	8	1	0	1	14	4	0	1	0	1	0	0	0	3	15	5	0	7	.321
Mar 22	at Longwood Universtiy	30	5	7	4	1	2	0	12	5	0	3	0	0	0	0	0	4	21	1	1	9	.317
Mar 22	at Longwood Universtiy	29	13	15	13	5	0	2	26	5	0	0	0	0	0	0	1	0	15	7	1	6	.325
*Mar 25	at Pittsburgh	26	12	10	11	2	0	3	21	5	0	1	0	0	0	0	0	3	15	7	0	4	.327
*Mar 25	at Pittsburgh	30	7	10	5	1	0	1	14	1	0	2	0	1	0	0	0	8	21	3	1	4	.328
Apr 03	at UCF	23	1	2	1	0	0	0	2	1	0	1	2	0	0	0	0	4	21	3	0	2	.321
Apr 03	at UCF	35	7	13	7	4	0	2	23	4	0	2	0	0	0	0	0	2	21	1	1	11	.323
Apr 04	at UCF	45	4	12	4	2	0	1	17	2	0	0	0	0	0	0	1	7	31	8	0	10	.320
*Apr 08	at Florida State	32	6	6	6	0	0	3	15	3	0	1	0	1	0	0	0	1	27	5	2	3	.315
*Apr 09	at Florida State	44	23	21	22	4	2	3	38	6	1	2	0	2	0	1	0	4	21	3	1	9	.323
*Apr 10	at Florida State	27	6	7	6	1	0	1	11	3	0	1	0	0	0	1	0	2	18	7	1	4	.321
Apr 12	at Liberty	31	8	13	8	1	0	4	26	4	0	0	1	0	0	0	1	5	21	6	0	6	.324
*Apr 14	VIRGINIA	27	5	10	5	2	1	0	14	1	0	2	0	0	0	0	0	0	21	6	0	5	.325
*Apr 15	VIRGINIA	29	3	8	2	2	0	0	10	1	0	0	0	0	0	1	0	5	21	4	0	7	.324
*Apr 16	VIRGINIA	34	5	12	5	2	0	2	20	2	0	0	0	0	0	0	0	2	24	6	1	9	.325
Totals		1084	243	352	231	50	15	46	570	99	1	49	8	11	4	8	8	139	766	170	25	224	.325

¥

			202	2 TE	AM	GA	ME-I	BY-G	AM	E Pl'	тсн	ING							
Date Opponent ip h r er bb so 2b 3b hr wp bk hbp dp ibb score w-I sv era Feb 11 vs Wisconsin 7.0 1 4 1 8 16 0 0 0 0 1 0 0 5-4 1-0 1 1.00 Feb 11 vs Northwestern 7.0 3 2 1 2 15 1 0 0 1 0 0 3-2 2-0 1 1.00 Feb 12 vs Misbingen State 7.0 4 1 1 4 12 0 0 1 0 0 3-2 2-0 1 1.00 Feb 12 vs Misbingen State 7.0 4 1 1 4 12 0 0 0 0 0 0 0 5.1 2.0 1 1.00																			
Feb 11	vs Wisconsin	7.0	1	4	1	8	16	0	0	0	0	0	1	0	0	5-4	1-0	1	1.00
Feb 11	vs Northwestern	7.0	3	2	1	2	15	1	0	0	1	0	1	0	0	3-2	2-0	1	1.00
Feb 12	vs Michigan State	7.0	4	1	1	4	12	0	0	1	0	0	0	0	0	5-1	3-0	1	1.00
Feb 12	vs Missouri	7.0	6	3	2	1	11	0	0	0	1	0	0	0	0	4-3	4-0	1	1.25
Feb 13	vs Kentucky	6.0	4	1	1	1	8	0	1	0	0	0	0	0	0	6-1	5-0	1	1.24
Feb 18	at Alabama	6.0	2	1	1	4	11	0	0	0	2	0	0	0	0	0-1	5-1	1	1.23
Feb 18	vs Middle Tennessee	7.0	4	2	2	4	7	1	0	0	3	0	1	0	0	3-2	6-1	1	1.34
Feb 19	vs Evansville	7.0	3	1	1	1	13	1	0	0	0	0	0	0	0	5-1	7-1	1	1.30
Feb 19	at Alabama	6.0	5	2	2	0	7	3	0	1	0	0	0	0	0	0-2	7-2	1	1.40
Feb 20	vs Evansville	7.0	2	0	0	0	14	2	0	0	0	0	0	0	0	5-0	8-2	2	1.25
Feb 25	vs Ohio State	9.0	3	0	0	0	17	0	0	0	0	0	0	0	0	1-0	9-2	2	1.11
Feb 26	vs Miami	5.0	4	0	0	1	6	1	1	0	0	0	0	0	0	8-0	10-2	2	1.04
Feb 26	at South Carolina	7.0	2	3	3	1	10	0	0	1	0	0	1	0	0	5-3	11-2	2	1.19
Mar 02	at Charlotte	6.0	6	5	4	4	9	0	1	2	1	0	1	0	0	2-5	11-3	2	1.41
*Mar 04	at Clemson	7.0	4	1	1	4	8	0	0	0	2	0	1	1	0	6-1	12-3	2	1.39
*Mar 05	at Clemson	7.0	3	0	0	0	10	0	1	0	0	0	0	0	0	4-0	13-3	2	1.30
*Mar 06	at Clemson	7.0	5	2	1	2	13	1	0	1	2	0	2	0	0	4-2	14-3	3	1.28
Mar 09	EAST TENNESSEE ST	5.0	2	2	2	3	8	1	0	0	0	0	0	0	0	18-2	15-3	3	1.34
*Mar 11	SYRACUSE	5.0	3	1	1	3	10	0	0	0	2	0	0	0	0	13-1	16-3	3	1.34
*Mar 11	SYRACUSE	7.0	4	1	1	1	16	3	0	0	1	0	0	0	0	8-1	17-3	3	1.33
*Mar 13	SYRACUSE	7.0	3	1	1	0	17	0	0	1	0	0	2	0	0	6-1	18-3	3	1.31
*Mar 18	NORTH CAROLINA	5.0	2	0	0	1	12	0	0	0	1	0	0	0	0	10-0	19-3	3	1.26
*Mar 19	NORTH CAROLINA	7.0	6	5	5	4	12	0	0	2	0	0	1	0	0	8-5	20-3	4	1.44
*Mar 20	NORTH CAROLINA	5.0	2	1	1	1	6	2	0	0	0	0	1	0	0	9-1	21-3	4	1.44
Mar 22	at Longwood Universtiy	7.0	0	0	0	2	13	0	0	0	0	0	0	0	0	5-0	22-3	4	1.37
Mar 22	at Longwood Universtiy	5.0	0	0	0	2	4	0	0	0	1	0	0	0	0	13-0	23-3	4	1.33
*Mar 25	at Pittsburgh	5.0	6	3	3	3	7	2	0	0	0	0	1	0	0	12-3	24-3	4	1.42
*Mar 25	at Pittsburgh	7.0	4	2	2	0	14	0	0	0	0	0	0	0	0	7-2	25-3	4	1.44
Apr 03	at UCF	7.0	0	0	0	1	14	0	0	0	0	0	0	0	0	1-0	26-3	4	1.39
Apr 03	at UCF	7.0	1	0	0	2	12	0	0	0	0	0	0	0	0	7-0	27-3	4	1.34
Apr 04	at UCF	10.1	9	5	5	0	14	2	0	2	1	0	0	0	0	4-5	27-4	4	1.44
*Apr 08	at Florida State	9.0	5	3	1	5	14	2	1	0	1	0	0	0	0	6-3	28-4	4	1.41
*Apr 09	at Florida State	7.0	6	9	8	5	9	1	0	2	2	0	0	0	0	23-9	29-4	4	1.62
*Apr 10	at Florida State	6.0	8	8	7	4	3	3	0	0	0	0	1	0	0	6-8	29-5	4	1.79
Apr 12	at Liberty	7.0	3	1	1	3	13	1	0	0	0	0	0	1	0	8-1	30-5	5	1.77
*Apr 14	VIRGINIA	7.0	3	1	1	2	12	1	0	1	0	0	0	0	0	5-1	31-5	5	1.75
*Apr 15	VIRGINIA	7.0	9	5	5	3	8	2	0	2	2	0	0	0	0	3-5	31-6	5	1.84
*Apr 16	VIRGINIA	8.0	9	4	3	1	8	2	0	2	1	0	1	0	0	5-4	32-6	5	1.86
Totals		255.1	146	80	68	83	413	32	5	18	24	0	15	2	0	243-80	32-6	5	1.86

¥

2022 OPPONENT GAME-BY-GAME BATTING

Date	Opponent	ab	r	h	rbi	2b	3b	hr	tb	bb	ibb	sb	cs	hbp	sac	sf	gdp	k	ро	а	е	lob	avg
Feb 11	vs Wisconsin	25	4	1	4	0	0	0	1	8	0	0	0	1	0	0	0	16	21	7	2	9	.040
Feb 11	vs Northwestern	23	2	3	1	1	0	0	4	2	0	3	0	1	1	0	0	15	18	4	1	4	.083
Feb 12	vs Michigan State	25	1	4	1	0	0	1	7	4	0	1	0	0	0	0	0	12	21	4	1	7	.110
Feb 12	vs Missouri	27	3	6	1	0	0	0	6	1	0	1	0	0	0	0	0	11	18	5	2	4	.140
Feb 13	vs Kentucky	21	1	4	1	0	1	0	6	1	0	0	0	0	1	0	0	8	18	9	1	4	.149
Feb 18	at Alabama	20	1	2	1	0	0	0	2	4	0	0	1	0	0	0	0	11	21	5	0	5	.142
Feb 18	vs Middle Tennessee	25	2	4	1	1	0	0	5	4	0	0	0	1	1	0	0	7	20	7	1	8	.145
Feb 19	vs Evansville	23	1	3	1	1	0	0	4	1	0	0	0	0	0	0	0	13	18	7	0	2	.143
Feb 19	at Alabama	23	2	5	2	3	0	1	11	0	0	0	0	0	1	0	0	7	21	6	0	4	.151
Feb 20	vs Evansville	22	0	2	0	2	0	0	4	0	0	0	0	0	1	0	0	14	18	4	3	2	.145
Feb 25	vs Ohio State	29	0	3	0	0	0	0	3	0	0	0	0	0	1	0	0	17	27	9	1	3	.141
Feb 26	vs Miami	20	0	4	0	1	1	0	7	1	0	0	0	0	0	0	0	6	12	6	2	6	.145
Feb 26	at South Carolina	23	3	2	3	0	0	1	5	1	0	0	0	1	0	0	0	10	21	8	1	2	.141
Mar 02	at Charlotte	23	5	6	4	0	1	2	14	4	0	0	0	1	0	1	0	9	21	6	2	6	.149
*Mar 04	at Clemson	25	1	4	1	0	0	0	4	4	0	0	0	1	0	0	1	8	21	7	0	8	.150
*Mar 05	at Clemson	25	0	3	0	0	1	0	5	0	0	1	0	0	0	0	0	10	21	9	4	4	.148
*Mar 06	at Clemson	28	2	5	2	1	0	1	9	2	0	0	0	2	0	1	0	13	21	6	2	10	.150
Mar 09	EAST TENNESSEE ST	16	2	2	2	1	0	0	3	3	0	1	1	0	0	0	0	8	12	4	3	2	.149
*Mar 11	SYRACUSE	17	1	3	0	0	0	0	3	3	0	2	0	0	0	0	0	10	12	4	0	4	.150
*Mar 11	SYRACUSE	26	1	4	1	3	0	0	7	1	0	0	0	0	0	0	0	16	18	6	1	5	.150
*Mar 13	SYRACUSE	24	1	3	1	0	0	1	6	0	0	1	0	2	0	0	0	17	18	8	1	4	.149
*Mar 18	NORTH CAROLINA	16	0	2	0	0	0	0	2	1	0	1	1	0	0	0	0	12	12	2	0	2	.148
*Mar 19	NORTH CAROLINA	27	5	6	5	0	0	2	12	4	0	0	0	1	0	0	0	12	18	5	1	6	.152
*Mar 20	NORTH CAROLINA	15	1	2	1	2	0	0	4	1	0	0	0	1	0	1	0	6	14	5	1	2	.151
Mar 22	at Longwood Universtiy	21	0	0	0	0	0	0	0	2	0	0	1	0	0	0	0	13	21	6	2	2	.146
Mar 22	at Longwood Universtiy	16	0	0	0	0	0	0	0	2	0	1	0	0	0	0	0	4	15	8	2	3	.142
*Mar 25	at Pittsburgh	21	3	6	3	2	0	0	8	3	0	0	0	1	0	0	0	7	15	7	2	7	.147
*Mar 25	at Pittsburgh	25	2	4	2	0	0	0	4	0	0	0	0	0	0	0	0	14	21	8	2	2	.147
Apr 03	at UCF	20	0	0	0	0	0	0	0	1	0	0	0	0	1	0	0	14	21	6	2	1	.143
Apr 03	at UCF	22	0	1	0	0	0	0	1	2	0	1	0	0	1	0	0	12	21	7	3	4	.140
Apr 04	at UCF	40	5	9	5	2	0	2	17	0	0	0	0	0	0	0	0	14	33	14	0	4	.144
*Apr 08	at Florida State	32	3	5	1	2	1	0	9	5	0	3	2	0	0	0	0	14	27	11	1	7	.145
*Apr 09	at Florida State	28	9	6	8	1	0	2	13	5	0	0	0	0	0	0	0	9	21	6	5	3	.147
*Apr 10	at Florida State	24	8	8	8	3	0	0	11	4	0	1	0	1	1	1	0	3	21	4	0	5	.153
Apr 12	at Liberty	23	1	3	1	1	0	0	4	3	0	1	0	0	0	0	1	13	21	8	0	4	.152
*Apr 14	VIRGINIA	24	1	3	1	1	0	1	7	2	0	1	0	0	0	0	0	12	18	3	1	4	.152
*Apr 15	VIRGINIA	27	5	9	5	2	0	2	17	3	0	0	0	0	2	0	0	8	21	7	1	6	.157
*Apr 16	VIRGINIA	34	4	9	4	2	0	2	17	1	0	1	1	1	0	0	0	8	22	7	1	8	.161
Totals		905	80	146	71	32	5	18	242	83	0	20	7	15	11	4	2	413	740	245	52	173	.161

2022 OPPONENT GAME-BY-GAME PITCHING

Date	Opponent	ір	h	r	er	bb	so	2b	3b	hr	wp	bk	hbp	dp	ibb	score	w-l	sv	era
Feb 11	vs Wisconsin	7.0	7	5	4	1	3	1	1	1	0	0	2	1	0	4-5	0-1	0	4.00
Feb 11	vs Northwestern	6.0	6	3	3	3	4	2	1	0	1	0	0	0	0	2-3	0-2	0	3.77
Feb 12	vs Michigan State	7.0	11	5	2	1	2	1	1	0	0	0	0	0	0	1-5	0-3	0	3.15
Feb 12	vs Missouri	6.0	9	4	3	2	7	2	0	0	0	0	0	0	0	3-4	0-4	0	3.23
Feb 13	vs Kentucky	6.0	6	6	6	4	1	1	0	1	0	0	2	1	0	1-6	0-5	0	3.94
Feb 18	at Alabama	7.0	3	0	0	0	11	0	0	0	0	0	0	0	0	1-0	1-5	0	3.23
Feb 18	vs Middle Tennessee	6.2	5	3	3	1	2	0	1	1	0	0	0	1	0	2-3	1-6	0	3.22
Feb 19	vs Evansville	6.0	5	5	5	3	1	0	0	0	0	0	0	0	0	1-5	1-7	0	3.52
Feb 19	at Alabama	7.0	9	0	0	1	7	0	0	0	1	0	0	2	0	2-0	2-7	0	3.10
Feb 20	vs Evansville	6.0	7	5	4	0	3	1	1	1	0	0	0	0	0	0-5	2-8	0	3.25
Feb 25	vs Ohio State	9.0	4	1	1	1	6	1	0	0	1	0	0	0	0	0-1	2-9	0	2.95
Feb 26	vs Miami	4.0	11	8	6	2	2	1	1	0	0	0	0	1	0	0-8	2-10	0	3.33
Feb 26	at South Carolina	7.0	7	5	3	5	5	0	0	2	0	0	0	0	0	3-5	2-11	0	3.31
Mar 02	at Charlotte	7.0	9	2	0	0	6	1	0	0	1	0	0	0	0	5-2	3-11	1	3.05
*Mar 04	at Clemson	7.0	11	6	6	4	5	0	0	1	0	0	0	1	0	1-6	3-12	1	3.26
*Mar 05	at Clemson	7.0	11	4	1	2	3	1	0	0	0	0	0	1	0	0-4	3-13	1	3.11
*Mar 06	at Clemson	7.0	7	4	3	3	4	1	0	1	1	0	0	0	0	2-4	3-14	1	3.11
Mar 09	East Tennessee State	4.0	17	18	12	3	1	1	1	6	0	0	0	0	0	2-18	3-15	1	3.72
*Mar 11	Syracuse	4.0	12	13	13	3	4	2	0	1	1	0	2	0	0	1-13	3-16	1	4.35
*Mar 11	Syracuse	6.0	10	8	7	3	3	2	2	1	2	0	0	1	0	1-8	3-17	1	4.53
*Mar 13	Syracuse	6.0	8	6	6	2	3	1	0	4	0	0	0	0	0	1-6	3-18	1	4.64
*Mar 18	North Carolina	4.0	9	10	9	4	3	1	1	1	1	0	0	0	0	0-10	3-19	1	4.97
*Mar 19	North Carolina	6.0	12	8	7	4	3	2	0	2	1	0	0	0	0	5-8	3-20	1	5.10
*Mar 20	North Carolina	4.2	10	9	8	4	3	1	0	1	1	0	1	0	0	1-9	3-21	1	5.32
Mar 22	at Longwood Universtiy	7.0	7	5	4	5	4	1	2	0	0	0	0	0	0	0-5	3-22	1	5.26
Mar 22	at Longwood Universtiy	5.0	15	13	12	5	0	5	0	2	2	0	0	1	0	0-13	3-23	1	5.62
*Mar 25	at Pittsburgh	5.0	10	12	9	5	3	2	0	3	0	0	0	0	0	3-12	3-24	1	5.84
*Mar 25	at Pittsburgh	7.0	10	7	5	1	8	1	0	1	0	0	1	1	0	2-7	3-25	1	5.80
Apr 03	at UCF	7.0	2	1	0	1	4	0	0	0	0	0	0	0	0	0-1	3-26	1	5.57
Apr 03	at UCF	7.0	13	7	5	4	2	4	0	2	0	0	0	1	0	0-7	3-27	1	5.55
Apr 04	at UCF	11.0	12	4	4	2	7	2	0	1	0	0	0	1	0	5-4	4-27	1	5.38
*Apr 08	at Florida State	9.0	6	6	5	3	1	0	0	3	0	0	1	1	0	3-6	4-28	1	5.32
*Apr 09	at Florida State	7.0	21	23	17	6	4	4	2	3	4	0	2	0	1	9-23	4-29	1	5.70
*Apr 10	at Florida State	7.0	7	6	6	3	2	1	0	1	0	0	0	0	0	8-6	5-29	1	5.71
Apr 12	at Liberty	7.0	13	8	8	4	5	1	0	4	1	0	0	1	0	1-8	5-30	1	5.78
*Apr 14	Virginia	6.0	10	5	5	1	0	2	1	0	0	0	0	0	0	1-5	5-31	1	5.78
*Apr 15	Virginia	7.0	8	3	2	1	5	2	0	0	0	0	0	0	0	5-3	6-31	2	5.67
*Apr 16	Virginia	7.1	12	5	4	2	2	2	0	2	0	0	0	0	0	4-5	6-32	2	5.62
Totals		246.2	352	243	198	99	139	50	15	46	18	0	11	15	1	80-243	6-32	2	5.62

2022 GAME-BY-GAME LEADERS

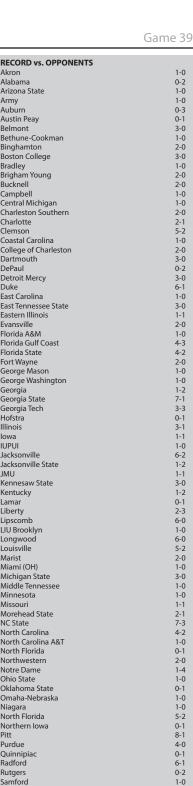
Witsconsin 2/11/22 2-enenett 1 - (5 players) 1 - Lawter 2 - (2 players) 1 - Lawter 2 - (2 players) 1 - (2 players) None None </th <th></th> <th></th> <th></th> <th>2022</th> <th>GAME-BY</th> <th>-GAME LE</th> <th>ADERS</th> <th></th> <th></th> <th></th>				2022	GAME-BY	-GAME LE	ADERS			
RV Northwestern 2/11/22 2 - Greene 1 - (3) players) 1 - (3) players) 1 - (2) players) None None None 1 - (2) players) None N	Opponent	Date	Hits	Runs	BB	RBI	HR	SB	Ks	IP
Michigan State 2/12/22 4 - Fagan 2 - Ritter 1 - Bennett 2 - Lawfer None 1 - (2 players) 7 - Lemley 4.0 - Lemley No. 11 Missouri 2/12/22 2 - (2 players) 1 - (4 players) 1 - (2 players) 2 - Billy None None <t< td=""><td>Wisconsin</td><td>2/11/22</td><td>2 - Bennett</td><td>1 - (5 players)</td><td>1 - Lawter</td><td>2 - (2 players)</td><td>1 - Lawter</td><td>2 - Brown</td><td>16 - Lemley</td><td>6.2 - Lemley</td></t<>	Wisconsin	2/11/22	2 - Bennett	1 - (5 players)	1 - Lawter	2 - (2 players)	1 - Lawter	2 - Brown	16 - Lemley	6.2 - Lemley
Michigan State 2/12/22 2 - Fitter 1 - Bennett 2 - Lawter None 1 - (2 players) 7 - Lemley 4.0 - Lemley No. 11 Missouri 2/12/22 2 - C players) 1 - (4 players) 2 - Bailey None 1 - Slaw None 1 - Bennett 1 - Rochard 6.0 - Rochard No. 2 Alabama 2/18/22 2 - Ritter 1 - (3 players) 1 - Oteraitis Peck-2 1 - Peck-2 1 - (2 players) None 1 - Lawter None	RV Northwestern	2/11/22	2 - Greene	1 - (3 players)	1 - (3 players)	1 - (3 players)	None	1 - (2 players)	15 - Rochard	7.0 - Rochard
No. 19 Kentucky 2/13/22 2 - Repko 1 - (6 players) None 1 - Rochard So.0 - Rochard No. 2 Alabama 2/19/22 2 - (2 players) None 1 - Overaitis None None 7 - Perck 1 - Perck 1 - Acwter 1 - Bochard 5.0 - Rochard No. 2 Alabama 2/20/22 2 - (2 players) None 1 - Lawter 1 - Lawter 1 - Bochard 7.0 - Rochard 7.0 - Rochard Miami (OH) 2/26/22 2 - Overaitis 3 - Fagan 1 - (2 players) 1 - (2 players) None 1 - (2 players)	Michigan State	2/12/22	4 - Fagan	2 - Ritter		2 - Lawter	None		7 - Lemley	4.0 - Lemley
No. 2 Alabama 2/18/22 1 - (3 players) None None <t< td=""><td>No. 11 Missouri</td><td>2/12/22</td><td>2 - (2 players)</td><td>1 - (4 players)</td><td>1 - (2 players)</td><td>2 - Bailey</td><td>None</td><td>1 - Bennett</td><td>11 - Rochard</td><td>7.0 - Rochard</td></t<>	No. 11 Missouri	2/12/22	2 - (2 players)	1 - (4 players)	1 - (2 players)	2 - Bailey	None	1 - Bennett	11 - Rochard	7.0 - Rochard
Middle Tennessee 2/18/22 2-Ritter 1 - (3 players) 1 - Overaitis Peck - 2 1 - Peck 1 - (2 players) 5 - Lemley 5.1 - Osborne Evansville 2/19/22 2 - (2 players) None 1 - Overaitis None 2 - Brown 1 - (3 players) None 2 - Brown 1 - Rotenia 5.0 - Rochard 5.0 - Rochard 5.0 - Rochard 5.0 - Rochard 6.0 - Lemley 4.0 - Lemley 4.0 - Lemley 4.0 - Lemley 4.0 - Lemley 9.0 - Rochard 7.0 - Lemley 7.0 - Roc	No. 19 Kentucky	2/13/22	2 - Repko	1 - (6 players)	1 - (4 players)	4 - Slaw	1 - Slaw	None	8 - Rochard	6.0 - Rochard
Evansville 2/19/22 2 - Fagan 2 - Prown 1 - (3 players) None 2 - Rown 1 - Rochard 5.0 - Rochard No. 2 Alabama 2/19/22 2 - (2 players) None 1 - Overaitis None None None None None 7 - Lemley 6.0 - Lemley Vansville 2/20/22 2 - (2 players) 2 - (2 players) None 1 - Lawter None 1 - Eavter None 1 - Ritter 6 - Bochard 9.0 - Rochard Miami (Oh 2/26/22 2 - (2 players) 1 - (5 players) 1 - (2 players) None 1 - (2 players) 1 - Rochard C - Rochard <td>No. 2 Alabama</td> <td>2/18/22</td> <td>1 - (3 players)</td> <td>None</td> <td>None</td> <td>None</td> <td>None</td> <td>None</td> <td>11 - Rochard</td> <td>6.0 - Rochard</td>	No. 2 Alabama	2/18/22	1 - (3 players)	None	None	None	None	None	11 - Rochard	6.0 - Rochard
No. 2 Alabama 2/19/22 2 - (2 players) None 1 - Overaitis None None None T - Lawter 1 - Lawter 1 - Bayers 9 - Lemley 6.0 - Lemley Vansville 2/20/22 2 - (2 players) 2 - (2 players) 2 - (2 players) None 3 - Lawter 1 - Lawter 1 - Bayers 9 - Lemley 4.0 - Lemley Miami (OH) 2/26/22 3 - Overaitis 3 - Fagan 1 - (2 players) None 1 - (2 players) 1 - (2 players) 1 - (2 players) None 1 - (2 players) 1 - (2 players) None 1 - (2 players) 1 - (2 players) None 1 - (2 players) 1 - (2 players) None 1 - (2 players) 2 - (2 players) 2 - (2 players) 2 - (2 pla	Middle Tennessee	2/18/22	2 - Ritter	1 - (3 players)	1 - Overaitis	Peck - 2	1 - Peck	1 - (2 players)	5 - Lemley	5.1 - Osborne
Evansville 2/20/22 2 - (2 players) 2 - (2 players) None 3 - Lawter 1 - Lawter None 1 - Ederico 1 - Rochard 9 - Lemley 4.0 - Lemley Miami (OH) 2/26/22 2 - (2 players) 1 - (5 players) 1 - (2 players) 3 - Ritter 1 - (2 players) 1	Evansville	2/19/22	2 - Fagan	2 - Brown	1 - (3 players)	2 - (2 players)	None	2 - Brown	11 - Rochard	5.0 - Rochard
Ohio State 2/25/22 2 - Fagan 1 - Fagan 1 - Castine 1 - Lawter None 1 - Federico 17 - Rochard 9.0 - Rochard Miami (OH) 2/26/22 3 - Overaitis 3 - Fagan 1 - (2 players) 2 - (3 players) None 1 - (2 players) 1 - (2 pla	No. 2 Alabama	2/19/22	2 - (2 players)	None	1 - Overaitis	None	None	None	7 - Lemley	6.0 - Lemley
Miami (OH) 2/26/22 3 - Overaitis 3 - Fagan 1 - (2 players) 2 - (3 players) None 1 - Ritter 6 - Lemley 5.0 - Lemley South Carolina 2/26/22 2 - (2 players) 1 - (5 players) 1 - (5 players) 1 - (2 playe	Evansville	2/20/22	2 - (2 players)	2 - (2 players)	None	3 - Lawter	1 - Lawter	1-3 players	9 - Lemley	4.0 - Lemley
South Carolina 2/26/22 2 - (2 players) 1 - (5 players) 1 - (5 players) 3 - Ritter 1 - (2 players) 2 - Rochard 5.0 - Rochard 5.0 - Rochard 5.0 - Rochard 5.0 - (2 players) 2 - (2 players) <th< td=""><td>Ohio State</td><td>2/25/22</td><td>2 - Fagan</td><td>1 - Fagan</td><td>1 - Castine</td><td>1 - Lawter</td><td>None</td><td>1- Federico</td><td>17 - Rochard</td><td>9.0 - Rochard</td></th<>	Ohio State	2/25/22	2 - Fagan	1 - Fagan	1 - Castine	1 - Lawter	None	1- Federico	17 - Rochard	9.0 - Rochard
RV Charlotte 3/2/1 2 - (2 players) 1 - (2 players) None	Miami (OH)	2/26/22	3 - Overaitis	3 - Fagan	1 - (2 players)	2 - (3 players)	None	1 - Ritter	6 - Lemley	5.0 - Lemley
RV Charlotte 3/2/1 2 - (2 players) 1 - (2 players) None	South Carolina	2/26/22	2 - (2 players)	1 - (5 players)	1 - (5 players)	3 - Ritter	1 - (2 players)	1 - (2 players)	10 - Rochard	7.0 - Rochard
No. 14 Clemson 3/5/22 3 - (2 players) 3 - Ritter 1 - (2 players) 3 - Bennett None 1 - (2 players) 10 - Lemley 7.0 - Lemley No. 14 Clemson 3/6/22 2 - (2 players) 1 - (4 players) 1 - (3 players) 3 - Overaitis 1 - Overaitis 1 - Trull 11 - Rochard 6.0 Rochard Syracuse [Game 1] 3/1/22 2 - (2 players) 2 - (2 players) 2 - Ritter 1 - (6 players) 2 - Brown 3 - (2 players) 2.0 - (2 players) Syracuse [Game 2] 3/11/22 3 - Peck 3 - Brown 1 - (2 players) 4 - Peck 2 - Peck 1 - (2 players) 7.0 - Rochard 3.0 - Rochard Syracuse [Game 2] 3/11/22 3 - Brown 3 - Brown 1 - (4 players) 4 - Peck 2 - Peck 1 - Brown 1 - Rochard 7.0 - Rochard 5.0 - Rochard North Carolina 3/18/22 3 - Fagan 2 - (2 players) 4 - Hiter 2 - Peck 1 - Brown 1 - Fagan 1 - Rochard 5.0 - Rochard Longwood [Game 1] 3/22/22 3 - 2 (2 players) 2 - Lawter 3 - Bailey None 1 - (3 players) 1 - Lemley 7.0 - Lemley 7.0	RV Charlotte	3/2/21	2 - (2 players)	1 - (2 players)	None	1 - (2 players)		1 - (2 players)	9 - Rochard	6.0 - Rochard
No. 14 Clemson 3/6/22 2 - (2 players) 1 - (4 players) 1 - (3 players) 3 - Overaitis 1 - Overaitis 1 - Trull 11 - Rochard 6.0 Rochard East Tennessee State 3/9/22 2 - (4 players) 2 - (3 players) 1 - (3 players) 4 - Ritter 1 - (6 players) 2 - Brown 3 - (2 players) 2 - (2 players) 3 - 0 - (2 players) 2 - (2 players) 2 - (2 players) 3 - 0 - (2 players) 4 - Ritter 1 - Ritter 1 - (2 players) 1 - Lemley 7.0 - Lemley 7.0 - Rochard 7.0 - Rochard 5.0 - Rochard <	No. 14 Clemson	3/4/22	3 - Brown	1 - (6 players)	1 - (4 players)	4 - Bailey	1 - Bailey	None	6 - Rochard	5.2 - Rochard
East Tennessee State 3/9/22 2 - (4 players) 2 - (3 players) 1 - (3 players) 4 - Ritter 1 - (6 players) 2 - Brown 3 - (2 players) 2.0 - (2 players) Syracuse [Game 1] 3/11/22 3 - Peck 3 - Peck 1 - (3 players) 4 - Ritter 1 - Ritter 2 - (2 players) 7 - Rochard 3.0 - Rochard Syracuse [Game 2] 3/11/22 2 - (2 players) 2 - Peck 1 - (4 players) 4 - Ritter 1 - Ritter 1 - (2 players) 7 - Rochard 3.0 - Rochard Syracuse [Game 2] 3/11/22 2 - (2 players) 2 - Peck 1 - (4 players) 4 - Peck 2 - Peck 1 - Brown 1 - Enown 1 - Rochard 5.0 - Rochard North Carolina 3/18/22 3 - Fagan 2 - (2 players) 1 - (4 players) 4 - Brown 1 - Brown 1 - Ritter 6 - Rochard 5.0 - Rochard North Carolina 3/19/22 3 - Ragan 1 - (5 players) 2 - (2 players) 1 - (5 players) 3 - Eagan 1 - (2 players) 3 - Brown 1 - Ritter 1 - Ritter <td>No. 14 Clemson</td> <td>3/5/22</td> <td>3 - (2 players)</td> <td>3 - Ritter</td> <td>1 - (2 players)</td> <td>3 - Bennett</td> <td>None</td> <td>1 - (2 players)</td> <td>10 - Lemley</td> <td>7.0 - Lemley</td>	No. 14 Clemson	3/5/22	3 - (2 players)	3 - Ritter	1 - (2 players)	3 - Bennett	None	1 - (2 players)	10 - Lemley	7.0 - Lemley
Syracuse [Game 1] 3/11/22 3 - Peck 3 - Peck 1 - (3 players) 4 - Ritter 1 - Ritter 2 - (2 players) 7 - Rochard 3.0 - Rochard Syracuse [Game 2] 3/11/22 2 - (2 players) 2 - Bailey 2 - Ritter 2 - Lawter 1 - Lawter 1 - (2 players) 16 - Lemley 7.0 - Lemley Syracuse 3/13/22 2 - (2 players) 2 - Peck 1 - (2 players) 4 - Peck 2 - Peck 1 - Brown 17 - Rochard 7.0 - Rochard North Carolina 3/18/22 3 - Brown 3 - Fagan 1 - (4 players) 4 - Brown 1 - Brown 1 - Fagan 12 - Rochard 5.0 - Rochard North Carolina 3/20/22 3 - (2 players) 1 - (4 players) 4 - Milius 1 - Milius 1 - Ritter 6 - Rochard 5.0 - Rochard Longwood [Game 1] 3/22/22 3 - (2 players) 2 - Lawter 3 - Bailey None 1 - (3 players) 1 - Lemley 7.0 - Lemley Nogwood [Game 2] 3/22/22 3 - (2 players) 2 - Ritter 1 - (5 players) 3 - Castine 1 - (2 players) 1 - Brown 6 - Rochard 3.0 - Rochard No.2 2 UCF [Game 2]	No. 14 Clemson	3/6/22	2 - (2 players)	1 - (4 players)	1 - (3 players)	3 - Overaitis	1 - Overaitis	1 - Trull	11 - Rochard	6.0 Rochard
Syracuse [Game 2] 3/11/22 2- (2 players) 2 - Bailey 2 - Ritter 2 - Lawter 1 - Lawter 1 - (2 players) 16 - Lemley 7.0 - Lemley Syracuse 3/13/22 2 - (2 players) 2 - Peck 1 - (2 players) 4 - Peck 2 - Peck 1 - Brown 17 - Rochard 7.0 - Lemley North Carolina 3/18/22 3 - Brown 3 - Brown 1 - (4 players) 4 - Brown 1 - Brown 1 - Ritter 6 - Rochard 5.0 - Rochard North Carolina 3/20/22 3 - Milius 3 - Fagan 2 - (2 players) 1 - (4 players) 4 - Milius 1 - Nilius 1 - Ritter 6 - Rochard 5.0 - Rochard Longwood [Game 1] 3/22/22 3 - (2 players) 1 - (5 players) 2 - Lawter 3 - Bailey None 1 - (3 players) 13 - Lemley 7.0 - Lemley Longwood [Game 2] 3/22/22 3 - (2 players) 2 - (3 players) 2 - (3 players) 2 - Cawter 3 - Castine 1 - (2 players) 1 - Brown 6 - Rochard 3.0 - Rochard No. 2 UCF [Game 1] 3/25/22 2 - (3 players) 2 - Ritter 1 - Ritter 1 - Ritter 1 - Brown 1 - Brown	East Tennessee State	3/9/22	2 - (4 players)	2 - (3 players)	1 - (3 players)	4 - Ritter	1 - (6 players)	2 - Brown	3 - (2 players)	2.0 - (2 players)
Syracuse 3/13/22 2 - (2 players) 2 - Peck 1 - (2 players) 4 - Peck 2 - Peck 1 - Brown 17 - Rochard 7.0 - Rochard North Carolina 3/18/22 3 - Brown 3 - Brown 1 - (4 players) 4 - Brown 1 - Brown 1 - Fagan 12 - Rochard 5.0 - Rochard North Carolina 3/19/22 3 - Fagan 2 - (2 players) 1 - (4 players) 3 - Fagan 1 - (2 players) None 9 - Lemley 5.1 - Lemley North Carolina 3/20/22 3 - Milius 3 - Fagan 1 - (4 players) 4 - Milius 1 - Milius 1 - Ritter 6 - Rochard 5.0 - Rochard Longwood [Game 1] 3/22/22 2 - (2 players) 1 - (5 players) 2 - Lawter 3 - Bailey None 1 - (3 players) 13 - Lemley 7.0 - Rochard Jongwood [Game 2] 3/22/22 2 - (4 players) 3 - Greene 1 - (5 players) 3 - Castine 1 - (3 players) 1 - Brown 6 - Rochard 3.0 - Rochard No. 22 UCF [Game 1] 4/3/22 1 - (2 players) 2 - Ritter 1 - Ritter 1 - Ritter 1 - Ritter 1 - (2 players) 1 - (2 players) 1 - Lemley	Syracuse [Game 1]	3/11/22	3 - Peck	3 - Peck	1- (3 players)	4 - Ritter	1 - Ritter	2 - (2 players)	7 - Rochard	3.0 - Rochard
North Carolina3/18/223 - Brown3 - Brown1 - (4 players)4 - Brown1 - Brown1 - Fagan12 - Rochard5.0 - RochardNorth Carolina3/19/223 - Fagan2 - (2 players)1 - (4 players)3 - Fagan1 - (4 players)1 - Milius1 - Ritter6 - Rochard5.0 - RochardNorth Carolina3/20/223 - Milius3 - Fagan1 - (4 players)2 - Lawter3 - BaileyNone1 - (3 players)1 - Lemley5.0 - RochardLongwood [Game 2]3/22/223 - (2 players)1 - (5 players)2 - (3 players)2 - (3 players)3 - Castine1 - (2 players)1 - (3 players)1 - Lemley7.0 - LemleyNongwood [Game 2]3/25/222 - (4 players)3 - Greene1 - (5 players)3 - Castine1 - (2 players)1 - Brown4 - Rosenberry5.0 - RochardNo. 22 UCF [Game 1]4/3/221 - (2 players)2 - Ritter1 - Kitter2 - Greene1 - RitterNone1 - Brown1 - Lemley7.0 - LemleyNo. 22 UCF4/4/224 - Peck1 - (4 players)1 - (2 players)1 - 2 - Lemley7.0 - LemleyNo. 2 LUF4/3/223 - Slaw2 - (5 players)1 - Ritter1 - RitterNone1 - PeckNone1 - Lemley6.1 - LemleyNo. 2 FSU </td <td>Syracuse [Game 2]</td> <td>3/11/22</td> <td>2- (2 players)</td> <td>2 - Bailey</td> <td>2 - Ritter</td> <td>2 - Lawter</td> <td>1 - Lawter</td> <td>1 - (2 players)</td> <td>16 - Lemley</td> <td>7.0 - Lemley</td>	Syracuse [Game 2]	3/11/22	2- (2 players)	2 - Bailey	2 - Ritter	2 - Lawter	1 - Lawter	1 - (2 players)	16 - Lemley	7.0 - Lemley
North Carolina3/19/223 - Fagan2 - (2 players)1 - (4 players)3 - Fagan1 - (2 players)None9 - Lemley5.1 - LemleyNorth Carolina3/20/223 - Milius3 - Fagan1 - (4 players)4 - Milius1 - Milius1 - Ritter6 - Rochard5.0 - RochardLongwood [Game 1]3/22/222 - (2 players)1 - (5 players)2 - Lawter3 - BaileyNone1 - (3 players)13 - Lemley7.0 - LemleyLongwood [Game 2]3/22/223 - (2 players)2 - (3 players)1 - (5 players)3 - Castine1 - (2 players)None4 - Rosenberry5.0 - Rochard11 [Game 1]3/25/222 - (4 players)3 - Greene1 - (5 players)3 - (2 players)1 - (3 players)1 - Brown6 - Rochard3.0 - Rochard12 [Game 2]3/25/222 - (3 players)2 - Ritter1 - Ritter2 - Greene1 - Ritter2 - Ritter1 - LemleyNo. 22 UCF [Game 1]4/3/221 - (2 players)1 - Brown1 - Ritter1 - RitterNone1 - Brown1 - Rochard7.0 - RochardNo. 22 UCF4/4/224 - Peck1 - (4 players)1 - (2 players)1 - LemleyNo. 2 FSU4/8/223 - Slaw2 - (2 players)1 -	Syracuse	3/13/22	2 - (2 players)	2 - Peck	1 - (2 players)	4 - Peck	2 - Peck	1 - Brown	17 - Rochard	7.0 - Rochard
North Carolina3/20/223 - Milius3 - Fagan1 - (4 players)4 - Milius1 - Milius1 - Ritter6 - Rochard5.0 - RochardLongwood [Game 1]3/22/222 - (2 players)1 - (5 players)2 - Lawter3 - BaileyNone1 - (3 players)13 - Lemley7.0 - LemleyLongwood [Game 2]3/22/223 - (2 players)2 - (3 players)1 - (5 players)3 - Castine1 - (2 players)None4 - Rosenberry5.0 - RochardPitt [Game 1]3/25/222 - (4 players)3 - Greene1 - (5 players)3 - (2 players)1 - (3 players)1 - Brown6 - Rochard3.0 - RochardPitt [Game 2]3/25/222 - (3 players)2 - Ritter1 - Ritter2 - Greene1 - Ritter2 - Ritter14 - Lemley7.0 - LemleyNo. 22 UCF [Game 1]4/3/221 - (2 players)1 - Brown1 - Ritter1 - Ritter1 - Ritter2 - Ritter1 - Caplayers)1 - Caplayers)1 - Lemley7.0 - LemleyNo. 22 UCF [Game 2]4/3/222 - (5 players)2 - Bennett2 - Slaw2 - (3 players)1 - (2 players)1 - (2 players)1 - Lemley7.0 - LemleyNo. 2 FSU4/4/224 - Peck1 - (4 players)1 - (2 players)3 - Slaw2 - Slaw1 - Ritter1 - Ritter1 - Ritter1 - Rochard9.0 - RochardNo. 2 FSU4/9/223 - Gregan2 - (2 players)1 - (6 players)3 - Slaw2 - Slaw1 - (2 players)1 - (2 players)5 - Rochard4.0 - Rochard <td< td=""><td>North Carolina</td><td>3/18/22</td><td>3 - Brown</td><td>3 - Brown</td><td>1 - (4 players)</td><td>4 - Brown</td><td>1 - Brown</td><td>1 - Fagan</td><td>12 - Rochard</td><td>5.0 - Rochard</td></td<>	North Carolina	3/18/22	3 - Brown	3 - Brown	1 - (4 players)	4 - Brown	1 - Brown	1 - Fagan	12 - Rochard	5.0 - Rochard
Longwood [Game 1]3/22/222 - (2 players)1 - (5 players)2 - Lawter3 - BaileyNone1 - (3 players)1 3 - Lemley7.0 - LemleyLongwood [Game 2]3/22/223 - (2 players)2 - (3 players)1 - (5 players)3 - Castine1 - (2 players)None4 - Rosenberry5.0 - RosenberryPitt [Game 1]3/25/222 - (4 players)3 - Greene1 - (5 players)3 - (2 players)1 - (3 players)1 - Brown6 - Rochard3.0 - RochardPitt [Game 2]3/25/222 - (3 players)2 - Ritter1 - Ritter2 - Greene1 - Ritter2 - Ritter1 - Lemley7.0 - LemleyNo. 22 UCF [Game 1]4/3/221 - (2 players)1 - Brown1 - Ritter1 - Ritter1 - Ritter1 - (2 players)1 - Lemley7.0 - LemleyNo. 22 UCF4/4/224 - Peck1 - (4 players)1 - (2 players)2 - Bailey1 - PeckNone1 - Ritter1 - Ceplayers)1 - LemleyNo. 2 FSU4/8/223 - Grepane3 - (4 players)1 - (6 players)2 - Trull4 - Greene1 - Greene1 - Federico3 - Rochard4.0 - RochardNo. 2 FSU4/10/221 - (7 players)1 - (6 players)2 - Trull4 - Greene1 - Greene1 - Federico3 - Rochard6.0 - RochardNo. 2 FSU4/10/221 - (7 players)1 - (5 players)3 - Bennett1 - (5 players)1 - (4 players)None10 - Lemley5.0 - LemelyNo. 2 FSU4/10/221 - (7 players)1 - (5 players)	North Carolina	3/19/22	3 - Fagan	2 - (2 players)	1 - (4 players)	3 - Fagan	1 - (2 players)	None	9 - Lemley	5.1 - Lemley
Longwood [Game 2]3/22/223 - (2 players)2 - (3 players)1 - (5 players)3 - Castine1 - (2 players)None4 - Rosenberry5.0 - RosenberryPitt [Game 1]3/25/222 - (4 players)3 - Greene1 - (5 players)3 - (2 players)1 - (3 players)1 - Brown6 - Rochard3.0 - RochardPitt [Game 2]3/25/222 - (3 players)2 - Ritter1 - Ritter2 - Greene1 - Ritter2 - Ritter14 - Lemley7.0 - LemleyNo. 22 UCF [Game 1]4/3/221 - (2 players)1 - Brown1 - Ritter1 - RitterNone1 - Brown14 - Rochard7.0 - RochardNo. 22 UCF4/3/222 - (5 players)2 - Bennett2 - Slaw2 - (3 players)1 - (2 players)1 - (2 players)1 - (2 players)1 - Lemley7.0 - LemleyNo. 2 FSU4/4/224 - Peck1 - (4 players)1 - (2 players)2 - Slaw2 - Slaw1 - Ritter1 - Ritter1 - Ritter1 - Ritter1 - Ritter1 - Ritter1 - C players)1 - Lemley7.0 - LemleyNo. 2 FSU4/4/224 - Peck1 - (4 players)1 - (2 players)3 - Slaw2 - Slaw1 - Ritter1 - (2 players)1 - (2 players)5 - Rochard4.0 - RochardNo. 2 FSU4/9/223 - (4 players)3 - (4 players)1 - (6 players)2 - Trull4 - Greene1 - Greene1 - Federico3 - Rochard6.0 - RochardNo. 2 FSU4/10/221 - (7 players)1 - (6 players)2 - Trull4 - Greene1 - Gre	North Carolina	3/20/22	3 - Milius	3 - Fagan	1 - (4 players)	4 - Milius	1 - Milius	1 - Ritter	6 - Rochard	5.0 - Rochard
Pitt [Game 1] $3/25/22$ $2 - (4 players)$ $3 - Greene$ $1 - (5 players)$ $3 - (2 players)$ $1 - (3 players)$ $1 - Brown$ $6 - Rochard$ $3.0 - Rochard$ Pitt [Game 2] $3/25/22$ $2 - (3 players)$ $2 - Ritter$ $1 - Ritter$ $2 - Greene$ $1 - Ritter$ $2 - Ritter$ $1 - Lemley$ $7.0 - Lemley$ No. 22 UCF [Game 1] $4/3/22$ $1 - (2 players)$ $1 - Brown$ $1 - Ritter$ $1 - Ritter$ $None$ $1 - Brown$ $1 - Rochard$ $7.0 - Lemley$ No. 22 UCF [Game 2] $4/3/22$ $2 - (5 players)$ $2 - Bennett$ $2 - Slaw$ $2 - (3 players)$ $1 - (2 players)$ $1 - Lemley$ No. 22 UCF $4/4/22$ $4 - Peck$ $1 - (4 players)$ $1 - (2 players)$ $2 - Bailey$ $1 - Peck$ None $10 - Lemley$ $6.1 - Lemley$ No. 2 FSU $4/8/22$ $3 - (4 players)$ $3 - (4 players)$ $1 - (6 players)$ $4 - (3 players)$ $1 - (3 players)$ $1 - (2 players)$ $5 - Rochard$ $4.0 - Rochard$ No. 2 FSU $4/9/22$ $3 - (4 players)$ $3 - (4 players)$ $1 - (6 players)$ $2 - Trull$ $4 - Greene$ $1 - Greene$ $1 - Federico$ $3 - Rochard$ $6.0 - Rochard$ No. 2 FSU $4/10/22$ $1 - (7 players)$ $1 - (6 players)$ $2 - Trull$ $4 - Greene$ $1 - Greene$ $1 - Federico$ $3 - Rochard$ $6.0 - Rochard$ Liberty $4/12/22$ $4 - Fagan$ $2 - (3 players)$ $1 - (5 players)$ <td< td=""><td>Longwood [Game 1]</td><td>3/22/22</td><td>2 - (2 players)</td><td>1 - (5 players)</td><td>2 - Lawter</td><td>3 - Bailey</td><td>None</td><td>1 - (3 players)</td><td>13 - Lemley</td><td>7.0 - Lemley</td></td<>	Longwood [Game 1]	3/22/22	2 - (2 players)	1 - (5 players)	2 - Lawter	3 - Bailey	None	1 - (3 players)	13 - Lemley	7.0 - Lemley
Pitt [Game 2] $3/25/22$ $2 - (3 players)$ $2 - Ritter$ $1 - Ritter$ $2 - Greene$ $1 - Ritter$ $2 - Ritter$ $14 - Lemley$ $7.0 - Lemley$ No. 22 UCF [Game 1] $4/3/22$ $1 - (2 players)$ $1 - Brown$ $1 - Ritter$ $1 - Ritter$ $1 - Ritter$ $1 - Brown$ $1 - Lemley$ $7.0 - Lemley$ No. 22 UCF [Game 2] $4/3/22$ $2 - (5 players)$ $2 - Bennett$ $2 - Slaw$ $2 - (3 players)$ $1 - (2 players)$ $1 - (2 players)$ $1 - (2 players)$ $1 - Lemley$ $7.0 - Lemley$ No. 22 UCF $4/4/22$ $4 - Peck$ $1 - (4 players)$ $1 - (2 players)$ $2 - Bailey$ $1 - Peck$ None $10 - Lemley$ $6.1 - Lemley$ No. 2 FSU $4/8/22$ $3 - Slaw$ $2 - (2 players)$ $1 - (3 players)$ $3 - Slaw$ $2 - Slaw$ $1 - (3 players)$ $1 - (2 players)$ $5 - Rochard$ $4.0 - Rochard$ No. 2 FSU $4/9/22$ $3 - (4 players)$ $3 - (4 players)$ $1 - (6 players)$ $4 - (3 players)$ $1 - (3 players)$ $1 - (2 players)$ $5 - Rochard$ $4.0 - Rochard$ No. 2 FSU $4/10/22$ $1 - (7 players)$ $1 - (6 players)$ $2 - Trull$ $4 - Greene$ $1 - Greene$ $1 - Federico$ $3 - Rochard$ $6.0 - Rochard$ Liberty $4/12/22$ $4 - Fagan$ $2 - (3 players)$ $1 - (5 players)$ $3 - Bennett$ $1 - (4 players)$ None $10 - Lemley$ $5.0 - Lemely$ Virginia $4/14/22$ $2 - (2 players)$ $1 - (5 players)$ $1 - (5 players)$ None $2 - Ritter$ 1	Longwood [Game 2]	3/22/22	3 - (2 players)	2 - (3 players)	1 - (5 players)	3 - Castine	1 - (2 players)	None	4 - Rosenberry	5.0 - Rosenberry
No. 22 UCF [Game 1]4/3/221 - (2 players)1 - Brown1 - Ritter1 - RitterNone1 - Brown14 - Rochard7.0 - RochardNo. 22 UCF [Game 2]4/3/222 - (5 players)2 - Bennett2 - Slaw2 - (3 players)1 - (2 players)1 - (2 players)1 - (2 players)1 - Lemley7.0 - LemleyNo. 22 UCF4/4/224 - Peck1 - (4 players)1 - (2 players)2 - Bailey1 - PeckNone10 - Lemley6.1 - LemleyNo. 2 FSU4/8/223 - Slaw2 - (2 players)1 - (3 players)3 - Slaw2 - Slaw1 - Ritter14 - Rochard9.0 - RochardNo. 2 FSU4/9/223 - (4 players)3 - (4 players)1 - (6 players)4 - (3 players)1 - (3 players)1 - (2 players)5 - Rochard4.0 - RochardNo. 2 FSU4/10/221 - (7 players)1 - (6 players)2 - Trull4 - Greene1 - Greene1 - Federico3 - Rochard6.0 - RochardLiberty4/12/224 - Fagan2 - (3 players)1 - (4 players)3 - Bennett1 - (4 players)None10 - Lemley5.0 - LemleyVirginia4/14/222 - (2 players)1 - (5 players)1 - (5 players)None2 - Ritter12 - Rochard7.0 - RochardVirginia4/15/223 - Trull1 - (3 players)1 - Bennett1 - (2 players)NoneNone8 - Lemley7.0 - Rochard	Pitt [Game 1]	3/25/22	2 - (4 players)	3 - Greene	1 - (5 players)	3 - (2 players)	1 - (3 players)	1 - Brown	6 - Rochard	3.0 - Rochard
No. 22 UCF [Game 2] 4/3/22 2 - (5 players) 2 - Bennett 2 - Slaw 2 - (3 players) 1 - (2 players) 1 - Lemley 7.0 - Lemley No. 22 UCF 4/4/22 4 - Peck 1 - (4 players) 1 - (2 players) 2 - Bailey 1 - Peck None 10 - Lemley 6.1 - Lemley No. 22 UCF 4/8/22 3 - Slaw 2 - (2 players) 1 - (3 players) 3 - Slaw 2 - Slaw 1 - Ritter 14 - Rochard 9.0 - Rochard No. 2 FSU 4/9/22 3 - (4 players) 3 - (4 players) 1 - (6 players) 4 - (3 players) 1 - (3 players) 1 - (2 players) 5 - Rochard 4.0 - Rochard No. 2 FSU 4/10/22 1 - (7 players) 1 - (6 players) 2 - Trull 4 - Greene 1 - Greene 1 - Federico 3 - Rochard 6.0 - Rochard Liberty 4/12/22 4 - Fagan 2 - (3 players) 1 - (4 players) 3 - Bennett 1 - (4 players) None 10 - Lemley 5.0 - Lemely Virginia 4/14/22 2 - (2 players) 1 - (5 players) 1 - (5 players) None 2 - Ritter 12 - Rochard 7.0 - Rochard Virginia 4/15/22 <td>Pitt [Game 2]</td> <td>3/25/22</td> <td>2 - (3 players)</td> <td>2 - Ritter</td> <td>1 - Ritter</td> <td>2 - Greene</td> <td>1 - Ritter</td> <td>2 - Ritter</td> <td>14 - Lemley</td> <td>7.0 - Lemley</td>	Pitt [Game 2]	3/25/22	2 - (3 players)	2 - Ritter	1 - Ritter	2 - Greene	1 - Ritter	2 - Ritter	14 - Lemley	7.0 - Lemley
No. 22 UCF4/4/224 - Peck1 - (4 players)1 - (2 players)2 - Bailey1 - PeckNone10 - Lemley6.1 - LemleyNo. 2 FSU4/8/223 - Slaw2 - (2 players)1 - (3 players)3 - Slaw2 - Slaw1 - Ritter14 - Rochard9.0 - RochardNo. 2 FSU4/9/223 - (4 players)3 - (4 players)1 - (6 players)4 - (3 players)1 - (3 players)1 - (2 players)5 - Rochard4.0 - RochardNo. 2 FSU4/10/221 - (7 players)1 - (6 players)2 - Trull4 - Greene1 - Greene1 - Federico3 - Rochard6.0 - RochardLiberty4/12/224 - Fagan2 - (3 players)1 (4 players)3 - Bennett1 - (4 players)None10 - Lemley5.0 - LemelyVirginia4/14/222 - (2 players)1 - (5 players)1 - (5 players)None2 - Ritter12 - Rochard7.0 - RochardVirginia4/15/223 - Trull1 - (3 players)1 - Bennett1 - (2 players)NoneNone8 - Lemley7.0 - Lemley	No. 22 UCF [Game 1]	4/3/22	1 - (2 players)	1 - Brown	1 - Ritter	1 - Ritter	None	1 - Brown	14 - Rochard	7.0 - Rochard
No. 2 FSU 4/8/22 3 - Slaw 2 - (2 players) 1 - (3 players) 3 - Slaw 2 - Slaw 1 - Ritter 14 - Rochard 9.0 - Rochard No. 2 FSU 4/9/22 3 - (4 players) 3 - (4 players) 1 - (6 players) 4 - (3 players) 1 - (3 players) 1 - (2 players) 5 - Rochard 4.0 - Rochard No. 2 FSU 4/10/22 1 - (7 players) 1 - (6 players) 2 - Trull 4 - Greene 1 - Greene 1 - Federico 3 - Rochard 6.0 - Rochard Liberty 4/12/22 4 - Fagan 2 - (3 players) 1 (4 players) 3 - Bennett 1 - (4 players) None 10 - Lemley 5.0 - Lemely Virginia 4/14/22 2 - (2 players) 1 - (5 players) 1 - (5 players) None 2 - Ritter 12 - Rochard 7.0 - Rochard Virginia 4/15/22 3 - Trull 1 - (3 players) 1 - Bennett 1 - (2 players) None None 8 - Lemley 7.0 - Lemley	No. 22 UCF [Game 2]	4/3/22	2 - (5 players)	2 - Bennett	2 - Slaw	2 - (3 players)	1 - (2 players)	1 - (2 players)	12 - Lemley	7.0 - Lemley
No. 2 FSU 4/9/22 3 - (4 players) 3 - (4 players) 1 - (6 players) 4 - (3 players) 1 - (3 players) 1 - (2 players) 5 - Rochard 4.0 - Rochard No. 2 FSU 4/10/22 1 - (7 players) 1 - (6 players) 2 - Trull 4 - Greene 1 - Greene 1 - Federico 3 - Rochard 6.0 - Rochard Liberty 4/12/22 4 - Fagan 2 - (3 players) 1 (4 players) 3 - Bennett 1 - (4 players) None 10 - Lemley 5.0 - Lemely Virginia 4/14/22 2 - (2 players) 1 - (5 players) 1 - (5 players) None 2 - Ritter 12 - Rochard 7.0 - Rochard Virginia 4/15/22 3 - Trull 1 - (3 players) 1 - Bennett 1 - (2 players) None None 8 - Lemley 7.0 - Lemley	No. 22 UCF	4/4/22	4 - Peck	1 - (4 players)	1 - (2 players)	2 - Bailey	1 - Peck	None	10 - Lemley	6.1 - Lemley
No. 2 FSU 4/10/22 1 - (7 players) 1 - (6 players) 2 - Trull 4 - Greene 1 - Greene 1 - Federico 3 - Rochard 6.0 - Rochard Liberty 4/12/22 4 - Fagan 2 - (3 players) 1 (4 players) 3 - Bennett 1 - (4 players) None 10 - Lemley 5.0 - Lemely Virginia 4/14/22 2 - (2 players) 1 - (5 players) 1 - (5 players) None 2 - Ritter 12 - Rochard 7.0 - Rochard Virginia 4/15/22 3 - Trull 1 - (3 players) 1 - Bennett 1 - (2 players) None None 8 - Lemley 7.0 - Lemley	No. 2 FSU	4/8/22	3 - Slaw	2- (2 players)	1 - (3 players)	3 - Slaw	2 - Slaw	1 - Ritter	14 - Rochard	9.0 - Rochard
Liberty 4/12/22 4 - Fagan 2 - (3 players) 1 (4 players) 3 - Bennett 1 - (4 players) None 10 - Lemley 5.0 - Lemely Virginia 4/14/22 2 - (2 players) 1 - (5 players) 1 - (5 players) None 2 - Ritter 12 - Rochard 7.0 - Rochard Virginia 4/15/22 3 - Trull 1 - (3 players) 1 - Bennett 1 - (2 players) None None 8 - Lemley 7.0 - Lemley	No. 2 FSU	4/9/22	3 - (4 players)	3 - (4 players)	1 - (6 players)	4 - (3 players)	1 - (3 players)	1 - (2 players)	5 - Rochard	4.0 - Rochard
Virginia4/14/222 - (2 players)1 - (5 players)1 - Ritter1 - (5 players)None2 - Ritter12 - Rochard7.0 - RochardVirginia4/15/223 - Trull1 - (3 players)1 - Bennett1 - (2 players)NoneNone8 - Lemley7.0 - Lemley	No. 2 FSU	4/10/22	1 - (7 players)	1 - (6 players)	2 - Trull	4 - Greene	1 - Greene	1 - Federico	3 - Rochard	6.0 - Rochard
Virginia 4/15/22 3 - Trull 1 - (3 players) 1 - Bennett 1 - (2 players) None None 8 - Lemley 7.0 - Lemley	Liberty	4/12/22		2 - (3 players)	1 (4 players)	3 - Bennett	1 - (4 players)		10 - Lemley	5.0 - Lemely
	Virginia	4/14/22	2 - (2 players)	1 - (5 players)	1 - Ritter	1 - (5 players)	None	2 - Ritter	12 - Rochard	7.0 - Rochard
Virginia 4/16/22 3 - (2 players) 2 - Slaw 2 - Overaitis 4 - Slaw 2 - Slaw None 8 - Rochard 8.0 - Rochard	Virginia	4/15/22	3 - Trull	1 - (3 players)	1 - Bennett	1 - (2 players)	None	None	8 - Lemley	7.0 - Lemley
	Virginia	4/16/22	3 - (2 players)	2 - Slaw	2 - Overaitis	4 - Slaw	2 - Slaw	None	8 - Rochard	8.0 - Rochard

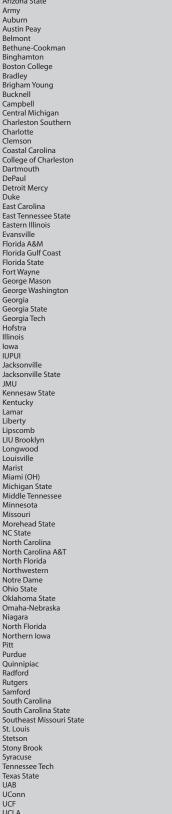
2022 GAME-BY-GAME STARTERS

Opponent	Date	Р	с	1B	2B	3B	SS	LF	CF	RF	DP
Wisconsin	2/11/22	- Lemley	Lawter	Slaw	Fagan	Peck	Bennett	Brown	Trull	Bailey	Repko
RV Northwestern	2/11/22	Rochard	Lawter	Greene	Fagan	Peck	Bennett	Bailey	Ritter	Overaitis	Repko
Michigan State	2/12/22	Lemley	Lawter	Greene	Fagan	Peck	Bennett	Bailey	Ritter	Overaitis	Repko
No. 11 Missouri	2/12/22	Rochard	Lawter	Greene	Fagan	Milius	Bennett	Brown	Trull	Bailey	Slaw
No. 19 Kentucky	2/13/22	Rochard	Lawter	Bailey	Fagan	Milius	Bennett	Brown	Trull	Ritter	Repko
No. 2 Alabama	2/18/22	Rochard	Lawter	Bailey	Fagan	Milius	Bennett	Brown	Ritter	Greene	Repko
Middle Tennessee	2/18/22	Osborne	Yates	Bailey	Fagan	Peck	Bennett	Brown	Ritter	Greene	Overaitis
Evansville	2/19/22	Rochard	Lawter	Bailey	Fagan	Peck	Bennett	Brown	Trull	Ritter	Repko
No. 2 Alabama	2/19/22	Lemley	Lawter	Bailey	Fagan	Milius	Bennett	Brown	Ritter	Overaitis	Slaw
Evansville	2/20/22	Lemley	Lawter	Slaw	Fagan	Peck	Bennett	Greene	Ritter	Overaitis	Castine
Ohio State	2/25/22	Rochard	Lawter	Bailey	Fagan	Peck	Bennett	Brown	Trull	Ritter	Castine
Miami (OH)	2/26/22	Lemley	Lawter	Slaw	Fagan	Peck	Bennett	Ritter	Trull	Overaitis	Repko
South Carolina	2/26/22	Rochard	Lawter	Slaw	Fagan	Peck	Bennett	Brown	Ritter	Bailey	Overaitis
RV Charlotte	3/2/22	Rochard	Lawter	Bailey	Fagan	Peck	Bennett	Brown	Ritter	Overaitis	Slaw
No. 14 Clemson	3/4/22	Rochard	Lawter	Bailey	Fagan	Peck	Bennett	Brown	Trull	Ritter	Overaitis
No. 14 Clemson	3/5/22	Lemley	Lawter	Bailey	Fagan	Peck	Bennett	Brown	Trull	Ritter	Milius
No. 14 Clemson	3/6/22	Rochard	Lawter	Bailey	Fagan	Peck	Bennett	Brown	Trull	Ritter	Greene
East Tennessee State	3/9/22	Lemley	Lawter	Bailey	Fagan	Peck	Bennett	Brown	Trull	Ritter	Greene
Syracuse [Game 1]	3/11/22	Rochard	Lawter	Bailey	Fagan	Peck	Bennett	Brown	Trull	Ritter	Greene
Syracuse [Game 2]	3/11/22	Lemley	Lawter	Bailey	Fagan	Peck	Bennett	Brown	Trull	Ritter	Greene
Syracuse	3/13/22	Rochard	Lawter	Bailey	Fagan	Peck	Bennett	Ritter	Trull	Overaitis	Greene
North Carolina	3/18/22	Rochard	Lawter	Bailey	Fagan	Peck	Bennett	Brown	Trull	Ritter	Repko
North Carolina	3/19/22	Lemley	Lawter	Bailey	Fagan	Peck	Bennett	Brown	Trull	Ritter	Overaitis
North Carolina	3/20/22	Rochard	Lawter	Bailey	Fagan	Peck	Bennett	Brown	Trull	Ritter	Milius
Longwood [Game 1]	3/22/22	Lemley	Lawter	Bailey	Fagan	Peck	Bennett	Brown	Trull	Ritter	Milius
Longwood [Game 2]	3/22/22	Rosenberry	Lawter	Bailey	Greene	Peck	Bennett	Ritter	Trull	Overaitis	Slaw
Pitt [Game 1]	3/25/22	Rochard	Lawter	Bailey	Fagan	Peck	Castine	Brown	Trull	Ritter	Greene
Pitt [Game 2]	3/25/22	Lemley	Lawter	Bailey	Fagan	Peck	Castine	Brown	Trull	Ritter	Greene
No. 22 UCF [Game 1]	4/3/22	Rochard	Lawter	Bailey	Fagan	Peck	Bennett	Brown	Trull	Ritter	Greene
No. 22 UCF [Game 2]	4/3/22	Lemley	Lawter	Bailey	Fagan	Peck	Bennett	Brown	Trull	Ritter	Slaw
No. 22 UCF	4/4/22	Rochard	Lawter	Bailey	Fagan	Peck	Bennett	Brown	Trull	Ritter	Slaw
No. 2 FSU	4/8/22	Rochard	Lawter	Bailey	Fagan	Peck	Bennett	Brown	Trull	Ritter	Slaw
No. 2 FSU	4/9/22	Lemley	Lawter	Bailey	Fagan	Peck	Bennett	Brown	Trull	Ritter	Slaw
No. 2 FSU	4/10/22	Rochard	Lawter	Bailey	Fagan	Peck	Bennett	Brown	Trull	Ritter	Slaw
Liberty	4/12/22	Lemley	Lawter	Bailey	Fagan	Peck	Bennett	Ritter	Trull	Greene	Slaw
Virginia	4/14/22	Rochard	Lawter	Bailey	Fagan	Peck	Bennett	Ritter	Trull	Greene	Slaw
Virginia	4/15/22	Lemley	Lawter	Bailey	Fagan	Peck	Bennett	Ritter	Trull	Greene	Slaw
Virginia	4/16/22	Rochard	Lawter	Bailey	Fagan	Milius	Bennett	Ritter	Trull	Overaitis	Slaw
5									-		

+

-







Pete D'AMOUR (Duh-more)

- Fourth season at Virginia Tech
- 2019 ACC Coach of the Year 5th as a head coach in Division I
- Led Kennesaw State to its first
 - NCAA Regional apperance Went to five super regionals and
 - three Women's CWS at Missouri

The D'Amour File

PERSONAL

BORN: Jan. 7, 1980 HOMETOWN: Monrovia, Maryland FAMILY: Wife, Anna. Son, Reaux COACHING RECORD AT VIRGINIA TECH: 105-30 (3rd year) CAREER HEAD COACHING RECORD: 184-67 (.733)

EDUCATION

Missouri - Bachelor's Degree in General Studies Missouri - Master's Degree in Sports Psychology JOINED TECH STAFF: May 31, 2018 YEARS OF COLLEGIATE HEAD COACHING: 6 YEARS OF COLLEGIATE COACHING: 15

COACHING HISTORY

Virginia Tech (Head Coach) 2019-2017-18 Kennesaw State (Head Coach) 2015-16 Missouri (Associate Head Coach) 2009-14 Missouri (Assistant Coach) 2007-08 Missouri (Volunteer Assistant Coach)

PLAYING HISTORY Played SS and P in men's fastpitch for seven seasons MVP of the 2007 NSA World Series Played baseball at Texas A&M-Corpus Christi & Frostburg State

POSTSEASON EXPERIENCE

- 2019 (Regional Lexington, Ky.) VT 2021 (Supers - Los Angeles, Calif.)
- KSU 2018 (Regional - Tallahassee, Fla.) 2017 (NISC Semifinals - Lynchburg, Tenn.)

Missouri 2016 (Supers - Ann Arbor, Mich.) 2015 (Supers - Los Angeles, Calif.) 2014 (Regional - Columbia, Mo.) 2013 (Supers - Columbia, Mo.) 2012 (Supers - Columbia, Mo.) 2011 (WCWS - Oklahoma City, Okla.) 2010 (WCWS - Oklahoma City, Okla.) 2009 (WCWS - Oklahoma City, Okla.)

18

Head coach Pete D'Amour led the Hokies to their second ever appearance in the NCAA Super Regionals during the 2021 campaign, doing so in just his second full season. Selected for the NCAA Tournament in both full seasons as head coach, D'Amour's Hokies were the No. 2 seed at the 2021 Tempe Regional with national No. 15 seed Arizona State as the group's favorite. Tech emerged from the four-team regional undefeated under D'Amour's guidance, the first time in school history that the Hokies' swept an NCAA Regional.

Akron

Army

Auburn

Belmont

Bradley

Bucknell

Campbell

Charlotte Clemsor

DePaul

Duke

Evansville

Georgia

Hofstra

Illinois

lowa

JMU

Kentucky

Louisville

Missouri

NC State

Niagara

Purdue

Radford

Rutgers Samford

St. Louis

Stetson

Syracuse

UAB

UConn

UCLA

Virginia

UNC Greensboro

USC Upstate USF

Weber State Wichita State

Wisconsin WKU

Pitt

Marist

Lamar Liberty

Alabama

2021 was not just a historic year for the Hokies, but for D'Amour as well as he became the fastest head coach in program history to reach 100 wins, doing so in just 127 games. Under D'Amour's tutelage, pitcher Keely Rochard became Tech's third NFCA All-American ever and just the second to earn first-team honors. D'Amour and his wife Anna also welcomed their first son, Reaux, to the world prior to the NCAA Tournament.

In his second season leading the Hokies. Coach Pete D'Amour led the team to a 21-4 record and was in first place in the ACC when the season ended. He helped guide the team to an impressive 3-2 record at the St. Pete/Clearwater Elite Invitational against five top-25 opponents, including wins over #14 Minnesota and #17 South Carolina. D'Amour guided the progression of pitcher Keely Rochard, who was one of the nation's top pitchers in 2020, and also helped the Hokies' offense to the highest scoring in the ACC.

Guiding Virginia Tech to one of the biggest turnarounds in NCAA softball history, Pete D'Amour led the Hokies in his first year to a 24-game win improvement in 2019 after posting a 47-11 record, including a 20-4 mark in ACC play.

The 47 wins were the fourth most in school history while the 20 ACC wins were the most in program history. On Tech's way to 20 league wins, it earned an ACC regular-season title and a Coastal police of the second se ton Regional to pick up their first NCAA win since 2014.

No stranger to success, D'Amour, out of the new 11 Power Five head coaches in 2019, picked up the most wins of the group. The 2019 ACC Coach of the Year earned the nod to mark just Tech's second time winning it, while a school-record five Hokies made an All-ACC first team. Under D'Amour's direction, pitcher Carrie Eberle was named ACC Pitcher of the Year and third baseman Kelsey Bennett was tabbed Freshman of the Year.

He also tutored two Softball America All-Americans in outfielders Emma Strouth and Darby Trull, who both hit over .400 and tallied 60-plus putouts, as well as a school-record seven NFCA All-Region (Mid-Atlantic) selections and a school-record eight VaSID all-staters. D'Amour also was tabbed VaSID Coach of the Year.

Under his watch. Tech became ranked during the season, some thing that hadn't been done since 2015, and got up to as high as No. 19 in the ESPN.com/USA Softball poll and No. 22 in the USA Today/NFCA poll. The Hokies were ranked for 11 consecutive weeks in the ESPN.com/USA Softball poll, breaking the program record set in 2007 of 10 weeks, and picked up two ranked win on the year, beating then-No. 8/8 Georgia and then-No. 20/17 IMU

Tech took big strides at the plate in '19, resetting over 20 (.334) and home runs (97), just to name a few. The Hokies led the ACC in batting average and home runs per game (1.67), while also getting it done in the circle with shutouts (22). D'Amour had the Hokies ready to play against in-state rival Virginia in the Commonwealth Clash presented by Virginia529, sweeping the Cavaliers 3-0 and not allowing a runner to touch third base or home plate in the series, a first in program history, for three shutout wins.

D'Amour joined the Hokies after two seasons as the head coach at Kennesaw State, where he led the Owls to a 79-37 record and two postseason appearances. Before taking over the Kennesaw State program in 2017, he earned a reputation as one of the nation's premier recruiters during his 10-year tenure as assistant coach at the University of Missouri, a perennial NCAA tournament participant.

D'Amour coached Kennesaw State to the 2018 Atlantic Sun Conference regular season and tournament championships en route to the program's first NCAA Regional appearance since transitioning to the Division I level in 2006, as the Owls finished the year with a 39-17 record. In his inaugural year as head coach at Kennesaw State in 2017, he guided the Owls to a 40-20 overall record and a berth in the National Invitational Softball Championship.

Kennesaw State went 39-17 and 14-3 in the ASUN in 2018 and earned a No. 3 seed in the Tallahassee Regional. D'Amour was named ASUN Coach of the Year and seven Owls earned ASUN all-conference accolades, including ASUN Pitcher of the Year Alley Cutting and ASUN Freshman of the Year Patricia Awald. Awald was one of 25 finalists up for NFCA National Freshman of the Year

Prior to accepting the head coaching job at Kennesaw State, D'Amour spent a decade at Missouri as an assistant coach, serving as associate head coach for his final two seasons in 2015-16. During his tenure in Columbia, the Tigers qualified for the NCAA tournament in each of his 10 seasons on the staff, reaching five WCAA super regionals and earning three consecutive trips to the Women's College World Series from 2009-11. 2-0 1-0

1-0

1-0 5-1

1-0

7-0 1-0

1-1

5-0

2-0

2-1 1-2

0-1

5-3 0-1

10-1

1-0 1-0

1-0

1-0

2022 NCAA STATS

Batting Average (293 ranked)	17	3	0.325	Oklahoma	0.375	Duke	0.345
Double Plays per Game (293 ranked)	293	13	0.05	Santa Clara	0.63	Louisville	0.49
Doubles (293 ranked)	102	10	50	North Dakota St.	82	Notre Dame	75
Doubles per Game (293 ranked)	92	8	1.32	Louisiana	2.02	Notre Dame	1.88
Earned Run Average (293 ranked)	11	3	1.86	Oklahoma	0.68	Clemson	1.80
Fielding Percentage (293 ranked)	20	3	0.974	Florida St.	0.983	Florida St.	0.983
Hit Batters (293 ranked)	55	2	15	Murray St. Southern Utah	6 6	Clemson	14
Home Runs per game (293 ranked)	34	4	1.21	Oklahoma	2.69	Duke	1.95
On Base Percentage (293 ranked)	48	6	0.384	Oklahoma	0.486	Duke	0.436
Scoring (293 ranked)	17	3	6.39	Oklahoma	9.44	Duke	7.85
Shutouts (249 ranked)	36	5	9	Oklahoma	22	Florida St.	17
Slugging Percentage (293 ranked)	22	2	0.526	Oklahoma	0.780	Duke	0.658
Stolen Bases per Game (293 ranked)	76	6	1.29	Louisiana	2.65	Notre Dame	1.60
Strikeout-to-Walk Ratio (293 ranked)	8	1	4.98	UCLA	7.40	Virginia Tech	4.98
Triple Plays (1 ranked)				4 teams tied	1	North Carolina	1
Triples per Game (286 ranked)	8	1	0.39	Alcorn	0.54	Virginia Tech	0.39
WL Percentage (292 ranked)	8	3	0.842	Oklahoma	0.974	Florida St.	0.886
Walks (30 ranked)				Florida St.	195	Florida St.	195

Batting Average (148 ranked)	Emma Ritter Cameron Fagan	30 108	3 8	0.427 0.392	Jocelyn Alo, Oklahoma	0.490	Karina Gaskins, Notre Dame	0.439
Caught Stealing By (22 ranked)					Abby Warner, Monmouth	20	Leah Boggs, Virginia	12
Doubles (21 ranked)					Logan Braundmeier, Murray St.	21	Emma Kauf, Georgia Tech	18
Doubles Per Game (149 ranked)					Lauren Griffith, Oakland	0.52	Emma Kauf, Georgia Tech	0.42
Earned Run Average (150 ranked)	Keely Rochard Emma Lemley	28 66	4	1.50 1.90	Hope Trautwein, Oklahoma	0.11	Regan Spencer, Clemson	1.04
Hit Batters (22 ranked)	Emma Lemley	7	1	2	6 players tied	1	Emma Lemley, Virginia Tech	2
Hit by Pitch per Game (150 ranked)					Sidney Sikes, Southern III.	0.53	Abby Sweet, Notre Dame	0.35
Hits (144 ranked)	Cameron Fagan Emma Ritter	42 99	4 11	51 47	Sierra Sacco, Louisiana Tech	64	Emma Kauf, Georgia Tech	59
Hits Allowed Per Seven Innings (150 ranked)	Keely Rochard Emma Lemley	12 13	1 2	3.86 3.88	Courtney Coppersmith, UMBC	2.24	Keely Rochard, Virginia Tech	3.86
Home Runs (248 ranked)	Bre Peck Meredith Slaw	181 181	18 18	8 8	Jocelyn Alo, Oklahoma	21	Michaela Edenfield, Florida St. Jameson Kavel, Duke	15 15
Home Runs Per Game (145 ranked)	Meredith Slaw	82	7	0.28	Addison Barnard, Wichita St.	0.54	Jameson Kavel, Duke	0.38
Innings Pitched (30 ranked)					Georgina Corrick, South Fla.	204.0	Kathryn Sandercock, Florida St.	140.2
On Base Percentage (150 ranked)	Emma Ritter	94	8	0.480	Jocelyn Alo, Oklahoma	0.643	Patricia Awald, Georgia Tech	0.575
RBIs (27 ranked)					Jada Cody, UCF	57	Karina Gaskins, Notre Dame Carmyn Greenwood, Louisville	47 47
Runs Batted In Per Game (150 ranked)	Meredith Slaw	107	9	0.90	Linnie Malkin, Arkansas	1.53	Karina Gaskins, Notre Dame	1.18
Runs per Game (147 ranked)	Emma Ritter	89	8	0.89	Cora Bassett, Indiana	1.40	Jameson Kavel, Duke	1.15
Sacrifice Bunts per game (146 ranked)					Noellah Ramos, Cal Poly	0.37	Jin Sileo, Georgia Tech	0.14
Sacrifice Flies (55 ranked)	Emma Ritter	55	2	3	Gabby Callaway, Rutgers Lauryn Garewal, UC Riverside Hannah McEwen, Arkansas	6 6 6	Angel Jasso, Syracuse	4
Saves (45 ranked)	Keely Rochard	8	2	4	Danielle Williams, Northwestern	7	Madison Harris, Virginia	5
Shutouts (26 ranked)					Georgina Corrick, South Fla.	15	Kathryn Sandercock, Florida St.	6
Slugging Percentage (299 ranked)	Emma Ritter Bre Peck	128 212	10 17	0.691 0.635	Jocelyn Alo, Oklahoma	1.245	Jameson Kavel, Duke	0.957
Stolen Bases (95 ranked)	Emma Ritter	76	3	16	Alexis Johns, South Fla.	45	Sam Russ, Clemson	22
Stolen Bases Per Game (149 ranked)	Emma Ritter	93	3	0.42	Alexis Johns, South Fla.	1.00	Angel Jasso, Syracuse	0.54
Strikeout-to-Walk Ratio (150 ranked)	Keely Rochard Emma Lemley	25 47	2 5	6.33 5.19	Marissa Schuld, Arizona St.	16.40	Millie Thompson, Clemson	8.00
Strikeouts (148 ranked)	Keely Rochard Emma Lemley	4 30	1	228 161	Georgina Corrick, South Fla.	315	Keely Rochard, Virginia Tech	228
Strikeouts Per Seven Innings (150 ranked)	Emma Lemley Keely Rochard	3 10	1	12.2 11.4	Courtney Coppersmith, UMBC	14.0	Emma Lemley, Virginia Tech	12.2
Total Bases (145 ranked)	Emma Ritter	145	14	76	Bailey Vannoy, Charlotte	125	Carmyn Greenwood, Louisville	119
Toughest to Strike Out (148 ranked)	Emma Ritter	4	1	55.0	Alayis Seneca, McNeese	117.0	Emma Ritter, Virginia Tech	55.0
Triples (25 ranked)					Kristian Edwards, Alcorn	8	Carmyn Greenwood, Louisville	6
Triples Per Game (147 ranked)	Kelsey Brown Emma Ritter Morgan Overaitis	68 94 147	4 5 9	0.09 0.08 0.07		0.23	Carmyn Greenwood, Louisville	0.15
Victories (41 ranked)	Keely Rochard	9	2		Georgina Corrick, South Fla.	27	Kathryn Sandercock, Florida St.	22
Walks Allowed Per Seven Innings (150 ranked)		138	7		Marissa Schuld, Arizona St.		Millie Thompson, Clemson	0.90
Walks Per Game (148 ranked)	,				Patricia Awald, Georgia Tech		Patricia Awald, Georgia Tech	0.98
	1	1						1

2022 SEASON STATS

VT Softball Overall Statistics for Virginia Tech (as of Apr 16, 2022) (All games Sorted by Batting avg)

Record: 32-6 Home: 9-1 Away: 13-5 Neutral: 10-0 Conference: 15-2

Player		gp-gs	ab	r	h	2b :			rbi	tb	slg%	bb		SO 9		ob%			sb-att	ро	а		fld%
90 Emma Ritter	.427		110	34	47	8	3	5	31	76	.691	11	3	2	0	.480	3	-	16-17	29	1	0	1.000
16 Meredith Slaw	.406	29-17	64	8	26	1	0	8	26	51	.797	3	1	6	2	.441	0	0	0-0	12	0	0	1.000
97 Cameron Fagan	.392	37-37	130	30	51	4	2	3	17	68	.523	11	0	13	0	.440	0	0	3-4	35	30	5	.929
24 Morgan Overaitis	.347	30-13	49	10	17	4	2	2	11	31	.633	10	0	6	1	.458	0	1	1-2	5	0	0	1.000
88 Bre Peck	.346	35-33	104	26	36	6	0	8	26	66	.635	7	1	15	1	.389	1	0	1-1	20	37	7	.891
8 Kelsey Bennett	.333	36-36	117	12	39	6	1	4	22	59	.504	6	1	15	1	.371	0	0	1-2	30	34	3	.955
4 Darby Trull	.333	33-30	72	18	24	5	1	2	13	37	.514	13	1	6	0	.437	1	0	2-2	30	3	3	.917
6 Addy Greene	.321	29-18	53	17	17	3	0	2	14	26	.491	2	0	11	0	.345	0	0	2-2	19	4	2	.920
21 Kelsey Brown	.292	34-28	96	19	28	0	3	1	12	37	.385	4	1	9	0	.327	0	0	12-15	41	0	0	1.000
12 Alexa Milius	.286	18-8	28	4	8	0	1	2	9	16	.571	5	0	2	0	.394	0	1	0-0	4	5	1	.900
2 Jayme Bailey	.248	36-36	109	19	27	7	2	3	20	47	.431	3	2	15	0	.276	2	1	5-5	128	1	1	.992
18 Mackenzie Lawter	.221	37-37	86	15	19	2	0	5	15	36	.419	15	0	24	0	.337	0	1	1-1	390	20	2	.995
25 Ally Repko	.171	20-8	35	2	6	3	0	0	6	9	.257	2	1	9	1	.237	0	0	0-0	0	0	0	.000
28 Grace Chavez	.400	5-0	5	1	2	1	0	0	3	3	.600	0	0	0	1	.400	0	0	0-0	0	0	0	.000
31 Kayleigh Addington	.333	4-0	3	0	1	0	0	0	0	1	.333	0	0	0	0	.333	0	0	0-0	3	0	0	1.000
15 Emma Yates	.333	23-1	3	9	1	0	0	0	1	1	.333	1	0	1	0	.500	0	0	0-0	19	1	0	1.000
19 Maddie Rountree	.167	8-0	6	0	1	0	0	0	0	1	.167	2	0	2	1	.375	0	0	0-0	0	0	0	.000
44 Rachel Castine	.154	10-4	13	4	2	0	0	1	5	5	.385	2	0	3	0	.250	1	0	0-0	1	8	0	1.000
5 Jenna Pearson	.000	4-0	1	1	0	0	0	0	0	0	.000	0	0	0	0	.000	0	0	0-1	0	0	0	.000
34 Ivy Rosenberry	.000	7-1	0	0	0	0	0	0	0	0	.000	0	0	0	0	.000	0	0	0-0	0	3	0	1.000
27 Emma Lemley	.000	19-15	0	0	0	0	0	0	0	0	.000	0	0	0	0	.000	0	0	0-0	0	6	1	.857
22 Maija Louko	.000	7-0	0	4	0	0	0	0	0	0	.000	0	0	0	0	.000	0	0	0-0	0	0	0	.000
10 Mackenzie Osborne	.000	4-1	0	0	0	0	0	0	0	0	.000	0	0	0	0	.000	0	0	0-0	0	3	0	1.000
3 Keely Rochard	.000	26-21	0	0	0	0	0	0	0	0	.000	0	0	0	0	.000	0	0	0-0	0	14	0	1.000
20 Maddy Federico	.000	20-0	0	10	0	0	0	0	0	0	.000	2	0	0	0	1.000	0	0	5-5	0	0	0	.000
Totals	.325	38	1084	243	352	50	15	46	231	570	.526	99	11	139	8	.384	8	4	49-57	766	170	25	.974
		38						18		242		83			2		4	11					
10 Mackenzie Osborne 3 Keely Rochard 20 Maddy Federico	.000 .000 .000	4-1 26-21 20-0	0 0 0	0 0 10	0 0 0	0 0 0	0 0 0 15	0 0 0	0 0 0 231	0 0 0	.000 .000 .000	0 0 2 99	0 0 0 11	0 0 0	0 0 0 8	.000 .000 1.000	0 0 0 8	0 0 0 4	0-0 0-0 5-5	0	3 14 0 170	0 0 0 25	1.000 1.000 .000

LOB - Team (224), Opp (173). DPs turned - Team (2), Opp (15). CI - Team (1), M. Lawter 1, Opp (1). IBB - Team (1), C. Fagan 1.

(All games Sorted by Earned run avg)

Player	era	w-l	app gs	cg	sho	sv	ip	h	r	er	bb	so	2b	Зb	hr	b/avg	wp	hp	bk s	fas	sha
3 Keely Rochard	1.50	18-2	26 21	14	3/1	4	139.2	77	38	30	36	228	13	3	10	.158	14	13	0	4	5
27 Emma Lemley	1.90	12-4	19 15	8	4/1	1	92.0	51	29	25	31	161	15	2	7	.155	4	2	0	0	5
34 Ivy Rosenberry	2.84	1-0	71	1	1/0	0	12.1	9	5	5	8	15	1	0	0	.196	3	0	0	0	0
10 Mackenzie Osborne	4.94	1-0	4 1	0	0/0	0	11.1	9	8	8	8	9	3	0	1	.209	3	0	0	0	1
Totals	1.86	32-6	38 38	23	9/1	5	255.1	146	80	68	83	413	32	5	18	.161	24	15	0	4	11
Opponents	5.62	6-32	38 38	9	2/0	2	246.2	352	243	198	99	139	50	15	46	.325	18	11	0	8	4

PB - Team (5), M. Lawter 5, Opp (4). SBA/ATT - M. Lawter (17-23), K. Rochard (14-19), E. Lemley (4-6), E. Yates (3-4), Rosenberry (1-1), M. Osborne (1-1).

Player	с	ро	а	е	fld%	dp	sba	csb	sba%	pb	ci
21 Kelsey Brown	41	41	0	0	1.000	0	0	0	.000	0	0
90 Emma Ritter	30	29	1	0	1.000	0	0	0	.000	0	0
15 Emma Yates	20	19	1	0	1.000	0	3	1	.750	0	0
3 Keely Rochard	14	0	14	0	1.000	0	14	5	.737	0	0
16 Meredith Slaw	12	12	0	0	1.000	0	0	0	.000	0	0
44 Rachel Castine	9	1	8	0	1.000	0	0	0	.000	0	0
24 Morgan Overaitis	5	5	0	0	1.000	0	0	0	.000	0	0
10 Mackenzie Osborne	3	0	3	0	1.000	0	1	0	1.000	0	0
34 Ivy Rosenberry	3	0	3	0	1.000	0	1	0	1.000	0	0
31 Kayleigh Addington	3	3	0	0	1.000	0	0	0	.000	0	0
18 Mackenzie Lawter	412	390	20	2	.995	0	17	6	.739	5	1
2 Jayme Bailey	130	128	1	1	.992	2	0	0	.000	0	0
8 Kelsey Bennett	67	30	34	3	.955	1	0	0	.000	0	0
97 Cameron Fagan	70	35	30	5	.929	1	0	0	.000	0	0
6 Addy Greene	25	19	4	2	.920	0	0	0	.000	0	0
4 Darby Trull	36	30	3	3	.917	0	0	0	.000	0	0
12 Alexa Milius	10	4	5	1	.900	0	0	0	.000	0	0
88 Bre Peck	64	20	37	7	.891	1	0	0	.000	0	0
27 Emma Lemley	7	0	6	1	.857	0	4	2	.667	0	0
20 Maddy Federico	0	0	0	0	.000	0	0	0	.000	0	0
19 Maddie Rountree	0	0	0	0	.000	0	0	0	.000	0	0
25 Ally Repko	0	0	0	0	.000	0	0	0	.000	0	0
5 Jenna Pearson	0	0	0	0	.000	0	0	0	.000	0	0
28 Grace Chavez	0	0	0	0	.000	0	0	0	.000	0	0
22 Maija Louko	0	0	0	0	.000	0	0	0	.000	0	0
Totals	961	766	170	25	.974	2	20	7	.741	5	1
Opponents	1037	740	245	52	.950	15	49	8	.860	4	1

Hitting minimums - 5 Games 5% of Games 20 AB 10 TPA Pitching minimums - 1 Games

Game 39

VIRGINIA SERIES

VT Softball Overall Statistics for Virginia Tech (as of Apr 16, 2022) (Virginia Series Sorted by Batting avg)

Record: 2-1 Home: 2-1 Away: 0-0 Conference: 2-1

Player	avg	gp-gs	ab	r	h	2b	Зb	hr	rbi	tb	slg%	bb	hp	so g	gdp	ob%	sf	sh	sb-att	ро	а	e fld%
24 Morgan Overaitis	1.000	2-1	3	1	3	2	0	0	0	5	1.667	2	0	0	0	1.000	0	0	0-0	1	0	0 1.000
16 Meredith Slaw	.600	3-3	10	2	6	0	0	2	5	12	1.200	0	0	1	0	.600	0	0	0-0	0	0	0 .000
97 Cameron Fagan	.500	3-3	12	3	6	1	0	0	1	7	.583	0	0	1	0	.500	0	0	0-0	2	3	0 1.000
4 Darby Trull	.364	3-3	11	2	4	2	0	0	1	6	.545	0	0	0	0	.364	0	0	0-0	2	0	0 1.000
90 Emma Ritter	.333	3-3	9	1	3	1	0	0	2	4	.444	1	0	0	0	.364	1	0	2-2	4	1	0 1.000
21 Kelsey Brown	.333	3-0	3	1	1	0	1	0	0	3	1.000	0	0	0	0	.333	0	0	0-0	6	0	0 1.000
18 Mackenzie Lawter	.250	3-3	8	0	2	0	0	0	1	2	.250	0	0	1	0	.250	0	0	0-0	27	2	0 1.000
12 Alexa Milius	.250	1-1	4	0	1	0	0	0	0	1	.250	0	0	0	0	.250	0	0	0-0	1	3	1 .800
8 Kelsey Bennett	.200	3-3	10	0	2	0	0	0	1	2	.200	1	0	1	0	.273	0	0	0-0	4	1	0 1.000
88 Bre Peck	.167	2-2	6	0	1	0	0	0	0	1	.167	0	0	2	0	.167	0	0	0-0	1	5	0 1.000
2 Jayme Bailey	.111	3-3	9	1	1	0	0	0	1	1	.111	0	0	1	0	.111	0	0	0-0	17	0	0 1.000
6 Addy Greene	.000	2-2	3	0	0	0	0	0	0	0	.000	0	0	0	0	.000	0	0	0-0	1	0	0 1.000
25 Ally Repko	.000	2-0	2	0	0	0	0	0	0	0	.000	0	0	0	0	.000	0	0	0-0	0	0	0 .000
3 Keely Rochard	.000	2-2	0	0	0	0	0	0	0	0	.000	0	0	0	0	.000	0	0	0-0	0	1	0 1.000
20 Maddy Federico	.000	3-0	0	1	0	0	0	0	0	0	.000	0	0	0	0	.000	0	0	0-0	0	0	0 .000
27 Emma Lemley	.000	1-1	0	0	0	0	0	0	0	0	.000	0	0	0	0	.000	0	0	0-0	0	0	0 .000
5 Jenna Pearson	.000	1-0	0	0	0	0	0	0	0	0	.000	0	0	0	0	.000	0	0	0-0	0	0	0 .000
15 Emma Yates	.000	2-0	0	1	0	0	0	0	0	0	.000	0	0	0	0	.000	0	0	0-0	0	0	0 .000
22 Maija Louko	.000	1-0	0	0	0	0	0	0	0	0	.000	0	0	0	0	.000	0	0	0-0	0	0	0 .000
Totals	.333	3	90	13	30	6	1	2	12	44	.489	4	0	7	0	.358	1	0	2-2	66	16	1 .988
Opponents	.247	3	85	10	21	5	0	5	10	41	.482	6	1	28	0	.304	0	2	2-3	61	17	3 .963

LOB - Team (21), Opp (18).

(Virginia Series Sorted by Earned run avg)

Player	era	w-l	app g	s (cg	sho	sv	ip	h	r	er	bb	so	2b	3b	hr	b/avg	wp	hp	bk s	sfa s	sha
3 Keely Rochard	1.87	2-0	2	2	2	0/0	0	15.0	12	5	4	3	20	3	0	3	.207	1	1	0	0	0
27 Emma Lemley	5.00	0-1	1	1	1	0/0	0	7.0	9	5	5	3	8	2	0	2	.333	2	0	0	0	2
Totals	2.86	2-1	3	3	3	0/0	0	22.0	21	10	9	6	28	5	0	5	.247	3	1	0	0	2
Opponents	3.79	1-2	3	3	0	0/0	1	20.1	30	13	11	4	7	6	1	2	.333	0	0	0	1	0

SBA/ATT - M. Lawter (2-3), K. Rochard (2-3).

Tennessee





Jayme BAILEY U | 5-5 | Jr. Scott Depot, W.Va.



Darby TRULL OF | 5-3 | Gr.



Jenna PEARSON U | 5-8 | R-Fr. Fort Mill, S.C. North Stafford, Va.



Addy GREENE IF | 5-9 | So. Suffolk, Va.



Kelsey BENNETT IF | 5-5 | Jr. Jefferson, Ga.



Catie HOPKINS IF | 5-11 | Fr. Woodbridge, Va.



Mackenzie OSBORNE P | 5-9 | So. Richlands, Va.



Alexa MILIUS U | 5-2 | Jr. Thomaston, Conn. MILL-ee-us



Emma YATES C | 5-6 | So. Fairfax Station, Va.

IF | 5-11 | Jr. Warsaw, Va.



P | 6-0 | So. Waukee, Iowa





Meredith SLAW Molly JACOBSON Mackenzie LAWTER Maddie ROUNTREE C | 5-5 | Sr. South Boston, Va. Smithfield, Va.



Maddy FEDERICO OF | 5-6 | So. Midlothian, Va.



Kelsey **BROWN** OF | 5-6 | Jr. Haymarket, Va.



Maija LOUKO IF | 5-7 | So. Reston, Va. MAI-ah LOO-koh



Ariana WRIGHT Morgan OVERAITIS UT | 5-3 | Fr. Canton, Ga.



IF | 5-4 | Jr. Canton, Mich. OH-ver-EYE-tis



IF | 5-6 | Gr. Broadway, Va.



Emma LEMLEY P | 5-6 | Fr. Forest, Va.



C | 5-9 | Jr. Las Vegas, Nev. SHAW-vez



Grace CHAVEZ Kayleigh ADDINGTON Ivy ROSENBERRY C | 5-7 | Sr. Lexington, Va.

P | 5-6 | So. Winchester, Va.



Rachel CASTINE U | 5-9 | Fr. Chesapeake, Va. **Cas-TEEN**





Alison CARTER U | 5-8 | Fr. Stafford, Va.



Bre PECK U | 5-10 | Fr. Royersford, Pa.



Emma RITTER OF | 5-9 | So. Perryville, Md.



Cameron FAGAN IF | 5-8 | So. Dunnellon, Fla. Faye-gin



Pete D'AMOUR Head Coach Fourth Season Duh-More



Doug GILLIS Assistant Coach Fourth Season



Mike LEWIS Assistant Coach Volunteer Assistant Coach Second Season





First Season



Faith HOWARD Manager **First Season**