/IRGINIA TECH

2021-22 WOMEN'S BASKETBALL

GAME

RV VIRGINIA TECH HOKIES

VS. 18-6. 10-3 ACC

Head Coach: Kenny Brooks (James Madison, 1992) Record at VT: 119-65 (6th season) Career Record: 456-187 (20th season) Record vs. Opp at VT: 6-3

Head Coach: Courtney Banghart (Dartmouth, 2000) Record at North Carolina: 48-29 (3rd season) Career Record: 302-132 (15th season)

Record vs. VT: 2-4

GAME 25 | VIRGINIA TECH vs. No. 23 North Carolina - Feb. 13, 2022 | 1 PM | Blacksburg, va | Cassell Coliseum



BROADCAST INFORMATION TV | ACC Network Extra Bailey Angle, PxP Mack McCarthy, Analyst

VIDEO STREAM ESPN APP

RADIO | VT Sports Network Evan Hughes, PxP

LIVE STATS

stats.hokiesports.com



@GTWBB

@HokiesWBB

PROJECTED STARTERS

Vi	rginia	a Tech Hokies	Ht.	Yr.	Hometown	PPG	RPG	Other
G	5	Georgia Amoore	5-6	So.	Victoria, Australia	10.5	2.2	Scoring 13.8 ppg in ACC play
G	2	Aisha Sheppard	5-9	Gr.	Alexandria, Va.	12.4	2.9	Second in ACC history in 3FG (373)
G	22	Cayla King	6-0	Jr.	Greensboro, N.C.	7.6	3.4	Second in conference in 3FG% (.403)
G	15	Azana Baines	6-1	Jr.	Blackwood, N.J.	5.0	7.1	Scored 20 points vs. Clemson
С	33	Elizabeth Kitley	6-6	Jr.	Summerfield, N.C.	18.0	10.5	Leads ACC in FG%, blocks, double-doubles and 20-point games

KEY STORYLINES

THE SERIES

- Virginia Tech is 10-31 all-time against UND. VT fell 71-46 in Chapel Hill on January 9, 2022 in the first meeting of the season.
- VT is 8-14 against the Tar Heels in ACC play.
- VT is 5-8 against UNC at Cassell Coliseum.

A WIN WOULD...

- Lift the Hokies to 11-3 in the ACC for the first time in program history. VT has reached 11 ACC wins on one previous occasion, the 2019-20 season.
- Keep them perfect at home in ACC play. The Hokies are 6-0 at Cassell in conference play.

MISCELLANEOUS PROGRAM NOTES

- Head Coach Kenny Brooks was formally selected for induction into JMU's Hall of Fame on February 9, 2022. He played for legendary coach Lefty Dreisell graduating in 1992. Brooks is the all-time leader in wins as a women's basketball coach at JMU, where he won 337 games in 14 seasons at the helm of his alma mater.
- Tech is in the midst of an eight-day homestand where they will play four consecutive home games; Feb. 6 vs. Boston College, Feb. 8 vs. Clemson, Feb. 10 vs. Georgia Tech and finally Feb. 13 vs. North Carolina.
- All 10 of VT's conference wins have come by double digits, eclipsing the 2019-20 team for the program record in that category. The previous mark was six such
- VT is the only ACC team to boast a margin of 10 or more in all of their conference wins this season.
- The Hokies own consecutive 20-point ACC victories for the first time since January of 2020 when they defeated Boston College and Clemson back-to-back. In 2022, they also defeated Boston College and Clemson in the same manner.

2021-22 SCHEDULE

RECORD	18-6
ACC	10-3
NON-CONFERENCE	8-3
HOME	10-1
AWAY	7-4
NEUTRAL	H

Date	Opponent	TV	TIME
N9	Davidson	ACCNX	W, 76-57
N11	at George Washington	ESPN+	W, 75-38
N14	at George Mason	ESPN+	W, 81-52
N17	Coppin State	ACCNX	W, 85-32
N20	Campbell	ACCNX	W, 84-39
N26	Missouri State [^]	FloHoops	L, 68-76
N27	UT-Martin [^]	FloHoops	W, 54-49
D1	at Wisconsin	BTN+	W, 70-60
D5	No. 11 Tennessee	ACCN	L, 58-64
D7	at Liberty	ESPN+	L, 40-59
D12	Radford	ACCNX	W, 89-40
D19	at Florida State*	ACCN	W, 92-75
D30	No. 15 Duke*	ACCN	W, 77-55
J2	at Wake Forest*	ACCN	W, 66-53
J6	Virginia*	ACCNX	7 PM
J9	at No. 19 UNC*	ACCN	L, 46-71
J13	at No. 16 Duke*	ACCN	W, 65-54
J16	Clemson*	ACCN	6 PM
J18	Virginia*	ACCN	W, 69-52
J20	Pitt*	ACCN	W, 75-65
J23	at No. 4 NC State*	ACCN	L, 45-51
J27	at Virginia*	ACCNX	W, 71-42
F3	at No. 20 Notre Dame*	ACCN	L, 55-68
F6	Boston College*	RSN	W, 85-62
F8	Clemson*	ACCNX	W, 73-42
F10	No. 11 Georgia Tech*	RSN	W, 73-63
F13	No. 23 UNC*	ACCNX	1 PM
F17	at Syracuse*	ACCNX	7 PM
F20	at Louisville*	ACCN	2 PM
F24	Miami*	RSN	6 PM
F27	NC State*	ACCN	6 PM
M3-6	ACC Tournament		

- All time Eastern
- * denotes ACC contests
- ^denotes San Juan Shootout in San Juan, Puerto Rico

FOLLOW THE HOKIES









@HOKIESWBB

MEDIA CONTACT INFO

Carter W. Brown

Associate Director, Creative Communications Phone: (804) 551-0457 Email: cart315@vt.edu

OUICK FACTS

THE BASICS

University Name: Virginia Tech Location: Blacksburg, Va. Founded: 1872 Enrollment: 36,000+ President: Dr. Timothy Sands Director of Athletics: Whit Babcock Nickname: Hokies Mascot: Hokie Bird Colors: Chicago Maroon and Burnt Orange Affiliation: NCAA Division I Conference: Atlantic Coast

FACILITY FACTS

CASSELL COLISEUM Capacity: 8,925 Record in Arena: 443-208 (.676)

TEAM INFORMATION

2020-21 Record: 15-10 Home/Away/Neutral: 9-5/4-3/2-2 Conference Record: 8-8 Home/Away: 4-5/4-3 Conference Finish: 7th Conference Finish: 7(1) Conference Tournament: Lost in quarterfinals Starters Returning/Lost: 5/0 Letterwinners Returning/Lost: 8/4 Newcomers: 5

Total seasons: 46
First season: 1976/77
All-Time Record: 741-611
All-Time ACC Record: 89-186
All-Time ACC Tournament Record: 7-17
ACC Championship Game Appearances: 0
NCAA Tournament Appearances (Last): 10 (2021)
All-Time NCAA Record: 9-10



MEDIA INFORMATION

CREDENTIALS

Outlets interested in obtaining credentials to cover Virginia Tech women's basketball home games must apply for credentials via email:

cart315@vt.edu

All credentials for Virginia Tech home games this season will be issued on a single-game basis, and media seating is limited.

INTERVIEW POLICY

Gamedays: Coach Kenny Brooks and requested student-athletes will be available to the media after the game and following a 10-minute cooling off period. For home games, interviews of Coach Brooks and players will be conducted in-person in the Cassell Coliseum media center.

Non-Gamedays: All coach and player interview requests need to be arranged through the Virginia Tech Creative Communications Office - contact Carter W. Brown (c: 804-551-0457; e: cart315@vt.edu). Players and coaches should not be contacted directly under any circumstances.



2021-22 VIRGINIA TECH NUMERICAL ROSTER

No.	Name	CI.	Pos.	Ht.	Hometown	Previous School
2	Aisha Sheppard	Gr.	G	5-10	Alexandria, Va.	St. John's
3	Chloe Brooks	r-Jr.	G	5-9	Harrisonburg,Va.	Spotswood
5	Georgia Amoore	So.	G	5-6	Ballarat, Victoria, Australia	Loretto College Ballarat (Ballarat Rush)
11	D'asia Gregg	Sr.	F	6-2	Florence, S.C.	Wilson (Georgia Tech/Gulf Coast State)
15	Azana Baines	Jr.	G	6-1	Blackwood, N.J.	Gloucester Catholic (Duke)
21	Shamarla King	r-Fr.	G	6-0	Hartford, Ct.	The Watkinson School
22	Cayla King	Jr.	G	6-0	Greensboro, N.C.	Northwest Guilford
23	Kayana Traylor	Sr.	G	5-10	Martinsville, Ind.	Martinsville (Purdue)
24	Emily Lytle	Gr.	G/F	5-11	Memphis, Tenn.	Evangelical Christian School (Liberty)
31	Rochelle Norris	r-So.	С	6-5	Stafford, Va.	New Hope Academy (West Virginia)
33	Elizabeth Kitley	Jr.	С	6-6	Summerfield, N.C.	Northwest Guilford
35	Taylor Geiman	Jr.	G/F	6-0	Hanover, Pa.	South Western

COACHING & SUPPORT STAFF

Head Coach: Kenny Brooks (James Madison, 1992) Record at VT: 105-59 (6th Year)

Overall Record: 442-181 (20th Year)

Associate Head Coach: Shawn Poppie (6th Year) Assistant Coach: Lindsey Hicks (2nd Year) Assistant Coach: Camille Collier (1st Year) Director of Operations: Tim Clark (6th Year)

Player Personnel Specialist: Radvile Autukaite (4th Year) Video Coordinator: Chase Sanchez (1st Year)

Assistant Director of Operations: Kendyl Brooks (1st Year) **Assistant to the Head Coach:** Abby Daniels (6th Year) Strength & Conditioning: Greg Werner (6th Year)

Athletic Trainer: Erin Cash (6th Year)

PRONUNCIATION GUIDE

AISHA Sheppard	Asia
Georgia AMOORE	Aye-more
D'ASIA Gregg	Dee-asia
AZANA Baines	Uh-zohn-uh
KAYANA Traylor	Kay-on-nuh Tray-lor
KAYANA Traylor Emily LYTLE	Kay-on-nuh Tray-lor Light-ul
•	
Emily LYTLE	Light-ul

ROSTER BY CLASS				
Freshmen (1)	Sophomores (2)	Juniors (5)	Seniors (4)	
Shamarla King*	Georgia Amoore	Azana Baines	D'asia Gregg	
	Rochelle Norris*	Chloe Brooks*	Emily Lytle [^]	
		Taylor Geiman	Aisha Sheppard [^]	
		Cayla King	Kayana Traylor	
		Elizabeth Kitley		
* = Redshirt				

^ = Graduate Student

MORE ON TECH IN THE NON-CONFERENCE

- Since his arrival in 2016, Coach Brooks has owned the non-conference portion of the schedule, accumulating a 74-15 record.
- He has reached the ACC season unbeaten in the non-conference four times at VT.
- VT is 12-6 against schools from the other Power Five conferences during his tenure, including an impressive 7-2 mark vs. the Big Ten, 4-2 vs. the SEC and a 1-2 record vs. the Big 12. He is yet to face a squad from the Pac 12.

BROOKS LEADS A VETERAN GROUP

 Virginia Tech's roster heads into the 2020-21 season with a combined 14,343 minutes of D1 action under its belt; Sheppard (3,349), Lytle (2,679), Traylor (2,431), Kitley (1,695), Cayla King (1,189), Baines (886), Amoore (787), Norris (607), Gregg (422), Geiman (251), Brooks (47).

MORE ON SHEPPARD AND KITLEY

- The Hokies could boast two All-Americans by March in guard Aisha Sheppard and center Elizabeth Kitley. Sheppard was an AP Honorable Mention selection in 2021. That duo is one of the best in the nation, combining for an ACC-high 35.9 points per game last season.
- They combined to score 30 or more in 20 of Tech's 25 games last season, helping the team go 14-6 in those situations. When they were held below 30, Tech was just 1-4. Their combined point total was between 21 and 54 points in every game.
- Kitley will once again be in the conversation for the Lisa Leslie Award, honoring the
 nation's top center, which she was a finalist for in 2021. During that season, Kitley
 averaged 18.2 points, 10.4 rebounds and shot better than 53% from the field. In fact, she
 was the only Power Five sophomore to average 18 and 10 and furthermore was one of six
 P5 athletes to score 455 points and pull down 259 rebounds.
- Sheppard led the ACC and was fifth nationally with 87 made 3's on the season, breaking her own VT single-season record. Already a 1,000-point scorer, Sheppard moved into sixth all-time at VT with 1,445 career points and stands 347 points away from breaking Hall of Famer Renee Dennis' (Class of 1987) record of 1,791 points.

MULTIPLE 1,000-POINT SCORERS THIS YEAR

- In addition to Aisha Sheppard and Emily Lytle who came into the season with 1,000 career points, Elizabeth Kitley (Radford game) and Kayana Traylor (Clemson game) have also reached the mark this season. It will be the first time in three seasons that the Hokies have put multiple 1,000-point scorers on the court at the same time.
- VT is one of six schools in D1 to feature four or more active athletes with 1,000 career points.

BIG TEN/ACC CHALLENGE RENEWED

- After a one-year hiatus, the Big Ten/ACC Challenge was renewed this season with a full slate of matchups.
- Tech defeated Wisconsin 70-60 for their sixth condecutive victory in the competition, helping the ACC secure another win in The Challenge.
- The Hokies are one of two programs across the leagues to boast a six-game streak in The Challenge (Florida State).
- Coach Brooks is 5-0 in the competition, owning wins over Nebraska, Illinois, Rutgers, Purdue and Wisconsin by an average margin of 19.0 points.

SPECIALTY STATS ON CENTER ELIZABETH KITLEY

- Tech is 16-5 when Kitley scores 20+
- Tech is 28-6 when Kitley records 10+ rebounds
- Tech is 25-5 when Kitley records a double-double
- Tech is 34-19 when Kitley shoots 10+ FGs
- Tech is 18-11 when Kitey shoots 5+ FTs

SPECIALTY STATS ON GUARD AISHA SHEPPARD

- Tech is 9-9 when Sheppard scores 20+
- Tech is 13-8 when Sheppard scores 5+ 3FG
- Tech is 16-13 when Sheppard shoots 15+ FGs
- Tech is 11-5 when Sheppard shoots 5+ FTs



CONFERENCE STANDINGS

	TEAM	ACC	PCT	OVERALL
1.	NC State	13-1	.929	22-3
2.	Louisville	12-1	.923	21-2
3.	Notre Dame	10-3	.769	19-5
	Virginia Tech	10-3	.769	18-6
5.	North Carolina	9-4	.692	19-4
	Georgia Tech	9-4	.692	18-6
7.	Florida State	6-6	.500	12-10
8.	Duke	6-7	.462	15-8
	Boston College	6-7	.462	15-9
10.	Miami	5-7	.417	12-10
11.	Syracuse	3-9	.250	10-12
12.	Clemson	3-11	.214	9-16
13.	Pitt	2-10	.167	11-12
14.	Wake Forest	2-11	.154	12-12
15.	Virginia	0-12	.000	3-18

PREDICTED ORDER OF FINISH

	TEAM (FIRST-PLACE VOTES)	POINTS
1.	NC State (50)	847
2.	Louisville (7)	789
3.	Georgia Tech	691
4.	Virginia Tech	644
5.	Florida State	607
6.	Notre Dame	580
7.	North Carolina	488
8.	Duke	464
9.	Miami	355
10.	Clemson	324
11.	Boston College	297
12.	Wake Forest	250
13.	Syracuse	227
14.	Pitt	160
15.	Virginia	117

PRESEASON ALL-ACC TEAM

Ten-member Team

Taylor Soule, Boston College Delicia Washington, Clemson Lorela Cubaj, Georgia Tech Lotta-Maj Lahtinen, Georgia Tech Hailey Van Lith, Louisville Jakia Brown-Turner, NC State Elissa Cunane, NC State Maddy Westbeld, Notre Dame Elizabeth Kitley, Virginia Tech Aisha Sheppard, Virginia Tech

PRESEASON ACC PLAYER OF THE YEAR

Elissa Cunane, NC State

NEWCOMER WATCH LIST

Payton Verhulst, Louisville Teonni Key, North Carolina Diamond Johnson, NC State Olivia Miles, Notre Dame Sonia Citron, Notre Dame





PROFICIENT AT THE LONG BALL

- VT owns a 203 game streak making a 3-point FG. The streak began on December 30, 2015 vs. Furman.
- The 203-game streak is the longest in program histroy since 3FG began in 1987.
- Tech's second-best streak was 87 straight contests (January 14, 1989 January 25, 1992).

CURRENT ATHLETES IN THE VIRGINIA TECH RECORD BOOK

Aisha Sheppard

- Ranks second in scoring with 1,752 points.
- Ranks seventh in FG made with 568.
- Ranks first in 3FG with 373.
- Ranks seventh in FT percentage at .813.
- · Ranks first in GP with 150.
- Ranks fourth in minutes played with 4,076.

Elizabeth Kitley

- Ranks second in scoring average at 15.8 points per game.
- Ranks ninth in FG made with 507.
- · Ranks second in FG% at .538.
- Ranks eighth in rebounds with 729.
- Ranks second in rebounding average at 9.2.
- Ranks fourth in blocks with 174.

Cayla King

- Ranks fifth in assist to turnover ratio at 1.2.
- Ranks tenth in 3FG with 134.

Renee Dennis	1,791	83-87
Aisha Sheppard	1,752	17-pres
Tere Williams	1,750	97-01
Regan Magarity	1,651	14-19
Ieva Kublina	1,647	00-04
VT COACHES MOST WINS	WINS	LOSSES
Carol Alfano	278	262
Bonnie Hendrickson	158	62
Kenny Brooks	119	65
Beth Dunkenberger	110	104
Dennis Wolff	61	93
Carolyn Owen	8	16
John Wetzel	7	9
BROOKS' HOKIES	2021-22	VT CAREER
When scoring 49 or less	0-3	0-6
When scoring 50-59	1-2	5-20
When scoring 60-69	3-1	25-24
When scoring 70-79	8-0	45-13
When scoring 80-89	5-0	31-2
When scoring 90-99	1-0	12-0
When scoring 100+	0-0	1-0

POINTS

VT ALL-TIME SCORING LEADERS

VIRGINIA TECH PROGRAM NOTES

- The Hokies have won games in many different styles. Their 92 points scored at FSU is the second most in an ACC game this season. They have also won in conference when scoring in the sixties (3-0), seventies (4-0) and eighties (1-0).
- Junior guard Cayla King is 10th all-time at VT in 3-point shooting with 132. Ninety two percent of her made field goals in her career have come from beyond the arc.
- VT played seven of its first 10 ACC games on the road this season.
- Aisha Sheppard's 150 games played is a program record.
- Elizabeth Kitley's 172 blocks are fourth all-time. Her 30 total double-doubles rank second in school history behind only Regan Magarity who tallied 55.
- The Hokies posted a 3.60 GPA in the fall semester, setting a program record.

VIRGINIA TECH SEASON TRENDS

- VT is 16-0 this season when three or more athletes score in double figures. Tech is 2-2 with two athletes scoring 10+ and 0-4 when only one Hokie reaches double figures.
- Tech is averaging 69 points per contest this season. On average the starters have scored 55 while the bench has provided better than 13 points per game.
- The Hokies have utilized four different starting lineups this season, the most common of which being Amoore, Sheppard, Cayla King, Baines and Kitley. That group is 8-3 when starting from the jump.

HOW SPECIAL IS KITLEY?

- Center Elizabeth Kitley averages 18 points, 10 rebounds and 2.9 blocks while shooting 53% from the field.
- She is one of two P5 players to put up those numbers, the other being Kansas State's Ayoka Lee.
- Kitley's 10 20-point games leads the ACC as do her points, rebounds and block totals in ACC play. She is also the league leader in double-doubles with 10 and has earned the most Player of the Week crowns with four so far this season.

SCOORING NOTES ON THE HOKIES

- Tech scored 92 in the ACC opener against FSU. That total is the second-most ever scored by the program in an ACC contest.
- The last time that the Hokies scored 90 in consecutive games
 was in December of 2016 when they scored 98 against Bowling
 Green and then 92 at Auburn. The feat has never been achieved
 in ACC play.
- In the ACC era, VT WBB has scored 90+ on 20 occasions, winning each time. Kenny Brooks has been the head coach for 13 of those games.
- Brooks has had at least one such game in each of his six seasons in Blacksburg, including four each during the 2017-18 and 2018-19 seasons.

LISA LESLIE IS WATCHING

- For the second conseuctive season, C Elizabeth Kitley is on the Lisa Leslie Award Watch List, which honors the nation's top center. In 2020-21 she played her way onto the list and was a finalist in March for the accolade.
- Now in her junior season, Kitley is on the initial Watch List of the season along with 19 other student-athletes from across the country.

TECH EARNS VALIDATION AFTER SENSATIONAL 2020-21 SEASON

- For the first time since 1999, VT is ranked in the preseason AP Poll, coming in at No. 24.
- It is the first time that the Hokies have been ranked since January 23, 2017, which was Coach Brooks' first season in charge in Blacksburg.
- The Hokies not only earned the respect of the national media, but they were voted fourth in the preseason ACC Poll, representing the highest preseason predicted order of finish for the program since joining the conference in 2004. Tech has never earned the four seed at the ACC Tournament, although they did finish T-4 in 2019-20 when they set a program record with 11 ACC victories.

DANCING AGAIN

- Tech ended a 15-year drought with its 2021 NCAA Tournament appearance, the program's 10th overall.
- In a unique Tournament played in the greater San Antonio region, the Hokies, a seven seed matchup up with Marquette in the first round. The Hokies earned a 70-63 victory behind 23 points and eight rebounds from Elizabeth Kitley and timely 3-point shooting from Da'Ja Green who made her only two shots of the game. Tech led by 15 with 5:28 to play in the game but the Eagles made a furious rally to cut the lead to just three in the final minute before Tech put the game away from the free throw line.
- Tech was beaten 90-48 in the second round by defending NCAA Champs Baylor who shot 50% from the field and had a +30 advantage on the glass. In that game Georgia Amoore led the Hokies with 18 points on 4-for-9 shooting from beyond the arc.

KITLEY A DOUBLE-DOUBLE MACHINE

- After registering 13 her sophomore season, Kitley owns 10 already this season, a mark that is tops in the league.
- Her 30 career double-doubles are second most all-time at VT.

CAYLA THE KING OF THE LONG BALL

- Junior G Cayla King scored 60 3-pointers last season and upped her scoring average to 8.7 points per game.
- For her career, 133 of her 146 field goals have come from beyond the arc where she shoots better than 38%.
- After not registering a game of 10+ points in her freshman

season, King eclipsed double figures nine times in 2020-21. In those games VT was 8-1, with the only loss coming at No. 2 NC State by two points.

SHEPPARD'S CAREER SENIOR SEASON

- Aisha Sheppard scored 20 or more points in nine contests last season, second-most in the conference behind only ACC Player of the Year Dana Evans. Like Evans, she scored in double figures in every regular season contest prior to playing the conference tournament in Greensboro.
- Her Honorable Mention All-America nod made her the first Hokie to earn the accolade since 1999 and just the fourth overall.

GREGG MAKES AN IMPACT OFF THE BENCH

- F D'asia Gregg suffered several DNP's (coaches decision) early in the 2020-21 season as she became acclimated with the Hokies' system on the court.
- Coach Brooks later praised Gregg, affectionately called D-Mo, for her patience and perseverance. She is frequently the loudest player on the bench, calling out plays, screens and cheering on her teammates.
- She began to play a greater role on the court in the middle of the season and ended up securing her first career double-double in the ACC Tournament victory over Miami with 13 points and 10 rebounds.
- VT is 6-2 when D-Moe plays 20+ minutes.
- VT is 6-1 when D-Moe grabs 5+ rebounds.

JUNIOR TAYLOR GEIMAN BACK ON THE FLOOR FOR BROOKS AND CO.

- Hanover, Pennsylvania native Taylor Geiman has played in just 19 career games, suffering season-ending knee injuries in both of her seasons in Blacksburg.
- Back healthy, the G/F is poised to make an impact once again on the court for the Hokies.
- Praised as a 'Swiss Army' knife by Coach Brooks, Geiman can play nearly any poistion on the floor.

EMILY LYTLE. A FAMILIAR FACE NOW IN MAROON AND ORANGE

- Graduate student Emily Lytle joined the Hokies in the summer of 2021 after a stellar career at nearby Liberty. While with the Flames, she faced the Hokies three times.
- In those contests, all VT victories, Lytle averaged 15.3 points and 3.6 rebounds.

KITLEY ON NUMEROUS WATCH LISTS THIS SEASON

- Center Elizabeth Kitley has been included in the following already this year; Preseason All-ACC, Lisa Leslie Award Watch List, ESPN Top 25, Wade Watch List, Wooden Award Top 50, Naisimith Trophy Women's Watch List, Naismith Defensive Player of the Year.
- She made the Wooden Award Late Season Top 20 Watch List on Janiary 31st.

SHEPPARD ON THE WOODEN AWARD AS WELL

 G Aisha Sheppard is also a Preseason All-ACC selection and was placed on the Wooden Award Top 50, making VT one of 12 schools and three in the ACC with multiple athletes on the list.

SHEPPARD A SENIOR CLASS AWARD NOMINEE

- The Senior CLASS Award announced their top 30 candidates on December 7, with Hokie guard Aisha Sheppard amongst that group
- Virginia Tech is one of three schools to have a candidate on both the men's and women's side (F Justyn Mutts).



BROOKS BY SITUATION	2021-22	AT VT
vs. ranked opp	3-3	6-28
Day games	6-3	55-37
Night games (tip 5 p.m.)	12-3	63-28
In November	6-1	34-4
In December	4-2	30-6
In January	5-1	19-26
In February	3-1	22-18
In March	0-0	15-10
On Monday	0-0	5-0
On Tuesday	3-1	11-2
On Wednesday	2-0	11-3
On Thursday	6-1	34-24
On Friday	0-1	12-4
On Saturday	2-0	9-4
On Sunday	5-2	37-27
White uniforms	7-0	63-18
Maroon uniforms	1-2	22-22
Orange uniforms	0-0	16-6
Black uniforms	4-2	11-17
Retro White uniforms	2-1	2-1
Gray uniforms	4-0	4-0

CAREER RECORDS

Overall Record	456-187
Conference Games	238-107
Non-Conference Games	218-80
Conference Tournament	30-14
ACC Tournament	3-5
NCAA Tournament	2-7
WNIT	20-7
Overtime Games	19-12

KENNY VS. THE ACC

School	Record	Streak
Boston College	5-0	W5
Clemson	5-3	W3
Duke	4-3	W3
Florida State	1-5	W1
Georgia Tech	3-3	W1
Louisville	0-6	L6
Miami	4-5	W4
NC State	1-8	L2
North Carolina	6-3	L2
Notre Dame	1-6	<u>L3</u>
Pitt	6-1	W6
Syracuse	3-3	W1
Virginia	4-6	W2
Wake Forest	5-3	W1
Total	48-55	W3

KENNY AT CASSELL

Year	Record	ACC
2016-17	14-6	2-6
2017-18	15-9	4-4
2018-19	13-5	3-5
2019-20	13-2	7-2
2020-21	9-5	4-5
2021-22	10-1	6-0
Total	74-23	26-22
Overall Record		74-23 (.763)
Conference Gam	nes	26-22 (.541)
Non-Conference	Games	48-1 (.979)

COACH BROOKS: CAREER BREAKDOWN

Season	School	Ove	erall	Confe	rence	Finish	Postseason	Final AP	RPI/NET
2002-03	JMU	16-10	.615	11-7	.611	4th	-	-	134
2003-04	JMU	13-18	.419	7-11	.389	7th	-	-	170
2004-05	JMU	18-11	.620	10-8	.556	4th	-	-	105
2005-06	JMU	24-7	.774	14-4	.778	2nd	WNIT First Round	-	55
2006-07	JMU	27-6	.818	16-2	.889	2nd	NCAA First Round	-	26
2007-08	JMU	24-10	.705	14-4	.778	2nd	WNIT Round of 16	-	45
2008-09	JMU	24-10	.705	14-4	.778	3rd	WNIT Second Round	-	57
2009-10	JMU	26-7	.787	13-5	.722	2nd	NCAA First Round	-	44
2010-11	JMU	26-8	.764	16-2	.889	1st	NCAA First Round	-	37
2011-12	JMU	29-8	.783	14-4	.778	2nd	WNIT Finals	-	29
2012-13	JMU	25-11	.694	15-3	.824	2nd	WNIT Quarterfinals	-	63
2013-14	JMU	29-6	.828	15-1	.938	1st	NCAA Second Round	-	38
2014-15	JMU	29-4	.878	17-1	.944	1st	NCAA First Round	-	31
2015-16	JMU	27-6	.818	17-1	.944	1st	NCAA First Round	-	34
Totals	14 Seasons	337-122	.734	193-57	.772				
2016-17	Virginia Tech	20-14	.588	4-12	.250	T11th	WNIT Round of 16	-	77
2017-18	Virginia Tech	23-14	.621	6-10	.375	T9th	WNIT Finals	-	47
2018-19	Virginia Tech	22-12	.647	6-10	.375	T10th	WNIT Round of 16	-	66
2019-20	Virginia Tech	21-9	.700	11-7	.611	T4th	*No postseason played	-	38
2020-21	Virginia Tech	15-10	.600	8-8	.500	7th	NCAA Second Round	-	33
2021-22	Virginia Tech	18-6	.739	10-3	.769	-	-	-	-
Totals	6 Seasons	119-63	.643	45-50	.473				
Overall	20 Seasons	456-187	.707	238-107	.686				

► THE BROOKS FILE

Born		12/20/1968
Hometown	Waynes	boro, Virginia
Wife		Chrissy
Children	Kendyl, Chloe, Ga	bby, Nicholas
Education		JMU, 1992
Joined Tech St	aff	3/28/2016
Years as Collec	ge Head Coach	25
Years as College	ge Coach	20

Coaching Career

1994-98	Assistant Coach, VMI (mens)
1998-02	Assistant Coach, JMU
2002-03	Interim Head Coach, JMU
2003-16	Head Coach, JMU
2016-pr.	Head Coach, Virginia Tech

► ACCOMPLISHMENTS

Seven NCAA Tournaments

2007, 2010, 2011, 2014, 2015, 2016, 2021

Five CAA Tournament Championships 2010, 2011, 2014, 2015, 2016

Four CAA Regular Season Titles 2011, 2014, 2015, 2016

Four-time CAA Coach of the Year 2007, 2014, 2015, 2016

Six CAA Players of the Year

Meredith Alexis (07), Tamera Young (08), Dawn Evans (11), Kirby Burkholder (14), Precious Hall (15) & Jazmon Gwathmey (16)



BIOGRAPHY IN BULLETS

- Kenny Brooks was named the seventh head women's basketball coach in Virginia Tech women's basketball history on March 28, 2016 and concluded his fifth season at the helm of the Hokies' program in 2021. He won his 100th game as a Hokie at the 2021 ACC Tournament with a 72-64 victory over Miami.
- Since Brooks' arrival in Blacksburg, the Hokies have enjoyed five consecutive winning seasons, and made a return to the NCAA Tournament in 2021 after a 15-year absence.
- Tech's 2020-21 season was a special one in several regards, with the Hokies winning their First Round NCAA Tournament game against Marquette, the team securing the program's first win over an AP top four team, a program record six-game winning streak in ACC play, and for the first time, two student-athletes were honored as First Team All-ACC performers.
- The Hokies set numerous program records in 2019-20, most notably winning 11 ACC games for the first time and earning the five seed at the conference's tournament.
- To begin his tenure, Brooks and the Hokies reeled off 15 straight wins to open the 2016-17 season, Tech's strongest start to a season in 18 years. Behind that strong start, Tech climbed to as high as No. 15 in the AP Poll.
- Brooks has ushered in a new era of uptempo basketball at Virginia Tech, as his Hokies have reset the program scoring record twice and surpassed the mark for 3-pointers made.
- During his time in Blacksburg, brooks has recruited and developed All-ACC performer Taylor Emery, who set the single season scoring record in 2017-18 at 667 points. She also scored the most field goals in a single campaign with 236. She became the fastest player to 1,000 points (55 games) and was the first Hokie to earn first team All-ACC honors when she did so in 2019.
- Five Hokies have reached 1,000 points since Brooks joined Tech including All-ACC performers Emery, Regan Magarity, Aisha Sheppard and Elizabeth Kitley. Magarity graduated in 2019 with her name imprinted all throughout the record book, with over 1,600 points and an ACC record 1,299 rebounds.
- Brooks joined the Hokies after an impressive 14-seasons at his alma mater, James Madison. He compiled a record of 337-122 (.756) making him the winningest coach in JMU program history. He guided the Dukes to 11 consecutive postseason appearances that included six NCAA bids and five trips to the WNIT.
- Over an 11-year stretch (2005-16), Brooks' squads never won fewer than 24 games, averaging 26.3 wins per year. The Dukes won three consecutive CAA championships under Brooks' tutelage (2014-16) and captured a total of five conference titles.
- During those final three seasons in Harrisonburg, Brooks and the Dukes compiled an impressive 60-3 record in conference play.
- He was named CAA Coach of the Year for a fourth time in 2015-16, while his student-athletes also garnered CAA Player and Rookie of the Year

honors

- Under Brooks, JMU tallied six CAA Players of the Year, three Rookies
 of the Year and two Defensive Players of the Year. The Dukes also
 recorded 31 All-CAA selection, 11 Defensive Team and 10 All-Rookie
 Team selections during his tenure.
- The Waynesboro, Virginia native has coached four WNBA Draft picks; Tamera Young, Lauren Okafor anf Jazmon Gwathmey from JMU and Regan Magarity from Tech (2019).
- BA 1992 graduate of JMU, Brooks played for three seasons under legendary coach Lefty Driessel and made two NIT appearances while earning a degree in business management. He began his coaching career as a part-time assistant for the 1993-94 JMU men's squad that won the CAA Tournament and advanced to the NCAA Tournament.
- After four seasons as an assistant for the men's program at VMI (1994-98), he moved back to his alma mater as a men's assistant from 1998-2002. He was named interim women's head coach on Dec. 6, 2002 before taking over those duties on a full-time basis on March 21, 2003.

STATISTICALLY THE BEST

 Brooks has coached his team to leading the nation in a statistical category at both schools: JMU led D1 in rebound margin (+12.9) in 2008 and VT led D1 in free throw percentage in 2019 at 80%.

DEFENDING CASSELL, KENNY'S FORTRESS

- In his six seasons in Blacksburg, Coach Brooks has enjoyed a 74-23 (.763) record in home games played on Carilion Clinic Court at Cassell Coliseum.
- He owns 21 victories by 30+ points against non-conference foes at home and is 48-1 against them in all competitions.

COMMONWEALTH COMPETITION

- Brooks is 15-8 against the eight in-state foes that he has faced while at VT.
- This season the Hokies will face George Mason, Liberty and Virginia
- He is 4-0 against Radford, 3-0 vs. George Mason, 3-1 against Liberty, 2-0 vs. Richmond, 1-0 against Longwood and VCU, 4-6 vs. Virginia and 0-1 against JMU.
- Including games played at Cassell, Brooks is 74-28 (.717) in the state of Virginia as the head coach of the Hokies.

MR. FEBRUARY

- Brooks' career record in the month of Ferbruary is 112-41 (.730).
- In his 19 completed seasons of being a head coach he has finished February unbeaten once (2015-16 with James Madison).

COMPARING THE WINS AND LOSSES STATISTICALLY

373

Aisha Sheppard owns a program record 373 3-pointers. She is chasing the ACC record of 374 set by Louisville's Asia Durr from 2016-19.

Sheppard's 373 3's are fourth amongst active players.

172

Elizabeth Kitley has made 163 FGs this season, a mark that is 13th in the nation and first in the conference.

Her four ACC Player of the Week awards this season are the

most in the conference. Kitley is the first woman since Alana Beard in 2001-02 to win four of the league's frst eight POW awards.

79

VT returns **79%** of its point production for a season ago, where they were fourth in the ACC at 72.04 points per game. In 2020-21 Tech was led by; Kitley (18.2), Sheppard (17.7), Amoore (11.8), Cayla King (8.7), Azana Baines (6.5), and D'asia Gregg (3.4).

IN VIRGINIA TECH'S WINS

- In their 18 wins this season the Hokies have shot 46.5% from the field.
- VT is averaging 9.1 made 3's in their victories.
- The Hokies have assisted on better than 55% of their FGs.
- Their two top scorers, Elizabeth Kitley and Aisha Sheppard have averaged 33.0 ppg. They have combined to score 30+ 13 times and they have both been in double figures 11 times.
- Tech has had three or more double digit scorers in 15 of their 18 wins this season. At FSU, five players scored 10+.

IN VIRGINIA TECH'S LOSSES

- In their six losses this season the Hokies have shot 34.0% from the field.
- VT is averaging 7.2 made 3's in their losses.
- The Hokies have assisted on 53.5% of their FGs.
- Their two top scorers, Elizabeth Kitley and Aisha Sheppard have averaged 21.6 ppg. They have combined to score 30+ twice and they have both been in double figures zero times.
- In none of the six losses, has Tech had more than two players score in double figures.

MILESTONE TRACKER

• Aisha Sheppard is 40 points away from becoming VT's all-time leader in scoring.

NATIONAL POLLS

ASSOCTATED PRESS POLL

Updat	ed: Feb. 7		
Rank	School	Record	Points
1	South Carolina (30)	21-1	750
2	Stanford	18-3	719
3	Louisville	21-2	679
4	Michigan	20-2	656
5	NC State	20-3	639
6	Arizona	17-3	583
7	Indiana	16-3	566
8	UConn	15-4	534
9	Iowa State	20-3	465
10	Baylor	17-5	462
11	Georgia Tech	18-4	445
12	Oklahoma	20-3	404
<u>13</u>	Tennessee	19-4	398
14	LSU	18-4	342
<u>15</u>	Maryland	17-6	337
<u>16</u>	Texas	15-6	269
<u>17</u>	Georgia	17-5	255
<u>18</u>	Notre Dame	18-5	240
19	Florida	17-6	166
20	BYU	19-2	161
21	Ohio State	16-4	147
22	FGCU	21-1	140
23	North Carolina	18-4	136
24	Oregon	14-7	99
<u>25</u>	lowa	15-6	61

Receiving Votes: Kansas State, Ole Miss, Duke, Princeton, Dayton, Liberty, DePaul, Drexel, *Virginia Tech*, Nebraska.

Dropped from rankings: No. 25 Kansas State

USA TODAY COACHES' POLL

Updat	ed: Feb. 8		
Rank	School	Record	Points
1	South Carolina (31)	21-1	799
2	Stanford (1)	18-3	763
3	Louisville	21-2	733
4	Michigan	20-2	693
5	NC State	21-3	675
6	Indiana	16-3	638
7	Arizona	17-3	600
8	UConn	15-4	574
9	Iowa State	20-3	538
10	Tennessee	19-4	447
11	Baylor	17-5	445
12	Maryland	17-6	416
13	LSU	19-4	395
14	Georgia	17-5	373
<u>15</u>	Oklahoma	20-3	349
16	Georgia Tech	18-5	318
17	Texas	15-6	284
<u>18</u>	BYU	19-2	235
19	Notre Dame	18-5	228
20	FGCU	21-1	209
21	Ohio State	17-4	200
22	North Carolina	18-4	148
23	Florida	17-6	80
24	lowa	15-6	74
25	Ole Miss	18-5	41
26	Oreogn	15-7	41

Receiving Votes: Kansas State, Liberty, UCF, South Florida, Rhode Island, Stony Brook, **Virginia Tech**, Drexel, Nebraska, Dayton, Duke, Gonzaga, Utah

Dropped Out: none

TRACKING TECH

	AP	Coaches
Preseason	24	RV
Nov. 15-16	25	No Poll
Nov. 23-24	24	RV
Nov. 29-30	RV	RV
Dec. 6-7	RV	RV
Dec. 13-14	NR	NR
Dec. 20-21	NR	NR
Dec. 27-28	NR	NR
Jan. 3-4	RV	RV
Jan. 10-11	RV	NR
Jan. 17-18	RV	RV
Jan. 24-25	RV	RV
Jan. 31-Feb. 1	RV	RV
Feb. 7-8	RV	RV
Feb. 14-15	-	-
Feb. 21-22	-	-
Feb. 28-Mar. 1	-	-
Mar. 7-8	-	-
Mar. 14-15	-	-
Final	-	-

CAREER GAMES STARTED

	Strook	21_22	Career	۸۵۵
A:-l Cl	-			
Aisha Sheppard	89	24	100	<u>56</u>
Chloe Brooks	0	0	0	0
Georgia Amoore	39	24	47	28
D'Asia Gregg	0	0	0	0
Azana Baines ¹	5	11	31	21
Shamarla King	0	0	0	0
Cayla King	17	23	46	27
Kayana Traylor ²	0	7	77	6
Emily Lytle ³	0	6	95	0
Rochelle Norris ⁴	0	0	11	0
Elizabeth Kitley	79	24	79	47
Taylor Geiman	0	0	0	0

- ¹ includes games played for Duke
- ² includes games played for Purdue
- ³ includes games played for Liberty

Player scored 35 points

Player scored 40 points

⁴ includes games played for West Virginia



NON-CONFERENCE BREAKDOWN

Team	NET	Result
Davidson	135	W, 76-57
at George Washington	246	W, 75-38
at George Mason	250	W, 81-52
Coppin State	251	W, 85-32
Campbell	212	W, 84-39
vs. Missouri State*	41	L, 68-76
vs. UT-Martin*	211	W, 54-49
at Wisconsin	226	W, 70-60
Tennessee	18	L, 58-64
at Liberty	67	L, 40-59
Radford	340	W, 89-40

Tech played in San Juan, Puerto Rico for the second time in three years, this time at the San Juan Shootout.





THE LAST TIME IN VIRGINIA TECH WOMEN'S BASKETBALL HISTORY

	SCORING		ASSISTS	
Player scored 20 points Player scored 25 points	vs. Georgia Tech (2/10/22) 21 - Georgia Amoore vs. BC Eagles (2/6/22), 27 - Elizabeth Kitley	Player had 10 assists Player had 15 assists	vs. Duke (2/27/20) - 10 Taja Cole NEVER	
Player scored 30 points	at Florida State (12/19/21) - 34 Elizabeth Kitley			

Two players scored 20 pts vs. Clemson (2/8/22) - 23 Sheppard/20 Baines Three players scored 20 pts vs. ODU (12/3/02) Five in double figures at Florida State (12/19/21)

NEVER

vs. Clemson (3/7/19), 35 Taylor Emery

Six in double figures vs. Delaware State (12/30/16)

FIELD GOAL SHOOTING	BLOCKED SHOTS
Player made every shot from the field (minimum 7)	Player had 5 blocks at Wake Forest (1/2/22) - 5 Elizabeth Kitley
vs. George Washington (12/1/20) Elizabeth Kitley (7-for-7)	Player had 6 or more blocks vs. Virginia (1/18/22) - 6 Elizabeth Kitley

3-POINT SHO	OTING		DOUBLE-DOUBLES
Player made every shot from the field (m vs. Furman (12/30/15) Hannah Young (4-	•	Points and rebounds	vs. BC Eagles (2/6/22), 27 & 15 Elizabeth Kitley
* / / /	•	Points and assists	vs. Duke (2/27/20) - 10 & 10 Taja Cole
	(2/8/22) - Aisha Sheppard (2/25/21) - Aisha Sheppard	Two players double-doubles	vs. Radford (12/12/21) - 14 & 12 Azana Baines
Player made 7 3FG vs. Tennesso	ee (12/5/21) - Aisha Sheppard	Three players dhi dhis	22 & 10 Elizabeth Kitley vs. Witchita State (12/21/19) - Trinity Baptiste,
	(2/23/21) - Aisha Sheppard (12/12/21) - 11 Aisha Sheppard	Three players dbl-dbls	Taia Cole and Lydia Rivers

FREE THROW SHOOTING		TRIPLE DOUBLES
Player made every shot from the free throw line (minimum 10)	Points and rebounds	NEVER
at North Carolina (2/9/20) Dara Mabrey (10-for-10)	Points and assists	NEVER

	REBOUNDS
Player had 15 rebounds	vs. BC Eagles (2/6/22), 15 - Elizabeth Kitley
Player had 20 rebounds	vs. Wake Forest (1/17/21) 21 - Elizabeth Kitley
Two players with 10+	at Duke (1/13/22) - 16 Azana Baines,
	12 Elizabeth Kitley
Three players with 10+	vs. Georgia Southern (11/10/18)

2021-2022 Virginia Tech Women's Basketball Overall Statistics (as of Feb 10, 2022)

Overall Record: 18-6 Conf: 10-3 Home: 10-1 Away: 7-4 Neutral: 1-1

					FG		3РТ		FT			Rebo	ounds									
#	Player	GP-GS	MIN	AVG	FG-FGA	FG%	3FG-FGA	3FG%	FT-FTA	FT%	OFF	DEF	тот	AVG	PF	DQ	Α	то	BLK	STL	PTS	AVG
33	Kitley, Elizabeth	24-24	785	32.7	173-329	.526	1-6	.167	70-100	.700	69	175	244	10.2	48	1	37	50	64	15	417	17.4
02	Sheppard, Aisha	24-24	725	30.2	101-265	.381	67-178	.376	38-43	.884	11	63	74	3.1	44	1	61	57	4	21	307	12.8
05	Amoore, Georgia	24-24	779	32.5	97-235	.413	51-122	.418	20-29	.690	2	52	54	2.3	53	1	103	51	0	25	265	11.0
23	Traylor, Kayana	24-8	669	27.9	77-179	.430	24-74	.324	67-85	.788	10	55	65	2.7	47	0	45	31	0	13	245	10.2
22	King, Cayla	23-23	650	28.3	54-137	.394	48-119	.403	14-16	.875	16	58	74	3.2	52	2	32	21	4	18	170	7.4
15	Baines, Azana	22-11	475	21.6	55-97	.567	0-1	.000	12-28	.429	48	102	150	6.8	45	0	23	39	9	7	122	5.5
24	Lytle, Emily	24-6	365	15.2	31-90	.344	12-50	.240	22-30	.733	28	34	62	2.6	28	0	20	22	3	8	96	4.0
11	Gregg, D'asia	23-0	266	11.6	13-39	.333	2-14	.143	14-18	.778	12	50	62	2.7	29	0	12	18	4	5	42	1.8
35	Geiman, Taylor	10-0	74	7.4	2-8	.250	1-7	.143	3-6	.500	3	7	10	1.0	3	0	5	2	3	3	8	0.8
21	King, Shamarla	4-0	12	3.0	0-1	.000	0-1	.000	0-0	.000	0	3	3	0.8	0	0	0	1	1	0	0	0.0
Tot	al	24	4800	200.0	603-1380	.437	206-572	.360	260-355	.732	241	654	895	37.3	349	5	338	300	92	115	1672	69.67
Opi	onents		4800	200.0	488-1384	.353	126-382	.330	217-299	.726	258	557	815	34.0	418	10	241	342	73	132	1319	54.96

Team Statistics	Hokies	OPP
SCORING	1672	1319
Points Per Game	69.7	55.0
Scoring Margin	14.7	-
FIELD GOALS-ATT	603-1380	488-1384
Field Goal Pct	.437	.353
3 POINT FG-ATT	206-572	126-382
3PT FG Pct	.360	.330
3PT Made Per Game	8.6	5.3
FREE THROWS-ATT	260-355	217-299
FT Pct	.732	.726
FT Made Per Game	10.8	9.0
REBOUNDS	895	815
Rebounds Per Game	37.3	34.0
Rebounds Margin	3.3	-
ASSISTS	338	241
Assists Per Game	14.1	10.0
TURNOVERS	300	342
Turnovers Per Game	12.5	14.3
Turnovers Margin	1.8	-
Assist/Turnover Ratio	1.1	0.7
STEALS	115	132
Steals Per Game	4.8	5.5
BLOCKS	92	73
Blocks Per Game	3.8	3.0
ATTENDANCE	17,158	23,162
Dates/Avg Per Date	11-1,560	11-2,106
Neutral Site #/Avg	-	2-200

Conf	Date	Opponent	W/L	Score	Att.
	11/09/21	DAVIDSON	W	76-57	1,487
	11/11/21	at George Washington	W	75-38	366
	11/14/21	at George Mason	W	81-52	1,239
	11/17/21	COPPIN ST.	W	85-32	1,202
	11/20/21	CAMPBELL	W	84-39	1,263
	11/26/21	vs Missouri St.	L	68-76	200
	11/27/21	vs UT Martin	W	54-49	200
	12/01/21	at Wisconsin	W	70-60	2,096
	12/05/21	TENNESSEE	L	58-64	2,631
	12/07/21	at Liberty	L	40-59	1,265
	12/12/21	RADFORD	W	89-40	1,489
*	12/19/21	at Florida St.	W	92-75	2,155
*	12/30/21	DUKE	W	77-55	1,664
*	01/02/22	at Wake Forest	W	66-53	776
*	01/09/22	at North Carolina	L	46-71	1,547
*	01/13/22	at Duke	W	65-54	2,209
*	01/18/22	VIRGINIA	W	69-52	1,518
*	01/20/22	PITTSBURGH	W	75-65	1,472
*	01/23/22	at NC State	L	45-51	5,500
*	01/27/22	at Virginia	W	71-42	1,779
*	02/03/22	at Notre Dame	L	55-68	4,230
*	02/06/22	BOSTON COLLEGE	W	85-62	1,649
*	02/08/22	CLEMSON	W	73-42	1,232
*	02/10/22	GEORGIA TECH	W	73-63	1,551

^{*} = Conference game

Score by Periods
 1st
 2nd
 3rd
 4th
 7otal

 Virginia Tech
 437
 371
 429
 435
 1672

 Opponents
 323
 304
 338
 354
 1319



2021-22 Virginia Tech Women's Basketball Combined Team Statistics In Conference games

Page 1/1 **as of Feb 11, 2022**

Game Records				
Record	Overall	Home	Away	Neutral
ALL GAMES	10-3	6-0	4-3	0-0
CONFERENCE	10-3	6-0	4-3	0-0
NON-CONFERENCE	0-0	0-0	0-0	0-0

	Score by Periods						
	Team	1st	2nd	3rd	4th	ОТ	TOT
	Virginia Tech	225	196	228	243	0	892
l	Opponents	177	178	186	212	0	753

Team Box Score

	uni box score																					
No	Player				Tota	al	3-Poi	nt	F-Thre	ow		Rebo	ounds	;								
NO.	riayei	GP-GS	MIN	AVG	FG-FGA	FG%	3FG-3FGA	3FG%	FT-FTA	FT%	OFF	DEF	TOT	AVG	PF	DQ	Α	то	BLK	STL	PTS	AVG
33	KITLEY, Elizabeth	13-13	436:39	33.6	86-179	.480	0-4	.000	55-61	.902	34	109	143	11.0	23	0	16	29	30	8	227	17.5
5	AMOORE, Georgia	13-13	446:45	34.4	63-143	.441	35-74	.473	19-25	.760	2	26	28	2.2	26	1	50	22	0	15	180	13.8
2	SHEPPARD, Aisha	13-13	403:12	31.0	45-132	.341	28-85	.329	27-32	.844	5	34	39	3.0	25	1	33	31	2	10	145	11.2
23	TRAYLOR, Kayana	13-7	366:40	28.2	42-98	.429	8-34	.235	47-59	.797	4	31	35	2.7	24	0	20	22	0	6	139	10.7
22	KING, Cayla	13-13	367:11	28.2	30-76	.395	24-62	.387	9-11	.818	10	26	36	2.8	32	1	18	10	1	12	93	7.2
15	BAINES, Azana	11-6	258:09	23.5	26-45	.578	0-1	.000	6-9	.667	25	57	82	7.5	21	0	16	20	4	1	58	5.3
24	LYTLE, Emily	13-0	140:44	10.8	7-32	.219	3-17	.176	10-14	.714	12	16	28	2.2	12	0	5	9	1	4	27	2.1
11	GREGG, D'asia	13-0	165:57	12.8	6-21	.286	1-7	.143	7-8	.875	9	26	35	2.7	16	0	8	10	1	2	20	1.5
35	GEIMAN, Taylor	2-0	14:42	7.4	1-1	1.000	1-1	1.000	0-0	.000	0	0	0	0.0	1	0	1	0	0	1	3	1.5
Tea	m										22	27	49					5				
Tot	al	13	2600		306-727	.421	100-285	.351	180-219	.822	123	352	475	36.5	180	3	167	158	39	59	892	68.6
Op	ponents	13	2600		289-788	.367	66-206	.320	109-151	.722	154	305	459	35.3	229	4	133	169	47	62	753	57.9

Team Statistics

	HOKIES	OPP
Scoring	892	753
Points per game	68.6	57.9
Scoring margin	+10.7	-
Field goals-att	306-727	289-788
Field goal pct	.421	.367
3 point fg-att	100-285	66-206
3-point FG pct	.351	.320
3-pt FG made per game	7.7	5.1
Free throws-att	180-219	109-151
Free throw pct	.822	.722
F-Throws made per game	13.8	8.4
Rebounds	475	459
Rebounds per game	36.5	35.3
Rebounding margin	+1.2	-
Assists	167	133
Assists per game	12.8	10.2
Turnovers	158	169
Turnovers per game	12.2	13.0
Turnover margin	+0.8	-
Assist/turnover ratio	1.1	0.8
Steals	59	62
Steals per game	4.5	4.8
Blocks	39	47
Blocks per game	3.0	3.6
Winning streak	3	-
Home win streak	6	-
Attendance	9086	18196
Home games-Avg/Game	6-1514	7-2599
Neutral site-Avg/Game	-	0-0

Team Results

realli Nesalts					
Date	Opponent		Score	Att.	
12/19/2021	at Florida St.	W	92-75	2155	
12/30/2021	Duke	W	77-55	1664	
01/02/2022	at Wake Forest	W	66-53	776	
01/09/2022	at North Carolina	L	46-71	1547	
01/13/2022	at Duke	W	65-54	2209	
01/18/2022	Virginia	Virginia W			
01/20/2022	Pittsburgh	W	75-65	1472	
01/23/2022	at NC State	L	45-51	5500	
01/27/2022	at Virginia	W	71-42	1779	
02/03/2022	at Notre Dame	L	55-68	4230	
02/06/2022	Boston College	W	85-62	1649	
02/08/2022	Clemson	73-42	1232		
02/10/2022	Georgia Tech	73-63	1551		



VIRGINIA TECH IN THE NCAA RANKINGS


NCAA Statistics

Virginia Tech - 2021-22 Women's Basketball Ranking Summary thru games 02/10/2022

Statistic		Conference	Value	National Leader	Value Conference	Valu
	Rank	Rank			Leader	
Assist Turnover Ratio (348 ranked)	34	4	1.13	FGCU	1.55 Notre Dame	1.1
Assists (348 ranked)	56	6	338	DePaul	496 Notre Dame	42
Assists Per Game (347 ranked)	114	10	14.1	Creighton	20.0 Notre Dame	17
Blocked Shots (348 ranked)	62	8	92	South Carolina	196 Notre Dame	12
Blocked Shots Per Game (348 ranked)	93	8	3.8	South Carolina	8.5 Notre Dame	5
Defensive Rebounds per Game (30 ranked)				Tennessee	32.4 NC State	30
Fewest Fouls (345 ranked)	150	6	349	Delaware St.	199 Notre Dame	30
Fewest Turnovers (348 ranked)	64	1	300	Colorado St.	214 Virginia Tech	30
Field-Goal Percentage (348 ranked)	55	6	43.7	Iowa	49.7 Louisville	46
Field-Goal Percentage Defense (348 ranked)	17	3	35.3	South Carolina	32.6 North Carolina	33.
Free Throw Attempts (347 ranked)	164	8	355	Troy	572 North Carolina	47
Free Throws Made (348 ranked)	132	8	260	Troy	419 North Carolina	33
Free-Throw Percentage (348 ranked)	100	4	73.2	lowa	84.8 Syracuse	79
Offensive Rebounds per Game (30 ranked)				Troy	18.0 Pittsburgh	15
Personal Fouls Per Game (348 ranked)	45	5	14.5	Colorado St.	11.5 Notre Dame	12
Rebound Margin (348 ranked)	109	10	3.3	South Carolina	17.7 NC State	8
Rebounds (348 ranked)	60	9	895	Troy	1,187 NC State	1,0
Rebounds Per Game (348 ranked)	162	12	37.29	Troy	49.46 Pittsburgh	44.8
Scoring Defense (348 ranked)	24	4	55.0	Albany (NY)	47.7 Georgia Tech	48
Scoring Margin (348 ranked)	21	4	14.7	FGCU	23.9 North Carolina	21
Scoring Offense (348 ranked)	84	7	69.7	DePaul	90.2 NC State	75
Steals (348 ranked)	334	15	115	Tennessee St.	324 Syracuse	2
Steals Per Game (348 ranked)	345	15	4.8	Grand Canyon	13.7 Syracuse	10
Three Pt FG Defense (348 ranked)	285	12	33.0	Binghamton	21.0 North Carolina	25
Three-Point Field Goals Attempted (150 ranked)	27	1	572	FGCU	846 Virginia Tech	57
Three-Point Field Goals Made (348 ranked)	13	1	206	FGCU	282 Virginia Tech	20
Three-Point Field Goals Per Game (348 ranked)	23	1	8.6	FGCU	12.3 Virginia Tech	8
Three-Point Field-Goal Percentage (348 ranked)	24	3	36.0	Ohio St.	40.1 NC State	38
Turnover Margin (348 ranked)	108	6	1.75	Long Beach St.	9.11 North Carolina	6.
Turnovers Forced (348 ranked)	290	14	14.25	Niagara	25.59 Louisville	20.
Turnovers Per Game (348 ranked)	15	1		Colorado St.	9.7 Virginia Tech	12
Won-Lost Percentage (347 ranked)	52	5	75.0	FGCU	95.7 Louisville	91
				South Carolina	95.7	

INDIVIDUAL ATHLETES IN THE NCAA RANKINGS

Statistic	Player	National Rank	Conference Rank	Value	National Leader	Value	Conference Leader	Value
Assist Turnover Ratio (250 ranked)	Georgia Amoore	46	2	2.02	Kylie Jimenez, Nevada	3.65	Lorela Cubaj, Georgia Tech	2.08
Assists (148 ranked)	Georgia Amoore	47	3	103	Caitlin Clark, Iowa	179	Olivia Miles, Notre Dame	174
Assists Per Game (250 ranked)	Georgia Amoore	92	3	4.3	Caitlin Clark, Iowa	8.1	Olivia Miles, Notre Dame	7.2
Blocked Shots (147 ranked)	Elizabeth Kitley	7	1	64	Tamari Key, Tennessee	88	Elizabeth Kitley, Virginia Tech	64
Blocked Shots Per Game (250 ranked)	Elizabeth Kitley	12	1	2.67	Lucy Cochrane, Portland	3.79	Elizabeth Kitley, Virginia Tech	2.67
Defensive Rebounds per Game (30 ranked)	Elizabeth Kitley	30	2	7.3	Aijha Blackwell, Missouri	10.7	Lorela Cubaj, Georgia Tech	9.3
Double Doubles (47 ranked)	Elizabeth Kitley	22	1	11	Aneesah Morrow, DePaul	20	Elizabeth Kitley, Virginia Tech	11
Field Goal Attempts (149 ranked)	Elizabeth Kitley	46	4	329	Dyaisha Fair, Buffalo	455	Jewel Spear, Wake Forest	381
Field Goals Made (142 ranked)	Elizabeth Kitley	13	1	173	Ayoka Lee, Kansas St.	238	Elizabeth Kitley, Virginia Tech	173
Field-Goal Percentage (250 ranked)	Elizabeth Kitley	42	1	52.6	Celena Taborn, Butler	68.5	Elizabeth Kitley, Virginia Tech	52.6
Final Points (194 ranked)	Elizabeth Kitley	31	2	417	Caitlin Clark, Iowa	607	Jewel Spear, Wake Forest	464
Free Throw Attempts (146 ranked)	Elizabeth Kitley	98	5	100	Uju Ezeudu, Denver	194	Taylor Soule, Boston College	128
Free Throws Made (143 ranked)	Elizabeth Kitley	136	8	70	Uju Ezeudu, Denver	151	Deja Kelly, North Carolina Taylor Soule, Boston College	90 90
Free-Throw Percentage (250 ranked)	Kayana Traylor	138	9	78.8	Haley Cavinder, Fresno St.	98.6	Sonia Citron, Notre Dame	87.1
Minutes Played (150 ranked)	Elizabeth Kitley Georgia Amoore	59 62	5 6		Katie Nelson, Wisconsin	871:40	Jewel Spear, Wake Forest	809:26
Minutes Played Per Game (150 ranked)					Courtney Whitson, Middle Tenn.	38.73	Amandine Toi, Virginia	36.75
Offensive Rebounds per Game (30 ranked)					Aneesah Morrow, DePaul	5.7	Maya Dodson, Notre Dame	4.0
Points Per Game (250 ranked)	Elizabeth Kitley	69	2	17.4	Caitlin Clark, Iowa	27.6	Jewel Spear, Wake Forest	19.3
Rebounds (150 ranked)	Elizabeth Kitley	16	2	244	Aneesah Morrow, DePaul	335	Lorela Cubaj, Georgia Tech	277
Rebounds Per Game (250 ranked)	Elizabeth Kitley Azana Baines	32 247	2 9	10.2 6.8	Aneesah Morrow, DePaul	13.4	Lorela Cubaj, Georgia Tech	11.5
Steals (140 ranked)					Jordyn Cambridge, Vanderbilt	89	Emily Engstler, Louisville	58
Steals Per Game (249 ranked)					Veronica Burton, Northwestern	4.05	Emily Engstler, Louisville	2.52
Three-Point Field Goals Attempted (144 ranked)	Aisha Sheppard Georgia Amoore	8 131	2 8		Taylor Robertson, Oklahoma	201	Jewel Spear, Wake Forest	196
Three-Point Field Goals Made (146 ranked)	Aisha Sheppard Georgia Amoore Cayla King	8 64 82	2 5 6	67 51 48	Taylor Robertson, Oklahoma	94	Jewel Spear, Wake Forest	74
Three-Point Field Goals Per Game (250 ranked)	Aisha Sheppard Georgia Amoore	18 121	2	2.79 2.12	Taylor Robertson, Oklahoma	4.09	Jewel Spear, Wake Forest	3.08
Three-Point Field-Goal Percentage (156 ranked	Cayla King Georgia Amoore	131	7	2.09	Taylor Mikesell, Ohio St.	49.7	Georgia Amoore, Virginia Tech	41.8
	Cayla King Aisha Sheppard	43 81	2 4	40.3 37.6				
Triple Doubles (5 ranked)					Caitlin Clark, Iowa	5	Olivia Miles, Notre Dame Teisha Hyman, Syracuse	1



Season 30, vs. Tennessee (12/5/21) Career 32, vs. UVA (2/23/20)

REBOUNDS

Season 9, at Liberty (12/7/21) Career 9, at Liberty (12/7/21)

ASSISTS

Season 6, at George Wash. (11/11/21) Career 6 (5x), last at George Wash. (11/11/21)

BLOCKS

Season 1 (2x), last at Notre Dame (2/3/22) Career 3, at Monmouth (12/12/17)

STEALS

Season 3 (2x), last at FSU (12/19/21) Career 3 (12x), last at FSU (12/19/21)

MINUTES

Season 40, vs. UT-Martin (11/27/21) Career 42 (2x), last vs. GT (2/13/20)

FIELD GOALS MADE

Season 9, vs. Tennessee (12/5/21) Career 10 (2x), last vs. UVA (2/23/20)

FIELD GOALS ATTEMPTED

Season 21, vs. Tennessee (12/5/21) Career 26, vs. Notre Dame (1/21/20)

3-PT. FIELD GOALS MADE

Season 7 (2x), last vs. Tennessee (12/5/21) Career 8 (2x), last vs. UVA (2/23/20)

3-PT. FIELD GOALS ATTEMPTED

Season 17, vs. Tennessee (12/5/21) Career 20, vs. Notre Dame (1/21/20)

FREE THROWS MADE

Season 5 (2x), last vs. Virginia (1/18/22) Career 12, vs. NC State (1/28/21)

FREE THROWS ATTEMPTED

Season 5, vs. Tennessee (12/5/21) Career 14, vs. NC State (1/28/21)

CAREER HONORS

- Third in VT history in points (1,703)
- Ranks first all-time at VT in 3-point field goals (364).
- · Senior CLASS Award candidate
- Preseason All-ACC, Wooden Award Watch List member
- Recognized as a Skelton Award winner for Academic Excellence in Athletics in 2021
- 2021 AP All-America Honorable Mention
- First Team All-ACC 2020 (Coaches) and 2021 (Blue Ribbon Panel and Coaches)
- 2021 VaSID First Team selection
- ACC All-Academic 2020, 2021
- Set the program record with 87 made 3's in a single season in 2020-21

• 2020-21 (SENIOR)

- Started all 25 games averaging 17.7 points, 2.7 rebounds and 3.0 assists.
- Scored 20 or more points in nine games.
- Broke her own single season 3-point record with 87. Ranked fifth in NCAA in that category.
- Scored 28 points, including 18 in the overtime period of the program's highest AP ranked win, over No. 2 NC State on Jan. 28, 2021.

PERSONAI

- Born on Nov. 13, the daughter of Darlene Sheppard, she has three siblings.
- Sheppard owns a bachelor's degree in broadcast journalism and is enrolled in grad school studying agricultural and life sciences.

2021-22 GAME-BY-GAME STATS

OPPONENT	DATE	GP	GS	MIN	FG-FGA	PCT	3FG-FGA	PCT	FT-FTA	PCT	OFF	DEF	TOT	Α	T/O	BLK	STL	PTS
Davidson	Nov. 9	Υ	Υ	31:59	8-17	.470	7-10	.700	2-2	1.000	0	1	0	4	1	0	1	25
at George Wash	Nov. 11	Υ	Υ	31:53	4-10	.400	2-7	.285	0-0	.000	0	3	3	6	3	0	3	10
at George Mason	Nov. 14	Υ	Υ	30:57	6-14	.428	4-7	.428	0-0	.000	3	4	7	4	4	0	1	16
Coppin State	Nov. 17	Υ	Υ	22:15	6-12	.500	4-7	.428	1-1	1.000	1	5	6	0	1	0	0	17
Campbell	Nov. 20	Υ	Υ	26:39	5-8	.625	3-4	.750	3-3	1.000	0	3	3	4	2	0	0	16
vs. Missouri St.	Nov. 26	Υ	Υ	31:35	3-10	.300	3-8	.375	0-0	.000	0	2	2	3	4	0	1	9
vs. UT-Martin	Nov. 27	Υ	Υ	40:00	1-9	.111	0-7	.000	0-0	.000	0	1	1	3	2	0	0	2
at Wisconsin	Dec. 1	Υ	Υ	16:45	2-8	.250	1-7	.142	0-0	.000	1	0	1	1	1	0	0	5
Tennessee	Dec. 5	Υ	Υ	35:02	9-21	.428	7-17	.411	5-5	1.000	0	2	2	1	3	1	2	30
at Liberty	Dec. 7	Υ	Υ	34:43	6-10	.600	5-8	.625	0-0	.000	1	8	9	0	5	1	2	17
Radford	Dec. 12	Υ	Υ	21:36	6-14	.428	3-11	.272	0-0	.000	0	0	0	2	0	0	1	15
at Florida State*	Dec. 19	Υ	Υ	27:52	4-9	.444	2-7	.285	1-1	1.000	0	3	3	2	2	0	3	11
Duke*	Dec. 30	Υ	Υ	26:12	2-9	.222	2-6	.333	3-3	1.000	0	3	3	3	1	0	1	9
at Wake Forest*	Jan. 2	Υ	Υ	37:42	5-12	.416	2-8	.250	1-2	.500	0	4	4	0	2	1	2	15
at North Carolina*	Jan. 9	Υ	Υ	21:51	1-7	.142	0-5	.000	0-0	.000	0	1	1	3	1	0	0	2
at Duke*	Jan. 13	Υ	Υ	33:02	4-12	.333	3-6	.500	2-3	.666	1	1	2	2	4	0	0	13
Virginia*	Jan. 18	Υ	Υ	33:22	2-14	.143	2-9	.222	5-6	.830	1	1	2	5	1	0	0	11
Pitt*	Jan. 20	Υ	Υ	34:53	2-10	.200	1-5	.200	2-4	.500	2	0	2	4	0	0	0	7
at NC State*	Jan. 23	Υ	Υ	29:44	3-12	.250	2-7	.285	0-0	.000	0	5	5	0	4	0	0	8
at Virginia*	Jan. 27	Υ	Υ	31:52	6-11	.545	5-9	.555	3-3	1.000	0	5	5	3	4	0	1	20
at Notre Dame*	Feb. 3	Υ	Υ	21:26	1-6	.167	0-4	.000	0-0	.000	1	0	1	2	4	1	1	2
Boston College*	Feb. 6	Υ	Υ	34:21	3-9	.333	2-6	.333	4-4	1.000	0	1	1	1	3	0	0	12
Clemson*	Feb. 8	Υ	Υ	36:04	8-12	.666	5-8	.625	2-2	1.000	0	5	5	5	3	0	1	23
Georgia Tech*	Feb. 10	Υ	Υ	34:51	3-7	.428	2-5	.400	4-4	1.000	0	5	5	3	2	0	0	12
North Carolina*	Feb. 13																	
at Syracuse*	Feb. 17																	
at Louisville*	Feb. 20																	
Miami*	Feb. 24																	
NC State*	Feb. 27																	

PRODUCTION TRACKER

	inis Season	Career
Scored 10+ Points	16	86
Scored 20+ Points	4	18
Scored 30+ Points	1	2
Led Tech in Scoring	6	28
Made 5+ 3FGs	5	21
Led Tech in 3FGM	11	69
Shot over 40% on 3FG	10	66
Had a Double-Double	0	0
Had 5+ Assists	3	10
Had Multiple Steals	4	38



	GP-GS	MIN	AVG	FG-FGA	FG%	3FG-FGA	3FG%	FT-FTA	FT%	OFF-DEF-TOT	AVG	AST	AVG	TO	BLK	STL	PTS	AVG
2017-18	37-11	743	20.3	103-265	.389	76-203	.374	26-35	.743	7-54-61	1.6	46	1.2	64	16	30	308	8.3
2018-19	34-11	801	21.8	80-211	.379	59-156	.378	33-40	.825	8-58-66	1.9	67	1.5	66	9	23	252	7.4
2019-20	30-30	995	33.1	149-385	.387	84-227	.370	61-79	.772	25-69-94	3.1	47	1.6	72	4	36	443	14.8
2020-21	25-25	812	32.5	135-353	.382	87-246	.354	85-101	.842	11-57-68	2.7	75	2.7	53	3	27	442	17.7
2021-22	24-24	726	29.9	101-265	.381	67-178	.376	38-43	.883	11-63-74	3.1	61	2.2	57	4	21	307	12.7
TOTAL	150-100	4075	26.8	568-1479	.384	373-1010	.369	243-298	.815	62-301-363	2.4	279	1.8	312	36	137	1752	11.6

3 CHLOE BROOKS



POINTS

Season

Career 3, vs. Miami (2/2/20)

REBOUNDSSeason

Career 3. vs. Gardner-Webb (12/6/20)

ASSISTS

Season

Career 3, vs. Richmond (11/25/20)

BLOCKS

Season

Career 1 (2x), last vs. G-Webb (12/6/20)

STEALS

Season -Career Never

MINUTES

Season

Career 10, vs. Gardner-Webb (12/6/20)

FIELD GOALS MADE

Season -

Career 1, vs. Miami (2/2/20)

FIELD GOALS ATTEMPTED

Season

Career 2, vs. Richmond (11/25/20)

3-PT. FIELD GOALS MADE

Season -

Career 1, vs. Miami (2/2/20)

3-PT. FIELD GOALS ATTEMPTED

Season Career

2, vs. Richmond (11/25/20)

FREE THROWS MADE

Season

Career Never

FREE THROWS ATTEMPTED

Season

Career Never

2021-22 (R-JUNIOR)

• Will not feature on the court for the Hokies.

2020-21 (R-SOPHOMORE)

- Appeared in seven games, playing a career-high 10 minutes in the Hokies' victory over Gardner-Webb where she pulled down three rebounds.
- Brooks had three assists in Tech's win over Richmond.

2020-21 (R-FRESHMAN)

- Made her first career appearance in a contest vs.
 Wichita State at the Cogui Classic in Puerto Rico.
- Knocked down her only shot attempt, a 3-pointer in transition in the win over Miami.

2020-21 (FRESHMAN)

• Sat out due to injury and earned a medical redshirt.

PERSONAL

- Born on April 15, she is the second daughter of Kenny and Chrissy Brooks. She has three siblings, including Kendyl, a former guard on the Virginia Tech women's basketball team.
- Her father Kenny is the head coach of the Hokies, in his sixth year following a highly successful tenure at his alma mater James Madison.
- Her uncle Cory Alexander played basketball at the University of Virginia before playing in the NBA and her father Kenny played hoops at James Madison.
- Brooks earned her degree in human development in December of 2021.

2021-22 GAME-BY-GAME STATS

OPPONENT	DATE	GP	GS	MIN	FG-FGA	PCT	3FG-FGA	PCT	FT-FTA	PCT	OFF	DEF	TOT	Α	T/O	BLK	STL	PTS
Davidson	Nov. 9	N	N	DNP														
at George Wash.	Nov. 11	Ν	Ν	DNP														
at George Mason	Nov. 14	N	N	DNP														
Coppin State	Nov. 17	N	N	DNP														
Campbell	Nov. 20	N	N	DNP														
vs. Missouri St.	Nov. 26	N	N	DNP														
vs. UT-Martin	Nov. 27	N	N	DNP														
at Wisconsin	Dec. 1	N	N	DNP														
Tennessee	Dec. 5	N	N	DNP														
at Liberty	Dec. 7	N	N	DNP														
Radford	Dec. 12	N	N	DNP														
at Florida State*	Dec. 19	N	N	DNP														
Duke*	Dec. 30	N	N	DNP														
at Wake Forest*	Jan. 2	N	N	DNP														
at North Carolina*	Jan. 9	N	N	DNP														
at Duke*	Jan. 13	N	N	DNP														
Virginia*	Jan. 18	N	N	DNP														
Pitt*	Jan. 20	N	N	DNP														
at NC State*	Jan. 23	N	N	DNP														
at Virginia*	Jan. 27	N	N	DNP														
at Notre Dame*	Feb. 3	N	N	DNP														
Boston College*	Feb. 6	N	N	DNP														
Clemson*	Feb. 8	N	N	DNP														
Georgia Tech*	Feb. 10	N	N	DNP														
North Carolina*	Feb. 13																	
at Syracuse*	Feb. 17																	
at Louisville*	Feb. 20																	
Miami*	Feb. 24																	
NC State*	Feb. 27																	

PRODUCTION TRACKER

	IIIIS Seasoii	Career
Scored 10+ Points	-	0
Scored 20+ Points	-	0
Scored 30+ Points	-	0
Led Tech in Scoring	-	0
Made 5+ 3FGs	-	0
Led Tech in 3FGM	-	0
Shot over 40% on 3FG	-	1
Had a Double-Double	-	0
Had 5+ Assists	-	0
Had Multiple Steals	-	0



	GP-GS	MIN	AVG	FG-FGA	FG%	3FG-FGA	3FG%	FT-FTA	FT%	OFF-DEF-TOT	AVG	AST	AVG	TO	BLK	STL	PTS	AVG
2018-19	0-0	0.0	0.0	0-0	.000	0-0	.000	0-0	.000	0-0-0	0.0	0	0.0	0	0	0	0	0.0
2019-20	4-0	12	3.0	1-1	1.000	1-1	1.000	0-0	.000	0-1-1	0.3	1	0.3	1	0	0	3	0.8
2020-21	7-0	35	5.0	0-5	.000	0-5	.000	0-0	.000	1-3-4	0.6	4	0.6	3	2	0	0	0.0
2021-22	0-0	0	0.0	0-0	.000	0-0	.000	0-0	.000	0-0-0	0.0	0	0.0	0	0	0	0	0.0
TOTAL	11-0	47	4.3	1-6	.167	1-6	.167	0-0	.000	1-4-5	0.5	5	0.5	4	2	0	3	0.3



Season 21, at Virginia (1/27/22) 23, at Notre Dame (12/17/20) Career

REBOUNDS

Season 6 (2x), last at NC State (1/23/22) 6 (2x), last at NC State (1/23/22) Career

ASSTSTS

Season 9, at George Mason (11/14/21) Career 9, at George Mason (11/14/21)

BLOCKS

Season

Career 2, vs. North Carolina (1/31/21)

2 (4x), last vs. Virginia (1/18/22) Season 4, at Miami (2/11/21) Career

MINUTES

38, at Virginia (1/27/22) Season Career

40 (4x), last vs. Baylor (3/23/21)

FIELD GOALS MADE

Season 8, at Virginia (1/27/22) 9, at Notre Dame (12/17/20) Career

FIELD GOALS ATTEMPTED

16, at Virginia (1/27/22) Season Career 19, at Notre Dame (12/17/20)

3-PT. FIELD GOALS MADE

5 (2x), last vs. GT (2/10/22) Season 5 (4x), last vs. GT (2/10/22) Career

3-PT. FIELD GOALS ATTEMPTED

10. at Virginia (1/27/22) Season 12, at Notre Dame (12/17/20)

FREE THROWS MADE

3, at FSU (12/19/21) Season

Career 4 (4x), last vs. Mquette (3/21/21)

FREE THROWS ATTEMPTED

4 (4x), last vs. GT (2/10/22) Season Career 4 (8x), last vs. GT (2/10/22) **CAREER HONORS**

- 2021 ACC All-Freshman Team
- 2021 ACC All-Academic Team

2021-22 (SOPHOMORE)

• Began ACC play with consecutive 20-point performances.

2020-21 (FRESHMAN)

- Started in 23 of 25 games and averaged 11.8 points, 4.6 assists and 2.4 rebounds per
- Was fourth among ACC players in assists on the season.
- Named ACC Freshman of the Week on Feb. 15, 2021.

• Amongst the league leaders with 57 3's, shooting at a 39.6% rate.

PRIOR TO TECH

• Competed for the Australian National Team at different youth levels winning a gold medal at the U-16 Asian Cup and a bronze medal at the U-18 World Cup. She played for Ballarat Rush and earned the Rising Star Award in 2019.

2021-22 GAME-BY-GAME STATS

LOLI LL ONIVIL	DI OAN		MIG	•														
OPPONENT	DATE	GP	GS	MIN	FG-FGA	PCT	3FG-FGA	PCT	FT-FTA	PCT	OFF	DEF	TOT	Α	T/O	BLK	STL	PTS
Davidson	Nov. 9	Υ	Υ	30:39	4-10	.400	2-5	.400	0-0	.000	0	5	5	6	3	0	0	10
at George Wash	Nov. 11	Υ	Υ	33:11	2-5	.400	1-2	.500	0-0	.000	0	1	1	6	2	0	1	5
at George Mason	Nov. 14	Υ	Υ	29:43	0-4	.000	0-2	.000	0-0	.000	0	3	3	9	2	0	2	0
Coppin State	Nov. 17	Υ	Υ	27:01	4-12	.333	2-7	.285	1-2	.500	0	3	3	8	4	0	1	11
Campbell	Nov. 20	Υ	Υ	25:56	5-8	.625	4-6	.666	0-0	.000	0	4	4	4	1	0	2	14
vs. Missouri St.	Nov. 26	Υ	Υ	29:13	4-14	.285	1-6	.166	0-0	.000	0	0	0	5	4	0	1	9
vs. UT-Martin	Nov. 27	Υ	Υ	30:07	2-4	.500	0-0	.000	0-0	.000	0	3	3	2	1	0	2	4
at Wisconsin	Dec. 1	Υ	Υ	32:16	3-8	.375	3-6	.500	0-0	.000	0	3	3	3	3	0	0	9
Tennessee	Dec. 5	Υ	Υ	34:43	5-9	.555	2-4	.500	0-0	.000	0	0	0	3	6	0	0	12
at Liberty	Dec. 7	Υ	Υ	33:45	2-10	.200	0-5	.000	0-0	.000	0	2	2	3	1	0	0	4
Radford	Dec. 12	Υ	Υ	26:24	3-8	.375	1-5	.200	0-2	.000	0	2	2	4	2	0	1	7
at Florida State*	Dec. 19	Υ	Υ	37:41	6-12	.500	5-7	.714	3-4	.750	0	4	4	8	1	0	1	20
Duke*	Dec. 30	Υ	Υ	36:44	7-12	.583	4-8	.500	2-2	1.000	0	6	6	6	1	0	0	20
at Wake Forest*	Jan. 2	Υ	Υ	36:32	4-9	.444	2-5	.400	4-4	1.000	0	1	1	3	1	0	0	14
at North Carolina*	Jan. 9	Υ	Υ	33:31	3-7	.428	1-3	.333	0-0	.000	0	0	0	1	4	0	3	7
at Duke*	Jan. 13	Υ	Υ	29:23	4-12	.333	1-5	.200	1-2	.500	0	0	0	2	1	0	0	10
Virginia*	Jan. 18	Υ	Υ	37:03	3-9	.333	1-2	.500	0-0	.000	1	1	2	4	1	0	2	7
Pitt*	Jan. 20	Υ	Υ	34:33	4-11	.363	2-6	.333	4-4	1.000	0	1	1	5	3	0	0	14
at NC State*	Jan. 23	Υ	Υ	35:21	5-12	.416	3-5	.600	0-0	.000	1	5	6	4	3	0	1	13
at Virginia*	Jan. 27	Υ	Υ	38:48	8-16	.500	4-10	.400	1-2	.500	0	2	2	3	1	0	2	21
at Notre Dame*	Feb. 3	Υ	Υ	23:44	2-8	.250	1-3	.333	0-0	.000	0	1	1	2	1	0	1	5
Boston College*	Feb. 6	Υ	Υ	36:35	5-13	.384	3-7	.428	1-1	1.000	0	0	0	4	1	0	1	14
Clemson*	Feb. 8	Υ	Υ	30:30	5-11	.454	3-7	.428	1-2	.500	0	3	3	4	1	0	2	14
Georgia Tech*	Feb. 10	Υ	Υ	36:20	7-11	.636	5-6	.830	2-4	.500	0	2	2	6	3	0	2	21
North Carolina*	Feb. 13																	
at Syracuse*	Feb. 17																	
at Louisville*	Feb. 20																	
Miami*	Feb. 24																	
NC State*	Feb. 27																	

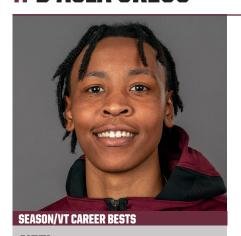
PRODUCTION TRACKER

	11113 3603011	Career
Scored 10+ Points	14	28
Scored 20+ Points	4	6
Scored 30+ Points	0	0
Led Tech in Scoring	3	7
Made 5+ 3FGs	2	3
Led Tech in 3FGM	8	14
Shot over 40% on 3FG	14	27
Had a Double-Double	0	0
Had 5+ Assists	9	24
Had Multiple Steals	7	11

This Season Career



	GP-GS	MIN	AVG	FG-FGA	FG%	3FG-FGA	3FG%	FT-FTA	FT%	OFF-DEF-TOT	AVG	AST	AVG	TO	BLK	STL	PTS	AVG
2020-21	25-23	788	31.5	102-262	.389	57-144	.396	34-41	.829	8-52-60	2.4	115	4.6	75	4	20	295	11.8
2021-22	24-24	779	32.1	97-235	.412	51-122	.418	20-29	.689	2-52-54	2.2	103	4.3	51	0	25	244	10.6
TOTAL	49-47	1566	31.4	199-497	.400	108-266	.406	54-70	.771	10-104-114	2.3	218	4.4	126	4	45	560	11.4



Season 7, vs. UT-Martin (11/27/21) Career 13, vs. Miami (3/4/21)

REBOUNDS

Season 7 vs. Clemson (2/8/22) Career 10, vs. Miami (3/4/21)

ASSISTS

Season 2 (3x), last at Notre Dame (2/3/22) Career 4, vs. Syracuse (2/21/21)

BLOCKS

Season 2, vs. UT-Martin (11/27/21) Career 1, vs. Miami (3/4/21)

STEALS

Season 1 (2x), last at George Wash. (11/11/21) Career 1 (3x), last at George Wash. (11/11/21)

MINUTES

Season 24, at Virginia (1/27/22) Career 29, vs. Miami (3/4/21)

FIELD GOALS MADE

Season 2 (3x), last vs. Radford (12/12/21) Career 3, vs. Miami (3/4/21)

FIELD GOALS ATTEMPTED

Season 6, vs. Coppin St. (11/17/21) Career 6, at NC State (1/24/21)

3-PT. FIELD GOALS MADE

Season 1, vs. UT-Martin (11/27/21) Career 1 (8x), last vs. vs. UT-Martin (11/27/21)

3-PT. FIELD GOALS ATTEMPTED

Season 2 (3x), last at UNC (1/9/22) Career 3 (3x), last vs. Baylor (3/23/21)

FREE THROWS MADE

Season 4, vs. Boston College (2/6/22) Career 6, vs. Miami (3/4/21)

FREE THROWS ATTEMPTED

Season 4 (2x), last vs. BC (2/6/22) Career 7, vs. Miami (3/4/21)

NICKNAME

• Known around the program as "D Mo"

2020-21 (JUNIOR)

- Gregg played in 17 contests, contributing 3.4 points and 3.6 rebounds.
- Recorded a double-double with season-high totals in points (13) and rebounds (10) in the Hokies' win at Miami.

PRIOR TO TECH

 Gregg spent a season at Georgia Tech averaging 2.5 points and 1.2 rebounds before transferring to Gulf Coast State where she helped the Commodores to a top 10 ranking and a bye in the NJCAA Division I Women's National Championship.

 In 2019-20 she averaged 15.3 points per game while shooting 47% from the field and 6.1 rebounds per contest.

PERSONAL

• Enrolled in public health courses.

2021-22 GAME-BY-GAME STATS

OPPONENT	DATE	GP	GS	MIN	FG-FGA	PCT	3FG-FGA	PCT	FT-FTA	PCT	OFF	DEF	TOT	Α	T/O	BLK	STL	PTS
Davidson	Nov. 9	Υ	Ν	16:45	0-1	.000	0-1	.000	0-0	.000	0	3	3	0	1	0	0	0
at George Wash	Nov. 11	Υ	N	6:50	0-1	.000	0-1	.000	0-0	.000	0	4	4	0	0	0	1	0
at George Mason	Nov. 14	Υ	N	7:54	1-3	.333	0-2	.000	0-0	.000	1	3	4	0	0	0	0	2
Coppin State	Nov. 17	Υ	Ν	20:15	2-6	.333	0-2	.000	1-2	.500	1	5	6	2	1	0	0	5
Campbell	Nov. 20	Υ	Ν	13:22	0-0	.000	0-0	.000	3-4	.750	0	1	1	1	1	0	0	3
vs. Missouri St.	Nov. 26	Υ	Ν	7:26	0-0	.000	0-0	.000	0-0	.000	0	1	1	1	0	0	0	0
vs. UT-Martin	Nov. 27	Υ	Ν	13:29	2-4	.500	1-2	.500	2-2	1.000	0	3	3	0	2	2	0	7
at Wisconsin	Dec. 1	Υ	Ν	0:59	0-0	.000	0-0	.000	0-0	.000	0	0	0	0	1	0	0	0
Tennessee	Dec. 5	Ν	Ν	DNP														
at Liberty	Dec. 7	Υ	Υ	6:56	0-0	.000	0-0	.000	0-0	.000	1	1	2	0	2	0	0	0
Radford	Dec. 12	Υ	Ν	11:31	2-3	.666	0-0	.000	1-2	.500	0	3	3	0	0	1	1	5
at Florida State*	Dec. 19	Υ	Ν	15:48	1-2	.500	0-1	.000	0-0	.000	1	2	3	2	1	0	0	2
Duke*	Dec. 30	Υ	Ν	19:28	1-2	.500	0-1	.000	0-0	.000	0	4	4	1	2	0	0	2
at Wake Forest*	Jan. 2	Υ	Ν	3:37	1-1	1.000	0-0	.000	0-0	.000	0	0	0	0	1	0	0	2
at North Carolina*	Jan. 9	Υ	Ν	7:43	0-2	.000	0-2	.000	0-0	.000	0	0	0	0	2	1	0	0
at Duke*	Jan. 13	Υ	Ν	7:03	0-1	.000	0-0	.000	0-0	.000	0	0	0	0	0	0	0	0
Virginia*	Jan. 18	Υ	Ν	4:59	0-0	.000	0-0	.000	0-0	.000	1	1	2	1	1	0	1	0
Pitt*	Jan. 20	Υ	N	6:41	1-3	.333	0-1	.000	0-0	.000	0	0	0	0	0	0	0	0
at NC State*	Jan. 23	Υ	Ν	5:04	0-1	.000	0-1	.000	0-0	.000	0	0	0	0	0	0	0	0
at Virginia*	Jan. 27	Υ	Ν	24:00	0-2	.000	0-1	.000	1-2	.500	1	2	3	0	1	0	0	1
at Notre Dame*	Feb. 3	Υ	Ν	17:59	0-2	.000	0-0	.000	2-2	1.000	1	2	3	2	0	0	0	2
Boston College*	Feb. 6	Υ	Ν	21:20	1-3	.333	0-0	.000	4-4	1.000	1	5	6	1	1	0	1	6
Clemson*	Feb. 8	Υ	Ν	15:06	0-0	.000	0-0	.000	0-0	.000	2	5	7	0	0	0	0	0
Georgia Tech*	Feb. 10	Υ	Ν	17:09	1-2	.500	1-1	1.000	0-0	.000	0	4	4	0	0	0	0	3
North Carolina*	Feb. 13																	
at Syracuse*	Feb. 17																	
at Louisville*	Feb. 20																	
Miami*	Feb. 24																	
NC State*	Feb. 27																	

This Season VT Career

PRODUCTION TRACKER

Scored 10+ Points	0	1
Scored 20+ Points	0	0
Scored 30+ Points	0	0
Led Tech in Scoring	0	0
Had 10+ Rebounds	0	1
Led Tech in Rebounds	0	1
Had a Double-Double	0	1
Had 5+ Assists	0	0
Had Multiple Steals	0	0
Had Multiple Blocks	1	1



	GP-GS	MIN	AVG	FG-FGA	FG%	3FG-FGA	3FG%	FT-FTA	FT%	OFF-DEF-TOT	AVG	AST	AVG	то	BLK	STL	PTS	AVG
2018-19	22-0	151	6.8	18-56	.321	7-24	.291	11-16	.687	14-13-27	1.2	7	0.3	16	0	5	54	2.4
2020-21	17-0	274	16.1	16-49	.327	7-27	.259	18-22	.818	14-47-61	3.6	15	0.8	13	1	1	57	3.4
2021-22	23-0	271	10.8	13-39	.333	2-14	.142	14-18	.777	12-50-62	2.7	12	0.6	18	4	5	42	1.8
TOTAL	62-0	693	10.8	47-144	.326	16-65	.246	43-56	.767	40-110-150	2.4	34	0.5	47	5	11	153	2.5



Season 20, vs. Clemson (2/8/22) Career 20, vs. Clemson (2/8/22)

REBOUNDS

Season 16, at Duke (1/13/22) Career 16, at Duke (1/13/22)

ASSISTS

Season 3, vs. Boston College (2/6/22) Career 4, at NC State (1/28/21)

BLOCKS

Season 2, at Wisconsin (12/1/21) Career 2, at Wisconsin (12/1/21)

STEALS

Season 1 (4x), last vs. GT (2/10/22) Career 4, at North Carolina (1/14/21)

MINUTES

Season 32, vs. Pitt (1/20/22) Career 37, vs. NC State (1/28/21)

FIELD GOALS MADE

Season 10, vs. Clemson (2/8/22) Career 10, vs. Clemson (2/8/22)

FIELD GOALS ATTEMPTED

Season 11 (2x), last vs. Clemson (2/8/22) Career 12, vs. NC State (1/28/21)

3-PT. FIELD GOALS MADE

Season -

Career 1 (6x), last vs. UNC (1/28/21)

3-PT. FIELD GOALS ATTEMPTED

Season -Career 4. at North Car

reer 4, at North Carolina (1/14/21)

FREE THROWS MADE

Season 3, at Wisconsin (12/1/21) Career 4, vs. NC State (1/28/21)

FREE THROWS ATTEMPTED

Season 7, at Wisconsin (12/1/21) Career 7, at Wisconsin (12/1/21)

NICKNAME

• Known around the program as "Z"

2020-21 (SOPHOMORE)

- Could not participate for the first seven games of the season until her waiver was approved. Made her debut vs. Florida State scoring nine points in 18 minutes.
- Started for the first time as as Hokie against second-ranked Louisville, scoring eight points.
- Had 16 starts in 18 games, averaging 6.5 points and 5.9 rehounds
- Scored 16 points in the Hokies' OT victory over No. 2 NC State.
- Recorded her first career double-double against North Carolina (Feb. 28) with 12 points and 11 rebounds.

2019-20 (FRESHMAN AT DUKE)

 Started four of 29 contests, averaging 4.8 points and 3.2 rebounds per game. She posted five double-digit scoring performances including a career-high 15 twice and a 12-point effort at sixthranked Texas A&M. Baines played a season-high 35 minutes at seventh-ranked Louisville.

PERSONAL

- Born on September 23 in Vorhees, N.J. Is the daughter of Charles Cordy and Erika Baines and has six sisters; Mystique, Khaaliyah, Anisa, Ajan'ee, Alonsa and Adaya.
- She is enrolled in sociology courses and wants to pursue a Master's degree in sport psychology.

2021-22 GAME-BY-GAME STATS

OPPONENT	DATE	GP	GS	MIN	FG-FGA	PCT	3FG-FGA	PCT	FT-FTA	PCT	OFF	DEF	TOT	Α	T/O	BLK	STL	PTS
Davidson	Nov. 9	Υ	Υ	22:13	2-3	.666	0-0	.000	0-0	.000	2	6	8	0	3	0	0	4
at George Wash	Nov. 11	Υ	Υ	17:00	0-3	.000	0-0	.000	0-0	.000	0	1	1	0	2	0	1	0
at George Mason	Nov. 14	Υ	N	13:24	3-4	.750	0-0	.000	0-0	.000	2	5	7	0	2	0	0	6
Coppin State	Nov. 17	Υ	Ν	20:26	2-4	.500	0-0	.000	0-3	.000	1	5	6	1	2	1	0	4
Campbell	Nov. 20	Υ	N	11:19	1-2	.500	0-0	.000	1-4	.250	2	2	4	1	1	0	0	4
vs. Missouri St.	Nov. 26	Υ	Ν	22:21	3-7	.428	0-0	.000	0-1	.000	5	2	7	1	1	0	1	6
vs. UT-Martin	Nov. 27	Υ	Ν	14:50	2-2	1.000	0-0	.000	0-0	.000	0	5	5	1	3	0	0	4
at Wisconsin	Dec. 1	Υ	Ν	29:26	8-11	.727	0-0	.000	3-7	.428	3	7	10	0	1	2	1	19
Tennessee	Dec. 5	Υ	Υ	18:42	1-5	.200	0-0	.000	0-0	.000	2	2	4	0	1	1	0	2
at Liberty	Dec. 7	Υ	Υ	22:07	0-3	.000	0-0	.000	2-4	.500	3	1	4	1	3	1	2	2
Radford	Dec. 12	Υ	Υ	25:13	7-8	.875	0-0	.000	0-0	.000	3	9	12	1	0	0	0	14
at Florida State*	Dec. 19	Υ	Υ	25:18	0-2	.000	0-1	.000	0-0	.000	0	2	2	2	2	0	0	0
Duke*	Dec. 30	N	Ν	DNP														
at Wake Forest*	Jan. 2	N	Ν	DNP														
at North Carolina*	Jan. 9	Υ	Ν	10:16	2-3	.666	0-0	.000	0-0	.000	3	2	5	1	3	0	0	4
at Duke*	Jan. 13	Υ	Ν	27:26	3-5	.600	0-0	.000	2-3	.666	5	11	16	0	0	1	0	8
Virginia*	Jan. 18	Υ	Ν	21:16	1-2	.500	0-0	.000	0-0	.000	1	6	7	2	1	1	0	2
Pitt*	Jan. 20	Υ	Ν	32:06	1-4	.250	0-0	.000	0-0	.000	6	6	12	1	5	1	0	2
at NC State*	Jan. 23	Υ	Ν	21:03	1-5	.200	0-0	.000	0-0	.000	1	4	5	1	0	0	0	2
at Virginia*	Jan. 27	Υ	Υ	29:11	1-4	.250	0-0	.000	0-0	.000	4	7	11	2	3	0	0	2
at Notre Dame*	Feb. 3	Υ	Υ	27:30	3-4	.750	0-0	.000	0-1	.000	1	7	8	2	3	0	0	6
Boston College*	Feb. 6	Υ	Υ	17:46	3-3	1.000	0-0	.000	3-3	1.000	3	4	7	3	1	1	0	9
Clemson*	Feb. 8	Υ	Υ	27:15	10-11	.909	0-0	.000	0-0	.000	1	6	7	1	2	0	0	20
Georgia Tech*	Feb. 10	Υ	Υ	19:03	1-2	.500	0-0	.000	0-0	.000	0	2	2	1	0	0	1	2
North Carolina*	Feb. 13																	
at Syracuse*	Feb. 17																	
at Louisville*	Feb. 20																	
Miami*	Feb. 24																	
NC State*	Feb. 27																	

This Season VT Career

PRODUCTION TRACKER

Scored 10+ Points	3	6
Scored 20+ Points	1	1
Scored 30+ Points	0	0
Led Tech in Scoring	1	1
Had 10+ Rebounds	5	6
Led Tech in Rebounds	5	6
Had a Double-Double	2	3
Had 5+ Assists	0	0
Had Multiple Steals	0	1
Had Multiple Blocks	1	1



	GP-GS	MIN	AVG	FG-FGA	FG%	3FG-FGA	3FG%	FT-FTA	FT%	OFF-DEF-TOT	AVG	AST	AVG	TO	BLK	STL	PTS	AVG
2019-20	29-4	432	14.9	49-133	.368	5-29	.172	35-54	.648	30-62-92	3.2	23	0.8	46	14	16	138	4.8
2020-21	18-16	454	25.2	50-118	.424	6-25	.240	11-23	.478	31-75-106	5.9	31	1.7	33	3	9	117	6.5
2021-22	22-10	475	20.1	55-97	.567	0-1	.000	12-28	.428	48-102-150	6.8	23	1.1	39	9	7	122	5.5
TOTAL	60-31	1761	10 1	15/1-7/19	442	11-55	200	59-105	552	100-230-348	5.0	77	1.06	110	26	72	377	5.5



POINTSSeason

Season -Career Same

REBOUNDS

Season 2, vs. Campbell (11/20/21)

Career Same

ASSISTSSeason Career Same

BLOCKS

Season 1, vs. Campbell (11/20/21)

Career Same

STEALS Season

Season -Career Same

MINUTES

Season 3, vs. Coppin St. (11/17/21)

Career Same

FIELD GOALS MADE

Season -Career Same

FIELD GOALS ATTEMPTED

Season -Career Same

3-PT. FIELD GOALS MADE

Season -Career Same

3-PT. FIELD GOALS ATTEMPTED

Season -Career Same

FREE THROWS MADE

Season -Career Same

FREE THROWS ATTEMPTED

Season -Career Same

NICKNAME

• Known around the program as "Marla"

2020-21 (R-FRESHMAN)

- Made her VT debut at George Washington, playing for two minutes and grabbing one rebound.
- Played for a season-high 3:45 against Campbell.

2020-21 (FRESHMAN)

• Did not play as she recovered from an injury.

HIGH SCHOOL

- A 6-foot guard from Hartford, Connecticut, King played club ball for CT Heights.
- For the Watkinson School, King has won three

varsity letters, winning MVP awards in 2016 and 2017

• Last season she collected the Coaches Award.

PERSONAL

- Born on October 28, she is the daughter of Shawnette Guthrie and has two siblings, Ravan and Yumiko
- King wants to give back to the community by helping students.
- She is enrolled in liberal arts and is undecided on a specific major.

2021-22 GAME-BY-GAME STATS

OPPONENT	DATE	GP	GS	MIN	FG-FGA	PCT	3FG-FGA	PCT	FT-FTA	PCT	OFF	DEF	TOT	Α	T/O	BLK	STL	PTS
Davidson	Nov. 9	Ν	Ν	DNP														
at George Wash	Nov. 11	Υ	N	2:41	0-0	.000	0-0	.000	0-0	.000	0	1	1	0	0	0	0	0
at George Mason	Nov. 14	Υ	N	1:34	0-0	.000	0-0	.000	0-0	.000	0	0	0	0	0	0	0	0
Coppin State	Nov. 17	Υ	N	3:21	0-1	.000	0-1	.000	0-0	.000	0	0	0	0	0	0	0	0
Campbell	Nov. 20	Υ	N	3:45	0-0	.000	0-1	.000	0-0	.000	0	2	2	0	0	1	0	0
vs. Missouri St.	Nov. 26	Ν	Ν	DNP														
vs. UT-Martin	Nov. 27	Ν	N	DNP														
at Wisconsin	Dec. 1	Ν	Ν	DNP														
Tennessee	Dec. 5	Ν	Ν	DNP														
at Liberty	Dec. 7	Ν	N	DNP														
Radford	Dec. 12	Ν	Ν	DNP														
at Florida State*	Dec. 19	Ν	Ν	DNP														
Duke*	Dec. 30	Ν	N	DNP														
at Wake Forest*	Jan. 2	Ν	Ν	DNP														
at North Carolina*	Jan. 9	Ν	Ν	DNP														
at Duke*	Jan. 13	Ν	Ν	DNP														
Virginia*	Jan. 18	Ν	Ν	DNP														
Pitt*	Jan. 20	Ν	Ν	DNP														
at NC State*	Jan. 23	Ν	Ν	DNP														
at Virginia*	Jan. 27	Ν	Ν	DNP														
at Notre Dame*	Feb. 3	Ν	Ν	DNP														
Boston College*	Feb. 6	Ν	Ν	DNP														
Clemson*	Feb. 8	Ν	Ν	DNP														
Georgia Tech*	Feb. 10	Ν	Ν	DNP														
North Carolina*	Feb. 13																	
at Syracuse*	Feb. 17																	
at Louisville*	Feb. 20																	
Miami*	Feb. 24																	
NC State*	Feb. 27																	

PRODUCTION TRACKER

	This Season	Career
Scored 10+ Points	-	-
Scored 20+ Points	-	-
Scored 30+ Points	-	-
Led Tech in Scoring	-	-
Made 5+ 3FGs	-	-
Led Tech in 3FGM	-	-
Shot over 40% on 3FG	-	-
Had a Double-Double	-	-
Had 5+ Assists	-	-
Had Multiple Steals	-	-



	GP-GS	MIN	AVG	FG-FGA	FG%	3FG-FGA	3FG%	FT-FTA	FT%	OFF-DEF-TOT	AVG	AST	AVG	TO	BLK	STL	PTS	AVG
2020-21	0-0	0.0	0.0	0-0	.000	0-0	.000	0-0	.000	0-0-0	0.0	0	0.0	0	0	0	0	0.0
2021-22	4-0	12	3.0	0-1	.000	0-1	.000	0-0	.000	0-3-3	.75	0	0.0	1	1	0	0	0.0
TOTAL	4-0	12.0	3.0	0-1	.000	0-1	.000	0-0	.000	0-3-3	.75	0	0.0	1	1	0	0	0.0

SEASON/CAREER BESTS

POINTS

Season 15, at George Mason (11/14/21) Career 29, vs. Pitt (12/10/21)

REBOUNDS

Season 9, vs. Campbell (11/20/21) Career 8, at George Wash. (11/11/21)

ASSISTS

Season 4 (2x), last vs. GT (2/10/22) Career 4 (3x), last vs. GT (2/10/22)

BLOCKS

Season 1 (4x), last at Virginia (1/27/22) Career 1 (13x), last at Virginia (1/27/22)

STEALS

Season 4, vs. Boston College (2/6/22) Career 4, vs. Boston College (2/6/22)

MINUTES

Season 35, at Duke (1/13/22) Career 40, vs. NC State (3/5/21)

FIELD GOALS MADE

Season 5, at George Mason (11/14/21) Career 7, vs. Pitt (12/10/20)

FIELD GOALS ATTEMPTED

Season 9, at George Mason (11/14/21) Career 12, vs. Pitt (12/10/20)

3-PT. FIELD GOALS MADE

Season 5, at George Mason (11/14/21) Career 7, vs. Pitt (12/10/20)

3-PT. FIELD GOALS ATTEMPTED

Season 8, vs. Coppin St. (11/17/21) Career 12, vs. Pitt (12/10/20)

FREE THROWS MADE

Season 4, at Wisconsin (12/1/21) Career 8, vs. Pitt (12/10/20)

FREE THROWS ATTEMPTED

Season 4, at Wisconsin (12/1/21) Career 10, vs. Pitt (12/10/20)

CAREER HONORS

- 2021 ACC All-Academic Team
- Ranks in the top five in program history with a 1.2 assist to turnover ratio.

2021-22 (JUNIOR)

- Leads the ACC at 42% on 3FG.
- Ranks 10th all-time at VT in 3's with 128.

2020-21 (SOPHOMORE)

- Started 23 of 25 contests and averaged 8.7 points and 3.0 rebounds.
- One of the best shooters in the league, she made 60 3-pointers while shooting 38.5% from beyond the arc.
- Dropped 29 points and hit seven 3's in Tech's home win over Pitt on December 10, 2020. That game

was her first career ACC start.

2019-20 (FRESHMAN)

- Played in all 30 games averaging 2.9 points and 1.3 rebounds.
- Scored a career-best nine points on 3-4 shooting beyond the arc in the win against Rice at the Coqui Classic in Puerto Rico.

PERSONAL

- Born on Jan. 9, King is the daughter of Tom and Elda King. She has one brother, Ryan King.
- King is enrolled in human nutrition, foods and exercise.

2021-22 GAME-BY-GAME STATS

OPPONENT	DATE	GP	GS	MIN	FG-FGA	PCT	3FG-FGA	PCT	FT-FTA	PCT	OFF	DEF	TOT	Α	T/O	BLK	STL	PTS
Davidson	Nov. 9	Υ	Υ	23:14	3-7	.428	3-7	.428	0-0	.000	0	0	0	0	1	0	0	9
at George Wash	Nov. 11	Υ	Υ	28:24	3-6	.500	3-6	.500	0-0	.000	0	8	8	0	1	0	0	9
at George Mason	Nov. 14	Υ	Υ	24:48	5-9	.555	5-7	.714	0-0	.000	3	1	4	3	3	0	2	15
Coppin State	Nov. 17	Υ	Υ	25:57	3-8	.375	3-8	.375	0-0	.000	1	4	5	1	0	1	0	9
Campbell	Nov. 20	Υ	Υ	28:19	2-4	.500	2-4	.500	0-0	.000	1	8	9	2	1	1	1	6
vs. Missouri St.	Nov. 26	Υ	Υ	34:46	2-5	.400	2-5	.400	0-0	.000	0	1	1	1	2	0	1	6
vs. UT-Martin	Nov. 27	Ν	Ν	DNP														
at Wisconsin	Dec. 1	Υ	Υ	37:21	2-5	.400	2-5	.400	4-4	1.000	0	3	3	1	0	0	0	10
Tennessee	Dec. 5	Υ	Υ	25:56	2-4	.500	2-4	.500	1-1	1.000	0	3	3	1	0	0	0	7
at Liberty	Dec. 7	Υ	Υ	24:19	0-7	.000	0-6	.000	0-0	.000	0	2	2	2	2	1	1	0
Radford	Dec. 12	Υ	Υ	30:38	2-6	.333	2-5	.400	0-0	.000	1	2	3	3	1	0	0	6
at Florida State*	Dec. 19	Υ	Υ	30:51	4-4	1.000	3-3	1.000	0-0	.000	0	3	3	1	0	0	0	11
Duke*	Dec. 30	Υ	Υ	27:43	1-4	.250	1-3	.333	0-0	.000	0	5	5	1	1	0	1	3
at Wake Forest*	Jan. 2	Υ	Υ	25:51	1-5	.200	1-3	.333	0-0	.000	1	1	2	1	1	0	1	3
at North Carolina*	Jan. 9	Υ	Υ	34:09	3-7	.428	2-6	.333	0-0	.000	2	3	5	1	2	0	1	8
at Duke*	Jan. 13	Υ	Υ	35:56	3-8	.375	2-6	.333	0-1	.000	1	0	1	1	0	0	1	8
Virginia*	Jan. 18	Υ	Υ	29:24	2-6	.333	2-5	.400	2-2	1.000	2	3	5	2	1	0	0	8
Pitt*	Jan. 20	Υ	Υ	18:54	3-5	.600	3-5	.600	2-3	.666	0	2	2	1	0	0	0	11
at NC State*	Jan. 23	Υ	Υ	28:24	2-7	.285	2-6	.333	0-0	.000	1	4	5	1	2	0	1	6
at Virginia*	Jan. 27	Υ	Υ	19:58	2-6	.333	2-6	.333	0-0	.000	1	1	2	1	0	1	1	6
at Notre Dame*	Feb. 3	Υ	Υ	23:47	3-6	.500	2-5	.400	0-0	.000	1	0	1	0	2	0	0	8
Boston College*	Feb. 6	Υ	Υ	27:34	2-7	.285	1-6	.166	3-3	1.000	1	2	3	0	0	0	4	8
Clemson*	Feb. 8	Υ	Υ	33:43	3-8	.375	2-6	.333	0-0	.000	0	1	1	4	1	0	1	8
Georgia Tech*	Feb. 10	Υ	Υ	30:56	1-3	.333	1-2	.500	0-0	.000	0	1	1	4	0	0	1	3
North Carolina*	Feb. 13																	
at Syracuse*	Feb. 17																	
at Louisville*	Feb. 20																	
Miami*	Feb. 24																	
NC State*	Feb. 27																	

PRODUCTION TRACKER

4	13
0	1
0	0
0	1
1	4
6	13
11	35
0	0
0	0
2	8

This Season Career



	GP-GS	MIN	AVG	FG-FGA	FG%	3FG-FGA	3FG%	FT-FTA	FT%	OFF-DEF-TOT	AVG	AST	AVG	TO	BLK	STL	PTS	AVG
2019-20	30-0	413	13.7	28-90	.311	26-80	.325	5-7	.714	21-19-40	1.3	13	0.4	17	3	9	87	2.9
2020-21	25-23	773	30.9	66-171	.386	60-156	.385	25-32	.781	20-55-75	3.0	29	1.2	19	6	18	217	8.7
2021-22	23-23	651	27.9	54-137	.394	48-119	.403	14-16	.875	16-58-74	3.3	32	1.2	21	4	18	170	7.4
TOTAL	78-46	1839	23.2	148-398	.372	134-355	.377	44-55	.800	57-132-189	2.4	74	0.8	57	13	45	474	6.1



Season 18, vs. Davidson (11/9/21) Career 31, at Michigan State (2/21/21)

REBOUNDS

Season 6 (2x), last vs. Pitt (1/20/22) Career 8, vs. Valparaiso (12/6/20)

ASSISTS

Season 4 (3x), last at FSU (12/19/21) Career 9, vs. Northern Illinois (11/24/19)

BLOCKS

Season

Career 2 (3x), last vs. Wisco (1/21/21)

STEALS

Season 2, vs. Davidson (11/9/21) Career 4, at Indiana (3/3/19)

MINUTES

Season 38, vs. UT-Martin (11/27/21) Career 40, vs. Iowa (3/10/21)

FIELD GOALS MADE

Season 7, vs. Davidson (11/9/21) Career 10, at Michigan State (2/21/21)

FIELD GOALS ATTEMPTED

Season 10, vs. Davidson (11/9/21) Career 20, at Michigan State (2/21/21)

3-PT. FIELD GOALS MADE

Season 3 (3x), last vs. Coppin St. (11/17/21) Career 4 (2x), last at Mich. St. (2/21/21)

3-PT. FIELD GOALS ATTEMPTED

Season 5 (2x), last at George Wash. (11/11/21)

Career 7 (4x)

FREE THROWS MADE

Season 8, at FSU (12/19/21) Career 10, at Michigan State (2/21/21)

FREE THROWS ATTEMPTED

Season 10, at FSU (12/19/21)

Career 13, at Michigan State (2/21/21)

NICKNAME

· Known around the program as "KT"

CAREER HONORS (VIRGINIA TECH)

 Scored the 1,000th point of her career Feb. 8, 2022 vs. Clemson.

CAREER HONORS (PURDUE)

- Appeared in 88 games with 70 starts
- Averaged 8.8 points, 3.5 assists and 2.2 rebounds over 27.6 minutes per game
- Moved up to 17th in program history with 311 career assists, just the 18th player to top 300 assists at Purdue
- Ranked 14th in program history with a career assist-to-turnover ratio at 1.25
- Dished out 221 assists over the first two seasons, becoming the sixth player in program history to

amass 100 dimes as a freshman and a sophomore

- Career 38.8% shooter from the field with a 29.8% clip from distance
- Topped 10 points in 34 career games, with four over 20 points
- Notched 29 games with at least five assists, 39 games with a 3-pointer and 17 with multiple triples
- Led the team in scoring 17 times, rebounds twice, assists 43 times, steals 18 times and blocks three times
- Second Team All-Big Ten by the coaches and Honorable Mention All-Big Ten by the media
- Two-time Academic All-Big Ten honoree

2021-22 GAME-BY-GAME STATS

OPPONENT	DATE	GP	GS	MIN	FG-FGA	PCT	3FG-FGA	PCT	FT-FTA	PCT	OFF	DEF	TOT	Α	T/O	BLK	STL	PTS
Davidson	Nov. 9	Υ	Ν	20:28	7-10	.700	3-5	.600	1-3	.333	0	2	2	1	0	0	2	18
at George Wash	Nov. 11	Υ	N	20:37	3-8	.375	3-5	.600	2-2	1.000	0	1	1	3	1	0	0	11
at George Mason	Nov. 14	Υ	N	24:50	1-6	.166	1-4	.250	3-4	.750	0	3	3	4	1	0	1	6
Coppin State	Nov. 17	Υ	N	21:50	6-7	.857	3-4	.750	0-0	.000	0	3	3	2	1	0	0	15
Campbell	Nov. 20	Υ	N	29:11	1-6	.166	0-2	.000	4-4	1.000	1	5	6	4	0	0	0	6
vs. Missouri St.	Nov. 26	Υ	N	27:20	3-5	.600	2-2	1.000	4-5	.800	0	2	2	1	2	0	1	12
vs. UT-Martin	Nov. 27	Υ	Υ	38:16	4-14	.285	2-8	.250	1-2	.500	1	2	3	2	0	0	1	11
at Wisconsin	Dec. 1	Υ	N	34:48	4-7	.571	1-2	.500	1-2	.500	0	3	3	2	0	0	0	10
Tennessee	Dec. 5	Υ	N	24:19	0-2	.000	0-1	.000	0-0	.000	0	3	3	2	0	0	0	0
at Liberty	Dec. 7	Υ	N	24:22	1-7	.142	0-4	.000	0-0	.000	0	1	1	2	2	0	1	2
Radford	Dec. 12	Υ	N	30:13	5-9	.555	1-3	.333	4-4	1.000	1	2	3	2	2	0	1	15
at Florida State*	Dec. 19	Υ	N	23:36	3-7	.428	0-2	.000	8-10	.800	1	1	2	4	3	0	0	14
Duke*	Dec. 30	Υ	Υ	32:20	3-8	.375	1-3	.333	6-6	1.000	0	1	1	2	2	0	0	13
at Wake Forest*	Jan. 2	Υ	Υ	34:47	5-10	.500	2-5	.400	3-4	.750	0	2	2	1	4	0	2	15
at North Carolina*	Jan. 9	Υ	Υ	31:12	2-9	.222	0-4	.000	1-2	.500	0	5	5	1	2	0	0	5
at Duke*	Jan. 13	Υ	Υ	25:01	2-6	.333	1-2	.500	2-2	1.000	0	1	1	3	0	0	1	7
Virginia*	Jan. 18	Υ	Υ	32:20	5-10	.500	2-5	.400	5-5	1.000	0	1	1	1	1	0	0	17
Pitt*	Jan. 20	Υ	Υ	32:49	2-7	.285	1-1	1.000	7-7	1.000	0	6	6	1	1	0	0	12
at NC State*	Jan. 23	Υ	Υ	33:08	3-7	.428	0-3	.000	0-0	.000	0	3	3	0	1	0	0	4
at Virginia*	Jan. 27	Υ	N	29:22	3-7	.428	0-1	.000	1-2	.500	1	3	4	0	0	0	1	7
at Notre Dame*	Feb. 3	Υ	N	28:28	5-11	.454	1-2	.500	5-7	.714	1	1	2	1	3	0	1	16
Boston College*	Feb. 6	Υ	N	19:49	2-3	.667	0-1	.000	3-4	.750	0	1	1	1	3	0	0	7
Clemson*	Feb. 8	Υ	N	25:07	2-7	.286	0-4	.000	2-4	.500	1	3	4	3	2	0	1	6
Georgia Tech*	Feb. 10	Υ	N	18:41	5-6	.830	0-1	.000	4-6	.666	0	3	3	2	0	0	0	14
North Carolina*	Feb. 13																	
at Syracuse*	Feb. 17																	
at Louisville*	Feb. 20																	
Miami*	Feb. 24																	
NC State*	Feb. 27																	

PRODUCTION TRACKER

	This Season	VT Career
Scored 10+ Points	14	Same
Scored 20+ Points	0	Same
Scored 30+ Points	0	Same
Led Tech in Scoring	2	Same
Made 5+ 3FGs	0	Same
Led Tech in 3FGM	4	Same
Shot over 40% on 3FG	10	Same
Had a Double-Double	0	Same
Had 5+ Assists	0	Same
Had Multiple Steals	1	Same



	GP-GS	MIN	AVG	FG-FGA	FG%	3FG-FGA	3FG%	FT-FTA	FT%	OFF-DEF-TOT	AVG	AST	AVG	TO	BLK	STL	PTS	AVG
2018-19	33-22	846	25.6	68-178	.382	17-60	.283	64-90	.711	15-49-64	1.9	119	3.7	88	7	32	217	6.6
2019-20	32-25	783	24.5	67-169	.396	18-54	.333	58-79	.734	10-58-68	2.1	109	3.2	91	2	19	210	6.6
2020-21	23-23	802	34.9	111-287	.387	26-91	.286	96-120	.800	12-52-64	2.8	90	3.9	69	5	27	344	15.0
2021-22	24-8	662	27.5	77-179	.430	24-74	.324	67-85	.788	10-55-65	2.7	45	1.8	31	0	13	245	10.2
TOTAL	112-79	3093	27.7	323-813	.397	85-279	.304	285-374	.762	47-214-261	2.3	356	3.4	279	14	91	1016	9.0



13, at George Mason (11/14/21) Season Career 30, at Memphis (12/6/20)

REBOUNDS

Season 6, at George Wash. (11/11/21) 10 (3x), last at Hampton (12/14/19) Career

3, at George Wash. (11/11/21) Season Career 6, vs. Lipscomb (1/2/21)

BLOCKS

Season 1 (2x), last at Virginia (1/27/22) Career

2 (5x)

STEALS

2, at Wake Forest (1/2/22) Season Career 4, at Memphis (12/6/20)

MINUTES

27, vs. Campbell (11/20/21) Season

*Unavailable Career

FIELD GOALS MADE

5, at George Mason (11/14/21) Season 12, at Memphis (12/6/20) Career

FIELD GOALS ATTEMPTED

10 (2x), last at UNC (1/9/22) Season 20, at Memphis (12/6/20) Career

3-PT. FIELD GOALS MADE

Season 3, at George Mason (11/14/21) 6, vs. Stetson (2/28/21) Career

3-PT. FIELD GOALS ATTEMPTED

7, at George Mason (11/14/21) Season Career 12 (4x)

FREE THROWS MADE

Season 4, vs. Coppin St. (11/17/21) 12 (2x), last vs Kenn. St. (3/7/20) Career

FREE THROWS ATTEMPTED

4 (2x), last vs. Campbell (11/20/21) Season Career 16, vs. Kennesaw State (3/7/20) Lytle starred at Liberty for the past three years scoring 1,153 points and shooting better than 42% from the field. Adept at the long ball. Lytle scored 171 3's during her time with the Flames.

"I choose Tech because I've played against them the past three years and I've always admired their style of play," Lytle said of signing with the Hokies. "I know that Coach Brooks is a family man, a man of faith and I felt at peace throughout the whole recruiting process at Virginia Tech. I am excited to start this next chapter!" Lytle, a 5-foot-11 guard/forward from Memphis, led the Flames to a 19-8 record in 2020-21, earning First Team All-Conference honors after averaging 14.7 points per game and 5.0 rebounds, both career highs. For her career in Lynchburg, Lytle started in 86 of 90 games played, scored 12.8 points per game and pulled down 4.4 rebounds. She has a career shooting percentage of 42%, which includes 35% from 3-point range. Lytle suited up against the Hokies in each of the last three seasons, scoring 13, 19 and 14 points respectively in those contests.

Her name is plastered across the Flame record books as she occupies 13th all-time in scoring, owns the single season record for 3-pointers with 64 in 2019, her 39.1% mark from beyond the arc in 2021 is the best for a single campaign and her 34 consecutive made free throws in 2020 are also a program best.

2021-22 GAME-BY-GAME STATS

OPPONENT	DATE	GP	GS	MIN	FG-FGA	PCT	3FG-FGA	PCT	FT-FTA	PCT	OFF	DEF	TOT	Α	T/O	BLK	STL	PTS
Davidson	Nov. 9	Υ	Ν	17:28	2-4	.500	0-2	.000	0-0	.000	1	1	2	2	1	0	0	4
at George Wash	Nov. 11	Υ	Ν	23:43	3-5	.600	0-1	.000	0-0	.000	2	4	6	3	2	0	0	6
at George Mason	Nov. 14	Υ	Υ	26:36	5-10	.500	3-7	.428	0-0	.000	2	3	5	0	1	0	0	13
Coppin State	Nov. 17	Υ	Υ	19:10	2-7	.285	1-5	.200	4-4	1.000	2	1	3	2	0	0	0	9
Campbell	Nov. 20	Υ	Υ	27:53	2-8	.250	1-2	.500	2-4	.500	3	2	5	1	1	0	0	7
vs. Missouri St.	Nov. 26	Υ	Υ	12:16	1-3	.333	0-2	.000	3-3	1.000	1	0	1	0	2	0	1	5
vs. UT-Martin	Nov. 27	Υ	Υ	21:17	3-6	.500	1-4	.250	0-0	.000	1	1	2	1	1	0	1	7
at Wisconsin	Dec. 1	Υ	Υ	21:23	2-5	.400	0-2	.000	0-1	.000	1	1	2	2	2	0	0	4
Tennessee	Dec. 5	Υ	Ν	21:18	1-2	.500	1-2	.000	0-0	.000	2	2	4	2	1	0	1	3
at Liberty	Dec. 7	Υ	Ν	18:43	2-6	.333	1-4	.250	3-4	.750	0	1	1	0	2	1	1	8
Radford	Dec. 12	Υ	Υ	16:45	1-2	.500	1-2	.500	0-0	.000	1	2	3	2	0	0	0	3
at Florida State*	Dec. 19	Υ	Ν	2:19	0-0	.000	0-0	.000	0-0	.000	0	0	0	0	0	0	0	0
Duke*	Dec. 30	Υ	N	11:49	0-1	.000	0-1	.000	0-0	.000	0	2	2	1	1	0	0	0
at Wake Forest*	Jan. 2	Υ	Ν	22:40	0-3	.000	0-2	.000	2-2	1.000	1	4	5	1	1	0	2	2
at North Carolina*	Jan. 9	Υ	Ν	20:05	1-10	.100	1-4	.250	3-4	.750	2	3	5	2	1	0	1	6
at Duke*	Jan. 13	Υ	Ν	3:59	0-2	.000	0-1	.000	0-0	.000	1	0	1	0	0	0	0	0
Virginia*	Jan. 18	Υ	Ν	3:01	0-1	.000	0-1	.000	0-0	.000	0	0	0	0	1	0	0	0
Pitt*	Jan. 20	Υ	Ν	4:55	0-0	.000	0-0	.000	0-0	.000	0	0	0	0	0	0	0	0
at NC State*	Jan. 23	Υ	Ν	10:01	0-1	.000	0-1	.000	2-2	1.000	1	2	3	0	0	0	0	2
at Virginia*	Jan. 27	Υ	N	18:38	3-6	.500	0-1	.000	1-4	.250	4	1	5	0	1	1	1	7
at Notre Dame*	Feb. 3	Υ	Ν	26:20	3-5	.600	2-4	.500	0-0	.000	0	1	1	1	2	0	0	8
Boston College*	Feb. 6	Υ	Ν	8:53	0-1	.000	0-0	.000	2-2	1.000	2	1	3	0	2	0	0	2
Clemson*	Feb. 8	Υ	N	2:42	0-2	.000	0-2	.000	0-0	.000	0	0	0	0	0	0	0	0
Georgia Tech*	Feb. 10	Υ	Ν	5:23	0-0	.000	0-0	.000	0-0	.000	1	2	3	0	0	0	0	0
North Carolina*	Feb. 13																	
at Syracuse*	Feb. 17																	
at Louisville*	Feb. 20																	
Miami*	Feb. 24																	
NC State*	Feb. 27																	

PRODUCTION TRACKER

	This Season	VT Career
Scored 10+ Points	1	Same
Scored 20+ Points	0	Same
Scored 30+ Points	0	Same
Led Tech in Scoring	0	Same
Made 5+ 3FGs	0	Same
Led Tech in 3FGM	1	Same
Shot over 40% on 3FG	4	Same
Had a Double-Double	0	Same
Had 5+ Assists	0	Same
Had Multiple Steals	1	Same



	GP-GS	MIN	AVG	FG-FGA	FG%	3FG-FGA	3FG%	FT-FTA	FT%	OFF-DEF-TOT	AVG	AST	AVG	TO	BLK	STL	PTS	AVG
2016-17	22-3	222	10.1	16-50	.320	7-28	.250	7-10	.700	17-7-24	1.1	10	0.5	24	2	4	46	2.1
2017-18	0-0	0.0	0.0	0-0	.000	0-0	.000	0-0	.000	0-0-0	0.0	0	0.0	0	0	0	0	0.0
2018-19	32-32	862	26.9	122-296	.412	64-172	.372	89-118	.754	49-71-120	3.8	31	0.9	74	12	31	397	12.4
2019-20	31-27	902	29.1	118-328	.360	53-174	.305	71-87	.816	48-100-148	4.8	42	1.3	75	6	23	360	11.6
2020-21	27-27	692	25.6	139-277	.502	54-138	.391	64-74	.865	41-94-135	5.0	36	1.3	46	4	20	396	14.7
2021-22	24-6	367	16.6	31-90	.344	12-50	.240	22-30	.733	28-34-62	2.6	20	1.3	22	3	8	96	4.2
TOTAL	136-96	3045	23.6	426-1041	.409	190-562	.338	253-319	.793	183-306-489	3.6	139	1.1	241	27	86	1295	9.6



Season

Career 10 (3x), last vs. Norfolk St (12/15/19)

REBOUNDSSeason

Career 9, vs. Oklahoma State (1/16/21)

ASSISTS

Season -

2, vs. James Madison (12/13/20)

Career **BLOCKS**

Season

Career 3 (3x), last at low St. (2/29/20)

STEALS

Season

Career 2, vs. Michigan State (12/21/19)

MINUTES

Season -Career -

FIELD GOALS MADE

Season -

Career 5 (2x), last vs. New Mexico (11/29/19)

FIELD GOALS ATTEMPTED

Season

Career 8, vs. Saint Francis (11/7/19)

3-PT. FIELD GOALS MADE

Season -Career -

3-PT. FIELD GOALS ATTEMPTED

Season -Career -

FREE THROWS MADE

Season -Career 2 (4x)

FREE THROWS ATTEMPTED

Season

Career 3, vs. James Madison (12/13/20)

NICKNAME

• Known around the program as "Ro"

2021-22 (R-SOPHOMORE)

• Will not feature this season as she rehabs from a knee injury suffered in the summer of 2021.

PRIOR TO TECH

Norris, a 6-foot-5 center from Stafford, Virginia, played for three seasons at West Virginia where she featured in 39 games, starting 11 times.

"I chose Virginia Tech because I believe they have the ability to get me to where I need to be," Norris said of her commitment. "It's a family atmosphere and I'm excited to get started."

This past season, she suited up 13 times for the Mountaineers scoring 42 points and pulling down 46 rebounds. She also posted 11 blocks in limited action.

For her WVU career, Norris averaged 3.4 points, shooting 53.7% and had 4.0 rebounds per contest.

During her prep career, Norris was rated the No. 70 overall recruit in the 2018 HoopGurlz Recruiting rankings and 15th for post players.

2021-22 GAME-BY-GAME STATS

OPPONENT	DATE	GP	GS	MIN	FG-FGA	PCT	3FG-FGA	PCT	FT-FTA	PCT	OFF	DEF	TOT	Α	T/O	BLK	STL	PTS
Davidson	Nov. 9	Ν	Ν	DNP														
at George Wash	Nov. 11	N	N	DNP														
at George Mason	Nov. 14	N	N	DNP														
Coppin State	Nov. 17	Ν	N	DNP														
Campbell	Nov. 20	N	N	DNP														
vs. Missouri St.	Nov. 26	Ν	N	DNP														
vs. UT-Martin	Nov. 27	Ν	N	DNP														
at Wisconsin	Dec. 1	N	N	DNP														
Tennessee	Dec. 5	N	N	DNP														
at Liberty	Dec. 7	N	N	DNP														
Radford	Dec. 12	Ν	N	DNP														
at Florida State*	Dec. 19	N	N	DNP														
Duke*	Dec. 30	Ν	N	DNP														
at Wake Forest*	Jan. 2	Ν	N	DNP														
at North Carolina*	Jan. 9	Ν	N	DNP														
at Duke*	Jan. 13	Ν	N	DNP														
Virginia*	Jan. 18	N	N	DNP														
Pitt*	Jan. 20	Ν	Ν	DNP														
at NC State*	Jan. 23	Ν	N	DNP														
at Virginia*	Jan. 27	Ν	N	DNP														
at Notre Dame*	Feb. 3	N	N	DNP														
Boston College*	Feb. 6	Ν	N	DNP														
Clemson*	Feb. 8	Ν	N	DNP														
Georgia Tech*	Feb. 10	N	N	DNP														
North Carolina*	Feb. 13																	
at Syracuse*	Feb. 17																	
at Louisville*	Feb. 20																	
Miami*	Feb. 24																	
NC State*	Feb. 27																	

This Season VT Career

PRODUCTION TRACKER

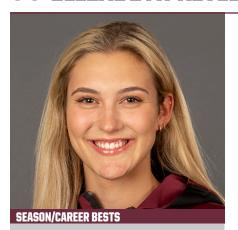
Scored 10+ Points	-	-
Scored 20+ Points	-	-
Scored 30+ Points	-	-
Led Tech in Scoring	-	-
Made 5+ 3FGs	-	-
Led Tech in 3FGM	-	-
Shot over 40% on 3FG	-	-
Had a Double-Double	-	-
Had 5+ Assists	-	-
Had Multiple Steals	-	-



	GP-GS	MIN	AVG	FG-FGA	FG%	3FG-FGA	3FG%	FT-FTA	FT%	OFF-DEF-TOT	AVG	AST	AVG	TO	BLK	STL	PTS	AVG
2018-19	0-0	0.0	0.0	0-0	.000	0-0	.000	0-0	.000	0-0-0	0.0	0	0.0	0	0	0	0	0.0
2019-20	26-9	429	16.5	40-72	.556	0-0	.000	11-19	.579	29-81-110	4.2	2	0.1	36	31	6	91	3.5
2020-21	13-2	177	13.6	18-36	.500	0-0	.000	6-13	.462	15-31-46	3.5	4	0.3	12	11	3	42	3.2
2021-22	0-0	0	0.0	0-0	.000	0-0	.000	0-0	.000	0-0-0	0.0	0	0.0	0	0	0	0	0.0
TOTAL	39-11	608	15.6	58-108	.537	0-0	.000	17-32	.531	44-112-156	4.0	6	0.2	48	42	9	133	3.4

33 ELIZABETH KITLEY

JUNIOR Center | 6-6 Summerfield, NC (Northwest Guilford)



POINTS

Season 34 (2x), last at FSU (12/19/21) Career 34 (2x), last at FSU (12/19/21)

REBOUNDS

Season 18, at Wake Forest (1/2/22) Career 21, vs. Wake Forest (1/17/21)

ASSISTS

Season 4, at George Mason (11/14/21) Career 6, vs. Pitt (12/10/21)

BLOCKS

Season 6 (2x), last vs. Virginia (1/18/22) Career 8, at Notre Dame (2/20/20)

STEALS

Season 2 vs. Missouri State (11/26/21) Career 3 (10x), last vs. Louisville (1/7/20)

MINUTES

Season 40, vs. Tennessee (12/5/21) Career 43, vs. NC State (1/28/21)

FIELD GOALS MADE

Season 17, at George Wash. (11/11/21) Career 17, at George Wash. (11/11/21)

FIELD GOALS ATTEMPTED

Season 21, at George Wash. (11/11/21) Career 22, at NC State (1/24/21)

3-PT. FIELD GOALS MADE

Season 1, vs. Campbell (11/20/21) Career 1 (5x), last vs. Campbell (11/20/21)

3-PT. FIELD GOALS ATTEMPTED

Season 2, at Notre Dame 2/3/22)
Career 2 (2x), last at ND Irish (2/3/22)

FREE THROWS MADE

Season 11, vs. Boston College (2/6/22) Career 11, vs. Boston College (2/6/22)

FREE THROWS ATTEMPTED

Season 12, vs. Boston College (2/6/22) Career 12, vs. Boston College (2/6/22)

NICKNAME

• Known around the program as "Liz"

CAREER HONORS

- Second in VT history in double-doubles (29)
- Naismith Defensive Player of the Year Watch List
- On the Lisa Leslie Award Watch List
- Preseason All-ACC, Wooden Award Watch List
- 2021 First Team All-ACC
- 2021 finalist for the Lisa Leslie Award
- 2021 VaSID Player of the Year
- 2021 ACC All-Tournament Team second team
- 2020 ACC Freshman of the Year
- ACC All-Academic Team 2020, 2021
- Three-time ACC Freshman of the Week (Nov. 11, Feb. 17, Feb. 24)
- Set the program record with a .573 FG% for an ACC season and 41 blocks

MISC. NOTE HEADING INTO THE SEASON

 In good company, Liz is one of two returning P5 players to average 18 points, 10 rebounds and shoot 53% from the field (Michigan's Naz Hillman).

2020-21 (SOPHOMORE)

- Led the Hokies in scoring at 18.2 points per game and averaged 10.4 rebounds.
- Registered 12 double-doubles, the most in the ACC and was amongst the league leaders in points, rebounds, blocks, free throws and field goal percentage. Kitley was one of two ACC athletes to record a 20-rebound game and was the only one to score 30 points twice.

PERSONAL

• Born on Sept. 17, Kitley is the daughter of Ralph and Loretta Kitley.

2021-22 GAME-BY-GAME STATS

OPPONENT	DATE	GP	GS	MIN	FG-FGA	PCT	3FG-FGA	PCT	FT-FTA	PCT	OFF	DEF	TOT	Α	T/O	BLK	STL	PTS
Davidson	Nov. 9	Υ	Υ	30:27	3-11	.272	0-0	.000	0-4	.000	3	7	10	1	0	6	0	6
at George Wash	Nov. 11	Υ	Υ	27:08	17-21	.809	0-0	.000	0-0	.000	4	5	9	3	1	2	0	34
at George Mason	Nov. 14	Υ	Υ	32:06	11-17	.647	0-0	.000	1-2	.500	0	10	10	4	1	4	0	23
Coppin State	Nov. 17	Υ	Υ	23:06	6-10	.600	0-0	.000	1-2	.500	6	7	13	1	0	4	0	13
Campbell	Nov. 20	Υ	Υ	24:43	12-17	.705	1-1	1.000	3-4	.750	4	3	7	2	3	2	1	28
vs. Missouri St.	Nov. 26	Υ	Υ	38:42	10-18	.555	0-0	.000	1-6	.166	3	6	9	3	4	2	2	21
vs. UT-Martin	Nov. 27	Υ	Υ	38:16	9-13	.692	0-0	.000	1-3	.333	7	7	14	2	2	5	1	19
at Wisconsin	Dec. 1	Υ	Υ	26:53	5-8	.625	0-0	.000	3-6	.500	1	2	3	3	5	1	0	13
Tennessee	Dec. 5	Υ	Υ	40:00	1-12	.083	0-1	.000	2-6	.333	1	8	9	2	3	3	2	4
at Liberty	Dec. 7	Υ	Υ	32:59	3-7	.428	0-0	.000	1-2	.500	3	4	7	0	2	2	0	7
Radford	Dec. 12	Υ	Υ	31:30	10-16	.625	0-0	.000	2-4	.500	3	7	10	0	0	3	1	22
at Florida State*	Dec. 19	Υ	Υ	36:25	13-19	.684	0-0	.000	8-10	.800	5	8	13	1	0	4	0	34
Duke*	Dec. 30	Υ	Υ	35:45	9-18	.500	0-0	.000	9-9	1.000	4	9	13	0	1	3	0	27
at Wake Forest*	Jan. 2	Υ	Υ	38:51	5-12	.416	0-0	.000	3-4	.750	4	14	18	1	3	5	0	13
at North Carolina*	Jan. 9	Υ	Υ	36:30	6-13	.461	0-0	.000	2-2	1.000	4	13	17	0	5	1	0	14
at Duke*	Jan. 13	Υ	Υ	38:10	8-19	.421	0-1	.000	3-5	.600	4	8	12	2	2	2	2	19
Virginia*	Jan. 18	Υ	Υ	38:35	10-18	.550	0-0	.000	4-4	1.000	3	7	10	2	2	6	1	24
Pitt*	Jan. 20	Υ	Υ	35:09	10-17	.588	0-1	.000	7-7	1.000	0	7	7	4	2	0	0	27
at NC State*	Jan. 23	Υ	Υ	37:15	3-13	.230	0-0	.000	2-2	1.000	1	7	8	2	2	2	1	8
at Virginia*	Jan. 27	Υ	Υ	8:11	2-5	.400	0-0	.000	2-2	1.000	2	3	5	3	0	2	0	6
at Notre Dame*	Feb. 3	Υ	Υ	30:46	3-10	.300	0-2	.000	2-2	1.000	2	10	12	0	2	3	0	8
Boston College*	Feb. 6	Υ	Υ	33:42	8-13	.615	0-0	.000	11-12	.916	2	13	15	0	4	1	1	27
Clemson*	Feb. 8	Υ	Υ	29:33	0-2	.000	0-0	.000	2-2	1.000	3	5	8	1	3	0	1	2
Georgia Tech*	Feb. 10	Υ	Υ	37:37	9-20	.450	0-0	.000	0-0	.000	0	5	5	0	3	0	2	18
North Carolina*	Feb. 13																	
at Syracuse*	Feb. 17																	
at Louisville*	Feb. 20																	
Miami*	Feb. 24																	
NC State*	Feb. 27																	

PRODUCTION TRACKER

	This Season	Career
Scored 10+ Points	19	58
Scored 20+ Points	10	21
Scored 30+ Points	2	4
Led Tech in Scoring	13	34
Had 10+ Rebounds	13	33
Led Tech in Rebounds	17	45
Shot over 50% on FG	13	48
Had a Double-Double	11	30
Had 5+ Assists	0	1
Had Multiple Blocks	18	36



	GP-GS	MIN	AVG	FG-FGA	FG%	3FG-FGA	3FG%	FT-FTA	FT%	OFF-DEF-TOT	AVG	AST	AVG	TO	BLK	STL	PTS	AVG
2019-20	30-30	802	26.7	154-274	.562	1-5	.200	66-99	.667	64-162-226	7.5	22	0.7	65	63	6	375	12.5
2020-21	25-25	892	35.7	180-339	.531	3-7	.429	92-118	.780	61-198-259	10.4	49	2.0	69	47	13	455	18.2
2021-22	24-24	782	32.4	173-329	.525	1-6	.167	70-100	.700	69-175-244	10.1	37	1.6	50	64	15	417	17.4
TOTAL	79-79	2477	31.2	507-942	.540	5-18	.277	228-317	.719	194-535-729	9.3	108	1.4	184	174	34	1247	15.8

35 TAYLOR GEIMAN



POINTS

Season 3, vs. Duke (12/30/21) Career 11, vs. Wichita State (12/21/19)

REBOUNDS

Season 4, vs. Coppin St. (11/17/21) Career 7 (3x), last at Clemson (2/25/21)

ASSISTS

Season 3, vs. Radford (12/12/21) Career 3 (2x), last vs. Radford (12/12/21)

BLOCKS

Season 2, vs. Davidson (11/9/21) Career 3, at Monmouth (12/12/17)

STEALS

Season 1 (2x), last vs. Duke (12/30/21) Career 3 (10x), last vs. Louisville (1/7/20)

MINUTES

Season 16, vs. Coppin St. (11/17/21) Career 22, vs. App State (12/4/21)

FIELD GOALS MADE

Season 1 (2x), last vs. Duke (12/30/21) Career 4, vs. Wichita State (12/21/19)

FIELD GOALS ATTEMPTED

Season 2 (2x), last vs. Radford (12/12/21) Career 6, vs. Wichita State (12/21/19)

3-PT. FIELD GOALS MADE

Season 1, vs. Duke (12/30/21) Career 3, vs. Wichita State (12/21/19)

3-PT. FIELD GOALS ATTEMPTED

Season 2, vs. Radford (12/12/21) Career 5, vs. Wichita State (12/21/19)

FREE THROWS MADE

Season 2, vs. Radford (12/12/21) Career 3, vs. Belmont (11/30/19)

FREE THROWS ATTEMPTED

Season 2 (3x), last vs. Radford (12/12/21) Career 4, vs. Belmont (11/30/19)

2021-22 (JUNIOR)

- Returned to the court after missing much of her sophomore season with an injury.
- Connected on a 3-point FG in the win over No.
 15 Duke.

2020-21 (SOPHOMORE)

- Played in the first eight games of the season before an injury sidelined her.
- Averaged 0.9 points, 1.8 rebounds and 1.3 assists.

2019-20 (FRESHMAN)

- Played in 11 games before her season was cut short due to injury.
- Averaged 2.1 points and 1.5 rebounds.

• Scored 11 points on 3-5 shooting beyond the arc in 20 minutes (all season highs) in the win over Wichita State at the Cogui Classic in Puerto Rico.

PERSONAL

- Born on Aug. 22, she is the daughter of Jeff and Shannon Geiman.
- Her brother Brock Geiman plays basketball at Christopher Newport.
- Her mother, Shannon, played basketball for West Virginia University.
- Geiman is majoring in biomedical engineering.

2021-22 GAME-BY-GAME STATS

OPPONENT	DATE	GP	GS	MIN	FG-FGA	PCT	3FG-FGA	PCT	FT-FTA	PCT	OFF	DEF	TOT	Α	T/O	BLK	STL	PTS
Davidson	Nov. 9	Υ	Ν	6:47	0-0	.000	0-0	.000	0-0	.000	0	0	0	0	0	2	1	0
at George Wash	Nov. 11	Υ	Ν	8:03	0-1	.000	0-0	.000	0-0	.000	0	1	1	0	0	0	0	0
at George Mason	Nov. 14	Υ	N	8:08	0-0	.000	0-0	.000	0-0	.000	0	0	0	0	0	0	0	0
Coppin State	Nov. 17	Υ	N	16:38	1-2	.500	0-1	.000	0-0	.000	2	2	4	1	2	1	0	2
Campbell	Nov. 20	Υ	N	8:53	0-1	.000	0-1	.000	1-2	.500	1	2	3	0	0	0	0	1
vs. Missouri St.	Nov. 26	Υ	N	3:45	0-1	.000	0-1	.000	0-2	.000	0	1	1	0	0	0	0	0
vs. UT-Martin	Nov. 27	N	N	DNP														
at Wisconsin	Dec. 1	N	N	DNP														
Tennessee	Dec. 5	N	N	DNP														
at Liberty	Dec. 7	Υ	N	2:06	0-0	.000	0-0	.000	0-0	.000	0	0	0	0	0	0	1	0
Radford	Dec. 12	Υ	N	6:10	0-2	.000	0-2	.000	2-2	1.000	0	1	1	3	0	0	0	2
at Florida State*	Dec. 19	N	N	DNP														
Duke*	Dec. 30	Υ	N	9:59	1-1	1.000	1-1	1.000	0-0	.000	0	0	0	1	0	0	1	3
at Wake Forest*	Jan. 2	N	N	DNP														
at North Carolina*	Jan. 9	N	N	4:43	0-0	.000	0-0	.000	.000	0-0	0	0	0	0	0	0	0	0
at Duke*	Jan. 13	N	N	DNP														
Virginia*	Jan. 18	N	N	DNP														
Pitt*	Jan. 20	N	N	DNP														
at NC State*	Jan. 23	N	N	DNP														
at Virginia*	Jan. 27	N	N	DNP														
at Notre Dame*	Feb. 3	N	N	DNP														
Boston College*	Feb. 6	N	N	DNP														
Clemson*	Feb. 8	N	N	DNP														
Georgia Tech*	Feb. 10	N	N	DNP														
North Carolina*	Feb. 13																	
at Syracuse*	Feb. 17																	
at Louisville*	Feb. 20																	
Miami*	Feb. 24																	
NC State*	Feb. 27																	

PRODUCTION TRACKER

	inis season	Career
Scored 10+ Points	0	1
Scored 20+ Points	0	0
Scored 30+ Points	0	0
Led Tech in Scoring	0	0
Made 5+ 3FGs	0	0
Led Tech in 3FGM	0	0
Shot over 40% on 3FG	1	4
Had a Double-Double	0	0
Had 5+ Assists	0	0
Had Multiple Steals	0	1



	GP-GS	MIN	AVG	FG-FGA	FG%	3FG-FGA	3FG%	FT-FTA	FT%	OFF-DEF-TOT	AVG	AST	AVG	TO	BLK	STL	PTS	AVG
2019-20	11-0	131	11.9	7-29	.241	6-23	.261	3-4	.750	5-12-17	1.5	6	0.5	10	2	6	23	2.1
2020-21	8-0	115	14.4	3-20	.150	1-17	.059	0-2	.000	5-9-14	1.8	10	1.3	8	1	1	7	0.9
2021-22	10-0	75	7.5	2-8	.250	1-7	.142	3-6	.500	3-7-10	1.2	5	0.2	2	3	3	8	0.8
TOTAL	29-0	326	11.2	12-57	.210	8-47	.170	6-12	.500	13-28-41	1.5	21	0.8	20	6	10	38	1.3

Home 10-1 74-23 Road 7-4 32-32 Neutral 1-1 12-10 In non-conference games 8-3 73-15 In ACC games 10-3 45-50 Won opening tip 11-4 63-23 Lost opening tip 7-2 56-42 After a win 12-4 82-35 After a loss 5-1 31-29 Longest win streak 2 games 15 Longest losing streak 2 games 11 When scoring first 15-3 76-34 Opponent scores first 3-3 42-30 Leading after 1st quarter 17-2 86-27 Trailing after 1st quarter 17-2 86-27 Trailing after 1st quarter 0-1 9-3 Leading at halftime 17-0 95-16 Trailing at halftime 17-0 95-16 Trailing after 3rd quarter 17-1 105-11 Trailing after 3rd quarter 17-1 105-11 Trailing after 3rd quarter	THE HOKIES UNDER BROOKS	2021-22	VT CAREER
Neutral 1-1 12-10 In non-conference games 8-3 73-15 In ACC games 10-3 45-50 Won opening tip 11-4 63-23 Lost opening tip 7-2 56-42 After a win 12-4 82-35 After a loss 5-1 31-29 Longest win streak 5 games 15 Longest losing streak 2 games 11 When scoring first 15-3 76-34 Opponent scores first 3-3 42-30 Leading after 1st quarter 17-2 86-27 Trailing after 1st quarter 17-2 86-27 Trailing after 1st quarter 1-3 24-34 Tied after first quarter 0-1 9-3 Leading at halftime 17-0 95-16 Trailing at halftime 17-0 95-16 Trailing after 3rd quarter 17-1 105-11 Trailing after 3rd quarter 17-1 105-11 Trailing after 3rd quarter 1-0 3-2 W	Home	10-1	74-23
In non-conference games 8-3 73-15 In ACC games 10-3 45-50 Won opening tip 11-4 63-23 Lost opening tip 7-2 56-42 After a win 12-4 82-35 After a loss 5-1 31-29 Longest win streak 5 games 15 Longest losing streak 2 games 11 When scoring first 15-3 76-34 Opponent scores first 3-3 42-30 Leading after Ist quarter 17-2 86-27 Trailing after Ist quarter 1-3 24-34 Tied after first quarter 0-1 9-3 Leading at halftime 17-0 95-16 Trailing at halftime 1-6 22-44 Tied at halftime 0-0 2-4 Leading after 3rd quarter 17-1 105-11 Trailing after 3rd quarter 17-1 105-11 Trailing after 3rd quarter 1-0 3-2 When margin is 6-10 3-3 29-21 Whe	Road	7-4	32-32
In ACC games 10-3 45-50 Won opening tip 11-4 63-23 Lost opening tip 7-2 56-42 After a win 12-4 82-35 After a loss 5-1 31-29 Longest win streak 5 games 15 Longest losing streak 2 games 11 When scoring first 15-3 76-34 Opponent scores first 3-3 42-30 Leading after 1st quarter 17-2 86-27 Trailing after 1st quarter 1-3 24-34 Tied after first quarter 0-1 9-3 Leading after 1st quarter 1-6 22-44 Tied at halftime 1-6 22-4 When margin is 6-10 3-3 </td <td>Neutral</td> <td>1-1</td> <td>12-10</td>	Neutral	1-1	12-10
Won opening tip 11-4 63-23 Lost opening tip 7-2 56-42 After a win 12-4 82-35 After a loss 5-1 31-29 Longest win streak 5 games 15 Longest losing streak 2 games 11 When scoring first 15-3 76-34 Opponent scores first 3-3 42-30 Leading after 1st quarter 17-2 86-27 Trailing after 1st quarter 1-3 24-34 Tied after first quarter 0-1 9-3 Leading at halftime 17-0 95-16 Trailing at halftime 1-6 22-44 Tied at halftime 0-0 2-4 Leading after 3rd quarter 17-1 105-11 Trailing after 3rd quarter 17-1 105-11 Trailing after 3rd quarter 1-0 3-2 When margin is 6-10 3-3 29-21 When margin is 11-15 2-1 18-6 When margin is 21+ 9-1 43-10 In	In non-conference games	8-3	73-15
Lost opening tip 7-2 56-42 After a win 12-4 82-35 After a loss 5-1 31-29 Longest win streak 5 games 15 Longest losing streak 2 games 11 When scoring first 15-3 76-34 Opponent scores first 3-3 42-30 Leading after 1st quarter 17-2 86-27 Trailing after 1st quarter 1-3 24-34 Tied after first quarter 0-1 9-3 Leading at halftime 17-0 95-16 Trailing at halftime 1-6 22-44 Tied at halftime 0-0 2-4 Leading after 3rd quarter 17-1 105-11 Trailing after 3rd quarter 1-0 3-2 When margin is 5-5 1-0 13-20 When margin is 6-10 3-3 29-21 When margin is 10-20 3-1 16-8 When margin is 12+ 9-1 43-10 In OT games 0-0 3-3 FG made		10-3	45-50
Lost opening tip 7-2 56-42 After a win 12-4 82-35 After a loss 5-1 31-29 Longest win streak 5 games 15 Longest losing streak 2 games 11 When scoring first 15-3 76-34 Opponent scores first 3-3 42-30 Leading after 1st quarter 17-2 86-27 Trailing after 1st quarter 1-3 24-34 Tied after first quarter 0-1 9-3 Leading at halftime 17-0 95-16 Trailing at halftime 1-6 22-44 Tied at halftime 0-0 2-4 Leading after 3rd quarter 17-1 105-11 Trailing after 3rd quarter 1-0 3-2 When margin is 5-5 1-0 13-20 When margin is 6-10 3-3 29-21 When margin is 10-20 3-1 16-8 When margin is 12+ 9-1 43-10 In OT games 0-0 3-3 FG made		11-4	
After a win 12-4 82-35 After a loss 5-1 31-29 Longest win streak 5 games 15 Longest losing streak 2 games 11 When scoring first 15-3 76-34 Opponent scores first 3-3 42-30 Leading after 1st quarter 17-2 86-27 Trailing after 1st quarter 1-3 24-34 Tied after first quarter 0-1 9-3 Leading at halftime 17-0 95-16 Trailing at halftime 1-6 22-44 Tied at halftime 0-0 2-4 Leading after 3rd quarter 17-1 105-11 Trailing after 3rd quarter 0-5 12-48 Tied after 3rd quarter 1-0 3-2 When margin is 6-10 3-3 29-21 When margin is 18-5 1-0 13-20 When margin is 16-20 3-1 16-8 When margin is 21+ 9-1 43-10 In OT games 0-0 3-3 FG made			
After a loss 5-1 31-29 Longest win streak 5 games 15 Longest losing streak 2 games 11 When scoring first 15-3 76-34 Opponent scores first 3-3 42-30 Leading after 1st quarter 17-2 86-27 Trailing after 1st quarter 1-3 24-34 Tied after first quarter 0-1 9-3 Leading at halftime 17-0 95-16 Trailing at halftime 1-6 22-44 Tied at halftime 0-0 2-4 Leading after 3rd quarter 17-1 105-11 Trailing after 3rd quarter 1-0 3-2 When margin is <5		12-4	
Longest losing streak 5 games 15 Longest losing streak 2 games 11 When scoring first 15-3 76-34 Opponent scores first 3-3 42-30 Leading after 1st quarter 17-2 86-27 Trailing after 1st quarter 1-3 24-34 Tied after first quarter 0-1 9-3 Leading aft halftime 17-0 95-16 Trailing at halftime 1-6 22-44 Tied at halftime 0-0 2-4 Leading after 3rd quarter 17-1 105-11 Trailing after 3rd quarter 1-0 3-2 When margin is 5-1 1-0 3-2 When margin is 6-10 3-3 29-21 When margin is 11-15 2-1 18-6 When margin is 16-20 3-1 16-8 When margin is 21+ 9-1 43-10 In OT games 0-0 3-3 HIGHS AND LOWS 2021-22 VICAREER FG attempts 36 44 FG attempts		_	
Longest losing streak 2 games 11 When scoring first 15-3 76-34 Opponent scores first 3-3 42-30 Leading after 1st quarter 17-2 86-27 Trailing after 1st quarter 1-3 24-34 Tied after first quarter 0-1 9-3 Leading at halftime 17-0 95-16 Trailing at halftime 1-6 22-44 Tied at halftime 0-0 2-4 Leading after 3rd quarter 17-1 105-11 Trailing after 3rd quarter 1-0 3-2 When margin is 5-10 3-3 29-21 When margin is 6-10 3-3 29-21 When margin is 11-15 2-1 18-6 When margin is 16-20 3-1 16-8 When margin is 21+ 9-1 43-10 In OT games 0-0 3-3 FG attempts 69 76 3FG made 15 18 3FG attempts 34 39 FT made 31		5 games	
When scoring first 15-3 76-34 Opponent scores first 3-3 42-30 Leading after 1st quarter 17-2 86-27 Trailing after 1st quarter 1-3 24-34 Tied after first quarter 0-1 9-3 Leading at halftime 17-0 95-16 Trailing at halftime 1-6 22-44 Tied at halftime 0-0 2-4 Leading after 3rd quarter 17-1 105-11 Trailing after 3rd quarter 0-5 12-48 Tied after 3rd quarter 1-0 3-2 When margin is 5-10 3-3 29-21 When margin is 6-10 3-3 29-21 When margin is 11-15 2-1 18-6 When margin is 16-20 3-1 16-8 When margin is 21+ 9-1 43-10 In OT games 0-0 3-3 FG made 36 44 FG attempts 36 44 FG attempts 34 39 FT made 31 <			
Opponent scores first 3-3 42-30 Leading after 1st quarter 17-2 86-27 Trailing after 1st quarter 1-3 24-34 Tied after first quarter 0-1 9-3 Leading at halftime 17-0 95-16 Trailing at halftime 1-6 22-44 Tied at halftime 0-0 2-4 Leading after 3rd quarter 17-1 105-11 Trailing after 3rd quarter 1-0 3-2 When margin is 4-10 3-3 29-21 When margin is 6-10 3-3 29-21 When margin is 11-15 2-1 18-6 When margin is 16-20 3-1 16-8 When margin is 21+ 9-1 43-10 In OT games 0-0 3-3 HIGHS AND LOWS 2021-22 VTCAREER FG made 36 44 FG attempts 69 76 3FG made 15 18 3FG attempts 34 39 FT made 31 31			
Leading after 1st quarter 17-2 86-27 Trailing after 1st quarter 1-3 24-34 Tied after first quarter 0-1 9-3 Leading at halftime 17-0 95-16 Trailing at halftime 1-6 22-44 Tied at halftime 0-0 2-4 Leading after 3rd quarter 17-1 105-11 Trailing after 3rd quarter 1-0 3-2 When margin is <5			
Trailing after 1st quarter 1-3 24-34 Tied after first quarter 0-1 9-3 Leading at halftime 17-0 95-16 Trailing at halftime 1-6 22-44 Tied at halftime 0-0 2-4 Leading after 3rd quarter 17-1 105-11 Trailing after 3rd quarter 0-5 12-48 Tied after 3rd quarter 1-0 3-2 When margin is <5			
Tied after first quarter 0-1 9-3 Leading at halftime 17-0 95-16 Trailing at halftime 1-6 22-44 Tied at halftime 0-0 2-4 Leading after 3rd quarter 17-1 105-11 Trailing after 3rd quarter 0-5 12-48 Tied after 3rd quarter 1-0 3-2 When margin is <5			
Leading at halftime 17-0 95-16 Trailing at halftime 1-6 22-44 Tied at halftime 0-0 2-4 Leading after 3rd quarter 17-1 105-11 Trailing after 3rd quarter 0-5 12-48 Tied after 3rd quarter 1-0 3-2 When margin is <5			
Trailing at halftime 1-6 22-44 Tied at halftime 0-0 2-4 Leading after 3rd quarter 17-1 105-11 Trailing after 3rd quarter 1-0 3-2 When margin is <5	-		
Tied at halftime 0-0 2-4 Leading after 3rd quarter 17-1 105-11 Trailing after 3rd quarter 1-0 3-2 Tied after 3rd quarter 1-0 3-2 When margin is <5			
Leading after 3rd quarter 17-1 105-11 Trailing after 3rd quarter 0-5 12-48 Tied after 3rd quarter 1-0 3-2 When margin is <5		_	
Trailing after 3rd quarter 0-5 12-48 Tied after 3rd quarter 1-0 3-2 When margin is <5			
Tied after 3rd quarter 1-0 3-2 When margin is <5			
When margin is <5			
When margin is 6-10 3-3 29-21 When margin is 11-15 2-1 18-6 When margin is 16-20 3-1 16-8 When margin is 21+ 9-1 43-10 In OT games 0-0 3-3 HIGHS AND LOWS 2021-22 VTCAREER FG made 36 44 FG attempts 69 76 3FG made 15 18 3FG attempts 34 39 FT made 31 31 FT attempts 33 40 Rebounds 55 56 Assists 24 28 Steals 6 14 Blocks 8 10 Turnovers 21 28 Largest halftime lead 30 37 Largest halftime deficit 18 27 Most points scored in a half 17 9 Most points scored 92 105 Fewest points scored 40 27 <td< td=""><td></td><td></td><td></td></td<>			
When margin is 11-15 2-1 18-6 When margin is 16-20 3-1 16-8 When margin is 21+ 9-1 43-10 In OT games 0-0 3-3 HIGHS AND LOWS 2021-22 VTCAREER FG made 36 44 FG attempts 69 76 3FG made 15 18 3FG attempts 34 39 FT made 31 31 FT attempts 33 40 Rebounds 55 56 Assists 24 28 Steals 6 14 Blocks 8 10 Turnovers 21 28 Largest halftime lead 30 37 Largest halftime deficit 18 27 Most pointst scored in a half 49 60 Fewest points scored 92 105 Fewest points scored 40 27 Opp most points scored 76 107			
When margin is 16-20 3-1 16-8 When margin is 21+ 9-1 43-10 In OT games 0-0 3-3 HIGHS AND LOWS 2021-22 VTCAREER FG made 36 44 FG attempts 69 76 3FG made 15 18 3FG attempts 34 39 FT made 31 31 FT attempts 33 40 Rebounds 55 56 Assists 24 28 Steals 6 14 Blocks 8 10 Turnovers 21 28 Largest halftime lead 30 37 Largest halftime deficit 18 27 Most pointst scored in a half 49 60 Fewest points scored in a half 17 9 Most points points scored 92 105 Fewest points scored 40 27 Opp most points scored 76 107 <			
When margin is 21+ 9-1 43-10 In OT games 0-0 3-3 HIGHS AND LOWS 2021-22 VTCAREER FG made 36 44 FG attempts 69 76 3FG made 15 18 3FG attempts 34 39 FT made 31 31 FT attempts 33 40 Rebounds 55 56 Assists 24 28 Steals 6 14 Blocks 8 10 Turnovers 21 28 Largest halftime lead 30 37 Largest halftime deficit 18 27 Most pointst scored in a half 49 60 Fewest points scored in a half 17 9 Most points scored 92 105 Fewest points scored 40 27 Opp most points scored 76 107 Opp fewest points scoring quarter 29 39			
In OT games 0-0 3-3 HIGHS AND LOWS 2021-22 VTCAREER FG made 36 44 FG attempts 69 76 3FG made 15 18 3FG attempts 34 39 FT made 31 31 FT attempts 33 40 Rebounds 55 56 Assists 24 28 Steals 6 14 Blocks 8 10 Turnovers 21 28 Largest halftime lead 30 37 Largest halftime deficit 18 27 Most points scored in a half 49 60 Fewest points scored in a half 17 9 Most points scored 92 105 Fewest points scored 40 27 Opp most points scored 76 107 Opp fewest points scored 32 32 Highest scoring quarter 29 39		3-1	
HIGHS AND LOWS 2021-22 VTCAREER FG made 36 44 FG attempts 69 76 3FG made 15 18 3FG attempts 34 39 FT made 31 31 FT attempts 33 40 Rebounds 55 56 Assists 24 28 Steals 6 14 Blocks 8 10 Turnovers 21 28 Largest halftime lead 30 37 Largest halftime deficit 18 27 Most pointst scored in a half 49 60 Fewest points scored in a half 17 9 Most points scored 92 105 Fewest points scored 40 27 Opp most points scored 76 107 Opp fewest points scored 32 32 Highest scoring quarter 29 39 Lowest scoring quarter 5 2 <td></td> <td>9-1</td> <td></td>		9-1	
FG made 36 44 FG attempts 69 76 3FG made 15 18 3FG attempts 34 39 FT made 31 31 FT attempts 33 40 Rebounds 55 56 Assists 24 28 Steals 6 14 Blocks 8 10 Turnovers 21 28 Largest halftime lead 30 37 Largest halftime deficit 18 27 Most pointst scored in a half 49 60 Fewest points scored in a half 17 9 Most points scored 92 105 Fewest points scored 40 27 Opp most points scored 76 107 Opp fewest points scored 32 32 Highest scoring quarter 29 39 Lowest scoring quarter 5 2	In OT games		
FG attempts 69 76 3FG made 15 18 3FG attempts 34 39 FT made 31 31 FT attempts 33 40 Rebounds 55 56 Assists 24 28 Steals 6 14 Blocks 8 10 Turnovers 21 28 Largest halftime lead 30 37 Largest halftime deficit 18 27 Most points scored in a half 49 60 Fewest points scored in a half 17 9 Most points scored 92 105 Fewest points scored 40 27 Opp most points scored 76 107 Opp fewest points scored 32 32 Highest scoring quarter 29 39 Lowest scoring quarter 5 2			VT CAREER
3FG made 15 18 3FG attempts 34 39 FT made 31 31 FT attempts 33 40 Rebounds 55 56 Assists 24 28 Steals 6 14 Blocks 8 10 Turnovers 21 28 Largest halftime lead 30 37 Largest halftime deficit 18 27 Most pointst scored in a half 49 60 Fewest points scored in a half 17 9 Most points scored 92 105 Fewest points scored 40 27 Opp most points scored 76 107 Opp fewest points scored 32 32 Highest scoring quarter 29 39 Lowest scoring quarter 5 2	FG made	36	44
3FG attempts 34 39 FT made 31 31 FT attempts 33 40 Rebounds 55 56 Assists 24 28 Steals 6 14 Blocks 8 10 Turnovers 21 28 Largest halftime lead 30 37 Largest halftime deficit 18 27 Most points scored in a half 49 60 Fewest points scored in a half 17 9 Most points scored 92 105 Fewest points scored 40 27 Opp most points scored 76 107 Opp fewest points scored 32 32 Highest scoring quarter 29 39 Lowest scoring quarter 5 2	FG attempts	69	76
FT made 31 31 FT attempts 33 40 Rebounds 55 56 Assists 24 28 Steals 6 14 Blocks 8 10 Turnovers 21 28 Largest halftime lead 30 37 Largest halftime deficit 18 27 Most pointst scored in a half 49 60 Fewest points scored in a half 17 9 Most points scored 92 105 Fewest points scored 40 27 Opp most points scored 76 107 Opp fewest points scored 32 32 Highest scoring quarter 29 39 Lowest scoring quarter 5 2	3FG made	15	18
FT attempts 33 40 Rebounds 55 56 Assists 24 28 Steals 6 14 Blocks 8 10 Turnovers 21 28 Largest halftime lead 30 37 Largest halftime deficit 18 27 Most points scored in a half 49 60 Fewest points scored in a half 17 9 Most points scored 92 105 Fewest points scored 40 27 Opp most points scored 76 107 Opp fewest points scored 32 32 Highest scoring quarter 29 39 Lowest scoring quarter 5 2	3FG attempts	34	39
Rebounds 55 56 Assists 24 28 Steals 6 14 Blocks 8 10 Turnovers 21 28 Largest halftime lead 30 37 Largest halftime deficit 18 27 Most points scored in a half 49 60 Fewest points scored in a half 17 9 Most points scored 92 105 Fewest points scored 40 27 Opp most points scored 76 107 Opp fewest points scored 32 32 Highest scoring quarter 29 39 Lowest scoring quarter 5 2	FT made	31	31
Assists 24 28 Steals 6 14 Blocks 8 10 Turnovers 21 28 Largest halftime lead 30 37 Largest halftime deficit 18 27 Most pointst scored in a half 49 60 Fewest points scored in a half 17 9 Most points scored 92 105 Fewest points scored 40 27 Opp most points scored 76 107 Opp fewest points scored 32 32 Highest scoring quarter 29 39 Lowest scoring quarter 5 2	FT attempts	33	40
Assists 24 28 Steals 6 14 Blocks 8 10 Turnovers 21 28 Largest halftime lead 30 37 Largest halftime deficit 18 27 Most pointst scored in a half 49 60 Fewest points scored in a half 17 9 Most points scored 92 105 Fewest points scored 40 27 Opp most points scored 76 107 Opp fewest points scored 32 32 Highest scoring quarter 29 39 Lowest scoring quarter 5 2	Rebounds	55	56
Blocks 8 10 Turnovers 21 28 Largest halftime lead 30 37 Largest halftime deficit 18 27 Most pointst scored in a half 49 60 Fewest points scored in a half 17 9 Most points scored 92 105 Fewest points scored 40 27 Opp most points scored 76 107 Opp fewest points scored 32 32 Highest scoring quarter 29 39 Lowest scoring quarter 5 2	Assists		28
Turnovers 21 28 Largest halftime lead 30 37 Largest halftime deficit 18 27 Most pointst scored in a half 49 60 Fewest points scored in a half 17 9 Most points scored 92 105 Fewest points scored 40 27 Opp most points scored 76 107 Opp fewest points scored 32 32 Highest scoring quarter 29 39 Lowest scoring quarter 5 2	Steals	6	14
Turnovers 21 28 Largest halftime lead 30 37 Largest halftime deficit 18 27 Most pointst scored in a half 49 60 Fewest points scored in a half 17 9 Most points scored 92 105 Fewest points scored 40 27 Opp most points scored 76 107 Opp fewest points scored 32 32 Highest scoring quarter 29 39 Lowest scoring quarter 5 2	Blocks		10
Largest halftime deficit1827Most pointst scored in a half4960Fewest points scored in a half179Most points scored92105Fewest points scored4027Opp most points scored76107Opp fewest points scored3232Highest scoring quarter2939Lowest scoring quarter52	Turnovers	21	28
Largest halftime deficit1827Most pointst scored in a half4960Fewest points scored in a half179Most points scored92105Fewest points scored4027Opp most points scored76107Opp fewest points scored3232Highest scoring quarter2939Lowest scoring quarter52	Largest halftime lead	30	37
Most pointst scored in a half4960Fewest points scored in a half179Most points scored92105Fewest points scored4027Opp most points scored76107Opp fewest points scored3232Highest scoring quarter2939Lowest scoring quarter52			
Fewest points scored in a half179Most points scored92105Fewest points scored4027Opp most points scored76107Opp fewest points scored3232Highest scoring quarter2939Lowest scoring quarter52			
Most points scored92105Fewest points scored4027Opp most points scored76107Opp fewest points scored3232Highest scoring quarter2939Lowest scoring quarter52			
Fewest points scored 40 27 Opp most points scored 76 107 Opp fewest points scored 32 32 Highest scoring quarter 29 39 Lowest scoring quarter 5 2		-	
Opp most points scored76107Opp fewest points scored3232Highest scoring quarter2939Lowest scoring quarter52			
Opp fewest points scored3232Highest scoring quarter2939Lowest scoring quarter52			
Highest scoring quarter2939Lowest scoring quarter52			
Lowest scoring quarter 5 2			
Opp nignest scoring quarter 22 32			
Opp lowest scoring quarter 4 4	Opp lowest scoring quarter	4	4



STARTING LINEUPS

W			
\circ	7		

8-3 Amoore, Sheppard, C. King, Baines, Kitley
4-1 Amoore, Sheppard, C. King, Lytle, Kitley
1-0 Amoore, Traylor, Sheppard, Lytle, Kitley
5-2 Amoore, Traylor, Sheppard, C. King, Kitley

Margin of Victory/Defeat

	1-5	6-10	11-15	16-20	20+
Wins	1	3	2	3	7
Losses	-	3	1	1	1

Most First Half Points

Virginia Tech 46 (3x last vs. Pitt 1/20/22)
Opponents 36 (vs. Missouri State 11/26/21)

Fewest First Half Points

Virginia Tech 17 (at UNC 1/9/22)
Opponents 12 (vs. Coppin St. 11/17/21)

Largest Halftime Lead

Virginia Tech 30 (vs. Coppin State 11/17/21)
Opponents 18 (at UNC 1/9/22)

Most Second Half Points

Virginia Tech 49 (vs. Radford 12/12/21) Opponents 40 (vs. Missouri State 11/26/21)

Fewest Second Half Points

Virginia Tech 21 (at Liberty 12/721) Opponents 11 (vs. Radford 12/12/21)

Largest Margin of Victory

Virginia Tech
Opponents

53 (vs. Coppin State 11/17/21)
25 (at UNC 1/9/22)

MISCELLANEOUS

Scored VT's 1st Points	Lead VT in scoring	Lead VT in rebounds	Lead VT in assists
Amoore (3x)	Amoore (3x)	Baines (5x)	Amoore (18x)
Baines (3x)	Baines (1x)	C. King (1x)	Baines (1x)
C. King (2x)	Kitley (13x)	Kitley (18x)	Kitley (2x)
Kitley (9x)	Sheppard (6x)	Sheppard (2x)	Sheppard (7x)
Lytle (1x)	Traylor (2x)		Traylor (2x)
Sheppard (3x)		10+ Rebounds	Gregg (1x)
Traylor (3x)	10+ Points	Baines (5x)	
	Amoore (13x)	Kitley (13x)	5+ Assists
	Baines (3x)		Amoore (9x)
First Off VT Bench	C. King (4x)	15+ Rebounds	Sheppard (2x)
Baines (8x)	Kitley (17x)	Baines (1x)	
Geiman (1x)	Lytle (1x)	Kitley (2x)	10+ Assists
Gregg (6x)	Sheppard (16x)		-
Lytle (7x)	Traylor (14x)	20+ Rebounds	
Traylor (12x)		-	Lead VT in steals
	20+ Points		Amoore (12x)
Double-Doubles	Amoore (3x)	Lead VT in blocks	Baines (3x)
Kitley (11x)	Baines (1x)	Baines (3x)	Geiman (1x)
Baines (2x)	Kitley (10x)	Kitley (18x)	Gregg (1x)
	Sheppard (3x)		C. King (4x)
		5+ Blocks	Kitley (6x)
	30+ Points	Kitley (4x)	Sheppard (9x)
	Kitley (2x)		Traylor (4x)
	Sheppard (1x)		Lytle (1)

2021-22 VIRGINIA TECH SINGLE GAME SUPERLATIVES BY CATEGORY

	TOTAL	PLAYER	GAME
POINTS	34	Elizabeth Kitley	at George Washington (11/11/21)
REBOUNDS	13	Elizabeth Kitley	vs. Coppin State (11/17/21)
ASSISTS	9	Georgia Amoore	at George Mason (11/14/21)
BLOCKS	6	Elizabeth Kitley	vs. Davidson (11/9/21)
STEALS	4	Cayla King	vs. Boston College (2/6/22)
FG MADE	17	Elizabeth Kitley	at George Washington (11/11/21)
FG ATTEMPTS	21	Elizabeth Kitley/Aisha Sheppard	at George Washington (11/11/21) vs. Tennessee (12/5/21)
3FG MADE	7	Aisha Sheppard (2x)	vs. Davidson (11/9/21) vs. Tennessee (12/5/21)
3FG ATTEMPTS	17	Aisha Sheppard	vs. Tennessee (12/5/21)
FT MADE	11	Elizabeth Kitley	vs. Boston College (2/6/22)
FT ATTEMPTS	12	Elizabeth Kitley	vs. Boston College (2/6/22)
MINUTES	40:00	Aisha Sheppard Elizabeth Kitley	vs. UT-Martin (11/27/21) vs. Tennessee (12/5/21)

TV/RADIO ROSTER



ATSHA SHEPPARD GR. • G • 5-10 ALEXANDRIA, VA ST. JOHN'S



CHLOE BROOKS

R-JR. • G • 5-10

HARRISONBURG, VA

SPOTSWOOD



GEORGIA AMOORE \$0. • G • 5-4 VICTORIA, BALLARAT, AUSTRALIA BALLARAT RUSH



D'ASTA GREGG

SR. • F • 6-2

FLORENCE, S.C.

WILSON (GA TECH/GULF COAST STATE)



AZANA BAINES

JR. • G • 6-1

BLACKWOOD, N.J.

GLOUCESTER CATHOLIC



SHAMARLA KING

R-FR. • G • 6-0

HARTFORD, CT.

THE WATKINSON SCHOOL



CAYLA KING
JR. • G • 5-11
GREENSBORO, N.C.
NORTHWEST GUILFORD



KAYANA TRAYLOR SR. • G • 5-9 MARTINSVILLE, IND. MARTINSVILLE (PURDUE)



EMILY LYTLE

GR. • G/F • 6-1

MEMPHIS, TENN.

EVANGELICAL CHRISTIAN (LIBERTY)



ROCHELLE NORRIS

R-SO. • C • 6-5

STAFFORD, VA.

NEW HOPE ACADEMY



JR. • C • 6-6 GREENSBORO, N.C. NORTHWEST GUILFORD



TAYLOR GEIMAN
JR.•G/F•6-0
HANOVER, PA
SOUTH WESTERN



KENNY BROOKS
HEAD COACH
6TH SEASON



SHAWN POPPIE ASSOCIATE HEAD COACH 6TH SEASON



ASSISTANT COACH
2ND SEASON



CAMILLE COLLIER
ASSISTANT COACH
1ST SEASON