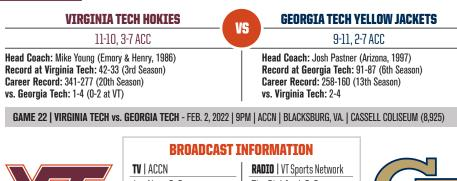
2021-22 MEN'S BASKETBALL

12 NCAA APPEARANCES / 13 NIT APPEARANCES (2 CHAMPIONSHIPS) / 17 ALL-ACC SELECTIONS / 10 ALL-AMERICANS / 20 NBA DRAFT PICKS



TV | ACCN Jay Alter, PxP Malcolm Huckaby, Analyst VIDEO STREAM

Analyst RADIO | VT Sports Networ Tim Bickford, PxP Mike Burnop, Analyst LIVE STATS

stats.hokiesports.com



@GTMBB

@HokiesMBB

THE MATCHUP

ESPN.com and ESPN app

DDN	IECTE	п стл	RTERS
FNU			

Virgini	a Tech	Ht.	Wt.	Yr.	Hometown	PPG	RPG	Other
G 5	Storm Murphy	6-0	185	Gr.	Middleton, Wis.	7.9	1.8	4+ assists in 2 of last 3 games
G 0	Hunter Cattoor	6-3	200	Jr.	Orlando, Fla.	10.9	3.8	Tied school record with 9 3FG at FSU
G 4	Nahiem Alleyne	6-4	195	Jr.	Buford, Ga.	10.2	3.2	Season-high 22 points vs. Notre Dame
F 25	Justyn Mutts	6-7	230	Gr.	Millville, N.J.	10.4	7.3	4 points away from 1K for career
F 22	Keve Aluma	6-9	235	r-Sr.	Berlin, Md.	15.2	6.3	Scored dbl figures in all but 3 games
Georgi	a Tech	Ht.	Wt.	Yr.	Hometown	PPG	RPG	Other
Georgi G 1	a Tech Kyle Sturdivant	Ht. 6-2	Wt. 197	Yr. Jr.	Hometown Norcross, Ga.	PPG 7.2	RPG 2.2	Other Held scoreless last time out vs. Miami
G 1	Kyle Sturdivant	6-2	197	Jr. Sr.	Norcross, Ga.	7.2	2.2	Held scoreless last time out vs. Miami
G 1 G 0	Kyle Sturdivant Michael Devoe	6-2 6-5	197 193	Jr. Sr.	Norcross, Ga. Orlando, Fla.	7.2 18.8	2.2 5.1	Held scoreless last time out vs. Miami No. 3 in scoring in the ACC

KEY STORYLINES

THE SERIES

- Virginia Tech will be looking to snap a two-game losing skid in the Georgia Tech series Saturday.
- The Hokies lead the all-time series, 20-8.
- The first game of the series was played on Feb. 16, 1921 in Blacksburg - a 31-15 win for the Hokies.
- Virginia Tech last defeated the Yellow Jackets on Feb. 13, 2019 in Blacksburg (76-68).
- The two sides met once during the 2020-21 season, following the Hokies' 17-day pause due to health and safety protocols. GT won that game, 69-53.
- Prior to dropping the last two matchups, Virginia Tech

had won six in a row in the series.

 The Hokies are 10-2 all-time against GT in Blacksburg and 15-6 since joining the ACC.

A WIN WOULD...

- Mark the Hokies second straight ACC win.
- Be Coach Young's first win over the Yellow Jackets as head coach of the Hokies.
- Hand the Yellow Jackets their second straight loss of the season and third on the road (2-2).
- Snap the Hokies' two-game losing streak against GT.
- Improve Tech to 7-3 at home this season.

HOKIE HEADLINES

- Hunter Cattoor and Sean Pedulla stole the show Saturday evening in Tallahassee, combining for 47 points on 16 of 23 shooting to lead the Hokies to their first win at Florida State in 32 years.
- Tech drilled 18 of its 25 3-pointers (72 percent) to set a program record for most 3-pointers made in an ACC game.
- Justyn Mutts (996) and Keve Aluma (980) are both on track to reach 1,000 career points this season.
- Tech is shooting 41.1 percent from three this season, which is on pace to break the school record of 40.3 set in the 2016-17 season.

2021-22 SCHEDULE

REC	DRD		11-10
ACC			3-7
NON-C	ONFERENCE		8-3
HOME			6-3
AWAY			4-5
NEUTR	AL		1-2
Date	Opponent	TV	Time/Result
11/9	Maine	ACCNX	W, 82-47
11/12	at Navy ¹	CBSSN	W, 77-57
11/15	Radford	ACCNX	W, 65-39
11/18	St. Francis (Pa.)	ACCN	W, 85-55
11/21	Merrimack	RSN	W, 72-43
11/24	#9/10 Memphis ²	ESPN2	L, 61-69
11/26	#25/RV Xavier ²	ESPN2	L, 58-59
12/1	at Maryland ³	ESPN2	W, 62-58
12/4	Wake Forest *	ACCN	L, 61-80
12/8	Cornell	ACCN	W, 93-60
12/12	at Dayton	ESPN2	L, 57-62
12/17	St. Bonaventure ⁴	ESPN2	W, 86-49
12/22	at Duke *	ESPN2	L. 65-76
12/29	at North Carolina *	ESPN2	PPD
1/1	Pittsburgh *	ESPNU	PPD
1/4	NC State *	ACCN	L, 63-68
1/12	at Virginia *	ESPN2	L, 52-54
1/15	Notre Dame *	ACCN	W, 79-73
1/19	at NC State *	ACCN	W. 62-59
1/22	at Boston College *	RSN	L, 63-68
1/24	at North Carolina *	ACCN	L, 68-78
1/26	Miami *	ACCN	L, 75-78
1/29	at Florida State *	ABC	W, 85-72
2/2	Georgia Tech *	ACCN	9 PM
2/5	at Pittsburgh *	ACCN	7 PM
2/7	Pittsburgh *	ACCN	7 PM
2/12	Syracuse *	-	6 PM
2/14	Virginia *	ESPN	7 PM
2/19	North Carolina *	ESPN/2	4 PM
2/23	at Georgia Tech *	ESPN/2	9 PM
2/26	at Miami *	RSN	3 PM
3/1	Louisville *	ESPN/2	9 PM
3/5	at Clemson *	RSN	2 PM
3/8-12	ACC Tournament ⁵	-	

All Times Eastern

* - ACC Game 1. Veterene Classie (Annonelie

1 - Veterans Classic (Annapolis, Md.) 2 - NIT Season Tip-Off (Brooklyn, N.Y.)

3 - Big Ten/ACC Challenge (College Park, Md.)

4 - Basketball Hall of Fame Shootout (Charlotte, N.C.)

5 - New York Life ACC Tournament (Brooklyn, N.Y.)

CONTACT INFO

Brian Cox | Phone: (540) 250-0624 Email: bcox90@vt.edu Associate AD, Creative Communications

Will Copeland | Phone: (757) 814-0930 Email: cwill99@vt.edu Creative Communications Coordinator

OUICK FACTS

THE BASICS

University Name: Virginia Tech Location: Blacksburg, Va. Founded: 1872 Enrollment: 37,000 President: Dr. Timothy Sands Director of Athletics: Whit Babcock Nickname: Hokies Mascot: HokieBird Colors: Chicago Maroon and Burnt Orange Affiliation: NCAA Division I Conference: Atlantic Coast (18th Season)

COURT FACTS

Carilion Clinic Court at Cassell Coliseum Normal Capacity: 8,925 Record in Arena: 630-207 Largest Crowd: 11,500 (vs. Purdue; Dec. 3, 1966)

INFORMATION

2020-21 Record: 15-7 Home/Away/Neutral: 10-2/3-3/2-2 Conference Record: 9-4 Home/Away: 6-1/3-3 Conference Finish: 3rd Conference Tournament: Lost in quarterfinals Starters Returning/Lost: 3/2 Letterwinners Returning/Lost: 7/5 Newcomers: 6

Total seasons: 114 First season: 1908-09 All-Time Record: 1,506-1,253 All-Time ACC Record: 130-167 All-Time ACC Tournament Record: 10-17 ACC Championship Game Appearances: 0 NCAA Tournament Appearances (Last): 12 (2021) All-Time NCAA Record: 8-12



MEDIA INFORMATION

CREDENTIALS

Outlets interested in obtaining credentials to cover Virginia Tech basketball home games must apply for credentials via: media.hokiesports.com/credentials.

You may also email: bcox90@vt.edu.

All credentials for Virginia Tech home games this season will be issued on a single-game basis, and media seating is extremely limited.

INTERVIEW POLICY

During ACC play, Mike Young conducts weekly media press conferences, via Zoom. To request the Zoom link for a particular week, please email Brian Cox (bcox90@vt.edu).

Gamedays: Coach Mike Young and requested players will be available to the media following a 10-minute cooling off period after the game. For home games, interviews of Coach Young and players will be conducted in-person in the Cassell Coliseum media center.

Non-Gamedays: All coach and player interview requests need to be arranged through the Virginia Tech Creative Communications Office - contact Brian Cox (c: 540-250-0624; e: bcox90@vt.edu), Players and coaches should not be contacted directly under any circumstances.



2021-22 VIRGINIA TECH NUMERICAL ROSTER

No.	Name	CI.	Pos.	Ht.	Wt.	Hometown	Previous School
0	Hunter Cattoor	Jr.	G	6-3	200	Orlando, Fla.	Bishop Moore
1	David N'Guessan	So.	F	6-9	205	De Lier, The Netherlands	Mt. Zion Prep
3	Sean Pedulla	Fr.	G	6-1	190	Edmond, Okla.	Edmond Memorial
4	Nahiem Alleyne	Jr.	G	6-4	195	Buford, Ga.	Mountain View
5	Storm Murphy	Gr.	G	6-0	185	Middleton, Wis.	Wofford
10	Camden Johnson	Fr.	G	6-1	175	Waxhaw, N.C.	Metrolina Christian Academy
11	Jalen Haynes	Fr.	F	6-8	250	Ft. Lauderdale, Fla.	Montverde Academy
13	Darius Maddox	So.	G	6-5	185	Bowie, Md.	Oak Hill Academy
14	Ben Varga	Fr.	G	5-10	170	Louisville, Ky.	St. Xavier
15	Lynn Kidd	So.	С	6-10	240	Gainesville, Fla.	Clemson
21	John Ojiako	Jr.	С	6-10	245	Lagos, Nigeria	Admiral Farragut (Fla.)
22	Keve Aluma	r-Sr.	F	6-9	235	Berlin, Md.	Wofford
25	Justyn Mutts	Gr.	F	6-7	230	Millville, N.J.	Delaware

COACHING & SUPPORT STAFF

Head Coach: Mike Young (Emory & Henry, 1986) Record at VT: 42-33 (3rd Year) Overall Record: 341-277 (20th Year) Associate Head Coach: Mike Jones (1st Year) Assistant Coach: Christian Webster (6th Year) Assistant Coach: Kevin Giltner (3rd Year) Chief of Staff: Stephanie Ballein (3rd Year) Special Assistant for Recruiting: Matt Olinger (3rd Year) Director of Player Personnel: Ryan Nadeau (4th Year) Special Assistant to the Head Coach: Ace Custis (3rd Year) Strength & Conditioning: David Jackson (14th Year) Athletic Trainer: Hisham Ziyout (3rd Year)

PRONUNCIATION GUIDE

cuh-TOUR
GUH-sahn
puh-DOOL-uh
nah-HEEM ah-LEAN
JAY-lin HAY-nes
VAR-guh
oh-GEE-ah-koh
kev-AYE ah-LOU-muh
JUST-in

ROSTER BY CLASS					
Freshmen (4)	Sophomores (3)	Juniors (3)	Seniors (3)		
Jalen Haynes	Lynn Kidd	Nahiem Alleyne	Keve Aluma*		
Camden Johnson	Darius Maddox	Hunter Cattoor	Storm Murphy [^]		
Sean Pedulla	David N'Guessan	John Ojiako	Justyn Mutts [^]		
Ben Varga					

* = Redshirt

/////

^ = Graduate Student



BY THE NUMBERS



The 2021-22 season is the **20th** of Mike Young's head coaching career. He has logged a 341-277 (.552) career record as the head whistle.



Tech has ascended to **No. 4** in the country for 3-point fieldgoal percentage (.411) following Saturday's impressive showing in Tallahassee.



Hunter Cattoor ranks **second** in the country in 3-point field-goal percentage (.496), only trailing Howard's Kyle Foster (.517). *min 2.5 3FG made per game

NOTEWORTHY

TALLAHASSEE TRIUMPH

- Tech earned a victory against Florida State in Tallahassee for the first time since an 84-74 win on Feb. 14, 1990.
- It was Coach Young's first win against the Seminoles as a head coach (1-1).
- It also marked the first time since the 1979-80 season that both the Virginia Tech men's and women's basketball teams won in Tallahassee in the same season.
- Entering last Saturday, FSU had won 28 of its last 29 ACC home games. The one loss came against Syracuse on Dec. 4, 2021, which snapped the Seminoles' 25-game winning streak in ACC home games - one shy of the ACC record set by Duke (26).

STEP(BACK) BROS

- With their career days, Hunter Cattoor and Sean Pedulla accounted for 55 percent of Tech's scoring on Saturday.
- The two made 15 of the Hokies' 18 3-pointers, which were the most by an ACC duo in the last 25 seasons.
- Per @collegebb_ref on Twitter, it was the first time in the last decade two players had combined to shoot above 80 percent from beyond the arc (min. of 18 attempts).
- Pedulla set a career high in minutes (23), while he and Cattoor also set career highs in points and 3-point field goals made.
- Pedulla became the first Tech freshman to score 20 points since Feb. 19, 2020.
- Cattoor set a program record for consecutive 3-pointers made (nine). After missing his first two attempts from beyond the arc, the junior guard nailed his last nine from deep to finish 9 for 11.
- He also tied Justin Robinson for the most 3-pointers made in a single game (nine).

ON A ROLL

- Not many in the country have played better than Keve Aluma.
- The redshirt senior had scored double figures in 15 straight games entering the Florida State game on Jan. 29. He scored a season-low four points against the Seminoles.
- It was the longest double-digit scoring streak by a Hokie since Zach LeDay put together 23 straight during the 2016-17 season.

GOTTA FINISH

- Virginia Tech has struggled to close out games down the stretch. Of Tech's 10 losses, six have been decided by five points or less.
- In five of the Hokies' losses, they've led with under five minutes remaining in the game.

Opponent	Score (Time Left)	Final Score
Memphis	56-55 (4:41)	61-69
Xavier	56-53 (2:16)	58-59
Wake Forest	52-61 (9:49)	61-80
Dayton	49-54 (3:41)	57-62
Duke	63-70 (2:08)	65-76
NC State	59-58 (4:54)	63-68
at UVA	52-48 (3:14)	52-54
at BC	61-61 (4:23)	63-68
at UNC	54-57 (5:36)	68-78
Miami	75-70 (2:24)	75-78

JUSTYN MUTTS: ELITE PASSER

- Mutts had a career-high eight assists against Miami, the most of any Tech player in a single game this season.
- They were the most assists in a game by a Virginia Tech player since Wabissa Bede had eight against Longwood on Dec. 21, 2020.
- Bede was also the last player to record eight or more assists in an ACC game (nine at Wake Forest on Jan. 14, 2020).

PILLAR OF THE PROGRAM

• When asked about his assessment of Hunter Cattoor and the impact on the program, Coach Young responded, "Pretty damn good. Couldn't imagine life without him. He's a pillar of this program. He's one that we have built this program with. He may not pass the eye test at times, but you know what you're going to get. He's brilliant, just a smart basketball guy."

GET IT IN THE PAINT

- In Tech's two games against Notre Dame and NC State, the Hokies produced over 30 points in the paint, leading to two wins.
- When Tech scores 30 points in the paint, the team has a 6-2 record. The lone two losses were to Duke and North Carolina.

MUTTS-SEE TV

- Justyn Mutts is one of the most dynamic players on the Tech roster. That was on full display vs. the Irish where Mutts dialed up a season-high 24 points. It tied for the most points he's scored in a Tech uniform (3/11/21 vs. North Carolina).
- However, rewind to Wednesday when he

finished the UVA game with two points on 1-2 shooting, that didn't sit well with Coach Young.

- The two met prior to Thursday's (1/13) practice where Young asked Mutts what he needed of his head coach and what he could do to get Mutts going. "He's a terrific passer and he becomes so set in that and making the right pass instead of [having the mindset of] lay your ears back and go play," Young offered.
- In other words, when Mutts is the aggressor and more assertive, good things happen.

DOUBLE-DOUBLE KEVE

 Keve Aluma leads the Hokies with four double-doubles this season.

Dbl-Dbl	Opponent	Points	Rebounds
1	vs. Memphis	14	11
2	at Maryland	17	12
3	at Duke	25	10
4	at NC State	10	11

• Aluma has reached double-figure scoring in 18 of Tech's 20 games and double-figure rebounding in four games.

MOMENTUM ON OUR SIDE

- With its third-place finish in the regularseason standings in 2020-21, Tech has finished in the top five of the ACC two of the last three seasons.
- Placing third tied for the highest ACC finish in school history as the Hokies tied for third in 2006-07 and 2009-10.
- If Tech can post a top-five ACC finish this season, it would mark the third time in four years accomplishing that feat.

Season	Head Coach	Record (Conf.)	Finish
2018-19	Buzz Williams	26-9 (12-6)	5th
2019-20	Mike Young	16-16 (7-13)	T10th
2020-21	Mike Young	15-7 (9-4)	3rd
2021-22	Mike Young	11-10 (3-7)	-

• The Hokies charted five top-five ACC finishes in seven years from 2004-05 to 2011-12.

BENCH PRODUCTION

- Through 21 games, the Hokies' reserves are averaging 15.4 points per game.
- Tech has gone over the 30-point threshold four times, with a season-high 36 points coming against Maine and Cornell.
- The Hokies only managed 21 points in their

five ACC games before going off for 17 at NC State.

• Tech is coming off a season-high 32 bench points vs. an ACC foe (at Florida State, 1/29/22). Sean Pedulla led the way with a season-high 20 points.

DEGREES ON DEGREES

- Storm Murphy and Justyn Mutts are both in grad school at Virginia Tech.
- Murphy graduated from Wofford with a finance degree in May 2021 and is currently pursuing a graduate degree in leadership studies within the Agricultural and Life Sciences program at Virginia Tech.
- Mutts graduated with a psychology degree from Delaware and completed his master's degree at Tech in agricultural and life sciences with a concentration in education in May 2021. He's currently pursuing his second master's degree in educational psychology.
- Keve Aluma earned his first undergraduate degree in human development from Virginia Tech in May 2021 and is currently working on his second undergraduate degree in sociology.

PUT THE CLAMPS ON 'EM

• Through the first five games of the season, the Hokies held each of their opponents below 60 points. Their 62.10 scoring defense average ranks second in the ACC and 27th nationally.

Rank	School	Games Played	Points Allowed	Average
1	Virginia	21	1256	59.81
2	Virginia Tech	21	1304	62.10
3	Duke	21	1358	64.67
4	Pittsburgh	21	1367	65.10
5	Boston College	20	1318	65.90

- The last time Tech opened the season holding its first five opponents below 60 points was the 1946-47 season. That season, the Hokies held their first 18 opponents below the 60-point threshold.
- In addition to their scoring defense, the Hokies rank seventh in the ACC in field-goal percentage defense (.423).
- Tech held its first six opponents of the season below 40 percent shooting before Xavier shot 47.8 percent against the Hokies on Nov. 26.

OWNING THE ARC


• The 3-point line has been under new management 21 games into the 2021-22 season. Tech has owned both sides of the arc, ranking second in 3FG% defense (.305) and first in 3FG% (.411) among ACC programs. The Hokies are also second in 3-pointers made per game (9.0).

WINNING THE TURNOVER BATTLE

- Through 21 games this season, Tech has won the turnover battle 14 times, posting a 9-5 record.
- The Hokies rank sixth in the ACC and 35th nationally in turnovers per game (11.0).

TECH SIGNS NO. 26 CLASS IN THE COUNTRY

• Coach Young announced the signing of three standout recruits during the early signing period, which began on Nov. 10. The Hokies are set to welcome MJ Collins (Rock Hill, S.C.), Patrick Wessler (Matthews, N.C.) and Rodney Rice (Clinton, Md.) to Blacksburg next summer as part of Tech's 26th-ranked recruiting class according to 247Sports.





STANDINGS

	TEAM	OVERALL	ACC	PCT
1.	Miami	16-5	8-2	.762
	Duke	18-3	8-2	.857
3.	Notre Dame	14-6	7-2	.700
4.	North Carolina	15-6	7-3	.714
5.	Wake Forest	17-5	7-4	.773
6.	Florida State	13-7	6-4	.650
7.	Virginia	12-9	6-5	.571
8.	Louisville	11-10	5-6	.524
9.	Syracuse	10-11	4-6	.476
	Boston College	9-11	4-6	.450
11.	Clemson	11-9	3-6	.550
12.	Virginia Tech	11-10	3-7	.524
	Pitt	8-13	3-7	.381
14.	NC State	10-12	3-8	.455
15.	Georgia Tech	9-11	2-7	450

PREDICTED ORDER OF FINISH

	TEAM (FIRST-PLACE VOTES)	POINTS
1.	Duke (47)	1132
2.	Florida State (14)	1034
3.	North Carolina (5)	1001
4.	Virginia (9)	949
5.	Virginia Tech (5)	857
6.	Louisville (1)	791
7.	Syracuse	781
8.	Notre Dame	599
9.	NC State	555
10.	Georgia Tech	524
11.	Clemson	430
12.	Miami	428
13.	Wake Forest	274
14.	Pitt	253
15.	Boston College	112

PRESEASON ALL-ACC TEAM

<u>First Team</u> Buddy Boeheim, Syracuse **Keve Aluma, Virginia Tech** Paolo Banchero, Duke Armando Bacot, North Carolina Isaiah Wong, Miami (Fla.)

Second Team

Michael Devoe, Georgia Tech Kihei Clark, Virginia Prentiss Hubb, Notre Dame Mark Williams, Duke Wendell Moore Jr., Duke Malik Williams, Louisville Caleb Love, North Carolina

PRESEASON ACC PLAYER OF THE YEAR

Paolo Banchero, Duke

PRESEASON ACC FRESHMAN OF THE YEAR

Paolo Banchero, Duke



REUNITED IN BLACKSBURG

- Keve Aluma, Storm Murphy and Coach Young spent two seasons (2017-19) together at Wofford, highlighted by their 2018-19 season that included a first-round win (84-68) over Seton Hall in the 2019 NCAA Tournament.
- Upon Aluma's and Young's departure from Wofford, Murphy stuck around in Spartanburg, South Carolina, guiding the Terriers to a 34-25 record.
- While together at Wofford, the trio combined for a 51-18 (.739) mark.

WHO IS THIS GUY?

- Keve Aluma only attempted one 3-pointer in his two seasons at Wofford. In Coach Young's words, "it wasn't even close."
- Fast forward two seasons and Aluma has become a post player with range from beyond the arc. He attempted 57 threes in his Hokie debut in 2020-21, knocking down 20 of them for a 35.1 percent clip.
- After going 2-16 through Tech's first eight games this season, Aluma knocked down four of his seven attempts from long range vs. Wake Forest.

JUSTYN TIME

- Coach Young has gone on record saying, "Justyn Mutts was probably the key to our year last year."
- The Delaware transfer was the Hokies' fourth-leading scorer from last season (9.5) and second-leading rebounder (6.4).
- From Dec. 29, 2020 through the end of the season, Mutts scored at least nine points in 11 of Tech's 14 games. The Millville, New Jersey native twice broke the 20-point plateau at Miami (Fla.) (22) and vs. North Carolina (24) during that stretch.

LOGGING THE MINUTES

- Storm Murphy logged 3,723 minutes in his career entering this season, which is the 16th-most of anyone in the country returning for 2021-22.
- He ranked ninth in that category among point guards.

Rk	Name	School	Minutes
1	Jacob Gilyard	Richmond	4,372
2	Jordan Bohannon	lowa	4,304
3	Jahlil Jenkins	Stony Brook	4,287
4	Marreon Jackson	Arizona State	4,158
5	Jarrod West	Louisville	4,096
6	Holland Woods	Grand Canyon	3,973
7	Pinky Wiley	Hampton	3,917
8	Kevin Johnson	UIC	3,793
9	Storm Murphy	Virginia Tech	3,723
10	Geo Baker	Rutgers	3,686

GOOD THINGS COME IN THREES

• Tech has three fifth-year seniors on its roster in Keve Aluma, Storm Murphy and Justyn Mutts.

• They have combined for 9,868 minutes played, 362 games played and 3,457 points scored.

ALUMA-NATING

- After sitting out the 2019-20 season due to NCAA transfer policy, Keve Aluma bursted onto the scene in Blacksburg.
- He has steadily expanded his game to the point where he led the Hokies in multiple categories last season.

Stat	Total	Team Rank
Games Started	22	T1st
Field Goals Made	118	1st
Free Throws Made	78	1st
Points	334	1st
Rebounds	174	1st
Blocks	29	1st
Minutes	674	1st

IT'S IN THE NAME

• Storm Murphy's first name comes from his Mom's maiden name - Storm, in addition to being born in January during a snowstorm in Wisconsin.

TRACKING THE TREY

- Coach Young's last four teams at Wofford all finished inside the top 10, nationally, in 3-point field-goal percentage.
- With the additions of Storm Murphy and Sean Pedulla, Tech will look to make a big jump in this category in 2021-22.

Season School		3FG%	Rank
2021-22	Virginia Tech	41.1	4th
2020-21 Virginia Tech		35.4	95th
2019-20 Virginia Tech		35.2	81st
2018-19 Wofford		41.4	2nd
2017-18 Wofford		41.3	5th
2016-17	Wofford	40.3	7th
2015-16 Wofford		40.8	8th

BOLD PREDICTION


- During the Oct. 26 airing of "Nothing But Net," basketball analyst Luke Hancock picked Virginia Tech as his bold prediction to win the ACC regular season championship.
- Hancock cited bringing back a ton of veterans, including Keve Aluma, who he believes will make a run at ACC Player of the Year.

MUTTS APPROACHING 1K POINTS

- Graduate student Justyn Mutts is nearing the 1,000-point milestone. Mutts has tallied 996 career points along stops at High Point, Delaware and now, Virginia Tech.
- He manufactured an impressive 401 points in his redshirt-sophomore season at Delaware before transferring to Blacksburg.

ELITE CHARGE TAKER CATTOOR

 Junior guard Hunter Cattoor drew a charge at North Carolina, running his season total to 11 charges drawn for the season. ~ h/t David Cunningham



SPECIALTY STAT TRACKER

Opponent	Off TOs	Paint	2nd Chance	FB	Bench
Maine	22	42	8	2	36
at Navy	19	36	9	6	10
Radford	12	26	6	1	18
St. Francis (Pa.)	10	40	17	7	34
Merrimack	16	24	10	4	23
vs. Memphis	3	20	7	9	5
vs. Xavier	21	24	3	4	10
at Maryland	12	20	15	3	9
Wake Forest	10	28	6	4	7
Cornell	18	40	13	7	36
at Dayton	19	26	12	7	11
vs. St. Bonaventure	16	26	13	3	24
at Duke	13	36	8	4	2
NC State	12	28	11	4	7
at Virginia	3	20	2	3	2
Notre Dame	9	32	6	0	3
at NC State	11	34	13	7	17
at Boston College	11	26	4	2	8
at North Carolina	7	36	10	2	6
Miami	8	20	8	3	23
at Florida State	16	20	7	0	32
Georgia Tech					
at Pittsburgh					
Pittsburgh					
Syracuse					
Virginia					
North Carolina					
at Georgia Tech					
at Miami					
Louisville					
at Clemson					
ACC Tournament					
Total +/-	+17	+14	+7	-61	-49
Season Highs	22	42	17	9	36

FAST BREAK

Tech has registered **two** wins over Top-5 programs under head coach Mike Young - most recently an 81-73 win over No. 3 Villanova on Nov. 28, 2020.

THE OPPONENT

SCOUTING THE YELLOW JACKETS



STAT LEADERS

Scoring	G-GS	Pts.	PPG
Michael Devoe	19-18	358	18.8
Jordan Usher	20-20	307	15.4
Rebounding	G-GS	Rebs.	RPG
Jordan Usher	20-20	143	7.2
Michael Devoe	19-18	97	5.1
Assists	G-GS	Asts.	APG
Michael Devoe	19-18	63	3.3
Jordan Usher	20-20	51	2.6
Blocks	G-GS	Blks.	BPG
Rodney Howard	15-14	13	0.9
Michael Devoe	19-18	9	0.5
Steals	G-GS	Stls.	SPG
Michael Devoe	19-18	30	1.6
Jordan Usher	20-20	29	1.5

ABOUT GEORGIA TECH

- Georgia Tech is coming off a 73-62 defeat to Miami on Saturday, the last contest in a fourgame homestand for the Yellow Jackets.
- With the loss, Georgia Tech sits alone at the bottom of the ACC with a 2-7 league record.
- Leading the way on the court and stat sheet for the Yellow Jackets is senior guard Michael Devoe, a two-time All-ACC selection and the 2021 ACC Tournament MVP. Devoe is one of two players in the ACC (Alondes Williams, Wake Forest) that averages more than 18 points and five rebounds.
- Of the Yellow Jackets' nine league games, only two have been on the road – losses to Duke and North Carolina. GT plays seven of its final 11 ACC games on the road.
- Georgia Tech has played eight of its first nine ACC games against teams in the top half of the current ACC standings.
- The Hokies will need to take care of the ball against the Yellow Jackets. Georgia Tech is No. 2 in the ACC in turnovers forced (14.3) and steals (9.3) in league games.
- Josh Pastner is in his sixth season as head coach at Georgia Tech. In 2021, the Yellow Jackets earned their first NCAA Tournament berth under Pastner after winning the ACC

Tournament.

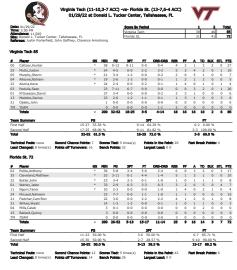
TEAM COMPARISON

VT	Stat	GT
70.0	Points Per Game	70.0
62.1	Opponents Points Per Game	69.2
+7.9	Scoring Margin	+0.9
31.5	Rebounds Per Game	35.3
+0.2	Rebounding Margin	+0.4
.471	FG Percentage	.444
.423	FG Percentage Defense	.431
.411	3FG Percentage	.363
.304	3FG Percentage Defense	.308
9.0	3FG Made Per Game	7.3
.742	FT Percentage	.681
14.1	Assists Per Game	13.7
11.0	Turnovers Per Game	13.3

LAST TIME VS. GEORGIA TECH

- Virginia Tech and Georgia Tech last faced off on Feb. 23, 2021 when the Yellow Jackets downed the No. 16 Hokies in Blacksburg, 69-53.
- The game was Virginia Tech's first game back following a 17-day pause and the Hokies' three-game home win streak against Georgia Tech was snapped. The Yellow Jackets were amid an eight-game win streak that led to an ACC Tournament championship.
- Both teams exchanged buckets throughout the first half and went into the break tied at 24. However, a 17-4 run to start the second half by Georgia Tech proved to be an insurmountable blow for the Hokies.
- The Yellow Jackets shot 62 percent from the field in the second half, including 5-9 from beyond the arc. For the game, Georgia Tech shot 52 percent from the field, which was the second-highest number that Virginia Tech gave up in the regular season.
- Michael Devoe had a game-high 26 points, more than twice as many as any Tech scorer (Alleyne and Aluma, 12). To accompany his scoring performance, Devoe hauled in 10 boards for a double-double.

LAST TIME OUT



2021-22 HONORS WATCH



Keve Aluma

Naismith Memorial Basketball Hall of Fame • Karl Malone Award Watch List

ACC Preseason Voting

• First-Team All-ACC

The Athletic

College Basketball's Top-20 Bigs - No. 18

ESPN

• MBB Top-25 Players for 2021-22 - No. 19

Lute Olson Award

- Lute Olson Award Preseason Watch List
- Lute Olson Award Mid-Season Watch List

Wooden Award

• Wooden Award Preseason Watch List

Nahiem Alleyne

- NIT Season Tip-Off
- All-Tournament Team

Hunter Cattoor

- Basketball Hall of Fame Shootout
- Most Valuable Player



THIS IS HOME

• Shout-out to David Cunningham of Tech Sideline for the below excerpt from an interview he had with Justyn Mutts.



CHALLENGING NONCON

- Coach Young's nonconference scheduling philosophy is quite different from his predecessor - one in which should provide plenty of Quadrant 1 and Quadrant 2 opportunities for the NCAA Tournament resume.
- The Hokies have the potential to play up to six Quadrant 1 or 2 games in their nonconference slate, highlighted by games vs. Memphis, vs. Xavier, at Maryland and vs. St. Bonaventure.
- It's important to note, Tech secured two Quadrant 1 wins all of last season (vs. Villanova and vs. Virginia).
- Six of the Hokies' 11 nonconference games will be played either on the road or at neutral sites.
- Three of Tech's nonconference opponents appeared in the AP preseason poll: No. 12 Memphis, No. 21 Maryland and No. 23 St. Bonaventure.

HOKIES IN PRIMETIME

- If you're a night owl, then the Hokies' 2021-22 schedule will be right up your ally.
- Tech is set to appear in at least 11 games this season with an official start time of 8 p.m. or later. Seven of those games will tip at 9 p.m. or later.

PROGRAM WIN NO. 1,500

- Virginia Tech earned its 1,500th program win Nov. 21 vs. Merrimack, becoming the 90th men's basketball program in Division I history to achieve the mark.
- Tech joined ACC counterparts North Carolina, Duke, Syracuse, Notre Dame, NC State, Louisville, Virginia, Pitt and Wake Forest as the 10 conference programs that have reached the milestone.

NATIONAL POLLS

ASSOCIATED PRESS POLL

Updated: Jan. 31

Updat	ea: Jan. Si		
Rank	School	Record	Points
1	Auburn (49)	20-1	1508
2	Gonzaga (12)	17-2	1475
3	UCLA	16-2	1338
4	Purdue	18-3	1282
5	Kentucky	17-4	1195
6	Houston	18-2	1164
7	Arizona	17-2	1159
8	Baylor	18-3	1141
9	Duke	17-3	1107
10	Kansas	17-3	1014
11	Wisconsin	17-3	938
12	Villanova	16-5	807
<u>13</u>	Michigan State	16-4	751
14	Texas Tech	16-5	741
<u>15</u>	Providence	18-2	709
16	Ohio State	13-5	548
17	UConn	15-4	483
<u>18</u>	Illinois	15-5	445
19	USC	18-3	337
20	Iowa State	16-5	324
<u>21</u>	Xavier	15-5	255
22	Tennessee	14-6	234
23	Texas	16-5	203
24	Marquette	15-7	188
<u>25</u>	LSU	16-5	180

Receiving Votes: Alabama 97, Murray State 42, Saint Mary's 32, Boise State 32, Miami 29, Indiana 22, Davidson 10, Arkansas 7, Iowa 6, Iona 6, TCU 4, Loyola Chicago 4, Notre Dame 4, Colorado State 3, Toledo 1

Dropped from Rankings: Davidson 25

USA TODAY COACHES' POLL

Updat	ed: Jan. 31		
Rank	School	Record	Points
1	Gonzaga (16)	17-2	784
	Auburn (16)	20-1	784
3	Purdue	18-3	691
4	UCLA	16-2	647
5	Arizona	17-2	618
6	Duke	17-3	604
7	Kentucky	17-4	595
8	Baylor	18-3	584
9	Houston	18-2	567
10	Kansas	17-3	511
11	Wisconsin	17-3	478
12	Villanova	16-5	461
<u>13</u>	Michigan State	16-4	405
14	Texas Tech	16-5	386
<u>15</u>	Providence	18-2	384
<u>16</u>	Ohio State	13-5	296
17	UConn	15-4	260
<u>18</u>	Illinois	15-5	256
19	USC	18-3	199
20	Tennessee	14-6	147
<u>21</u>	Texas	16-5	134
22	lowa State	16-5	129
23	Xavier	15-5	113
24	Marquette	15-7	80
<u>25</u>	LSU	16-5	78

Receiving Votes: Alabama 39, Boise State 27, Saint Mary's 22, Colorado State 22, Miami 19, Indiana 16, TCU 10, Murray State 9, Davidson 8, Wake Forest 8, Iowa 7, Florida State 7, Seton Hall 5, Notre Dame 3, Arkansas 3, Wyoming 1, Toledo 1, Oregon 1, Oklahoma 1

Dropped from Rankings: Colorado State 22

TRACKING TECH

Preseason 11/15 11/22 11/29 12/6 12/13 12/20 12/27 1/3 1/10 1/17 1/24 1/31 2/7 2/14 2/21 2/28 3/7 7/14	AP RV RV RV - - - - - - - - - - - - -	Coaches RV - RV - - - - - - - - - - - - - - - -
	-	-
3/7 3/14	-	-
Final	-	-

Ratings Tracker (through Jan.	29)
ESPN.com BPI	27
KenPom.com	39
NCAA NET Rankings	53
Sagarin	48

Virginia Tech's "Best" NET Wins:

69 - Notre Dame

78 - Florida State

97 - St. Bonaventure



NOTEWORTHY

STORM WARNING

- Grad student Storm Murphy takes over the reins at point guard following the graduation of Wabissa Bede.
- The Wofford transfer averaged 17.8 points, 3.3 rebounds and 4.3 assists last season. He was one of only 11 players to average that stat line or better nationally.
- Murphy tallied double figures in 21 of 24 contests, including 10 20-point performances, and dished over five assists on eight occasions.
- He concluded his Wofford career with 1,315 points to finish 24th on the program's alltime scoring list.
- The First-Team All-SoCon selection will provide a scoring threat from outside, as he shot 40 percent from three last season.
- Murphy knocked down 70 3-pointers a year ago. In comparison, Bede connected on 12 with a 24.5 percent clip.

DANCIN' IN YEAR TWO

- In previous seasons in Virginia Tech history, the fastest head coach to make the NCAA Tournament was in Year Three. Those Hokies were Howie Shannon, Charlie Moir and Buzz Williams.
- Therefore, with Mike Young doing so in Year Two, he became the fastest Tech coach to make The Dance.

HOKIE CENSUS

- Tech has 13 players on the squad who represent eight states and two international countries (Netherlands, Nigeria).
- Florida leads the way with three players Hunter Cattoor, Lynn Kidd and Jalen Haynes
 – while Maryland has two players – Keve Aluma and Darius Maddox.

BOUNCEBACK MENTALITY

- Tech doesn't lose back-to-back games as it did against Memphis and Xavier, often.
- Young and the Hokies were 5-1 last season after a loss with their lone back-to-back losing skid coming at the end of the season to North Carolina in the ACC Tournament and Florida in the NCAA Tournament.
- In 2019-20, Young had five wins following a loss.

50 SPOT

- Tech shot over 50 percent in a game five times during the 2020-21 season going 5-0.
- Since Young got to Blacksburg, the Hokies are 17-2 in contests shooting 50 percent or greater only losses: vs. BYU (11/27/19) and vs. Miami (1/26/22).
- Over the last decade (2010-11 season to present), Tech is 88-13 when shooting 50 percent or better.

LEADING AT THE BREAK

- Over the last two seasons, Tech is 22-5 when leading at halftime, with two of the losses coming against North Carolina and Florida to end the 2020-21 season.
- The Hokies are 35-9 in the Mike Young era when up at half.

GREEN-LIGHTED FROM THREE

- With the potential lineup of Storm Murphy, Hunter Cattoor, Nahiem Alleyne, Justyn Mutts and Keve Aluma, all five of those players have the green light from distance.
- The last team Coach Young had with this type of threat from deep was his 2018-19 Wofford squad, which ranked second nationally in 3-point accuracy (41.4). The Terriers finished 30-5 that season, including an unbeaten mark in SoCon action, and

reached the second round of the 2019 NCAA Tournament.

RANKED WINS BECOMIN' COMMON

• Tech had four ranked wins last season, tying the most-ever in school history (set 2017-18).

REACH OUR POTENTIAL

- When asked how he'd define success for this season, Coach Young expressed he wanted the Hokies to reach their potential.
- "That will be a real success for me," he said,
 "And I'll get back to the mountains of North Carolina this spring and fish with a big smile on my face."


ACC POY CONVERSATION

- Keve Aluma is undoubtedly in the conversation for ACC Player of the Year heading into the 2021-22 season.
- The 6-foot-9 forward was a Second-Team All-ACC pick last season, four points behind Virginia's Sam Hauser for the final spot on the first team.
- With the entire All-ACC first team gone, Aluma is the leading returning point getter from the all-conference voting a year ago.

Finish	Player	School
6th	Keve Aluma	Virginia Tech
12th	Isaiah Wong	Miami
14th	Prentiss Hubb	Notre Dame
15th	Armando Bacot	North Carolina

PREGAME VIBES

• Curious what Mike Young may listen to in the locker room pregame? During the Dec. 7 airing of Packer and Durham, Young pointed out he and David Jackson (Tech's strength and conditioning coach) listen to Pearl Jam, Bruce Springsteen and Rolling Stones prior to the team returning to the locker room.



CASSELL COLISEUM - RENDERING OF PROPOSED \$75 MILLION-PLUS RENOVATION OF VIRGINIA TECH'S HOME VENUE

REACH FOR EXCELLENCE

- Virginia Tech announced on April 20, 2021 a \$400 million fundraising campaign to propel Hokie sports to the forefront of the Atlantic Coast Conference, prepare generations of student-athletes for success in life, and raise the university's profile nationwide.
- The campaign will leverage the momentum of recent successes on the field and in fundraising, such as adding about 10,000 more Hokie Club members in the past five years and opening the Student-Athlete Performance Center, thanks to a record gift. Still, leaders acknowledged that the athletics enterprise needs an infusion of revenue in order to compete at the top of the ACC.
- The budget increase will support athletics in three primary areas: facilities, coaching, and the student-athlete experience.



- The Reach for Excellence campaign has five main pillars, which are:
 - A football enhancement fund to build a program that consistently competes at the top of the ACC, by allotting \$30 million over time for recruiting, assistant coaches' salaries, quality-control coaches, player development, and capital needs.
 - Renovations to improve Cassell Coliseum, with at least \$50 million to be raised privately.
 - The Drive for 25 initiative to increase Hokie Club membership to 25,000 and raise \$20 million annually for student-

athlete scholarships.

- Striving for comprehensive excellence for all sports by providing operating expenses, facility improvements, nutritional and strength and conditioning programs, and more.
- Increasing the number of student-athlete scholarship endowments to expand capacity to support students and broaden reach in recruiting.
- When it's filled with nearly 10,000 fans cheering the Hokies to victory in the last seconds of a basketball game, Cassell Coliseum is an amazing sight. But when it's empty, the home of Virginia Tech basketball, volleyball, and wrestling shows its age. Built in the early 1960s, the Coliseum is due for an extensive renovation.
- Plans call for a completely redesigned experience, including:
 - A new glass entrance along Washington Street
 - Extended concourse areas along both sides to allow fans easier access to different sections of the coliseum
 - The addition of high-end premium seating areas, including club seating and luxury suites on both sides
- This much-needed \$75 million-plus project, helped by at least \$50 million in private support, would create one of the best home venues in the ACC.



"HOKIE TRACKS"

"This team isn't getting the same amount of attention as other teams in the ACC, but it's likely going to start three fifth-year seniors and two juniors. That type of experience can't be understated."

- Jon Rothstein, College Hoops Today

"Keep an eye baby on the Hokies." - Dick Vitale, ESPN

"Just so good to have him here. He affects a lot of things. He affects the energy of practice, he affects the winning culture and he's been a part of a lot of winning. I've so thoroughly enjoyed coaching him for his first two years. He's a star. You'll see him coming here in a second and he'll look like your paper boy [...]."

- Mike Young on Storm Murphy

"He has as high a basketball IQ as I've been around in 36 years. He's a dynamic athlete. He came to us as a good basketball player, but he's grown by leaps and bounds through his game, his ability to shoot, his ability to make plays off the bounce. [...] Justyn Mutts was probably the key to our year last year. As good as Keve was, as good as Wabissa Bede was. Justyn Mutts is a difference maker."

- Mike Young on Justyn Mutts

2021-22 RANKING SUMMARY

Statistic	National Rank	Conference Rank	Value	National Leader	Value	Conference Leader	Value
3-pt Field Goal Attempts (350 ranked)	154	7	462	Eastern Ky.	746	Wake Forest	538
Assist Turnover Ratio (350 ranked)	53	7	1.28	Northwestern	1.85	Duke	1.67
Assists Per Game (350 ranked)	115	7	14.1	Arizona	20.5	Duke	17.6
Blocked Shots Per Game (350 ranked)	165	10	3.3	Auburn	8.0	Duke	5.6
Defensive Rebounds per Game (350 ranked)	316	14	23.14	Gonzaga	31.79	North Carolina	29.95
Fewest Fouls (350 ranked)	112	7	315	New Hampshire	215	Notre Dame	282
Fewest Turnovers (350 ranked)	75	8	231	New Hampshire	141	Miami (FL)	203
Field-Goal Percentage (350 ranked)	44	3	47.1	Gonzaga	53.5	Wake Forest	48.6
Field-Goal Percentage Defense (350 ranked)	143	7	42.3	Houston	36.3	Duke	39.9
Free Throw Attempts (350 ranked)	333	15	252	lona	510	Pittsburgh	473
Free Throws Made (349 ranked)	324	15	187	A&M-Corpus Christi	370	Pittsburgh	326
Free-Throw Percentage (350 ranked)	84	5	74.2	Villanova	82.4	North Carolina	75.8
Offensive Rebounds Per Game (350 ranked)	293	13	8.38	South Carolina St.	15.55	NC State	12.27
Personal Fouls Per Game (350 ranked)	56	6	15.0	Western Ky.	12.3	Notre Dame	13.4
Rebound Margin (350 ranked)	207	10	0.2	Kentucky	12.8	North Carolina	9.0
Scoring Defense (350 ranked)	27	2	62.1	Texas	54.5	Virginia	59.8
Scoring Margin (350 ranked)	79	3	8.0	Gonzaga	24.9	Duke	15.8
Scoring Offense (350 ranked)	209	10	70.0	Gonzaga	90.8	Duke	80.4
Steals Per Game (350 ranked)	330	15	4.8	LSU	11.2	Florida St.	9.2
Three Pt FG Defense (350 ranked)	56	2	30.5	VCU	25.6	Duke	29.5
Three-Point Field Goals Per Game (350 ranked)	46	2	9.0	VMI	12.5	Notre Dame	9.1
Three-Point Field-Goal Percentage (350 ranked)	4	1	41.1	South Dakota St.	44.5	Virginia Tech	41.1
Total 3-point FGM (350 ranked)	39	2	190	Furman	283	Notre Dame	191
Total Assists (350 ranked)	102	6	296	Belmont	418	Duke	369
Total Blocks (350 ranked)	144	9	69	Auburn	169	Duke	117
Total Rebounds (350 ranked)	270	13	662	South Carolina St.	941	North Carolina	859
Total Rebounds Per Game (350 ranked)	334	13	31.52	Arizona	43.68	North Carolina	40.90
Total Steals (350 ranked)	312	15	100	Eastern Ky.	243	Florida St.	184
Turnover Margin (348 ranked)	117	6	1.2	Abilene Christian	9.0	Miami (FL)	4.3
Turnovers Forced (350 ranked)	247	8	12.19	Abilene Christian	21.81	Florida St.	15.45
Turnovers Per Game (350 ranked)	35	6	11.0	Wisconsin	8.4	Miami (FL)	9.7
Won-Lost Percentage (350 ranked)	185	9	52.4	Auburn	95.2	Duke	85.7

GAMES STARTED

	Streak	21-22	Career	ACC
Hunter Cattoor	21	21	26	13
David N'Guessan	-	-	-	_
Sean Pedulla	-	-	-	_
Nahiem Alleyne	41	21	69	38
Storm Murphy	104*	21	141	10
Camden Johnson	-	-	-	-
Jalen Haynes	-	-	-	_
Darius Maddox	-	-	-	-
Ben Varga	-	-	-	-
Lynn Kidd	-	-	-	-
John Ojiako	-	-	2	2
Keve Aluma	51^	21	79	23
Justyn Mutts	42	21	92	23

* 83 games at Wofford

^ 8 games at Wofford



NON-CONFERENCE BREAKDOWN

Team	NET	Result
Maine	358	W, 82-47
at Navy	51	W, 77-57
Radford	249	W, 65-39
St. Francis (Pa.)	200	W, 85-55
Merrimack	243	W, 72-43
vs. #9/10 Memphis	65	L, 69-61
vs. #25/RV Xavier	30	L, 59-58
at Maryland	155	W, 62-58
Cornell	99	W, 93-60
<u>at Dayton</u>	95	L, 62-57
vs. St. Bonaventure	83	W, 86-49





SEASON BREAKDOWN

TECH'S RECORD WHEN...

	2021-22
Overall	11-10
ACC	3-7
At home	6-3
On the road	4-5
At neutral sites	<u> </u>
After a win	5-5
After a loss In overtime	<u> </u>
vs. ranked opponents	0-0
Winning the opening tip	9-4
Losing the opening tip	2-6
Decided by 1-4 points or OT	2-3
Decided by 5-10 points	1-5
Decided by 11-20 points	
Decided by 21+ points	6-0
Leading at half	10-3
Tied at half	0-0
Trailing at half VT shoots 50% or better	<u> </u>
VT shoots 40-49.9%	2-7
VT shoots less than 40%	1-2
VT out-shoots opponent	10-2
Opp. out-shoots VT	1-8
Opp. shoots 40% or better	
Opp. shoots less than 40%	7-2
VT out-rebounds opponent	8-1
Opp. out-rebounds VT	3-9
Rebounds are tied	0-0
VT has more FT attempts	6-4
Opp. has more FT attempts	4-6
VT makes more 3-pointers Opp. makes more 3-pointers	<u>10-5</u> 1-4
VT wins turnover battle	9-5
Opp. wins turnover battle	
Turnovers are tied	0-0
VT scores 100+	0-0
VT scores 90-99 points	1-0
VT scores 80-89 points	4-0
VT scores 70-79 points	3-1
VT scores 60-69 points	3-6
VT scores 50-59 points VT scores < 50 points	0-3
Opp. scores > 99 points	0-0
Opp. scores 90-99 points	0-0
Opp. scores 80-89 points	0-1
Opp. scores 70-79 points	
Opp. scores 60-69 points	1-4
Opp. scores 50-59 points	4-2
Opp. scores < 50 points	4-0
Playing on Monday	1-1
Playing on Tuesday	1-1
Playing on Wednesday	3-4
Playing on Thursday	1-0
Playing on Friday	<u>2-1</u> 2-2
Playing on Saturday Playing on Sunday	<u> </u>
In November	5-2
In November In December	3-3
	3-5
III January	
In January In February	0-0
In February In March	0-0
In February In March Playing during the day	0-0 0-0 3-3
In February In March Playing during the day Playing at night	0-0 0-0 3-3 8-7
In February In March Playing during the day Playing at night Wearing White	0-0 0-0 3-3 8-7 4-3
In February In March Playing during the day Playing at night Wearing White Wearing Maroon	0-0 0-0 3-3 8-7 4-3 3-3
In February In March Playing during the day Playing at night Wearing White	0-0 0-0 3-3 8-7 4-3 3-3 2-3

STARTING LINEUPS

W/L

11-10 Murphy, Cattoor, Alleyne, Mutts, Aluma

Margin of Victory/Defeat

	1	2	3	4	5	6	7	8	9	10	11-19
Wins	-	-	1	1	-	1	-	-	-	-	1
Losses	1	1	1	-	3	-	-	1	-	1	2

Most First Half Points

47 vs. Cornell (12/8/21) Virginia Tech Opponents 40 vs. Notre Dame (1/15/22)

Fewest First Half Points

Virginia Tech 22 at Davton (12/12/21) Opponents 18 (2x), vs. Merrimack (11/21/21)

Largest Halftime Lead

Virginia Tech 24 vs. Maine (11/9/21) Virginia Teo Opponents 8 (2x), vs. Notre Dame (1/15/22) Opponents

MISCELLANEOUS

	-		
How 1st Points Were S	Rebounds Leader		
Layup	4	Nahiem Alleyne	
3FG	10	Keve Aluma	
Jumper	5	Hunter Cattoor	
Dunk	-	Justyn Mutts	
Free Throw	2	David N'Guessan	
Tip-in	-		
		Assists Leader	
Scored VT's 1st Po	Nahiem Alleyne		
Nahiem Alleyne	7	Keve Aluma	
Keve Aluma	5	Hunter Cattoor	

4 1 4

11

5

8

3

1

Namem Alleyne
Keve Aluma
Hunter Cattoor
Storm Murphy
Justyn Mutts

First Off VT Bench

Darius Maddox David N'Guessan 16 John Ojiako Sean Pedulla

Points Leader

Nahiem Alleyne 3 Keve Aluma 12 Hunter Cattoor 4 Storm Murphy 2 Justyn Mutts David N'Guessan

Rebounds Leader Nahiem Alleyne Keve Aluma Hunter Cattoor Justyn Mutts David N'Guessan	
Assists Leader Nahiem Alleyne Keve Aluma Hunter Cattoor Storm Murphy Justyn Mutts Sean Pedulla	
Chaole Leader	

Steals Leader

Keve Aluma Justyn Mutts

51 vs. Saint Francis (11/18/21) Virginia Tech 44 vs. Duke (12/22/21) Opponents

20+

7

Fewest Second Half Points

Most Second Half Points

Virginia Tech 27 (2x), at NC State (1/19/22) Opponents 21 vs. Radford (11/15/21)

Largest Margin of Victory

ech	37 vs. St. Bonaventure (12/17/21)
S	19 vs. Wake Forest (11/24/21)

	Blocks Leader		15+ Rebounds	
1	Keve Aluma	8	-	-
7	Hunter Cattoor	1		
2	Darius Maddox	1	20+ Rebounds	
11	Justyn Mutts	9	-	-
2	David N'Guessan	7		
	John Ojiako	2	5+ Assists	
		_	Keve Aluma	1
4	10+ Points		Hunter Cattoor	2
3	Nahiem Allevne	10	Storm Murphy	3
5	Keve Aluma	18	Justyn Mutts	3
9	Hunter Cattoor	12	Justyn Mutts	5
9 7	Darius Maddox	3	10+ Assists	
2		3 7	IUT ASSISIS	
Z	Storm Murphy		-	-
	Justyn Mutts	10		
	David N'Guessan	2	5+ Steals	
1	Sean Pedulla	2	-	-
4				
12	20+ Points		5+ Blocks	
3	Nahiem Alleyne	2	-	-
3	Keve Aluma	5		
9	Hunter Cattoor	2	Double-Doubles	
3	Justyn Mutts	2	Keve Aluma	4
2	Sean Pedulla	1	Justyn Mutts	1
	30+ Points			
	-	-		
	10+ Rebounds			
	Keve Aluma	4		

5

THE LAST TIME

LAST TIME VIRGINIA TECH...

LAGT TIME VIROINIA TEGA	
Scored 100+ points and won	100-64, vs. Delaware State, 11/20/19
Scored 100+ points and lost	100-104 (20T), vs. Maryland, 2/27/10
Played in OT	70-75 (OT), vs. Florida, 3/19/21
Played in consecutive OTs	82-77 (OT), vs. UAB, 11/28/15; 79-81 (OT), vs. Northwestern, 12/1/15
Played in 20T	79-77 (20T), vs. North Carolina, 1/22/20
Played in 3OT	95-102 (30T), vs. Miami (Fla.), 1/19/20
Scored 100+ points	100-64, vs. Delaware State, 11/20/19
Scored 90-99 points	93-60, vs. Cornell, 12/8/21
Scored 80-89 points	85-72, at Florida State, 1/29/22
Scored 70-79 points	75-78, vs. Miami, 1/26/22
Scored 60-69 points	68-78, at North Carolina, 1/24/22
Scored 50-59 points	52-54, at Virginia, 1/12/22
Scored 40-49 points	47-24, at No. 23/22 NC State, 2/2/19
Scored 30-39 points	39-65, at No. 19/19 Virginia, 1/4/20
Scored 20-29 points	27-40, at McGuire Hospital, 2/2/46
Scored 10-19 points	16-45, at Virginia, 1/30/39
Scored less than 10 points	9-29, vs. North Carolina, 1/12/35
Allowed 100+ points	95-102 (30T), vs. Miami (Fla.), 1/19/20
Allowed 90-99 points	77-90, vs. BYU, 11/27/19
Allowed 80-89 points	61-80, vs. Wake Forest, 12/4/21
Allowed 70-79 points	85-72, at Florida State, 1/29/22
Allowed 60-69 points	63-68, at Boston College, 1/22/22
Allowed 50-59 points	62-59, at NC State, 1/19/22
Allowed 40-49 points	86-49, vs. St. Bonaventure, 12/17/21
Allowed 30-39 points	65-39, vs. Radford, 11/15/21
Allowed 20-29 points	47-24, at No. 23/22 NC State, 2/2/19
Allowed 10-19 points	60-19, vs. Lynchburg, 1/9/46
Allowed less than 10 points	
	28-9, vs. Hampden-Sydney, 1/17/23
Scored at least 60 points in a half	66, 2nd Half, vs. The Citadel, 11/12/17
Scored at least 60 points in a half Largest margin of victory	66, 2nd Half, vs. The Citadel, 11/12/17 83 points, vs. Randolph-Macon (87-4), 1/10/1911
Scored at least 60 points in a half Largest margin of victory Largest margin of victory in ACC	66, 2nd Half, vs. The Citadel, 11/12/17 83 points, vs. Randolph-Macon (87-4), 1/10/1911 38 points, vs. Wake Forest (84-46), 2/27/21
Scored at least 60 points in a half Largest margin of victory Largest margin of victory in ACC Defeated a ranked opponent on the road	66, 2nd Half, vs. The Citadel, 11/12/17 83 points, vs. Randolph-Macon (87-4), 1/10/1911 38 points, vs. Wake Forest (84-46), 2/27/21 47-24, at No. 23/22 NC State, 2/2/19
Scored at least 60 points in a half Largest margin of victory Largest margin of victory in ACC Defeated a ranked opponent on the road Defeated a ranked opponent at home	66, 2nd Half, vs. The Citadel, 11/12/17 83 points, vs. Randolph-Macon (87-4), 1/10/1911 38 points, vs. Wake Forest (84-46), 2/27/21 47-24, at No. 23/22 NC State, 2/2/19 65-51, vs. No. 8/8 Virginia, 1/30/21
Scored at least 60 points in a half Largest margin of victory Largest margin of victory in ACC Defeated a ranked opponent on the road Defeated a ranked opponent at home Defeated a ranked opponent on a neutral court	66, 2nd Half, vs. The Citadel, 11/12/17 83 points, vs. Randolph-Macon (87-4), 1/10/1911 38 points, vs. Wake Forest (84-46), 2/27/21 47-24, at No. 23/22 NC State, 2/2/19 65-51, vs. No. 8/8 Virginia, 1/30/21 81-73 (OT), vs. No. 3/3 Villanova, 11/28/20
Scored at least 60 points in a half Largest margin of victory Largest margin of victory in ACC Defeated a ranked opponent on the road Defeated a ranked opponent at home Defeated a ranked opponent on a neutral court Defeated a defending national champion	66, 2nd Half, vs. The Citadel, 11/12/17 83 points, vs. Randolph-Macon (87-4), 1/10/1911 38 points, vs. Wake Forest (84-46), 2/27/21 47-24, at No. 23/22 NC State, 2/2/19 65-51, vs. No. 8/8 Virginia, 1/30/21 81-73 (OT), vs. No. 3/3 Villanova, 11/28/20 65-51, vs. No. 8/8 Virginia, 1/30/21
Scored at least 60 points in a half Largest margin of victory Largest margin of victory in ACC Defeated a ranked opponent on the road Defeated a ranked opponent at home Defeated a ranked opponent on a neutral court Defeated a defending national champion Held opponent without a double-figure scorer	66, 2nd Half, vs. The Citadel, 11/12/17 83 points, vs. Randolph-Macon (87-4), 1/10/1911 38 points, vs. Wake Forest (84-46), 2/27/21 47-24, at No. 23/22 NC State, 2/2/19 65-51, vs. No. 8/8 Virginia, 1/30/21 81-73 (OT), vs. No. 3/3 Villanova, 11/28/20 65-51, vs. No. 8/8 Virginia, 1/30/21 65-39, vs. Radford, 11/15/21
Scored at least 60 points in a half Largest margin of victory Largest margin of victory in ACC Defeated a ranked opponent on the road Defeated a ranked opponent at home Defeated a ranked opponent on a neutral court Defeated a defending national champion Held opponent without a double-figure scorer Failed to have a double-figure scorer	66, 2nd Half, vs. The Citadel, 11/12/17 83 points, vs. Randolph-Macon (87-4), 1/10/1911 38 points, vs. Wake Forest (84-46), 2/27/21 47-24, at No. 23/22 NC State, 2/2/19 65-51, vs. No. 8/8 Virginia, 1/30/21 81-73 (OT), vs. No. 3/3 Villanova, 11/28/20 65-51, vs. No. 8/8 Virginia, 1/30/21 65-39, vs. Radford, 11/15/21 41-57, vs. Temple, 2/25/96
Scored at least 60 points in a half Largest margin of victory Largest margin of victory in ACC Defeated a ranked opponent on the road Defeated a ranked opponent at home Defeated a ranked opponent on a neutral court Defeated a defending national champion Held opponent without a double-figure scorer Failed to have a double-figure scorer Had 6 or more players score in double figures	66, 2nd Half, vs. The Citadel, 11/12/17 83 points, vs. Randolph-Macon (87-4), 1/10/1911 38 points, vs. Wake Forest (84-46), 2/27/21 47-24, at No. 23/22 NC State, 2/2/19 65-51, vs. No. 8/8 Virginia, 1/30/21 81-73 (OT), vs. No. 3/3 Villanova, 11/28/20 65-51, vs. No. 8/8 Virginia, 1/30/21 65-39, vs. Radford, 11/15/21 41-57, vs. Temple, 2/25/96 vs. Cornell, 12/8/21
Scored at least 60 points in a half Largest margin of victory Largest margin of victory in ACC Defeated a ranked opponent on the road Defeated a ranked opponent at home Defeated a ranked opponent on a neutral court Defeated a defending national champion Held opponent without a double-figure scorer Failed to have a double-figure scorer Had 6 or more players score in double figures Had 7 or more players score in double figures	66, 2nd Half, vs. The Citadel, 11/12/17 83 points, vs. Randolph-Macon (87-4), 1/10/1911 38 points, vs. Wake Forest (84-46), 2/27/21 47-24, at No. 23/22 NC State, 2/2/19 65-51, vs. No. 8/8 Virginia, 1/30/21 81-73 (OT), vs. No. 3/3 Villanova, 11/28/20 65-51, vs. No. 8/8 Virginia, 1/30/21 65-39, vs. Radford, 11/15/21 41-57, vs. Temple, 2/25/96 vs. Cornell, 12/8/21 vs. Cornell, 12/8/21
Scored at least 60 points in a half Largest margin of victory Largest margin of victory in ACC Defeated a ranked opponent on the road Defeated a ranked opponent at home Defeated a ranked opponent on a neutral court Defeated a defending national champion Held opponent without a double-figure scorer Failed to have a double-figure scorer Had 6 or more players score in double figures Had 7 or more players score in double figures Did not make a 3FG	66, 2nd Half, vs. The Citadel, 11/12/17 83 points, vs. Randolph-Macon (87-4), 1/10/1911 38 points, vs. Wake Forest (84-46), 2/27/21 47-24, at No. 23/22 NC State, 2/2/19 65-51, vs. No. 8/8 Virginia, 1/30/21 81-73 (OT), vs. No. 3/3 Villanova, 11/28/20 65-51, vs. No. 8/8 Virginia, 1/30/21 65-39, vs. Radford, 11/15/21 41-57, vs. Temple, 2/25/96 vs. Cornell, 12/8/21 vs. Cornell, 12/8/21 at Providence, 2/1/03
Scored at least 60 points in a half Largest margin of victory Largest margin of victory in ACC Defeated a ranked opponent on the road Defeated a ranked opponent at home Defeated a ranked opponent on a neutral court Defeated a defending national champion Held opponent without a double-figure scorer Failed to have a double-figure scorer Had 6 or more players score in double figures Had 7 or more players score in double figures Did not make a 3FG Opponent did not make a 3FG	66, 2nd Half, vs. The Citadel, 11/12/17 83 points, vs. Randolph-Macon (87-4), 1/10/1911 38 points, vs. Wake Forest (84-46), 2/27/21 47-24, at No. 23/22 NC State, 2/2/19 65-51, vs. No. 8/8 Virginia, 1/30/21 81-73 (OT), vs. No. 3/3 Villanova, 11/28/20 65-51, vs. No. 8/8 Virginia, 1/30/21 65-39, vs. Radford, 11/15/21 41-57, vs. Temple, 2/25/96 vs. Cornell, 12/8/21 vs. Cornell, 12/8/21 at Providence, 2/1/03 at NC State, 2/10/10
Scored at least 60 points in a half Largest margin of victory Largest margin of victory in ACC Defeated a ranked opponent on the road Defeated a ranked opponent at home Defeated a ranked opponent on a neutral court Defeated a defending national champion Held opponent without a double-figure scorer Failed to have a double-figure scorer Had 6 or more players score in double figures Had 7 or more players score in double figures Did not make a 3FG Did not shoot a FT in the first half	66, 2nd Half, vs. The Citadel, 11/12/17 83 points, vs. Randolph-Macon (87-4), 1/10/1911 38 points, vs. Wake Forest (84-46), 2/27/21 47-24, at No. 23/22 NC State, 2/2/19 65-51, vs. No. 8/8 Virginia, 1/30/21 81-73 (OT), vs. No. 3/3 Villanova, 11/28/20 65-51, vs. No. 8/8 Virginia, 1/30/21 65-39, vs. Radford, 11/15/21 41-57, vs. Temple, 2/25/96 vs. Cornell, 12/8/21 vs. Cornell, 12/8/21 at Providence, 2/1/03 at NC State, 2/10/10 vs. No. 3/3 Villanova, 11/28/20
Scored at least 60 points in a half Largest margin of victory Largest margin of victory in ACC Defeated a ranked opponent on the road Defeated a ranked opponent at home Defeated a ranked opponent on a neutral court Defeated a defending national champion Held opponent without a double-figure scorer Failed to have a double-figure scorer Had 6 or more players score in double figures Had 7 or more players score in double figures Did not make a 3FG Did not shoot a FT in the first half Did not shoot a FT in the second half	66, 2nd Half, vs. The Citadel, 11/12/17 83 points, vs. Randolph-Macon (87-4), 1/10/1911 38 points, vs. Wake Forest (84-46), 2/27/21 47-24, at No. 23/22 NC State, 2/2/19 65-51, vs. No. 8/8 Virginia, 1/30/21 81-73 (OT), vs. No. 3/3 Villanova, 11/28/20 65-51, vs. No. 8/8 Virginia, 1/30/21 65-39, vs. Radford, 11/15/21 41-57, vs. Temple, 2/25/96 vs. Cornell, 12/8/21 vs. Cornell, 12/8/21 at Providence, 2/1/03 at NC State, 2/10/10 vs. No. 3/3 Villanova, 11/28/20 vs. Virginia, 12/5/10
Scored at least 60 points in a half Largest margin of victory Largest margin of victory in ACC Defeated a ranked opponent on the road Defeated a ranked opponent at home Defeated a ranked opponent on a neutral court Defeated a defending national champion Held opponent without a double-figure scorer Failed to have a double-figure scorer Had 6 or more players score in double figures Had 7 or more players score in double figures Did not make a 3FG Did not shoot a FT in the first half Did not shoot a FT in the second half Opponent did not shoot a FT	66, 2nd Half, vs. The Citadel, 11/12/17 83 points, vs. Randolph-Macon (87-4), 1/10/1911 38 points, vs. Wake Forest (84-46), 2/27/21 47-24, at No. 23/22 NC State, 2/2/19 65-51, vs. No. 8/8 Virginia, 1/30/21 81-73 (OT), vs. No. 3/3 Villanova, 11/28/20 65-51, vs. No. 8/8 Virginia, 1/30/21 65-39, vs. Radford, 11/15/21 41-57, vs. Temple, 2/25/96 vs. Cornell, 12/8/21 vs. Cornell, 12/8/21 at Providence, 2/1/03 at NC State, 2/10/10 vs. No. 3/3 Villanova, 11/28/20 vs. Virginia, 12/5/10 vs. Merrimack, 11/21/21
Scored at least 60 points in a half Largest margin of victory Largest margin of victory in ACC Defeated a ranked opponent on the road Defeated a ranked opponent at home Defeated a ranked opponent on a neutral court Defeated a defending national champion Held opponent without a double-figure scorer Failed to have a double-figure scorer Had 6 or more players score in double figures Had 7 or more players score in double figures Did not make a 3FG Opponent did not make a 3FG Did not shoot a FT in the first half Did not shoot a FT in the second half Opponent did not shoot a FT Held an opponent under 10 points in a half	66, 2nd Half, vs. The Citadel, 11/12/17 83 points, vs. Randolph-Macon (87-4), 1/10/1911 38 points, vs. Wake Forest (84-46), 2/27/21 47-24, at No. 23/22 NC State, 2/2/19 65-51, vs. No. 8/8 Virginia, 1/30/21 81-73 (OT), vs. No. 3/3 Villanova, 11/28/20 65-51, vs. No. 8/8 Virginia, 1/30/21 65-39, vs. Radford, 11/15/21 41-57, vs. Temple, 2/25/96 vs. Cornell, 12/8/21 vs. Cornell, 12/8/21 at Providence, 2/1/03 at NC State, 2/10/10 vs. No. 3/3 Villanova, 11/28/20 vs. Virginia, 12/5/10 vs. Merrimack, 11/21/21 9 points, vs. Eastern Michigan, 12/22/11
Scored at least 60 points in a half Largest margin of victory Largest margin of victory in ACC Defeated a ranked opponent on the road Defeated a ranked opponent on the road Defeated a ranked opponent on a neutral court Defeated a defending national champion Held opponent without a double-figure scorer Failed to have a double-figure scorer Had 6 or more players score in double figures Had 7 or more players score in double figures Did not make a 3FG Opponent did not make a 3FG Did not shoot a FT in the first half Did not shoot a FT in the second half Opponent did not shoot a FT Held an opponent under 10 points in a half Held an opponent under 20 points in a half	66, 2nd Half, vs. The Citadel, 11/12/17 83 points, vs. Randolph-Macon (87-4), 1/10/1911 38 points, vs. Wake Forest (84-46), 2/27/21 47-24, at No. 23/22 NC State, 2/2/19 65-51, vs. No. 8/8 Virginia, 1/30/21 81-73 (OT), vs. No. 3/3 Villanova, 11/28/20 65-51, vs. No. 8/8 Virginia, 1/30/21 65-39, vs. Radford, 11/15/21 41-57, vs. Temple, 2/25/96 vs. Cornell, 12/8/21 vs. Cornell, 12/8/21 at Providence, 2/1/03 at NC State, 2/10/10 vs. No. 3/3 Villanova, 11/28/20 vs. Virginia, 12/5/10 vs. Merrimack, 11/21/21 18 points, vs. Merrimack, 11/21/21
Scored at least 60 points in a half Largest margin of victory Largest margin of victory in ACC Defeated a ranked opponent on the road Defeated a ranked opponent on the road Defeated a ranked opponent on a neutral court Defeated a defending national champion Held opponent without a double-figure scorer Failed to have a double-figure scorer Had 6 or more players score in double figures Had 7 or more players score in double figures Did not make a 3FG Opponent did not make a 3FG Did not shoot a FT in the first half Did not shoot a FT in the second half Opponent did not shoot a FT Held an opponent under 10 points in a half Had double-figure blocked shots	66, 2nd Half, vs. The Citadel, 11/12/17 83 points, vs. Randolph-Macon (87-4), 1/10/1911 38 points, vs. Wake Forest (84-46), 2/27/21 47-24, at No. 23/22 NC State, 2/2/19 65-51, vs. No. 8/8 Virginia, 1/30/21 81-73 (OT), vs. No. 3/3 Villanova, 11/28/20 65-51, vs. No. 8/8 Virginia, 1/30/21 65-39, vs. Radford, 11/15/21 41-57, vs. Temple, 2/25/96 vs. Cornell, 12/8/21 vs. Cornell, 12/8/21 at Providence, 2/1/03 at NC State, 2/10/10 vs. No. 3/3 Villanova, 11/28/20 vs. Virginia, 12/5/10 vs. Merrimack, 11/21/21 9 points, vs. Eastern Michigan, 12/22/11 18 points, vs. Merrimack, 11/21/21
Scored at least 60 points in a half Largest margin of victory Largest margin of victory in ACC Defeated a ranked opponent on the road Defeated a ranked opponent at home Defeated a ranked opponent on a neutral court Defeated a defending national champion Held opponent without a double-figure scorer Failed to have a double-figure scorer Had 6 or more players score in double figures Had 7 or more players score in double figures Did not make a 3FG Opponent did not make a 3FG Did not shoot a FT in the first half Did not shoot a FT in the second half Opponent did not shoot a FT Held an opponent under 10 points in a half Had double-figure blocked shots Came back from a double-figure deficit to win	66, 2nd Half, vs. The Citadel, 11/12/17 83 points, vs. Randolph-Macon (87-4), 1/10/1911 38 points, vs. Wake Forest (84-46), 2/27/21 47-24, at No. 23/22 NC State, 2/2/19 65-51, vs. No. 8/8 Virginia, 1/30/21 81-73 (OT), vs. No. 3/3 Villanova, 11/28/20 65-51, vs. No. 8/8 Virginia, 1/30/21 65-39, vs. Radford, 11/15/21 41-57, vs. Temple, 2/25/96 vs. Cornell, 12/8/21 vs. Cornell, 12/8/21 at Providence, 2/1/03 at NC State, 2/10/10 vs. No. 3/3 Villanova, 11/28/20 vs. Virginia, 12/5/10 vs. Merrimack, 11/21/21 9 points, vs. Eastern Michigan, 12/22/11 18 points, vs. Merrimack, 11/21/21 10, 84-46, vs. Wake Forest, 2/27/21 10 points, vs. Notre Dame, 1/15/22
Scored at least 60 points in a half Largest margin of victory Largest margin of victory in ACC Defeated a ranked opponent on the road Defeated a ranked opponent at home Defeated a ranked opponent on a neutral court Defeated a defending national champion Held opponent without a double-figure scorer Failed to have a double-figure scorer Had 6 or more players score in double figures Had 7 or more players score in double figures Did not make a 3FG Opponent did not make a 3FG Did not shoot a FT in the first half Did not shoot a FT in the second half Opponent did not shoot a FT Held an opponent under 10 points in a half Had double-figure blocked shots Came back from a double-figure deficit to win Lost a double-digit lead	66, 2nd Half, vs. The Citadel, 11/12/17 83 points, vs. Randolph-Macon (87-4), 1/10/1911 38 points, vs. Wake Forest (84-46), 2/27/21 47-24, at No. 23/22 NC State, 2/2/19 65-51, vs. No. 8/8 Virginia, 1/30/21 81-73 (OT), vs. No. 3/3 Villanova, 11/28/20 65-51, vs. No. 8/8 Virginia, 1/30/21 65-39, vs. Radford, 11/15/21 41-57, vs. Temple, 2/25/96 vs. Cornell, 12/8/21 vs. Cornell, 12/8/21 at Providence, 2/1/03 at NC State, 2/10/10 vs. No. 3/3 Villanova, 11/28/20 vs. Virginia, 12/5/10 vs. Virginia, 12/5/10 vs. Merrimack, 11/21/21 9 points, vs. Eastern Michigan, 12/22/11 18 points, vs. Merrimack, 11/21/21 10, 84-46, vs. Wake Forest, 2/27/21 10 points, vs. Notre Dame, 1/15/22 11 points, at Boston College, 1/22/22
Scored at least 60 points in a half Largest margin of victory Largest margin of victory in ACC Defeated a ranked opponent on the road Defeated a ranked opponent on the road Defeated a ranked opponent on a neutral court Defeated a defending national champion Held opponent without a double-figure scorer Failed to have a double-figure scorer Had 6 or more players score in double figures Had 7 or more players score in double figures Did not make a 3FG Opponent did not make a 3FG Did not shoot a FT in the first half Did not shoot a FT in the second half Opponent did not shoot a FT Held an opponent under 10 points in a half Had double-figure blocked shots Came back from a double-figure deficit to win Lost a double-digit lead Led by 20 or more points at halftime	66, 2nd Half, vs. The Citadel, 11/12/17 83 points, vs. Randolph-Macon (87-4), 1/10/1911 38 points, vs. Wake Forest (84-46), 2/27/21 47-24, at No. 23/22 NC State, 2/2/19 65-51, vs. No. 8/8 Virginia, 1/30/21 81-73 (OT), vs. No. 3/3 Villanova, 11/28/20 65-51, vs. No. 8/8 Virginia, 1/30/21 65-39, vs. Radford, 11/15/21 41-57, vs. Temple, 2/25/96 vs. Cornell, 12/8/21 vs. Cornell, 12/8/21 at Providence, 2/1/03 at NC State, 2/10/10 vs. No. 3/3 Villanova, 11/28/20 vs. Virginia, 12/5/10 vs. No. 3/3 Villanova, 11/28/20 vs. Virginia, 12/5/10 vs. Merrimack, 11/21/21 9 points, vs. Eastern Michigan, 12/22/11 18 points, vs. Merrimack, 11/21/21 10, 84-46, vs. Wake Forest, 2/27/21 10 points, vs. Notre Dame, 1/15/22 11 points, at Boston College, 1/22/22 22 points, vs. St. Bonaventure, 12/17/21
Scored at least 60 points in a half Largest margin of victory Largest margin of victory in ACC Defeated a ranked opponent on the road Defeated a ranked opponent on the road Defeated a ranked opponent at home Defeated a ranked opponent on a neutral court Defeated a defending national champion Held opponent without a double-figure scorer Failed to have a double-figure scorer Had 6 or more players score in double figures Had 7 or more players score in double figures Did not make a 3FG Opponent did not make a 3FG Did not shoot a FT in the first half Did not shoot a FT in the second half Opponent did not shoot a FT Held an opponent under 10 points in a half Had double-figure blocked shots Came back from a double-figure deficit to win Lost a double-digit lead Led by 20 or more points at halftime Had 20-29 assists in a game	66, 2nd Half, vs. The Citadel, 11/12/17 83 points, vs. Randolph-Macon (87-4), 1/10/1911 38 points, vs. Wake Forest (84-46), 2/27/21 47-24, at No. 23/22 NC State, 2/2/19 65-51, vs. No. 8/8 Virginia, 1/30/21 81-73 (OT), vs. No. 3/3 Villanova, 11/28/20 65-51, vs. No. 8/8 Virginia, 1/30/21 65-39, vs. Radford, 11/15/21 41-57, vs. Temple, 2/25/96 vs. Cornell, 12/8/21 vs. Cornell, 12/8/21 at Providence, 2/1/03 at NC State, 2/10/10 vs. No. 3/3 Villanova, 11/28/20 vs. Virginia, 12/5/10 vs. No. 3/3 Villanova, 11/28/20 vs. Virginia, 12/5/10 vs. Merrimack, 11/21/21 9 points, vs. Eastern Michigan, 12/22/11 18 points, vs. Merrimack, 11/21/21 10, 84-46, vs. Wake Forest, 2/27/21 10 points, vs. Notre Dame, 1/15/22 11 points, at Boston College, 1/22/22 22 points, vs. St. Bonaventure, 12/17/21 20, vs. Miami, 1/26/22
Scored at least 60 points in a half Largest margin of victory Largest margin of victory in ACC Defeated a ranked opponent on the road Defeated a ranked opponent on a neutral court Defeated a ranked opponent on a neutral court Defeated a defending national champion Held opponent without a double-figure scorer Failed to have a double-figure scorer Had 6 or more players score in double figures Had 7 or more players score in double figures Did not make a 3FG Opponent did not make a 3FG Did not shoot a FT in the first half Did not shoot a FT in the second half Opponent did not shoot a FT Held an opponent under 10 points in a half Had double-figure blocked shots Came back from a double-figure deficit to win Lost a double-digit lead Led by 20 or more points at halftime Had 30 or more assists	66, 2nd Half, vs. The Citadel, 11/12/17 83 points, vs. Randolph-Macon (87-4), 1/10/1911 38 points, vs. Wake Forest (84-46), 2/27/21 47-24, at No. 23/22 NC State, 2/2/19 65-51, vs. No. 8/8 Virginia, 1/30/21 81-73 (OT), vs. No. 3/3 Villanova, 11/28/20 65-51, vs. No. 8/8 Virginia, 1/30/21 65-39, vs. Radford, 11/15/21 41-57, vs. Temple, 2/25/96 vs. Cornell, 12/8/21 vs. Cornell, 12/8/21 vs. Cornell, 12/8/21 at Providence, 2/1/03 at NC State, 2/10/10 vs. No. 3/3 Villanova, 11/28/20 vs. Virginia, 12/5/10 vs. No. 3/3 Villanova, 11/28/20 vs. Virginia, 12/5/10 vs. Merrimack, 11/21/21 9 points, vs. Eastern Michigan, 12/22/11 18 points, vs. Merrimack, 11/21/21 10, 84-46, vs. Wake Forest, 2/27/21 10 points, vs. Notre Dame, 1/15/22 21 points, vs. St. Bonaventure, 12/17/21 20, vs. Miami, 1/26/22 36, vs. The Citadel, 11/12/17
Scored at least 60 points in a half Largest margin of victory Largest margin of victory in ACC Defeated a ranked opponent on the road Defeated a ranked opponent at home Defeated a ranked opponent on a neutral court Defeated a defending national champion Held opponent without a double-figure scorer Failed to have a double-figure scorer Had 6 or more players score in double figures Had 7 or more players score in double figures Did not make a 3FG Opponent did not make a 3FG Did not shoot a FT in the first half Did not shoot a FT in the second half Opponent did not shoot a FT Held an opponent under 10 points in a half Had double-figure blocked shots Came back from a double-figure deficit to win Lost a double-digit lead Led by 20 or more points at halftime Had 30 or more assists Held a team under 20 percent from the floor	66, 2nd Half, vs. The Citadel, 11/12/17 83 points, vs. Randolph-Macon (87-4), 1/10/1911 38 points, vs. Wake Forest (84-46), 2/27/21 47-24, at No. 23/22 NC State, 2/2/19 65-51, vs. No. 8/8 Virginia, 1/30/21 81-73 (OT), vs. No. 3/3 Villanova, 11/28/20 65-51, vs. No. 8/8 Virginia, 1/30/21 65-39, vs. Radford, 11/15/21 41-57, vs. Temple, 2/25/96 vs. Cornell, 12/8/21 vs. Cornell, 12/8/21 at Providence, 2/1/03 at NC State, 2/10/10 vs. No. 3/3 Villanova, 11/28/20 vs. Virginia, 12/5/10 vs. No. 3/3 Villanova, 11/28/20 vs. Virginia, 12/5/10 vs. Merrimack, 11/21/21 9 points, vs. Eastern Michigan, 12/22/11 18 points, vs. Merrimack, 11/21/21 10, 84-46, vs. Wake Forest, 2/27/21 10 points, vs. Notre Dame, 1/15/22 11 points, at Boston College, 1/22/22 22 points, vs. St. Bonaventure, 12/17/21 20, vs. Miami, 1/26/22 36, vs. The Citadel, 11/12/17 16.7%, at No. 23/22 NC State, 2/2/19
Scored at least 60 points in a half Largest margin of victory Largest margin of victory in ACC Defeated a ranked opponent on the road Defeated a ranked opponent on a neutral court Defeated a ranked opponent on a neutral court Defeated a defending national champion Held opponent without a double-figure scorer Failed to have a double-figure scorer Had 6 or more players score in double figures Had 7 or more players score in double figures Did not make a 3FG Opponent did not make a 3FG Did not shoot a FT in the first half Did not shoot a FT in the second half Opponent did not shoot a FT Held an opponent under 10 points in a half Had double-figure blocked shots Came back from a double-figure deficit to win Lost a double-digit lead Led by 20 or more points at halftime Had 30 or more assists	66, 2nd Half, vs. The Citadel, 11/12/17 83 points, vs. Randolph-Macon (87-4), 1/10/1911 38 points, vs. Wake Forest (84-46), 2/27/21 47-24, at No. 23/22 NC State, 2/2/19 65-51, vs. No. 8/8 Virginia, 1/30/21 81-73 (OT), vs. No. 3/3 Villanova, 11/28/20 65-51, vs. No. 8/8 Virginia, 1/30/21 65-39, vs. Radford, 11/15/21 41-57, vs. Temple, 2/25/96 vs. Cornell, 12/8/21 vs. Cornell, 12/8/21 vs. Cornell, 12/8/21 at Providence, 2/1/03 at NC State, 2/10/10 vs. No. 3/3 Villanova, 11/28/20 vs. Virginia, 12/5/10 vs. No. 3/3 Villanova, 11/28/20 vs. Virginia, 12/5/10 vs. Merrimack, 11/21/21 9 points, vs. Eastern Michigan, 12/22/11 18 points, vs. Merrimack, 11/21/21 10, 84-46, vs. Wake Forest, 2/27/21 10 points, vs. Notre Dame, 1/15/22 21 points, vs. St. Bonaventure, 12/17/21 20, vs. Miami, 1/26/22 36, vs. The Citadel, 11/12/17

WHAT'S A HOKIE?

The answer leads all the way back to 1896 when Virginia Agricultural and Mechanical College changed its name to Virginia Polytechnic Institute. With the change came the necessity for writing a new cheer and a contest for such a purpose was held by the student body.

Senior O.M. Stull won first prize for his "Hokie" yell which is still used today. Later, when asked if "Hokie" had any special meaning, Stull explained the word was solely the product of



his imagination and was used only as an attention-getter for his yell. It soon became a nickname for all Tech teams and for those people loyal to Tech athletics.

The official university school colors -Chicago Maroon and Burnt Orange - also were introduced in 1896. The colors were chosen by a committee because they made a 'unique combination' not worn elsewhere at the time. The official definition of "Hokie" is "a loyal Virginia Tech Fan."



OUR NAME

When referring to our name, we ask that you use Virginia Tech, Hokies or Tech - and not 'Vah Tech.' Thank you!

THE LAST TIME

LAST TIME A VIRGINIA TECH PLAYER...

Recorded a double-double	Justyn Mutts (18 pts./10 rebs), at North Carolina, 1/24/22
Recorded a triple-double	Chris Clarke (13 pts./12 rebs./10 ast.), vs. The Citadel, 2/27/10
Two Tech players recorded double-doubles in same game	Keve Aluma (14 pts./12 rebs.) & Justyn Mutts (14 pts./11 rebs.),
	at Notre Dame, 1/27/21
Two Tech players recorded double-doubles in consecutive games	vs. North Carolina (ACC Tournament), 3/13/09;
	vs. Duquesne (NIT), 3/18/09
Had five or more steals	Nickeil Alexander-Walker (6), vs. Miami (Fla.), 1/30/19
Had 10 or more assists in a game	Wabissa Bede (10), vs. Delaware State, 11/20/19
Had 20 or more rebounds in a game	Jeff Allen (21), vs. Longwood, 12/14/08
Two Tech players with double-figure rebounds	Justyn Mutts (12) & Keve Aluma (11), vs. No. 9/10 Memphis, 11/24/21
Two Tech players had five or more assists	Justyn Mutts (6) & Hunter Cattoor (5), vs. Maine, 11/9/21
Three Tech players had five or more assists	Chris Clarke (10), Justin Robinson (6) & Seth Allen (6),
	vs. The Citadel, 12/17/16
Four Tech players had five or more assists	Kerry Blackshear Jr. (8), Devin Wilson (7), Justin Robinson (7) &
	Chris Clarke (5), vs. The Citadel, 1/30/21
Three Tech players made five or more 3FG	Nahiem Alleyne (5), Jalen Cone (5) & Isaiah Wilkins (5),
	vs. Delaware State, 11/20/19
Eight or more Tech players made a 3FG	8 players, vs. Merrimack, 11/21/21
Two Tech players scored 20 or more points	Hunter Cattoor (27) & Sean Pedulla (20), at Florida State, 1/29/22
Three Tech players scored 20 or more points	Nickeil Alexander-Walker (25), Ahmed Hill (23) & Justin Robinson (23),
	vs. No. 23/22 Purdue, 11/18/18
Two Tech players scored 20 or more points in consecutive games	Nickeil Alexander-Walker & Kerry Blackshear Jr., 11/10/17 & 11/12/17
Tech freshman scored 20 or more points in a game	Sean Pedulla (20), at Florida State, 1/29/22
Three Tech freshmen scored in double figures in a game	Hunter Cattoor (14), Jalen Cone (11) & Lander Nolley II (10),
	vs. North Carolina, 3/10/20
Four Tech freshmen scored in double figures in a game	Landers Nolley II (21), Tyrece Radford (21), Jalen Cone (15) &
Tark alayse around 70,70 a sista in a surray	Nahiem Alleyne (10), at Wake Forest, 1/14/20
Tech player scored 30-39 points in a game	Keve Aluma (30), at Pittsburgh, 2/3/21
Tech player scored 40-49 points in a game	Dorenzo Hudson (41), vs. Seton Hall, 1/2/10
Tech player scored 50+ points in a game	Bimbo Coles (51), vs. Southern Miss, 2/6/88
Tech player had consecutive double-doubles	Keve Aluma, 1/27/21, 1/30/21, 2/3/21
Tech player had three consecutive double-doubles	Keve Aluma, 1/27/21, 1/30/21, 2/3/21
Tech freshman had consecutive double-doubles	Kerry Blackshear Jr., 12/13/15, 12/19/15
Tech allowed a triple-double	Dennis Smith Jr. (27 pts./11 rebs./11 ast.), at NC State, 1/4/17
Tech had a walk-on score double figures	Christian Beyer (13), vs. Alabama A&M, 12/14/14




NAW IN YEAR 3

- Nickeil Alexander-Walker left his mark on Virginia Tech and is working on making a name for himself at the next level with the New Orleans Pelicans.
- A first-round draft pick in 2019, the Toronto native played in 46 games last season, averaging 21.9 minutes per game and 11 points per game.
- Averaging 13.3 points per game in his last 10 games, including a 27-point performance in a 111-97 win over the Portland Trail Blazers on Dec. 21, 2021.

J-ROB ENDS RUN WITH THE PISTONS

- Justin Robinson signed a 10-day contract with the Detriot Pistons on Dec. 28, 2021.
- The Manassas, Virginia native dropped in eight points on 3-of-7 shooting against the San Antonio Spurs on Jan. 1, 2022.
- He dialed up a season-high nine points on 3-of-9 shooting in a 140-111 loss at the Charlotte Hornets on Jan. 5.





CAREER RECORDS

Overall Record	341-277
Conference Games	194-148
Non-Conference Games	147-129
Conference Tournament	20-14
NCAA Tournament	1-6
Overtime Games	19-16
One-Point Games	10-14
vs. AP Top 25	5-24

vs. CURRENT ACC HEAD COACHES

Coach	All	VT	Wofford
			wonord
Earl Grant	0-1	0-1	
Brad Brownell	3-2	3-0	0-2
<u>Mike Krzyzewski</u>	1-5	1-3	0-2
Leonard Hamilton	1-1	1-1	-
Josh Pastner	1-3	0-2	1-1
Mike Pegues	-	-	-
Jim Larrañaga	3-4	2-3	1-1
Kevin Keatts	2-1	2-1	-
Hubert Davis	0-1	0-1	-
Mike Brey	3-2	3-1	0-1
Jeff Capel III	1-1	1-1	-
Jim Boeheim	1-2	1-2	-
Tony Bennett	1-4	1-3	0-1
Steve Forbes	8-4	2-1	6-3
Total	25-31	17-20	8-11

vs. Coach Young

Earl Grant	1-0 at BC
Brad Brownell	2-3 at Clemson
Mike Krzyzewski	5-1 at Duke
Leonard Hamilton	1-1 at Florida State
Josh Pastner	3-1 at Georgia Tech
Mike Pegues	-
Jim Larrañaga	0-1 at GMU; 4-2 at Miami
Kevin Keatts	1-2 at NC State
Hubert Davis	1-0 at UNC
Mike Brey	2-3 at Notre Dame
Jeff Capel III	1-1 at Pitt
Jim Boeheim	2-1 at Syracuse
Tony Bennett	4-1 at UVA
Steve Forbes	3-6 at ETSU; 1-2 at Wake

COACH YOUNG: CAREER BREAKDOWN

Season	School	Ove	erall	Confe	erence	Finish	Postseason	Ranking	RPI/NET
2002-03	Wofford	14-15	.483	8-8	.500	T6th	-	-/-	219
2003-04	Wofford	9-20	.310	4-12	.250	T10th	-	-/-	273
2004-05	Wofford	14-14	.500	7-9	.438	8th	-	-/-	225
2005-06	Wofford	11-18	.379	6-9	.400	9th	-	-/-	287
2006-07	Wofford	10-20	.333	5-13	.278	T9th	-	-/-	295
2007-08	Wofford	16-16	.500	8-12	.400	8th	-	-/-	191
2008-09	Wofford	16-14	.533	12-8	.600	4th	-	-/-	177
2009-10	Wofford	26-9	.743	15-3	.833	1st	NCAA First Round	-/-	73
2010-11	Wofford	21-13	.618	14-4	.778	T1st	NCAA First Round	-/-	105
2011-12	Wofford	19-14	.576	12-6	.667	T2nd	CBI	-/-	178
2012-13	Wofford	13-19	.406	7-11	.389	T8th	-	-/-	253
2013-14	Wofford	20-13	.606	11-5	.688	T3rd	NCAA First Round	-/-	152
2014-15	Wofford	28-7	.800	16-2	.889	1st	NCAA First Round	RV/-	49
2015-16	Wofford	15-17	.469	11-7	.611	T3rd	-	-/-	202
2016-17	Wofford	16-17	.485	10-8	.556	T4th	-	-/-	189
2017-18	Wofford	21-13	.618	11-7	.611	T4th	CIT	-/-	141
2018-19	Wofford	30-5	.857	18-0	1.000	1st	NCAA Second Round	19/18	14
Totals	17 Seasons 2	99-244	.551 1	75-124	.585				
2019-20	Virginia Tech	16-16	.500	7-13	.350	T10th	-	-/-	92
2020-21	Virginia Tech	15-7	.682	9-4	.692	3rd	NCAA First Round	 25/RV	<u>52</u> 51
2020-21	Virginia Tech	11-10	.524	<u> </u>	.300	-	-	<u></u>	53
Totals	3 Seasons	42-33	.560	19-24	.300 .442				

Overall 20 Seasons 341-277 .552 194-148 .567

► THE YOUNG FILE

5/1/1963
Radford, Virginia
Margaret
Cooper, Davis
Emory & Henry, 1986
4/7/2019
ach 20
35

Coaching Career

<u>1986-88</u>	Assistant Coach, Emory & Henry
1988-89	Assistant Coach, Radford
1989-02	Assistant Coach, Wofford
2002-19	Head Coach, Wofford
2019-pr.	Head Coach, Virginia Tech

► ACCOMPLISHMENTS

Six NCAA Tournaments 2021, 2019, 2015, 2014, 2011, 2010

Five SoCon Tournament Championships 2019, 2015, 2014, 2011, 2010

Four SoCon Regular-Season Titles 2019, 2015, 2011, 2010

Two-time National Coach of the Year 2019 (Sporting News), 2010 (Hugh Durham)

Three AP All-America Selections

Fletcher Magee (2018-19), Karl Cochran (2014-15), Noah Dahlman (2009-10)

O HUNTER CATTOOR



POINTS 27 at Florida State (1/29/22) Season 27 at Florida State (1/29/22) Career REBOUNDS 9 vs. Radford (11/15/21) Season 9 vs. Radford (11/15/21) Career

Assists Season Career	5 (2x), last at Virginia (1/12/22) 5 (3x), last at Virginia (1/12/22)
BLOCKS Season Career	2 at Florida State (1/29/22) 3 vs. Wake Forest (2/27/21)
STEALS Season Career	3 at Virginia (1/12/22) 3 (4x), last at Virginia (1/12/22)
MINUTES Season Career	39 at Virginia (1/12/22) 39 at Virginia (1/12/22)
FIELD GOA Season Career	
FIELD GOA Season Career	L S ATTEMPTED 12 at Florida State (1/29/22) 12 at Florida State (1/29/22)
3-PT. FIELI Season Career	I GOALS MADE 9 at Florida State (1/29/22) 9 at Florida State (1/29/22)
3-PT. FIELI Season Career	

FREE THROWS MADE

Season	4 (2x), last vs. St. Bona. (12/17/21)
Career	6 vs. South Florida (11/29/20)

FREE THROWS ATTEMPTED

Season	5 vs. St. Bonaventure (12/17/21)
Career	8 vs. South Florida (11/29/20)

CAREER STATS

JUNIOR Guard | 6-3 | 200 | Human Development Orlando, Florida | Bishop Moore

- MVP of Basketball Hall of Fame Shootout vs. St. Bonaventure. Last name pronounced: cuh-TOUR
- One of Tech's top threats from three.
- Had 12 games of hitting three or more 3FGs during the 2020-21 season.
- Reached double-figure scoring 11 times as a sophomore.
- Made the game-tying 3-pointer to send the Miami (Fla.) (2/6) game into overtime, and then hit two clutch free throws in the final four seconds of OT to make it a two-possession game and preserve the win - finishing with 14 points and three rebounds.
- Played in 31 games, drawing three starts in 2019-20.
- Originally committed to Wofford, but signed with the Hokies after Virginia Tech's hiring of Mike Young.
- Four-year letterwinner at Bishop Moore High School.
- FHSAA 6A first-team All-State and District Player of the Year.
- Scored 1,420 points in high school. Was a 3-star (247 Sports). •
- Also played quarterback on Bishop Moore's football team. •
- Wants to coach basketball when playing career is over.

2021-22 GAME-BY-GAME STATS


OPPONENT	DATE	ST	MIN	FG-FGA	PCT	3FG-FGA	PCT	FT-FTA	PCT	OFF	DEF	тот	PF	Α	T/0	BLK	STL	PTS
Maine	11/9/21	*	31	2-4	.500	1-3	.333	0-0	.000	0	4	4	0	5	0	0	0	5
at Navy	11/12/21	*	33	7-10	.700	5-7	.714	0-0	.000	1	2	3	2	4	0	0	2	19
Radford	11/15/21	*	32	2-9	.222	1-6	.167	2-2	1.000	0	9	9	0	1	2	0	2	7
St. Francis (Pa.)	11/18/21	*	29	1-5	.200	0-2	.000	0-0	.000	1	4	5	3	1	2	0	0	2
Merrimack	11/21/21	*	30	2-7	.286	2-7	.286	2-2	1.000	0	3	3	0	1	0	0	2	8
vs. Memphis	11/24/21	*	28	3-8	.375	2-5	.400	1-3	.333	0	3	3	4	0	1	0	1	9
vs. Xavier	11/26/21	*	37	5-10	.500	3-7	.429	0-0	.000	0	3	3	3	4	2	0	1	13
at Maryland	12/1/21	*	36	4-10	.400	4-7	.571	0-0	.000	0	1	1	2	3	0	0	2	12
Wake Forest	12/4/21	*	31	1-5	.200	0-4	.000	0-0	.000	0	2	2	3	2	1	0	1	2
Cornell	12/8/21	*	25	4-8	.500	3-4	.750	0-0	.000	0	4	4	4	0	0	0	0	11
at Dayton	12/12/21	*	37	4-9	.444	2-6	.333	4-4	1.000	1	5	6	1	2	1	0	2	14
vs. St. Bonaventure	12/17/21	*	26	6-7	.857	5-5	1.000	4-5	.800	1	4	5	1	0	1	0	1	21
at Duke	12/22/21	*	35	4-10	.400	2-4	.500	0-0	.000	1	3	4	3	0	2	0	1	10
NC State	1/4/22	*	38	3-7	.429	3-7	.429	0-0	.000	0	3	3	2	0	0	0	0	9
at Virginia	1/12/22	*	39	4-10	.400	2-5	.400	0-0	.000	0	6	6	0	5	1	1	3	10
Notre Dame	1/15/22	*	37	0-3	.000	0-2	.000	1-2	.500	0	3	3	4	3	0	0	0	1
at NC State	1/19/22	*	36	3-5	.600	2-4	.500	0-0	.000	0	3	3	3	4	0	0	2	8
at Boston College	1/22/22	*	37	5-8	.625	4-5	.800	0-0	.000	0	0	0	3	1	2	0	0	14
at North Carolina	1/24/22	*	34	4-9	.444	3-6	.500	2-3	.667	1	6	7	1	0	1	0	1	13
Miami	1/26/22	*	36	4-9	.444	4-8	.500	1-1	1.000	0	2	2	1	2	1	0	1	13
at Florida State	1/29/22	*	38	9-12	.750	9-11	.818	0-0	.000	0	4	4	2	1	2	2	0	27
Georgia Tech	2/2/22																	
at Pittsburgh	2/5/22																	
Pittsburgh	2/7/22																	
Syracuse	2/12/22																	
Virginia	2/14/22																	
North Carolina	2/19/22																	
at Georgia Tech	2/23/22																	
at Miami	2/26/22																	
Louisville	3/1/22																	
at Clemson	3/5/22																	

	This Season	Career
Scored 10+ Points	12	33
Scored 20+ Points	2	2
Led Tech in Scoring	4	6
Made 3+ 3FGs	10	22
Led Tech in 3FGM	15	24
Shot over 40% from 3	14	45
Had a Double-Double	-	-
Had Multiple Assists	10	28
Had Multiple Steals	7	21



	GP-GS	MIN	AVG	FG-FGA	FG%	3FG-FGA	3FG%	FT-FTA	FT%	OFF-DEF-TOT	AVG	PF-FO	AST	TO	BLK	STL	PTS	AVG
2019-20	31-3	629	20.3	69-165	.418	51-127	.402	14-22	.636	4-73-77	2.5	44-0	35	16	4	31	203	6.5
2020-21	22-2	489	22.2	57-125	.456	39-90	.433	34-43	.791	2-39-41	1.9	34-1	30	26	11	20	187	8.5
2021-22	21-21	705	33.6	77-165	.467	57-115	.496	17-22	.773	6-74-80	3.8	42-0	39	19	3	22	228	10.9
TOTAL	74-26	1823	24.6	203-455	.446	147-332	.443	65-87	.747	12-186-198	2.7	120-1	104	61	18	73	618	8.4

1 DAVID N'GUESSAN



JEAJUN/	GAREER DEJIJ
POINTS Season Career	19 vs. Saint Francis (11/18/21) 19 vs. Saint Francis (11/18/21)
REBOUNDS Season Career	9 vs. Cornell (12/8/21) 9 vs. Cornell (12/8/21)
Assists Season Career	2 (3x), last vs. Cornell (12/8/21) 2 (5x), last vs. Cornell (12/8/21)
BLOCKS Season Career	3 (2x), last vs. Notre Dame (1/15/22) 3 (2x), last vs. Notre Dame (1/15/22)
STEALS Season Career	2 vs. Radford (11/15/21) 2 (3x), last vs. Radford (11/15/21)
MINUTES Season Career	27 at Florida State (1/29/22) 27 at Florida State (1/29/22)
FIELD GOAI Season Career	.s made 7 vs. Maine (11/9/21) 7 vs. Maine (11/9/21)
FIELD GOAI Season Career	S ATTEMPTED 7 vs. Maine (11/9/21) 7 vs. Maine (11/9/21)
3-PT. FIELD Season Career	1 GOALS MADE 1 (3x), last at Dayton (12/12/21) 1 (3x), last at Dayton (12/12/21)
3-PT. FIELD Season Career	COALS ATTEMPTED 2 vs. Wake Forest (12/4/21) 2 vs. Wake Forest (12/4/21)
FREE THRO Season Career	WS MADE 4 vs. Cornell (12/8/21) 4 vs. Cornell (12/8/21)
FREE THRO Season Career	WS ATTEMPTED 7 vs. Cornell (12/8/21) 7 vs. Cornell (12/8/21)
AREER S	TATS

CAREER STATS

SOPHOMORE Forward | 6-9 | 205 | Sociology De Lier, The Netherlands | Mt. Zion Prep

• Look for a huge jump in production; he's had one of the more impressive offseasons for the Hokies

Last name pronounced: GUH-sahn

- Worked on extending his range to the 3-point line. • Appeared in 21 of 22 games as a freshman.
- Reached double-figure scoring in back-to-back games at Wake Forest (1/17/21) and at Syracuse • (1/23/21).
- Totaled a career-high 13 points in 14 minutes in the 64-60 win at Wake Forest (1/17/21).
 - A consensus three-star recruit by Rivals and 247 Sports.
 - Averaged 15 points, seven rebounds and three assists per game at Mt. Zion Prep during the 2019-20 season.
 - Chose the Hokies over St. Joseph's, VCU and Washington State.

2021-22 GAME-BY-GAME STATS

OPPONENT	DATE	ST	MIN	FG-FGA	PCT	3FG-FGA	PCT	FT-FTA	PCT	OFF	DEF	тот	PF	Α	T/0	BLK	STL	PTS
Maine	11/9/21		18	7-7	1.000	1-1	1.000	0-1	.000	0	0	0	1	0	0	0	0	15
at Navy	11/12/21		14	0-4	.000	0-0	.000	0-2	.000	0	4	4	2	1	0	0	1	0
Radford	11/15/21		18	3-5	.600	1-1	1.000	0-0	.000	1	2	3	3	0	2	0	2	7
St. Francis (Pa.)	11/18/21		19	2-3	.667	0-1	.000	3-4	.750	2	6	8	1	2	0	3	0	7
Merrimack	11/21/21		16	2-4	.500	0-0	.000	0-2	.000	1	1	2	0	1	2	1	0	4
vs. Memphis	11/24/21		4	0-1	.000	0-0	.000	0-0	.000	0	0	0	2	0	0	0	0	0
vs. Xavier	11/26/21		11	0-1	.000	0-0	.000	0-0	.000	1	0	1	1	2	0	0	0	0
at Maryland	12/1/21		11	2-4	.500	0-0	.000	1-2	.500	1	3	4	2	0	1	0	0	5
Wake Forest	12/4/21		17	0-6	.000	0-2	.000	0-0	.000	3	0	3	2	0	1	2	1	0
Cornell	12/8/21		23	3-6	.500	0-0	.000	4-7	.571	2	7	9	1	2	2	2	0	10
at Dayton	12/12/21		12	2-2	1.000	1-1	1.000	1-1	1.000	0	1	1	3	0	1	1	0	6
vs. St. Bonaventure	12/17/21		15	1-2	.500	0-0	.000	1-2	.500	1	5	6	2	1	2	0	0	3
at Duke	12/22/21		6	0-1	.000	0-1	.000	0-0	.000	0	0	0	2	0	0	0	1	0
NC State	1/4/22		11	1-1	1.000	0-0	.000	0-0	.000	0	2	2	2	1	1	0	0	2
at Virginia	1/12/22		1	0-0	.000	0-0	.000	0-0	.000	0	0	0	1	0	0	0	0	0
Notre Dame	1/15/22		12	0-1	.000	0-1	.000	0-0	.000	0	2	2	2	0	1	3	0	0
at NC State	1/19/22		16	3-3	1.000	0-0	.000	0-0	.000	2	1	3	2	0	0	2	1	6
at Boston College	1/22/22		15	1-3	.333	0-0	.000	2-3	.667	2	1	3	2	0	0	0	1	4
at North Carolina	1/24/22		8	0-0	.000	0-0	.000	0-0	.000	0	0	0	0	0	1	0	0	0
Miami	1/26/22		18	2-3	.667	0-1	.000	2-4	.500	0	2	2	1	1	0	0	0	6
at Florida State	1/29/22		27	3-4	.750	0-0	.000	0-0	.000	0	2	2	2	1	0	0	0	6
Georgia Tech	2/2/22																	
at Pittsburgh	2/5/22																	
Pittsburgh	2/7/22																	
Syracuse	2/12/22																	
Virginia	2/14/22																	
North Carolina	2/19/22																	
at Georgia Tech	2/23/22																	
at Miami	2/26/22																	
Louisville	3/1/22																	
at Clemson	3/5/22																	

2	4
	4
-	-
1	1
-	-
3	7
-	-
3	5
1	3
5	5
	- 3 1



	GP-GS	MIN	AVG	FG-FGA	FG%	3FG-FGA	3FG%	FT-FTA	FT%	OFF-DEF-TOT	AVG	PF-FO	AST	то	BLK	STL	PTS	AVG
2020-21	21-0	202	9.6	21-36	.583	0-2	.000	13-31	.419	15-33-48	2.3	33-1	8	9	2	6	55	2.6
2021-22	21-0	292	13.9	32-61	.525	3-9	.333	14-28	.500	16-39-55	2.6	34-0	12	14	15	7	81	3.9
TOTAL	42-0	494	11.8	53-97	.546	3-11	.273	27-59	.458	31-72-103	2.5	67-1	20	23	17	13	136	3.2

3 SEAN PEDULLA



<u>OFUCON</u>	GAREER DEJIJ
POINTS Season Career	20 at Florida State (1/29/22) 20 at Florida State (1/29/22)
REBOUNDS Season Career	2 (4x), last vs. Miami (1/26/22) 2 (4x), last vs. Miami (1/26/22)
Assists Season Career	4 (2x), last at UNC (1/24/22) 4 (2x), last at UNC (1/24/22)
BLOCKS Season Career	:
STEALS Season Career	2 vs. Saint Francis (11/18/21) 2 vs. Saint Francis (11/18/21)
MINUTES Season Career	23 at Florida State (1/29/22) 23 at Florida State (1/29/22)
FIELD GOAL Season Career	S MADE 7 at Florida State (1/29/22) 7 at Florida State (1/29/22)
FIELD GOAL Season Career	S ATTEMPTED 11 at Florida State (1/29/22) 11 at Florida State (1/29/22)
3-PT. FIELD Season Career	GOALS MADE 6 at Florida State (1/29/22) 6 at Florida State (1/29/22)
3-PT. FIELD Season Career	GOALS ATTEMPTED 7 at Florida State (1/29/22) 7 at Florida State (1/29/22)
FREE THRON Season Career	NS MADE 2 (2x), last at NC State (1/19/22) 2 (2x), last at NC State (1/19/22)
FREE THRON Season Career	NS ATTEMPTED 2 (4x), last vs. Miami (1/26/22) 2 (4x), last vs. Miami (1/26/22)

CAREER STATS

FRESHMAN Guard 6-1 190	Sports Media and Analytics
Edmond, Oklahoma Edmond	Memorial

Will contribute minutes at point guard ٠

Last name pronounced: puh-DOOL-uh

Solid sharpshooter from downtown •

- Guided Edmond Memorial to three state tournaments.
- Two-time all-state selection and COAC Offensive Player of the Year that averaged 17.6 points a game as a senior
- Rated the 165th-best prospect in the 2021 class on 247Sports. .
- Tabbed the second-best player in the state of Oklahoma and the 25th-best point guard nationally, according to 247Sports.
- Chose the Hokies over Minnesota and Oklahoma State.

2021-22 GAME-BY-GAME STATS

		UAN																
OPPONENT	DATE	ST	MIN	FG-FGA	РСТ	3FG-FGA	PCT	FT-FTA	PCT	OFF	DEF	тот	PF	Α	т/о	BLK	STL	PTS
Maine	11/9/21		11	1-4	.250	1-2	.500	0-0	.000	1	1	2	1	1	1	0	0	3
at Navy	11/12/21		7	0-0	.000	0-0	.000	0-0	.000	0	1	1	0	1	0	0	0	0
Radford	11/15/21		8	2-2	1.000	1-1	1.000	0-0	.000	0	1	1	0	0	0	0	1	5
St. Francis (Pa.)	11/18/21		11	1-2	.500	1-1	1.000	0-0	.000	0	2	2	0	2	0	0	2	3
Merrimack	11/21/21		14	1-2	.500	1-2	.500	0-0	.000	0	1	1	2	4	1	0	0	3
vs. Memphis	11/24/21		1	0-0	.000	0-0	.000	0-0	.000	0	0	0	0	0	0	0	0	0
vs. Xavier	11/26/21		10	2-3	.667	1-1	1.000	1-2	.500	1	0	1	0	0	0	0	1	6
at Maryland	12/1/21		3	0-2	.000	0-1	.000	0-0	.000	0	0	0	1	0	0	0	1	0
Wake Forest	12/4/21		5	0-1	.000	0-1	.000	0-0	.000	0	0	0	0	0	0	0	0	0
Cornell	12/8/21		20	4-8	.500	3-4	.750	0-0	.000	0	1	1	1	1	2	0	1	11
at Dayton	12/12/21		11	1-2	.500	1-1	1.000	2-2	1.000	0	2	2	2	0	1	0	1	5
vs. St. Bonaventure	12/17/21		15	2-2	1.000	1-1	1.000	0-0	.000	0	0	0	5	2	1	0	1	5
at Duke	12/22/21		8	0-1	.000	0-0	.000	0-0	.000	0	1	1	0	2	2	0	0	0
NC State	1/4/22		12	1-2	.500	0-1	.000	0-0	.000	1	0	1	0	3	0	0	0	2
at Virginia	1/12/22		2	0-1	.000	0-0	.000	0-0	.000	0	1	1	1	0	1	0	0	0
Notre Dame	1/15/22		6	0-1	.000	0-0	.000	0-0	.000	0	0	0	4	0	0	0	0	0
at NC State	1/19/22		11	2-4	.500	1-2	.500	2-2	1.000	0	1	1	1	1	1	0	0	7
at Boston College	1/22/22		18	1-3	.333	0-0	.000	0-0	.000	0	2	2	1	3	0	0	1	2
at North Carolina	1/24/22		16	2-5	.400	0-2	.000	0-0	.000	0	1	1	3	4	0	0	0	4
Miami	1/26/22		14	1-4	.250	1-1	1.000	1-2	.500	0	2	2	1	1	4	0	0	4
at Florida State	1/29/22		23	7-11	.636	6-7	.857	0-0	.000	0	0	0	0	3	2	0	1	20
Georgia Tech	2/2/22																	
at Pittsburgh	2/5/22																	
Pittsburgh	2/7/22																	
Syracuse	2/12/22																	
Virginia	2/14/22																	
North Carolina	2/19/22																	
at Georgia Tech	2/23/22																	
at Miami	2/26/22																	
Louisville	3/1/22																	
at Clemson	3/5/22																	

	This Season
Scored 10+ Points	2
Scored 20+ Points	1
Led Tech in Scoring	-
Made 3+ 3FGs	2
Led Tech in 3FGM	1
Shot over 40% from 3	11
Had a Double-Double	-
Had Multiple Assists	8
Had Multiple Steals	1



	GP-GS	MIN	AVG	FG-FGA	FG%	3FG-FGA	3FG%	FT-FTA	FT%	OFF-DEF-TOT	AVG	PF-FO	AST	то	BLK	STL	PTS	AVG
2021-22	21-0	226	10.8	28-60	.467	18-28	.643	6-8	.750	3-17-20	1.0	23-1	28	16	0	10	80	3.8
TOTAL	21-0	226	10.8	28-60	.467	18-28	.643	6-8	.750	3-17-20	1.0	23-1	28	16	0	10	80	3.8

4 NAHIEM ALLEYNE



<u>SEASON</u>	CAREER BESTS
POINTS Season Career	22 vs. Notre Dame (1/15/22) 28 vs. Florida (3/19/21)
REBOUNDS Season Career	7 vs. Maine (11/9/21) 9 at Notre Dame (1/27/21)
ASSISTS Season Career	4 (3x), last at Maryland (12/1/21) 5 (2x), last vs. Wake Forest (2/27/21)
BLOCKS Season Career	1 at Virginia (1/12/22) 2 vs. Delaware State (11/20/19)
STEALS Season Career	1 (8x), last at BC (1/22/22) 3 at Louisville (1/6/21)
MINUTES Season Career	39 at Dayton (12/12/21) 39 at Dayton (12/12/21)
FIELD GOAI Season Career	LS MADE 8 vs. Notre Dame (1/15/22) 8 (2x), last vs. Notre Dame (1/15/22)
FIELD GOA Season Career	L S ATTEMPTED 16 vs. Xavier (11/26/21) 18 vs. Florida (3/19/21)
3-PT. FIELD Season Career	GOALS MADE 4 vs. Notre Dame (1/15/22) 5 (4x), last at Syracuse (1/23/21)
3-PT. FIELD Season Career	I GOALS ATTEMPTED 9 at NC State (1/19/22) 10 (3x), last vs. Florida (3/19/21)
FREE THRO Season Career	WS MADE 10 vs. Memphis (11/24/21) 10 vs. Memphis (11/24/21)
FREE THRO Season Career	WS ATTEMPTED 11 vs. Memphis (11/24/21) 11 (2x), last vs. Memphis (11/24/21)
CAREER S	TATS

JUNIOR Guard | 6-4 | 195 | Human Development Buford, Georgia | Mountain View

- Named to NIT Season Tip-Off all-tournament team.
 Name pronounced: nah-HEEM ah-LEAN
- One of Tech's top threats from three.
- Had seven games of hitting three or more 3FGs during the 2020-21 season.
- Reached double-figure scoring 13 times as a sophomore.
- Made the game-tying 3-pointer to send the Florida (3/19) game into overtime in the first round of the 2021 NCAA Tournament.
- Started 21 of 22 games in 2020-21.
- Shot 40.8 percent from three last season, which was second on the team.
- Two-time ACC Men's Basketball All-Academic Team honoree.
- Averaged 17.2 points per game and made 63 three-pointers in the 2018-19 season at Mountain View.
- A three-star recruit by 247 Sports that was ranked as the 21st-best player in the state of Georgia.
- Born in Long Island, New York; family moved to Georgia when he was in middle school.
- Into anime, and in his opinion, J. Cole is the best rapper of all-time it's not up for debate.

2021-22 GAME-BY-GAME STATS

OPPONENT	DATE	ST	MIN	FG-FGA	PCT	3FG-FGA	PCT	FT-FTA	PCT	OFF	DEF	тот	PF	Α	T/0	BLK	STL	PTS
Maine	11/9/21	*	29	5-10	.500	3-6	.500	0-0	.000	0	7	7	0	4	2	0	1	13
at Navy	11/12/21	*	31	2-9	.222	1-4	.250	3-3	1.000	0	0	0	2	3	3	0	0	8
Radford	11/15/21	*	32	0-6	.000	0-2	.000	2-2	1.000	0	4	4	2	3	4	0	1	2
St. Francis (Pa.)	11/18/21	*	30	7-10	.700	1-2	.500	3-3	1.000	0	4	4	0	2	0	0	1	18
Merrimack	11/21/21	*	31	4-9	.444	2-4	.500	2-2	1.000	0	3	3	1	1	2	0	0	12
vs. Memphis	11/24/21	*	36	4-14	.286	3-7	.429	10-11	.909	0	4	4	4	4	2	0	1	21
vs. Xavier	11/26/21	*	38	7-16	.438	3-7	.429	1-1	1.000	0	5	5	1	3	0	0	0	18
at Maryland	12/1/21	*	37	3-11	.273	2-3	.667	0-0	.000	0	4	4	2	4	1	0	0	8
Wake Forest	12/4/21	*	34	1-7	.143	1-5	.200	4-4	1.000	0	3	3	0	1	3	0	0	7
Cornell	12/8/21	*	30	5-11	.455	3-6	.500	0-0	.000	0	1	1	0	3	1	0	1	13
at Dayton	12/12/21	*	39	1-10	.100	0-4	.000	0-0	.000	0	2	2	0	1	2	0	1	2
vs. St. Bonaventure	12/17/21	*	30	3-10	.300	2-8	.250	1-2	.500	0	3	3	0	1	1	0	0	9
at Duke	12/22/21	*	28	0-4	.000	0-3	.000	0-0	.000	0	4	4	2	2	2	0	0	0
NC State	1/4/22	*	31	2-11	.182	1-7	.143	4-4	1.000	0	2	2	1	0	0	0	0	9
at Virginia	1/12/22	*	33	2-5	.400	2-3	.667	0-0	.000	0	3	3	4	1	0	1	1	6
Notre Dame	1/15/22	*	38	8-10	.800	4-5	.800	2-2	1.000	0	2	2	0	3	2	0	0	22
at NC State	1/19/22	*	32	3-14	.214	2-9	.222	1-2	.500	0	6	6	2	0	5	0	0	9
at Boston College	1/22/22	*	30	3-10	.300	2-6	.333	2-2	1.000	0	2	2	2	1	1	0	1	10
at North Carolina	1/24/22	*	37	4-8	.500	2-4	.500	0-0	.000	0	5	5	3	0	1	0	0	10
Miami	1/26/22	*	29	4-9	.444	3-5	.600	2-2	1.000	1	1	2	1	0	1	0	0	13
at Florida State	1/29/22	*	19	2-6	.333	1-3	.333	0-0	.000	0	1	1	2	1	2	0	0	5
Georgia Tech	2/2/22																	
at Pittsburgh	2/5/22																	
Pittsburgh	2/7/22																	
Syracuse	2/12/22																	
Virginia	2/14/22																	
North Carolina	2/19/22																	
at Georgia Tech	2/23/22																	
at Miami	2/26/22																	
Louisville	3/1/22																	
at Clemson	3/5/22																	

	This Season	Career
Scored 10+ Points	10	35
Scored 20+ Points	2	7
Led Tech in Scoring	3	12
Made 3+ 3FGs	6	21
Led Tech in 3FGM	8	21
Shot over 40% from 3	11	37
Had a Double-Double	-	-
Had Multiple Assists	10	32
Had Multiple Steals	-	4



	GP-GS	MIN	AVG	FG-FGA	FG%	3FG-FGA	3FG%	FT-FTA	FT%	OFF-DEF-TOT	AVG	PF-FO	AST	то	BLK	STL	PTS	AVG
2019-20	32-27	832	26.0	92-237	.388	49-126	.389	48-63	.762	6-69-75	2.3	51-1	46	27	6	12	281	8.8
2020-21	22-21	623	28.3	78-199	.392	42-103	.408	46-57	.807	4-54-58	2.6	47-0	37	33	2	15	244	11.1
2021-22	21-21	674	32.1	70-200	.350	38-103	.369	37-40	.925	1-66-67	3.2	29-0	38	35	1	8	215	10.2
TOTAL	75-69	2131	28.4	240-636	.377	129-332	.389	131-160	.819	11-189-200	2.7	127-1	121	95	9	35	740	9.9

5 STORM MURPHY



SEASON/	CAREER BESTS	F
POINTS Season Career	18 vs. St. Bonaventure 28 vs. Western Carolina (1/23/21)	
REBOUNDS Season Career	6 at Navy (11/12/21) 8 vs. South Florida (12/12/20)	
Assists Season Career	5 (3x), last at Florida St. (1/29/22) 11 vs. Samford (1/2/21)	
BLOCKS Season Career	- 1 (3x), last at Samford (3/2/19)	
STEALS Season Career	2 (2x), last at BC (1/22/22) 4 vs. Mercer (3/3/18)	
MINUTES Season Career	39 vs. Memphis (11/24/21) 40 at UNC Greensboro (2/19/20)	
FIELD GOAI Season Career	S MADE 7 vs. St. Bonaventure (12/17/21) 10 vs. Western Carolina (1/23/21)	
FIELD GOAI Season Career	S ATTEMPTED 10 (2x), last at Virginia (1/12/22) 19 at Chattanooga (1/16/21)	
3-PT. FIELD Season Career	GOALS MADE 4 (3x), last vs. Notre Dame (1/15/22) 5 (6x), last at VMI (1/13/21)	
3-PT. FIELD Season Career	GOALS ATTEMPTED 7 (2x), last vs. Notre Dame (1/15/22) 10 (6x), last vs. VMI (2/3/21)	
FREE THRO Season Career	WS MADE 2 (2x), last vs. NC State (1/4/22) 8 (3x), last vs. The Citadel (2/17/21)	
FREE THRO Season Career	WS ATTEMPTED 3 at Navy (11/12/21) 10 vs. The Citadel (2/17/21)	
CAREER S	TATS	'

GRADUATE STUDENT Guard | 6-0 | 185 | Leadership Studies Middleton, Wisconsin | Wofford

- Consummate point guard with four years of college experience.
- First-Team All-SoCon and named to SoCon All-Tournament Team last season.
- Averaged 17.8 points, 3.3 rebounds and 4.3 assists as a senior at Wofford one of only 11 players to average that stat line or better nationally.
- NABC All-District 21 First Team selection who was featured on the Lou Henson Award Mid-Season Watch List.
- Started all 24 games in 2020-21.
- Tallied double figures in 21 of 24 contests, including 10 20-point performances, and dished over five assists on eight occasions.
- Graduated from Wofford with 1,315 career points, which rank 24th all-time in program history.

2021-22 GAME-BY-GAME STATS


OPPONENT	DATE	ST	MIN	FG-FGA	PCT	3FG-FGA	PCT	FT-FTA	PCT	OFF	DEF	тот	PF	Α	T/0	BLK	STL	PTS
Maine	11/9/21	*	26	2-7	.286	1-4	.250	0-0	.000	0	3	3	1	2	0	0	1	5
at Navy	11/12/21	*	32	4-9	.444	1-5	.200	2-3	.667	0	6	6	2	1	2	0	0	11
Radford	11/15/21	*	29	6-7	.857	4-5	.800	1-2	.500	0	1	1	0	3	3	0	1	17
St. Francis (Pa.)	11/18/21	*	29	2-6	.333	2-4	.500	1-2	.500	0	1	1	2	3	0	0	0	7
Merrimack	11/21/21	*	24	6-8	.750	2-4	.500	0-0	.000	0	0	0	2	1	3	0	1	14
vs. Memphis	11/24/21	*	39	2-8	.250	0-3	.000	1-2	.500	0	1	1	3	2	6	0	0	5
vs. Xavier	11/26/21	*	18	0-5	.000	0-3	.000	0-0	.000	0	1	1	4	0	1	0	1	0
at Maryland	12/1/21	*	32	0-4	.000	0-2	.000	0-0	.000	0	2	2	2	4	1	0	0	0
Wake Forest	12/4/21	*	34	3-7	.429	1-4	.250	0-0	.000	0	0	0	1	3	0	0	0	7
Cornell	12/8/21	*	20	3-5	.600	1-3	.333	0-0	.000	0	1	1	1	4	2	0	0	7
at Dayton	12/12/21	*	26	3-6	.500	2-4	.500	0-0	.000	0	2	2	2	5	3	0	0	8
vs. St. Bonaventure	12/17/21	*	24	7-10	.700	4-7	.571	0-0	.000	1	1	2	0	3	1	0	1	18
at Duke	12/22/21	*	35	3-8	.375	2-5	.400	0-0	.000	0	0	0	2	4	1	0	0	8
NC State	1/4/22	*	28	5-8	.625	2-3	.667	2-2	1.000	0	1	1	1	5	1	0	0	14
at Virginia	1/12/22	*	38	4-10	.400	2-7	.286	0-0	.000	2	1	3	1	2	2	0	0	10
Notre Dame	1/15/22	*	33	4-7	.571	4-7	.571	0-0	.000	1	3	4	3	2	3	0	0	12
at NC State	1/19/22	*	30	2-8	.250	1-6	.167	0-0	.000	1	1	2	3	3	2	0	2	5
at Boston College	1/22/22	*	30	3-8	.375	0-4	.000	0-0	.000	1	1	2	1	1	0	0	2	6
at North Carolina	1/24/22	*	26	1-4	.250	0-1	.000	0-0	.000	0	0	0	4	4	2	0	0	2
Miami	1/26/22	*	26	1-4	.250	1-4	.250	0-0	.000	0	3	3	0	1	3	0	0	3
at Florida State	1/29/22	*	21	3-4	.750	1-2	.500	0-0	.000	0	2	2	0	5	1	0	0	7
Georgia Tech	2/2/22																	
at Pittsburgh	2/5/22																	
Pittsburgh	2/7/22																	
Syracuse	2/12/22																	
Virginia	2/14/22																	
North Carolina	2/19/22																	
at Georgia Tech	2/23/22																	
at Miami	2/26/22																	
Louisville	3/1/22																	
at Clemson	3/5/22																	

	This Season	Career
Scored 10+ Points	7	66
Scored 20+ Points	-	12
Led Tech in Scoring	2	2
Made 3+ 3FGs	3	36
Led Tech in 3FGM	6	6
Shot over 40% from 3	9	80
Had a Double-Double	-	1
Had 5+ Assists	3	38
Had Multiple Steals	2	25



	GP-GS	MIN	AVG	FG-FGA	FG%	3FG-FGA	3FG%	FT-FTA	FT%	OFF-DEF-TOT	AVG	PF-FO	AST	то	BLK	STL	PTS	AVG
2017-18	34-29	932	27.4	70-160	.438	41-110	.373	32-38	.842	7-68-75	2.2	44-0	135	56	1	30	213	6.3
2018-19	34-33	890	26.2	98-191	.513	55-106	.519	27-32	.844	4-58-66	1.9	53-0	109	41	3	27	273	8.0
2019-20	34-34	1071	31.5	147-318	.462	64-152	.421	45-52	.865	10-80-90	2.6	56-1	121	75	1	25	403	11.9
2020-21	24-24	830	34.6	143-304	.470	70-175	.400	70-83	.843	14-64-78	3.3	29-0	104	65	-	23	426	17.8
2021-22	21-21	600	28.6	64-143	.448	31-87	.356	7-11	.636	6-31-37	1.8	35-0	58	37	0	9	166	7.9
TOTAL	147-141	4321	29.4	522-1116	.468	261-630	.414	181-216	.838	41-301-346	2.4	217-1	525	273	5	117	1481	10.1

10 CAMDEN JOHNSON



<u>SEASUN/</u>	CAREER BESTS	
POINTS Season Career	3 vs. Merrimack (11/21/21) 3 vs. Merrimack (11/21/21)	
REBOUNDS Season Career	1 vs. Merrimack (11/21/21) 1 vs. Merrimack (11/21/21)	
Assists Season Career	1 vs. Saint Francis (11/18/21) 1 vs. Saint Francis (11/18/21)	
BLOCKS Season Career	:	
STEALS Season Career	1 vs. Merrimack (11/21/21) 1 vs. Merrimack (11/21/21)	
Minutes Season Career	3 (2x), last vs. St. Bona. (12/17/21) 3 (2x), last vs. St. Bona. (12/17/21)	
FIELD GOAL Season Career	.5 MADE 1 vs. Merrimack (11/21/21) 1 vs. Merrimack (11/21/21)	
FIELD GOAL Season Career	S ATTEMPTED 1 (2x), last vs. St. Bona. (12/17/21) 1 (2x), last vs. St. Bona. (12/17/21)	
3-PT. FIELD Season Career	SOALS MADE 1 vs. Merrimack (11/21/21) 1 vs. Merrimack (11/21/21)	
3-PT. FIELD Season Career	GOALS ATTEMPTED 1 (2x), last vs. St. Bona. (12/17/21) 1 (2x), last vs. St. Bona. (12/17/21)	
FREE THRO Season Career	WS MADE - -	
FREE THRO Season Career	WS ATTEMPTED - -	
CAREER S	TATS	1

FRESHMAN Guard | 6-1 | 175 | Business, Undecided Waxhaw, North Carolina | Metrolina Christian Academy

- Recruited as a preferred walk-on.
- Averaged 14 points, 6.6 rebounds, 3.2 assists and 2.3 steals per game his senior season at Metrolina.
- Parents, Joey and Cindy Johnson, both attended Virginia Tech.

2021-22 GAME-BY-GAME STATS

at Navy 11/12/21 DNP Radford 11/15/21 1 0-0 .000 0-0 .000 0 </th <th>OPPONENT</th> <th>DATE</th> <th>ST</th> <th>MIN</th> <th>FG-FGA</th> <th>РСТ</th> <th>3FG-FGA</th> <th>РСТ</th> <th>FT-FTA</th> <th>РСТ</th> <th>OFF</th> <th>DEF</th> <th>тот</th> <th>PF</th> <th>A</th> <th>т/о</th> <th>BLK</th> <th>STL</th> <th>PTS</th>	OPPONENT	DATE	ST	MIN	FG-FGA	РСТ	3FG-FGA	РСТ	FT-FTA	РСТ	OFF	DEF	тот	PF	A	т/о	BLK	STL	PTS
Radford 11/15/21 1 0-0 .000 0-0 .000 0 </td <td>Maine</td> <td>11/9/21</td> <td></td> <td>2</td> <td>0-0</td> <td>.000</td> <td>0-0</td> <td>.000</td> <td>0-0</td> <td>.000</td> <td>0</td> <td>0</td> <td>0</td> <td>0</td> <td>0</td> <td>0</td> <td>0</td> <td>0</td> <td>0</td>	Maine	11/9/21		2	0-0	.000	0-0	.000	0-0	.000	0	0	0	0	0	0	0	0	0
St. Francis (Pa.) 11/18/21 3 0-0 .000 0-0 .000 0 0 0 1 0 0 0 1 Merrimack 11/21/21 2 1-1 1.000 1-1 1.000 0 0 0 1 1 0 0 0 0 1 vs. Memphis 11/24/21 DNP DNP V	at Navy	11/12/21							DNP										
Merrimack 1/21/21 2 1-1 1.000 1-1 1.000 0-0 0 0 0 1 vs. Memphis 11/24/21 DNP DNP IIII IIIIIIIIIIIIIIIIIIIIIIIIIIIIIIIIIIII	Radford	11/15/21		1	0-0	.000	0-0	.000	0-0	.000	0	0	0	0	0	0	0	0	0
vs. Memphis 11/24/21 DNP vs. Xavier 11/26/21 DNP at Maryland 12/1/21 DNP Wake Forest 12/4/21 DNP Cornell 12/8/21 2 0-0 .000 0-0 .000 0	St. Francis (Pa.)	11/18/21		3	0-0	.000	0-0	.000	0-0	.000	0	0	0	0	1	0	0	0	0
vs. Xavier 11/26/21 DNP at Maryland 12/1/21 DNP Wake Forest 12/4/21 DNP Cornell 12/8/21 2 0-0 .000 0-0 .000 0	Merrimack	11/21/21		2	1-1	1.000	1-1	1.000	0-0	.000	0	1	1	0	0	0	0	1	3
at Maryland 12/1/21 DNP Wake Forest 12/4/21 DNP Cornell 12/8/21 2 0-0 .000 0-0 .000 0 <t< td=""><td>vs. Memphis</td><td>11/24/21</td><td></td><td></td><td></td><td></td><td></td><td></td><td>DNP</td><td></td><td></td><td></td><td></td><td></td><td></td><td></td><td></td><td></td><td></td></t<>	vs. Memphis	11/24/21							DNP										
Wake Forest 12/4/21 DNP Cornell 12/8/21 2 0-0 .000 0-0 .000 0	vs. Xavier	11/26/21							DNP										
Cornell 12/8/21 2 0-0 .000 0-0 .000 0 <td>at Maryland</td> <td>12/1/21</td> <td></td> <td></td> <td></td> <td></td> <td></td> <td></td> <td>DNP</td> <td></td>	at Maryland	12/1/21							DNP										
at Dayton 12/12/21 DNP Image: St. Bonaventure 12/12/21 DNP vs. St. Bonaventure 12/12/21 John O 0 0 0 1 0 0 0 0 at Duke 12/22/21 DNP DNP Image: St. Bonaventure 12/12/21 Image: St. Bonaventure 12/12/22 Image: St. Bonaventure 12/12/21 Image: St. Bonaventure 12/12/21 Image: St. Bonaventure 12/12/21 Image: St. Bonaventure Image: St. Bonaventure	Wake Forest	12/4/21							DNP										
vs. St. Bonaventure 12/17/21 3 0-1 .000 0-1 .000 0	Cornell	12/8/21		2	0-0	.000	0-0	.000	0-0	.000	0	0	0	0	0	0	0	0	0
at Duke 12/22/21 DNP NC State 1/4/22 DNP at Virginia 1/12/22 DNP At Virginia 1/12/22 DNP Notre Dame 1/15/22 DNP at NC State 1/19/22 DNP at Not State 1/19/22 DNP at North Carolina 1/24/22 DNP at North Carolina 1/24/22 DNP At North Carolina 1/26/22 DNP At North Carolina 1/26/22 DNP Miami 1/26/22 DNP at Florida State 1/29/22 DNP Georgia Tech 2/2/22 DNP Thitsburgh 2/7/22 DNP Syracuse 2/12/22 DNP Virginia 2/14/22 DNP North Carolina 2/19/22 Image: Carolina Carolina at Georgia Tech 2/23/22 Image: Carolina Carolina	at Dayton	12/12/21							DNP										
NC State 1/4/22 at Virginia 1/12/22 DNP at Virginia 1/12/22 DNP at NC State 1/19/22 at NC State 1/19/22 DNP at NC State 1/19/22 DNP at North Carolina 1/24/22 DNP at North Carolina 1/24/22 DNP At North Carolina 1/24/22 DNP At North Carolina 1/26/22 DNP At Florida State 1/29/22 DNP Georgia Tech 2/2/22 Pittsburgh 2/7/22 Syracuse 2/12/22 North Carolina 2/19/22 at Georgia Tech 2/23/22	vs. St. Bonaventure	12/17/21		3	0-1	.000	0-1	.000	0-0	.000	0	0	0	1	0	0	0	0	0
at Virginia 1/12/22 DNP Notre Dame 1/15/22 DNP at NC State 1/19/22 DNP at Boston College 1/22/22 DNP at North Carolina 1/24/22 DNP Miami 1/26/22 DNP At Florida State 1/29/22 DNP Georgia Tech 2/2/22 Z/S/22 Pittsburgh 2/5/22 DNP Syracuse 2/12/22 Z/12/22 Virginia 2/14/22 Z/14/22 North Carolina 2/19/22 Z/19/22	at Duke	12/22/21							DNP										
Notre Dame 1/15/22 DNP at NC State 1/19/22 DNP at Boston College 1/22/22 DNP at North Carolina 1/24/22 DNP Miami 1/26/22 DNP dt Florida State 1/29/22 DNP dt Florida State 1/29/22 DNP Georgia Tech 2/2/22 2/5/22 Pittsburgh 2/7/22 Syracuse Syracuse 2/12/22 2 North Carolina 2/19/22 2 at Georgia Tech 2/23/22 2	NC State	1/4/22							DNP										
at NC State 1/19/22 DNP at Boston College 1/22/22 DNP at North Carolina 1/24/22 DNP Miami 1/26/22 DNP at Florida State 1/29/22 DNP Georgia Tech 2/2/22 2/22 at Pittsburgh 2/5/22 2/22 Virginia 2/12/22 2/12/22 Virginia 2/14/22 2/19/22 North Carolina 2/19/22 2/23/22	at Virginia	1/12/22							DNP										
at Boston College 1/22/22 DNP at North Carolina 1/24/22 DNP Miami 1/26/22 DNP at Florida State 1/29/22 DNP deorgia Tech 2/2/22 2/2/22 at Pittsburgh 2/5/22 2/5/22 Pittsburgh 2/1/22 2/12/22 Syracuse 2/12/22 2/12/22 North Carolina 2/19/22 2/19/22 at Georgia Tech 2/23/22 2/23/22	Notre Dame	1/15/22							DNP										
at North Carolina 1/24/22 DNP Miami 1/26/22 DNP at Florida State 1/29/22 DNP Georgia Tech 2/2/22 DNP Yitsburgh 2/5/22 DNP Yitsburgh 2/1/22 DNP Syracuse 2/12/22 DNP North Carolina 2/19/22 DNP at Georgia Tech 2/23/22 DNP	at NC State	1/19/22							DNP										
Miami 1/26/22 DNP at Florida State 1/29/22 DNP Georgia Tech 2/2/22 DNP at Pittsburgh 2/5/22 DNP Pittsburgh 2/7/22 DNP Syracuse 2/12/22 DNP Virginia 2/14/22 DNP North Carolina 2/19/22 DNP at Georgia Tech 2/23/22 DNP	at Boston College	1/22/22							DNP										
At Florida State 1/29/22 DNP Georgia Tech 2/2/22 2 at Pittsburgh 2/5/22 2 Pittsburgh 2/7/22 2 Syracuse 2/12/22 2 Virginia 2/14/22 2 North Carolina 2/19/22 2 at Georgia Tech 2/23/22 2	at North Carolina	1/24/22							DNP										
Georgia Tech 2/2/22 at Pittsburgh 2/5/22 Pittsburgh 2/7/22 Syracuse 2/12/22 Virginia 2/14/22 North Carolina 2/19/22 at Georgia Tech 2/23/22	Miami	1/26/22							DNP										
at Pittsburgh 2/5/22 Pittsburgh 2/7/22 Syracuse 2/12/22 Virginia 2/14/22 North Carolina 2/19/22 at Georgia Tech 2/23/22	at Florida State	1/29/22							DNP										
Pittsburgh 2/7/22 Syracuse 2/12/22 Virginia 2/14/22 North Carolina 2/19/22 at Georgia Tech 2/23/22	Georgia Tech	2/2/22																	
Syracuse 2/12/22 Virginia 2/14/22 North Carolina 2/19/22 at Georgia Tech 2/23/22	at Pittsburgh	2/5/22																	
Virginia 2/14/22 North Carolina 2/19/22 at Georgia Tech 2/23/22	Pittsburgh	2/7/22																	
North Carolina 2/19/22 at Georgia Tech 2/23/22	Syracuse	2/12/22																	
at Georgia Tech 2/23/22	Virginia	2/14/22																	
	North Carolina	2/19/22																	
at Miami 2/26/22	at Georgia Tech	2/23/22																	
	at Miami	2/26/22																	
Louisville 3/1/22	Louisville	3/1/22																	
at Clemson 3/5/22	at Clemson	3/5/22																	

	This Season
Scored 5+ Points	-
Scored 10+ Points	-
Made Multiple 3FGs	-
Made 3+ 3FGs	-
Led Tech in 3FGM	-
Shot over 40% from 3	1
Played 5+ Minutes	-
Had Multiple Assists	-
Had Multiple Steals	-



	GP-GS	MIN	AVG	FG-FGA	FG%	3FG-FGA	3FG%	FT-FTA	FT%	OFF-DEF-TOT	AVG	PF-FO	AST	то	BLK	STL	PTS	AVG
2021-22	6-0	13	2.2	1-2	.500	1-2	.500	0-0	.000	0-1-1	0.2	1-0	1	0	0	1	3	0.5
TOTAL	6-0	13	2.2	1-2	.500	1-2	.500	0-0	.000	0-1-1	0.2	1-0	1	0	0	1	3	0.5

11 JALEN HAYNES



JEAUUN,	GANLEN DESTS
POINTS Season Career	4 vs. Saint Francis (11/18/21) 4 vs. Saint Francis (11/18/21)
REBOUNDS Season Career	2 vs. Radford (11/15/21) 2 vs. Radford (11/15/21)
ASSISTS Season Career	:
BLOCKS Season Career	-
STEALS Season Career	:
MINUTES Season Career	5 vs. Maine (11/9/21) 5 vs. Maine (11/9/21)
FIELD GOA Season Career	L S MADE 2 vs. Saint Francis (11/18/21) 2 vs. Saint Francis (11/18/21)
FIELD GOA Season Career	L S ATTEMPTED 3 vs. Radford (11/15/21) 3 vs. Radford (11/15/21)
3-PT. FIELI Season Career) GOALS MADE - -
3-PT. FIELI Season Career) SOALS ATTEMPTED - -
FREE THRO Season Career	1 vs. St. Bonaventure (12/17/21)
FREE THRO Season Career	WS ATTEMPTED 2 vs. St. Bonaventure (12/17/21) 2 vs. St. Bonaventure (12/17/21)

CAREER STATS

FRESHMAN Forward 6-8 250 Human Development
Ft. Lauderdale, Florida Montverde Academy

- Played a postgraduate season at Montverde Academy during *First name pronounced: JAY-lin* the 2020-21 season for head coach Ben Wisniewski; averaged 20.2 points and 10.6 rebounds.
- Before Montverde, played at Dillard High School for legendary head coach Darryl Burrows.
- At Dillard in 2019-20, averaged 18 points, 10 rebounds and two blocks, while leading the Panthers to a 24-8 record and to the state title game.
- Three-star recruit by 247Sports.
- Chose the Hokies over Mississippi State, Boston College and UCF.

2021-22 GAME-BY-GAME STATS

OPPONENT	DATE	ST	MIN	FG-FGA	PCT	3FG-FGA	PCT	FT-FTA	PCT	OFF	DEF	тот	PF	Α	T/0	BLK	STL	PTS
Maine	11/9/21		5	0-0	.000	0-0	.000	0-1	.000	0	0	0	1	0	0	0	0	0
at Navy	11/12/21		1	0-0	.000	0-0	.000	0-0	.000	0	0	0	0	0	0	0	0	0
Radford	11/15/21		4	0-3	.000	0-0	.000	0-0	.000	1	1	2	0	0	0	0	0	0
St. Francis (Pa.)	11/18/21		3	2-2	1.000	0-0	.000	0-0	.000	1	0	1	0	0	0	0	0	4
Merrimack	11/21/21		2	0-0	.000	0-0	.000	0-0	.000	0	0	0	0	0	1	0	0	0
vs. Memphis	11/24/21							DNP										
vs. Xavier	11/26/21							DNP										
at Maryland	12/1/21							DNP										
Wake Forest	12/4/21							DNP										
Cornell	12/8/21		2	0-1	.000	0-0	.000	0-0	.000	0	0	0	0	0	0	0	0	0
at Dayton	12/12/21							DNP										
vs. St. Bonaventure	12/17/21		5	1-1	1.000	0-0	.000	1-2	.500	1	0	1	0	0	1	0	0	3
at Duke	12/22/21							DNP										
NC State	1/4/22							DNP										
at Virginia	1/12/22							DNP										
Notre Dame	1/15/22							DNP										
at NC State	1/19/22							DNP										
at Boston College	1/22/22							DNP										
at North Carolina	1/24/22		1	0-0	.000	0-0	.000	0-0	.000	0	0	0	1	0	0	0	0	0
Miami	1/26/22							DNP										
at Florida State	1/29/22							DNP										
Georgia Tech	2/2/22																	
at Pittsburgh	2/5/22																	
Pittsburgh	2/7/22																	
Syracuse	2/12/22																	
Virginia	2/14/22																	
North Carolina	2/19/22																	
at Georgia Tech	2/23/22																	
at Miami	2/26/22																	
Louisville	3/1/22																	
at Clemson	3/5/22																	

	This Season
Scored 10+ Points	-
Had 5+ Rebounds	-
Had Multiple Blocks	-
Led Tech in Blocks	-
Had Multiple Steals	-
Shot over 50% from the floor	2
Played 10+ Minutes	-
Shot 5+ Free Throws	-
Had Multiple Dunks	-



	GP-GS	MIN	AVG	FG-FGA	FG%	3FG-FGA	3FG%	FT-FTA	FT%	OFF-DEF-TOT	AVG	PF-FO	AST	то	BLK	STL	PTS	AVG
2021-22	8-0	23	2.9	3-7	.429	0-0	.000	1-3	.333	3-1-4	0.5	2-0	0	2	0	0	7	0.9
TOTAL	8-0	23	2.9	3-7	.429	0-0	.000	1-3	.333	3-1-4	0.5	2-0	0	2	0	0	7	0.9

13 DARIUS MADDOX



JEAJUN	CAREER BESTS
POINTS Season Career	14 vs. Cornell (12/8/21) 14 vs. Cornell (12/8/21)
REBOUNDS Season Career	4 vs. Cornell (12/8/21) 4 vs. Cornell (12/8/21)
ASSISTS Season Career	4 vs. Miami (1/26/22) 4 vs. Miami (1/26/22)
BLOCKS Season Career	2 (2x), last vs. Miami (1/26/22) 2 (2x), last vs. Miami (1/26/22)
STEALS Season Career	3 at Florida State (1/29/22) 3 at Florida State (1/29/22)
MINUTES Season Career	23 (2x), last at Florida St. (1/29/22) 23 (2x), last at Florida St. (1/29/22)
FIELD GOAI Season Career	L S MADE 4 (4x), last vs. Miami (1/26/22) 4 (4x), last vs. Miami (1/26/22)
FIELD GOAI Season Career	L S ATTEMPTED 8 vs. Cornell (12/8/21) 8 vs. Cornell (12/8/21)
3-PT. FIELD Season Career	GOALS MADE 3 vs. Saint Francis (11/18/21) 3 (2x), last vs. Saint Francis (11/18/21)
3-PT. FIELD Season Career	COALS ATTEMPTED 4 (2x), last vs. Miami (1/26/22) 4 (2x), last vs. Miami (1/26/22)
FREE THRO Season Career	WS MADE 4 (2x), last vs. Cornell (12/8/21) 4 (2x), last vs. Cornell (12/8/21)
FREE THRO Season Career	WS ATTEMPTED 4 (3x), last vs. St. Bona. (12/17/21) 4 (3x), last vs. St. Bona. (12/17/21)
CAREER S	TATS

SOPHOMORE Guard | 6-5 | 185 | Sports Media and Analytics Bowie, Maryland | Oak Hill Academy

- Dropped in a career-high 14 points on 4-of-8 shooting vs. Cornell; also set or tied career highs in rebounds (four), minutes played (23), field goals made (four) and free throws made (four).
- Appeared in 11 games in 2020-21, recording a season-high nine points vs. Coppin State (12/19/20).
- Rated 84th overall and the 14th-best shooting guard on 247 Sports.
- Chose the Hokies over Cincinnati, Creighton, Georgetown and Seton Hall.

2021-22 GAME-BY-GAME STATS

OPPONENT	DATE	ST	MIN	FG-FGA	РСТ	3FG-FGA	РСТ	FT-FTA	РСТ	OFF	DEF	тот	PF	Α	т/о	BLK	STL	PTS
Maine	11/9/21		19	4-7	.571	1-1	1.000	0-0	.000	0	2	2	1	0	2	0	0	9
at Navy	11/12/21		15	2-5	.400	0-2	.000	0-1	.000	1	2	3	2	1	0	0	0	4
Radford	11/15/21		16	2-3	.667	2-3	.667	0-0	.000	0	1	1	0	1	1	0	0	6
St. Francis (Pa.)	11/18/21		18	4-4	1.000	3-3	1.000	0-0	.000	1	2	3	1	0	2	0	0	11
Merrimack	11/21/21		16	1-4	.250	1-2	.500	1-2	.500	1	2	3	0	0	0	0	0	4
vs. Memphis	11/24/21		14	2-2	1.000	1-1	1.000	0-0	.000	0	0	0	0	0	0	0	0	5
vs. Xavier	11/26/21		17	0-2	.000	0-2	.000	4-4	1.000	0	1	1	1	0	1	0	0	4
at Maryland	12/1/21		12	2-2	1.000	0-0	.000	0-0	.000	1	1	2	0	0	1	2	1	4
Wake Forest	12/4/21		12	2-3	.667	1-1	1.000	0-0	.000	0	1	1	1	0	0	0	1	5
Cornell	12/8/21		23	4-8	.500	2-4	.500	4-4	1.000	0	4	4	1	0	0	1	1	14
at Dayton	12/12/21		11	0-2	.000	0-0	.000	0-0	.000	1	0	1	3	0	0	0	0	0
vs. St. Bonaventure	12/17/21		17	2-4	.500	1-3	.333	3-4	.750	1	1	2	1	1	0	0	0	8
at Duke	12/22/21		16	1-3	.333	0-2	.000	0-0	.000	0	1	1	3	2	0	0	0	2
NC State	1/4/22		11	1-3	.333	1-2	.500	0-0	.000	0	2	2	0	1	0	1	1	3
at Virginia	1/12/22		8	0-1	.000	0-1	.000	0-0	.000	0	1	1	1	0	1	0	0	0
Notre Dame	1/15/22		5	1-2	.500	1-1	1.000	0-0	.000	0	0	0	0	0	0	0	0	3
at NC State	1/19/22		11	1-3	.333	0-1	.000	0-0	.000	0	0	0	1	0	0	0	0	2
at Boston College	1/22/22		6	1-1	1.000	0-0	.000	0-0	.000	1	0	1	0	0	1	0	0	2
at North Carolina	1/24/22		9	1-2	.500	0-0	.000	0-0	.000	0	1	1	1	0	0	0	0	2
Miami	1/26/22		15	4-6	.667	2-4	.500	3-3	1.000	1	2	3	0	4	0	2	0	13
at Florida State	1/29/22		23	2-6	.333	1-2	.500	1-1	1.000	0	1	1	3	1	0	0	3	6
Georgia Tech	2/2/22																	
at Pittsburgh	2/5/22																	
Pittsburgh	2/7/22																	
Syracuse	2/12/22																	
Virginia	2/14/22																	
North Carolina	2/19/22																	
at Georgia Tech	2/23/22						_											
at Miami	2/26/22																	
Louisville	3/1/22																	
at Clemson	3/5/22																	

	This Season	Career
Scored 10+ Points	3	3
Scored 20+ Points	-	-
Led Tech in Scoring	-	-
Made 3+ 3FGs	1	2
Led Tech in 3FGM	1	1
Shot over 40% from 3	11	12
Had a Double-Double	-	-
Had Multiple Assists	2	2
Had Multiple Steals	1	1



	GP-GS	MIN	AVG	FG-FGA	FG%	3FG-FGA	3FG%	FT-FTA	FT%	OFF-DEF-TOT	AVG	PF-FO	AST	то	BLK	STL	PTS	AVG
2020-21	11-0	35	3.2	3-11	.273	3-7	.429	0-0	.000	2-0-2	0.2	3-0	3	1	1	0	9	0.8
2021-22	21-0	294	14.0	37-73	.507	17-35	.486	16-19	.842	8-25-33	1.6	20-0	11	9	6	7	107	5.1
TOTAL	32-0	329	10.3	40-84	.476	20-42	.476	16-19	.842	10-25-35	1.1	23-0	14	10	7	7	116	3.6

14 BEN VARGA



		L –	
SEASON/	CAREER BESTS		1
POINTS Season Career	3 vs. Merrimack (11/21/21) 3 vs. Merrimack (11/21/21)		-
REBOUNDS Season Career	:		
Assists Season Career	:		
BLOCKS Season Career	:		-
STEALS Season Career	:		-
MINUTES Season Career	3 vs. St. Bonaventure (12/17/21) 3 vs. St. Bonaventure (12/17/21)		-
FTELD GOAL Season Career	S MADE 1 vs. Merrimack (11/21/21) 1 vs. Merrimack (11/21/21)		-
FIELD GOAL Season Career	S ATTEMPTED 2 (2x), last vs. St. Bona. (12/17/21) 2 (2x), last vs. St. Bona. (12/17/21)		-
	GOALS MADE 1 vs. Merrimack (11/21/21) 1 vs. Merrimack (11/21/21)		-
3-PT. FIELD Season Career	GOALS ATTEMPTED 2 vs. Merrimack (11/21/21) 2 vs. Merrimack (11/21/21)		I
FREE THROW Season Career	VS MADE - -		-
FREE THROW Season Career	VS ATTEMPTED - -		-
CAREER ST	TATS		-

FRESHMAN Guard | 5-10 | 170 | Business, Undecided Louisville, Kentucky | St. Xavier

- Recruited as a preferred walk-on.
- Last name pronounced: VAR-guh • Played four years at St. Xavier High School for head coach Kevin Klein.
- Holds school record for career 3-pointers made, school record for 3-pointers made in a game and school record for 3-pointers made in a season.
- Led Kentucky in 3-pointers his senior year averaged 18 ppg and four 3-pointers per game.
- Dad played tennis at the University of Kentucky.

2021-22 GAME-BY-GAME STATS

Maine 11/9/21 2 0-0 .000 0-0 .000 0-0 0 <th>OPPONENT</th> <th>DATE</th> <th>ST</th> <th>MIN</th> <th>FG-FGA</th> <th>РСТ</th> <th>3FG-FGA</th> <th>РСТ</th> <th>FT-FTA</th> <th>РСТ</th> <th>OFF</th> <th>DEF</th> <th>тот</th> <th>PF</th> <th>A</th> <th>т/о</th> <th>BLK</th> <th>STL</th> <th>PTS</th>	OPPONENT	DATE	ST	MIN	FG-FGA	РСТ	3FG-FGA	РСТ	FT-FTA	РСТ	OFF	DEF	тот	PF	A	т/о	BLK	STL	PTS
Radiford 11/15/21 1 0-0 .000 0-0 .000 0<	Maine	11/9/21		2	0-0	.000	0-0	.000	0-0	.000	0	0	0	0	0	0	0	0	0
St. Francis (Pa.) 11/18/21 2 1-2 .500 1-2 .500 0-0 .000 0 <td>at Navy</td> <td>11/12/21</td> <td></td> <td></td> <td></td> <td></td> <td></td> <td></td> <td>DNP</td> <td></td>	at Navy	11/12/21							DNP										
Merrimack 11/21/21 2 1-2 .500 1-2 .500 0-0 .000 0	Radford	11/15/21		1	0-0	.000	0-0	.000	0-0	.000	0	0	0	0	0	0	0	0	0
vs. Memphis 11/24/21 DNP V V vs. Xavier 11/26/21 DNP DNP at Maryland 12/1/21 DNP V V Wake Forest 12/4/21 DNP V V Cornell 12/8/21 2 O-1 .000 O-0 .000 0	St. Francis (Pa.)	11/18/21							DNP										
vs. Xavier 11/26/21 DNP at Maryland 12/1/21 DNP Wake Forest 12/4/21 DNP Cornell 12/8/21 2 0-1 .000 0-1 .000 0	Merrimack	11/21/21		2	1-2	.500	1-2	.500	0-0	.000	0	0	0	0	0	0	0	0	3
at Maryland 12/1/21 DNP Wake Forest 12/4/21 DNP Cornell 12/8/21 2 0-1 .000 0-1 .000 0 <t< td=""><td>vs. Memphis</td><td>11/24/21</td><td></td><td></td><td></td><td></td><td></td><td></td><td>DNP</td><td></td><td></td><td></td><td></td><td></td><td></td><td></td><td></td><td></td><td></td></t<>	vs. Memphis	11/24/21							DNP										
Wake Forest 12/4/21 DNP Cornell 12/8/21 2 0-1 .000 0-1 .000 0	vs. Xavier	11/26/21							DNP										
Cornell 12/8/21 2 0-1 .000 0-1 .000 0-0 .000 0 <th< td=""><td>at Maryland</td><td>12/1/21</td><td></td><td></td><td></td><td></td><td></td><td></td><td>DNP</td><td></td><td></td><td></td><td></td><td></td><td></td><td></td><td></td><td></td><td></td></th<>	at Maryland	12/1/21							DNP										
at Dayton 12/12/21 DNP 0	Wake Forest	12/4/21							DNP										
vs. St. Bonaventure 12/17/21 3 0-2 .000 0-1 .000 0	Cornell	12/8/21		2	0-1	.000	0-1	.000	0-0	.000	0	0	0	0	0	0	0	0	0
at Duke 12/22/21 DNP NC State 1/4/22 DNP at Virginia 1/12/22 DNP Notre Dame 1/15/22 DNP at NC State 1/19/22 DNP at North Carolina 1/24/22 DNP Miami 1/26/22 DNP at Pitrida State 1/29/22 DNP at Pitrida State 1/29/22 DNP at Pitriburgh 2/5/22 DNP Syracuse 2/12/22 DNP North Carolina 2/14/22 DNP	at Dayton	12/12/21							DNP										
NC State 1/12/22 DNP at Virginia 1/12/22 DNP Notre Dame 1/15/22 DNP at NC State 1/19/22 DNP at NC State 1/19/22 DNP at NC State 1/19/22 DNP at North Carolina 1/24/22 DNP Miami 1/26/22 DNP Miami 1/26/22 DNP Georgia Tech 2/2/22 DNP Striburgh 2/5/22 DNP Pittsburgh 2/7/22 Syracuse Syracuse 2/12/22 DNP Virginia 2/14/22 Suratuse North Carolina 2/19/22 At Georgia Tech 2/23/22 DNP DNP	vs. St. Bonaventure	12/17/21		3	0-2	.000	0-1	.000	0-0	.000	0	0	0	0	0	0	0	0	0
at Virginia 1/12/22 DNP Notre Dame 1/15/22 DNP at NC State 1/19/22 DNP at North Carolina 1/22/22 DNP at North Carolina 1/24/22 DNP Miami 1/26/22 DNP dt Florida State 1/29/22 DNP dt Pittsburgh 2/2/22 DNP dt Pittsburgh 2/5/22 Pittsburgh Yirginia 2/12/22 Urginia Virginia 2/12/22 Urginia North Carolina 2/19/22 Urginia at Georgia Tech 2/23/22 Urginia	at Duke	12/22/21							DNP										
Notre Dame 1/15/22 DNP at NC State 1/19/22 DNP at Boston College 1/22/22 DNP at Boston College 1/24/22 DNP Miami 1/26/22 DNP at Florida State 1/29/22 DNP Georgia Tech 2/2/22 2/2/22 at Pittsburgh 2/5/22 Pittsburgh Yirginia 2/12/22 Virginia 2/12/22 North Carolina 2/19/22 at Georgia Tech 2/23/22	NC State	1/4/22							DNP										
at NC State 1/19/22 DNP at Boston College 1/22/22 DNP at North Carolina 1/24/22 DNP Miami 1/26/22 DNP at Florida State 1/29/22 DNP Georgia Tech 2/2/22 DNP Georgia Tech 2/2/22 DNP Yirtsburgh 2/7/22 DNP Syracuse 2/12/22 Uriginia Virginia 2/14/22 DNP North Carolina 2/19/22 At Georgia Tech	at Virginia	1/12/22							DNP										
at Boston College 1/22/22 DNP at North Carolina 1/24/22 DNP Miami 1/26/22 DNP at Florida State 1/29/22 DNP Georgia Tech 2/2/22 DNP Yitsburgh 2/5/22 DNP Virginia 2/12/22 Virginia Virginia 2/14/22 Virginia North Carolina 2/19/22 Z at Georgia Tech 2/23/22 Z	Notre Dame	1/15/22							DNP										
at North Carolina 1/24/22 DNP Miami 1/26/22 DNP at Florida State 1/29/22 DNP Georgia Tech 2/2/22 DNP Georgia Tech 2/2/22 DNP Yitsburgh 2/5/22 DNP Virginia 2/14/22 DNP North Carolina 2/19/22 DNP	at NC State	1/19/22							DNP										
Miami 1/26/22 DNP at Florida State 1/29/22 DNP Georgia Tech 2/2/22 DNP at Pittsburgh 2/5/22 DNP Pittsburgh 2/7/22 DNP Syracuse 2/12/22 DNP Virginia 2/14/22 DNP North Carolina 2/19/22 DNP at Georgia Tech 2/23/22 DNP	at Boston College	1/22/22							DNP										
at Florida State 1/29/22 DNP Georgia Tech 2/2/22 Image: Constraint of the state of the sta	at North Carolina	1/24/22							DNP										
Georgia Tech 2/2/22 at Pittsburgh 2/5/22 Pittsburgh 2/7/22 Syracuse 2/12/22 Virginia 2/14/22 North Carolina 2/19/22 at Georgia Tech 2/23/22	Miami	1/26/22							DNP										
at Pittsburgh 2/5/22 Pittsburgh 2/7/22 Syracuse 2/12/22 Virginia 2/14/22 North Carolina 2/19/22 at Georgia Tech 2/23/22	at Florida State	1/29/22							DNP										
Pittsburgh 2/7/22 Syracuse 2/12/22 Virginia 2/14/22 North Carolina 2/19/22 at Georgia Tech 2/23/22	Georgia Tech	2/2/22																	
Syracuse 2/12/22 Virginia 2/14/22 North Carolina 2/19/22 at Georgia Tech 2/23/22	at Pittsburgh	2/5/22																	
Virginia 2/14/22 North Carolina 2/19/22 at Georgia Tech 2/23/22	Pittsburgh	2/7/22																	
North Carolina 2/19/22 at Georgia Tech 2/23/22	Syracuse	2/12/22																	
at Georgia Tech 2/23/22	Virginia	2/14/22																	
	North Carolina	2/19/22																	
	at Georgia Tech	2/23/22																	
at Miami 2/26/22	at Miami	2/26/22																	
Louisville 3/1/22	Louisville	3/1/22																	
at Clemson 3/5/22	at Clemson	3/5/22																	

PRODUCTION TRACKER

	This Season
Scored 5+ Points	-
Scored 10+ Points	-
Made Multiple 3FGs	-
Made 3+ 3FGs	-
Led Tech in 3FGM	-
Shot over 40% from 3	1
Played 5+ Minutes	-
Had Multiple Assists	-
Had Multiple Steals	-



3FG-FGA 3FG% FT-FTA OFF-DEF-TOT PF-FO GP-GS MIN AVG FG-FGA FG% FT% AVG AST то BLK STL PTS AVG 2021-22 5-0 10 2.0 1-5 .200 1-4 .250 0-0 .000 0-0-0 0.0 0-0 0 0 0 0 3 0.6 TOTAL 5-0 2.0 .200 .250 0-0 .000 0-0-0 0.0 0-0 0 0 0 0 3 0.6 10 1-5 1-4

15 LYNN KIDD



SEASON/	CAREER BESTS	Γ
POINTS Season Career	3 vs. Saint Francis (11/18/21) 4 vs. Florida State (1/23/21)	
REBOUNDS Season Career	3 vs. Maine (11/9/21) 4 vs. South Carolina State (12/2/20)	
Assists Season Career	- 1 vs. Mississippi State (11/25/20)	
BLOCKS Season Career	1 (2x), last vs. St. Bona. (12/17/21) 2 vs. South Carolina State (12/2/20)	
steals Season Career	:	
MINUTES Season Career	6 vs. St. Bonaventure (12/17/21) 12 vs. South Carolina State (12/2/20)	
FIELD GOAL Season Career	S MADE 1 vs. Saint Francis (11/18/21) 1 (3x), last vs. Saint Francis (11/18/21)	
	S ATTEMPTED 3 vs. Saint Francis (11/18/21) 5 vs. South Carolina State (12/2/20)	
3-PT. FIELD Season Career	GOALS MADE - -	
3-PT. FIELD Season Career	GOALS ATTEMPTED - -	
FREE THRON Season	NS MADE 1 vs. Saint Francis (11/18/21)	

Season	1 vs. Saint Francis (11/18/21)
Career	2 (2x), last vs. Florida State (1/23/21)

FREE THROWS ATTEMPTED

Season 1 vs. Saint Francis (11/18/21) Career 2 (2x), last vs. Florida State (1/23/21)

CAREER STATS

OPHOMORE Center	6-10 240	Public Health
ainesville, Florida	Clemson	

- Played in seven games, totaling eight points in 33 minutes of action as a freshman at Clemson.
- Reclassified from the 2021 recruiting class to 2020.
- No. 77 overall prospect on ESPN's Top-100 list of high school juniors; four-star recruit.
- Chose Clemson over Virginia Tech, Miami, Wake Forest, Auburn and Florida during his initial recruitment.

2021-22 GAME-BY-GAME STATS

Maine 11/9/21 4 0-1 .000 0-0 .000 2 1 3 0 0 2 0 0 at Navy 11/12/21 0 0.000 0-0 .000 0 <td< th=""><th>OPPONENT</th><th>DATE</th><th>ST</th><th>MIN</th><th>FG-FGA</th><th>РСТ</th><th>3FG-FGA</th><th>РСТ</th><th>FT-FTA</th><th>РСТ</th><th>OFF</th><th>DEF</th><th>тот</th><th>PF</th><th>A</th><th>т/о</th><th>BLK</th><th>STL</th><th>PTS</th></td<>	OPPONENT	DATE	ST	MIN	FG-FGA	РСТ	3FG-FGA	РСТ	FT-FTA	РСТ	OFF	DEF	тот	PF	A	т/о	BLK	STL	PTS
Radford 11/15/21 1 0-1 .000 0-0 .000 0-0 0	Maine	11/9/21		4	0-1	.000	0-0	.000	0-0	.000	2	1	3	0	0	2	0	0	0
St. Francis (Pa.) 11/18/21 4 1-3 .333 0-0 .000 1 0 1 0	at Navy	11/12/21							DNP										
Merrimack 11/21/21 3 0-0 .000 0-0 .000 0 2 2 0 0 1 0 vs. Memphis 11/24/21 DNP DNP III IIII IIII IIIII IIIIII IIIIIIIIIIIIIIIIIIIIIIIIIIIIIIIIIIII	Radford	11/15/21		1	0-1	.000	0-0	.000	0-0	.000	0	0	0	0	0	0	0	0	0
N.S. Memphis 11/24/21 DNP III IIII IIII IIIIII IIIIIIIIIIIIIIIIIIIIIIIIIIIIIIIIIIII	St. Francis (Pa.)	11/18/21		4	1-3	.333	0-0	.000	1-1	1.000	1	0	1	0	0	0	0	0	3
vs. Xavier 11/26/21 DNP at Maryland 12/1/21 DNP Wake Forest 12/4/21 DNP Cornell 12/8/21 3 0-1 .000 0-0 .000 1 1 2 0 0 0 0 0 at Dayton 12/12/21 DNP DNP	Merrimack	11/21/21		3	0-0	.000	0-0	.000	0-0	.000	0	2	2	0	0	0	1	0	0
at Maryland 12/1/21 DNP Wake Forest 12/4/21 DNP Cornell 12/8/21 3 0-1 .000 0-0 .000 1 1 2 0 0 0 0 0 at Dayton 12/12/21 DNP DNP VS. St. Bonaventure 12/17/21 6 0-0 .000 0-0 .000 0 0 0 0 0 0 0 1 1 0 at Dayton 12/12/21 E DNP VS. St. Bonaventure 12/17/21 6 0-0 .000 0-0 .000 0 0 0 0 1 1 0 at Duke 12/22/21 DNP DNP VS. St. Bonaventure 12/12/22 DNP VS. St. Bonaventure 12/12/22 VS. St. Bonaventure 12/12/22 DNP VS. St. Bonaventure 12/12/22 VS. Bonaventure 12/12/22 DNP VS. St. Bonaventure 12/12/22 VS. St. Bonaventure 10/15/22 DNP VS. St. Bonaventure 11/10/22 VS. St. Bonaventure 11/10/22 VS. St. Bonaventure 11/10/22	vs. Memphis	11/24/21							DNP										
Wake Forest 12/4/21 DNP Cornell 12/8/21 3 0-1 .000 0-0 .000 1 1 2 0 0 0 0 at Dayton 12/12/21 DNP DNP	vs. Xavier	11/26/21							DNP										
Cornell 12/8/21 3 0-1 .000 0-0 .000 0-0 .000 1 1 2 0 0 0 0 at Dayton 12/12/21 DNP DNP DNP VS.St. Bonaventure 12/12/21 0 </td <td>at Maryland</td> <td>12/1/21</td> <td></td> <td></td> <td></td> <td></td> <td></td> <td></td> <td>DNP</td> <td></td>	at Maryland	12/1/21							DNP										
at Dayton 12/12/21 DNP 0 0 0 0 0 1 1 0 at Dayton 12/12/21 DNP DNP 0 0 0 0 0 1 1 0 at Duke 12/22/21 DNP DNP 0 0 0 0 0 1 1 0 at Virginia 1/12/22 DNP DNP 0 0 0 0 0 0 1 1 0 at Virginia 1/12/22 DNP DNP 0 0 0 0 0 0 0 0 0 1 1 0 at Virginia 1/12/22 DNP DNP 0 <td>Wake Forest</td> <td>12/4/21</td> <td></td> <td></td> <td></td> <td></td> <td></td> <td></td> <td>DNP</td> <td></td>	Wake Forest	12/4/21							DNP										
vs. St. Bonaventure 12/17/21 6 0-0 .000 0-0 .000 0 0 0 0 1 1 0 at Duke 12/22/21 DNP DNP I I 0 0 0 0 0 0 0 0 0 0 0 0 0 0 0 1 1 0 at Duke 12/22/21 DNP DNP I I 0<	Cornell	12/8/21		3	0-1	.000	0-0	.000	0-0	.000	1	1	2	0	0	0	0	0	0
At Duke 12/22/21 DNP NC State 1/4/22 DNP at Virginia 1/12/22 DNP at Virginia 1/12/22 DNP At NC State 1/19/22 DNP at North Carolina 1/24/22 DNP Miami 1/26/22 DNP dt Forida State 1/29/22 DNP dt Forida State 1/29/22 DNP dt Pittsburgh 2/5/22 DNP georgia Tech 2/2/22 2/2/22 Virginia 2/12/22 2/2/22 Virginia 2/12/22 2/2/22 virginia 2/14/22 2/2/22	at Dayton	12/12/21							DNP										
NC State 1/4/22 DNP at Virginia 1/12/22 DNP Notre Dame 1/15/22 DNP at NC State 1/19/22 DNP at NC State 1/19/22 DNP at NC State 1/19/22 DNP at North Carolina 1/24/22 DNP Miami 1/26/22 DNP dt Florida State 1/29/22 DNP dt Florida State 1/29/22 DNP dt Florida State 1/29/22 DNP dt Pittsburgh 2/5/22 DNP Syracuse 2/12/22 2 Virginia 2/14/22 2 North Carolina 2/19/22 2 at Georgia Tech 2/23/22 2	vs. St. Bonaventure	12/17/21		6	0-0	.000	0-0	.000	0-0	.000	0	0	0	0	0	1	1	0	0
at Virginia 1/12/22 DNP Notre Dame 1/15/22 DNP at NC State 1/19/22 DNP at Boston College 1/22/22 DNP at North Carolina 1/24/22 DNP Miami 1/26/22 DNP dt Forida State 1/29/22 DNP dt Florida State 1/29/22 DNP dt Pittsburgh 2/5/22 DNP Pittsburgh 2/7/22 Syracuse Syracuse 2/12/22 U North Carolina 2/19/22 U	at Duke	12/22/21							DNP										
Notre Dame 1/15/22 DNP at NC State 1/19/22 DNP at Boston College 1/22/22 DNP at North Carolina 1/24/22 DNP Miami 1/26/22 DNP at Florida State 1/29/22 DNP dat Florida State 1/29/22 DNP Georgia Tech 2/2/22 2/5/22 Pittsburgh 2/7/22 5/22 Virginia 2/12/22 2/12/22 Virginia 2/14/22 2/12/22 North Carolina 2/19/22 2 at Georgia Tech 2/23/22 2	NC State	1/4/22							DNP										
at NC State 1/19/22 DNP at Boston College 1/22/22 DNP at North Carolina 1/24/22 DNP Miami 1/26/22 DNP at Florida State 1/29/22 DNP Georgia Tech 2/2/22 2/2/22 at Pittsburgh 2/5/22 2/12/22 Virginia 2/14/22 2/14/22 North Carolina 2/19/22 2 at Georgia Tech 2/23/22 2	at Virginia	1/12/22							DNP										
at Boston College 1/22/22 DNP at North Carolina 1/24/22 DNP Miami 1/26/22 DNP at Florida State 1/29/22 DNP Georgia Tech 2/2/22 2/2/22 at Pittsburgh 2/5/22 2/7/22 Syracuse 2/12/22 2/12/22 Virginia 2/14/22 2/12/22 North Carolina 2/19/22 2 at Georgia Tech 2/23/22 2	Notre Dame	1/15/22							DNP										
at North Carolina 1/24/22 DNP Miami 1/26/22 DNP at Florida State 1/29/22 DNP Georgia Tech 2/2/22 DNP Georgia Tech 2/5/22 DNP Pittsburgh 2/7/22 DNP Syracuse 2/12/22 DNP Virginia 2/14/22 DNP North Carolina 2/19/22 DNP at Georgia Tech 2/23/22 DNP	at NC State	1/19/22							DNP										
Miami 1/26/22 DNP at Florida State 1/29/22 DNP Georgia Tech 2/2/22 DNP at Pittsburgh 2/5/22 DNP Pittsburgh 2/7/22 DNP Syracuse 2/12/22 DNP Virginia 2/14/22 DNP North Carolina 2/19/22 DNP at Georgia Tech 2/23/22 DNP	at Boston College	1/22/22							DNP										
at Florida State 1/29/22 DNP Georgia Tech 2/2/22 2/2/22 at Pittsburgh 2/5/22 2/2/22 Pittsburgh 2/7/22 2/12/22 Syracuse 2/12/22 2/12/22 Virginia 2/14/22 2/19/22 North Carolina 2/19/22 2/12/22	at North Carolina	1/24/22							DNP										
Georgia Tech 2/2/22 at Pittsburgh 2/5/22 Pittsburgh 2/7/22 Syracuse 2/12/22 Virginia 2/14/22 North Carolina 2/19/22 at Georgia Tech 2/23/22	Miami	1/26/22							DNP										
at Pittsburgh 2/5/22 Pittsburgh 2/7/22 Syracuse 2/12/22 Virginia 2/14/22 North Carolina 2/19/22 at Georgia Tech 2/23/22	at Florida State	1/29/22							DNP										
Pittsburgh 2/7/22 Syracuse 2/12/22 Virginia 2/14/22 North Carolina 2/19/22 at Georgia Tech 2/23/22	Georgia Tech	2/2/22																	
Syracuse 2/12/22 Virginia 2/14/22 North Carolina 2/19/22 at Georgia Tech 2/23/22	at Pittsburgh	2/5/22																	
Virginia 2/14/22 North Carolina 2/19/22 at Georgia Tech 2/23/22	Pittsburgh	2/7/22																	
North Carolina 2/19/22 at Georgia Tech 2/23/22	Syracuse	2/12/22																	
at Georgia Tech 2/23/22	Virginia	2/14/22																	
	North Carolina	2/19/22																	
	at Georgia Tech	2/23/22																	
at Miami 2/26/22	at Miami	2/26/22																	
Louisville 3/1/22	Louisville	3/1/22																	
at Clemson 3/5/22	at Clemson	3/5/22																	

	This Season	Career
Scored 10+ Points	-	-
Had 5+ Rebounds	-	-
Had Multiple Blocks	-	1
Led Tech in Blocks	-	-
Had Multiple Steals	-	-
Shot over 50% from the floor	-	1
Played 10+ Minutes	-	1
Shot 5+ Free Throws	-	-
Had Multiple Dunks	-	-
Had Multiple Dunks	-	-



	GP-GS	MIN	AVG	FG-FGA	FG%	3FG-FGA	3FG%	FT-FTA	FT%	OFF-DEF-TOT	AVG	PF-FO	AST	то	BLK	STL	PTS	AVG
2020-21	7-0	33	4.7	2-6	.333	0-0	.000	4-4	1.000	4-3-7	1.0	6-0	1	2	2	0	8	1.1
2021-22	6-0	21	3.5	1-6	.167	0-0	.000	1-1	1.000	4-4-8	1.3	0-0	0	3	2	0	3	0.5
TOTAL	13-0	54	4.2	3-12	.250	0-0	.000	5-5	1.000	8-7-15	1.2	6-0	1	5	4	0	11	0.8

21 JOHN OJIAKO



SEASUN/	CAREER BESTS	2021-22 (
POINTS		OPPONENT
Season	9 vs. Maine (11/9/21)	Maine
Career	15 vs. UMES (12/29/19)	at Navy
Cureer	13 43. 01123 (12/23/13)	Radford
REBOUNDS		St. Francis (Pa
Season	5 (2x), last vs. Merrimack (11/21/21)	Merrimack
Career	9 (2x), last vs. Pittsburgh (2/15/20)	vs. Memphis
	- (,)	vs. Xavier
ASSISTS		at Maryland
Season	1 (2x), last at BC (1/22/22)	Wake Forest
Career	1 (4x), last at BC (1/22/22)	Cornell
		at Dayton
BLOCKS		vs. St. Bonaven
Season	2 vs. St. Bonaventure (12/17/21)	at Duke
Career	5 vs. Miami (2/19/20)	NC State
		at Virginia
STEALS		Notre Dame
Season	-	at NC State
Career	2 vs. USC Upstate (11/13/19)	at Boston Coll
MINUTER		at North Caro
MINUTES	14 vo. Marring all (11/01/01)	Miami
Season	14 vs. Merrimack (11/21/21)	at Florida Sta
Career	23 vs. Miami (2/19/20)	Georgia Tech
FIELD GOAL	e Manf	at Pittsburgh
		Pittsburgh
Season	4 vs. Maine (11/9/21)	Pittsburgh Syracuse
Season Career	4 vs. Maine (11/9/21) 5 vs. UMES (12/29/19)	Syracuse
Season Career	4 vs. Maine (11/9/21) 5 vs. UMES (12/29/19) S ATTEMPTED	Syracuse Virginia
Season Career FIELD GOAL Season	4 vs. Maine (11/9/21) 5 vs. UMES (12/29/19) 8 ATTEMPTED 8 vs. Maine (11/9/21)	Syracuse Virginia North Carolin
Season Career	4 vs. Maine (11/9/21) 5 vs. UMES (12/29/19) S ATTEMPTED	Syracuse Virginia North Carolin at Georgia Ter
Season Career FIELD GOAL Season Career	4 vs. Maine (11/9/21) 5 vs. UMES (12/29/19) 8 ATTEMPTED 8 vs. Maine (11/9/21)	Syracuse Virginia North Carolin at Georgia Ter at Miami
Season Career FIELD GOAL Season Career	4 vs. Maine (11/9/21) 5 vs. UMES (12/29/19) S ATTEMPTED 8 vs. Maine (11/9/21) 10 vs. UMES (12/29/19)	Syracuse Virginia North Carolin at Georgia Te at Miami Louisville
Season Career FIELD GOAL Season Career 3-PT. FIELD	4 vs. Maine (11/9/21) 5 vs. UMES (12/29/19) S ATTEMPTED 8 vs. Maine (11/9/21) 10 vs. UMES (12/29/19)	Syracuse Virginia North Carolin at Georgia Te at Miami Louisville
Season Career FIELD GOAL Season Career 3-PT. FIELD Season	4 vs. Maine (11/9/21) 5 vs. UMES (12/29/19) S ATTEMPTED 8 vs. Maine (11/9/21) 10 vs. UMES (12/29/19)	Syracuse Virginia North Carolin at Georgia Te at Miami Louisville
Season Career FIELD GOAL Season Career Season Career	4 vs. Maine (11/9/21) 5 vs. UMES (12/29/19) S ATTEMPTED 8 vs. Maine (11/9/21) 10 vs. UMES (12/29/19)	Syracuse Virginia North Carolin at Georgia Ter at Miami Louisville at Clemson
Season Career FIELD GOAL Season Career Season Career	4 vs. Maine (11/9/21) 5 vs. UMES (12/29/19) 8 ATTEMPTED 8 vs. Maine (11/9/21) 10 vs. UMES (12/29/19) COALS MADE -	Syracuse Virginia North Carolin at Georgia Te at Miami Louisville
Season Career FIELD GOAL Season Career 3-PT. FIELD Season Career 3-PT. FIELD	4 vs. Maine (11/9/21) 5 vs. UMES (12/29/19) 8 ATTEMPTED 8 vs. Maine (11/9/21) 10 vs. UMES (12/29/19) COALS MADE -	Syracuse Virginia North Carolin at Georgia Ter at Miami Louisville at Clemson
Season Career FIELD GOAL Season Career S-PT. FIELD Season Career S-PT. FIELD Season Career	4 vs. Maine (11/9/21) 5 vs. UMES (12/29/19) 8 ATTEMPTED 8 vs. Maine (11/9/21) 10 vs. UMES (12/29/19) 60ALS MADE - - - COALS ATTEMPTED - -	Syracuse Virginia North Carolin at Georgia Ter at Miami Louisville at Clemson
Season Career FIELD GOAL Season Career 3-PT. FIELD Season Career Season Career FREE THROW	4 vs. Maine (11/9/21) 5 vs. UMES (12/29/19) S ATTEMPTED 8 vs. Maine (11/9/21) 10 vs. UMES (12/29/19) GOALS MADE - - - - - - - - - - - - -	Syracuse Virginia North Carolin at Georgia Ter at Miami Louisville at Clemson PRODUCT Scored 10+ Po Had 5+ Rebot
Season Career FIELD GOAL Season Career 3-PT. FIELD Season Career FREE THROM Season	4 vs. Maine (11/9/21) 5 vs. UMES (12/29/19) S ATTEMPTED 8 vs. Maine (11/9/21) 10 vs. UMES (12/29/19) GOALS MADE - - - - - - - - - - - - -	Syracuse Virginia North Carolin at Georgia Ter at Miami Louisville at Clemson PRODUCT Scored 10+ Po Had 5+ Rebou Had Multiple
Season Career FIELD GOAL Season Career 3-PT. FIELD Season Career Season Career FREE THROW	4 vs. Maine (11/9/21) 5 vs. UMES (12/29/19) S ATTEMPTED 8 vs. Maine (11/9/21) 10 vs. UMES (12/29/19) GOALS MADE - - - - - - - - - - - - -	Syracuse Virginia North Carolin at Georgia Ter at Miami Louisville at Clemson PRODUCT Scored 10+ Pc Had 5+ Rebot Had Multiple Led Tech in B
Season Career FIELD GOAL Season Career 3-PT. FIELD Season Career Season Career FREE THROU Season Career	4 vs. Maine (11/9/21) 5 vs. UMES (12/29/19) 8 ATTEMPTED 8 vs. Maine (11/9/21) 10 vs. UMES (12/29/19) GOALS MADE - - GOALS ATTEMPTED - - - NS MADE 5 vs. St. Bonaventure (12/17/21) 5 (2x), last vs. St. Bona. (12/17/21)	Syracuse Virginia North Carolin at Georgia Ter at Miami Louisville at Clemson PRODUCT Scored 10+ Pc Had 5+ Rebot Had Multiple I Led Tech in B Had Multiple 1
Season Gareer FIELD GOAL Season Career S-PT. FIELD Season Career FREE THROU Season Career FREE THROU	4 vs. Maine (11/9/21) 5 vs. UMES (12/29/19) 8 ATTEMPTED 8 vs. Maine (11/9/21) 10 vs. UMES (12/29/19) GOALS MADE - - GOALS ATTEMPTED - - - NS MADE 5 vs. St. Bonaventure (12/17/21) 5 (2x), last vs. St. Bona. (12/17/21) NS ATTEMPTED	Syracuse Virginia North Carolin at Georgia Ter at Miami Louisville at Clemson PRODUCT Scored 10+ Per Had 5+ Rebou Had Multiple I Led Tech in B Had Multiple Shot over 505
Season Gareer FIELD GOAL Season Career 3-PT. FIELD Season Career FREE THROM Season Career FREE THROM Season Career	4 vs. Maine (11/9/21) 5 vs. UMES (12/29/19) S ATTEMPTED 8 vs. Maine (11/9/21) 10 vs. UMES (12/29/19) GOALS MADE - - SOALS ATTEMPTED - 5 vs. St. Bonaventure (12/17/21) 5 (2x), last vs. St. Bona. (12/17/21) NS ATTEMPTED 6 vs. St. Bonaventure (12/17/21)	Syracuse Virginia North Carolin at Georgia Ter at Miami Louisville at Clemson PRODUCT Scored 10+ Per Had 5+ Rebou Had Multiple Led Tech in B Had Multiple Shot over 509 Played 10+ Mi
Season Gareer FIELD GOAL Season Career S-PT. FIELD Season Career FREE THROU Season Career FREE THROU	4 vs. Maine (11/9/21) 5 vs. UMES (12/29/19) 8 ATTEMPTED 8 vs. Maine (11/9/21) 10 vs. UMES (12/29/19) GOALS MADE - - GOALS ATTEMPTED - - - NS MADE 5 vs. St. Bonaventure (12/17/21) 5 (2x), last vs. St. Bona. (12/17/21) NS ATTEMPTED	Syracuse Virginia North Carolin at Georgia Ter at Miami Louisville at Clemson PRODUCT Scored 10+ Per Had 5+ Rebout Had Multiple Led Tech in B Had Multiple Shot over 505 Played 10+ Mi
Season Gareer FIELD GOAL Season Career 3-PT. FIELD Season Career FREE THROM Season Career FREE THROM Season Career	4 vs. Maine (11/9/21) 5 vs. UMES (12/29/19) S ATTEMPTED 8 vs. Maine (11/9/21) 10 vs. UMES (12/29/19) GOALS MADE - - SOALS ATTEMPTED - 5 vs. St. Bonaventure (12/17/21) 5 (2x), last vs. St. Bona. (12/17/21) NS ATTEMPTED 6 vs. St. Bonaventure (12/17/21)	Syracuse Virginia North Carolin at Georgia Ter at Miami Louisville at Clemson PRODUCT Scored 10+ Per Had 5+ Rebou Had Multiple Led Tech in B Had Multiple Shot over 509 Played 10+ Mi

CAREER STATS

	GP-GS	MIN	AVG	FG-FGA	FG%	3FG-FGA	3FG%	FT-FTA	FT%	OFF-DEF-TOT	AVG	PF-FO	AST	то	BLK	STL	PTS	AVG
2019-20	31-2	325	10.5	33-61	.541	0-0	.000	19-28	.679	35-50-85	2.7	47-2	2	17	23	6	85	2.7
2020-21	6-0	16	2.7	1-4	.250	0-0	.000	0-2	.000	0-1-1	0.2	4-0	0	1	2	0	2	0.3
2021-22	14-0	104	7.4	15-26	.577	0-0	.000	9-11	.818	17-17-34	2.4	13-0	2	7	7	0	39	2.8
TOTAL	51-2	444	8.7	49-91	.538	0-0	.000	28-41	.683	52-68-120	2.4	63-1	4	25	32	6	126	2.5

JUNIOR Center | 6-10 | 245 | Public Health Lagos, Nigeria | Admiral Farragut (Fla.)

- Battled through injuries most of 2020-21. ٠
- Last name pronounced: oh-GEE-ah-koh • Played in six games last season, throwing down a dunk for his lone bucket of the year.
- Played at Admiral Farragut High School in Florida during 2018-19.
- Originally from Nigeria, played his high school basketball first in Kentucky and then in St. Petersburg, Florida.
- Rated as the No. 25 center in the nation and No. 10 player in Florida by ESPN.
- Three-star prospect on 247 Sports and Rivals.com.
- Hopes to become a medical doctor.

GAME-BY-GAME STATS

OPPONENT	DATE	ST	MIN	FG-FGA	PCT	3FG-FGA	PCT	FT-FTA	PCT	OFF	DEF	тот	PF	Α	T/0	BLK	STL	PTS
Maine	11/9/21		12	4-8	.500	0-0	.000	1-1	1.000	2	2	4	2	0	0	0	0	9
at Navy	11/12/21		9	3-3	1.000	0-0	.000	0-0	.000	1	1	2	1	0	1	1	0	6
Radford	11/15/21		10	0-1	.000	0-0	.000	0-0	.000	1	4	5	3	0	0	0	0	0
St. Francis (Pa.)	11/18/21		9	2-4	.500	0-0	.000	2-2	1.000	2	1	3	1	0	2	1	0	6
Merrimack	11/21/21		14	3-4	.750	0-0	.000	0-0	.000	1	4	5	0	0	0	0	0	6
vs. Memphis	11/24/21		4	0-0	.000	0-0	.000	0-0	.000	0	0	0	0	0	0	0	0	0
vs. Xavier	11/26/21							DNP										
at Maryland	12/1/21		3	0-1	.000	0-0	.000	0-0	.000	0	0	0	0	0	0	0	0	0
Wake Forest	12/4/21		3	1-1	1.000	0-0	.000	0-0	.000	2	1	3	0	0	0	0	0	2
Cornell	12/8/21		8	0-1	.000	0-0	.000	1-2	.500	3	1	4	1	1	1	1	0	1
at Dayton	12/12/21							DNP										
vs. St. Bonaventure	12/17/21		9	0-0	.000	0-0	.000	5-6	.833	2	0	2	1	0	2	2	0	5
at Duke	12/22/21							DNP										
NC State	1/4/22							DNP										
at Virginia	1/12/22		13	1-1	1.000	0-0	.000	0-0	.000	1	2	3	2	0	1	1	0	2
Notre Dame	1/15/22							DNP										
at NC State	1/19/22		3	1-1	1.000	0-0	.000	0-0	.000	1	0	1	0	0	0	0	0	2
at Boston College	1/22/22		6	0-1	.000	0-0	.000	0-0	.000	0	1	1	2	1	0	1	0	0
at North Carolina	1/24/22							DNP										
Miami	1/26/22							DNP										
at Florida State	1/29/22		1	0-0	.000	0-0	.000	0-0	.000	0	0	0	0	0	0	0	0	0
Georgia Tech	2/2/22																	
at Pittsburgh	2/5/22																	
Pittsburgh	2/7/22																	
Syracuse	2/12/22																	
Virginia	2/14/22																	
North Carolina	2/19/22																	
at Georgia Tech	2/23/22																	
at Miami	2/26/22																	
Louisville	3/1/22																	
at Clemson	3/5/22																	

TION TRACKER

	This Season	Career
Scored 10+ Points	-	1
Had 5+ Rebounds	2	8
Had Multiple Blocks	1	8
Led Tech in Blocks	2	10
Had Multiple Steals	-	1
Shot over 50% from the floor	7	27
Played 10+ Minutes	4	19
Shot 5+ Free Throws	1	3
Had Multiple Dunks	-	-



22 KEVE ALUMA



SEASON/	CAREER BESTS	2021-22 GA	ME-BY-	G
POINTS		OPPONENT	DATE	
Season	25 at Duke (12/22/21)	Maine	11/9/21	
Career	30 at Pittsburgh (2/3/21)	at Navy	11/12/21	
	• • • • •	 Radford	11/15/21	
REBOUNDS		St. Francis (Pa.)	11/18/21	
Season	12 at Maryland (12/1/21)	Merrimack	11/21/21	
Career	14 vs. Georgia Tech (2/23/21)	vs. Memphis	11/24/21	
		vs. Xavier	11/26/21	
ASSISTS		at Maryland	12/1/21	
Season	5 vs. Wake Forest (12/4/21)	Wake Forest	12/4/21	
Career	5 (4x), last vs. Wake Forest (12/4/21)	Cornell	12/8/21	
		at Dayton	12/12/21	
BLOCKS	7 (0.) lest a Missel (1/00/00)	vs. St. Bonaventure	12/17/21	
Season	3 (2x), last vs. Miami (1/26/22)	at Duke	12/22/21	
Career	4 at Wake Forest (1/17/21)	NC State	1/4/22	
STEALS		at Virginia	1/12/22	
Season	3 vs. St. Bonaventure (12/17/21)	Notre Dame	1/15/22	
Career	3 (2x), last vs. St. Bona. (12/17/21)	at NC State	1/19/22	
Career	5 (2X), IdSt VS. 5t. Bolid. (12/17/21)	 at Boston College		
MINUTES		at North Carolina		
Season	38 (2x), last at Virginia (1/12/22)	Miami	1/26/22	
Career	43 at Miami (2/6/21)	at Florida State	1/29/22	
Curcer	45 dt 1 hann (2/ 0/ 21)	 Georgia Tech	2/2/22	
FIELD GOAL	S MADE	at Pittsburgh	2/5/22	
Season	11 at Duke (12/22/21)	Pittsburgh	2/7/22	
Career	11 at Duke (12/22/21)	Syracuse	2/12/22	
		 Virginia	2/14/22	
FIELD GOAL	S ATTEMPTED	North Carolina	2/19/22	
Season	20 (2x), last at Virginia (1/12/22)	at Georgia Tech	2/23/22	_
Career	20 (2x), last at Virginia (1/12/22)	at Miami Louisville	2/26/22 3/1/22	
			3/5/22	
	GOALS MADE	 at Clemson	3/3/22	
Season	4 vs. Wake Forest (12/4/21)			
Career	5 vs. Wake Forest (2/27/21)			
9.DT ETELD	GOALS ATTEMPTED			_
Season	7 vs. Wake Forest (12/4/21)	PRODUCTIO	N TRAC)
Career	7 (2x), last vs. Wake Forest (12/4/21)	Scored 10+ Points	5	
FREE THROW	VS MARF	Scored 20+ Point	s	
Season	10 at Navy (11/12/21)	Led Tech in Scorir	ıg	
Career	10 at Navy (11/12/21)	Had 10+ Rebound	ls	_
Career		Led Tech in Rebo	unding	
FREE THROW	VS ATTEMPTED	Had a Double-Do	uble	
Season	10 at Navy (11/12/21)	Shot over 50% fro	om the floo	or
Career	13 vs. VMI (12/3/20)	Made 3+ 3FGs		_
54.00.		Shot 5+ Free Thro	ws	
CARFER ST	TATS			

CAREER STATS

R-SENIOR Forward 6-9 235 Sociology (2nd undergraduate degree)
Berlin, Maryland Wofford

Returns after exploring his 2021 NBA Draft options. ٠

Name pronounced: kev-AYE ah-LOU-muh

• Second-Team All-ACC pick in 2020-21.

- Only Hokie to start all 22 games Tech played.
- Averaged a team-high 15.2 points per game, which ranked ninth in the ACC.
- Posted a team-best six double-doubles last season.
- Two-time ACC Player of the Week (11/30/20, 2/1/21). •
- Earned his first undergraduate degree in human development from Virginia Tech in May 2021.
- Currently working on his second undergraduate degree in sociology.

GAME STATS

OPPONENT DATE ST MIN FG-FGA PCT 3FG-FGA PCT FT-FTA PCT OFF DEF TOT PF A T/O BLK STL PTS																		
OPPONENT	DATE	ST	MIN	FG-FGA	PCT	3FG-FGA	PCT	FT-FTA	PCT	OFF	DEF	тот	PF	Α	T/0	BLK	STL	PTS
Maine	11/9/21	*	18	3-5	.600	0-1	.000	2-2	1.000	0	0	0	3	0	0	1	0	8
at Navy	11/12/21	*	24	5-9	.556	0-0	.000	10-10	1.000	2	4	6	4	1	1	1	1	20
Radford	11/15/21	*	23	5-8	.625	0-2	.000	0-0	.000	0	4	4	3	1	2	2	0	10
St. Francis (Pa.)	11/18/21	*	24	6-13	.462	0-5	.000	6-8	.750	2	5	7	3	1	1	0	0	18
Merrimack	11/21/21	*	24	2-3	.667	0-0	.000	2-4	.500	2	3	5	1	2	1	3	0	6
vs. Memphis	11/24/21	*	36	5-17	.294	1-3	.333	3-4	.750	5	6	11	5	1	1	0	2	14
vs. Xavier	11/26/21	*	37	6-11	.545	0-1	.000	0-1	.000	0	5	5	0	2	1	0	0	12
at Maryland	12/1/21	*	35	6-14	.429	1-4	.250	4-6	.667	5	7	12	2	2	2	2	0	17
Wake Forest	12/4/21	*	36	8-16	.500	4-7	.571	3-4	.750	4	5	9	3	5	4	0	0	23
Cornell	12/8/21	*	22	8-9	.889	0-1	.000	0-0	.000	2	3	5	3	1	0	1	1	16
at Dayton	12/12/21	*	37	7-15	.467	0-2	.000	0-2	.000	3	3	6	2	2	3	0	1	14
vs. St. Bonaventure	12/17/21	*	24	5-11	.455	0-2	.000	2-2	1.000	1	2	3	1	4	0	2	3	12
at Duke	12/22/21	*	38	11-20	.550	1-3	.333	2-2	1.000	5	5	10	2	3	2	0	1	25
NC State	1/4/22	*	34	7-14	.500	1-3	.333	3-5	.600	4	2	6	3	2	2	0	0	18
at Virginia	1/12/22	*	38	9-20	.450	1-3	.333	3-3	1.000	2	4	6	2	3	3	1	0	22
Notre Dame	1/15/22	*	36	7-14	.500	0-3	.000	3-5	.600	1	7	8	3	2	2	0	0	17
at NC State	1/19/22	*	28	5-7	.714	0-1	.000	0-0	.000	3	8	11	3	1	3	1	0	10
at Boston College	1/22/22	*	32	7-14	.500	1-2	.500	6-6	1.000	3	5	8	3	3	1	0	1	21
at North Carolina	1/24/22	*	37	7-15	.467	1-2	.500	4-4	1.000	1	5	6	4	3	2	1	0	19
Miami	1/26/22	*	33	5-8	.625	1-2	.500	3-3	1.000	1	2	3	1	3	1	3	1	14
at Florida State	1/29/22	*	24	2-4	.500	0-0	.000	0-2	.000	0	1	1	4	0	1	0	1	4
Georgia Tech	2/2/22																	
at Pittsburgh	2/5/22																	
Pittsburgh	2/7/22																	
Syracuse	2/12/22																	
Virginia	2/14/22																	
North Carolina	2/19/22																	
at Georgia Tech	2/23/22																	
at Miami	2/26/22																	
Louisville	3/1/22																	
at Clemson	3/5/22																	

KER

	This Season	Career
Scored 10+ Points	18	43
Scored 20+ Points	5	10
Led Tech in Scoring	12	20
Had 10+ Rebounds	4	19
Led Tech in Rebounding	7	19
Had a Double-Double	4	12
Shot over 50% from the floor	14	73
Made 3+ 3FGs	1	4
Shot 5+ Free Throws	6	24



	GP-GS	MIN	AVG	FG-FGA	FG%	3FG-FGA	3FG%	FT-FTA	FT%	OFF-DEF-TOT	AVG	PF-FO	AST	то	BLK	STL	PTS	AVG
2017-18	33-2	439	13.3	30-53	.566	0-0	.000.	24-42	.571	45-68-113	3.4	63-2	18	20	13	6	84	2.5
2018-19	35-34	931	26.6	94-141	.667	0-1	.000	54-94	.574	92-147-239	6.8	81-3	34	36	31	23	242	6.9
2019-20									DNP									
2020-21	22-22	674	30.6	118-241	.490	20-57	.351	78-108	.722	56-118-174	7.9	52-1	48	41	29	15	334	15.2
2021-22	21-21	640	30.5	126-247	.510	12-47	.255	56-73	.767	46-86-132	6.3	55-1	42	33	18	12	320	15.2
TOTAL	111-79	2684	24.2	368-682	.540	32-105	.305	212-317	.669	239-419-658	5.9	251-7	142	130	91	56	980	8.8

25 JUSTYN MUTTS



SEASON/CAREER BESTS

Points Season Career	24 vs. Notre Dame (1/15/22) 30 at Hofstra (1/23/20)
REBOUNDS Season Career	12 vs. Memphis (11/24/21) 16 vs. UMES (11/29/19)
Assists Season Career	8 vs. Miami (1/26/22) 8 vs. Miami (1/26/22)
BLOCKS Season Career	2 (4x), last at BC (1/22/22) 4 (3x), last vs. Hofstra (3/9/20)
STEALS Season Career	4 vs. Memphis (11/24/21) 5 at Pittsburgh (11/28/17)
MINUTES Season Career	38 vs. Memphis (11/24/21) 39 (2x), last at Miami (2/6/21)
FIELD GOA Season Career	L s made 9 vs. Notre Dame (1/15/22) 14 at Hofstra (1/23/20)
FIELD GOA Season Career	L \$ ATTEMPTED 15 at UNC (1/24/22) 17 at Hofstra (1/23/20)
3-PT. FIELI Season Career	GOALS MADE 2 at Maryland (12/1/21) 3 (2x), last vs. North Carolina (3/11/21)
3-PT. FIELI Season Career	I GOALS ATTEMPTED 4 at Dayton (12/12/21) 5 (3x), last vs. North Carolina (3/11/21)
FREE THRO Season Career	WS MADE 6 at Duke (12/22/21) 8 vs. UMES (11/29/19)
FREE THRO Season Career	WS ATTEMPTED 7 at Duke (12/22/21) 8 (3x), last vs. Columbia (12/2/19)
CAREER S	TATS

GRADUATE STUDENT Forward | 6-7 | 230 | Educational Psychology (2nd master's degree) Millville, New Jersey | Delaware

Candidate for 2021-22 Senior CLASS Award.

First name pronounced: JUST-in

- Focused on improving his shooting form in the offseason.
- Started 21 of 22 games he played in last season. •
- Reached double-figure scoring nine times in his first season as a Hokie. •
- ACC All-Academic Team member in 2020-21.
- At Delaware, led the Blue Hens in rebounding and was fifth in the CAA in rebounds per game with 8.4 in 2019-20.
- Second on the team in points per game (12.2) and turned in 11 double-doubles the third most in the CAA.
- Had 19 double-digit scoring outings and 13 double-figure rebounding efforts in 2019-20.
- Sat out the 2018-19 season due to NCAA transfer policy.
- As a freshman at High Point, Big South All-Freshman Team honoree.
- Chose the Hokies over Mississippi State and Houston.
- Earned his master's degree from Virginia Tech's OMALS program in May 2021.
- Currently working on his second graduate degree in educational psychology.

2021-22 GAME-BY-GAME STATS

OPPONENT	DATE	ST	MIN	FG-FGA	PCT	3FG-FGA	РСТ	FT-FTA	PCT	OFF	DEF	тот	PF	Α	T/0	BLK	STL	PTS
Maine	11/9/21	*	23	7-13	.538	1-3	.333	0-0	.000	2	5	7	1	6	1	1	2	15
at Navy	11/12/21	*	34	4-5	.800	1-1	1.000	0-0	.000	1	6	7	2	2	2	0	1	9
Radford	11/15/21	*	25	5-13	.385	1-3	.333	0-0	.000	2	6	8	3	1	1	1	0	11
St. Francis (Pa.)	11/18/21	*	21	3-8	.375	0-2	.000	0-0	.000	0	5	5	3	2	1	0	3	6
Merrimack	11/21/21	*	22	4-5	.800	1-1	1.000	0-0	.000	2	5	7	3	5	2	0	1	9
vs. Memphis	11/24/21	*	38	3-6	.500	0-2	.000	1-2	.500	4	8	12	2	3	3	0	4	7
vs. Xavier	11/26/21	*	32	2-6	.333	1-2	.500	0-2	.000	3	8	11	2	3	3	1	1	5
at Maryland	12/1/21	*	31	6-12	.500	2-3	.667	2-4	.500	2	2	4	4	2	2	0	2	16
Wake Forest	12/4/21	*	28	7-10	.700	1-3	.333	0-0	.000	1	2	3	3	3	3	0	0	15
Cornell	12/8/21	*	20	3-4	.750	0-0	.000	4-4	1.000	3	5	8	2	4	3	1	0	10
at Dayton	12/12/21	*	27	3-9	.333	0-4	.000	2-5	.400	3	7	10	4	1	2	1	0	8
vs. St. Bonaventure	12/17/21	*	23	1-1	1.000	0-0	.000	0-0	.000	1	6	7	1	2	3	0	2	2
at Duke	12/22/21	*	34	7-14	.500	0-1	.000	6-7	.857	4	5	9	4	3	1	1	1	20
NC State	1/4/22	*	35	3-7	.429	0-0	.000	0-0	.000	1	6	7	4	2	6	2	2	6
at Virginia	1/12/22	*	28	1-2	.500	0-1	.000	0-0	.000	0	4	4	4	2	1	2	1	2
Notre Dame	1/15/22	*	33	9-11	.818	1-1	1.000	5-6	.833	2	5	7	2	3	2	1	1	24
at NC State	1/19/22	*	33	6-8	.750	1-1	1.000	0-0	.000	4	5	9	2	4	4	2	0	13
at Boston College	1/22/22	*	26	2-5	.400	0-0	.000	0-0	.000	1	2	3	4	3	1	2	1	4
at North Carolina	1/24/22	*	32	8-15	.533	1-3	.333	1-4	.250	1	9	10	4	2	2	1	1	18
Miami	1/26/22	*	29	4-7	.571	1-1	1.000	0-0	.000	5	5	10	4	8	4	1	0	9
at Florida State	1/29/22	*	24	4-5	.800	0-0	.000	2-2	1.000	3	2	5	3	4	2	0	1	10
Georgia Tech	2/2/22																	
at Pittsburgh	2/5/22																	
Pittsburgh	2/7/22																	
Syracuse	2/12/22																	
Virginia	2/14/22																	
North Carolina	2/19/22																	
at Georgia Tech	2/23/22																	
at Miami	2/26/22																	
Louisville	3/1/22																	
at Clemson	3/5/22																	

	This Season	Career
Scored 10+ Points	10	43
Scored 20+ Points	2	9
Led Tech in Scoring	3	5
Had 10+ Rebounds	5	20
Led Tech in Rebounding	11	17
Had a Double-Double	1	13
Shot over 50% from the floor	15	62
Made 3+ 3FGs	-	2
Shot 5+ Free Throws	3	17



	GP-GS	MIN	AVG	FG-FGA	FG%	3FG-FGA	3FG%	FT-FTA	FT%	OFF-DEF-TOT	AVG	PF-FO	AST	то	BLK	STL	PTS	AVG
2017-18	28-18	568	20.3	71-132	.538	0-1	.000	26-47	.553	38-74-112	4.0	86-2	39	42	32	30	168	6.0
2018-19									DNP									
2019-20	33-32	1046	31.7	162-301	.538	2-18	.111	75-102	.735	66-210-276	8.4	110-7	72	82	34	44	401	12.2
2020-21	22-21	651	29.6	83-162	.512	15-45	.333	27-53	.509	37-104-141	6.4	62-2	49	51	17	13	208	9.5
2021-22	21-21	598	28.5	92-166	.554	12-32	.375	23-36	.639	44-108-152	7.2	61-0	65	49	17	24	219	10.4
TOTAL	104-92	2863	27.5	408-761	.536	29-96	.302	151-238	.634	185-496-681	6.5	319-11	225	224	100	111	996	9.6

COMBINED TEAM STATS

Game Records					Score by Periods				
Record	Overall	Home	Away	Neutral	Team	1st	2nd	ОТ	тот
ALL GAMES	11-10	6-3	4-5	1-2		-	-	0	_
CONFERENCE	3-7	1-3	2-4	0-0	Virginia Tech	712	759	0	1471
NON-CONFERENCE	8-3	5-0	2-1	1-2	Opponents	604	700	0	1304

Теа	m Box Score																					
No	Blaver				Tota	l	3-Poi	nt	F-Thr	ow		Rebo	ounds	;								
NO.	Player	GP-GS	MIN	AVG	FG-FGA	FG%	3FG-3FGA	3FG%	FT-FTA	FT%	OFF	DEF	тот	AVG	PF	DQ	Α	то	BLK	STL	PTS	AVG
22	ALUMA, Keve	21-21	639:10	30.4	126-247	.510	12-47	.255	56-73	.767	46	86	132	6.3	55	1	42	33	18	12	320	15.2
0	CATTOOR, Hunter	21-21	705:49	33.6	77-165	.467	57-115	.496	17-22	.773	6	74	80	3.8	42	0	39	19	3	22	228	10.9
25	MUTTS, Justyn	21-21	595:20	28.3	92-166	.554	12-32	.375	23-36	.639	45	108	153	7.3	61	0	65	49	17	24	219	10.4
4	ALLEYNE, Nahiem	21-21	673:24	32.1	70-200	.350	38-103	.369	37-40	.925	1	66	67	3.2	29	0	38	35	1	8	215	10.2
5	MURPHY, Storm	21-21	599:53	28.6	64-143	.448	31-87	.356	7-11	.636	6	31	37	1.8	35	0	58	37	0	9	166	7.9
13	MADDOX, Darius	21-0	296:45	14.1	37-73	.507	17-35	.486	16-19	.842	8	25	33	1.6	20	0	11	9	6	7	107	5.1
1	N'GUESSAN, David	21-0	292:50	13.9	32-61	.525	3-9	.333	14-28	.500	16	39	55	2.6	34	0	12	14	15	7	81	3.9
3	PEDULLA, Sean	21-0	224:04	10.7	28-60	.467	18-28	.643	6-8	.750	3	17	20	1.0	23	1	28	16	0	10	80	3.8
21	OJIAKO, John	14-0	104:36	7.5	15-26	.577	0-0	.000	9-11	.818	16	17	33	2.4	13	0	2	7	7	0	39	2.8
11	HAYNES, Jalen	8-0	22:04	2.8	3-7	.429	0-0	.000	1-3	.333	3	1	4	0.5	2	0	0	2	0	0	7	0.9
14	VARGA, Ben	5-0	11:19	2.3	1-5	.200	1-4	.250	0-0	.000	0	0	0	0.0	0	0	0	0	0	0	3	0.6
15	KIDD, Lynn	6-0	20:29	3.4	1-6	.167	0-0	.000	1-1	1.000	4	4	8	1.3	0	0	0	3	2	0	3	0.5
10	JOHNSON, Camden	6-0	14:17	2.4	1-2	.500	1-2	.500	0-0	.000	0	1	1	0.2	1	0	1	0	0	1	3	0.5
Теа	im										22	17	39					7				
Tot	al	21	4200		547-1161	.471	190-462	.411	187-252	.742	176	486	662	31.5	315	2	296	231	69	100	1471	70.0
Op	ponents	21	4200		482-1140	.423	127-417	.305	213-289	.737	200	458	658	31.3	297	3	242	256	65	133	1304	62.1

Team Statistics

	HOKIES	OPP
Scoring	1471	1304
Points per game	70.0	62.1
Scoring margin	+8.0	-
Field goals-att	547-1161	482-1140
Field goal pct	.471	.423
3 point fg-att	190-462	127-417
3-point FG pct	.411	.305
3-pt FG made per game	9.0	6.0
Free throws-att	187-252	213-289
Free throw pct	.742	.737
F-Throws made per game	8.9	10.1
Rebounds	662	658
Rebounds per game	31.5	31.3
Rebounding margin	+0.2	-
Assists	296	242
Assists per game	14.1	11.5
Turnovers	231	256
Turnovers per game	11.0	12.2
Turnover margin	+1.2	-
Assist/turnover ratio	1.3	0.9
Steals	100	133
Steals per game	4.8	6.3
Blocks	69	65
Blocks per game	3.3	3.1
Winning streak	1	-
Home win streak	0	-
Attendance	60962	105923
Home games-Avg/Game	9-6774	9-11769
Neutral site-Avg/Game	-	3-935

Team Results Date Opponent Score Att. 11/09/2021 Maine W 82-47 6473 11/12/2021 W 4784 at Navy 77-57 11/15/2021 Radford W 65-39 6835 11/18/2021 Saint Francis (PA) W 85-55 6437 11/21/2021 Merrimack W 72-43 4730 2804 11/24/2021 vs Memphis L 61-69 11/26/2021 58-59 vs Xavier 0 L 12/01/2021 at Maryland W 62-58 15988 Wake Forest 12/04/2021 61-80 8925 L 12/08/2021 Cornell W 93-60 6403 12/12/2021 57-62 13407 at Dayton L 12/17/2021 vs St. Bonaventure W 86-49 0 9314 12/22/2021 at Duke 65-76 L 01/04/2022 NC State L 63-68 5148 01/12/2022 at Virginia L 52-54 13573 01/15/2022 W 79-73 8925 Notre Dame 01/19/2022 at NC State W 62-59 13286 01/22/2022 at Boston College L 63-68 4714 01/24/2022 at North Carolina L 68-78 19357 L 75-78 01/26/2022 Miami (FL) 7086 01/29/2022 at Florida St. W 85-72 11500

TEAM GAME-BY-GAME

				Total		3-Pointe	ers	Free th	rows			;								
Opponent	Date	Score		FG-FGA	РСТ	3FG-3FGA	РСТ	FT-FTA	РСТ	OFF	DEF	тот	AVG	PF	Α	то	BLK	STL	PTS	AVG
Maine	11/09/2021	82-47	W	35-66	.530	9-21	.429	3-5	.600	9	26	35	35.0	11	18	8	3	4	82	82.0
at Navy	11/12/2021	77-57	W	27-54	.500	8-19	.421	15-19	.789	8	27	35	35.0	17	14	9	2	5	77	79.5
Radford	11/15/2021	65-39	W	25-58	.431	10-23	.435	5-6	.833	7	34	41	37.0	14	10	15	3	7	65	74.7
Saint Francis (PA)	11/18/2021	85-55	W	31-60	.517	7-20	.350	16-20	.800	10	32	42	38.3	14	14	8	4	6	85	77.3
Merrimack	11/21/2021	72-43	W	27-49	.551	11-23	.478	7-12	.583	7	25	32	37.0	9	15	12	5	5	72	76.2
vs Memphis	11/24/2021	61-69	L	19-56	.339	7-21	.333	16-22	.727	9	24	33	36.3	20	10	13	0	8	61	73.7
vs Xavier	11/26/2021	58-59	L	22-54	.407	8-23	.348	6-10	.600	5	23	28	35.1	12	14	8	1	4	58	71.4
at Maryland	12/01/2021	62-58	W	23-60	.383	9-20	.450	7-12	.583	11	22	33	34.9	15	15	8	4	6	62	70.3
Wake Forest	12/04/2021	61-80	L	23-56	.411	8-27	.296	7-8	.875	11	14	25	33.8	13	14	12	2	3	61	69.2
Cornell	12/08/2021	93-60	W	34-63	.540	12-23	.522	13-17	.765	12	28	40	34.4	14	16	12	6	4	93	71.6
at Dayton	12/12/2021	57-62	L	21-55	.382	6-22	.273	9-14	.643	9	23	32	34.2	17	11	13	2	5	57	70.3
vs St. Bonaventure	12/17/2021	86-49	W	28-51	.549	13-28	.464	17-23	.739	9	25	34	34.2	13	14	14	5	8	86	71.6
at Duke	12/22/2021	65-76	L	26-61	.426	5-19	.263	8-9	.889	12	19	31	33.9	18	16	10	1	4	65	71.1
NC State	01/04/2022	63-68	L	23-53	.434	8-23	.348	9-11	.818	8	18	26	33.4	13	14	10	3	3	63	70.5
at Virginia	01/12/2022	52-54	L	21-50	.420	7-20	.350	3-3	1.000	6	23	29	33.1	16	13	12	6	5	52	69.3
Notre Dame	01/15/2022	79-73	W	29-49	.592	10-20	.500	11-15	.733	5	23	28	32.8	18	13	10	4	1	79	69.9
at NC State	01/19/2022	62-59	W	26-53	.491	7-24	.292	3-4	.750	12	25	37	33.0	17	13	17	5	5	62	69.4
at Boston College	01/22/2022	63-68	L	23-53	.434	7-17	.412	10-11	.909	8	15	23	32.4	18	13	7	3	7	63	69.1
at North Carolina	01/24/2022	68-78	L	27-58	.466	7-18	.389	7-11	.636	5	27	32	32.4	21	13	9	2	2	68	69.0
Miami (FL)	01/26/2022	75-78	L	25-50	.500	13-26	.500	12-15	.800	9	19	28	32.2	9	20	14	6	2	75	69.3
at Florida St.	01/29/2022	85-72	W	32-52	.615	18-25	.720	3-5	.600	4	14	18	31.5	16	16	10	2	6	85	70.0
Total		1471		547-1161	.471	190-462	.411	187-252	.742	176	486	662	31.5	315	296	231	69	100	1471	70.0
Opponents		1304		482-1140	.423	127-417	.305	213-289	.737	200	458	658	31.3	297	242	256	65	133	1304	62.1

Virginia Tech Averages

Games Played	Points/ game	FG Pct	3FG Pct	FT Pct	Rebounds/ game	Assists/ game	Turnovers/ game	Assist/Turnover ratio	Steals/ game	Blocks/ game
21	70.0	47.1	41.1	74.2	31.5	14.1	11.0	1.3	4.8	3.3

OPPONENTS GAME-BY-GAME

				Total		3-Pointe	ers	Free th	rows											
Opponent	Date	Score		FG-FGA	РСТ	3FG-3FGA	РСТ	FT-FTA	РСТ	OFF	DEF	тот	AVG	PF	Α	то	BLK	STL	PTS	AVG
Maine	11/09/2021	82-47	W	20-61	.328	4-22	.182	3-3	1.000	13	24	37	37.0	11	9	19	3	3	47	47.0
at Navy	11/12/2021	77-57	W	20-51	.392	3-25	.120	14-19	.737	7	22	29	33.0	18	9	10	3	6	57	52.0
Radford	11/15/2021	65-39	W	14-50	.280	2-24	.083	9-15	.600	7	25	32	32.7	13	8	18	2	11	39	47.7
Saint Francis (PA)	11/18/2021	85-55	W	21-63	.333	6-23	.261	7-11	.636	10	20	30	32.0	20	10	9	3	3	55	49.5
Merrimack	11/21/2021	72-43	W	19-49	.388	5-20	.250	0-0	.000	5	17	22	30.0	11	8	15	3	4	43	48.2
vs Memphis	11/24/2021	61-69	L	24-61	.393	5-19	.263	16-20	.800	15	30	45	32.5	21	10	14	4	8	69	51.7
vs Xavier	11/26/2021	58-59	L	22-46	.478	10-22	.455	5-8	.625	2	28	30	32.1	15	13	14	2	5	59	52.7
at Maryland	12/01/2021	62-58	W	23-55	.418	1-13	.077	11-11	1.000	9	30	39	33.0	12	6	15	7	4	58	53.4
Wake Forest	12/04/2021	61-80	L	33-52	.635	7-16	.438	7-12	.583	7	21	28	32.4	11	17	10	2	5	80	56.3
Cornell	12/08/2021	93-60	W	20-52	.385	8-26	.308	12-16	.750	6	17	23	31.5	14	16	16	2	7	60	56.7
at Dayton	12/12/2021	57-62	L	21-50	.420	7-18	.389	13-21	.619	10	28	38	32.1	18	15	15	0	9	62	57.2
vs St. Bonaventure	12/17/2021	86-49	W	18-54	.333	6-23	.261	7-13	.538	12	15	27	31.7	17	8	20	5	7	49	56.5
at Duke	12/22/2021	65-76	L	29-54	.537	5-15	.333	13-16	.813	8	24	32	31.7	15	10	11	6	8	76	58.0
NC State	01/04/2022	63-68	L	26-59	.441	9-24	.375	7-9	.778	14	22	36	32.0	16	11	9	3	6	68	58.7
at Virginia	01/12/2022	52-54	L	20-50	.400	3-13	.231	11-16	.688	9	22	31	31.9	10	12	8	3	6	54	58.4
Notre Dame	01/15/2022	79-73	W	26-57	.456	8-20	.400	13-18	.722	7	18	25	31.5	13	12	3	0	4	73	59.3
at NC State	01/19/2022	62-59	W	23-56	.411	8-26	.308	5-9	.556	11	15	26	31.2	11	10	9	1	11	59	59.3
at Boston College	01/22/2022	63-68	L	25-52	.481	4-12	.333	14-19	.737	16	22	38	31.6	14	15	10	5	3	68	59.8
at North Carolina	01/24/2022	68-78	L	23-63	.365	10-25	.400	22-26	.846	16	27	43	32.2	15	13	7	4	6	78	60.7
Miami (FL)	01/26/2022	75-78	L	29-53	.547	11-18	.611	9-10	.900	5	17	22	31.7	13	14	10	4	10	78	61.6
at Florida St.	01/29/2022	85-72	W	26-52	.500	5-13	.385	15-17	.882	11	14	25	31.3	9	16	14	3	7	72	62.1
Total		1304		482-1140	.423	127-417	.305	213-289	.737	200	458	658	31.3	297	242	256	65	133	1304	62.1
Virginia Tech		1471		547-1161	.471	190-462	.411	187-252	.742	176	486	662	31.5	315	296	231	69	100	1471	70.0

Opponents Averages

Games Played	Points/ game	FG Pct	3FG Pct	FT Pct	Rebounds/ game	Assists/ game	Turnovers/ game	Assist/Turnover ratio	Steals/ game	Blocks/ game
21	62.1	42.3	30.5	73.7	31.3	11.5	12.2	0.9	6.3	3.1

TEAM CATEGORY LEADERS

Points

##	Player	G	Pts	Pts/G
22	Aluma, Keve	21	320	15.2
0	Cattoor, Hunter	21	228	10.9
25	Mutts, Justyn	21	219	10.4
4	Alleyne, Nahiem	21	215	10.2
5	Murphy, Storm	21	166	7.9
13	Maddox, Darius	21	107	5.1
1	N'Guessan, David	21	81	3.9
3	Pedulla, Sean	21	80	3.8
21	Ojiako, John	14	39	2.8
11	Haynes, Jalen	8	7	0.9
14	Varga, Ben	5	3	0.6
15	Kidd, Lynn	6	3	0.5
10	Johnson, Camden	6	3	0.5

Field Goal Percentage

##	Player	FG	Att	Pct
21	Ojiako, John	15	26	.577
25	Mutts, Justyn	92	166	.554
1	N'Guessan, David	32	61	.525
22	Aluma, Keve	126	247	.510
13	Maddox, Darius	37	73	.507
10	Johnson, Camden	1	2	.500
0	Cattoor, Hunter	77	165	.467
3	Pedulla, Sean	28	60	.467
5	Murphy, Storm	64	143	.448
11	Haynes, Jalen	3	7	.429
4	Alleyne, Nahiem	70	200	.350
14	Varga, Ben	1	5	.200
15	Kidd, Lynn	1	6	.167

Scoring Average

##	Player	G	Pts	Pts/G
22	Aluma, Keve	21	320	15.2
0	Cattoor, Hunter	21	228	10.9
25	Mutts, Justyn	21	219	10.4
4	Alleyne, Nahiem	21	215	10.2
5	Murphy, Storm	21	166	7.9
13	Maddox, Darius	21	107	5.1
1	N'Guessan, David	21	81	3.9
3	Pedulla, Sean	21	80	3.8
21	Ojiako, John	14	39	2.8
11	Haynes, Jalen	8	7	0.9
14	Varga, Ben	5	3	0.6
15	Kidd, Lynn	6	3	0.5
10	Johnson, Camden	6	3	0.5

Field Goal Attempts

##	Player	G	Att	Att/G
22	Aluma, Keve	21	247	11.8
4	Alleyne, Nahiem	21	200	9.5
25	Mutts, Justyn	21	166	7.9
0	Cattoor, Hunter	21	165	7.9
5	Murphy, Storm	21	143	6.8

Field Goals Made

##	Player	G	Made	Made/G
22	Aluma, Keve	21	126	6.0
25	Mutts, Justyn	21	92	4.4
0	Cattoor, Hunter	21	77	3.7
4	Alleyne, Nahiem	21	70	3.3
5	Murphy, Storm	21	64	3.0

TEAM CATEGORY LEADERS

3-Point FG Percentage

##	Player	3FG	Att	Pct
3	Pedulla, Sean	18	28	.643
10	Johnson, Camden	1	2	.500
0	Cattoor, Hunter	57	115	.496
13	Maddox, Darius	17	35	.486
25	Mutts, Justyn	12	32	.375
4	Alleyne, Nahiem	38	103	.369
5	Murphy, Storm	31	87	.356
1	N'Guessan, David	3	9	.333
22	Aluma, Keve	12	47	.255
14	Varga, Ben	1	4	.250

Free Throw Percentage

##	Player	Made	Att	Pct
15	Kidd, Lynn	1	1	1.000
4	Alleyne, Nahiem	37	40	.925
13	Maddox, Darius	16	19	.842
21	Ojiako, John	9	11	.818
0	Cattoor, Hunter	17	22	.773
22	Aluma, Keve	56	73	.767
3	Pedulla, Sean	6	8	.750
25	Mutts, Justyn	23	36	.639
5	Murphy, Storm	7	11	.636
1	N'Guessan, David	14	28	.500
11	Haynes, Jalen	1	3	.333

Rebounds

##	Player	G	Reb	Reb/G
25	Mutts, Justyn	21	153	7.3
22	Aluma, Keve	21	132	6.3
0	Cattoor, Hunter	21	80	3.8
4	Alleyne, Nahiem	21	67	3.2
1	N'Guessan, David	21	55	2.6

Rebounds Average

##	Player	G	Reb	Reb/G
25	Mutts, Justyn	21	153	7.3
22	Aluma, Keve	21	132	6.3
0	Cattoor, Hunter	21	80	3.8
4	Alleyne, Nahiem	21	67	3.2
1	N'Guessan, David	21	55	2.6

3-Point FG Attempts

##	Player	G	Att	Att/G
0	Cattoor, Hunter	21	115	5.5
4	Alleyne, Nahiem	21	103	4.9
5	Murphy, Storm	21	87	4.1
22	Aluma, Keve	21	47	2.2
13	Maddox, Darius	21	35	1.7

3-Point FG Made

##	Player	G	Made	Made/G
0	Cattoor, Hunter	21	57	2.7
4	Alleyne, Nahiem	21	38	1.8
5	Murphy, Storm	21	31	1.5
3	Pedulla, Sean	21	18	0.9
13	Maddox, Darius	21	17	0.8

Free Throw Attempts

##	Player	G	Att	Att/G
22	Aluma, Keve	21	73	3.5
4	Alleyne, Nahiem	21	40	1.9
25	Mutts, Justyn	21	36	1.7
1	N'Guessan, David	21	28	1.3
0	Cattoor, Hunter	21	22	1.0

Free Throws Made

##	Player	G	Made	Made/G
22	Aluma, Keve	21	56	2.7
4	Alleyne, Nahiem	21	37	1.8
25	Mutts, Justyn	21	23	1.1
0	Cattoor, Hunter	21	17	0.8
13	Maddox, Darius	21	16	0.8

Assists

##	Player	G	Ast	Ast/G
25	Mutts, Justyn	21	65	3.1
5	Murphy, Storm	21	58	2.8
22	Aluma, Keve	21	42	2.0
0	Cattoor, Hunter	21	39	1.9
4	Alleyne, Nahiem	21	38	1.8

Steals

##	Player	G	Stl	Stl/G
25	Mutts, Justyn	21	24	1.1
0	Cattoor, Hunter	21	22	1.0
22	Aluma, Keve	21	12	0.6
3	Pedulla, Sean	21	10	0.5
5	Murphy, Storm	21	9	0.4

TEAM CATEGORY LEADERS

Offensive Rebounds

##	Player	G	OReb	OReb/G
22	Aluma, Keve	21	46	2.2
25	Mutts, Justyn	21	45	2.1
1	N'Guessan, David	21	16	0.8
21	Ojiako, John	14	16	1.1
13	Maddox, Darius	21	8	0.4

Defensive Rebounds

##	Player	G	DReb	DReb/G
25	Mutts, Justyn	21	108	5.1
22	Aluma, Keve	21	86	4.1
0	Cattoor, Hunter	21	74	3.5
4	Alleyne, Nahiem	21	66	3.1
1	N'Guessan, David	21	39	1.9

Fouls

##	Player	G	PF	PF/G
25	Mutts, Justyn	21	61	2.9
22	Aluma, Keve	21	55	2.6
0	Cattoor, Hunter	21	42	2.0
5	Murphy, Storm	21	35	1.7
1	N'Guessan, David	21	34	1.6

Foul Outs

##	Player	G	FO
22	Aluma, Keve	21	1
3	Pedulla, Sean	21	1

Blocked Shots

BIOC	cked Snots			
##	Player	G	Blk	Blk/G
22	Aluma, Keve	21	18	0.9
25	Mutts, Justyn	21	17	0.8
1	N'Guessan, David	21	15	0.7
21	Ojiako, John	14	7	0.5
13	Maddox, Darius	21	6	0.3

Minutes

##	Player	G	Min	Min/G
0	Cattoor, Hunter	21	706	33:37
4	Alleyne, Nahiem	21	673	32:04
22	Aluma, Keve	21	639	30:26
5	Murphy, Storm	21	600	28:34
25	Mutts, Justyn	21	595	28:21

Turnovers

##	Player	G	то	TO/G
25	Mutts, Justyn	21	49	2.3
5	Murphy, Storm	21	37	1.8
4	Alleyne, Nahiem	21	35	1.7
22	Aluma, Keve	21	33	1.6
0	Cattoor, Hunter	21	19	0.9

TEAM GAME HIGHS

Virginia Tech - Game Highs POINTS	93		Cornell (12/08/2021)
FOINTS	86		vs St. Bonaventure (N) (12/17/2021)
	85		at Florida St. (01/29/2022)
	85		Saint Francis (PA) (11/18/2021)
	82		Maine (11/09/2021)
FIELD GOALS MADE	35		Maine (11/09/2021)
FIELD GOALS MADE	34		Cornell (12/08/2021)
FIELD GOAL ATTEMPTS	66		Maine (11/09/2021)
FIELD GOAL ATTEMPTS	63		Cornell (12/08/2021)
FIELD GOAL PERCENTAGE	.615	(32-52)	
FIELD GOAL PERCENTAGE	.592		at Florida St. (01/29/2022)
		(29-49)	Notre Dame (01/15/2022)
3 PT FG MADE	18		at Florida St. (01/29/2022)
	13		Miami (FL) (01/26/2022)
			vs St. Bonaventure (N) (12/17/2021)
3 PT FG ATTEMPTS	28		vs St. Bonaventure (N) (12/17/2021)
	27	(10.25)	Wake Forest (12/04/2021)
3 PT FG PERCENTAGE			at Florida St. (01/29/2022)
	.522	(12-23)	Cornell (12/08/2021)
FREE THROWS MADE	17		vs St. Bonaventure (N) (12/17/2021)
	16		vs Memphis (N) (11/24/2021)
	16		Saint Francis (PA) (11/18/2021)
FREE THROW ATTEMPTS	23		vs St. Bonaventure (N) (12/17/2021)
	22		vs Memphis (N) (11/24/2021)
FREE THROW PERCENTAGE	1.000	(3-3)	at Virginia (01/12/2022)
	.909	(10-11)	at Boston College (01/22/2022)
REBOUNDS	42		Saint Francis (PA) (11/18/2021)
	41		Radford (11/15/2021)
ASSISTS	20		Miami (FL) (01/26/2022)
	18		Maine (11/09/2021)
STEALS	8		vs St. Bonaventure (N) (12/17/2021)
	8		vs Memphis (N) (11/24/2021)
BLOCKED SHOTS	6		Miami (FL) (01/26/2022)
	6		at Virginia (01/12/2022)
	6		Cornell (12/08/2021)
TURNOVERS	17		at NC State (01/19/2022)
	15		Radford (11/15/2021)
FOULS	21		at North Carolina (01/24/2022)
	20		vs Memphis (N) (11/24/2021)

OPPONENT GAME HIGHS

Opponent - Game Highs			
POINTS	80		Wake Forest (12/04/2021)
	78		Miami (FL) (01/26/2022)
	78		at North Carolina (01/24/2022)
	76		at Duke (12/22/2021)
	73		Notre Dame (01/15/2022)
FIELD GOALS MADE	33		Wake Forest (12/04/2021)
	29		Miami (FL) (01/26/2022)
	29		at Duke (12/22/2021)
FIELD GOAL ATTEMPTS	63		at North Carolina (01/24/2022)
	63		Saint Francis (PA) (11/18/2021)
FIELD GOAL PERCENTAGE	.635	(33-52)	Wake Forest (12/04/2021)
	.547	(29-53)	Miami (FL) (01/26/2022)
3 PT FG MADE	11		Miami (FL) (01/26/2022)
	10		at North Carolina (01/24/2022)
	10		vs Xavier (N) (11/26/2021)
3 PT FG ATTEMPTS	26		at NC State (01/19/2022)
	26		Cornell (12/08/2021)
3 PT FG PERCENTAGE	.611	(11-18)	Miami (FL) (01/26/2022)
	.455	(10-22)	vs Xavier (N) (11/26/2021)
FREE THROWS MADE	22		at North Carolina (01/24/2022)
	16		vs Memphis (N) (11/24/2021)
FREE THROW ATTEMPTS	26		at North Carolina (01/24/2022)
	21		at Dayton (12/12/2021)
FREE THROW PERCENTAGE	1.000	(11-11)	at Maryland (12/01/2021)
	1.000	(3-3)	Maine (11/09/2021)
REBOUNDS	45		vs Memphis (N) (11/24/2021)
	43		at North Carolina (01/24/2022)
ASSISTS	17		Wake Forest (12/04/2021)
	16		at Florida St. (01/29/2022)
	16		Cornell (12/08/2021)
STEALS	11		at NC State (01/19/2022)
	11		Radford (11/15/2021)
BLOCKED SHOTS	7		at Maryland (12/01/2021)
	6		at Duke (12/22/2021)
TURNOVERS	20		vs St. Bonaventure (N) (12/17/2021)
	19		Maine (11/09/2021)
FOULS	21		vs Memphis (N) (11/24/2021)
	20		Saint Francis (PA) (11/18/2021)

TEAM GAME LOWS

Virginia Tech - Game Lows			
POINTS	52		at Virginia (01/12/2022)
	57		at Dayton (12/12/2021)
	58		vs Xavier (N) (11/26/2021)
	61		Wake Forest (12/04/2021)
	61		vs Memphis (N) (11/24/2021)
FIELD GOALS MADE	19		vs Memphis (N) (11/24/2021)
	21		at Virginia (01/12/2022)
	21		at Dayton (12/12/2021)
FIELD GOAL ATTEMPTS	49		Notre Dame (01/15/2022)
	49		Merrimack (11/21/2021)
FIELD GOAL PERCENTAGE	.339	(19-56)	vs Memphis (N) (11/24/2021)
	.382	(21-55)	at Dayton (12/12/2021)
3 PT FG MADE	5		at Duke (12/22/2021)
	6		at Dayton (12/12/2021)
3 PT FG ATTEMPTS	17		at Boston College (01/22/2022)
	18		at North Carolina (01/24/2022)
3 PT FG PERCENTAGE	.263	(5-19)	at Duke (12/22/2021)
	.273	(6-22)	at Dayton (12/12/2021)
FREE THROWS MADE	3		at Florida St. (01/29/2022)
	3		at NC State (01/19/2022)
	3		at Virginia (01/12/2022)
	3		Maine (11/09/2021)
FREE THROW ATTEMPTS	3		at Virginia (01/12/2022)
	4		at NC State (01/19/2022)
FREE THROW PERCENTAGE	.583	(7-12)	at Maryland (12/01/2021)
	.583	(7-12)	Merrimack (11/21/2021)
REBOUNDS	18		at Florida St. (01/29/2022)
	23		at Boston College (01/22/2022)
ASSISTS	10		vs Memphis (N) (11/24/2021)
	10		Radford (11/15/2021)
STEALS	1		Notre Dame (01/15/2022)
	2		Miami (FL) (01/26/2022)
	2		at North Carolina (01/24/2022)
BLOCKED SHOTS	0		vs Memphis (N) (11/24/2021)
	1		at Duke (12/22/2021)
	1		vs Xavier (N) (11/26/2021)
TURNOVERS	7		at Boston College (01/22/2022)
	8		at Maryland (12/01/2021)
	8		vs Xavier (N) (11/26/2021)
	8		Saint Francis (PA) (11/18/2021)
	8		Maine (11/09/2021)
FOULS	9		Miami (FL) (01/26/2022)
	9		Merrimack (11/21/2021)

OPPONENT GAME LOWS

Opponent - Game Lows			
POINTS	39		Radford (11/15/2021)
	43		Merrimack (11/21/2021)
	47		Maine (11/09/2021)
	49		vs St. Bonaventure (N) (12/17/2021)
	54		at Virginia (01/12/2022)
FIELD GOALS MADE	14		Radford (11/15/2021)
	18		vs St. Bonaventure (N) (12/17/2021)
FIELD GOAL ATTEMPTS	46		vs Xavier (N) (11/26/2021)
	49		Merrimack (11/21/2021)
FIELD GOAL PERCENTAGE	.280	(14-50)	Radford (11/15/2021)
	.328	(20-61)	Maine (11/09/2021)
3 PT FG MADE	1		at Maryland (12/01/2021)
	2		Radford (11/15/2021)
3 PT FG ATTEMPTS	12		at Boston College (01/22/2022)
	13		at Florida St. (01/29/2022)
	13		at Virginia (01/12/2022)
	13		at Maryland (12/01/2021)
3 PT FG PERCENTAGE	.077	(1-13)	at Maryland (12/01/2021)
	.083	(2-24)	Radford (11/15/2021)
FREE THROWS MADE	0		Merrimack (11/21/2021)
	3		Maine (11/09/2021)
FREE THROW ATTEMPTS	0		Merrimack (11/21/2021)
	3		Maine (11/09/2021)
FREE THROW PERCENTAGE	.538	(7-13)	vs St. Bonaventure (N) (12/17/2021)
REBOUNDS	22		Miami (FL) (01/26/2022)
	22		Merrimack (11/21/2021)
ASSISTS	6		at Maryland (12/01/2021)
	8		vs St. Bonaventure (N) (12/17/2021)
	8		Merrimack (11/21/2021)
	8		Radford (11/15/2021)
STEALS	3		at Boston College (01/22/2022)
	3		Saint Francis (PA) (11/18/2021)
	3		Maine (11/09/2021)
BLOCKED SHOTS	0		Notre Dame (01/15/2022)
	0		at Dayton (12/12/2021)
TURNOVERS	3		Notre Dame (01/15/2022)
	7		at North Carolina (01/24/2022)
FOULS	9		at Florida St. (01/29/2022)
	10		at Virginia (01/12/2022)



HUNTER CATTOOR JR. • G • 6-3 • 200 ORLANDO, FLA. BISHOP MOORE



GR. • G • 6-0 • 185 MIDDLETON, WIS. WOFFORD



DAVID N'GUESSAN SO. • F • 6-9 • 205 DE LIER, THE NETHERLANDS MT. ZION PREP



CAMDEN JOHNSON FR. • G • 6-1 • 175 WAXHAW, N.C. METROLINA CHRISTIAN ACADEMY



SEAN PEDULLA FR. • G • 6-1 • 190 EDMOND, OKLA. EDMOND MEMORIAL



JALEN HAYNES FR. • F • 6-8 • 250 FT. LAUDERDALE, FLA. MONTVERDE ACADEMY



NAHTEM ALLEYNE JR. • G • 6-4 • 195 BUFORD, GA. MOUNTAIN VIEW



DARIUS MADDOX SO. • G • 6-5 • 185 BOWIE, MD. OAK HILL ACADEMY



BEN VARGA FR. • G • 5-10 • 170 LOUISVILLE, KY. ST. XAVIER



MIKE YOUNG Head Coach 3rd Season



LYNN KIDD SO. • C • 6-10 • 240 GAINESVILLE, FLA. IMG ACADEMY



JOHN OJIAKO JR. • C • 6-10 • 245 LAGOS, NIGERIA ADMIRAL FARRAGUT (FLA.)



KEVE ALUMA R-SR. • F • 6-9 • 235 **BERLIN, MD.** WOFFORD



JUSTYN MUTTS GR. • F • 6-7 • 230 MILLVILLE, N.J. DELAWARE



KEVIN GILTNER Assistant Coach 3rd Season



MIKE JONES Associate head coach 1ST SEASON



CHRISTIAN WEBSTER Assistant coach 6TH SEASON