# CAROLINA 2021 TAR HEEL FOOTBALL GAME NOTES

#### THIS WEEK'S MATCHUP

NORTH CAROLINA Record: 0-0 (0-0) Conference: ACC Head Coach: Mack Brown (Florida State '74) Twitter: @CoachMackBrown

Brown's Overall Record: 259-132-1, 33rd year Brown's Record at UNC: 84-56-1, 13th year

#### VIRGINIA TECH

Record: 0-0 (0-0) Conference: ACC Head Coach: Justin Fuente (Murray State, '99) Overall Record: 64-49, 10th year Record at Virginia Tech: 38-26, 6th year

#### BROADCAST INFORMATION

Kickoff: 6 p.m. ET

**ESPN:** Jason Benetti, play-by-play; Andre Ware, analyst; Paul Carcaterra, sideline

WestWood One Radio: Bill Roth, play-by-play; Ben Leber, analyst

Tar Heel Sports Network: Jones Angell, play-by-play; Lee Pace, analyst; Dave Nathan, sideline

Satellite Radio: Sirius (84), XM (84)

**Website:** A live radio broadcast of the Tar Heel Sports Network is available on UNC's official athletic website, GoHeels.com, as well as through the TuneIn app.

**Online Information:** GoHeels.com (North Carolina); hokiesports.com (Virginia Tech)

#### UNC SOCIAL MEDIA HUB

Hashtags: #CarolinaFootball | #BeTheOne Twitter: @UNCFootball Instagram: @UNCFootball Facebook: /TarHeelFootball YouTube: /UNCTarHeelsAthletics

#### UNC ATHLETIC COMMUNICATIONS

Jeremy Sharpe Director of Football Communications (520) 275-9895 jsharpe7@unc.edu

Mark Kimmel Assistant Communications Director (Secondary Football Contact) (919) 619-3344 mkimmel@unc.edu

#### Mailing Addresses:

Athletic Communications P.O. Box 2126 Chapel Hill, NC 27515

#### Athletic Communications - overnight

Second Floor, Media & Communications Center 380 Skipper Bowles Drive Chapel Hill, NC 27514

Kenan Football Center 1 Stone Center Dr.

Chapel Hill, NC 27514

## #10/9 NORTH CAROLINA TAR HEELS (0-0) AT VIRGINIA TECH HOKIES (0-0)

GAME 1

## LANE STADIUM (66,233) • BLACKSBURG, VA. FRIDAY, SEPT. 3, 2021 • 6 P.M. ET (ESPN)



Series vs. Virginia Tech: VT leads 24-13-6 Series Streak: UNC won one Last Meeting: 2020 (W, 56-45) Last UNC Win: 2020 (W, 56-45)



## **GAME INFO**

#### TAR HEELS AND HOKIES

• Carolina and Virginia Tech meet for the 18th successive season on the football field to kick off the 2021 campaign.

• The Tar Heels last opened a season against the Hokies back in 1946, a game played in Chapel Hill that ended in a 14-14 tie.

• UNC is 3-6 all-time on the road at Virginia Tech. That includes a 2-6 mark since the Hokies joined the Atlantic Coast Conference for the 2004 season.

• The last meeting in Blacksburg in 2019 turned out to be the longest game in ACC football history with Virginia Tech outlasting the Tar Heels, 43-41, in six overtimes. Sam Howell tied a UNC freshman quarterback record with five touchdown passes.

• Carolina's last win in Blacksburg was a 30-27 overtime thriller in 2015 that clinched the Coastal Division title. Marquise Williams hit Quinshad Davis with a 5-yard pass in overtime to spoil coach Frank Beamer's final home game at Virginia Tech.

• The series dates back to 1895 when the Tar Heels won 32-5 at a neutral site. In fact, 16 of the first 20 meetings were played at a neutral site with the other four played in Chapel Hill.

• The first meeting in Blacksburg was in 1930, a 39-21 Tar Heel win.

#### CAROLINA IN THE POLLS

• Carolina is ranked No. 10 in the Associated Press preseason poll, marking the first time since 1997 the Tar Heels have opened a season ranked in the top-10. Mack Brown guided UNC to a No. 7 preseason ranking that year.

• The Tar Heels also begin the season at No. 9 in the USA TODAY coaches poll, the program's highest since beginning 1997 at No. 8.

#### **BROWN VS. VIRGINIA TECH**

• Mack Brown is 2-1 all-time against Virginia Tech. At Tulane, Brown defeated Virginia Tech, 57-38, in 1987.

• Brown is 1-1 against the Hokies as the head coach of the Tar Heels. Last year, UNC won 56-45 in Chapel Hill. In 2019, the Tar Heels lost 43-41 in six overtimes in Blacksburg, Va.

• Brown never faced Virginia Tech during his first stint as head coach at North Carolina, however, the two teams did square off in the Gator Bowl at the end of the 1997 season.

#### UP NEXT

• Carolina is slated to host its home opener against Georgia State next Saturday at 7:30 p.m. on RSN.

			<b>2021 CAROLINA</b>	<b>FOOTBALL SCHED</b>	ULE
DAY	DATE	OPPONENT	LOCATION	TIME (TV)	SPECIAL EVENT
Fri.	Sept. 3	at Virginia Tech*	Blacksburg, Va.	6 p.m. ET (ESPN)	
Sat.	Sept. 11	Georgia State	Chapel Hill	7:30 p.m. ET (RSN)	First Responders Appreciation Day
Sat.	Sept. 18	Virginia*	Chapel Hill	7:30 p.m. ET (ACCN)	Cancer Awareness Game/
					Health Care Workers Appreciation Day
Sat.	Sept. 25	at Georgia Tech*	Atlanta	ТВА	Game played at Mercedes-Benz Stadium
Sat.	Oct. 2	Duke*	Chapel Hill	ТВА	Family Weekend
Sat.	Oct. 9	Florida State*	Chapel Hill	ТВА	Class of 2020 Day
Sat.	Oct. 16	Miami*	Chapel Hill	ТВА	Rams Club Day
Sat.	Oct. 30	at Notre Dame	South Bend, Ind.	7:30 p.m. ET (NBC)	
Sat.	Nov. 6	Wake Forest*	Chapel Hill	ТВА	Homecoming/Monogram Day/
					Military Appreciation Day
Thur.	Nov. 11	at Pitt*	Pittsburgh, Pa.	7:30 p.m. ET (ESPN)	
Sat.	Nov. 20	Wofford	Chapel Hill	ТВА	Senior Day
Sat.	Nov. 26	at NC State*	Raleigh, N.C.	3:30 or 7 p.m. ET (AB	C or ESPN)



#### NORTH CAROLINA QUICK FACTS

Location: Chapel Hill, N.C. Enrollment: 19,355 (undergraduate) Founded: 1789 Nichame: Tar Heels School Colors: Carolina Blue & White Stadium (capacity): Kenan Stadium (50,500) Surface: Synthetic Grass Conference: Atlantic Coast Chancellor: Kevin Guskiewicz Athletic Director: Bubba Cunningham

#### FOOTBALL STAFF

Head Coach Head Coach: Mack Brown (Florida State '74) Twitter: @CoachMackBrown Brown's Overall Record: 259-132-1, 32 years Brown's Record at UNC: 84-56-1, 12 years

#### Advisors

Senior Advisor to the Head Coach: Darrell Moody Senior Advisor to the Head Coach: Sparky Woods Volunteer Advisor to the Head Coach: Ken Browning

Offensive Staff Offensive Coordinator/QBs: Phil Longo Assistant Head Coach/Wide Receivers: Lonnie Galloway Tight Ends: John Lilly Running Backs/Asst. Special Teams Coordinator: Larry Porter Offensive Line: Stacey Searels Analyst: Josh Snow Graduate Assistants: Josh Cochran, Joe Sabatini

Quality Control (Offense): Alex Marrs Analyst (Offense): Natrone Means, Josh Snow Graduate Assistant (Offense): Nick Polino, Joe Sabatini

#### Defensive Staff

Co-Defensive Coordinator/Safeties: Jay Bateman Co-Defensive Coordinator/ILBs: Tommy Thigpen Cornerbacks: Dré Bly Defensive Line: Tim Cross Special Teams Coordinator/OLBs: Jovan Dewitt Analyst (Special Teams): Zach Crespo Quality Control (Special Teams): Steven King Analyst (Defense): Preston Mason, Jeff Schoettmer Graduate Assistant (Defense): Taylor Anderson, Tyree Holder

#### Strength & Conditioning

Head S&C Coach: Brian Hess Assistant S&C Coaches: A.J. Blue, Myles Brown, Jon Heck, Dean Moege

#### Business/Equipment Staff

Business Operations: Dominic Morelli Equipment Manager: Jason Freeman Asst. Equipment Managers: Connor Pendleton, Mike Manglii

#### Operations

Associate A.D./Football: Corey Holliday Director of Football Operations: Joe Haydon Director of Kenan Stadium: James Spurling Director of S-A Development: Ochuko Jenije Director of Comm./Branding: Jeremy Sharpe Director of Graphic Design: Zachary Hamman Asst. Director/Creative Services: Matthew Fedder Receptionists: Leslie Tye (AM), Carmen Coley (AM)

#### **Player Personnel**

Asst. A.D./General Manager: Billy High Director of Recruiting: Alex White Director of HS Relations: Kevin Donnalley Asst. Dir. of Player Personnel: Daniel Bernstein, Steven Ruzic Admin Asst./Recruiting & Operations: Angela Hguyen

#### Sports Medicine

Head Athletic Trainer for Football: Luke Ross Staff Athletic Trainers: Alessa Lennon, David Mincberg, Megan Toth Director of Sports Nutrition: Kelsee Gomes

Director of Sports Medicine: Dr. Mario Ciocca Team Ortho Physicians: Dr. Jeff Spang, Dr. Alex Creighton

#### Video & Technology

Director of Video Services: Zachary Peters Assistant Video Director: Darryl Sanders IT Services: Schuyler Coleman

#### FOOTBALL INFORMATION

First Year of Football: 1888 ACC Championships: 6 Bowl Games: 35 (15-20) All-America Honors: 90 First Round NFL Draft Picks: 24

CAR	OLINA HEAD COACHI	S	
Coach	Tenure	Yrs	W-L-T
Hector Cowan	1889 (spring)	1	2-2-0
V.K. Irvine	1894	1	6-3-0
T.C. Trenchard	1895, 1913-15	4	26-9-2
Gordon Johnston	1896	1	3-4-1
W.A. Reynolds	1897-1900	4	27-7-4
Charles Jenkins	1901	1	7-2-0
H.B. Olcott	1902-03	2	11-4-3
R.R. Brown	1904	1	5-2-2
William Warner	1905	1	4-3-1
W.S. Keinholz	1906	1	1-4-2
Otis Lamson	1907	1	4-4-1
Edward Green	1908	1	3-3-3
A.E. Brides	1909-10	2	8-8-0
Branch Bocock	1911	1	6-1-1
W.C. Martin	1912	1	3-4-1
Thomas Campbell	1916, 1919	2	9-7-1
M.E. Fuller	1920	1	2-6-0
Bob & Bill Fetzer	1921-25	5	30-12-4
Chuck Collins	1926-33	8	38-31-9
Carl Snavely	1934-35, 1945-52	10	59-35-5
Ray Wolf	1936-41	6	38-17-3
Jim Tatum	1942, 1956-58	4	19-17-3
Tom Young	1943	1	6-3-0
Gene McEver	1944	1	1-7-1
George Barclay	1953-55	3	11-18-1
Jim Hickey	1959-66	8	36-45-0
Bill Dooley	1967-77	11	69-53-2
Dick Crum	1978-87	10	72-41-3
Carl Torbush	1997*-2000	3	17-18-0
John Bunting	2001-06	6	27-45-0
Butch Davis	2007-10	4	28^-23-0
Everett Withers	2011	1	7-6-0
Larry Fedora	2012-18	7	45-43-0
Mack Brown	1988-97, 2019-20	12	84-56-1
OVERALL RECORD		72	2-552-54
*Torbush coached 0	Carolina's final game	e in 199	97

^16 wins later vacated due to NCAA penalty (revised record 12-23-0)

CAROLINA HEAD COACHES MOST WINS	
Mack Brown, 1988-97, 2019-2021	84
Dick Crum, 1978-87	72
Bill Dooley, 1967-77	69
Carl Snavely, 1934-35, 1945-52	59
Larry Fedora, 2012-18	45
	Mack Brown, 1988-97, 2019-2021 Dick Crum, 1978-87 Bill Dooley, 1967-77 Carl Snavely, 1934-35, 1945-52

### CAROLINA HEAD COACHES MOST YEARS

11
10
10

**KENAN STADIUM INFORMATION** 

First Game: Nov. 12, 1927, UNC 27, Davidson 0 Stadium Capacity: 50,500 Surface: FieldTurf (artificial) new in 2019 Largest Crowd: 62,000 (vs. No. 2 FSU, 11/8/97 Overall Record: 308-195-16

#### POSTSEASON BOWL APPEARANCES

(35 total, 15 wins, 20 losses) • 1947 Sugar, lost to Georgia, 20-10 • 1949 Sugar, lost to Oklahoma, 14-6 • 1950 Cotton, lost to Rice, 27-13 • 1963 Gator, defeated Air Force, 35-0 • 1970 Peach, lost to Arizona State, 48-26 1971 Gator, lost to Georgia, 7-3 • 1972 Sun, defeated Texas Tech, 32-28 • 1974 Sun. lost to Mississippi State. 26-24 • 1976 Peach, lost to Kentucky, 21-0 • 1977 Liberty, lost to Nebraska, 21-17 • 1979 Gator, defeated Michigan, 17-15 • 1980 Bluebonnet, defeated Texas, 16-7 • 1981 Gator. defeated Arkansas. 31-27 • 1982 Sun, defeated Texas, 26-10 • 1983 Peach, lost to Florida State, 28-3 • 1986 Aloha, lost to Arizona, 30-21 • 1993 Peach, defeated Mississippi St., 21-17 • 1993 Gator, lost to Alabama, 24-10 • 1994 Sun, lost to Texas, 35-31 • 1995 Carquest, defeated Arkansas, 20-10 • 1997 Gator, defeated West Virginia, 20-13 • 1998 Gator, defeated Virginia Tech, 42-3 • 1998 Las Vegas, defeated SDSU, 20-13 • 2001 Peach, defeated Auburn, 16-10 • 2004 Continental Tire, lost to Boston College, 37-24 • 2008 Meineke Car Care Bowl, lost to WVU, 31-30 • 2009 Meineke Car Care Bowl, lost to Pittsburgh, 19-17 • 2010 Franklin American Mortgage Music City Bowl, defeated Tennessee, 30-27 (2OT) • 2011 Advocare V100 Independence Bowl.

- lost to Missouri, 41-24
- 2013 Belk Bowl, defeated Cincinnati, 39-17
- 2014 Quick Lane Bowl, lost to Rutgers, 40-21
- 2015 Russell Athletic Bowl, lost to Baylor, 49-38
- 2016 Sun Bowl, lost to Stanford, 25-23
- 2019 Military Bowl, defeated Temple, 55-13
- 2020 Orange Bowl, lost to Texas A&M, 41-27

#### ACC CHAMPIONSHIPS

1963 (shared, 9-2 overall, 6-1 ACC) • Hickey 1971 (9-3 overall, 6-0 ACC) • Dooley 1972 (11-1 overall, 6-0 ACC) • Dooley 1977 (8-3-1 overall, 5-0-1 ACC) • Dooley 1980 (11-1 overall, 6-0 ACC) • Crum 2015 Coastal (11-3 overall, 8-0 ACC) • Fedora

#### 202-22 ACC MEDIA PORTAL & ACC DIGITAL LICENSE

ACC MEDIA PORTAL (Highlights & Press Conferences): The ACC will provide individual highlight packages from all ACC-controlled regular season football and men's basketball games to approved TV news affiliates for the 2021-22 seasons. Upon the conclusion of each game, highlights will be available for local TV news affiliates to download and use in televised news programming at no cost. Outlets may access the highlights, along with any weekly head coach press conferences, through the ACC Media Portal. The use of ACC game highlights provided through the ACC Media Portal remain subject to those restrictions outlined in the ACC News Access Guidelines. Interested affiliates should email <u>licensing@catapultsports.com</u> to register for the ACC Media Portal and for additional information. Approved affiliates will receive a confirmation email along with credentials to access the ACC Media Portal.

ACC DIGITAL LICENSE: Per the ACC News Access Guidelines, game footage (station shot or broadcast) may not be distributed through digital platforms without a license. The ACC and Catapult Sports offer a turnkey digital highlight license specifically designed for local TV affiliates. This license will cover the use of ACC game footage across official station websites, apps, and social media platforms. Distribution of in-game highlights on any platform during the broadcast window is strictly prohibited, regardless of a digital license. Interested affiliates should email <u>licensing@catapultsports.</u> <u>com</u> to receive more information or to purchase a digital license.

ACC DIGITAL CONTENT: Agencies with interest in accessing or licensing ACC digital content beyond what is provided for in the ACC News Access Guidelines and as set forth in the preceding paragraphs should contact Chad Swofford, Raycom Sports, at cswofford@raycomsports.com.





## **2021 DEPTH CHART** DEFENSE

### OFFENSE

#### Left Tackle

72 - Asim Richards (6-4.25, 325, Jr.) 57 - Cayden Baker (6-5.25, 305, So.)

Left Guard

75 - Joshua Ezeudu (6-4.25, 320, Jr.) 63 - Ed Montilus (6-3.75, 315, Jr.)

Center 69 - Quiron Johnson (6-1.75, 315, Gr.)

68 - Brian Anderson (6-2.5, 305, Sr.)

**Right Guard** 73 - Marcus McKethan (6-6.75, 335, Sr.) 52 - Jonathan Adorno (6-4, 315, So.)

**Right Tackle** 74 - Jordan Tucker (6-6.5, 340, Sr.) 76 - William Barnes (6-3.75, 325, Jr.)

Tight End 84 - Garrett Walston (6-4.25, 245, Gr.) 88 - Kamari Morales (6-1.75, 250, So.)

Quarterback

7 - Sam Howell (6-1.25, 225, Jr.) 6 - Jacolby Criswell (6-0.25, 220, So.) -or-10 - Drake Maye (6-5, 220, Fr.)

#### **Running Back**

19 - Ty Chandler (6-0.25, 210, Gr.) 4 - Caleb Hood (5-11, 230, Fr.) -or-26 - D.J. Jones (5-10.5, 205, So.)

#### Wide Receiver

0 - Emery Simmons (6-0.75, 195, Jr.) 15 - Beau Corrales (6-3, 210, Sr.) 83 - Justin Olson (6-2, 200, So.)

#### Wide Receiver

- 11 Josh Downs (5-10.25, 180, So.)
- 83 Justin Olson (6-2, 200, So.) 12 - Stephen Gosnell (6-1.75, 210, So.)

#### Wide Receiver

Players

3 - Antoine Green (6-2, 210, Sr.)

1 - Khafre Brown (6-0, 190, So.)

End 56 - Tomari Fox (6-1.75, 290, Jr.) 25 - Kaimon Rucker (6-1.25, 265, So.) 5 - Jahvaree Ritzie (6-4.5, 285, Fr.)

#### Nose

51 - Ray Vohasek (6-2.75, 300, Sr.) 98 - Kevin Hester Jr. (6-3.75, 305, So.) 52 - Jahlil Taylor (5-11.2, 310, Jr.)

#### Tackle

88 - Myles Murphy (6-3.5, 305, So.) 93 - Kristian Varner (6-4, 300, So.)

**Outside Linebacker** 

12 - Tomon Fox (6-3.25, 265, Gr.) 10 - Desmond Evans (6-5.75, 265, So.)

#### Outside Linebacker

17 - Chris Collins (6-4.5, 255, Jr.) 42 - Tyrone Hopper (6-4, 245, Gr.)

#### Inside Linebacker

44 - Jeremiah Gemmel (6-1, 225, Sr.) 23 - Power Echols (5-11.5, 220, Fr.)

#### Inside Linebacker

7 - Eugene Asante (6-0.5, 220, Jr.) 33 - Cedric Gray (6-1.5, 225, So.) 11 - RaRa Dillworth (6-1.5, 205, Fr.)

#### Cornerback

20 - Tony Grimes (6-0.75, 190, So.) 15 - Ladaeson 'Dae Dae' Hollins (6-2, 210, Jr.)

#### Free Safety

4 - Trey Morrison (5-9.25, 190, Sr.) 27 - Giovanni Biggers (6-1, 195, Jr.)

#### Strong Safety

0 - Ja'Qurious Conley (6-0.5, 210, So.) 9 - Cam'Ron Kelly (6-1.25, 210, Jr.)

#### Cornerback

1 - Kyler McMichael (6-0.25, 210, Jr.) -or-29 - Storm Duck (6-0.5, 205, So.)

#### Nickelback

**PRONUNCIATION GUIDE** 

- 2 Don Chapman (6-1.25, 195, Jr.)
- 24 DeAndre Boykins (5-11.25, 205, Fr.)

### Eugene Asante.....ah-SAN-tay **BAAL**-fore

Dontae Balfour	BAAL-fore	
A.J. Beatty	BAIT-ee	
Kedrick Bingley-Jones	KEY-drick	
Jefferson Boaz	BO-az	
Khafre Brown	CHA-free	
Tymir Brown	TY-meer	
Ja'Qurious Conley	juh-QWAIR-ee-us	
Beau Corrales	Bo core-AL-iss	
Kamarro Edmonds	cah-MAIR-o	
Joshua Ezeudu	eh-ZOO-doo	
Tomari Fox	tuh-MAHR-ee	
Tomon Fox	tuh-MON	
Jeremiah Gemmel	GIM-uhl	

Antoine Green	ANN-twan	
Quiron Johnson	KEY-ron	
Ben Kiernan	KEER-nehn	
Marcus McKethan	muh-KEY-thuhn	
Ed Montilus	MAHN-tuh-luhs	
Kamari Morales	kuh-MAHR-ee	
Kobe Paysour	PAY-sore	
Asim Richards	AH-sum	
Kaimon Rucker	KAY-mun	
Jahlil Taylor	jah-LEEL	
Wyatt Tunall	TOO-nahl	
Ray Vohasek	vo-HAH-sick	
Assistant Coaches		
Stacy Searels	Suhrls	

#### **SPECIAL TEAMS**

**Place-Kicker** 17 - Grayson Atkins (5-9, 210, Gr.)

**Kickoff Specialist** 95 - Jonathan Kim (6-0, 210, Jr.)

Punter 91 - Ben Kiernan (5-11.75, 215, Jr.)

**Deep Snapper** 61 - Drew Little (5-11.25, 220, Jr.)

Short Snapper 61 - Drew Little (5-11.25, 220, Jr.)

Holder 91 - Ben Kiernan (5-11.75, 215, Jr.)

**Kickoff Return** 19 - Ty Chandler (6-0.25, 210, Gr.) 0 - Ja'Qurious Conley (6-0.5, 210, So.)

Punt Return 11 - Josh Downs (5-10.25, 180, So.)

\* - redshirt freshman

#### **2020 SEASON & CAREER STARTS**

ZUZU SEASUN G	6 OMILLIII O I A	
Player, Pos	2020	Career
Tomon Fox, LB	12	35
Trey Morrison, DB	12	31
Jeremiah Gemmel, LB	12	25
Sam Howell, QB	12	25
Marcus McKethan, OL	12	24
Jordan Tucker, OL	9	23
Brian Anderson, OL	11	22
Garrett Walston, TE	11	20
Beau Corrales, WR		
Joshua Ezeudu, OL	10	17
Don Chapman, DB		
Tomari Fox, DL	12	14
Ed Montilus, OL	6	14
Asim Richards, OL	11	11
Raymond Vohasek, DL		
Tyrone Hopper, LB	10	11
Storm Duck, DB		11
Kyler McMichael, DB		8
Emery Simmons, WR		8
Jahlil Taylor, DT		7
Cam'Ron Kelly, DB		5
Ladaeson Hollins, DB		5
Chris Collins, LB		4
Tony Grimes, DB		4
Desmond Evans, LB		3
Antoine Green, WR		
Eugene Asante, LB		2
Khafre Brown, WR		2
British Brooks, RB		1
Ja'Qurious Conley, DB		1
Quiron Johnson, OL		1
Kaimon Rucker, DL		1





### **ASSOCIATED PRESS POLL**

	ACCOUNTED		
RK	TEAM	W-L	POINTS
1.	Alabama (47)	0-0	1548
<u>2.</u> 3.	Oklahoma (6)	0-0	1462
3.	Clemson (6)	0-0	1447
<u>4.</u> <u>5.</u> 6.	Ohio State (1)	0-0	1393
5.	Georgia (3)	0-0	1364
6.	Texas A&M	0-0	1223
7.	lowa State	0-0	1160
8.	Cincinnati	0-0	1014
9.	Notre Dame	0-0	1009
10.	North Carolina	0-0	999
11.	Oregon	0-0	968
12.	Wisconsin	0-0	743
13.	Florida	0-0	728
14.	Miami	0-0	663
15.	USC	0-0	660
16.	LSU	0-0	631
17.	Indiana	0-0	549
18.	lowa	0-0	513
19.	Penn State	0-0	456
20.	Washington	0-0	449
21.	Texas	0-0	350
22.	Coastal Carolina	0-0	232
23.	Louisiana	0-0	208
24.	Utah	0-0	176
25.	Arizona State	0-0	125

Others receiving votes: Oklahoma State 107, Ole Miss 106, TCU 40, Liberty 36, Auburn 32, NC State 14, Michigan 12, Northwestern 8, Nevada 7, Boise State 7, Ball State 6, BYU 6, UCF 5, Houston 5, Boston College 5, West Virginia 3, Army 2, UCLA 2, UAB 2

**COACHES POLL** RK TEAM W-L POINTS Alabama (63) 0-0 1621 1 0-0 2 1508 Clemson 3 Oklahoma (2) 0-0 1481 4. **Ohio State** 0-0 1435 Georgia 0-0 1386 5. Texas A&M 0-0 1286 <u>6</u>. Notre Dame 0-0 1139 7 8. 0-0 1131 Iowa State 9. North Carolina 0-0 999 10. Cincinnati 0-0 979 870 11 Florida 0-0 Oregon 0-0 842 <u>12.</u> LSU 0-0 664 13. 14. USC 0-0 655 Wisconsin 0-0 654 15. 0-0 16. Miami 575 0-0 573 17 Indiana 18. lowa 0-0 554 19. 0-0 427 Texas 20. Penn State 0-0 422 0-0 404 21. Washington 22. 0-0 216 Oklahoma State 23. Louisiana 0-0 153 24. **Coastal Carolina** 0-0 150 Ole Miss 149 25 0-0

Others receiving votes: Utah 145, Northwestern 120, Arizona State 90, Auburn 84, Liberty 68, BYU 53, TCU 48, Michigan 30, UCF 29, NC State 27, Boise State 27, Kentucky 20, San José State 18, Army 13, Virginia Tech 9, Missouri 8, UCLA 7, Pittsburgh 6, Tulsa 6, Boston College 6, Ball State 5, Houston 5, SMU 4, Appalachian State 4, West Virginia 4, Arkansas 3, UAB 3, Nevada 2, Air Force 2, Mississippi State 2, Marshall 1, Florida State 1, California 1, Stanford 1

 $\mathbf{X} \times \mathbf{X}$ 

## 2021 CAROLINA FOOTBALL HONOR ROLL

Preseason Team Rankings AP: No. 10 Coaches: No. 9 Athlon: No. 10

CBS Sports: No. 8 Pro Football Focus: No. 6

Head Coach Mack Brown Bobby Dodd Coach of the Year Watch List

#### Ty Chandler - GS - RB

Phil Steele's Preseason All-ACC 4th Team Doak Walker Award Watch List

#### Beau Corrales - SR - WR

Phil Steele's Preseason All-ACC 3rd Team Earl Campbell Tyler Rose Award Watch List

Joshua Ezeudu - SR - OL

Preaseason All-ACC Phil Steele's Preseason All-America 2nd Team Phil Steele's Preseason All-ACC 1st Team Outland Trophy Watch List

Tomon Fox - GS - LB Phil Steele's Preseason All-ACC 2nd Team

#### Jeremiah Gemmel - SR - LB

Phil Steele's Preseason All-ACC 2nd Team Bednarik Award Watch List Butkus Award Watch List

**Tony Grimes - SO - DB** Preseason All-ACC

#### Sam Howell - JR - QB

Preseason ACC Player of the Year Preaseason All-ACC CBSSports Preseason All-America 2nd Team Phil Steele's Preseason All-America 2nd Team Phil Steele's Preseason All-ACC 1st Team Davey O'Brien Award Watch List Manning Award Watch List Walter Camp Player of the Year Watch List Johnny Unitas Golden Arm Award Watch List

#### Ben Kiernan - JR - P

Ray Guy Award Watch List

#### Drew Little - JR - LS

Phil Steele's Preseason All-ACC 4th Team

Marcus McKethan - SR - OL Phil Steele's Preseason All-ACC 2nd Team

**Kyler McMichael - JR - DB** Phil Steele's Preseason All-ACC 4th Team

Trey Morrison - SR - DB Phil Steele's Preseason All-ACC 3rd Team

Jahvaree Ritzie - FR - DL 247 Preseason True Freshman All-American Team



Phil Steele's Preseason All-America 2nd Team Phil Steele's Preseason All-ACC 1st Team Nagurski Trophy Watch List Outland Trophy Watch List

Garrett Walston - GS - WR Phil Steele's Preseason All-ACC 3rd Team Mackey Award Watch List



#### KOMAN GAME PLAN/BLUEPRINT 919

• The University of North Carolina football program has launched the Bill Koman Game Plan for Success and its branding initiative, Blueprint 919, to provide football student-athletes the skill set to thrive on and off the field, while providing resources to understand and effectively navigate potential name, image and likeness opportunities that may arise in the future.

• The Koman Game Plan for Success, which was created thanks to a generous gift from Jim and Jennifer Koman in honor of Jim's father Bill, follows the motto of the football program; attending Carolina is not a four-year decision, it's a 40-year decision. It provides training and support for football studentathletes throughout their time at Carolina and into their post-graduate lives. Programming centers on preparing student-athletes for their college career and beyond through academic assessment, study and learning skills preparation, leadership development, community involvement and career opportunities.

• To complement the personal development initiatives in the Koman Game Plan for Success, the football program has developed a unique branding initiative, Blueprint 919, which will combine both internal and external experts to develop and foster each individual's personal brand. The branding program contained in Blueprint 919 seeks to help football studentathletes determine who they are, define their key traits, develop their image, recognize their target audiences, and maximize their external presence.

• To learn more about these programs, visit goheels.com/KGPS-Blueprint919.

#### CHRIS SMITH FIELD AT KENAN STADIUM

The Eddie and Jo Allison Smith Foundation made a transformational gift in 2020 to support the Carolina football program with resources to build on its recent success and secure future excellence. The field at Kenan Stadium is now Chris Smith Field, recognizing the Smith Family and their son Chris, a 1987 graduate of Carolina.
The family foundation is headed by longtime Carolina leader and benefactor Eddie Smith Jr. '65 of Greenville, North Carolina, and was cofounded with his late wife Jo Allison Smith. Their gift will support staffing needs, fund facility improvements and help build an endowment to cover future operating costs.

#### CAROLINA ALL-AMERICANS

• The Carolina football program has developed 73 student-athletes, who combined to earn 90 All-America honors. Of those 90 honors, 20 were earned under Mack Brown's guidance. Of note, current cornerbacks coach Dre Bly garnered three first-team honors, two of which came with Brown at the helm.

#### CAROLINA AND THE NFL DRAFT

• The Carolina football program has produced 253 NFL Draft picks. Of those selections, the Tar Heels have produced 24 first-round selections, which are the most of any school in the state of North Carolina, ahead of NC State (17), Duke (6) and Wake Forest (5).

#### FAMILY AFFAIR

• The UNC football lettermen have taken to calling themselves the Carolina Football Family, and nowhere is that more evident than this year's roster. The 2021 Tar Heels have one set of brothers and six players who are sons of former Tar Heels, who all played for Mack Brown. The Fox brothers, Tomon and Tomari, are a pair of defensive menaces from Lawrenceville, Ga. In addition, cornerbacks coach Dre Bly is the uncle of freshman wide receiver Josh Downs.

• As for the second generation Tar Heels, Jefferson Boaz's father Jay Boaz played for Coach Brown at UNC from 1991-94. Christopher Holliday is the son of Tar Heel great and current Associate Athletic Director for Football Corey Holliday (1990-93). Caleb Hood is the son of Errol Hood, who was recruited by Brown and played at UNC from 1998-2001. Drake Maye is the son of Mark Maye, who played for the Tar Heels from 1983-88, and the brother of Luke, a former Carolina basketball great from 2015-19. Jeffrey Saturday is the son of Jeff Saturday, who played at Carolina from 1994-97; and Will Crowley is the son of Pat Crowley, who spent his time at UNC from 1986-89.

• Thomas Flynn is the son of Keith Flynn, who played football at Carolina and is a 1983 grad. • UNC currently has eight former players on staff that played for Coach Brown during his first stint in Chapel Hill. Six of the eight went on to play in the NFL. Tommy Thigpen (Co-DC/ ILB) and Dre Bly (CB) serve as assistant coaches, while Natrone Means joined the staff this year as an offensive analyst. Corey Holliday serves as the Associate Athletic Director for Football, Rick Steinbacher is a Senior Associate A.D., who is the football sport administrator, and Kevin Donnalley was hired as the Director of High School Relations. In addition, Dwight Hollier is the department's Senior Associate A.D. for Student-Athlete Health, Well-Being and Program Outreach, while **Clint Gwaltney** is the Senior Associate A.D. for Event Management.

#### MACK FACTS

#### ACTIVE CAREER WINS LEADER

With 259 career victories, Mack Brown has produced the most wins of any active coach in the nation. He is trailed by Nick Saban at Alabama (256), Brian Kelly at Notre Dame (252), Willie Fritz at Tulane (183) and Kirk Ferentz at Iowa (180). Brown's 259 wins rank seventh on the NCAA all-time list for coaches with at least 10 years at an FBS institution. He has won 158 games at Texas, 84 at UNC, 11 at Tulane and six at Appalachian State.

#### ONE OF FIVE WITH A TITLE

Mack Brown is one of only five active head coaches who has won a National Championship. Brown, who won the title with Texas following the 2005 season, is accompanied by Jimbo Fisher (Texas A&M), Ed Orgeron (LSU), Nick Saban (Alabama) and Dabo Swinney (Clemson).

#### BROWN BECOMES UNC'S WINS LEADER

Mack Brown took over as the Tar Heels' alltime wins leader after the 20-17 victory over Duke on Oct 26, 2019. Brown's 73rd win surpassed Dick Crum, who posted 72 victories from 1978-87.

#### **10-WIN SEASONS**

Mack Brown has led his teams to 12 seasons of 10 or more victories during his career. He led UNC to three 10-win campaigns in his first stint with the program before guiding Texas to nine consecutive seasons of 10 wins or more. Brown posted his first 10-win season in 1993 and the Tar Heels went on to post 10 wins in 1996 and '97.

#### **BROWN IN THE POLLS**

Mack Brown-led teams have finished ranked in the final Top 25 polls 17 times during his coaching career. He led Texas to 12 Top-25 finishes and UNC to five. Of the 17 occasions, Brown's teams have finished in the Top 10 nine times, including six Top-5 finishes.

#### BROWN AND THE NFL DRAFT

Mack Brown has produced 136 NFL Draft picks, including 26 first-round selections and 19 second-round picks. During his first stint at UNC, Brown guided 64 players who would go on to be drafted, including nine first rounders and 10 second rounders. Of note, Brown's 1996 Carolina roster saw 22 players go on to have their names called at the NFL Draft.





2020/	ACC STAND	INGS
Notre Dame Clemson	<b>ACC</b> <b>W-L</b> 9-0 8-1	<b>Overall</b> <b>W-L</b> 10-2 10-2
Miami	7-2	8-3
North Carolina	7-3	<b>8-4</b>
NC State	7-3	8-4
Boston College	5-5	6-5
Pitt	5-5	6-5
Virginia Tech	5-5	5-6
Virginia	4-5	5-5
Wake Forest	3-4	4-5
Georgia Tech	3-6	3-7
Louisville	3-7	4-7
Florida State	2-6	3-6
Duke	1-9	2-9
Syracuse	1-9	1-10

#### ACC SCHEDULE

#### Friday, Sept. 3

North Carolina at Virginia Tech 6 pm	
Duke at Charlotte7 pm	
Old Dominion at Wake Forest7 pm	

#### Saturday, Sept. 4

Colgate at Boston College	Noon
Alabama vs. Miami	3:30 pm
UMass at Pitt	4 pm
Syracuse at Ohio	7 pm
Georgia vs. Clemson	7:30 pm
Northern Ilinois at Georgia Tech	7:30 pm
William & Mary at Virginia	7:30 pm

#### Sunday, Sept. 5

Notre Dame at Florida State ...... 7:30 pm

#### Monday, Sept. 6

Louisville at Ole Miss ..... 8 pm

#### **ACC HONOR ROLL**

#### **BARTON NAMED TO COLLEGE HALL OF FAME**

• Carolina legend Harris Barton has been included on the 2021 College Football Hall of Fame Class. Barton was a four-year starter for the Tar Heels, first at center and then at tackle as one of the best offensive lineman ever to play in college football. He was a first-team All-America in 1986.

 Barton becomes the seventh Carolina football player inducted into the hall of fame, joining Dre Bly, William Fuller, Charlie Justice, Don McCauley, Jim Tatum and Art Weiner.

• Carolina greats Ken Huff and Julius Peppers have been placed on the 2022 ballot for induction into the College Football Hall of Fame.

 Huff, a 1974 consensus first team All-America and recipient of the 1974 Jacob's Blocking Trophy as the ACC's best offensive lineman, captained the College All-Stars vs. Super Bowl Champion Pittsburgh Steelers.

Peppers was a unanimous first-team All-American in 2001, won the Chuck Bednarik Award for the nation's top defensive player and the Rotary Lombardi Award, which at the time was given to the nation's top interior lineman.
An announced is expected in early 2022.

#### SEATS FOR SERVICE CAMPAIGN

• In commemoration of the 20th anniversary of the attacks of Sept. 11, 2001 and as a thank you for the bravery of first responders throughout the COVID-19 pandemic, Carolina Athletics is proud to offer complimentary tickets to first responders for the football home opener against Georgia State On Saturday, Sept. 11 at 7:30 p.m., through the Seats for Service campaign.

• "We can't thank our first responders enough for their selfless actions on a daily basis, but especially 9/11 and the pandemic," said Head Coach Mack Brown. "These are special people who give so much, and we want to give them something in return. We hope they'll come out to the Georgia State game and be recognized because they deserve all of our praise for how much they contribute to our communities."

#### SEASON TICKETS SOLD OUT

• North Carolina football season tickets have sold out for the second time in as many full-capacity seasons.

• Carolina was one of eight programs nationally to sell out its entire home schedule and the only team in the ACC to do so in 2019.

#### LOOKING BACK AT HEELS AND HOKIES IN 2020

• Carolina and Virginia Tech flashed on offense all game long in what turned out to be a recordsetting game by ACC standards on Oct. 10.

• The 101 combined points were the most ever scored in a game that featured both conference teams ranked in the AP poll.

• The 56 points were the most UNC has ever scored against an AP-ranked opponent. The previous high was 45 on three occasions (No. 17 Pitt in 1974, No. 23 Boston College in 2008 and No. 25 Duke in 2014).

• Carolina's 656 yards of total offense was the fifth highest total in school history and third most in an ACC game.

• The 656 yards were the second most ever allowed by Virginia Tech (Alabama gained 833 in 1973).

• UNC rushed for 399 yards, its highest total against an ACC opponent since 1988 against Duke (408) and most in any game since 1993 versus Ohio (432).

#### SEASON OPENER SUPERLATIVES

• UNC is 84-42-4 in season-opening games, including a 37-31 mark since the ACC was formed in 1953.

• Mack Brown is 26-6 all-time in season openers, including 10-2 as UNC's head coach.

• UNC has won its season opener in each of the last two seasons - 2019 over South Carolina, 24-20, in Charlotte and 2020 at home over Syracuse, 31-6. A victory over Virginia Tech would make three straight opening-day wins for the first time for UNC since 2007-09.

• The win over the Gamecocks was UNC's first victory over a Power 5 opponent to open a season since 1997 when head coach Mack Brown led the Tar Heels past Indiana in Chapel Hill, snapping an 11-game losing streak.

• The Tar Heels will open the season with a road conference game for the first time since 2005 at Georgia Tech.

• The last time UNC won its season opener on the road against a conference opponent came back in 1992 at Wake Forest, 35-17.

#### SCORING SPREE IN 2020

• UNC was second in the ACC to Clemson in scoring offense with 41.7 points per game. That figure was ninth in the nation.

Carolina ranked fifth nationally and led the ACC with 537.3 yards per game of total offense.
UNC shattered the previous school record of 486.9 yards per game set in 2015.

• UNC twice set a school record for total offensive yards in a game last season. The first occurrence was the 742 yards against Wake



#### **UNC SCHEDULE NOTES**

• The Tar Heels will open the season with a road conference game for the first time since 2005 at Georgia Tech.

• Virginia Tech: Carolina opens a season against the Hokies for the first time since 1946, a game played in Chapel Hill that ended in a 14-14 tie.

• Georgia State: First ever meeting between the two schools in football. The Tar Heels are scheduled to visit the Panthers in 2022.

• Georgia Tech: The two Coastal Division rivals did not play in 2020 after the schedule was revamped due to the COVID-19 pandemic. The two squads met every season between 1980-2019. This game will be played at Mercedes-Benz Stadium.

• Florida State: The Seminoles make their first visit to Chapel Hill since 2009. The three most recent meetings in 2010, 2016 and 2020 all were played in Tallahassee, Florida.

• Notre Dame: The Tar Heels and Fighting Irish are in the midst of playing head-tohead over the span of three-successive seasons. UNC hosted Notre Dame in 2020 and will do that again in 2022.

• Wake Forest: The 2021 matchup is the culmination of a home-and-home non-conference series between the two in-state ACC rivals. Carolina played in Winston-Salem in 2019. This season will also mark the first time the two have played in three-straight seasons since 2002-04.

• Pitt: Similar to Georgia Tech, the Coastal Division foes did not play last season, the first time since the Panthers joined the ACC for the 2013 campaign. This season marks the fourth-straight meeting in Pittsburgh that will be play on Thursday night.

• Wofford: First ever meeting between the two schools in football.

• NC State: The Carolina-State game returns to the final weekend of the regular season, a place it held in the schedule between 2014-2019. Since the return of Mack Brown to Chapel Hill, the Tar Heels have won both games over the Wolfpack by a combined score of 89-31.

Forest, breaking the previous record of 721 vs. ODU in 2013.

• Carolina then put up 778 yards of offense at No. 9 Miami in the regular-season finale.

• UNC gained 500 or more yards in eight of the final 10 games of the 2020 campaign. The Tar Heels registered six-straight 500+ yard outings, the first time it's happened in at least 50 years, dating back to existing records that begin in 1971.

• Carolina has more than 400 yards of total offense in 18 of its last 20 games.

• UNC scored 40 or more points in seven games

last season and 10 of the last 16 games going back to the end of the 2019 campaign.

• The 2020 season was the first in Carolina history that saw the Tar Heels score 50 or more points against four ACC opponents.

#### AERIAL ATTACK IN 2020

• Sam Howell led the ACC with 30 passing touchdowns (Sixth nationally) and a 179.09 passing efficiency. He ranked second in the league with 298.8 passing yards per game and 311.0 yards of total offense per game.

• 17 of his 30 passing TDs went for 20 yards or longer, and eight went for 40+ yards.

• Howell led the nation with four passes of 70 or more yards.

#### CONVERTING ON OFFENSE

• Carolina was third in the ACC to Notre Dame and Clemson in 3rd-down conversions at 46.04% in 2020.

• The Tar Heels led the league in touchdown percentage in the red zone at 73.2 percent. That figure was eighth nationally among Power 5 teams.

#### MEET YOU AT THE QUARTERBACK

• Carolina was tied for fifth nationally with 36 sacks in the 2020 season.

• Tomon Fox tied for the team lead with 6.0 sacks last season. He enters the 2021 campaign with 21 career sacks, tied with Lawrence Taylor for the fifth most in UNC history.

#### CLOSE CALLS

• Since the return of Mack Brown to take over the program in 2019, Carolina owns a 15-10 overall record.

• Eight of the 10 losses have been by seven points or less with two setbacks coming in overtime.

• The first two losses in 2020 came by a mere three points at FSU and at Virginia.

• Nine of Carolina's 13 games in 2019 were decided by seven points or fewer. That was the most by any team in the AP Poll era going back to 1936.

• UNC lost 43-41 in six overtimes at Virginia Tech in the longest game in ACC history.

• Carolina won 20-17 over Duke, marking the first time since 2010 that three or more wins have come by four points or less.

#### WINNING THE 4Q

• Carolina leads the nation in fourth-quarter scoring margin spanning the 2019 and 2020 seasons at +116.

• In 2019, Carolina ranked third in FBS (1st ACC) with a +69 (120-51) point differential in the fourth quarter.

• Carolina was +47 in 2020 in the fourth quarter, the fourth best mark nationally.

• In comparison, UNC ranked ninth worst in FBS in 2017-18 at -72.

#### Top 4th Quarter Scoring Margin (2019-2020)

North Carolina	+116
Appalachian State	+110
Clemson	+106
Georgia	+103
lowa	+103
Top 4th Quarter Sco	ring Margin (2020)
<b>Top 4th Quarter Sco</b> Coastal Carolina	ring Margin (2020) +65
•	
Coastal Carolina	+65 +57

# • For his career, Sam Howell is 102 of 155 (65.6%) with 1,587 yards and 22 total touchdowns (19 passing, 3 rushing) against zero turnovers in the fourth quarter.

• Howell was 40 of 62 with 640 yards and seven touchdowns in the fourth quarter in 2020, and was 62 of 93 with 947 yards and 12 TDs (0 INTs) in the fourth quarter during his 2019 Freshman All-America season. He ranked second nationally in TD passes and third in passing yards in the fourth quarter in 2019.

• Howell has still yet to throw an interception in the fourth quarter in his collegiate career.

#### HOWELL CAREER 4TH QUARTER FIGURES

QBR	86.3
Comp-Att	102-155
Passing Yards	1,587
Yds per Att	10.2
Pass TD	19
Rush TD	3
Turnovers	0

#### ESPN'S TOP-100 COLLEGE FOOTBALL PLAYERS

• Sam Howell (No. 5) and Tony Grimes (No. 80) are listed among ESPN's list of the top-100 college football players in 2021.

- Only Oklahoma's Spencer Rattler (No. 1) was a higher-rated quarterback on the list.
- Grimes is among 20 sophomores listed.





### **TAR HEEL TRENDS**

	2020	2019	Streak
August/September	1-0	2-3	W1
October	3-2	2-1	L1
November	2-1	2-2	L1
December/January	2-1	1-0	L1

#### UNC's Conference Record...

at home	4-1	2-2	L1
on the road	3-2	2-2	W2

#### UNC's Non-Conference Record...

at home	1-0	1-1	W2
on the road	0-0	0-1	L1
neutral	0-1	2-0	L1

#### UNC vs. Ranked Opponents...

overall	3-2	0-1	L1	
at home	2-1	0-1	L1	
on the road	1-0	0-0	W1	
neutral	0-1	0-0	L2	
vs. Top 10	1-2	0-1	L1	

#### UNC's Record in Games...

decided by 7 pts or less	2-2	3-6	W1	
decided by 3 pts or less	0-2	2-3	L2	

#### UNC's Record When Scoring...

less than 21 points	0-1	1-2	L1
21 or more points	8-3	6-4	L1
24 or more points	8-3	6-4	L1
30 or more points	7-1	4-3	W4

#### UNC's Record When Allowing ...

less than 21 points	2-0	5-1	W6	
21 or more points	6-2	2-5	W3	
24 or more points	4-2	1-5	W3	
30 or more points	2-4	0-4	L2	

#### UNC's Record When...

UNC scores first	6-2	4-4	W1
Opponent scores first	2-2	3-2	L1
Leading after 1Q	8-0	5-3	W10
Trailing after 1Q	0-3	2-3	L3
Leading at halftime	7-0	5-1	W11
Trailing at halftime	1-3	2-3	L1
Leading after 3Q	7-1	5-1	L1
Trailing after 3Q	1-3	1-4	L1

#### UNC's Record With...

less than 300 yards	0-1	0-1	L2
400+ yards total offense	7-2	6-4	W4
500+ yards total offense	6-2	4-1	W4
600+ yards total offense	3-0	1-0	W4
less than 100 yards rush	0-3	1-0	L3
150+ yards rushing	8-1	4-1	W5
200+ yards rushing	5-0	5-0	W10
250+ yards rushing	4-0	1-0	W5
less than 200 yards pass	0-0	1-2	W1
200+ yards passing	8-4	6-4	L1
300+ yards passing	3-2	2-4	W2
350+ yards passing	1-2	2-1	W1
400+ yards passing	1-1	1-0	W1
450+ yards passing	1-0	0-0	W1

#### DOWNS READY TO BREAKOUT IN 2021

• Sophomore wide receiver Josh Downs was selected in the preseason as a top-10 potential breakout player in 2021 according to ESPN staff writer David Hale.

 Stat comparison: In his only significant action last season, Downs caught four passes for 91 yards and two touchdowns in UNC's bowl game against Texas A&M. That stat line looked nearly
 identical to that of Florida's Kadarius Toney (7 catches, 92 yards, 2 TDs) against the Aggies. Toney went on to become a first-round draft pick.

 Why he's poised for a breakout: North Carolina waved goodbye to its two most established receivers in Dyami Brown and Dazz
 Newsome, but there's little concern about the Tar Heels' passing game. With QB Sam Howell
 still at the helm, the yards are going to come, and there seems little doubt that Downs, a speedy slot receiver, will get his fair share of them. His coming-out party in the Orange Bowl
 -- a game Brown missed because of an opt-out
 -- was just the first taste. UNC's defensive backs have raved about the competition in 7-on-7s, lauding Downs as a potential All-ACC star for 2021.

#### DOWNS SNAGS PRESEASON HERBIE AWARD

• ESPN analyst Kirk Herbstreit pegged sophomore receiver Josh Downs as his 'Breakout Star' for the upcoming 2021 season.

• After playing behind slot receiver Dazz Newsome, now with the Chicago Bears, most of last season, Downs showed out in the Orange Bowl last season with a pair of touchdowns, including a 75-yard grab to the house.

🔦 🔷 CAROLINA 🔦 🔶

#### **TAR HEELS IN THE NFL**

Name	at UNC	Team
Jake Bargas	. 2016-19	Minnesota
Giovani Bernard	. 2010-12	Tampa Bay
Dyami Brown		
Michael Carter	. 2017-20	N.Y. Jets
Aaron Crawford	. 2015-19	Baltimore
Jalen Dalton	. 2015-18	. New Orleans
Myles Dorn	. 2016-19	Minnesota
Eric Ebron	. 2011-13	Pittsburgh
Charlie Heck	. 2016-19	Houston
Cole Holcomb	. 2015-18	Washington
Mack Hollins	. 2013-16	Miami
James Hurst	. 2010-13	. New Orleans
Dazz Newsome	. 2017-20	Chicago
Robert Quinn	. 2008-10	Chicago
Andre Smith	. 2015-17	Buffalo
MJ Stewart	. 2014-17	Cleveland
Jason Strowbridge	. 2016-19	Miami
Chazz Surratt	. 2016-20	Minnesota
Mitch Trubisky	. 2014-16	Buffalo
Antonio Williams	. 2018-19	Buffalo
Javonte Williams	. 2018-20	Denver

#### NFLPA COLLEGIATE BIG BOARD

• The NFLPA Collegiate Bowl unveiled its 2021-22 preseason Big Board on Aug. 27. The Tar Heels had five players listed.

- Grayson Atkins, PK
- Ty Chandler, RB
- Tomon Fox, LB
- Marcus McKethan, OL
- Jordan Tucker, OL

OVERTINE GAINES IN PROGRAM HISTORY (4-8 RECORD)
W, 37-34 vs. NC State in Charlotte (11/28/98)
L, 24-31 at Georgia Tech (10/9/99)
L, 47-49 (3OT) vs. Syracuse (9/6/03)
L, 30-33 vs. Maryland (11/12/05)
W, 20-14 vs. Duke (11/24/07)
L, 13-16 at Virginia (10/18/08)
W, 30-27 vs. Tennessee (12/30/10)
W, 30-27 at Virginia Tech (11/21/15)
L, 37-40 (2OT) at Syracuse (10/20/18)
L, 28-34 vs. NC State (11/24/18)
L, 41-43 (6OT) at Virginia Tech (10/19/19)
L, 27-34 at Pitt (11/14/19)

OVERTIME GAMES IN DROGRAM HISTORY (4-8 RECORD)



#### ASANTE DRAWS INSPIRATION FROM BROTHER

• Junior LB Eugene Asante enjoyed a breakout performance in the Orange Bowl last season with a game- and career-high 10 tackles.

• Asante draws inspiration from his older brother, Larry Asante, who played at Nebraska and then spent six years in the NFL, before seeing his career end in 2015 when he was cut by the Oakland Raiders.

• "His career didn't end the way me and my family dreamed of ... I need to go 110 percent because in the real world your dreams can get cut at any time."

#### KIERNAN'S DUBLIN BEGINNINGS

• Sophomore punter Ben Kiernan played his high school football at Raleigh's Wakefield High School, but he didn't arrive in the U.S. until he was 15. Kiernan spent the first decade and a half of his life in Dublin, Ireland, where he played rugby and soccer. Seeking more opportunities and better colleges, Kiernan's parents decided to move to the Raleigh area. After moving just two weeks prior to the start of the 8th grade, Kiernan's father Mike had a chance encounter with the football coach at Food Lion and he told him to have Ben try out for football, where he would punt a football for the first time.

• Kiernan's twin older brothers, Tom and Jack, played rugby at NC State.

• Kiernan's 13-year-old sister Freya is in a lifetime battle with cerebral palsy. The Kiernan's adopted Freya, who was born in China, when she was nine months old.



X×D

## **TAR HEEL CHARTS**

#### **TOUCHDOWNS SCORED**

CAREER		
Rk.	Name, Years	TDs
1.	Leon Johnson, TB, 1993-96	50
2.	Mike Voight, TB, 1973-76	42
3.	Charlie Justice, AP, 1946-49	39
4.	Kelvin Bryant, TB, 1979-82	38
	Marquise Williams, QB, 2012-15	38
6.	Don McCauley, TB, 1968-70	35
	Natrone Means, TB, 1990-92	35
CLA	CON	

#### SEASON Rk Name, Year

JLA		
Rk.	Name, Year T	Ds
1.	Javonte Williams, 2020	22
2.	Don McCauley, 1970	21
3.	Giovani Bernard, 2012	19
4.	Mike Voight, 1976	18
	Kelvin Bryant, 1981	18
6.	Elijah Hood, 2015	17
7.	Leon Johnson, 1993	16
8.	Amos Lawrence, 1980	15
9.	Giovani Bernard, 2011	14
	Marquise Williams, 2014	14
	Marquise Williams, 2015	14

#### **RUSHING YARDS**

CAREER			
Rk.	Name, Years	Yards	
1.	Amos Lawrence, 1977-80	4,391	
2.	Mike Voight, 1973-76	3,971	
3.	Leon Johnson, 1993-96	3,693	
4.	Michael Carter, 2017-2020	3,404	
5.	Kelvin Bryant, 1979-82	3,267	
6.	Don McCauley, 1968-70	3,172	
7.	Ethan Horton, 1981-84	3,074	
	Natrone Means, 1990-92	3,074	
9.	Charlie Justice, 1946-49	2,634	
10.	Elijah Hood, 2014-16	2,580	
11.	Tyrone Anthony, 1980-83	2,516	
12.	Giovani Bernard, 2011-12	2,481	
13.	Marquise Williams, 2012-15	2,458	
14.	Ronnie McGill, 2003-06	2,393	
15.	Javonte Williams, 2018-2020	2,297	

#### SEASON

SEA	50N	
Rk.	Name, Year	Yards
1.	Don McCauley, 1970	.1,720
2.	Elijah Hood, 2015	.1,463
3.	Mike Voight, 1976	.1,407
4.	Giovani Bernard, 2011	.1,253
5.	Mike Voight, 1975	.1,250
	Derrick Fenner, 1986	.1,250
7.	Ethan Horton, 1984	.1,247
8.	Michael Carter, 2020	.1,245
9.	Giovani Bernard, 2012	.1,228
10.	Amos Lawrence, 1977	.1,211
11.	Natrone Means, 1992	.1,195
12.	Kennard Martin, 1988	.1,146
13.	Javonte Williams, 2020	.1,140
14.	Amos Lawrence, 1980	
15.	Ethan Horton, 1984	.1,107
16.	Don McCauley, 1969	.1,092
17.	James Betterson, 1974	
18.	Kelvin Bryant, 1982	.1,064
19.	Tyrone Anthony, 1983	.1,063
20.	Amos Lawrence, 1978	.1,043
21.	Kelvin Bryant, 1980	.1,039
22.	Curtis Johnson, 1993	
23.	Mike Voight, 1974	.1,033
24.	Natrone Means, 1991	
25.	Amos Lawrence, 1979	
26.	Kelvin Bryant, 1981	.1,015
27.	Leon Johnson, 1993	.1,012
28.	Sammy Johnson, 1973	
29.	Jonathan Linton, 1997	.1,004
30.	Michael Carter, 2019	.1,003

### CAME

GAN	/IE	
Rk.	Name, Opponent, Year	Yards
1.	Derrick Fenner vs. Virginia, 1986	328
2.	Michael Carter at Miami, 2020	308
3.	Kennard Martin vs. Duke, 1988	291
4.	Amos Lawrence vs. Virginia, 1977	286
5.	Don McCauley vs. Duke, 1970	279
6.	Giovani Bernard vs. Virginia Tech, 2012	262
7.	Mike Voight vs. Duke, 1976	261
8.	Natrone Means vs. Duke, 1990	256
9.	Natrone Means vs. Maryland, 1992	249
10.	Kelvin Bryant vs. Duke, 1981	247
11.	Ronnie McGill vs. Wake Forest, 2003	244
12.	Javonte Williams at Miami, 2020	236

#### **RUSHING TOUCHDOWNS**

CAR	EER	
Rk.	Name, Years TDs	
1.	Leon Johnson, 1993-96 43	
2.	Mike Voight, 1973-76 42	
3.	Marquise Williams, 2012-15 35	
4.	Natrone Means, 1990-92 34	
5.	Kelvin Bryant, 1979-82 32	
6.	Don McCauley, 1968-70 29	
	Elijah Hood, 2014-16 29	
	Javonte Williams, 2018-2020 29	
9.	Charlie Justice, 1946-49 28	
	Amos Lawrence, 1977-80 28	

#### SEASON

Rk.	Name, Year	TDs
1.	Don McCauley, 1970	19
	Javonte Williams, 2020	19
3.	Mike Voight, 1976	18
4.	Kelvin Bryant, 1981	17
	Elijah Hood, 2015	17

#### **YARDS PER RUSH**

(MI	N. 300 RUSHES)	RUSHES-YDS	AVG
1.	Michael Carter, 2017-20	.514-3,404	6.62
2.	Javonte Williams, 2018-20	.366-2,297	6.28
3.	Elijah Hood, 2014-16	.431-2,580	5.99
4.	Giovani Bernard, 2011-12	.423-2,481	5.87

#### SEASON (MIN. 100 RUSHES) RUSHES AVG 1. Michael Carter, 2020..... 156..... 7.98 2. Javonte Williams, 2020..... 157..... 7.26 3. Charlie Justice, 1946 ..... 131 ..... 7.2

GAME		
(MIN. 15 RUSHES) RUSHES AV		RUSHES AVG
1.	Michael Carter at Miami, 2020	24-308 12.8
2.	Michael Carter vs. Va. Tech, 2020	17-214 12.6
3.	Giovani Bernard vs. Va. Tech, 2012	23-262 11.4
4.	Kelvin Bryant vs. ECU, 1981	19-211 11.1

#### **RECEIVING YARDS**

CAR	CAREER		
Rk.	Name, Years	Yards	
1.	Ryan Switzer, 2013-16	.2,907	
2.	Hakeem Nicks, 2006-08	.2,840	
3.	Quinshad Davis, 2012-15	.2,614	
4.	Corey Holliday, 1989-93	.2,447	
5.	Dazz Newsome, 2017-20	.2,435	
6.	Octavus Barnes, 1994-97	.2,398	
7.	Dyami Brown, 2018-20	.2,306	
8.	Sam Aiken, 1999-2002	.2,205	
9.	Dwight Jones, 2008-11	.2,163	
10.	Na Brown, 1995-98	.2,086	
SEA	SON		
Rk.	Name, Year	Yards	
1.	Hakeem Nicks, 2008	.1,222	
2.	Dwight Jones, 2011	.1,196	
3.	Ryan Switzer, 2016	.1,112	
4.	Dyami Brown, 2020	.1,099	
5.	Dyami Brown, 2019	.1,034	
6.	Dazz Newsome, 2019	.1,018	

6.	Dazz Newsome, 2019
7.	Sam Aiken, 2002
8.	Eric Ebron, 2013
9.	Octavus Barnes, 1995
10.	Hakeem Nicks, 2007 958

### TOTAL OFFENSE

IUIAL UFFENS	E .
SINGLE-GAME HIGHS (600+ YARDS)	
778 at Miami, 2020	W, 62-26
742 vs. Wake Forest, 2020	W, 59-53
721 vs. Old Dominion, 2013	W, 80-20
714 vs. Maryland, 1993	W, 59-42
704 vs. Duke, 2015	W, 66-31
675 vs. VMI, 1969	W, 61-11
656 vs. Virginia Tech, 2020	W, 56-45
654 vs. Western Carolina, 2018	W, 49-26
643 vs. Army, 1982	W, 62-8
637 vs. Ohio, 1995	W, 62-0
635 vs. James Madison, 2016	W, 56-28
620 at NC State, 2019	W, 41-10
616 vs. Duke, 1970	W, 59-34
613 vs. The Citadel, 1986	W, 45-14
611 vs. Western Carolina, 2017	W, 65-10
605 at Duke, 1986	W, 42-35
604 vs. Virginia, 1935	W, 61-0
600 vs. Virginia, 1943 (Norfolk)	W, 54-7
SEASON	

-----

Rk.	Year	Yards
1.	2015	. 6,817
2.	2019	. 6,162
з.	2020	.6.123
4.	2012	. 5,827

#### PER GAME AVERAGE

Rk.	Year	Yards
1.	2020	556.6
2.	2015	486.9
3.	2012	485.6
4.	2019	474.0
5.	2018	442.1

#### **ALL-PURPOSE YARDS**

Rk.	Name, Years	Yards
1.	Leon Johnson, 1993-96	5,828
2.	Don McCauley, 1968-70	
3.	Amos Lawrence, 1977-80	
4.	T.J. Logan, 2013-16	
5.	Brandon Tate, 2005-08	
6.	Michael Carter, 2017-2020	
7.	Charlie Justice, 1946-49	
8.	Mike Voight, 1973-76	4,472
9.	Eric Blount, 1988-91	
10.	Ryan Switzer, 2013-16	
SEA	SON	
DL.	Name Vear	Varda

Rĸ.	Name, Year	Yards
1.	Don McCauley, 1970	2,021
2.	Giovani Bernard, 2012	1,981
3.	Leon Johnson, 1996	. 1,832
4.	Don McCauley, 1969	1,770
5.	Brandon Tate, 2007	1,765
6.	Michael Carter, 2020	1,668
7.	James Betterson, 1974	1,647
8.	Michael Carter, 2019	1,623
9.	Giovani Bernard, 2011	1,615
10.	T.J. Logan, 2016	1,584

#### **TOTAL POINTS**

SEASON			
Rk.	Name, Year Points		
1.	Javonte Williams, RB, 2020 132		
2.	Nick Weiler, PK, 2015 127		
3.	Don McCauley, TB, 1970 126		
4.	Giovani Bernard, TB, 2012 114		
5.	Mike Voight, TB, 1976 110		
6.	Kelvin Bryant, TB, 1981 108		
7.	Elijah Hood, TB, 2015 102		
	Noah Ruggles, PK, 2019 102		
9.	Leon Johnson, TB, 1993 100		
10.	Brooks Barwick, PK, 1982		





#### GAME

Rk.	Name, Opponent, Year	Yards
1.	Randy Marriott vs. Georgia Tech, 1987	247
2.	Dyami Brown at Virginia, 2020	240
3.	Dwight Jones vs. Florida State, 2010	233
4.	Jheranie Boyd vs. LSU, 2010	221
5.	Hakeem Nicks vs. West Virginia, 2008	217
6.	Octavus Barnes vs. Ohio, 1995	211
7.	Ryan Switzer vs. Pittsburgh, 2016	208
8.	Dyami Brown vs. Virginia, 2019	202
9.	Eric Ebron vs. Miami, 2013	199
10.	Dwight Jones vs. Virginia, 2010	198
11.	Chesley Borders vs. Arizona State, 2002	192
12.	Dazz Newsome vs. Wake Forest, 2020	189

#### RECEPTIONS

CA	CAREER			
Rk	. Name, Years	Rec.		
1.	Ryan Switzer, 2013-16	. 244		
2.	Quinshad Davis, 2012-15	. 205		
3.	Dazz Newsome, 2017-20	. 188		
4.	Hakeem Nicks, 2006-08	. 181		
5.	Jarwarski Pollock, 2002-05	. 177		
6.	Erik Highsmith, 2009-12	. 167		
7.	Na Brown, 1995-98	. 165		
8.	Corey Holliday, 1989-93	. 155		
9.	Dwight Jones, 2008-11	. 152		
10	. Leon Johnson, 1993-96	. 151		

#### SEASON

JEA	130N	
Rk.	Name, Year	Rec.
1.	Ryan Switzer, 2016	. 96
2.	Dwight Jones, 2011	. 85
3.	Hakeem Nicks, 2007	. 74
4.	Dazz Newsome, 2019	. 72
5.	Jarwarski Pollock, 2003	. 71
6.	Sam Aiken, 2002	. 68
	Hakeem Nicks, 2008	. 68
8.	Greg Little, 2009	. 62
	Dwight Jones, 2010	. 62
	Eric Ebron, 2013	. 62

#### **RECEIVING TOUCHDOWNS**

CAR	REER
Rk.	Name, Years TDs
1.	Quinshad Davis, 2012-15 25
2.	Hakeem Nicks, 2006-08 21
	Dyami Brown, 2018-20 21
4.	Mack Hollins, 2013-16 20
5.	Octavus Barnes, 1994-97 19
	Ryan Switzer, 2013-16 19
7.	Art Weiner, 1946-49 18
	Bug Howard, 2013-16 18
	Dazz Newsome, 2017-20 18
10.	Dwight Jones, 2008-11 16

#### SEASON

Rk.	Name, Year	TDs
1.	Hakeem Nicks, 2008	12
	Dwight Jones, 2011	12
	Dyami Brown, 2019	12
4.	Quinshad Davis, 2013	10
	Dazz Newsome, 2019	10
6.	Marcus Wall, 1994	9
7.	Mike Chatham, 1979	8
	Mark Smith, 1983	8
	Earl Winfield, 1985	8
	Sam Aiken, 2001	8
	Mack Hollins, 2014	8
	Mack Hollins, 2015	8
	Bug Howard, 2016	8
	Dyami Brown, 2020	8

#### YARDS PER CATCH

CAREER*			
Rk.	Name, Years	Rec.	Avg
1.	Mack Hollins, 2013-16	. 81	20.6
2.	Dyami Brown, 2018-20	. 123	18.7
3.	Octavus Barnes, 1994-97	. 129	18.6
4.	Anthony Ratliff-Williams, 2016-18	. 80	16.8
5.	L.C. Stevens, 1995-98	. 120	16.7

\*minimum 80 receptions

## TAR HEEL CHARTS

#### SFASON\*

Rk.	Name, Years	Rec.	Avg	
1.	Mack Hollins, 2015	30	24.8	
2.	Bucky Brooks, 1993	25	20.6	
3.	Dyami Brown, 2019	51	20.3	
4.	Dyami Brown, 2020	55	20.0	
5.	Marcus Wall, 1994	29	19.6	
*minimum 25 receptions				

#### SACKS

CAF	REER	
Rk.	Name, Years	Sacks
1.	Greg Ellis, 1994-97	32.5
2.	Julius Peppers, 1999-2001	30.5
3.	Marcus Jones, 1992-95	24
	Quinton Coples, 2008-11	24
5.	Lawrence Taylor, 1978-80	21
	Tomon Fox, 2016-present	21
7.	William Fuller, 1980-83	20
8.	Kareem Martin, 2010-13	19.5
9.	Hilee Taylor, 2004-07	19
	<b>TACKLES FOR LOSS</b>	
CAF	REFR	

CAF	REER	
Rk.	Name, Years TFL	
1.	William Fuller, 1980-8357	
2.	Julius Peppers, 1999-200153	
3.	Greg Ellis, 1994-9750	
4.	Marcus Jones, 1992-9546	
5.	Kareem Martin, 2010-1345	
6.	Quinton Coples, 2008-11	
7.	Malik Carney, 2015-1833	
	Tomon Fox, 2016-present	
9	Ebenezer Ekuban 1995-98 32	

benezer Ekuban, 1995-98 ..... 32

#### CAROLINA LONG SCORING DRIVES

(70+ yards) Yards (Plays/Time) 99 (11/3:53) vs. NC State (TD) 3Q 89 (10/4:23) vs. Wake Forest (TD) 4Q 88 (10/3:45) vs. Western Carolina (TD) 2Q 84 (5/2:14) at Florida State (TD) 4Q 83 (12/4:13) at Boston College (TD) 1Q 83 (5/1:15) vs. Virginia Tech (TD) 1Q 81 (11/5:39) at Boston College (TD) 2Q 81 (9/3:19) vs. Wake Forest (TD) 4Q 80 (7/1:42) at Florida State (TD) 4Q 80 (10/4:16) at Duke (TD) 1Q 79 (8/2:59) vs. Wake Forest (FG) 1Q 78 (4/2:25) vs. Virginia Tech (TD) 4Q 77 (6/2:27) vs. Syracuse (TD) 4Q 76 (1/0:12) at Virginia (TD) 2Q 75 (11/4:38) vs. Virginia Tech (TD) 1Q 75 (5/2:11) vs. Virginia Tech (TD) 2Q 75 (6/2:41) vs. Virginia Tech (TD) 3Q 75 (6/2:32) vs. Virginia Tech (TD) 4Q 75 (8/1:44) at Florida State (TD) 2Q 75 (10/4:26) vs. NC State (TD) 1Q 75 (4/1:25) at Virginia (TD) 1Q 75 (11/4:43) at Virginia (TD) 3Q 75 (4/1:16) at Virginia (TD) 4Q 75 (1/0:11) vs. Wake Forest (TD) 1Q 75 (6/1:37) vs. Wake Forest (TD) 1Q 75 (5/2:10) vs. Wake Forest (TD) 2Q 75 (6/2:13) vs. Wake Forest (TD) 3Q 75 (7/2:20) vs. Notre Dame (TD) 1Q 75 (8/2:44) vs. Texas A&M (TD) 2Q 75 (1/0:11) vs. Texas A&M (TD) 4Q 74 (4/1:03) vs. Wake Forest (TD) 4Q 72 (12/4:40) vs. Notre Dame (FG) 2Q 71 (7/2:15) at Duke (TD) 1Q 71 (9/3:06) vs. Western Carolina (TD) 1Q

<b>2020 SEASON HIGHS/LOWS</b>
CAROLINA
Total Yards
High
Low
Rushing Yards
High 554 at Miami (12/12)
Low
Rushing Attempts
High 55 vs. NC State (10/24), at Miami (12/12)
Low
Passing Yards
High 550 vs. Wake Forest (11/14)
Low
Completions
High 32 vs. Wake Forest (11/14)
Low 14 at Boston College (10/03)
Attempts
High 45 vs. Wake Forest (11/14)
Low 20 at Miami (12/12)
Sacks
High
Low1, 3x; vs. VT (10/10), at FSU (10/17), vs. WCU (12/5)
OPPONENTS
Total Yards
High 606 vs. Wake Forest (11/14)
Low
202 v3. 5yracuse (3/12)
Rushing Yards
High
Low
2011
Rushing Attempts
High
Low
2011 million 23, 2X, 40 00 (10, 5), 10 100 5000 (10, 24)
Passing Yards
High
Low
Completions
High
Low 8 at Florida State (10/10)

nigii 37	at Boston College (10/03)
Low	. 8 at Florida State (10/10)

#### Attempts

High	56 at Boston College (10/03)
Low 19, 2x; at	FSU (10/10), vs. WCU (12/5)

#### Sacks

High	6 vs. Notre Dame (11/27)
Low	1, 4x; vs. VT (10/10), at Duke (11/7)
	vs. WCU (12/5), at Miami (12/12)

**公**×文



## SAM HOWELL

QUARTERBACK • 6-1.25 • 220 • JUNIOR Indian Trail, N.C. • Sun Valley

- Preseason ACC Player of the Year
- Manning Award Watch List
- Davey O'Brien Watch List
- Walter Camp Player of the Year Watch List

#7

- Johnny Unitas Golden Arm Watch List
- 2020 Manning Award Finalist
- 2020 Davey O'Brien Award Semifinalist
- 2020 All-ACC Second Team
- 2019 Freshman All-America
- 2019 ACC Offensive & Overall Rookie of the Year
- Third Team All-ACC
- 2019 ACC All Academic

#### 2020

Started all 12 games at quarterback • Manning Award Finalist • Davey O'Brien Award Semifinalist • Maxwell Award Semifinalist • Davey O'Brien Award Class of 2020 • All-ACC Second Team • ACC Quarterback of the Week (11/2, 11/16, 12/14) • O'Brien Award National QB of the Week (11/16) • Walter Camp National Offensive Player (11/16) • Manning Award "Star of the Week" (11/16) • All-ACC Academic Team selection • Led the ACC and ranked sixth nationally with 30 touchdown passes • His 68 total TD passes over his first two seasons are the most through a sophomore year in ACC history and are tied for the school record • Topped the ACC and was fourth nationally with 3,586 passing yards • His 295 passing yards against Syracuse was the most in a UNC season opener since T.J. Yates had 412 vs. LSU in 2010 • Named to the Davey O'Brien Award Great 8 list after posting a 78.2% completion percentage and tossed 3 TDs and 257 yards vs. Virginia Tech • Had 374 passing yards and 3 TDs at Florida State • His 91.6 grade according to Pro Football Focus against FSU was the top figure nationally among QBs that week • Had 443 passing vards and four TD passes at Virginia • Had three TD passes, one rushing TD and 235 passing yards at Duke • Named Davey O'Brien National QB of the Week, ACC QB of the Week and Walter Camp National Offensive Player of the Week after his record-setting 550-passing yard, 7 total TDs and 6 passing TDs performance against Wake Forest • Completed 32 of 45 attempts (71.1 percent), rushed for 21 yards and accounted for 571 of the team's school-record 742 total yards against the Demon Deacons • Finished with 211 yards, one passing TD and one rushing TD against No. 2 Notre Dame • Completed a career high 87.0% (20 of 23) of his attempts and tossed two TDs in first-half work against Western Carolina • Became the second Tar Heel to ever score touchdowns by pass, rush and catch in the same game in the win over No. 9 Miami, the other was Marguise Williams vs. Notre Dame in 2014 • Had three TDs and 234 passing yards in the Orange Bowl against No. 5 Texas A&M.

#### 2019

A × 2D

Became the first freshman to ever receive MVP honors at the Military Bowl • Named ACC QB of the Week three times and ACC Rookie of the Week on six occasions • Set the FBS true freshman record and UNC school record with 38 TD passes • His 38 TD passes are the third most in a season in ACC history and the second most by a freshman QB • Ranked fourth nationally and led ACC QBs in passing TDs • Ranked second in the ACC and 14th nationally with 3,641 passing

## yards • Second in the ACC and 10th nationally with a 160.3 passing efficiency • Third in ACC in total offense (282.8 ypg).

TAR HEEL BIOS

#### **SAM HOWELL - CAREER STATISTICS**

Year	C-A-I	Pct.	Yards	TD	LP	Yds/Gm
2019	259-422-7	61.4	3641	38	68	280.1
2020	237-348-7	68.1	3586	30	87	298.8
Totals	496-770-14	64.4	7227	68	87	289.1

**Career Highs:** 550 yards vs. Wake Forest (2020); 33 completions at Georgia Tech (2019); 51 attempts at Georgia Tech (2019); 6 passing TDs vs. Wake Forest (2020); 53 rushing yards vs. Temple (2019); 1 rushing TD on six occasions; 1 receiving TD vs. Temple (2019) & at Miami (2020)

#### SAM HOWELL - 2021 GAME-BY-GAME STATISTICS

Opponent	C-A-I	Pct	Yds	TD	LP
at Virginia Te	ch				
Ga. State					
Virginia					
at Georgia Te	ch				
Duke					
Florida State					
Miami					
at Notre Dam	ne				
Wake Forest					
at Pitt					
Wofford					
at NC State					
Totals					

#### SAM HOWELL - 2020 GAME-BY-GAME STATISTICS

Opponent	C-A-I	Pct	Yds	TD	LP
Syracuse	25-34-1	73.5	295	1	38
at BC	14-26-1	53.8	225	2	41
Virginia Tech	18-23-0	78.3	257	3	43
at FSU	20-36-1	55.6	374	3	40
NC State	18-29-0	62.1	252	1	32
at Virginia	23-28-0	82.1	443	4	76
at Duke	18-27-1	66.7	235	3	51
Wake Forest	32-45-1	71.1	550	6	75
Notre Dame	17-27-0	63.0	211	1	51
WCU	20-23-0	87.0	287	2	32
at Miami	14-19-0	73.7	223	1	87
vs. Texas A&N	118-31-1	58.1	234	3	75
Totals	237-348	7 68.1	3586	30	87

#### SAM HOWELL - 2019 GAME-BY-GAME STATISTICS

Opponent	C-A-I	Pct	Yds	TD	LP
vs. SoCar	15-24-0	62.5	245	2	31
Miami	16-24-0	66.7	274	2	62
at Wake	17-28-0	60.7	182	2	55
App State	27-41-2	65.9	323	3	24
Clemson	15-27-0	55.6	144	2	40
at GT	33-51-1	64.7	376	4	41
at VT	26-49-0	53.1	348	5	68
Duke	10-26-2	38.5	227	2	47
Virginia	15-29-0	51.7	353	4	57
at Pitt	27-43-1	62.8	322	3	34
Mercer	10-13-0	76.9	152	3	66
at NC State	23-33-1	69.7	401	3	57
vs. Temple	25-34-0	73.5	294	3	39
Totals	259-422	7 61.0	3641	38	68

#### SAM HOWELL SOPHOMORE SUPERLATIVES • Sam Howell's 30 touchdown passes in 2020 led the ACC and ranked sixth nationally.

 Sam Howell set a UNC single-game records with 550 passing yards, seven total touchdowns and six touchdowns against Wake Forest on Nov. 14, 2020. Marquise Williams held the previous yardage record with 494 against Duke in 2015; six other Tar Heels had previously passed for five touchdowns in a game (Bryn Renner did that twice).

• Howell's seven total touchdowns against Wake Forest were the most in Kenan Stadium history.

• Howell's 550 passing yards were the third most in ACC history. Only Clemson's Deshaun Watson (580 vs. Pittsburgh in 2016) and Miami's Steven Morris (566 vs. NC State in 2012) passed for more yards in a game than Howell.

• Howell is just the third FBS player since 2000 to throw for 550 yards and six touchdowns and also score a rushing touchdown in a single game. Buffalo's Drew Anderson accomplished the feat against Western Michigan in 2017. Texas Tech's B.J. Symons did so vs. Ole Miss in 2003.

• Howell's six passing touchdowns vs. Wake Forest tied the ACC record set eight previous times, and most recently by Miami's Jarren Williams vs. Louisville in 2019.

• Howell has thrown a touchdown pass in all 25 games as a Tar Heel, the longest active streak in the country.

• Howell has thrown multiple TD passes in 21 of 25 career games. He has tossed three or more touchdowns 14 times, four or more five times, five or more twice.

• Howell's 68 career touchdown passes are the most in ACC history by a sophomore quarterback. Clemson's Trevor Lawrence tossed 66.

• Howell became the second Tar Heel ever to score touchdowns by pass, rush and catch in the same game at Miami. Marquise Williams accomplished that against Notre Dame in 2014.



## TAR HEEL BIOS

#### SAM HOWELL FRESHMAN SUPERLATIVES • Sam Howell's 38 passing touchdowns in 2019 were the most by a true freshman in FBS history. The previous record was 30 from Clemson's Trev-

or Lawrence in 2018.

• Howell's 38 touchdowns were the second most ever by an ACC freshman quarterback. Florida State's Jamies Winston threw 40 touchdown passes in 2013 as a redshirt freshman.

• Howell's 38 touchdowns were the third most in ACC history, trailing only Deshaun Watson's record 41 TD passes for Clemson in 2016 and Winston's 40 in 2013.

• Howell set the UNC single-season record with 38 touchdown passes, surpassing Mitch Trubisky's 30 in 2016.

• Howell ranked fourth nationally and led all ACC QBs with 38 passing TDs. His 3,641 passing yards led the ACC and ranked 14th nationally.

• Howell's 3,641 passing yards were the most ever by an ACC true freshman quarterback.

• Howell was second in the ACC in pass efficiency at 160.3 and third in total offense (277.4 ypg).

• Howell threw multiple touchdowns in all 13 games last year.

• Joined James Winston as the only ACC QBs in the last 15 years to throw 35+ TDs (38), throw 10 or fewer INTs (7), throw for 3,000 yards (3,641), average eight yards per attempt (8.6), and complete 60% of the passes (61.4).

• Howell had eight games in 2019 with three or more touchdown passes.

• Howell's touchdown-interception ratio of plus 31 (38-7) was the best in UNC history. Mitch Trubisky was plus 24 (30/6) in 2016. Howell's plus 31 was eight better than UCF's Dillon Gabriel (+22) and nine better than USC's Kedon Slovis (+21).

• Led or tied among ACC QBs in completions of 10+ yards (154), 30+ yards (30) and 40+ yards (17).

 Tied then UNC school record and set freshman record with 5 TD passes at Virginia Tech. Set UNC freshman records for completions (33) and attempts (51) at Georgia Tech and yards (401) at NC State.

• In leading Carolina to seven wins and a bowl victory in 2019, Howell won more games last season than the Tar Heels did in the two previous seasons combined (5).

Most TD Passes	
(30+YDS downfield since '15)*	
1. Sam Howell (2019)	15
2. Deshaun Watson (2015)	13
3. Patrick Mahomes (2015)	12
3. Mason Rudolph (2017)	12
* Courtesy of Pro Football Focus (	PFF)

### MISCELLANEOUS PASSING RECORDS

Most career games with 4+ Touchdown passes

- 5 Sam Howell, 2019-2020 4 - Marguise Williams, 2013-2015
- 3 Chris Keldorf, 1996-1997
- 3 Darian Durant, 2001-2003
- 3 Bryn Renner, 2011-2012

Most career games with 3+ Touchdown passes

14 - Sam Howell, 2019-2020

- 10 Bryn Renner, 2011-2013
- 8 Darian Durant, 2001-2004 8 - Marquise Williams, 2013-2015
- 8 Mitch Trubisky, 2015-2016

8 - T.J. Yates, 2007-2008 and 2010

Consecutive games with a TD pass - Active **1. Sam Howell, UNC, 25** 2. Dillan Gabriel, UCF, 22 2. Shane Buechele, SMU, 22

Highest Percentage of Passes Completed (min. 200 att) 1. 68.3 by Bryn Renner, 2011 (239 of 350) 2. 68.1 by Sam Howell, 2020 (237 of 348)

#### **UNC FRESHMAN QB RECORDS**

Passing Touchdowns	
1. Sam Howell, 2019	38
2. Darian Durant, 2001	17
Passing Yards	
1. Sam Howell, 2019	3,641
2. T.J. Yates, 2007*	2,655
Completions	
1. Sam Howell, 2019	
2. T.J. Yates, 2007*	218
Attempts	
1. Sam Howell, 2019	422
2. T.J. Yates, 2007	365

#### ACC FRESHMAN QB RECORDS

#### **Passing Touchdowns**

1.	Jamies Winston, FSU (2013)*	.40
2.	Sam Howell, UNC (2019)	.38
3.	Trevor Lawrence, CU (2018)	.30
4.	Brad Kaaya, Miami (2014)	.26
5.	Phillip Rivers, NCSU (2000)	.25

#### Passing Yards

1. Jamies Winston, FSU (2013)\*.....4,057 2. Francois, FSU (2016)\*.....3,350 3. Sam Howell, UNC (2019).....3,441 4. Trevor Lawrence, Clemson (2016).....3,280

#### ACC PASSING TOUCHDOWNS

#### Single Season ACC Top-5

	Sam Howell, UNC (2019)	
2.	Jamies Winston, FSU (2013)*4	n
1.	Deshaun Watson, Clemson (2016)4	1

- 5. Deshaun Watson, Clemson (2015)......35
- \* redshirt freshman

#### TOTAL OFFENSE

CAREER					
Name, Pos., Years	Yards				
Marquise Williams, QB, 2012-15	10,423				
Darian Durant, QB, 2001-04	9,630				
T.J. Yates, QB, 2007-10	9,044				
Bryn Renner, QB, 2010-13	8,128				
Sam Howell, QB, 2019-present	7,408				
	EER           Name, Pos., Years           Marquise Williams, QB, 2012-15           Darian Durant, QB, 2001-04           T.J. Yates, QB, 2007-10           Bryn Renner, QB, 2010-13				

#### SEASON

JEA.	SON	
Rk.	Name, Year	Yards
1.	Mitch Trubisky, 2016	4,056
2.	Marquise Williams, 2015	4,020
3.	Marquise Williams, 2014	3,856
4.	Sam Howell, 2020	. 3,732
5.	Sam Howell, 2019	. 3,676
6.	Bryn Renner, 2012	3,394
7.	T.J. Yates, 2010	3,341
8.	Bryn Renner, 2011	2,998
8.	Darian Durant, 2003	2,947
10.	Ronald Curry, 2000	2,676

#### GAME

Rk.	Name, Opponent, Year	Yards
1.	Sam Howell vs. Wake Forest, 2020	571
2.	Marquise Williams vs. Duke, 2015	524
3.	Marquise Williams vs. Old Dominion, 2013	469
4.	Marquise Williams vs. Georgia Tech, 2014	463
5.	Mitch Trubisky vs. James Madison, 2016	458
6.	T.J. Yates vs. Florida State, 2010	443
7.	Mitch Trubisky vs. Pittsburgh, 2016	440
8.	Marquise Williams vs. Notre Dame, 2014	435
9.	Darian Durant vs. Arizona State, 2002	426
10.	Mark Maye vs. Georgia Tech, 1987	420
11.	Sam Howell at Virginia, 2020	418
12.	Gayle Bomar vs. Wake Forest, 1968	416
13.	Sam Howell at NC State, 2019	405
14.	Ronald Curry vs. Georgia Tech, 2000	400

SS × X



## TAR HEEL BIOS

#### **UNC CAREER PASSING RECORDS**

Touchdowns	
1. Darian Durant, 2001-04	68
Sam Howell, 2019-present	68
3. Bryn Renner, 2010-13	64
4. Marquise Williams, 2012-15	61
5. T.J. Yates, 2007-10	58
6. Mitch Trubisky, 2014-16	41
Yards	
1 T L Vator 2007-10	0 277

1. T.J. Yates, 2007-10	9,377
2. Darian Durant, 2001-04	8,755
3. Bryn Renner, 2010-13	8,221
4. Marquise Williams, 2012-15	7,965
5. Sam Howell, 2019-present	.7,227
<ul><li>5. Sam Howell, 2019-present</li><li>6. Ronald Curry, 1998-2001</li></ul>	
· ·	4,987

## **JACOLBY CRISWELL**

QUARTERBACK • 6-0.25 • 225 • SOPHOMORE Morrilton, Ark. • Morrilton

#### 2020

Appeared in six games of his true freshman season • Completed 3 of 4 passes for 16 yards and one interception • Rushed for 26 yards on nine carries • Rushed twice for seven yards against NC State • Had 13 rushing yards on two attempts at Duke • Completed 2 of 3 passes for 16 yards and tallied 12 rushing yards against Western Carolina • An early enrollee who was a four-star prospect listed as the No. 2 player in Arkansas and the nation's 11th-ranked dual-threat guarterback in the 247Sports Composite • Ranked as the No. 2 player in the state and the nation's 14th-ranked dual-threat guarterback according to Rivals • Tabbed as the state's No. 2 player and the nation's 11th-ranked dual-threat quarterback according to ESPN • A member of the ESPN300 • Finished seventh at the Elite 11 Opening Finals • Passed for 5,925 yards and 58 TDs, while rushing for 2,568 yards and 41 TDs over his three-year prep career • Named Arkansas' Gatorade Player of the Year as a senior.

#### JACOLBY CRISWELL - 2020 GAME-BY-GAME STATISTICS

Opponent	C-A-I	Pct	Yds	TD	LP
Syracuse	0-0-0	0.0	0	0	0
at BC	DNP				
Virginia Tech	DNP				
at Florida State	DNP				
NC State	0-0-0	0.0	0	0	0
at Virginia	0-0-0	0.0	0	0	0
at Duke	1-1-0	100.0	0	0	0
Wake Forest	DNP				
Notre Dame	DNP				
WCU	2-3-1	66.7	16	0	11
at Miami	0-0-0	0.0	0	0	0
Totals	3-4-1	75.0	16	0	11

#### **UNC SINGLE-SEASON PASSING RECORDS**

#### Touchdowns

1.	Sam Howell, 2019	38
2.	Mitch Trubisky, 2016	30
	Sam Howell, 2020	30
4.	Bryn Renner, 2012	28
5.	Bryn Renner, 2011	26
6.	Marquise Williams, 2015	24

#### Yards

#6

1. Mitch Trubisky, 2016	.3,748
2. Sam Howell, 2019	. 3,641
3. Sam Howell, 2020	. 3,586
4. T.J. Yates, 2010	.3,418
5. Bryn Renner, 2012	.3,356
6. Bryn Renner, 2011	.3,086
7. Marquise Williams, 2015	.3,072
8. Marquise Williams, 2014	.3,068

### **DRAKE MAYE** QUARTERBACK • 6-5 • 220 • FRESHMAN CHARLOTTE, N.C. • MYERS PARK

An early enrollee who is a four-star prospect listed as the nation's 57th-best player, the No. 6 pro-style quarterback and the No. 3 player in North Carolina in the 247Sports Composite • Tabbed as the nation's 45th-best player, the No. 8 pocket passer and the No. 4 player in the state according to ESPN • A member of the ESPN 300 • Ranked as the nation's 145th best player, the No. 8 pro-style guarterback and the No. 9 player in the state by Rivals • An Under Armour Alli-America Game selection • Tallied 6,713 yards and 86 TDs on 398-of-581 (68.5%) passing over his two prep seasons • Led Myers Park to a 12-1 record, a league title and a berth in the third round of the state playoffs • Completed 210-of-290 passes (72%) for 3,512 yards, 50 TDs and just two INTs • Also a three-year basketball standout who averaged 16.1 points and 11.3 rebounds per game as a junior and earned allconference and all-district honors • Coached by Scott Chadwick • Son of Mark and Aimee Maye • Dad, Mark, played football at UNC from 1983-88 • Brother, Luke, was a Tar Heel basketball great from 2015-19 • Brother, Cole, won an NCAA baseball title at Florida • Mom, Aimee, attended UNC and brother, Beau, is currently enrolled.

#### DRAKE MAYE - 2021 GAME-BY-GAME STATISTICS

Opponent	C-A-I	Pct	Yds	TD	LP
at Virginia Te	ch				
Ga. State					
Virginia					
at Georgia Te	ch				
Duke					
Florida State					
Miami					
at Notre Dam	ne				
Wake Forest					
at Pitt					
Wofford					
at NC State					
Totals					

### UNC SINGLE-GAME PASSING RECORDS

- Touchdowns
- 6 Sam Howell vs. Wake Forest, 2020
- 5 Sam Howell vs. Virginia Tech, 2019
- 5 Mitch Trubisky vs. Pittsburgh, 2016
- 5 Marquise Williams vs. Old Dominion, 2013
- 5 Bryn Renner vs. Louisville, 2012 5 - Bryn Renner vs. Maryland, 2012
- 5 Darian Durant at Arizona State, 2002
- 5 Kevin Anthony vs. Wake Forest, 1985

#### Yards

#10

- 550 Sam Howell vs. Wake Forest, 2020
- 494 Marquise Williams vs. Duke, 2015
- 453 Mitch Trubisky vs. Pittsburgh, 2016
- 443 Sam Howell at Virginia, 2020
- 439 T.J. Yates at Florida State, 2010





### KHAFRE BROWN WIDE RECEIVER • 6-0 • 185 • SOPHOMORE CHARLOTTE, N.C. • WEST MECKLENBURG

#### 2020

Appeared in all 12 games and made two starts at wide receiver • Hauled in 15 catches for 337 yards and two receiving touchdowns • Averaged a teamleading 22.5 yards per reception • Made first career start in season opener against Syracuse and responded with three catches for 35 yards • Scored his first career receiving TD (24 yards) at Boston College • Hauled in a 76-yard TD at Virginia • Had a career-high 87 receiving yards on three catches against Wake Forest • Came up with two catches for 40 yards in the Orange Bowl against Texas A&M • Redshirted in 2019 after only appearing in the Appalachian State game • Younger brother of former Tar Heel receiver and current Washington Football Team member, Dyami Brown.

#### **KHAFRE BROWN - CAREER STATISTICS**

				-	
Year	Rec.	Yards	Avg.	TD	LP
2019	0	0	0.0	0	0
2020	13	297	22.8	2	76
Totals	13	297	22.8	2	76

**Career Highs:** 3 receptions vs. Syracuse (2020) & vs. Wake Forest (2020); 87 receiving yards vs. Wake Forest (2020); 1 TD at Boston College (2020) & at Virginia (2020)

<b>KHAFRE B</b>	ROWN - GAM	/IE-BY-GAN	NE STATIS	TICS
nonent	Rec.	Yards	TD	

Opponent	Rec.	Yards	טו	LP
Syracuse	3	35	0	15
at Boston College	2	35	1	24
Virginia Tech	1	10	0	10
at Florida State	1	14	0	14
NC State	0	0	0	0
at Virginia	1	76	1	76
at Duke	1	16	0	16
Wake Forest	3	87	0	65
Notre Dame	0	0	0	0
WCU	1	24	0	24
at Miami	0	0	0	0
vs. Texas A&M	2	40	0	26
Totals	15	337	2	76

## **BEAU CORRALES**

WIDE RECEIVER • 6-3 • 210 • SENIOR Georgetown, Texas • Georgetown

• 2021 Earl Campbell Tyler Rose Watch List

#### 2020

0----

Appeared in five games and made two starts at wide receiver • Missed seven games due to injury • Had 13 catches for 238 yards and one receiving touchdown • Had five receptions for 57 yards in the season opener against Syracuse • Had two catches apiece against Boston College and Virginia Tech • Set a career high with 141 receiving yards with a TD at Florida State. • In 2019, appeared in all 13 games and made 11 starts at wide receiver • Ranked third on the team in catches (40), yards (575) and receiving TDs (6) • Scored a receiving TD in four-straight games • Named to Earl Campbell Tyler Rose Award Watch List.

#### **BEAU CORRALES - CAREER STATISTICS**

Year	Rec.	Yards	Avg.	TD	LP
2017	9	143	15.9	3	44
2018	18	220	12.2	2	37
2019	40	575	14.4	6	41
2020	13	238	18.3	1	40
Totals	80	1176	14.7	12	44

#### Career Highs: 6 receptions vs. Appalachian State (2019); 141 receiving yards at FSU (2020); 2 receiving TDs vs. Miami (2019)

TAR HEEL BIOS

#### **BEAU CORRALES - GAME-BY-GAME STATISTICS**

Opponent	Rec.	Yards	TD	LP
Syracuse	5	47	0	18
at Boston College	2	35	0	20
Virginia Tech	2	15	0	12
at Florida State	4	141	1	40
NC State	DNP			
at Virginia	DNP			
at Duke	DNP			
Wake Forest	DNP			
Notre Dame	0	0	0	0
WCU	DNP			
at Miami	DNP			
Totals	13	238	1	40

## JOSH DOWNS

#### WIDE RECEIVER • 5-10.25 • 180 • SOPHOMORE Suwanee, Ga. • North Gwinnett

#### 2020

#1

Appeared in 10 games during his true freshman season • Had seven catches for 119 yards and three receiving touchdowns • Had one catch for one yard in collegiate debut against Syracuse • Scored his first collegiate TD against NC State, a 17-yard grab against the Wolfpack • Had one catch for 10 yards against No. 2 Notre Dame • Set season highs with four catches for 91 yards and two touchdowns in the Orange Bowl against Texas A&M • Had a 75-yard TD against the Aggies.

#### **JOSH DOWNS - CAREER STATISTICS**

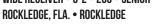
Year	Rec.	Yards	Avg.	TD	LP
2020	7	119	11.9	3	75
Totals	7	119	11.9	3	75

Career Highs: 4 reception vs. Texas A&M (2020); 91 vs. Texas A&M (2020); 2 receiving TDs vs. Texas A&M (2020)

#### JOSH DOWNS - GAME-BY-GAME STATISTICS

Opponent	Rec.	Yards	TD	LP
Syracuse	1	1	0	1
at Boston College	0	0	0	0
Virginia Tech	DNP			
at Florida State	0	0	0	0
NC State	1	17	1	17
at Virginia	0	0	0	0
at Duke	0	0	0	0
Wake Forest	0	0	0	0
Notre Dame	1	10	0	10
WCU	DNP			
at Miami	0	0	0	0
vs. Texas A&M	4	91	2	75
Totals	7s	119	3	77

### ANTOINE GREEN WIDE RECEIVER • 6-2 • 205 • SENIOR



#### 2020

#15

Appeared in 11 games at wide receiver and on special teams and started in the Orange Bowl against Texas A&M • Had four catches for 38 yards and one receiving touchdown • Made a 22-yard TD catch against Western Carolina • Hauled in two catches for 15 yards at No. 9 Miami • Had one catch against No. 5 Texas A&M.

#### **ANTOINE GREEN - CAREER STATISTICS**

Year	Rec.	Yards	Avg.	TD	LP
2018	4	45	11.2	0	23
2019	8	217	27.1	2	68
2020	4	38	9.5	1	22
Totals	16	300	18.8	3	68

**Career Highs:** 3 receptions vs. Temple (2019); 68 receiving yards at Virginia Tech (2019); 1 TD at Virginia Tech (2019), vs. Virginia (2019) & vs. Western Carolina (2020)

#### **ANTOINE GREEN - GAME-BY-GAME STATISTICS**

Opponent	Rec.	Yards	TD	LP
Syracuse	0	0	0	0
at Boston College	DNP			
Virginia Tech	0	0	0	0
at Florida State	0	0	0	0
NC State	0	0	0	0
at Virginia	0	0	0	0
at Duke	0	0	0	0
Wake Forest	0	0	0	0
Notre Dame	0	0	0	0
WCU	1	22	1	22
at Miami	2	15	0	10
vs. Texas A&M	1	1	0	1
Totals	4	38	1	22

## STEPHEN GOSNELL #12

WIDE RECEIVER • 6-1.75 • 205 • SOPHOMORE Pilot Mountain, N.C. • East Surray

#### 2020

#11

A valuable squad member who added depth at wide receiver • Made appearances in five games against Syracuse, Virginia Tech, NC State, Virginia and Duke.

<b>STEPHEN GOSNELL - CAREER STATISTICS</b>						
Year	Rec.	Yards	Avg.	TD	LP	
2020	0	0	0.0	0	0	

0.0

0

## JUSTIN OLSON

0

٥



#0

N×X

WIDE RECEIVER • 6-2 • 200 • SOPHOMORE HUNTERSVILLE, N.C. • NORTH MECKLENBURG

#### 2020

Totals

Appeared in seven games at wide receiver and on special teams • Participated in games against Syracuse, NC State, Duke, Wake Forest, Western Carolina, Miami and Texas A&M • Redshirted in 2019 • Made collegiate debut against Mercer • Missed most of the 2019 season after suffering an injury in training camp.

<b>JUSTIN OLSON - CAREER STATISTICS</b>					
Year	Rec.	Yards	Avg.	TD	LP
2020	0	0	0.0	0	0
Totals	0	0	0.0	0	0

## EMERY SIMMONS

WIDE RECEIVER • 6-0.75 • 190 • JUNIOR Parkton, N.C. • South View

#### 2020

#3

Appeared in 11 games, making eight starts, at wide receiver • Had 15 receptions for 201 yards and a TD • Made first collegiate start against NC State and hauled in a career-best five catches for 38 yards • Had 48 yards on three catches at Virginia • Set a career high with 67 receiving yards, including a 51-yard grab, at Duke • Caught his first TD of the season against No. 2 Notre Dame • The acrobatic 6-yard reception was No. 2 on SportsCenter's Top 10 Countdown • Had two catches for 33 yards against Western Carolina.



## **TAR HEEL BIOS**

#88

#19

#### **EMERY SIMMONS - CAREER STATISTICS**

Year	Rec.	Yards	Avg.	TD	LP
2019	4	72	18.0	1	33
2020	15	201	13.4	1	51
Totals	19	273	14.4	2	51

Career Highs: 5 reception vs. NC State (2020); 67 receiving yards at Duke (2020); 1 TD vs. Mercer (2019) & ND (2020)

EMERY SIMMONS - GAME-BY-GAME STATISTICS					
Opponent	Rec.	Yards	TD	LP	
Syracuse	0	0	0	0	
at Boston College	0	0	0	0	
Virginia Tech	DNP				
at Florida State	0	0	0	0	
NC State	5	38	0	9	
at Virginia	3	48	0	22	
at Duke	2	67	0	51	
Wake Forest	1	4	0	4	
Notre Dame	2	11	1	6	
WCU	2	33	0	17	
at Miami	0	0	0	0	
vs. Texas A&M	0	0	0	0	
Totals	15	201	1	51	

#### GARRETT WALSTON #84

TIGHT END • 6-4.25 • 245 • GRADUATE STUDENT WILMINGTON. N.C. • NEW HANOVER

#### 2021 Mackey Award Watch List

#### 2020

Appeared in all 12 games and made 11 starts at tight end • Established new career highs with 19 catches for 255 yards and two touchdowns • Scored Carolina's first TD of the season on an 11-yard reception against Syracuse • Had a career-high 54 receiving yards on two catches at Florida State • Had two catches for 32 yards against NC State • Caught a season-high three passes for 39 yards and a touchdown against Wake Forest • Recorded 30 receiving yards on two catches on Senior Day against Western Carolina • Notched four catches for 32 yards in the Orange Bowl against No. 5 Texas A&M.

#### **GARRETT WALSTON - CAREER STATISTICS**

Year	Rec.	Yards	Avg.	TD	LP
2017	0	0	0.0	0	0
2018	1	19	19.0	0	19
2019	9	76	8.4	1	16
2020	19	255	13.4	2	33
Totals	29	350	12.1	3	33

Career Highs: 4 receptions at Virginia Tech (2019) & vs. Texas A&M (2020); 54 receiving yards at Florida State (2020); 1 receiving TD at Georgia Tech (2019), vs. Syracuse (2020) & vs. Wake Forest (2020)

#### **GARRETT WALSTON - GAME-BY-GAME STATISTICS**

Opponent	Rec.	Yards	TD	LP
Syracuse	1	11	1	11
at Boston College	1	14	0	14
Virginia Tech	1	7	0	7
at Florida State	2	54	0	33
NC State	2	32	0	16
at Virginia	1	15	0	15
at Duke	0	0	0	0
Wake Forest	3	39	1	18
Notre Dame	1	9	0	9
WCU	2	30	0	17
at Miami	1	12	0	12
vs. Texas A&M	4	32	0	14
Totals	19	255	2	33

## KAMARI MORALES

TIGHT END • 6-1.75 • 245 • SOPHOMORE BUCK LAKE. FLA. • LINCOLN

2020

Appeared in 11 games at tight end and on special teams • Had two receptions for 16 yards and one touchdown • Caught one pass for 11 yards against Western Carolina • Had a five-yard touchdown at No. 9 Miami.

#### **KAMARI MORALES - CAREER STATISTICS**

Year	Rec.	Yards	Avg.	TD	LP
2019	1	9	9.0	0	9
2020	2	16	8.0	1	11
Totals	3	25	8.3	1	11

Career Highs: 1 reception on three occasions; 11 receiving yards vs. Western Carolina (2020); 1 receiving TD at Miami (2020)

#### **KAMARI MORALES - GAME-BY-GAME STATISTICS**

Opponent	Rec.	Yards	TD	LP
Syracuse	0	0	0	0
at Boston College	DNP			
Virginia Tech	0	0	0	0
at Florida State	0	0	0	0
NC State	0	0	0	0
at Virginia	0	0	0	0
at Duke	0	0	0	0
Wake Forest	0	0	0	0
Notre Dame	0	0	0	0
WCU	1	11	0	11
at Miami	1	5	1	5
vs. Texas A&M	0	0	0	0
Totals	2	16	1	11

### TY CHANDLER RUNNING BACK • 6-0.25 • 210 • GRADUATE STUDENT

NASHVILLE, TENN. • MONTGOMERY BELL/TENNESSEE

#### • 2019, 2021 Doak Walker Award Watch List

#### At Tennessee

Veteran running back who played in 45 games and made 25 starts • Totaled 2,015 rushing yards and ranks fifth in UT history in all-purpose yards with 3,245 • Scored 17 career touchdowns (13 rushing, three receiving, one kickoff return) • His 724 career kickoff return yards rank No. 14 in school history • Averaged 4.9 yards per carry for his career • Led the Vols in rushing in both 2018 and 2019 with 630 and 655 yards, respectively • Named the team's Offensive Player of the Year after the '18 season • Home run threat with three rushes of 50 or more yards in his career.

#### **TY CHANDLER - STATISTICS AT TENNESSEE**

Year	Carries	Yards	Avg.	TD	LP
2017	71	305	4.3	2	30
2018	115	630	5.5	4	81
2019	135	655	4.9	3	53
2020	100	456	4.6	4	21
Totals	421	2046	4.9	13	81

Career Highs: 26 carries vs. BYU (2019); 158 rushing yards vs. UTEP (2018); 2 rushing TDs at Kentucky (2017) & vs. Missouri (2018); 7 receptions at South Carolina (2018); 62 receiving yards at Auburn (2018)

## **TY CHANDLER - GAME-BY-GAME STATISTICS**

	Rush		Receiving	
Opponent	Att/Yds/TD	LP	Rec/Yds/TD	LP
at Virginia Tech				
Georgia State				
Virginia				
at Georgia State				
Duke				
Florida State				
Miami				
at Notre Dame				
Wake Forest				
at Pitt				
Wofford				
at NC State				
Totals				

## **D.J. JONES**

#26

#4

RUNNING BACK • 5-10.5 • 205 • SOPHOMORE **FAYETTEVILLE. N.C. • PINE FOREST** 

Appeared in eight games at running back and on special teams • Had 11 carries for 65 yards and one rushing touchdown • Carried the ball twice for seven yards in the season opener against Syracuse • Compiled 27 yards on four carries at Duke • Rushed for 31 yards on five attempts and scored a TD versus Western Carolina • Also returned one kick off for 18 yards against the Catamounts.

<b>D.J. JONES - CAREER STATISTICS</b>										
Year	Carries	Yards	Avg.	TD	LP					
2020	11	65	5.9	1	12					
Totals	11	65	5.9	1	12					

Career Highs: 5 carries vs. Western Carolina (2020); 31 rushing yards vs. Western Carolina (2020); 1 rushing TD vs. Western Carolina (2020)

#### **D.J.JONES - GAME-BY-GAME STATISTICS**

	Rush		Receiving	
Opponent	Att/Yds/TD	LP	Rec/Yds/TD	LP
at Virginia Tech				
Georgia State				
Virginia				
at Georgia State				
Duke				
Florida State				
Miami				
at Notre Dame				
Wake Forest				
at Pitt				
Wofford				
at NC State				
Totals				

## CALEB HOOD

RUNNING BACK • 5-11 • 235 • FRESHMAN **ROCKINGHAM. N.C. • RICHMOND SENIOR** 

An early enrollee who is a three-star prospect listed as the nation's 49th-best athlete and the No. 36 player in North Carolina in the 247Sports Composite • Tabbed as the No. 43 player in the state according to ESPN • An SI All-America candidate prior to his senior season • A three-time all-conference selection • Totaled 6,305 passing yards and 59 TDs to go along with 1,899 rushing yards and 27 TDs over his three prep seasons.

<b>CALEB HOOD - CAREER STATISTICS</b>									
Year	Carries	Yards	Avg.	TD	LP				
2021	0	0	0.0	0	0	_			
Totals	0	0	0.0	0	0				

Career Highs: N/A



🗪 🖇 Carolina 🛹

## **RAY VOHASEK**

#### DEFENSIVE LINEMAN • 6-2.75 • 300 • SENIOR MCHENRY, ILL. • MCHENRY/COLLEGE OF DUPAGE

- 2021 Nagurski Trophy Watch List
- 2021 Outland Trophy Watch List
- 2020 All-ACC Honorable Mention

#### 2020

Started all 11 games he appeared in on the defensive line • Missed the Virginia Tech game • All-ACC Honorable Mention • Recorded 29 tackles, tied for the team lead with seven TFL, had 3.5 sacks, four hurries and two breakups • Made his first career UNC start and had one sack and two hurries against Syracuse • Had three tackles and a hurry at Boston College • Added three stops and one TFL at Florida State • Registered a career-high seven tackles and had a half sack at Virginia • Had a sack, a hurry and four tackles against No. 2 Notre Dame • Had four tackles, two tackles for loss and one sack against Western Carolina • Notched a TFL, a breakup and a tackle in the Orange Bowl against No. 5 Texas A&M.

R	A	Y	M	DI	ID	V	DI	ł	A	S	E	K	( •	•	C	A	R	E	E	R	Ş	S	ſ	ł.	T	S	Ì	ſ	C	S	6
		-	_					_														_								_	_

Year	U-A-lackles	TEL	Sacks	<b>QRH</b>	PRO	FF	FK
2019	8-7-15	5.0-14	1.0-7	0	0	0	0
2020	15-14-29	7.0-29	3.5-22	4	2	0	0
Totals	23-21-44	12.0-43	34.5-29	4	2	0	0

Career Highs: 7 tackles at Virginia (2020); 2 TFL vs. Mercer (2019) & vs. WCU (2020); 1 sack on four occasions

#### **RAYMOND VOHASEK - GAME-BY-GAME STATISTICS**

Opponent	Tackles	TFL	Sacks	QBH	PBU	FF	FR
Syracuse	1-0-1	1.0	1.0	2	0	0	0
at BC	2-1-3	0.5	0.0	1	0	0	0
Virginia Tech	DNP						
at FSU	2-1-3	1.0	0.0	0	0	0	0
NC State	1-1-2	0.0	0.0	0	0	0	0
at Virginia	0-7-7	0.5	0.5	0	0	0	0
at Duke	0-0-0	0.0	0.0	0	0	0	0
Wake Forest	2-2-4	1.0	1.0	1	0	0	0
Notre Dame	3-0-3	0.0	0.0	0	0	0	0
WCU	3-1-4	2.0	1.0	0	0	0	0
at Miami	0-1-1	0.0	0.0	0	1	0	0
vs. Texas A&M	1-0-1	1.0	0.0	0	1	0	0
Totals	15-14-29	97.0	3.5	4	2	0	0

## KEVIN HESTER, JR.

DEFENSIVE LINEMAN • 6-3.75 • 305 • SOPHOMORE Kennesaw, Ga. • North Cobb

#### 2020

Appeared in 10 games on the defensive line • Had 10 total tackles, one tackle for loss, one fumble recovery and one forced fumble • Had two stops and one tackle for loss against Wake Forest • Had two stops, forced a fumble and recovered a fumble against Western Carolina • Recorded two tackles at No. 9 Miami • Registered a season-high three tackles in the Orange Bowl against No. 5 Texas A&M.

#### **KEVIN HESTER, JR. - CAREER STATISTICS**

Year	U-A-Tackles	TFL	Sacks	QBH	PBU	FF	FR
2020	6-4-10	1.0-1	0.0	0	0	1	1
Totals	6-4-10	1.0-1	0.0	0	0	1	1

**Career Highs:** 3 tackles vs. Texas A&M (2020); 1.0 TFL vs. Wake Forest (2020); 1 forced fumble vs. Western Carolina (2020); 1 fumble recovery vs. Western Carolina (2020)

## JAHLIL TAYLOR

DEFENSIVE LINEMAN • 5-11.25 • 310 • JUNIOR Vienna, Ga. • Crisp County

**TAR HEEL BIOS** 

2020

#51

Appeared in 11 games and made two starts along the defensive line • Registered 18 tackles, 2.5 tackles for loss and two hurries • Equaled his career high with four tackles against both Virginia Tech and Virginia • Had three tackles and one TFL against Wake Forest • Had a pair of stops and a hurry at Duke • Notched single-tackle games against Syracuse, Boston College, Florida State, Notre Dame and Western Carolina.

#### **JAHLIL TAYLOR - CAREER STATISTICS**

Year	U-A-Tackles	TFL	Sacks	QBH	PBU	FF	FR
2018	1-2-3	1.0-1	0-0	1	0	0	0
2019	7-4-11	0-0	0-0	0	1	0	0
2020	10-8-18	2.5-8	0.0	1	0	0	0
Totals	18-14-32	3.5-6	0-0	2	1	0	0

Career Highs: 4 tackles vs. Temple (2019), vs. Virginia Tech (2020) & at Virginia (2020); 1.0 TFL on three occasions; 1 QBH vs. Western Carolina (2018) at Duke (2020); 1 PBU vs. NC State (2019)

#### **JAHLIL TAYLOR - GAME-BY-GAME STATISTICS**

Opponent	Tackles	TFL	Sacks	QBH	PBU	FF	FR
Syracuse	1-0-1	0.0	0.0	1	0	0	0
at BC	1-0-1	0.0	0.0	0	0	0	0
Virginia Tech	4-0-4	1.0	0.0	0	0	0	0
at FSU	0-1-1	0.5	0.0	0	0	0	0
NC State	0-0-0	0.0	0.0	0	0	0	0
at Virginia	1-3-4	0.0	0.0	0	0	0	0
at Duke	2-0-2	0.0	0.0	1	0	0	0
Wake Forest	1-2-3	1.0	0.0	0	0	0	0
Notre Dame	0-1-1	0.0	0.0	0	0	0	0
WCU	0-1-1	0.0	0.0	0	0	0	0
at Miami	0-0-0	0.0	0.0	0	0	0	0
Totals	10-8-18	2.5	0.0	2	0	0	0

### MYLES MURPHY #8 DEFENSIVE LINEMAN • 6-3.5 • 305 • SOPHOMORE

GREENSBORO, N.C. • JAMES B. DUDLEY

#### 2020

#8

Appeared in all 12 games on the defensive line • Had eight tackles, two tackles for loss, one sack and one hurry in his true freshman season • Had a pair of tackles in back-to-back games against Wake Forest and No. 2 Notre Dame • Registered first collegiate sack against the Demon Deacons • Had single-tackle games against Syracuse, NC State, Duke and Western Carolina.

#### **MYLES MURPHY - CAREER STATISTICS**

Year	U-A-Tackles	TFL	Sacks	QBH	PBU	FF	FR
2020	6-2-8	2.0-7	1.0-4	1	0	0	0
Totals	6-2-8	2.0-7	1.0-4	1	0	0	0

**Career Highs:** 2 tackles vs. Wake Forest (2020) & vs. Notre Dame (2020); 1.0 TFL at Duke (2020) & vs. Wake Forest (2020); 1.0 sack vs. Wake Forest (2020)

#### KRISTIAN VARNER #93 DEFENSIVE LINEMAN • 6-4 • 300 • SOPHOMORE

HIRAM, GA. • HIRAM

2020

Made three appearances on the defensive line • Saw game action against Syracuse, Duke and Western Carolina • Notched a tackle for loss against the Catamounts • Redshirted in 2019 • Appeared in the Mercer game.

#### **MYLES MURPHY - CAREER STATISTICS**

Year	U-A-Tackles	TFL	Sacks	QBH	PBU	FF	FR
2019	0-0-0	0-0	0.0-0	0	0	0	0
2020	1-0-1	1.0-5	0.0-0	0	0	0	0
Totals	1-0-1	1.0-5	0.0-0	1	0	0	0

Career Highs: 1 tackle vs. Western Carolina (2020); 1.0 TFL vs. Wake Forest (2020)

## TOMARI FOX



DEFENSIVE LINEMAN • 6-1.75 • 290 • JUNIOR Lawrenceville, GA. • Collins Hill

#### 2020

#52

Started all 12 games on the defensive line • All-ACC Academic Team selection • Had 46 total tackles, six tackles for loss, four sacks and three hurries • Opened the season with two sacks and three tackles against Syracuse • Had four tackles at Boston College • Notched five tackles and a sack against Virginia Tech • Came up with nine tackles at FSU • Registered a career-high 10 tackles and had a sack at Virginia • Had two hurries and two tackles at Duke • Came up with three tackles against No. 2 Notre Dame • Had three tackles in the Orange Bowl against Texas A&M.

TOMARI FOX - CAREER STATISTICS									
Year	U-A-Tackles	TFL	Sacks	QBH	PBU	FF	FR		
2019	5-10-15	0.5-1	0-0	2	0	1	0		
2020	23-23-46	6.0-36	4.0-28	3	0	0	0		
Totals	28-32-60	6.5-37	4.0-28	5	0	1	0		

**Career Highs:** 10 tackles at Virginia (2020); 2.0 sacks vs. Syracuse (2020); 2.0 TFL vs. Syracuse (2020), 2 QBH at Duke (2020), 1 forced fumble vs. Virginia (2019)

#### TOMARI FOX - GAME-BY-GAME STATISTICS

Opponent	Tackles	TFL	Sacks	QBH	PBU	FF	FR
Syracuse	3-0-3	2.0	2.0	0	0	0	0
at BC	4-0-4	1.0	0.0	0	0	0	0
Virginia Tech	4-1-5	1.0	1.0	0	0	0	0
at FSU	2-7-9	1.0	0.0	1	0	0	0
NC State	1-3-4	0.0	0.0	0	0	0	0
at Virginia	3-7-10	1.0	1.0	0	0	0	0
at Duke	1-1-2	0.0	0.0	2	0	0	0
Wake Forest	1-0-1	0.0	0.0	0	0	0	0
Notre Dame	2-1-3	0.0	0.0	0	0	0	0
WCU	1-1-2	0.0	0.0	0	0	0	0
at Miami	0-0-0	0.0	0.0	0	0	0	0
vs. Texas A&M	1-2-3	0.0	0.0	0	0	0	0
Totals	23-23-43	3 6.0	4.0	3	0	0	0

## KAIMON RUCKER

#25

 $X \times I$ 

LINEBACKER • 6-1.25 • 260 • SOPHOMORE Hartwell, Ga. • Hart County

#### 2020

Appeared in 10 games and made one start on the defensive line • Had 21 tackles, three tackles for loss and three hurries in his true freshman season • Had five tackles in the season opener against Syracuse • Came up with three tackles, one TFL and one hurry at Duke • Registered four stops against Wake Forest • Had a season-high seven tackles and two TFL against Western Carolina • Had single-tackle games against No. 9 Miami and in the Orange Bowl against No. 5 Texas A&M.

KAIMON RUCKER -	<b>CAREER STATISTICS</b>
-----------------	--------------------------

Year	U-A-Tackles	TFL	Sacks	QBH	PBU	FF	FR
2020	12-9-21	3.0-7	0-0	3	0	0	0
Totals	12-9-21	3.0-7	0-0	3	0	0	0

Career Highs: 7 tackles vs. Western Carolina (2020); 2.0 TFL vs. Western Carolina (2020), 1 QBH on thre occasions



### JAHVAREE RITZIE LINEBACKER • 6-4.5 • 285 • FRESHMAN KERNERSVILLE, N.C. • GLENN

## #5

#17

An early enrollee who is a four-star prospect listed as the nation's 143rd-best player, the No. 11 strongside defensive end and the No. 8 player in North Carolina in the 247Sports Composite • Ranked as the nation's 138th-best player, the No. 9 strongside defensive end and the No. 8 player in the state by Rivals • An All-American Bowl selection • An SI All-America candidate prior to his senior season • Earned All-Northwest and All-Central Piedmont 4-A Conference honors as a junior • Led Glenn to a 9-5 record and its first ever trip to the third round of the playoffs • Tallied 74 tackles, six sacks, 18.5 TFL, 16 hurries and seven PBU.

Year	U-A-Tackles	TFL	Sacks	QBH	PBU	FF	FR
2021	0-0-0	0-0	0.0-0	0	0	0	0
Totals	0-0-0	0-0	0.0-0	0	0	0	0

Career Highs: N/A

## **CHRIS COLLINS**

LINEBACKER • 6-4.5 • 255 • JUNIOR Richmond. VA. • Benedictine College Prep

#### 2020

Appeared in 11 games and made four starts on the defensive line • Posted a career-high 13 tackles, three sacks, three tackles for loss, two pressures and one breakup • Had a career-high two hurries in the season opener against Syracuse • Had three sacks over a two-game stretch against Duke and Wake Forest • Had two sacks and two tackles at Duke • Registered a career-high five tackles and had a sack against Wake Forest • Recorded a pair of stops against No. 2 Notre Dame and No. 9 Miami.

#### **CHRIS COLLINS - CAREER STATISTICS**

Year	U-A-Tackles	TFL	Sacks	QBH	PBU	FF	FR
2018	3-3-6	2.5-9	1.0-5	0	0	0	0
2019	0-0-0	0.0-0	0.0-0	0	0	0	0
2020	8-5-13	3.0-22	3.0-22	2	1	0	0
Totals	11-8-19	5.5-31	4.0-27	2	1	0	0

Career Highs: 5 tackles vs. Wake Forest (2020); 2 sacks at Duke (2020); 2.0 TFL at Virginia (2018) & at Duke (2020); two QBH vs. Syracuse (2020); 1 PBU at Miami (2020)

Opponent	Tackles	TFL	Sacks	QBH	PBU	FF	FR
Syracuse	0-1-1	0.0	0.0	2	0	0	0
at BC	0-0-0	0.0	0.0	0	0	0	0
Virginia Tech	1-0-1	0.0	0.0	0	0	0	0
at FSU	DNP						
NC State	0-0-0	0.0	0.0	0	0	0	0
at Virginia	0-0-0	0.0	0.0	0	0	0	0
at Duke	2-0-2	2.0	2.0	0	0	0	0
Wake Forest	4-1-5	1.0	1.0	0	0	0	0
Notre Dame	1-1-2	0.0	0.0	0	0	0	0
WCU	0-0-0	0.0	0.0	0	0	0	0
at Miami	0-2-2	0.0	0.0	0	1	0	0
vs. Texas A&M	DNP						
Totals	8-5-13	3.0	3.0	2	1	0	0

## **TOMON FOX**

LINEBACKER • 6-3.25 • 260 • GRADUATE STUDENT LAWRENCEVILLE, GA. • COLLINS HILL

#12

• 2020 All-ACC Honorable Mention

## TAR HEEL BIOS

Started all 12 games at outside linebacker • All-ACC Honorable Mention• Earned the team's Bill Koman Award for Outstanding Achievement in Academics, Athletics & Leadership • Tied for fifth in program history alongside Lawrence Taylor with 21 career sacks • Tied for seventh with 33 career tackles for loss • Led Carolina with 10.5 tackles for loss and seven sacks (6th ACC), and tied for the club lead with seven QBH • Opened the season with a sack and two TFL against Syracuse • Had a sack and 2.5 TFL at Boston College • Had a pair of sacks and four tackles against NC State • Had a half sack and a TFL at Virginia • Had a sack and a pair of stops against No. 2 Notre Dame • Blocked a PAT, had two hurries and two tackles on Senior Day against Western Carolina Had two tackles, a half a sack and a hurry at No. 9 Miami • Came up with five tackles and a sack in the Orange Bowl against No. 5 Texas A&M.

#### 2019

2020

Started all 13 games at outside linebacker • Tied for the team lead with 6.5 sacks and was tied for second with nine TFL • Compiled 41 tackles and ranked second on the team with five QBH • Named to Ted Hendricks Award Preseason Watch List (top defensive end) • Set a single-game career high with 3.0 sacks against Miami, the most by a UNC player since Kareem Martin had 3.5 sacks against Pltt on Nov. 16, 2013 • Had five tackles, 1.5 sacks and an INT against Temple in the Military Bowl.

#### **TOMON FOX - CAREER STATISTICS**

Year	<b>U-A-Tackles</b>	TFL	Sacks	QBH	PBU	FF	FR
2016	1-3-4	1.0-5	1.0-5	0	0	1	1
2017	13-10-23	4.0-31	4.0-31	8	1	1	0
2018	17-10-27	8.5-38	2.5-18	7	0	0	2
2019	21-20-41	9.0-43	6.5-35	5	0	1	0
2020	21-15-36	10.5-45	7.0-42	7	0	1	0
Totals	73-58-131	33.0-162	21.0-131	27	1	4	3

Career Highs: 7 tackles vs. Pitt (2018), vs. NC State (2018); 3.0 sacks vs. Miami (2019); 3.0 TFL vs. Miami (2019)

#### **TOMON FOX - GAME-BY-GAME STATISTICS**

Opponent	Tackles	TFL	Sacks	QBH	PBU	FF	FR	
Syracuse	2-1-3	2.0	1.0	1	0	0	0	
at BC	5-1-6	2.5	1.0	0	0	1	0	
Virginia Tech	3-1-4	0.0	0.0	0	0	0	0	
at FSU	0-2-2	0.5	0.0	0	0	0	0	
NC State	2-2-4	2.0	2.0	1	0	0	0	
at Virginia	1-3-4	1.0	0.5	0	0	0	0	
at Duke	0-2-2	0.0	0.0	1	0	0	0	
Wake Forest	0-0-0	0.0	0.0	0	0	0	0	
Notre Dame	2-0-2	1.0	1.0	0	0	0	0	
WCU	2-0-2	0.0	0.0	2	0	0	0	
at Miami	0-2-2	0.5	0.5	1	0	0	0	
vs. Texas A&M	4-1-5	1.0	1.0	1	0	0	0	
Totals	21-15-36	5 10.5	7.0	7	0	1	0	

CAF	CAREER SACK LEADERS							
Rk.	Name, Years Sacks							
1.	Greg Ellis, 1994-97 32.5							
2.	Julius Peppers, 1999-2001							
3.	Marcus Jones, 1992-9524							
	Quinton Coples, 2008-1124							
5.	Lawrence Taylor, 1978-8021							
	<i>Tomon Fox, 2016-present.</i>							
7.	William Fuller, 1980-8320							
8.	Kareem Martin, 2010-13 19.5							
9.	Hilee Taylor, 2004-0719							

## DESMOND EVANS

LINEBACKER • 6-5.75 • 265 • SOPHOMORE Sanford, N.C. • Lee County

#### 2020

Appeared in 10 games and made three starts on the defensive line • Had 10 tackles, two tackles for loss, one sack, one forced fumble and one hurry in his true freshman season • Forced a fumble in the win over NC State • Recorded a season-high five tackles and a sack at Duke • Added three stops and one tackle for loss against Western Carolina • Had single-tackle games against Virginia and No. 2 Notre Dame.

#10

#### **DESMOND EVANS - CAREER STATISTICS**

Year	U-A-Tackles	TFL	Sacks	QBH	PBU	FF	FR
2020	2-8-10	2.0-9	1.0-7	1	0	0	0
Totals	2-8-10	2.0-9	1.0-7	1	0	0	0

Career Highs: 5 tackles at Duke (2020); 1.0 TFL at Duke (2020) & vs. Western Carolina (2020), 1.0 sack at Duke (2020)

## TYRONE HOPPER #42

LINEBACKER • 6-4 • 245 • GRADUATE STUDENT Roswell, GA. • Roswell

#### 2020

Appeared in all 12 games and started 10 games at outside linebacker • Had 27 tackles, tied for team lead with seven hurries, two sacks, two tackles for loss and two breakups • Registered a sack and two tackles at Boston College • Had three hurries, a breakup and two tackles against Virginia Tech • Had five tackles and two hurries at FSU • Had a sack and four tackles at Duke • Had four tackles against Wake Forest • Came up with three stops against No. 2 Notre Dame.

#### 2019

Appeared in 12 games along the defensive line and on special teams • Registered 16 tackles, three hurries and 1.5 sacks • Had a season-high five tackles against App State • Came up with one sack and three tackles at Wake Forest.

#### **TYRONE HOPPER - CAREER STATISTICS**

Year	U-A-Tackles	TFL	Sacks	QBH	PBU	FF	FR
2017	5-3-8	1.0-7	1.0-7	1	1	1	0
2018	2-8-10	0.5-1	0-0	0	0	0	0
2019	5-11-16	1.5-9	1.5-9	3	0	0	0
2020	13-14-27	2.0-10	2.0-10	7	2	0	0
Totals	25-36-61	5.0-27	4.5-26	11	3	1	0

**Career Highs:** 6 tackles vs. Georgia Tech (2018); 1 sack on four occasions; 1 TFL on four occasions; 3 QBH vs. Virginia Tech (2020)

#### **TYRONE HOPPER - GAME-BY-GAME STATISTICS**

Opponent	Tackles	TFL	Sacks	QBH	PBU	FF	FR
Syracuse	2-0-2	0.0	0.0	0	0	0	0
at BC	1-1-2	1.0	1.0	1	0	0	0
Virginia Tech	1-1-2	0.0	0.0	3	1	0	0
at FSU	2-3-5	0.0	0.0	2	0	0	0
NC State	0-2-2	0.0	0.0	1	1	0	0
at Virginia	0-1-1	0.0	0.0	0	0	0	0
at Duke	2-2-4	1.0	1.0	0	0	0	0
Wake Forest	2-2-4	0.0	0.0	0	0	0	0
Notre Dame	3-0-3	0.0	0.0	0	0	0	0
WCU	0-0-0	0.0	0.0	0	0	0	0
at Miami	0-2-2	0.0	0.0	0	0	0	0
vs. Texas A&M	0-0-0	0.0	0.0	0	0	0	0
Totals	13-14-22	7 2.0	2.0	7	2	0	0



## **EUGENE ASANTE**

LINEBACKER • 6-0.5 • 220 • JUNIOR Alexandria, VA. • Westfield

#### 2020

Appeared in all 12 games at linebacker and on special teams • Made two starts at linebacker against Virginia Tech and Texas A&M in the Orange Bowl • Had 27 tackles, a forced fumble and a half tackle for loss • Came up with seven stops and a QB hurry against the Hokies • Made a game- and career-high 10 tackles versus Texas A&M. • Older brother, Larry Asante, played at Nebraska and later six seasons in the NFL.

#### **EUGENE ASANTE - CAREER STATISTICS**

			•••••••				
Year	U-A-Tackles	TFL	Sacks	QBH	PBU	FF	FR
2019	4-8-12	0.0-0	0.0-0	0	0	0	0
2020	14-13-27	0.5-1	0.0-0	1	0	1	0
Totals	18-21-39	0.5-1	0.0-0	1	0	1	0

**Career Highs:** 10 tackles vs. Texas A&M (2020); 1 QBH vs. Virginia Tech (2020); 1 forced fumble at Duke (2020)

#### EUGENE ASANTE - GAME-BY-GAME STATISTICS

Opponent	Tackles	TFL	Sacks	QBH	PBU	FF	FR
Syracuse	1-1-2	0.0	0.0	0	0	0	0
at BC	0-0-0	0.0	0.0	0	0	0	0
Virginia Tech	2-5-7	0.0	0.0	1	0	0	0
at FSU	0-0-0	0.0	0.0	0	0	0	0
NC State	0-0-0	0.0	0.0	0	0	0	0
at Virginia	1-0-1	0.0	0.0	0	0	0	0
at Duke	1-1-2	0.5	0.0	0	0	1	0
Wake Forest	0-0-0	0.0	0.0	0	0	0	0
Notre Dame	1-0-1	0.0	0.0	0	0	0	0
WCU	1-3-4	0.0	0.0	0	0	0	0
at Miami	DNP						
vs. Texas A&M	7-3-10	0.0	0.0	0	0	0	0
Totals	14-13-27	7 0.5	0.0	1	0	1	0

## **CEDRIC GRAY**

LINEBACKER • 6-1.5 • 225 • SOPHOMORE Charlotte, N.C. • Ardrey Kell

#### 2020

Appeared in all 12 games as a linebacker and on special teams • Had single-tackle games against Virginia Tech, NC State and Western Carolina.

<b>CEDRIC GRAY - CAREER STATISTICS</b>								
Year	U-A-Tackles	TFL	Sacks	QBH	PBU	FF	FR	
2020	0-3-3	0.0-0	0.0-0	0	0	0	0	
Totals	0-3-3	0.0-0	0.0-0	0	0	0	0	

Career Highs: 1 tackle on three occasions

### JEREMIAH GEMMEL

LINEBACKER • 6-1 • 225 • SENIOR Newnan. Ga. • East Coweta

#### • 2021 Bednarik & Butkus Award Watch List

#### 2020

Started all 12 games at linebacker • Voted team captain • Named ACC Linebacker of the Week (12/14) • Ranked second on the team with 78 tackles and tied for the team lead with seven hurries • Second with four breakups and tied for fourth with six tackles for loss • Had five tackles, two TFL and one sack against Syracuse • Came up with a pair of hurries, a breakup and six tackles at Boston College • Had eight tackles against Virginia Tech • Had seven tackles at FSU • Notched first career interception and had nine tackles at Virginia • Had nine tackles, a sack and forced fum-

## **TAR HEEL BIOS**

ble at Duke • Had a season-high 10 tackles, a hurry and a PBU against Wake Forest • Came up with four tackles and two hurries against No. 2 Notre Dame • Named ACC Linebacker of the Week with eight tackles, 2.5 TFL and a half sack at No. 9 Miami • Had four stops in the Orange Bowl against No. 5 Texas A&M.

#### 2019

#7

Started at inside linebacker for all 13 games • Ranked second on the team and 17th in the ACC with 84 tackles • Led UNC and tied for second in the ACC with three forced fumbles • Ranked fourth on the team with four QBH and 7.5 TFL • Made first career start against South Carolina and had five tackles and a half sack • Had a career high and game-high 14 tackles against Miami.

#### **JEREMIAH GEMMEL - CAREER STATISTICS**

Year	U-A-Tackles	TFL	Sacks	QBH	PBU	INT	FF/FR
2018	0-1-1	0-0	0-0	0	0	0	0/0
2019	42-42-84	7.5-19	2.5-11	4	2	0	3/1
2020	50-28-78	6.0-18	2.5-13	7	4	1	1/0
Totals	92-71-163	13.5-37	5.0-24	11	6	1	4/1

Career Highs: 14 tackles vs. Miami (2019), 1.5 sacks vs. Duke (2019), 2.0 TFL vs. Syracuse (2020); 2 QBH at Boston College (2020) & vs. ND (2020); 1 INT at Virginia (2020); 1 forced fumble at Duke (2020)

#### JEREMIAH GEMMEL - GAME-BY-GAME STATISTICS

Opponent	Tackles	TFL	Sacks	QBH	PBU	FF	FR
Syracuse	4-1-5	2.0	1.0	0	1	0	0
at BC	5-1-6	0.0	0.0	2	1	0	0
Virginia Tech	5-3-8	0.0	0.0	1	1	0	0
at FSU	2-5-7	0.0	0.0	0	0	0	0
NC State	4-0-4	0.0	0.0	1	0	0	0
at Virginia	3-6-9	0.5	0.0	0	0	0	0
at Duke	6-3-9	1.0	1.0	0	0	1	0
Wake Forest	6-4-10	0.0	0.0	1	1	0	0
Notre Dame	4-0-4	0.0	0.0	2	0	0	0
WCU	3-1-4	0.0	0.0	0	0	0	0
at Miami	7-1-8	2.5	0.5	0	0	0	0
vs. Texas A&M	1-3-4	0.0	0.0	0	0	0	0
Totals	50-28-78	36.0	2.5	7	4	1	0

## TONY GRIMES

DEFENSIVE BACK • 6-0.75 • 195 • SOPHOMORE Virginia Beach, VA. • Princess Anne

• 2021 Preseason All-ACC

#### 2020

#33

#44

Appeared in all 12 games and made four starts at defensive back and on special teams • Had 14 total tackles, four pass breakups, 1.5 tackles for loss, one sack and one interception • Registered a season-high three tackles, two PBU and a sack against No. 5 Texas A&M in the Orange Bowl • Picked off his first collegiate pass and had two tackles at No. 9 Miami • Had two tackles against NC State, Wake Forest and No. 2 Notre Dame • Recorded single-tackle games against Syracuse, Virginia and Western Carolina.

#### **TONY GRIMES - CAREER STATISTICS**

Year	U-A-Tkls	TFL	Sacks	QBH	PBU	INT	FF/FR	
2020	11-3-14	1.5-2	1.0-1	1	3	1	0/0	
Totals	11-3-14	1.5-2	1.0-1	1	3	1	0/0	

Career Highs: 3 tackles vs. Texas A&M (2020); 1.0 TFL vs. Texas A&M (2020); 1 INT at Miami (2020); 2 PBU vs. Texas A&M (2020); 1.0 sack vs. Texas A&M (2020)

## **STORM DUCK**

DEFENSIVE BACK • 6-0.5 • 205 • SOPHOMORE Boiling Springs, S.C. • Boiling Springs

#### 2020

Started both games he appeared in at defensive back • Missed the final 10 games of the season due to injury • Notched team's best defensive grade at Boston College according to PFF (80.6) • Blanketed Syracuse's top receiver and broke up two passes in the season opener • Had four tackles against the Orange.

#### 2019

Appeared in all 13 games and made nine starts at defensive back • Finished second on the team with five PBU and two INTs • Compiled 37 tackles, two TFL and one QB hurry • Enjoyed a strong performance in the Military Bowl against Temple with five tackles, two TFL, one QB hurry and an INT return for TD.

#### **STORM DUCK - CAREER STATISTICS**

Year	U-A-Tkls	TFL	Sacks	QBH	PBU	INT	FF/FR
2019	28-9-37	2.0-5	0-0	1	5	2	0/0
2020	4-0-4	0.0-0	0.0	0	2	0	0/0
Totals	32-9-41	2.0-5	0-0	1	7	2	0/0

**Career Highs:** 7 tackles vs. Virginia (2019); 2 TFL vs. Temple (2019); 1 INT vs. Mercer (2019), vs. Temple (2019); Two PBU vs. Syracuse (2020)

#### **STORM DUCK - GAME-BY-GAME STATISTICS**

Opponent	Tackles	TFL	Sacks	QBH	PBU	FF	FR
Syracuse	4-0-4	0.0	0.0	0	2	0	0
at BC	0-0-0	0.0	0.0	0	0	0	0
Virginia Tech	DNP						
at FSU	DNP						
NC State	DNP						
at Virginia	DNP						
at Duke	DNP						
Wake Forest	DNP						
Notre Dame	DNP						
WCU	DNP						
at Miami	DNP						
vs. Texas A&M	DNP						
Totals	4-0-4	0.0	0.0	0	2	0	0

## KYLER MCMICHAEL #1

DEFENSIVE BACK • 6-0.25 • 210 • JUNIOR Atlanta. Ga. • Greater Atlanta Christian/Clemson

#### 2020

#20

Started eight of the nine games he appeared in at defensive back • Had 26 total tackles, six breakups and one hurry • Made his first collegiate start against Syracuse and came up with four tackles • Had four solo stops and two breakups against Virginia Tech • Registered a season-high seven tackles with a breakup and hurry against No. 2 Notre Dame • Had two tackles and two breakups at No. 9 Miami • Recorded five tackles in the Orange Bowl against Texas A&M • Sat out the 2019 season per NCAA transfer regulations.

#### **KYLER MCMICHAEL - CAREER STATISTICS**

Year	U-A-Tkls	TFL	Sacks	QBH	PBU	INT	FF/FR
2020	22-4-26	0.0-0	0.0-0	1	6	0	0/0
Totals	22-4-26	0.0-0	0.0-0	1	6	0	0/0

Career Highs: 7 tackles vs. Notre Dame (2020); 2 PBU vs. Virginia Tech (2020) & at Miami (2020)







#### **KYLER MCMICHAEL - GAME-BY-GAME STATISTICS**

Opponent	Tackles	TFL	Sacks	QBH	PBU	FF	FR
Syracuse	4-0-4	0.0	0.0	0	0	0	0
at BC	2-0-2	0.0	0.0	0	0	0	0
Virginia Tech	4-0-4	0.0	0.0	0	2	0	0
at FSU	1-1-2	0.0	0.0	0	1	0	0
NC State	0-0-0	0.0	0.0	0	0	0	0
at Virginia	DNP						
at Duke	DNP						
Wake Forest	DNP						
Notre Dame	5-2-7	0.0	0.0	1	1	0	0
WCU	0-0-0	0.0	0.0	0	0	0	0
at Miami	2-0-2	0.0	0.0	0	2	0	0
vs. Texas A&M	4-1-5	0.0	0.0	0	0	0	0
Totals	22-4-26	0.0	0.0	1	6	0	0

## **DAE DAE HOLLINS**

## #15

DEFENSIVE BACK • 6-2 • 205 • JUNIOR TAMPA, FLA. • THOMAS JEFFERSON

#### 2020

Appeared in 10 games and made three starts at defensive back • Came up with 13 total tackles, two breakups and one interception • Had three tackles and two pass breakups against NC State • Made first start of 2020 and had four tackles at Virginia • Had his first career interception and returned it 43 yards at Duke • Had four solo tackles against Wake Forest.

#### LADAESON DEANDRE HOLLINS - CAREER STATISTICS

Year	U-A-Tkls	TFL	Sacks	QBH	PBU	INT	FF/FR
2018	2-1-3	0-0	0-0	0	0	0	0/0
2019	13-4-17	0-0	0-0	0	4	0	0/0
2020	10-3-13	0-0	0-0	0	2	1	0/0
Totals	25-8-33	0-0	0-0	0	6	1	0/0

Career Highs: 5 tackles vs. Duke (2019): 1 INT at Duke (2020)

Opponent	Tackles	TFL	Sacks	QBH	PBU	FF	FR
Syracuse	DNP						
at BC	0-0-0	0.0	0.0	0	0	0	0
Virginia Tech	1-0-1	0.0	0.0	0	0	0	0
at FSU	DNP						
NC State	3-0-3	0.0	0.0	0	2	0	0
at Virginia	1-3-4	0.0	0.0	0	0	0	0
at Duke	0-0-0	0.0	0.0	0	0	0	0
Wake Forest	4-0-4	0.0	0.0	0	0	0	0
Notre Dame	0-0-0	0.0	0.0	0	0	0	0
WCU	0-0-0	0.0	0.0	0	0	0	0
at Miami	1-0-0	0.0	0.0	0	0	0	0
vs. Texas A&M	0-0-0	0.0	0.0	0	0	0	0
Totals	10-3-13	0.0	0.0	0	2	0	0

### **GIO BIGGERS**

DEFENSIVE BACK • 6-1 • 200 • JUNIOR WOODBRIDGE, VA. • BOYS' LATIN

#### 2020

Appeared in all 12 games at defensive back and on special teams • Had three tackles and his first career interception in the season-opening win over Syracuse • Had single tackle games against Duke, Western Carolina and Texas A&M in the Orange Bowl.

#### **GIO BIGGERS - CAREER STATISTICS**

Year	U-A-Tkls	TFL	Sacks	QBH	PBU	INT	FF/FR
2019	1-3-4	0.0	0.0	0	0	0	0/0
2020	3-0-3	0.0	0.0	0	0	1	0/0
Totals	4-3-7	0.0	0.0	0	0	1	0/0

Career Highs: 4 tackles vs. Mercer (2019): 1 INT vs. Svracuse (2020)

## **TAR HEEL BIOS**

## DEANDRE BOYKINS

DEFENSIVE BACK • 5-11.25 • 200 • FRESHMAN CONCORD. N.C. • CENTRAL CABARRUS

An early enrollee who is a four-star prospect listed as the nation's 175th-best player, the No. 6 athlete and No. 10 player in North Carolina in the 247Sports Composite • Ranked as the nation's 72nd-best player, the No. 3 all-purpose back and the No. 4 player in the state by Rivals • Tabbed the nation's 230th-best player, the No. 11 safety and the No. 16 player in the state according to ESPN • A member of the ESPN 300 • An SI All-America candidate prior to his senior season • Tallied 877 rushing yards and 18 TDs over his final two prep seasons • Posted 1,704 all-purpose yards over three seasons • Recorded seven INTs

#### **DEANDRE BOYKINS - CAREER STATISTICS**

Year	U-A-Tkls	TFL	Sacks	QBH	PBU	INT	FF/FR
2021	0-0-0	0.0	0.0	0	0	0	0/0
Totals	0-0-0	0.0	0.0	0	0	0	0/0

Career Highs: N/A

## DON CHAPMAN

DEFENSIVE BACK • 6-1.25 • 200 • JUNIOR SAN DIEGO, CALIF. • LINCOLN

#### 2020

Started all 11 games he appeared in 2020 • All-ACC Academic Team selection • Ranked fourth on the team with 48 tackles • Came up with four tackles for loss, two sacks, two PBU and one interception • Tallied four tackles and a TFL against Syracuse • Had seven tackles at Boston College • Set a career high with nine tackles against Virginia Tech • Had a sack and six tackles at FSU • Came up with third career interception and four tackles against NC State • Had two TFL, a sack, a breakup and six tackles at Virginia • Came up with five tackles against No. 2 Notre Dame • Had single-tackle games against No. 9 Miami and No. 5 Texas A&M in the Orange Bowl.

#### 2019

#27

Appeared in all 13 games at safety and on special teams • Started four games at safety • Had two INTs, 1.5 tackles for loss, one forced fumble, one PBU, one sack and 30 total tackles • Had a team-leading and season-high 10 tackles against Temple in the Military Bowl • Also registered first career sack and 1.5 tackles for loss against the Owls.

#### **DON CHAPMAN - CAREER STATISTICS**

Year	U-A-Tkls	TFL	Sacks	QBH	PBU	INT	FF/FR
2019	22-8-30	1.5-13	1.0-11	0	3	2	1/0
2020	40-8-48	4.0-16	2.0-9	0	3	1	0/0
Totals	61-16-77	5.5-29	3.0-20	0	6	3	1/0

Career Highs: 9 tackles vs. Virginia Tech (2020); 2 TFL vs. Temple (2019) & at Virginia (2020); 1 INT vs. Mercer (2019), vs. Temple (2019) & vs. NC State (2020)

#### **DON CHAPMAN - GAME-RY-GAME STATISTICS**

Opponent	Tackles	TFL	Sacks	QBH	PBU	FF	FR
Syracuse	4-0-4	1.0	0.0	0	0	0	0
at BC	7-0-7	0.0	0.0	0	0	0	0
Virginia Tech	7-2-9	0.0	0.0	0	1	0	0
at FSU	4-2-6	1.0	1.0	0	0	0	0
NC State	3-1-4	0.0	0.0	0	0	0	0
at Virginia	3-3-6	2.0	1.0	0	1	0	0
at Duke	DNP						
Wake Forest	2-0-2	0.0	0.0	0	0	0	0
Notre Dame	5-0-5	0.0	0.0	0	0	0	0
WCU	3-0-3	0.0	0.0	0	0	0	0

Totals	40-8-48	4.0	2.0	0	2	0	0
vs. Texas A&M	1-0-1	0.0	0.0	0	0	0	0
at Miami	1-0-1	0.0	0.0	0	0	0	0

#### **JA'OURIOUS CONLEY** #0 DEFENSIVE BACK • 6-0.5 • 210 • SOPHOMORE

JACKSONVILLE. N.C. • NORTHSIDE

#### 2020

#24

#2

Appeared in 10 games and started in the Orange Bowl against Texas A&M • All-ACC Academic Team selection • Had 35 tackles, two tackles for loss, one sack, one breakup and one hurry • Made his collegiate debut against Syracuse and came up with a pair of tackles • Had five tackles against NC State • Came up with four stops at Duke • Notched five tackles against Wake Forest • Had four tackles against No. 2 Notre Dame • Had a career-high six tackles, two TFL and one sack at No. 9 Miami • Recorded five tackles against Texas A&M.

#### **JA'OURIOUS CONLEY - CAREER STATISTICS**

Year	U-A-Tkls		Sacks	QBH	PBU	INT	FF/FR
2020	24-11-35	2.0-12	1.0-5	1	1	0-0	0/0
Totals	24-11-35	2.0-12	1.0-5	1	1	0-0	0/0

Career Highs: 6 tackles at Miami (2020); 1 QBH vs. Western Carolina (2020); 1 sack at Miami (2020); 2.0 TFL at Miami (2020)

#### JA'OURIOUS CONLEY - GAME-BY-GAME STATISTICS

Opponent	Tackles	TFL	Sacks	QBH	PBU	FF	FR
Syracuse	1-1-2	0.0	0.0	0	0	0	0
at BC	2-0-2	0.0	0.0	0	0	0	0
Virginia Tech	DNP						
at FSU	DNP						
NC State	4-1-5	0.0	0.0	0	0	0	0
at Virginia	0-1-1	0.0	0.0	0	0	0	0
at Duke	3-1-4	0.0	0.0	0	0	0	0
Wake Forest	2-3-5	0.0	0.0	0	0	0	0
Notre Dame	3-1-4	0.0	0.0	0	0	0	0
WCU	1-0-1	0.0	0.0	1	0	0	0
at Miami	5-1-6	2.0	1.0	0	1	0	0
vs. Texas A&M	3-2-5	0.0	0.0	0	0	0	0
Totals	24-11-35	52.0	1.0	1	1	0	0

## CAM'RON KELLY

#9

DEFENSIVE BACK • 6-1.25 • 210 • JUNIOR CHESAPEAKE, VA. • OSCAR SMITH/AUBURN

#### 2020

Appeared in all 12 games and made four starts at defensive back • All-ACC Academic Team selection • Ranked third on the team with 55 tackles, and had three breakups, one tackle for loss and one forced fumble • Had nine tackles and a TFL against Virginia Tech • Came up with six stops at FSU • Had four stops and a breakup against NC State • Had a career-high 12 tackles at Virginia • Came up with 11 tackles and a breakup at Duke • Had six stops against Wake Forest • Came up with three tackles and forced a fumble against Western Carolina.

#### **CAM'RON KELLY - CAREER STATISTICS**

Year	U-A-Tkls	TFL	Sacks	QBH	PBU	INT	FF/FR
2019	5-2-7	0.0-0	0.0-0	0	0	0	0/0
2020	32-23-55	1.0-1	0.0-0	0	3	0	1/0
Totals	37-25-62	1.0-1	0.0-0	0	3	0	1/0

Career Highs: 12 tackles at Virginia (2020); 1.0 TFL vs. Virginia Tech (2020); one forced fumble vs. WCU (2020)







#### **CAM'RON KELLY - GAME-BY-GAME STATISTICS**

Opponent	Tackles	TFL	Sacks	QBH	PBU	FF	FR
Syracuse	0-1-1	0.0	0.0	0	0	0	0
at BC	0-0-0	0.0	0.0	0	0	0	0
Virginia Tech	8-1-9	1.0	0.0	0	0	0	0
at FSU	4-2-6	0.0	0.0	0	0	0	0
NC State	2-2-4	0.0	0.0	0	1	0	0
at Virginia	2-10-12	0.0	0.0	0	0	0	0
at Duke	5-6-11	0.0	0.0	0	1	0	0
Wake Forest	5-1-6	0.0	0.0	0	0	0	0
Notre Dame	0-0-0	0.0	0.0	0	0	0	0
WCU	3-0-3	0.0	0.0	0	0	1	0
at Miami	1-0-1	0.0	0.0	0	1	0	0
vs. Texas A&M	2-0-2	0.0	0.0	0	0	0	0
Totals	32-23-55	51.0	0.0	0	3	1	0

## TREY MORRISON

DEFENSIVE BACK • 5-9.25 • 190 • SENIOR Norcross, GA. • Greater Atlanta Christian

#### • 2020 All-ACC Honorable Mention

#### 2020

Started all 12 games at defensive back • All-ACC Honorable Mention • Notched 39 total tackles, two tackles for loss, one sack, three PBU and one INT • In first career start at safety, had six solo tackles, a PBU and returned a 2-point conversion to seal the win at Boston College • Had an interception, one TFL and two tackles at FSU • Came up with two tackles and a PBU against both Duke and Wake Forest • Had four tackles and a hurry against No. 2 Notre Dame • Recorded six tackles at No. 9 Miami • Registered a season-high seven tackles and a sack in the Orange Bowl against No. 5 Texas A&M.

#### 2019

Appeared in 10 games and made nine starts at defensive back • Had 31 total tackles, 1.5 TFL, four PBU and one INT • Recorded a career-high 12 tackles (all solo) at Wake Forest.

Year	U-A-Tkls	TFL	Sacks	QBH	PBU	INT	FF/FR
2018	40-6-46	5.5-22	2.0-15	0	4	0	0/0
2019	28-3-31	1.5-4	0-0	0	4	1	0/0
2020	33-6-39	2.0-12	1.8	1	3	1	0/0
Totals	101-15-11	6 9 <b>.0-3</b> 8	3.0-23	1	11	2	0/0

Career Highs: 12 tackles at Wake Forest (2019); 2 TFL at Miami (2018); 1 sack on three occasions; 1 INT at NC State (2019) & at FSU (2020)

TREY MORRISON - GAME-BY-GAMES	<b>STATISTICS</b>

Opponent	Tackles	TFL	Sacks	QBH	PBU	FF	FR
Syracuse	1-0-1	0.0	0.0	0	0	0	0
at BC	6-0-6	0.0	0.0	0	1	0	0
Virginia Tech	0-0-0	0.0	0.0	0	0	0	0
at FSU	1-1-2	1.0	0.0	0	0	0	0
NC State	2-1-3	0.0	0.0	0	0	0	0
at Virginia	1-3-4	0.0	0.0	0	0	0	0
at Duke	2-0-2	0.0	0.0	0	1	0	0
Wake Forest	2-0-2	0.0	0.0	0	1	0	0
Notre Dame	4-0-4	0.0	0.0	1	0	0	0
WCU	2-0-2	0.0	0.0	0	0	0	0
at Miami	6-0-6	0.0	0.0	0	0	0	0
vs. Texas A&M	6-1-7	1.0	1.0	0	0	0	0
Totals	33-6-39	2.0	1.0	1	3	0	0

## BEN KIERNAN

PUNTER • 5-11.75 • 215 • JUNIOR DUBLIN, IRELAND • WAKEFIELD (N.C.)

#### 2020

Starting punter for all 12 games, playing in 10 • His services were not needed at Virginia and at No. 9 Miami • All-ACC Academic Team selection • Averaged 43.7 yards on 34 punts • Landed 16 punts inside the 20 and eight went for 50+ yards • Named a Ray Guy Award Top 4 Player after his best game at Carolina came against No. 2 Notre Dame by averaging 50.6 yards on seven punts with five landing inside the 20 and three punts of 50+ yards • Enjoyed a strong start to 2020 with a 45.5 average with a pair of 50+ yard punts against Syracuse • Averaged 45 yards on three punts against Virginia Tech • Hit two punts for a 42.5 yard average at Duke • His four punts in the Orange Bowl against No. 5 Texas A&M averaged 43.8 yards.

**TAR HEEL BIOS** 

#### 2019

#Λ

Starting punter for all 13 games • Averaged 41.3 yards on 60 punts • Landed 13 punts inside the 20 and eight went for 50+ yards • Averaged 41.6 yards on five punts with a long of 48 yards in his collegiate debut against South Carolina • Punted 10 times for an average of 46.0 yards with two inside the 20 at Wake Forest • Hit a 57-yarder and had two others of 56 yards against the Demon Deacons • Hit a seasonlong 63 yard punt as part of a 45.0 average over seven punts against Clemson.

#### **BEN KIERNAN - CAREER STATISTICS**

Year	ATT	YDS	Long	AVG	ΤВ	FC	120	50+	BLK
2019	60	2479	63	41.3	4	23	13	8	0
2020	34	1485	62	43.7	0	10	16	8	0
Totals	94	3964	63	42.2	4	33	30	16	0

Career Highs: 10 punts at Wake Forest (2019); 50.6 yards per punt average vs. Notre Dame (2020); Long punt of 63 yards vs. Clemson (2019)

#### BEN KIERNAN - GAME-BY-GAME STATISTICS

Орр	ATT	YDS	Long	AVG	ΤВ	FC	120	50+	BLK
Syracuse	4	182	57	45.5	0	1	1	2	0
at BC	3	109	41	36.3	0	2	2	0	0
VT	3	135	50	45.0	0	2	0	1	0
at FSU	2	70	36	35.0	0	0	1	0	0
NC State	3	116	53	38.7	0	0	2	1	0
at Virginia	DNP								
at Duke	2	85	46	42.5	0	0	1	0	0
Wake	4	176	50	44.0	0	2	2	1	0
ND	7	354	62	50.6	0	1	5	3	0
WCU	2	83	44	41.5	0	1	1	0	0
at Miami	DNP								
vs. TAMU	4	175	49	43.8	0	1	1	0	0
Totals	34	1485	62	43.7	0	10	16	8	0

### GRAYSON ATKINS #17 PLACE-KICKER • 5-9 • 200 • GRADUATE STUDENT

BOILING SPRINGS, S.C. • BOILING SPRINGS/FURMAN

#### 2020

#91

Starting place-kicker in all 12 games in his first season at North Carolina • Made all 63 PAT attempts • The 63 PATs were the second most in a single season at UNC • Made a season-high eight PATs on four occasions against Virginia Tech, Duke, Wake Forest and at No. 9 Miami • Converted 12 of 18 field goal attempts, including 9 of 11 inside 40 yards • Connected on 10 of his final 12 FG attempts of the season • Made a 31-yard field goal and was a perfect 4-for4 on PATs against Syracuse • Made a pair of FGs and all six PATs against NC State • Connected on 2 of 3 FGs, including a season-long 51 yarder at Virginia • Made a 42yard FG and both PATs against No. 2 Notre Dame • Knocked in 2 of 3 field goals at No. 9 Miami • Made two field goals in the Orange Bowl versus Texas A&M.

#### 2019 at Furman

Named first-team AFCA FCS Coaches' All-American and earned All-America honors from the Associated Press and STATS FCS • A consensus first-team All-SoCon selection • Converted 13-of-15 field goal attempts and was 48-of-50 on PATs • Went 7-of-9 from 40 or more yards including a 55-yarder • Set a Furman and Southern Conference record by making 18 consecutive field goals in a streak that began in 2018 • Finished his career with 231 points to rank 10th on the school's career scoring list and fifth on the kick scoring list.

#### **GRAYSON ATKINS - UNC STATISTICS**

	Field	d Goals	PATs				
Year	Att.	Made	Pct.	Blk	Long	No.	Made
2020	18	12	66.7	0	51	63	63
Totals	18	12	66.7	0	51	63	63


#### **GRAYSON ATKINS - GAME-BY-GAME STATISTICS**

	Field (	Goals		PATs		
Орр	M-A	Pct.	Blk	Long	No.	Made
Syracuse	1-2	50.0	0	31	4	4
at BC	1-2	50.0	0	35	3	3
VT	0-0	0.0	0	0	8	8
at FSU	0-1	0.0	0	0	2	2
NC State	2-3	66.7	0	40	6	6
at Virginia	2-3	66.7	0	51	5	5
at Duke	0-0	0.0	0	0	8	8
Wake	1-1	100.0	0	26	8	8
ND	1-1	100.0	0	42	2	2
WCU	0-0	0.0	0	0	6	6
at Miami	2-3	66.7	0	25	8	8
vs. TAMU	2-2	1.000	0	32	3	3
Totals	12-18	66.7	0	51	60	60

**下:**× 太



## **HEAD COACH MACK BROWN**



Mack Brown, whose charismatic style and disciplined approach propelled the University of North Carolina to the top five and the University of Texas to the 2005 BCS National Championship, began his second stint as head coach in Chapel Hill on Nov. 27, 2018 with the goal of leading another Carolina resurgence.

A 43-year veteran of collegiate coaching, Brown has served as a head coach for 32 seasons with stops at Texas (1998-2013), North Carolina (1988-97, 2019-20), Tulane (1985-87), and Appalachian State (1983). Over his 32 seasons, Brown has posted a record of 259-132-1 (.662). Those 259 career victories rank seventh on the FBS all-time list and are the most among active coaches. The 2005 Paul W. "Bear" Bryant National Coach of the Year and the 2008 Bobby Dodd National Coach of the Year, Brown is one of a handful of coaches in college football history to lead two separate programs to top-five national finishes.

Brown continued a remarkable turnaround in year two of his return to Carolina, leading the Tar Heels from two wins in 2018 to the Orange Bowl in 2020. Carolina, which went 8-4, spent much of the season ranked in the Top 25, finishing the regular season at No. 13 in the College Football Playoff rankings and ending the year ranked 18th in the AP Poll and 17th in the Coaches Poll. This marked just the second time since Brown's departure in 1997 that Carolina finished a season in the Top 25. Under his guidance, Carolina produced four All-Americans, 13 All-ACC selections, a Top-15 recruiting class and averaged a 3.0 GPA over the spring and fall semesters.

In his first season back at the helm at North Carolina in 2019, Brown led the Tar Heels to a winning season and a resounding victory in the Military Bowl. The seven wins were two more than UNC had won in its previous two seasons combined (5) and the Heels won a bowl game for the first time since 2013. Carolina played close games seemingly all season. Its nine games decided by seven points or less were the most since 1936 and the Tar Heels' six losses came by a total of just 26 points. Brown's '19 UNC squad produced two NFL Draft picks, five NFL free-agent signees, 11 All-ACC honors and freshman QB Sam Howell was named ACC Offensive Rookie and Rookie of the Year before earning Freshman All-America honors.

#### MACK BROWN AND THE NFL DRAFT

- Dating back to 1986 when he was the head coach at Tulane, Mack Brown had a player selected in 28 straight NFL Drafts prior to 2014. In fact, Brown has had a player selected in the NFL Draft in 30 of his 32 drafts as a head coach.
- Mack Brown has coached 20 players (16 Texas/four UNC) who have been drafted in the first round in his past 19 NFL Drafts.
- Mack Brown has coached a first-round selection in 12 of his last 20 NFL Drafts.
- Mack Brown has coached 78 NFL Draft picks over his last 19 years.
- Of those 78 NFL Draft picks, 60 picks were chosen in the first four rounds.
- In 32 drafts as a head coach at North Carolina (1988-97, 2019-20), Texas (1998-2013), Tulane (1985-87) and Appalachian State (1983), Mack Brown has seen 115 of his former players selected in the NFL Draft.

🗪 Carolina 🗠

BROWN'S FI	RST AND SECO	IND ROUND NFL	DRAFT PICKS
	and a state of the local state of the state		

2021	2nd		
2012	2.1.0	Javonte Williams, RB	Denver Broncos
2013	1st	Kenny Vaccaro, S	New Orleans Saints
2011	2nd	Aaron Williams, CB	Buffalo Bills
2010	1st	Earl Thomas, S	Seattle Seahawks
	2nd	Sergio Kindle, LB	Baltimore Ravens
	2nd	Lamarr Houston, DT	Oakland Raiders
2009	1st	Brian Orakpo, DE	Washington Redskins
2008	2nd	Limas Sweed, WR	Pittsburgh Steelers
2007	1st	Michael Griffin, S	Tennessee Titans
	1st	Aaron Ross, CB	New York Giants
	2nd	Justin Blalock, OL	Atlanta Falcons
	2nd	Tim Crowder, DE	Denver Broncos
2006	1st	Vince Young, QB	Tennessee Titans
	1st	Michael Huff, S	Oakland Raiders
	2nd	Cedric Griffin, CB	Minnesota Vikings
2005	1st	Cedric Benson, RB	Chicago Bears
	1st	Derrick Johnson, LB	Kansas City Chiefs
2004	1st	Roy Williams, WR	Detroit Lions
	1st	Marcus Tubbs, DT	Seattle Seahawks
2002	1st	Mike Williams, OT	Buffalo Bills
	1st	Quentin Jammer, CB	San Diego Chargers
2001	1st	Leonard Davis, OT	Arizona Cardinals
	1st	Casey Hampton, DT	Pittsburgh Steelers
	2nd	Shaun Rogers, DT	Detroit Lions
1999	1st	Ricky Williams, RB	New Orleans Saints
	1st	Ebenezer Ekuban, DE	Dallas Cowboys
	2nd	Dré Bly, CB	St. Louis Rams
	2nd	Russell Davis, DT	Chicago Bears
1998	1st	Greg Ellis, DE	Dallas Cowboys
	1st	Vonnie Holliday, DT	Green Bay Packers
	1st	Brian Simmons, LB	Cincinnati Bengals
1997	2nd	Rick Terry, DT	New York Jets
	2nd	Freddie Jones, TE	San Diego Chargers
1996	1st	Marcus Jones, DT	Tampa Bay Buccaneers
1994	2nd	Bucky Brooks, WR	Buffalo Bills
1993	1st	Thomas Smith, DB	Buffalo Bills
	2nd	Natrone Means, RB	San Diego Chargers
1987	2nd	Eric Thomas, DB	Cincinnati Bengals

Prior to returning to Carolina, Brown served as both a college football studio analyst and color analyst for ESPN.

At the completion of his Texas tenure in 2013, Brown was one of just four active coaches to reach the 200-victory plateau. He was also one of only two coaches nationally to lead his teams to 21 bowls in 22 seasons, and the only one to have 23 winning seasons in the previous 24 years. His 225 wins from 1990 to 2013, which combined the last eight years of his first stint at UNC and his entire Texas tenure, were the most of any coach in the country.

As a result, Brown was inducted into the National Football Foundation College Football Hall of Fame in December of 2018. He is the sixth Tar Heel to be inducted into the College Football Hall of Fame and the second coach, joining innovator Carl Grey Snavely, who was inducted in 1965. In addition to the College Football Hall of Fame, Brown is also a member of the Texas Sports Hall of Fame, the Longhorn Hall of Honor, the Tennessee Sports Hall of Fame, the Rose Bowl Hall of Fame and the Holiday Bowl Hall of Fame.

Brown has also succeeded in preparing his student-athletes for the next level. In the 31 NFL Drafts during Brown's time as a head coach, the NFL has picked 110 of his student-athletes, and at least one was selected in 28 straight drafts. He had 20 players selected in the first round of the draft from 1998 to 2013, and three members of his 1997 Carolina squad were picked in the first round of the 1998 NFL Draft, which tied for the most of any collegiate program.

With all of the success on the field, the primary emphasis has remained the same with Brown's squads -- maintaining a high level of achievement in the classroom and in the community. Eighty percent of his players at North Carolina received their degrees and he increased the pace at Texas, while more than a third of his players at UT regularly



## **HEAD COACH MACK BROWN**

THE BROWN FILE
Born: August 27, 1951
Bolli. August 27, 1931
Hometown: Cookeville, Tenn.
Wife: Sally
Children: sons, Matt and Chris, and daughters, Katherine and Barbara
Grandchildren: Tyler, Mack, Bailey, Caroline, Janie and Truett
Education: Florida State, '1974/Southern Miss, '76

earned 3.0 grade point averages and achieved spots on the Big 12 Commissioner's and Athletics Director's Honor Rolls.

Brown's first stint as head coach of the Tar Heels came from 1988-97. He led Carolina to a record of 69-46-1 (.599), which included three 10-win seasons, six consecutive bowl games, a Top-Five finish, a Top-10 finish and two Top-20 finishes.

At UNC, Brown recruited and coached several of the finest players in school history. From his 1997 squad alone, DE Greg Ellis (No. 8, Dallas Cowboys), LB Brian Simmons (No. 17, Cincinnati Bengals) and DT Vonnie Holliday (No. 19, Green Bay Packers) were selected among the first 19 picks in the 1998 NFL Draft.

Along with that trio of first-rounders, Brown also helped develop several other Tar Heel standouts. CB Dré Bly, who is currently Carolina's DBs coach, was a three-time All-American who recorded an ACC-record 20 interceptions during his career and played 11 seasons in the NFL. Corey Holliday, who currently serves as UNC's Associate A.D. for Football Administration, finished his career as the leading receiver in Carolina history, was a CFA/Hitachi Scholar-Athlete, and is a former member of the Pittsburgh Steelers. Dwight Hollier, who currently serves as UNC's Senior Associate A.D. for Student-Athlete Health, Well-Being & Program Outreach, made more than 500 tackles during his Carolina career and also played in the NFL. RB Natrone Means, who rushed for more than 1,000 yards in his final two seasons at UNC, went on to lead the San Diego Chargers to Super Bowl XXIX and the Jacksonville Jaguars to the 1996 AFC title game.

QBs Jason Stanicek and Mike Thomas combined to rewrite Carolina's passing and total offense records. DT Marcus Jones, a consensus first-team All-American, earned ACC Defensive Player of the Year honors in 1995. CB Thomas Smith came to UNC in 1989 as a walk-on from a small high school in North Carolina and departed as a first-round pick of the AFC Champion Buffalo Bills. RB Leon Johnson, one of the premier all-purpose offensive threats in ACC history, played eight seasons in the NFL. TE Freddie Jones, a second-round draft choice of the San Diego Chargers in 1997, was one of the NFL's top pass-catching tight ends and played eight seasons in the NFL.

During his first 10 seasons at Carolina, the Tar Heels featured a Lombardi Award finalist, a two-time Thorpe Award finalist, a Butkus Award finalist and semifinalist, 16 All-Americans, 34 first-team All-ACC selections, an ACC Defensive Player of the Year and an ACC Rookie of the Year. Brown also helped his players with professional aspirations as 38 of his Tar Heels heard their names called in the NFL Draft, including 16 in the first three rounds. In addition to the three first-rounders in 1998, Marcus Jones (Tampa Bay Buccaneers '96) and Thomas Smith (Buffalo Bills '93) were first-round selections; Freddie Jones (San Diego Chargers '97), Rick Terry (New York Jets '97, Bucky Brooks (Buffalo Bills '94) and Natrone Means (San Diego Chargers '93) were second-round picks; and James Hamilton (Jacksonville Jaguars '97), William Henderson (Green Bay Packers '95), Jimmy Hitchcock (New England Patriots '95), Rondell Jones (Denver Broncos '93), Brian Bollinger (San Francisco 49ers '92), Kevin Donnalley (Houston Texans '91) and Darrell Hamilton (Denver Broncos '89) were chosen in the third round.

8.88	MACK BROWN YEAR-I	BY-YEAR HEAD COACHI	NG RECORD
Year	School	Record	Postseason
2020	North Carolina	8-4	Orange Bowl
2019	North Carolina	7-6	Military Bowl
2013	Texas	8-5	Valero Alamo Bowl
2012	Texas	9-4	Valero Alamo Bowl
2011	Texas	8-5	Holiday Bowl
2010	Texas	5-7	
2009	Texas (AP: 2, USA Today: 2)	13-1	BCS National Championship
2008	Texas (AP: 4, USA Today: 3)	12-1	Fiesta Bowl
2007	Texas (AP: 10, USA Today: 10)	10-3	Holiday Bowl
2006	Texas (AP: 13, USA Today: 13)	10-3	Alamo Bowl
2005	Texas (AP: 1, USA Today/ESPN: 1)	13-0	Rose Bowl (BCS National Champions)
2004	Texas (AP: 5, USA Today/ESPN: 6)	11-1	Rose Bowl
2003	Texas (AP: 12, USA Today/ESPN: 11)	10-3	Holiday Bowl
2002	Texas (AP: 6, USA Today/ESPN: 7)	11-2	Cotton Bowl
2001	Texas (AP: 5, USA Today/ESPN: 5)	11-2	Holiday Bowl
2000	Texas (AP: 12, USA Today/ESPN: 12)	9-3	Holiday Bowl
1999	Texas (AP: 21, USA Today/ESPN: 23)	9-5	Cotton Bowl
1998	Texas (AP: 15, USA Today/ESPN: 16)	9-3	Cotton Bowl
1997	North Carolina (AP: 6, USA Today/ESPN 4)	10-1	Gator Bowl
1996	North Carolina (AP: 10, USA Today/CNN 10)	10-2	Gator Bowl
1995	North Carolina	7-5	Carquest Bowl
1994	North Carolina	8-4	Sun Bowl
1993	North Carolina (AP: 19, USA Today/CNN 21)	10-3	Gator Bowl
1992	North Carolina (AP: 19, USA Today/CNN 18)	9-3	Peach Bowl
1991	North Carolina	7-4	
1990	North Carolina	6-4-1	
1989	North Carolina	1-10	
1988	North Carolina	1-10	
1987	Tulane	6-6	Independence Bowl
1986	Tulane	4-7	
1985	Tulane	1-10	
1983	Appalachian St.	6-5	
Total:	31 seasons	259-132-1	24 Bowl Games (15-9)

🗰 🗰 Carolina 🕬 🖇



## **2021 NUMERICAL ROSTER**

		_					
	Name	Pos.	Ht.	<u>Wt.</u>	<u>Yr.</u>	Hometown	High School/Previous School
0	Ja'Qurious Conley	DB	6-0.5	210	So.	Jacksonville, N.C.	Northside South View
0	Emery Simmons	WR	6-0.75	190	Jr.	Parkton, N.C.	South View
1	Khafre Brown	WR	6-0 6-0-25	185	So.	Charlotte, N.C.	West Mecklenburg
1	Kyler McMichael	DB	6-0.25	210	Jr.	Atlanta, Ga.	Greater Atlanta Christian
2	Gavin Blackwell	WR	5-11.5	185	Fr.	Indian Trail, N.C.	Sun Valley
2	Don Chapman	DB	6-1.25	200	Jr.	San Diego, Calif.	Lincoln
3 3	Antoine Green Cameron Roseman-Sinclair	WR DB	6-2 5-11	205	Sr. Fr.*	Rockledge, Fla. Charlotte, N.C.	Rockledge
	Caleb Hood		5-11	210			Myers Park Richmond Senior
4		RB DB	5-9.25	230 190	Fr. Sr	Rockingham, N.C.	Greater Atlanta Christian
4 5	Trey Morrison J.J. Jones	WR	6-2.25	200	Sr. Fr.	Norcross, Ga. Myrtle Beach, S.C.	Myrtle Beach
5	Jahvaree Ritzie	DL	6-4.5	200	Fr.	Kernersville, N.C.	Glenn
6	Jacolby Criswell	QB	6-0.25	220	So.	Morrilton, Ark.	Morrilton
6	Keeshawn Silver	DL	6-5.5	295	50. Fr.	Rocky Mount, N.C.	Rocky Mount
7	Eugene Asante	LB	6-0.5	293	Jr.	Chantilly, Va.	Westfield
7	0	QB		220			
7 8	Sam Howell Myles Murphy	QВ DL	6-1.25 6-3.5	305	Jr. So.	Indian Trail, N.C. Greensboro, N.C.	Sun Valley Dudley
ہ 8	Kobe Paysour	WR	6-3.5 6-1.5	180	50. Fr.	Kings Mountain, N.C.	Kings Mountain
8 9	-			210		-	0
9 10	Cam'Ron Kelly Desmond Evans	DB LB	6-1.25 6-5.75	265	Jr. So.	Chesapeake, Va. Sanford, N.C.	Oscar Smith/Auburn
			6-5.75 6-5	265			Lee County Myers Park
10 11	Drake Maye Ranieria 'RaRa' Dillworth	QB LB	6-5 6-1.5	220	Fr. Fr.	Charlotte, N.C. Winston-Salem, N.C.	Myers Park Glenn
	Josh Downs	LD WR	5-10.25			,	North Gwinnett
11	Tomon Fox		6-3.25	180 260	So.	Suwanee, Ga.	Collins Hill
		LB WR		205	Gr.	Lawrenceville, Ga. Pilot Mountain, N.C.	
12	Stephen Gosnell	WR	6-1.75 6-4.25		So. So.	,	East Surry Sumter
	Tylee Craft Obi Egbuna		6-4.25 5-10	205		Sumter, S.C.	
13	Dontae Balfour	DB DB		190 180	Jr.	Charlotte, N.C.	Charlotte Christian Bradford
14	Jefferson Boaz		6-1.75	245	Fr. Fr.*	Starke, Fla.	
14 15		QB	6-6.5 6-3			Pilot Mountain, N.C.	East Surry
15	Beau Corrales Ladaeson DeAndre 'Dae Dae' Hollins	WR DB	6-2	210 205	Sr.	Georgetown, Texas	Georgetown Thomas Jefferson
15 16	Russell Tabor	QB	6-2 6-2.5	205	Jr. Fr.	Tampa, Fla. Charlotte, N.C.	Charlotte Country Day
		РК	5-9	203			
17	Grayson Atkins	LB		200	Gr.	Boiling Springs, S.C.	Boiling Springs/Furman
17 10	Chris Collins	DB	6-4.5 6-2.5	255	Jr. Fr.*	Richmond, Va.	Benedictine College Prep Jordan
18	Christopher Holliday		6-2.5 6-6.25			Chapel Hill, N.C.	
18	Bryson Nesbit	TE		245	Fr.	Charlotte, N.C.	South Mecklenburg
	Ty Chandler Ethan West	RB	6-0.25	210	Gr. Fr.*	Nashville, Tenn.	Montgomery Bell Academy
19		LB	6-2.75	245		Richmond, Va.	Cosby
20	Tony Grimes	DB	6-0.75	195	So.	Virginia Beach, Va.	Princess Anne
20	Brooks Miller	WR	5-11.5 5 11 5	180	Fr. Er *	Duluth, Ga.	Greater Atlanta Christian
21	Elijah Green	RB	5-11.5 6 1	205	Fr.*	Roswell, Ga.	Blessed Trinity
21	Dontavius Nash	DB	6-1 5 11 25	180	Fr.	Gastonia, N.C.	Hunter Huss
	Josh Henderson	RB	5-11.25 5 11 5	215	Jr. Er	Pennington, N.J.	Hun School Chambors
23 24	Power Echols	LB	5-11.5	220	Fr.	Charlotte, N.C.	Chambers
24	DeAndre Boykins	DB	5-11.25	205	Fr.	Concord, N.C.	Central Cabarrus
24	British Brooks	RB	5-10.5	210	Sr.	Gastonia, N.C.	Ashbrook
25	Kaimon Rucker	LB	6-1.25	260	So.	Hartwell, Ga.	Hart County
26	D.J. Jones	RB	5-10.5	205	So.	Fayetteville, N.C.	Pine Forest
	Trevion Stevenson	LB	6-4.5	240	Fr.	Hampton, Va.	Phoebus Doug' Latin
27	Giovanni Biggers	DB	6-1	200	Jr.	Woodbridge, Va.	Boys' Latin
28	Tymir Brown	DB	5-10.25	180	Fr.	Jacksonville, N.C.	Jacksonville
28	Cyrus Rogers	WR	5-11	170	Fr.	Raleigh, N.C.	Rolesville Bailing Carlings
29	Storm Duck	DB	6-0.5	205	So.	Boiling Springs, S.C.	Boiling Springs
29	Jeffrey Saturday	WR	5-10.5	175	So.	Dacula, Ga.	Hebron Christian Academy
33	Kamarro Edmonds	RB	5-11.5	230	Fr.	Havelock, N.C.	Havelock
33	Cedric Gray	LB	6-1.5	225	So.	Charlotte, N.C.	Ardrey Kell
34	Gabe Stephens	LB	6-3.75	225	Fr.	Mount Holly, N.C.	Mountain Island Charter





## **2021 NUMERICAL ROSTER**

No.	Name	Pos.	Ht.	Wt.	Yr.	Hometown	High School/Previous School
35	Carson Burgess	WR	5-11	170	Jr.	Greensboro, N.C.	Southeast Guilford
36	Jalen Brooks	LB	6-0	240	Fr.*	Knightdale, N.C.	Cardinal Gibbons
38	Val Edwards	DB	6-1.75	210	So.	Raleigh, N.C.	Ravenscroft
41	Kedrick Bingley-Jones	DL	6-4.25	305	Fr.*	Concord, N.C.	Providence Day
42	Tyrone Hopper	LB	6-4	245	Gr.	Roswell, Ga.	Roswell
43	Braden Hunter	LB	6-1	230	Fr.*	Chapel Hill, N.C.	Carrboro
44	Jeremiah Gemmel	LB	6-1	225	Sr.	Newnan, Ga.	East Coweta
45	Jake Harkleroad	LB	5-10	215	So.	Charlotte, N.C.	Myers Park
51	Wyatt Tunall	OL	6-5.25	305	So.	Chester, S.C.	Chester
51	Ray Vohasek	DL	6-2.75	300	Sr.	McHenry, Ill.	McHenry/College of Dupage
52	Jonathan Adorno	OL	6-4	305	So.	Raleigh, N.C.	Rolesville
52	Jahlil Taylor	DL	5-11.2	310	Jr.	Vienna, Ga.	Crisp County
53	Gibson Macrae	LB	6-1.5	230	Fr.	Pinehurst, N.C.	Pinecrest
55 54	Chance Carroll	OL	6-2	300	Fr.*	Mooresville, N.C.	Hough
		DL	6-0.25	300		•	-
55	Clyde Pinder Jr				So.	Seffner, Fla.	Armwood
56	Tomari Fox	DL	6-1.75	290	Jr.	Lawrenceville, Ga.	Collins Hill
57	Cayden Baker	OL	6-5.25	305	So.	Fort Myers, Fla.	Fort Myers
50	Carter Kulka	OL	6-4.75	265	Fr.	Atlanta, Ga.	Woodward Academy
51	Drew Little	DS	5-11.25	220	Jr.	Richfield, N.C.	North Stanly
61	Diego Pounds	OL	6-6.75	330	Fr.	Raleigh, N.C.	Millbrook
62	Spencer Triplett	DS	6-3	235	Fr.*	Shelby, N.C.	Shelby
63	Ed Montilus	OL	6-3.75	315	Jr.	Apopka, Fla.	Apopka
54	Malik McGowan	OL	6-3	340	Fr.*	Charlotte, N.C.	Charlotte Catholic
65	Nick Mackovic	OL	6-2.75	310	Jr.	Greensboro, N.C.	Page
56	Eli Sutton	OL	6-7.5	305	Fr.	Murfreesboro, Tenn.	Brentwood Academy
67	Trey Zimmerman	OL	6-4.75	280	Fr.*	Roswell, Ga.	Roswell
68	Brian Anderson	OL	6-2.5	305	Gr.	Montgomery, Ala.	Montgomery Catholic
69	Quiron Johnson	OL	6-1.75	315	Gr.	Reidsville, N.C.	Reidsville
70	Noland Brown	OL	6-0	290	So.	Bryson City, N.C.	Swain County
72	Asim Richards	OL	6-4.25	325	Jr.	Philadelphia, Pa.	Haverford School
73	Marcus McKethan	OL	6-6.75	335	Sr.	Barnwell, S.C.	Barnwell
74	Jordan Tucker	OL	6-6.5	340	Sr.	Roswell, Ga.	Roswell
75	Joshua Ezeudu	OL	6-4.25	325	Jr.	Lawrenceville, Ga.	Archer
76	William Barnes	OL	6-3.75	325	Jr.	Apopka, Fla.	Apopka
77	Wisdom Asaboro	OL	6-8	315	So.	Warri, Nigeria	Covenant Day
79	Hunter Shope	OL	6-1.25	290	So.	Murphy, N.C.	Murphy
30	Will Crowley	TE	5-11.50	240	So.	Winston-Salem, N.C.	R.J. Reynolds
81	John Copenhaver	TE	6-2.5	245	50. Fr.*	Roswell, Ga.	Roswell
82	Kendall Karr	TE	6-2.5	245	Fr.*	Belmont, N.C.	Stuart W. Cramer
83	Justin Olson	WR	6-2	200	So.	Huntersville, N.C.	North Mecklenburg
84	Garrett Walston	TE	6-4.25	200	50. Gr.	Wilmington, N.C.	New Hanover
35	Landon Stevens	WR	6-2	200	Fr.*	Danbury, N.C.	East Surry
85 86	Thomas Flynn	WR	6-2.75	200	Fr.	•	Providence Day
			6-2.75 6-4	205 245	Fr.*	Charlotte, N.C. Middletown, Md	Middletown
37 50	Colby Doreen Kamari Moralos	DL				Middletown, Md.	
38	Kamari Morales	TE	6-1.75	245	So.	Buck Lake, Fla.	Lincoln
39	Gray Goodwyn	WR	5-8 C F F	160	Jr.	Charlotte, N.C.	Episcopal (Va.)
90	Todd Pledger	к	6-5.5	175	Fr.	Charlotte, N.C.	Mountain Island Charter
91	Ben Kiernan	Р	5-11.75	215	Jr.	Dublin, Ireland	Wakefield
92	Cole Maynard	P	6-2	165	Fr.	Mooresville, N.C.	Hough
93	Kristian Varner	DL	6-4	300	So.	Hiram, Ga.	Hiram
94	Adam Buck	Р	6-1.5	205	Jr.	Reidsville, N.C.	Rockingham County
95	Jonathan Kim	PK	6-0	210	Jr.	Fredericksburg, Va.	Massaponax
96	Teagen Lenderink	К	6-1.5	175	Fr.	Belmont, Mich.	Brentwood Academy (Tenn.)
97	Alex Nobles	LB	6-1.75	250	Jr.	Rocky Mount, N.C.	Nash Central
98	Noah Burnette	К	5-9.25	175	Fr.*	Raleigh, N.C.	Leesville Road
98	Kevin Hester Jr.	DL	6-3.75	305	So.	Kennesaw, Ga.	North Cobb



**公**×太

## **2021 ALPHABETICAL ROSTER**

-			<u> </u>				
	Name	Pos.	Ht.	Wt.	Yr.	Hometown	High School/Previous School
52	Jonathan Adorno	OL	6-4	305	So.	Raleigh, N.C.	Rolesville
68	Brian Anderson	OL	6-2.5	305	Gr.	Montgomery, Ala.	Montgomery Catholic
77	Wisdom Asaboro	OL	6-8	315	So.	Warri, Nigeria	Covenant Day
7	Eugene Asante	LB	6-0.5	220	Jr.	Chantilly, Va.	Westfield
17	Grayson Atkins	РК	5-9	200	Gr.	Boiling Springs, S.C.	Boiling Springs/Furman
57	Cayden Baker	OL	6-5.25	305	So.	Fort Myers, Fla.	Fort Myers
14	Dontae Balfour	DB	6-1.75	180	Fr.	Starke, Fla.	Bradford
76	William Barnes	OL	6-3.75	325	Jr.	Apopka, Fla.	Apopka
27	Giovanni Biggers	DB	6-1	200	Jr.	Woodbridge, Va.	Boys' Latin
41	Kedrick Bingley-Jones	DL	6-4.25	305	Fr.*	Concord, N.C.	Providence Day
2	Gavin Blackwell	WR	5-11.5	185	Fr.	Indian Trail, N.C.	Sun Valley
14	Jefferson Boaz	QB	6-6.5	245	Fr.*	Pilot Mountain, N.C.	East Surry
24	DeAndre Boykins	DB	5-11.25	205	Fr.	Concord, N.C.	Central Cabarrus
24	British Brooks	RB	5-10.5	210	Sr.	Gastonia, N.C.	Ashbrook
36	Jalen Brooks	LB	6-0	240	Fr.*	Knightdale, N.C.	Cardinal Gibbons
1	Khafre Brown	WR	6-0	185	So.	Charlotte, N.C.	West Mecklenburg
70	Noland Brown	OL	6-0	290	So.	Bryson City, N.C.	Swain County
28	Tymir Brown	DB	5-10.25	180	Fr.	Jacksonville, N.C.	Jacksonville
94	Adam Buck	Р	6-1.5	205	Jr.	Reidsville, N.C.	Rockingham County
35	Carson Burgess	WR	5-11	170	Jr.	Greensboro, N.C.	Southeast Guilford
98	Noah Burnette	К	5-9.25	175	Fr.*	Raleigh, N.C.	Leesville Road
54	Chance Carroll	OL	6-2	300	Fr.*	Mooresville, N.C.	Hough
19	Ty Chandler	RB	6-0.25	210	Gr.	Nashville, Tenn.	Montgomery Bell Academy
2	Don Chapman	DB	6-1.25	200	Jr.	San Diego, Calif.	Lincoln
_ 17	Chris Collins	LB	6-4.5	255	Jr.	Richmond, Va.	Benedictine College Prep
0	Ja'Qurious Conley	DB	6-0.5	210	So.	Jacksonville, N.C.	Northside
81	John Copenhaver	TE	6-2.5	245	50. Fr.*	Roswell, Ga.	Roswell
15	Beau Corrales	WR	6-3	210	Sr.	Georgetown, Texas	Georgetown
13	Tylee Craft	WR	6-4.25	205	So.	Sumter, S.C.	Sumter
6	Jacolby Criswell	QB	6-0.25	205	50. So.	Morrilton, Ark.	Morrilton
80	Will Crowley	TE	5-11.5	240	50. So.	Winston-Salem, N.C.	R.J. Reynolds
11	Ranieria 'RaRa' Dillworth	LB	6-1.5	240	50. Fr.	Winston-Salem, N.C.	Glenn
87	Colby Doreen	DL	6-4	205	Fr.*	Middletown, Md.	Middletown
11	Josh Downs	WR	0-4 5-10.25	180	So.	Suwanee, Ga.	North Gwinnett
29	Storm Duck	DB	6-0.5	205	50. So.	Boiling Springs, S.C.	Boiling Springs
	Power Echols	LB	5-11.5	203			Chambers
23					Fr.	Charlotte, N.C.	
33	Kamarro Edmonds	RB	5-11.5	230	Fr.	Havelock, N.C.	Havelock
38	Val Edwards	DB	6-1.75	210	So.	Raleigh, N.C.	Ravenscroft
13	Obi Egbuna	DB	5-10	190	Jr.	Charlotte, N.C.	Charlotte Christian
10	Desmond Evans	LB	6-5.75	265	So.	Sanford, N.C.	Lee County
75	Joshua Ezeudu	OL	6-4.25	325	Jr.	Lawrenceville, Ga.	Archer
86	Thomas Flynn	WR	6-2.75	205	Fr.	Charlotte, N.C.	Providence Day
	Tomari Fox	DL	6-1.75	290	Jr.	Lawrenceville, Ga.	Collins Hill
12	Tomon Fox	LB	6-3.25	260	Gr.	Lawrenceville, Ga.	Collins Hill
44	Jeremiah Gemmel	LB	6-1	225	Sr.	Newnan, Ga.	East Coweta
89	Gray Goodwyn	WR	5-8	160	Jr.	Charlotte, N.C.	Episcopal (Va.)
12	Stephen Gosnell	WR	6-1.75	205	So.	Pilot Mountain, N.C.	East Surry
33	Cedric Gray	LB	6-1.5	225	So.	Charlotte, N.C.	Ardrey Kell
3	Antoine Green	WR	6-2	205	Sr.	Rockledge, Fla.	Rockledge
21	Elijah Green	RB	5-11.5	205	Fr.*	Roswell, Ga.	Blessed Trinity
20	Tony Grimes	DB	6-0.75	195	So.	Virginia Beach, Va.	Princess Anne
45	Jake Harkleroad	LB	5-10	215	So.	Charlotte, N.C.	Myers Park
23	Josh Henderson	RB	5-11.25	215	Jr.	Pennington, N.J.	Hun School
98	Kevin Hester Jr.	DL	6-3.75	305	So.	Kennesaw, Ga.	North Cobb
10	Christopher Holliday	DB	6-2.5	215	Fr.*	Chapel Hill, N.C.	Jordan
18							





## **2021 ALPHABETICAL ROSTER**

No	Name	Pos.	Ht.	Wt.	Yr.	Hometown	High School/Previous School
4	Caleb Hood	RB	5-11	230	Fr.	Rockingham, N.C.	Richmond Senior
42	Tyrone Hopper	LB	6-4	245	Gr.	Roswell, Ga.	Roswell
7	Sam Howell	QB	6-1.25	220	Jr.	Indian Trail, N.C.	Sun Valley
, 43	Braden Hunter	LB	6-1	230	Fr.*	Chapel Hill, N.C.	Carrboro
69	Quiron Johnson	OL	6-1.75	315	Gr.	Reidsville, N.C.	Reidsville
26	D.J. Jones	RB	5-10.5	205	So.	Fayetteville, N.C.	Pine Forest
5	J.J. Jones	WR	6-2.25	200	50. Fr.	Myrtle Beach, S.C.	Myrtle Beach
82	Kendall Karr	TE	6-2.5	245	Fr.*	Belmont, N.C.	Stuart W. Cramer
9	Cam'Ron Kelly	DB	6-1.25	245	Jr.	Chesapeake, Va.	Oscar Smith/Auburn
91	Ben Kiernan	P	5-11.75	215	Jr.	Dublin, Ireland	Wakefield
95	Jonathan Kim	PK	6-0	210	Jr.	Fredericksburg, Va.	Massaponax
50	Carter Kulka	OL	6-4.75	265	Fr.	Atlanta, Ga.	Woodward Academy
	Teagen Lenderink	K	6-1.5	175	Fr.	Belmont, Mich.	Brentwood Academy (Tenn.)
96 51	Drew Little	DS	5-11.25	220	Jr.	Richfield, N.C.	
		OL	6-2.75	310			North Stanly
55					Jr.	Greensboro, N.C.	Page
53	Gibson Macrae	LB	6-1.5	230	Fr.	Pinehurst, N.C.	Pinecrest
10	Drake Maye	QB	6-5 C 2	220	Fr.	Charlotte, N.C.	Myers Park
92	Cole Maynard	P	6-2	165	Fr.	Mooresville, N.C.	Hough
54	Malik McGowan	OL	6-3	340	Fr.*	Charlotte, N.C.	Charlotte Catholic
73	Marcus McKethan	OL	6-6.75	335	Sr.	Barnwell, S.C.	Barnwell
1	Kyler McMichael	DB	6-0.25	210	Jr.	Atlanta, Ga.	Greater Atlanta Christian
20	Brooks Miller	WR	5-11.5	180	Fr.	Duluth, Ga.	Greater Atlanta Christian
53	Ed Montilus	OL	6-3.75	315	Jr.	Apopka, Fla.	Apopka
88	Kamari Morales	TE	6-1.75	245	So.	Buck Lake, Fla.	Lincoln
4	Trey Morrison	DB	5-9.25	190	Sr.	Norcross, Ga.	Greater Atlanta Christian
8	Myles Murphy	DL	6-3.5	305	So.	Greensboro, N.C.	Dudley
21	Dontavius Nash	DB	6-1	180	Fr.	Gastonia, N.C.	Hunter Huss
.8	Bryson Nesbit	TE	6-6.25	245	Fr.	Charlotte, N.C.	South Mecklenburg
)7	Alex Nobles	LB	6-1.75	250	Jr.	Rocky Mount, N.C.	Nash Central
33	Justin Olson	WR	6-2	200	So.	Huntersville, N.C.	North Mecklenburg
8	Kobe Paysour	WR	6-1.5	180	Fr.	Kings Mountain, N.C.	Kings Mountain
55	Clyde Pinder Jr	DL	6-0.25	300	So.	Seffner, Fla.	Armwood
90	Todd Pledger	К	6-5.5	175	Fr.	Charlotte, N.C.	Mountain Island Charter
51	Diego Pounds	OL	66.75	330	Fr.	Raleigh, N.C.	Millbrook
72	Asim Richards	OL	6-4.25	325	Jr.	Philadelphia, Pa.	Haverford School
5	Jahvaree Ritzie	DL	6-4.5	285	Fr.	Kernersville, N.C.	Glenn
28	Cyrus Rogers	WR	5-11	170	Fr.	Raleigh, N.C.	Rolesville
3	Cameron Roseman-Sinclair	DB	5-11	210	Fr.*	Charlotte, N.C.	Myers Park
25	Kaimon Rucker	LB	6-1.25	260	So.	Hartwell, Ga.	Hart County
29	Jeffrey Saturday	WR	5-10.5	175	So.	Dacula, Ga.	Hebron Christian Academy
9	Hunter Shope	OL	6-1.25	290	So.	Murphy, N.C.	Murphy
6	Keeshawn Silver	DL	6-5.5	295	Fr.	Rocky Mount, N.C.	Rocky Mount
0	Emery Simmons	WR	6-0.75	190	Jr.	Parkton, N.C.	South View
4	Gabe Stephens	LB	6-3.75	225	Fr.	Mount Holly, N.C.	Mountain Island Charter
35	Landon Stevens	WR	6-2	200	Fr.*	Danbury, N.C.	East Surry
26	Trevion Stevenson	LB	6-4.5	240	Fr.	Hampton, Va.	Phoebus
66	Eli Sutton	OL	6-7.5	305	Fr.	Murfreesboro, Tenn.	Brentwood Academy
.6	Russell Tabor	QB	6-2.5	205	Fr.	Charlotte, N.C.	Charlotte Country Day
52	Jahlil Taylor	DL	5-11.2	310	Jr.	Vienna, Ga.	Crisp County
52	Spencer Triplett	DS	6-3	235	Fr.*	Shelby, N.C.	Shelby
'4	Jordan Tucker	OL	6-6.5	340	Sr.	Roswell, Ga.	Roswell
4 51	Wyatt Tunall	OL	6-5.25	305	So.	Chester, S.C.	Chester
)3 )3	Kristian Varner	DL	6-4	303	30. So.	Hiram, Ga.	Hiram
	Ray Vohasek	DL	6-4 6-2.75	300	50. Sr.	McHenry, Ill.	McHenry/College of Dupage
51 24	•	TE	6-2.75 6-4.25	300 245		••	
34	Garrett Walston				Gr. Fr.*	Wilmington, N.C.	New Hanover
19	Ethan West	LB	6-2.75	245		Richmond, Va.	Cosby
67	Trey Zimmerman	OL	6-4.75	280	Fr.*	Roswell, Ga.	Roswell



**公**×太

## THE LAST TIME...

#### The Last Time A Tar Heel ...

RUSHING

rushed for 300 yards: 338 at Duke, 2020 rushed for 400 yards: 432 vs. Ohio University, 1993 rushed for 500 yards: 554 at Miami, 2020 had less than 25 rushes: 22 at Virginia, 2018 had more than 50 rushes: 55 at Miami, 2020 had less than 50 yards rushing: 17 vs. Louisville, 2017 had less than 100 yards rushing: 90 vs. Texas A&M, 2020 (Orange Bowl) rushed for six touchdowns: 6 at Miami, 2020

#### PASSING

attempted less than 10 passes: 9 vs. Southern California, 1993 attempted 40 passes: 45 vs. Wake Forest, 2020 attempted 50 passes: 51 at Georgia Tech, 2019 completed less than five passes: 4 vs. Ohio University, 1993; 4 vs. San Diego State, 1998 (Las Vegas Bowl) completed 25 passes: 26 vs. Syracuse, 2020 completed 30 passes: 32 vs. Wake Forest, 2020 had less than 50 yards passing: 46 vs. Virginia, 2017 passed for 300 yards: 309 vs. Western Carolina, 2020 passed for 400 yards: 443 at Virginia, 2020 passed for 500 yards: 550 vs. Wake Forest, 2020 (UNC record)

#### TOTAL OFFENSE

had less than 100 yards of total offense: 73 vs. Florida State, 1997 had less than 200 yards of total offense: 172 at Virginia Tech, 2017 had 500 yards of total offense: 540 vs. Western Carolina, 2020 had 600 yards of total offense: 656 vs. Virginia Tech, 2020 had 700 yards of total offense: 778 at Miami, 2020 ran 90 plays in a game: 97 at Georgia Tech, 2019

#### SCORING

shut out its opponent: Idaho, 66-0, 2012 scored 50 points: 59 vs. Wake Forest, 2020 scored 60 points: 62 at Miami, 2020 scored 80 points: 80 vs. Old Dominion, 2013 (UNC record) scored four touchdowns in a quarter: 4 vs. Wake Forest, 2020

#### MISCELLANEOUS

had less than 10 first downs: 8 vs. Virginia Tech, 2016 had 30 first downs: 31 at Miami, 2020 was not penalized: vs. Wake Forest, 1969 was penalized 10 times: 10 vs. Virginia Tech (87 yards), 2020 accumulated 100 yards of penalties: 115 at Duke, 2018 trailed after three quarters, but rallied to win: Trailed Wake Forest at home, 45-31, but rallied to win with four Q4 touchdowns, 59-53, in 2020 came from 10 points behind on the road to win: Trailed at Georgia Tech, 21-0, and rallied to win 38-31, in 2015 came from 10 points behind on at a neutral-site game to win: Trailed South Carolina as the home team at Bank of America Stadium 20-9 but rallied to win 24-20 in 2019 had possession time of 40 minutes: 41:19 at Miami, 2020 had a 90-yard drive: 99 for a touchdown vs. NC State, 2020 had two 90-yard drives: 98 for a touchdown and 95 for a touchdown on back-to-back

drives vs. South Carolina, 2019

#### SPECIAL TEAMS

did not punt: at Miami, 2020 punted 10 times: 10 at Wake Forest, 2019 recovered an onside kick: vs. Virginia Tech, 2020 recovered two onside kicks: vs. Rutgers, 2014

#### TURNOVERS

had nine turnovers: vs. Miami (Ohio), 2002 had six turnovers: at Miami, 2018 had four turnovers: at California, 2018 lost six fumbles: vs. Miami (Ohio), 2002 threw five interceptions: 5 at Clemson, 1995 did not fumble: vs. Texas A&M, 2020 (Orange Bowl) did not fumble and the opponent did not fumble: vs. Texas A&M, 2020 (Orange Bowl) had back-to-back games without a fumble: at Duke, vs. Wake Forest, vs. Notre Dame, 2020

#### The Last Time A Tar Heel ...

#### RUSHING

had 25 carries in a game: 27 by Giovani Bernard vs. Maryland, 2012 had 30 carries in a game: 30 by Giovani Bernard vs. Duke, 2011 ran for 100 yards: 101 by Javonte Williams vs. Wake Forest, 2020 ran for 150 yards: 151 by Javonte Williams at Duke, 2020 ran for 200 yards: 236 by Javonte Williams at Miami, 2020 ran for 300 yards: 308 by Michael Carter at Miami, 2020 had a 50-yard scoring run: 65 by Michael Carter at Miami, 2020 had a 50-yard scoring run: 65 by Javonte Williams at Miami, 2020 had a 75-yard scoring run: 84 by Dazz Newsome at Duke, 2018 had an 80-yard scoring run: 84 by Dazz Newsome at Duke, 2018 ran for three touchdowns: 3 by Javonte Williams at Miami, 2020 ran for four touchdowns: 4 by Leon Johnson vs. UTEP, 1993 had two players gain 100 yards rushing: Michael Carter (308) and Javonte Williams (236) at Miami, 2020 had two players gain 200 yards rushing: Michael Carter (308) and Javonte Williams (236) at

Miami, 2020 quarterback rushed for 100 yards: 101 by Marquise Williams vs. Miami, 2015

wide receiver rushed for 100 yards: 106 by Brandon Tate vs. McNeese State, 2008 rushed and passed for 100 yards: Marquise Williams vs. Miami, 2015 (105 passing, 101 rushing)

attempted 40 passes: 43 by Sam Howell at Pittsburgh, 2019 attempted 45 passes: 45 by Sam Howell vs. Wake Forest, 2020 attempted 50 passes: 51 by Sam Howell at Georgia Tech, 2019 completed 25 passes: 25 by Sam Howell vs. Syracuse, 2020 completed 30 passes: 32 by Sam Howell vs. Wake Forest, 2020 (38 is UNC's record) passed for 300 yards: 374 by Sam Howell at Florida State passed for 400 yards: 443 by Sam Howell at Virginia, 2020 passed for 500 yards: 550 by Sam Howell vs. Wake Forest, 2020 threw three scoring passes: 3 by Sam Howell vs. Texas A&M, 2020 (Orange Bowl) threw four scoring passes: 4 by Sam Howell at Virginia, 2020 threw five scoring passes: 5 by Sam Howell at Virginia Tech, 2019 threw six scoring passes: 6 by Sam Howell vs. Wake Forest, 2020 (UNC record) player threw a 75-yard TD pass: 75 by Sam Howell to Josh Downs vs. Texas A&M, 2020 quarterback came off the bench to lead team to win: Cameron Sexton at Miami, 2008, replaced starter Mike Paulus had 50 plays, running and passing: 52 by Sam Howell vs. Wake Forest, 2020 (45 pass attempts, 7 rushes) had 60 plays, running and passing: 60 by Nathan Elliott vs. Miami, 2017 (39 pass attempts, 21 rushes) a non-quarterback completed a pass: Rontavius Groves to Sam Howell (1-yard TD) at Miami, 2020 a non-quarterback threw a touchdown pass: Rontavius Groves to Sam Howell (1-yard TD) at Miami, 2020 a non-guarterback threw a touchdown pass to a guarterback: Rontavius Groves to Sam Howell (1-yard TD) at Miami, 2020 RECEIVING caught 10 passes: 10 by Dazz Newsome vs. Wake Forest, 2020 caught 15 passes: 16 by Ryan Switzer vs. Pittsburgh, 2016 had 100 yards receiving: 105 by Dyami Brown vs. NC State, 2020 had 150 yards receiving: 167 by Dyami Brown at Miami, 2020 had 200 yards receiving: 240 by Dyami Brown at Virginia, 2020 had two players gain 100 yards receiving: Dazz Newsome (189) & Dyami Brown (163) vs. Wake Forest, 2020 caught three touchdown passes: 3 by Dyami Brown at Virginia, 2020 caught four touchdown passes: 4 by Chesley Borders at Arizona State, 2002 (UNC record) caught three touchdown passes in a quarter: 3 by Hakeem Nicks vs. Boston College, 2nd quarter, 2008 TOTAL OFFENSE/SCORING had 300 yards of total offense: 328 by Sam Howell vs. Western Carolina, 2020 had 400 yards of total offense: 418 by Sam Howell at Virginia, 2020 had 500 yards of total offense: 571 by Sam Howell vs. Wake Forest, 2020 scored three touchdowns: 3 by Javonte Williams at Miami, 2020 scored four touchdowns: 4 by Javonte Williams at Duke, 2020 scored three touchdowns of 25 yards or more: 3 by Dyami Brown vs. Virginia, 2019 accounted for five touchdowns: 7 by Sam Howell vs. Wake Forest, 2020 scored a touchdown in the final minute of regulation to win: Bug Howard, 2-yard pass from Mitch Trubisky, vs. Pittsburgh, 2016 ran for a touchdown, caught a touchdown, and threw a touchdown pass in the same game: Marquise Williams at Notre Dame, 2014 SPECIAL TEAMS returned a kickoff for a touchdown: Anthony Ratliff-Williams, 98 yards at Pittsburgh, 2017 returned the opening kickoff for a touchdown: Anthony Ratliff-Williams, 98 yards at Pittsburgh, 2017 returned a punt for a touchdown: Dazz Newsome at Syracuse, 75 yards, 2018 returned two punts for touchdowns: Ryan Switzer at Pittsburgh, 65 yards and 61 yards, 2013 returned an interception for a touchdown: Storm Duck for 20 yards vs. Temple, 2019 (Military Bowl) blocked a punt: Bug Howard at Virginia Tech, 2015 blocked 2 punts in a game: Bruce Carter vs. Connecticut, 2008 blocked 3 punts in a game: Bruce Carter vs. Connecticut, 2008 blocked a punt for a touchdown: Bruce Carter blocked a Desi Cullen punt and Matt Merletti recovered the ball in the end zone for a touchdown vs. Connecticut, 2008 blocked a field goal: Xach Gill vs. Miami, 2019 blocked an extra point attempt: Tomon Fox vs. Western Carolina, 2020 had a 60-yard punt: 62 by Ben Kiernan vs. Notre Dame, 2020 had a 70-yard punt: 76 by Tommy Hibbard vs. Boston College, 2013

had an 80-yard punt: 83 by Scott McAlister at Georgia Tech, 1989 kicked a 50-yard field goal: Grayson Atkins, 51 yards, at Virginia, 2020 kicked six field goals: 6 by Josh McGee vs. Duke, 1999 kicked a game-winning field goal: Nick Weiler, 54 yards, at Florida State, 2016

scored a two-point conversion: Sam Howell pass to Garrett Walston at Wake Forest, 2019 returned a blocked extra point for two points: Lionell Green vs. Wake Forest, 2003 (only time it has happened in school history)

#### DEFENSE

returned a two-point conversion: Trey Morrison vs. Boston College, 2020 returned a fumble for a touchdown: Malik Carney for 20 yards vs. Georgia Tech, 2018 recovered a fumble in the end zone for a touchdown: Jason Brown vs. Texas, 2002 offensive lineman scored a touchdown: Jason Brown vs. Texas, 2002 had two interceptions: Myles Wolfolk vs. South Carolina, 2019 had three interceptions: Kendrick Burney vs. Miami, 2009

had two interceptions in the fourth quarter: Myles Wolfolk vs. South Carolina, 2019 defensive lineman scored a touchdown: tackle Cam Thomas returned a fumble 20 yards for

a touchdown at Boston College, 2009 had 20 or more tackles: 22 by Cole Holcomb vs. Georgia Tech, 2018

had three sacks: Tomon Fox vs. Miami, 2019

had four sacks: Julius Peppers vs. Virginia, 2000 scored a safety: sack by Kareem Martin & Brandon Ellerbe in the end zone vs. Cincinnati forced a fumble, recorded a sack and intercepted a pass in the same game: Dominique Ross vs. Duke, 2019

caught a touchdown, threw a touchdown and retuned a kickoff for a touchdown in the same game: Anthony Ratliff-Williams at Pittsburgh, 2017





## THE LAST TIME...

#### The Last Time The Opponents ...

#### RUSHING

rushed for 300 yards: 461 by Georgia Tech, 2018 rushed for 400 yards: 461 by Georgia Tech, 2018 rushed for 500 yards: 645 by Baylor, 2015 rushed for 600 yards: 645 by Baylor, 2015 attempted 60 rushes: 60 by Virginia Tech, 2019 had less than 25 rushes: 19 by NC State, 2020 had less than 50 yards rushing: 34 by NC State, 2020 had less than 100 yards rushing: 75 at Miami, 2020 rushed for five touchdowns: 5 by Texas A&M, 2020 (Orange Bowl)

#### PASSING

attempted less than 10 passes: 2 by Georgia Tech, 2018 attempted 40 passes: 45 by Wake Forest, 2020 attempted 50 passes: 56 by Boston College, 2020 completed less than five passes: 2 by Georgia Tech, 2018 completed 25 passes: 29 by Wake Forest, 2020 completed 30 passes: 37 by Boston College, 2020 had less than 50 yards passing: 27 by The Citadel, 2016 passed for 300 yards: 358 by NC State, 2020 passed for 400 yards: 429 by Wake Forest, 2020

#### TOTAL OFFENSE

had less than 100 yards of total offense: 91 by Clemson, 1996 had less than 200 yards of total offense: 189 by Idaho, 2012 had less than 300 yards of total offense: 239 by Miami, 2020 had 500 yards of total offense: 517 by Virginia, 2019 had 600 yards of total offense: 606 by Wake Forest, 2020 had 700 yards of total offense: 705 by Louisville, 2017 ran 90 plays: 91 by Wake Forest, 2020 ran 90 plays: 102 by Baylor, 2015 (record against UNC) ran 100 plays: 102 by Baylor, 2015 (record against UNC)

#### SCORING

shut out UNC: NC State, 13-0, 2011 scored 50 points: 53 by Wake Forest, 2020 scored 60 points: 70 by East Carolina, 2014 (Record against UNC) scored four touchdowns in a quarter: 4 by East Carolina (2nd), 2014

#### MISCELLANEOUS

had less than 10 first downs: 9 by Idaho, 2012; 9 by Virginia Tech, 2006 had 30 first downs: 35 by Louisville, 2017 was not penalized: NC State, 1987 was penalized 10 times: 12 by Florida State (89 yards), 2020 accumulated 100 yards of penalties: 110 by Boston College, 2020

#### SPECIAL TEAMS

did not punt: Baylor, 2015 punted 10 times: 10 by Western Carolina, 2017

#### TURNOVERS

had five turnovers: 5 by Georgia Tech, 2018 had six turnovers: 6 by Liberty, 20014 had seven turnovers: 7 by Pittsburgh, 1979 lost five fumbles: 5 by Virginia, 1972 threw five interceptions: 5 by Virginia, 2010 did not fumble: by Texas A&M, 2020 (Orange Bowl) trailed after three quarters, but rallied to win: Virginia Tech was down 24-21 heading into the fourth and won the game in 60T with a two-point conversion, 2019 had possession time of 40 minutes: 42:25 by The Citadel, 2016

#### The Last Time An Opponent ..

#### RUSHING

had 25 carries in a game: 27 by Reggie Gallaspy of NC State, 2018 had 30 carries in a game: 32 by Nick Chubb of Georgia, 2016 had 35 carries in a game: 35 by Vintavious Cooper of East Carolina, 2013 ran for 100 yards: 140 by Devon Achane of Texas A&M, 2020 (Orange Bowl) ran for 150 yards: 186 by Daniel Jones of Duke, 2018 ran for 200 yards: 227 by Nick Chubb of Georgia, 2016

had a 50-yard scoring run: 76 by Devon Achane of Texas A&M, 2020 (Orange Bowl) had a 50-yard non-scoring run: 54 by La'Damian Webb of Florida State, 2020 had a 75-yard scoring run: 76 by Devon Achane of Texas A&M, 2020 (Orange Bowl) had a 80-yard scoring run: 80 by Johnny Jefferson of Baylor, 2015 had an 90-yard scoring run: 90 by Duke Johnson of Miami 2014 ran for four touchdowns: 5 by Reggie Gallaspy of NC State), 2018 ran for five touchdowns: 5 by Reggie Gallaspy of NC State), 2018

two players gained 100 yards rushing: 109 by La'Damian Webb & 107 by Jordan Travis of Florida State, 2020

quarterback rushed for 100 yards: 107 by Jordan Travis of Florida State, 2020 rushed and passed for 100 yards: Jordan Travis of Florida State (107 rushing, 191 passing), 2020

#### PASSING

attempted 40 passes: 45 by Sam Hartman of Wake Forest, 2020 attempted 50 passes: 56 by Phil Jurkovec of Boston College, 2020 completed 25 passes: 25 by Kenny Pickett of Pittsburgh, 2019 completed 30 passes: 37 by Phil Jurkovec of Boston College, 2020 completed 40 passes: 41 by Dominique Davis of East Carolina, 2011 passed for 300 yards: 313 by Phil Jurkovec of Boston College, 2020 passed for 400 yards: 429 by Sam Hartman of Wake Forest, 2020 threw three scoring passes: 3 by Brennan Armstrong of Virginia, 2020 threw four scoring passes: 4 by Sam Hartman of Wake Forest, 2020 threw five scoring passes: 6 by Deshaun Watson of Clemson, 2014 threw six scoring passes: 6 by Deshaun Watson of Clemson, 2014 player threw a 75-yard TD pass: 76 yards by D'Eriq King to Brevin Jordan of Miami, 2020 had 50 plays, running and passing: 58 by Sam Hartman of Wake Forest (13 rushing, 45 passing), 2020

had 60 plays, running and passing: 63 by Bryce Perkins of Virginia (24 rushing, 39 passing), 2019

#### RECEIVING

caught 10 passes: 12 by Jaquarii Roberson of Wake Forest, 2020
had 100 yards receiving: 125 by Ainias Smith of Texas A&M, 2020 (Orange Bowl)
had 150 yards receiving: 167 by Jaquarii Roberson & 170 by Dovane Greene of Wake Forest, 2020
had 200 yards receiving: 217 by Jerricho Cotchery at NC State, 2003
had two players gain 100 yards receiving: Jaquarri Roberson (167) & Dovane Green (170)
of Wake Forest, 2020

caught three touchdown passes: 3 by Tielor Robinson of Duke, 2006

#### TOTAL OFFENSE/SCORING

had 300 yards of total offense: 313 by Phil Jurkovec of Boston College, 2020 had 400 yards of total offense: 431 by Sam Hartman of Wake Forest, 2020 had 500 yards of total offense: 547 by Daniel Jones of Duke, 2018 scored four touchdowns: 5 by Reggie Gallaspy of NC State (5 rushing, 0 passing), 2018 accounted for five touchdowns: 5 by Sam Hartman of Wake Forest, 2020 scored a two-point conversion: Quincy Patterson II of Virginia Tech, 2019

#### SPECIAL TEAMS

returned a kickoff for a touchdown: Isaiah Harper of Old Dominion, 100 yards, 2017 returned a punt for a touchdown: Greg Stroman, 91 yards, Virginia Tech, 2017 blocked a punt: Ja'Khi Douglas of Florida State, 2020 blocked a punt for a touchdown: Alphonso Smith of Wake Forest blocked David Wooldridge's punt and returned it 16 yards for a touchdown, 2006 blocked a field goal: Luke Tenuta of Virginia Tech, 2019 blocked a field goal for a touchdown: Artie Burns of Miami blocked a Thomas Moore field goal attempt and Ladarius Gunter returned it 67 yards for a touchdown, 2013 had a 60-yard punt: 62 by Trenton Gill of NC State, 2020 had a 70-yard punt: 77 by Durant Brooks of Georgia Tech, 2007 kicked a 50-yard field goal: 50 by Bubba Baxa of Miami, 2019 kicked four field goals: 4 by Will Horton of Western Carolina, 2018 kicked five field goals: 5 by Chris Hazley of Virginia Tech, 2010

#### DEFENSE

returned an interception for a TD: Joshua Kaindoh, 25 yards, Florida State, 2020 returned a fumble for a touchdown: Nigel Manns, 42 yards, Western Carolina, 2020 recovered a fumble in the end zone for a touchdown: Bryan Ray at Wake Forest (recovered a fumble by Ronald Curry), 2000 had two interceptions: 2 by Jaylin Hawkins of California, 2018 scored a safety: Jay Hayes of Notre Dame, 2017





## **2020 INDIVIDUAL GAME-BY-GAME STATISTICS**

lame	SU	BC	VT	FSU	NCST	UVA	DUKE	WF	ND	WCU	MIAMI	TEXAS A&M
					2/21/0		3/20/0			3/4/0	1/1/0	15/53/0
arter	7/78/0	16/121/0	17/214/2	17/65/0	17/106/1	9/64/0	17/85/1	16/64/0	8/57/0	8/73/3	24/308/2	
011115							'	'				1/-3/0
chacison					5/27/0		1/0/0			4/16/0	1/8/0	6/15/0
lowell	6/12/0	11/-1/0	3/19/0	10/0/0	8/12/1	11/-25/0	7/35/1	7/21/1	11/2/1	2/41/0	4/5/1	12/25/0
ireen	3/10/0									6/43/0	1/2/0	
ones	2/7/0						4/27/0			5/31/1		
lewsome			1/6/1							1/15/0		
uder	1/2/0						1/7/0			2/-12/0		
Williams	14/57/3	11/57/1	20/169/2	18/119/1	19/160/3	13/54/1	12/151/3	13/101/1	11/28/0	3/8/1	23/236/3	
riswell					2/7/0		2/13/0			4/12/0	1/-6/0	
EAM	1/-1/0	1/-1/0	2/-0/0		2/-7/0			2/-4/0				
aver		T RUSHING YA 2020	ARDS	Caree			2020	ON & CAREER,	LONGEST RU	Career		
rooks		21 vs. NC State	۵		tern Carolina	2018	14 at	Duke			tern Carolina,	2018
. Brown			C	2 vs. Clems		, 2010		Durke		2 vs. Clems		2010
arter		308 at Miami		308 at Mia			65 at	Miami		65 at Mian		
owns		-3 vs. Texas Al	ъм		s A&M, 2020			Texas A&M			A&M, 2020	
roves			~~~	27 vs. NC S				. chus notivi			Carolina, 201	9
enderson		27 vs. NC State	٩	98 vs. Mer			16 vs	NC State		35 vs. Mer		-
owell		35 at Duke	~	53 vs. Tem				vice (at BC & vs	W/F)	24 vs. Tem		
reen		43 vs. Westeri	1 Carolina		tern Carlina,	2020		Western Carol			tern Carolina,	2020
ones		31 vs. Westeri			tern Carolina,			Western Carol			tern Carolina,	
ewsome		15 vs. Westeri		84 at Duke		, 2020		Western Carol		84 at Duke		2020
uder		7 at Duke			rgia Tech, 201	18	7 at D				Forest, 2019	
Williams		236 at Miami		236 at Mia				Miami		65 at Mian		
riswell		7 vs. NC State		7 vs. NC St			7 at D			7 at Duke,		
					, 2020		,			, at built,		
						ndowns-Long P	lay)					
pponent	How			uder		Criswell		Boaz		Groves		TEAM
yracuse		4-2/295-1-38		-1-0/8-0-8								
oston College		6-1/225-2-41	-									
'irginia Tech		3-0/257-3-43	-	-								
lorida State		6-1/374-4-40	-	-								
IC State		9-0/252-1-32	-	-								
'irginia		8-0/443-4-76	-									
		7-1/235-3-51		-		1-1-0/0-0-0						
Vake Forest	32-4	5-1/550-6-75	-									
Vake Forest Notre Dame	32-4 17-2	5-1/550-6-75 7-0/211-1-51	-	-				  1 1 0/2 0 2				
Vake Forest lotre Dame Vestern Caroli	32-4 17-2 ina 20-2	5-1/550-6-75 7-0/211-1-51 3-0/287-2-32	- 1	-2-0/3-0-3		  2-3-1/16-0-11		1-1-0/3-0-3				
Vake Forest Iotre Dame Vestern Caroli ⁄Iiami	32-4 17-2 ina 20-2 14-1	5-1/550-6-75 7-0/211-1-51 3-0/287-2-32 9-0/223-1-87		- -2-0/3-0-3 -				1-1-0/3-0-3 		 1-1-0/1-1-1		
Vake Forest lotre Dame Vestern Caroli 1iami	32-4 17-2 ina 20-2 14-1	5-1/550-6-75 7-0/211-1-51 3-0/287-2-32	- 1	- -2-0/3-0-3 -		 2-3-1/16-0-11  		1-1-0/3-0-3				  
Vake Forest lotre Dame Vestern Caroli Iiami exas A&M EASON & CAR	32-4 17-2 20-2 14-1 18-3 REER, MOS	5-1/550-6-75 7-0/211-1-51 3-0/287-2-32 9-0/223-1-87 1-1/234-3-75 <b>T PASSING YA</b>	1	- -2-0/3-0-3 -				1-1-0/3-0-3 	LONGEST PA	 1-1-0/1-1-1 		  
Vake Forest lotre Dame Vestern Caroli Iiami exas A&M EASON & CAR layer	32-4 17-2 20-2 14-1 18-3 REER, MOS	5-1/550-6-75 7-0/211-1-51 3-0/287-2-32 9-0/223-1-87 1-1/234-3-75 T PASSING YA 2020		- -2-0/3-0-3 - - <b>Ca</b> l	reer		2020	1-1-0/3-0-3   DN & CAREER,		 1-1-0/1-1-1  SS Career		
Vake Forest lotre Dame Vestern Caroli Aliami exas A&M EASON & CAR Iayer iriswell	32-4 17-2 ina 20-2 14-1 18-3 REER, MOS	5-1/550-6-75 7-0/211-1-51 3-0/287-2-32 9-0/223-1-87 1-1/234-3-75 T PASSING YA 2020 16 vs. Western	RDS	- -2-0/3-0-3 - - - <b>Ca</b> i 16	r <b>eer</b> vs. Western (	  Carolina, 2020	2020 11 vs.	1-1-0/3-0-3   <b>DN &amp; CAREER,</b> Western Carol	lina	 1-1-0/1-1-1  SS <u>Career</u> 11 vs. Weste	rn Carolina, 20	
Vake Forest Jotre Dame Vestern Caroli Jiami Texas A&M EASON & CAR Player Criswell Boaz	32-4 17-2 ina 20-2 14-1 18-3 REER, MOS	5-1/550-6-75 7-0/211-1-51 3-0/287-2-32 9-0/223-1-87 1-1/234-3-75 T PASSING YA 2020	RDS		r <b>eer</b> vs. Western ( s. Western Ca	  Carolina, 2020 arolina, 2020	2020 11 vs. 3 vs. V	1-1-0/3-0-3   DN & CAREER,	lina	 1-1-0/1-1-1  SS <u>Career</u> 11 vs. Wester 3 vs. Wester	n Carolina, 20	
Vake Forest Jotre Dame Vestern Caroli Jiami exas A&M EASON & CAR Player Criswell Joaz D. Brown	32-4 17-2 14-1 18-3 REER, MOS	5-1/550-6-75 7-0/211-1-51 3-0/287-2-32 9-0/223-1-87 1-1/234-3-75 <b>T PASSING YA</b> 2020 16 vs. Western 16 vs. Western	RDS	- -2-0/3-0-3 - - - - - - - - - - - - - - - - -	r <b>eer</b> vs. Western ( s. Western Ca vs. Miami, 20	  Carolina, 2020 arolina, 2020 119	2020 11 vs. 3 vs. V	1-1-0/3-0-3   DN & CAREER, Western Carolin Western Carolin	lina	 1-1-0/1-1-1  SS <u>Career</u> 11 vs. Wester 3 vs. Wester 18 vs. Miam	n Carolina, 20 i, 2019	
Vake Forest lotre Dame Vestern Caroli diami exas A&M EASON & CAR layer iriswell ioaz b. Brown iroves	32-4 17-2 20-2 14-1 18-3 REER, MOS	5-1/550-6-75 7-0/211-1-51 3-0/287-2-32 9-0/223-1-87 1-1/234-3-75 <b>T PASSING YA</b> 2020 16 vs. Western 3 vs. Western  1 at Miami	RDS		r <b>eer</b> vs. Western ( s. Western Ca vs. Miami, 20 s. Temple, 20	  Carolina, 2020 arolina, 2020 19 19	2020 11 vs. 3 vs. v  1 at N	1-1-0/3-0-3   DN & CAREER, Western Carolin Western Carolin Miami	lina	 1-1-0/1-1-1  SS <u>Career</u> 11 vs. Wester 3 vs. Wester 18 vs. Miam 2 vs. Temple	n Carolina, 20 i, 2019 , 2019	
Vake Forest lotre Dame Vestern Caroli diami exas A&M EASON & CAR layer riswell oaz b. Brown iroves lowell	32-4 17-2 20-2 14-1 18-3 REER, MOS	5-1/550-6-75 7-0/211-1-51 3-0/287-2-32 9-0/223-1-87 1-1/234-3-75 <b>T PASSING YA</b> 2020 16 vs. Western 3 vs. Western  1 at Miami 550 vs. Wake	RDS Carolina Carolina Forest	- -2-0/3-0-3 - - - - - - - - - - - - - - - - -	reer vs. Western ( s. Western ( vs. Miami, 20 s. Temple, 20 0 vs. Wake Fo	  Carolina, 2020 arolina, 2020 19 19 rest, 2020	2020 11 vs. 3 vs. v  1 at N 87 at	1-1-0/3-0-3   DN & CAREER, Western Carolin Western Carolin Miami	lina	 1-1-0/1-1-1  SS <u>Career</u> 11 vs. Wester 3 vs. Wester 18 vs. Miam 2 vs. Temple 87 at Miami	n Carolina, 20 i, 2019 , 2019 , 2020	
/ake Forest otre Dame /estern Caroli liami exas A&M EASON & CAR ayer riswell oaz . Brown roves owell	32-4 17-2 20-2 14-1 18-3 REER, MOS	5-1/550-6-75 7-0/211-1-51 3-0/287-2-32 9-0/223-1-87 1-1/234-3-75 <b>T PASSING YA</b> 2020 16 vs. Western 3 vs. Western  1 at Miami	RDS Carolina Carolina Forest	- -2-0/3-0-3 - - - - - - - - - - - - - - - - -	r <b>eer</b> vs. Western ( s. Western Ca vs. Miami, 20 s. Temple, 20	  Carolina, 2020 arolina, 2020 19 19 rest, 2020	2020 11 vs. 3 vs. v  1 at N 87 at	1-1-0/3-0-3   DN & CAREER, Western Carolin Western Carolin Miami	lina	 1-1-0/1-1-1  SS <u>Career</u> 11 vs. Wester 3 vs. Wester 18 vs. Miam 2 vs. Temple 87 at Miami	n Carolina, 20 i, 2019 , 2019	
/ake Forest otre Dame /estern Caroli liami exas A&M EASON & CAR layer riswell oaz . Brown roves owell uder	32-4 17-2 20-2 14-1 18-3 REER, MOS	5-1/550-6-75 7-0/211-1-51 3-0/287-2-32 9-0/223-1-87 1-1/234-3-75 <b>T PASSING YA</b> 2020 16 vs. Western 3 vs. Western 4 at Miami 550 vs. Wake 8 vs. Syracuse	RDS r Carolina Carolina Forest	-2-0/3-0-3 	reer vs. Western ( s. Western ( vs. Miami, 20 s. Temple, 20 0 vs. Wake Fo	  Carolina, 2020 arolina, 2020 19 19 rest, 2020	2020 11 vs. 3 vs. v  1 at N 87 at	1-1-0/3-0-3   DN & CAREER, Western Carolin Western Carolin Miami	lina	 1-1-0/1-1-1  SS <u>Career</u> 11 vs. Wester 3 vs. Wester 18 vs. Miam 2 vs. Temple 87 at Miami	n Carolina, 20 i, 2019 , 2019 , 2020	
Vake Forest lotre Dame Vestern Caroli ilami exas A&M EASON & CAR layer riswell oaz b. Brown iroves lowell uder ECELVING GAI	32-4 17-2 20-2 14-1 18-3 REER, MOS	5-1/550-6-75 7-0/211-1-51 3-0/287-2-32 9-0/223-1-87 1-1/234-3-75 <b>T PASSING YA</b> 2020 16 vs. Western 3 vs. Western 4 at Miami 550 vs. Wake 8 vs. Syracuse	RDS r Carolina Carolina Forest	-2-0/3-0-3 	reer vs. Western ( s. Western ( vs. Miami, 20 s. Temple, 20 0 vs. Wake Fo	  Carolina, 2020 arolina, 2020 19 19 rest, 2020	2020 11 vs. 3 vs. v  1 at N 87 at	1-1-0/3-0-3   DN & CAREER, Western Carolin Western Carolin Miami	lina	 1-1-0/1-1-1  SS <u>Career</u> 11 vs. Wester 3 vs. Wester 18 vs. Miam 2 vs. Temple 87 at Miami	n Carolina, 20 i, 2019 , 2019 , 2020	
Vake Forest Jotre Dame Vestern Caroli Aiami iexas A&M EASON & CAR layer iriswell Joaz D. Brown Groves Jowell tuder ECELVING GAI Jame	32-4 17-2 14-1 18-3 REER, MOS ME-BY-GA	5-1/550-6-75 7-0/211-1-51 3-0/287-2-32 9-0/223-1-87 1-1/234-3-75 <b>T PASSING YA</b> 2020 16 vs. Western 3 vs. Western 3 vs. Western  1 at Miami 550 vs. Wake 8 vs. Syracuse <b>ME (Receptio</b> )	RDS n Carolina Carolina Forest	-2-0/3-0-3 	reer vs. Western ( s. Western Ca vs. Miami, 2C s. Temple, 20 O vs. Wake Fo vs. Georgia T		2020 11 vs. 3 vs. v  1 at N 87 at 8 vs. s	1-1-0/3-0-3   DN & CAREER, Western Carolin Western Carolin Miami Miami Syracuse	lina na	 1-1-0/1-1-1  SS Career 11 vs. Wester 18 vs. Miam 2 vs. Temple 87 at Miami 44 vs. Georg	n Carolina, 20 i, 2019 , 2019 2020 ia Tech, 2018	20
Vake Forest Jotre Dame Vestern Caroli Jiami exas A&M EASON & CAR layer Triswell ioaz D. Brown Browes Iowell Juder SECELVING GAI Jame D. Brown	32-4 17-2 ina 20-2 14-1 18-3 REER, MOS ME-BY-GAI SU	5-1/550-6-75 7-0/211-1-51 3-0/287-2-32 9-0/223-1-87 1-1/234-3-75 <b>T PASSING YA</b> 2020 16 vs. Western 	RDS n Carolina Carolina Forest Forest VT	-2-0/3-0-3 -2-0/3-0-3 	reer vs. Western Ca vs. Miami, 2C s. Temple, 20 0 vs. Wake Fo vs. Georgia T <u>NCST</u> 7/105/0		2020 11 vs. 3 vs. V  1 at N 87 at 8 vs. S	1-1-0/3-0-3   DN & CAREER, Western Carolin Miami Miami Syracuse WF	ND 	 1-1-0/1-1-1  SS Career 11 vs. Wester 18 vs. Miam 2 vs. Temple 87 at Miami 44 vs. Georg WCU	n Carolina, 20 i, 2019 , 2019 . 2020 ia Tech, 2018 <u>MIAMI</u> 4/167/0 	20 TEXAS A&M
Vake Forest lotre Dame Vestern Caroli diami exas A&M EASON & CAR layer riswell oaz b. Brown ECELVING GAI lame b. Brown Brown	32-4 17-2 10-2 14-1 18-3 REER, MOS ME-BY-GAI SU 6/94/0	5-1/550-6-75 7-0/211-1-51 3-0/287-2-32 9-0/223-1-87 1-1/234-3-75 <b>T PASSING YA</b> 2020 16 vs. Western 3 vs. Western  1 at Miami 550 vs. Wake 8 vs. Syracuse <b>ME (Reception</b> <b>BC</b> 4/60/0	RDS n Carolina Carolina Forest hs/Yards/To VT 3/86/2	-2-0/3-0-3 	reer vs. Western C s. Western C vs. Miami, 20 s. Temple, 20 O vs. Wake Fo vs. Georgia T NCST 7/105/0		2020 11 vs. 3 vs. v  1 at N 87 at 8 vs. s DUKE 2/25/0	1-1-0/3-0-3   DN & CAREER, Western Caroli Western Caroli Miami Miami Syracuse WF 8/163/2	lina na <b>ND</b> 4/84/0	 1-1-0/1-1-1  SS Career 11 vs. Wester 18 vs. Miam 2 vs. Temple 87 at Miami 44 vs. Georg WCU 2/19/0	n Carolina, 20 i, 2019 , 2019 . 2020 ia Tech, 2018 <u>MIAMI</u> 4/167/0 	20 TEXAS A&M
Vake Forest lotre Dame Vestern Caroli diami exas A&M EASON & CAR layer riswell oaz b. Brown b. Brown eCELVING GAL lame b. Brown arter	32-4 17-2 17-2 14-1 18-3 REER, MOS ME-BY-GAI SU 6/94/0 3/35/0	5-1/550-6-75 7-0/211-1-51 3-0/287-2-32 9-0/223-1-87 1-1/234-3-75 <b>T PASSING YA</b> 2020 16 vs. Western 3 vs. Western 4 thiami 550 vs. Wake 8 vs. Syracuse <b>ME (Reception</b> <b>BC</b> 4/60/0 2/35/1	RDS n Carolina Carolina Forest hs/Yards/To VT 3/86/2 1/10/0	-2-0/3-0-3 -2-0/3-0-3 	reer vs. Western Ca vs. Miami, 2C s. Temple, 20 0 vs. Wake Fo vs. Georgia T <u>NCST</u> 7/105/0		2020 11 vs. 3 vs. \  1 at N 87 at 8 vs. \ DUKE 2/25/0 1/16/0	1-1-0/3-0-3   DN & CAREER, Western Caroli Western Caroli Miami Miami Syracuse WF 8/163/2 3/87/0	ND 	 1-1-0/1-1-1  SS Career 11 vs. Wester 18 vs. Miami 2 vs. Temple 87 at Miami 44 vs. Georg WCU 2/19/0 1/24/0	n Carolina, 20 i, 2019 , 2019 2020 ia Tech, 2018 <u>MIAMI</u> 4/167/0	20 TEXAS A&M
Vake Forest otre Dame Vestern Carolia liami exas A&M EASON & CAR layer riswell oaz . Brown roves owell uder ECEIVING GAI lame . Brown . Brown arter hestnut orrales	32-4 17-2 14-1 18-3 REER, MOS ME-BY-GAI 5/94/0 3/35/0 6/60/0  5/47/0	5-1/550-6-75 7-0/211-1-51 3-0/287-2-32 9-0/223-1-87 1-1/234-3-75 <b>T PASSING YA</b> 2020 16 vs. Western 3 vs. Western 3 vs. Western 4 thiami 550 vs. Wake 8 vs. Syracuse <b>ME (Reception</b> <b>BC</b> 4/60/0 2/35/1 1/6/0	RDS n Carolina Carolina Carolina Forest NS/Yards/To VT 3/86/2 1/10/0 1/15/0	-2-0/3-0-3 -2-0/3-0-3 	reer vs. Western Ca vs. Miami, 20 s. Temple, 20 0 vs. Wake Fo vs. Georgia T <u>NCST</u> 7/105/0  2/32/0		2020 11 vs. 3 vs. //  1 at N 87 at 8 vs. // DUKE 2/25/0 1/16/0 3/46/1	1-1-0/3-0-3   DN & CAREER, Western Carolin Miami Miami Syracuse WF 8/163/2 3/87/0 4/55/1	ND 4/84/0  1/23/0	 1-1-0/1-1-1  SS Career 11 vs. Wester 18 vs. Miam 2 vs. Temple 87 at Miami 44 vs. Georg WCU 2/19/0 1/24/0 1/6/0	n Carolina, 20 i, 2019 , 2019 2020 ia Tech, 2018 <u>MIAMI</u> 4/167/0  2/9/0	20 TEXAS A&M  2/40/0    
/ake Forest otre Dame //estern Caroli liami exas A&M EASON & CAR layer riswell oaz . Brown roves owell uder ECELIVING GAI ame . Brown . Brown arter hestnut orrales	32-4 17-2 17-2 14-1 18-3 REER, MOS ME-BY-GAI SU 6/94/0 3/35/0 6/60/0 -	5-1/550-6-75 7-0/211-1-51 3-0/287-2-32 9-0/223-1-87 1-1/234-3-75 <b>T PASSING YA</b> 2020 16 vs. Western 3 vs. Western 4 sv. Western 1 at Miami 550 vs. Wake 8 vs. Syracuse <b>ME (Reception</b> <b>BC</b> 4/60/0 2/35/1 1/6/0 	RDS n Carolina Carolina Forest S/Yards/To VT 3/86/2 1/10/0 1/15/0 	-2-0/3-0-3 -2-0/3-0-3 	reer vs. Western C s. Western C vs. Miami, 20 s. Temple, 20 0 vs. Wake Fo vs. Georgia T NCST 7/105/0  2/32/0 		2020 11 vs. 3 vs. //  1 at N 87 at 8 vs. // DUKE 2/25/0 1/16/0 3/46/1	1-1-0/3-0-3   DN & CAREER, Western Carolin Miami Miami Syracuse WF 8/163/2 3/87/0 4/55/1 	ND 4/84/0  1/23/0 	 1-1-0/1-1-1  SS Career 11 vs. Wester 3 vs. Wester 18 vs. Miam 2 vs. Temple 87 at Miami 44 vs. Georg WCU 2/19/0 1/24/0 1/6/0 1/3/0	n Carolina, 20 j, 2019 2020 ia Tech, 2018 MIAMI 4/167/0  2/9/0 	20 <b>TEXAS A&amp;M</b>  2/40/0  
Vake Forest otre Dame Vestern Caroli itami exas A&M EASON & CAR layer riswell oaz . Brown roves owell uder ECEIVING GAI lame . Brown arter hestnut orrales owns	32-4 17-2 14-1 18-3 REER, MOS ME-BY-GAI 5/94/0 3/35/0 6/60/0  5/47/0	5-1/550-6-75 7-0/211-1-51 3-0/287-2-32 9-0/223-1-87 1-1/234-3-75 <b>T PASSING YA</b> 2020 16 vs. Western 3 vs. Western  1 at Miami 550 vs. Wake 8 vs. Syracuse <b>WE (Reception</b> <b>BC</b> 4/60/0 2/35/1 1/6/0  2/35/0	RDS Carolina Carolina Forest S/Yards/To VT 3/86/2 1/10/0 1/15/0  2/15/0	-2-0/3-0-3 -2-0/3-0-3 	reer vs. Western C vs. Miami, 20 s. Temple, 20 0 vs. Wake Fo vs. Georgia T NCST 7/105/0  2/32/0 		2020 11 vs. 3 vs. v  1 at N 87 at 8 vs. s DUKE 2/25/0 1/16/0 3/46/1  	1-1-0/3-0-3   DN & CAREER, Western Carolin Miami Miami Syracuse WF 8/163/2 3/87/0 4/55/1  	ND 4/84/0  1/23/0  	 1-1-0/1-1-1  SS Career 11 vs. Wester 18 vs. Miama 2 vs. Temple 87 at Miami 44 vs. Georg WCU 2/19/0 1/24/0 1/6/0 1/3/0 	n Carolina, 20 ; 2019 2020 ia Tech, 2018 <u>MIAMI</u> 4/167/0  2/9/0  	20 TEXAS A&M  2/40/0    
Jake Forest otre Dame Vestern Caroli liami exas A&M EASON & CAR layer riswell oaz . Brown roves owell uder ECEIVING GAI ame . Brown . Brown . Brown arter hestnut orrales owns reen	32-4 17-2 17-2 14-1 18-3 REER, MOS ME-BY-GAI SU 6/94/0 3/35/0 6/60/0 	5-1/550-6-75 7-0/211-1-51 3-0/287-2-32 9-0/223-1-87 1-1/234-3-75 <b>T PASSING YA</b> 2020 16 vs. Western 3 vs. Western 550 vs. Wake 8 vs. Syracuse <b>ME (Reception</b> <b>BC</b> 4/60/0 2/35/1 1/6/0  2/35/0 	RDS n Carolina Carolina Carolina Forest Forest 1/10/0 1/15/0  2/15/0 	-2-0/3-0-3 -2-0/3-0-3 	reer vs. Western Ca s. Western Ca vs. Miami, 20 s. Temple, 20 D vs. Wake Fo vs. Georgia T NCST 7/105/0  2/32/0  1/17/1		2020 11 vs. 3 vs. <sup>1</sup>  1 at N 87 at 8 vs. <sup>2</sup> DUKE 2/25/0 1/16/0 3/46/1  	1-1-0/3-0-3   DN & CAREER, Western Carolin Miami Miami Syracuse WF 8/163/2 3/87/0 4/55/1   	ND 4/84/0  1/23/0  1/10/0	 1-1-0/1-1-1  SS Career 11 vs. Wester 3 vs. Wester 18 vs. Miam 2 vs. Temple 87 at Miami 44 vs. Georg WCU 2/19/0 1/24/0 1/6/0 1/3/0 	n Carolina, 20 ; 2019 2020 ia Tech, 2018 MIAMI 4/167/0  2/9/0     	20 TEXAS A&M     4/91/2
Vake Forest otre Dame Vestern Caroli fiami exas A&M EASON & CAR layer riswell oaz . Brown roves owell uder ECEIVING GAI ame . Brown arter hestnut orrales owns reen roves	32-4 17-2 17-2 14-1 18-3 REER, MOS ME-BY-GAI SU 6/94/0 3/35/0 6/60/0  5/47/0 1/1/0 	5-1/550-6-75 7-0/211-1-51 3-0/287-2-32 9-0/223-1-87 1-1/234-3-75 <b>T PASSING YA</b> 2020 16 vs. Western 3 vs. Western 3 vs. Western 4 at Miami 550 vs. Wake 8 vs. Syracuse <b>ME (Reception</b> <b>BC</b> 4/60/0 2/35/1 1/6/0  2/35/0  	RDS n Carolina Carolina Carolina Forest NS/Yards/To VT 3/86/2 1/10/0 1/15/0  2/15/0  	-2-0/3-0-3 -2-0/3-0-3 	reer vs. Western G s. Western C s. Temple, 20 vs. Wake Fo vs. Georgia T <u>NCST</u> 7/105/0  2/32/0  1/17/1 		2020 11 vs. 3 vs. 1  1 at N 87 at 8 vs. 5 DUKE 2/25/0 1/16/0 3/46/1   	1-1-0/3-0-3   DN & CAREER, Western Carolin Miami Miami Syracuse WF 8/163/2 3/87/0 4/55/1   	ND 4/84/0  1/23/0  1/10/0 	 1-1-0/1-1-1  SS Career 11 vs. Wester 3 vs. Wester 18 vs. Miam 2 vs. Temple 87 at Miami 44 vs. Georg WCU 2/19/0 1/24/0 1/3/0   1/22/1	n Carolina, 20 ; 2019 ; 2020 ia Tech, 2018 MIAMI 4/167/0  2/9/0  2/15/0	20 <b>TEXAS A&amp;M</b>  2/40/0    4/91/2 1/1/0
Vake Forest otre Dame Vestern Carolia liami exas A&M EASON & CAR layer riswell oaz . Brown roves owell uder ECEIVING GAI lame . Brown . Brown arter hestnut orrales owns reen roves enderson	32-4 17-2 17-2 14-1 18-3 <b>REER, MOS</b> <b>ME-BY-GAI</b> <b>SU</b> 6/94/0 3/35/0 6/60/0 5/47/0 1/1/0  5/47/0	5-1/550-6-75 7-0/211-1-51 3-0/287-2-32 9-0/223-1-87 1-1/234-3-75 <b>T PASSING YA</b> 2020 16 vs. Western 3 vs. Western 3 vs. Western 4 sv. Syracuse <b>ME (Reception</b> <b>BC</b> 4/60/0 2/35/1 1/6/0  2/35/0  1/13/0	RDS a Carolina Carolina Carolina Forest Forest 3/86/2 1/10/0 1/15/0  2/15/0    	-2-0/3-0-3 -2-0/3-0-3 	reer vs. Western C: vs. Miami, 20 s. Temple, 20 0 vs. Wake Fo vs. Georgia T <u>NCST</u> 7/105/0  2/32/0  1/17/1 		2020 11 vs. 3 vs. V  1 at N 87 at 8 vs. S DUKE 2/25/0 1/16/0 3/46/1    	1-1-0/3-0-3   DN & CAREER, Western Carolin Miami Miami Syracuse WF 8/163/2 3/87/0 4/55/1    	ND 4/84/0  1/23/0   1/10/0   	 1-1-0/1-1-1  SS Career 11 vs. Wester 3 vs. Wester 18 vs. Miam 2 vs. Temple 87 at Miam 44 vs. Georg WCU 2/19/0 1/24/0 1/22/1 3/28/0	n Carolina, 20 ; 2019 ; 2019 2020 ia Tech, 2018 4/167/0  2/9/0   2/15/0 	20 <b>TEXAS A&amp;M</b>  2/40/0   4/91/2 1/1/0 
Vake Forest lotre Dame Vestern Caroli Aliami exas A&M EASON & CAR layer riswell oaz b. Brown iroves lowell uder ECEIVING GAI lame b. Brown arter hestnut orrales iowns ireen iroves lenderson iowell	32-4 17-2 17-2 14-1 18-3 <b>REER, MOS</b> <b>ME-BY-GAI</b> <b>SU</b> 6/94/0 3/35/0 6/60/0  5/47/0 1/1/0  1/8/0	5-1/550-6-75 7-0/211-1-51 3-0/287-23 9-0/223-1-87 1-1/234-3-75 <b>T PASSING YA</b> 2020 16 vs. Western 3 vs. Western 550 vs. Wake 8 vs. Syracuse <b>ME (Reception</b> <b>BC</b> 4/60/0 2/35/1 1/6/0  2/35/0  1/13/0 	RDS n Carolina Carolina Carolina Forest Forest 1/10/0 1/15/0  2/15/0   	-2-0/3-0-3 -2-0/3-0-3 	reer vs. Western C s. Western C s. Temple, 20 0 vs. Wake Fo vs. Georgia T NCST 7/105/0  2/32/0  1/17/1   1/17/1 		2020 11 vs. 3 vs. V  1 at N 87 at 8 vs. S DUKE 2/25/0 1/16/0 3/46/1    1/0/0	1-1-0/3-0-3   DN & CAREER, Western Carolin Miami Miami Syracuse WF 8/163/2 3/87/0 4/55/1    	ND 4/84/0  1/23/0  1/10/0            	 1-1-0/1-1-1  SS Career 11 vs. Wester 18 vs. Miam 2 vs. Temple 87 at Miami 44 vs. Georg WCU 2/19/0 1/24/0 1/6/0 1/3/0  1/22/1 3/28/0 	n Carolina, 20 i, 2019 2020 ia Tech, 2018 <b>MIAMI</b> 4/167/0  2/9/0  2/15/0    	20 TEXAS A&M  2/40/0   4/91/2 1/1/0  1/2/0
Vake Forest Jotre Dame Vestern Caroli Aliami exas A&M EASON & CAR layer riswell ooaz D. Brown iroves lowell uder CECEIVING GAI lame D. Brown arter hestnut iorrales yowns ireen iroves lenderson lowell arr	32-4 17-2 17-2 14-1 18-3 REER, MOS 6/84/0 3/35/0 6/94/0 3/35/0 6/60/0  5/47/0 1/4/0  1/8/0 	5-1/550-6-75 7-0/211-1-51 3-0/287-2-32 9-0/223-1-87 1-1/234-3-75 <b>T PASSING YA</b> 2020 16 vs. Western  1 at Miami 550 vs. Wake 8 vs. Syracuse <b>ME (Reception</b> <b>BC</b> 4/60/0 2/35/1 1/6/0  2/35/0  1/13/0  	RDS Carolina Carolina Carolina Forest 5/Yards/To VT 3/86/2 1/10/0 1/15/0  2/15/0     	-2-0/3-0-3 -2-0/3-0-3 	reer vs. Western C s. Western C s. Temple, 20 vs. Wake Fo vs. Georgia T NCST 7/105/0  2/32/0  1/17/1     		2020 11 vs. 3 vs. V  1 at N 87 at 8 vs. S DUKE 2/25/0 1/16/0 3/46/1   1/0/0   1/0/0	1-1-0/3-0-3   DN & CAREER, Western Carolin Miami Miami Syracuse WF 8/163/2 3/87/0 4/55/1      	ND +/84/0  1/23/0  1/10/0       	 1-1-0/1-1-1  SS Career 11 vs. Wester 18 vs. Miam 2 vs. Temple 87 at Miami 44 vs. Georg WCU 2/19/0 1/24/0 1/6/0 1/3/0  1/22/1 3/28/0 	n Carolina, 20 i, 2019 2020 ia Tech, 2018 MIAMI 4/167/0  2/9/0  2/15/0  1/1/1	20 <b>TEXAS A&amp;M</b>  2/40/0   4/91/2 1/1/0  1/2/0 
Vake Forest lotre Dame Vestern Caroli liami exas A&M EASON & CAR layer triswell ioaz bowell iowell uder ECELIVING GAI lame bestnut iorrales iowns ireves lenderson lowell arr Aorales	32-4 17-2 17-2 14-1 18-3 REER, MOS 6/84/0 3/35/0 6/94/0 3/35/0 6/60/0  5/47/0 1/4/0  1/8/0 	5-1/550-6-75 7-0/211-1-51 3-0/287-2-32 9-0/223-1-87 1-1/234-3-75 <b>T PASSING YA</b> 2020 16 vs. Western 3 vs. Western  1 at Miami 550 vs. Wake 8 vs. Syracuse <b>ME (Reception</b> <b>BC</b> 4/60/0 2/35/1 1/6/0  2/35/0  1/13/0   1/13/0 	RDS a Carolina Carolina Carolina Forest 5/Yards/To VT 3/86/2 1/10/0 1/15/0  2/15/0      	-2-0/3-0-3 -2-0/3-0-3 	reer vs. Western C: vs. Miami, 20 s. Temple, 20 0 vs. Wake Fo vs. Georgia T <u>NCST</u> 7/105/0  2/32/0  1/17/1     		2020 11 vs. 3 vs. V  1 at N 87 at 8 vs. S DUKE 2/25/0 1/16/0 3/46/1   1/0/0   1/0/0	1-1-0/3-0-3   DN & CAREER, Western Carolin Miami Miami Syracuse WF 8/163/2 3/87/0 4/55/1          	Ina na 4/84/0  1/23/0  1/10/0   1/10/0       	 1-1-0/1-1-1  SS Career 11 vs. Wester 3 vs. Wester 18 vs. Miam 2 vs. Temple 87 at Miami 44 vs. Georg WCU 2/19/0 1/24/0 1/24/0 1/24/0 1/24/0 1/3/0   1/22/1 3/28/0  1/3/0	n Carolina, 20 ; 2019 ; 2019 2020 ia Tech, 2018 MIAMI 4/167/0   2/19/0  2/15/0  1/1/1 	20 TEXAS A&M  2/40/0   4/91/2 1/1/0  1/2/0          -
D. Brown K. Brown Carter Chestnut Corrales Downs Green Groves Henderson Howell Karr Morales	32-4 17-2 14-1 18-3 <b>XEER, MOS</b> <b>ME-BY-GAI</b> <b>SU</b> 6/94/0 3/35/0 6/60/0  5/47/0 1/1/0  1/8/0  	5-1/550-6-75 7-0/211-1-51 3-0/287-23 9-0/223-1-87 1-1/234-3-75 <b>T PASSING YA</b> 2020 16 vs. Western 3 vs. Western 50 vs. Wake 8 vs. Syracuse <b>ME (Reception</b> <b>BC</b> 4/60/0 2/35/1 1/6/0  2/35/0  1/13/0    	RDS n Carolina Carolina Carolina Forest 50 VT 3/86/2 1/10/0 1/15/0  2/15/0       	-2-0/3-0-3 -2-0/3-0-3 16 3 v 18 2 v 555 80 uchdowns) FSU 4/56/1 1/14/0 2/5/0  4/141/1        	reer vs. Western C vs. Miami, 20 s. Temple, 20 D vs. Wake Fo vs. Georgia T NCST 7/105/0  2/32/0  1/17/1  1/17/1    		2020 11 vs. 3 vs. 1  1 at N 87 at 8 vs. 5 DUKE 2/25/0 1/16/0 3/46/1   1/0/0   	1-1-0/3-0-3   DN & CAREER, Western Carolin Miami Miami Syracuse WF 8/163/2 3/87/0 4/55/1          -	ND 4/84/0  1/23/0  1/10/0             	 1-1-0/1-1-1  SS Career 11 vs. Wester 18 vs. Miam 2 vs. Temple 87 at Miami 44 vs. Georg WCU 2/19/0 1/24/0 1/3/0  1/3/0 1/1/0	n Carolina, 20 ; 2019 ; 2019 2020 ia Tech, 2018 MIAMI 4/167/0  2/9/0  2/15/0  1/1/1  1/5/1	20 <b>TEXAS A&amp;M</b>  2/40/0   4/91/2 1/1/0  1/2/0          -
Nake Forest Notre Dame Western Caroli Viami Fexas A&M SEASON & CAR Player Triswell Joacz D. Brown Groves Howell Luder RECEIVING GAI Vame D. Brown C. Brown C. Brown C. Brown C. Brown C. Brown Sireen Chestnut Corrales Sireen Groves Henderson Howell Karr Morales Kewsome Jimmons	32-4 17-2 14-1 18-3 <b>XEER, MOS</b> <b>ME-BY-GAI</b> <b>SU</b> 6/94/0 3/35/0 6/60/0  5/47/0 1/1/0  1/8/0  	5-1/550-6-75 7-0/211-1-51 3-0/287-2-32 9-0/223-1-87 1-1/234-3-75 <b>T PASSING YA</b> 2020 16 vs. Western 550 vs. Western 1 at Miami 550 vs. Wake 8 vs. Syracuse <b>ME (Reception</b> <b>BC</b> 4/60/0 2/35/1 1/6/0  2/35/0   1/13/0   1/6/0	RDS a Carolina Carolina Carolina Forest Forest 7/3/86/2 1/10/0 1/15/0  2/15/0      7/69/1	-2-0/3-0-3 -2-0/3-0-3 	reer vs. Western G s. Western C vs. Miami, 2C s. Temple, 20 vs. Wake Fo vs. Georgia T <b>NCST</b> 7/105/0  2/32/0  1/17/1    1/17/1    1/14/0		2020 11 vs. 3 vs. <sup>4</sup>  1 at N 87 at 8 vs. <sup>5</sup> DUKE 2/25/0 1/16/0 3/46/1   1/0/0  6/57/1	1-1-0/3-0-3 	ND 4/84/0  1/23/0  1/10/0        6/64/0	 1-1-0/1-1-1  SS Career 11 vs. Wester 3 vs. Wester 18 vs. Miam 2 vs. Temple 87 at Miami 44 vs. Georg WCU 2/19/0 1/24/0 1/6/0 1/3/0  1/22/1 3/28/0  1/3/0 1/11/0 6/82/1	n Carolina, 20 ; 2019 2020 ia Tech, 2018 MIAMI 4/167/0  2/9/0  2/15/0  1/1/1  1/5/1 2/15/0	20 TEXAS A&M    4/91/2 1/1/0  1/2/0   6/98/1
Vake Forest Jotre Dame Vestern Caroli Jiami "exas A&M EASON & CAR Player Triswell 30az 30az 30az 30az 30az 30az 30az 30az	32-4 17-2 17-2 14-1 18-3 REER, MOS SU 6/94/0 3/35/0 6/60/0 5/47/0 1/1/0  5/47/0 1/1/0  2/25/0 	5-1/550-6-75 7-0/211-1-51 3-0/287-2-32 9-0/223-1-87 1-1/234-3-75 <b>T PASSING YA</b> 2020 16 vs. Western 3 vs. Western 1 at Miami 550 vs. Wake 8 vs. Syracuse <b>ME (Reception</b> <b>BC</b> 4/60/0 2/35/1 1/6/0   1/13/0   1/6/0 	RDS Carolina Carolina Carolina Forest 5/Yards/To VT 3/86/2 1/10/0 1/15/0  2/15/0          -	-2-0/3-0-3 -2-0/3-0-3 	reer vs. Western G vs. Miami, 20 s. Temple, 20 vs. Wake Fo Vs. Georgia T <b>NCST</b> 7/105/0  2/32/0  1/17/1   1/17/1   1/14/0 5/38/0		2020 11 vs. 3 vs. v  1 at N 87 at 8 vs. s DUKE 2/25/0 1/16/0 3/46/1    1/0/0     6/57/1 2/67/0	1-1-0/3-0-3   DN & CAREER, Western Carolin Miami Miami Syracuse WF 8/163/2 3/87/0 4/55/1          10/189/2 1/4/0	ND 4/84/0  1/23/0  1/10/0    5 6/64/0 2/11/1	 1-1-0/1-1-1  SS Career 11 vs. Wester 18 vs. Miam 2 vs. Temple 87 at Miami 44 vs. Georg WCU 2/19/0 1/24/0 1/3/0  1/22/1 3/28/0  1/3/0 1/1/0 6/82/1 2/33/0	n Carolina, 20 ; 2019 ; 2020 ia Tech, 2018 MIAMI 4/167/0  2/9/0  2/15/0  1/1/1  1/5/1 2/15/0 	20 TEXAS A&M  2/40/0   4/91/2 1/1/0  1/2/0    6/98/1 

#### SEASON & CAREER, MOST RECEIVING YARDS

Player	2020	Career	2020	Career
D. Brown	240 at Virginia	240 at Virginia, 2020	87 at Miami	87 at Miami, 2020
K. Brown	87 vs. Wake Forest	87 vs. Wake Forest, 2020	76 at Virginia	76 at Virginia, 2020
Carter	60 vs. Syracuse	60 vs. Syracuse, 2020	46 vs. Wake Forest	46 vs. Wake Forest, 2020
Chestnut	3 vs. Western Carolina	3 vs. Western Carolina, 2020	3 vs. Western Carolina	3 vs. Western Carolina, 2020
Corrales	141 at Florida State	141 at Florida State, 2020	40 at Florida State	44 vs. Western Carolina, 2017
Downs	91 vs. Texas A&M	91 vs. Texas A&M	75 vs. Texas A&M	75 vs. Texas A&M
Green	15 at Miami	68 at Virginia Tech, 2019	10 at Miami	68 at Virginia Tech, 2019
Groves	28 vs. Western Carolina	77 vs. Western Carolina, 2018	17 vs. Western Carolina	54 vs. Western Carolina, 2018
Henderson	8 vs. Syracuse	8 vs. Syracuse, 2020	8 vs. Syracuse	8 vs. Syracuse, 2020
Howell	1 at Miami	18 vs. Miami, 2019	1 at Miami	18 vs. Miami, 2019
Karr	3 vs. Western Carolina	3 vs. Western Carolina, 2020	3 vs. Western Carolina	3 vs. Western Carolina, 2020
Morales	11 vs. Western Carolina	11 vs. Western Carolina, 2020	11 vs. Western Carolina	11 vs. Western Carolina, 2020
Newsome	189 vs. Wake Forest	189 vs. Wake Forest, 2020	75 vs. Wake Forest	75 vs. Wake Forest, 2020
Simmons	67 at Duke	67 at Duke, 2020	51 at Duke	51 at Duke, 2020
Walston	54 at Florida State	54 at Florida State, 2020	33 at Florida State	33 at Florida State, 2020
J. Williams	67 at Florida State	67 at Florida State, 2020	41 at Boston College	41 at Boston College, 2020

SEASON & CAREER, LONGEST CATCH





## **2020 TEAM GAME-BY-GAME STATISTICS**

Opponent SYRACUSE Date SEPT. 12 Location HOME		BOSTON COLLEGE OCT. 3 AWAY		VIRGINIA TECH OCT. 10 HOME		FLORIDA STATE OCT. 17 AWAY		NC STATE OCT. 24 HOME		VIRGINIA OCT. 31 AWAY		
	NC	SU	вс	NC	NC	VT	FSU	NC	NC	ST	VA	NC
Score	31	6	22	26	56	45	31	28	48	21	44	41
First Downs	23	15	22	24	31	25	16	27	34	23	28	24
by rush	7	4	5	9	18	15	11	9	19	3	15	7
by pass	14	9	14	11	12	8	5	14	13	16	9	15
by penalty	2	2	3	4	1	2	0	4	2	4	4	2
Total Offensive Plays	70	73	75	65	66	77	55	81	84	63	73	61
Total Yards Gained	463	202	353	401	656	495	432	558	578	358	418	536
Average Yards/Play	6.6	2.8	4.7	6.2	9.9	6.4	7.9	6.9	8.7	8.1	5.7	8.8
Plays Rushing	35	35	19	39	43	48	36	45	55	19	51	33
Yards Rushing	160	68	40	176	399	260	241	184	326	34	210	93
Rushing Touchdowns	3	0	0	1	5	4	2	1	5	1	3	1
Yards Passing	303	134	313	225	257	235	191	374	252	358	208	443
Pass Attempts	35	38	56	26	23	29	19	36	29	44	22	28
Pass Completions	26	16	37	14	18	15	8	20	18	27	12	23
Passes Had Intercepted	2	1	0	1	0	0	1	1	0	3	1	0
Passing Touchdowns	1	0	2	2	3	2	1	3	1	2	3	4
Kickoff Return Yards	6-390	3-186	4-195	5-325	9-589	6-362	6-383	5-310	8-520	3-190	1-12	2-44
Punt Return Yards	4-182	9-430	0-0	11	1-4	0-0	2-3	0-0	1-8	1-11	0-0	11
Punts-Average	6-93	2-33	5-21.8	3-36.3	3-63.0	4-47.3	5-17.4	4-42.8	3-38.7	4-54.8	2-42.0	0-0
Fumbles-Lost	1-1	0-0	0-0	0-0	0-0	0-0	0-0	0-0	2-0	1-1	0-0	4-2
Penalties-Yards	9-91	8-60	12-110	10-96	10-87	4-26	12-89	7-50	9-70	5-41	5-38	6-69
3rd Down Conversions	5 of 13	4 of 19	9 of 17	7 of 12	6 of 10	6 of 14	4 of 12	2 of 11	7 of 12	4 of 10	3 of 11	6 of 10
4th Down Conversions	1 of 1	0 of 1	1 of 1	0 of 0	0 of 1	1 of 2	0 of 3	0 of 0	0 of 0	1 of 2	4 of 4	1 of 1
Possession Time	32:10	27:50	31:03	28:57	27:54	32:06	26:45	33:15	39:08	20:52	34:34	25:26

Opponent Date	DUKE NOV. 7		WAKE FOREST NOV. 14		NOTRE DAME NOV. 27		WESTERN CAROLINA DEC. 5		MIAMI DEC. 12		TEXAS A&M JAN. 2	
Location	AW	/AY	но	ME	нс	DME	нс	OME	A	WAY	NEU.	ral
	DU	NC	NC	WF	NC	ND	NC	wc	UM	NC	TAMU	NC
Score	24	56	59	53	17	31	49	9	26	62	41	27
First Downs	26	30	30	30	14	25	31	13	15	31	19	18
by rush	10	16	12	12	4	8	14	8	4	22	8	6
by pass	11	13	17	16	9	12	5	16	10	7	8	9
by penalty	5	1	1	2	1	5	0	1	1	2	3	3
Total Offensive Plays	74	75	83	91	57	69	67	59	59	75	61	65
Total Yards Gained	411	573	742	606	298	478	540	253	314	778	457	324
Average Yards/Play	5.6	7.6	8.9	6.7	5.2	6.9	8.1	4.3	5.3	10.4	7.5	5.0
Plays Rushing	42	47	38	46	30	36	38	40	27	55	35	34
Yards Rushing	185	338	192	177	87	199	231	137	75	554	225	90
Rushing Touchdowns	3	5	2	3	1	3	0	5	1	6	5	0
Yards Passing	226	235	550	429	211	279	309	116	239	224	232	234
Pass Attempts	32	28	45	45	27	33	29	19	32	20	26	31
Pass Completions	18	19	32	29	17	23	24	11	18	15	16	18
Passes Had Intercepted	1	1	1	0	0	0	0	1	1	0	0	1
Passing Touchdowns	0	3	6	4	1	1	0	2	2	2	0	3
Kickoff Return Yards	4-226	9-585	10-647	8-519	4-260	5-250	8-511	3-118	3-73	0-0	0-0	0-0
Punt Return Yards	2-20	2-15	14	1-0	1-0	1-8	2-32	0-0	0-0	2-2	2-5	1-23
Punts-Average	4-43.8	2-42.5	4-44.0	6-42.5	7-50.6	5-43.0	2-41.5	5-34.2	6-48.5	0-0	5-42.0	4-43.8
Fumbles-Lost	0-0	0-0	0-0	0-0	0-0	0-0	0-0	1-42	0-0	1-0	0-0	0-0
Penalties-Yards	7-63	6-80	6-58	4-20	9-90	4-24	3-35	5-45	7-68	5-50	9-87	5-38
3rd Down Conversions	6 of 15	6 of 12	7 of 14	9 of 18	2 of 11	4 of 11	5 of 8	5 of 14	4 of 12	6 of 11	5 of 13	5 of 15
4th Down Conversions	2 of 4	4 of 4	1 of 2	0 of 1	0 of 1	0 of 0	1 of 1	0 of 2	0 of 1	2 of 2	1 of 1	1 of 3
Possession Time	29:04	30:56	31:12	28:48	24:56	35:04	28:16	31:44	19:41	40:19	32:13	27:47



**区**×人

## **2020 GAME-BY-GAME STARTERS**

#### SEPT. 12 vs. SYRACUSE

OFFENSE				
LT	Asim Richards			
LG	Ed Montilus			
С	Brian Anderson			
RG	Marcus McKethan			
RT	Jordan Tucker			
TE	Garrett Walston			
WR	Dyami Brown			
WR	Dazz Newsome			
WR	Khafre Brown			
RB	Michael Carter			
QB	Sam Howell			

#### DEFENSE

N	Raymond Vohasek			
Т	Tomari Fox			
OLB	Tomon Fox			
OLB	Tyrone Hopper			
ILB	Jeremiah Gemmel			
ILB	Chazz Surratt			
NB	Trey Morrison			
CB	Storm Duck			
FS	Don Champman			
SS	Myles Wolfolk			
CB	Kyler McMichael			

Captains: Jeremiah Gemmel. Chazz Surratt. Sam Howell. Michael Carter, British Brooks

#### **OCT. 3 at BOSTON COLLEGE**

#### OFFENSE

LT	Asim Richards		
LG	Ed Montilus		
С	Brian Anderson		
RG	Marcus McKethan		
RT	Jordan Tucker		
TE	Garrett Walston		
WR	Dyami Brown		
WR	Dazz Newsome		
WR	Khafre Brown		
RB	Michael Carter		
QB	Sam Howell		
DEFENSE			

F	Kaimon Rucker
-	Rainforr Rucker
N	Raymond Vohasek
Т	Tomari Fox
OLB	Tomon Fox
OLB	Tyrone Hopper
ILB	Jeremiah Gemmel
ILB	Chazz Surratt
CP	Storm Duck

CB	Storm Duck
FS	Trey Morrison

- SS Don Champman
- Kyler McMichael CB

Captains: Jeremiah Gemmel, Tomon Fox, Garrett Walston, Javonte Williams, Ethan West

#### OCT. 10 vs. VIRGINIA TECH

#### OFFENSE

OFFENSE				
LT	Asim Richards			
LG	Joshua Ezeudu			
С	Brian Anderson			
RG	Marcus McKethan			
RT	Jordan Tucker			
TE	Garrett Walston			
WR	Dyami Brown			
WR	Dazz Newsome			
WR	Beau Corrales			
RB	Michael Carter			
QB	Sam Howell			

Tomari Fox	
Jahlil Taylor	
Tomon Fox	
Tyrone Hopper	
Jeremiah Gemmel	
Chazz Surratt	

ILB Eugene Asante FS Trey Morrison SS Don Champman СВ Kyler McMichael

СВ Patrice Rene

#### OCT. 17 at FLORIDA STATE

#### OFFENSE

DEFENSE

F

т

OLB

OLB

ILB

ILB

OFFENSE				
LT	Asim Richards			
LG	Joshua Ezeudu			
С	Brian Anderson			
RG	Marcus McKethan			
RT	Jordan Tucker			
TE	Garrett Walston			
WR	Dyami Brown			
WR	Dazz Newsome			
WR	Beau Corrales			
RB	Michael Carter			
QB	Sam Howell			

#### DEFENSE

E	Tomari Fox
Т	Jahlil Taylor
OLB	Tomon Fox
OLB	Tyrone Hopper
ILB	Jeremiah Gemmel
ILB	Chazz Surratt
NB	Raymond Vohasek
FS	Trey Morrison
SS	Don Champman
CB	Kyler McMichael
CB	Patrice Rene

Captains: Dyami Brown, Michael Carter, Tomon Fox, Jeremiah Gemmel, Josh Henderson

#### OCT. 24 vs. NC STATE

#### OFFENSE

Е

Ν

LG	Joshua Ezeudu
LT	Ed Montilus
С	Brian Anderson
RG	Marcus McKethan
RT	Jordan Tucker
TE	Garrett Walston
RB	Michael Carter
WR	Dyami Brown
WR	Dazz Newsome
WR	Emery Simmons
QB	Sam Howell

#### DEFENSE

- Tomari Fox
- Raymond Vohasek Jahlil Taylor
- Т OLB Tomon Fox
- OLB Tyrone Hopper
- Jeremiah Gemmel ILB
- ILB Chazz Surratt FS
  - Trey Morrison
- SS Cam'Ron Kelly СВ Kyler McMichael
- CB Don Chapman

Captains: Brian Anderson, Sam Howell, Trey Morrison, Chazz Surratt, Obi Egbuna

ост.	31	at	VIRGINIA

OFFENSE				
LT	Asim Richards			
LG	Ed Montilus			
С	Brian Anderson			
RG	Marcus McKethan			
RT	Joshua Ezeudu			
TE	Garrett Walston			
RB	Michael Carter			
WR	Dyami Brown			
WR	Dazz Newsome			
WR	Emery Simmons			
QB	Sam Howell			

#### DEFENSE

DEFENSE			
E	Tomari Fox		
N	Raymond Vohasek		
OLB	Tomon Fox		
OLB	Tyrone Hopper		
ILB	Jeremiah Gemmel		
ILB	Chazz Surratt		
CB	Ladaeson Hollins		
CB	Patrice Rene		
FS	Don Chapman		
SS	Cam'Ron Kelly		
NICK	Trey Morrison		

Captains: Joshua Ezeudu, Javonte Williams, Don Chapman, Chazz Surratt, Ben Kiernan

#### NOV. 7 at DUKE

#### OFFENSE

LT	Asim Richards
LG	Ed Montilus
С	Brian Anderson
RG	Marcus McKethan
RT	Joshua Ezeudu
TE	Garrett Walston
RB	Michael Carter
WR	Dyami Brown
WR	Dazz Newsome
WR	Emery Simmons
QB	Sam Howell

#### DEFENSE

E	Tomari Fox
N	Raymond Vohasek
OLB	Tomon Fox
OLB	Tyrone Hopper
OLB	Chris Collins
ILB	Jeremiah Gemmel
ILB	Chazz Surratt
CB	Ladaeson Hollins
CB	Patrice Rene
FS	Trey Morrison
SS	Cam'Ron Kelly

Captains: Dyami Brown, Sam Howell, Chazz Surratt, Tyrone Hopper, Eugene Asante

#### NOV.14 vs. WAKE FOREST

OFFE	NSE
LT	Asim Richards
LG	Ed Montilus

С	Quiron Johnson
RG	Marcus McKethan
RT	Joshua Ezeudu
TE	Garrett Walston
RB	Michael Carter
WR	Dyami Brown
WR	Dazz Newsom
WR	Emery Simmons
QB	Sam Howell
DEFENS	Ε
E	Tomari Fox
N	Raymond Vohasek

-	Tomari Fox
N	Raymond Vohasek
OLB	Tomon Fox
DLB	Tyrone Hopper
OLB	Chris Collins
LB	Jeremiah Gemmel
LB	Chazz Surratt
СВ	Ladaeson Hollins
СВ	Patrice Rene
S	Trey Morrison
S	Cam'Ron Kelly

Captains: Joshua Ezeudu, Javonte Williams, Jeremiah Gemmel. Chazz Surratt, British Brooks

#### NOV.27 vs. NOTRE DAME

#### OFFENSE

0	-
LT	Asim Richards
LG	Joshua Ezeudu
С	Brian Anderson
RG	Marcus McKethan
RT	Jordan Tucker
RB	Javonte Williams
RB	Michael Carter
WR	Dyami Brown
WR	Dazz Newsom
WR	Emery Simmons
QB	Sam Howell
-	
DEFENS	E
	<b>E</b> Tomari Fox
DEFENS	
DEFENS E	Tomari Fox
<b>DEFENS</b> E N	Tomari Fox Raymond Vohasek
DEFENS E N OLB	Tomari Fox Raymond Vohasek Tomon Fox
DEFENS E N OLB OLB	Tomari Fox Raymond Vohasek Tomon Fox Desmond Evans
DEFENS E N OLB OLB OLB	Tomari Fox Raymond Vohasek Tomon Fox Desmond Evans Chris Collins
DEFENS E N OLB OLB ILB	Tomari Fox Raymond Vohasek Tomon Fox Desmond Evans Chris Collins Jeremiah Gemmel
DEFENS E N OLB OLB ILB ILB ILB	Tomari Fox Raymond Vohasek Tomon Fox Desmond Evans Chris Collins Jeremiah Gemmel Chazz Surratt

СВ **Tony Grimes** SS Trey Morrison

Captains: Michael Carter, Sam Howell, Tomon Fox, Jeremiah Gemmel. Trevor Collins

#### DEC. 5 vs. WESTERN CAROLINA

#### OFFENSE

- Asim Richards LT
- LG Joshua Ezeudu Brian Anderson
- С RG Marcus McKethan
- Jordan Tucker RT
- ΤE Garrett Walston
- Michael Carter RB
- Dyami Brown WR
- WR Dazz Newsom
- WR **Emery Simmons** Sam Howell

#### QB DEFENSE

- Tomari Fox
- Е Ν Raymond Vohasek
- OLB Desmond Evans
- Chris Collins OLB
- Tomon Fox OLB ILB
  - Jeremiah Gemmel
- ILB Chazz Surratt СВ Tony Grimes

FS Trev Morrison SS Don Chapman Patrice Rene

#### Captains: Seniors

S

С

Е Ν

#### DEC. 12 at MIAMI

#### OFFENSE LT Asim Richards LG Joshua Ezeudu Brian Anderson RG Marcus McKethan RT Jordan Tucker ΤE Garrett Walston RB Michael Carter WR Dyami Brown WR Dazz Newsome WR **Emery Simmons** QB Sam Howell DEFENSE Tomari Fox Raymond Vohasek OLB Desmond Evans Tomon Fox OLB OLB Tyrone Hopper ILB Jeremiah Gemmel ILB Chazz Surratt СВ Tony Grimes Trey Morrison FS , Don Chapman SS СВ Kyler McMichael

Captains: Michael Carter, Sam Howell, Jeremiah Gemmel, Chazz Surratt, Cam'Ron Kelly

#### JAN. 2 vs. TEXAS A&M

#### OFFENSE

OFFLING	L
LT	Asim Richards
LG	Joshua Ezeudu
С	Brian Anderson
RG	Marcus McKethan
RT	Jordan Tucker
TE	Garrett Walston
RB	British Brooks
WR	Antoine Green
WR	Dazz Newsome
WR	Emery Simmons
QB	Sam Howell
DEFENC	-
DEFENS	E
E	E Tomari Fox
E	Tomari Fox
E N	Tomari Fox Raymond Vohasek
e N OLB	Tomari Fox Raymond Vohasek Tomon Fox
E N OLB OLB	Tomari Fox Raymond Vohasek Tomon Fox Tyrone Hopper
E N OLB OLB ILB	Tomari Fox Raymond Vohasek Tomon Fox Tyrone Hopper Jeremiah Gemmel
E N OLB OLB ILB ILB	Tomari Fox Raymond Vohasek Tomon Fox Tyrone Hopper Jeremiah Gemmel Eugene Asante
E N OLB OLB ILB ILB NICK	Tomari Fox Raymond Vohasek Tomon Fox Tyrone Hopper Jeremiah Gemmel Eugene Asante Ja'Qurious Conley
E N OLB OLB ILB ILB NICK CB	Tomari Fox Raymond Vohasek Tomon Fox Tyrone Hopper Jeremiah Gemmel Eugene Asante Ja'Qurious Conley Tony Grimes

#### Captains:



## **2020 CAROLINA & OPPONENT LONG PLAYS**

CAROLINA LONG PLAYS Runs (12 yards or more) 65 - Michael Carter at Miami 65 - Javonte Williams at Miami 62 - Michael Carter at Niami 43 - Javonte Williams at Miami 43 - Javonte Williams at Miami 43 - Michael Carter at Syracuse 83 - Michael Carter at Virginia 38 - Michael Carter at Miami 37 - Javonte Williams at Duke 35 - Michael Carter at Boston College 33 - Javonte Williams at Duke 32 - Javonte Williams at Duke 30 - Sam Howell vs. Western Carolina CAROLINA LONG PLAYS Sawn Howell vs. Western Carolina Javonte Williams vs. Virginia Tech Michael Carter vs. Virginia Tech Javonte Williams at Florida State Javonte Williams vs. NC State Michael Carter at Duke 29 27 Michael Carter at Duke
Javonte Williams at Miami
Michael Carter vs. Wake Forest
Michael Carter vs. Notre Dame
Javonte Williams at Miami
Javonte Williams vs. NC State
Michael Carter at Boston College
Javonte Williams st. Virginia Tech
Javonte Williams at Miami
Michael Carter at Miami 25 23 23 23 Michael Carter at Miami Michael Carter at Miami Michael Carter vs. Western Carolina Michael Carter at Boston College Javonte Willaims vs. Wake Forest Michael Carter vs. Syracuse Sam Howell at Boston College 22 21 21 20 Michael Carter vs. Wake Forest Sam Howell vs. Wake Forest Javonte Williams vs. Virginia Tech Javonte Travis at Florida State Michael Carter at Miami 20 19 Michael Carter at Miami Javonte Williams at Boston College Michael Carter vs. Virginia Tech Javonte Williams at Florida State Sam Howell vs. Texas A&M Javonte Williams vs. Syracuse British Brooks vs. NC State 17 British Brooks vs. NC State
Javonte Williams vs. Jyake Forest
Javonte Williams vs. Wake Forest
British Brooks vs. Texas A&M
Michael Carter vs. Virginia Tech
Michael Carter vs. Wirginia Tech
Javonte Williams at Florida State
Michael Carter vs. NC State
Michael Carter vs. No Te Dame
Michael Carter vs. Niginia Tech
Javonte Williams vs. Virginia Tech
Javonte Williams vs. Virginia Tech
Javonte Williams vs. NC State Javonte Williams at Florida State Javonte Williams vs. NC State Michael Carter vs. NC State Dazz Newsome vs. Western Carolina Javonte Williams vs. Wake Forest Green vs. Western Carolina Javonte Williams at Miami Javonte Williams vs. Virginia Tech Javonte Williams vs. NC State Sam Howell at Duke 15 Sam Howell at Duke Javonte Williams at Duke 14 Javonte Williams at Duke
British Brooks at Duke
Michael Carter vs. Virginia Tech
Michael Carter vs. Florida State
Javonte Williams vs. NC State
Sam Howell at Duke
Sam Howell vs. Notre Dame
Sam Howell vs. Vyracuse
Javonte Williams at Boston College
Sam Howell vs. Virginia Tech
Javonte Williams vs. NC State
Michael Carter vs. NC State
Michael Carter at Duke
Michael Carter at Duke 13 12 Michael Carter at Duke D.J. Jones vs. Western Carolina 12 - Michael Carter at Miami 

- Passes (15 yards or more) 87 Sam Howell to Dyami Brown at Miami 76 Sam Howell to Khafre Brown at Virginia 75 Sam Howell to Dazz Newsom vs. Wake Forest 75 Sam Howell to Josh Downs vs. Texas A&M 65 Sam Howell to Dyami Brown vs. Wake Forest 54 Sam Howell to Dyami Brown vs. Wake Forest 51 Sam Howell to Dyami Brown vs. Wake Forest 51 Sam Howell to Dyami Brown vs. Wake Forest
- 51

- Sam Howell to Dyanii Brown vs. Wake Forest Sam Howell to Enery Simmons at Duke Sam Howell to Dyani Brown vs. Wake Forest Sam Howell to Dyami Brown at Miami Sam Howell to Dyami Brown at Virginia Sam Howell to Diarba Brown at Virginia Sam Howell to Diarba Newson vs. Wake Forest
- Sam Howell to Dazz Newsom vs. Wake Forest
- Sam Howell to Dyami Brown vs. Virginia Tech

- Sam Howell to Javonte Williams at Boston College 40 - Sam Howell to Beau Corrales at Florida State 38 - Sam Howell to Dyami Brown vs. Syracuse Sam Howell to Javonte Williams at Florida State Sam Howell to Dyami Brown vs. Virginia Tech Sam Howell to Dyami Brown vs. Virginia Tech
Sam Howell to Beau Corrales at Florida State
Sam Howell to Dyami Brown at Virginia
Sam Howell to Garrett Walston at Florida State
Sam Howell to Beau Corrales at Florida State
Sam Howell to Dyami Brown vs. Vstate
Sam Howell to Dyami Brown vs. Wake Forest
Sam Howell to Dazz Newsome at Virginia
Sam Howell to Dazz Newsome at Virginia 32 32 29 Sam Howell to Javonte Williams vs. Virginia Tech Sam Howell to Dazz Newsome at Virginia Sam Howell to Dazz Newsonne at Vriginia Sam Howell to Dazz Newsome vs. Virginia Tech Sam Howell to Dazz Newsome vs. Texas A&M Sam Howell to Dazmi Brown vs. NC State 28 Sam Howell to Dyami Brown vs. NC State Sam Howell to Dazz Newsome vs. Western Carolina Sam Howell to Khafre Brown vs. Texas A&M Sam Howell to Javonte Williams at Florida State Sam Howell to Dyami Brown at Boston College Sam Howell to Khafre Brown at Boston College Sam Howell to Khafre Brown vs. Western Carolina Sam Howell to Michael Carter vs. Syracuse Sam Howell to Dyami Brown vs. Wake Forest Sam Howell to Dyami Brown vs. Wake Forest Sam Howell to Dyami Brown vs. Syracuse 26 23 Sam Howell to Dyami Brown vs. Syracuse Sam Howell to Javonte Williams vs. Syracuse Sam Howell to Emery Simmons at Virginia Sam Howell to Michael Carter at Duke Sam Howell to Antoine Green vs. Western Carolina Sam Howell to Garrett Walston at Florida State 22 Sam Howell to Garrett Walston at Florida State Sam Howell to Dyami Brown vs. NC State Sam Howell to Dazar Newsome vs. Notre Dame Sam Howell to Dyami Brown at Virginia Sam Howell to Dyami Brown at Virginia Sam Howell to Dazar Newsome vs. Syracuse Sam Howell to Dyami Brown vs. NC State Sam Howell to Dyami Brown vs. NC State Sam Howell to Dazar Newsome vs. Wake Forest Sam Howell to Garrett Walston vs. Wake Forest Sam Howell to Josh Downs vs. NC State Sam Howell to Josh Downs vs. NC State Sam Howell to Josh Downs vs. NC State Sam Howell to Isoh Downs vs. NC State Sam Howell to Isoh Downs vs. NC State 20 17 Sam Howell to Emery Simmons at Virginia Sam Howell to Dazz Newsome vs. Western Carolina Sam Howell to Groves vs. Western Carolina Sam Howell to Emery Simmons vs. Western Carolina Sam Howell to Garrett Walston vs. Western Carolina Sam Howell to Beau Corrales vs. Syracuse Sam Howell to Garrett Walston vs. NC State Sam Howell to Garrett Walston vs. NC State Sam Howell to Dazz Newsome at Duke Sam Howell to Dazz Newsome at Duke Sam Howell to Khafre Brown at Duke Sam Howell to Emery Simmons at Duke Sam Howell to Emery Simmons at Duke Sam Howell to Dazar Newsome vs. Western Carolina Sam Howell to Dazz Newsome vs. Western Carolina Sam Howell to Javonte Williams at Boston College Sam Howell to Bazonte Williams at Boston College Sam Howell to Bazonte Williams vs. Virginia Tech Sam Howell to Javonte Williams vs. Virginia Tech Sam Howell to Garrett Walston at Virginia Sam Howell to Gazz Newsome at Duke Sam Howell to Khafre Brown vs. Wake Forest Sam Howell to Dazz Newsome at Duke Sam Howell to Marte Brown vs. Wake Forest Sam Howell to Dayami Brown vs. Western Carolina 15 15 Sam Howell to Dyami Brown vs. Western Carolina Sam Howell to Dyami Brown at Miami 15 - Sam Howell to Dazz Newsome vs. Texas A&M 

 Returns (50 or more on kickoffs, 20 or more on punts and interceptions, 10 or more on fumble returns)

 43 - Ladaeson DeAndre Hollins at Duke, interception 38 - Dazz Newsome vs. Syracuse, punt return 26 - Giovanni Biggers vs. Syracuse, interception 23 - Dazz Newsome vs. Texas A&M, punt return 22 - Dazz Newsome vs. Western Carolina, punt return

 OPPONENT LONG PLAYS Runs (12 yards or more) 76 - Devon Achane of Texas A&M 76 - Devon Achane of Texas A&M
54 - La'Damian Webb of Florida State
52 - Khalil Herbert of Virginia Tech
47 - Kyren Williams of Notre Dame
46 - Mataeo Durant of Duke
37 - Christian Beal-Smith of Wake Forest
33 - Ian Book of Notre Dame
90 - Chance Cimence of Virginia

- Shane Simpson of Virginia Mataeo Durant of Duke Jordan Travis of Florida State

- 23 Brennan Armstrong of Virginia
  22 Eli Pancol of Duke
  22 Eli Pancol of Duke
  22 Devon Achane of Texas A&M
  20 Donnavan Spencer of Western Carolina
  18 Mataeo Durant of Duke
  18 Ian Book of Notre Dame
  17 Mataeo Durant of Duke

- 18 Iah Book on Note Painle
  17 Mataeo Durant of Duke
  17 Christan Beal-Smith of Wake Forest
  16 Brennan Armstrong of Virginia
  16 Chris Tyree of Notre Dame
  16 Mikai Stanley of Western Carolina
  15 Iormy DeVito of Syracuse
  15 Jordan Travis of Elorida State

- 15 Jordan Travis of Florida State - Jordan Travis of Florida State

- La'Damian Webb of Florida State 15 - D'Eriq King of Miami
14 - Braxton Burmeister of Virginia Tech
14 - Keytaon Thomspon of Virginia
14 - Christian Beal-Smith of Wake Forest 14 - Christian Beal-Smith of Wake Fo
14 - Cam'Ron Harris of Miami
14 - Kellen Mond of Texas A&M
13 - Tommy DeVito of Syracuse
13 - Ben Skowrenek of Notre Dame
13 - Isaiah Spiller of Texas A&M
12 - David Bailey of Boston College
12 - Jardan Corbin of Florida State
12 - Grunar Holmberg of Duke - Gunnar Holmberg of Duke - Christian Beal-Smith of Wake Forest Passes (15 yards or more) 76 - D'Eriq King to Brevin Jordan of Miami 58 - Jordan Travis to Ontaria Wilson of Florida State Jordan Travis to Ontaria Wilson of Florida State
Hendon Hooker to James Mitchell of Virginia Tech
Kellen Mond to Ainias Smith of Texas A&M
Ian Book to Javon McKinley of Notre Dame
Chase Brice to Deon Jackson of Duke
Sam Hartman to Jaquarii Roberson of Wake Forest
Ian Book to Javon McKinley of Notre Dame
Ben Finley to Emeka Emezie of NC State
Sam Hartman to Jaquarii Roberson of Wake Forest
Sam Hartman to Jaquarii Roberson of Wake Forest
Sam Hartman to Jaquarii Roberson of Wake Forest /11 Jam Partman to Jaquan Roberson of Wake Polest
 Reggie Jones to Owen Cosenske of Western Carolina
 Jordan Travis to Keyshawn Helton of Florida State
 Sam Hartman to Donovan Greene of Wake Forest
 Braxton Burmeister to Tré Turner of Virginia Tech
 Jordan Travis to Preston Daniel of Florida State
 Bailey Hockman to Thayer Thomas of NC State
 Dailou Hockman to Cheiter bace Scatt of NC State 39 Bailey Hockman to Inayer Inomas of NC State
Bailey Hockman to Christopher Scott of NC State
Sam Hartman to Donovan Green of Wake Forest
Hendon Hooker to Tayvion Robinson of Virginia Tech
Jordan Travis to Warren Thompson of Florida State
Phil Jurkoveck to Hunter Long of Boston College
Kellen Mond to Ainias Smith of Texas A&M
Phil Jurkoveck to CL Lewis of Boston College
Pailou Vackman to Anthony Smith of Ve State 34 Phil Jurkoveck to CJ Lewis of Boston College
 Bailey Hockman to Anthony Smith of NC State
 Hendon Hooker to Tré Turner of Virginia Tech
 Sam Hartman to Jaquarii Roberson of Wake Forest
 Chase Brice to Darrell Harding Jr of Duke
 Sam Hartman to Taylor Morin of Wake Forest
 D'Eriq King to Brevin Jordan of Miami
 Kellen Mond to Chase Lane of Texas A&M
 Hendon Hooker to James Mitchell of Virginia Tech
 Bane Findex Lementa GNC State 29 Kellen Mond to Chase Lane of Texas A&M
Hendon Hooker to James Mitchell of Virginia Tech
Ben Finley to Emeka Emezie of NC State
Kellen Mond to Hezekiah Jones of Texas A&M
Tommy DeVito to Taj Harris of Syracuse
Phil Jurkoveck to Hunter Long of Boston College
Phil Jurkoveck to Ay Flowers of Boston College
Phil Jurkoveck to Ay Flowers of Boston College
Brennan Armstrong to Terrell Jana of Virginia
Ian Book to Ben Skowronek of Notre Dame
Tayvion Robinson to Hendon Hooker of Virginia Tech
Bailey Hockman to Porter Rooks of NC State
Sam Hartman to Kenneth Walker III of Wake Forest
D'Eriq King to Mike Harley of Miami
Brennan Armstrong to Ra'Shanu Henry of Virginia
Sam Hartman to Donovan Greene of Wake Forest
Kellen Mond to Ainias Smith of Texas A&M
Brennan Armstrong to Billy Kemp IV of Virginia
Brennan Armstrong to Billy Kemp IV of Virginia
Sam Hartman to Donovan Greene of Wake Forest
D'Eriq King to Mike Harley of Miami 17 - Sam Hartman ton Bio Tony Pojan Of Virginia
17 - Sam Hartman to Donovan Greene of Wake Forest
17 - D'Eriq King to Mike Harley of Miami
16 - Tommy DeVito to Taj Harris of Syracuse
16 - Phil Jurkoveck to Travis Levy of Boston College
16 - Phil Jurkoveck to Hunter Long of Boston College
16 - Chase Brice to Mataeo Durant of Duke
16 - Chase Brice to Mataeo Durant of Duke
16 - Ian Book to Michael Mayer of Notre Dame
15 - Tommy DeVito to Nykeim Johnson of Syracuse
15 - Phil Jurkoveck to Zay Flowers of Boston College
15 - Braxton Burmeister to Nick Gallo of Virginia Tech
15 - Ben Finely to Zonovan Knight of NC State
15 - Bailey Hockman to Porter Rooks of NC State
15 - Gunnar Holmberg to Darrell Harding Jr of Duke
15 - Sam Hartman to Nolan Groulx of Wake Forest
15 - Kellen Mond to Devon Achane of Texas A&M


# Returns (50 or more on kickoffs, 20 or more on punts and interceptions, 10 or more on fumble returns) 29 - Andre Cisco of Syracuse, interception 26 - Nykeim Johnson of Syracuse, punt return 25 - Joshua Jaindoh of Florida State, interception (TD)

- 24 Ronald Kent Jr. of Western Carolina, interception

**₩**×



## **2021 GAME RECAPS**



Carolina vs. Georgia State Sept. 11 · Kenan Stadium **Chapel Hill, N.C.** 



Carolina vs. Virginia Sept. 18 · Kenan Stadium Chapel Hill, N.C.

Syracuse	0	3	3	0	-	6
Carolina	7	0	3	21	-	31
NC - Walston 11 yd pass from Howell (Atkins kick) (10:49, 1st)						

- SU Szmyt 37 yd field goal (10:43, 2nd) SU Szmyt 24 yd field goal (8:11, 3rd)
- NC Atkins 31 yd field goal (3:18, 3rd)
- NC Williams 1 yd run (Atkins kick) (14:57, 4th) NC Williams 6 yd run (Atkins kick) (11:33, 4th) NC Williams 6 yd run (Atkins kick) (9:37, 4th)

	SU	NC
First Downs	15	23
Rushes-Yards	35-68	35-160
Passing Yards	134	303
Comp-Att-Int	16-38-1	26-35-2
Plays-Total Yards (Avg)	73-202 (2.8)	70-463 (6.6)
Punts (Avg)	9 (47.8)	4 (45.5)
Fumbles-Lost	0-0	0-0
Penalties-Yards	8-60	9-91
Time of Possession	27:50	32:10

Individual Rushing Leaders (Att-Yds-TD) Syracuse - DeVito 16-30-0, Jordan 14-26-0 Carolina - Carter 7-78-0, J. Williams 14-57-3 Individual Passing Leaders (Comp-Att-INT) Syracuse - DeVito 13-31-0 Carolina - Howell 25-34-2 Individual Receiving Leaders (No.-Yds) Syracuse - Harris 5-64, A Queeley 4-37 Carolina - D. Brown 6-94, Carter 6-60, Corrales 5-47, K. Brown 3-35, Newsome 2-25

**区**×人



## The Automated ScoreBook North Carolina Game Results (as of Jan 03, 2021) All games

Date	Opponent		Score	Overall	Conference	Time	Attend
* Sep 12, 2020	SYRACUSE	W	31-6	1-0	1-0	3:09	
* Oct 03, 2020	at Boston College	W	26-22	2-0	2-0	3:33	
* Oct 10, 2020	#19 VIRGINIA TECH	W	56-45	3-0	3-0	3:41	3535
* Oct 17, 2020	at Florida St.	L	28-31	3-1	3-1	3:43	18016
* Oct 24, 2020	#23 NC STATE	W	48-21	4-1	4-1	3:33	3535
* Oct 31, 2020	at Virginia	L	41-44	4-2	4-2	3:14	1000
* Nov 07, 2020	at Duke	W	56-24	5-2	5-2	3:25	
* Nov 14, 2020	WAKE FOREST	W	59-53	6-2	6-2	3:39	3535
* Nov 27, 2020	#2 NOTRE DAME	L	17-31	6-3	6-3	3:13	3535
Dec 05, 2020	WESTERN CAROLINA	W	49-9	7-3	6-3	2:54	3535
* Dec 12, 2020	at #10 Miami (FL)	W	62-26	8-3	7-3	3:27	12092
Jan 02, 2021	vs #5 Texas A&M	L	27-41	8-4	7-3	3:29	13737

## The Automated ScoreBook North Carolina Overall Team Statistics (as of Jan 03, 2021) All games

Team Statistics	NC	OPP
SCORING	500	353
Points Per Game	41.7	29.4
Points Off Turnovers	49	47
FIRST DOWNS	317	257
Rushing	143	103
Passing	150	123
Penalty	24	31
RUSHING YARDAGE	2830	1851
Yards gained rushing	3177	2156
Yards lost rushing	347	305
Rushing Attempts	492	434
Average Per Rush	5.8	4.3
Average Per Game	235.8	154.2
TDs Rushing	35	25
PASSING YARDAGE	3617	2960
Comp-Att-Int	244-357-8	230-395-8
Average Per Pass	10.1	7.5
Average Per Catch	14.8	12.9
Average Per Game	301.4	246.7
TDs Passing	31	17
TOTAL OFFENSE	6447	4811
Total Plays	849	829
Average Per Play	7.6	5.8
Average Per Game	537.2	400.9
KICK RETURNS: #-Yards	11-214	11-236
PUNT RETURNS: #-Yards	18-167	11-101
INT RETURNS: #-Yards	8-91	8-93
KICK RETURN AVERAGE	19.5	21.5
PUNT RETURN AVERAGE	9.3	9.2
INT RETURN AVERAGE	11.4	11.6
FUMBLES-LOST	12-5	9-3
PENALTIES-Yards	85-814	82-671
Average Per Game	67.8	55.9
PUNTS-Yards	36-1502	61-2705
Average Per Punt	41.7	44.3
Net punt average	38.9	40.6
KICKOFFS-Yards	89-5742	62-3677
Average Per Kick	64.5	59.3
Net kick average	40.5	40.9
TIME OF POSSESSION/Game	30:51	29:09
3RD-DOWN Conversions	64/139	63/166
3rd-Down Pct	46%	38%
4TH-DOWN Conversions	11/19	10/19
4th-Down Pct	58%	53%
SACKS BY-Yards	36-229	34-210
MISC YARDS TOUCHDOWNS SCORED	0	0
FIELD GOALS-ATTEMPTS	66 12-18	44
ON-SIDE KICKS	0-0	15-19 1-7
RED-ZONE SCORES	(50-56) 89%	(40-46) 87%
RED-ZONE SCORES RED-ZONE TOUCHDOWNS	(41-56) 73%	(29-46) 63%
PAT-ATTEMPTS	(64-64) 100%	(36-38) 95%
ATTENDANCE	17675	31108
Games/Avg Per Game	6/2946	5/6222
Neutral Site Games	0/2/40	1/13737
Noutral offer Games		1/10/07
Score by Quarters 1st 2nd 3rd 4th OT Tota	1	
North Carolina 156 123 90 131 0 500		
Opponents 64 126 79 84 0 353	3	

# The Automated ScoreBook North Carolina Overall Individual Statistics (as of Jan 03, 2021) All games

Rushing	gp	att	gain	loss	net	avg	td	lg	avg	ı/α
Carter, M	<u>9</u> 11	156	1277	32	1245	8.0	9	65	113	
Williams, J	11	157	1158	18	1140	7.3	, 19	65	103	
Howell, S	12	92	382	236	146	1.6	5	30	12	
Brooks, B	12	24	106	230	99	4.1	0	17		.2
Jones, DJ	8	11	66	1	65	5.9	1	12		.1
Henderson, J	12	18	66	5	61	3.4	0	16		.1
Green, E	3	10	56	1	55	5.5	0	15	18	
Criswell, J	6	9	32	6	26	2.9	0	8		.3
Newsome, D	12	2	21	0	20	10.5	1	15		.8
Downs, J	10	1	0	3	-3	-3.0	0	0		.3
Ruder, J	3	4	13	16	-3	-0.8	0	7		.0
TEAM	8	8	0	22	-22	-2.8	0	0		.8
Total	12	492	3177	347	2830	5.8	35	65	235	
Opponents	12	434	2156	305	1851	4.3	25	76	154	
Opponents	12	434	2150	303	1051	4.5	20	70	134	·.Z
Passing	gp	eff	ic com	p-att-i	nt c	oct	yds	td	lg	avg/g
Howell, S	12	179.0		-348-			586	30	87	298.8
Criswell, J	6	58.6		8-4-1	75		16	0	11	2.7
Ruder, J	3	97.4		2-3-0	66		11	0	8	3.7
Groves, R	12	438.4		-1-0	100		1	1	1	0.1
Boaz, J	1	125.2		-1-0	100		3	0	3	3.0
Total	12	177.6		-357-			617	31	87	301.4
Opponents	12	131.3		)-395-			960	17		246.7
opponente							,	••		2.1017
Receiving	gp	no.	yds	avg	td	lg	avg	/g		
Brown, D	11	55	1099	20.0	8	87	99	.9		
Newsome, D	12	54	684	12.7	6	75	57	.0		
Williams, J	11	25	305	12.2	3	41	27	.7		
Carter, M	11	25	267	10.7	2	46	24	.3		
Walston, G	12	19	255	13.4	2	33	21	.2		
Brown, K	12	15	337	22.5	2	76	28	.1		
Simmons, E	11	15	201	13.4	1	51	18	.3		
Corrales, B	5	13	238	18.3	1	40	47	.6		
Downs, J	10	7	119	17.0	3	75	11	.9		
Groves, R	12	4	41	10.2	0	17	3	.4		
Green, A	11	4	38	9.5	1	22	3	.5		
Henderson, J	12	3	10	3.3		8		.8		
Morales, K	10	2	16	8.0		11		.6		
Chestnut, A	1	1	3	3.0		3		.0		
Karr, K	4	1	3	3.0		3		.8		
Howell, S	12	1	1	1.0		1		.1		
Total	12	244	3617	14.8		87	301			
Opponents	12	230	2960	12.9			246			
				-						

Punt Returns	no.	yds	avg	td	lg
Newsome, D	17	168	9.9	0	38
Groves, R	1	-1	-1.0	0	0
Total	18	167	9.3	0	38
Opponents	11	101	9.2	0	26
Interceptions	no.	yds	avg	td	lg
Biggers, G	1	26	26.0	0	26
Surratt, C	1	0	0.0	0	0
Chapman, D	1	0	0.0	0	0
Morrison, T	1	9	9.0	0	9
Hollins, D	1	43	43.0	0	43
Grimes, T	1	0	0.0	0	0
Gemmel, J	1	0	0.0	0	0
Roseman, C	1	13	13.0	0	13
Total	8	91	11.4	0	43
Opponents	8	93	11.6	1	29
Kick Returns	no.	yds	avg	td	lg
Carter, M	8	156	19.5	0	28
Groves, R	1	21	21.0	0	21
Jones, DJ	1	18	18.0	0	18
Newsome, D	1	19	19.0	0	19
Total	11	214	19.5	0	28
Opponents	11	236	21.5	0	32
Fumble Returns	no.	yds	avg	td	lg
Evans, D	1	1	1.0	0	1
Total	1	1	1.0	0	1
Opponents	1	42	42.0	1	42

### The Automated ScoreBook North Carolina Overall Individual Statistics (as of Jan 03, 2021) All games

				PAT				
Scoring	td	fg	kick	rush	rcv pass	dxp	saf	pts
Williams, J	22	-	-	-		-	-	132
Atkins, G	-	12-18	63-63	-		-	-	99
Carter, M	11	-	-	-		-	-	66
Brown, D	8	-	-	-		-	-	48
Newsome, D	7	-	-	-		-	-	42
Howell, S	6	-	-	-	- 1-2	-	-	36
Downs, J	3	-	-	-		-	-	18
Walston, G	2	-	-	-	1 -	-	-	14
Brown, K	2	-	-	-		-	-	12
Green, A	1	-	-	-		-	-	6
Corrales, B	1	-	-	-		-	-	6
Simmons, E	1	-	-	-		-	-	6
Jones, DJ	1	-	-	-		-	-	6
Morales, K	1	-	-	-		-	-	6
Morrison, T	-	-	-	-		1	-	2
Ruggles, N	-	-	1-1	-		-	-	1
Total	66	12-18	64-64	-	1 1-2	1	-	500
Opponents	44	15-19	36-38	1-1	3 3-5	-	-	353

Total Offense	g	plays	rush	pass	total	avg/g
Howell, S	12	440	146	3586	3732	311.0
Carter, M	11	156	1245	0	1245	113.2
Williams, J	11	157	1140	0	1140	103.6
Brooks, B	12	24	99	0	99	8.2
Jones, DJ	8	11	65	0	65	8.1
Henderson, J	12	18	61	0	61	5.1
Green, E	3	10	55	0	55	18.3
Criswell, J	6	13	26	16	42	7.0
Newsome, D	12	2	21	0	21	1.8
Ruder, J	3	7	-3	11	8	2.7
Boaz, J	1	1	0	3	3	3.0
Groves, R	12	1	0	1	1	0.1
Downs, J	10	1	-3	0	-3	-0.3
TEAM	8	8	-22	0	-22	-2.8
Total	12	849	2830	3617	6447	537.2
Opponents	12	829	1851	2960	4811	400.9

Field Goals	fg	pct. 01-1	9 20-29	30-39	40-49	50-99	lg	blk
Atkins, G	12-18	66.7 0-0	4-5	5-6	2-4	1-3	51	0
FG Sequence	North C	Carolina		Орро	nents			
Syracuse	50,(31)			(37),2	9,(24)			
Boston College	(35),47			(35),(	27),(30	)		
Virginia Tech	-			(55)				
Florida St.	44			(24),3				
NC State	22,(40)	,(34)		-				
Virginia	(51),(30	0),52		(35)				
Duke	-			(29)				
Wake Forest	(26)			(41)				
Notre Dame	(42)			(32),3	2			
Western Carolina	-			(40)				
Miami (FL)	(21),(25	5),37		(47)				
Texas A&M	(29),(32	2)		(25),(	23)			

Punting	no.	yds	avg	lg	tb	fc	i20	50+	blk
Kiernan, B	34	1485	43.7	62	0	10	16	8	0
TEAM	2	17	8.5	17	0	0	0	0	2
Total	36	1502	41.7	62	0	10	16	8	2
Opponents	61	2705	44.3	62	3	25	14	21	0
Kickoffs	no.	yds	avg	tb	ob	reti	n r	net	ydln
Kickoffs Kim, J	-		avg 64.5		ob 2	reti	n r	net	ydln
	89	5742	J	76	2				<u>ydln</u> 24
Kim, J	89 89	5742 5742	64.5	76 76	2 2	21.	5 40	).5	

Numbers in (parentheses) indicate field goal was made.

## The Automated ScoreBook North Carolina Overall Individual Statistics (as of Jan 03, 2021) All games

All Purpose	g	rush	rcv	pr	kr	ir	total	avg/g
Carter, M	11	1245	267	0	156	0	1668	151.6
Williams, J	11	1140	305	0	0	0	1445	131.4
Brown, D	11	0	1099	0	0	0	1099	99.9
Newsome, D	12	21	684	168	19	0	892	74.3
Brown, K	12	0	337	0	0	0	337	28.1
Walston, G	12	0	255	0	0	0	255	21.2
Corrales, B	5	0	238	0	0	0	238	47.6
Simmons, E	11	0	201	0	0	0	201	18.3
Howell, S	12	146	1	0	0	0	147	12.2
Downs, J	10	-3	119	0	0	0	116	11.6
Brooks, B	12	99	0	0	0	0	99	8.2
Jones, DJ	8	65	0	0	18	0	83	10.4
Henderson, J	12	61	10	0	0	0	71	5.9
Groves, R	12	0	41	-1	21	0	61	5.1
Green, E	3	55	0	0	0	0	55	18.3
Hollins, D	10	0	0	0	0	43	43	4.3
Green, A	11	0	38	0	0	0	38	3.5
Criswell, J	6	26	0	0	0	0	26	4.3
Biggers, G	12	0	0	0	0	26	26	2.2
Morales, K	10	0	16	0	0	0	16	1.6
Roseman, C	2	0	0	0	0	13	13	6.5
Morrison, T	12	0	0	0	0	9	9	0.8
Karr, K	4	0	3	0	0	0	3	0.8
Chestnut, A	1	0	3	0	0	0	3	3.0
Ruder, J	3	-3	0	0	0	0	-3	-1.0
TEAM	8	-22	0	0	0	0	-22	-2.8
Total	12	2830	3617	167	214	91	6919	576.6
Opponents	12	1851	2960	101	236	93	5241	436.8

## The Automated ScoreBook North Carolina Overall Defensive Statistics (as of Jan 03, 2021) All games

			Ta	ickles		Sacks	Pass d	lefens	е	Fumble	5	blkd	
# Defensive Leaders	gp	ua	а	tot	tfl/yds	no-yds	int-yds			rcv-yds	ff	kick	saf
21 Surratt, C	11	49	42	91	7.5-53	6.0-51	1-0	3	6	1-0	1		
44 Gemmel, J	12	50	28	78	6.0-18	2.5-13	1-0	4	7		1		
9 Kelly, C	12	32	23	55	1.0-1			3			1		
2 Chapman, D	11	40	8	48	4.0-16	2.0-9	1-0	2					
56 Fox, Tomari	12	23	23	46	6.0-36	4.0-28			3				
4 Morrison, T	12	33	6	39	2.0-12	1.0-8	1-9	3	1				
12 Fox, Tomon	12	21	15	36	10.5-45	7.0-42			7		1	1	
0 Conley, J	10	24	11	35	2.0-12	1.0-5		1	1				
51 Vohasek, R	11	15	14	29	7.0-29	3.5-22		2	4				
5 Rene, P	9	20	8	28	2.0-7			4	1		1		
42 Hopper, T	12	13	14	27	2.0-10	2.0-10		2	7				
7A Asante, E	12	14	13	27	0.5-1				1		1		
1 McMichael, K	9	22	4	26				6	1				
25 Rucker, K	10	12	9	21	3.0-7				3				
52 Taylor, J	12	10	8	18	2.5-8				2				
20 Grimes, T	12	11	3	14	1.5-2	1.0-1	1-0	3	1				
15 Hollins, D	10	10	3	13			1-43	2					
17 Collins, C	11	8	5	13	3.0-22	3.0-22		1	2				
10 Evans, D	10	2	8	10	2.0-9	1.0-7			1	1-1			
98 Hester, K	10	6	4	10	1.0-1					1-0	1		
88 Murphy, M	12	6	2	8	2.0-7	1.0-4			1				
13 Egbuna, O	11	7	1	8				2					
55 Pinder, C	7	4	2	6	1.0-7	1.0-7							
8 Jackson, K	12	3	3	6	0.5-0								
11 Wolfolk, M	1	2	3	5	0.5-0			1					
29 Duck, S	2	4		4				2					
90 Gill, X	11	1	3	4					1				
95 Kim, J	12	3		3									
33 Gray, C	12		3	3									
27 Biggers, G	12	3		3			1-26						
34 Brooks, B	12		2	2									
23 Henderson, J	12	2		2				•			•	•	
14 Spottsville, W	12	1	1	2	0.5-0								
26 Harkleroad, J	1	2		2				•				•	
3 Roseman, C	2	1		1			1-13						
61 Little, D	10	1		1									
1B Downs, J	10	1		1									
18 Holliday, C	1	1	•	1				•				•	
91 Kiernan, B	10	1		1									
5A Newsome, D	12	1	•	1				•				•	
2A Brown, D	11	1		1									
93 Varner, K	3	1		1	1.0-5								
9B Nobles, A	1		1	1									
Total	12	461	270	731	69-308	36-229	8-91	41	50	3-1	7	1	
Opponents	12	4/6	354	830	75-305	34-210	8-93	33	20	5-42	7	2	•

### The Automated ScoreBook North Carolina Red-Zone Results (as of Jan 03, 2021) All games

North Carolina Inside Opponent Red-Zone

				Times	Times	Total		Rush	Pass	FGs		Failed	to sco	re inside	RZ	
Date	Opponent		Score	In RZ	Scored	Pts	TDs	TDs	TDs	Made	FGA	Down	Int	Fumb	Half	Game
Sep 12, 2020	SYRACUSE	W	31-6	5	5	31	4	3	1	1	0	0	0	0	0	0
Oct 03, 2020	at Boston College	W	26-22	2	2	10	1	1	0	1	0	0	0	0	0	0
Oct 10, 2020	VIRGINIA TECH	W	56-45	6	5	35	5	4	1	0	0	1	0	0	0	0
Oct 17, 2020	at Florida St.	L	28-31	2	1	7	1	1	0	0	0	1	0	0	0	0
Oct 24, 2020	NC STATE	W	48-21	7	6	38	5	4	1	1	1	0	0	0	0	0
Oct 31, 2020	at Virginia	L	41-44	5	4	24	3	1	2	1	0	0	0	0	1	0
Nov 07, 2020	at Duke	W	56-24	6	5	35	5	3	2	0	0	0	0	0	1	0
Nov 14, 2020	WAKE FOREST	W	59-53	5	5	31	4	2	2	1	0	0	0	0	0	0
Nov 27, 2020	NOTRE DAME	L	17-31	2	2	14	2	1	1	0	0	0	0	0	0	0
Dec 05, 2020	WESTERN CAROLINA	W	49-9	4	4	28	4	4	0	0	0	0	0	0	0	0
Dec 12, 2020	at Miami (FL)	W	62-26	9	8	48	6	4	2	2	1	0	0	0	0	0
Jan 02, 2021	vs Texas A&M	L	27-41	3	3	13	1	0	1	2	0	0	0	0	0	0
	Totals			56	50	314	41	28	13	9	2	2	0	0	2	0

50 of 56 (89.3%)

### Opponents Inside North Carolina Red-Zone

				Times	Times	Total		Rush	Pass	FGs		Failed	to sco	re inside	e RZ	
Date	Opponent		Score	In RZ	Scored	Pts	TDs	TDs	TDs	Made	FGA	Down	Int	Fumb	Half	Game
Sep 12, 2020	SYRACUSE	W	31-6	3	2	6	0	0	0	2	1	0	0	0	0	0
Oct 03, 2020	at Boston College	W	26-22	5	5	22	2	0	2	3	0	0	0	0	0	0
Oct 10, 2020	VIRGINIA TECH	W	56-45	3	3	21	3	3	0	0	0	0	0	0	0	0
Oct 17, 2020	at Florida St.	L	28-31	5	3	17	2	1	1	1	2	0	0	0	0	0
Oct 24, 2020	NC STATE	W	48-21	2	1	7	1	1	0	0	0	0	1	0	0	0
Oct 31, 2020	at Virginia	L	41-44	5	5	31	4	2	2	1	0	0	0	0	0	0
Nov 07, 2020	at Duke	W	56-24	2	2	10	1	1	0	1	0	0	0	0	0	0
Nov 14, 2020	WAKE FOREST	W	59-53	6	6	43	6	3	3	0	0	0	0	0	0	0
Nov 27, 2020	NOTRE DAME	L	17-31	6	5	31	4	3	1	1	1	0	0	0	0	0
Dec 05, 2020	WESTERN CAROLINA	W	49-9	1	0	0	0	0	0	0	0	1	0	0	0	0
Dec 12, 2020	at Miami (FL)	W	62-26	2	2	15	2	1	1	0	0	0	0	0	0	0
Jan 02, 2021	vs Texas A&M	L	27-41	6	6	34	4	4	0	2	0	0	0	0	0	0
	Totals			46	40	237	29	19	10	11	4	1	1	0	0	0
	40 of 46 (87.0%)															

## The Automated ScoreBook North Carolina Team Game-by-Game (as of Jan 03, 2021) All games

### TEAM STATISTICS

			Rushin	g		F	Receivir	ng		Pas		Kic	k Retu	ırns		Pu		tot				
Date	Opponent	no.	no. yds td lg no				yds	td	lg	cmp-att-int	yds	td	lg	no.	yds	td	lg	no.	yds	td	lg	off
Sep 12	SYRACUSE	35	160	3	45	26	303	1	38	26-35-2	303	1	38	3	59	0	28	6	93	0	38	463
Oct 03	at Boston College	39	176	1	35	14	225	2	41	14-26-1	225	2	41	0	0	0	0	1	-1	0	0	401
Oct 10	VIRGINIA TECH	43	399	5	62	18	257	3	43	18-23-0	257	3	43	1	22	0	22	0	0	0	0	656
Oct 17	at Florida St.	45	184	27	20	374	3	40	20-36-1	374	3	40	0	0	0	0	0	0	0	0	558	
Oct 24	NC STATE	55	55 326 5 27 1					1	32	18-29-0	252	1	32	1	24	0	24	1	8	0	8	578
Oct 31	at Virginia	33	33 93 1 38			23	443	4	76	23-28-0	443	4	76	2	44	0	23	1	-1	0	0	536
Nov 07	at Duke	47	338	5	37	19	235	3	51	19-28-1	235	3	51	1	5	0	5	2	15	0	10	573
Nov 14	WAKE FOREST	38	192	2	26	32	550	6	75	32-45-1	550	6	75	1	21	0	21	1	-4	0	0	742
Nov 27	NOTRE DAME	30	87	1	26	17	211	1	51	17-27-0	211	1	51	0	0	0	0	1	0	0	0	298
Dec 05	WESTERN CAROLINA	38	231	5	30	24	309	2	32	24-29-1	309	2	32	2	39	0	21	2	32	0	22	540
Dec 12	Dec 12 at Miami (FL)		554	6	65	15	224	2	87	15-20-0	224	2	87	0	0	0	0	2	2	0	8	778
Jan 02	34	90	0	18	18	234	3	75	18-31-1	234	3	75	0	0	0	0	1	23	0	23	324	
North Car	North Carolina		2830	35	65	244	3617	31	87	244-357-8	3617	31	87	11	214	0	28	18	167	0	38	6447
	434 1851 25 76 230 2960 17					76	230-395-8	2960	17	76	11	236	0	32	11	101	0	26	4811			

Games: 12 • Avg/rush: 5.8 • Avg/catch: 14.8 • Pass effic: 177.63 • KR avg: 19.5 • PR avg: 9.3 • All purpose avg/game: 576.6 • Total offense avg/gm: 537.2

		Та	ckles		Sacks	Fun	nble	Pass I	blkd	PAT A	Attempt	s		off			
Date Opponent	ua	а	total	tfl-yds	no-yds	ff	fr-yds	int-yds	qbh	brup	kick	kick	rush	rcv	saf	t/o	pts
Sep 12 SYRACUSE	41	20	61	11.0-43	7.0-37	0	0-0	1-26	9	5	0	4-4	0	0	0	0	31
Oct 03 at Boston College	44	4	48	6.0-30	3.0-23	1	0-0	0-0	7	3	0	3-3	0	0	0	0	26
Oct 10 VIRGINIA TECH	46	22	68	3.0-12	1.0-7	0	0-0	0-0	7	6	0	8-8	0	0	0	0	56
Oct 17 at Florida St.	24	28	52	5.0-11	1.0-2	0	0-0	1-9	4	2	0	2-2	0	1	0	0	28
Oct 24 NC STATE	33	16	49	3.0-26	3.0-26	1	1-1	3-13	3	4	0	6-6	0	0	0	14	48
Oct 31 at Virginia	23	56	79	5.0-28	3.0-23	0	0-0	1-0	0	1	0	5-5	0	0	0	7	41
Nov 07 at Duke	43	30	73	10.0-45	5.0-32	2	1-0	1-43	5	4	0	8-8	0	0	0	14	56
Nov 14 WAKE FOREST	53	28	81	7.0-33	4.0-28	1	0-0	0-0	2	3	0	8-8	0	0	0	0	59
Nov 27 NOTRE DAME	42	14	56	2.0-15	2.0-15	0	0-0	0-0	6	2	0	2-2	0	0	0	0	17
Dec 05 WESTERN CAROLINA	40	20	60	6.0-19	1.0-2	2	1-0	0-0	4	0	1	7-7	0	0	0	7	49
Dec 12 at Miami (FL)	34	16	50	7.0-32	3.0-21	0	0-0	1-0	1	8	0	8-8	0	0	0	7	62
Jan 02 vs Texas A&M	38	16	54	4.0-14	3.0-13	0	0-0	0-0	2	3	0	3-3	0	0	0	0	27
North Carolina	461	270	731	69.0-308	36.0-229	7	3-1	8-91	50	41	1	64-64	0	1	0	49	500
	476	354	830	75.0-305	34.0-210	7	5-42	8-93	20	33	2	36-38	1	3	0	47	353

				Pun	iting		Field	Goals		Kickoffs							
Date Opponent	no.	yds	avg	long	blkd	tb	fc	50+	i20	md-att	long	blkd	no.	yds	avg	tb	ob
Sep 12 SYRACUSE	4	182	45.5	57	0	0	1	2	1	1-2	31	0	6	390	65.0	6	0
Oct 03 at Boston College	3	109	36.3	41	0	0	2	0	2	1-2	35	0	5	325	65.0	5	0
Oct 10 VIRGINIA TECH	3	135	45.0	50	0	0	2	1	0	0-0	0	0	9	589	65.4	7	0
Oct 17 at Florida St.	4	87	21.8	36	2	0	0	0	1	0-1	0	0	5	310	62.0	5	0
Oct 24 NC STATE	3	116	38.7	53	0	0	0	1	2	2-3	40	0	8	520	65.0	8	0
Oct 31 at Virginia	0	0	0.0	0	0	0	0	0	0	2-3	51	0	8	515	64.4	6	1
Nov 07 at Duke	2	85	42.5	46	0	0	0	0	1	0-0	0	0	9	585	65.0	9	0
Nov 14 WAKE FOREST	4	176	44.0	50	0	0	2	1	2	1-1	26	0	10	647	64.7	8	1
Nov 27 NOTRE DAME	7	354	50.6	62	0	0	1	3	5	1-1	42	0	4	260	65.0	3	0
Dec 05 WESTERN CAROLINA	2	83	41.5	44	0	0	1	0	1	0-0	0	0	8	511	63.9	5	0
Dec 12 at Miami (FL)	0	0	0.0	0	0	0	0	0	0	2-3	25	0	11	700	63.6	8	0
Jan 02 vs Texas A&M	4	175	43.8	49	0	0	1	0	1	2-2	32	0	6	390	65.0	6	0
North Carolina	36	1502	41.7	62	2	0	10	8	16	12-18	51	0	89	5742	64.5	76	2
	61	2705	44.3	62	0	3	25	21	14	15-19	55	0	62	3677	59.3	37	5

.

### The Automated ScoreBook North Carolina Opponent Game-by-Game (as of Jan 03, 2021) All games

### **OPPONENT STATISTICS**

			Rushin	g	1	1	Receivir	ng		Pas		Kic	k Retu		Pu		tot					
Date	Opponent	no.	yds	td lg no. yds td				lg	cmp-att-int	yds	td	lg	no.	yds	td	lg	no.	yds	td	lg	off	
Sep 12	SYRACUSE	35	68	0	15	16	134	0	22	16-38-1	134	0	22	0	0	0	0	2	33	0	26	202
Oct 03	at Boston College	19	40	0	12	37	313	2	31	37-56-0	313	2	31	0	0	0	0	0	0	0	0	353
Oct 10	VIRGINIA TECH	48	260	4	52	15	235	2	57	15-29-0	235	2	57	2	49	0	27	1	4	0	4	495
Oct 17	at Florida St.	36 241 2 54 8						1	58	8-19-1	191	1	58	0	0	0	0	1	20	0	18	432
Oct 24	NC STATE	19 34 1 11 27					358	2	42	27-44-3	358	2	42	0	0	0	0	1	11	0	11	392
Oct 31	at Virginia	51	210	3	29	12	208	3	71	12-22-1	208	3	71	1	12	0	12	0	0	0	0	418
Nov 07	at Duke	42	185	3	46	18	226	0	47	18-32-1	226	0	47	0	0	0	0	2	20	0	15	411
Nov 14	WAKE FOREST	46	177	3	37	29	429	4	46	29-45-0	429	4	46	1	20	0	20	1	0	0	0	606
Nov 27	NOTRE DAME	36	199	3	47	23	279	1	53	23-33-0	279	1	53	1	18	0	18	1	8	0	8	478
Dec 05	WESTERN CAROLINA	40	137	0	20	11	116	0	40	11-19-0	116	0	40	3	65	0	31	0	0	0	0	253
Dec 12	at Miami (FL)	27	75	1	15	18	239	2	76	18-32-1	239	2	76	3	72	0	32	0	0	0	0	314
Jan 02	Jan 02 vs Texas A&M 35 225 5					16	232	0	54	16-26-0	232	0	54	0	0	0	0	2	5	0	4	457
Opponent	Opponents		1851	25	76	230	2960	17	76	230-395-8	2960	17	76	11	236	0	32	11	101	0	26	4811
		492	2830	35	65	244	3617	31	87	244-357-8	3617	31	87	11	214	0	28	18	167	0	38	6447

Games: 12 • Avg/rush: 4.3 • Avg/catch: 12.9 • Pass effic: 131.33 • KR avg: 21.5 • PR avg: 9.2 • All purpose avg/game: 436.8 • Total offense avg/gm: 400.9

		Та	ckles		Sacks Fumble			Pass Defense			blkd	PAT A	Attempt	s		off	
Date Opponent	ua	а	total	tfl-yds	no-yds	ff	fr-yds	int-yds	qbh	brup	kick	kick	rush	rcv	saf	t/o	pts
Sep 12 SYRACUSE	48	30	78	8.0-25	2.0-12	0	1-0	2-29	2	4	0	0-0	0	0	0	6	6
Oct 03 at Boston College	42	14	56	5.0-36	4.0-35	1	0-0	1-5	2	2	0	1-1	0	0	0	7	22
Oct 10 VIRGINIA TECH	33	32	65	3.0-7	1.0-4	0	0-0	0-0	2	2	0	4-4	1	0	0	0	45
Oct 17 at Florida St.	38	38	76	8.0-40	4.0-28	0	0-0	1-25	4	3	2	4-4	0	0	0	7	31
Oct 24 NC STATE	47	36	83	7.0-32	3.0-21	1	0-0	0-0	2	2	0	3-3	0	0	0	0	21
Oct 31 at Virginia	30	34	64	7.0-41	5.0-33	2	2-0	0-0	0	1	0	5-6	0	0	0	14	44
Nov 07 at Duke	45	24	69	6.0-13	1.0-6	0	0-0	1-0	0	4	0	3-3	0	0	0	0	24
Nov 14 WAKE FOREST	42	28	70	7.0-20	2.0-13	0	0-0	1-0	4	3	0	6-6	0	1	0	0	53
Nov 27 NOTRE DAME	30	26	56	8.0-26	6.0-21	0	0-0	0-0	1	4	0	4-4	0	0	0	0	31
Dec 05 WESTERN CAROLINA	39	36	75	2.0-13	1.0-9	3	2-42	1-24	2	1	0	0-1	0	0	0	6	9
Dec 12 at Miami (FL)	41	40	81	5.0-19	1.0-6	0	0-0	0-0	0	2	0	1-1	0	2	0	0	26
Jan 02 vs Texas A&M	41	16	57	9.0-33	4.0-22	0	0-0	1-10	1	5	0	5-5	0	0	0	7	41
Opponents	476	354	830	75.0-305	34.0-210	7	5-42	8-93	20	33	2	36-38	1	3	0	47	353
	461	270	731	69.0-308	36.0-229	7	3-1	8-91	50	41	1	64-64	0	1	0	49	500

				Pur	iting		Field	Goals		Kickoffs							
Date Opponent	no.	yds	avg	long	blkd	tb	fc	50+	i20	md-att	long	blkd	no.	yds	avg	tb	ob
Sep 12 SYRACUSE	9	430	47.8	58	0	0	3	4	0	2-3	37	0	3	186	62.0	0	0
Oct 03 at Boston College	5	217	43.4	52	0	0	3	2	3	3-3	35	0	4	195	48.8	2	1
Oct 10 VIRGINIA TECH	4	189	47.2	54	0	1	2	2	1	1-1	55	0	6	362	60.3	4	0
Oct 17 at Florida St.	5	215	43.0	47	0	0	4	0	0	1-3	24	0	6	340	56.7	4	0
Oct 24 NC STATE	4	219	54.8	62	0	1	0	4	1	0-0	0	0	3	190	63.3	1	1
Oct 31 at Virginia	2	84	42.0	51	0	0	1	1	0	1-1	35	0	8	511	63.9	5	1
Nov 07 at Duke	4	175	43.8	47	0	1	1	0	0	1-1	29	0	4	226	56.5	0	2
Nov 14 WAKE FOREST	6	255	42.5	51	0	0	5	1	3	1-1	41	0	8	519	64.9	7	0
Nov 27 NOTRE DAME	5	215	43.0	57	0	0	1	2	2	1-2	32	0	5	250	50.0	2	0
Dec 05 WESTERN CAROLINA	6	205	34.2	48	0	0	1	0	2	1-1	40	0	3	118	39.3	0	0
Dec 12 at Miami (FL)	6	291	48.5	53	0	0	2	4	1	1-1	47	0	4	260	65.0	4	0
Jan 02 vs Texas A&M	5	210	42.0	50	0	0	2	1	1	2-2	25	0	8	520	65.0	8	0
Opponents	61	2705	44.3	62	0	3	25	21	14	15-19	55	0	62	3677	59.3	37	5
	36	1502	41.7	62	2	0	10	8	16	12-18	51	0	89	5742	64.5	76	2