R

2021 Virginia Tech Softball Game Notes

Game Info

April 16-18 | Games 32-35 Tech Softball Park | Blacksburg, Va.

INFORMATION

No. 15/14 Virginia Tech

no. 19, 14 mgina reci	
Hokies	
Record	25-6, 16-6 ACC
Streak	W2
Head Coach	Pete D'Amour
Record at Tech (Years)	93-21 (3rd)
Constant and	

Georgia Tech

Yellow Jackets	
Record	12-20, 6-16 ACC
Streak	W1
Head Coach	Aileen Morales
Record at School (Years)	83-84 (4th)

NUMBERS TO KNOW



Tech has been able to keep the door shut when it's the seventh inning, with not allowing a runner to cross home in the frame this year (21 chances).



Pitcher Keely Rochard is 10 strikeouts away from becoming No. 4 in school history for career strikeouts with 651, passing Katie Maynard (2003-06).

scoring double-digit runs.

The Hokies scored 11 runs vs. Longwood in the second game of the doubleheader, marking their fourth time this season of

PROBABLE LINEUP (BASED OFF LAST GAME)

#	Name	BA	н	R	RBI	HR
21	Kelsey Brown (LF)	.417	40	28	12	0
4	Darby Trull (CF)	.275	22	11	13	0
18	Mackenzie Lawter (C)	.297	11	13	5	1
2	Jayme Bailey (1B)	.344	33	21	34	5
12	Alexa Milius (3B)	.289	13	10	8	3
28	Grace Chavez (DP)	.204	11	6	17	6
8	Kelsey Bennett (SS)	.279	24	14	21	8
90	Emma Ritter (RF)	.303	20	17	9	2
26	Addy Greene (2B)	.322	19	11	11	1
		ERA	IP	Κ	BB	W-L
3	Keely Rochard (P)	1.05	133.0	197	37	19-3

On the Call

Evan Hughes (PxP Fri/Sat) **Bailey Angle (PxP Sun) Shelby Miller (Analyst)**

BASE TO BASE

· Following its bye weekend, No. 15/14 Virginia Tech softball will play host to Georgia Tech in a four-game series this weekend on ACC Network Extra at Tech Softball Park.

 The two schools will meet for the first time since 2019, when Tech won 2 of 3 in the series in Blacksburg.

 The Yellow Jackets lead the all-time series by a slim margin at 26-25, but the Hokies have won six of the last 10 games.

• Tech is 11-9 all-time at home versus the Yellow Jackets and has won four of the last six at home, winning both series.

In her last outing,

Rochard pitched

vs. Longwood.

• This will be her third time piching

against the Yellow

Jackets. (More on page 3)

another gem with a

10-K, two-hit shutout

pitcher Keely

• D'Amour is 3-3 against Georgia Tech.

WHO TO WATCH



 Catcher/third baseman Alexa Milius went a combined 3 for 4 in the two games vs. Longwood on Wednesday. She slugged 1.750 with a double and a home run, while scoring three runs.

LAST TIME OUT

• Tech swept Longwood last Wednesday in a doubleheader at TSP, winning a low-scoring affair in Game 1, 2-0, and then exploded for eight runs in the first inning of Game 2 on its way to an 11-6 victory.

 Sophomores Jayme Bailey and Alexa Milius both hit homers in the first game, while sophomore Kelsey Brown racked up a career-high four RBIs in Game 2 thanks to two doubles.

• Pitcher Keely Rochard threw a shutout in G1.

Schedule

FEBRU		
13	at Kennesaw State (DH)	Kennesaw, Ga. W, 6-0; W, 6
14	at Kennesaw State	Kennesaw, Ga. W, 4
18	at [RV/RV] Clemson*1	Clemson, S.C. L, 8
19	at [RV/RV] Clemson* (DH) ¹	Clemson, S.C. W, 9-0 (5 inn.); W, 4
20	vs. #13/14 Florida State* (DH) ²	Atlanta, Ga. L, 7-1; W, 9-1 (5 in
21	vs. #13/14 Florida State* ²	Atlanta, Ga. W, 6
27	ARMY (DH)	Blacksburg, Va. P
MARC	н	
5	BOSTON COLLEGE*	Blacksburg, Va. P
5	BOSTON COLLEGE* (DH)	Blacksburg, Va. P
7	BOSTON COLLEGE*	Blacksburg, Va. P
12	at NC State*	Raleigh, N.C. W,
13	at NC State* (DH)	Raleigh, N.C.L, 8-0 (5 inn.); W, 12-2 (6 in
14	at NC State*	Raleigh, N.C. W, 17-4 (5 in
17	RADFORD (DH)	Blacksburg, Va.W, 11-1 (5 inn.); W, 9-1 (5 i
19	PITT*	Blacksburg, Va. W, 9-0 (5 in
20	PITT* (DH)	Blacksburg, Va. L, 5-3; W, 5
21	PITT*	Blacksburg, Va. W, 2
24	VIRGINIA	Blacksburg, Va. W, 2
26	at Louisville*	Louisville, Ky. W. 3
27	at Louisville* (DH)	Louisville, Ky. W, 2-0; L 3
28	at Louisville*	Louisville, Ky. W, 8-0 (5 in
30	at Virginia	Charlottesville, Va. W, 9
APRIL		
2	at #12/14 Duke*	Durham, N.C. W.4
3	at #12/14 Duke* (DH)	Durham, N.C. W, 7-3; W 4-2 (8 in
4	at #12/14 Duke*	Durham, N.C. L.:
7	LONGWOOD (DH)	Blacksburg, Va. W, 2-0; W 1
14	LIBERTY	Blacksburg, Va. Postpon
16	GEORGIA TECH*	Blacksburg, Va. 6 p.
17	GEORGIA TECH* (DH)	Blacksburg, Va. 1 & 3 p.
18	GEORGIA TECH*	Blacksburg, Va. 12 p.
23	NOTRE DAME*	Blacksburg, Va. 6 p.
24	NOTRE DAME* (DH)	Blacksburg, Va. 12 p.m. & 2 p.
25	NOTRE DAME*	Blacksburg, Va. 12 p.
28	at Liberty	Lynchburg, Va. 6 p.
30	at Syracuse*	Syracuse, N.Y. 4 p.
1	at Syracuse* (DH)	Syracuse, N.Y. 1 p.m. & 3 p.
2	at Syracuse*	Syracuse, N.Y. 12 p.
5	LIBERTY	Blacksburg, Va. T
12-15	ACC Championship	Louisville, Ky.
12-15	Acc championship	Louisville, ity.

1 ACC POD AT CLEMSON | 2 ACC POD AT GEORGIA TECH

55 = USA TODAY/NFCA COACHES' POLL / ESPN.COM/USA SOFTBALL POLL

VIRGINIA TECH CONTACT Sean Torney Assistant, Strategic Communications Phone: (508) 562-0638 Email: storney5@vt.edu



NFCA Week 10 Top 25 Poll

April 13 | Opponents in italics

Теа	m (1st place)	Record	Points	Last
1	Oklahoma (32)	30-0	800	1
2	UCLA	22-2	768	2
3	Alabama	31-5	702	4
4	Oregon	27-5	686	3
5	Florida	30-4	683	5
6	Washington	31-5	616	6
7	Texas	31-3	595	7
8	Arizona	24-5	585	8
9	Florida State	27-6	564	9
10	Arkansas	33-5	504	10
11	Oklahoma State	32-5	476	12
12	Kentucky	28-7	401	11
13	Arizona State	25-10	394	13
14	Louisiana	31-6	392	14
15	Virginia Tech	25-6	355	15
16	LSU	24-13	310	17
17	Clemson	26-4	296	18
18	Missouri	29-9	244	19
19	Tennessee	28-6	206	21
20	Georgia	25-8	204	20
21	Duke	27-9	186	16
22	Michigan	16-4	113	23
23	UCF	29-9	85	24
24	Minnesota	19-5	73	RV
25	Wichita State	28-5	61	RV

Receiving Votes: James Madison (38), Northwestern (16), Fresno State (12), Auburn (9), Miami University (6), Ole Miss (4), Texas A&M (4), BYU (3), Troy (3), Western Kentucky (3), Cal State Fullerton (1), Liberty (1), South Alabama (1)

USA Softball Week 9 Top 25 Poll

April 13 | Opponents in italics

Теа	m (1st place)	Record	Points	Last
1	Oklahoma (19)	30-0	499	1
2	UCLA	22-2	476	2
3	Alabama	31-5	452	4
4	Florida	30-4	430	5
5	Oregon	27-5	409	4
6	Washington	31-5	386	6
7	Arizona	24-5	361	7
8	Texas	31-3	357	T-8
9	Florida State	27-6	350	10
10	Arkansas	33-5	338	T-8
11	Oklahoma State	32-5	289	12
12	Kentucky	28-7	265	11
13	Arizona State	25-10	233	14
14	Virginia Tech	25-6	232	13
15	LSU	24-13	255	15
16	Tennessee	28-6	184	16
17	Louisiana	31-6	179	17
18	Clemson	26-4	156	18
19	Missouri	29-9	139	19
20	Georgia	25-8	109	22
21	Duke	27-9	89	20
22	Michigan	16-4	69	24
23	Minnesota	19-5	65	RV
24	JMU	19-1	54	RV
25	UCF	29-9	46	RV

Receiving Votes: Northwestern (31), Auburn (23), Wichita State (17), Boston (13), Ole Miss (8), Texas State (8), Liberty (5), Texas A&M (5), South Alabama (3), Ohio State (2), Western Kentucky (1), Fresno State (1)

GENERAL INFORMATION	
University Name	Virginia Tech
Location	Blacksburg, Va.
Founded	
Enrollment	
President	Dr. Timothy Sands
Director of Athletics	Whit Babcock
Nickname	Hokies
Mascot	Hokie Bird
Colors	Chicago Maroon and Burnt Orange
Affilliation	
Conference	Atlantic Coast
Home Field	
Capacity	

INFORMATION

2020 Record	
2020 Conference Record / Finish	
Starters Returning / Lost	
Newcomers	

c

STAFF	
Head Coach (Alma Mater)	
Virginia Tech Record / Years	
Overall Record / Years	
Assistant Coach	Doug Gillis (Northwood)
Assistant Coach	Mike Lewis (Missouri-Kansas City)
Volunteer Assistant Coach	Andrew Stover (Virginia Western Community College)
Student Assistant	Caitlyn Nolan (Virginia Tech)
Director of Operations	Whitney Showalter (Virginia Tech)
Athletic Trainer	Kristen Matthis (Pitt, UCF)
Strength & Conditioning	Kelly Murphy (Cornell, Columbia)

NOSTER								
	No.	Name	Yr.	B/T	Pos.	Ht.	Hometown	High School / Previous School
	2	Jayme Bailey	So.	R/R	U	5-5	Scott Depot, W.Va	. Hurricane
	3	Keely Rochard	Jr.	R/R	Р	5-8	Williamsburg, Va.	Warhill
	4	Darby Trull	Jr.	L/L	OF	5-3	Fort Mill, S.C.	Nation Ford
	5	Jenna Pearson	Fr.	R/R	U	5-8	North Stafford, Va	. North Stafford
	7	Keara Napoli	Jr.	R/R	Р	5-6	Alpharetta, Ga.	Cambridge / Georgia
	8	Kelsey Bennett	So.	R/R	IF	5-5	Buford, Ga.	Buford
	10	Mackenzie Osborne	Fr.	R/R	Р	5-9	Richlands, Va.	Richlands
	11	Cana Davis	Jr.	R/R	OF	5-9	Harrisonburg, Va.	Turner Ashby
	12	Alexa Milius	So.	R/R	U	5-2	Thomaston, Conn	. Thomaston / Central Connecticut St.
	15	Emma Yates	Fr.	R/R	С	5-6	Fairfax Station, Va	. South County
	16	Meredith Slaw	So.	L/R	IF	5-11	Warsaw, Va.	Rappahannock
	17	Molly Jacobson	Fr.	R/R	Р	6-0	Waukee, Iowa	Waukee
	18	Mackenzie Lawter	Jr.	R/R	С	5-5	South Boston, Va.	Halifax County
	19	Maddie Rountree	Fr.	R/R	IF	5-11	Smithfield, Va.	Isle of Wight Academy
	20	Maddy Federico	Fr.	R/R	OF	5-6	Midlothian, Va.	Manchester
	21	Kelsey Brown	So.	L/R	OF	5-6	Haymarket, Va.	Battlefield / JMU
	22	Maija Louko	Fr.	R/R	IF	5-7	Reston, Va.	South Lakes
	24	Morgan Overaitis	So.	L/R	IF	5-4	Canton, Mich.	Salem / Michigan
	26	Addy Greene	Fr.	L/R	IF	5-9	Suffolk, Va.	Nansemond-Suffolk Academy
	27	Rebecca Ludowig	Fr.	R/R	U	5-10	Ashburn, Va.	Rock Ridge
	28	Grace Chavez	So.	R/R	С	5-9	Las Vegas, Nev.	West Career & Technical Academy
	31	Kayleigh Addington	Jr.	R/R	С	5-7	Lexington, Va.	Rockbridge
	33	Kaylee Hewitt	Fr.	R/R	Р	6-2	Murfreesboro, Ter	nn. Riverdale
	34	Ivy Rosenberry	Fr.	R/R	Р	5-8	Winchester, Va.	James Wood
	90	Emma Ritter	Fr.	R/R	OF	5-9	Perryville, Md.	John Carroll
	97	Cameron Fagan	Fr.	L/R	IF	5-8	Dunnellon, Fla.	Dunnellon





ACC Standings

Team	Overal	ACC	Pct.
No. 9/10 Florida State	27-5	15-2	.882
No. 18/18 Clemson	28-4	18-4	.818
No. 15/13 Virginia Tech	25-6	16-6	.727
No. 16/20 Duke	27-9	15-9	.625
NC State	21-11	14-11	.560
Syracuse	15-11	10-8	.556
Notre Dame	18-12	9-10	.474
North Carolina	12-15	8-9	.471
Louisville	15-17	9-12	.429
Virginia	13-21	9-16	.382
Georgia Tech	12-20	6-16	.273
Boston College	8-21	4-13	.235
Pitt	10-25	5-20	.200

2021 ACC Softball Preseason Coaches Poll

Florida State (141 points, nine first-place votes) Virginia Tech (136 points, four first-place votes)

Notre Dame (114 points) Duke (99 points) North Carolina (96 points) Clemson (88 points) Louisville (81 points) NC State (78 points) Georgia Tech (61 points) Syracuse (39 points) Pitt (31 points) Virginia (28 points) Boston College (22 points)

2021 Preseason All-ACC Softball Team

Hannah Goodwin, Clemson, Fr., INF DJ Davis, Duke, Sr., INF Sydney Sherril, Florida State, Jr., INF Katie Marino, Notre Dame, Gr., INF **Kelsey Bennett, Virginia Tech, So., INF** Marissa Guimbarda, Clemson, Jr., OF Dani Morgan, Florida State, Sr., OF Taty Forbes, NC State, Sr., OF Jayme Bailey, Virginia Tech, So., OF Caylan Arnold, Florida State, Sr., P Brittany Pickett, North Carolina, Sr., P Keely Rochard, Virginia Tech, Jr., P Anna Shelnutt, Florida State, Sr., C Valerie Cagle, Clemson, Fr., UT

GREENSBORO, N.C. – Florida State leads all ACC teams with four selections to the 2021 Preseason All-ACC Softball Team and has been selected as the 2021 ACC preseason favorite in a vote of the league's 13 head coaches.

The Seminoles, who have won the last six ACC Softball Championships, received nine first-place votes. Coaches were not allowed to vote for their own teams.

Virginia Tech finished second in the poll with 136 points and four first-place votes, while Notre Dame was picked third with 114 points. Duke (99 points), North Carolina (96 points) and Clemson (88 points) were slated fourth, fifth and sixth, respectively. Louisville was picked seventh with 81 points, followed by NC State (78 points), Georgia Tech (61 points) and Syracuse in 10th with 39 points. Pitt finished with 31 points for 11th, and Virginia (28 points) and Boston College (22 points) rounded out the voting.

ROCHARD AGAINST GEORGIA TECH

• Pitcher Keely Rochard has faced the Yellow Jackets twice in her career, with the third time happening this weekend.

• Her freshman season (2018) went over better than her sophomore season (2019), as her sophomore outing was arguably her worst one as a Hokie.

Date	W/L	IP	н	R	ER	BB	so	BF
April 28, 2018	VT W, 5-1	7.0	3	1	1	1	б	25
March 10, 2019	VT L, 10-7	5.0	12	9	9	3	9	29

FIRST-INNING BONANZA

• Tech scored eight runs in the first inning against Longwood in Game 2 of the doubleheader, batting around the order.

• The eight-run explosion marked the second-highest scoring inning this season for the Hokies, with the top mark being 12 that came in the fifth inning when they run-ruled NC State in Raleigh 17-4.

• Versus the Lancers, an RBI single started it then four doubles happened on scoring plays consecutively that was capped off with a run off of a fielder's choice.

BETTER WITH THE PRESSURE

• When the Hokies have runners on base, they sure know how to capitalize.

• They are batting .332 with runners in scoring position, which is actually better than their bases-empty batting average of .287.

• And to take it one step further, Tech is batting .643 (!) when there is a runner on third and less than two outs.

GREENE STAYIN' MEAN

• Over her last five games, freshman Addy Greene has been seeing the ball great at the plate and is batting .500.

• The infielder has gone 6 for 12 in the box during that span and has gotten a hit in all five of those games as well for a five-game hit streak, marking the longest of her career and is the longest active streak on the team.

• She also has gotten three RBIs and scored two runs her last five, as well.

MACK ON ANOTHER LEVEL

• Catcher Mackenzie Lawter came into the Duke series batting .208, with going 5 of 24.

• Then after her career weekend, batting .500 and going 6 for 12 with a home run, double, three runs and a walk, she moved her season batting average up by almost a full point (!), with an improvement of .098 to be exact and was hitting .306 heading into the Longwood series, respectably.

• Against Longwood, she did cool off a bit, with going 0 for 1, but got a walk and scored a run, and is now batting .297.

MOVING UP

• Junior pitcher Keely Rochard passed Jasmin Harrell (2010-13, 588 Ks) for fifth on the Virginia Tech all-time strikeouts list at Louisville and now has 641 in her storied career.

• Rochard is 10 away from passing Katie Maynard (2003-06, 650 Ks) to be fourth on the list.

WHAT DO THEY DO WELL?

• Tech ranks highly in the nation in a few categories that has led to its success.

• The Hokies are third overall in shutouts (13), 28th in slugging percentage (.515), 35th in home runs per game (1.2) and 36th in batting average (.307).

• How do those stack up amongst its ACC peers? It is first in shutouts and batting average, second in slugging percentage and fourth home runs per game.

• Individually, Keely Rochard ranks first in the ACC in hits allowed per seven innings (3.26), shutouts (10), strikeouts (197) and wins (19), while being second in ERA (1.05).

• Jayme Bailey is first in the ACC for RBIs (34), third for triples (3) and first in sac flies (4), while Kelsey Brown is fourth in batting average (.427), third in hits (37), and fourth for stolen bases per game (0.58).

GET THAT DUB

• Tech pitcher Keely Rochard is one of the best in the circle and is especially good at getting the win as well.

• The Williamsburg, Virginia native is second in the country in wins, owning 19 on the year.

Name (School)	INN	w	L	PCT
Gabbie Plain (Washington)	134.0	20	0	1.000
Kassidy Wilbur (Stephen F. Austin)	144.1	20	3	.870
Keely Rochard (Virginia Tech)	133.0	19	3	.864

SHUTOUT QUEEN

• Queen Keelz is tough to get a run on, ranking the better pitcher in the country for most shutouts so far this season.

• Rochard is first nationally for shutouts with 10 this year, which is one more than the next best.

• Last season, the righty racked up seven and has 28 so far in her storied career.

Name (School)	ERA	К	W-L	SO
Keely Rochard (Virginia Tech)	1.05	197	19-3	10
Hailey Dolcini (Fresno State)	1.02	165	14-3	9
Grace Vesco (St. Francis, Pa.)	0.86	115	14-2	9

HITTING EXPLOSION

• The Hokies have four of their six all-time leaders in career batting average on the current roster (minimum 150 at-bats).

• Kelsey Brown (.398), Jayme Bailey (.370), Kelsey Bennett (.344) and Darby Trull (.343) are Nos. 1, 3, 5 and 6 on the all-time list, respectively.

Name (Years)	BA
Kelsey Brown (2020-present)	.398
Jenna Rhodes (2006-09)	.384
Jayme Bailey (2019-present)	.370
Michelle Meadows (1997-00)	.347
Kelsey Bennett (2019-present)	.344
Darby Trull (2018-present)	.343

TOUGH AFTER AN L

• You sure don't want to face the Hokies when they're coming off a loss, as they are 5-0 and are outscoring their opponent 42-3 in those instances.

NOBODY LIKE US

 The Hokies lead the ACC for owning the longest streak in the league for consecutive series to their name, winning six in a row this season.

MISCELLANEOUS

Multiple Hit Games	2	3	4	5+	Total
21 Kelsey Brown	9	4	-	-	13
97 Cameron Fagan	8	-	-	-	8
90 Emma Ritter	7	-	-	-	7
2 Jayme Bailey	5	2	-	-	7
4 Darby Trull	5	-	-	-	5
8 Kelsey Bennett	2	2	-	-	4
11 Cana Davis	3	-	-	-	3
24 Morgan Overaitis	2	-	-	-	2
18 Mackenzie Lawter	2	-	-	-	2
26 Addy Greene	1	1	-	-	2
12 Alexa Milius	2	-	-	-	2
TEAM	46	9	0	0	55

Hitting Streaks	Longest	Current	
21 Kelsey Brown	11	1	
2 Jayme Bailey	8	2	
4 Darby Trull	8	-	
97 Cameron Fagan	7	7	
28 Grace Chavez	6	1	
26 Addy Greene	5	5	
18 Mackenzie Lawter	5	-	
24 Morgan Overaitis	4	-	
12 Alexa Milius	4	4	
8 Kelsey Bennett	4	2	
11 Cana Davis	4	-	
90 Emma Ritter	3	-	
16 Meredith Slaw	1	1	
31 Kayleigh Addington	1	-	
19 Maddie Rountree	1	-	
Multiple RBI Games	23	4 5+	Total
2 Jayme Bailey	4 3	1 -	8

2 Jayme Bailey	4	3	1	-	8
8 Kelsey Bennett	3	1	-	1	5
16 Meredith Slaw	2	-	1	-	3
28 Grace Chavez	2	1	-	-	3
11 Cana Davis	3	-	-	-	3
97 Cameron Fagan	2	1	-	-	3
26 Addy Greene	3	-	-	-	3
21 Kelsey Brown	2	-	1	-	3
90 Emma Ritter	2	-	-	-	2
4 Darby Trull	2	-	-	-	2
12 Alexa Milius	1	-	1	-	2
31 Kayleigh Addington	1	-	-	-	1
24 Morgan Overaitis	1	-	-	-	1
TEAM	28	6	4	1	39
Reached Base Streaks	Longe	st	Curre	nt	
21 Kelsey Brown	18		1		
8 Kelsey Bennett	15		2		
2 Jayme Bailey	10		2		
4 Darby Trull	8		1		
,	-				

z Jayme Dalley	10	2	
4 Darby Trull	8	1	
97 Cameron Fagan	7	7	
18 Mackenzie Lawter	7	7	
28 Grace Chavez	7	2	
26 Addy Greene	5	5	
12 Alexa Milius	5	5	
24 Morgan Overaitis	4	-	
11 Cana Davis	4	-	
90 Emma Ritter	3	1	
16 Meredith Slaw	2	1	
31 Kayleigh Addington	2	2	
19 Maddie Rountree	2	1	
20 Maddy Federico	1	1	
22 Maija Louko	1	1	





	NFCA	USA Softball	Softball America	DI Softball
Р	15	16	13	14
W1	14	15	12	13
W2	14	14	10	11
W3	15	14	11	13
W4	16	15	11	14
W5	18	16	13	15
W6	19	16	13	14
W7	19	16	14	15
W8	15	13	14	13
W9				
W10				

ROCHARD VERSUS THE BEST

• Keely Rochard has seen her fair share of ranked foes, with 10 to be exact.

• In those games, the junior is 6-4 and is coming off going 2-1 at then-No. 12/14 Duke.

 In the Duke series, she held the nationally-ranked Blue Devils, who averaged the most runs a game (6) in the ACC coming into the series, to just one run in the first game, three in the second game and three in the fourth – all well below their average.

D'AMOUR HOLDS OWN VS. TOP 25

• Tech coach Pete D'Amour is 10-8 versus the NFCA/ USA Today and USA Softball/ESPN.com Top 25 polls since his arrival to Tech.

• This season, he is 5-2 with winning two series against the two top-25 foes of then-No. 13/14 Florida State and then-No. 12/14 Duke.

BEEN A MINUTE

• When Tech took down No. 12/14 Duke on the road, it marked the first time it had won on the road against a ranked opponent since March 1, 2019, when it defeated then-No. 8/8 Georgia 7-6 in eight innings in Athens.

TOUGH TO BEAT IN EXTRAS

 Since Tech coach Pete D'Amour has gotten to Blacksburg, he's been pretty good about finishing the job if a game goes into extras.

• Now, he typically doesn't let it get there in the first place, with only four games out of 112 going into extra innings, but when it does, he most likely will end up getting the dub.

• Tech is 3-1 in extra-inning games in the D'Amour era and, ironically, all three of those wins are against ranked opponents, but the lost was to an unranked foe. Lastly, none were at home.

Opponent (Date)	Site	Result
No. 12/14 Duke (April 3, 2021)	Α	W, 4-2 (8 inn.)
No. 21/23 Northwestern (Feb. 16, 2020)	Ν	W, 6-5 (8 inn.)
Iowa (Feb. 9, 2020)	Ν	L, 4-3 (8 inn.)
No. 8/8 Georgia (March 1, 2019)	Α	W, 7-6 (8 inn.)

ALL GOOD THINGS COME TO AN END

• For the Hokies, they got to boast one of the crazier stats you'll ever find on the diamond.

• They got to hold their in-state rival Virginia to not reaching third base for seven straight games, which obviously means seven consecutive contests of shutout ball.

• But, as the saying goes, all good things must come to an end, and that incredible streak was snapped Wednesday at UVA in the bottom of the fifth inning.

 A runner would reach third on a wild pitch and then later score.

• How many UVA batters did that streak last on? It lasted on 173.

• Keely Rochard pitched in five of those games, while Carrie Eberle (now at Oklahoma State) pitched two.

GOIN' STREAKIN'

Tech's Kelsey Brown has been on a tear since the Hokies came off pause (due to Covid-19 protocols).
Tech had six games postponed, meaning the players didn't play a game for 17 days. But, on March 12 when they were back in action at NC State, Brown came out swinging and really hasn't missed since.

• During this stretch, which is 22 games, she's gotten at least one hit in all but three of those contests and is seeing the ball great at the plate.

The JMU transfer is 33 for 75 (.440 BA) during that stretch and has scored 21 runs and swiped 13 bases.
Her 18-game on-base streak did come to a close in the first game of the Duke series on April 2.

A FIRST, BUT NOT THE BEST

The Hokies were held to zero home runs against Pitt. in the four-game series at Tech Softball Park.
So kudos to Pitt's pitching on accomplishing the

feat, and quite the feat it is.

• Since D'Amour took over (first season was '19), Tech hadn't been held to a zero-home run outing in a series before, marking the weekend the first time doing so.

• D'Amour and Co. played in 13 series leading up to the Pitt series. And, remember, the Pitt series was four games, while majority of the other 13 were threegame series, making it that much more impressive for the Panthers.

• Then Louisville did more of the same, with not allowing a home run the first three games before Tech hit two in the series finale on Sunday. It followed it up with zero homers at UVA Wednesday and then had one home run in three of the four games at Duke.

• So, expect Tech to get back to its ways with the long ball, given its most recent outing in Durham. Besides, they've hit a staggering 163 dingers over the last three years out of 112 contests (1.5 HRs a game).

GOING BACK TO BACK

• In the doubleheader vs. Radford on March 17, the Hokies went back-to-back multiple times.

• In Game 1, Cana Davis and Alexa Milius hit backto-back solo homers, each players' second homer of the year.

• In Game 2, Jayme Bailey, Kelsey Bennett and Morgan Overaitis went back-to-back-to-back, marking the first time Tech had accomplished the feat since Feb. 21, 2015.

WALK IT OFF

• Up 8-1 in the bottom of the fifth inning in Game 2 vs. Radford, Grace Chavez entered the game as a pinch hitter with two outs and belted one over the left field wall to end the game 9-1.

It was the Hokies' first walk-off home run of the season and first since April 12, 2019 when Mackenzie Lawter walked off Virginia after five innings.
The homer was Chavez's fifth of the year and first

since Game 3 vs. No. 13/13 Florida State.

2021 HONORS & AWARDS

Inseason Keely Rochard, ACC Pitcher of the Week (March

30) Keely Rochard, ACC Pitcher of the Week (March

24) Keely Rochard, NFCA Pitcher of the Week

(March 23) Keely Rochard, NFCA Pitcher of the Week (Feb. 23)

Preseason

Jayme Bailey, Preseason All-ACC Team Kelsey Bennett, Preseason All-ACC Team Keely Rochard, Preseason All-ACC Team Keely Rochard, JWOS Preseason First Team All-American

Keely Rochard, USA Softball Collegiate Player of the Year Watchlist

Keely Rochard, D1Softball Preseason Second Team All-American

Kelsey Bennett, Softball America Top-25 Sophomores

Keely Rochard, Softball America Top-25 Juniors Keely Rochard, D1Softball Preseason ACC Pitcher of the Year

Kelsey Bennett, Softball America Top 100 Players

Keely Rochard, Softball America Top 100 Players

2020 HONORS & AWARDS

ACC Weekly Honors

Keely Rochard, Pitcher of the Week (Feb. 25) Keely Rochard, Pitcher of the Week (March 3) Keely Rochard, Pitcher of the Week (March 10)

NFCA Honors Keely Rochard, Pitcher of the Week (March 3)

VaSID Awards

Keely Rochard, Pitcher of the Year Kavlee Hewitt, Rookie of the Year Pete D'Amour, Coach of the Year Jayme Bailey, First Team All-State Kelsey Bennett, First Team All-State Grace Chavez, First Team All-State Mackenzie Lawter, First Team All-State Keely Rochard, First Team All-State Kelsey Brown, Second Team All-State

Softball America

Keely Rochard, First Team All-American Keely Rochard, Top 100 Player Kelsey Bennett, Top 100 Player Jayme Bailey, Top 100 Player

Preseason

Jayme Bailey, JWOS Preseason Top 150 Player Jayme Bailey, Preseason All-ACC Team Keely Rochard, JWOS Preseason Top 150 Player Keely Rochard, Preseason All-ACC Team Darby Trull, JWOS Preseason Top 150 Player Darby Trull, Preseason All-ACC Team Darby Trull, Softball America Top 100 Kelsey Bennett, JWOS Preseason Top 150 Player Kelsey Bennett, Preseason All-ACC Team Kelsey Bennett, Softball America Top 100

BENNETT BOMBS

 Since March 13, Kelsey Bennett has hit six home runs, including her school record three homers in Sunday's win at NC State.

• The sophomore is leading the team with seven homers on the season, tying her total from last season in 25 games.

 Since March 13, Bennett has knocked in 14 runs off nine hits

BAILEY ON ST. PATRICK'S DAY

• In Wednesday's doubleheader vs. Radford, sophomore Jayme Bailey went 4 for 5 with a double, triple and a home run for five runs batted in.

• The West Virginia native leads the Hokies in both batting average at .417 and RBIs with 20.

 Bailey was second on the team last season in RBIs with 21 in 25 games.

HAVE A DAY, HOKIES

• With eight home runs in the series finale at NC State, Tech set a new school record for home runs in a game.

The team shattered the previous record of five home

runs, hitting that in one inning vs. the Wolfpack. Sophomore Kelsey Bennett also broke the school

record for home runs in a game for a single player with three.

• Tech set a new record for most players to hit a home run in a game with six Hokies going yard.

FIVE IN A ROW

• After beating NC State 3-1 in their series, the Hokies have won five straight ACC series dating back to the April 2019 series at Boston College.

 Tech holds the longest active streak in the conference after beating NC State, who had won five straight prior to losing to the Hokies.

ROCHARD EARNS NATIONAL HONOR

 After going 3-1 in the Clemson and Florida State series, beating the Seminoles twice including a one-hit shutout, Keelv Rochard was named the Wilson NFCA Pitcher of the Week on Feb. 23.

· This is the fourth time in her career that Rochard was named the national pitcher of the week after accomplishing the feat once in 2020 and twice in 2019.

 Rochard is currently 5-1 with a 0.57 ERA in 37.0 innings pitched, holding opponents to a .142 batting average.

FOUR BASES, FOUR TIMES

 Sophomore Grace Chavez has hit a home run in four straight games played, starting with the last game of the Clemson series and every game of the Florida State series.

· The Las Vegas native is second on the team with four home runs after ending last season with a team high seven home runs in 25 games.

I'll TAKE TWO

• Entering the day without turning a double play on the season, the Hokies infield turned five in the Clemson doubleheader (2/19), helping lead the team to back-to-back wins.

 Freshman second baseman Addy Greene had a hand in all five as Tech's defense and pitching held the Tigers to just one run on the day.

WHAT A RELIEF

• In Game 1 vs. Florida State, freshman pitcher Mackenzie Osborne relieved fellow freshman Ivy Rosenberry and held the Seminoles to just one hit in 4.0 innings.

• The Richlands, Virginia native allowed just two baserunners the entire outing, shutting FSU down the rest of the way.

 Osborne has appeared in two games this season, pitching 5.0 innings and allowing just one hit and one walk.

PARTY LIKE ITS 2007

• The Hokies were ranked No. 14 in the Week 2 USA Today/NFCA Coaches Poll it's highest ranking since 2007 and second-highest ranking ever.

• Tech was ranked No. 13 in the poll for one week in 2007, marking its highest rank in program history. • The Hokies check in at No. 14 in the Week 2 ESPN. com/USA Softball Poll.

LOCKDOWN PITCHING

· Keely Rochard and Ivy Rosenberry did not allow a run to Kennesaw State in the three-game series to open the season.

• The Owls were seventh in the nation in 2020 in bat-

ting average, batting .350 as a team for the season.

 Rochard and Rosenberry held KSU to a .108 batting average, allowing just eight hits combined.

EXTRA EXTRA

• The Hokies hit eight extra-base hits at Kennesaw State, averaging over two per game, with five doubles, two home runs and one triple.

 Jayme Bailey and Emma Ritter lead the team with two a piece, a double and triple for Bailey and a double and home run for Ritter.

NEW YEAR, SAME KEELY

 Starting two out of the three games at Kennesaw State, pitcher Keely Rochard threw two complete game shutouts and struck out 18 batter while doing so.

• Rochard led the country in 2020 in strikeouts (183), wins (15) and shutouts (7).

 In the 14.0 innings pitched this year, Rochard has allowed only five hits and walked ust two batters.

SECOND TIMES THE CHARM

· Freshmen Addy Greene and Emma Ritter both homered in their second career at-bats in Game 1 of the series at Kennesaw State.

• Ritter launched a lead-off solo shot in the fourth inning to increase Tech's lead to 3-0 and two batters later Greene hit a two-run bomb that gave the Hokies a 5-0 lead.

Both Greene and Ritter started all three games of the series at second base and left field, respectively. • Freshman Ivy Rosenberry made her first start in Game 2 at Kennesaw State, throwing a complete game shutout.

• The Virginia native allowed just three hits, no walks and struck out two.

Rosenberry retired 21 of the 24 batters she faced.

THEY'RE BACK

• The Hokies bring back eight starters from last season's 21-4 team, including Keely Rochard, Kelsey Bennett, Jayme Bailey and Darby Trull.

Kelsey Brown is also back after leading the team

in stolen bases last season with 18 in 25 games.

 Catcher Mackenzie Lawter, Designated Player Grace Chavez and First Base Meredith Slaw are also back.

IT'S BEEN A WHILE

• Virginia Tech was ranked No. 15 to start the season the USA Today/NFCA Coaches Poll, its highest preseason ranking since 2008.

NEED A BIGGER SHELF

 Junior pitcher Keely Rochard racked in preseason awards before the 2021 season earning Preseason All-ACC Team, D1Softball & Justin's World of Softball Preseason All-American and named to the USA Softball Collegiate Player of the Year watchlist, to name a few.

• Rochard led the country in strikeouts (183), wins (15) and shutouts (7) in 2020.

CLOSING THE GAP

• Virginia Tech was picked to finish second in the conference behind Florida State in the 2021 ACC Preseason Coaches Poll.

• Tech received 136 points in the poll, just five behind Florida State's 141.

• The two teams were picked to finish first and second, respectively in the 2020 poll, but the

Seminoles led the Hokies by a 18-point margin. • The Hokies and Seminoles were the only teams in the conference to garner first-place votes with FSU receiving nine and VT four.

HOKIES STAY HOT IN FLORIDA

 Tech went 4-1 in Jacksonville at the JU/UNF Spring Break Challenge.

• The Spring Break Challenge was the second time this season the Hokies made the trip to Florida. Tech went 3-2 at the St. Pete/Clearwater Elite Invitational.

ROCHARD NEARLY PERFECT

• Keely Rochard threw her fourth-career no-hitter at Jacksonville, throwing seven innings and striking out 13 batters.

• A first-inning walk was the difference in the no-hitter and a perfect game, which would have been the second of her career.

• Rochard nearly threw back-to-back no-hitters against Stony Brook. The Seawolves got a hit with two outs in the bottom of the seventh to break up almost 14-straight innings of no-hit ball.

TECH SWEEPS IN CHARLESTON

• The Hokies went 5-0 at the Charleston Invitational last week, winning all five by at least five runs and two by run-rule.

• Tech beat Dartmouth 12-2 [5], Army 8-3, Bradley 9-1, North Carolina A&T 16-0 [5] and College of Charleston 5-0.

• Meredith Slaw led the team in RBIs for the weekend with eight in just seven at-bats. She set career-highs in RBIs (4), hits (2) and runs scored (2) vs. North Carolina A&T.

• Kaylee Hewitt threw her first career no-hitter.

HEWITT THROWS NO-NO

Freshman Kaylee Hewitt threw her first career

- no-hitter against North Carolina A&T.She accomplished the feat with only 59 pitched
- She accomplished the feat with only 59 pitched thrown through five innings.

• Hewitt was one walk from a perfect game after she allowed a base on balls in the first inning and retired every batter after.

• She finished the game with seven strikeouts, one short of her career high.

HOKIES IMPRESS IN CLEARWATER

• Tech defeated three ranked opponents at the St. Pete/Clearwater Elite Invitational.

• The Hokies took down #18/17 South Carolina, #14/13 Minnesota and #21/23 Northwestern in Florida.

• Minnesota was the highest ranked opponent that Tech beat at a neutral site since No. 8 Georgia on March 1, 2019.

• The Hokies were ranked No. 24/25 following the weekend.

	STARTERS SUMMARY																				
Position													Batti	ng O	rder						
Player	GS	р	с	1b	2b	3b	SS	lf	cf	rf	of	dh	1st	2nd	3rd	4th	5th	6th	7th	8th	<u>9th</u>
8 Kelsey Bennett	31					23	8									5	22	2	2		
2 Jayme Bailey	31			24						7				3	7	21					
4 Darby Trull	29								29					7	1		1	14	6		
21 Kelsey Brown	29							27	2				28								1
26 Addy Greene	24				18		6							5					2	7	10
90 Emma Ritter	22							4		18			.				2	3	12	3	2
3 Keely Rochard	21	21											.								
18 Mackenzie Law	21		21										.	1	1					5	14
28 Grace Chavez	19											19			15	1		1		2	
24 Morgan Overait	17				13	2				1		1		1	2		3	8	2	1	
12 Alexa Milius	17		10			6						1			2		1	1	3	7	3
97 Cameron Faga	17						17						3	14							
11 Cana Davis	14									5		9	.		3	1	1	1	2	5	1
34 Ivy Rosenberry	7	7											.								
16 Meredith Slaw	7			7												3	1	1	2		
10 Mackenzie Osb	3	3																			
19 Maddie Rountr	1											1								1	

SOMETHING ABOUT THE OPENER

• For the second straight season under Pete D'Amour's direction, the Hokies broke the school record for stolen bases in the season-opening weekend in 2020.

• Tech put together eight steals at Coastal Carolina last Friday night, topping the previous high of seven set versus Purdue last year.

• The Hokies, as stated on the first page, rank 10th in the country in steals per game (3.0).

RACK 'EM UP

• When pitcher Keely Rochard threw 15 chairs against Iowa, it marked the first time a Hokie had 15 Ks since Feb. 27, 2016, when Maggie Tyler had 15 of her own versus USC Upstate.

LITTLE CRAY TO SAY THE LEAST

• The improvement in numbers from 2018 to 2019 are pretty drastic to say the least thanks to a new coaching staff and players playing up to their potential.

• Below are just a few of the quite contrast in hitting and pitching numbers.

Statistics	2018	2019	Dif.
Batting average	.242	.334	+.092
Hits	341	515	+174
Runs	172	395	+223
Home runs	35	97	+62
Doubles	69	98	+29
Pitcher strikeouts	316	359	+43
ERA	2.34	1.98	0.36
Shutouts	8	22	+14
Errors	48	47	+1

A HISTORY LESSON

Tech has been to nine regionals in its storied history, including five of the last nine years, and owns an overall record of 14-17 in regionals.
The kicker is that it hasn't made it out of one

 The kicker is that it hasn't made it out of one since 2008, when it went onto the Ann Arbor Super Regional and eventually the WCWS.

• Of the nine NCAA regional trips, eight of the nine have been on SEC campuses.

• Below are the Hokies' nine regional appearances and how they turned out.

Site	Year	Record	Regional Winner
Lexington, Ky.	2019	2-2	Kentucky
Knoxville, Tenn.	2015	0-2	Tennessee
Knoxville, Tenn.	2014	1-2	Tennessee
Lexington, Ky.	2013	3-2	Kentucky
Knoxville, Tenn.	2012	2-2	Tennessee
Knoxville, Tenn.	2008	3-1	Virginia Tech
Columbus, Ohio	2007	1-2	Cal State Fullerton
Knoxville, Tenn.	2006	1-2	Tennessee
Knoxville, Tenn.	2005	1-2	Tennessee

TALK ABOUT A TURNAROUND

• Under Tech coach Pete D'Amour's guidance, Tech cracked the NCAA record book for biggest turnarounds.

• The minimum is 20 more wins than the previous season. Tech's 21 1/2-win differential is tied for the 18th-most in NCAA history and most since 2011, when Indiana had a 21 1/2-game turnaround.

TECH SOFTBALL PARK



QUICK FACTS

Surface Dimensions (LF-CF-RF) First Game Seasons in Use Record at TSP vs. Ranked Teams Grass outfield, dirt infield 200-220-200 March 25, 1998, W, 8-6 (8 Inn.) vs. Charlotte 22nd Season 302-160 (66%) Games: 462 45-112 (29%) Games: 157

UNDER D'AMOUR

At ISP	22-6
ACC Record at home	11-5
vs. Nonconference at home	11-1
vs. Ranked Teams at home	1-1

The Virginia Tech softball team has the luxury of playing and practicing in some of the finest facilities on the East Coast. Using the Tech Softball Park, Softball Indoor Facility and a state-of-the-art weight room, the Hokies train in terrific facilities designed to help them win championships. Combined with a new locker room and one of the best scoreboard and video boards in the country, the Hokies have it all when it comes to what they need to win.

Tech Softball Park, which was completed in the fall of 1997, has dimensions of 200 feet down the lines and 220 feet to center field. In January of 2008, an additional 746 permanent seats were installed, bringing the capacity up from 336 to 1,024. The new bleachers match the ones that were already in place and now extend down to the end of both dugouts.

Thanks to an anonymous donation, TSP now has seatbacks in the section behind home plate, which was completed in fall 2017.

• For the first time since 2007 and only the second time in school history, the Hokies came away with the best record in the ACC during the regular season.

• Tech's 20-4 record in ACC play topped Florida State's clip of 19-5, giving them a one-game advantage and the crown. It also won the Coastal Division for the first time in program history.

• But the Seminoles would get it done in the ACC Championship, winning the 10-team tournament on their home field.

THE BEST IN THE ACC

• In 2019, Tech led the ACC in a few categories when it came to the plate and the circle.

• The Hokies boasted three team categories that sat atop the league's stats.

 As a team, Tech had the best batting average (.334), fewest hits allowed (293) and shutouts (22).

US & OU

• Tech, made up of an elite pitching staff and a bunch of sound batters, was one of only two teams in the nationin 2019 to be in the top six nationally in shutouts (22) and batting average (.334).

• The other school was Oklahoma, the Big 12 champion and the WCWS runner-up.

• A comparison of the two juggernauts is below with the (#) signifying where the mark ranked in the land.

School	BA	HR/PG	R/PG	SHO	ERA
OU	.344 (#1)	1.83 (#1)	7.30 (#3)	28 (#1)	1.40 (#1)

OUT AHEAD

• The Hokies in 2019 typically got off to a fast start, outscoring their opponents 235-32 in the first three innings of games in Year 1 of the Pete D'Amour era.

• They outscored their opponents 90-10 in the first inning, 62-11 in the second and 83-11 in the third.

• Tech went 45-3 when it scored first last year and an underwhelming 2-8 when its opponent scored first.

THE MOUNTAINTOP

• After winning all three of its games at Boston College for their final ACC series, the Hokies finished with the most ACC wins in school history, boasting 20 in 2019.

• Of those 20, 12 came on the road with Tech owning a perfect 12-0 record in ACC road games.

Year	ACC Ws	Overall Record	Postseason
2019	20	45-9 (20-4 ACC)	Regionals (Lexington)
2014	19	36-23 (19-9 ACC)	Regionals (Knoxville)
2008	16	49-19 (16-5 ACC)	WCWS (Oklahoma City)

2007 15 49-16 (15-5 ACC) Regionals (Columbus)

Week 10: Liberty

I'M A MAN, I'M 40

With getting a W vs. the Tar Heels, Tech eclipsed the 40-win plateau for the first time since 2012.
It has only happened eight times in program history out of 24 years of being a program (1996). Below are the most wins in school history.

Year	Wins	Overall Record	Postseason
1999	54	54-16 (14-2 A-10)	L, A-10 title game
2008	49	49-19 (16-5 ACC)	WCWS (OKC)
2007	49	49-16 (15-5 ACC)	Regionals (Columbus)
2019	47	47-11 (20-4 ACC)	Regionals (Lexington)
2005	44	44-25 (4-13 ACC)	Regionals (Knoxville)
2012	42	42-21 (12-8 ACC)	Regionals (Knoxville)
2002	42	42-18 (12-8 BIG EAST)	L, BIG EAST title game
2000	41	41-22 (12-4 A-10)	L, A-10 title game

SHUT 'EM DOWN

• Pitcher Keely Rochard had a knack for not allowing an opponent to sniff the plate in 2019.

• She was one of only 19 players to have 10 or more shutouts and finished tied for eighth in the land with 11 on the season.

• The Hokies have a chance of seeing a player who was also one of the top 19 players in Northwestern's Danielle Williams (13 shutouts) on Sunday.

A SENSE OF URGENCY

• The Hokies batted a sizzling .598 (79 of 132) with a runner on third base and there are less than two outs in 2019. Having a sense of urgency, Tech

2008 WOMEN'S COLLEGE WORLD SERIES TEAM



QUICK FACTS

Record	49-19 (.721)
ACC Record	16-5 (.752)
Home	15-5 (.750)
Away	18-5 (.782)
Neutral	16-9 (.640)
vs. Ranked Teams	8-9
Highest Ranking	No. 8 in final NFCA Poll
Lowest Ranking	No. 24 in Week 3 NFCA Poll

THE RUN

ACC ChampionshipW, 7-4 Maryland | W, 2-0 Florida State | W 2-0 NC StateNCAA RegionalsW, 1-0 [10] Louisville | W, 4-0 Tennessee | L, 7-1 UT | W 4-2 UTNCAA Super RegionalsL, 1-0 Michigan | W, 1-0 Michigan | W, 6-1 MichiganWCWSL, 1-0 Texas A&M | L, 2-0 [9] Florida

In 2008, the Hokies reached new levels, culminating with a trip to Oklahoma City for the Women's College World Series. After finishing second in the regular season, the Hokies rolled through the ACC Tournament for the second time in a row, guaranteeing them their fourth straight NCAA Regional appearance.

Pitcher Angela Tincher led the way in the circle, winning All-America honors and National Player of the Year. She became only the third person at the time in NCAA softball history to rack up over 2,000 career strikeouts.

The Hokies made their first trip ever to the WCWS and finished the season with a school-record 50 wins, program-best 16 ACC wins and highest-ever finish in the NFCA poll with a No. 8 ranking in the final poll.

Tech also had a historic upset of the U.S. National Team, breaking the Red, White & Blue's 185-game, pre-Olympic exhibition tour winning streak with a 1-0 win on March 26.

RESULTS									
Date	Opponent		Score	Inns	Overall	ACC	Pitcher of record	Attend	Time
Feb 13, 2021	at Kennesaw State-1	W	6-0	7	1-0-0	0-0-0	K. Rochard (W 1-0)	80	2:35
Feb 13, 2021	at Kennesaw State-2	W	6-0	7	2-0-0	0-0-0	Rosenberry (W 1-0)	80	1:48
Feb 14, 2021	at Kennesaw State	W	4-0	7	3-0-0	0-0-0	K. Rochard (W 2-0)	80	1:43
* Feb 18, 2021	at Clemson	L	1-8	7	3-1-0	0-1-0	K. Rochard (L 2-1)	234	1:59
* Feb 19, 2021	at Clemson-1	W	9-0	5	4-1-0	1-1-0	Rosenberry (W 2-0)	372	1:31
* Feb 19, 2021	at Clemson	W	4-1	7	5-1-0	2-1-0	K. Rochard (W 3-1)	372	1:55
* Feb 20, 2021	vs #13 Florida State-1	L	1-7	7	5-2-0	2-2-0	Rosenberry (L 1-1)	88	2 ho
* Feb 20, 2021	vs #13 Florida State-2	W	9-1	5	6-2-0	3-2-0	K. Rochard (W 4-1)	88	1:45
* Feb 21, 2021	vs #13 Florida State	W	6-0	7	7-2-0	4-2-0	K. Rochard (W 5-1)	88	2:11
* Mar 12, 2021	at NC State	W	4-2	7	8-2-0	5-2-0	K. Rochard (W 6-1)	0	2:16
* Mar 13, 2021	at NC State-1	L	0-8	5	8-3-0	5-3-0	Rosenberry (L 2-2)	-	1:30
* Mar 13, 2021	at NC State-2	W	12-2	6	9-3-0	6-3-0	K. Rochard (W 7-1)	-	2:29
* Mar 14, 2021	at NC State	W	17-4	5	10-3-0	7-3-0	K. Rochard (W 8-1)	0	2:05
Mar 17, 2021	RADFORD-1	W	11-1	5	11-3-0	7-3-0	Rosenberry (W 3-2)	300	1:20
Mar 17, 2021	RADFORD-2	W	9-1	5	12-3-0	7-3-0	M. Osborne (W 1-0)	300	1:35
* Mar 19, 2021	PITT	W	9-0	5	13-3-0	8-3-0	K. Rochard (W 8-1)	300	1:40
* Mar 20, 2021	PITT-1	L	3-5	7	13-4-0	8-4-0	Rosenberry (L 3-3)	300	2:10
* Mar 20, 2021	PITT-2	W	5-0	7	14-4-0	9-4-0	K. Rochard (W 10-1)	300	2:10
* Mar 21, 2021	PITT	W	2-0	7	15-4-0	10-4-0	K. Rochard (W 11-1)	300	1:50
Mar 24, 2021	VIRGINIA	W	7-0	7	16-4-0	10-4-0	K. Rochard (W 12-1)	300	2:04
* Mar 26, 2021	at Louisville	W	3-0	7	17-4-0	11-4-0	K. Rochard (W 13-1)	232	2:03
* Mar 27, 2021	at Louisville-1	W	2-0	7	18-4-0	12-4-0	K. Rochard (W 14-1)	-	1:43
* Mar 27, 2021	at Louisville-2	L	2-3	7	18-5-0	12-5-0	K. Rochard (L 14-2)	256	1:40
* Mar 28, 2021	at Louisville	W	8-0	5	19-5-0	13-5-0	K. Rochard (W 15-2)	189	1:37
Mar 30, 2021	at Virginia	W	9-1	7	20-5-0	13-5-0	K. Rochard (W 16-2)	95	2;34
* Apr 2, 2021	at #12 Duke	w	4-1	7	21-5-0	14-5-0	K. Rochard (W 17-2)	0	2:16
* Apr 3, 2021	at #12 Duke-1	w	7-3	7	22-5-0	15-5-0	K. Rochard (W 18-2)	-	2:17
* Apr 3, 2021	at #12 Duke-2	w	4-2	(8)	23-5-0	16-5-0	Rosenberry (W 2-0)	-	2:17
* Apr 04, 2021	at #12 Duke	L	1-3	7	23-6-0	16-6-0	K. Rochard (L 18-3)	0	1:51
Apr 07, 2021	LONGWOOD-1	w	2-0	7	24-6-0	16-6-0	K. Rochard (W 19-3)	-	1:24
Apr 07, 2021	LONGWOOD-2	w	11-6	7	25-6-0	16-6-0	Rosenberry (W 5-3)	300	2:07

* = Conference game

() extra inning game

THE LAST TIME VIRGINIA TECH..

Recorded 10+ hits in a game	10 at No. 12/14 Duke [1] (4/3/21)
Recorded 15+ hits in a game	16 at NC State (3/14/21)
Scored 10+ runs in a game	11 vs. Longwood [2] (4/7/21)
Scored 15+ runs in a game	17 at NC State (3/14/21)
Drew eight walks or more in a game	8 vs. Dartmouth (2/21/20)
Stole five or more bases in a game	5 vs. Pitt [2] (3/20/21)
Hit 3 home runs in a game	3 at George Mason (3/11/20)
Hit 4 home runs in a game	4 vs. Radford [2] (3/17/21)
Hit 4+ home runs in a game	8 at NC State (3/14/21)
Had 3+ players with 3+ hits in a game 3-Lauren Duff,	3-Emma Strouth & 3-Carolina Schoenewald, WCU [1] (4/25/17)
Turned a triple play	No. 1 Florida State, L, 12-5 [5] [1] (3/10/17)
Highest ranked opponent defeated	No. 4 Michigan, 6-2, at Gainseville, Fla. (2/20/99)
Defeated ranked opponent at home	No. 20/17 JMU, 12-0 [5] (4/10/19)
Highest ranked opponent defeated at home	No. 6 JMU, 2-1 (4/6/16)
Defeated ranked opponent on the road	No. 12/14 Duke, 4-2 [2] (4/3/21)
Highest ranked opponent defeated on the road	No. 6 Michigan, 6-1 (5/25/08)
Defeated ranked opponent at neutral site	vs. No. 13/14 Florida State, 6-0, in Alanta, Ga. (2/21/21)
Highest ranked opponent defeated at neutral site	No. 4 Michigan, 6-2, at Gainesville, Fla. (2/20/99)
Defeated a top-10 team	No. 8 Georgia, 7-6 [8 inn.] (3/1/19)
Won a run-rule game	at Louisville, 8-0 [5 inn.] (3/28/21)
Lost a run-rule game	at NC State [1], 8-0 [5 inn.] (3/13/21)
Won an extra-inning game	at No. 12/14 Duke [2], 4-2 [8 inn.] (4/3/21)
Lost an extra-inning game	vs. Iowa, 4-3 [8 inn.] (2/9/20)
Was no-hit by	Alexa Romero, vs. Syracuse, L, 2-0 (3/9/18)

THE LAST TIME A TECH PLAYER..

Recorded five hits in a game Caroline Schoenewald, vs. Lamar (2/8/18) Recorded four hits in a game Darby Trull, vs. Army (2/21/20) Drove in 5+ runs in a game 7. Kelsev Bennett at NC State (3/14/21) 4, Jayme Bailey at NC State (3/14/21) Scored 4+ runs in a game Alexa Milius at NC State (3/14/21) Hit a grand slam Hit 2+ home runs in a game 3, Kelsey Bennett at NC State (3/14/21) 2 inn. & 3 inn., Kelsey Bennett at NC State (3/14/21) Player hit back-to-back home runs Players hit back-to-back home runs Cana Davis and Alexa Milius vs. Radford [1] (3/17/21) Players hit back-to-back-to-back home runs 3rd inn. J. Bailey, K. Bennett and M. Overaitis vs. Radford [2] (3/17/21) Hit for the cycle Never Had 2+ doubles in a game 2, Kelsey Brown vs. Longwood [2] (4/7/21) Had 2+ triples in a game 2, Courtney Brinkman at ETSU (4/25/02) Drew 4+ walks in a game 4, Courtney Liddle vs. Miami (3/10/12) Stole 3+ bases in a game 3, Kat Banks vs. Boston College (3/27/11) Grace Chavez vs. Radford [2], 9-1 [5] (3/17/21) Had a walk-off home run Had a walk-off grand slam Betty Rose vs. Cornell, 8-4 (3/20/12) Had a walk-off hit Caroline Schoenewald vs. Liberty 1-0 [8] (4/10/18)

THE LAST TIME A TECH PLAYER..

Struck out 15+ batters	16, Keely Rochard at Louisville (3/26/21)
Struck out 10+ batters	10, Keely Rochard vs. Longwood [1] (4/7/21)
Threw a no-hitter	Keely Rochard at Virginia (3/8/20)
Threw a 7-inning no-hitter	Keely Rochard at Virginia (3/8/20)
Threw a 7-plus-inning no hitter	Angela Tincher vs. Florida State (5/10/08)
Threw a perfect game	Keely Rochard vs. No. 20/17 JMU [5 Inn.] (4/10/19)
Threw a 7-plus-inning perfect game	Angela Tincher vs. Florida State [8 Inn.] (3/24/07)

THE LONGEST TECH GAMES..

14 Innings	Virginia Tech 3, Florida State 2; First Round of 2005 ACC Championship (College Park, Md.)
13 Innings	Virginia Tech 3, Marshall 2; 2013 NCAA Tournament (Lexington, Ky.)
12 Innings	BC 2, VT 1; 2003 (Chestnut Hill), VT 1, Louisville 0; 2005 NCAAs (Knoxville), Arizona 4, VT 3; 2008 (Tucson)
11 Innings	VT 2, Liberty 1; 2000 (Chattanooga); VT 6, Nevada 5; 2005 (Las Vegas)
10 Innings	10 times; last: Virginia Tech 6, Pitt 3; 2015 (Pittsburgh, Pa.
9 Innings	25 times; last: Lamar 10, Virginia Tech 9 (Gulf Shores, Ala.)

What's a Hokie?



The answer leads all the way back to 1896 when Virginia Agricultural and Mechanical College changed its name to Virginia Polytechnic Institute. With the change came the necessity for writing a new cheer and a contest for such a purpose was held by the student body.

Senior O.M. Stull won first prize for his "Hokie" yell which is still used today. Later, when asked if "Hokie" had any special meaning, Stull explained the word was solely the product of his imagination and was used only as an attention-getter for his yell. It soon became a nickname for all Tech teams and for those people loyal to Tech athletics.

The official university school colors - Chicago Maroon and Burnt Orange - also were introduced in 1896. The colors were chosen by a committee because they made a 'unique combination' not worn elsewhere at the time. The official definition of "Hokie" is "a loyal Virginia Tech Fan".

'19 CLASS OF ACC COACHES

• The Atlantic Coast Conference entered 2019 with five new softball head coaches from its then-12 member institutions, including Louisville's Holly Aprile, NC State's Jennifer Patrick-Swift, Pitt's Jodi Hermanek, Syracuse's Shannon Doepking and Virginia Tech's Pete D'Amour.

• Previously, Aprile was the head coach at Pitt, Patrick-Swift was the head coach at St. Francis, Hermanek was the head coach at Ohio, Doepking was the head coach at Dartmouth and D'Amour was the head coach at Kennesaw State.

Name	Team	Overall	Win. %
Pete D'Amour	Virginia Tech	93-21	.816
Jennifer Patrick-Swift	NC State	71-44	.617
Holly Aprile	Louisville	58-51	.532
Shannon Doepking	Syracuse	47-53	.470
Jodi Hermanek	Pitt	31-78	.284

SOFTBALL INDOOR FACILITY

• The facility, which is attached to Rector Field House (track & field) and immediately adjacent to Tech Softball Park, opened the fall 2018 and provides the Hokies with an indoor infield for practice during inclement weather, along with four cages for hitting and pitching practice.

• The one-story building also features two coaches rooms, an equipment room, a team room, a film room, a mudroom and team facilities. The facility will be available to the program year-round and will have uses for practice, team events and gameday necessities. The new facility will encompass more than 16,000 square feet.

• The facility was designed by Cannon Designs and was built by Branch Associates of Salem, Virginia. This project was a part of a larger plan that vastly improved Rector Field House (track & field) and all of the adjacent athletics facilities. Total cost was roughly \$18 million.



HOME RUN TRACKER			
Who	What	Count	When
Emma Ritter	Solo HR to LC	1-0 (4 inn.)	at Kennesaw State [1] (2/13/21)
Addy Greene	2-run HR to RF	0-0 (4 inn.)	at Kennesaw State [1] (2/13/21
Jayme Bailey	3-run HR to RF	1-1 (3 inn.)	at Clemson [1] (2/19/21)
Meredith Slaw	3-run HR to RC	1-1 (3 inn.)	at Clemson [1] (2/19/21)
Grace Chavez	Solo HR to LL	3-1 (3 inn.)	at Clemson [2] (2/19/21)
Grace Chavez	Solo HR to LF	1-0 (1 inn.)	vs. No. 13/14 Florida State [1] (2/20/21)
Grace Chavez	3-run HR	1-0 (3 inn.)	vs. No. 13/14 Florida State [2] (2/20/21)
Kelsey Bennett	2-run HR	0-0 (3 inn.)	vs. No. 13/14 Florida State [2](2/20/21)
Cameron Fagan	3-run HR	1-1 (5 inn.)	vs. No. 13/14 Florida State (2/21/21)
Grace Chavez	Solo HR	3-2 (5 inn.)	vs. No. 13/14 Florida State (2/21/21)
Kelsey Bennett	Solo HR	0-1 (4 inn.)	at NC State [2] (3/13/21)
Kelsey Bennett	2-run HR	2-2 (2 inn.)	at NC State (3/14/21)
Cana Davis	Solo HR	0-0 (2 inn.)	at NC State (3/14/21)
Kelsey Bennett	2-run HR	2-0 (3 inn.)	at NC State (3/14/21)
Jayme Bailey	2-run HR	1-1 (5 inn.)	at NC State (3/14/21)
Alexa Milius	Grand Slam	3-2 (5 inn.)	at NC State (3/14/21)
Cameron Fagan	Solo HR	1-2 (5 inn.)	at NC State (3/14/21)
Kelsey Bennett	3-run HR	0-0 (5 inn.)	at NC State (3/14/21)
Morgan Overaitis	Solo HR	1-2 (5 inn.)	at NC State (3/14/21)
Cana Davis	Solo HR to LF	0-2 (3 inn.)	vs. Radford [1] (3/17/21)
Alexa Milius	Solo HR to LC	1-1 (3 inn.)	vs. Radford [1] (3/17/21)
Kelsey Bennett	Solo HR to RF	0-0 (4 inn.)	vs. Radford [1] (3/17/21)
Kayleigh Addington	2-run HR to LC	0-0 (4 inn.)	vs. Radford [1] (3/17/21)
Jayme Bailey	2-run HR to LF	0-0 (3 inn.)	vs. Radford [2] (3/17/21)
Kelsey Bennett	Solo HR to CF	0-0 (3 inn.)	vs. Radford [2] (3/17/21)
Morgan Overaitis	Solo HR to RC	1-1 (3 inn.)	vs. Radford [2] (3/17/21)
Grace Chavez	Solo HR to LF	2-0 (5 inn.)	vs. Radford [2] (3/17/21)
Grace Chavez	Solo HR to CF	2-2 (4 inn.)	vs. Virginaia (3/24/21
Morgan Overaitis	Solo HR to RC	0-1 (6 inn.)	vs. Virginia (3/24/21)
Cana Davis	2-run HR to RC	0-1 (2 inn.)	at Louisville (3/28/21
Jayme Bailey	Solo HR to LF	3-1 (3 inn.)	at Louisville (3/28/21
Kelsey Bennett	Solo HR to CF	2-2 (7 inn.)	at No. 12/14 Duke [1] (4/3/21
Emma Ritter	2-run HR to LL	0-1 (8 inn.)	at No. 12/14 Duke [2] (4/3/21
Mackenzie Lawter	Solo HR to LF	0-0 (5 inn.)	at No. 12/14 Duke (4/4/21
Jayme Bailey	Solo HR to LL	0-1 (1 inn.)	vs. Longwood [1] (4/7/21)
Alexa Milius	Solo HR to LF	1-0 (4 inn.)	vs. Longwood [1] (4/7/21)

Home Run Totals

Bennett (8) | Chavez (6) | Bailey (5) | Davis (3) | Overaitis (3) | Milius (3) | Fagan (2) | Ritter (2) | Greene (1) | Lawter (1) | Slaw (1) | Addington (1)

HR Tidbits

Total team HRs: 36 | First-pitch HRs: 9 | Full-count HRs: 2 | Leadoff HRs: 5 | Walkoff HRs: 1

22-1 0-5

16-0 0-5

1-0 11-4

4-2 10-0

20-3 2-1 3-2

14-3

4-0 7-3

11-3

25-1

0-4

0-1

10+ 4-0

10+ 0-0

8-2 6-1

3-0 16-1 1-4 1-0

General Notes														
D'AMOUR'S RECORD WHEN							GAM	EC	CLIN			,		
Total:	172-58						JAIN	ES	301	VIIVI <i>I</i> -				
Conference:	64-19													
Nonconference:	108-39		by inni	ngs	1		3	4	5	6	<u>7</u>	8	Tota	
Home:	68-22		a Tech		33 5		40	28	33	16	5 0	2 0	178	
Away:	61-22	Oppon	ents		5	10	14	9	16	5	U	0	59	9
Neutral:	43-14		F	Record	when									
Day:	125-43				Over		25-6	5				After	· 4 lead	lina
Night:	47-15			C	onferen	ce	16-6						trail	
1-Run games:	28-19				onferen		9-0						t	ied
2-Run games:	22-7				ne gam		8-1						5 lead	
5+Run games:	88-20				ay gam eutral si		15-4 2-1						trail	
Extra innings:	9-6			_	ay gam		19-6					Δfter	6 lead	
Shutouts:	64-12				ht gam		6-0						trail	
Scoring 0-2 runs:	16-32			vs Le	eft start	er	2-0	Ĵ					t	
Scoring 3-5 runs:	50-21				ht start		23-6							
Scoring 6-9 runs:	74-4				un gam		0-1						nome ri	
5	32-0				un gam		5-2 15-2						ו home ו home רו	
Scoring 10+ runs:	131-6				un gam ra innin		15	-			•	2+ 1	iome n	uns
Opponent 0-2 runs:					Shutou		13-			Op	pone	ent 0 k	nome ru	uns
Opponent 3-5 runs:	34-20							_					home	
Opponent 6-9 runs:	8-25				0-2 ru		3-!						2+ ŀ	HRs
Opponent 10+ runs:	0-7				. 3-5 ru		7-1							
Scored in 1st inning:	82-10				. 6-9 ru 10+ ru		11-(4-(le 0 err	
Scores first:	145-19				10+ ru	ns	4-0	J					1 er 2+ err	
Opp. scores first:	27-39		Or	ponent	: 0-2 ru	ns	22-()					21 CH	013
After 4 leading:	132-7				3-5 ru		2-3				Opp	o. mad	le 0 err	ors
After 4 trailing:	10-40				. 6-9 ru		1-3	-			• •		1 er	
After 4 tied:	24-11				10+ ru	ns	0-0)					2+ err	ors
After 5 leading:	125-6		Cas	rad in	1 at innii		12-2	.			~	+ h:+		ont
After 5 trailing:	8-40				1st inniı red in 1		2-2			(oppon	
After 5 tied:	16-9		0		cores fir		24-2				out		ts are t	
After 6 leading:	117-3				cores fir		1-4							
After 6 trailing:	4-40													
After 6 tied:	12-7		d when						_			_		
Hit 0 home runs:	53-37	Runs	0 0-1	1 0-3	2 3-1	3 1-1	4 5-		5 1-0	6 3-		7 2-0	8 1-0	9 5-
Hit 1 home run:	49-17	W-L	0-1	0-3	3-1	1-1	5-	0	1-0	3-	0	2-0	1-0	5-
Hit 2+ home runs:	70-4	Recor	d when	oppor	ent so	ores:								
Opponent 0 home runs:	125-25	Runs	0	1	2	3	4	ł	5	6	5	7	8	9
Opponent 1 home run:	35-20	W-L	13-0	6-0	3-0	1-2	1-	0	0-1	1-	0	0-1	0-2	0-
Opponent 2+ HRs:	14-13				_									
Made 0 errors:	84-24		d when				-		~	W	/HE	RE TH	IEY AT	
Made 1 error:	50-16	Inn. W-L	1 11-1	2	3	4 22-1	5		6	• 1	Tech	has 26 J	players c	on the
Made 2+ errors:	34-19	VV-L	11-1	13-1	19-2	22-1	16	- T	16-0	se	nt 10) states,	includir	ng thr
Opp. made 0 errors:	57-21	Recor	d when	trailin	a after	•				ea	ch fr	om the	Midwes	t and
Opp. made 1 error:	59-16	Inn.	1	2	3	• 4	5	;	6	• \	/irgir	nia is wł	here the	most
Opp. made 2+ errors:	57-20	W-L	1-0	2-2	0-4	0-5	1-	4	0-5				naking u	
Out-hit opponent:	149-8	_			-								st popul	
Out-hit by opponent:	14-41		d when			4	-		c				re than c	•
Hits are tied:	8-9	Inn. W-L	1 13-5	2 10-3	3 6-0	4 3-0	5 1-		6 1-0	tw		-		- 1
This are dea.	0-9	vv-L	12-2	10-2	0-0	5-0	1-	0	T-0	1				



WHEN THE LONG BALL... • If a player under Coach D'Amour hits a home run, the outcome is likely over. D'Amour is 49-17 when there is one homer and 70-4 if two or more.

STATES

Virginia (15)												
#3	Keely Rochard	#5	Jenna Pearson									
#10	Mackenzie Osborne	#11	Cana Davis									
#15	Emma Yates	#16	Meredith Slaw									
#18	Mackenzie Lawter	#19	Maddie Rountree									
#20	Maddy Federico	#21	Kelsey Brown									
#22	Maija Louko	#26	Addy Greene									
#27	Rebecca Ludowig	#31	Kayleigh Addington									
#34	Ivy Rosenberry											

(AT

vers on the squad who repreluding three out West and two dwest and Northeast.

9 5-0

9 0-0

e the most players (15) are from ing up 58 percent.

opular spot, the only other han one player, is Georgia with

STATES

Georg	ia (2)		
#7	Keara Napoli	#8	Kelsey Bennett
<u>Conne</u>	e <u>cticut (1)</u>	<u>Florida</u>	<u>(1)</u>
#12	Alexa Milius	#97	Cameron Fagan
<u>lowa (</u>	<u>1)</u>	<u>Maryla</u>	<u> </u>
#17	Molly Jacobson	#90	
<u>Michic</u>	<u>aan (1)</u>	<u>Nevada</u>	a <u>(1)</u>
#24	Morgan Overaitis	#28	Grace Chavez
<u>South</u>	<u>Carolina (1)</u>	<u>Tennes</u>	<u>see(1)</u>
#4	Darby Trull	#33	Kaylee Hewitt
West V	<u>/irginia (1)</u>		

#2 Jayme Bailey



2019 RECORDS

TEAM BATTING

 Tech had its best season at the plate in school history, being in its 24th season.

• The Hokies broke seven school records in the team batting category for a single season.

- Batting average: .334
- Slugging percentage: .598
- On-base percentage: .417
- Runs scored: 395
- Home runs: 97
- RBIs: 368
- Total bases: 922

• They also broke and tied some records for most in a single game.

• Home runs in a game : Tied at No. 1 with five set twice in 2019 (at NC State on March 16 and at Pitt on March 23).

• Most stolen bases in a game: Seven versus Purdue on Feb. 10.

• Most home runs hit in a game by an individual: Two done by Kelsey Bennett (vs. Texas State on Feb. 23), Caitlyn Nolan (at Radford on Feb. 27 and vs. UAB on March 2), Mackenzie Lawter vs. Binghamton (March 19) and Lauren Duff (vs. JMU on March 10).

SEASON LEADERS

• The record book for season leaders took a big hit in 2019.

• The offensive end was where most of the damage was made, but there were some records in the circle.

• This slugging percentage stat is insane - the top five slugging percentages in school history had four in one season.

• No. 1 Kelsey Bennett (.725), No. 2 Caitlyn Nolan (.720) No. 3 Emma Strouth (.705) and No. 4 Darby Trull (.642).

• Runs scored: Tied No. 1 Emma Strouth (50) and No. 1 Al Velazquez (50).

• Home runs: No. 1 Caitlyn Nolan (19)

• RBIs: No. 1 Emma Strouth (68), No. 2 Caitlyn Nolan (55).

Sacrifice Flies: Tied No. 1 Caitlyn Nolan (6)
 Pitching winning percentage: No. 1 Keely

- Rochard (.880).
- On-base percentage: No. 2 Jayme Bailey (.497).

BY CLASS LEADERS

• The Hokies rewrote the record book for accomplishments broken up by their year in school.

• The freshman records:

- Home runs: Kelsey Bennett (14)
- Total bases: Kelsey Bennett (116)
- Batting average: No. 1 Jayme Bailey (.380)
 Slugging percentage: No. 1 Kelsey Bennett

(.725)

- The sophomore records:
- Runs scored: Al Velazquez (50)
- Batting average: No. 1 Darby Trull (.406)
- Slugging percentage: No. 1 Darby Trull (.642)
- Shutouts: Keely Rochard (11)
- The senior records:
- Runs scored: Emma Strouth (50)
- Hits: Emma Strouth (74)
- Home runs: Caitlyn Nolan (19)
- RBIs: Emma Strouth (68)
- Batting average: No. 1 Emma Strouth (.404)
- Slugging percentage: No. 1 Caitlyn Nolan
- (.720)
 - Sacrifice flies: Caitlyn Nolan (6)

TEAM/INDIVIDUAL HIGHS

	TEAM GAME HIGHS	INDIVIDUAL GAME HIGHS
	Batting	Batting
At bats: Runs scored: Hits: RBIs: Doubles: Troles: Total bases: Walks: Strikeouts: Sac hits: Sac files: Stolen bases: Hit by pitch:	34 - at Virginia (Mar 30, 2021) 17 - at NC State (Mar 14, 2021) 16 - at NC State (Mar 14, 2021) 17 - at NC State (Mar 14, 2021) 4 - xt NC State (Mar 14, 2021) 4 - xt NC State (Mar 14, 2021) 5 - at NC State (Mar 14, 2021) 8 - at NC State (Mar 14, 2021) 8 - at NC State (Mar 14, 2021) 8 - at NC State (Mar 14, 2021) 9 - st Costate (Mar 14, 2021) 9 - vs Iongwood (Apr 07, 2021) 9 - vs Florida State (Feb 20, 2021 at Atlanta. Ga.) 1 - 4 thres 2 - vs Virginia (Mar 24, 2021) 2 - vs Virginia (Mar 24, 2021) 2 - at Duke (Apr 3, 2021) 3 - vs Virginia (Mar 30, 2021) 3 - vs Virginia (Mar 30, 2021) 3 - vs Virginia (Mar 30, 2021)	At bats: 4 - (57 times) Runs scored: 4 - Jayme Bailey at NC State (Mar 14, 2021) Hits: 3 - (9 times) RBJs: 7 - Kelsey Bennett at NC State (Mar 14, 2021) Doubles: 2 - Morgan Overaitis vs Pitt (Mar 20, 2021) 2 - Kelsey Brown vs Longwood (Apr 07, 2021) Triples: 1 - (8 times) Home runs: 3 - Kelsey Bennett at NC State (Mar 14, 2021) Total bases: 12 - Kelsey Bennett at NC State (Mar 14, 2021) Walks: 3 - Meredith Slaw at Kennesaw State (Feb 13, 2021) Strikeouts: 1 - (4 times) Sac hits: 1 - (13 times) Stolen bases: 2 - (9 times) Hit by pitch: 1 - (16 times) Gaught stealing: 1 - (16 times)
Caught stealing: Runners LOB:	1 - (6 times) 9 - at Kennesaw State (Feb 13, 2021)	Runners LOB: 4 - (4 times)
Hit into DP:	9 - at Virginia (Mar 30, 2021) 2 - at Louisville (Mar 27, 2021)	Fielding
Putouts: Assists:	Fielding 24 - at Duke (Apr 3, 2021) 17 - at Kennesaw State (Feb 13, 2021)	Putouts: 19 - Alexa Milius vs Pitt (Mar 21, 2021) Assists: 6 - Kelsey Bennett at Kennesaw State (Feb 13, 2021) 6 - Addy Greene vs Clemson (Feb 19, 2021) Errors: 2 - Ivy Rosenberry vs Florida State (Feb 20, 2021 at Atlanta. Ga.) 2 - Alexa Milius vs Longwood (Apr 07, 2021) Passed balls: 1 - (4 times)
Errors:	3 - at Clemson (Feb 18, 2021) 3 - at Virginia (Mar 30, 2021)	Pitching
Passed balls: DPs turned:	1 - (4 times) 3 - at Clemson (Feb 19, 2021) Pitching	Innings pitched: 7.0 - (14 times) Runs allowed: 7 - Ivy Rosenberry vs Florida State (Feb 20, 2021 at Atlanta. Ga.) Earned runs: 4 - (5 times)
Innings pitched: Runs allowed:		Walks allowed: 8 Keely Rochard at NC State (Mar 13, 2021) Strikeouts: 19 Keely Rochard vs Pitt (Mar 20, 2021) 19 Keely Rochard vs Pitt (Mar 21, 2021) Hits allowed: 9 Ivy Rosenberry at NC State (Mar 13, 2021) Doubles allowed: 9 Ivy Rosenberry at NC State (Mar 13, 2021)
Earned runs: Walks allowed: Strikeouts: Hits allowed:	8 - at NC State (Mar 13, 2021) 8 - at NC State (Mar 13, 2021) 19 - vs Pitt (Mar 20, 2021) 19 - vs Pitt (Mar 21, 2021) 10 - vs Pitt (Mar 22, 2021)	Triples allowed: 1 - Juy Rosenberry at NC State (Mar 13, 2021) 1 - Keely Rochard at NC State (Mar 13, 2021) Homers allowed: 2 - Mackenzie Osborne at NC State (Mar 13, 2021) 2 - Keely Rochard at NC State (Mar 14, 2021) 2 - Keely Rochard at NC State (Mar 14, 2021) 2 - Keely Rochard at NC State (Mar 14, 2021)
Hits allowed: Doubles allowed: Triples allowed: Homers allowed: Wild pitches: Hit batters:	10 - VS Pitt (Mar 20, 2021) 2 - at NC State (Mar 13, 2021) 1 - at NC State (Mar 13, 2021) 3 - at NC State (Mar 13, 2021) 2 - at NC State (Mar 13, 2021) 3 - at NC State (Mar 13, 2021) 2 - at Duke (Apr 2, 2021) 3 - at Duke (Apr 2, 2021)	Wild pitches: 2 - Keely Rochard at Duke (Apr 2, 2021) Hit batters: 3 - Keely Rochard at Duke (Apr 2, 2021)

OPPONENT TEAM/INDIVIDUAL HIGHS

OPPONENT TEAM GAME HIGHS

Batting

OPPONENT TEAM GAME HIGHS Batting

		Batting	
At bats: Runs scored: Hits: RBIs: Doubles: Triples: Home runs: Total bases: Walks:	32 - vs Florida State (Feb 20, 2021 at Atlanta. Ga.) 8 - at Clemson (Feb 18, 2021) 8 - at NC State (Mar 13, 2021) 10 - vs Pitt (Mar 20, 2021) 8 - at NC State (Mar 13, 2021) 2 - at NC State (Mar 13, 2021) 2 - at NC State (Mar 13, 2021) 1 - at NC State (Mar 13, 2021) 3 - at NC State (Mar 13, 2021) 3 - at NC State (Mar 13, 2021) 3 - at NC State (Mar 13, 2021) 2 - at NC State (Mar 13, 2021) 3 - at NC State (Mar 13, 2021) 3 - at NC State (Mar 13, 2021)	At bats: 32 - vs Florida State (Feb 20, 2021 at Atlanta. Ga.) Runs scored: 8 - at Clemson (Feb 18, 2021) 8 - at Clemson (Feb 18, 2021) 8 - at NC State (Mar 13, 2021) Hits: 10 - vs Pitt (Mar 20, 2021) RBIs: 8 - at NC State (Mar 13, 2021) Doubles: 2 - at NC State (Mar 13, 2021) Triples: 1 - at NC State (Mar 13, 2021) Home runs: 3 - at NC State (Mar 13, 2021) Total bases: 22 - at NC State (Mar 13, 2021) Walks: 8 - at NC State (Mar 13, 2021)	Runs scored: 8 - 8 - Hits: 10 - RBIs: 8 - Doubles: 2 - Triples: 1 - 1 - Home runs: 3 - Total bases: 22 -
Strikeouts: Sac hits: Sac flies: Stolen bases:	9 vs Pitt (Mar 20, 2021) 19 vs Pitt (Mar 21, 2021) 2 at Duke (Apr 2, 2021) 1 (4 times) 3 at NC State (Mar 13, 2021) 3 - vs Pitt (Mar 21, 2021) 3 - at DUke (Apr 14, 2021) 3 - at DUke (Apr 24, 2021)	Strikeouts: 19 - vs Pitt (Mar 20, 2021) 19 - vs Pitt (Mar 21, 2021) Sac hits: 2 - at Duke (Apr 2, 2021) Sac files: 1 - (4 times) Stolen bases: 3 - at NC State (Mar 13, 2021) 3 - vs Pitt (Mar 21, 2021) 3 - at Duke (Apr 04, 2021)	Strikeouts: 19 19 Sac hits: 2 Sac flies: 1 Stolen bases: 3 3 3
Hit by pitch: Caught stealing: Runners LOB: Hit into DP:	 at Duke (Apr 2, 2021) (5 times) at NC State (Mar 13, 2021) at Clemson (Feb 19, 2021) Fielding 	Hit by pitch: 3 - at Duke (Apr 2, 2021) Caught stealing: 1 - (5 times) Runners LOB: 9 - at NC State (Mar 13, 2021) Hit into DP: 3 - at Clemson (Feb 19, 2021) Fielding	Caught stealing: 1 Runners LOB: 9
Putouts: Assists: Errors: Passed balls: DPs turned:	24 - at Duke (Apr 3, 2021) 13 - at Kennesaw State (Feb 13, 2021) 5 - at Louisville (Mar 28, 2021) 1 - (5 times) 2 - at Louisville (Mar 27, 2021) Pitching	Putouts: 24 - at Duke (Apr 3, 2021) Assists: 13 - at Kennesaw State (Feb 13, 2021) Errors: 5 - at Louisville (Mar 28, 2021) Passed balls: 1 - (5 times) DPs turned: 2 - at Louisville (Mar 27, 2021) Pitching - - Innings pitched: 8.0 - at Duke (Apr 3, 2021)	Assists: 13 Errors: 5 Passed balls: 1 DPs turned: 2
Innings pitched: Runs allowed: Earned runs: Walks allowed: Strikeouts: Hits allowed: Doubles allowed: Tripiles allowed: Homers allowed: Wild pitches: Hit batters:	8.0 - at Duke (Apr 3, 2021) 17 - at NC State (Mar 14, 2021) 17 - at NC State (Mar 14, 2021) 8 - vs Longwood (Apr 07, 2021) 9 - vs Florida State (Feb 20, 2021 at Atlanta. Ga.) 16 - at NC State (Mar 14, 2021) 4 - vs Longwood (Apr 07, 2021) 2 - at Duke (Apr 3, 2021) 8 - at Duke (Apr 3, 2021) 2 - at Kennesaw State (Feb 13, 2021) 2 - at Duke (Apr 3, 2021) 2 - at Duke (Apr 7, 2021) 3 - at Virginia (Mar 30, 2021) 3 - at Virginia (Mar 30, 2021)	Runs allowed: 17 - at NC State (Mar 14, 2021) Earned runs: 17 - at NC State (Mar 14, 2021) Walks allowed: 8 vs Longwood (Apr 07, 2021) Strikeouts: 9 vs Florida State (Feb 20, 2021 at Atlanta. Ga.) Hits allowed: 16 - at NC State (Mar 14, 2021) Doubles allowed: 2 - at Duke (Apr 3, 2021) Triples allowed: 2 - at Duke (Apr 3, 2021) Wild pitches: 2 - at Duke (Apr 3, 2021) Wild pitches: 2 - at Duke (Apr 3, 2021) 2 - at Duke (Apr 3, 2021) 4 - vs Longwood (Apr 07, 2021) Hit batters: 3 - at Duke (Apr 3, 2021)	Runs allowed: 17 Earned runs: 17 Walks allowed: 8 Strikeouts: 9 Hits allowed: 16 Doubles allowed: 4 Triples allowed: 2 Homers allowed: 8 Wild pitches: 2 2 Hit batters: 3

¥

-

TEAM GAME-BY-GAME HITTING

Feb 13 at Kennesaw State 30 6 8 6 1 0 2 15 4 0 1 1 0 0 0 3 21 1 0 7 267 Feb 14 at Kennesaw State 28 4 6 2 1 0 0 0 0 0 0 1 1 0 0 1 0 0 0 0 0 0 1 1 0 0 8 1 0 0 0 0 1 0	Date	Opponent	ab	r	h	rbi	2b	3b	hr	tb	bb	ibb	sb	cs	hbp	sac	sf	gdp	k	ро	а	е	lob	avg
Feb 14 at Kennesaw State 28 4 6 3 2 0 0 8 3 0 1 0 0 0 3 21 3 1 6 241 "Feb 18 at Clemson 21 9 9 9 2 0 2 11 0 0 1 0 1 0 0 1 0 <th< td=""><td>Feb 13</td><td>at Kennesaw State</td><td>30</td><td>6</td><td>8</td><td>6</td><td>1</td><td>0</td><td>2</td><td>15</td><td>4</td><td>0</td><td>1</td><td>1</td><td>0</td><td>0</td><td>0</td><td>0</td><td>3</td><td>21</td><td>1</td><td>0</td><td>7</td><td>.267</td></th<>	Feb 13	at Kennesaw State	30	6	8	6	1	0	2	15	4	0	1	1	0	0	0	0	3	21	1	0	7	.267
Teb 18 at Clemson 28 1 7 1 1 0 0 8 1 0 0 1 0 0 6 18 5 3 7 243 "Feb 19 at Clemson 29 4 8 4 2 0 1 1 0	Feb 13	at Kennesaw State	29	6	7	6	2	1	0	11	6	0	2	0	1	0	0	1	2	21	17	2	9	.254
+Feb 19 at Clemson 21 9 9 2 0 2 17 5 0 2 0 1 10 0 0 0 3 15 12 0 5 .272 *Feb 19 at Clemson 29 4 8 4 2 0 1 13 1 0 11 11 11 <t< td=""><td>Feb 14</td><td>at Kennesaw State</td><td>28</td><td>4</td><td>6</td><td>3</td><td>2</td><td>0</td><td>0</td><td>8</td><td>3</td><td>0</td><td>1</td><td>0</td><td>0</td><td>0</td><td>0</td><td>0</td><td>3</td><td>21</td><td>3</td><td>1</td><td>6</td><td>.241</td></t<>	Feb 14	at Kennesaw State	28	4	6	3	2	0	0	8	3	0	1	0	0	0	0	0	3	21	3	1	6	.241
*Feb 19 at Clemson 29 4 8 4 2 0 1 13 1 0 2 0 1 0	*Feb 18	at Clemson	28	1	7	1	1	0	0	8	1	0	0	1	0	0	0	0	6	18	5	3	7	.243
*Feb 20 vs Florida State 24 1 3 1 0 0 1 0 0 1 0 <td>*Feb 19</td> <td>at Clemson</td> <td>21</td> <td>9</td> <td>9</td> <td>9</td> <td>2</td> <td>0</td> <td>2</td> <td>17</td> <td>5</td> <td>0</td> <td>2</td> <td>0</td> <td>0</td> <td>0</td> <td>0</td> <td>0</td> <td>3</td> <td>15</td> <td>12</td> <td>0</td> <td>5</td> <td>.272</td>	*Feb 19	at Clemson	21	9	9	9	2	0	2	17	5	0	2	0	0	0	0	0	3	15	12	0	5	.272
*Feb 20 vs Florida State 28 9 13 9 2 0 2 21 3 0 1 0 0 0 0 0 0 5 15 2 0 7 281 *Feb 21 vs Florida State 22 6 5 6 1 0 2 12 5 0 1 0	*Feb 19	at Clemson	29	4	8	4	2	0	1	13	1	0	2	0	1	0	0	0	2	21	8	1	6	.273
*Feb 21 vs Florida State 22 6 5 6 1 0 2 12 5 0 1 0 0 0 0 0 5 21 3 0 3 276 *Mar 12 at NC State 25 4 5 4 1 0 0 6 4 0 3 0 0 0 2 21 4 0 4 269 *Mar 13 at NC State 30 12 12 12 3 0 1 18 4 0 4 0 0 0 1 1 0 3 1 1 0 3 0 1 0 0 0 1 0 0 1 1 0 3 1 1 0 1 1 0 1 1 0 1 0 0 1 1 0 1 1 0 1 1 0 1 1 0 1 1 1 1 1 1 1	*Feb 20	vs Florida State	24	1	3	1	0	0	1	6	1	0	0	0	1	0	0	0	9	21	3	2	4	.254
*Mar 12 at NC State 25 4 5 4 1 0 0 6 4 0 3 0 0 0 2 21 4 0 4 .269 *Mar 13 at NC State 30 12 12 12 3 0 1 18 4 0 4 0 0 0 0 0 0 0 0 0 0 0 1 1 0 1 18 9 1 6 .268 *Mar 14 at NC State 31 17 16 17 1 0 8 41 3 0 1 0 0 0 0 0 0 1 15 7 2 4 .312 Mar 17 RADFORD 25 9 12 9 2 0 4 26 3 0 0 1 0 0 0 1 1 0 1 0 0 1 1 0 1 3 .21 1 0	*Feb 20	vs Florida State	28	9	13	9	2	0	2	21	3	0	1	0	0	0	0	0	5	15	2	0	7	.281
*Mar 13 at NC State 20 0 5 0 0 0 5 1 0 1 1 0 1 1 0 1 1 0 1 1 0 1 1 0 1 1 0 1 1 0 1 1 0 1 1 0 1 1 0 1 1 0 1	*Feb 21	vs Florida State	22	6	5	6	1	0	2	12	5	0	1	0	0	0	0	0	5	21	3	0	3	.276
*Mar 13 at NC State 30 12 12 12 12 3 0 1 18 4 0 4 0 0 1 1 0 1 18 9 1 6 .280 *Mar 14 at NC State 31 17 16 17 1 0 8 41 3 0 3 0 1 0 0 0 0 0 1 15 7 2 4 .311 Mar 17 RADFORD 25 9 12 9 2 0 4 26 3 0 2 0 1 0 0 0 15 4 2 6 .323 *Mar 19 PITT 26 3 7 3 0 0 1 0 0 1 1 5 21 11 0 3 .328 * * 16 .332 * 3 .321 1 0 3 .321 1 0 .323 .321 .321 .3	*Mar 12	at NC State	25	4	5	4	1	0	0	6	4	0	3	0	0	0	0	0	2	21	4	0	4	.269
*Mar 14 at NC State 31 17 16 17 1 0 8 41 3 0 3 0 1 0 0 0 3 15 2 0 3 .301 Mar 17 RADFORD 23 11 11 11 3 1 4 28 4 0 1 0 0 0 0 1 15 7 2 4 .312 Mar 17 RADFORD 25 9 12 9 2 0 4 26 3 0 2 0 1 0 0 0 15 4 2 6 .332 *Mar 19 PITT 26 3 7 3 0 0 7 0 0 1 0 0 15 2 0 6 .333 .328 *Mar 20 PITT 26 3 7 3 0 0 7 2 0 1 0 1 6 .3321 .321 3 0	*Mar 13	at NC State	20	0	5	0	0	0	0	5	1	0	0	0	0	0	0	0	2	14	6	0	6	.268
Mar 17 RADFORD 23 11 11 11 3 1 4 28 4 0 1 0 0 0 0 0 1 15 7 2 4 .312 Mar 17 RADFORD 25 9 12 9 2 0 4 26 3 0 2 0 1 0 0 0 15 4 2 6 .323 *Mar 19 PITT 20 9 10 8 2 0 0 12 5 0 6 1 1 0 1 0 0 15 2 0 6 .332 *Mar 20 PITT 26 3 7 3 0 0 7 2 0 1 0 1 0 3 21 11 0 3 .328 * *Mar 20 PITT 24 2 5 2 0 1 0 0 0 0 0 0 0 0 0	*Mar 13	at NC State	30	12	12	12	3	0	1	18	4	0	4	0	0	1	1	0	1	18	9	1	6	.280
Mar 17 RADFORD 25 9 12 9 2 0 4 26 3 0 2 0 1 0 0 0 0 15 4 2 6 .323 *Mar 19 PITT 20 9 10 8 2 0 0 12 5 0 6 1 1 0 1 0 0 15 2 0 6 .332 *Mar 20 PITT 26 3 7 3 0 0 7 0 0 1 0 1 1 5 21 11 0 3 .328 *Mar 20 PITT 27 5 10 5 3 0 0 7 2 0 2 0 1 0	*Mar 14	at NC State	31	17	16	17	1	0	8	41	3	0	3	0	1	0	0	0	3	15	2	0	3	.301
*Mar 19 PITT 20 9 10 8 2 0 0 12 5 0 6 1 1 0 1 0 0 15 2 0 6 .332 *Mar 20 PITT 26 3 7 3 0 0 7 0 0 1 0 1 1 5 21 11 0 3 .328 *Mar 20 PITT 27 5 10 5 3 0 0 13 0 0 5 0 1 0 3 21 1 0 6 .330 *Mar 21 PITT 24 2 5 2 0 1 0 0 0 2 1 0 6 .332 *Mar 24 VIRGINIA 26 7 10 6 1 1 2 19 2 0 1 0 0 0 0 0 0 0 1 1 0 2 1 3 3	Mar 17	RADFORD	23	11	11	11	3	1	4	28	4	0	1	0	0	0	0	0	1	15	7	2	4	.312
*Mar 20 PITT 26 3 7 3 0 0 0 7 0 0 0 1 1 5 21 11 0 3 .328 *Mar 20 PITT 27 5 10 5 2 0 13 0 0 5 0 1 0 3 21 1 0 6 .330 *Mar 21 PITT 24 2 5 2 0 1 0 7 2 0 2 0 1 0 3 21 1 0 6 .330 *Mar 24 VIRGINIA 26 7 10 6 1 1 2 19 2 0 1 1 0 1 6 21 1 0 7 .328 *Mar 26 at Louisville 26 2 5 1 2 0 0 7 0 0 3 0 1 1 0 21 1 0 7 .33 0 <th< td=""><td>Mar 17</td><td>RADFORD</td><td>25</td><td>9</td><td>12</td><td>9</td><td>2</td><td>0</td><td>4</td><td>26</td><td>3</td><td>0</td><td>2</td><td>0</td><td>1</td><td>0</td><td>0</td><td>0</td><td>0</td><td>15</td><td>4</td><td>2</td><td>6</td><td>.323</td></th<>	Mar 17	RADFORD	25	9	12	9	2	0	4	26	3	0	2	0	1	0	0	0	0	15	4	2	6	.323
*Mar 20 PITT 27 5 10 5 3 0 0 13 0 0 5 0 1 0 3 21 1 0 6 .330 *Mar 21 PITT 24 2 5 2 0 1 0 7 2 0 2 0 1 0 3 21 1 0 6 .330 *Mar 24 VIRGINIA 26 7 10 6 1 1 2 19 2 0 1 0 0 5 21 0 2 7 .324 Mar 24 VIRGINIA 26 7 10 6 1 1 2 19 2 0 1 1 0 1 6 21 1 0 7 .328 *Mar 27 at Louisville 26 2 5 1 2 0 7 1 0 0 1 1 0 21 1 0 3 .316 *Mar 27 <td>*Mar 19</td> <td>PITT</td> <td>20</td> <td>9</td> <td>10</td> <td>8</td> <td>2</td> <td>0</td> <td>0</td> <td>12</td> <td>5</td> <td>0</td> <td>6</td> <td>1</td> <td>1</td> <td>0</td> <td>1</td> <td>0</td> <td>0</td> <td>15</td> <td>2</td> <td>0</td> <td>6</td> <td>.332</td>	*Mar 19	PITT	20	9	10	8	2	0	0	12	5	0	6	1	1	0	1	0	0	15	2	0	6	.332
*Mar 21 PITT 24 2 5 2 0 1 0 7 2 0 2 0 1 0 0 5 21 0 2 7 .324 Mar 24 VIRGINIA 26 7 10 6 1 1 2 19 2 0 1 0 0 0 2 1 3 21 3 0 5 .328 *Mar 26 at Louisville 26 3 4 3 0 0 4 3 0 3 0 1 1 0 1 6 21 1 0 7 .319 *Mar 27 at Louisville 24 2 6 2 1 0 7 0 0 3 0 1 1 1 0 21 1 0 2 5 .318 *Mar 27 at Louisville 26 2 1 2 0 7 1 0 0 1 1 1 1 1 <td>*Mar 20</td> <td>PITT</td> <td>26</td> <td>3</td> <td>7</td> <td>3</td> <td>0</td> <td>0</td> <td>0</td> <td>7</td> <td>0</td> <td>0</td> <td>0</td> <td>1</td> <td>0</td> <td>0</td> <td>1</td> <td>1</td> <td>5</td> <td>21</td> <td>11</td> <td>0</td> <td>3</td> <td>.328</td>	*Mar 20	PITT	26	3	7	3	0	0	0	7	0	0	0	1	0	0	1	1	5	21	11	0	3	.328
Mar 24 VIRGINIA 26 7 10 6 1 1 2 19 2 0 1 0 0 2 1 3 21 3 0 5 .328 *Mar 26 at Louisville 26 3 4 3 0 0 4 3 0 3 0 1 1 0 1 6 21 1 0 7 .319 *Mar 27 at Louisville 24 2 6 2 1 0 0 7 0 0 3 0 0 1 1 1 0 21 1 0 3 .316 *Mar 27 at Louisville 26 2 5 1 2 0 0 7 1 0 0 1 0 1 18 10 2 5 .311 *Mar 28 at Louisville 27 8 11 5 2 0 2 1 0 1 0 2 15 3 <	*Mar 20	PITT	27	5	10	5	3	0	0	13	0	0	5	0	1	0	1	0	3	21	1	0	6	.330
*Mar 26 at Louisville 26 3 4 3 0 0 4 3 0 3 0 1 1 0 1 6 21 1 0 7 .319 *Mar 27 at Louisville 24 2 6 2 1 0 0 7 0 0 3 0 0 1 1 1 0 21 1 0 3 .316 *Mar 27 at Louisville 26 2 5 1 2 0 0 7 1 0 0 1 1 1 0 21 1 0 3 .316 *Mar 27 at Louisville 26 2 5 1 2 0 7 1 0 0 1 1 1 0 1 1 1 0 2 1 1 1 0 1 1 0 1 1 1 0 1 1 1 0 1 1 1 1 0	*Mar 21	PITT	24	2	5	2	0	1	0	7	2	0	2	0	1	0	0	0	5	21	0	2	7	.324
*Mar 27 at Louisville 24 2 6 2 1 0 0 7 0 0 3 0 0 1 1 1 0 21 1 0 3 .316 *Mar 27 at Louisville 26 2 5 1 2 0 0 7 1 0 0 0 1 1 1 0 21 1 0 3 .316 *Mar 27 at Louisville 26 2 5 1 2 0 0 7 1 0 0 1 1 1 0 21 1 0 3 .316 *Mar 28 at Louisville 27 8 11 5 2 0 2 19 2 0 0 1 0 2 15 3 1 7 .315 Mar 30 at Virginia 34 9 11 8 3 1 0 16 2 0 2 0 0 0 0 0	Mar 24	VIRGINIA	26	7	10	6	1	1	2	19	2	0	1	0	0	0	2	1	3	21	3	0	5	.328
*Mar 27 at Louisville 26 2 5 1 2 0 0 7 1 0 0 0 1 0 1 18 10 2 5 .311 *Mar 28 at Louisville 27 8 11 5 2 0 2 19 2 0 0 1 0 0 1 0 2 15 3 1 7 .315 Mar 30 at Virginia 34 9 11 8 3 1 0 16 2 0 2 0 0 1 0 0 6 21 4 3 9 .315 *Apr 2 at Duke 26 4 6 4 2 1 0 10 1 1 0 4 21 6 0 6 .312 *Apr 3 at Duke 30 7 10 6 0 0 1 13 2 0 0 0 1 0 5 .313	*Mar 26	at Louisville	26	3	4	3	0	0	0	4	3	0	3	0	1	1	0	1	6	21	1	0	7	.319
*Mar 28 at Louisville 27 8 11 5 2 0 2 19 2 0 0 1 0 2 15 3 1 7 .315 Mar 30 at Virginia 34 9 11 8 3 1 0 16 2 0 2 0 3 0 0 6 21 4 3 9 .315 *Apr 2 at Duke 26 4 6 4 2 1 0 10 1 1 0 4 21 6 0 6 .315 *Apr 3 at Duke 30 7 10 6 0 0 1 13 2 0 2 0 0 1 1 0 4 21 6 0 6 .312 *Apr 3 at Duke 30 7 10 6 0 0 1 13 2 0 0 1 0 5 21 5 0 5 .313	*Mar 27	at Louisville	24	2	6	2	1	0	0	7	0	0	3	0	0	1	1	1	0	21	1	0	3	.316
Mar 30 at Virginia 34 9 11 8 3 1 0 16 2 0 2 0 3 0 0 6 21 4 3 9 .315 *Apr 2 at Duke 26 4 6 4 2 1 0 10 2 0 1 1 1 0 4 21 6 0 6 .312 *Apr 3 at Duke 30 7 10 6 0 0 1 13 2 0 2 0 1 1 1 0 4 21 6 0 6 .312 *Apr 3 at Duke 30 4 9 4 1 2 1 17 1 0 2 0 0 1 0 5 21 5 0 5 .313 *Apr 3 at Duke 29 1 8 1 1 0 1 12 1 0 0 0 0 0 2 <th< td=""><td>*Mar 27</td><td>at Louisville</td><td>26</td><td>2</td><td>5</td><td>1</td><td>2</td><td>0</td><td>0</td><td>7</td><td>1</td><td>0</td><td>0</td><td>0</td><td>0</td><td>0</td><td>1</td><td>0</td><td>1</td><td>18</td><td>10</td><td>2</td><td>5</td><td>.311</td></th<>	*Mar 27	at Louisville	26	2	5	1	2	0	0	7	1	0	0	0	0	0	1	0	1	18	10	2	5	.311
*Apr 2 at Duke 26 4 6 4 2 1 0 10 2 0 1 0 1 1 1 0 4 21 6 0 6 .312 *Apr 3 at Duke 30 7 10 6 0 0 1 13 2 0 2 0 0 1 0 5 21 5 0 5 .313 *Apr 3 at Duke 30 4 9 4 1 2 1 17 1 0 2 0 0 0 1 0 5 21 5 .313 *Apr 3 at Duke 29 1 8 1 10 1 12 1 0 0 0 0 0 0 2 18 12 0 8 .311 *Apr 04 at Duke 29 1 8 1 10 0 0 0 0 0 0 2 18 12 0 8 <td< td=""><td>*Mar 28</td><td>at Louisville</td><td>27</td><td>8</td><td>11</td><td>5</td><td>2</td><td>0</td><td>2</td><td>19</td><td>2</td><td>0</td><td>0</td><td>1</td><td>0</td><td>0</td><td>1</td><td>0</td><td>2</td><td>15</td><td>3</td><td>1</td><td>7</td><td>.315</td></td<>	*Mar 28	at Louisville	27	8	11	5	2	0	2	19	2	0	0	1	0	0	1	0	2	15	3	1	7	.315
*Apr 3 at Duke 30 7 10 6 0 0 1 13 2 0 2 0 0 1 0 5 21 5 0 5 .313 *Apr 3 at Duke 30 4 9 4 1 2 1 17 1 0 2 1 0 0 2 0 8 24 13 2 5 .313 *Apr 3 at Duke 29 1 8 1 1 0 1 12 1 0 0 0 0 0 2 18 12 0 8 .311 Apr 07 LONGWOOD 23 2 5 2 1 0 1 0 <td>Mar 30</td> <td>at Virginia</td> <td>34</td> <td>9</td> <td>11</td> <td>8</td> <td>3</td> <td>1</td> <td>0</td> <td>16</td> <td>2</td> <td>0</td> <td>2</td> <td>0</td> <td>3</td> <td>0</td> <td>0</td> <td>0</td> <td>6</td> <td>21</td> <td>4</td> <td>3</td> <td>9</td> <td>.315</td>	Mar 30	at Virginia	34	9	11	8	3	1	0	16	2	0	2	0	3	0	0	0	6	21	4	3	9	.315
*Apr 3 at Duke 30 4 9 4 1 2 1 17 1 0 2 1 0 2 0 8 24 13 2 5 .313 *Apr 04 at Duke 29 1 8 1 1 0 1 12 1 0 0 0 0 0 0 2 18 12 0 8 .311 Apr 07 LONGWOOD 23 2 5 2 1 0 2 12 0 0 1 0 <td>*Apr 2</td> <td>at Duke</td> <td>26</td> <td>4</td> <td>6</td> <td>4</td> <td>2</td> <td>1</td> <td>0</td> <td>10</td> <td>2</td> <td>0</td> <td>1</td> <td>0</td> <td>1</td> <td>1</td> <td>1</td> <td>0</td> <td>4</td> <td>21</td> <td>6</td> <td>0</td> <td>6</td> <td>.312</td>	*Apr 2	at Duke	26	4	6	4	2	1	0	10	2	0	1	0	1	1	1	0	4	21	6	0	6	.312
*Apr 04 at Duke 29 1 8 1 1 0 1 12 1 0 0 0 0 0 0 2 18 12 0 8 .311 Apr 07 LONGWOOD 23 2 5 2 1 0 2 12 0 0 1 0 0 0 0 0 0 21 6 0 3 .308 Apr 07 LONGWOOD 26 11 7 10 4 0 0 1 0 0 0 0 2 21 13 2 8 .308	*Apr 3	at Duke	30	7	10	6	0	0	1	13	2	0	2	0	0	0	1	0	5	21	5	0	5	.313
*Apr 04 at Duke 29 1 8 1 1 0 1 12 1 0 0 0 0 0 0 2 18 12 0 8 .311 Apr 07 LONGWOOD 23 2 5 2 1 0 2 12 0 0 1 0 0 0 0 0 0 21 6 0 3 .308 Apr 07 LONGWOOD 26 11 7 10 4 0 0 1 0 0 0 0 2 21 13 2 8 .308	*Apr 3	at Duke	30	4	9	4	1	2	1	17	1	0	2	1	0	0	2	0	8	24	13	2	5	.313
Apr 07 LONGWOOD 26 11 7 10 4 0 0 1 0 3 0 0 2 21 13 2 8 .307		at Duke	29	1	8	1	1	0	1	12	1	0	0	0	0	0	0	0	2	18	12	0	8	.311
Apr 07 LONGWOOD 26 11 7 10 4 0 0 1 0 3 0 0 2 21 13 2 8 .307				2	5	2	1	0	2	12	0	0	1	0	0	0	0	0	0	21	6	0	3	.308
		LONGWOOD	26	11	7	10	4	0	0	11	8	0	1	0	3	0	0	0	2	21	13	2	8	.307
			817	178	251	168	46	8	36	421	79	0	52	6	16	4	13	5	99	593	177	26	176	

¥

*Apr 04

Apr 07

Apr 07

Totals

at Duke

LONGWOOD

LONGWOOD

TEAM GAME-BY-GAME PITCHING Date Opponent ip bb 2b 3b hr bk hbp dp ibb w-l sv h er so wp score era r Feb 13 at Kennesaw State 7.0 6-0 1-0 0.00 Feb 13 at Kennesaw State 7.0 6-0 2-0 0.00 3-0 Feb 14 at Kennesaw State 7.0 4-0 0.00 *Feb 18 at Clemson 6.0 1-8 3-1 0.78 *Feb 19 at Clemson 5.0 9-0 4-1 0.66 *Feb 19 at Clemson 7.0 4-1 5-1 0.72 *Feb 20 vs Florida State 7.0 1.22 1-7 5-2 vs Florida State *Feb 20 5.0 9-1 6-2 1.24 *Feb 21 vs Florida State 7.0 6-0 7-2 1.09 *Mar 12 at NC State 7.0 4-2 8-2 1.18 4.2 0-8 1.91 *Mar 13 at NC State 8-3 *Mar 13 at NC State 6.0 12-2 9-3 1.85 *Mar 14 at NC State 5.0 17-4 10-3 2.08 RADFORD 5.0 2.04 Mar 17 11-1 11-3 Mar 17 RADFORD 5.0 9-1 12-3 2.01 5.0 *Mar 19 PITT 9-0 13-3 1.90 *Mar 20 PITT 7.0 3-5 13-4 2.11 *Mar 20 PITT 7.0 5-0 14-4 1.98 PITT 1.86 *Mar 21 7.0 2-0 15-4 7.0 Mar 24 VIRGINIA 7-0 16-4 1.75 *Mar 26 at Louisville 7.0 3-0 17-4 1.66 7.0 *Mar 27 at Louisville 2-0 18-4 1.58 *Mar 27 at Louisville 6.0 2-3 18-5 1.66 *Mar 28 at Louisville 5.0 8-0 19-5 1.60 7.0 20-5 Mar 30 at Virginia 9-1 1.57 *Apr 2 at Duke 7.0 4-1 21-5 1.55 *Apr 3 at Duke 7.0 7-3 22-5 1.61 *Apr 3 at Duke 8.0 4-2 23-5 1.58

0 15

1-3

2-0

11-6

178-59

23-6

24-6

25-6

25-6

0 1.66

0 1.66

1.64

1.58

6.0

7.0

7.0

197.2

0 0

50 232

¥

TEAM GAME-BY-GAME SITUATIONS (BATTING)													
Date	Opponent	Total h/ab	vs Left	vs Right	With Runners	Bases Empty	Bases Loaded	With 2-outs	With RBI-op	Reach as Leadoff	3rd and LT 2out	LOB	
Feb 13	at Kennesaw State	8-30	2-11	6-19	5-16	3-14	0-0	2-10	4-11	4-7	1-1	7	
Feb 13	at Kennesaw State	7-29	5-18	2-11	4-21	3-8	1-4	2-9	3-14	5-7	3-7	9	
Feb 14	at Kennesaw State	6-28	1-5	5-23	3-16	3-12	0-0	4-12	2-8	3-7	0-0	6	
*Feb 18	at Clemson	7-28	0-0	7-28	2-17	5-11	0-0	3-10	1-7	5-7	0-0	7	
*Feb 19	at Clemson	9-21	0-0	9-21	7-15	2-6	0-2	1-5	5-10	3-4	3-5	5	
*Feb 19	at Clemson	8-29	5-14	3-15	4-13	4-16	0-0	1-8	4-12	2-7	0-0	6	
*Feb 20	vs Florida State	3-24	0-0	3-24	1-5	2-19	0-0	1-8	0-4	0-7	0-0	4	
*Feb 20	vs Florida State	13-28	0-0	13-28	8-17	5-11	1-1	4-9	5-12	2-5	3-5	7	
*Feb 21	vs Florida State	5-22	0-0	5-22	3-8	2-14	0-0	2-7	3-4	1-6	0-0	3	
*Mar 12	at NC State	5-25	0-0	5-25	5-8	0-17	1-1	3-9	4-6	0-7	0-0	2	
*Mar 13	at NC State	5-20	0-0	5-20	3-8	2-12	0-1	3-8	1-4	0-5	0-0	6	
*Mar 13	at NC State	12-30	4-10	8-20	7-16	5-14	1-5	6-12	7-15	2-6	3-5	6	
*Mar 14	at NC State	16-31	3-5	13-26	10-13	6-18	2-2	4-9	6-9	2-5	2-2	3	
Mar 17	RADFORD	11-23	3-9	8-14	6-14	5-9	0-1	2-6	4-9	2-4	3-3	4	
Mar 17	RADFORD	12-25	1-5	11-20	6-16	6-9	0-2	2-5	3-10	3-5	2-4	6	
*Mar 19	PITT	10-20	0-0	10-20	7-15	3-5	3-5	3-5	6-13	3-4	3-4	5	
*Mar 20	PITT	7-26	0-0	7-26	2-12	5-14	0-0	0-6	2-6	4-7	2-3	3	
*Mar 20	PITT	10-27	0-0	10-27	6-15	4-12	0-1	3-9	4-12	2-6	1-3	6	
*Mar 21	PITT	5-24	0-0	5-24	2-14	3-10	0-1	1-7	1-8	4-7	1-1	7	
Mar 24	VIRGINIA	10-26	2-3	8-23	4-12	6-14	0-1	1-7	2-6	3-6	2-2	5	
*Mar 26	at Louisville	4-26	0-0	4-26	2-16	2-10	0-0	2-9	1-12	4-7	2-5	7	
*Mar 27	at Louisville	6-24	0-0	6-24	3-7	3-17	0-0	3-9	3-4	3-7	2-2	2	
*Mar 27	at Louisville	5-26	0-0	5-26	1-12	4-14	0-0	0-8	0-6	4-7	1-2	5	
*Mar 28	at Louisville	11-27	0-0	11-27	5-16	6-11	0-1	4-12	2-11	2-5	2-2	7	
Mar 30	at Virginia	11-34	1-4	10-30	9-25	2-9	1-3	3-11	5-14	3-7	2-3	9	
*Apr 2	at Duke	6-26	0-0	6-26	3-13	3-13	0-0	3-11	2-6	3-7	1-2	6	
*Apr 3	at Duke	10-30	2-13	8-17	7-17	3-13	0-0	1-8	4-13	3-7	2-4	5	
*Apr 3	at Duke	9-30	0-0	9-30	2-9	7-21	0-0	2-9	1-7	3-8	2-2	5	
*Apr 04	at Duke	8-29	0-0	8-29	3-9	5-20	0-1	4-11	1-7	0-7	0-0	8	
Apr 07	LONGWOOD	5-23	0-0	5-23	0-6	5-17	0-0	3-9	0-4	1-6	0-0	3	
Apr 07	LONGWOOD	7-26	3-20	4-6	6-16	1-10	3-3	3-10	6-13	1-6	2-3	8	
Totals		251-817	32-117	219-700	136-417	115-400	13-35	76-268	92-277	77-193	45-70	172	
		.307	.274	.313	.326	.287	.371	.284	.332	.399	.643		

ł

TEAM GAME-BY-GAME SITUATIONS (PITCHING)													
		Score	Total	vs	vs	With	Bases	With	Reach as	Gnd	Fly		
Date	Opponent	Score	h/ab	Left	Right	Runners	Empty	2-outs	Leadoff	Out	Out	ERA	
Feb 13	at Kennesaw State	6-0	3-24	3-13	0-11	1-8	2-16	1-8	1-7	1	9	0.00	
Feb 13	at Kennesaw State	6-0	3-26	1-14	2-12	0-7	3-19	2-9	1-7	17	2	0.00	
Feb 14	at Kennesaw State	4-0	2-24	1-13	1-11	0-6	2-18	0-7	0-7	4	10	0.00	
*Feb 18	at Clemson	1-8	7-25	2-5	5-20	6-13	1-12	4-10	2-6	4	8	0.78	
*Feb 19	at Clemson	9-0	3-16	1-3	2-13	1-4	2-12	0-4	1-5	10	1	0.66	
*Feb 19	at Clemson	4-1	3-22	1-6	2-16	1-11	2-11	1-7	3-7	6	8	0.72	
*Feb 20	vs Florida State	1-7	7-32	3-12	4-20	4-15	3-17	1-8	1-7	5	12	1.22	
*Feb 20	vs Florida State	9-1	3-18	2-6	1-12	1-6	2-12	0-5	1-5	1	7	1.24	
*Feb 21	vs Florida State	6-0	1-21	0-8	1-13	0-7	1-14	0-7	2-7	3	9	1.09	
*Mar 12	at NC State	4-2	4-25	2-11	2-14	1-8	3-17	2-9	1-7	4	5	1.18	
*Mar 13	at NC State	0-8	9-22	3-11	6-11	4-9	5-13	3-7	3-5	9	2	1.91	
*Mar 13	at NC State	12-2	3-19	2-10	1-9	3-11	0-8	1-6	2-6	8	5	1.85	
*Mar 14	at NC State	17-4	5-19	3-11	2-8	1-7	4-12	2-7	1-5	2	6	2.08	
Mar 17	RADFORD	11-1	5-20	4-6	1-14	2-12	3-8	3-7	3-5	9	1	2.04	
Mar 17	RADFORD	9-1	3-18	1-5	2-13	1-12	2-6	1-4	3-6	4	5	2.01	
*Mar 19	PITT	9-0	1-16	0-3	1-13	0-2	1-14	0-5	0-5	2	3	1.90	
*Mar 20	PITT	3-5	10-28	3-7	7-21	5-15	5-13	4-9	2-7	10	5	2.11	
*Mar 20	PITT	5-0	1-23	0-5	1-18	0-6	1-17	0-7	0-7	1	2	1.98	
*Mar 21	PITT	2-0	1-23	0-4	1-19	0-8	1-15	0-7	2-7	0	2	1.86	
Mar 24	VIRGINIA	7-0	1-22	0-5	1-17	0-7	1-15	1-8	2-7	3	9	1.75	
*Mar 26	at Louisville	3-0	3-24	1-10	2-14	0-7	3-17	1-8	1-7	1	4	1.66	
*Mar 27	at Louisville	2-0	2-23	0-10	2-13	1-3	1-20	0-7	0-7	2	7	1.58	
*Mar 27	at Louisville	2-3	6-23	2-12	4-11	2-10	4-13	1-5	3-6	8	3	1.66	
*Mar 28	at Louisville	8-0	1-16	0-7	1-9	0-5	1-11	1-6	0-5	3	5	1.60	
Mar 30	at Virginia	9-1	5-27	0-2	5-25	2-14	3-13	1-7	3-7	2	5	1.57	
*Apr 2	at Duke	4-1	4-21	3-8	1-13	1-13	3-8	1-8	5-7	6	7	1.55	
*Apr 3	at Duke	7-3	7-28	6-15	1-13	1-10	6-18	1-8	3-7	6	7	1.61	
*Apr 3	at Duke	4-2	6-29	2-13	4-16	2-9	4-20	3-11	4-8	13	7	1.58	
*Apr 04	at Duke	1-3	3-19	1-11	2-8	2-8	1-11	1-6	3-6	8	3	1.64	
Apr 07	LONGWOOD	2-0	2-22	0-2	2-20	0-3	2-19	1-7	1-7	5	5	1.58	
Apr 07	LONGWOOD	11-6	6-27	1-3	5-24	2-9	4-18	2-8	1-8	11	6	1.66	
Totals		178-59	120-702	48-251	72-451	44-265	76-437	39-222	55-200	168	170	1.66	
			.171	.191	.160	.166	.174	.176	.275				

↓_

OPPONENT GAME-BY-GAME BATTING																							
Date	Opponent	ab	r	h	rbi	2b	3b	hr	tb	bb	ibb	sb	cs	hbp	sac	sf	gdp	k	ро	а	е	lob	avg
Feb 13	at Kennesaw State	24	0	3	0	0	0	0	3	2	0	1	0	0	0	0	0	11	21	4	2	5	.125
Feb 13	at Kennesaw State	26	0	3	0	1	0	0	4	0	0	0	0	0	0	0	0	2	21	13	3	5	.120
Feb 14	at Kennesaw State	24	0	2	0	0	0	0	2	0	0	2	0	0	0	0	0	7	21	9	1	3	.108
*Feb 18	at Clemson	25	8	7	5	1	0	1	11	3	0	2	0	1	0	0	0	5	21	10	1	3	.152
*Feb 19	at Clemson	16	0	3	0	1	0	0	4	0	0	0	0	0	0	0	2	2	12	5	0	1	.157
*Feb 19	at Clemson	22	1	3	1	1	0	0	4	2	0	0	0	2	0	0	1	4	21	3	0	4	.153
*Feb 20	vs Florida State	32	7	7	6	1	0	0	8	1	0	0	0	0	0	0	0	4	21	9	0	5	.166
*Feb 20	vs Florida State	18	1	3	1	1	0	0	4	0	0	0	0	0	0	0	0	7	15	0	0	2	.166
*Feb 21	vs Florida State	21	0	1	0	0	0	0	1	5	0	1	0	1	1	0	0	9	18	8	0	7	.154
*Mar 12	at NC State	25	2	4	2	0	0	1	7	4	0	1	0	0	0	0	0	12	21	9	0	6	.155
*Mar 13	at NC State	22	8	9	8	2	1	3	22	1	0	0	1	1	0	0	0	2	15	5	0	2	.176
*Mar 13	at NC State	19	2	3	2	0	1	0	5	8	0	3	0	0	0	1	0	4	18	5	2	9	.175
*Mar 14	at NC State	19	4	5	4	1	0	2	12	2	0	0	0	1	0	0	0	6	15	4	0	3	.181
Mar 17	RADFORD	20	1	5	1	1	0	0	6	0	0	1	0	1	0	0	1	4	12	3	0	5	.185
Mar 17	RADFORD	18	1	3	1	0	0	1	6	2	0	0	0	1	0	0	1	4	14	3	0	5	.184
*Mar 19	PITT	16	0	1	0	0	0	0	1	0	0	0	0	0	0	0	0	10	12	5	1	1	.179
*Mar 20	PITT	28	5	10	4	0	0	0	10	3	0	2	0	0	0	1	1	4	21	10	2	6	.192
*Mar 20	PITT	23	0	1	0	0	0	0	1	1	0	1	0	1	0	0	0	19	18	8	0	4	.183
*Mar 21	PITT	23	0	1	0	0	0	0	1	2	0	3	0	0	0	0	0	19	18	6	1	4	.176
Mar 24	VIRGINIA	22	0	1	0	0	0	0	1	2	0	1	0	0	0	0	0	9	18	8	1	3	.169
*Mar 26	at Louisville	24	0	3	0	1	0	0	4	1	0	0	0	0	0	0	0	16	21	10	1	4	.167
*Mar 27	at Louisville	23	0	2	0	0	0	0	2	0	0	1	0	1	0	0	0	12	21	11	2	3	.163
*Mar 27	at Louisville	23	3	6	3	0	0	2	12	0	0	0	0	0	1	0	0	6	21	11	1	3	.168
*Mar 28	at Louisville	16	0	1	0	1	0	0	2	1	0	1	1	1	0	0	0	6	15	9	5	3	.164
Mar 30	at Virginia	27	1	5	1	1	0	0	6	2	0	0	1	1	0	0	1	12	21	5	4	8	.165
*Apr 2	at Duke	21	1	4	1	0	0	0	4	3	0	1	0	3	2	1	0	7	21	4	1	8	.166
*Apr 3	at Duke	28	3	7	3	0	0	2	13	0	0	1	0	0	0	0	0	8	21	3	1	4	.170
*Apr 3	at Duke	29	2	6	1	1	0	0	7	0	0	1	1	0	1	0	0	3	24	3	0	4	.172
*Apr 04	at Duke	19	3	3	2	1	0	0	4	3	0	3	0	0	0	0	0	5	21	10	0	1	.172
Apr 07	LONGWOOD	22	0	2	0	0	0	0	2	0	0	0	1	0	0	0	0	10	18	3	0	1	.169
Apr 07	LONGWOOD	27	6	6	5	1	0	2	13	2	0	2	0	0	0	1	0	3	18	5	1	3	.171
Totals		702	59	120	51	16	2	14	182	50	0	28	5	15	5	4	7	232	575	201	30	125	.171

ł

.

Totals

2

Feb 13 at	Dpponent at Kennesaw State at Kennesaw State	ір 7.0	h				OPPONENT GAME-BY-GAME PITCHING													
		70		r	er	bb	SO	2b	3b	hr	wp	bk	hbp	dp	ibb	score	w-l	sv	era	
Ech 13	at Kennesaw State	7.0	8	6	6	4	3	1	0	2	2	0	0	0	0	0-6	0-1	0	6.00	
rep 15 a		7.0	7	6	5	6	2	2	1	0	1	0	1	1	0	0-6	0-2	0	5.50	
Feb 14 at	at Kennesaw State	7.0	6	4	3	3	3	2	0	0	0	0	0	0	0	0-4	0-3	0	4.67	
*Feb 18 at	at Clemson	7.0	7	1	0	1	6	1	0	0	1	0	0	1	0	8-1	1-3	0	3.50	
*Feb 19 at	at Clemson	4.0	9	9	9	5	3	2	0	2	0	0	0	0	0	0-9	1-4	0	5.03	
*Feb 19 at	at Clemson	7.0	8	4	4	1	2	2	0	1	0	0	1	0	0	1-4	1-5	0	4.85	
*Feb 20 vs	vs Florida State	7.0	3	1	1	1	9	0	0	1	0	0	1	0	0	7-1	2-5	0	4.26	
*Feb 20 vs	/s Florida State	5.0	13	9	9	3	5	2	0	2	0	0	0	0	0	1-9	2-6	0	5.08	
*Feb 21 vs	vs Florida State	6.0	5	6	6	5	5	1	0	2	1	0	0	1	0	0-6	2-7	0	5.28	
*Mar 12 at	at NC State	7.0	5	4	4	4	2	1	0	0	0	0	0	0	0	2-4	2-8	0	5.14	
*Mar 13 at	at NC State	5.0	5	0	0	1	2	0	0	0	0	0	0	0	0	8-0	3-8	0	4.77	
*Mar 13 at	at NC State	6.0	12	12	7	4	1	3	0	1	0	0	0	0	0	2-12	3-9	0	5.04	
*Mar 14 at	at NC State	5.0	16	17	17	3	3	1	0	8	0	0	1	0	0	4-17	3-10	0	6.21	
Mar 17 R	Radford	4.0	11	11	11	4	1	3	1	4	0	0	0	0	0	1-11	3-11	0	6.83	
Mar 17 R	Radford	4.2	12	9	9	3	0	2	0	4	0	0	1	0	0	1-9	3-12	0	7.18	
*Mar 19 P	Pitt	4.0	10	9	9	5	0	2	0	0	0	0	1	1	0	0-9	3-13	0	7.55	
*Mar 20 P	Pitt	7.0	7	3	1	0	5	0	0	0	0	0	0	1	0	5-3	4-13	0	7.09	
*Mar 20 P	Pitt	6.0	10	5	5	0	3	3	0	0	0	0	1	0	0	0-5	4-14	0	7.02	
*Mar 21 P	Pitt	6.0	5	2	2	2	5	0	1	0	0	0	1	0	0	0-2	4-15	0	6.77	
Mar 24 V	/irginia	6.0	10	7	6	2	3	1	1	2	1	0	0	1	0	0-7	4-16	0	6.78	
*Mar 26 at	at Louisville	7.0	4	3	3	3	6	0	0	0	0	0	1	1	0	0-3	4-17	0	6.57	
*Mar 27 at	at Louisville	7.0	6	2	0	0	0	1	0	0	0	0	0	2	0	0-2	4-18	0	6.22	
*Mar 27 at	at Louisville	7.0	5	2	1	1	1	2	0	0	1	0	0	0	0	3-2	5-18	0	5.96	
*Mar 28 at	at Louisville	5.0	11	8	5	2	2	2	0	2	1	0	0	0	0	0-8	5-19	0	5.99	
Mar 30 at	at Virginia	7.0	11	9	6	2	6	3	1	0	1	0	3	0	0	1-9	5-20	0	5.99	
*Apr 2 at	at Duke	7.0	6	4	4	2	4	2	1	0	1	0	1	0	0	1-4	5-21	0	5.90	
*Apr 3 at	at Duke	7.0	10	7	6	2	5	0	0	1	2	0	0	0	0	3-7	5-22	0	5.91	
*Apr 3 at	at Duke	8.0	9	4	4	1	8	1	2	1	0	0	0	0	0	2-4	5-23	0	5.80	
*Apr 04 at	at Duke	7.0	8	1	1	1	2	1	0	1	0	0	0	0	0	3-1	6-23	1	5.61	
	_ongwood	6.0	5	2	2	0	0	1	0	2	0	0	0	0	0	0-2	6-24	1	5.50	
Apr 07 Lo	_ongwood	6.0	7	11	10	8	2	4	0	0	2	0	3	0	0	6-11	6-25	1	5.70	

¥

191.2 251 178 156 79 99 46 8 36 14 0 16 9 0 59-178 6-25 1 5.70

GAME-BY-GAME LEADERS												
Opponent	Date	Hits	Runs	BB	RBI	HR	SB	Ks	IP			
Kennesaw State [1]	2/13/21	2 - Ritter	1 - (6 players)	3 - Slaw	2 - (2 players)	1 - (2 players)	1 - Fagan	11 - Rochard	7.0 - Rochard			
Kennesaw State [2]	2/13/21	3 - Bailey	2 - Fagan	3 - Lawter	4 - Bailey	None	2 - Ritter	2 - Rosenberry	7.0 - Rosenberry			
Kennesaw State	2/14/21	2 - Fagan	1 - (4 players)	1 - (3 players)	1 - (3 players)	None	1 - Fagan	7 - Rochard	7.0 - Rochard			
Clemson	2/18/21	1 - (7 players)	1 - Ludowig	1 - Milius	1 - Trull	None	None	4 - Rochard	4.0 - Rochard			
Clemson [1]	2/19/21	2 - (2 players)	2 - Bailey	1 - (5 players)	4 - Slaw	1 - (2 players)	1 - (2 players)	2 - Rosenberry	5.0 - Rosenberry			
Clemson [2]	2/19/21	3 - Brown	2 - Brown	1 - Bennett	2 - Fagan	1 - Chavez	2 - Brown	4 - Rochard	7.0 - Rochard			
No. 13/14 Florida St [1	1] 2/20/21	2 - Trull	1 - Chavez	1 - Bennett	1 - Chavez	1 - Chavez	None	3 - Rosenberry	4.0 - Osborne			
No. 13/14 Florida St [2	2] 2/20/21	2 - (2 players)	2 - Bailey	1 - (3 players)	3 - Chavez	1 - (2 players)	1 - Brown	7 - Rochard	5.0 - Rochard			
No. 13/14 Florida St	2/21/21	2 - Fagan	2 - Brown	2 - (2 players)	3 - Fagan	1 - (2 players)	1 - Brown	9 - Rochard	7.0 - Rochard			
NC State	3/12/21	1 - (5 players)	1 - (4 players)	1 - (4 players)	2 - Bailey	None	1 - (3 players)	12 - Rochard	7.0 - Rochard			
NC State [1]	3/13/21	2 - Fagan	None	1 - Bennett	None	None	None	2 - Rosenberry	4.0 - Rosenberry			
NC State [2]	3/13/21	2 - (4 players)	2 - (3 players)	2 - Milius	2 - (5 players)	1 - Bennett	2 - Trull	4 - Rochard	6.0 - Rochard			
NC State	3/14/21	3 - (2 players)	4 - Bailey	2 - Ritter	7 - Bennett	3 - Bennett	1 - (3 players)	6 - Rochard	5.0 - Rochard			
Radford [1]	3/17/21	2 - (2 players)	2 - (2 players)	1 - (4 players)	2 - (4 players)	1 - (4 players)	1 - Trull	4 - Rosenberry	5.0 - Rosenberry			
Radford [2]	3/17/21	3 - Bennett	2 - Bailey	1 - (3 players)	3 - (2 players)	1 - (4 players)	1 - (2 players)	4 - Osborne	5.0 - Osborne			
Pitt	3/19/21	2 - (2 players)	2 - (2 players)	1 - (5 players)	2 - (2 players)	None	2 - (2 players)	8 - Rochard	4.0 - Rochard			
Pitt [1]	3/20/21	2 - (2 players)	1 - (3 players)	None	1 - (3 players)	None	None	3 - Rosenberry	4.0 - Rosenberry			
Pitt [2]	3/20/21	2 - (3 players)	1 - (5 players)	None	2 - Brown	None	2 - (2 players)	19 - Rochard	7.0 - Rochard			
Pitt	3/21/21	2 - Fagan	1 - (2 players)	1 - (2 players)	2 - Fagan	None	1 - (2 players)	19 - Rochard	7.0 - Rochard			
Virginia	3/24/21	3 - Brown	2 - Ritter	1 - (2 players)	2 - (2 players)	1 - (2 players)	1 - Ritter	9 - Rochard	7.0 - Rochard			
Louisville	3/26/21	2 - Ritter	1 - (3 players)	1 - (3 players)	1 - (3 players)	None	2 - Brown	16 - Rochard	7.0 - Rochard			
Louisville [1]	3/27/21	3 - Brown	1 - (2 players)	None	1 (2 players)	None	2 - Brown	12 - Rochard	7.0 - Rochard			
Louisville [2]	3/27/21	1 - (5 players)	1 - (2 players)	1 - Trull	1 - Bailey	None	None	3 - (2 players)	5.0 - Osborne			
Louisville	3/28/21	2 - (3 players)	1 - (8 players)	1 - (2 players)	2 - Davis	1 - (2 players)	None	6 - Rochard	5.0 - Rochard			
Virginia	3/30/21	3 - (2 players)	2 - (2 players)	2 - Lawter	3 - Bailey	None	1 - (2 players)	11 - Rochard	6.0 - Rochard			
No. 12/14 Duke	4/2/21	1 - (6 playes)	1 - (4 players)	1 - (2 players)	1 - (4 players)	None	1 - Trull	7 - Rochard	7.0 - Rochard			
No. 12/14 Duke [1]	4/3/21	2 - (2 players)	2 - Brown	1 - (2 players)	2 - Trull	1 - (2 players)	1 - (2 players)	8 - Rochard	7.0 - Rochard			
No. 12/14 Duke [2]	4/3/21	2 - (2 players)	1 - (4 players)	1 - Bennett	2 - Ritter	1 - Ritter	1 - (2 players)	2 - Osborne	5.0 - Osborne			
No. 12/14 Duke	4/4/21	2 - (2 players)	1 - Lawter	1 - Chavez	1 - Lawter	1 - Lawter	None	5 - Rochard	6.0 - Rochard			
Longwood [1] Longwood [2]	4/7/21 4/7/21	2 - Milius	1 - (2 players)	None	1 - (2 players)	1 - (2 players)	1 - Brown	10 - Rochard	7.0 - Rochard			

Opponent	Date	Ρ	С	1 B	2B	3B	SS	LF	CF	RF	DP
Kennesaw State [1]	2/13/21	Rochard	Lawter	Slaw	Greene	Bennett	Fagan	Ritter	Trull	Bailey	Davis
Kennesaw State [2]	2/13/21	Rosenberry	Lawter	Slaw	Greene	Bennett	Fagan	Ritter	Brown	Bailey	Chavez
Kennesaw State	2/14/21	Rochard	Lawter	Slaw	Greene	Bennett	Fagan	Ritter	Brown	Bailey	Davis
Clemson	2/18/21	Rochard	Lawter	Slaw	Greene	Bennett	Fagan	Ritter	Trull	Bailey	Chavez
Clemson [1]	2/19/21	Rosenberry	Lawter	Slaw	Greene	Bennett	Fagan	Brown	Trull	Bailey	Overaitis
Clemson [2]	2/19/21	Rochard	Lawter	Slaw	Greene	Bennett	Fagan	Brown	Trull	Bailey	Chavez
No. 13/14 Florida St [1] 2/20/21	Rosenberry	Lawter	Slaw	Greene	Bennett	Fagan	Brown	Trull	Bailey	Chavez
No. 13/14 Florida St [2	2] 2/20/21	Rochard	Lawter	Bailey	Greene	Bennett	Fagan	Brown	Trull	Ritter	Chavez
No. 13/14 Florida St	2/21/21	Rochard	Lawter	Bailey	Greene	Bennett	Fagan	Brown	Trull	Ritter	Chavez
NC State	3/12/21	Rochard	Lawter	Bailey	Greene	Bennett	Fagan	Brown	Trull	Ritter	Chavez
NC State [1]	3/13/21	Rosenberry	Lawter	Bailey	Greene	Bennett	Fagan	Brown	Trull	Ritter	Chavez
NC State [2]	3/13/21	Rochard	Lawter	Bailey	Overaitis	Bennett	Fagan	Brown	Trull	Davis	Milius
NC State	3/14/21	Rochard	Milius	Bailey	Overaitis	Bennett	Fagan	Brown	Trull	Davis	Chavez
Radford [1]	3/17/21	Rosenberry	Milius	Bailey	Overaitis	Bennett	Greene	Brown	Trull	Davis	Chavez
Radford [2]	3/17/21	Osborne	Milius	Bailey	Overaitis	Bennett	Greene	Brown	Trull	Ritter	Rountree
Pitt	3/19/21	Rochard	Milius	Bailey	Overaitis	Bennett	Fagan	Brown	Trull	Davis	Chavez
Pitt [1]	3/20/21	Rosenberry	Milius	Bailey	Greene	Bennett	Fagan	Brown	Trull	Overaitis	Davis
Pitt [2]	3/20/21	Rochard	Milius	Bailey	Overaitis	Bennett	Fagan	Brown	Trull	Ritter	Chavez
Pitt	3/21/21	Rochard	Milius	Bailey	Overaitis	Bennett	Fagan	Brown	Trull	Ritter	Chavez
Virginia	3/24/21	Rochard	Lawter	Bailey	Overaitis	Milius	Bennett	Brown	Trull	Ritter	Chavez
Louisville	3/26/21	Rochard	Lawter	Bailey	Overaitis	Milius	Bennett	Brown	Trull	Ritter	Chavez
Louisville [1]	3/27/21	Rochard	Milius	Bailey	Overaitis	Bennett	Greene	Brown	Trull	Ritter	Chavez
Louisville [2]	3/27/21	Osborne	Lawter	Bailey	Overaitis	Bennett	Greene	Brown	Trull	Ritter	Chavez
Louisville	3/28/21	Rochard	Milius	Bailey	Overaitis	Bennett	Greene	Brown	Trull	Ritter	Davis
Virginia	3/30/21	Rochard	Lawter	Bailey	Overaitis	Bennett	Greene	Brown	Trull	Ritter	Davis
No. 12/14 Duke	4/2/21	Rochard	Lawter	Bailey	Greene	Overaitis	Bennett	Brown	Trull	Ritter	Davis
No. 12/14 Duke [1]	4/3/21	Rochard	Lawter	Bailey	Greene	Milius	Bennett	Brown	Trull	Ritter	Davis
No. 12/14 Duke [2]	4/3/21	Osborne	Lawter	Bailey	Greene	Milius	Bennett	Brown	Trull	Davis	Chavez
No. 12/14 Duke	4/4/21	Rochard	Lawter	Bailey	Greene	Milius	Bennett	Brown	Trull	Ritter	Davis
Longwood	4/7/21	Rochard	Milius	Bailey	Greene	Overaitis	Bennett	Brown	Trull	Ritter	Davis
Longwood	4/7/21	Rosenberry	Lawter	Bailey	Greene	Milius	Bennett	Brown	Trull	Ritter	Chavez

22



RECORD vs. OPPONENTS	
Akron	1-0
Army Auburn	1-0 0-3
Austin Peay	0-5
Belmont	3-0
Bethune-Cookman	1-0
Binghamton	2-0
Boston College	3-0
Bradley	1-0
Bucknell Campbell	2-0 1-0
Central Michigan	1-0
Charleston Southern	2-0
Charlotte	2-0
Clemson	2-1
Coastal Carolina	1-0
College of Charleston	2-0
Dartmouth	3-0
DePaul Detroit Mercy	0-2 3-0
Duke	6-1
East Carolina	1-0
East Tennessee State	2-0
Eastern Illinois	1-1
Florida A&M	1-0
Florida Gulf Coast	4-3
Florida State	2-1
Fort Wayne	2-0 1-0
George Mason George Washington	1-0
Georgia	1-2
Georgia State	7-1
Georgia Tech	3-3
Hofstra	0-1
Illinois	3-1
lowa	1-1
IUPUI	1-0
Jacksonville	6-2
Jacksonville State JMU	1-2 1-1
Kennesaw State	3-0
Kentucky	0-2
Lamar	0-1
Liberty	1-2
Lipscomb	6-0
LIU Brooklyn	1-0
Longwood	4-0
Louisville	5-2
Marist Michigan State	2-0 2-0
Minnesota	1-0
Missouri	0-1
Morehead State	2-1
NC State	7-3
North Carolina	1-2
North Carolina A&T	1-0
North Florida	0-1
Northwestern Oklahoma State	1-0
Omaha-Nebraska	0-1 1-0
Niagara	1-0
North Florida	5-2
Northern Iowa	0-1
Pitt	6-1
Purdue	4-0
Quinnipiac	0-1
Radford	6-1
Rutgers	0-2
Samford South Carolina	1-0 1-0
South Carolina State	1-0
Southeast Missouri State	1-0
St. Louis	1-0
Stetson	5-1
Stony Brook	1-0
Tennessee Tech	1-0
Texas State UAB	1-1
UConn	5-0 2-0
UNC Greensboro	2-0 0-1
USC Upstate	5-3
USF	0-1
Virginia	8-0
Weber State	1-0
Wichita State	1-0
WKU	1-0



Pete D'AMOUR (Duh-more)

- Third season at Virginia Tech
 2019 ACC Coach of the Year
- 5th as a head coach in Division I
- Led Kennesaw State to its first
- NCAA Regional apperance
- Went to five super regionals and three Women's CWS at Missouri

The D'Amour File

PERSONAL

BORN: Jan. 7, 1980 HOMETOWN: Monrovia, Maryland FAMILY: Wife, Anna COACHING RECORD AT VIRGINIA TECH: 93-21 (3rd year) CAREER HEAD COACHING RECORD: 172-58 (.748)

EDUCATION

Missouri - Bachelor's Degree in General Studies Missouri - Master's Degree in Sports Psychology JOINED TECH STAFF: May 31, 2018 YEARS OF COLLEGIATE HEAD COACHING: 5 YEARS OF COLLEGIATE COACHING: 14

COACHING HISTORY

2019- Virginia Tech (Head Coach)
2017-18 Kennesaw State (Head Coach)
2015-16 Missouri (Associate Head Coach)
2009-14 Missouri (Assistant Coach)
2007-08 Missouri (Volunteer Assistant Coach)

PLAYING HISTORY

Played SS and P in men's fastpitch for seven seasons MVP of the 2007 NSA World Series Played baseball at Texas A&M-Corpus Christi & Frostburg State

POSTSEASON EXPERIENCE

- VT 2019 (Regional Lexington, Ky.)
- KSU 2018 (Regional Tallahassee, Fla.) 2017 (NISC Semifinals - Lynchburg, Tenn.)

Missouri 2016 (Supers - Ann Arbor, Mich.) 2015 (Supers - Los Angleles, Calif.) 2014 (Regional - Columbia, Mo.) 2013 (Supers - Columbia, Mo.) 2012 (Supers - Columbia, Mo.) 2011 (WCWS - Oklahoma City, Okla.) 2010 (WCWS - Oklahoma City, Okla.) 2009 (WCWS - Oklahoma City, Okla.) In his second season leading the Hokies, Coach Pete D'Amour led the team to a 21-4 record and was in first place in the ACC when the season ended. He helped guide the team to an impressive 3-2 record at the St. Pete/ Clearwater Elite Invitational against five top-25 opponents, including wins over #14 Minnesota and #17 South Carolina. D'Amour guided the progression of pitcher Keely Rochard, who was one of the nation's top pitchers in 2020, and also helped the Hokies' offense to the highest scoring in the ACC.

Guiding Virginia Tech to one of the biggest turnarounds in NCAA softball history, Pete D'Amour led the Hokies in his first year to a 24-game win improvement in 2019 after posting a 47-11 record, including a 20-4 mark in ACC play.

The 47 wins were the fourth most in school history while the 20 ACC wins were the most in program history. On Tech's way to 20 league wins, it earned an ACC regular-season title and a Coastal Division crown after being picked 10th in the ACC preseason poll. By doing so, it also earned the Hokies their first trip to the NCAA Tournament since 2015, winning two games at the Lexington Regional to pick up their first NCAA win since 2014.

No stranger to success, D'Amour, out of the new 11 Power Five head coaches in 2019, picked up the most wins of the group. The 2019 ACC Coach of the Year earned the nod to mark just Tech's second time winning it, while a school-record five Hokies made an All-ACC first team. Under D'Amour's direction, pitcher Carrie Eberle was named ACC Pitcher of the Year and third baseman Kelsey Bennett was tabbed Freshman of the Year.

He also tutored two Softball America All-Americans in outfielders Emma Strouth and Darby Trull, who both hit over .400 and tallied 60-plus putouts, as well as a school-record seven NFCA All-Region (Mid-Atlantic) selections and a school-record eight VaSID all-staters. D'Amour also was tabbed VaSID Coach of the Year.

Under his watch, Tech became ranked during the season, something that hadn't been done since 2015, and got up to as high as No. 19 in the ESPN.com/USA Softball poll and No. 22 in the USA Today/NFCA poll. The Hokies were ranked for 11 consecutive weeks in the ESPN.com/USA Softball poll, breaking the program record set in 2007 of 10 weeks, and picked up two ranked wins on the year, beating then-No. 8/8 Georgia and then-No. 20/17 JMU.

Tech took big strides at the plate in '19, resetting over 20 individual and team school records, including batting average (.334) and home runs (97), just to name a few. The Hokies led the ACC in batting average and home runs per game (1.67), while also getting it done in the circle with shutouts (22). D'Amour had the Hokies ready to play against in-state rival Virginia in the Commonwealth Clash presented by Virginia529, sweeping the Cavaliers 3-0 and not allowing a runner to touch third base or home plate in the series, a first in program history, for three shutout wins.

D'Amour joined the Hokies after two seasons as the head coach at Kennesaw State, where he led the Owls to a 79-37 record and two postseason appearances. Before taking over the Kennesaw State program in 2017, he earned a reputation as one of the nation's premier recruiters during his 10-year tenure as assistant coach at the University of Missouri, a perennial NCAA tournament participant.

D'Amour coached Kennesaw State to the 2018 Atlantic Sun Conference regular season and tournament championships en route to the program's first NCAA Regional appearance since transitioning to the Division I level in 2006, as the Owls finished the year with a 39-17 record. In his inaugural year as head coach at Kennesaw State in 2017, he guided the Owls to a 40-20 overall record and a berth in the National Invitational Softball Championship.

Kennesaw State went 39-17 and 14-3 in the ASUN in 2018 and earned a No. 3 seed in the Tallahassee Regional. D'Amour was named ASUN Coach of the Year and seven Owls earned ASUN all-conference accolades, including ASUN Pitcher of the Year Alley Cutting and ASUN Freshman of the Year Patricia Awald. Awald was one of 25 finalists up for NFCA National Freshman of the Year.



JAYME BAILEY (JAY-me)

Sophomore | 5-5 U | R/R

Hurricane HS Scott Depot, W.Va.

Major: Public Health

2x Preseason All-ACC

2020 VaSID First-Team All-State 2019 VaSID Second-Team All-State JWOS All-Freshman Team Second-Team NFCA All-Region (Mid-Atlantic) Schutt Sports/NFCA National Freshman of the Year Top 25 First-Team All-ACC **ACC All-Freshmen Team**

2018-19 ACC Academic Honor Roll

AT THE PLATE

- Has started all 31 games, 24 at first base, seven in the outfield.
- Hit a first-inning, solo home run in Game 1 against Longwood (4/7).
- · Racked up three hits, including two doubles, three RBIs, two runs and a steal at No. 12/14 Duke (4/2-4).
- · Roped a bases-clearing, stand-up triple down the left-field line for three RBIs at Virginia (3/30).
- Recorded a hit in every game of the Pitt series.
- Went 6 for 12 with six RBIs and six runs scored in the NC State series, including a four-run game in the series finale when she also hit her second home run of the year contributing to the Hokies' school record eight home runs.
- Started all 25 games in 2020.
- Had her first career mulit-homer game at Virginia (3/6/20).
- Set a career high with four RBIs against Bradley (2/22/20).
- · Played in 55 games in 2019 and started at first base in 49 of those games and four games at second base.
- · Finished with the second-best on-base percentage (.497) and fourth-best batting average (.380) in school history, while her batting average was the highest ever by a freshman.

SEASON HIGHS

3, 2x, last at NC State (3/14/21)
4 at NC State (3/14/21)
4 at Kennesaw State [2] (2/13/21)
1, 4x, last at Louisville (3/28/21)
1, 6x, last vs. Virginia (3/24/21)
1 vs. Radford [2] (3/17/21)
8 games (3/13/21 - 3/21/21)
-
3, 4x, last at NC State (3/14/21)
4 at NC State (3/14/21)
4, 2x, last at Kennesaw State [2] (2/23/21)
2 at Virginia (3/6/20)
2, 4x, last vs. Virginia [1] (4/12/19)

Stolen Bases Hitting Streak

GAME-BY-GAME STATS

Date Feb 13	Opponent at Kennesaw State-1	Pos *of	AB 4	R 0	н 1	RBI	2B 0	3B ()	HR 0	BB	SB	cs 0	HBP 0	SAC	SF	GDP 0	к 1	PO	A 0	E 0	Avg .250
Feb 13	at Kennesaw State-2	*of	4	ŏ	3	4	ĭ	ĭ	ŏ	ŏ	ŏ	ŏ	ŏ	ŏ	ŏ	ŏ	Ó	ŏ	ŏ	ŏ	.500
Feb 14	at Kennesaw State	*of	3	1	Ō	Ó	Ó	Ó	Õ	1	Õ	Õ	Ō	Õ	Õ	Õ	Õ	Õ	Õ	Õ	.364
Feb 18	at Clemson	*of	4	0	1	0	1	0	0	0	0	0	0	0	0	0	2	2	0	0	.333
Feb 19	at Clemson-1	*of	2	2	1	3	0	0	1	1	0	0	0	0	0	0	0	0	0	0	.353
Feb 19	at Clemson	*of	4	0	1	1	1	0	0	0	0	0	0	0	0	0	0	0	0	0	.333
Feb 20	vs Florida State-1	*of/1b	3	0	0	0	0	0	0	0	0	0	0	0	0	0	0	2	0	0	.292
Feb 20	vs Florida State-2	*1b	4	2	2	0	0	0	0	0	0	0	0	0	0	0	1	3	0	0	.321
Feb 21	vs Florida State	*1b	3	1	1	1	1	0	0	0	0	0	0	0	0	0	- 1	5	0	0	.323
Mar 12	at NC State	*1b	3	0	1	2	0	0	0	0	0	0	0	0	0	0	0	4	0	0	.324
Mar 13	at NC State-1	*1b	2	0	0	0	0	0	0	0	0	0	0	0	0	0	0	8	0	0	.306
Mar 13	at NC State-2	*1b	4	2	2	2	1	0	0	0	0	0	0	0	0	0	0	8	0	0	.325
Mar 14	at NC State	*1b	3	4	3	2	0	0	1	1	0	0	0	0	0	0	0	3	0	0	.372
Mar 17	RADFORD-1	*1b	3	1	2	2	0	1	0	0	0	0	0	0	0	0	0	6	1	1	.391
Mar 17	RADFORD-2	*1b	2	2	2	3	0	Q	1	1	1	Q	Q	Q	Q	Q	Q	4	Q	Q	.417
Mar 19	PITT	*1b	1	0	1	1	0	0	0	1	0	0	0	0	1	0	0	- 2	0	0	.429
Mar 20	PITT-1	*1b	2	Q	1	1	Q	Q	Q	Q	Q	Q	Q	Q	1	Q	Q	8	Q	Q	.431
Mar 20	PITT-2	*1b	3	0	1	1	1	0	0	0	0	0	0	0	0	0	0	2	0	0	.426
Mar 21	PITT	*1b	2	Q	1	Q	Q	Q	Q	0	Q	Q	1	Q	Q	Q	Q	0	Q	1	.429
Mar 24	VIRGINIA	*1b	2	0	0	0	0	0	0	1	0	0	0	0	0	0	0	5	0	0	.414
Mar 26	at Louisville	*1b	4	Q	1	1	Q	Q	Q	Q	Q	Q	Q	Q	Q	0	1	1	Q	Q	.403
Mar 27	at Louisville-1	*1b	3	Ū.	Ū.	Ū.	Ū.	Ŭ	Ū.	0	U.	Ū.	Ű	0	Ų	U U	Ū.	3	Ū,	0	.385
Mar 27	at Louisville-2	*1b	- 2	ų	Ŭ,	1	ų	Ŭ	ų	Ŭ,	U U	Ŭ,	Ŭ	Ŭ,	1	Ŭ,	Ŭ,	4	1	Ŭ,	.373
Mar 28	at Louisville	*1b	4	1	- 2	1	1	U.	1	0	0	U U	U,	0	0	U U	Ŭ,	4	0	0	.380
Mar 30	at Virginia	*1b	4	1	1	3	U,	1	0	0	0	0	1	0	0	0	0	2	0	0	.373
Apr 2	at Duke	*1b	3	Ų	1	1	1	Ŭ	Ŭ	U U	ų	U U	1	0	U U	Ŭ,	ų	6	Ŭ,	0	.372
Apr 3	at Duke-1	*1b	4	1	1	1	U,	Ŭ	0	0	1	0	Ű	0	U,	0	1	6	0	0	.366
Apr 3	at Duke-2	*1b	3	1	1	1	1	0	U U	U U	Ŭ,	Ŭ,	U U	0	1	0 0	1	12	0	Q	.365
Apr 04	at Duke	*1b	4	U	0	U.	U U	U U	U	U	U	0	U U	0	U U	0	U U	4		0	.348
Apr 07 Apr 07	LONGWOOD-1 LONGWOOD-2	*1b *1b	3	1	1	1	Ö	U U	1	U N	U N	U N	U U	0	0 0	U U	0	10	1	0	.348 .344
Totals	LUNGWOOD-2		96	21	33	34	9	3	5	6	2	0	3	0	4	0	8	121	4	2	.344
TOURIS		31gs	90	21	22	34	9	3	3	0	2	U	3	0	4	0	0	121	4	2	.344



KEELY ROCHARD (KEY-lee row-SHARD)

Junior | 5-8 P | R/R Warhill HS Williamsburg, Va.

8x ACC Pitcher of the Week (twice this season; 3/24/21, 3/30/21) 5x NFCA DI National Pitcher of the Week (twice this season; 2/23/21, 3/22/21) 2x Preseason All-ACC 2021 USA Softball Collegiate Player of the Year Watchlist

Major: Sociology

2021 JWOS Preseason First-Team All-American 2021 D1Softball Preseason Second-Team All-American

Fastpitch News All-America Honorable Mention

First-Team NFCA All-Region (Mid-Atlantic)

First-Team All-ACC

2x Fastpitch News DI Pitcher of the Week USA Softball Collegiate Player of the Week (4/16/19)

IN THE CIRCLE

- Has started 21 games in the circle and appeared in 22 contests.
- Threw a 10-K, 2-hit shutout against Longwood (4/7) with no walks in 7.0 IP.
- Went 2-1 in the circle at No. 12/14 Duke (4/2-4), striking out 20 and allowing
- 13 hits, seven runs and six walks with a 1.75 ERA.
- Tallied 11 strikeouts in 6.0 innings at Virginia (3/30), allowing 4 hits and a run. Threw three shutouts at Louisville (3/26-28) and racked up 37 strikeouts, surrendering only eight hits and two runs in 20.0 innings.
- Struck out a career-high 19 batters in consecutive starts vs. Pitt and totaled 46 Ks in 18.0 innings while allowing just three hits and no runs.
- · Won all three games in the NC State series, throwing three complete games and striking out a then-season-high 12 batters in the first game.
- Threw a one-hit complete game shutout in the rubber match vs. No. 13/14 Florida State (2/21) while striking out nine batters to win the series.
- Started 16 games in the circle and led the country in strikeouts (183), wins (15) and shutouts (7) in 2020.
- Finished her fifth-career no-hitter and second of 2020 at Virginia (3/8/20).
- Set the school record for winning percentage in 2019 with a .880 clip, going
- 22-3, while her 11 shutouts were tied for the most by a sophomore.
- Perfect game against No. 20/17 JMU (4/10/19), becoming the first Hokie to do it versus a ranked opponent.
- Threw two no-hitters in consecutive days on Feb. 16-17, 2019, becoming only the third player in school history to do it.

SEASON HIGHS

1, 4x, last vs. Radford [2] (3/17/21)

11 games (3/10/19 - 3/27/19)

Innings (High) Strikeouts (High) Hits (Low) (Min. 5 IP) Runs (Low) (Min. 5 IP) Earned Runs (Low) (Min. 5 IP) Walks (Low) (Min. 5 IP) Number of Pitches (High)

CAREER HIGHS

Innings Strikeouts Hits (Low) (Min. 5 IP) Runs (Low) (Min. 5 IP) Earned Runs (Low) (Min. 5 IP) Walks (Low) (Min. 5 IP) Number of Pitches (High)

7.0, 12x, last vs. Longwood [1] (4/7/21) 19, 2x, last vs. Pitt (3/21/21) 1, 4x, last at Louisville (3/28/21) 0, 10x, last vs. Longwood [1] (4/7/21) 0, 10x, last vs. Longwood [1] (4/7/21) 0, 5x, last vs. Longwood [1] (4/7/21) 141 at NC State (3/12/21)

7.1 vs. Iowa (2/9/20) 19, 2x, last vs. Pitt (3/21/21) 0, 5x, last at Virginia (3/8/20) 0, 29x, last vs. Longwood [1] (4/7/21) 0, 31x, last vs. Longwood [1] (4/7/21) 0, 18x, last vs. Longwood [1] (4/7/21) 150 vs. No. 18/17 South Carolina (2/14/20)

GAME-BY-GAME STATS Date Opponent GS IP H R ER BB SO 2B 3B HR WP BK HBP IBB Score W-L Sv ERA NP Eph 13 af Kennesew State 1 * 7.0 3 0 0 2 11 0 0 0 0 0 0 0 6.0 1.0 0 0.00112

FED 13	at Nettillesaw State- I		1.0	3	U	U	2		U	U	0	0	U	U	U	0-0	1-0	0		112
Feb 14	at Kennesaw State		7.0	2	0	0	0	7	0	0	0	0	0	0	0	4-0	2-0	0	0.00	86
Feb 18	at Clemson	•	4.0	6	6	1	0	4	0	0	1	0	0	1	0	1-8	2-1	0	0.39	58
Feb 19	at Clemson	*	7.0	3	1	1	2	4	1	0	0	0	0	2	0	4-1	3-1	0	0.56	95
Feb 20	vs Florida State-2		5.0	- 3	1	1	0	7	1	0	0	1	0	0	0	9-1	4-1	0	0.70	74
Feb 21	vs Florida State		7.0	1	0	0	5	9	0	0	0	1	0	1	0	6-0	5-1	0		120
Mar 12	at NC State		7.0	4	2	2	4	12	0	0	1	0	0	0	0	4-2	6-1	0	0.80	141
Mar 13	at NC State-2		6.0	3	2	1	8	4	0	1	0	0	0	0	0	12-2	7-1	0		131
Mar 14	at NC State		5.0	5	4	4	2	6	1	0	2	0	0	1	0	17-4	8-1	0	1.27	95
Mar 19	PITT	*	4.0	1	0	0	0	8	0	0	0	0	0	0	0	9-0	9-1	0	1.19	61
Mar 20	PITT-2		7.0	1	0	0	1	19	0	0	0	0	0	1	0	5-0	10-1	0		110
Mar 21	PITT	*	7.0	1	0	0	2	19	0	0	0	0	0	0	0	2-0	11-1	0		103
Mar 24	VIRGINIA		7.0	1	0	0	2	9	0	0	0	0	0	0	0	7-0	12-1	0		113
Mar 26	at Louisville		7.0	3	0	0	1	16	1	0	0	0	0	0	0	3-0	13-1	0		122
Mar 27	at Louisville-1	•	7.0	2	0	0	0	12	0	0	0	0	0	1	0	2-0	14-1	0		101
Mar 27	at Louisville-2		1.0	2	2	2	0	3	0	0	1	0	0	0	0	2-3	14-2	0	0.88	19
Mar 28	at Louisville	•	5.0	1	0	0	1	6	1	0	0	1	0	1	0	8-0	15-2	0	0.84	71
Mar 30	at Virginia		6.0	4	1	1	1	11	1	0	0	1	0	1	0	9-1	16-2	0		107
Apr 2	at Duke	•	7.0	4	1	1	3	7	0	0	0	2	0	3	0	4-1	17-2	0		112
Apr 3	at Duke-1		7.0	7	3	3	0	8	0	0	2	0	0	0	0	7-3	18-2	0		106
Apr 04	at Duke	•	6.0	3	3	3	3	5	1	0	0	1	0	0	0	1-3	18-3	0	1.11	83
Apr 07	LONGWOOD-1	*	7.0	2	0	0	0	10	0	0	0	0	0	0	0	2-0	19-3	0	1.05	81
Totals		21	133.0	62	26	20	37	197	7	1	7	7	0	12	0	124-29	19-3	0	1.05	-



DARBY TRULL

Junior | 5-3 OF | L/L

Nation Ford HS Fort Mill, S.C.

Major: Consumer Studies

2020 Preseason All-ACC 2019 VaSID First-Team All-State Softball America Honorable Mention All-America First-Team NFCA All-Region (Mid-Atlantic) College Sports Madness ACC Player of the Week (2/18/19) 2018-19 ACC Academic Honor Roll

AT THE PLATE

- Has appeared in 30 games, starting 29 in the outfield.
- Scored a run, earned a walk and a stolen base in Game 2 vs. Longwood (4/7). • Tallied a triple, a single, three RBIs, two runs scored, two walks and a sac fly at
- No. 12/14 Duke (4/2-4) in the four-game series. • Hit a double at Louisville (3/28) and threw out a runner at the plate from center (3/27).

• Knocked in a run in three of the four games vs. Pitt.

· Had two RBIs off three hits, including two doubles, in the Radford doubleheader (3/17).

• Stole a career-high two bases in Game 2 of NC State doubleheader (3/13). • Had her first multi-hit games of the season in Game 1 vs. No. 13/14 Florida State (2/20) and was the only Hokie with multiple hits in that game.

• Started the first game of the 2021 season at center field (2/13) and scored a run as a pinch runner in the third game of the Kennesaw State series (2/14). • Played in 55 games, drawing 54 starts in center field in 2019.

· Posted the second-best batting average (.406) in school history and the highest ever by a sophomore, while her slugging percentage (.642) ranks fourth all-time at Tech.

• Racked up five hits, including three doubles, at the Lexington Regional (5/17-19), and made four putouts vs. Illinois (5/18).

CEACON LICUS

SEAS	SON HIGHS																				
Hits										2	, 5	x, I	ast	VS	5. P	itt	[1]	1 (3	3/2	0/2	21)
Runs							1	, 1	1x,	la	st ۱	vs.	Lo	nq	w	00	d [21 ((4/	7/2	21)
RBIs						2								-			-	-	-		21)
HRs						-/	_,	.,				•••	,	• •	-		- L		(.,		,
Walk	c							1 :	٩v	١٦	c† 1	/c		na		201	Чſ	21	(A /	7/	21)
	s en Bases							1,0	٥٨,	Ia				-			-	-	-		-
																					21)
	ng Streak										δē	jar	nes	5 (:	5/ I	3/	21	- 3	/2	0/2	21)
	EER HIGHS																				
Hits											4, 3	3х,	las	st ۱	/S.	Ar	my	/ (2	2/2	1/2	20)
Runs															3 v	/s.	UA	AB ((3/	2/	19)
RBIs									3	, 5	x, l	as	t at	C	ha	rlo	otte	e (4	/1	7/'	19)
HRs							1,	7x	, la	st	vs	. N	ort	h (Cai	rol	ina	a (4	/2	$1/^{-1}$	19)
Walk	s																				18)
Stole	n Bases) a	t N						•		21)
	ng Streak																				19)
	E-BY-GAM	E STAT	IS									5									,
Date Feb 13	Opponent at Kennesaw State-1	Pos *of	AB	R 0	H O	RBI	2B	3B	HR	BB	SB			SAC	SF (GDP 0	К 1	PO	A	E	Avg .000 .000
Feb 14 Feb 18	at Kennesaw State at Clemson	pr *of	0	1	0	0	0	0000000	0 0 0	Ő	0	000000000000000000000000000000000000000	000000000000000000000000000000000000000	0000	Ő	Ö	1 0 0	0200300	0 0 1	0	.000
Feb 19	at Clemson-1	*of	22332332	1	Ó	0	0	ŏ	ŏ	1	ŏ	Ő	Ő	Ő	Ő	0	ŏ	Ő	0	Ó	.167 .125 .182 .286 .312 .316 .273 .292 .333 .367 .375 .400 .405 .425 .419
Feb 19 Feb 20	at Clemson vs Florida State-1	*of *of	3	0	2	0	1	Ő	Ö	0	0 0 0	Ö	Ö	0 0 0	Ö	0	0 0 0	3	0	0	.182
Feb 20 Feb 21	vs Florida State-2 vs Florida State	*of *of	2	1	1	0	0	0	Ö	1	0	0	Ö	Ö	0	Ő	Ö	0	Ö	0	.312
Mar 12	at NC State at NC State-1	*of	3	0	1 0 1	0	0	ŏ	Ő	0	ŏ	ŏ	0	0	0	0	0	1	ŏ	0	.273
Mar 13 Mar 13	at NC State-1 at NC State-2	*of *of	2	0	1	0 2	Õ	0000	0	0	0 2 0	000000000000000000000000000000000000000	Õ	Õ	0	0 0	0 0	030020	0 0 1	Õ	.292
Mar 14	at NC State	*of	3323232	1	2 2 1	20	1	ŏ	000	ŏ	ō	ŏ	Ô	0000	Ŏ	0	Ŏ	ŏ	Ó	0	.367
Mar 17 Mar 17	RADFORD-1 RADFORD-2	*of *of	2	1	1	-1	1	0	0	1	1	0	0000	0	0	Ő	0	0	000	0	.375
Mar 19	PITT	*of	2	1	1	1	ó	Ŏ	0	1	0	0	ŏ	0	0	0	0	ó	0	0	.400
Mar 20 Mar 20	PITT-1 PITT-2	*of *of	3	0	2	1	Ö	Ö	Ő	0	Ő	0000	Ö	Ö	Ö	Ő	Ő	Ö	1	0	.425
Mar 21	PITT	*of		Ö	Ö	0	0	0	0	0	00	ő	Ö	ő	0	00	1	0	0	0	.391
Mar 24	VIRGINIA	*of *of	3	0	0	0	0	0	0	0	0	0	0	0	0	0	0	3	0	0	.367
Mar 26 Mar 27	at Louisville at Louisville-1	*of	3	Ö	0	1	0	Ő	0	0	0	0	Ő	0	0	0	0	1	ö	0	.340
Mar 27 Mar 28	at Louisville-2	*of *of	334323	Ö	0	Ő	0	Ö	Ő	1	Ő	Ő	Ö	Ö	0	Ő	Ö	2	001	Ő	.391 .367 .340 .339 .328 .328
Mar 30	at Louisville at Virginia	*of	4	0	0	0	0	0	0	0	0	ő	0	0	0	0	3	2	0	0	.320



JENNA PEARSON

Freshman | 5-8 U | R/R

North Stafford HS North Stafford, Va.

Major: Science Undeclared

AT THE PLATE

- Has not appeared this season.
- Four-year letterwinner at North Stafford High School.
- Played travel ball for Virginia Glory and was coached by Suzy Willemssen and Kevin Bednoski.
- Earned all-area and all-conference honors.
- Led her high school team in batting average and hits her junior year.
- Led Virginia Glory to a ninth-place finish at the 2019 TCS/USA Nationals.

SEASON/CAREER HIGHS

Hits Runs RBIs HRs Walks Stolen Bases **Hitting Streak**

.405 .425 .391 .367 .340 .339 .328 .328 .328 .328 .308 .299 .300 .301 .289 .300 .301 .289 .275 .275

GAME-BY-GAME STATS

Mar 3 Apr 2 Apr 3 Apr 3 Apr 04 Apr 07

at Duke-1 at Duke-2



KEARA NAPOLI (KEER-UH)

Junior | 5-6 P | R/R Cambridge HS / Georgia

Alpharetta, Ga.

Masters: Marketing

2018-19 ACC Academic Honor Roll 2017-18 SEC Academic Honor Roll

IN THE CIRCLE

• Has not appeared in 2021.

• Pitched in four games in 2019.

• Came in the final inning versus Binghamton (3/19), allowing two hits and earning her first strikeout of the season to preserve the shutout win.

• Pitched in one inning against UAB (3/2).

• Came in the final inning at Radford (2/27), getting three outs and allowing only one hit to preserve the shutout.

• Debut as a Hokie came in the seventh inning vs. Purdue (2/9).

• Pitched in 8.1 innings in Athens, fanning three batters and only allowing two earned runs.

• Led Cambridge High School to a 102-19 record with a career 1.04 ERA and 908 strikeouts.

• Guided the Bears to a GHSA state championship in 2016. Georgia's Gatorade Player of the Year.

- Won the Atlanta Journal Constitution (AJC) Player of the Year.
- Played on the 2016 USA Elite Select All-America Team.
- Played travel ball with the Ohana Tigers and Atlanta Vipers.
- Father, Joseph, was a body builder.

• Mother, Kerrie, competes in CrossFit Games and is currently ranked No. 43 in the world.

SEASON HIGHS

Innings (High) Strikeouts (High) Hits (Low) (Min. 1 IP) Runs (Low) (Min. 1 IP) Earned Runs (Low) (Min. 1 IP) Walks (Low) (Min. 1 IP) Number of Pitches (High):

CAREER HIGHS

 Innings (High)
 2.0 at Kentucky (4/21/18)

 Strikeouts (High)
 2 vs. Alabama (4/29/18)

 Hits (Low) (Min. 1 IP)
 0 at USC Upstate (4/18/18)

 Runs (Low) (Min. 1 IP)
 0, 6x, last vs. Binghamton [1] (3/19/19)

 Earned Runs (Low) (Min. 1 IP)
 0, 6x, last vs. BING [1] (3/19/19)

 Walks (Low) (Min. 1 IP)
 0, 6x, last vs. Binghamton [1] (3/19/19)

 Number of Pitches (High):
 27 at Northwestern (5/19/18)

GAME-BY-GAME STATS



KELSEY BENNETT

Sophomore | 5-5 IF | R/R

| K/ K

Buford HS

Jefferson, Ga. Major: Public Relations

2x Preseason All-ACC 2021 Softball America Top 100 Players 2019 VaSID Rookie of the Year 2x VaSID First-Team All-State JWOS All-Freshman Team Schutt Sports/NFCA National Freshman of the Year Top 10 ACC Freshman of the Year First-Team All-ACC ACC All-Freshman Team 2x ACC Co-Player of the Week (3/5/19) & (4/2/19)

AT THE PLATE

- Has started all 31 games, with 23 at third base and eight at shortstop.
- Had one hit in each game of the doubleheader against Longowod (4/7), including a double and scoring two runs in Game 2.
- Turned in a triple and a solo home run in the series at No. 12/14 Duke (4/2-4).
- Hit a double at Louisville (3/27) in the second game of a doubleheader.
- Made her first start at shortstop this season, with doing so against Virginia
- 4/24) and hit a triple down the right-field line.
 Hit two home runs in the Radford doubleheader and tied her career-high
- Hit two nome runs in the Radiord doubleheader and tied her career-nigh with three hits in Game 2 (3/17).
 Sata school record with three home runs in Game 4 at NC State (2/14) and

• Set a school record with three home runs in Game 4 at NC State (3/14) and was just one RBI short (7) of tying the school record of eight RBIs.

- Started all 25 games in 2020.
- Started all 58 games at third base and was one of only three Power Five third basemen to start every game at third.
- Broke the school record for slugging percentage (.725) and was the second Hokie to be named ACC Freshman of the Year.
- Also set the freshman program record for home runs (14), slugging percentage (.725) and total bases (116).

SEASON HIGHS

Hits Runs RBIs HRs Walks Stolen Bases Hitting Streak **CAREER HIGHS** Hits Runs

RBIs

HRs

Walks

Stolen Bases

3, 5x, last vs. Radford [2] (3/17/21) 3, 4x, last at NC State (3/14/21) 7 at NC State (3/14/21) 3 at NC State (3/14/21) 3 at Pitt (3/23/19) 1, 2x, last at George Mason (3/11/20) 8 games (3/20/19 - 3/31/19)

3, 2x, last vs. Radford [2] (3/17/21)

2 vs. No. 13/14 Florida State (2/21/21)

3 at NC State (3/14/21)

7 at NC State (3/14/21)

3 at NC State (3/14/21)

4 games (3/13/21 - 3/17/21)

Hitting Streak GAME-BY-GAME STATS

Date	Opponent	Pos	AB	R	н	RBI	2B	3B	HR	BB	SB	CS		SAC		GDP	ĸ	PO	Α	Е	Avg
Feb 13	at Kennesaw State-1	*3b	4	0	1	0	0	0	0	0	0	0	0	0	0	0	0	0	1	0	.25Ŏ
Feb 13	at Kennesaw State-2	*3b	4	0	0	0	0	0	0	0	0	0	0	0	0	0	0	0	6	0	.125
Feb 14	at Kennesaw State	*3b	3	1	1	1	1	0	0	0	0	0	0	0	0	0	1	1	1	0	.182
Feb 18	at Clemson	*3b	3	0	1	0	0	0	0	0	0	0	0	0	0	0	0	0	3	0	.214
Feb 19	at Clemson-1	*3b	2	1	2	0	1	0	0	1	0	0	0	0	0	0	0	0	1	0	.312
Feb 19	at Clemson	*3b	1	0	0	0	0	0	0	1	0	0	1	0	0	0	0	1	0	0	.294
Feb 20	vs Florida State-1	*3b	2	0	0	0	0	0	0	1	0	0	0	0	0	0	0	1	0	0	.263
Feb 20	vs Florida State-2	*3b	3	1	1	2	0	0	1	0	0	0	0	0	0	0	0	0	0	0	.273
Feb 21	vs Florida State	*3b	1	0	0	0	0	0	0	2	0	0	0	0	0	0	0	3	0	0	.261
Mar 12	at NC State	*3b	3	0	1	0	0	0	0	0	0	0	0	0	0	0	1	1	1	0	.269
Mar 13	at NC State-1	*3b	1	0	0	0	0	0	0	1	0	0	0	0	0	0	0	1	2	0	.259
Mar 13	at NC State-2	*3b	4	2	2	2	0	0	1	0	0	0	0	0	0	0	1	1	2	0	.290
Mar 14	at NC State	*3b	3	3	3	7	0	0	3	0	0	0	1	0	0	0	0	1	0	0	.353
Mar 17	RADFORD-1	*3b	2	1	1	2	0	0	1	1	0	0	0	0	0	0	0	1	2	0	.361
Mar 17	RADFORD-2	*3b	3	1	3	3	1	0	1	0	0	0	0	0	0	0	0	0	2	1	.410
Mar 19	PITT	*3b	1	1	0	0	0	0	0	1	0	0	1	0	0	0	0	0	1	0	.400
Mar 20	PITT-1	*3b	3	0	1	0	0	0	0	0	0	0	0	0	0	0	2	2	3	0	.395
Mar 20	PITT-2	*3b	3	0	0	0	0	0	0	0	0	0	0	0	0	0	0	1	0	0	.370
Mar 21	PITT	*3b	3	0	0	0	0	0	0	0	0	0	0	0	0	0	1	1	0	0	.347
Mar 24	VIRGINIA	*ss	3	0	1	0	0	1	0	0	0	0	0	0	0	0	1	0	0	0	.346
Mar 26	at Louisville	*ss	3	0	0	0	0	0	0	0	0	0	0	0	0	0	0	1	0	0	.327
Mar 27	at Louisville-1	*3b	3	0	0	0	0	0	0	0	0	0	0	0	0	0	0	3	0	0	.310
Mar 27	at Louisville-2	*3b	3	0	1	0	1	0	0	0	0	0	0	0	0	0	0	0	1	1	.311
Mar 28	at Louisville	*3b	2	0	0	1	0	0	0	0	0	0	0	0	1	0	0	0	0	0	.302
Mar 30	at Virginia	*3b	4	0	1	1	0	0	0	0	0	0	0	0	0	0	0	0	1	1	.299
Apr 2 Apr 3	at Duke	*SS	4	0	1	0	0	1	0	0	0	0	0	0	0	0	1	0	0	0	.296
Apr 3	at Duke-1	*ss	4	1	1	1	0	0	1	0	0	0	0	0	0	0	0	0	0	0	.293
Apr 3	at Duke-2	*SS	3	0	0	0	0	0	0	1	0	0	0	0	0	0	1	1	2	1	.282
Apr 04	at Duke	*ss	- 3	0	0	0	0	0	0	0	0	0	0	0	0	0	0	1	2	0	.272
Apr 07	LONGWOOD-1	*SS	2	0	1	0	0	0	0	0	0	0	0	0	0	0	0	1	1	0	.277
Apr 07	LONGWOOD-2	*ss	3	2	1	1	1	0	0	1	0	0	0	0	0	0	0	0	4	0	.279
Totals		31gs	86	14	24	21	5	2	8	10	0	0	3	0	1	0	9	22	36	4	.279



MACKENZIE OSBORNE

Freshman | 5-9 P | R/R

Richlands HS

Richlands, Va.

Major: Biological Sciences

IN THE CIRCLE

- Has appeared in 10 games, starting three in the circle.
- Pitched 3.0 innings in relief againat Longwood (4/7) in Game 2 of the doubleheader, allowing four runs and three hits and getting 1 K.

• Had a quality start at No. 12/14 Duke [2] (4/3), pitching 5.0 innings, allowing 4 four hits and two runs, while striking out two.

· Came in as relief at Virginia (3/30) in the top of the seventh, striking out one and allowing one hit and no runs in 1.0 innings of work.

• Made her first start in the circle in an ACC game and was solid, striking out three in 5.0 innings of work at Louisville (3/27) and only allowing one run and four hits with zero walks.

Appeared in relief in two games vs. Pitt, throwing 4.0 innings and allowing just one run off one hit.

• Started her first career game in Game 2 vs. Radford (3/17), throwing

a complete game and allowing just one run. • Threw four innings vs. No. 13/14 Florida State and allowed just one hit, one walk and no runs to the Seminoles (2/20)

Made her first career appearance at Clemson (2/18), retiring all three batters faced.

- · Four-year letterwinner.
- Coached by Ronnie Davis at Richlands High School.

Played travel ball for Storm, Lady Hornets and was coached by Brandon Smith.

- Three-time first-team Region D Pitcher and Player of the year.
- Three-time first-team all-southwest district team.
- Three-time first-team all-state pitcher.
- Two-time Virginia player of the year.
- Three-time Bristol Herald Courier all-area team.
- Two-time Bristol Herald Courier player of the year.
- Led Richlands to two state title appearances and a 2019 state title.
- Threw a perfect game in six innings with 18 strikeouts.
- · Has racked up over 750 strikeouts in her prep career

SEASON HIGHS

Innings (High) 5.0, 3x, last at No. 12/14 Duke [2] (4/3/21) Strikeouts (High) 4 vs. Radford [2] (3/17/21) 3 vs. Radford [2] (3/17/21) Hits (Low) (Min. 5 IP) Runs (Low) (Min. 5 IP) 1, 2x, last at Louisville [2] (3/27/21) Earned Runs (Low) (Min. 5 IP) 1, 3x, last at No. 12/14 Duke [2] (4/3/21) Walks (Low) (Min. 5 IP) 0, 2x, last at No. 12/14 Duke [2] (4/3/21) Number of Pitches (High) 62 vs. Radford [2] (3/17/21)

GAME-BY-GAME STATS

Date	Opponent	GS	IP	н	R	ER	BB	SO	2B	3B	HR	WP	BK	HBP	IBB	Score	W-L	Sv	ERA	NP
Feb 18 Feb 20	at Clemson		1.0	0	0	0	0	1	0	0	0	0	0	0	0	1-8	0-0	0	0.00	14
Feb 20	vs Florida State-1		4.0	1	0	0	1	1	0	0	0	0	0	0	0	1-7	0-0	0	0.00	55
Mar 13	at NC State-1		0.2	4	4	4	1	0	0	0	2	0	0	0	0	0-8	0-0	0	4.94	17
Mar 17	RADFORD-2		5.0	3	1	1	2	4	0	0	1	0	0	1	0	9-1	1-0	0	3.28	62
Mar 19	PITT		1.0	0	0	0	0	2	0	0	0	0	0	0	0	9-0	1-0	0	3.00	16
Mar 20	PITT-1		3.0	1	1	1	3	1	0	0	0	0	0	0	0	3-5	1-0	0	2.86	54
Mar 27	at Louisville-2	*	5.0	4	1	1	0	3	0	0	1	0	0	0	0	2-3	1-0	0	2.49	51
Mar 30	at Virginia		1.0	1	0	0	1	1	0	0	0	0	0	0	0	9-1	1-0	0	2.37	20
Apr 3	at Duke-2	*	5.0	4	2	1	0	2	1	0	0	1	0	0	0	4-2	1-0	0	2.18	58
Apr 07	LONGWOOD-2		3.0	3	4	2	1	1	1	0	1	0	0	0	0	11-6	1-0	0	2.44	57
Totals		3	28.2	21	13	10	9	16	2	0	5	1	0	1	0	49-41	1-0	0	2.44	_



CANA DAVIS

Junior | 5-9 OF | R/R Turner Ashby HS Harrisonburg, Va. Major: Multimedia Journalism

AT THE PLATE

· Has appeared in 21 games, starting nine with five in the outfield and nine as the designated player.

- Went 2 for 3 at No. 12/14 Duke (4/4).
- Doubled to center on a full count at Virginia (3/30).
- Posted a multi-hit game at Louisville (3/28), hitting a two-run home one and earning a single, while reaching base again on a walk.
- Crushed her second homer of the year in Game 1 vs. Radford (3/17).
- Hit her second career home run and contributed to the Hokies'

school record eight home runs in Game 4 of the NC State series (3/14). Doubled down the left field line to drive in Tech's first run of the

season in the first game of the Kennesaw State doubleheader (2/13).

Missed 2020 due to injury.

• Played in 25 games in 2019, starting 13 of them with five in the outfield and eight as the designated player.

• Hit the first home run of her career at Boston College (4/28), a threerun shot to center, following her double to right center.

- Pinch hit and ripped a double versus Radford (3/27).
- Tallied one hit and scored one run at Pitt (3/23).
- Was hit by a pitch and scored a run versus Binghamton (3/19).
- Earned a walk in the second matchup with UAB (3/3).
- Registered 25 starts in 34 games played in 2018.
- Ranked second on the team with a .250 batting average in ACC play. **SEASON HIGHS**

Hits Runs RBIs HRs Walks Stolen Bases Hitting Streak

CAREER HIGHS

Hits

Runs

RBIs

HRs

Walks

2, 9x, last at No. 12/14 Duke (4/4/21) 2 at NC State (3/14/21) 3 at Boston College (4/28/19) 1, 4x, last at Louisville (3/28/21) 2 vs. Florida A&M (2/9/18)

2, 3x, last at No. 12/14 Duke (4/4/21)

2 at NC State (3/14/21)

2, 2x, last vs. Pitt (3/19/21)

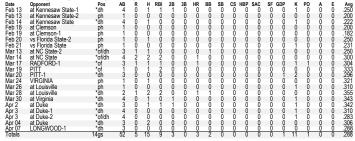
1, 3x, last at Louisville (3/28/21)

1, 2x, last at Louisville (3/28/21)

4 games (3/13/21 - 3/19/21)

Stolen Bases **Hitting Streak**

4 games, 3x, last (3/13/21 – 3/19/21)





ALEXA MILIUS (MILL-ee-us)

Thomaston HS / Central Connecticut St.

Sophomore | 5-2 U | R/R

Major: Criminology

Thomaston, Conn.

AT THE PLATE

 Has apperared in 24 games this season, starting 13 with 10 at catcher, six at third and one as the designated player.

 Hit a home run and a double in Game 1 against Longwood (4/7), tying her season high for hits in a game with two.

Posted two hits, a walk and a run at No. 12/14 Duke (4/2-4).

Tallied two hits in the series at Louisville (3/26-28).

• Had a hit in both games of the Radford doubleheader, including her second homer of the year, and scored a season-high two runs in Game 1 (3/17).

 Hit the first Hokie grand slam since March 23, 2019 for her second career home run.

 Did not appear for the Blue Devils in their four games of 2020 prior to the season being cancelled due to COVID-19.

2, 2x, last vs. Longwood [1] (4/7/21)

2, 2x, last vs. Longwood [1] (4/7/21)

1, 3x, last vs. Longwood [1] (4/7/21)

4 games, 2x, last (4/3/21 - 4/7/21)

3, 3x, last at Wagner [1] (4/28/19)

1, 4x, last vs. Longwood [1] (4/7/21)

2, 2x, last at NC State [2] (3/13/21)

1, 2x, last vs. Rider [2] (3/24/19)

14 games (3/14/19 - 4/4/19)

4 at NC State (3/14/21)

2 at NC State [2] (3/13/21)

3 vs. Rider [2] (3/24/19)

4 at NC State (3/14/21)

Appeared in 34 games as a freshman.

- Had a .374 batting average with 18 runs batted in.
- Selected to the All-NEC Rookie Team.
- Four-year letterwinner.
- All-time hits leader at Thomaston.

SEASON HIGHS

Hits Runs RBIs HRs Walks Stolen Bases **Hitting Streak CAREER HIGHS** Hits

Runs RBIs HRs Walks Stolen Bases **Hitting Streak**

GAME-BY-GAME STATS

Date Opponent Pos AB R RB 2B 3B HR BB SB CS HB PAC SF Opp K PO A E Feb13 at Kennesaw State ph 1 0 <td< th=""><th>Avg .000 .000 .000 .000 .000 .000 .250 .333</th></td<>	Avg .000 .000 .000 .000 .000 .000 .250 .333
Feb14 at Kennesaw State ph 1 0	.000 .000 .000 .000 .000 .250 .333
Feb 18 at Clemison ph 0 0 0 0 0 1 0 <th0< th=""> 0</th0<>	.000 .000 .000 .000 .250 .333
Feb 20 vs Florida State-1 c 1 0	.000 .000 .000 .250 .333
Feb 20 vs Florida State-2 dh 1 0 <td>.000 .000 .250 .333</td>	.000 .000 .250 .333
Mar 13 at NC State-2 *dh/c 2 0 0 0 0 0 0 2 0 0 0 0 0 0 3 0 0	.000 .250 .333
	250
	.333
Mar 17 RADEORD-1 *c 1 2 1 1 0 0 1 1 0 0 0 0 0 0 4 0 0	
Mar 17 RADFORD-2 *c 3 1 1 0 0 0 0 0 0 0 0 0 0 0 0 4 0 0	.333
Mar 19 PITT *c 2 0 1 2 1 0 0 1 0 0 0 0 0 0 8 0 0	.357
Mar 20 PITT-1 *c 3 0 0 0 0 0 0 0 0 0 0 0 0 5 0 0	.294
Mar 20 PITT-2 *c 3 1 1 0 0 0 0 0 0 0 0 0 0 1 18 0 0	.300
Mar 21 PITT *c 2 0 0 0 0 0 1 0 0 0 0 0 1 19 0 1	273
Mar 24 VIRGINIA *3b 3 0 0 0 0 0 0 0 0 0 0 0 0 0 1 3 0 Mar 26 at Louisville *3b 3 0 1 0 0 0 0 0 0 0 0 0 0 1 1 0 0 0	240
Mar 26 at Louisville *3b 3 0 1 0 0 0 0 0 0 0 0 0 1 1 0 0 0	250
Mar 27 at Louisville-1 *c 3 0 1 0 0 0 0 0 0 0 0 0 0 0 0 0 0 0 0 0	258
Mar 27 at Louisville-2 ph 1 0 0 0 0 0 0 0 0 0 0 0 0 0 0 0 0 0 0	.250
Mar 28 at Louisville *c 2 0 0 0 0 0 0 0 0 0 0 0 0 1 3 1 0	235
Apr2 at Duke 3b 0 0 0 0 0 0 0 0 0 0 0 0 0 0 1 1 0	235
Abr3 atDuke-1 *3b 2 1 0 0 0 0 1 0 0 0 0 0 0 2 2 0	222
Apr3 atDuke-2 *3b 3 0 1 0 0 0 0 0 0 0 0 0 0 1 0 3 0	231
Apr04 atDuke *3b 2 0 1 0 0 0 0 0 0 0 0 0 0 0 0 0 0 0 0 0	244
Apr 07 LONGWOOD-1 *C 2 1 2 1 1 0 1 0 0 0 0 0 0 0 0 11 1 0	279
Apr 07 LONGWOOD-2 '3b 2 2 1 0 0 0 0 0 0 0 1 0 0 0 0 4 2	280
Totals 1705 45 10 13 8 2 0 3 7 0 0 1 0 0 1 6 97 18 3	289 289



EMMA YATES

Freshman | 5-6 C | R/R

South County HS Fairfax Station, Va.

Major: Criminology

AT THE PLATE

• Made her collegiate debut as a pinch runner in Game 2 vs. Radford (3/17).

- Missed 2020 due to injury.
- Three-year letterwinner.
- · Coached by Gary Dillow at South County HS.
- Played travel ball for Williamsburg Starz.
- Two-time all-conference.
- Two-time all-state.
- Second-team All-Met.
- Led the Stallions to two conference championships.
- · Chose the Hokies over George Mason and Christopher New-
- port.
- Hopes to be a technical analyst for the FBI.

SEASON/CAREER HIGHS

Hits Runs RBIs HRs Walks Stolen Bases **Hitting Streak**

Date Opponent	Pos	AB	R	н	RBI	2B	3B	HR	BB	SB	CS	HBP	SAC	SF	GDP	к	PO	Α	Е	Avg
Mar 17 RADFORD-2	pr	0	0	0	0	0	0	0	0	0	0	0	0	0	0	0	0	0	0	.00Ō
Mar 17 RADFORD-2 Totals	Ogs	0	0	0	0	0	0	0	0	0	0	0	0	0	0	0	0	0	0	.000



MEREDITH SLAW

Sophomore | 5-11 IF | L/R

Rappahannock HS

Warsaw, Va.

Major: Accounting

AT THE PLATE

Has appeared in 11 games, starting seven at first base.

• Had a pinch-hit two-run single in Game 2 vs. No. 13/14 Florida State (2/20).

Knocked in four runs for the third time in her career in Game 2 at Clemson, three of which coming on her first home run of the season (2/19).

- Drew a career-high three walks in the first game of the season at Kennesaw State (2/13) and also had an RBI single in the game.
- Drove in four runs in the 7-0 win over Virginia (3/8/20).
- Hit .636 in four games at the Spring Break Challenge.
- Had back-to-back three-hit games at Jacksonville (2/29) and against Stony Brook (3/1).
- Had eight RBIs in seven at-bats at the Charleston Invitational.
- Went 2 for 3 with two doubles, four RBIs and two runs scored versus North Carolina A&T (2/22).
- Had her first career steal against Dartmouth (2/21).
- Had a hit against No. 16/16 Oklahoma State (2/13).
- Smacked a double at Coastal Carolina (2/7).

Played in 37 games 2019, drawing 13 starts as the designated player and three at first base.

· Hit her first home run at the college level at Charleston Southern (2/17), a three-run shot to right center.

 Three-sport athlete in high school, playing softball, basketball and volleyball.

- · Four-year letterwinner in softball and basketball.
- Two-time all-state selection.
- Three-time conference Player of the Year.
- VHSL Player of the Year.

· Comes from an athletic family - uncle played for the Los Angeles Dodgers' AAA team.

3 at Kennesaw State [1] (2/13/21)

1 vs. Dartmouth (2/21/20)

5 games (2/9/19 - 2/17/19)

· Has a cousin currently playing catcher for Wake Forest.

SEASON HIGHS

Hits	1, 4x, last at NC State [2] (3/13/21)
Runs	1, 2x, last at Clemson [1] (2/19/21)
RBIs	4 at Clemson [1] (2/19/21)
HRs	1 at Clemson [1] (2/19/21)
Walks	3 at Kennesaw State [1] (2/13/21)
Stolen Bases	
Hitting Streak	
CAREER HIGHS	
Hits	3, 2x, last vs. Stony Brook (3/1/20)
Runs	2 vs. North Carolina A&T (2/22/20)
RBIs	4, 3x, last at Clemson [1] (2/19/21)
HRs	1, 7x, last at Clemson [1] (2/19/21)

HRs Walks Stolen Bases

Hitting Streak

GAME-BY-GAME STATS

Date Feb 13 Feb 13 Feb 14 Feb 18 Feb 19 Feb 20 Feb 20 Feb 20 Feb 21 Mar 13	Opponent at Kennesaw State-1 at Kennesaw State- at Clemson at Clemson-1 at Clemson-1 vs Florida State-1 vs Florida State-2 vs Florida State at NC State-1	Pos *1b *1b *1b *1b *1b *1b *1b ph ph	AB 134 33 30 11	R 0 0 1 0 0 0 0 0	H1000100100	RBI 1 0 0 4 0 2 0 0	2B 0 0 0 0 0 0 0 0 0 0 0	3B 0 0 0 0 0 0 0 0 0	HR 0 0 0 0 0 0 0 0 0 0 0 0 0	BB 3 1 0 0 0 0 0 0 0 0	SB 0 0 0 0 0 0 0 0 0 0 0	cs 000000000000000000000000000000000000	HBP 0 0 0 0 0 1 0 0 0	SAC 0 0 0 0 0 0 0 0 0 0	SF 000000000000000000000000000000000000	GDP 0 0 0 0 0 0 0 0 0 0	K0000100010	PO 3 16 3 4 10 6 5 0 0 0	A00000100000	E00000000000	Avg 1.000 .250 .125 .091 .143 .118 .118 .167 .158 .150
Mar 13 Totals	at NC State-2	ph 7gs	21	0	1	2	1	0	0	0	0	0	0	0	0	Ö	0	0 47	0 1	0	.190



MOLLY JACOBSON

Freshman | 6-0 P | R/R

Major: Criminology

Waukee HS

Waukee, Iowa

AT THE PLATE Came in for relief in Game 2 against Longwood (4/7), pitching one inning and allowing zero hits and runs on 10 pitches.

 Appeared for one inning at George Mason (3/11/20) allowing only one hit.

 Made her first career appearance against Dartmouth (2/21), pitching two scoreless innings and allowing just one hit.

- · Five-year letterwinner.
- Coached by Carrie Eby at Waukee High School.
- Earned first-team all-conference.
- Selected as a first-team all-district pick.
- Named to the first-team IHSAA all-state team.

• Her father played basketball at Omaha and her siblings play basketball at the Division I level too, with Michael at Iowa State and Reilly at Western Michigan.

SEASON HIGHS

Innings (High) Strikeouts (High) Hits (Low) Runs (Low) Earned Runs (Low) Walks (Low)

1.0 vs. Longwood [2] (4/7/21)

0 vs. Longwood [2] (4/7/21) 0 vs. Longwood [2] (4/7/21) 0 vs. Longwood [2] (4/7/21) 0 vs. Longwood [2] (4/7/21)

CAREER HIGHS

Innings (High)	2.0 vs. Dartmouth (2/21/20)
Strikeouts (High)	1, 2x, last at George Mason (3/11/20)
Hits (Low)	0 vs. Longwood [2] (4/7/21)
Runs (Low)	0 vs. Longwood [2] (4/7/21)
Earned Runs (Low)	0 vs. Longwood [2] (4/7/21)
Walks (Low)	0 vs. Longwood [2] (4/7/21)

Date Apr 07	Opponent	GS	1P	Н	R	ER	BB	so	2B	3B	HR	WP	BK	HBP	IBB	Score 11-6	W-L	Sv	ERA 0.00	NP 10	
Totals		0	10	0	0	0	0	0	0	0	0	0	0	0	0	11-6	0-0	0	0.00		



MACKENZIE LAWTER

Junior | 5-5 C | R/R

Halifax County HS South Boston, Va.

Major: Multimedia Journalism & Political Science

2020 VaSID First-Team All-State AT THE PLATE

- Has played in 23 games, starting 21 games at catcher.
- Earned a walk and scored a run against Longwood (4/7).
- Batted .500 in the Duke series (6 for 12), including hitting her first home run of the season.
- Singled up the middle for an RBI, scored two run, earned two walks and got hit by a pitch at Virginia (3/30).
- Ripped an RBI double to left center, scored a run and earned a walk against Virginia (3/24).
- Scored a run in every game at Kennesaw State (2/13 2/14) and also drew a career-high three walks in the second game of the doubleheader (2/13).
- Played in 46 games 2019, drawing 45 starts at catcher.

• Had a hit in both games against Illinois (5/18-19) at the Lexington Regional.

- Lifted a homer to dead center versus NC State (5/9) at ACCs.
- Hit a grand slam and had a career-high five RBIs at Pitt (3/23).
- · Father played baseball at Longwood University and was rec-
- ognized as Virginia Player of the Year in 1985.

SEASON HIGHS

Hits Runs	2, 2x, last at No. 12/14 Duke (4/4/21) 2 at Virginia (3/30/21)
RBIs	1, 5x, last at No. 12/14 Duke (4/4/21)
HRs	1 at No. 12/14 Duke (4/4/21)
Walks	3 at Kennesaw State [2] (2/13/21)
Stolen Bases	
Hitting Streak	5 games (3/30/21 - 4/4/21)
CAREER HIGHS	
Hits	3, 2x, last vs. Binghamton [1] (3/19/19)
Runs	3 vs. ETSU (2/17/19)
RBIs	5 at Pitt (3/23/19)
HRs	2 vs. Binghamton [1] (3/19/19)
Walks	3 at Kennesaw State [2] (2/13/21)

1, 4x, last vs. Bradley (2/22/20)

6 games (2/13/20 - 2/22/20)

Hitting Streak GAME-BY-GAME STATS

Stolen Bases

Date Feb 13	Opponent	Pos	AB	R	H	RBI	2B 0	3B 0	HR 0	BB	SB	cs 0	HBP S	AC 0	SF	GDP ()	K	PO 12	A 0	E	Avg .000
	at Kennesaw State-1	*c	4		U U	U U	0	U U	U U		U	0	U U	U U	U U	U	U U	12	0	Ŭ	
Feb 13	at Kennesaw State-2	*c	1	1	ų	Ŭ	ų	Ū.	Ŭ	3	Ŭ	ų	Ŭ	ų	Ū.	Ū.	Ū.	3	Ŭ	Ŭ	.000
Feb 14	at Kennesaw State	*c/pr	1	- 1	0	0	0	0	0	1	0	0	0	0	0	0	0		0	0	.000
Feb 18	at Clemson	*c `	1	0	0	0	0	0	0	0	0	0	0	0	0	0	0	7	0	0	.000
Feb 19	at Clemson-1	*c	0	0	0	0	0	0	0	1	0	0	0	0	0	0	0	2	0	0	.000
Feb 19	at Clemson	*c	3	0	0	0	0	0	0	0	0	0	0	0	0	0	1	4	0	0	.000
Feb 20	vs Florida State-1	*c	1	0	0	0	0	0	0	0	0	0	0	0	0	0	1	3	0	0	.000
Feb 20	vs Florida State-2	*c	2	1	1	1	1	0	0	1	0	0	0	0	0	0	1	7	1	0	.091
Feb 21	vs Florida State	*c	2	0	0	0	0	0	0	1	0	0	0	0	0	0	0	9	0	0	.077
Mar 12	at NC State	*c	2	1	1	1	0	0	0	1	0	0	0	0	0	0	0	13	1	0	.133
Mar 13	at NC State-1	*c	2	0	1	0	0	0	0	0	0	0	0	0	0	0	0	3	1	0	.176
Mar 13	at NC State-2	*c	1	0	0	0	0	0	0	0	0	0	0	0	0	0	0	2	0	1	.167
Mar 24	VIRGINIA	*č	ź	1	1	1	1	Õ	Õ	1	Õ	Õ	Õ	Õ	Õ	Õ	Õ	9	Õ	Ó	.200
Mar 26	at Louisville	*c	1	0	0	0	0	0	0	0	0	0	0	1	0	0	0	17	0	0	.190
Mar 27	at Louisville-1	č	Ó	Õ	Õ	Õ	Õ	Õ	Õ	Õ	Õ	Õ	Õ	Ó	Õ	Õ	Õ	2	Õ	Õ	.190
Mar 27	at Louisville-2	*c	2	0	0	0	0	0	0	0	0	0	0	0	0	0	0	8	1	0	.174
Mar 28	at Louisville	č	ō	1	Õ	Õ	Õ	Õ	Õ	1	Õ	Õ	Õ	Õ	Õ	Õ	Õ	3	Ó	Õ	.174
Mar 30	at Virginia	*c	1	2	1	1	Õ	Õ	Ō	2	Ō	Õ	1	Õ	Õ	Õ	Õ	12	1	Õ	.208
Apr 2	at Duke	*č	Ź	1	1	Ó	Õ	Õ	Õ	1	Õ	Õ	Ó	Õ	Õ	Õ	Õ	8	Ó	Õ	.231
Apr 3	at Duke-1	*c	3	1	2	õ	Õ	Õ	õ	Ó	õ	Õ	Ő	Õ	Õ	Ő	1	ğ	Õ	Ō	.276
Apr 3	at Duke-2	*č	3	Ó	ĩ	ŏ	ŏ	ŏ	ŏ	ŏ	ŏ	ŏ	ŏ	ŏ	ŏ	ŏ	1	ă.	ĭ	ŏ	.281
Apr 04	at Duke	*c	Ā	1	2	1	1	Õ	1	Õ	õ	Õ	Ő	Õ	Õ	Ő	1	6	2	Ō	.306
Apr 07	LONGWOOD-2	*č	- i	1	õ	ó	ó	ŏ	Ó	ĭ	ŏ	ŏ	ŏ	ŏ	ŏ	ŏ	Ó	3	õ	ŏ	.297
Totals		21as	37	13	11	5	3	Ő	1	15	Ő	Ő	1	1	Ő	Ő	6	153	8	1	.297



MADDIE ROUNTREE

Freshman | 5-11 IF | R/R

Smithfield, Va.

Isle of Wight Academy

19

Major: Sports Media & Analytics

AT THE PLATE

- Has appeared in 11 games, starting one as the designated player.
- Earned a walk versus Longwood (4/7).
- Had a pinch-hit single in Game 1 at Clemson (2/18).
- Drew a walk as a pinch-hitter in her only at-bat at Kennesaw State (2/14).
- Had a pinch-hit RBI double against Stony Brook (3/1/20) for her first career extra-base hit.
- Began her career with two hits and two RBIs versus Iowa (2/7/20) in the season opener.
- Four-year letterwinner.
- Coached by Jill Owens Edwards at Isle of Wight Academy.
- Played travel ball for Williamsburg Starz Gold-Bunn.
- Four-time all-state.
- Four-time all-conference.
- Five-time Offensive Player of the Year.
- Led the Chargers to the 2018 VISAA DII State Championship, owning a home run in the title game.
- Had eight home runs, 29 hits and 35 RBIs her junior year.
- Chose the Hokies over Clemson and North Carolina.
- Her father played football at Clemson and was the first player in school history to play more than 3,000 snaps in a season, while he was also All-ACC first-team in 1997.
- Hopes to work for the NFL office in New York City.


SEASON HIGHS

Hits Runs RBIs HRs Walks Stolen Bases Hitting Streak 1 at Clemson (2/18/21)

1, 2x, last vs. Longwood [2] (4/7/21)

CAREER HIGHS

Hits	2 vs. lowa (2/7/20)
Runs	1 vs. North Carolina A&T (2/22/20)
RBIs	2 vs. Iowa (2/7/20)
HRs	
Walks	1, 4x, last vs. Longwood [2] (4/7/21)
Stolen Bases	
Hitting Streak	2 games (2/7/20 - 2/8/20)





MADDY FEDERICO

Manchester HS Midlothian, Va.

Freshman | 5-6

OF | R/R

Major: Human Nutrition, Foods and Exercise

AT THE PLATE

• Has appeared in 15 games, with 14 as a pinch runner and one as a pinch hitter.

- In her first career at-bat, earned a walk versus Longwood (4/7).
- Scored at No. 12/14 Duke (4/2) as a pinch runner.
- Has scored a run four games in a row.
- Crossed home at Virginia (3/30).
- Scored two times as a pinch runner in the Louisville (3/26-28).
- Came in as a pinch runner and scored against Virginia (3/24).
- Stole a base and scored a run in the NC State series.

 Scored her first career run in Game 3 vs. No. 13/14 Florida State (2/21).

Four-year letterwinner.

Coached by Jessica Sullivan at Manchester High School.

 Played travel ball for Starz Gold and was coached by Tom Bunn and will play for the Stars National and was coached by Kyle Marable.

- Manchester student-athlete of the year.
- Second-team all-state.
- Second-team all-conference.

 Led Manchester to the state title game in 2018 and the state semifinals in 2019, while winning two regional championships both years.

• Owned the most stolen bases on the team and batted above .400 each year.

- Led Starz Gold to a second-place finish at JO Cup and Legacy.
- Helped Starz Gold win ASA state three times and a seventh-place finish at USA National.
- Led Starz Gold with the most stolen bases on the team and hit around .400 each season.
- Chose the Hokies over JMU and Longwood.

SEASON/CAREER HIGHS

Hits Runs RBIs HRs Walks Stolen Bases **Hitting Streak**

1 vs. Longwood [2] (4/7/21)

1, 7x, last at No. 12/14 Duke (4/2/21)

1 at NC State (3/14/21)

GAME-BY-GAME STATS

Date Feb 20 Feb 21 Mar 13 Mar 13 Mar 14 Mar 19 Mar 20 Mar 20 Mar 24 Mar 26 Mar 28 Mar 30 Apr 2 Apr 3	Opponent vs Florida State-1 vs Florida State-1 at NC State-1 at NC State-2 at NC State-2 PITT PITT-1 VIRGINIA at Louisville at Louisville at Virginia at Duke at Duke-2	Pos pr pr pr pr pr pr pr pr pr pr pr pr pr	AB 0 0 0 0 0 0 0 0 0 0 0 0 0 0 0 0 0 0 0	R 0100001111100	HOOOOOOOOOOOOOOOOOOOOOOOOOOOOOOOOOOOOOO	RBI 0 0 0 0 0 0 0 0 0 0 0 0 0 0 0 0 0 0 0	2B 0 0 0 0 0 0 0 0 0 0 0 0 0 0 0 0 0 0 0	3B 0 0 0 0 0 0 0 0 0 0 0 0 0 0 0 0 0 0 0	HR 000000000000000000000000000000000000	BB 0 0 0 0 0 0 0 0 0 0 0 0 0 0 0 0 0 0	SB 0 0 0 0 0 0 0 0 0 0 0 0 0 0 0 0 0 0	CS 000000000000000000000000000000000000	HBP 0 0 0 0 0 0 0 0 0 0 0 0 0 0 0 0 0 0 0	SAC 0 0 0 0 0 0 0 0 0 0 0 0 0 0 0 0 0 0 0	SF 000000000000000000000000000000000000	GDP 0 0 0 0 0 0 0 0 0 0 0 0 0 0 0 0 0	K0000000000000000000000000000000000000	PO 000000000000000000000000000000000000	A 0 0 0 0 0 0 0 0 0 0 0 0 0 0 0 0 0 0 0		Avg .000 .000 .000 .000 .000 .000 .000 .0
Apr 2	at Duke	pr	0 0 0 1	1 0 0 7	000000	000000	00000	000000	00000	0001	0000	0 1 0 2	00000	000000000000000000000000000000000000000	00000	000000	0001	00022	00000	00000	.000



KELSEY BROWN

Sophomore | 5-6 OF | L/R

Battlefield HS / JMU Haymarket, Va.

Major: Finance

2020 VaSID Second-Team All-State

AT THE PLATE

- Has appeared in all 31 games, starting 29 in the outfield.
- Recorded a career-high four RBIs and season-high two doubles in Game 2 of the doubleheader against Longwood (4/7).
- Had two multi-hit games at No. 12/14 Duke (4/3), scoring two runs in the first game of the doubleheader and one run in the second.
- Tied her career high for most hits in a game with three, doing so for the
- fourth time this season, at Virginia (3/30) and had two runs scored and a steal. • Racked up six hits in the series at Louisville (3/26-28), while scoring four runs and swiped four bases.
- Tied her career high of three hits against Virginia (3/24) and also had an RBI.
- Recorded a hit in every game vs. Pitt to extend her hitting streak to 10 games.
- Went 6 for 12, including a triple, with five runs scored and two RBIs vs. Pitt. • Had a hit in every game of the NC State series and scored two runs in the
- second half of the doubleheader (3/13). · Had a monster day in the Clemson doubleheader, recording five hits, three
- runs, three stolen bases and had two spectacular catches in left field (2/19). Ended 2020 on a career-high 14-game hitting streak.
- · Had five multi-steal games in 2020.
- Played in 44 games, earning 13 starts at JMU.
- Owned a team-high 10 stolen bases and owned 23 runs.
- Holds VSHL career stolen bases record with 133.
- Broke VHSL state record or most stolen bases in a season (45) and hits in a single season (61) as a junior.
- Father, Jim, played baseball at George Mason.
- Has one brother, Collin, who plays baseball at Catholic.
- Her uncle, Michael, played baseball for Clemson and then went on to play for the Boston Red Sox and Seattle Mariners.

SEASON HIGHS Hi

Hits	3, 4x, last at Virginia (3/30/21)
Runs	2, 7x, last at No. 12/14 Duke [1] (4/3/21)
RBIs	4 vs. Longwood [2] (4/7/21)
HRs	-
Walks	2 vs. No. 13/14 Florida State (2/21/21)
Stolen Bases	2, 4x, last at Louisville [1] (3/27/21)
Hitting Streak	11 games (3/12/21 - 3/24/21)
CAREER HIGHS	
Hits	3, 7x, last at Virginia (3/30/21)
Runs	3 vs. Campbell (2/8/20)
RBIs	2, 4x, last vs. Pitt [2] (3/20/21)
HRs	1 vs. East Carolina (2/8/20)
Walks	2 vs. No. 13/14 Florida State (2/21/21)

Stolen Bases Hitting Streak

GAME-BY-GAME STATS

Date Feb 13	Opponent at Kennesaw State-1	Pos pr	AB	R 0	H	RBI	2B 0	3B 0	HR	BB 0	SB	CS H	BP SAC			K	PO 0	A 0	E 0	Avg .000
Feb 13	at Kennesaw State-2	*of	4	1	Õ	1	Õ	Õ	Ō	Õ	Õ	Õ	Õ Ö	i i) Ö	Õ	Ō	Õ	Õ	.000
Feb 14	at Kennesaw State	*of	ź	Ó	1	Ó	Õ	Õ	Õ	0	Õ	Õ	ŌÖ) (j Õ	0	3	0	0	.167
Feb 18	at Clemson	ph	1	0	0	0	0	0	0	0	0	0	0 0) (0 (0	0	0	0	.143
Feb 19	at Clemson-1	*of	3	1	2	0	0	0	0	0	1	0	0 0) () ()	1	1	0	0	.300
Feb 19	at Clemson	*of	4	2	3	0	0	0	0	0	2	0	0 0) () ()	0	6	0	0	.429
Feb 20	vs Florida State-1	*of	3	0	0	0	0	0	0	0	0	0	0 0) () ()	2	2	0	0	.353
Feb 20	vs Florida State-2	*of/pr	3	1	1	0	0	0	0	0	1	0	0 0) () ()	0	3	0	0	.350
Feb 21	vs Florida State	*of	1	2	0	0	0	0	0	2	1	0	0 0) () ()	0	1	0	0	.333
Mar 12	at NC State	*of	3	1	1	0	0	0	0	1	1	0	0 0) () ()	1	1	0	0	.333
Mar 13	at NC State-1	*of	3	0	1	0	0	0	0	0	0	0	0 0) () ()	0	0	0	0	.333
Mar 13	at NC State-2	*of	4	2	2	0	0	0	0	0	1	0	0 0) () (0	0	0	0	.355
Mar 14	at NC State	*of	4	0	1	0	0	0	0	0	- 1	0	0 0) (0 (0	3	0	0	.343
Mar 17	RADFORD-1 RADFORD-2	*of	2	2	2	2	1	Q	Q	Q	Q	Q	0 0) (0	Q	Q	1	Q	.378 .366
Mar 17	RADFORD-2	*of	4	- 1	1	0	0	0	0	0	0	0	0 0) (0 (0	0	0	0	.366
Mar 19	PITT	*of	3	2	2	Q	Q	Q	Q	0	2	Q	0 0) (0	Q	Q	Q	Q	.386
Mar 20	PITT-1	*of	3	1	1	0	0	0	0		0	0	0 0) (0	Õ	0	0	0	.383
Mar 20	PITT-2	*of	3	- 1	- 2	- 2	0	0	0	0	1	0	1 () (0 0	0	Ū.	0	0	.400
Mar 21	PITT	*of	3	1	1	Q	Q	1	Q	Q	Q	Q	0 0) (0	Q	0	Q	Q	.396
Mar 24	VIRGINIA	*of	4	0	3	1	0	0	0	0	0	0	0 0) (0 0	- 1	2	0	0	.421
Mar 26	at Louisville	*of	3	-1	0	1	Q	0	Q	1	2	0	0 0	9) Q	1	0	Q	Q	.400
Mar 27	at Louisville-1	*of	3	1	3	0	0	0	0	0	2	0	0 0		0 (0	2	0	0	.429
Mar 27	at Louisville-2	*of	4	-1	1	Q	Q	Q	Q	0	Q	0	0 0	9) Q	Q	0	Q	Q	.418
Mar 28	at Louisville	*of	4	1	2	Ű	U U	U U	Ŭ	0	0	U U	0 0		0	0	2	0	0	.423
Mar 30	at Virginia	*of	4	2	3	Ŭ	U U	0	Ű	0	1	0	0 0		0	0	2	0	0	.440
Apr 2	at Duke	*of	3	ų,	U U	Ų	U U	Ŭ,	Ŭ	0	U U	Ŭ,	0		j U	0	1	0	0	.423
Apr 3	at Duke-1	*of	3	- 2	2	1	U U	0	Ű		Ų	0	0 0		0	Ų	1	Ű	U U	.432
Apr 3	at Duke-2	*of *of	4	1	2	Ŭ	Ŭ,	1	Ŭ	0	1	Ŭ,	U U	2	, U	1	U U	0	Ö	.435
Apr 04	at Duke		4	U U		Ŭ	U	U U	U	U	U	U U	0 0			0		U		.427
Apr 07 Apr 07	LONGWOOD-1 LONGWOOD-2	*of *of	3	0	0	U	ų,	U N	U	0	1	N N	U U		2 0	0	1	0	0	.413
Totals	LONGWOOD-2		96	28	40	12	- 2	2	0	4	18	0	1 1			- 4	34	- 0	0	.417
o i otais		29gs	30	20	40	12	3	2	U	4	10	U	1		0	1	54	1	0	.417
1																				
																				100

2 vs. No. 13/14 Florida State (2/21/21) 2, 10x, last at Louisville [1] (3/27/21) 14 games (2/21/20 - 3/11/20)



MAIJA LOUKO (MAI-ah LOO-koh)

Freshman | 5-7 IF | R/R

South Lakes HS

Reston, Va.



Maior: Business

AT THE PLATE

• Has appeared in 14 games, 12 as a pinch runner and two as a pinch hitter.

- Earned a walk againt Longwood (4/7).
- Off the bench came in as a pinch runner at No. 12/14 Duke (4/3).
- Came in as a pinch runner and scored a run against Virginia (3/24).
- Stole a base and scored a run as a pinch runner vs. Pitt (3/19).
- Scored her first two runs and had her first stolen base in the NC State series.
- Four-year letterwinner.
- Coached by Carlos Soto at South Lakes High School.
- Played travel ball for Lady Lightning Gold, coached by Ryan Buchanan.
- 2019 All-District Player of the Year.
- Two-time first team all-district and region.
- 2019 Washington Post All-Met first team.
- Played four years at the USA Softball Gold Nationals.
- Led travel team in home runs in 2018 and 2019.

SEASON/CAREER HIGHS

Hits	
Runs	1, 4x, last vs. Virginia (3/24/21)
RBIs	2
HRs	
Walks	1 vs. Longwood [2] (4/7/21)
Stolen Bases	1, 2x, last vs. Pitt (3/19/21)
Hitting Streak	

GAME-BY-GAME STATS

Date Feb 18	Opponent at Clemson	Pos pr	AB	R	H	RBI	2B	3B	HR	BB	SB	cs	HBP	SAC	SF	GDP	K	PO	A	E	Avg .000
Feb 20	vs Florida State-1	pr	ő	ŏ	ő	ŏ	ő	ő	ŏ	ő	ŏ	ŏ	ő	ő	ŏ	ő	ŏ	ő	ő	ő	000
Feb 21	vs Florida State	pr	ŏ	ŏ	ŏ	ŏ	ŏ	ŏ	ŏ	ŏ	ŏ	ŏ	ŏ	ŏ	ŏ	ŏ	ŏ	ŏ	ŏ	ŏ	.000
Mar 12	at NC State	pr	0	0	0	0	0	0	0	0	0	0	0	0	0	0	0	0	0	0	.000
Mar 13	at NC State-2	pr	0	1	0	0	0	0	0	0	1	0	0	0	0	0	0	0	0	0	.000
Mar 14	at NC State	pr	0	1	0	0	0	0	0	0	0	0	0	0	0	0	0	0	0	0	.000
Mar 17	RADFORD-1	ph	1	0	Q	Q	Q	Q	Q	Q	Q	Q	Q	Q	Q	Q	Q	Q	Q	Q	.000
Mar 19	PITT	pr	Q	1	0	Q	0	Q	Q	Q	1	0	0	Q	0	Q	Q	Q	Q	Q	.000
Mar 21	PITT	pr	Q	0	Q	Q	0	Q	Q	Q	Q	0	0	Q	0	Q	Q	Q	Q	Q	.000
Mar 24	VIRGINIA	pr	0	1	0	0	0	0	0	0	0	0	0	0	0	0	0	0	0	0	.000
Mar 28	at Louisville	pr	Q	Q	0	0	Q	0	0	Q	Q	0	0	Q	0	Q	Q	Q	Q	0	.000
Mar 30	at Virginia	pr	0	0	0	0	0	0	0	0	0	0	0	0	0	0	0	0	0	0	.000
Apr 3	at Duke-2	pr	0	0	0	0	0	0	0	0	0	0	0	0	0	0	0	0	0	0	.000
Apr 07	LONGWOOD-2	ph	0	0	0	0	0	0	0	1	0	0	0	0	0	0	0	0	0	0	.000
Totals		0gs	1	4	0	0	0	0	0	1	2	0	0	0	0	0	0	0	0	0	.000



MORGAN **OVERAITIS** (Over-EYE-tis)

Sophomore | 5-4 IF | L/R

Canton, Mich.

Salem HS / Michigan

Maior: Public Health

AT THE PLATE

· Has appeared in 22 games, starting 13 at second base, two at third base, one as the designated player and one in the outfield.

- Went 1 for 3 at No. 12/14 Duke (4/2).
- Scored a run at Virginia (3/30).

• Tallied two hits and scored a run in the Louisville series (3/26-28). Sent a solo bomb to right center and had a sac fly for a total of two RBIs against Virginia (3/24).

- Went 2 for 3 with two doubles in Game 3 vs. Pitt (3/20).
- Hit her first home run as a Hokie and contributed to Tech's school record eight home runs in Game 4 of the NC State series (3/14).
- Had a career-best .277 batting average in 2020 as a sophomore.
- Appeared in 32 games for the Wolverines as a freshman, starting nine as the designated player.
- Four-year letterwinner.
- Four-time All-State first team at Salem High School.
- Named the 2018 Detroit Free Press Softball Player of the Year.
- 2017-18 Salem High School Athlete of the Year.
- Set a Salem school record with 38 career home runs.
- Ended high school career with a .586 batting average and 223 runs batted in.
- Named the No. 18 prospect in FloSoftball's 2018 Hot 100 Rankings.
- Played travel ball for the Beverly Bandits.
- Helped the team to a 2017 PGF national championship and hit .415 at the tournament.
- 2018 PGF Central Region All-American.

SEASON HIGHS

JLAJON IIIGIIJ		
Hits		2, 2x, last vs. Pitt [2] (3/20/21)
Runs		2 at NC State (3/14/21)
RBIs		2 vs. Virginia (3/24/21)
HRs		1, 3x, last vs. Virginia (3/24/21)
Walks		1, 2x, last vs. Pitt (3/19/21)
Stolen Bases		
Hitting Streak		4 games (3/14/21 - 3/19/21)
CAREER HIGHS		
Hits		3 vs. Florida (2/8/20)
Runs		2, 4x, last at NC State (3/14/21)
RBIs		2, 3x, last vs. Virginia (3/24/21)
HRs		1, 4x, last vs. Virginia (3/24/21)
Walks		1, 12x, last vs. Pitt (3/19/21)
Stolen Bases		1, 5x, last at South Florida (2/8/20)
Hitting Streak		6 games (2/7/20 - 2/14/20)
GAME-BY-GAME STATS		
Date Opponent Pos AB R H RBI 21 Feb 13 at Kennesaw State-1 pr 0 1 0 0	0	3B HR BB SB CS HBP SAC SF GDP K PO A E Avg 0
	0	0 0 0 0 0 0 0 0 0 0 0 0 0 0 0 0 1 .000 0 0 0 0 0 0 0 0 0 0 0 0 0 0 0 0 0

100 10	at normodan otato i	Pian	Ÿ.		š	ž	ž	š	š	ž	š	ž	ž	š	ž	ž	ž	ž	š	ž	
Feb 14	at Kennesaw State	ph/2b	1	0	0	0	0	0	0	0	0	0	0	0	0	0	0	0	0	1	.000
Feb 18	at Clemson	ph	1	0	1	0	0	0	0	0	0	0	0	0	0	0	0	0	0	0	.500
Feb 19	at Clemson-1	*dh	3	1	1	1	0	0	0	0	0	0	0	0	0	0	0	0	0	0	.400
Feb 20	vs Florida State-1	2b	2	0	0	0	0	0	0	0	0	0	0	0	0	0	2	0	0	0	.286
Mar 13	at NC State-2	*2b	3	0	0	1	0	0	0	0	0	0	0	0	0	0	0	0	1	0	.200
Mar 14	at NC State	*2b	4	2	2	1	0	0	1	0	0	0	0	0	0	0	1	0	2	0	.286
Mar 17	RADFORD-1	*2b	3	1	1	0	0	0	0	0	0	0	0	0	0	0	0	2	1	0	.294
Mar 17	RADFORD-2	*2b	2	1	1	1	Õ	Õ	1	1	Õ	Õ	Õ	Õ	Õ	Õ	Õ	5	1	Õ	.316
Mar 19	PITT	*2b	2	1	1	0	1	0	0	1	0	0	0	0	0	0	0	2	0	0	.333
Mar 20	PITT-1	*of/2b	3	Ó	Ó	Õ	Ó	Õ	Õ	Ó	Õ	Õ	Õ	Õ	Õ	Ō	Õ	1	Õ	Õ	.292
Mar 20	PITT-2	*2b	3	1	2	0	2	0	0	0	0	0	0	0	0	0	0	0	0	0	.333
Mar 21	PITT	*2b	3	0	1	0	0	0	0	0	0	0	0	0	0	0	0	0	0	0	.333
Mar 24	VIRGINIA	*2b	2	1	1	2	0	0	1	0	0	0	0	0	1	0	0	0	0	0	.344
Mar 26	at Louisville	*2b	2	0	0	0	0	0	0	1	0	0	0	0	0	0	0	1	1	0	.324
Mar 27	at Louisville-1	*2b	2	0	0	1	0	0	0	0	0	0	0	0	1	0	0	0	0	0	.306
Mar 27	at Louisville-2	*2b	3	0	1	0	0	0	0	0	0	0	0	0	0	0	1	4	1	0	.308
Mar 28	at Louisville	*2b	3	1	1	0	0	0	0	0	0	0	0	0	0	0	0	0	1	0	.310
Mar 30	at Virginia	*2b	4	1	0	0	0	0	0	0	0	0	0	0	0	0	0	1	1	1	.283
Apr 2	at Duke	*3b	3	0	1	0	0	0	0	0	0	0	0	0	0	0	1	0	2	0	.286
Apr 04	at Duke	ph/3b	1	0	0	0	0	0	0	0	0	0	0	0	0	0	1	0	0	0	.280
Apr 07	LONGWOOD-1	*3b	2	Ō	Ō	Ō	Ó	Ó	Ő	Ő	Ó	Ő	Ő	Ó	Ő	Ó	Ó	1	2	Ó	.269
Totals		17gs	52	11	14	7	3	0	3	3	0	0	0	0	2	Ó	6	17	13	2	.269



ADDY GREENE

Freshman | 5-9

IF | L/R

Nansemond-Suffolk Academy Suffolk, Va.

Major: Human Nutrition, Foods and

AT THE PLATE

• Has appeared in 26 games, starting 18 at second base and six at shortstop.

- Had a hit in both games vs. Longwood (4/7), including a tworun single to left, scored a run and had a walk and a HBP.
- Recorded two hits, an RBI and a run at No. 12/14 Duke (4/3).

• Posted a career-high three hits at Virginia (3/30), with one of those being a double, while owning an RBI and a run.

• Tallied a hit and scored a run in all three games she played in at Louisville (3/27-28), with two of those hits being doubles.

• Started all three games at Kennesaw State at second base (2/13 - 2/14) recording two hits, including a two-run home run in the first game of the season (2/13).

• Five-year letterwinner.

 Coached by Brittany Thornburg at Nansemond-Suffolk Academy.

• Played travel ball for Orion Hunter Elite and was coached by Larry Murphy.

- Four-time TCIS all-conference pick.
- Two-time first-team VISAA selection.
- Second-team all-Tidewater.
- Suffolk News-Herald Player of the Week.

• Led the Lady Saints a conference title in 2018 and a state title in 2019.


• Has led her travel ball team to over 80 tournament championships, including a national title.

Top 250 player according to Extra Innings.

SEASON/CAREER HIGHS

Hits	3 at Virginia (3/30/21)
Runs	1, 11x, last vs. Longwood [2] (4/7/21)
RBIs	2, 3x, last vs. Longwood [2] (4/7/21)
HRs	1 at Kennesaw State [1] (2/13/21)
Walks	1, 3x, last vs. Longwood [2] (4/7/21)
Stolen Bases	1, 3x, last at No. 12/14 Duke [1] (4/3/21)
Hitting Streak	5 games (4/3/21 - 4/7/21)
CANE DV CANE CT	

GAME-BY-GAME STAT





REBECCA LUDOWIG (LUD-wig)

Freshman | 5-10 IF | R/R

Rock Ridge HS Ashburn, Va.

Major: University Studies

AT THE PLATE

• Has appeared in five games as a pinch runner, scoring a run her first four games.

- Came in as a pinch runner versus Longwood (4/7).
- Stole her first base of the year in Game 2 vs. Radford (3/17).
- Had a stolen base and two runs at the Spring Break Classic.
- Stole her first career base and scored a run against North Carolina A&T (2/22/20).

 Scored a run in an extra-inning win over No. 21/23 Northwestern

• Scored a run versus in both Campbell (2/8) and East Carolina (2/8/20) games.

- Four-year letterwinner.
- Coached by Christine Keyser at Rock Ridge High School.
- Played travel ball for the Loudoun Storm 18U.
- Three-time all-conference.
- Two-time all-region.
- Also played basketball at Rock Ridge.
- RISE award winner for character.
- Four-time honor roll.
- Chose the Hokies over Lafayette College (Pa.).

SEASON HIGHS

Hits	
Runs	1, 4x, last vs. Pitt [1] (3/20/21)
RBIs	
HRs	
Walks	
Stolen Bases	1 vs. Radford [2] (3/17/21)
Hitting Streak	

CAREER HIGHS

Hits	
Runs	1, 14x, last vs. Pitt [1] (3/20/21)
RBIs	
HRs	
Walks	
Stolen Bases	1, 3x, last vs. Radford [2] (3/17/21)
Hitting Streak	

Date	Opponent	Pos	AB	R	н	RBI	2B	3B	HR	BB	SB	CS	HBP	SAC	SF	GDP	ĸ	PO	A	E	Avg
Feb 18	at Clemson	pr	0	1	0	0	0	0	0	0	0	0	0	0	0	0	0	0	0	0	.00Ō
Feb 19	at Clemson-1	pr	0	1	0	0	0	0	0	0	0	0	0	0	0	0	0	0	0	0	.000
Mar 17	RADFORD-2	pr	0	1	0	0	0	0	0	0	1	0	0	0	0	0	0	0	0	0	.000
Mar 20	PITT-1	pr	0	1	0	0	0	0	0	0	0	0	0	0	0	0	0	0	0	0	.000
Apr 07	LONGWOOD-1	pr	0	0	0	0	0	0	0	0	0	0	0	0	0	0	0	0	0	0	.000
Totals		Ogs	0	4	0	0	0	0	0	0	1	0	0	0	0	0	0	0	0	0	.000



GRACE CHAVEZ (SHAW-vez)

Sophomore | 5-9 C | R/R



Major: Multimedia Journalism

West Career & Techincal Academy

AT THE PLATE

• Has appeared in 25 games, starting 19 as the designated player.

- Roped a two-run double to right center versus Longwood (4/7).
- Had an RBI single at No. 12/14 Duke (4/2).

• Laid down a textbook sac bunt to earn an RBI at Louisville (3/27).

• Hit a solo shot to straightaway center and tallied sac fly for a total of

two RBIs versus Virginia (2/24). • Hit a walkoff bomb in Game 2 vs. Radford to end the game after five innings (3/17).

 Smashed a homer in every game of the series vs. No. 13/14 Florida State (2/20-2/21).

• Tied her career high in RBIs with three in Game 2 vs. No. 13/14 Florida State after a three-run home run (2/20).

· Hit a double in her only start of the season at designated player in the second leg of the doubleheader at Kennesaw State (2/13).

· Played in 33 games in 2019, drawing 20 starts as the designated player.

• Racked up three hits and four RBIs in the Binghamton (3/19) doubleheader, including a three-run home run to right center as well as an RBI single for her first multi-hit game.

Notched a two-run homer in at NC State (3/16).

SEASON HIGHS

Hits Runs RBIs HRs Walks Stolen Bases Hitting Streak

CAREER HIGHS

Hits	2, 7x, last at George Washington (3/10/20)
Runs	2, 2x, last at George Washington (3/10/20)
RBIs	3, 3x, last vs. No. 13/14 Florida State [2] (2/20/21)
HRs	2 at George Washington (3/10/20)
Walks	2, 2x, last vs. No. 21/23 Northwestern (2/22/20)
Stolen Bases	

Hitting Streak **GAME-BY-GAME STATS** 11 games (3/16/19 - 4/6/19)

1, 11x, last vs. Longwood [2] (4/7/21)

1, 4x, last at No. 12/14 Duke (4/4/21)

3 vs. No. 13/14 Florida State [2] (2/20/21)

1, 6x, last vs. Virginia (3/24/21)

1, 6x, last vs. Virginia (3/24/21)

6 games (2/18/21 - 2/21/21)

UAN																					
Date Feb 13	Opponent at Kennesaw State-2	Pos *dh	AB 4	R 0	н 1	RBI 0	2B 1	3B 0	HR 0	BB 0	SB 0	cs 0	HBP S	AC 0	SF 0	GDP 0	к 0	РО 0	A 0	E O	Avg .250
Feb 18	at Clemson	*dh	2	0	1	0	0	0	0	0	0	0	0	0	0	0	0	0	0	0	.333
Feb 19	at Clemson	*dh	4	1	1	1	0	0	1	0	0	0	0	0	0	0	1	0	0	0	.300
Feb 20	vs Florida State-1	*dh	3	1	1	1	0	0	1	0	0	0	0	0	0	0	1	0	0	0	.308
Feb 20	vs Florida State-2	*dh	3	1	1	3	Q	0	1	Q	Q	0	Q	Q	0	Q	2	0	Q	Q	.312
Feb 21	vs Florida State	*dh	3	1	1	1	0	0	- 1	0	0	0	0	0	0	0	0	0	0	0	.316
Mar 12	at NC State	*dh	2	Õ	Q	Q	Q	Q	Q	- 1	Q	Q	Q	Q	Q	Q	Ó	Q	Q	Õ	.286
Mar 13	at NC State-1	*dh	3	0	0	0	0	0	0	0	0	0	0	0	0	0	- 1	0	0	0	.250
Mar 13	at NC State-2	ph *dh	Q	Q	Q	1	Q	0	Q	Q	Q	0	0	Q	1	Ŭ,	Q	0	Q	Q	.250
Mar 14	at NC State	<u>an</u>	2	Ű	0	0	0	0	Ű	0	Ű	0	U U	Ű	0	U	1	Ű	0	Ű	.231
Mar 17	RADFORD-1 RADFORD-2	*dh	3	ų	ų	0	Ŭ	U U	Ų	Ŭ,	Ŭ,	Ŭ,	Ŭ,	Ŭ	Ŭ,	U U	Ŭ,	Ŭ,	0	Ŭ,	.207
Mar 17 Mar 19	PITT	ph *dh	1				U	U U		U U	Ŭ	U U	U U	U	U U	U	U U	U U	U	U	.233
Mar 19 Mar 20	PITT-2	*dh	3	Ŭ,	U N	- 1	U N	N N	U U	U U	U N	N N	N N	Ő	1	U U	4	N N	ő	U N	.200
Mar 21	PITT	*dh	4	0	0		0	0	0	1	0	0	Ň	0		0	- 1	ů.	0	0	.194
Mar 24	VIRGINIA	*dh	2	1	1	2	0	0	1		0	0	0	0	1	1	- 1	0	0	0	.194
Mar 26	at Louisville	*dh	2		4	6	Ň	Ň		1	Ň	Ň	Ň	Ň			-	Ň	Ň	Ň	.190
Mar 27	at Louisville-1	*dh	2	ň	0	1	0	Ň	0	6	ň	ň	Ň	1	ň	1	6	ň	0	ň	.182
Mar 27	at Louisville-2	*dh	1	ň	ň	6	ň	ň	ň	ň	ň	ň	ň	ó	ň	ó	ň	ň	ň	ň	.178
Mar 30	at Virginia		1	ň	ň	1	ň	ň	ň	ň	ň	ň	ň	ň	ň	ň	ň	ň	ň	ň	.174
Apr 2	at Duke	ph ph	1	ŏ	ĭ	- i	ŏ	ŏ	ŏ	ŏ	ŏ	ŏ	ŏ	ŏ	ŏ	ŏ	ŏ	ŏ	ŏ	ŏ	191
Apr 3	at Duke-1	nh	1	ŏ	1	ó	ŏ	ŏ	ŏ	ŏ	ŏ	ŏ	ŏ	ŏ	ŏ	ŏ	ŏ	ŏ	ŏ	ŏ	.208
Apr 3	at Duke-2	ph *dh	ż	ŏ	ó	ŏ	ŏ	ŏ	ŏ	ŏ	ŏ	ŏ	ŏ	ŏ	ŏ	ŏ	ž	ŏ	ŏ	ŏ	.200
Apr 04	at Duke		õ	Ő	ŏ	ŏ	ŏ	ŏ	ŏ	ĭ	ŏ	ŏ	ŏ	ŏ	ŏ	ŏ	õ	ŏ	ŏ	ŏ	.200
Apr 07	LONGWOOD-2	ph *dh	4	ŏ	ĭ	ž	ĭ	ŏ	ŏ	Ó	ŏ	ŏ	ŏ	ŏ	ŏ	ŏ	ŏ	ŏ	ŏ	ŏ	.204
Totals		10ac	54	6	11	17	2	0	6	4	0	0	0	1	3	2	13	0	0	0	204



KAYLEIGH ADDINGTON

Junior | 5-7 C | R/R

Rockbridge HS Lexington, Va.

Major: Meteorology

2017-18 ACC Academic Honor Roll

AT THE PLATE

- Has appeared in four games this season.
- Got her first career hit, crushing a two-run homer to left center field in Game 1 vs. Radford (3/17). Appeared as a pinch hitter against North Carolina A&T
- (2/22/20).
- Played in three games in 2019.
- Had a plate apperance versus Virginia (4/13/19).
- Came in as a pinch hitter versus Binghamton (3/19/19).
- Pinched hit against Radford (2/27/19), blooping one behind
- third base but the shortstop dove and made the catch.
- Appeared in two games in 2018.
- Drew a walk vs. Florida A&M (2/9/19).
- Registered an at-bat vs. Hampton (5/2/19).

SEASON HIGHS

Hits	1 vs. Radford [1] (3/17/21)
Runs	1 vs. Radford [1] (3/17/21)
RBIs	2 vs. Radford [1] (3/17/21)
HRs	1 vs. Radford [1] (3/17/21)
Walks	1 vs. Longwood [2] (4/7/21)
Stolen Bases	
Hitting Streak	

CAREER HIGHS

Hits	1 vs. Radford [1] (3/17/21)
Runs	1 vs. Radford [1] (3/17/21)
RBIs	2 vs. Radford [1] (3/17/21)
HRs	1 vs. Radford [1] (3/17/21)
Walks	1, 2x, last 1 vs. Longwood [2] (4/7/21)
Stolen Bases	-
Hitting Streak	





KAYLEE HEWITT

Freshman | 6-2 P | R/R

Riverdale HS Murfreesboro, Tenn.

Major: Human Development

2020 VaSID Rookie of the Year

IN THE CIRCLE

- Has appeared in one game this season.
- Pitched one inning in relief in Game 1 at Clemson (2/18).
- Threw her first career no-hitter against North Carolina A&T (2/22)
- Allowed one earned run and had two strikeouts against No. 21/23
- Northwestern (2/16).
- Picked up her first win over a ranked opponent against No. 14/13 Minnesota (2/15) with one run allowed and five Ks.
- Posted a career-high eight strikeouts and allowed three runs versus Campbell (2/8) in six innings of work.
- In her first start, held Iowa (2/7) to one run and struck out three
- batters while allowing only three hits in five innings.
- Two-year letterwinner.
- Coached by Christy Bingham at Riverdale High School.
- Played travel ball for Gametime Stars U18U Gold.
- All-state.
- All-District.
- Best Newcomer of the Year.
- · Player of the Week honors.
- All-County Team.
- Was a part of being ranked in the top 10 on FloSoftball with the Gametime Stars 18U Gold squad.
- Under Armour Player of the Year contender.
- · Chose the Hokies over Oregon, Oklahoma State and Pitt.

SEASON HIGHS

Innings	1.0 at Clemson (2/18/21)
Strikeouts	
Hits (Low) (Min. 1 IP)	1 at Clemson (2/18/21)
Runs (Low) (Min. 1 IP)	2 at Clemson (2/18/21)
Earned Runs (Low) (Min. 1 IP)	2 at Clemson (2/18/21)
Walks (Low) (Min. 1 IP)	3 at Clemson (2/18/21)
Number of Pitches (High)	

CAREER HIGHS

Innings	6.0, 2x, last vs. No. 14/13 Minnesota (2/15/20)
Strikeouts	8 vs. Campbell (2/8/20)
Hits (Low) (Min. 5 IP)	0 vs. North Carolina A&T (2/22/20)
Runs (Low) (Min. 5 IP)	0 vs. North Carolina A&T (2/22/20)
Earned Runs (Low) (Min.	5 IP) 0 vs. North Carolina A&T (2/22/20)
Walks (Low) (Min. 5 IP)	1 vs. North Carolina A&T (2/22/20)
Number of Pitches (High	a) 97 vs. No. 14/13 Minnesota (2/15/20)

GAME-BY-GAME STATS

Date	Opponent	GS	IP	н	R	ER	BB	SO	2B	3B	HR	WP	BK	HBP	IBB	Score	W-L	Sv	ERA	NP
Feb 18	at Clemson		1.0	1	2	2	3	0	1	0	0	0	0	0	0	1-8	0-0		14.00	
Totals		0	1.0	1	2	2	3	0	1	0	0	0	0	0	0	1-8	0-0	0	14.00	-



IVY ROSENBERRY

Freshman | 5-8 P | R/R

James Wood HS Winchester, Va.

Major: Public Relations

IN THE CIRCLE

• Has appeared in eight games, starting seven in the circle.

• Started versus Longwood (4/7) and pitched 3.0 innings, striking out two and allowing her first walk of the year, while giving up three hits and two runs.

• Came in for relief at No. 12/14 Duke (4/3) and picked up the win, her first in an ACC game, pitching 3.0 innings, striking out one and allowing no runs and just two hits.

• Pitched 4.0 innings and allowed nine hits, four runs and struck out three versus Pitt (3/20).

• Got her third win of the season with a complete game in Game 1 vs. Radford, allowing just one run and striking out a career-high four batters (3/17).

 Had a stellar debut in the second game of the Kennesaw State doubleheader (2/13) throwing a complete game shutout and allowing just three hits while doing so for the first win of her career.

Four-year letterwinner.

 Coached by Todd Baker at James Wood High School and by Mandee Madden at Millbrook High School.

 Played travel ball for Tri State Thunder and was coached by Missy Cutchall.

- Class 4 NW district player of the year and first-team pitcher.
- Region 4C player of the year and first-team pitcher.
- First-team all-state pitcher.
- Winchester Start player of the year.
- James Wood softball MVP.
- Class 4 NW district all-academic award.

 Broke numerous school records, including most wins in the circle, strikeouts in a season and single game, and most walks earned, while tying the most no-hitters and batting average in a season, just to name a few.


• Was a two-time captain for the Tri State Thunder, leading them to a top-100 ranking on FloSoftball and Extra Inning. **SEASON/CAREER HIGHS**

Innings

Strikeouts Hits (Low) (Min. 5 IP) Runs (Low) (Min. 5 IP) Earned Runs (Low) (Min. 5 IP) Walks (Low) (Min. 5 IP) Number of Pitches (High)

7.0 at Kennesaw State [2] (2/13/21) 4 vs. Radford [1] (3/17/21) 3, 2x, last at Clemson [1] (2/19/21) 0, 2x, last at Clemson [1] (2/19/21) 0, 2x, last at Clemson [1] (2/19/21) 0, 3x, last vs. Radford [1] (3/17/21) 94 at Kennesaw State [2] (2/13/21)

GAME-BY-GAME STATS





EMMA RITTER

Freshman | 5-9 OF | R/R

John Carroll HS

Perryville, Md.

Major: Human Development

AT THE PLATE

- Has appeared in 29 games, starting 22 in the outfield.
- Scored two runs and was hit by a pitch vs. Longwood (4/7).

 Hit a game-winning, two-run home run in the eighth inning at No. 12/14 Duke (4/3).

• Hit an RBI double to right field, scored a run, was hit by a pitch and stole a base at Virginia (3/30).

 Scored a career-high two runs after drawing a career-high two walks in Game 4 at NC State (3/14).

• Had her second multi-hit game of her career in Game 2 vs. No. 13/14 Florida State, registering two singles and scoring a run (2/20).

Four-year letterwinner.

• Coached by Sherry Hudson at John Carroll High School.

 Played travel ball for Rock Gold Wave and was coached by Rick Wave.

Four-time all-conference, all-region and all-Metro picks.

Two-time Varsity Sports Network player of the year.

Led John Carroll to a state championship her freshman year

and would later bring them back to the title game (junior year).

Known as a speedster, led the team in stolen bases.

· Led her travel ball team, Rock Gold Wave, to winning USA Gold Nationals in 2018 and followed it up with a fourth-place finish at the JO Cup in 2019.

Chose the Hokies over Kentucky and USF.

SEASON/CAREER HIGHS

Hits	2, 7x, last at No. 12/14 Duke [2] (4/3/21)
Runs	2, 3x, last vs. Longwood [2] (4/7/21)
RBIs	2, 2x, last at No. 12/14 Duke [2] (4/3/21)
HRs	1, 2x, last at No. 12/14 Duke [2] (4/3/21)
Walks	2 at NC State (3/14/21)
Stolen Bases	2, 2x, last vs. Pitt [2] (3/20/21)
Hitting Streak	3 games (3/27/21 - 3/30/21)

GAME-BY-GAME STATS

Date	Opponent	Pos	AR	ĸ	н	KRI	28	38	нк	RR	SB	CS H	Rh 21	٩Ç	SF	GDP	ĸ	PQ	A	- E	Avg	
Feb 13	at Kennesaw State-1	*of	4	1	2	2	0	0	1	0	0	0	0	0	0	0	0	2	0	0	.50Ŭ	
Feb 13	at Kennesaw State-2	*of	2	1	0	0	0	0	0	1	2	0	1	0	0	1	0	1	0	0	.333	
Feb 14	at Kennesaw State	*of	3	0	1	1	1	0	0	0	0	0	0	0	0	0	0	2	0	0	.333	
Feb 18	at Clemson	*of	2	0	0	0	0	0	0	0	0	0	0	0	0	0	2	1	0	1	.273 .273	
Feb 19	at Clemson	pr of	0	0	0	0	0	0	0	0	0	0	0	0	0	0	0	0	0	0	.273	
Feb 20	vs Florida State-1		1	0	0	0	0	0	0	0	0	0	0	0	0	0	0	0	0	0	.250	
Feb 20	vs Florida State-2	*of	2	1	2	0	0	0	0	1	0	0	0	0	0	0	0	2	0	0	.357	
Feb 21	vs Florida State	*of	2	0	0	0	0	0	0	0	0	0	0	0	0	0	1	1	0	0	.312	
Mar 12	at NC State	*of	2	1	0	0	0	0	0	1	1	0	0	0	0	0	0	1	0	0	.278	
Mar 13	at NC State-1	*of	1	0	0	0	0	0	0	0	0	0	0	0	0	0	0	0	0	0	.263	
Mar 13	at NC State-2	pr/of	2	0	0	0	0	0	0	0	0	0	0	0	0	0	0	1	0	0	.238	
Mar 14	at NC State	of	0	2	0	0	0	0	0	2	1	0	0	0	0	0	0	0	0	0	.238	
Mar 17	RADFORD-2	*of	3	0	1	0	0	0	0	0	0	0	0	0	0	0	0	0	0	0	.250	
Mar 19	PITT	pr/of	2	1	1	1	0	0	0	0	1	0	0	0	0	0	0	1	0	0	.269	
Mar 20	PITT-1	of	1	0	0	0	0	0	0	0	0	0	0	0	0	0	0	1	0	0	.259	
Mar 20	PITT-2	*of	3	1	2	0	0	0	0	0	2	0	0	0	0	0	0	0	0	0	.300	
Mar 21	PITT	*of	3	1	0	0	0	0	0	0	1	0	0	0	0	0	0	0	0	0	.273	
Mar 24	VIRGINIA	*of	3	2	2	0	0	0	0	0	1	0	0	0	0	0	0	1	0	0	.306	
Mar 26	at Louisville	*of	2	1	2	0	0	0	0	0	1	0	1	0	0	0	0	0	0	0	.342	
Mar 27	at Louisville-1	*of	3	0	0	0	0	0	0	0	1	0	0	0	0	0	0	0	0	0	.317	
Mar 27	at Louisville-2	*of	3	0	1	0	0	0	0	0	0	0	0	0	0	0	0	0	0	0	.318	
Mar 28	at Louisville	*of	3	1	2	1	0	0	0	0	0	1	0	0	0	0	0	0	0	0	.340	
Mar 30	at Virginia	*of	3	1	1	1	1	0	0	0	1	0	1	0	0	0	0	0	0	0	.340	
Apr 2	at Duke	*of	2	0	0	1	0	0	0	0	0	0	0	0	1	0	0	2	0	0	.327	
Apr 3	at Duke-1	*of	3	0	0	0	0	0	0	0	0	0	0	0	0	0	1	1	0	0	.309	
Apr 3	at Duke-2	of	2	1	2	2	0	0	1	0	1	0	0	0	0	0	0	4	0	0	.333	
Apr 04	at Duke	*of	3	0	1	0	0	0	0	0	0	0	0	0	0	0	0	0	1	0	.333	
Apr 07	LONGWOOD-1	*of	3	Ō	Ó	Õ	Õ	Õ	Ō	Õ	Ō	Ó	0	0	Õ	Ó	Ő	Ō	Ó	Ő	.317	
Apr 07	LONGWOOD-2	*of	3	2	Õ	Õ	Õ	Õ	Õ	Õ	Õ	Ó	1	0	Õ	Ó	Ő	1	Ō	Ő	.303	
Totals		22gs	66	17	20	9	2	0	2	5	13	1	4	0	1	1	4	22	1	1	.303	



CAMERON FAGAN (Faye-gin)

Freshman | 5-8 IF | L/R

Dunnellon HS Dunnellon, Fla.

Major: Human Nutrition, Foods and Exercise

AT THE PLATE

- Has started 17 games at shortstop this season.
- Has recorded a hit in 15 of 17 games, including eight multi-hit games.
- Went 7 for 13 in the series vs. Pitt scoring four games and knocking in two while stealing four bases.
- Hit her second home run of the season and contributed to the Hokies' school record eight home runs in Game 4 at NC State (3/14).
- Launched her first career home run in Game 3 vs. No. 13/14 Florida State and had three RBIs in the game (2/21).
- Started all three games at shortstop in the Kennesaw State series, recording a hit in every game.
- Leads the team in batting average at .455 and hits with five.
- Four-year letterwinner.
- Coached by Dennis Jenkins at Dunnellon High School.
- Played travel ball for Gainesville Gold.
- All-state and all-region selections.
- Led the state of Florida (FHSAA) 6A in batting average and runs scored, while being second in steals.
- A 2019 All-USA preseason team selection.
- Chose the Hokies over Missouri and Liberty.

• Father, Kevin, played college football at Miami (Fla.) and would go on to become a fourth-round pick by the 49ers, with winning two Super Bowls and being named all-pro.

- Her three sisters all went on to play Power Five softball.
- Kasey was the national Gatorade player of the year and two-time
- Florida Gatorade player of the year.
- Kasey played college softball at Arkansas.
- · Sami, who currently works on Virginia Tech's softball staff, was also the Florida Gatorade player of the year.
- Sami played at Missouri, becoming an All-American, and would go on to play professionally in the U.S. (NPF Rookie of the Year) and in Japan.
- Haley played college softball at Arkansas, leading the Razorbacks to two Women's College World Series appearances.
- Her brother Cole played college football at Air Force and led the team in rushing in 2018.

SEASON/CAREER HIGHS

JEAJON/CAREE	n nig	пэ															
Hits									1	2, 8>	, las	st vs.	Pit	t (3	3/2	1/2	21)
Runs									1	2, 2>	, las	st vs.	Pit	t (3	3/1	9/2	21)
RBIs					3 י	vs.	No	5. 1	13/	'14 F	lori	da S	tat	e (2	2/2	1/2	21)
HRs								1, 1	2x,	last	atl	NC S	tat	e (3	3/1	4/2	21)
Walks						1	1,3	x,	las	t at	NC	State	e [2] (3	3/1	3/2	21)
Stolen Bases								2	, 2	x, la	st v	s. Pit	t [2] (3	3/2	0/2	21)
Hitting Streak									7 g	gam	es (3/13	/21	- 3	3/2	1/2	21)
GAME-BY-GAME																	
Date Opponent Feb 13 at Kennesaw State-1 Feb 13 at Kennesaw State-2 Feb 14 at Cennesaw State Feb 19 at Clemson-1 Feb 19 at Clemson Feb 20 se Florida State-1	Pos *SS *SS *SS *SS *SS *SS *SS	AB 4 3 4 4 2 4 3	R 1 2 0 1 1 0	H RBI 1 0 2 1 2 1 1 0 1 0 2 2 0 0	2B 0 0 0 0 0 0	3B 0 0 0 0 0	HR 0 0 0 0 0 0	BB 0 1 0 0 1 0 0	SB 1 0 1 0 1 0 0	CS HB 1 0 1 0 1 0 0	P SAC 0 0 0 0 0 0 0 0 0 0 0 0 0 0 0 0	SF GDP 0 0 0 0 0 0 0 0 0 0 0 0 0 0 0 0 0 0	к 0 0 1 0 1	PO 1 0 3 0 2 2	0 5 1 0 5 2 1	E 0 0 1 0 0	Avg .250 .429 .455 .400 .412 .429 .375
Feb 20 vs Florida State-2 Feb 21 vs Florida State Mar 12 at NC State	*SS *SS *SS	4 3 4	0 1 1	1 0 2 3 0 0	1	0	0	0	0	0		0 0	0	020	0	Ó	.357 .387 .343

NCAA STATS

Statistic	Player	National Rank	Conference Rank	Value	National Leader	Value	Conference Leader	Value
Batting Average (150 ranked)	Kelsey Brown	89	4	0.417	Jocelyn Alo, Oklahoma	0.566	Abby Sweet, Notre Dame	0.484
Doubles (18 ranked)					4 players tied	14	Abby Sweet, Notre Dame	12
Doubles Per Game (150 ranked)	Jayme Bailey	150	4	0.29	Tommi Stowers, Monmouth	0.62	Abby Sweet, Notre Dame	0.40
Earned Run Average (150 ranked)	Keely Rochard	25	2	1.05	Morgan Newport, Northwestern Sydney Senerchia, Saint Peter's	0.00	Shelby Walters, Duke	0.94
Hit Batters (14 ranked)					4 players tied	1	Taylor Roby, Louisville	1
Hit by Pitch per Game (150 ranked)					Maddy Vermejan, Southern III.	0.72	Josie Muffley, Florida St.	0.43
Hits (138 ranked)	Kelsey Brown Jayme Bailey	37 121	3 9		Ciara Bryan, Louisiana Kayla Kowalik, Kentucky	55 55	Abby Sweet, Notre Dame	46
Hits Allowed Per Seven Innings (150 ranked)	Keely Rochard	16	1	3.26	Shannon Saile, Oklahoma	1.85	Keely Rochard, Virginia Tech	3.26
Home Runs (49 ranked)					Jocelyn Alo, Oklahoma	22	Miranda Farricker, NC State	12
Home Runs Per Game (149 ranked)	Kelsey Bennett	123	6	0.26	Jocelyn Alo, Oklahoma	0.79	Miranda Farricker, NC State	0.43
On Base Percentage (148 ranked)					Jocelyn Alo, Oklahoma	0.653	Abby Sweet, Notre Dame	0.542
RBIs (29 ranked)	Jayme Bailey	27	1	34	Jocelyn Alo, Oklahoma	58	Jayme Bailey, Virginia Tech	34
Runs Batted In Per Game (150 ranked)	Jayme Bailey	56	2	1.10	Jocelyn Alo, Oklahoma	2.07	Logan Morris, NC State	1.18
Runs per Game (150 ranked)	Kelsey Brown	125	5	0.90	Jayda Coleman, Oklahoma	1.54	Breanna Roper, Georgia Tech	1.00
Sacrifice Bunts per game (147 ranked)					Anja Solveig Kane, Saint Peter's Katie Sciglimpaglia, Saint Peter's	0.50 0.50	Katie Marino, Notre Dame	0.27
Sacrifice Flies (69 ranked)	Jayme Bailey Grace Chavez	8 20	1 2	4 3	Sammy Dees, Bowling Green	6	Jayme Bailey, Virginia Tech	4
Saves (28 ranked)					Ellie DuBois, Southeastern La.	5	Jennifer Leonhardt, Louisville Valerie Cagle, Clemson	4
Shutouts (20 ranked)	Keely Rochard	1	1	10	Keely Rochard, Virginia Tech	10	Keely Rochard, Virginia Tech	10
Slugging Percentage (300 ranked)	Kelsey Bennett Jayme Bailey	180 191	13 14	0.663 0.656	Jocelyn Alo, Oklahoma	1.513	Miranda Farricker, NC State	0.957
Stolen Bases (91 ranked)	Kelsey Brown Emma Ritter	24 62	4 7	18 13	Jenna Wildeman, Central Ark.	32	E.C. Taylor, Pittsburgh	24
Stolen Bases Per Game (150 ranked)	Kelsey Brown Emma Ritter	42 101	5 7	0.58 0.45	Kristin Hallam, Hofstra	1.17	E.C. Taylor, Pittsburgh	0.77
Strikeout-to-Walk Ratio (150 ranked)	Ivy Rosenberry Keely Rochard	1 48	1 5	19.00 5.32	Ivy Rosenberry, Virginia Tech	19.00	Ivy Rosenberry, Virginia Tech	19.00
Strikeouts (150 ranked)	Keely Rochard	1	1	197	Keely Rochard, Virginia Tech	197	Keely Rochard, Virginia Tech	197
Strikeouts Per Seven Innings (150 ranked)	Keely Rochard	27	1	10.4	Rachel Garcia, UCLA	14.3	Keely Rochard, Virginia Tech	10.4
Total Bases (149 ranked)	Jayme Bailey Kelsey Bennett	67 123	4 9	63 57	Jocelyn Alo, Oklahoma	115	Abby Sweet, Notre Dame	79
Toughest to Strike Out (148 ranked)	Emma Ritter	123	4	16.5	10 players tied	0.0	Emme Martinez, Boston College	23.0
Triples (25 ranked)	Jayme Bailey	25	3	3	Sydney Chambley, Georgia Kayla Kowalik, Kentucky	6 6	McKenzie Clark, Clemson	5
Triples Per Game (139 ranked)	Jayme Bailey	111	6	0.10	Kaitlyn Cunningham, Fla. Atlantic Destini England, Campbell Emma Osmundson, South Dakota St.	0.20 0.20 0.20		0.17
Victories (44 ranked)	Keely Rochard	1	1	19	Keely Rochard, Virginia Tech	19	Keely Rochard, Virginia Tech	19
Walks Allowed Per Seven Innings (150 ranked	Vy Rosenberry	1	1	0.21	Ivy Rosenberry, Virginia Tech	0.21	Ivy Rosenberry, Virginia Tech	0.21
Walks Per Game (150 ranked)					Renee Trotman, Detroit Mercy	1.75	Angie Rizzi, NC State	0.79

Statistic	National	Conference	Valua	National Leader	Value	Conference	Value
Statistic	Rank	Rank	value		value	Leader	value
Batting Average (281 ranked)	36	1	0.307	Oklahoma	0.457	Virginia Tech	0.307
Double Plays per Game (279 ranked)	44	4	0.42	McNeese	0.73	Florida St.	0.63
Doubles (280 ranked)	24	2	46	Troy	68	3 Duke	55
Doubles per Game (280 ranked)	52	2	1.48	UCLA	2.40	Duke	1.67
Earned Run Average (281 ranked)	17	2	1.66	Michigan	0.87	Clemson	1.41
Fielding Percentage (281 ranked)	69	5	0.967	Arizona	0.986	Florida St.	0.979
Hit Batters (280 ranked)	141	5	15	Hartford	1	Louisville	6
Home Runs per game (279 ranked)	35	4	1.16	Oklahoma	3.25	NC State	1.68
On Base Percentage (281 ranked)	65	4	0.374	Oklahoma	0.533	NC State	0.410
Scoring (281 ranked)	44	2	5.74	Oklahoma	12.07	NC State	5.82
Shutouts (178 ranked)	3	1	13	Oklahoma	14	Virginia Tech	13
				Oklahoma St.	14	-	
Slugging Percentage (281 ranked)	28	2	0.515	Oklahoma	0.894	NC State	0.548
Stolen Bases per Game (281 ranked)	42	5	1.68	Hofstra	3.61	Florida St.	2.10
Strikeout-to-Walk Ratio (281 ranked)	7	2	4.64	Michigan	7.41	Duke	4.64
Triple Plays (1 ranked)				7 teams tied	1	Georgia Tech	1
Triples per Game (262 ranked)	56	4	0.26	South Dakota St.	0.70) Duke	0.33
WL Percentage (278 ranked)	28	3	0.806	Oklahoma	1.000	Clemson	0.867
Walks (30 ranked)				Southern III.	167	NC State	116

+

LAST FOUR BOX SCORES

Longwood 6 (1	5-18)	Virginia Tech 11 (25-6)	Longwood 0 (15-17)	Virginia Tech 2 (24-6)
K. Bennett. HR - JACC (.; MARTINEZ, D.; D. ONGOD, A. SHERBA, A.	8 3 0 0 0 0 X 11 7 Nilius 2. DP - Hokies 1. LOB - Lancers 3; Hok OBSEN, S.; TAYLOR, L HBP - A. Milius; E. F	1 2 ides 8.28 - TAYLOR, L.; K. Brown 2; G. Chavez; Ritter; A. Greene. SF - WAYLAND, A.: SB - CARR, Virginia Tech ip ig i virginia Tech ip ig i virginia Tech ip ig i ig </th <th>Player ab r h rbl bb so pa ab rd bb so pa ab bb so pa ab bb so pa bb bb so pa bb bb so pa bb bb</th> <th>Jayme Balley Ib 3 1 1 0 0 4 0 Cana Davis dh 3 0 1 1 Main Graph Graph</th>	Player ab r h rbl bb so pa ab rd bb so pa ab bb so pa ab bb so pa bb bb so pa bb bb so pa bb bb	Jayme Balley Ib 3 1 1 0 0 4 0 Cana Davis dh 3 0 1 1 Main Graph
	hambers 1B: Luke Glusco 3B: Eddie Hall e: 2:07 Attendance: 300 . W: Calm			

Virginia Tech 1 (23-6,16-6) Duke 3 (27-6,15-6)

Player		ab	r	h	rbi	bb	o so	р	,	аl	ob	Player	ab	r	h	rbi	bb	so	ро	а	lob
Kelsey Brown If		4	0	1	0	C) ()	1	L	0	0	D. Davis dh	3	0	1	2	0	0	0	0	0
Mackenzie Lawter c		4	1	2	1	C) 1	. 6	5	2	0	J. Kavel If	3	0	1	0	0	0	0	0	0
Jayme Bailey 1b		4	0	0	0	C	0 (7	7	1	2	G. Tapia ss	3	0	0	0	0	0	3	6	0
Kelsey Bennett ss		3	0	0	0	C) ()	1	L.	2	1	C. Jacobsen rf	2	1	0	0	1	1	1	0	0
Darby Trull cf		3	0	0	0	C) ()	1	L	0	0	R. Crabtree 1b	2	0	0	0	0	1	11	0	1
Emma Ritter rf		3	0	1	0	C	0 (0)	1	0	K. Torres c	0	0	0	0	2	0	3	0	0
Cana Davis dh		3	0	2	0	C) ()	0)	0	0	K. Lange pr	0	1	0	0	0	0	0	0	0
Addy Greene 2b		2	0	1	0	C	0 (2	2	1	0	K. Jackson 3b	2	0	0	0	0	0	0	2	0
Grace Chavez ph		0	0	0	0	1	. 0	0)	0	0	K. Foreman 2b	2	1	1	0	0	1	0	1	0
Alexa Milius 3b		2	0	1	0	C	0 (0)	3	3	K. Morris dh/cf	1	0	0	0	0	1	3	0	0
Maddy Federico pr		0	0	0	0	C) ()	0)	0	0	S. Bolan ph	1	0	0	0	0	1	0	0	0
Morgan Overaitis ph/3b		1	0	0	0	C) 1	. ()	0	2	S. Walters p	0	0	0	0	0	0	0	1	0
Keely Rochard p		0	0	0	0	0) (0)	2	0	P. St George p	0	0	0	0	0	0	0	0	0
Totals		29	1	8	1	1	2	18	3 1	2	8	Totals	19	3	3	2	3	5	21	10	1
Score by Innings	1	2	3		4	5	6	7		R	н	E									
Virginia Tech	0	0	0		0	1	0	0		1	8	0									
Duke	0	1	0		0	2	0	х		3	3	0									

LOB - VT 8; Duke 1. 2B - M. Lawter(3); J. Kavel(11). HR - M. Lawter(1). SB - C. Jacobsen(3); K. Lange(2); K. Foreman(10).

Virginia Tech	ip	h	r	er	bb	so	ab	bf	Duke	ip	h	r	er	bb	so	
Keely Rochard	6.0	3	3	3	3	5	19	22	S. Walters	5.2	8	1	1	1	0	2
									P. St George	1.1	0	0	0	0	2	

Win - S. Walters (11-2). Loss - K. Rochard (18-3). Save - P. St George (1). WP - K. Rochard(7).

Umpires - HP: Bill Gomoluch 1B: Randall McLamb 3B: Donald Pernell Start: 3:02pm Time: 1:51 Attendance:

Longwood	iph rerbb so ab bf	Virginia Tech	in			r bb	so al	. hf
BACKSTROM, S	6.0 5 2 2 0 0 23 23	Keely Rochard		2			10 22	
Jmpires - HP: Eddie	-3). Loss - BACKSTROM, S (11-9). Hall 1B: Jon Chambers 3B: Luke Glu 2: 1:24 Attendance: ; W 3 mph CF							
reacher, 74°, Sulliy	, w Sinpirea							
V/		HokiesSoftball ech at #12 Duke ((Game	2)			A	
v 1	Apr 3, 2021 at Du) [
Virginia Tech 4	(23-5,16-5)	Duke 2 (26-6,1	4-6)					
Player	ab r hrbi bb so po a	lob Player	a	ы	h	rbi	bb so	po a

Player		ab	r	h	rbi	bb	so	ро	а	lob	Player	ab	r	h	rbi	bb	so	ро	а	lob
Kelsey Brown If		4	1	2	0	0	1	0	0	0	J. Kavel cf/lf	4	0	0	0	0	0	3	0	1
Darby Trull cf		3	1	1	1	0	0	1	0	0	K. Torres c	3	0	1	0	0	0	7	1	0
Jayme Bailey 1b		3	1	1	1	0	1	12	0	0	J. Moreno c	1	0	0	0	0	0	2	0	0
Grace Chavez dh		2	0	0	0	0	2	0	0	1	G. Tapia ss	4	0	0	0	0	0	1	0	2
Emma Ritter rf		2	1	2	2	0	0	4	0	0	C. Jacobsen rf	3	0	0	0	0	0	1	0	0
Kelsey Bennett ss		3	0	0	0	1	1	1	2	0	R. Crabtree 1b	3	0	0	0	0	0	3	0	0
Maija Louko pr		0	0	0	0	0	0	0	0	0	D. Davis If/dh	3	0	2	0	0	0	0	0	0
Cana Davis rf/dh		4	0	0	0	0	1	0	0	0	K. Jackson 3b	3	0	0	0	0	2	3	2	1
Addy Greene 2b		3	0	1	0	0	0	2	4	2	K. Foreman 2b	3	2	2	0	0	0	0	0	0
Alexa Milius 3b		3	0	1	0	0	1	0	3	0	K. Morris dh/lf	0	0	0	0	0	0	4	0	0
Mackenzie Lawter c		3	0	1	0	0	1	4	1	2	S. Bolan ph	1	0	1	1	0	0	0	0	0
Maddy Federico pr		0	0	0	0	0	0	0	0	0	F. Frelick ph	1	0	0	0	0	1	0	0	0
Mackenzie Osborne p		0	0	0	0	0	0	0	2	0	P. St George p	0	0	0	0	0	0	0	0	0
Ivy Rosenberry p		0	0	0	0	0	0	0	1	0	Totals	29	2	6	1	0	3	24	3	4
Totals		30	4	9	4	1	8	24	13	5										
Score by Innings	1	2	3		4	56		7	8	R	HE									
Virginia Tech	0	0	1		0	0 1		0	2	4	9 2									
Duke	0	0	1		0	1 0		0	0	2	6 0									

E - K. Bennett(4); A. Greene(7). LOB - VT 5; Duke 4. 2B - J. Bailey(9); K. Foreman. 3B - K. Brown(2); D. Trull(1). HR - E. Ritter(2). SH - K. Morris. SF - D. Trull(1); J. Bailey(4). SB - K. Brown(17); E. Ritter(13); K. Foreman. CS - M. Federico(2); J. Kavel.

Virginia Tech	ip	h	r	er	bb	so	ab	bf	Duke ip	h	r	er	bb	50	ab	bf
Mackenzie Osborne	5.0	4	2	1	0	2	18	19	P. St George 8.0	9	4	4	1	8	30	33
Ivy Rosenberry	3.0	2	0	0	0	1	11	11								

Win - Rosenberry (2-0). Loss - P. St George (11-3). Save - None. WP - M. Osborne(1). PB - M. Lawter(2).

Umpires - HP: Donald Pernell 18: Bill Gomoluch 38: Randall McLamb Start: 8pm Time: 2:17 Attendance: Weather: Low 50s, sundown

SEASON STATS



@HokiesSoftball Overall Statistics for Virginia Tech (as of Apr 07, 2021) (All games Sorted by Batting avg)



Record: 25-6 Home: 8-1 Away: 15-4 Neutral: 2-1 ACC: 16-6

Player	avg	gp-gs	ab	r	h	2b	3Ь	hr	rbi	tb	slg%	bb	hp	so g	adp	ob%	sf	sh	sb-att	po	а	e fld%
21 Kelsey Brown	.417	31-29	96	28	40	3	2	0	12	47	.490	4	1	7	0	.441	1	1	18-18	34	1	0 1.000
97 Cameron Fagan	.404	17-17	57	13	23	1	0	2	11	30	.526	3	0	5	0	.433	0	1	7-10	17	22	1 .975
2 Jayme Bailey	.344	31-31	96	21	33	9	3	5	34	63	.656	6	3	8	0	.385	4	0	2-2	121	4	2 .984
26 Addy Greene	.322	26-24	59	11	19	7	0	1	11	29	.492	3	1	11	0	.365	0	0	3-3	26	39	7 .903
90 Emma Ritter	.303	29-22	66	17	20	2	0	2	9	28	.424	5	4	4	1	.382	1	0	13-14	22	1	1 .958
18 Mackenzie Lawter	.297	23-21	37	13	11	3	0	1	5	17	.459	15	1	6	0	.509	0	1	0-0	153	8	1 .994
12 Alexa Milius	.289	24-17	45	10	13	2	0	3	8	24	.533	7	1	6	1	.396	0	0	0-0	97	18	3 .975
11 Cana Davis	.288	21-14	52	5	15	3	0	3	9	27	.519	2	0	11	1	.315	0	0	0-0	1	0	0 1.000
8 Kelsey Bennett	.279	31-31	86	14	24	5	2	8	21	57	.663	10	3	9	0	.370	1	0	0-0	22	36	4 .935
4 Darby Trull	.275	30-29	80	11	22	5	1	0	13	29	.363	8	0	6	0	.337	1	0	5-5	24	5	2 .935
24 Morgan Overaitis	.269	22-17	52	11	14	3	0	3	7	26	.500	3	0	6	0	.298	2	0	0-0	17	13	2 .938
28 Grace Chavez	.204	25-19	54	6	11	2	0	6	17	31	.574	4	0	13	2	.246	3	1	0-0	0	0	0 .000
16 Meredith Slaw	.190	11-7	21	2	4	1	0	1	9	8	.381	4	1	2	0	.346	0	0	0-0	47	1	0 1.000
19 Maddie Rountree	.091	11-1	11	0	1	0	0	0	0	1	.091	2	1	3	0	.286	0	0	0-0	0	0	0 .000
31 Kayleigh Addington	.333	4-0	3	1	1	0	0	1	2		1.333	1	0	1	0	.500	0	0	0-0	5	0	0 1.000
20 Maddy Federico	.000	15-0	1	7	0	0	0	0	0	0	.000	1	0	1	0	.500	0	0	1-3	2	0	0 1.000
22 Maija Louko	.000	14-0	1	4	0	0	0	0	0	0	.000	1	0	0	0	.500	0	0	2-2	0	0	0 .000
10 Mackenzie Osborne	.000	10-3	0	0	0	0	0	0	0	0	.000	0	0	0	0	.000	0	0	0-0	0	6	0 1.000
15 Emma Yates	.000	1-0	0	0	0	0	0	0	0	0	.000	0	0	0	0	.000	0	0	0-0	0	0	0 .000
17 Molly Jacobson	.000	1-0	0	0	0	0	0	0	0	0	.000	0	0	0	0	.000	0	0	0-0	0	0	0 .000
33 Kaylee Hewitt	.000	1-0	0	0	0	0	0	0	0	0	.000	0	0	0	0	.000	0	0	0-0	0	0	0 .000
27 Rebecca Ludowig	.000	5-0	0	4	0	0	0	0	0	0	.000	0	0	0	0	.000	0	0	1-1	0	0	0 .000
34 Ivy Rosenberry	.000	8-7	0	0	0	0	0	0	0	0	.000	0	0	0	0	.000	0	0	0-0	0	11	3 .786
3 Keely Rochard	.000	22-21	0	0	0	0	0	0	0	0	.000	0	0	0	0	.000	0	0	0-0	5	12	0 1.000
Totals	.307	31	817	178	251	46	8	36	168	421	.515	79	16	99	5	.374	13	4	52-58	593	177	26 .967
Opponents	.171	31	702	59	120	16	2	14	51	182	.259	50	15	232	7	.240	4	5	28-33	575	201	30 .963

LOB - Team (176), Opp (125). DPs turned - Team (13), Opp (9). CI - Team (1), M. Lawter 1.

(All games Sorted by Earned run avg)

Player	era	w-I	app gs	cg	sho	sv	ip	h	r	er	bb	so	2b	Зb	hr	b/avg	wp	hp	bk s	fas	sha
17 Molly Jacobson	0.00	0-0	1 0	0	0/0	0	1.0	0	0	0	0	0	0	0	0	.000	0	0	0	0	0
3 Keely Rochard	1.05	19-3	22 21	18	10/1	0	133.0	62	26	20	37	197	7	1	7	.137	7	12	0	2	3
10 Mackenzie Osborne	2.44	1-0	10 3	1	0/1	0	28.2	21	13	10	9	16	2	0	5	.202	1	1	0	1	2
34 Ivy Rosenberry	3.09	5-3	87	3	2/0	0	34.0	36	18	15	1	19	6	1	2	.259	0	2	0	1	0
33 Kaylee Hewitt	14.00	0-0	1 0	0	0/0	0	1.0	1	2	2	3	0	1	0	0	.250	0	0	0	0	0
Totals	1.66	25-6	31 31	22	13/1	0	197.2	120	59	47	50	232	16	2	14	.171	8	15	0	4	5
Opponents	5.70	6-25	31 31	10	1/0	1	191.2	251	178	156	79	99	46	8	36	.307	14	16	0	13	4

PB - Team (4), M. Lawter 2, A. Milius 2, Opp (5). SBA/ATT - K. Rochard (21-24), M. Lawter (17-20), A. Milius (9-11), M. Osborne (3-5), Rosenberry (3-3), K. Addington (2-2), K. Hewitt (1-1).

Player	с	ро	а	е	fld%	dp	sba	csb	sba%	pb	ci
16 Meredith Slaw	48	47	1	0	1.000	5	0	0		0	0
21 Kelsey Brown	35	34	1	0	1.000	0	0	0		0	0
3 Keely Rochard	17	5	12	0	1.000	1	21	3	.875	0	0
10 Mackenzie Osborne	6	0	6	0	1.000	0	3	2	.600	0	0
31 Kayleigh Addington	5	5	0	0	1.000	1	2	0	1.000	0	0
20 Maddy Federico	2	2	0	0	1.000	0	0	0		0	0
11 Cana Davis	1	1	0	0	1.000	0	0	0		0	0
18 Mackenzie Lawter	162	153	8	1	.994	2	17	3	.850	2	1
2 Jayme Bailey	127	121	4	2	.984	8	0	0		0	0
97 Cameron Fagan	40	17	22	1	.975	3	0	0		0	0
12 Alexa Milius	118	97	18	3	.975	0	9	2	.818	2	0
90 Emma Ritter	24	22	1	1	.958	0	0	0		0	0
24 Morgan Overaitis	32	17	13	2	.938	2	0	0		0	0
8 Kelsey Bennett	62	22	36	4	.935	5	0	0		0	0
4 Darby Trull	31	24	5	2	.935	0	0	0		0	0
26 Addy Greene	72	26	39	7	.903	7	0	0		0	0
34 Ivy Rosenberry	14	0	11	3	.786	0	3	0	1.000	0	0
28 Grace Chavez	0	0	0	0	.000	0	0	0		0	0
27 Rebecca Ludowig	0	0	0	0	.000	0	0	0		0	0
15 Emma Yates	0	0	0	0	.000	0	0	0		0	0
19 Maddie Rountree	0	0	0	0	.000	0	0	0		0	0
33 Kaylee Hewitt	0	0	0	0	.000	0	1	0	1.000	0	0
17 Molly Jacobson	0	0	0	0	.000	0	0	0		0	0
22 Maija Louko	0	0	0	0	.000	0	0	0		0	0
Totals	796	593	177	26	.967	13	28	5	.848	4	1
Opponents	806	575	201	30	.963	9	52	6	.897	5	0
				1							

¥.

CONFERENCE STATS

@HokiesSoftball Conference statistics for Virginia Tech (as of Apr 04, 2021) (ACC games only Sorted by Batting avg)



Record: 16-6 Home: 3-1 Away: 11-4 Neutral: 2-1 ACC: 16-6

			Ι.																	1		
Player		gp-gs	ab	r	h	2b			rbi		slg%	bb	-	so g		ob%			sb-att	ро	а	e fld%
21 Kelsey Brown		22-21	69	21	28	0	2	0	4	32	.464	4	1	6	0	.440	1		16-16	24	0	0 1.000
97 Cameron Fagan		14-14	46	10	18	1	0	2	9	25	.543	2	0	5	0	.417	0	1	5-7	13	16	1 .967
2 Jayme Bailey	.328	22-22	67	14	22	8	0	3	20	39	.582	3	2	7	0	.355	4	0	1-1	90	2	1 .989
4 Darby Trull	.317	22-22	60	7	19	3	1	0	11	24	.400	6	0	2	0	.373	1	0	3-3	17	4	1 .955
11 Cana Davis	.313	14-9	32	4	10	1	0	2	7	17	.531	2	0	7	1	.353	0	0	0-0	0	0	0 .000
18 Mackenzie Lawter	.310	17-15	29	6	9	2	0	1	3	14	.483	6	0	6	0	.429	0	1	0-0	107	7	1 .991
90 Emma Ritter	.310	21-14	42	10	13	0	0	1	5	16	.381	4	1	4	0	.375	1	0	9-10	15	1	1 .941
24 Morgan Overaitis	.289	15-12	38	6	11	3	0	1	4	17	.447	2	0	6	0	.317	1	0	0-0	8	8	0 1.000
26 Addy Greene	.275	18-16	40	7	11	5	0	0	6	16	.400	0	0	6	0	.275	0	0	3-3	15	30	4 .918
12 Alexa Milius	.242	17-12	33	3	8	1	0	1	6	12	.364	6	0	6	1	.359	0	0	0-0	77	10	1 .989
8 Kelsey Bennett	.241	22-22	58	9	14	2	1	6	13	36	.621	8	3	7	0	.357	1	0	0-0	19	18	2.949
16 Meredith Slaw	.231	8-4	13	1	3	1	0	1	8	7	.538	0	1	2	0	.286	0	0	0-0	25	1	0 1.000
28 Grace Chavez	.184	19-15	38	4	7	0	0	4	11	19	.500	4	0	12	1	.250	2	1	0-0	0	0	0 .000
19 Maddie Rountree	.143	6-0	7	0	1	0	0	0	0	1	.143	0	0	2	0	.143	0	0	0-0	0	0	0.000
31 Kayleigh Addington	.000	2-0	1	0	0	0	0	0	0	0	.000	0	0	1	0	.000	0	0	0-0	3	0	0 1.000
22 Maija Louko	.000	10-0	0	3	0	0	0	0	0	0	.000	0	0	0	0	.000	0	0	2-2	0	0	0.000
27 Rebecca Ludowig	.000	3-0	0	3	0	0	0	0	0	0	.000	0	0	0	0	.000	0	0	0-0	0	0	0.000
3 Keely Rochard	.000	17-16	0	0	0	0	0	0	0	0	.000	0	0	0	0	.000	0	0	0-0	3	11	0 1.000
33 Kaylee Hewitt	.000	1-0	0	0	0	0	0	0	0	0	.000	0	0	0	0	.000	0	0	0-0	0	0	0.000
10 Mackenzie Osborne	.000	7-2	0	0	0	0	0	0	0	0	.000	0	0	0	0	.000	0	0	0-0	0	5	0 1.000
34 Ivy Rosenberry	.000	5-4	0	0	0	0	0	0	0	0	.000	0	0	0	0	.000	0	0	0-0	0	6	2.750
20 Maddy Federico	.000	12-0	0	5	0	0	0	0	0	0	.000	0	0	0	0	.000	0	0	1-3	0	0	0 .000
Totals	.304	22	573	113	174	27	4	22	107	275	.480	47	8	79	3	.358	11	4		416	119	14 .975
Opponents	.183	22	492	50	90	12	2	11	43	139	.283	40	12	170	4	.260	3	5	21-24	411	148	18 .969

LOB - Team (119), Opp (87). DPs turned - Team (8), Opp (7). CI - Team (1), M. Lawter 1.

(ACC games only Sorted by Earned run avg)

Player	era	w-l	app gs	cg	sho	sv	ip	h	r	er	bb	so	2b	Зb	hr	b/avg	wp	hp	bk s	fas	ha
3 Keely Rochard	1.34	14-3	17 16	14	6/1	0	99.0	50	25	19	32	149	6	1	7	.148	6	11	0	2	3
10 Mackenzie Osborne	2.49	0-0	72	0	0/1	0	19.2	14	8	7	5	10	1	0	3	.203	1	0	0	0	2
34 Ivy Rosenberry	4.42	2-3	54	1	1/0	0	19.0	25	15	12	0	11	4	1	1	.305	0	1	0	1	0
33 Kaylee Hewitt	14.00	0-0	1 0	0	0/0	0	1.0	1	2	2	3	0	1	0	0	.250	0	0	0	0	0
Totals	2.02	16-6	22 22	15	8/1	0	138.2	90	50	40	40	170	12	2	11	.183	7	12	0	3	5
Opponents	5.01	6-16	22 22	9	1/0	1	137.0	174	113	98	47	79	27	4	22	.304	7	8	0	11	4

PB - Team (3), A. Milius 2, M. Lawter 1, Opp (4). SBA/ATT - K. Rochard (17-18), M. Lawter (13-15), A. Milius (8-9), M. Osborne (1-3), Rosenberry (2-2), K. Hewitt (1-1).

Player	c	ро	а	е	fld%	dp	sba	csb	sba%	pb	ci
16 Meredith Slaw	26	25	1	0	1.000	5	0	0		0	0
21 Kelsey Brown	24	24	0	0	1.000	0	0	0		0	0
24 Morgan Overaitis	16	8	8	0	1.000	0	0	0		0	0
3 Keely Rochard	14	3	11	0	1.000	1	17	1	.944	0	0
10 Mackenzie Osborne	5	0	5	0	1.000	0	1	2	.333	0	0
31 Kayleigh Addington	3	3	0	0	1.000	0	0	0		0	0
18 Mackenzie Lawter	115	107	7	1	.991	1	13	2	.867	1	1
2 Jayme Bailey	93	90	2	1	.989	3	0	0		0	0
12 Alexa Milius	88	77	10	1	.989	0	8	1	.889	2	0
97 Cameron Fagan	30	13	16	1	.967	3	0	0		0	0
4 Darby Trull	22	17	4	1	.955	0	0	0		0	0
8 Kelsey Bennett	39	19	18	2	.949	2	0	0		0	0
90 Emma Ritter	17	15	1	1	.941	0	0	0		0	0
26 Addy Greene	49	15	30	4	.918	6	0	0		0	0
34 Ivy Rosenberry	8	0	6	2	.750	0	2	0	1.000	0	0
27 Rebecca Ludowig	0	0	0	0	.000	0	0	0		0	0
28 Grace Chavez	0	0	0	0	.000	0	0	0		0	0
11 Cana Davis	0	0	0	0	.000	0	0	0		0	0
22 Maija Louko	0	0	0	0	.000	0	0	0		0	0
20 Maddy Federico	0	0	0	0	.000	0	0	0		0	0
33 Kaylee Hewitt	0	0	0	0	.000	0	1	0	1.000	0	0
19 Maddie Rountree	0	0	0	0	.000	0	0	0		0	0
Totals	549	416	119	14	.975	8	21	3	.875	3	1
Opponents	577	411	148	18	.969	7	40	5	.889	4	0
				₽_							

2



Jayme BAILEY U | 5-5 | So. Scott Depot, W.Va. JAY-me



Mackenzie OSBORNE P | 5-9 | Fr. Richlands, Va.



Mackenzie LAWTER C | 5-5 | Jr. South Boston, Va.



Addy GREENE IF | 5-9 | Fr. Suffolk, Va.



OF | 5-9 | Fr. Perryville, Md.

40



Emma RITTER Cameron FAGAN



Keely ROCHARD P | 5-8 | Jr. Williamsburg, Va. **KEY-lee row-SHARD**



Cana DAVIS OF | 5-9 | Jr. Harrisonburg, Va. KAY-nuh



Maddie ROUNTREE IF | 5-11 | Fr. Smithfield, Va.



Rebecca LUDOWIG IF | 5-10 | Fr. Ashburn, Va. LUD-oh-wig

IF | 5-8 | Fr. Dunnellon, Fla. Faye-gin



Darby TRULL OF | 5-3 | Jr. Fort Mill, S.C.



Alexa MILIUS C | 5-2 | So. Thomaston, Conn. MILL-ee-us



Maddy FEDERICO OF | 5-6 | Fr. Midlothian, Va.



Grace CHAVEZ C | 5-9 | So. Las Vegas, Nev. SHAW-vez



Pete D'AMOUR Head Coach Third Season Duh-More



Jenna PEARSON U | 5-8 | Fr. North Stafford, Va.



Emma YATES C | 5-6 | Fr. Fairfax Station, Va.



Kelsey BROWN OF | 5-6 | So. Haymarket, Va.



Kayleigh ADDINGTON C | 5-7 | Jr. Lexington, Va.



Doug GILLIS Assistant Coach Third Season



Keara NAPOLI P | 5-6 | Jr. Alpharetta, Ga. KEER-uh



Meredith SLAW IF | 5-11 | So. Warsaw, Va.



Maija LOUKO IF | 5-7 | Fr. Reston, Va. MAI-ah LOO-koh



Kaylee HEWITT P|6-2|Fr. Murfreesboro, Tenn.



Mike LEWIS Assistant Coach First Season



Andrew STOVER Volunteer Assistant Second Season



Kelsey BENNETT IF | 5-5 | So. Jefferson, Ga.



Molly JACOBSON P | 6-0 | Fr. Waukee, Iowa



Morgan OVERAITIS IF | 5-4 | So. Canton, Mich. OH-ver-EYE-tis



Ivy ROSENBERRY P | 5-6 | Fr. Winchester, Va.

