R

2021 Virginia Tech Softball Game Notes

Game Info

Tuesday, March 30 | 6 p.m. ET Palmer Park | Charlottesville, Va.

INFORMATION

No. 19/16 Virginia Tech **Hokies** Record.....19-5, 13-5 ACC Streak..... ... W1 Head Coach Pete D'Amour

Virginia Cavaliers .8-16, 4-13 ACC Record Streak.....L2 Head CoachJoanna Hardin Record at School (Years)74-132 (5th)

NUMBERS TO KNOW



You sure don't want to face the Hokies when they're coming off a loss, as they are 5-0 and are outscoring their opponent 42-3 in those instances.



Tech has been able to walk away out of Charlottesville with a W recently in the series with UVA, winning seven games in a row there.

The Hokies posted 10 hits at Louisville on Sunday, marking their 10th game this season of owning 10 or more hits in a contest.

PROBABLE LINEUP (BASED OFF LAST GAME)

#	Name	BA	н	R	RBI	HR
21	Kelsey Brown (LF)	.423	30	22	7	0
26	Addy Greene (SS)	.250	10	7	7	1
2	Jayme Bailey (1B)	.380	27	16	26	4
8	Kelsey Bennett (3B)	.302	19	11	18	7
24	Morgan Overaitis (2B)	.310	13	10	7	3
4	Darby Trull (CF)	.328	20	8	10	0
90	Emma Ritter (RF)	.340	16	13	5	1
12	Alexa Milius (C)	.235	8	6	7	2
11	Cana Davis (DP)	.355	11	5	8	3
		ERA	IP	Κ	BB	W-L
3	Keely Rochard (P)	0.84	100.0	156	30	15-2

How to Watch

Jason Patterson (PxP) **Melanie Mitchell (Analyst)**

BASE TO BASE

• Playing its in-state rival for the second time in the past week, the No. 19/16 Virginia Tech softball team will hit the road and play at Virginia on Tuesday at 6 p.m. ET on ACCNX.

 Tech has won 11 consecutive games against UVA, dating back to March 5, 2017, and leads the all-time series 47-22.

· In the Pete D'Amour era (last three seasons), the Hokies are 7-0 versus the Cavaliers and actually have yet to allow a run, outscoring the Wahoos 37-0.

· And, to take it one step further, a Cavalier has yet to reach it to third base (!) in the 7 games. So be on the lookout to see if that streak stays.

Racking up three

shutouts over the

weekend, pitcher

Keely Rochard has

been steady as of


 The junior pitched 20.0 innings and

only allowed eight

hits and two runs.

late.

WHO TO WATCH



 Outfielder Emma Ritter batted .500 last week by tallying five hits and also had four runs and three stolen bases. The freshman had her perfect stolen base snapped, stealing 11 straight.

LAST TIME OUT

· After a relatively quiet weekend at the plate, Tec got back to its ways and outhit Louisville 10-1 on Sunday to win 8-0 in five innings and claim the series.

 Three Hokies had two hits, with designated player Cana Davis and first baseman Jayme Bailey both hitting home runs and outfielder Kelsey Brown getting two singles.

 In the circle, pitcher Keely Rochard threw a one-hit shutout behind six strikeouts.



FEBRU	JARY	
13	at Kennesaw State (DH)	Kennesaw, Ga. W, 6-0; W, 6-0
14	at Kennesaw State	Kennesaw, Ga. W. 4-0
18	at [RV/RV] Clemson*1	Clemson, S.C. L, 8-1
19	at [RV/RV] Clemson* (DH) ¹	Clemson, S.C. W, 9-0 (5 inn.); W, 4-1
20	vs. #13/14 Florida State* (DH) ²	Atlanta, Ga. L, 7-1; W, 9-1 (5 inn.)
20	vs. #13/14 Florida State ^{*2}	
		Atlanta, Ga. W, 6-0
27	ARMY (DH)	Blacksburg, Va. PPD
MARC		
5	BOSTON COLLEGE*	Blacksburg, Va. PPD
6	BOSTON COLLEGE* (DH)	Blacksburg, Va. PPD
7	BOSTON COLLEGE*	Blacksburg, Va. PPD
12	at NC State*	Raleigh, N.C. W, 4-2
13	at NC State* (DH)	Raleigh, N.C.L, 8-0 (5 inn.); W, 12-2 (6 inn.)
14	at NC State*	Raleigh, N.C. W, 17-4 (5 inn.)
17	RADFORD (DH)	Blacksburg, Va.W, 11-1 (5 inn.); W, 9-1 (5 inn.)
19	PITT*	Blacksburg, Va. W, 9-0 (5 inn.)
20	PITT* (DH)	Blacksburg, Va. L, 5-3; W, 5-0
21	PITT*	Blacksburg, Va. W, 2-0
24	VIRGINIA	Blacksburg, Va. W, 7-0
26	at Louisville	Louisville, Ky. W, 3-0
27	at Louisville (DH)	Louisville, Ky. W, 2-0, L 3-2
28	at Louisville	Louisville, Ky. W, 2-0, E 5-2
30	at Virginia	Charlottesville, Va. 6 p.m.
50	at virginia	chanottesvine, va. op.m.
APRIL		
2	at Duke*	Durham, N.C. 5 p.m.
3	at Duke* (DH)	Durham, N.C. 5 & 7 p.m.
4	at Duke*	Durham, N.C. 3 p.m.
7	LONGWOOD (DH)	Blacksburg, Va. 4 p.m. & 6 p.m.
, 14	LIBERTY	Blacksburg, Va. 6 p.m.
16	GEORGIA TECH*	5. 1
17		
	GEORGIA TECH* (DH)	Blacksburg, Va. 1 & 3 p.m.
18	GEORGIA TECH*	Blacksburg, Va. 12 p.m.
23	NOTRE DAME*	Blacksburg, Va. 6 p.m.
24	NOTRE DAME* (DH)	Blacksburg, Va. 12 p.m. & 2 p.m.
25	NOTRE DAME*	Blacksburg, Va. 12 p.m.
28	at Liberty	Lynchburg, Va. 6 p.m.
30	at Syracuse*	Syracuse, N.Y. 4 p.m.
MAY		
1	at Syracuse* (DH)	Syracuse, N.Y. 1 p.m. & 3 p.m.
2	at Syracuse*	Syracuse, N.Y. 12 p.m.
12-15	ACC Championship	Louisville, Ky.
Cancer		CC CONFERENCE CAME DH - DOUBLEUEADER

 $\mathsf{Caps} = \mathsf{home} \mid \mathsf{at} = \mathsf{road} \mid \mathsf{vs.} = \mathsf{neutral site} \mid * = \mathsf{ACC} \; \mathsf{conference game} \mid \mathsf{DH} = \mathsf{doubleheader}$

1 ACC Pod at Clemson | 2 ACC Pod at Georgia Tech Rankings = USA Today/NFCA Coaches' Poll / ESPN.com/USA Softball Poll

VIRGINIA TECH CONTACT Sean Torney Assistant, Strategic Communications Phone: (508) 562-0638 Email: storney5@vt.edu



/HokieSoftball

NFCA Week 6 Top 25 Poll March 23 | Opponents in italics

Теа	m (1st place)	Record	Points	Last			
1	Oklahoma (32)	22-0	800	1			
2	UCLA	19-1	765	2			
3	Oregon	20-1	710	4			
4	Alabama	24-2	690	3			
5	Florida	21-2	678	5			
6	Washington	22-2	653	6			
7	Kentucky	23-2	573	9			
8	Texas	20-3	532	10			
9	Arizona	14-5	493	7			
10	Oklahoma State	23-4	480	8			
11	Duke	24-1	475	14			
12	Florida State	16-6	472	13			
13	LSU	17-8	440	12			
14	Arizona State	17-6	410	11			
15	Arkansas	23-3	337	17			
16	Louisiana	16-6	317	15			
17	Georgia	21-3	316	19			
18	Missouri	20-6	249	16			
19	Virginia Tech	16-4	224	18			
20	Clemson	20-2	176	23			
21	Tennessee	21-5	164	21			
22	UCF	19-6	96	20			
23	South Carolina	17-7	89	24			
24	Auburn	18-6	61	22			
25	Michigan	9-3	54	25			

Receiving Votes: Northwestern (41), Iowa State (22), Baylor (19), Illinois (12), Liberty (12), Southern Illinois (9), James Madison (7), Texas State (6), Wichita State (6), South Alabama (5), Texas A&M (4), Fresno State (3).

USA Softball Week 6 Top 25 Poll

March 23 | Opponents in italics

Теа	m (1st place)	Record	Points	Last
1	Oklahoma (32)	22-0	500	1
2	UCLA	19-1	476	3
3	Alabama	24-2	446	2
4	Oregon	20-1	418	4
5	Florida	21-2	417	5
6	Washington	22-2	405	7
7	Kentucky	23-2	327	10
8	Arizona	14-5	310	8
9	Oklahoma State	23-4	306	6
10	Texas	20-3	302	11
11	LSU	17-8	293	12
12	Duke	24-1	270	14
13	Florida State	16-6	252	13
14	Arizona State	17-6	246	9
15	Arkansas	23-3	232	17
16	Virginia Tech	16-4	180	16
17	Louisiana	16-6	172	15
18	Georgia	21-3	166	20
19	Tennessee	21-5	158	19
20	Missouri	20-6	109	18
21	Clemson	20-2	84	25
22	Northwestern	11-1	77	22
23	South Carolina	17-7	66	24
24	UCF	19-6	37	21
25	Auburn	18-6	36	23

Receiving Votes: Texas A&M (34), James Madison (31), Illinois (25), Baylor (21), Texas State (20), Stanford (17), Iowa State (16), Michigan (14), *Virginia (10)*, Mississippi State (10), Southern Illinois (10), Minnesota (5), WKU (1).

GENERAL INFORMATION	
University Name	Virginia Tech
La antinu	Dia alta hatta Va
Founded	
President Director of Athletics Nickname	Dr. Timothy Sands
Director of Athletics	Whit Babcock
Nickname	Hokies
Mascot	Hokie Bird
Colors	Chicago Maroon and Burnt Orange
Affilliation	
Conference	
Home Field	Tech Softball Park (TSP)
Home Field Capacity	

INFORMATION

2020 Record	
2020 Conference Record / Finish	
Starters Returning / Lost	
Newcomers	

STAFF

STAFF	
Head Coach (Alma Mater)	
Virginia Tech Record / Years	
Overall Record / Years	
Assistant Coach	
Assistant Coach	Mike Lewis (Missouri-Kansas City)
Volunteer Assistant Coach	Andrew Stover (Virginia Western Community College)
Student Assistant	Caitlyn Nolan (Virginia Tech)
Director of Operations	
Athletic Trainer	Kristen Matthis (Pitt, UCF)
Strength & Conditioning	Kelly Murphy (Cornell, Columbia)

Roster

nus	NOSTER						
No.	Name	Yr.	B/T	Pos.	Ht.	Hometown	High School / Previous School
2	Jayme Bailey	So.	R/R	U	5-5	Scott Depot, W.Va	. Hurricane
3	Keely Rochard	Jr.	R/R	Р	5-8	Williamsburg, Va.	Warhill
4	Darby Trull	Jr.	L/L	OF	5-3	Fort Mill, S.C.	Nation Ford
5	Jenna Pearson	Fr.	R/R	U	5-8	North Stafford, Va	. North Stafford
7	Keara Napoli	Jr.	R/R	Р	5-6	Alpharetta, Ga.	Cambridge / Georgia
8	Kelsey Bennett	So.	R/R	IF	5-5	Buford, Ga.	Buford
10	Mackenzie Osborne	Fr.	R/R	Р	5-9	Richlands, Va.	Richlands
11	Cana Davis	Jr.	R/R	OF	5-9	Harrisonburg, Va.	Turner Ashby
12	Alexa Milius	So.	R/R	U		Thomaston, Conn	. Thomaston / Central Connecticut St.
15	Emma Yates	Fr.	R/R	С	5-6	Fairfax Station, Va	. South County
16	Meredith Slaw	So.	L/R	IF	5-11	Warsaw, Va.	Rappahannock
17	Molly Jacobson	Fr.	R/R	Р	6-0	Waukee, Iowa	Waukee
18	Mackenzie Lawter	Jr.	R/R	С	5-5	South Boston, Va.	Halifax County
19	Maddie Rountree	Fr.	R/R	IF	5-11	Smithfield, Va.	Isle of Wight Academy
20	Maddy Federico	Fr.	R/R	OF	5-6	Midlothian, Va.	Manchester
21	Kelsey Brown	So.	L/R	OF	5-6	Haymarket, Va.	Battlefield / JMU
22	Maija Louko	Fr.	R/R	IF	5-7	Reston, Va.	South Lakes
24	Morgan Overaitis	So.	L/R	IF	5-4	Canton, Mich.	Salem / Michigan
26	Addy Greene	Fr.	L/R	IF	5-9	Suffolk, Va.	Nansemond-Suffolk Academy
27	Rebecca Ludowig	Fr.	R/R	U	5-10	Ashburn, Va.	Rock Ridge
28	Grace Chavez	So.	R/R	С	5-9	Las Vegas, Nev.	West Career & Technical Academy
31	Kayleigh Addington	Jr.	R/R	С	5-7	Lexington, Va.	Rockbridge
33	Kaylee Hewitt	Fr.	R/R	Р	6-2	Murfreesboro, Ter	nn. Riverdale
34	Ivy Rosenberry	Fr.	R/R	Р	5-8	Winchester, Va.	James Wood
90	Emma Ritter	Fr.	R/R	OF	5-9	Perryville, Md.	John Carroll
97	Cameron Fagan	Fr.	L/R	IF	5-8	Dunnellon, Fla.	Dunnellon



ACC Standings

Team	Overal	ACC	Pct.
No. 11/12 Duke	26-3	14-3	.824
No. 12/13 Florida State	20-6	8-2	.800
No. 20/21 Clemson	22-4	14-4	.778
No. 19/16 Virginia Tech	19-5	13-5	.722
North Carolina	10-8	6-3	.667
Notre Dame	16-8	9-6	.600
Syracuse	10-9	6-6	.500
NC State	14-11	10-11	.476
Louisville	10-14	4-9	.308
Pitt	9-18	4-13	.235
[/RV] Virginia	8-16	4-13	.235
Georgia Tech	10-18	4-14	.222
Boston College	5-15	1-8	.111

2021 ACC Softball Preseason Coaches Poll

Florida State (141 points, nine first-place votes) Virginia Tech (136 points, four first-place votes) Notre Dame (114 points)

North Carolina (96 points) North Carolina (96 points) Clemson (88 points) Louisville (81 points) NC State (78 points) Georgia Tech (61 points) Syracuse (39 points) Pitt (31 points) Virginia (28 points) Boston College (22 points)

2021 Preseason All-ACC Softball Team

Hannah Goodwin, Clemson, Fr., INF DJ Davis, Duke, Sr., INF Sydney Sherril, Florida State, Jr., INF Katie Marino, Notre Dame, Gr., INF **Kelsey Bennett, Virginia Tech, So., INF** Marissa Guimbarda, Clemson, Jr., OF Dani Morgan, Florida State, Sr., OF Taty Forbes, NC State, Sr., OF Jayme Bailey, Virginia Tech, So., OF Caylan Arnold, Florida State, Sr., P Brittany Pickett, North Carolina, Sr., P Keely Rochard, Virginia Tech, Jr., P Anna Shelnutt, Florida State, Sr., C

GREENSBORO, N.C. – Florida State leads all ACC teams with four selections to the 2021 Preseason All-ACC Softball Team and has been selected as the 2021 ACC preseason favorite in a vote of the league's 13 head coaches.

The Seminoles, who have won the last six ACC Softball Championships, received nine first-place votes. Coaches were not allowed to vote for their own teams.

Virginia Tech finished second in the poll with 136 points and four first-place votes, while Notre Dame was picked third with 114 points. Duke (99 points), North Carolina (96 points) and Clemson (88 points) were slated fourth, fifth and sixth, respectively. Louisville was picked seventh with 81 points, followed by NC State (78 points), Georgia Tech (61 points) and Syracuse in 10th with 39 points. Pitt finished with 31 points for 11th, and Virginia (28 points) and Boston College (22 points) rounded out the voting.

GET THAT DUB

• Tech pitcher Keely Rochard is one of the best in the circle and is especially good at getting the win as well.

• The Williamsburg, Virginia native is second in the country in wins, owning 15 on the year.

Name (School)	INN	w	L	РСТ
Mary Haff (Arkansas)	117.0	17	2	.895
Keely Rochard (Virginia Tech)	100.0	15	2	.882
Kassidy Wilbur (Stephen F. Austin)	106.1	14	3	.824
Gabbie Plain (Washington)	100.0	14	0	1.000

SHUTOUT QUEEN

• Queen Keelz is tough to get a run on, ranking the better pitcher in the country for most shutouts so far this season.

Rochard first nationally for shutouts with nine

this year, which is two more than the next best.

• Last season, the righty racked up seven and has 27 so far in her storied career.

Name (School)	ERA	к	W-L	so
Keely Rochard (Virginia Tech)	0.84	156	15-2	9
Grace Vesco (Saint Francis, Pa.)	0.90	97	11-2	7
Hailey Dolcini (Fresno State)	1.09	121	10-3	6
Payton Gottshall (Bowling Green)	1.56	165	10-5	6

GOIN' STREAKIN'

• Tech's Kelsey Brown has been on a tear since the Hokies came off pause (due to Covid-19 protocols).

• Tech had six games postponed, meaning the players didn't play a game for 17 days. But, on March 12 when they were back in action at NC State, Brown came out swinging and really hasn't missed since.

During this stretch, which is 15 games, she's gotten at least one hit in all but one of those contests and is seeing the ball great at the plate.
The JMU transfer is 23 for 50 (.460 BA) and has

scored 15 runs and swiped 10 bases.

A FIRST, BUT NOT THE BEST

• The Hokies were held to zero home runs against Pitt.

• So kudos to Pitt's pitching on accomplishing the feat, and quite the feat it is.

• Since D'Amour took over (first season was '19), Tech hadn't been held to a zero-homerun outing in a series before, marking te weekend the first time doing so.

• D'Amour and Co. played in 13 series leading up to the Pitt series. And, remember, the Pitt series was four games, while majority of the other 13 were three-game series, making it that much more impressive for the Panthers.

• Then Louisville did more of the same, with not allowing a home run the first three games before Tech hit two in the series finale on Sunday.

• So, expect Tech to get back to its ways with the long ball soon after its last outing. Besides, they've hit a staggering 160 dingers over the last three years out of 107 contests (1.5 HRs a game).

WHAT DO THEY DO WELL?

• Tech ranks highly in the nation in a few categories that has led to its success.

The Hokies are third overall in shutouts (12), 26th in slugging percentage (.533), 26th in both home runs per game (1.3) and 29th in batting average (.315).
How do those stack up amongst its ACC peers? It is first in shutouts and slugging percentage, while

being second in batting average and home runs per game.

MOVING UP

• Junior pitcher Keely Rochard passed Jasmin Harrell (2010-13, 588 Ks) for fifth on the Virginia Tech alltime strikeouts list at Louisville and now has 600 in her storied career.

• Rochard is 51 away from passing Katie Maynard (2003-06, 650 Ks) to be fourt on the list.

GOING BACK TO BACK

• In the doubleheader vs. Radford on March 17, the Hokies went back-to-back multiple times.

• In Game 1, Cana Davis and Alexa Milius hit backto-back solo homers, each players' second homer of the year.

• In Game 2, Jayme Bailey, Kelsey Bennett and Morgan Overaitis went back-to-back-to-back, marking the first time Tech had accomplished the feat since Feb. 21, 2015.

WALK IT OFF

• Up 8-1 in the bottom of the fifth inning in Game 2 vs. Radford, Grace Chavez entered the game as a pinch hitter with two outs and belted one over the left field wall to end the game 9-1.

• It was the Hokies' first walk-off home run of the season and first since April 12, 2019 when Mackenzie Lawter walked off Virginia after five innings.

• The homer was Chavez's fifth of the year and first since Game 3 vs. No. 13/13 Florida State.

BENNETT BOMBS

• Since March 13, Kelsey Bennett has hit six home runs, including her school record three homers in Sunday's win at NC State.

• The sophomore is leading the team with seven homers on the season, tying her total from last season in 25 games.

• Since March 13, Bennett has knocked in 14 runs off nine hits.

BAILEY ON ST. PATRICK'S DAY

• In Wednesday's doubleheader vs. Radford, sophomore Jayme Bailey went 4 for 5 with a double, triple and a home run for five runs batted in.

• The West Virginia native leads the Hokies in both batting average at .417 and RBIs with 20.

• Bailey was second on the team last season in RBIs with 21 in 25 games.

MISCELLANEOUS

WISCELLANEOUS											
Multiple Hit Games	2	3	4	5+	Total						
21 Kelsey Brown	6	3	-	-	9						
97 Cameron Fagan	8	-	-	-	8						
2 Jayme Bailey	5	2	-	-	7						
90 Emma Ritter	6	-	-	-	6						
4 Darby Trull	5	-	-	-	5						
8 Kelsey Bennett	2	2	-	-	4						
11 Cana Davis	2	-	-	-	2						
24 Morgan Overaitis	2	-	-	-	2						
12 Alexa Milius	1	-	-	-	1						
TEAM	37	7	0	0	44						

Hitting Streaks	Longes	t	Curr	ent	
21 Kelsey Brown	11		3		
2 Jayme Bailey	8		1		
4 Darby Trull	8		1		
97 Cameron Fagan	7		7		
28 Grace Chavez	6		-		
8 Kelsey Bennett	4		-		
12 Alexa Milius	4		-		
24 Morgan Overaitis	4		2		
11 Cana Davis	4		1		
26 Addy Greene	3 2		3		
18 Mackenzie Lawter	2		-		
90 Emma Ritter	2		2		
31 Kayleigh Addington	1		1		
16 Meredith Slaw	1		1		
19 Maddie Rountree	1		-		
Multiple RBI Games	2	3	4	5+	Total
2 Jayme Bailey		2	1	-	7
8 Kelsey Bennett	3	1	-	1	5
97 Cameron Fagan	2	1	-	-	3 3 2 2
11 Cana Davis	3	-	-	-	3
16 Meredith Slaw	2	-	1	-	3
12 Alexa Milius	1	-	1	-	2
26 Addy Greene	2	-	-	-	2
28 Grace Chavez	1	1	-	-	2 2
21 Kelsey Brown	2	-	-	-	2
4 Darby Trull	1	-	-	-	1
31 Kayleigh Addington	1	-	-	-	1
24 Morgan Overaitis	1	-	-	-	1

28 Grace Chavez	1	1	-	-	2
21 Kelsey Brown	2	-	-	-	2
4 Darby Trull	1	-	-	-	1
31 Kayleigh Addington	1	-	-	-	1
24 Morgan Overaitis	1	-	-	-	1
90 Emma Ritter	1	-	-	-	1
TEAM	24	5	3	1	33
Reached Base Streaks	Longe	est	Curre	nt	
21 Kelsey Brown	17		17		
8 Kelsey Bennett	15		-		
2 Jayme Bailey	10		1		
4 Darby Trull	8		3		

2 Juyine Duney	10	-
4 Darby Trull	8	3
28 Grace Chavez	7	-
97 Cameron Fagan	7	7
12 Alexa Milius	5	-
18 Mackenzie Lawter	4	1
11 Cana Davis	4	1
24 Morgan Overaitis	4	2
26 Addy Greene	3	3
90 Emma Ritter	3	2
19 Maddie Rountree	2	-
16 Meredith Slaw	2	1
31 Kayleigh Addington	1	1

Softball-America

HOKIES IN THE POLLS



HAVE A DAY, HOKIES

With eight home runs in the series finale at NC State, Tech set a new school record for home runs in a game.
The team shattered the previous record of five home runs, hitting that in one inning vs. the Wolfpack.
Sophomore Kelsey Bennett also broke the school record for home runs in a game for a single player with three.

• Tech set a new record for most players to hit a home run in a game with six Hokies going yard.

FIVE IN A ROW

• After beating NC State 3-1 in their series, the Hokies have won five straight ACC series dating back to the April 2019 series at Boston College.

• Tech holds the longest active streak in the conference after beating NC State, who had won five straight prior to losing to the Hokies.

ROCHARD EARNS NATIONAL HONOR

• After going 3-1 in the Clemson and Florida State series, beating the Seminoles twice including a one-hit shutout, Keely Rochard was named the Wilson NFCA Pitcher of the Week on Feb. 23.

This is the fourth time in her career that Rochard was named the national pitcher of the week after accomplishing the feat once in 2020 and twice in 2019.
Rochard is currently 5-1 with a 0.57 ERA in 37.0 innings pitched, holding opponents to a .142 batting average.

FOUR BASES, FOUR TIMES

• Sophomore Grace Chavez has hit a home run in four straight games played, starting with the last game of the Clemson series and every game of the Florida State series.

• The Las Vegas native is second on the team with four home runs after ending last season with a team high seven home runs in 25 games.

I'll TAKE TWO

• Entering the day without turning a double play on the season, the Hokies infield turned five in the Clemson doubleheader (2/19), helping lead the team to back-to-back wins.

• Freshman secondbaseman Addy Greene had a hand in all five as Tech's defense and pitching held the Tigers to just one run on the day.

WHAT A RELIEF

 In Game 1 vs. Florida State, freshman pitcher Mackenzie Osborne relieved fellow freshman Ivy Rosenberry and held the Seminoles to just one hit in 4.0 innings.

• The Richlands, Virginia native allowed just two baserunners the entire outing, shutting FSU down the rest of the way.

 Osborne has appeared in two games this season, pitching 5.0 innings and allowing just one hit and one walk.

PARTY LIKE ITS 2007

• The Hokies were ranked No. 14 in the Week 2 USA Today/NFCA Coaches Poll it's highest ranking since 2007 and second-highest ranking ever.

• Tech was ranked No. 13 in the poll for one week in 2007, marking its highest rank in program history.

The Hokies check in at No. 14 in the Week 2 ESPN.
 com/USA Softball Poll.

LOCKDOWN PITCHING

• Keely Rochard and Ivy Rosenberry did not allow a run to Kennesaw State in the three-game series to open the season.

• The Owls were seventh in the nation in 2020 in bat-

ting average, batting .350 as a team for the season.

• Rochard and Rosenberry held KSU to a .108 batting average, allowing just eight hits combined.

EXTRA EXTRA

• The Hokies hit eight extra-base hits at Kennesaw State, averaging over two per game, with five doubles, two home runs and one triple.

• Jayme Bailey and Emma Ritter lead the team with two a piece, a double and triple for Bailey and a double and home run for Ritter.

NEW YEAR, SAME KEELY

Starting two out of the three games at Kennesaw
 State, pitcher Keely Rochard threw two complete
 game shutouts and struck out 18 batter while doing
 so.

• Rochard led the country in 2020 in strikeouts (183), wins (15) and shutouts (7).

• In the 14.0 innings pitched this year, Rochard has allowed only five hits and walked ust two batters.

SECOND TIMES THE CHARM

• Freshmen Addy Greene and Emma Ritter both homered in their second career at-bats in Game 1 of the series at Kennesaw State.

• Ritter launched a lead-off solo shot in the fourth inning to increase Tech's lead to 3-0 and two batters later Greene hit a two-run bomb that gave the Hokies a 5-0 lead.

• Both Greene and Ritter started all three games of the series at second base and left field, respectively.

QUITE THE DEBUT

• Freshman Ivy Rosenberry made her first start in Game 2 at Kennesaw State, throwing a complete game shutout.

• The Virginia native allowed just three hits, no walks and struck out two.

• Rosenberry retired 21 of the 24 batters she faced.

THEY'RE BACK

• The Hokies bring back eight starters from last season's 21-4 team, including Keely Rochard, Kelsey Bennett, Jayme Bailey and Darby Trull.

• Kelsey Brown is also back after leading the team in stolen bases last season with 18 in 25 games.

• Catcher Mackenzie Lawter, Designated Player Grace Chavez and First Base Meredith Slaw are also back.

2021 HONORS & AWARDS

Inseason

Keely Rochard, ACC Pitcher of the Week (March 24)

Keely Rochard, NFCA Pitcher of the Week (March 23)

Keely Rochard, NFCA Pitcher of the Week (Feb. 23)

Preseason Jayme Bailey, Preseason All-ACC Team Kelsey Bennett, Preseason All-ACC Team Keely Rochard, Preseason All-ACC Team Keely Rochard, JWOS Preseason First Team All-American

Keely Rochard, USA Softball Collegiate Player of the Year Watchlist

Keely Rochard, D1Softball Preseason Second Team All-American Kelsey Bennett, Softball America Top-25 Soph-

omores

Keely Rochard, Softball America Top-25 Juniors Keely Rochard, D1Softball Preseason ACC Pitcher of the Year

Kelsey Bennett, Softball America Top 100 Plavers

Keely Rochard, Softball America Top 100 Players

2020 HONORS & AWARDS

ACC Weekly Honors

Keely Rochard, Pitcher of the Week (Feb. 25) Keely Rochard, Pitcher of the Week (March 3) Keely Rochard, Pitcher of the Week (March 10)

NFCA Honors Keely Rochard, Pitcher of the Week (March 3)

VaSID Awards

Keely Rochard, Pitcher of the Year Kaylee Hewitt, Rookie of the Year Pete D'Amour, Coach of the Year Jayme Bailey, First Team All-State Kelsey Bennett, First Team All-State Grace Chavez, First Team All-State Mackenzie Lawter, First Team All-State Keely Rochard, First Team All-State Kelsey Brown, Second Team All-State

Softball America

Keely Rochard, First Team All-American Keely Rochard, Top 100 Player Kelsey Bennett, Top 100 Player Jayme Bailey, Top 100 Player

Preseason

Jayme Bailey, JWOS Preseason Top 150 Player Jayme Bailey, Preseason All-ACC Team Keely Rochard, JWOS Preseason Top 150 Player Keely Rochard, Preseason All-ACC Team Darby Trull, JWOS Preseason Top 150 Player Darby Trull, Preseason All-ACC Team Darby Trull, Softball America Top 100 Kelsey Bennett, JWOS Preseason Top 150 Player Kelsey Bennett, Preseason All-ACC Team Kelsey Bennett, Softball America Top 100

IT'S BEEN A WHILE

• Virginia Tech was ranked No. 15 to start the season the USA Today/NFCA Coaches Poll, its highest preseason ranking since 2008.

• The only higher ranking Tech has ever held at any time was No. 13 for one week in 2007.

NEED A BIGGER SHELF

 Junior pitcher Keely Rochard racked in preseason awards before the 2021 season earning Preseason All-ACC Team, D1Softball & Justin's World of Softball Preseason All-American and named to the USA Softball Collegiate Player of the Year watchlist, to name a few.

• Rochard led the country in strikeouts (183), wins (15) and shutouts (7) in 2020.

CLOSING THE GAP

 Virginia Tech was picked to finish second in the conference behind Florida State in the 2021 ACC Preseason Coaches Poll.

 Tech received 136 points in the poll, just five behind Florida State's 141

 The two teams were picked to finish first and second, respectively in the 2020 poll, but the Seminoles led the Hokies by a 18-point margin.

• The Hokies and Seminoles were the only teams in the conference to garner first-place votes with FSU receiving nine and VT four.

HITTING EXPLOSION

• The Hokies have three of their four all-time leaders in batting average on the current roster.

• Jayme Bailey (.380), Kelsey Bennett (.366) and Darby Trull (.363) are Nos. 2-4 on the all-time list, respectively.

• The same three are also in the top-four of all-time on-base percentage in school history.

 Three out of the top-nine in highest slugging percentage in school history are also currently on the roster. Bennett and Bailey are Nos. 1-2 at .760 and .643, respectively, while Trull is ninth at .516.

ROCHARD MOVING UP

 At 508 career strikeouts, Keely Rochard is seventh all-time on the VT strikeout list.

 She is just three strikeouts away from passing Kenzie Roark for sixth on the list.

• Rochard is second on the all-time strikeouts per

seven innings list, registering 8.7 Ks/7 IP. · Currently fourth on the all-time VT shutouts leaders, Rochard needs six more to pass Clarisa Crowell for sole possesion of third.

HOKIES STAY HOT IN FLORIDA

 Tech went 4-1 in Jacksonville at the JU/UNF Spring Break Challenge.

• The Spring Break Challenge was the second time this season the Hokies made the trip to Florida. Tech went 3-2 at the St. Pete/Clearwater Elite Invitational.

ROCHARD NEARLY PERFECT

 Keely Rochard threw her fourth-career no-hitter at Jacksonville, throwing seven innings and striking out 13 hatters

• A first-inning walk was the difference in the no-hitter and a perfect game, which would have been the second of her career.

 Rochard nearly threw back-to-back no-hitters against Stony Brook. The Seawolves got a hit with two outs in the bottom of the seventh to break up almost 14-straight innings of no-hit ball.

TECH SWEEPS IN CHARLESTON

• The Hokies went 5-0 at the Charleston Invitational last week, winning all five by at least five runs and two by run-rule.

• Tech beat Dartmouth 12-2 [5], Army 8-3, Bradley 9-1, North Carolina A&T 16-0 [5] and College of Charleston 5-0.

· Meredith Slaw led the team in RBIs for the weekend with eight in just seven at-bats. She set career-highs in RBIs (4), hits (2) and runs scored (2) vs. North Carolina A&T.

Kaylee Hewitt threw her first career no-hitter.

HEWITT THROWS NO-NO

Freshman Kaylee Hewitt threw her first career

no-hitter against North Carolina A&T.

 She accomplished the feat with only 59 pitched thrown through five innings.

 Hewitt was one walk from a perfect game after she allowed a base on balls in the first inning and retired everv batter after.

 She finished the game with seven strikeouts, one short of her career high.

HOKIES IMPRESS IN CLEARWATER

 Tech defeated three ranked opponents at the St. Pete/Clearwater Elite Invitational.

 The Hokies took down #18/17 South Carolina, #14/13 Minnesota and #21/23 Northwestern in Florida.

 Minnesota was the highest ranked opponent that Tech beat at a neutral site since No. 8 Georgia on March 1, 2019.

• The Hokies were ranked No. 24/25 following the weekend.

the Hokies last year.

SOMETHING ABOUT THE OPENER

 For the second straight season under Pete D'Amour's direction, the Hokies broke the school record for stolen bases in the season-opening weekend in 2020.

 Tech put together eight steals at Coastal Carolina last Friday night, topping the previous high of seven set versus Purdue last year.

• The Hokies, as stated on the first page, rank 10th in the country in steals per game (3.0).

RACK 'EM UP

· When pitcher Keely Rochard threw 15 chairs against lowa, it marked the first time a Hokie had 15 Ks since Feb. 27, 2016, when Maggie Tyler had 15 of her own versus USC Upstate.

LITTLE CRAY TO SAY THE LEAST

• The improvement in numbers from 2018 to 2019 are pretty drastic to say the least thanks to a new coaching staff and players playing up to their potential.

• Below are just a few of the quite contrast in hitting and pitching numbers.

Statistics	'2018	'2019	Dif.
Statistics			
Batting average	.242	.334	+.092
Hits	341	515	+174
Runs	172	395	+223
Home runs	35	97	+62
Doubles	69	98	+29
Pitcher strikeouts	316	359	+43
ERA	2.34	1.98	0.36
Shutouts	8	22	+14
Errors	48	47	+1

A HISTORY LESSON

• Tech has been to nine regionals in its storied history, including five of the last nine years, and owns an overall record of 14-17 in regionals.

• The kicker is that it hasn't made it out of one since 2008, when it went onto the Ann Arbor Super Regional and eventually the WCWS.

 Of the nine NCAA regional trips, eight of the nine have been on SEC campuses.

• Below are the Hokies' nine regional appearances and how they turned out.

Site	Year	Record	Regional Winner
Lexington, Ky.	2019	2-2	Kentucky
Knoxville, Tenn.	2015	0-2	Tennessee
Knoxville, Tenn.	2014	1-2	Tennessee
Lexington, Ky.	2013	3-2	Kentucky
Knoxville, Tenn.	2012	2-2	Tennessee
Knoxville, Tenn.	2008	3-1	Virginia Tech
Columbus, Ohio	2007	1-2	Cal State Fullerton
Knoxville, Tenn.	2006	1-2	Tennessee
Knoxville, Tenn.	2005	1-2	Tennessee

TALK ABOUT A TURNAROUND

• Under Tech coach Pete D'Amour's guidance, Tech cracked the NCAA record book for biggest turnarounds.

• The minimum is 20 more wins than the previous season. Tech's 21 1/2-win differential is tied for the 18th-most in NCAA history and most since 2011, when Indiana had a 21 1/2-game turnaround.

ACC REGULAR-SEASON CHAMPS

• For the first time since 2007 and only the second time in school history, the Hokies came away with the best record in the ACC during the regular season.

• Tech's 20-4 record in ACC play topped Florida State's clip of 19-5, giving them a one-game advantage and the crown. It also won the Coastal Division for the first time in program history.

• But the Seminoles would get it done in the ACC Championship, winning the 10-team tournament on their home field.

THE BEST IN THE ACC

• In 2019, Tech led the ACC in a few categories

when it came to the plate and the circle.The Hokies boasted three team categories that cat ten the league's state.

sat atop the league's stats.

• As a team, Tech had the best batting average (.334), fewest hits allowed (293) and shutouts (22).

US & OU

- Tech, made up of an elite pitching staff and a bunch of sound batters, was one of only two teams in the nationin 2019 to be in the top six nationally in shutouts (22) and batting average (.334).
- The other school was Oklahoma, the Big 12 champion and the WCWS runner-up.

• A comparison of the two juggernauts is below with the (#) signifying where the mark ranked in the land.

School	BA	HR/PG	R/PG	SHO	ERA
OU	.344 (#1)	1.83 (#1)	7.30 (#3)	28 (#1)	1.40 (#1)
VT	.334 (#4)	1.67 (#3)	6.81 (#6)	22 (#4)	1.98 (#20)

OUT AHEAD

• The Hokies in 2019 typically got off to a fast start, outscoring their opponents 235-32 in the first three innings of games in Year 1 of the Pete D'Amour era.

• They outscored their opponents 90-10 in the first inning, 62-11 in the second and 83-11 in the third.

• Tech went 45-3 when it scored first last year and an underwhelming 2-8 when its opponent scored first.

THE MOUNTAINTOP

• After winning all three of its games at Boston College for their final ACC series, the Hokies finished with the most ACC wins in school history, boasting 20 in 2019.

• Of those 20, 12 came on the road with Tech owning a perfect 12-0 record in ACC road games.

Year	ACC wins	Overall Record	Postseason
2019	20	45-9 (20-4 ACC)	Regionals (Lexington)
2014	19	36-23 (19-9 ACC)	Regionals (Knoxville)
2008	16	49-19 (16-5 ACC)	WCWS (Oklahoma City)
2007	15	49-16 (15-5 ACC)	Regionals (Columbus)

STARTERS SUMMARY																					
Position												Batti	ng O	rder							
Player	GS	р	с	1b	2b	3b	SS	lf	cf	rf	of	dh	1st	2nd	3rd	4th	5th	6th	7th	8th	<u>9th</u>
2 Jayme Bailey	24			17						7			.	3	1	20					
8 Kelsey Bennett	24					22	2						.			1	21	2			
21 Kelsey Brown	22							20	2				21								1
4 Darby Trull	22								22				.	4	1			11	6		
26 Addy Greene	17				12		5						.	2					1	6	8
28 Grace Chavez	17											17	.		15					2	
97 Cameron Faga	17						17						3	14							
90 Emma Ritter	16							4		12			.				1	2	9	2	2
3 Keely Rochard	16	16											.								
18 Mackenzie Law	15		15										.							5	10
24 Morgan Overait	14				12					1		1		1	2		1	8	2		
12 Alexa Milius	12		9			2						1	.		2				3	5	2
11 Cana Davis	8									4		4	.		3				1	3	1
16 Meredith Slaw	7			7									.			3	1	1	2		
34 Ivy Rosenberry	6	6											.								
10 Mackenzie Osb	2	2											.								
19 Maddie Rountr	1											1	.							1	

Week 6: Pitt

I'M A MAN, I'M 40

• With getting a W vs. the Tar Heels, Tech eclipsed the 40-win plateau for the first time since 2012.

• It has only happened eight times in program history out of 24 years of being a program (1996). Below are the most wins in school history.

Year	Wins	Overall Record	Postseason
1999	54	54-16 (14-2 A-10)	L, A-10 title game
2008	49	49-19 (16-5 ACC)	WCWS (Oklahoma City)
2007	49	49-16 (15-5 ACC)	Regionals (Columbus)
2019	47	47-11 (20-4 ACC)	Regionals (Lexington)
2005	44	44-25 (4-13 ACC)	Regionals (Knoxville)
2012	42	42-21 (12-8 ACC)	Regionals (Knoxville)
2002	42	42-18 (12-8 BIG EAST)	L, BIG EAST title games
2000	41	41-22 (12-4 A-10)	L, A-10 title game

SHUT 'EM DOWN

• Pitcher Keely Rochard had a knack for not allowing an opponent to sniff the plate in 2019.

• She was one of only 19 players to have 10 or more shutouts and finished tied for eighth in the land with 11 on the season.

• The Hokies have a chance of seeing a player who was also one of the top 19 players in Northwestern's Danielle Williams (13 shutouts) on Sunday.

A SENSE OF URGENCY

• The Hokies batted a sizzling .598 (79 of 132) with a runner on third base and there are less than two outs in 2019. Having a sense of urgency, Tech typically knocked that runner in - and then some.

THEY DIG THE LONG BALL

• Tech set a school record for the most home runs hit in a season in 2019, boasting 97 for the fifth most in the nation.

• What puts it in perspective is that they only hit 35 last season, including the team high for a player being just eight. Last season, the Hokies had four players with eight or more homers.

School	G	HR	HR p/g
Oklahoma (Big 12)	63	115	1.83
Arizona (Pac-12)	62	110	1.77
Virginia Tech (ACC)	58	97	1.67
JMU (CAA)	61	102	1.67
Arizona State (Pac-12)	55	91	1.65

DIAPER DANDIES

• Kelsey Bennett and Jayme Bailey were named to the Schutt Sports/NFCA National Freshman of the Year Top 25 list on April 18, 2019, becoming the first-ever Hokies to make the list.

• With them making the list, they were one of only two schools to boast two players (UCLA).

• Bennett would make the top 10 list, as announced on May 9, 2019, the only freshie out of the ACC.

REJECTED

• Tech blanked in-state rival Virginia in all three games of the series in 2019, clinching a point in the Commonwealth Clash, as well as holding the Wahoos to never reaching third base or home plate.

• It marked the second straight year that the Hokies swept the Cavaliers and the first time ever holding an opponent scoreless in a three-game series.

ROCHARD SPINS PERFECT GAME

 After taking a loss to then-No. 8/8 Georgia in March, pitcher Keely Rochard got another chance in the circle versus a ranked team and did not disappoint.

 Rochard, who was quoted after the game saying she wanted another shot versus a top opponent, put together her best game yet against then-No. 20/17 JMU in Blacksburg, throwing a perfect game.

• The righty finished with 60 pitches in five innings of work, getting her 15 outs by nine pop ups, two grounders and four Ks.

• It marked the seventh perfect game in program history and first since Jasmine Harrell's on May 1, 2012, in a 9-0 win over Liberty in five innings.

TECH SOFTBALL PARK



QUICK FACTS

Surface Dimensions (LF-CF-RF) First Game Seasons in Use Record at TSP vs. Ranked Teams Grass outfield, dirt infield 200-220-200 March 25, 1998, W, 8-6 (8 Inn.) vs. Charlotte 22nd Season 300-160 (65%) Games: 460 45-112 (29%) Games: 157

UNDER D'AMOUR

At TSP	20-6
ACC Record at home	11-5
vs. Nonconference at home	9-1
vs. Ranked Teams at home	1-1

The Virginia Tech softball team has the luxury of playing and practicing in some of the finest facilities on the East Coast. Using the Tech Softball Park, Softball Indoor Facility and a state-of-the-art weight room, the Hokies train in terrific facilities designed to help them win championships. Combined with a new locker room and one of the best scoreboard and video boards in the country, the Hokies have it all when it comes to what they need to win.

Tech Softball Park, which was completed in the fall of 1997, has dimensions of 200 feet down the lines and 220 feet to center field. In January of 2008, an additional 746 permanent seats were installed, bringing the capacity up from 336 to 1,024. The new bleachers match the ones that were already in place and now extend down to the end of both dugouts.

Thanks to an anonymous donation, TSP now has seatbacks in the section behind home plate, which was completed in fall 2017.

RESULTS														
Date	Opponent Score Inns Overall ACC Pitcher of record Attend													
Feb 13, 2021	at Kennesaw State-1	W	6-0	7	1-0-0	0-0-0	K. Rochard (W 1-0)	80	2:35					
Feb 13, 2021	at Kennesaw State-2	W	6-0	7	2-0-0	0-0-0	Rosenberry (W 1-0)	80	1:48					
Feb 14, 2021	at Kennesaw State	W	4-0	7	3-0-0	0-0-0	K. Rochard (W 2-0)	80	1:43					
* Feb 18, 2021	at Clemson	L	1-8	7	3-1-0	0-1-0	K. Rochard (L 2-1)	234	1:59					
* Feb 19, 2021	at Clemson-1	W	9-0	5	4-1-0	1-1-0	Rosenberry (W 2-0)	372	1:31					
*Feb 19, 2021	at Clemson	W	4-1	7	5-1-0	2-1-0	K. Rochard (W 3-1)	372	1:55					
* Feb 20, 2021	vs #13 Florida State-1	L	1-7	7	5-2-0	2-2-0	Rosenberry (L 1-1)	88	2 ho					
* Feb 20, 2021	vs #13 Florida State-2	W	9-1	5	6-2-0	3-2-0	K. Rochard (W 4-1)	88	1:45					
* Feb 21, 2021	vs #13 Florida State	W	6-0	7	7-2-0	4-2-0	K. Rochard (W 5-1)	88	2:11					
* Mar 12, 2021	at NC State	W	4-2	7	8-2-0	5-2-0	K. Rochard (W 6-1)	0	2:16					
* Mar 13, 2021	at NC State-1	L	0-8	5	8-3-0	5-3-0	Rosenberry (L 2-2)	-	1:30					
* Mar 13, 2021	at NC State-2	W	12-2	6	9-3-0	6-3-0	K. Rochard (W 7-1)	-	2:29					
* Mar 14, 2021	at NC State	W	17-4	5	10-3-0	7-3-0	K. Rochard (W 8-1)	0	2:05					
Mar 17, 2021	RADFORD-1	W	11-1	5	11-3-0	7-3-0	Rosenberry (W 3-2)	300	1:20					
Mar 17, 2021	RADFORD-2	W	9-1	5	12-3-0	7-3-0	M. Osborne (W 1-0)	300	1:35					
* Mar 19, 2021	PITT	W	9-0	5	13-3-0	8-3-0	K. Rochard (W 8-1)	300	1:40					
* Mar 20, 2021	PITT-1	L	3-5	7	13-4-0	8-4-0	Rosenberry (L 3-3)	300	2:10					
* Mar 20, 2021	PITT-2	W	5-0	7	14-4-0	9-4-0	K. Rochard (W 10-1)	300	2:10					
* Mar 21, 2021	PITT	W	2-0	7	15-4-0	10-4-0	K. Rochard (W 11-1)	300	1:50					
Mar 24, 2021	VIRGINIA	W	7-0	7	16-4-0	10-4-0	K. Rochard (W 12-1)	300	2:04					
* Mar 26, 2021	at Louisville	W	3-0	7	17-4-0	11-4-0	K. Rochard (W 13-1)	232	2:03					
* Mar 27, 2021	at Louisville-1	W	2-0	7	18-4-0	12-4-0	K. Rochard (W 14-1)	-	1:43					
* Mar 27, 2021	at Louisville-2	L	2-3	7	18-5-0	12-5-0	K. Rochard (L 14-2)	256	1:40					
* Mar 28, 2021	at Louisville	W	8-0	5	19-5-0	13-5-0	K. Rochard (W 15-2)	189	1:37					

2008 WOMEN'S COLLEGE WORLD SERIES TEAM



QUICK FACTS

Record	49-19 (.721)
ACC Record	16-5 (.752)
Home	15-5 (.750)
Away	18-5 (.782)
Neutral	16-9 (.640)
vs. Ranked Teams	8-9
Highest Ranking	No. 8 in final NFCA Poll
Lowest Ranking	No. 24 in Week 3 NFCA Poll

THE RUN

ACC ChampionshipW, 7-4 Maryland | W, 2-0 Florida State | W 2-0 NC StateNCAA RegionalsW, 1-0 [10] Louisville | W, 4-0 Tennessee | L, 7-1 UT | W 4-2 UTNCAA Super RegionalsL, 1-0 Michigan | W, 1-0 Michigan | W, 6-1 MichiganWCWSL, 1-0 Texas A&M | L, 2-0 [9] Florida

In 2008, the Hokies reached new levels, culminating with a trip to Oklahoma City for the Women's College World Series. After finishing second in the regular season, the Hokies rolled through the ACC Tournament for the second time in a row, guaranteeing them their fourth straight NCAA Regional appearance.

Pitcher Angela Tincher led the way in the circle, winning All-America honors and National Player of the Year. She became only the third person at the time in NCAA softball history to rack up over 2,000 career strikeouts.

The Hokies made their first trip ever to the WCWS and finished the season with a school-record 50 wins, program-best 16 ACC wins and highest-ever finish in the NFCA poll with a No. 8 ranking in the final poll.

Tech also had a historic upset of the U.S. National Team, breaking the Red, White & Blue's 185-game, pre-Olympic exhibition tour winning streak with a 1-0 win on March 26.

THE LAST TIME VIRGINIA TECH..

Recorded 10+ hits in a game	10 at Louisville (3/28/21)
Recorded 15+ hits in a game	16 at NC State (3/14/21)
Scored 10+ runs in a game	11 vs. Radford [1] (3/17/21)
Scored 15+ runs in a game	17 at NC State (3/14/21)
Drew eight walks or more in a game	8 vs. Dartmouth (2/21/20)
Stole five or more bases in a game	5 vs. Pitt [2] (3/20/21)
Hit 3 home runs in a game	3 at George Mason (3/11/20)
Hit 4 home runs in a game	4 vs. Radford [2] (3/17/21)
Hit 4+ home runs in a game	8 at NC State (3/14/21)
Had 3+ players with 3+ hits in a game 3-Lauren Duff	f, 3-Emma Strouth & 3-Carolina Schoenewald, WCU [1] (4/25/17)
Turned a triple play	No. 1 Florida State, L, 12-5 [5] [1] (3/10/17)
Highest ranked opponent defeated	No. 4 Michigan, 6-2, at Gainseville, Fla. (2/20/99)
Defeated ranked opponent at home	No. 20/17 JMU, 12-0 [5] (4/10/19)
Highest ranked opponent defeated at home	No. 6 JMU, 2-1 (4/6/16)
Defeated ranked opponent on the road	No. 8 Georgia, 7-6 [8] (3/1/19)
Highest ranked opponent defeated on the road	No. 6 Michigan, 6-1 (5/25/08)
Defeated ranked opponent at neutral site	vs. No. 13/14 Florida State, 6-0, in Alanta, Ga. (2/21/21)
Highest ranked opponent defeated at neutral site	No. 4 Michigan, 6-2, at Gainesville, Fla. (2/20/99)
Defeated a top-10 team	No. 8 Georgia, 7-6 [8] (3/1/19)
Won a run-rule game	at Louisville, 8-0 [5] (3/28/21)
Lost a run-rule game	at NC State [1], 8-0 [5] (3/13/21)
Won an extra-inning game	No. 21 Northwestern, 6-5 [8] (2/16/20)
Lost an extra-inning game	vs. Iowa, 4-3 [8] (2/9/20)
Was no-hit by	Alexa Romero, vs. Syracuse, L, 2-0 (3/9/18)

THE LAST TIME A TECH PLAYER..

Recorded five hits in a game Caroline Schoenewald, vs. Lamar (2/8/18) Recorded four hits in a game Darby Trull, vs. Army (2/21/20) 7, Kelsey Bennett at NC State (3/14/21) Drove in 5+ runs in a game 4, Jayme Bailey at NC State (3/14/21) Scored 4+ runs in a game Alexa Milius at NC State (3/14/21) Hit a grand slam Hit 2+ home runs in a game 3, Kelsey Bennett at NC State (3/14/21) Player hit back-to-back home runs 2 inn. & 3 inn., Kelsey Bennett at NC State (3/14/21) Players hit back-to-back home runs Cana Davis and Alexa Milius vs. Radford [1] (3/17/21) Players hit back-to-back-to-back home runs 3rd inn. J. Bailey, K. Bennett and M. Overaitis vs. Radford [2] (3/17/21) Hit for the cycle Never Had 2+ doubles in a game 2, Morgan Overaitis vs. Pitt [2] (3/20/21) Had 2+ triples in a game 2, Courtney Brinkman at ETSU (4/25/02) Drew 4+ walks in a game 4, Courtney Liddle vs. Miami (3/10/12) Stole 3+ bases in a game 3, Kat Banks vs. Boston College (3/27/11) Grace Chavez vs. Radford [2], 9-1 [5] (3/17/21) Had a walk-off home run Had a walk-off grand slam Betty Rose vs. Cornell, 8-4 (3/20/12) Had a walk-off hit Caroline Schoenewald vs. Liberty 1-0 [8] (4/10/18)

THE LAST TIME A TECH PLAYER..

Struck out 15+ batters	16, Keely Rochard at Louisville (3/26/21)
Struck out 10+ batters	12, Keely Rochard at Louisville [1] (3/27/21)
Threw a no-hitter	Keely Rochard at Virginia (3/8/20)
Threw a 7-inning no-hitter	Keely Rochard at Virginia (3/8/20)
Threw a 7-plus-inning no hitter	Angela Tincher vs. Florida State (5/10/08)
Threw a perfect game	Keely Rochard vs. No. 20/17 JMU [5 Inn.] (4/10/19)
Threw a 7-plus-inning perfect game	Angela Tincher vs. Florida State [8 Inn.] (3/24/07)

THE LONGEST TECH GAMES..

14 Innings	Virginia Tech 3, Florida State 2; First Round of 2005 ACC Championship (College Park, Md.)
13 Innings	Virginia Tech 3, Marshall 2; 2013 NCAA Tournament (Lexington, Ky.)
12 Innings	BC 2, VT 1; 2003 (Chestnut Hill), VT 1, Louisville 0; 2005 NCAAs (Knoxville), Arizona 4, VT 3; 2008 (Tucson)
11 Innings	VT 2, Liberty 1; 2000 (Chattanooga); VT 6, Nevada 5; 2005 (Las Vegas)
10 Innings	10 times; last: Virginia Tech 6, Pitt 3; 2015 (Pittsburgh, Pa.
9 Innings	25 times; last: Lamar 10, Virginia Tech 9 (Gulf Shores, Ala.)

What's a Hokie?



The answer leads all the way back to 1896 when Virginia Agricultural and Mechanical College changed its name to Virginia Polytechnic Institute. With the change came the necessity for writing a new cheer and a contest for such a purpose was held by the student body.

Senior O.M. Stull won first prize for his "Hokie" yell which is still used today. Later, when asked if "Hokie" had any special meaning, Stull explained the word was solely the product of his imagination and was used only as an attention-getter for his yell. It soon became a nickname for all Tech teams and for those people loyal to Tech athletics.

The official university school colors - Chicago Maroon and Burnt Orange - also were introduced in 1896. The colors were chosen by a committee because they made a 'unique combination' not worn elsewhere at the time. The official definition of "Hokie" is "a loyal Virginia Tech Fan".

'19 CLASS OF ACC COACHES

• The Atlantic Coast Conference entered 2019 with five new softball head coaches from its then-12 member institutions, including Louisville's Holly Aprile, NC State's Jennifer Patrick-Swift, Pitt's Jodi Hermanek, Syracuse's Shannon Doepking and Virginia Tech's Pete D'Amour.

• Previously, Aprile was the head coach at Pitt, Patrick-Swift was the head coach at St. Francis, Hermanek was the head coach at Ohio, Doepking was the head coach at Dartmouth and D'Amour was the head coach at Kennesaw State.

Name	Team	Overall	Win. %
Pete D'Amour	Virginia Tech	87-20	.813
Jennifer Patrick-Swift	NC State	64-44	.593
Holly Aprile	Louisville	55-50	.524
Shannon Doepking	Syracuse	42-51	.452
Jodi Hermanek	Pitt	30-71	.297

SOFTBALL INDOOR FACILITY

• The facility, which is attached to Rector Field House (track & field) and immediately adjacent to Tech Softball Park, opened the fall 2018 and provides the Hokies with an indoor infield for practice during inclement weather, along with four cages for hitting and pitching practice.

• The one-story building also features two coaches rooms, an equipment room, a team room, a film room, a mudroom and team facilities. The facility will be available to the program year-round and will have uses for practice, team events and gameday necessities. The new facility will encompass more than 16,000 square feet.

• The facility was designed by Cannon Designs and was built by Branch Associates of Salem, Virginia. This project was a part of a larger plan that vastly improved Rector Field House (track & field) and all of the adjacent athletics facilities. Total cost was roughly \$18 million.



HOME RUN TRACKER Who What Count When Emma Ritter Solo HR to LC 1-0 (4 inn.) at Kennesaw State [1] (2/13/21) Addy Greene 2-run HR to RF 0-0 (4 inn.) at Kennesaw State [1] (2/13/21) 3-run HR to RF Jayme Bailey 1-1 (3 inn.) at Clemson [1] (2/19/21) Meredith Slaw 3-run HR to RC 1-1 (3 inn.) at Clemson [1] (2/19/21) Grace Chavez Solo HR to LL 3-1 (3 inn.) at Clemson [2] (2/19/21) Grace Chavez Solo HR to LF 1-0 (1 inn.) vs. No. 13/14 Florida State [1] (2/20/21) Grace Chavez 3-run HR 1-0 (3 inn.) vs. No. 13/14 Florida State [2] (2/20/21) **Kelsey Bennett** 2-run HR 0-0 (3 inn.) vs. No. 13/14 Florida State [2](2/20/21) **Cameron Fagan** 3-run HR 1-1 (5 inn.) vs. No. 13/14 Florida State (2/21/21) Grace Chavez Solo HR 3-2 (5 inn.) vs. No. 13/14 Florida State (2/21/21) **Kelsey Bennett** Solo HR 0-1 (4 inn.) at NC State [2] (3/13/21) 2-run HR **Kelsey Bennett** 2-2 (2 inn.) at NC State (3/14/21) Cana Davis Solo HR 0-0 (2 inn.) at NC State (3/14/21) Kelsey Bennett 2-run HR 2-0 (3 inn.) at NC State (3/14/21) Jayme Bailey 2-run HR 1-1 (5 inn.) at NC State (3/14/21) Grand Slam Alexa Milius 3-2 (5 inn.) at NC State (3/14/21) Solo HR **Cameron Fagan** 1-2 (5 inn.) at NC State (3/14/21) 3-run HR **Kelsey Bennett** 0-0 (5 inn.) at NC State (3/14/21) Morgan Overaitis Solo HR 1-2 (5 inn.) at NC State (3/14/21) Cana Davis Solo HR to LF 0-2 (3 inn.) vs. Radford [1] (3/17/21) vs. Radford [1] (3/17/21) Alexa Milius Solo HR to LC 1-1 (3 inn.) Kelsey Bennett Solo HR to RF 0-0 (4 inn.) vs. Radford [1] (3/17/21) vs. Radford [1] (3/17/21) **Kayleigh Addington** 2-run HR to LC 0-0 (4 inn.) Jayme Bailey 2-run HR to LF 0-0 (3 inn.) vs. Radford [2] (3/17/21) **Kelsey Bennett** Solo HR to CF 0-0 (3 inn.) vs. Radford [2] (3/17/21) Morgan Overaitis Solo HR to RC 1-1 (3 inn.) vs. Radford [2] (3/17/21) Grace Chavez Solo HR to LF 2-0 (5 inn.) vs. Radford [2] (3/17/21) Grace Chavez Solo HR to CF 2-2 (4 inn.) vs. Virginaia (3/24/21) Morgan Overaitis Solo HR to RC 0-1 (6 inn.) vs. Virginia (3/24/21) Cana Davis 2-run HR to RC 0-1 (2 inn.) at Louisville (3/28/21) Jayme Bailey Solo HR to LF 3-1 (3 inn.) at Louisville (3/28/21)

Home Run Totals

Bennett (7) | Chavez (6) | Bailey (4) | Davis (3) | Overaitis (3) | Fagan (2) | Milius (2) | Greene (1) | Ritter (1) | Slaw (1) | Addington (1)

HR Tidbits

Total team HRs: 31 | First-pitch HRs: 8 | Full-count HRs: 2 | Leadoff HRs: 5 | Walkoff HRs: 1

D'AMOUR'S RECORD WHEN... 166-57 Total: Conference: 61-18 Score by innings Nonconference: 105-39 Home: 66-22 57-21 Away: Neutral: 43-14 Day: 124-42 Night: 42-15 1-Run games: 28-19 2-Run games: 20-6 5+Run games: 86-20 Extra innings: 8-6 63-12 Shutouts: Scoring 0-2 runs: 15-31 Scoring 3-5 runs: 48-21 Scoring 6-9 runs: 72-4 Scoring 10+ runs: 31-0 Opponent 0-2 runs: 127-6 Opponent 3-5 runs: 33-19 **Opponent 6-9 runs:** 7-25 Opponent 10+ runs: 0-7 Scored in 1st inning: 78-10 Scores first: 139-19 27-38 Opp. scores first: After 4 leading: 127-7 After 4 trailing: 10-39 After 4 tied: 23-11 After 5 leading: 120-6 After 5 trailing: 7-39 After 5 tied: 16-9 After 6 leading: 112-3 After 6 trailing: 4-39 After 6 tied: 11-7 Hit 0 home runs: 50-37 47-16 Hit 1 home run: Hit 2+ home runs: 69-4 Opponent 0 home runs: 121-24 35-20 Opponent 1 home run: Opponent 2+ HRs: 11-13 Made 0 errors: 81-23 Made 1 error: 50-16 Made 2+ errors: 31-19 Opp. made 0 errors: 55-20 Opp. made 1 error: 56-16 Opp. made 2+ errors: 56-20 Out-hit opponent: 143-7 Out-hit by opponent: 14-41 Hits are tied: 8-9



WHEN THE LONG BALL... · If a player under Coach D'Amour hits a home run, the outcome is likely over. D'Amour is 48-16 when there is one homer and 68-4 if two or more.

2

Score by innings Virginia Tech Opponents	1 2 22 15 5 6	3 4 34 22 12 7	5 31 9	6 7 15 1 4 0	1	tal 40 43				
Record wi Confi Non-Confi Home Away Neuti Day Night vs Left vs Right 1-Run 2-Run 5+Run Extra i	19-5 13-5 6-0 6-1 11-3 2-1 16-5 3-0 2-0 17-5 0-1 3-1 13-3 0-0			After After Hit 0 h 1 2+ h	4 leadi traili 5 leadi 5 leadi 6 leadi traili ti 6 leadi traili ti ome ru home r nome ru	ng ed ng ed ng ed ns un ns	17-1 0-4 2-0 11-1 0-3 1-0 11-0 0-4 0-0 8-4 2-1 9-0			
Sh Scoring 0- 3- 6- 10 Opponent 0- 3- 3- 6- 10 Scored in 1st Opp. score Scorr Opp. scorr	12-1 2-4 5-1 9-0 3-0 18-0 1-2 0-3 0-0 8-2 2-1 18-2 1-3		Op	1 Mad p. mad Out-hit -hit by	ome ru home r 2+ H e 0 erro 1 err 2+ erro e 0 erro 1 err 2+ erro oppone oppone s are ti	un Rs ors ors ors ors ors ent	16-2 2-1 1-2 11-2 4-0 4-3 9-2 5-2 5-1 19-0 0-4 0-1			
Record when team sco Runs 0 1 W-L 0-1 0-2 2	ores: 2 3 -1 1-1	4 3-0	5 1-0	6 3-0	7 1-0	8 1-0	9 4-0	10+ 3-0		
	2 3 -0 0-1	4 1-0	5 0-1	6 0-0	7 0-1	8 0-2	9 0-0	10+ 0-0		
Record when leading a Inn. 1 2 W-L 7-1 9-1 14	5 11-1	6 11-0	sent 1	uad who repre- out West and tw						
Record when trailing a Inn. 1 2 W-L 1-0 1-1 0	5 0-3	6 0-4	 Virgi on the 	nia is wh e team, n	naking u	nost pla o 58 per	ayers (15) are fro rcent.			
	r: 3 4 -0 2-0	5 1-0	6 0-0		The next most popular spot, the only othe state with more than one player, is Georgia					

GAMES SUMMARY

STATES

Virginia	a (15)		
#3	Keely Rochard	#5	Jenna Pearson
#10	Mackenzie Osborne	#11	Cana Davis
#15	Emma Yates	#16	Meredith Slaw
#18	Mackenzie Lawter	#19	Maddie Rountree
#20	Maddy Federico	#21	Kelsey Brown
#22	Maija Louko	#26	Addy Greene
#27	Rebecca Ludowig	#31	Kayleigh Addington
#34	Ivy Rosenberry		

rom the Midwest and Northeast.

STATES

5.7.1	20		
Georg	ia (2)		
#7	Keara Napoli	#8	Kelsey Bennett
<u>Conne</u> #12	<u>cticut (1)</u> Alexa Milius	<u>Florida</u> #97	(1) Cameron Fagan
<u>lowa (*</u> #17		<u>Maryla</u> #90	
<u>Michig</u> #24	<u>ian (1)</u> Morgan Overaitis	<u>Nevada</u> #28	a (1) Grace Chavez
<u>South</u> #4	<u>Carolina (1)</u> Darby Trull	<u>Tennes</u> #33	<u>see(1)</u> Kaylee Hewitt
West V	<u>'irginia (1)</u>		

#2 Jayme Bailey



2019 RECORDS

TEAM BATTING

 Tech had its best season at the plate in school history, being in its 24th season.

• The Hokies broke seven school records in the team batting category for a single season.

- Batting average: .334
- Slugging percentage: .598
- On-base percentage: .417
- Runs scored: 395
- Home runs: 97
- RBIs: 368
- Total bases: 922

• They also broke and tied some records for most in a single game.

• Home runs in a game : Tied at No. 1 with five set twice in 2019 (at NC State on March 16 and at Pitt on March 23).

• Most stolen bases in a game: Seven versus Purdue on Feb. 10.

• Most home runs hit in a game by an individual: Two done by Kelsey Bennett (vs. Texas State on Feb. 23), Caitlyn Nolan (at Radford on Feb. 27 and vs. UAB on March 2), Mackenzie Lawter vs. Binghamton (March 19) and Lauren Duff (vs. JMU on March 10).

SEASON LEADERS

• The record book for season leaders took a big hit in 2019.

• The offensive end was where most of the damage was made, but there were some records in the circle.

• This slugging percentage stat is insane - the top five slugging percentages in school history had four in one season.

• No. 1 Kelsey Bennett (.725), No. 2 Caitlyn Nolan (.720) No. 3 Emma Strouth (.705) and No. 4 Darby Trull (.642).

• Runs scored: Tied No. 1 Emma Strouth (50) and No. 1 Al Velazquez (50).

- Home runs: No. 1 Caitlyn Nolan (19)
- RBIs: No. 1 Emma Strouth (68), No. 2 Caitlyn Nolan (55).
- Sacrifice Flies: Tied No. 1 Caitlyn Nolan (6)
 Pitching winning percentage: No. 1 Keely
- Rochard (.880). • On-base percentage: No. 2 Jayme Bailey
- (.497).

BY CLASS LEADERS

• The Hokies rewrote the record book for accomplishments broken up by their year in school.

• The freshman records:

- Home runs: Kelsey Bennett (14)
- Total bases: Kelsey Bennett (116)
- Batting average: No. 1 Jayme Bailey (.380)
 Slugging percentage: No. 1 Kelsey Bennett
- (.725)
- The sophomore records:
- Runs scored: Al Velazquez (50)
- Batting average: No. 1 Darby Trull (.406)
- Slugging percentage: No. 1 Darby Trull (.642)
- Shutouts: Keely Rochard (11)
- The senior records:
- Runs scored: Emma Strouth (50)
- Hits: Emma Strouth (74)
- Home runs: Caitlyn Nolan (19)
- RBIs: Emma Strouth (68)
- Batting average: No. 1 Emma Strouth (.404)
- Slugging percentage: No. 1 Caitlyn Nolan
- (.720)
- Sacrifice flies: Caitlyn Nolan (6)

TEAM GAME HIGHS

TEAM/INDIVIDUAL HIGHS

INDIVIDUAL GAME HIGHS

	Batting	Batting
Runs scored: Hits: RBIs: Doubles:	31 - at NC State (Mar 14, 2021) 17 - at NC State (Mar 14, 2021) 16 - at NC State (Mar 14, 2021) 17 - at NC State (Mar 14, 2021) 3 - at NC State (Mar 13, 2021) 3 - vs Radford (Mar 17, 2021) 3 - vs Pitt (Mar 20, 2021)	At bats: 4 - (38 times) Runs scored: 4 - Jayme Bailey at NC State (Mar 14, 2021) Hits: 3 - (7 times) RBIs: 7 - Kelsey Bennett at NC State (Mar 14, 2021) Doubles: 2 - Morgan Overaits vs Pitt (Mar 20, 2021) Triples: 1 - (4 times) Home runs: 3 - Kelsey Bennett at NC State (Mar 14, 2021) Total bases: 12 - Kelsey Bennett at NC State (Mar 14, 2021)
Triples: Home runs: Total bases: Walks: Strikeouts: Sac hits:	1 - (4 times) 8 - at NC State (Mar 14, 2021) 41 - at NC State (Mar 14, 2021) 6 - at Kennesaw State (Feb 13, 2021) 9 - vs Florida State (Feb 20, 2021 at Atlanta. Ga.) 1 - at NC State (Mar 13, 2021) 1 - at Louisville (Mar 26, 2021)	Walks: 3 - Meredith Slaw at Kennesaw State (Feb 13, 2021) 3 Mackenzie Lawter at Kennesaw State (Feb 13, 2021) Strikeouts: 2 - (9 times) Sac hits: 1 - Cameron Fagan at NC State (Mar 13, 2021) 1 - Mackenzie Lawter at Louisville (Mar 26, 2021) 1 - Grace Chavez at Louisville (Mar 27, 2021) Sac files: 1 - (9 times)
Sac flies: Stolen bases: Hit by pitch: Caught stealing: Runners LOB: Hit into DP:	1 - at Louisville (Mar 27, 2021) 2 - vs Virginia (Mar 24, 2021) 6 - vs Pitt (Mar 19, 2021) 1 - (9 times) 1 - (5 times) 9 - at Kennesaw State (Feb 13, 2021) 2 - at Louisville (Mar 27, 2021)	Stolen bases: 2 - (9 times) Hit by pitch: 1 - (9 times) Caught stealing: 1 - (5 times) Runners LOB: 4 - Grace Chavez at Kennesaw State (Feb 13, 2021) 4 - Grace Chavez at NC State (Mar 13, 2021) 4 - Grace Chavez at NC State (Mar 13, 2021) 4 - Cameron Fagan vs Pitt (Mar 20, 2021) Fielding
	Fielding	Putouts: 19 - Alexa Milius vs Pitt (Mar 21, 2021)
Putouts: Assists: Errors: Passed balls:	21 - (13 times) 17 - at Kennesaw State (Feb 13, 2021) 3 - at Clemson (Feb 18, 2021) 1 - vs Pitt (Mar 20, 2021)	Assists: 6 - Kelsey Bennett at Kennesaw State (Feb 13, 2021) 6 - Addy Greene vs Clemson (Feb 19, 2021) Errors: 2 Ivy Rosenberry vs Florida State (Feb 20, 2021 at Atlanta. Ga.) Passed balls: 1 - Alexa Milius vs Pitt (Mar 20, 2021) 1 - Alexa Milius vs Pitt (Mar 20, 2021)
DPs turned:	1 - vs Pitt (Mar 20, 2021) 3 - at Clemson (Feb 19, 2021)	Pitching
Innings pitched: Runs allowed: Earned runs: Walks allowed: Strikeouts: Hits allowed: Doubles allowed: Triples allowed: Homers allowed: Wild pitches:	Pitching 7.0 - (13 times) 8 - at Clemson (Feb 18, 2021) 8 - at NC State (Mar 13, 2021) 8 - at NC State (Mar 13, 2021) 9 - at NC State (Mar 13, 2021) 19 - vs Pitt (Mar 20, 2021) 19 - vs Pitt (Mar 20, 2021) 10 - vs Pitt (Mar 20, 2021) 10 - vs Pitt (Mar 20, 2021) 1 - at NC State (Mar 13, 2021) 1 - at NC State (Mar 13, 2021) 3 - at NC State (Mar 13, 2021) 1 - vs Florida State (Feb 20, 2021 at Atlanta, Ga.)	Innings pitched: 7.0 - (11 times) Runs allowed: 7 Ivy Rosenberry vs Florida State (Feb 20, 2021 at Atlanta. Ga.) Earned runs: 4 - (5 times) Walks allowed: 8 Keely Rochard at NC State (Mar 13, 2021) Strikeouts: 19 - Keely Rochard vs Pitt (Mar 20, 2021) Hits allowed: 9 Ivy Rosenberry vs Pitt (Mar 20, 2021) Doubles allowed: 2 Ivy Rosenberry at NC State (Mar 13, 2021) Triples allowed: 1 Ivy Rosenberry at NC State (Mar 13, 2021) Homers allowed: 2 Mackenzie Osborne at NC State (Mar 13, 2021) Wild pitches: 2 Mackenzie Osborne at NC State (Mar 13, 2021) Wild pitches: 1 - Keely Rochard vs Florida State (Feb 20, 2021 at Atlanta, Ga.) 1 Keely Rochard vs Florida State (Feb 21, 2021 at Atlanta, Ga.) 1 - Keely Rochard at Louisville (Mar 28, 2021) 1 - Keely Rochard at Louisville (Mar 28, 2021) 1 - Keely Rochard at Louisville (Mar 28, 2021) 1 - Keely Rochard at Louisville (Mar 28, 2021) 1 - Keely Rochard at Louisville (Mar 28, 2021) 1 - Keely Rochard at Louisville (Mar 28, 2021)
	OPPONENT TEAM/IN	DIVIDUAL HIGHS
	OPPONENT TEAM GAME HIGHS	OPPONENT TEAM GAME HIGHS
	Batting	Batting
At bats: Runs scored: Hits: Doubles: Triples: Home runs: Total bases: Walks:	32 - vs Florida State (Feb 20, 2021 at Atlanta. Ga.) 8 - at Clemson (Feb 18, 2021) 9 - at NC State (Mar 13, 2021) 10 - vs Pitt (Mar 20, 2021) 8 - at NC State (Mar 13, 2021) 2 - at NC State (Mar 13, 2021) 1 - at NC State (Mar 13, 2021) 1 - at NC State (Mar 13, 2021) 2 - at NC State (Mar 13, 2021) 2 - at NC State (Mar 13, 2021) 3 - at NC State (Mar 13, 2021) 3 - at NC State (Mar 13, 2021) 4 - at NC State (Mar 13, 2021) 5 - at NC State (Mar 13, 2021)	At bats: 32 - vs Florida State (Feb 20, 2021 at Atlanta. Ga.) Runs scored: 8 - at Clemson (Feb 18, 2021) at - at NC State (Mar 13, 2021) Hits: 10 - vs Pitt (Mar 20, 2021) RBIs: 8 - at NC State (Mar 13, 2021) Doubles: 2 - at NC State (Mar 13, 2021) Triples: 1 - at NC State (Mar 13, 2021) Home runs: 3 - at NC State (Mar 13, 2021) Total bases: 2 - at NC State (Mar 13, 2021) Walks: 8 - at NC State (Mar 13, 2021)

		-
At bats:	32 - vs Florida State (Feb 20, 2021 at Atlanta. Ga.)	At bats: 32 - vs Florida State (Feb 20, 2021 at Atlanta. Ga.)
Runs scored:	8 - at Clemson (Feb 18, 2021)	Runs scored: 8 - at Clemson (Feb 18, 2021)
	8 - at NC State (Mar 13, 2021)	8 - at NC State (Mar 13, 2021)
Hits:	10 - vs Pitt (Mar 20, 2021)	Hits: 10 - vs Pitt (Mar 20, 2021)
RBIs:	8 - at NC State (Mar 13, 2021)	RBIs: 8 - at NC State (Mar 13, 2021)
Doubles:	2 - at NC State (Mar 13, 2021)	Doubles: 2 - at NC State (Mar 13, 2021)
Triples:	1 - at NC State (Mar 13, 2021)	Triples: 1 - at NC State (Mar 13, 2021)
	 at NC State (Mar 13, 2021) 	1 - at NC State (Mar 13, 2021)
Home runs:	3 - at NC State (Mar 13, 2021)	Home runs: 3 - at NC State (Mar 13, 2021)
Total bases:	22 - at NC State (Mar 13, 2021)	Total bases: 22 - at NC State (Mar 13, 2021)
Walks:	8 - at NC State (Mar 13, 2021)	Walks: 8 - at NC State (Mar 13, 2021)
Strikeouts:	19 - vs Pitt (Mar 20, 2021)	Strikeouts: 19 - vs Pitt (Mar 20, 2021)
	19 - vs Pitt (Mar 21, 2021)	19 - vs Pitt (Mar 21, 2021)
Sac hits:	 vs Florida State (Feb 21, 2021 at Atlanta, Ga.) 	Sac hits: 1 - vs Florida State (Feb 21, 2021 at Atlanta, Ga.)
	1 - at Louisville (Mar 27, 2021)	1 - at Louisville (Mar 27, 2021) Sac flies: 1 - at NC State (Mar 13, 2021)
Sac flies:	1 - at NC State (Mar 13, 2021)	Sac flies: 1 - at NC State (Mar 13, 2021) 1 - vs Pitt (Mar 20, 2021)
	1 - vs Pitt (Mar 20, 2021)	Stolen bases: 3 - at NC State (Mar 13, 2021)
Stolen bases:	3 - at NC State (Mar 13, 2021)	3 - vs Pitt (Mar 21, 2021)
	3 - vs Pitt (Mar 21, 2021)	Hit by pitch: $2 - $ at Clemson (Feb 19, 2021)
Hit by pitch:	2 - at Clemson (Feb 19, 2021)	Caught stealing: 1 - at NC State (Mar 13, 2021)
Caught stealing:	 at NC State (Mar 13, 2021) 	1 - at Louisville (Mar 28, 2021)
	 at Louisville (Mar 28, 2021) 	Runners LOB: 9 - at NC State (Mar 13, 2021)
Runners LOB:	9 - at NC State (Mar 13, 2021)	Hit into DP: 3 - at Clemson (Feb 19, 2021)
Hit into DP:	3 - at Clemson (Feb 19, 2021)	
		Fielding
	Fielding	
		Putouts: 21 - (11 times)
Putouts:	21 - (11 times)	Assists: 13 - at Kennesaw State (Feb 13, 2021)
Assists:	13 - at Kennesaw State (Feb 13, 2021)	Errors: 5 - at Louisville (Mar 28, 2021)
Errors:	5 - at Louisville (Mar 28, 2021)	Passed balls: 1 - (4 times)
Passed balls:	1 - (4 times)	DPs turned: 2 - at Louisville (Mar 27, 2021)
DPs turned:	2 - at Louisville (Mar 27, 2021)	Phyliciae -
	Ditable -	Pitching
	Pitching	Innings pitched: 7.0 - (11 times)
Transfer and a Made and	7.0 (11 times)	Runs allowed: 17 - at NC State (Mar 14, 2021)
	7.0 - (11 times)	Earned runs: 17 - at NC State (Mar 14, 2021)
Runs allowed:	17 - at NC State (Mar 14, 2021)	Walks allowed: 6 - at Kennesaw State (Feb 13, 2021)
Earned runs:	17 - at NC State (Mar 14, 2021)	Strikeouts: 9 - vs Florida State (Feb 20, 2021 at Atlanta. Ga.)
Walks allowed:	6 - at Kennesaw State (Feb 13, 2021)	Hits allowed: 16 - at NC State (Mar 14, 2021)
Strikeouts:	9 - vs Florida State (Feb 20, 2021 at Atlanta. Ga.)	Doubles allowed: 3 - at NC State (Mar 13, 2021)
Hits allowed:	16 - at NC State (Mar 14, 2021)	3 - vs Radford (Mar 17, 2021)
Doubles allowed:	3 - at NC State (Mar 13, 2021)	3 - vs Pitt (Mar 20, 2021)
	3 - vs Radford (Mar 17, 2021)	Triples allowed: 1 - (4 times)
- · · · · ·	3 - vs Pitt (Mar 20, 2021)	Homers allowed: 8 - at NC State (Mar 14, 2021)
Triples allowed:	1 - (4 times)	Wild pitches: 2 - at Kennesaw State (Feb 13, 2021)
Homers allowed:	8 - at NC State (Mar 14, 2021)	Hit batters: 1 - (9 times)
Wild pitches:	2 - at Kennesaw State (Feb 13, 2021)	
Hit batters:	1 - (9 times)	
		· · · · · · · · · · · · · · · · · · ·
		•

	TEAM GAME-BY-GAME HITTING																						
Date	Opponent	ab	r	h	rbi	2b	3b	hr	tb	bb	ibb	sb	cs	hbp	sac	sf	gdp	k	ро	а	е	lob	avg
Feb 13	at Kennesaw State	30	6	8	6	1	0	2	15	4	0	1	1	0	0	0	0	3	21	1	0	7	.267
Feb 13	at Kennesaw State	29	6	7	6	2	1	0	11	6	0	2	0	1	0	0	1	2	21	17	2	9	.254
Feb 14	at Kennesaw State	28	4	6	3	2	0	0	8	3	0	1	0	0	0	0	0	3	21	3	1	6	.241
*Feb 18	at Clemson	28	1	7	1	1	0	0	8	1	0	0	1	0	0	0	0	6	18	5	3	7	.243
*Feb 19	at Clemson	21	9	9	9	2	0	2	17	5	0	2	0	0	0	0	0	3	15	12	0	5	.272
*Feb 19	at Clemson	29	4	8	4	2	0	1	13	1	0	2	0	1	0	0	0	2	21	8	1	6	.273
*Feb 20	vs Florida State	24	1	3	1	0	0	1	6	1	0	0	0	1	0	0	0	9	21	3	2	4	.254
*Feb 20	vs Florida State	28	9	13	9	2	0	2	21	3	0	1	0	0	0	0	0	5	15	2	0	7	.281
*Feb 21	vs Florida State	22	6	5	6	1	0	2	12	5	0	1	0	0	0	0	0	5	21	3	0	3	.276
*Mar 12	at NC State	25	4	5	4	1	0	0	6	4	0	3	0	0	0	0	0	2	21	4	0	4	.269
*Mar 13	at NC State	20	0	5	0	0	0	0	5	1	0	0	0	0	0	0	0	2	14	6	0	6	.268
*Mar 13	at NC State	30	12	12	12	3	0	1	18	4	0	4	0	0	1	1	0	1	18	9	1	6	.280
*Mar 14	at NC State	31	17	16	17	1	0	8	41	3	0	3	0	1	0	0	0	3	15	2	0	3	.301
Mar 17	RADFORD	23	11	11	11	3	1	4	28	4	0	1	0	0	0	0	0	1	15	7	2	4	.312
Mar 17	RADFORD	25	9	12	9	2	0	4	26	3	0	2	0	1	0	0	0	0	15	4	2	6	.323
*Mar 19	PITT	20	9	10	8	2	0	0	12	5	0	6	1	1	0	1	0	0	15	2	0	6	.332
*Mar 20	PITT	26	3	7	3	0	0	0	7	0	0	0	1	0	0	1	1	5	21	11	0	3	.328
*Mar 20	PITT	27	5	10	5	3	0	0	13	0	0	5	0	1	0	1	0	3	21	1	0	6	.330
*Mar 21	PITT	24	2	5	2	0	1	0	7	2	0	2	0	1	0	0	0	5	21	0	2	7	.324
Mar 24	VIRGINIA	26	7	10	6	1	1	2	19	2	0	1	0	0	0	2	1	3	21	3	0	5	.328
*Mar 26	at Louisville	26	3	4	3	0	0	0	4	3	0	3	0	1	1	0	1	6	21	1	0	7	.319
*Mar 27	at Louisville	24	2	6	2	1	0	0	7	0	0	3	0	0	1	1	1	0	21	1	0	3	.316
*Mar 27	at Louisville	26	2	5	1	2	0	0	7	1	0	0	0	0	0	1	0	1	18	10	2	5	.311
*Mar 28	at Louisville	27	8	11	5	2	0	2	19	2	0	0	1	0	0	1	0	2	15	3	1	7	.315
Totals		619	140	195	133	34	4	31	330	63	0	43	5	9	3	9	5	72	446	118	19	132	.315

TEAM GAME-BY-GAME PITCHING

Date	Opponent	ір	h	r	er	bb	SO	2b	3b	hr	wp	bk	hbp	dp	ibb	score	w-l	sv	era
Feb 13	at Kennesaw State	7.0	3	0	0	2	11	0	0	0	0	0	0	0	0	6-0	1-0	0	0.00
Feb 13	at Kennesaw State	7.0	3	0	0	0	2	1	0	0	0	0	0	0	0	6-0	2-0	0	0.00
Feb 14	at Kennesaw State	7.0	2	0	0	0	7	0	0	0	0	0	0	0	0	4-0	3-0	0	0.00
*Feb 18	at Clemson	6.0	7	8	3	3	5	1	0	1	0	0	1	0	0	1-8	3-1	0	0.78
*Feb 19	at Clemson	5.0	3	0	0	0	2	1	0	0	0	0	0	2	0	9-0	4-1	0	0.66
*Feb 19	at Clemson	7.0	3	1	1	2	4	1	0	0	0	0	2	3	0	4-1	5-1	0	0.72
*Feb 20	vs Florida State	7.0	7	7	4	1	4	1	0	0	0	0	0	0	0	1-7	5-2	0	1.22
*Feb 20	vs Florida State	5.0	3	1	1	0	7	1	0	0	1	0	0	0	0	9-1	6-2	0	1.24
*Feb 21	vs Florida State	7.0	1	0	0	5	9	0	0	0	1	0	1	0	0	6-0	7-2	0	1.09
*Mar 12	at NC State	7.0	4	2	2	4	12	0	0	1	0	0	0	0	0	4-2	8-2	0	1.18
*Mar 13	at NC State	4.2	9	8	8	1	2	2	1	3	0	0	1	0	0	0-8	8-3	0	1.91
*Mar 13	at NC State	6.0	3	2	1	8	4	0	1	0	0	0	0	0	0	12-2	9-3	0	1.85
*Mar 14	at NC State	5.0	5	4	4	2	6	1	0	2	0	0	1	0	0	17-4	10-3	0	2.08
Mar 17	RADFORD	5.0	5	1	1	0	4	1	0	0	0	0	1	1	0	11-1	11-3	0	2.04
Mar 17	RADFORD	5.0	3	1	1	2	4	0	0	1	0	0	1	2	0	9-1	12-3	0	2.01
*Mar 19	PITT	5.0	1	0	0	0	10	0	0	0	0	0	0	0	0	9-0	13-3	0	1.90
*Mar 20	PITT	7.0	10	5	5	3	4	0	0	0	0	0	0	1	0	3-5	13-4	0	2.11
*Mar 20	PITT	7.0	1	0	0	1	19	0	0	0	0	0	1	0	0	5-0	14-4	0	1.98
*Mar 21	PITT	7.0	1	0	0	2	19	0	0	0	0	0	0	0	0	2-0	15-4	0	1.86
Mar 24	VIRGINIA	7.0	1	0	0	2	9	0	0	0	0	0	0	0	0	7-0	16-4	0	1.75
*Mar 26	at Louisville	7.0	3	0	0	1	16	1	0	0	0	0	0	0	0	3-0	17-4	0	1.66
*Mar 27	at Louisville	7.0	2	0	0	0	12	0	0	0	0	0	1	0	0	2-0	18-4	0	1.58
*Mar 27	at Louisville	6.0	6	3	3	0	6	0	0	2	0	0	0	1	0	2-3	18-5	0	1.66
*Mar 28	at Louisville	5.0	1	0	0	1	6	1	0	0	1	0	1	0	0	8-0	19-5	0	1.60
Totals		148.2	87	43	34	40	184	12	2	10	3	0	11	10	0	140-43	19-5	0	1.60

ł

		TEAM (GAME	BY-GA		JATIOI	NS (BA	TTING)				
		Total	VS	VS	With	Bases	Bases	With	With	Reach as	3rd and	
Date	Opponent	h/ab	Left	Right	Runners	Empty	Loaded	2-outs	RBI-op	Leadoff	LT 2out	LOB
Feb 13	at Kennesaw State	8-30	2-11	6-19	5-16	3-14	0-0	2-10	4-11	4-7	1-1	7
Feb 13	at Kennesaw State	7-29	5-18	2-11	4-21	3-8	1-4	2-9	3-14	5-7	3-7	9
Feb 14	at Kennesaw State	6-28	1-5	5-23	3-16	3-12	0-0	4-12	2-8	3-7	0-0	6
*Feb 18	at Clemson	7-28	0-0	7-28	2-17	5-11	0-0	3-10	1-7	5-7	0-0	7
*Feb 19	at Clemson	9-21	0-0	9-21	7-15	2-6	0-2	1-5	5-10	3-4	3-5	5
*Feb 19	at Clemson	8-29	5-14	3-15	4-13	4-16	0-0	1-8	4-12	2-7	0-0	6
*Feb 20	vs Florida State	3-24	0-0	3-24	1-5	2-19	0-0	1-8	0-4	0-7	0-0	4
*Feb 20	vs Florida State	13-28	0-0	13-28	8-17	5-11	1-1	4-9	5-12	2-5	3-5	7
*Feb 21	vs Florida State	5-22	0-0	5-22	3-8	2-14	0-0	2-7	3-4	1-6	0-0	3
*Mar 12	at NC State	5-25	0-0	5-25	5-8	0-17	1-1	3-9	4-6	0-7	0-0	2
*Mar 13	at NC State	5-20	0-0	5-20	3-8	2-12	0-1	3-8	1-4	0-5	0-0	6
*Mar 13	at NC State	12-30	4-10	8-20	7-16	5-14	1-5	6-12	7-15	2-6	3-5	6
*Mar 14	at NC State	16-31	3-5	13-26	10-13	6-18	2-2	4-9	6-9	2-5	2-2	3
Mar 17	RADFORD	11-23	3-9	8-14	6-14	5-9	0-1	2-6	4-9	2-4	3-3	4
Mar 17	RADFORD	12-25	1-5	11-20	6-16	6-9	0-2	2-5	3-10	3-5	2-4	6
*Mar 19	PITT	10-20	0-0	10-20	7-15	3-5	3-5	3-5	6-13	3-4	3-4	5
*Mar 20	PITT	7-26	0-0	7-26	2-12	5-14	0-0	0-6	2-6	4-7	2-3	3
*Mar 20	PITT	10-27	0-0	10-27	6-15	4-12	0-1	3-9	4-12	2-6	1-3	6
*Mar 21	PITT	5-24	0-0	5-24	2-14	3-10	0-1	1-7	1-8	4-7	1-1	7
Mar 24	VIRGINIA	10-26	2-3	8-23	4-12	6-14	0-1	1-7	2-6	3-6	2-2	5
*Mar 26	at Louisville	4-26	0-0	4-26	2-16	2-10	0-0	2-9	1-12	4-7	2-5	7
*Mar 27	at Louisville	6-24	0-0	6-24	3-7	3-17	0-0	3-9	3-4	3-7	2-2	2
*Mar 27	at Louisville	5-26	0-0	5-26	1-12	4-14	0-0	0-8	0-6	4-7	1-2	5
*Mar 28	at Louisville	11-27	0-0	11-27	5-16	6-11	0-1	4-12	2-11	2-5	2-2	7
Totals		195-619	26-80	169-539	106-322	89-297	9-28	57-199	73-213	63-145	36-56	128
		.315	.325	.314	.329	.300	.321	.286	.343	.434	.643	

TEAM GAME-BY-GAME SITUATIONS (PITCHING)

		Score	Total	VS	VS	With	Bases	With	Reach as	Gnd	Fly	
Date	Opponent	Score	h/ab	Left	Right	Runners	Empty	2-outs	Leadoff	Out	Out	ER
Feb 13	at Kennesaw State	6-0	3-24	3-13	0-11	1-8	2-16	1-8	1-7	1	9	0.0
Feb 13	at Kennesaw State	6-0	3-26	1-14	2-12	0-7	3-19	2-9	1-7	17	2	0.0
Feb 14	at Kennesaw State	4-0	2-24	1-13	1-11	0-6	2-18	0-7	0-7	4	10	0.0
Feb 18	at Clemson	1-8	7-25	2-5	5-20	6-13	1-12	4-10	2-6	4	8	0.7
Feb 19	at Clemson	9-0	3-16	1-3	2-13	1-4	2-12	0-4	1-5	10	1	0.6
Feb 19	at Clemson	4-1	3-22	1-6	2-16	1-11	2-11	1-7	3-7	6	8	0.7
Feb 20	vs Florida State	1-7	7-32	3-12	4-20	4-15	3-17	1-8	1-7	5	12	1.2
Feb 20	vs Florida State	9-1	3-18	2-6	1-12	1-6	2-12	0-5	1-5	1	7	1.2
Feb 21	vs Florida State	6-0	1-21	0-8	1-13	0-7	1-14	0-7	2-7	3	9	1.0
Mar 12	at NC State	4-2	4-25	2-11	2-14	1-8	3-17	2-9	1-7	4	5	1.1
Mar 13	at NC State	0-8	9-22	3-11	6-11	4-9	5-13	3-7	3-5	9	2	1.9
Mar 13	at NC State	12-2	3-19	2-10	1-9	3-11	0-8	1-6	2-6	8	5	1.8
Mar 14	at NC State	17-4	5-19	3-11	2-8	1-7	4-12	2-7	1-5	2	6	2.0
Mar 17	RADFORD	11-1	5-20	4-6	1-14	2-12	3-8	3-7	3-5	9	1	2.0
Mar 17	RADFORD	9-1	3-18	1-5	2-13	1-12	2-6	1-4	3-6	4	5	2.0
Mar 19	PITT	9-0	1-16	0-3	1-13	0-2	1-14	0-5	0-5	2	3	1.9
Mar 20	PITT	3-5	10-28	3-7	7-21	5-15	5-13	4-9	2-7	10	5	2.1
Mar 20	PITT	5-0	1-23	0-5	1-18	0-6	1-17	0-7	0-7	1	2	1.9
Mar 21	PITT	2-0	1-23	0-4	1-19	0-8	1-15	0-7	2-7	0	2	1.8
Mar 24	VIRGINIA	7-0	1-22	0-5	1-17	0-7	1-15	1-8	2-7	3	9	1.7
Mar 26	at Louisville	3-0	3-24	1-10	2-14	0-7	3-17	1-8	1-7	1	4	1.6
Mar 27	at Louisville	2-0	2-23	0-10	2-13	1-3	1-20	0-7	0-7	2	7	1.5
Mar 27	at Louisville	2-3	6-23	2-12	4-11	2-10	4-13	1-5	3-6	8	3	1.6
Mar 28	at Louisville	8-0	1-16	0-7	1-9	0-5	1-11	1-6	0-5	3	5	1.6
Totals		140-43	87-529	35-197	52-332	34-199	53-330	29-167	35-150	117	130	1.6
			.164	.178	.157	.171	.161	.174	.233			
					L							

				OPF	PON	ENI	۲ G	AM	E-B	۲-G	AM	E B	BAT	TIN	G								
Date	Opponent	ab	r	h	rbi	2b	3b	hr	tb	bb	ibb	sb	cs	hbp	sac	sf	gdp	k	ро	а	е	lob	avg
Feb 13	at Kennesaw State	24	0	3	0	0	0	0	3	2	0	1	0	0	0	0	0	11	21	4	2	5	.125
Feb 13	at Kennesaw State	26	0	3	0	1	0	0	4	0	0	0	0	0	0	0	0	2	21	13	3	5	.120
Feb 14	at Kennesaw State	24	0	2	0	0	0	0	2	0	0	2	0	0	0	0	0	7	21	9	1	3	.108
*Feb 18	at Clemson	25	8	7	5	1	0	1	11	3	0	2	0	1	0	0	0	5	21	10	1	3	.152
*Feb 19	at Clemson	16	0	3	0	1	0	0	4	0	0	0	0	0	0	0	2	2	12	5	0	1	.157
*Feb 19	at Clemson	22	1	3	1	1	0	0	4	2	0	0	0	2	0	0	1	4	21	3	0	4	.153
*Feb 20	vs Florida State	32	7	7	6	1	0	0	8	1	0	0	0	0	0	0	0	4	21	9	0	5	.166
*Feb 20	vs Florida State	18	1	3	1	1	0	0	4	0	0	0	0	0	0	0	0	7	15	0	0	2	.166
*Feb 21	vs Florida State	21	0	1	0	0	0	0	1	5	0	1	0	1	1	0	0	9	18	8	0	7	.154
*Mar 12	at NC State	25	2	4	2	0	0	1	7	4	0	1	0	0	0	0	0	12	21	9	0	6	.155
*Mar 13	at NC State	22	8	9	8	2	1	3	22	1	0	0	1	1	0	0	0	2	15	5	0	2	.176
*Mar 13	at NC State	19	2	3	2	0	1	0	5	8	0	3	0	0	0	1	0	4	18	5	2	9	.175
*Mar 14	at NC State	19	4	5	4	1	0	2	12	2	0	0	0	1	0	0	0	6	15	4	0	3	.181
Mar 17	RADFORD	20	1	5	1	1	0	0	6	0	0	1	0	1	0	0	1	4	12	3	0	5	.185
Mar 17	RADFORD	18	1	3	1	0	0	1	6	2	0	0	0	1	0	0	1	4	14	3	0	5	.184
*Mar 19	PITT	16	0	1	0	0	0	0	1	0	0	0	0	0	0	0	0	10	12	5	1	1	.179
*Mar 20	PITT	28	5	10	4	0	0	0	10	3	0	2	0	0	0	1	1	4	21	10	2	6	.192
*Mar 20	PITT	23	0	1	0	0	0	0	1	1	0	1	0	1	0	0	0	19	18	8	0	4	.183
*Mar 21	PITT	23	0	1	0	0	0	0	1	2	0	3	0	0	0	0	0	19	18	6	1	4	.176
Mar 24	VIRGINIA	22	0	1	0	0	0	0	1	2	0	1	0	0	0	0	0	9	18	8	1	3	.169
*Mar 26	at Louisville	24	0	3	0	1	0	0	4	1	0	0	0	0	0	0	0	16	21	10	1	4	.167
*Mar 27	at Louisville	23	0	2	0	0	0	0	2	0	0	1	0	1	0	0	0	12	21	11	2	3	.163
*Mar 27	at Louisville	23	3	6	3	0	0	2	12	0	0	0	0	0	1	0	0	6	21	11	1	3	.168
*Mar 28	at Louisville	16	0	1	0	1	0	0	2	1	0	1	1	1	0	0	0	6	15	9	5	3	.164
Totals		529	43	87	38	12	2	10	133	40	0	20	2	11	2	2	6	184	431	168	23	96	.164

OPPONENT GAME-BY-GAME PITCHING

Date	Opponent	ір	h	r	er	bb	S0	2b	3b	hr	wp	bk	hbp	dp	ibb	score	w-l	sv	era
Feb 13	at Kennesaw State	7.0	8	6	6	4	3	1	0	2	2	0	0	0	0	0-6	0-1	0	6.00
Feb 13	at Kennesaw State	7.0	7	6	5	6	2	2	1	0	1	0	1	1	0	0-6	0-2	0	5.50
Feb 14	at Kennesaw State	7.0	6	4	3	3	3	2	0	0	0	0	0	0	0	0-4	0-3	0	4.67
*Feb 18	at Clemson	7.0	7	1	0	1	6	1	0	0	1	0	0	1	0	8-1	1-3	0	3.50
*Feb 19	at Clemson	4.0	9	9	9	5	3	2	0	2	0	0	0	0	0	0-9	1-4	0	5.03
*Feb 19	at Clemson	7.0	8	4	4	1	2	2	0	1	0	0	1	0	0	1-4	1-5	0	4.85
*Feb 20	vs Florida State	7.0	3	1	1	1	9	0	0	1	0	0	1	0	0	7-1	2-5	0	4.26
*Feb 20	vs Florida State	5.0	13	9	9	3	5	2	0	2	0	0	0	0	0	1-9	2-6	0	5.08
*Feb 21	vs Florida State	6.0	5	6	6	5	5	1	0	2	1	0	0	1	0	0-6	2-7	0	5.28
*Mar 12	at NC State	7.0	5	4	4	4	2	1	0	0	0	0	0	0	0	2-4	2-8	0	5.14
*Mar 13	at NC State	5.0	5	0	0	1	2	0	0	0	0	0	0	0	0	8-0	3-8	0	4.77
*Mar 13	at NC State	6.0	12	12	7	4	1	3	0	1	0	0	0	0	0	2-12	3-9	0	5.04
*Mar 14	at NC State	5.0	16	17	17	3	3	1	0	8	0	0	1	0	0	4-17	3-10	0	6.21
Mar 17	Radford	4.0	11	11	11	4	1	3	1	4	0	0	0	0	0	1-11	3-11	0	6.83
Mar 17	Radford	4.2	12	9	9	3	0	2	0	4	0	0	1	0	0	1-9	3-12	0	7.18
*Mar 19	Pitt	4.0	10	9	9	5	0	2	0	0	0	0	1	1	0	0-9	3-13	0	7.55
*Mar 20	Pitt	7.0	7	3	1	0	5	0	0	0	0	0	0	1	0	5-3	4-13	0	7.09
*Mar 20	Pitt	6.0	10	5	5	0	3	3	0	0	0	0	1	0	0	0-5	4-14	0	7.02
*Mar 21	Pitt	6.0	5	2	2	2	5	0	1	0	0	0	1	0	0	0-2	4-15	0	6.77
Mar 24	Virginia	6.0	10	7	6	2	3	1	1	2	1	0	0	1	0	0-7	4-16	0	6.78
*Mar 26	at Louisville	7.0	4	3	3	3	6	0	0	0	0	0	1	1	0	0-3	4-17	0	6.57
*Mar 27	at Louisville	7.0	6	2	0	0	0	1	0	0	0	0	0	2	0	0-2	4-18	0	6.22
*Mar 27	at Louisville	7.0	5	2	1	1	1	2	0	0	1	0	0	0	0	3-2	5-18	0	5.96
*Mar 28	at Louisville	5.0	11	8	5	2	2	2	0	2	1	0	0	0	0	0-8	5-19	0	5.99
Totals		143.2	195	140	123	63	72	34	4	31	8	0	9	9	0	43-140	5-19	0	5.99

GAME-BY-GAME LEADERS													
Opponent	Date	Hits	Runs	BB	RBI	HR	SB	Ks	IP				
Kennesaw State [1]	2/13/21	2 - Ritter	1 - (6 players)	3 - Slaw	2 - (2 players)	1 - (2 players)	1 - Fagan	11 - Rochard	7.0 - Rochard				
Kennesaw State [2]	2/13/21	3 - Bailey	2 - Fagan	3 - Lawter	4 - Bailey	None	2 - Ritter	2 - Rosenberry	7.0 - Rosenberry				
Kennesaw State	2/14/21	2 - Fagan	1 - (4 players)	1 - (3 players)	1 - (3 players)	None	1 - Fagan	7 - Rochard	7.0 - Rochard				
Clemson	2/18/21	1 - (7 players)	1 - Ludowig	1 - Milius	1 - Trull	None	None	4 - Rochard	4.0 - Rochard				
Clemson [1]	2/19/21	2 - (2 players)	2 - Bailey	1 - (5 players)	4 - Slaw	1 - (2 players)	1 - (2 players)	2 - Rosenberry	5.0 - Rosenberry				
Clemson [2]	2/19/21	3 - Brown	2 - Brown	1 - Bennett	2 - Fagan	1 - Chavez	2 - Brown	4 - Rochard	7.0 - Rochard				
Florida State [1]	2/20/21	2 - Trull	1 - Chavez	1 - Bennett	1 - Chavez	1 - Chavez	None	3 - Rosenberry	4.0 - Osborne				
Florida State [2]	2/20/21	2 - (2 players)	2 - Bailey	1 - (3 players)	3 - Chavez	1 - (2 players)	1 - Brown	7 - Rochard	5.0 - Rochard				
Florida State	2/21/21	2 - Fagan	2 - Brown	2 - (2 players)	3 - Fagan	1 - (2 players)	1 - Brown	9 - Rochard	7.0 - Rochard				
NC State	3/12/21	1 - (5 players)	1 - (4 players)	1 - (4 players)	2 - Bailey	None	1 - (3 players)	12 - Rochard	7.0 - Rochard				
NC State [1]	3/13/21	2 - Fagan	None	1 - Bennett	None	None	None	2 - Rosenberry	4.0 - Rosenberry				
NC State [2]	3/13/21	2 - (4 players)	2 - (3 players)	2 - Milius	2 - (5 players)	1 - Bennett	2 - Trull	4 - Rochard	6.0 - Rochard				
NC State	3/14/21	3 - (2 players)	4 - Bailey	2 - Ritter	7 - Bennett	3 - Bennett	1 - (3 players)	6 - Rochard	5.0 - Rochard				
Radford [1]	3/17/21	2 - (2 players)	2 - (2 players)	1 - (4 players)	2 - (4 players)	1 - (4 players)	1 - Trull	4 - Rosenberry	5.0 - Rosenberry				
Radford [2]	3/17/21	3 - Bennett	2 - Bailey	1 - (3 players)	3 - (2 players)	1 - (4 players)	1 - (2 players)	4 - Osborne	5.0 - Osborne				
Pitt	3/19/21	2 - (2 players)	2 - (2 players)	1 - (5 players)	2 - (2 players)	None	2 - (2 players)	8 - Rochard	4.0 - Rochard				
Pitt [1]	3/20/21	2 - (2 players)	1 - (3 players)	None	1 - (3 players)	None	None	3 - Rosenberry	4.0 - Rosenberry				
Pitt [2]	3/20/21	2 - (3 players)	1 - (5 players)	None	2 - Brown	None	2 - (2 players)	19 - Rochard	7.0 - Rochard				
Pitt	3/21/21	2 - Fagan	1 - (2 players)	1 - (2 players)	2 - Fagan	None	1 - (2 players)	19 - Rochard	7.0 - Rochard				
Virginia	3/24/21	3 - Brown	2 - Ritter	1 - (2 players)	2 - (2 players)	1 - (2 players)	1 - Ritter	9 - Rochard	7.0 - Rochard				

				GAME	-BY-GAM	E STARTE	ERS				
Opponent	Date	Р	С	1B	2B	3B	SS	LF	CF	RF	DP
Kennesaw State [1]	2/13/21	Rochard	Lawter	Slaw	Greene	Bennett	Fagan	Ritter	Trull	Bailey	Davis
Kennesaw State [2]	2/13/21	Rosenberry	Lawter	Slaw	Greene	Bennett	Fagan	Ritter	Brown	Bailey	Chavez
Kennesaw State	2/14/21	Rochard	Lawter	Slaw	Greene	Bennett	Fagan	Ritter	Brown	Bailey	Davis
Clemson	2/18/21	Rochard	Lawter	Slaw	Greene	Bennett	Fagan	Ritter	Trull	Bailey	Chavez
Clemson [1]	2/19/21	Rosenberry	Lawter	Slaw	Greene	Bennett	Fagan	Brown	Trull	Bailey	Overaitis
Clemson [2]	2/19/21	Rochard	Lawter	Slaw	Greene	Bennett	Fagan	Brown	Trull	Bailey	Chavez
Florida State [1]	2/20/21	Rosenberry	Lawter	Slaw	Greene	Bennett	Fagan	Brown	Trull	Bailey	Chavez
Florida State [2]	2/20/21	Rochard	Lawter	Bailey	Greene	Bennett	Fagan	Brown	Trull	Ritter	Chavez
Florida State	2/21/21	Rochard	Lawter	Bailey	Greene	Bennett	Fagan	Brown	Trull	Ritter	Chavez
NC State	3/12/21	Rochard	Lawter	Bailey	Greene	Bennett	Fagan	Brown	Trull	Ritter	Chavez
NC State [1]	3/13/21	Rosenberry	Lawter	Bailey	Greene	Bennett	Fagan	Brown	Trull	Ritter	Chavez
NC State [2]	3/13/21	Rochard	Lawter	Bailey	Overaitis	Bennett	Fagan	Brown	Trull	Davis	Milius
NC State	3/14/21	Rochard	Milius	Bailey	Overaitis	Bennett	Fagan	Brown	Trull	Davis	Chavez
Radford [1]	3/17/21	Rosenberry	Milius	Bailey	Overaitis	Bennett	Greene	Brown	Trull	Davis	Chavez
Radford [2]	3/17/21	Osborne	Milius	Bailey	Overaitis	Bennett	Greene	Brown	Trull	Ritter	Rountree
Pitt	3/19/21	Rochard	Milius	Bailey	Overaitis	Bennett	Fagan	Brown	Trull	Davis	Chavez
Pitt [1]	3/20/21	Rosenberry	Milius	Bailey	Greene	Bennett	Fagan	Brown	Trull	Overaitis	Davis
Pitt [2]	3/20/21	Rochard	Milius	Bailey	Overaitis	Bennett	Fagan	Brown	Trull	Ritter	Chavez
Pitt	3/21/21	Rochard	Milius	Bailey	Overaitis	Bennett	Fagan	Brown	Trull	Ritter	Chavez
Virginia	3/24/21	Rochard	Lawter	Bailey	Overaitis	Milius	Bennett	Brown	Trull	Ritter	Chavez

18

Week 8: Virginia

RECORD vs. OPPONENTS	
Akron	1-0
Army	1-0
Auburn	0-3
Austin Peay	0-1
Belmont	3-0
Bethune-Cookman	1-0
Binghamton Boston College	2-0 3-0
Bradley	1-0
Bucknell	2-0
Campbell	1-0
Central Michigan	1-0
Charleston Southern	2-0
Charlotte	2-0
Clemson	2-1
Coastal Carolina	1-0
College of Charleston	2-0
Dartmouth	3-0
DePaul	0-2
Detroit Mercy	3-0
Duke	3-0
East Carolina East Tennessee State	1-0 2-0
Eastern Illinois	2-0 1-1
Florida A&M	1-0
Florida Gulf Coast	4-3
Florida State	2-1
Fort Wayne	2-0
George Mason	1-0
George Washington	1-0
Georgia	1-2
Georgia State	7-1
Georgia Tech	3-3
Hofstra	0-1
Illinois	3-1
lowa	1-1
IUPUI	1-0
Jacksonville Jacksonville State	6-2
Jacksonville State	1-2 1-1
JMU Kennesaw State	3-0
Kentucky	0-2
Lamar	0-1
Liberty	1-2
Lipscomb	6-0
LIU Brooklyn	1-0
Longwood	2-0
Louisville	5-2
Marist	2-0
Michigan State	2-0
Minnesota	1-0
Missouri	0-1
Morehead State	2-1
NC State	7-3
North Carolina	1-2 1-0
North Carolina A&T North Florida	0-1
Northwestern	1-0
Oklahoma State	0-1
Omaha-Nebraska	1-0
Niagara	1-0
North Florida	5-2
Northern Iowa	0-1
Pitt	6-1
Purdue	4-0
Quinnipiac	0-1
Radford	6-1
Rutgers	0-2
Samford	1-0
South Carolina	1-0
South Carolina State Southeast Missouri State	1-0
Southeast Missouri State St. Louis	1-0 1-0
Stetson	1-0 5-1
Stony Brook	1-0
Tennessee Tech	1-0
Texas State	1-1
UAB	5-0
UConn	2-0
UNC Greensboro	0-1
USC Upstate	5-3
USF	0-1
Virginia	7-0
Weber State	1-0
Wichita State	1-0
WKU	1-0



Pete D'AMOUR (Duh-more)

- Third season at Virginia Tech
- 2019 ACC Coach of the Year
 5th as a head coach in Division I
- Led Kennesaw State to its first
- NCAA Regional apperance Went to five super regionals and
- three Women's CWS at Missouri

The D'Amour File

PERSONAL

BORN: Jan. 7, 1980 HOMETOWN: Monrovia, Maryland FAMILY: Wife, Anna COACHING RECORD AT VIRGINIA TECH: 87-20 (3rd year) CAREER HEAD COACHING RECORD: 166-57 (.744)

EDUCATION

Missouri - Bachelor's Degree in General Studies Missouri - Master's Degree in Sports Psychology JOINED TECH STAFF: May 31, 2018 YEARS OF COLLEGIATE HEAD COACHING: 5 YEARS OF COLLEGIATE COACHING: 14

COACHING HISTORY

2019- Virginia Tech (Head Coach)
2017-18 Kennesaw State (Head Coach)
2015-16 Missouri (Associate Head Coach)
2009-14 Missouri (Assistant Coach)
2007-08 Missouri (Volunteer Assistant Coach)

PLAYING HISTORY

Played SS and P in men's fastpitch for seven seasons MVP of the 2007 NSA World Series Played baseball at Texas A&M-Corpus Christi & Frostburg State

POSTSEASON EXPERIENCE

- VT 2019 (Regional Lexington, Ky.)
- KSU 2018 (Regional Tallahassee, Fla.) 2017 (NISC Semifinals - Lynchburg, Tenn.)

Missouri 2016 (Supers - Ann Arbor, Mich.) 2015 (Supers - Los Angleles, Calif.) 2014 (Regional - Columbia, Mo.) 2013 (Supers - Columbia, Mo.) 2012 (Supers - Columbia, Mo.) 2011 (WCWS - Oklahoma City, Okla.) 2010 (WCWS - Oklahoma City, Okla.) 2009 (WCWS - Oklahoma City, Okla.) In his second season leading the Hokies, Coach Pete D'Amour led the team to a 21-4 record and was in first place in the ACC when the season ended. He helped guide the team to an impressive 3-2 record at the St. Pete/ Clearwater Elite Invitational against five top-25 opponents, including wins over #14 Minnesota and #17 South Carolina. D'Amour guided the progression of pitcher Keely Rochard, who was one of the nation's top pitchers in 2020, and also helped the Hokies' offense to the highest scoring in the ACC.

Guiding Virginia Tech to one of the biggest turnarounds in NCAA softball history, Pete D'Amour led the Hokies in his first year to a 24-game win improvement in 2019 after posting a 47-11 record, including a 20-4 mark in ACC play.

The 47 wins were the fourth most in school history while the 20 ACC wins were the most in program history. On Tech's way to 20 league wins, it earned an ACC regular-season title and a Coastal Division crown after being picked 10th in the ACC preseason poll. By doing so, it also earned the Hokies their first trip to the NCAA Tournament since 2015, winning two games at the Lexington Regional to pick up their first NCAA win since 2014.

No stranger to success, D'Amour, out of the new 11 Power Five head coaches in 2019, picked up the most wins of the group. The 2019 ACC Coach of the Year earned the nod to mark just Tech's second time winning it, while a school-record five Hokies made an All-ACC first team. Under D'Amour's direction, pitcher Carrie Eberle was named ACC Pitcher of the Year and third baseman Kelsey Bennett was tabbed Freshman of the Year.

He also tutored two Softball America All-Americans in outfielders Emma Strouth and Darby Trull, who both hit over .400 and tallied 60-plus putouts, as well as a school-record seven NFCA All-Region (Mid-Atlantic) selections and a school-record eight VaSID all-staters. D'Amour also was tabbed VaSID Coach of the Year.

Under his watch, Tech became ranked during the season, something that hadn't been done since 2015, and got up to as high as No. 19 in the ESPN.com/USA Softball poll and No. 22 in the USA Today/NFCA poll. The Hokies were ranked for 11 consecutive weeks in the ESPN.com/USA Softball poll, breaking the program record set in 2007 of 10 weeks, and picked up two ranked wins on the year, beating then-No. 8/8 Georgia and then-No. 20/17 JMU.

Tech took big strides at the plate in '19, resetting over 20 individual and team school records, including batting average (.334) and home runs (97), just to name a few. The Hokies led the ACC in batting average and home runs per game (1.67), while also getting it done in the circle with shutouts (22). D'Amour had the Hokies ready to play against in-state rival Virginia in the Commonwealth Clash presented by Virginia529, sweeping the Cavaliers 3-0 and not allowing a runner to touch third base or home plate in the series, a first in program history, for three shutout wins.

D'Amour joined the Hokies after two seasons as the head coach at Kennesaw State, where he led the Owls to a 79-37 record and two postseason appearances. Before taking over the Kennesaw State program in 2017, he earned a reputation as one of the nation's premier recruiters during his 10-year tenure as assistant coach at the University of Missouri, a perennial NCAA tournament participant.

D'Amour coached Kennesaw State to the 2018 Atlantic Sun Conference regular season and tournament championships en route to the program's first NCAA Regional appearance since transitioning to the Division I level in 2006, as the Owls finished the year with a 39-17 record. In his inaugural year as head coach at Kennesaw State in 2017, he guided the Owls to a 40-20 overall record and a berth in the National Invitational Softball Championship.

Kennesaw State went 39-17 and 14-3 in the ASUN in 2018 and earned a No. 3 seed in the Tallahassee Regional. D'Amour was named ASUN Coach of the Year and seven Owls earned ASUN all-conference accolades, including ASUN Pitcher of the Year Alley Cutting and ASUN Freshman of the Year Patricia Awald. Awald was one of 25 finalists up for NFCA National Freshman of the Year.



JAYME BAILEY (JAY-me)

Sophomore | 5-5 U | R/R

Hurricane HS Scott Depot, W.Va.

Major: Public Health

2x Preseason All-ACC

2020 VaSID First-Team All-State 2019 VaSID Second-Team All-State JWOS All-Freshman Team Second-Team NFCA All-Region (Mid-Atlantic) Schutt Sports/NFCA National Freshman of the Year Top 25 First-Team All-ACC **ACC All-Freshmen Team**

2018-19 ACC Academic Honor Roll

AT THE PLATE

- Has started all 24 games, 17 at first base, seven in the outfield.
- Hit a solo home run and a double at Louisville (3/28).
- Earned a walk and had five putouts against Virginia (3/24).
- Recorded a hit in every game of the Pitt series.
- · Had five RBIs on four hits, including a two-run homer and a triple, in the Radford doubleheader (3/17).

• Went 6 for 12 with six RBIs and six runs scored in the NC State series, including a four run game in the series finale when she also hit her second home run of the year contributing to the Hokies' school record eight home runs. Hit her first home run of the season with a three-run blast at Clemson [1]

(2/19). · Went 3 for 4 with four runs batted in the second leg of the doubleheader at Kennesaw State (2/13).

Started all 25 games in 2020.


- Had her first career mulit-homer game at Virginia (3/6/20).
- Set a career high with four RBIs against Bradley (2/22/20).

· Played in 55 games in 2019 and started at first base in 49 of those games and four games at second base.

• Finished with the second-best on-base percentage (.497) and fourth-best batting average (.380) in school history, while her batting average was the highest ever by a freshman.

SEASON HIGHS

Hits	3, 2x, last at NC State (3/14/21)
Runs	4 at NC State (3/14/21)
RBIs	4 at Kennesaw State [2] (2/13/21)
HRs	1, 4x, last at Louisville (3/28/21)
Walks	1, 6x, last vs. Virginia (3/24/21)
Stolen Bases	1 vs. Radford [2] (3/17/21)
Hitting Streak	8 games (3/13/21 - 3/21/21)
CAREER HIGHS	-
Hits	3, 4x, last at NC State (3/14/21)
Runs	4 at NC State (3/14/21)
RBIs	4, 2x, last at Kennesaw State [2] (2/23/21)
HRs	2 at Virginia (3/6/20)
Walks	2, 4x, last vs. Virginia [1] (4/12/19)
Stolen Bases	1, 4x, last vs. Radford [2] (3/17/21)
Hitting Streak	11 games (3/10/19 - 3/27/19)
GAME-BY-GAME STATS	_
Date Opponent Pos AB R Feb 13 at Kennesaw State-1 *of 4 0 Feb 13 at Kennesaw State-2 *of 4 0	H RBI 2B 3B HR BB SB CS HBP SAC SF GDP K PO A E Aveg 1 0 0 0 0 0 0 0 1 0 0 0 250 3 4 1 1 0





KEELY ROCHARD (KEY-lee row-SHARD)

Junior | 5-8 P | R/R

Warhill HS Williamsburg, Va.

Major: Sociology 7x ACC Pitcher of the Week (once this season, 3/24/21)

5x NFCA DI National Pitcher of the Week (twice this season; 2/23/21, 3/22/21) 2x Preseason All-ACC 2021 USA Softball Collegiate Player of the Year Watchlist 2021 JWOS Preseason First-Team All-American 2021 D1Softball Preseason Second-Team All-American 2020 VaSID Pitcher of the Year Fastpitch News All-America Honorable Mention First-Team NFCA All-Region (Mid-Atlantic) First-Team All-ACC 2x Fastpitch News DI Pitcher of the Week USA Softball Collegiate Player of the Week (4/16/19) IN THE CIRCLE

- Has started 16 games in the circle and appeared in 17 contests.
- Threw three shutouts at Louisville (3/26-28) and racked up 37 strikeouts, surrendering only eight hits and two runs in 20.0 innings.
- Tossed a one-hit, complete-game shutout against Virginia (3/24) with 9 Ks. Struck out a career-high 19 batters in consecutive starts vs. Pitt and totaled 46 Ks in 18.0 innings while allowing just three hits and no runs in her three starts vs. the Panthers.
- Won all three games in the NC State series, throwing three complete games and striking out a then-season-high 12 batters in the first game.
- Was named NFCA Pitcher of the Week for the fourth time in her career after beating Florida State twice and Clemson once in the same weekend (2/23).
- Threw a one-hit complete game shutout in the rubber match vs. No. 13/14 Florida State (2/21) while striking out nine batters to win the series.

• Started 16 games in the circle and led the country in strikeouts (183), wins (15) and shutouts (7) in 2020.

- Finished her fifth-career no-hitter and second of 2020 at Virginia (3/8/20).
- Posted a career-high 15 Ks and allowed just one walk and two earned runs versus Iowa (2/9/20) in her most recent outing.

 Set the school record for winning percentage in 2019 with a .880 clip, going 22-3, while her 11 shutouts were tied for the most by a sophomore.

• Perfect game against No. 20/17 JMU (4/10/19), becoming the first Hokie to do it versus a ranked opponent.

 Threw two no-hitters in consecutive days on Feb. 16-17, becoming only the third player in school history to do it.

SEASON HIGHS

Innings (High) Strikeouts (High) Hits (Low) (Min. 5 IP) Runs (Low) (Min. 5 IP) Earned Runs (Low) (Min. 5 IP) Walks (Low) (Min. 5 IP) Number of Pitches (High)

CAREER HIGHS Innings

Strikeouts Hits (Low) (Min. 5 IP) Runs (Low) (Min. 5 IP) Earned Runs (Low) (Min. 5 IP) Walks (Low) (Min. 5 IP) Number of Pitches (High)

7.0, 9x, last at Louisville [1] (3/27/21) 19, 2x, last vs. Pitt (3/21/21) 1, 4x, last at Louisville (3/28/21) 0, 9x, last at Louisville (3/28/21) 0, 9x, last at Louisville (3/28/21) 0, 3x, last at Louisville [1] (3/27/21) 141 at NC State (3/12/21)

7.1 vs. Iowa (2/9/20) 19, 2x, last vs. Pitt (3/21/21) 0, 5x, last at Virginia (3/8/20) 0, 28x, last at Louisville (3/28/21) 0, 30x, last at Louisville (3/28/21) 0, 16x, last at Louisville [1] (3/27/21) 150 vs. No. 18/17 South Carolina (2/14/20)

Date	Opponent	GŞ	IP	H.	R	ER	BB	SO	2B	3B	HR	WP	BĶ	HBP	IBB	Score	W-L	Sv	ERA	NP
Feb		•	7.0	3	0	0	2	11	0	0	0	0	0	0	0	6-0	1-0	0	0.00	112
Feb	14 at Kennesaw State	•	7.0	2	0	0	0	7	0	0	0	0	0	0	0	4-0	2-0	0	0.00	86
Feb		•	4.0	6	6	1	0	4	0	0	1	0	0	- 1	0	1-8	2-1	0	0.39	58
Feb	19 at Clemson		7.0	3	1	1	2	4	1	0	0	0	0	2	0	4-1	3-1	0	0.56	95
Feb			5.0	3	1	1	0	7	1	0	0	1	0	0	0	9-1	4-1	0	0.70	74
Feb	21 vs Florida State		7.0	1	0	0	5	9	0	0	0	1	0	1	0	6-0	5-1	0	0.57	120
Mar			7.0	4	2	2	- 4	12	0	0	1	0	0	0	0	4-2	6-1	0	0.80	141
Mar	13 at NC State-2		6.0	3	2	1	8	4	0	1	0	0	0	0	0	12-2	7-1	0	0.84	131
Mar		•	5.0	5	4	4	2	6	1	0	2	0	0	- 1	0	17-4	8-1	0	1.27	95
Mar	19 PITT		4.0	1	0	0	0	8	0	0	0	0	0	0	0	9-0	9-1	0	1.19	61
Mar		•	7.0	1	0	0	1	19	0	0	0	0	0	- 1	0	5-0	10-1	0	1.06	110
Mar			7.0	1	0	0	2	19	0	0	0	0	0	0	0	2-0	11-1	0	0.96	103
Mar		•	7.0	1	0	0	2	9	0	0	0	0	0	0	0	7-0	12-1	0	0.88	113
Mar	26 at Louisville		7.0	3	0	0	1	16	1	0	0	0	0	0	0	3-0	13-1	0	0.80	122
Mar		•	7.0	2	0	0	0	12	0	0	0	0	0	- 1	0	2-0	14-1	0	0.74	101
Mar	27 at Louisville-2		1.0	2	2	2	0	3	0	0	1	0	0	0	0	2-3	14-2	0	0.88	19
Mar		•	5.0	1	0	0	1	6	1	0	0	1	0	1	0	8-0	15-2	0	0.84	71
Tota	s	16	100.0	42	18	12	30	156	5	1	5	3	0	8	0	101-21	15-2	0	0.84	-



DARBY TRULL

Junior | 5-3 OF | L/L

Nation Ford HS Fort Mill, S.C.

Major: Consumer Studies

2020 Preseason All-ACC 2019 VaSID First-Team All-State Softball America Honorable Mention All-America First-Team NFCA All-Region (Mid-Atlantic) College Sports Madness ACC Player of the Week (2/18/19) 2018-19 ACC Academic Honor Roll

AT THE PLATE

• Has appeared in 23 games, starting 22 in the outfield. • Hit a double at Louisville (3/28) and threw out a runner at the plate from center (3/27).

• Made three catches in the outfield against Virginia (3/24).

• Knocked in a run in three of the four games vs. Pitt.

· Had two RBIs off three hits, including two doubles, in the Radford doubleheader (3/17).

• Stole a career-high two bases in Game 2 of NC State doubleheader (3/13). • Had her first multi-hit games of the season in Game 1 vs. No. 13/14 Florida State (2/20) and was the only Hokie with multiple hits in that game.

• Started the first game of the 2021 season at center field (2/13) and scored a run as a pinch runner in the third game of the Kennesaw State series (2/14). • Had her third career four-hit game, including her third double of the year, an RBI and scored two runs versus Army (2/21/20).

- Went 3 for 4 with two RBIs and two runs scored vs. No. 19/18 Missouri (2/15).
- Had two RBIs and a double vs. #18/17 South Carolina (2/14/20).
- Went 2 for 4 with a run scored and stolen base at Coastal Carolina (2/7/20).
- Hit a double versus lowa (2/7/20) in the season opener.

Played in 55 games, drawing 54 starts in center field.

• Posted the second-best batting average (.406) in school history and the highest ever by a sophomore, while her slugging percentage (.642) ranks fourth all-time at Tech.

• Racked up five hits, including three doubles, at the Lexington Regional (5/17-
19), and made four putouts vs. Illinois (5/18).

SEASON HIGHS

SEASON HIGHS					
Hits				2	2, 5x, last vs. Pitt [1] (3/20/21)
Runs					1, 8x, last vs. Pitt (3/19/21)
RBIs					2 at NC State [2] (3/13/21)
HRs					
Walks					1, 4x, last vs. Pitt (3/19/21)
Stolen Bases					2 at NC State [2] (3/13/21)
Hitting Streak					8 games (3/13/21 - 3/20/21)
CAREER HIGHS					- 9
Hits					4, 3x, last vs. Army (2/21/20)
Runs					3 vs. UAB (3/2/19)
RBIs				3, 5	5x, last at Charlotte (4/17/19)
HRs			1,7	x, last	t vs. North Carolina (4/21/19)
Walks					3 vs. Lamar (2/8/18)
Stolen Bases					2 at NC State [2] (3/13/21)
Hitting Streak					9 games (2/9/19 - 2/23/19)
GAME-BY-GAME	STATS				-
Date Opponent Feb 13 at Kennesaw State-1	Pos AB *of 4	0 0	RBI 2B 31	0 0 0	
Feb 14 at Kennesaw State Feb 18 at Clemson Feb 19 at Clemson-1	pr 0 *of 2 *of 2	1 0 0 1 1 0	0 0 0	0 0 0 0 0 0 0 0 1	0 0 0 0 0 0 0 0 0 0 0 0 0 0 0 0 0 0 0
Feb 19 at Clemson Feb 20 vs Florida State-1	*of 3 *of 3	0 1 0 2	0 1 0		0 0 0 0 0 0 0 0 0 0 .182
Feb 20 vs Florida State-1 Feb 20 vs Florida State-2 Feb 21 vs Florida State	*of 2	1 1	0 0 0		1 0 0 0 0 0 0 0 0 0 .312
Mar 12 at NC State	*of 3	0 0	0 0 0	0 0 0	0 0 0 0 0 0 0 1 0 0 273
Mar 13 at NC State-2	*of 2 *of 3 *of 3	0 1 1 2 1 2	2 0 0	0 0 0 0 0 0) 2 0 0 0 0 0 3 1 0 .333
Mar 14 at NC State Mar 17 RADFORD-1	*of 3 *of 2	1 2	0 1 0	0000	0 0 0 0 0 0 0 0 0 0 0 .367 1 1 0 0 0 0 0 0 0 0 0 .375
Mar 17 RADFORD-2 Mar 19 PITT	of 2 of 3 of 2	1 2	1 1 (ŎŎŎ 001	0 0 0 0 0 0 0 2 0 1 .400
Mar 20 PITT-1	*of 3	0 2	1 0		$\begin{array}{cccccccccccccccccccccccccccccccccccc$
Mar 20 PITT-2 Mar 21 PITT		0 0	1 0 0	0 0 0	
Mar 24 VIRGINIA Mar 26 at Louisville	*of 3 *of 3 *of 4	ŏ ŏ	0 0 0		0 0 0 0 0 0 0 1 0 0 391 0 0 0 0 0 0 0 0 3 0 0 367 0 0 0 0 0 0 0 0 0 1 0 0 340
Mar 27 at Louisville-1	*of 3	0 1			$ \begin{array}{cccccccccccccccccccccccccccccccccccc$
Mar 27 at Louisville-2 Mar 28 at Louisville	of 2 of 3	0 0	0 0 0		0 0 0 0 0 0 0 1 0 0 .328
Totals	22gs 61	8 20	10 5 0	U Ú 5	5 3 0 0 0 0 0 2 18 4 2 .328



JENNA PEARSON

Freshman | 5-8 U | R/R

North Stafford HS

North Stafford, Va.

Major: Science Undeclared

AT THE PLATE

- Has not appeared this season.
- Four-year letterwinner at North Stafford High School.
- Played travel ball for Virginia Glory and was coached by Suzy Willemssen and Kevin Bednoski.
- · Earned all-area and all-conference honors.
- Led her high school team in batting average and hits her junior year.
- Led Virginia Glory to a ninth-place finish at the 2019 TCS/USA Nationals.

SEASON/CAREER HIGHS

Hits Runs RBIs HRs Walks Stolen Bases Hitting Streak



KEARA NAPOLI (KEER-UH)

Junior | 5-6 P | R/R Cambridge HS / Georgia

Masters: Marketing

Alpharetta, Ga.

2018-19 ACC Academic Honor Roll 2017-18 SEC Academic Honor Roll

IN THE CIRCLE

• Has not appeared in 2021.

• Pitched in four games in 2019.

Came in the final inning versus Binghamton (3/19), allowing two hits and earning her first strikeout of the season to preserve the shutout win.

• Pitched in one inning against UAB (3/2).

Came in the final inning at Radford (2/27), getting three outs and allowing only one hit to preserve the shutout.

• Debut as a Hokie came in the seventh inning vs. Purdue (2/9).

• Pitched in 8.1 innings in Athens, fanning three batters and only allowing two earned runs.

 Led Cambridge High School to a 102-19 record with a career 1.04 ERA and 908 strikeouts.

Guided the Bears to a GHSA state championship in 2016. Georgia's Gatorade Player of the Year.

- Won the Atlanta Journal Constitution (AJC) Player of the Year.
- Played on the 2016 USA Elite Select All-America Team.
- Played travel ball with the Ohana Tigers and Atlanta Vipers.
- Father, Joseph, was a body builder.

 Mother, Kerrie, competes in CrossFit Games and is currently ranked No. 43 in the world.

SEASON HIGHS

Innings (High) Strikeouts (High) Hits (Low) (Min. 1 IP) Runs (Low) (Min. 1 IP) Earned Runs (Low) (Min. 1 IP) Walks (Low) (Min. 1 IP) Number of Pitches (High):

CAREER HIGHS

Innings (High) 2.0 at Kentucky (4/21/18) Strikeouts (High) 2 vs. Alabama (4/29/18) Hits (Low) (Min. 1 IP) 0 at USC Upstate (4/18/18) 0, 6x, last vs. Binghamton [1] (3/19/19) Runs (Low) (Min. 1 IP) Earned Runs (Low) (Min. 1 IP) 0, 6x, last vs. BING [1] (3/19/19) Walks (Low) (Min. 1 IP) 0, 6x, last vs. Binghamton [1] (3/19/19) Number of Pitches (High): 27 at Northwestern (5/19/18)

GAME-BY-GAME STATS



KELSEY BENNETT

Sophomore | 5-5 IF | R/R

Buford HS Jefferson, Ga.

Major: Public Relations

2x Preseason All-ACC 2021 Softball America Top 100 Players 2019 VaSID Rookie of the Year 2x VaSID First-Team All-State JWOS All-Freshman Team Schutt Sports/NFCA National Freshman of the Year Top 10 ACC Freshman of the Year First-Team All-ACC ACC All-Freshman Team 2x ACC Co-Player of the Week (3/5/19) & (4/2/19)

AT THE PLATE

- Has started all 24 games, with 22 at third base and two at shortstop.
- Hit a double at Louisville (3/27) in the second game of a doubleheader.
- · Made her first start at shortstop this season, with doing so against Virginia (3/24) and hit a triple down the right-field line.
- · Hit two home runs in the Radford doubleheader and tied her career-high with three hits in Game 2 (3/17).

Set a school record with three home runs in Game 4 at NC State (3/14) and was just one RBI short (7) of tying the school record of eight RBIs.

- Contributed to the Hokies school record eight home runs in the NC State series finale (3/14).
- Hit a two-run homer in the Game 2 win vs. No. 13/14 Florida State (2/20/21). Started all 25 games in 2020.
- Had a career game at George Mason (3/11/20) with two home runs, three
- runs scored and a stolen base.
- Had a career game versus North Carolina A&T (2/22), knocking in five runs on a home run and triple and scored two runs.
- Started all 58 games at third base and was one of only three Power Five third basemen to start every game at third.
- Broke the school record for slugging percentage (.725) and was the second Hokie to be named ACC Freshman of the Year.
- Also set the freshman program record for home runs (14), slugging percentage (.725) and total bases (116).

SEASON HIGHS

VIRGINIA at Louisvil

*SS *SS

Mar 24 Mar 26 Mar 27 Mar 27 Mar 28

Hits 3, 2x, last vs. Radford [2] (3/17/21) 3 at NC State (3/14/21) Runs RBIs 7 at NC State (3/14/21) HRs 3 at NC State (3/14/21) Walks 2 vs. No. 13/14 Florida State (2/21/21) Stolen Bases 4 games (3/13/21 - 3/17/21) Hitting Streak **CAREER HIGHS** Hits 3, 5x, last vs. Radford [2] (3/17/21) Runs 3, 4x, last at NC State (3/14/21) RBIs 7 at NC State (3/14/21) 3 at NC State (3/14/21) HRs Walks 3 at Pitt (3/23/19) Stolen Bases 1, 2x, last at George Mason (3/11/20) **Hitting Streak** 8 games (3/20/19 - 3/31/19) **GAME-BY-GAME STATS** Date Feb 13 Feb 13 Feb 14 Avg 250 125 .182 at Clemson at Clemson-at Clemson vs Florida St Feb 18 Feb 19 Feb 20 Feb 20 Feb 21 Mar 12 Mar 13 Mar 13 Mar 14 Mar 17 Mar 19 Mar 20 Mar 20 Mar 21 214 312 294 263 273 265 259 353 361 410 400 395 370 341 State-2 at NC State RADFORD-1 RADFORD-2 PITT PITT-1 PITT-2 PITT *3b *3b *3b *3b

.346 .327



MACKENZIE **OSBORNE**

Freshman | 5-9 P | R/R

Richlands HS Richlands, Va.

Major: Biological Sciences

IN THE CIRCLE

• Has appeared in seven games, starting two in the circle.

• Made her first start in the circle in an ACC game and was solid, striking out three in 5.0 innings of work at Louisville (3/27) and only allowing one run and four hits with zero walks.

• Appeared in relief in two games vs. Pitt, throwing 4.0 innings and allowing just one run off one hit.

• Started her first career game in Game 2 vs. Radford (3/17), throwing a complete game and allowing just one run.

• Threw four innings vs. No. 13/14 Florida State and allowed just one hit, one walk and no runs to the Seminoles (2/20)

• Made her first career appearance at Clemson (2/18), retiring all three batters faced.

• Four-year letterwinner.

Coached by Ronnie Davis at Richlands High School.

• Played travel ball for Storm, Lady Hornets and was coached by Brandon Smith.

- Three-time first-team Region D Pitcher and Player of the year.
- Three-time first-team all-southwest district team.
- Three-time first-team all-state pitcher.
- Two-time Virginia player of the year.
- Three-time Bristol Herald Courier all-area team.
- Two-time Bristol Herald Courier player of the year.
- Led Richlands to two state title appearances and a 2019 state title.
- Threw a perfect game in six innings with 18 strikeouts.
- Has racked up over 750 strikeouts in her prep career

SEASON HIGHS

Innings (High)	5.0, 2x, last at Louisville [2] (3/27/21)
Strikeouts (High)	4 vs. Radford [2] (3/17/21)
Hits (Low) (Min. 5 IP)	3 vs. Radford [2] (3/17/21)
Runs (Low) (Min. 5 IP)	1, 2x, last at Louisville [2] (3/27/21)
Earned Runs (Low) (Min. 5 IP)	1, 2x, last at Louisville [2] (3/27/21)
Walks (Low) (Min. 5 IP)	0 at Louisville [2] (3/27/21)
Number of Pitches (Hiah)	62 vs. Radford [2] (3/17/21)

GAME-BY-GAME STATS

Date	Opponent	GS	IP	н	R	ER	BB	SO	2B	3B	HR	WP	BK	HBP	IBB	Score	W-L	Sv	ERA	NP
Feb 18	at Clemson		1.0	0	0	0	0	1	0	0	0	0	0	0	0	1-8	0-0	0	0.00	14
Feb 20	vs Florida State-1		4.0	1	0	0	1	1	0	0	0	0	0	0	0	1-7	0-0	0	0.00	55
Mar 13	at NC State-1		0.2	4	4	4	1	0	0	0	2	0	0	0	0	0-8	0-0	0	4.94	17
Mar 17	RADFORD-2		5.0	3	1	1	2	4	0	0	1	0	0	1	0	9-1	1-0	0	3.28	62
Mar 19	PITT		1.0	0	0	0	0	2	0	0	0	0	0	0	0	9-0	1-0	0	3.00	16
Mar 20	PITT-1		3.0	1	1	1	3	1	0	0	0	0	0	0	0	3-5	1-0	0	2.86	54
Mar 27	at Louisville-2	*	5.0	4	1	1	0	3	0	0	1	0	0	0	0	2-3	1-0	0	2.49	51
Totals		2	19.2	13	7	7	7	12	0	0	4	0	0	1	0	25-32	1-0	0	2.49	-



CANA DAVIS

Junior | 5-9 OF | R/R Turner Ashby HS Harrisonburg, Va.

Major: Multimedia Journalism

AT THE PLATE

• Has appeared in 15 games, starting eight with four in the outfield and four as the designated player.

• Posted a multi-hit game at Louisville (3/28), hitting a two-run home one and earning a single, while reaching base again on a walk.

• Came in as a pinch hitter and roped a single to left against Virginia (3/24).

- Crushed her second homer of the year in Game 1 vs. Radford (3/17).
- · Hit her second career home run and contributed to the Hokies'

school record eight home runs in Game 4 of the NC State series (3/14).
Doubled down the left field line to drive in Tech's first run of the

season in the first game of the Kennesaw State doubleheader (2/13).
Missed 2020 due to injury.

- Played in 25 games in 2019, starting 13 of them with five in the outfield and eight as the designated player.
- Hit the first home run of her career at Boston College (4/28), a threerun shot to center, following her double to right center.
- Pinch hit and ripped a double versus Radford (3/27).
- Tallied one hit and scored one run at Pitt (3/23).
- Was hit by a pitch and scored a run versus Binghamton (3/19).
- Earned a walk in the second matchup with UAB (3/3).
- Registered 25 starts in 34 games played in 2018.
- Ranked second on the team with a .250 batting average in ACC play.

SEASON HIGHS

Hits Runs RBIs HRs Walks Stolen Bases Hitting Streak

CAREER HIGHS

Hitting Streak

Hits Runs RBIs HRs Walks Stolen Bases

4 games, 3x, last (3/13/21 – 3/19/21)

2, 2x, last at Louisville (3/28/21)

1, 3x, last at Louisville (3/28/21)

1, 2x, last at Louisville (3/28/21)

4 games (3/13/21 - 3/19/21)

2 at NC State (3/14/21)

2, 7x, last at NC State (3/14/21)

3 at Boston College (4/28/19)

2 vs. Florida A&M (2/9/18)

1, 4x, last at Louisville (3/28/21)

2 at NC State (3/14/21)

2, 2x, last vs. Pitt (3/19/21)

GAME-BY-GAME STATS

games, 3x, last (3/13/21 – 3/19/21)

Date	Opponent	Pos	AB	R	н	RBI	2B	3B	HR	BB	SB	CS	HBP	SAC	SF	GDP	ĸ	PO	A	E	Avg
Feb 13	at Kennesaw State-1	*dh	4	0	1	1	1	0	0	0	0	0	0	0	0	0	1	0	0	0	.250
Feb 13	at Kennesaw State-2	ph *dh	1	0	0	0	0	0	0	0	0	0	0	0	0	0	0	0	0	0	.200
Feb 14	at Kennesaw State	*dh	4	0	1	0	0	0	0	0	0	0	0	0	0	0	1	0	0	0	.222
Feb 18	at Clemson	ph	1	0	0	0	0	0	0	0	0	0	0	0	0	0	0	0	0	0	.200
Feb 19	at Clemson-1	ph	1	0	0	0	0	0	0	0	0	0	0	0	0	0	0	0	0	0	.182
Feb 20	vs Florida State-2	ph	1	0	1	0	0	0	0	0	0	0	0	0	0	0	0	0	0	0	.250
Feb 21	vs Florida State	ph	1	0	0	0	0	0	0	0	0	0	0	0	0	0	1	0	0	0	.231
Mar 13	at NC State-2	*of/dh	3	1	1	0	0	0	0	1	0	0	0	0	0	0	0	0	0	0	.250
Mar 14	at NC State	*of/dh	4	2	2	2	0	0	1	0	0	0	0	0	0	0	0	0	0	0	.300
Mar 17	RADFORD-1	*of	3	1	1	1	0	0	1	0	0	0	0	0	0	0	1	1	0	0	.304
Mar 19	PITT	*of	1	0	1	2	0	0	0	0	0	0	0	0	0	0	0	0	0	0	.333
Mar 20	PITT-1	*dh	3	0	0	0	0	0	0	0	0	0	0	0	0	1	2	0	0	0	.296
Mar 24	VIRGINIA	ph	1	0	- 1	0	0	0	0	0	0	0	0	0	0	0	0	0	0	0	.321
Mar 26	at Louisville	ph	1	0	0	0	0	0	0	0	0	0	0	0	0	0	1	0	0	0	.310
Mar 28	at Louisville	ph *dh	2	1	2	2	0	0	1	1	0	0	0	0	0	0	0	0	0	0	.355
Totals		8as	31	5	11	8	1	0	3	2	0	0	0	0	0	1	7	1	0	0	.355



ALEXA MILIUS

Thomaston HS / Central Connecticut St.

Sophomore U | R/R

Major: Criminology

Thomaston, Conn.

AT THE PLATE

• Has apperared in 18 games this season, starting 12 with nine at catcher, two at third and one as the designated player.

Tallied two hits in the series at Louisville (3/26-28).

• In her first-ever start at third base as a Hokie, put together three assists, one putout and no errors against Virginia (3/24).

• Had a hit in both games of the Radford doubleheader, including her second homer of the year, and scored a season-high two runs in Game 1 (3/17).

• Hit the first Hokie grand slam since March 23, 2019 for her second career home run and contributed to the Hokies' school record eight home runs (3/14).

 Scored a run as a pinch runner in her first appearance as a Hokie in the second game vs. Kennesaw State (2/13).

 Did not appear for the Blue Devils in their four games of 2020 prior to the season being cancelled due to COVID-19.

• Appeared in 34 games as a freshman.

- Had a .374 batting average with 18 runs batted in.
- Selected to the All-NEC Rookie Team.
- Four-year letterwinner.
- All-time hits leader at Thomaston.

SEASON HIGHS

Hits	2 at NC State (3/14/21)
Runs	2 vs. Radford [1] (3/17/21)
RBIs	4 at NC State (3/14/21)
HRs	1, 2x, last vs. Radford [1] (3/17/21)
Walks	2 at NC State [2] (3/13/21)
Stolen Bases	
Hitting Streak	4 games (3/14/21 - 3/19/21)
CAREER HIGHS	
Hits	3, 3x, last at Wagner [1] (4/28/19)
Runs	3 vs. Rider [2] (3/24/19)
RBIs	4 at NC State (3/14/21)
HRs	1, 3x, last vs. Radford [1] (3/17/21)
Walks	2, 2x, last at NC State [2] (3/13/21)

Stolen Bases Hitting Streak

GAME-BY-GAME STATS

Date	Opponent	Pos	AB	R	н	RBI	2B	3B	HR	BB	SB	CS	HBP	SAC	SF	GDP	K	PO	Α	E	Avg
Feb 13	at Kennesaw State-2	pr	0	1	0	0	0	0	0	0	0	0	0	0	0	0	0	0	0	0	.00Ŏ
Feb 14	at Kennesaw State	ph	1	0	0	0	0	0	0	0	0	0	0	0	0	0	0	0	0	0	.000
Feb 18	at Clemson	ph	0	0	0	0	0	0	0	1	0	0	0	0	0	0	0	0	0	0	.000
Feb 20	vs Florida State-1	ċ	1	0	0	0	0	0	0	0	0	0	0	0	0	0	0	2	0	0	.000
Feb 20	vs Florida State-2	dh	1	0	0	0	0	0	0	0	0	0	0	0	0	0	1	0	0	0	.000
Mar 13	at NC State-2	*dh/c	2	0	0	0	0	0	0	2	0	0	0	0	0	0	0	3	0	0	.000
Mar 14	at NC State	*c	3	1	2	4	0	0	1	0	0	0	0	0	0	0	0	6	0	0	.250
Mar 17	RADFORD-1	*c	1	2	1	1	0	0	1	1	0	0	0	0	0	0	0	4	0	0	.333
Mar 17	RADFORD-2	*c	3	1	1	0	0	0	0	0	0	0	0	0	0	0	0	4	0	0	.333
Mar 19	PITT	*c	2	0	1	2	1	0	0	1	0	0	0	0	0	0	0	8	0	0	.357
Mar 20	PITT-1	*c	3	0	0	0	0	0	0	0	0	0	0	0	0	0	0	5	0	0	.294
Mar 20	PITT-2	*c	3	1	1	0	0	0	0	0	0	0	0	0	0	0	1	18	0	0	.300
Mar 21	PITT	*c	2	0	0	0	0	0	0	1	0	0	0	0	0	0	1	19	0	1	.273
Mar 24	VIRGINIA	*3b *3b	3	0	0	0	0	0	0	0	0	0	0	0	0	0	0	1	3	0	.240
Mar 26	at Louisville		3	0	1	0	0	0	0	0	0	0	0	0	0	1	1	0	0	0	.250
Mar 27	at Louisville-1	*c	3	0	1	0	0	0	0	0	0	0	0	0	0	0	0	10	0	0	.258
Mar 27	at Louisville-2	ph	1	0	0	0	0	0	0	0	0	0	0	0	0	0	0	0	0	0	.250
Mar 28	at Louisville	*ċ	2	0	0	0	0	0	0	0	0	0	0	0	0	0	1	3	1	0	.235
Totals		12gs	34	6	8	7	1	0	2	6	0	0	0	0	0	1	5	83	4	1	.235



EMMA YATES

Freshman | 5-6 C | R/R

South County HS

Fairfax Station, Va. Major: Criminology

AT THE PLATE

• Made her collegiate debut as a pinch runner in Game 2 vs. Radford (3/17).

- Missed 2020 due to injury.
- Three-year letterwinner.
- · Coached by Gary Dillow at South County HS.
- Played travel ball for Williamsburg Starz.
- Two-time all-conference.
- Two-time all-state.
- Second-team All-Met.
- Led the Stallions to two conference championships.
- · Chose the Hokies over George Mason and Christopher Newport.
- Hopes to be a technical analyst for the FBI.

SEASON/CAREER HIGHS

Hits
Runs
RBIs
HRs
Walks
Stolen Bases
Hitting Streak

1, 2x, last vs. Rider [2] (3/24/19)

14 games (3/14/19 - 4/4/19)

Date Opponent	Pos	AB	R	н	RBI	2B	3B	HR	BB	SB	CS	HBP	SAC	SF	GDP	к	PO	Α	Е	Avg
Mar 17 RADFORD-2	pr														0				0	.00Ō
Mar 17 RADFORD-2 Totals	Ogs	0	0	0	0	0	0	0	0	0	0	0	0	0	0	0	0	0	0	.000



MEREDITH SLAW

Sophomore | 5-11 IF | L/R

Rappahannock HS

Warsaw, Va.



Major: Accounting

AT THE PLATE

Has appeared in 11 games, starting seven at first base.

• Had a pinch-hit two-run single in Game 2 vs. No. 13/14 Florida State (2/20).

Knocked in four runs for the third time in her career in Game 2 at Clemson, three of which coming on her first home run of the season (2/19).

Drew a career-high three walks in the first game of the season at Kennesaw State (2/13) and also had an RBI single in the game.

- Drove in four runs in the 7-0 win over Virginia (3/8/20).
- Hit .636 in four games at the Spring Break Challenge.
- Had back-to-back three-hit games at Jacksonville (2/29) and against Stony Brook (3/1).
- Had eight RBIs in seven at-bats at the Charleston Invitational.
- Went 2 for 3 with two doubles, four RBIs and two runs scored versus North Carolina A&T (2/22).
- Had her first career steal against Dartmouth (2/21).
- Had a hit against No. 16/16 Oklahoma State (2/13).
- Smacked a double at Coastal Carolina (2/7).

Played in 37 games 2019, drawing 13 starts as the designated player and three at first base.

· Hit her first home run at the college level at Charleston Southern (2/17), a three-run shot to right center.

 Three-sport athlete in high school, playing softball, basketball and volleyball.

- · Four-year letterwinner in softball and basketball.
- Two-time all-state selection.
- Three-time conference Player of the Year.
- VHSL Player of the Year.

· Comes from an athletic family - uncle played for the Los Angeles Dodgers' AAA team.

Has a cousin currently playing catcher for Wake Forest.

SEASON HIGHS

Hits	1, 4x, last at NC State [2] (3/13/21)
Runs	1, 2x, last at Clemson [1] (2/19/21)
RBIs	4 at Clemson [1] (2/19/21)
HRs	1 at Clemson [1] (2/19/21)
Walks	3 at Kennesaw State [1] (2/13/21)
Stolen Bases	
Hitting Streak	
CAREER HIGHS	
Hits	3, 2x, last vs. Stony Brook (3/1/20)
Runs	2 vs. North Carolina A&T (2/22/20)
RBIs	4, 3x, last at Clemson [1] (2/19/21)
HRs	1, 7x, last at Clemson [1] (2/19/21)
Walks	3 at Kennesaw State [1] (2/13/21)
Stolen Bases	1 vs. Dartmouth (2/21/20)
Hitting Streak	5 games (2/9/19 - 2/17/19)

GAME-BY-GAME STATS

Date Feb 13	Opponent at Kennesaw State-1	*1b	АВ 1	R 1	н 1	rbi 1	2B 0	3B 0	HR 0	ВВ 3	SB 0	cs 0	HBP 0	SAC	SF 0	GDP 0	ĸ	РО 3	A 0	Ē	Avg 1.000
Feb 13	at Kennesaw State-2	*1b	3	0	0	0	0	0	0	1	0	0	0	0	0	0	0	16	0	0	.250
Feb 14	at Kennesaw State	*1b	4	0	0	0	0	0	0	0	0	0	0	0	0	0	0	3	0	0	.125
Feb 18	at Clemson	*1b	3	0	0	0	0	0	0	0	0	0	0	0	0	0	0	4	0	0	.091
Feb 19	at Clemson-1	*1b	3	1	1	- 4	0	0	1	0	0	0	0	0	0	0	1	10	0	0	.143
Feb 19	at Clemson	*1b	3	0	0	0	0	0	0	0	0	0	0	0	0	0	0	6	1	0	.118
Feb 20	vs Florida State-1	*1b	0	0	0	0	0	0	0	0	0	0	1	0	0	0	0	5	0	0	.118
Feb 20	vs Florida State-2	ph	1	0	1	2	0	0	0	0	0	0	0	0	0	0	0	0	0	0	.167
Feb 21	vs Florida State	ph	1	0	0	0	0	0	0	0	0	0	0	0	0	0	1	0	0	0	.158
Mar 13	at NC State-1	ph	1	0	0	0	0	0	0	0	0	0	0	0	0	0	0	0	0	0	.150
Mar 13	at NC State-2	ph	1	0	1	2	1	0	0	0	0	0	0	0	0	0	0	0	0	0	.190
Totale		7.00	21	2	4	0	1	0	1	4	0	0	1	0	0	0	2	47	1	0	100



MOLLY JACOBSON

Freshman | 6-0 P | R/R

Waukee, Iowa

Waukee HS

Major: Criminology

 Appeared for one inning at George Mason (3/11/20) allowing only one hit.

Made her first career appearance against Dartmouth (2/21),

pitching two scoreless innings and allowing just one hit.

Five-year letterwinner.

AT THE PLATE

- Coached by Carrie Eby at Waukee High School.
- Earned first-team all-conference.
- · Selected as a first-team all-district pick.
- Named to the first-team IHSAA all-state team.

 Her father played basketball at Omaha and her siblings play basketball at the Division I level too, with Michael at Iowa State and Reilly at Western Michigan.

SEASON HIGHS

Innings (High) Strikeouts (High) Hits (Low) Runs (Low) Earned Runs (Low) Walks (Low)

CAREER HIGHS

Innings (High) Strikeouts (High) Hits (Low) Runs (Low) Earned Runs (Low) Walks (Low)

2.0 vs. Dartmouth (2/21/20) 1, 2x, last at George Mason (3/11/20) 1, 2x, last at George Mason (3/11/20) 0, 2x, last at George Mason (3/11/20) 0, 2x, last at George Mason (3/11/20) 0, 2x, last at George Mason (3/11/20)



MACKENZIE LAWTER

Junior | 5-5 C | R/R

Halifax County HS South Boston, Va.

Major: Multimedia Journalism & Political Science

2020 VaSID First-Team All-State AT THE PLATE

Has played in 17 games, starting 15 games at catcher.

Scored a run and earned a walk in the series at Louisville (3/26-28).

 Ripped an RBI double to left center, scored a run and earned a walk against Virginia (3/24).

• Ripped an RBI double in Game 2 vs. No. 13/14 Florida State and scored a run (2/20).

 Scored a run in every game at Kennesaw State (2/13 - 2/14) and also drew a career-high three walks in the second game of the doubleheader (2/13).

Played in 46 games 2019, drawing 45 starts at catcher.

• Had a hit in both games against Illinois (5/18-19) at the Lexington Regional.

- Lifted a homer to dead center versus NC State (5/9) at ACCs.
- Hit a grand slam and had a career-high five RBIs at Pitt (3/23).
- · Father played baseball at Longwood University and was recognized as Virginia Player of the Year in 1985.

SEASON HIGHS

SEASON HIGHS	
Hits	1, 4x, last vs. Virginia (3/24/21)
Runs	1, 7x, last at Louisville (3/28/21)
RBIs	1, 3x, last vs. Virginia (3/24/21)
HRs	
Walks	3 at Kennesaw State [2] (2/13/21)
Stolen Bases	
Hitting Streak	2 games (3/12/21 - 3/13/21)
CAREER HIGHS	
Hits	3, 2x, last vs. Binghamton [1] (3/19/19)
Runs	3 vs. ETSU (2/17/19)
RBIs	5 at Pitt (3/23/19)
HRs	2 vs. Binghamton [1] (3/19/19)
Walks	3 at Kennesaw State [2] (2/13/21)
Stolen Bases	1, 4x, last vs. Bradley (2/22/20)
Hitting Streak	6 games (2/13/20 – 2/22/20)
GAME-BY-GAME STATS	

Date	Opponent	Pos	AB	R	н	RBI	2B	3B	HR	BB	SB	CS	HBP	SAC	SF	GDP	ĸ	PO	A	E	Avg
Feb 13	at Kennesaw State-1	*c	2	1	0	0	0	0	0	1	0	0	0	0	0	0	0	12	0	0	.00Ō
Feb 13	at Kennesaw State-2	*c	1	1	0	0	0	0	0	3	0	0	0	0	0	0	0	3	0	0	.000
Feb 14	at Kennesaw State	*c/pr	1	1	0	0	0	0	0	1	0	0	0	0	0	0	0	7	0	0	.000
Feb 18	at Clemson	*c `	1	0	0	0	0	0	0	0	0	0	0	0	0	0	0	7	0	0	.000
Feb 19	at Clemson-1	*c	0	0	0	0	0	0	0	1	0	0	0	0	0	0	0	2	0	0	.000
Feb 19	at Clemson	*c	3	0	0	0	0	0	0	0	0	0	0	0	0	0	1	4	0	0	.000
Feb 20	vs Florida State-1	*c	1	0	0	0	0	0	0	0	0	0	0	0	0	0	1	- 3	0	0	.000
Feb 20	vs Florida State-2	*c	2	1	1	1	1	0	0	1	0	0	0	0	0	0	1	7	1	0	.091
Feb 21	vs Florida State	*c	2	0	0	0	0	0	0	1	0	0	0	0	0	0	0	9	0	0	.077
Mar 12	at NC State	*c	2	1	1	1	0	0	0	1	0	0	0	0	0	0	0	13	1	0	.133
Mar 13	at NC State-1	*c	2	0	1	0	0	0	0	0	0	0	0	0	0	0	0	- 3	1	0	.176
Mar 13	at NC State-2	*c	1	0	0	0	0	0	0	0	0	0	0	0	0	0	0	2	0	1	.167
Mar 24	VIRGINIA	*c	2	1	-1	1	- 1	0	0	- 1	0	0	0	0	0	0	0	.9	0	0	.200
Mar 26	at Louisville	*c	1	0	0	0	0	0	0	0	0	0	0	1	0	0	0	17	0	0	.190
Mar 27	at Louisville-1	C	0	0	0	0	0	0	0	0	0	0	0	0	0	0	0	2	0	0	.190
Mar 27	at Louisville-2	*c	2	0	0	0	0	0	0	0	0	0	0	0	0	0	0	8	1	0	.174
Mar 28	at Louisville	С	0	1	0	0	0	0	0	1	0	0	0	0	0	0	0	3	0	0	.174
Totals		15as	23	7	- 4	3	2	0	0	11	0	0	0	1	0	0	3	111	4	1	174



MADDIE ROUNTREE

Freshman | 5-11 IF | R/R

Isle of Wight Academy Smithfield, Va.

1 at Clemson (2/18/21)

Major: Sports Media & Analytics

AT THE PLATE

- Has appeared in nine games, starting one as the designated player.
- Had a pinch-hit single in Game 1 at Clemson (2/18).

Drew a walk as a pinch-hitter in her only at-bat at Kennesaw State (2/14).

- Had a pinch-hit RBI double against Stony Brook (3/1/20) for her first career extra-base hit.
- Began her career with two hits and two RBIs versus lowa (2/7/20) in the season opener.
- Four-vear letterwinner.
- Coached by Jill Owens Edwards at Isle of Wight Academy.
- Played travel ball for Williamsburg Starz Gold-Bunn.
- Four-time all-state.
- Four-time all-conference.
- Five-time Offensive Player of the Year.
- Led the Chargers to the 2018 VISAA DII State Championship, owning
- a home run in the title game.
- Had eight home runs, 29 hits and 35 RBIs her junior year.
- Chose the Hokies over Clemson and North Carolina.
- Her father played football at Clemson and was the first player in school history to play more than 3,000 snaps in a season, while he was also All-ACC first-team in 1997.
- Hopes to work for the NFL office in New York City.

SEASON HIGHS

Hits Runs RBIs HRs Walks 1 at Kennesaw State (2/14/21) Stolen Bases Hitting Streak

CAREER HIGHS

Hits	2 vs. Iowa (2/7/20)
Runs	1 vs. North Carolina A&T (2/22/20)
RBIs	2 vs. lowa (2/7/20)
HRs	
Walks	1, 3x, last at Kennesaw State (2/14/21)
Stolen Bases	
Hitting Streak	2 games (2/7/20 - 2/8/20)

Date Feb 14	Opponent at Kennesaw State	Pos ph	AB 0	R 0	H	RBI 0	2B 0	3B 0	HR 0	вв 1	SB 0	cs 0	HBP 0	SAC	SF 0	GDP 0	к 0	РО 0	Â	E 0	Avg .000
Feb 18	at Clemson	ph	1	0	1	0	0	0	0	0	0	0	0	0	0	0	0	0	0	0	1.000
Feb 19	at Clemson-1	ph	1	0	0	0	0	0	0	0	0	0	0	0	0	0	0	0	0	0	.500
Feb 20	vs Florida State-1	ph	1	0	0	0	0	0	0	0	0	0	0	0	0	0	1	0	0	0	.333
Mar 14	at NC State	ph	1	0	0	0	0	0	0	0	0	0	0	0	0	0	0	0	0	0	.250
Mar 17	RADFORD-1	ph	1	0	0	0	0	0	0	0	0	0	0	0	0	0	0	0	0	0	.200
Mar 17	RADFORD-2	*dh	2	0	0	0	0	0	0	0	0	0	1	0	0	0	0	0	0	0	.143
Mar 21	PITT	ph	1	0	0	0	0	0	0	0	0	0	0	0	0	0	1	0	0	0	.125
Mar 27	at Louisville-2	ph/dh	2	0	0	0	0	0	0	0	0	0	0	0	0	0	0	0	0	0	.100
Totals		1gs	10	0	1	0	0	0	0	1	0	0	1	0	0	0	2	0	0	0	.100



MADDY FEDERICO

Freshman | 5-6 OF | R/R

Manchester HS Midlothian, Va.

Major: Human Nutrition, Foods and Exercise

AT THE PLATE

- Has appeared in 10 games as a pinch runner.
- Scored two times as a pinch runner in the Louisville (3/26-28).
- Came in as a pinch runner and scored against Virginia (3/24).
- Stole a base and scored a run in the NC State series.
- Scored her first career run in Game 3 vs. No. 13/14 Florida State (2/21).
- Four-year letterwinner.
- Coached by Jessica Sullivan at Manchester High School.
- Played travel ball for Starz Gold and was coached by Tom Bunn and will play for the Stars National and was coached by Kyle Marable.
- Manchester student-athlete of the year.
- Second-team all-state.
- Second-team all-conference.
- Led Manchester to the state title game in 2018 and the state semifi-
- nals in 2019, while winning two regional championships both years. • Owned the most stolen bases on the team and batted above .400
- each year.
- Led Starz Gold to a second-place finish at JO Cup and Legacy. Helped Starz Gold win ASA state three times and a seventh-place
- finish at USA National.
- Led Starz Gold with the most stolen bases on the team and hit around .400 each season.
- Chose the Hokies over JMU and Longwood.

SEASON/CAREER HIGHS

Hits	
Runs	1, 5x, last at Louisville (3/28/21)
RBIs	
HRs	
Walks	
Stolen Bases	1 at NC State (3/14/21)
Hitting Streak	

GAME-BY-GAME STATS

Date	Opponent	POS	AB	ĸ	н	RBI	28	38	нк	вв	38	ιs	нвр	SAL	ər	GDP	•	PU	A .	E	Avg	
Feb 20	vs Florida State-1	pr	0	0	0	0	0	0	0	0	0	0	0	0	0	0	0	0	0	0	.00Ō	
Feb 21	vs Florida State	pr	0	1	0	0	0	0	0	0	0	0	0	0	0	0	0	0	0	0	.000	
Mar 13	at NC State-1	pr	0	0	0	0	0	0	0	0	0	0	0	0	0	0	0	0	0	0	.000	
Mar 13	at NC State-2	pr	0	1	0	0	0	0	0	0	0	0	0	0	0	0	0	0	0	0	.000	
Mar 14	at NC State	pr	0	0	0	0	0	0	0	0	1	0	0	0	0	0	0	0	0	0	.000	
Mar 19	PITT	pr	0	0	0	0	0	0	0	0	0	1	0	0	0	0	0	0	0	0	.000	
Mar 20	PITT-1	pr	0	0	0	0	0	0	0	0	0	0	0	0	0	0	0	0	0	0	.000	
Mar 24	VIRGINIA	pr	0	1	0	0	0	0	0	0	0	0	0	0	0	0	0	0	0	0	.000	
Mar 26	at Louisville	pr	0	1	0	0	0	0	0	0	0	0	0	0	0	0	0	0	0	0	.000	
Mar 28	at Louisville	pr	0	1	0	0	0	0	0	0	0	0	0	0	0	0	0	0	0	0	.000	
Totale		Oine																			000	



KELSEY BROWN

Sophomore | 5-6 OF | L/R

Battlefield HS / JMU

Haymarket, Va.



Major: Finance

2020 VaSID Second-Team All-State

- **AT THE PLATE**
- Has appeared in all 24 games, starting 22 in the outfield.
- Racked up six hits in the series at Louisville (3/26-28), while scoring four runs and swiped four bases.
- Tied her career high of three hits, with doing so against Virginia (3/24) and also had an RBI.
- Recorded a hit in every game vs. Pitt to extend her hitting streak to 10 games.
- Went 6 for 12, including a triple, with five runs scored and two RBIs vs. Pitt.
- · Had a hit in every game of the NC State series and scored two runs in the second half of the doubleheader (3/13).
- Drew a career-high two walks in Game 3 vs. No. 13/14 Florida State, scoring a run both times (2/21).
- · Had a monster day in the Clemson doubleheader, recording five hits, three
- runs, three stolen bases and had two spectacular catches in left field (2/19).
- Ended 2020 on a career-high 14-game hitting streak.
- Had five multi-steal games this season.
- Had a hit in all five games at the Spring Break Challenge.
- Had five stolen bases in five games at the Charleston Invitational.
- Went 3 for 4 with a solo home run and two stolen bases vs. ECU (2/8).
- Owned a 3 for 5 clip from the plate with two RBIs and a stolen base at Coastal Carolina (2/7).
- Played in 44 games, earning 13 starts at JMU.
- Owned a team-high 10 stolen bases and owned 23 runs.
- · Holds VSHL career stolen bases record with 133.
- Broke VHSL state record or most stolen bases in a season (45) and hits in a single season (61) as a junior.
- Father, Jim, played baseball at George Mason.
- Has one brother, Collin, who plays baseball at Catholic.
- Her uncle, Michael, played baseball for Clemson and then went on to play for the Boston Red Sox and Seattle Mariners.

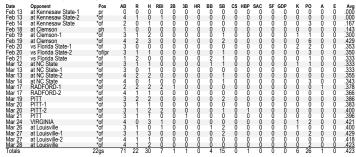
SEASON HIGHS

Hits	3, 3x, last at Louisville [1] (3/27/21)
Runs	2, 5x, last vs. Pitt (3/19/21)
RBIs	2, 2x, last vs. Pitt [2] (3/20/21)
HRs	
Walks	2 vs. No. 13/14 Florida State (2/21/21)
Stolen Bases	2, 4x, last at Louisville [1] (3/27/21)
Hitting Streak	11 games (3/12/21 - 3/24/21)
CAREER HIGHS	2
Hits	3, 6x, last at Louisville [1] (3/27/21)
Runs	3 vs. Campbell (2/8/20)
RBIs	2, 4x, last vs. Pitt [2] (3/20/21)
HRs	1 vs. East Carolina (2/8/20)
Walks	2 vs. No. 13/14 Florida State (2/21/21)

7/21) 8/20) 0/21) 8/20) 2 vs. No. 13/14 Florida State (2/21/21) 2, 10x, last at Louisville [1] (3/27/21) 14 games (2/21/20 - 3/11/20)

Hitting Streak GAME-BY-GAME STATS

Stolen Bases





• Four-year letterwinner.

• 2019 All-District Player of the Year.

• Two-time first team all-district and region.

· 2019 Washington Post All-Met first team.

hitter.

series.

an.

MAIJA LOUKO

Freshman | 5-7 IF | R/R

South Lakes HS

Maior: Business

• Has appeared in 11 games, 10 as a pinch runner and one as a pinch

• Came in as a pinch runner and scored a run against Virginia (3/24).

Scored her first two runs and had her first stolen base in the NC State

Played travel ball for Lady Lightning Gold, coached by Ryan Buchan-

Stole a base and scored a run as a pinch runner vs. Pitt (3/19).

Coached by Carlos Soto at South Lakes High School.

Played four years at the USA Softball Gold Nationals.

Led travel team in home runs in 2018 and 2019.

Reston, Va.

ノノ



MORGAN OVERAITIS

Sophomore | 5-4 IF | L/R

Salem HS / Michigan

Canton, Mich.

Maior: Public Health

AT THE PLATE

• Has appeared in 18 games, starting 12 at second base, one as the designated player and one in the outfield.

- Tallied two hits and scored a run in the Louisville series (3/26-28).
- Sent a solo bomb to right center and had a sac fly for a total of two RBIs against Virginia (3/24).
- Went 2 for 3 with two doubles in Game 3 vs. Pitt (3/20).
- · Had a hit and scored a run in each game of the Radford doubleheader, including her second homer of the year in Game 2 (3/17).
- Hit her first home run as a Hokie and contributed to Tech's school record eight home runs in Game 4 of the NC State series (3/14).
- Had a career-best .277 batting average in 2020 as a sophomore.
- Appeared in 32 games for the Wolverines as a freshman, starting
- nine as the designated player.
- Four-year letterwinner.
- Four-time All-State first team at Salem High School. • Named the 2018 Detroit Free Press Softball Player of the Year.
- 2017-18 Salem High School Athlete of the Year.
- Set a Salem school record with 38 career home runs.

 Ended high school career with a .586 batting average and 223 runs batted in.

- Named the No. 18 prospect in FloSoftball's 2018 Hot 100 Rankings.
- Played travel ball for the Beverly Bandits.
- Helped the team to a 2017 PGF national championship and hit .415 at the tournament.
- 2018 PGF Central Region All-American.


SEASON HIGHS

Hits	2, 2x, last vs. Pitt [2] (3/20/21)
Runs	2 at NC State (3/14/21)
RBIs	2 vs. Virginia (3/24/21)
HRs	1, 3x, last vs. Virginia (3/24/21)
Walks	1, 2x, last vs. Pitt (3/19/21)
Stolen Bases	
Hitting Streak	4 games (3/14/21 - 3/19/21)

CAREER HIGHS Н

Hits	3 vs. Florida (2/8/20)
Runs	2, 4x, last at NC State (3/14/21)
RBIs	2, 3x, last vs. Virginia (3/24/21)
HRs	1, 4x, last vs. Virginia (3/24/21)
Walks	1, 12x, last vs. Pitt (3/19/21)
Stolen Bases	1, 5x, last at South Florida (2/8/20)
Hitting Streak	6 games (2/7/20 - 2/14/20)

GAME-BY-GAME STATS



Hits Runs RBIs HRs Walks Stolen Bases **Hitting Streak**

1, 2x, last vs. Pitt (3/19/21)

1, 4x, last vs. Virginia (3/24/21)

GAME-BY-GAME STATS

SEASON/CAREER HIGHS

Opponent at Clemson vs Florida State-1 vs Florida State at NC State at NC State-2 at NC State RADFORD-1 Feb 18 Feb 20 Feb 21 Mar 12 Mar 13 Mar 14 Mar 17 Mar 19 Mar 21 Mar 24 Mar 28 .000 .000 .000 .000 .000 .000 00000 PITT INIA



ADDY GREENE

Freshman | 5-9 IF | L/R

Nansemond-Suffolk Academy Suffolk, Va.

26

Major: Human Nutrition, Foods and Exercise

AT THE PLATE

• Has appeared in 19 games, starting 12 at second base and five at shortstop.

- Tallied a hit and scored a run in all three games she played in at Louisville (3/27-28), with two of those hits being doubles.
- Had a double and scored a run in Game 1 vs. Radford (3/17).
- Hit an RBI double in the second half of the NC State doubleheader (3/13).
- Had an RBI single in Game 2 vs. No. 13/14 Florida State (2/20).
- Ripped an RBI double in Game 2 at Clemson (2/19).
- Started all three games at Kennesaw State at second base (2/13 - 2/14) recording two hits, including a two-run home run in the first game of the season (2/13).
- Five-year letterwinner.
- Coached by Brittany Thornburg at Nansemond-Suffolk Academy.
- Played travel ball for Orion Hunter Elite and was coached by Larry Murphy.
- Four-time TCIS all-conference pick.
- Two-time first-team VISAA selection.
- Second-team all-Tidewater.
- Suffolk News-Herald Player of the Week.
- Led the Lady Saints a conference title in 2018 and a state title in 2019.
- · Has led her travel ball team to over 80 tournament championships, including a national title.
- Top 250 player according to Extra Innings.

SEASON/CAREER HIGHS

Hits	1, 10x, last at Louisville (3/28/21)
Runs	1, 7x, last at Louisville (3/28/21)
RBIs	2, 2x, last at NC State [2] (3/13/21)
HRs	1 at Kennesaw State [1] (2/13/21)
Walks	1, 2x, last vs. Radford [2] (3/17/21)
Stolen Bases	1, 2x, last vs. Pitt (3/21/21)
Hitting Streak	3 games (3/27/21 - 3/28/21)

GAME-BY-GAME STATS

Date	Opponent	Pos	AB	R	н	RBI	2B	3B	HR	BB	SB	CS	HBP	SAC	SF	GDP	κ	PO	Α	Е	Avg
Feb 13	at Kennesaw State-1	*2b	3	1	1	2	0	0	1	0	0	0	0	0	0	0	0	3	0	0	.333
Feb 13	at Kennesaw State-2	*2b	3	0	1	0	0	0	0	0	0	0	0	0	0	0	2	1	2	1	.333
Feb 14	at Kennesaw State	*2b	2	0	0	0	0	0	0	0	0	0	0	0	0	0	1	2	1	0	.250
Feb 18	at Clemson	*2b	2	0	0	0	0	0	0	0	0	0	0	0	0	0	0	1	1	0	.200
Feb 19	at Clemson-1	*2b	2	0	1	1	1	0	0	0	0	0	0	0	0	0	1	2	6	0	.250
Feb 19	at Clemson	*2b	3	0	0	0	0	0	0	0	0	0	0	0	0	0	0	2	5	1	.200
Feb 20	vs Florida State-1	*2b	1	0	0	0	0	0	0	0	0	0	0	0	0	0	1	1	0	0	.188
Feb 20	vs Florida State-2	*2b/pr	2	1	1	1	0	0	0	0	0	0	0	0	0	0	0	0	1	0	.222
Feb 21	vs Florida State	*2b	2	0	0	0	0	0	0	0	0	0	0	0	0	0	1	0	1	0	.200
Mar 12	at NC State	*2b	3	0	1	1	1	0	0	0	1	0	0	0	0	0	0	Q	2	0	.217
Mar 13	at NC State-1	*2b	2	0	0	0	0	0	0	0	0	0	0	0	0	0	1	0	0	0	.200
Mar 13	at NC State-2	2b	1	1	- 1	2	1	Q	Q	0	0	0	0	Q	0	Q	Q	Q	2	0	.231
Mar 17	RADFORD-1	*ss	1	1	- 1	Q	1	Q	Q	1	Q	0	0	Q	0	Q	Q	Q	1	1	.259
Mar 17	RADFORD-2	*ss	2	0	0	Q	Q	Q	Q	1	0	0	0	Q	0	Q	Q	0	1	Q	.241
Mar 20	PITT-1	*2b	2	Q	0	Q	Q	Q	Q	Q	0	0	0	Q	0	Q	Q	- 1	3	Q	.226
Mar 21	PITT	pr/2b	Q	Q	Q	Q	Q	Q	Q	Q	1	Q	Q	Q	Q	Q	Q	Q	Q	Q	.226
Mar 27	at Louisville-1	*SS	2	1	- 1	0	1	0	Ŭ,	0	Û	Ű	0	0	0	0	0	1	0	0	.242
Mar 27	at Louisville-2	*ss	3	1	- 1	Ū.	1	Q	Ū.	Ū.	Ū.	Q	0	Ū.	Ŭ	Ū.	Q	Ŭ	2	1	.250
Mar 28	at Louisville	*ss	4	1		0	0	0	0	0	0	0	0	0	0	0	1	2	0	1	.250
Totals		17gs	40	7	10	7	6	0	1	2	2	0	0	0	0	0	8	16	28	5	.250



REBECCA LUDOWIG (LUD-wig)

Freshman | 5-10 IF | R/R

Rock Ridge HS Ashburn, Va.

Major: University Studies

AT THE PLATE

- Has appeared in four games as a pinch runner, scoring a run each time.
- Stole her first base of the year in Game 2 vs. Radford (3/17).
- Had a stolen base and two runs at the Spring Break Classic.
- Stole her first career base and scored a run against North Carolina A&T (2/22/20).
- Scored a run in an extra-inning win over No. 21/23 Northwestern
- Scored a run versus in both Campbell (2/8) and East Carolina (2/8/20) games.
- Four-year letterwinner.
- Coached by Christine Keyser at Rock Ridge High School.
- Played travel ball for the Loudoun Storm 18U.
- Three-time all-conference.
- Two-time all-region.
- Also played basketball at Rock Ridge.
- RISE award winner for character.
- Four-time honor roll.
- Chose the Hokies over Lafayette College (Pa.).

SEASON HIGHS

Hits Runs 1, 4x, last vs. Pitt [1] (3/20/21) **RBIs** HRs Walks Stolen Bases 1 vs. Radford [2] (3/17/21) **Hitting Streak**

CAREER HIGHS

Hits	
Runs	1, 14x, last vs. Pitt [1] (3/20/21)
RBIs	
HRs	
Walks	
Stolen Bases	1, 3x, last vs. Radford [2] (3/17/21)
Hitting Streak	

GAME-BY-GAME ST/





GRACE CHAVEZ (SHAW-vez)

Sophomore | 5-9 C | R/R

Major: Multimedia Journalism

West Career & Techincal Academy

AT THE PLATE

• Has appeared in 19 games, starting 17 as the designated player.

Las Vegas, Nev.

• Laid down a textbook sac bunt to earn an RBI at Louisville (3/27).

· Hit a solo shot to straightaway center and tallied sac fly for a total of two RBIs versus Virginia (2/24).

• Hit a walkoff bomb in Game 2 vs. Radford to end the game after five innings (3/17).

 Smashed a homer in every game of the series vs. No. 13/14 Florida State (2/20-2/21).

• Tied her career high in RBIs with three in Game 2 vs. No. 13/14 Florida State after a three-run home run (2/20).

• Hit a double in her only start of the season at designated player in the second leg of the doubleheader at Kennesaw State (2/13).

· Had her first career multi-homer game with two at George Washington (3/10/20).

· Went 4 for 10 with five RBIs in three games at the Charleston Invitational.

• Had a home-run and three RBIs against Bradley (2/22).

 Had two hits for two RBIs and a home run against No. 19/18 Missouri (2/15)

· Played in 33 games in 2019, drawing 20 starts as the designated player.

Racked up three hits and four RBIs in the Binghamton (3/19) doubleheader, including a three-run home run to right center as well as an RBI single for her first multi-hit game.

Notched a two-run homer in at NC State (3/16).

*dh *dh

SEASON HIGHS

						1,	8x	, la	st vs	. Vi	rgi	nia	a (3	8/2	4/2	21)	
						1,	бх	, la	st vs	. Vi	rgi	nia	a (3	8/2	4/:	21)	
			З ۱	/s. N	lo. 1	3/	14	Flo	rida	Sta	ate	[2]] (2	2/2	0/2	21)	
						1,	бх	, la	st vs	. Vi	rgi	nia	a (3	8/2	4/2	21)	
								1, 2	x, la	st v	s.	Pitt	t (3	8/2	1/2	21)	
							60	gan	nes (2/1	8/	21	- 2	2/2	1/:	21)	
								-									
		2	2, 7:	x, la	st a	t G	eo	rge	Was	shir	ngt	ton	n (3	8/1	0/2	20)	
		2	2, 22	x, la	st a	t G	eo	rge	Was	shir	ngi	ton	n (3	8/1	0/2	20)	
	3, 3>	k, la	st v	/s. N	lo . 1	3/	14	Flo	rida	Sta	ate	[2]] (2	2/2	0/2	21)	
					2 a	t G	eo	rge	Was	shir	ngt	ton	n (3	8/1	0/2	20)	
	2,	2x,	las	t vs.	No	. 2	1/2	3 N	lorth	nwe	est	ern	n (2	2/2	2/2	20)	
							11	ga	mes	(3)	/16	5/1	9 -	4/	6/	19)	
E STA	TS							-									
*dh *dh *dh *dh *dh *dh *dh *dh *dh *dh	4 2 4 3 3 2 3 2 3 0 2 3 1 3 2 1	$\begin{array}{cccccccccccccccccccccccccccccccccccc$	1 1 1 0	100000000000000000000000000000000000000	0 0 0 0 0 1 0 1 0 1 0 0 1 0	BB 0 0 0 0 0 1 0 0 0 0 0 0 0 0 0 0 0	SB 0 0 0 0 0 0 0 0 0 0 0 0 0 0 0 0 0 0 0					$ \begin{array}{c} 0 \\ 0 \\ 1 \\ 2 \\ 0 \\ 0 \\ 1 \\ 0 \\ 0 \\ 1 \\ 0 \\ 0 \\ 1 \\ 1 \\ 0 \\ 0 \\ 1 \\ 1 \\ 1 \\ 0 \\ 0 \\ 1 \\ 1 \\ 1 \\ 0 \\ 0 \\ 1 \\ 1 \\ 1 \\ 0 \\ 0 \\ 1 \\ 1 \\ 1 \\ 0 \\ 0 \\ 1 \\ 1 \\ 1 \\ 0 \\ 0 \\ 0 \\ 1 \\ 1 \\ 1 \\ 0 \\ 0 \\ 1 \\ 1 \\ 1 \\ 1 \\ 0 \\ 0 \\ 0 \\ 1 \\ $	000000000000000000000000000000000000000	A 0 0 0 0 0 0 0 0 0 0 0 0 0 0 0 0 0 0 0	E0000000000000000000000000000000000000	Avg 250 333 300 308 312 316 286 250 250 231 207 233 212 200 194	
	E STA Pos 'dh 'dh 'dh 'dh 'dh 'dh 'dh 'dh 'dh 'dh	2, E STATS Pres AB 1000 10 2 1000 1000	2 3, 3x, la 2, 2x, ESTATS ESTATS For AB R H 1 1 1 1 1 1 1 1 1 1 1 1 1 1 1 1 1 1 1	2, 7: 2, 2: 3, 3x, last v 2, 2x, last 2, 2x, last 5 STATS E STATS C STA	2, 7x, la 2, 2x, la 3, 3x, last vs. N 2, 2x, last vs. ESTATS ESTA	2, 7x, last a 2, 2x, last a 3, 3x, last vs. No. 1 2 a 2, 2x, last vs. No 2, 2x, last vs. No 5 CTATS C STATS C	1, 3 vs. No. 13/ 1, 2, 7x, last at G 2, 2x, last at G 3, 3x, last vs. No. 13/ 2 at G 2, 2x, last vs. No. 21 ESTATS	1, 6x 3 vs. No. 13/14 1, 6x 6 g 2, 7x, last at Geo 2, 7x, last at Geo 2, 2x, last at Geo 3, 3x, last vs. No. 13/14 2 at Geo 2, 2x, last vs. No. 21/2 11 E STATS The AB R H REL 28 38 HR BB SB 1 1 0 0 1 0 0 1 0 0 1 1 0 0 1 0 0 1 0 0 1 1 0 0 1 0 0 0 0 0 1 1 0 0 0 1 0 0 0 1 1 0 0 0 1 0 0 1 1 0 0 0 0 0 0 1 0 0 0 0 0 0 1 0 0 0 1 0 0 0 0 1 0 0 0 1 0 0 0 1 0 1	1, 6x, la: 3 vs. No. 13/14 Flo 1, 6x, la: 1, 2 6 gan 2, 7x, last at George 2, 2x, last at George 3, 3x, last vs. No. 13/14 Flo 2 at George 2, 2x, last vs. No. 21/23 N 11 ga STATS STATS Constant Constant Constant Constant Constant Constant Constant Constant Constant Constant Constant Constant Constant Constant Constant Constant Constant Constant Constant Constant Constant Constant Constant Constant Constant Constant Constant Constant Constant Constant Constant Constant Constant Constant Constant Constant Constant Constant Constant Constant Constant Constant Constant Constant Constant Constant Constant Constant Constant Constant Constant Constant Constant Constant Constant Constant Constant Constant Constant Constant Constant Constant Constant Constant Constant Constant Constant Constant Constant Constant Constant Constant Constant Constant Constant Constant Constant Constant Constant Constant Constant Constant Constant Constant Constant Constant Constant Constant Constant Constant Constant Constant Constant Constant Constant Constant Constant Constant Constant Constant Constant Constant Constant Constant Constant Constant Constant Constant Constant Constant Constant Constant Constant Constant Constant Constant Constant Constant Constant Constant Constant Constant Constant Constant Constant Constant Constant Constant Constant Constant Constant Constant Constant Constant Constant Constant Constant Constant Constant Constant Constant Constant Constant Constant Constant Constant Constant Constant Constant Constant Constant Constant Constant Constan	1, 6x, last vs 3 vs. No. 13/14 Florida 1, 6x, last vs 1, 2x, la 6 games (2, 7x, last at George Was 2, 2x, last at George Was 3, 3x, last vs. No. 13/14 Florida 2 at George Was 2, 2x, last vs. No. 21/23 North 11 games E STATS	1, 6x, last vs. Vi 3 vs. No. 13/14 Florida Sta 1, 6x, last vs. Vi 1, 2x, last vs. Vi 1, 2x, last vs. Vi 2, 7x, last at George Washin 2, 2x, last at George Washin 3, 3x, last vs. No. 13/14 Florida Sta 2 at George Washin 2, 2x, last vs. No. 21/23 Northweet 11 games (3, E STATS	1, 6x, last vs. Virgi 3 vs. No. 13/14 Florida State 1, 6x, last vs. Virgi 1, 2x, last vs. Virgi 1, 2x, last vs. Virgi 2, 7x, last at George Washing 2, 2x, last at George Washing 3, 3x, last vs. No. 13/14 Florida State 2 at George Washing 2, 2x, last vs. No. 21/23 Northwest 11 games (3/16 ESTATS	1, 6x, last vs. Virginia 3 vs. No. 13/14 Florida State [2] 1, 6x, last vs. Virginia 3 vs. No. 13/14 Florida State [2] 1, 6x, last vs. Virginia 1, 2x, last vs. Pith 6 games (2/18/21 2, 7x, last at George Washingtor 2, 2x, last at George Washingtor 3, 3x, last vs. No. 13/14 Florida State [2] 2 at George Washingtor 2, 2x, last vs. No. 21/23 Northwesterr 11 games (3/16/1 E STATS AB R H R B B B B SB C SHEF SAC S COP K 4 0 1 0 0 0 0 0 0 0 0 0 0 0 0 0 0 0 0 0	1, 6x, last vs. Virginia (3 3 vs. No. 13/14 Florida State [2] (2 1, 6x, last vs. Virginia (3 1, 2x, last vs. Pitt (3 6 games (2/18/21 - 2 2, 7x, last at George Washington (3 2, 2x, last at George Washington (3 3, 3x, last vs. No. 13/14 Florida State [2] (2 2 at George Washington (3 2, 2x, last vs. No. 21/23 Northwestern (2 11 games (3/16/19 - E STATS	1, 6x, last vs. Virginia (3/2 3 vs. No. 13/14 Florida State [2] (2/2 1, 6x, last vs. Virginia (3/2 1, 2x, last vs. Pitt (3/2 6 games (2/18/21 - 2/2 2, 7x, last at George Washington (3/1 2, 2x, last at George Washington (3/1 3, 3x, last vs. No. 13/14 Florida State [2] (2/2 2 at George Washington (3/1 2, 2x, last vs. No. 21/23 Northwestern (2/2 11 games (3/16/19 - 4/ E STATS	1, 6x, last vs. Virginia (3/24/ 3 vs. No. 13/14 Florida State [2] (2/20/ 1, 6x, last vs. Virginia (3/24/ 1, 2x, last vs. Pitt (3/21/ 6 games (2/18/21 - 2/21/ 2, 7x, last at George Washington (3/10/ 2, 2x, last at George Washington (3/10/ 2, 2x, last at George Washington (3/10/ 3, 3x, last vs. No. 13/14 Florida State [2] (2/20/ 2 at George Washington (3/10/ 2, 2x, last vs. No. 21/23 Northwestern (2/22/ 11 games (3/16/19 - 4/6/ E STATS	Produ AB R H BB SB SB SC SF CDP K PO A E Awg "dh 4 0 1 0



KAYLEIGH ADDINGTON

Junior | 5-7 C | R/R

Rockbridge HS Lexington, Va.

Major: Meteorology

2017-18 ACC Academic Honor Roll

AT THE PLATE

- Has appeared in three games this season.
- Got her first career hit, crushing a two-run homer to left center field in Game 1 vs. Radford (3/17). Appeared as a pinch hitter against North Carolina A&T
- (2/22/20).
- Played in three games in 2019.
- Had a plate apperance versus Virginia (4/13/19).
- Came in as a pinch hitter versus Binghamton (3/19/19).
- Pinched hit against Radford (2/27/19), blooping one behind
- third base but the shortstop dove and made the catch.
- Appeared in two games in 2018.
- Drew a walk vs. Florida A&M (2/9/19).
- Registered an at-bat vs. Hampton (5/2/19).


SEASON HIGHS

Hits	1 vs. Radford [1] (3/17/21)
Runs	1 vs. Radford [1] (3/17/21)
RBIs	2 vs. Radford [1] (3/17/21)
HRs	1 vs. Radford [1] (3/17/21)
Walks	
Stolen Bases	
Hitting Streak	

CAREER HIGHS

.250 .231 .207 .233 .212 .200 .194 .205 .190 .182 .178

Hits	1 vs. Radford [1] (3/17/21)
Runs	1 vs. Radford [1] (3/17/21)
RBIs	2 vs. Radford [1] (3/17/21)
HRs	1 vs. Radford [1] (3/17/21)
Walks	1 vs. Florida A&M (2/9/18)
Stolen Bases	
Hitting Streak	





KAYLEE **HEWITT**

Freshman | 6-2 P | R/R

Riverdale HS Murfreesboro, Tenn.

Major: Human Development

2020 VaSID Rookie of the Year

IN THE CIRCLE

- Has appeared in one game this season.
- Pitched one inning in relief in Game 1 at Clemson (2/18).
- Threw her first career no-hitter against North Carolina A&T (2/22)
- Allowed one earned run and had two strikeouts against No. 21/23
- Northwestern (2/16).
- Picked up her first win over a ranked opponent against No. 14/13 Minnesota (2/15) with one run allowed and five Ks.
- Posted a career-high eight strikeouts and allowed three runs versus Campbell (2/8) in six innings of work.
- In her first start, held Iowa (2/7) to one run and struck out three
- batters while allowing only three hits in five innings.
- Two-year letterwinner.
- Coached by Christy Bingham at Riverdale High School.
- Played travel ball for Gametime Stars U18U Gold.
- All-state.
- All-District.
- Best Newcomer of the Year.
- Player of the Week honors.
- All-County Team.
- Was a part of being ranked in the top 10 on FloSoftball with the Gametime Stars 18U Gold squad.
- Under Armour Player of the Year contender.
- Chose the Hokies over Oregon, Oklahoma State and Pitt.

SEASON HIGHS

Innings	1.0 at Clemson (2/18/21)
Strikeouts	
Hits (Low) (Min. 1 IP)	1 at Clemson (2/18/21)
Runs (Low) (Min. 1 IP)	2 at Clemson (2/18/21)
Earned Runs (Low) (Min. 1 IP)	2 at Clemson (2/18/21)
Walks (Low) (Min. 1 IP)	3 at Clemson (2/18/21)
Number of Pitches (High)	

CAREER HIGHS

 Innings
 6.0, 2x, last vs. No. 14/13 Minnesota (2/15/20)

 Strikeouts
 8 vs. Campbell (2/8/20)

 Hits (Low) (Min. 5 IP)
 0 vs. North Carolina A&T (2/22/20)

 Runs (Low) (Min. 5 IP)
 0 vs. North Carolina A&T (2/22/20)

 Earned Runs (Low) (Min. 5 IP)
 0 vs. North Carolina A&T (2/22/20)

 Walks (Low) (Min. 5 IP)
 1 vs. North Carolina A&T (2/22/20)

 Number of Pitches (High)
 97 vs. No. 14/13 Minnesota (2/15/20)

GAME-BY-GAME STATS

 Date
 Opponent
 GS
 IP
 H
 R ER BB
 SO
 28
 3B
 HR
 WP
 BK HBP
 BBS Score
 WL
 Sv
 ERA
 N

 Feb 18
 at Clemson
 1.0
 1
 2
 3
 0
 1
 0
 0
 0
 1
 4.00
 17/10/0

 Totals
 0
 1.0
 1
 2
 3
 0
 1
 0
 0
 0
 0
 1.48
 0.0
 14/40
 17/10/1



IVY ROSENBERRY

Freshman | 5-8 P | R/R

James Wood HS Winchester, Va.

Major: Public Relations

IN THE CIRCLE

• Has started six games in the circle.

• Got her third win of the season with a complete game in Game 1 vs. Radford, allowing just one run and striking out a career-high four batters (3/17).

• Threw her second complete game shutout of the year in Game 2 at Clemson (2/19).

• Had a stellar debut in the second game of the Kennesaw State doubleheader (2/13) throwing a complete game shutout and allowing just three hits while doing so for the first win of her career.

- Four-year letterwinner.
- Coached by Todd Baker at James Wood High School and by Mandee Madden at Millbrook High School.
- Played travel ball for Tri State Thunder and was coached by Missy Cutchall.
- Class 4 NW district player of the year and first-team pitcher.
- Region 4C player of the year and first-team pitcher.
- First-team all-state pitcher.
- Winchester Start player of the year.
- James Wood softball MVP.
- Class 4 NW district all-academic award.

• Broke numerous school records, including most wins in the circle, strikeouts in a season and single game, and most walks earned, while tying the most no-hitters and batting average in a season, just to name a few.

• Was a two-time captain for the Tri State Thunder, leading them to a top-100 ranking on FloSoftball and Extra Inning.

SEASON/CAREER HIGHS

Innings Strikeouts Hits (Low) (Min. 5 IP) Runs (Low) (Min. 5 IP) Earned Runs (Low) (Min. 5 IP) Walks (Low) (Min. 5 IP) Number of Pitches (High) 7.0 at Kennesaw State [2] (2/13/21) 4 vs. Radford [1] (3/17/21) 3, 2x, last at Clemson [1] (2/19/21) 0, 2x, last at Clemson [1] (2/19/21) 0, 2x, last at Clemson [1] (2/19/21) 0, 3x, last vs. Radford [1] (3/17/21) 94 at Kennesaw State [2] (2/13/21)

Date	Opponent	GS	IP	н	R	ER	BB	SO	2B	3B	HR	WP	BK	HBP	IBB	Score	W-L	Sv	ERA	NP
Feb 13	at Kennesaw State-2	*	7.0	3	0	0	0	2	1	0	0	0	0	0	0	6-0	1-0	0	0.00	94
Feb 19	at Clemson-1		5.0	3	0	0	0	2	1	0	0	0	0	0	0	9-0	2-0	0	0.00	58
Feb 20	vs Florida State-1	*	3.0	6	7	4	0	3	1	0	0	0	0	0	0	1-7	2-1	0	1.87	49
Mar 13	at NC State-1		4.0	5	4	4	0	2	2	1	1	0	0	1	0	0-8	2-2	0	2.95	51
Mar 17	RADFORD-1		5.0	5	1	1	0	4	1	0	0	0	0	1	0	11-1	3-2	0	2.62	62
Mar 20	PITT-1		4.0	9	4	4	0	3	0	0	0	0	0	0	0	3-5	3-3	0	3.25	74
Totals		6	28.0	31	16	13	0	16	6	1	1	0	0	2	0	30-21	3-3	0	3 25	



EMMA RITTER

Freshman | 5-9 OF | R/R

John Carroll HS

Perryville, Md.

Major: Human Development

AT THE PLATE

• Has appeared in 22 games, starting 16 in the outfield.

• Tallied two multi-hit games at Louisville (3/26-28) and swiped two bases.

- Stole a base and tallied two singles against Virginia (3/24).
- Went 2 for 3 with two stolen bases in Game 3 vs. Pitt (3/20).
 Scored a career-high two runs after drawing a career-high two walks in Game 4 at NC State (3/14).

• Had her second multi-hit game of her career in Game 2 vs. No. 13/14 Florida State, registering two singles and scoring a run (2/20).

- Four-year letterwinner.
- Coached by Sherry Hudson at John Carroll High School.

• Played travel ball for Rock Gold Wave and was coached by Rick Wave.

- Four-time all-conference, all-region and all-Metro picks.
- Two-time Varsity Sports Network player of the year.

• Led John Carroll to a state championship her freshman year and would later bring them back to the title game (junior year).

Known as a speedster, led the team in stolen bases.

• Led her travel ball team, Rock Gold Wave, to winning USA Gold Nationals in 2018 and followed it up with a fourth-place finish at the JO Cup in 2019.

• Led the team in batting average all four years for travel ball.

Chose the Hokies over Kentucky and USF.

SEASON/CAREER HIGHS

Hits	2, 6x, last at Louisville (3/28/21)
Runs	2, 2x, last vs. Virginia (3/28/21)
RBIs	2 at Kennesaw State [1] (2/13/21)
HRs	1 at Kennesaw State [1] (2/13/21)
Walks	2 at NC State (3/14/21)
Stolen Bases	2, 2x, last vs. Pitt [2] (3/20/21)
Hitting Streak	2 games, 3x, (3/27/21 - 3/28/21)

GAME-BY-GAME STATS

Date	Opponent	Pos	AB	R	н	RBI	2B	3B	HR	BB	SB	CS	HBP	SAC	SF	GDP	κ	PO	Α	Е	Avg
Feb 13	at Kennesaw State-1	*of	4	1	2	2	0	0	1	0	0	0	0	0	0	0	0	2	0	0	.50Ŭ
Feb 13	at Kennesaw State-2	*of	2	1	0	0	0	0	0	1	2	0	1	0	0	1	0	1	0	0	.333
Feb 14	at Kennesaw State	*of	3	0	1	1	1	0	0	0	0	0	0	0	0	0	0	2	0	0	.333
Feb 18	at Clemson	*of	2	0	0	0	0	0	Ó	0	0	0	0	0	0	0	2	1	0	1	.273
Feb 19	at Clemson	pr	0	0	0	0	0	0	0	0	0	0	0	0	0	0	0	0	0	0	.273
Feb 20	vs Florida State-1	of	1	0	0	0	0	0	Ó	0	0	0	0	0	0	0	0	0	0	0	.250
Feb 20	vs Florida State-2	*of	2	1	2	0	0	0	0	1	0	0	0	0	0	0	0	2	0	0	.357
Feb 21	vs Florida State	*of	2	0	0	0	0	0	Ó	0	0	0	0	0	0	0	1	1	0	0	.312
Mar 12	at NC State	*of	2	1	0	0	0	0	0	1	1	0	0	0	0	0	0	1	0	0	.278
Mar 13	at NC State-1	*of	1	0	0	0	0	0	0	0	0	0	0	0	0	0	0	0	0	0	.263
Mar 13	at NC State-2	pr/of	2	0	0	0	0	0	0	0	0	0	0	0	0	0	0	1	0	0	.238
Mar 14	at NC State	of	ō	2	Õ	Õ	Õ	Õ	Ō	2	1	Õ	Ō	Õ	Õ	Õ	Õ	Ó	Ō	Õ	.238
Mar 17	RADFORD-2	*of	3	ō	1	Õ	Õ	Õ	Õ	ō	Ó	Õ	Ō	Õ	Õ	Õ	Õ	Õ	Õ	Õ	.250
Mar 19	PITT	pr/of	2	1	1	1	Õ	Õ	Ō	Õ	1	Õ	Ō	Õ	Õ	Õ	Õ	1	Ō	Õ	.269
Mar 20	PITT-1	of	1	Ó	Ó	Ó	Õ	Õ	Õ	Õ	Ó	Õ	Ō	Õ	Õ	Õ	Õ	1	Õ	Õ	.259
Mar 20	PITT-2	*of	3	1	2	Õ	Õ	Õ	Ō	Õ	2	Õ	Ō	Õ	Õ	Õ	Õ	Ó	Ō	Õ	.300
Mar 21	PITT	*of	3	1	ō	Õ	Õ	Õ	Õ	Õ	1	Õ	Ō	Õ	Õ	Õ	Õ	Õ	Õ	Õ	.273
Mar 24	VIRGINIA	*of	3	Ź	2	Ō	Ō	Ō	Ō	Õ	1	Ō	Ō	Ō	Ō	Ō	Ō	1	Ō	Ō	.306
Mar 26	at Louisville	*of	2	1	2	0	0	0	0	0	1	0	1	0	0	0	0	0	0	0	.342
Mar 27	at Louisville-1	*of	3	0	0	0	0	0	Ó	0	1	0	0	0	0	0	0	0	0	0	.317
Mar 27	at Louisville-2	*of	3	Õ	1	Õ	Õ	Õ	Õ	Õ	Ó	Õ	Õ	Õ	Õ	Õ	Õ	Õ	Ó	Ó	.318
Mar 28	at Louisville	*of	3	1	2	1	Õ	Õ	Ō	Õ	Ō	1	Ō	Ō	Ō	Ō	Ō	Õ	Ó	Ó	.340
Totolo		16.00	47	12	16	5	- 1	0	- 1	5	11	1	0	0	0	1	2	14	0	- 1	240



CAMERON FAGAN

Freshman | 5-8 IF | L/R

Dunnellon HS Dunnellon, Fla. 97

Major: Human Nutrition, Foods and Exercise

AT THE PLATE

- Has started 17 games at shortstop this season.
- Has recorded a hit in 15 of 17 games, including eight multi-hit games.
- Went 7 for 13 in the series vs. Pitt scoring four games and knocking in two while stealing four bases.
- Hit her second home run of the season and contributed to the Hokies' school record eight home runs in Game 4 at NC State (3/14).
- Launched her first career home run in Game 3 vs. No. 13/14 Florida State and had three RBIs in the game (2/21).
- Started all three games at shortstop in the Kennesaw State series, recording a hit in every game.
- Leads the team in batting average at .455 and hits with five.
- Four-year letterwinner.
- Coached by Dennis Jenkins at Dunnellon High School.
- Played travel ball for Gainesville Gold.
- All-state and all-region selections.
- Led the state of Florida (FHSAA) 6A in batting average and runs scored, while being second in steals.
- A 2019 All-USA preseason team selection.
- Chose the Hokies over Missouri and Liberty.

• Father, Kevin, played college football at Miami (Fla.) and would go on to become a fourth-round pick by the 49ers, with winning two Super Bowls and being named all-pro.

- Her three sisters all went on to play Power Five softball.
- Kasey was the national Gatorade player of the year and two-time Florida Gatorade player of the year.
- Kasey played college softball at Arkansas.
- Sami, who currently works on Virginia Tech's softball staff, was also the Florida Gatorade player of the year.
- Sami played at Missouri, becoming an All-American, and would go on to play professionally in the U.S. (NPF Rookie of the Year) and in Japan.
- Haley played college softball at Arkansas, leading the Razorbacks to two Women's College World Series appearances.
- Her brother Cole played college football at Air Force and led the team in rushing in 2018.

SEASON/CAREER HIGHS

1

Hits												2, 8>	k, la	st ۱	/s.	Pit	t (3	8/2	1/:	21)
Runs	5											2, 2>	k, la	st ۱	/s.	Pit	t (3	8/1	9/2	21)
RBIs							3	vs.	N	o. 1	13/	′14 I	lor	ida	St	ate	e (2	2/2	1/:	21)
HRs										1,	2x,	last	t at	NC	St	ate	e (3	8/1	4/2	21)
Wall	(S								1,3	Βx,	las	st at	NC	Sta	ate	[2] (3	8/1	3/2	21)
Stole	en Bases									2	, 2	x, la	st v	s. F	Pitt	[2] (3	8/2	0/2	21)
Hitti	ng Streak										7 g	gam	es (3/	13/	21	- 3	8/2	1/2	21)
GAN	IE-BY-GAM	E STAT	S																	
Date Feb 13 Feb 13 Feb 14 Feb 14 Feb 18 Feb 19 Feb 19	Opponent at Kennesaw State-1 at Kennesaw State-2 at Kennesaw State at Clemson at Clemson-1 at Clemson	Pos *SS *SS *SS *SS *SS *SS	AB 4 3 4 2	R 1 2 0 1	H122112	RBI 0 1 1 0 0	2B 0 0 0 0	3B 0 0 0 0	HR 0 0 0 0 0 0 0 0 0 0 0 0 0 0 0 0 0 0 0	BB 0 1 0 0	SB 1 0 1 0	CS HE	P SAC 0 0 0 0 0 0 0 0 0 0	SF 0 0 0 0	GDP 0 0 0 0	K 000100	PO 1 0 3 0 0	A051052	E000100	Avg .250 .429 .455 .400 .412 .429
1 CD 13	at Ciciliauti		*	1	4	4	U U	U U	U.	Ų	U.	0	ų ų	Ų	U.	ų.	- 4	4	U.	.423

02

.357 .387 .343 .368 .375 .364 .383 .400

000000

Ő

NCAA STATS

04-41-41-	Discourse	National (Conference		Net en el Les den	Volue Conference	
Statistic	Player	Rank	Rank	value	National Leader	Value	Value
Batting Average (150 ranked)	Kelsey Brown	105	4	0.423	Emma Curry, Hartford	0.750 Abby Sweet, Notre Dame	0.538
Doubles (13 ranked)					Danielle Gibson, Arkansas	14 Jameson Kavel, Duke	10
						Abby Sweet, Notre Dame	10
Doubles Per Game (148 ranked)	Addy Greene	126	4	0.32	Danielle Rocheleau, Hartford	1.00 Abby Sweet, Notre Dame	0.42
Earned Run Average (150 ranked)	Keely Rochard	17	2	0.84	Sydney Senerchia, Saint Peter's Marika Deemer, Manhattan Caylee English, Hartford	0.00 Shelby Walters, Duke 0.00 0.00	0.53
Hit Batters (23 ranked)					6 players tied	1 Taylor Roby, Louisville	1
Hit by Pitch per Game (136 ranked)					Kenzi Maguire, South Carolina	0.67 Josie Muffley, Florida St.	0.42
Hits (140 ranked)	Kelsey Brown	91	8	30	Sami Williams, Iowa St.	49 Abby Sweet, Notre Dame	42
Hits Allowed Per Seven Innings (150 ranked)	Keely Rochard	11	1		Shannon Saile, Oklahoma	1.65 Keely Rochard, Virginia Tech	2.94
Home Runs (45 ranked)					Jocelyn Alo, Oklahoma	21 Miranda Farricker, NC State	8
Home Runs Per Game (135 ranked)	Grace Chavez	76	4	0.32	Linda Rush, Drexel	0.90 Karina Gaskins, Notre Dame	0.37
	Kelsey Bennett	88	5	0.29			
On Base Percentage (148 ranked)					Emma Curry, Hartford	0.800 Abby Sweet, Notre Dame	0.591
RBIs (27 ranked)					Jocelyn Alo, Oklahoma	56	
Runs Batted In Per Game (148 ranked)	Jayme Bailey	67	2	1.08	Linda Rush, Drexel	2.70 Marissa Guimbarda, Clemson	1.14
Runs per Game (150 ranked)	Kelsey Brown	128	4	0.92	Danielle Rocheleau, Hartford	2.00 Abby Sweet, Notre Dame	1.08
Sacrifice Bunts per game (124 ranked)					Anja Solveig Kane, Saint Peter's Katie Sciglimpaglia, Saint Peter's Sydney Tedim, Quinnipiac	0.50 Katie Marino, Notre Dame 0.50 0.50	0.25
Sacrifice Flies (49 ranked)	Jayme Bailey Grace Chavez Morgan Overaitis	10 10 49	1 1 5		Sammy Dees, Bowling Green Kassidy Krupit, South Carolina	5 4 players tied 5	3
Saves (21 ranked)					5 players tied	4 Valerie Cagle, Clemson	4
Shutouts (29 ranked)	Keely Rochard	1	1	9	Keely Rochard, Virginia Tech	9 Keely Rochard, Virginia Tech	9
Slugging Percentage (300 ranked)	Kelsey Bennett Jayme Bailey	115 142	6 9	0.730 0.704	Linda Rush, Drexel	1.679 Abby Sweet, Notre Dame	0.936
Stolen Bases Per Game (146 ranked)	Kelsey Brown Emma Ritter	35 62	3 7	0.62 0.50	Kara Paradowski, Canisius	1.33 E.C. Taylor, Pittsburgh	0.74
Strikeout-to-Walk Ratio (150 ranked)	Keely Rochard	55	4	5.20	Rachel Garcia, UCLA	16.33 Brittany Pickett, North Carolina	11.56
Strikeouts (140 ranked)	Keely Rochard	4	1	156	Gabbie Plain, Washington	178 Keely Rochard, Virginia Tech	156
Strikeouts Per Seven Innings (150 ranked)	Keely Rochard	22	1	10.9	Rachel Garcia, UCLA	14.3 Keely Rochard, Virginia Tech	10.9
Total Bases (147 ranked)	Jayme Bailey	116	9	50	Jocelyn Alo, Oklahoma	107 Abby Sweet, Notre Dame	73
Toughest to Strike Out (148 ranked)	Darby Trull	48	1	30.5	23 players tied	0.0 Darby Trull, Virginia Tech	30.5
Triples (17 ranked)					Sydney Chambley, Georgia	6 McKenzie Clark, Clemson	5
Triples Per Game (147 ranked)					Bella Egizio, Lehigh	0.25 McKenzie Clark, Clemson	0.19
Victories (33 ranked)	Keely Rochard	2	1	15	Mary Haff, Arkansas	17 Keely Rochard, Virginia Tech	15
Walks Allowed Per Seven Innings (150 ranked	Vivy Rosenberry	1	1	0.00	5 players tied	0.00 Ivy Rosenberry, Virginia Tech	0.00
Walks Per Game (150 ranked)					Renee Trotman, Detroit Mercy	1.75 Brittany Pickett, North Carolina	0.83

Statistic	National	Conference	Valua	National Leader	Value	Conference	Value
Statistic	Rank	Rank	value	National Leader	value	Leader	value
Batting Average (280 ranked)	29	2	0.315	Oklahoma	0.461	Notre Dame	0.317
Double Plays per Game (273 ranked)	41	4	0.42	McNeese	0.84	Florida St.	0.69
Doubles (277 ranked)	53	3	34	Troy	58	Duke	53
Doubles per Game (279 ranked)	66	2	1.42	Army West Point	2.80	Duke	1.83
Earned Run Average (280 ranked)	18	3	1.60	Michigan	0.87	Clemson	1.49
Fielding Percentage (280 ranked)	69	6	0.967	Arizona	0.989	Florida St.	0.977
Hit Batters (277 ranked)	114	5	11	4 teams tied	2	Louisville	5
Home Runs per game (275 ranked)	26	2	1.29	Oklahoma	3.36	NC State	1.48
On Base Percentage (280 ranked)	62	5	0.381	Oklahoma	0.535	Georgia Tech	0.394
Scoring (279 ranked)	45	2	5.83	Oklahoma	12.32	Duke	6.03
Shutouts (158 ranked)	3	1	12	Oklahoma St.	14	Virginia Tech	12
Slugging Percentage (280 ranked)	26	1	0.533	Oklahoma	0.902	Virginia Tech	0.533
Stolen Bases per Game (277 ranked)	33	5	1.79	Indiana	3.25	Florida St.	2.08
Strikeout-to-Walk Ratio (280 ranked)	10	3	4.60	Alabama	7.97	North Carolina	7.69
Triple Plays (1 ranked)				7 teams tied	1	Georgia Tech	1
Triples per Game (249 ranked)	129	7	0.17	Stanford	0.58	Duke	0.38
WL Percentage (275 ranked)	33	3	0.792	Oklahoma Hartford	1.000		0.897
Walks (29 ranked)				Southern III.		Georgia Tech	101

¥.

LAST FOUR BOX SCORES

ACC

 ip
 h
 r
 er
 bb
 so
 ab
 bf

 7.0
 6
 2
 0
 0
 0
 24
 26

Virginia Tech 8 (19-	5,1	3-!	5)							Louisville 0 (10	-14,4-9)								PI
Player		ab	r	h	rbi	bb	50	ро	а	lob	Player	ab	r	h	rbi	bb	50	ро	а	lob	K A
Kelsey Brown If		4	1		0	0	0	2		0	CarGreenwood If	2	0	0	0	0	0	1	0	0	м
Addy Greene ss		4	1	1	0	0	1	2	0	1	Funke cf	2	0	0	0	0	1	1	0	1	Ja
Jayme Bailey 1b		4	1	2	1	0	0	4	0	1	Roby p/dh	2	0	0	0	0	2	0	0	0	Ki Di
Kelsey Bennett 3b		2	0	0	1	0	0	0	0	3	Hurst 1b	1	0	0	0	1	1	9	1	0	Er
Morgan Overaitis 2b		3	1	1	0	0	0	0	1	1	Weddle dh	1	0	0	0	0	0	0	0	0	G
Darby Trull cf		3	0	1	0	0	0	1	0	0	Holloway p	1	0	0	0	0	1	0	2	0	
Emma Ritter rf		3	1	2	1	0	0	0	0	1	Hudson p	0	0	0	0	0	0	0	0	0	м
Alexa Milius c		2	0	0	0	0	1	3	1	0	CasGreenwood c	2	0	1	0	0	0	2	1	1	
Mackenzie Lawter c		0	1	0	0	1	0	3	0	0	Newman 2b	2	0	0	0	0	0	1	1	1	м
Cana Davis dh		2	1	2	2	1	0	0	0	0	Butler rf	1	0	0	0	0	0	0	0	0	
Maija Louko pr		0	0	0	0	0	0	0	0	0	Chung ph	1	0	0	0	0	1	0	0	0	
Maddy Federico pr		0	1	0	0	0	0	0	0	0	Servi ss	1	0	0	0	0	0	1	2	0	
Keely Rochard p		0	0	0	0	0	0	0	1	0	Ornelas 3b/pr	0	0	0	0	0	0	0	2	0	
Totals		27	8	11	5	2	2	15	3	7	Totals	16	0	1	0	1	6	15	9	3	<u>S</u> Vi
Score by Innings	1	2	3		4	5	R	н	E												Lo
Virginia Tech	1	2	1		0	4	8	11	1												E
Louisville	0	0	0		0	0	0	1	5												н
E - A. Greene(5); Hurs	t(5);	Hol	low	ay 2	2(1)	; Nev	vma	in(2)	; Se	rvi(4). LOB - VT 7; LOU 3. 2B	- J. Baile	y(7)); D							vi
Trull(5); CasGreenwoo	d(2).	HR	- J.	Bai	ileyi	(4); (C. D	avis(3). I	HBP -	Servi. SF - K. Bennett(1	.). SB -									м
CarGreenwood(6). CS	- E. F	litte	r(1)	; S	ervi	(1).															K
Virginia Tech	in			~	ьь	so a					Louisville	ip			.						w
Keely Rochard						6 1					Roby							0 1			w
	2.0	-	2	2	-			-			Holloway							5 1			U
											Hudson	0.1				0					SI

Start: 1:02 pm Time: 1:37 Attendance: 189



@HokiesSoftball #19 Virginia Tech at Louisville (Game 1) Mar 27, 2021 at Louisville, Ky. (Ulmer Stadium)

Louisville 0 (9-13,3-8)

Virginia Tech 2 (18-4,12-4)

Player	ab	r	h	rbi	bb	so	ро	a	lob	Player	ab	r	h	rbi	bb	so	ро	а	lob
Kelsey Brown If	3	1	3	0	0	0	2	0	0	CarGreenwood If	3	0	0	0	0	2	2	0	0
Morgan Overaitis 2b	2	0	0	1	0	0	0	0	2	Funke cf	3	0	0	0	0	0	3	1	0
Grace Chavez dh	2	0	0	1	0	0	0	0	0	Roby p	3	0	0	0	0	2	1	5	0
Jayme Bailey 1b	3	0	0	0	0	0	3	0	0	Weddle dh	3	0	0	0	0	3	0	0	0
Kelsey Bennett 3b	3	0	0	0	0	0	3	0	0	Hurst 1b	3	0	1	0	0	1	9	0	0
Darby Trull cf	3	0	1	0	0	0	0	0	0	CasGreenwood c	3	0	1	0	0	0	1	0	0
Emma Ritter rf	3	0	0	0	0	0	0	0	0	Butler rf	1	0	0	0	0	1	1	0	0
Alexa Milius c	3	0	1	0	0	0	10	0	0	Newman 2b	2	0	0	0	0	1	3	0	0
Mackenzie Lawter c	0	0	0	0	0	0	2	0	0	Servi ss	2	0	0	0	0	2	1	4	3
Addy Greene ss	2	1	1	0	0	0	1	0	0	Ornelas 3b/pr	0	0	0	0	0	0	0	1	0
Keely Rochard p	0	0	0	0	0	0	0	1	0	Totals	23	0	2	0	0	12	21	11	3
Totals	24	2	6	2	0	0	21	1	3										

 Score by Innings
 1
 2
 3
 4
 5
 6
 7
 R
 H
 E

 Virginia Tech
 0
 0
 0
 0
 0
 2
 0
 2
 6
 0

 Louisville
 0
 0
 0
 0
 0
 0
 0
 0
 0
 0
 2
 6
 0

E - Ornelas 2. DP - LOU 2. LOB - VT 3; LOU 3. 2B - A. Greene. HBP - Butler. SH - G. Chavez. SF - M. Overaltis. SB - K. Brown 2; E. Ritter; Ornelas.

Win - K. Rochard (14-1).	Loss - Roby (5-6).	Save - None.
HBP - by K. Rochard (But	ler).	

Umpires - HP: Ed Clark 1B: Shane Jackson 3B: Matthew Dial Start: 12:02 pm Time: 1:43 Attendance: Weather: Partly sunny, 63 degrees



@HokiesSoftball #19 Virginia Tech at Louisville (Game 2) Mar 27, 2021 at Louisville, Ky. (Ulmer Stadium)



a Tech 2 (18-5,12-5)

Louisville 3 (10-13,4-8)

··· j ···· · · · · · · · · · · · · · · · · ·				., .	·														
Player	ab	r	h	rbi	bb	so	ро	а	lob	Player	ab	r	h	rbi	bb	so	ро	а	lot
Kelsey Brown If	4	1	1	0	0	0	0	0	1	CarGreenwood If	3	0	2	0	0	0	1	0	C
Addy Greene ss	3	1	1	0	0	0	0	2	0	Funke cf	2	0	0	0	0	1	1	0	C
Morgan Overaitis 2b	3	0	1	0	0	1	4	1	0	Roby dh/p	3	0	2	0	0	0	1	2	C
Jayme Bailey 1b	2	0	0	1	0	0	4	1	1	Leonhardt pr	0	1	0	0	0	0	0	0	C
Kelsey Bennett 3b	3	0	1	0	0	0	0	1	0	Hurst 1b	3	2	2	3	0	0	13	0	1
Darby Trull cf	2	0	0	0	1	0	2	1	1	Weddle c	2	0	0	0	0	0	1	0	0
Emma Ritter rf	3	0	1	0	0	0	0	0	0	Bickel pr	0	0	0	0	0	0	0	0	C
Grace Chavez dh	1	0	0	0	0	0	0	0	0	Butler pr	0	0	0	0	0	0	0	0	C
Maddie Rountree ph/dh	2	0	0	0	0	0	0	0	0	CasGreenwood c	1	0	0	0	0	1	0	0	C
Mackenzie Lawter c	2	0	0	0	0	0	8	1	2	Servi ss	3	0	0	0	0	1	1	2	0
Alexa Milius ph	1	0	0	0	0	0	0	0	0	Wolfe rf	2	0	0	0	0	1	2	0	C
Mackenzie Osborne p	0	0	0	0	0	0	0	3	0	Newman 2b	1	0	0	0	0	0	0	3	1
Keely Rochard p	0	0	0	0	0	0	0	0	0	Miller, V. ph	1	0	0	0	0	1	0	0	0
Totals	26	2	5	1	1	1	18	10	5	Ornelas 3b	2	0	0	0	0	1	0	4	0
										Holloway p/dh	0	0	0	0	0	0	1	0	0
										Totals	23	3	6	3	0	6	21	11	-

ech
 1
 2
 3
 4
 5
 6
 7
 R
 H
 E

 0
 0
 2
 0
 0
 0
 0
 2
 5
 2

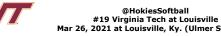
 0
 0
 0
 1
 0
 2
 X
 3
 6
 1

eene(4); K. Bennett(2); Servi(4). DP - VT 1. LOB - VT 5; LOU 3. 2B - A. Greene(6); K. Bennett(4). HR -I). SH - Funke(2). SF - J. Bailey(3).

Virginia Tech	ip	h	r	er	bb	so	ab	bf	Louisville	ip	h	r	er	bb	so	ab	Ł
Mackenzie Osborne	5.0	4	1	1	0	3	18	19	Holloway	5.0	3	2	1	1	1	18	2
Keely Rochard	1.0	2	2	2	0	3	5	5	Roby	2.0	2	0	0	0	0	8	

vy (6-5). Loss - K. Rochard (14-2). Save - None. oway(2). PB - Weddle(1).

- HP: Shane Jackson 1B: Matthew Dial 3B: Ed Clark 22 pm Time: 1:40 Attendance: 256 Sunny, 65 degrees



Virginia Tech 3 (17-4,11-4)

ACC

Mar 26, 2021 at Louisville, Ky. (Ulmer Stadium)

Louisville 0 (9-12,3-7)

Player	ab	r	h	rbi	bb	so	po	а	lob	Player	ab	r	h	rbi	bb	so	ро	а	lob
Kelsey Brown If	3	1	0	1	1	1	0	0	0	CarGreenwood If	2	0	1	0	1	1	0	0	0
Darby Trull cf	4	0	0	1	0	0	1	0	0	Funke cf	3	0	0	0	0	3	1	0	1
Grace Chavez dh	3	0	0	0	1	2	0	0	2	Roby p/dh	3	0	1	0	0	2	0	0	0
Jayme Bailey 1b	4	0	1	1	0	1	1	0	2	Weddle c	3	0	1	0	0	1	6	0	2
Kelsey Bennett ss	3	0	0	0	0	0	1	0	2	Wolfe pr	0	0	0	0	0	0	0	0	0
Morgan Overaitis 2b	2	0	0	0	1	0	1	1	0	Hurst 1b	3	0	0	0	0	1	9	0	0
Alexa Milius 3b	3	0	1	0	0	1	0	0	0	CasGreenwood dh	1	0	0	0	0	1	0	0	0
Maddy Federico pr	0	1	0	0	0	0	0	0	0	Leonhardt p	1	0	0	0	0	1	0	2	1
Emma Ritter rf	2	1	2	0	0	0	0	0	0	Hudson p	1	0	0	0	0	1	0	0	0
Mackenzie Lawter c	1	0	0	0	0	0	17	0	0	Butler rf	3	0	0	0	0	3	0	0	0
Cana Davis ph	1	0	0	0	0	1	0	0	1	Newman 2b	2	0	0	0	0	2	3	5	0
Keely Rochard p	0	0	0	0	0	0	0	0	0	Servi ss	2	0	0	0	0	0	1	1	0
Totals	26	3	4	3	3	6	21	1	7	Ornelas 3b	0	0	0	0	0	0	1	2	0
										Totals	24	0	3	0	1	16	21	10	4

Score by Innings Virginia Tech Louisville
 1
 2
 3
 4
 5
 6

 0
 0
 0
 0
 3
 0

 0
 0
 0
 0
 0
 0
 R H E 3 4 0 0 3 1 7 0 0

E - Ornelas(2). DP - LOU 1. LOB - VT 7; LOU 4. 2B - Weddle(3). HBP - E. Ritter. SH - M. Lawter(1). SB - K. Brown 2(13); E. Ritter(10).

Virginia Tech	ip	h	r	er	bb	so	ab	bf	Louisville	ip	h	r	er	bb	so	ab	bf
Keely Rochard	7.0	3	0	0	1	16	24	25	Roby	3.0	0	0	0	1	4	10	12
									Leonhardt	2.0	3	3	3	0	0	10	11
									Hudson	2.0	1	0	0	2	2	6	8

Win - K. Rochard (13-1). Loss - Leonhardt (0-4). Save - None. HBP - by Roby (E. Ritter).

Umpires - HP: Matthew Dial 1B: Ed Clark 3B: Shane Jackson Start: 7:02 pm Time: 2:03 Attendance: 232 Weather: Sunny, 64 degrees

SEASON STATS



@HokiesSoftball Overall Statistics for Virginia Tech (as of Mar 28, 2021) (All games Sorted by Batting aver)



Record: 19-5 Home: 6-1 Away: 11-3 Neutral: 2-1 ACC: 13-5

Player	avg	gp-gs	ab	r	h	2b	3b	hr	rbi	tb	slg%	bb	hp	so c	adp	ob%	sf	sh	sb-att	ро	а	e fld%
21 Kelsey Brown		24-22	71	22	30	1	1	0	7	33	.465	4	1	6	0	.461	0		15-15	26	1	0 1.000
97 Cameron Fagan	.404	17-17	57	13	23	1	0	2	11	30	.526	3	0	5	0	.433	0	1	7-10	17	22	1 .975
2 Jayme Bailey	.380	24-24	71	16	27	7	2	4	26	50	.704	6	1	6	0	.420	3	0	1-1	74	2	2 .974
11 Cana Davis	.355	15-8	31	5	11	1	0	3	8	21	.677	2	0	7	1	.394	0	0	0-0	1	0	0 1.000
90 Emma Ritter	.340	22-16	47	13	16	1	0	1	5	20	.426	5	2	3	1	.426	0	0	11-12	14	0	1 .933
4 Darby Trull	.328	23-22	61	8	20	5	0	0	10	25	.410	5	0	2	0	.379	0	0	3-3	18	4	2 .917
24 Morgan Overaitis	.310	18-14	42	10	13	3	0	3	7	25	.595	3	0	4	0	.340	2	0	0-0	15	8	1 .958
8 Kelsey Bennett	.302	24-24	63	11	19	4	1	7	18	46	.730	8	3	7	0	.400	1	0	0-0	19	26	2 .957
26 Addy Greene	.250	19-17	40	7	10	6	0	1	7	19	.475	2	0	8	0	.286	0	0	2-2	16	28	5 .898
12 Alexa Milius	.235	18-12	34	6	8	1	0	2	7	15	.441	6	0	5	1	.350	0	0	0-0	83	4	1 .989
16 Meredith Slaw	.190	11-7	21	2	4	1	0	1	9	8	.381	4	1	2	0	.346	0	0	0-0	47	1	0 1.000
28 Grace Chavez	.178	19-17	45	6	8	1	0	6	13	27	.600	3	0	11	2	.216	3	1	0-0	0	0	0 .000
18 Mackenzie Lawter	.174	17-15	23	7	4	2	0	0	3	6	.261	11	0	3	0	.441	0	1	0-0	111	4	1 .991
19 Maddie Rountree	.100	9-1	10	0	1	0	0	0	0	1	.100	1	1	2	0	.250	0	0	0-0	0	0	0 .000
31 Kayleigh Addington	.500	3-0	2	1	1	0	0	1	2	4	2.000	0	0	1	0	.500	0	0	0-0	4	0	0 1.000
22 Maija Louko	.000	11-0	1	4	0	0	0	0	0	0	.000	0	0	0	0	.000	0	0	2-2	0	0	0 .000
15 Emma Yates	.000	1-0	0	0	0	0	0	0	0	0	.000	0	0	0	0	.000	0	0	0-0	0	0	0 .000
20 Maddy Federico	.000	10-0	0	5	0	0	0	0	0	0	.000	0	0	0	0	.000	0	0	1-2	0	0	0 .000
10 Mackenzie Osborne	.000	7-2	0	0	0	0	0	0	0	0	.000	0	0	0	0	.000	0	0	0-0	0	3	0 1.000
33 Kaylee Hewitt	.000	1-0	0	0	0	0	0	0	0	0	.000	0	0	0	0	.000	0	0	0-0	0	0	0 .000
27 Rebecca Ludowig	.000	4-0	0	4	0	0	0	0	0	0	.000	0	0	0	0	.000	0	0	1-1	0	0	0 .000
34 Ivy Rosenberry	.000	6-6	0	0	0	0	0	0	0	0	.000	0	0	0	0	.000	0	0	0-0	0	10	3.769
3 Keely Rochard	.000	17-16	0	0	0	0	0	0	0	0	.000	0	0	0	0	.000	0	0	0-0	1	5	0 1.000
Totals	.315	24	619	140	195	34	4	31	133	330	.533	63	9	72	5	.381	9	3	43-48	446	118	19 .967
Opponents	.164	24	529	43	87	12	2	10	38	133	.251	40	11	184	6	.237	2	2	20-22	431	168	23 .963

LOB - Team (132), Opp (96). DPs turned - Team (10), Opp (9). CI - Team (1), M. Lawter 1.

(All games Sorted by Earned run avg)

Player	era	w-l	app gs	cg	sho	sv	ip	h	r	er	bb	so	2b	Зb	hr	b/avg	wp	hp	bk s	sfa s	sha
3 Keely Rochard	0.84	15-2	17 16	14	9/1	0	100.0	42	18	12	30	156	5	1	5	.124	3	8	0	1	1
10 Mackenzie Osborne	2.49	1-0	72	1	0/1	0	19.2	13	7	7	7	12	0	0	4	.188	0	1	0	0	1
34 Ivy Rosenberry	3.25	3-3	66	3	2/0	0	28.0	31	16	13	0	16	6	1	1	.265	0	2	0	1	0
33 Kaylee Hewitt	14.00	0-0	1 0	0	0/0	0	1.0	1	2	2	3	0	1	0	0	.250	0	0	0	0	0
Totals	1.60	19-5	24 24	18	12/1	0	148.2	87	43	34	40	184	12	2	10	.164	3	11	0	2	2
Opponents	5.99	5-19	24 24	7	1/0	0	143.2	195	140	123	63	72	34	4	31	.315	8	9	0	9	3

PB - Team (2), A. Milius 2, Opp (4). SBA/ATT - K. Rochard (16-17), M. Lawter (11-12), A. Milius (9-10), Rosenberry (3-3), K. Hewitt (1-1), M. Osborne (0-1).

Player	c	ро	а	е	fld%	dp	sba	csb	sba%	pb	ci
16 Meredith Slaw	48	47	1	0	1.000	5	0	0		0	0
21 Kelsey Brown	27	26	1	0	1.000	0	0	0		0	0
3 Keely Rochard	6	1	5	0	1.000	0	16	1	.941	0	0
31 Kayleigh Addington	4	4	0	0	1.000	1	0	0		0	0
10 Mackenzie Osborne	3	0	3	0	1.000	0	0	1	.000	0	0
11 Cana Davis	1	1	0	0	1.000	0	0	0		0	0
18 Mackenzie Lawter	116	111	4	1	.991	1	11	1	.917	0	1
12 Alexa Milius	88	83	4	1	.989	0	9	1	.900	2	0
97 Cameron Fagan	40	17	22	1	.975	3	0	0		0	0
2 Jayme Bailey	78	74	2	2	.974	5	0	0		0	0
24 Morgan Overaitis	24	15	8	1	.958	1	0	0		0	0
8 Kelsey Bennett	47	19	26	2	.957	4	0	0		0	0
90 Emma Ritter	15	14	0	1	.933	0	0	0		0	0
4 Darby Trull	24	18	4	2	.917	0	0	0		0	0
26 Addy Greene	49	16	28	5	.898	6	0	0		0	0
34 Ivy Rosenberry	13	0	10	3	.769	0	3	0	1.000	0	0
28 Grace Chavez	0	0	0	0	.000	0	0	0		0	0
20 Maddy Federico	0	0	0	0	.000	0	0	0		0	0
33 Kaylee Hewitt	0	0	0	0	.000	0	1	0	1.000	0	0
22 Maija Louko	0	0	0	0	.000	0	0	0		0	0
27 Rebecca Ludowig	0	0	0	0	.000	0	0	0		0	0
15 Emma Yates	0	0	0	0	.000	0	0	0		0	0
19 Maddie Rountree	0	0	0	0	.000	0	0	0		0	0
Totals	583	446	118	19	.967	10	20	2	.909	2	1
Opponents	622	431	168	23	.963	9	43	5	.896	4	0

Y

CONFERENCE STATS

@HokiesSoftball Conference statistics for Virginia Tech (as of Mar 28, 2021) (ACC games only Sorted by Batting avg)



Record: 13-5 Home: 3-1 Away: 8-3 Neutral: 2-1 ACC: 13-5

	1										. 1					. 1						
Player		gp-gs	ab	r	h	2b			rbi	tb	slg%	bb	_	so g		ob%			sb-att	ро	а	e fld%
21 Kelsey Brown		18-17	55	18	23	0	1	0	3	25	.455	4	1	5	0	.467	0		15-15	21	0	0 1.000
97 Cameron Fagan		14-14	46	10	18	1	0	2	9	25	.543	2	0	5	0	.417	0	1	5-7	13	16	1 .967
11 Cana Davis	.389	10-5	18	4	7	0	0	2	6	13	.722	2	0	4	1	.450	0	0	0-0	0	0	0 .000
2 Jayme Bailey		18-18	53	12	19	6	0	3	17	34	.642	3	1	5	0	.383	3	0	0-0	59	1	1 .984
4 Darby Trull	.347	18-18	49	5	17	3	0	0	8	20	.408	4	0	1	0	.396	0	0	2-2	13	4	1 .944
90 Emma Ritter	.313	17-11	32	9	10	0	0	0	2	10	.313	4	1	3	0	.405	0	0	8-9	8	0	1 .889
24 Morgan Overaitis	.294	13-11	34	6	10	3	0	1	4	16	.471	2	0	4	0	.324	1	0	0-0	8	6	0 1.000
8 Kelsey Bennett	.273	18-18	44	8	12	2	0	5	12	29	.659	7	3	5	0	.400	1	0	0-0	17	14	1 .969
26 Addy Greene	.241	14-12	29	5	7	5	0	0	5	12	.414	0	0	5	0	.241	0	0	2-2	10	23	3 .917
12 Alexa Milius	.231	13-9	26	2	6	1	0	1	6	10	.385	5	0	5	1	.355	0	0	0-0	74	1	1 .987
16 Meredith Slaw	.231	8-4	13	1	3	1	0	1	8	7	.538	0	1	2	0	.286	0	0	0-0	25	1	0 1.000
18 Mackenzie Lawter	.176	13-11	17	3	3	1	0	0	2	4	.235	5	0	3	0	.364	0	1	0-0	80	4	1 .988
28 Grace Chavez	.147	15-14	34	4	5	0	0	4	10	17	.500	3	0	10	1	.205	2	1	0-0	0	0	0 .000
19 Maddie Rountree	.143	6-0	7	0	1	0	0	0	0	1	.143	0	0	2	0	.143	0	0	0-0	0	0	0 .000
31 Kayleigh Addington	.000	2-0	1	0	0	0	0	0	0	0	.000	0	0	1	0	.000	0	0	0-0	3	0	0 1.000
34 Ivy Rosenberry	.000	4-4	0	0	0	0	0	0	0	0	.000	0	0	0	0	.000	0	0	0-0	0	5	2.714
20 Maddy Federico	.000	9-0	0	4	0	0	0	0	0	0	.000	0	0	0	0	.000	0	0	1-2	0	0	0 .000
10 Mackenzie Osborne	.000	6-1	0	0	0	0	0	0	0	0	.000	0	0	0	0	.000	0	0	0-0	0	3	0 1.000
33 Kaylee Hewitt	.000	1-0	0	0	0	0	0	0	0	0	.000	0	0	0	0	.000	0	0	0-0	0	0	0 .000
3 Keely Rochard	.000	14-13	0	0	0	0	0	0	0	0	.000	0	0	0	0	.000	0	0	0-0	1	5	0 1.000
22 Maija Louko	.000	9-0	0	3	0	0	0	0	0	0	.000	0	0	0	0	.000	0	0	2-2	0	0	0 .000
27 Rebecca Ludowig	.000	3-0	0	3	0	0	0	0	0	0	.000	0	0	0	0	.000	0	0	0-0	0	0	0 .000
Totals	.308	18	458	97	141	23	1	19	92	223	.487	41	7	60	3	.368	7	3	35-39	332	83	12 .972
Opponents	.177	18	395	41	70	10	2	9	36	111	.281	34	9	147	4	.257	2	2	15-17	324	128	16 .966

LOB - Team (95), Opp (70). DPs turned - Team (7), Opp (7). CI - Team (1), M. Lawter 1.

(ACC games only Sorted by Earned run avg)

Player	era	w-l	app gs	cg	sho	sv	ip	h	r	er	bb	so	2b	Зb	hr	b/avg	wp	hp	bk s	fa s	sha
3 Keely Rochard	1.06	12-2	14 13	11	6/1	0	79.0	36	18	12	26	129	5	1	5	.134	3	8	0	1	1
10 Mackenzie Osborne	2.86	0-0	6 1	0	0/1	0	14.2	10	6	6	5	8	0	0	3	.196	0	0	0	0	1
34 Ivy Rosenberry	5.25	1-3	4 4	1	1/0	0	16.0	23	15	12	0	10	4	1	1	.324	0	1	0	1	0
33 Kaylee Hewitt	14.00	0-0	1 0	0	0/0	0	1.0	1	2	2	3	0	1	0	0	.250	0	0	0	0	0
Totals	2.02	13-5	18 18	12	8/1	0	110.2	70	41	32	34	147	10	2	9	.177	3	9	0	2	2
Opponents	5.38	5-13	18 18	7	1/0	0	108.0	141	97	83	41	60	23	1	19	.308	4	7	0	7	3

PB - Team (2), A. Milius 2, Opp (3). SBA/ATT - K. Rochard (12-13), A. Milius (8-9), M. Lawter (7-8), Rosenberry (2-2), K. Hewitt (1-1), M. Osborne (0-1).

Player	c	ро	а	е	fld%	dp	sba	csb	sba%	pb	ci
16 Meredith Slaw	26	25	1	0	1.000	5	0	0		0	0
21 Kelsey Brown	21	21	0	0	1.000	0	0	0		0	0
24 Morgan Overaitis	14	8	6	0	1.000	0	0	0		0	0
3 Keely Rochard	6	1	5	0	1.000	0	12	1	.923	0	0
31 Kayleigh Addington	3	3	0	0	1.000	0	0	0		0	0
10 Mackenzie Osborne	3	0	3	0	1.000	0	0	1	.000	0	0
18 Mackenzie Lawter	85	80	4	1	.988	1	7	1	.875	0	1
12 Alexa Milius	76	74	1	1	.987	0	8	1	.889	2	0
2 Jayme Bailey	61	59	1	1	.984	2	0	0		0	0
8 Kelsey Bennett	32	17	14	1	.969	2	0	0		0	0
97 Cameron Fagan	30	13	16	1	.967	3	0	0		0	0
4 Darby Trull	18	13	4	1	.944	0	0	0		0	0
26 Addy Greene	36	10	23	3	.917	6	0	0		0	0
90 Emma Ritter	9	8	0	1	.889	0	0	0		0	0
34 Ivy Rosenberry	7	0	5	2	.714	0	2	0	1.000	0	0
27 Rebecca Ludowig	0	0	0	0	.000	0	0	0		0	0
11 Cana Davis	0	0	0	0	.000	0	0	0		0	0
28 Grace Chavez	0	0	0	0	.000	0	0	0		0	0
20 Maddy Federico	0	0	0	0	.000	0	0	0		0	0
33 Kaylee Hewitt	0	0	0	0	.000	0	1	0	1.000	0	0
22 Maija Louko	0	0	0	0	.000	0	0	0		0	0
19 Maddie Rountree	0	0	0	0	.000	0	0	0		0	0
Totals	427	332	83	12	.972	7	15	2	.882	2	1
Opponents	468	324	128	16	.966	7	35	4	.897	3	0
				Y _							

2



Jayme BAILEY U | 5-5 | So. Scott Depot, W.Va. JAY-me



Mackenzie OSBORNE P | 5-9 | Fr. Richlands, Va.



Mackenzie LAWTER C | 5-5 | Jr. South Boston, Va.



Addy GREENE IF | 5-9 | Fr. Suffolk, Va.



OF | 5-9 | Fr. Perryville, Md.



Emma RITTER Cameron FAGAN



Keely ROCHARD P | 5-8 | Jr. Williamsburg, Va. **KEY-lee row-SHARD**



Cana DAVIS OF | 5-9 | Jr. Harrisonburg, Va. KAY-nuh



Maddie ROUNTREE IF | 5-11 | Fr. Smithfield, Va.



Rebecca LUDOWIG IF | 5-10 | Fr. Ashburn, Va. LUD-oh-wig





Darby TRULL OF | 5-3 | Jr. Fort Mill, S.C.



Alexa MILIUS C | So. Thomaston, Conn. MILL-ee-us



Maddy FEDERICO OF | 5-6 | Fr. Midlothian, Va.



Grace CHAVEZ C | 5-9 | So. Las Vegas, Nev. SHAW-vez



Pete D'AMOUR Head Coach Third Season Duh-More



Jenna PEARSON U | 5-8 | Fr. North Stafford, Va.



Emma YATES C | 5-6 | Fr. Fairfax Station, Va.



Kelsey **BROWN** OF | 5-6 | So. Haymarket, Va.



Kayleigh ADDINGTON C | 5-7 | Jr. Lexington, Va.



Doug GILLIS Assistant Coach Third Season



Keara NAPOLI P | 5-6 | Jr. Alpharetta, Ga. KEER-uh



Meredith SLAW IF | 5-11 | So. Warsaw, Va.



Maija LOUKO IF | 5-7 | Fr. Reston, Va. MAI-ah LOO-koh



Kaylee HEWITT P|6-2|Fr. Murfreesboro, Tenn.



Mike LEWIS Assistant Coach First Season



Andrew STOVER Volunteer Assistant Second Season



Kelsey BENNETT IF | 5-5 | So. Jefferson, Ga.



Molly JACOBSON P | 6-0 | Fr. Waukee, Iowa



Morgan OVERAITIS IF | 5-4 | So. Canton, Mich. OH-ver-Al-tis



Ivy ROSENBERRY P | 5-6 | Fr. Winchester, Va.



