VIRGINIA TECH WOMEN'S BASKETBALL

VIRGINIA TECH (15-9, 8-8) • March 23 • 7 PM ET • ESPN2 • San Antonio • #5 BAYLOR (26-2, 17-1)

GAME 25

KENNY BROOKS

Alma Mater: James Madison (1999) Record at VT: 101-58 (5th Season) Career Record: 438-180 (19th Season) Record vs. Baylor at VT: 0-0





KIM MULKEY

Alma Mater: Louisiana Tech (1984) Record at Baylor: 630-104 (21st season)

Career Record: same Record vs. VT at Baylor: 0-0

STAT COMPARISON

	HOKIES	BEARS
Points per game	73.0	82.3
Scoring margin	8.0	27.9
FG%	.430	.487
3-PT FG%	.360	.329
FT%	.757	.715
Rebounds per game	37.6	49.0
Rebound margin	2.3	19.4
Assists per game	15.8	20.7
Turnovers per game	14.2	16.4
Turnover margin	-0.5	1.3
Assist/Turnover ratio	1.1	1.3
Steals per game	4.5	9.6
Blocks per game	4.0	5.0

KEY SCORING STATS ON THE HOKIES

 Under Kenny Brooks, the Hokies are averaging 71.83 points per game in his five seasons at the helm.

The Hokies' record by scoring total under Brooks:

Scores 49 or less	0-2
Scores 50-59	4-18
Scores 60-69	22-23
Scores 70-79	34-13
Scores 80-89	26-2
Scores 90-99	11-0
Scores 100+	1-0

KITLEY ONE OF TOP CENTERS IN AMERICA

Sophomore Elizabeth Kitley, the reigning ACC
 Freshman of the Year was tabbed as a finalist for the Lisa Leslie award honoring the nation's top center.
 After being omitted on the midseason list she played her way onto the final ballot of five student-athletes.
 She earned ACC Co-Player of the Week honors on Jan. 18 following a week where she averaged 18.0 points and 17.5 rebounds in two contests, tallying her seventh and eighth double-doubles of the season. Against Wake Forest (1/17) she tied a program

AMOORE AMONGST LEAGUE'S BEST FROSH

- Amoore, averaged 11.2 points, 4.6 assists and 2.4 rebounds in 2020-21, culminating with an All-Freshman Team nod. The Australia native ranks fourth in the conference in assists and is second in 3-point field goal percentage (42%).
- Her 11.2 points per game is the fourth-highest total for a rookie in the league. Her 97 total assists is by far the most for a frosh, with Carolina's Deja Kelly in second place with 62 on the season.

VIRGINIA TECH & THE BIG DANCE

- •The Hokies are dancing for the first time since 2006 and the tenth time overall in the program's history.
- •For the fourth time, Tech is a seven seed which includes the 2001 tournament, the first and only NCAA appearance in Texas for the program. The Hokies defeated 10 seed Georgia Tech before falling to the two seed and host Texas Tech in Lubbock.
- •Virginia Tech is 10-9 all-time in the NCAA Tournament.

AISHA SHEPPARD'S CAREER YEAR

- Senior guard Aisha Sheppard recorded 85 3's this season eclipsing her own school record of 84 from her junior year.
- She became Tech's all-time leader in 3's at NC State (Jan. 24), eclipsing the previous record 304 rank seventh all-time in ACC history.
- Sheppard scored 20 or more points in nine contests this season, second-most behind ACC Player of the Year Dana Evans and like Evans, scored in double figures in every regular season contest prior to playing the conference tournament in Greensboro.
- She was named an All-ACC First Team player and also garnered AP All-America Honorable Mention merits, becoming the fourth Hokie to receive the accolade and first since 1999.

ACC'S DOUBLE-DOUBLE LEADER, #33

- Center Elizabeth Kitley owns 13 double doubles which ranks first in the ACC.
- •Kitley now has 19 for her career, a mark that is the sxth-most by a Hokie in a career, in just 53 games played.

A DYNAMIC DUO IN BLACKSBURG

- Sheppard and Kitley form the highest scoring duo in the conference with Kitley averaging 18.5 Sheppard averaging 18.3 ppg and, the second and third best marks in the ACC.
- The duo have each been honored as ACC Player of the Week once this season and have been extremely productive. Sheppard has scored in double figures in each game and Kitley has only failed to do so once this season.
- Kitley ranks inside the top five in the ACC in several categories; points, rebounds, FG%, blocks and made free throws.
- Sheppard, likewise is having a career season, where she is also averaging career bests in assists (3.1).

SERIES HISTORY
Games Played0
SeriesFirst meeting
Series Began
Home
Away
Neutral
Current Streak
Under Brooks0-0
Last Meeting
BROADCAST INFORMATION
Television ESPN2
Play-by-PlayPam Ward
Analyst LaChina Robinson
Local Radio . Virginia Tech Sports Properties
Play-by-PlayBryant Johnson
Flagship 100.7 FM
Digital
(VT feed; free on downloaded apps)
SOCIAL MEDIA: #HOKIES
Twitter/Instagram@HokiesWBB
STRATEGIC COMMUNICATIONS
Media ContactCarter Brown (cart315@vt.edu)

Center Elizabeth Kitley owns 13 double 2020-21 VIRGINIA TECH SINGLE GAME SUPERLATIVES

Points	Elizabeth Kitley	30, vs. App State (12/4/20) 30, at NC State (1/24/21)
Rebounds	Elizabeth Kitley	21, vs. Wake Forest (1/17/20)
Assists	Georgia Amoore	7, at North Carolina (1/14/20)
		7, at NC State (1/24/21)
Blocks	Asiah Jones	5, vs. App State (12/4/20)
	Elizabeth Kitley	5, vs. App State (12/4/20)
Steals	Azana Baines	4, at North Carolina (1/14/20)
FG Attempts	Aisha Sheppard	26, vs. Notre Dame (1/21/20)
FGs	Elizabeth Kitley	14, vs. App State (12/4/20)
3FG Attempts	Aisha Sheppard	20, vs. Notre Dame (1/21/20)
3FGs	Cayla King	7, vs. Pitt (12/10/20)
FT Attempts	Aisha Sheppard	14, vs. NC State (1/28/21)
FTs	Aisha Sheppard	12, vs. NC State (1/28/21)
Minutes	Aisha Sheppard	42:45, vs NC State (1/28/21)

TECH'S INAUGURAL FIRST TEAM TANDEM

• For the first time in program history, the Hokies have two First Team All-ACC players following the anouncement from the league office earlier this week. Guard Aisha Sheppard and center Elizabeth Kitley were each honored by both the head coaches and Blue Ribbon Panel. **OVERALL: 15-9**

ACC: 8-8

HOME: 9-5

AWAY: 4-3

NEUTRAL: 2-1

HEAD COACH KENNY BROOKS SUPERLATIVES

SITUATION 2	020-21	At Tech
Scores 49 or less	0-0	0-2
Scores 50-59	0-2	4-18
Scores 60-69	1-5	22-23
Scores 70-79	8-1	37-13
Scores 80-89	5-1	26-2
Scores 90-99	1-0	11-0
Scores 100+	0-0	1-0
At home	9-5	64-22
On the road	4-3	25-28
Leading at halftime	10-2	75-14
In games decided by <5 points	1-6	12-20
In games decided by 6-10 points	4-2	26-18
In games decided by 11-15 pts	3-1	17-5
In games decided by 16-20 pts	3-0	13-7
In games decided by 21+ points	4-0	34-8
In day games	8-5	49-34
In night games (tip after 5 p.m.)	7-4	51-24

INSIDE THE SERIES: VIRGINIA TECH VS. BAYLOR

- •The meeting in San Antonio will be the first between these two programs in women's basketball history
- The teams share no common opponents during te 2020-21 season.

COACH BROOKS IN THE NCAA TOURNAMENT

- •Head Coach Kenny Brooks is making his seventh overall appearance in the NCAA Tournament and his first with the Hokies.
- At James Madison, he took the Dukes to The Big Dance in 2007, 2010, 2011, 2014, 2015 and 2016
- •The Dukes advanced to the Second Round once, in 2014 after an opening round upset of Gonzaga before falling to Texas A&M on the Aggies' home court.
- •With the First Round victory over Marquette his NCAA record is now 2-6.

2020-2	21 SCHEDULE		
NOVEM	BER (2-0)		
Nov. 25	RICHMOND	W, 85-64	ACCNX
Nov. 28	LIBERTY	W, 81-66	ACCNX
DECEME	BER (4-2)		
Dec. 1	GEORGE WASHINGTO	N W, 92-57	ACCNX
Dec. 4	APPALACHIAN STATE	W, 84-59	ACCN
Dec. 6	GARDNER-WEBB	W, 73-39	ACCNX
Dec. 10	PITT*	W, 88-71	ACCNX
Dec. 17	at Notre Dame*	L, 78-84	ACCN
Dec. 20	VIRGINIA*	postponed	ACCN
Dec. 31	FLORIDA STATE*	L, 63-73	ACCNX
JANUAR	Y (3-5)		
Jan. 3	at Duke*	cancelled	ACCNX
Jan. 7	NC STATE*	postponed	RSN
Jan. 7	#2 LOUISVILLE*	L, 67-71	RSN
Jan. 10	at Georgia Tech*	L, 54-56	ACCN
Jan. 14	at North Carolina*	W, 66-54	ACCN
Jan. 17	WAKE FOREST*	L, 64-67	ACCN
Jan. 21	NOTRE DAME*	L, 60-65	RSN
Jan. 24	at #2 NC State*	L, 87-89	ACCN
Jan. 28	#2 NC State*	W, 83-71 (0	OT) RSN
Jan. 31	NORTH CAROLINA*	W, 73-69	ACCN
FEBRUA	NRY (4-1)		
Feb. 7	VIRGINIA*	cancelled	TBA
Feb. 4	at Pitt*	W, 74-55	RSN
Feb. 11	at Miami*	W, 75-55	ACCN
Feb. 14	at Boston College*	postponed	ACCNX
Feb. 18	DUKE*	cancelled	ACCNX
Feb. 21	SYRACUSE*	W, 76-68	RSN
Feb. 25	at Clemson*	W, 70-64	ACCN
Feb. 28	NORTH CAROLINA*	L, 63-68	ACCNX
MARCH	(1-1)		
March 4	Miami^	W, 72-64	RSN
March 5	#3 NC State^	L, 55-68	RSN
March 21	Marquette\$	W, 70-63	ESPNU
March 23	#5 Baylor\$	7 PM ET	ESPN2

•HOME GAMES IN BOLD CAPS

- •ACC contests designated with*
- •ACC Tournament games played at Greensboro Coliseum designated with ^
- NCAA Tournament game in San Antonio, Texas \$

UNDEFEATED IN THE NON-CON

- Tech rolled through the abbreviated non-conference portion of the schedule averaging 83.0 points while averaging just 57.0.
- The Hokies also extended their winning streak at Cassell against non-con opposition to 60 games, which dates all the way back to 2014.

INTERNATIONAL FLAVOR IN A SMALL TOWN

- Tech's roster features a few well-traveled student-athletes, with three international athletes.
- Sophomore G/F Makayla Ennis comes from Canada, r-Sr. and Fr. G Georgia Amoore is from down under, in Ballarat, Australia.

60 STRAIGHT WINS AT CASSELL COLISEUM

- The Hokies have won 60 straight home game against non-conference opposition which includes the Big Ten/ACC Challenge and postseason contests. Kenny Brooks owns a 44-game streak since taking over the program in 2016-17.
- Tech's last home loss to a non-conference foe came on December 4, 2014 against Northwestern.
- The 2020-21 season will begin with four home games against non-conference oppposition before the Hokies begin ACC play on December 10 vs. Pitt.

HOKIES DOMINATING NON-CONFERENCE SLATES

- Since his arrival in 2016, Kenny Brooks has owned the non-conference portion of the season. In two of his four seasons he has led the Hokies to perfect records heading into ACC play.
- Including the postseason, the Hokies are 62-10 under Brooks in the non-conference.
- Brooks is 11-4 against schools from the other Power Five conferences during his tenure in Blacksburg and is 4-0 in the Big Ten/ACC Challenge.

BIG TEN/ACC CHALLENGE CANCELLED

- The Big Ten/ACC Challenge has been cancelled for women's basketball in 2020.
- The Hokies have been highly successful in the competition, winning five straight with an average margin of victory of 18 points thanks in part to a 47-point destruction of Illinois in 2017.
- Tech has defeated Penn State (2015), Nebraska (2016), Illinois (2017), Rutgers (2018) and Purdue (2019) in consecutive seasons.
- Overall, the Hokies are 7-6 in the competition.

THE ULTIMATE GOAL: RETURN TO 'THE BIG DANCE'

Tech has not heard its name called in 14 years to the top tournament in college basketball, despite
a stellar season a year ago, where the Hokies were in position to compete during March Madness.

VIRGINIA TECH'S NCAA HISTORY

YEAR	<u>SEED</u>
1994	8 seed
1995	8 seed
1998	11 seed
1999	4 seed (reach Sweet 16)
2001	7 seed
2003	7 seed
2004	8 seed
2005	12 seed
2006	7 seed
2021	7 seed

• All-time, the Hokies are 10-9 in the NCAA tournament and have advanced to the second round of the competition eight times.

ONE OF THE BEST IN THE BUSINESS

- Kenny Brooks has been a head coach for 18 seasons and in 15 of those, each of the last 15, he has won 20 or more contests. That stretch makes him the only head coach in the ACC with such an active streak.
- In Blacksburg, his win totals have been 20, 23, 22 and 21 last season which did not feature a postseason competition due to COVID-19.

ACTIVE STARTS CHART

	20-21	Streak	VT Career
Georgia Amoore	22	13	22
Azana Baines	15	12	15
Chloe Brooks	0	0	0
Makayla Ennis	0	0	0
Taylor Geiman	0	0	0
Da'Ja Green	1	0	1
D'asia Gregg	0	0	0
Asiah Jones	12	0	12
Cayla King	22	14	22
Shamarla King	0	0	0
Elizabeth Kitley	24	54	54
Aisha Sheppard	24	64	75

LONGEST ACTIVE STREAKS

- Sheppard 64
- Kitley 54

CAREER 3-POINT FG MADE

Player		FG Made	Years
1.	Aisha Sheppard	304	2017-pres
2.	Vanessa Panousis	269	2013-17
3.	Carrie Mason	200	2002-06
4.	Lindsay Biggs	188	2006-10
5.	Kendyl Brooks	160	2016-20

ALL-TIME LEADING SCORERS

Player	Points	Years
1. Renee Dennis	1,791	1983-87
2. Tere Williams	1,750	1997-01
3. Regan Magarity	1,661	2014-19
4. leva Kublina	1,647	2000-04
5. Jenny Root	1,582	1991-95
6. Christi Osbourne	1,500	1991-95
7. Amy Wetzel	1,444	1996-01
8. Aisha Sheppard	1,430	2017-pres
9. Vanessa Panousis	1,379	2013-17
10. Carrie Mason	1,369	2002-06

RECORD BY OPPONENT CONFERENCE

Conference	Record
Atlantic Coast	9-9
Atlantic 10 (Richmond, GW)	2-0
Atlantic Sun (Liberty)	1-0
Sun Belt (Appalachian State)	1-0
Big East (Marquette)	1-0
Big South (Gardner-Webb)	1-0

SHEPPARD'S SHOOTING STREAK

- Senior guard Aisha Sheppard holds the program record with 35 consecutive games with a 3-point FG. The streak began on Feb. 28, 2019 and went through Feb. 27, 2020 a stretch of 364 days.
- The Hokies owned a record of 26-9 during that span.
- Her most recent streak of 22 games which had spanned every game of the 2020-21 season was ended with a 0 for 6 effort against NC State in the ACC Quarterfinals.



FINAL ACC STANDINGS

	•
Conf.	Overall
14-2	21-2
10-2	17-2
12-6	14-7
9-7	10-7
9-7	12-7
8-7	10-9
8-8	13-8
8-9	13-9
8-10	11-11
7-10	10-10
5-11	10-11
3-12	5-13
2-11	6-11
0-1	3-1
0-2	0-5
	14-2 10-2 12-6 9-7 9-7 8-7 8-8 8-9 8-10 7-10 5-11 3-12 2-11 0-1

AP POLL - March 15, 2021

/		<i>-</i>
	Record	Pv Rank
1. Connecticut (23)	24-1	1
2. Stanford (5)	25-2	2
3. NC State (2)	20-2	3
4. Texas A&M	23-2	4
5. Baylor	25-4	6
6. South Carolina	22-4	5
7. Maryland	24-2	7
8. Louisville	23-3	7
9. UCLA	16-5	10
10. Georgia	20-6	12
11. Arizona	16-5	11
12. Indiana	18-5	9
13. Tennessee	16-7	14
14. Gonzaga	23-3	16
15. Arkansas	19-8	15
16. Michigan	14-5	13
17. West Virginia	21-6	17
18. Kentucky	17-8	18
19. South Florida	18-3	20
20. Missouri Stae	21-2	21
21. Rutgers	14-4	19
22. Ohio State	13-7	22
23. Oregon	13-8	23
24. Florida Gulf Coast	26-2	24
25. South Dakota State	21-3	25
Receiving Votes: Iowa, St	ephen F. Austin,	Marquette,

Receiving Votes: Iowa, Stephen F. Austin, **Marquette**, Oregon State, **Virginia Tech**, Northwestern, Georgia Tech, Oklahoma State, DePaul, South Dakota, UCF.

REPREAT 20-WIN CLUB MEMBERS

- The Hokies have won 20 or more games in each of head coach Kenny Brooks' four seasons at the helm in Blacksburg.
- A fifth consecutive 20-win campaign would mark the first such streak since the program enjoyed seven straight under Bonnioe Hendrickson between 1998-2004.

KITLEY IN A CLASS OF HER OWN IN THE ACC

- The 2020 ACC Freshman of the Year had a monster debut season, scoring 27 points in her first game and earning Freshman of the Week honors on three separate occasions.
- Kitley tallied six double-doubles, all in Hokie victories.
- The center averaged 12.5 points and 7.5 rebounds per contest, one of just three freshman in the nation to do so while recording 63 blocks.

FRESHMAN AVG. 12 POINTS, 7.5 REB & RECORDING 63 BLOCKS IN 2019-20

Player	PTS	REB	BLK
1. Ayoka Lee, Kansas State	15.7	11.4	91
2. Aliyah Boston, South Carolina	12.5	9.4	86
3. Liz Kitley, Virginia Tech	12.5	7.5	63

SPECIALTY STATS FOR LIZ KITLEY AND THE HOKIES

Situation	W-L
Scores 20+	7-4
10+ Rebounds	17-4
Double-Double	15-4
Shoots 10+ FGs	19-13
Shoots 5+ FTs	13-9

AISHA SHEPPARD'S SENIOR SEASON AWAITS

- A First Team All-ACC selection in 2020, senior guard Aisha Sheppard returns to the floor after leading the Hokies at 14.8 points per game and she became the 28th woman in program history to eclipse 1,000 career points.
- The sharpshooter began the season second all-time in 3-point field goals and enters the season 50 behind the career mark of Vanessa Panousis' 269 triples.

SPECIALTY STATS ON AISHA SHEPPARD AND THE HOKIES

Situation	W-L
Scores 20+	6-8
Scores 5+ 3-pt FG	10-6
Shoots 15+ FGs	15-12
Shoots 5+ FT	10-4

DYNAMIC DUO: SHEPPARD AND KITLEY

- Tech's two leading scorers from a season ago, Aisha Sheppard (14.8) and Elizabeth Kitley (12.5) represent the second-best scoring duo (27.3 ppg.)to return to the ACC in 2020-21. Only Notre Dame's combo of Walker and Brunelle (28.4 ppg.) eclipses the Hokies' mark.
- The Hokies are one of only three ACC schools to return their two highest scorers from a season ago, with the others being Syracuse (Lewis and Engstler 26.6 ppg) and the Fighting Irish.

HOKIES ADD HEIGHT TO THE ROSTER

- This season's squad has nine players listed at 6 feet tall or above up led by the 6-foot-5 Elizabeth Kitley. That total is up from seven a season ago.
- Only Virginia has more 6-footers listed amongst ACC schools with 11. NC State also lists nine players at 6 feet tall or above.

NEW FACES IN THE LOCKER ROOM

- The Hokies' coaching staff has two new additions this season in Christal Caldwell and Lindsey Hicks. Caldwell made the move to Blacksburg from her alma mater West Virginia while Caldwell spent last season as the associate head coach of the Lousiana Tech Lady Techsters.
- In addition, the Hokies' roster features a plethora of newcomers, seven.
- The Hokies once again took adavantage of the graduate transfer rule as well as the transfer portal welcoming Da'Ja Green from Wofford, D'asia Gregg from Gulf Coast State and Azana Baines from Duke.
- Tech has four true freshmen; G Shelby Calhoun, G, Shemarla King, F Nevaeh Dean and G Georgia Amoore. Amoore, an Australia native enrolled in January of 2020 and practiced with the team, but did not play in any games to preserve her eligibility. A 5-foot-5 guard from Ballarat, she is one of the top prospects in her country and has competed in youth international tournaments and has helped the Aussies win gold at the U-18 FIBA 3x3's and U-16 Asia Cup.

BEGINNING A NEW JOURNEY

• Following a sensational 2019-20 season that saw the Hokies go 21-9 and in position for their first NCAA invite in 14 seasons, before the COVID-19 pandemic forced the premature close of the season, Virginia Tech is ready to hit the floor again in a competitive setting.

Kenny Brooks

HEAD COACH ■ 5TH SEASON Y@CoachBrooksVT



THE **BROOKS** FILE

Coaching Experience: 24rd season/5th at Virginia Tech 19th season, 5th at Virginia Tech Head Coach:

Record at Tech: 101-58 (.63) 337-122 (.734) Record at JMU: **Overall Record:** 438-180 (.709) Hometown: Waynesboro, Virginia Waynesboro (1987) **High School:** College: James Madison (1992) James Madison (1988-92) Playing Exp:

COACHING HISTORY

Year	School	Position
2016-pres	Virginia Tech	Head Coach
2003-16	James Madison	Head Coach
2002-03	James Madison	Interim Head Cach
1998-02	James Madison	Assistant Coach
1994-98	VMI	Men's Assistant Coach

POSTSEASON EXPERIENCE

2021	NCAA Tournament	Virginia Tech
2019	WNIT Rd. of 16	Virginia Tech
2018	WNIT Finals	Virginia Tech
2017	WNIT Rd. of 16	Virginia Tech
2016	NCAA First Rd.	James Madison
2015	NCAA First Rd.	James Madison
2014	NCAA 2nd Rd.	James Madison
2013	WNIT Qtrs	James Madison
2012	WNIT Finals	James Madison
2011	NCAA First Rd.	James Madison
2010	NCAA First Rd.	James Madison
2009	WNIT 2nd Rd.	James Madison
2008	WNIT 3rd Rd.	James Madison
2007	NCAA First Rd.	James Madison
2006	WNIT First Rd.	James Madison

Brooks has guided his squads to the postseason in each of the last 14 seasons and has amassed 20 or more wins

MOST COACHING WINS AT VT

THROUGH FIRST FOUR SEASONS

Coach	Wins	Seasons
1. Bonnie Hendrickson	92	1997-01
2. Kenny Brooks	87	2016-20
3. Beth Dunkenberger	67	2004-08
4. Carol Alfano	55	1978-82
5. Dennis Wolff	43	2011-15

BROOKS' PUPILS GOING PRO

- Throughout his career, Brooks has sent several players to play in the professional ranks. Among those are Meredith Alexis, Tamera Young, Dawn Evans, Lauren Jimenez, Jasmine Gill, Lauren Okafor, Kirby Burkholder, Toia Giggetts and Jazmon Gwathmey from JMU.
- Since moving to Blacksburg, Brooks has helped Vanessa Panousis, Sidney Cook, Sami Hill, Regan Magarity, Taylor Emery, Taja Cole and Lydia Rivers find professional basketball success.

MR. MARCH

- Brooks' career record in the month of March is 70-32 (.69).
- In the 17 seasons of head coaching that he has completed, his teams have won five or more games in March seven times, most recently in 2017-18 when the Hokies were runners up in the WNIT.

- Kenny Brooks was named the seventh head women's basketball coach at Virginia Tech on March 28, 2016. He enters his fifth season at the helm of the Hokies' program heading into the 2020-21 season.
- Since Brooks' arrival in Blacksburg, the Hokies have enjoyed four consecutive 20-plus win seasons, all culminating with tournament runs in March. He had the Hokies in position to make the program's first NCAA Tournament appearance since 2006 in 2020, before COVID-19 led to the cancellation of the event. The Hokies made a WNIT Championship game appearance in 2018 and made it to the WNIT's Sweet Sixteen in 2017 and 2019.
- The Hokies set numerous program records in 2019-20, most notably winning 11 ACC games for the first time and earning the five seed at the conference's tournament.
- To begin his tenure, Brooks and the Hokies reeled off 15 straight wins to open the 2016-17 season, Tech's strongest start to a season in 18 years. Behind that strong start, Tech climbed to as high as No. 15 in the AP
- Brooks has ushered in a new era of uptempo basketball at Virginia Tech, as his Hokies have reset the program scoring record twice and surpassed the mark for 3-pointers made.
- During his time in Blacksburg, brooks has recruited and developed All-ACC performer Taylor Emery, who set the single season scoring record in 2017-18 at 667 points. She also scored the most field goals in a single campaign with 236. She became the fastest player to 1,000 points (55 games) and was the first Hokie to earn first team All-ACC honors when she did so in 2019.
- Four Hokies have reached 1,000 points since Brooks joined Tech including All-ACC performers Emery, Regan Magarity and senior guard Aisha Sheppard.
- Magarity graduated in 2019 with her name imprinted all throughout the record book, with over 1,600 points and an ACC record 1,299 rebounds.
- Brooks joined the Hokies after an impressive 14-seasons at his alma mater, James Madison. He compiled a record of 337-122 (.756) making him the winningest coach in JMU program history. He guided the Dukes to 11 consecutive postseason appearances that included six NCAA bids and five trips to the WNIT.
- Over an 11-year stretch (2005-16), Brooks' squads never won fewer than 24 games, averaging 26.3 wins per year. The Dukes won three consecutive CAA championships under Brooks' tutelage (2014-16) and captured a total of five conference titles.
- During those final three seasons in Harrisonburg, Brooks and the Dukes compiled an impressive 60-3 record in conference play.





- He was named CAA Coach of the Year for a fourth time in 2015-16, while his student-athletes also garnered CAA Player and Rookie of the Year honors.
- Under Brooks, JMU tallied six CAA Players of the Year, three Rookies of the Year and two Defensive Players of the Year. The Duke also recorded 31 All-CAA selection, 11 Defensive Team and 10 All-Rookie Team selections during his tenure
- The Waynesboro, Virginia native has coached four WNBA Draft picks; Tamera Young, Lauren Okafor anf Jazmon Gwathmey from JMU and Regan Magarity from Tech (2019).
- BA 1992 graduate of JMU, Brooks played for three seasons under legendary coach Lefty Driessel and made two NIT appearances while earning a degree in business manbagement. He began his coaching career as a part-time assistant for the 1993-94 JMU men's squad that won the CAA Tournament and advanced to the NCAA Tournament.
- After four seasons as an assistant for the men's program at VMI (1994-98) he moved back to his alma mater as a men's assistant from 1998-2002. He was named interim women's head coach on Dec. 6, 2002 before taking over those duties on a full-time basis on March 21, 2003.



VT WOMEN'S BASKETBALL NOTES

COMMONWEALTH COMPETITION

- Since taking over in 2016, Kenny Brooks has faced eight different programs from Virginia and owns a 11-7 record against those teams.
- In total games played in Virginia, he has led the Hokies to a 60-21 (.740) mark.

CONDENSED NON-CON IN 2020

- The Hokies have just four non-conference contests on their schedule in 2020-21, in part due to the expanded 20-game ACC schedule and in part because the start of the season was pushed back three weeks later than usual to November 25.
- After competing against Richmond (11/25), the Hokies are slated to play vs. Liberty (11/28), George Washington (12/1), Appalachian State (12/4) and the Runnin' Bulldogs of Gardner-Webb (12/6) all at Cassell Coliseum.

GREEN AMONGST D1'S BEST

- G Da'Ja Green ranks 10th amongst active D1 players in career assists wth 472.
- She recorded 435 at Wofford in her threee seasons there, where she graduated with the third-most in program history.

FAMILY ATMOSPHERE IN BLACKSBURG

• Coach Brooks' second daughter Chloe is a r-So. G on the team. The Hokies are one of at least two programs in D1 in which the head coach has their daughter on the roster in 2020-21 (Southern Utah).

THREE HOKIES HAVE EARNED WEEKLY ACC INDIVIDUAL HONORS

- Senior guard Aisha Sheppard was recognized by the conference's Blue Ribbon Panel as the Player of the Week, on Feb. 1, the first for her career.
- Sheppard averaged 22.0 points per game to lift Virginia Tech to a pair of wins, including its best victory in program history last Thursday, as the Hokies upset second-ranked NC State in overtime, 83-71. The senior guard led all players with 28 points against the Wolfpack, scoring all of her points after halftime.
- She scored 18 of her points in overtime, as Virginia Tech set an NCAA Division I record with 26 points in the extra period. Sheppard was 12-for-14 from the free-throw line in overtime to lead the Hokies to the 12-point victory.
- Teammate Elizabeth Kitley was previously the Co-Player of the Week on Jan. 18, giving the Hokies two in the same year for the first time in program history. Tech is one of three schools to have two different ACC Players of the Week this season.
- •Point guard Georgia Amoore was recignized as the conference's Freshman of the Week on Feb. 15 following her efforts in the win at Miami. Amoore scored 17 points including five

3-pointers and also recorded five assists and four steals in the game.

ACTIVE CAREER LEADERS IN 3-POINTERS ENTERING THE WEEK

	Player	TEAM	3FGS
1.	Katie Benzan	Maryland	366
2.	Kendall Spray	Clemson	354
3.	Taylor Robertson	Oklahoma	311
4.	Aisha Sheppard	Virginia Tech	303
5.	Kendrea Williams	Saint Peter's	302

MOST 3-POINTERS DURING 2020-21 SEASON

	Player	TEAM	3FGS	
1.	Aisha Sheppard	Virginia Tech	84	
2.	Caitlin Clark	lowa	82	
3.	Ionna Krimili	San Francisco	81	
4.	Skyler Curran	High Point	80	
5.	Katie Benzan	Maryland	79	

THE HOKIES UNDER BROOKS

Home	2020-21	at Tech
Road		
Neutral		
In non-conference games		
In ACC games Won opening tip	8-8 12.7	35-47
Lost opening tip	13−7 ∩_∩	40-40
After a win		
After a loss		
Longest win streak		
Longest losing streak		
Brooks' Record When		
Scores first		
Opponent scores first		
Leading after the 1st quarter		
Trailing after the 1st quarter		
Tied after the 1st quarter	1-1	9-2
Leading at halftime	13-4	78-16
Trailing at halftime Tied at halftime	2-5	21-37
Leading after 3rd quarter		
Trailing after 3rd quarter		
Tied after 3rd quarter		
In games decided by <5 points	1-6	12-20
In games decided by 6-10 points		
In games decided by 11-15 points	3-1	16-5
In games decided by 16-20 points	3-0	13-7
In games decided by 21+ points	4-0	34-8
In overtime games	0-0	2-3
Brooks' Team's High & Low Wa		
FG made		
FG att		
3FG made		
FT made		
FT att		
Rebounds		
Assists		
Steals		
Blocks		
Turnovers	24	28
Largest halftime lead	22	37
Largest halftime deficit	9	27
Most points scored in a half	51	60
Fewest points scored in a half		
Most points scoredFewest points scored		
Opponent most points scored	54 90	107
Opponent fewest points scored	39	32
Highest scoring quarter	29	39
Lowest scoring quarter		
Opponent highest scoring quarter.		
Opponent lowest scoring quarter		
Brooks' Teams For		
vs. ranked opponents	1-3	3-24
Day Games	8-5	49-34
Night Games (5 p.m. tip-off or later		
Month of November Month of December		
Month of January		
Month of February		
Month of March		
On Monday		
On Tuesday		
On Wednesday		
On Thursday		
On Friday		
On Saturday		
On Sunday		
Wearing White		
Wearing Maroon		
Wearing OrangeWearing Black		
vvearing Diack	0-3	/-14

2020 VIRGINIA TECH ROSTERS

No.	Name	Pos.	No.	Name	vl	Pos.	Ht.	CI.	Hometown	High School/Last School
5	Amoore, Georgia	G	0	Makayla Ennis	1	G/F	6-0	So.	Brampton, Ontario, Canda	Lincoln Prep
15	Baines, Azana	G	2	Aisha Sheppard	3	G	5-9	Sr.	Alexandria, Virginia	St. John's (High School)
3	Brooks, Chloe	G	3	Chloe Brooks	1	G	5-10	r-So.	Harrisonburg, Virginia	Spotswood
0	Ennis. Makavla	G/F	5	Georgia Amoore	-	G	5-5	Fr.	Ballarat, Victoria, Australia	Loretto College Ballarat
35	Geiman, Taylor	G/F	10	Da'Ja Green	-	G	5-6	Sr.	Ellenwood, Georgia	Morrow (Wofford)
10	Green. Da'Ja	G	11	D'asia Gregg	-	F	6-2	Jr.	Florence, South Carolina	Wilson (GT/Gulf Coast State)
11	Gregg, D'asia	F	15	Azana Baines	-	G	6-1	So.	Blackwood, New Jersey	Gloucester Catholic (Duke)
23	Jones, Asiah	F	21	Shamarla King	-	G	6-0	Fr.	Hartford, Connecticut	The Watkinson School
22	King, Cayla	G	22	Cayla King	1	G	5-11	So.	Greensboro, North Carolina	Northwest Guilford
21	King, Shamarla	G	23	Asiah Jones	-	F	6-3	r-Sr.	Sacramento, California	Woodmont/USC
33	Kitlev. Elizabeth	Č	33	Elizabeth Kitley	1	С	6-5	So.	Summerfield, North Carolina	Northwest Guilford
2	Sheppard, Aisha	G	35	Taylor Geiman	1	G/F	6-0	So.	Hannover, Pennsylvania	South Western

PRONUNCIATIONS

MAKAYLA Ennis Muh-kayla	D'ASIA GreggDee-Asia
AISHA Sheppard Asia	AZANA Baines
Georgia AMOORE Aye-more	ASIAH Jones Asia
DA'JA Green	Taylor GEIMAN Guy-man

WHERE WE COME FROM

VIRGINIA 2 (Brooks, , Sheppard)	CONNECTICUT
NORTH CAROLINA 2 (C. King, Kitley)	GEORGIA
AUSTRALIA 1 (Amoore)	NEW JERSEY 1 (Baines)
CALIFORNIA 1 (Jones)	PENNSYLVANIA 1 (Geiman)
CANADA	SOUTH CAROLINA 1 (Greag)

HOKIES BY CLASS

FRESHMEN (2)	SOPHOMORES (6)	JUNIORS (1)	SENIORS (3)
Shamarla King	Chloe Brooks	D'asia Gregg	Asiah Jones
Georgia Amoore	Elizabeth Kitley		Da'Ja Green
	Taylor Geiman		Aisha Sheppard
	Cayla King		
	Makayla Ennis		
	Azana Baines		



KENNY BROOKS

Head Coach
(5th season)



SHAWN POPPIE Associate Head Coach (5th season)



CHRISTALL CALDWELL
Assistant Coach
(1st season)



LINDSEY HICKS
Assistant Coach
(1st season)

2020-2021 Virginia Tech Women's Basketball Overall Statistics (as of Mar 21, 2021)

Overall Record: 15-9 Conf: 8-8 Home: 9-5 Away: 4-3 Neutral: 2-1

					FG		3РТ		FT			Rebo	ounds									
#	Player	GP-GS	MIN	AVG	FG-FGA	FG%	3FG-FGA	3FG%	FT-FTA	FT%	OFF	DEF	TOT	AVG	PF	DQ	Α	то	BLK	STL	PTS	AVG
33	Kitley, Elizabeth	24-24	852	35.5	178-327	.544	3-7	.429	90-116	.776	59	194	253	10.5	49	0	48	67	47	12	449	18.7
02	Sheppard, Aisha	24-24	784	32.7	130-342	.380	85-239	.356	82-97	.845	11	54	65	2.7	57	2	74	51	3	25	427	17.8
05	Amoore, Georgia	24-22	748	31.2	96-245	.392	53-135	.393	32-39	.821	8	50	58	2.4	63	4	111	70	4	19	277	11.5
22	King, Cayla	24-22	747	31.1	64-166	.386	58-151	.384	25-32	.781	20	53	73	3.0	75	0	29	17	6	18	211	8.8
23	Jones, Asiah	12-12	264	22.0	47-90	.522	0-3	.000	10-17	.588	23	46	69	5.8	32	1	10	28	25	6	104	8.7
15	Baines, Azana	17-15	427	25.1	50-113	.442	6-25	.240	11-23	.478	29	73	102	6.0	46	3	28	31	3	9	117	6.9
11	Gregg, D'asia	16-0	256	16.0	15-46	.326	6-24	.250	18-22	.818	14	44	58	3.6	26	0	14	10	1	1	54	3.4
10	Green, Da'Ja	24-1	321	13.4	20-46	.435	11-21	.524	3-6	.500	4	27	31	1.3	22	0	42	22	0	9	54	2.3
40	Obouh Fegue, Alex	11-0	72	6.5	10-22	.455	0-0	.000	2-4	.500	13	27	40	3.6	13	0	0	11	4	4	22	2.0
00	Ennis, Makayla	18-0	183	10.2	11-28	.393	6-10	.600	0-0	.000	12	25	37	2.1	28	2	8	6	1	3	28	1.6
35	Geiman, Taylor	8-0	115	14.4	3-20	.150	1-17	.059	0-2	.000	5	9	14	1.8	12	0	10	8	1	1	7	0.9
12	Calhoun, Shelby	4-0	21	5.3	1-5	.200	0-0	.000	1-4	.250	2	2	4	1.0	4	0	0	1	0	2	3	0.8
03	Brooks, Chloe	7-0	35	5.0	0-5	.000	0-5	.000	0-0	.000	1	3	4	0.6	4	0	4	3	2	0	0	0.0
Tot	al	24	4825	201.0	625-1455	.430	229-637	.359	274-362	.757	238	665	903	37.6	431	12	378	340	97	109	1753	73.04
Opp	onents		4825	201.0	569-1453	.392	149-472	.316	273-392	.696	247	601	848	35.3	410	12	271	328	78	170	1560	65.00

Team Statistics	Hokies	OPP
SCORING	1753	1560
Points Per Game	73.0	65.0
Scoring Margin	8.0	-
FIELD GOALS-ATT	625-1455	569-1453
Field Goal Pct	.430	.392
3 POINT FG-ATT	229-637	149-472
3PT FG Pct	.359	.316
3PT Made Per Game	9.5	6.2
FREE THROWS-ATT	274-362	273-392
FT Pct	.757	.696
FT Made Per Game	11.4	11.4
REBOUNDS	903	848
Rebounds Per Game	37.6	35.3
Rebounds Margin	2.3	-
ASSISTS	378	271
Assists Per Game	15.8	11.3
TURNOVERS	340	328
Turnovers Per Game	14.2	13.7
Turnovers Margin	-0.5	-
Assist/Turnover Ratio	1.1	0.8
STEALS	109	170
Steals Per Game	4.5	7.1
BLOCKS	97	78
Blocks Per Game	4.0	3.3
ATTENDANCE	3,500	2,116
Dates/Avg Per Date	14-250	7-302
Neutral Site #/Avg	-	3-0

Conf	Date	Opponent	W/L	Score	Att.
	11/25/20	RICHMOND	W	85-64	250
	11/28/20	LIBERTY	W	81-66	250
	12/01/20	GEORGE WASHINGTON	W	92-57	250
	12/04/20	APPALACHIAN ST.	W	84-59	250
	12/06/20	GARDNER-WEBB	W	73-39	250
*	12/10/20	PITTSBURGH	W	88-71	250
*	12/17/20	at Notre Dame	L	78-84	64
*	12/31/20	FLORIDA ST.	L	63-73	250
*	01/07/21	LOUISVILLE	L	67-71	250
*	01/10/21	at Georgia Tech	L	54-56	1,200
*	01/14/21	at North Carolina	W	66-54	0
*	01/17/21	WAKE FOREST	L	64-67	250
*	01/21/21	NOTRE DAME	L	60-65	250
*	01/24/21	at NC State	L	87-89	25
*	01/28/21	NC STATE	W	83-71	250
*	01/31/21	NORTH CAROLINA	W	73-69	250
*	02/04/21	at Pittsburgh	W	74-55	500
*	02/11/21	at Miami (FL)	W	75-55	0
*	02/21/21	SYRACUSE	W	76-68	250
*	02/25/21	at Clemson	W	70-64	327
*	02/28/21	NORTH CAROLINA	L	63-68	250
	03/04/21	vs Miami (FL)	W	72-64	0
	03/05/21	vs NC State	L	55-68	0
	03/21/21	vs Marquette	W	70-63	0

^{*} = Conference game

Score by Periods
 1st
 2nd
 3rd
 4th
 OT
 Total

 Viriginia Tech
 478
 407
 436
 406
 26
 1753

 Opponents
 360
 380
 390
 416
 14
 1560

2020-2021 Virginia Tech Women's Basketball Overall Statistics (as of Mar 21, 2021)

Conference Games Only

Conf: 8-8 Home: 4-5 Away: 4-3 Neutral: 0-0

					FG		ЗРТ	-	FT			Rebo	ounds									
#	Player	GP-GS	MIN	AVG	FG-FGA	FG%	3FG-FGA	3FG%	FT-FTA	FT%	OFF	DEF	тот	AVG	PF	DQ	Α	то	BLK	STL	PTS	AVG
02	Sheppard, Aisha	16-16	552	34.5	94-249	.378	62-179	.346	67-79	.848	10	36	46	2.9	44	2	49	35	2	18	317	19.8
33	Kitley, Elizabeth	16-16	594	37.1	119-234	.509	2-5	.400	56-74	.757	46	116	162	10.1	30	0	29	48	30	8	296	18.5
05	Amoore, Georgia	16-14	519	32.4	57-158	.361	35-91	.385	24-26	.923	7	33	40	2.5	43	3	81	45	2	17	173	10.8
22	King, Cayla	16-14	515	32.2	43-118	.364	39-106	.368	18-24	.750	15	31	46	2.9	52	0	16	9	5	12	143	8.9
15	Baines, Azana	14-12	344	24.6	39-93	.419	6-23	.261	8-19	.421	22	60	82	5.9	38	3	25	26	3	8	92	6.6
23	Jones, Asiah	7-7	153	21.9	20-43	.465	0-0	.000	3-6	.500	15	20	35	5.0	21	0	4	14	12	5	43	6.1
11	Gregg, D'asia	9-0	169	18.8	11-26	.423	5-13	.385	9-11	.818	9	22	31	3.4	19	0	13	7	0	1	36	4.0
10	Green, Da'Ja	16-1	179	11.2	7-24	.292	4-11	.364	2-4	.500	2	14	16	1.0	15	0	23	12	0	5	20	1.3
00	Ennis, Makayla	13-0	138	10.6	6-17	.353	3-5	.600	0-0	.000	8	17	25	1.9	25	2	8	5	1	1	15	1.2
35	Geiman, Taylor	3-0	32	10.7	1-7	.143	1-6	.167	0-0	.000	2	1	3	1.0	4	0	3	3	0	0	3	1.0
40	Obouh Fegue, Alex	6-0	28	4.7	1-3	.333	0-0	.000	1-2	.500	4	12	16	2.7	7	0	0	4	3	1	3	0.5
03	Brooks, Chloe	2-0	2	1.0	0-1	.000	0-1	.000	0-0	.000	0	0	0	0.0	0	0	0	1	0	0	0	0.0
Tot	al	16	3225	201.6	398-973	.409	157-440	.357	188-245	.767	164	405	569	35.6	298	10	251	221	58	76	1141	71.31
Opt	onents		3225	201.6	385-947	.407	111-306	.363	199-265	.751	165	410	575	35.9	280	8	186	234	60	111	1080	67.50

Team Statistics	Hokies	OPP
SCORING	1141	1080
Points Per Game	71.3	67.5
Scoring Margin	3.8	-
FIELD GOALS-ATT	398-973	385-947
Field Goal Pct	.409	.407
3 POINT FG-ATT	157-440	111-306
3PT FG Pct	.357	.363
3PT Made Per Game	9.8	6.9
FREE THROWS-ATT	188-245	199-265
FT Pct	.767	.751
FT Made Per Game	11.8	12.4
REBOUNDS	569	575
Rebounds Per Game	35.6	35.9
Rebounds Margin	-0.3	-
ASSISTS	251	186
Assists Per Game	15.7	11.6
TURNOVERS	221	234
Turnovers Per Game	13.8	14.6
Turnovers Margin	0.8	-
Assist/Turnover Ratio	1.1	0.8
STEALS	76	111
Steals Per Game	4.8	6.9
BLOCKS	58	60
Blocks Per Game	3.6	3.8
ATTENDANCE	2,250	2,116
Dates-Avg Per Date	9-250	7-302
Neutral Site #-Avg	-	0-0

Score by Periods	1st	2nd	3rd	4th	ОТ	Total
Virginia Tech	305	255	281	274	26	1141
Opponents	258	266	276	266	14	1080

Date	Opponent	W/L	Score	Att.
12/10/20	PITTSBURGH	W	88-71	250
12/17/20	at Notre Dame	L	78-84	64
12/31/20	FLORIDA ST.	L	63-73	250
01/07/21	LOUISVILLE	L	67-71	250
01/10/21	at Georgia Tech	L	54-56	1200
01/14/21	at North Carolina	W	66-54	0
01/17/21	WAKE FOREST	L	64-67	250
01/21/21	NOTRE DAME	L	60-65	250
01/24/21	at NC State	L	87-89	25
01/28/21	NC STATE	W	83-71	250
01/31/21	NORTH CAROLINA	W	73-69	250
02/04/21	at Pittsburgh	W	74-55	500
02/11/21	at Miami (FL)	W	75-55	0
02/21/21	SYRACUSE	W	76-68	250
02/25/21	at Clemson	W	70-64	327
02/28/21	NORTH CAROLINA	L	63-68	250

0 MAKAYLA ENNIS

• G/F | 6-0 | Fr. Brampton, Ontario, Canada (Lincoln Prep)



SEASON HIGHS (2020-21)

 Points
 12, vs. Wake Forest, 1/17/21

 Minutes
 29, vs. Wake Forest, 1/17/21

 FG Made
 5, vs. Wake Forest, 1/17/21

 FG Attempts
 10, vs. Wake Forest, 1/17/21

 3-pt FG Made
 2, 2x, vs. Wake Forest, 1/17/21

 3-pt FG Attempts
 3, 2x, vs. Wake Forest, 1/17/21

FT Made -FT Attempts -

Rebounds 8, vs. Notre Dame, 1/21/21

Assists 2, at Pitt, 2/4/21

Blocks 1, vs. Wake Forest, 1/17/21
Steals 2, vs. Appalachian State, 12/4/20

CAREER HIGHS

Points 12, vs. Wake Forest, 1/17/21 Minutes 29, vs. Wake Forest, 1/17/21 FG Made 5. vs. Wake Forest, 1/17/21 **FG** Attempts 10, vs. Wake Forest, 1/17/21 3-pt FG Made 2, vs. George Washington, 12/1/20 3-pt FG Attempts 3, vs. George Washington, 12/1/20 FT Made 2, vs. Davidson, 11/24/19 **FT Attempts** 2, 2x last at Florida State, 12/29/19

Rebounds 8, vs. Notre Dame, 1/21/21

Assists 2, at Pitt, 2/4/21

Blocks 3, vs. Davidson, 11/24/19

Steals 2, 2x, vs. Appalachian State, 12/4/20

					Total			3-Poir	ıt	F	-Thro	w	Re	bour	ıds									
Year	GP	GS	Min	Avg	FG	FGA	Pct	FG	FGA	Pct	FT	FTA	Pct	Off	Def	Tot	Avg	Ast	Avg.	TO	Stl	Blk	Pts	Avg
2019-20	15	0	87	5.8	6	14	.429	1	7	.143	3	4	.750	7	10	17	1.1	4	0.3	2	4	3	16	1.1
2020-21	18	0	183	10.1	11	28	.393	6	10	.600	0	0	.000	12	25	37	2.1	8	0.4	6	3	1	28	1.6
TOTAL	33	0	270	8.1	17	42	.405	7	17	.412	3	4	.750	19	35	54	1.6	12	0.4	8	7	4	44	1.4

NOTES ON MAKAYLA ENNIS

2020-21 (SOPHOMORE)

•Came off the bench against Wake Forest (1/17/21) to score a career-best

12 points in 29 minutes of action.

2019-20 (FRESHMAN)

- •Played in 15 contests, coming off of the bench each time.
- Averaged 1.1 points and 1.1 rebounds, scoring a carre-best four points on three separate occasions.
- •Played for a season-high 15 minutes in the Hokies' victory over Davidson.

HIGH SCHOOL

- •Rated a 4-star recruit according to Prospect Nation. She was the OSBA League MVP and First Team All-Stars in 2017 and 2018.
- •Also named TRC Academy MVP in 2018 and is a two-time Biosteel All-Canadian selection.
- •Won a silver medal at the FIBA Americas U-16 and was also a member of the Canadian U-17 National Team in 2018.
- Earned OSBA Second Team All-Star accolades her senior season.

MAJOR OF STUDY

Creative writing

2 AISHA SHEPPARD

• G | 5-9 | Sr. Alexandria, Virginia (St. John's)



SEASON HIGHS (2020-21)

Points 29, vs. Notre Dame, 1/21/20 Minutes 40, 2x last vs. Syracuse, 2/21/21 FG Made 8. 3x last vs. Syracuse, 2/21/21 **FG Attempts** 26, vs. Notre Dame, 1/21/20 3-pt FG Made 6, 2x last at Clemson, 2/25/21 3-pt FG Attempts 20, vs. Notre Dame, 1/21/20 12 vs NC State 1/28/21 FT Made FT Attempts 14, vs. NC State, 1/28/21 Rebounds 7, at Clemson, 2/25/21 **Assists** 6, 3x last vs. Notre Dame, 1/21/20 **Blocks** 1, 3x, last at Georgia Tech, 1/10/21 Steals 3, 3x, last vs. Louisville, 1/7/20

CAREER HIGHS

Points 32 vs. Virginia, 2/23/20 Minutes 42, 2x last vs. Georgia Tech, 2/13/20 FG Made 10. 2x last vs. Virginia, 2/23/20 **FG Attempts** 26, vs. Notre Dame, 1/21/20 3-pt FG Made 8, 2x last vs. Virginia, 2/23/20 3-pt FG Attempts 20, vs. Notre Dame, 1/21/20 12 vs NC State 1/28/21 FT Made FT Attempts 14, vs. NC State, 1/28/21 Rebounds 7, 3x last at Clemson, 2/25/21 Assists 6, 4x last vs. vs. Notre Dame, 1/21/20 **Blocks** 3, at Monmouth, 12/12/17 Steals 3. 10x last vs. Louisville, 1/7/20

AISHA SHEPPARD CAREER STATS

					Total			3-Poin	t	F	-Thro	W	Re	bour	ıds									
Year	GP	GS	Min	Avg	FG	FGA	Pct	FG	FGA	Pct	FT	FTA	Pct	Off	Def	Tot	Avg	Ast	Avg.	TO	Stl	Blk	Pts	Avg
2017-18	37	10	743	20.1	103	265	.389	76	203	.374	26	35	.743	7	54	61	1.6	46	1.2	64	30	16	308	8.3
2018-19	34	11	801	23.5	80	211	.379	59	156	.378	33	40	.825	8	58	66	1.9	50	1.5	66	23	9	252	7.4
2019-20	30	30	995	33.1	149	385	.387	84	227	.370	61	79	.772	25	69	94	3.1	47	1.6	72	36	4	443	14.8
2020-21	24	24	784	32.6	130	342	.380	85	239	.356	82	97	.845	11	54	65	2.7	74	3.1	51	25	3	427	17.8
TOTAL	125	75	3323	26.5	462	1203	.384	304	825	.368	202	251	.805	51	235	286	2.3	217	1.7	253	114	32	1430	11.4

NOTES ON AISHA SHEPPARD

- •2021 First Team All-ACC.
- •The first Hokie to ever earn First Team twice.
- •Eighth all-time at Virginia Tech with 1,423 career points.
- •Has 304 career 3-point field goals the most in program history and the seventh-most in ACC history.
- Named ACC Player of the Week on Feb. 1.
- Set the program record for 3's at No. 2 NC State (1/24/21).
- Scored 20 or more in three consecutive games twice in 2020-21.
- •Scored 28 points in the OT win over No. 2 NC State (1/28/21). Eighteen of her points came in the OT period.

CAREER HONORS

- Ranks first all-time in 3-point FG in school history (304)
- First Team All-ACC 2020
- •ACC All-Academic twice
- -Set the program record with 85 3-point FGs in a single season in 2020-21.
- •The 28th woman in program history to score 1,000 points.

2020-21 (SENIOR)

Named to the Preseason All-ACC Team.

2019-20 (JUNIOR)

- Started all 30 contests and led the Hokies at 14.8 ppg while adding 3.1 rebounds
- •Shot 39% from the field and 37% from beyond the arc
- •Knocked down eight triples twice, first in a 28-point effort at NC State, then again in a 32-point effort vs. Virginia

2018-19 (SOPHOMORE

*Started 11 games during the season and appeared off the bench in every

other contest

- Scored a season-high 17 points twice, including in the Hokies' upset of No.
 13 Miami on Feb. 21
- •Knocked down 59 triples to climb to eighth place all-time in program history

2017-18 (FRESHMAN)

- •Appeared in all 37 games, making 10 start. She led the team with 76 3's, at the time a freshman record at Virginia Tech
- •Tied the program record at the time for most 3's in an ACC contest with seven at eventual national champion Notre Dame. She scored a season-high 21 points in the contest.
- Had 10 points in her first game and scored in double figures 15 times, averaging 8.2 ppg

HIGH SCHOOL

- •Was the first commit of Coach Brooks' tenure at Virginia Tech.
- •The Gatorade Player of the Year for Washington, D.C., Sheppard lettered at St. John's Catholic for coach Jonathan Scribner. She was also recognized as the MVP at the She's Got Game and Art Turner Tournaments, USA Today High School All-American, first team WCAC, All-USA Washington D.C. first team, All-Metro Player of the Year, second team D.C. All-Tournament and Sheppard was an ESPN HoopGurlz 5-star recruit

MAJOR OF STUDY

•Owns a degree in broadcast journalism and is enrolled in graduate school studying agricultural and life sciences.

3 CHLOE BROOKS

• G | 5-10 | r-So. Harrisonburg, Virginia (Spotswood)



SEASON HIGHS (2020-21)

Points Minutes 10, vs. Gardner-Webb, 12/6/20
FG Made -

FG Attempts 2, vs. Richmond, 11/25/20

3-pt FG Made - **2**, vs. Richmond, 11/25/20

FT Made -FT Attempts -

 Rebounds
 3, vs. Gardner-Webb, 12/6/20

 Assists
 3, vs. Richmond, 11/25/20

 Blocks
 1, 2x, vs. Gardner-Webb, 12/6/20

Steals -

CAREER HIGHS

Minutes

Points 3, vs. Miami, 2/2/20

 FG Made
 1, vs. Miami, 2/2/20

 FG Attempts
 2, vs. Richmond, 11/25/20

 3-pt FG Made
 1, vs. Miami, 2/2/20

 3-pt FG Attempts
 2, vs. Richmond, 11/25/20

10, vs. Gardner-Webb, 12/6/20

FT Made -FT Attempts -

 Rebounds
 3, vs. Gardner-Webb, 12/6/20

 Assists
 3, vs. Richmond, 11/25/20

 Blocks
 1, 2x, vs. Gardner-Webb, 12/6/20

Steals -

					Total		;	3-Poin	ıt	F	-Thro	w	Re	bour	ıds									
Year	GP	GS	Min	Avg	FG	FGA	Pct	FG	FGA	Pct	FT	FTA	Pct	Off	Def	Tot	Avg	Ast	Avg.	TO	Stl	Blk	Pts	Avg
2018-19	0	0	0	0	0	0	0	0	0	0	0	0	0	0	0	0	0	0	0	0	0	0	0	0.0
2019-20	4	0	12	3.0	1	1	1.000	1	1	1.000	0	0	.000	0	1	1	0.3	1	.3	1	0	0	3	0.8
2020-21	7	0	35	5.8	0	5	.000	0	5	.000	0	0	.000	1	3	4	0.7	4	0.7	2	0	2	0	0.0
TOTAL	11	0	47	4.2	1	6	.167	1	6	.167	0	0	.000	1	4	5	0.5	5	0.5	3	0	2	3	0.3

NOTES ON CHLOE BROOKS

2019-20 (R-FRESHMAN)

- -Averaged 3.0 minutes in four games played.
- •Made her first basket in the Hokies' win over Miami (2/2/20) hitting a 3-pointer in transition.
- •Saw her first action as a Hokie at the Coqui Classic vs. Wichita State recording two minutes.

2018-19 (FRESHMAN)

•Redshirted her freshman season due to injury.

HIGH SCHOOL

- A Virginia state champion with Spotswood in 2016.
- •Older sister Kendyl played for the Hokies from 2016-20 and ranks fifth all-time in 3-pointers made with 160.
- •Father Kenny is the head coach.

MAJOR OF STUDY

•Human development

5 GEORGIA AMOORE

• G | 5-5 | Fr. Ballarat, Victoria, Australia



SEASON HIGHS (2020-21)

Points 23, at Notre Dame, 12/17/20 Minutes 40, 3x, last vs. NC State, 3/5/21 FG Made 9. at Notre Dame, 12/17/20 **FG** Attempts 19, at Notre Dame, 12/17/20 3-pt FG Made 5, 2x last at Miami, 2/11/21 3-pt FG Attempts 12, at Notre Dame, 12/17/20 FT Made 4. at North Carolina, 1/14/21 **FT Attempts** 4, at North Carolina, 1/14/21 Rebounds 4, 2x last vs. Syracues. 2/21/21 **Assists** 7, 2x last at NC State, 1/24/21 **Blocks** 1, 2x, vs. Gardner-Webb, 12/6/20 Steals 4. at Miami, 2/11/21

CAREER HIGHS

Points 23, at Notre Dame, 12/17/20 Minutes 40. 3x. last vs. NC State, 3/5/21 FG Made 9. at Notre Dame, 12/17/20 **FG** Attempts 19, at Notre Dame, 12/17/20 3-pt FG Made 5, 2x last at Miami, 2/11/21 3-pt FG Attempts 12, at Notre Dame, 12/17/20 FT Made 4. at North Carolina, 1/14/21 FT Attempts 4, at North Carolina, 1/14/21 Rebounds 4, 2x last vs. Syracues. 2/21/21 **Assists** 7, 2x last at NC State, 1/24/21 **Blocks** 1, 2x, vs. Gardner-Webb, 12/6/20 Steals 4. at Miami, 2/11/21

GEORGIA AMOORE CAREER STATS

					Total			3-Poin	ıt	F	-Thro	W	Re	boun	ıds										
Year	GP	GS	Min	Avg	FG	FGA	Pct	FG	FGA	Pct	FT	FTA	Pct	Off	Def	Tot	Avg	Ast	Avg.	TO	Stl	Blk	Pts	Avg	
2020-21	24	22	748	31.2	96	245	.392	53	135	.393	32	39	.821	8	50	58	2.4	111	4.6	70	19	4	277	11.5	
TOTAL	24	22	748	31.2	96	245	.392	53	135	.393	32	39	.821	8	50	58	2.4	111	4.6	70	19	4	277	11.5	

NOTES ON GEORGIA AMOORE

2020-21 (FRESHMAN)

•2021 ACC All-Freshman Team member and All-Academic.

- Enters the NCAA Tournament with three consecutive games with 10 or more points, her third such streak of the season. Amoore did not come off the floor at the ACC Tournament in two games, playing 80 minutes and scoring 28 points and collecting nine rebounds and seven assists.
- Averaged 11.2 points, 4.6 assists and 2.4 rebounds in 2020-21, culminating with an All-Freshman Team nod. The Australia native ranks fourth in the conference in assists and is second in 3-point field goal percentage (42%).

She was awarded Freshman of the Week honors on February 15 after scoring 17 points on 5 of 6 shooting from beyond the arc and registering five assists and four steals in a 20-point win at Miami. Her 11.2 points per game is the fourth-highest total for a rookie in the league.

Scored a career-high 23 points at Notre Dame in December.

2019-20

•Enrolled at Virginia Tech in January and trained with the team. Did not compete and retained eligibility.

PRIOR TO TECH

Competed for the Australian National Team at different youth levels, winning a gold medal at the U-16 Asian Cup and a bronze at the U-18 World Cup.
 She played for the Ballarat Rush and earned the Rising Star Award in 2019.

MAJOR OF STUDY

Communication science and social inquiry.

10 DA'JA GREEN

• G | 5-6 | Sr. Ellenwood, Georgia (Wofford)



SEASON HIGHS (2020-21)

Steals

Points	10, vs. Liberty, 11/28/20
Minutes	30, at Notre Dame, 12/17/20
FG Made	4, vs. Liberty, 11/28/20
FG Attempts	7, vs. Liberty, 11/28/20
3-pt FG Made	2, 4x last vs. Marquette, 3/21/21
3-pt FG Attempts	3, 2x, last at Notre Dame, 12/17/20
FT Made	1, 2x last vs. Louisville, 1/7/21
FT Attempts	2, 2x last vs. Louisville, 1/7/21
Rebounds	5, at Notre Dame, 12/17/20
Assists	6, vs. Liberty, 11/28/20
Blocks	-

2, 2x, last at Notre Dame, 12/17/20

CAREER HIGHS

Points	35, at Samford, 2/1/18
Minutes	45, vs. UNCG, 2/9/18
FG Made	14, at Samford, 2/1/18
FG Attempts	22, vs. UNC Greensboro, 1/25/20
3-pt FG Made	5, last at Furman, 2/29/20
3-pt FG Attempts	10, vs. UNC Greensboro, 1/25/20
FT Made	12, vs. N.C. Central, 11/21/17
FT Attempts	12, vs. N.C. Central, 11/21/17
Rebounds	12, vs. Samford, 2/2/19

Assists 12, last vs. Southern Wesleyan, 1/3/19
Blocks 1, last vs. UNC Greensboro, 1/25/20

Steals 4, vs. ETSU, 3/7/19

					Total			3-Poin	ıt	F	-Thro	w	Re	bour	ıds									
Year	GP	GS	Min	Avg	FG	FGA	Pct	FG	FGA	Pct	FT	FTA	Pct	Off	Def	Tot	Avg	Ast	Avg.	TO	Stl	Blk	Pts	Avg
2020-21	24	1	321	13.4	20	46	.435	11	21	.524	3	6	.500	4	27	31	1.3	42	1.8	22	9	0	54	2.3
TOTAL	24	1	321	13.4	20	46	.435	11	21	.524	3	6	.500	4	27	31	1.3	42	1.8	22	9	0	54	2.3

NOTES ON DA'JA GREEN

CAREER HONORS

- SoCon All-Tournament Second Team 2019
- Second Team All-SoCon 2019 & 2018
- SoCon Player of the Week (2/26/19)
- SoCon All-Freshman Team 2018
- Ranks third all-time at Wofford in assists with 435

2020-21 (SENIOR)

- •Came off the bench for the first eight games of the season before starting against No. 2 Louisville.
- •Scored a season-high 10 points in the second game of the season, a win over Liberty. She also recorded six assists in that contest.

2019-20 (JUNIOR AT WOFFORD)

Averaged 12.7 points, 4.1 rebounds ans 4.7 assists.

2018-19 (SOPHOMORE AT WOFFORD)

- Averaged 8.9 points, 4.5 rebounds and 5.4 assists.
- Started all 31 contests, scoring in double figures 15 times and recording four double-doubles.

2017-18 (FRESHMAN AT WOFFORD)

- Averaged 12.7 points, 5.7 rebounds ans 5.6 assists.
- •Set a school record for minutes played in a season (1,087) and led the team in points and assists.
- •Scored in double figures 17 times, including two games of 30+.

HIGH SCHOOL

- •Played for four years at Morrow, reaching the playoffs once.
- •Was named First Team All-Region, All-County and Southern Crescent.
- •Named to honor roll all four years and ranked 13 out of 357 in her class.

MAJOR OF STUDY

•Earned an undergraduate degree in psychology from Wofford and is studying agriculture and life sciences at Tech.

11 D'ASIA GREGG

■ F | 6-2 | Jr.

Florence, South Carolina (Georgia Tech/Gulf Coast State)



SEASON HIGHS (2020-21)

Points 13, vs. Miami, 3/4/21 Minutes 29, vs. Miami, 3/4/21 FG Made 3. 2x. last vs. Miami. 3/4/21 **FG** Attempts 6, at NC State, 1/24/21 3-pt FG Made 1, 6x, last vs. Miami, 3/4/21 3-pt FG Attempts 3, at Miami, 2/11/21 FT Made 6 vs Miami 3/4/21 FT Attempts 7, vs. Miami, 3/4/21 Rebounds 10, vs. Miami, 3/4/21 Assists 4, vs. Syracuse, 2/21/21 **Blocks** 1, vs. Miami, 3/4/21 Steals 1. at NC State, 1/24/21

CAREER HIGHS AT VIRGINIA TECH

Points 13, vs. Miami, 3/4/21 Minutes 29. vs. Miami, 3/4/21 FG Made 3. 2x. last vs. Miami, 3/4/21 **FG Attempts** 6, at NC State, 1/24/21 3-pt FG Made 1, 6x, last vs. Miami, 3/4/21 3-pt FG Attempts 3, at Miami, 2/11/21 FT Made 6. vs. Miami. 3/4/21 FT Attempts 7, vs. Miami, 3/4/21 Rebounds 10, vs. Miami, 3/4/21 **Assists** 4, vs. Syracuse, 2/21/21 **Blocks** 1, vs. Miami, 3/4/21 1, at NC State, 1/24/21 Steals

					Total			3-Poin	ıt	F	-Thro	w	Re	bour	nds									
Year	GP	GS	Min	Avg	FG	FGA	Pct	FG	FGA	Pct	FT	FTA	Pct	Off	Def	Tot	Avg	Ast	Avg.	TO	Stl	Blk	Pts	Avg
2020-21	16	0	256	16.0	15	46	.326	6	24	.250	18	22	.818	14	44	58	3.6	14	0.9	10	1	1	54	3.4
TOTAL	16	0	256	16.0	15	46	.326	6	24	.250	18	22	.818	14	44	58	3.6	14	0.9	10	1	1	54	3.4

NOTES ON D'ASIA GREGG

2020-21 (JUNIOR)

- •Recorded eight staight DNPs (coaches decisions) prior to playing a key role off the bench at the power forward spot.
- •Collected her first double-double at the ACC Tournament win over Miami with 13 points and 10 rebounds.

2019-20 (SOPHOMORE AT GULF COAST STATE)

Averaged 15.3 points and 6.1 rebounds per game. Shot 47% from the field.

2018-19 (FRESHMAN AT GEORGIA TECH)

- Averaged 2.45 points in 22 appearances for the Yellow Jackets.
- Scored a season-high 15 points against GSU.

HIGH SCHOOL

- -Attended Wilson High and helped lead them to a S.C. State Finalist Class 4A and Final Four.
- •Tabbed First Team All-Conference as a junior and was named All-Area by Florence Morning News in 2016.
- As a lower state finalist in 215-16, she picked up All-Conference honors.
- •Was ranked No. 88 by All Star Girls Report, 89 by Prospect Nation and 99 by Collegiate Girls Basketball Report.

MAJOR OF STUDY

Public health

15 AZANA BAINES

• G | 6-0 | So. Blackwood, New Jersey (Duke)



SEASON HIGHS (2020-21)

Steals

Points 16, vs. NC State, 1/28/21 Minutes 37. vs. NC State, 1/28/21 **FG Made** 6. vs. NC State, 1/28/21 FG Attempts 12, vs. NC State, 1/28/21 1, 6x last vs. North Carolina, 2/28/21 3-pt FG Made 3-pt FG Attempts 2, vs. Louisville, 1/7/21 4, vs. NC State, 1/28/21 FT Made FT Attempts 5, vs. NC State, 1/28/21 Rebounds 11, vs. North Carolina, 2/28/21 Assists 4, at NC State, 1/24/21 **Blocks** 1, 2x, last vs. North Carolina, 2/28/21 **CAREER HIGHS**

 Points
 16, vs. NC State, 1/28/21

 Minutes
 37, vs. NC State, 1/28/21

 FG Made
 7, at Louisville, 1/5/20

 FG Attempts
 14, at Louisville, 1/5/20

3-pt FG Made 1, 3x last at North Carolina, 1/14/21

					Total			3-Poin	ıt	F	-Thro	w	Re	bour	nds									
Year	GP	GS	Min	Avg	FG	FGA	Pct	FG	FGA	Pct	FT	FTA	Pct	Off	Def	Tot	Avg	Ast	Avg.	TO	Stl	Blk	Pts	Avg
2020-21	17	15	427	25.1	50	113	.442	6	25	.240	11	23	.478	29	73	102	6.0	28	1.6	31	9	3	117	6.9
TOTAL	17	15	427	25.1	50	113	.442	6	25	.240	11	23	.478	29	73	102	6.0	28	1.6	31	9	3	117	6.9

4. at North Carolina, 1/14/21

NOTES ON AZANA BAINES

2020-21 (SOPHOMORE)

- •Could not participate for the first seven games of the season until her waiver was approved.
- •Made her debut vs. Florida State scoring nine points in 18 minutes.
- Started for the first time as as Hokie against second-ranked Louisville, scoring eight points.
- •Recorded her first career double-double with 12 points and 11 rebounds vs. North Carolina in the regular season finale.

2019-20 (FRESHMAN AT DUKE)

- Started four of 29 contests, averaging 4.8 points and 3.2 rebounds per game.
- •She posted five double-digit scoring performances including a career-high 15 points twice and a 12-point effort at sixth-ranked Texas A&M.
- Baines played a season-high 35 minutes at seventh-ranked Louisville.

HIGH SCHOOL

•Had a decorated career with numerous accolades that included; The 2019 Courier Post, Gloucester County Times and Al Carino Basketball Club Player of the Year. She was one of five finalists for the New Jersey State Player of the Year and closed her high school career with 1,751 points averaging 20 points, 9.8 rebounds, 1.4 steals and 3.7 assists as a senior.

•In 2017-18 she was the South Jersey Times Girls Basketball and Courier Post Player of the Year as well as South Jersey MVP in 2017-18.

Baines earned Second Team All-State in 2018 and led her squad to the Books & Basketball Association Run 4 Roses Platinum Division Championship in 2018, in addition to being selected to the Run 4 Roses U-16 Attitude Division 2018 All-Tournament Team and Most Valuable Player.

MAJOR OF STUDY

Sociology

21 SHAMARLA KING

• G | 6-0 | Fr. Hartford, Connecticut (The Watkinson School)



SEASON HIGHS (2020-21) Points Minutes FG Made 3-pt FG Made 3-pt FG Attempts FT Made FT Attempts Rebounds Assists Blocks Steals

CAREER HIGHS	
Points	-
Minutes	-
FG Made	-
FG Attempts	-
3-pt FG Made	-
3-pt FG Attempts	-
FT Made	-
FT Attempts	-
Rebounds	-
Assists	-
Blocks	-
Steals	-

					Total			3-Poir	ıt	F	-Thro	W	Re	node	ıds									
Year	GP	GS	Min	Avg	FG	FGA	Pct	FG	FGA	Pct	FT	FTA	Pct	Off	Def	Tot	Avg	Ast	Avg.	TO	Stl	Blk	Pts	Avg
2020-21	0	0	0	0.0	0	0	.000	0	0	.000	0	0	.000	0	0	0	0.0	0	0.0	0	0	0	0	0.0
TOTAL	0	0	0	0.0	0	0	.000	0	0	.000	0	0	.000	0	0	0	0.0	0	0.0	0	0	0	0	0.0

NOTES ON SHAMARLA KING

HIGH SCHOOL

- •Played club ball for CT Heights.
- •Won four varsity letters at The Watkinson School and won MVP awards in 2016 & 2017.
- •Collected the Coaches Award.

MAJOR OF STUDY

•Enrolled in liberal arts and has not selected a single major of study.

22 CAYLA KING

■ G | 5-11 | So. Greensboro, North Carolina (Northwest Guilford)



SEASON HIGHS (2020-21)

Steals

Points 29, vs. Pitt, 12/10/20 Minutes 40, vs. NC State, 3/4/21 FG Made 7. vs. Pitt. 12/10/20 FG Attempts 12, vs. Pitt, 12/10/20 3-pt FG Made 7, vs. Pitt, 12/10/20 3-pt FG Attempts 12, vs. Pitt, 12/10/20 8, vs. Pitt, 12/10/20 FT Made FT Attempts 10, vs. Pitt, 12/10/20 Rebounds 7, at North Carolina, 1/14/21 Assists 4, vs. George Washington, 12/1/20 **Blocks** 1, 6x last at Pitt, 2/4/21

CAREER HIGHS

Points 29, vs. Pitt, 12/10/20 Minutes 38. vs. Wake Forest, 1/17/21 FG Made 7. vs. Pitt. 12/10/20 **FG Attempts** 12, vs. Pitt, 12/10/20 3-pt FG Made 7, vs. Pitt, 12/10/20 3-pt FG Attempts 12, vs. Pitt, 12/10/20 8, vs. Pitt, 12/10/20 FT Made FT Attempts 10, vs. Pitt, 12/10/20 Rebounds 7, at North Carolina, 1/14/21 Assists 4, vs. George Washington, 12/1/20 **Blocks**

 Blocks
 1, 9x last at Pitt, 2/4/21

 Steals
 2, 6x last, last vs. Miami, 3/4/21

CAYLA KING CAREER STATS

					Total			3-Poin	ıt	F	-Thro	W	Re	bour	ıds									
Year	GP	GS	Min	Avg	FG	FGA	Pct	FG	FGA	Pct	FT	FTA	Pct	Off	Def	Tot	Avg	Ast	Avg.	TO	Stl	Blk	Pts	Avg
2019-20	30	0	413	13.7	28	90	.311	26	80	.325	5	7	.714	21	19	40	1.3	13	0.4	17	9	3	87	2.9
2020-21	24	22	747	31.1	64	166	.386	58	151	.384	25	32	.781	20	53	73	3.0	29	1.2	17	18	6	211	8.8
TOTAL	54	22	1160	21.5	92	256	.359	84	231	.364	30	39	.769	41	72	113	2.1	42	0.8	34	27	9	298	5.5

2. 4x last vs. Miami. 3/4/21

NOTES ON CAYLA KING

2020-21 (SOPHOMORE)

•ACC All-Academic in 2021.

- •Has started 21 games this season and averages 31 minutes per game.
- •Upped her scoring from 2.9 to 9.0 ppg this season.
- •Ranks fifth in the conference in 3-point shooting at 41.5% amd has made 49 triples.
- •Dropped a career-best 29 points in a win vs. Pitt (12/10/20) that included seven made 3's the most by a Hokie this season.
- •King has scored in double figures in nine games this season, helping the Hokies to an 8-1 record in those contests.

2019-20 (FRESHMAN)

- •Played in all 30 games averaging 2.9 points and 1.3 rebounds.
- •Scored a season-high nine points on 3-for-4 shooting beyond the arc in the win against Rice in the Coqui Classic in puerto Rico.

HIGH SCHOOL

- •Won two state titles in high school with teammate Elizabeth Kitley.
- •McDonald's All-American nominee and the North Carolina Basketball Coaches Association Player of the Year.
- Ranked 60th overall in her class by Prospect Nation.

MAJOR OF STUDY

•Human nutrition, foods and exercise

23 ASIAH JONES

■ F | 6-3 | r-Sr. Sacramento, California (USC)



SEASON HIGHS (2020-21)

 Points
 17, vs. Richmond, 11/25/20

 Minutes
 29, at Georgia Tech, 1/10/21

 FG Made
 8, vs. Richmond, 11/25/20

 FG Attempts
 14, vs. Richmond, 11/25/20

 3-pt FG Made

 3-pt FG Attempts
 1, 3x, vs. Gardner-Webb, 12/6/20

 FT Made
 3, vs. Gardner-Webb, 12/6/20

 FT Attempts
 4, vs. Louisville, 1/7/21

 Rebounds
 8, vs. George Washington, 12/1/20

 Assists
 3, vs. Appalachian State, 12/4/20

 Blocks
 5, vs. Appalachian State, 12/4/20

 Steals
 2, at Georgia Tech, 1/10/21

CAREER HIGHS

 Points
 17, vs. Richmond, 11/25/20

 Minutes
 36, vs. Mississippi State, 12/18/16

 FG Made
 8, vs. Richmond, 11/25/20

 FG Attempts
 14, vs. Richmond, 11/25/20

3-pt FG Made -

 3-pt FG Attempts
 1, 3x, vs. Gardner-Webb, 12/6/20

 FT Made
 3, 2x, vs. Gardner-Webb, 12/6/20

 FT Attempts
 10, vs. Fresno State, 11/28/18

Rebounds 7, at UCLA, 1/22/17

Assists 3, vs. Appalachian State, 12/4/20
Blocks 8, vs. Mississippi State, 12/18/16
Steals 4, vs. California, 3/2/17

					Total			3-Poin	ıt	F	-Thro	w	Re	bour	nds										
Year	GP	GS	Min	Avg	FG	FGA	Pct	FG	FGA	Pct	FT	FTA	Pct	Off	Def	Tot	Avg	Ast	Avg.	TO	Stl	Blk	Pts	Avg	
2019-20	0	0	0	0.0	0	0	.000	0	0	.000	0	0	.000	0	0	0	0.0	0	0.0	0	0	0	0	0.0	
2020-21	12	12	264	22.0	47	90	.522	0	3	.000	10	17	.588	23	46	69	5.8	10	8.0	28	6	25	104	8.7	
ΤΟΤΔΙ	12	12	264	22.0	47	90	.522	0	3	.000	10	17	.588	23	46	69	5.8	10	0.8	28	6	25	104	8.7	

NOTES ON ASIAH JONES

•Graduated in the fall of 2020 with a degree in sociology.

2020-21 (R-SENIOR)

- Has not played since a Jan. 17 contest vs. Wake Forest for personal reasons.
- •Has started each contest she has participated in this season.
- •Recorded her first double-double as a Hokie against Appalachian State (12/4/20) with 14 points and 10 rebounds. She also swatted five shots in that contest, the most by a Hokie this season.

2019-20 (R-JUNIOR)

Sat out due to NCAA transfer rules.

2018-19 (R-SOPHOMORE AT USC)

- •Played in 26 games with four starts.
- Averaged 4.7 points and 3.2 rebounds.

2017-18 (SOPHOMORE AT USC)

Reshirted due to injury.

2016-17 (FRESHMAN AT USC)


- •Appeared in 29 games, starting seven as a true freshman.
- •Had eight blocks in a contest vs. Mississippi State, the most since Lisa Leslie had eight in 1993 and the third most blocks ever by a Trojan in a single contest.

HIGH SCHOOL

- •Three-time All-Region and two-time All-State honoree in Woodmont High in Piedmont, South Carolina.
- •Played in the North Carolina vs. South Carolina All Star Game in 2016.
- Named the MVP of the County All-Star Game in 2016.
- •Played for the SC 76ers in club ball.

33 ELIZABETH KITLEY

C | 6-5 | So. Summerfield, North Carolina (Northwest Guilford)



SEASON HIGHS (2020-21)

Points 30, 2x last at NC State, 1/24/21 Minutes 43, vs. NC State, 1/28/21 FG Made 14. vs. Appalachian State, 12/4/20 **FG Attempts** 22, at NC State, 1/24/21 3-pt FG Made 1, 3x last vs. North Carolina, 1/31/21 3-pt FG Attempts 1, 7x, last vs. North Carolina, 1/31/21 FT Made 8. vs. North Carolina, 1/31/21 FT Attempts 10, 2x last vs. North Carolina, 1/31/21 Rebounds 21, vs. Wake Forest, 1/17/21 Assists 6, vs. Pitt, 12/10/20 **Blocks** 5, vs. Appalachian State, 12/4/20 Steals 2, 2x last vs. Syracuse, 2/21/21

CAREER HIGHS

Steals

Points 30. 2x last at NC State. 1/24/21 Minutes 43. vs. NC State, 1/28/21 FG Made 14. vs. Appalachian State, 12/4/20 **FG Attempts** 20, vs. Appalachian State, 12/4/20 1, 4x last vs. North Carolina, 1/31/21 3-pt FG Made 3-pt FG Attempts 2, vs. Boston College, 1/23/20 FT Made 8. vs. North Carolina, 1/31/21 FT Attempts 10. 2x last vs. North Carolina, 1/31/21 Rebounds 21, vs. Wake Forest, 1/17/21 Assists 6, vs. Pitt, 12/10/20 **Blocks** 8, at Notre Dame, 2/20/20

2, 2x last vs. Syracuse, 2/21/21

ELIZABETH KITLEY CAREER STATS

					Total			3-Poin	t	F	-Thro	w	Re	bour	ıds									
Year	GP	GS	Min	Avg	FG	FGA	Pct	FG	FGA	Pct	FT	FTA	Pct	Off	Def	Tot	Avg	Ast	Avg.	TO	Stl	Blk	Pts	Avg
2019-20	30	30	802	26.7	154	274	.562	1	5	.250	66	99	.667	64	162	226	7.5	22	0.7	65	6	63	375	12.5
2020-21	24	24	852	35.3	178	327	.544	3	7	.429	90	116	.776	59	194	253	10.5	48	2.0	67	12	47	449	18.7
TOTAL	54	54	1654	30.6	332	601	.552	4	12	.333	156	215	.726	123	356	479	8.9	70	1.3	132	18	110	824	15.3

NOTES ON ELIZABETH KITLEY

CAREER HONORS

- ■2020 ACC Freshman of the Year
- •ACC All-Academic Team 2020, 2021
- •Three-time ACC Freshman of the Week (11/11/19, 2/17/20, 2/24/20)

2020-21 (SOPHOMORE)

- •ACC First Team member in 2021
- Leads the ACC with 13 double-doubles this season.
- •Scored a career-high 30 points vs. Appalachian State (12/4/20) and then scored 30 again at No. 2 NC State (1/24/21).
- Named ACC Co-Player of the Week Jan. 18, 2021.
- •Ranks inside the top four of several categories in the ACC including; points, rebounds, field goal percentage, blocks and free throws.
- •She is the only league player to score 30 points in a game twice this season and is one of two athletes to record a game with 20 rebounds in 2020-21.
- Her 21 boards against Wake Forest tied a program record.
- Named ACC Co-Player of the Week Jan. 18, 2021.

2019-20 (FRESHMAN)

- •Started all 30 contests and averaged 12.5 points and 7.5 rebounds, shooting 56% from the field.
- •She recorded six double-doubles on the season, all Hokie victories.
- •Scored a season-high 27 points in her collegiate debut in Tech's blowout victory over Saint Francis.

HIGH SCHOOL

- •Kitley is a 5-star rated center, ranked 33rd overall in her class.
- •She is a two-time state champion along with teammate Cayla King.
- Named 4A State Tournament MVP and AP 4A All-State in 2017 and 2018.
- •Also named to USA Today's First Team NC in 2018 and was a McDonald's All-American nominee, scoring over 1,000 points in high school.
- Participated in the Carolinas Classic where she recorded 13 points and 8 rebounds.
- •Member of the National Honor Society and was ranked 18th in her graduating class of 535 students.

35 TAYLOR GEIMAN

• G/F | 6-0 | So. Hanover, Pennsylvania (South Western)



SEASON HIGHS (2020-21)

 Points
 4, vs. Appalachian State, 12/4/20

 Minutes
 22, vs. Appalachian State, 12/4/20

 FG Made
 2, vs. Appalachian State, 12/4/20

 FG Attempts
 4, 2x, last vs. Pitt, 12/10/20

 3-pt FG Made
 1, vs. Pitt, 12/10/20

 3-pt FG Attempts
 4, vs. Pitt, 12/10/20

FT Made -FT Attempts -

 Rebounds
 4, vs. Appalachian State, 12/4/20

 Assists
 3, vs. George Washington, 12/1/20

 Blocks
 1, vs. Appalchian State, 12/4/20

 Steals
 1, vs. Gardner-Webb, 12/6/20

CAREER HIGHS

Points 11. vs. Witchita State, 12/21/19 Minutes 20. vs. Witchita State, 12/21/19 FG Made 4. vs. Witchita State, 12/21/19 **FG Attempts** 6, vs. Witchita State, 12/21/19 3-pt FG Made 3, vs. Witchita State, 12/21/19 3-pt FG Attempts 5, vs. Witchita State, 12/21/19 FT Made 3 vs Belmont 11/30/19 FT Attempts 3. vs. Belmont, 11/30/19

 Rebounds
 4, 2x, vs. Appalachian State, 12/4/20

 Assists
 3, vs. George Washington, 12/1/20

 Blocks
 1, 3x, vs. Appalchian State, 12/4/20

 Steals
 2, vs. Witchita State, 12/21/19

					Total			3-Poin	t	F	-Thro	w	Re	bour	ıds									
Year	GP	GS	Min	Avg	FG	FGA	Pct	FG	FGA	Pct	FT	FTA	Pct	Off	Def	Tot	Avg	Ast	Avg.	TO	Stl	Blk	Pts	Avg
2019-20	11	0	131	11.9	7	29	.241	6	23	.261	3	4	.750	5	12	17	1.5	6	0.5	10	6	2	23	2.1
2020-21	8	0	115	14.8	3	20	.150	1	17	.059	0	2	.000	5	9	14	1.8	10	1.3	8	1	1	7	0.9
TOTAL	19	0	246	12.9	10	49	.204	7	40	.175	3	6	.500	10	21	31	1.6	16	0.8	18	7	3	30	1.6

NOTES ON TAYLOR GEIMAN

- •Played in eight games before tearing her ACL.
- •Will not feature for the remainder of the 2020-21 season (ACL).

2019-20 (FRESHMAN)

- •Played in 11 games before her season was cut short due to injury. Geiman tore her ACL at Duke (1/12/20).
- Averaged 2.1 points and 1.5 rebounds in just under 12 minutes per contest.
- •At the Coqui Classic in Puertoi Rico, registered season highs in points (11), minutes (20) and FGs (4).

HIGH SCHOOL

- •Geiman was the YAIAA Player of the Year in addition to being First Team All-County and Second Team All-State and her team's captain her senior year. She eclipsed the 1,000-point threshold as well.
- •Rated a 3-star recruit by ESPN.
- •Also played soccer and track. On the soccer field she was a First Team All-County player and named a GameTime PA YAIAA First Team All-Star. In track, she was a silver medalist at the county meet and district qualifier for javelin. She graduated high school with 12 varsity letters.
- •Was a member of the National Honor Society, Studetn Council and was president of the Varsity Club. She was also nominated for the Lewis Atwater Youth Award for outstanding contributions to human relations and was ranked second academically in her class out of 330 students.

MAJOR OF STUDY

Biomedical engineering

GAME ONE



CASSELL COLISEUM • BLACKSBURG, VA • NOV. 25, 2020 • ATTENDANCE: 250

BLACKSBURG - The Virginia Tech women's basketball team started its 2020-21 campaign with a convincing 85-64 victory over Richmond Wednesday at Cassell Coliseum behind five players in double figures led by Georgia Amoore's 19.

Tech begins the season 1-0 for the fifth straight season, while Richmond opens 0-1.

Senior guard Aisha Sheppard scored the game's first basket, a 3-pointer and from there the Hokies began the game up 7-3 before a 12-point run extended the cushion. Sheppard had herself one of her better halves of basketball scoring-wise making five triples including one at the buzzer heading into the half to lead all scorers with 15 points at the time.

But it was her teammates who kept the momentum after the intermission with, with reigning ACC Freshman of the Year Elizabeth Kitley tallying a double-double and securing 17 rebounds a career-best. Her frontcourt partner Asiah Jones, who started at power forward, had 17 points in her debut and added five boards and a block.

The Hokies pulled away from the Spiders with timely shots, particularly from the perimeter. In addition to Sheppard's five triples, Cayla King added three and Amoore, in her first collegiate contest, scored four.

Richmond closed to as many as 15 in the second half behind 14 points from Kate Klimkiewicz and a dozen apiece from Addie Budnik and Claire Holt.

INSIDE THE BOX SCORE

- *Tech shot better than 49% from the floor
- •The Hokies made 12 triples, while Richmond hit just 5 of 25 from beyond the arc
- *Tech owned a 40-31 rebound margin
- •Richmond turned it over 16 times and the Hokies capitalized with 18 points.
- •The Hokies had a 1.21 assist to turnover ratio while Richmond's was just 0.69
- •The points in the paint battle was also won by Tech 36-32

2020-21 GAME RECAPS

GAME TWO



RGINIA TECH

CASSELL COLISEUM • BLACKSBURG, VA • NOV. 28, 2020 • ATTENDANCE: 250

BLACKSBURG - Cayla King hit three 3's in the first quarter and after the Hokies opened up a double-digit lead, they would not look back as Tech moved to 2-0 on the young season with an 81-66 victory over Liberty Saturday on Carilion Clinic Court.

The loss moved Liberty to 0-2.

King, in her second career start scored the nine points in a three-minute span, part of a 15-2 spurt by Tech in the opening frame to take a commanding 13-point lead. By the half, she had 12 points on four triples, both career-bests.

Tech shared the ball exceptionally well, assisting on 13 of 16 first half field goals, including a rare three-pointer from center Elizabeth Kitley who connected on her second career triple.

In the second half, guard Aisha Sheppard got going, finishing with a team-high 17 points and also contributing six assists.

Off the bench, Da'Ja Green, on her birthday scored 10 points and dished out six helpers.

Liberty went on a 13-2 run in the fourth to bring it back to a 12-point game, but that was as close as the Flames would get. They were led by Emily Lytle's 14 points in the game.

INSIDE THE BOX SCORE

- •Tech shot nearly 46% from the floor and 41% from beyond the arc
- •The Hokies had an advantage on the glass 41-39
- •Tech's defense registered eight blocks
- *Liberty owned the paint with a 36-22 advantage

T	ACC						feb.		ed ad ad Col	V.		a Te	ech							A	Times 4:00 i Bureflore 1: Sendances I
Net	mond - 84			eord:	м											OH		Diyan B	buselle, shooli	Pare,	Marin Sports
	. Name		Min	FG M-A	3P M-A	FT M-A		bou		Fo PF		TP	AS	то	ST	Blo	cks BA	+/-	Shooti 1st FG%	ng By F 5-15	Period 33.3%
31	Elaina Chapm	an F	27:45	3-10	1-5	1-1	2	3	5	3	3	8	3	2	3	0	3	-20	3PT%	3-7	42.9%
12	Claire Holt	G	31:13	4-10	2-4	2-4	3	1	4	0	2	12	3	4	0	0	1	-20	FT%	1-1	100%
13	Alex Parson	G	17:54	2-3	0-1	0-0	0	1	1	1	0	4	0	2	0	0	0	-17	2 nd FG%	2-13	15.4%
24	Kate Klimkiew	icz G	30:24	5-16	0-6	4-5	0	4	4	2	4	14	0	2	4	1	0	-19	3PT%	0-6	0.0%
32	Siobhan Ryan	G	30:14	4-7	1-3	0-0	0	2	2	0	0	9	3	0	0	1	0	-13	FT%	2-2	100%
20	Addie Budnik		26:02	4-10	1-5	3-3	1	2	3	3	4	12		2	0	2	0	-17	3rd FG%	7-19	36.8%
1	Grace Townse		16:11	0-1	0-0	3-4	1	5	6	2	3	3	0	2	0	0	0	-3	3PT%	1-10	10.0%
2	Aniyah Carper	nter	07:46	0-0	0-0	0-0	0	2	2	0	1	0	0	1	0	0	0	-3	FT% ath FG%	6-9 9-13	66.7%
	Angel Burgos		07:06	1-1	0-0	0-0	1	0	1	2	2	2	1	1	0	0	0	-1	4th FG%	9-13	50.0%
	Kylee Lewand	owski	04:14	0-2	0-1	0-0	0	0	0	0	0	0	0	0	0	0	0	3	SPT%	4-5	80%
33	Maya Ettle		01:11	0-0	0-0	0-0	0	0	0	0	0	0	0	0	0	0	0	5	GM FG%	23.60	38.3%
Tea	m						0	3	3			0		0					3PT%	5-25	20.0%
Tota	als			23-60	5-25	13-17	8	23	31	13	19	64	11	16	7	4	4	-21	FT%	13-17	76.5%
													T	ooke	ioni	Peu	as N	ONE			DUNCK 4.9
W	nia Tech-85		N.	ecord:																	
г				FG	3P	FT		bou		Fo		TP	AS	то	ST	Blo	cks	+/-	Shooti		
NO	. Name		Min	M-A	M-A	M-A	OR	DR	TOT	PF	FD		~		٥.	BS	BA	***	1st FG%	10-19	52.6%
23	Asiah Jones	F	27:46	8-14	0-0	1-2	2	3	5	0	1	17	2	1	0	1	1	21	3PT%	3-6	50.0%
33	Elizabeth Kitle	y C	30:13	5-9	0-0	5-6	2	15	17	2	7	15		4	1	2	2	26	FT%	1-2	50%
2	Aisha Sheppar	rd G	33:50	5-12	5-8	0-0	0	0	0	3	1	15		1	3	1	0	15	2nd FG%	7-14	50.0%
5	Georgia Amoo			7-11	4-7	1-2	0	2	2	3	3	19		4	0	0	1	15	3PT%	4-9	44.4%
22		G	24:06	4-8	3-7	0-0	1	0	1	3	0	11	2	1	1	0	0	23	FT% and EG%	7.13	0%
10	Da'Ja Green		14:12	1-1	0-0	0.0	0	3	3	2	0	2	1	2	0	0	0	8	3FG FG%	7-13 2-5	53.8% 40.0%
35	Taylor Geiman		16:03	0-3	0-3	0-0	0	2	2	2	0	0	1	1	0	0	0	12	FT%	34	75%
	Alex Obouh Fe	egue	06:51	3-5	0-0	0-0	1	2	3	2	0	6	0	0	0	0	0	-5	₄th FG%	9-21	42.9%
3	Chloe Brooks		08:54	0-2	0-2	0-0	0	0	0	1	0	0	3	0	0	0	0	-3	3PT%	3.9	33.3%
0	Makayla Ennis		05:07	0-0	0-0	0-0	1	0	1	1	0	0	0	0	0	0	0	2	FT%	36	50%
	Shelby Calhou	in	04:04	0-0	0-0	0-2	1	0	3	0	0	0	0	0	0	0	0	-4	GM FG%	33-67	49.3%
	D'asia Gregg		04:59	0-2	0-2	0-0	·	_		θ	0		0		0	0	0	-5	3PT%	12-29	41.4%
Tea							1	1	2			0		0	-				FT%	7-12	58.3%
Tot	als			33-67	12-29	7-12	11	29	40	19	13	85		14	5	4	4	21	Deed	Na Pad	OLINGE 5,4
													Ŧ	e chi	100	Pou	ie; N	ONE			
		Spider	Hokie	es	Point	e from		Sn	ider	Hok	ine		Peri	ad be	· Da	riad	e _{aa} .	ina			
Sig.	poet load	0 (1 st 10:00)	a (4 th 4	1490	Turne				4	10		Н	ren					пот			
Bee	t Scoring Nun				Pelet				2	9		Н		100	44	400	100	ᄣ			
	Changes	00-1-09		~~		nd Ch	-		7 	11			pide	r 14		21	22	84			
4	es Tied	*		\dashv		To de			; 	-		Н	_	+	+	┿	-	Н			
	with Load	00:00	30:3		Bene		_		',	Ť		H	loide	94	18	19	24	85			
Tim		VW-004			2010	•		_				_		_	_	_	_				
Tim				_																	
Tim																					

T 🚣	<u> </u>						LIN	**	et V	Box8 Irgini earn B	T								Canada	Times 2001 Duretions 1: tendances 3
Uborty - 8				eord: (12											Cilial	dei Car	în Persidîn, Da	yl Hanydo	ey, Cam Culin
				FG	3P	FT		bour		Foul		P AS	то	ST	Blo		+/-		ing By P	
NO. Name			Min	M-A	M-A	M-A		DR		PF R					BS	BA		1st FG% 3PT%	9-19	47.4% 16.7%
20 Mya Be		H.	15:57	3-6	0-0	0-1	2	2	5	2 1		6 0	4	0	0	0	-8	5P1%	0-1	10.7%
	a Kestner	G	17:22	3-7 4-7	2-3 1-2	0-0	1	4	1	2 0		0 2	0	0	1	0	-3	and FG%	6.15	40.0%
12 Ashtyn 23 Emily I		G	23:29	6-15	1-2	1-1	2	5	7	0 4	1		0	1	0	3	-15 -21	3PT%	0.3	0.0%
	.ytte Iverson	G	28:36	1-5	0-0	0.2	0	3	3	0 1		2 1	1	1	0	0	-23	FT%	23	66.7%
	te Rettstatt	G	17:52	3-7	0-0	1-2	0	2	2	4 1		7 1	1	0	0	1	-6	3rd FG%	4-16	25.0%
13 Dee Br			15:00	1-4	0-0	2-3	1	1	2	3 3	Ľ		2	0	0	2	-6	3PT%	1-2	50.0%
31 Bella S			17:35	5-8	0-0	2-3	3	3	6	1 1		2 0	0	1	1	0	5	FT%	2-5	40%
	muda di Williams	-	19:24	1-7	0-0	0-0	0	0	0	0 0		2 1	0	1	0	1	1	4th FG%	9-19	47.4%
	Lindstrom		19:24	1-7	0-2	0-0	0	0	0	0 0		2 0	1	0	0	0	-4	3PT%	2-6	33.3%
15 Audrey			00.55	0-0	0-0	0-0	0	1	1	0 0		0 0	1	0	0	0	-4	FT%	2-3	66.7%
			09:50	0-1	0-1	0-0	1	0	1	0 0	1		0	0	0	0	9	GM FG%	28-69	40.6%
2 Nyah S	ealings					0-0	·	_	_	-	-	_	_			_	9	3PT%		23.5%
2 Nyah S Team Totals	callings			28-69	4-17		4	3 25	7	13 16	(6 7	0	6	2	8	-15 ONE	FT%	6-12	23.5% 50.0%
Team	•			28-69 FG			14	3	7 39		6	6 7	11	6 nioni	2 Pou	8	-15 ONE	FT%	6-12	50.0% DUMBE & G
Team Totals	•		Min	out :	10	6-12	4 14	3 25 Rebo	7 39 unds	Fou	is .	6 7	11	6	2 Pou	8 Sec N	-15	Shoot	6-12 I Bull Plub Ing By P 8-15	50.0% ounds & 9 Period 53.3%
Team Totals	y-81	F	Min 13:12	FG M-A 5-6	3P	6-12 FT M-/	4 14	3 25 Rebook DR	7 39 unds	Fou PF	is a	TP A	0 11 Technology	6 ST	Pou Bio BS	8 SCKS	-15 ONE +/-	Shoot 1st FG% 3PT%	6-12 Bull Plate Ing By P 8-15 4-8	50.0% ounds: 3, 9 Period 53.3% 50.0%
Team Totals NO. Name 23 Asiah J 33 Elizabe	o-81	С	Min 13:12 29:38	FG M-A 5-6 4-8	3P M-A 0-0 1-1	6-12 FT M-4 0-0 7-6	4 14 14 14 14 14 14 14 14 14 14 14 14 14	3 25 Rebook DR	7 39 unds	Fou PF	6 6 6 6 6 6 6 6 6 6 6 6 6 6 6 6 6 6 6	7 TP A 10 0 16 3	0 11 0 11 0 11 10 11 10 11	ST 0	Pou Bio BS 4 2	8 be: N ocks BA 0 0	-15 ONE +/- -6 17	Shoot 1st FG% 3PT% FT%	6-12 I Bull Plub Ing By P 8-15 4-8 4-4	50.0% curds & 0 reriod 53.3% 50.0% 100%
Totals NO. Name 23 Asiah J 33 Elizabe 2 Aisha S	o-81 Iones th Kitley Sheppard	C	Min 13:12 29:38 35:46	FG M-A 5-6 4-8 6-20	3P M-A 0-0 1-1 4-16	6-12 M-4 0-0 7-8 1-2	4 14 14 14 14 14 14 14 14 14 14 14 14 14	3 25 Rebook DR 1 3 1 9	7 39 unds TOT 4 10	Fou PF 5 3	15 6 15 7 2	TP A	0 11 Feelings	ST 0 0	Pour Blo BS 4 2 0	8 DCKS BA 0 0	-15 ONE +/- -6 17 19	Shoot 1st FG% 3PT% FT% 2nd FG%	6-12 IBuil Pub Ing By P 8-15 4-8 4-4 8-17	50.0% curde: 3, 9 eriod 53.3% 50.0% 100% 47.1%
Team Totals NO. Name 23 Asiah J 33 Elizabe 2 Aisha S 5 Georgia	ones th Kitley sheppard a Amoore	CGG	Min 13:12 29:38 35:46 18:45	FG M-A 5-6 4-8 6-20 2-5	3P M-A 0-0 1-1 4-16 1-2	6-12 FT M-/ 0-0 7-8 1-2 2-4	4 14 14 14 14 14 14 14 14 14 14 14 14 14	3 25 Rebook DR 1 3 1 9 0 1	7 39 unds TOT 4 10 1	Fou PF 5 3 1	is 6	TP A 10 0 16 3 17 6 7 3	0 11 6 7 4 3 2 2	ST 0 0 0	2 Pou Bio BS 4 2 0	8 DCKS BA 0 0 0	-15 ONE +/- -6 17 19 7	Shoot 1st FG% 3PT% FT% 2nd FG% 3PT%	6-12 Ing By P 8-15 4-8 4-4 8-17 5-12	50.0% curds: 3, 9 eriod 53.3% 50.0% 100% 47.1% 41.7%
Team Totals NO. Name 23 Asiah 3 33 Elizabe 2 Aisha 3 5 Georgia 22 Cayla b	iones sth Kitley Sheppard a Amoore King	C	Min 13:12 29:38 35:46 18:45 35:37	FG M-A 5-6 4-8 6-20 2-5 6-8	3P M-A 0-0 1-1 4-16 1-2 5-8	6-12 M-4 0-0 7-8 1-2 2-4 0-0	4 14 14 14 14 14 14 14 14 14 14 14 14 14	3 25 Rebook DR 1 3 1 9 0 1 0 3 0 6	7 39 unds TOT 4 10 1 3 6	Fou PF 5 3 1 4	(i 6	TP A 10 0 16 3 17 6 7 3 15 2	0 11 0 11 3 2 2 0	6 ST 0 0 0 0	2 Pou	8 OCKS BA O O O O O O O	-15 ONE -6 17 19 7 18	Shoot 1st FG% 3PT% FT% 2nd FG% 3PT% FT%	6-12 Ing By P 8-15 4-8 4-4 8-17 5-12 3-4	50.0% curds & 9 reriod 53.3% 50.0% 100% 47.1% 41.7% 75%
Team Totals NO. Name 23 Asiah J 33 Elizabe 2 Aisha S 5 Georgi 22 Coyla B 35 Taylor	lones th Kitley Sheppard a Amoore Gling Gelman	CGG	Min 13:12 29:38 35:46 18:45 36:37 19:56	FG M-A 5-6 4-8 6-20 2-5 6-8 0-2	3P M-A 0-0 1-1 4-16 1-2 6-8 0-2	6-12 M-9 0-0 7-8 1-2 2-2 0-0	4 14 14 14 14 14 14 14 14 14 14 14 14 14	3 25 Rebook DR 1 3 1 9 0 1 0 3 0 6 2 0	7 39 unds 10 1 3 6 2	Fou PF 5 3 1 4 2	is 6	TP A 10 0 16 3 17 6 7 3 15 2 0 1	0 11 6 7 7 8 7 9 1 1	6 ST 0 0 0 1	2 Pou	8 DCKS BA 0 0 0 1 0 0 0	-15 ONE +/- -6 17 19 7 18 9	Shoot 1st FG% 3PT% FT% 2nd FG% 3PT% FT% 3rd FG%	6-12 Ing By P 8-15 4-8 4-4 8-17 5-12 3-4 7-17	50.0% curds & 9 reriod 53.3% 50.0% 100% 47.1% 41.7% 75% 41.2%
Team Totals NO. Name 23 Asiah 3 33 Elizabe 2 Aisha 3 5 Georgi 22 Coylo 1 35 Taylor 10 Da'Ja 0	ones th Kitley thepard a Amoore ding Geiman Green	CGG	Min 13:12 29:38 35:46 18:45 36:37 19:56 28:30	FG M-A 5-6 4-8 6-20 2-5 6-8 0-2 4-7	3P M-A 0-0 1-1 4-16 1-2 6-8 0-2 2-3	6-12 M-4 0-0 7-8 1-2 2-2 0-0 0-0	4 14 14 14 14 14 14 14 14 14 14 14 14 14	3 25 Rebook DR 1 3 1 9 0 1 0 3 0 6 2 0 1 2	7 39 unds TOT 4 10 1 3 6 2 3	5 3 1 4 2 0	is	TP A 10 0 16 3 17 6 7 3 15 2 0 1 10 6	0 11 11 10 11 11 11	6 ST 0 0 0 0 1	2 Fou	8 OCKS BA O O O O O O O O O O O O O O O O O O	-15 CNE +/- -6 17 19 7 18 9 13	Shoot 1st FG% 3PT% FT% 2nd FG% 3PT% 3rd FG% 3rd FG% 3PT%	6-12 Ing By P 8-15 4-8 4-4 8-17 5-12 3-4 7-17 3-7	50.0% curds 2, 0 reriod 53.3% 50.0% 100% 47.1% 41.7% 75% 41.2% 42.9%
Team Totals NO. Name 23 Asiah J 33 Elizabe 2 Aisha S 5 Georgia 22 Coylo P 35 Taylor 10 Da'Ja 0 40 Alex Ol	ones th Kitley thepard a Amoore dring Gelman green bouth Fegue	CGG	Min 13:12 29:38 35:46 18:45 36:37 19:56 28:30 08:41	FG M-A 5-6 4-8 6-20 2-5 5-8 0-2 4-7 1-3	3P M-A 0-0 1-1 4-16 1-2 5-8 0-2 2-3 0-0	6-12 M-/ 0-0 7-8 1-2 2-4 0-0 0-0	4 14 14 14 14 14 14 14 14 14 14 14 14 14	3 25 Reboo R DR 1 3 1 9 0 1 0 3 0 6 2 0 1 2 2 3	7 39 unds TOT 4 10 1 3 6 2 3 5	5 3 1 4 2 0 1	(i 6	TP A 10 0 16 3 17 6 7 3 15 2 0 1 10 6 3 0	0 11 0 4 3 2 2 0 1 1	6 ST 0 0 0 0 1 0 1 1 1	2 Pou Bid BS 4 2 0 1 0 0 0 1	8 dec Nocks BA 0 0 0 0 1 0 0 1 1	-15 CNE +/- -6 17 19 7 18 9 13 -3	Shoot 1st FG% 3PT% FT% 2nd FG% 3PT% FT% 3rd FG% 3rT% FT%	6-12 IBM Pad 8-15 4-8 4-4 8-17 5-12 3-4 7-17 3-7 0-0	50.0% curds 3,9 eriod 53.3% 50.0% 100% 47.1% 41.7% 75% 41.2% 42.9% 0%
Team Totals NO. Name 23 Asiah J 33 Elizabe 2 Asiah S 5 Georgi 22 Coylo i 35 Taylor 10 Da'Ja 0 40 Alex Ol 0 Makayli	ones th Killily sheppard a Amoore ding Gelman green outh Fegue a Emils	0000	Min 13:12 29:38 35:46 18:45 36:37 19:56 28:30 08:41 07:35	FG M-A 5-6 4-8 6-20 2-5 6-8 0-2 4-7 1-3 1-2	3P M-A 0-0 1-1 4-16 1-2 5-8 0-2 2-3 0-0 1-2	6-12 M-4 0-0 7-8 1-2 2-2 0-0 0-0 1-2 0-0	4 14 14 14 14 15 16 16 16 16 16 16 16 16 16 16 16 16 16	3 25 Rebooks DR DR 1 3 1 9 0 1 0 3 0 6 2 0 1 2 2 3 0 1	7 7 39 10 1 3 6 2 3 5	Fou PF 5 3 1 4 2 0 1 0	15 6 15 7 2 11 10 11 11 11 11 11 11 11 11 11 11 11	TP A 10 0 16 7 10 0 16 3 17 6 7 3 15 2 0 1 10 6 3 0 3 0	0 111 100 111 111 111 110	6 ST 0 0 0 0 1 1 0 1 1 0 0	2 Pou Bld BS 4 2 0 1 1 0 0 0 1 1 0	8 BA 0 0 0 0 1 0 0 0 1 0 0 0 1 0 0 0 0 0 0	-15 ONE +/- -6 17 19 7 18 9 13 -3 6	FT% Shoot 1st FG% 3PT% FT% 2nd FG% 3PT% FT% 3rd FG% 4th FG% 4th FG%	6-12 IBell Pab 8-15 4-8 4-4 8-17 5-12 3-4 7-17 3-7 0-0 5-12	50.0% ounds: & 0 reriod 53.3% 50.0% 47.1% 41.7% 75% 41.2% 42.9% 41.7%
Team Totals NO. Name 23 Asiah J 33 Elizabe 2 Aisha S 2 Coyla l 35 Taylor 10 Da/Ja (40 Alex Ol 0 Makayl) 3 Chioe I	ones th Killily sheppard a Amoore ding Gelman green outh Fegue a Emils	0000	Min 13:12 29:38 35:46 18:45 36:37 19:56 28:30 08:41	FG M-A 5-6 4-8 6-20 2-5 5-8 0-2 4-7 1-3	3P M-A 0-0 1-1 4-16 1-2 5-8 0-2 2-3 0-0	6-12 M-/ 0-0 7-8 1-2 2-4 0-0 0-0	4 14 14 14 15 16 16 16 16 16 16 16 16 16 16 16 16 16	3 25 Reboo R DR 1 3 1 9 0 1 3 3 6 6 2 0 1 2 2 3 1 0 0	7 7 39 10 10 1 3 6 2 3 5 1 0	Fou PF 5 3 1 4 2 0 1 0	is 6	TP A 10 0 16 3 17 6 7 3 15 2 0 1 10 6 3 0 3 0	0 111 6 TCC 4 3 2 2 0 1 1 1 0 0	6 ST 0 0 0 0 1 0 1 1 1	2 Pou Bid BS 4 2 0 1 0 0 0 1	8 dec Nocks BA 0 0 0 0 1 0 0 1 1	-15 CNE +/- -6 17 19 7 18 9 13 -3	Shoot 1st FG% 3PT% FT% 3PT% FF% 3PT% 4th FG% 3PT%	6-12 Rub 8-15 4-8 4-4 8-17 5-12 3-4 7-17 3-7 0-0 5-12 2-7	50.0% curds: & 0 beriod 53.3% 50.0% 100% 47.1% 41.7% 75% 41.2% 42.9% 0% 41.7%
Team Totals NO. Name 23 Asiah 33 Bizana 5 Georgia 22 Coyla 6 15 Da/Ja 0 40 Alex Ol 0 Makayl 3 Chioe 1 Team	ones th Killily sheppard a Amoore ding Gelman green outh Fegue a Emils	0000	Min 13:12 29:38 35:46 18:45 36:37 19:56 28:30 08:41 07:35	FG M-A 5-6 4-8 6-20 2-5 6-8 0-2 4-7 1-3 1-2 0-0	3P M-A 0-0 1-1 4-16 1-2 5-8 0-2 2-3 0-0 1-2 0-0	6-12 M-J 0-0 7-8 1-2-2-0 0-0 0-0 1-2-0-0 0-0	4 14 14 14 14 14 14 14 14 14 14 14 14 14	3 25 Reboi R DR 1 3 1 9 0 1 3 0 6 2 0 1 2 2 3 0 1 0 0 4 2 2	7 39 10 1 3 6 2 3 5 1 0 6	5 3 1 4 2 0 1 0 0	15 6 15 7 22 11 10 11 11 10 00 00 00 00 00 00 00 00	TP A 10 0 16 3 17 6 2 0 1 10 6 3 0 0 0 0 0	0 111 4 3 2 2 0 1 1 1 0 0	6 ST 0 0 0 0 1 1 0 0 0 0	2 Pou Block S S S S S S S S S	8 BA O O O O O O O O O O O O O O O O O O	-15 ONE +/- -6 17 19 7 18 9 13 -3 6 -3	Shoot 1st FG% 3FT% 2nd FG% 3PT% 5rd FG% 3rd FG% 3rd FG% 3rd FG% 4th FG% 3rd FG% 5rd FG%	6-12 IBell Pab 8-15 4-8 4-4 8-17 5-12 3-4 7-17 3-7 0-0 5-12	50.0% curds: 3,0 reriod 53.3% 50.0% 100% 47.1% 41.2% 42.9% 0% 41.7% 28.0% 66.7%
Team Totals NO. Name 23 Asiah J 33 Elizabe 2 Aisha S 2 Coyla l 35 Taylor 10 Da/Ja (40 Alex Ol 0 Makayl) 3 Chioe I	ones th Killily sheppard a Amoore ding Gelman green outh Fegue a Emils	0000	Min 13:12 29:38 35:46 18:45 36:37 19:56 28:30 08:41 07:35	FG M-A 5-6 4-8 6-20 2-5 6-8 0-2 4-7 1-3 1-2	3P M-A 0-0 1-1 4-16 1-2 5-8 0-2 2-3 0-0 1-2	6-12 M-J 0-0 7-8 1-2-2-0 0-0 0-0 1-2-0-0 0-0	4 14 14 14 14 15 15 15 15 15 15 15 15 15 15 15 15 15	3 25 Reboo R DR 1 3 1 9 0 1 3 3 6 6 2 0 1 2 2 3 1 0 0	7 39 10 1 3 6 2 3 5 1 0 6	Fou PF 5 3 1 4 2 0 1 0	15 6 15 7 22 11 10 11 11 10 00 00 00 00 00 00 00 00	TP A 10 0 16 3 17 6 7 3 15 2 0 1 10 6 3 0 3 0	0 111 4 3 2 2 0 1 1 1 0 0	6 ST 0 0 0 0 1 1 0 0 0 0	2 Pou Block S S S S S S S S S	8 BA 0 0 0 0 1 0 0 0 1 0 0 0 1 0 0 0 0 0 0	-15 ONE +/- -6 17 19 7 18 9 13 -3 6	Shoot 1st FG% 3PT% FT% 3PT% FF% 3PT% 4th FG% 3PT%	6-12 8-15 4-8 8-17 5-12 3-4 7-17 3-7 0-0 5-12 2-7 4-6 28-61	50.0% curds: & 0 beriod 53.3% 50.0% 100% 47.1% 41.7% 75% 41.2% 42.9% 0% 41.7%
Team Totals NO. Name 23 Asiah 33 Bizana 5 Georgia 22 Coyla 6 15 Da/Ja 0 40 Alex Ol 0 Makayl 3 Chioe 1 Team	ones th Killily sheppard a Amoore ding Gelman green outh Fegue a Emils	0000	Min 13:12 29:38 35:46 18:45 36:37 19:56 28:30 08:41 07:35	FG M-A 5-6 4-8 6-20 2-5 6-8 0-2 4-7 1-3 1-2 0-0	3P M-A 0-0 1-1 4-16 1-2 5-8 0-2 2-3 0-0 1-2 0-0	6-12 M-J 0-0 7-8 1-2-2-0 0-0 0-0 1-2-0-0 0-0	4 14 14 14 14 15 15 15 15 15 15 15 15 15 15 15 15 15	3 25 Reboi R DR 1 3 1 9 0 1 3 0 6 2 0 1 2 2 3 0 1 0 0 4 2 2	7 39 10 1 3 6 2 3 5 1 0 6	5 3 1 4 2 0 1 0 0	15 6 15 7 22 11 10 11 11 10 00 00 00 00 00 00 00 00	TP A 10 0 116 3 17 6 2 0 1 10 6 3 0 0 0 0 0 81 2 2	0 111 4 3 2 2 2 0 1 1 1 1 0 0	6 ST 0 0 0 0 1 1 0 0 0 3	2 Pou	8 Sisc N Ocks BA O O O O O O O O O O O O O O O O O O	-15 ONE +/- -6 17 19 7 18 9 13 -3 6 -3	Shoot 1st FG% 3PT% FT% 3PT% FF% 3PT% FF% 3PT% FF% 3PT% FF% 4st FG% 3PT% FF% GM FG% GM FG%	6-12 8-15 4-8 8-17 5-12 3-4 7-17 3-7 0-0 5-12 2-7 4-6 28-61	50.0% ounds: 3,9 feriod 53.3% 50.0% 47.1% 41.7% 75% 41.2% 62.0% 66.7% 45.9%
Team Totals NO. Name 23 Asiah 33 Bizana 5 Georgia 22 Coyla 6 15 Da/Ja 0 40 Alex Ol 0 Makayl 3 Chioe 1 Team	ones th Killily sheppard a Amoore ding Gelman green outh Fegue a Emils	CGGG	Min 13:12 29:38 35:46 18:45 36:37 19:56 28:30 08:41 07:35	FG M-A 5-6 4-8 6-20 2-5 5-8 0-2 4-7 1-3 1-2 0-0 28-61	3P M-A 0-0 1-1 4-16 1-2 5-8 0-2 2-3 0-0 1-2 0-0	6-12 M-J 0-0 7-8 1-2 2-2 0-0 0-0 1-2 0-0	4 4 14 14 1	3 25 Reboo R DR 1 3 1 9 0 1 3 3 0 6 2 0 1 2 2 3 3 1 9 0 1 2 3 1 3 1 3 1 3 1 4 2 1 3 1 3 1 3 1 3 1 3 1 3 1 3 1 3 1 3 1 3	7 39 10 1 3 6 2 3 5 1 0 6	Four PF 5 3 1 4 2 0 1 0 0 0 0 16	16 60 17 22 11 10 11 11 11 11 11 11 11 11 11 11 11	10 0 16 7 1 10 0 16 3 17 6 7 3 15 2 0 1 10 6 3 0 0 0 0 0 0 0 0 0 0 0 0 0 0 0 0 0	0 111 116 4 3 2 2 2 0 1 1 1 1 0 0 0	6 ST 0 0 0 0 1 1 1 0 0 0 3	2 Pour 8 8 Pour 8 8	8 DOCKS BA 0 0 0 0 1 1 0 0 0 1 1 0 0 0 0 0 0 0 0	-15 ONE +/- -6 17 19 7 18 9 13 -3 6 -3	FT% Deach Shoots 1st FG% 3PT% FT% 2nd FG% 3PT% FT% 3'd FG% 3PT% 4th FG% 3PT% FT% GM FG% 3PT% FT%	6-12 Bull Pub 8-15 4-8 4-4 8-17 5-12 3-4 7-17 3-7 0-0 5-12 2-7 4-6 28-61 14-34 11-14	50.0% curds: 3,0 feriod 53.3% 50.0% 47.1% 41.7% 75% 41.2% 42.0% 66.7% 45.2% 41.2%
Team Totals NO. Name 23 Asiah J 33 Elizabe 5 Georgi 22 Coyla i 35 Taylor 10 Da'Ja d 40 Alex Ol 0 Makayl 3 Chloe i Team Totals	iones ith Killsy Sheppard A Amoore drig Gelman ireen Druh Fegue a Ernis Brooks	CGGG	Min 13:12 29:38 35:46 18:45 35:37 19:56 28:30 08:41 07:35 02:20 Hokies	5-6 4-8 6-20 2-5 5-8 0-2 4-7 1-3 1-2 0-0	3P M-A 0-0 1-1 4-16 1-2 5-8 0-2 2-3 0-0 1-2 0-0	6-12 M-J 0-0 7-8 1-2 2-2 0-0 0-0 1-2 1-1-1 11-1	4 4 14 14 1	3 25 Reboo R DR 1 3 1 9 0 1 0 3 0 3 0 2 0 0 1 2 2 3 0 1 0 0 0 1 1 3 0 1 0 1 0 1 0 1 0 1 0 1 0 1 0 1 0 1 0 1	7 39 10 1 3 6 2 3 5 1 0 6 4 4 1	Four PF 5 3 1 4 2 0 1 0 0 0 0 16	16 60 17 22 11 10 11 11 11 11 11 11 11 11 11 11 11	10 0 16 7 1 10 0 16 3 17 6 7 3 15 2 0 1 10 6 3 0 0 0 0 0 0 0 0 0 0 0 0 0 0 0 0 0	0 11 11 10 4 3 2 2 2 1 1 1 1 0 0 0 1 1 14 14 14 14 14 14 14 14 14 14 14 14	6 ST 0 0 0 0 1 1 1 0 0 0 3 3 m col	2 Pou 88 4 2 0 1 0 0 0 1 0 0 0 8 8 Pou	8 DOCKS BA O O O O O O O O O O O O O O O O O O	-15 ONE +/- -6 17 19 7 18 9 13 -3 6 -3	FT% Deach Shoots 1st FG% 3PT% FT% 2nd FG% 3PT% FT% 3'd FG% 3PT% 4th FG% 3PT% FT% GM FG% 3PT% FT%	6-12 Bull Pub 8-15 4-8 4-4 8-17 5-12 3-4 7-17 3-7 0-0 5-12 2-7 4-6 28-61 14-34 11-14	50.0% curde: 3,9 feriod 53.3% 50.0% 47.1% 41.7% 75% 42.9% 0% 42.0% 66.7% 45.9% 41.2% 78.6%
Team Totals NO. Name 23 Asiah J 33 Elizabe 5 Georgi 22 Coyle la 35 Taylor 10 Da'Ja 0 40 Alex Ol 0 Makayl 3 Chice l Team Totals	ones th Kitley theppard a Amoore drug Gelman area oouth Fegue a Ernis Brooks	C G G G	Min 13:12 29:38 35:46 18:45 35:37 19:56 28:30 08:41 07:35 02:20 Hokies	FG M-A 5-6 4-8 6-20 2-5 5-8 0-2 4-7 1-3 1-2 0-0	3P M-A 0-0 1-1 4-16 1-2 5-8 0-2 2-3 0-0 1-2 0-0	6-12 M-J 0-0 7-8 1-2 2-2 0-0 0-0 1-2 1-1-1 11-1	4 4 14 14 1	3 25 Reboo R DR 1 3 1 9 0 1 3 0 0 1 2 0 1 2 3 0 1 3 0 1 4 2 1 30	7 39 10 10 1 3 6 2 3 5 1 0 6 4 41	Four PF 5 3 1 4 2 0 1 0 0 0 0 16 lokies 12	16 60 17 22 11 10 11 11 11 11 11 11 11 11 11 11 11	10 0 16 7 1 10 0 16 3 17 6 7 3 15 2 0 1 10 6 3 0 0 0 0 0 0 0 0 0 0 0 0 0 0 0 0 0	0 11 11 10 4 3 2 2 2 1 1 1 1 0 0 0 1 1 14 14 14 14 14 14 14 14 14 14 14 14	6 ST 0 0 0 0 1 1 1 0 0 0 3 3 m col	2 Pour 8 8 Pour 8 8	8 DOCKS BA O O O O O O O O O O O O O O O O O O	-15 ONE +/- -6 17 19 7 18 9 13 -3 6 -3	FT% Deach Shoots 1st FG% 3PT% FT% 2nd FG% 3PT% FT% 3'd FG% 3PT% 4th FG% 3PT% FT% GM FG% 3PT% FT%	6-12 Bull Pub 8-15 4-8 4-4 8-17 5-12 3-4 7-17 3-7 0-0 5-12 2-7 4-6 28-61 14-34 11-14	50.0% curde: 3,9 feriod 53.3% 50.0% 47.1% 41.7% 75% 42.9% 0% 42.0% 66.7% 45.9% 41.2% 78.6%
Team Totals Wights Tech NO. Name 23 Asish a 33 Bitsas 5 Georgi 22 Coulys a 35 Taylor 10 Da'Ja a 40 Alex Ol 10 Team Totals Biggest lees Beet Scork	84 Cones Wh Killey Wh Killey White Wh	23	Min 13:12 29:38 35:46 18:45 35:37 19:56 28:30 08:41 07:35 02:20 Hokies	FG MA 5-6 4-8 6-20 2-5-8 0-2 4-7 1-3 1-2 0-0	3P M-A 0-0 1-1 4-16 1-2 6-8 0-2 2-3 0-0 1-2 0-0 1-2 14-34	6-12 FT M-J 0-0 7-8 1-2-2-0 0-0 1-2-0 0-0 11-1	4 14 14 1	3 25 Rebook R DR R DR 1 3 3 1 9 9 0 1 3 0 6 6 2 0 0 1 2 2 3 0 1 0 0 0 0 1 2 1 3 0 1 1 3 0 1 1 1 1 1 1 1 1 1 1 1 1 1	7 39 10 10 1 3 6 2 3 5 1 0 6 4 41	Four PF 5 3 1 4 2 0 1 0 0 0 0 16 iokier 12 22 22	16 60 17 22 11 10 11 11 11 11 11 11 11 11 11 11 11	TP A 10 0 0 16 3 17 6 2 0 1 10 6 3 0 0 0 0 0 81 2 2 1	0 111	6 ST 0 0 0 0 1 1 0 0 0 1 1 1 0 0 0 1 1 1 0 0 0 1 1 1 0 0 0 1 1 1 0 0 0 1 1 1 0 0 0 1	2 Bld 88 4 2 0 0 1 1 0 0 0 1 1 0 0 0 1 1 0 0 1	8 BA O O O O O O O O O O O O O O O O O O	-15 ONE +/- -6 17 19 7 18 9 13 -3 6 -3	FT% Deach Shoots 1st FG% 3PT% FT% 2nd FG% 3PT% FT% 3'd FG% 3PT% 4th FG% 3PT% FT% GM FG% 3PT% FT%	6-12 Bull Pub 8-15 4-8 4-4 8-17 5-12 3-4 7-17 3-7 0-0 5-12 2-7 4-6 28-61 14-34 11-14	50.0% curde: 3,9 feriod 53.3% 50.0% 47.1% 41.7% 75% 42.9% 0% 42.0% 66.7% 45.9% 41.2% 78.6%
Team Totals NO. Name 23 Asiah J 33 Elizabe 5 Georgi 22 Asias 3 5 Taylor 10 Da'Ja 4 40 Alex Of 10 Da'Ja 1 Totals Totals Biggest leas Biggest leas Biggest leas Chamber Chamber Chamber Chamber Chamber Chamber Totals	-81 Cones th Killey Phoppard A Monore Grag Gelman Flames I (14*7:300 Renn) G Menn) G Menn) G Menn)	23	Min 13:12 29:38 35:46 18:45 35:37 19:56 28:30 08:41 07:35 02:20 Hokies	FG MA 5-6 4-8 6-20 2-5-8 0-2 4-7 1-3 1-2 0-0 28-61	3P M-A 0-0 1-1 4-16 1-2 6-8 0-2 2-3 0-0 1-2 0-0	6-12 FT M-J 0-0 7-8 1-3 0-0 0-0 1-3 0-0 0-0 1-3 0-0 0-0 0-0 0-0 0-0 0-0 0-0 0-0 0-0 0	4 14 14 1	3 25 Rebooks DR DR 1 3 3 1 9 9 0 1 2 3 0 6 6 2 0 0 1 2 2 3 0 1 0 0 0 4 2 1 30 1 1 30 1 1 30 1 1 1 1 1 1 1 1 1 1	7 39 10 10 11 3 6 2 3 5 1 0 6 1 4 1	Four PF 5 3 1 4 2 0 1 0 0 0 0 16 16 12 22 13	16 60 17 22 11 10 11 11 11 11 11 11 11 11 11 11 11	10 0 16 7 1 10 0 16 3 17 6 7 3 15 2 0 1 10 6 3 0 0 0 0 0 0 0 0 0 0 0 0 0 0 0 0 0	0 111 14 3 2 2 0 0 1 1 1 1 1 1 1 1 1 1 1 1 1 1 1 1	6 ST 0 0 0 0 1 1 0 0 0 1 1 2 2 2 2 2 2 2 2 2	2 Bld 88 4 2 0 0 1 1 0 0 0 1 1 0 0 0 1 1 0 0 1	8 DOCKS BA O O O O O O O O O O O O O O O O O O	-15 ONE +/- -6 17 19 7 18 9 13 -3 6 -3	FT% Deach Shoots 1st FG% 3PT% FT% 2nd FG% 3PT% FT% 3'd FG% 3PT% 4th FG% 3PT% FT% GM FG% 3PT% FT%	6-12 Bull Pub 8-15 4-8 4-4 8-17 5-12 3-4 7-17 3-7 0-0 5-12 2-7 4-6 28-61 14-34 11-14	50.0% curde: 3,9 feriod 53.3% 50.0% 47.1% 41.7% 75% 42.9% 0% 42.0% 66.7% 45.9% 41.2% 78.6%
Team Totals NO. Name 23 Asish a 33 Bisass 5 Georgi 22 Coyle 1 35 Taylor 10 Da'la d 40 Alex Ol O 1 Team Totals Biggest lees Best Scorie	-81 lones th Kittey Seppard Amoore Gefman Jeen Jeen Jeen Jeen Jeen Jeen Jeen Je	23	Min 13:12 29:38 35:46 18:45 35:37 19:56 28:30 08:41 07:35 02:20 Hokies	FG M-A 5-6 4-8 6-20 2-5 6-8 0-2 4-7 1-3 1-2 0-0	3P M-A 0-0 1-1 4-16 1-2 6-8 0-2 2-3 0-0 1-2 0-0 1-2 14-34	6-12 FT M-J 0-0 7-8 1-2 2-3 0-0 0-0 11-1 from	4 14 14 1	3 25 Rebook R DR R DR 1 3 3 1 9 9 0 1 3 0 6 6 2 0 0 1 2 2 3 0 1 0 0 0 0 1 2 1 3 0 1 1 3 0 1 1 1 1 1 1 1 1 1 1 1 1 1	7 39 10 10 11 3 6 2 3 5 1 0 6 1 4 1	Four PF 5 3 1 4 2 0 1 0 0 0 0 16 iokier 12 22 22	16 60 17 22 11 10 11 11 11 11 11 11 11 11 11 11 11	TP A 10 0 0 16 3 17 6 2 0 1 10 6 3 0 0 0 0 0 81 2 2 1	0 111	6 ST 0 0 0 0 1 1 0 0 0 3 3 1 1 1 1 1 1 1 1 1	2 Pou	8 BA O O O O O O O O O O O O O O O O O O	-15 ONE +/- -6 17 19 7 18 9 13 -3 6 -3	FT% Deach Shoots 1st FG% 3PT% FT% 2nd FG% 3PT% FT% 3'd FG% 3PT% 4th FG% 3PT% FT% GM FG% 3PT% FT%	6-12 Bull Pub 8-15 4-8 4-4 8-17 5-12 3-4 7-17 3-7 0-0 5-12 2-7 4-6 28-61 14-34 11-14	50.0% curde: 3,9 feriod 53.3% 50.0% 47.1% 41.7% 75% 42.9% 0% 42.0% 66.7% 45.9% 41.2% 78.6%



GEORGE WASHINGTON 64 VIRGINIA TECH 85

CASSELL COLISEUM • BLACKSBURG, VA • DEC. 1, 2020 • ATTENDANCE: 250

BLACKSBURG – Georgia Amoore scored the game's first two baskets on layups and Tech sprinted out to a 13-0 lead that would be indicative of the evening as the Hokie defeated George Washington 92-57 Tuesday night on Carilion Clinic Court at Cassell Coliseum to move to 3-0 on the young season.

The Colonials dropped to 2-1.

Senior guard Aisha Sheppard continued her tear to open the season by knocking down four 3-pointers in the opening 20 minutes, helping the Hokies take a 49-27 advantage into the locker room. She had 18 points on 6 of 9 shooting and keyed a 12-4 run to end the half.

Tech also received a big night from its other All-ACC performer as center Elizabeth Kitley registered a double-double with 16 points and 12 rebounds. She made all seven of her field goal attempts.

In the third quarter the Hokies used a 15-0 run to grab a 39-point lead with timely contributions from Alex Obouh Fegue and Makayla Ennis off the bench, who hit two triples in the contast

Tech's 92 points were 17 more than the Colonials had given up in its first two contests combined.

INSIDE THE BOX SCORE

- •Tech owned the glass with a 48-19 margin
- •The Hokies made a season-high 16 triples while the Colonials made just two
- •GW was 50% from the free throw line (11-22)
- •Tech's assist to turnover ratio was 1.0 (18-18)

GAME NOTES

- •Virginia Tech is now 12-10 against the Colonials.
- •Kenny Brooks' record moves to 89-49 at Virginia Tech and 426-171 in his career.
- •Tech is 11-2 all-time on December 1.
- •The win was the Hokies' 58th straight against non-conference opposition inside Cassell.
- •Tech's starting lineup of Amoore, Sheppard, Cayla King, Jones and Kitley, accounted for 72 points.
- •Kitley registered a double-double (16 points, 12 rebounds), her third consecutive to open the season and the first time in her career that she has had three in a row.
- •The 22-point output was Sheppard's first 20-point game since scoring 32 vs. Virginia (Feb. 23, 2020)

-	ar Weshington	- 67		eord: 2	м											· CH	-	- Paper	de Thempeco, T		an, red
				FG	3P	FT			ınds		uls	ТР	ΔS	то	ST		cks	+/-		ing By P	
	Name		Min	M-A	M-A	M-A			TOT		FD					BS	BA		1st FG%	6-17	35.3
	Faith Blethen	F		2-6	1-3	0-0	0	2	2	0	0	5	3	0	1	0	1	-19	3PT% FT%	0-1 1-4	0.0
	Neila Luma	F	15:19	1-5	0-1	0-0	0	0	0	5	3	2	0	0	1	0	1	-7	2nd FG%	7-17	
			22:54	3-10	0-0	2-8	1	3	4	3	4	8	0	1	2	0	1	-20	2nd FG% 3PT%		41.2
0	Jasmine Whit			5-12	1-3	2-2	0	1	1	2	2	13	3	0	1	1	0	-34	3P1% FT%	0-1	0.0
~~	Meddie Loder	G	22:48	2-6 6-10	0-2	1-2	0	3	3	1	2	13	0	1	2	0	0	-15	ard EG%	2-11	18.2
1	Ali Brigham Essence Brow	_	24:02	1-2	0-0	1-2	0	0	0	1	1	3	1	1	0	0	0	-20 -23	3PT%	0.3	0.0
	Aurea Gingras		22:51	1-1	0-0	1-4	0	1	1	0	2	3	1	0	2	0	0	-13	FT%	56	83.3
	Aurea Gingras Caranda Pere		14:59	1-1	0-0	0-0	0	0	0	1	0	2	1	2	0	0	0	-13	4th FG%	7-11	63.6
4	Piper Macke	ы	01:35	0-1	0-0	0-0	1	0	1	0	0	0	0	0	0	0	1	-21	3PT%	2-4	50.0
Tean			01:00	0-1	0.0	0-0	2	2	4	,	J	0	,	0	0	J	_	-3	FT%	5-10	50
Tota				22-56	2-9	14.22	_	15	19	13	47	57	13	8	11	2	4	-35	GM FG%	22-56	39.3
i Ota	115			22-00	2.9	11-22	4	15	19	13	1/	3/						UNE	3PT%	2-9	22.2
													1	-	nos	1		ONE		11-22	50.0
	ria Tech-03			oord:															Desc	Date Plats	
				FG	3P	FT	Re	bot	unds	Fo	uls				I	Bk	cks		Shoot	ina Bv P	erlod
NO.	Name		Min	M-A	M-A	M-A	OR	DR	TOT	PF	FD	TP	AS	то	ST	BS	BA	+/-	1st FG%	10-16	62.5
23	Asiah Jones	F	22:33	2-7	0-1	1-2	2	6	8	3	2	5	1	6	0	1	0	11	3PT%	2-6	33.3
33	Elizabeth Kitle	y C	26:25	7-7	0-0	2-3	2	10	12	1	6	16	2	2	0	1	0	28	FT%	34	75
2	Aisha Sheppa		26:16	7-12	5-10	3-4	0	3	3	3	3	22	4	2	1	0	1	24	2nd FG%	9-14	64.3
5	Georgia Amod	ore G	25:38	7-13	3-6	0-0	0	2	2	1	0	17	2	1	0	0	0	17	3PT%	6-8	75.0
22	Cayla King	G	24:18	4-7	4-7	0-0	1	2	3	1	1	12		2	0	1	0	26	FT%	0-0	(
10	Da'Ja Green		17:21	3-4	2-2	0-0	1	2	3	0	0	8	2	1	0	0	0	23	3rd FG% 3PT%	10-17 5-9	58.8
	Alex Obouh F		12:00	2-3	0-0	0-0		3	4	2	1	4	0	1	1	0	0	4	3PT% FT%	2-3	55.6 66.7
	Taylor Geima		17:42	0-1	0-1	0-0		1	2	2	0	0	3	2	0	0	0	13	4th FG%	6-16	37.5
0	Makayla Ennis	1	08:07	2-3	2-2	0-0	1	1	2	1	0	6	0	0	0	0	0	17	3PT%	3-8	37.5
3	Chloe Brooks		07:58	0-1	0-1	0-0		0	0	2	0	0	0	0	0	1	0	10	3P1% FT%	1-2	37.0
	Shelby Calhou	ın	06:49	1-4	0-0	0-0	0	1	1	1	0	2	0	0	1	0	1	2	GM FG%	35-63	55.6
11	D'asia Gregg		04:53	0-1	0-1	0-0	1	2	3	0	0	0	0	1	0	0	0	0	3PT%	16-31	51.6
Tean							3	2	5	_		0	_	0	L		_		FT%	6-9	66.7
Tota	ils			35-63	16-31	6-9	13	35	48	17	13	92				4	2	35	Desc	Dell Reb	ounds:
				_									7	ook		Per	100	ONE			
		GW	Hokie		Points	fron	n	G	W	loki	es	Р	erio	d by	Peri	od S	cori	na			
	pot load	0 (1 st 10:00)			Turns	****		1	15	15	┪	Ė				and					
Beel	Scoring Nun	9 (477:34)	15 (3 ^{pd} 1	:53)	Peint			T	0	34	1	\vdash		-	-	-	~				
Leek	Changes	0			Secon	a Ch		•	4	11	╛	۱ ۹	**	13	14	9	21	57			
	e Tied	Ö	1		Feet I	treele		1	2		┑		ties	_							
Time		00:00	39:4	•	Bend	•		73	11	20		110	F100	25	24	Z 7	10	92			
	with Load																				

GAME FOUR



APPALACHIAN STATE 59 VIRGINIA TECH 84


CASSELL COLISEUM - BLACKSBURG, VA - DEC. 4, 2020 - ATTENDANCE: 250

BLACKSBURG – The Virginia Tech women's basketball team jumped out to a 9-0 lead in the opening minutes and would go on to score 50 first half points in a 84-59 rout of Appalachian State Friday afternoon to move to 4-0 on the season.

All-ACC performers Aisha Sheppard (19 points) and Elizabeth Kitley (30 points) led the way for the program's 59th consecutive victory over non-conference opposition on Carillon Clinic Court at Cassell Coliseum.

- •Virginia Tech is now 13-2 against the Mountaineers.
- *Kenny Brooks' record moves to 90-49 at Virginia Tech and 427-171 in his career.
- •Tech is 10-5 all-time on December 4.
- •The win was the Hokies' 59th straight against non-conference opposition inside Cassell.
- •Tech's starting lineup of Amoore, Sheppard, Cayla King, Jones and Kitley, accounted for 69 points.
- Kitley registered a double-double (30 points, 11 rebounds), her fourth consecutive to open the season and the first time in her career that she has had four in a row.
- •The bench accounted for 15 points against the Mountaineers, the best output of the young season for that group.
- •The 50 first half points represent the most Tech has scored in a half this season.

				App		ohle	n St H Cd	at V		hia	Tec	ħ						Quant.	Times 4:00 Pb/ Duredions 1:40 Iondanes: 250
		eord: 2	и												•	-	H NORE-JETONA, J	May Sal	h, Jakes Collien
		FG	3P	FT			unds			TP	AS	то	ST		cks	+/-		ing By P	
	Min	M-A	M-A	M-A	-		TOT	PF			~			BS	BA		1st FG%	4-18	22.2%
										7	1	•							14.3% 25%
																			38.1%
																			50.0%
																			50%
																			33.3%
																			50.0%
																	FT%	4-6	66.7%
																	4th FG%	3-17	17.6%
																	3PT%	1-4	25.0%
1																	FT%	3.9	33.3%
	00.20	0-2	0-0	0-0	·	_	_	۰	Ť	_	٠	-	۰		•		GM FG%	20-71	28.2%
		20.74	40.00	10.0				47	24		44		7	-	44	26			37.0%
		20-71	10-27	9-2	IC	22	- 30	17	21	99									42.9%
		oord: 4										00000	Heek	-	103	ion.	Dead	Dell Plats	ounds: 7, 9
		FG	3P	FT	Re	ebou	ınds			TD	AC	τO	ет	Bk	ocks	41	Shooti	ng By P	eriod
	Min	M-A	M-A	M-A	OR	DR	TOT	PF I	FD	ır	~	10	01	BS	BA	47-	1st FG%	12-18	66.7%
F	25:40	6-12	0-1	2-4	3	7	10	4	2	14	3	1	1	5	-	45	3DT%	24	50.0%
															U				
, (29:02	14-20	0-1	2-4	3	8	11			30	1	2	0	5	0	13	FT%	3-3	100%
d C		14-20 6-11	0-1 3-6	2-4 4-4	3	8 5	11	1	6								FT% 2 nd FG%	3-3 9-14	100% 64.3%
	30:15							1	6	30	1	2	0	5	0	13	FT% 2 nd FG% 3PT%	33 9-14 1-4	100% 64.3% 25.0%
d 0	30:15	6-11	3-6	4-4	0	5	5	1 3 5 4	6 4 0	30 19 5	1 6 2 1	1 4 0	0 1 0 0	5 0 0 0	0	13 22	FT% 2 nd FG% 3PT% FT%	3-3 9-14 1-4 3-6	100% 64.3% 25.0% 50%
d 0	30:15 3 15:30 3 19:47 28:27	6-11 2-5 0-3 1-2	3-6 1-1 0-3 1-1	4-4 0-0 1-2 0-0	0 0 0	5 1 6 1	5 1 6 1	1 3 5 4 1	6 4 0 1	30 19 5 1	1 6 2 1 2	2 1 4 0 2	0 1 0 0 2	5 0 0 0 0	0 0 0	13 22 3 21 21	FT% 2 nd FG% 3PT% FT% 3 rd FG%	3-3 9-14 1-4 3-6 7-16	100% 64.3% 25.0% 50% 43.8%
d C	30:15 3 15:30 3 19:47 28:27 08:03	6-11 2-5 0-3 1-2 1-2	3-6 1-1 0-3 1-1 0-0	4-4 0-0 1-2 0-0 0-0	0 0 0 0 1	5 1 6 1 1	5 1 6 1 2	1 3 5 4 1 0	6 4 0 1 2	30 19 5 1 3	1 6 2 1 2 0	2 1 4 0 2	0 1 0 0 2 2	5 0 0 0 0	0 0 0 0 1	13 22 3 21 21 8	FT% 2 nd FG% 3PT% FT% 3 rd FG% 3PT%	33 9-14 1-4 3-6 7-16 1-4	100% 64.3% 25.0% 50% 43.8% 25.0%
d C	30:15 3 15:30 4 19:47 28:27 08:03 21:20	6-11 2-5 0-3 1-2 1-2 2-4	3-6 1-1 0-3 1-1 0-0 0-2	4-4 0-0 1-2 0-0 0-0 0-0	0 0 0 0 1 0	5 1 6 1 1 4	5 1 6 1 2 4	1 3 5 4 1 0 2	6 4 0 1 2 0 2	30 19 5 1 3 2 4	1 6 2 1 2 0 2	2 1 4 0 2 1 1	0 1 0 0 2 2 0	5 0 0 0 0 0	0 0 0 0 0 1 0	13 22 3 21 21 8 8	FT% 2 nd FG% 3PT% FT% 3 rd FG% 3PT% FT%	33 9-14 1-4 3-6 7-16 1-4 2-4	100% 64.3% 25.0% 50% 43.8% 25.0% 50%
d C	30:15 3 15:30 4 19:47 28:27 08:03 21:20 09:18	6-11 2-5 0-3 1-2 1-2 2-4 2-3	3-6 1-1 0-3 1-1 0-0 0-2 0-0	4-4 0-0 1-2 0-0 0-0 0-0	0 0 0 0 1 0	5 1 6 1 1 4 3	5 1 6 1 2 4 4	1 3 5 4 1 0 2	6 4 0 1 2 0 2	30 19 5 1 3 2 4 4	1 6 2 1 2 0 2 0	2 1 4 0 2 1 1 4	0 1 0 0 2 2 0 0	5 0 0 0 0 0 1	0 0 0 0 1 0 0	13 22 3 21 21 8 8	FT% 2nd FG% 3PT% FT% 3rd FG% 3PT% FT% 4th FG%	3-3 9-14 1-4 3-6 7-16 1-4 2-4 7-17	100% 64.3% 25.0% 50% 43.8% 25.0% 50% 41.2%
d ()	30:15 3 15:30 3 19:47 28:27 08:03 21:20 09:18 04:51	6-11 2-5 0-3 1-2 1-2 2-4 2-3 0-0	3-6 1-1 0-3 1-1 0-0 0-2 0-0 0-0	4-4 0-0 1-2 0-0 0-0 0-0 0-0	0 0 0 0 1 0 1 0	5 1 6 1 1 4 3 1	5 1 6 1 2 4 4 1	1 3 5 4 1 0 2 1	6 4 0 1 2 0 2 0 0	30 19 5 1 3 2 4 4 0	1 6 2 1 2 0 2 0 0	2 1 4 0 2 1 1 4 1	0 1 0 0 2 2 0 0 0	5 0 0 0 0 0 1 0	0 0 0 0 1 0 0 0	13 22 3 21 21 8 8 12 2	2nd FG% 3PT% FT% 3rd FG% 3PT% FT% 4th FG% 3PT%	3-3 9-14 1-4 3-6 7-16 1-4 2-4 7-17 1-4	100% 64.3% 25.0% 50% 43.8% 25.0% 50% 41.2% 25.0%
d C	30:15 3 15:30 4 19:47 28:27 08:03 21:20 09:18 04:51 04:18	6-11 2-5 0-3 1-2 1-2 2-4 2-3 0-0 0-1	3-6 1-1 0-3 1-1 0-0 0-2 0-0 0-0	4-4 0-0 1-2 0-0 0-0 0-0 0-0 0-0	0 0 0 0 1 0 1 0 0	5 1 6 1 1 4 3 1	5 1 6 1 2 4 4 1 0	1 3 5 4 1 0 2 1 1 2	6 4 0 1 2 0 2 0 0	30 19 5 1 3 2 4 4 0	1 6 2 1 2 0 2 0 0	2 1 4 0 2 1 1 4 1 1	0 1 0 0 2 2 0 0 0	5 0 0 0 0 0 1 0 0	0 0 0 0 1 0 0 0 0	13 22 3 21 21 8 8 12 2	FT% 2nd FG% 3PT% FT% 3rd FG% 3PT% FT% 4th FG%	3-3 9-14 1-4 3-6 7-16 1-4 2-4 7-17	100% 64.3% 25.0% 50% 43.8% 25.0% 50% 41.2%
d ()	30:15 3 15:30 3 19:47 28:27 08:03 21:20 09:18 04:51	6-11 2-5 0-3 1-2 1-2 2-4 2-3 0-0	3-6 1-1 0-3 1-1 0-0 0-2 0-0 0-0	4-4 0-0 1-2 0-0 0-0 0-0 0-0	0 0 0 0 1 0 0 0	5 1 6 1 1 4 3 1 0	5 1 6 1 2 4 4 1 0	1 3 5 4 1 0 2 1 1 2	6 4 0 1 2 0 2 0 0	30 19 5 1 3 2 4 4 0 0	1 6 2 1 2 0 2 0 0	2 1 4 0 2 1 1 4 1 1 0	0 1 0 0 2 2 0 0 0	5 0 0 0 0 0 1 0	0 0 0 0 1 0 0 0	13 22 3 21 21 8 8 12 2	2nd FG% 3PT% FT% 3rd FG% 3PT% FT% 4th FG% 3PT% FT%	3-3 9-14 1-4 3-6 7-16 1-4 2-4 7-17 1-4 1-1	100% 64.3% 25.0% 50% 43.8% 25.0% 50% 41.2% 25.0% 100%
d ()	30:15 3 15:30 4 19:47 28:27 08:03 21:20 09:18 04:51 04:18	6-11 2-5 0-3 1-2 1-2 2-4 2-3 0-0 0-1 1-2	3-6 1-1 0-3 1-1 0-0 0-2 0-0 0-0 0-0	4-4 0-0 1-2 0-0 0-0 0-0 0-0 0-0 0-0	0 0 0 0 1 0 1 0 0	5 1 6 1 1 4 3 1 0 0	5 1 6 1 2 4 4 1 0 0	1 3 5 4 1 0 2 1 1 2 0	6 4 0 1 2 0 2 0 0 0 0	30 19 5 1 3 2 4 4 0 0 2	1 6 2 1 2 0 2 0 0 0 0	2 1 4 0 2 1 1 4 1 1 0 0	0 1 0 0 2 2 0 0 0 0	5 0 0 0 0 1 0 0 0	0 0 0 0 0 0 0 0	13 22 3 21 21 8 8 12 2 1	2nd FG% 3PT% FT% 3rd FG% 3PT% FT% 4th FG% 3PT% FT% GM FG%	33 9-14 1-4 3-6 7-16 1-4 2-4 7-17 1-4 1-1 35-65	100% 64.3% 25.0% 50% 43.8% 25.0% 50% 41.2% 25.0% 100% 53.8%
d ()	30:15 3 15:30 4 19:47 28:27 08:03 21:20 09:18 04:51 04:18	6-11 2-5 0-3 1-2 1-2 2-4 2-3 0-0 0-1 1-2	3-6 1-1 0-3 1-1 0-0 0-2 0-0 0-0	4-4 0-0 1-2 0-0 0-0 0-0 0-0 0-0 0-0	0 0 0 0 1 0 1 0 0	5 1 6 1 1 4 3 1 0 0	5 1 6 1 2 4 4 1 0	1 3 5 4 1 0 2 1 1 2	6 4 0 1 2 0 2 0 0 0 0	30 19 5 1 3 2 4 4 0 0	1 6 2 1 2 0 2 0 0 0	2 1 4 0 2 1 1 4 1 1 0 0	0 1 0 2 2 0 0 0 0	5 0 0 0 0 1 0 0 0 0	0 0 0 0 0 0 0 0 0 0	13 22 3 21 21 8 8 12 2 1 -1	2nd FG% 3PT% FT% 3rd FG% 3PT% FT% 4th FG% 3PT% FT% GM FG% 3PT% FT%	3-3 9-14 1-4 3-6 7-16 1-4 2-4 7-17 1-4 1-1 35-65 5-16 9-14	100% 64.3% 25.0% 50% 43.8% 25.0% 50% 41.2% 25.0% 100% 53.8% 31.3%
d (dependent)	3 30:15 3 15:30 3 19:47 28:27 08:03 21:20 09:18 04:51 04:18	6-11 2-5 0-3 1-2 1-2 2-4 2-3 0-0 0-1 1-2	3-6 1-1 0-3 1-1 0-0 0-2 0-0 0-0 0-1 5-16	4-4 0-0 1-2 0-0 0-0 0-0 0-0 0-0 0-0 9-14	0 0 0 0 1 0 1 0 0 0 2	5 1 6 1 1 4 3 1 0 0 2	5 1 6 1 2 4 4 1 0 0 4 49	1 3 5 4 1 0 2 1 1 2 0	6 4 0 1 2 0 2 0 0 0 0	30 19 5 1 3 2 4 4 0 0 2	1 6 2 1 2 0 2 0 0 0	2 1 4 0 2 1 1 4 1 1 0 0	0 1 0 2 2 0 0 0 0	5 0 0 0 0 1 0 0 0 0	0 0 0 0 0 0 0 0 0 0	13 22 3 21 21 8 8 12 2 1	2nd FG% 3PT% FT% 3rd FG% 3PT% FT% 4th FG% 3PT% FT% GM FG% 3PT% FT%	3-3 9-14 1-4 3-6 7-16 1-4 2-4 7-17 1-4 1-1 35-65 5-16 9-14	100% 64.3% 25.0% 50% 43.8% 25.0% 50% 41.2% 25.0% 100% 53.8% 31.3% 64.3%
d (dependence)	3 30:15 3 15:30 3 19:47 28:27 08:03 21:20 09:18 04:51 04:18 03:29	6-11 2-5 0-3 1-2 1-2 2-4 2-3 0-0 0-1 1-2	3-6 1-1 0-3 1-1 0-0 0-2 0-0 0-0 0-1 5-16	4-4 0-0 1-2 0-0 0-0 0-0 0-0 0-0 0-0 9-14	0 0 0 0 1 0 1 0 0 0 2	5 1 6 1 1 4 3 1 0 0 2	5 1 6 1 2 4 4 1 0 0 4 49	1 3 5 4 1 0 2 1 1 2 0	6 4 0 1 2 0 2 0 0 0 0 0 0	30 19 5 1 3 2 4 4 0 0 2 0 84	1 6 2 1 2 0 2 0 0 0 0	2 1 4 0 2 1 1 1 4 1 1 0 0 0 1 1 1 1 1 0 0 0 0 0 0	0 1 0 0 2 2 0 0 0 0 0	5 0 0 0 0 1 0 0 0 0 1 1 1 1 1 1 1 1 1 1	0 0 0 0 0 0 0 0 0 0 0 0	13 22 3 21 21 8 8 12 2 1 -1	2nd FG% 3PT% FT% 3rd FG% 3PT% FT% 4th FG% 3PT% FT% GM FG% 3PT% FT%	3-3 9-14 1-4 3-6 7-16 1-4 2-4 7-17 1-4 1-1 35-65 5-16 9-14	100% 64.3% 25.0% 50% 43.8% 25.0% 50% 41.2% 25.0% 100% 53.8% 31.3% 64.3%
gue n App St 0 (181,000)	3 30:15 3 15:30 3 19:47 28:27 08:03 21:20 09:18 04:51 04:18 03:29	6-11 2-5 0-3 1-2 1-2 2-4 2-3 0-0 0-1 1-2 35-65	3-6 1-1 0-3 1-1 0-0 0-2 0-0 0-0 0-1 5-16	4-4 0-0 1-2 0-0 0-0 0-0 0-0 0-0 0-0 9-14	0 0 0 0 1 0 1 0 0 0 2	5 1 6 1 1 4 3 1 0 0 2 2	5 1 6 1 2 4 4 1 0 0 4 49	1 3 5 4 1 0 2 1 1 1 2 0	6 4 0 1 2 0 2 0 0 0 0 0	30 19 5 1 3 2 4 4 0 0 2 0 84	1 6 2 1 2 0 2 0 0 0 0	2 1 4 0 2 1 1 1 4 1 1 0 0 0 1 1 1 1 1 0 0 0 0 0 0	0 1 0 0 2 2 0 0 0 0 0	5 0 0 0 0 1 0 0 0 0 1 1 1 1 1 1 1 1 1 1	0 0 0 0 0 0 0 0 0 0 0 0	13 22 3 21 21 8 8 12 2 1 -1	2nd FG% 3PT% FT% 3rd FG% 3PT% FT% 4th FG% 3PT% FT% GM FG% 3PT% FT%	3-3 9-14 1-4 3-6 7-16 1-4 2-4 7-17 1-4 1-1 35-65 5-16 9-14	100% 64.3% 25.0% 50% 43.8% 25.0% 50% 41.2% 25.0% 100% 53.8% 31.3% 64.3%
d (dependence)	3 30:15 3 15:30 3 19:47 28:27 08:03 21:20 09:18 04:51 04:18 03:29 Hokie	6-11 2-5 0-3 1-2 1-2 2-4 2-3 0-0 0-1 1-2 35-65	3-6 1-1 0-3 1-1 0-0 0-2 0-0 0-0 0-1 5-16 Points	4-4 0-0 1-2 0-0 0-0 0-0 0-0 0-0 0-0 0-0 0-0 0-0	0 0 0 0 1 0 1 0 0 2 10	5 1 6 1 1 4 3 1 0 0 2 3 9	5 1 6 1 2 4 4 1 0 0 4 49	1 3 5 4 1 0 2 1 1 2 0	6 4 0 1 2 0 2 0 0 0 0 0 0	30 19 5 1 3 2 4 4 0 0 2 0 84	1 6 2 1 2 0 2 0 0 0 0	2 1 4 0 2 1 1 1 4 1 1 0 0 18 echical by	0 1 0 0 2 2 0 0 0 0 0 0	5 0 0 0 0 0 0 0 0 0 0 0 0 0 0	0 0 0 0 0 0 0 0 0 0 0 0 0 0 0 0 0 0 0	13 22 3 21 21 8 8 12 2 1 -1	2nd FG% 3PT% FT% 3rd FG% 3PT% FT% 4th FG% 3PT% FT% GM FG% 3PT% FT%	3-3 9-14 1-4 3-6 7-16 1-4 2-4 7-17 1-4 1-1 35-65 5-16 9-14	100% 64.3% 25.0% 50% 43.8% 25.0% 50% 41.2% 25.0% 100% 53.8% 31.3% 64.3%
d (d) gue App St 0 (1 ⁶⁸ 10:00) 9 (3 ¹⁰ 70:2)	3 30:15 3 15:30 3 19:47 28:27 08:03 21:20 09:18 04:51 04:18 03:29 Hokie	6-11 2-5 0-3 1-2 1-2 2-4 2-3 0-0 0-1 1-2 35-65	3-6 1-1 0-3 1-1 0-0 0-2 0-0 0-0 0-1 5-16	4-4 0-0 1-2 0-0 0-0 0-0 0-0 0-0 0-0 0-0 0-0 0-0	0 0 0 0 1 0 1 0 0 2 10	5 1 6 1 1 4 3 1 0 0 2 2 39	5 1 6 1 2 4 4 1 0 0 4 49 p St	1 3 5 4 1 0 2 1 1 2 0 Hoki 24 48	6 4 0 1 2 0 0 0 0 0 0	30 19 5 1 3 2 4 4 0 0 2 0 84	1 6 2 1 2 0 0 0 0 0 17 Period	2 1 4 0 2 1 1 1 4 1 1 0 0 18 echical by	0 1 0 0 2 2 0 0 0 0 0 0 0 0	5 0 0 0 0 1 0 0 0 0 0 1 1 1 1 1 1 1 1 1	0 0 0 0 0 0 0 0 0 0 0 0 0 0 0 0 0 0 0	13 22 3 21 21 8 8 12 2 1 -1	2nd FG% 3PT% FT% 3rd FG% 3PT% FT% 4th FG% 3PT% FT% GM FG% 3PT% FT%	3-3 9-14 1-4 3-6 7-16 1-4 2-4 7-17 1-4 1-1 35-65 5-16 9-14	100% 64.3% 25.0% 50% 43.8% 25.0% 50% 41.2% 25.0% 100% 53.8% 31.3% 64.3%
	(((((((((((((((((((F 26:01 G 21:43 G 30:01 G 26:22 G 32:27 10:56 06:19 10:32 13:33 16:35 03:29	F 2601 3-11 G 2143 2-6 G 3000 6-16 G 2620 1-11 06:19 0-3 10:32 0-1 13:38 1-2 18:36 1-6 03:29 0-2 20-71 Flooring FG Min Ma F 2540 6-12	F 2601 5-11 1-8 G 2243 2-6 2-3 G 3000 6-16 1-1 G 2820 1-11 1-8 G 3227 6-12 4-7 10:56 0-1 0-0 10:33 1-2 0-1 10:32 0-1 0-0 18:33 1-6 1-2 G 32-71 10:27 Flooring 4-7	F 2601 3-11 1-8 03 G 2143 2-6 2-3 G 2000 6-16 1-1 4-6 G 2820 1-11 1-5 4-7 G 3227 6-12 4-7 1-2 G 32-77 6-12 4-7 G 32-77 1-10-27 9-2: G 3	F 2601 3-11 8-8 0.3 0.9 0 C 2143 2-6 2-8 0.9 0 C 2000 6-16 1-1 4-6 3 C 2000 6-16 1-1 4-7 1-7 1-7 1-7 1-7 1-7 1-7 1-7 1-7 1-7 1	F 2501 3-11 -1-9 0-3 1 4 G 2143 2-6 2-3 0-0 0 3 G 3000 6-16 1-1 4-6 3 3 G 26 20 1-11 1-5 2 2 2 G 2277 6-12 4-7 1-2 1 3 G 26 20 0 1-11 1-5 2 2 2 G 277 6-12 4-7 1-2 1 3 G 26 20 0-1 0-0 0-0 0 G 29 0-1 0-0 0-0 0 0 G 20 0-1 0-0 0-0 0 G 20 0-2 0-0 0-0 0 G 32 0-2 0-0 0 G 32 0-	F 2501 3-11 1-6 0-3 1 4 5 G 2143 2-6 2-3 0-0 0 3 3 6 G 2000 6-16 1-1 4-6 3 3 6 G 2000 6-16 1-1 4-6 3 3 6 G 2000 1-11 1-5 1-5 1-2 2 2 4 6 1-2 77 6-17 4-7 1-2 1 3 4 1 1-2	Facor 5-11 1-6 0-3 1 4 5 2	Page Page	F 2501 3-11 1-12 0-3 1 4 5 2 3 7 6 7 6 2 1 3 7 6 2 3 1 7 7 6 2 3 1 7 6 2 3 1 7 6 2 3 1 7 6 2 3 1 7 6 2 3 1 7 7 6 2 3 1 7 7 6 2 3 1 7 7 6 2 3 1 7 7 6 2 3 1 7 7 7 6 2 3 1 7 7 7 7 7 7 7 7 7 7 7 7 7 7 7 7 7 7	F 2001 3-11 1-8 0-3 1 4 5 2 3 7 1 G 2143 2-6 2-3 0-0 0 3 3 0 1 6 0 G 3000 6-16 1-1 4-6 3 3 6 2 5 17 G 2020 1-11 1-5 1-2 2 2 4 1 4 0 G 2020 1-11 1-5 1-2 2 2 4 1 4 0 G 2020 1-11 1-5 1-2 2 2 4 1 4 0 G 2020 1-11 1-5 1-2 2 2 4 1 3 3 1 G 2020 0-1 0-0 0-0 0 0 0 0 0 G 2020 0-1 0-0 0-0 0 0 0 0 0 G 2020 0-1 0-0 0-0 0 0 0 0 0 G 2020 0-1 0-0 0 0 0 0 0 0 G 2020 0-2 0-0 0-0 0 0 0 0 0 G 2020 0-2 0-0 0-0 0 0 0 0 0 G 2020 0-2 0-0 0-0 0 0 0 0 0 F 2021 10-27 5-21 16-22 38 17 21 59 11 F 3020 7020 7020 7020 7020 7020 Min Ma Ma Ma Ma Rebounds Fouls TP A5	Page Page	F 2501 3-11 4-8 0-3 1 4 5 2 3 7 1 1 1 0	Fig. 01 S-11 1-6 0-3 1 4 6 2 3 7 1 1 0 1	Page Page	Page Page	F 2601 3-11 1-8 0-3 1 -4 5 2 3 7 1 1 0 1 2 18 6 6 6 6 6 6 6 6 6	F 2001 3-11 1-8 0.3 1 4 5 2.3 7 1 1 0 1 2 16



GAME FIVE



GARDNER-WEBB VIRGINIA TECH

39 73

VIRGINIA TECH

GAME SIX

71

VIRUINIA LEGN

CASSELL COLISEUM • BLACKSBURG, VA • DEC. 10, 2020 • ATTENDANCE: 250

BLACKSBURG – The Virginia Tech women's basketball team was down early and trailed by as many as 11, but regrouped at halftime and earned an 88-71 victory over Pitt Thursday night on Carilion Clinic Court at Cassell Coliseum. The win moves the Hokies to 6-0 and 1-0 in the league.

The Hokies were led by 29 points from sophomore Cayla King, who hit seven 3's, and fellow starters Aisha Sheppard (17), Elizabeth Kitley (15) and Georgia Amoore (13) were also in double figures.

Pitt, who was led by 22 points from Dayshanette Harris fell to 2-2 (0-1) on the season.

The Hokies are now 8-9 all-time in ACC openers and 9-8 in ACC home openers

GAME NOTES

- •Virginia Tech is now 11-5 against the Panthers
- *Kenny Brooks' record moves to 92-49 at Virginia Tech and 429-171 in his career.
- •Tech is 6-3 all-time on December 10 and 0-0 in conference play on this date.
- •Tech's starting lineup of Amoore, Sheppard, Cayla King, Jones and Kitley, accounted for 80 points, a season best.

•King's 29 points are a career-best as were her 37 minutes played, seven field goals and eight free throws made. She also registered six rebounds for the second time this season, her highest single game output in that category.

CASSELL COLISEUM - BLACKSBURG, VA - DEC. 6, 2020 - ATTENDANCE: 250

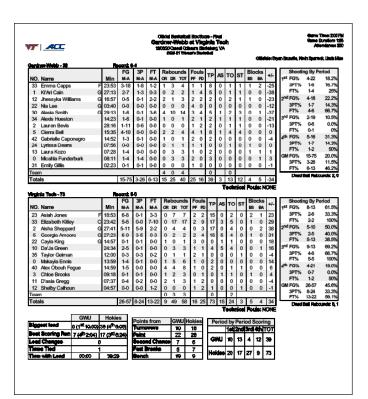
BLACKSBURG – The Virginia Tech women's basketball team moved to 5-0 with a 73-39 victory over the visiting Gardner-Webb Runnin' Bulldogs on Carilion Clinic Court at Cassell Coliseum Sunday afternoon behind another double-double from center Elizabeth Kitley and three other starters who scored in double figures.

Tech got out to an 11-2 lead early and had an efficient 46% day shooting from the field that included eight 3-pointers, five coming from senior guard Aisha Sheppard.

Gardner-Webb fell to 0-4 on the season.

The Hokies are 5-0 for the fifth straight season under head coach Kenny Brooks.

- •Virginia Tech is now 5-0 against the Runnin' Bulldogs.
- *Kenny Brooks' record moves to 91-49 at Virginia Tech and 428-171 in his career.
- *Tech is 8-6 all-time on December 6.
- •The win was the Hokies' 60th straight against non-conference opposition inside Cassell.
- •Tech's starting lineup of Amoore, Sheppard, Cayla King, Jones and Kitley, accounted for 64 points.
- •Kitley registered a double-double (17 points, 17 rebounds), her fifth consecutive to open the season



T AC						7000 E 710 71020 C 200	tet Vi	-	- 1	ach .								Games Ac	Times 8:05 i Duretions 1: lendances 1
Pig-71				22/0-0												idale: J	beaph Venzily,		
NO. Name		Min	FG M-A	3P M-A	FT A		ounds R TOT		ouls BD	TP	AS	то	ST	Blo	cks BA	+/-	Shooti	ng By P 12-14	eriod 85.7%
23 Rita luboky		F 22:43	1-4	0-0	0-0	3 2		3		2	0	0	2	1	2	-19	3PT%	5-5	100.0%
1 Dayshanet			9-20		3-3	2 3		4		22	9	7	3	1	0	-5	FT%	3-3	100%
5 Amber Bro			2-2	0-0	3-5	1 4		17	4	7	1	1	0	0	0	-1	and FG%	6-10	60.0%
12 Gabbie Gre			1-5	1-3	0-0	0 1		1	1	3	0	1	1	0	0	-8	3PT%	2-3	66.7%
20 Jayla Evere		3 31:14	7-19		1-2	2 (12		21	0	2	0	0	0	-14	FT%	2-5	40%
14 Cynthia Ez		11:40	1-2	0-0	0-0	2 1		5		2	0	0	0	0	0	10	3rd FG%	6-21	28.6%
2 Liatu King	opo	13:24	2-3	0-0	0-0	0 2		3		4	0	1	0	0	0	-16	3PT%	1-2	50.0%
4 Emy Hayfo	rd	17:38	4-5	1-1	1-1	2 2		2		10	2	4	0	0	1	-15	FT%	2-2	100%
31 Destiny Str		07:47	0-1	0-1	0-0	0 1		Ιĩ		0	0	0	0	0	0	-9	4th FG%	3-16	18.8%
13 Tracey Hue		05:37	0-0	0-0	0-0	0 1		0		0	0	0	0	1	0	-8	3PT%	1-6	16.7%
Team						0 2	2	т		0		0	_			_	FT%	1-1	100%
Totals			27-61	9-16	8-11	12 1		22	16		12	16	6	3	3	-17	GM FG%	27-61	44.3%
rotais			21 01	0.10	0 11	12 1	0 01		. 10		-	-	_	-	_	ONE	3PT%	9-16	56.3%
											•		-	_		WIE.	FT%	8-11	72.7%
Virginia Tech -80			oord:	00 M 00													Line		ounds & 2
			FG	3P	FT	Re	bound	ls I	Fouls	TP	AS	то	ST	Blo	ocks	+/-	Shooti	ng By P	erlod
NO. Name		Min	M-A	M-A	M-A	OR	DR TO	OT I	PF FC	۱"	~	1.0	131	BS	BA	177	1st FG%	8-17	47.1%
23 Asiah Jone		23:15	3-10	0-0	0-0	4	1 5	5	4 1	6	0	1	1	0	1	0	3PT%	4-7	57.1%
33 Elizabeth K			5-12	0-0	5-8		5 9		1 6		6	4	0	3	2	19	FT%	5-7	71.4%
2 Aisha Shep	pard (32:12	5-12	3-8	4-4	0	0 0)	1 4	17	0	3	3	0	0	4	2nd FG%	5-18	27.8%
5 Georgia An			4-9	3-5	2-2		3 3		3 3		5	2	0	0	0	26	3PT%	4-11	36.4%
22 Cayla King	(7-12	7-12	8-10		5 6		2 4	29	1	0	0	0	0	12	FT%	1-3	33.3%
10 Da'Ja Gree		18:30	2-3	1-2	0-0		2 3		3 1	5	5	1	0	0	0	-1	3rd FG% 3PT%	9-20 3-7	45.0% 42.9%
35 Taylor Gein		11:05	1-4	1-4	0-0		1 2		0 1	3	2	1	0	0	0	2	SPT%	3-7 2-3	42.9% 66.7%
 Makayla En 	nis	19:04	0-1	0-0	0-0	_	3 €	_	2 2	-	0	0	0	0	0	23	4th FG%	58	62.5%
Team						2	1 3	_		0	ᆫ	0	_			_	3PT%	46	66.7%
Totals			27-63	15-31	19-2	4 16	21 3	7 1	16 22	88	19	12	4	3	3	17	3P1% FT%	11.11	100%
											ī	2	ž	2	ij	ØΕ	GM FG%	27-63	42.9%
																	3PT%	15-31	48.4%
																	FT%	19-24	79.2%
																	Dead	Nail Flat	ounds 4, 1
	Pitt	Hoki		Point	s fron	n	Pitt	Hol	cies	D.	orio	d by	Dori	ind 9	cori	ina			
Biggeet lead	11 (2 nd 7.02)	17 (47	0:163	Turn	overe		9	2	4	1	,,,,,,,,,,,,,,,,,,,,,,,,,,,,,,,,,,,,,,,				40				
Best Scoring N	wn & (1 ⁶¹ 7:06)	10 (3 rd	7:24)	Palet			24		6	\vdash	-	-	-10	-	-11				
Leed Changes		1 ~ (3			nd Ct		-	2		1 P		32	10	15	8	71			
Thomas Thesi		•	-		live.		7	-		\vdash	-	Н	\vdash	Н	\vdash	\dashv			
Time with Lond	2343	13:5	20	Bene		-	16	-		He	á:	25	15	23	25	30			



VIRGINIA TECH NOTRE DAME

78

PURCELL PAVILION • NOTRE DAME, IND. • DEC. 17, 2020 • ATTENDANCE: 64

NOTRE DAME, IND. – The Virginia Tech women's basketball team fell on the road to Notre Dame 84-78 Thursday night. The loss was the team's first of the season (6-1, 1-1), on a night where it played just its first road contest.

Notre Dame, who was led by 23 points from Maddy Westbeld improved to 3-3, 1-1.

Tech struggled initially in the contest but found a rhythm late in the opening frame, ending on an 11-3 run to carry a nine-point advantage into the second quarter. But the Irish had a run of their own, 15-3 to retake the lead heading into the break.

In a back-and-forth second half, the Fighting Irish did enough to stifle the Hokies, who committed 21 turnovers in the game.

Point guard Georgia Amoore had a career-best 23 points in the game and center Elizabeth Kitley registered a game-high 25 points and pulled down seven rebounds.

GAME NOTES

- •Virginia Tech is now 2-12 against the Fighting Irish.
- •Kenny Brooks' record moves to 92-50 at Virginia Tech and 429-172 in his career.
- •Tech is 2-3 all-time on December 17.
- Virginia Tech is 2-15 in the first ACC road contest of the season.
- *Tech's starting lineup of Amoore, Sheppard, Cayla King, Jones and Kitley, accounted for 66 points.

NC44 leginia Tech - 19 FG% 3PT% FG% 3PT% FT% 1 FG% 3PT% FT% 1 FG% 3PT% FT% 1 FG% 3PT% TT% 1 FG% 3PT% 11-18 2-6 2-2 5-11 2-6 0-0 9-16 3-5 3-4 5-15 3-10 3-3 30-60 10-27 61.1% 33.3% 100% 45.5% 33.3% 60.0% 75% 33.3% 30.0% 100% 50.0% 37.0% 88.9% Aisha Sheppard Georgia Amoore Cayla King Makayla Ennis 38:44 26:00 35:57 25:40 13:11 29:46 03:58 5-11 9-19 0-4 1-1 3-4 0-0 Da'Ja Gr 13 21 6 5 4 -6 30-60 10-27 8-9 9 19 28 24 Name 34 Maddy Westbek 30 Mikayla Vaughn 1 Dara Mabrey 10 Katlyn Gilibert 21 Anaya People 12 Abby Pro 33 Sam 7-16 3-3 2-4 1-5 6-10 1-2 FG% 3PT% FG% 3PT% FG% 3PT% FT% FG% 3PT% FT% FG% 3PT% FT% FF% 7-13 0-2 3-3 8-15 4-6 6-6 7-13 2-4 4-4 6-12 2-3 7-14 28-53 8-15 20-27 7-9 0-0 2-2 3-4 2-6 2-2 0-0 0.0% 100% 53.3% 66.7% 100% 53.8% 50.0% 66.7% 50.0% 50.0% 50.0% 52.8% 52.8% 53.3% 74.1% 2-5 0-0 0-0 0-0 1-1 0-0 13:3 22:28 ring Run 8(1¹⁶0:35) 15(2¹⁶1:50)

FLORIDA STATE VIRGINIA TECH

CASSELL COLISEUM - BLACKSBURG, VA - DEC. 31, 2020 - ATTENDANCE: 250

BLACKSBURG – In their return to the court after the holidays, the Virginia Tech women's basketball team fell 73-63 to visiting Florida State on Carilion Clinic Court at Cassell Coliseum Thursday afternoon. Tech will enter the New Year on a two-game skid after a loss to Notre Dame in their last outing, two weeks ago.

Florida State, (4-1, 1-1) earned the win with timely shooting, taking advantage of the free throw line and forcing the Hokies into mistakes as Tech finished with 20 turnovers in the contest. Sammi Puisis knocked down five of the Seminoles' 10 3-pointers and as a team, FSU converted 21-22 free throws.

After the 'Noles opened a 22-point advantage with 8:12 to go in the fourth, the Hokies responded with an 18-3 run of their own, with baskets from Azana Baines, Aisha Sheppard and Elizabeth Kitley to cut the margin to 10. From there the Hokies continued to apply pressure in the backcourt and a Sheppard three briefly brought the score to 69-63 under a minute but the Hokies would get no closer.

Virginia Tech, (6-2, 1-2) committed 20 turnovers, were outrebounded and took just nine free throws in the game.

Sheppard led all scorers with 21 points.

GAME NOTES

- •Virginia Tech is now 10-30 against the Seminoles.
- *Kenny Brooks' record moves to 92-1 at Virginia Tech and 429-173 in his career.
- •Tech is 2-2 all-time on December 31.
- •Azana Baines made her Virginia Tech debut against the 'Noles. The Duke transfer had nine points in 18 minutes in the contest.
- •Center Elizabeth Kitley recorded a double-double with 16 points and 10 rebounds. She leads the conference with six on the season.
- •Tech's starting lineup of Amoore, Sheppard, Cayla King, Jones and Kitley, accounted for 54 points.

T _	ACC.						lon	de S	State State Scale State Sta State State State State State State State State Stat Stat	٧		in 1	lech								Quant At	Rimer 12:00 Pb Durellion: 1:55 tendanes: 250
laida Sa	 .			eord: 4	ипл												Cilian	dei Ja	44.4	edy, Ca	in Pourle	in, Dec Mission
				FG	3P	F			ound		ouls	ТЕ	AS	то	ST		ocks	+/-			ng By P	
NO. Nan			Min	M-A	M-A	M-			DR TO		F FD			-		BS	BA			FG% 3PT%	5-13 2-4	38.5%
	encia Myers	F	24:48	3-6	0-0	2-			5 5			8		5	1	0	0	-2		SP1% FT%	1-2	50%
	nca Jackson nmie Pulsis	G	35:04	3-11 5-12	1-1 5-9	0-			1 1 2 3			11			1	0	1	7		FG%	7-14	50.0%
	nmie Puisis irtney Weber	G	26:02	5-12 4-6	2-2	4-			2 4			15		3	0	0	0	10		3PT%	4-7	57.1%
	nan Jones	G	25:53	3-6	1-1	8-			5 5			15		1	1	2	1	1		FT%	66	100%
	gan Jones er Baldwin	G	18:28	1-4	0-0	0-4			2 6			2		0	2	1	1	12		FG%	7-14	50.0%
	ela Nicoletti		15:17	0-1	0-0	0-			1 1			0		1	0	0	0	14	ľ,	3PT%	2-3	66.7%
	a Beiedi		14:57	2-6	1-2	3-			2 3			8		3	0	0	1	10		FT%	6-6	100%
	a bejeui awni Lassiter		02:47	0-0	0-0	0-			0 0			0		1	0	0	0	0	₫th	FG%	2-11	18.2%
Team	awi ii Lasoitoi		02.47	0-0	0-0	0-	_	_	3 5	-	-	0	-	0		10	-	٠		3PT%	2-2	100.0%
Totals				21-52	40.40	104		10 2			7 21	73		17	7	5	5	10		FT%	8-8	100%
lotais				21-02	10-10	21-	22	10 4	دى د.) 1	/ 21	75						CN		FG%	21-52	40.4%
													н	CIII	i Cit	POU		UNE		3PT%	10-16	62.5%
																			ᆫ	FT%	21-22	95.5%
Analoia To			_	oord (Dead		ounds 1, 9
4 H I	- 17		_																			
				FG	3P	FT	Re	ebou	unds	Fou	ıls ,		40.7		CT	Blo	cks			Shooti	ng By P	eriod
			Min	M-A	M-A	M-A	OR	DR	TOT	Fot PF	FD		AS 1	го	ST	BS	BA	+/-	1 st	FG%	5-13	38.5%
23 Asia	ah Jones	F	23:05	M-A 4-5	M-A 0-0	M-A 1-2	OR 0	DR 2	TOT 2	PF 4	FD 3	9	1	6	1	BS 1	BA 0	2	1 st	FG% 3PT%	5-13 3-6	38.5% 50.0%
23 Asia 33 Eliz	ah Jones abeth Kitley	Ċ	23:05 30:36	M-A 4-5 7-11	M-A 0-0 0-0	M-A 1-2 2-2	OR 0 6	2 7	2 13	PF 4 2	FD 3	9	1 2	6 2	1 0	1 3	0	2	1 st	FG% 3PT% FT%	5-13 3-6 2-2	38.5% 50.0% 100%
23 Asia 33 Eliz 2 Aish	ah Jones abeth Kitley ha Sheppard	C G	23:05 30:36 38:22	M-A 4-5 7-11 6-18	M-A 0-0 0-0 6-16	M-A 1-2 2-2 3-3	0 6 0	2 7 2	2 13 2	4 2 3	FD 3 5 5 3 2	9 16 21	1 2 4	6 2 2	1 0 2	1 3 1	0 0 1	2 -3 -7	1 st 2 nd	FG% 3PT% FT% FG%	5-13 3-6 2-2 5-13	38.5% 50.0% 100% 38.5%
23 Asia 33 Eliz 2 Aish 5 Geo	ah Jones abeth Kitley ha Sheppard orgia Amoore	G	23:05 30:36 38:22 19:34	M-A 4-5 7-11 6-18 1-4	M-A 0-0 0-0 6-16 1-3	M-A 1-2 2-2 3-3 2-2	0R 0 6 0	2 7 2 1	13 2 1	9F 4 2 3 1	3 5 3 1	9 16 21 5	1 2 4 5	6 2 2 3	1 0 2 0	1 3 1 0	0 0 1	2 -3 -7 -9	1 st 2 nd	FG% 3PT% FT% FG% 3PT%	5-13 3-6 2-2 5-13 3-8	38.5% 50.0% 100% 38.5% 37.5%
23 Asia 33 Eliz 2 Alsh 5 Geo 22 Cay	ah Jones abeth Kitley ha Sheppard orgia Amoore via King	C G	23:05 30:36 38:22 19:34 22:10	M-A 4-5 7-11 6-18 1-4 1-7	M-A 0-0 0-0 6-16 1-3 1-7	M-A 1-2 2-2 3-3 2-2 0-0	OR 0 6 0 0 0	2 7 2 1 2	13 2 1 1 2	9F 4 2 3 1 4	3 5 3 1 1	9 16 21 5	1 2 4 5 0	6 2 2 3 0	1 0 2 0	1 3 1 0 0	0 0 1 1 0	2 -3 -7 -9 -2	1 st 2 nd	FG% 3PT% FT% FG% 3PT% FT%	5-13 3-6 2-2 5-13 3-8 3-3	38.5% 50.0% 100% 38.5% 37.5% 100%
23 Asia 33 Eliz 2 Aish 5 Geo 22 Cay 10 Da'.	ah Jones abeth Kitley ha Sheppard orgia Amoore yla King Ja Green	G	23:05 30:36 38:22 19:34 22:10 18:40	M-A 4-5 7-11 6-18 1-4 1-7 0-1	M-A 0-0 0-0 6-16 1-3 1-7 0-0	M-A 1-2 2-2 3-3 2-2 0-0 0-0	0R 0 6 0 0 0	2 7 2 1 2 0	13 2 1 2 1 2	9F 4 2 3 1 4 0	FD 3 5 1 1 1 4	9 16 21 5 3	1 2 4 5 0 3	6 2 2 3 0 2	1 0 2 0 0	1 3 1 0 0	0 0 1 1 0 1	2 -3 -7 -9 -2 -18	1 st 2 nd 3 rd	FG% 3PT% FT% FG% 3PT% FT% FG%	5-13 3-6 2-2 5-13 3-8 3-3 4-15	38.5% 50.0% 100% 38.5% 37.5% 100% 26.7%
23 Asia 33 Eliz 2 Aish 5 Geo 22 Cay 10 Dat. 15 Aza	ah Jones tabeth Kitley ha Sheppard orgia Amoore via King Ja Green ana Baines	G	23:05 30:36 38:22 19:34 22:10 18:40 17:28	M-A 4-5 7-11 6-18 1-4 1-7 0-1 4-8	M-A 0-0 0-0 6-16 1-3 1-7 0-0 1-1	M-A 1-2 2-2 3-3 2-2 0-0 0-0	OR 0 6 0 0 0 1	2 7 2 1 2 0 3	13 2 1 2 1 2 0 4	PF 4 2 3 1 4 0 2	3 5 3 1 1 1 4 0	9 16 21 5 3 0 9	1 2 4 5 0 3 3	6 2 2 3 0 2 3	1 0 2 0 0 1	1 3 1 0 0 0	0 0 1 1 0 1	2 -3 -7 -9 -2 -18	1 st 2 nd 3 rd	FG% 3PT% FT% FG% 3PT% FT% FG% 3PT%	5-13 3-6 2-2 5-13 3-8 3-3 4-15 0-7	38.5% 50.0% 100% 38.5% 37.5% 100% 26.7% 0.0%
23 Asia 33 Eliz 2 Aish 5 Geo 22 Cay 10 Dat. 15 Aza 35 Tay	ah Jones rabeth Kitley ha Sheppard orgia Amoore via King Ja Green ana Baines vior Geiman	G	23:05 30:36 38:22 19:34 22:10 18:40 17:28 19:00	M-A 4-5 7-11 6-18 1-4 1-7 0-1 4-8 0-2	M-A 0-0 0-0 6-16 1-3 1-7 0-0 1-1 0-1	M-A 1-2 2-2 3-3 2-2 0-0 0-0 0-0	OR 0 6 0 0 0 1 0	2 7 2 1 2 0 3	13 2 1 2 1 2 0 4	PF 4 2 3 1 4 0 2 3	3 5 3 1 1 1 4 0 0 0	9 16 21 5 3 0 9	1 2 4 5 0 3 3	6 2 2 3 0 2 3	1 0 2 0 0 1 0	88 1 3 1 0 0 0 0	BA 0 0 1 1 0 1 1 1 1 1	2 -3 -7 -9 -2 -18 -5 2	1 st 2 nd 3 rd	FG% 3PT% FG% 3PT% FF% FG% 3PT% FF%	5-13 3-6 2-2 5-13 3-8 3-3 4-15 0-7 1-2	38.5% 50.0% 100% 38.5% 37.5% 100% 26.7% 0.0% 50%
23 Asia 33 Eliz 2 Ash 5 Geo 22 Cay 10 Da'. 15 Aza 35 Tay 0 Mak	ah Jones labeth Kitley ha Sheppard orgia Amoore da King la Green ana Baines dor Geiman kayla Ennis	G	23:05 30:36 38:22 19:34 22:10 18:40 17:28 19:00 06:42	M-A 4-5 7-11 6-18 1-4 1-7 0-1 4-8 0-2 0-1	M-A 0-0 0-0 6-16 1-3 1-7 0-0 1-1 0-1	M-A 1-2 2-2 3-3 2-2 0-0 0-0 0-0 0-0	OR 0 6 0 0 0 1 0 0	2 7 2 1 2 0 3 0	13 2 1 2 1 2 0 4 0	PF 4 2 3 1 4 0 2 3 2	FD 3 5 5 1 1 1 4 0 0 0 0 0	9 16 21 5 3 0 9	1 2 4 5 0 3 3 1	6 2 2 3 0 2 3 1	1 0 2 0 0 1 0 0	1 3 1 0 0 0 0	BA 0 0 1 1 0 1 1 1 0 0	2 -3 -7 -9 -2 -18 -5 2 0	1 st 2 nd 3 rd	FG% 3PT% FG% 3PT% FT% FG% 3PT% FT% FG%	5-13 3-6 2-2 5-13 3-8 3-3 4-15 0-7 1-2 9-17	38.5% 50.0% 100% 38.5% 37.5% 100% 26.7% 0.0% 50%
23 Asia 33 Eliz 2 Aish 5 Geo 22 Cay 10 Da'. 15 Aza 35 Tayl 0 Mak 3 Chk	ah Jones abeth Kitley ha Sheppard orgia Amoore yis King Ja Green yina Baines yior Gelman yiya Ennis oe Brooks	G G G	23:05 30:36 38:22 19:34 22:10 18:40 17:28 19:00 06:42 02:15	M-A 4-5 7-11 6-18 1-4 1-7 0-1 4-8 0-2 0-1 0-1	M-A 0-0 0-0 6-16 1-3 1-7 0-0 1-1 0-1 0-0	M-A 1-2 2-2 3-3 2-2 0-0 0-0 0-0 0-0 0-0	OR 0 0 0 0 1 0 0 0	2 7 2 1 2 0 3 0 1	13 2 1 2 1 2 0 4 0 1	9F 4 2 3 1 4 0 2 3 2 0	FD 3 5 5 1 1 1 4 0 0 0 0 0 0	9 116 21 5 3 0 9 0	1 2 4 5 0 3 3 1 0	6 2 2 3 0 2 3 1 0	1 0 2 0 0 1 0 0 0	1 3 1 0 0 0 0 0	BA 0 0 1 1 0 1 1 0 0 0	2 -3 -7 -9 -2 -18 -5 2 0 -5	1 st 2 nd 3 rd 4 th	FG% 3PT% FG% 3PT% FF% FG% 3PT% FF%	5-13 3-6 2-2 5-13 3-8 3-3 4-15 0-7 1-2	38.5% 50.0% 100% 38.5% 37.5% 100% 26.7% 0.0% 50%
23 Asia 33 Eliz 2 Aish 5 Geo 22 Cay 10 Da'. 15 Aza 35 Tay 0 Mak 3 Chk 40 Aleo	ah Jones labeth Kitley ha Sheppard orgia Amoore da King la Green ana Baines dor Geiman kayla Ennis	G G G	23:05 30:36 38:22 19:34 22:10 18:40 17:28 19:00 06:42	M-A 4-5 7-11 6-18 1-4 1-7 0-1 4-8 0-2 0-1	M-A 0-0 0-0 6-16 1-3 1-7 0-0 1-1 0-1	M-A 1-2 2-2 3-3 2-2 0-0 0-0 0-0 0-0	0R 0 6 0 0 0 0 1 0 0 0	2 7 2 1 2 0 3 0 1 0	13 2 1 2 0 4 0 1 0 0 0	PF 4 2 3 1 4 0 2 3 2	FD 3 5 5 3 1 1 1 4 0 0 0 0 0 0 0 0	9 9 116 221 5 3 0 9 0 0 0	1 2 4 5 0 3 3 1 0 0	6 2 2 3 0 2 3 1 0 0	1 0 2 0 0 1 0 0	1 3 1 0 0 0 0	BA 0 0 1 1 0 1 1 1 0 0	2 -3 -7 -9 -2 -18 -5 2 0	1 st 2 nd 3 rd 4 th	FG% 3PT% FG% 3PT% FT% FG% 3PT% FT% FG% 3PT%	5-13 3-6 2-2 5-13 3-8 3-3 4-15 0-7 1-2 9-17 3-8	38.5% 50.0% 100% 38.5% 37.5% 100% 26.7% 0.0% 50% 52.9% 37.5%
23 Asia 33 Eliz 2 Aish 5 Geo 22 Cay 10 Dal. 15 Aza 35 Tay 0 Mak 3 Chk 40 Aleo	ah Jones abeth Kitley ha Sheppard orgia Amoore yis King Ja Green yina Baines yior Gelman yiya Ennis oe Brooks	G G G	23:05 30:36 38:22 19:34 22:10 18:40 17:28 19:00 06:42 02:15	M-A 4-5 7-11 6-18 1-4 1-7 0-1 4-8 0-2 0-1 0-1 0-0	M-A 0-0 0-0 6-16 1-3 1-7 0-0 1-1 0-1 0-1 0-0	M-A 1-2 2-2 3-3 2-2 0-0 0-0 0-0 0-0 0-0 0-0	OR 0 6 0 0 0 1 0 0 0 0 2	2 7 2 1 2 0 3 0 1 0 0	TOT 2 13 2 1 2 0 4 0 1 0 0 0 4	PF 4 2 3 1 4 0 2 3 2 0 0	FD 3 5 5 5 1 1 1 4 0 0 0 0 0 0 0 0	9 9 16 21 5 3 0 9 0 0 0	1 2 4 5 0 3 3 1 0 0	6 2 2 3 0 2 3 1 0 0 0 0	1 0 2 0 0 1 0 0 0 0 0	1 3 1 0 0 0 0 0 0	BA 0 0 1 1 1 0 1 1 1 0 0 0 0	2 -3 -7 -9 -2 -18 -5 2 0 -5 -5	1 st 2 nd 3 rd 4 th	FG% 3PT% FG% 3PT% FG% 3PT% FF% 3PT% FF% 3PT% FF% 3PT%	5-13 3-6 2-2 5-13 3-8 3-3 4-15 0-7 1-2 9-17 3-8 2-2 23-58 9-29	38.5% 50.0% 100% 38.5% 37.5% 100% 26.7% 0.0% 50% 52.9% 37.5% 100% 39.7% 31.0%
23 Asia 33 Eliz 2 Alsh 5 Geo 22 Cay 10 Da'. 15 Aza 35 Tay 0 Mak 3 Chk 40 Aleo	ah Jones abeth Kitley ha Sheppard orgia Amoore yis King Ja Green yina Baines yior Gelman yiya Ennis oe Brooks	G G G	23:05 30:36 38:22 19:34 22:10 18:40 17:28 19:00 06:42 02:15	M-A 4-5 7-11 6-18 1-4 1-7 0-1 4-8 0-2 0-1 0-1	M-A 0-0 0-0 6-16 1-3 1-7 0-0 1-1 0-1 0-1 0-0	M-A 1-2 2-2 3-3 2-2 0-0 0-0 0-0 0-0 0-0 0-0	0R 0 6 0 0 0 0 1 0 0 0	2 7 2 1 2 0 3 0 1 0	13 2 1 2 0 4 0 1 0 0 0	9F 4 2 3 1 4 0 2 3 2 0	FD 3 5 5 5 1 1 1 4 0 0 0 0 0 0 0 0	9 16 21 5 3 0 9 0 0	1 2 4 5 0 3 3 1 0 0 0	6 2 2 3 0 2 3 1 0 0 0 0 1	1 0 2 0 0 1 0 0 0 0	88 1 3 1 0 0 0 0 0 0 0 0 0 0 0	BA 0 0 1 1 0 1 1 1 0 0 0 0	2 -3 -7 -9 -2 -18 -5 2 0 -5 -5	1 st 2 nd 3 rd 4 th	FG% 3PT% FT% FG% 3PT% FG% 3PT% FG% 3PT% FF% FF% FF%	5-13 3-6 2-2 5-13 3-8 3-3 4-15 0-7 1-2 9-17 3-8 2-2 23-58 9-29 8-9	38.5% 50.0% 100% 38.5% 37.5% 100% 26.7% 0.0% 50% 52.9% 37.5% 100% 39.7% 31.0% 88.9%
23 Asia 33 Eliz 2 Aish 5 Geo 22 Cay 10 Dal. 15 Aza 35 Tay 0 Mak 3 Chk 40 Aleo	ah Jones abeth Kitley ha Sheppard orgia Amoore //a King .la Grean ana Baines //or Gelman //or Gelman //or Gelman //or Gelman //or Gelman //or Gelman //or Gelman	G G G	23:05 30:36 38:22 19:34 22:10 18:40 17:28 19:00 06:42 02:15 02:08	M-A 4-5 7-11 6-18 1-4 1-7 0-1 4-8 0-2 0-1 0-1 0-0	M-A 0-0 0-0 6-16 1-3 1-7 0-0 1-1 0-1 0-1 0-0 9-29	M-A 1-2 2-2 3-3 2-2 0-0 0-0 0-0 0-0 0-0 0-0	0R 0 6 0 0 0 0 1 0 0 0 2 9	2 7 2 1 2 0 3 0 1 0 0 2 2 2 2	13 2 1 2 0 4 0 1 0 0 4 29	PF 4 2 3 1 4 0 2 3 2 0 0 0	FD 3 5 5 3 6 1 1 1 4 0 0 0 0 0 0 0 0 0 0 0 0 0 0 0 0	9 9 16 21 5 3 0 9 0 0 0	1 2 4 5 0 3 3 1 0 0 0	6 2 2 3 0 2 3 1 0 0 0 0 1	1 0 2 0 0 1 0 0 0 0	88 1 3 1 0 0 0 0 0 0 0 0 0 0 0	BA 0 0 1 1 0 1 1 1 0 0 0 0	2 -3 -7 -9 -2 -18 -5 2 0 -5 -5	1 st 2 nd 3 rd 4 th	FG% 3PT% FT% FG% 3PT% FG% 3PT% FG% 3PT% FF% FF% FF%	5-13 3-6 2-2 5-13 3-8 3-3 4-15 0-7 1-2 9-17 3-8 2-2 23-58 9-29 8-9	38.5% 50.0% 100% 38.5% 37.5% 100% 26.7% 0.0% 50% 52.9% 37.5% 100% 39.7% 31.0%
23 Asia 33 Eliz 2 Alsh 5 Geo 22 Cay 10 Dal. 15 Aza 35 Mak 3 Chk 40 Aleo Team	ah Jones abeth Kitley ha Sheppard orgia Amoore //a King Ja Green na Baines kor Gelman ayla Ennis oe Brooks x Obouth Fegur	G G G	23:05 30:36 38:22 19:34 22:10 18:40 17:28 19:00 06:42 02:15 02:08	M-A 4-5 7-11 6-18 1-4 1-7 0-1 4-8 0-2 0-1 0-0 23-58	M-A 0-0 0-0 6-16 1-3 1-7 0-0 1-1 0-1 0-1 0-0 9-29	M-A 1-2 2-2 3-3 2-2 0-0 0-0 0-0 0-0 0-0 0-0	OR 0 6 0 0 0 1 0 0 0 2 9	2 7 2 1 2 0 3 0 1 0 0 2 2 2 2	13 2 1 2 0 4 0 1 0 0 4 29 Noles	PF 4 2 3 1 4 0 2 3 2 0 0 0	FD 3 5 5 3 6 1 1 1 4 0 0 0 0 0 0 0 0 0 0 0 0 0 0 0 0	9 9 16 21 5 3 0 9 0 0 0 0	1 2 4 5 0 3 3 1 0 0 0	6 2 2 3 0 2 3 1 0 0 0 0 1	1 0 2 0 0 1 0 0 0 0 0	1 3 1 0 0 0 0 0 0 0 0 0 0 0 0 0 0 0 0 0	BA 0 0 1 1 1 0 0 0 0 5 5 5 C N	2 -3 -7 -9 -2 -18 -5 2 0 -5 -5 -5	1 st 2 nd 3 rd 4 th	FG% 3PT% FT% FG% 3PT% FG% 3PT% FG% 3PT% FF% FF% FF%	5-13 3-6 2-2 5-13 3-8 3-3 4-15 0-7 1-2 9-17 3-8 2-2 23-58 9-29 8-9	38.5% 50.0% 100% 38.5% 37.5% 100% 26.7% 0.0% 50% 52.9% 37.5% 100% 39.7% 31.0% 88.9%
23 Asia 33 Eliz 2 Aish 5 Geo 22 Cay 10 Da. 15 Aza 35 Tay 0 Mak 40 Aleo Team Totals	ah Jones abeth Kitley ha Sheppard orgia Amoore fla King Ja Green na Baines flor Gelman ayla Ennis oe Brooks k Obouth Fegur	G G G G Notes	23:05 30:36 38:22 19:34 22:10 18:40 17:28 19:00 06:42 02:15 02:08	M-A 4-5 7-11 6-18 1-4 1-7 0-1 4-8 0-2 0-1 0-1 0-0 23-58	M-A 0-0 0-0 6-16 1-3 1-7 0-0 1-1 0-1 0-1 0-0 9-29	M-A 1-2 2-2 3-3 2-2 0-0 0-0 0-0 0-0 0-0 0-0 0-0	OR 0 6 0 0 0 1 0 0 0 2 9	2 7 2 1 2 0 3 0 1 0 0 2 2 2 2	13 2 1 2 0 4 0 0 1 1 0 0 4 29 Noles 16	9F 4 2 3 1 4 0 2 3 2 0 0 0	FD 3 3 5 3 5 1 1 4 0 0 0 0 0 0 0 0 0 0 0 0 0 0 0 0 0	9 9 16 21 5 3 0 9 0 0 0 0	1 2 4 5 0 3 3 1 0 0 0	6 2 2 3 0 2 3 1 0 0 0 1 20 dd by	1 0 2 0 0 0 1 0 0 0 0 0 0 0 0 0 0 0 0 0	88 1 3 1 0 0 0 0 0 0 0 0 0 0 0	BA 0 0 0 1 1 1 0 0 0 0 5 5 SCOOL	2 -3 -7 -9 -2 -18 -5 2 0 -5 -5 -5	1 st 2 nd 3 rd 4 th	FG% 3PT% FT% FG% 3PT% FG% 3PT% FG% 3PT% FF% FF% FF%	5-13 3-6 2-2 5-13 3-8 3-3 4-15 0-7 1-2 9-17 3-8 2-2 23-58 9-29 8-9	38.5% 50.0% 100% 38.5% 37.5% 100% 26.7% 0.0% 50% 52.9% 37.5% 100% 39.7% 31.0% 88.9%
23 Asia 33 Eliz 2 Aisi 5 Geo 22 Cay 10 Dai 15 Aza 35 Tay 0 Mak 3 Chic 40 Alea Team Totals	sh Jones abeth Killey ha Sheppard orgia Armoore //a King Ja Girsen ina Baines //or Gelman auyla Ennis oe Brooks x Obouin Fegui	G G G G Notes	23:05 30:36 38:22 19:34 22:10 18:40 17:28 19:00 06:42 02:15 02:08	M-A 4-5 7-11 6-18 1-4 1-7 0-1 4-8 0-2 0-1 0-1 0-0 23-58	M-A 0-0 0-0 0-0 6-16 1-3 1-7 0-0 1-1 0-1 0-0 9-29 Point Turn	M-A 1-2 2-2 3-3 2-2 0-0 0-0 0-0 0-0 0-0 0-0	OR 0 6 0 0 0 0 0 0 0 2 9	2 7 2 1 2 0 3 0 1 0 0 2 20	13 2 1 2 0 4 0 0 1 0 0 4 29 Noles 16 16	PF 4 2 3 1 4 0 2 3 2 0 0 0 21 Hole	RD 3 3 5 3 5 1 1 4 0 0 0 0 0 0 0 0 0 0 0 0 0 0 0 0 0	9 16 21 5 3 0 9 0 0 0 0	1 2 4 5 0 3 3 1 0 0 0 Perio	6 2 2 3 0 2 3 1 0 0 0 1 1 20 1 1 1 1 1 1 1 1 1 1 1 1	1 0 2 0 0 0 1 0 0 0 0 0 0 0 Per Strict	88 1 3 1 0 0 0 0 0 0 0 0 0 0 0 0 0	0 0 1 1 1 0 0 0 0 5 5 SCOT	2 -3 -7 -9 -2 -18 -5 2 0 -5 -5	1 st 2 nd 3 rd 4 th	FG% 3PT% FT% FG% 3PT% FG% 3PT% FG% 3PT% FF% FF% FF%	5-13 3-6 2-2 5-13 3-8 3-3 4-15 0-7 1-2 9-17 3-8 2-2 23-58 9-29 8-9	38.5% 50.0% 100% 38.5% 37.5% 100% 26.7% 0.0% 50% 52.9% 37.5% 100% 39.7% 31.0% 88.9%
23 Asia 33 Eliz 2 Aisi 5 Geo 2 Cay 10 Dai. 15 Aza 35 Tay 0 Mak 3 Chic 40 Aiea Team Totals	ah Jones abeth Kitley has Sheppard argue Amoore (as King Ja Green an Baines for Geiman ayla Ennis oe Brooks k Obouh Fegu	C G G G G G G G G G G G G G G G G G G G	23:05 30:36 38:22 19:34 22:10 18:40 17:28 19:00 06:42 02:15 02:08	M-A 4-5 7-11 6-18 1-4 1-7 0-1 4-8 0-2 0-1 0-1 0-0 23-58	M-A 0-0 0-0 0-0 6-16 1-3 1-7 0-0 1-1 0-1 0-0 0-1 0-0 Point Turn Point Seco	M-A 1-2 2-2 3-3 2-2 0-0 0-0 0-0 0-0 0-0 0-0	0 6 0 0 0 0 0 0 0 0 0 0 0 0 0 0 0 0 0 0	2 7 2 1 2 0 3 0 1 0 0 2 20	13 2 1 2 0 4 0 0 1 0 0 0 4 29 Noles 16 16 3	9F 4 2 3 1 4 0 2 3 2 0 0 0	RD 3 3 5 5 3 1 1 1 4 0 0 0 0 0 0 0 17 6 6 6 6 6 6 6 6 6 6 6 6 6 6 6 6 6 6	9 16 21 5 3 0 9 0 0 0 0	1 2 4 5 0 3 3 1 0 0 0	6 2 2 3 0 2 3 1 0 0 0 1 20 dd by	1 0 2 0 0 0 1 0 0 0 0 0 0 0 0 0 0 0 0 0	88 1 3 1 0 0 0 0 0 0 0 0 0 0 0 0 0	BA 0 0 0 1 1 1 0 0 0 0 5 5 SCOOL	2 -3 -7 -9 -2 -18 -5 2 0 -5 -5	1 st 2 nd 3 rd 4 th	FG% 3PT% FT% FG% 3PT% FG% 3PT% FG% 3PT% FF% FF% FF%	5-13 3-6 2-2 5-13 3-8 3-3 4-15 0-7 1-2 9-17 3-8 2-2 23-58 9-29 8-9	38.5% 50.0% 100% 38.5% 37.5% 100% 26.7% 0.0% 50% 52.9% 37.5% 100% 39.7% 31.0% 88.9%
33 Eliz 2 Alsh 5 Geo 22 Cay 10 Da'. 15 Aza 35 Tay 0 Mak 3 Chik 40 Aleo Team Totals	ah Jones abeth Kitley ha Sheppard and Sheppard argin Amoore (a King) La Graen and Bahes foor Geiman ayla Ennis oe Brooks a Oboun Fegus and a Sheppard and a	G G G G Notes	23:05 30:36 38:22 19:34 22:10 18:40 17:28 19:00 06:42 02:15 02:08	MAA 4-5 7-11 6-18 1-4 1-7 0-1 4-8 0-2 0-1 0-1 0-0 23-58 (406)	M-A 0-0 0-0 0-0 6-16 1-3 1-7 0-0 1-1 0-1 0-0 9-29 Point Turn	M-A 1-2 2-2 3-3 2-2 0-0 0-0 0-0 0-0 0-0 0-0 0-0	0 6 0 0 0 0 0 0 0 0 0 0 0 0 0 0 0 0 0 0	2 7 2 1 2 0 3 0 1 0 0 2 20	13 2 1 2 0 4 0 0 1 0 0 4 29 Noles 16 16	PF 4 2 3 1 4 0 2 3 2 0 0 0 21 Hole	RD 3 3 3 3 3 3 3 3 3 3 3 3 3 3 3 3 3 3 3	9 16 21 5 3 0 0 0 0 0 0	1 2 4 5 0 3 3 1 0 0 0 Perio	6 2 2 3 0 2 3 1 0 0 0 1 1 20 1 1 1 1 1 1 1 1 1 1 1 1	1 0 2 0 0 0 1 0 0 0 0 0 0 0 0 0 0 0 0 0	85 1 3 1 0 0 0 0 0 0 0 0 0 0 0 0 0 0 0 0 0	0 0 1 1 1 0 0 0 0 5 5 SCOT	2 -3 -7 -9 -2 -18 -5 2 0 -5 -5	1 st 2 nd 3 rd 4 th	FG% 3PT% FT% FG% 3PT% FG% 3PT% FG% 3PT% FF% FF% FF%	5-13 3-6 2-2 5-13 3-8 3-3 4-15 0-7 1-2 9-17 3-8 2-2 23-58 9-29 8-9	38.5% 50.0% 100% 38.5% 37.5% 100% 26.7% 0.0% 50% 52.9% 37.5% 100% 39.7% 31.0% 88.9%

@HokiesWBB

#2 LOUISVILLE VIRGINIA TECH

71 67

CASSELL COLISEUM • BLACKSBURG, VA • JAN. 7, 2021 • ATTENDANCE: 250

BLACKSBURG – After facing a 12-point deficit in the second half, the Virginia Tech women's basketball team battled back to take a lead late, but ultimately fell to second-ranked Louisville 71-67 on Carilion Clinic Court at Cassell Coliseum.

Tech falls to 6-3 (1-3) on the season ahead of a trip to Atlanta to take on Georgia Tech this weekend.

The trailed 42-33 at the half despite shooting better than 44% from the field, as the Cardinals shot 50% and made one more triple than Tech did. But the third quarter belonged to Tech as they utilized a 1-3-1 zone and held the Cardinals to one field goal in over six minutes as the Hokies went on a 16-2 run to erase the deficit and take a one-point lead.

In all, the third frame saw Tech outscore the Cardinals 20-12 to trail by a single point heading into the fourth.

Down the stretch Aisha Sheppard hit a triple to take a two-point advantage with 2:26 to play, but those would be the final points scored by the team as guard Dana Evans closed the game with back-to-back baskets and Hailey Van Lith added two free throws to seal it with four seconds to play.

Louisville, (9-0, 2-0) was led by All-American Evans who scored 22 points in the contest. The Cardinals shot 48% from the field.

Sheppard once again led the Hokies with 20 points and was joined in double figures by Elizabeth Kitley who added 17 and seven rebounds.

GAME NOTES

- •Virginia Tech is now 17-23 against the Cardinals.
- *Kenny Brooks' record moves to 92-52 at Virginia Tech and 429-174 in his career.
- *Tech is 3-10 all-time on January 7.
- •Azana Baines and Da'Ja Green each made their first starts for the Hokies in the contest.
- •The game was the first time in 2020-21 that Coach Brooks utilized the lineup of Green, Sheppard, Baines, Jones and Kitley to begin a game.
- *Tech's starting lineup of Green, Sheppard, Baines, Jones and Kitley, accounted for 54 points.
- The Hokies held the Cardinal to their lowest scoring output of the season.

	ACC						VURZ	i David lovill l Case 1025-2		VI.			ch				OFFICE OFFI	ledes (De	Karak	er Them	Quant	aredoni Perdanes
	offio - 71		- B	eersk t																		
				FG	3P	FT		bour		Fou		ΤP	AS	то	ST		cks	+/-			ng By Pe	
	Name		Min	M-A	M-A	M-A	OR		TOT		FD		-			BS	BA		1 st	FG%	11-20	55.0
44	Olivia Cochran	F		3-5	0-0	2-2	1	1	2	3	3	8	0	3	1	2	0	12	1	3PT%	1-3	33.3
1	Dana Evans	G		11-22	0-5	0-0	0	3	3	1	3	22	3	3	3	0	0	4		FT%	2-3	66.7
4	Elizabeth Balogun	G	16:22	0-0	0-0	0-0	0	6	6	5	1	0	2	0	0	1	0	4	2 nd	FG%	7-16	43.8
	Hailey Van Lith	G		5-11	1-3	4-4	2	5	7	1	6	15	3	3	3	0	1	0		3PT%	3-7	42.9
	Klanna Smith	G	25:35	2-9	1-5	0-0	0	2	2	5	0	5	2	2	0	1	0	4		FT%	0-0	0
	Elizabeth Dixon		21:48	3-5	0-0	0-0	0	2	2	2	0	6	0	4	0	0	2	-5	310	FG%	5-10	50.0
5	Mykasa Robinson		10:46	1-3	0-0	0-1	1	1	2	1	1	2	0	0	1	0	2	-1	1	3PT% FT%	0-1 2-2	100
2	Ahlana Smith		13:58	2-2	0-0	0-0	0	0	0	0	1	4	0	0	0	0	0	3	46.			
11			09:42	2-3	2-3	0-0	0	0	0	0	0	6	0	0	0	0	0	2	4un	FG%	7-16	43.8
13	Merissah Russell		02:34	1-2	1-1	0-0	0	0	0	1	0	3	0	0	0	0	0	-3		3PT% FT%	1-6 2-2	16.7
Tear	n						3	6	9			0		0						FG%	30-62	48.4
Tota	als			30-62	5-17	6-7	7	26	33	19	15	71	10	15	8	4	5	4	GM	3PT%	5-17	29.4
					_				_		_		_	-	-	Fau	iae I	IONE	1	FT%	6-7	85.7
	nia Toch - 47		_	cord: 4									•						_		Bull Robo	
w'.	N 1000-44			FG	3P	FT	R	ebou	ınds	Fo	uis					Blo	rks			Shooti	na Bv P	riod
NΟ	Name		Min	M-A	M-A	M-A		R DR		PE		TΡ	AS	то	ST	BS	BA	+/-		FG%	5-14	35.7
	Asiah Jones	F	24:35	3-4	0-0	2-4	2		5	1	2	8	0	1	0	3	0	13	Ι'''	3PT%	2-5	40.0
	Elizabeth Kitlev	C	35:36	6-14	0-0	5-8	2		7	2	5	17	1	0	1	1	2	-10	1	FT%	1-2	50
2	Aisha Sheppard	G	38:52	4-13	3-8	9-12			4	2	9	20	3	2	3	0	1	0	ond	FG%	8-15	53.3
	Pisha Sheppard Da'Ja Green	G	11:15	0-2	0-0	1-2	0		1	0	1	1	2	1	0	0	0	-1	-	3PT%	1-5	20.0
	Azana Baines	G	24:45	4-10	0-0	0-0	1		8	3	2	8	0	3	0	0	0	-9		FT%	3-6	50
5	Georgia Amoore	G	32:02	2-6	1-5	0-0	0		2	3	0	5	4	3	1	0	0	-3	ard	FG%	4-14	28.6
	Cavla King		30:13	3-7	2-5	0-0	1		3	4	0	8	2	1	1	1	1	-6	,	3PT%	1-4	25.0
0			02:23	0-0	0-0	0-0	0		0	0	0	0				0	0		1	FT%	11-14	78.6
	Makayla Ennis				0-0		0		0	0	0	0	1	1	0	0	0	0	∡th	FG%	5-13	38.5
3 Tear	Chloe Brooks	_	00:19	0-0	0-0	0-0	2		4	U	U	0	U	1	b	U	U	-4	_	3PT%	2-6	33.3
			_		1					١					Ļ	-	-			FT%	2-4	50
Tota	als			22-56	6-20	17-26	5 10	24	34	15	19	67	13	14	6	5	4	-4	GM	FG%	22-56	39.3
													1	ech	ice	Fou	ie: 1	(CHE		3PT%	6-20	30.0
																			1	FT%	17-26	65.4
				_															_	Dead	Deal Period	undr 6
	-	_				fron	1	Car	ds H	lokie	s	Р	erio	d by	Per	iod S	cor	ina				
	Cards	\Box	Hokie		Points						-	ı.				3-6						
Pigg	Cards pect lead 16 (2 rd 3s	51)		-	Points			1		18												
_	post load 16 (2 rd 3s		3 (1 st 8:	20)				14		18 28	┨	H				-		וסו				
	peet lead 16 (2 ^{M)} 35 t Scoring Num 7 (2 ^{M)} 60	6)	3 (1 st 8:	20) 25)	urmo	VOTE		4	2	20	╡	G	rde	164 25	17	-	17	7i				
Des Les	peet lead 16 (2 rd 3st t Scoring Run 7 (2 rd 8c) d Changes	6) 9	3 (1 st 8:	20) 25)	Turno Palet Becon	vers d Ch		4	2	20		۳		25	17	12	17	71				
Boo Loa Tim	peet lead 16 (2 ^{M)} 35 t Scoring Num 7 (2 ^{M)} 60	6)	3 (1 st 8:	20) 25)	Turno Paint	vers d Ch		4	5	20		۳	erde klee	25		12						



VIRGINIA TECH

<u>56</u>

MCCAMISH PAVILION • ATLANTA, GA • JAN. 10, 2021 • ATTENDANCE: 1200

ATLANTA - The Virginia Tech women's basketball team suffered a narrow two-point loss Sunday afternoon in a back and forth affair against Georgia Tech.

With the loss, Virginia Tech falls to 6-4 (1-4) on the season and Georgia Tech moved to 6-3 (4-2) with the result.

Aisha Sheppard led all scorers with 20 points in the contest.

GAME NOTES

- •Virginia Tech is now 7-12 against the Yellow Jackets.
- •Kenny Brooks' record moves to 92-53 at Virginia Tech and 429-175 in his career.
- •Tech is 6-10 all-time on January 10.
- •The game was the first time in 2020-21 that Coach Brooks utilized the lineup of Sheppard, Cayla King, Baines, Jones and Kitley to begin a game. The starting five accounted for 44 points.

NEXT TIME ON THE COURT

- •The Hokies will travel to Chapel Hill to take on the North Carolina Tar Heels on Thursday, January 14 for a 6 pm tipoff on ACC Network Extra.
- *Virginia Tech trails 8-19 in the all-time series. Last season the Hokies swept the Tar Heels with 72-63 and 76-70 victories.

3P FT M-A M-A 0-0 0-0 0-0 1-2 1-10 6-6 0-1 0-0	0 P	ounds	1-									-		ra, Bras	in Birin
3P FT M-A M-A 0-0 0-0 0-0 1-2 1-10 6-6	0 P		1-				ÓW		Res	Mar					
0-0 0-0 0-0 1-2 1-10 6-6	0 2			uls	TΡ	AS	то	ST	Bloc		+/-			g By Po	
0-0 1-2 1-10 6-6				FD				٠.		BA	-	1 st FG		4-15	26.7%
1-10 6-6		5 7	2	1	8	1	1	2	0	0	7	3P		1-3	33.3%
		2 3	3	2	9	1	1	0	1	2	-10	FT		2-2	100%
		3 4	3	5	20	2	1	1	1	1	-2	2 nd FG		5-12	41.7%
			1	0	2	0	1	1	0	0	8		T%	1-5	20.0%
1-2 0-0		0 1	4	1	5	0	0	0	0	0	0	FT		2-2	100%
															34.8%
															50.0%
													,-		0%
0-0 0-0			++	٧		۰		U	2	U	-				30.0%
47 0 4			-	- 10		_									33.3%
5-17 8-10	0 12	22 34	20	10	54	_		-	_	-					66.7%
						Т		00	Poul	*	ONE				33.3%
															35.3%
															80.0%
H40													ead B	ed Rebi	MANUEL 2, 1
3P FT		bound		ouls	тр	AS	то	ST		cks	4/4	Sh	ootin	g By Po	priod
3P FT	A OR	DR TO	T P	FD	TP	AS	то	ST	BS	cks BA	+/-		ootin		
3P FT M-A M-A 0-0 4-4	4 0R	DR TO	T PE	FD 3	TP 10	2	2	2	0	BA 1	-6	Sh 1 st FG 3P	ootin % I%	g By Pe 6-14 1-1	42.9% 100.0%
3P FT M-A M-A 0-0 4-4 0-0 1-2	A OR 4 2 2 7	DR TO	3 1 3 3	3 2	10 7	2	2	2	0 2	1 1	-6 2	Sh 1 st FG 3P FT	ootin % I%	6-14 1-1 0-0	42.9% 100.0% 0%
3P FT M-A M-A 0-0 4-4 0-0 1-2 2-5 0-0	A OR 4 2 2 7 0 0	DR TO	3 1 3 1	3 2	10 7 6	2 0 1	2 3 0	1 0	0 2 0	1 1 0	-6 2 -2	Sh 1 st FG 3P	ootin % I%	g By Pe 6-14 1-1	42.9% 100.0%
3P FT M-A M-A 0-0 4-4 0-0 1-2 2-5 0-0 0-2 3-4	A OR 4 2 2 7 0 0 4 1	DR TO	3 1 3 1 1 2	3 2 1 6	10 7 6 17	2 0 1 2	2 3 0 2	1 0 1	0 2 0 0	1 1 0 1	-6 2 -2 3	Sh 1 st FG 3P FT 2 nd FG 3P	ootin % 1% % 1%	6-14 1-1 0-0 1-14 1-8	42.9% 100.0% 0% 7.1% 12.5%
3P FT M-A M-A 0-0 4-4 0-0 1-2 2-5 0-0 0-2 3-4 1-2 7-9	A OR 4 2 2 7 0 0 4 1 9 2	DR TO 11 13 1 8 0 0 4 5 3 5	3 1 3 1 1 1 2 1 1 2 1 1 1 1 1 1 1 1 1 1	3 2 1 6 5	10 7 6 17 14	2 0 1 2 4	2 3 0 2	2 1 0 1 0	0 2 0 0 0	1 1 0 1	-6 2 -2 3 4	Sh 1 st FG 3P FT 2 nd FG 3P FT	ootin % 1% % 1% 1%	9 By Pe 6-14 1-1 0-0 1-14 1-8 6-8	75% 75%
3P FT M-A M-A 0-0 4-4 0-0 1-2 2-5 0-0 0-2 3-4 1-2 7-9 0-1 0-0	A OR 4 2 2 7 0 0 4 1 9 2 0 0	DR TO 11 13 1 8 0 0 4 5 3 5 3 3	3 1 3 1 1 1 2 1 1 1 1 1 1 1 1 1 1 1 1 1	3 2 1 6 5 2	10 7 6 17 14 0	2 0 1 2 4 0	2 3 0 2 1	2 1 0 1 0 2	0 2 0 0 0	1 1 0 1 1 0	-6 2 -2 3 4	Sh 1st FG 3P FT 2 nd FG 3P FT 3 rd FG	ootin % 1% % 1% T% %	9 By Pe 6-14 1-1 0-0 1-14 1-8 6-8 4-13	7.1% 12.5% 7.5% 7.5% 7.8%
3P FT M-A M-A 0-0 4-4 0-0 1-2 2-5 0-0 0-2 3-4 1-2 7-9 0-1 0-0 0-2 0-0	A OR 4 2 2 7 0 0 4 1 9 2 0 0 0 0	DR TO 11 13 1 8 0 0 4 5 3 5 3 3 2 2	7 PF 3 1 3 1 1 1 1 2 1 1 1 1 1 1 1 1 1 1 1 1	3 2 1 6 5 2	10 7 6 17 14 0 2	2 0 1 2 4 0 0	2 3 0 2 1 1	2 1 0 1 0 2	0 2 0 0 0 0	1 1 0 1 1 0 0	-6 2 -2 3 4 1	Sh 1st FG 3P FT 2nd FG 3P FT 3rd FG 3P	ootin % 1% % 1% 1% 7%	9 By Pe 6-14 1-1 0-0 1-14 1-8 6-8 4-13	7.1% 12.5% 7.5% 7.1% 12.5% 75% 30.8% 0.0%
3P FT M-A M-A 0-0 4-4 0-0 1-2 2-5 0-0 0-2 3-4 1-2 7-9 0-1 0-0 0-2 0-0 0-0 0-0	A OR 4 2 2 7 0 0 4 1 9 2 0 0 0 0 0 0	DR TO 11 13 1 8 0 0 4 5 3 5 3 3 2 2 0 0	3 1 3 3 1 1 1 2 1 1 1 1 1 1 1 1 1 1 1 1	3 2 1 6 5 2 1	10 7 6 17 14 0 2	2 0 1 2 4 0 0	2 3 0 2 1 1 1	2 1 0 1 0 2 0 0	0 2 0 0 0 0 0	1 1 0 1 1 0 0 0	-6 2 -2 3 4 1 0	Sh 1st FG 3P FT 2 nd FG 3P FT 3 rd FG	ootin % 1% % 1% 1% 7%	9 By Pe 6-14 1-1 0-0 1-14 1-8 6-8 4-13	7.1% 12.5% 7.5% 7.5% 7.8%
3P FT M-A M-A 0-0 4-4 0-0 1-2 2-5 0-0 0-2 3-4 1-2 7-9 0-1 0-0 0-2 0-0	A OR 4 2 2 7 0 0 4 1 9 2 0 0 0 0 0 0 0 0	DR TO 11 13 1 8 0 0 4 5 3 5 3 3 2 2 0 0 1 1	3 1 3 3 1 1 2 1 1 2 1 1 1 1 1 1 1 1 1 1	3 2 1 6 5 2 1	10 7 6 17 14 0 2 0	2 0 1 2 4 0 0	2 3 0 2 1 1 1 0 2	2 1 0 1 0 2	0 2 0 0 0 0	1 1 0 1 1 0 0	-6 2 -2 3 4 1	Sh 1st FG 3P FT 2nd FG 3P FT 3rd FG 3P	ootin % 1% % 1% 1% T% 7%	9 By Pe 6-14 1-1 0-0 1-14 1-8 6-8 4-13	7.1% 12.5% 7.5% 7.1% 12.5% 75% 30.8% 0.0%
3P FT M-A M-A 0-0 4-4 0-0 1-2 2-5 0-0 0-2 3-4 1-2 7-9 0-1 0-0 0-2 0-0 0-0 0-0 0-1 0-0	A OR 4 2 2 7 0 0 4 1 9 2 0 0 0 0 0 0 1	DR TO 11 13 1 8 0 0 4 5 3 5 3 3 2 2 0 0 1 1 2 3	3 1 3 3 1 1 1 2 1 1 1 1 1 1 1 1 1 1 1 1	3 2 1 6 5 2 1 0	10 7 6 17 14 0 2 0 0	2 0 1 2 4 0 0 0 2	2 3 0 2 1 1 1 0 2	2 1 0 1 0 2 0 0	0 2 0 0 0 0 0 0	1 1 0 1 1 0 0 0 0	-6 2 -2 3 4 1 0 -2 10	Sh FF 1 st FG 3P 2 nd FG 3P FT 3 rd FG 3P FT 4 th FG 3P	ootin % 1% % 7% 7% 7% 7% 7%	9 By Pe 6-14 1-1 0-0 1-14 1-8 6-8 4-13 0-0 3-5 8-15 1-4	75% 100.0% 0% 7.1% 12.5% 75% 30.8% 0.0% 60% 53.3% 25.0%
3P FT M-A M-A 0-0 4-4 0-0 1-2 2-5 0-0 0-2 3-4 1-2 7-9 0-1 0-0 0-2 0-0 0-0 0-0	A OR 4 2 2 7 0 0 4 1 9 2 0 0 0 0 0 0 1	DR TO 11 13 1 8 0 0 4 5 3 5 3 3 2 2 0 0 1 1 2 3	3 1 3 3 1 1 1 2 1 1 1 1 1 1 1 1 1 1 1 1	3 2 1 6 5 2 1	10 7 6 17 14 0 2 0 0	2 0 1 2 4 0 0	2 3 0 2 1 1 1 0 2	2 1 0 1 0 2 0 0	0 2 0 0 0 0 0 0	1 1 0 1 1 0 0 0	-6 2 -2 3 4 1 0	Sh 1 st FG 3P FT 2 nd FG 3P FT 3 rd FG 3P FT	ootin % 1% % 7% 7% 7% 7% 7%	9 By Pe 6-14 1-1 0-0 1-14 1-8 6-8 4-13 0-0 3-5 8-15	970d 42.9% 100.0% 0% 7.1% 12.5% 75% 30.8% 0.0% 60% 53.3%
3P FT M-A M-A 0-0 4-4 0-0 1-2 2-5 0-0 0-2 3-4 1-2 7-9 0-1 0-0 0-2 0-0 0-0 0-0 0-1 0-0	A OR 4 2 2 7 0 0 4 1 9 2 0 0 0 0 0 0 1	DR TO 11 13 1 8 0 0 4 5 3 5 3 3 2 2 0 0 1 1 2 3	3 1 3 3 1 1 1 2 1 1 1 1 1 1 1 1 1 1 1 1	3 2 1 6 5 2 1 0	10 7 6 17 14 0 2 0 0	2 0 1 2 4 0 0 0 2	2 3 0 2 1 1 1 0 2 1	2 1 0 1 0 2 0 0 0	0 2 0 0 0 0 0 1	1 1 0 1 1 0 0 0 0	-6 2 -2 3 4 1 0 -2 10	Sh 1st FG 3P FT 2nd FG 3P FT 3rd FG 3P FT 4th FG 3P FT GM FG	ootin % 1% % 1% 1% 1% 1% 1% 1% 1% 1% 1%	g By Pe 6-14 1-1 0-0 1-14 1-8 6-8 4-13 0-0 3-5 8-15 1-4 6-6 19-56	75% 75% 75% 75% 75% 30.8% 0.0% 53.3% 25.0% 100% 33.9%
3P FT M-A M-A 0-0 4-4 0-0 1-2 2-5 0-0 0-2 3-4 1-2 7-9 0-1 0-0 0-2 0-0 0-0 0-0 0-1 0-0	A OR 4 2 2 7 0 0 4 1 9 2 0 0 0 0 0 0 1	DR TO 11 13 1 8 0 0 4 5 3 5 3 3 2 2 0 0 1 1 2 3	3 1 3 3 1 1 1 2 1 1 1 1 1 1 1 1 1 1 1 1	3 2 1 6 5 2 1 0	10 7 6 17 14 0 2 0 0	2 0 1 2 4 0 0 0 2	2 3 0 2 1 1 1 0 2 1	2 1 0 1 0 2 0 0 0	0 2 0 0 0 0 0 1	1 1 0 1 1 0 0 0 0	-6 2 -2 3 4 1 0 -2 10	Sh 1st FG 3P FT 2nd FG 3P FT 3rd FG 3P FT 4th FG 3P FT GM FG 3P	ootin % % % % % % % % % %	g By Pe 6-14 1-1 0-0 1-14 1-8 6-8 4-13 0-0 3-5 8-15 1-4 6-6 19-56 3-13	9700 42.9% 100.0% 0% 7.1% 12.5% 75% 30.8% 0.0% 60% 53.3% 25.0% 100% 23.1%
3P FT M-A M-A 0-0 4-4 0-0 1-2 2-5 0-0 0-2 3-4 1-2 7-9 0-1 0-0 0-2 0-0 0-0 0-0 0-1 0-0	A OR 4 2 2 7 0 0 4 1 9 2 0 0 0 0 0 0 1	DR TO 11 13 1 8 0 0 4 5 3 5 3 3 2 2 0 0 1 1 2 3	3 1 3 3 1 1 1 2 1 1 1 1 1 1 1 1 1 1 1 1	3 2 1 6 5 2 1 0	10 7 6 17 14 0 2 0 0	2 0 1 2 4 0 0 0 2	2 3 0 2 1 1 1 0 2 1	2 1 0 1 0 2 0 0 0	0 2 0 0 0 0 0 1	1 1 0 1 1 0 0 0 0	-6 2 -2 3 4 1 0 -2 10	Sh FG 3P FT 3rd FG 3P FT 4th FG 3P FT GM FG 3P FT FT GM FG FF FT	ootin % 1% % 1% % 1% 1% 1% 1% 1% 1%	9 By Pe 6-14 1-1 0-0 1-14 1-8 6-8 4-13 0-0 3-5 8-15 1-4 6-6 19-56 3-13 15-19	100.0% 0% 7.1% 12.5% 75% 30.8% 0.0% 60% 53.3% 25.0% 100% 33.9% 78.9%
3P FT M-A M-A 0-0 4-4 0-0 1-2 2-5 0-0 0-2 3-4 1-2 7-9 0-1 0-0 0-2 0-0 0-0 0-0 0-1 0-0	A OR 4 2 2 7 0 0 4 1 9 2 0 0 0 0 0 0 1	DR TO 11 13 1 8 0 0 4 5 3 5 3 3 2 2 0 0 1 1 2 3	3 1 3 3 1 1 1 2 1 1 1 1 1 1 1 1 1 1 1 1	3 2 1 6 5 2 1 0	10 7 6 17 14 0 2 0 0	2 0 1 2 4 0 0 0 2	2 3 0 2 1 1 1 0 2 1	2 1 0 1 0 2 0 0 0	0 2 0 0 0 0 0 1	1 1 0 1 1 0 0 0 0	-6 2 -2 3 4 1 0 -2 10	Sh FG 3P FT 3rd FG 3P FT 4th FG 3P FT GM FG 3P FT FT GM FG FF FT	ootin % 1% % 1% % 1% 1% 1% 1% 1% 1%	9 By Pe 6-14 1-1 0-0 1-14 1-8 6-8 4-13 0-0 3-5 8-15 1-4 6-6 19-56 3-13 15-19	9700 42.9% 100.0% 0% 7.1% 12.5% 75% 30.8% 0.0% 60% 53.3% 25.0% 100% 23.1%
3P FT MA MA 0-0 4-4 0-0 1-2 2-5 0-0 0-2 3-4 1-2 7-8 0-1 0-0 0-2 0-0 0-1 0-0 0-1 0-0 1-13 15-1	A OR 4 2 7 0 0 4 1 9 2 0 0 0 0 0 0 0 0 0 1 19 13	DR TO 11 13 1 8 0 0 0 4 5 3 5 3 3 2 2 0 0 0 1 1 2 3 27 40	33 1 1 3 3 1 1 1 2 2 1 1 1 1 1 1 1 1 1 1	3 2 1 6 5 2 1 0 0 20	10 7 6 17 14 0 2 0 0 0 56	2 0 1 2 4 0 0 0 2	2 3 0 2 1 1 1 0 2 1 1 13	2 1 0 1 0 2 0 0 0 0	88 0 2 0 0 0 0 0 0 1	BA 1 1 0 1 1 1 0 0 0 0 0 4	-6 2 -2 3 4 1 0 -2 10	Sh FG 3P FT 3rd FG 3P FT 4th FG 3P FT GM FG 3P FT FT GM FG FF FT	ootin % 1% % 1% % 1% 1% 1% 1% 1% 1%	9 By Pe 6-14 1-1 0-0 1-14 1-8 6-8 4-13 0-0 3-5 8-15 1-4 6-6 19-56 3-13 15-19	100.0% 0% 7.1% 12.5% 75% 30.8% 0.0% 60% 53.3% 25.0% 100% 33.9% 78.9%
3P FT M-A M-A 0-0 4-4 0-0 1-2 2-5 0-0 0-2 3-4 1-2 7-9 0-1 0-0 0-0 0-0 0-1 0-0 0-1 1-13 15-1	A OR 4 2 7 0 0 4 1 9 2 0 0 0 0 0 0 0 0 0 1 19 13	DR TO 11 13 1 8 0 0 4 5 3 5 3 3 2 2 0 0 1 1 2 3 27 40 VT 0 13 1	33 1 3 3 1 1 1 2 2 1 1 1 1 1 1 1 1 1 1 1	3 2 1 6 5 2 1 0 0 20	10 7 6 17 14 0 2 0 0 0 56	2 0 1 2 4 0 0 0 2	2 3 0 2 1 1 1 0 2 1 1 13	2 1 0 1 0 2 0 0 0 0	0 2 0 0 0 0 0 1 1 3	BA 1 1 0 1 1 1 0 0 0 0 0 4	-6 2 -2 3 4 1 0 -2 10	Sh FG 3P FT 3rd FG 3P FT 4th FG 3P FT GM FG 3P FT FT GM FG FF FT	ootin % 1% % 1% % 1% 1% 1% 1% 1% 1%	9 By Pe 6-14 1-1 0-0 1-14 1-8 6-8 4-13 0-0 3-5 8-15 1-4 6-6 19-56 3-13 15-19	100.0% 0% 7.1% 12.5% 75% 30.8% 0.0% 60% 53.3% 25.0% 100% 33.9% 78.9%
3P FT M-A M-A 0-0 4-4 0-0 1-2 2-5 0-0 0-2 3-4 1-2 7-9 0-0 0-1 0-0 0-0 0-0 0-1 0-0 1-13 15-1 ints from	A OR 4 2 2 7 0 0 4 4 1 9 2 0 0 0 0 0 0 0 0 1 19 13	DR TO 11 13 1 8 0 0 4 5 3 5 3 3 2 2 0 0 1 1 2 3 27 40 VT 0 13 1	37 PM	3 2 1 6 5 2 1 0 0 20	10 7 6 17 14 0 2 0 0 0 56	2 0 1 2 4 0 0 0 2	2 3 0 2 1 1 1 0 2 1 1 13	2 1 0 1 0 2 0 0 0 0	88 0 2 0 0 0 0 0 0 1	BA 1 1 0 1 1 1 0 0 0 0 0 4	-6 2 -2 3 4 1 0 -2 10	Sh FG 3P FT 3rd FG 3P FT 4th FG 3P FT GM FG 3P FT FT GM FG FF FT	ootin % 1% % 1% % 1% 1% 1% 1% 1% 1%	9 By Pe 6-14 1-1 0-0 1-14 1-8 6-8 4-13 0-0 3-5 8-15 1-4 6-6 19-56 3-13 15-19	100.0% 0% 7.1% 12.5% 75% 30.8% 0.0% 60% 53.3% 25.0% 100% 33.9% 78.9%
3P FT M-A M-A 0-0 4-4 0-0 1-2 2-5 0-0 0-2 3-4 1-2 7-9 0-1 0-0 0-0 0-0 0-1 0-0 0-1 1-13 15-1	A OR 4 2 2 7 0 0 0 4 1 9 2 0 0 0 0 0 0 0 1 1 19 13	DR TO 11 13 1 8 0 0 0 4 5 3 5 3 3 2 2 0 0 1 1 2 3 27 40 VT 0 13 1 18 2	33 1 3 3 1 1 1 2 2 1 1 1 1 1 1 1 1 1 1 1	3 2 1 6 6 5 2 1 0 0 0 20 Per	10 7 6 17 14 0 2 0 0 0 56	2 0 1 2 4 0 0 0 2 11 Te	2 3 0 2 1 1 1 0 2 1 13	2 1 0 1 0 2 0 0 0 0	0 2 0 0 0 0 0 0 1 1 3 Paul	BA 1 1 0 1 1 1 0 0 0 0 0 4	-6 2 -2 3 4 1 0 -2 10	Sh FG 3P FT 3rd FG 3P FT 4th FG 3P FT GM FG 3P FT FT GM FG FF FT	ootin % 1% % 1% % 1% 1% 1% 1% 1% 1%	9 By Pe 6-14 1-1 0-0 1-14 1-8 6-8 4-13 0-0 3-5 8-15 1-4 6-6 19-56 3-13 15-19	100.0% 0% 7.1% 12.5% 75% 30.8% 0.0% 60% 53.3% 25.0% 100% 33.9% 78.9%
0	-1 0- -1 0- -0 0-	1 0-0 0 1-1 0-0 0 1-0 0-0 0 3	1 0-0 0 0 0 0 1 0-0 0 0 0 0 0 0-0 0 6 6 3 2 5	10-0 0 0 0 2 1-1 0-0 0 0 0 2 1-0 0-0 0 6 6 1 3 2 5	-1 0-0 0 0 0 2 0 -1 0-0 0 0 0 2 0 -0 0-0 0 6 6 1 0	-1 0-0 0 0 0 2 0 0 -1 0-0 0 0 0 2 0 0 -0 0-0 0 6 6 1 0 2 3 2 5 0	-1 0-0 0 0 0 2 0 0 1 -1 0-0 0 0 0 2 0 0 1 -0 0-0 0 6 6 1 0 2 0 3 2 5 0 0 -17 8-10 12 22 34 20 10 54 9	-1 0.0 0 0 0 2 0 0 1 2 -1 0.0 0 0 0 2 0 0 1 0 -0 0.0 0 6 6 1 0 2 0 0 -3 2 5 0 2 2 34 20 10 54 9 12	1-1 0-0 0 0 0 0 2 0 0 1 2 0 0 1 1 2 0 1 1 0 0 0 0	-1 0-0 0 0 0 2 0 0 1 2 0 0 0 1 0 0 0 0 0 0 0	-1 0-0 0 0 0 0 2 0 0 1 2 0 0 0 0 0 0 0 0 0 0	-1 0-0 0 0 0 0 2 0 0 1 2 0 0 0 -14 -1 0-0 0 0 0 0 2 0 0 1 0 0 0 0 4 -0 0-0 0 6 6 1 0 2 0 0 0 2 0 1	1 0 0 0 0 0 2 0 0 1 2 0 0 1 2 0 0 0 1 4 9 FT 1 0 0 0 0 0 0 1 4 1 0 0 0 0 0 0 0 1 1 2 0 0 0 0 0 0 0 0 0	1 0 0 0 0 2 0 0 1 2 0 0 0 0 14	-1 0 0 0 0 0 2 0 0 1 2 0 0 0 0 0 0 0 0 0



VIRGINIA TECH NORTH CAROLINA

66 54

CARMICHAEL ARENA • CHAPEL HILL, NC • JAN. 14, 2021

CHAPEL HIL, NC – The Virginia Tech women's basketball team got back into the win column Thursday night with an emphatic 66-54 victory over North Carolina snapping a four-game skid in conference play. Tech got inspired performances from North Carolina natives, Elizabeth Kitley and Cayla King who combined for 33 points in the contest that included timely shots during a second half run where the Hokies took control of the game.

Virginia Tech improved to 7-4 (2-4) with the result, the program's third consecutive victory inside historic Carmichael Arena, extending a program record.

Tech utilized a 12-2 run to end the first half and erase Carolina's lead. With the clock counting down, Kitley made a shot at the buzzer to give the Hokies a 27-24 advantage.

Coming out of the locker room, Tech scored the first six points to extend the advantage, one they would not relinquish the rest of the way as the Hokies closed out the game with back-to-back 3's from King and two Georgia Amoore free throws.

North Carolina fell to 7-4 (2-4)

GAME NOTES

- •Virginia Tech is 9-19 against the Tar Heels. The Hokies have won three straight in Chapel Hill for the first time in program history.
- •Kenny Brooks' record moves to 93-53 at Virginia Tech and 430-175 in his career.
- *Tech is 5-3 all-time on January 14.
- •The game was the first time in 2020-21 that Coach Brooks utilized the lineup of Georgia Amoore, Aisha Sheppard, Azana Baines, Asiah Jones and Elizabeth Kitley from the opening tip. That starting five accounted for 50 points.
 - •Tech is 6-2 with Amoore, Sheppard, Cayla King, Jones and Kitley.
 - Tech is 0-1 with Green, Sheppard, Baines, Jones and Kitley.
 - •Tech is 0-1 with Sheppard, Cayla King, Baines, Jones and Kitley.
- •Kitley registered her seventh double-double of the season with 18 points and 14 rebounds. She leads the conference in that category.
- Amoore dished out seven assists a career-high.
- •The Hokies held a big advantage on the glass 50-35.

Virginia Tech - 88 • 7-4 (2-4)				NY421 Continue	Mortin Aven, C									
					Les									
## Plever		Total	3-Ptr	FT-FTA	Pte	boun	CIB Tel	PF	TP	Α	TO	Blk	58	Min
23 Asien Jones	F	1-5	0-0	00	2	3	5	4	2	Ô	1	1	0	16:27
33 Elizabeth Killey	Ċ	8-13	0-i	6-7	2	12	14	ز ا	18	1	1	ż	ŏ	35:54
2 Alshe Sheppard	Ğ	8-13	3-0	0-0	1	0	1	2	15	1	4	0	Ö	33:57
5 Georgia Amoore	Ğ	3-10	2-4	4-4	Ó	3	3	5	12	7	4	Ō	0	35:56
15 Azeria Barnes	G	1-9	14	0-0	2	5	7	2	.3	2	3	Õ	4	19:58
22. Cayla King		5-10	5-10	0-0	2	5	7	3	15	1	1	ō	Ö	32:38
10 Da Ja Green 40 Alex Obouh Fegue		0-1	路	1-2	2	3	1 5	2 2	1	1	0	0	0	10:04
40 Alex Obouri Fegue 0 Mekevia Ennis		10-2	1 22	0-0	6	1	1	lő	31	1	1	ò	äl	08:52
оменауюства Таат		0.0	, CC	~	2	4	ė	١ ٣	۰ı		å	u	٩l	UO.32
Totala		22-63	11-28	11-13	13	37		22	66	14	16	4	4	200:00
FG % 1st 820 30.0% 2nd	445					ĸ∵a			34.0%			_	~.	D=0
877% fet 341 27.3% End	36	60.0% 3kd	36 60	LON 48t 28	33.8	i G	erne:	11-28	33,3%					Reinaur
PT% 16t 00 00% 2nd	12	BLON 341	67 Œ.	L7% 48: 44	1001.0	% Q	arna:	11-15	Mex	2				4,0
North Carolina - 54 + 7-4 (2-4)														
		Total	I3-Ptr I	FT-FTA I	Ret	ound	ds i	PF	ΤP		то	DE.	اس	
## Plaver		RS-RSA	RGFCA	FITIA	8		Tat	FF	IF	^	IV	D#K	5u	Min
21 Melu Tahitanga	F	0-1	2	60	2	1	3	4	0	G	1	1	0	12:48
44 Janelle Balley	С	3-8	0-2	5-5	1	4	5	3	11	0	0	1	1	29:45
1 Alyesa Uelby	G	1-8	0-1	0-0	1	1	2	0	2	3	2	0	2	29:56
5 Stephenie Watte	G	1-8	0-2	0-0	1	2	3	2	.2	1	1	0	1	19:38
25 Deja Kelly 2 Petra Holeefrakt	G	4-13 3-9	3-7	7-8	2	2	4 2	2	15	3	2	0	3	29:08 23:40
2 Petra Holesinaka 31 Anwa Poole		1-7	124	1-2 0-0	1	9	10	1	10	Ö	1	2	심	20:48
3 Kennedy Todd-William	70	3-5	53	1.2	ď	3	'š	ż	á	ž	ò	í	ᅦ	19:20
11 Ariel Young	-	1-2	1-1	ادةةا	ŏ	ŏ	ŏl	ī	3	î	ž	- 1	٠il	12:48
0 Alexandra Zelaya		0-1	6-1	اقدةا	ŏ	ō	ōΙ	i	ō	ė	ō	ó	οl	02:08
Teem			لنتا		ž	<u>ī</u>	3			_	ō		Ŀ	
Totals		17-63	8-18	14-17	10	25	35	18	54		11	8	10	200:00
FG% 1st 6-17 29.4% 2nd				7% 4ft 4·17			emic:		27.0%					DeedB
FT% 1st: 25 40.0% 2nd:		20,0% Set		10% 48: 28 4% 48: 68				8-18 14-17	33.3% 19.4%					Reboun
Olicials: Klassa Pranto, Angolica Bullius				7A	-			~						2,1
Carriera Marier Wights, Texts - MCHE N Plantiness: 0	brik Care	dra-HCHE												
Score by periods 1st	2nd	3rd 4th	Total	1				_In	Off		2nd		est	
Virginia Tech 15	12	25 14	66	1			hb	Pain			hence	9 EH		Bench
North Carolina 15	8	14 16	54	1		VΤ		10	8		15		2	18
				•		UNK	3	18	12	2	12		4	24
Last PG-VT 49-1:58, UNC 49-1:46, Largesticad - VT by 18 3rd - 1:59, UNC VTIed for 28:58, UNC led for 11:38, Gar	by 7 2nd no uso S	-739 e419/0227												Zümes. jed-3 ümer



WAKE FOREST VIRGINIA TECH

CASSELL COLISEUM - BLACKSBURG, VA - JAN. 17, 2021 - ATTENDANCE: 250

67

BLACKSBURG -Elizabeth Kitley scored 18 points and tied a program record with 21 rebounds Sunday afternoon, but it was not enough for the Hokies to overcome the Wake Forest Demon Deacons, falling 67-64 at Cassell Coliseum. The Hokies are now 7-5 (2-5) ahead of Thursday night's matchup against Notre Dame, the second time those teams have clashes this season.

Kitley got the Hokies out to a good start, scoring eight of the team's first 10 points and after a Makayla Ennis 3-pointer Tech held a nine-point advantage in the opening frame. Behind great defense – nine blocks, and an advantage on the glass, Tech carried a 40-33 lead into the locker room. Kitley owned a double-double with 12 points and 10 boards to that point.

The Deacons utilized a 14-2 run in the third quarter to erase the Hokies' largest lead of the night (10 points) and from there the game was a back and forth affair, hinging on each possession.

Down the stretch, Wake (7-4, 4-3) made more plays and their effort was led by 17 points and 19 rebounds from forward Ivana Raca and an 18-point night from guard Gina Conti. Christina Morra added 17 points and the Deacons went 16-23 from the line over the course of the game.

Tech saw a career night off the bench from sophomore Makayla Ennis who scored 12 points in 29 minutes and pulled down three rebounds. Aisha Sheppard scored 14 points and added five assists in the game and Georgia Amoore accounted for six assists.

GAME NOTES

- •Virginia Tech is now 16-15 against the Demon Deacons.
- •Kenny Brooks' record moves to 93-54 at Virginia Tech and 430-176 in his career.
- Tech is 3-7 all-time on January 17.
- •The starting lineup of Georgia Amoore, Aisha Sheppard, Cayla King, Asiah Jones and Elizabeth Kitley accounted for 46 points.
- •Kitley registered her eighth double-double of the season with 18 points and 21 rebounds. She leads the conference in that category.

7	ACE					W	wike 1722	For	esta esta esta	ŧ٧	Ż	le T	ech			: ES#	ed#		Die Hulus (Quant At	Times 4:00 Durelions 1 Ierdaness Karla Spare
	Forest - 67			oord: 7	4148											_					
				FG	3P	FT		ebou			uls	ΤP	AS	то	ST		ocks	+/-		ng By P	
	Name		Min	M-A	M-A	M-A	-	DR			FD	:		?		BS	BA		1st FG% 3PT%	7-16 1-5	43.8%
11		F	37:20	6-18	1-4	4-4	4		19	0	7	17	2	2	2	1	3	5	3P1% FT%	3-3	100%
	Christina Morr		32:56	7-12	0-0	3-4	1	2	3	2	4	17	1	3	1	0	2	2	and EG%	6-17	35.3%
	Gina Conti	G	29:24	5-9	2-4	6-8	0		3	3	5	18	3	2	0	1	1	0	3PT%	1-3	33.3%
	Jewel Spear Alexandria Scr	nunna G	32:54	3-8	0-4	2-3	0		1	1	2	8	1	2	1	0	0	3	5P1%	2-3	66.7%
	Olivia Summie		07:01	1-3	0-2	0-0	2		5	4	1	2	0	1	0	0	0	1	ard EG%	5-11	45.5%
20	Kaia Harrison	4	21:44	0-3	0-0	1-2	0		1	3	1	1	0	1	0	0	1	1	3PT%	1-4	25.0%
1	Anaia Hoard		01:28	0-1	0-0	0-0	0		0	0	0	0	0	0	0	0	1	-2	FT%	9-14	64.3%
	Nevaeh Brown		00:17	0-0	0-0	0-0	10	0	0	0	0	0	0	0	0	0	0	1	4th FG%	6-15	40.0%
Tear			00.17	0-0	0-0	0-0	2	6	8	۰	-	0	١	0			-	٠.	3PT%	0-3	0.0%
Tota	**		_	24-59	2.45	40.00		_	42	47	20	67	7	11	5	2	9	3	FT%	2-3	66.7%
I OLE	115			24-39	3-13	10-23	9	33	42	17	20	0/			-	_	_	-	GM FG%	24-59	40.7%
													Į.	ec.	HOR	POL		ONE	3PT%	3-15	20.0%
																			FT%	16-23	69.6%
	nia Toch - 04		_	oord: 7															Dead		OTHER 4
	H 1997-47		_	FG	3P	FT	Re	bour	nds I	Fou	als	[Blo	cks		Shooti	ng By P	eriod
NO.	Name		Min	M-A	M-A	M-A	OR	DR	TOT	PF		TΡ	AS	то	ST	BS	BA	+/-	1st FG%	10-21	47.6%
23	Asiah Jones	F	11:41	3-7	0-0	0-0	3	3	6	4	0	6	2	2	1	4	0	1	3PT%	1-4	25.0%
	Elizabeth Kitte			9-18	0-0	0-2		15	21	3	7	18	3	3	0	3	1	-1	FT%	0.0	0%
2	Alsha Sheppa			5-15	2-10		0	0	0	2	3	14	5	0	0	0	0	-3	2nd FG%	6-15	40.0%
5	Georgia Amod		36:14	2-9	0-4	1-2	0	3	3	3	5	5	6	0	0	0	1	3	3PT%	2-6	33.3%
22	Cayla King	G	38:15	2-6	2-6	3-3	1	2	3	2	2	9	0	0	1	1	0	-3	FT%	5-5	100%
15	Azana Baines		01:29	0-2	0-0	0-0	0	0	0	0	0	0	0	0	0	0	0	-2	3rd FG%	4-15	26.7%
0	Makayla Ennis	ı	29:29	5-10	2-2	0-0	0	3	3	5	0	12	1	3	0	1	0	-1	3PT%	1-8	12.5%
10			03:47	0-1	0-1	0-0	0	0	0	1	0	0	1	0	1	0	0	-7	FT%	1-4	25%
40	Alex Obouh F	egue	02:06	0-0	0-0	0-0	1	0	1	1	0	0	0	1	0	0	0	-2	4th FG%	6-17	35.3%
Tear	n						0	3	3		П	0		1					3PT% FT%	2-5	40.0%
Tota	als			26-68	6-23	6-9	11	29	40	21	17	64	18	10	3	9	2	-3	GM FG%	26-68	38.2%
											_	leci	nie	160	-	.bma		7:01	3PT%	6-23	26.1%
																			FT%	6.9	66.7%
																			Deed	Ball Rab	ounds 1.4
		WF	Hoki	0 8	Poin	ts from	m	ΙV	VF I	loki	20	-	!	d b	Davi		cori				
Blog	poet load	5 (4 th 8:03)	10 (2 ^{md}	2:49)		Overe			5	13	Ŧ	<u> </u>	9110				4n				
-	t Scoring Nun				Pole		_		22	34	-	⊢	_	100	310	æ	•	101			
	Changes	10 (3 - 4707)	10-2	/		nd C			11	7	4	۱,		18	15	20	14	67			
=	n Tind	9		\rightarrow		Bred Bred			2	8	-1	Н	_	H	H	H	H	\dashv			
	with Load	06:27	25:1	•	Ben		-		9	12	-	Но	ė.	21	19	10	14	64			
		0021	2351	v	-		_			12	_	_	_	ш		ш					

@HokiesWBB

GAME 13

65



NOTRE DAME VIRGINIA TECH

9

VIRGINIA TECH #2 NC STATE 87

GAME 14

<u>on</u>

REYNOLDS COLISEUM • RALEIGH, NC • JAN. 24, 2021 • ATTENDANCE: 25

RALEIGH - Center Elizabeth Kitley scored 30 points for the second time this season, and Aisha Sheppard added 24 but the Hokies were unable to hang on to a fourth quarter lead Sunday afternoon, ultimately falling 89-87 to the second-ranked NC State Wolfpack.

The loss drops the Hokies to 7-7 (2-7) ahead of a second clash with the Wolfpack this Thursday at Cassell Coliseum.

In a game where the momentum seemed to shift after each quarter, the Hokies to the lead early through Cayla King who hit three triples in the first quarter and Sheppard, who's first three of the game gave her 270th, cementing her as the all-time leader in program history.

The Wolfpack fought back in the second quarter and went into the locker room holding a 47-41 advantage at the half thanks to a 10-3 run in the closing minutes.

It was the Hokies who took control in the third frame, building a 10-point lead by the end of it thanks to scoring runs led by Kitley who operated freely much of the afternoon and capitalized with 30 points.

NC State (11-0, 6-0) erased a 14-point deficit in the closing quarter utilizing a 16-0 run and key shots from Kai Crutchfield who finished with 20 points, Kayla Jones (22) and Jakia Brown-Turner (23).

King finished with 12 points, Georgia Amoore added eight points and seven assists and Azana Baines scored seven points and pulled down eight rebounds.

GAME NOTES

- •Virginia Tech is now 1-22 against the Wolfpack.
- *Kenny Brooks' record moves to 93-56 at Virginia Tech and 430-178 in his career.
- •Tech is 6-6 all-time on January 24.
- •The starting lineup of Georgia Amoore, Aisha Sheppard, Cayla King, Azana Baines and Elizabeth Kitley accounted for 81 points. It was the first game of the season that this combination had been utilized from the opening tip.
- •Kitley registered her 10th double-double of the season with 30 points and 13 rebounds. She leads the conference in that category after securing her fourth consecutive one.
- Aisha Sheppard scored four 3-pointers, taking her career total to 273, becoming the program's all-time leader in that category. She ranks 10th all-time in 3's in ACC history.

CASSELL COLISEUM - BLACKSBURG, VA - JAN. 21, 2021 - ATTENDANCE: 250

BLACKSBURG - Aisha Sheppard scored a season-best 29 points and the Hokies battled back from a 21-point second half deficit to cut the lead to two before the Notre Dame Fighting Irish closed the game at the free throw line. For the Hokies, it was the second consecutive loss and the result was the second loss to Notre Dame this season, dropping the squad to 7-6 (2-6).

Tech jumped out to a lead in the opening frame behind solid defense, holding a 16-9 advantage at the end of the opening 10 minutes. But it would be the Irish who would find their footing in the second quarter, outscoring the Hokies 27-9 and taking the lead for good.

Notre Dame scored the first 13 points of the second half before D'asia Gregg hit a field goal, the Hokies' first in seven minutes of game time, during which the Irish held their largest lead, 21 with 6:54 in the third quarter.

Down the stretch, Tech found its way back into the game behind Sheppard, who was just 5 for 20 from 3-point range but the Alexandria, Virginia native attacked the paint as well, getting to the free throw line 11 times. A Cayla King 3-pointer with 1:34 left in the fourth cut the Irish advantage to just two, and that would be the closest that the Hokies would come.

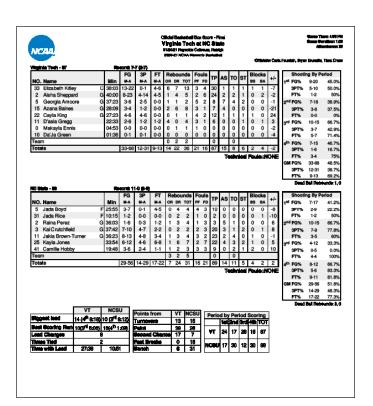
Maddy Westbeld (13 points, 12 rebounds) and Destinee Walker (16 points) paced the Irish on the night.

The only other Hokie in double figures was center Elizabeth Kitley who notched a third successive double-double with 15 points and 12 rebounds.

Tech shot just 30.3% from the field and was 9 for 39 from beyond the arc.

- •Virginia Tech is now 2-13 against the Fighting Irish.
- *Kenny Brooks' record moves to 93-55 at Virginia Tech and 430-177 in his career.
- •Tech is 5-10 all-time on January 21.
- •The starting lineup of Georgia Amoore, Aisha Sheppard, Cayla King, Azana Baines and Elizabeth Kitley accounted for 58 points. It was the first game of the season that this combination had been utilized from the opening tip.
- •Kitley registered her ninth double-double of the season with 15 points and 12 rebounds. She leads the conference in that category after securing her third consecutive one.
- Aisha Sheppard scored five 3-pointers, taking her career total to 269, matching the program record which has stood since 2017, set by Vanessa Panousis.

Notre Dame -			poord 6			_	_		_		_	_	_	_						
NO. Name		Min	FG M-A	3P M-A	FT M-A		bou	inds TOT	Fo	uls FD	TP	AS	то	ST	Bio	cks RA	+/-	Shootii	ng By Pi 4-19	eriod 21.1%
	Vestbeld	Min F 39:18	4-11	1-2	4-4	2	10	12	1	6	13	1	3	1	2	0	2	3PT%	0.3	0.0%
30 Mikayla		23:14	2-6	0-0	1-2	2	4	6	4	3	5	0	2	3	2	0	-10	FT%	1-1	100%
1 Dara M			4-11	1-3	5-5	î	3	4	1	3	14	4	1	2	0	1	8	2nd FG%	11-19	57.9%
12 Abby Pr		3 19:58	0-5	0-1	1-3	3	3	6	3	2	1	1	1	1	0	0	3	3PT%	4-7	57.1%
21 Anaya F		17:26	4-8	0-0	3-5	2	3	5	2	6	11	o	1	1	1	0	4	FT%	1-3	33.3%
	e Walker	32:12	6-18	4-9	0-0	0	0	0	3	0	16	1	0	2	0	2	-2	3rd FG%	4-13	30.8%
33 Sam Br	unelle	17:21	2-5	1-3	0-0	1	3	4	3	0	5	1	3	0	0	0	16	3PT%	3-5	60.0%
23 Alli Can		03:02	0-1	0-0	0-0	0	1	1	1	1	0	0	1	0	0	0	-4	FT% ⊿th FG%	6-8 3-14	75%
5 Alasia H	layes	09:32	0-0	0-0	0-0	0	4	4	2	0	0	1	3	0	0	0	8	4th FG%	3-14 0-3	21.4%
Team						1	1	2			0		2		_			5P1% FT%	6.7	85.7%
Totals			22-65	7-18	14-19	12	32	44	20	21	65	9	17	10	5	3	5	GM FG%	22-65	33.8%
												1	8	Ž	7	1	ØΈ	3PT%	7-18	38.9%
																		FT%	14-19	73.7%
		_	soord: 1															Dead		LUNCK 7, 4
Ominia Tech		_	FG	3P	FT	Da	har	ınds	Fo	ula					DI	ocks		Chaotle	na By Pi	ulad
NO. Name		Min	M-A	M-A	M-A		DR		PF	FD.	TP	AS	то	ST	BS	BA	+/-	1st FG%	6-18	33.3%
33 Elizabe	h Kitley (7-12	1-1	0-0	5	7	12	1	4	15	1	7	0	2	3	-3	3PT%	2-10	20.0%
2 Aisha S		3 36:16	8-26	5-20	8-11	2	4	6	2	7	29	6	1	1	0	0	9	FT%	24	50%
		3 26:24	1-10	1-6	0-0	0	2	2	1	2	3	3	5	0	0	1	-19	2 nd FG%	2-12	16.7%
15 Azana B	Baines (15:41	1-3	0-1	1-2	1	4	5	5	1	3	2	3	1	0	0	-13	3PT%	2-9	22.2%
22 Cayla K	ing (37:05	2-10	2-9	2-4	2	3	5	4	4	8	0	0	0	1	0	-10	FT%	34	75%
0 Makayla		23:11	0-2	0-1	0-0	3	5	-8	5	0	0	1	0	0	0	0	15	3rd FG%	5-18 2-10	27.8%
	ouh Fegue	01:44	0-0	0-0	0-0	1	1	2	1	0	0	0	1	0	0	0	-2	3PT%	2-10 4-6	20.0%
10 Da'Ja G		07:04	0-0	0-0	0-0	1	0	1	0	1	0	0	1	0	0	0	-11	4th FG%	7-18	38.9%
11 D'asia (iregg	14:19	1-3	0-1	0-0	0	0	0	2	1	2	2	0	0	0	1	9	3PT%	3-10	30.0%
						2	1	3	Ļ		0	L.	0	Ļ		_		FT%	2-3	66.7%
Team			20-66	9-39	11-17	17	27	44	21	20	60	15		2	3	5	-5	GM FG%	20-66	30.3%
Totals												1	001	ne.	Por	40;	OVE	3PT%	9-39	23.1%
																		FT%	11-17	64.7%
	lefab	Maki																	Hell Plabo	unds 4,2
Totals	Irish	Hoki			s from	1		sh H		s	Pe	erio	d by	Peri	od S	cori	ng		Sell Flabs	unds 3,2
Totals Biggest less	21 (3 ⁶⁵ 8:54)	7 (10)	H077)	Ę	OV-10		2	0	10	S	Pe	erio				cori			Sall Plats	unds 3, 2
Totals Biggest less Best Scorin	21 (9 ⁶⁵ 8:54) Pinn 13 (9 ⁶⁵ 8:54)	7 (1 ^{et} 0 10 (4 ^{fh} :	H077)	5	OV-04-0		2	0	10 16	S			tet	24	510	4	ΙŬΤ		Sell Flatx	unde 3, 2
Totals Biggest less Best Scorin	21 (3 ⁵² 8:54) 9 Norn 13 (3 ⁵² 8:54)	7 (1 st 0 10 (4 th 1	H077)	Turn Faire Bess	ed Ch	MOI	2	0 8 2	18 15	S	Pe								Sell Petx	unds & 2
Totals Biggest less Best Scorin	21 (3 rd 8:54) 3 Rwn 13 (3 rd 8:54) 18	7 (1 ^{et} 0 10 (4 ^{fh} :	1:39	Turn Faire Bess	ad Che	MOI	2	0 8 2	10 16	S	H		1et 9	24	510	4	ΙŬΤ		Sall Platx	unds & 2





#2 NC STATE VIRGINIA TECH

71

CASSELL COLISEUM • BLACKSBURG, VA • JAN. 28, 2021 • ATTENDANCE: 250

BLACKSBURG - Aisha Sheppard scored 28 points after halftime and the Virginia Tech women's basketball team earned the program's first win over a team ranked inside the top four of the AP Poll with an 83-71 overtime victory on Carilion Clinic Court Thursday night. For the Hokies with the win, Tech's first over a ranked program since 2019, their record moves to 8-7 (3-7) and the Wolfpack falter for the first time this season and stand at 11-1 (6-1).

A tightly contested first half ended with the Pack leading by four points, 30-26, despite the Hokies' top scorers, the most dynamic tandem in the conference, Sheppard and center Elizabeth Kitley being held to just two points combined on 1 for 12 shooting.

But the second half was a different affair as Sheppard saw shots fall and her aggressive play led to a career-high 14 free throw attempts, of which the senior made 12. Sheppard, the program's leader in 3's was honored pregame with a commemorative basketball, added four more to her tally, including the dagger in overtime.

After a 7-0 spurt late in the game, Tech led by three points and NC State forward Camille Hobby was forced to shoot a deep 3-point basket, which went in just as time expired. The Hokies didn't blink, with Sheppard scoring the first basket of the extra session and the Hokies would go on to score 26 points in the frame to pull away for the historic win.

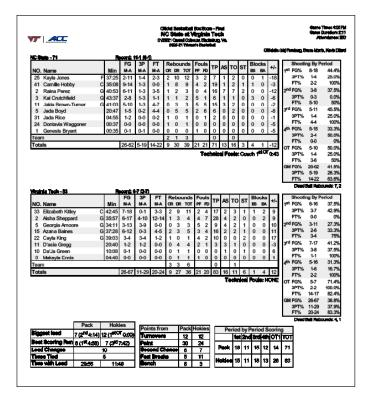
"First and foremost, we needed that," Head Coach Kenny Brooks stated with a smile. "Very happy for the kids, very proud of their performance and very proud of them period. The way that they've handled everything that's been happening and just very proud. To finally be able to get over the hump and get one of this magnitude feels really good."

Kitley once again collected a double-double in the game and Azana Baines. Scored a career-high 16 points and pulled down five rebounds in the effort.

The Hokies made 11 3's, while holding the Wolfpack to just five. Hobby led the Wolfpack with 19 points.

GAME NOTES

- •Virginia Tech is now 2-22 against the Wolfpack.
- •Kenny Brooks' record moves to 94-56 at Virginia Tech and 431-178 in his career.
- *Tech is 8-8 all-time on January 28 and 6-8 in conference games played on that date.
- •The starting lineup of Georgia Amoore, Aisha Sheppard, Cayla King, Azana Baines and Elizabeth Kitley accounted for 80 points. It was the second game of the season that this combination had been utilized from the opening tip, with the first being the first matchup against the Wolfpack when the Hokies scored 87.
- •Kitley registered her 11th double-double of the season with 17 points and 11 rebounds. She leads the conference in that category after securing her fifth consecutive one.





NORTH CAROLINA VIRGINIA TECH

CASSELL COLISEUM • BLACKSBURG, VA • JAN. 31, 2021 • ATTENDANCE: 250

BLACKSBURG - The Virginia Tech women's basketball team utilized an 11-2 spurt to open the fourth quarter to seize control and wouldn't relent, closing out the game from the free throw line, en route to a second consecutive victory, 73-69 over the North Carolina Tar Heels.

The Hokies (9-7, 4-7), who now own back-to-back ACC wins for the first time this season, scored 12 3-point baskets in the contest but did their damage down the stretch at the foul line where they were 14 of 16 in the final 10 minutes.

"Really good win," head coach Kenny Brooks said. "At times in the game we looked exceptionally well. Executed, good energy, we played well during stretches and we've got to continue to build."

North Carolina falls to 8-7 (3-7) with the result.

The game started promisingly for Tech, who scored the first nine points of the game with buckets from Azana Baines, Elizabeth Kitley and Aisha Sheppard before Carolina got their bearings in the game. A back and forth second frame led to the Heels owning a two-point advantage at half.

In the third, the Hokies struggled shooting starting 1-11 as Carolina built its largest advantage at 45-37. But 3-pointers from Sheppard, D'asia Gregg and Cayla King closed the gap to just three.

Tech scored the first eight points of the fourth quarter to take the lead on a Sheppard 3-pointer, her fifth of the afternoon and the Hokies would never relinquish the edge.

Kitley lead all scorers with 27 points and grabbed eight rebounds and was complimented by Sheppard's 16 points and nine each from Baines and King.

Guard Petra Holesinska scored 21 for the Tar Heels.

GAME NOTES

- •Virginia Tech is now 10-19 against the Tar Heels and have won four in a row in the series.
 •Kenny Brooks' record moves to 95-56 at Virginia Tech and 432-178 in his career.
- •Tech is 7-5 all-time on January 31 with all of those contests being conference games.
- •The starting lineup of Georgia Amoore, Aisha Sheppard, Cayla King, Azana Baines and Elizabeth Kitley accounted for 68 points.
- •The win gives the Hokies two regular season victories over the Tar Heels for the second season in a row

T ACC					Nor	n C	200	intel ina i Ca	t v	20	nie '	eol	h						Game I	Times 4:00 PM Lundons 1:81 Indanes: 350
loth Carolina - 40			eerd (_					CIM.	ide:	THE PART OF	Outer,	أفاستها فالتا
- WILLIAM - W			FG	3P	FT	Re	bou	ınds	Fo	uls		AS	то	ST	Blo	cks	.,	Shootin	ng By Po	riod
NO. Name		Min	M-A	M-A	M-A	OR	DR	TOT	PF	FD	IP	AS	0	51	BS	BA	+/-	1st FG%	7-16	43.8%
21 Malu Tshitenge	F		3-5	0-0	0-0	4	4	8	1	0	6	0	0	0	0	1	ş	3PT%	1-4	25.0%
44 Janelle Bailey	С		5-12	1-3	3-4	4	5	9	5	3	14	0	3	1	0	3	-5	FT%	0-0	0%
1 Alyssa Ustby	G	34:27	1-6	0-0	1-2	0	2	2	3	4	3	2	3	2	0	0	-8	2nd FG%	7-14	50.0%
5 Stephanie Watts	G		2-6	2-4	5-6	0	4	4	1	5	11	3	3	2	3	0	0	3PT% FT%	2-4 1-2	50.0% 50%
25 Deja Kelly	G	30:44	4-10	0-2	2-2	0	3	3	2	3	10	3	2	0	0	0	-3	3rd EG%	6-15	40.0%
2 Petra Holesinská		33:39	8-18	3-7	2-2	2	2	4	5	1	21	3	2	0	0	1	5	3PT%	2-6	33.3%
3 Kennedy Todd-W	illiams	17:13	2-5	0-2	0-0	0	6	6	2	1	4	1	1	0	0	0	-5	FT%	66	100%
31 Anya Poole		02:28	0-0	0-0	0-0	0	1	1	1	0	0	0	0	0	0	0	1	⊿th FG%	5-17	29.4%
11 Ariel Young		00:03	0-0	0-0	0-0	0	0	0	0	0	0	0	0	0	0	0	-2	3PT%	1-4	25.0%
Team						2	3	5			0		0	_	_	_		FT%	6-8	75%
Totals			25-62	6-18	13-16	12	30	42	20	17	69	12	14	5	3	5	-4	GM FG%	25-62	40.3%
												Ŧ	echn	œ	Poul	k:N	ONE	3PT%	6-18	33.3%
																		FT%	13-16	81.3%
		_																Dead	Heli Plato	unds 2, 1
Analmia Tuch - 73			FG	3P	FT	I R	۵ho	unds	ΙF	ouls					Blo	rke		Shootie	ng By Pe	rlod
NO. Name		Min	M-A	M-A	M-A			TOT		FD	TP	AS	то	ST	BS	BA	+/-	1st FG%	7-17	41.2%
33 Elizabeth Kitley	С	37:28	9-19	1-1	8-10	2		8	1	9	27	2	4	0	2	0	9	3PT%	3-11	27.3%
2 Aisha Sheppard	G		5-15	5-13	1-2	1		3	5		16	4	0	1	0	2	9	FT%	0-0	0%
5 Georgia Amoore	G		1-10	1-6	4-4	0		2	1	4	7	6	3	1	2	1	3	2 nd FG%	7-14	50.0%
15 Azana Baines	G		4-6	1-1	0-0	1		8	1	1	9	2	1	0	1	0	4	3PT%	3-7	42.9%
22 Cayla King	G		3-7	3-7	0-0	1		2	3	0	9	1	1	0	0	0	6	FT%	0-0	0%
11 D'asia Grego		19:37	1-2	1-2	2-2	0	1	1	4	2	5	3	0	0	0	0	-6	3rd FG%	5-19	26.3%
Makayla Ennis		07:30	0-0	0-0	0-0	0	1	1	1	0	0	0	0	1	0	0	-3	3PT%	4-8	50.0%
10 Da'Ja Green		04:32	0-0	0-0	0-0	0	1	1	1	0	0	0	0	0	0	0	-2	FT%	1-2	50%
Team						0	4	4	Т		0		0					4th FG%	4-9	44.4%
Totals			23-59	12-30	15-18	5	25	30	17	20	73	18	9	3	5	3	4	3PT% FT%	2-4 14-16	50.0% 87.5%
						•						Ti	e chr		Poul	le: N	ONE	GM FG%	23-59	39.0%
																		3PT%	12-30	40.0%
																		FT%	15-18	83.3%
																		Deed	lell Rebo	unds à 1
	icels	Hokies	- I	oints f	rom	Н	leels	Hole	ies		Dori	ad l	w Do	rior	15~	rino				
Biggeet lead e (PI 4.43) 9	(1 ^{et} 7:0	ᇑ뚥				leels		cies	F	Peri		by Pe							
Biggeet lead e (PI 4.43) 9	(1 ^{et} 7:0	ᇑ뚥	umor		Ť	10	1	2	ļ		1	M 2n	ď۳	44	ŊΤŪ	4			
Elggest lead e (P ¹ 4:43) 9 P ¹ 4:43) 9	(1 ^{et} 7:0	90 TO 80 FA	umon Mat	178	Ï	10 25	1	2	ļ	Peri	*	M 2n	ď۳	44	ŊΤŪ	4			
Figgest lead 8 () Best Scoring Run 8 () Lead Changes	9 ¹⁰ 4:43) 9 9 ¹⁰ 4:43) 9 0	(1 ^{et} 7:0	90 Fi	umov sist scond	chanc	Ï	10 28 12	1	2		Hool	1	s t 2 n 5 1	2	d 46	N TO	•			
Biggest lead 8 () Best Scoring Run 8 () Lead Changes Times Tied) rd 4:43) 3) rd 4:43) 3 0	(1 ^{et} 7:0 (1 ^{et} 7:0		umovi sist scond	chanc		10 28 12 12	1	2			1	s t 2 n 5 1	2	d 46	N TO	•			
Riggest lead 8 () Seet Scoring Run 8 () Lead Changes Three Tied	9 ¹⁰ 4:43) 9 9 ¹⁰ 4:43) 9 0	(1 ^{et} 7:0		umov sist scond	chanc		10 28 12	1	2		Hool	1	s t 2 n 5 1	2	d 46	N TO	•			
Biggest lead 8 () Best Scoring Run 8 () Lead Changes Times Tied) rd 4:43) 3) rd 4:43) 3 0	(1 ^{et} 7:0 (1 ^{et} 7:0		umovi sist scond	chanc		10 28 12 12	1	2		Hool	1	s t 2 n 5 1	2	d 46	N TO	•			
Biggest lead 8 () Best Scoring Run 8 () Lead Changes Times Tied) rd 4:43) 3) rd 4:43) 3 0	(1 ^{et} 7:0 (1 ^{et} 7:0		umovi sist scond	chanc		10 28 12 12	1	2		Hool	1	s t 2 n 5 1	2	d 46	N TO	•			
Biggest lead 8 () Best Scoring Run 8 () Lead Changes Times Tied) rd 4:43) 3) rd 4:43) 3 0	(1 ^{et} 7:0 (1 ^{et} 7:0		umovi sist scond	chanc		10 28 12 12	1	2		Hool	1	s t 2 n 5 1	2	d 46	N TO	•			
Biggest lead 8 () Best Scoring Run 8 () Lead Changes Times Tied) rd 4:43) 3) rd 4:43) 3 0	(1 ^{et} 7:0 (1 ^{et} 7:0		umovi sist scond	chanc		10 28 12 12	1	2		Hool	1	s t 2 n 5 1	2	d 46	N TO	•			

29



PETERSEN EVENTS CENTER • PITTSBURGH, PA • FEB. 4, 2021 • ATTENDANCE: 500

PITTSBURGH - The Virginia Tech women's basketball team earned its third successive victory Thursday night with a 74-55 win at Pitt. The Hokies, one of two league teams who have won three or more in a row move to 10-7 (5-7) on the season ahead of an open date this weekend.

It was the fifth straight win over the Panthers for Kenny Brooks' club.

Leading start to finish, the Hokies jumped out to a lead early through Aisha Sheppard and Cayla King connecting on jump shots, and the team played a quality opening 10 minutes, leading 28-10. In the second quarter the offense stalled with Sheppard and Azana Baines on the bench for long stretches, and the Panthers put together a 10-0 run to close the gap to 11 at halftime

After the break it was once again Sheppard who scored the first basket as she hit one of her patented 3-pointers, one of her three in the contest, to get the Hokies going. Pitt would cut the lead to eight midway through the third, but would get no closer as Elizabeth Kitley found her scoring touch and did some damage at the free throw line.

Kitley would finish with 20 points and eight boards on the night and Tech got 13 points and six assists from Georgia Amoore and Baines corralled a career-best nine rebounds.

Pitt, who fell to 4-6 (2-5) was led by 18 points from Dayshanette Harris.

GAME NOTES

- •Virginia Tech is now 12-5 against the Panthers and have won five in a row in the series.
- •Kenny Brooks' record moves to 96-56 at Virginia Tech and 433-178 in his career.
- •Tech is 6-3 all-time on February 4 and 4-2 in conference games.
- •The starting lineup of Georgia Amoore, Aisha Sheppard, Cayla King, Azana Baines and Elizabeth Kitley accounted for 65 points.

NC	AA.					9204	121 P	irgi i	Bree	e Co	dα,	720	ugt,	PL.						AR	
_	in Toen - 74		_	eordi 1					-		_	_					On	-	Argelton Gallen,	City Swa	k, Oubly R
				FG	3P	FT		ebou			uls	TP	AS	то	ST		ocks	+/-		ng By P	erlod
	Name		Min	M-A	M-A	M-A	•	DR			FD					BS	BA		1 st FG%	10-18	55.6%
	Elizabeth Kitle		39:22	7-15	0-0	6-8	2		8	0	5	20	4	2	2	1	- 1	17	3PT%	2-4	50.0%
	Aisha Sheppa		16:05	6-9	3-5	1-2	0	2	2	3	3	16	2	2	1	0	0	13	FT%	6-7	85.7%
	Georgia Amor		33:00	5-11	3-6	0-0	0	0	0	3	0	13	6	1	1	0	0	6	2 nd FG%	3-13	23.1%
	Azana Baines		24:56	3-8	0-0	1-2	5	4	9	5	3	7	2	1	1	0	1	16	3PT%	2-8	25.0%
	Cayla King	G	39:22	2-10	0-0	3-3 0-0	1	1	0	0	0	9	2	1	1	1	0	19	FT%	0-0	0%
	Makayla Enni D'asia Grego	8	26:20	3-5	1-2	2-2	1	6	7	0	4	9	1	0	0	0	0	9	3rd FG%	9-18	50.0%
	Dasia Gregg Da'Ja Green		11:58	0-1	0-1	0-0	0	1	1	0	1	0	2	1	0	0	0	4	3PT%	3-6	50.0%
Tean			11:08	Ų-1	U-1	0-0	3	4	1 7	U	1	0	2	1	U	U	U	4	FT%	0-0	0%
Total				20 50	9-23	19 17		24	36	10	17	74	21		6	2	2	19	4th FG%	4-10	40.0%
Iota	115			20-08	9.20	13.17	12	24	30	10	17	/4				_	_		3PT%	2-5	40.0%
													Т	***	100	Fou	10.2	ONE		7-10	70%
																			GM FG% 3PT%	26-59 9-23	44.1%
																				9-23	39.1% 76.6%
																					76.09
																			FT%	Bull Flat	
- I				eomi 4	400															Dall Fleb	ounder 2,
78 - I			-	FG	3 P	FT	Rei	bour	nds	Fou	ıls	_				Blo	cks		Dead	Bell Red	eriod
	Name		Min			FT M-A	Rei		nds TOT		JİŞ FD	ΤP	AS	то	ST	Blo	cks BA	+/-	Dead		
NO.		F	Min 20:22	FG M-A	3P							2	AS	TO	ST 2			-5	Dead	ng By P	erlod
NO. 23	Name	Harris G	Min 20:22	FG M-A	3P M-A	M-A	OR	DR 4 5	тот	PF 4 1	FD	2		1 7	-		BA		Shooti 1st FG% 3PT% FT%	ng By P 4-14	eriod 28.6%
NO. 23 1 5	Name Rita igbokwe Dayshanette i Amber Brown	Harris G	Min 20:22 26:05 23:41	FG M-A 1-2 5-15 5-8	3P M-A 0-0 0-1 0-0	0-0 8-10 0-1	OR 2 1 4	DR 4 5 3	6 6 7	PF 4 1 5	0 8 1	2 18 10	0 3	1 7 2	2 0 0	88 1 0 1	0 1 0	-5 -7 -14	Shooti 1st FG% 3PT%	ng By P 4-14 0-6	eriod 28.6% 0.0%
NO. 23 1 5 12	Name Rita Igbokwe Dayshanette I Amber Brown Gabble Green	Harris G	Min 20:22 26:05 23:41 19:54	FG M-A 1-2 5-15 5-8 0-6	3P M-A 0-0 0-1 0-0 0-3	M-A 0-0 8-10 0-1 0-0	OR 2 1 4	DR 4 5 3 2	6 6 7 3	PF 4 1 5	0 8 1 0	2 18 10 0	0 3 1 0	1 7 2	2 0 0	1 0 1 0	0 1 0 0	-5 -7 -14 -8	Shooti 1st FG% 3PT% FT%	ng By P 4-14 0-6 2-2	28.6% 0.0% 100%
NO. 23 1 5 12 20	Name Rita Igbokwe Dayshanette I Amber Brown Gabbie Greer Jayla Everett	Harris G	Min 20:22 26:05 23:41 19:54 32:26	FG M-A 1-2 5-15 5-8 0-6 3-14	3P M-A 0-0 0-1 0-0 0-3 1-5	0-0 8-10 0-1 0-0 0-0	OR 2 1 4 1 0	DR 4 5 3 2 0	6 6 7 3	PF 4 1 5 1 0	0 8 1 0	2 18 10 0 7	0 3 1 0 3	1 7 2 1	2 0 0 1	0 1 0 1 0	0 1 0 0 1	-5 -7 -14 -8 -18	Shooti 1st FG% 3PT% FT% 2nd FG% 3PT% FT%	ng By P 4-14 0-6 2-2 6-17 2-3 1-3	28.6% 0.0% 100% 35.3% 66.7% 33.3%
NO. 23 1 5 12 20 2	Name Rita Igbokwe Dayshanette I Amber Brown Gabble Greer Jayla Everett Liatu King	Harris G G G G	Min 20:22 26:05 23:41 19:54 32:26 12:55	FG M-A 1-2 5-15 5-8 0-6 3-14 1-1	3P M-A 0-0 0-1 0-0 0-3 1-5 0-0	M-A 0-0 8-10 0-1 0-0 0-0 0-0	OR 2 1 4 1 0 2	DR 5 3 2 0 2	10T 6 6 7 3 0 4	PF 4 1 5 1 0 0	0 8 1 0 1	2 18 10 0 7 2	0 3 1 0 3 0	1 7 2 1 2 0	2 0 0 1 0 0	88 1 0 1 0 0 0	BA 0 1 0 0 1 0 0 1 0	5 7 14 8 18 3	Shooti 1st FG% 3PT% FT% 2nd FG% 3PT%	ng By P 4-14 0-6 2-2 6-17 2-3	28.6% 0.0% 100% 35.3% 66.7%
NO. 23 1 5 12 20 2	Name Rita Igbokwe Dayshanette I Amber Brown Gabble Greer Jayla Everett Liatu King Emy Hayford	Harris G G G G	Min 20:22 26:05 23:41 19:54 32:26 12:55 18:43	FG M-A 1-2 5-15 5-8 0-6 3-14 1-1 1-5	3P M-A 0-0 0-1 0-0 0-3 1-5 0-0 0-1	8-10 0-1 0-1 0-0 0-0 0-0	OR 2 1 4 1 0 2 0	DR 4 5 3 2 0 2 1	10T 6 6 7 3 0 4	PF 4 1 5 1 0 0 0	0 8 1 0 1 1 2	2 18 10 0 7 2	0 3 1 0 3 0 3	1 7 2 1 2 0	2 0 0 1 0 0 1	88 1 0 1 0 0 0 0	BA 0 1 0 0 1 0 0 0 0 0	5 7 -14 8 -18 -3 -11	Shooti 1st FG% 3P1% FT% 2nd FG% 3PT% FT% 3rd FG% 3PT%	ng By P 4-14 0-6 2-2 6-17 2-3 1-3 6-14 3-4	98.6% 0.0% 100% 35.3% 66.7% 33.3% 42.9% 75.0%
NO. 23 1 5 12 20 2 4 14	Name Rita Igbokwe Dayshanette I Amber Brown Gabble Greer Jayla Everett Llatu King Emy Hayford Cynthia Ezeja	Harris G	Min 20:22 26:05 23:41 19:54 32:26 12:55 18:43 19:00	FG M-A 1-2 5-15 5-8 0-6 3-14 1-1 1-5 1-1	3P M-A 0-0 0-1 0-0 0-3 1-5 0-0 0-1 0-0	M-A 0-0 8-10 0-1 0-0 0-0 0-0 0-0 0-0	OR 2 1 4 1 0 2 0 3	DR 4 5 3 2 0 2 1 3	6 6 7 3 0 4 1 6	PF 4 1 5 1 0 0 4	0 8 1 0 1 1 2 0	2 18 10 0 7 2 2	0 3 1 0 3 0 3 0	1 7 2 1 2 0 1 2	2 0 0 1 0 0 1 1	1 0 1 0 0 0 0	BA 0 1 0 0 1 0 0 0 0 0 0	5 7 14 8 18 3 11 -12	Shooti 1st FG% 3P1% FT% 2nd FG% 3PT% FT% 3rd FG%	ng By P 4-14 0-6 2-2 6-17 2-3 1-3 6-14	28.6% 0.0% 100% 35.3% 66.7% 33.3% 42.9%
NO. 23 1 5 12 20 2 4 14 31	Name Fita Igbokwe Dayshanette I Amber Brown Gabbie Greer Jayla Everett Liatu King Emy Haylord Cynthia Ezeja Destiny Stroth	Harris G G G G G	Min 20:22 26:05 23:41 19:54 32:26 12:55 18:43 19:00 22:57	FG M-A 1-2 5-15 5-8 0-6 3-14 1-1 1-5 1-1 4-5	3P M-A 0-0 0-1 0-0 0-3 1-5 0-0 0-1 0-0 4-5	M-A 0-0 8-10 0-1 0-0 0-0 0-0 0-0 0-0	OR 2 1 4 1 0 2 0 3 0	DR 4 5 3 2 0 2 1 3 2	6 6 7 3 0 4 1 6	PF 4 1 5 1 0 0 4 2	0 8 1 0 1 1 2 0	2 18 10 0 7 2 2 2	0 3 1 0 3 0 3 0	1 7 2 1 2 0 1 2	2 0 0 1 0 0 1 1 0	1 0 1 0 0 0 0 0	BA 0 1 0 0 1 0 0 0 0 0 0	-5 -7 -14 -8 -18 -3 -11 -12 -2	Shooti 1st FG% 3FT% FT% 2nd FG% 3PT% FT% 3rd FG% 3PT% FT% 4th FG%	ng By P 4-14 0-6 2-2 6-17 2-3 1-3 6-14 3-4 2-2 5-13	28.6% 0.0% 100% 35.3% 66.7% 33.3% 42.9% 75.0% 100%
NO. 23 1 5 12 20 2 4 14 31 3	Name Rita Igbokwe Dayshanette i Dayshanette i Amber Brown Gabble Greer Jayla Everett Liatu King Emy Haylord Cynthia Ezeja Destiny Strott Taisha Exano	Harris G G D G G	Min 20:22 26:05 23:41 19:54 32:26 12:55 18:43 19:00 22:57 02:41	FG M-A 1-2 5-15 5-8 0-6 3-14 1-1 1-5 1-1 4-5 0-1	3P M-A 0-0 0-1 0-0 0-3 1-5 0-0 0-1 0-0 4-5 0-1	M-A 0-0 8-10 0-1 0-0 0-0 0-0 0-0 0-0 0-0	OR 2 1 4 1 0 2 0 3 0 0	DR 4 5 3 2 0 2 1 3 2 0	6 6 7 3 0 4 1 6 2	PF 4 1 5 1 0 0 4 2 0	0 8 1 0 1 1 2 0 0	2 18 10 0 7 2 2 2 12 0	0 3 1 0 3 0 1 0	1 7 2 1 2 0 1 2 1 2	2 0 0 1 0 0 1 1 0 0	1 0 1 0 0 0 0 0 0	BA 0 1 0 0 1 0 0 0 0 0 0 0	5 -7 -14 -8 -18 -3 -11 -12 -2 -11	Dead Shooti 1st FG% 3PT% FT% 2nd FG% 3PT% FT% 3rd FG% 3PT% FT% 4th FG% 3PT%	ng By P 4-14 0-6 2-2 6-17 2-3 1-3 6-14 3-4 2-2 5-13 0-3	28.6% 0.0% 100% 35.3% 66.7% 33.3% 42.9% 75.0% 100% 38.5% 0.0%
NO. 23 1 5 12 20 2 4 14 31 3 0	Name Rita Igbokwe Dayshanette I Amber Brown Gabble Greer Jayla Everett Liatu King Emy Haylord Cynthia Ezeja Destiny Strott Talsha Exano Sandrine Cles	Harris G G G G G G	Min 20:22 26:05 23:41 19:54 32:26 12:55 18:43 19:00 22:57 02:41 00:38	FG M-A 1-2 5-15 5-8 0-6 3-14 1-1 1-5 1-1 4-5 0-1 0-0	3P M-A 0-0 0-1 0-0 0-3 1-5 0-0 0-1 0-0 4-5 0-1 0-0	M-A 0-0 8-10 0-1 0-0 0-0 0-0 0-0 0-0 0-0	OR 2 1 4 1 0 2 0 3 0 0	DR 5 3 2 0 2 1 3 2 0 0	6 6 7 3 0 4 1 6 2 0	PF 4 1 5 1 0 0 4 2 0 0	0 8 1 0 1 1 2 0 0 0	2 18 10 0 7 2 2 12 0	0 3 1 0 3 0 1 0 0	1 7 2 1 2 0 1 2 1 0 0	2 0 0 1 0 0 1 1 0 0 0	0 1 0 0 0 0 0 0 0 0 0 0 0 0 0 0 0 0 0 0	BA 0 1 0 0 1 0 0 0 0 0 0	5 7 14 8 18 3 11 12 2 11 2	Dead Shootil 1st FG% 3F176 FT% 2nd FG% 3PT% FT% 3rd FG% 3PT% FT% 4th FG% 3PT% FT%	ng By P 4-14 0-6 2-2 6-17 2-3 1-3 6-14 3-4 2-2 5-13 0-3 3-4	28.6% 0.0% 100% 35.3% 66.7% 33.3% 42.9% 75.0% 100% 38.5% 0.0%
NO. 23 1 5 12 20 2 4 14 31 3 0 13	Name Rita Igbokwe Dayshanette I Amber Brown Gabbie Greer Jayla Everett Liatu King Emy Hayford Cynthia Ezeja Destiny Strott Talsha Exano Sandrine Cles Tracey Huest	Harris G G G G G G	Min 20:22 26:05 23:41 19:54 32:26 12:55 18:43 19:00 22:57 02:41	FG M-A 1-2 5-15 5-8 0-6 3-14 1-1 1-5 1-1 4-5 0-1	3P M-A 0-0 0-1 0-0 0-3 1-5 0-0 0-1 0-0 4-5 0-1	M-A 0-0 8-10 0-1 0-0 0-0 0-0 0-0 0-0 0-0	OR 2 1 4 1 0 2 0 3 0 0 0 0	DR 5 3 2 0 2 1 3 2 0 0 0 0	6 6 7 3 0 4 1 6 2 0 0	PF 4 1 5 1 0 0 4 2 0	0 8 1 0 1 1 2 0 0	2 18 10 0 7 2 2 12 0 0	0 3 1 0 3 0 1 0	1 7 2 1 2 0 1 2 1 0 0 0	2 0 0 1 0 0 1 1 0 0	1 0 1 0 0 0 0 0 0	BA 0 1 0 0 1 0 0 0 0 0 0 0	5 -7 -14 -8 -18 -3 -11 -12 -2 -11	Dead Shooting 14 FG% 391% FT% 2nd FG% 397% FT% 3nd FG% 397% FT% 4th FG% 397% FT% GM FG%	ng By P 4-14 0-6 2-2 6-17 2-3 1-3 6-14 3-4 2-2 5-13 0-3 3-4 21-58	28.6% 0.0% 100% 35.3% 66.7% 33.3% 42.9% 75.0% 100% 38.5% 0.0% 75%
NO. 23 1 5 12 20 2 4 14 31 3 0 13 Tean	Name Fitta Igbokwe Dayshanette I Amber Brown Gabbie Greer Jayla Everett Liatu King Emy Hayford Oynthia Ezeja Destiny Strott Talsha Exano Sandrine Cless Tracey Huest	Harris G G G G G G	Min 20:22 26:05 23:41 19:54 32:26 12:55 18:43 19:00 22:57 02:41 00:38	FG M-A 1-2 5-15 5-8 0-6 3-14 1-1 1-5 1-1 4-5 0-1 0-0	3P M-A 0-0 0-1 0-0 0-3 1-5 0-0 0-1 0-0 4-5 0-1 0-0	M-A 0-0 8-10 0-1 0-0 0-0 0-0 0-0 0-0 0-0 0-0	OR 2 1 4 1 0 2 0 3 0 0 0 0 0 3	DR 4 5 3 2 0 2 1 3 2 0 0 0 0 0	6 6 7 3 0 4 1 6 2 0 0 0 3	PF 4 1 5 1 0 0 0 4 2 0 0 0	0 8 1 0 1 1 2 0 0 0 0 0 0	2 18 10 0 7 2 2 2 12 0 0	0 3 1 0 3 0 3 0 1 0 0	1 7 2 1 2 0 1 2 1 0 0 0 0 0	2 0 0 1 0 0 0 0 0 0	88 1 0 1 0 0 0 0 0 0 0 0	BA 0 1 0 0 0 0 0 0 0 0 0 0 0 0	5 7 14 8 18 3 11 12 2 11 2	Dead Shooti 14 FG% 3P1% FT% 2nd FG% 3PT% FT% 3'7 FG% 3PT% 4th FG% 3PT% FT% GM FG% 3PT%	ng By P 4-14 0-6 2-2 6-17 2-3 1-3 6-14 3-4 2-2 5-13 0-3 3-4 21-58 5-16	28.6% 0.0% 100% 35.3% 66.7% 33.3% 42.9% 75.0% 100% 38.5% 0.0% 75% 36.2% 31.3%
NO. 23 1 5 12 20 2 4 14 31 3 0 13	Name Fitta Igbokwe Dayshanette I Amber Brown Gabbie Greer Jayla Everett Liatu King Emy Hayford Oynthia Ezeja Destiny Strott Talsha Exano Sandrine Cless Tracey Huest	Harris G G G G G G	Min 20:22 26:05 23:41 19:54 32:26 12:55 18:43 19:00 22:57 02:41 00:38	FG M-A 1-2 5-15 5-8 0-6 3-14 1-1 1-5 1-1 4-5 0-1 0-0	3P M-A 0-0 0-1 0-0 0-3 1-5 0-0 0-1 0-0 4-5 0-1 0-0	M-A 0-0 8-10 0-1 0-0 0-0 0-0 0-0 0-0 0-0 0-0	OR 2 1 4 1 0 2 0 3 0 0 0 0 0 3	DR 4 5 3 2 0 2 1 3 2 0 0 0 0 0	6 6 7 3 0 4 1 6 2 0 0	PF 4 1 5 1 0 0 4 2 0 0	0 8 1 0 1 1 2 0 0 0 0 0 0	2 18 10 0 7 2 2 12 0 0	0 3 1 0 3 0 3 0 1 0 0 0	1 7 2 1 2 0 1 2 1 0 0 0 0 0 17	2 0 0 1 0 0 0 0 0 0	88 1 0 1 0 0 0 0 0 0 0 0 0	BA 0 1 0 0 0 0 0 0 0 0 0 0 0 0 0 0 0 0 0	5 7 -14 8 -18 -3 -11 -12 -2 -11 -2 -2	Dead Shooti 1st FG% 3P1% FF% 2nd FG% 3PT% FF% 3PT% FF% 4th FG% 3PT% FF% GM FG% 3PT% FF%	ng By P 4-14 0-6 2-2 6-17 2-3 1-3 6-14 3-4 2-2 5-13 0-3 3-4 21-58 5-16 8-11	28.6% 0.0% 100% 35.3% 66.7% 33.3% 42.9% 75.0% 100% 38.5% 0.0% 0.5% 36.2% 31.3% 72.7%
NO. 23 1 5 12 20 2 4 14 31 3 0 13 Tean	Name Fitta Igbokwe Dayshanette I Amber Brown Gabbie Greer Jayla Everett Liatu King Emy Hayford Oynthia Ezeja Destiny Strott Talsha Exano Sandrine Cless Tracey Huest	Harris G G G G G Harris	Min 20:22 26:05 23:41 19:54 32:26 12:55 18:43 19:00 22:57 02:41 00:38	FG M-A 1-2 5-15 5-8 0-6 3-14 1-1 1-5 1-1 4-5 0-1 0-0	3P M-A 0-0 0-1 0-0 0-3 1-5 0-0 0-1 0-0 4-5 0-1 0-0	M-A 0-0 8-10 0-1 0-0 0-0 0-0 0-0 0-0 0-0 0-0	OR 2 1 4 1 0 2 0 3 0 0 0 0 0 3	DR 4 5 3 2 0 2 1 3 2 0 0 0 0 0	6 6 7 3 0 4 1 6 2 0 0 0 3	PF 4 1 5 1 0 0 0 4 2 0 0 0	0 8 1 0 1 1 2 0 0 0 0 0 0	2 18 10 0 7 2 2 2 12 0 0	0 3 1 0 3 0 3 0 1 0 0 0	1 7 2 1 2 0 1 2 1 0 0 0 0 0 17	2 0 0 1 0 0 0 0 0 0	88 1 0 1 0 0 0 0 0 0 0 0 0	BA 0 1 0 0 0 0 0 0 0 0 0 0 0 0 0 0 0 0 0	5 7 14 8 18 3 11 12 2 11 2	Dead Shooti 1st FG% 3P1% FF% 2nd FG% 3PT% FF% 3PT% FF% 4th FG% 3PT% FF% GM FG% 3PT% FF%	ng By P 4-14 0-6 2-2 6-17 2-3 1-3 6-14 3-4 2-2 5-13 0-3 3-4 21-58 5-16 8-11	28.6% 0.0% 100% 35.3% 66.7% 33.3% 42.9% 75.0% 100% 38.5% 0.0% 75% 36.2% 31.3%
NO. 23 1 5 12 20 2 4 14 31 3 0 13 Tean	Name Fitta igbokwe Dayshanette i Amber Brown Gabble Greer Jayla Evenett Liatu King Emy Hayford Cynthia Ezej Destiny Strott Talsha Exano Sandrine Clee Tracey Huest II	Harris G G G G G G	Min 20:22 26:05 23:41 19:54 32:26 12:55 18:43 19:00 22:57 02:41 00:38	FG M-A 1-2 5-15 5-8 0-6 3-14 1-1 1-5 1-1 4-5 0-1 0-0 0-0	3P M-A 0-0 0-1 0-0 0-3 1-5 0-0 0-1 0-0 4-5 0-1 0-0 0-0	M-A 0-0 8-10 0-1 0-0 0-0 0-0 0-0 0-0 0-0 0-0 8-11	OR 2 1 4 1 0 2 0 3 0 0 0 0 3 16	DR 4 5 3 2 0 2 1 3 2 0 0 0 0 0 22	6 6 7 3 0 4 1 6 2 0 0 0 3 38	PF 4 1 5 1 0 0 0 4 2 0 0 0 17	FD 0 8 1 0 1 1 2 0 0 0 0 0 0 13	2 18 10 0 7 2 2 2 12 0 0 0 0 555	0 3 1 0 3 0 3 0 1 0 0 0	1 7 2 1 2 0 1 2 1 0 0 0 0 17	2 0 0 1 0 0 1 1 0 0 0 0	88 1 0 1 0 0 0 0 0 0 0 0 0 0 0 0 0 0 0 0 0	BA 0 1 0 0 0 0 0 0 0 0 0 0 0 0 0 0 0 0 0	5 7 -14 8 -18 -3 -11 -12 -2 -11 -2 -2	Dead Shooti 1st FG% 3P1% FF% 2nd FG% 3PT% FF% 3PT% FF% 4th FG% 3PT% FF% GM FG% 3PT% FF%	ng By P 4-14 0-6 2-2 6-17 2-3 1-3 6-14 3-4 2-2 5-13 0-3 3-4 21-58 5-16 8-11	28.6% 0.0% 100% 35.3% 66.7% 33.3% 42.9% 75.0% 100% 38.5% 0.0% 0.5% 36.2% 31.3% 72.7%
NO. 23 1 5 12 20 2 4 14 31 3 0 13 Tean	Name Fitta igbokwe Dayshanette i Amber Brown Gabbie Greer Jayla Everett Liatu King Emy Hayford Cynthia Ezeja Destiny Strott Talsha Exano Sandrine Clee Tracey Huest n	Harris G G G G G Harris	Min 20:22 26:05 23:41 19:54 32:26 12:55 18:43 19:00 22:57 02:41 00:38 00:38	FG M-A 1-2 5-15 5-8 0-6 3-14 1-1 1-5 1-1 4-5 0-0 0-0 21-58	3P M-A 0-0 0-1 0-0 0-3 1-5 0-0 0-1 0-0 4-5 0-1 0-0 0-0	8-10 0-0 8-10 0-1 0-0 0-0 0-0 0-0 0-0 0-0 0-0 0-0	OR 2 1 4 1 0 2 0 3 0 0 0 0 3 16	DR 4 5 3 2 0 2 1 3 2 0 0 0 0 22	101 6 6 6 7 3 0 4 1 6 2 0 0 0 3 3 8	PF 4 1 5 1 0 0 0 4 2 0 0 0 17	FD 0 8 1 0 1 1 2 0 0 0 0 0 0 13	2 18 10 0 7 2 2 2 2 12 0 0 0 0 55	0 3 1 0 3 0 3 0 1 0 0 0	1 7 2 1 2 0 1 2 1 0 0 0 0 17 COM	2 0 0 1 0 0 1 1 0 0 0 0 0	1 0 1 0 0 0 0 0 0 0 0 0 0 0 0 0 0 0 0 0	BA 0 1 0 0 0 0 0 0 0 0 0 0 0 0 0 0 0 0 0	5 7 -14 8 -18 -3 -11 -12 -2 -11 -2 -2	Dead Shooti 1st FG% 3P1% FF% 2nd FG% 3PT% FF% 3PT% FF% 4th FG% 3PT% FF% GM FG% 3PT% FF%	ng By P 4-14 0-6 2-2 6-17 2-3 1-3 6-14 3-4 2-2 5-13 0-3 3-4 21-58 5-16 8-11	28.6% 0.0% 100% 35.3% 66.7% 33.3% 42.9% 75.0% 100% 38.5% 0.0% 0.5% 36.2% 31.3% 72.7%
NO. 23 1 5 12 20 2 4 14 31 3 0 13 Tean	Name Rita Igbokwe Dayshanette I Amber Brown Gabbie Gree Jayla Everett Liatu King Emy Hayford Cynthia Ezeja Destiny Stroit Taleha Exano Sandrine Cies Tracey Huest n Iss	Harris G G G G G VT 21 (2 rd 627)	Min 20:22 26:05 23:41 19:54 32:26 12:55 18:43 19:00 22:57 02:41 00:38 00:38	FG MAA 1-2 5-15 5-8 0-6 3-14 1-1 1-5 1-1 4-5 0-1 0-0 0-0 21-58	3P MA 0-0 0-1 0-0 0-3 1-5 0-0 0-1 0-0 4-5 0-1 0-0 0-0 0-1	8-10 0-0 8-10 0-1 0-0 0-0 0-0 0-0 0-0 0-0 0-0 0-0	OR 2 1 4 1 0 2 0 3 0 0 0 0 3 16	DR 4 5 3 2 0 2 1 3 2 0 0 0 0 0 22 VT 24	10T 6 6 7 3 0 4 1 6 2 0 0 0 3 38	PF 4 1 5 1 0 0 0 4 2 0 0 0 17	PE PE	2 18 10 0 7 2 2 2 12 0 0 0 0 55	0 3 1 0 3 0 3 0 1 0 0 0 0	1 7 2 1 2 0 1 2 1 0 0 0 0 17 COM	2 0 0 1 1 0 0 0 1 1 0 0 0 0 0	0 1 0 0 0 0 0 0 0 0 0 0 0 0 0 0 0 0 0 0	BA 0 1 0 0 0 0 0 0 0 0 0 0 0 0 0 0 0 0 0	5 7 -14 8 -18 -3 -11 -12 -2 -11 -2 -2	Dead Shooti 1st FG% 3P1% FF% 2nd FG% 3PT% FF% 3PT% FF% 4th FG% 3PT% FF% GM FG% 3PT% FF%	ng By P 4-14 0-6 2-2 6-17 2-3 1-3 6-14 3-4 2-2 5-13 0-3 3-4 21-58 5-16 8-11	28.6% 0.0% 100% 35.3% 66.7% 33.3% 42.9% 75.0% 100% 38.5% 0.0% 0.5% 36.2% 31.3% 72.7%
NO. 23 1 5 12 20 2 4 14 31 3 0 13 Team	Name Rita Igbokwe Dayshanetle Industria Dayshanetle Carper Gabbie Greer Jayla Everett Listu King Emy Haylord Cynthia Ezeja Destiny Strott Talsha Exano Sandrine Clee Tracey Huest Industria Industria Industria Industria	Harris G G G G G G VT Z1 (2 ^{xd} 6×27)	Min 20:22 26:05 23:41 19:54 32:26 12:55 18:43 19:00 22:57 02:41 00:38 00:38	FG MAA 1-2 5-15 5-8 0-6 3-14 1-1 1-5 1-1 4-5 0-1 0-0 0-0 21-58	3P M-A 0-0 0-1 0-0 0-3 1-5 0-0 0-1 0-0 4-5 0-1 0-0 0-0 1 5-16	8-10 0-0 8-10 0-1 0-0 0-0 0-0 0-0 0-0 0-0 0-0 0-0	OR 2 1 4 1 0 2 0 3 0 0 0 0 3 16	DR 4 5 3 2 0 2 1 3 2 0 0 0 0 22 VT 24 24	10T 6 6 7 3 0 4 1 6 2 0 0 0 3 3 8	PF 4 1 5 1 0 0 0 4 2 0 0 0 0 17	FD 0 8 1 0 1 1 2 0 0 0 0 0 0 13	2 18 10 0 7 2 2 2 12 0 0 0 0 55	0 3 1 0 3 0 3 0 1 0 0 0 0	1 7 2 1 2 0 1 2 1 0 0 0 0 17 Period 3	2 0 0 1 1 0 0 0 1 1 0 0 0 0 0	0 1 0 0 0 0 0 0 0 0 0 0 0 0 0 0 0 0 0 0	BA 0 1 0 0 0 0 0 0 0 0 0 0 0 0 0 0 0 0 0	5 7 -14 8 -18 -3 -11 -12 -2 -11 -2 -2	Dead Shooti 1st FG% 3P1% FF% 2nd FG% 3PT% FF% 3PT% FF% 4th FG% 3PT% FF% GM FG% 3PT% FF%	ng By P 4-14 0-6 2-2 6-17 2-3 1-3 6-14 3-4 2-2 5-13 0-3 3-4 21-58 5-16 8-11	28.6% 0.0% 100% 35.3% 66.7% 33.3% 42.9% 75.0% 100% 38.5% 0.0% 0.5% 36.2% 31.3% 72.7%
NO. 23 1 5 12 20 2 4 14 31 3 0 13 Team Total	Name Filta Igbolowe Dayshanette I Dayshanette I Dayshanette I Dayshanette I Dayshanette I Dayshanette I Jayfa Everett Lista King Emy Hayford Cynthia Exeja Destiny Strott Talsha Exano Sandrine Clear I Taccy Huest I Sandrine Clear I Sandrine Clea	Harris G G G G G VT 21 (22 rd 6:27) 11(2 rd 6:30)	Min 20:22 26:05 23:41 19:54 32:26 12:55 18:43 19:00 22:57 02:41 00:38 00:38	FG MAA 1-2 5-15 5-8 0-6 3-14 1-1 1-5 1-1 4-5 0-1 0-0 0-0 21-58	3P M-A 0-0 0-1 0-0 0-3 1-5 0-0 0-1 0-0 4-5 0-1 0-0 0-0 1 5-16	0-0 8-10 0-1 0-0 0-0 0-0 0-0 0-0 0-0 0-0 0-0	OR 2 1 4 1 0 2 0 3 0 0 0 0 3 16	DR 4 5 3 2 0 2 1 3 2 0 0 0 0 22 VT 24 24 10	7 3 0 4 1 6 2 0 0 3 38	PF 4 1 5 1 0 0 0 4 2 0 0 0 0 17 17 188 17	PE PE	2 18 10 0 7 2 2 2 12 0 0 0 0 55	0 3 1 0 3 0 3 0 1 0 0 0 0	1 7 2 1 2 0 1 2 1 0 0 0 0 17 COM	2 0 0 1 0 0 1 1 0 0 0 0 0 0 0 0 0 0 0 0	88 1 0 1 0 0 0 0 0 0 0 0 0 0 0 0 0 0 0 0	BA 0 1 0 0 1 0 0 0 0 0 0 0 0 0 0 0 0 0 0 0	5 7 -14 8 -18 -3 -11 -12 -2 -11 -2 -2	Dead Shooti 1st FG% 3P1% FF% 2nd FG% 3PT% FF% 3PT% FF% 4th FG% 3PT% FF% GM FG% 3PT% FF%	ng By P 4-14 0-6 2-2 6-17 2-3 1-3 6-14 3-4 2-2 5-13 0-3 3-4 21-58 5-16 8-11	28.6% 0.0% 100% 35.3% 66.7% 33.3% 42.9% 75.0% 100% 38.5% 0.0% 0.5% 36.2% 31.3% 72.7%
23 1 5 12 20 2 4 14 31 3 0 13 Team Total	Name Rita Igbokwe Dayshanetle Industria Dayshanetle Carper Gabbie Greer Jayla Everett Listu King Emy Haylord Cynthia Ezeja Destiny Strott Talsha Exano Sandrine Clee Tracey Huest Industria Industria Industria Industria	Harris G G G G G G VT Z1 (2 ^{xd} 6×27)	Min 20:22 26:05 23:41 19:54 32:26 12:55 18:43 19:00 22:57 02:41 00:38 00:38	FG M-A 1-2 5-15 5-8 0-6 0-6 1-1 1-5 1-1 4-5 0-1 0-0 0-0 21-58	3P M-A 0-0 0-1 0-0 0-3 1-5 0-0 0-1 0-0 4-5 0-1 0-0 0-0 1 5-16	8-10 0-0 8-10 0-1 0-0 0-0 0-0 0-0 0-0 0-0 0-0 0-0	OR 2 1 4 1 0 2 0 3 0 0 0 0 3 16	DR 4 5 3 2 0 2 1 3 2 0 0 0 0 22 VT 24 24	7 3 0 4 1 6 2 0 0 3 38	PF 4 1 5 1 0 0 0 4 2 0 0 0 0 17	PE PE	2 18 10 0 7 2 2 2 12 0 0 0 0 555	0 3 1 0 3 0 3 0 1 0 0 0 0	1 7 2 1 2 0 1 2 1 0 0 0 0 17 CCM	2 0 0 1 0 0 1 1 0 0 0 0 0 0 0 0 0 0 0 0	88 1 0 1 0 0 0 0 0 0 0 0 0 0 0 0 0 0 0 0	BA 0 1 0 0 1 0 0 0 0 0 0 0 0 0 0 0 0 0 0 0	5 7 -14 8 -18 -3 -11 -12 -2 -11 -2 -2	Dead Shooti 1st FG% 3P1% FF% 2nd FG% 3PT% FF% 3PT% FF% 4th FG% 3PT% FF% GM FG% 3PT% FF%	ng By P 4-14 0-6 2-2 6-17 2-3 1-3 6-14 3-4 2-2 5-13 0-3 3-4 21-58 5-16 8-11	28.6% 0.0% 100% 35.3% 66.7% 33.3% 42.9% 75.0% 100% 38.5% 0.0% 0.5% 36.2% 31.3% 72.7%



WATSCO CENTER • CORAL GABLES, FLA. • FEB. 11, 2021 • ATTENDANCE: 0

PITTSBURGH - The Virginia Tech women's basketball team tied a program record with its fourth consecutive ACC win Thursday night, defeating Miami 75-55. Tech moves to 11-7 (6-7) on the season ahead of an extended time off due to a recent postponement.

"Extremely proud of the kids, it's my first time ever winning here, it's an extremely tough place to play," Head Coach Kenny Brooks said postgame. "I thought they listened to the scout, came together, executed the scout and were really locked in. I think things are coming together for us. We got great performances, obviously from Liz with a double-double. I thought Georgia Amoore was fantastic."

Amoore tied a career-high with five made 3-pointers in the game and ran the offense efficiently, with five assists to just one turnover. She also came up with four steals in the contest.

Miami, (8-8, 5-8) was led by a 20-point double-double from Destiny Harden and Kelsey Marshall scored 15 points in the effort. The Canes closed the gap to nine towards the end of the third quarter but would get no closer as the Hokies scored the first 10 in the fourth and would go on to win by 20.

Center Elizabeth Kitley scored 19 points on 15 field goal attempts and secured her leagueleading 2th double-double of the season. Also in the frontcourt, Tech got 14 points and 10 rebounds combined from Azana Baines and D'asia Gregg.

Aisha Sheppard scored 19 in the game.

The Hokies held the Hurricanes to 38% shooting and just five free throw attempts.

- •Virginia Tech is now 9-21 against the Hurricanes and have won three in a row in the series.
- •Kenny Brooks' record moves to 97-56 at Virginia Tech and 434-178 in his career.
- •Tech is 7-5 all-time on February 11 and 5-5 in conference games.
- •The starting lineup of Georgia Amoore, Aisha Sheppard, Cayla King, Azana Baines and Elizabeth Kitley accounted for 70 points.
- •Kitley registered her 12th double-double of the season with 19 points and 11 rebounds. She leads the conference in that category.

VCAA.								ech	et k		(1				•		الثار	-	ásc. Rosá	-	الا الدون ا
Tech - 76	_	-	orth 11						-		_	_	_		_		_	_			
NO. Name		Min	FG M-A	3P M-A	FT M-4		ebou		For		TP /	48	то	ST	BB	ocks BA	+/-	- 25	FG%	Ing By P 8-17	47.1%
33 Elizabeth Kitley	С	37:03	8-15	0-0	3-4	_		11	1		19	1	4	0	3	2	20	,-	3PT%	4-10	40.0%
2 Aisha Sheppard		39:15	6-16	4-13	3-3			3	3			4	1	1	0	0	20		FT%	0-0	0%
5 Georgia Amoore		35:49	5-8	5-6	2-2			1	0			5	1	4	0	0	18	ene	FG%	8-18	44.4%
15 Azana Baines		28:38	4-7	1-2	0-1			3	2			3	3	0	0	0	6	-	3PT%	3-9	33.3%
22 Cayla King	G	31:58	2-7	2-7	0-0	1	3	4	4	1		2	1	2	0	0	18		FT%	2-2	100%
10 Da'Ja Green		09:34	0-2	0-1	0-0	0	1	1	0			1	0	0	0	0	7	erd	FG%	5-13	38.5%
11 D'asia Gregg		17:43	1-3	1-3	2-2	2	5	7	2	3	5	0	3	0	0	0	11	,	3PT%	3-7	42.9%
Team						2	4	6	Ė	\neg	0		1					П	FT%	4-4	100%
Fotals			26-58	13-32	10-1	2 8	28	36	12	17	75	16	14	7	3	2	20	ath	FG%	5-10	50.0%
								-	_			T/			Po		ONE	1	3PT%	3-6	50.0%
												-		_	_				FT%	4-6	66.7%
																		GN	FG%	26-58	44.8%
																			3PT%	13-32	40.6%
																		1	FT%	10-12	83.3%
Renal (PL) - Ut		_	iorali 64	-														Ξ	Dead	Dall Flot	eundix 1,0
			FG	3P	FT	Reb	ounc	is I	ouls	тр	AS	J,	го в	_	Blo	cks			Shoot	ing By P	eriod
		Min	M-A	M-A	M-A	OR E		~- -	F FC			יוכ	10 3	,,	BS		+/-	- 10	FG%	5-15	33.3%
NO. Name		MILLI	M-74				JR 10	91 10	T FL	"			- 1	- 1	85	BA				0-10	33.370
NO. Name 3 Destiny Harden	F	28:32	9-14	2-4	0-3		8 1	2	5	20		t	4 :	3	1	1	0	,	3PT%	2-6	33.3%
	F					4	8 1	2						3			0 -16	1			
3 Destiny Harden		28:32	9-14	2-4	0-3	4	8 1	3 :	5	20 6 11	3	١	1 1		1	1		Ľ	3PT%	2-6	33.3%
3 Destiny Harden 35 Naomi Mbandu	F	28:32 28:25	9-14 2-6	2-4 0-3	0-3 2-2	1	8 1 2 3	3 :	1 3	20 6 11	3 2		1 1	1	1	1	-16	Ľ	3PT% FT%	2-6 2-4	33.3% 50%
3 Destiny Harden 35 Naomi Mbandu 4 Endia Banks 20 Kelsey Marshall 54 Karla Erjavec	F	28:32 28:25 31:49 33:04 34:44	9-14 2-6 5-11 6-16 0-6	2-4 0-3 1-2 3-13 0-3	0-3 2-2 0-0 0-0 0-0	4 1 1 0 0	8 1 2 ; 2 ; 3 ;	3 :	1 3	6 11 15 0	3 2 5		1 2 2	1 1 1 0	1 0 0 0	1 1 0 0	-16 -4 -24 -18	2 ⁿ	3PT% FT% FG% 3PT% FT%	2-6 2-4 6-15	33.3% 50% 40.0%
3 Destiny Harden 35 Naomi Mbandu 4 Endia Banks 20 Kelsey Marshall 54 Karla Erjiavec 13 Taylor Mason	F G	28:32 28:25 31:49 33:04 34:44 15:27	9-14 2-6 5-11 6-16 0-6 0-2	2-4 0-3 1-2 3-13 0-3 0-1	0-3 2-2 0-0 0-0 0-0 0-0	4 1 1 0 0 0	8 1 2 : 2 : 3 : 0 (3 3 3 3 3 3 3 3 3 3 3 3 3 3 3 3 3 3 3 3	0 5 2 1 1 3 4 2 2 0	20 6 11 15 0	0 3 2 5 2		1 2 1 1 1 2 1	1 1 0 0 0	1 0 0 0 0	1 1 0 0 0	-16 -4 -24 -18 -21	2 ⁿ	3PT% FT% FG% 3PT%	2-6 2-4 6-15 1-6	33.3% 50% 40.0% 16.7%
3 Destiny Harden 35 Naomi Mbandu 4 Endia Banks 20 Kelsey Marshall 54 Kaifa Erjavec 13 Taylor Mason 44 Sydnee Roby	F G	28:32 28:25 31:49 33:04 34:44 15:27 06:35	9-14 2-6 5-11 6-16 0-6 0-2 0-1	2-4 0-3 1-2 3-13 0-3 0-1 0-0	0-3 2-2 0-0 0-0 0-0 0-0 0-0	4 1 1 0 0 0	8 1 2 3 2 3 3 3 3 3 0 0	2 3 3 3 3 3 0 0	0 5 2 1 1 3 4 2 2 0 1 0	20 6 11 15 0 0	0 3 2 5 2		1 2 1 2 1 0 0	1 1 0 0 0 0	1 0 0 0 0 0	1 1 0 0 0 1	-16 -4 -24 -18 -21 2	2 ⁿ	3PT% FT% FG% 3PT% FT%	2-6 2-4 6-15 1-6 0-1	33.3% 50% 40.0% 16.7% 0%
3 Destiny Harden 35 Naomi Mbandu 4 Endia Banks 20 Kelsey Marshall 54 Karla Erjavec 13 Taylor Mason 44 Sydnee Roby 15 Jamir Huston	F G	28:32 28:25 31:49 33:04 34:44 15:27 06:35 09:40	9-14 2-6 5-11 6-16 0-6 0-2 0-1 0-2	2-4 0-3 1-2 3-13 0-3 0-1 0-0	0-3 2-2 0-0 0-0 0-0 0-0 0-0	4 1 1 0 0 0 0	8 1 2 3 3 3 3 3 0 0	2 1 3 3 3 3 3 3 0 0	0 5 2 1 1 3 4 2 2 0 1 0 4 0	20 6 11 15 0 0 0	0 3 2 5 2 0 0		1 2 1 2 1 0 0 0 0	1 1 1 0 0 0 0 0 0	1 0 0 0 0 0 0	1 1 0 0 0 1 0	-16 -4 -24 -18 -21 2 -16	2 ⁿ	3PT% FT% FG% 3PT% FT%	2-6 2-4 6-15 1-6 0-1 8-17	33.3% 50% 40.0% 16.7% 0% 47.1%
3 Destiny Harden 35 Naomi Mbandu 4 Endia Banks 20 Kelsey Marshall 54 Karla Erjavec 13 Taylor Mason 44 Sydnee Roby 15 Jamir Huston 14 Nyayongah Gony	F G	28:32 28:25 31:49 33:04 34:44 15:27 06:35	9-14 2-6 5-11 6-16 0-6 0-2 0-1	2-4 0-3 1-2 3-13 0-3 0-1 0-0	0-3 2-2 0-0 0-0 0-0 0-0 0-0	4 1 1 0 0 0 0 0	8 1 2 3 3 3 3 3 0 0 1	2 1 3 3 3 3 3 3 0 0 1 1 1 1	0 5 2 1 1 3 4 2 2 0 1 0	20 6 11 15 0 0 0 0 3	0 3 2 5 2 0 0		1 2 1 2 1 0 0 0 1 1	1 1 0 0 0 0	1 0 0 0 0 0	1 1 0 0 0 1	-16 -4 -24 -18 -21 2	2 nd	3PT% FT% SPT% SPT% FT% FG% 3PT%	2-6 2-4 6-15 1-6 0-1 8-17 3-8	33.3% 50% 40.0% 16.7% 0% 47.1% 37.5%
3 Destiny Harden 35 Naomi Mbandu 4 Endia Banks 20 Kelsey Marshall 54 Karla Erjavec 13 Taylor Mason 44 Sydnes Roby 15 Jamir Huston 14 Nyayongah Gony	F G	28:32 28:25 31:49 33:04 34:44 15:27 06:35 09:40	9-14 2-6 5-11 6-16 0-6 0-2 0-1 0-2 1-2	2-4 0-3 1-2 3-13 0-3 0-1 0-0 0-0 1-2	0-3 2-2 0-0 0-0 0-0 0-0 0-0 0-0	4 1 1 0 0 0 0 0 0 0	8 1 2 3 3 3 3 3 0 1 0 1 1 1	2 1 3 3 3 3 3 3 0 0 1 1 1 1 3	0 5 2 1 1 3 4 2 2 0 1 0 4 0 1 1	20 6 11 15 0 0 0 0 3	0 3 2 5 2 0 0		1 2 2 1 1 2 1 0 1 1 1 1 1 1 1 1 1 1 1 1	1 1 1 0 0 0 0 0 1	1 0 0 0 0 0 1 0	1 1 0 0 0 1 0 0	-16 -4 -24 -18 -21 2 -16 -3	2 nd	3PT% FT% SPT% FT% FT% SPT% FT%	2-6 2-4 6-15 1-6 0-1 8-17 3-8 0-0	33.3% 50% 40.0% 16.7% 0% 47.1% 37.5% 0%
3 Destiny Harden 35 Naomi Mbandu 4 Endia Banks 20 Kelsey Marshall 54 Karla Erjavec 13 Taylor Mason 44 Sydnes Roby 15 Jamir Huston 14 Nyayongah Gony	F G	28:32 28:25 31:49 33:04 34:44 15:27 06:35 09:40	9-14 2-6 5-11 6-16 0-6 0-2 0-1 0-2 1-2	2-4 0-3 1-2 3-13 0-3 0-1 0-0	0-3 2-2 0-0 0-0 0-0 0-0 0-0 0-0	4 1 1 0 0 0 0 0 0 0	8 1 2 3 3 3 3 3 0 1 0 1 1 1	2 1 3 3 3 3 3 3 0 0 1 1 1 1 1	0 5 2 1 1 3 4 2 2 0 1 0 4 0	20 6 11 15 0 0 0 0 3	0 3 2 5 2 0 0		1 2 2 1 1 2 1 0 1 1 1 1 1 1 1 1 1 1 1 1	1 1 1 0 0 0 0 0 0	1 0 0 0 0 0 0	1 1 0 0 0 1 0	-16 -4 -24 -18 -21 2 -16	2 nd	3PT% FT% SPT% FT% FT% FG% 3PT% FT% FG% 3PT% FT%	2-6 2-4 6-15 1-6 0-1 8-17 3-8 0-0 4-13	33.3% 50% 40.0% 16.7% 0% 47.1% 37.5% 0% 30.8% 12.5% 0%
3 Destiny Harden 35 Naomi Mbandu 4 Endia Banks 20 Kelsey Marshall 54 Karla Erjavec 13 Taylor Mason 44 Sydnes Roby 15 Jamir Huston 14 Nyayongah Gony	F G	28:32 28:25 31:49 33:04 34:44 15:27 06:35 09:40	9-14 2-6 5-11 6-16 0-6 0-2 0-1 0-2 1-2	2-4 0-3 1-2 3-13 0-3 0-1 0-0 0-0 1-2	0-3 2-2 0-0 0-0 0-0 0-0 0-0 0-0	4 1 1 0 0 0 0 0 0 0	8 1 2 3 3 3 3 3 0 1 0 1 1 1	2 1 3 3 3 3 3 3 0 0 1 1 1 1 3	0 5 2 1 1 3 4 2 2 0 1 0 4 0 1 1	20 6 11 15 0 0 0 3	0 3 2 5 2 0 0	3 1	1 4 2 1 1 1 2 1 1 1 1 1 1 1 1 1 1 1 1 1	1 1 1 1 1 1 1 1 1 1 1 1 1 1 1 1 1 1 1 1	1 0 0 0 0 0 1 0	1 1 0 0 0 1 0 0 0	-16 -4 -24 -18 -21 2 -16 -3	2 nd	SPT% FT% FG% SPT% FG% SPT% FT% FG% SPT% FF%	2-6 2-4 6-15 1-6 0-1 8-17 3-8 0-0 4-13 1-8 0-0 23-60	33.3% 50% 40.0% 16.7% 0% 47.1% 37.5% 0% 30.8% 12.5% 0% 38.3%
3 Destiny Harden 35 Naomi Mbandu 4 Endia Banks 20 Kelsey Marshall 54 Karla Erjavec 13 Taylor Mason 44 Sydnes Roby 15 Jamir Huston 14 Nyayongah Gony	F G	28:32 28:25 31:49 33:04 34:44 15:27 06:35 09:40	9-14 2-6 5-11 6-16 0-6 0-2 0-1 0-2 1-2	2-4 0-3 1-2 3-13 0-3 0-1 0-0 0-0 1-2	0-3 2-2 0-0 0-0 0-0 0-0 0-0 0-0	4 1 1 0 0 0 0 0 0 0	8 1 2 3 3 3 3 3 0 1 0 1 1 1	2 1 3 3 3 3 3 3 0 0 1 1 1 1 3	0 5 2 1 1 3 4 2 2 0 1 0 4 0 1 1	20 6 11 15 0 0 0 3	0 3 2 5 2 0 0	3 1	1 4 2 1 1 1 2 1 1 1 1 1 1 1 1 1 1 1 1 1	1 1 1 1 1 1 1 1 1 1 1 1 1 1 1 1 1 1 1 1	1 0 0 0 0 0 1 0	1 1 0 0 0 1 0 0 0	-16 -4 -24 -18 -21 2 -16 -3	2 nd	SPT% FT% FG% SPT% FG% SPT% FG% SPT% FF% SPT%	2-6 2-4 6-15 1-6 0-1 8-17 3-8 0-0 4-13 1-8 0-0 23-60 7-28	33.3% 50% 40.0% 16.7% 0% 47.1% 37.5% 0% 32.5% 0% 38.3% 25.0%
3 Destiny Harden 35 Naomi Mbandu 4 Endia Banks 20 Kelsey Marshall 54 Karla Erjavec 13 Taylor Mason 44 Sydnes Roby 15 Jamir Huston 14 Nyayongah Gony	F G	28:32 28:25 31:49 33:04 34:44 15:27 06:35 09:40	9-14 2-6 5-11 6-16 0-6 0-2 0-1 0-2 1-2	2-4 0-3 1-2 3-13 0-3 0-1 0-0 0-0 1-2	0-3 2-2 0-0 0-0 0-0 0-0 0-0 0-0	4 1 1 0 0 0 0 0 0 0	8 1 2 3 3 3 3 3 0 1 0 1 1 1	2 1 3 3 3 3 3 3 0 0 1 1 1 1 3	0 5 2 1 1 3 4 2 2 0 1 0 4 0 1 1	20 6 11 15 0 0 0 0 3	0 3 2 5 2 0 0	3 1	1 4 2 1 1 1 2 1 1 1 1 1 1 1 1 1 1 1 1 1	1 1 1 1 1 1 1 1 1 1 1 1 1 1 1 1 1 1 1 1	1 0 0 0 0 0 1 0	1 1 0 0 0 1 0 0 0	-16 -4 -24 -18 -21 2 -16 -3	2 nd	SPI'% FT'% FG'% SPI'% FG'% SPI'% FG'% SPI'% FG'% SPI'% FT'% FG'% SPI'% FT'%	2-6 2-4 6-15 1-6 0-1 8-17 3-8 0-0 4-13 1-8 0-0 23-90 7-28 2-5	33.3% 50% 40.0% 16.7% 0% 47.1% 37.5% 0% 30.8% 12.5% 08.3% 25.0% 40.0%
3 Destiny Harden 35 Naomi Mandu 4 Endle Banko 20 Kelsey Marshall 54 Kafa Erjerec 13 Kafa Erjerec 14 Sydne Ribby 15 Jamir Huston 14 Nysyongah Gony esem	F G	28:32 28:25 31:49 33:04 34:44 15:27 06:35 09:40 11:44	9-14 2-6 5-11 6-16 0-6 0-2 0-1 0-2 1-2	2-4 0-3 1-2 3-13 0-3 0-1 0-0 0-0 1-2	0-3 2-2 0-0 0-0 0-0 0-0 0-0 0-0	4 1 1 0 0 0 0 0 0 0	8 1 2 3 3 3 3 3 0 1 0 1 1 1	2 1 3 3 3 3 3 3 0 0 1 1 1 1 3	0 5 2 1 1 3 4 2 2 0 1 0 4 0 1 1	20 6 11 15 0 0 0 0 3	0 3 2 5 2 0 0	3 1	1 4 2 1 1 1 2 1 1 1 1 1 1 1 1 1 1 1 1 1	1 1 1 1 1 1 1 1 1 1 1 1 1 1 1 1 1 1 1 1	1 0 0 0 0 0 1 0	1 1 0 0 0 1 0 0 0	-16 -4 -24 -18 -21 2 -16 -3	2 nd	SPI'% FT'% FG'% SPI'% FG'% SPI'% FG'% SPI'% FG'% SPI'% FT'% FG'% SPI'% FT'%	2-6 2-4 6-15 1-6 0-1 8-17 3-8 0-0 4-13 1-8 0-0 23-90 7-28 2-5	33.3% 50% 40.0% 16.7% 0% 47.1% 37.5% 0% 32.5% 0% 38.3% 25.0%
3 Destry Harden 35 Naomi Mandu 4 Endia Banka 4 Endia Banka 54 Kafa Eriawe 15 Taylor Mason 44 Sydnes Roby 15 Jamir Huston 14 Nysyongah Gony Feam Fortals VaT	F G G G	28:32 28:25 31:49 33:04 34:44 15:27 06:35 09:40 11:44	9-14 2-6 5-11 6-16 0-2 0-1 0-2 1-2 23-60	2-4 0-3 1-2 3-13 0-3 0-1 0-0 0-0 1-2	0-3 2-2 0-0 0-0 0-0 0-0 0-0 0-0 0-0 2-5	4 1 1 0 0 0 0 0 0 0 5	88 1 22 : 22 : 33 : 33 : 10 0 0 11 : 11 : 11 : 14 : 13 : 14 : 14 : 14 : 14 : 14 : 14 : 15 : 16 : 17 : 18 : 18 : 18 : 18 : 18 : 18 : 18 : 18	2 3 3 3 3 3 3 0 0 1 1 1	0 5 2 1 1 3 1 3 4 2 2 0 1 0 1 1 1 1 2 0	200 6 111 15 0 0 0 0 3 0 0 2 55	0 3 3 2 5 2 0 0 0	Tea	1 4 2 1 1 1 2 1 1 1 1 1 1 1 1 1 1 1 1 1	1 1 1 1 0 0 0 0 1	1 0 0 0 0 0 1 0 0	1 1 0 0 0 1 0 0 0	-16 -4 -24 -18 -21 2 -16 -3	2 nd	SPI'% FT'% FG'% SPI'% FG'% SPI'% FG'% SPI'% FG'% SPI'% FT'% FG'% SPI'% FT'%	2-6 2-4 6-15 1-6 0-1 8-17 3-8 0-0 4-13 1-8 0-0 23-90 7-28 2-5	33.3% 50% 40.0% 16.7% 0% 47.1% 37.5% 0% 30.8% 12.5% 08.3% 25.0% 40.0%
3 Destiny Harden 35 Naomi Mandu 4 Endia Banks 20 Kelsey Marshall 54 Karla Efinwer 13 Taylor Mason 44 Sydnee Roby 15 Jamir Huston 14 Nyayongah Gony Totals Vat Tagokat lead 22 (47 72	F G G G G	28:32 28:25 31:49 33:04 34:44 15:27 06:35 09:40 11:44	9-14 2-6 5-11 6-16 0-6 0-2 0-1 0-2 1-2 23-60	2-4 0-3 1-2 3-13 0-3 0-1 0-0 1-2 7-28	0-3 2-2 0-0 0-0 0-0 0-0 0-0 0-0 0-0 0-0 2-5	4 1 1 0 0 0 0 0 0 0 5	88 1 22 : 22 : 33 : 33 : 10 0 0 11 : 11 : 11 : 14 : 13 : 14 : 14 : 14 : 14 : 14 : 14 : 15 : 16 : 17 : 18 : 18 : 18 : 18 : 18 : 18 : 18 : 18	2 3 3 3 3 3 3 3 3 3 3 1 1 1 1 1 1 1 1 1	0 5 2 1 1 3 1 3 4 2 2 0 1 0 1 1 1 1 2 0	200 6 111 15 0 0 0 0 0 3 3 0 0 2 555	0 3 3 5 2 0 0 0 0	Ter	1 4 2 1 1 1 2 1 0 1 1 1 1 1 1 1 1 1 1 1 1 1	1 1 1 1 0 0 0 0 0 1	1 0 0 0 0 0 1 0 0 0	1 1 0 0 0 1 0 0 0 0 3	-16 -4 -24 -18 -21 2 -16 -3	2 nd	SPI'% FT'% FG'% SPI'% FG'% SPI'% FG'% SPI'% FG'% SPI'% FT'% FG'% SPI'% FT'%	2-6 2-4 6-15 1-6 0-1 8-17 3-8 0-0 4-13 1-8 0-0 23-90 7-28 2-5	33.3% 50% 40.0% 16.7% 0% 47.1% 37.5% 0% 30.8% 12.5% 08.3% 25.0% 40.0%
3 Destiny Harden 35 Naomi Mandu 4 Endia Banks 20 Kelsey Marshall 54 Karla Efinwer 13 Taylor Mason 44 Sydnee Roby 15 Jamir Huston 14 Nyayongah Gony Totals Vat Tagokat lead 22 (47 72	F G G G G	28:32 28:25 31:49 33:04 34:44 15:27 06:35 09:40 11:44	9-14 2-6 5-11 6-16 0-6 0-2 0-1 0-2 1-2 23-60	2-4 0-3 1-2 3-13 0-3 0-1 0-0 1-2 7-28	0-3 2-2 0-0 0-0 0-0 0-0 0-0 0-0 0-0 0-0 2-5	4 1 1 0 0 0 0 0 0 0 5 11 2	88 1 1 2 2 2 2 2 2 2 2 2 2 2 2 2 2 2 2 2	2 1 3 3 3 3 3 3 3 3 3 3 3 3 3 1 1 1 1 1	7 12 Pe	20 6 11 15 0 0 0 0 3 0 2 55	0 3 3 5 2 0 0 0 0	Ten di I	1 4 2 1 1 1 2 1 1 1 2 1 1 1 1 1 1 1 1 1	1 1 1 1 0 0 0 0 0 0 1 1 7 1 1 1 1 1 1 1	1 0 0 0 0 0 1 0 0 2 Pour	1 1 0 0 0 1 0 0 0 0 3	-16 -4 -24 -18 -21 2 -16 -3	2 nd	SPI'% FT'% FG'% SPI'% FG'% SPI'% FG'% SPI'% FG'% SPI'% FT'% FG'% SPI'% FT'%	2-6 2-4 6-15 1-6 0-1 8-17 3-8 0-0 4-13 1-8 0-0 23-90 7-28 2-5	33.3% 50% 40.0% 16.7% 0% 47.1% 37.5% 0% 30.8% 12.5% 08.3% 25.0% 40.0%
35 Naomi Mbandu 4 Endia Barka 20 Kelsey Marshall 54 Kafa Elipave 11 Taylor Mason 44 Sydne Robyt 15 Jamir Huston 14 Nysongah Gony 14 Nysongah Gony 16 Taylor Mason 20 (47 72	F G G G G	28:32 28:25 31:49 33:04 34:44 15:27 06:35 09:40 11:44	9-14 2-6 5-11 6-16 0-6 0-2 0-1 0-2 1-2 23-60	2-4 0-3 1-2 3-13 0-3 0-1 0-0 0-0 1-2 7-28	0-3 2-2 0-0 0-0 0-0 0-0 0-0 0-0 0-0 2-5	4 1 1 0 0 0 0 0 0 0 5 11 2	8 1 2 2 2 2 2 2 3 3 3 3 3 3 3 3 3 3 3 3 3	2 1 3 3 3 3 3 3 3 3 3 3 1 1 1 1 1 1 1 1	0 5 2 1 1 3 1 3 4 2 2 0 1 0 1 1 1 1 2 0	200 6 111 15 0 0 0 0 0 3 3 0 0 5 55	0 3 3 5 2 0 0 0 0	Ten di I	1 4 2 1 1 1 2 1 1 1 2 1 1 1 1 1 1 1 1 1	1 1 1 1 0 0 0 0 0 1	1 0 0 0 0 0 1 0 0 0	1 1 0 0 0 1 0 0 0 0 3	-16 -4 -24 -18 -21 2 -16 -3	2 nd	SPI'% FT'% FG'% SPI'% FG'% SPI'% FG'% SPI'% FG'% SPI'% FT'% FG'% SPI'% FT'%	2-6 2-4 6-15 1-6 0-1 8-17 3-8 0-0 4-13 1-8 0-0 23-90 7-28 2-5	33.3% 50% 40.0% 16.7% 0% 47.1% 37.5% 0% 30.8% 12.5% 08.3% 25.0% 40.0%
3 Destiny Harden 35 Naomi Mandu 4 Endia Banko 20 Kelsey Marshall 54 Kafa Eigneve 13 Taylor Mason 13 Taylor Mason 15 Jamin Huston 15 Jamin Huston Totals VaT Regest lead 22 (**) 72 32 668 8000000 Taylor 13 Roylor 14 Roylor 15 Jamin Huston 15 Jamin Huston 15 Jamin Huston 15 Jamin Huston 16 Nation 17 Nation 18 Nation	F G G G G G G 77.4	28:32 28:25 31:49 33:04 34:44 15:27 06:35 09:40 11:44	9-14 2-6 5-11 6-16 0-6 0-2 0-1 0-2 1-2 23-60	2-4 0-3 1-2 3-13 0-3 0-1 0-0 0-0 1-2 7-28	0-3 2-2 0-0 0-0 0-0 0-0 0-0 0-0 0-0 2-5	4 1 1 0 0 0 0 0 0 0 0 0 0 0 1 1 1 1 2	8 1 2 2 2 2 2 3 3 3 3 3 3 3 3 3 3 3 3 3 3	33 33 33 33 33 33 33 31 31 31 31 31 31 3	7 12 Pr	200 6 111 15 0 0 0 0 0 3 0 0 0 0 0 0 0 0 0 0 0 0 0	0 3 3 5 2 5 2 0 0 0 0 0 1 1 3 1 3 1 3 1 3 1 3 1 3 1 3	Ter	1 4 2 1 1 1 2 1 0 0 1 1 1 1 1 1 1 1 1 1 1 1	1 1 1 1 1 1 1 1 1 1 1 1 1 1 1 1 1 1 1	1 0 0 0 0 0 1 0 0 0	1 1 0 0 0 1 0 0 0 0 3	-16 -4 -24 -18 -21 2 -16 -3	2 nd	SPI'% FT'% FG'% SPI'% FG'% SPI'% FG'% SPI'% FG'% SPI'% FT'% FG'% SPI'% FT'%	2-6 2-4 6-15 1-6 0-1 8-17 3-8 0-0 4-13 1-8 0-0 23-90 7-28 2-5	33.3% 50% 40.0% 16.7% 0% 47.1% 37.5% 0% 30.8% 12.5% 08.3% 25.0% 40.0%
3 Destiny Harden 35 Naomi Mandu 4 Endia Banks 55 Kaben Manshall 54 Kafa Erinvec 13 Taylor Mason 44 Sydnes Roby 15 Jamin' Huston 14 Nysyongah Gony Feam Totals VaT Regnet lead 22 (*) 72 804 Taylor (34,**72 8	F G G G G G 77.44	28:32 28:25 31:49 33:04 34:44 15:27 06:35 09:40 11:44	9-14 2-6 5-11 6-16 0-2 0-1 0-2 1-2 23-60	2-4 0-3 1-2 3-13 0-3 0-1 0-0 0-0 1-2 7-28	0-3 2-2 0-0 0-0 0-0 0-0 0-0 0-0 0-0 2-5	4 1 1 0 0 0 0 0 0 0 0 5	8 1 2 2 2 3 3 3 3 3 3 3 3 3 3 3 3 3 3 3 3	33 33 33 33 33 33 33 31 11 11 11 11 11 1	7 12 Pr	20 6 11 15 0 0 0 0 3 0 2 55	0 3 3 5 2 5 2 0 0 0 0 0 0 1 1 1 1 1 1 1 1 1 1 1 1 1	Ter	1 4 2 1 1 1 2 1 0 0 1 1 1 1 1 1 1 1 1 1 1 1	1 1 1 1 0 0 0 0 0 0 1 1 7 1 1 1 1 1 1 1	1 0 0 0 0 0 1 0 0 2 Pour	1 1 0 0 0 1 0 0 0 0 3	-16 -4 -24 -18 -21 2 -16 -3	2 nd	SPI'% FT'% FG'% SPI'% FG'% SPI'% FG'% SPI'% FG'% SPI'% FT'% FG'% SPI'% FT'%	2-6 2-4 6-15 1-6 0-1 8-17 3-8 0-0 4-13 1-8 0-0 23-90 7-28 2-5	33.3% 50% 40.0% 16.7% 0% 47.1% 37.5% 0% 30.8% 12.5% 08.3% 25.0% 40.0%
3 Destiny Harden 35 Naomi Mandu 4 Endia Banko 20 Keleye Marchall 54 Kafla Erjerec 13 Kafla Erjerec 14 Sydne Robby 15 Jamir Huston 14 Nyayongan Gony esem Totalis 22 (4) 72 1808 Booking Plant 134/7-22 1808 Booking Plant 134/7-2 1808 Roberting Plant	F G G G G G 77.44	28:32 28:25 31:49 33:04 34:44 15:27 06:35 09:40 11:44 MIA	9-14 2-6 5-11 6-16 0-2 0-1 0-2 1-2 23-60	2-4 0-3 1-2 3-13 0-3 0-1 0-0 0-0 1-2 7-28	0-3 2-2 0-0 0-0 0-0 0-0 0-0 0-0 0-0 2-5	4 1 1 0 0 0 0 0 0 0 0 5	/aT 12 20 5 3	33 33 33 33 30 00 11 11 19 95 15 10 24 15 7	7 12 Pr	200 6 111 15 0 0 0 0 0 3 0 0 0 0 0 0 0 0 0 0 0 0 0	0 3 3 5 2 5 2 0 0 0 0 0 1 1 3 1 3 1 3 1 3 1 3 1 3 1 3	Ter	1 4 2 1 1 1 2 1 0 0 1 1 1 1 1 1 1 1 1 1 1 1	1 1 1 1 1 1 1 1 1 1 1 1 1 1 1 1 1 1 1	1 0 0 0 0 0 1 0 0 0	1 1 0 0 0 1 0 0 0 0 3	-16 -4 -24 -18 -21 2 -16 -3	2 nd	SPI'% FT'% FG'% SPI'% FG'% SPI'% FG'% SPI'% FG'% SPI'% FT'% FG'% SPI'% FT'%	2-6 2-4 6-15 1-6 0-1 8-17 3-8 0-0 4-13 1-8 0-0 23-90 7-28 2-5	33.3% 50% 40.0% 16.7% 0% 47.1% 37.5% 0% 30.8% 12.5% 08.3% 25.0% 40.0%



68

GAME 19

CASSELL COLISEUM • BLACKSBURG, VA • FEB. 21, 2021 • ATTENDANCE: 250

BLACKSBURG - The Virginia Tech women's basketball team connected on four of their first five 3-pointers and got out to an 18-6 lead and hit clutch shots late in the game to secure its fifth consecutive ACC victory, 76-68 over Syracuse, a program record. The Hokies now stand at 12-7 (7-7) with two regular season games to play and the Orange fell to 11-6 (8-6).

"Really big win for us in so many different ways," Kenny Brooks stated postgame. "The first half I thought they were phenomenal. We executed, we got the ball where we wanted to and we controlled the narrative of how the game is going to be. All-in-all a great game, I think our kids did a tremendous job and we had a lot of people step up. Aisha Sheppard was great, 23 points, I thought Georgia Amoore was phenomenal. She controlled the tempo, she did everything for us."

Tech began the game with hot shooting, something that continued through halftime where the team held a 22-point advantage, the largest lead in any game this season.

Syracuse would tighten the game in the second half, utilizing a trap on defense and scoring a total of 15 points in transition. The Orange were led by Tiana Mangakahia who scored 18 points and dished out seven assists in the game.

The Orange brought the lead down to nine multiple times but could get no closer before the final seconds.

The Hokies saw four players reach double figures led by Sheppard's 23, Kitley scored 18, Amoore had 14 and Cayla King added 14 as well.

For reigning ACC Freshman of the Week Amoore, it was her third straight game with 13 or more points and she had four rebounds and five assists.

GAME NOTES

- •Virginia Tech is now 7-8 against the Orange.
- •Kenny Brooks' record moves to 98-56 at Virginia Tech and 435-178 in his career.
- •Tech is 11-6 all-time on February 21 and 8-3 in conference games.
- •The starting lineup of Georgia Amoore, Aisha Sheppard, Cayla King, Azana Baines and Elizabeth Kitley accounted for 69 points.
- •The Hokies have won five consecutive ACC games for the first time in the program's history after joining the conference in 2004.

T ACC					S.	VEH C	-	at\	ani l	•	Te	efi Ye.		_				- -			Durellon londane
hmam - 85				114 (34						_		_	_	_			_	м, п			
NO. Name		Min	FG M-A	3P M-A	FT M-A		bour DR		For		TP	AS	то	ST	Blo	cks BA	+/-	1st	Shooti FG%	ng By P 3-13	eriod 23.1
45 Digna Strautr	mane	F 34:43	3-10	2-9	0-0	2	3	5	1	0	8	2	0	2	2	0	-10	H.	зрт%	04	0.0
14 Kamilla Card		C 32:00	7-10	0-0	4-4	1	5	6	2	5	18	0	1	1	1	0	-5	Ш	FT%	2-2	100
2 Priscilla Willia	ams	G 19:54	2-3	2-2	0-0	0	2	2	2	0	6	0	2	0	0	0	-10	2 nd	FG%	6-13	46.2
4 Tiana Mangai	kahia	G 35:50	6-12	4-9	2-2	0	3	3	2	3	18	7	5	2	0	0	-9	Ш	зрт%	2.7	28.6
23 Kiara Lewis		G 38:38	1-9	0-4	4-4	0	2	2	2	3	6	1	3	1	0	0	-6	Ш.	FT%	0-0	0
3 Maeva Djaldi-	Tabdi	11:36	1-2	1-1	0-0	1	1	2	4	0	3	1	3	0	1	0	-5	3rd	FG%	6-14	42.9
15 Kiara Fisher		05:32	1-1	1-1	0-0	0	1	1	0	1	3	0	0	0	0	0	-1	Ш	3PT%	6-12	50.0
21 Emily Engstle	er	17:48	2-6	0-2	2-2	1	4	5	4	1	6	1	2	1	2	0	5	ш	FT%	66	100
22 Amaya Finkle	a-Guity	03:59	0-0	0-0	0-0	1	0	1	0	0	0	1	0	0	0	0	1	4th	FG%	8-13	61.5
Team						0	1	1			0		0	_				Ш	3PT%	2-5	40.0
Totals			23-53	10-28	12-12	6	22	28	17	13	68	13	16	7	6	0	-8	II	FT%	44	100
			20 00	10 20				20			00						ONE	GM	FG%	23-53	43.4 35.7
												•			-~		~~	1	3PT% FT%	10-28	100.0
																		_	, .		
Virginia Tech - 74			eografi.	107 (7-7	1														Lines	Dali Plat	
			FG	3P	FT		bou			uis	TP	AS	то	ST	Bio	ocks	ы.			ng By P	
NO. Name		Min	M-A	M-A	M-A	OR	DR	TOT	PF	FD	'"	~	10	31	BS	BA	77-	1st	FG%	8-17	47.1
33 Elizabeth Kiti	ey	C 40:00	6-10	0-0	6-6	1	4	5	3	5	18	1	1	2	0	2	8	Ш	3PT%	4-6	66.7
Aisha Sheppi		G 40:00	8-17	5-13	2-2	0	4	4	2	3	23	5	2	2	0	2	8	Щ	FT%	0-0	0
5 Georgia Amo		G 38:09	5-11	2-7	2-2	1	3	4	2	3	14	5	3	0	0	1	8	2 nd	FG%	9-14	64.3
15 Azana Baines	3	G 24:14	1-3	0-0	1-4	0	3	3	3	2	3	2	1	0	0	- 1	3	Ш	3PT%	2-6	33.3
22 Cayla King		G 32:20	5-10	3-4	1-2	1	1	2	2	1	14	2	2	2	0	0	1	Ш.	FT%	44	100
10 Da'Ja Green		07:51	1-2	0-0	0-0	0	0	0	1	0	2	0	0	0	0	0	7	3rd	FG%	5-13	38.5
11 D'asia Gregg		17:26	1-1	0-0	0-0	1	1	2	0	3	2	4	1	0	0	0	5	Ш	3PT%	3-8	37.5
Team						0	4	4			0	П	2					Ш.,,	FT%	2-4	50
Totals			27-54	10-24	12-16	4	20	24	13	17	76	19	12	6	0	6	8	4 th	FG%	5-10	50.0
						_	_	_	_		_	T	die	land.	Bou	les l	ONE	1	3PT%	14	25.0
												•			-		~~		FT%	6-8	75
																		GM	FG% 3PT%	27-54 10-24	50.0 41.7
																		1	FT%	12-16	75.0
																		ш		Bell Reb	
	Orange	Hokie	8			_	_	_		_	_							_	Lines		
Biggeet lead	2 (1018:44)	an milde		Points		- (nge I				Peri					ring				
Beet Scoring Rus				Turno	HIB	_	θ		20		L		*	12	ф.	4	P	Ţ			
nest acound un		9 (Z ^{M)} 1:	220	Point		_	22		16			-		1 1	ıla	4 2	. 62	. I			
Load Changes		1	_	Secon		***	7		10		Ľ	_	"		ľ	7 -	۳.				
Times Times	+	1	_	Frank B		_	10		6		ш	olde	واه	ola	ıl٠	5 1	ج ا	٠l			
Time with Lond	0t:27	37:50	•	Bench	<u> </u>		12	:	4		Ľ		7		Ή.	٦.	1.				



64

70

LITTLEJOHN COLISEUM - CLEMSON, SC - FEB. 25, 2021 - ATTENDANCE: 327

CLEMSON - The Virginia Tech women's basketball team closed out the portion of its schedule with a 70-64 victory at Clemson, Thursday night, the program's sixth consecutive heading into the final date of the regular season at 13-7 (8-7).

The Hokies got out to a hot start leading 11-2 after triple from Aisha Sheppard and Georgia Amoore before the Tigers got a footing in the game. All-Conference players Elizabeth Kitley and Sheppard each had 14 points in the first half, helping the Hokies to a 10-point advantage.

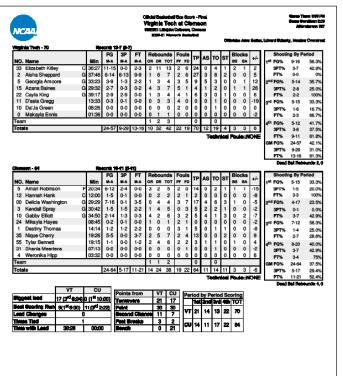
In the third the lead ballooned to 17 before Clemson would make a run to close the gap.

Key 3's from Cayla King and then from Sheppard curtailed the push and the Hokies were able to close it out.

Kitley scored 24 on 11 for 15 shooting and Sheppard scored a game-high 27.

Clemson fell to 10-11 (5-11).

- •Virginia Tech is now 13-13 against the Tigers.
- *Kenny Brooks' record moves to 99-56 at Virginia Tech and 436-178 in his career.
- *Tech is 9-2 all-time on February 25 and 3-2 in conference games.
- •The starting lineup of Georgia Amoore, Aisha Sheppard, Cayla King, Azana Baines and Elizabeth Kitley accounted for all 70 points.
- •The Hokies have won six consecutive ACC games for the first time in the program's history after joining the conference in 2004.
- •Kitley registered her 13th double-double of the season with 24 points and 13 rebounds. She leads the conference in that category.



GAME 21



NORTH CAROLINA VIRGINIA TECH

<u>0</u>

MIAMI VIRGINIA TECH

GAME 22

<u>____</u>

GRRENSBORO COLISEUM • GREENSBORO, NC • MARCH 4, 2021

GREENSBORO - The Virginia Tech women's basketball team utilized a balanced effort with four student-athletes scoring in double figures to get past Miami 72-64 in the team's opening game of the 2021 ACC Women's Basketball Tournament.

"Tremendous win for our program, so happy for these kids," Kenny Brooks said postgame. "The fashion that we won – obviously, had a little bit of adversity, we didn't hang our head. We built a lead, had more adversity and came through. These are the kind of games that will allow you to grow as a basketball team, a program but also the team individually."

Tech, (14-8) will meet second-seeded and AP number three NC State on Friday evening at 6 p.m. in the quarterfinal round.

The game got off to a quick start with few dead balls, with the first media timeout coming with 1:40 to go after the Hokies had built a 21-12 lead behind shots from Cayla King, point guard Georgia Amoore and Aisha Sheppard. Tech led by as much as 19 in the second quarter after a free throw from D'asia Gregg who secured her first career double-double off of the bench.

The Hokies led by 15 at the break.

Miami, who fell to 11-11 on the season was led by 27 points from Destiny Harden on 11 of 19 shooting from the field.

The Canes did mount a charge, cutting the lead to seven at one point before the Hokies closed out the contest.

Gregg scored 13 and had 10 rebounds, while Elizabeth Kitley and Amoore each scored 16 points and King added 15.

GAME NOTES

- •Virginia Tech is now 10-21 against the Hurricanes all-time and 1-1 in ACC Tournament games.
- *Kenny Brooks' record moves to 100-57 at Virginia Tech and 437-179 in his career.
- •Tech is 9-3 all-time on March 4.
- •The starting lineup of Georgia Amoore, Aisha Sheppard, Cayla King, Azana Baines and Elizabeth Kitley accounted for 58 points.

•With her 3-pointer in the first half, Aisha Sheppard broke her own program record with 85 3's in a single season.

CASSELL COLISEUM • BLACKSBURG, VA • FEB. 28, 2021 • ATTENDANCE: 250

BLACKSBURG - The Virginia Tech women's basketball team closed the regular season Sunday afternoon with a third tilt against the North Carolina Tar Heels, looking to extend their program record for consecutive ACC wins and give themselves a chance at a top six seed in the ACC Tournament.

However, it was the Heels who would walk away with the 68-63 win after playing stifling defense in the second half, holding the Hokies to 18 total points.

"They executed better, they had more energy than we did, and we didn't get production from areas that we needed to get production from," head coach Kenny Brooks said postgame. "I thought Georgia Amoore did a tremendous job, didn't play like a freshman, she was the one bright spot that keep us in the game, kept us going."

The Hokies are 13-8 (8-8) heading into March.

Aisha Sheppard started the game strong and allowed the Hokies to stay close with Carolina thanks to 11 first quarter points including two 3-pointers. She would open the second quarter with another one, giving her 84 on the season and tying her own program record.

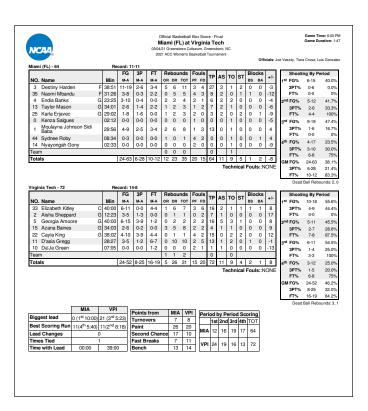
A 12-2 run in the second with buckets from Azana Baines, Amoore, Elizabeth Kitley and a three off the bench from Da'Ja Green gave the Hokies a 13-point advantage and the team would go into the half with a 45-31 advantage.

It was all North Carolina (13-9, 8-9) in the second half as they slowly closed the gap and then took the lead for good. Freshman Deja Kelly scored 22 points and Petra Holesinska added 11 including timely shot-making to lift the Heels.

Tech got a double-double from Baines, the first of her career, with 12 points and 11 rebounds. Amoore led the Hokies with 22 of her own to go with five rebounds, five assists and three chale.

- •Virginia Tech is now 10-20 against the Tar Heels.
- *Kenny Brooks' record moves to 99-57 at Virginia Tech and 436-179 in his career.
- •Tech is 8-3 all-time on February 28 and 5-2 in conference games.
- *The starting lineup of Georgia Amoore, Aisha Sheppard, Cayla King, Azana Baines and Elizabeth Kitley accounted for 56 points.
- •With her three 3-pointers in the game, Aisha Sheppard tied her own program record with 84 3's in a single season.

hah	Carolina - 48				oord: 1	1404															.,		r, Table Gree
			Т		FG	3P	FT			ınds		uls	ΤP	AS	то	ST		cks	+/-		Shootir		
	Name			Min	M-A	M-A	M-A			TOT		FD		-			BS	BA			FG%	9-17	52.9%
	Janelle Bailey			37:36	5-10	0-0	2-4	5	7	12	3	3	12	3	4	0	1	2	6		3PT% FT%	0-3	0.0%
	Alyssa Ustby			37:35	4-9	0-1	1-2	1	3	4	1	2	9	2	3	0	0	1	8		FG%	4-14	
	Petra Holesins			27:59	4-13	3-10	0-0	0	6	6	1	3	11	3	1	0	0	0	7		FG% 3PT%	2-7	28.6%
5	Stephanie Wa			37:34	4-11	1-3	2-2	0	4	4	4	3	11	2	2	4	1	1	8		3P1% FT%	2-7	100%
3	Deja Kelly Kennedy Todd			40:00 05:58	8-16 0-0	3-7 0-0	3-3 0-0	0	2	2	3	8	22	0	0	1	0	0	-5		FG%	8-17	47.1%
	Ariel Young	3-vvilliams		10:54	1-2	1-2	0-0	0	1	1	2	0	3	0	0	1	2	0	-3		3PT%	5-10	50.0%
	Alexandra Zela	0140		02:24	0-0	0-0	0-0	0	1	1	1	0	0	0	0	0	0	0	-1		FT%	0-0	0%
Tean		dyd		02.24	0-0	0-0	0-0	2	2	4	۰	U	0	۳	0	۳	U	U	-1	₫th	FG%	5-13	38.5%
Fota			_		26-61	0.00	0.44	8	28	36	40	19	68	12	11	6	4	4	5	_	3PT%	1-3	33.3%
I Ota	115		_		20-01	0-23	0-11	0	20	30	15	19	60								FT%	5-8	62.5%
														1	•	100	i Pou	R N	ONE		FG%	26-61	42.6%
																					3PT%	8-23	34.8%
																				ш	FT%	8-11	72.7%
	de Tech_41			_																	Dead		
4	da Tech-49		_	_	FG.			Re	bou	ınds	Fo	uls					Blo	cks					
	Name		T	Min	FG	3P	FT			inds TOT	Fo	uls FD	ΤP	AS	то	ST	Blo	cks BA	+/-		Shootin		
NO.	Name	w	C /								Æ		TP 8	AS 1		ST 0	BS	BA		1 st	Shootir	ng By P	erlod
NO. 33	Name			Min	FG M-A	3P M-A	FT M-A	8	DR	TOT		FD	•		TO 5	ï			+/- -5 -5	1 st	Shootin	ng By P 6-18	eriod 33.3%
NO. 33	Name Elizabeth Kitle	rd i	G:	Min 40:00	FG M-A 4-12	3P M-A 0-0	FT M-A 0-0	0	DR 7	TOT 7	PF 2	FD 4	8	1	5	0	BS 3	BA 1	-5	1 st	Shootin FG% 3PT%	ng By P 6-18 3-10	eriod 33.3% 30.0%
NO. 33 2 5	Name Elizabeth Kitle Aisha Sheppa	rd ore	G	Min 40:00 31:02	FG M-A 4-12 5-14	3P M-A 0-0 3-11	FT M-A 0-0 1-2	800	7 0	7 0	PF 2 3	4 4	8	1 4	5	0	3 0	BA 1 3	-5 -5	1 st 2 nd	Shootin FG% 3PT% FT% FG% 3PT%	6-18 3-10 3-4 11-16 4-7	33.3% 30.0% 75% 68.8% 57.1%
NO. 33 2 5 15	Name Elizabeth Kitle Alsha Sheppar Georgia Amoo	rd pre	G	Min 40:00 31:02 40:00	FG M-A 4-12 5-14 7-15	3P M-A 0-0 3-11 4-8	0-0 1-2 4-4	0R 0 0	7 0 4	7 0 5	2 3 3	4 4 2	8 14 22	1 4 5	5 1 3	0 0 3	3 0 0	1 3 0	5 5 5	1 st 2 nd	Shootin FG% 3PT% FT% FG% 3PT% FT%	6-18 3-10 3-4 11-16 4-7 1-2	93.3% 30.0% 75% 68.8% 57.1%
NO. 33 2 5 15 22	Name Elizabeth Kitle Aisha Sheppar Georgia Amoo Azana Baines Cayla King	rd pre	G G	Min 40:00 31:02 40:00 34:52	FG M-A 4-12 5-14 7-15 5-9	3P M-A 0-0 3-11 4-8 1-3	FT M-A 0-0 1-2 4-4 1-3	0 0 1 2	7 0 4 9	7 0 5 11	PF 2 3 3 3 4 2	4 4 2 3	8 14 22 12	1 4 5 2	5 1 3 3	0 0 3 0	3 0 0 1	1 3 0 0	-5 -5 -5 -1	1 st 2 nd 3 rd	Shootin FG% 3PT% FT% FG% 3PT% FT% FG%	9 By P 6-18 3-10 3-4 11-16 4-7 1-2 2-8	33.3% 30.0% 75% 68.8% 57.1% 50% 25.0%
NO. 33 2 5 15 22 11	Name Elizabeth Kitle Aisha Sheppai Georgia Amoo Azana Baines Cayla King D'asia Gregg	rd pre	G	Min 40:00 31:02 40:00 34:52 28:41	FG M-A 4-12 5-14 7-15 5-9 0-5	3P M-A 0-0 3-11 4-8 1-3 0-5	0-0 1-2 4-4 1-3 0-0	0R 0 1 2	7 0 4 9	7 0 5 11	2 3 3 4	#D 4 4 2 3 0	8 14 22 12 0	1 4 5 2 1	5 1 3 3 1	0 0 3 0 1	3 0 0 1 0	BA 1 3 0 0 0 0 0	-5 -5 -5 -1 -22	1 st 2 nd 3 rd	Shootir FG% 3PT% FT% FG% 3PT% FT% 3PT%	9 By P 6-18 3-10 3-4 11-16 4-7 1-2 2-8 0-3	93.3% 30.0% 75% 68.8% 57.1% 50% 25.0% 0.0%
NO. 33 2 5 15 22 11	Name Elizabeth Kitle Aisha Sheppar Georgia Amoo Azana Baines Cayla King D'asia Gregg Da'Ja Green	rd pre	G	Min 40:00 31:02 40:00 34:52 28:41 15:13	FG M-A 4-12 5-14 7-15 5-9 0-5 1-1	3P M-A 0-0 3-11 4-8 1-3 0-5 0-0	FT M-A 0-0 1-2 4-4 1-3 0-0 2-3	0R 0 1 2 0 1	7 0 4 9 1 2	7 0 5 11 1 3	PF 2 3 3 3 4 2	#D 4 4 2 3 0 3	8 14 22 12 0 4	1 4 5 2 1 0	5 1 3 3 1	0 0 3 0 1	85 3 0 0 1 0	BA 1 3 0 0 0 0 0 0 0	-5 -5 -1 -22 -2	1 st 2 nd 3 rd	Shootir FG% 3PT% FT% FG% 3PT% FG% 3PT% FF%	9 By P 6-18 3-10 3-4 11-16 4-7 1-2 2-8 0-3 4-6	eriod 33.3% 30.0% 75% 68.8% 57.1% 50% 25.0% 0.0% 66.7%
NO. 33 2 5 15 22 11 10	Name Elizabeth Kitle Aisha Sheppai Georgia Amoo Azana Baineo Cayla King D'asia Gregg Da'Ja Green	rd pre	G	Min 40:00 31:02 40:00 34:52 28:41 15:13	FG M-A 4-12 5-14 7-15 5-9 0-5 1-1	3P M-A 0-0 3-11 4-8 1-3 0-5 0-0 1-1	0-0 1-2 4-4 1-3 0-0 2-3 0-0	0R 0 1 2 0 1 0	7 0 4 9 1 2	7 0 5 11 1 3 1	PF 2 3 3 4 2 2	#D 4 4 2 3 0 3	8 14 22 12 0 4 3	1 4 5 2 1 0	5 1 3 3 1 1 0	0 0 3 0 1	85 3 0 0 1 0	BA 1 3 0 0 0 0 0 0 0	-5 -5 -1 -22 -2	1 st 2 nd 3 rd	Shootir FG% 3PT% FT% FG% 3PT% FG% 3PT% FT% FG%	9 By P 6-18 3-10 3-4 11-16 4-7 1-2 2-8 0-3 4-6 4-15	eriod 33.3% 30.0% 75% 68.8% 57.1% 50% 25.0% 0.0% 66.7%
NO. 33 2 5 15 22 11 10	Name Elizabeth Kitle Aisha Sheppai Georgia Amoo Azana Baineo Cayla King D'asia Gregg Da'Ja Green	rd pre	G	Min 40:00 31:02 40:00 34:52 28:41 15:13	FG M-A 4-12 5-14 7-15 5-9 0-5 1-1 1-1	3P M-A 0-0 3-11 4-8 1-3 0-5 0-0 1-1	0-0 1-2 4-4 1-3 0-0 2-3 0-0	OR 0 0 1 2 0 1 0	7 0 4 9 1 2 1	7 0 5 11 1 3 1 5	PF 2 3 3 4 2 2	FD 4 4 2 3 0 3 0 0	8 14 22 12 0 4 3	1 4 5 2 1 0 1	5 1 3 1 1 0 2	0 0 3 0 1 0 0	86 3 0 0 1 0 0	BA 1 3 0 0 0 0 0	-5 -5 -1 -22 -2 15	1 st 2 nd 3 rd 4 th	Shootir FG% 3PT% FT% FG% 3PT% FG% 3PT% FG% 3PT%	9 By P 6-18 3-10 3-4 11-16 4-7 1-2 2-8 0-3 4-6 4-15 2-8	eriod 33.3% 30.0% 75% 68.8% 57.1% 50% 25.0% 0.0% 66.7% 26.7% 25.0%
NO. 33 2 5 15 22 11 10	Name Elizabeth Kitle Aisha Sheppai Georgia Amoo Azana Baineo Cayla King D'asia Gregg Da'Ja Green	rd pre	G	Min 40:00 31:02 40:00 34:52 28:41 15:13	FG M-A 4-12 5-14 7-15 5-9 0-5 1-1 1-1	3P M-A 0-0 3-11 4-8 1-3 0-5 0-0 1-1	0-0 1-2 4-4 1-3 0-0 2-3 0-0	OR 0 0 1 2 0 1 0	7 0 4 9 1 2 1	7 0 5 11 1 3 1 5	PF 2 3 3 4 2 2	FD 4 4 2 3 0 3 0 0	8 14 22 12 0 4 3	1 4 5 2 1 0 1	5 1 3 1 1 0 2	0 0 3 0 1 0 0	88 3 0 0 1 0 0 0	BA 1 3 0 0 0 0 0	-5 -5 -1 -22 -2 15	2 nd 3 rd 4 th	Shootir FG% 3PT% FT% FG% 3PT% FG% 3PT% FF% FG% 3PT% FF%	ng By P 6-18 3-10 3-4 11-16 4-7 1-2 2-8 0-3 4-6 4-15 2-8 0-0	33.3% 30.0% 75% 68.8% 57.1% 50% 25.0% 66.7% 26.7% 26.7%
NO. 33 2 5 15 22 11 10	Name Elizabeth Kitle Aisha Sheppai Georgia Amoo Azana Baineo Cayla King D'asia Gregg Da'Ja Green	rd pre	G	Min 40:00 31:02 40:00 34:52 28:41 15:13	FG M-A 4-12 5-14 7-15 5-9 0-5 1-1 1-1	3P M-A 0-0 3-11 4-8 1-3 0-5 0-0 1-1	0-0 1-2 4-4 1-3 0-0 2-3 0-0	OR 0 0 1 2 0 1 0	7 0 4 9 1 2 1	7 0 5 11 1 3 1 5	PF 2 3 3 4 2 2	FD 4 4 2 3 0 3 0 0	8 14 22 12 0 4 3	1 4 5 2 1 0 1	5 1 3 1 1 0 2	0 0 3 0 1 0 0	88 3 0 0 1 0 0 0	BA 1 3 0 0 0 0 0	-5 -5 -1 -22 -2 15	2 nd 3 rd 4 th	Shootir FG% 3PT% FT% FG% 3PT% FG% 3PT% FG% 3PT%	9 By P 6-18 3-10 3-4 11-16 4-7 1-2 2-8 0-3 4-6 4-15 2-8	eriod 33.3% 30.0% 75% 68.8% 57.1% 50% 25.0% 0.0% 66.7% 26.7% 25.0%
NO. 33 2 5 15 22 11 10	Name Elizabeth Kitle Aisha Sheppai Georgia Amoo Azana Baineo Cayla King D'asia Gregg Da'Ja Green	rd pre	G	Min 40:00 31:02 40:00 34:52 28:41 15:13	FG M-A 4-12 5-14 7-15 5-9 0-5 1-1 1-1	3P M-A 0-0 3-11 4-8 1-3 0-5 0-0 1-1	0-0 1-2 4-4 1-3 0-0 2-3 0-0	OR 0 0 1 2 0 1 0	7 0 4 9 1 2 1	7 0 5 11 1 3 1 5	PF 2 3 3 4 2 2	FD 4 4 2 3 0 3 0 0	8 14 22 12 0 4 3	1 4 5 2 1 0 1	5 1 3 1 1 0 2	0 0 3 0 1 0 0	88 3 0 0 1 0 0 0	BA 1 3 0 0 0 0 0	-5 -5 -1 -22 -2 15	1 st 2 nd 3 rd 4 th	Shootir FG% 3PT% FT% FG% 3PT% FG% 3PT% FF% FG% 3PT% FF% FG%	ng By P 6-18 3-10 3-4 11-16 4-7 1-2 2-8 0-3 4-6 4-15 2-8 0-0 23-57	eriod 33.3% 30.0% 75% 68.8% 57.1% 50% 25.0% 0.0% 66.7% 25.0% 40.4%
NO. 33 2 5 15 22 11 10	Name Elizabeth Kitle Aisha Sheppai Georgia Amoo Azana Baineo Cayla King D'asia Gregg Da'Ja Green	rd pre	G	Min 40:00 31:02 40:00 34:52 28:41 15:13	FG M-A 4-12 5-14 7-15 5-9 0-5 1-1 1-1	3P M-A 0-0 3-11 4-8 1-3 0-5 0-0 1-1	0-0 1-2 4-4 1-3 0-0 2-3 0-0	OR 0 0 1 2 0 1 0	7 0 4 9 1 2 1	7 0 5 11 1 3 1 5	PF 2 3 3 4 2 2	FD 4 4 2 3 0 3 0 0	8 14 22 12 0 4 3	1 4 5 2 1 0 1	5 1 3 1 1 0 2	0 0 3 0 1 0 0	88 3 0 0 1 0 0 0	BA 1 3 0 0 0 0 0	-5 -5 -1 -22 -2 15	1 st 2 nd 3 rd 4 th	Shootir FG% 3PT% FT% FG% 3PT% FG% 3PT% FF% FF% FF% FF% FF%	9 By P 6-18 3-10 3-4 11-16 4-7 1-2 2-8 0-3 4-6 4-15 2-8 0-0 23-57 9-28 8-12	eriod 33.3% 30.0% 75% 68.8% 57.1% 50% 25.0% 66.7% 26.7% 25.0% 0% 40.4%
NO. 33 2 5 15 22 11 10	Name Elizabeth Kitle Aisha Sheppai Georgia Amoo Azana Baineo Cayla King D'asia Gregg Da'Ja Green	rd pre	G	Min 40:00 31:02 40:00 34:52 28:41 15:13	FG M-A 4-12 5-14 7-15 5-9 0-5 1-1 1-1	3P M-A 0-0 3-11 4-8 1-3 0-5 0-0 1-1	FT M-A 0-0 1-2 4-4 1-3 0-0 2-3 0-0 8-12	0 0 1 2 0 1 0 1 5	7 0 4 9 1 2 1 4 28	7 0 5 11 1 3 1 5 33	2 3 3 4 2 2	FD 4 4 2 3 0 3 0 16	8 14 22 12 0 4 3 0 63	1 4 5 2 1 0 1	5 1 3 3 1 1 0 2 16	0 0 3 0 1 0 0	88 3 0 0 1 0 0 0 0	BA 1 3 0 0 0 0 0 0 0 0 0 0 0 0 0 0 0 0 0 0	-5 -5 -5 -1 -22 -2 15	1 st 2 nd 3 rd 4 th	Shootir FG% 3PT% FT% FG% 3PT% FG% 3PT% FF% FF% FF% FF% FF%	9 By P 6-18 3-10 3-4 11-16 4-7 1-2 2-8 0-3 4-6 4-15 2-8 0-0 23-57 9-28 8-12	eriod 33.3% 30.0% 75% 68.8% 57.1% 50% 25.0% 0.0% 40.4% 32.1% 66.7% 66.7%
NO. 33 2 5 15 22 11 10 Tean	Name Elizabeth Kitle Aisha Sheppai Georgia Amoo Azana Baineo Cayla King D'asia Gregg Da'Ja Green	rd rd	G	Min 40:00 31:02 40:00 34:52 28:41 15:13 10:12	FG M-A 4-12 5-14 7-15 5-9 0-5 1-1 1-1 23-57	3P M-A 0-0 3-11 4-8 1-3 0-5 0-0 1-1	FT M-A 0-0 1-2 4-4 1-3 0-0 2-3 0-0 8-12	0 0 1 2 0 1 0 1 5	7 0 4 9 1 2 1 4 28	TOT 7 0 5 11 1 3 1 5 33	2 3 3 4 2 2	PD 4 4 4 2 3 0 3 0 0 16	8 14 22 12 0 4 3 0 63	1 4 5 2 1 0 1	5 1 3 3 1 1 0 2 16	0 0 3 0 1 0 0	88 3 0 0 1 0 0 0 0 4	BA 1 3 0 0 0 0 0 0 0 0 0 0 1 Sco	-5 -5 -5 -1 -22 -2 -15 -5 ONE	2 nd 3 rd 4 th	Shootir FG% 3PT% FT% FG% 3PT% FG% 3PT% FF% FF% FF% FF% FF%	9 By P 6-18 3-10 3-4 11-16 4-7 1-2 2-8 0-3 4-6 4-15 2-8 0-0 23-57 9-28 8-12	eriod 33.3% 30.0% 75% 68.8% 57.1% 50% 25.0% 0.0% 40.4% 32.1% 66.7% 66.7%
NO. 33 2 5 15 22 11 10 Team Tota	Name Elizabeth Kitle Alsha Sheppal Georgia Amoo Azana Baines Cayta King D'asia Gregg Da'Ja Green m als	Heels	G G G	Min 40:00 31:02 40:00 34:52 28:41 15:13 10:12 Hoki	FG M-A 4-12 5-14 7-15 5-9 0-5 1-1 1-1 23-57	3P M-A 0-0 3-11 4-8 1-3 0-5 0-0 1-1 9-28	FT M-A 0-0 1-2 4-4 1-3 0-0 2-3 0-0 8-12	0 0 1 2 0 1 0 1 5	7 0 4 9 1 2 1 4 28	TOT 7 0 5 11 1 3 1 5 33 33	2 3 3 4 2 2	PD 4 4 4 2 3 0 3 0 16 16	8 14 22 12 0 4 3 0 63	1 4 5 2 1 0 1 1 14 Per	5 1 3 3 1 1 0 2 16	0 0 3 0 1 0 0	85 3 0 0 1 1 0 0 0 1 4 Pou	BA 1 3 0 0 0 0 0 0 0 0 0 0 1 Sco	-5 -5 -5 -1 -22 -2 -15 -5 ONE	2 nd 3 rd 4 th	Shootir FG% 3PT% FT% FG% 3PT% FG% 3PT% FF% FF% FF% FF% FF%	9 By P 6-18 3-10 3-4 11-16 4-7 1-2 2-8 0-3 4-6 4-15 2-8 0-0 23-57 9-28 8-12	eriod 33.3% 30.0% 75% 68.8% 57.1% 50% 25.0% 0.0% 40.4% 32.1% 66.7% 66.7%
NO. 33 2 5 15 22 11 10 Team Tota	Name Elizabeth Kille Alsha Sheppa Georgia Amoo Azana Baines Cayla King Drasia Grego Drasia Grego Ba'Ja Green m als geet leed Secoring Rwan	Heels	G :	Min 40:00 31:02 40:00 34:52 28:41 15:13 10:12 Hoki	FG M-A 4-12 5-14 7-15 5-9 0-5 1-1 1-1 23-57	9-28 Poirr Turn	FT M-A 0-0 1-2 4-4 1-3 0-0 2-3 0-0 8-12	0 0 1 2 0 1 0 1 5	7 0 4 9 1 2 1 4 28	TOT 7 0 5 5 11 1 3 1 5 33 33	2 3 3 4 2 2	FD 4 4 4 2 3 0 3 0 0 16	8 14 22 12 0 4 3 0 63	1 4 5 2 1 0 1	5 1 3 3 1 1 0 2 16	0 0 3 0 1 0 0	88 3 0 0 1 0 0 0 0 4	BA 1 3 0 0 0 0 0 0 0 0 0 0 0 0 0 0 0 0 0 0	-5 -5 -5 -1 -22 -2 -15 -5 ONE	2 nd 3 rd 4 th	Shootir FG% 3PT% FT% FG% 3PT% FG% 3PT% FF% FF% FF% FF% FF%	9 By P 6-18 3-10 3-4 11-16 4-7 1-2 2-8 0-3 4-6 4-15 2-8 0-0 23-57 9-28 8-12	eriod 33.3% 30.0% 75% 68.8% 57.1% 50% 25.0% 0.0% 40.4% 32.1% 66.7% 66.7%
NO. 33 2 5 15 22 11 10 Team Total	Name Elizabeth Kitie Elizabeth Kitie Alsha Sheppa Georgia Amo Azana Baines Cayla King Drasia Grego Da'Ja Green n als peet teed 1. Scoring Rum I Changee	Heels	G :	Min 40:00 31:02 40:00 34:52 28:41 15:13 10:12 Hoki	FG M-A 4-12 5-14 7-15 5-9 0-5 1-1 1-1 23-57	9-28 Poirr Turn Poirr Turn Poirr Turn Poirr Turn Poirr Turn Turn Turn Turn Turn Turn Turn Tu	FT M-A 0-0 1-2 4-4 1-3 0-0 2-3 0-0 8-12	0 0 1 2 0 1 0 1 5	7 0 4 9 1 2 1 4 28	TOT 7 0 5 5 11 1 3 1 5 33 33 34 Heels 13 28 8	2 3 3 4 2 2 19	FD 4 4 4 2 3 0 3 0 3 0 16 16 9 24 10	8 14 22 12 0 4 3 0 63	1 4 5 2 1 0 1 1 14 Per	5 1 3 3 1 1 0 2 16 ech	0 0 3 0 1 0 0 4	85 3 0 0 1 1 0 0 0 0 0 0 0 0 0 0 0 0 0 0 0	BA 1 3 0 0 0 0 0 0 0 0 0 0 0 0 0 0 0 0 0 0	-5 -5 -5 -1 -22 -2 15 ONE	2 nd 3 rd 4 th	Shootir FG% 3PT% FT% FG% 3PT% FG% 3PT% FF% FF% FF% FF% FF%	9 By P 6-18 3-10 3-4 11-16 4-7 1-2 2-8 0-3 4-6 4-15 2-8 0-0 23-57 9-28 8-12	eriod 33.3% 30.0% 75% 68.8% 57.1% 50% 25.0% 0.0% 40.4% 32.1% 66.7% 66.7%
NO. 33 2 5 15 22 11 10 Team Tota	Name Elizabeth Kille Alsha Sheppa Georgia Amoo Azana Baines Cayla King Drasia Grego Drasia Grego Ba'Ja Green m als geet leed Secoring Rwan	Heels	G :	Min 40:00 31:02 40:00 34:52 28:41 15:13 10:12 Hoki	FG M-A 4-12 5-14 7-15 5-9 0-5 1-1 1-1 23-57	9-28 Poirr Turn Poirr Turn Poirr Turn Poirr Turn Poirr Turn Turn Turn Turn Turn Turn Turn Tu	FT M-A 0-0 1-2 4-4 1-3 0-0 2-3 0-0 8-12 8-12	0 0 1 2 0 1 0 1 5	7 0 4 9 1 2 1 4 28	TOT 7 0 5 5 11 1 3 1 5 33 33	2 3 3 4 2 2 19	FD 4 4 4 2 3 0 3 0 0 16	8 14 22 12 0 4 3 0 63	1 4 5 2 1 0 1 1 14 Per	5 1 3 3 1 1 0 2 16 ech	0 0 3 0 1 0 0 4	85 3 0 0 1 1 0 0 0 1 4 Pou	BA 1 3 0 0 0 0 0 0 0 0 0 0 0 0 0 0 0 0 0 0	-5 -5 -5 -1 -22 -2 15 ONE	2 nd 3 rd 4 th	Shootir FG% 3PT% FT% FG% 3PT% FG% 3PT% FF% FF% FF% FF% FF%	9 By P 6-18 3-10 3-4 11-16 4-7 1-2 2-8 0-3 4-6 4-15 2-8 0-0 23-57 9-28 8-12	eriod 33.3% 30.0% 75% 68.8% 57.1% 50% 25.0% 0.0% 40.4% 32.1% 66.7% 66.7%



GAME 23



VIRGINIA TECH #3 NC STATE

<u>55</u>

GREENSBORO COLISEUM • GREENSBORO, NC • MARCH 5, 2021

GREENSBORO - The Virginia Tech women's basketball team shot just 35% Friday night and scored 55 points in a 13-point loss to the AP No. 3 and second-seeded NC State Wolfpack in the quarterfinal round of the ACC Tournament at the Greensboro Coliseum.

The Hokies are 14-9 on the season and will await an assignment from the NCAA Selection Committee on Monday, March 15.

State opened up a lead in the first quarter through center Elissa Cunane who scored six of the team's opening 11 points. Her counterpart Elizabeth Kitley would lead the Hokies back scoring consecutive buckets of her own.

The Wolfpack, 18-2 would extend the lead in the third period where the Hokies found baskets hard to come by and the team in white took advantage of their opportunities at the free throw line.

The Hokies, who struggled shooting all night scored just five 3-pointers tying a season low. All-ACC guard Aisha Sheppard scored six points and shot 2 for 15 from the field.

Kitley paced the Hokies again Friday scoring 20 points and the All-ACC center corralled a team-high nine rebounds.

Cunane scored a game-high 27 on 10 for 15 shooting.

GAME NOTES

- •Virginia Tech is now 2-23 against the Wolfpack all-time and 1-1 in ACC Tournament games.
- •Kenny Brooks' record moves to 100-58 at Virginia Tech and 437-180 in his career.
- *Tech is 3-6 all-time on March 5.
- •The starting lineup of Georgia Amoore, Aisha Sheppard, Cayla King, Azana Baines and Elizabeth Kitley accounted for 53 points.

NC	744					Ň	/irgir 15/21 G	ia Teo eensbor 0-21 Wor	h at	NC eum, G	Sta	te								Game Di	ime: 6:00 i uration: 1
Virgin	nia Tech - 55		Re	cord: 14	I-9										C	Officia	ls: Kare	en Prea	ato, Bruce	Morris, C	aria Fount
				FG	3P	FT		ounds	Fou		ΤP	AS	то	ST	Blo		+/-			ng By P	eriod
	Name		Min	M-A	M-A	M-A		R TOT	PF	FD	•	-		•	BS	BA			FG%	6-12	50.0%
	Elizabeth Kitley	С	37:53	7-13	0-0	6-6	2		4		20	2	1	1	2	1	-12		3PT%	0-1	0.0%
	Aisha Sheppard	G	38:01	2-15	0-6	2-2 0-0		2 3	1		6	4	1	1	0	2	-10		FT%	4-4	100%
	Georgia Amoore Azana Baines	G	40:00	5-16 3-4	2-7 0-0	0-0	0		0		12	0	2	0	0	1	-13 -11	2 ^{na}	FG% 3PT%	1-15	6.7%
	Cayla King	G	40:00	3-4	3-7	0-0		1 4	4		9	1	1	1	0	0	-13		3PT% FT%	1-9	11.1%
	D'asia Grego	u	20:29	0-1	0-0	2-2	1				2	0	0	0	0	0	-3		FG%	6-15	40.0%
	Da'Ja Green		01:59	0-1	0-1	0-0	0				0	0	0	0	0	0	-3	3.0	3PT%	2-6	33.39
Team							1 :	2 3	Ť		0	_	1	Ť	_	Ť	_		3P1%	2-0	100%
Total	ls	_		20-57	5-21	10-10	5 2	8 33	16	12	55	11	10	3	2	4	-13	ath	FG%	7-15	46.7%
							-						chn				ONE	-	3PT%	2-5	40.0%
														···			U.1L		FT%	0-0	0%
																			IFG%	20-57	35.1%
																		GM			
																		GM	3PT%	5-21	23.8%
	tate - 68			cord: 18	3P	FT		ounds	Foi		TP	ΔS	τo	ST		ocks	+6		3PT% FT% Dead I	5-21 10-10 Ball Reb	100.0% ounds: 0,
NO.	Name	_	Min	FG M-A	3P M-A	M-A	OR I	R TOT	PF	FD	TP	AS	то	ST	BS	ВА	+/-	1 St	3PT% FT% Dead I Shootin FG%	5-21 10-10 Ball Reb ng By P 6-16	100.0% ounds: 0, 'eriod 37.5%
NO. 25		FC		FG	3P		OR I			FD 1	TP 7 27	AS	TO 3 1	ST 0 2			+/- 15 9	1 st	3PT% FT% Dead I	5-21 10-10 Ball Reb	100.0% ounds: 0, 'eriod 37.5% 22.2%
NO. 25 33	Name Kayla Jones		Min 32:34	FG M-A 3-7	3P M-A 1-4	M-A 0-1	OR 1	R TO1	PF 4	FD 1	7	1	3	0	BS 0	BA O	15	1 st	3PT% FT% Dead I Shootin FG% 3PT%	5-21 10-10 Ball Rebi ng By P 6-16 2-9	100.0% ounds: 0, 'eriod 37.5% 22.2% 100%
NO. 25 33 2	Name Kayla Jones Elissa Cunane	С	Min 32:34 31:26	FG M-A 3-7 10-15	3P M-A 1-4 0-2	M-A 0-1 7-8	OR I	3 5 8 9	PF 4 2	FD 1 7	7 27	1	3	0 2	0 0	0 2	15 9	1 st	3PT% FT% Dead! Shootin FG% 3PT% FT%	5-21 10-10 Ball Reb ng By P 6-16 2-9 2-2	100.0% ounds: 0, 'eriod 37.5% 22.2% 100% 46.2%
NO. 25 33 2 3 11	Name Kayla Jones Elissa Cunane Raina Perez Kai Crutchfield Jakia Brown-Turner	G	Min 32:34 31:26 40:00 39:08 18:45	FG M-A 3-7 10-15 3-7 2-7 1-7	3P M-A 1-4 0-2 2-6 1-4 0-3	M-A 0-1 7-8 0-0 2-2 0-2	OR I	3 5 8 9 2 3 5 5	PF 4 2 2 0 3	FD 1 7 0 1 1 1	7 27 8 7 2	1 1 6 2	3 1 2 0	0 2 0 2 1	0 0 0 1	0 2 0 0 0	15 9 13 13 -3	1 st	3PT% FT% Dead I Shootin FG% 3PT% FT% I FG%	5-21 10-10 Ball Reb ng By P 6-16 2-9 2-2 6-13	100.0% ounds: 0, 'eriod 37.5% 22.2% 100% 46.2% 33.3%
NO. 25 33 2 3 11 41	Name Kayla Jones Elissa Cunane Raina Perez Kai Crutchfield Jakia Brown-Turner Camille Hobby	G G	Min 32:34 31:26 40:00 39:08 18:45 08:34	FG M-A 3-7 10-15 3-7 2-7 1-7 2-3	3P M-A 1-4 0-2 2-6 1-4 0-3 0-0	M-A 0-1 7-8 0-0 2-2 0-2 0-0	OR I	3 5 8 9 2 3 5 5 0 1 4 5	PF 4 2 2 0 3 0	FD 1 7 0 1 1 1 0	7 27 8 7 2 4	1 1 6 2 1	3 1 2 0 1	0 2 0 2 1	0 0 0 1 0	0 2 0 0 0	15 9 13 13 -3 4	1 st 2 nd	3PT% FG% 3PT% FG% 3PT% FG% 3PT%	5-21 10-10 Ball Rebo ng By P 6-16 2-9 2-2 6-13 1-3	100.0% ounds: 0, 'eriod 37.5% 22.2% 100% 46.2% 33.3% 50%
NO. 25 33 2 3 11 41 5	Name Kayla Jones Elissa Cunane Raina Perez Kai Crutchfield Jakia Brown-Turner Camille Hobby Jada Boyd	G G	Min 32:34 31:26 40:00 39:08 18:45 08:34 28:15	FG M-A 3-7 10-15 3-7 2-7 1-7 2-3 5-12	3P M-A 1-4 0-2 2-6 1-4 0-3 0-0 0-3	M-A 0-1 7-8 0-0 2-2 0-2 0-0 3-6	OR I	3 5 8 9 2 3 5 5 0 1 4 5 9 10	PF 4 2 2 0 3 0 1	FD 1 7 0 1 1 1 0 6	7 27 8 7 2 4 13	1 1 6 2 1 0	3 1 2 0 1 0 2	0 2 0 2 1 0	0 0 0 1 0 0 3	0 2 0 0 0 0	15 9 13 13 -3 4 13	1 st 2 nd	3PT% FT% Dead! Shootir FG% 3PT% FT% 1FG% 3PT% FT% FG% 3PT%	5-21 10-10 Ball Rebo ng By P 6-16 2-9 2-2 6-13 1-3 4-8 6-14 0-5	100.0% ounds: 0, 'eriod 37.5% 22.2% 100% 46.2% 33.3% 50% 42.9% 0.0%
NO. 25 33 2 3 11 41 5	Name Kayla Jones Elissa Cunane Raina Perez Kai Crutchfield Jakia Brown-Turner Camille Hobby Jada Boyd Dontavia Waggoner	G G	Min 32:34 31:26 40:00 39:08 18:45 08:34	FG M-A 3-7 10-15 3-7 2-7 1-7 2-3	3P M-A 1-4 0-2 2-6 1-4 0-3 0-0	M-A 0-1 7-8 0-0 2-2 0-2 0-0	OR I	3 5 8 9 2 3 5 5 0 1 4 5 9 10 0 0	PF 4 2 2 0 3 0	FD 1 7 0 1 1 1 0	7 27 8 7 2 4 13 0	1 1 6 2 1	3 1 2 0 1 0 2 0	0 2 0 2 1	0 0 0 1 0	0 2 0 0 0	15 9 13 13 -3 4	1 st 2 nd 3 rd	3PT% FG% 3PT% FG% 3PT% FF% FF% FF% FF% FF% FF% FF% FF% FF% F	5-21 10-10 Ball Rebo eng By P 6-16 2-9 2-2 6-13 1-3 4-8 6-14 0-5 2-4	100.0% ounds: 0,
NO. 25 33 2 3 11 41 5 24 Team	Name Kayla Jones Elissa Cunane Raina Perez Kai Crutchfield Jakia Brown-Turner Camille Hobby Jada Boyd Dontavia Waggoner	G G	Min 32:34 31:26 40:00 39:08 18:45 08:34 28:15	FG M-A 3-7 10-15 3-7 2-7 1-7 2-3 5-12 0-0	3P M-A 1-4 0-2 2-6 1-4 0-3 0-0 0-3 0-0	M-A 0-1 7-8 0-0 2-2 0-2 0-0 3-6 0-0	OR 1 2 1 1 0 1 1 1 0	3 5 8 9 2 3 5 5 5 0 1 4 5 9 10 0 0 1 2	PF 4 2 2 0 3 0 1 0	FD 1 7 0 1 1 0 6 0	7 27 8 7 2 4 13 0	1 1 6 2 1 0 1	3 1 2 0 1 0 2 0	0 2 0 2 1 0 1	0 0 0 1 0 0 3 0	BA 0 2 0 0 0 0 0	15 9 13 13 -3 4 13 1	1 st 2 nd 3 rd	3PT% FG% 3PT% FG% 3PT% FF% FG% FF% FF% FG% 3PT% FF% FG% 3PT% FG% 3PT% FG% 3PT% FG% FG% FG%	5-21 10-10 Ball Rebo eng By P 6-16 2-9 2-2 6-13 1-3 4-8 6-14 0-5 2-4 8-15	100.0% ounds: 0, veriod 37.5% 22.2% 100% 46.2% 50% 62.9% 0.0% 50% 53.3%
NO. 25 33 2 3 11 41 5	Name Kayla Jones Elissa Cunane Raina Perez Kai Crutchfield Jakia Brown-Turner Camille Hobby Jada Boyd Dontavia Waggoner	G G	Min 32:34 31:26 40:00 39:08 18:45 08:34 28:15	FG M-A 3-7 10-15 3-7 2-7 1-7 2-3 5-12	3P M-A 1-4 0-2 2-6 1-4 0-3 0-0 0-3	M-A 0-1 7-8 0-0 2-2 0-2 0-0 3-6	OR 1 2 1 1 0 1 1 1 0	3 5 8 9 2 3 5 5 0 1 4 5 9 10 0 0	PF 4 2 2 0 3 0 1	FD 1 7 0 1 1 0 6 0	7 27 8 7 2 4 13 0	1 1 6 2 1 0 1 0	3 1 2 0 1 0 2 0 0	0 2 0 2 1 0 1 0	0 0 0 1 0 0 3 0	BA 0 2 0 0 0 0 0	15 9 13 13 -3 4 13 1	1 st 2 nd 3 rd	3PT% FT% Dead ! Shootin FG% 3PT% FG% 3PT% FG% 3PT% FG% 3PT% FG% 3PT% FG% 3PT%	5-21 10-10 Ball Rebo ng By P 6-16 2-9 2-2 6-13 1-3 4-8 6-14 0-5 2-4 8-15 1-5	100.0% ounds: 0, feriod 37.5% 22.2% 100% 46.2% 33.3% 50% 42.9% 0.0% 50% 53.3% 20.0%
NO. 25 33 2 3 11 41 5 24 Team	Name Kayla Jones Elissa Cunane Raina Perez Kai Crutchfield Jakia Brown-Turner Camille Hobby Jada Boyd Dontavia Waggoner	G G	Min 32:34 31:26 40:00 39:08 18:45 08:34 28:15	FG M-A 3-7 10-15 3-7 2-7 1-7 2-3 5-12 0-0	3P M-A 1-4 0-2 2-6 1-4 0-3 0-0 0-3 0-0	M-A 0-1 7-8 0-0 2-2 0-2 0-0 3-6 0-0	OR 1 2 1 1 0 1 1 1 0	3 5 8 9 2 3 5 5 5 0 1 4 5 9 10 0 0 1 2	PF 4 2 2 0 3 0 1 0	FD 1 7 0 1 1 0 6 0	7 27 8 7 2 4 13 0	1 1 6 2 1 0 1 0	3 1 2 0 1 0 2 0 0	0 2 0 2 1 0 1 0	0 0 0 1 0 0 3 0	BA 0 2 0 0 0 0 0	15 9 13 13 -3 4 13 1	1 st 2 nd 3 rd	3PT% FG% 3PT% FG% 3PT% FG% 3PT% FT% 5G% 3PT% FG% 3PT% FG% 3PT% FF%	5-21 10-10 Ball Reb 6-16 2-9 2-2 6-13 1-3 4-8 6-14 0-5 2-4 8-15 1-5 4-5	100.0% ounds: 0, veriod 37.5% 22.2% 100% 46.2% 33.3% 50% 42.9% 0.0% 50% 50.0% 80% 80%
NO. 25 33 2 3 11 41 5 24 Team	Name Kayla Jones Elissa Cunane Raina Perez Kai Crutchfield Jakia Brown-Turner Camille Hobby Jada Boyd Dontavia Waggoner	G G	Min 32:34 31:26 40:00 39:08 18:45 08:34 28:15	FG M-A 3-7 10-15 3-7 2-7 1-7 2-3 5-12 0-0	3P M-A 1-4 0-2 2-6 1-4 0-3 0-0 0-3 0-0	M-A 0-1 7-8 0-0 2-2 0-2 0-0 3-6 0-0	OR 1 2 1 1 0 1 1 1 0	3 5 8 9 2 3 5 5 5 0 1 4 5 9 10 0 0 1 2	PF 4 2 2 0 3 0 1 0	FD 1 7 0 1 1 0 6 0	7 27 8 7 2 4 13 0	1 1 6 2 1 0 1 0	3 1 2 0 1 0 2 0 0	0 2 0 2 1 0 1 0	0 0 0 1 0 0 3 0	BA 0 2 0 0 0 0 0	15 9 13 13 -3 4 13 1	1 st 2 nd 3 rd	3PT% FG% 3PT% FG% 3PT% FG% 3PT% FG% 3PT% FG% 3PT% FG% 3PT% FG% 3PT% FG%	5-21 10-10 Ball Reb 6-16 2-9 2-2 6-13 1-3 4-8 6-14 0-5 2-4 8-15 1-5 4-5 2-6-58	100.09 ounds: 0, eriod 37.59 22.29 1009 46.29 33.39 509 42.99 0.09 509 53.39 20.09 809 44.89
NO. 25 33 2 3 11 41 5 24 Team	Name Kayla Jones Elissa Cunane Raina Perez Kai Crutchfield Jakia Brown-Turner Camille Hobby Jada Boyd Dontavia Waggoner	G G	Min 32:34 31:26 40:00 39:08 18:45 08:34 28:15	FG M-A 3-7 10-15 3-7 2-7 1-7 2-3 5-12 0-0	3P M-A 1-4 0-2 2-6 1-4 0-3 0-0 0-3 0-0	M-A 0-1 7-8 0-0 2-2 0-2 0-0 3-6 0-0	OR 1 2 1 1 0 1 1 1 0	3 5 8 9 2 3 5 5 5 0 1 4 5 9 10 0 0 1 2	PF 4 2 2 0 3 0 1 0	FD 1 7 0 1 1 0 6 0	7 27 8 7 2 4 13 0	1 1 6 2 1 0 1 0	3 1 2 0 1 0 2 0 0	0 2 0 2 1 0 1 0	0 0 0 1 0 0 3 0	BA 0 2 0 0 0 0 0	15 9 13 13 -3 4 13 1	1 st 2 nd 3 rd	3PT% FT% Dead I FG% 3PT% FG% 3PT% FG% 3PT% FG% 3PT% FG% 3PT% FG% 3PT%	5-21 10-10 Ball Rebo eng By P 6-16 2-9 2-2 6-13 1-3 4-8 6-14 0-5 2-4 8-15 1-5 4-5 26-58 4-22	100.09 ounds: 0, eriod 37.59 22.29 1009 46.29 33.39 509 42.99 0.09 509 53.39 20.09 809 44.89 18.29
NO. 25 33 2 3 11 41 5 24 Team	Name Kayla Jones Elissa Cunane Raina Perez Kai Crutchfield Jakia Brown-Turner Camille Hobby Jada Boyd Dontavia Waggoner	G G	Min 32:34 31:26 40:00 39:08 18:45 08:34 28:15	FG M-A 3-7 10-15 3-7 2-7 1-7 2-3 5-12 0-0	3P M-A 1-4 0-2 2-6 1-4 0-3 0-0 0-3 0-0	M-A 0-1 7-8 0-0 2-2 0-2 0-0 3-6 0-0	OR 1 2 1 1 0 1 1 1 0	3 5 8 9 2 3 5 5 5 0 1 4 5 9 10 0 0 1 2	PF 4 2 2 0 3 0 1 0	FD 1 7 0 1 1 0 6 0	7 27 8 7 2 4 13 0	1 1 6 2 1 0 1 0	3 1 2 0 1 0 2 0 0	0 2 0 2 1 0 1 0	0 0 0 1 0 0 3 0	BA 0 2 0 0 0 0 0	15 9 13 13 -3 4 13 1	1 st 2 nd 3 rd	3PT% FT% Dead I FG% 3PT% FG% 3PT% FG% 3PT% FG% 3PT% FF% 1 FG% 3PT% FF% 1 FG% 3PT% FT% 1 FG% 3PT% FT%	5-21 10-10 Ball Rebo eng By P 6-16 2-9 2-2 6-13 1-3 4-8 6-14 0-5 2-4 8-15 1-5 4-5 26-58 4-22 12-19	100.0% ounds: 0, ounds: 0, ounds: 0, ounds: 0, ounds: 0, 22.2% 100% 46.2% 50% 42.9% 0.0% 50% 50% 42.9% 0.0% 50% 44.8% 18.2% 63.2%
NO. 25 33 2 3 11 41 5 24 Team	Name Kayla Jones Elissa Cunane Raina Perez Kai Crutchfield Jakia Brown-Turner Camille Hobby Jada Boyd Dontavia Waggoner	G G	Min 32:34 31:26 40:00 39:08 18:45 08:34 28:15	FG M-A 3-7 10-15 3-7 2-7 1-7 2-3 5-12 0-0	3P M-A 1-4 0-2 2-6 1-4 0-3 0-0 0-3 0-0 4-22	M-A 0-1 7-8 0-0 2-2 0-2 0-0 3-6 0-0	OR 1 2 1 1 0 1 1 1 0 1 1 1 8 8	9 10 0 0 1 2 40	PF 4 2 2 0 3 0 1 0 12	FD 1 7 0 1 1 0 6 0 0 16	7 27 8 7 2 4 13 0 0 68	1 1 6 2 1 0 1 0	3 1 2 0 1 0 2 0 0 0 9	0 2 0 2 1 0 1 0	8S 0 0 0 1 0 0 3 0 0 Foul	BA 0 2 0 0 0 0 0	15 9 13 13 -3 4 13 1	1 st 2 nd 3 rd	3PT% FT% Dead I FG% 3PT% FG% 3PT% FG% 3PT% FG% 3PT% FF% 1 FG% 3PT% FF% 1 FG% 3PT% FT% 1 FG% 3PT% FT%	5-21 10-10 Ball Rebo eng By P 6-16 2-9 2-2 6-13 1-3 4-8 6-14 0-5 2-4 8-15 1-5 4-5 26-58 4-22 12-19	100.0% ounds: 0, ounds: 0, ounds: 0, ounds: 0, ounds: 0, 22.2% 100% 46.2% 50% 42.9% 0.0% 50% 50% 42.9% 0.0% 50% 44.8% 18.2% 63.2%
NO. 25 33 2 3 11 41 5 24 Team	Name Kayla Jones Elissa Curane Raina Perez Kai Crutchfeld Jakia Brown-Turner Camille Hobby Jada Boyd Dontavia Waggoner Is Is	C G G G	Min 32:34 31:26 40:00 39:08 18:45 08:34 28:15 01:18	FG M-A 3-7 10-15 3-7 2-7 1-7 2-3 5-12 0-0	3P M-A 1-4 0-2 2-6 1-4 0-3 0-0 0-3 0-0 4-22	M-A 0-1 7-8 0-0 2-2 0-2 0-0 3-6 0-0	OR 1 2 1 1 0 1 1 1 0 1 8 3	R TOTI 33 5 5 8 9 9 22 33 55 5 5 5 5 5 5 0 1 1 4 5 5 9 100 0 0 0 1 1 2 2 2 40 T NC	PF 4 2 2 0 3 0 1 0 12	1 7 0 1 1 0 6 0 0 Perio	7 27 8 7 2 4 13 0 0 68	1 1 6 2 1 0 1 1 0 1 Te	3 1 2 0 1 0 2 0 0 9	0 2 0 2 1 0 1 0 6 ical	8S 0 0 0 0 1 0 0 3 0 0 Foul	BA 0 2 0 0 0 0 0	15 9 13 13 -3 4 13 1	1 st 2 nd 3 rd	3PT% FT% Dead I FG% 3PT% FG% 3PT% FG% 3PT% FG% 3PT% FF% 1 FG% 3PT% FF% 1 FG% 3PT% FT% 1 FG% 3PT% FT%	5-21 10-10 Ball Rebo eng By P 6-16 2-9 2-2 6-13 1-3 4-8 6-14 0-5 2-4 8-15 1-5 4-5 26-58 4-22 12-19	100.0% ounds: 0, ounds: 0, ounds: 0, ounds: 0, ounds: 0, 22.2% 100% 46.2% 50% 42.9% 0.0% 50% 50% 42.9% 0.0% 50% 44.8% 18.2% 63.2%
NO. 25 33 2 3 11 41 5 24 Team Total	Name Kayla Jones Kayla Jones Elissa Gunane Raina Perez Kai Grubchield Jakia Grubchield Jakia Brothoby Jada Boyd Jada Boyd Jada Boyd Santa Waggoner n Is VAT test lead 2 (1 rd 9.4	C G G G G 4) 14	Min 32:34 31:26 40:00 39:08 18:45 08:34 28:15 01:18	FG M-A 3-7 10-15 3-7 2-7 1-7 2-3 5-12 0-0 26-58	3P M-A 1-4 0-2 2-6 1-4 0-3 0-0 0-3 0-0 4-22	M-A 0-1 7-8 0-0 2-2 0-2 0-0 3-6 0-0	OR 1 2 1 1 0 1 1 1 1 0 1 8 VA	R TOTI 33 5 5 5 5 5 5 5 5 5 5 5 5 5 5 5 5 5 5	PF 4 2 2 0 3 0 1 0 12	1 7 0 1 1 0 6 0 0 Perio	7 27 8 7 2 4 13 0 0 68	1 1 6 2 1 0 1 0	3 1 2 0 1 0 2 0 0 9	0 2 0 2 1 0 1 0 6 ical	8S 0 0 0 0 1 0 0 3 0 0 Foul	BA 0 2 0 0 0 0 0	15 9 13 13 -3 4 13 1	1 st 2 nd 3 rd	3PT% FT% Dead I FG% 3PT% FG% 3PT% FG% 3PT% FG% 3PT% FF% 1 FG% 3PT% FF% 1 FG% 3PT% FT% 1 FG% 3PT% FT%	5-21 10-10 Ball Rebo eng By P 6-16 2-9 2-2 6-13 1-3 4-8 6-14 0-5 2-4 8-15 1-5 4-5 26-58 4-22 12-19	100.0% ounds: 0, ounds: 0, ounds: 0, ounds: 0, ounds: 0, 22.2% 100% 46.2% 50% 42.9% 0.0% 50% 50% 42.9% 0.0% 50% 44.8% 18.2% 63.2%
NO. 25 33 2 3 11 41 5 24 Team Total	Name Kayla Jones Elissa Cunan Baina Perez Kai Crutchield Jakia Brown-Turner Camille Hotby Jadia Bryd Dontavia Waggoner In Is VAT test lead 2 (1 ¹⁸ J-4. Scoring Run [61 ¹² 2:6	G G G G G G G G G G G G G G G G G G G	Min 32:34 31:26 40:00 39:08 18:45 08:34 28:15 01:18	FG M-A 3-7 10-15 3-7 2-7 1-7 2-3 5-12 0-0 26-58	3P M-A 1-4 0-2 2-6 1-4 0-3 0-0 0-3 0-0 4-22	MA 0-1 7-8 0-0 2-2 0-2 0-0 3-6 0-0 12-19	OR 1 2 1 1 0 1 1 1 0 1 1 8 5	R TOOL 11 NC T NC 11 NC	PF 4 2 2 0 3 0 1 0 12	FD 1 7 0 1 1 0 6 0 0 16	7 27 8 7 2 4 13 0 0 68	1 1 6 2 1 0 1 1 0 1 Te	3 1 2 0 1 0 2 0 0 9	0 2 0 2 1 0 1 0 6 ical	8S 0 0 0 0 1 0 0 3 0 0 Foul	BA 0 2 0 0 0 0 0	15 9 13 13 -3 4 13 1	1 st 2 nd 3 rd	3PT% FT% Dead I FG% 3PT% FG% 3PT% FG% 3PT% FG% 3PT% FF% 1 FG% 3PT% FF% 1 FG% 3PT% FT% 1 FG% 3PT% FT%	5-21 10-10 Ball Rebo eng By P 6-16 2-9 2-2 6-13 1-3 4-8 6-14 0-5 2-4 8-15 1-5 4-5 26-58 4-22 12-19	100.0% ounds: 0, ounds: 0, ounds: 0, ounds: 0, ounds: 0, 22.2% 100% 46.2% 50% 42.9% 0.0% 50% 50% 42.9% 0.0% 50% 44.8% 18.2% 63.2%
NO. 25 33 2 3 11 41 5 24 Team Total Biggs	Name Kayta Jones Elssa Gunane Elssa Gunane Raina Perez Kai Grubchfield Jakia Grubchfield Jakia Grubchfield Jakia Blowb Dontavia Waggoner n Iss VAT test lead 2 (1 st 9.4 Scorring Run g(1 st 2.55 Changes	C G G G G G 7	Min 32:34 31:26 40:00 39:08 18:45 08:34 28:15 01:18	FG MA 3-7 10-15 3-7 2-7 1-7 2-3 5-12 0-0 26-58	3P M-A 1-4 0-2 2-6 1-4 0-3 0-0 0-3 0-0 4-22	M-A 0-1 7-8 0-0 2-2 0-2 0-2 0-0 3-6 0-0 12-19	OR 1 2 1 1 1 0 1 1 1 1 0 1 1 8 3	R TOTAL TOTA	PF 4 2 2 0 3 0 1 0 12	FD 1 7 0 1 1 0 6 0 0 16	7 27 8 7 2 4 13 0 0 68	1 1 6 2 1 0 1 0 1 1 2 Te	3 1 2 0 1 0 2 0 0 9 echn	0 2 0 2 1 0 1 0 6 ical	8S 0 0 0 0 1 0 0 0 0 0 0 0 0 0 0 0 0 0 0	BA 0 2 0 0 0 0 0	15 9 13 13 -3 4 13 1	1 st 2 nd 3 rd	3PT% FT% Dead I FG% 3PT% FG% 3PT% FG% 3PT% FG% 3PT% FF% 1 FG% 3PT% FF% 1 FG% 3PT% FT% 1 FG% 3PT% FT%	5-21 10-10 Ball Rebo eng By P 6-16 2-9 2-2 6-13 1-3 4-8 6-14 0-5 2-4 8-15 1-5 4-5 26-58 4-22 12-19	23.8% 100.0% ounds: 0, 100.0% ounds: 3, 3, 3% ounds: 3, 2, 2, 2, 2, 2, 2, 2, 2, 2, 2, 2, 2, 2,
NO. 25 33 2 3 11 41 5 24 Team Total Biggs Best Lead Time	Name Kayla Jones Elissa Cunan Baina Perez Kai Crutchield Jakia Brown-Turner Camille Hotby Jadia Bryd Dontavia Waggoner In Is VAT test lead 2 (1 ¹⁸ J-4. Scoring Run [61 ¹² 2:6	G G G G G G G G G G G G G G G G G G G	Min 32:34 31:26 40:00 39:08 18:45 08:34 28:15 01:18	FG MA 3-7 10-15 3-7 2-7 1-7 2-3 5-12 0-0 26-58 Pc Tu Tu Se Fe Fe Fe	3P M-A 1-4 0-2 2-6 1-4 0-3 0-0 0-3 0-0 4-22	M-A 0-1 7-8 0-0 2-2 0-2 0-2 0-0 3-6 0-0 12-19	OR 1 2 1 1 0 1 1 1 0 1 1 8 5	R TOTAL TOTA	PF 4 2 2 0 3 0 1 0 0 12	FD 1 7 0 1 1 0 6 0 0 16 M	7 27 8 7 2 4 13 0 0 68	1 1 6 2 1 0 1 0 1 1 2 Te	3 1 2 0 1 0 2 0 0 9 echn	0 2 0 2 1 0 1 0 6 ical	8S 0 0 0 0 1 0 0 0 0 0 0 0 0 0 0 0 0 0 0	BA 0 2 0 0 0 0 0	15 9 13 13 -3 4 13 1	1 st 2 nd 3 rd	3PT% FT% Dead I FG% 3PT% FG% 3PT% FG% 3PT% FG% 3PT% FF% 1 FG% 3PT% FF% 1 FG% 3PT% FT% 1 FG% 3PT% FT%	5-21 10-10 Ball Rebo eng By P 6-16 2-9 2-2 6-13 1-3 4-8 6-14 0-5 2-4 8-15 1-5 4-5 26-58 4-22 12-19	100.0% ounds: 0, ounds: 0, ounds: 0, ounds: 0, ounds: 0, 22.2% 100% 46.2% 50% 42.9% 0.0% 50% 50% 42.9% 0.0% 50% 44.8% 18.2% 63.2%



63

STRAHAM ARENA - SAN MARCOS, TEXAS - MARCH 21, 2021

Behind 23 points from Elizabeth Kitley, seventh-seeded Virginia Tech women's basketball defeated 10th-seeded Marquette 70-63 on Sunday at Straham Coliseum in the first round of the NCAA Tournament.

The Hokies (15-9) advance to the Second Round and will play second-seeded Baylor, who defeated Jackson State 101-52.

Kitley (11 of 19 shooting) was steady all afternoon, giving the Hokies a cushion early and helping maintain momentum later in the game when the Golden Eagles made a run.

After Aisha Sheppard's transition layup at 7:32 in the fourth gave the Hokies a 15-point lead, Marquette countered with their best offensive stretch of the game, hitting all four of their 3's. in a 90 second span to cut the lead to just three.

The Hokies closed the game out on the free throw line, with Cayla King and Azana Baines each knocking down a pair free throws.

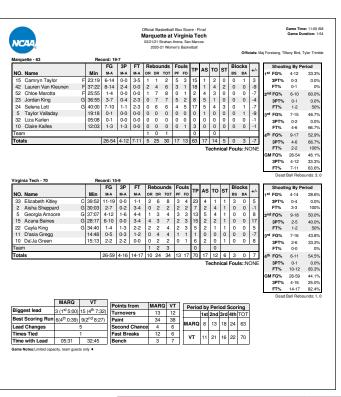
Baines joined Kitley in double figures with 15 and Georgia Amoore added 13 as the Hokies advanced to the Second Round for the eighth time in program history.

GAME NOTES

- •Virginia Tech is now 1-0 against Marquette.
- •Kenny Brooks' record moves to 101-58 at Virginia Tech and 438-180 in his career.
- •Tech is 3-1 all-time on March 21.
- •The starting lineup of Georgia Amoore, Aisha Sheppard, Cayla King, Azana Baines and Elizabeth Kitley accounted for 63 points.

IN THE RECORD BOOKS

- •Kitley's 11 field goals is a new program mark in the NCAA Tournament
- •Kitley became just the fourth Hokie to ever to record 40 minutes on the floor in the competition.
- •Virginia Tech is now 10-9 all-time in 10 appearances in the NCAA Tournament.



TV/RADIO CHART



MAKAYLA ENNIS G/F | 6-0 | So. Brampton, Ontario, Canada



AISHA SHEPPARD G | 5-9 | Sr. Alexandria, Virginia



CHLOE BROOKS
G | 5-10 | r-So.
Harrisonburg, Canada



GEORGIA AMOORE
G 5-5 | Fr.
Ballarat, Victoria, Australia



DA'JA GREEN G | 5-6 | r-Sr. Ellenwood, Georgia



D'ASIA GREGGF | 6-2 | Jr.
Florence, South Carolina



AZANA BAINES G | 6-0 | So. Blackwood, New Jersey



SHAMARLA KING
G | 6-0 | Fr.
Hartford, Connecticut



CAYLA KING
G | 5-11 | So.
Greensboro, North Carolina



ASIAH JONES
F | 6-3 | r-Sr.
Sacramento, California



LIZ KITLEY
C | 6-5 | So.
Summerfield, North Carolina



TAYLOR GEIMAN G/F | 6-0 | So. Hanover, Pennsylvania