VIRGINIA TECH WOMEN'S BASKETBALL

VIRGINIA TECH (14-9, 8-8) • March 21 • 12 PM • ESPNU • Straham Arena • MARQUETTE (19-6, 14-4)

GAME 24

KENNY BROOKS

Alma Mater: James Madison (1999) Record at VT: 100-58 (5th Season) Career Record: 437-180 (19th Season) Record vs. Marquette at VT: 0-0





MEGAN DUFFY

Alma Mater: Notre Dame (2006) Record at Marquette: 42-14(Second season) Career Record: 86-34 (Fourth season) Record vs. VT at Marquette: 0-0

STAT COMPARISON

	<u>VT</u>	EAGLES
Points per game	73.2	70.8
Scoring margin	8.1	9.4
FG%	.429	.459
3-PT FG%	.363	.320
FT%	.754	.713
Rebounds per game	37.8	39.5
Rebound margin	2.3	8.5
Assists per game	15.7	19.4
Turnovers per game	14.3	15.3
Turnover margin	-0.6	0.5
Assist/Turnover ratio	1.1	1.3
Steals per game	4.5	7.8
Blocks per game	4.1	3.0

KEY SCORING STATS ON THE HOKIES

Under Kenny Brooks, the Hokies are averaging
 71.8 points per game in his five seasons at the helm.
 The Hokies' record by scoring total under Brooks:

Scores 49 or less	0-2	
Scores 50-59	4-18	
Scores 60-69	22-23	
Scores 70-79	33-13	
Scores 80-89	26-2	
Scores 90-99	11-0	
Scores 100+	1-0	

KITLEY ONE OF TOP CENTERS IN AMERICA

Sophomore Elizabeth Kitley, the reigning ACC Freshman of the Year was tabbed as a finalist for the Lisa Leslie award honoring the nation's top center. After being omitted on the midseason list she played her way onto the final ballot of five student-athletes.
 She earned ACC Co-Player of the Week honors on Jan. 18 following a week where she averaged 18.0 points and 17.5 rebounds in two contests, tallying her seventh and eighth double-doubles of the season. Against Wake Forest (1/17) she tied a program mark securing 21 rebounds.

AMOORE AMONGST LEAGUE'S BEST FROSH

- Amoore, averaged 11.2 points, 4.6 assists and 2.4 rebounds in 2020-21, culminating with an All-Freshman Team nod. The Australia native ranks fourth in the conference in assists and is second in 3-point field goal percentage (42%).
- Her 11.2 points per game is the fourth-highest total for a rookie in the league. Her 97 total assists is by far the most for a frosh, with Carolina's Deja Kelly in second place with 62 on the season.

VIRGINIA TECH & THE BIG DANCE

- •The Hokies are dancing for the first time since 2006 and the tenth time overall in the program's history.
- •For the fourth time, Tech is a seven seed which includes the 2001 tournament, the first and only NCAA appearance in Texas for the program. The Hokies defeated 10 seed Georgia Tech before falling to the two seed and host Texas Tech in Lubbock.
- •Virginia Tech is 9-9 all-time in the NCAA Tournament.

AISHA SHEPPARD'S CAREER YEAR

- Senior guard Aisha Sheppard recorded 85 3's this season eclipsing her own school record of 84 from her junior year.
- She became Tech's all-time leader in 3's at NC State (Jan. 24), eclipsing the previous record 304 rank seventh all-time in ACC history.
- Sheppard scored 20 or more points in nine contests this season, second-most behind ACC Player of the Year Dana Evans and like Evans, scored in double figures in every regular season contest prior to playing the conference tournament in Greensboro.
- She was named an All-ACC First Team player and also garnered AP All-America Honorable Mention merits, becoming the fourth Hokie to receive the accolade and first since 1999.

ACC'S DOUBLE-DOUBLE LEADER, #33

- Center Elizabeth Kitley owns 13 doubledoubles which ranks first in the ACC.
- -Kitley now has 19 for her career, a mark that is the sxth-most by a Hokie in a career, in just 53 games played.

A DYNAMIC DUO IN BLACKSBURG

- Sheppard and Kitley form the highest scoring duo in the conference with Kitley averaging 18.5 Sheppard averaging 18.3 ppg and, the second and third best marks in the ACC.
- The duo have each been honored as ACC Player of the Week once this season and have been extremely productive. Sheppard has scored in double figures in each game and Kitley has only failed to do so once this season.
- Kitley ranks inside the top five in the ACC in several categories; points, rebounds, FG%, blocks and made free throws.
- Sheppard, likewise is having a career season, where she is also averaging career bests in assists (3.1).

SERIES HISTORY
Games Played
Series First meeting
Series Began
Home
Away
Neutral
Current Streak
Under Brooks
Last Meeting
BROADCAST INFORMATION
Television ESPNU
Play-by-PlaySam Ravech
Analyst Brenda VanLengen
Local Radio . Virginia Tech Sports Properties
Play-by-PlayBryant Johnson
Flagship 100.7 FM
Digital
(VT feed; free on downloaded apps)
SOCIAL MEDIA: #HOKIES
Twitter/Instagram@HokiesWBB
STRATEGIC COMMUNICATIONS
Media ContactCarter Brown (cart315@vt.edu)

2020-21 VIRGINIA TECH SINGLE GAME SUPERLATIVES

Points	Elizabeth Kitley	30, vs. App State (12/4/20) 30, at NC State (1/24/21)
Rebounds	Elizabeth Kitley	21, vs. Wake Forest (1/17/20)
Assists	Georgia Amoore	7, at North Carolina (1/14/20)
		7, at NC State (1/24/21)
Blocks	Asiah Jones	5, vs. App State (12/4/20)
	Elizabeth Kitley	5, vs. App State (12/4/20)
Steals	Azana Baines	4, at North Carolina (1/14/20)
FG Attempts	Aisha Sheppard	26, vs. Notre Dame (1/21/20)
FGs	Elizabeth Kitley	14, vs. App State (12/4/20)
3FG Attempts	Aisha Sheppard	20, vs. Notre Dame (1/21/20)
3FGs	Cayla King	7, vs. Pitt (12/10/20)
FT Attempts	Aisha Sheppard	14, vs. NC State (1/28/21)
FTs	Aisha Sheppard	12, vs. NC State (1/28/21)
Minutes	Aisha Sheppard	42:45, vs NC State (1/28/21)

TECH'S INAUGURAL FIRST TEAM TANDEM

• For the first time in program history, the Hokies have two First Team All-ACC players following the anouncement from the league office earlier this week. Guard Aisha Sheppard and center Elizabeth Kitley were each honored by both the head coaches and Blue Ribbon Panel. **OVERALL: 14-9**

ACC: 8-8

HOME: 9-5

AWAY: 4-3

NEUTRAL: 1-1

HEAD COACH KENNY BROOKS SUPERLATIVES

SITUATION 2	020-21	At Tech
Scores 49 or less	0-0	0-2
Scores 50-59	0-2	4-18
Scores 60-69	1-5	22-23
Scores 70-79	7-1	36-13
Scores 80-89	5-1	26-2
Scores 90-99	1-0	11-0
Scores 100+	0-0	1-0
At home	9-5	64-22
On the road	4-3	25-28
Leading at halftime	9-2	74-14
In games decided by <5 points	1-6	12-20
In games decided by 6-10 points	3-2	25-18
In games decided by 11-15 pts	3-1	17-5
In games decided by 16-20 pts	3-0	13-7
In games decided by 21+ points	4-0	34-8
In day games	7-5	48-34
In night games (tip after 5 p.m.)	7-4	51-24

INSIDE THE SERIES: VIRGINIA TECH VS. MARQUETTE

- •The meeting in San Antonio will be the first between these two programs in women's basketball history
- The teams share no common opponents during te 2020-21 season.

COACH BROOKS IN THE NCAA TOURNAMENT

- •Head Coach Kenny Brooks is making his seventh overall appearance in the NCAA Tournament and his first with the Hokies.
- At James Madison, he took the Dukes to The Big Dance in 2007, 2010, 2011, 2014, 2015 and 2016
- •The Dukes advanced to the Second Round once, in 2014 after an opening round upset of Gonzaga before falling to Texas A&M on the Aggies' home court.

2020-	21 SCHEDULE		
NOVEM	BER (2-0)		
Nov. 25	RICHMOND	W, 85-64	ACCNX
Nov. 28	LIBERTY	W, 81-66	ACCNX
DECEM	BER (4-2)		
Dec. 1	GEORGE WASHINGTO	N W, 92-57	ACCNX
Dec. 4	APPALACHIAN STATE	W, 84-59	ACCN
Dec. 6	GARDNER-WEBB	W, 73-39	ACCNX
Dec. 10	PITT*	W, 88-71	ACCNX
Dec. 17	at Notre Dame*	L, 78-84	ACCN
Dec. 20	VIRGINIA*	postponed	ACCN
Dec. 31	FLORIDA STATE*	L, 63-73	ACCNX
JANUAR	RY (3-5)		
Jan. 3	at Duke*	cancelled	ACCNX
Jan. 7	NC STATE*	postponed	RSN
Jan. 7	#2 LOUISVILLE*	L, 67-71	RSN
Jan. 10	at Georgia Tech*	L, 54-56	ACCN
Jan. 14	at North Carolina*	W, 66-54	ACCN
Jan. 17	WAKE FOREST*	L, 64-67	ACCN
Jan. 21	NOTRE DAME*	L, 60-65	RSN
Jan. 24	at #2 NC State*	L, 87-89	ACCN
Jan. 28	#2 NC State*	W, 83-71 (C	OT) RSN
Jan. 31	NORTH CAROLINA*	W, 73-69	ACCN
FEBRU/	ARY (4-1)		
Feb. 7	VIRGINIA*	cancelled	TBA
Feb. 4	at Pitt*	W, 74-55	RSN
Feb. 11	at Miami*	W, 75-55	ACCN
Feb. 14	at Boston College*	postponed	ACCNX
Feb. 18	DUKE*	cancelled	ACCNX
Feb. 21	SYRACUSE*	W, 76-68	RSN
Feb. 25	at Clemson*	W, 70-64	ACCN
Feb. 28	NORTH CAROLINA*	L, 63-68	ACCNX
MARCH	(1-1)		
March 4	Miami^	W, 72-64	RSN
March 5	#3 NC State^	L, 55-68	RSN
March 21	Marquette\$	12 PM	ESPNU

•HOME GAMES IN BOLD CAPS

- *ACC contests designated with*
- •ACC Tournament games played at Greensboro Coliseum designated with ^
- NCAA Tournament game in San Antonio, Texas \$

UNDEFEATED IN THE NON-CON

- Tech rolled through the abbreviated non-conference portion of the schedule averaging 83.0 points while averaging just 57.0.
- The Hokies also extended their winning streak at Cassell against non-con opposition to 60 games, which dates all the way back to 2014.

INTERNATIONAL FLAVOR IN A SMALL TOWN

- Tech's roster features a few well-traveled student-athletes, with three international athletes.
- Sophomore G/F Makayla Ennis comes from Canada, r-Sr. C Alex Obouh-Fegue is a native of Chatearoux, France near Paris and Fr. G Georgia Amoore is from down under, in Ballarat, Australia.

60 STRAIGHT WINS AT CASSELL COLISEUM

- The Hokies have won 60 straight home game against non-conference opposition which includes the Big Ten/ACC Challenge and postseason contests. Kenny Brooks owns a 44-game streak since taking over the program in 2016-17.
- Tech's last home loss to a non-conference foe came on December 4, 2014 against Northwestern.
- The 2020-21 season will begin with four home games against non-conference oppposition before the Hokies begin ACC play on December 10 vs. Pitt.

HOKIES DOMINATING NON-CONFERENCE SLATES

- Since his arrival in 2016, Kenny Brooks has owned the non-conference portion of the season. In two of his four seasons he has led the Hokies to perfect records heading into ACC play.
- Including the postseason, the Hokies are 62-10 under Brooks in the non-conference.
- Brooks is 11-4 against schools from the other Power Five conferences during his tenure in Blacksburg and is 4-0 in the Big Ten/ACC Challenge.

BIG TEN/ACC CHALLENGE CANCELLED

- The Big Ten/ACC Challenge has been cancelled for women's basketball in 2020.
- The Hokies have been highly successful in the competition, winning five straight with an average margin of victory of 18 points thanks in part to a 47-point destruction of Illinois in 2017.
- Tech has defeated Penn State (2015), Nebraska (2016), Illinois (2017), Rutgers (2018) and Purdue (2019) in consecutive seasons.
- Overall, the Hokies are 7-6 in the competition.

THE ULTIMATE GOAL: RETURN TO 'THE BIG DANCE'

• Tech has not heard its name called in 14 years to the top tournament in college basketball, despite a stellar season a year ago, where the Hokies were in position to compete during March Madness.

VIRGINIA TECH'S NCAA HISTORY

YEAR	SEED
1994	8 seed
1995	8 seed
1998	11 seed
1999	4 seed (reach Sweet 16)
2001	7 seed
2003	7 seed
2004	8 seed
2005	12 seed
2006	7 seed

• All-time, the Hokies are 8-9 in the NCAA tournament and have advanced to the second round of the competition seven times.

ONE OF THE BEST IN THE BUSINESS

- Kenny Brooks has been a head coach for 18 seasons and in 15 of those, each of the last 15, he has won 20 or more contests. That stretch makes him the only head coach in the ACC with such an active streak.
- In Blacksburg, his win totals have been 20, 23, 22 and 21 last season which did not feature a postseason competition due to COVID-19.

ACTIVE STARTS CHART

20-21	Streak	VT Career
21	12	21
14	11	14
0	0	0
0	0	0
0	0	0
1	0	1
0	0	0
12	0	12
21	13	21
0	0	0
23	53	53
23	63	74
	21 14 0 0 0 1 0 12 21 0 23	21 12 14 11 0 0 0 0 0 0 0 0 1 0 0 0 12 0 21 13 0 0 23 53

LONGEST ACTIVE STREAKS

- Sheppard 63
- Kitley 53

CAREER 3-POINT FG MADE

Pla	ayer	FG Made	Years							
1.	Aisha Sheppard	304	2017-pres							
2.	Vanessa Panousis	269	2013-17							
3.	Carrie Mason	200	2002-06							
4.	Lindsay Biggs	188	2006-10							
5.	Kendyl Brooks	160	2016-20							

ALL-TIME LEADING SCORERS

Player	Points	Years
1. Renee Dennis	1,791	1983-87
2. Tere Williams	1,750	1997-01
3. Regan Magarity	1,661	2014-19
4. leva Kublina	1,647	2000-04
Jenny Root	1,582	1991-95
6. Christi Osbourne	1,500	1991-95
7. Amy Wetzel	1,444	1996-01
8. Aisha Sheppard	1,423	2017-pres
9. Vanessa Panousis	1,379	2013-17
10. Carrie Mason	1,369	2002-06

RECORD BY OPPONENT CONFERENCE

Conference	Record
Atlantic Coast	9-9
Atlantic 10 (Richmond, GW)	2-0
Atlantic Sun (Liberty)	1-0
Sun Belt (Appalachian State)	1-0
Big South (Gardner-Webb)	1-0

SHEPPARD'S SHOOTING STREAK

- Senior guard Aisha Sheppard holds the program record with 35 consecutive games with a 3-point FG. The streak began on Feb. 28, 2019 and went through Feb. 27, 2020 a stretch of 364 days.
- The Hokies owned a record of 26-9 during that span.
- Her most recent streak of 22 games which had spanned every game of the 2020-21 season was ended with a 0 for 6 effort against NC State in the ACC Quarterfinals.



2020-2021 Virginia Tech Women's Basketball Overall Statistics (as of Mar 5, 2021)

Overall Record: 14-9 Conf: 8-8 Home: 9-5 Away: 4-3 Neutral: 1-1

					FG		ЗРТ	.	FT			Rebo	ounds									
#	Player	GP-GS	MIN	AVG	FG-FGA	FG%	3FG-FGA	3FG%	FT-FTA	FT%	OFF	DEF	TOT	AVG	PF	DQ	Α	то	BLK	STL	PTS	AVG
33	Kitley, Elizabeth	23-23	812	35.3	167-308	.542	3-7	.429	89-115	.774	57	188	245	10.7	46	0	44	66	44	11	426	18.5
02	Sheppard, Aisha	23-23	755	32.8	128-335	.382	85-237	.359	79-93	.849	11	52	63	2.7	55	2	72	46	3	24	420	18.3
05	Amoore, Georgia	23-21	711	30.9	92-232	.397	52-128	.406	28-35	.800	7	47	54	2.3	60	4	106	67	4	18	264	11.5
22	King, Cayla	23-21	712	31.0	63-162	.389	57-148	.385	23-30	.767	18	50	68	3.0	73	0	27	16	6	17	206	9.0
23	Jones, Asiah	12-12	264	22.0	47-90	.522	0-3	.000	10-17	.588	23	46	69	5.8	32	1	10	28	25	6	104	8.7
15	Baines, Azana	16-14	399	24.9	44-103	.427	6-25	.240	8-19	.421	25	70	95	5.9	44	3	26	29	3	8	102	6.4
11	Gregg, D'asia	15-0	241	16.1	15-41	.366	6-21	.286	17-20	.850	14	40	54	3.6	25	0	14	10	1	1	53	3.5
10	Green, Da'Ja	23-1	305	13.3	18-44	.409	9-19	.474	3-6	.500	4	26	30	1.3	22	0	40	22	0	8	48	2.1
40	Obouh Fegue, Alex	11-0	72	6.5	10-22	.455	0-0	.000	2-4	.500	13	27	40	3.6	13	0	0	11	4	4	22	2.0
00	Ennis, Makayla	18-0	183	10.2	11-28	.393	6-10	.600	0-0	.000	12	25	37	2.1	28	2	8	6	1	3	28	1.6
35	Geiman, Taylor	8-0	115	14.4	3-20	.150	1-17	.059	0-2	.000	5	9	14	1.8	12	0	10	8	1	1	7	0.9
12	Calhoun, Shelby	4-0	21	5.3	1-5	.200	0-0	.000	1-4	.250	2	2	4	1.0	4	0	0	1	0	2	3	0.8
03	Brooks, Chloe	7-0	35	5.0	0-5	.000	0-5	.000	0-0	.000	1	3	4	0.6	4	0	4	3	2	0	0	0.0
Tota	1	23	4625	201.1	599-1395	.429	225-620	.363	260-345	.754	228	641	869	37.8	418	12	361	328	94	103	1683	73.17
Орр	onents		4625	201.1	543-1399	.388	145-460	.315	266-381	.698	242	575	817	35.5	393	10	254	314	78	165	1497	65.09

Team Statistics	Hokies	OPP
SCORING	1683	1497
Points Per Game	73.2	65.1
Scoring Margin	8.1	-
FIELD GOALS-ATT	599-1395	543-1399
Field Goal Pct	.429	.388
3 POINT FG-ATT	225-620	145-460
3PT FG Pct	.363	.315
3PT Made Per Game	9.8	6.3
FREE THROWS-ATT	260-345	266-381
FT Pct	.754	.698
FT Made Per Game	11.3	11.6
REBOUNDS	869	817
Rebounds Per Game	37.8	35.5
Rebounds Margin	2.3	-
ASSISTS	361	254
Assists Per Game	15.7	11.0
TURNOVERS	328	314
Turnovers Per Game	14.3	13.7
Turnovers Margin	-0.6	-
Assist/Turnover Ratio	1.1	0.8
STEALS	103	165
Steals Per Game	4.5	7.2
BLOCKS	94	78
Blocks Per Game	4.1	3.4
ATTENDANCE	3,500	2,116
Dates/Avg Per Date	14-250	7-302
Neutral Site #/Avg	-	2-0

Conf	Date	Opponent	W/L	Score	Att.
	11/25/20	RICHMOND	W	85-64	250
	11/28/20	LIBERTY	W	81-66	250
	12/01/20	GEORGE WASHINGTON	W	92-57	250
	12/04/20	APPALACHIAN ST.	W	84-59	250
	12/06/20	GARDNER-WEBB	W	73-39	250
*	12/10/20	PITTSBURGH	W	88-71	250
*	12/17/20	at Notre Dame	L	78-84	64
*	12/31/20	FLORIDA ST.	L	63-73	250
*	01/07/21	LOUISVILLE	L	67-71	250
*	01/10/21	at Georgia Tech	L	54-56	1,200
*	01/14/21	at North Carolina	W	66-54	0
*	01/17/21	WAKE FOREST	L	64-67	250
*	01/21/21	NOTRE DAME	L	60-65	250
*	01/24/21	at NC State	L	87-89	25
*	01/28/21	NC STATE	W	83-71	250
*	01/31/21	NORTH CAROLINA	W	73-69	250
*	02/04/21	at Pittsburgh	W	74-55	500
*	02/11/21	at Miami (FL)	W	75-55	0
*	02/21/21	SYRACUSE	W	76-68	250
*	02/25/21	at Clemson	W	70-64	327
*	02/28/21	NORTH CAROLINA	L	63-68	250
	03/04/21	vs Miami (FL)	W	72-64	0
	03/05/21	vs NC State	L	55-68	0

⁼ Conference game

Score by Periods
 1st
 2nd
 3rd
 4th
 OT
 Total

 Virginia Tech
 467
 386
 420
 384
 26
 1683

 Opponents
 352
 367
 372
 392
 14
 1497

Kenny Brooks

HEAD COACH ■ 5TH SEASON Y@CoachBrooksVT



THE **BROOKS** FILE

Coaching Experience: 24rd season/5th at Virginia Tech 19th season, 5th at Virginia Tech Head Coach:

Record at Tech: 100-58 (.63) Record at JMU: 337-122 (.734) **Overall Record:** 437-180 (.709) Hometown: Waynesboro, Virginia High School: Waynesboro (1987) College: James Madison (1992) James Madison (1988-92) Playing Exp:

COACHING HISTORY

Year	School	Position
2016-pres	Virginia Tech	Head Coach
2003-16	James Madison	Head Coach
2002-03	James Madison	Interim Head Cach
1998-02	James Madison	Assistant Coach
1994-98	VMI	Men's Assistant Coach

POSTSEASON EXPERIENCE

WNIT Rd. of 16	Virginia Tech
WNIT Finals	Virginia Tech
WNIT Rd. of 16	Virginia Tech
NCAA First Rd.	James Madison
NCAA First Rd.	James Madison
NCAA 2nd Rd.	James Madison
WNIT Qtrs	James Madison
WNIT Finals	James Madison
NCAA First Rd.	James Madison
NCAA First Rd.	James Madison
WNIT 2nd Rd.	James Madison
WNIT 3rd Rd.	James Madison
NCAA First Rd.	James Madison
WNIT First Rd.	James Madison
	WNIT Rd. of 16 WNIT Finals WNIT Rd. of 16 NCAA First Rd. NCAA First Rd. NCAA 2nd Rd. WNIT Otrs WNIT Finals NCAA First Rd. NCAA First Rd. WNIT 2nd Rd. WNIT 3rd Rd. WNIT 3rd Rd. WNIT 3rd Rd. WNIT First Rd.

Brooks has guided his squads to the postseason in each of the last 14 seasons and has amassed 20 or more wins

MOST COACHING WINS AT VT

THROUGH FIRST FOUR SEASONS

Co	oach	Wins	Seasons
1.	Bonnie Hendrickson	92	1997-01
2.	Kenny Brooks	87	2016-20
3.	Beth Dunkenberger	67	2004-08
4.	Carol Alfano	55	1978-82
5.	Dennis Wolff	43	2011-15

BROOKS' PUPILS GOING PRO

- Throughout his career, Brooks has sent several players to play in the professional ranks. Among those are Meredith Alexis, Tamera Young, Dawn Evans, Lauren Jimenez, Jasmine Gill, Lauren Okafor, Kirby Burkholder, Toia Giggetts and Jazmon Gwathmey from JMU.
- Since moving to Blacksburg, Brooks has helped Vanessa Panousis, Sidney Cook, Sami Hill, Regan Magarity, Taylor Emery, Taja Cole and Lydia Rivers find professional basketball success.

MR. MARCH

- Brooks' career record in the month of March is 69-32 (.69).
- In the 17 seasons of head coaching that he has completed, his teams have won five or more games in March seven times, most recently in 2017-18 when the Hokies were runners up in the WNIT.

- Kenny Brooks was named the seventh head women's basketball coach at Virginia Tech on March 28, 2016. He enters his fifth season at the helm of the Hokies' program heading into the 2020-21 season.
- Since Brooks' arrival in Blacksburg, the Hokies have enjoyed four consecutive 20-plus win seasons, all culminating with tournament runs in March. He had the Hokies in position to make the program's first NCAA Tournament appearance since 2006 in 2020, before COVID-19 led to the cancellation of the event. The Hokies made a WNIT Championship game appearance in 2018 and made it to the WNIT's Sweet Sixteen in 2017 and 2019.
- The Hokies set numerous program records in 2019-20, most notably winning 11 ACC games for the first time and earning the five seed at the conference's tournament.
- To begin his tenure, Brooks and the Hokies reeled off 15 straight wins to open the 2016-17 season, Tech's strongest start to a season in 18 years. Behind that strong start, Tech climbed to as high as No. 15 in the AP
- Brooks has ushered in a new era of uptempo basketball at Virginia Tech, as his Hokies have reset the program scoring record twice and surpassed the mark for 3-pointers made.
- During his time in Blacksburg, brooks has recruited and developed All-ACC performer Taylor Emery, who set the single season scoring record in 2017-18 at 667 points. She also scored the most field goals in a single campaign with 236. She became the fastest player to 1,000 points (55 games) and was the first Hokie to earn first team All-ACC honors when she did so in 2019.
- Four Hokies have reached 1,000 points since Brooks joined Tech including All-ACC performers Emery, Regan Magarity and senior guard Aisha Sheppard.
- Magarity graduated in 2019 with her name imprinted all throughout the record book, with over 1,600 points and an ACC record 1,299 rebounds.
- Brooks joined the Hokies after an impressive 14-seasons at his alma mater, James Madison. He compiled a record of 337-122 (.756) making him the winningest coach in JMU program history. He guided the Dukes to 11 consecutive postseason appearances that included six NCAA bids and five trips to the WNIT.
- Over an 11-year stretch (2005-16), Brooks' squads never won fewer than 24 games, averaging 26.3 wins per year. The Dukes won three consecutive CAA championships under Brooks' tutelage (2014-16) and captured a total of five conference titles.
- During those final three seasons in Harrisonburg, Brooks and the Dukes compiled an impressive 60-3 record in conference play.





- He was named CAA Coach of the Year for a fourth time in 2015-16, while his student-athletes also garnered CAA Player and Rookie of the Year honors.
- Under Brooks, JMU tallied six CAA Players of the Year, three Rookies of the Year and two Defensive Players of the Year. The Duke also recorded 31 All-CAA selection, 11 Defensive Team and 10 All-Rookie Team selections during his tenure
- The Waynesboro, Virginia native has coached four WNBA Draft picks; Tamera Young, Lauren Okafor anf Jazmon Gwathmey from JMU and Regan Magarity from Tech (2019).
- BA 1992 graduate of JMU, Brooks played for three seasons under legendary coach Lefty Driessel and made two NIT appearances while earning a degree in business manbagement. He began his coaching career as a part-time assistant for the 1993-94 JMU men's squad that won the CAA Tournament and advanced to the NCAA Tournament.
- After four seasons as an assistant for the men's program at VMI (1994-98) he moved back to his alma mater as a men's assistant from 1998-2002. He was named interim women's head coach on Dec. 6, 2002 before taking over those duties on a full-time basis on March 21, 2003.



VIT WOMEN'S BASKETBALL NOTES

COMMONWEALTH COMPETITION

- Since taking over in 2016, Kenny Brooks has faced eight different programs from Virginia and owns a 11-7 record against those teams.
- In total games played in Virginia, he has led the Hokies to a 60-21 (.740) mark.

CONDENSED NON-CON IN 2020

- The Hokies have just four non-conference contests on their schedule in 2020-21, in part due to the expanded 20-game ACC schedule and in part because the start of the season was pushed back three weeks later than usual to November 25.
- After competing against Richmond (11/25), the Hokies are slated to play vs. Liberty (11/28), George Washington (12/1), Appalachian State (12/4) and the Runnin' Bulldogs of Gardner-Webb (12/6) all at Cassell Coliseum.

GREEN AMONGST D1'S BEST

- G Da'Ja Green ranks 10th amongst active D1 players in career assists wth 472.
- She recorded 435 at Wofford in her threee seasons there, where she graduated with the third-most in program history.

FAMILY ATMOSPHERE IN BLACKSBURG

• Coach Brooks' second daughter Chloe is a r-So. G on the team. The Hokies are one of at least two programs in D1 in which the head coach has their daughter on the roster in 2020-21 (Southern Utah).

THREE HOKIES HAVE EARNED WEEKLY ACC INDIVIDUAL HONORS

- Senior guard Aisha Sheppard was recognized by the conference's Blue Ribbon Panel as the Player of the Week, on Feb. 1, the first for her career.
- Sheppard averaged 22.0 points per game to lift Virginia Tech to a pair of wins, including its best victory in program history last Thursday, as the Hokies upset second-ranked NC State in overtime, 83-71. The senior guard led all players with 28 points against the Wolfpack, scoring all of her points after halftime.
- She scored 18 of her points in overtime, as Virginia Tech set an NCAA Division I record with 26 points in the extra period. Sheppard was 12-for-14 from the free-throw line in overtime to lead the Hokies to the 12-point victory.
- Teammate Elizabeth Kitley was previously the Co-Player of the Week on Jan. 18, giving the Hokies two in the same year for the first time in program history. Tech is one of three schools to have two different ACC Players of the Week this season.
- •Point guard Georgia Amoore was recignized as the conference's Freshman of the Week on Feb. 15 following her efforts in the win at Miami. Amoore scored 17 points including five

3-pointers and also recorded five assists and four steals in the game.

ACTIVE CAREER LEADERS IN 3-POINTERS ENTERING THE WEEK

	Player	TEAM	3FGS
1.	Katie Benzan	Maryland	366
2.	Kendall Spray	Clemson	354
3.	Taylor Robertson	Oklahoma	311
4.	Aisha Sheppard	Virginia Tech	303
5.	Kendrea Williams	Saint Peter's	302

MOST 3-POINTERS DURING 2020-21 SEASON

	Player	TEAM	3FGS
1.	Aisha Sheppard	Virginia Tech	84
2.	Caitlin Clark	Iowa	82
3.	Ionna Krimili	San Francisco	81
4.	Skyler Curran	High Point	80
5.	Katie Benzan	Maryland	79

THE HOKIES UNDER BROOKS

Home	2020-21	at Tech
Road		
Neutral		
In non-conference games		
In ACC games Won opening tip	8-8 10.7	35-47
Lost opening tip	12-7 0-0	40-40
After a win	2-2 10-4	70-30
After a loss		
Longest win streak		
Longest losing streak		
Brooks' Record When		
Scores first		
Opponent scores first	3-2	38-26
Leading after the 1st quarter		
Trailing after the 1st quarter		
Tied after the 1st quarter	1-1	9-2
Leading at halftime	12-4 0-5	01-27
Tied at halftime	2-5 n-n	21-37 9-1
Leading after 3rd quarter		
Trailing after 3rd quarter		
Tied after 3rd quarter		
In games decided by <5 points	1-6	12-20
In games decided by 6-10 points	3-2	25-18
In games decided by 11-15 points	3-1	16-5
In games decided by 16-20 points	3-0	13-7
In games decided by 21+ points		
In overtime games	0-0	2-3
Brooks' Team's High & Low Wa		
FG att		
3FG made		
3FG att		
FT made		
FT att	26	40
Rebounds	58	56
Assists		
Steals		
Blocks		
TurnoversLargest halftime lead	24	28
Largest halftime deficit	22 Q	37
Most points scored in a half	5 51	60
Fewest points scored in a half	23	9
Most points scored	92	105
Fewest points scored	54	27
Opponent most points scored	89	107
Opponent fewest points scored	39	32
Highest scoring quarter		
Lowest scoring quarter		
Opponent highest scoring quarter.		
Opponent lowest scoring quarter Brooks' Teams For	4	4
vs. ranked opponents	1-3	3-24
Day Games	7-5	48-34
Night Games (5 p.m. tip-off or later) 7-4	51-24
Month of November		
Month of December	4-2	26-4
Month of January	3-5	14-25
Month of February		
Month of March		
On Monday		
On Tuesday On Wednesday		
On Thursday		
On Friday		
On Saturday		
On Sunday		
Wearing White	6-4	55-18
Wearing Maroon		
Wearing Orange		
Wearing Black	0-3	7-14

2020 VIRGINIA TECH ROSTERS

No.	Name	Pos.	No.	Name	vl	Pos.	Ht.	CI.	Hometown	High School/Last School
5	Amoore, Georgia	G	0	Makayla Ennis	1	G/F	6-0	So.	Brampton, Ontario, Canda	Lincoln Prep
15	Baines, Azana	G	2	Aisha Sheppard	3	G	5-9	Sr.	Alexandria, Virginia	St. John's (High School)
3	Brooks, Chloe	G	3	Chloe Brooks	1	G	5-10	r-So.	Harrisonburg, Virginia	Spotswood
0	Ennis. Makavla	G/F	5	Georgia Amoore	-	G	5-5	Fr.	Ballarat, Victoria, Australia	Loretto College Ballarat
35	Geiman, Taylor	G/F	10	Da'Ja Green	-	G	5-6	Sr.	Ellenwood, Georgia	Morrow (Wofford)
10	Green. Da'Ja	G	11	D'asia Gregg	-	F	6-2	Jr.	Florence, South Carolina	Wilson (GT/Gulf Coast State)
11	Gregg, D'asia	F	15	Azana Baines	-	G	6-1	So.	Blackwood, New Jersey	Gloucester Catholic (Duke)
23	Jones, Asiah	F	21	Shamarla King	-	G	6-0	Fr.	Hartford, Connecticut	The Watkinson School
22	King, Cayla	G	22	Cayla King	1	G	5-11	So.	Greensboro, North Carolina	Northwest Guilford
21	King, Shamarla	G	23	Asiah Jones	-	F	6-3	r-Sr.	Sacramento, California	Woodmont/USC
33	Kitlev. Elizabeth	Č	33	Elizabeth Kitley	1	С	6-5	So.	Summerfield, North Carolina	Northwest Guilford
2	Sheppard, Aisha	G	35	Taylor Geiman	1	G/F	6-0	So.	Hannover, Pennsylvania	South Western

PRONUNCIATIONS

MAKAYLA Ennis Muh-kayla	D'ASIA GreggDee-Asia
AISHA Sheppard Asia	AZANA Baines
Georgia AMOORE Aye-more	ASIAH Jones Asia
DA'JA Green	Taylor GEIMAN Guy-man

WHERE WE COME FROM

VIRGINIA 2 (Brooks, , Sheppard)	CONNECTICUT
NORTH CAROLINA 2 (C. King, Kitley)	GEORGIA
AUSTRALIA 1 (Amoore)	NEW JERSEY 1 (Baines)
CALIFORNIA 1 (Jones)	PENNSYLVANIA 1 (Geiman)
CANADA	SOUTH CAROLINA 1 (Greag)

HOKIES BY CLASS

FRESHMEN (2)	SOPHOMORES (6)	JUNIORS (1)	SENIORS (3)
Shamarla King	Chloe Brooks	D'asia Gregg	Asiah Jones
Georgia Amoore	Elizabeth Kitley		Da'Ja Green
	Taylor Geiman		Aisha Sheppard
	Cayla King		
	Makayla Ennis		
	Azana Baines		



KENNY BROOKS

Head Coach
(5th season)



SHAWN POPPIE Associate Head Coach (5th season)



CHRISTALL CALDWELL
Assistant Coach
(1st season)



LINDSEY HICKS
Assistant Coach
(1st season)

2020-2021 Virginia Tech Women's Basketball Overall Statistics (as of Mar 5, 2021)

Overall Record: 14-9 Conf: 8-8 Home: 9-5 Away: 4-3 Neutral: 1-1

					FG		3РТ		FT			Rebo	ounds									
#	Player	GP-GS	MIN	AVG	FG-FGA	FG%	3FG-FGA	3FG%	FT-FTA	FT%	OFF	DEF	TOT	AVG	PF	DQ	Α	то	BLK	STL	PTS	AVG
33	Kitley, Elizabeth	23-23	812	35.3	167-308	.542	3-7	.429	89-115	.774	57	188	245	10.7	46	0	44	66	44	11	426	18.5
02	Sheppard, Aisha	23-23	755	32.8	128-335	.382	85-237	.359	79-93	.849	11	52	63	2.7	55	2	72	46	3	24	420	18.3
05	Amoore, Georgia	23-21	711	30.9	92-232	.397	52-128	.406	28-35	.800	7	47	54	2.3	60	4	106	67	4	18	264	11.5
22	King, Cayla	23-21	712	31.0	63-162	.389	57-148	.385	23-30	.767	18	50	68	3.0	73	0	27	16	6	17	206	9.0
23	Jones, Asiah	12-12	264	22.0	47-90	.522	0-3	.000	10-17	.588	23	46	69	5.8	32	1	10	28	25	6	104	8.7
15	Baines, Azana	16-14	399	24.9	44-103	.427	6-25	.240	8-19	.421	25	70	95	5.9	44	3	26	29	3	8	102	6.4
11	Gregg, D'asia	15-0	241	16.1	15-41	.366	6-21	.286	17-20	.850	14	40	54	3.6	25	0	14	10	1	1	53	3.5
10	Green, Da'Ja	23-1	305	13.3	18-44	.409	9-19	.474	3-6	.500	4	26	30	1.3	22	0	40	22	0	8	48	2.1
40	Obouh Fegue, Alex	11-0	72	6.5	10-22	.455	0-0	.000	2-4	.500	13	27	40	3.6	13	0	0	11	4	4	22	2.0
00	Ennis, Makayla	18-0	183	10.2	11-28	.393	6-10	.600	0-0	.000	12	25	37	2.1	28	2	8	6	1	3	28	1.6
35	Geiman, Taylor	8-0	115	14.4	3-20	.150	1-17	.059	0-2	.000	5	9	14	1.8	12	0	10	8	1	1	7	0.9
12	Calhoun, Shelby	4-0	21	5.3	1-5	.200	0-0	.000	1-4	.250	2	2	4	1.0	4	0	0	1	0	2	3	0.8
03	Brooks, Chloe	7-0	35	5.0	0-5	.000	0-5	.000	0-0	.000	1	3	4	0.6	4	0	4	3	2	0	0	0.0
Tot	al	23	4625	201.1	599-1395	.429	225-620	.363	260-345	.754	228	641	869	37.8	418	12	361	328	94	103	1683	73.17
Opt	onents		4625	201.1	543-1399	.388	145-460	.315	266-381	.698	242	575	817	35.5	393	10	254	314	78	165	1497	65.09

Team Statistics	Hokies	OPP
SCORING	1683	1497
Points Per Game	73.2	65.1
Scoring Margin	8.1	-
FIELD GOALS-ATT	599-1395	543-1399
Field Goal Pct	.429	.388
3 POINT FG-ATT	225-620	145-460
3PT FG Pct	.363	.315
3PT Made Per Game	9.8	6.3
FREE THROWS-ATT	260-345	266-381
FT Pct	.754	.698
FT Made Per Game	11.3	11.6
REBOUNDS	869	817
Rebounds Per Game	37.8	35.5
Rebounds Margin	2.3	-
ASSISTS	361	254
Assists Per Game	15.7	11.0
TURNOVERS	328	314
Turnovers Per Game	14.3	13.7
Turnovers Margin	-0.6	-
Assist/Turnover Ratio	1.1	0.8
STEALS	103	165
Steals Per Game	4.5	7.2
BLOCKS	94	78
Blocks Per Game	4.1	3.4
ATTENDANCE	3,500	2,116
Dates/Avg Per Date	14-250	7-302
Neutral Site #/Avg	-	2-0

Conf	Date	Opponent	W/L	Score	Att.
	11/25/20	RICHMOND	W	85-64	250
	11/28/20	LIBERTY	W	81-66	250
	12/01/20	GEORGE WASHINGTON	W	92-57	250
	12/04/20	APPALACHIAN ST.	W	84-59	250
	12/06/20	GARDNER-WEBB	W	73-39	250
*	12/10/20	PITTSBURGH	W	88-71	250
*	12/17/20	at Notre Dame	L	78-84	64
*	12/31/20	FLORIDA ST.	L	63-73	250
*	01/07/21	LOUISVILLE	L	67-71	250
*	01/10/21	at Georgia Tech	L	54-56	1,200
*	01/14/21	at North Carolina	W	66-54	0
*	01/17/21	WAKE FOREST	L	64-67	250
*	01/21/21	NOTRE DAME	L	60-65	250
*	01/24/21	at NC State	L	87-89	25
*	01/28/21	NC STATE	W	83-71	250
*	01/31/21	NORTH CAROLINA	W	73-69	250
*	02/04/21	at Pittsburgh	W	74-55	500
*	02/11/21	at Miami (FL)	W	75-55	0
*	02/21/21	SYRACUSE	W	76-68	250
*	02/25/21	at Clemson	W	70-64	327
*	02/28/21	NORTH CAROLINA	L	63-68	250
	03/04/21	vs Miami (FL)	W	72-64	0
	03/05/21	vs NC State	L	55-68	0

^{*} = Conference game

Score by Periods
 1st
 2nd
 3rd
 4th
 OT
 votal

 Viriginia Tech
 467
 386
 420
 384
 26
 1683

 Opponents
 352
 367
 372
 392
 14
 1497

2020-2021 Virginia Tech Women's Basketball Overall Statistics (as of Mar 5, 2021)

Conference Games Only

Conf: 8-8 Home: 4-5 Away: 4-3 Neutral: 0-0

					FG		ЗРТ	-	FT			Rebo	ounds									
#	Player	GP-GS	MIN	AVG	FG-FGA	FG%	3FG-FGA	3FG%	FT-FTA	FT%	OFF	DEF	тот	AVG	PF	DQ	Α	то	BLK	STL	PTS	AVG
02	Sheppard, Aisha	16-16	552	34.5	94-249	.378	62-179	.346	67-79	.848	10	36	46	2.9	44	2	49	35	2	18	317	19.8
33	Kitley, Elizabeth	16-16	594	37.1	119-234	.509	2-5	.400	56-74	.757	46	116	162	10.1	30	0	29	48	30	8	296	18.5
05	Amoore, Georgia	16-14	519	32.4	57-158	.361	35-91	.385	24-26	.923	7	33	40	2.5	43	3	81	45	2	17	173	10.8
22	King, Cayla	16-14	515	32.2	43-118	.364	39-106	.368	18-24	.750	15	31	46	2.9	52	0	16	9	5	12	143	8.9
15	Baines, Azana	14-12	344	24.6	39-93	.419	6-23	.261	8-19	.421	22	60	82	5.9	38	3	25	26	3	8	92	6.6
23	Jones, Asiah	7-7	153	21.9	20-43	.465	0-0	.000	3-6	.500	15	20	35	5.0	21	0	4	14	12	5	43	6.1
11	Gregg, D'asia	9-0	169	18.8	11-26	.423	5-13	.385	9-11	.818	9	22	31	3.4	19	0	13	7	0	1	36	4.0
10	Green, Da'Ja	16-1	179	11.2	7-24	.292	4-11	.364	2-4	.500	2	14	16	1.0	15	0	23	12	0	5	20	1.3
00	Ennis, Makayla	13-0	138	10.6	6-17	.353	3-5	.600	0-0	.000	8	17	25	1.9	25	2	8	5	1	1	15	1.2
35	Geiman, Taylor	3-0	32	10.7	1-7	.143	1-6	.167	0-0	.000	2	1	3	1.0	4	0	3	3	0	0	3	1.0
40	Obouh Fegue, Alex	6-0	28	4.7	1-3	.333	0-0	.000	1-2	.500	4	12	16	2.7	7	0	0	4	3	1	3	0.5
03	Brooks, Chloe	2-0	2	1.0	0-1	.000	0-1	.000	0-0	.000	0	0	0	0.0	0	0	0	1	0	0	0	0.0
Tot	al	16	3225	201.6	398-973	.409	157-440	.357	188-245	.767	164	405	569	35.6	298	10	251	221	58	76	1141	71.31
Opt	onents		3225	201.6	385-947	.407	111-306	.363	199-265	.751	165	410	575	35.9	280	8	186	234	60	111	1080	67.50

Team Statistics	Hokies	OPP
SCORING	1141	1080
Points Per Game	71.3	67.5
Scoring Margin	3.8	-
FIELD GOALS-ATT	398-973	385-947
Field Goal Pct	.409	.407
3 POINT FG-ATT	157-440	111-306
3PT FG Pct	.357	.363
3PT Made Per Game	9.8	6.9
FREE THROWS-ATT	188-245	199-265
FT Pct	.767	.751
FT Made Per Game	11.8	12.4
REBOUNDS	569	575
Rebounds Per Game	35.6	35.9
Rebounds Margin	-0.3	_
ASSISTS	251	186
Assists Per Game	15.7	11.6
TURNOVERS	221	234
Turnovers Per Game	13.8	14.6
Turnovers Margin	0.8	-
Assist/Turnover Ratio	1.1	0.8
STEALS	76	111
Steals Per Game	4.8	6.9
BLOCKS	58	60
Blocks Per Game	3.6	3.8
ATTENDANCE	2,250	2,116
Dates-Avg Per Date	9-250	7-302
Neutral Site #-Avg	-	0-0

Score by Periods	1st	2nd	3rd	4th	ОТ	Total
Virginia Tech	305	255	281	274	26	1141
Opponents	258	266	276	266	14	1080

Date	Opponent	W/L	Score	Att.
12/10/20	PITTSBURGH	W	88-71	250
12/17/20	at Notre Dame	L	78-84	64
12/31/20	FLORIDA ST.	L	63-73	250
01/07/21	LOUISVILLE	L	67-71	250
01/10/21	at Georgia Tech	L	54-56	1200
01/14/21	at North Carolina	W	66-54	0
01/17/21	WAKE FOREST	L	64-67	250
01/21/21	NOTRE DAME	L	60-65	250
01/24/21	at NC State	L	87-89	25
01/28/21	NC STATE	W	83-71	250
01/31/21	NORTH CAROLINA	W	73-69	250
02/04/21	at Pittsburgh	W	74-55	500
02/11/21	at Miami (FL)	W	75-55	0
02/21/21	SYRACUSE	W	76-68	250
02/25/21	at Clemson	W	70-64	327
02/28/21	NORTH CAROLINA	L	63-68	250

0 MAKAYLA ENNIS

• G/F | 6-0 | Fr. Brampton, Ontario, Canada (Lincoln Prep)



SEASON HIGHS (2020-21)

 Points
 12, vs. Wake Forest, 1/17/21

 Minutes
 29, vs. Wake Forest, 1/17/21

 FG Made
 5, vs. Wake Forest, 1/17/21

 FG Attempts
 10, vs. Wake Forest, 1/17/21

 3-pt FG Made
 2, 2x, vs. Wake Forest, 1/17/21

 3-pt FG Attempts
 3, 2x, vs. Wake Forest, 1/17/21

FT Made -FT Attempts -

Rebounds 8, vs. Notre Dame, 1/21/21

Assists 2, at Pitt, 2/4/21

Blocks 1, vs. Wake Forest, 1/17/21
Steals 2, vs. Appalachian State, 12/4/20

CAREER HIGHS

Points 12, vs. Wake Forest, 1/17/21 Minutes 29, vs. Wake Forest, 1/17/21 FG Made 5. vs. Wake Forest, 1/17/21 **FG** Attempts 10, vs. Wake Forest, 1/17/21 3-pt FG Made 2, vs. George Washington, 12/1/20 3-pt FG Attempts 3, vs. George Washington, 12/1/20 FT Made 2, vs. Davidson, 11/24/19 **FT Attempts** 2, 2x last at Florida State, 12/29/19

Rebounds 8, vs. Notre Dame, 1/21/21

Assists 2, at Pitt, 2/4/21

Blocks 3, vs. Davidson, 11/24/19

Steals 2, 2x, vs. Appalachian State, 12/4/20

					Total			3-Poir	ıt	F	-Thro	w	Re	bour	ıds									
Year	GP	GS	Min	Avg	FG	FGA	Pct	FG	FGA	Pct	FT	FTA	Pct	Off	Def	Tot	Avg	Ast	Avg.	TO	Stl	Blk	Pts	Avg
2019-20	15	0	87	5.8	6	14	.429	1	7	.143	3	4	.750	7	10	17	1.1	4	0.3	2	4	3	16	1.1
2020-21	18	0	183	10.1	11	28	.393	6	10	.600	0	0	.000	12	25	37	2.1	8	0.4	6	3	1	28	1.6
TOTAL	33	0	270	8.1	17	42	.405	7	17	.412	3	4	.750	19	35	54	1.6	12	0.4	8	7	4	44	1.4

NOTES ON MAKAYLA ENNIS

2020-21 (SOPHOMORE)

•Came off the bench against Wake Forest (1/17/21) to score a career-best

12 points in 29 minutes of action.

2019-20 (FRESHMAN)

- •Played in 15 contests, coming off of the bench each time.
- Averaged 1.1 points and 1.1 rebounds, scoring a carre-best four points on three separate occasions.
- •Played for a season-high 15 minutes in the Hokies' victory over Davidson.

HIGH SCHOOL

- •Rated a 4-star recruit according to Prospect Nation. She was the OSBA League MVP and First Team All-Stars in 2017 and 2018.
- •Also named TRC Academy MVP in 2018 and is a two-time Biosteel All-Canadian selection.
- •Won a silver medal at the FIBA Americas U-16 and was also a member of the Canadian U-17 National Team in 2018.
- Earned OSBA Second Team All-Star accolades her senior season.

MAJOR OF STUDY

Creative writing

2 AISHA SHEPPARD

■ G | 5-9 | Sr. Alexandria, Virginia (St. John's)



SEASON HIGHS (2020-21)

Steals

Points 29, vs. Notre Dame, 1/21/20 Minutes 40, 2x last vs. Syracuse, 2/21/21 FG Made 8. 3x last vs. Syracuse, 2/21/21 **FG Attempts** 26, vs. Notre Dame, 1/21/20 3-pt FG Made 6, 2x last at Clemson, 2/25/21 3-pt FG Attempts 20, vs. Notre Dame, 1/21/20 12 vs NC State 1/28/21 FT Made FT Attempts 14, vs. NC State, 1/28/21 Rebounds 7, at Clemson, 2/25/21 **Assists** 6, 3x last vs. Notre Dame, 1/21/20 **Blocks** 1, 3x, last at Georgia Tech, 1/10/21

CAREER HIGHS

Points 32 vs. Virginia, 2/23/20 Minutes 42, 2x last vs. Georgia Tech, 2/13/20 FG Made 10. 2x last vs. Virginia, 2/23/20 **FG Attempts** 26, vs. Notre Dame, 1/21/20 3-pt FG Made 8, 2x last vs. Virginia, 2/23/20 3-pt FG Attempts 20, vs. Notre Dame, 1/21/20 12 vs NC State 1/28/21 FT Made FT Attempts 14, vs. NC State, 1/28/21 Rebounds 7, 3x last at Clemson, 2/25/21 Assists 6, 4x last vs. vs. Notre Dame, 1/21/20 **Blocks** 3, at Monmouth, 12/12/17 Steals 3. 10x last vs. Louisville, 1/7/20

AISHA SHEPPARD CAREER STATS

					Total			3-Poin	t	F	-Thro	W	Re	nod	ıds									
Year	GP	GS	Min	Avg	FG	FGA	Pct	FG	FGA	Pct	FT	FTA	Pct	Off	Def	Tot	Avg	Ast	Avg.	TO	Stl	Blk	Pts	Avg
2017-18	37	10	743	20.1	103	265	.389	76	203	.374	26	35	.743	7	54	61	1.6	46	1.2	64	30	16	308	8.3
2018-19	34	11	801	23.5	80	211	.379	59	156	.378	33	40	.825	8	58	66	1.9	50	1.5	66	23	9	252	7.4
2019-20	30	30	995	33.1	149	385	.387	84	227	.370	61	79	.772	25	69	94	3.1	47	1.6	72	36	4	443	14.8
2020-21	23	23	755	32.8	128	335	.382	85	237	.359	79	93	.849	11	52	63	2.7	72	3.1	46	24	3	420	18.3
TOTAL	124	74	3294	26.5	460	1196	.385	304	823	.369	199	247	.806	51	233	284	2.3	215	1.7	248	113	32	1423	11.5

3, 3x, last vs. Louisville, 1/7/20

NOTES ON AISHA SHEPPARD

- •2021 First Team All-ACC.
- •The first Hokie to ever earn First Team twice.
- •Eighth all-time at Virginia Tech with 1,423 career points.
- •Has 304 career 3-point field goals the most in program history and the seventh-most in ACC history.
- Named ACC Player of the Week on Feb. 1.
- Set the program record for 3's at No. 2 NC State (1/24/21).
- Scored 20 or more in three consecutive games twice in 2020-21.
- •Scored 28 points in the OT win over No. 2 NC State (1/28/21). Eighteen of her points came in the OT period.

CAREER HONORS

- Ranks first all-time in 3-point FG in school history (304)
- •First Team All-ACC 2020
- ACC All-Academic twice
- -Set the program record with 85 3-point FGs in a single season in 2020-21.
- •The 28th woman in program history to score 1,000 points.

2020-21 (SENIOR)

Named to the Preseason All-ACC Team.

2019-20 (JUNIOR)

- Started all 30 contests and led the Hokies at 14.8 ppg while adding 3.1 rebounds
- •Shot 39% from the field and 37% from beyond the arc
- •Knocked down eight triples twice, first in a 28-point effort at NC State, then again in a 32-point effort vs. Virginia

2018-19 (SOPHOMORE

*Started 11 games during the season and appeared off the bench in every

other contest

- Scored a season-high 17 points twice, including in the Hokies' upset of No.
 13 Miami on Feb. 21
- •Knocked down 59 triples to climb to eighth place all-time in program history

2017-18 (FRESHMAN)

- •Appeared in all 37 games, making 10 start. She led the team with 76 3's, at the time a freshman record at Virginia Tech
- •Tied the program record at the time for most 3's in an ACC contest with seven at eventual national champion Notre Dame. She scored a season-high 21 points in the contest.
- Had 10 points in her first game and scored in double figures 15 times, averaging 8.2 ppg

HIGH SCHOOL

- •Was the first commit of Coach Brooks' tenure at Virginia Tech.
- •The Gatorade Player of the Year for Washington, D.C., Sheppard lettered at St. John's Catholic for coach Jonathan Scribner. She was also recognized as the MVP at the She's Got Game and Art Turner Tournaments, USA Today High School All-American, first team WCAC, All-USA Washington D.C. first team, All-Metro Player of the Year, second team D.C. All-Tournament and Sheppard was an ESPN HoopGurlz 5-star recruit

MAJOR OF STUDY

 Owns a degree in broadcast journalism and is enrolled in graduate school studying agricultural and life sciences.

3 CHLOE BROOKS

• G | 5-10 | r-So. Harrisonburg, Virginia (Spotswood)



SEASON HIGHS (2020-21)

Points Minutes 10, vs. Gardner-Webb, 12/6/20
FG Made -

FG Attempts 2, vs. Richmond, 11/25/20

3-pt FG Made - **2**, vs. Richmond, 11/25/20

FT Made -FT Attempts -

 Rebounds
 3, vs. Gardner-Webb, 12/6/20

 Assists
 3, vs. Richmond, 11/25/20

 Blocks
 1, 2x, vs. Gardner-Webb, 12/6/20

Steals -

CAREER HIGHS

Minutes

Points 3, vs. Miami, 2/2/20

 FG Made
 1, vs. Miami, 2/2/20

 FG Attempts
 2, vs. Richmond, 11/25/20

 3-pt FG Made
 1, vs. Miami, 2/2/20

 3-pt FG Attempts
 2, vs. Richmond, 11/25/20

10, vs. Gardner-Webb, 12/6/20

FT Made -FT Attempts -

 Rebounds
 3, vs. Gardner-Webb, 12/6/20

 Assists
 3, vs. Richmond, 11/25/20

 Blocks
 1, 2x, vs. Gardner-Webb, 12/6/20

Steals -

					Total		;	3-Poin	ıt	F	-Thro	w	Re	bour	ıds									
Year	GP	GS	Min	Avg	FG	FGA	Pct	FG	FGA	Pct	FT	FTA	Pct	Off	Def	Tot	Avg	Ast	Avg.	TO	Stl	Blk	Pts	Avg
2018-19	0	0	0	0	0	0	0	0	0	0	0	0	0	0	0	0	0	0	0	0	0	0	0	0.0
2019-20	4	0	12	3.0	1	1	1.000	1	1	1.000	0	0	.000	0	1	1	0.3	1	.3	1	0	0	3	0.8
2020-21	7	0	35	5.8	0	5	.000	0	5	.000	0	0	.000	1	3	4	0.7	4	0.7	2	0	2	0	0.0
TOTAL	11	0	47	4.2	1	6	.167	1	6	.167	0	0	.000	1	4	5	0.5	5	0.5	3	0	2	3	0.3

NOTES ON CHLOE BROOKS

2019-20 (R-FRESHMAN)

- -Averaged 3.0 minutes in four games played.
- •Made her first basket in the Hokies' win over Miami (2/2/20) hitting a 3-pointer in transition.
- •Saw her first action as a Hokie at the Coqui Classic vs. Wichita State recording two minutes.

2018-19 (FRESHMAN)

•Redshirted her freshman season due to injury.

HIGH SCHOOL

- A Virginia state champion with Spotswood in 2016.
- •Older sister Kendyl played for the Hokies from 2016-20 and ranks fifth all-time in 3-pointers made with 160.
- •Father Kenny is the head coach.

MAJOR OF STUDY

•Human development

5 GEORGIA AMOORE

G | 5-5 | Fr. Ballarat, Victoria, Australia



SEASON HIGHS (2020-21)

Points 23, at Notre Dame, 12/17/20 Minutes 40, 3x, last vs. NC State, 3/5/21 FG Made 9. at Notre Dame, 12/17/20 **FG** Attempts 19, at Notre Dame, 12/17/20 3-pt FG Made 5, 2x last at Miami, 2/11/21 3-pt FG Attempts 12, at Notre Dame, 12/17/20 FT Made 4. at North Carolina, 1/14/21 **FT Attempts** 4, at North Carolina, 1/14/21 Rebounds 4, 2x last vs. Syracues. 2/21/21 **Assists** 7, 2x last at NC State, 1/24/21 **Blocks** 1, 2x, vs. Gardner-Webb, 12/6/20 Steals 4. at Miami, 2/11/21

CAREER HIGHS

Points 23, at Notre Dame, 12/17/20 Minutes 40. 3x. last vs. NC State, 3/5/21 FG Made 9. at Notre Dame, 12/17/20 **FG** Attempts 19, at Notre Dame, 12/17/20 3-pt FG Made 5, 2x last at Miami, 2/11/21 3-pt FG Attempts 12, at Notre Dame, 12/17/20 FT Made 4. at North Carolina, 1/14/21 FT Attempts 4, at North Carolina, 1/14/21 Rebounds 4, 2x last vs. Syracues. 2/21/21 **Assists** 7, 2x last at NC State, 1/24/21 **Blocks** 1, 2x, vs. Gardner-Webb, 12/6/20 Steals 4. at Miami, 2/11/21

GEORGIA AMOORE CAREER STATS

					Total			3-Poin	it	F	-Thro	W	Re	bour	ıds									
Year	GP	GS	Min	Avg	FG	FGA	Pct	FG	FGA	Pct	FT	FTA	Pct	Off	Def	Tot	Avg	Ast	Avg.	TO	Stl	Blk	Pts	Avg
2020-21	23	21	711	30.9	92	232	.397	52	128	.406	28	35	.800	7	47	54	2.3	106	4.6	67	18	4	264	11.5
TOTAL	23	21	711	30.9	92	232	.397	52	128	.406	28	35	.800	7	47	54	2.3	106	4.6	67	18	4	264	11.5

NOTES ON GEORGIA AMOORE

2020-21 (FRESHMAN)

•2021 ACC All-Freshman Team member and All-Academic.

- Enters the NCAA Tournament with three consecutive games with 10 or more points, her third such streak of the season. Amoore did not come off the floor at the ACC Tournament in two games, playing 80 minutes and scoring 28 points and collecting nine rebounds and seven assists.
- Averaged 11.2 points, 4.6 assists and 2.4 rebounds in 2020-21, culminating with an All-Freshman Team nod. The Australia native ranks fourth in the conference in assists and is second in 3-point field goal percentage (42%).

She was awarded Freshman of the Week honors on February 15 after scoring 17 points on 5 of 6 shooting from beyond the arc and registering five assists and four steals in a 20-point win at Miami. Her 11.2 points per game is the fourth-highest total for a rookie in the league.

Scored a career-high 23 points at Notre Dame in December.

2019-20

•Enrolled at Virginia Tech in January and trained with the team. Did not compete and retained eligibility.

PRIOR TO TECH

Competed for the Australian National Team at different youth levels, winning a gold medal at the U-16 Asian Cup and a bronze at the U-18 World Cup.
 She played for the Ballarat Rush and earned the Rising Star Award in 2019.

MAJOR OF STUDY

•Communication science and social inquiry.

10 DA'JA GREEN

• G | 5-6 | Sr. Ellenwood, Georgia (Wofford)



SEASON HIGHS (2020-21)

Blocks

Steals

	,
Points	10, vs. Liberty, 11/28/20
Vinutes	30, at Notre Dame, 12/17/20
FG Made	4, vs. Liberty, 11/28/20
FG Attempts	7, vs. Liberty, 11/28/20
3-pt FG Made	2, 3x last at Notre Dame, 12/17/20
3-pt FG Attempts	3, 2x, last at Notre Dame, 12/17/20
FT Made	1, 2x last vs. Louisville, 1/7/21
FT Attempts	2, 2x last vs. Louisville, 1/7/21
Rebounds	5, at Notre Dame, 12/17/20
Assists	6, vs. Liberty, 11/28/20

2, 2x, last at Notre Dame, 12/17/20

CAREER HIGHS

Points	35, at Samford, 2/1/18
Minutes	45, vs. UNCG, 2/9/18
FG Made	14, at Samford, 2/1/18
FG Attempts	22, vs. UNC Greensboro, 1/25/20
3-pt FG Made	5, last at Furman, 2/29/20
3-pt FG Attempts	10, vs. UNC Greensboro, 1/25/20
FT Made	12, vs. N.C. Central, 11/21/17
FT Attempts	12, vs. N.C. Central, 11/21/17
Rebounds	12, vs. Samford, 2/2/19

Assists 12, last vs. Southern Wesleyan, 1/3/19
Blocks 1, last vs. UNC Greensboro, 1/25/20

Steals 4, vs. ETSU, 3/7/19

					Total			3-Poin	ıt	F	-Thro	w	Re	bour	ıds									
Year	GP	GS	Min	Avg	FG	FGA	Pct	FG	FGA	Pct	FT	FTA	Pct	Off	Def	Tot	Avg	Ast	Avg.	TO	Stl	Blk	Pts	Avg
2020-21	23	1	305	13.2	18	44	.409	9	19	.474	3	6	.500	4	26	30	1.3	40	1.7	22	8	0	48	2.1
TOTAL	23	1	305	13.2	18	44	.409	9	19	.474	3	6	.500	4	26	30	1.3	40	1.7	22	8	0	48	2.1

NOTES ON DA'JA GREEN

CAREER HONORS

- SoCon All-Tournament Second Team 2019
- Second Team All-SoCon 2019 & 2018
- SoCon Player of the Week (2/26/19)
- SoCon All-Freshman Team 2018
- Ranks third all-time at Wofford in assists with 435

2020-21 (SENIOR)

- •Came off the bench for the first eight games of the season before starting against No. 2 Louisville.
- •Scored a season-high 10 points in the second game of the season, a win over Liberty. She also recorded six assists in that contest.

2019-20 (JUNIOR AT WOFFORD)

Averaged 12.7 points, 4.1 rebounds ans 4.7 assists.

2018-19 (SOPHOMORE AT WOFFORD)

- Averaged 8.9 points, 4.5 rebounds and 5.4 assists.
- Started all 31 contests, scoring in double figures 15 times and recording four double-doubles.

2017-18 (FRESHMAN AT WOFFORD)

- Averaged 12.7 points, 5.7 rebounds ans 5.6 assists.
- •Set a school record for minutes played in a season (1,087) and led the team in points and assists.
- •Scored in double figures 17 times, including two games of 30+.

HIGH SCHOOL

- •Played for four years at Morrow, reaching the playoffs once.
- •Was named First Team All-Region, All-County and Southern Crescent.
- •Named to honor roll all four years and ranked 13 out of 357 in her class.

MAJOR OF STUDY

•Earned an undergraduate degree in psychology from Wofford and is studying agriculture and life sciences at Tech.

11 D'ASIA GREGG

■ F | 6-2 | Jr.

Florence, South Carolina (Georgia Tech/Gulf Coast State)



SEASON HIGHS (2020-21)

Points 13, vs. Miami, 3/4/21 Minutes 29, vs. Miami, 3/4/21 FG Made 3. 2x. last vs. Miami. 3/4/21 **FG** Attempts 6, at NC State, 1/24/21 3-pt FG Made 1, 6x, last vs. Miami, 3/4/21 3-pt FG Attempts 3, at Miami, 2/11/21 FT Made 6 vs Miami 3/4/21 FT Attempts 7, vs. Miami, 3/4/21 Rebounds 10, vs. Miami, 3/4/21 Assists 4, vs. Syracuse, 2/21/21 **Blocks** 1, vs. Miami, 3/4/21 Steals 1. at NC State, 1/24/21

CAREER HIGHS AT VIRGINIA TECH

Points 13, vs. Miami, 3/4/21 Minutes 29. vs. Miami, 3/4/21 FG Made 3. 2x. last vs. Miami, 3/4/21 **FG Attempts** 6, at NC State, 1/24/21 3-pt FG Made 1, 6x, last vs. Miami, 3/4/21 3-pt FG Attempts 3, at Miami, 2/11/21 FT Made 6. vs. Miami. 3/4/21 FT Attempts 7, vs. Miami, 3/4/21 Rebounds 10, vs. Miami, 3/4/21 **Assists** 4, vs. Syracuse, 2/21/21 **Blocks** 1, vs. Miami, 3/4/21 1, at NC State, 1/24/21 Steals

					Total			3-Poin	ıt	F	-Thro	w	Re	bour	ıds									
Year	GP	GS	Min	Avg	FG	FGA	Pct	FG	FGA	Pct	FT	FTA	Pct	Off	Def	Tot	Avg	Ast	Avg.	TO	Stl	Blk	Pts	Avg
2020-21	15	0	241	16.1	15	41	.366	6	21	.286	17	20	.850	14	40	54	3.6	14	0.9	10	1	1	53	3.5
TOTAL	15	0	241	16.1	15	41	.366	6	21	.286	17	20	.850	14	40	54	3.6	14	0.9	10	1	1	53	3.5

NOTES ON D'ASIA GREGG

2020-21 (JUNIOR)

- •Recorded eight staight DNPs (coaches decisions) prior to playing a key role off the bench at the power forward spot.
- •Collected her first double-double at the ACC Tournament win over Miami with 13 points and 10 rebounds.

2019-20 (SOPHOMORE AT GULF COAST STATE)

Averaged 15.3 points and 6.1 rebounds per game. Shot 47% from the field.

2018-19 (FRESHMAN AT GEORGIA TECH)

- Averaged 2.45 points in 22 appearances for the Yellow Jackets.
- Scored a season-high 15 points against GSU.

HIGH SCHOOL

- -Attended Wilson High and helped lead them to a S.C. State Finalist Class 4A and Final Four.
- •Tabbed First Team All-Conference as a junior and was named All-Area by Florence Morning News in 2016.
- •As a lower state finalist in 215-16, she picked up All-Conference honors.
- •Was ranked No. 88 by All Star Girls Report, 89 by Prospect Nation and 99 by Collegiate Girls Basketball Report.

MAJOR OF STUDY

Public health

15 AZANA BAINES

• G | 6-0 | So. Blackwood, New Jersey (Duke)



SEASON HIGHS (2020-21)

Steals

Points 16, vs. NC State, 1/28/21 Minutes 37. vs. NC State, 1/28/21 6. vs. NC State. 1/28/21 **FG Made** FG Attempts 12, vs. NC State, 1/28/21 1, 6x last vs. North Carolina, 2/28/21 3-pt FG Made 3-pt FG Attempts 2, vs. Louisville, 1/7/21 4, vs. NC State, 1/28/21 FT Made FT Attempts 5, vs. NC State, 1/28/21 Rebounds 11, vs. North Carolina, 2/28/21 Assists 4, at NC State, 1/24/21 **Blocks** 1, 2x, last vs. North Carolina, 2/28/21 **CAREER HIGHS**

 Points
 16, vs. NC State, 1/28/21

 Minutes
 37, vs. NC State, 1/28/21

 FG Made
 7, at Louisville, 1/5/20

 FG Attempts
 14, at Louisville, 1/5/20

3-pt FG Made 1, 3x last at North Carolina, 1/14/21

 3-pt FG Attempts
 4, at Louisville, 1/5/20

 FT Made
 6, at South Carolina, 12/19/19

 FT Attempts
 6, at South Carolina, 12/19/19

 Rebounds
 11, vs. North Carolina, 2/28/21

 Assists
 4, at NC State, 1/24/21

 Blocks
 2 vs. North Carolina, 2/6/20

 Steals
 4, at North Carolina, 1/14/21

					Total			3-Poir	ıt	F	-Thro	w	Re	bour	ıds									
Year	GP	GS	Min	Avg	FG	FGA	Pct	FG	FGA	Pct	FT	FTA	Pct	Off	Def	Tot	Avg	Ast	Avg.	TO	Stl	Blk	Pts	Avg
2020-21	16	14	399	24.9	44	103	.427	6	25	.240	8	19	.421	25	70	95	5.9	26	1.6	26	8	3	102	6.4
TOTAL	16	14	399	24.9	44	103	.427	6	25	.240	8	19	.421	25	70	95	5.9	26	1.6	26	8	3	102	6.4

4. at North Carolina, 1/14/21

NOTES ON AZANA BAINES

2020-21 (SOPHOMORE)

- •Could not participate for the first seven games of the season until her waiver was approved.
- •Made her debut vs. Florida State scoring nine points in 18 minutes.
- Started for the first time as as Hokie against second-ranked Louisville, scoring eight points.
- •Recorded her first career double-double with 12 points and 11 rebounds vs. North Carolina in the regular season finale.

2019-20 (FRESHMAN AT DUKE)

- Started four of 29 contests, averaging 4.8 points and 3.2 rebounds per game.
- •She posted five double-digit scoring performances including a career-high 15 points twice and a 12-point effort at sixth-ranked Texas A&M.
- Baines played a season-high 35 minutes at seventh-ranked Louisville.

HIGH SCHOOL

•Had a decorated career with numerous accolades that included; The 2019 Courier Post, Gloucester County Times and Al Carino Basketball Club Player of the Year. She was one of five finalists for the New Jersey State Player of the Year and closed her high school career with 1,751 points averaging 20 points, 9.8 rebounds, 1.4 steals and 3.7 assists as a senior.

•In 2017-18 she was the South Jersey Times Girls Basketball and Courier Post Player of the Year as well as South Jersey MVP in 2017-18.

•Baines earned Second Team All-State in 2018 and led her squad to the Books & Basketball Association Run 4 Roses Platinum Division Championship in 2018, in addition to being selected to the Run 4 Roses U-16 Attitude Division 2018 All-Tournament Team and Most Valuable Player.

MAJOR OF STUDY

Sociology

21 SHAMARLA KING

• G | 6-0 | Fr. Hartford, Connecticut (The Watkinson School)



SEASON HIGHS (2020-21) Points Minutes FG Made 3-pt FG Made 3-pt FG Attempts FT Made FT Attempts Rebounds Assists Blocks Steals

CAREER HIGHS	
Points	-
Minutes	-
FG Made	-
FG Attempts	-
3-pt FG Made	-
3-pt FG Attempts	-
FT Made	-
FT Attempts	-
Rebounds	-
Assists	-
Blocks	-
Steals	-

					Total			3-Poir	ıt	F	-Thro	W	Re	node	ıds									
Year	GP	GS	Min	Avg	FG	FGA	Pct	FG	FGA	Pct	FT	FTA	Pct	Off	Def	Tot	Avg	Ast	Avg.	TO	Stl	Blk	Pts	Avg
2020-21	0	0	0	0.0	0	0	.000	0	0	.000	0	0	.000	0	0	0	0.0	0	0.0	0	0	0	0	0.0
TOTAL	0	0	0	0.0	0	0	.000	0	0	.000	0	0	.000	0	0	0	0.0	0	0.0	0	0	0	0	0.0

NOTES ON SHAMARLA KING

HIGH SCHOOL

- •Played club ball for CT Heights.
- •Won four varsity letters at The Watkinson School and won MVP awards in 2016 & 2017.
- •Collected the Coaches Award.

MAJOR OF STUDY

•Enrolled in liberal arts and has not selected a single major of study.

22 CAYLA KING

■ G | 5-11 | So. Greensboro, North Carolina (Northwest Guilford)



SEASON HIGHS (2020-21)

Steals

Points 29, vs. Pitt, 12/10/20 Minutes 40, vs. NC State, 3/4/21 FG Made 7. vs. Pitt. 12/10/20 FG Attempts 12, vs. Pitt, 12/10/20 3-pt FG Made 7, vs. Pitt, 12/10/20 3-pt FG Attempts 12, vs. Pitt, 12/10/20 8, vs. Pitt, 12/10/20 FT Made FT Attempts 10, vs. Pitt, 12/10/20 Rebounds 7, at North Carolina, 1/14/21 Assists 4, vs. George Washington, 12/1/20 **Blocks** 1, 6x last at Pitt, 2/4/21

CAREER HIGHS

Steals

Points 29, vs. Pitt, 12/10/20 Minutes 38. vs. Wake Forest, 1/17/21 FG Made 7. vs. Pitt. 12/10/20 **FG Attempts** 12, vs. Pitt, 12/10/20 3-pt FG Made 7, vs. Pitt, 12/10/20 3-pt FG Attempts 12, vs. Pitt, 12/10/20 8, vs. Pitt, 12/10/20 FT Made FT Attempts 10, vs. Pitt, 12/10/20 Rebounds 7, at North Carolina, 1/14/21 Assists 4, vs. George Washington, 12/1/20 **Blocks** 1, 9x last at Pitt, 2/4/21

2, 6x last, last vs. Miami, 3/4/21

CAYLA KING CAREER STATS

					Total			3-Poin	t	F	-Thro	w	Re	bour	ıds									
Year	GP	GS	Min	Avg	FG	FGA	Pct	FG	FGA	Pct	FT	FTA	Pct	Off	Def	Tot	Avg	Ast	Avg.	TO	Stl	Blk	Pts	Avg
2019-20	30	0	413	13.7	28	90	.311	26	80	.325	5	7	.714	21	19	40	1.3	13	0.4	17	9	3	87	2.9
2020-21	23	21	712	30.9	63	162	.389	57	148	.385	23	30	.767	18	50	68	3.0	27	1.2	16	17	6	206	9.0
TOTAL	53	21	1125	21.2	91	252	.361	83	228	.364	28	37	.757	39	69	108	2.0	40	0.8	33	26	9	293	5.5

2. 4x last vs. Miami. 3/4/21

NOTES ON CAYLA KING

2020-21 (SOPHOMORE)

•ACC All-Academic in 2021.

- •Has started 21 games this season and averages 31 minutes per game.
- •Upped her scoring from 2.9 to 9.0 ppg this season.
- •Ranks fifth in the conference in 3-point shooting at 41.5% amd has made 49 triples.
- •Dropped a career-best 29 points in a win vs. Pitt (12/10/20) that included seven made 3's the most by a Hokie this season.
- •King has scored in double figures in nine games this season, helping the Hokies to an 8-1 record in those contests.

2019-20 (FRESHMAN)

- •Played in all 30 games averaging 2.9 points and 1.3 rebounds.
- •Scored a season-high nine points on 3-for-4 shooting beyond the arc in the win against Rice in the Coqui Classic in puerto Rico.

HIGH SCHOOL

- •Won two state titles in high school with teammate Elizabeth Kitley.
- •McDonald's All-American nominee and the North Carolina Basketball Coaches Association Player of the Year.
- Ranked 60th overall in her class by Prospect Nation.

MAJOR OF STUDY

•Human nutrition, foods and exercise

23 ASIAH JONES

■ F | 6-3 | r-Sr. Sacramento, California (USC)



SEASON HIGHS (2020-21)

 Points
 17, vs. Richmond, 11/25/20

 Minutes
 29, at Georgia Tech, 1/10/21

 FG Made
 8, vs. Richmond, 11/25/20

 FG Attempts
 14, vs. Richmond, 11/25/20

 3-pt FG Made

 3-pt FG Attempts
 1, 3x, vs. Gardner-Webb, 12/6/20

 FT Made
 3, vs. Gardner-Webb, 12/6/20

 FT Attempts
 4, vs. Louisville, 1/7/21

 Rebounds
 8, vs. George Washington, 12/1/20

 Assists
 3, vs. Appalachian State, 12/4/20

 Blocks
 5, vs. Appalachian State, 12/4/20

 Steals
 2, at Georgia Tech, 1/10/21

CAREER HIGHS

 Points
 17, vs. Richmond, 11/25/20

 Minutes
 36, vs. Mississippi State, 12/18/16

 FG Made
 8, vs. Richmond, 11/25/20

 FG Attempts
 14, vs. Richmond, 11/25/20

3-pt FG Made -

 3-pt FG Attempts
 1, 3x, vs. Gardner-Webb, 12/6/20

 FT Made
 3, 2x, vs. Gardner-Webb, 12/6/20

 FT Attempts
 10, vs. Fresno State, 11/28/18

Rebounds 7, at UCLA, 1/22/17

Assists 3, vs. Appalachian State, 12/4/20
Blocks 8, vs. Mississippi State, 12/18/16
Steals 4, vs. California, 3/2/17

					Total			3-Poin	ıt	F	-Thro	w	Re	bour	nds										
Year	GP	GS	Min	Avg	FG	FGA	Pct	FG	FGA	Pct	FT	FTA	Pct	Off	Def	Tot	Avg	Ast	Avg.	TO	Stl	Blk	Pts	Avg	
2019-20	0	0	0	0.0	0	0	.000	0	0	.000	0	0	.000	0	0	0	0.0	0	0.0	0	0	0	0	0.0	
2020-21	12	12	264	22.0	47	90	.522	0	3	.000	10	17	.588	23	46	69	5.8	10	8.0	28	6	25	104	8.7	
ΤΟΤΔΙ	12	12	264	22.0	47	90	.522	0	3	.000	10	17	.588	23	46	69	5.8	10	0.8	28	6	25	104	8.7	

NOTES ON ASIAH JONES

•Graduated in the fall of 2020 with a degree in sociology.

2020-21 (R-SENIOR)

- Has not played since a Jan. 17 contest vs. Wake Forest for personal reasons.
- •Has started each contest she has participated in this season.
- •Recorded her first double-double as a Hokie against Appalachian State (12/4/20) with 14 points and 10 rebounds. She also swatted five shots in that contest, the most by a Hokie this season.

2019-20 (R-JUNIOR)

Sat out due to NCAA transfer rules.

2018-19 (R-SOPHOMORE AT USC)

- •Played in 26 games with four starts.
- Averaged 4.7 points and 3.2 rebounds.

2017-18 (SOPHOMORE AT USC)

Reshirted due to injury.

2016-17 (FRESHMAN AT USC)


- •Appeared in 29 games, starting seven as a true freshman.
- •Had eight blocks in a contest vs. Mississippi State, the most since Lisa Leslie had eight in 1993 and the third most blocks ever by a Trojan in a single contest.

HIGH SCHOOL

- •Three-time All-Region and two-time All-State honoree in Woodmont High in Piedmont, South Carolina.
- •Played in the North Carolina vs. South Carolina All Star Game in 2016.
- Named the MVP of the County All-Star Game in 2016.
- •Played for the SC 76ers in club ball.

33 ELIZABETH KITLEY

C | 6-5 | So. Summerfield, North Carolina (Northwest Guilford)



SEASON HIGHS (2020-21)

Points 30, 2x last at NC State, 1/24/21 Minutes 43, vs. NC State, 1/28/21 FG Made 14. vs. Appalachian State, 12/4/20 **FG Attempts** 22, at NC State, 1/24/21 3-pt FG Made 1, 3x last vs. North Carolina, 1/31/21 3-pt FG Attempts 1, 7x, last vs. North Carolina, 1/31/21 FT Made 8. vs. North Carolina, 1/31/21 FT Attempts 10, 2x last vs. North Carolina, 1/31/21 Rebounds 21, vs. Wake Forest, 1/17/21 Assists 6, vs. Pitt, 12/10/20 **Blocks** 5, vs. Appalachian State, 12/4/20 Steals 2, 2x last vs. Syracuse, 2/21/21

CAREER HIGHS

Steals

Points 30. 2x last at NC State. 1/24/21 Minutes 43. vs. NC State, 1/28/21 FG Made 14. vs. Appalachian State, 12/4/20 **FG Attempts** 20, vs. Appalachian State, 12/4/20 3-pt FG Made 1, 4x last vs. North Carolina, 1/31/21 3-pt FG Attempts 2, vs. Boston College, 1/23/20 FT Made 8. vs. North Carolina, 1/31/21 FT Attempts 10. 2x last vs. North Carolina, 1/31/21 Rebounds 21, vs. Wake Forest, 1/17/21 Assists 6, vs. Pitt, 12/10/20 **Blocks** 8, at Notre Dame, 2/20/20

2, 2x last vs. Syracuse, 2/21/21

ELIZABETH KITLEY CAREER STATS

					Total			3-Poin	ıt	F	-Thro	W	Re	bour	ıds									
Year	GP	GS	Min	Avg	FG	FGA	Pct	FG	FGA	Pct	FT	FTA	Pct	Off	Def	Tot	Avg	Ast	Avg.	TO	Stl	Blk	Pts	Avg
2019-20	30	30	802	26.7	154	274	.562	1	5	.250	66	99	.667	64	162	226	7.5	22	0.7	65	6	63	375	12.5
2020-21	23	23	812	35.3	167	308	.542	3	7	.429	89	115	.774	57	188	245	10.7	44	1.9	66	11	44	426	18.5
TOTAL	53	53	1614	30.4	321	582	.552	4	12	.333	155	214	.724	121	350	471	8.9	66	1.2	131	17	107	801	15.1

NOTES ON ELIZABETH KITLEY

CAREER HONORS

- ■2020 ACC Freshman of the Year
- •ACC All-Academic Team 2020, 2021
- •Three-time ACC Freshman of the Week (11/11/19, 2/17/20, 2/24/20)

2020-21 (SOPHOMORE)

- •ACC First Team member in 2021
- Leads the ACC with 13 double-doubles this season.
- •Scored a career-high 30 points vs. Appalachian State (12/4/20) and then scored 30 again at No. 2 NC State (1/24/21).
- Named ACC Co-Player of the Week Jan. 18, 2021.
- •Ranks inside the top four of several categories in the ACC including; points, rebounds, field goal percentage, blocks and free throws.
- •She is the only league player to score 30 points in a game twice this season and is one of two athletes to record a game with 20 rebounds in 2020-21.
- Her 21 boards against Wake Forest tied a program record.
- Named ACC Co-Player of the Week Jan. 18, 2021.

2019-20 (FRESHMAN)

- Started all 30 contests and averaged 12.5 points and 7.5 rebounds, shooting 56% from the field.
- •She recorded six double-doubles on the season, all Hokie victories.
- •Scored a season-high 27 points in her collegiate debut in Tech's blowout victory over Saint Francis.

HIGH SCHOOL

- •Kitley is a 5-star rated center, ranked 33rd overall in her class.
- •She is a two-time state champion along with teammate Cayla King.
- Named 4A State Tournament MVP and AP 4A All-State in 2017 and 2018.
- •Also named to USA Today's First Team NC in 2018 and was a McDonald's All-American nominee, scoring over 1,000 points in high school.
- Participated in the Carolinas Classic where she recorded 13 points and 8 rebounds.
- •Member of the National Honor Society and was ranked 18th in her graduating class of 535 students.

35 TAYLOR GEIMAN

• G/F | 6-0 | So. Hanover, Pennsylvania (South Western)



SEASON HIGHS (2020-21)

 Points
 4, vs. Appalachian State, 12/4/20

 Minutes
 22, vs. Appalachian State, 12/4/20

 FG Made
 2, vs. Appalachian State, 12/4/20

 FG Attempts
 4, 2x, last vs. Pitt, 12/10/20

 3-pt FG Made
 1, vs. Pitt, 12/10/20

 3-pt FG Attempts
 4, vs. Pitt, 12/10/20

FT Made -FT Attempts -

 Rebounds
 4, vs. Appalachian State, 12/4/20

 Assists
 3, vs. George Washington, 12/1/20

 Blocks
 1, vs. Appalchian State, 12/4/20

 Steals
 1, vs. Gardner-Webb, 12/6/20

CAREER HIGHS

Points 11. vs. Witchita State, 12/21/19 Minutes 20. vs. Witchita State, 12/21/19 FG Made 4. vs. Witchita State, 12/21/19 **FG Attempts** 6, vs. Witchita State, 12/21/19 3-pt FG Made 3, vs. Witchita State, 12/21/19 3-pt FG Attempts 5, vs. Witchita State, 12/21/19 FT Made 3 vs Belmont 11/30/19 FT Attempts 3. vs. Belmont, 11/30/19

 Rebounds
 4, 2x, vs. Appalachian State, 12/4/20

 Assists
 3, vs. George Washington, 12/1/20

 Blocks
 1, 3x, vs. Appalchian State, 12/4/20

 Steals
 2, vs. Witchita State, 12/21/19

					Total			3-Poin	t	F	-Thro	w	Re	bour	ıds									
Year	GP	GS	Min	Avg	FG	FGA	Pct	FG	FGA	Pct	FT	FTA	Pct	Off	Def	Tot	Avg	Ast	Avg.	TO	Stl	Blk	Pts	Avg
2019-20	11	0	131	11.9	7	29	.241	6	23	.261	3	4	.750	5	12	17	1.5	6	0.5	10	6	2	23	2.1
2020-21	8	0	115	14.8	3	20	.150	1	17	.059	0	2	.000	5	9	14	1.8	10	1.3	8	1	1	7	0.9
TOTAL	19	0	246	12.9	10	49	.204	7	40	.175	3	6	.500	10	21	31	1.6	16	0.8	18	7	3	30	1.6

NOTES ON TAYLOR GEIMAN

- •Played in eight games before tearing her ACL.
- •Will not feature for the remainder of the 2020-21 season (ACL).

2019-20 (FRESHMAN)

- •Played in 11 games before her season was cut short due to injury. Geiman tore her ACL at Duke (1/12/20).
- Averaged 2.1 points and 1.5 rebounds in just under 12 minutes per contest.
- •At the Coqui Classic in Puertoi Rico, registered season highs in points (11), minutes (20) and FGs (4).

HIGH SCHOOL

- •Geiman was the YAIAA Player of the Year in addition to being First Team All-County and Second Team All-State and her team's captain her senior year. She eclipsed the 1,000-point threshold as well.
- •Rated a 3-star recruit by ESPN.
- •Also played soccer and track. On the soccer field she was a First Team All-County player and named a GameTime PA YAIAA First Team All-Star. In track, she was a silver medalist at the county meet and district qualifier for javelin. She graduated high school with 12 varsity letters.
- •Was a member of the National Honor Society, Studetn Council and was president of the Varsity Club. She was also nominated for the Lewis Atwater Youth Award for outstanding contributions to human relations and was ranked second academically in her class out of 330 students.

MAJOR OF STUDY

Biomedical engineering

GAME ONE



CASSELL COLISEUM • BLACKSBURG, VA • NOV. 25, 2020 • ATTENDANCE: 250

BLACKSBURG - The Virginia Tech women's basketball team started its 2020-21 campaign with a convincing 85-64 victory over Richmond Wednesday at Cassell Coliseum behind five players in double figures led by Georgia Amoore's 19.

Tech begins the season 1-0 for the fifth straight season, while Richmond opens 0-1.

Senior guard Aisha Sheppard scored the game's first basket, a 3-pointer and from there the Hokies began the game up 7-3 before a 12-point run extended the cushion. Sheppard had herself one of her better halves of basketball scoring-wise making five triples including one at the buzzer heading into the half to lead all scorers with 15 points at the time.

But it was her teammates who kept the momentum after the intermission with, with reigning ACC Freshman of the Year Elizabeth Kitley tallying a double-double and securing 17 rebounds a career-best. Her frontcourt partner Asiah Jones, who started at power forward, had 17 points in her debut and added five boards and a block.

The Hokies pulled away from the Spiders with timely shots, particularly from the perimeter. In addition to Sheppard's five triples, Cayla King added three and Amoore, in her first collegiate contest, scored four.

Richmond closed to as many as 15 in the second half behind 14 points from Kate Klimkiewicz and a dozen apiece from Addie Budnik and Claire Holt.

INSIDE THE BOX SCORE

- *Tech shot better than 49% from the floor
- •The Hokies made 12 triples, while Richmond hit just 5 of 25 from beyond the arc
- *Tech owned a 40-31 rebound margin
- •Richmond turned it over 16 times and the Hokies capitalized with 18 points.
- •The Hokies had a 1.21 assist to turnover ratio while Richmond's was just 0.69
- •The points in the paint battle was also won by Tech 36-32

2020-21 GAME RECAPS

GAME TWO



RGINIA TECH

CASSELL COLISEUM - BLACKSBURG, VA - NOV. 28, 2020 - ATTENDANCE: 250

BLACKSBURG - Cayla King hit three 3's in the first quarter and after the Hokies opened up a double-digit lead, they would not look back as Tech moved to 2-0 on the young season with an 81-66 victory over Liberty Saturday on Carilion Clinic Court.

The loss moved Liberty to 0-2.

King, in her second career start scored the nine points in a three-minute span, part of a 15-2 spurt by Tech in the opening frame to take a commanding 13-point lead. By the half, she had 12 points on four triples, both career-bests.

Tech shared the ball exceptionally well, assisting on 13 of 16 first half field goals, including a rare three-pointer from center Elizabeth Kitley who connected on her second career triple.

In the second half, guard Aisha Sheppard got going, finishing with a team-high 17 points and also contributing six assists.

Off the bench, Da'Ja Green, on her birthday scored 10 points and dished out six helpers.

Liberty went on a 13-2 run in the fourth to bring it back to a 12-point game, but that was as close as the Flames would get. They were led by Emily Lytle's 14 points in the game.

INSIDE THE BOX SCORE

- •Tech shot nearly 46% from the floor and 41% from beyond the arc
- •The Hokies had an advantage on the glass 41-39
- •Tech's defense registered eight blocks
- *Liberty owned the paint with a 36-22 advantage

T	ACC						feb.		ed ad ad Col	V.		a Te	ech							A	Times 4:00 i Bureflore 1: Sendances I
Net	mond - 84			eord:	м											OH		Diyan B	buselle, shooli	Para,	Marin Sports
	. Name		Min	FG M-A	3P M-A	FT M-A		bou		Fo PF		TP	AS	то	ST	Blo	cks BA	+/-	Shooti 1st FG%	ng By F 5-15	Period 33.3%
31	Elaina Chapm	an F	27:45	3-10	1-5	1-1	2	3	5	3	3	8	3	2	3	0	3	-20	3PT%	3-7	42.9%
12	Claire Holt	G	31:13	4-10	2-4	2-4	3	1	4	0	2	12	3	4	0	0	1	-20	FT%	1-1	100%
13	Alex Parson	G	17:54	2-3	0-1	0-0	0	1	1	1	0	4	0	2	0	0	0	-17	2 nd FG%	2-13	15.4%
24	Kate Klimkiew	icz G	30:24	5-16	0-6	4-5	0	4	4	2	4	14	0	2	4	1	0	-19	3PT%	0-6	0.0%
32	Siobhan Ryan	G	30:14	4-7	1-3	0-0	0	2	2	0	0	9	3	0	0	1	0	-13	FT%	2-2	100%
20	Addie Budnik		26:02	4-10	1-5	3-3	1	2	3	3	4	12		2	0	2	0	-17	3rd FG%	7-19	36.8%
1	Grace Townse		16:11	0-1	0-0	3-4	1	5	6	2	3	3	0	2	0	0	0	-3	3PT%	1-10	10.0%
2	Aniyah Carper	nter	07:46	0-0	0-0	0-0	0	2	2	0	1	0	0	1	0	0	0	-3	FT% ath FG%	6-9 9-13	66.7%
	Angel Burgos		07:06	1-1	0-0	0-0	1	0	1	2	2	2	1	1	0	0	0	-1	4th FG%	9-13	50.0%
	Kylee Lewand	owski	04:14	0-2	0-1	0-0	0	0	0	0	0	0	0	0	0	0	0	3	SPT%	4-5	80%
33	Maya Ettle		01:11	0-0	0-0	0-0	0	0	0	0	0	0	0	0	0	0	0	5	GM FG%	23.60	38.3%
Tea	m						0	3	3			0		0					3PT%	5-25	20.0%
Tota	als			23-60	5-25	13-17	8	23	31	13	19	64	11	16	7	4	4	-21	FT%	13-17	76.5%
													T	ooke	desi	Peu	as N	ONE			DUNCK 4.9
W	nia Tech-85		N.	ecord:																	
г				FG	3P	FT		bou		Fo		TP	AS	то	ST	Blo	cks	+/-	Shooti		
NO	. Name		Min	M-A	M-A	M-A	OR	DR	TOT	PF	FD		~		٥.	BS	BA	***	1st FG%	10-19	52.6%
23	Asiah Jones	F	27:46	8-14	0-0	1-2	2	3	5	0	1	17	2	1	0	1	1	21	3PT%	3-6	50.0%
33	Elizabeth Kitle	y C	30:13	5-9	0-0	5-6	2	15	17	2	7	15		4	1	2	2	26	FT%	1-2	50%
2	Aisha Sheppar	rd G	33:50	5-12	5-8	0-0	0	0	0	3	1	15		1	3	1	0	15	2nd FG%	7-14	50.0%
5	Georgia Amoo			7-11	4-7	1-2	0	2	2	3	3	19		4	0	0	1	15	3PT%	4-9	44.4%
22		G	24:06	4-8	3-7	0-0	1	0	1	3	0	11	2	1	1	0	0	23	FT% and EG%	7.13	0%
10	Da'Ja Green		14:12	1-1	0-0	0.0	0	3	3	2	0	2	1	2	0	0	0	8	3FG FG%	7-13 2-5	53.8% 40.0%
35	Taylor Geiman		16:03	0-3	0-3	0-0	0	2	2	2	0	0	1	1	0	0	0	12	FT%	34	75%
	Alex Obouh Fe	egue	06:51	3-5	0-0	0-0	1	2	3	2	0	6	0	0	0	0	0	-5	₄th FG%	9-21	42.9%
3	Chloe Brooks		08:54	0-2	0-2	0-0	0	0	0	1	0	0	3	0	0	0	0	-3	3PT%	3.9	33.3%
0	Makayla Ennis		05:07	0-0	0-0	0-0	1	0	1	1	0	0	0	0	0	0	0	2	FT%	36	50%
	Shelby Calhou	in	04:04	0-0	0-0	0-2	1	0	3	0	0	0	0	0	0	0	0	-4	GM FG%	33-67	49.3%
	D'asia Gregg		04:59	0-2	0-2	0-0	·	_		θ	0		0		0	0	0	-5	3PT%	12-29	41.4%
Tea							1	1	2			0		0	-				FT%	7-12	58.3%
Tot	als			33-67	12-29	7-12	11	29	40	19	13	85		14	5	4	4	21	Deed	Na Pad	OLINGE 5, 0
													Ŧ	e chi	100	Pou	ie; N	ONE			
		Spider	Hokie	es	Point	e from		Sn	ider	Hok	ine		Peri	ad be	· Da	riad	e _{aa} .	ina			
Sig.	poet load	0 (1 st 10:00)	a (4 th 4	1490	Turne				4	10		Н	ren					пот			
Bee	t Scoring Nun				Pelet				2	9		Н		100	44	400	100	ᄣ			
	Changes	00-1-09		~~		nd Ch	-		7 	11			pide	r 14		21	22	84			
4	es Tied	*		\dashv		To de			; 	-		Н	_	+	+	┿	-	Н			
	with Load	00:00 I	30:3		Bene		_		',	Ť		H	loide	94	18	19	24	85			
Tim		VW-004			2010	•	_	_				_		_	_	_	_				
Tim				_																	
Tim																					

T 🚣	<u> </u>						LIN	**	et V	Box8 Irgini earn B	T								Canada	Times 2:00 i Duretions 1: lendances 3
Uborty - 8				eord: (12											Cilial	dei Car	în Persidîn, Da	yl Hanydo	ey, Cam Culin
				FG	3P	FT		bour		Foul		P AS	то	ST	Blo		+/-		ing By P	
NO. Name			Min	M-A	M-A	M-A		DR		PF R					BS	BA		1st FG% 3PT%	9-19 1-6	47.4% 16.7%
20 Mya Be		H.	15:57	3-6	0-0	0-1	2	2	5	2 1		6 0	4	0	0	0	-8	5P1%	0-1	10.7%
	a Kestner	G	17:22	3-7 4-7	2-3 1-2	0-0	1	4	1	2 0		0 2	0	0	1	0	-3	and FG%	6.15	40.0%
12 Ashtyn 23 Emily I		G	23:29	6-15	1-2	1-1	2	5	7	0 4	1		0	1	0	3	-15 -21	3PT%	0.3	0.0%
	.ytte Iverson	G	28:36	1-5	0-0	0.2	0	3	3	0 1		2 1	1	1	0	0	-23	FT%	23	66.7%
	te Rettstatt	G	17:52	3-7	0-0	1-2	0	2	2	4 1		7 1	1	0	0	1	-6	3rd FG%	4-16	25.0%
13 Dee Br			15:00	1-4	0-0	2-3	1	1	2	3 3	Ľ		2	0	0	2	-6	3PT%	1-2	50.0%
31 Bella S			17:35	5-8	0-0	2-3	3	3	6	1 1		2 0	0	1	1	0	5	FT%	2-5	40%
	muda di Williams	-	19:24	1-7	0-0	0-0	0	0	0	0 0		2 1	0	1	0	1	1	4th FG%	9-19	47.4%
	Lindstrom		19:24	1-7	0-2	0-0	0	0	0	0 0		2 0	1	0	0	0	-4	3PT%	2-6	33.3%
15 Audrey			00.55	0-0	0-0	0-0	0	1	1	0 0		0 0	1	0	0	0	-4	FT%	2-3	66.7%
			09:50	0-1	0-1	0-0	1	0	1	0 0	1		0	0	0	0	9	GM FG%	28-69	40.6%
2 Nyah S	ealings					0-0	·	_	_	-	-	_	_			_	9	3PT%		23.5%
2 Nyah S Team Totals	callings			28-69	4-17		4	3 25	7	13 16	(6 7	0	6	2	8	-15 ONE	FT%	6-12	23.5% 50.0%
Team	•			28-69 FG			14	3	7 39		6	6 7	11	6 nioni	2 Pou	8	-15 ONE	FT%	6-12	50.0% DUMBE & G
Team Totals	•		Min	out :	10	6-12	4 14	3 25 Rebook DR	7 39 unds	Fou	is .	6 7	11	6	2 Pou	8 Sec N	-15	Shoot	6-12 Bull Pub Ing By P 8-15	50.0% ounds & 9 Period 53.3%
Team Totals	y-81	F	Min 13:12	FG M-A 5-6	3P	6-12 FT M-/	4 14	3 25 Rebook DR	7 39 unds	Fou PF	is o	TP A	0 11 Technology	6 ST	Pou Bio BS	8 SCKS	-15 ONE +/-	Shoot 1st FG% 3PT%	6-12 Bull Plate Ing By P 8-15 4-8	50.0% ounds: 3, 9 Period 53.3% 50.0%
Team Totals NO. Name 23 Asiah J 33 Elizabe	o-81	С	Min 13:12 29:38	FG M-A 5-6 4-8	3P M-A 0-0 1-1	6-12 FT M-4 0-0 7-6	4 14 14 14 15 15 15 15 15 15 15 15 15 15 15 15 15	3 25 Rebook DR	7 39 unds	Fou PF	6 6 6 6 6 6 6 6 6 6 6 6 6 6 6 6 6 6 6	7 TP A 10 0 16 3	0 11 0 11 0 11 10 11 10 11	ST 0	Pou Bio BS 4 2	8 be: N ocks BA 0 0	-15 ONE +/- -6 17	Shoot 1st FG% 3PT% FT%	6-12 I Bull Plub Ing By P 8-15 4-8 4-4	50.0% curds & 0 reriod 53.3% 50.0% 100%
Totals NO. Name 23 Asiah J 33 Elizabe 2 Aisha S	o-81 Iones th Kitley Sheppard	C	Min 13:12 29:38 35:46	FG M-A 5-6 4-8 6-20	3P M-A 0-0 1-1 4-16	6-12 M-4 0-0 7-8 1-2	4 14 14 14 14 14 14 14 14 14 14 14 14 14	3 25 Rebook DR 1 3 1 9	7 39 unds TOT 4 10	Fou PF 5 3	15 6 15 7 2	TP A	0 11 Feelings	ST 0 0	Pour Blo BS 4 2 0	8 DCKS BA 0 0	-15 ONE +/- -6 17 19	Shoot 1st FG% 3PT% FT% 2nd FG%	6-12 IBuil Pub Ing By P 8-15 4-8 4-4 8-17	50.0% curde: 3, 9 eriod 53.3% 50.0% 100% 47.1%
Team Totals NO. Name 23 Asiah J 33 Elizabe 2 Aisha S 5 Georgia	ones th Kitley Sheppard a Amoore	CGG	Min 13:12 29:38 35:46 18:45	FG M-A 5-6 4-8 6-20 2-5	3P M-A 0-0 1-1 4-16 1-2	6-12 FT M-/ 0-0 7-8 1-2 2-4	4 14 14 14 14 14 14 14 14 14 14 14 14 14	3 25 Rebook DR 1 3 1 9 0 1	7 39 unds TOT 4 10 1	Fou PF 5 3 1	is 6	TP A 10 0 16 3 17 6 7 3	0 11 6 7 4 3 2 2	ST 0 0 0	2 Pou Bio 88 4 2 0	8 DCKS BA 0 0 0	-15 ONE +/- -6 17 19 7	Shoot 1st FG% 3PT% FT% 2nd FG% 3PT%	6-12 Ing By P 8-15 4-8 4-4 8-17 5-12	50.0% curds: 3, 9 eriod 53.3% 50.0% 100% 47.1% 41.7%
Team Totals NO. Name 23 Asiah 3 33 Elizabe 2 Aisha 3 5 Georgia 22 Cayla b	iones sth Kitley Sheppard a Amoore King	C	Min 13:12 29:38 35:46 18:45 35:37	FG M-A 5-6 4-8 6-20 2-5 6-8	3P M-A 0-0 1-1 4-16 1-2 5-8	6-12 M-4 0-0 7-8 1-2 2-4 0-0	4 14 14 14 14 14 14 14 14 14 14 14 14 14	3 25 Rebook DR 1 3 1 9 0 1 0 3 0 6	7 39 unds TOT 4 10 1 3 6	Fou PF 5 3 1 4	(i 6	TP A 10 0 16 3 17 6 7 3 15 2	0 11 0 11 3 2 2 0	6 ST 0 0 0 0	2 Pou	8 OCKS BA O O O O O O O	-15 ONE -6 17 19 7 18	Shoot 1st FG% 3PT% FT% 2nd FG% 3PT% FT%	6-12 ling By P 8-15 4-8 4-4 8-17 5-12 3-4	50.0% curds & 9 eriod 53.3% 50.0% 100% 47.1% 41.7% 75%
Team Totals NO. Name 23 Asiah J 33 Elizabe 2 Aisha S 5 Georgi 22 Coyla B 35 Taylor	lones thin Kitley Sheppard a Amoore Gling Gelman	CGG	Min 13:12 29:38 35:46 18:45 36:37 19:56	FG M-A 5-6 4-8 6-20 2-5 6-8 0-2	3P M-A 0-0 1-1 4-16 1-2 6-8 0-2	6-12 M-9 0-0 7-8 1-2 2-2 0-0	4 14 14 14 14 14 14 14 14 14 14 14 14 14	3 25 Rebook DR 1 3 1 9 0 1 0 3 0 6 2 0	7 39 unds 10 1 3 6 2	Fou PF 5 3 1 4 2	is 6	TP A 10 0 16 3 17 6 7 3 15 2 0 1	0 11 6 7 7 8 7 9 1 1	6 ST 0 0 0 1	2 Pou	8 DCKS BA 0 0 0 1 0 0 0	-15 ONE +/- -6 17 19 7 18 9	Shoot 1st FG% 3PT% FT% 2nd FG% 3PT% FT% 3rd FG%	6-12 Ing By P 8-15 4-8 4-4 8-17 5-12 3-4 7-17	50.0% curds & 9 reriod 53.3% 50.0% 100% 47.1% 41.7% 75% 41.2%
Team Totals NO. Name 23 Asiah 3 33 Elizabe 2 Aisha 3 5 Georgi 22 Coylo 1 35 Taylor 10 Da'Ja 0	ones th Kitley thepard a Amoore ding Geiman Green	CGG	Min 13:12 29:38 35:46 18:45 36:37 19:56 28:30	FG M-A 5-6 4-8 6-20 2-5 6-8 0-2 4-7	3P M-A 0-0 1-1 4-16 1-2 6-8 0-2 2-3	6-12 M-4 0-0 7-8 1-2 2-2 0-0 0-0	4 14 14 14 14 14 14 14 14 14 14 14 14 14	3 25 Rebook DR 1 3 1 9 0 1 0 3 0 6 2 0 1 2	7 39 unds TOT 4 10 1 3 6 2 3	5 3 1 4 2 0	is	TP A 10 0 16 3 17 6 7 3 15 2 0 1 10 6	0 11 11 10 11 11 11	6 ST 0 0 0 0 1	2 Fou	8 OCKS BA O O O O O O O O O O O O O O O O O O	-15 CNE +/- -6 17 19 7 18 9 13	Shoot 1st FG% 3PT% FT% 2nd FG% 3PT% 3rd FG% 3rd FG%	6-12 Ing By P 8-15 4-8 4-4 8-17 5-12 3-4 7-17 3-7	50.0% curds 2, 0 reriod 53.3% 50.0% 100% 47.1% 41.7% 75% 41.2% 42.9%
Team Totals NO. Name 23 Asiah J 33 Elizabe 2 Aisha S 5 Georgia 22 Coylo P 35 Taylor 10 Da'Ja 0 40 Alex Ol	ones th Kitley thepard a Amoore dring Gelman green bouth Fegue	CGG	Min 13:12 29:38 35:46 18:45 36:37 19:56 28:30 08:41	FG M-A 5-6 4-8 6-20 2-5 5-8 0-2 4-7 1-3	3P M-A 0-0 1-1 4-16 1-2 5-8 0-2 2-3 0-0	6-12 M-/ 0-0 7-8 1-2 2-4 0-0 0-0	4 14 14 14 14 14 14 14 14 14 14 14 14 14	3 25 Reboo R DR 1 3 1 9 0 1 0 3 0 6 2 0 1 2 2 3	7 39 unds TOT 4 10 1 3 6 2 3 5	5 3 1 4 2 0 1	(i 6	TP A 10 0 16 3 17 6 7 3 15 2 0 1 10 6 3 0	0 11 0 4 3 2 2 0 1 1	6 ST 0 0 0 0 1 0 1 1 1	2 Pou Bid BS 4 2 0 1 0 0 0 1	8 dec Nocks BA 0 0 0 0 1 0 0 1 1	-15 CNE +/- -6 17 19 7 18 9 13 -3	Shoot 1st FG% 3PT% FT% 2nd FG% 3PT% FT% 3rd FG% 3rT% FT%	6-12 IBM Pad 8-15 4-8 4-4 8-17 5-12 3-4 7-17 3-7 0-0	50.0% curds 3,9 eriod 53.3% 50.0% 100% 47.1% 41.7% 75% 42.9% 0%
Team Totals NO. Name 23 Asiah J 33 Elizabe 2 Asiah S 5 Georgi 22 Coylo i 35 Taylor 10 Da'Ja 0 40 Alex Ol 0 Makayli	ones th Killily sheppard a Amoore ding Gelman green outh Fegue a Emils	0000	Min 13:12 29:38 35:46 18:45 36:37 19:56 28:30 08:41 07:35	FG M-A 5-6 4-8 6-20 2-5 6-8 0-2 4-7 1-3 1-2	3P M-A 0-0 1-1 4-16 1-2 5-8 0-2 2-3 0-0 1-2	6-12 M-4 0-0 7-8 1-2 2-2 0-0 0-0 1-2 0-0	4 14 14 14 14 15 16 16 16 16 16 16 16 16 16 16 16 16 16	3 25 Rebooks DR DR 1 3 1 9 0 1 0 3 0 6 2 0 1 2 2 3 0 1	7 7 39 10 1 3 6 2 3 5	Fou PF 5 3 1 4 2 0 1 0	15 6 15 7 2 11 11 11 11 11 11 11 11 11 11 11 11 11	TP A 10 0 16 7 10 0 16 3 17 6 7 3 15 2 0 1 10 6 3 0 3 0	0 111 Feeth 4 3 2 2 0 1 1 1 1 0	6 ST 0 0 0 0 1 1 0 1 1 0 0	2 Pou Bld BS 4 2 0 1 1 0 0 0 1 1 0	8 BA 0 0 0 0 1 0 0 0 1 0 0 0 1 0 0 0 0 0 0	-15 ONE +/- -6 17 19 7 18 9 13 -3 6	FT% Shoot 1st FG% 3PT% FT% 2nd FG% 3PT% FT% 3rd FG% 4th FG% 4th FG%	6-12 IBell Pab 8-15 4-8 4-4 8-17 5-12 3-4 7-17 3-7 0-0 5-12	50.0% ounds: & 0 reriod 53.3% 50.0% 47.1% 41.7% 75% 41.2% 42.9% 41.7%
Team Totals NO. Name 23 Asiah J 33 Elizabe 2 Aisha S 2 Coyla l 35 Taylor 10 Da/Ja (40 Alex Ol 0 Makayl) 3 Chioe I	ones th Killily sheppard a Amoore ding Gelman green outh Fegue a Emils	0000	Min 13:12 29:38 35:46 18:45 36:37 19:56 28:30 08:41	FG M-A 5-6 4-8 6-20 2-5 5-8 0-2 4-7 1-3	3P M-A 0-0 1-1 4-16 1-2 5-8 0-2 2-3 0-0	6-12 M-/ 0-0 7-8 1-2 2-4 0-0 0-0	4 14 14 14 15 16 16 16 16 16 16 16 16 16 16 16 16 16	3 25 Reboo R DR 1 3 1 9 0 1 3 3 6 6 2 0 1 2 2 3 1 0 0	7 7 39 10 10 1 3 6 2 3 5 1 0	Fou PF 5 3 1 4 2 0 1 0	is 6	TP A 10 0 16 3 17 6 7 3 15 2 0 1 10 6 3 0 3 0	0 111 6 TCC 4 3 2 2 0 1 1 1 0 0	6 ST 0 0 0 0 1 0 1 1 1	2 Pou Bid BS 4 2 0 1 0 0 0 1	8 dec Nocks BA 0 0 0 0 1 0 0 1 1	-15 CNE +/- -6 17 19 7 18 9 13 -3	Shoot 1st FG% 3PT% FT% 3PT% FF% 3PT% 4th FG% 3PT%	6-12 Rub 8-15 4-8 4-4 8-17 5-12 3-4 7-17 3-7 0-0 5-12 2-7	50.0% curds: & 0 beriod 53.3% 50.0% 100% 47.1% 41.7% 75% 41.2% 42.9% 0% 41.7%
Team Totals NO. Name 23 Asiah 33 Bizana 5 Georgia 22 Coyla 6 15 Da/Ja 0 40 Alex Ol 0 Makayl 3 Chioe 1 Team	ones th Killily sheppard a Amoore ding Gelman green outh Fegue a Emils	0000	Min 13:12 29:38 35:46 18:45 36:37 19:56 28:30 08:41 07:35	FG M-A 5-6 4-8 6-20 2-5 6-8 0-2 4-7 1-3 1-2 0-0	3P M-A 0-0 1-1 4-16 1-2 5-8 0-2 2-3 0-0 1-2 0-0	6-12 M-J 0-0 7-8 1-2-2-0 0-0 0-0 1-2-0-0 0-0	4 14 14 14 14 15 15 15 15 15 15 15 15 15 15 15 15 15	3 25 Reboi R DR 1 3 1 9 0 1 3 0 6 2 0 1 2 2 3 0 1 0 0 4 2 2	7 39 10 1 3 6 2 3 5 1 0 6	5 3 1 4 2 0 1 0 0	15 6 15 7 22 11 10 11 11 10 00 00 00 00 00 00 00 00	TP A 10 0 16 3 17 6 2 0 1 10 6 3 0 0 0 0 0	0 111 4 3 2 2 0 1 1 1 0 0	6 ST 0 0 0 0 1 1 0 0 0 0	2 Pou Block S S S S S S S S S	8 BA O O O O O O O O O O O O O O O O O O	-15 ONE +/- -6 17 19 7 18 9 13 -3 6 -3	Shoot 1st FG% 3FT% 2nd FG% 3FT% 3rd FG% 3rd FG% 3rd FG% 3rd FG% 4th FG% 3FT% FT%	6-12 IBell Pab 8-15 4-8 4-4 8-17 5-12 3-4 7-17 3-7 0-0 5-12	50.0% curds: 3,0 reriod 53.3% 50.0% 100% 47.1% 41.2% 42.9% 0% 41.7% 28.0% 66.7%
Team Totals NO. Name 23 Asiah J 33 Elizabe 2 Aisha S 2 Coyla l 35 Taylor 10 Da/Ja (40 Alex Ol 0 Makayl) 3 Chioe I	ones th Killily sheppard a Amoore ding Gelman green outh Fegue a Emils	0000	Min 13:12 29:38 35:46 18:45 36:37 19:56 28:30 08:41 07:35	FG M-A 5-6 4-8 6-20 2-5 6-8 0-2 4-7 1-3 1-2	3P M-A 0-0 1-1 4-16 1-2 5-8 0-2 2-3 0-0 1-2	6-12 M-J 0-0 7-8 1-2-2-0 0-0 0-0 1-2-0-0 0-0	4 14 14 14 14 14 14 14 14 14 14 14 14 14	3 25 Reboo R DR 1 3 1 9 0 1 3 3 6 6 2 0 1 2 2 3 1 0 0	7 39 10 1 3 6 2 3 5 1 0 6	Fou PF 5 3 1 4 2 0 1 0	15 6 15 7 22 11 10 11 11 10 00 00 00 00 00 00 00 00	TP A 10 0 16 3 17 6 7 3 15 2 0 1 10 6 3 0 3 0	0 111 4 3 2 2 0 1 1 1 0 0	6 ST 0 0 0 0 1 1 0 0 0 0	2 Pou Block S S S S S S S S S	8 BA 0 0 0 0 1 0 0 0 1 0 0 0 1 0 0 0 0 0 0	-15 ONE +/- -6 17 19 7 18 9 13 -3 6	Shoot 1st FG% 3PT% FT% 3PT% FF% 3PT% 4th FG% 3PT%	6-12 8-15 4-8 8-17 5-12 3-4 7-17 3-7 0-0 5-12 2-7 4-6 28-61	50.0% curds: & 0 beriod 53.3% 50.0% 100% 47.1% 41.7% 75% 41.2% 42.9% 0% 41.7%
Team Totals NO. Name 23 Asiah 33 Bizana 5 Georgia 22 Coyla 6 15 Da/Ja 0 40 Alex Ol 0 Makayl 3 Chioe 1 Team	ones th Killily sheppard a Amoore ding Gelman green outh Fegue a Emils	0000	Min 13:12 29:38 35:46 18:45 36:37 19:56 28:30 08:41 07:35	FG M-A 5-6 4-8 6-20 2-5 6-8 0-2 4-7 1-3 1-2 0-0	3P M-A 0-0 1-1 4-16 1-2 5-8 0-2 2-3 0-0 1-2 0-0	6-12 M-J 0-0 7-8 1-2-2-0 0-0 0-0 1-2-0-0 0-0	4 14 14 14 14 14 14 14 14 14 14 14 14 14	3 25 Reboi R DR 1 3 1 9 0 1 3 0 6 2 0 1 2 2 3 0 1 0 0 4 2 2	7 39 10 1 3 6 2 3 5 1 0 6	5 3 1 4 2 0 1 0 0	15 6 15 7 22 11 10 11 11 10 00 00 00 00 00 00 00 00	TP A 10 0 116 3 17 6 2 0 1 10 6 3 0 0 0 0 0 81 2 2	0 111 4 3 2 2 2 0 1 1 1 1 0 0	6 ST 0 0 0 0 1 1 0 0 0 3	2 Pou	8 Sisc N Ocks BA O O O O O O O O O O O O O O O O O O	-15 ONE +/- -6 17 19 7 18 9 13 -3 6 -3	Shoot 1st FG% 3PT% FT% 3PT% FF% 3PT% FF% 3PT% FF% 3PT% FF% 4st FG% 3PT% FF% GM FG% GM FG%	6-12 8-15 4-8 8-17 5-12 3-4 7-17 3-7 0-0 5-12 2-7 4-6 28-61	50.0% ounds: 3,9 feriod 53.3% 50.0% 47.1% 41.7% 75% 41.2% 62.0% 66.7% 45.9%
Team Totals NO. Name 23 Asiah 33 Bizana 5 Georgia 22 Coyla 6 15 Da/Ja 0 40 Alex Ol 0 Makayl 3 Chioe 1 Team	ones th Killily sheppard a Amoore ding Gelman green outh Fegue a Emils	CGGG	Min 13:12 29:38 35:46 18:45 36:37 19:56 28:30 08:41 07:35	FG M-A 5-6 4-8 6-20 2-5 5-8 0-2 4-7 1-3 1-2 0-0 28-61	3P M-A 0-0 1-1 4-16 1-2 5-8 0-2 2-3 0-0 1-2 0-0	6-12 M-J 0-0 7-8 1-2 2-2 0-0 0-0 1-2 0-0	4 4 14 14 1	3 25 Reboo R DR 1 3 1 9 0 1 3 3 0 6 2 0 1 2 2 3 3 1 9 0 1 2 3 1 3 1 3 1 3 1 4 2 1 3 1 3 1 3 1 3 1 3 1 3 1 3 1 3 1 3 1 3	7 39 10 1 3 6 2 3 5 1 0 6	Four PF 5 3 1 4 2 0 1 0 0 0 0 16	16 60 17 22 11 10 11 11 11 11 11 11 11 11 11 11 11	10 0 16 7 1 10 0 16 3 17 6 7 3 15 2 0 1 10 6 3 0 0 0 0 0 0 0 0 0 0 0 0 0 0 0 0 0	0 111 116 4 3 2 2 2 0 1 1 1 1 0 0 0	6 ST 0 0 0 0 1 1 1 0 0 0 3	2 Pour 8 8 Pour 8 8	8 DOCKS BA 0 0 0 0 1 1 0 0 0 1 1 0 0 0 0 1 1 0 0 0 0 0 0 0 0 0 0 0 0 0 0 0 0 0 0 0 0	-15 ONE +/- -6 17 19 7 18 9 13 -3 6 -3	F7% Deac Shoot 1st F6% 3PT% F7% F7% F7% S7d F6% 3PT% 4th F6% 3PT% F7% GM F6% 3PT% F7%	6-12 Bull Pub 8-15 4-8 4-4 8-17 5-12 3-4 7-17 3-7 0-0 5-12 2-7 4-6 28-61 14-34 11-14	50.0% curds: 3,0 feriod 53.3% 50.0% 47.1% 41.7% 75% 41.2% 42.0% 66.7% 45.2% 41.2%
Team Totals NO. Name 23 Asiah J 33 Elizabe 5 Georgi 22 Coyla i 35 Taylor 10 Da'Ja d 40 Alex Ol 0 Makayl 3 Chloe i Team Totals	iones ith Killsy Sheppard A Amoore drig Gelman ireen Druh Fegue a Ernis Brooks	CGGG	Min 13:12 29:38 35:46 18:45 35:37 19:56 28:30 08:41 07:35 02:20 Hokies	5-6 4-8 6-20 2-5 5-8 0-2 4-7 1-3 1-2 0-0	3P M-A 0-0 1-1 4-16 1-2 5-8 0-2 2-3 0-0 1-2 0-0	6-12 M-J 0-0 7-8 1-2 2-2 0-0 0-0 1-2 1-1-1 11-1	4 4 14 14 1	3 25 Reboo R DR 1 3 1 9 0 1 0 3 0 3 0 2 0 0 1 2 2 3 0 1 0 0 0 1 1 3 0 1 0 1 0 1 0 1 0 1 0 1 0 1 0 1 0 1 0 1	7 39 10 1 3 6 2 3 5 1 0 6 4 4 1	Four PF 5 3 1 4 2 0 1 0 0 0 0 16	16 60 17 22 11 10 11 11 11 11 11 11 11 11 11 11 11	10 0 16 7 1 10 0 16 3 17 6 7 3 15 2 0 1 10 6 3 0 0 0 0 0 0 0 0 0 0 0 0 0 0 0 0 0	0 11 11 10 4 3 2 2 2 1 1 1 1 0 0 0 1 1 14 14 14 14 14 14 14 14 14 14 14 14	6 ST 0 0 0 0 1 1 1 0 0 0 3 3 m col	2 Pou 88 4 2 0 1 0 0 0 1 0 0 0 8 8 Pou	8 DOCKS BA O O O O O O O O O O O O O O O O O O	-15 ONE +/- -6 17 19 7 18 9 13 -3 6 -3	F7% Deac Shoot 1st F6% 3PT% F7% F7% F7% S7d F6% 3PT% 4th F6% 3PT% F7% GM F6% 3PT% F7%	6-12 Bull Pub 8-15 4-8 4-4 8-17 5-12 3-4 7-17 3-7 0-0 5-12 2-7 4-6 28-61 14-34 11-14	50.0% curde: 3,9 feriod 53.3% 50.0% 47.1% 41.7% 75% 42.9% 0% 42.0% 66.7% 45.9% 41.2% 78.6%
Team Totals NO. Name 23 Asiah J 33 Elizabe 5 Georgi 22 Coyle is 35 Taylor 10 Da'Ja 0 40 Alex Ol 0 Makayl 3 Chice is Team Totals	ones th Kitley theppard a Amoore drug Gelman area oouth Fegue a Ernis Brooks	C G G G	Min 13:12 29:38 35:46 18:45 35:37 19:56 28:30 08:41 07:35 02:20 Hokies	FG M-A 5-6 4-8 6-20 2-5 5-8 0-2 4-7 1-3 1-2 0-0	3P M-A 0-0 1-1 4-16 1-2 5-8 0-2 2-3 0-0 1-2 0-0	6-12 M-J 0-0 7-8 1-2 2-2 0-0 0-0 1-2 1-1-1 11-1	4 4 14 14 1	3 25 Reboo R DR 1 3 1 9 0 1 3 0 0 1 2 0 1 2 3 0 1 3 0 1 4 2 1 30	7 39 10 10 1 3 6 2 3 5 1 0 6 4 41	Four PF 5 3 1 4 2 0 1 0 0 0 0 16 lokies 12	16 60 17 22 11 10 11 11 11 11 11 11 11 11 11 11 11	10 0 16 7 1 10 0 16 3 17 6 7 3 15 2 0 1 10 6 3 0 0 0 0 0 0 0 0 0 0 0 0 0 0 0 0 0	0 11 11 10 4 3 2 2 2 1 1 1 1 0 0 0 1 1 14 14 14 14 14 14 14 14 14 14 14 14	6 ST 0 0 0 0 1 1 1 0 0 0 3 3 m col	2 Pour 8 8 Pour 8 8	8 DOCKS BA O O O O O O O O O O O O O O O O O O	-15 ONE +/- -6 17 19 7 18 9 13 -3 6 -3	F7% Deac Shoot 1st F6% 3PT% F7% F7% F7% S7d F6% 3PT% 4th F6% 3PT% F7% GM F6% 3PT% F7%	6-12 Bull Pub 8-15 4-8 4-4 8-17 5-12 3-4 7-17 3-7 0-0 5-12 2-7 4-6 28-61 14-34 11-14	50.0% curde: 3,9 feriod 53.3% 50.0% 47.1% 41.7% 75% 42.9% 0% 42.0% 66.7% 45.9% 41.2% 78.6%
Team Totals Wights Tech NO. Name 23 Asish a 33 Bitsas 5 Georgi 22 Coulys a 35 Taylor 10 Da'Ja a 40 Alex Ol 10 Team Totals Biggest lees Beet Scork	84 Cones Wh Killey Wh Killey White Wh	23	Min 13:12 29:38 35:46 18:45 35:37 19:56 28:30 08:41 07:35 02:20 Hokies	FG MA 5-6 4-8 6-20 2-5-8 0-2 4-7 1-3 1-2 0-0	3P M-A 0-0 1-1 4-16 1-2 6-8 0-2 2-3 0-0 1-2 0-0 1-2 14-34	6-12 FT M-J 0-0 7-8 1-2-2-0 0-0 1-2-0 0-0 11-1	4 14 14 1	3 25 Rebook R DR R DR 1 3 3 1 9 9 0 1 3 0 6 6 2 0 0 1 2 2 3 0 1 0 0 0 0 1 2 1 3 0 1 1 3 0 1 1 1 1 1 1 1 1 1 1 1 1 1	7 39 10 10 1 3 6 2 3 5 1 0 6 4 41	Four PF 5 3 1 4 2 0 1 0 0 0 0 16 iokier 12 22 22	16 60 17 22 11 10 11 11 11 11 11 11 11 11 11 11 11	TP A 10 0 0 16 3 17 6 2 0 1 10 6 3 0 0 0 0 0 81 2 2 1	0 111	6 ST 0 0 0 0 1 1 0 0 0 1 1 1 0 0 0 1 1 1 0 0 0 1 1 1 0 0 0 1 1 1 0 0 0 1 1 1 0 0 0 1 1 1 1 1 1 1 1 1 1 1 1 1 1 1 1 1 1 1 1	2 Bld 88 4 2 0 0 1 1 0 0 0 1 1 0 0 0 1 1 0 0 1 1 1 1 1 1 1 1 1 1 1 1 1 1 1 1 1 1 1 1	8 BA O O O O O O O O O O O O O O O O O O	-15 ONE +/- -6 17 19 7 18 9 13 -3 6 -3	F7% Deac Shoot 1st F6% 3PT% F7% F7% F7% S7d F6% 3PT% 4th F6% 3PT% F7% GM F6% 3PT% F7%	6-12 Bull Pub 8-15 4-8 4-4 8-17 5-12 3-4 7-17 3-7 0-0 5-12 2-7 4-6 28-61 14-34 11-14	50.0% curde: 3,9 feriod 53.3% 50.0% 47.1% 41.7% 75% 42.9% 0% 42.0% 66.7% 45.9% 41.2% 78.6%
Team Totals NO. Name 23 Asiah J 33 Elizabe 5 Georgi 22 Asias 3 5 Taylor 10 Da'Ja 4 40 Alex Of 10 Da'Ja 1 Totals Totals Biggest leas Biggest leas Biggest leas Chamber Chamber Chamber Chamber Chamber Chamber Totals	-81 Cones th Killey Phoppard A Monore Grag Gelman Flames I (14*7:300 Renn) G Menn) G Menn) G Menn)	23	Min 13:12 29:38 35:46 18:45 35:37 19:56 28:30 08:41 07:35 02:20 Hokies	FG MA 5-6 4-8 6-20 2-5-8 0-2 4-7 1-3 1-2 0-0 28-61	3P M-A 0-0 1-1 4-16 1-2 6-8 0-2 2-3 0-0 1-2 0-0	6-12 FT M-J 0-0 7-8 1-3 0-0 0-0 1-3 0-0 0-0 1-3 0-0 0-0 0-0 0-0 0-0 0-0 0-0 0-0 0-0 0	4 14 14 1	3 25 Rebooks DR DR 1 3 3 1 9 9 0 1 2 3 0 6 6 2 0 0 1 2 2 3 0 1 0 0 0 4 2 1 30 1 1 30 1 1 30 1 1 1 1 1 1 1 1 1 1	7 39 10 10 1 3 6 2 3 5 1 0 6 4 4 1	Four PF 5 3 1 4 2 0 1 0 0 0 0 16 16 12 22 13	16 60 17 22 11 10 11 11 11 11 11 11 11 11 11 11 11	10 0 16 7 1 10 0 16 3 17 6 7 3 15 2 0 1 10 6 3 0 0 0 0 0 0 0 0 0 0 0 0 0 0 0 0 0	0 111	6 ST 0 0 0 0 1 1 0 0 0 1 1 2 2 2 2 2 2 2 2 2	2 Bld 88 4 2 0 0 1 1 0 0 0 1 1 0 0 0 1 1 0 0 1 1 1 1 1 1 1 1 1 1 1 1 1 1 1 1 1 1 1 1	8 DOCKS BA O O O O O O O O O O O O O O O O O O	-15 ONE +/- -6 17 19 7 18 9 13 -3 6 -3	F7% Deac Shoot 1st F6% 3PT% F7% F7% F7% S7d F6% 3PT% 4th F6% 3PT% F7% GM F6% 3PT% F7%	6-12 Bull Pub 8-15 4-8 4-4 8-17 5-12 3-4 7-17 3-7 0-0 5-12 2-7 4-6 28-61 14-34 11-14	50.0% curde: 3,9 feriod 53.3% 50.0% 47.1% 41.7% 75% 42.9% 0% 42.0% 66.7% 45.9% 41.2% 78.6%
Team Totals NO. Name 23 Asish a 33 Bisass 5 Georgi 22 Coyle 1 35 Taylor 10 Da'la d 40 Alex Ol O 1 Team Totals Biggest lees Best Scorie	-81 lones th Kittey Seppard Amoore Gefman Jeen Jeen Jeen Jeen Jeen Jeen Jeen Je	23	Min 13:12 29:38 35:46 18:45 35:37 19:56 28:30 08:41 07:35 02:20 Hokies	FG M-A 5-6 4-8 6-20 2-5 6-8 0-2 4-7 1-3 1-2 0-0	3P M-A 0-0 1-1 4-16 1-2 6-8 0-2 2-3 0-0 1-2 0-0 1-2 14-34	6-12 FT M-J 0-0 7-8 1-2 2-2 0-0 0-0 11-1 from	4 14 14 1	3 25 Rebook R DR R DR 1 3 3 1 9 9 0 1 3 0 6 6 2 0 0 1 2 2 3 0 1 0 0 0 0 1 2 1 3 0 1 1 3 0 1 1 1 1 1 1 1 1 1 1 1 1 1	7 39 10 10 11 3 6 2 3 5 1 0 6 1 4 1	Four PF 5 3 1 4 2 0 1 0 0 0 0 16 iokier 12 22 22	16 60 17 22 11 10 11 11 11 11 11 11 11 11 11 11 11	TP A 10 0 0 16 3 17 6 2 0 1 10 6 3 0 0 0 0 0 81 2 2 1	0 111	6 ST 0 0 0 0 1 1 0 0 0 3 3 1 1 1 1 1 1 1 1 1	2 Pou	8 BA O O O O O O O O O O O O O O O O O O	-15 ONE +/- -6 17 19 7 18 9 13 -3 6 -3	F7% Deac Shoot 1st F6% 3PT% F7% F7% F7% S7d F6% 3PT% 4th F6% 3PT% F7% GM F6% 3PT% F7%	6-12 Bull Pub 8-15 4-8 4-4 8-17 5-12 3-4 7-17 3-7 0-0 5-12 2-7 4-6 28-61 14-34 11-14	50.0% curde: 3,9 feriod 53.3% 50.0% 47.1% 41.7% 75% 42.9% 0% 42.0% 66.7% 45.9% 41.2% 78.6%



GEORGE WASHINGTON 64 VIRGINIA TECH 85

CASSELL COLISEUM • BLACKSBURG, VA • DEC. 1, 2020 • ATTENDANCE: 250

BLACKSBURG – Georgia Amoore scored the game's first two baskets on layups and Tech sprinted out to a 13-0 lead that would be indicative of the evening as the Hokie defeated George Washington 92-57 Tuesday night on Carilion Clinic Court at Cassell Coliseum to move to 3-0 on the young season.

The Colonials dropped to 2-1.

Senior guard Aisha Sheppard continued her tear to open the season by knocking down four 3-pointers in the opening 20 minutes, helping the Hokies take a 49-27 advantage into the locker room. She had 18 points on 6 of 9 shooting and keyed a 12-4 run to end the half.

Tech also received a big night from its other All-ACC performer as center Elizabeth Kitley registered a double-double with 16 points and 12 rebounds. She made all seven of her field goal attempts.

In the third quarter the Hokies used a 15-0 run to grab a 39-point lead with timely contributions from Alex Obouh Fegue and Makayla Ennis off the bench, who hit two triples in the contast

Tech's 92 points were 17 more than the Colonials had given up in its first two contests combined.

INSIDE THE BOX SCORE

- •Tech owned the glass with a 48-19 margin
- •The Hokies made a season-high 16 triples while the Colonials made just two
- •GW was 50% from the free throw line (11-22)
- •Tech's assist to turnover ratio was 1.0 (18-18)

GAME NOTES

- •Virginia Tech is now 12-10 against the Colonials.
- •Kenny Brooks' record moves to 89-49 at Virginia Tech and 426-171 in his career.
- •Tech is 11-2 all-time on December 1.
- •The win was the Hokies' 58th straight against non-conference opposition inside Cassell.
- •Tech's starting lineup of Amoore, Sheppard, Cayla King, Jones and Kitley, accounted for 72 points.
- •Kitley registered a double-double (16 points, 12 rebounds), her third consecutive to open the season and the first time in her career that she has had three in a row.
- •The 22-point output was Sheppard's first 20-point game since scoring 32 vs. Virginia (Feb. 23, 2020)

-	ar Weshington	- 67		eord: 2	м											· CH		- Paper	de Thempeco, T		an, red
				FG	3P	FT			ınds		uls	ТР	ΔS	то	ST		cks	+/-		ing By P	
	Name		Min	M-A	M-A	M-A			TOT		FD					BS	BA		1st FG%	6-17	35.3
	Faith Blethen	F		2-6	1-3	0-0	0	2	2	0	0	5	3	0	1	0	1	-19	3PT% FT%	0-1 1-4	0.0
	Neila Luma	F	15:19	1-5	0-1	0-0	0	0	0	5	3	2	0	0	1	0	1	-7	2nd FG%	7-17	
			22:54	3-10	0-0	2-8	1	3	4	3	4	8	0	1	2	0	1	-20	2nd FG% 3PT%		41.2
0	Jasmine Whit			5-12	1-3	2-2	0	1	1	2	2	13	3	0	1	1	0	-34	3P1% FT%	0-1	0.0
~~	Meddie Loder	G	22:48	2-6 6-10	0-2	1-2	0	3	3	1	2	13	0	1	2	0	0	-15	ard EG%	2-11	18.2
1	Ali Brigham Essence Brow	_	24:02	1-2	0-0	1-2	0	0	0	1	1	3	1	1	0	0	0	-20 -23	3PT%	0.3	0.0
	Aurea Gingras		22:51	1-1	0-0	1-4	0	1	1	0	2	3	1	0	2	0	0	-13	FT%	56	83.3
	Aurea Gingras Caranda Pere		14:59	1-1	0-0	0-0	0	0	0	1	0	2	1	2	0	0	0	-13	4th FG%	7-11	63.6
4	Piper Macke	ы	01:35	0-1	0-0	0-0	1	0	1	0	0	0	0	0	0	0	1	-21	3PT%	2-4	50.0
Tean			01:00	0-1	0.0	0-0	2	2	4	,	J	0	,	0	0	J	_	-3	FT%	5-10	50
Tota				22-56	2-9	14.22	_	15	19	13	47	57	13	8	11	2	4	-35	GM FG%	22-56	39.3
i Ota	115			22-00	2.9	11-22	4	15	19	13	1/	3/						UNE	3PT%	2-9	22.2
													1	-	nos	1		ONE		11-22	50.0
	ria Tech-03			oord:															Desc	Date Plats	
				FG	3P	FT	Re	bot	unds	Fo	uls				I	Bk	cks		Shoot	ina Bv P	erlod
NO.	Name		Min	M-A	M-A	M-A	OR	DR	TOT	PF	FD	TP	AS	то	ST	BS	BA	+/-	1st FG%	10-16	62.5
23	Asiah Jones	F	22:33	2-7	0-1	1-2	2	6	8	3	2	5	1	6	0	1	0	11	3PT%	2-6	33.3
33	Elizabeth Kitle	y C	26:25	7-7	0-0	2-3	2	10	12	1	6	16	2	2	0	1	0	28	FT%	34	75
2	Aisha Sheppa		26:16	7-12	5-10	3-4	0	3	3	3	3	22	4	2	1	0	1	24	2nd FG%	9-14	64.3
5	Georgia Amod	ore G	25:38	7-13	3-6	0-0	0	2	2	1	0	17	2	1	0	0	0	17	3PT%	6-8	75.0
22	Cayla King	G	24:18	4-7	4-7	0-0	1	2	3	1	1	12		2	0	1	0	26	FT%	0-0	(
10	Da'Ja Green		17:21	3-4	2-2	0-0	1	2	3	0	0	8	2	1	0	0	0	23	3rd FG% 3PT%	10-17 5-9	58.8
	Alex Obouh F		12:00	2-3	0-0	0-0		3	4	2	1	4	0	1	1	0	0	4	3PT% FT%	2-3	55.6 66.7
	Taylor Geima		17:42	0-1	0-1	0-0		1	2	2	0	0	3	2	0	0	0	13	4th FG%	6-16	37.5
0	Makayla Ennis	1	08:07	2-3	2-2	0-0	1	1	2	1	0	6	0	0	0	0	0	17	3PT%	3-8	37.5
3	Chloe Brooks		07:58	0-1	0-1	0-0		0	0	2	0	0	0	0	0	1	0	10	3P1% FT%	1-2	37.0
	Shelby Calhou	ın	06:49	1-4	0-0	0-0	0	1	1	1	0	2	0	0	1	0	1	2	GM FG%	35-63	55.6
11	D'asia Gregg		04:53	0-1	0-1	0-0	1	2	3	0	0	0	0	1	0	0	0	0	3PT%	16-31	51.6
Tean							3	2	5	_		0	_	0	L		_		FT%	6-9	66.7
Tota	ils			35-63	16-31	6-9	13	35	48	17	13	92				4	2	35	Desc	Dell Reb	ounds:
				_									7	ook		Per	100	ONE			
		GW	Hokie		Points	fron	n	G	W	loki	es	Р	erio	d by	Peri	od S	cori	na			
	pot load	0 (1 st 10:00)			Turns	****		1	15	15	┪	Ė				and					
Beel	Scoring Nun	9 (477:34)	15 (3 ^{pd} 1	:53)	Peint			T	0	34	1	\vdash		-	-	-	~				
Leek	Changes	0			Secon	a Ch		•	4	11	╛	۱ ۹	**	13	14	9	21	57			
	e Tied	Ö	1		Feet I	treele		1	2		┑		ties	_							
Time		00:00	39:4	•	Bend	•		73	11	20		110	F100	25	24	Z 7	10	92			
	with Load																				

GAME FOUR



APPALACHIAN STATE 59 VIRGINIA TECH 84

CASSELL COLISEUM - BLACKSBURG, VA - DEC. 4, 2020 - ATTENDANCE: 250


BLACKSBURG – The Virginia Tech women's basketball team jumped out to a 9-0 lead in the opening minutes and would go on to score 50 first half points in a 84-59 rout of Appalachian State Friday afternoon to move to 4-0 on the season.

All-ACC performers Aisha Sheppard (19 points) and Elizabeth Kitley (30 points) led the way for the program's 59th consecutive victory over non-conference opposition on Carillon Clinic Court at Cassell Coliseum.

GAME NOTES

- •Virginia Tech is now 13-2 against the Mountaineers.
- *Kenny Brooks' record moves to 90-49 at Virginia Tech and 427-171 in his career.
- •Tech is 10-5 all-time on December 4.
- •The win was the Hokies' 59th straight against non-conference opposition inside Cassell.
- •Tech's starting lineup of Amoore, Sheppard, Cayla King, Jones and Kitley, accounted for 69 points.
- Kitley registered a double-double (30 points, 11 rebounds), her fourth consecutive to open the season and the first time in her career that she has had four in a row.
- •The bench accounted for 15 points against the Mountaineers, the best output of the young season for that group.
- •The 50 first half points represent the most Tech has scored in a half this season.

				App		ohle	n St H Cd	at V		hia	Tec	ħ						Quant.	Times 4:00 Pb/ Duredions 1:40 Iondanes: 250
		eord: 2	и												•	-	H NORE-JETONA, J	May Sal	h, Jakes Collien
		FG	3P	FT			unds			TP	AS	то	ST		cks	+/-		ing By P	
	Min	M-A	M-A	M-A	-		TOT	PF			~			BS	BA		1st FG%	4-18	22.2%
										7	1	•							14.3% 25%
																			38.1%
																			50.0%
																			50%
																			33.3%
																			50.0%
																	FT%	4-6	66.7%
																	4th FG%	3-17	17.6%
																	3PT%	1-4	25.0%
1																	FT%	3.9	33.3%
	00.20	0-2	0-0	0-0	·	_	_	٠	Ť	_	٠	-	۰		•		GM FG%	20-71	28.2%
		20.74	40.00	10.0				47	24		44		-	-	44	26			37.0%
		20-71	10-27	9-2	IC	22	- 30	17	21	99									42.9%
		oord: 4										00000	Heek	-	103	ion.	Dead	Dell Plats	ounds: 7, 9
		FG	3P	FT	Re	ebou	ınds			TD	AC	τO	ет	Bk	ocks	41	Shooti	ng By P	eriod
	Min	M-A	M-A	M-A	OR	DR	TOT	PF I	FD	ır	~	10	01	BS	BA	47-	1st FG%	12-18	66.7%
F	25:40	6-12	0-1	2-4	3	7	10	4	2	14	3	1	1	5	-	45	3DT%	24	50.0%
															U				
, (29:02	14-20	0-1	2-4	3	8	11			30	1	2	0	5	0	13	FT%	3-3	100%
d C		14-20 6-11	0-1 3-6	2-4 4-4	3	8 5	11	1	6								FT% 2 nd FG%	3-3 9-14	100% 64.3%
	30:15							1	6	30	1	2	0	5	0	13	FT% 2 nd FG% 3PT%	33 9-14 1-4	100% 64.3% 25.0%
d 0	30:15	6-11	3-6	4-4	0	5	5	1 3 5 4	6 4 0	30 19 5	1 6 2 1	1 4 0	0 1 0 0	5 0 0 0	0	13 22	FT% 2 nd FG% 3PT% FT%	3-3 9-14 1-4 3-6	100% 64.3% 25.0% 50%
d 0	30:15 3 15:30 3 19:47 28:27	6-11 2-5 0-3 1-2	3-6 1-1 0-3 1-1	4-4 0-0 1-2 0-0	0 0 0	5 1 6 1	5 1 6 1	1 3 5 4 1	6 4 0 1	30 19 5 1	1 6 2 1 2	2 1 4 0 2	0 1 0 0 2	5 0 0 0 0	0 0 0	13 22 3 21 21	FT% 2 nd FG% 3PT% FT% 3 rd FG%	3-3 9-14 1-4 3-6 7-16	100% 64.3% 25.0% 50% 43.8%
d C	30:15 3 15:30 3 19:47 28:27 08:03	6-11 2-5 0-3 1-2 1-2	3-6 1-1 0-3 1-1 0-0	4-4 0-0 1-2 0-0 0-0	0 0 0 0 1	5 1 6 1 1	5 1 6 1 2	1 3 5 4 1	6 4 0 1 2	30 19 5 1 3	1 6 2 1 2 0	2 1 4 0 2	0 1 0 0 2 2	5 0 0 0 0 0	0 0 0 0 1	13 22 3 21 21 8	FT% 2 nd FG% 3PT% FT% 3 rd FG% 3PT%	33 9-14 1-4 3-6 7-16 1-4	100% 64.3% 25.0% 50% 43.8% 25.0%
d C	30:15 3 15:30 4 19:47 28:27 08:03 21:20	6-11 2-5 0-3 1-2 1-2 2-4	3-6 1-1 0-3 1-1 0-0 0-2	4-4 0-0 1-2 0-0 0-0 0-0	0 0 0 0 1 0	5 1 6 1 1 4	5 1 6 1 2 4	1 3 5 4 1 0 2	6 4 0 1 2 0 2	30 19 5 1 3 2 4	1 6 2 1 2 0 2	2 1 4 0 2 1 1	0 1 0 0 2 2 0	5 0 0 0 0 0	0 0 0 0 0 1 0	13 22 3 21 21 8 8	FT% 2 nd FG% 3PT% FT% 3 rd FG% 3PT% FT%	33 9-14 1-4 3-6 7-16 1-4 2-4	100% 64.3% 25.0% 50% 43.8% 25.0% 50%
d C	30:15 3 15:30 4 19:47 28:27 08:03 21:20 09:18	6-11 2-5 0-3 1-2 1-2 2-4 2-3	3-6 1-1 0-3 1-1 0-0 0-2 0-0	4-4 0-0 1-2 0-0 0-0 0-0	0 0 0 0 1 0 1	5 1 6 1 1 4 3	5 1 6 1 2 4 4	1 3 5 4 1 0 2	6 4 0 1 2 0 2	30 19 5 1 3 2 4 4	1 6 2 1 2 0 2 0	2 1 4 0 2 1 1 4	0 1 0 0 2 2 0 0	5 0 0 0 0 0 1	0 0 0 0 1 0 0	13 22 3 21 21 8 8	FT% 2nd FG% 3PT% FT% 3rd FG% 3PT% FT% 4th FG%	3-3 9-14 1-4 3-6 7-16 1-4 2-4 7-17	100% 64.3% 25.0% 50% 43.8% 25.0% 50% 41.2%
d ()	30:15 3 15:30 3 19:47 28:27 08:03 21:20 09:18 04:51	6-11 2-5 0-3 1-2 1-2 2-4 2-3 0-0	3-6 1-1 0-3 1-1 0-0 0-2 0-0 0-0	4-4 0-0 1-2 0-0 0-0 0-0 0-0	0 0 0 0 1 0 1 0	5 1 6 1 1 4 3 1	5 1 6 1 2 4 4 1	1 3 5 4 1 0 2 1	6 4 0 1 2 0 2 0 0	30 19 5 1 3 2 4 4 0	1 6 2 1 2 0 2 0 0	2 1 4 0 2 1 1 4 1	0 1 0 0 2 2 0 0 0	5 0 0 0 0 0 1 0	0 0 0 0 1 0 0 0	13 22 3 21 21 8 8 12 2	2nd FG% 3PT% FT% 3rd FG% 3PT% FT% 4th FG% 3PT%	3-3 9-14 1-4 3-6 7-16 1-4 2-4 7-17 1-4	100% 64.3% 25.0% 50% 43.8% 25.0% 50% 41.2% 25.0%
d C	30:15 3 15:30 4 19:47 28:27 08:03 21:20 09:18 04:51 04:18	6-11 2-5 0-3 1-2 1-2 2-4 2-3 0-0 0-1	3-6 1-1 0-3 1-1 0-0 0-2 0-0 0-0	4-4 0-0 1-2 0-0 0-0 0-0 0-0 0-0	0 0 0 0 1 0 1 0 0	5 1 6 1 1 4 3 1	5 1 6 1 2 4 4 1 0	1 3 5 4 1 0 2 1 1 2	6 4 0 1 2 0 2 0 0	30 19 5 1 3 2 4 4 0	1 6 2 1 2 0 2 0 0	2 1 4 0 2 1 1 4 1 1	0 1 0 0 2 2 0 0 0	5 0 0 0 0 0 1 0 0	0 0 0 0 1 0 0 0 0	13 22 3 21 21 8 8 12 2	FT% 2nd FG% 3PT% FT% 3rd FG% 3PT% FT% 4th FG%	3-3 9-14 1-4 3-6 7-16 1-4 2-4 7-17	100% 64.3% 25.0% 50% 43.8% 25.0% 50% 41.2%
d ()	30:15 3 15:30 3 19:47 28:27 08:03 21:20 09:18 04:51	6-11 2-5 0-3 1-2 1-2 2-4 2-3 0-0	3-6 1-1 0-3 1-1 0-0 0-2 0-0 0-0	4-4 0-0 1-2 0-0 0-0 0-0 0-0	0 0 0 0 1 0 0 0	5 1 6 1 1 4 3 1 0	5 1 6 1 2 4 4 1 0	1 3 5 4 1 0 2 1 1 2	6 4 0 1 2 0 2 0 0	30 19 5 1 3 2 4 4 0 0	1 6 2 1 2 0 2 0 0	2 1 4 0 2 1 1 4 1 1 0	0 1 0 0 2 2 0 0 0	5 0 0 0 0 0 1 0	0 0 0 0 1 0 0 0	13 22 3 21 21 8 8 12 2	2nd FG% 3PT% FT% 3rd FG% 3PT% FT% 4th FG% 3PT% FT%	3-3 9-14 1-4 3-6 7-16 1-4 2-4 7-17 1-4 1-1	100% 64.3% 25.0% 50% 43.8% 25.0% 50% 41.2% 25.0% 100%
d ()	30:15 3 15:30 4 19:47 28:27 08:03 21:20 09:18 04:51 04:18	6-11 2-5 0-3 1-2 1-2 2-4 2-3 0-0 0-1 1-2	3-6 1-1 0-3 1-1 0-0 0-2 0-0 0-0 0-0	4-4 0-0 1-2 0-0 0-0 0-0 0-0 0-0 0-0	0 0 0 0 1 0 1 0 0	5 1 6 1 1 4 3 1 0 0	5 1 6 1 2 4 4 1 0 0	1 3 5 4 1 0 2 1 1 2 0	6 4 0 1 2 0 2 0 0 0 0	30 19 5 1 3 2 4 4 0 0 2	1 6 2 1 2 0 2 0 0 0 0	2 1 4 0 2 1 1 4 1 1 0 0	0 1 0 0 2 2 0 0 0 0	5 0 0 0 0 1 0 0 0	0 0 0 0 0 0 0 0	13 22 3 21 21 8 8 12 2 1	2nd FG% 3PT% FT% 3rd FG% 3PT% FT% 4th FG% 3PT% FT% GM FG%	33 9-14 1-4 3-6 7-16 1-4 2-4 7-17 1-4 1-1 35-65	100% 64.3% 25.0% 50% 43.8% 25.0% 50% 41.2% 25.0% 100% 53.8%
d ()	30:15 3 15:30 4 19:47 28:27 08:03 21:20 09:18 04:51 04:18	6-11 2-5 0-3 1-2 1-2 2-4 2-3 0-0 0-1 1-2	3-6 1-1 0-3 1-1 0-0 0-2 0-0 0-0	4-4 0-0 1-2 0-0 0-0 0-0 0-0 0-0 0-0	0 0 0 0 1 0 1 0 0	5 1 6 1 1 4 3 1 0 0	5 1 6 1 2 4 4 1 0	1 3 5 4 1 0 2 1 1 2	6 4 0 1 2 0 2 0 0 0 0	30 19 5 1 3 2 4 4 0 0	1 6 2 1 2 0 2 0 0 0	2 1 4 0 2 1 1 4 1 1 0 0	0 1 0 2 2 0 0 0 0	5 0 0 0 0 1 0 0 0 0	0 0 0 0 0 0 0 0 0 0	13 22 3 21 21 8 8 12 2 1 -1	2nd FG% 3PT% FT% 3rd FG% 3PT% FT% 4th FG% 3PT% FT% GM FG% 3PT% FT%	3-3 9-14 1-4 3-6 7-16 1-4 2-4 7-17 1-4 1-1 35-65 5-16 9-14	100% 64.3% 25.0% 50% 43.8% 25.0% 50% 41.2% 25.0% 100% 53.8% 31.3%
d (dependent)	3 30:15 3 15:30 3 19:47 28:27 08:03 21:20 09:18 04:51 04:18	6-11 2-5 0-3 1-2 1-2 2-4 2-3 0-0 0-1 1-2	3-6 1-1 0-3 1-1 0-0 0-2 0-0 0-0 0-1 5-16	4-4 0-0 1-2 0-0 0-0 0-0 0-0 0-0 0-0 9-14	0 0 0 0 1 0 1 0 0 0 2	5 1 6 1 1 4 3 1 0 0 2	5 1 6 1 2 4 4 1 0 0 4 49	1 3 5 4 1 0 2 1 1 2 0	6 4 0 1 2 0 2 0 0 0 0	30 19 5 1 3 2 4 4 0 0 2	1 6 2 1 2 0 2 0 0 0	2 1 4 0 2 1 1 4 1 1 0 0	0 1 0 2 2 0 0 0 0	5 0 0 0 0 1 0 0 0 0	0 0 0 0 0 0 0 0 0 0	13 22 3 21 21 8 8 12 2 1	2nd FG% 3PT% FT% 3rd FG% 3PT% FT% 4th FG% 3PT% FT% GM FG% 3PT% FT%	3-3 9-14 1-4 3-6 7-16 1-4 2-4 7-17 1-4 1-1 35-65 5-16 9-14	100% 64.3% 25.0% 50% 43.8% 25.0% 50% 41.2% 25.0% 100% 53.8% 31.3% 64.3%
d (dependence)	3 30:15 3 15:30 3 19:47 28:27 08:03 21:20 09:18 04:51 04:18 03:29	6-11 2-5 0-3 1-2 1-2 2-4 2-3 0-0 0-1 1-2	3-6 1-1 0-3 1-1 0-0 0-2 0-0 0-0 0-1 5-16	4-4 0-0 1-2 0-0 0-0 0-0 0-0 0-0 0-0 9-14	0 0 0 0 1 0 1 0 0 0 2	5 1 6 1 1 4 3 1 0 0 2	5 1 6 1 2 4 4 1 0 0 4 49	1 3 5 4 1 0 2 1 1 2 0	6 4 0 1 2 0 2 0 0 0 0 0 0	30 19 5 1 3 2 4 4 0 0 2 0 84	1 6 2 1 2 0 2 0 0 0 0	2 1 4 0 2 1 1 1 4 1 1 0 0 0 1 1 1 1 1 0 0 0 0 0 0	0 1 0 0 2 2 0 0 0 0 0	5 0 0 0 0 1 0 0 0 0 1 1 1 1 1 1 1 1 1 1	0 0 0 0 0 0 0 0 0 0 0 0	13 22 3 21 21 8 8 12 2 1 -1	2nd FG% 3PT% FT% 3rd FG% 3PT% FT% 4th FG% 3PT% FT% GM FG% 3PT% FT%	3-3 9-14 1-4 3-6 7-16 1-4 2-4 7-17 1-4 1-1 35-65 5-16 9-14	100% 64.3% 25.0% 50% 43.8% 25.0% 50% 41.2% 25.0% 100% 53.8% 31.3% 64.3%
gue n App St 0 (181,000)	3 30:15 3 15:30 3 19:47 28:27 08:03 21:20 09:18 04:51 04:18 03:29	6-11 2-5 0-3 1-2 1-2 2-4 2-3 0-0 0-1 1-2 35-65	3-6 1-1 0-3 1-1 0-0 0-2 0-0 0-0 0-1 5-16	4-4 0-0 1-2 0-0 0-0 0-0 0-0 0-0 0-0 9-14	0 0 0 0 1 0 1 0 0 0 2	5 1 6 1 1 4 3 1 0 0 2 2	5 1 6 1 2 4 4 1 0 0 4 49	1 3 5 4 1 0 2 1 1 1 2 0	6 4 0 1 2 0 2 0 0 0 0 0	30 19 5 1 3 2 4 4 0 0 2 0 84	1 6 2 1 2 0 2 0 0 0 0	2 1 4 0 2 1 1 1 4 1 1 0 0 0 1 1 1 1 1 0 0 0 0 0 0	0 1 0 0 2 2 0 0 0 0 0	5 0 0 0 0 1 0 0 0 0	0 0 0 0 0 0 0 0 0 0 0 0	13 22 3 21 21 8 8 12 2 1 -1	2nd FG% 3PT% FT% 3rd FG% 3PT% FT% 4th FG% 3PT% FT% GM FG% 3PT% FT%	3-3 9-14 1-4 3-6 7-16 1-4 2-4 7-17 1-4 1-1 35-65 5-16 9-14	100% 64.3% 25.0% 50% 43.8% 25.0% 50% 41.2% 25.0% 100% 53.8% 31.3% 64.3%
d (dependence)	3 30:15 3 15:30 3 19:47 28:27 08:03 21:20 09:18 04:51 04:18 03:29 Hokie	6-11 2-5 0-3 1-2 1-2 2-4 2-3 0-0 0-1 1-2 35-65	3-6 1-1 0-3 1-1 0-0 0-2 0-0 0-0 0-1 5-16 Points	4-4 0-0 1-2 0-0 0-0 0-0 0-0 0-0 0-0 0-0 0-0 0-0	0 0 0 0 1 0 1 0 0 2 10	5 1 6 1 1 4 3 1 0 0 2 3 9	5 1 6 1 2 4 4 1 0 0 4 49	1 3 5 4 1 0 2 1 1 2 0	6 4 0 1 2 0 2 0 0 0 0 0 0	30 19 5 1 3 2 4 4 0 0 2 0 84	1 6 2 1 2 0 2 0 0 0 0	2 1 4 0 2 1 1 1 4 1 1 0 0 18 echical by	0 1 0 0 2 2 0 0 0 0 0 0	5 0 0 0 0 0 0 0 0 0 0 0 0 0 0 0	0 0 0 0 0 0 0 0 0 0 0 0 0 0 0 0 0 0 0	13 22 3 21 21 8 8 12 2 1 -1	2nd FG% 3PT% FT% 3rd FG% 3PT% FT% 4th FG% 3PT% FT% GM FG% 3PT% FT%	3-3 9-14 1-4 3-6 7-16 1-4 2-4 7-17 1-4 1-1 35-65 5-16 9-14	100% 64.3% 25.0% 50% 43.8% 25.0% 50% 41.2% 25.0% 100% 53.8% 31.3% 64.3%
d (d) gue App St 0 (1 ⁶⁸ 10:00) 9 (3 ¹⁰ 70:2)	3 30:15 3 15:30 3 19:47 28:27 08:03 21:20 09:18 04:51 04:18 03:29 Hokie	6-11 2-5 0-3 1-2 1-2 2-4 2-3 0-0 0-1 1-2 35-65	3-6 1-1 0-3 1-1 0-0 0-2 0-0 0-0 0-1 5-16	4-4 0-0 1-2 0-0 0-0 0-0 0-0 0-0 0-0 0-0 0-0 0-0	0 0 0 0 1 0 1 0 0 2 10	5 1 6 1 1 4 3 1 0 0 2 2 39	5 1 6 1 2 4 4 1 0 0 4 49 p St	1 3 5 4 1 0 2 1 1 2 0 Hoki 24 48	6 4 0 1 2 0 0 0 0 0 0	30 19 5 1 3 2 4 4 0 0 2 0 84	1 6 2 1 2 0 0 0 0 0 17 Period	2 1 4 0 2 1 1 1 4 1 1 0 0 18 echical by	0 1 0 0 2 2 0 0 0 0 0 0 0 0	5 0 0 0 0 1 0 0 0 0 0 1 1 1 1 1 1 1 1 1	0 0 0 0 0 0 0 0 0 0 0 0 0 0 0 0 0 0 0	13 22 3 21 21 8 8 12 2 1 -1	2nd FG% 3PT% FT% 3rd FG% 3PT% FT% 4th FG% 3PT% FT% GM FG% 3PT% FT%	3-3 9-14 1-4 3-6 7-16 1-4 2-4 7-17 1-4 1-1 35-65 5-16 9-14	100% 64.3% 25.0% 50% 43.8% 25.0% 50% 41.2% 25.0% 100% 53.8% 31.3% 64.3%
	(((((((((((((((((((F 26:01 G 21:43 G 30:01 G 26:22 G 32:27 10:56 06:19 10:32 13:33 16:35 03:29	F 2601 3-11 G 2143 2-6 G 3000 6-16 G 2620 1-11 06:19 0-3 10:32 0-1 13:38 1-2 18:36 1-6 03:29 0-2 20-71 Flooring FG Min Ma F 2540 6-12	F 2601 5-11 1-8 G 2243 2-6 2-3 G 3000 6-16 1-1 G 2820 1-11 1-8 G 3227 6-12 4-7 10:56 0-1 0-0 10:33 1-2 0-1 10:32 0-1 0-0 18:33 1-6 1-2 G 32-71 10-22 F 10-22 F 10-22 F 10-23 F	F 2601 3-11 1-8 03 G 2143 2-6 2-3 G 2000 6-16 1-1 4-6 G 2820 1-11 1-5 4-7 G 3227 6-12 4-7 1-2 G 32-77 6-12 4-7 G 32-77 1-10-27 9-2: G 3	F 2601 3-11 8-8 0.3 0.9 0 C 2143 2-6 2-8 0.9 0 C 2000 6-16 1-1 4-6 3 C 2000 6-16 1-1 4-7 1-7 1-7 1-7 1-7 1-7 1-7 1-7 1-7 1-7 1	F 2501 3-11 -1-9 0-3 1 4 G 2143 2-6 2-3 0-0 0 3 G 3000 6-16 1-1 4-6 3 3 G 26 20 1-11 1-5 2 2 2 G 2277 6-12 4-7 1-2 1 3 G 26 20 0 1-11 1-5 2 2 2 G 277 6-12 4-7 1-2 1 3 G 26 20 0-1 0-0 0-0 0 G 29 0-1 0-0 0-0 0 0 G 29 0-1 0-0 0-0 0 G 29 0-1 0-0 0-0 0 G 29 0-2 0-0 0-0 0 G 29 0-2 0-0 0-0 0 G 20 0-2 0-0 0-0 0 G 329 0-2	F 2501 3-11 1-6 0-3 1 4 5 G 2143 2-6 2-3 0-0 0 3 3 6 G 2000 6-16 1-1 4-6 3 3 6 G 2000 6-16 1-1 4-6 3 3 6 G 2000 1-11 1-5 1-5 1-2 2 2 4 6 1-2 1-2 1-2 1-2 1-2 1-2 1-2 1-2 1-2 1-2	Facor 5-11 1-6 0-3 1 4 5 2	Page Page	F 2501 3-11 1-12 0-3 1 4 5 2 3 7 6 7 6 2 1 3 7 6 2 3 1 7 6 2 3 1 7 6 2 3 1 7 6 2 3 1 7 6 2 3 1 7 6 2 3 1 7 6 2 3 1 7 6 2 3 1 7 6 2 3 1 7 6 2 3 1 7 6 2 3 1 7 6 2 3 1 7 6 2 3 1 7 6 2 3 1 7 6 2 3 1 7 6 2 3 1 7 6 2 3 1 7 6 2 3 1 7 6 2 3 1 7 6 2 3 1 7 6 2 3 1 7 6 2 3 1 7 6 2 3 1 7 6 2 3 1 7 6 2 3 1 7 6 2 3 1 7 6 2 3 1 7 7 6 2 3 1 7 6 2 3 1 7 6 2 3 1 7 6 2 3 1 7 6 2 3 1 7 7 6 2 3 1 7 7 6 2 3 1 7 7 6 2 3 1 7 7 6 2 3 1 7 7 7 6 2 3 1 7 7 7 7 7 7 7 7 7 7 7 7 7 7 7 7 7 7	F 2001 3-11 1-8 0-3 1 4 5 2 3 7 1 G 2143 2-6 2-3 0-0 0 3 3 0 1 6 0 G 3000 6-16 1-1 4-6 3 3 6 2 5 17 G 2020 1-11 1-5 1-2 2 2 4 1 4 0 G 2020 1-11 1-5 1-2 2 2 4 1 4 0 G 2020 1-11 1-5 1-2 2 2 4 1 3 3 1 G 2020 0-1 1-1 2 1 3 3 1 G 2020 0-1 0-0 0 0 0 0 0 0 G 2020 0-1 0-0 0 0 0 0 0 0 G 2020 0-1 0-0 0 0 0 0 0 0 G 2020 0-1 0-0 0 0 0 0 0 0 G 2020 0-2 0-0 0-0 0 0 0 0 0 G 2020 0-2 0-0 0-0 0 0 0 0 0 G 2020 0-2 0-0 0-0 0 0 0 0 G 2020 0-2 0-0 0-0 0 0 0 0 G 2020 0-2 0-0 0-0 0 0 0 0 G 2020 0-2 0-0 0-0 0 0 0 0 G 2020 0-2 0-0 0-0 0 0 0 0 G 2020 0-2 0-0 0-0 0-0 0-0 0-0 G 2020 0-2 0-2 0-2 0-2 0-2 G 2020 0-2 0-2 0-2 0-2 G	Page Page	F 2501 3-11 4-8 0-3 1 4 5 2 3 7 1 1 1 0	Fig. 01 S-11 1-6 0-3 1 4 6 2 3 7 1 1 0 1	Page Page	Page Page	F 2601 3-11 1-8 0-3 1 -4 5 2 3 7 1 1 0 1 2 18 6 6 6 6 6 6 6 6 6	F 2001 3-11 1-8 0.3 1 4 5 2.3 7 1 1 0 1 2 16



GAME FIVE



GARDNER-WEBB VIRGINIA TECH

39 73

VIRGINIA TECH

GAME SIX

71

VIRUINIA TEGN

CASSELL COLISEUM • BLACKSBURG, VA • DEC. 10, 2020 • ATTENDANCE: 250

BLACKSBURG – The Virginia Tech women's basketball team was down early and trailed by as many as 11, but regrouped at halftime and earned an 88-71 victory over Pitt Thursday night on Carilion Clinic Court at Cassell Coliseum. The win moves the Hokies to 6-0 and 1-0 in the league.

The Hokies were led by 29 points from sophomore Cayla King, who hit seven 3's, and fellow starters Aisha Sheppard (17), Elizabeth Kitley (15) and Georgia Amoore (13) were also in double figures.

Pitt, who was led by 22 points from Dayshanette Harris fell to 2-2 (0-1) on the season.

The Hokies are now 8-9 all-time in ACC openers and 9-8 in ACC home openers

GAME NOTES

- •Virginia Tech is now 11-5 against the Panthers
- *Kenny Brooks' record moves to 92-49 at Virginia Tech and 429-171 in his career.
- •Tech is 6-3 all-time on December 10 and 0-0 in conference play on this date.
- •Tech's starting lineup of Amoore, Sheppard, Cayla King, Jones and Kitley, accounted for 80 points, a season best.

•King's 29 points are a career-best as were her 37 minutes played, seven field goals and eight free throws made. She also registered six rebounds for the second time this season, her highest single game output in that category.

CASSELL COLISEUM - BLACKSBURG, VA - DEC. 6, 2020 - ATTENDANCE: 250

BLACKSBURG – The Virginia Tech women's basketball team moved to 5-0 with a 73-39 victory over the visiting Gardner-Webb Runnin' Bulldogs on Carilion Clinic Court at Cassell Coliseum Sunday afternoon behind another double-double from center Elizabeth Kitley and three other starters who scored in double figures.

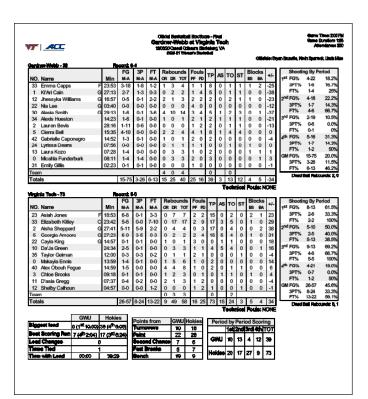
Tech got out to an 11-2 lead early and had an efficient 46% day shooting from the field that included eight 3-pointers, five coming from senior guard Aisha Sheppard.

Gardner-Webb fell to 0-4 on the season.

The Hokies are 5-0 for the fifth straight season under head coach Kenny Brooks.

GAME NOTES

- •Virginia Tech is now 5-0 against the Runnin' Bulldogs.
- *Kenny Brooks' record moves to 91-49 at Virginia Tech and 428-171 in his career.
- *Tech is 8-6 all-time on December 6.
- •The win was the Hokies' 60th straight against non-conference opposition inside Cassell.
- •Tech's starting lineup of Amoore, Sheppard, Cayla King, Jones and Kitley, accounted for 64 points.
- •Kitley registered a double-double (17 points, 17 rebounds), her fifth consecutive to open the season



T AC						7000 E 710 71020 C 200	tet Vi	-	- 1	ach .								Games Ac	Times 6:05 i Duretions 1: lendances 1
Pig-71				22/0-0												idale: J	beaph Venzily,		
NO. Name		Min	FG M-A	3P M-A	FT A		ounds R TOT		ouls BD	TP	AS	то	ST	Blo	cks BA	+/-	Shooti 1st FG%	ng By P 12-14	eriod 85.7%
23 Rita luboky		F 22:43	1-4	0-0	0-0	3 2		3		2	0	0	2	1	2	-19	3PT%	5-5	100.0%
1 Dayshanet			9-20		3-3	2 3		4		22	9	7	3	1	0	-5	FT%	3-3	100%
5 Amber Bro			2-2	0-0	3-5	1 4		17	4	7	1	1	0	0	0	-1	and FG%	6-10	60.0%
12 Gabbie Gre			1-5	1-3	0-0	0 1		1	1	3	0	1	1	0	0	-8	3PT%	2-3	66.7%
20 Jayla Evere		3 31:14	7-19		1-2	2 (12		21	0	2	0	0	0	-14	FT%	2-5	40%
14 Cynthia Ez		11:40	1-2	0-0	0-0	2 1		5		2	0	0	0	0	0	10	3rd FG%	6-21	28.6%
2 Liatu King	opo	13:24	2-3	0-0	0-0	0 2		3		4	0	1	0	0	0	-16	3PT%	1-2	50.0%
4 Emy Hayfo	rd	17:38	4-5	1-1	1-1	2 2		2		10	2	4	0	0	1	-15	FT%	2-2	100%
31 Destiny Str		07:47	0-1	0-1	0-0	0 1		Ιĩ		0	0	0	0	0	0	-9	4th FG%	3-16	18.8%
13 Tracey Hue		05:37	0-0	0-0	0-0	0 1		0		0	0	0	0	1	0	-8	3PT%	1-6	16.7%
Team						0 2	2	т		0		0	_			_	FT%	1-1	100%
Totals			27-61	9-16	8-11	12 1		22	16		12	16	6	3	3	-17	GM FG%	27-61	44.3%
rotais			21 01	0.10	0 11	12 1	0 01		. 10		-	-	_	-	_	ONE	3PT%	9-16	56.3%
											•		-	_		WIE.	FT%	8-11	72.7%
Virginia Tech -80			oord:	00 M 00													Line		ounds & 2
			FG	3P	FT	Re	bound	ls I	Fouls	TP	AS	то	ST	Blo	ocks	+/-	Shooti	ng By P	erlod
NO. Name		Min	M-A	M-A	M-A	OR	DR TO	OT I	PF FC	۱"	~	1.0	131	BS	BA	177	1st FG%	8-17	47.1%
23 Asiah Jone		23:15	3-10	0-0	0-0	4	1 5	5	4 1	6	0	1	1	0	1	0	3PT%	4-7	57.1%
33 Elizabeth K			5-12	0-0	5-8		5 9		1 6		6	4	0	3	2	19	FT%	5-7	71.4%
2 Aisha Shep	pard (32:12	5-12	3-8	4-4	0	0 0)	1 4	17	0	3	3	0	0	4	2nd FG%	5-18	27.8%
5 Georgia An			4-9	3-5	2-2		3 3		3 3		5	2	0	0	0	26	3PT%	4-11	36.4%
22 Cayla King	(7-12	7-12	8-10		5 6		2 4	29	1	0	0	0	0	12	FT%	1-3	33.3%
10 Da'Ja Gree		18:30	2-3	1-2	0-0		2 3		3 1	5	5	1	0	0	0	-1	3rd FG% 3PT%	9-20 3-7	45.0% 42.9%
35 Taylor Gein		11:05	1-4	1-4	0-0		1 2		0 1	3	2	1	0	0	0	2	SPT%	3-7 2-3	42.9% 66.7%
 Makayla En 	nis	19:04	0-1	0-0	0-0	_	3 €	_	2 2	-	0	0	0	0	0	23	4th FG%	58	62.5%
Team						2	1 3	_		0	ᆫ	0	_			_	3PT%	46	66.7%
Totals			27-63	15-31	19-2	4 16	21 3	7 1	16 22	88	19	12	4	3	3	17	3P1% FT%	11.11	100%
											ī	2	ž	2	ij	ØΕ	GM FG%	27-63	42.9%
																	3PT%	15-31	48.4%
																	FT%	19-24	79.2%
																	Dead	Nati Reb	ounds 4, 1
	Pitt	Hoki		Point	s fron	n	Pitt	Hol	cies	D.	orio	d by	Dori	ind 9	cori	ina			
Biggeet lead	11 (2 nd 7.02)	17 (47	0:163	Turn	overe		9	2	4	1	,,,,,,,,,,,,,,,,,,,,,,,,,,,,,,,,,,,,,,,				40				
Best Scoring N	wn & (1 ⁶¹ 7:06)	10 (3 rd	7:24)	Palet			24		6	\vdash	-	-	-10	-	-11				
Leed Changes		1 ~ (3			nd Ct		-	2		1 P		32	10	15	8	71			
Thomas Thesi		•	-		live.		7	-		\vdash	-	Н	\vdash	Н	\vdash	\dashv			
Time with Lond	2343	13:5	20	Bene		-	16	-		He	á:	25	15	23	25	30			



VIRGINIA TECH NOTRE DAME

78

PURCELL PAVILION • NOTRE DAME, IND. • DEC. 17, 2020 • ATTENDANCE: 64

NOTRE DAME, IND. – The Virginia Tech women's basketball team fell on the road to Notre Dame 84-78 Thursday night. The loss was the team's first of the season (6-1, 1-1), on a night where it played just its first road contest.

Notre Dame, who was led by 23 points from Maddy Westbeld improved to 3-3, 1-1.

Tech struggled initially in the contest but found a rhythm late in the opening frame, ending on an 11-3 run to carry a nine-point advantage into the second quarter. But the Irish had a run of their own, 15-3 to retake the lead heading into the break.

In a back-and-forth second half, the Fighting Irish did enough to stifle the Hokies, who committed 21 turnovers in the game.

Point guard Georgia Amoore had a career-best 23 points in the game and center Elizabeth Kitley registered a game-high 25 points and pulled down seven rebounds.

GAME NOTES

- •Virginia Tech is now 2-12 against the Fighting Irish.
- •Kenny Brooks' record moves to 92-50 at Virginia Tech and 429-172 in his career.
- •Tech is 2-3 all-time on December 17.
- Virginia Tech is 2-15 in the first ACC road contest of the season.
- *Tech's starting lineup of Amoore, Sheppard, Cayla King, Jones and Kitley, accounted for 66 points.

NC44 leginia Tech - 19 FG% 3PT% FG% 3PT% FT% 1 FG% 3PT% FT% 1 FG% 3PT% FT% 1 FG% 3PT% TT% 1 FG% 3PT% 11-18 2-6 2-2 5-11 2-6 0-0 9-16 3-5 3-4 5-15 3-10 3-3 30-60 10-27 61.1% 33.3% 100% 45.5% 33.3% 60.0% 75% 33.3% 30.0% 100% 50.0% 37.0% 88.9% Aisha Sheppard Georgia Amoore Cayla King Makayla Ennis 38:44 26:00 35:57 25:40 13:11 29:46 03:58 5-11 9-19 0-4 1-1 3-4 0-0 Da'Ja Gr 13 21 6 5 4 -6 30-60 10-27 8-9 9 19 28 24 Name 34 Maddy Westbek 30 Mikayla Vaughn 1 Dara Mabrey 10 Katlyn Gilibert 21 Anaya People 12 Abby Pro 33 Sam 7-16 3-3 2-4 1-5 6-10 1-2 FG% 3PT% FG% 3PT% FG% 3PT% FT% FG% 3PT% FT% FG% 3PT% FT% FF% 7-13 0-2 3-3 8-15 4-6 6-6 7-13 2-4 4-4 6-12 2-3 7-14 28-53 8-15 20-27 7-9 0-0 2-2 3-4 2-6 2-2 0-0 0.0% 100% 53.3% 66.7% 100% 53.8% 50.0% 66.7% 50.0% 50.0% 50.0% 50.0% 50.0% 50.0% 2-5 0-0 0-0 0-0 1-1 0-0 13:3 22:28 ring Run 8(1¹⁶0:35) 15(2¹⁶1:50)

FLORIDA STATE VIRGINIA TECH

CASSELL COLISEUM - BLACKSBURG, VA - DEC. 31, 2020 - ATTENDANCE: 250

BLACKSBURG – In their return to the court after the holidays, the Virginia Tech women's basketball team fell 73-63 to visiting Florida State on Carilion Clinic Court at Cassell Coliseum Thursday afternoon. Tech will enter the New Year on a two-game skid after a loss to Notre Dame in their last outing, two weeks ago.

Florida State, (4-1, 1-1) earned the win with timely shooting, taking advantage of the free throw line and forcing the Hokies into mistakes as Tech finished with 20 turnovers in the contest. Sammi Puisis knocked down five of the Seminoles' 10 3-pointers and as a team, FSU converted 21-22 free throws.

After the 'Noles opened a 22-point advantage with 8:12 to go in the fourth, the Hokies responded with an 18-3 run of their own, with baskets from Azana Baines, Aisha Sheppard and Elizabeth Kitley to cut the margin to 10. From there the Hokies continued to apply pressure in the backcourt and a Sheppard three briefly brought the score to 69-63 under a minute but the Hokies would get no closer.

Virginia Tech, (6-2, 1-2) committed 20 turnovers, were outrebounded and took just nine free throws in the game.

Sheppard led all scorers with 21 points.

GAME NOTES

- •Virginia Tech is now 10-30 against the Seminoles.
- *Kenny Brooks' record moves to 92-1 at Virginia Tech and 429-173 in his career.
- •Tech is 2-2 all-time on December 31.
- •Azana Baines made her Virginia Tech debut against the 'Noles. The Duke transfer had nine points in 18 minutes in the contest.
- •Center Elizabeth Kitley recorded a double-double with 16 points and 10 rebounds. She leads the conference with six on the season.
- •Tech's starting lineup of Amoore, Sheppard, Cayla King, Jones and Kitley, accounted for 54 points.

T _	ACC.						lon	de S	State State Scale State State State State State State State State State State State State State State State State State State State State State State State State State State State State State State State State State State State State State State State State State State State State State State State State State State State State State State State State State State State State State State State State State State State State State State State State State State State State State State State State State State State State State State State State State State State State State State State State State State State State State State State State State State State State State State State State State State State State State State State State State State State State State State State State State State State State State State State State State State State State State State State State State State State State State State State State State State State State State State State State State State State State State State State State State State State State State State State State State State State State State State State State State State State State State State State State State State State State State State State State State State State State State State State State State State State State State State State State State State State State State State State State State State State State State State State State State State State State State State State State State State State State State State State State State State State State State State State State State State State State State State State State State State State State State State State State State State State State State State State State State State State State State State State State State State State State State State State State State State State State State State State State State State State State State State State State State State State State State State Sta State State State State State State State State Stat Stat	٧		in 1	lech								Quant At	Rimer 12:00 Pb Durellion: 1:55 tendanes: 250
laida Sa	 .			eord: 4	ипл												Cilian	dei Ja	44.4	edy, Ca	in Pourle	in, Dec Mission
				FG	3P	F			ound		ouls	ТЕ	AS	то	ST		ocks	+/-			ng By P	
NO. Nan			Min	M-A	M-A	M-			DR TO		F FD			-		BS	BA			FG% 3PT%	5-13 2-4	38.5%
	encia Myers	F	24:48	3-6	0-0	2-			5 5			8		5	1	0	0	-2		SP1% FT%	1-2	50%
	nca Jackson nmie Pulsis	G	35:04	3-11 5-12	1-1 5-9	0-			1 1 2 3			11			1	0	1	7		FG%	7-14	50.0%
	nmie Puisis irtney Weber	G	26:02	5-12 4-6	2-2	4-			2 4			15		3	0	0	0	10		3PT%	4-7	57.1%
	nan Jones	G	25:53	3-6	1-1	8-			5 5			15		1	1	2	1	1		FT%	66	100%
	gan Jones er Baldwin	G	18:28	1-4	0-0	0-4			2 6			2		0	2	1	1	12		FG%	7-14	50.0%
	ela Nicoletti		15:17	0-1	0-0	0-			1 1			0		1	0	0	0	14	ľ,	3PT%	2-3	66.7%
	a Beiedi		14:57	2-6	1-2	3-			2 3			8		3	0	0	1	10		FT%	6-6	100%
	a bejeui awni Lassiter		02:47	0-0	0-0	0-			0 0			0		1	0	0	0	0	₫th	FG%	2-11	18.2%
Team	awi ii Lasoitoi		02.47	0-0	0-0	0-	_	_	3 5	-	-	0	-	0		10	-	٠		3PT%	2-2	100.0%
Totals				21-52	40.40	104		10 2			7 21	73		17	7	5	5	10		FT%	8-8	100%
lotais				21-02	10-10	21-	22	10 4	دى د.) 1	/ 21	75						CN		FG%	21-52	40.4%
													н	CIII	i Cit	POU		UNE		3PT%	10-16	62.5%
																			ᆫ	FT%	21-22	95.5%
Analoia To			_	oord (Dead		ounds 1, 9
4 H I	- 17		_																			
				FG	3P	FT	Re	ebou	unds	Fou	ıls ,		40.7		CT	Blo	cks			Shooti	ng By P	eriod
			Min	M-A	M-A	M-A	OR	DR	TOT	Fot PF	FD		AS 1	го	ST	BS	BA	+/-	1 st	FG%	5-13	38.5%
23 Asia	ah Jones	F	23:05	M-A 4-5	M-A 0-0	M-A 1-2	OR 0	DR 2	TOT 2	PF 4	FD 3	9	1	6	1	BS 1	BA 0	2	1 st	FG% 3PT%	5-13 3-6	38.5% 50.0%
23 Asia 33 Eliz	ah Jones abeth Kitley	Ċ	23:05 30:36	M-A 4-5 7-11	M-A 0-0 0-0	M-A 1-2 2-2	OR 0 6	2 7	2 13	PF 4 2	FD 3	9	1 2	6 2	1 0	1 3	0	2	1 st	FG% 3PT% FT%	5-13 3-6 2-2	38.5% 50.0% 100%
23 Asia 33 Eliz 2 Aish	ah Jones abeth Kitley ha Sheppard	C G	23:05 30:36 38:22	M-A 4-5 7-11 6-18	M-A 0-0 0-0 6-16	M-A 1-2 2-2 3-3	0 6 0	2 7 2	2 13 2	PF 4 2 3	FD 3 5 5 3 2	9 16 21	1 2 4	6 2 2	1 0 2	1 3 1	0 0 1	2 -3 -7	1 st 2 nd	FG% 3PT% FT% FG%	5-13 3-6 2-2 5-13	38.5% 50.0% 100% 38.5%
23 Asia 33 Eliz 2 Aish 5 Geo	ah Jones abeth Kitley ha Sheppard orgia Amoore	G	23:05 30:36 38:22 19:34	M-A 4-5 7-11 6-18 1-4	M-A 0-0 0-0 6-16 1-3	M-A 1-2 2-2 3-3 2-2	0R 6 0	2 7 2 1	13 2 1	9F 4 2 3 1	3 5 3 1	9 16 21 5	1 2 4 5	6 2 2 3	1 0 2 0	1 3 1 0	0 0 1	2 -3 -7 -9	1 st 2 nd	FG% 3PT% FT% FG% 3PT%	5-13 3-6 2-2 5-13 3-8	38.5% 50.0% 100% 38.5% 37.5%
23 Asia 33 Eliz 2 Alsh 5 Geo 22 Cay	ah Jones abeth Kitley ha Sheppard orgia Amoore via King	C G	23:05 30:36 38:22 19:34 22:10	M-A 4-5 7-11 6-18 1-4 1-7	M-A 0-0 0-0 6-16 1-3 1-7	M-A 1-2 2-2 3-3 2-2 0-0	OR 0 6 0 0 0	2 7 2 1 2	13 2 1 1 2	9F 4 2 3 1 4	3 5 3 1 1	9 16 21 5	1 2 4 5 0	6 2 2 3 0	1 0 2 0	1 3 1 0 0	0 0 1 1 0	2 -3 -7 -9 -2	1 st 2 nd	FG% 3PT% FT% FG% 3PT% FT%	5-13 3-6 2-2 5-13 3-8 3-3	38.5% 50.0% 100% 38.5% 37.5% 100%
23 Asia 33 Eliz 2 Aish 5 Geo 22 Cay 10 Da'.	ah Jones abeth Kitley ha Sheppard orgia Amoore yla King Ja Green	G	23:05 30:36 38:22 19:34 22:10 18:40	M-A 4-5 7-11 6-18 1-4 1-7 0-1	M-A 0-0 0-0 6-16 1-3 1-7 0-0	M-A 1-2 2-2 3-3 2-2 0-0 0-0	0R 0 6 0 0 0	2 7 2 1 2 0	13 2 1 2 1 2	9F 4 2 3 1 4 0	FD 3 5 1 1 1 4	9 16 21 5 3	1 2 4 5 0 3	6 2 2 3 0 2	1 0 2 0 0	1 3 1 0 0	0 0 1 1 0 1	2 -3 -7 -9 -2 -18	1 st 2 nd 3 rd	FG% 3PT% FT% FG% 3PT% FT% FG%	5-13 3-6 2-2 5-13 3-8 3-3 4-15	38.5% 50.0% 100% 38.5% 37.5% 100% 26.7%
23 Asia 33 Eliz 2 Aish 5 Geo 22 Cay 10 Dat. 15 Aza	ah Jones tabeth Kitley ha Sheppard orgia Amoore via King Ja Green ana Baines	G	23:05 30:36 38:22 19:34 22:10 18:40 17:28	M-A 4-5 7-11 6-18 1-4 1-7 0-1 4-8	M-A 0-0 0-0 6-16 1-3 1-7 0-0 1-1	M-A 1-2 2-2 3-3 2-2 0-0 0-0	OR 0 6 0 0 0 1	2 7 2 1 2 0 3	13 2 1 2 1 2 0 4	PF 4 2 3 1 4 0 2	3 5 3 1 1 1 4 0	9 16 21 5 3 0 9	1 2 4 5 0 3 3	6 2 2 3 0 2 3	1 0 2 0 0 1	1 3 1 0 0 0	0 0 1 1 0 1	2 -3 -7 -9 -2 -18	1 st 2 nd 3 rd	FG% 3PT% FT% FG% 3PT% FT% FG% 3PT%	5-13 3-6 2-2 5-13 3-8 3-3 4-15 0-7	38.5% 50.0% 100% 38.5% 37.5% 100% 26.7% 0.0%
23 Asia 33 Eliz 2 Aish 5 Geo 22 Cay 10 Dat. 15 Aza 35 Tay	ah Jones rabeth Kitley ha Sheppard orgia Amoore via King Ja Green ana Baines vior Geiman	G	23:05 30:36 38:22 19:34 22:10 18:40 17:28 19:00	M-A 4-5 7-11 6-18 1-4 1-7 0-1 4-8 0-2	M-A 0-0 0-0 6-16 1-3 1-7 0-0 1-1 0-1	M-A 1-2 2-2 3-3 2-2 0-0 0-0 0-0	OR 0 6 0 0 0 1 0	2 7 2 1 2 0 3	13 2 1 2 1 2 0 4	PF 4 2 3 1 4 0 2 3	3 5 3 1 1 1 4 0 0 0	9 16 21 5 3 0 9	1 2 4 5 0 3 3	6 2 2 3 0 2 3	1 0 2 0 0 1 0	88 1 3 1 0 0 0 0	BA 0 0 1 1 0 1 1 1 1 1	2 -3 -7 -9 -2 -18 -5 2	1 st 2 nd 3 rd	FG% 3PT% FG% 3PT% FF% FG% 3PT% FF%	5-13 3-6 2-2 5-13 3-8 3-3 4-15 0-7 1-2	38.5% 50.0% 100% 38.5% 37.5% 100% 26.7% 0.0% 50%
23 Asia 33 Eliz 2 Ash 5 Geo 22 Cay 10 Da'. 15 Aza 35 Tay 0 Mak	ah Jones labeth Kitley ha Sheppard orgia Amoore da King la Green ana Baines dor Geiman kayla Ennis	G	23:05 30:36 38:22 19:34 22:10 18:40 17:28 19:00 06:42	M-A 4-5 7-11 6-18 1-4 1-7 0-1 4-8 0-2 0-1	M-A 0-0 0-0 6-16 1-3 1-7 0-0 1-1 0-1	M-A 1-2 2-2 3-3 2-2 0-0 0-0 0-0 0-0	OR 0 6 0 0 0 1 0 0	2 7 2 1 2 0 3 0	13 2 1 2 1 2 0 4 0	PF 4 2 3 1 4 0 2 3 2	FD 3 5 5 1 1 1 4 0 0 0 0	9 16 21 5 3 0 9	1 2 4 5 0 3 3 1	6 2 2 3 0 2 3 1	1 0 2 0 0 1 0 0	1 3 1 0 0 0 0	BA 0 0 1 1 0 1 1 1 0 0	2 -3 -7 -9 -2 -18 -5 2 0	1 st 2 nd 3 rd	FG% 3PT% FG% 3PT% FT% FG% 3PT% FT% FG%	5-13 3-6 2-2 5-13 3-8 3-3 4-15 0-7 1-2 9-17	38.5% 50.0% 100% 38.5% 37.5% 100% 26.7% 0.0% 50%
23 Asia 33 Eliz 2 Aish 5 Geo 22 Cay 10 Da'. 15 Aza 35 Tayl 0 Mak 3 Chk	ah Jones abeth Kitley ha Sheppard orgia Amoore yis King Ja Green yina Baines yior Gelman yiya Ennis oe Brooks	G G G	23:05 30:36 38:22 19:34 22:10 18:40 17:28 19:00 06:42 02:15	M-A 4-5 7-11 6-18 1-4 1-7 0-1 4-8 0-2 0-1 0-1	M-A 0-0 0-0 6-16 1-3 1-7 0-0 1-1 0-1 0-0	M-A 1-2 2-2 3-3 2-2 0-0 0-0 0-0 0-0 0-0	OR 0 0 0 0 1 0 0 0	2 7 2 1 2 0 3 0 1	13 2 1 2 1 2 0 4 0 1	9F 4 2 3 1 4 0 2 3 2 0	FD 3 5 5 1 1 1 4 0 0 0 0 0 0	9 116 21 5 3 0 9 0	1 2 4 5 0 3 3 1 0	6 2 2 3 0 2 3 1 0	1 0 2 0 0 1 0 0 0	1 3 1 0 0 0 0 0	BA 0 0 1 1 0 1 1 0 0 0	2 -3 -7 -9 -2 -18 -5 2 0 -5	1 st 2 nd 3 rd 4 th	FG% 3PT% FG% 3PT% FF% FG% 3PT% FF%	5-13 3-6 2-2 5-13 3-8 3-3 4-15 0-7 1-2	38.5% 50.0% 100% 38.5% 37.5% 100% 26.7% 0.0% 50%
23 Asia 33 Eliz 2 Aish 5 Geo 22 Cay 10 Da'. 15 Aza 35 Tay 0 Mak 3 Chk 40 Aleo	ah Jones labeth Kitley ha Sheppard orgia Amoore da King la Green ana Baines dor Geiman kayla Ennis	G G G	23:05 30:36 38:22 19:34 22:10 18:40 17:28 19:00 06:42	M-A 4-5 7-11 6-18 1-4 1-7 0-1 4-8 0-2 0-1	M-A 0-0 0-0 6-16 1-3 1-7 0-0 1-1 0-1	M-A 1-2 2-2 3-3 2-2 0-0 0-0 0-0 0-0	0R 0 6 0 0 0 0 1 0 0 0	2 7 2 1 2 0 3 0 1 0	13 2 1 2 0 4 0 1 0 0 0	PF 4 2 3 1 4 0 2 3 2	FD 3 5 5 3 1 1 1 4 0 0 0 0 0 0 0 0	9 9 116 221 5 3 0 9 0 0 0	1 2 4 5 0 3 3 1 0 0	6 2 2 3 0 2 3 1 0 0	1 0 2 0 0 1 0 0	1 3 1 0 0 0 0	BA 0 0 1 1 0 1 1 1 0 0	2 -3 -7 -9 -2 -18 -5 2 0	1st 2nd 3rd 4th	FG% 3PT% FG% 3PT% FT% FG% 3PT% FT% FG% 3PT%	5-13 3-6 2-2 5-13 3-8 3-3 4-15 0-7 1-2 9-17 3-8	38.5% 50.0% 100% 38.5% 37.5% 100% 26.7% 0.0% 50% 52.9% 37.5%
23 Asia 33 Eliz 2 Aish 5 Geo 22 Cay 10 Dal. 15 Aza 35 Tay 0 Mak 3 Chk 40 Aleo	ah Jones abeth Kitley ha Sheppard orgia Amoore yis King Ja Green yina Baines yior Gelman yiya Ennis oe Brooks	G G G	23:05 30:36 38:22 19:34 22:10 18:40 17:28 19:00 06:42 02:15	M-A 4-5 7-11 6-18 1-4 1-7 0-1 4-8 0-2 0-1 0-1 0-0	M-A 0-0 0-0 6-16 1-3 1-7 0-0 1-1 0-1 0-1 0-0	M-A 1-2 2-2 3-3 2-2 0-0 0-0 0-0 0-0 0-0	OR 0 6 0 0 0 1 0 0 0 0 2	2 7 2 1 2 0 3 0 1 0 0	TOT 2 13 2 1 2 0 4 0 1 0 0 0 4	PF 4 2 3 1 4 0 2 3 2 0 0	FD 3 5 5 5 1 1 1 4 0 0 0 0 0 0 0 0	9 9 16 21 5 3 0 9 0 0 0	1 2 4 5 0 3 3 1 0 0	6 2 2 3 0 2 3 1 0 0 0 0	1 0 2 0 0 1 0 0 0 0 0	1 3 1 0 0 0 0 0 0	BA 0 0 1 1 1 0 1 1 1 0 0 0 0	2 -3 -7 -9 -2 -18 -5 2 0 -5 -5	1 st 2 nd 3 rd 4 th	FG% 3PT% FG% 3PT% FG% 3PT% FF% 3PT% FF% 3PT% FF% 3PT%	5-13 3-6 2-2 5-13 3-8 3-3 4-15 0-7 1-2 9-17 3-8 2-2 23-58 9-29	38.5% 50.0% 100% 38.5% 37.5% 100% 26.7% 0.0% 50% 52.9% 37.5% 100% 39.7% 31.0%
23 Asia 33 Eliz 2 Alsh 5 Geo 22 Cay 10 Da'. 15 Aza 35 Tay 0 Mak 3 Chk 40 Aleo	ah Jones abeth Kitley ha Sheppard orgia Amoore yis King Ja Green yina Baines yior Gelman yiya Ennis oe Brooks	G G G	23:05 30:36 38:22 19:34 22:10 18:40 17:28 19:00 06:42 02:15	M-A 4-5 7-11 6-18 1-4 1-7 0-1 4-8 0-2 0-1 0-1	M-A 0-0 0-0 6-16 1-3 1-7 0-0 1-1 0-1 0-1 0-0	M-A 1-2 2-2 3-3 2-2 0-0 0-0 0-0 0-0 0-0	0R 0 6 0 0 0 0 1 0 0 0	2 7 2 1 2 0 3 0 1 0	13 2 1 2 0 4 0 1 0 0 0	9F 4 2 3 1 4 0 2 3 2 0	FD 3 5 5 5 1 1 1 4 0 0 0 0 0 0 0 0	9 16 21 5 3 0 9 0 0	1 2 4 5 0 3 3 1 0 0 0	6 2 2 3 0 2 3 1 0 0 0 0 1	1 0 2 0 0 1 0 0 0 0	88 1 3 1 0 0 0 0 0 0 0 0 0 0 0	BA 0 0 1 1 0 1 1 1 0 0 0 0	2 -3 -7 -9 -2 -18 -5 2 0 -5 -5	1 st 2 nd 3 rd 4 th	FG% 3PT% FT% FG% 3PT% FG% 3PT% FG% 3PT% FF% FF% FF%	5-13 3-6 2-2 5-13 3-8 3-3 4-15 0-7 1-2 9-17 3-8 2-2 23-58 9-29 8-9	38.5% 50.0% 100% 38.5% 37.5% 100% 26.7% 0.0% 50% 52.9% 37.5% 100% 39.7% 31.0% 88.9%
23 Asia 33 Eliz 2 Aish 5 Geo 22 Cay 10 Dal. 15 Aza 35 Tay 0 Mak 3 Chk 40 Aleo	ah Jones abeth Kitley ha Sheppard orgia Amoore //a King .la Grean ana Baines //or Gelman //or Gelman //or Gelman //or Gelman //or Gelman //or Gelman //or Gelman	G G G	23:05 30:36 38:22 19:34 22:10 18:40 17:28 19:00 06:42 02:15 02:08	M-A 4-5 7-11 6-18 1-4 1-7 0-1 4-8 0-2 0-1 0-1 0-0	M-A 0-0 0-0 6-16 1-3 1-7 0-0 1-1 0-1 0-1 0-0 9-29	M-A 1-2 2-2 3-3 2-2 0-0 0-0 0-0 0-0 0-0 0-0	0R 0 6 0 0 0 0 1 0 0 0 2 9	2 7 2 1 2 0 3 0 1 0 0 2 2 2 2	13 2 1 2 0 4 0 1 0 0 4 29	PF 4 2 3 1 4 0 2 3 2 0 0 0	FD 3 5 5 3 6 1 1 1 4 0 0 0 0 0 0 0 0 0 0 0 0 0 0 0 0	9 9 16 21 5 3 0 9 0 0 0	1 2 4 5 0 3 3 1 0 0 0	6 2 2 3 0 2 3 1 0 0 0 0 1	1 0 2 0 0 1 0 0 0 0	88 1 3 1 0 0 0 0 0 0 0 0 0 0 0	BA 0 0 1 1 0 1 1 1 0 0 0 0	2 -3 -7 -9 -2 -18 -5 2 0 -5 -5	1 st 2 nd 3 rd 4 th	FG% 3PT% FT% FG% 3PT% FG% 3PT% FG% 3PT% FF% FF% FF%	5-13 3-6 2-2 5-13 3-8 3-3 4-15 0-7 1-2 9-17 3-8 2-2 23-58 9-29 8-9	38.5% 50.0% 100% 38.5% 37.5% 100% 26.7% 0.0% 50% 52.9% 37.5% 100% 39.7% 31.0%
23 Asia 33 Eliz 2 Alsh 5 Geo 22 Cay 10 Dal. 15 Aza 35 Mak 3 Chk 40 Aleo Team	ah Jones abeth Kitley ha Sheppard orgia Amoore da King Ja Green na Baines dorr Gelman ayla Ennis oe Brooks x Obouth Fegur	G G G	23:05 30:36 38:22 19:34 22:10 18:40 17:28 19:00 06:42 02:15 02:08	M-A 4-5 7-11 6-18 1-4 1-7 0-1 4-8 0-2 0-1 0-0 23-58	M-A 0-0 0-0 6-16 1-3 1-7 0-0 1-1 0-1 0-1 0-0 9-29	M-A 1-2 2-2 3-3 2-2 0-0 0-0 0-0 0-0 0-0 0-0	OR 0 6 0 0 0 1 0 0 0 2 9	2 7 2 1 2 0 3 0 1 0 0 2 2 2 2	13 2 1 2 0 4 0 1 0 0 4 29 Noles	PF 4 2 3 1 4 0 2 3 2 0 0 0	FD 3 5 5 3 6 1 1 1 4 0 0 0 0 0 0 0 0 0 0 0 0 0 0 0 0	9 9 16 21 5 3 0 9 0 0 0 0	1 2 4 5 0 3 3 1 0 0 0	6 2 2 3 0 2 3 1 0 0 0 0 1	1 0 2 0 0 1 0 0 0 0 0	1 3 1 0 0 0 0 0 0 0 0 0 0 0 0 0 0 0 0 0	BA 0 0 1 1 1 0 0 0 0 5 5 5 C N	2 -3 -7 -9 -2 -18 -5 2 0 -5 -5 -5	1 st 2 nd 3 rd 4 th	FG% 3PT% FT% FG% 3PT% FG% 3PT% FG% 3PT% FF% FF% FF%	5-13 3-6 2-2 5-13 3-8 3-3 4-15 0-7 1-2 9-17 3-8 2-2 23-58 9-29 8-9	38.5% 50.0% 100% 38.5% 37.5% 100% 26.7% 0.0% 50% 52.9% 37.5% 100% 39.7% 31.0% 88.9%
23 Asia 33 Eliz 2 Aish 5 Geo 22 Cay 10 Da. 15 Aza 35 Tay 0 Mak 40 Aleo Team Totals	ah Jones abeth Kitley ha Sheppard orgia Amoore da King Ja Green na Baines dor Gelman ayla Ennis oe Brooks k Obouth Fegur	G G G G Notes	23:05 30:36 38:22 19:34 22:10 18:40 17:28 19:00 06:42 02:15 02:08	M-A 4-5 7-11 6-18 1-4 1-7 0-1 4-8 0-2 0-1 0-1 0-0 23-58	M-A 0-0 0-0 6-16 1-3 1-7 0-0 1-1 0-1 0-1 0-0 9-29	M-A 1-2 2-2 3-3 2-2 0-0 0-0 0-0 0-0 0-0 0-0 0-0	OR 0 6 0 0 0 1 0 0 0 2 9	2 7 2 1 2 0 3 0 1 0 0 2 2 2 2	13 2 1 2 0 4 0 0 1 1 0 0 4 29 Noles 16	9F 4 2 3 1 4 0 2 3 2 0 0 0	FD 3 3 5 3 5 1 1 4 0 0 0 0 0 0 0 0 0 0 0 0 0 0 0 0 0	9 9 16 21 5 3 0 9 0 0 0 0	1 2 4 5 0 3 3 1 0 0 0	6 2 2 3 0 2 3 1 0 0 0 1 20 dd by	1 0 2 0 0 0 1 0 0 0 0 0 0 0 0 0 0 0 0 0	88 1 3 1 0 0 0 0 0 0 0 0 0 0 0	BA 0 0 0 1 1 1 0 0 0 0 5 5 SCOOL	2 -3 -7 -9 -2 -18 -5 2 0 -5 -5 -5	1 st 2 nd 3 rd 4 th	FG% 3PT% FT% FG% 3PT% FG% 3PT% FG% 3PT% FF% FF% FF%	5-13 3-6 2-2 5-13 3-8 3-3 4-15 0-7 1-2 9-17 3-8 2-2 23-58 9-29 8-9	38.5% 50.0% 100% 38.5% 37.5% 100% 26.7% 0.0% 50% 52.9% 37.5% 100% 39.7% 31.0% 88.9%
23 Asia 33 Eliz 2 Aisi 5 Geo 22 Cay 10 Dai 15 Aza 35 Tay 0 Mak 3 Chic 40 Alea Team Totals	sh Jones abeth Killey ha Sheppard orgia Armoore //a King Ja Girsen ina Baines //or Gelman auyla Ennis oe Brooks x Obouin Fegui	G G G G Notes	23:05 30:36 38:22 19:34 22:10 18:40 17:28 19:00 06:42 02:15 02:08	M-A 4-5 7-11 6-18 1-4 1-7 0-1 4-8 0-2 0-1 0-1 0-0 23-58	M-A 0-0 0-0 0-0 6-16 1-3 1-7 0-0 1-1 0-1 0-0 9-29 Point Turn	M-A 1-2 2-2 3-3 2-2 0-0 0-0 0-0 0-0 0-0 0-0	OR 0 6 0 0 0 0 0 0 0 2 9	2 7 2 1 2 0 3 0 1 0 0 2 20	13 2 1 2 0 4 0 0 1 0 0 4 29 Noles 16 16	PF 4 2 3 1 4 0 2 3 2 0 0 0 21 Hole	RD 3 3 5 3 5 1 1 4 0 0 0 0 0 0 0 0 0 0 0 0 0 0 0 0 0	9 16 21 5 3 0 9 0 0 0 0	1 2 4 5 0 3 3 1 0 0 0 Perio	6 2 2 3 0 0 2 3 1 0 0 0 1 1 20 1 1 1 1 1 1 1 1 1 1 1 1	1 0 2 0 0 0 1 0 0 0 0 0 0 0 0 0 0 0 0 0	88 1 3 1 0 0 0 0 0 0 0 0 0 0 0 0 0	0 0 1 1 1 0 0 0 0 5 5 SCOT	2 -3 -7 -9 -2 -18 -5 2 0 -5 -5	1 st 2 nd 3 rd 4 th	FG% 3PT% FT% FG% 3PT% FG% 3PT% FG% 3PT% FF% FF% FF%	5-13 3-6 2-2 5-13 3-8 3-3 4-15 0-7 1-2 9-17 3-8 2-2 23-58 9-29 8-9	38.5% 50.0% 100% 38.5% 37.5% 100% 26.7% 0.0% 50% 52.9% 37.5% 100% 39.7% 31.0% 88.9%
23 Asia 33 Eliz 2 Aisi 5 Geo 2 Cay 10 Dai. 15 Aza 35 Tay 0 Mak 3 Chic 40 Aiea Team Totals	ah Jones abeth Kitley has Sheppard argue Amoore (as King Ja Green an Baines for Geiman ayla Ennis oe Brooks k Obouh Fegu	C G G G G G G G G G G G G G G G G G G G	23:05 30:36 38:22 19:34 22:10 18:40 17:28 19:00 06:42 02:15 02:08	M-A 4-5 7-11 6-18 1-4 1-7 0-1 4-8 0-2 0-1 0-1 0-0 23-58	M-A 0-0 0-0 0-0 6-16 1-3 1-7 0-0 1-1 0-1 0-0 0-1 0-0 Point Turn Point Seco	M-A 1-2 2-2 3-3 2-2 0-0 0-0 0-0 0-0 0-0 0-0 0-0	OR 0 6 0 0 0 0 0 0 0 0 0 0 0 0 0 0 0 0 0	2 7 2 1 2 0 3 0 1 0 0 2 20	13 2 1 2 0 4 0 0 1 0 0 0 4 29 Noles 16 16 3	9F 4 2 3 1 4 0 2 3 2 0 0 0	RD 3 3 5 5 3 1 1 1 4 0 0 0 0 0 0 0 17 6 6 6 6 6 6 6 6 6 6 6 6 6 6 6 6 6 6	9 16 21 5 3 0 9 0 0 0 0	1 2 4 5 0 3 3 1 0 0 0	6 2 2 3 0 2 3 1 0 0 0 1 20 dd by	1 0 2 0 0 0 1 0 0 0 0 0 0 0 0 0 0 0 0 0	88 1 3 1 0 0 0 0 0 0 0 0 0 0 0 0 0	BA 0 0 0 1 1 1 0 0 0 0 5 5 SCOOL	2 -3 -7 -9 -2 -18 -5 2 0 -5 -5	1 st 2 nd 3 rd 4 th	FG% 3PT% FT% FG% 3PT% FG% 3PT% FG% 3PT% FF% FF% FF%	5-13 3-6 2-2 5-13 3-8 3-3 4-15 0-7 1-2 9-17 3-8 2-2 23-58 9-29 8-9	38.5% 50.0% 100% 38.5% 37.5% 100% 26.7% 0.0% 50% 52.9% 37.5% 100% 39.7% 31.0% 88.9%
33 Eliz 2 Alsh 5 Geo 22 Cay 10 Da'. 15 Aza 35 Tay 0 Mak 3 Chik 40 Aleo Team	ah Jones abeth Kitley ha Sheppard and Sheppard argin Amoore (a King) La Green and Bahes foor Geiman ayla Ennis oe Brooks c Obouin Fegus and a Sheppard and a	G G G G Notes	23:05 30:36 38:22 19:34 22:10 18:40 17:28 19:00 06:42 02:15 02:08	MAA 4-5 7-11 6-18 1-4 1-7 0-1 4-8 0-2 0-1 0-1 0-0 23-58 (406)	M-A 0-0 0-0 0-0 6-16 1-3 1-7 0-0 1-1 0-1 0-0 9-29 Point Turn	M-A 1-2 2-2 3-3 2-2 0-0 0-0 0-0 0-0 0-0 0-0 0-0	OR 0 6 0 0 0 0 0 0 0 0 0 0 0 0 0 0 0 0 0	2 7 2 1 2 0 3 0 1 0 0 2 20	13 2 1 2 0 4 0 0 1 0 0 4 29 Noles 16 16	PF 4 2 3 1 4 0 2 3 2 0 0 0 21 Hole	RD 3 3 3 3 3 3 3 3 3 3 3 3 3 3 3 3 3 3 3	9 16 21 5 3 0 0 0 0 0 0	1 2 4 5 0 3 3 1 0 0 0 Perio	6 2 2 3 0 0 2 3 1 0 0 0 1 1 20 1 1 1 1 1 1 1 1 1 1 1 1	1 0 2 0 0 0 1 0 0 0 0 0 0 0 0 0 0 0 0 0	85 1 3 1 0 0 0 0 0 0 0 0 0 0 0 0 0 0 0 0 0	0 0 1 1 1 0 0 0 0 5 5 SCOT	2 -3 -7 -9 -2 -18 -5 2 0 -5 -5	1 st 2 nd 3 rd 4 th	FG% 3PT% FT% FG% 3PT% FG% 3PT% FG% 3PT% FF% FF% FF%	5-13 3-6 2-2 5-13 3-8 3-3 4-15 0-7 1-2 9-17 3-8 2-2 23-58 9-29 8-9	38.5% 50.0% 100% 38.5% 37.5% 100% 26.7% 0.0% 50% 52.9% 37.5% 100% 39.7% 31.0% 88.9%

@HokiesWBB

#2 LOUISVILLE VIRGINIA TECH

71 67

CASSELL COLISEUM • BLACKSBURG, VA • JAN. 7, 2021 • ATTENDANCE: 250

BLACKSBURG – After facing a 12-point deficit in the second half, the Virginia Tech women's basketball team battled back to take a lead late, but ultimately fell to second-ranked Louisville 71-67 on Carilion Clinic Court at Cassell Coliseum.

Tech falls to 6-3 (1-3) on the season ahead of a trip to Atlanta to take on Georgia Tech this weekend.

The trailed 42-33 at the half despite shooting better than 44% from the field, as the Cardinals shot 50% and made one more triple than Tech did. But the third quarter belonged to Tech as they utilized a 1-3-1 zone and held the Cardinals to one field goal in over six minutes as the Hokies went on a 16-2 run to erase the deficit and take a one-point lead.

In all, the third frame saw Tech outscore the Cardinals 20-12 to trail by a single point heading into the fourth.

Down the stretch Aisha Sheppard hit a triple to take a two-point advantage with 2:26 to play, but those would be the final points scored by the team as guard Dana Evans closed the game with back-to-back baskets and Hailey Van Lith added two free throws to seal it with four seconds to play.

Louisville, (9-0, 2-0) was led by All-American Evans who scored 22 points in the contest. The Cardinals shot 48% from the field.

Sheppard once again led the Hokies with 20 points and was joined in double figures by Elizabeth Kitley who added 17 and seven rebounds.

GAME NOTES

- •Virginia Tech is now 17-23 against the Cardinals.
- *Kenny Brooks' record moves to 92-52 at Virginia Tech and 429-174 in his career.
- *Tech is 3-10 all-time on January 7.
- •Azana Baines and Da'Ja Green each made their first starts for the Hokies in the contest.
- •The game was the first time in 2020-21 that Coach Brooks utilized the lineup of Green, Sheppard, Baines, Jones and Kitley to begin a game.
- *Tech's starting lineup of Green, Sheppard, Baines, Jones and Kitley, accounted for 54 points.
- The Hokies held the Cardinal to their lowest scoring output of the season.

	ACC						VURZ	i David lovill l Case 1026-2		VI.			ch				OFFICE OFFI	ledes (De	Karak	er Them	Quant	aredoni Perdanes
	offio - 71		- B	eersk t																		
				FG	3P	FT		bour		Fou		ΤP	AS	то	ST		cks	+/-			ng By Pe	
	Name		Min	M-A	M-A	M-A	OR		TOT		FD		-			BS	BA		1 st	FG%	11-20	55.0
44	Olivia Cochran	F		3-5	0-0	2-2	1	1	2	3	3	8	0	3	1	2	0	12	1	3PT%	1-3	33.3
1	Dana Evans	G		11-22	0-5	0-0	0	3	3	1	3	22	3	3	3	0	0	4		FT%	2-3	66.7
4	Elizabeth Balogun	G	16:22	0-0	0-0	0-0	0	6	6	5	1	0	2	0	0	1	0	4	2 nd	FG%	7-16	43.8
	Hailey Van Lith	G		5-11	1-3	4-4	2	5	7	1	6	15	3	3	3	0	1	0		3PT%	3-7	42.9
	Klanna Smith	G	25:35	2-9	1-5	0-0	0	2	2	5	0	5	2	2	0	1	0	4		FT%	0-0	0
	Elizabeth Dixon		21:48	3-5	0-0	0-0	0	2	2	2	0	6	0	4	0	0	2	-5	310	FG%	5-10	50.0
5	Mykasa Robinson		10:46	1-3	0-0	0-1	1	1	2	1	1	2	0	0	1	0	2	-1	1	3PT% FT%	0-1 2-2	100
2	Ahlana Smith		13:58	2-2	0-0	0-0	0	0	0	0	1	4	0	0	0	0	0	3	46.			
11			09:42	2-3	2-3	0-0	0	0	0	0	0	6	0	0	0	0	0	2	4un	FG%	7-16	43.8
13	Merissah Russell		02:34	1-2	1-1	0-0	0	0	0	1	0	3	0	0	0	0	0	-3		3PT% FT%	1-6 2-2	16.7
Tear	n						3	6	9			0		0						FG%	30-62	48.4
Tota	als			30-62	5-17	6-7	7	26	33	19	15	71	10	15	8	4	5	4	GM	3PT%	5-17	29.4
					_				_		_		_	-	-	Fau	iae I	IONE	1	FT%	6-7	85.7
	nia Toch - 47		_	cord: 4									•						_		Bull Robo	
w'.	N 1000-44			FG	3P	FT	R	ebou	ınds	Fo	uis					Blo	rks			Shooti	na Bv Pr	riod
NΟ	Name		Min	M-A	M-A	M-A		R DR		PE		TΡ	AS	то	ST	BS	BA	+/-		FG%	5-14	35.7
	Asiah Jones	F	24:35	3-4	0-0	2-4	2		5	1	2	8	0	1	0	3	0	13	Ι'''	3PT%	2-5	40.0
	Elizabeth Kitlev	C	35:36	6-14	0-0	5-8	2		7	2	5	17	1	0	1	1	2	-10	1	FT%	1-2	50
2	Aisha Sheppard	G	38:52	4-13	3-8	9-12			4	2	9	20	3	2	3	0	1	0	ond	FG%	8-15	53.3
	Pisha Sheppard Da'Ja Green	G	11:15	0-2	0-0	1-2	0		1	0	1	1	2	1	0	0	0	-1	-	3PT%	1-5	20.0
	Azana Baines	G	24:45	4-10	0-0	0-0	1		8	3	2	8	0	3	0	0	0	-9		FT%	3-6	50
5	Georgia Amoore	G	32:02	2-6	1-5	0-0	0		2	3	0	5	4	3	1	0	0	-3	ard	FG%	4-14	28.6
	Cavla King		30:13	3-7	2-5	0-0	1		3	4	0	8	2	1	1	1	1	-6	,	3PT%	1-4	25.0
0			02:23	0-0	0-0	0-0	0		0	0	0	0				0	0		1	FT%	11-14	78.6
-	Makayla Ennis				0-0		0		0	0	0	0	1	1	0	0	0	0	∡th	FG%	5-13	38.5
3 Tear	Chloe Brooks	_	00:19	0-0	0-0	0-0	2		4	U	U	0	U	1	b	U	U	-4	_	3PT%	2-6	33.3
			_		1					١					Ļ	-	_			FT%	2-4	50
Tota	als			22-56	6-20	17-26	5 10	24	34	15	19	67	13	14	6	5	4	-4	GM	FG%	22-56	39.3
													1	ech	ice	Fou	ie: 1	(CHE		3PT%	6-20	30.0
																			1	FT%	17-26	65.4
				_															_	Dead	Deal Period	undr 6
	-	_				fron	1	Car	ds H	lokie	s	Р	erio	d by	Per	iod S	cor	ina				
	Cards	\Box	Hokie		Points						-	ı.				3-6						
Pigg	Cards pect lead 16 (2 rd 3s	51)		-	Points			1		18												
_	post load 16 (2 rd 3s		3 (1 st 8:	20)				14		18 28	┨	H				-		וסו				
	peet lead 16 (2 ^{M)} 35 t Scoring Num 7 (2 ^{M)} 60	6)	3 (1 st 8:	20) 25)	urmo	VOTE		4	2	20	╡	G	rde	164 25	17	-	17	71				
Des Les	peet lead 16 (2 rd 3st t Scoring Run 7 (2 rd 8c) d Changes	6) 9	3 (1 st 8:	20) 25)	Turno Palet Becon	vers d Ch		4	2	20		۳		25	17	12	17	71				
Boo Loa Tim	peet lead 16 (2 ^{M)} 35 t Scoring Num 7 (2 ^{M)} 60	6)	3 (1 st 8:	20) 25)	Turno Paint	vers d Ch		4	5	20		۳	erde klee	25		12						



VIRGINIA TECH

<u>56</u>

MCCAMISH PAVILION • ATLANTA, GA • JAN. 10, 2021 • ATTENDANCE: 1200

ATLANTA - The Virginia Tech women's basketball team suffered a narrow two-point loss Sunday afternoon in a back and forth affair against Georgia Tech.

With the loss, Virginia Tech falls to 6-4 (1-4) on the season and Georgia Tech moved to 6-3 (4-2) with the result.

Aisha Sheppard led all scorers with 20 points in the contest.

GAME NOTES

- •Virginia Tech is now 7-12 against the Yellow Jackets.
- •Kenny Brooks' record moves to 92-53 at Virginia Tech and 429-175 in his career.
- •Tech is 6-10 all-time on January 10.
- •The game was the first time in 2020-21 that Coach Brooks utilized the lineup of Sheppard, Cayla King, Baines, Jones and Kitley to begin a game. The starting five accounted for 44 points.

NEXT TIME ON THE COURT

- •The Hokies will travel to Chapel Hill to take on the North Carolina Tar Heels on Thursday, January 14 for a 6 pm tipoff on ACC Network Extra.
- *Virginia Tech trails 8-19 in the all-time series. Last season the Hokies swept the Tar Heels with 72-63 and 76-70 victories.

3P FT M-A M-A 0-0 0-0 0-0 1-2 1-10 6-6 0-1 0-0	0 P	ounds	1-									-		ra, Bras	in Birin
3P FT M-A M-A 0-0 0-0 0-0 1-2 1-10 6-6	0 P		1-				ÓW		Res	Mar					
0-0 0-0 0-0 1-2 1-10 6-6	0 2			uls	TΡ	AS	то	ST	Bloc		+/-			g By Po	
0-0 1-2 1-10 6-6				FD				٠.		BA	-	1 st FG		4-15	26.7%
1-10 6-6		5 7	2	1	8	1	1	2	0	0	7	3P		1-3	33.3%
		2 3	3	2	9	1	1	0	1	2	-10	FT		2-2	100%
		3 4	3	5	20	2	1	1	1	1	-2	2 nd FG		5-12	41.7%
			1	0	2	0	1	1	0	0	8		T%	1-5	20.0%
1-2 0-0		0 1	4	1	5	0	0	0	0	0	0	FT		2-2	100%
															34.8%
															50.0%
													,-		0%
0-0 0-0			٠,	٧		۰		U	2	U	-				30.0%
47 0 4			-	- 10		_									33.3%
5-17 8-10	0 12	22 34	20	10	54	_		-	_	-					66.7%
						T		00	Poul	*	ONE				33.3%
															35.3%
															80.0%
H40													eed B	ed Rebi	MANUEL 2, 1
3P FT		bound		ouls	тр	AS	то	ST		cks	4/4	Sh	ootin	g By Po	priod
3P FT	A OR	DR TO	T P	FD	TP	AS	то	ST	BS	cks BA	+/-		ootin		
3P FT M-A M-A 0-0 4-4	4 0R	DR TO	T PE	FD 3	TP 10	2	2	2	0	BA 1	-6	Sh 1 st FG 3P	ootin % I%	g By Pe 6-14 1-1	42.9% 100.0%
3P FT M-A M-A 0-0 4-4 0-0 1-2	A OR 4 2 2 7	DR TO	3 1 3 3	3 2	10 7	2	2	2	0 2	1 1	-6 2	Sh 1 st FG 3P FT	ootin % I%	6-14 1-1 0-0	42.9% 100.0% 0%
3P FT M-A M-A 0-0 4-4 0-0 1-2 2-5 0-0	A OR 4 2 2 7 0 0	DR TO	3 1 3 1	3 2	10 7 6	2 0 1	2 3 0	1 0	0 2 0	1 1 0	-6 2 -2	Sh 1 st FG 3P	ootin % I%	g By Pe 6-14 1-1	42.9% 100.0%
3P FT M-A M-A 0-0 4-4 0-0 1-2 2-5 0-0 0-2 3-4	A OR 4 2 2 7 0 0 4 1	DR TO	3 1 3 1 1 2	3 2 1 6	10 7 6 17	2 0 1 2	2 3 0 2	1 0 1	0 2 0 0	1 1 0 1	-6 2 -2 3	Sh 1 st FG 3P FT 2 nd FG 3P	ootin % 1% % 1%	6-14 1-1 0-0 1-14 1-8	42.9% 100.0% 0% 7.1% 12.5%
3P FT M-A M-A 0-0 4-4 0-0 1-2 2-5 0-0 0-2 3-4 1-2 7-9	A OR 4 2 2 7 0 0 4 1 9 2	DR TO 11 13 1 8 0 0 4 5 3 5	3 1 3 1 1 1 2 1 1 2 1 1 1 1 1 1 1 1 1 1	3 2 1 6 5	10 7 6 17 14	2 0 1 2 4	2 3 0 2	2 1 0 1 0	0 2 0 0 0	1 1 0 1	-6 2 -2 3 4	Sh 1 st FG 3P FT 2 nd FG 3P FT	ootin % 1% % 1% 1%	9 By Pe 6-14 1-1 0-0 1-14 1-8 6-8	75% 75%
3P FT M-A M-A 0-0 4-4 0-0 1-2 2-5 0-0 0-2 3-4 1-2 7-9 0-1 0-0	A OR 4 2 2 7 0 0 4 1 9 2 0 0	DR TO 11 13 1 8 0 0 4 5 3 5 3 3	3 1 3 1 1 1 2 1 1 1 1 1 1 1 1 1 1 1 1 1	3 2 1 6 5 2	10 7 6 17 14 0	2 0 1 2 4 0	2 3 0 2 1	2 1 0 1 0 2	0 2 0 0 0	1 1 0 1 1 0	-6 2 -2 3 4	Sh 1st FG 3P FT 2 nd FG 3P FT 3 rd FG	ootin % 1% % 1% T% %	9 By Pe 6-14 1-1 0-0 1-14 1-8 6-8 4-13	7.1% 12.5% 7.5% 7.5% 7.8%
3P FT M-A M-A 0-0 4-4 0-0 1-2 2-5 0-0 0-2 3-4 1-2 7-9 0-1 0-0 0-2 0-0	A OR 4 2 2 7 0 0 4 1 9 2 0 0 0 0	DR TO 11 13 1 8 0 0 4 5 3 5 3 3 2 2	7 PF 3 1 3 1 1 1 1 2 1 1 1 1 1 1 1 1 1 1 1 1	3 2 1 6 5 2	10 7 6 17 14 0 2	2 0 1 2 4 0 0	2 3 0 2 1 1	2 1 0 1 0 2	0 2 0 0 0 0	1 1 0 1 1 0 0	-6 2 -2 3 4 1	Sh 1st FG 3P FT 2nd FG 3P FT 3rd FG 3P	ootin % 1% % 1% 1% 7%	9 By Pe 6-14 1-1 0-0 1-14 1-8 6-8 4-13	7.1% 12.5% 7.5% 7.1% 12.5% 75% 30.8% 0.0%
3P FT M-A M-A 0-0 4-4 0-0 1-2 2-5 0-0 0-2 3-4 1-2 7-9 0-1 0-0 0-2 0-0 0-0 0-0	A OR 4 2 7 0 0 4 1 9 2 0 0 0 0 0 0	DR TO 11 13 1 8 0 0 4 5 3 5 3 3 2 2 0 0	3 1 3 3 1 1 1 2 1 1 1 1 1 1 1 1 1 1 1 1	3 2 1 6 5 2 1	10 7 6 17 14 0 2	2 0 1 2 4 0 0	2 3 0 2 1 1 1	2 1 0 1 0 2 0 0	0 2 0 0 0 0 0	1 1 0 1 1 0 0 0	-6 2 -2 3 4 1 0	Sh 1st FG 3P FT 2 nd FG 3P FT 3 rd FG	ootin % 1% % 1% 1% 7%	9 By Pe 6-14 1-1 0-0 1-14 1-8 6-8 4-13	7.1% 12.5% 7.5% 7.5% 7.8%
3P FT M-A M-A 0-0 4-4 0-0 1-2 2-5 0-0 0-2 3-4 1-2 7-9 0-1 0-0 0-2 0-0	A OR 4 2 2 7 0 0 4 1 9 2 0 0 0 0 0 0 0 0	DR TO 11 13 1 8 0 0 4 5 3 5 3 3 2 2 0 0 1 1	3 1 3 3 1 1 2 1 1 2 1 1 1 1 1 1 1 1 1 1	3 2 1 6 5 2 1	10 7 6 17 14 0 2 0	2 0 1 2 4 0 0	2 3 0 2 1 1 1 0 2	2 1 0 1 0 2	0 2 0 0 0 0	1 1 0 1 1 0 0	-6 2 -2 3 4 1	Sh 1st FG 3P FT 2nd FG 3P FT 3rd FG 3P	ootin % 1% % 1% 1% T% 7%	9 By Pe 6-14 1-1 0-0 1-14 1-8 6-8 4-13	7.1% 12.5% 7.5% 7.1% 12.5% 75% 30.8% 0.0%
3P FT M-A M-A 0-0 4-4 0-0 1-2 2-5 0-0 0-2 3-4 1-2 7-9 0-1 0-0 0-2 0-0 0-0 0-0 0-1 0-0	A OR 4 2 2 7 0 0 4 1 9 2 0 0 0 0 0 0 1	DR TO 11 13 1 8 0 0 4 5 3 5 3 3 2 2 0 0 1 1 2 3	3 1 3 3 1 1 1 2 1 1 1 1 1 1 1 1 1 1 1 1	3 2 1 6 5 2 1 0	10 7 6 17 14 0 2 0 0	2 0 1 2 4 0 0 0 2	2 3 0 2 1 1 1 0 2	2 1 0 1 0 2 0 0	0 2 0 0 0 0 0 0	1 1 0 1 1 0 0 0 0	-6 2 -2 3 4 1 0 -2 10	Sh FF 1 st FG 3P 2 nd FG 3P FT 3 rd FG 3P FT 4 th FG 3P	ootin % 1% % 7% 7% 7% 7% 7%	9 By Pe 6-14 1-1 0-0 1-14 1-8 6-8 4-13 0-0 3-5 8-15 1-4	75% 100.0% 0% 7.1% 12.5% 75% 30.8% 0.0% 60% 53.3% 25.0%
3P FT M-A M-A 0-0 4-4 0-0 1-2 2-5 0-0 0-2 3-4 1-2 7-9 0-1 0-0 0-2 0-0 0-0 0-0	A OR 4 2 2 7 0 0 4 1 9 2 0 0 0 0 0 0 1	DR TO 11 13 1 8 0 0 4 5 3 5 3 3 2 2 0 0 1 1 2 3	3 1 3 3 1 1 1 2 1 1 1 1 1 1 1 1 1 1 1 1	3 2 1 6 5 2 1	10 7 6 17 14 0 2 0 0	2 0 1 2 4 0 0	2 3 0 2 1 1 1 0 2	2 1 0 1 0 2 0 0	0 2 0 0 0 0 0 0	1 1 0 1 1 0 0 0	-6 2 -2 3 4 1 0	Sh 1 st FG 3P FT 2 nd FG 3P FT 3 rd FG 3P FT	ootin % 1% % 7% 7% 7% 7% 7%	9 By Pe 6-14 1-1 0-0 1-14 1-8 6-8 4-13 0-0 3-5 8-15	970d 42.9% 100.0% 0% 7.1% 12.5% 75% 30.8% 0.0% 60% 53.3%
3P FT M-A M-A 0-0 4-4 0-0 1-2 2-5 0-0 0-2 3-4 1-2 7-9 0-1 0-0 0-2 0-0 0-0 0-0 0-1 0-0	A OR 4 2 2 7 0 0 4 1 9 2 0 0 0 0 0 0 1	DR TO 11 13 1 8 0 0 4 5 3 5 3 3 2 2 0 0 1 1 2 3	3 1 3 3 1 1 1 2 1 1 1 1 1 1 1 1 1 1 1 1	3 2 1 6 5 2 1 0	10 7 6 17 14 0 2 0 0	2 0 1 2 4 0 0 0 2	2 3 0 2 1 1 1 0 2 1	2 1 0 1 0 2 0 0 0	0 2 0 0 0 0 0 1	1 1 0 1 1 0 0 0 0	-6 2 -2 3 4 1 0 -2 10	Sh 1st FG 3P FT 2nd FG 3P FT 3rd FG 3P FT 4th FG 3P FT GM FG	ootin % 1% % 1% 1% 1% 1% 1% 1% 1% 1% 1%	g By Pe 6-14 1-1 0-0 1-14 1-8 6-8 4-13 0-0 3-5 8-15 1-4 6-6 19-56	75% 75% 75% 75% 75% 30.8% 0.0% 53.3% 25.0% 100% 33.9%
3P FT M-A M-A 0-0 4-4 0-0 1-2 2-5 0-0 0-2 3-4 1-2 7-9 0-1 0-0 0-2 0-0 0-0 0-0 0-1 0-0	A OR 4 2 2 7 0 0 4 1 9 2 0 0 0 0 0 0 1	DR TO 11 13 1 8 0 0 4 5 3 5 3 3 2 2 0 0 1 1 2 3	3 1 3 3 1 1 1 2 1 1 1 1 1 1 1 1 1 1 1 1	3 2 1 6 5 2 1 0	10 7 6 17 14 0 2 0 0	2 0 1 2 4 0 0 0 2	2 3 0 2 1 1 1 0 2 1	2 1 0 1 0 2 0 0 0	0 2 0 0 0 0 0 1	1 1 0 1 1 0 0 0 0	-6 2 -2 3 4 1 0 -2 10	Sh 1st FG 3P FT 2nd FG 3P FT 3rd FG 3P FT 4th FG 3P FT GM FG 3P	ootin % % % % % % % ** % ** %	g By Pe 6-14 1-1 0-0 1-14 1-8 6-8 4-13 0-0 3-5 8-15 1-4 6-6 19-56 3-13	9700 42.9% 100.0% 0% 7.1% 12.5% 75% 30.8% 0.0% 60% 53.3% 25.0% 100% 23.1%
3P FT M-A M-A 0-0 4-4 0-0 1-2 2-5 0-0 0-2 3-4 1-2 7-9 0-1 0-0 0-2 0-0 0-0 0-0 0-1 0-0	A OR 4 2 2 7 0 0 4 1 9 2 0 0 0 0 0 0 1	DR TO 11 13 1 8 0 0 4 5 3 5 3 3 2 2 0 0 1 1 2 3	3 1 3 3 1 1 1 2 1 1 1 1 1 1 1 1 1 1 1 1	3 2 1 6 5 2 1 0	10 7 6 17 14 0 2 0 0	2 0 1 2 4 0 0 0 2	2 3 0 2 1 1 1 0 2 1	2 1 0 1 0 2 0 0 0	0 2 0 0 0 0 0 1	1 1 0 1 1 0 0 0 0	-6 2 -2 3 4 1 0 -2 10	Sh FG 3P FT 3rd FG 3P FT 4th FG 3P FT GM FG 3P FT FT GM FG FF FT	ootin % 1% % 1% % 1% 1% 1% 1% 1% 1%	9 By Pe 6-14 1-1 0-0 1-14 1-8 6-8 4-13 0-0 3-5 8-15 1-4 6-6 19-56 3-13 15-19	100.0% 0% 7.1% 12.5% 75% 30.8% 0.0% 60% 53.3% 25.0% 100% 33.9% 78.9%
3P FT M-A M-A 0-0 4-4 0-0 1-2 2-5 0-0 0-2 3-4 1-2 7-9 0-1 0-0 0-2 0-0 0-0 0-0 0-1 0-0	A OR 4 2 2 7 0 0 4 1 9 2 0 0 0 0 0 0 1	DR TO 11 13 1 8 0 0 4 5 3 5 3 3 2 2 0 0 1 1 2 3	3 1 3 3 1 1 1 2 1 1 1 1 1 1 1 1 1 1 1 1	3 2 1 6 5 2 1 0	10 7 6 17 14 0 2 0 0	2 0 1 2 4 0 0 0 2	2 3 0 2 1 1 1 0 2 1	2 1 0 1 0 2 0 0 0	0 2 0 0 0 0 0 1	1 1 0 1 1 0 0 0 0	-6 2 -2 3 4 1 0 -2 10	Sh FG 3P FT 3rd FG 3P FT 4th FG 3P FT GM FG 3P FT FT GM FG FF FT	ootin % 1% % 1% % 1% 1% 1% 1% 1% 1%	9 By Pe 6-14 1-1 0-0 1-14 1-8 6-8 4-13 0-0 3-5 8-15 1-4 6-6 19-56 3-13 15-19	9700 42.9% 100.0% 0% 7.1% 12.5% 75% 30.8% 0.0% 60% 53.3% 25.0% 100% 23.1%
3P FT MA MA 0-0 4-4 0-0 1-2 2-5 0-0 0-2 3-4 1-2 7-8 0-1 0-0 0-2 0-0 0-1 0-0 0-1 0-0 1-13 15-1	A OR 4 2 7 0 0 4 1 9 2 0 0 0 0 0 0 0 0 0 1 19 13	DR TO 11 13 1 8 0 0 0 4 5 3 5 3 3 2 2 0 0 0 1 1 2 3 27 40	33 1 1 3 3 1 1 1 2 2 1 1 1 1 1 1 1 1 1 1	3 2 1 6 5 2 1 0 0 20	10 7 6 17 14 0 2 0 0 0 56	2 0 1 2 4 0 0 0 2	2 3 0 2 1 1 1 0 2 1 1 13	2 1 0 1 0 2 0 0 0 0	88 0 2 0 0 0 0 0 0 1	BA 1 1 0 1 1 1 0 0 0 0 0 4	-6 2 -2 3 4 1 0 -2 10	Sh FG 3P FT 3rd FG 3P FT 4th FG 3P FT GM FG 3P FT FT GM FG FF FT	ootin % 1% % 1% % 1% 1% 1% 1% 1% 1%	9 By Pe 6-14 1-1 0-0 1-14 1-8 6-8 4-13 0-0 3-5 8-15 1-4 6-6 19-56 3-13 15-19	100.0% 0% 7.1% 12.5% 75% 30.8% 0.0% 60% 53.3% 25.0% 100% 33.9% 78.9%
3P FT M-A M-A 0-0 4-4 0-0 1-2 2-5 0-0 0-2 3-4 1-2 7-9 0-1 0-0 0-0 0-0 0-1 0-0 0-1 1-13 15-1	A OR 4 2 7 0 0 4 1 9 2 0 0 0 0 0 0 0 0 0 1 19 13	DR TO 11 13 1 8 0 0 4 5 3 5 3 3 2 2 0 0 1 1 2 3 27 40 VT 0 13 1	33 1 3 3 1 1 1 2 2 1 1 1 1 1 1 1 1 1 1 1	3 2 1 6 5 2 1 0 0 20	10 7 6 17 14 0 2 0 0 0 56	2 0 1 2 4 0 0 0 2	2 3 0 2 1 1 1 0 2 1 1 13	2 1 0 1 0 2 0 0 0 0	0 2 0 0 0 0 0 1 1 3	BA 1 1 0 1 1 1 0 0 0 0 0 4	-6 2 -2 3 4 1 0 -2 10	Sh FG 3P FT 3rd FG 3P FT 4th FG 3P FT GM FG 3P FT FT GM FG FF FT	ootin % 1% % 1% % 1% 1% 1% 1% 1% 1%	9 By Pe 6-14 1-1 0-0 1-14 1-8 6-8 4-13 0-0 3-5 8-15 1-4 6-6 19-56 3-13 15-19	100.0% 0% 7.1% 12.5% 75% 30.8% 0.0% 60% 53.3% 25.0% 100% 33.9% 78.9%
3P FT M-A M-A 0-0 4-4 0-0 1-2 2-5 0-0 0-2 3-4 1-2 7-9 0-0 0-0 0-1 0-0 0-1 0-0 0-1 0-0 1-13 15-1 ints from	A OR 4 2 2 7 0 0 4 4 1 9 2 0 0 0 0 0 0 0 0 1 19 13	DR TO 11 13 1 8 0 0 4 5 3 5 3 3 2 2 0 0 1 1 2 3 27 40 VT 0 13 1	37 PM	3 2 1 6 5 2 1 0 0 20	10 7 6 17 14 0 2 0 0 0 56	2 0 1 2 4 0 0 0 2	2 3 0 2 1 1 1 0 2 1 1 13	2 1 0 1 0 2 0 0 0 0	88 0 2 0 0 0 0 0 0 1	BA 1 1 0 1 1 1 0 0 0 0 0 4	-6 2 -2 3 4 1 0 -2 10	Sh FG 3P FT 3rd FG 3P FT 4th FG 3P FT GM FG 3P FT FT GM FG FF FT	ootin % 1% % 1% % 1% 1% 1% 1% 1% 1%	9 By Pe 6-14 1-1 0-0 1-14 1-8 6-8 4-13 0-0 3-5 8-15 1-4 6-6 19-56 3-13 15-19	100.0% 0% 7.1% 12.5% 75% 30.8% 0.0% 60% 53.3% 25.0% 100% 33.9% 78.9%
3P FT M-A M-A 0-0 4-4 0-0 1-2 2-5 0-0 0-2 3-4 1-2 7-9 0-1 0-0 0-0 0-0 0-1 0-0 0-1 1-13 15-1	A OR 4 2 2 7 0 0 0 4 1 9 2 0 0 0 0 0 0 0 1 1 19 13	DR TO 11 13 1 8 0 0 0 4 5 3 5 3 3 2 2 0 0 1 1 2 3 27 40 VT 0 13 1 18 2	33 1 3 3 1 1 1 2 2 1 1 1 1 1 1 1 1 1 1 1	3 2 1 6 6 5 2 1 0 0 0 20 Per	10 7 6 17 14 0 2 0 0 0 56	2 0 1 2 4 0 0 0 2 11 Te	2 3 0 2 1 1 1 0 2 1 13	2 1 0 1 0 2 0 0 0 0	0 2 0 0 0 0 0 0 1 1 3 Paul	BA 1 1 0 1 1 1 0 0 0 0 0 4	-6 2 -2 3 4 1 0 -2 10	Sh FG 3P FT 3rd FG 3P FT 4th FG 3P FT GM FG 3P FT FT GM FG FF FT	ootin % 1% % 1% % 1% 1% 1% 1% 1% 1%	9 By Pe 6-14 1-1 0-0 1-14 1-8 6-8 4-13 0-0 3-5 8-15 1-4 6-6 19-56 3-13 15-19	100.0% 0% 7.1% 12.5% 75% 30.8% 0.0% 60% 53.3% 25.0% 100% 33.9% 78.9%
0	-1 0- -1 0- -0 0-	1 0-0 0 1-1 0-0 0 1-0 0-0 0 3	1 0-0 0 0 0 0 1 0-0 0 0 0 0 0 0-0 0 6 6 3 2 5	10-0 0 0 0 2 1-1 0-0 0 0 0 2 1-0 0-0 0 6 6 1 3 2 5	-1 0-0 0 0 0 2 0 -1 0-0 0 0 0 2 0 -0 0-0 0 6 6 1 0	-1 0-0 0 0 0 2 0 0 -1 0-0 0 0 0 2 0 0 -0 0-0 0 6 6 1 0 2 3 2 5 0	-1 0-0 0 0 0 2 0 0 1 -1 0-0 0 0 0 2 0 0 1 -0 0-0 0 6 6 1 0 2 0 3 2 5 0 0 -17 8-10 12 22 34 20 10 54 9	-1 0.0 0 0 0 2 0 0 1 2 -1 0.0 0 0 0 2 0 0 1 0 -0 0.0 0 6 6 1 0 2 0 0 3 2 5 0 2 2 34 20 10 54 9 12	1-1 0-0 0 0 0 0 2 0 0 1 2 0 0 1 1 2 0 1 1 0 0 0 0	-1 0-0 0 0 0 2 0 0 1 2 0 0 0 1 0 0 0 0 0 0 0	-1 0-0 0 0 0 0 2 0 0 1 2 0 0 0 0 0 0 0 0 0 0	-1 0-0 0 0 0 0 2 0 0 1 2 0 0 0 1-14 -1 0-0 0 0 0 0 2 0 0 1 0 0 0 0 4 -0 0-0 0 6 6 1 0 2 0 0 0 2 0 1	1 0 0 0 0 0 2 0 0 1 2 0 0 1 2 0 0 0 1 4 9 FT 1 0 0 0 0 0 0 1 4 1 0 0 0 0 0 0 0 1 1 2 0 0 0 0 0 0 0 0 0	1 0 0 0 0 2 0 0 1 2 0 0 0 0 14	-1 0 0 0 0 0 2 0 0 1 2 0 0 0 0 0 0 0 0 0



VIRGINIA TECH NORTH CAROLINA

66 54

CARMICHAEL ARENA • CHAPEL HILL, NC • JAN. 14, 2021

CHAPEL HIL, NC – The Virginia Tech women's basketball team got back into the win column Thursday night with an emphatic 66-54 victory over North Carolina snapping a four-game skid in conference play. Tech got inspired performances from North Carolina natives, Elizabeth Kitley and Cayla King who combined for 33 points in the contest that included timely shots during a second half run where the Hokies took control of the game.

Virginia Tech improved to 7-4 (2-4) with the result, the program's third consecutive victory inside historic Carmichael Arena, extending a program record.

Tech utilized a 12-2 run to end the first half and erase Carolina's lead. With the clock counting down, Kitley made a shot at the buzzer to give the Hokies a 27-24 advantage.

Coming out of the locker room, Tech scored the first six points to extend the advantage, one they would not relinquish the rest of the way as the Hokies closed out the game with back-to-back 3's from King and two Georgia Amoore free throws.

North Carolina fell to 7-4 (2-4)

GAME NOTES

- •Virginia Tech is 9-19 against the Tar Heels. The Hokies have won three straight in Chapel Hill for the first time in program history.
- •Kenny Brooks' record moves to 93-53 at Virginia Tech and 430-175 in his career.
- *Tech is 5-3 all-time on January 14.
- •The game was the first time in 2020-21 that Coach Brooks utilized the lineup of Georgia Amoore, Aisha Sheppard, Azana Baines, Asiah Jones and Elizabeth Kitley from the opening tip. That starting five accounted for 50 points.
 - •Tech is 6-2 with Amoore, Sheppard, Cayla King, Jones and Kitley.
 - Tech is 0-1 with Green, Sheppard, Baines, Jones and Kitley.
 - •Tech is 0-1 with Sheppard, Cayla King, Baines, Jones and Kitley.
- •Kitley registered her seventh double-double of the season with 18 points and 14 rebounds. She leads the conference in that category.
- Amoore dished out seven assists a career-high.
- •The Hokies held a big advantage on the glass 50-35.

Virginia Tech - 88 • 7-4 (2-4)				NY421 Continue	Mortin Aven, C									
					Les									
## Plever		Total	3-Ptr	FT-FTA	Pte	boun	CIB Tel	PF	TP	Α	TO	Blk	58	Min
23 Asien Jones	F	1-5	0-0	00	2	3	5	4	2	Ô		1	0	16:27
33 Elizabeth Killey	Ċ	8-13	0-i	6-7	2	12	14	ز ا	18	1	1	ż	ŏ	35:54
2 Alshe Sheppard	Ğ	8-13	3-9	0-0	1	0	1	2	15	1	4	0	Ö	33:57
5 Georgia Amoore	Ğ	3-10	2-4	4-4	Ó	3	3	5	12	7	4	Ō	0	35:56
15 Azeria Barnes	G	1-9	14	0-0	2	5	7	2	.3	2	3	Õ	4	19:58
22. Cayla King		5-10	5-10	0-0	2	5	7	3	15	1	1	ō	Ö	32:38
10 Da Ja Green 40 Alex Obouh Fegue		0-1	路	1-2	2	3	1 5	2 2	1	1	0	0	0	10:04
40 Alex Obouri Fegue 0 Mekevia Ennis		10-2	1 22	0-0	6	1	1	lő	31	1	1	ò	äl	08:52
оменауюства Таат		0.0	, CC	~	2	4	ė	١ ٣	۰ı		å	u	٩l	UO.32
Totala		22-63	11-28	11-13	13	37		22	66	14	16	4	4	200:00
FG % 1st 820 30.0% 2nd	445					ĸ∵a			34.0%			_	~.	D=0
877% fet 341 27.3% End	36	60.0% 3kd	36 60	LON 48t 28	33.8	i G	erne:	11-28	33,3%					Reinaur
PT% 190: 040 0.0% 2md:	12	BLON 341	67 Œ.	L7% 48: 44	1001.0	% Q	arna:	11-15	Mex	2				4,0
North Carolina - 54 + 7-4 (2-4)														
		Total	I3-Ptr I	FT-FTA I	Ret	ound	ds i	PF	ΤP		то	DE.	اس	
## Plaver		RS-RSA	RGFCA	FITIA	8		Tat	FF	IF	^	IV	D#K	5u	Min
21 Melu Tahitanga	F	0-1	2	60	2	1	3	4	0	G	1	1	0	12:48
44 Janelle Balley	С	3-8	0-2	5-5	1	4	5	3	11	0	0	1	1	29:45
1 Alyesa Uelby	G	1-8	0-1	0-0	1	1	2	0	2	3	2	0	2	29:56
5 Stephenie Watte	G	1-8	0-2	0-0	1	2	3	2	.2	1	1	0	1	19:38
25 Deja Kelly 2 Petra Holeefrakt	G	4-13 3-9	3-7	7-8	2	2	4 2	2	15	3	2	0	3	29:08 23:40
2 Petra Holesinaka 31 Anwa Poole		1-7	124	1-2 0-0	1	9	10	1	10	Ö	1	2	심	20:48
3 Kennedy Todd-William	70	3-5	短	1.2	ď	3	'š	ż	á	ž	ò	í	ᅦ	19:20
11 Ariel Young	-	1-2	1-1	ادةةا	ŏ	ŏ	ŏl	ī	3	î	ž	- 1	٠il	12:48
0 Alexandra Zelaya		0-1	6-1	اقدةا	ŏ	ō	ōΙ	i	ō	ė	ō	ó	οl	02:08
Teem			لنتا		ž	<u>ī</u>	3			_	ō		Ŀ	
Totals		17-63	8-18	14-17	10	25	35	18	54		11	8	10	200:00
FG% 1st 6-17 29.4% 2nd				7% 4ft 4·17			emic:		27.0%					DeedB
FT% 1st: 25 40.0% 2nd:		20,0% Set		10% 48: 28 4% 48: 68				8-18 14-17	33.3% 19.4%					Reboun
Olicials: Klassa Pranto, Angolica Bullius				7A	-			~						2,1
Carriera (Bader Wyglete, Texts - MCHE N Plantiment (D	brik Care	dra-HCHE												
Score by periods 1st	2nd	3rd 4th	Total	1				_In	Off		2nd		est	
Virginia Tech 15	12	25 14	66	1			hb	Pain			hence	9 EH		Bench
North Carolina 15	8	14 16	54	1		VΤ		10	8		15		2	18
				•		UNK	3	18	12	2	12		4	24
Last PG-VT 49-1:58, UNC 49-1:46, Largesticad - VT by 18 3rd - 1:59, UNC VTIed for 28:58, UNC led for 11:38, Gar	by 7 2nd no uso S	-739 e419/0227												Zümes. jed-3 ümer



WAKE FOREST VIRGINIA TECH

CASSELL COLISEUM - BLACKSBURG, VA - JAN. 17, 2021 - ATTENDANCE: 250

67

BLACKSBURG -Elizabeth Kitley scored 18 points and tied a program record with 21 rebounds Sunday afternoon, but it was not enough for the Hokies to overcome the Wake Forest Demon Deacons, falling 67-64 at Cassell Coliseum. The Hokies are now 7-5 (2-5) ahead of Thursday night's matchup against Notre Dame, the second time those teams have clashes this season.

Kitley got the Hokies out to a good start, scoring eight of the team's first 10 points and after a Makayla Ennis 3-pointer Tech held a nine-point advantage in the opening frame. Behind great defense – nine blocks, and an advantage on the glass, Tech carried a 40-33 lead into the locker room. Kitley owned a double-double with 12 points and 10 boards to that point.

The Deacons utilized a 14-2 run in the third quarter to erase the Hokies' largest lead of the night (10 points) and from there the game was a back and forth affair, hinging on each possession.

Down the stretch, Wake (7-4, 4-3) made more plays and their effort was led by 17 points and 19 rebounds from forward Ivana Raca and an 18-point night from guard Gina Conti. Christina Morra added 17 points and the Deacons went 16-23 from the line over the course of the game.

Tech saw a career night off the bench from sophomore Makayla Ennis who scored 12 points in 29 minutes and pulled down three rebounds. Aisha Sheppard scored 14 points and added five assists in the game and Georgia Amoore accounted for six assists.

GAME NOTES

- •Virginia Tech is now 16-15 against the Demon Deacons.
- •Kenny Brooks' record moves to 93-54 at Virginia Tech and 430-176 in his career.
- Tech is 3-7 all-time on January 17.
- •The starting lineup of Georgia Amoore, Aisha Sheppard, Cayla King, Asiah Jones and Elizabeth Kitley accounted for 46 points.
- •Kitley registered her eighth double-double of the season with 18 points and 21 rebounds. She leads the conference in that category.

7	ACE					W	wike 1722	For	esta esta esta	ŧ۷	Ż	le T	ech			: ES#	ed#		Die Hulus (Quant At	Times 4:00 Durelions 1 Ierdaness Karla Spar
	Forest - 67			oord: 7	4148											_					
				FG	3P	FT		ebou			uls	ΤP	AS	то	ST		ocks	+/-		ng By P	
	Name		Min	M-A	M-A	M-A	-	DR			FD	:		?		BS	BA		1st FG% 3PT%	7-16 1-5	43.8%
11		F	37:20	6-18	1-4	4-4	4		19	0	7	17	2	2	2	1	3	5	3P1% FT%	3-3	100%
	Christina Morr		32:56	7-12	0-0	3-4	1	2	3	2	4	17	1	3	1	0	2	2	and EG%	6-17	35.3%
	Gina Conti	G	29:24	5-9	2-4	6-8	0		3	3	5	18	3	2	0	1	1	0	3PT%	1-3	33.3%
	Jewel Spear Alexandria Scr	nunns G	32:54	3-8	0-4	2-3	0		1	1	2	8	1	2	1	0	0	3	5P1%	2-3	66.7%
	Olivia Summie		07:01	1-3	0-2	0-0	2		5	4	1	2	0	1	0	0	0	1	ard EG%	5-11	45.5%
20	Kaia Harrison	4	21:44	0-3	0-0	1-2	0		1	3	1	1	0	1	0	0	1	1	3PT%	1-4	25.0%
1	Anaia Hoard		01:28	0-1	0-0	0-0	0		0	0	0	0	0	0	0	0	1	-2	FT%	9-14	64.3%
	Nevaeh Brown		00:17	0-0	0-0	0-0	10	0	0	0	0	0	0	0	0	0	0	1	4th FG%	6-15	40.0%
Tear			00.17	0-0	0-0	0-0	2	6	8	۰	-	0	١	0			-	٠.	3PT%	0-3	0.0%
Tota	**		_	24-59	2.45	40.00		_	42	47	20	67	7	11	5	2	9	3	FT%	2-3	66.7%
I OLE	115			24-39	3-13	10-23	9	33	42	17	20	0/			-	_	_	-	GM FG%	24-59	40.7%
													I.	ec.	HOR.	POL		ONE	3PT%	3-15	20.0%
																			FT%	16-23	69.6%
	nia Toch - 04		_	oord: 7															Dead		OTHER 4
	H 1997-47		_	FG	3P	FT	Re	bour	nds I	Fou	als	[Blo	cks		Shooti	ng By P	eriod
NO.	Name		Min	M-A	M-A	M-A	OR	DR	TOT	PF		TΡ	AS	то	ST	BS	BA	+/-	1st FG%	10-21	47.6%
23	Asiah Jones	F	11:41	3-7	0-0	0-0	3	3	6	4	0	6	2	2	1	4	0	1	3PT%	1-4	25.0%
	Elizabeth Kitte			9-18	0-0	0-2		15	21	3	7	18	3	3	0	3	1	-1	FT%	0.0	0%
2	Alsha Sheppa			5-15	2-10		0	0	0	2	3	14	5	0	0	0	0	-3	2nd FG%	6-15	40.0%
5	Georgia Amod		36:14	2-9	0-4	1-2	0	3	3	3	5	5	6	0	0	0	1	3	3PT%	2-6	33.3%
22	Cayla King	G	38:15	2-6	2-6	3-3	1	2	3	2	2	9	0	0	1	1	0	-3	FT%	5-5	100%
15	Azana Baines		01:29	0-2	0-0	0-0	0	0	0	0	0	0	0	0	0	0	0	-2	3rd FG%	4-15	26.7%
0	Makayla Ennis	ı	29:29	5-10	2-2	0-0	0	3	3	5	0	12	1	3	0	1	0	-1	3PT%	1-8	12.5%
10			03:47	0-1	0-1	0-0	0	0	0	1	0	0	1	0	1	0	0	-7	FT%	1-4	25%
40	Alex Obouh F	egue	02:06	0-0	0-0	0-0	1	0	1	1	0	0	0	1	0	0	0	-2	4th FG%	6-17	35.3%
Tear	n						0	3	3		П	0		1					3PT% FT%	2-5	40.0%
Tota	als			26-68	6-23	6-9	11	29	40	21	17	64	18	10	3	9	2	-3	GM FG%	26-68	38.2%
											_	leci	nie	160	-	.bma		7:01	3PT%	6-23	26.1%
																			FT%	6.9	66.7%
																			Deed	Ball Rab	ounds 1.4
		WF	Hoki	0 8	Poin	ts from	m	ΙV	VF I	loki	20	-	!	d b	Davi		cori				
Blog	poet load	5 (4 th 8:03)	10 (2 ^{md}	2:49)		Overe			5	13	Ŧ	<u> </u>	9110				4n				
-	t Scoring Nun				Pole		_		22	34	-	⊢	_	100	310	æ	•	101			
	Changes	10 (3 - 4707)	10-2	/		nd C			11	7	4	۱,		18	15	20	14	67			
=	n Thai	9		\rightarrow		Bred Bred			2	8	-1	Н	_	H	H	H	H	\dashv			
	with Load	06:27	25:1	•	Ben		-		9	12	-	Но	ė.	21	19	10	14	64			
		0021	2351	v	-		_			12	_	_	_	ш		ш					

@HokiesWBB

GAME 13

65



NOTRE DAME VIRGINIA TECH

9

VIRGINIA TECH #2 NC STATE 87

GAME 14

<u>on</u>

REYNOLDS COLISEUM • RALEIGH, NC • JAN. 24, 2021 • ATTENDANCE: 25

RALEIGH - Center Elizabeth Kitley scored 30 points for the second time this season, and Aisha Sheppard added 24 but the Hokies were unable to hang on to a fourth quarter lead Sunday afternoon, ultimately falling 89-87 to the second-ranked NC State Wolfpack.

The loss drops the Hokies to 7-7 (2-7) ahead of a second clash with the Wolfpack this Thursday at Cassell Coliseum.

In a game where the momentum seemed to shift after each quarter, the Hokies to the lead early through Cayla King who hit three triples in the first quarter and Sheppard, who's first three of the game gave her 270th, cementing her as the all-time leader in program history.

The Wolfpack fought back in the second quarter and went into the locker room holding a 47-41 advantage at the half thanks to a 10-3 run in the closing minutes.

It was the Hokies who took control in the third frame, building a 10-point lead by the end of it thanks to scoring runs led by Kitley who operated freely much of the afternoon and capitalized with 30 points.

NC State (11-0, 6-0) erased a 14-point deficit in the closing quarter utilizing a 16-0 run and key shots from Kai Crutchfield who finished with 20 points, Kayla Jones (22) and Jakia Brown-Turner (23).

King finished with 12 points, Georgia Amoore added eight points and seven assists and Azana Baines scored seven points and pulled down eight rebounds.

GAME NOTES

- •Virginia Tech is now 1-22 against the Wolfpack.
- *Kenny Brooks' record moves to 93-56 at Virginia Tech and 430-178 in his career.
- •Tech is 6-6 all-time on January 24.
- •The starting lineup of Georgia Amoore, Aisha Sheppard, Cayla King, Azana Baines and Elizabeth Kitley accounted for 81 points. It was the first game of the season that this combination had been utilized from the opening tip.
- •Kitley registered her 10th double-double of the season with 30 points and 13 rebounds. She leads the conference in that category after securing her fourth consecutive one.
- Aisha Sheppard scored four 3-pointers, taking her career total to 273, becoming the program's all-time leader in that category. She ranks 10th all-time in 3's in ACC history.

CASSELL COLISEUM - BLACKSBURG, VA - JAN. 21, 2021 - ATTENDANCE: 250

BLACKSBURG - Aisha Sheppard scored a season-best 29 points and the Hokies battled back from a 21-point second half deficit to cut the lead to two before the Notre Dame Fighting Irish closed the game at the free throw line. For the Hokies, it was the second consecutive loss and the result was the second loss to Notre Dame this season, dropping the squad to 7-6 (2-6).

Tech jumped out to a lead in the opening frame behind solid defense, holding a 16-9 advantage at the end of the opening 10 minutes. But it would be the Irish who would find their footing in the second quarter, outscoring the Hokies 27-9 and taking the lead for good.

Notre Dame scored the first 13 points of the second half before D'asia Gregg hit a field goal, the Hokies' first in seven minutes of game time, during which the Irish held their largest lead, 21 with 6:54 in the third quarter.

Down the stretch, Tech found its way back into the game behind Sheppard, who was just 5 for 20 from 3-point range but the Alexandria, Virginia native attacked the paint as well, getting to the free throw line 11 times. A Cayla King 3-pointer with 1:34 left in the fourth cut the Irish advantage to just two, and that would be the closest that the Hokies would come.

Maddy Westbeld (13 points, 12 rebounds) and Destinee Walker (16 points) paced the Irish on the night.

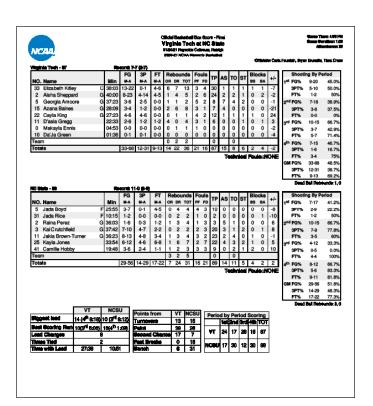
The only other Hokie in double figures was center Elizabeth Kitley who notched a third successive double-double with 15 points and 12 rebounds.

Tech shot just 30.3% from the field and was 9 for 39 from beyond the arc.

GAME NOTES

- •Virginia Tech is now 2-13 against the Fighting Irish.
- *Kenny Brooks' record moves to 93-55 at Virginia Tech and 430-177 in his career.
- •Tech is 5-10 all-time on January 21.
- •The starting lineup of Georgia Amoore, Aisha Sheppard, Cayla King, Azana Baines and Elizabeth Kitley accounted for 58 points. It was the first game of the season that this combination had been utilized from the opening tip.
- •Kitley registered her ninth double-double of the season with 15 points and 12 rebounds. She leads the conference in that category after securing her third consecutive one.
- Aisha Sheppard scored five 3-pointers, taking her career total to 269, matching the program record which has stood since 2017, set by Vanessa Panousis.

Notre Dame -			poord 6			_	_		_		_	_	_	_						
NO. Name		Min	FG M-A	3P M-A	FT M-A		bou	inds TOT	Fo	uls FD	TP	AS	то	ST	Bio	cks RA	+/-	Shootii	ng By Pi 4-19	eriod 21.1%
	Vestbeld	Min F 39:18	4-11	1-2	4-4	2	10	12	1	6	13	1	3	1	2	0	2	3PT%	0.3	0.0%
30 Mikayla		23:14	2-6	0-0	1-2	2	4	6	4	3	5	0	2	3	2	0	-10	FT%	1-1	100%
1 Dara M			4-11	1-3	5-5	î	3	4	1	3	14	4	1	2	0	1	8	2nd FG%	11-19	57.9%
12 Abby Pr		3 19:58	0-5	0-1	1-3	3	3	6	3	2	1	1	1	1	0	0	3	3PT%	4-7	57.1%
21 Anaya F		17:26	4-8	0-0	3-5	2	3	5	2	6	11	o	1	1	1	0	4	FT%	1-3	33.3%
	e Walker	32:12	6-18	4-9	0-0	0	0	0	3	0	16	1	0	2	0	2	-2	3rd FG%	4-13	30.8%
33 Sam Br	unelle	17:21	2-5	1-3	0-0	1	3	4	3	0	5	1	3	0	0	0	16	3PT%	3-5	60.0%
23 Alli Can		03:02	0-1	0-0	0-0	0	1	1	1	1	0	0	1	0	0	0	-4	FT% ⊿th FG%	6-8 3-14	75%
5 Alasia H	layes	09:32	0-0	0-0	0-0	0	4	4	2	0	0	1	3	0	0	0	8	4th FG%	3-14 0-3	21.4%
Team						1	1	2			0		2		_			5P1% FT%	6.7	85.7%
Totals			22-65	7-18	14-19	12	32	44	20	21	65	9	17	10	5	3	5	GM FG%	22-65	33.8%
												1	8	Ž	7	1	ØΈ	3PT%	7-18	38.9%
																		FT%	14-19	73.7%
		_	soord: 1															Dead		LUNCK 7, 4
Ominia Tech		_	FG	3P	FT	Da	har	ınds	Fo	ula					DI	ocks		Chaotle	na By Pi	ulad
NO. Name		Min	M-A	M-A	M-A		DR		PF	FD.	TP	AS	то	ST	BS	BA	+/-	1st FG%	6-18	33.3%
33 Elizabe	h Kitley (7-12	1-1	0-0	5	7	12	1	4	15	1	7	0	2	3	-3	3PT%	2-10	20.0%
2 Aisha S		3 36:16	8-26	5-20	8-11	2	4	6	2	7	29	6	1	1	0	0	9	FT%	24	50%
		3 26:24	1-10	1-6	0-0	0	2	2	1	2	3	3	5	0	0	1	-19	2 nd FG%	2-12	16.7%
15 Azana B	Baines (3 15:41	1-3	0-1	1-2	1	4	5	5	1	3	2	3	1	0	0	-13	3PT%	2-9	22.2%
22 Cayla K	ing (37:05	2-10	2-9	2-4	2	3	5	4	4	8	0	0	0	1	0	-10	FT%	34	75%
0 Makayla		23:11	0-2	0-1	0-0	3	5	-8	5	0	0	1	0	0	0	0	15	3rd FG%	5-18 2-10	27.8%
	ouh Fegue	01:44	0-0	0-0	0-0	1	1	2	1	0	0	0	1	0	0	0	-2	3PT%	2-10 4-6	20.0%
10 Da'Ja G		07:04	0-0	0-0	0-0	1	0	1	0	1	0	0	1	0	0	0	-11	4th FG%	7-18	38.9%
11 D'asia (iregg	14:19	1-3	0-1	0-0	0	0	0	2	1	2	2	0	0	0	1	9	3PT%	3-10	30.0%
						2	1	3	Ļ		0	L.	0	Ļ		_		FT%	2-3	66.7%
Team			20-66	9-39	11-17	17	27	44	21	20	60	15		2	3	5	-5	GM FG%	20-66	30.3%
Totals												1	001	ne.	Por	40;	OVE	3PT%	9-39	23.1%
																		FT%	11-17	64.7%
	lefab	Maki																	Hell Plabo	unds 4,2
Totals	Irish	Hoki			s from	1		sh H		s	Pe	erio	d by	Peri	od S	cori	ng		Sell Flabs	unds 3,2
Totals Biggest less	21 (3 ⁶⁵ 8:54)	7 (10)	H077)	Ę	OV-10		2	0	10	S	Pe	erio				cori			Sall Plats	unds 3, 2
Totals Biggest less Best Scorin	21 (9 ⁶⁵ 8:54) Pinn 13 (9 ⁶⁵ 8:54)	7 (1 ^{et} 0 10 (4 ^{fh} :	H077)	5	OV-04-0		2	0	10 16	S			tet	24	510	4	ΙŬΤ		Sell Flatx	unde 3, 2
Totals Biggest less Best Scorin	21 (3 ⁵² 8:54) 9 Norn 13 (3 ⁵² 8:54)	7 (1 st 0 10 (4 th 1	H077)	Turn Faire Bess	ed Ch	MOI	2	0 8 2	18 15	S	Pe								Sell Petx	unds & 2
Totals Biggest less Best Scorin	21 (3 rd 8:54) 3 Rwn 13 (3 rd 8:54) 18	7 (1 ^{et} 0 10 (4 ^{fh} :	1:39	Turn Faire Bess	ad Che	MOI	2	0 8 2	10 16	S	H		1et 9	24	510	4	ΙŬΤ		Sall Platx	unds & 2





#2 NC STATE VIRGINIA TECH

71

CASSELL COLISEUM • BLACKSBURG, VA • JAN. 28, 2021 • ATTENDANCE: 250

BLACKSBURG - Aisha Sheppard scored 28 points after halftime and the Virginia Tech women's basketball team earned the program's first win over a team ranked inside the top four of the AP Poll with an 83-71 overtime victory on Carilion Clinic Court Thursday night. For the Hokies with the win, Tech's first over a ranked program since 2019, their record moves to 8-7 (3-7) and the Wolfpack falter for the first time this season and stand at 11-1 (6-1).

A tightly contested first half ended with the Pack leading by four points, 30-26, despite the Hokies' top scorers, the most dynamic tandem in the conference, Sheppard and center Elizabeth Kitley being held to just two points combined on 1 for 12 shooting.

But the second half was a different affair as Sheppard saw shots fall and her aggressive play led to a career-high 14 free throw attempts, of which the senior made 12. Sheppard, the program's leader in 3's was honored pregame with a commemorative basketball, added four more to her tally, including the dagger in overtime.

After a 7-0 spurt late in the game, Tech led by three points and NC State forward Camille Hobby was forced to shoot a deep 3-point basket, which went in just as time expired. The Hokies didn't blink, with Sheppard scoring the first basket of the extra session and the Hokies would go on to score 26 points in the frame to pull away for the historic win.

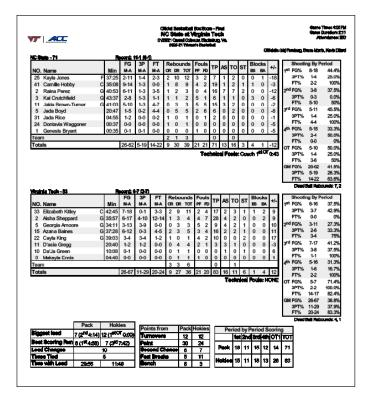
"First and foremost, we needed that," Head Coach Kenny Brooks stated with a smile. "Very happy for the kids, very proud of their performance and very proud of them period. The way that they've handled everything that's been happening and just very proud. To finally be able to get over the hump and get one of this magnitude feels really good."

Kitley once again collected a double-double in the game and Azana Baines. Scored a career-high 16 points and pulled down five rebounds in the effort.

The Hokies made 11 3's, while holding the Wolfpack to just five. Hobby led the Wolfpack with 19 points.

GAME NOTES

- •Virginia Tech is now 2-22 against the Wolfpack.
- •Kenny Brooks' record moves to 94-56 at Virginia Tech and 431-178 in his career.
- *Tech is 8-8 all-time on January 28 and 6-8 in conference games played on that date.
- •The starting lineup of Georgia Amoore, Aisha Sheppard, Cayla King, Azana Baines and Elizabeth Kitley accounted for 80 points. It was the second game of the season that this combination had been utilized from the opening tip, with the first being the first matchup against the Wolfpack when the Hokies scored 87.
- •Kitley registered her 11th double-double of the season with 17 points and 11 rebounds. She leads the conference in that category after securing her fifth consecutive one.





NORTH CAROLINA VIRGINIA TECH

CASSELL COLISEUM • BLACKSBURG, VA • JAN. 31, 2021 • ATTENDANCE: 250

BLACKSBURG - The Virginia Tech women's basketball team utilized an 11-2 spurt to open the fourth quarter to seize control and wouldn't relent, closing out the game from the free throw line, en route to a second consecutive victory, 73-69 over the North Carolina Tar Heels.

The Hokies (9-7, 4-7), who now own back-to-back ACC wins for the first time this season, scored 12 3-point baskets in the contest but did their damage down the stretch at the foul line where they were 14 of 16 in the final 10 minutes.

"Really good win," head coach Kenny Brooks said. "At times in the game we looked exceptionally well. Executed, good energy, we played well during stretches and we've got to continue to build."

North Carolina falls to 8-7 (3-7) with the result.

The game started promisingly for Tech, who scored the first nine points of the game with buckets from Azana Baines, Elizabeth Kitley and Aisha Sheppard before Carolina got their bearings in the game. A back and forth second frame led to the Heels owning a two-point advantage at half.

In the third, the Hokies struggled shooting starting 1-11 as Carolina built its largest advantage at 45-37. But 3-pointers from Sheppard, D'asia Gregg and Cayla King closed the gap to just three.

Tech scored the first eight points of the fourth quarter to take the lead on a Sheppard 3-pointer, her fifth of the afternoon and the Hokies would never relinquish the edge.

Kitley lead all scorers with 27 points and grabbed eight rebounds and was complimented by Sheppard's 16 points and nine each from Baines and King.

Guard Petra Holesinska scored 21 for the Tar Heels.

GAME NOTES

- •Virginia Tech is now 10-19 against the Tar Heels and have won four in a row in the series.
 •Kenny Brooks' record moves to 95-56 at Virginia Tech and 432-178 in his career.
- •Tech is 7-5 all-time on January 31 with all of those contests being conference games.
- •The starting lineup of Georgia Amoore, Aisha Sheppard, Cayla King, Azana Baines and Elizabeth Kitley accounted for 68 points.
- •The win gives the Hokies two regular season victories over the Tar Heels for the second season in a row

T ACC					Nor	n C	200	intel ina i Ca	t v	20	nie '	eol	h						Game I	Times 4:00 PM Lundons 1:01 Indanes: 200
loth Carolina - 40			eerd (_					CIM.	ide:	THE PART OF	Outer,	أفاستها فالتا
- WILLIAM - W			FG	3P	FT	Re	bou	ınds	Fo	uls		AS	то	ST	Blo	cks	.,	Shootin	ng By Po	riod
NO. Name		Min	M-A	M-A	M-A	OR	DR	TOT	PF	FD	IP	AS	0	51	BS	BA	+/-	1st FG%	7-16	43.8%
21 Malu Tshitenge	F		3-5	0-0	0-0	4	4	8	1	0	6	0	0	0	0	1	ş	3PT%	1-4	25.0%
44 Janelle Bailey	С		5-12	1-3	3-4	4	5	9	5	3	14	0	3	1	0	3	-5	FT%	0-0	0%
1 Alyssa Ustby	G	34:27	1-6	0-0	1-2	0	2	2	3	4	3	2	3	2	0	0	-8	2nd FG%	7-14	50.0%
5 Stephanie Watts	G		2-6	2-4	5-6	0	4	4	1	5	11	3	3	2	3	0	0	3PT% FT%	2-4 1-2	50.0%
25 Deja Kelly	G	30:44	4-10	0-2	2-2	0	3	3	2	3	10	3	2	0	0	0	-3	3rd EG%	6-15	40.0%
2 Petra Holesinská		33:39	8-18	3-7	2-2	2	2	4	5	1	21	3	2	0	0	1	5	3PT%	2-6	33.3%
3 Kennedy Todd-W	illiams	17:13	2-5	0-2	0-0	0	6	6	2	1	4	1	1	0	0	0	-5	FT%	66	100%
31 Anya Poole		02:28	0-0	0-0	0-0	0	1	1	1	0	0	0	0	0	0	0	1	⊿th FG%	5-17	29.4%
11 Ariel Young		00:03	0-0	0-0	0-0	0	0	0	0	0	0	0	0	0	0	0	-2	3PT%	1-4	25.0%
Team						2	3	5			0		0	_	_	_		FT%	6-8	75%
Totals			25-62	6-18	13-16	12	30	42	20	17	69	12	14	5	3	5	-4	GM FG%	25-62	40.3%
												Ŧ	echn	œ	Poul	le: N	ONE	3PT%	6-18	33.3%
																		FT%	13-16	81.3%
		_																Dead	Heli Plato	unds 2, 1
Analmia Tuch - 73			FG	3P	FT	I R	۵ho	unds	ΙF	ouls					Blo	rke		Shootie	ng By Pe	rlod
NO. Name		Min	M-A	M-A	M-A			TOT		FD	TP	AS	то	ST	BS	BA	+/-	1st FG%	7-17	41.2%
33 Elizabeth Kitley	С	37:28	9-19	1-1	8-10	2		8	1	9	27	2	4	0	2	0	9	3PT%	3-11	27.3%
2 Aisha Sheppard	G		5-15	5-13	1-2	1		3	5		16	4	0	1	0	2	9	FT%	0-0	0%
5 Georgia Amoore	G		1-10	1-6	4-4	0		2	1	4	7	6	3	1	2	1	3	2 nd FG%	7-14	50.0%
15 Azana Baines	G		4-6	1-1	0-0	1		8	1	1	9	2	1	0	1	0	4	3PT%	3-7	42.9%
22 Cayla King	G		3-7	3-7	0-0	1		2	3	0	9	1	1	0	0	0	6	FT%	0-0	0%
11 D'asia Grego		19:37	1-2	1-2	2-2	0	1	1	4	2	5	3	0	0	0	0	-6	3rd FG%	5-19	26.3%
Makayla Ennis		07:30	0-0	0-0	0-0	0	1	1	1	0	0	0	0	1	0	0	-3	3PT%	4-8	50.0%
10 Da'Ja Green		04:32	0-0	0-0	0-0	0	1	1	1	0	0	0	0	0	0	0	-2	FT%	1-2	50%
Team						0	4	4	Т		0		0					4th FG%	4-9	44.4%
Totals			23-59	12-30	15-18	5	25	30	17	20	73	18	9	3	5	3	4	3PT% FT%	2-4 14-16	50.0% 87.5%
						•						Ti	e chr		Poul	le: N	ONE	GM FG%	23-59	39.0%
																		3PT%	12-30	40.0%
																		FT%	15-18	83.3%
																		Deed	lell Rebo	unds à 1
	icels	Hokies	- I	oints f	rom	Н	leels	Hole	ies		Dori	ad l	w Do	rior	15~	rino				
Biggeet lead e (PI 4.43) 9	(1 ^{et} 7:0	ᇑ뚥				leels		cies	F	Peri		by Pe							
Biggeet lead e (PI 4.43) 9	(1 ^{et} 7:0	ᇑ뚥	umor		Ť	10	1	2	ļ		1	M 2n	ď۳	44	ŊΤŪ	4			
Elggest lead e (P ¹ 4:43) 9 P ¹ 4:43) 9	(1 ^{et} 7:0	90 TO 80 FA	umon Mat	178	Ï	10 25	1	2	ļ	Peri	*	M 2n	ď۳	44	ŊΤŪ	4			
Figgest lead 8 () Best Scoring Run 8 () Lead Changes	9 ¹⁰ 4:43) 9 9 ¹⁰ 4:43) 9 0	(1 ^{et} 7:0	90 Fi	umov sist scond	chanc	Ï	10 28 12	1	2		Hool	1	s t 2 n 5 1	2	d 46	N TO	,			
Biggest lead 8 () Best Scoring Run 8 () Lead Changes Times Tied) rd 4:43) 3) rd 4:43) 3 0	(1 ^{et} 7:0 (1 ^{et} 7:0		umovi sist scond	chanc		10 28 12 12	1	2			1	s t 2 n 5 1	2	d 46	N TO	,			
Riggest lead 8 () Seet Scoring Run 8 () Lead Changes Three Tied	9 ¹⁰ 4:43) 9 9 ¹⁰ 4:43) 9 0	(1 ^{et} 7:0		umov sist scond	chanc		10 28 12	1	2		Hool	1	s t 2 n 5 1	2	d 46	N TO	•			
Biggest lead 8 () Best Scoring Run 8 () Lead Changes Times Tied) rd 4:43) 3) rd 4:43) 3 0	(1 ^{et} 7:0 (1 ^{et} 7:0		umovi sist scond	chanc		10 28 12 12	1	2		Hool	1	s t 2 n 5 1	2	d 46	N TO	•			
Biggest lead 8 () Best Scoring Run 8 () Lead Changes Times Tied) rd 4:43) 3) rd 4:43) 3 0	(1 ^{et} 7:0 (1 ^{et} 7:0		umovi sist scond	chanc		10 28 12 12	1	2		Hool	1	s t 2 n 5 1	2	d 46	N TO	•			
Biggest lead 8 () Best Scoring Run 8 () Lead Changes Times Tied) rd 4:43) 3) rd 4:43) 3 0	(1 ^{et} 7:0 (1 ^{et} 7:0		umovi sist scond	chanc		10 28 12 12	1	2		Hool	1	s t 2 n 5 1	2	d 46	N TO	•			
Biggest lead 8 () Best Scoring Run 8 () Lead Changes Times Tied) rd 4:43) 3) rd 4:43) 3 0	(1 ^{et} 7:0 (1 ^{et} 7:0		umovi sist scond	chanc		10 28 12 12	1	2		Hool	1	s t 2 n 5 1	2	d 46	N TO	•			

29



PETERSEN EVENTS CENTER • PITTSBURGH, PA • FEB. 4, 2021 • ATTENDANCE: 500

PITTSBURGH - The Virginia Tech women's basketball team earned its third successive victory Thursday night with a 74-55 win at Pitt. The Hokies, one of two league teams who have won three or more in a row move to 10-7 (5-7) on the season ahead of an open date this weekend.

It was the fifth straight win over the Panthers for Kenny Brooks' club.

Leading start to finish, the Hokies jumped out to a lead early through Aisha Sheppard and Cayla King connecting on jump shots, and the team played a quality opening 10 minutes, leading 28-10. In the second quarter the offense stalled with Sheppard and Azana Baines on the bench for long stretches, and the Panthers put together a 10-0 run to close the gap to 11 at halftime

After the break it was once again Sheppard who scored the first basket as she hit one of her patented 3-pointers, one of her three in the contest, to get the Hokies going. Pitt would cut the lead to eight midway through the third, but would get no closer as Elizabeth Kitley found her scoring touch and did some damage at the free throw line.

Kitley would finish with 20 points and eight boards on the night and Tech got 13 points and six assists from Georgia Amoore and Baines corralled a career-best nine rebounds.

Pitt, who fell to 4-6 (2-5) was led by 18 points from Dayshanette Harris.

GAME NOTES

- •Virginia Tech is now 12-5 against the Panthers and have won five in a row in the series.
- •Kenny Brooks' record moves to 96-56 at Virginia Tech and 433-178 in his career.
- •Tech is 6-3 all-time on February 4 and 4-2 in conference games.
- •The starting lineup of Georgia Amoore, Aisha Sheppard, Cayla King, Azana Baines and Elizabeth Kitley accounted for 65 points.

NC	и					920	121 P	ŭ.	nia T n Bros 1 Mari	40	da,	720	wyt.	PL.						AR	
	Tech - 74		_		97 6 7												On	-	Argelos Galles	City Swa	k, Oubly R
				FG	3P	FT			ınds		uls	TP	AS	то	ST		cks	+/-		ng By P	erlod
NO. N			Min	M-A	M-A	M-A	•		TOT		FD				٠.	BS	BA		1 st FG%	10-18	55.6%
	lizabeth Kitle		39:22	7-15	0-0	6-8	2	6	8	0	5	20	4	2	2	1	1	17	3PT%	2-4	50.0%
	lisha Sheppa		16:05	6-9	3-5	1-2	0	2	2	3	3	16	2	2	1	0	0	13	FT%	6-7	85.7%
	ieorgia Amoc		33:00	5-11	3-6	0-0	0	0	0	3	0	13	6	1	1	0	0	6	2 nd FG%	3-13	23.1%
	zana Baines	G	24:56	3-8	0-0	1-2	5	4	9	5	3	7	2	1	1	0	1	16	3PT%	2-8	25.0%
	Cayla King Makayla Ennis		39:22	0-0	0-0	0-0	0	0	0	2	0	0	2	0	1	0	0	19	FT%	0-0 9-18	50.0%
	nakayla Ennis Jasia Grego	•	26:20	3-5	1-2	2-2	1	6	7	0	4	9	1	0	0	0	0	11	3rd FG% 3PT%		
	asia Green		11:58	0-1	0-1	0-0	0	1	1	0	1	0	2	1	0	0	0	4	3PT% FT%	3-6 0-0	50.0%
Team	a Ja Green		11.00	V-I	0-1	0-0	3	4	7	۰	_	0	-	i	٠	v	•	1.4			
Totals	1			26-59	9-23	13-17		24	36	13	17	74	21	9	6	2	2	19	4 th FG% 3PT%	4-10 2-5	40.0%
				20 00	0 20	10			-		•••					_	_		40.00	7-10	70%
																-		-	GM FG%	26-59	44.1%
																			3PT%	9-23	39.1%
																			FT%	13-17	76.5%
																					aunda L
- A-	+			eoral 4	400																
				FG	3P	FT		bour		For		TΡ	AS	то	ST	Blo		+/-		ng By P	erlod
NO. N			Min	M-A	M-A	M-A	OR	DR	тот	PF	FD		-	٠	31	B\$	BA		1 st FG%	4-14	28.6%
	ilta Igbokwe	F	20:22	1-2	0-0	0-0	2	4	6	4	0	2	0	1	2	1	0	-5	3PT%	0-6	0.0%
	ayshanette H			5-15	0-1	8-10	1	5	6	1	8	18	3	7	0	0	1	-7	FT%	2-2	100%
	Imber Brown	G	23:41	5-8	0-0	0-1	4	3	7	5	1	10	1	2	0	1	0	-14	2 nd FG%	6-17	35.3%
	abble Green	G	19:54	0-6	0-3	0-0	1	2	3	1	0	0	0	1	1	0	0	-8	3PT%	2-3	66.7%
	avia Everett	G	32:26	3-14	1-5	0-0	0	0	0	0	1	7	3	2	0	0	0	-18 -3	FT%	1-3 6-14	33.3%
20 J			40.00														U		3rd FG%		
20 Ja 2 Li	latu King		12:55	1-1	0-0	0-0	2	2	4	0	1	2				^			-		42.9%
20 Ja 2 Li 4 E	latu King my Hayford		18:43	1-1 1-5	0-0 0-1	0-0	0	1	1	0	2	2	3	1	1	0	0	-11	3PT%	3-4	75.0%
20 Ja 2 Ll 4 E 14 C	latu King my Hayford ynthia Ezeja		18:43 19:00	1-1 1-5 1-1	0-0 0-1 0-0	0-0 0-0	0	1	1	0	2	2	3	1 2	1	0	0	-11 -12	FT%	3-4 2-2	75.0% 100%
20 Ji 2 Li 4 E 14 C 31 D	latu King Emy Hayford Synthia Ezeja Destiny Stroth		18:43 19:00 22:57	1-1 1-5 1-1 4-5	0-0 0-1 0-0 4-5	0-0 0-0 0-0	0 3 0	3 2	6	0 4 2	0 0	2 2 12	3 0 1	1 2 1	1	0	0	-11 -12 -2	FT% 4 th FG%	3-4 2-2 5-13	75.0% 100% 38.5%
20 Ja 2 Ll 4 E 14 C 31 D 3 T	latu King imy Hayford Synthia Ezeja Destiny Stroth alsha Exanor		18:43 19:00	1-1 1-5 1-1	0-0 0-1 0-0	0-0 0-0	0	1	1	0	2	2	3 0 1 0	1 2 1 0	1 0 0	0	0	-11 -12 -2 -11	FT% 4 th FG% 3PT%	3-4 2-2 5-13 0-3	75.0% 100% 38.5% 0.0%
20 Ji 2 Li 4 E 14 C 31 D 3 T 0 S	latu King Emy Hayford Synthia Ezeja Sestiny Stroth Saisha Exanor Sandrine Cles	ca	18:43 19:00 22:57 02:41	1-1 1-5 1-1 4-5 0-1	0-0 0-1 0-0 4-5 0-1	0-0 0-0 0-0 0-0	0 3 0 0	1 3 2 0	1 6 2 0	0 4 2 0	0 0 0	2 12 0	3 0 1	1 2 1	1	0	0 0	-11 -12 -2 -11 -2	FT% 4 th FG% 3PT% FT%	3-4 2-2 5-13 0-3 3-4	75.0% 100% 38.5% 0.0% 75%
20 Ja 2 LJ 4 E 14 C 31 D 3 T 0 S 13 T	latu King imy Hayford Synthia Ezeja Destiny Stroth alsha Exanor	ca	18:43 19:00 22:57 02:41 00:38	1-1 1-5 1-1 4-5 0-1 0-0	0-0 0-1 0-0 4-5 0-1 0-0	0-0 0-0 0-0 0-0 0-0	030000	1 3 2 0 0	1 6 2 0 0 0	0 4 2 0 0	2 0 0 0 0	2 12 0 0	3 0 1 0	1 2 1 0 0 0	1 0 0	0 0 0	0 0 0	-11 -12 -2 -11	FT% 4 th FG% 3PT% FT% GM FG%	3-4 2-2 5-13 0-3 3-4 21-58	75.0% 100% 38.5% 0.0% 75% 36.2%
20 Ji 2 Li 4 E 14 C 31 D 3 T 0 S 13 T Team	latu King Emy Hayford Cynthia Ezeja Destiny Stroth 'aisha Exanoi Sandrine Cles 'racey Huesto	ca	18:43 19:00 22:57 02:41 00:38	1-1 1-5 1-1 4-5 0-1 0-0 0-0	0-0 0-1 0-0 4-5 0-1 0-0 0-0	0-0 0-0 0-0 0-0 0-0	0 3 0 0 0	1 3 2 0 0 0	1 6 2 0 0 0	0 4 2 0 0	2 0 0 0 0	2 12 0 0 0	3 0 1 0 0	1 2 1 0 0 0	1 0 0 0	0 0 0 0	0 0 0 0	11 -12 -2 -11 -2 -2	FT% 4 th FG% 3PT% FT% GM FG% 3PT%	3-4 2-2 5-13 0-3 3-4 21-58 5-16	75.0% 100% 38.5% 0.0% 75% 36.2% 31.3%
20 Ja 2 LJ 4 E 14 C 31 D 3 T 0 S 13 T	latu King Emy Hayford Cynthia Ezeja Destiny Stroth 'aisha Exanoi Sandrine Cles 'racey Huesto	ca	18:43 19:00 22:57 02:41 00:38	1-1 1-5 1-1 4-5 0-1 0-0 0-0	0-0 0-1 0-0 4-5 0-1 0-0	0-0 0-0 0-0 0-0 0-0	0 3 0 0 0	1 3 2 0 0	1 6 2 0 0 0	0 4 2 0 0	2 0 0 0 0	2 12 0 0	3 0 1 0 0 0	1 2 1 0 0 0	1 0 0 0 0	0 0 0 0 0	0 0 0 0 0	-11 -12 -2 -11 -2 -2	FT% 4 th FG% 3PT% FT% GM FG% 3PT% FT%	3-4 2-2 5-13 0-3 3-4 21-58 5-16 8-11	75.0% 100% 38.5% 0.0% 75% 36.2% 31.3% 72.7%
20 Ji 2 Li 4 E 14 C 31 D 3 T 0 S 13 T Team	latu King Emy Hayford Cynthia Ezeja Destiny Stroth 'aisha Exanoi Sandrine Cles 'racey Huesto	ca on	18:43 19:00 22:57 02:41 00:38 00:38	1-1 1-5 1-1 4-5 0-1 0-0 0-0	0-0 0-1 0-0 4-5 0-1 0-0 0-0	0-0 0-0 0-0 0-0 0-0	0 3 0 0 0	1 3 2 0 0 0	1 6 2 0 0 0	0 4 2 0 0	2 0 0 0 0	2 12 0 0 0	3 0 1 0 0 0	1 2 1 0 0 0	1 0 0 0 0	0 0 0 0 0	0 0 0 0 0	-11 -12 -2 -11 -2 -2	FT% 4 th FG% 3PT% FT% GM FG% 3PT% FT%	3-4 2-2 5-13 0-3 3-4 21-58 5-16 8-11	75.0% 100% 38.5% 0.0% 75% 36.2% 31.3%
20 Ji 2 Li 4 E 14 C 31 D 3 T 0 S 13 T Team	latu King my Hayford Dynthia Ezeja Destiny Stroth alsha Exano Bandrine Cles racey Huesto	ca on VT	18:43 19:00 22:57 02:41 00:38 00:38	1-1 1-5 1-1 4-5 0-1 0-0 0-0	0-0 0-1 0-0 4-5 0-1 0-0 0-0	0-0 0-0 0-0 0-0 0-0 0-0	0 0 0 0 3	1 3 2 0 0 0	1 6 2 0 0 0 3	0 4 2 0 0	2 0 0 0 0 0	2 12 0 0 0 0 55	3 0 1 0 0 0	1 2 1 0 0 0	1 0 0 0 0	0 0 0 0	0 0 0 0	-11 -12 -2 -11 -2 -2	FT% 4 th FG% 3PT% FT% GM FG% 3PT% FT%	3-4 2-2 5-13 0-3 3-4 21-58 5-16 8-11	75.0% 100% 38.5% 0.0% 75% 36.2% 31.3% 72.7%
20 Ji 2 Li 4 E 14 C 31 D 3 T 0 S 13 T Team	iatu King my Hayford Jynthia Ezeja Jestiny Stroth alsha Exanoi sandrine Cles racey Huesto	vr 21 (2 ²⁴ 6-27)	18:43 19:00 22:57 02:41 00:38 00:38	1-1 1-5 1-1 4-5 0-1 0-0 0-0	0-0 0-1 0-0 4-5 0-1 0-0 0-0	0-0 0-0 0-0 0-0 0-0 0-0 8-11	0 0 0 0 3	1 3 2 0 0 0 0	1 6 2 0 0 0 3 38	0 4 2 0 0 0	2 0 0 0 0 0	2 12 0 0 0 0 55	3 0 1 0 0 0	1 2 1 0 0 0 0	1 0 0 0 0	0 0 0 0	0 0 0 0 0	-11 -12 -2 -11 -2 -2	FT% 4 th FG% 3PT% FT% GM FG% 3PT% FT%	3-4 2-2 5-13 0-3 3-4 21-58 5-16 8-11	75.0% 100% 38.5% 0.0% 75% 36.2% 31.3% 72.7%
20 Ji 2 Li 4 E 14 C 31 D 3 T 0 S 13 T Team Totals	iatu King my Hayford yynthia Ezeja bestiny Stroth alsha Exanoi andrine Cles racey Huesto at lead Beering Run	ca on VT	18:43 19:00 22:57 02:41 00:38 00:38	1-1 1-5 1-1 4-5 0-1 0-0 0-0	0-0 0-1 0-0 4-5 0-1 0-0 0-0 Foints	0-0 0-0 0-0 0-0 0-0 8-11	0 3 0 0 0 0 3 16	1 3 2 0 0 0 0 22	1 6 2 0 0 0 3 38	0 4 2 0 0 0 0	2 0 0 0 0 0	2 2 12 0 0 0 0 55	3 0 1 0 0 0 0	1 2 1 0 0 0 0 17	1 0 0 0 0	0 0 0 0 0	0 0 0 0 0	-11 -12 -2 -11 -2 -2	FT% 4 th FG% 3PT% FT% GM FG% 3PT% FT%	3-4 2-2 5-13 0-3 3-4 21-58 5-16 8-11	75.0% 100% 38.5% 0.0% 75% 36.2% 31.3% 72.7%
20 Ji 2 Li 4 E 14 C 31 D 3 T 0 S 13 T Team Totals	iatu King my Hayford Jynthia Ezeja Jestiny Stroth alsha Exanoi sandrine Cles racey Huesto	vr 21 (2 ²⁴ 6-27)	18:43 19:00 22:57 02:41 00:38 00:38	1-1 1-5 1-1 4-5 0-1 0-0 0-0	0-0 0-1 0-0 4-5 0-1 0-0 0-0 Foints	0-0 0-0 0-0 0-0 0-0 0-0 8-11	0 3 0 0 0 0 3 16	1 3 2 0 0 0 0 22	1 6 2 0 0 0 3 38	0 4 2 0 0 0	2 0 0 0 0 0	2 2 12 0 0 0 0 55	3 0 1 0 0 0 0	1 2 1 0 0 0 0 17	1 0 0 0 0	0 0 0 0 0	0 0 0 0 0	-11 -12 -2 -11 -2 -2	FT% 4 th FG% 3PT% FT% GM FG% 3PT% FT%	3-4 2-2 5-13 0-3 3-4 21-58 5-16 8-11	75.0% 100% 38.5% 0.0% 75% 36.2% 31.3% 72.7%
20 Ji 2 Li 4 E 14 C 31 D 3 T 0 S 13 T Team Totals	iatu King my Hayford yynthia Ezeja bestiny Stroth ialsha Exanoriandrine Cles racey Huesto iat lead Nooring Flum Zhangeo	VT 21 (2 ³⁴⁾ 6:27)	18:43 19:00 22:57 02:41 00:38 00:38	1-1 1-5 1-1 4-5 0-1 0-0 0-0	0-0 0-1 0-0 4-5 0-1 0-0 0-0 Foints	0-0 0-0 0-0 0-0 0-0 8-11	0 3 0 0 0 0 3 16	1 3 2 0 0 0 0 22	1 6 2 0 0 0 0 3 38	0 4 2 0 0 0 0	2 0 0 0 0 0	2 2 12 0 0 0 0 55	3 0 1 0 0 0 1 1 1 1 1 1	1 2 1 0 0 0 0 17	1 0 0 0 0 0 5	0 0 0 0 0 0	0 0 0 0 0 2	-11 -12 -2 -11 -2 -2	FT% 4 th FG% 3PT% FT% GM FG% 3PT% FT%	3-4 2-2 5-13 0-3 3-4 21-58 5-16 8-11	75.0% 100% 38.5% 0.0% 75% 36.2% 31.3% 72.7%
20 Ji 2 Li 4 E 14 C 31 D 3 T 0 S 13 T Team Totals	iatu King my Hayford yynthia Ezeja bestiny Stroth ialsha Exanoriandrine Cles racey Huesto iat lead Nooring Flum Zhangeo	VT 21 (2 rd 6:27)	18:43 19:00 22:57 02:41 00:38 00:38	1-1 1-5 1-1 4-5 0-1 0-0 0-0 21-58	0-0 0-1 0-0 4-5 0-1 0-0 0-0 Foints Turno Paint	0-0 0-0 0-0 0-0 0-0 0-0 8-11	0 3 0 0 0 0 3 16	1 3 2 0 0 0 0 22 24	1 6 2 0 0 0 3 3 38	0 4 2 0 0 0 17	2 0 0 0 0 0	2 2 12 0 0 0 0 55	3 0 1 0 0 0 1 1 1 1 1 1	1 2 1 0 0 0 0 17 color	1 0 0 0 0 0 5	0 0 0 0 0 0	0 0 0 0 0 2	-11 -12 -2 -11 -2 -2	FT% 4 th FG% 3PT% FT% GM FG% 3PT% FT%	3-4 2-2 5-13 0-3 3-4 21-58 5-16 8-11	75.0% 100% 38.5% 0.0% 75% 36.2% 31.3% 72.7%



WATSCO CENTER • CORAL GABLES, FLA. • FEB. 11, 2021 • ATTENDANCE: 0

PITTSBURGH - The Virginia Tech women's basketball team tied a program record with its fourth consecutive ACC win Thursday night, defeating Miami 75-55. Tech moves to 11-7 (6-7) on the season ahead of an extended time off due to a recent postponement.

"Extremely proud of the kids, it's my first time ever winning here, it's an extremely tough place to play," Head Coach Kenny Brooks said postgame. "I thought they listened to the scout, came together, executed the scout and were really locked in. I think things are coming together for us. We got great performances, obviously from Liz with a double-double. I thought Georgia Amoore was fantastic."

Amoore tied a career-high with five made 3-pointers in the game and ran the offense efficiently, with five assists to just one turnover. She also came up with four steals in the contest.

Miami, (8-8, 5-8) was led by a 20-point double-double from Destiny Harden and Kelsey Marshall scored 15 points in the effort. The Canes closed the gap to nine towards the end of the third quarter but would get no closer as the Hokies scored the first 10 in the fourth and would go on to win by 20.

Center Elizabeth Kitley scored 19 points on 15 field goal attempts and secured her leagueleading 2th double-double of the season. Also in the frontcourt, Tech got 14 points and 10 rebounds combined from Azana Baines and D'asia Gregg.

Aisha Sheppard scored 19 in the game.

The Hokies held the Hurricanes to 38% shooting and just five free throw attempts.

GAME NOTES

- •Virginia Tech is now 9-21 against the Hurricanes and have won three in a row in the series.
- •Kenny Brooks' record moves to 97-56 at Virginia Tech and 434-178 in his career.
- •Tech is 7-5 all-time on February 11 and 5-5 in conference games.
- •The starting lineup of Georgia Amoore, Aisha Sheppard, Cayla King, Azana Baines and Elizabeth Kitley accounted for 70 points.
- •Kitley registered her 12th double-double of the season with 19 points and 11 rebounds. She leads the conference in that category.

VCAA.								ech	et k		(11							-	ásc. Rosá	-	الا الدون ا
Registria Thirth - 176	_	-	orth 11			-		_	-		_	_	_	_	_		_	_			
NO. Name	١,	Min	FG M-A	3P M-A	FT M-4		ebou		For		TP /	AS	то	ST	BI	OCKS		- 25	FG%	Ing By P 8-17	47.1%
33 Elizabeth Kitley		37:03	8-15	0-0	3-4	_		11	1		19	1	4	0	3		20	,-	3PT%	4-10	40.0%
2 Aisha Sheppard		39:15	6-16	4-13	3-3			3	3			4	1	1	0		20		FT%	0-0	0%
5 Georgia Amoore		35:49	5-8	5-6	2-2			1	0			5	1	4	0		18	ene	FG%	8-18	44.4%
15 Azana Baines		28:38	4-7	1-2	0-1			3	2			3	3	0	0		6	-	3PT%	3-9	33.3%
22 Cavla King	G 3	31:58	2-7	2-7	0-0	1	3	4	4	1		2	1	2	0	0	18		FT%	2-2	100%
10 Da'Ja Green	0	09:34	0-2	0-1	0-0	0	1	1	0			1	0	0	0	0	7	erd	FG%	5-13	38.5%
11 D'asia Gregg	1	17:43	1-3	1-3	2-2	2	5	7	2	3	5	0	3	0	0	0	11	,	3PT%	3-7	42.9%
Team						2	4	6		┪	0		1	Ė				П	FT%	4-4	100%
Fotals		\neg	26-58	13-32	10-1	2 8	28	36	12	17	75	16	14	7	3	2	20	ath	FG%	5-10	50.0%
		_						-	_	_	_	Te			Po-		ONE	1	3PT%	3-6	50.0%
															-				FT%	4-6	66.7%
																		GN	FG%	26-58	44.8%
																		1	3PT%	13-32	40.6%
																		1	FT%	10-12	83.3%
Renal (PL) - US		_	ionii 64															Ξ	Dead	Dall Flot	eundix 1,0
	Т		FG	3P	FT	Reb	ounc	is I	ouls	т	AS	٠,	то	ST	Blo	ocks			Shoot	ing By P	erlod
	- 1	Min	M-A	M-A	M-A	OR E			F FC			יוכ	10 3	31	88	BA	+/-	495	FG%	5-15	33.3%
NO. Name	- 1	MILL	M-74				JR 11	OT F	T P	,			- 1		85	BA				5-15	33.3%
NO. Name 3 Destiny Harden	Fá	28:32	9-14	2-4	0-3		8 1	2	0 5	20		+	4	3	1	1	0		3PT%	5-15 2-6	33.3%
	F 2					4	8 1	2						3			0	ľ			
3 Destiny Harden	F 2	28:32	9-14	2-4	0-3	4	8 1	3 :	0 5	20 6 11	0		1 4		1	1		Ľ	3PT%	2-6	33.3%
3 Destiny Harden 35 Naomi Mbandu	F 2 G 3	28:32 28:25	9-14 2-6	2-4 0-3	0-3 2-2	1 1	8 1	3 :	0 5 2 1 1 3 4 2	20 6 11	3 2		1	1	1	1	-16	Ľ	3PT% FT%	2-6 2-4	33.3% 50%
3 Destiny Harden 35 Naomi Mbandu 4 Endia Banks 20 Kelsey Marshall 54 Kaila Erjavec	F 2 G 3 G 3 G 3	28:32 28:25 31:49 33:04 34:44	9-14 2-6 5-11 6-16 0-6	2-4 0-3 1-2 3-13 0-3	0-3 2-2 0-0 0-0 0-0	4 1 1 0 0	8 1 2 : 3 : 3	3 :	0 5 2 1 1 3 4 2 2 0	6 11 15 0	0 3 5 2		1 4 2 1	1 1 0	1 0 0 0	1 1 0 0	-16 -4 -24 -18	2 ⁿ	3PT% FT% FG% 3PT% FT%	2-6 2-4 6-15	33.3% 50% 40.0%
3 Destiny Harden 35 Naomi Mbandu 4 Endla Banks 20 Kelsey Marshall 54 Karla Erjavec 13 Taylor Mason	F 2 G 3 G 3 G 3	28:32 28:25 31:49 33:04 34:44 15:27	9-14 2-6 5-11 6-16 0-6 0-2	2-4 0-3 1-2 3-13 0-3 0-1	0-3 2-2 0-0 0-0 0-0 0-0	4 1 1 0 0	8 1 2 : 2 : 3 : 3 :	3 3 3 3 3 3 3 3 3 3 3 3 3 3 3 3 3 3 3 3	0 5 2 1 1 3 4 2 2 0	20 6 11 15 0	0 3 5 2 5 2		1 4 2 1 2	1 1 0 0	1 0 0 0 0 0 0	1 1 0 0 0	-16 -4 -24 -18 -21	2 ⁿ	3PT% FT% FG% 3PT%	2-6 2-4 6-15 1-6	33.3% 50% 40.0% 16.7%
3 Destiny Harden 35 Naomi Mbandu 4 Endla Banks 20 Kelsey Marshall 54 Karla Erjavec 13 Taylor Mason 44 Sydnee Roby	F 2 G 3 G 3 G 3	28:32 28:25 31:49 33:04 34:44 15:27 06:35	9-14 2-6 5-11 6-16 0-6 0-2 0-1	2-4 0-3 1-2 3-13 0-3 0-1 0-0	0-3 2-2 0-0 0-0 0-0 0-0 0-0	4 1 1 0 0 0	8 1 2 : 2 : 3 : 3 : 0 :	2 3 3 3 3 3 0 0	0 5 2 1 1 3 4 2 2 0 1 0 4 0	20 6 11 15 0 0	0 3 5 2 5 2		1 4 2 1 2 0	1 1 0 0 0	1 0 0 0 0 0	1 1 0 0 0 1	-16 -4 -24 -18 -21 -2	2 ⁿ	3PT% FT% FG% 3PT% FT%	2-6 2-4 6-15 1-6 0-1	33.3% 50% 40.0% 16.7% 0%
3 Destiny Harden 35 Naomi Mbandu 4 Endia Banks 20 Kelsey Marshall 54 Karla Erjavec 13 Taylor Mason 44 Sydnee Roby 15 Jamir Huston	F 2 G 3 G 3 G 3 G 3 G 3 G 3 G 3 G 3 G 3 G	28:32 28:25 31:49 33:04 34:44 15:27 06:35 09:40	9-14 2-6 5-11 6-16 0-6 0-2 0-1 0-2	2-4 0-3 1-2 3-13 0-3 0-1 0-0 0-0	0-3 2-2 0-0 0-0 0-0 0-0 0-0	4 1 1 0 0 0 0	8 1 2 : 2 : 3 : 3 : 0 :	2 3 3 3 3 3 3 0 0	0 5 2 1 1 3 4 2 2 0 1 0 4 0 1 1	6 11 15 0 0 0	0 3 5 2 5 2 0 0		1 4 2 1 2 0 0	1 1 0 0 0 0	1 0 0 0 0 0 1 0	1 1 0 0 0 1 0	-16 -4 -24 -18 -21 -2 -16	2 ⁿ	3PT% FT% FG% 3PT% FT%	2-6 2-4 6-15 1-6 0-1 8-17	33.3% 50% 40.0% 16.7% 0% 47.1%
3 Destiny Harden 35 Naomi Mbandu 4 Endla Banks 20 Kelsey Marshall 54 Karla Erjavec 13 Taylor Mason 44 Sydnee Roby 15 Jamir Huston 14 Nyayongah Gony	F 2 G 3 G 3 G 3 G 3 G 3 G 3 G 3 G 3 G 3 G	28:32 28:25 31:49 33:04 34:44 15:27 06:35	9-14 2-6 5-11 6-16 0-6 0-2 0-1	2-4 0-3 1-2 3-13 0-3 0-1 0-0	0-3 2-2 0-0 0-0 0-0 0-0 0-0	4 1 1 0 0 0 0 0	8 1 2 : 2 : 3 : 3 : 0 : 0 : 1 :	2 1 3 3 3 3 3 3 0 0 1 1 1 1	0 5 2 1 1 3 4 2 2 0 1 0 4 0	20 6 11 15 0 0 0 0 3	0 3 3 5 2 5 2 0 0		1 4 2 1 2 0 0	1 1 0 0 0	1 0 0 0 0 0	1 1 0 0 0 1	-16 -4 -24 -18 -21 -2	2 nd	3PT% FT% SPT% SPT% FT% FG% 3PT%	2-6 2-4 6-15 1-6 0-1 8-17 3-8	33.3% 50% 40.0% 16.7% 0% 47.1% 37.5%
3 Destiny Harden 35 Naomi Mbandu 4 Endia Barks 20 Kelsey Marshall 54 Karla Erjavec 13 Taylor Mason 44 Sydnee Roby 15 Jamir Huston 14 Nyayongah Gony	F 2 G 3 G 3 G 3 G 3 G 3 G 3 G 3 G 3 G 3 G	28:32 28:25 31:49 33:04 34:44 15:27 06:35 09:40	9-14 2-6 5-11 6-16 0-6 0-2 0-1 0-2 1-2	2-4 0-3 1-2 3-13 0-3 0-1 0-0 0-0 1-2	0-3 2-2 0-0 0-0 0-0 0-0 0-0 0-0	4 1 1 0 0 0 0 0 0	8 1 2 : 2 : 3 : 3 : 0 : 0 : 1 : 1 :	2 1 3 3 3 3 3 3 0 0 1 1 1 1 3	0 5 2 1 1 3 4 2 2 0 1 0 4 0 1 1	20 6 11 15 0 0 0 0 3	0 3 5 2 5 2 0 0		1 4 2 1 2 0 0 1	1 1 0 0 0 0 1	1 0 0 0 0 0 1 0	1 1 0 0 0 1 0 0	-16 -4 -24 -18 -21 2 -16 -3	2 nd	3PT% FT% SPT% FT% FT% SPT% FT%	2-6 2-4 6-15 1-6 0-1 8-17 3-8 0-0	33.3% 50% 40.0% 16.7% 0% 47.1% 37.5% 0%
3 Destiny Harden 35 Naomi Mbandu 4 Endia Barks 20 Kelsey Marshall 54 Karla Erjavec 13 Taylor Mason 44 Sydnee Roby 15 Jamir Huston 14 Nyayongah Gony	F 2 G 3 G 3 G 3 G 3 G 3 G 3 G 3 G 3 G 3 G	28:32 28:25 31:49 33:04 34:44 15:27 06:35 09:40	9-14 2-6 5-11 6-16 0-6 0-2 0-1 0-2 1-2	2-4 0-3 1-2 3-13 0-3 0-1 0-0 0-0	0-3 2-2 0-0 0-0 0-0 0-0 0-0 0-0	4 1 1 0 0 0 0 0 0	8 1 2 : 2 : 3 : 3 : 0 : 0 : 1 : 1 :	2 1 3 3 3 3 3 3 0 0 1 1 1 1 1	0 5 2 1 1 3 4 2 2 0 1 0 4 0 1 1	20 6 11 15 0 0 0 0 3	0 3 5 2 5 2 0 0		1 4 2 1 2 0 0 1	1 1 0 0 0 0	1 0 0 0 0 0 1 0	1 1 0 0 0 1 0	-16 -4 -24 -18 -21 -2 -16	2 nd	3PT% FT% SPT% FT% FT% FG% 3PT% FT% FG% 3PT% FT%	2-6 2-4 6-15 1-6 0-1 8-17 3-8 0-0 4-13	33.3% 50% 40.0% 16.7% 0% 47.1% 37.5% 0% 30.8% 12.5% 0%
3 Destiny Harden 35 Naomi Mbandu 4 Endia Barks 20 Kelsey Marshall 54 Karla Erjavec 13 Taylor Mason 44 Sydnee Roby 15 Jamir Huston 14 Nyayongah Gony	F 2 G 3 G 3 G 3 G 3 G 3 G 3 G 3 G 3 G 3 G	28:32 28:25 31:49 33:04 34:44 15:27 06:35 09:40	9-14 2-6 5-11 6-16 0-6 0-2 0-1 0-2 1-2	2-4 0-3 1-2 3-13 0-3 0-1 0-0 0-0 1-2	0-3 2-2 0-0 0-0 0-0 0-0 0-0 0-0	4 1 1 0 0 0 0 0 0	8 1 2 : 2 : 3 : 3 : 0 : 0 : 1 : 1 :	2 1 3 3 3 3 3 3 0 0 1 1 1 1 3	0 5 2 1 1 3 4 2 2 0 1 0 4 0 1 1	20 6 11 15 0 0 0 0 3	0 3 5 2 5 2 0 0	3	1 4 2 1 2 0 0 1 0	1 1 1 0 0 0 0 1	1 0 0 0 0 0 1 0	1 1 0 0 0 1 0 0 0	-16 -4 -24 -18 -21 2 -16 -3	2 nd	SPT% FT% FG% SPT% FG% SPT% FT% FG% SPT% FF%	2-6 2-4 6-15 1-6 0-1 8-17 3-8 0-0 4-13 1-8 0-0 23-60	33.3% 50% 40.0% 16.7% 0% 47.1% 37.5% 0% 30.8% 12.5% 0% 38.3%
3 Destiny Harden 35 Naomi Mbandu 4 Endia Barks 20 Kelsey Marshall 54 Karla Erjavec 13 Taylor Mason 44 Sydnee Roby 15 Jamir Huston 14 Nyayongah Gony	F 2 G 3 G 3 G 3 G 3 G 3 G 3 G 3 G 3 G 3 G	28:32 28:25 31:49 33:04 34:44 15:27 06:35 09:40	9-14 2-6 5-11 6-16 0-6 0-2 0-1 0-2 1-2	2-4 0-3 1-2 3-13 0-3 0-1 0-0 0-0 1-2	0-3 2-2 0-0 0-0 0-0 0-0 0-0 0-0	4 1 1 0 0 0 0 0 0	8 1 2 : 2 : 3 : 3 : 0 : 0 : 1 : 1 :	2 1 3 3 3 3 3 3 0 0 1 1 1 1 3	0 5 2 1 1 3 4 2 2 0 1 0 4 0 1 1	20 6 11 15 0 0 0 0 3	0 3 5 2 5 2 0 0	3	1 4 2 1 2 0 0 1 0	1 1 1 0 0 0 0 1	1 0 0 0 0 0 1 0	1 1 0 0 0 1 0 0 0	-16 -4 -24 -18 -21 -2 -16 -3	2 nd	SPT% FT% FG% SPT% FG% SPT% FG% SPT% FF% SPT%	2-6 2-4 6-15 1-6 0-1 8-17 3-8 0-0 4-13 1-8 0-0 23-60 7-28	33.3% 50% 40.0% 16.7% 0% 47.1% 37.5% 0% 32.5% 0% 38.3% 25.0%
3 Destiny Harden 35 Naomi Mbandu 4 Endia Barks 20 Kelsey Marshall 54 Karla Erjavec 13 Taylor Mason 44 Sydnee Roby 15 Jamir Huston 14 Nyayongah Gony	F 2 G 3 G 3 G 3 G 3 G 3 G 3 G 3 G 3 G 3 G	28:32 28:25 31:49 33:04 34:44 15:27 06:35 09:40	9-14 2-6 5-11 6-16 0-6 0-2 0-1 0-2 1-2	2-4 0-3 1-2 3-13 0-3 0-1 0-0 0-0 1-2	0-3 2-2 0-0 0-0 0-0 0-0 0-0 0-0	4 1 1 0 0 0 0 0 0	8 1 2 : 2 : 3 : 3 : 0 : 0 : 1 : 1 :	2 1 3 3 3 3 3 3 0 0 1 1 1 1 3	0 5 2 1 1 3 4 2 2 0 1 0 4 0 1 1	20 6 11 15 0 0 0 0 3	0 3 5 2 5 2 0 0	3	1 4 2 1 2 0 0 1 0	1 1 1 0 0 0 0 1	1 0 0 0 0 0 1 0	1 1 0 0 0 1 0 0 0	-16 -4 -24 -18 -21 -2 -16 -3	2 nd	SPI'% FT'% FG'% SPI'% FG'% SPI'% FG'% SPI'% FG'% SPI'% FT'% FG'% SPI'% FT'%	2-6 2-4 6-15 1-6 0-1 8-17 3-8 0-0 4-13 1-8 0-0 23-90 7-28 2-5	33.3% 50% 40.0% 16.7% 0% 47.1% 37.5% 0% 30.8% 12.5% 08.3% 25.0% 40.0%
3 Destiny Harden \$5 Naorii Mbandu 4 Erdie Barks 05 Keley Manchel 54 Karla Erjinvec 13 Taylor Mason 44 Sydner Roby 15 Jamir Hvalon 14 Nyayorgan Gony essi	F 2 G 3 G 3 1 G 6 G 1 G 6 G 6 G 6 G 6 G 6 G 6 G 6 G	28:32 28:25 31:49 33:04 34:44 15:27 06:35 09:40 11:44	9-14 2-6 5-11 6-16 0-6 0-2 0-1 0-2 1-2	2-4 0-3 1-2 3-13 0-3 0-1 0-0 0-0 1-2	0-3 2-2 0-0 0-0 0-0 0-0 0-0 0-0	4 1 1 0 0 0 0 0 0	8 1 2 : 2 : 3 : 3 : 0 : 0 : 1 : 1 :	2 1 3 3 3 3 3 3 0 0 1 1 1 1 3	0 5 2 1 1 3 4 2 2 0 1 0 4 0 1 1	20 6 11 15 0 0 0 0 3	0 3 5 2 5 2 0 0	3	1 4 2 1 2 0 0 1 0	1 1 1 0 0 0 0 1	1 0 0 0 0 0 1 0	1 1 0 0 0 1 0 0 0	-16 -4 -24 -18 -21 -2 -16 -3	2 nd	SPI'% FT'% FG'% SPI'% FG'% SPI'% FG'% SPI'% FG'% SPI'% FT'% FG'% SPI'% FT'%	2-6 2-4 6-15 1-6 0-1 8-17 3-8 0-0 4-13 1-8 0-0 23-90 7-28 2-5	33.3% 50% 40.0% 16.7% 0% 47.1% 37.5% 0% 32.5% 0% 38.3% 25.0%
3 Destiny Harden 35 Naomi Mandu 4 Endia Banka 54 Kafa Eriawe 154 Kafa Eriawe 154 Taylor Mason 44 Sydnee Roby 15 Jamir Hauton 14 Nyayongah Gony Feam Fortals VeT	F 2 G 3 G 3 G 3 G 3 G 3 G 3 G 3 G 3 G 3 G	28:32 28:25 31:49 33:04 34:44 15:27 06:35 09:40 11:44	9-14 2-6 5-11 6-16 0-2 0-1 0-2 1-2 23-60	2-4 0-3 1-2 3-13 0-3 0-1 0-0 0-0 1-2	0-3 2-2 0-0 0-0 0-0 0-0 0-0 0-0 0-0 2-5	4 1 1 0 0 0 0 0 0 0 5	8 1 2 : 2 : 3 : 3 : 0 : 0 : 1 : 1 :	2 1 3 3 3 3 3 3 0 0 1 1 1 1 3	0 5 2 1 1 3 4 2 2 0 1 0 4 0 7 1 2	200 6 111 15 0 0 0 0 0 3 0 0	0 0 3 3 5 5 5 5 5 5 13 5 13	Te	1 4 2 1 2 0 0 1 0	1 1 1 0 0 0 0 1	1 0 0 0 0 0 1 0 0	1 1 0 0 0 1 0 0 0 0	-16 -4 -24 -18 -21 -2 -16 -3	2 nd	SPI'% FT'% FG'% SPI'% FG'% SPI'% FG'% SPI'% FG'% SPI'% FT'% FG'% SPI'% FT'%	2-6 2-4 6-15 1-6 0-1 8-17 3-8 0-0 4-13 1-8 0-0 23-90 7-28 2-5	33.3% 50% 40.0% 16.7% 0% 47.1% 37.5% 0% 30.8% 12.5% 08.3% 25.0% 40.0%
3 Destiny Harden 35 Naomi Mandu 4 Endia Barka 54 Kafa Eriawe 154 Kafa Eriawe 154 Kafa Eriawe 154 Kafa Eriawe 155 Jamir Hauton 14 Nyayongah Gony Feam Totals VaT	F 2 G 3 G 3 G 3 G 3 G 3 G 3 G 3 G 3 G 3 G	28:32 28:25 31:49 33:04 34:44 15:27 06:35 09:40 11:44	9-14 2-6 5-11 6-16 0-2 0-1 0-2 1-2 23-60	2-4 0-3 1-2 3-13 0-3 0-1 0-0 1-2 7-28	0-3 2-2 0-0 0-0 0-0 0-0 0-0 0-0 0-0 0-0 2-5	4 1 1 0 0 0 0 0 0 0 5	88 1 22 : 22 : 33 : 33 : 30 : 11 : 11 : 14 : 24 : 3	2 3 3 3 3 3 3 3 3 3 3 1 1 1 1 1 1 1 1 1	0 5 2 1 1 3 4 2 2 0 1 0 4 0 7 1 2	200 66 111 15 0 0 0 0 3 0 0 2 5 5 5	0 0 1 3 3 5 2 2 0 0 0 0 0 0 1 5 13	Te	1 4 2 1 2 0 0 1 1 5 1 5 1 5 1 5 1 5 1 5 1 5 1 5 1	1 1 1 0 0 0 0 1	1 0 0 0 0 0 1 0 0	1 1 0 0 0 0 1 0 0 0 0	-16 -4 -24 -18 -21 -2 -16 -3	2 nd	SPI'% FT'% FG'% SPI'% FG'% SPI'% FG'% SPI'% FG'% SPI'% FT'% FG'% SPI'% FT'%	2-6 2-4 6-15 1-6 0-1 8-17 3-8 0-0 4-13 1-8 0-0 23-90 7-28 2-5	33.3% 50% 40.0% 16.7% 0% 47.1% 37.5% 0% 30.8% 12.5% 08.3% 25.0% 40.0%
3 Destiny Harden 35 Naomi Mandu 4 Enda Banka 4 Enda Banka 54 Kata Eriawe 13 Taylor Mason 44 Sydnes Roby 15 Jamir Huston 14 Nyayongah Gony Fotals Val Rigginat lised 22 (# 7-27	F 2 G 3 G 3 G 3 G 3 G 3 G 3 G 3 G 3 G 3 G	28:32 28:25 31:49 33:04 34:44 15:27 06:35 09:40 11:44	9-14 2-6 5-11 6-16 0-2 0-1 0-2 1-2 23-60	2-4 0-3 1-2 3-13 0-3 0-1 0-0 1-2 7-28	0-3 2-2 0-0 0-0 0-0 0-0 0-0 0-0 0-0 0-0 2-5	4 1 1 0 0 0 0 0 0 0 5	88 1 22 : 33 : 33 : 00 : 00 : 11 : 14 : 24 : 3	2 1 3 3 3 3 3 3 3 3 3 3 3 3 3 1 1 1 1 1	0 5 2 1 1 3 4 2 2 0 1 0 4 0 7 1 7 1	20 6 11 15 0 0 0 0 3 0 2 55	0 1 3 3 5 2 5 5 5 5 1 5 1 5 1 5 1 5	Te Per	1 4 2 1 2 0 0 0 1 0 15 15 16 16 16 16 16 16 16 16 16 16 16 16 16	1 1 1 0 0 0 0 1	1 0 0 0 0 0 1 0 0 0	1 1 0 0 0 0 1 0 0 0 0	-16 -4 -24 -18 -21 -2 -16 -3	2 nd	SPI'% FT'% FG'% SPI'% FG'% SPI'% FG'% SPI'% FG'% SPI'% FT'% FG'% SPI'% FT'%	2-6 2-4 6-15 1-6 0-1 8-17 3-8 0-0 4-13 1-8 0-0 23-90 7-28 2-5	33.3% 50% 40.0% 16.7% 0% 47.1% 37.5% 0% 30.8% 12.5% 08.3% 25.0% 40.0%
35 Naomi Mbandu 4 Endia Banka 20 Kelsey Marahal 54 Kata Esiawe 13 Taylor Mason 44 Sydne Roby 15 Jamir Huston 14 Nyayongah Gony Totals Vet Taggest lead 22 (# 72'	F 2 G 3 G 3 G 3 G 3 G 3 G 3 G 3 G 3 G 3 G	28:32 28:25 31:49 33:04 34:44 15:27 06:35 09:40 11:44	9-14 2-6 5-11 6-16 0-6 0-2 0-1 0-2 1-2 23-60	2-4 0-3 1-2 3-13 0-3 0-1 0-0 0-0 1-2 7-28	0-3 2-2 0-0 0-0 0-0 0-0 0-0 0-0 0-0 2-5	4 1 1 0 0 0 0 0 0 0 5	88 1 22 2 22 3 33 3 30 0 11 1 1 1 1 1 1 1 1 1 1 1 1 1 1 1 1 1	2 1 3 3 3 3 3 3 3 3 3 3 1 1 1 1 1 1 1 1	0 5 2 1 1 3 4 2 2 0 1 0 4 0 7 1 7 1	200 66 111 15 0 0 0 0 3 0 0 2 5 5 5	0 1 3 3 5 2 5 5 5 5 1 5 1 5 1 5 1 5	Te Per	1 4 2 1 2 0 0 0 1 0 15 15 16 16 16 16 16 16 16 16 16 16 16 16 16	1 1 1 0 0 0 0 1	1 0 0 0 0 0 1 0 0	1 1 0 0 0 0 1 0 0 0 0	-16 -4 -24 -18 -21 -2 -16 -3	2 nd	SPI'% FT'% FG'% SPI'% FG'% SPI'% FG'% SPI'% FG'% SPI'% FT'% FG'% SPI'% FT'%	2-6 2-4 6-15 1-6 0-1 8-17 3-8 0-0 4-13 1-8 0-0 23-90 7-28 2-5	33.3% 50% 40.0% 16.7% 0% 47.1% 37.5% 0% 30.8% 12.5% 08.3% 25.0% 40.0%
3 Destiny Harden \$\$ Naomi Mandu 4 Endia Banka 4 Endia Banka 54 Katla Eigune 13 Taylor Mason 14 Sydne Roby 15 Jamir Hualton 15 Haylor Group 15 Taylor Mason 15 Jamir Hualton 15 Manual Manual 15 Manual 16 Manu	F 2 G 3 G 3 G 3 G 3 G 1 G 1 G 1 G 1 G 1 G 1	28:32 28:25 31:49 33:04 34:44 15:27 06:35 09:40 11:44	9-14 2-6 5-11 6-16 0-6 0-2 0-1 0-2 1-2 23-60	2-4 0-3 1-2 3-13 0-3 0-1 0-0 0-0 1-2 7-28	0-3 2-2 0-0 0-0 0-0 0-0 0-0 0-0 0-0 2-5	4 1 1 0 0 0 0 0 0 0 0	8 1 2 2 2 2 3 3 3 3 3 3 3 3 3 3 3 4 4 5 4 5 5 6 6 6 6 6 6 6 6 6 6 6 6 6 6	33 33 33 33 33 33 33 31 31 31 31 31 31 3	0 5 5 1 1 3 4 2 2 0 0 1 1 0 1 1 1 1 2 0 0 7 1 1 2	200 66 111 155 0 0 0 0 0 3 0 0 2 555	0 0 3 3 5 2 2 5 5 2 0 0 0 0 0 0 0 0 0 0 0 0 0 0	Te Per	1 4 2 1 2 0 0 1 0 15 15 16 17 17	1 1 1 0 0 0 0 1 7	1 0 0 0 0 0 1 0 0 0 2 Pour	1 1 0 0 0 1 0 0 0 0 3	-16 -4 -24 -18 -21 -2 -16 -3	2 nd	SPI'% FT'% FG'% SPI'% FG'% SPI'% FG'% SPI'% FG'% SPI'% FT'% FG'% SPI'% FT'%	2-6 2-4 6-15 1-6 0-1 8-17 3-8 0-0 4-13 1-8 0-0 23-90 7-28 2-5	33.3% 50% 40.0% 16.7% 0% 47.1% 37.5% 0% 30.8% 12.5% 08.3% 25.0% 40.0%
3 Destiny Harden 35 Naomi Mandu 4 Endia Banka 5 Kales Banka 54 Kata Erinvec 13 Taylor Mason 44 Sydner Roby 15 Jamir Hvalon 16 Nyayorgan Gory earn Totalis VaT Regelat lead 22 (4 ⁸ 7:22 and Ghangee 194 194 194 194 194 194 194 194 194 194	F 2 G 3 G 3 G 3 G 3 G 3 G 3 G 3 G 3 G 3 G	28:32 28:25 31:49 33:04 34:44 15:27 06:35 09:40 11:44	9-14 2-6 5-11 6-16 0-2 0-1 0-2 1-2 23-60	2-4 0-3 1-2 3-13 0-3 0-1 0-0 0-0 1-2 7-28	0-3 2-2 0-0 0-0 0-0 0-0 0-0 0-0 0-0 2-5	4 1 1 0 0 0 0 0 0 0 5	8 1 2 2 2 2 3 3 3 3 0 0 0 1 1 1 1 4 2 4 3 5	33 33 33 33 33 33 33 31 11 11 11 11 11 1	0 5 5 1 1 3 4 2 2 0 0 1 1 0 1 1 1 1 2 0 0 7 1 1 2	20 6 11 15 0 0 0 0 3 0 2 55	0 0 0 0 0 0 0 0 0 0 0 0 0 0 0 0 0 0 0	Te Per	1 4 2 1 2 0 0 0 1 0 15 15 16 17 17 17 17 17 17 17 17 17 17 17 17 17	1 1 1 0 0 0 0 1	1 0 0 0 0 0 1 0 0 0	1 1 0 0 0 1 0 0 0 0 3	-16 -4 -24 -18 -21 -2 -16 -3	2 nd	SPI'% FT'% FG'% SPI'% FG'% SPI'% FG'% SPI'% FG'% SPI'% FT'% FG'% SPI'% FT'%	2-6 2-4 6-15 1-6 0-1 8-17 3-8 0-0 4-13 1-8 0-0 23-90 7-28 2-5	33.3% 50% 40.0% 16.7% 0% 47.1% 37.5% 0% 30.8% 12.5% 08.3% 25.0% 40.0%
3 Destiny Harden 35 Naomi Mandu 4 Endia Banka 5 Kales Banka 54 Kata Erinvec 13 Taylor Mason 44 Sydner Roby 15 Jamir Hvalon 16 Nyayorgan Gory earn Totalis VaT Regelat lead 22 (4 ⁸ 7:22 and Ghangee 194 194 194 194 194 194 194 194 194 194	F 2 G 3 G 3 G 3 G 3 G 3 G 3 G 3 G 3 G 3 G	28:32 28:35 31:49 33:04 34:44 15:27 06:35 09:40 11:44 MIA	9-14 2-6 5-11 6-16 0-2 0-1 0-2 1-2 23-60	2-4 0-3 1-2 3-13 0-3 0-1 0-0 0-0 1-2 7-28	0-3 2-2 0-0 0-0 0-0 0-0 0-0 0-0 0-0 2-5	4 1 1 0 0 0 0 0 0 0 5	8 1 2 2 2 3 3 3 3 3 0 0 1 1 1 1 4 2 4 3 3 3 3 3 3 3 3 3 3 3 3 3 3 3 3 3	33 33 33 33 30 00 11 11 19 95 15 10 24 15 7	0 5 5 1 1 3 4 2 2 0 0 1 1 0 1 1 1 1 2 0 0 7 1 1 2	200 66 111 155 0 0 0 0 0 3 0 0 2 555	0 0 3 3 5 2 2 5 5 2 0 0 0 0 0 0 0 0 0 0 0 0 0 0	Te Per	1 4 2 1 2 0 0 1 0 15 15 16 17 17	1 1 1 0 0 0 0 1 7	1 0 0 0 0 0 1 0 0 0 2 Pour	1 1 0 0 0 1 0 0 0 0 3	-16 -4 -24 -18 -21 -2 -16 -3	2 nd	SPI'% FT'% FG'% SPI'% FG'% SPI'% FG'% SPI'% FG'% SPI'% FT'% FG'% SPI'% FT'%	2-6 2-4 6-15 1-6 0-1 8-17 3-8 0-0 4-13 1-8 0-0 23-90 7-28 2-5	33.3% 50% 40.0% 16.7% 0% 47.1% 37.5% 0% 30.8% 12.5% 08.3% 25.0% 40.0%



68

GAME 19

CASSELL COLISEUM • BLACKSBURG, VA • FEB. 21, 2021 • ATTENDANCE: 250

BLACKSBURG - The Virginia Tech women's basketball team connected on four of their first five 3-pointers and got out to an 18-6 lead and hit clutch shots late in the game to secure its fifth consecutive ACC victory, 76-68 over Syracuse, a program record. The Hokies now stand at 12-7 (7-7) with two regular season games to play and the Orange fell to 11-6 (8-6).

"Really big win for us in so many different ways," Kenny Brooks stated postgame. "The first half I thought they were phenomenal. We executed, we got the ball where we wanted to and we controlled the narrative of how the game is going to be. All-in-all a great game, I think our kids did a tremendous job and we had a lot of people step up. Aisha Sheppard was great, 23 points, I thought Georgia Amoore was phenomenal. She controlled the tempo, she did everything for us."

Tech began the game with hot shooting, something that continued through halftime where the team held a 22-point advantage, the largest lead in any game this season.

Syracuse would tighten the game in the second half, utilizing a trap on defense and scoring a total of 15 points in transition. The Orange were led by Tiana Mangakahia who scored 18 points and dished out seven assists in the game.

The Orange brought the lead down to nine multiple times but could get no closer before the final seconds.

The Hokies saw four players reach double figures led by Sheppard's 23, Kitley scored 18, Amoore had 14 and Cayla King added 14 as well.

For reigning ACC Freshman of the Week Amoore, it was her third straight game with 13 or more points and she had four rebounds and five assists.

GAME NOTES

- •Virginia Tech is now 7-8 against the Orange.
- •Kenny Brooks' record moves to 98-56 at Virginia Tech and 435-178 in his career.
- •Tech is 11-6 all-time on February 21 and 8-3 in conference games.
- •The starting lineup of Georgia Amoore, Aisha Sheppard, Cayla King, Azana Baines and Elizabeth Kitley accounted for 69 points.
- •The Hokies have won five consecutive ACC games for the first time in the program's history after joining the conference in 2004.

T ACC					S.	VEH C	-	at\	ani l	•	Te	efi Ye.		_				-			Durellon londane
hmam - 85				114 (34						_		_	_	_			_	м, п			
NO. Name		Min	FG M-A	3P M-A	FT M-A		bour DR		For		TP	AS	то	ST	Blo	cks BA	+/-	1st	Shooti FG%	ng By P 3-13	eriod 23.1
45 Digna Strautr	mane	F 34:43	3-10	2-9	0-0	2	3	5	1	0	8	2	0	2	2	0	-10	H.	зрт%	04	0.0
14 Kamilla Card		C 32:00	7-10	0-0	4-4	1	5	6	2	5	18	0	1	1	1	0	-5	Ш	FT%	2-2	100
2 Priscilla Willia	ams	G 19:54	2-3	2-2	0-0	0	2	2	2	0	6	0	2	0	0	0	-10	2 nd	FG%	6-13	46.2
4 Tiana Mangai	kahia	G 35:50	6-12	4-9	2-2	0	3	3	2	3	18	7	5	2	0	0	-9	Ш	зрт%	2.7	28.6
23 Kiara Lewis		G 38:38	1-9	0-4	4-4	0	2	2	2	3	6	1	3	1	0	0	-6	Ш.	FT%	0-0	0
3 Maeva Djaldi-	Tabdi	11:36	1-2	1-1	0-0	1	1	2	4	0	3	1	3	0	1	0	-5	3rd	FG%	6-14	42.9
15 Kiara Fisher		05:32	1-1	1-1	0-0	0	1	1	0	1	3	0	0	0	0	0	-1	Ш	3PT%	6-12	50.0
21 Emily Engstle	er	17:48	2-6	0-2	2-2	1	4	5	4	1	6	1	2	1	2	0	5	ш	FT%	66	100
22 Amaya Finkle	a-Guity	03:59	0-0	0-0	0-0	1	0	1	0	0	0	1	0	0	0	0	1	4th	FG%	8-13	61.5
Team						0	1	1			0		0	_				Ш	3PT%	2-5	40.0
Totals			23-53	10-28	12-12	6	22	28	17	13	68	13	16	7	6	0	-8	II	FT%	44	100
			20 00	10 20				20			00						ONE	GM	FG%	23-53	43.4 35.7
												•			-~		~~	1	3PT% FT%	10-28	100.0
																		_	, .		
Virginia Tech - 74			eografi.	107 (7-7	1														Lines	Dali Plat	
			FG	3P	FT		bou			uis	TP	AS	то	ST	Bio	ocks	ы.			ng By P	
NO. Name		Min	M-A	M-A	M-A	OR	DR	TOT	PF	FD	'"	~	10	31	BS	BA	77-	1st	FG%	8-17	47.1
33 Elizabeth Kiti	ey	C 40:00	6-10	0-0	6-6	1	4	5	3	5	18	1	1	2	0	2	8	Ш	3PT%	4-6	66.7
Aisha Sheppi		G 40:00	8-17	5-13	2-2	0	4	4	2	3	23	5	2	2	0	2	8	ш.	FT%	0-0	0
5 Georgia Amo		G 38:09	5-11	2-7	2-2	1	3	4	2	3	14	5	3	0	0	1	8	2 nd	FG%	9-14	64.3
15 Azana Baines	3	G 24:14	1-3	0-0	1-4	0	3	3	3	2	3	2	1	0	0	- 1	3	Ш	3PT%	2-6	33.3
22 Cayla King		G 32:20	5-10	3-4	1-2	1	1	2	2	1	14	2	2	2	0	0	1	Ш.	FT%	44	100
10 Da'Ja Green		07:51	1-2	0-0	0-0	0	0	0	1	0	2	0	0	0	0	0	7	3rd	FG%	5-13	38.5
11 D'asia Gregg		17:26	1-1	0-0	0-0	1	1	2	0	3	2	4	1	0	0	0	5	Ш	3PT%	3-8	37.5
Team						0	4	4			0	П	2					Ш.,,	FT%	2-4	50
Totals			27-54	10-24	12-16	4	20	24	13	17	76	19	12	6	0	6	8	4 th	FG%	5-10	50.0
						_	_	_	_		_	T	die	land.	Bar	les l	ONE	1	3PT%	14	25.0
												•			-		~~		FT%	6-8	75
																		GM	FG% 3PT%	27-54 10-24	50.0 41.7
																		1	FT%	12-16	75.0
																		ш		Bell Reb	
	Orange	Hokie	8			_	_	_		_	_							_	Lines		
Biggeet lead	2 (1018:44)	aa miida		Points		- (nge I				Peri					ring				
Beet Scoring Rus				Turno	HIB	_	θ		20		L		*	12	ф.	4	P	Ţ			
nest acound un		9 (Z ^{MI} 1	22)	Point		_	22		16			-		1 1	ıla	4 2	. 62	. I			
Load Changes		1	_	Secon		***	7		10		Ľ	_	"	ш	ľ	7 -	۳.				
Times Times	+	1	_	Frank B		_	10		6		ш	olde	واه	ola	ıl٠	5 1	ج ا	٠l			
Time with Lond	0t:27	37:50	•	Bench	<u> </u>		12	:	4		Ľ		7		Ή.	٦.	1.				



64

70

LITTLEJOHN COLISEUM - CLEMSON, SC - FEB. 25, 2021 - ATTENDANCE: 327

CLEMSON - The Virginia Tech women's basketball team closed out the portion of its schedule with a 70-64 victory at Clemson, Thursday night, the program's sixth consecutive heading into the final date of the regular season at 13-7 (8-7).

The Hokies got out to a hot start leading 11-2 after triple from Aisha Sheppard and Georgia Amoore before the Tigers got a footing in the game. All-Conference players Elizabeth Kitley and Sheppard each had 14 points in the first half, helping the Hokies to a 10-point advantage.

In the third the lead ballooned to 17 before Clemson would make a run to close the gap.

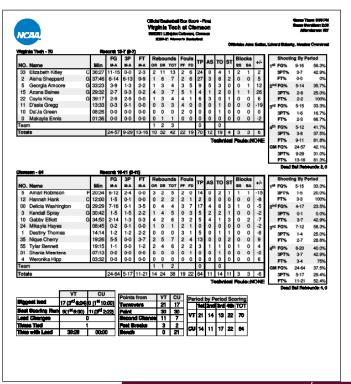
Key 3's from Cayla King and then from Sheppard curtailed the push and the Hokies were able to close it out.

Kitley scored 24 on 11 for 15 shooting and Sheppard scored a game-high 27.

Clemson fell to 10-11 (5-11).

GAME NOTES

- •Virginia Tech is now 13-13 against the Tigers.
- •Kenny Brooks' record moves to 99-56 at Virginia Tech and 436-178 in his career.
- •Tech is 9-2 all-time on February 25 and 3-2 in conference games.
- •The starting lineup of Georgia Amoore, Aisha Sheppard, Cayla King, Azana Baines and Elizabeth Kitley accounted for all 70 points.
- •The Hokies have won six consecutive ACC games for the first time in the program's history after joining the conference in 2004.
- •Kitley registered her 13th double-double of the season with 24 points and 13 rebounds. She leads the conference in that category.



31

GAME 21



NORTH CAROLINA VIRGINIA TECH

<u>0</u>

MIAMI VIRGINIA TECH

GAME 22

<u>____</u>

GRRENSBORO COLISEUM • GREENSBORO, NC • MARCH 4, 2021

GREENSBORO - The Virginia Tech women's basketball team utilized a balanced effort with four student-athletes scoring in double figures to get past Miami 72-64 in the team's opening game of the 2021 ACC Women's Basketball Tournament.

"Tremendous win for our program, so happy for these kids," Kenny Brooks said postgame. "The fashion that we won – obviously, had a little bit of adversity, we didn't hang our head. We built a lead, had more adversity and came through. These are the kind of games that will allow you to grow as a basketball team, a program but also the team individually."

Tech, (14-8) will meet second-seeded and AP number three NC State on Friday evening at 6 p.m. in the quarterfinal round.

The game got off to a quick start with few dead balls, with the first media timeout coming with 1:40 to go after the Hokies had built a 21-12 lead behind shots from Cayla King, point guard Georgia Amoore and Aisha Sheppard. Tech led by as much as 19 in the second quarter after a free throw from D'asia Gregg who secured her first career double-double off of the bench.

The Hokies led by 15 at the break.

Miami, who fell to 11-11 on the season was led by 27 points from Destiny Harden on 11 of 19 shooting from the field.

The Canes did mount a charge, cutting the lead to seven at one point before the Hokies closed out the contest.

Gregg scored 13 and had 10 rebounds, while Elizabeth Kitley and Amoore each scored 16 points and King added 15.

GAME NOTES

- •Virginia Tech is now 10-21 against the Hurricanes all-time and 1-1 in ACC Tournament games.
- *Kenny Brooks' record moves to 100-57 at Virginia Tech and 437-179 in his career.
- •Tech is 9-3 all-time on March 4.
- •The starting lineup of Georgia Amoore, Aisha Sheppard, Cayla King, Azana Baines and Elizabeth Kitley accounted for 58 points.

•With her 3-pointer in the first half, Aisha Sheppard broke her own program record with 85 3's in a single season.

CASSELL COLISEUM • BLACKSBURG, VA • FEB. 28, 2021 • ATTENDANCE: 250

BLACKSBURG - The Virginia Tech women's basketball team closed the regular season Sunday afternoon with a third tilt against the North Carolina Tar Heels, looking to extend their program record for consecutive ACC wins and give themselves a chance at a top six seed in the ACC Tournament.

However, it was the Heels who would walk away with the 68-63 win after playing stifling defense in the second half, holding the Hokies to 18 total points.

"They executed better, they had more energy than we did, and we didn't get production from areas that we needed to get production from," head coach Kenny Brooks said postgame. "I thought Georgia Amoore did a tremendous job, didn't play like a freshman, she was the one bright spot that keep us in the game, kept us going."

The Hokies are 13-8 (8-8) heading into March.

Aisha Sheppard started the game strong and allowed the Hokies to stay close with Carolina thanks to 11 first quarter points including two 3-pointers. She would open the second quarter with another one, giving her 84 on the season and tying her own program record.

A 12-2 run in the second with buckets from Azana Baines, Amoore, Elizabeth Kitley and a three off the bench from Da'Ja Green gave the Hokies a 13-point advantage and the team would go into the half with a 45-31 advantage.

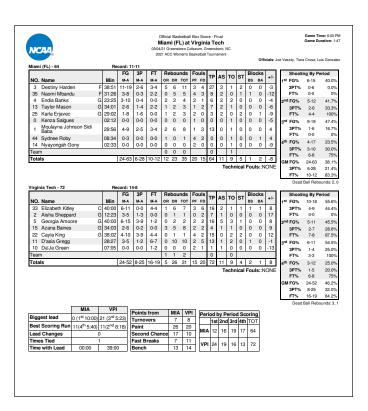
It was all North Carolina (13-9, 8-9) in the second half as they slowly closed the gap and then took the lead for good. Freshman Deja Kelly scored 22 points and Petra Holesinska added 11 including timely shot-making to lift the Heels.

Tech got a double-double from Baines, the first of her career, with 12 points and 11 rebounds. Amoore led the Hokies with 22 of her own to go with five rebounds, five assists and three chals.

GAME NOTES

- •Virginia Tech is now 10-20 against the Tar Heels.
- *Kenny Brooks' record moves to 99-57 at Virginia Tech and 436-179 in his career.
- •Tech is 8-3 all-time on February 28 and 5-2 in conference games.
- •The starting lineup of Georgia Amoore, Aisha Sheppard, Cayla King, Azana Baines and Elizabeth Kitley accounted for 56 points.
- •With her three 3-pointers in the game, Aisha Sheppard tied her own program record with 84 3's in a single season.

NO. Name 44 Janelle B 1 Alyssa Us 2 Petra Hol					1404																
44 Janelle B				FG	3P	FT			ınds		uls	ΤP	AS	то	ST		cks	+/-		ng By P	
1 Alyssa Us			Min	M-A	M-A	M-A			TOT		FD	:	_			BS	BA	***	1st FG%	9-17	52.9%
		О	37:36	5-10	0-0	2-4	5	7	12	3	3	12	3	4	0	1	2	6	3PT% FT%	0-3	0.0%
		G	37:35	4-9	0-1	1-2	1	3	4	1	2	9	2	3	0	0	1	8	2nd FG%	4-14	28.6%
		G	27:59	4-13	3-10	0-0	0	6	6	1	3	11	3	1	0	0	0	7	2PT%	2-7	28.6%
5 Stephanie		G	37:34	4-11 8-16	1-3 3-7	2-2	0	4	4	4	3	11	2	2	4	1 0	1	8	FT%	2-7	100%
25 Deja Kelly 3 Kennedy	/ Todd-Williams	G	05:58	0-0	0-0	0-0	0	2	2	1	0	0	0	0	0	0	0	-5	ard EG%	8-17	47.1%
11 Ariel Your			10:54	1-2	1-2	0-0	0	1	1	2	0	3	0	0	1	2	0	-3	3PT%	5-10	50.0%
Alexandra			02:24	0-0	0-0	0-0	0	1	1	1	0	0	0	0	o	0	0	-1	FT%	0.0	0%
Team	Lenaya	_	02.24	0-0	0-0	0-0	2	2	4	<u> </u>	Ů	0	•	0	۳	10	-		4th FG%	5-13	38.5%
Totals		_		26-61	8.23	8-11	8	28	36	16	19	68	12	11	6	4	4	5	3PT%	1-3	33.3%
lotais		_		20-01	0.20	0-11	0	20	50	10	10	00				Pou			FT%	5-8	62.5%
														•	II W	1		UNE	GM FG%	26-61	42.6%
																			3PT%	8-23 8-11	34.8% 72.7%
																					72.7% unds 2.1
Andria Tech-	m			oord: 1															Lines	-	MINE 2, 1
	•			FG	3P	FT	Re	bou	ınds	Fo	uls	ΤP	AS	то	ST	Blo	cks		Shoot	ng By P	eriod
					M-A						FD	TP	AS	10	51		BA	+/-			33.3%
NO. Name			Min	M-A	M-A	M-A	OR	DR	TOT	PF	ю					BS	BA	.,.	1st FG%	6-18	33.3%
NO. Name 33 Elizabeth	Kitley	С	Min 40:00	4-12	0-0	0-0	0	DR 7	TOT 7	2	4	8	1	5	0	3	1	-5	3PT%	3-10	30.0%
		C			0-0 3-11							8	1	5	0				3PT% FT%	3-10 3-4	30.0% 75%
33 Elizabeth	eppard	G	40:00	4-12 5-14 7-15	0-0	0-0	0 0 1	7	7	2 3 3	4 4 2	14 22	4	1	0	3 0 0	1 3 0	-5	3PT% PT% 2 nd FG%	3-10 3-4 11-16	30.0% 75% 68.8%
33 Elizabeth 2 Aisha She 5 Georgia A 15 Azana Ba	eppard Imoore iines	G	40:00 31:02 40:00 34:52	4-12 5-14 7-15 5-9	0-0 3-11 4-8 1-3	0-0 1-2	0 0 1 2	7	7 0 5	2	4 4 2 3	14 22 12	5 2	1	0 3 0	3 0 0	1 3 0 0	-5 -5 -5 -1	3PT% FT% 2 nd FG% 3PT%	3-10 3-4 11-16 4-7	30.0% 75% 68.8% 57.1%
33 Elizabeth 2 Aisha Shi 5 Georgia A 15 Azana Ba 22 Cayla Kin	eppard Amoore iines g	G	40:00 31:02 40:00 34:52 28:41	4-12 5-14 7-15 5-9 0-5	0-0 3-11 4-8 1-3 0-5	0-0 1-2 4-4 1-3 0-0	0 0 1 2 0	7 0 4 9	7 0 5 11	2 3 3 4	4 4 2 3 0	14 22 12 0	4 5 2 1	1 3 3 1	0 3 0 1	3 0 0 1	1 3 0 0	-5 -5 -5 -1 -22	3PT% FT% 2nd FG% 3PT% FT%	3-10 3-4 11-16 4-7 1-2	30.0% 75% 68.8% 57.1% 50%
33 Elizabeth 2 Aisha She 5 Georgia A 15 Azana Ba 22 Cayla Kin 11 D'asia Gr	eppard kmoore iines g	G	40:00 31:02 40:00 34:52 28:41 15:13	4-12 5-14 7-15 5-9 0-5 1-1	0-0 3-11 4-8 1-3 0-5 0-0	0-0 1-2 4-4 1-3 0-0 2-3	0 0 1 2 0	7 0 4 9 1	7 0 5 11 1 3	2 3 3 4 2	4 4 2 3 0 3	14 22 12 0 4	4 5 2 1 0	1 3 1 1	0 3 0 1 0	3 0 0 1 0	1 3 0 0 0	-5 -5 -5 -1 -22 -2	3PT% FT% 2nd FG% 3PT% FT% 3rd FG%	3-10 3-4 11-16 4-7 1-2 2-8	30.0% 75% 68.8% 57.1% 50% 25.0%
33 Elizabeth 2 Aisha She 5 Georgia A 15 Azana Ba 22 Cayla Kin 11 D'asia Gr 10 Da'Ja Gre	eppard kmoore iines g	G	40:00 31:02 40:00 34:52 28:41	4-12 5-14 7-15 5-9 0-5	0-0 3-11 4-8 1-3 0-5	0-0 1-2 4-4 1-3 0-0	0 0 1 2 0	7 0 4 9	7 0 5 11 1 3	2 3 3 4	4 4 2 3 0	14 22 12 0 4 3	4 5 2 1	1 3 1 1 0	0 3 0 1	3 0 0 1	1 3 0 0	-5 -5 -5 -1 -22	3PT% FT% 2nd FG% 3PT% FT% 3rd FG% 3PT%	3-10 3-4 11-16 4-7 1-2 2-8 0-3	30.0% 75% 68.8% 57.1% 50% 25.0% 0.0%
33 Elizabeth 2 Aisha Sh 5 Georgia A 15 Azana Ba 22 Cayla Kin 11 D'asia Gr 10 Da'Ja Gre Team	eppard kmoore iines g	G	40:00 31:02 40:00 34:52 28:41 15:13	4-12 5-14 7-15 5-9 0-5 1-1 1-1	0-0 3-11 4-8 1-3 0-5 0-0 1-1	0-0 1-2 4-4 1-3 0-0 2-3 0-0	0 0 1 2 0 1 0	7 0 4 9 1 2 1	7 0 5 11 1 3 1	2 3 3 4 2 2	4 4 2 3 0 3 0	14 22 12 0 4 3	4 5 2 1 0 1	1 3 3 1 1 0	0 3 0 1 0	3 0 0 1 0	1 3 0 0 0	-5 -5 -5 -1 -22 -2 15	3PT% FT% 2nd FG% 3PT% FT% 3rd FG% 3PT% FT%	3-10 3-4 11-16 4-7 1-2 2-8 0-3 4-6	30.0% 75% 68.8% 57.1% 50% 25.0% 0.0% 66.7%
33 Elizabeth 2 Aisha Sh 5 Georgia A 15 Azana Ba 22 Cayla Kin 11 D'asia Gr 10 Da'Ja Gre Team	eppard kmoore iines g	G	40:00 31:02 40:00 34:52 28:41 15:13	4-12 5-14 7-15 5-9 0-5 1-1	0-0 3-11 4-8 1-3 0-5 0-0 1-1	0-0 1-2 4-4 1-3 0-0 2-3 0-0	0 0 1 2 0 1 0	7 0 4 9 1 2	7 0 5 11 1 3	2 3 3 4 2	4 4 2 3 0 3 0	14 22 12 0 4 3	4 5 2 1 0	1 3 1 1 0	0 3 0 1 0	3 0 0 1 0	1 3 0 0 0	-5 -5 -5 -1 -22 -2	3PT% FT% 2nd FG% 3PT% FT% 3rd FG% 3PT% FT% 4th FG%	3-10 3-4 11-16 4-7 1-2 2-8 0-3 4-6 4-15	30.0% 75% 68.8% 57.1% 50% 25.0% 0.0% 66.7%
33 Elizabeth 2 Aisha Sh 5 Georgia A 15 Azana Ba 22 Cayla Kin 11 D'asia Gr 10 Da'Ja Gre Team	eppard kmoore iines g	G	40:00 31:02 40:00 34:52 28:41 15:13	4-12 5-14 7-15 5-9 0-5 1-1 1-1	0-0 3-11 4-8 1-3 0-5 0-0 1-1	0-0 1-2 4-4 1-3 0-0 2-3 0-0	0 0 1 2 0 1 0	7 0 4 9 1 2 1	7 0 5 11 1 3 1	2 3 3 4 2 2	4 4 2 3 0 3 0	14 22 12 0 4 3	4 5 2 1 0 1	1 3 3 1 1 0 2	0 3 0 1 0 0	3 0 0 1 0 0	1 3 0 0 0 0 0	-5 -5 -5 -1 -22 -2 15	3PT% FT% 2nd FG% 3PT% FT% 3rd FG% 3PT% FT%	3-10 3-4 11-16 4-7 1-2 2-8 0-3 4-6	30.0% 75% 68.8% 57.1% 50% 25.0% 0.0% 66.7%
33 Elizabeth 2 Aisha Sh 5 Georgia A 15 Azana Ba 22 Cayla Kin 11 D'asia Gr 10 Da'Ja Gre Team	eppard kmoore iines g	G	40:00 31:02 40:00 34:52 28:41 15:13	4-12 5-14 7-15 5-9 0-5 1-1 1-1	0-0 3-11 4-8 1-3 0-5 0-0 1-1	0-0 1-2 4-4 1-3 0-0 2-3 0-0	0 0 1 2 0 1 0	7 0 4 9 1 2 1	7 0 5 11 1 3 1	2 3 3 4 2 2	4 4 2 3 0 3 0	14 22 12 0 4 3	4 5 2 1 0 1	1 3 3 1 1 0 2	0 3 0 1 0 0	3 0 0 1 0 0 0	1 3 0 0 0 0 0	-5 -5 -5 -1 -22 -2 15	3PT% FT% 2nd FG% 3PT% FT% 3rd FG% 3PT% FT% 4th FG% 3PT%	3-10 3-4 11-16 4-7 1-2 2-8 0-3 4-6 4-15 2-8	30.0% 75% 68.8% 57.1% 50% 25.0% 0.0% 66.7% 26.7% 25.0%
33 Elizabeth 2 Aisha Sh 5 Georgia A 15 Azana Ba 22 Cayla Kin 11 D'asia Gr 10 Da'Ja Gre Team	eppard kmoore iines g	G	40:00 31:02 40:00 34:52 28:41 15:13	4-12 5-14 7-15 5-9 0-5 1-1 1-1	0-0 3-11 4-8 1-3 0-5 0-0 1-1	0-0 1-2 4-4 1-3 0-0 2-3 0-0	0 0 1 2 0 1 0	7 0 4 9 1 2 1	7 0 5 11 1 3 1	2 3 3 4 2 2	4 4 2 3 0 3 0	14 22 12 0 4 3	4 5 2 1 0 1	1 3 3 1 1 0 2	0 3 0 1 0 0	3 0 0 1 0 0 0	1 3 0 0 0 0 0	-5 -5 -5 -1 -22 -2 15	3PT% FT% 2nd FG% 3PT% FT% 3PT% FT% 4th FG% 3PT% FT% GM FG% 3PT%	3-10 3-4 11-16 4-7 1-2 2-8 0-3 4-6 4-15 2-8 0-0 23-57 9-28	30.0% 75% 68.8% 57.1% 50% 25.0% 0.0% 66.7% 26.7% 25.0% 0.04 40.4% 32.1%
33 Elizabeth 2 Aisha Sh 5 Georgia A 15 Azana Ba 22 Cayla Kin 11 D'asia Gr 10 Da'Ja Gre Team	eppard kmoore iines g	G	40:00 31:02 40:00 34:52 28:41 15:13	4-12 5-14 7-15 5-9 0-5 1-1 1-1	0-0 3-11 4-8 1-3 0-5 0-0 1-1	0-0 1-2 4-4 1-3 0-0 2-3 0-0	0 0 1 2 0 1 0	7 0 4 9 1 2 1	7 0 5 11 1 3 1	2 3 3 4 2 2	4 4 2 3 0 3 0	14 22 12 0 4 3	4 5 2 1 0 1	1 3 3 1 1 0 2	0 3 0 1 0 0	3 0 0 1 0 0 0	1 3 0 0 0 0 0	-5 -5 -5 -1 -22 -2 15	3PT% PT% 2nd FG% 3PT% 3rd FG% 3PT% FT% 4th FG% 3PT% FT% GM FG% 3PT% FT%	3-10 3-4 11-16 47 1-2 2-8 0-3 4-6 4-15 2-8 0-0 23-57 9-28 8-12	30.0% 75% 68.8% 57.1% 50% 25.0% 0.0% 66.7% 25.0% 40.4% 32.1% 66.7%
33 Elizabeth 2 Aisha Sh 5 Georgia A 15 Azana Ba 22 Cayla Kin 11 D'asia Gr 10 Da'Ja Gre Team	eppard kmoore inines g g egg	G	40:00 31:02 40:00 34:52 28:41 15:13 10:12	4-12 5-14 7-15 5-9 0-5 1-1 1-1	0-0 3-11 4-8 1-3 0-5 0-0 1-1	0-0 1-2 4-4 1-3 0-0 2-3 0-0	0 0 1 2 0 1 0	7 0 4 9 1 2 1	7 0 5 11 1 3 1	2 3 3 4 2 2	4 4 2 3 0 3 0	14 22 12 0 4 3	4 5 2 1 0 1	1 3 3 1 1 0 2	0 3 0 1 0 0	3 0 0 1 0 0 0	1 3 0 0 0 0 0	-5 -5 -5 -1 -22 -2 15	3PT% PT% 2nd FG% 3PT% 3rd FG% 3PT% FT% 4th FG% 3PT% FT% GM FG% 3PT% FT%	3-10 3-4 11-16 47 1-2 2-8 0-3 4-6 4-15 2-8 0-0 23-57 9-28 8-12	30.0% 75% 68.8% 57.1% 50% 25.0% 0.0% 66.7% 26.7% 25.0% 0.04 40.4% 32.1%
33 Elizabeth 2 Alsha Sh 5 Georgia A 15 Azana Ba 22 Cayla Kin 11 D'asia Gr 10 Da'Ja Gr Team Totals	eppard moore interes ig engo sen	9 9 9	40:00 31:02 40:00 34:52 28:41 15:13 10:12	4-12 5-14 7-15 5-9 0-5 1-1 1-1 23-57	0-0 3-11 4-8 1-3 0-5 0-0 1-1	0-0 1-2 4-4 1-3 0-0 2-3 0-0	0 0 1 2 0 1 0	7 0 4 9 1 2 1 4 28	7 0 5 11 1 3 1	2 3 3 3 4 2 2	4 4 2 3 0 3 0	14 22 12 0 4 3 0 63	4 5 2 1 0 1 14	1 3 3 1 1 0 2 16	0 3 0 1 0 0	3 0 0 1 0 0 0	1 3 0 0 0 0 0	-5 -5 -5 -1 -22 -2 15	3PT% PT% 2nd FG% 3PT% 3rd FG% 3PT% FT% 4th FG% 3PT% FT% GM FG% 3PT% FT%	3-10 3-4 11-16 47 1-2 2-8 0-3 4-6 4-15 2-8 0-0 23-57 9-28 8-12	30.0% 75% 68.8% 57.1% 50% 25.0% 0.0% 66.7% 25.0% 40.4% 32.1% 66.7%
33 Elizabeth 2 Aisha Sh 5 Georgia A 15 Azana Ba 22 Cayla Kin 11 D'asia Gr 10 Da'Ja Gre Team Totals	epperd moore innes g eog eog eon	9 9 9	40:00 31:02 40:00 34:52 28:41 15:13 10:12	4-12 5-14 7-15 5-9 0-5 1-1 1-1 23-57	0-0 3-11 4-8 1-3 0-5 0-0 1-1 9-28	0-0 1-2 4-4 1-3 0-0 2-3 0-0 8-12	0 0 1 2 0 1 0	7 0 4 9 1 2 1 4 28	7 0 5 11 1 3 1 5 33	2 3 3 3 4 2 2	4 4 2 3 0 3 0	14 22 12 0 4 3 0 63	4 5 2 1 0 1 14	1 3 3 1 1 0 2 16	0 3 0 1 0 0	3 0 0 1 0 0 0	1 3 0 0 0 0 0 0	-5 -5 -5 -1 -222 -2 15 ONE	3PT% FT% 2nd EG% 3PT% FT% 3rd EG% 3PT% FT% 4th EG% 3PT% FT% GM EG% 3PT% FT%	3-10 3-4 11-16 47 1-2 2-8 0-3 4-6 4-15 2-8 0-0 23-57 9-28 8-12	30.0% 75% 68.8% 57.1% 50% 25.0% 0.0% 66.7% 25.0% 40.4% 32.1% 66.7%
33 Elizabeth 2 Alsha Sh- 5 Georgia A 15 Azana Ba 22 Cayla Kin 11 D'asia Gr 10 Da'Ja Gre Team Totals Biggest lead Seet Scoring	epperd moore innes g eqg eqg eqg eqn filesen	9 9 9	40:00 31:02 40:00 34:52 28:41 15:13 10:12	4-12 5-14 7-15 5-9 0-5 1-1 1-1 23-57	0-0 3-11 4-8 1-3 0-5 0-0 1-1	0-0 1-2 4-4 1-3 0-0 2-3 0-0 8-12	0 0 1 2 0 1 0	7 0 4 9 1 2 1 4 28	7 0 5 11 1 3 1 5 33	2 3 3 3 4 2 2	4 4 2 3 0 3 0 16	14 22 12 0 4 3 0 63	4 5 2 1 0 1 14	1 3 3 1 1 0 2 16 iod i	0 3 0 1 0 0 4	3 0 0 1 0 0 0 0 4	1 3 0 0 0 0 0 0 4	-5 -5 -5 -1 -22 -2 15 -5 ONE	3PT% FT% 2nd EG% 3PT% FT% 3rd EG% 3PT% FT% 4th EG% 3PT% FT% GM EG% 3PT% FT%	3-10 3-4 11-16 47 1-2 2-8 0-3 4-6 4-15 2-8 0-0 23-57 9-28 8-12	30.0% 75% 68.8% 57.1% 50% 25.0% 0.0% 66.7% 25.0% 40.4% 32.1% 66.7%
2 Aisha Shi 5 Georgia A 15 Azana Ba 22 Cayla Kin 11 D'asia Gr	epperd moore innes g eqg eqg eqg eqn filesen	9 9 9	40:00 31:02 40:00 34:52 28:41 15:13 10:12 Hoki	4-12 5-14 7-15 5-9 0-5 1-1 1-1 23-57	0-0 3-11 4-8 1-3 0-5 0-0 1-1 9-28	0-0 1-2 4-4 1-3 0-0 2-3 0-0 8-12	0 0 1 2 0 1 0 1 5	7 0 4 9 1 2 1 4 28	7 0 5 11 1 3 1 5 33	2 3 3 3 4 2 2	4 4 2 3 0 3 0 16	14 22 12 0 4 3 0 63	4 5 2 1 0 1 14	1 3 3 1 1 0 2 16 iod i	0 3 0 1 0 0 4	3 0 0 1 0 0 0 4	1 3 0 0 0 0 0 0 4	-5 -5 -5 -1 -22 -2 15 -5 ONE	3PT% FT% 2nd EG% 3PT% FT% 3rd EG% 3PT% FT% 4th EG% 3PT% FT% GM EG% 3PT% FT%	3-10 3-4 11-16 47 1-2 2-8 0-3 4-6 4-15 2-8 0-0 23-57 9-28 8-12	30.0% 75% 68.8% 57.1% 50% 25.0% 0.0% 66.7% 25.0% 40.4% 32.1% 66.7%
33 Elizabeth 2 Alsha Sh- 5 Georgia A 15 Azana Ba 22 Cayla Kin 11 D'asia Gr 10 Da'Ja Gre Team Totals Biggest lead Seet Scoring	epperd moore innes g eqg eqg eqg eqn filesen	G G G G	40:00 31:02 40:00 34:52 28:41 15:13 10:12 Hoki	4-12 5-14 7-15 5-9 0-5 1-1 1-1 23-57	0-0 3-11 4-8 1-3 0-5 0-0 1-1 9-28	0-0 1-2 4-4 1-3 0-0 2-3 0-0 8-12	0 0 1 2 0 1 0 1 5	7 0 4 9 1 2 1 4 28	7 0 5 11 1 3 1 5 33	2 3 3 3 4 2 2	4 4 2 3 0 3 0 16	14 22 12 0 4 3 0 63	4 5 2 1 0 1 14	1 3 3 1 1 0 2 16 Feeth	0 3 0 1 0 0 4	3 0 0 1 0 0 0 0 4	1 3 0 0 0 0 0 0 0 0 0 0 0 0 0 0 0 0 0 0	-5 -5 -5 -1 -22 -2 15 ONE	3PT% FT% 2nd FG% 3PT% FT% 3PT% FT% 4th FG% 3PT% FT% GM FG% 3PT% FT%	3-10 3-4 11-16 47 1-2 2-8 0-3 4-6 4-15 2-8 0-0 23-57 9-28 8-12	30.0% 75% 68.8% 57.1% 50% 25.0% 0.0% 66.7% 25.0% 40.4% 32.1% 66.7%





VIRGINIA TECH #3 NC STATE

55

GRRENSBORO COLISEUM • GREENSBORO, NC • MARCH 5, 2021

GREENSBORO - The Virginia Tech women's basketball team shot just 35% Friday night and scored 55 points in a 13-point loss to the AP No. 3 and second-seeded NC State Wolfpack in the quarterfinal round of the ACC Tournament at the Greensboro Coliseum.

The Hokies are 14-9 on the season and will await an assignment from the NCAA Selection Committee on Monday, March 15.

State opened up a lead in the first quarter through center Elissa Cunane who scored six of the team's opening 11 points. Her counterpart Elizabeth Kitley would lead the Hokies back scoring consecutive buckets of her own.

The Wolfpack, 18-2 would extend the lead in the third period where the Hokies found baskets hard to come by and the team in white took advantage of their opportunities at the free throw line.

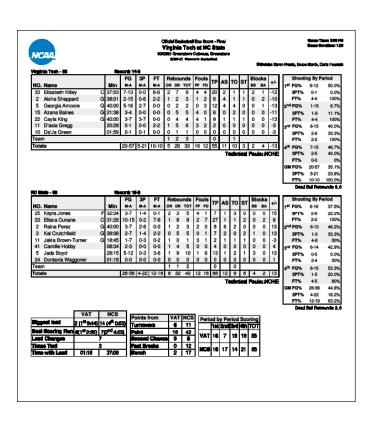
The Hokies, who struggled shooting all night scored just five 3-pointers tying a season low. All-ACC guard Aisha Sheppard scored six points and shot 2 for 15 from the field.

Kitley paced the Hokies again Friday scoring 20 points and the All-ACC center corralled a team-high nine rebounds.

Cunane scored a game-high 27 on 10 for 15 shooting.

GAME NOTES

- •Virginia Tech is now 2-23 against the Wolfpack all-time and 1-1 in ACC Tournament games.
- *Kenny Brooks' record moves to 100-58 at Virginia Tech and 437-180 in his career.
- *Tech is 3-6 all-time on March 5.
- •The starting lineup of Georgia Amoore, Aisha Sheppard, Cayla King, Azana Baines and Elizabeth Kitley accounted for 53 points.



33