# VIRGINIA TECH WOMEN'S BASKETBALL

# VIRGINIA TECH (13-8, 8-8) March 4 · 6 PM · RSN · Greensboro Coliseum · MIAMI (11-10, 8-10)

# GAME 22

## **KENNY BROOKS**

Alma Mater: James Madison (1999) Record at VT: 99-57 (5th Season) Career Record: 436-179 (19th Season) Record vs. Miami at VT: 3-5





# **KATIE MEIER**

Alma Mater: Duke (1989)

Record at Miami: 303-197 (16th season)

Career Record: 379-242 Record vs. VT at Miami: 18-7

# STAT COMPARISON

	<u>VT</u>	<u>MIAMI</u>
Points per game	74.1	67.0
Scoring margin	9.1	0.27
FG%	.432	.390
3-PT FG%	.369	.280
FT%	.741	.670
Rebounds per game	38.3	38.1
Rebound margin	3.0	-2.6
Assists per game	16.1	12.5
Turnovers per game	14.7	14.0
Turnover margin	-0.6	-2.53
Assist/Turnover ratio	1.1	0.9
Steals per game	4.6	7.6
Blocks per game	4.3	1.6

#### **KEY SCORING STATS ON THE HOKIES**

Under Kenny Brooks, the Hokies are averaging
 71.9 points per game in his five seasons at the helm.
 The Hokies' record by scoring total under Brooks:

Scores 49 or less	0-2
Scores 50-59	4-17
Scores 60-69	22-23
Scores 70-79	33-13
Scores 80-89	26-2
Scores 90-99	11-0
Scores 100+	1-0

# KITLEY ONE OF TOP CENTERS IN AMERICA

- Sophomore Elizabeth Kitley, the reigning ACC Freshman of the Year was tabbed as a candidate for the Lisa Leslie award honoring the nation's top center in the preseason.
- •She earned ACC Co-Player of the Week honors on Jan. 18 following a week where she averaged 18.0 points and 17.5 rebounds in two contests, tallying her seventh and eighth double-doubles of the season. Against Wake Forest (1/17) she tied a program mark securing 21 rebounds.

# AMOORE AMONGST LEAGUE'S BEST FROSH

- Amoore, averaged 11.2 points, 4.6 assists and 2.4 rebounds in 2020-21, culminating with an All-Freshman Team nod. The Australia native ranks fourth in the conference in assists and is second in 3-point field goal percentage (42%).
- Her 11.2 points per game is the fourth-highest total for a rookie in the league. Her 97 total assists is by far the most for a frosh, with Carolina's Deja Kelly in second place with 62 on the season.

## **VIRGINIA TECH & MIAMI HURRICANES**

- •The Hokies and Hurricanes recently met in Coral Gables on February 11, 2021 with the Hokies winning 75-55. Aisha Sheppard and Elizabeth Kitley each scored 19 points and Georgia Amoore added 17 in the win. The following Monday, Amoore was named the league's Freshman of the Week after her performance that included 5 for 6 from beyond the arc and she also had five assists and a career-best four steals.
- Virginia Tech and Miami have met 30 times previously with the Hokies winning three in a row for the first time in the series. The win in Coral Gables, was the program's first there since 2010.
- •The clubs have only met once in the ACC Tournament, with the Canes winning 45-39 in 2013.

#### AISHA SHEPPARD FIRST IN USA

- Senior guard Aisha Sheppard not only leads the conferece but leads the nation in 3's made with 84 thus far in 2020-21. She ranks first in 3's per game with 4.0.
- She became Tech's all-time leader in 3's at NC State (Jan. 24), eclipsing the previous record 303 rank seventh all-time in ACC history.

## **ACC'S DOUBLE-DOUBLE LEADER, #33**

- Center Elizabeth Kitley owns 13 doubledoubles which ranks first in the ACC and that mark is the eighth-best total in the nation.
- •Kitley now has 19 for her career, a mark that is the tenth-most by a Hokie in a career, in just 51 games played.

## A DYNAMIC DUO IN BLACKSBURG

- Sheppard and Kitley form the highest scoring duo in the conference with Sheppard averaging 19.4 ppg and Kitley 18.6, the second and third best marks in the ACC.
- The duo have each been honored as ACC Player of the Week once this season and have been extremely productive. Sheppard has scored in double figures in each game and Kitley has only failed to do so once this season.
- Kitley ranks inside the top five in the ACC in several categories; points, rebounds, FG%, blocks and made free throws.
- Sheppard, likewise is having a career season, where she is also averaging career bests in assists (3.1). She is converting 85% of her free throws and is third in the league with 77.

SERIES HISTORY
Games Played
SeriesVT trails 9-21
Series Began
Home
Away3-11
Neutral
Current StreakVT three wins
Under Brooks
Last MeetingVT 75-55
in Coral Gables (2/11/21)
BROADCAST INFORMATION
Television
Play-by-Play Tom Werme
AnalystDebbie Antonelli
Local Radio . Virginia Tech Sports Properties
Play-by-PlayBryant Johnson
Flagship
Digital
(VT feed; free on downloaded apps)
SOCIAL MEDIA: #HOKIES
Twitter/Instagram@HokiesWBB
STRATEGIC COMMUNICATIONS
Media Contact Carter Brown (cart315@vt.edu)

# 2020-21 VIRGINIA TECH SINGLE GAME SUPERLATIVES

LOLO LI TIITO	AIIIIA I EOII OIIIGE	E GAINE OUI EILEANITE
Points	Elizabeth Kitley	30, vs. App State (12/4/20)
		30, at NC State (1/24/21)
Rebounds	Elizabeth Kitley	21, vs. Wake Forest (1/17/20)
Assists	Georgia Amoore	7, at North Carolina (1/14/20)
		7, at NC State (1/24/21)
Blocks	Asiah Jones	5, vs. App State (12/4/20)
	Elizabeth Kitley	5, vs. App State (12/4/20)
Steals	Azana Baines	4, at North Carolina (1/14/20)
FG Attempts	Aisha Sheppard	26, vs. Notre Dame (1/21/20)
FGs	Elizabeth Kitley	14, vs. App State (12/4/20)
<b>3FG Attempts</b>	Aisha Sheppard	20, vs. Notre Dame (1/21/20)
3FGs	Cayla King	7, vs. Pitt (12/10/20)
FT Attempts	Aisha Sheppard	14, vs. NC State (1/28/21)
FTs	Aisha Sheppard	12, vs. NC State (1/28/21)
Minutes	Aisha Sheppard	42:45, vs NC State (1/28/21)

# **TECH'S INAUGURAL FIRST TEAM TANDEM**

• For the first time in program history, the Hokies have two First Team All-ACC players following the anouncement from the league office earlier this week. Guard Aisha Sheppard and center Elizabeth Kitley were each honored by both the head coaches and Blue Ribbon Panel. **OVERALL: 13-8** 

**ACC**: 8-8

HOME: 9-5

AWAY: 4-3

NEUTRAL: 0-0

# **HEAD COACH KENNY BROOKS SUPERLATIVES**

SITUATION	2020-21	At Tech
Scores 49 or less	0-0	0-2
Scores 50-59	0-1	4-17
Scores 60-69	1-5	22-23
Scores 70-79	6-1	35-13
Scores 80-89	5-1	26-2
Scores 90-99	1-0	11-0
Scores 100+	0-0	1-0
At home	9-5	64-22
On the road	4-3	25-28
Leading at halftime	8-2	73-14
In games decided by <5 points	1-6	12-20
In games decided by 6-10 points	s 2-2	24-18
In games decided by 11-15 pts	3-0	17-4
In games decided by 16-20 pts	3-0	13-7
In games decided by 21+ points	4-0	34-8
In day games	7-5	48-34
In night games (tip after 5 p.m.)	6-3	50-23

# INSIDE THE SERIES: VIRGINIA TECH VS. MIAMI

- •The Hokies and Hurricanes recently met in Coral Gables on February 11, 2021 with the Hokies winning 75-55. Aisha Sheppard and Elizabeth Kitley each scored 19 points and Georgia Amoore added 17 in the win. The following Monday, Amoore was named the league's Freshman of the Week after her performance that included 5 for 6 from beyond the arc and she also had five assists and a career-best four steals.
- Virginia Tech and Miami have met 30 times previously with the Hokies winning three in a row for the first time in the series. The win in Coral Gables, was the program's first there since 2010.
- •The clubs have only met once in the ACC Tournament, with the Canes winning 45-39 in 2013.

Games Played - in the series: 30 First Meeting: Jan. 7, 2001
Overall Record: 9-21 Home: 6-9 Away: 3-11 Neutral: 0-1

# **LAST 5 MEETINGS (TECH IS 3-2)**

Date	Ranked VT/Opp	Location	Score
Thurs., Feb. 11, 202	1 NR/NR	Coral Gables, Fla.	W, 75-55
Sun., Feb. 2, 2020	NR/NR	Blacksburg, Va.	W, 69-45
Thurs., Feb. 21, 201	9 NR/14	Blacksburg, Va.	W, 73-65
Thurs., Jan. 3, 2019	NR/14	Coral Gables, Fla.	L, 61-68
Sun, Feb. 25, 2018	NR/NR	Coral Gables, Fla.	L, 46-76

# **ALL MEETINGS**

	<u>iecii</u>	<u>iviiaiiii</u>
Total Points (Average)	1842 (61)	1939 (65)
Most Points Scored	90 (2004)	82 (2017)
Fewest Points Scored	39 (2014)	42 (2014)
Largest Margin of Victory	45 (2004)	31 (2011)
Smallest Margin of Victory	4 (1984)	1 (2002)

# WHAT'S INSIDE

- Page 3 Last time vs. Opp & Quick Facts
- Page 4 Active Starts Chart
- Page 5 ACC standings & AP Poll
- Page 6 Head Coach Kenny Brooks
- Page 8 Virginia Tech roster & TV/Radio Chart
- Page 10 2019-20 Season Statistics
- Page 12 Player pages

2020-21 SCHEDULE			
NOVEME	BER (2-0)		
Nov. 25	RICHMOND	W, 85-64	ACCNX
Nov. 28	LIBERTY	W, 81-66	ACCNX
DECEME	BER (4-2)		
Dec. 1	GEORGE WASHINGTO	<b>N</b> W, 92-57	ACCNX
Dec. 4	APPALACHIAN STATE	W, 84-59	ACCN
Dec. 6	GARDNER-WEBB	W, 73-39	ACCNX
Dec. 10	PITT*	W, 88-71	ACCNX
Dec. 17	at Notre Dame*	L, 78-84	ACCN
Dec. 20	VIRGINIA*	postponed	ACCN
Dec. 31	FLORIDA STATE*	L, 63-73	ACCNX
<u>JANUAR</u>	Y (3-5)		
Jan. 3	at Duke*	cancelled	ACCNX
Jan. 7	NC STATE*	postponed	RSN
Jan. 7	#2 LOUISVILLE*	L, 67-71	RSN
Jan. 10	at Georgia Tech*	L, 54-56	ACCN
Jan. 14	at North Carolina*	W, 66-54	ACCN
Jan. 17	WAKE FOREST*	L, 64-67	ACCN
Jan. 21	NOTRE DAME*	L, 60-65	RSN
Jan. 24	at #2 NC State*	L, 87-89	ACCN
Jan. 28	#2 NC State*	W, 83-71 (C	OT) RSN
Jan. 31	NORTH CAROLINA*	W, 73-69	ACCN
<b>FEBRUA</b>	RY (4-1)		
Feb. 7	VIRGINIA*	cancelled	TBA
Feb. 4	at Pitt*	W, 74-55	RSN
Feb. 11	at Miami*	W, 75-55	ACCN
Feb. 14	at Boston College*	postponed	ACCNX
Feb. 18	DUKE*	cancelled	ACCNX
Feb. 21	SYRACUSE*	W, 76-68	RSN
Feb. 25	at Clemson*	W, 70-64	ACCN
Feb. 28	NORTH CAROLINA*	L, 63-68	ACCNX
MARCH	(0-0)		
March 1	Miami^	6 PM	RSN

# **•HOME GAMES IN BOLD CAPS**

- \*ACC contests designated with\*
- •ACC Tournament games played at Greensboro
- Coliseum designated with ^

## **UNDEFEATED IN THE NON-CON**

- Tech rolled through the abbreviated non-conference portion of the schedule averaging 83.0 points while averaging just 57.0.
- The Hokies also extended their winning streak at Cassell against non-con opposition to 60 games, which dates all the way back to 2014.

# **QUICK FACTS**

Location:
Founded:
Enrollment: 34,000+
President:
Director of Athletics: Whit Babcock
Nickname: Hokies
Colors: Chicago Maroon & Burnt Orange
Venue: Cassell Coliseum
Head Coach: Kenny Brooks – 5th season
2019-20 Record: 21-9

# **WBB HISTORY**

# All-Time Tech Record (1976-; 44 seasons)

<b>Overall</b> 721-603
<b>Conference</b>
Home435-206
On the road
<b>Neutral sites</b>
<b>Overtime games</b>
When ranked 58-34
<b>Opponent ranked</b>
Both teams ranked2-12
VT ranked higher 58-34
Opponent ranked higher 27-132

	<u>Tech</u>	Opp.
Total points scored (Avg.)	91,105 (66)	85,257 (64)
Most Points Scored	117 (1986)	108 (1977)
Fewest Points Scored	26 (2012)	12 (2014)
Largest Margin of Victory	67 (2017)	60 (1977)
Smallest Margin of Victory	1 (2017)	1 (2018)

# **TECH IN OVERTIME (24-27)**

# Last 10 overtime games (4-7)

(3-3 in overtime games)

<u>Date</u>	Opp.	Tech	Opp	Result	<u>In</u>
1/28/21	NC State	83	71	W	OT
2/13/19	Ga. Tech	64	61	W	OT
1/12/19	at Duke	67	72	L	OT
1/20/19	at NC State	e 61	70	L	OT
1/6/19	Syracuse	73	75	L	OT
12/18/16	at Auburn	92	87	W	OT
2/21/16	at Miami	56	67	L	OT
2/9/14	NC State	71	72	L	OT
2/2/14	BC Eagles	70	63	W	OT
2/3/12	Clemson	51	55	L	OT
12/16/11	Charlotte	65	71	L	OT
*underlined games represent the Kenny Brooks era					

# LAST MEETING (2021



# **VIRGINIA TECH**

# MIAMI

## WATSCO CENTER • CORAL GABLES, FLA. • FEB. 11, 2021

CORAL GABLES, FLA. -The Virginia Tech women's basketball team tied a program record with its fourth consecutive ACC win Thursday night, defeating Miami 75-55. Tech moves to 11-7 (6-7) on the season ahead of an extended time off due to a recent postponement.

"Extremely proud of the kids, it's my first time ever winning here, it's an extremely tough place to play," Head Coach Kenny Brooks said postgame. "I thought they listened to the scout, came together, executed the scout and were really locked in. I think things are coming together for us. We got great performances, obviously from Liz with a double-double. I thought Georgia Amoore was fantastic."

Amoore tied a career-high with five made 3-pointers in the game and ran the offense efficiently, with five assists to just one turnover. She also came up with four steals in the contest.

Miami, (8-8, 5-8) was led by a 20-point double-double from Destiny Harden and Kelsey Marshall scored 15 points in the effort. The Canes closed the gap to nine towards the end of the third quarter but would get no closer as the Hokies scored the first 10 in the fourth and would go on to win by 20.

Center Elizabeth Kitley scored 19 points on 15 field goal attempts and secured her league-leading 2th double-double of the season. Also in the frontcourt, Tech got 14 points and 10 rebounds combined from Azana Baines and D'asia Gregg.

Aisha Sheppard scored 19 in the game.

The Hokies held the Hurricanes to 38% shooting and just five free throw attempts.

#### **GAME NOTES**

- •Virginia Tech is now 9-21 against the Hurricanes and have won three in a row in the series.
- \*Kenny Brooks' record moves to 97-56 at Virginia Tech and 434-178 in his career.
- •Tech is 7-5 all-time on February 11 and 5-5 in conference games.
- •The starting lineup of Georgia Amoore, Aisha Sheppard, Cayla King, Azana Baines and Elizabeth Kitley accounted for 70
- Kitley registered her 12th double-double of the season with 19 points and 11 rebounds. She leads the conference in that category.



Official Baskethall Boy Score - Fir Virginia Tech at Miami (FL) 02/11/21 Watsco Center, Coral G 2020-21 Women's Basketball

Game Time: 6:00 PM Game Duration: 1:47

Officials: Luis Gonzalez, Kevin Dillard, Maggie Tiemar

3PT% 4-10 40.09

FT% d FG% 8-18 44.4%

Shooting By F



Virgi	nia Tech - 75		Re	cord: 11	-7 (6-7)																
				FG	3P	FT	Re	bou	ınds	Fo	uls	TD	TD	TD	TD	AS	то	СТ	Blocks		+/-
NO.	Name		Min	M-A	M-A	M-A	OR	DR	TOT	PF	FD	117	AS	10	31	BS	BA	+/-			
33	Elizabeth Kitley	С	37:03	8-15	0-0	3-4	3	8	11	1	5	19	1	4	0	3	2	20			
2	Aisha Sheppard	G	39:15	6-16	4-13	3-3	0	3	3	3	3	19	4	1	1	0	0	20			
5	Georgia Amoore	G	35:49	5-8	5-6	2-2	0	1	1	0	4	17	5	1	4	0	0	18			
15	Azana Baines	G	28:38	4-7	1-2	0-1	0	3	3	2	1	9	3	3	0	0	0	6			
22	Cayla King	G	31:58	2-7	2-7	0-0	1	3	4	4	1	6	2	1	2	0	0	18			
10	Da'Ja Green		09:34	0-2	0-1	0-0	0	1	1	0	0	0	1	0	0	0	0	7			
11	D'asia Gregg		17:43	1-3	1-3	2-2	2	5	7	2	3	5	0	3	0	0	0	11			
Tear	m						2	4	6			0		1							
Tota	als			26-58	13-32	10-12	8	28	36	12	17	75	16	14	7	3	2	20			
Technical Fouls::NONE																					

FT% 2-2 1009 **3PT%** 3-7 42.99 FT% 1009 FG% 5-10 50.09 FT% 4-6 66.7% / FG% 26-58 13-32 44.89 зрт% 40.6% FT% 10-12 83.3%

Dead Ball Rebo

33.39

Shooting By P

5-15 33.39

iviiaiii	I (FL) - 33	ne	coiu. o-c	(0.0)														
			FG	3P	FT	Re	ebou	nds	Fo	uls	TP	۸۵	то	ет	Blo	cks	+/-	Shoot
NO.	Name	Min	M-A	M-A	M-A	OR	DR	TOT	PF	FD	11	AS	10	31	BS	BA	+/-	1st FG%
3	Destiny Harden F	28:32	9-14	2-4	0-3	4	8	12	0	5	20	1	4	3	1	1	0	3PT%
35	Naomi Mbandu F	28:25	2-6	0-3	2-2	1	2	3	2	1	6	0	1	1	0	1	-16	FT%
4	Endia Banks G	31:49	5-11	1-2	0-0	1	2	3	1	3	11	3	4	1	0	0	-4	2 <sup>nd</sup> FG%
20	Kelsey Marshall G	33:04	6-16	3-13	0-0	0	3	3	4	2	15	2	2	1	0	0	-24	3PT%
54	Karla Erjavec G	34:44	0-6	0-3	0-0	0	3	3	2	0	0	5	1	0	0	0	-18	FT%
13	Taylor Mason	15:27	0-2	0-1	0-0	0	0	0	1	0	0	2	2	0	0	1	-21	3rd FG%
44	Sydnee Roby	06:35	0-1	0-0	0-0	0	0	0	4	0	0	0	0	0	1	0	2	3PT%
15	Jamir Huston	09:40	0-2	0-0	0-0	0	1	1	1	1	0	0	0	0	0	0	-16	FT%
14	Nyayongah Gony	11:44	1-2	1-2	0-0	0	1	1	2	0	3	0	1	1	0	0	-3	4th FG%
Tear	n	•	•		-	5	4	9			0		0					3PT%
Tota	ls		23-60	7-28	2-5	11	24	35	17	12	55	13	15	7	2	3	-20	FT%
Technical Fouls::NONE GM FG*								GM FG%										
												_						

3PT% FT% 2-6 2-4 2<sup>nd</sup> FG% 6-15 40.0% 3PT% 1-6 16.79 FT% 0-1 47.1% 3rd FG% 8-17 37.5% 3PT% FT% 4<sup>th</sup> FG% 4-13 30.8% 12.5% **3PT%** FT% 0-0 09 3PT% 7-28 25.0%

Dead Ball Rebounds: 1, 1

	VaT	MIA									
n:			Points from	VaT	MIA	Peri	od b	γ Ρε	riod	Sco	oring
Biggest lead	22 (4 <sup>th</sup> 7:27)	4 (1 <sup>51</sup> 8:16)	Turnovers	12	10		1st	2nd	3rd	4th	тот
Best Scoring Run	13(4th 7:27)	7(3 <sup>rd</sup> 9:00)	Paint	20	24	t				-	
Lead Changes	3		Second Chance	5	15	VaT	20	21	17	17	/5
Times Tied	0		Fast Breaks	3	7	МІА	14	13	19	0	55
Time with Lead	35:19	03:35	Bench	5	3	WIIA	14	13	19	ກ	33



#### INTERNATIONAL FLAVOR IN A SMALL TOWN

- Tech's roster features a few well-traveled student-athletes, with three international athletes.
- Sophomore G/F Makayla Ennis comes from Canada, r-Sr. C Alex Obouh-Fegue is a native of Chatearoux, France near Paris and Fr. G Georgia Amoore is from down under, in Ballarat, Australia.

#### **60 STRAIGHT WINS AT CASSELL COLISEUM**

- The Hokies have won 60 straight home game against non-conference opposition which includes the Big Ten/ACC Challenge and postseason contests. Kenny Brooks owns a 44-game streak since taking over the program in 2016-17.
- Tech's last home loss to a non-conference foe came on December 4, 2014 against Northwestern.
- The 2020-21 season will begin with four home games against non-conference oppposition before the Hokies begin ACC play on December 10 vs. Pitt.

#### **HOKIES DOMINATING NON-CONFERENCE SLATES**

- Since his arrival in 2016, Kenny Brooks has owned the non-conference portion of the season. In two of his four seasons he has led the Hokies to perfect records heading into ACC play.
- Including the postseason, the Hokies are 62-10 under Brooks in the non-conference.
- Brooks is 11-4 against schools from the other Power Five conferences during his tenure in Blacksburg and is 4-0 in the Big Ten/ACC Challenge.

## **BIG TEN/ACC CHALLENGE CANCELLED**

- The Big Ten/ACC Challenge has been cancelled for women's basketball in 2020.
- The Hokies have been highly successful in the competition, winning five straight with an average margin of victory of 18 points thanks in part to a 47-point destruction of Illinois in 2017.
- Tech has defeated Penn State (2015), Nebraska (2016), Illinois (2017), Rutgers (2018) and Purdue (2019) in consecutive seasons.
- Overall, the Hokies are 7-6 in the competition.

#### THE ULTIMATE GOAL: RETURN TO 'THE BIG DANCE'

• Tech has not heard its name called in 14 years to the top tournament in college basketball, despite a stellar season a year ago, where the Hokies were in position to compete during March Madness.

# **VIRGINIA TECH'S NCAA HISTORY**

YEAR	SEED
1994	8 seed
1995	8 seed
1998	11 seed
1999	4 seed (reach Sweet 16)
2001	7 seed
2003	7 seed
2004	8 seed
2005	12 seed
2006	7 seed

• All-time, the Hokies are 8-9 in the NCAA tournament and have advanced to the second round of the competition seven times.

# ONE OF THE BEST IN THE BUSINESS

- Kenny Brooks has been a head coach for 18 seasons and in 15 of those, each of the last 15, he has won 20 or more contests. That stretch makes him the only head coach in the ACC with such an active streak.
- In Blacksburg, his win totals have been 20, 23, 22 and 21 last season which did not feature a postseason competition due to COVID-19.

# **ACTIVE STARTS CHART**

20-21	<b>Streak</b>	<b>VT Career</b>
19	11	19
12	9	12
0	0	0
0	0	0
0	0	0
1	0	1
0	0	0
12	0	12
19	11	19
0	0	0
21	51	51
21	61	72
	19 12 0 0 0 1 0 12 19 0 21	19 11 12 9 0 0 0 0 0 0 0 0 1 0 0 0 12 0 19 11 0 0 21 51

#### **LONGEST ACTIVE STREAKS**

- Sheppard 61
- Kitley 51

# **CAREER 3-POINT FG MADE**

Player	FG Made	Years
1. Aisha Sheppard	303	2017-pres
2. Vanessa Panousis	269	2013-17
<ol><li>Carrie Mason</li></ol>	200	2002-06
<ol><li>Lindsay Biggs</li></ol>	188	2006-10
<ol><li>Kendyl Brooks</li></ol>	160	2016-20

# **ALL-TIME LEADING SCORERS**

Player	Points	Years
1. Renee Dennis	1,791	1983-87
2. Tere Williams	1,750	1997-01
3. Regan Magarity	1,661	2014-19
4. leva Kublina	1,647	2000-04
<ol><li>Jenny Root</li></ol>	1,582	1991-95
<ol><li>Christi Osbourne</li></ol>	1,500	1991-95
7. Amy Wetzel	1,444	1996-01
8. Aisha Sheppard	1,410	2017-pres
9. Vanessa Panousis	1,379	2013-17
10. Carrie Mason	1,369	2002-06

# **RECORD BY CONFERENCE**

Conference	Record
Atlantic Coast	8-8
Atlantic 10 (Richmond, GW)	2-0
Atlantic Sun (Liberty)	1-0
Sun Belt (Appalachian State)	1-0
Big South (Gardner-Webb)	1-0

## SHEPPARD'S SHOOTING STREAK

- Senior guard Aisha Sheppard holds the program record with 35 consecutive games with a 3-point FG. The streak began on Feb. 28, 2019 and went through Feb. 27, 2020 a stretch of 364 days.
- The Hokies owned a record of 26-9 during that span.
- Her current streak is 21 games, spanning the entire 2020-21 season.

# **ACC STANDINGS - March 1, 2021**

	Conf.	Overall
Louisville	14-2	21-2
NC State	10-2	17-2
Georgia Tech	12-6	14-7
Florida State	9-7	10-7
Syracuse	9-7	12-7
Notre Dame	8-7	10-9
Virginia Tech	8-8	13-8
North Carolina	8-9	13-9
Wake Forest	8-10	11-11
Miami	7-10	10-10
Clemson	5-11	10-11
Pitt	3-12	5-13
Boston College	2-11	6-11
Duke	0-1	3-1
Virginia	0-2	0-5

# **AP POLL - March 1, 2021**

	Record	Pv Rank
1. Connecticut (27)	18-1	1
2. Texas A&M (2)	15-2	4
<ol><li>NC State</li></ol>	20-1	5
4. Stanford (1)	20-2	6
<ol><li>Louisville</li></ol>	18-3	2
6. Baylor	20-2	3
7. South Carolina	17-2	7
8. Maryland	16-2	9
9. UCLA	15-2	10
10. Indiana	13-4	8
11. Arizona	14-4	14
12. Michigan	13-2	11
13. Arkansas	13-1	12
14. Tennessee	13-6	13
15. South Florida	13-4	15
16. Georgia	17-7	18
17. Kentucky	17-4	22
18. Gonzaga	17-3	19
19. Oregon	15-6	17
20. West Virginia	13-6	21
21. South Dakota State	19-3	16
22. Ohio State	19-2	23
23. Missouri State	15-2	25
24. Rutgers	13-5	19
25. DePaul	10-3	-
Receiving Votes: Florida	Gulf Coast, Ster	ohen F. Austin

Receiving Votes: Florida Gulf Coast, Stephen F. Austin, Marquette, Oklahoma State, Oregon State, Iowa, **Virginia Tech**, Georgia Tech, Northwestern

#### **REPREAT 20-WIN CLUB MEMBERS**

- The Hokies have won 20 or more games in each of head coach Kenny Brooks' four seasons at the helm in Blacksburg.
- A fifth consecutive 20-win campaign would mark the first such streak since the program enjoyed seven straight under Bonnioe Hendrickson between 1998-2004.

#### KITLEY IN A CLASS OF HER OWN IN THE ACC

- The 2020 ACC Freshman of the Year had a monster debut season, scoring 27 points in her first game and earning Freshman of the Week honors on three separate occasions.
- Kitley tallied six double-doubles, all in Hokie victories.
- The center averaged 12.5 points and 7.5 rebounds per contest, one of just three freshman in the nation to do so while recording 63 blocks.

# FRESHMAN AVG. 12 POINTS, 7.5 REB & RECORDING 63 BLOCKS IN 2019-20

Player	PTS	REB	BLK	
1. Ayoka Lee, Kansas State	15.7	11.4	91	
2. Aliyah Boston, South Carolina	12.5	9.4	86	
3. Liz Kitley, Virginia Tech	12.5	7.5	63	

# SPECIALTY STATS FOR LIZ KITLEY AND THE HOKIES

Situation	W-L
Scores 20+	7-3
10+ Rebounds	17-4
Double-Double	15-4
Shoots 10+ FGs	18-12
Shoots 5+ FTs	13-8

#### **AISHA SHEPPARD'S SENIOR SEASON AWAITS**

- A First Team All-ACC selection in 2020, senior guard Aisha Sheppard returns to the floor after leading the Hokies at 14.8 points per game and she became the 28th woman in program history to eclipse 1,000 career points.
- The sharpshooter began the season second all-time in 3-point field goals and enters the season 50 behind the career mark of Vanessa Panousis' 269 triples.

#### SPECIALTY STATS ON AISHA SHEPPARD AND THE HOKIES

Situation	W-L
Scores 20+	6-8
Scores 5+ 3-pt FG	10-6
Shoots 15+ FGs	15-11
Shoots 5+ FT	10-4

# **DYNAMIC DUO: SHEPPARD AND KITLEY**

- Tech's two leading scorers from a season ago, Aisha Sheppard (14.8) and Elizabeth Kitley (12.5) represent the second-best scoring duo (27.3 ppg.) to return to the ACC in 2020-21. Only Notre Dame's combo of Walker and Brunelle (28.4 ppg.) eclipses the Hokies' mark.
- The Hokies are one of only three ACC schools to return their two highest scorers from a season ago, with the others being Syracuse (Lewis and Engstler 26.6 ppg) and the Fighting Irish.

# HOKIES ADD HEIGHT TO THE ROSTER

- This season's squad has nine players listed at 6 feet tall or above up led by the 6-foot-5 Elizabeth Kitley. That total is up from seven a season ago.
- Only Virginia has more 6-footers listed amongst ACC schools with 11. NC State also lists nine players at 6 feet tall or above.

## **NEW FACES IN THE LOCKER ROOM**

- The Hokies' coaching staff has two new additions this season in Christal Caldwell and Lindsey Hicks. Caldwell made the move to Blacksburg from her alma mater West Virginia while Caldwell spent last season as the associate head coach of the Lousiana Tech Lady Techsters.
- In addition, the Hokies' roster features a plethora of newcomers, seven.
- The Hokies once again took adavantage of the graduate transfer rule as well as the transfer portal welcoming Da'Ja Green from Wofford, D'asia Gregg from Gulf Coast State and Azana Baines from Duke.
- Tech has four true freshmen; G Shelby Calhoun, G, Shemarla King, F Nevaeh Dean and G Georgia Amoore. Amoore, an Australia native enrolled in January of 2020 and practiced with the team, but did not play in any games to preserve her eligibility. A 5-foot-5 guard from Ballarat, she is one of the top prospects in her country and has competed in youth international tournaments and has helped the Aussies win gold at the U-18 FIBA 3x3's and U-16 Asia Cup.

## **BEGINNING A NEW JOURNEY**

• Following a sensational 2019-20 season that saw the Hokies go 21-9 and in position for their first NCAA invite in 14 seasons, before the COVID-19 pandemic forced the premature close of the season, Virginia Tech is ready to hit the floor again in a competitive setting.

# Kenny Brooks

# **HEAD COACH ■ 5TH SEASON 9** @CoachBrooksVT



# THE **BROOKS** FILE

Coaching Experience: 24rd season/5th at Virginia Tech 19th season, 5th at Virginia Tech Head Coach:

Record at Tech: 99-57 (63) 337-122 (.734) Record at JMU: **Overall Record:** 436-179 (.709) Hometown: Waynesboro, Virginia **High School:** Waynesboro (1987) James Madison (1992) College: James Madison (1988-92) Playing Exp:

# **COACHING HISTORY**

Year	School	Position
2016-pres	Virginia Tech	Head Coach
2003-16	James Madison	Head Coach
2002-03	James Madison	Interim Head Cach
1998-02	James Madison	Assistant Coach
1994-98	VMI	Men's Assistant Coach

# **POSTSEASON EXPERIENCE**

2019	WNIT Rd. of 16	Virginia Tech
2018	WNIT Finals	Virginia Tech
2017	WNIT Rd. of 16	Virginia Tech
2016	NCAA First Rd.	James Madison
2015	NCAA First Rd.	James Madison
2014	NCAA 2nd Rd.	James Madison
2013	WNIT Qtrs	James Madison
2012	WNIT Finals	James Madison
2011	NCAA First Rd.	James Madison
2010	NCAA First Rd.	James Madison
2009	WNIT 2nd Rd.	James Madison
2008	WNIT 3rd Rd.	James Madison
2007	NCAA First Rd.	James Madison
2006	WNIT First Rd.	James Madison

Brooks has guided his squads to the postseason in each of the last 14 seasons and has amassed 20 or more wins

# MOST COACHING WINS AT VT

# THROUGH FIRST FOUR SEASONS

Co	oach	Wins	Seasons							
1.	Bonnie Hendrickson	92	1997-01							
2.	Kenny Brooks	87	2016-20							
3.	Beth Dunkenberger	67	2004-08							
4.	Carol Alfano	55	1978-82							
5.	Dennis Wolff	43	2011-15							

# **BROOKS' PUPILS GOING PRO**

- Throughout his career, Brooks has sent several players to play in the professional ranks. Among those are Meredith Alexis, Tamera Young, Dawn Evans, Lauren Jimenez, Jasmine Gill, Lauren Okafor, Kirby Burkholder, Toia Giggetts and Jazmon Gwathmey from JMU.
- Since moving to Blacksburg, Brooks has helped Vanessa Panousis, Sidney Cook, Sami Hill, Regan Magarity, Taylor Emery, Taja Cole and Lydia Rivers find professional basketball success.

# MR. MARCH

- Brooks' career record in the month of March is 68-31 (.68).
- In the 17 seasons of head coaching that he has completed, his teams have won five or more games in March seven times, most recently in 2017-18 when the Hokies were runners up in the WNIT.

- Kenny Brooks was named the seventh head women's basketball coach at Virginia Tech on March 28, 2016. He enters his fifth season at the helm of the Hokies' program heading into the 2020-21 season.
- Since Brooks' arrival in Blacksburg, the Hokies have enjoyed four consecutive 20-plus win seasons, all culminating with tournament runs in March. He had the Hokies in position to make the program's first NCAA Tournament appearance since 2006 in 2020, before COVID-19 led to the cancellation of the event. The Hokies made a WNIT Championship game appearance in 2018 and made it to the WNIT's Sweet Sixteen in 2017 and 2019.
- The Hokies set numerous program records in 2019-20, most notably winning 11 ACC games for the first time and earning the five seed at the conference's tournament.
- To begin his tenure, Brooks and the Hokies reeled off 15 straight wins to open the 2016-17 season, Tech's strongest start to a season in 18 years. Behind that strong start, Tech climbed to as high as No. 15 in the AP
- Brooks has ushered in a new era of uptempo basketball at Virginia Tech, as his Hokies have reset the program scoring record twice and surpassed the mark for 3-pointers made.
- During his time in Blacksburg, brooks has recruited and developed All-ACC performer Taylor Emery, who set the single season scoring record in 2017-18 at 667 points. She also scored the most field goals in a single campaign with 236. She became the fastest player to 1,000 points (55 games) and was the first Hokie to earn first team All-ACC honors when she did so in 2019.
- Four Hokies have reached 1,000 points since Brooks joined Tech including All-ACC performers Emery, Regan Magarity and senior guard Aisha Sheppard.
- Magarity graduated in 2019 with her name imprinted all throughout the record book, with over 1,600 points and an ACC record 1,299 rebounds.
- Brooks joined the Hokies after an impressive 14-seasons at his alma mater, James Madison. He compiled a record of 337-122 (.756) making him the winningest coach in JMU program history. He guided the Dukes to 11 consecutive postseason appearances that included six NCAA bids and five trips to the WNIT.
- Over an 11-year stretch (2005-16), Brooks' squads never won fewer than 24 games, averaging 26.3 wins per year. The Dukes won three consecutive CAA championships under Brooks' tutelage (2014-16) and captured a total of five conference titles.
- During those final three seasons in Harrisonburg, Brooks and the Dukes compiled an impressive 60-3 record in conference play.





- He was named CAA Coach of the Year for a fourth time in 2015-16, while his student-athletes also garnered CAA Player and Rookie of the Year honors.
- Under Brooks, JMU tallied six CAA Players of the Year, three Rookies of the Year and two Defensive Players of the Year. The Duke also recorded 31 All-CAA selection, 11 Defensive Team and 10 All-Rookie Team selections during his tenure
- The Waynesboro, Virginia native has coached four WNBA Draft picks; Tamera Young, Lauren Okafor anf Jazmon Gwathmey from JMU and Regan Magarity from Tech (2019).
- BA 1992 graduate of JMU, Brooks played for three seasons under legendary coach Lefty Driessel and made two NIT appearances while earning a degree in business manbagement. He began his coaching career as a part-time assistant for the 1993-94 JMU men's squad that won the CAA Tournament and advanced to the NCAA Tournament.
- After four seasons as an assistant for the men's program at VMI (1994-98) he moved back to his alma mater as a men's assistant from 1998-2002. He was named interim women's head coach on Dec. 6, 2002 before taking over those duties on a full-time basis on March 21, 2003.



## **COMMONWEALTH COMPETITION**

- Since taking over in 2016, Kenny Brooks has faced eight different programs from Virginia and owns a 11-7 record against those teams.
- In total games played in Virginia, he has led the Hokies to a 60-21 (.740) mark.

#### **CONDENSED NON-CON IN 2020**

- The Hokies have just four non-conference contests on their schedule in 2020-21, in part due to the expanded 20-game ACC schedule and in part because the start of the season was pushed back three weeks later than usual to November 25.
- After competing against Richmond (11/25), the Hokies are slated to play vs. Liberty (11/28), George Washington (12/1), Appalachian State (12/4) and the Runnin' Bulldogs of Gardner-Webb (12/6) all at Cassell Coliseum.

#### **GREEN AMONGST D1'S BEST**

- G Da'Ja Green ranks 10th amongst active D1 players in career assists wth 472.
- She recorded 435 at Wofford in her threee seasons there, where she graduated with the third-most in program history.

#### **FAMILY ATMOSPHERE IN BLACKSBURG**

 Coach Brooks' second daughter Chloe is a r-So. G on the team. The Hokies are one of at least two programs in D1 in which the head coach has their daughter on the roster in 2020-21 (Southern Utah).

#### THREE HOKIES HAVE EARNED WEEKLY ACC INDIVIDUAL HONORS

- Senior guard Aisha Sheppard was recognized by the conference's Blue Ribbon Panel as the Player of the Week, on Feb. 1, the first for her career.
- Sheppard averaged 22.0 points per game to lift Virginia Tech to a pair of wins, including its best victory in program history last Thursday, as the Hokies upset second-ranked NC State in overtime, 83-71. The senior guard led all players with 28 points against the Wolfpack, scoring all of her points after halftime.
- She scored 18 of her points in overtime, as Virginia Tech set an NCAA Division I record with 26 points in the extra period. Sheppard was 12-for-14 from the free-throw line in overtime to lead the Hokies to the 12-point victory.
- Teammate Elizabeth Kitley was previously the Co-Player of the Week on Jan. 18, giving the Hokies two in the same year for the first time in program history. Tech is one of three schools to have two different ACC Players of the Week this season.
- Point guard Georgia Amoore was recignized as the conference's Freshman of the Week on Feb. 15 following her efforts in the win at Miami. Amoore scored 17 points including five

3-pointers and also recorded five assists and four steals in the game.

# **ACTIVE CAREER LEADERS IN 3-POINTERS ENTERING THE WEEK**

	Player	TEAM	3FGS
1.	Katie Benzan	Maryland	366
2.	Kendall Spray	Clemson	354
3.	Taylor Robertson	Oklahoma	311
4.	Aisha Sheppard	Virginia Tech	303
5.	Kendrea Williams	Saint Peter's	302

# MOST 3-POINTERS DURING 2020-21 SEASON

	Player	TEAM	3FGS
1.	Aisha Sheppard	Virginia Tech	84
2.	Caitlin Clark	Iowa	82
3.	Ionna Krimili	San Francisco	81
4.	Skyler Curran	High Point	80
5.	Katie Benzan	Maryland	79

# THE HOKIES UNDER BROOKS

Home	<u>2020-21</u>	at Tech
Road		
Neutral In non-conference games		
In ACC games		
Won opening tip		
Lost opening tip	2-2	49-40
After a win		
After a loss		
Longest win streak  Longest losing streak		
Brooks' Record When	4	11
Scores first	10-6	60-30
Opponent scores first	3-2	38-26
Leading after the 1st quarter		
Trailing after the 1st quarter		
Tied after the 1st quarter Leading at halftime	1-0 11-4	9-1
Trailing at halftime		
Tied at halftime		
Leading after 3rd quarter		
Trailing after 3rd quarter	2-5	12-41
Tied after 3rd quarter	1-0	2-2
In games decided by <5 points	1-6	12-20
In games decided by 6-10 points In games decided by 11-15 points	2-2 2-∩	24-18
In games decided by 16-20 points	3-0	13-7
In games decided by 21+ points	4-0	34-8
In overtime games	0-0	2-3
Brooks' Team's High & Low Wa	ter Marks	<b></b>
FG made		
FG att		
3FG made		
FT made		
FT att		
Rebounds		
Assists		
Steals		
Blocks		
TurnoversLargest halftime lead		
Largest halftime deficit		
Most points scored in a half	51	60
Fewest points scored in a half	24	9
Most points scored		
Fewest points scored	54	27
Opponent most points scored Opponent fewest points scored	89	107
Highest scoring quarter		
Lowest scoring quarter		
Opponent highest scoring quarter.		
Opponent lowest scoring quarter	4	4
Brooks' Teams For		
vs. ranked opponents		
vs. ranked ACC opponents  Day Games	1-2 7-5	2-22
Night Games (5 p.m. tip-off or later		
Month of November		
Month of December		
Month of January	3-5	14-25
Month of February		
Month of March	0-0	13-8
On Monday On Tuesday	0-0 1-0	5-0 0-0
On Wednesday		
On Thursday		
On Friday	1-0	12-2
On Saturday	1-0	7-4
On Sunday		
Wearing White		
Wearing MaroonWearing Orange		
Wearing Black		
	5 2	

# **2020 VIRGINIA TECH ROSTERS**

No.	Name	Pos.	No.	Name	vl	Pos.	Ht.	CI.	Hometown	High School/Last School
5	Amoore, Georgia	G	0	Makayla Ennis	1	G/F	6-0	So.	Brampton, Ontario, Canda	Lincoln Prep
15	Baines, Azana	G	2	Aisha Sheppard	3	G	5-9	Sr.	Alexandria, Virginia	St. John's (High School)
3	Brooks, Chloe	G	3	Chloe Brooks	1	G	5-10	r-So.	Harrisonburg, Virginia	Spotswood
0	Ennis, Makayla	G/F	5	Georgia Amoore	-	G	5-5	Fr.	Ballarat, Victoria, Australia	Loretto College Ballarat
35	Geiman, Taylor	G/F	10	Da'Ja Green	-	G	5-6	Sr.	Ellenwood, Georgia	Morrow (Wofford)
10	Green. Da'Ja	G	11	D'asia Gregg	-	F	6-2	Jr.	Florence, South Carolina	Wilson (GT/Gulf Coast State)
11	Gregg, D'asia	F	15	Azana Baines	-	G	6-1	So.	Blackwood, New Jersey	Gloucester Catholic (Duke)
23	Jones, Asiah	F	21	Shamarla King	-	G	6-0	Fr.	Hartford, Connecticut	The Watkinson School
22	King, Cayla	G	22	Cayla King	1	G	5-11	So.	Greensboro, North Carolina	Northwest Guilford
21	King, Shamarla	G	23	Asiah Jones	-	F	6-3	r-Sr.	Sacramento, California	Woodmont/USC
33	Kitley, Elizabeth	Č	33	Elizabeth Kitley	1	С	6-5	So.	Summerfield, North Carolina	Northwest Guilford
2	Sheppard, Aisha	Ğ	35	Taylor Geiman	1	G/F	6-0	So.	Hannover, Pennsylvania	South Western

# **PRONUNCIATIONS**

MAKAYLA Ennis Muh-kayla	D'ASIA GreggDee-Asia
AISHA Sheppard Asia	AZANA Baines
Georgia AMOORE	ASIAH Jones Asia
DA'JA Green	Taylor <b>GEIMAN</b>

# WHERE WE COME FROM

VIRGINIA 2 (Brooks, , Sheppard)	CONNECTICUT
NORTH CAROLINA 2 (C. King, Kitley)	<b>GEORGIA</b>
<b>AUSTRALIA</b> 1 (Amoore)	NEW JERSEY 1 (Baines)
CALIFORNIA 1 (Jones)	PENNSYLVANIA 1 (Geiman)
<b>CANADA</b>	SOUTH CAROLINA 1 (Greag)

# **HOKIES BY CLASS**

FRESHMEN (2)	SOPHOMORES (6)	JUNIORS (1)	SENIORS (3)
Shamarla King	Chloe Brooks	D'asia Gregg	Asiah Jones
Georgia Amoore	Elizabeth Kitley		Da'Ja Green
	Taylor Geiman		Aisha Sheppard
	Cayla King		
	Makayla Ennis		
	Azana Baines		



KENNY BROOKS

Head Coach
(5th season)



SHAWN POPPIE
Associate Head Coach
(5th season)



CHRISTALL CALDWELL
Assistant Coach
(1st season)



LINDSEY HICKS
Assistant Coach
(1st season)

# 2020-2021 Virginia Tech Women's Basketball Overall Statistics (as of Feb 28, 2021)

Overall Record: 13-8 Conf: 8-8 Home: 9-5 Away: 4-3 Neutral: 0-0

					FG		ЗРТ	•	FT			Rebo	ounds									
#	Player	GP-GS	MIN	AVG	FG-FGA	FG%	3FG-FGA	3FG%	FT-FTA	FT%	OFF	DEF	TOT	AVG	PF	DQ	Α	то	BLK	STL	PTS	AVG
02	Sheppard, Aisha	21-21	705	33.6	123-315	.390	84-228	.368	77-91	.846	10	49	59	2.8	54	2	67	45	3	23	407	19.4
33	Kitley, Elizabeth	21-21	734	35.0	154-284	.542	3-7	.429	79-105	.752	54	175	229	10.9	39	0	40	64	41	9	390	18.6
05	Amoore, Georgia	21-19	631	30.0	81-201	.403	47-112	.420	27-33	.818	7	43	50	2.4	58	4	97	60	4	17	236	11.2
22	King, Cayla	21-19	634	30.2	56-145	.386	51-132	.386	19-26	.731	18	45	63	3.0	65	0	26	13	6	14	182	8.7
23	Jones, Asiah	12-12	264	22.0	47-90	.522	0-3	.000	10-17	.588	23	46	69	5.8	32	1	10	28	25	6	104	8.7
15	Baines, Azana	14-12	344	24.6	39-93	.419	6-23	.261	8-19	.421	22	60	82	5.9	38	3	25	26	3	8	92	6.6
11	Gregg, D'asia	13-0	191	14.7	12-35	.343	5-19	.263	9-11	.818	13	25	38	2.9	20	0	13	8	0	1	38	2.9
10	Green, Da'Ja	21-1	296	14.1	18-43	.419	9-18	.500	2-4	.500	4	25	29	1.4	20	0	39	22	0	8	47	2.2
40	Obouh Fegue, Alex	11-0	72	6.5	10-22	.455	0-0	.000	2-4	.500	13	27	40	3.6	13	0	0	11	4	4	22	2.0
00	Ennis, Makayla	18-0	183	10.2	11-28	.393	6-10	.600	0-0	.000	12	25	37	2.1	28	2	8	6	1	3	28	1.6
35	Geiman, Taylor	8-0	115	14.4	3-20	.150	1-17	.059	0-2	.000	5	9	14	1.8	12	0	10	8	1	1	7	0.9
12	Calhoun, Shelby	4-0	21	5.3	1-5	.200	0-0	.000	1-4	.250	2	2	4	1.0	4	0	0	1	0	2	3	0.8
03	Brooks, Chloe	7-0	35	5.0	0-5	.000	0-5	.000	0-0	.000	1	3	4	0.6	4	0	4	3	2	0	0	0.0
Tot	al	21	4225	201.2	555-1286	.432	212-574	.369	234-316	.741	218	587	805	38.3	387	12	339	309	90	96	1556	74.10
Oni	onents		4225	201.2	493-1278	386	135-410	.329	244-350	697	222	520	742	35.3	361	10	231	296	73	154	1365	65.00

Team Statistics	Hokies	OPP
SCORING	1556	1365
Points Per Game	74.1	65.0
Scoring Margin	9.1	_
FIELD GOALS-ATT	555-1286	493-1278
Field Goal Pct	.432	.386
3 POINT FG-ATT	212-574	135-410
3PT FG Pct	.369	.329
3PT Made Per Game	10.1	6.4
FREE THROWS-ATT	234-316	244-350
FT Pct	.741	.697
FT Made Per Game	11.1	11.6
REBOUNDS	805	742
Rebounds Per Game	38.3	35.3
Rebounds Margin	3.0	-
ASSISTS	339	231
Assists Per Game	16.1	11.0
TURNOVERS	309	296
Turnovers Per Game	14.7	14.1
Turnovers Margin	-0.6	-
Assist/Turnover Ratio	1.1	0.8
STEALS	96	154
Steals Per Game	4.6	7.3
BLOCKS	90	73
Blocks Per Game	4.3	3.5
ATTENDANCE	3,500	2,116
Dates/Avg Per Date	14-250	7-302
Neutral Site #/Avg	-	0-0

Score by Periods	1st	2nd	3rd	4th	ОТ	Total	
Virginia Tech	427	360	388	355	26	1556	
Opponents	324	334	339	354	14	1365	

Conf	Date	Opponent	W/L	Score	Att.
	11/25/20	RICHMOND	W	85-64	250
	11/28/20	LIBERTY	W	81-66	250
	12/01/20	GEORGE WASHINGTON	W	92-57	250
	12/04/20	APPALACHIAN ST.	W	84-59	250
	12/06/20	GARDNER-WEBB	W	73-39	250
*	12/10/20	PITTSBURGH	W	88-71	250
*	12/17/20	at Notre Dame	L	78-84	64
*	12/31/20	FLORIDA ST.	L	63-73	250
*	01/07/21	LOUISVILLE	L	67-71	250
*	01/10/21	at Georgia Tech	L	54-56	1,200
*	01/14/21	at North Carolina	W	66-54	0
*	01/17/21	WAKE FOREST	L	64-67	250
*	01/21/21	NOTRE DAME	L	60-65	250
*	01/24/21	at NC State	L	87-89	25
*	01/28/21	NC STATE	W	83-71	250
*	01/31/21	NORTH CAROLINA	W	73-69	250
*	02/04/21	at Pittsburgh	W	74-55	500
*	02/11/21	at Miami (FL)	W	75-55	0
*	02/21/21	SYRACUSE	W	76-68	250
*	02/25/21	at Clemson	W	70-64	327
*	02/28/21	NORTH CAROLINA	L	63-68	250

<sup>\* =</sup> Conference game

# 2020-2021 Virginia Tech Women's Basketball Overall Statistics (as of Feb 28, 2021)

# **Conference Games Only**

**Conf:** 8-8 **Home:** 4-5 **Away:** 4-3 **Neutral:** 0-0

					FG		3P1	-	FT			Rebo	ounds									
#	Player	GP-GS	MIN	AVG	FG-FGA	FG%	3FG-FGA	3FG%	FT-FTA	FT%	OFF	DEF	тот	AVG	PF	DQ	Α	то	BLK	STL	PTS	AVG
02	Sheppard, Aisha	16-16	552	34.5	94-249	.378	62-179	.346	67-79	.848	10	36	46	2.9	44	2	49	35	2	18	317	19.8
33	Kitley, Elizabeth	16-16	594	37.1	119-234	.509	2-5	.400	56-74	.757	46	116	162	10.1	30	0	29	48	30	8	296	18.5
05	Amoore, Georgia	16-14	519	32.4	57-158	.361	35-91	.385	24-26	.923	7	33	40	2.5	43	3	81	45	2	17	173	10.8
22	King, Cayla	16-14	515	32.2	43-118	.364	39-106	.368	18-24	.750	15	31	46	2.9	52	0	16	9	5	12	143	8.9
15	Baines, Azana	14-12	344	24.6	39-93	.419	6-23	.261	8-19	.421	22	60	82	5.9	38	3	25	26	3	8	92	6.6
23	Jones, Asiah	7-7	153	21.9	20-43	.465	0-0	.000	3-6	.500	15	20	35	5.0	21	0	4	14	12	5	43	6.1
11	Gregg, D'asia	9-0	169	18.8	11-26	.423	5-13	.385	9-11	.818	9	22	31	3.4	19	0	13	7	0	1	36	4.0
10	Green, Da'Ja	16-1	179	11.2	7-24	.292	4-11	.364	2-4	.500	2	14	16	1.0	15	0	23	12	0	5	20	1.3
00	Ennis, Makayla	13-0	138	10.6	6-17	.353	3-5	.600	0-0	.000	8	17	25	1.9	25	2	8	5	1	1	15	1.2
35	Geiman, Taylor	3-0	32	10.7	1-7	.143	1-6	.167	0-0	.000	2	1	3	1.0	4	0	3	3	0	0	3	1.0
40	Obouh Fegue, Alex	6-0	28	4.7	1-3	.333	0-0	.000	1-2	.500	4	12	16	2.7	7	0	0	4	3	1	3	0.5
03	Brooks, Chloe	2-0	2	1.0	0-1	.000	0-1	.000	0-0	.000	0	0	0	0.0	0	0	0	1	0	0	0	0.0
Tot	al	16	3225	201.6	398-973	.409	157-440	.357	188-245	.767	164	405	569	35.6	298	10	251	221	58	76	1141	71.31
Opp	onents		3225	201.6	385-947	.407	111-306	.363	199-265	.751	165	410	575	35.9	280	8	186	234	60	111	1080	67.50

Team Statistics	Hokies	OPP
SCORING	1141	1080
Points Per Game	71.3	67.5
Scoring Margin	3.8	-
FIELD GOALS-ATT	398-973	385-947
Field Goal Pct	.409	.407
3 POINT FG-ATT	157-440	111-306
3PT FG Pct	.357	.363
3PT Made Per Game	9.8	6.9
FREE THROWS-ATT	188-245	199-265
FT Pct	.767	.751
FT Made Per Game	11.8	12.4
REBOUNDS	569	575
Rebounds Per Game	35.6	35.9
Rebounds Margin	-0.3	-
ASSISTS	251	186
Assists Per Game	15.7	11.6
TURNOVERS	221	234
Turnovers Per Game	13.8	14.6
Turnovers Margin	0.8	-
Assist/Turnover Ratio	1.1	0.8
STEALS	76	111
Steals Per Game	4.8	6.9
BLOCKS	58	60
Blocks Per Game	3.6	3.8
ATTENDANCE	2,250	2,116
Dates-Avg Per Date	9-250	7-302
Neutral Site #-Avg	-	0-0

Score by Periods	1st	2nd	3rd	4th	ОТ	Total	
Virginia Tech	305	255	281	274	26	1141	
Opponents	258	266	276	266	14	1080	

Date	Opponent	W/L	Score	Att.
12/10/20	PITTSBURGH	W	88-71	250
12/17/20	at Notre Dame	L	78-84	64
12/31/20	FLORIDA ST.	L	63-73	250
01/07/21	LOUISVILLE	L	67-71	250
01/10/21	at Georgia Tech	L	54-56	1200
01/14/21	at North Carolina	W	66-54	0
01/17/21	WAKE FOREST	L	64-67	250
01/21/21	NOTRE DAME	L	60-65	250
01/24/21	at NC State	L	87-89	25
01/28/21	NC STATE	W	83-71	250
01/31/21	NORTH CAROLINA	W	73-69	250
02/04/21	at Pittsburgh	W	74-55	500
02/11/21	at Miami (FL)	W	75-55	0
02/21/21	SYRACUSE	W	76-68	250
02/25/21	at Clemson	W	70-64	327
02/28/21	NORTH CAROLINA	1	63-68	250

# **0 MAKAYLA ENNIS**

• G/F | 6-0 | Fr. Brampton, Ontario, Canada (Lincoln Prep)



#### **SEASON HIGHS (2020-21)**

 Points
 12, vs. Wake Forest, 1/17/21

 Minutes
 29, vs. Wake Forest, 1/17/21

 FG Made
 5, vs. Wake Forest, 1/17/21

 FG Attempts
 10, vs. Wake Forest, 1/17/21

 3-pt FG Made
 2, 2x, vs. Wake Forest, 1/17/21

 3-pt FG Attempts
 3, 2x, vs. Wake Forest, 1/17/21

FT Made -FT Attempts -

**Rebounds** 8, vs. Notre Dame, 1/21/21 **Assists** 2, at Pitt, 2/4/21

**Blocks** 2, at Pitt, 2/4/21 1, vs. Wake Forest, 1/17/21

Steals 2, vs. Appalachian State, 12/4/20

**CAREER HIGHS** 

 Points
 12, vs. Wake Forest, 1/17/21

 Minutes
 29, vs. Wake Forest, 1/17/21

 FG Made
 5, vs. Wake Forest, 1/17/21

 FG Attempts
 10, vs. Wake Forest, 1/17/21

 3-pt FG Made
 2, vs. George Washington, 12/1/20

 3-pt FG Attempts
 3, vs. George Washington, 12/1/20

 FT Made
 2, vs. Davidson, 11/24/19

FT Attempts 2, 2x last at Florida State, 12/29/19
Rebounds 8, vs. Notre Dame, 1/21/21

**Assists** 2, at Pitt, 2/4/21

Blocks 3, vs. Davidson, 11/24/19

Steals 2, 2x, vs. Appalachian State, 12/4/20

					Total			3-Poin	ıt	F	-Thro	w	Re	bour	nds									
Year	GP	GS	Min	Avg	FG	FGA	Pct	FG	FGA	Pct	FT	FTA	Pct	Off	Def	Tot	Avg	Ast	Avg.	TO	Stl	Blk	Pts	Avg
2019-20	15	0	87	5.8	6	14	.429	1	7	.143	3	4	.750	7	10	17	1.1	4	0.3	2	4	3	16	1.1
2020-21	18	0	183	10.1	11	28	.393	6	10	.600	0	0	.000	12	25	37	2.1	8	0.4	6	3	1	28	1.6
ΤΟΤΔΙ	33	0	270	8.1	17	42	405	7	17	412	3	4	.750	19	35	54	1.6	12	0.4	8	7	4	44	1.4

# **NOTES ON MAKAYLA ENNIS**

# 2020-21 (SOPHOMORE)

Came off the bench against Wake Forest (1/17/21) to score a career-best

12 points in 29 minutes of action.

# 2019-20 (FRESHMAN)

- •Played in 15 contests, coming off of the bench each time.
- Averaged 1.1 points and 1.1 rebounds, scoring a carre-best four points on three separate occasions.
- •Played for a season-high 15 minutes in the Hokies' victory over Davidson.

## **HIGH SCHOOL**

- •Rated a 4-star recruit according to Prospect Nation. She was the OSBA League MVP and First Team All-Stars in 2017 and 2018.
- •Also named TRC Academy MVP in 2018 and is a two-time Biosteel All-Canadian selection.
- •Won a silver medal at the FIBA Americas U-16 and was also a member of the Canadian U-17 National Team in 2018.
- Earned OSBA Second Team All-Star accolades her senior season.

# **MAJOR OF STUDY**

Creative writing

# **2 AISHA SHEPPARD**

# • G | 5-9 | Sr. Alexandria, Virginia (St. John's)



### **SEASON HIGHS (2020-21)**

**Points** 29, vs. Notre Dame, 1/21/20 Minutes 40, 2x last vs. Syracuse, 2/21/21 FG Made 8. 3x last vs. Syracuse, 2/21/21 **FG Attempts** 26, vs. Notre Dame, 1/21/20 3-pt FG Made 6, 2x last at Clemson, 2/25/21 3-pt FG Attempts 20, vs. Notre Dame, 1/21/20 12 vs NC State 1/28/21 FT Made FT Attempts 14, vs. NC State, 1/28/21 Rebounds 7, at Clemson, 2/25/21 **Assists** 6, 3x last vs. Notre Dame, 1/21/20 **Blocks** 1, 3x, last at Georgia Tech, 1/10/21 Steals 3, 3x, last vs. Louisville, 1/7/20

#### **CAREER HIGHS**

**Points** 32 vs. Virginia, 2/23/20 Minutes 42, 2x last vs. Georgia Tech, 2/13/20 FG Made 10. 2x last vs. Virginia, 2/23/20 **FG Attempts** 26, vs. Notre Dame, 1/21/20 3-pt FG Made 8, 2x last vs. Virginia, 2/23/20 3-pt FG Attempts 20, vs. Notre Dame, 1/21/20 12 vs NC State 1/28/21 FT Made FT Attempts 14, vs. NC State, 1/28/21 Rebounds 7, 3x last at Clemson, 2/25/21 Assists 6, 4x last vs. vs. Notre Dame, 1/21/20 **Blocks** 3, at Monmouth, 12/12/17 Steals 3. 10x last vs. Louisville, 1/7/20

## **AISHA SHEPPARD CAREER STATS**

					Total	• • • • • • • • • • • • • • • • • • • •		t	F	-Thro	W	Re	nod	ıds										
Year	GP	GS	Min	Avg	FG	FGA	Pct	FG	FGA	Pct	FT	FTA	Pct	Off	Def	Tot	Avg	Ast	Avg.	TO	Stl	Blk	Pts	Avg
2017-18	37	10	743	20.1	103	265	.389	76	203	.374	26	35	.743	7	54	61	1.6	46	1.2	64	30	16	308	8.3
2018-19	34	11	801	23.5	80	211	.379	59	156	.378	33	40	.825	8	58	66	1.9	50	1.5	66	23	9	252	7.4
2019-20	30	30	995	33.1	149	385	.387	84	227	.370	61	79	.772	25	69	94	3.1	47	1.6	72	36	4	443	14.8
2020-21	21	21	705	33.5	123	315	.390	84	228	.368	77	91	.846	10	49	59	2.8	67	3.2	45	23	3	407	19.4
TOTAL	122	72	3244	26.5	455	1176	.387	303	814	.372	197	245	.804	50	230	280	2.3	210	1.7	247	112	32	1410	11.6

#### **NOTES ON AISHA SHEPPARD**

- 2021 First Team All-ACC
- •The first Hokie to ever earn First Team twice
- •Has 303 career 3-point field goals the most in program history and the seventh-most in ACC history.
- •Named ACC Player of the Week on Feb. 1.
- Set the program record for 3's at No. 2 NC State (1/24/21).
- •Scored 20 or more in three consecutive games twice in 2020-21.
- •Scored 28 points in the OT win over No. 2 NC State (1/28/21). Eighteen of her points came in the OT period.

# **CAREER HONORS**

- •Ranks first all-time in 3-point FG in school history (303)
- First Team All-ACC 2020
- •ACC All-Academic
- •Set the program record with 84 3-point FGs in a single season in 2019-20
- •The 28th woman in program history to score 1,000 points.

# 2020-21 (SENIOR)

Named to the Preseason All-ACC Team.

# 2019-20 (JUNIOR)

- •Started all 30 contests and led the Hokies at 14.8 ppg while adding 3.1 rebounds
- •Shot 39% from the field and 37% from beyond the arc
- •Knocked down eight triples twice, first in a 28-point effort at NC State, then again in a 32-point effort vs. Virginia

# **2018-19 (SOPHOMORE**

- •Started 11 games during the season and appeared off the bench in every other contest
- •Scored a season-high 17 points twice, including in the Hokies' upset of No.

- 13 Miami on Feb. 21
- •Knocked down 59 triples to climb to eighth place all-time in program history

# 2017-18 (FRESHMAN)

- •Appeared in all 37 games, making 10 start. She led the team with 76 3's, at the time a freshman record at Virginia Tech
- •Tied the program record at the time for most 3's in an ACC contest with seven at eventual national champion Notre Dame. She scored a season-high 21 points in the contest.
- •Had 10 points in her first game and scored in double figures 15 times, averaging 8.2 ppg

# **HIGH SCHOOL**

- •Was the first commit of Coach Brooks' tenure at Virginia Tech.
- •The Gatorade Player of the Year for Washington, D.C., Sheppard lettered at St. John's Catholic for coach Jonathan Scribner. She was also recognized as the MVP at the She's Got Game and Art Turner Tournaments, USA Today High School All-American, first team WCAC, All-USA Washington D.C. first team, All-Metro Player of the Year, second team D.C. All-Tournament and Sheppard was an ESPN HoopGurlz 5-star recruit

# **MAJOR OF STUDY**

•Owns a degree in broadcast journalism and is enrolled in graduate school studying agricultural and life sciences.

# **3 CHLOE BROOKS**

• G | 5-10 | r-So. Harrisonburg, Virginia (Spotswood)



# **SEASON HIGHS (2020-21)**

 Points

 Minutes
 10, vs. Gardner-Webb, 12/6/20

 FG Made

**FG Attempts** 2, vs. Richmond, 11/25/20 **3-pt FG Made** -

**3-pt FG Attempts** 2, vs. Richmond, 11/25/20

FT Made -FT Attempts -

 Rebounds
 3, vs. Gardner-Webb, 12/6/20

 Assists
 3, vs. Richmond, 11/25/20

 Blocks
 1, 2x, vs. Gardner-Webb, 12/6/20

Steals -

**CAREER HIGHS** 

Minutes

**Points** 3, vs. Miami, 2/2/20

 FG Made
 1, vs. Miami, 2/2/20

 FG Attempts
 2, vs. Richmond, 11/25/20

 3-pt FG Made
 1, vs. Miami, 2/2/20

 3-pt FG Attempts
 2, vs. Richmond, 11/25/20

10, vs. Gardner-Webb, 12/6/20

FT Made -FT Attempts -

 Rebounds
 3, vs. Gardner-Webb, 12/6/20

 Assists
 3, vs. Richmond, 11/25/20

 Blocks
 1, 2x, vs. Gardner-Webb, 12/6/20

Steals -

					Total		;	3-Poir	ıt	F	-Thro	w	Re	bour	ıds									
Year	GP	GS	Min	Avg	FG	FGA	Pct	FG	FGA	Pct	FT	FTA	Pct	Off	Def	Tot	Avg	Ast	Avg.	TO	Stl	Blk	Pts	Avg
2018-19	0	0	0	0	0	0	0	0	0	0	0	0	0	0	0	0	0	0	0	0	0	0	0	0.0
2019-20	4	0	12	3.0	1	1	1.000	1	1	1.000	0	0	.000	0	1	1	0.3	1	.3	1	0	0	3	8.0
2020-21	7	0	35	5.8	0	5	.000	0	5	.000	0	0	.000	1	3	4	0.7	4	0.7	2	0	2	0	0.0
TOTAL	11	0	47	4.2	1	6	.167	1	6	.167	0	0	.000	1	4	5	0.5	5	0.5	3	0	2	3	0.3

## **NOTES ON CHLOE BROOKS**

# 2019-20 (R-FRESHMAN)

- •Averaged 3.0 minutes in four games played.
- •Made her first basket in the Hokies' win over Miami (2/2/20) hitting a 3-pointer in transition.
- •Saw her first action as a Hokie at the Coqui Classic vs. Wichita State recording two minutes.

# 2018-19 (FRESHMAN)

•Redshirted her freshman season due to injury.

## **HIGH SCHOOL**

- A Virginia state champion with Spotswood in 2016.
- •Older sister Kendyl played for the Hokies from 2016-20 and ranks fifth all-time in 3-pointers made with 160.
- •Father Kenny is the head coach.

## **MAJOR OF STUDY**

•Human development

# **5 GEORGIA AMOORE**

# ■ G | 5-5 | Fr. Ballarat, Victoria, Australia



#### **SEASON HIGHS (2020-21)**

**Points** 23, at Notre Dame, 12/17/20 Minutes 38, vs Syracuse, 2/21/21 FG Made 9. at Notre Dame, 12/17/20 **FG** Attempts 19, at Notre Dame, 12/17/20 3-pt FG Made 5, 2x last at Miami, 2/11/21 3-pt FG Attempts 12, at Notre Dame, 12/17/20 FT Made 4. at North Carolina, 1/14/21 **FT Attempts** 4, at North Carolina, 1/14/21 Rebounds 4, 2x last vs. Syracues. 2/21/21 Assists 7, 2x last at NC State, 1/24/21 **Blocks** 1, 2x, vs. Gardner-Webb, 12/6/20 Steals 4. at Miami, 2/11/21

#### **CAREER HIGHS**

**Points** 23, at Notre Dame, 12/17/20 Minutes 38, vs Syracuse, 2/21/21 FG Made 9. at Notre Dame, 12/17/20 **FG** Attempts 19, at Notre Dame, 12/17/20 3-pt FG Made 5, 2x last at Miami, 2/11/21 3-pt FG Attempts 12, at Notre Dame, 12/17/20 FT Made 4. at North Carolina, 1/14/21 **FT Attempts** 4, at North Carolina, 1/14/21 Rebounds 4, 2x last vs. Syracues. 2/21/21 **Assists** 7, 2x last at NC State, 1/24/21 **Blocks** 1, 2x, vs. Gardner-Webb, 12/6/20 Steals 4. at Miami, 2/11/21

#### **GEORGIA AMOORE CAREER STATS**

					Total			3-Poin	ıt	F	-Thro	W	Re	bour	ıds									
Year	GP	GS	Min	Avg	FG	FGA	Pct	FG	FGA	Pct	FT	FTA	Pct	Off	Def	Tot	Avg	Ast	Avg.	TO	Stl	Blk	Pts	Avg
2020-21	21	19	631	30.0	81	201	.403	47	112	.420	27	33	.818	7	43	50	2.4	97	4.6	60	17	4	236	11.2
TOTAL	21	19	631	30.0	81	201	.403	47	112	.420	27	33	.818	7	43	50	2.4	97	4.6	60	17	4	236	11.2

#### **NOTES ON GEORGIA AMOORE**

## 2020-21 (FRESHMAN)

# -2021 ACC All-Freshman Team member.

 Averaged 11.2 points, 4.6 assists and 2.4 rebounds in 2020-21, culminating with an All-Freshman Team nod. The Australia native ranks fourth in the conference in assists and is second in 3-point field goal percentage (42%).

She was awarded Freshman of the Week honors on February 15 after scoring 17 points on 5 of 6 shooting from beyond the arc and registering five assists and four steals in a 20-point win at Miami.

\*Her 11.2 points per game is the fourth-highest total for a rookie in the league. Her 97 total assists is by far the most for a frosh, with Carolina's Deja Kelly in second place with 62 on the season.

-Scored a career-high 23 points at Notre Dame in December.

#### 2019-20

•Enrolled at Virginia Tech in January and trained with the team. Did not compete and retained eligibility.

# **PRIOR TO TECH**

Competed for the Australian National Team at different youth levels, winning a gold medal at the U-16 Asian Cup and a bronze at the U-18 World Cup.

# •She played for the Ballarat Rush and earned the Rising Star Award in 2019.

# **MAJOR OF STUDY**

•Communication science and social inquiry.

# **10 DA'JA GREEN**

# • G | 5-6 | Sr. Ellenwood, Georgia (Wofford)



## **SEASON HIGHS (2020-21)**

**Blocks** 

Steals

	·-· -·/
Points	10, vs. Liberty, 11/28/20
Vinutes	30, at Notre Dame, 12/17/20
FG Made	4, vs. Liberty, 11/28/20
FG Attempts	7, vs. Liberty, 11/28/20
3-pt FG Made	2, 3x last at Notre Dame, 12/17/20
3-pt FG Attempts	3, 2x, last at Notre Dame, 12/17/20
FT Made	1, 2x last vs. Louisville, 1/7/21
FT Attempts	2, 2x last vs. Louisville, 1/7/21
Rebounds	5, at Notre Dame, 12/17/20
Assists	6, vs. Liberty, 11/28/20

2, 2x, last at Notre Dame, 12/17/20

## **CAREER HIGHS**

Points	35, at Samford, 2/1/18
Minutes	45, vs. UNCG, 2/9/18
FG Made	14, at Samford, 2/1/18
FG Attempts	22, vs. UNC Greensboro, 1/25/20
3-pt FG Made	5, last at Furman, 2/29/20
3-pt FG Attempts	10, vs. UNC Greensboro, 1/25/20
FT Made	12, vs. N.C. Central, 11/21/17
FT Attempts	12, vs. N.C. Central, 11/21/17
Rebounds	12, vs. Samford, 2/2/19

Assists 12, last vs. Southern Wesleyan, 1/3/19
Blocks 1, last vs. UNC Greensboro, 1/25/20

**Steals** 4, vs. ETSU, 3/7/19

					Total			3-Poin	ıt	F	-Thro	w	Re	bour	ıds									
Year	GP	GS	Min	Avg	FG	FGA	Pct	FG	FGA	Pct	FT	FTA	Pct	Off	Def	Tot	Avg	Ast	Avg.	TO	Stl	Blk	Pts	Avg
2020-21	21	1	296	14.0	18	43	.419	9	18	.500	2	4	.500	4	25	29	1.4	39	1.9	22	8	0	47	2.2
TOTAL	21	1	296	14.0	18	43	.419	9	18	.500	2	4	.500	4	25	29	1.4	39	1.9	22	8	0	47	2.2

# **NOTES ON DA'JA GREEN**

## **CAREER HONORS**

- SoCon All-Tournament Second Team 2019
- Second Team All-SoCon 2019 & 2018
- SoCon Player of the Week (2/26/19)
- SoCon All-Freshman Team 2018
- Ranks third all-time at Wofford in assists with 435

# 2020-21 (SENIOR)

Came off the bench for the first eight games of the season before starting against No. 2 Louisville.

# 2019-20 (JUNIOR AT WOFFORD)

Averaged 12.7 points, 4.1 rebounds ans 4.7 assists.

# 2018-19 (SOPHOMORE AT WOFFORD)

- •Averaged 8.9 points, 4.5 rebounds and 5.4 assists.
- •Started all 31 contests, scoring in double figures 15 times and recording four double-doubles.

## 2017-18 (FRESHMAN AT WOFFORD)

- Averaged 12.7 points, 5.7 rebounds ans 5.6 assists.
- •Set a school record for minutes played in a season (1,087) and led the team in points and assists.
- •Scored in double figures 17 times, including two games of 30+.

#### **HIGH SCHOOL**

- •Played for four years at Morrow, reaching the playoffs once.
- •Was named First Team All-Region, All-County and Southern Crescent.
- •Named to honor roll all four years and ranked 13 out of 357 in her class.

#### **MAJOR OF STUDY**

•Earned an undergraduate degree in psychology from Wofford and is studying agriculture and life sciences at Tech.

# 11 D'ASIA GREGG

■ F | 6-2 | Jr.

Florence, South Carolina (Georgia Tech/Gulf Coast State)



SEASON HIGHS (	2020-21)
Points	9, at Pitt, 2/4/21
Minutes	27, at Pitt, 2/4/21
FG Made	3, at Pitt, 2/4/21
FG Attempts	6, at NC State, 1/24/21
3-pt FG Made	1, 5x, last at Miami, 2/11/21
3-pt FG Attempts	3. at Miami. 2/11/21

FT Made 2, 3x last vs. North Carolina. 2/28/21
FT Attempts 3, vs. North Carolina. 2/28/21

 Rebounds
 7, at Pitt, 2/4/21

 Assists
 4, vs. Syracuse, 2/21/21

Blocks -

**Steals** 1, at NC State, 1/24/21

CAREER HIGHS AT	VIRGINIA TECH
Points	9, at Pitt, 2/4/21
Points	9, at Pitt, 2/4/21
Minutes	27, at Pitt, 2/4/21
FG Made	3, at Pitt, 2/4/21
FG Attempts	6, at NC State, 1/24/21
3-pt FG Made	1, 5x, last at Miami, 2/11/21
3-pt FG Attempts	3, at Miami, 2/11/21
FT Made	2, 3x last vs. North Carolina. 2/28/

 FT Made
 2, 3x last vs. North Carolina. 2/28/21

 FT Attempts
 3, vs. North Carolina. 2/28/21

**Rebounds** 7, at Pitt, 2/4/21

Assists 4, vs. Syracuse, 2/21/21

Blocks -

**Steals** 1, at NC State, 1/24/21

					Total			3-Poin	ıt	F	-Thro	w	Re	bour	ıds									
Year	GP	GS	Min	Avg	FG	FGA	Pct	FG	FGA	Pct	FT	FTA	Pct	Off	Def	Tot	Avg	Ast	Avg.	TO	Stl	Blk	Pts	Avg
2020-21	13	0	163	14.8	12	35	.343	5	19	.263	9	11	.818	13	25	38	2.9	13	1.0	8	1	0	38	2.9
TOTAL	13	0	163	14.8	12	35	.343	5	19	.263	9	11	.818	13	25	38	2.9	13	1.0	8	1	0	38	2.9

# **NOTES ON D'ASIA GREGG**

## 2019-20 (SOPHOMORE AT GULF COAST STATE)

•Averaged 15.3 points and 6.1 rebounds per game. Shot 47% from the field.

# 2018-19 (FRESHMAN AT GEORGIA TECH)

- •Averaged 2.45 points in 22 appearances for the Yellow Jackets.
- Scored a season-high 15 points against GSU.

# **HIGH SCHOOL**

- •Attended Wilson High and helped lead them to a S.C. State Finalist Class 4A and Final Four.
- •Tabbed First Team All-Conference as a junior and was named All-Area by Florence Morning News in 2016.
- •As a lower state finalist in 215-16, she picked up All-Conference honors.
- •Was ranked No. 88 by All Star Girls Report, 89 by Prospect Nation and 99 by Collegiate Girls Basketball Report.

# **MAJOR OF STUDY**

Public health

# **15 AZANA BAINES**

# • G | 6-0 | So. Blackwood, New Jersey (Duke)



#### **SEASON HIGHS (2020-21)**

Steals

**Points** 16, vs. NC State, 1/28/21 Minutes 37. vs. NC State, 1/28/21 6. vs. NC State. 1/28/21 **FG Made** FG Attempts 12, vs. NC State, 1/28/21 1, 6x last vs. North Carolina, 2/28/21 3-pt FG Made 3-pt FG Attempts 2, vs. Louisville, 1/7/21 4, vs. NC State, 1/28/21 FT Made FT Attempts 5, vs. NC State, 1/28/21 Rebounds 11, vs. North Carolina, 2/28/21 Assists 4, at NC State, 1/24/21 **Blocks** 1, 2x, last vs. North Carolina, 2/28/21 **CAREER HIGHS** 

 Points
 16, vs. NC State, 1/28/21

 Minutes
 37, vs. NC State, 1/28/21

 FG Made
 7, at Louisville, 1/5/20

 FG Attempts
 14, at Louisville, 1/5/20

3-pt FG Made 1, 3x last at North Carolina, 1/14/21

 3-pt FG Attempts
 4, at Louisville, 1/5/20

 FT Made
 6, at South Carolina, 12/19/19

 FT Attempts
 6, at South Carolina, 12/19/19

 Rebounds
 11, vs. North Carolina, 2/28/21

 Assists
 4, at NC State, 1/24/21

 Blocks
 2 vs. North Carolina, 2/6/20

 Steals
 4, at North Carolina, 1/14/21

					Total			3-Poin	nt	F	-Thro	w	Re	bour	nds									
Year	GP	GS	Min	Avg	FG	FGA	Pct	FG	FGA	Pct	FT	FTA	Pct	Off	Def	Tot	Avg	Ast	Avg.	TO	Stl	Blk	Pts	Avg
2020-21	14	12	344	24.5	39	93	.419	6	23	.261	8	19	.421	22	60	82	5.9	25	1.8	26	8	3	92	6.6
TOTAL	14	12	344	24.5	39	93	.419	6	23	.261	8	19	.421	22	60	82	5.9	25	1.8	26	8	3	92	6.6

4. at North Carolina, 1/14/21

#### **NOTES ON AZANA BAINES**

## **2020-21 (SOPHOMORE)**

- •Could not participate for the first seven games of the season until her waiver was approved.
- •Made her debut vs. Florida State scoring nine points in 18 minutes.
- Started for the first time as as Hokie against second-ranked Louisville, scoring eight points.
- •Recorded her first career double-double with 12 points and 11 rebounds vs. North Caroline in the regular season finale.

#### 2019-20 (FRESHMAN AT DUKE)

- Started four of 29 contests, averaging 4.8 points and 3.2 rebounds per game.
- •She posted five double-digit scoring performances including a career-high 15 points twice and a 12-point effort at sixth-ranked Texas A&M.
- Baines played a season-high 35 minutes at seventh-ranked Louisville.

## **HIGH SCHOOL**

•Had a decorated career with numerous accolades that included; The 2019 Courier Post, Gloucester County Times and Al Carino Basketball Club Player of the Year. She was one of five finalists for the New Jersey State Player of the Year and closed her high school career with 1,751 points averaging 20 points, 9.8 rebounds, 1.4 steals and 3.7 assists as a senior.

•In 2017-18 she was the South Jersey Times Girls Basketball and Courier Post Player of the Year as well as South Jersey MVP in 2017-18.

•Baines earned Second Team All-State in 2018 and led her squad to the Books & Basketball Association Run 4 Roses Platinum Division Championship in 2018, in addition to being selected to the Run 4 Roses U-16 Attitude Division 2018 All-Tournament Team and Most Valuable Player.

# **MAJOR OF STUDY**

Sociology

# **21 SHAMARLA KING**

■ G | 6-0 | Fr. Hartford, Connecticut (The Watkinson School)



# 

<b>CAREER HIGHS</b>	
Points	-
Minutes	-
FG Made	-
FG Attempts	-
3-pt FG Made	-
3-pt FG Attempts	-
FT Made	-
FT Attempts	-
Rebounds	-
Assists	-
Blocks	-
Steals	-

					Total			3-Poin	ıt	F	-Thro	w	Re	node	ıds									
Year	GP	GS	Min	Avg	FG	FGA	Pct	FG	FGA	Pct	FT	FTA	Pct	Off	Def	Tot	Avg	Ast	Avg.	TO	Stl	Blk	Pts	Avg
2020-21	0	0	0	0.0	0	0	.000	0	0	.000	0	0	.000	0	0	0	0.0	0	0.0	0	0	0	0	0.0
TOTAL	0	0	0	0.0	0	0	.000	0	0	.000	0	0	.000	0	0	0	0.0	0	0.0	0	0	0	0	0.0

# **NOTES ON SHAMARLA KING**

# **HIGH SCHOOL**

- •Played club ball for CT Heights.
- •Won four varsity letters at The Watkinson School and won MVP awards in 2016 & 2017.
- •Collected the Coaches Award.

# **MAJOR OF STUDY**

•Enrolled in liberal arts and has not selected a single major of study.

# **22 CAYLA KING**

# • G | 5-11 | So.

# Greensboro, North Carolina (Northwest Guilford)



#### **SEASON HIGHS (2020-21)**

**Points** 29, vs. Pitt, 12/10/20 Minutes 39, vs. NC State, 1/28/21 FG Made 7. vs. Pitt. 12/10/20 FG Attempts 12, vs. Pitt, 12/10/20 3-pt FG Made 7, vs. Pitt, 12/10/20 3-pt FG Attempts 12, vs. Pitt, 12/10/20 8, vs. Pitt, 12/10/20 FT Made FT Attempts 10, vs. Pitt, 12/10/20 Rebounds 7, at North Carolina, 1/14/21 Assists 4, vs. George Washington, 12/1/20 **Blocks** 1, 6x last at Pitt, 2/4/21 Steals 2, 3x last vs. Syracuse, 2/21/21

**CAREER HIGHS** 

**Points** 29, vs. Pitt, 12/10/20 Minutes 38. vs. Wake Forest, 1/17/21 FG Made 7. vs. Pitt. 12/10/20 **FG Attempts** 12, vs. Pitt, 12/10/20 3-pt FG Made 7, vs. Pitt, 12/10/20 3-pt FG Attempts 12, vs. Pitt, 12/10/20 8, vs. Pitt, 12/10/20 FT Made FT Attempts 10, vs. Pitt, 12/10/20 Rebounds 7, at North Carolina, 1/14/21 Assists 4, vs. George Washington, 12/1/20

 Blocks
 1, 9x last at Pitt, 2/4/21

 Steals
 2, 5x last vs. Syracuse, 2/21/21

# **CAYLA KING CAREER STATS**

					<b>Total</b> Avg FG FGA			3-Poin	ıt	F	-Thro	W	Re	bour	ıds									
Year	GP	GS	Min	Avg	FG	FGA	Pct	FG	FGA	Pct	FT	FTA	Pct	Off	Def	Tot	Avg	Ast	Avg.	TO	Stl	Blk	Pts	Avg
2019-20	30	0	413	13.7	28	90	.311	26	80	.325	5	7	.714	21	19	40	1.3	13	0.4	17	9	3	87	2.9
2020-21	21	19	634	30.2	56	145	.386	51	132	.386	19	26	.731	18	45	63	3.0	26	1.2	13	14	6	182	8.7
TOTAL	51	19	1047	20.5	84	235	.357	77	212	.363	24	33	.727	39	64	103	2.0	39	0.8	30	23	9	269	5.3

# **NOTES ON CAYLA KING**

#### **2020-21 (SOPHOMORE)**

- •Has started 17 games this season and averages 30 minutes per game.
- •Upped her scoring from 2.9 to 9.3 ppg this season.
- •Ranks fifth in the conference in 3-point shooting at 41.5% amd has made 49 triples.
- •Dropped a career-best 29 points in a win vs. Pitt (12/10/20) that included seven made 3's the most by a Hokie this season.
- •King has scored in double figures in eight games this season, helping the Hokies to a 7-1 record in those contests.

# 2019-20 (FRESHMAN)

- •Played in all 30 games averaging 2.9 points and 1.3 rebounds.
- •Scored a season-high nine points on 3-for-4 shooting beyond the arc in the win against Rice in the Coqui Classic in puerto Rico.

#### **HIGH SCHOOL**

- •Won two state titles in high school with teammate Elizabeth Kitley.
- •McDonald's All-American nominee and the North Carolina Basketball Coaches Association Player of the Year.
- Ranked 60th overall in her class by Prospect Nation.

# **MAJOR OF STUDY**

•Human nutrition, foods and exercise

# 23 ASIAH JONES

F | 6-3 | r-Sr. Sacramento, California (USC)



#### **SEASON HIGHS (2020-21)**

 Points
 17, vs. Richmond, 11/25/20

 Minutes
 29, at Georgia Tech, 1/10/21

 FG Made
 8, vs. Richmond, 11/25/20

 FG Attempts
 14, vs. Richmond, 11/25/20

3-pt FG Made -

 3-pt FG Attempts
 1, 3x, vs. Gardner-Webb, 12/6/20

 FT Made
 3, vs. Gardner-Webb, 12/6/20

 FT Attempts
 4, vs. Louisville, 1/7/21

 Rebounds
 8, vs. George Washington, 12/1/20

 Assists
 3, vs. Appalachian State, 12/4/20

 Blocks
 5, vs. Appalachian State, 12/4/20

 Steals
 2, at Georgia Tech, 1/10/21

**CAREER HIGHS** 

 Points
 17, vs. Richmond, 11/25/20

 Minutes
 36, vs. Mississippi State, 12/18/16

 FG Made
 8, vs. Richmond, 11/25/20

 FG Attempts
 14, vs. Richmond, 11/25/20

3-pt FG Made -

 3-pt FG Attempts
 1, 3x, vs. Gardner-Webb, 12/6/20

 FT Made
 3, 2x, vs. Gardner-Webb, 12/6/20

 FT Attempts
 10, vs. Fresno State, 11/28/18

**Rebounds** 7, at UCLA, 1/22/17

 Assists
 3, vs. Appalachian State, 12/4/20

 Blocks
 8, vs. Mississippi State, 12/18/16

 Steals
 4, vs. California, 3/2/17

					Total			3-Poin	ıt	F	-Thro	w	Re	bour	ıds										
Year	GP	GS	Min	Avg	FG	FGA	Pct	FG	FGA	Pct	FT	FTA	Pct	Off	Def	Tot	Avg	Ast	Avg.	TO	Stl	Blk	Pts	Avg	
2019-20	0	0	0	0.0	0	0	.000	0	0	.000	0	0	.000	0	0	0	0.0	0	0.0	0	0	0	0	0.0	
2020-21	12	12	264	22.0	47	90	.522	0	3	.000	10	17	.588	23	46	69	5.8	10	8.0	28	6	25	104	8.7	
TOTAL	12	12	264	22.0	47	90	.522	0	3	.000	10	17	.588	23	46	69	5.8	10	0.8	28	6	25	104	8.7	

# **NOTES ON ASIAH JONES**

Graduated in the fall of 2020 with a degree in sociology.

# 2020-21 (R-SENIOR)

- •Has not played since a Jan. 17 contest vs. Wake Forest for personal reasons.
- •Has started each contest she has participated in this season.
- •Recorded her first double-double as a Hokie against Appalachian State (12/4/20) with 14 points and 10 rebounds. She also swatted five shots in that contest, the most by a Hokie this season.

## 2019-20 (R-JUNIOR)

Sat out due to NCAA transfer rules.

# 2018-19 (R-SOPHOMORE AT USC)

- •Played in 26 games with four starts.
- Averaged 4.7 points and 3.2 rebounds.

#### 2017-18 (SOPHOMORE AT USC)

Reshirted due to injury.

## **2016-17 (FRESHMAN AT USC)**


- •Appeared in 29 games, starting seven as a true freshman.
- •Had eight blocks in a contest vs. Mississippi State, the most since Lisa Leslie had eight in 1993 and the third most blocks ever by a Trojan in a single contest.

#### **HIGH SCHOOL**

- •Three-time All-Region and two-time All-State honoree in Woodmont High in Piedmont, South Carolina.
- •Played in the North Carolina vs. South Carolina All Star Game in 2016.
- Named the MVP of the County All-Star Game in 2016.
- •Played for the SC 76ers in club ball.

# **33 ELIZABETH KITLEY**

# C | 6-5 | So. Summerfield, North Carolina (Northwest Guilford)



#### **SEASON HIGHS (2020-21)**

Steals

**Points** 30, 2x last at NC State, 1/24/21 Minutes 43, vs. NC State, 1/28/21 FG Made 14. vs. Appalachian State, 12/4/20 **FG Attempts** 22, at NC State, 1/24/21 3-pt FG Made 1, 3x last vs. North Carolina, 1/31/21 3-pt FG Attempts 1, 7x, last vs. North Carolina, 1/31/21 FT Made 8. vs. North Carolina, 1/31/21 FT Attempts 10, 2x last vs. North Carolina, 1/31/21 Rebounds 21, vs. Wake Forest, 1/17/21 Assists 6, vs. Pitt, 12/10/20 **Blocks** 5, vs. Appalachian State, 12/4/20

#### **CAREER HIGHS**

Steals

**Points** 30. 2x last at NC State. 1/24/21 Minutes 43. vs. NC State, 1/28/21 FG Made 14, vs. Appalachian State, 12/4/20 **FG Attempts** 20, vs. Appalachian State, 12/4/20 3-pt FG Made 1, 4x last vs. North Carolina, 1/31/21 3-pt FG Attempts 2, vs. Boston College, 1/23/20 FT Made 8. vs. North Carolina, 1/31/21 FT Attempts 10. 2x last vs. North Carolina, 1/31/21 Rebounds 21, vs. Wake Forest, 1/17/21 Assists 6, vs. Pitt, 12/10/20 **Blocks** 8, at Notre Dame, 2/20/20

2, 2x last vs. Syracuse, 2/21/21

#### **ELIZABETH KITLEY CAREER STATS**

					Total			3-Poir	ıt	F	-Thro	W	Re	bour	ıds									
Year	GP	GS	Min	Avg	FG	FGA	Pct	FG	FGA	Pct	FT	FTA	Pct	Off	Def	Tot	Avg	Ast	Avg.	TO	Stl	Blk	Pts	Avg
2019-20	30	30	802	26.7	154	274	.562	1	5	.250	66	99	.667	64	162	226	7.5	22	0.7	65	6	63	375	12.5
2020-21	21	21	734	34.9	154	284	.542	3	7	.429	79	105	.752	54	175	229	10.9	40	1.9	64	9	41	390	18.6
TOTAL	51	51	1534	30.1	308	558	.552	4	12	.333	145	204	.711	118	337	455	8.9	62	1.2	129	15	104	765	15.0

2, 2x last vs. Syracuse, 2/21/21

# **NOTES ON ELIZABETH KITLEY**

#### **CAREER HONORS**

- ■2020 ACC Freshman of the Year
- •ACC All-Academic Team 2020
- •Three-time ACC Freshman of the Week (11/11/19, 2/17/20, 2/24/20)
- •Set the program record with a .573 FG% for an ACC season and 41 blocks

# **2020-21 (SOPHOMORE)**

- •ACC First Team member in 2021
- Leads the ACC with 13 double-doubles this season.
- •Scored a career-high 30 points vs. Appalachian State (12/4/20) and then scored 30 again at No. 2 NC State (1/24/21).
- Named ACC Co-Player of the Week Jan. 18, 2021.
- •Ranks inside the top four of several categories in the ACC including; points (18.8), rebounds (11.0), field goal percentage (.541), blocks (36) and free throws (77).
- •She is the only league player to score 30 points in a game twice this season and is one of two athletes to record a game with 20 rebounds in 2020-21.
- Her 21 boards against Wake Forest tied a program record.
- Named ACC Co-Player of the Week Jan. 18, 2021.

#### 2019-20 (FRESHMAN)

- Started all 30 contests and averaged 12.5 points and 7.5 rebounds, shooting 56% from the field.
- •She recorded six double-doubles on the season, all Hokie victories.
- •Scored a season-high 27 points in her collegiate debut in Tech's blowout victory over Saint Francis.

#### **HIGH SCHOOL**

- •Kitley is a 5-star rated center, ranked 33rd overall in her class.
- •She is a two-time state champion along with teammate Cayla King.
- Named 4A State Tournament MVP and AP 4A All-State in 2017 and 2018.
- -Also named to USA Today's First Team NC in 2018 and was a McDonald's All-American nominee, scoring over 1,000 points in high school.
- Participated in the Carolinas Classic where she recorded 13 points and 8 rebounds.

@HokiesWBB

•Member of the National Honor Society and was ranked 18th in her graduating class of 535 students.

# **35 TAYLOR GEIMAN**

■ G/F | 6-0 | So. Hanover, Pennsylvania (South Western)



#### **SEASON HIGHS (2020-21)**

 Points
 4, vs. Appalachian State, 12/4/20

 Minutes
 22, vs. Appalachian State, 12/4/20

 FG Made
 2, vs. Appalachian State, 12/4/20

 FG Attempts
 4, 2x, last vs. Pitt, 12/10/20

 3-pt FG Made
 1, vs. Pitt, 12/10/20

 3-pt FG Attempts
 4, vs. Pitt, 12/10/20

FT Made -FT Attempts -

 Rebounds
 4, vs. Appalachian State, 12/4/20

 Assists
 3, vs. George Washington, 12/1/20

 Blocks
 1, vs. Appalchian State, 12/4/20

 Steals
 1, vs. Gardner-Webb, 12/6/20

#### **CAREER HIGHS**

**Points** 11. vs. Witchita State, 12/21/19 Minutes 20. vs. Witchita State, 12/21/19 FG Made 4. vs. Witchita State, 12/21/19 **FG Attempts** 6, vs. Witchita State, 12/21/19 3-pt FG Made 3, vs. Witchita State, 12/21/19 3-pt FG Attempts 5, vs. Witchita State, 12/21/19 FT Made 3 vs Belmont 11/30/19 FT Attempts 3. vs. Belmont, 11/30/19

Rebounds4, 2x, vs. Appalachian State, 12/4/20Assists3, vs. George Washington, 12/1/20Blocks1, 3x, vs. Appalchian State, 12/4/20Steals2, vs. Witchita State, 12/21/19

					Total			3-Poin	ıt	F	-Thro	w	Re	bour	ıds									
Year	GP	GS	Min	Avg	FG	FGA	Pct	FG	FGA	Pct	FT	FTA	Pct	Off	Def	Tot	Avg	Ast	Avg.	TO	Stl	Blk	Pts	Avg
2019-20	11	0	131	11.9	7	29	.241	6	23	.261	3	4	.750	5	12	17	1.5	6	0.5	10	6	2	23	2.1
2020-21	8	0	115	14.8	3	20	.150	1	17	.059	0	2	.000	5	9	14	1.8	10	1.3	8	1	1	7	0.9
TOTAL	19	0	246	12.9	10	49	.204	7	40	.175	3	6	.500	10	21	31	1.6	16	0.8	18	7	3	30	1.6

#### **NOTES ON TAYLOR GEIMAN**

- •Played in eight games before tearing her ACL.
- •Will not feature for the remainder of the 2020-21 season (ACL).

## 2019-20 (FRESHMAN)

- •Played in 11 games before her season was cut short due to injury. Geiman tore her ACL at Duke (1/12/20).
- Averaged 2.1 points and 1.5 rebounds in just under 12 minutes per contest.
- •At the Coqui Classic in Puertoi Rico, registered season highs in points (11), minutes (20) and FGs (4).

#### **HIGH SCHOOL**

- •Geiman was the YAIAA Player of the Year in addition to being First Team All-County and Second Team All-State and her team's captain her senior year. She eclipsed the 1,000-point threshold as well.
- •Rated a 3-star recruit by ESPN.
- •Also played soccer and track. On the soccer field she was a First Team All-County player and named a GameTime PA YAIAA First Team All-Star. In track, she was a silver medalist at the county meet and district qualifier for javelin. She graduated high school with 12 varsity letters.
- •Was a member of the National Honor Society, Studetn Council and was president of the Varsity Club. She was also nominated for the Lewis Atwater Youth Award for outstanding contributions to human relations and was ranked second academically in her class out of 330 students.

# **MAJOR OF STUDY**

Biomedical engineering

# 2020-21 GAME RECAPS

**GAME ONE** 



**b4** 

GAME TWO



66

# CASSELL COLISEUM • BLACKSBURG, VA • NOV. 28, 2020 • ATTENDANCE: 250

BLACKSBURG – Cayla King hit three 3's in the first quarter and after the Hokies opened up a double-digit lead, they would not look back as Tech moved to 2-0 on the young season with an 81-66 victory over Liberty Saturday on Carilion Clinic Court.

The loss moved Liberty to 0-2.

King, in her second career start scored the nine points in a three-minute span, part of a 15-2 spurt by Tech in the opening frame to take a commanding 13-point lead. By the half, she had 12 points on four triples, both career-bests.

Tech shared the ball exceptionally well, assisting on 13 of 16 first half field goals, including a rare three-pointer from center Elizabeth Kitley who connected on her second career triple.

In the second half, guard Aisha Sheppard got going, finishing with a team-high 17 points and also contributing six assists.

Off the bench, Da'Ja Green, on her birthday scored 10 points and dished out six helpers.

Liberty went on a 13-2 run in the fourth to bring it back to a 12-point game, but that was as close as the Flames would get. They were led by Emily Lytle's 14 points in the game.

#### INSIDE THE BOX SCORE

- •Tech shot nearly 46% from the floor and 41% from beyond the arc
- •The Hokies had an advantage on the glass 41-39
- •Tech's defense registered eight blocks
- \*Liberty owned the paint with a 36-22 advantage

# CASSELL COLISEUM • BLACKSBURG, VA • NOV. 25, 2020 • ATTENDANCE: 250

BLACKSBURG – The Virginia Tech women's basketball team started its 2020-21 campaign with a convincing 85-64 victory over Richmond Wednesday at Cassell Coliseum behind five players in double figures led by Georgia Amoore's 19.

Tech begins the season 1-0 for the fifth straight season, while Richmond opens 0-1.

Senior guard Aisha Sheppard scored the game's first basket, a 3-pointer and from there the Hokies began the game up 7-3 before a 12-point run extended the cushion. Sheppard had herself one of her better halves of basketball scoring-wise making five triples including one at the buzzer heading into the half to lead all scorers with 15 points at the time.

But it was her teammates who kept the momentum after the intermission with, with reigning ACC Freshman of the Year Elizabeth Kitley tallying a double-double and securing 17 rebounds a career-best. Her frontcourt partner Asiah Jones, who started at power forward, had 17 points in her debut and added five boards and a block.

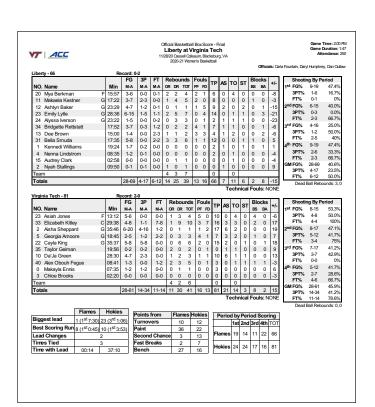
The Hokies pulled away from the Spiders with timely shots, particularly from the perimeter. In addition to Sheppard's five triples, Cayla King added three and Amoore, in her first collegiate contest, scored four.

Richmond closed to as many as 15 in the second half behind 14 points from Kate Klimkiewicz and a dozen apiece from Addie Budnik and Claire Holt.

#### INSIDE THE BOX SCORE

- \*Tech shot better than 49% from the floor
- •The Hokies made 12 triples, while Richmond hit just 5 of 25 from beyond the arc
- \*Tech owned a 40-31 rebound margin
- •Richmond turned it over 16 times and the Hokies capitalized with 18 points.
- •The Hokies had a 1.21 assist to turnover ratio while Richmond's was just 0.69
- •The points in the paint battle was also won by Tech 36-32

NO.	nond - 64		Re	ecord: (	)-1																Kevin Sparre
NO.				FG	3P	FT			ınds	Fo		TP	AS	то	ST	Blo		+/-		ng By P	
	Name		Min	M-A	M-A	M-A	•	DR		• •	FD		Ľ				BA		1st FG% 3PT%	5-15 3-7	33.3% 42.9%
31	Elaina Chapm Claire Holt			3-10 4-10	1-5	1-1	2	3	5	3	3	8	3	2	3	0	3	-20	5P1%	1-1	100%
		G			2-4		3		4	0	2	12	3	4	0	0	1	-20	and FG%	2-13	15.4%
	Alex Parson	G	17:54	2-3	0-1	0-0	0	1	1	1	0	4	0	2	0	0	0	-17	3PT%	0-6	0.0%
	Kate Klimkiew Siobhan Ryan		30:24	5-16 4-7	0-6 1-3	4-5 0-0	0	4	4	2	4	14 9	0	2	4	1	0	-19 -13	FT%	2-2	100%
	Addie Budnik	1 6	26:02	4-10	1-5	3-3	1	2	3	3	4	12	1	2	0	2	0	-17	3rd FG%	7-19	36.8%
1	Grace Towns		16:11	0-1	0-0	3-4	1	5	6	2	3	3	0	2	0	0	0	-17	3PT%	1-10	10.0%
2	Anivah Carpe		07:46	0-1	0-0	0-0	0	2	2	0	1	0	0	1	0	0	0	-3	FT%	6-9	66.7%
41	Angel Burgos	III	07:06	1-1	0-0	0-0	1	0	1	2	2	2	1	1	0	0	0	-1	₄th FG%	9-13	69.2%
	Kylee Lewano	donnald.	04:14	0-2	0-0	0-0	0	0	0	0	0	0	0	0	0	0	0	3	3PT%	1-2	50.0%
33	Mava Ettle	JUWSKI	01:11	0-2	0-0	0-0	0	0	0	0	0	0	0	0	0	0	0	5	FT%	4-5	80%
Tea			01.11	0-0	0-0	0-0	0	3	3	U	U	0	U	0	U	U	U	3	GM FG%	23-60	38.3%
Tota				23-60	5-25	13-17	8	23	31	13	40	64	11	16	7	4	4	-21	3PT%	5-25	20.0%
I Ota	IIS			23-00	5-25	13-1/	8	23	31	13	19	64			•				FT%	13-17	76.5%
lirai	nia Tech - 85		р.	ecord:	1.0								,	ecni	nical	Fou	s: N	ONE	Dead	Ball Reb	ounds: 4, 0
g.	illa Teeli - oo			FG	3P	FT	Re	bou	ınds	Fo	ıls					Blo	cks		Shootii	ng By P	eriod
NO.	Name		Min	M-A	M-A	M-A	OR	DR	TOT	PF		TP	AS	то	ST	BS	BA	+/-	1st FG%	10-19	52.6%
23	Asiah Jones	F	27:46	8-14	0-0	1-2	2	3	5	0	1	17	2	1	0	1	1	21	3PT%	3-6	50.0%
33	Elizabeth Kitle	ey C	30:13	5-9	0-0	5-6	2	15	17	2	7	15	2	4	1	2	2	26	FT%	1-2	50%
2	Aisha Sheppa	ard G	33:50	5-12	5-8	0-0	0	0	0	3	1	15	2	1	3	1	0	15	2 <sup>nd</sup> FG%	7-14	50.0%
5	Georgia Amod	ore G	23:55	7-11	4-7	1-2	0	2	2	3	3	19	4	4	0	0	1	15	3PT%	4-9	44.4%
22	Cayla King	G	24:06	4-8	3-7	0-0	1	0	1	3	0	11	2	1	1	0	0	23	FT%	0-0	0%
			14:12	1-1	0-0	0-0	0	3	3		Ω	2	1	2	0	0	Ω	8	3rd FG%	7-13	53.8%
10	Da'Ja Green		14:12	1-1	0-0			3	3	2	U				U						
10 35	Taylor Geima		16:03	0-3	0-3	0-0	0	2	2	2	0	0	1	1	0	0	0	12	3PT%	2-5	40.0%
	Taylor Geima Alex Obouh F	egue	16:03 06:51	0-3 3-5	0-3 0-0	0-0 0-0	0	2			0	0 6	1	1		0	0	12 -5	FT%	3-4	75%
35	Taylor Geima	egue	16:03 06:51 08:54	0-3 3-5 0-2	0-3	0-0	0	2 2 0	2	2	0	0 6 0	1 0 3	1 0 0	0	0 0	0 0	12 -5 -3	FT% 4 <sup>th</sup> FG%	3-4 9-21	75% 42.9%
35 40	Taylor Geima Alex Obouh F	egue	16:03 06:51 08:54 05:07	0-3 3-5 0-2 0-0	0-3 0-0 0-2 0-0	0-0 0-0 0-0 0-0	0 1 0 1	2 0 0	2 3 0 1	2 2 1	0	0 6 0	1 0 3 0	1 0 0	0	0 0 0	0 0 0	12 -5 -3 2	FT% 4 <sup>th</sup> FG% 3PT%	3-4 9-21 3-9	75% 42.9% 33.3%
35 40 3 0 12	Taylor Geima Alex Obouh F Chloe Brooks Makayla Ennis Shelby Calho	egue s	16:03 06:51 08:54 05:07 04:04	0-3 3-5 0-2 0-0 0-0	0-3 0-0 0-2 0-0 0-0	0-0 0-0 0-0 0-0 0-2	0 1 0 1 2	2 0 0 1	2 3 0 1 3	2 1 1 0	0 0 0 0 1	0 0 0	1 0 3 0	1 0 0 0	0 0 0 0	0 0 0 0	0 0 0 0	12 -5 -3 2 -4	FT% 4 <sup>th</sup> FG% 3PT% FT%	3-4 9-21 3-9 3-6	75% 42.9% 33.3% 50%
35 40 3 0 12 11	Taylor Geima Alex Obouh F Chloe Brooks Makayla Ennis Shelby Calho D'asia Gregg	egue s	16:03 06:51 08:54 05:07	0-3 3-5 0-2 0-0	0-3 0-0 0-2 0-0	0-0 0-0 0-0 0-0	0 1 0 1 2	2 2 0 0 1	2 3 0 1 3	2 2 1	0 0 0	0 6 0 0 0	1 0 3 0	1 0 0 0 0	0 0 0	0 0 0	0 0 0	12 -5 -3 2	FT% 4 <sup>th</sup> FG% 3PT% FT% GM FG%	3-4 9-21 3-9 3-6 33-67	75% 42.9% 33.3% 50% 49.3%
35 40 3 0 12	Taylor Geima Alex Obouh F Chloe Brooks Makayla Ennis Shelby Calho D'asia Gregg	egue s	16:03 06:51 08:54 05:07 04:04	0-3 3-5 0-2 0-0 0-0 0-2	0-3 0-0 0-2 0-0 0-0 0-0	0-0 0-0 0-0 0-0 0-2 0-0	0 1 0 1 2	2 2 0 0 1 0	2 3 0 1 3 1	2 1 1 0	0 0 0 0 1	0 0 0 0	1 0 3 0	1 0 0 0	0 0 0 0	0 0 0 0	0 0 0 0	12 -5 -3 2 -4	FT% 4 <sup>th</sup> FG% 3PT% FT%	3-4 9-21 3-9 3-6	75% 42.9% 33.3% 50%
35 40 3 0 12 11	Taylor Geima Alex Obouh F Chloe Brooks Makayla Ennis Shelby Calhor D'asia Gregg	egue s	16:03 06:51 08:54 05:07 04:04	0-3 3-5 0-2 0-0 0-0	0-3 0-0 0-2 0-0 0-0	0-0 0-0 0-0 0-0 0-2 0-0	0 1 0 1 2	2 2 0 0 1	2 3 0 1 3	2 1 1 0	0 0 0 0 1	0 6 0 0 0	1 0 3 0 0 0	1 0 0 0 0 0 0	0 0 0 0 0	0 0 0 0 0	0 0 0 0 0 0	12 -5 -3 2 -4 -5	FT% 4 <sup>th</sup> FG% 3PT% FT% GM FG% 3PT% FT%	3-4 9-21 3-9 3-6 33-67 12-29 7-12	75% 42.9% 33.3% 50% 49.3% 41.4%
35 40 3 0 12 11 Tea	Taylor Geima Alex Obouh F Chloe Brooks Makayla Ennis Shelby Calhor D'asia Gregg	egue s un	16:03 06:51 08:54 05:07 04:04 04:59	0-3 3-5 0-2 0-0 0-0 0-2 33-67	0-3 0-0 0-2 0-0 0-0 0-0	0-0 0-0 0-0 0-0 0-2 0-0	0 1 0 1 2 1	2 2 0 0 1 0	2 3 0 1 3 1	2 2 1 1 0 0	0 0 0 0 1	0 0 0 0	1 0 3 0 0 0	1 0 0 0 0 0 0	0 0 0 0 0	0 0 0 0 0	0 0 0 0 0 0	12 -5 -3 2 -4 -5	FT% 4 <sup>th</sup> FG% 3PT% FT% GM FG% 3PT% FT%	3-4 9-21 3-9 3-6 33-67 12-29 7-12	75% 42.9% 33.3% 50% 49.3% 41.4% 58.3%
35 40 3 0 12 11 Tear	Taylor Geima Alex Obouh F Chloe Brooks Makayla Ennis Shelby Calhoi D'asia Gregg m	egue s un Spider	16:03 06:51 08:54 05:07 04:04 04:59	0-3 3-5 0-2 0-0 0-0 0-2 33-67	0-3 0-0 0-2 0-0 0-0 0-0	0-0 0-0 0-0 0-0 0-2 0-0	0 1 0 1 2 1	2 2 0 0 1 0 1 29	2 3 0 1 3 1	2 1 1 0 0	0 0 0 0 1 0	0 0 0 0 0	1 0 3 0 0 0	1 0 0 0 0 0 0	0 0 0 0 0 0	0 0 0 0 0 0	0 0 0 0 0 0	12 -5 -3 2 -4 -5	FT% 4 <sup>th</sup> FG% 3PT% FT% GM FG% 3PT% FT%	3-4 9-21 3-9 3-6 33-67 12-29 7-12	75% 42.9% 33.3% 50% 49.3% 41.4% 58.3%
35 40 3 0 12 11 Tear	Taylor Geima Alex Obouh F Chloe Brooks Makayla Ennis Shelby Calhor D'asia Gregg	egue s un	16:03 06:51 08:54 05:07 04:04 04:59	0-3 3-5 0-2 0-0 0-0 0-2 33-67	0-3 0-0 0-2 0-0 0-0 0-2	0-0 0-0 0-0 0-0 0-2 0-0 7-12	0 1 0 1 2 1	2 2 0 0 1 0 1 29	2 3 0 1 3 1 2	2 1 1 0 0	0 0 0 0 1 0	0 0 0 0 0	1 0 3 0 0 0	1 0 0 0 0 0 0 14	0 0 0 0 0 5 nical	0 0 0 0 0 0	0 0 0 0 0 0	12 -5 -3 2 -4 -5 21 ONE	FT% 4 <sup>th</sup> FG% 3PT% FT% GM FG% 3PT% FT%	3-4 9-21 3-9 3-6 33-67 12-29 7-12	75% 42.9% 33.3% 50% 49.3% 41.4% 58.3%
35 40 3 0 12 11 Tear Tota	Taylor Geima Alex Obouh F Chloe Brooks Makayla Ennis Shelby Calhoi D'asia Gregg m	Spider 0 (1 <sup>st</sup> 10:00)	16:03 06:51 08:54 05:07 04:04 04:59	0-3 3-5 0-2 0-0 0-0 0-2 33-67	0-3 0-0 0-2 0-0 0-0 0-2 12-29	0-0 0-0 0-0 0-0 0-2 0-0 7-12	0 1 0 1 2 1	2 2 0 0 1 0 1 29	2 3 0 1 3 1 2 40	2 2 1 1 0 0	0 0 0 0 1 0	0 6 0 0 0 0 85	1 0 3 0 0 0 0 T	1 0 0 0 0 0 0 14 echi	0 0 0 0 0 0 5 nical	0 0 0 0 0 0 0	0 0 0 0 0 0 0 4 s: N	12 -5 -3 2 -4 -5 ONE	FT% 4 <sup>th</sup> FG% 3PT% FT% GM FG% 3PT% FT%	3-4 9-21 3-9 3-6 33-67 12-29 7-12	75% 42.9% 33.3% 50% 49.3% 41.4% 58.3%
35 40 3 0 12 11 Tear Tota	Taylor Geima Alex Obouh F Chloe Brooks Makayla Ennis Shelby Calhor D'asia Gregg m als	Spider 0 (1 <sup>st</sup> 10:00)	16:03 06:51 08:54 05:07 04:04 04:59	0-3 3-5 0-2 0-0 0-0 0-2 33-67	0-3 0-0 0-2 0-0 0-0 0-2 12-29	0-0 0-0 0-0 0-0 0-2 0-0 7-12	0 1 0 1 2 1 1 11	2 2 0 0 1 0 1 29	2 3 0 1 3 1 2 40	2 2 1 1 0 0	0 0 0 0 1 0	0 6 0 0 0 0 85	1 0 3 0 0 0	1 0 0 0 0 0 0 14 echi	0 0 0 0 0 0 5	0 0 0 0 0 0	0 0 0 0 0 0	12 -5 -3 2 -4 -5 21 ONE	FT% 4 <sup>th</sup> FG% 3PT% FT% GM FG% 3PT% FT%	3-4 9-21 3-9 3-6 33-67 12-29 7-12	75% 42.9% 33.3% 50% 49.3% 41.4% 58.3%
35 40 3 0 12 11 Teal Tota	Taylor Geima Alex Obouh F Chloe Brooks Makayla Ennis Shelby Calhor D'asia Gregg m alls gest lead	Spider 0 (1 <sup>st</sup> 10:00) 2 6 (3 <sup>rd</sup> 7:36) 1	16:03 06:51 08:54 05:07 04:04 04:59	0-3 3-5 0-2 0-0 0-0 0-2 33-67	0-3 0-0 0-2 0-0 0-0 0-2 12-29 Points Turnor	0-0 0-0 0-0 0-0 0-2 0-0 7-12 from vers	0 1 0 1 2 1 1 11	2 2 0 0 1 0 1 29	2 3 0 1 3 1 2 40	2 2 1 1 0 0 19 Hoki	0 0 0 0 1 0	0 6 0 0 0 0 85	1 0 3 0 0 0 0 T	1 0 0 0 0 0 0 14 dechi	0 0 0 0 0 0 5 5 inical	0 0 0 0 0 0 0	0 0 0 0 0 0 0 4 s: N	12 -5 -3 2 -4 -5 ONE	FT% 4 <sup>th</sup> FG% 3PT% FT% GM FG% 3PT% FT%	3-4 9-21 3-9 3-6 33-67 12-29 7-12	75% 42.9% 33.3% 50% 49.3% 41.4% 58.3%





**GAME THREE** 



# GEORGE WASHINGTON 64 VIRGINIA TECH 85

# CASSELL COLISEUM - BLACKSBURG, VA - DEC. 1, 2020 - ATTENDANCE: 250

BLACKSBURG – Georgia Amoore scored the game's first two baskets on layups and Tech sprinted out to a 13-0 lead that would be indicative of the evening as the Hokie defeated George Washington 92-57 Tuesday night on Carilion Clinic Court at Cassell Coliseum to move to 3-0 on the young season.

The Colonials dropped to 2-1.

Senior guard Aisha Sheppard continued her tear to open the season by knocking down four 3-pointers in the opening 20 minutes, helping the Hokies take a 49-27 advantage into the locker room. She had 18 points on 6 of 9 shooting and keyed a 12-4 run to end the half.

Tech also received a big night from its other All-ACC performer as center Elizabeth Kitley registered a double-double with 16 points and 12 rebounds. She made all seven of her field goal attempts.

In the third quarter the Hokies used a 15-0 run to grab a 39-point lead with timely contributions from Alex Obouh Fegue and Makayla Ennis off the bench, who hit two triples in the contest.

Tech's 92 points were 17 more than the Colonials had given up in its first two contests combined.

#### INSIDE THE BOX SCORE

- •Tech owned the glass with a 48-19 margin
- •The Hokies made a season-high 16 triples while the Colonials made just two
- •GW was 50% from the free throw line (11-22)
- •Tech's assist to turnover ratio was 1.0 (18-18)

#### GAME NOTES

- •Virginia Tech is now 12-10 against the Colonials.
- •Kenny Brooks' record moves to 89-49 at Virginia Tech and 426-171 in his career.
- •Tech is 11-2 all-time on December 1.
- •The win was the Hokies' 58th straight against non-conference opposition inside Cassell.
- \*Tech's starting lineup of Amoore, Sheppard, Cayla King, Jones and Kitley, accounted for 72 points
- \*Kitley registered a double-double (16 points, 12 rebounds), her third consecutive to open the season and the first time in her career that she has had three in a row.
- •The 22-point output was Sheppard's first 20-point game since scoring 32 vs. Virginia (Feb. 23, 2020)

*	ACC				(	Seorg 12	01/2	0 Cass	el Col	iseun	Blac	ksbur			1	~	e . · . · .	. \$1.6	ha Thompson, Ti	Att	Ouration: 1:45 endance: 25
Geon	ge Washington -	- 57	R	ecord: 2	11											u	liciais	. I vynes	na monpson, n	illouly Dily	ан, нес сарре
				FG	3P	FT		bou		Fo	uls	TP	AS	то	ST	Blo	cks	+/-		ng By Pe	eriod
NO.	Name		Min	M-A	M-A	M-A		DR		PF	FD				31	BS	BA		1st FG%	6-17	35.3%
23	Faith Blethen	F	26:11	2-6	1-3	0-0	0	2	2	0	0	5	3	0	1	0	1	-19	3PT%	0-1	0.0% 25%
	Neila Luma	F	15:19	1-5	0-1	0-0	0	0	0	5	3	2	0	0	1	0	1	-7	FT% and FG%	1-4	
	Mayowa Taiwo		22:54	3-10	0-0	2-8	1	3	4	3	4	8	0	1	2	0	1	-20	2 <sup>nd</sup> FG% 3PT%	7-17 0-1	41.2%
0	Jasmine Whitr		27:10	5-12	1-3	2-2	0	1	1	2	2	13	3	0	1	1	0	-34	3P1% FT%	0-1	0.0%
	Maddie Loder	G	22:48	2-6	0-2	4-4	0	3	3	1	3	8	4	1	2	0	0	-15	3rd FG%	2-11	18.2%
1	Ali Brigham		24:02	6-10	0-0	1-2	0	3	3	0	2	13	0	3	2	1	0	-20	3PT%	0-3	0.0%
32	Essence Brow		22:51	1-2	0-0	1-2	0	0	0	1	1	3	1	1	0	0	0	-23	FT%	5-6	83.3%
3	Aurea Gingras		22:11	1-1	0-0	1-4	0	1	1	0	2	3	1	0	2	0	0	-13	4th FG%	7-11	63.6%
	Caranda Pere	а		0-1	0-0		0	-	0				1	2			1	-21	3PT%	2-4	50.0%
4	Piper Macke		01:35	0-1	0-0	0-0	2	2	4	0	0	0	0	0	0	0	1	-3	FT%	5-10	50%
Tear							_		_		_	-					_		GM FG%	22-56	39.3%
Tota	ıls			22-56	2-9	11-22	4	15	19	13	17	57	13	8	11	2	4	-35	3PT%	2-9	22.2%
													7	ech.	nica	ΙFοι	ıls: N	ONE	FT%	11-22	50.0%
	nia Tech - 92			ecord: 3															Dead	Ball Rebo	ounds: 6, 0
virgii	na recn-92			FG.	3P	FT	R	bou	nde	Fo	uls					Ble	ocks		Shootii	ng By Pe	ariod
NΩ	Name		Min	M-A	M-A	M-A		DR			FD	TP	AS	то	ST	RS	RA	+/-	1st FG%	10-16	62.5%
23	Asiah Jones	F	22:33	2-7	0-1	1-2	2	6	8	3	2	5	1	6	0	1	0	11	3PT%	2-6	33.3%
	Elizabeth Kitle		26:25	7-7	0-0	2-3	2	10	12	1	6	16	2	2	0	1	0	28	FT%	3-4	75%
2	Aisha Sheppar		26:16	7-12	5-10	3-4	0	3	3	3	3	22	4	2	1	0	1	24	2 <sup>nd</sup> FG%	9-14	64.3%
5	Georgia Amoo		25:38	7-13	3-6	0-0	0	2	2	1	0	17	2	1	0	0	0	17	3PT%	6-8	75.0%
22	Cayla King	G	24:18	4-7	4-7	0-0	1	2	3	1	1	12	4	2	0	1	0	26	FT%	0-0	0%
	Da'Ja Green		17:21	3-4	2-2	0-0	1	2	3	0	0	8	2	1	0	0	0	23	3rd FG%	10-17	58.8%
10																			3PT%	5-9	55.6%
10 40	Alex Obouh Fe	egue	12:00	2-3	0-0	0-0	1	3	4	2	1	4	0	1	1	0	0	4			
			12:00 17:42	2-3 0-1	0-0 0-1	0-0	1	1	2	2	1	4		1 2	1	0	0	13	FT%	2-3	66.7%
40	Alex Obouh Fe	1											0						4 <sup>th</sup> FG%	6-16	37.5%
40 35	Alex Obouh Fe Taylor Geiman	1	17:42	0-1	0-1	0-0	1	1	2	2	0	0	0	2	0	0	0	13	4 <sup>th</sup> FG% 3PT%	6-16 3-8	37.5% 37.5%
40 35 0	Alex Obouh Fe Taylor Geiman Makayla Ennis	1	17:42 08:07 07:58 06:49	0-1 2-3 0-1 1-4	0-1 2-2	0-0	1	1 1 0 1	2	2 1 2 1	0 0 0	0 6 0 2	0 3 0 0	0 0	0 0 0 1	0 0 1 0	0 0 0 1	13 17 10 2	4 <sup>th</sup> FG% 3PT% FT%	6-16 3-8 1-2	37.5% 37.5% 50%
40 35 0 3	Alex Obouh Fe Taylor Geiman Makayla Ennis Chloe Brooks	1	17:42 08:07 07:58	0-1 2-3 0-1	0-1 2-2 0-1	0-0 0-0 0-0	1 1 0 0 1	1 1 0 1 2	2 2 0 1 3	1 2	0 0	0 6 0 2 0	0 3 0	2 0 0 0	0 0	0 0 1	0 0	13 17 10	4 <sup>th</sup> FG% 3PT% FT% GM FG%	6-16 3-8 1-2 35-63	37.5% 37.5% 50% 55.6%
40 35 0 3 12	Alex Obouh Fe Taylor Geimar Makayla Ennis Chloe Brooks Shelby Calhou D'asia Gregg	1	17:42 08:07 07:58 06:49	0-1 2-3 0-1 1-4	0-1 2-2 0-1 0-0	0-0 0-0 0-0	1 1 0 0	1 1 0 1	2 2 0 1	2 1 2 1	0 0 0	0 6 0 2	0 3 0 0	0 0	0 0 0 1	0 0 1 0	0 0 0 1	13 17 10 2	4 <sup>th</sup> FG% 3PT% FT% GM FG% 3PT%	6-16 3-8 1-2	37.5% 37.5% 50% 55.6% 51.6%
40 35 0 3 12 11	Alex Obouh Fe Taylor Geimar Makayla Ennis Chloe Brooks Shelby Calhou D'asia Gregg	1	17:42 08:07 07:58 06:49	0-1 2-3 0-1 1-4	0-1 2-2 0-1 0-0	0-0 0-0 0-0 0-0 0-0	1 1 0 0 1	1 1 0 1 2 2	2 2 0 1 3	2 1 2 1 0	0 0 0	0 6 0 2 0	0 3 0 0	2 0 0 0	0 0 0 1	0 0 1 0	0 0 0 1	13 17 10 2	4 <sup>th</sup> FG% 3PT% FT% GM FG% 3PT% FT%	6-16 3-8 1-2 35-63 16-31 6-9	37.5% 37.5% 50% 55.6% 51.6% 66.7%
40 35 0 3 12 11 Tear	Alex Obouh Fe Taylor Geimar Makayla Ennis Chloe Brooks Shelby Calhou D'asia Gregg	1	17:42 08:07 07:58 06:49	0-1 2-3 0-1 1-4 0-1	0-1 2-2 0-1 0-0 0-1	0-0 0-0 0-0 0-0 0-0	1 1 0 0 1 1 3	1 1 0 1 2 2	2 2 0 1 3	2 1 2 1 0	0 0 0 0 0	0 6 0 2 0	0 3 0 0 0 0	2 0 0 0 1 1	0 0 0 1 0 3	0 0 1 0 0	0 0 0 1 0	13 17 10 2 0	4 <sup>th</sup> FG% 3PT% FT% GM FG% 3PT% FT%	6-16 3-8 1-2 35-63 16-31 6-9	37.5% 37.5% 50% 55.6% 51.6%
40 35 0 3 12 11 Tear	Alex Obouh Fe Taylor Geimar Makayla Ennis Chloe Brooks Shelby Calhou D'asia Gregg	1	17:42 08:07 07:58 06:49	0-1 2-3 0-1 1-4 0-1 35-63	0-1 2-2 0-1 0-0 0-1	0-0 0-0 0-0 0-0 0-0	1 1 0 0 1 3	1 1 0 1 2 2 35	2 2 0 1 3 5	2 1 2 1 0	0 0 0 0 0	0 6 0 2 0 0	0 3 0 0 0 0	2 0 0 1 0 18	0 0 0 1 0	0 0 1 0 0	0 0 0 1 0	13 17 10 2 0	4 <sup>th</sup> FG% 3PT% FT% GM FG% 3PT% FT%	6-16 3-8 1-2 35-63 16-31 6-9	37.5% 37.5% 50% 55.6% 51.6% 66.7%
40 35 0 3 12 11 Tear	Alex Obouh Fe Taylor Geimar Makayla Ennis Chloe Brooks Shelby Calhou D'asia Gregg n	in GW	17:42 08:07 07:58 06:49 04:53	0-1 2-3 0-1 1-4 0-1 35-63	0-1 2-2 0-1 0-0 0-1 16-3	0-0 0-0 0-0 0-0 0-0	1 1 0 0 1 3	1 1 0 1 2 2 35	2 2 0 1 3 5 48	2 1 2 1 0	0 0 0 0 0	0 6 0 2 0 0	0 3 0 0 0 0	2 0 0 1 0 18 ech	0 0 0 1 0 3 nical	0 0 1 0 0	0 0 1 0 2 uls: N	13 17 10 2 0 35 NONE	4 <sup>th</sup> FG% 3PT% FT% GM FG% 3PT% FT%	6-16 3-8 1-2 35-63 16-31 6-9	37.5% 37.5% 50% 55.6% 51.6% 66.7%
40 35 0 3 12 11 Tear Tota	Alex Obouh Fe Taylor Geimar Makayla Ennis Chloe Brooks Shelby Calhou D'asia Gregg n Is	GW 0 (1 <sup>st</sup> 10:00)	17:42 08:07 07:58 06:49 04:53	0-1 2-3 0-1 1-4 0-1 35-63	0-1 2-2 0-1 0-0 0-1 16-31	0-0 0-0 0-0 0-0 0-0	1 1 0 0 1 3	1 1 0 1 2 2 35	2 2 0 1 3 5 48	2 1 2 1 0 17	0 0 0 0 0	0 6 0 2 0 0	0 3 0 0 0 0	2 0 0 1 0 18 ech	0 0 0 1 0	0 0 1 0 0	0 0 1 0 2 uls: N	13 17 10 2 0 35 NONE	4 <sup>th</sup> FG% 3PT% FT% GM FG% 3PT% FT%	6-16 3-8 1-2 35-63 16-31 6-9	37.5% 37.5% 50% 55.6% 51.6% 66.7%
40 35 0 3 12 11 Tear Tota	Alex Obouh Fe Taylor Geiman Makayla Ennis Chloe Brooks Shelby Calhou D'asia Gregg n als	GW 0 (1 <sup>st</sup> 10:00) 4 9 (4 <sup>th</sup> 7:34) 1	17:42 08:07 07:58 06:49 04:53	0-1 2-3 0-1 1-4 0-1 35-63	0-1 2-2 0-1 0-0 0-1 16-31	0-0 0-0 0-0 0-0 0-0 1 6-9	1 1 0 0 1 3 13	1 1 0 1 2 2 35	2 2 0 1 3 5 48	2 1 2 1 0 17	0 0 0 0 0	0 6 0 2 0 0 92	0 3 0 0 0 0	2 0 0 1 0 18 ech	0 0 0 1 0 3 nical	0 0 1 0 0	0 0 1 0 2 uls: N	13 17 10 2 0 35 NONE	4 <sup>th</sup> FG% 3PT% FT% GM FG% 3PT% FT%	6-16 3-8 1-2 35-63 16-31 6-9	37.5% 37.5% 50% 55.6% 51.6% 66.7%
40 35 0 3 12 11 Tear Tota Bigg Bess	Alex Obouh Fe Taylor Geimar Makayla Ennis Makayla Ennis Shelby Calhou D'asia Gregg Is	GW 0 (1 <sup>st</sup> 10:00) 4 9 (4 <sup>th</sup> 7:34) 1	17:42 08:07 07:58 06:49 04:53	0-1 2-3 0-1 1-4 0-1 35-63	0-1 2-2 0-1 0-0 0-1 16-3* Points Turno Paint Secon	0-0 0-0 0-0 0-0 0-0 1 6-9	1 1 0 0 1 3 13	1 1 0 1 2 2 35	2 2 0 1 3 5 48	2 1 2 1 0 17	0 0 0 0 0	0 6 0 2 0 0 92	0 3 0 0 0 0	2 0 0 1 0 18 ech	0 0 0 1 0 3 nical Peri	0 0 1 0 0 1 Fou	0 0 0 1 0 2 uls: N	13 17 10 2 0 35 NONE	4 <sup>th</sup> FG% 3PT% FT% GM FG% 3PT% FT%	6-16 3-8 1-2 35-63 16-31 6-9	37.5% 37.5% 50% 55.6% 51.6% 66.7%
40 35 0 3 12 11 Tear Tota Bigg Besi Leac	Alex Obouh Fe Taylor Geiman Makayla Ennis Chloe Brooks Shelby Calhou D'asia Gregg n  est lead Scoring Run I Changes I Changes	GW 0 (1 <sup>st</sup> 10:00) 4 9 (4 <sup>th</sup> 7:34) 1	17:42 08:07 07:58 06:49 04:53 Hokid	0-1 2-3 0-1 1-4 0-1 35-63 0:26)	0-1 2-2 0-1 0-0 0-1 16-3* Points Turno Paint Secor	0-0 0-0 0-0 0-0 0-0 1 6-9 s from	1 1 0 0 1 3 13	1 1 0 1 2 2 35	2 2 0 1 3 5 48 <b>W</b> H	2 1 2 1 0 17 17 18	0 0 0 0 0	0 6 0 2 0 0 92	0 3 0 0 0 0	2 0 0 0 1 1 0 18 ech	0 0 0 1 0 3 nical Peri	0 0 1 0 0 1 Fou	0 0 0 1 0 2 uls: N	13 17 10 2 0 35 NONE	4 <sup>th</sup> FG% 3PT% FT% GM FG% 3PT% FT%	6-16 3-8 1-2 35-63 16-31 6-9	37.5% 37.5% 50% 55.6% 51.6% 66.7%
40 35 0 3 12 11 Tear Tota Bigg Besi Leac	Alex Obouh Fe Taylor Geimar Makayla Ennis Makayla Ennis Shelby Calhou D'asia Gregg Is	GW 0 (1 <sup>st</sup> 10:00) 4 9 (4 <sup>th</sup> 7:34) 1	17:42 08:07 07:58 06:49 04:53	0-1 2-3 0-1 1-4 0-1 35-63 0:26)	0-1 2-2 0-1 0-0 0-1 16-3* Points Turno Paint Secon	0-0 0-0 0-0 0-0 0-0 1 6-9 s from	1 1 0 0 1 3 13	1 1 0 1 2 2 35	2 2 0 1 3 5 48 <b>W</b> H	2 1 2 1 0 17	0 0 0 0 0	0 6 0 2 0 0 92	0 3 0 0 0 0 18	2 0 0 0 1 1 0 18 ech	0 0 0 1 0 3 nical	0 0 1 0 0 0 1 Fot	0 0 0 1 0 2 uls: N	13 17 10 2 0 35 NONE	4 <sup>th</sup> FG% 3PT% FT% GM FG% 3PT% FT%	6-16 3-8 1-2 35-63 16-31 6-9	37.5% 37.5% 50% 55.6% 51.6% 66.7%

GAME FOUR



# APPALACHIAN STATE 59 VIRGINIA TECH 84

# CASSELL COLISEUM - BLACKSBURG, VA - DEC. 4, 2020 - ATTENDANCE: 250

BLACKSBURG – The Virginia Tech women's basketball team jumped out to a 9-0 lead in the opening minutes and would go on to score 50 first half points in a 84-59 rout of Appalachian State Friday afternoon to move to 4-0 on the season.

All-ACC performers Aisha Sheppard (19 points) and Elizabeth Kitley (30 points) led the way for the program's 59th consecutive victory over non-conference opposition on Carillon Clinic Court at Cassell Coliseum.

- •Virginia Tech is now 13-2 against the Mountaineers.
- \*Kenny Brooks' record moves to 90-49 at Virginia Tech and 427-171 in his career.
- •Tech is 10-5 all-time on December 4.
- •The win was the Hokies' 59th straight against non-conference opposition inside Cassell.
- •Tech's starting lineup of Amoore, Sheppard, Cayla King, Jones and Kitley, accounted for 69 points.
- •Kitley registered a double-double (30 points, 11 rebounds), her fourth consecutive to open the season and the first time in her career that she has had four in a row.
- •The bench accounted for 15 points against the Mountaineers, the best output of the young season for that group.
- •The 50 first half points represent the most Tech has scored in a half this season.

Appal	lachian St 59		R	ecord:																		
NO	Name		Min	FG M-A	3P M-A	FT M-A	Re	bou	nds TOT	Fo	uls FD	TP	AS	то	ST	Blo	cks BA	+/-		hootir G%	4-18	eriod 22.2%
	Lainev Gosnel	I F		3-11	1-8	0-3	1	4	5	2	3	7	1	1	0	1	2	-18		DT%	1-7	14.3%
3	Tierra Wilson	ıı G		2-6	2-3	0-3	0	3	3	0	1	6	0	1	0	0	1	-19	Ιř	T%	1-4	25%
5	Pre Stanley	G		6-16	1-1	4-6	3	3	6	2	5	17	0	2	0	0	2	-17	2nd F	G%	8-21	38.1%
	Michaela Porte			1-11	1-5	1-2	2	2	4	5	1	4	0	0	2	0	3	-20	- 3	PT%	4-8	50.0%
20	Brooke Bigott	ы с С		6-12	4-7	1-2	1	3	4	0	3	17	1	5	0	0	2	-14	F	T%	1-2	50%
	Janay Sander		10:56	0-1	0-0	1-6	0	0	0	1	5	1	2	2	1	0	0	-16	3rd F	G%	5-15	33.3%
4	Dane Bertolina		06:19	0-3	0-1	0-0	0	0	0	0	0	0	0	0	0	0	0	-9	3	PT%	4-8	50.0%
50	Jackie Christ		10:32	0-1	0-0	0-0	0	2	2	3	0	0	0	1	1	0	1	-9	F	T%	4-6	66.7%
1	Maya Calder		13:38	1-2	0-0	2-2	2	1	3	3	1	4	0	0	1	0	0	-4	4 <sup>th</sup> F	G%	3-17	17.6%
11	Faith Alston		18:35	1-6	1-2	0-0	1	1	2	1	2	3	7	2	2	0	0	0		PT%	1-4	25.0%
	Haile McDona	ld	03:29	0-2	0-0	0-0	0	0	0	0	0	0	ó	0	0	0	0	1		T%	3-9	33.3%
Tean	n	-	1				6	3	9	Ť	_	0	Ť	0	-	_	_		GM F		20-71	28.2%
Tota				20-71	10-27	9-21	16	_	38	17	21	59	11	14	7	1	11	-25		PT%	10-27	37.0%
. 040				20 / 1	10 21	0 2.			-			00		echi						T%	9-21	42.9% nunds: 7 I
/irair	nia Tech - 84		R	ecord:	4-0								•	COL	IICai	1 00	10.11	OIL		Dead	Ball Rebi	ounds: 7,1
				FG	3P	FT	Re	bou	nds	Fo	uls	TP	AS	то	ST	Blo	cks	+/-	S	hootir	ng By P	eriod
NO.	Name		Min	M-A	M-A	M-A	OR	DR	TOT	PF	FD	IP	AS	10	31	BS	BA	+/-	1 <sup>st</sup> F	G%	12-18	66.7%
23	Asiah Jones	F	25:40	6-12	0-1	2-4	3	7	10	1	2	14	3	1	1	5	0	15		PT%	2-4	50.0%
33	Elizabeth Kitle	y C	29:02	14-20	0-1	2-4	3	8	11	1	6	30	1	2	0	5	0	13		T%	3-3	100%
2	Aisha Sheppa	rd G	30:15	6-11	3-6	4-4	0	5	5	3	4	19	6	1	1	0	0	22	2 <sup>nd</sup> F		9-14	64.3%
5	Georgia Amoo	ore G	15:30	2-5	1-1	0-0	0	1	1	5	0	5	2	4	0	0	0	3		PT%	1-4	25.0%
22	Cayla King	G	19:47	0-3	0-3	1-2	0	6	6	4	1	1	1	0	0	0	0	21		T%	3-6	50%
10	Da'Ja Green		28:27	1-2	1-1	0-0	0	1	1	1	2	3	2	2	2	0	0	21	3rd F		7-16	43.8%
0	Makayla Ennis	3	08:03	1-2	0-0	0-0	1	1	2	0	0	2	0	1	2	0	1	8		PT%	1-4	25.0%
35	Taylor Geiman	n	21:20	2-4	0-2	0-0	0	4	4	2	2	4	2	1	0	1	0	8		T%	2-4	50%
40	Alex Obouh Fe	egue	09:18	2-3	0-0	0-0	1	3	4	1	0	4	0	4	0	0	0	12	4 <sup>th</sup> F		7-17	41.2%
3	Chloe Brooks		04:51	0-0	0-0	0-0	0	1	1	1	0	0	0	1	0	0	0	2		PT% T%	1-4 1-1	25.0% 100%
	Shelby Calhou	ın	04:18	0-1	0-0	0-0	0	0	0	2	0	0	0	1	0	0	0	1	GM F		35-65	53.8%
11	D'asia Gregg		03:29	1-2	0-1	0-0	0	0	0	0	0	2	0	0	0	0	0	-1		G% PT%	5-16	31.3%
Tear	n						2	2	4			0		0						T%	9-14	64.3%
Tota	ıls			35-65	5-16	9-14	10	39	49	21	17	84	17	18	6	11	1	25	_	Dead F	Rall Rehr	ounds: 3. 1
													Т	echi	nical	Fou	ls: N	ONE				
		App St	Hokie	es	Points	from		Δηι	o St	Hok	eoi		Do vi.	od b	, Da	dad	Caa	dana	ı			
Bigg	jest lead	0 (1 <sup>st</sup> 10:00)	27 (4 <sup>th</sup> (	0:24)	Turno		•		5	24		H.	em					TOT				
Best	Scoring Run	9 (3 <sup>rd</sup> 7:02)	10 (1 <sup>st</sup> (	0:44)	Paint				6	48		Н			_							
Leac	d Changes	0	,	-1	Secor	nd Cha	ance		9	14	4	Ą	op S	t 10	21	18	10	59				
Time	s Tied	0		_	Fast E	Breaks	\$		6	13	3	+		+-	-	-	1					
Time	with Lead	00:00	39:2	6	Bench	1			В	15		H	okie	<b>s</b> 29	22	17	16	84				
				,																		



# GARDNER-WEBB VIRGINIA TECH

39 73

# CASSELL COLISEUM - BLACKSBURG, VA - DEC. 6, 2020 - ATTENDANCE: 250

BLACKSBURG – The Virginia Tech women's basketball team moved to 5-0 with a 73-39 victory over the visiting Gardner-Webb Runnin' Bulldogs on Carilion Clinic Court at Cassell Coliseum Sunday afternoon behind another double-double from center Elizabeth Kitley and three other starters who scored in double figures.

Tech got out to an 11-2 lead early and had an efficient 46% day shooting from the field that included eight 3-pointers, five coming from senior guard Aisha Sheppard.

Gardner-Webb fell to 0-4 on the season.

The Hokies are 5-0 for the fifth straight season under head coach Kenny Brooks.

#### **GAME NOTES**

- •Virginia Tech is now 5-0 against the Runnin' Bulldogs.
- \*Kenny Brooks' record moves to 91-49 at Virginia Tech and 428-171 in his career.
- •Tech is 8-6 all-time on December 6.
- •The win was the Hokies' 60th straight against non-conference opposition inside Cassell.
- \*Tech's starting lineup of Amoore, Sheppard, Cayla King, Jones and Kitley, accounted for 64 points.
- •Kitley registered a double-double (17 points, 17 rebounds), her fifth consecutive to open the season

# Put VIRGINIA TECH

**7**1

00

# CASSELL COLISEUM • BLACKSBURG, VA • DEC. 10, 2020 • ATTENDANCE: 250

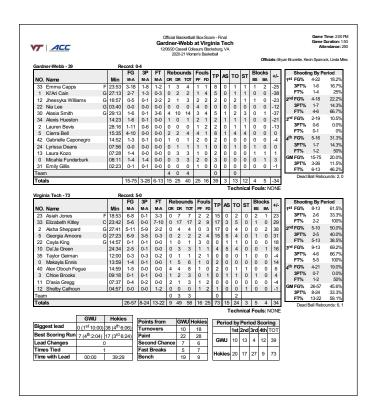
BLACKSBURG – The Virginia Tech women's basketball team was down early and trailed by as many as 11, but regrouped at halftime and earned an 88-71 victory over Pitt Thursday night on Carilion Clinic Court at Cassell Coliseum. The win moves the Hokies to 6-0 and 1-0 in the league.

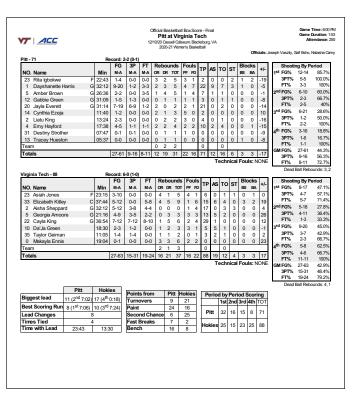
The Hokies were led by 29 points from sophomore Cayla King, who hit seven 3's, and fellow starters Aisha Sheppard (17), Elizabeth Kitley (15) and Georgia Amoore (13) were also in double figures.

Pitt, who was led by 22 points from Dayshanette Harris fell to 2-2 (0-1) on the season.

The Hokies are now 8-9 all-time in ACC openers and 9-8 in ACC home openers

- •Virginia Tech is now 11-5 against the Panthers
- \*Kenny Brooks' record moves to 92-49 at Virginia Tech and 429-171 in his career.
- •Tech is 6-3 all-time on December 10 and 0-0 in conference play on this date.
- •Tech's starting lineup of Amoore, Sheppard, Cayla King, Jones and Kitley, accounted for 80 points, a season best.
- •King's 29 points are a career-best as were her 37 minutes played, seven field goals and eight free throws made. She also registered six rebounds for the second time this season, her highest single game output in that category.







**GAME SEVEN** 



# VIRGINIA TECH NOTRE DAME

**78** 

# PURCELL PAVILION - NOTRE DAME, IND. - DEC. 17, 2020 - ATTENDANCE: 64

NOTRE DAME, IND. – The Virginia Tech women's basketball team fell on the road to Notre Dame 84-78 Thursday night. The loss was the team's first of the season (6-1, 1-1), on a night where it played just its first road contest.

Notre Dame, who was led by 23 points from Maddy Westbeld improved to 3-3, 1-1.

Tech struggled initially in the contest but found a rhythm late in the opening frame, ending on an 11-3 run to carry a nine-point advantage into the second quarter. But the Irish had a run of their own, 15-3 to retake the lead heading into the break.

In a back-and-forth second half, the Fighting Irish did enough to stifle the Hokies, who committed 21 turnovers in the game.

Point guard Georgia Amoore had a career-best 23 points in the game and center Elizabeth Kitley registered a game-high 25 points and pulled down seven rebounds.

# GAME NOTES

- •Virginia Tech is now 2-12 against the Fighting Irish.
- •Kenny Brooks' record moves to 92-50 at Virginia Tech and 429-172 in his career.
- •Tech is 2-3 all-time on December 17.
- Virginia Tech is 2-15 in the first ACC road contest of the season.
- \*Tech's starting lineup of Amoore, Sheppard, Cayla King, Jones and Kitley, accounted for 66 points.

Official Basketball Box Score - Final Virginia Tech at Notre Dame NC44 NO. Name BS BA 11-18 2-6 2-2 5-11 2-6 0-0 9-16 3-5 3-4 5-15 3-10 3-3 30-60 10-27 23 Asiah Jones 33 Elizabeth Kitley 2 Aisha Sheppard 5 Georgia Amoore 22 Cayla King 0 Makayla Ennis F 23:56 C 38:44 G 26:00 G 35:57 G 25:40 13:11 29:46 03:58 3PT% FT% 2-5 10-15 5-11 9-19 0-4 1-1 3-4 0-0 33.3% 100% 45.5% 33.3% 0% 56.3% 60.0% 75% 33.3% 100% 50.0% 37.0% 0-0 2-6 5-12 0-4 1-1 2-3 0-0 3PT% FT% d FG% 3PT% FT% h FG% 3PT% FT% M FG% 3PT% 5 Georgia Amoore 22 Cayla King 0 Makayla Ennis 10 Da'Ja Green 40 Alex Obouh Fegue 35 Taylor Geima NO. Name

34 Maddy Westbeld
30 Mikayla Vaughn
1 Dara Mabrey
10 Katlyn Gilbert 7-16 3-3 2-4 1-5 6-10 1-2 7-9 0-0 2-2 3-4 2-6 2-2 0-0 4-4 0-0 0-0 0-0 1-1 0-0 5-9 13:36 G 22:28 G 30:27 G 34:12 20:07 53.3% 66.7% 100% FG% 3PT% FT% FG% 3PT% FT% 8-15 4-6 6-6 7-13 2-4 4-4 6-12 53.8% 50.0% 100% 50.0% 66.7% 50% 52.8% 53.3% 3PT% FT% M FG% 3PT% FT% 11 (2<sup>nd</sup> 8:09) 7 (3<sup>rd</sup> 9:46) 24 19 30 34 Best Scoring Run 8(1st 0:35) 15(2nd 1:50) ead Changes

**GAME EIGHT** 



# FLORIDA STATE VIRGINIA TECH

<u>70</u>

# CASSELL COLISEUM - BLACKSBURG, VA - DEC. 31, 2020 - ATTENDANCE: 250

BLACKSBURG – In their return to the court after the holidays, the Virginia Tech women's basketball team fell 73-63 to visiting Florida State on Carilion Clinic Court at Cassell Coliseum Thursday afternoon. Tech will enter the New Year on a two-game skid after a loss to Notre Dame in their last outing, two weeks ago.

Florida State, (4-1, 1-1) earned the win with timely shooting, taking advantage of the free throw line and forcing the Hokies into mistakes as Tech finished with 20 turnovers in the contest. Sammi Puisis knocked down five of the Seminoles' 10 3-pointers and as a team, FSU converted 21-22 free throws.

After the 'Noles opened a 22-point advantage with 8:12 to go in the fourth, the Hokies responded with an 18-3 run of their own, with baskets from Azana Baines, Aisha Sheppard and Elizabeth Kitley to cut the margin to 10. From there the Hokies continued to apply pressure in the backcourt and a Sheppard three briefly brought the score to 69-63 under a minute but the Hokies would get no closer.

Virginia Tech, (6-2, 1-2) committed 20 turnovers, were outrebounded and took just nine free throws in the game.

Sheppard led all scorers with 21 points.

- •Virginia Tech is now 10-30 against the Seminoles.
- \*Kenny Brooks' record moves to 92-1 at Virginia Tech and 429-173 in his career.
- \*Tech is 2-2 all-time on December 31.
- Azana Baines made her Virginia Tech debut against the 'Noles. The Duke transfer had nine points in 18 minutes in the contest.
- •Center Elizabeth Kitley recorded a double-double with 16 points and 10 rebounds. She leads the conference with six on the season.
- •Tech's starting lineup of Amoore, Sheppard, Cayla King, Jones and Kitley, accounted for 54 points.

2				_					2020	1-21 W			-						Offici	als:Jos	eph Vaszily, C	arla Fount	ain, Dee Kant
MO Name	Fiond	aa State - /3		М			F	г	Reb	ound	is	Fou	ls .					Blo	ocks		Shoot	ting By F	Period
0 Bilanca Jackson	NO.	Name		Min	M-A	M-A	M-	A I	OR I	DR T	т	PF F	ŦĐ	IP	AS	10	SI	BS	BA	+/-			38.5%
Selected accessed   Selected   Selected   Selected accessed   Selected accessed   Selected							2-:	2	0	5 !	5						1						50.0%
10							4-	4								5			-1		, .		
224   Morgan Jones   G 2   25   34   0.0   0.0   4   2   6   10   0   10   1   0   1   0   1   12   1   12   1   12   1   1   12   1   1																							
24 Antigraph Colores   24 - 25   25   25   25   25   25   25   25																							
30 kzabela Neciolati   15:177   0-1   0-1   0-2   0-1   0-1   0-2   0-1   0-1   0-2   0-1   0-1   0-2   0-1   0-1   0-2   0-1   0-1   0-2			G																				
3.5 Sara Bejedi 1457   2-6   1-2   3-4   1-2   3   3   4   8   3   3   0   0   1   1   1   1   1   1   1   1							-	-			-				-	-							66.7%
3 Sayomi Lasster   Q247   Q-0   Q-0			tı																				100%
Totals			tor																		₄th FG%	2-11	18.2%
Totals			tei	02.47	0-0	0-0	0-						4		U	<u> </u>	U	U	U	U	3PT%	2-2	100.0%
Technical Fouls: NONE   Supply   Supp					24 52	10.16	24			_		17 1	11		12	_	7	-	-	10	FT%		100%
Arriginia Tech - 63   Record: 6-2 (1-2)   FT   Rebounds   Fouls   Fouls   Found   Fo	TOLA	115			21-02	10-10	21-	22	10 .	20 0	9	17 2	- 1	13									40.4%
NO. Name   FG   3P   FT   Rebounds   Fouls   To   To   To   To   To   To   To   T															16	ecnr	ııcaı	rou	IS: N	UNE			
Fig. 3   F																							
NO. Name	/irair	nia Tech - 63		R	ecord: 6	5-2 (1-2)															Dead	Ball Ret	ounds: 1, t
MO. Name					FG	3P	FT	Re	bou	ınds	F	ouls	Τ,			-	от.	Blo	cks	.,	Shoot	ting By F	Period
33 Elizabeth Kolley C 30.36   7.11   0.0   2.2   8   7   13   2   5   16   2   2   0   3   0   5   5   2   2   0   3   0   5   5   2   2   0   3   0   5   5   5   5   5   5   5   5   5	NO.	Name		Min	M-A	M-A	M-A	OR	DR	TOT	PF	FD	"	ľ	ااد	10	31	BS	BA	+/-			38.5%
22 Asiria Sheppard G 38.22 G-18 G-16 3-3 0 2 2 3 3 2 1 4 2 2 0 1 1 7-7 5 5 Georgia Amoore G 19:34 1-4 1-3 2-2 0 1 1 1 1 1 5 5 3 0 0 1 1 9 1 9 1 9 1 9 1 9 1 9 1 9 1 9 1	23	Asiah Jones	F	23:05	4-5	0-0	1-2	0	2	2	4	3	9	1	1	6	1	1	0	2			50.0%
2 Assista diseppeal of 39.22 for 1 of 10.5 s of 3 of 3 of 3 of 5 of 5 of 5 of 5 of 5	33																		0				
3 Georgia Prilicote   19.54   17   17   02   0   2   2   4   1   3   0   0   0   0   0   0   0   0   0																							
22 Celya May 3 22 0 1 17 0 2 2 4 1 1 2 2 4 1 0 3 2 1 0 1 1-5 2 37 37 1 0 1 1-5 2 1 2 1 2 1 0 1 1-5 2 1 2 1 0 1 1-5 2 1 2 1 2 1 0 1 1-5 2 1 2 1 2 1 1 1 1 1 1 1 2 1 2 1 2 1 2																							
10 Arana Steels			C					-					-						-				
10 Actini Science   11 20   12   12   13   14   10   10   10   10   10   10   10																							
0 Makayla Ennis 06:42 0.1 0.0 0.0 0 1 1 2 0 0 0 0 0 0 0 0 0 0 0 4 6 917 5299 3 Chloe Brooks 02:15 0.1 0.1 0.0 0 0 0 0 0 0 0 0 0 0 0 0 0 0																							50%
3 Chloe Brooks 02:15 0-1 0-1 0-0 0 0 0 0 0 0 0 0 0 0 0 0 0 0																					4th FG%	9-17	52.9%
40 Alex Obouh Fegue 02.08 0-0 0-0 0-0 0 0 0 0 0 0 0 0 0 0 0 0 5 FF% 22 1000 Team 2 2 2 4 0 0 1	-							-					-								3PT%	3-8	37.5%
Team 2 2 4 0 1 GM FG% 23-58 39.79			on inc																		FT%	2-2	100%
3PT% 9-29 31.09			Jguc	02.00		100	00				Ĭ						<u> </u>	_	_	Ü			39.7%
Totals   23-58   9-29   8-9   9   20   29   21   17   63   19   20   4   5   5   -10	Tota				23-58	9-29	8-9	9	20	29	21	17	63			20	4	5	5	-10			31.0%
10tais   23-56   9-29   8-9   9-20   29   21   17   63   19   20   4   5   5   -10	. 010				20 00	0 20	00	Ü					~		_	_	•	_		_			88.9%
Noles Hokies Date of the last transfer of the last		1	Malaa	11-12												Cili	licai	. 00	10.11	OIL	Dead	Ball Ret	ounds: 4, 1
Points from Noies Hokies Period by Period Scoring	Dime				_					Noles	Н	okies	5	Pe	erio	d by	Per	iod	Sco	ing			
Biggest lead 22 (4 <sup>th</sup> 8:12) 6 (1 <sup>st</sup> 4:08) Turnovers 18 21 1st 2nd 3rd 4th TOT				,	- /			5		18		21				1st	2nd	3rd	4th	TOT			
Best Scoring Run 10 (2 <sup>nd</sup> 2:20) 12 (4 <sup>th</sup> 4:09) Paint 16 22 Noles 13 24 22 14 73			10 (2 <sup>nd</sup> 2:20)	12 (4 <sup>th</sup>	4:09)					16		22				40	0.4			70			
Lead Changes 1 Second Chance 8 11									ce				┚	NO	105	13	24	22	14	13			
Times Tied 1 Fast Breaks 6 17 Hokies 15 16 9 23 63								ks					11	Hal	rine	15	16	۵	22	63			
Time with Lead 23:27 14:59 Bench 10 9	Time	with Lead	23:27	14:5	59	Benc	h			10		9	IJ	HOP	uea	13	10	0	20	03			



# #2 LOUISVILLE VIRGINIA TECH

71 67

# CASSELL COLISEUM • BLACKSBURG, VA • JAN. 7, 2021 • ATTENDANCE: 250

BLACKSBURG – After facing a 12-point deficit in the second half, the Virginia Tech women's basketball team battled back to take a lead late, but ultimately fell to second-ranked Louisville 71-67 on Carilion Clinic Court at Cassell Coliseum.

Tech falls to 6-3 (1-3) on the season ahead of a trip to Atlanta to take on Georgia Tech this weekend.

The trailed 42-33 at the half despite shooting better than 44% from the field, as the Cardinals shot 50% and made one more triple than Tech did. But the third quarter belonged to Tech as they utilized a 1-3-1 zone and held the Cardinals to one field goal in over six minutes as the Hokies went on a 16-2 run to erase the deficit and take a one-point lead.

In all, the third frame saw Tech outscore the Cardinals 20-12 to trail by a single point heading into the fourth.

Down the stretch Aisha Sheppard hit a triple to take a two-point advantage with 2:26 to play, but those would be the final points scored by the team as guard Dana Evans closed the game with back-to-back baskets and Hailey Van Lith added two free throws to seal it with four seconds to play.

Louisville, (9-0, 2-0) was led by All-American Evans who scored 22 points in the contest. The Cardinals shot 48% from the field.

Sheppard once again led the Hokies with 20 points and was joined in double figures by Elizabeth Kitley who added 17 and seven rebounds.

#### **GAME NOTES**

- •Virginia Tech is now 17-23 against the Cardinals.
- \*Kenny Brooks' record moves to 92-52 at Virginia Tech and 429-174 in his career.
- •Tech is 3-10 all-time on January 7.
- •Azana Baines and Da'Ja Green each made their first starts for the Hokies in the contest.
- •The game was the first time in 2020-21 that Coach Brooks utilized the lineup of Green, Sheppard, Baines, Jones and Kitley to begin a game.
- \*Tech's starting lineup of Green, Sheppard, Baines, Jones and Kitley, accounted for 54 points.
- The Hokies held the Cardinal to their lowest scoring output of the season.

7 ACC					- 1	Lou 1/07/2	isvi 1 Cas	sketba Ile at sell Col 21 Wor	Virg	gini	a Te	ech				Offic	ials: De	e Kantner.	Thom	Game I Att	Time: 8:0 Duration: endance: r. Jules G
Louisville - 71		Re	cord: 9																		,
			FG M-A	3P	FT		bou ne	nds TOT	Fo	uls FD	TP	AS	то	ST	Blo	CKS	+/-	Sh 1st FG		ng By Po	eriod 55.0%
NO. Name		Min		M-A	M-A	•			••					١.					5% T%	11-20	33.39
44 Olivia Cochra		23:12	3-5	0-0	2-2	1	1	2	3	3	8	0	3	1	2	0	12	JAP FT		2-3	66.79
1 Dana Evans	G	38:18	11-22		0-0	0	3	3	1	3	22	3	3	3	0	0	4	2nd FG		7-16	43.89
4 Elizabeth Ba			0-0	0-0	0-0	0	6	6	5	1	0	2	0	0	1	0	4		T%	3-7	42.99
<ol> <li>Hailey Van Li</li> <li>Kianna Smith</li> </ol>		37:45	5-11 2-9	1-3	0-0	2	5	7	1	6	15 5	2	3	3	0	1	0	FT		0-0	09
14 Kianna Smitt 22 Flizabeth Dis		25:35	3-5	0-0	0-0	0	2	2	2	0	6	0	4	0	1	2	-5	3rd FG		5-10	50.09
5 Mykasa Robi		10:46	1-3	0-0	0-0	1	1	2	1	1	2	0	0	1	0	2	-5		т%	0-1	0.09
2 Ahlana Smith		13:58	2-2	0-0	0-0	0	0	0	0	1	4	0	0	0	0	0	3	FT	%	2-2	1009
11 Norika Konno		09:42	2-2	2-3	0-0	0	0	0	0	0	6	0	0	0	0	0	2	₄th FG	3%	7-16	43.89
13 Merissah Ru		02:34	1-2	1-1	0-0	0	0	0	1	0	3	0	0	0	0	0	-3	3P	Т%	1-6	16.79
Team	55611	02.34	1-2	1-1	0-0	3	6	9	-	U	0	U	0	U	U	U	-3	FT	%	2-2	1009
			00.00	E 47	0.7	7	26	33								5		GM FG	%	30-62	48.49
Totals			30-62	5-17	6-7	/	26	33	19	15	71	10	15	8	4	_	4		Т%	5-17	29.49
												Т	ech	nica	ΙFοι	ıls: 1	NONE	FT	%	6-7	85.79
Virginia Tech - 67		Re	cord: 6	-3 (1-3)														D	ead l	Ball Rebo	ounds: 1
riigiila reen or			FG	3P	FT	R	ebo	unds	Fo	uls	ТР	AS	то	ST	Blo	cks		Sh	ootii	ng By Pe	eriod
NO. Name		Min	M-A	M-A	M-A	OF	R DR	TOT	PF	FD	IP	AS	10	31	BS	BA	+/-	1 <sup>st</sup> FG	3%	5-14	35.79
23 Asiah Jones	F	24:35	3-4	0-0	2-4	2	3	5	1	2	8	0	1	0	3	0	13		Т%	2-5	40.09
																				1-2	509
33 Elizabeth Kitl	ey C	35:36	6-14	0-0	5-8	2	5	7	2	5	17	1	0	1	1	2	-10		%		
33 Elizabeth Kitl 2 Aisha Sheppi			6-14 4-13	0-0 3-8	5-8 9-12			7	2	5	17 20		0	1	1	2	-10 0	2 <sup>nd</sup> FG	3%	8-15	53.39
		38:52					2		2	9	20	3	2				0	2 <sup>nd</sup> FG 3P	3% T%	8-15 1-5	53.39 20.09
2 Aisha Sheppi	ard G	38:52 11:15	4-13	3-8	9-12	2	2	4	2 0 3	9	20 1 8	3 2 0	1 3	3	0	1	0 -1 -9	2 <sup>nd</sup> FG 3P FT	5% T% %	8-15 1-5 3-6	53.39 20.09 509
2 Alsha Sheppi 10 Da'Ja Green	ard G G s G	38:52 11:15	4-13 0-2	3-8 0-0 0-2 1-5	9-12 1-2	2	2 1 7 2	4	2	9 1 2 0	20 1 8 5	3 2 0 4	2	3	0	1 0	0 -1 -9 -3	2 <sup>nd</sup> FG 3P FT 3 <sup>rd</sup> FG	% T% %	8-15 1-5 3-6 4-14	53.39 20.09 509 28.69
2 Aisha Sheppi 10 Da'Ja Green 15 Azana Baine: 5 Georgia Amo 22 Cayla King	ard G G s G ore	38:52 11:15 24:45 32:02 30:13	4-13 0-2 4-10 2-6 3-7	3-8 0-0 0-2 1-5 2-5	9-12 1-2 0-0	0	2 1 7 2	4 1 8 2 3	2 0 3 3 4	9 1 2 0 0	20 1 8 5 8	3 2 0 4 2	2 1 3 3	3 0 0 1 1	0 0	1 0 0 0	0 -1 -9 -3 -6	2 <sup>nd</sup> FG 3P FT 3 <sup>rd</sup> FG 3P	% T% % %	8-15 1-5 3-6 4-14 1-4	53.39 20.09 509 28.69 25.09
2 Aisha Sheppi 10 Da'Ja Green 15 Azana Baine 5 Georgia Amo	ard G G s G ore	38:52 11:15 24:45 32:02 30:13 02:23	4-13 0-2 4-10 2-6	3-8 0-0 0-2 1-5 2-5 0-0	9-12 1-2 0-0 0-0 0-0 0-0	0 1	2 1 7 2 2	4 1 8 2	2 0 3 3 4 0	9 1 2 0 0 0	20 1 8 5 8 0	3 2 0 4 2	2 1 3 3	3 0 0 1 1	0 0 0	1 0 0 0 1 1 0	0 -1 -9 -3 -6 0	2 <sup>nd</sup> FG 3P FT 3 <sup>rd</sup> FG 3P FT	5% T% % 5% T%	8-15 1-5 3-6 4-14 1-4 11-14	53.39 20.09 509 28.69 25.09 78.69
2 Aisha Sheppi 10 Da'Ja Green 15 Azana Baine: 5 Georgia Amo 22 Cayla King	ard G G s G ore	38:52 11:15 24:45 32:02 30:13	4-13 0-2 4-10 2-6 3-7	3-8 0-0 0-2 1-5 2-5	9-12 1-2 0-0 0-0 0-0	2 0 1 0 1 0 0	2 1 7 2 2 0 0	4 1 8 2 3	2 0 3 3 4	9 1 2 0 0	20 1 8 5 8 0 0	3 2 0 4 2	2 1 3 3 1 1 1	3 0 0 1 1	0 0 0 0 1	1 0 0 0	0 -1 -9 -3 -6	2 <sup>nd</sup> FG 3P FT 3 <sup>rd</sup> FG 3P FT 4 <sup>th</sup> FG	5% T% 5% T% T%	8-15 1-5 3-6 4-14 1-4 11-14 5-13	53.39 20.09 509 28.69 25.09 78.69 38.59
2 Aisha Sheppa 10 Da'Ja Green 15 Azana Baine 5 Georgia Amo 22 Cayla King 0 Makayla Enni	ard G G s G ore	38:52 11:15 24:45 32:02 30:13 02:23	4-13 0-2 4-10 2-6 3-7 0-0	3-8 0-0 0-2 1-5 2-5 0-0	9-12 1-2 0-0 0-0 0-0 0-0	2 0 1 0 1	2 1 7 2 2 0 0	4 1 8 2 3 0 0	2 0 3 3 4 0	9 1 2 0 0 0	20 1 8 5 8 0	3 2 0 4 2	2 1 3 3 1 1	3 0 0 1 1	0 0 0 0 1	1 0 0 0 1 1 0	0 -1 -9 -3 -6 0	2 <sup>nd</sup> FG 3P FT 3 <sup>rd</sup> FG 3P FT 4 <sup>th</sup> FG 3P	5% T% % 5% T% 5% T%	8-15 1-5 3-6 4-14 1-4 11-14 5-13 2-6	53.39 20.09 509 28.69 25.09 78.69 38.59 33.39
2 Aisha Sheppi 10 Da'Ja Green 15 Azana Baine: 5 Georgia Amo 22 Cayla King 0 Makayla Enni 3 Chloe Brooks Team	ard G G s G ore	38:52 11:15 24:45 32:02 30:13 02:23	4-13 0-2 4-10 2-6 3-7 0-0	3-8 0-0 0-2 1-5 2-5 0-0	9-12 1-2 0-0 0-0 0-0 0-0	2 0 1 0 1 0 0 2	2 1 7 2 2 0 0	4 1 8 2 3 0 0	2 0 3 3 4 0 0	9 1 2 0 0 0	20 1 8 5 8 0 0	3 2 0 4 2 1 0	2 1 3 3 1 1 1	3 0 0 1 1	0 0 0 0 1	1 0 0 0 1 1 0	0 -1 -9 -3 -6 0	2nd FG 3P FT 3rd FG 3P FT 4th FG 3P FT	5% T% 5% T% 5% T% 5%	8-15 1-5 3-6 4-14 1-4 11-14 5-13 2-6 2-4	53.39 20.09 509 28.69 25.09 78.69 38.59 33.39
2 Aisha Sheppi 10 Da'Ja Green 15 Azana Baine: 5 Georgia Amo 22 Cayla King 0 Makayla Enni 3 Chloe Brooks Team	ard G G s G ore	38:52 11:15 24:45 32:02 30:13 02:23	4-13 0-2 4-10 2-6 3-7 0-0 0-0	3-8 0-0 0-2 1-5 2-5 0-0 0-0	9-12 1-2 0-0 0-0 0-0 0-0 0-0	2 0 1 0 1 0 0 2	2 1 7 2 2 0 0	4 1 8 2 3 0 0	2 0 3 3 4 0 0	9 1 2 0 0 0	20 1 8 5 8 0 0	3 2 0 4 2 1 0	2 1 3 3 1 1 1 1 1	3 0 0 1 1 0 0	0 0 0 0 1 0 0	1 0 0 0 1 0 0	0 -1 -9 -3 -6 0 -4	2nd FG 3P FT 3rd FG 3P FT 4th FG 3P FT GM FG	5% T% 5% T% 5% T% 5%	8-15 1-5 3-6 4-14 1-4 11-14 5-13 2-6	53.39 20.09 509 28.69 25.09 78.69 38.59 33.39 509 39.39
2 Aisha Sheppi 10 Da'Ja Green 15 Azana Baine: 5 Georgia Amo 22 Cayla King 0 Makayla Enni 3 Chloe Brooks Team	ard G G s G ore	38:52 11:15 24:45 32:02 30:13 02:23	4-13 0-2 4-10 2-6 3-7 0-0 0-0	3-8 0-0 0-2 1-5 2-5 0-0 0-0	9-12 1-2 0-0 0-0 0-0 0-0 0-0	2 0 1 0 1 0 0 2	2 1 7 2 2 0 0	4 1 8 2 3 0 0	2 0 3 3 4 0 0	9 1 2 0 0 0	20 1 8 5 8 0 0	3 2 0 4 2 1 0	2 1 3 3 1 1 1 1 1	3 0 0 1 1 0 0	0 0 0 0 1 0 0	1 0 0 0 1 0 0	0 -1 -9 -3 -6 0 -4	2nd FG 3P FT 3rd FG 3P FT 4th FG 3P FT GM FG	5% T% 5% T% 5% T% 5% T% 5%	8-15 1-5 3-6 4-14 1-4 11-14 5-13 2-6 2-4 22-56	53.39 20.09 509 28.69 25.09 78.69 38.59 33.39 509 39.39 30.09
2 Aisha Sheppi 10 Da'Ja Green 15 Azana Baine: 5 Georgia Amo 22 Cayla King 0 Makayla Enni 3 Chloe Brooks Team	ard G G s G ore	38:52 11:15 24:45 32:02 30:13 02:23	4-13 0-2 4-10 2-6 3-7 0-0 0-0	3-8 0-0 0-2 1-5 2-5 0-0 0-0	9-12 1-2 0-0 0-0 0-0 0-0 0-0	2 0 1 0 1 0 0 2	2 1 7 2 2 0 0	4 1 8 2 3 0 0	2 0 3 3 4 0 0	9 1 2 0 0 0	20 1 8 5 8 0 0	3 2 0 4 2 1 0	2 1 3 3 1 1 1 1 1	3 0 0 1 1 0 0	0 0 0 0 1 0 0	1 0 0 0 1 0 0	0 -1 -9 -3 -6 0 -4	2nd FG 3P FT 3rd FG 3P FT 4th FG 3P FT GM FG 3P FT	5% T% 5% T% 5% T% 5% T% 5% T%	8-15 1-5 3-6 4-14 1-4 11-14 5-13 2-6 2-4 22-56 6-20	53.39 20.09 509 28.69 25.09 78.69 38.59 33.39 509 39.39 30.09 65.49
2 Aisha Sheppi 10 Da'Ja Green 15 Azana Baine: 5 Georgia Amo 22 Cayla King 0 Makayla Enni 3 Chloe Brooks Team	ard G G S S G Ore G C Cards	38:52 11:15 24:45 32:02 30:13 02:23 00:19	4-13 0-2 4-10 2-6 3-7 0-0 0-0	3-8 0-0 0-2 1-5 2-5 0-0 0-0	9-12 1-2 0-0 0-0 0-0 0-0 17-26	2 2 0 1 1 0 1 1 0 0 0 2 2 3 1 1 0	2 1 7 2 2 0 0 0 2 2	4 1 8 2 3 0 0	2 0 3 3 4 0 0	9 1 2 0 0 0 0 0	20 1 8 5 8 0 0 0	3 2 0 4 2 1 0	2 1 3 3 1 1 1 1 1 14 ech	3 0 0 1 1 0 0 6	0 0 0 0 1 0 0	1 0 0 0 1 0 0 0	0 -1 -9 -3 -6 0 -4	2nd FG 3P FT 3rd FG 3P FT 4th FG 3P FT GM FG 3P FT	5% T% 5% T% 5% T% 5% T% 5% T%	8-15 1-5 3-6 4-14 1-4 11-14 5-13 2-6 2-4 22-56 6-20 17-26	53.39 20.09 509 28.69 25.09 78.69 38.59 33.39 509 39.39 30.09 65.49
2 Aisha Sheppi 10 Da'Ja Green 15 Azana Baine: 5 Georgia Amo 22 Cayla King 0 Makayla Enni 3 Chloe Brooks Team	ard G G S G O O O O O O O O O O O O O O O O	38:52 11:15 24:45 32:02 30:13 02:23 00:19	4-13 0-2 4-10 2-6 3-7 0-0 0-0	3-8 0-0 0-2 1-5 2-5 0-0 0-0	9-12 1-2 0-0 0-0 0-0 0-0 17-26	2 2 0 1 1 0 1 1 0 0 0 2 2 3 1 1 0	2 1 1 7 2 2 2 0 0 0 24 Ca	4 1 8 2 3 0 0 4 34	2 0 3 3 4 0 0	9 1 2 0 0 0 0 0	20 1 8 5 8 0 0 0	3 2 0 4 2 1 0	2 1 3 3 1 1 1 1 14 ech	3 0 0 1 1 1 0 0	0 0 0 0 1 0 0	1 0 0 0 1 0 0 0 4 4 uls:1	0 -1 -9 -3 -6 0 -4 -4 NONE	2nd FG 3P FT 3rd FG 3P FT 4th FG 3P FT GM FG 3P FT	5% T% 5% T% 5% T% 5% T% 5% T%	8-15 1-5 3-6 4-14 1-4 11-14 5-13 2-6 2-4 22-56 6-20 17-26	53.39 20.09 509 28.69 25.09 78.69 38.59 33.39 509 39.39 30.09 65.49
2 Aisha Sheppi 10 Da'Ja Green 15 Azana Baine: 5 Georgia Amo 22 Cayla King 0 Makayla Enni 3 Chloe Brooks Team	G G G G G G G G G G G G G G G G G G G	38:52 11:15 24:45 32:02 30:13 02:23 00:19 Hokie 3 (1 <sup>st</sup> 9)	4-13 0-2 4-10 2-6 3-7 0-0 0-0 22-56	3-8 0-0 0-2 1-5 2-5 0-0 0-0	9-12 1-2 0-0 0-0 0-0 0-0 17-26	2 2 0 1 1 0 1 1 0 0 0 2 2 3 1 1 0	2 2 2 2 0 0 0 24 CCa	4 1 8 2 3 0 0 4 34	2 0 3 3 4 0 0	9 1 2 0 0 0 0 0	20 1 8 5 8 0 0 0	3 2 0 4 2 1 0	2 1 3 3 1 1 1 1 14 ech	3 0 0 1 1 1 0 0	0 0 0 0 1 0 0	1 0 0 0 1 0 0 0 4 4 uls:1	0 -1 -9 -3 -6 0 -4	2nd FG 3P FT 3rd FG 3P FT 4th FG 3P FT GM FG 3P FT	5% T% 5% T% 5% T% 5% T% 5% T%	8-15 1-5 3-6 4-14 1-4 11-14 5-13 2-6 2-4 22-56 6-20 17-26	53.39 20.09 509 28.69 25.09 78.69 38.59 33.39 509 39.39 30.09 65.49
2 Alsha Sheppi 10 Da/Ja Green 11 Da/Ja Green 12 Georgia Amo 22 Cayla King 10 Makayla Enni 13 Chloe Brooks Team Totals  Biggest lead Best Scoring Run	Cards 16 (2 <sup>nd</sup> 3:51) 7 (2 <sup>nd</sup> 6:08)	38:52 11:15 24:45 32:02 30:13 02:23 00:19	4-13 0-2 4-10 2-6 3-7 0-0 0-0 22-56	3-8 0-0 0-2 1-5 2-5 0-0 0-0 6-20	9-12 1-2 0-0 0-0 0-0 0-0 17-26	2 2 0 0 1 0 0 1 0 0 0 0 0 0 0 0 0 0 0 0	2 2 2 2 0 0 0 24 Ca	4 1 8 2 3 0 0 4 34	2 0 3 3 4 0 0	9 1 2 0 0 0 0 0	200 1 1 8 8 5 8 0 0 0 677	3 2 0 4 2 1 0	2 1 3 3 1 1 1 1 14 ech	3 0 0 1 1 1 0 0	0 0 0 0 1 0 0	1 0 0 0 1 0 0 0 4 4 uls:1	0 -1 -9 -3 -6 0 -4 -4 NONE	2nd FG 3P FT 3rd FG 3P FT 4th FG 3P FT GM FG 3P FT	5% T% 5% T% 5% T% 5% T% 5% T%	8-15 1-5 3-6 4-14 1-4 11-14 5-13 2-6 2-4 22-56 6-20 17-26	53.39 20.09 509 28.69 25.09 78.69 38.59 33.39 509 39.39 30.09 65.49
2 Alsha Sheppi 10 Da'Ja Green 15 Azana Baline: 5 Georgia Amo 22 Cayla King 0 Makayla Enni 3 Chloe Brooks Team Totals	G G G G G G G G G G G G G G G G G G G	38:52 11:15 24:45 32:02 30:13 02:23 00:19 Hokie 3 (1 <sup>st</sup> 9)	4-13 0-2 4-10 2-6 3-7 0-0 0-0 22-56 22-56	3-8 0-0 0-2 1-5 2-5 0-0 0-0 6-20	9-12 1-2 0-0 0-0 0-0 0-0 17-26	2 2 0 0 1 1 0 0 0 0 0 2 2 3 10 11	2 2 1 7 7 2 2 2 0 0 0 0 2 4 1 1 4 4 8 8 1 1 1 1 1 1 1 1 1 1 1 1 1	4 1 8 2 3 0 0 4 34	2 0 3 3 4 0 0 0 15	9 1 2 0 0 0 0 0	200 1 1 8 5 8 0 0 0 67	3 2 0 4 2 1 0 T	2 1 3 3 1 1 1 1 14 ech	3 0 0 1 1 1 0 0 6 nica	0 0 0 0 1 0 0 5 1 Fou	1 0 0 0 1 0 0 0 4 4 lis: 1 17	-1 -9 -3 -6 0 -4 -4 NONE	2nd FG 3P FT 3rd FG 3P FT 4th FG 3P FT GM FG 3P FT	5% T% 5% T% 5% T% 5% T% 5% T%	8-15 1-5 3-6 4-14 1-4 11-14 5-13 2-6 2-4 22-56 6-20 17-26	53.39 20.09 509 28.69 25.09 78.69 38.59 33.39 509 39.39 30.09 65.49
2 Alsha Sheppi 10 Da'da Green 15 Azana Baine: 5 Georgia Amo 22 Cayla King 10 Makayla Enni 3 Chloe Brooks Team Totals  Biggest lead Best Scoring Rui Lead Changes	Cards 16 (2 <sup>nd</sup> 3:51) 7 (2 <sup>nd</sup> 6:08)	38:52 11:15 24:45 32:02 30:13 02:23 00:19 Hokie 3 (1 <sup>st</sup> 9)	4-13 0-2 4-10 2-6 3-7 0-0 0-0 22-56	3-8 0-0 0-2 1-5 2-5 0-0 0-0 6-20 Points Turno Paint Secon	9-12 1-2 0-0 0-0 0-0 0-0 0-0 17-26	2 2 0 0 1 1 0 0 0 0 0 2 2 3 10 11	2 2 1 7 7 2 2 2 1 0 0 0 2 4 1 1 4 4 4 4 1 1 1 1 1 1 1 1 1 1 1 1	4 1 8 2 3 0 0 4 34 34	2 0 3 3 4 0 0 0 15	9 1 2 0 0 0 0 0	200 1 1 8 5 8 0 0 0 67	3 2 0 4 2 1 0	2 1 3 3 1 1 1 1 14 ech	3 0 0 1 1 0 0 6 nica	0 0 0 0 1 0 0 0 1 Fou	1 0 0 0 1 0 0 4 uls: i	0 -1 -9 -3 -6 0 -4 -4 NONE	2nd FG 3P FT 3rd FG 3P FT 4th FG 3P FT GM FG 3P FT	5% T% 5% T% 5% T% 5% T% 5% T%	8-15 1-5 3-6 4-14 1-4 11-14 5-13 2-6 2-4 22-56 6-20 17-26	53.39 20.09 509 28.69 25.09 78.69 38.59 33.39 509 39.39 30.09 65.49



# VIRGINIA TECH GEORGIA TECH

<u>56</u>

# MCCAMISH PAVILION • ATLANTA, GA • JAN. 10, 2021 • ATTENDANCE: 1200

ATLANTA - The Virginia Tech women's basketball team suffered a narrow two-point loss Sunday afternoon in a back and forth affair against Georgia Tech.

With the loss, Virginia Tech falls to 6-4 (1-4) on the season and Georgia Tech moved to 6-3 (4-2) with the result.

Aisha Sheppard led all scorers with 20 points in the contest.

#### **GAME NOTES**

- •Virginia Tech is now 7-12 against the Yellow Jackets.
- •Kenny Brooks' record moves to 92-53 at Virginia Tech and 429-175 in his career.
- •Tech is 6-10 all-time on January 10.
- •The game was the first time in 2020-21 that Coach Brooks utilized the lineup of Sheppard, Cayla King, Baines, Jones and Kitley to begin a game. The starting five accounted for 44 points.

#### NEXT TIME ON THE COURT

- •The Hokies will travel to Chapel Hill to take on the North Carolina Tar Heels on Thursday, January 14 for a 6 pm tipoff on ACC Network Extra.
- \*Virginia Tech trails 8-19 in the all-time series. Last season the Hokies swept the Tar Heels with 72-63 and 76-70 victories.

NC	'AA					Vir	fficial Ba ginia T 01/10/21 Georg	ech:	at G	eor	gia , Ada	Tecl		icials	: Bruci	e Morr	s, Fato	u Ciss	oko-Steph	Game Di Atten	ime: 2:00 P uration: 1:4 dance: 1,20 ndon Enterlin
/irgir	nia Tech - 54		Re	cord: 6-																	
				FG	3P	FT	Rebou		Fo		TP	AS	то	ST	Blo		+/-			ng By P	eriod
	Name		Min	M-A	M-A		OR DR			FD					BS	BA		1 <sup>st</sup>	FG%	4-15	26.7%
	Asiah Jones	F	28:45	4-7	0-0	0-0	2 5	7	2	1	8	1	1	2	0	0	7		3PT%	1-3	33.3%
	Elizabeth Kitle		27:52	4-13	0-0	1-2	1 2	3	3	2	9	1	1	0	1	2	-10		FT%	2-2	100%
2			30:01	5-16	4-10	6-6	1 3	4	3	5	20	2	1	1	1	1	-2	2 <sup>nc</sup>	FG%	5-12	41.7%
	Azana Baines		25:22	1-5	0-1	0-0	1 3	4	1	0	2	0	1	1	0	0	8		3PT%	1-5	20.0%
	Cayla King	G	27:51	2-4	1-2	0-0	1 0	1	4	1	5	0	0	0	0	0	0		FT%	2-2	100%
5	Georgia Amod	ore	23:22	3-8	1-2	1-2	3 1	4	2	1	8	3	4	1	0	0	-4	3 <sup>rd</sup>	FG%	8-23	34.8%
	Da'Ja Green		15:22	0-4	0-1	0-0	0 0	0	2	0	0	1	2	0	0	0	-14	1	3PT%	3-6	50.0%
0	Makayla Enni:		10:53	0-2	0-1	0-0	0 0	0	2	0	0	1	0	0	0	0	4	L	FT%	0-0	0%
40	Alex Obouh F	egue	10:32	1-1	0-0	0-0	0 6	6	1	0	2	0	0	0	2	0	1	4 <sup>th</sup>	FG%	3-10	30.0%
Tear							3 2	5			0		2						3PT%	1-3	33.3%
Tota	ıls			20-60	6-17	8-10	12 22	34	20	10	54	9	12	5	4	3	-2		FT%	4-6	66.7%
												To	echn	ical	Fou	ls::N	ONE	GM	FG%	20-60	33.3%
																					35.3%
																			3PT%	6-17	35.3%
Seorg	gia Tech - 56		Re	cord: 6-	3 (4-2)	FT	Rebo	unds	Fo	ouls					Bio	ocks			FT% Dead	8-10 Ball Reb	80.0% ounds: 2, 1
	gia Tech - 56		Re			FT M-A	Rebo or pr		FC		TP	AS	то	ST	Blo	ocks BA	+/-	1st	FT% Dead	8-10	80.0% ounds: 2, 1
NO.	-	F		FG	3P			тот			<b>TP</b>	AS	TO 2	ST 2			+/-	1 <sup>st</sup>	FT% Dead	8-10 Ball Reb	80.0% ounds: 2, 1
NO.	Name		Min	FG M-A	3P M-A	M-A	OR DE	тот	PF	FD					BS	ВА		1 <sup>st</sup>	PT% Dead Shootin FG%	8-10 Ball Reb ng By P 6-14	80.0% ounds: 2, 1 'eriod 42.9%
NO. 13 20	Name Lorela Cubaj		Min 32:35	FG M-A 3-12	3P M-A 0-0	M-A 4-4	OR DE	13	PF	FD 3	10	2	2	2	BS 0	BA 1	-6	ľ	Dead Shootii FG% 3PT%	8-10 Ball Reb ng By P 6-14 1-1	80.0% ounds: 2, 1 eriod 42.9% 100.0%
NO. 13 20 3	Name Lorela Cubaj Nerea Hermo	sa C G	Min 32:35 37:20	FG M-A 3-12 3-6	3P M-A 0-0 0-0	M-A 4-4 1-2	OR DE	13 8	PF 1 3	3 2	10	2	2	2	8s 0 2	BA 1 1	-6 2	ľ	PT% Dead Shootin FG% 3PT% FT%	8-10 Ball Reb ng By P 6-14 1-1 0-0	80.0% ounds: 2, 1 eriod 42.9% 100.0% 0%
NO. 13 20 3	Name Lorela Cubaj Nerea Hermos Sarah Bates	sa C G tinen G	Min 32:35 37:20 32:42	FG M-A 3-12 3-6 2-6	3P M-A 0-0 0-0 2-5	M-A 4-4 1-2 0-0	OR DF 2 11 7 1 0 0	13 8 0	1 3 1	3 2 1	10 7 6	2 0 1	2 3 0	2 1 0	0 2 0	1 1 0	-6 2 -2	ľ	Shootii FG% 3PT% FT%	8-10 Ball Reb ng By P 6-14 1-1 0-0 1-14	80.0% ounds: 2, 1 eriod 42.9% 100.0% 0% 7.1%
NO. 13 20 3 31 41	Name Lorela Cubaj Nerea Hermo: Sarah Bates Lotta-Maj Lahi	sa C G tinen G	Min 32:35 37:20 32:42 34:56	FG M-A 3-12 3-6 2-6 7-14	3P M-A 0-0 0-0 2-5 0-2	M-A 4-4 1-2 0-0 3-4	OR DF 2 11 7 1 0 0 1 4	13 8 0 5	1 3 1 2	3 2 1 6	10 7 6 17	2 0 1 2	2 3 0 2	2 1 0 1	0 2 0 0	1 1 0 1	-6 2 -2 3	2 <sup>nc</sup>	PT% Dead Shootii FG% 3PT% FT% FG% 3PT%	8-10 Ball Reb ng By P 6-14 1-1 0-0 1-14 1-8	80.0% ounds: 2, 1 eriod 42.9% 100.0% 0% 7.1% 12.5%
NO. 13 20 3 31 41 24	Name Lorela Cubaj Nerea Hermos Sarah Bates Lotta-Maj Lahi Kierra Fletche	sa C G tinen G r G	Min 32:35 37:20 32:42 34:56 38:46	FG M-A 3-12 3-6 2-6 7-14 3-11	3P M-A 0-0 0-0 2-5 0-2 1-2	M-A 4-4 1-2 0-0 3-4 7-9	OR DR 2 11 7 1 0 0 1 4 2 3	13 8 0 5	1 3 1 2 0	3 2 1 6 5	10 7 6 17	2 0 1 2 4	2 3 0 2 1	2 1 0 1 0 2	0 2 0 0 0	1 1 0 1	-6 2 -2 3 4 1	2 <sup>nc</sup>	Dead Shootin FG% 3PT% FT% FG% 3PT% FF%	8-10 Ball Reb ng By P 6-14 1-1 0-0 1-14 1-8 6-8	80.0% ounds: 2, 1 eriod 42.9% 100.0% 0% 7.1% 12.5% 75%
NO. 13 20 3 31 41 24 00	Name Lorela Cubaj Nerea Hermo: Sarah Bates Lotta-Maj Laht Kierra Fletche Eylia Love	sa C G tinen G ir G	Min 32:35 37:20 32:42 34:56 38:46 09:37	FG M-A 3-12 3-6 2-6 7-14 3-11 0-1	3P M-A 0-0 0-0 2-5 0-2 1-2 0-1	M-A 4-4 1-2 0-0 3-4 7-9 0-0	OR DF 2 11 7 1 0 0 1 4 2 3 0 3	13 8 0 5 5 3	PF 1 3 1 2 0 0 1 0 0 1	3 2 1 6 5 2 1	10 7 6 17 14 0	2 0 1 2 4 0 0	2 3 0 2 1 1 1 0	2 1 0 1 0 2 0	0 2 0 0 0	1 1 0 1 1 0	-6 2 -2 3 4	2 <sup>nc</sup>	Dead Shootin FG% 3PT% FT% FG% 3PT% FT% FF%	8-10 Ball Reb ng By P 6-14 1-1 0-0 1-14 1-8 6-8 4-13	80.0% ounds: 2, 1 'eriod 42.9% 100.0% 0% 7.1% 12.5% 75% 30.8%
NO. 13 20 3 31 41 24 00	Name Lorela Cubaj Nerea Hermo: Sarah Bates Lotta-Maj Lahl Kierra Fletche Eylia Love Loyal McQuee	sa C G tinen G ir G	Min 32:35 37:20 32:42 34:56 38:46 09:37 07:41	FG M-A 3-12 3-6 2-6 7-14 3-11 0-1 1-4	3P M-A 0-0 0-0 2-5 0-2 1-2 0-1 0-2	M-A 4-4 1-2 0-0 3-4 7-9 0-0 0-0	OR DE 2 11 7 1 0 0 0 1 4 2 3 0 3 0 2	13 8 0 5 5 3 2	1 3 1 2 0 0	3 2 1 6 5 2	10 7 6 17 14 0 2	2 0 1 2 4 0	2 3 0 2 1 1	2 1 0 1 0 2	0 2 0 0 0 0 0 0 0	BA 1 1 0 1 1 0 0	-6 2 -2 3 4 1	2 <sup>nd</sup>	Dead Shootin FG% 3PT% FT% FG% 3PT% FT% FG% 3PT%	8-10 Ball Reb ng By P 6-14 1-1 0-0 1-14 1-8 6-8 4-13 0-0	80.0% ounds: 2, 1 eriod 42.9% 100.0% 0% 7.1% 12.5% 75% 30.8% 0.0%
NO. 13 20 3 31 41 24 00 15	Name Lorela Cubaj Nerea Hermo: Sarah Bates Lotta-Maj Lahl Kierra Fletche Eylia Love Loyal McQuet Avyonce Cart Anaya Boyd	sa C G tinen G ir G	Min 32:35 37:20 32:42 34:56 38:46 09:37 07:41 01:14	FG M-A 3-12 3-6 2-6 7-14 3-11 0-1 1-4 0-0	3P M-A 0-0 0-0 2-5 0-2 1-2 0-1 0-2 0-0	M-A 4-4 1-2 0-0 3-4 7-9 0-0 0-0 0-0	OR DF 2 11 7 1 0 0 1 4 2 3 0 3 0 2 0 0	13 8 0 5 5 3 2	PF 1 3 1 2 0 0 1 0 0 1	3 2 1 6 5 2 1	10 7 6 17 14 0 2	2 0 1 2 4 0 0	2 3 0 2 1 1 1 0	2 1 0 1 0 2 0	0 2 0 0 0 0 0 0 0 0	BA 1 1 0 1 1 0 0 0	-6 2 -2 3 4 1 0	2 <sup>nd</sup>	FT% Dead Shootin FG% 3PT% FG% 3PT% FT% FG% 3PT% FT% FG% 3PT% FG% 3PT% FT%	8-10 Ball Reb ng By P 6-14 1-1 0-0 1-14 1-8 6-8 4-13 0-0 3-5	80.0% ounds: 2, 1 eriod 42.9% 100.0% 0% 7.1% 12.5% 75% 30.8% 0.0% 60%
NO. 13 20 3 31 41 24 00 15 4	Name Lorela Cubaj Nerea Hermo: Sarah Bates Lotta-Maj Lahi Kierra Fletche Eylia Love Loyal McQuee Avyonce Cartt Anaya Boyd	sa C G tinen G ir G	Min 32:35 37:20 32:42 34:56 38:46 09:37 07:41 01:14	FG M-A 3-12 3-6 2-6 7-14 3-11 0-1 1-4 0-0	3P M-A 0-0 0-0 2-5 0-2 1-2 0-1 0-2 0-0	M-A 4-4 1-2 0-0 3-4 7-9 0-0 0-0 0-0	OR DF 2 11 7 1 0 0 1 4 2 3 0 3 0 2 0 0 0 1	13 8 0 5 5 3 2 0 1	1 3 1 2 0 0 1 0 2	3 2 1 6 5 2 1	10 7 6 17 14 0 2 0	2 0 1 2 4 0 0	2 3 0 2 1 1 1 0 2	2 1 0 1 0 2 0	0 2 0 0 0 0 0 0 0 0	BA 1 1 0 1 1 0 0 0	-6 2 -2 3 4 1 0	2 <sup>nd</sup>	FT% Dead Shootii FG% 3PT% FT% 3PT% FT% FG% 3PT% FT% FG% 3PT% FG% FF% FG%	8-10 Ball Reb ing By P 6-14 1-1 0-0 1-14 1-8 6-8 4-13 0-0 3-5 8-15	80.0% ounds: 2, 1 eriod 42.9% 100.0% 0% 7.1% 12.5% 75% 30.8% 0.0% 60%
NO. 13 20 3 31 41 24 00 15 4 Tear	Name Lorela Cubaj Nerea Hermo: Sarah Bates Lotta-Maj Lahi Kierra Fletche Eylia Love Loyal McQuee Avyonce Cartt Anaya Boyd	sa C G tinen G ir G	Min 32:35 37:20 32:42 34:56 38:46 09:37 07:41 01:14	FG M-A 3-12 3-6 2-6 7-14 3-11 0-1 1-4 0-0 0-2	3P M-A 0-0 0-0 2-5 0-2 1-2 0-1 0-2 0-0 0-1	M-A 4-4 1-2 0-0 3-4 7-9 0-0 0-0 0-0	OR DF 2 11 7 1 0 0 1 4 2 3 0 3 0 2 0 0 1 1 1 2	13 8 0 5 5 3 2 0 1	1 3 1 2 0 0 1 0 2	3 2 1 6 5 2 1 0	10 7 6 17 14 0 2 0 0	2 0 1 2 4 0 0 0 2	2 3 0 2 1 1 1 0 2 1	2 1 0 1 0 2 0 0 0	0 2 0 0 0 0 0 1 1 3	BA 1 1 0 1 1 0 0 0 0	-6 2 -2 3 4 1 0 -2 10	2 <sup>nc</sup> 3 <sup>rd</sup>	FT% Dead Shootii FG% 3PT% FT% 3PT% FT% FG% 3PT% FG% 3PT% FG% 3PT% FG% 3PT%	8-10 Ball Reb ng By P 6-14 1-1 0-0 1-14 1-8 6-8 4-13 0-0 3-5 8-15 1-4	80.0% ounds: 2, 1 eriod 42.9% 100.0% 0% 7.1% 12.5% 75% 30.8% 0.0% 60% 53.3% 25.0%
NO. 13 20 3 31 41 24 00 15 4 Tear	Name Lorela Cubaj Nerea Hermo: Sarah Bates Lotta-Maj Lahi Kierra Fletche Eylia Love Loyal McQuee Avyonce Cartt Anaya Boyd	sa C G tinen G ir G	Min 32:35 37:20 32:42 34:56 38:46 09:37 07:41 01:14	FG M-A 3-12 3-6 2-6 7-14 3-11 0-1 1-4 0-0 0-2	3P M-A 0-0 0-0 2-5 0-2 1-2 0-1 0-2 0-0 0-1	M-A 4-4 1-2 0-0 3-4 7-9 0-0 0-0 0-0	OR DF 2 11 7 1 0 0 1 4 2 3 0 3 0 2 0 0 1 1 1 2	13 8 0 5 5 3 2 0 1	1 3 1 2 0 0 1 0 2	3 2 1 6 5 2 1 0	10 7 6 17 14 0 2 0 0	2 0 1 2 4 0 0 0 2	2 3 0 2 1 1 1 0 2 1	2 1 0 1 0 2 0 0 0	0 2 0 0 0 0 0 1 1 3	BA 1 1 0 1 1 0 0 0 0	-6 2 -2 3 4 1 0 -2 10	2 <sup>nc</sup> 3 <sup>rd</sup>	FT% Dead Shootin FG% 3PT% FT% FT% FG% 3PT% FT% FT% FT% FT% FT% FT% FT% FT% FT% F	8-10 Ball Reb ng By P 6-14 1-1 0-0 1-14 1-8 6-8 4-13 0-0 3-5 8-15 1-4 6-6	80.0% ounds: 2, 1 eriod 42.9% 100.0% 0% 7.1% 12.5% 75% 0.0% 60% 53.3% 25.0% 100%
NO. 13 20 3 31 41 24 00 15 4 Tear	Name Lorela Cubaj Nerea Hermo: Sarah Bates Lotta-Maj Lahi Kierra Fletche Eylia Love Loyal McQuee Avyonce Cartt Anaya Boyd	sa C G tinen G ir G	Min 32:35 37:20 32:42 34:56 38:46 09:37 07:41 01:14	FG M-A 3-12 3-6 2-6 7-14 3-11 0-1 1-4 0-0 0-2	3P M-A 0-0 0-0 2-5 0-2 1-2 0-1 0-2 0-0 0-1	M-A 4-4 1-2 0-0 3-4 7-9 0-0 0-0 0-0	OR DF 2 11 7 1 0 0 1 4 2 3 0 3 0 2 0 0 1 1 1 2	13 8 0 5 5 3 2 0 1	1 3 1 2 0 0 1 0 2	3 2 1 6 5 2 1 0	10 7 6 17 14 0 2 0 0	2 0 1 2 4 0 0 0 2	2 3 0 2 1 1 1 0 2 1	2 1 0 1 0 2 0 0 0	0 2 0 0 0 0 0 1 1 3	BA 1 1 0 1 1 0 0 0 0	-6 2 -2 3 4 1 0 -2 10	2 <sup>nc</sup> 3 <sup>rd</sup>	FT% Dead Shootin FG% 3PT% FT% FG% 3PT% FG% 3PT% FG% 3PT% FG% 3PT% FG% 3PT% FG%	8-10 Ball Reb 1-1 0-0 1-14 1-8 6-8 4-13 0-0 3-5 8-15 1-4 6-6 19-56	80.0% ounds: 2, 1 eriod 42.9% 100.0% 0% 7.1% 12.5% 75% 30.8% 0.0% 60% 53.3% 25.0% 33.9%
NO. 13 20 3 31 41 24 00 15 4 Tear	Name Lorela Cubaj Nerea Hermo: Sarah Bates Lotta-Maj Lahi Kierra Fletche Eylia Love Loyal McQuee Avyonce Cartt Anaya Boyd	sa C G tinen G ir G	Min 32:35 37:20 32:42 34:56 38:46 09:37 07:41 01:14	FG M-A 3-12 3-6 2-6 7-14 3-11 0-1 1-4 0-0 0-2	3P M-A 0-0 0-0 2-5 0-2 1-2 0-1 0-2 0-0 0-1	M-A 4-4 1-2 0-0 3-4 7-9 0-0 0-0 0-0	OR DF 2 11 7 1 0 0 1 4 2 3 0 3 0 2 0 0 1 1 1 2	13 8 0 5 5 3 2 0 1	1 3 1 2 0 0 1 0 2	3 2 1 6 5 2 1 0	10 7 6 17 14 0 2 0 0	2 0 1 2 4 0 0 0 2	2 3 0 2 1 1 1 0 2 1	2 1 0 1 0 2 0 0 0	0 2 0 0 0 0 0 1 1 3	BA 1 1 0 1 1 0 0 0 0	-6 2 -2 3 4 1 0 -2 10	2 <sup>nc</sup> 3 <sup>rd</sup>	Dead Shootin FG% 3PT% FG% 3PT% FT% FG% 3PT% FT% FG% 3PT% FT% FG% 3PT% FF% FF% FF%	8-10 Ball Reb 1-14 1-1 0-0 1-14 1-8 6-8 4-13 0-0 3-5 8-15 1-4 6-6 19-56 3-13 15-19	80.0% ounds: 2, 1 eriod 42.9% 100.0% 7.1% 12.5% 75% 30.8% 0.0% 60% 53.3% 25.0% 100% 33.9% 23.1%
NO. 13 20 3 31 41 24 00 15 4 Tear	Name Lorela Cubaj Nerea Hermo: Sarah Bates Lotta-Maj Lahi Kierra Fletche Eylia Love Loyal McQuee Avyonce Cartt Anaya Boyd	sa C G tinen G ir G	Min 32:35 37:20 32:42 34:56 38:46 09:37 07:41 01:14	FG M-A 3-12 3-6 2-6 7-14 3-11 0-1 1-4 0-0 0-2	3P M-A 0-0 0-0 2-5 0-2 1-2 0-1 0-2 0-0 0-1	M-A 4-4 1-2 0-0 3-4 7-9 0-0 0-0 0-0 0-0	OR DR 2 11 7 1 0 0 1 4 2 3 0 3 0 2 0 0 0 1 1 1 2	13 8 0 5 5 3 2 0 1 3 3 7 40	PF 1 3 1 2 0 0 1 1 0 2 1 1 0	3 2 1 6 5 2 1 0 0	10 7 6 17 14 0 2 0 0 56	2 0 1 2 4 0 0 0 2	2 3 0 2 1 1 1 0 2 1 13	2 1 0 1 0 2 0 0 0	8S 0 2 0 0 0 0 0 0 1 1	BA 1 1 0 1 1 1 0 0 0 0 0	-6 2 -2 3 4 1 0 -2 10	2 <sup>nc</sup> 3 <sup>rd</sup>	Dead Shootin FG% 3PT% FG% 3PT% FT% FG% 3PT% FT% FG% 3PT% FT% FG% 3PT% FF% FF% FF%	8-10 Ball Reb 1-14 1-1 0-0 1-14 1-8 6-8 4-13 0-0 3-5 8-15 1-4 6-6 19-56 3-13 15-19	80.0% ounds: 2, 1 eriod 42.9% 100.0% 0% 7.1% 12.5% 75% 30.8% 0.0% 60% 53.3% 25.0% 100% 33.9% 23.1% 78.9%
NO. 13 20 3 31 41 24 00 15 4 Tear	Name Lorela Cubaj Nerea Hermo: Sarah Bates Lotta-Maj Lahi Kierra Fletche Eylia Love Loyal McQuee Avyonce Cartt Anaya Boyd	sa C G tinen G G en en er	Min 32:35 37:20 32:42 34:56 38:46 09:37 07:41 01:14 05:09	FG M-A 3-12 3-6 2-6 7-14 3-11 0-1 1-4 0-0 0-2	3P M-A 0-0 0-0 2-5 0-2 1-2 0-1 0-2 0-0 0-1	M-A 4-4 1-2 0-0 3-4 7-9 0-0 0-0 0-0 15-19	OR DF 2 11 7 1 0 0 1 4 2 3 0 3 0 2 0 0 1 1 1 2	13 8 0 5 5 3 2 0 1 1 3 7 40	PF 1 3 1 2 0 0 0 1 0 2 10 T	3 2 1 6 5 2 1 0 0	10 7 6 17 14 0 2 0 0 56	2 0 1 2 4 0 0 0 2	2 3 0 2 1 1 1 0 2 1 13 echn	2 1 0 1 0 2 0 0 0 0	88 0 2 0 0 0 0 0 0 1	BA 1 1 0 0 1 1 1 0 0 0 0 0 4 4 ds::N	-6 2 -2 3 4 1 0 -2 10	2 <sup>nc</sup> 3 <sup>rd</sup>	Dead Shootin FG% 3PT% FG% 3PT% FT% FG% 3PT% FT% FG% 3PT% FT% FG% 3PT% FF% FF% FF%	8-10 Ball Reb 1-14 1-1 0-0 1-14 1-8 6-8 4-13 0-0 3-5 8-15 1-4 6-6 19-56 3-13 15-19	80.0% ounds: 2, 1 eriod 42.9% 100.0% 0% 7.1% 12.5% 75% 30.8% 0.0% 60% 53.3% 25.0% 100% 33.9% 23.1% 78.9%
NO. 13 20 3 31 41 24 00 15 4 Tear Tota	Name Lorela Cubaj Nerea Hermor Sarah Bates Lotta-Maj Lahi Kierra Fletche Eylia Love Loyal McQuec Avyonce Carb Anaya Boyd Tils	SA C G G tinen G G G G G G G G G G G G G G G G G G	Min 32:35 37:20 32:42 34:56 38:46 09:37 07:41 01:14 05:09	FG M-A 3-12 3-6 2-6 7-14 3-11 0-1 1-4 0-0 0-2 19-56	3P M-A 0-0 0-0 0-2-5 0-2 1-2 0-1 0-2 0-0 0-1 3-13	M-A 4-4 1-2 0-0 3-4 7-9 0-0 0-0 0-0 15-19	OR DF 2 11 7 1 0 0 1 4 2 3 0 3 0 2 0 0 0 1 1 1 2 13 27	13 8 0 5 5 3 2 0 1 3 7 40	PF 1 3 1 2 0 0 0 1 0 2 10 10 T 1 1	3 2 1 6 5 2 1 0 0 0 20 Per	10 7 6 17 14 0 2 0 0 0 56	2 0 1 2 4 0 0 0 2 11 To	2 3 0 2 1 1 1 0 2 1 13 echn	2 1 0 1 0 2 0 0 0 6 iical	85 0 2 0 0 0 0 0 0 1 1 3 Fou	BA 1 1 0 0 1 1 1 0 0 0 0 0 4 4 ds::N	-6 2 -2 3 4 1 0 -2 10	2 <sup>nc</sup> 3 <sup>rd</sup>	Dead Shootin FG% 3PT% FG% 3PT% FT% FG% 3PT% FT% FG% 3PT% FT% FG% 3PT% FF% FF% FF%	8-10 Ball Reb 1-14 1-1 0-0 1-14 1-8 6-8 4-13 0-0 3-5 8-15 1-4 6-6 19-56 3-13 15-19	80.0% ounds: 2, 1 eriod 42.9% 100.0% 0% 7.1% 12.5% 75% 30.8% 0.0% 60% 53.3% 25.0% 100% 33.9% 23.1% 78.9%
NO. 13 20 3 31 41 24 00 15 4 Tear	Name Lorela Cubaj Nerea Hermo: Sarah Bates Lotta-Maj Lahi Kierra Fletche Eylia Love Loyal McQuea Avyonce Cart Anaya Boyd Tals Jals Jest lead	SA C G G tinen G G G G G G G G G G G G G G G G G G	Min 32:35 37:20 32:42 34:56 38:46 09:37 07:41 01:14 05:09	FG M-A 3-12 3-6 2-6 7-14 3-11 0-1 1-4 0-0 0-2 19-56	3P M-A 0-0 0-0 2-5 0-2 1-2 0-1 0-2 0-0 0-1 3-13	M-A 4-4 1-2 0-0 3-4 7-9 0-0 0-0 0-0 15-19	OR DF	13 8 0 5 5 3 2 0 1 3 7 40	PF 1 3 1 2 0 0 0 1 0 2 1 1 0 1 1 1 4	3 2 1 6 5 2 1 0 0	10 7 6 17 14 0 2 0 0 56	2 0 1 2 4 0 0 0 2	2 3 0 2 1 1 1 0 2 1 13 echn	2 1 0 1 0 2 0 0 0 0	88 0 2 0 0 0 0 0 0 1	BA 1 1 0 0 1 1 1 0 0 0 0 0 4 4 ls::N	-6 2 -2 3 4 1 0 -2 10	2 <sup>nc</sup> 3 <sup>rd</sup>	Dead Shootin FG% 3PT% FG% 3PT% FT% FG% 3PT% FT% FG% 3PT% FT% FG% 3PT% FF% FF% FF%	8-10 Ball Reb 1-14 1-1 0-0 1-14 1-8 6-8 4-13 0-0 3-5 8-15 1-4 6-6 19-56 3-13 15-19	80.0% ounds: 2, 1 eriod 42.9% 100.0% 0% 7.1% 12.5% 75% 30.8% 0.0% 60% 53.3% 25.0% 100% 33.9% 23.1% 78.9%
NO. 13 20 3 31 41 24 00 15 4 Tear Tota	Name Lorela Cubaj Nerea Hermos Sarah Bates Lotta-Maj Lahi Kierra Fletche Loyal McQuec Loyal McQuec Avyonce Cart Anaya Boyd n Jest Loyal McQuec Sarah Bates Jest Lead	Sa G G tinen G r G en er  VT 11 (3 <sup>rd</sup> 5:22) 4 7(2 <sup>nd</sup> 3:52) 1	Min 32:35 37:20 32:42 34:56 38:46 09:37 07:41 01:14 05:09	FG M-A 3-12 3-6 2-6 7-14 0-1 1-4 0-0 0-2 19-56	3P M-A 0-0 0-0 2-5 0-2 1-2 0-1 0-2 0-0 0-1 3-13	M-A 4-4 1-2 0-0 3-4 7-9 0-0 0-0 0-0 0-0 15-19	OR DF	13 8 0 5 5 3 2 0 1 1 3 7 40	1 3 1 2 0 0 0 1 0 2 1 1 1 1 1 4 1 1 1 1 1 1 1 1 1 1 1 1 1	3 2 1 6 5 2 1 0 0 0 20 Per	10 7 6 17 14 0 2 0 0 0 56	2 0 1 2 4 0 0 0 2 11 To	2 3 0 2 1 1 1 0 2 1 13 echn	2 1 0 1 0 2 0 0 0 6 iical	85 0 2 0 0 0 0 0 0 1 1 3 Fou	BA 1 1 0 0 1 1 1 0 0 0 0 0 4 4 ls::N	-6 2 -2 3 4 1 0 -2 10	2 <sup>nc</sup> 3 <sup>rd</sup>	Dead Shootin FG% 3PT% FG% 3PT% FT% FG% 3PT% FT% FG% 3PT% FT% FG% 3PT% FF% FF% FF%	8-10 Ball Reb 1-14 1-1 0-0 1-14 1-8 6-8 4-13 0-0 3-5 8-15 1-4 6-6 19-56 3-13 15-19	80.0% ounds: 2, 1 eriod 42.9% 100.0% 0% 7.1% 12.5% 75% 30.8% 0.0% 60% 53.3% 25.0% 100% 33.9% 23.1% 78.9%



GAME 11



# VIRGINIA TECH NORTH CAROLINA

66 54

# CARMICHAEL ARENA • CHAPEL HILL, NC • JAN. 14, 2021

CHAPEL HIL, NC – The Virginia Tech women's basketball team got back into the win column Thursday night with an emphatic 66-54 victory over North Carolina snapping a four-game skid in conference play. Tech got inspired performances from North Carolina natives, Elizabeth Kitley and Cayla King who combined for 33 points in the contest that included timely shots during a second half run where the Hokies took control of the game.

Virginia Tech improved to 7-4 (2-4) with the result, the program's third consecutive victory inside historic Carmichael Arena, extending a program record.

Tech utilized a 12-2 run to end the first half and erase Carolina's lead. With the clock counting down, Kitley made a shot at the buzzer to give the Hokies a 27-24 advantage.

Coming out of the locker room, Tech scored the first six points to extend the advantage, one they would not relinquish the rest of the way as the Hokies closed out the game with back-to-back 3's from King and two Georgia Amoore free throws.

North Carolina fell to 7-4 (2-4)

#### **GAME NOTES**

- •Virginia Tech is 9-19 against the Tar Heels. The Hokies have won three straight in Chapel Hill for the first time in program history.
- •Kenny Brooks' record moves to 93-53 at Virginia Tech and 430-175 in his career.
- •Tech is 5-3 all-time on January 14.
- •The game was the first time in 2020-21 that Coach Brooks utilized the lineup of Georgia Amoore, Aisha Sheppard, Azana Baines, Asiah Jones and Elizabeth Kitley from the opening tip. That starting five accounted for 50 points.
  - •Tech is 6-2 with Amoore, Sheppard, Cayla King, Jones and Kitley.
  - •Tech is 0-1 with Green, Sheppard, Baines, Jones and Kitley.
  - •Tech is 0-1 with Sheppard, Cayla King, Baines, Jones and Kitley.
- •Kitley registered her seventh double-double of the season with 18 points and 14 rebounds. She leads the conference in that category.
- Amoore dished out seven assists a career-high.
- •The Hokies held a big advantage on the glass 50-35.

Virginia Tech - 66 • 7-4 (2	4)		Virgi	ficial Basketball E inia Tech vs   1/14/21 Carrrichael	North	Caro	lina							ame Time: 6:00 ime Duration:
virginia recn - 66 • 7-4 (2	-4)	Total	3-Ptr		l Re	boun	ds	PF		١.		D.	ا م	
## Player		FG-FGA	FG-FGA	FT-FTA	Off	Def	Tot	PF	TP	А	TO	BIK	Su	Min
23 Asiah Jones	F	1-5	0-0	0-0	2	3	5	4	2	0	1	1	0	16:27
33 Elizabeth Kitley	Ç		0-1	6-7	2	12	14	2	18	1	1	2	0	35:54
2 Aisha Sheppard	G	6-13	3-9	0-0	1	0	1	5	15	1	4	0	0	33:57
5 Georgia Amoore	G		2-4	4-4	0	3 5	3	5	12	7	4	0	0	35:56
15 Azana Baines 22 Cavla King	G	1-9 5-10	1-4 5-10	0-0	2	5	7 7	2	3 15	2	3	0	4	19:58 32:38
10 Da'Ja Green		0-10	0-0	0-0	6	1	1	2	10	1	0	0	0	10:04
40 Alex Obouh Fea	ID.	0-2	0-0	1-2	2	3	5	2	1	ó	1	1	ő	08:14
Makayla Ennis	40	0-0	0-0	0-0	ō	1	1	ō	ó	1	- i	ó	ŏ	06:52
Team		"	"		2	4	6		•		ò			00.02
Totals		22-63	11-28	11-13	13	37	50	22	66	14	16	4	4	200:00
FG % 1st: 6-20 30.0%	2nd: 4-15	26.7% 3r		.3% 4th: 4-13		% G	ame:	22-63	34.99					DeadBall
3PT% 1st: 3-11 27.3% FT% 1st: 0-0 0.0%	2nd: 3-5 2nd: 1-2	60.0% 3r 50.0% 3r		.0% 4th: 2-6 .7% 4th: 4-4	33.3 100.0		ame: ame:	11-28 11-13	39.39 84.69					Rebounds 4, 0
North Carolina - 54 • 7-4	2-4)													
## Player		Total FG-FGA	3-Ptr FG.FGA	FT-FTA	Reb	ound Def	ds Tot	PF	TP	Α	ТО	B <b>i</b> k	St	Min
21 Malu Tshitenge	F	0-1	0-0	0-0	2	1	3	4	0	0	1	1	0	12:49
44 Janelle Bailey	С	3-9	0-2	5-5	1	4	5	3	11	0	0	1	1	29:45
1 Alyssa Ustby	G	1-8	0-1	0-0	1	1	2	0	2	3	2	0	2	29:56
5 Stephanie Watts	G		0-2	0-0	1	2	3	2	2	1	1	0	1	19:38
25 Deja Kelly	G	4-13	0-1	7-8	2	2	4	0	15	3	2	0	3	29:08
2 Petra Holesínská 31 Anva Poole	ı	3-9 1-7	3-7 0-1	1 <b>-</b> 2 0 <b>-</b> 0	0	2	2 10	2	10 2	0	2	0	0	23:40 20:48
3 Kennedy Todd-V	/illiams	3-5	2-2	1-2	ó	2 9 3	3	2	9	2	ó	1	1	19:20
11 Ariel Young	VIIII (III)	1-2	1-1	0-0	ñ	ñ	ő	1	3	1	2	1	- 1	12:48
Alexandra Zelava	3	0-1	0-1	ŏ-ŏ	ŏ	ŏ	ŏ	1	ŏ	ó	õ	ó	ó	02:08
Team					2	1	3		-		Ō		-	
Totals		17-63	6-18	14-17	10	25	35	16	54	10	11	6	10	200:00
FG % 1st: 5-17 29.4%	2nd: 4-14	28.6% 3r		.7% 4th: 4-17			ame:	17-63	27.09					DeadBall
3PT% 1st: 2-5 40.0% FT% 1st: 3-4 75.0%	2nd: 1-5 2nd: 0-0	20.0% 3r 0.0% 3r		.0% 4th: 2-6 .4% 4th: 6-6	33.3 100.0		ame: ame:	6-18 14-17	33.39 82.49					Rebounds 2, 1
Officials: Karen Preato, Angelica Technical fouls: Virginia Tech - N Attendance: 0	Suffren, Saif E IONE North Ca	sho rolina - NON	E											
Score by periods	1st 2nd	3rd 4	th Total	]		_		_In	Ot		2nd		ast	
Virginia Tech	15 12		4 66			Poi	ints	Pain			hanc	е В		Bench
North Carolina	15 9	14 1	6 <b>54</b>			VT	_	16 18	12		15 12		2	16 24
Last FG - VT4th-1:05. UNC 4th - Largest lead - VT by 16 3rd - 1:0t VT led for 25:58. UNC led for 11:	), UNC by 7 2n		,			UN	٠	10	14	2	12		re tied-	24 2 times ged - 3 times

GAME 12



# WAKE FOREST VIRGINIA TECH

67

# CASSELL COLISEUM • BLACKSBURG, VA • JAN. 17, 2021 • ATTENDANCE: 250

BLACKSBURG -Elizabeth Kitley scored 18 points and tied a program record with 21 rebounds Sunday afternoon, but it was not enough for the Hokies to overcome the Wake Forest Demon Deacons, falling 67-64 at Cassell Coliseum. The Hokies are now 7-5 (2-5) ahead of Thursday night's matchup against Notre Dame, the second time those teams have clashes this season.

Kitley got the Hokies out to a good start, scoring eight of the team's first 10 points and after a Makayla Ennis 3-pointer Tech held a nine-point advantage in the opening frame. Behind great defense – nine blocks, and an advantage on the glass, Tech carried a 40-33 lead into the locker room. Kitley owned a double-double with 12 points and 10 boards to that point.

The Deacons utilized a 14-2 run in the third quarter to erase the Hokies' largest lead of the night (10 points) and from there the game was a back and forth affair, hinging on each possession.

Down the stretch, Wake (7-4, 4-3) made more plays and their effort was led by 17 points and 19 rebounds from forward Ivana Raca and an 18-point night from guard Gina Conti. Christina Morra added 17 points and the Deacons went 16-23 from the line over the course of the game.

Tech saw a career night off the bench from sophomore Makayla Ennis who scored 12 points in 29 minutes and pulled down three rebounds. Aisha Sheppard scored 14 points and added five assists in the game and Georgia Amoore accounted for six assists.

- •Virginia Tech is now 16-15 against the Demon Deacons.
- •Kenny Brooks' record moves to 93-54 at Virginia Tech and 430-176 in his career.
- Tech is 3-7 all-time on January 17.
- •The starting lineup of Georgia Amoore, Aisha Sheppard, Cayla King, Asiah Jones and Elizabeth Kitley accounted for 46 points.
- •Kitley registered her eighth double-double of the season with 18 points and 21 rebounds. She leads the conference in that category.

Wake	Forest - 67		R	ecord: 7		_				_	_				_						
	Name		Min	FG M-A	3P M-A	FT M-A			unds TOT	Fo	uls FD	TP	AS	то	ST	Blo	CKS	+/-	Shoo	ting By F 7-16	eriod 43.8
11	Ivana Raca		77:20	6-18	M-A	4-4	4	15		0	7	17	2	2	2	1	3	5	3PT%		20.0
	Christina Mon		37.20 F 32:56	7-12	0-0	3-4	1	2	3	2	4	17	1	3	1	0	2	2	FT%	3-3	100
	Gina Conti		32.30	5-9	2-4	6-8	0		3	4	5	18	3	2	0	1	1	0	2nd FG%	6-17	35.3
	Jewel Spear		3 32:54	3-8	0-4	2-3	0		1	3	2	8	1	2	1	0	1	3	3PT%	6 1-3	33.3
	Alexandria Sc	ruggs (	36:56	2-5	0-2	0-0	0	2	2	1	0	4	0	0	1	0	0	4	FT%	2-3	66.7
	Olivia Summi		07:01	1-3	0-1	0-2	2	3	5	4	1	2	0	1	0	0	0	1	3 <sup>rd</sup> FG%		45.5
2	Kaia Harrison		21:44	0-3	0-0	1-2	0	1	- 1	3	1	1	0	1	0	0	1	1	3PT%		25.0
1	Anaia Hoard		01:28	0-1	0-0	0-0	0		0	0	0	0	0	0	0	0	1	-2	FT%	9-14	64.3
15	Nevaeh Brow	n	00:17	0-0	0-0	0-0	0	0	0	0	0	0	0	0	0	0	0	1	4 <sup>th</sup> FG%		40.0
Tear	n						2	6	8			0		0					3PT% FT%	6 0-3 2-3	66.7
Tota	ıls			24-59	3-15	16-23	9	33	42	17	20	67	7	11	5	2	9	3	GM FG%		40.7
													Т	echi	nical	Foul	s: N	ONE	3PT%		20.0
																			FT%	16-23	69.6
			_																Dea	d Ball Reb	ounds:
virgir	nia Tech - 64		М	FG	-5 (2-5) 3P	FT	Po	hou	nde	Fou	ıle					Blo	cke		Shoo	ting By F	loriod
NO	Name		Min	M-A	M-A	M-A	OR		TOT		FD	TP	AS	то	ST	RS	RA	+/-	1st FG%		47 6
23	Asiah Jones		F 11:41	3-7	0-0	0-0	3	3	6	4	0	6	2	2	1	4	0	1	3PT%	6 1-4	25.0
33	Elizabeth Kitle	ev (	37:54	9-18	0-0	0-2	6	15	21	3	7	18	3	3	0	3	1	-1	FT%	0-0	(
2	Aisha Sheppa		39:05		2-10	2-2	0	0	0	2	3	14	5	0	0	0	0	-3	2 <sup>nd</sup> FG%		40.0
5	Georgia Amo	ore (	36:14	2-9	0-4	1-2	0	3	3	3	5	5	6	0	0	0	1	3	3PT%		33.3
22	Cayla King		38:15		2-6	3-3	1	2	3	2	2	9	0	0	1	1	0	-3	FT%	5-5	100
	Azana Baines		01:29		0-0	0-0	0	0	0	0	0	0	0	0	0	0	0	-2	3rd FG% 3PT%		26.7
0	Makayla Enni	S	29:29		2-2	0-0	0	3	3	5	0	12	1	3	0	1	0	-1	3P19	6 1-8 1-4	12:
10 40	Da'Ja Green		03:47	0-1	0-1	0-0	0	0	0	1	0	0	1	0	1	0	0	-7	₄th FG%		35.3
Tear	Alex Obouh F	egue	02:06	0-0	0-0	0-0	0	3	3	1	U	0	٥	1	U	0	U	-2	3PT%	6 2-5	40.0
Tota				26-68	6-23	6-9	_	29		21	47	64	18	10	3	9	2	-3	FT%	0-0	(
I Ota	lis			20-08	0-23	6-9	11	29	40	21	_	•						_	GM FG%		38.2
												Tect	hnic	al Fo	uls:	Jones	s 3 <sup>ru</sup>	7:01	3PT%		26.1
																			FT%	6-9 d Ball Reb	66.7
		WF	Hoki	es							_								Dea	u bali Rec	ounus:
Biga	est lead	5 (4 <sup>th</sup> 8:03)	10 (2 <sup>nd</sup>	2:49)	Point					loki		P	erio			od S					
	Scoring Run		(		Turne		•		5 32	13	4	$\perp$		1st	2nd	3rd	4th	ГОТ			
DUSI		10 (0 4.01)	7 (1 <sup>st</sup> 2	::52)	Paint Seco				32 11	34 6		١,	ΛF	18	15	20	14	67			
	d Changes		9	-	Fast				2	8	4	+		H	_	-1	-	-			
	s Hed with Lead	08:27	9 25:1	0	Benc		15		3	12	_	Но	kies	21	19	10	14	64			
Time			23.1	U	Delic	41			3	12											
Time				-					-		_			_							



# NOTRE DAME VIRGINIA TECH

65 60

# CASSELL COLISEUM • BLACKSBURG, VA • JAN. 21, 2021 • ATTENDANCE: 250

BLACKSBURG - Aisha Sheppard scored a season-best 29 points and the Hokies battled back from a 21-point second half deficit to cut the lead to two before the Notre Dame Fighting Irish closed the game at the free throw line. For the Hokies, it was the second consecutive loss and the result was the second loss to Notre Dame this season, dropping the squad to 7-6 (2-6).

Tech jumped out to a lead in the opening frame behind solid defense, holding a 16-9 advantage at the end of the opening 10 minutes. But it would be the Irish who would find their footing in the second quarter, outscoring the Hokies 27-9 and taking the lead for good.

Notre Dame scored the first 13 points of the second half before D'asia Gregg hit a field goal, the Hokies' first in seven minutes of game time, during which the Irish held their largest lead, 21 with 6:54 in the third quarter.

Down the stretch, Tech found its way back into the game behind Sheppard, who was just 5 for 20 from 3-point range but the Alexandria, Virginia native attacked the paint as well, getting to the free throw line 11 times. A Cayla King 3-pointer with 1:34 left in the fourth cut the Irish advantage to just two, and that would be the closest that the Hokies would come.

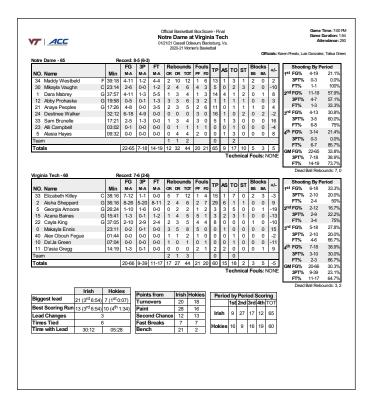
Maddy Westbeld (13 points, 12 rebounds) and Destinee Walker (16 points) paced the Irish on the night.

The only other Hokie in double figures was center Elizabeth Kitley who notched a third successive double-double with 15 points and 12 rebounds.

Tech shot just 30.3% from the field and was 9 for 39 from beyond the arc.

#### GAME NOTES

- •Virginia Tech is now 2-13 against the Fighting Irish.
- •Kenny Brooks' record moves to 93-55 at Virginia Tech and 430-177 in his career.
- •Tech is 5-10 all-time on January 21.
- •The starting lineup of Georgia Amoore, Aisha Sheppard, Cayla King, Azana Baines and Elizabeth Kitley accounted for 58 points. It was the first game of the season that this combination had been utilized from the opening tip.
- •Kitley registered her ninth double-double of the season with 15 points and 12 rebounds. She leads the conference in that category after securing her third consecutive one.
- Aisha Sheppard scored five 3-pointers, taking her career total to 269, matching the program record which has stood since 2017, set by Vanessa Panousis.





# VIRGINIA TECH #2 NC STATE

87

# REYNOLDS COLISEUM • RALEIGH, NC • JAN. 24, 2021 • ATTENDANCE: 25

RALEIGH - Center Elizabeth Kitley scored 30 points for the second time this season, and Aisha Sheppard added 24 but the Hokies were unable to hang on to a fourth quarter lead Sunday afternoon, ultimately falling 89-87 to the second-ranked NC State Wolfpack.

The loss drops the Hokies to 7-7 (2-7) ahead of a second clash with the Wolfpack this Thursday at Cassell Coliseum.

In a game where the momentum seemed to shift after each quarter, the Hokies to the lead early through Cayla King who hit three triples in the first quarter and Sheppard, who's first three of the game gave her 270th, cementing her as the all-time leader in program history.

The Wolfpack fought back in the second quarter and went into the locker room holding a 47-41 advantage at the half thanks to a 10-3 run in the closing minutes.

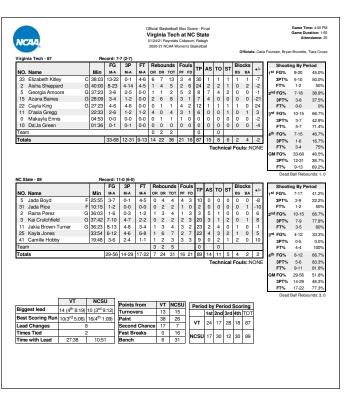
It was the Hokies who took control in the third frame, building a 10-point lead by the end of it thanks to scoring runs led by Kitley who operated freely much of the afternoon and capitalized with 30 points.

NC State (11-0, 6-0) erased a 14-point deficit in the closing quarter utilizing a 16-0 run and key shots from Kai Crutchfield who finished with 20 points, Kayla Jones (22) and Jakia Brown-Turner (23).

King finished with 12 points, Georgia Amoore added eight points and seven assists and Azana Baines scored seven points and pulled down eight rebounds.

#### GAME NOTE:

- •Virginia Tech is now 1-22 against the Wolfpack.
- •Kenny Brooks' record moves to 93-56 at Virginia Tech and 430-178 in his career.
- •Tech is 6-6 all-time on January 24.
- •The starting lineup of Georgia Amoore, Aisha Sheppard, Cayla King, Azana Baines and Elizabeth Kitley accounted for 81 points. It was the first game of the season that this combination had been utilized from the opening tip.
- •Kitley registered her 10th double-double of the season with 30 points and 13 rebounds. She leads the conference in that category after securing her fourth consecutive one.
- Aisha Sheppard scored four 3-pointers, taking her career total to 273, becoming the program's all-time leader in that category. She ranks 10th all-time in 3's in ACC history.



29

**GAME 15** 



# #2 NC STATE VIRGINIA TECH

# CASSELL COLISEUM • BLACKSBURG, VA • JAN. 28, 2021 • ATTENDANCE: 250

BLACKSBURG - Aisha Sheppard scored 28 points after halftime and the Virginia Tech women's basketball team earned the program's first win over a team ranked inside the top four of the AP Poll with an 83-71 overtime victory on Carilion Clinic Court Thursday night. For the Hokies with the win, Tech's first over a ranked program since 2019, their record moves to 8-7 (3-7) and the Wolfpack falter for the first time this season and stand at 11-1 (6-1).

A tightly contested first half ended with the Pack leading by four points, 30-26, despite the Hokies' top scorers, the most dynamic tandem in the conference, Sheppard and center Elizabeth Kitley being held to just two points combined on 1 for 12 shooting.

But the second half was a different affair as Sheppard saw shots fall and her aggressive play led to a career-high 14 free throw attempts, of which the senior made 12. Sheppard, the program's leader in 3's was honored pregame with a commemorative basketball, added four more to her tally, including the dagger in overtime.

After a 7-0 spurt late in the game, Tech led by three points and NC State forward Camille Hobby was forced to shoot a deep 3-point basket, which went in just as time expired. The Hokies didn't blink, with Sheppard scoring the first basket of the extra session and the Hokies would go on to score 26 points in the frame to pull away for the historic win.

"First and foremost, we needed that," Head Coach Kenny Brooks stated with a smile. "Very happy for the kids, very proud of their performance and very proud of them period. The way that they've handled everything that's been happening and just very proud. To finally be able to get over the hump and get one of this magnitude feels really good."

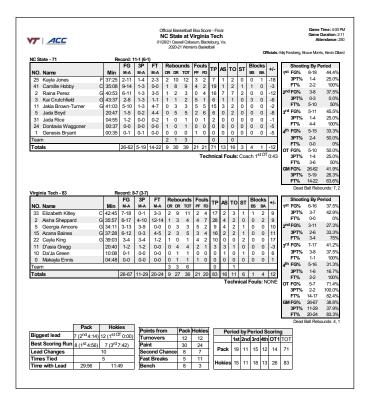
Kitley once again collected a double-double in the game and Azana Baines. Scored a career-high 16 points and pulled down five rebounds in the effort.

The Hokies made 11 3's, while holding the Wolfpack to just five.

Hobby led the Wolfpack with 19 points.

#### **GAME NOTES**

- •Virginia Tech is now 2-22 against the Wolfpack.
- \*Kenny Brooks' record moves to 94-56 at Virginia Tech and 431-178 in his career.
- •Tech is 8-8 all-time on January 28 and 6-8 in conference games played on that date.
- •The starting lineup of Georgia Amoore, Aisha Sheppard, Cayla King, Azana Baines and Elizabeth Kitley accounted for 80 points. It was the second game of the season that this combination had been utilized from the opening tip, with the first being the first matchup against the Wolfpack when the Hokies scored 87.
- •Kitley registered her 11th double-double of the season with 17 points and 11 rebounds. She leads the conference in that category after securing her fifth consecutive one.



GAME 16

69



# NORTH CAROLINA VIRGINIA TECH

# CASSELL COLISEUM • BLACKSBURG, VA • JAN. 31, 2021 • ATTENDANCE: 250

BLACKSBURG - The Virginia Tech women's basketball team utilized an 11-2 spurt to open the fourth quarter to seize control and wouldn't relent, closing out the game from the free throw line, en route to a second consecutive victory, 73-69 over the North Carolina Tar Heels.

The Hokies (9-7, 4-7), who now own back-to-back ACC wins for the first time this season, scored 12 3-point baskets in the contest but did their damage down the stretch at the foul line where they were 14 of 16 in the final 10 minutes.

"Really good win," head coach Kenny Brooks said. "At times in the game we looked exceptionally well. Executed, good energy, we played well during stretches and we've got to continue to build."

North Carolina falls to 8-7 (3-7) with the result.

The game started promisingly for Tech, who scored the first nine points of the game with buckets from Azana Baines, Elizabeth Kitley and Aisha Sheppard before Carolina got their bearings in the game. A back and forth second frame led to the Heels owning a two-point advantage at half.

In the third, the Hokies struggled shooting starting 1-11 as Carolina built its largest advantage at 45-37. But 3-pointers from Sheppard, D'asia Gregg and Cayla King closed the gap to just three.

Tech scored the first eight points of the fourth quarter to take the lead on a Sheppard 3-pointer, her fifth of the afternoon and the Hokies would never relinquish the edge.

Kitley lead all scorers with 27 points and grabbed eight rebounds and was complimented by Sheppard's 16 points and nine each from Baines and King.

Guard Petra Holesinska scored 21 for the Tar Heels.

- •Virginia Tech is now 10-19 against the Tar Heels and have won four in a row in the series.
- \*Kenny Brooks' record moves to 95-56 at Virginia Tech and 432-178 in his career.
- •Tech is 7-5 all-time on January 31 with all of those contests being conference games.
- •The starting lineup of Georgia Amoore, Aisha Sheppard, Cayla King, Azana Baines and Elizabeth Kitley accounted for 68 points.
- •The win gives the Hokies two regular season victories over the Tar Heels for the second season in a row.

Totals	No. Name	A	Shooting By Period   Name	No. Name	Month   Mont	No. Name	No. Name	No. Name	No. Name	No. Name	No. Name	No. Name	No. Name
No. Name	NO. Name    Min   MA   MA   MA   MA   MA   MA   MA   M	Second   S	Name	No.   Name   Min   Max	No. Name	NO. Name    Min   Fig   39   FT   Rebounds   Fouls   True   True	No. Name	No. Name	No. Name	No.   Name	No. Name	No. Name	No. Name
Mo. Name	MO. Name	Second Column   Second Colum	Montain   Mont	No.   Name   N	NO. Name   Min   MA   MA   OR DR TOF   FF TO	Mo. Narve   Min   MA   MA   MA   OR DR   TOT   FF   F0   TO   TO   BB   BA   TO   SE	Mo. Name	Mo. Name	Month   Mont	NO. Name   Min   MA   MA   OR DET   TOT   FF 70   TO   TO   SS BA   TO	Month   Mont	Month   Mont	Month   Mont
44 Jancel Balley C 24:10 5-12 1-3 3-4 4 5 9 5 3 44 0 3 1 0 3 1 0 3 5 6 7 6 7 6 7 6 7 6 7 6 7 6 7 6 7 6 7 6	4.4 Janelle Bailey C   24:10   5-12   1-3   3-4   4   5   9   5   3   14   0   3   1   0   3   5   2   2   2   6   2   4   3   1   2   3   5   2   1   3   5   2   1   3   3   2   3   2   3   0   0   0   1   2   2   2   3   4   3   3   2   3   2   0   0   0   5   2   2   2   3   4   3   2   3   2   3   0   0   0   1   3   3   2   3   2   3   0   0   0   1   3   3   2   3   2   3   0   0   0   1   3   3   2   3   2   3   0   0   0   1   3   3   2   3   2   3   0   0   0   1   3   3   2   3   2   3   0   0   0   1   3   3   2   3   2   3   0   0   0   1   3   3   2   3   2   3   0   0   0   1   3   3   2   3   2   3   0   0   0   1   3   3   2   3   2   3   3   0   0   0   1   3   3   2   3   3   2   3   3   0   0   0   1   3   3   2   3   3   2   3   3   0   0   0   1   3   3   2   3   3   2   3   3   0   0   0   1   3   3   2   3   3   2   3   3   0   0   0   1   3   3   2   3   3   3   3   3   3   3	amelle Balley C 24-10 5-12 1-3 3-4   4 5 9   5 3 44   0 5 3   5 3 4   0 5 3   5 3 4   0 5 3   5 3 4   0 5 3   5 3 4   0 5 3   5 3 4   0 5 3   5 3 4   0 5 3   5 3 4   0 5 3   5 3 4   0 5 3   5 3 4   0 5 3   5 4   0 5 4   5	44. Jamele Balley C 24-10 5-12 1-3 24- 4 5-9 5-3 5-4 10 3 1 0 3 1-5 10 2 1 5 5 5 5 5 5 5 5 5 5 5 5 5 5 5 5 5 5	44 Jamele Bailey C 24:10 6-10 1-30 3-4 4 5 9 5 3 44 0 3 1 0 3 1 5 2 6 6 6 6 6 6 6 6 6 6 6 6 6 6 6 6 6 6	44 Januale Balsky C 24:10 5-12 1-3 3-4 4 5 9 5 3 4 10 3 1 0 3 1 5 2 9 6 6 9 7 1 1 0 0 1 0 0 1 0 0 1 0 0 1 0 0 1 0 0 1 0 0 1 0 0 1 0 0 1 0 0 1 0 0 1 0 0 1 0 0 0 1 0 0 0 1 0 0 0 1 0	44 Janela Balley C 24:10 5-12 1-3 3-4 4 5 9 5 3 44 0 3 1 0 3 1 0 3 3 5 9 6 9 6 6 6 6 6 6 6 6 6 6 6 6 6 6 6 6	44 Januals Bailey C 34:10 5-12 1-3 3-4 4 5 9 5 3 4 4 0 3 1 0 3 1 5 3 5 9 6 6 6 6 6 6 6 6 6 6 6 6 6 6 6 6 6 6	A44 Janela Balley C 24-10 5-12 1-3 3-4 4 5 9 5 3 44 0 3 1 0 3 1 0 3 1 5 0 6 6 6 6 6 6 6 6 6 6 6 6 6 6 6 6 6 6	44 Janele Balley C 24:10 5-12 1-3 3-4 4 5 9 5 3 44 0 3 1 0 3 1 0 3 3 5 9 6 6 6 6 6 6 6 6 6 6 6 6 6 6 6 6 6 6	444 Jamelle Balley C 24:10 5-12 1-3 3-4 4 5 9 5 3 14 0 3 1 0 3 1 0 3 1 5 0 6 6 6 6 6 6 6 6 6 6 6 6 6 6 6 6 6 6	44 Janele Balley C 24:10 5-12 1-3 3-4 4 5 9 5 3 44 0 3 1 0 3 1 0 3 3 5 9 6 6 6 6 6 6 6 6 6 6 6 6 6 6 6 6 6 6	44 Janele Balley C 24:10 5-12 1-3 3-4 4 5 9 5 3 44 0 3 1 0 3 1 0 3 3 5 9 6 6 6 6 6 6 6 6 6 6 6 6 6 6 6 6 6 6	44 Janele Balley C 24:10 5-12 1-3 3-4 4 5 9 5 3 44 0 3 1 0 3 1 0 3 5 6 9 6 6 6 6 6 6 6 6 6 6 6 6 6 6 6 6 6
A systan betty	1 Ayesa Ustats	Specified Properties   1	Algorithm   Algo	Algorithm   Algo	Algorate Date   Company	A systa but wasts	Algorithm   Algo	1 Ayssa Library   G   34.72   1-6   Q   1-7   1-8   Q   2   2   3   4   3   1   2   3   2   0   0   8   9   3   5   5   5	Algorate Leaving   C   24, 10   24   25   26   27   24   25   26   27   24   25   27   24   25   27   24   25   27   24   25   27   24   25   27   24   25   27   24   25   27   24   25   27   24   25   27   24   25   27   24   25   27   24   25   27   24   25   27   24   25   27   24   25   27   24   25   27   24   25   27   24   25   27   27   27   27   27   27   27	Algorithm   Algo	Algorate Leaving   C   24, 10   24   25   26   27   24   25   26   27   24   25   27   24   25   27   24   25   27   24   25   27   24   25   27   24   25   27   24   25   27   24   25   27   24   25   27   24   25   27   24   25   27   24   25   27   24   25   27   24   25   27   24   25   27   24   25   27   24   25   27   24   25   27   27   27   27   27   27   27	Algorate Leaving   C   24, 10   24   25   26   27   24   25   26   27   24   25   27   24   25   27   24   25   27   24   25   27   24   25   27   24   25   27   24   25   27   24   25   27   24   25   27   24   25   27   24   25   27   24   25   27   24   25   27   24   25   27   24   25   27   24   25   27   24   25   27   24   25   27   27   27   27   27   27   27	Algorate Details   Company   Compa
S. Stephanier Watts G 3322 2-6 2-4 5-6 0 4 4 1 5 1 1 3 3 2 3 0 0 0 7 3 7 4 2 4 50,00 6 7 1 4 4 1 0 2 2 1 4 4 1 5 1 3 2 0 0 0 0 6 1 5 5 6 2 2 4 4 5 1 2 3 2 0 0 0 0 1 5 5 6 2 2 4 4 5 1 2 3 2 0 0 0 0 1 5 5 6 2 2 4 4 5 1 2 3 2 0 0 0 0 1 5 5 6 2 2 4 4 1 0 0 0 0 0 0 0 0 0 0 0 0 0 0 0 0 0	5 Stephanici Watts G 3322   2.6   2.4   5.6   0.4   4   1   5   11   5   31   2   30   0   6   5   7   2.4   2.0   2.0   3.0		5. Siephanie Walts G 3322 28 24 58 0 4 4 1 5 5 11 3 3 2 2 3 0 0 0 5 2 5 2 6 6 7 4 4 1 0 2 2 2 2 4 5 5 1 2 1 3 3 2 2 3 0 0 0 0 0 3 2 5 2 6 6 7 4 4 1 0 2 2 2 2 2 4 5 5 1 2 1 3 2 0 0 0 1 5 5 2 6 6 7 4 5 7 4 5 2 5 3 0 3 2 2 3 2 2 2 2 2 2 4 5 5 1 2 1 3 2 0 0 0 1 5 5 2 6 6 7 4 5 7 4 7 4 7 4 7 4 7 4 7 4 7 4 7 4 7	5. Stephanie Worlds	S Stephanie Watts	S. Slephane Watts	S. Stephanie Watts G. 33.22, 2.6   2.4   5.6   0   4   1   5   11   3   3   2   3   0   0   0    S. Diagh Kelly G. 30.44 4-10   0.2   2.0   0   3   3   2   3   0   3   2   3   0   0    S. Petra Felesinská 33.39   8-18   3-7   2.2   2   2   4   5   1   21   3   2   0   0   1   5    S. Remedy Todd-Williams 13.39   8-18   3-7   2.2   2   2   4   5   1   21   3   2   0   0   1   5    S. Remedy Todd-Williams 13.39   8-18   3-7   2.2   2   2   4   5   1   21   3   2   0   0   1   5    S. Remedy Todd-Williams 13.39   8-18   3-7   2.2   2   2   4   5   1   21   4   1   1   0   0   0   0   0   0   0   0	S Stephanie Watts G 3322   2-6   2-4   5-6   0   4   1   5   11   3   3   2   3   0   0   0   0   0   0   0   0   0	S. Stephanie Wetts G. 33.22   2.6   2.4   5.6   0   4   4   1.5   11   3   3   2   3   0   0   0   0   0   0   0   0   0	5 Stephanie Wetts   G 33.22   2.e   2.4   5.6   0   4   1   5   11   3   3   2   3   0   0   0   0    2 Deja Kally   G 30.44   4.1   0.2   2.2   0   3   3   3   0   3   2   3   0   0   0    2 Petra Holesinská   33.39   8-18   3-7   2.2   2   2   4   5   1   21   3   2   0   0   1   5    2 Petra Holesinská   33.39   8-18   3-7   2.2   2   2   4   5   1   21   3   2   0   0   1   5    31 Ampe Poole   0.28   0.0   0.0   0.0   0.0   0.0   0.0   0	S. Stephanie Wetts G. 33.22   2.6   2.4   5.6   0   4   4   1.5   11   3   3   2   3   0   0   0   0   0   0   0   0   0	S. Stephanie Wetts G. 33.22   2.6   2.4   5.6   0   4   4   1.5   11   3   3   2   3   0   0   0   0   0   0   0   0   0	5. Stephanie Wetts G   33.22   2.6   2.4   5.6   0   4   1   5   11   3   3   2   3   0   0   0   5    2. Petra Hotesinská   33.39   8-18   3-7   2.2   2   2   4   5   1   21   3   2   0   0   1   5    2. Petra Hotesinská   33.39   8-18   3-7   2.2   2   2   4   5   1   21   3   2   0   0   1   5    3.1 Anya Pode   0.228   0.0   0.0   0.0   0.0   0   0   0   0
3 Selgradate Water   Section   Secti	3 Stigle Advisors (1) State (1) Stat	Fig.	25 Depic Normals   Global Action   Global Acti	2.5 Supplement versus   2.5 Su	22 Selgi Kelly Sel	3 Stephan Holeshiada   G.   S.   G.   G.   G.   G.   G.   G.	22 Sulps (Auth)  23 Sulps (Auth)  24 Sulps (Auth)  25 Sulps (Auth)  25 Sulps (Auth)  25 Sulps (Auth)  25 Sulps (Auth)  26 Sulps (Auth)  27 Sulps (Auth)  28 Sulps (Auth)  28 Sulps (Auth)  29 Sulps (Auth)  29 Sulps (Auth)  20 Sul	2.5 Depi Keeper Heisenberk   33,000   42,000   20,000   2	3 September Nation   Gaza   Ga	3.5 Dipi Kely  3.6 Dipi Kely  3.7 Sept. 2 2 2 4 3 2 5 10 3 2 2 0 0 0 1 5 2 2 2 2 4 4 0 2 0 0 1 5 2 2 4 6 9 0 0 1 5 2 2 4 6 9 0 0 0 1 5 2 2 4 6 9 0 0 0 1 5 2 2 4 6 9 0 0 0 1 5 2 2 4 6 9 0 0 0 0 0 0 0 0 0 0 0 0 0 0 0 0 0 0	3 September Nation   Gaza   Ga	3 September Nation   Gaza   Ga	2.5 Deja Kelly G 30-24 4-10 2 3-20 1 9-1 1
2 Petra Heiseinsekä 3359 8-18 37 2-2 2 2 4 5 1 21 3 2 0 0 1 1 5 7 9 9 9 9 9 9 9 9 9 9 9 9 9 9 9 9 9 9	22 Degra Nolly Nally Nal	Second   S	2. Dept reduction that 2. See 2. See 3. See	2.5 Degr. Architectricità 3 333 8-14 3-7 2-2 2 2 4 5 5 1 2 4 1 5 1 0 0 1 1 5 5 9 4 FRV. 6-15 40.0% 3 FRV. 2-2 2 2 4 5 5 1 2 4 1 5 1 0 0 1 1 5 5 9 4 FRV. 6-15 40.0% 3 FRV. 2-2 2 2 4 5 5 1 2 4 1 1 1 1 0 0 0 1 1 5 5 9 4 FRV. 6-15 40.0% 3 FRV. 2-2 3 3 5 1 0 0 0 1 0 1 5 1 5 1 5 1 5 1 4 1 1 1 0 1 0 1 0 1 0 1 0 1 1 1 1 1 0 1 0 1 0 1 0 1	22 Depta Namy 23 Depta Namy 24 Depta Namy 25 Depta Namy 26 Depta Namy 27 Depta Namy 27 Depta Namy 27 Depta Namy 28	22 Delga Naviganisaki 33:38 B. 18 9. 7   2.2   2.3 5   2.3 1 2.3 1 2.3 0 0 0 1 5 5 6 20 1 2.5 1	22 Dept Rely Rely Rely Rely Rely Rely Rely Rely	22 Dept Religional Religion (1) 22 Dept Religional Religion (2) 22 Dept Religional Religion (2) 23 Dept Religional Religion (3) 33 Dept Religion (3) 32 Dept Religion (3) D	2.9 Dept Aley Ray   State   St	22 Depta Navy 23 Depta Navy 24 Depta Navy 25	2.9 Dept Aley Ray   State   St	2.9 Dept Aley Ray Nay ( ) 3.3.4 B - 18   3.7   2.2   2   2   4   5   1   21   3   2   0   0   1   5   5   9   9   9   676   6.15   4.00   3.3   8.18   3.7   2.2   2   2   4   6   2   1   4   0   1   0   0   0   1   5   9   9   9   9   9   9   9   9   9	23 Degra Navy Roy (3 33.98 B-18   3 7 22   0 2 A 5   2 5 1 2 1 3 2 0 0 0 1 5   5 9 9 9 Provinces Foundary Codd-Williams 17:13   2 0 0 0 0 0 0 0 0 0 0 0 0 0 0 0 0 0 0
3 Arya Poole 222 0 0 0 0 0 0 0 0 0 0 0 0 0 0 0 0 0	3 Kenney) Total Williams   \$7.75   2.5   0.2   0.0   0.6   6   2   1   4   5   1   0   0   0   5   5   75   26   6   6   7   1   4   5   1   0   0   0   5   5   75   26   6   7   1   1   1   1   1   1   1   1   1	Compact   Condition   Condit	3 Kennedy Todd-Williams   17:13   2.5   2.2   0.0   0   6   6   2   1   1   1   0   0   0   5   5   37!%   37.0	3 Kannedy Tods Williams   17:12   2-5   0-2   0-0   0   6   2 -1   1   1   1   0   0   0   5   5   33.9%   31 Ampe Poole   0-0   0-0   0-0   0   0   1   1   0   0   0   0   0	3 Remort 97 dx4-Villiams   \$7.15   2.6   0.2   0.0   0.6   0.6   2.1   4   1   0.0   0.0   5.5   3.3 Maya Poolo   0.0   0.0   0.0   0.1   1.0   0.0   0.0   0.0   0.0   0.0   11 Ariel Young   0.003   0.0   0.0   0.0   0.0   0.0   0.0   0.0   0.0   0.0   12 Sept.   0.003   0.0   0.0   0.0   0.0   0.0   0.0   0.0   0.0   0.0   13 Fix   0.003   0.0   0.0   0.0   0.0   0.0   0.0   0.0   0.0   14 Fix   0.003   0.0   0.0   0.0   0.0   0.0   0.0   0.0   0.0   15 Fix   0.003   0.0   0.0   0.0   0.0   0.0   0.0   0.0   16 Fix   0.003   0.0   0.0   0.0   0.0   0.0   0.0   17 Fix   0.003   0.0   0.0   0.0   0.0   0.0   0.0   18 Fix   0.003   0.0   0.0   0.0   0.0   0.0   19 Fix   0.003   0.0   0.0   0.0   0.0   0.0   0.0   19 Fix   0.003   0.0   0.0   0.0   0.0   0.0   10 Fix   0.003   0.0   0.0   0.0   0.0   0.0   10 Fix   0.003   0.0   0.0   0.0   0.0   11 Drais Gregg   0.003   0.0   0.0   0.0   0.0   0.0   0.0   12 Fix   0.003   0.003   0.0   0.0   0.0   0.0   0.0   13 Fix   0.003   0.003   0.0   0.0   0.0   0.0   0.0   0.0   14 Fix   0.003   0.003   0.0   0.0   0.0   0.0   0.0   0.0   15 Azana Baines   0.003   0.0   0.0   0.0   0.0   0.0   0.0   0.0   16 Fix   0.003   0.0   0.0   0.0   0.0   0.0   0.0   0.0   0.0   17 Fix   0.003   0.003   0.0   0.0   0.0   0.0   0.0   0.0   0.0   18 Fix   0.003   0.003   0.0   0.0   0.0   0.0   0.0   0.0   0.0   19 Fix   0.003   0.003   0.0   0.0   0.0   0.0   0.0   0.0   0.0   10 Fix   0.003   0.003   0.003   0.003   0.0   0.0   0.0   0.0   0.0   10 Fix   0.003   0.003   0.003   0.003   0.003   0.0   0.0   0.0   0.0   10 Fix   0.003   0.003   0.003   0.003   0.003   0.0   0.0   0.0   0.0   10 Fix   0.003	3 Kenney Todds Williams   17:13   2.5   0.2   0.0   0   6   2.1   4   1   0   0   0   5   5   5   5   5   5   5	3 Remost Todd-Williams   \$7.13   2.6   0.2   0.0   0.6   6   2.1   4   1   0   0.0   0.5   5   5   5   5   5   5   5   5   5	3 Amper Pools 4 Williams   \$77.13   2.6   0.2   0.0   0.6   6   2.1   4   1   0.0   0.0   5   5   5   5   5   6   6   2.3   4   7   0.0   0.0   5   5   5   5   5   6   6   2.3   4   7   5   6   6   2.1   4   7   0.0   0.0   5   5   5   5   5   5   5   5   5	3 Armys Poole   0.228   0.2   0.0   0.0   0   0   1   1   0   0   0   0   0	3 demondy Todd-Villiams   \$77.13   2.6   0.2   0.0   0.0   0.6   0.2   1   4   1   0.0   0.0   0.5   5   5   5   5   5   5   5   5   5	3 Armys Poole   0.228   0.2   0.0   0.0   0   0   1   1   0   0   0   0   0	3 Armys Poole   0.228   0.2   0.0   0.0   0   0   1   1   0   0   0   0   0	3 Arman Proble   17:31   2.6   0.2   0.0   0.6   0.7   1.4   1   0.0   0.0   5   5   5   5   5   5   5   5   5
31 Arys Poole   0228   0,0   0,0   0,0   0,0   0,1   1   1   0   0   0   0   0   0   0	31 Arys Poole   0228   0.0   0.0   0.0   0.1   1   1   0   0   0   0   0   0   0	Problem   Court   Problem   Court   Problem	31 Arys Poole   0.228   0.0   0.0   0.0   0.1   1   1   0   0   0   0   0   0   0	31 Arya Poole   0.228   0.0   0.0   0.0   0.1   1   1   0   0   0   0   0   0   0	31 Anya Poole   0.228   0.0   0.0   0.0   0.1   1   1   0.0   0   0.0   0.0   0.0   1   1   1   666   0.00%	31 Arya Poole   0228   04   04   05   05   05   05   05   05	31 Ary Poole   0.228   0.0   0.0   0.0   0.1   1   1   0   0.0   0   0   0   0   0   1   1   1   1	31 Any Poole   0.228   0.0   0.0   0.0   0.1   1   1   0   0   0   0   0   0   0	31 Anya Poole   0.228   0.0   0.0   0.0   0.1   1   1   0.0   0   0.0   0.0   0.0   1   1   1   666   1009/mg	31 Anya Poole   0.228   0.0   0.0   0.0   0.1   1   1   0.0   0   0.0   0.0   0.0   0.0   1   1   1   1   1   1   1   1   1	31 Anya Poole   0.228   0.0   0.0   0.0   0.1   1   1   0.0   0   0.0   0.0   0.0   1   1   1   666   1009/mg	31 Anya Poole   0.228   0.0   0.0   0.0   0.1   1   1   0.0   0   0.0   0.0   0.0   1   1   1   666   1009/mg	31 Anya Poole   0.228   0.0   0.0   0.1   1   1   0   0   0   0   0   0   0
11 Aniel Young	11 Arid Young	riel Young	11 Arief Young	11 Aniel Young	11 Ariel Young	11 Ariel Young	11 Ariel Young	11 Arief Young	11 Ariel Young				
Totals	Totals   25-62   6-18   31-16   12   30   42   20   17   60   12   14   5   3   5   4	25-62   6-18   13-16   12 30 42   20 17   60   12   14   5   3   5   4	2   3   5   0   0   0   0   0   0   0   0   0	Post   Program	Totals	Totals	Totals	Totals   2.5 62   6-18   13-16   12 30 42   20 17   69   12   14 5   3 5   4.0   6   16   16   16   16   16   16   16	Totals	Totals	Totals	Totals	Totals
Totals	Totals	25-62   6-18   13-16   12   30   42   20   17   50   12   14   5   3   5   4	Second   S	Totals	Totals	Totals	Totals	Totals	Technical	Totals	Technical	Technical	Totals
Technical Fouls: NONE   Min   MA   MA   MA   OR DR TOT   PF   FO   TO   NO   NO   NO   NO   NO   NO   N	Technical Fouls: NONE   SPT9, 6-13   SPT9,	Technical Fouls: NONE   Technical Fouls: NONE   Technical Fouls: NONE   Technical Fouls: NONE   The class   Color	Technical Fouls: NONE	Technical Fouls: NONE	Technical Fouls: NONE   Record: 9.7 (4-7)	Technical Fouls: NONE   Min   Fo   3P   FT   Rebounds   Fouls   TP   Rebounds   Fouls   TP   Rebounds   Fouls   TP   Rebounds   Fouls   TP   Rebounds   TP	Technical Fouls: NONE   MR For   2-52   4-7	Technical Fouls: NONE   None   Price	Technical Fouls: NONE   Min   MA   MA   MA   OR   OR   TOT   PF   F0   F0   M   F0   M   F0   M   F0   M   MA   MA   MA   OR   OR   TOT   PF   F0   M   M   MA   MA   MA   MA   OR   OR   TOT   PF   F0   M   M   MA   MA   MA   MA   MA   MA	Technical Fouls: NONE     Technical Fouls: NONE     Simple   Sim	Technical Fouls: NONE   Min   MA   MA   MA   OR   OR   TOT   PF   F0   F0   M   F0   M   F0   M   F0   M   MA   MA   MA   OR   OR   TOT   PF   F0   M   M   MA   MA   MA   MA   OR   OR   TOT   PF   F0   M   M   MA   MA   MA   MA   MA   MA	Technical Fouls: NONE   Min   MA   MA   MA   OR   OR   TOT   PF   F0   F0   M   F0   M   F0   M   F0   M   MA   MA   MA   OR   OR   TOT   PF   F0   M   M   MA   MA   MA   MA   OR   OR   TOT   PF   F0   M   M   MA   MA   MA   MA   MA   MA	Technical Fouls: NONE   Min   Fo   3.7   Fo   To   ST   Blocks   Fo   1.5   ST   ST   ST   ST   ST   ST   ST   S
Arginia Tech - 73   Record: 9-7 (4-7)   Rebounds   Fouls   Fouls   Record: 9-7 (4-7)   Rebounds   Fouls   Record: 9-7 (4-7)   Rebounds   Fouls   Record: 9-7 (4-7)   Rebounds   Fouls   Rebounds   Fouls   Rebounds   Rebo	Arriginia Tech - 73   Record: 97 (4-7)   Rebounds   Fouls   TP   AS TO   ST   Blocks   HFK   19   TP   TP   TP   TP   TP   TP   TP   T	Tech - 73   Record: 97 (4-7)   FT   Rebounds   Fouls   TP   AS   TO   ST   Blocks   TP   M   15-16   81-15   M   15-16   81-15   M   15-16   81-15   M   15-16	Record: 97 (4-7)   Record: 97 (4-7)   Rebounds   Fouls   Fou		No. Name	Arginia Tech - 73   Record: 97 (4-7)   Rebounds   Fouls   Fouls   Fouls   Founds	Arginia Tech - 73   Record: 9-7 (4-7)   Rebounds   Fouls   Record: 9-7 (4-7)   Rebounds   Fouls   Record: 9-7 (4-7)   Rebounds   Fouls   Record: 9-7 (4-7)   Rebounds   Rebounds   Rebounds   Record: 9-7 (4-7)   Rebounds   Rebound	Arginia Tech - 73   Record: \( \frac{1}{2}\) \( \frac{1}\) \( \frac{1}\) \( \frac{1}{2}\) \( \frac{1}{2}\)	Record 97 (4-7)   Record 97 (4-7)   Rebounds   Fouls   TP   RS   TO   ST   Blocks   No. Name   Min   MA   MA   MA   GR   TOT   Fe   Fe   TO   TO   Fe   Fe   TO   TO   TO   TO   TO   TO   TO   T	Record: 97 (4-7)	Record 97 (4-7)   Record 97 (4-7)   Rebounds   Fouls   TP   RS   TO   ST   Blocks   No. Name   Min   MA   MA   MA   GR   TOT   Fe   Fe   TO   TO   Fe   Fe   TO   TO   TO   TO   TO   TO   TO   T	Record 97 (4-7)   Record 97 (4-7)   Rebounds   Fouls   TP   RS   TO   ST   Blocks   No. Name   Min   MA   MA   MA   GR   TOT   Fe   Fe   TO   TO   Fe   Fe   TO   TO   TO   TO   TO   TO   TO   T	Report 97 (4-7)   Report 97 (4-7)   Rebounds   Fouls   Fouls   Fouls   Fouls   Fouls   Found
No. Name	NO, Name   Min MA   MA   MA   MA   OR OR 101   FOUS   TP   AS TO   ST   Blocks   Holy   St   Group   St   FT   Sebounds   Fous   TP   AS TO   ST   Blocks   Holy   St   Group   St   FT   Sebounds   Fous   TP   AS TO   ST   Blocks   Holy   St   Group   St   FT   Sebounds   Fous   TP   AS TO   ST   St   Seb   Holy   St   Group   Seb   Holy   St   Group   Seb   Holy   Seb   Holy   Seb   Seb   Seb   Holy   Seb   Seb   Seb   Holy   Seb   Seb   Seb   Holy   Seb   Holy   Seb   Seb   Seb   Holy   Seb	Tech - 73   Record: 9-7 (4-7)   Tech - 73   Rebounds   Foults   Tech - 73   Rebounds   Tech - 74   Tech - 75   Rebounds   Tech - 75   Tech	Part	Incide   Part	Very   March   Form   March	No. Name	Deed Ball Rebounds   Pouls   Technical Pouls	Decision   Property	Totals   T	Part	Totals   T	Totals   T	Dead Ball Rebounds   Pounds
No. Name	Min   MA   MA   MA   MA   MA   MA   MA   M	Tech-73   Records 97 (47)     Tech-73   Restance   Tech-73   Tec	Part	No.   Name	Min   MA	Min	Mo. Name	Month   Min   MA   MA   MA   MA   MA   MA   MA   M	Min	Min	Min	Min	Min
No. Name	NO. Name    Min   Ma   Ma   Ma   Ma   Ma   Ma   Ma   M	Fr   Rebourds   Fouls   Foul	No.   Name	No.   Name	No.   Name	No. Name	No. Name	NO. Name	No. Name	NO. Name	No. Name	No. Name	No. Name
NO. Name	NO. Name         Min         MA         MA         MA         OR RO TOT         FF D   T         O 151         SS B         4**         1st FC/s         7.77           33 Elizabeth Kifely         C 3 728         9-19         1-1         0-2         6         1         9         27         2         4         0         2         0         0         2         0         0         1         1         2         1         2         1         0         1         1         4         0         2         1         0         1         1         2         1         3         1         1         4         0         2         1         1         0         0         1         1         2         1	Jame         Mill         MA         MA         MA         Dec To Total         Fr. D         IP Sol         SI         Bs         BAT         14 FGW         7-71         412W           Librabith Kilbey         C         3728         9-10         1.1         81-0         6         8         19         27         2         4         0         0         9         14 FGW         7-71         412W         12W         14 FGW         7-14         14 FGW         7-71         412W         14 FGW         7-14         14 FGW         7-14         20W         14 FGW         7-14         20W         14 FGW <t< td=""><td>  No. Name</td><td>  No. Name</td><td>  Mo No No</td><td>  NO. Name</td><td>  Mo. Name</td><td>  Mo. Name</td><td>  Mo Name</td><td>  Mo. Name</td><td>  Mo Name</td><td>  Mo Name</td><td>  Mo Name</td></t<>	No. Name	No. Name	Mo No	NO. Name	Mo. Name	Mo. Name	Mo Name	Mo. Name	Mo Name	Mo Name	Mo Name
33 Elizabeth Killey C 37:28 9:19 1.1 8:10 2 6 8 1 9 27 2 4 0 2 0 9 5 9 9 9 9 9 9 9 9 9 9 9 9 9 9 9 9 9	33 Elizabeth Kifley C 3728 9-19 1-1 8-10 2 6 8 1 9 27 2 4 0 2 0 0 9 75% 3-11 8-10 8-10 8-10 8-10 8-10 8-10 8-10 8		33 Eitzabeh Kidley C	33 Elizzhehr Kifey C   37.28   5-19   1-1   8-10   2   6   8   1 9   27   2   4   0   2   0   9   9   9   9   7   5   6 orgia Amoore G   36.03   1-10   1-6   4-4   0   2   2   1   4   7   6   3   1   2   1   3   2   2   6   6   7   7   6   3   1   2   1   3   2   2   6   7   6   3   1   2   1   3   2   2   6   7   6   3   1   2   1   3   2   2   6   7   6   3   1   2   1   3   2   2   6   7   6   3   1   2   1   3   2   2   6   7   6   3   1   2   1   3   2   2   6   7   6   3   1   2   1   3   2   2   6   7   6   3   1   2   1   3   2   2   6   7   6   3   1   2   1   3   2   2   6   7   6   3   1   2   1   3   2   2   6   7   6   3   1   2   1   3   2   2   6   7   6   3   1   2   1   3   2   2   6   7   6   3   1   2   1   3   2   2   6   7   6   3   1   2   3   3   3   3   3   3   3   3   3	33 Elizabeth Kiley C   \$7.28   \$4.19   \$1.1   \$8.10   \$2.6   \$8.1   \$9.27   \$2.   \$4.0   \$2.0   \$9.5   \$9.5   \$7.0   \$9.5	33 Elizabeth Kifley C 3728 9-19 1-1 8-10 2 6 8 1 9 27 2 4 10 2 0 9 5 75 74 2 2 4 10 2 0 9 5 75 74 2 4 10 2 2 0 1 1 2 3 4 1 1 2 3 4 1 1 2 2 3 4 1 1 2 2 3 4 1 1 2 2 3 4 1 1 2 2 3 4 1 1 2 2 3 4 1 1 1 2 3 4 1 1 1 2 3 4 1 1 1 1 1 1 1 1 1 1 1 1 1 1 1 1 1 1	33 Elizabeth Kiley C   37:28   3-19   1-1   8-10   2   6   8   1   9   27   2   4   0   2   0   9    2 Akisha Shegad G   34-469   5-15   5-13   2   1   2   3   4   6   4   0   1   0   2   9    5 Georgia Amonore G   36:03   1-10   1-6   4-4   0   2   2   1   4   7   6   3   1   2   1   3    15 Azara Baines G   31:36   4-8   1-1   0   0   7   7   8   1   9   2   1   1   0   1   0   0    22 Caye King G   28:25   3-7   3-7   0-0   1   1   2   3   0   9   1   1   0   0   0   6    15 Da'la Green   19:37   1-2   1-2   2   0   1   1   4   2   5   3   0   0   0   0   6    15 Da'la Green   04:32   0-0   0-0   0-0   0   1   1   1   0   0   0   0   0	33 Elizabeth Kitley C   3728   3+9   1-1   8+10   2   6   8   1   9   27   2   4   0   2   0   9   2. Akish Sheppard G   34469   5+15   5-13   2   2   2   3   4   6   4   0   1   0   2   9   5. Georgia Amorore G   36.03   1-10   1-6   4-4   0   2   2   2   3   4   6   4   0   1   0   2   9   5. Azaras Baines G   3136   4-8   1-1   0-0   0   7   7   8   1   1   9   2   1   0   1   0   1   0   2. Cayla King G   28.25   3-7   3-7   0-0   1   1   2   2   3   0   9   1   1   0   0   0   6   2. Cayla King G   28.25   3-7   3-7   0-0   1   1   2   2   3   0   9   1   1   0   0   0   6   2. Cayla King G   28.25   3-7   3-7   0-0   0   1   1   4   2   5   3   0   0   0   0   0   6   2. Cayla King G   28.25   3-7   3-7   0-0   0   1   1   4   2   5   3   0   0   0   0   0   0   2. Totals Grego G   4-40   9-40   4-40   4-40   4-40   4-40   4-40   2. Cayla King G   4-40   9-40   4-40   4-40   4-40   4-40   4-40   2. Cayla King G   4-40   9-40   4-40   4-40   4-40   2. Cayla King G   4-40   9-40   4-40   4-40   2. Cayla King G   4-40   9-40   2. Ca	33 Elizabeth Kifley C 57:28 8-19 1-1 8-10 2 6 8 1 9 27 2 4 0 1 2 0 9 5 75% 49 5 6 60 7 1 0 2 9 5 6 60 7 1 0 1 0 2 9 5 6 60 7 1 0 1 0 2 9 6 7 1 0 1 0 2 9 6 7 1 0 0 1 0 1 0 2 9 6 7 1 0 0 1 0 1 0 1 0 1 0 1 0 1 0 1 0 1 0	33 Elizabeth Kiley C   \$\ 27.28 \ \ \ \ \ \ \ \ \ \ \ \ \ \ \ \ \ \ \	33 Elizabeth Kifley C 57:28 8-19 1-1 8-10 2 6 8 1 9 27 2 4 0 1 2 0 9 5 75% 49 5 6 60 7 1 0 2 9 5 6 60 7 1 0 1 0 2 9 6 7 1 0 0 0 1 0 2 9 6 7 1 0 0 0 0 1 0 0 0 0 0 0 0 0 0 0 0 0 0	33 Elizabeth Kifley C 57:28 8-19 1-1 8-10 2 6 8 1 9 27 2 4 0 1 2 0 9 5 75% 49 5 6 60 7 1 0 2 9 5 6 60 7 1 0 1 0 2 9 6 7 1 0 0 0 1 0 2 9 6 7 1 0 0 0 0 1 0 0 0 0 0 0 0 0 0 0 0 0 0	33 Elizabeth Kifley C   \$2.728   \$3.91   \$1.1   \$8.10   \$2.6   \$8.1   \$9.27   \$2.   \$4.0   \$2.0   \$9.5   \$9.77   \$3.11   \$2.734   \$5.0   \$0.92   \$2.2   \$4.0   \$1.0   \$2.9   \$9.77   \$3.11   \$2.734   \$5.0   \$0.92   \$3.12   \$3.13   \$
2. Alsha Sheppard G 34449 545 543 1-2 1 2 3 5 4 16 4 0 1 0 2 9 5 FW 0-0 00 0% of Sheppard She	2. Asian Sheppard G 34449 5-15 5-13 1-2 1 2 3 5 4 16 4 0 1 0 2 9 FFW. 0-2 5 Georgia Annova G 3803 1-10 1-6 4 0 2 2 1 4 7 6 3 1 2 1 3 2 9 FFW. 0-2 5 Georgia Annova G 3803 1-10 1-6 4 0 2 2 1 4 7 6 3 1 2 1 3 2 9 FFW. 0-2 5 6 FFW.	isha Shepard G 34/49 5-15 5-13 1-2 1 2 3 5 4 16 4 0 1 0 2 9 FFW 0-0 0% teorgia Amoro G 36/03 1-10 1-6 4-4 0 2 2 1 14 7 6 3 1 1 2 1 3 2 3 6 7 7 7 7 8 1 1 1 2 1 3 2 3 7 7 7 7 8 1 1 1 2 3 7 7 7 8 1 1 1 2 3 7 8 1 1 1 2 3 7 8 1 1 1 2 3 7 8 1 1 1 2 3 7 8 1 1 1 2 3 7 8 1 1 1 2 3 7 8 1 1 1 2 3 7 8 1 1 1 2 3 7 8 1 1 1 1 1 1 1 1 1 1 1 1 1 1 1 1 1 1	2 Alaha Sheppard G   3448  5-15   5-13   1-2   1   2   3   5   4   16   4   0   1   0   2   9   FFW   0-0   05/6   5 Georgia Armone G   33:03   1-10   1-6   4-0   2   2   1   4   7   6   3   1   2   1   3   3   5 Georgia Armone G   34:03   1-10   1-6   1-7   8   1   1   9   2   1   0   1   0   4   1   1   1   3   5 Georgia Armone G   32:03   3   4-6   1-1   0-0   1   7   8   1   1   9   2   1   0   1   0   0   4   5   7   3   7   42.9%   11 D'asia Greeg   19:37   1-2   1-2   2-2   0   1   1   4   2   5   3   0   0   0   0   0   6   5   11 D'asia Greeg   0-4   0-4   0-4   0   0   0   1   1   1   0   0   0   0	2 Aish Sheppand G 3448 5 -15 5-13 1-2 1 2 3 5 4 16 4 0 1 0 2 9 5 FFW 00 05 05 6 corpia Arrows G 38305 1-10 1-6 4 4 0 2 2 2 1 4 7 6 6 3 1 2 1 3 5 7 6 6 6 7 6 7 6 7 6 7 6 7 6 7 6 7 6 7	2 Aisha Shepand G 54.49 5.15 5.13 1.2 1 2 3 5 4 16 4 0 1 0 2 9 5 6 Gorigia Armoro G 58.003 1-10 1.6 4 0 2 2 1 4 7 6 6 3 1 1 2 1 3 5 7 6 6 Gorigia Armoro G 58.003 1-10 1.6 4 0 1 0 2 2 7 6 7 6 7 6 7 6 7 6 7 6 7 6 7 6 7 6	2. Alsha Sheppard G 3449 5-15 5-13 1-2 1 2 3 5 4 161 4 0 1 1 0 2 9 5 6 Georgia Amore G 3 630 1-10 1 6 4 0 2 2 1 4 7 6 3 1 2 1 3 5 6 6 6 6 6 6 6 6 6 6 6 6 6 6 6 6 6 6	2. Aisha Sheppand G 34449 5-15 5-13 1-2 1 2 3 5 4 16 14 0 1 0 2 9 9 6FFW -00 0 0 0 1 1 0 2 9 1 1 0 1 0 0 1 0 0 1 0 0 1 0 0 0 0 1 0 0 0 0 1 0	2. Alsha Sheppard G 34.49 5-15 5-13 1-2 1 2 3 5 4 16 4 0 1 0 2 9 5 6Gorgia Annova G 36.30 1-10 1-6 4 0 2 2 1 4 7 6 3 1 2 1 3 5 4 6 1 1 2 1 3 5 6 6Gorgia Annova G 36.30 1-10 1-6 4 0 2 2 1 4 7 6 3 1 2 1 1 3 1 2 1 3 1 5 1 1 5 2 5 2 5 2 1 2 1 1 1 2 1 1 3 1 2 1 1 3 1 2 1 1 3 1 2 1 1 3 1 2 1 1 3 1 2 1 1 3 1 2 1 1 3 1 2 1 1 3 1 2 1 1 3 1 2 1 1 3 1 2 1 1 3 1 2 1 1 3 1 2 1 1 3 1 2 1 1 3 1 1 3 1 2 1 1 3 1 2 1 1 3 1 2 1 1 3 1 2 1 1 3 1 2 1 1 3 1 2 1 1 3 1 1 2 1 1 3 1 1 3 1 1 3 1 1 3 1 1 3 1 1 3 1 1 3 1 1 3 1 1 3	2 Aisha Shepand G 544.9 5-15 5-13 1-2 1 2 3 5 4 16 4 0 1 0 2 9 5 FFW. 0.0 05.0 5 Georgia Arroy G 580.0 1-10 1-6 4 0 2 2 1 4 7 6 3 1 2 1 3 5 7 6 6 6 6 7 6 7 6 7 6 7 6 7 6 7 6 7 6	2 Aisha Shepand G 54.49 5-15 5-13 1-2 1 2 3 5 4 16 4 0 1 0 2 9 5 6 Georgia Arrono G 58.00 1-10 1-6 4 0 2 2 1 4 7 6 3 1 1 2 1 3 5 1 2 1 3 5 1 5 A 2 1 2 1 3 5 1 4 7 6 6 3 1 2 1 3 5 1 2 1 3 5 1 5 A 2 1 4 7 6 6 3 1 2 1 3 5 1 2 1 3 3 5 1 5 A 2 1 4 7 6 6 3 1 2 1 3 5 1 2 1 3 3 5 1 5 A 2 1 4 7 6 6 3 1 2 1 3 1 2 1 3 3 5 1 5 4 4 5 1 4 7 6 6 3 1 2 1 3 1 2 1 3 1 3 5 1 3 1 4 7 6 8 1 1 1 9 1 2 1 1 0 1 1 0 1 0 1 0 6 1 6 1 2 1 1 1 1 1 1 1 1 1 1 1 1 1 1 1	2 Aisha Shepand G 544.9 5-15 5-13 1-2 1 2 3 5 4 16 4 0 1 0 2 9 5 FFW. 0.0 05.0 5 Georgia Arroy G 580.0 1-10 1-6 4 0 2 2 1 4 7 6 3 1 2 1 3 5 7 6 6 6 6 7 6 7 6 7 6 7 6 7 6 7 6 7 6	2 Aisha Shepand G 544.9 5-15 5-13 1-2 1 2 3 5 4 16 4 0 1 0 2 9 5 FFW. 0.0 05.0 5 Georgia Arroy G 580.0 1-10 1-6 4 0 2 2 1 4 7 6 3 1 2 1 3 5 7 6 6 6 6 7 6 7 6 7 6 7 6 7 6 7 6 7 6	2 Aisha Shepand G 3449 5-15 5-13 1-2 1 2 3 5 4 61 4 0 1 0 2 9 9 6FW -00 -00 0 0 1 1 0 1 0 2 9 9 6FW -00 -00 0 0 0 1 0 1 0 0 0 0 0 0 0 0 0 0
5 Georgia Amorore G 38:03 1-10 1-10 1-10 1-10 1-10 1-10 1-10 1-	5 Georgia Amorore G   38:03   1-10   1-6   4-4   0   2   2   1   4   7   6   3   1   2   1   3   2   2   4   6   7   7   6   3   1   2   1   3   2   2   4   6   7   7   6   3   1   2   1   3   2   2   4   7   7   7   7   7   7   7   7   7	Seorgia Amorore G 36.03 1-10 1-6 4-4 0 2 2 1 4 7 6 3 1 1 2 1 3 2 2 4 5 5 5 5 5 5 5 5 5 5 5 5 5 5 5 5 5	5 Gorgia Amoore G   36.03   -1.0   -1.4   -4.4   0   2   2   1   4   7   6   3   1   2   1   3   2 midF6W, 7-14   50.0%   5 Acrana Baines G   3136   4.6   5.1   0   0   7   8   1.1   9   2   1   0   1   0   6   7   22 Cayla King G   28.25   3.7   3.7   0.0   1   1   2   2   3   0   9   1   1   0   0   0   6   7   11 D'asia Greeg   19.37   1-2   1-2   2.2   0   1   1   4   2   5   3   0   0   0   0   0   0   5   10 Dal3a Green   04.32   0-0   0-0   0-0   0   1   1   1   0   0   0   0   0	5 Georgia Ámocroe (38:03 1-10 1-16 1-4 1 0 2 2 1 1 4 7 6 3 1 1 2 1 3 1 2 2 1 1 5 8 2 3 1 1 2 1 1 3 1 2 2 1 1 5 8 2 3 1 1 2 1 1 3 1 2 2 1 1 5 8 1 1 1 2 1 1 3 1 2 2 1 1 5 8 1 1 1 2 1 1 3 1 2 2 1 1 5 8 1 1 1 2 1 1 1 1 1 1 1 1 1 1 1 1 1 1 1	5         Google Amorore         Gl         30.03         1-10         1-6         4-4         0         2         2         1         4         1         3         3         20fe/FGW         7-44         90.0%           15         Azana Baines         G         31.36         44-5         1         0         1         1         1         1         3         1         2         1         3         1         2         1         3         1         2         1         3         1         2         1         3         1         2         1         1         9         2         1         1         0         1         0         0         0         6         6         7         8         3         1         2         1         0         0         0         6         6         7         0	5 Georgia Amorore G 38:03 1-10 1-6 4-4 0 2 2 1 4 7 6 3 1 1 2 1 3 2 2 2 1 4 7 7 6 3 3 1 1 2 1 3 3 2 2 4 5 7 6 2 3 1 1 2 2 1 3 3 2 2 2 2 1 4 7 7 6 3 3 1 1 2 1 3 3 2 2 4 5 7 6 3 3 1 1 2 1 3 3 2 2 2 2 2 2 2 3 1 1 1 2 3 2 2 2 2	5 Georgia Amorore (3 85.03 1-10 1-6 4-4 0 2 2 1 4 7 6 8 3 1 2 1 3 8 20M F6W, 7-14 500M F1S Azara Baines (3 1346 4-6 1-1 0 0 1 7 8 8 1 1 9 2 1 1 0 1 0 0 4 6 1 1 1 1 1 1 1 1 1 1 1 1 1 1 1 1 1 1	5 Georgia Amorre   G  38.03   1-10   1-6   4-4   0   2   2   1   4   7   6   3   1   2   1   3   1   2   2   1   4   7   6   3   1   2   1   3   1   2   2   1   4   7   6   3   1   2   1   3   3   2   2   2   1   4   7   6   3   1   2   1   3   3   2   2   2   2   3   3   3   3	5 Georgia Amorore (\$ 35.03	5 Georgia Amorore   G   36.03   1-10   1-6   4-4   0   2   2   1   4   7   6   3   1   2   1   3   1   2   2   1   4   7   6   3   1   2   1   3   1   2   3   1   2   3   1   2   3   3   3   3   3   3   3   3   3	5 Georgia Amorore (\$ 35.03	5 Georgia Amorore (\$ 35.03	5 Georgia Amorore (\$ 35.03 1-10 1-6 4-4 0 2 2 1 4 7 6 3 1 1 2 1 3 1 5 24 5 6 7 7-14 500% in Francisco (\$ 31.04 6 4 5 1 1 0 1 7 8 4 1 9 2 1 1 0 1 0 1 4 4 1 1 0 1 0 1 0 4 1 1 1 1
10   10   10   10   10   10   10   10	10 Acate Centre 0 (3130 4) (17 0 0 1 1 1 2 3 0 9 1 1 0 0 0 6 6 7 1 1 0 0 0 1 6 7 1 1 0 0 0 1 6 7 1 1 0 0 0 1 6 7 1 1 0 0 0 1 6 7 1 1 0 0 0 1 6 7 1 1 0 0 0 1 1 1 0 0 0 1 1 0 0 0 1 1 0 0 0 1 0 0 0 1 1 0 0 0 1 0	Zaka Galles Gall	22 Cayla King   G 2825   3.7   3.7   0-0   1   1   2   3   0   0   1   1   0   0   0   6   1   1   0   0   0   6   1   1   0   0   0   6   1   0   0   0   0   0   0   0   0   0	10	13 Actual clarities  14 Carlos (Arg.)  15 Carlos (Arg.)  15 Carlos (Arg.)  16 Carlos (Arg.)  16 Carlos (Arg.)  17 Carlos (Arg.)  18 Carlos	10 Acate basies 0 (31.30   43 - 11   10 - 10   11   12   3   0   9   1   1   0   0   16   17   17   17   17   18   18   18   18	12 Acade barries   0   20   22   3   3   4   1   0   0   0   0   0   0   0   0   0	22 Cayla King   G   22 25 37 3 7 0.0   1 1 2 3 0 9 1 1 0 0 0 6 6 3 1 0 0 0 0 0 0 0 0 0 0 0 0 0 0 0 0 0 0	22 Acade Series   Control   Control	22 Cayla King   G   22 25 37   3.7   0.0   1 1   2   3   0   9   1   1   0   0   0   6     11 Disala Gregg   19:37   1-2   1-2   2-2   0.1   1   4   2   5   3   0   0   0   0   5     12 Disala Gregg   19:37   1-2   1-2   2-2   0   1   1   4   2   5   3   0   0   0   0   0   0     13 Disala Gregg   19:37   1-2   1-2   2-2   0   1   1   1   0   0   0   0   0   0	22 Acade Series   Control   Control	22 Acade Series   Control   Control	22 Acquisition
22 Cayla Angly   5 (26.52)   7 - 3   0 - 0   1   2   3   3   1   0   0   0   6   6   6   6   6   6   6	22 Caylanng   3 25.25   3-7   3-7   40   1   2   3   9   1   1   0   0   0   6   3   9   6   19   1   1   10   10   6   3   9   6   19   1   1   10   10   6   3   9   6   6   19   1   1   10   10   10   10   10	siya knig 22.2. 3-7 12 3-7 20 1 1 1 2 2 2 0 1 1 1 4 2 5 3 0 0 1 1 0 0 0 0 0 6 3 47 670 5-19 28.3% bitskyle Ennis 07:30 0-0 0-0 0-0 0 1 1 1 1 0 0 0 0 0 1 0 0 0 0	22 Calya Ang   23 23 37 - 37   0-0   1 2 3 0 9   1 1 0 0 0 0 8   3 4 Fork   5-19 223 7   20 1 1 1 1 0 0 0 0 0 1 0   5 4 Fork   5-19 223 7   20 1 1 1 1 0 0 0 0 0 0 1 0 0 0   5 4 Fork   5-19 223 7   20 1 1 1 1 0 0 0 0 0 0 0 0 0 0 0 0 0   5 4 Fork   5-19 223 7   20 1 0 0 0 0 0 0 0 0 0 0 0 0 0 0 0 0 0	22 Cays Ang   222 3 7 3 9 0 0 1 2 3 0 9 1 1 0 0 0 0 8 9 9 1 5 3 0 9 1 1 0 0 0 8 9 9 1 5 3 0 9 1 1 0 0 0 8 9 9 1 5 3 0 1 0 0 0 1 0 1 0 0 1 0 1 0 0 1 0 1 0	22 Caye Ang (22.23 ) -3 -7 (-0.0   1   2   3   0   9   1   1   0   0   0   6   7   1   1   1   1   1   1   1   1   1	22 Caylering   2426   37   12   12   2   2   1   1   4   2   5   3   0   9   1   1   0   0   0   6   6   6   6   6   6   6	22 Caylang (9 25.25 ) - 37 0.0 1 1 2 3 0 9 1 1 0 0 0 0 6 0 1 0 0 0 0 0 0 0 0 0 0 0	22 Caye ang (22.2 ) 4 3 7 4 3 7 0 0 1 1 2 3 0 9 1 1 0 0 0 0 6 6 7 10 2 3 0 0 0 1 1 0 0 0 0 6 6 7 10 0 0 0 6 6 7 10 0 0 0 0 6 6 7 10 0 0 0 0 0 0 0 0 0 0 0 0 0 0 0 0 0	22 Caye Aring (22.2. 3 - 3 - 7 0.0   1   2   3 0   9   1   0 0   0   6   9   9   9   9   9   9   9   9   9	22 Caye Arig (22.2 9) 37 10.2 12 12 2 2 0 1 1 4 2 5 3 0 9 1 1 0 0 0 6 8 20 4 1 1 1 1 Disial Greeg (1937) 12 12 12 2 2 0 1 1 4 2 5 3 0 0 0 1 0 0 6 6 1 1 0 0 0 1 1 0 0 0 1 1 0 0 0 1 1 0 0 0 1 1 0 0 0 1 1 0 0 0 1 1 0 0 0 1 1 0 0 0 1 1 0 0 0 1 1 0 0 0 1 1 0 0 0 1 0 0 1 1 0 0 0 1 0 0 0 1 1 0 0 0 0 1 0 0 0 1 1 0 0 0 0 1 0 0 0 1 0 0 0 1 0 0 0 1 0 0 0 1 0 0 0 1 0 0 0 0 1 0 0 0 0 1 0 0 0 0 1 0 0 0 0 1 0	22 Caye Aring (22.2. 3 - 3 - 7 0.0   1   2   3 0   9   1   0 0   0   6   9   9   9   9   9   9   9   9   9	22 Caye Aring (22.2. 3 - 3 - 7 0.0   1   2   3 0   9   1   0 0   0   6   9   9   9   9   9   9   9   9   9	22 Caye Aring (252.2 5) 3.7 0.0 1 1 2 3 0 9 1 1 0 0 0 0 6 8 9 1 1 0 0 0 0 1 0 0 0 1 0 0 0 0 0 0 0 0
Makayak Emis	19.57   12.2   1	lasta Green 04:32 0-0 0-0 0-0 1 1 1 0 0 0 0 0 0 0 0 3 FT% 1-2 50% 1-2	1	0 Makayle Grafs	1	18   18   18   18   18   18   18   18	1	10 Bala Oreign	Makeys Frank   1973   0.0   0.0   0.0   0.1   1   1   0.0	10   10   10   10   10   10   10   10	Makeys Frank   1973   0.0   0.0   0.0   0.1   1   1   0.0	Makeys Frank   1973   0.0   0.0   0.0   0.1   1   1   0.0	Makeys Frank   1073   0.0   0.0   0.0   0.1   1   1   2   0.0   0   0   0   0   0.0   0.3     Dadd Green   0432   0-0   0-0   0.0   0.1   1   0.0   0.0   0.0   0.0   0.2     Earn   Totals   23-59   12-30   15-18   5   25   30   17   20   73   18   9   3   5   3   4     Technical Fouls: NONE   Technical Fouls: NONE   15-18   15   15   15   15   15   15   15
Object   O	O watarya Emils 07.30 0-0 0-0 0-0 0 1 1 1 0 0 0 0 0 1 0 0 0 0	lakayla Emilis 07.30 0-0 0-0 0-0 0 1 1 1 0 0 0 0 0 0 0 -2 FT% 1-2 50%	0 final-logic Erriss 0 1/3-0 0 0 0 0 0 0 1 1 1 0 0 0 0 0 0 0 0 0 0	0 intelligence in 18	0.150   0.15	0 Maskyle Erlins	Totals	Totals	David Green	1   1   1   2   2   2   2   2   2   2	David Green	Totals	Totals
Totals	Team 0 4:32 0-0 0-0 0-0 0 1 1 1 0 0 0 0 0 0 0 0 0 0	a Ja Green 04:32 0-0 0-0 0-0 0 1 1 1 0 0 0 0 0 0 0 -2 1	10 Bala Green   04.32   4-0   0-0   0-1   1   1   0   0   0   0   0   0   2-2   4-1   6-	10 USJ3 GREEN   USJ3   US   US   US   US   US   US   US   U	10   Data Green   Des2   De   De   De   De   De   De   De   D	Totals     Dis.32   US   US   US   US   US   US   US   U	10 Data screen   1943-25 Us   194	10 Bal acreen	10 B3.0 creen	10   13   15   15   15   15   15   15   15	10 B3.0 creen	10 B3.0 creen	10 B34 Green
Totals   23-59   12-30   15-18   5 25 30   17 20   73   19   9   3   5 3   4			earm   0 4 4 4   0 0 0 1 1 1 1 1 1 1 1 1 1 1 1 1 1 1 1	earm   0 4 4 1 0 0 0 1 0 0 0 0 0 0 0 0 0 0 0 0	Cotals   23-59   12-30   15-18   5 25 30   17 20   73   18   9   3   5 3   4	Totals	Totals	Prince   P	Cotals   23-59   12-30   15-18   5 25 30   17 20   73   18   9   3   5 3   4	September   Sept	Cotals   23-59   12-30   15-18   5 25 30   17 20   73   18   9   3   5 3   4	Cotals   23-59   12-30   15-18   5 25 30   17 20   73   18   9   3   5 3   4	Cotals
Totals   23-59   12-30   15-18   5 25 30   17 20   73   18   9   3   5 3   4			otals   23-59   12-30   15-18   5 25 30   17 20   73   18   9   3   5 3   4   FT%   14-16   87.5%    Technical Fouls: NONE   MFGW, 23-59 30.40%   937%   12-30   40.0%	Cotals   23-59   12-30   15-18   5 25 30   17 20   73   18   9   3   5 3   4   FT%   14-16   87.5%   Technical Fouls: NONE   MFG%   23-59   34.0%   937%   12-30   40.0%   397%   12-30   40.0%   397%   12-30   40.0%   397%   12-30   40.0%   397%   12-30   40.0%   12-30	Totals	Totals   23-59   12-30   15-18   5   25   30   17   20   73   18   9   3   5   3   4      Technical Fouls: NONE   F7%   14-16   87.5%	Totals	Points   P	23-59   12-30   15-18   5 25 30   17 20   73   18   9   3   5 3   4     Technical Fouls: NONE   FTW,   14-18   87.5%     MFOW,   22-59   30/%     FTW,   14-18   87.5%     FTW,   15-18   83.3%     FTW,   15-18   83.3%     FTW,   15-18   83.3%     Dead Bill Rebounds 3.1     Dead Bill Reboun	Columbia   23-59   12-30   15-18   5 25 30   17 20   73   18   9   3   5 3   4     Technical Fouls: NONE   Frit   6-18   87.5%     Technical Fouls: NONE   Frit   6-18   87.5%     Frit   6-18   87.	23-59   12-30   15-18   5 25 30   17 20   73   18   9   3   5 3   4     Technical Fouls: NONE   FTW,   14-18   87.5%     MFOW,   22-59   30/%     FTW,   14-18   87.5%     FTW,   15-18   83.3%     FTW,   15-18   83.3%     FTW,   15-18   83.3%     Dead Bill Rebounds 3.1     Dead Bill Reboun	23-59   12-30   15-18   5 25 30   17 20   73   18   9   3   5 3   4     Technical Fouls: NONE   FTW,   14-18   87.5%     MFOW,   22-59   30/%     FTW,   14-18   87.5%     FTW,   15-18   83.3%     FTW,   15-18   83.3%     FTW,   15-18   83.3%     Dead Bill Rebounds 3.1     Dead Bill Reboun	Technical Fouls: NONE
Technical Fouls: NONE   GM G7W, 2259 3201/6   GM G7W, 2259 3201/		3PT% 2-4 50.0%	Technical Fouls: NONE GM FG% 23-59 39.0% 3PT% 12-30 40.0%	Technical Fouls: NONE GM FG% 23-59 39.0% 3PT% 12-30 40.0%	Technical Fouls: NONE MF 23-99 39.0% 397% 12-30 40.0% 15-10	Technical Fouls: NONE OM FOW. 22-50 30.04. 97774, 12-30 97744, 12-30 9	Technical Fouls: NONE	Technical Fouls: NONE	Technical Fouls: NONE   GM F0% 2-50 30 (N 97% 2-50 30 (N 97% 15-30 (	Technical Fouls: NONE	Technical Fouls: NONE   GM F0% 2-50 30 (N 97% 2-50 30 (N 97% 15-30 (	Technical Fouls: NONE   GM F0% 2-50 30 (N 97% 2-50 30 (N 97% 15-30 (	Technical Fouls: NONE   GM F0% 2-59 30%   97% 12-3 40%   97% 12-
3PT% 12-30 40.0%   FT% 15-18 83.3%   Dead Ball Rebounds: 3.1   Dead			3PT% 12-30 40.0%	3PT% 12-30 40.0%	3PT% 12:30 40.0% FT% 15:18 83.3%	3PT% 12:30 40.0% FT% 15:18 32:0 Dead Ball Rebounds 3:	3PT% 12-30 40.0% FT% 15-18 83.3%  Dead Ball Rebounds: 3,1  Heels Hokies    Points from   Heels   Hokies   Period by Period Scorolon		3PT%   12-30   40.0%   FT%   15-18   83.5%		3PT%   12-30   40.0%   FT%   15-18   83.5%	3PT%   12-30   40.0%   FT%   15-18   83.5%	3PT% 12-30 40.0% FT% 15-18 83.3%   Dead Ball Rebounds: 3,   Dead Ball
Heels Hokles Points from Heels Hokles Period by Period Scoring		23-69 12-30 15-18 5 25 30 17 20 73 18 9 3 5 3 4 FT% 14-16 87.5%		FT% 15-18 83.3%		Dead Ball Rebounds: 3,	Dead Ball Rebounds: 3,  Heels Hokies Points from Heels Hokies Period by Period Sporing		Heels   Hokles   Points from   Heels   Hokles   Period by Period Scoring		Heels   Hokles   Points from   Heels   Hokles   Period by Period Scoring	Heels   Hokles   Points from   Heels   Hokles   Period by Period Scoring	Heels Hokles Points from Heels Hokles Period by Period Scoring
Heels Hokies Points from Heels Hokies Period by Period Scoring	FT% 15-18	23-59   12-30   15-18   5   25   30   17   20   73   18   9   3   5   3   4	FT% 15-18 83.3%		Pood Poll Debounds: 2-4		Heels Hokies Points from Heels Hokies Period by Period Scoring	Heels   Hokies   Points from   Heels   Hokies   Period by Period Scoring   Turnovers   10   12   1st12nd 3rd 4th TOT	Heels Hokies Points from Heels Hokies Period by Period Scoring		Heels Hokies Points from Heels Hokies Period by Period Scoring	Heels Hokies Points from Heels Hokies Period by Period Scoring	Heels Hokies Points from Heels Hokies Period by Period Scoring
Points from Heels Hokies Period by Period Scoring		23-59   12-30   15-18   5 25 30   17 20   73   18   9   3   5 3   4     FTW,   44-16   87.5%   FTW   44-16   87.5%   87.5%   87.5%   12-30   40.0%   12-30		Dead Rell Rehounder 3 1			Points from Heels Hokies   Period by Period Scoring	Biggest lead 8 (3 <sup>rd</sup> 4:48) 9 (1 <sup>st</sup> 7:09)   Points from Heels Hokies   Period by Period Scoring   Turnovers 10 12   1st 2nd 3rd 4th TOT	Points from Heels Hokies Period by Period Scoring	Points from   Heels   Hokies   Period by Period Scoring     Turnovers   10   12	Points from Heels Hokies Period by Period Scoring	Points from Heels Hokies Period by Period Scoring	Points from Heels Hokies Period by Period Scoring
Biggget lead a self a s		23-99   12-30   16-18   5 25 30   17 20   73   18   9   3   5 3   4			Heele Hekies			Biggest lead 8 (3 <sup>rd</sup> 4:48) 9 (1 <sup>st</sup> 7:09) Turnovers 10 12 1st12nd[3rd]4th]TOT	Riggest lead a serie series se	Biggest lead 8 (3 <sup>rd</sup> 4:48)9 (1 <sup>st</sup> 7:09) Turnovers 10 12 1st12ndl3rdl4th1TOT	Riggest lead a serie series se	Riggest lead a serie series se	Riggest lead a serie series series and a series series and a series an
3 (3 4:46) 9 (1 7:09) Turnovers 10 12 4et 2nd 3rd 4th TOT			Heels Hokies Points from Heels Hokies Devied by Paried Serving	Heels Hokies Points from Heels Hokies Paying Serving									
	Best Scoring Run 8 (3 <sup>rd</sup> 4:48) 9 (1 <sup>st</sup> 7:09) Paint 26 12	23-99   12-30   15-18   5 25 30   17 20   73   18   9   3   5 3   4	Heels Hokies Points from Heels Hokies Period by Period Scoring	Heels Hokies Points from Heels Hokies Period by Period Scoring	Riggest lead Period by Period Scoring Points from Heels Hokies Period by Period Scoring	Biggget load		Best Scoring Run 8 (3rd 4:48) 9 (1st 7:09) Paint 26 12	Best Scoring Run 8 (3rd 4-48) 9 (1st 7-99) Paint 26 12				
Dest 3COTTING RUTH (3° 4:48) (9 (1° 7:09)   Paint   26   12			Heels   Hokkes   Hokkes   Hokkes   Grand   Heels   Hokkes   Hokkes   Heels   Hokkes   Hokke	Heels   Hokkes   Hokkes	Points from   Heels   Hokies	Biggest lead 8 (3 <sup>rd</sup> 4:48) 9 (1 <sup>st</sup> 7:09)   Turnovers 10 12   1st 2nd 3rd 4th TOT    Best Scoring Run 8 (3 <sup>rd</sup> 4:48) 9 (1 <sup>st</sup> 7:09)   Paint 26 12	Best Scoring Run 8 (3rd 4:48) 9 (1st 7:09) Paint 26 12				See Scoring runns (3° 4:48)[9 (1° 7:09)]   Paint   26   12	pest scoring run 8 (3 <sup>10</sup> 4:48) 9 (1 <sup>81</sup> 7:09)    Paint   26   12	Dear Scoring runns (3" 4:48)19 (1" /:09)1   Paint   26   12
		23-29   12-30   15-18   5 25 30   17 20   73   18   9   3   5 3   4		Heels   Hokkes   Points from   Heels   Hokkes   Siggest lead   6 (3/4 4.48)  9 (1 <sup>417</sup> -7.09)   Furmovers   10   12   142   Angle   147	Biggest lead   8 (3''d 4.48) 9 (151 7.09)   Points from   Heels Hokkes   Period by Period Scoring	Biggest lead	Best Scoring Run 8 (3 <sup>rd</sup> 4:48) 9 (1 <sup>st</sup> 7:09) Paint 26 12						
Lead Changes 6 Second Chance 12 3 Heels 15 17 20 17 69	Time Tind 6 East Broaks 12 7			Heels   Hokies   Hokies   Points from   Heels   Hokies   Points from   Heels   Hokies   Points from   Heels   Hokies   Points from   Heels   Hokies   Period by Period Scoring   Tumovers   10   12   Paint   26   12   Paint   26   12   Paint   26   12   Paint   27   Paint   28	Biggest lead   8 (3 <sup>rd</sup> 4.48) 9 (1 <sup>st</sup> 7.09)	Biggest lead   8 (3 <sup>rd</sup> 4-48) 9 (1 <sup>rd</sup> 7-99)     Best Scoring Run   8 (3 <sup>rd</sup> 4-48) 9 (1 <sup>rd</sup> 7-99)     Paint   26   12     Lead Changes   6     Second Chance   12   3     Heels   15   17   20   17   69	Best Scoring Run 3 (3*d*4,48) 9 (1*d*7,09)   Paint	Lead Changes 6 Second Chance 12 3 Heels 15 17 20 17 69	Lead Changes 6 Second Chance 12 3 Heels 15 17 20 17 69	Lead Changes 6 Second Chance 12 3 Heels 15 17 20 17 69	Lead Changes 6 Second Chance 12 3 Heels 15 17 20 17 69	Lead Changes 6 Second Chance 12 3 Heels 15 17 20 17 69	Lead Changes 6 Second Chance 12 3 Heels 15 17 20 17 69
Lead Changes 6 Second Chance 12 3 Heels 15 17 20 17 69	Times Tied 6 Fast Breaks 12 7 Hoking 17 17 15 24 73		Heels   Hokies   Foints from   Heels   Hokies   Foints from   Heels   Hokies   Hokies   Foints from   Heels   Hokies	Heels   Hokies   Hokies   Siggest lead   3 (3'd' 4.46) 9 (1'd" 7.09)   Heels   Hokies   Points from   Heels   Hokies   Heels   Hokies   Heels   Hokies   Heels   Hee	Biggest lead	Turnovers   10   12	Paint   28   12     Paint	Lead Changes         6         Second Chance         12         3         Heels         15         17         20         17         69           Times Tied         6         Fast Breaks         12         7         Hokket         17         17         15         24         73	Lead Changes         6         Second Chance         12         3         Heels         15         17         20         17         69           Firms Tied         6         Fast Breaks         12         7         Hobbes 17         17         15         24         73	Lead Changes         6         Second Chance         12         3         Heels         15         17         20         17         69           Firms Tied         6         Fast Breaks         12         7         Hobbes 17         17         15         24         73	Lead Changes         6         Second Chance         12         3         Heels         15         17         20         17         69           Firms Tied         6         Fast Breaks         12         7         Hobbes 17         17         15         24         73	Lead Changes         6         Second Chance         12         3         Heels         15         17         20         17         69           Firms Tied         6         Fast Breaks         12         7         Hobbes 17         17         15         24         73	Lead Changes         6         Second Chance         12         3         Heels         15         17         20         17         69           Firmes Tied         6         Fast Breaks         12         7         Hobbes         17         17         18         24         73
Turnovers 10 12 1st(2nd(3rd(4th)TOT)	Heels   Hokies   Points from   Heels   Hokies   Points from   Heels   Hokies   Period by Period Scoring	23-59 12-30 15-18 5 25 30 17 20 73 18 9 3 5 3 4 FT% 14-16 87.59	FT% 15-18 83.39	Dood Rall Rehounds 3									
		23-94   12-30   15-16   5 25 30   17 20   73   18   9   3   3   4			Points from   Heels Hokies   Period by Period Scoring     Turnovers   10   12	Biggest lead   8 (3 <sup>rd</sup> 4:48) 9 (1 <sup>st</sup> 7:09)   Turnovers   10   12   1st 2nd 3rd 4th TOT						38St Scoring Runis (310 4-48) 9 (1817-09)   Paint 26   12	999 999 HIN THE CONTROL OF A 20019 (1997 CHAIL I PRINT)   1 28   12
		23-29   12-30   15-18   5 25 30   17 20   73   18   9   3   5 3   4		Heels   Hokkes   Points from   Heels   Hokkes   Siggest lead   6 (3/4 4.48)  9 (1 <sup>417</sup> -7.09)   Furmovers   10   12   142   Angle   147	Biggest lead   8 (3''d 4.48) 9 (151 7.09)   Points from   Heels Hokkes   Period by Period Scoring	Biggest lead	Best Scoring Run 8 (3 <sup>rd</sup> 4:48) 9 (1 <sup>st</sup> 7:09) Paint 26 12						
Lead Changes 6 Second Chance 12 3 Heels 15 17 20 17 69					Biggest lead   8 (3 <sup>rd</sup> 4.48) 9 (1 <sup>rd</sup> 7.09)   Colints from   Heels   Nokes		Best Scoring Run   8 (3 <sup>rd</sup> 4:48)   9 (1 <sup>st</sup> 7:09)   Paint   26   12	Lead Changes 6 Second Chance 12 3 Heels 15 17 20 17 69	Lead Changes 6 Second Chance 12 3 Heels 15 17 20 17 69	Lead Changes 6 Second Chance 12 3 Heels 15 17 20 17 69	Lead Changes 6 Second Chance 12 3 Heels 15 17 20 17 69	Lead Changes 6 Second Chance 12 3 Heels 15 17 20 17 69	Lead Changes 6 Second Chance 12 3 Heels 15 17 20 17 69
Lead Changes         6         Second Chance         12         3         Heels         15         17         20         17         69           Times Tied         6         Fast Breaks         12         7         Hobbes         17         17         15         24         73	Times Tied 6 Fast Breaks 12 7 Hoking 17 17 15 24 73	23-29   12-30   15-16   5 25 30   17 20   73   18   9   3   5 3   4   FFW,   14-16   87.5%     Technical Fouls: NONE   GM F6W,   23-59   30,00     M F6W   15-18   83.3%     M F6W   15-18   83.3%     M F6W   15-18   83.3%     M F6W   15-18   83.3%     M F7W   15-18   83.3%     Dead Ball Retourists 3: 1     M F7W   15-18   83.3%     Dead Ball Retourists 3: 1     M F7W   15-18   83.3%     Dead Ball Retourists 3: 1     M F7W   15-18   87.5%     M F7W   15-18   83.3%     M F7W   15-18   83.3%     Dead Ball Retourists 3: 1     M F7W   15-18   87.5%     M F7W   1	Heels   Hokies   Points from   Heels   Hokies   Points from   Heels   Hokies   Hokies   Points from   Heels   Hokies	Heels   Hokies   Hokies   Siggest lead   3 (3'd' 4.49)   0 (1*7.09)   1 (1*7.09)	Biggest lead	Turnovers   10   12	Paint   28   12     Paint	Lead Changes         6         Second Chance         12         3         Heels         15         17         20         17         69           Times Tied         6         Fast Breaks         12         7         Hokket         17         17         15         24         73	Lead Changes         6         Second Chance         12         3         Heels         15         17         20         17         69           Firms Tied         6         Fast Breaks         12         7         Hobbes 17         17         15         24         73	Lead Changes         6         Second Chance         12         3         Heels         15         17         20         17         69           Firms Tied         6         Fast Breaks         12         7         Hobbes 17         17         15         24         73	Lead Changes         6         Second Chance         12         3         Heels         15         17         20         17         69           Firms Tied         6         Fast Breaks         12         7         Hobbes 17         17         15         24         73	Lead Changes         6         Second Chance         12         3         Heels         15         17         20         17         69           Firms Tied         6         Fast Breaks         12         7         Hobbes 17         17         15         24         73	Lead Changes         6         Second Chance         12         3         Heels         15         17         20         17         69           Firmes Tied         6         Fast Breaks         12         7         Hobbes         17         17         18         24         73
Section   Sect			3PT% 12-30 40.0%	3PT% 12-30 40.0%	97% (23.9 40.0%) FT% 15-18 83.3%	SPW 25-03 04096 SPW 25-03 04096 FT% 15-18 83-39 Dead Bit Rebounds 3							
	FT% 14-16		3PT% 12-30 40.0%	3PT% 12-30 40.0%	97% (23.9 40.0%) FT% 15-18 83.3%	SPW 256 30 400% SPW 256 30 400% FTW 1518 83.3% Dead Bit Rebounds 3.							
	FT% 14-16		3PT% 12-30 40.0%	3PT% 12-30 40.0%	97% (23.9 40.0%) FT% 15-18 83.3%	SPW 2549 30 40.0% FTW 1518 83.3% Dead Bit Rebounds 3.							
			3PT% 12-30 40.0%	3PT% 12-30 40.0%	97% (23.9 40.0%) FT% 15-18 83.3%	SPW 2549 30 40.0% FTW 1518 83.3% Dead Bit Rebounds 3.							
			3PT% 12-30 40.0%	3PT% 12-30 40.0%	97% (23.9 40.0%) FT% 15-18 83.3%	SPW 2549 30 40.0% FTW 1518 83.3% Dead Bit Rebounds 3.							
			3PT% 12-30 40.0%	3PT% 12-30 40.0%	97% (23.9 40.0%) FT% 15-18 83.3%	SPW 256 30 400% SPW 256 30 400% FTW 1518 83.3% Dead Bit Rebounds 3.							
			3PT% 12-30 40.0%	3PT% 12-30 40.0%	97% (23.9 40.0%) FT% 15-18 83.3%	SPW 2549 30 40.0% FTW 1518 83.3% Dead Bit Rebounds 3.							
			3PT% 12-30 40.0%	3PT% 12-30 40.0%	97% (23.9 40.0%) FT% 15-18 83.3%	SPW 256 30 400% SPW 256 30 400% FTW 1518 83.3% Dead Bit Rebounds 3.							
			3PT% 12-30 40.0%	3PT% 12-30 40.0%	97% (23.9 40.0%) FT% 15-18 83.3%	SPW 256 30 400% SPW 256 30 400% FTW 1518 83.3% Dead Bit Rebounds 3.							
Technical Fouls: NONE   GM F0% 2.59 3.0%	Totals   23-59   12-30   15-18   5   25   30   17   20   73   18   9   3   5   3   4   FT%   14-16		Technical Fouls: NONE GM FG% 23-59 39.0% 3PT% 12-30 40.0%	Technical Fouls: NONE GM FG% 23-59 39.0% 3PT% 12-30 40.0%	Technical Fouls: NONE MF 23-99 39.0% 397% 12-30 40.0% 15-10	Technical Fouls: NONE OM FOW. 22-50 30.04. 97774, 12-30 07. 97774, 12-30 0	Technical Fouls: NONE	Technical Fouls: NONE	Technical Fouls: NONE   GM F0% 2-50 30 (N 97% 2-50 30 (N 97% 15-30 (	Technical Fouls: NONE	Technical Fouls: NONE   GM F0% 2-50 30 (N 97% 2-50 30 (N 97% 15-30 (	Technical Fouls: NONE   GM F0% 2-50 30 (N 97% 2-50 30 (N 97% 15-30 (	Technical Fouls: NONE   GM F0% 2-59 30%   97% 12-3 40%   97% 12-
Technical Fouls: NONE   GM F0% 2.59 3.0%			Technical Fouls: NONE GM FG% 23-59 39.0% 3PT% 12-30 40.0%	Technical Fouls: NONE GM FG% 23-59 39.0% 3PT% 12-30 40.0%	Technical Fouls: NONE MF 23-99 39.0% 397% 12-30 40.0% 15-10	Technical Fouls: NONE OM FOW. 22-50 30.04. 97774, 12-30 07. 97774, 12-30 0	Technical Fouls: NONE	Technical Fouls: NONE	Technical Fouls: NONE   GM F0% 2-50 30 (N 97% 2-50 30 (N 97% 15-30 (	Technical Fouls: NONE	Technical Fouls: NONE   GM F0% 2-50 30 (N 97% 2-50 30 (N 97% 15-30 (	Technical Fouls: NONE   GM F0% 2-50 30 (N 97% 2-50 30 (N 97% 15-30 (	Technical Fouls: NONE   GM F0% 2-59 30%   97% 12-3 40%   97% 12-
Technical Fouls: NONE		3PT% 2-4 50.0%	Technical Fouls: NONE GM F6% 23-59 39.0% 797% 12-30 40.0%	Technical Fouls: NONE GM F6% 23-59 39.0% 797% 12-30 40.0%	Technical Fouls: NONE MF69, 259 30 30 40,00 5 5 5 5 5 5 5 5 5 5 5 5 5 5 5 5 5 5	Technical Fouls: NONE    Technical Fouls: NONE	Technical Fouls: NONE	Technical Fouls: NONE	Technical Fouls: NONE   Tech	Technical Fouls: NONE	Technical Fouls: NONE   Tech	Technical Fouls: NONE   Tech	Technical Fouls: NONE   Fig. 1-16 (97.5%   Fig. 1
Technical Fouls: NONE		3PT% 2-4 50.0%	Technical Fouls: NONE GM F6% 23-59 39.0% 797% 12-30 40.0%	Technical Fouls: NONE GM F6% 23-59 39.0% 797% 12-30 40.0%	Technical Fouls: NONE MF69, 259 30 30 40,00 5 5 5 5 5 5 5 5 5 5 5 5 5 5 5 5 5 5	Technical Fouls: NONE    Technical Fouls: NONE	Technical Fouls: NONE	Technical Fouls: NONE	Technical Fouls: NONE   Tech	Technical Fouls: NONE	Technical Fouls: NONE   Tech	Technical Fouls: NONE   Tech	Technical Fouls: NONE   Fig. 1-16 (97.5%   Fig. 1
Technical Fouls: NONE	Totale 22 50 12 20 15 19 5 25 20 17 20 72 19 0 2 5 2 4 3PT% 2-4	2DT9/ 3.4 F0.09/	Technical Fouls: NONE GM F6% 23-59 39.0% 797% 12-30 40.0%	Technical Fouls: NONE GM F6% 23-59 39.0% 797% 12-30 40.0%	Technical Fouls: NONE MF69, 259 30 30 40,00 5 5 5 5 5 5 5 5 5 5 5 5 5 5 5 5 5 5	Technical Fouls: NONE    Technical Fouls: NONE	Technical Fouls: NONE	Technical Fouls: NONE	Technical Fouls: NONE   Tech	Technical Fouls: NONE	Technical Fouls: NONE   Tech	Technical Fouls: NONE   Tech	Technical Fouls: NONE   Fig. 1-16 (97.5%   Fig. 1
Totals   23-59   12-30   15-18   5 25 30   17 20   73   18   9   3   5 3   4     Technical Fouls: NONE   FT%   41-18   87.5%   97.6%   22-59   30.0%   97.6%   22-59   30.0%   97.6%   23-59   30.0%   97.6%   23-59   30.0%   97.6%   23-59   30.0%   97.6%   23-59   30.0%   97.6%   23-59   30.0%   97.6%   23-59   30.0%   97.6%   23-59   30.0%   97.6%   23-59   30.0%   97.6%   23-59   30.0%   97.6%	3PT% 2.4	U 4 4 U U U	otals   23-59   12-30   15-18   5 25 30   17 20   73   18   9   3   5 3   4   FT%   14-16   87.5%    Technical Fouls: NONE   MFGW, 23-59 30.40%   937%   12-30   40.0%	Cotals   23-59   12-30   15-18   5 25 30   17 20   73   18   9   3   5 3   4   FT%   14-16   87.5%   Technical Fouls: NONE   MFG%   23-59   34.0%   937%   12-30   40.0%   397%   12-30   40.0%   397%   12-30   40.0%   397%   12-30   40.0%   397%   12-30   40.0%   12-30	Totals	Totals   23-59   12-30   15-18   5   25   30   17   20   73   18   9   3   5   3   4    Technical Fouls: NONE   FTW   14-16   87.5%	Totals	Points   P	Technical Fouls: NONE	Columbia   23-59   12-30   15-18   5 25 30   17 20   73   18   9   3   5 3   4     Technical Fouls: NONE   Frit   6-18   87.5%     Technical Fouls: NONE   Frit   6-18   87.5%     Frit   6-18   87.	Technical Fouls: NONE	Technical Fouls: NONE	Technical Fouls: NONE
Totals   23-59   12-30   15-18   5 25 30   17 20   73   18   9   3   5 3   4     Technical Fouls: NONE   FT%   41-18   87.5%   97.6%   22-59   30.0%   97.6%   22-59   30.0%   97.6%   23-59   30.0%   97.6%   23-59   30.0%   97.6%   23-59   30.0%   97.6%   23-59   30.0%   97.6%   23-59   30.0%   97.6%   23-59   30.0%   97.6%   23-59   30.0%   97.6%   23-59   30.0%   97.6%   23-59   30.0%   97.6%			otals   23-59   12-30   15-18   5 25 30   17 20   73   18   9   3   5 3   4   FT%   14-16   87.5%    Technical Fouls: NONE   MFGW, 23-59 30.40%   937%   12-30   40.0%	Cotals   23-59   12-30   15-18   5 25 30   17 20   73   18   9   3   5 3   4     FT%   14-16   87.5%	Totals	Totals   23-59   12-30   15-18   5   25   30   17   20   73   18   9   3   5   3   4    Technical Fouls: NONE   FTW   14-16   87.5%	Totals	Points   P	Technical Fouls: NONE	Columbia   23-59   12-30   15-18   5 25 30   17 20   73   18   9   3   5 3   4     Technical Fouls: NONE   Frit   6-18   87.5%     Technical Fouls: NONE   Frit   6-18   87.5%     Frit   6-18   87.	Technical Fouls: NONE	Technical Fouls: NONE	Technical Fouls: NONE
Totals   23-59   12-30   15-18   5 25 30   17 20   73   18 9   3   5 3   4			otals         23-59         12-30         15-18         5-25         30         17-20         73         18         9-3         5-3         4         FF%         4-14-8         5-00%           Technical Fouls: NONE         M F6%         2-259         30.0%           97%         2-30         30.0%           97%         3-20         30.0%           97%         3-20         30.0%           97%         3-20         30.0%           97%         3-20         30.0%           97%         3-20         30.0%           97%         3-20         30.0%           97%         3-20         30.0%           97%         3-20         30.0%           97%         3-20         30.0%           97%         3-20         30.0%           97%         3-20         30.0%           97%         3-20         30.0%           97%         3-20         30.0%           97%         3-20         30.0%         30.0%         30.0%         30.0%         30.0% <td< td=""><td>  Totals                                      </td><td>  Technical Fouls: NONE                                      </td><td>Totals 23-59   12-30   15-18   5 25 30   17 20   73   18   0 3   5 3   4    Technical Fouls: NONE MAPPIN: 2-4   50.0% FVM.   15-18   5 25 30   17 20   73   18   0 3   5 3   4    Technical Fouls: NONE MAPPIN: 2-5 30.0% FVM.   15-18   83.3% FVM.   15-18  </td><td>  Totals   23-59   12-30   15-18   5 25 30   17 20   73   18   9 3   5 3   4    </td><td>  Totals   23-59   12-30   15-18   5 25 30   17 20   73   18   9 3   5 3   4    </td><td>  23.59   12.30   15.18   5 25 30   17 20   73   18 9 3   5 3   4    </td><td>  Totals   23-59   12-30   15-18   5 25 30   17 20   73   18   0 3   5 3   4    </td><td>  23.59   12.30   15.18   5 25 30   17 20   73   18 9 3   5 3   4    </td><td>  23.59   12.30   15.18   5 25 30   17 20   73   18 9 3   5 3   4    </td><td>  23-59   12-30   15-18   5 25 30   17 20   73   18   9 3   5 3   4    </td></td<>	Totals	Technical Fouls: NONE	Totals 23-59   12-30   15-18   5 25 30   17 20   73   18   0 3   5 3   4    Technical Fouls: NONE MAPPIN: 2-4   50.0% FVM.   15-18   5 25 30   17 20   73   18   0 3   5 3   4    Technical Fouls: NONE MAPPIN: 2-5 30.0% FVM.   15-18   83.3% FVM.   15-18	Totals   23-59   12-30   15-18   5 25 30   17 20   73   18   9 3   5 3   4	Totals   23-59   12-30   15-18   5 25 30   17 20   73   18   9 3   5 3   4	23.59   12.30   15.18   5 25 30   17 20   73   18 9 3   5 3   4	Totals   23-59   12-30   15-18   5 25 30   17 20   73   18   0 3   5 3   4	23.59   12.30   15.18   5 25 30   17 20   73   18 9 3   5 3   4	23.59   12.30   15.18   5 25 30   17 20   73   18 9 3   5 3   4	23-59   12-30   15-18   5 25 30   17 20   73   18   9 3   5 3   4
Totals   23-59   12-30   15-18   5 25 30   17 20   73   18 9   3   5 3   4			earm   0 4 4 4   0 0 0 1 1 1 1 1 1 1 1 1 1 1 1 1 1 1 1	earm 0 4 4 4 1 0 0 4 4 1 0 0 0 0 1 1 1 1 1 1	Cotals   23-59   12-30   15-18   5 25 30   17 20   73   18   9   3   5 3   4	Totals	Totals	Prince   P	Cotals   23-59   12-30   15-18   5 25 30   17 20   73   18   9   3   5 3   4	September   Sept	Cotals   23-59   12-30   15-18   5 25 30   17 20   73   18   9   3   5 3   4	Cotals   23-59   12-30   15-18   5 25 30   17 20   73   18   9   3   5 3   4	Cotals
Totals   23.59   12.30   15.18   5 25 30   17 20   73   18   9 3   5 3   4			otals         23-59         12-30         15-18         5-25         30         17-20         73         18         9-3         5-3         4         FF%         4-14-8         5-00%           Technical Fouls: NONE         M F6%         2-259         30.0%           97%         2-30         30.0%           97%         3-20         30.0%           97%         3-20         30.0%           97%         3-20         30.0%           97%         3-20         30.0%           97%         3-20         30.0%           97%         3-20         30.0%           97%         3-20         30.0%           97%         3-20         30.0%           97%         3-20         30.0%           97%         3-20         30.0%           97%         3-20         30.0%           97%         3-20         30.0%           97%         3-20         30.0%           97%         3-20         30.0%         30.0%         30.0%         30.0%         30.0% <td< td=""><td>  Totals                                      </td><td>  Technical Fouls: NONE                                      </td><td>  Totals   23-59   12-30   15-18   5 25 30   17 20   73   18   9 3   5 3   4    </td><td>  Totals   23-59   12-30   15-18   5 25 30   17 20   73   18   9 3   5 3   4    </td><td>  Totals   23-59   12-30   15-18   5 25 30   17 20   73   18   0 3   5 3   4    </td><td>  23.59   12.30   15.18   5 25 30   17 20   73   18 9 3   5 3   4    </td><td>  Totals   23-59   12-30   15-18   5 25 30   17 20   73   18   0 3   5 3   4    </td><td>  23.59   12.30   15.18   5 25 30   17 20   73   18 9 3   5 3   4    </td><td>  23.59   12.30   15.18   5 25 30   17 20   73   18 9 3   5 3   4    </td><td>  23-59   12-30   15-18   5 25 30   17 20   73   18   9 3   5 3   4    </td></td<>	Totals	Technical Fouls: NONE	Totals   23-59   12-30   15-18   5 25 30   17 20   73   18   9 3   5 3   4	Totals   23-59   12-30   15-18   5 25 30   17 20   73   18   9 3   5 3   4	Totals   23-59   12-30   15-18   5 25 30   17 20   73   18   0 3   5 3   4	23.59   12.30   15.18   5 25 30   17 20   73   18 9 3   5 3   4	Totals   23-59   12-30   15-18   5 25 30   17 20   73   18   0 3   5 3   4	23.59   12.30   15.18   5 25 30   17 20   73   18 9 3   5 3   4	23.59   12.30   15.18   5 25 30   17 20   73   18 9 3   5 3   4	23-59   12-30   15-18   5 25 30   17 20   73   18   9 3   5 3   4
23.59   12.30   15.18   5 25 30   17 20   73   18 9 3   5 3   4			Octals         23-59   12-30   15-18   5 25 30   17 20   73   18   9 3   5 3   4           Technical Fouls: NONE         AFT%         24-8 00/M           Totals         Totals: NONE         6M F5%         25-9 30 /M         30 /M <td< td=""><td>  Totals   23-58   12-30   15-18   5 25 30   17 20   73   18   9 3   5 3   4                                  </td><td>  Cotais   23-59   12-30   15-18   5 25 30   17 20   73   18   9 3   5 3   4                                  </td><td>  Totals   23-59   12-30   15-18   5 25 30   17 20   73   18   9 3   5 3   4    </td><td>  Totals   23-59   12-30   15-18   5 25 30   17 20   73   18   9 3   5 3   4    </td><td>  Totals   23-59   12-30   15-18   5 25 30   17 20   73   18   0 3   5 3   4    </td><td>  23.59   12.30   15.18   5 25 30   17 20   73   18 9 3   5 3   4    </td><td>  Totals   23-59   12-30   15-18   5 25 30   17 20   73   18   0 3   5 3   4    </td><td>  23.59   12.30   15.18   5 25 30   17 20   73   18 9 3   5 3   4    </td><td>  23.59   12.30   15.18   5 25 30   17 20   73   18 9 3   5 3   4    </td><td>  23-59   12-30   15-18   5 25 30   17 20   73   18   9 3   5 3   4    </td></td<>	Totals   23-58   12-30   15-18   5 25 30   17 20   73   18   9 3   5 3   4	Cotais   23-59   12-30   15-18   5 25 30   17 20   73   18   9 3   5 3   4	Totals   23-59   12-30   15-18   5 25 30   17 20   73   18   9 3   5 3   4	Totals   23-59   12-30   15-18   5 25 30   17 20   73   18   9 3   5 3   4	Totals   23-59   12-30   15-18   5 25 30   17 20   73   18   0 3   5 3   4	23.59   12.30   15.18   5 25 30   17 20   73   18 9 3   5 3   4	Totals   23-59   12-30   15-18   5 25 30   17 20   73   18   0 3   5 3   4	23.59   12.30   15.18   5 25 30   17 20   73   18 9 3   5 3   4	23.59   12.30   15.18   5 25 30   17 20   73   18 9 3   5 3   4	23-59   12-30   15-18   5 25 30   17 20   73   18   9 3   5 3   4
23.59   12.30   15.18   5 25 30   17 20   73   18 9 3   5 3   4			Octals         23-59   12-30   15-18   5 25 30   17 20   73   18   9 3   5 3   4           Technical Fouls: NONE         AFT%         24-8 00/M           Totals         Totals: NONE         6M F5%         25-9 30 /M         30 /M <td< td=""><td>  Totals   23-58   12-30   15-18   5 25 30   17 20   73   18   9 3   5 3   4                                  </td><td>  Cotais   23-59   12-30   15-18   5 25 30   17 20   73   18   9 3   5 3   4                                  </td><td>  Totals   23-59   12-30   15-18   5 25 30   17 20   73   18   9 3   5 3   4    </td><td>  Totals   23-59   12-30   15-18   5 25 30   17 20   73   18   9 3   5 3   4    </td><td>  Totals   23-59   12-30   15-18   5 25 30   17 20   73   18   0 3   5 3   4    </td><td>  23.59   12.30   15.18   5 25 30   17 20   73   18 9 3   5 3   4    </td><td>  Totals   23-59   12-30   15-18   5 25 30   17 20   73   18   0 3   5 3   4    </td><td>  23.59   12.30   15.18   5 25 30   17 20   73   18 9 3   5 3   4    </td><td>  23.59   12.30   15.18   5 25 30   17 20   73   18 9 3   5 3   4    </td><td>  23-59   12-30   15-18   5 25 30   17 20   73   18   9 3   5 3   4    </td></td<>	Totals   23-58   12-30   15-18   5 25 30   17 20   73   18   9 3   5 3   4	Cotais   23-59   12-30   15-18   5 25 30   17 20   73   18   9 3   5 3   4	Totals   23-59   12-30   15-18   5 25 30   17 20   73   18   9 3   5 3   4	Totals   23-59   12-30   15-18   5 25 30   17 20   73   18   9 3   5 3   4	Totals   23-59   12-30   15-18   5 25 30   17 20   73   18   0 3   5 3   4	23.59   12.30   15.18   5 25 30   17 20   73   18 9 3   5 3   4	Totals   23-59   12-30   15-18   5 25 30   17 20   73   18   0 3   5 3   4	23.59   12.30   15.18   5 25 30   17 20   73   18 9 3   5 3   4	23.59   12.30   15.18   5 25 30   17 20   73   18 9 3   5 3   4	23-59   12-30   15-18   5 25 30   17 20   73   18   9 3   5 3   4
Totals   23-59   12-30   15-18   5 25 30   17 20   73   18 9 3   5 3 4			otals         23-59         12-30         15-18         5-25         30         17-20         73         18         9-3         5-3         4         FF%         4-14-8         5-00%           Technical Fouls: NONE         M F6%         2-259         30.0%           97%         2-30         30.0%           97%         3-20         30.0%           97%         3-20         30.0%           97%         3-20         30.0%           97%         3-20         30.0%           97%         3-20         30.0%           97%         3-20         30.0%           97%         3-20         30.0%           97%         3-20         30.0%           97%         3-20         30.0%           97%         3-20         30.0%           97%         3-20         30.0%           97%         3-20         30.0%           97%         3-20         30.0%           97%         3-20         30.0%         30.0%         30.0%         30.0%         30.0% <td< td=""><td>  Totals                                      </td><td>  Technical Fouls: NONE                                      </td><td>Totals 23-59   12-30   15-18   5 25 30   17 20   73   18   0 3   5 3   4    Technical Fouls: NONE MAPPIN: 2-4   50.0% FVM.   15-18   5 25 30   17 20   73   18   0 3   5 3   4    Technical Fouls: NONE MAPPIN: 2-5 30.0% FVM.   15-18   83.3% FVM.   15-18  </td><td>  Totals   23-59   12-30   15-18   5 25 30   17 20   73   18   9 3   5 3   4    </td><td>  Totals   23-59   12-30   15-18   5 25 30   17 20   73   18   9 3   5 3   4    </td><td>  23.59   12.30   15.18   5 25 30   17 20   73   18 9 3   5 3   4    </td><td>  Totals   23-59   12-30   15-18   5 25 30   17 20   73   18   0 3   5 3   4    </td><td>  23.59   12.30   15.18   5 25 30   17 20   73   18 9 3   5 3   4    </td><td>  23.59   12.30   15.18   5 25 30   17 20   73   18 9 3   5 3   4    </td><td>  23-59   12-30   15-18   5 25 30   17 20   73   18   9 3   5 3   4    </td></td<>	Totals	Technical Fouls: NONE	Totals 23-59   12-30   15-18   5 25 30   17 20   73   18   0 3   5 3   4    Technical Fouls: NONE MAPPIN: 2-4   50.0% FVM.   15-18   5 25 30   17 20   73   18   0 3   5 3   4    Technical Fouls: NONE MAPPIN: 2-5 30.0% FVM.   15-18   83.3% FVM.   15-18	Totals   23-59   12-30   15-18   5 25 30   17 20   73   18   9 3   5 3   4	Totals   23-59   12-30   15-18   5 25 30   17 20   73   18   9 3   5 3   4	23.59   12.30   15.18   5 25 30   17 20   73   18 9 3   5 3   4	Totals   23-59   12-30   15-18   5 25 30   17 20   73   18   0 3   5 3   4	23.59   12.30   15.18   5 25 30   17 20   73   18 9 3   5 3   4	23.59   12.30   15.18   5 25 30   17 20   73   18 9 3   5 3   4	23-59   12-30   15-18   5 25 30   17 20   73   18   9 3   5 3   4
Totals   23.59   12.30   15.18   5 .25 .30   17 .20   73   18   9 .3   5 .3   4			otals         23.59   12.30   15.18   5 .25 .30   17 .20   73   18   9 .3   5 .3   4           Technical Fouls: NONE         African Fouls: NONE         African Fouls: NONE         MFGW         2.59 .30 .00	Cotals	Totals 23-59   12-30   15-18   5   25   30   17   20   73   18   9   3   5   3   4    Technical Fouls: NONE   6M FG/ 23-59   30,0%   3	Totals   23-59   12-30   15-18   5 25 30   17 20   73   18   9 3   5 3   4	Totals   23.59   12.30   15.18   5 25 30   17 20   73   18 9 3   5 3   4	Totals   23.59   12.30   15.18   5 25 30   17 20   73   18   9 3   5 3   4	Totals   23.59   12.30   15.18   5 .25 .30   17 .20   73   18   9 .3   5 .3   4	Totals   23.59   12.30   15.18   5 25 30   17 20   73   18   9 3   5 3   4	Totals   23.59   12.30   15.18   5 .25 .30   17 .20   73   18   9 .3   5 .3   4	Totals   23.59   12.30   15.18   5 .25 .30   17 .20   73   18   9 .3   5 .3   4	Totals   23.59   12.30   15.18   5 25 30   17 20   73   18   9 3   5 3   4
Totals   23-59   12-30   15-18   5 25 30   17 20   73   18 9 3   5 3 4			otals         23-59         12-30         15-18         5-25         30         17-20         73         18         9-3         5-3         4         FF%         4-14-8         5-00%           Technical Fouls: NONE         M F6%         2-259         30.0%           97%         2-30         30.0%           97%         3-20         30.0%           97%         3-20         30.0%           97%         3-20         30.0%           97%         3-20         30.0%           97%         3-20         30.0%           97%         3-20         30.0%           97%         3-20         30.0%           97%         3-20         30.0%           97%         3-20         30.0%           97%         3-20         30.0%           97%         3-20         30.0%           97%         3-20         30.0%           97%         3-20         30.0%           97%         3-20         30.0%         30.0%         30.0%         30.0%         30.0% <td< td=""><td>  Totals                                      </td><td>  Technical Fouls: NONE                                      </td><td>Totals 23-59   12-30   15-18   5 25 30   17 20   73   18   0 3   5 3   4    Technical Fouls: NONE MAPPIN: 2-4   50.0% FVM.   15-18   5 25 30   17 20   73   18   0 3   5 3   4    Technical Fouls: NONE MAPPIN: 2-5 30.0% FVM.   15-18   83.3% FVM.   15-18  </td><td>  Totals   23-59   12-30   15-18   5 25 30   17 20   73   18   9 3   5 3   4    </td><td>  Totals   23-59   12-30   15-18   5 25 30   17 20   73   18   9 3   5 3   4    </td><td>  23.59   12.30   15.18   5 25 30   17 20   73   18 9 3   5 3   4    </td><td>  Totals   23-59   12-30   15-18   5 25 30   17 20   73   18   0 3   5 3   4    </td><td>  23.59   12.30   15.18   5 25 30   17 20   73   18 9 3   5 3   4    </td><td>  23.59   12.30   15.18   5 25 30   17 20   73   18 9 3   5 3   4    </td><td>  23-59   12-30   15-18   5 25 30   17 20   73   18   9 3   5 3   4    </td></td<>	Totals	Technical Fouls: NONE	Totals 23-59   12-30   15-18   5 25 30   17 20   73   18   0 3   5 3   4    Technical Fouls: NONE MAPPIN: 2-4   50.0% FVM.   15-18   5 25 30   17 20   73   18   0 3   5 3   4    Technical Fouls: NONE MAPPIN: 2-5 30.0% FVM.   15-18   83.3% FVM.   15-18	Totals   23-59   12-30   15-18   5 25 30   17 20   73   18   9 3   5 3   4	Totals   23-59   12-30   15-18   5 25 30   17 20   73   18   9 3   5 3   4	23.59   12.30   15.18   5 25 30   17 20   73   18 9 3   5 3   4	Totals   23-59   12-30   15-18   5 25 30   17 20   73   18   0 3   5 3   4	23.59   12.30   15.18   5 25 30   17 20   73   18 9 3   5 3   4	23.59   12.30   15.18   5 25 30   17 20   73   18 9 3   5 3   4	23-59   12-30   15-18   5 25 30   17 20   73   18   9 3   5 3   4
Totals   23-59   12-30   15-18   5 25 30   17 20   73   18 9 3   5 3 4			otals         23-59         12-30         15-18         5-25         30         17-20         73         18         9-3         5-3         4         FF%         4-14-8         5-00%           Technical Fouls: NONE         M F6%         2-259         30.0%           97%         2-30         30.0%           97%         3-20         30.0%           97%         3-20         30.0%           97%         3-20         30.0%           97%         3-20         30.0%           97%         3-20         30.0%           97%         3-20         30.0%           97%         3-20         30.0%           97%         3-20         30.0%           97%         3-20         30.0%           97%         3-20         30.0%           97%         3-20         30.0%           97%         3-20         30.0%           97%         3-20         30.0%           97%         3-20         30.0%         30.0%         30.0%         30.0%         30.0% <td< td=""><td>  Totals                                      </td><td>  Technical Fouls: NONE                                      </td><td>Totals 23-59   12-30   15-18   5 25 30   17 20   73   18   0 3   5 3   4    Technical Fouls: NONE MAPPIN: 2-4   50.0% FVM.   15-18   5 25 30   17 20   73   18   0 3   5 3   4    Technical Fouls: NONE MAPPIN: 2-5 30.0% FVM.   15-18   83.3% FVM.   15-18  </td><td>  Totals   23-59   12-30   15-18   5 25 30   17 20   73   18   9 3   5 3   4    </td><td>  Totals   23-59   12-30   15-18   5 25 30   17 20   73   18   9 3   5 3   4    </td><td>  23.59   12.30   15.18   5 25 30   17 20   73   18 9 3   5 3   4    </td><td>  Totals   23-59   12-30   15-18   5 25 30   17 20   73   18   0 3   5 3   4    </td><td>  23.59   12.30   15.18   5 25 30   17 20   73   18 9 3   5 3   4    </td><td>  23.59   12.30   15.18   5 25 30   17 20   73   18 9 3   5 3   4    </td><td>  23-59   12-30   15-18   5 25 30   17 20   73   18   9 3   5 3   4    </td></td<>	Totals	Technical Fouls: NONE	Totals 23-59   12-30   15-18   5 25 30   17 20   73   18   0 3   5 3   4    Technical Fouls: NONE MAPPIN: 2-4   50.0% FVM.   15-18   5 25 30   17 20   73   18   0 3   5 3   4    Technical Fouls: NONE MAPPIN: 2-5 30.0% FVM.   15-18   83.3% FVM.   15-18	Totals   23-59   12-30   15-18   5 25 30   17 20   73   18   9 3   5 3   4	Totals   23-59   12-30   15-18   5 25 30   17 20   73   18   9 3   5 3   4	23.59   12.30   15.18   5 25 30   17 20   73   18 9 3   5 3   4	Totals   23-59   12-30   15-18   5 25 30   17 20   73   18   0 3   5 3   4	23.59   12.30   15.18   5 25 30   17 20   73   18 9 3   5 3   4	23.59   12.30   15.18   5 25 30   17 20   73   18 9 3   5 3   4	23-59   12-30   15-18   5 25 30   17 20   73   18   9 3   5 3   4
Totals   23-59   12-30   15-18   5 25 30   17 20   73   18 9 3   5 3 4			otals         23-59         12-30         15-18         5-25         30         17-20         73         18         9-3         5-3         4         FF%         4-14-8         5-00%           Technical Fouls: NONE         M F6%         2-259         30.0%           97%         2-30         30.0%           97%         3-20         30.0%           97%         3-20         30.0%           97%         3-20         30.0%           97%         3-20         30.0%           97%         3-20         30.0%           97%         3-20         30.0%           97%         3-20         30.0%           97%         3-20         30.0%           97%         3-20         30.0%           97%         3-20         30.0%           97%         3-20         30.0%           97%         3-20         30.0%           97%         3-20         30.0%           97%         3-20         30.0%         30.0%         30.0%         30.0%         30.0% <td< td=""><td>  Totals                                      </td><td>  Technical Fouls: NONE                                      </td><td>Totals 23-59   12-30   15-18   5 25 30   17 20   73   18   0 3   5 3   4    Technical Fouls: NONE MAPPIN: 2-4   50.0% FVM.   15-18   5 25 30   17 20   73   18   0 3   5 3   4    Technical Fouls: NONE MAPPIN: 2-5 30.0% FVM.   15-18   83.3% FVM.   15-18  </td><td>  Totals   23-59   12-30   15-18   5 25 30   17 20   73   18   9 3   5 3   4    </td><td>  Totals   23-59   12-30   15-18   5 25 30   17 20   73   18   9 3   5 3   4    </td><td>  23.59   12.30   15.18   5 25 30   17 20   73   18 9 3   5 3   4    </td><td>  Totals   23-59   12-30   15-18   5 25 30   17 20   73   18   0 3   5 3   4    </td><td>  23.59   12.30   15.18   5 25 30   17 20   73   18 9 3   5 3   4    </td><td>  23.59   12.30   15.18   5 25 30   17 20   73   18 9 3   5 3   4    </td><td>  23-59   12-30   15-18   5 25 30   17 20   73   18   9 3   5 3   4    </td></td<>	Totals	Technical Fouls: NONE	Totals 23-59   12-30   15-18   5 25 30   17 20   73   18   0 3   5 3   4    Technical Fouls: NONE MAPPIN: 2-4   50.0% FVM.   15-18   5 25 30   17 20   73   18   0 3   5 3   4    Technical Fouls: NONE MAPPIN: 2-5 30.0% FVM.   15-18   83.3% FVM.   15-18	Totals   23-59   12-30   15-18   5 25 30   17 20   73   18   9 3   5 3   4	Totals   23-59   12-30   15-18   5 25 30   17 20   73   18   9 3   5 3   4	23.59   12.30   15.18   5 25 30   17 20   73   18 9 3   5 3   4	Totals   23-59   12-30   15-18   5 25 30   17 20   73   18   0 3   5 3   4	23.59   12.30   15.18   5 25 30   17 20   73   18 9 3   5 3   4	23.59   12.30   15.18   5 25 30   17 20   73   18 9 3   5 3   4	23-59   12-30   15-18   5 25 30   17 20   73   18   9 3   5 3   4
Totals   23-59   12-30   15-18   5 25 30   17 20   73   18 9 3   5 3 4			otals         23-59         12-30         15-18         5-25         30         17-20         73         18         9-3         5-3         4         FF%         4-14-8         5-00%           Technical Fouls: NONE         M F6%         2-259         30.0%           97%         2-30         30.0%           97%         3-20         30.0%           97%         3-20         30.0%           97%         3-20         30.0%           97%         3-20         30.0%           97%         3-20         30.0%           97%         3-20         30.0%           97%         3-20         30.0%           97%         3-20         30.0%           97%         3-20         30.0%           97%         3-20         30.0%           97%         3-20         30.0%           97%         3-20         30.0%           97%         3-20         30.0%           97%         3-20         30.0%         30.0%         30.0%         30.0%         30.0% <td< td=""><td>  Totals                                      </td><td>  Technical Fouls: NONE                                      </td><td>Totals 23-59   12-30   15-18   5 25 30   17 20   73   18   0 3   5 3   4    Technical Fouls: NONE MAPPIN: 2-4   50.0% FVM.   15-18   5 25 30   17 20   73   18   0 3   5 3   4    Technical Fouls: NONE MAPPIN: 2-5 30.0% FVM.   15-18   83.3% FVM.   15-18  </td><td>  Totals   23-59   12-30   15-18   5 25 30   17 20   73   18   9 3   5 3   4    </td><td>  Totals   23-59   12-30   15-18   5 25 30   17 20   73   18   9 3   5 3   4    </td><td>  23.59   12.30   15.18   5 25 30   17 20   73   18 9 3   5 3   4    </td><td>  Totals   23-59   12-30   15-18   5 25 30   17 20   73   18   0 3   5 3   4    </td><td>  23.59   12.30   15.18   5 25 30   17 20   73   18 9 3   5 3   4    </td><td>  23.59   12.30   15.18   5 25 30   17 20   73   18 9 3   5 3   4    </td><td>  23-59   12-30   15-18   5 25 30   17 20   73   18   9 3   5 3   4    </td></td<>	Totals	Technical Fouls: NONE	Totals 23-59   12-30   15-18   5 25 30   17 20   73   18   0 3   5 3   4    Technical Fouls: NONE MAPPIN: 2-4   50.0% FVM.   15-18   5 25 30   17 20   73   18   0 3   5 3   4    Technical Fouls: NONE MAPPIN: 2-5 30.0% FVM.   15-18   83.3% FVM.   15-18	Totals   23-59   12-30   15-18   5 25 30   17 20   73   18   9 3   5 3   4	Totals   23-59   12-30   15-18   5 25 30   17 20   73   18   9 3   5 3   4	23.59   12.30   15.18   5 25 30   17 20   73   18 9 3   5 3   4	Totals   23-59   12-30   15-18   5 25 30   17 20   73   18   0 3   5 3   4	23.59   12.30   15.18   5 25 30   17 20   73   18 9 3   5 3   4	23.59   12.30   15.18   5 25 30   17 20   73   18 9 3   5 3   4	23-59   12-30   15-18   5 25 30   17 20   73   18   9 3   5 3   4
23-59   12-30   15-18   5 25 30   17 20   73   18 9 3   5 3 4			Octals         23-59   12-30   15-18   5 25 30   17 20   73   18   9 3   5 3   4           Technical Fouls: NONE         AFT%         24-8 00/M           Totals         Totals: NONE         6M F5%         25-9 30 /M         30 /M <td< td=""><td>  Totals   23-58   12-30   15-18   5 25 30   17 20   73   18   9 3   5 3   4                                  </td><td>  Cotais   23-59   12-30   15-18   5 25 30   17 20   73   18   9 3   5 3   4                                  </td><td>Totals 23-59   12-30   15-18   5 25 30   17 20   73   18   0 3   5 3   4    Technical Fouls: NONE MAPPIN: 2-4   50.0% FVM.   15-18   5 25 30   17 20   73   18   0 3   5 3   4    Technical Fouls: NONE MAPPIN: 2-5 30.0% FVM.   15-18   83.3% FVM.   15-18  </td><td>  Totals   23-59   12-30   15-18   5 25 30   17 20   73   18   9 3   5 3   4    </td><td>  Totals   23-59   12-30   15-18   5 25 30   17 20   73   18   9 3   5 3   4    </td><td>  23.59   12.30   15.18   5 25 30   17 20   73   18 9 3   5 3   4    </td><td>  Totals   23-59   12-30   15-18   5 25 30   17 20   73   18   0 3   5 3   4    </td><td>  23.59   12.30   15.18   5 25 30   17 20   73   18 9 3   5 3   4    </td><td>  23.59   12.30   15.18   5 25 30   17 20   73   18 9 3   5 3   4    </td><td>  23-59   12-30   15-18   5 25 30   17 20   73   18   9 3   5 3   4    </td></td<>	Totals   23-58   12-30   15-18   5 25 30   17 20   73   18   9 3   5 3   4	Cotais   23-59   12-30   15-18   5 25 30   17 20   73   18   9 3   5 3   4	Totals 23-59   12-30   15-18   5 25 30   17 20   73   18   0 3   5 3   4    Technical Fouls: NONE MAPPIN: 2-4   50.0% FVM.   15-18   5 25 30   17 20   73   18   0 3   5 3   4    Technical Fouls: NONE MAPPIN: 2-5 30.0% FVM.   15-18   83.3% FVM.   15-18	Totals   23-59   12-30   15-18   5 25 30   17 20   73   18   9 3   5 3   4	Totals   23-59   12-30   15-18   5 25 30   17 20   73   18   9 3   5 3   4	23.59   12.30   15.18   5 25 30   17 20   73   18 9 3   5 3   4	Totals   23-59   12-30   15-18   5 25 30   17 20   73   18   0 3   5 3   4	23.59   12.30   15.18   5 25 30   17 20   73   18 9 3   5 3   4	23.59   12.30   15.18   5 25 30   17 20   73   18 9 3   5 3   4	23-59   12-30   15-18   5 25 30   17 20   73   18   9 3   5 3   4
Technical Fouls: NONE		0 4 4 0 0 0 3DTV 24 50.00	otals   23-59   12-30   15-18   5 25 30   17 20   73   18   9   3   5 3   4   FT%   14-16   87-5%   87	Cotals   23-59   12-30   15-18   5 25 30   17 20   73   18   9   3   5 3   4	Totalis	Totals	Totals	Columbia   23-59   12-30   15-18   5 25 30   17 20   73   18   9   3   5 3   4     Technical Fouls: NONE   Frit   6-18   87.5%     Technical Fouls: NONE   Frit   6-18   87.5%     Frit   6-18   87.	Technical Fouls: NONE	Columbia   23-59   12-30   15-18   5 25 30   17 20   73   18   9   3   5 3   4     Technical Fouls: NONE   Frit   6-18   87.5%     Technical Fouls: NONE   Frit   6-18   87.5%     Frit   6-18   87.	Technical Fouls: NONE	Technical Fouls: NONE	Technical Fouls: NONE
Technical Fouls: NONE   Tech	Totale 22.50 42.20 45.49 5.25.20 47.20 72.49 0.2 5.2 4 3PT% 2-4	2DT9/ 3.4 F0.09/	Technical Fouls: NONE GM F6% 23-59 39.0%  Technical Fouls: NONE GM F6% 23-59 39.0%  3P% 12-30 40.0%	Technical Fouls: NONE GM F6% 23-59 39.0% 797% 12-30 40.0%	Technical Fouls: NONE MRF6W, 25-90 (MRF6W, 2	Technical Fouls: NONE    Technical Fouls: NONE	Technical Fouls: NONE	Technical Fouls: NONE	Technical Fouls: NONE   Tech	Technical Fouls: NONE	Technical Fouls: NONE   Tech	Technical Fouls: NONE   Tech	Technical Fouls: NONE   Fig. 1-16 (97.5%   Fig. 1
Technical Fouls: NONE   GM F0% 2-50 30 (N 97% 2-50 30 (N 97% 15-30 (		3PT% 2-4 50.0%	Technical Fouls: NONE GM FG% 23-59 39.0% 3PT% 12-30 40.0%	Technical Fouls: NONE GM FG% 23-59 39.0% 3PT% 12-30 40.0%	Technical Fouls: NONE MF0% 23-59 30.0% SP7% 12-30 40.0% F7% F7% 15-18 83.3%	Technical Fouls: NONE OM FOW. 22-50 30.04. 97774, 12-30 07. 97774, 12-30 0	Technical Fouls: NONE	Technical Fouls: NONE	Technical Fouls: NONE   GM F0% 2-50 30 (N 97% 2-50 30 (N 97% 15-30 (	Technical Fouls: NONE	Technical Fouls: NONE   GM F0% 2-50 30 (N 97% 2-50 30 (N 97% 15-30 (	Technical Fouls: NONE   GM F0% 2-50 30 (N 97% 2-50 30 (N 97% 15-30 (	Technical Fouls: NONE   GM F0% 2-59 30%   97% 12-3 40%   97% 12-
Technical Fouls: NONE   GM F6W, 2.59   39.0%, 97%, 12.30   97%, 12.30   98.33%, FFW   15.18   83.3%, FFW   15.18   83.3%, General hard   98.33%, General hard	Totals 23-59 12-30 15-18 5 25 30 17 20 73 18 9 3 5 3 4 FT% 14-16		Technical Fouls: NONE GM FG% 23-59 39.0% 3PT% 12-30 40.0%	Technical Fouls: NONE GM FG% 23-59 39.0% 3PT% 12-30 40.0%	Technical Fouls: NONE MF 23-99 39.0% 397% 12-30 40.0% 15-10	Technical Fouls: NONE OM FOW. 22-50 30.04. 97774, 12-30 07. 97774, 12-30 0	Technical Fouls: NONE	Technical Fouls: NONE	Technical Fouls: NONE   GM F0% 2-50 30 (N 97% 2-50 30 (N 97% 15-30 (	Technical Fouls: NONE	Technical Fouls: NONE   GM F0% 2-50 30 (N 97% 2-50 30 (N 97% 15-30 (	Technical Fouls: NONE   GM F0% 2-50 30 (N 97% 2-50 30 (N 97% 15-30 (	Technical Fouls: NONE   GM F0% 2-59 30%   97% 12-3 40%   97% 12-
			3PT% 12-30 40.0%	3PT% 12-30 40.0%	97% (23.9 40.0%) FT% 15-18 83.3%	SPW 2549 30 40.0% FTW 1518 83.3% Dead Bit Rebounds 3.							
	FT% 14-16		3PT% 12-30 40.0%	3PT% 12-30 40.0%	97% (23.9 40.0%) FT% 15-18 83.3%	SPW 2549 30 40.0% FTW 1518 83.3% Dead Bit Rebounds 3.							
	FT% 14-16		3PT% 12-30 40.0%	3PT% 12-30 40.0%	97% (23.9 40.0%) FT% 15-18 83.3%	SPW 2549 30 40.0% FTW 1518 83.3% Dead Bit Rebounds 3.							
	FT% 14-16		3PT% 12-30 40.0%	3PT% 12-30 40.0%	97% (23.9 40.0%) FT% 15-18 83.3%	SPW 2549 30 40.0% FTW 1518 83.3% Dead Bit Rebounds 3.							
	FT% 14-16		3PT% 12-30 40.0%	3PT% 12-30 40.0%	97% (23.9 40.0%) FT% 15-18 83.3%	SPW 2549 30 40.0% FTW 1518 83.3% Dead Bit Rebounds 3.							
	FT% 14-16		3PT% 12-30 40.0%	3PT% 12-30 40.0%	97% (23.9 40.0%) FT% 15-18 83.3%	SPW 2549 30 40.0% FTW 1518 83.3% Dead Bit Rebounds 3.							
Section   Sect	FT% 14-16		3PT% 12-30 40.0%	3PT% 12-30 40.0%	97% (23.9 40.0%) FT% 15-18 83.3%	SPW 2549 30 40.0% FTW 1518 83.3% Dead Bit Rebounds 3.							
	FT% 14-16		3PT% 12-30 40.0%	3PT% 12-30 40.0%	97% (23.9 40.0%) FT% 15-18 83.3%	3P% (2.50) 3(0)) 3P% (2.50) 4(0)) FT% (15.18 3(3.3)) Dead Bill Rebounds 3.			Heels   Hokies   Points from   Heels   Hokies   Period by Period Scoring		Heels   Hokies   Points from   Heels   Hokies   Period by Period Scoring		
	FT% 14-16		3PT% 12-30 40.0%	3PT% 12-30 40.0%	97% (23.9 40.0%) FT% 15-18 83.3%	37% (2.50) 30)/0, 37% (2.50) 40)/0, FT% (1518 83.3%) Dead Ball Rebounds 3.							
	FT% 14-16		3PT% 12-30 40.0%	3PT% 12-30 40.0%	97% (23.9 40.0%) FT% 15-18 83.3%	3P% (2.50) 3(0)) 3P% (2.50) 4(0)) FT% (15.18 3(3.3)) Dead Bill Rebounds 3.							
Section   Sect			3PT% 12-30 40.0%	3PT% 12-30 40.0%	97% (23.9 40.0%) FT% 15-18 83.3%	SPW 2549 30 40.0% FTW 1518 83.3% Dead Bit Rebounds 3.							
	Totals   23-59   12-30   15-18   5   25   30   17   20   73   18   9   3   5   3   4   FT%   14-16		3PT% 12-30 40.0%	3PT% 12-30 40.0%	97% (23.9 40.0%) FT% 15-18 83.3%	3P% (2.50) 3(0)) 3P% (2.50) 4(0)) FT% (15.18 3(3.3)) Dead Bill Rebounds 3.							
Section   Sect			3PT% 12-30 40.0%	3PT% 12-30 40.0%	97% (23.9 40.0%) FT% 15-18 83.3%	SPW 2549 30 40.0% FTW 1518 83.3% Dead Bit Rebounds 3.							
			3PT% 12-30 40.0%	3PT% 12-30 40.0%	97% (23.9 40.0%) FT% 15-18 83.3%	SPW 2549 30 40.0% FTW 1518 83.3% Dead Bit Rebounds 3.							
	FT% 14-16		3PT% 12-30 40.0%	3PT% 12-30 40.0%	97% (23.9 40.0%) FT% 15-18 83.3%	SPW 2549 30 40.0% FTW 1518 83.3% Dead Bit Rebounds 3.							
Section   Sect			3PT% 12-30 40.0%	3PT% 12-30 40.0%	97% (23.9 40.0%) FT% 15-18 83.3%	SPW 2549 30 40.0% FTW 1518 83.3% Dead Bit Rebounds 3.							
3PT% 12-30 40.0%   FT% 15-18 83.3%   Dead Ball Rebounds: 3, 1   Dead Ball		23-59 12-30 15-18 5 25 30 17 20 73 18 9 3 5 3 4 FT% 14-16 87 5%	3PT% 12-30 40.0%	3PT% 12-30 40.0%	3PT% 12:30 40.0% FT% 15:18 83.3%	3PT% 12-30 40.0% FT% 15-18 33.0 Dead Ball Rebounds 3.	3PT% 12-30 40.0% FT% 15-18 83.3%  Dead Ball Rebounds: 3,     Heels   Hokies   Points from   Heels   Hokies   Period by Period Scoring	Points from   Heels   Hokies	3PT%   12-30   40.0%   FT%   15-18   83.5%	Points from   Heels   Hokies	3PT%   12-30   40.0%   FT%   15-18   83.5%	3PT%   12-30   40.0%   FT%   15-18   83.5%	3PT% 12-30 40.0% FT% 15-18 83.3%   Dead Bell Rebounds: 3,   Dead Bell
Heels Hokies Heels Hokies Points from Heels Hokies Period by Period Scoring	Technical Fouls: NONE GM FG% 23-59	23-69 12-30 15-18 5 25 30 17 20 73 18 9 3 5 3 4 FT% 14-16 87.5%			FT% 15-18 83.3%	FT% 15-18 83.3% Dead Ball Rebounds: 3,	FTW 15-18 83.3% Dead Ball Rebounds: 3.1  Heels Hokies   Points from   Heels Hokies   Period by Pariod Sporting		FFW 15-18 83.9%  Dead Ball Rebounds: 3,     Heels   Hokies   Points from   Heels   Hokies   Period by Period Scoring		FFW 15-18 83.9%  Dead Ball Rebounds: 3,     Heels   Hokies   Points from   Heels   Hokies   Period by Period Scoring	FFW 15-18 83.9%  Dead Ball Rebounds: 3,     Heels   Hokies   Points from   Heels   Hokies   Period by Period Scoring	FFW 15-18 83.3%  Deed Ball Rebounds: 3,  Deed Ball Rebounds: 3,  Points from Heels Hokies  Points from Heels Hokies
Heels Hokies Heels Hokies Points from Heels Hokies Period by Period Scoring	GM FG% 25-59	23-69 12-30 15-18 5 25 30 17 20 73 18 9 3 5 3 4 FT% 14-16 87.5%			FT% 15-18 83.3%	FT% 15-18 83.3% Dead Ball Rebounds: 3,	FTW 15-18 83.3% Dead Ball Rebounds: 3.1  Heels Hokies   Points from   Heels Hokies   Period by Pariod Sporting		FFW 15-18 83.9%  Dead Ball Rebounds: 3,     Heels   Hokies   Points from   Heels   Hokies   Period by Period Scoring		FFW 15-18 83.9%  Dead Ball Rebounds: 3,     Heels   Hokies   Points from   Heels   Hokies   Period by Period Scoring	FFW 15-18 83.9%  Dead Ball Rebounds: 3,     Heels   Hokies   Points from   Heels   Hokies   Period by Period Scoring	FFW 15-18 83.3%  Deed Ball Rebounds: 3,  Deed Ball Rebounds: 3,  Points from Heels Hokies  Points from Heels Hokies
Heels Hokies   Heels Hokies   Points from   Heels Hokies   Period by Period Scoring		23-59 12-30 15-18 5 25 30 17 20 73 18 9 3 5 3 4 FT% 14-16 87.5%			FT% 15-18 83.3%	FT% 15-18 83.3% Dead Ball Rebounds: 3,	FTW 15-18 83.3% Dead Ball Rebounds: 3.1  Heels Hokies   Points from   Heels Hokies   Period by Pariod Sporting		FFW 15-18 83.9%  Dead Ball Rebounds: 3,     Heels   Hokies   Points from   Heels   Hokies   Period by Period Scoring		FFW 15-18 83.9%  Dead Ball Rebounds: 3,   Points from   Heels   Hokies    Points from   Heels   Hokies    Points from   Heels   Hokies	FFW 15-18 83.9%  Dead Ball Rebounds: 3,   Points from   Heels   Hokies    Points from   Heels   Hokies    Points from   Heels   Hokies	FFW 15-18 83.3%  Deed Ball Rebounds: 3,  Deed Ball Rebounds: 3,  Points from Heels Hokies  Points from Heels Hokies
Heels Hokies   Heels Hokies   Points from   Heels Hokies   Period by Period Scoring		23-59 12-30 15-18 5 25 30 17 20 73 18 9 3 5 3 4 FT% 14-16 87.5%			FT% 15-18 83.3%	FT% 15-18 83.3% Dead Ball Rebounds: 3,	FTW 15-18 83.3% Dead Ball Rebounds: 3.1  Heels Hokies   Points from   Heels Hokies   Period by Pariod Sporting		FFW 15-18 83.9%  Dead Ball Rebounds: 3,   Points from   Heels   Hokies    Points from   Heels   Hokies    Points from   Heels   Hokies		FFW 15-18 83.9%  Dead Ball Rebounds: 3,   Points from   Heels   Hokies    Points from   Heels   Hokies    Points from   Heels   Hokies	FFW 15-18 83.9%  Dead Ball Rebounds: 3,   Points from   Heels   Hokies    Points from   Heels   Hokies    Points from   Heels   Hokies	FFW 15-18 83.3%  Deed Ball Rebounds: 3,  Deed Ball Rebounds: 3,  Points from Heels Hokies  Points from Heels Hokies
Heels Hokkes Points from Heels Hokkes Points from Heels Hokkes Period by Period Scoring		23-59 12-30 15-18 5 25 30 17 20 73 18 9 3 5 3 4 FT% 14-16 87.5%			FT% 15-18 83.3%	FT% 15-18 83.3% Dead Ball Rebounds: 3,	FTW 15-18 83.3% Dead Bull Rebounds: 3.1  Heels Hokies Points from Heels Hokies Period by Pariod Sporing		Heels Hokies   Points from   Heels Hokies   Period by Period Scoring		Heels Hokies   Points from   Heels Hokies   Period by Period Scoring	Heels Hokies   Points from   Heels Hokies   Period by Period Scoring	FFW 15-18 83.3%  Deed Ball Rebounds: 3,  Deed Ball Rebounds: 3,  Deed Ball Rebounds: 3,
Heels Hokkes Points from Heels Hokkes Points from Heels Hokkes Period by Period Scoring	GM FG% 25-59	23-59 12-30 15-18 5 25 30 17 20 73 18 9 3 5 3 4 FT% 14-16 87.5%			FT% 15-18 83.3%	FT% 15-18 83.3% Dead Ball Rebounds: 3,	FTW 15-18 83.3% Dead Bull Rebounds: 3.1  Heels Hokies Points from Heels Hokies Period by Pariod Sporing		Heels Hokies   Points from   Heels Hokies   Period by Period Scoring		Heels Hokies   Points from   Heels Hokies   Period by Period Scoring	Heels Hokies   Points from   Heels Hokies   Period by Period Scoring	FFW 15-18 83.3%  Deed Ball Rebounds: 3,  Deed Ball Rebounds: 3,  Deed Ball Rebounds: 3,
Heels Hokies   Points from   Heels Hokies   Period by Period Scoring	GM FG% 25-59	23-69 12-30 15-18 5 25 30 17 20 73 18 9 3 5 3 4 FT% 14-16 87.5%			FT% 15-18 83.3%	FT% 15-18 83.3% Dead Ball Rebounds: 3,	FTW 15-18 83.3% Dead Bull Rebounds: 3.1  Heels Hokies Points from Heels Hokies Period by Pariod Sporing.		FFW 15-18 83.3%   Dead Ball Rebounds 3,   Dead Ball		FFW 15-18 83.3%   Dead Ball Rebounds 3,   Dead Ball	FFW 15-18 83.3%   Dead Ball Rebounds 3,   Dead Ball	FFM 15-18 83.3%   Dead Ball Rebounds: 3,   D
Heels Hokies   Points from   Heels Hokies   Period by Period Scoring		23-69 12-30 15-18 5 25 30 17 20 73 18 9 3 5 3 4 FT% 14-16 87.5%			FT% 15-18 83.3%	FT% 15-18 83.3% Dead Ball Rebounds: 3,	FTW 15-18 83.3% Dead Bull Rebounds: 3.1  Heels Hokies Points from Heels Hokies Period by Pariod Sporing.		FFW 15-18 83.3%   Dead Ball Rebounds 3,   Dead Ball		FFW 15-18 83.3%   Dead Ball Rebounds 3,   Dead Ball	FFW 15-18 83.3%   Dead Ball Rebounds 3,   Dead Ball	FFM 15-18 83.3%   Dead Ball Rebounds: 3,   D
Heels Hokies   Heels Hokies   Points from   Heels Hokies   Period by Period Scoring	3PT% 12:30	23-69 12-30 15-18 5 25 30 17 20 73 18 9 3 5 3 4 FT% 14-16 87.5%			FT% 15-18 83.3%	FT% 15-18 83.3% Dead Ball Rebounds: 3,	FTW 15-18 83.3% Dead Bull Rebounds: 3.1  Heels Hokies Points from Heels Hokies Period by Pariod Sporing.		FFW 15-18 83.3%   Dead Ball Rebounds 3,   Dead Ball		FFW 15-18 83.3%   Dead Ball Rebounds 3,   Dead Ball	FFW 15-18 83.3%   Dead Ball Rebounds 3,   Dead Ball	FFM 15-18 83.3%   Dead Ball Rebounds: 3,   D
Heels Hokkes Points from Heels Hokkes Period by Period Scoring	GM FG% 25-59	23-69 12-30 15-18 5 25 30 17 20 73 18 9 3 5 3 4 FT% 14-16 87.5%			FT% 15-18 83.3%	FT% 15-18 83.3% Dead Ball Rebounds: 3,	FTW 15-18 83.3% Dead Bull Rebounds: 3.1  Heels Hokies Points from Heels Hokies Period by Pariod Sporing		Heels Hokies   Points from   Heels Hokies   Period by Period Scoring		Heels Hokies   Points from   Heels Hokies   Period by Period Scoring	Heels Hokies   Points from   Heels Hokies   Period by Period Scoring	FFW 15-18 83.3%  Deed Ball Rebounds: 3,  Deed Ball Rebounds: 3,  Deed Ball Rebounds: 3,
	FT% 14-16		3PT% 12-30 40.0%	3PT% 12-30 40.0%	97% (23.9 40.0%) FT% 15-18 83.3%	3P% (2.50) 3(0)) 3P% (2.50) 4(0)) FT% (15.18 3(3.3)) Dead Bill Rebounds 3.							
Technical Fouls: NNE   Fifty   14-16   87.25%   GM FOW, 2-20   30.0%		3PT% 2-4 50.0%	Technical Fouls: NONE GM F6% 23-59 39.0% 797% 12-30 40.0%	Technical Fouls: NONE GM F6% 23-59 307% 12-30 40.0%	Technical Fouls: NONE MF69, 259 30 30 40,00 5 5 5 5 5 5 5 5 5 5 5 5 5 5 5 5 5 5	Technical Fouls: NONE    Technical Fouls: NONE	Technical Fouls: NONE	Technical Fouls: NONE	Technical Fouls: NONE   Tech	Technical Fouls: NONE	Technical Fouls: NONE   Tech	Technical Fouls: NONE   Tech	Technical Fouls: NONE   Fig. 1-16 (97.5%   Fig. 1
Totals   23-59   12-30   15-18   5 25 30   17 20   73   18   9   3   5 3   4	3PT% 2.4	0 4 4 0 0 0 april 24 50.00/	otals   23-59   12-30   15-18   5 25 30   17 20   73   18   9   3   5 3   4   FT%   14-16   87.5%    Technical Fouls: NONE   MFGW, 23-59 30.40%   937%   12-30   40.0%	Cotals   23-59   12-30   15-18   5 25 30   17 20   73   18   9   3   5 3   4     FTW,   14-16   87.5%	Totals	Totals   23-59   12-30   15-18   5   25   30   17   20   73   18   9   3   5   3   4    Technical Fouls: NONE   FTW   14-16   87.5%	Totals	Points   P	Technical Fouls: NONE	Columbia   23-59   12-30   15-18   5 25 30   17 20   73   18   9   3   5 3   4     Technical Fouls: NONE   Frit   6-18   87.5%     Technical Fouls: NONE   Frit   6-18   87.5%     Frit   6-18   87.	Technical Fouls: NONE	Technical Fouls: NONE	Technical Fouls: NONE
Totals   23-59   12-30   15-18   5 25 30   17 20   73   18   9   3   5 3   4			otals   23-59   12-30   15-18   5 25 30   17 20   73   18   9   3   5 3   4   FT%   14-16   87.5%    Technical Fouls: NONE   MFGW, 23-59 30.40%   937%   12-30   40.0%	Cotals   23-59   12-30   15-18   5 25 30   17 20   73   18   9   3   5 3   4     FTW,   14-16   87.5%	Totals	Totals   23-59   12-30   15-18   5   25   30   17   20   73   18   9   3   5   3   4    Technical Fouls: NONE   FTW   14-16   87.5%	Totals	Points   P	Technical Fouls: NONE	Columbia   23-59   12-30   15-18   5 25 30   17 20   73   18   9   3   5 3   4     Technical Fouls: NONE   Frit   6-18   87.5%     Technical Fouls: NONE   Frit   6-18   87.5%     Frit   6-18   87.	Technical Fouls: NONE	Technical Fouls: NONE	Technical Fouls: NONE
Totals   23-59   12-30   15-18   5 25 30   17 20   73   18 9   3   5 3   4			otals         23.59         12.30         15.18         5         25         30         17         20         73         18         9         3         5         3         4         FFW         44-16         50.0%           Technical Fouls: NONE         GM F6W         2.59         30.0%           97FW         12.40         67FW         2.59         30.0%           97FW         12.40         67FW         12.40         87FW         12.40	Cotals	Totals 23-59 12-30 15-18 5 25 30 17 20 73 18 9 3 5 3 4 Technical Fouls: NONE 0M F0% 23-59 30.0% 30.0% 3PT% 4 50.0%	Totals 23-59   12-30   15-18   5 25 30   17 20   73   18   9 3   5 3   4    Technical Fouls: NONE 6M FGW, 22-59 30,00    ### Totals	Totals   23-59   12-30   15-18   5 25 30   17 20   73   18   9 3   5 3   4	Totals   23-50   12-30   15-18   5 25 30   17 20   73   18   0 3   5 3   4	Totals   23.59   12.30   15.18   5 .25 .30   17 .20   73   18   9 .3   5 .3   4	Totals   23.59   12.30   15.18   5 25 30   17 20   73   18   9 3   5 3   4	Totals   23.59   12.30   15.18   5 .25 .30   17 .20   73   18   9 .3   5 .3   4	Totals   23.59   12.30   15.18   5 .25 .30   17 .20   73   18   9 .3   5 .3   4	Totals   23.59   12.30   15.18   5 25 30   17 20   73   18   9 3   5 3   4
Totals   23-59   12-30   15-18   5 25 30   17 20   73   18 9   3   5 3   4			otals         23-59         12-30         15-18         5-25         30         17-20         73         18         9-3         5-3         4         FF%         4-14-8         5-00%           Technical Fouls: NONE         M F6%         2-259         30.0%           97%         2-30         30.0%           97%         3-20         30.0%           97%         3-20         30.0%           97%         3-20         30.0%           97%         3-20         30.0%           97%         3-20         30.0%           97%         3-20         30.0%           97%         3-20         30.0%           97%         3-20         30.0%           97%         3-20         30.0%           97%         3-20         30.0%           97%         3-20         30.0%           97%         3-20         30.0%           97%         3-20         30.0%           97%         3-20         30.0%         30.0%         30.0%         30.0%         30.0% <td< td=""><td>  Totals                                      </td><td>  Technical Fouls: NONE                                      </td><td>Totals 23-59   12-30   15-18   5 25 30   17 20   73   18   0 3   5 3   4    Technical Fouls: NONE MAPPIN: 2-4   50.0% FVM.   15-18   5 25 30   17 20   73   18   0 3   5 3   4    Technical Fouls: NONE MAPPIN: 2-5 30.0% FVM.   15-18   83.3% FVM.   15-18  </td><td>  Totals   23-59   12-30   15-18   5 25 30   17 20   73   18   9 3   5 3   4    </td><td>  Totals   23-59   12-30   15-18   5 25 30   17 20   73   18   9 3   5 3   4    </td><td>  23.59   12.30   15.18   5 25 30   17 20   73   18 9 3   5 3   4    </td><td>  Totals   23-59   12-30   15-18   5 25 30   17 20   73   18   0 3   5 3   4    </td><td>  23.59   12.30   15.18   5 25 30   17 20   73   18 9 3   5 3   4    </td><td>  23.59   12.30   15.18   5 25 30   17 20   73   18 9 3   5 3   4    </td><td>  23-59   12-30   15-18   5 25 30   17 20   73   18   9 3   5 3   4    </td></td<>	Totals	Technical Fouls: NONE	Totals 23-59   12-30   15-18   5 25 30   17 20   73   18   0 3   5 3   4    Technical Fouls: NONE MAPPIN: 2-4   50.0% FVM.   15-18   5 25 30   17 20   73   18   0 3   5 3   4    Technical Fouls: NONE MAPPIN: 2-5 30.0% FVM.   15-18   83.3% FVM.   15-18	Totals   23-59   12-30   15-18   5 25 30   17 20   73   18   9 3   5 3   4	Totals   23-59   12-30   15-18   5 25 30   17 20   73   18   9 3   5 3   4	23.59   12.30   15.18   5 25 30   17 20   73   18 9 3   5 3   4	Totals   23-59   12-30   15-18   5 25 30   17 20   73   18   0 3   5 3   4	23.59   12.30   15.18   5 25 30   17 20   73   18 9 3   5 3   4	23.59   12.30   15.18   5 25 30   17 20   73   18 9 3   5 3   4	23-59   12-30   15-18   5 25 30   17 20   73   18   9 3   5 3   4
Cotals   23-59   12-30   15-18   5 25 30   17 20   73   16   9   3   5 3   4			earm   0 4 4 4   0 0 0 1 1 1 1 1 1 1 1 1 1 1 1 1 1 1 1	earm   0 4 4 1 0 0 0 1	Cotals   23-59   12-30   15-18   5 25 30   17 20   73   18   9   3   5 3   4	Totals	Cotals	September   Sept	Cotals   23-59   12-30   15-18   5 25 30   17 20   73   18   9   3   5 3   4	September   Sept	Cotals   23-59   12-30   15-18   5 25 30   17 20   73   18   9   3   5 3   4	Cotals   23-59   12-30   15-18   5 25 30   17 20   73   18   9   3   5 3   4	Cotals
Cotals   23-58   12-30   15-18   5 25 30   17 20   73   18   9 3   5 3   4			earm   0 4 4 4   0 0 0 1 1 1 1 1 1 1 1 1 1 1 1 1 1 1 1	earm   0 4 4 1 0 0 0 1	Search	Technical Fouls: NONE	Cotals	September	Cotals	September	Cotals	Cotals	Cotals   23-59   12-30   15-18   5 25 30   17 20   73   18   9   3   5 3   4
Cotals			earm   0   0   4   4   0   0   0   0   0   0	earm 0 4 4 4 1 0 0 0 4 5 1 1 2 3 5 1 2 3 0 1 2	Search	Technical Fouls: NONE	Cotals	September	Cotals	September	Cotals	Cotals	Cotals   23-59   12-30   15-18   5 25 30   17 20   73   18   9   3   5 3   4
Cotals			earm   0   0   4   4   0   0   0   0   0   0	earm 0 4 4 4 1 0 0 0 4 5 1 1 2 3 5 1 2 3 0 1 2	Search	Technical Fouls: NONE	Cotals	September	Cotals	September	Cotals	Cotals	Cotals   23-59   12-30   15-18   5 25 30   17 20   73   18   9   3   5 3   4
Cotals   23-59   12-30   15-18   5 25 30   17 20   73   18   9   3   5 3   4			earm   0 4 4 1 0 0 0 0 0 0 0 0 0 0 0 0 0 0 0 0	earm 0 4 4 1 0 0 0 0 0 0 0 0 0 0 0 0 0 0 0 0	Search	Technical Fouls: NONE	Cotals	September	Cotals   23-59   12-30   15-18   5 25 30   17 20   73   18   9   3   5 3   4	September	Cotals   23-59   12-30   15-18   5 25 30   17 20   73   18   9   3   5 3   4	Cotals   23-59   12-30   15-18   5 25 30   17 20   73   18   9   3   5 3   4	Cotals   23-59   12-30   15-18   5 25 30   17 20   73   18   9   3   5 3   4
Cotals   23-59   12-30   15-18   5 25 30   17 20   73   18   9   3   5 3   4			earm   0 4 4 1 0 0 0 0 0 0 0 0 0 0 0 0 0 0 0 0	earm 0 4 4 1 0 0 0 0 0 0 0 0 0 0 0 0 0 0 0 0	Search	Technical Fouls: NONE	Cotals	September	Cotals   23-59   12-30   15-18   5 25 30   17 20   73   18   9   3   5 3   4	September	Cotals   23-59   12-30   15-18   5 25 30   17 20   73   18   9   3   5 3   4	Cotals   23-59   12-30   15-18   5 25 30   17 20   73   18   9   3   5 3   4	Cotals   23-59   12-30   15-18   5 25 30   17 20   73   18   9   3   5 3   4
Cotals   23-59   12-30   15-18   5 25 30   17 20   73   18   9   3   5 3   4			earm   0   0   4   4   0   0   0   0   0   0	earm 0 4 4 4 1 0 0 0 4 5 1 1 2 3 5 1 2 3 0 1 2	Seam	Gearm	Otals   23-59   12-30   15-18   5 25   30   17 20   73   18   9   3   5   3   4	September	Cotals   23-59   12-30   15-18   5 25 30   17 20   73   18   9   3   5 3   4	September	Cotals   23-59   12-30   15-18   5 25 30   17 20   73   18   9   3   5 3   4	Cotals   23-59   12-30   15-18   5 25 30   17 20   73   18   9   3   5 3   4	Cotals   23-59   12-30   15-18   5 25 30   17 20   73   16   9   3 5 3   4
Cotals   23-58   12-30   15-18   5 25 30   17 20   73   18   9 3   5 3   4			otals         23-59         12-30         15-18         5-25         30         17-20         73         18         9-3         5-3         4         FF%         4-14-8         5-00%           Technical Fouls: NONE         M F6%         2-259         30.0%           97%         2-30         30.0%           97%         3-20         30.0%           97%         3-20         30.0%           97%         3-20         30.0%           97%         3-20         30.0%           97%         3-20         30.0%           97%         3-20         30.0%           97%         3-20         30.0%           97%         3-20         30.0%           97%         3-20         30.0%           97%         3-20         30.0%           97%         3-20         30.0%           97%         3-20         30.0%           97%         3-20         30.0%           97%         3-20         30.0%         30.0%         30.0%         30.0%         30.0% <td< td=""><td>  Totals                                      </td><td>Totals 23-59 12-30 15-18 5 25 30 17 20 73 18 9 3 5 3 4 Technical Fouls: NONE GM F0% 23-59 30.00 397% 4 50.0% F1% 14-18 87.5% 40.0% 40.0% 40.0% 40.0% 40.0% 40.0% 40.0% 40.0% 40.0% 40.0% 40.0% 40.0% 40.</td><td>  Cotals   23.59   12.30   15.18   5 25 30   17 20   73   18   9 3   5 3   4    </td><td>  Cotals   23.59   12.30   15.18   5 25 30   17 20   73   18   9 3   5 3   4    </td><td>  Cotale</td><td>  Cotals   23.58   12.30   15.18   5 .25 .30   17 .20   73   18   9 .3   5 .3   4    </td><td>  Cotale</td><td>  Cotals   23.58   12.30   15.18   5 .25 .30   17 .20   73   18   9 .3   5 .3   4    </td><td>  Cotals   23.58   12.30   15.18   5 .25 .30   17 .20   73   18   9 .3   5 .3   4    </td><td>  23.59   12.30   15.18   5 25 30   17 20   73   18   9 3   5 3   4    </td></td<>	Totals	Totals 23-59 12-30 15-18 5 25 30 17 20 73 18 9 3 5 3 4 Technical Fouls: NONE GM F0% 23-59 30.00 397% 4 50.0% F1% 14-18 87.5% 40.0% 40.0% 40.0% 40.0% 40.0% 40.0% 40.0% 40.0% 40.0% 40.0% 40.0% 40.0% 40.	Cotals   23.59   12.30   15.18   5 25 30   17 20   73   18   9 3   5 3   4	Cotals   23.59   12.30   15.18   5 25 30   17 20   73   18   9 3   5 3   4	Cotale	Cotals   23.58   12.30   15.18   5 .25 .30   17 .20   73   18   9 .3   5 .3   4	Cotale	Cotals   23.58   12.30   15.18   5 .25 .30   17 .20   73   18   9 .3   5 .3   4	Cotals   23.58   12.30   15.18   5 .25 .30   17 .20   73   18   9 .3   5 .3   4	23.59   12.30   15.18   5 25 30   17 20   73   18   9 3   5 3   4
23.59   12.30   15.18   5 25 30   17 20   73   18 9 3   5 3   4			Octals         23-59   12-30   15-18   5 25 30   17 20   73   18   9 3   5 3   4           Technical Fouls: NONE         AFT%         24-8 00/M           Totals         Totals: NONE         6M F5%         25-9 30 /M         30 /M <td< td=""><td>  Totals   23-58   12-30   15-18   5 25 30   17 20   73   18   9 3   5 3   4                                  </td><td>  Cotais   23-59   12-30   15-18   5 25 30   17 20   73   18   9 3   5 3   4                                  </td><td>  Totals   23-59   12-30   15-18   5 25 30   17 20   73   18   9 3   5 3   4    </td><td>  Totals   23-59   12-30   15-18   5 25 30   17 20   73   18   9 3   5 3   4    </td><td>  Totals   23-59   12-30   15-18   5 25 30   17 20   73   18   0 3   5 3   4    </td><td>  23.59   12.30   15.18   5 25 30   17 20   73   18 9 3   5 3   4    </td><td>  Totals   23-59   12-30   15-18   5 25 30   17 20   73   18   0 3   5 3   4    </td><td>  23.59   12.30   15.18   5 25 30   17 20   73   18 9 3   5 3   4    </td><td>  23.59   12.30   15.18   5 25 30   17 20   73   18 9 3   5 3   4    </td><td>  23-59   12-30   15-18   5 25 30   17 20   73   18   9 3   5 3   4    </td></td<>	Totals   23-58   12-30   15-18   5 25 30   17 20   73   18   9 3   5 3   4	Cotais   23-59   12-30   15-18   5 25 30   17 20   73   18   9 3   5 3   4	Totals   23-59   12-30   15-18   5 25 30   17 20   73   18   9 3   5 3   4	Totals   23-59   12-30   15-18   5 25 30   17 20   73   18   9 3   5 3   4	Totals   23-59   12-30   15-18   5 25 30   17 20   73   18   0 3   5 3   4	23.59   12.30   15.18   5 25 30   17 20   73   18 9 3   5 3   4	Totals   23-59   12-30   15-18   5 25 30   17 20   73   18   0 3   5 3   4	23.59   12.30   15.18   5 25 30   17 20   73   18 9 3   5 3   4	23.59   12.30   15.18   5 25 30   17 20   73   18 9 3   5 3   4	23-59   12-30   15-18   5 25 30   17 20   73   18   9 3   5 3   4
Totals   23.59   12.30   15.18   5 .25 .30   17 .20   73   18   9 .3   5 .3   4			otals         23.59   12.30   15.18   5 .25 .30   17 .20   73   18   9 .3   5 .3   4           Technical Fouls: NONE         African Fouls: NONE         African Fouls: NONE         MFGW         2.59 .30 .00	Cotals	Totals 23-59   12-30   15-18   5   25   30   17   20   73   18   9   3   5   3   4    Technical Fouls: NONE   6M FG/ 23-59   30,0%   3	Totals   23-59   12-30   15-18   5 25 30   17 20   73   18   9 3   5 3   4	Totals   23.59   12.30   15.18   5 25 30   17 20   73   18 9 3   5 3   4	Totals   23.59   12.30   15.18   5 25 30   17 20   73   18   9 3   5 3   4	Totals   23.59   12.30   15.18   5 .25 .30   17 .20   73   18   9 .3   5 .3   4	Totals   23.59   12.30   15.18   5 25 30   17 20   73   18   9 3   5 3   4	Totals   23.59   12.30   15.18   5 .25 .30   17 .20   73   18   9 .3   5 .3   4	Totals   23.59   12.30   15.18   5 .25 .30   17 .20   73   18   9 .3   5 .3   4	Totals   23.59   12.30   15.18   5 25 30   17 20   73   18   9 3   5 3   4
Technical Fouls: NONE			otals   23-59   12-30   15-18   5 25 30   17 20   73   18   9   3   5 3   4   FT%   14-16   87-5%   87	Cotals   23-59   12-30   15-18   5 25 30   17 20   73   18   9   3   5 3   4	Totalis	Totals	Totals	Columbia   23-59   12-30   15-18   5 25 30   17 20   73   18   9   3   5 3   4     Technical Fouls: NONE   Frit   6-18   87.5%     Technical Fouls: NONE   Frit   6-18   87.5%     Frit   6-18   87.	Technical Fouls: NONE	Columbia   23-59   12-30   15-18   5 25 30   17 20   73   18   9   3   5 3   4     Technical Fouls: NONE   Frit   6-18   87.5%     Technical Fouls: NONE   Frit   6-18   87.5%     Frit   6-18   87.	Technical Fouls: NONE	Technical Fouls: NONE	Technical Fouls: NONE
Technical Fouls: NONE	2PTW 2.4	2DT9/ 3.4 F0.09/	otals   23-59   12-30   15-18   5 25 30   17 20   73   18   9   3   5 3   4   FT%   14-16   87-5%   87	Cotals   23-59   12-30   15-18   5 25 30   17 20   73   18   9   3   5 3   4	Totalis	Totals	Totals	Columbia   23-59   12-30   15-18   5 25 30   17 20   73   18   9   3   5 3   4     Technical Fouls: NONE   Frit   6-18   87.5%     Technical Fouls: NONE   Frit   6-18   87.5%     Frit   6-18   87.	Technical Fouls: NONE	Columbia   23-59   12-30   15-18   5 25 30   17 20   73   18   9   3   5 3   4     Technical Fouls: NONE   Frit   6-18   87.5%     Technical Fouls: NONE   Frit   6-18   87.5%     Frit   6-18   87.	Technical Fouls: NONE	Technical Fouls: NONE	Technical Fouls: NONE
Technical Fouls: NONE   Tech	Totale 22 50 12 20 15 19 5 25 20 17 20 72 19 0 2 5 0 4 3PT% 2-4	3PT% 2-4 50.0%	Technical Fouls: NONE GM F6% 23-59 39.0%  Technical Fouls: NONE GM F6% 23-59 39.0%  3P% 12-30 40.0%	Technical Fouls: NONE GM F6% 23-59 39.0% 797% 12-30 40.0%	Technical Fouls: NONE MRF6W, 25-90 (MRF6W, 2	Technical Fouls: NONE    Technical Fouls: NONE	Technical Fouls: NONE	Technical Fouls: NONE	Technical Fouls: NONE   Tech	Technical Fouls: NONE	Technical Fouls: NONE   Tech	Technical Fouls: NONE   Tech	Technical Fouls: NONE   Fig. 1-16 (97.5%   Fig. 1
Technical Fouls: NONE   Tech			Technical Fouls: NONE GM F6% 23-59 39.0%  Technical Fouls: NONE GM F6% 23-59 39.0%  3P% 12-30 40.0%	Technical Fouls: NONE GM F6% 23-59 39.0% 797% 12-30 40.0%	Technical Fouls: NONE MRF6W, 25-90 (MRF6W, 2	Technical Fouls: NONE    Technical Fouls: NONE	Technical Fouls: NONE	Technical Fouls: NONE	Technical Fouls: NONE   Tech	Technical Fouls: NONE	Technical Fouls: NONE   Tech	Technical Fouls: NONE   Tech	Technical Fouls: NONE   Fig. 1-16 (97.5%   Fig. 1
Technical Fouls: NONE   GM F0% 2-50 30 (N 97% 2-50 30 (N 97% 15-30 (			Technical Fouls: NONE GM FG% 23-59 39.0% 3PT% 12-30 40.0%	Technical Fouls: NONE GM FG% 23-59 39.0% 3PT% 12-30 40.0%	Technical Fouls: NONE MF0% 23-59 30.0% SP7% 12-30 40.0% FT% 15-18 83.3%	Technical Fouls: NONE OM FOW. 22-50 30.04. 9779, 12-30 07. 9779, 12-30 07. 9779, 12-30 07. 9779, 12-30 07. 9779, 12-30 07. 9779, 12-30 07. 9779, 12-30 07. 9779, 12-30 07.	Technical Fouts: NONE	Technical Fouls: NONE	Technical Fouls: NONE   GM F0% 2-50 30 (N 97% 2-50 30 (N 97% 15-30 (	Technical Fouls: NONE	Technical Fouls: NONE   GM F0% 2-50 30 (N 97% 2-50 30 (N 97% 15-30 (	Technical Fouls: NONE   GM F0% 2-50 30 (N 97% 2-50 30 (N 97% 15-30 (	Technical Fouls: NONE   GM F0% 2-59 30%   977% 12-3 40%   97
Technical Fouls: NONE   GM F0% 2-59 30%   97% 12-3 40%   97% 12-	Totals 23-59 12-30 15-18 5 25 30 17 20 73 18 9 3 5 3 4 FT% 14-16		Technical Fouls: NONE GM FG% 23-59 39.0% 3PT% 12-30 40.0%	Technical Fouls: NONE GM FG% 23-59 39.0% 3PT% 12-30 40.0%	Technical Fouls: NONE MF0% 23-59 39.0% 3P7% 12-30 40.0% FT% 15-10 40.0%	Technical Fouls: NONE OM FOW. 22-50 30.04. 97774, 12-30 07. 97774, 12-30 0	Technical Fouls: NONE   GM FOW, 23-50 - 30 PK   97PK, 123-0   10 PK   12 PK	Technical Fouls: NONE   GM FGW, 23-59 38.0%   97%, 12-30 40.0%   12-30	Technical Fouls: NONE   GM F0% 2-59 30%   97% 12-3 40%   97% 12-	Technical Fouls: NONE   GM FGW, 23-59 38.0%   97%, 12-30 40.0%   12-30	Technical Fouls: NONE   GM F0% 2-59 30%   97% 12-3 40%   97% 12-	Technical Fouls: NONE   GM F0% 2-59 30%   97% 12-3 40%   97% 12-	Technical Fouls: NONE   GM F0% 2-59 30%   97% 12-3 40%   97% 12-
			3PT% 12-30 40.0%	3PT% 12-30 40.0%	3PT% 12-39 40.0% FT% 15-18 83.3%	Service 2-59 30 40,09 3PW, 2-59 30 40,09 FTW 15-18 83,39 Dead Bill Rebounds 3,	Win Fully 2-599 30.01   SPTY 12-20 00.00   FTW 15-18 83.39   Dead Bill Rebounds: 3,   Dead Bil						
			3PT% 12-30 40.0%	3PT% 12-30 40.0%	37% (2-39 40.0%) FT% (15-18 83.3%)	37% (2.50 350) 37% (2.50 350) FT% (1.51 833) Dead Ball Rebounds 3.							
3PT%   12-30   40.0%   FT%   15-10   83.5%	Technical Fouls: NONE GM FG% 23-59	23-59 12-30 15-18 5 25 30 17 20 73 18 9 3 5 3 4 FT% 14-16 87.5%	3PT% 12-30 40.0%	3PT% 12-30 40.0%	3PT% 12:30 40.0% FT% 15:18 83.3%	3PT% 12-30 40.0% FTW 15-18 33.0 Dead Ball Rebounds 3.	3PT% 12-30 40.0% FT% 15-18 83.3%  Dead Ball Rebounds: 3,     Heels   Hokkes   Points from   Heels   Hokkes   Period by Period Sporing		3PT%   12-30   40.0%   FT%   15-10   83.5%		3PT%   12-30   40.0%   FT%   15-10   83.5%	3PT%   12-30   40.0%   FT%   15-10   83.5%	3PT%   12-30   40.0%   FT%   15-18   83.5%   Dead Ball Rebounds: 3,
Heels Hokies   Hokies   Points from   Heels Hokies   Period by Period Scoring	GM FG% 25-59	23-59 12-30 15-18 5 25 30 17 20 73 18 9 3 5 3 4 FT% 14-16 87.5%			FT% 15-18 83.3%	FT% 15-18 83.3% Dead Ball Rebounds: 3,	FTW 15-18 83.3% Dead Bull Rebounds: 3.1  Heets Hokies Points from Heets Hokies Parior by Parior Sporing.		Heels Hokies   Hokies   Points from   Heels Hokies   Period by Period Scoring		Heels Hokies   Hokies   Points from   Heels Hokies   Period by Period Scoring	Heels Hokies   Hokies   Points from   Heels Hokies   Period by Period Scoring	Heels Hokies   Hokies   Hokies   Points from   Heels Hokies   Period by Period Scoring
Heels Hokies   Points from   Heels Hokies   Period by Period Scoring	2DTW. 42.20	23-59   12-30   15-18   5   25   30   17   20   73   18   9   3   5   3   4			FT% 15-18 83.3%	FT% 15-18 83.3% Dead Ball Rebounds: 3,	FTW 15-18 83.3% Dead Bull Rebounds: 3.1  Heels Hokies Points from Heels Hokies Period by Pariod Sporing.		FFW 15-18 83.3%   Dead Ball Rebounds 3,   Dead Ball		FFW 15-18 83.3%   Dead Ball Rebounds 3,   Dead Ball	FFW 15-18 83.3%   Dead Ball Rebounds 3,   Dead Ball	FFM 15-18 83.3%   Dead Ball Rebounds: 3,   D
Heels   Hokies   Points from   Heels   Hokies   Period by Period Scoring		23-59   12-30   15-18   5   25   30   17   20   73   18   9   3   5   3   4		FT% 15-18 83.3%		Dead Ball Rebounds: 3,	Dead Ball Rebounds: 3,  Heels Hokies Points from Heels Hokies Paried by Paried Scoring		Heels   Hokies   Points from   Heels   Hokies   Period by Period Scoring		Heels   Hokies   Points from   Heels   Hokies   Period by Period Scoring	Heels   Hokies   Points from   Heels   Hokies   Period by Period Scoring	Heels   Hokies   Points from   Heels   Hokies   Period by Period Scoring

## PETERSEN EVENTS CENTER • PITTSBURGH, PA • FEB. 4, 2021 • ATTENDANCE: 500

PITTSBURGH - The Virginia Tech women's basketball team earned its third successive victory Thursday night with a 74-55 win at Pitt. The Hokies, one of two league teams who have won three or more in a row move to 10-7 (5-7) on the season ahead of an open date this weekend.

It was the fifth straight win over the Panthers for Kenny Brooks' club.

Leading start to finish, the Hokies jumped out to a lead early through Aisha Sheppard and Cayla King connecting on jump shots, and the team played a quality opening 10 minutes, leading 28-10. In the second quarter the offense stalled with Sheppard and Azana Baines on the bench for long stretches, and the Panthers put together a 10-0 run to close the gap to 11 at halftime

After the break it was once again Sheppard who scored the first basket as she hit one of her patented 3-pointers, one of her three in the contest, to get the Hokies going. Pitt would cut the lead to eight midway through the third, but would get no closer as Elizabeth Kitley found her scoring touch and did some damage at the free throw line.

Kitley would finish with 20 points and eight boards on the night and Tech got 13 points and six assists from Georgia Amoore and Baines corralled a career-best nine rebounds.

Pitt, who fell to 4-6 (2-5) was led by 18 points from Dayshanette Harris.

#### GAME NOTES

- "Virginia Tech is now 12-5 against the Panthers and have won five in a row in the series.
- •Kenny Brooks' record moves to 96-56 at Virginia Tech and 433-178 in his career.
- •Tech is 6-3 all-time on February 4 and 4-2 in conference games.
- •The starting lineup of Georgia Amoore, Aisha Sheppard, Cayla King, Azana Baines and Elizabeth Kitley accounted for 65 points.

NC	'AA						Vi /21 Pet	Basketb rginia ersen Evi 20-21 Wo	Tecl	h at	Pitt		Pa.			Offi	icials:	Angelica Suffre	Game D Atte	ime: 7:00 i uration: 1: ndance: 5 h, Bobby R
Virgi	nia Tech - 74		Re	cord: 10	)-7 (5-7)	)												-		
				FG	3P	FT	Rel	bound	s Fo	ouls	ΤP	AS	то	ST	Blo	ocks	. /	Shoo	ting By P	eriod
	. Name		Min	M-A	M-A	M-A	OR	DR TO	r PF	FD	IP.	АЗ	10		BS	BA	+/-	1st FG%	10-18	55.6%
	Elizabeth Kitle		39:22	7-15	0-0	6-8	2	6 8	0	5	20	4	2	2	1	1	17	3PT%		50.0%
2	Aisha Sheppa		16:05	6-9	3-5	1-2	0	2 2	3	3	16	2	2	1	0	0	13	FT%	6-7	85.7%
5	Georgia Amod		33:00	5-11	3-6	0-0	0	0 0	3	0	13	6	1	1	0	0	6	2 <sup>nd</sup> FG%	3-13	23.1%
	Azana Baines		24:56	3-8	0-0	1-2	5	4 9	5	3	7	2	1	1	0	1	16	3PT%		25.0%
22		G	39:22	2-10	2-9	3-3	1	1 2	0	1	9	2	1	1	1	0	19	FT%	0-0	0%
0	Makayla Enni	s	08:57	0-0	0-0	0-0	0	0 0	2	0	0	2	0	0	0	0	9	3rd FG%	9-18	50.0%
11			26:20	3-5	1-2	2-2	1	6 7	0	4	9	1	0	0	0	0	11	3PT%		50.0%
10	Da'Ja Green		11:58	0-1	0-1	0-0	0	1 1	U	1		2		0	0	0	4	FT%	0-0	0%
Tear							3	4 7	+-		0	Ļ.	1	Ļ		_		4th FG%	4-10	40.0%
Tota	ıls			26-59	9-23	13-17	12	24 36	13	17	74	21	9	6	2	2	19	3PT%		40.0%
												T	echn	ical	Fou	ls::N	ONE	FT%	7-10	70%
																		GM FG%	26-59	44.1%
																		3PT%	9-23	39.1%
Pitt -	55		Re	cord: 4-														FT% Dea	13-17 d Ball Reb	76.5% ounds: 2,
	55 . Name		Re	cord: 4- FG M-A	6 (2-5) 3P M-A	FT M-A	Reb or E	ounds	Fo	uls FD	TP	AS	то	ST	Blo	cks BA	+/-	FT% Dea	13-17	76.5% ounds: 2,
NO.		F		FG	3P		OR E				<b>TP</b>	AS 0	<b>TO</b>	ST 2			+/-	FT% Dea	13-17 d Ball Reb ting By P 4-14	76.5% ounds: 2, eriod
NO.	. Name		Min	FG M-A	3P M-A	M-A	OR E	R TOT	PF	FD		_			BS	ВА		FT% Dea Shoo 1 <sup>st</sup> FG%	13-17 d Ball Reb ting By P 4-14	76.5% ounds: 2, eriod 28.6% 0.0%
NO. 23 1 5	Rita Igbokwe Dayshanette I Amber Brown	Harris G G	Min 20:22	FG M-A 1-2	3P M-A 0-0	M-A 0-0	OR E	4 6 5 6 3 7	PF 4 1 5	FD 0	2 18 10	0 3 1	1 7 2	2	BS 1	0 1 0	-5	Shoo 1st FG% 3PT%	13-17 d Ball Reb ting By P 4-14 0-6	76.5% ounds: 2, eriod 28.6% 0.0%
NO. 23 1 5	Rita Igbokwe Dayshanette I Amber Brown Gabbie Green	Harris G G	Min 20:22 26:05 23:41 19:54	FG M-A 1-2 5-15 5-8 0-6	3P M-A 0-0 0-1 0-0 0-3	M-A 0-0 8-10	OR E	9R TOT 4 6 5 6 3 7 2 3	PF 4 1 5 1	FD 0 8	2 18 10 0	0 3 1 0	1 7 2	2 0 0	1 0 1 0	0 1	-5 -7 -14 -8	Shoo 1st FG% 3PT% FT%	13-17 d Ball Reb ting By P 4-14 0-6 2-2 6-17	76.5% ounds: 2, eriod 28.6% 0.0%
NO. 23 1 5	Rita Igbokwe Dayshanette I Amber Brown	Harris G G	Min 20:22 26:05 23:41	FG M-A 1-2 5-15 5-8	3P M-A 0-0 0-1 0-0 0-3 1-5	M-A 0-0 8-10 0-1	2 1 4 1 1 1 0	9R TOT 4 6 5 6 3 7 2 3 0 0	PF 4 1 5 1 0	0 8	2 18 10 0 7	0 3 1 0 3	1 7 2 1	2 0 0 1	1 0 1 0 0	0 1 0	-5 -7 -14 -8 -18	Shoo 1st FG% 3PT% FT% 2nd FG%	13-17 d Ball Reb ting By P 4-14 0-6 2-2 6-17	76.5% ounds: 2, eriod 28.6% 0.0% 100% 35.3%
NO. 23 1 5 12 20 2	Name Rita Igbokwe Dayshanette I Amber Brown Gabbie Green Jayla Everett Liatu King	Harris G G G	Min 20:22 26:05 23:41 19:54 32:26 12:55	FG M-A 1-2 5-15 5-8 0-6 3-14 1-1	3P M-A 0-0 0-1 0-0 0-3 1-5 0-0	M-A 0-0 8-10 0-1 0-0 0-0 0-0	OR E	0R TOT 4 6 5 6 3 7 2 3 0 0 2 4	PF 4 1 5 1 0 0	0 8 1 0 1	2 18 10 0 7 2	0 3 1 0 3	1 7 2 1 2 0	2 0 0 1 0	1 0 1 0 0 0 0 0	BA 0 1 0 0 1 1 0 0	-5 -7 -14 -8 -18 -3	FT% Dea Shoo 1st FG% 3PT% FT% 2nd FG% 3PT%	13-17 d Ball Reb ting By P 4-14 0-6 2-2 6-17 2-3	76.5% ounds: 2, eriod 28.6% 0.0% 100% 35.3% 66.7%
NO. 23 1 5 12 20 2	. Name Rita Igbokwe Dayshanette Is Amber Brown Gabbie Green Jayla Everett Liatu King Emy Hayford	Harris G I G I G	Min 20:22 26:05 23:41 19:54 32:26 12:55 18:43	FG M-A 1-2 5-15 5-8 0-6 3-14 1-1 1-5	3P M-A 0-0 0-1 0-0 0-3 1-5 0-0 0-1	M-A 0-0 8-10 0-1 0-0 0-0 0-0 0-0	OR E	0R TOT 4 6 5 6 3 7 2 3 0 0 2 4 1 1	9F 4 1 5 1 0 0	0 8 1 0 1 1 2	2 18 10 0 7 2	0 3 1 0 3 0 3	1 7 2 1 2 0 1	2 0 0 1 0 0	1 0 1 0 0 0 0 0 0	0 1 0 0 1 0 0	-5 -7 -14 -8 -18 -3 -11	FT% Dea Shoo 1st FG% 3PT% FT% 2nd FG% 3PT% FT%	13-17 d Ball Reb ting By P 4-14 0-6 2-2 6-17 2-3 1-3 6-14	76.59 ounds: 2, eriod 28.69 0.09 1009 35.39 66.79 33.39 42.99
NO. 23 1 5 12 20 2 4 14	Rita Igbokwe Dayshanette Is Amber Brown Gabbie Green Jayla Everett Liatu King Emy Hayford Cynthia Ezeja	Harris G G G G	Min 20:22 26:05 23:41 19:54 32:26 12:55 18:43 19:00	FG M-A 1-2 5-15 5-8 0-6 3-14 1-1 1-5 1-1	3P M-A 0-0 0-1 0-0 0-3 1-5 0-0 0-1 0-0	M-A 0-0 8-10 0-1 0-0 0-0 0-0 0-0 0-0	OR E	NR TOT 4 6 5 6 3 7 2 3 0 0 2 4 1 1 3 6	PF 4 1 5 1 0 0 0 4	FD 0 8 1 0 1 1 2 0	2 18 10 0 7 2 2	0 3 1 0 3 0 3	1 7 2 1 2 0 1 2	2 0 0 1 0 0 1 1	1 0 1 0 0 0 0 0	BA 0 1 0 0 1 0 0 0 0 0 0	-5 -7 -14 -8 -18 -3 -11	FT% Dea Shoo 1st FG% 3PT% FT% 2nd FG% 3PT% FT% 3rd FG%	13-17 d Ball Reb ting By P 4-14 0-6 2-2 6-17 2-3 1-3 6-14	76.5% ounds: 2, eriod 28.6% 0.0% 100% 35.3% 66.7% 33.3% 42.9% 75.0%
NO. 23 1 5 12 20 2 4 14 31	Name Rita Igbokwe Dayshanette I Amber Brown Gabbie Green Jayla Everett Liatu King Emy Hayford Cynthia Ezeja Destiny Stroth	Harris G G G G G	Min 20:22 26:05 23:41 19:54 32:26 12:55 18:43 19:00 22:57	FG M-A 1-2 5-15 5-8 0-6 3-14 1-1 1-5 1-1 4-5	3P M-A 0-0 0-1 0-0 0-3 1-5 0-0 0-1 0-0 4-5	M-A 0-0 8-10 0-1 0-0 0-0 0-0 0-0 0-0 0-0	OR E	98 TOT 4 6 5 6 3 7 2 3 0 0 2 4 1 1 3 6 2 2	PF 4 1 5 1 0 0 0 4 2	0 8 1 0 1 1 2 0	2 18 10 0 7 2 2 2	0 3 1 0 3 0 3 0	1 7 2 1 2 0 1 2	2 0 0 1 0 0 1 1 1	1 0 1 0 0 0 0 0 0	BA 0 1 0 0 1 0 0 0 0 0 0 0	-5 -7 -14 -8 -18 -3 -11 -12 -2	FT% Dea  Shoo 1st FG% 3PT% FT% 2nd FG% 3PT% FT% 3PT FG% 3PT%	13-17 d Ball Reb ting By P 4-14 0-6 2-2 6-17 2-3 1-3 6-14 3-4	76.5% ounds: 2, eriod 28.6% 0.0% 100% 35.3% 66.7% 33.3% 42.9% 75.0%
NO. 23 1 5 12 20 2 4 14 31 3	Name Rita Igbokwe Dayshanette I Amber Brown Gabbie Green Jayla Everett Liatu King Emy Hayford Cynthia Ezeja Destiny Strott Taisha Exano	Harris G G G G G G	Min 20:22 26:05 23:41 19:54 32:26 12:55 18:43 19:00 22:57 02:41	FG M-A 1-2 5-15 5-8 0-6 3-14 1-1 1-5 1-1 4-5 0-1	3P M-A 0-0 0-1 0-0 0-3 1-5 0-0 0-1 0-0 4-5 0-1	M-A 0-0 8-10 0-1 0-0 0-0 0-0 0-0 0-0 0-0 0-0	OR E	98 TOT 4 6 5 6 3 7 2 3 0 0 2 4 1 1 3 6 2 2 0 0	PF 4 1 5 1 0 0 0 4 2 0	0 8 1 0 1 1 2 0 0	2 18 10 0 7 2 2 2 12 0	0 3 1 0 3 0 3 0 1	1 7 2 1 2 0 1 2 1 2	2 0 0 1 0 0 1 1 1 0	1 0 1 0 0 0 0 0 0	BA 0 1 0 0 1 0 0 0 0 0 0 0 0	-5 -7 -14 -8 -18 -3 -11 -12 -2 -11	FT% Dea Shoo 1st FG% 3PT% FT% 2nd FG% 3PT% FT% 3rd FG% 3PT% FT% 5PT%	13-17 d Ball Reb ting By P 4-14 0-6 2-2 6-17 2-3 1-3 6-14 3-4 2-2 5-13	76.5% ounds: 2, eriod 28.6% 0.0% 100% 35.3% 66.7% 33.3% 42.9% 75.0% 100%
NO. 23 1 5 12 20 2 4 14 31 3 0	Name Rita Igbokwe Dayshanette Ia Amber Brown Gabbie Green Jayla Everett Liatu King Emy Hayford Cynthia Ezeja Destiny Stroth Taisha Exano Sandrine Cles	Harris G G G G G a ner or	Min 20:22 26:05 23:41 19:54 32:26 12:55 18:43 19:00 22:57 02:41 00:38	FG M-A 1-2 5-15 5-8 0-6 3-14 1-1 1-5 1-1 4-5 0-1 0-0	3P M-A 0-0 0-1 0-0 0-3 1-5 0-0 0-1 0-0 4-5 0-1 0-0	M-A 0-0 8-10 0-1 0-0 0-0 0-0 0-0 0-0 0-0	OR E	98 TOT 4 6 5 6 3 7 2 3 0 0 2 4 1 1 3 6 2 2 0 0 0 0	PF 4 1 5 1 0 0 0 4 2 0 0	0 8 1 0 1 1 2 0 0	2 18 10 0 7 2 2 12 0 0	0 3 1 0 3 0 3 0 1 0	1 7 2 1 2 0 1 2 1 0 0 0	2 0 0 1 0 0 1 1 1 0 0	1 0 1 0 0 0 0 0 0 0	BA 0 1 0 0 0 1 0 0 0 0 0 0 0 0 0	-5 -7 -14 -8 -18 -3 -11 -12 -2 -11 -2	F1% Dea Shoo 1st FG% 3PT% F1% 2nd FG% 3PT% F1% 3rd FG% 3PT% F1% 4th FG%	13-17 d Ball Reb ting By P 4-14 0-6 2-2 6-17 2-3 1-3 6-14 3-4 2-2 5-13	76.5% ounds: 2, eriod 28.6% 0.0% 100% 35.3% 66.7% 33.3% 42.9% 75.0% 100% 38.5%
NO. 23 1 5 12 20 2 4 14 31 3 0 13	Name Rita Igbokwe Dayshanette Ia Amber Brown Gabbie Green Jayla Everett Liatu King Emy Hayford Cynthia Ezeja Destiny Stroth Taisha Exano Sandrine Cles Tracey Huest	Harris G G G G G a ner or	Min 20:22 26:05 23:41 19:54 32:26 12:55 18:43 19:00 22:57 02:41	FG M-A 1-2 5-15 5-8 0-6 3-14 1-1 1-5 1-1 4-5 0-1	3P M-A 0-0 0-1 0-0 0-3 1-5 0-0 0-1 0-0 4-5 0-1	M-A 0-0 8-10 0-1 0-0 0-0 0-0 0-0 0-0 0-0 0-0	OR E 2 1 4 1 1 2 2 2 0 3 0 0 0 0 0 0	98 TOT 4 6 5 6 3 7 2 3 0 0 2 4 1 1 3 6 2 2 0 0 0 0 0 0	PF 4 1 5 1 0 0 0 4 2 0	0 8 1 0 1 1 2 0 0	2 18 10 0 7 2 2 2 12 0 0	0 3 1 0 3 0 3 0 1	1 7 2 1 2 0 1 2 1 0 0 0 0	2 0 0 1 0 0 1 1 1 0	1 0 1 0 0 0 0 0 0	BA 0 1 0 0 1 0 0 0 0 0 0 0 0	-5 -7 -14 -8 -18 -3 -11 -12 -2 -11	F1% Dea Shoo 1st FG% 3PT% FT% 2nd FG% 3PT% FT% 3rd FG% 3PT% FT% 4th FG% 3PT% FT% GM FG%	13-17 d Ball Reb ting By P 4-14 0-6 2-2 6-17 2-3 1-3 6-14 2-2 5-13 0-3 3-4 21-58	76.5% ounds: 2, eriod 28.6% 0.0% 100% 35.3% 66.7% 33.3% 42.9% 75.0% 100% 38.5% 0.0%
NO. 23 1 5 12 20 2 4 14 31 3 0 13	Name Rita Igbokwe Dayshanette Ii Amber Brown Gabbie Green Jayla Everett Liatu King Emy Hayford Cynthia Ezeja Destiny Strott Taisha Exano Sandrine Cles Tracey Huest	Harris G G G G G a ner or	Min 20:22 26:05 23:41 19:54 32:26 12:55 18:43 19:00 22:57 02:41 00:38	FG M-A 1-2 5-15 5-8 0-6 3-14 1-1 1-5 1-1 4-5 0-1 0-0	3P M-A 0-0 0-1 0-0 0-3 1-5 0-0 0-1 0-0 4-5 0-1 0-0 0-0	M-A 0-0 8-10 0-1 0-0 0-0 0-0 0-0 0-0 0-0 0-0 0-0	OR E  2	98 TOT 4 6 5 6 3 7 2 3 0 0 2 4 1 1 3 6 2 2 0 0 0 0 0 0 0 0 0 0	PF 4 1 5 1 0 0 0 4 2 0 0 0 0	0 8 1 0 1 1 2 0 0 0 0	2 18 10 0 7 2 2 2 12 0 0 0	0 3 1 0 3 0 3 0 1 0 0	1 7 2 1 2 0 1 2 1 0 0 0 0 0 0	2 0 0 1 0 0 1 1 1 0 0 0 0	8S 1 0 1 0 0 0 0 0 0 0 0 0 0 0 0 0 0 0 0	BA 0 1 0 0 1 0 0 0 0 0 0 0 0 0 0 0	-5 -7 -14 -8 -18 -3 -11 -12 -2 -11 -2 -2	F1% Dea Shoo 1st FG% 3PT% F7% 2nd FG% 3PT% F5% 3rd FG% 3PT% F5% 4th FG% 3PT% F5% GM FG% 3PT%	13-17 d Ball Reb ting By P 4-14 0-6 2-2 6-17 2-3 1-3 6-14 2-2 5-13 0-3 3-4 21-58 5-16	76.5% ounds: 2, eriod 28.6% 0.0% 100% 35.3% 66.7% 33.3% 42.9% 75.0% 38.5% 0.0% 75% 36.2% 31.3%
NO. 23 1 5 12 20 2 4 14 31 3 0 13	Name Rita Igbokwe Dayshanette Ii Amber Brown Gabbie Green Jayla Everett Liatu King Emy Hayford Cynthia Ezeja Destiny Strott Taisha Exano Sandrine Cles Tracey Huest	Harris G G G G G a ner or	Min 20:22 26:05 23:41 19:54 32:26 12:55 18:43 19:00 22:57 02:41 00:38	FG M-A 1-2 5-15 5-8 0-6 3-14 1-1 1-5 1-1 4-5 0-1 0-0	3P M-A 0-0 0-1 0-0 0-3 1-5 0-0 0-1 0-0 4-5 0-1 0-0	M-A 0-0 8-10 0-1 0-0 0-0 0-0 0-0 0-0 0-0	OR E 2 1 4 1 1 2 2 2 0 3 0 0 0 0 0 0	98 TOT 4 6 5 6 3 7 2 3 0 0 2 4 1 1 3 6 2 2 0 0 0 0 0 0 0 0 0 0	PF 4 1 5 1 0 0 0 4 2 0 0 0 0	0 8 1 0 1 1 2 0 0	2 18 10 0 7 2 2 2 12 0 0	0 3 1 0 3 0 3 0 1 0 0 0	1 7 2 1 2 0 1 2 1 0 0 0 0 0 0 17	2 0 0 1 0 0 1 1 0 0 0 0 1 0 0	8S 1 0 1 0 0 0 0 0 0 0 0 0 0 0 0 0 0 0 0	BA 0 1 0 0 0 1 0 0 0 0 0 0 0 0 0 0 0 0 0	-5 -7 -14 -8 -18 -3 -11 -12 -2 -11 -2 -2	F1% Dea  Shoo 1st FG% 3PT% F1% 2nd FG% 3PT% FT% 3rd FG% 3PT% FT% 4th FG% 3PT% FT% GM FG% 3PT% FT% FT% FT%	13-17 d Ball Reb ting By P 4-14 0-6 2-2 6-17 2-3 1-3 6-14 2-2 5-13 0-3 3-4 21-58 5-16 8-11	76.5% ounds: 2, eriod 28.6% 0.0% 100% 35.3% 66.7% 33.3% 42.9% 75.0% 100% 38.5% 0.0% 75% 36.2% 31.3% 72.7%
NO. 23 1 5 12 20 2 4 14 31 3 0 13	Name Rita Igbokwe Dayshanette Ii Amber Brown Gabbie Green Jayla Everett Liatu King Emy Hayford Cynthia Ezeja Destiny Strott Taisha Exano Sandrine Cles Tracey Huest	Harris G G G G G a herris G G G G	Min 20:22 26:05 23:41 19:54 32:26 12:55 18:43 19:00 22:57 02:41 00:38 00:38	FG M-A 1-2 5-15 5-8 0-6 3-14 1-1 1-5 1-1 4-5 0-1 0-0 0-0	3P M-A 0-0 0-1 0-0 0-3 1-5 0-0 0-1 0-0 4-5 0-1 0-0 0-0	M-A 0-0 8-10 0-1 0-0 0-0 0-0 0-0 0-0 0-0 0-0 0-0	OR E  2	98 TOT 4 6 5 6 3 7 2 3 0 0 2 4 1 1 3 6 2 2 0 0 0 0 0 0 0 0 0 0	PF 4 1 5 1 0 0 0 4 2 0 0 0 0	0 8 1 0 1 1 2 0 0 0 0	2 18 10 0 7 2 2 2 12 0 0 0	0 3 1 0 3 0 3 0 1 0 0 0	1 7 2 1 2 0 1 2 1 0 0 0 0 0 0 17	2 0 0 1 0 0 1 1 0 0 0 0 1 0 0	8S 1 0 1 0 0 0 0 0 0 0 0 0 0 0 0 0 0 0 0	BA 0 1 0 0 0 1 0 0 0 0 0 0 0 0 0 0 0 0 0	-5 -7 -14 -8 -18 -3 -11 -12 -2 -11 -2 -2	F1% Dea  Shoo 1st FG% 3PT% F1% 2nd FG% 3PT% FT% 3rd FG% 3PT% FT% 4th FG% 3PT% FT% GM FG% 3PT% FT% FT% FT%	13-17 d Ball Reb ting By P 4-14 0-6 2-2 6-17 2-3 1-3 6-14 2-2 5-13 0-3 3-4 21-58 5-16	76.5% ounds: 2, eriod 28.6% 0.0% 100% 35.3% 66.7% 33.3% 42.9% 75.0% 100% 38.5% 0.0% 75% 36.2% 31.3% 72.7%
NO. 23 1 5 12 20 2 4 14 31 3 0 13 Tear	Name Rita Igbokwe Dayshanette I Amber Brown Gabbie Green Jayla Everett Liatu King Emy Hayford Cynthia Ezeja Destiny Strott Taisha Exano Sandrine Cles Tracey Huest m	Harris G G G G G G VT	Min 20:22 26:05 23:41 19:54 32:26 12:55 18:43 19:00 22:57 02:41 00:38 00:38	FG M-A 1-2 5-15 5-8 0-6 3-14 1-1 1-5 1-1 4-5 0-1 0-0 0-0	3P M-A 0-0 0-1 0-0 0-3 1-5 0-0 0-1 0-0 4-5 0-1 0-0 0-0	M-A 0-0 8-10 0-1 0-0 0-0 0-0 0-0 0-0 0-0 0-0 0-0	OR E  2	NR TOT 4 6 5 6 3 7 2 3 0 0 2 4 1 1 3 6 2 2 0 0 0 0 0 0 0 0 0 3	PF 4 1 5 1 0 0 0 4 2 0 0 0 0	FD 0 8 1 0 1 1 2 0 0 0 0 0 0 0 13	2 18 10 0 7 2 2 2 12 0 0 0 0	0 3 1 0 3 0 3 0 1 0 0 0	1 7 2 1 2 0 1 2 1 0 0 0 0 0 17	2 0 0 1 0 0 1 1 0 0 0 0 0 0 0	8S 1 0 1 0 0 0 0 0 0 0 0 0 0 0 0 0 Fou	BA 0 1 0 0 0 1 0 0 0 0 0 0 0 0 0 0 0 0 0	-5 -7 -14 -8 -18 -3 -11 -12 -2 -11 -2 -2	F1% Dea  Shoo 1st FG% 3PT% F1% 2nd FG% 3PT% FT% 3rd FG% 3PT% FT% 4th FG% 3PT% FT% GM FG% 3PT% FT% FT% FT%	13-17 d Ball Reb ting By P 4-14 0-6 2-2 6-17 2-3 1-3 6-14 2-2 5-13 0-3 3-4 21-58 5-16 8-11	76.5% ounds: 2, eriod 28.6% 0.0% 100% 35.3% 66.7% 33.3% 42.9% 75.0% 100% 38.5% 0.0% 75% 36.2% 31.3% 72.7%
NO. 23 1 5 12 20 2 4 14 31 3 0 13 Tear	Name Rita Igbokwe Dayshanette I Amber Brown Gabbie Green Jayla Everett Liatu King Eimy Hayford Cynthia Ezeja Destiny Stroth Taisha Exano Sandrine Cles Tracey Huest m als	Harris G G G G G VT 21 (2 <sup>nd</sup> 5·27)	Min 20:22 26:05 23:41 19:54 32:26 12:55 18:43 19:00 22:57 02:41 00:38 00:38	FG M-A 1-2 5-15 5-8 0-6 3-14 1-1 1-5 1-1 4-5 0-1 0-0 0-0	3P M-A 0-0 0-1 0-0 0-3 1-5 0-0 0-1 0-0 4-5 0-0 0-0 0-1	M-A 0-0 8-10 0-1 0-0 0-0 0-0 0-0 0-0 0-0 0-0 0-0	OR E  2	NR TOT 4 6 5 6 3 7 2 3 0 0 2 4 1 1 3 6 2 2 0 0 0 0 0 0 3 12 38	PF 4 1 5 1 0 0 0 4 2 0 0 0 0 17	FD 0 8 1 0 1 1 2 0 0 0 0 0 0 0 13	2 18 10 0 7 2 2 2 12 0 0 0 0	0 3 1 0 3 0 3 0 1 0 0 0	1 7 2 1 2 0 1 2 1 0 0 0 0 0 17	2 0 0 1 0 0 1 1 0 0 0 0 1 1 0 0 0 0 0	8S 1 0 1 0 0 0 0 0 0 0 0 0 0 0 0 0 0 0 0	BA 0 1 0 0 1 0 0 0 0 0 0 0 0 0 0 0 0 0	-5 -7 -14 -8 -18 -3 -11 -12 -2 -11 -2 -2	F1% Dea  Shoo 1st FG% 3PT% F1% 2nd FG% 3PT% FT% 3rd FG% 3PT% FT% 4th FG% 3PT% FT% GM FG% 3PT% FT% FT% FT%	13-17 d Ball Reb ting By P 4-14 0-6 2-2 6-17 2-3 1-3 6-14 2-2 5-13 0-3 3-4 21-58 5-16 8-11	76.5% ounds: 2, eriod 28.6% 0.0% 100% 35.3% 66.7% 33.3% 42.9% 75.0% 100% 38.5% 0.0% 75% 36.2% 31.3% 72.7%
NO. 23 1 5 12 20 2 4 14 31 3 0 13 Tear Tota	Name Rita Igbokwe Dayshanette Ia Amber Brown Gabbie Green Jayla Everett Liatu King Emy Hayford Cynthia Ezeja Destiny Strott Taisha Exano Sandrina Clea Tracey Huest mals	Harris G  G  G  G  A  A  A  A  A  A  A  A  A  A	Min 20:22 26:05 23:41 19:54 32:26 12:55 18:43 19:00 22:57 02:41 00:38 00:38	FG M-A 1-2 5-15 5-8 0-6 3-14 1-1 1-5 1-1 0-0 0-0 21-58 t 0:000)	3P M-A 0-0 0-1 0-0 0-3 1-5 0-0 0-1 0-0 4-5 0-1 0-0 0-0 5-16	M-A 0-0 8-10 0-1 0-0 0-0 0-0 0-0 0-0 0-0 0-0 0-0	OR E 2 2 1 1 1 1 1 1 1 1 1 1 1 1 1 1 1 1 1	NR TOT 1	PF 4 1 5 1 0 0 0 4 2 0 0 0 0 17 17 Pitt 7 28	0 8 1 0 1 1 2 0 0 0 0 0 0 0 13	2 18 10 0 7 2 2 2 12 0 0 0 55	0 3 1 0 3 0 3 0 1 0 0 0 0 11 To	1 7 2 1 2 0 1 2 1 0 0 0 0 17 echn	2 0 0 1 0 0 1 1 0 0 0 0 0 0 0 0 0 0 0 0	85 1 0 1 0 0 0 0 0 0 0 0 0 0 0 0 0 0 0 0 0	0 1 0 0 0 0 0 0 0 0 0 0 0 0 0 T	-5 -7 -14 -8 -18 -3 -11 -12 -2 -11 -2 -2	F1% Dea  Shoo 1st FG% 3PT% F1% 2nd FG% 3PT% FT% 3rd FG% 3PT% FT% 4th FG% 3PT% FT% GM FG% 3PT% FT% FT% FT%	13-17 d Ball Reb ting By P 4-14 0-6 2-2 6-17 2-3 1-3 6-14 2-2 5-13 0-3 3-4 21-58 5-16 8-11	76.5% ounds: 2, eriod 28.6% 0.0% 100% 35.3% 66.7% 33.3% 42.9% 75.0% 100% 38.5% 0.0% 75% 36.2% 31.3% 72.7%
NO. 23 1 5 12 20 2 4 14 31 3 0 13 Tear Tota Bigg	Name Rita Igbokwe Rita Igbokwe Dayshanette Ia Amber Brown Gabbie Green Jayla Everett Litatu King Crynthia Ezeja Destiny Strolt Taisha Exano Sandrine Cles Tracey Huesh m als gest lead t Scoring Run d Changes	Harris G G G G G G G G G G G G G G G G G G G	Min 20:22 26:05 23:41 19:54 32:26 12:55 18:43 19:00 22:57 02:41 00:38 00:38	FG M-A 1-2 5-15 5-8 0-6 3-14 1-1 1-5 1-1 4-5 0-0 0-0 21-58 t 0:00)	3P M-A 0-0 0-1 0-0 0-3 1-5 0-0 0-1 0-0 4-5 0-1 0-0 0-0 5-16	M-A 0-0 8-10 0-1 0-0 0-0 0-0 0-0 0-0 0-0 0-0 0-0	OR E	NR TOT 1	PF 4 1 5 1 0 0 0 4 2 0 0 0 0 17 17 Pitt 7 28 17	FD 0 8 1 0 1 1 2 0 0 0 0 0 0 0 13	2 18 10 0 7 2 2 2 12 0 0 0 0 55	0 3 1 0 3 0 3 0 1 0 0 0 0 11 To	1 7 2 1 2 0 1 2 1 0 0 0 0 0 17 Perio	2 0 0 1 0 0 1 1 0 0 0 0 0 0 0 0 0 0 0 0	85 1 0 1 0 0 0 0 0 0 0 0 0 0 0 0 0 0 0 0 0	0 1 0 0 0 0 0 0 0 0 0 0 0 0 0 T	-5 -7 -14 -8 -18 -3 -11 -12 -2 -11 -2 -2	F1% Dea  Shoo 1st FG% 3PT% F1% 2nd FG% 3PT% FT% 3rd FG% 3PT% FT% 4th FG% 3PT% FT% GM FG% 3PT% FT% FT% FT%	13-17 d Ball Reb ting By P 4-14 0-6 2-2 6-17 2-3 1-3 6-14 2-2 5-13 0-3 3-4 21-58 5-16 8-11	76.5% ounds: 2, eriod 28.6% 0.0% 100% 35.3% 66.7% 33.3% 42.9% 75.0% 100% 38.5% 0.0% 75% 36.2% 31.3% 72.7%
NO. 23 1 5 12 20 2 4 14 31 3 0 13 Tear Tota Bigg	Name Rita Igbokwe Dayshanette Ia Amber Brown Gabbie Green Jayla Everett Liatu King Emy Hayford Cynthia Ezeja Destiny Strott Taisha Exano Sandrina Clea Tracey Huest mals	Harris G  G  G  G  A  A  A  A  A  A  A  A  A  A	Min 20:22 26:05 23:41 19:54 32:26 12:55 18:43 19:00 22:57 02:41 00:38 00:38	FG M-A 1-2 5-15 5-8 0-6 3-14 1-1 1-5 1-1 4-5 0-0 0-0 21-58 t 0:00)	3P M-A 0-0 0-1 0-0 0-3 1-5 0-0 0-1 0-0 4-5 0-1 0-0 0-0 5-16	M-A 0-0 8-10 0-1 0-0 0-0 0-0 0-0 0-0 0-0 0-0 0-0	OR E	NR TOT 1	PF 4 1 5 1 0 0 0 4 2 0 0 0 0 17 17 Pitt 7 28	0 8 1 0 1 1 2 0 0 0 0 0 0 0 13	2 18 10 0 7 2 2 2 2 12 0 0 0 0 55	0 3 1 0 3 0 3 0 0 1 0 0 0 0 111 To	1 7 2 1 2 0 1 2 2 1 0 0 0 0 17 eechn	2 0 0 1 0 0 1 1 0 0 0 0 0 0 1 1 1 0 0 0 0 1	0 1 0 0 0 0 0 0 0 0 0 0 0 0 0 0 0 0 0 0	BA 0 1 0 0 0 1 0 0 0 0 0 0 0 0 0 0 0 0 0	-5 -7 -14 -8 -18 -3 -11 -12 -2 -11 -2 -2	F1% Dea  Shoo 1st FG% 3PT% F1% 2nd FG% 3PT% FT% 3rd FG% 3PT% FT% 4th FG% 3PT% FT% GM FG% 3PT% FT% FT% FT%	13-17 d Ball Reb ting By P 4-14 0-6 2-2 6-17 2-3 1-3 6-14 2-2 5-13 0-3 3-4 21-58 5-16 8-11	76.5% ounds: 2, eriod 28.6% 0.0% 100% 35.3% 66.7% 33.3% 42.9% 75.0% 100% 38.5% 0.0% 75% 36.2% 31.3% 72.7%



## WATSCO CENTER • CORAL GABLES, FLA. • FEB. 11, 2021 • ATTENDANCE: 0

PITTSBURGH - The Virginia Tech women's basketball team tied a program record with its fourth consecutive ACC win Thursday night, defeating Miami 75-55. Tech moves to 11-7 (6-7) on the season ahead of an extended time off due to a recent postponement.

"Extremely proud of the kids, it's my first time ever winning here, it's an extremely tough place to play," Head Coach Kenny Brooks said postgame. "I thought they listened to the scout, came together, executed the scout and were really locked in. I think things are coming together for us. We got great performances, obviously from Liz with a double-double. I thought Georgia Amoore was fantastic."

Amoore tied a career-high with five made 3-pointers in the game and ran the offense efficiently, with five assists to just one turnover. She also came up with four steals in the contest.

Miami, (8-8, 5-8) was led by a 20-point double-double from Destiny Harden and Kelsey Marshall scored 15 points in the effort. The Canes closed the gap to nine towards the end of the third quarter but would get no closer as the Hokies scored the first 10 in the fourth and would go on to win by 20.

Center Elizabeth Kitley scored 19 points on 15 field goal attempts and secured her leagueleading 2th double-double of the season. Also in the frontcourt, Tech got 14 points and 10 rebounds combined from Azana Baines and D'asia Gregg.

Aisha Sheppard scored 19 in the game.

The Hokies held the Hurricanes to 38% shooting and just five free throw attempts.

- •Virginia Tech is now 9-21 against the Hurricanes and have won three in a row in the series.
- •Kenny Brooks' record moves to 97-56 at Virginia Tech and 434-178 in his career.
- •Tech is 7-5 all-time on February 11 and 5-5 in conference games.
- •The starting lineup of Georgia Amoore, Aisha Sheppard, Cayla King, Azana Baines and Elizabeth Kitley accounted for 70 points.
- •Kitley registered her 12th double-double of the season with 19 points and 11 rebounds. She leads the conference in that category.

NC44					Virgi 02/11	inia '	Ketball Tech atsco Ci 1 Womi	at I	Mian Coral	ni (Fl Gable	L)									me: 6:00 PM tration: 1:47
· ·					2	2020-2	1 Wome	ens B	sasket	Dâll				0	fficial	s: Luis	Gonzalez	, Kevin I	Dillard, Ma	iggie Tieman
irginia Tech - 75	Re	cord: 11	-7 (6-7) 3P	FT		Jaha	unds	I Ea	ouls	_	_			DI.	ocks		-	h	ng By P	and an all
NO. Name	Min	M-A	M-A	M-4		DR DR			FD	TP	AS	то	ST	RS	RA	+/-	1st F		8-17	47.1%
33 Elizabeth Kitley	C 37:03	8-15	0-0	3-4		3 8	11	1	5	19	1	4	0	3	2	20		PT%	4-10	40.0%
2 Aisha Sheppard	G 39:15	6-16	4-13	3-3		0 3	3	3	3	19	4	1	1	0	0	20		T%	0-0	0%
5 Georgia Amoore	G 35:49	5-8	5-6	2-2		0 1	1	0	4	17	5	1	4	0	0	18	2nd F	G%	8-18	44.4%
15 Azana Baines	G 28:38	4-7	1-2	0-1	1 0	0 3	3	2	1	9	3	3	0	0	0	6		PT%	3-9	33.3%
22 Cavla King	G 31:58	2-7	2-7	0-0	) 1	1 3	4	4	1	6	2	1	2	0	0	18		T%	2-2	100%
10 Da'Ja Green	09:34	0-2	0-1	0-0	0 0	0 1	- 1	0	0	0	1	0	0	0	0	7	3rd F	G%	5-13	38.5%
11 D'asia Gregg	17:43	1-3	1-3	2-2	2 2	2 5	7	2	3	5	0	3	0	0	0	11		PT%	3-7	42.9%
eam					2	2 4	6			0		1						T%	4-4	100%
otals		26-58	13-32	10-1	12 8	8 28	36	12	17	75	16	14	7	3	2	20	4th F	G%	5-10	50.0%
					- 1 -			_			To	chn	ical	Fou	le··N	ONE	3	PT%	3-6	50.0%
																		T%	4-6	66.7%
																	GM F	G%	26-58	44.8%
																	3	PT%	13-32	40.6%
																				83.3%
																	F	T%	10-12	
	_																			ounds: 1, 0
iami (FL) - 55	Re	cord: 8-		FT	Reh	houn	de   F	Foul	le I					Rio	rke			Dead E	Ball Rebi	ounds: 1, 0
		FG	3P	FT M-A		boun		Foul		P A	s	то	ST	Blo		+/-	s	Dead E	Ball Reb	ounds: 1, 0
NO. Name	Min	FG M-A	3P M-A	M-A	OR	DR 1	OT F	PF F	D T		-	-		BS	ВА		S 1 <sup>st</sup> F	Dead E	Ball Rebo	ounds: 1, 0 eriod 33.3%
NO. Name 3 Destiny Harden	Min F 28:32	FG M-A 9-14	3P M-A 2-4	M-A 0-3	OR I	DR 1	12 F	0 5	5 2	0 1	1	4	3	BS 1	BA 1	0	S 1 <sup>st</sup> F	Dead E	Ball Reb	ounds: 1, 0
NO. Name 3 Destiny Harden	Min F 28:32 F 28:25	FG M-A 9-14 2-6	3P M-A 2-4 0-3	M-A 0-3 2-2	0R 1	B 1	12 I	0 5 2	5 2 1 6	0 1	1	-	3	1 0	BA 1 1	0	1 <sup>st</sup> F 3i F	Dead E hootin G% PT% T%	ng By Po 5-15 2-6	ounds: 1, 0 eriod 33.3% 33.3% 50%
NO. Name 3 Destiny Harden 35 Naomi Mbandu 4 Endia Banks	Min F 28:32	FG M-A 9-14 2-6 5-11	3P M-A 2-4	M-A 0-3	0R 1 1 1	B 2 2	12 I	0 5 2 1	5 2 1 6	0 1	1 0	4	3	BS 1	BA 1	0	1 <sup>st</sup> F 3i F 2 <sup>nd</sup> F	hootin G% PT% T%	Ball Rebo ng By Po 5-15 2-6 2-4 6-15	ariod 33.3% 33.3% 50% 40.0%
NO. Name 3 Destiny Harden 35 Naomi Mbandu 4 Endia Banks 20 Kelsey Marshall	Min F 28:32 F 28:25 G 31:49	FG M-A 9-14 2-6 5-11 6-16	3P M-A 2-4 0-3 1-2	M-A 0-3 2-2 0-0	4 1 1 0	8 2 2 3	12 1 3 1 3 3	0 5 2 1 1 3 4 2	5 2 1 6 3 1	0 1 3 1 3 5 2	1 0 3 2	4 1 4	3 1 1	1 0 0	1 1 0	0 -16 -4	1 <sup>st</sup> F 3i F 2 <sup>nd</sup> F	Dead E hootin G% PT% T%	5-15 2-6 2-4	ounds: 1, 0 eriod 33.3% 33.3% 50%
NO. Name 3 Destiny Harden 35 Naomi Mbandu	Min F 28:32 F 28:25 G 31:49 G 33:04	FG M-A 9-14 2-6 5-11 6-16 0-6	3P M-A 2-4 0-3 1-2 3-13	M-A 0-3 2-2 0-0 0-0	0R 1 1 1 0 0	B 2 2 3 3 3	OT F	0 5 2 1 1 3 4 2 2 0	5 2 1 6 3 1 2 1	0 1 6 0 1 3 5 2	1 0 3 2 5	4 1 4 2	3 1 1	1 0 0 0	1 1 0 0	0 -16 -4 -24	1 <sup>st</sup> F 3i F 2 <sup>nd</sup> F	Dead E hootin G% PT% T% G% PT% T%	5-15 2-6 2-4 6-15 1-6	asing seriod 33.3% 33.3% 50% 40.0% 16.7%
NO. Name 3 Destiny Harden 35 Naomi Mbandu 4 Endia Banks 20 Kelsey Marshall 54 Karla Erjavec 13 Taylor Mason	Min F 28:32 F 28:25 G 31:49 G 33:04 G 34:44	FG M-A 9-14 2-6 5-11 6-16 0-6 0-2	3P M-A 2-4 0-3 1-2 3-13 0-3	M-A 0-3 2-2 0-0 0-0 0-0	0R 1 1 1 0 0 0 0 0	DR 1 2 2 3 3 0	12 1 3 3 3 3 3 3	PF F 0 5 2 1 1 3 4 2 2 (1	5 2 1 6 3 1 2 1 0 (	0 1 6 0 1 3 5 2 0 5	1 0 3 2 5	4 1 4 2	3 1 1 1 0	1 0 0 0	1 1 0 0	0 -16 -4 -24 -18	31 st F 31 F 2nd F 3 F 3rd F	Dead E hootin G% PT% T% G% PT% T%	5-15 2-6 2-4 6-15 1-6 0-1	33.3% 33.3% 33.3% 50% 40.0% 16.7% 0% 47.1%
NO. Name 3 Destiny Harden 35 Naomi Mbandu 4 Endia Banks 20 Kelsey Marshall 54 Karta Erjavec 1 Taylor Mason 44 Sydnee Roby	Min F 28:32 F 28:25 G 31:49 G 33:04 G 34:44 15:27	FG M-A 9-14 2-6 5-11 6-16 0-6 0-2 0-1	3P M-A 2-4 0-3 1-2 3-13 0-3 0-1	M-A 0-3 2-2 0-0 0-0 0-0 0-0	0R 1 1 1 0 0 0 0 0 0	DR 1 2 2 3 3 0	TOT F	0 5 2 1 1 3 4 2 2 0 1 0 4 0	5 2 1 6 3 1 2 1 0 (0	0 1 3 5 2 5 5 5 5 5 5 5 5 5 5 5 5 5 5 5 5 5	1 0 3 2 5 2	4 1 4 2 1	3 1 1 1 0 0	1 0 0 0 0 0 0 0 0 0	BA 1 1 0 0 0	0 -16 -4 -24 -18	31 F 2nd F 3 F 3rd F 3rd F 3	Dead E hootin G% PT% T% G% PT% T%	5-15 2-6 2-4 6-15 1-6 0-1 8-17	ariod 33.3% 33.3% 50% 40.0% 16.7% 0%
NO. Name 3 Destiny Harden 35 Naomi Mbandu 4 Endia Banks 20 Kelsey Marshall 54 Karta Erjavec 1 Taylor Mason 44 Sydnee Roby	Min F 28:32 F 28:25 G 31:49 G 33:04 G 34:44 15:27 06:35	FG M-A 9-14 2-6 5-11 6-16 0-6 0-2 0-1 0-2	3P M-A 2-4 0-3 1-2 3-13 0-3 0-1 0-0	M-A 0-3 2-2 0-0 0-0 0-0 0-0 0-0	0R 1 1 1 0 0 0 0 0 0 0 0	8 2 2 3 3 0 0 1	12 1 3 3 3 3 3 0 0 0	PF F 0 5 2 1 1 3 4 2 2 ( 1 ( 4 ( 1 1 1	5 2 1 6 3 1 2 1 0 (0 0 (0	0 1 6 0 1 3 5 2 0 5 0 2	1 0 3 2 5 5 5 0 0 0 0	4 1 4 2 1 2 0	3 1 1 1 0 0	1 0 0 0 0 0	BA 1 1 0 0 0 0 1 0 0	0 -16 -4 -24 -18 -21 2	1st F 3i F 2nd F 3 F 3rd F 3rd F	Dead E hootin G% PT% T% G% PT% T% G% PT% T%	3all Rebo 5-15 2-6 2-4 6-15 1-6 0-1 8-17 3-8 0-0	sunds: 1, 0 33.3% 33.3% 50% 40.0% 16.7% 0% 47.1% 37.5% 0%
NO. Name 3 Destiny Harden 35 Naomi Mbandu 4 Endia Banks 20 Kelsey Marshall 54 Karla Erjavec 13 Taylor Mason 44 Sydnee Roby 15 Jamir Huston	Min F 28:32 F 28:25 G 31:49 G 33:04 G 34:44 15:27 06:35 09:40	FG M-A 9-14 2-6 5-11 6-16 0-6 0-2 0-1 0-2	3P M-A 2-4 0-3 1-2 3-13 0-3 0-1 0-0 0-0	M-A 0-3 2-2 0-0 0-0 0-0 0-0 0-0	0R 1 1 1 0 0 0 0 0 0 0 0 0 0	B 2 2 3 3 0 0 1 1 1	12 1 3 3 3 3 3 0 0 0	PF F 0 5 2 1 1 3 4 2 2 ( 1 ( 4 ( 1 1 1	5 2 1 6 3 1 2 1 0 (0 0 (0	0 1 3 5 2 5 5 5 5 5 6 6 6 6 6 6 6 6 6 6 6 6 6	1 0 3 2 5 5 5 0 0 0 0	4 1 4 2 1 2 0 0	3 1 1 1 0 0 0	1 0 0 0 0 0 1	BA 1 1 0 0 0 1 0	0 -16 -4 -24 -18 -21 2 -16	31st F 31 F 2nd F 3 F 3rd F 3rd F 4th F	Dead E hootin G% PT% T% G% PT% T% G% PT% G% FT% G%	5-15 2-6 2-4 6-15 1-6 0-1 8-17 3-8 0-0 4-13	sunds: 1, 0 33.3% 33.3% 50% 40.0% 16.7% 0% 47.1% 37.5% 0% 30.8%
NO. Name 3 Destiny Harden 35 Naomi Mbandu 4 Endia Banks 20 Kelsey Marshall 54 Karla Erjavec 13 Taylor Mason 44 Sydnee Roby 15 Jamir Huston 14 Nyayongah Gony Feam	Min F 28:32 F 28:25 G 31:49 G 33:04 G 34:44 15:27 06:35 09:40	FG M-A 9-14 2-6 5-11 6-16 0-6 0-2 0-1 0-2 1-2	3P M-A 2-4 0-3 1-2 3-13 0-3 0-1 0-0 0-0	M-A 0-3 2-2 0-0 0-0 0-0 0-0 0-0 0-0	OR 1 1 1 0 0 0 0 0 0 0 0 5	DR 1 8 2 2 3 3 0 0 1 1	112   13   3   3   3   3   3   3   3   3	PF F 0 5 2 1 1 3 4 2 2 ( 1 ( 4 ( 1 1 1	T T T T T T T T T T T T T T T T T T T	0 1 6 0 1 3 5 2 0 5 0 0 0 0	1 0 3 2 5 5 0 0 0 0 0 0 0	4 1 4 2 1 2 0 0	3 1 1 1 0 0 0	1 0 0 0 0 0 1	BA 1 1 0 0 0 1 0	0 -16 -4 -24 -18 -21 2 -16	S 1st F 3i F 2nd F 3 F 3rd F 3 F 4th F 3	Dead E hootin G% PT% T% G% PT% T% G% PT% T%	3all Rebo 5-15 2-6 2-4 6-15 1-6 0-1 8-17 3-8 0-0	sunds: 1, 0 33.3% 33.3% 50% 40.0% 16.7% 0% 47.1% 37.5% 0%
NO. Name 3 Destiny Harden 35 Naomi Mbandu 4 Endia Banks 20 Kelsey Marshall 54 Karla Erjavec 13 Taylor Mason 44 Sydnee Roby 15 Jamir Huston 14 Nyayongah Gony Feam	Min F 28:32 F 28:25 G 31:49 G 33:04 G 34:44 15:27 06:35 09:40	FG M-A 9-14 2-6 5-11 6-16 0-6 0-2 0-1 0-2 1-2	3P M-A 2-4 0-3 1-2 3-13 0-3 0-1 0-0 1-2	M-A 0-3 2-2 0-0 0-0 0-0 0-0 0-0 0-0	OR 1 1 1 0 0 0 0 0 0 0 0 5	DR 1 8 2 2 3 3 0 0 1 1	112   13   3   3   3   3   3   3   3   3	PF F 0 5 2 1 1 3 4 2 2 (0 1 (1 1 1 2 (0	T T T T T T T T T T T T T T T T T T T	0 1 6 0 1 3 5 2 0 5 0 0 0 0	11 00 33 32 22 55 50 00 00	4 1 4 2 1 2 0 0 1 0	3 1 1 1 0 0 0 0 1	BS 1 0 0 0 0 0 1 0 0 0 0 0 0 0 0 0 0 0 0	BA 1 1 0 0 0 1 0 0 0	0 -16 -4 -24 -18 -21 2 -16 -3	S 1st F 3i F 2nd F 3 F 3rd F 3 F 4th F 3	Dead E hootin G% PT% G% PT% G% PT% G% PT% G% PT% T% G% PT% T%	3all Rebi 5-15 2-6 2-4 6-15 1-6 0-1 8-17 3-8 0-0 4-13 1-8	sunds: 1, 0 33.3% 33.3% 50% 40.0% 16.7% 0% 47.1% 37.5% 0% 30.8% 12.5%
NO. Name 3 Destiny Harden 35 Naomi Mbandu 4 Endia Banks 20 Kelsey Marshall 54 Karla Erjavec 13 Taylor Mason 44 Sydnee Roby 15 Jamir Huston 14 Nyayongah Gony Feam	Min F 28:32 F 28:25 G 31:49 G 33:04 G 34:44 15:27 06:35 09:40	FG M-A 9-14 2-6 5-11 6-16 0-6 0-2 0-1 0-2 1-2	3P M-A 2-4 0-3 1-2 3-13 0-3 0-1 0-0 1-2	M-A 0-3 2-2 0-0 0-0 0-0 0-0 0-0 0-0	OR 1 1 1 0 0 0 0 0 0 0 0 5	DR 1 8 2 2 3 3 0 0 1 1	112   13   3   3   3   3   3   3   3   3	PF F 0 5 2 1 1 3 4 2 2 (0 1 (1 1 1 2 (0	T T T T T T T T T T T T T T T T T T T	0 1 6 0 1 3 5 2 0 5 0 0 0 0	11 00 33 32 22 55 50 00 00	4 1 4 2 1 2 0 0 1 0	3 1 1 1 0 0 0 0 1	BS 1 0 0 0 0 0 1 0 0 0 0 0 0 0 0 0 0 0 0	BA 1 1 0 0 0 1 0 0 0	0 -16 -4 -24 -18 -21 2 -16 -3	S 1st F 31 F 2nd F 3 F 3rd F 4th F 3 F GM F	Dead E hootin G% PT% G% PT% G% PT% G% PT% G% PT% T% G% PT% T%	3all Rebi 5-15 2-6 2-4 6-15 1-6 0-1 8-17 3-8 0-0 4-13 1-8 0-0	sunds: 1, 0 33.3% 33.3% 50% 40.0% 16.7% 0% 47.1% 50% 37.5% 0% 12.5% 0%
NO. Name 3 Destirry Harden 35 Naomi Mbandu 4 Endia Banks 20 Kelsey Marshall 54 Karla Erjavec 13 Taylor Mason 44 Sydnee Roby 15 Jamir Huston 14 Nyayongah Gony Team	Min F 28:32 F 28:25 G 31:49 G 33:04 G 34:44 15:27 06:35 09:40	FG M-A 9-14 2-6 5-11 6-16 0-6 0-2 0-1 0-2 1-2	3P M-A 2-4 0-3 1-2 3-13 0-3 0-1 0-0 1-2	M-A 0-3 2-2 0-0 0-0 0-0 0-0 0-0 0-0	OR 1 1 1 0 0 0 0 0 0 0 0 5	DR 1 8 2 2 3 3 0 0 1 1	112   13   3   3   3   3   3   3   3   3	PF F 0 5 2 1 1 3 4 2 2 (0 1 (1 1 1 2 (0	T T T T T T T T T T T T T T T T T T T	0 1 6 0 1 3 5 2 0 5 0 0 0 0	11 00 33 32 22 55 50 00 00	4 1 4 2 1 2 0 0 1 0	3 1 1 1 0 0 0 0 1	BS 1 0 0 0 0 0 1 0 0 0 0 0 0 0 0 0 0 0 0	BA 1 1 0 0 0 1 0 0 0	0 -16 -4 -24 -18 -21 2 -16 -3	S 1st F 31 F 2nd F 3 F 3rd F 3 F 4th F 3 F GM F 3	Dead E hootin G% PT% T% G% PT% T% G% PT% T% G% PT% T% G% PT% G% PT% G%	Ball Rebi 19 By Po 5-15 2-6 2-4 6-15 1-6 0-1 8-17 3-8 0-0 4-13 1-8 0-0 23-60	sunds: 1, 0 33.3% 33.3% 50% 40.0% 16.7% 0% 47.1% 37.5% 096 30.8% 12.5% 096 38.3%
NO. Name 3 Deslay Harden 3 Deslay Harden 55 Naomi Manadu 4 Endie Banks 20 Kelsey Manshall 54 Karla Ejavec 13 Taylor Mason 15 Jamir Huston 14 Nyayongah Gony eam	Min F 28:32 F 28:25 G 31:45 G 33:04 G 34:44 15:27 06:35 09:40 11:44	FG M-A 9-14 2-6 5-11 6-16 0-6 0-2 0-1 0-2 1-2	3P M-A 2-4 0-3 1-2 3-13 0-3 0-1 0-0 1-2	M-A 0-3 2-2 0-0 0-0 0-0 0-0 0-0 0-0	OR 1 1 1 0 0 0 0 0 0 0 0 5	DR 1 8 2 2 3 3 0 0 1 1	112   13   3   3   3   3   3   3   3   3	PF F 0 5 2 1 1 3 4 2 2 (0 1 (1 1 1 2 (0	T T T T T T T T T T T T T T T T T T T	0 1 6 0 1 3 5 2 0 5 0 0 0 0	11 00 33 32 22 55 50 00 00	4 1 4 2 1 2 0 0 1 0	3 1 1 1 0 0 0 0 1	BS 1 0 0 0 0 0 1 0 0 0 0 0 0 0 0 0 0 0 0	BA 1 1 0 0 0 1 0 0 0	0 -16 -4 -24 -18 -21 2 -16 -3	3rd F 3rd F 3rd F 3rd F 3rd F 4th F 4th F 3 F	Dead E De	Ball Rebi 5-15 2-6 2-4 6-15 1-6 0-1 8-17 3-8 0-0 4-13 1-8 0-0 23-60 7-28 2-5	sunds: 1, 0 eriod 33.3% 33.3% 50% 40.0% 16.7% 0% 47.1% 37.5% 0% 30.8% 12.5% 0% 38.3% 25.0%
NO. Name 3 Destiry Harden 3 Destiry Harden 55 Naomi Mbandu 4 Endia Banks 55 Kanda Elawks 54 Kanta Erjawea 13 Taylor Mason 44 Sydnee Roby 15 Jamir Huston 14 Nyayongah Gony Fotals	Min F 28:36 F 28:25 G 31:44 15:27 06:35 09:40 11:44	FG M-A 9-14 2-6 5-11 6-16 0-6 0-2 0-1 1-2 23-60	3P M-A 2-4 0-3 1-2 3-13 0-3 0-1 0-0 1-2	M-A 0-3 2-2 0-0 0-0 0-0 0-0 0-0 0-0 0-0 2-5	0R 1 1 1 0 0 0 0 0 0 0 5 11 1	DR 1 8 2 2 3 3 0 0 1 1	112   13   3   3   3   3   3   3   3   3	0 5 2 1 1 3 4 2 2 (1 1 (1 4 (1 1 1 2 (1	T	00 11 33 (00 11 35	11 00 33 32 2 55 50 00 00 00 Te	4 1 4 2 1 2 0 0 1 0 1 5	3 1 1 1 0 0 0 0 1	8S 1 0 0 0 0 0 0 1 0 0 0 0 Fou	BA 1 1 0 0 0 1 0 0 0	0 -16 -4 -24 -18 -21 2 -16 -3	3rd F 3rd F 3rd F 3rd F 3rd F 4th F 4th F 3 F	Dead E De	Ball Rebi 5-15 2-6 2-4 6-15 1-6 0-1 8-17 3-8 0-0 4-13 1-8 0-0 23-60 7-28 2-5	sunds: 1, 0 33.3% 33.3% 50% 40.0% 16.7% 0% 47.1% 0% 30.8% 12.5% 0% 38.3% 40.0%
NO. Name 3 Destlyr Harden 3 Destlyr Harden 55 Naomi Mbandu 4 Endia Banks 56 Kafes Banks 54 Kafta Erjawer 13 Taylor Mason 44 Sydnee Roby 15 Jamir Huston 14 Nysyongah Gony Feam Totals  Siggest lead 22 (4 <sup>th</sup> 7.2 <sup>th</sup> 22 (4 <sup>th</sup> 7.2 <sup>th</sup> 22 (4 <sup>th</sup> 7.2 <sup>th</sup>	Min F 28:36 F 28:25 G 31:44 15:27 06:35 09:40 11:44	FG M-A 9-14 2-6 5-11 6-16 0-6 0-2 0-1 1-2 23-60	3P M-A 2-4 0-3 1-2 3-13 0-3 0-1 0-0 0-0 1-2 7-28	M-A 0-3 2-2 0-0 0-0 0-0 0-0 0-0 0-0 0-0 2-5	0R 1 1 1 0 0 0 0 0 0 0 5 11 1	DR 1 8 2 2 3 3 0 0 1 1 4 24	OT   F   F   F   F   F   F   F   F   F	0 5 2 1 1 3 4 2 2 (1 1 (1 4 (1 1 1 2 (1	55 22 11 6 33 1 1 6 3 1 1 1 1 1 1 1 1 1 1 1 1	00 11 33 (00 11 35	11 00 33 32 2 55 50 00 00 00 Te	4 1 4 2 1 2 0 0 1 0 1 5 echn	3 1 1 1 0 0 0 0 1	85 1 0 0 0 0 0 0 1 0 0 0 Four	BA 1 1 0 0 0 1 0 0 0	0 -16 -4 -24 -18 -21 2 -16 -3	3rd F 3rd F 3rd F 3rd F 3rd F 4th F 4th F 3 F	Dead E De	Ball Rebi 5-15 2-6 2-4 6-15 1-6 0-1 8-17 3-8 0-0 4-13 1-8 0-0 23-60 7-28 2-5	sunds: 1, 0 33.3% 33.3% 50% 40.0% 16.7% 0% 47.1% 0% 30.8% 12.5% 0% 38.3% 40.0%
NO. Name 3 Destipy Harden 3 Destipy Harden 55 Naemi Mbandu 4 Enda Banks 20 Kelesy Marshal 54 Karla Ejavec 13 Taylor Mason 14 Sydnes Roby 15 Jamir Huston 14 Nyayongah Gony learn Totals  VaT 3iggest lead 22 (4 <sup>th</sup> 72 28est Scoring Run 13(4 <sup>th</sup> 72)	Min F 28:32 F 28:32 G 31:45 G 33:04 G 34:44 15:25 09:40 11:44  MIA 7) 4 (1st 8:7) 7 (3rd 9:7)	FG M-A 9-14 2-6 5-11 6-16 0-6 0-2 0-1 0-2 1-2 23-60	3P M-A 2-4 0-3 1-2 3-13 0-3 0-1 0-0 0-0 1-2 7-28	M-A 0-3 2-2 0-0 0-0 0-0 0-0 0-0 0-0 0-0 2-5	OR 1 4 1 1 0 0 0 0 0 5 11	DR 1 8 2 2 3 3 0 0 1 1 4 24 1 VaT 12 20	OT F 12 1 12 1 13 3 3 3 3 3 3 3 3 3 3 1 1 1 1	0 5 2 1 3 4 4 2 2 ( 4 4 ( 1 1 1 1 1 1 1 1 1 1 1 1 1 1 1 1	5 2 1 6 3 1 1 6 0 0 0 0 0 0 0 0 0 0 0 0 0 0 0 0 0	00 11 3 5 5 2 5 5 1 5 1 5 5 1 5 5 1 5 5 1 5 5 1 5 5 1 5 5 1 5 5 1 5 5 1 5 5 1 5 5 1 5 1 5 5 1 5 5 1 5 5 1 5 5 1 5 5 1 5 5 1 5 5 1 5 5 1 5 5 1 5 5 1 5 1 5 5 1 5 5 1 5 5 1 5 5 1 5 5 1 5 5 1 5 5 1 5 5 1 5 5 1 5 5 1 5 1 5 5 1 5 5 1 5 5 1 5 5 1 5 5 1 5 5 1 5 5 1 5 5 1 5 5 1 5 5 1 5 1 5 5 1 5 5 1 5 5 1 5 5 1 5 5 1 5 5 1 5 5 1 5 5 1 5 5 1 5 5 1 5 1 5 5 1 5 5 1 5 5 1 5 5 1 5 5 1 5 5 1 5 5 1 5 5 1 5 5 1 5 5 1 5 1 5 1 5 5 1 5 5 1 5 5 1 5 5 1 5 5 1 5 5 1 5 5 1 5 5 1 5 5 1 5 5 1 5 1 5 5 1 5 1 5 5 1 5 1 5 5 1 5 1 5 5 1 5 1 5 5 1	11 00 33 22 55 00 00 00 Te	4 1 4 2 1 2 0 0 0 1 0 15	3 1 1 1 0 0 0 0 0 1	85 1 0 0 0 0 0 0 0 1 1 0 0 0 Four	BA 1 1 0 0 0 1 0 0 0	0 -16 -4 -24 -18 -21 2 -16 -3	3rd F 3rd F 3rd F 3rd F 3rd F 4th F 4th F 3 F	Dead E De	Ball Rebi 5-15 2-6 2-4 6-15 1-6 0-1 8-17 3-8 0-0 4-13 1-8 0-0 23-60 7-28 2-5	sunds: 1, 0 33.3% 33.3% 50% 40.0% 16.7% 0% 47.1% 0% 30.8% 12.5% 0% 38.3% 40.0%
NO. Name  3 Destlyr Harden 3 Destlyr Harden 55 Naomi Mandu 4 Endia Banks 55 Kafes Marshall 54 Karta Erjavec 13 Taylor Mason 44 Sydnes Roby 15 Jamir Huston 14 Nyayongah Gony Fotals  Siggest lead 22 (4 <sup>th</sup> 7.2 28est Scorring Run   13(4 <sup>th</sup> 7.2) 640 Caed Changes	Min F 28:32 F 28:22 G 31:45 G 33:04 G 34:44 15:27 06:35 09:40 11:44  MIA 7) 4 (1 <sup>st</sup> 8:7) 7 (3 <sup>rd</sup> 9:3	FG M-A 9-14 2-6 5-11 6-16 0-6 0-2 0-1 0-2 1-2 23-60	3P M-A 2-4 0-3 1-2 3-13 0-3 0-1 0-0 0-0 1-2 7-28	M-A 0-3 2-2 0-0 0-0 0-0 0-0 0-0 0-0 0-0 2-5	OR 1 4 1 1 0 0 0 0 0 5 11	DR 1 8 2 2 2 3 3 0 0 1 1 4 24 1 24 1 20 5	OT F 12 1 1 1 1 1 1 1 1 1 1 1 1 1 1 1 1 1	0 5 2 1 3 4 4 2 2 ( 4 4 ( 1 1 1 1 1 1 1 1 1 1 1 1 1 1 1 1	5 2 1 6 3 1 1 6 0 0 0 0 0 0 0 0 0 0 0 0 0 0 0 0 0	0 1 3 0 1 3 5 2 5 5 2 5 5 1 1 5 5 1 1 5 5 1 1 5 5 1 1 5 5 1	11 00 33 22 55 00 00 00 Te	4 1 4 2 1 2 0 0 1 0 1 5 echn	3 1 1 1 0 0 0 0 1	85 1 0 0 0 0 0 0 1 0 0 0 Four	BA 1 1 0 0 0 1 0 0 0	0 -16 -4 -24 -18 -21 2 -16 -3	3rd F 3rd F 3rd F 3rd F 3rd F 4th F 4th F 3 F	Dead E De	Ball Rebi 5-15 2-6 2-4 6-15 1-6 0-1 8-17 3-8 0-0 4-13 1-8 0-0 23-60 7-28 2-5	sunds: 1, 0 33.3% 33.3% 50% 40.0% 16.7% 0% 47.1% 0% 30.8% 12.5% 0% 38.3% 40.0%
35 Naomi Mbandu	Min F 28:32 F 28:32 G 31:45 G 33:04 G 34:44 15:25 09:40 11:44  MIA 7) 4 (1st 8:7) 7 (3rd 9:7)	FG   MA   9-14   2-6   6-16   6-16   6-16   6-2   0-1   1-2   23-60	3P M-A 2-4 0-3 1-2 3-13 0-3 0-1 0-0 0-0 1-2 7-28	M-A 0-3 2-2 0-0 0-0 0-0 0-0 0-0 0-0 0-0 2-5	OR 1 4 1 1 0 0 0 0 0 5 11	DR 1 8 2 2 3 3 0 0 1 1 4 24 1 VaT 12 20	OT F 12 1 12 1 13 3 3 3 3 3 3 3 3 3 3 1 1 1 1	0 5 2 1 1 3 4 2 2 (1 1 1 1 1 1 1 1 1 1 1 1 1 1 1 1 1	5 2 5 2 1 6 3 3 1 2 1 1 6 0 0 0 0 0 0 0 0 0 0 0 0 0 0 0 0 0	00 11 3 3 5 5 2 2 3 5 5 1:	11 00 33 32 2 55 5 5 5 5 5 5 5 5 5 5 5 5 5 5	4 1 4 2 1 2 0 0 0 1 0 15	3 1 1 1 0 0 0 0 0 1	85 1 0 0 0 0 0 0 0 1 1 0 0 0 Four	BA 1 1 0 0 0 1 0 0 0	0 -16 -4 -24 -18 -21 2 -16 -3	3rd F 3rd F 3rd F 3rd F 3rd F 4th F 4th F 3 F	Dead E De	Ball Rebi 5-15 2-6 2-4 6-15 1-6 0-1 8-17 3-8 0-0 4-13 1-8 0-0 23-60 7-28 2-5	sunds: 1, 0 33.3% 33.3% 50% 40.0% 16.7% 0% 47.1% 0% 30.8% 12.5% 0% 38.3% 40.0%

**GAME 19** 



68

## CASSELL COLISEUM • BLACKSBURG, VA • FEB. 21, 2021 • ATTENDANCE: 250

BLACKSBURG - The Virginia Tech women's basketball team connected on four of their first five 3-pointers and got out to an 18-6 lead and hit clutch shots late in the game to secure its fifth consecutive ACC victory, 76-68 over Syracuse, a program record. The Hokies now stand at 12-7 (7-7) with two regular season games to play and the Orange fell to 11-6 (8-6).

"Really big win for us in so many different ways," Kenny Brooks stated postgame. "The first half I thought they were phenomenal. We executed, we got the ball where we wanted to and we controlled the narrative of how the game is going to be. All-in-all a great game, I think our kids did a tremendous job and we had a lot of people step up. Aisha Sheppard was great, 23 points, I thought Georgia Amoore was phenomenal. She controlled the tempo, she did everything for us."

Tech began the game with hot shooting, something that continued through halftime where the team held a 22-point advantage, the largest lead in any game this season.

Syracuse would tighten the game in the second half, utilizing a trap on defense and scoring a total of 15 points in transition. The Orange were led by Tiana Mangakahia who scored 18 points and dished out seven assists in the game.

The Orange brought the lead down to nine multiple times but could get no closer before the final seconds.

The Hokies saw four players reach double figures led by Sheppard's 23, Kitley scored 18, Amoore had 14 and Cayla King added 14 as well.

For reigning ACC Freshman of the Week Amoore, it was her third straight game with 13 or more points and she had four rebounds and five assists.

#### **GAME NOTES**

- •Virginia Tech is now 7-8 against the Orange.
- •Kenny Brooks' record moves to 98-56 at Virginia Tech and 435-178 in his career.
- •Tech is 11-6 all-time on February 21 and 8-3 in conference games.
- •The starting lineup of Georgia Amoore, Aisha Sheppard, Cayla King, Azana Baines and Elizabeth Kitley accounted for 69 points.
- •The Hokies have won five consecutive ACC games for the first time in the program's history after joining the conference in 2004.

T ACC						1/21	Casse	e at ' ell Colis I Worn	eum	Black	sburg			Offic	cials:	Thoma	s Danai	her, Fatou Class	At	Duration: 1 tendance: 2 ens, Bobby I
Syracuse - 68		R	ecord:	11-6 (8-6	)															
			FG	3P	FT	Re	bou	ınds	Fo	uls	ΤP	AS	то	ST	Blo	cks	+/-		ing By F	
NO. Name		Min	M-A	M-A	M-A	OR	DR	TOT	PF	FD		Α3	10	31	BS	BA	+/-	1st FG%	3-13	23.1%
45 Digna Strautmane	F	34:43	3-10	2-9	0-0	2	3	5	1	0	8	2	0	2	2	0	-10	3PT%	0-4	0.0%
14 Kamilla Cardoso	С	32:00	7-10	0-0	4-4	1	5	6	2	5	18	0	1	1	1	0	-5	FT%	2-2	100%
2 Priscilla Williams	G	19:54	2-3	2-2	0-0	0	2	2	2	0	6	0	2	0	0	0	-10	2 <sup>nd</sup> FG%	6-13	46.2%
4 Tiana Mangakahia	G	35:50	6-12	4-9	2-2	0	3	3	2	3	18	7	5	2	0	0	-9	3PT%	2-7	28.6%
23 Kiara Lewis	G	38:38	1-9	0-4	4-4	0	2	2	2	3	6	1	3	1	0	0	-6	FT%	0-0	0%
3 Maeva Djaldi-Tabdi		11:36	1-2	1-1	0-0	1	1	2	4	0	3	1	3	0	1	0	-5	3rd FG%	6-14	42.9%
15 Kiara Fisher		05:32	1-1	1-1	0-0	0	1	1	0	1	3	0	0	0	0	0	-1	3PT% FT%	6-12 6-6	50.0%
21 Emily Engstler		17:48	2-6	0-2	2-2	1	4	5	4	1	6	1	2	1	2	0	5	4th FG%		100%
22 Amaya Finklea-Guity		03:59	0-0	0-0	0-0	1	0	1	0	0	0	1	0	0	0	0	1	4th FG% 3PT%	8-13 2-5	61.5% 40.0%
Team						0	1	1			0		0					3P1% FT%	2-5 4-4	100%
Totals			23-53	10-28	12-12	6	22	28	17	13	68	13	16	7	6	0	-8	GM FG%	23-53	43.4%
												T	echr	ical	Fou	ls: N	ONE	3PT%	10-28	35.7%
																		FT%	12-12	100.0%
																				ounds: 1, 1
/irginia Tech - 76		R	ecord:	12-7 (7-7	)															
			FG	3P	FT	R	eboı	unds	Fo	uls	TP	AS	то	ST	Blo	cks	+/-	Shoot	ing By F	'eriod
NO. Name		Min	M-A	M-A	M-A	OF	DR	TOT	PF	FD	ır	2	10	31	BS	BA	<b>T</b> /-	1st FG%	8-17	47.1%
33 Elizabeth Kitley	С	40:00	6-10	0-0	6-6	1	4	5	3	5	18	1	1	2	0	2	8	3PT%	4-6	66.7%
2 Aisha Sheppard	G	40:00	8-17	5-13	2-2	0	4	4	2	3	23	5	2	2	0	2	8	FT%	0-0	0%
5 Georgia Amoore	G	38:09	5-11	2-7	2-2	1	3	4	2	3	14	5	3	0	0	1	8	2 <sup>nd</sup> FG%	9-14	64.3%
5 Georgia Amoore 15 Azana Baines	G	38:09 24:14	5-11 1-3	2-7 0-0	2-2 1-4		3	4				5						2 <sup>nd</sup> FG% 3PT%	9-14 2-6	64.3% 33.3%
		24:14	1-3 5-10			1	3	3	2 3 2	3 2 1	14 3 14	5 2 2	3 1 2	0 0 2	0 0	1 0	8 3 1	2 <sup>nd</sup> FG% 3PT% FT%	9-14 2-6 4-4	64.3% 33.3% 100%
15 Azana Baines 22 Cayla King 10 Da'Ja Green	G	24:14 32:20 07:51	1-3	0-0	1-4	1	3	3 2 0	2 3 2 1	3 2 1 0	14 3 14 2	5 2 2 0	3	0 0 2 0	0 0 0	1 1 0 0	8 3 1 7	2 <sup>nd</sup> FG% 3PT% FT% 3 <sup>rd</sup> FG%	9-14 2-6 4-4 5-13	64.3% 33.3% 100% 38.5%
15 Azana Baines 22 Cayla King	G	24:14 32:20	1-3 5-10	0-0 3-4	1-4	1 0 1	3	3	2 3 2	3 2 1	14 3 14 2 2	5 2 2	3 1 2 0 1	0 0 2	0 0	1 0	8 3 1	2 <sup>nd</sup> FG% 3PT% FT% 3 <sup>rd</sup> FG% 3PT%	9-14 2-6 4-4 5-13 3-8	64.3% 33.3% 100% 38.5% 37.5%
15 Azana Baines 22 Cayla King 10 Da'Ja Green	G	24:14 32:20 07:51	1-3 5-10 1-2	0-0 3-4 0-0	1-4 1-2 0-0	1 0 1 0	3 1 0	3 2 0	2 3 2 1	3 2 1 0	14 3 14 2	5 2 2 0	3 1 2 0	0 0 2 0	0 0 0	1 1 0 0	8 3 1 7	2 <sup>nd</sup> FG% 3PT% FT% 3 <sup>rd</sup> FG% 3PT% FT%	9-14 2-6 4-4 5-13 3-8 2-4	64.3% 33.3% 100% 38.5% 37.5% 50%
15 Azana Baines 22 Cayla King 10 Da'Ja Green 11 D'asia Gregg	G	24:14 32:20 07:51	1-3 5-10 1-2	0-0 3-4 0-0 0-0	1-4 1-2 0-0	1 0 1 0 1	3 1 0 1	3 2 0 2	2 3 2 1 0	3 2 1 0	14 3 14 2 2	5 2 2 0 4	3 1 2 0 1	0 0 2 0	0 0 0	1 1 0 0	8 3 1 7	2 <sup>nd</sup> FG% 3PT% FT% 3 <sup>rd</sup> FG% 3PT% FT% 4 <sup>th</sup> FG%	9-14 2-6 4-4 5-13 3-8 2-4 5-10	64.3% 33.3% 100% 38.5% 37.5% 50%
15 Azana Baines 22 Cayla King 10 Da'Ja Green 11 D'asia Gregg	G	24:14 32:20 07:51	1-3 5-10 1-2 1-1	0-0 3-4 0-0 0-0	1-4 1-2 0-0 0-0	1 0 1 0 1	3 1 0 1	3 2 0 2	2 3 2 1 0	3 2 1 0 3	14 3 14 2 2	5 2 2 0 4	3 1 2 0 1	0 0 2 0 0	0 0 0 0	1 1 0 0 0	8 3 1 7 5	2 <sup>nd</sup> FG% 3PT% FT% 3 <sup>rd</sup> FG% 3PT% FT% 4 <sup>th</sup> FG% 3PT%	9-14 2-6 4-4 5-13 3-8 2-4 5-10 1-4	64.3% 33.3% 100% 38.5% 37.5% 50% 50.0% 25.0%
15 Azana Baines 22 Cayla King 10 Da'Ja Green 11 D'asia Gregg	G	24:14 32:20 07:51	1-3 5-10 1-2 1-1	0-0 3-4 0-0 0-0	1-4 1-2 0-0 0-0	1 0 1 0 1	3 1 0 1	3 2 0 2	2 3 2 1 0	3 2 1 0 3	14 3 14 2 2	5 2 2 0 4	3 1 2 0 1 2	0 0 2 0 0	0 0 0 0	1 1 0 0 0	8 3 1 7 5	2nd FG% 3PT% FT% 3rd FG% 3PT% FT% 4th FG% 3PT% FT%	9-14 2-6 4-4 5-13 3-8 2-4 5-10 1-4 6-8	64.3% 33.3% 100% 38.5% 37.5% 50% 50.0% 25.0% 75%
15 Azana Baines 22 Cayla King 10 Da'Ja Green 11 D'asia Gregg	G	24:14 32:20 07:51	1-3 5-10 1-2 1-1	0-0 3-4 0-0 0-0	1-4 1-2 0-0 0-0	1 0 1 0 1	3 1 0 1	3 2 0 2	2 3 2 1 0	3 2 1 0 3	14 3 14 2 2	5 2 2 0 4	3 1 2 0 1 2	0 0 2 0 0	0 0 0 0	1 1 0 0 0	8 3 1 7 5	2 <sup>nd</sup> FG% 3PT% FT% 3 <sup>rd</sup> FG% 3PT% FT% 4 <sup>th</sup> FG% 3PT%	9-14 2-6 4-4 5-13 3-8 2-4 5-10 1-4	64.3% 33.3% 100% 38.5% 37.5% 50% 50.0% 25.0%
15 Azana Baines 22 Cayla King 10 Da'Ja Green 11 D'asia Gregg	G	24:14 32:20 07:51	1-3 5-10 1-2 1-1	0-0 3-4 0-0 0-0	1-4 1-2 0-0 0-0	1 0 1 0 1	3 1 0 1	3 2 0 2	2 3 2 1 0	3 2 1 0 3	14 3 14 2 2	5 2 2 0 4	3 1 2 0 1 2	0 0 2 0 0	0 0 0 0	1 1 0 0 0	8 3 1 7 5	2nd FG% 3PT% FT% 3rd FG% 3PT% FT% 4th FG% 3PT% FT% GM FG%	9-14 2-6 4-4 5-13 3-8 2-4 5-10 1-4 6-8 27-54	64.3% 33.3% 100% 38.5% 37.5% 50% 50.0% 25.0% 75% 50.0%
15 Azana Baines 22 Cayla King 10 Da'Ja Green 11 D'asia Gregg	G	24:14 32:20 07:51	1-3 5-10 1-2 1-1	0-0 3-4 0-0 0-0	1-4 1-2 0-0 0-0	1 0 1 0 1	3 1 0 1	3 2 0 2	2 3 2 1 0	3 2 1 0 3	14 3 14 2 2	5 2 2 0 4	3 1 2 0 1 2	0 0 2 0 0	0 0 0 0	1 1 0 0 0	8 3 1 7 5	2nd FG% 3PT% FT% 3rd FG% 3PT% FT% 4th FG% 3PT% FT% GM FG% 3PT% FT%	9-14 2-6 4-4 5-13 3-8 2-4 5-10 1-4 6-8 27-54 10-24 12-16	64.3% 33.3% 100% 38.5% 37.5% 50.0% 25.0% 75% 50.0% 41.7%
15 Azana Baines 22 Cayla King 10 Da'Ja Green 11 D'asia Gregg	G	24:14 32:20 07:51	1-3 5-10 1-2 1-1 27-54	0-0 3-4 0-0 0-0	1-4 1-2 0-0 0-0	1 0 1 0 1	3 1 0 1 4 20	3 2 0 2 4 24	2 3 2 1 0	3 2 1 0 3	14 3 14 2 2 0 76	5 2 2 0 4	3 1 2 0 1 2 12 echr	0 0 2 0 0 0	0 0 0 0 0	1 0 0 0 6 Is: N	8 3 1 7 5 8 ONE	2nd FG% 3PT% FT% 3rd FG% 3PT% FT% 4th FG% 3PT% FT% GM FG% 3PT% FT%	9-14 2-6 4-4 5-13 3-8 2-4 5-10 1-4 6-8 27-54 10-24 12-16	64.3% 33.3% 100% 38.5% 37.5% 50.0% 25.0% 75% 50.0% 41.7% 75.0%
15 Azana Baines 22 Cayla King 10 Da'la Green 11 D'asia Gregg Team Totals	G	24:14 32:20 07:51 17:26	1-3 5-10 1-2 1-1 27-54	0-0 3-4 0-0 0-0 10-24	1-4 1-2 0-0 0-0	1 0 1 0 1	3 3 1 0 1 4 20	3 2 0 2 4 24	2 3 2 1 0	3 2 1 0 3	14 3 14 2 2 0 76	5 2 2 0 4	3 1 2 0 1 2 12 echr	0 0 2 0 0 0	0 0 0 0 0	1 1 0 0 0 6 Is: N	8 3 1 7 5 8 ONE	2nd FG% 3PT% FT% 3rd FG% 3PT% FT% 4th FG% 3PT% FT% GM FG% 3PT% FT% Dead	9-14 2-6 4-4 5-13 3-8 2-4 5-10 1-4 6-8 27-54 10-24 12-16	64.3% 33.3% 100% 38.5% 37.5% 50.0% 25.0% 75% 50.0% 41.7% 75.0%
15. Azana Baines 22. Cayla King 10. Da'Ja Green 11. D'asia Gregg Team Totals    Orange   Biggest lead   2 (1st 9,44)	G G	24:14 32:20 07:51 17:26 Hokie	1-3 5-10 1-2 1-1 27-54	0-0 3-4 0-0 0-0 10-24 Points	1-4 1-2 0-0 0-0	1 0 1 0 1	3 3 1 0 1 4 20	3 2 0 2 4 24	2 3 2 1 0 13	3 2 1 0 3 17	14 3 14 2 2 0 76	5 2 2 0 4	3 1 2 0 1 2 12 echr	0 0 2 0 0 0	0 0 0 0 0	1 0 0 0 6 Is: N	8 3 1 7 5 8 ONE	2nd FG% 3PT% FT% 3rd FG% 3PT% FT% 4th FG% 3PT% FT% GM FG% 3PT% FT% Dead	9-14 2-6 4-4 5-13 3-8 2-4 5-10 1-4 6-8 27-54 10-24 12-16	64.3% 33.3% 100% 38.5% 37.5% 50.0% 25.0% 75% 50.0% 41.7% 75.0%
15. Azana Baines 22. Cayle king 10. Dat Ja Green 11. D'asia Gregg 15. Dat Ja Green 17. Orange 18. O	G G G G G G G G G G G G G G G G G G G	24:14 32:20 07:51 17:26 Hokie	1-3 5-10 1-2 1-1 27-54	0-0 3-4 0-0 0-0 10-24 Points Turnov Paint	1-4 1-2 0-0 0-0 12-16	1 0 1 0 1 0 4	3 1 0 1 4 20	3 2 0 2 4 24	2 3 2 1 0 13	3 2 1 0 3 17	144 3 144 2 2 0 76	5 2 2 0 4 4 19 To	3 1 2 0 1 1 2 12 echr	0 2 0 0 6 slical	0 0 0 0 0 Fou	1 1 0 0 0 6 Is: N	8 3 1 7 5 8 ONE	2nd FG% 3PT% FT% 3rd FG% 3PT% FT% 4th FG% 3PT% FT% GM FG% 3PT% FT% Dead	9-14 2-6 4-4 5-13 3-8 2-4 5-10 1-4 6-8 27-54 10-24 12-16	64.3% 33.3% 100% 38.5% 37.5% 50.0% 25.0% 75% 50.0% 41.7% 75.0%
15. Azana Baines   22. Cayla King   10. Davla Green   11. D'asia Gregg   Totals   12. Cayla Gregg   13. Cayla Gregg   14. Cayla Gregge   14. Cayla Gregge   14. Cayla Gregge   15. Cayla G	G G G G G G G G G G G G G G G G G G G	24:14 32:20 07:51 17:26 Hokie	1-3 5-10 1-2 1-1 27-54	Points Turnov Paint Second	1-4 1-2 0-0 0-0 12-16	1 0 1 0 1 0 4	3 1 0 1 4 20	3 2 0 2 4 24	2 3 2 1 0 13 Hok	3 2 1 0 3 17	144 3 144 2 2 0 76	5 2 2 0 4	3 1 2 0 1 1 2 12 echr	0 2 0 0 6 slical	0 0 0 0 0 Fou	1 1 0 0 0 6 Is: N	8 3 1 7 5 8 ONE	2nd FG% 3PT% FT% 3rd FG% 3PT% FT% 4th FG% 3PT% FT% GM FG% 3PT% FT% Dead	9-14 2-6 4-4 5-13 3-8 2-4 5-10 1-4 6-8 27-54 10-24 12-16	64.3% 33.3% 100% 38.5% 37.5% 50.0% 25.0% 75% 50.0% 41.7% 75.0%
15. Azana Baines   22. Cayle king   10. Dat. Ja Green   10. Dat. Ja Green   11. O'asia Gregg   15. O'range   15.	G G G G G G G G G G G G G G G G G G G	24:14 32:20 07:51 17:26 Hokie	1-3 5-10 1-2 1-1 27-54	Points Turnov Paint Second	1-4 1-2 0-0 0-0 12-16	1 0 1 0 1 0 4	3 1 0 1 4 20	3 2 0 2 4 24 24	2 3 2 1 0 13 Hok	3 2 1 0 3 17	144 3 144 2 2 0 76	5 2 2 0 4 4 19 To	3 1 2 0 1 2 12 echr	0 0 2 0 0 0 6 iical	0 0 0 0 0 Four	1 1 0 0 0 0 0 Scoot 4th	8 3 1 7 5 8 ONE	2nd FG% 3PT% FT% 3rd FG% 3PT% FT% 4th FG% 3PT% FT% GM FG% 3PT% FT% Dead	9-14 2-6 4-4 5-13 3-8 2-4 5-10 1-4 6-8 27-54 10-24 12-16	64.3% 33.3% 100% 38.5% 37.5% 50.0% 25.0% 75% 50.0% 41.7% 75.0%
15. Azana Baines   22. Cayla King   10. Davla Green   11. D'asia Gregg   Totals   12. Cayla Gregg   13. Cayla Gregg   14. Cayla Gregge   14. Cayla Gregge   14. Cayla Gregge   15. Cayla G	G G G G G G G G G G G G G G G G G G G	24:14 32:20 07:51 17:26 Hokie	1-3 5-10 1-2 1-1 27-54	Points Turnov Paint Second	1-4 1-2 0-0 0-0 12-16	1 0 1 0 1 0 4	3 1 0 1 4 20	3 2 0 2 4 24 24	2 3 2 1 0 13 Hok	3 2 1 0 3 17	144 3 144 2 2 0 76	5 2 2 0 4 4 11 19 T	3 1 2 0 1 2 12 echr	0 0 2 0 0 0 6 iical	0 0 0 0 0 Four	1 1 0 0 0 0 0 Scoot 4th	8 3 1 7 5 8 ONE	2nd FG% 3PT% FT% 3rd FG% 3PT% FT% 4th FG% 3PT% FT% GM FG% 3PT% FT% Dead	9-14 2-6 4-4 5-13 3-8 2-4 5-10 1-4 6-8 27-54 10-24 12-16	64.3% 33.3% 100% 38.5% 37.5% 50.0% 25.0% 75% 50.0% 41.7% 75.0%
15. Azana Baines   22. Cayle king   10. Dat. Ja Green   10. Dat. Ja Green   11. O'asia Gregg   15. O'range   15.	G G G G G G G G G G G G G G G G G G G	24:14 32:20 07:51 17:26 Hokie	1-3 5-10 1-2 1-1 27-54	Points Turnov Paint Second	1-4 1-2 0-0 0-0 12-16	1 0 1 0 1 0 4	3 1 0 1 4 20	3 2 0 2 4 24 24	2 3 2 1 0 13 Hok	3 2 1 0 3 17	144 3 144 2 2 0 76	5 2 2 0 4 4 11 19 T	3 1 2 0 1 2 12 echr	0 0 2 0 0 0 6 iical	0 0 0 0 0 Four	1 1 0 0 0 0 0 Scoot 4th	8 3 1 7 5 8 ONE	2nd FG% 3PT% FT% 3rd FG% 3PT% FT% 4th FG% 3PT% FT% GM FG% 3PT% FT% Dead	9-14 2-6 4-4 5-13 3-8 2-4 5-10 1-4 6-8 27-54 10-24 12-16	64.3% 33.3% 100% 38.5% 37.5% 50.0% 25.0% 75% 50.0% 41.7% 75.0%

GAME 20



64

## LITTLEJOHN COLISEUM • CLEMSON, SC • FEB. 25, 2021 • ATTENDANCE: 327

CLEMSON - The Virginia Tech women's basketball team closed out the portion of its schedule with a 70-64 victory at Clemson, Thursday night, the program's sixth consecutive heading into the final date of the regular season at 13-7 (8-7).

The Hokies got out to a hot start leading 11-2 after triple from Aisha Sheppard and Georgia Amoore before the Tigers got a footing in the game. All-Conference players Elizabeth Kitley and Sheppard each had 14 points in the first half, helping the Hokies to a 10-point advantage.

In the third the lead ballooned to 17 before Clemson would make a run to close the gap.

Key 3's from Cayla King and then from Sheppard curtailed the push and the Hokies were able to close it out.

Kitley scored 24 on 11 for 15 shooting and Sheppard scored a game-high 27.

Clemson fell to 10-11 (5-11).

- •Virginia Tech is now 13-13 against the Tigers.
- •Kenny Brooks' record moves to 99-56 at Virginia Tech and 436-178 in his career.
- •Tech is 9-2 all-time on February 25 and 3-2 in conference games.
- •The starting lineup of Georgia Amoore, Aisha Sheppard, Cayla King, Azana Baines and Elizabeth Kitley accounted for all 70 points.
- •The Hokies have won six consecutive ACC games for the first time in the program's history after joining the conference in 2004.
- •Kitley registered her 13th double-double of the season with 24 points and 13 rebounds. She leads the conference in that category.



# CASSELL COLISEUM • BLACKSBURG, VA • FEB. 28, 2021 • ATTENDANCE: 250

BLACKSBURG - The Virginia Tech women's basketball team closed the regular season Sunday afternoon with a third tilt against the North Carolina Tar Heels, looking to extend their program record for consecutive ACC wins and give themselves a chance at a top six seed in the ACC Tournament.

However, it was the Heels who would walk away with the 68-63 win after playing stifling defense in the second half, holding the Hokies to 18 total points.

"They executed better, they had more energy than we did, and we didn't get production from areas that we needed to get production from," head coach Kenny Brooks said postgame. "I thought Georgia Amoore did a tremendous job, didn't play like a freshman, she was the one bright spot that keep us in the game, kept us going."

The Hokies are 13-8 (8-8) heading into March.

Aisha Sheppard started the game strong and allowed the Hokies to stay close with Carolina thanks to 11 first quarter points including two 3-pointers. She would open the second quarter with another one, giving her 84 on the season and tying her own program record.

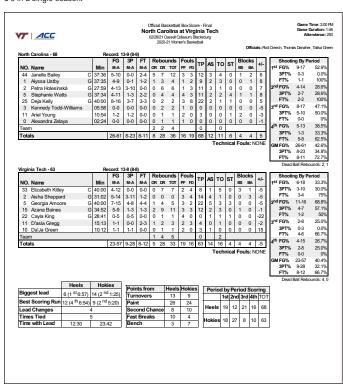
A 12-2 run in the second with buckets from Azana Baines, Amoore, Elizabeth Kitley and a three off the bench from Da'Ja Green gave the Hokies a 13-point advantage and the team would go into the half with a 45-31 advantage.

It was all North Carolina (13-9, 8-9) in the second half as they slowly closed the gap and then took the lead for good. Freshman Deja Kelly scored 22 points and Petra Holesinska added 11 including timely shot-making to lift the Heels.

Tech got a double-double from Baines, the first of her career, with 12 points and 11 rebounds. Amoore led the Hokies with 22 of her own to go with five rebounds, five assists and three steals.

# GAME NOTES

- •Virginia Tech is now 10-20 against the Tar Heels.
- \*Kenny Brooks' record moves to 99-57 at Virginia Tech and 436-179 in his career.
- •Tech is 8-3 all-time on February 28 and 5-2 in conference games.
- •The starting lineup of Georgia Amoore, Aisha Sheppard, Cayla King, Azana Baines and Elizabeth Kitley accounted for 56 points.
- •With her three 3-pointers in the game, Aisha Sheppard tied her own program record with 84 3's in a single season.



33