# R

#### 2021 Virginia Tech Softball Game Notes

## **Game Info**

**How to Watch** 



# ACCNX

#### **INFORMATION**

No. 14/15 Virginia Tech	
Hokies	
Record	3-0, 0-0 ACC
Starters R/L	
Head Coach	Pete D'Amour
Record at Tech (Years)	71-15 (3rd)

#### NUMBERS TO KNOW

 The Hokies did not allow a run in the three-game series at Kennesaw State. Pitchers Keely Rochard and Ivy Rosenberry threw complete game shutouts, with Rochard throwing two.



 Four freshman started for the Hokies in at least one game at Kennesaw State. Pitcher Ivy Rosenberry started Game 2, while Cameron Fagan, Addy Greene and Emma Ritter started all three games.



The Hokies hit eight extra-base hits at Kennesaw State: five doubles, two home runs and one triple. Jayme Bailey and Emma Ritter lead the team with two extra-base hits.

#### PROJECTED LINEUP (BASED OFF LAST GAME)

# Name BA	ΑН	R	RBI	HR
97 Cameron Fagan (SS) .45	5 5	3	2	0
2 Jayme Bailey (RF) .36	64 4	1	4	0
11 Cana Davis (DP) .22	2 2	0	1	0
16 Meredith Slaw (1B) .12	25 1	1	1	0
90 Emma Ritter (LF) .33	3 3	2	3	1
8 Kelsey Bennett (3B) .18	32 2	1	1	0
26 Addy Greene (2B) .25	0 2	1	2	1
18 Mackenzie Lawter (C).00	0 0	3	0	0
21 Kelsey Brown (CF) .16	57 1	1	1	0
ER	A IP	Κ	BB	W-L
3 Keely Rochard (P) 0.0	0 14.0	18	2	2-0

#### **BASE TO BASE**

 The No. 14/15 Hokies (3-0, 0-0 ACC) moved up one spot in each of the two major polls Tuesday after holding Kennesaw State scoreless in a season-opening series sweep last weekend.


 Tech will face two ACC opponents in Clemson (2-0, 0-0 ACC), who received votes in both polls, and No. 13/14 Florida State (3-1, 0-0 ACC) to open the conference season.

 The No. 14 ranking in the USA Today/NFCA Coaches Poll is the highest the program has achieved since 2007.

#### WHO TO WATCH



 Keely Rochard threw complete game shutouts in back-to-back starts at Kennesaw State. She struck out 18 batters and allowed just five hits in the 14.0 innings pitched.



#### LAST TIME OUT

• The Hokies swept Kennesaw State in their three-game series to open the season last weekend.

• Tech won 6-0, 6-0 and 4-0, shutting out the Owls in all three games. Last time the Hokies shut out a team over an entire series was March 6-8, 2020 at Virginia.

• Jayme Bailey leads the team with four RBIs after the opening weekend, recording all four in the second game of the series.

# **Schedule**

<b>FEBRU</b>	ARY		
13	at Kennesaw State (DH)	Kennesaw, Ga.	W, 6-0; W, 6-0
14	at Kennesaw State	Kennesaw, Ga.	W, 4-0
18	at Clemson*1	Clemson, S.C.	1:30 p.m.
19	at Clemson* (DH)1	Clemson, S.C.	12 & 2 p.m.
20	vs. Florida State* (DH) <sup>2</sup>	Atlanta, Ga.	11 a.m. & 1:30 p.m.
21	vs. Florida State* <sup>2</sup>	Atlanta, Ga.	11 a.m.
24	at Radford	Radford, Va.	TBA
27	actitudioid	naarora, va.	10/1
MARCH	4		
5	BOSTON COLLEGE*	Blacksburg, Va.	6 p.m.
6	BOSTON COLLEGE* (DH)	Blacksburg, Va.	1 & 3 p.m.
7	BOSTON COLLEGE*		Noon
		Blacksburg, Va. Charlottesville, Va	
9	at Virginia		
12	at NC State*	Raleigh, N.C.	TBA
13	at NC State* (DH)	Raleigh, N.C.	TBA
14	at NC State*	Raleigh, N.C.	TBA
17	RADFORD	Blacksburg, Va.	TBA
19	PITT*	Blacksburg, Va.	TBA
20	PITT* (DH)	Blacksburg, Va.	TBA
21	PITT*	Blacksburg, Va.	TBA
24	VIRGINIA	Blacksburg, Va.	TBA
26	at Louisville	Louisville, Ky.	TBA
27	at Louisville (DH)	Louisville, Ky.	TBA
28	at Louisville	Louisville, Ky.	TBA
APRIL			
2	at Duke*	Durham, N.C.	TBA
3	at Duke* (DH)	Durham, N.C.	TBA
4	at Duke*	Durham, N.C.	TBA
7	LONGWOOD (DH)	Blacksburg, Va.	TBA
14	LIBERTY	Blacksburg, Va.	6 p.m.
16	GEORGIA TECH*	Blacksburg, Va.	6 p.m.
17	GEORGIA TECH* (DH)	Blacksburg, Va.	1 & 3 p.m.
18	GEORGIA TECH*	Blacksburg, Va.	Noon
23	NOTRE DAME*	Blacksburg, Va.	6 p.m.
24	NOTRE DAME* (DH)	Blacksburg, Va.	1 & 3 p.m.
25	NOTRE DAME*	Blacksburg, Va.	Noon
28	at Liberty	Lynchburg, Va.	TBA
30	at Syracuse*	Syracuse, N.Y.	TBA
MAY			
1	at Syracuse* (DH)	Syracuse, N.Y.	TBA
2	at Syracuse*	Syracuse, N.Y.	TBA
12-15	ACC Championship	Louisville, Ky.	TBA

CAPS = HOME | AT = ROAD | VS. = NEUTRAL SITE | \* = ACC CONFERENCE GAME | DH = DOUBLEHEADER

1 ACC Pod at Clemson | 2 ACC Pod at Georgia Tech Rankings = USA Today/NFCA Coaches' Poll / ESPN.com/USA Softball Poll

VIRGINIA TECH CONTACT Sean Torney Assistant, Strategic Communications Phone: (508) 562-0638 Email: storney5@vt.edu



#### NFCA Week 1 Top 25 Poll

Feb. 16 | Opponents in italics

Team (1st place) Record Points Last					
	· · · · · · · · · · · · · · · · · · ·	Record		Last	
1	UCLA (31)	1-0	799	-	
2	Washington	5-0	749	2	
3	Oklahoma (1)	4-0	732	4	
4	Arizona	0-0	704	3	
5	Alabama	4-0	639	8	
6	Florida	2-0	620	7	
7	Texas	0-0	602	6	
8	LSU	2-1	559	5	
9	Louisiana	0-0	539	9	
10	Oregon	5-0	504	10	
11	Oklahoma State	2-0	484	11	
12	Kentucky	3-0	418	13	
13	Florida State	3-1	408	12	
14	Virginia Tech	3-0	351	15	
15	Arizona State	4-0	336	16	
16	Georgia	2-1	283	14	
17	Michigan	0-0	261	17	
18	Duke	4-0	223	25	
19	South Carolina	0-0	221	19	
20	Arkansas	0-1	212	18	
21	Missouri	3-1	181	23	
22	Mississippi State	2-0	174	20	
23	Baylor	0-0	127	22	
24	UĆF	3-1	100	21	
25	Minnesota	0-0	60	24	
-					

Receiving Votes: Utah (32) Tennessee (24), Stanford (22), Liberty (7), Northwestern (7), Oregon State (7), Texas Tech (7), Clemson (6), James Madison (1), Notre Dame (1).

#### USA Softball Week 1 Top 25 Poll

Feb. 16 | Opponents in italics

Tea	m (1st place)	Record	Points	Last
1.	UCLA (18)	1-0	495	1
2.	Oklahoma (1)	4-0	453	4
3.	Washington	5-0	451	2
4.	Arizona	0-0	431	3
5.	Florida (1)	2-0	413	6
6.	Alabama	4-0	404	8
7.	Texas	0-0	355	7
8.	Oklahoma State	2-0	338	10
9.	LSU	2-1	330	5
10.	Louisiana	0-0	323	9
11.	Oregon	5-0	322	11
12.	Kentucky	3-0	261	13
13.	Arizona State	4-0	259	15
14.	Florida State	3-1	245	12
15.	Virginia Tech	3-0	199	16
16.	Georgia	2-1	164	14
17.	Michigan	0-0	139	17
18.	Baylor	0-0	132	18
19.	Duke	4-0	121	RV
20.	South Carolina	0-0	110	19
21.	Missouri	3-1	104	24
22.	Minnesota	0-0	89	20
23.	Tennessee	2-0	84	23
24.	Mississippi State	2-0	72	22
25.	Arkansas	0-1	71	21

Receiving Votes: Oregon State (28), UCF (23), Auburn (16), Georgia Tech (16), Northwestern (16), Texas A&M (10), Stanford (8), South Florida (6), Utah (6), Clemson (5), Ohio State (5), NC State (2), Texas Tech (1).

General Information	
GENERAL INFORMATION University Name	Virginia Tech
Location	Blacksburg, va.
Founded	
Enrollment	
President Director of Athletics Nickname	Dr. Timothy Sands
Director of Athletics	Whit Babcock
Nickname	Hokies
Mascot	
Colors	Chicago Maroon and Burnt Orange
Affilliation	
Conference	Atlantic Coast
Home Field	Tech Softball Park (TSP)
Capacity	

#### INFORMATION

2020 Record	
2020 Conference Record / Finish	
Starters Returning / Lost	
Newcomers	

#### Стагг

STAFF	
	Pete D'Amour (Missouri)
Virginia Tech Record / Years	
Overall Record / Years	
Assistant Coach	Doug Gillis (Northwood)
Assistant Coach	Mike Lewis (Missouri-Kansas City)
Volunteer Assistant Coach	Andrew Stover (Virginia Western Community College)
Student Assistant	Caitlyn Nolan (Virginia Tech)
Director of Operations	Whitney Showalter (Virginia Tech)
Athletic Trainer	Kristen Matthis (Pitt, UCF)
Strength & Conditioning	Kelly Murphy (Cornell, Columbia)

#### ROSTER

KOSTER							
No.	Name	Yr.	B/T	Pos.	Ht.	Hometown	High School / Previous School
2	Jayme Bailey	So.	R/R	U	5-5	Scott Depot, W.Va	. Hurricane
3	Keely Rochard	Jr.	R/R	Р	5-8	Williamsburg, Va.	Warhill
4	Darby Trull	Jr.	L/L	OF	5-3	Fort Mill, S.C.	Nation Ford
5	Jenna Pearson	Fr.	R/R	U	5-8	North Stafford, Va	. North Stafford
7	Keara Napoli	Jr.	R/R	Р	5-6	Alpharetta, Ga.	Cambridge / Georgia
8	Kelsey Bennett	So.	R/R	IF	5-5	Buford, Ga.	Buford
10	Mackenzie Osborne	Fr.	R/R	Р	5-9	Richlands, Va.	Richlands
11	Cana Davis	Jr.	R/R	OF	5-9	Harrisonburg, Va.	Turner Ashby
12	Alexa Milius	So.	R/R	U		Thomaston, Conn	. Thomaston / Central Connecticut St.
15	Emma Yates	Fr.	R/R	С	5-6	Fairfax Station, Va	. South County
16	Meredith Slaw	So.	L/R	IF	5-11	Warsaw, Va.	Rappahannock
17	Molly Jacobson	Fr.	R/R	Р	6-0	Waukee, Iowa	Waukee
18	Mackenzie Lawter	Jr.	R/R	С	5-5	South Boston, Va.	Halifax County
19	Maddie Rountree	Fr.	R/R	IF	5-11	Smithfield, Va.	Isle of Wight Academy
20	Maddy Federico	Fr.	R/R	OF	5-6	Midlothian, Va.	Manchester
21	Kelsey Brown	So.	L/R	OF	5-6	Haymarket, Va.	Battlefield / JMU
22	Maija Louko	Fr.	R/R	IF	5-7	Reston, Va.	South Lakes
24	Morgan Overaitis	So.	L/R	IF	5-4	Canton, Mich.	Salem / Michigan
26	Addy Greene	Fr.	L/R	IF	5-9	Suffolk, Va.	Nansemond-Suffolk Academy
27	Rebecca Ludowig	Fr.	R/R	U	5-10	Ashburn, Va.	Rock Ridge
28	Grace Chavez	So.	R/R	С	5-9	Las Vegas, Nev.	West Career & Technical Academy
31	Kayleigh Addington	Jr.	R/R	С	5-7	Lexington, Va.	Rockbridge
33	Kaylee Hewitt	Fr.	R/R	Р	6-2	Murfreesboro, Ter	nn. Riverdale
34	Ivy Rosenberry	Fr.	R/R	Р	5-8	Winchester, Va.	James Wood
90	Emma Ritter	Fr.	R/R	OF	5-9	Perryville, Md.	John Carroll
97	Cameron Fagan	Fr.	L/R	IF	5-8	Dunnellon, Fla.	Dunnellon



#### ACC Standings

Team	Overall	ACC	Pct.
[/RV] Georgia Tech	5-0	0-0	1.000
No. 18/19 Duke	4-0	0-0	1.000
No. 14/15 Virginia Tech	3-0	0-0	1.000
[RV/RV] Clemson	2-0	0-0	1.000
No. 13/14 Florida State	3-1	0-0	.750
[RV/] Notre Dame	2-1	0-0	.667
Virginia	1-1	0-0	.500
Boston College	1-3	0-0	.250
[/RV] NC State	0-0	0-0	.000
North Carolina	0-0	0-0	.000
Syracuse	0-0	0-0	.000
Pitt	0-2	0-0	.000
Louisville	0-2	0-0	.000

#### 2021 ACC Softball Preseason Coaches Poll

Florida State (141 points, nine first-place votes) Virginia Tech (136 points, four first-place votes) Notre Dame (114 points)

North Carolina (96 points) North Carolina (96 points) Clemson (88 points) Louisville (81 points) NC State (78 points) Georgia Tech (61 points) Syracuse (39 points) Pitt (31 points) Virginia (28 points) Boston College (22 points)

#### 2021 Preseason All-ACC Softball Team

Hannah Goodwin, Clemson, Fr., INF DJ Davis, Duke, Sr., INF Sydney Sherril, Florida State, Jr., INF Katie Marino, Notre Dame, Gr., INF **Kelsey Bennett, Virginia Tech, So., INF** Marissa Guimbarda, Clemson, Jr., OF Dani Morgan, Florida State, Sr., OF Taty Forbes, NC State, Sr., OF Jayme Bailey, Virginia Tech, So., OF Caylan Arnold, Florida State, Sr., P Brittany Pickett, North Carolina, Sr., P Keely Rochard, Virginia Tech, Jr., P Anna Shelnutt, Florida State, Sr., C Valerie Cagle, Clemson, Fr., UT

**GREENSBORO, N.C.** – Florida State leads all ACC teams with four selections to the 2021 Preseason All-ACC Softball Team and has been selected as the 2021 ACC preseason favorite in a vote of the league's 13 head coaches.

The Seminoles, who have won the last six ACC Softball Championships, received nine first-place votes. Coaches were not allowed to vote for their own teams.

Virginia Tech finished second in the poll with 136 points and four first-place votes, while Notre Dame was picked third with 114 points. Duke (99 points), North Carolina (96 points) and Clemson (88 points) were slated fourth, fifth and sixth, respectively. Louisville was picked seventh with 81 points, followed by NC State (78 points), Georgia Tech (61 points) and Syracuse in 10th with 39 points. Pitt finished with 31 points for 11th, and Virginia (28 points) and Boston College (22 points) rounded out the voting.

#### **HOKIE STORYLINES AT CLEMSON**

• This is the first ever meeting between the Hokies and Tigers on the softball field after Clemson started its program last season.

Tech hasn't lost an ACC series since April 21, 2019 after sweeping Virginia in 2020 in the only ACC series before the pandemic ended the season.
Through three games in 2021, the Hokies have yet to allow a run to their opponents, shutting out

Kennesaw State in the season-opening series.

#### **HOKIE STORYLINES VS. FSU**

• Saturday and Sunday's three-game set will pit the No. 1 and No. 2 teams in the ACC according to the 2021 ACC Preseason Coaches Poll against each other.

• Tech was picked second in the conference behind Florida State for the second straight year. The Hokies and Seminoles were the only teams to receive first-place votes in 2021.

Tech has not beaten FSU since March 11, 2014,

losing 12 straight to the Seminoles.

#### PARTY LIKE ITS 2007

The Hokies are ranked No. 14 in this week's USA Today/NFCA Coaches Poll it's highest ranking since 2007 and second-highest ranking ever.
Tech was ranked No. 13 in the poll for one week in 2007, marking its highest rank in program history.

• The Hokies check in at No. 15 in this week's ESPN. com/USA Softball Poll.

#### LOCKDOWN PITCHING

• Keely Rochard and Ivy Rosenberry did not allow a run to Kennesaw State in the three-game series to open the season.

• The Owls were seventh in the nation in 2020 in batting average, batting .350 as a team for the season.

• Rochard and Rosenberry held KSU to a .108 bat-

ting average, allowing just eight hits combined.

#### **EXTRA EXTRA**

The Hokies hit eight extra-base hits at Kennesaw State, averaging over two per game, with five doubles, two home runs and one triple.
Jayme Bailey and Emma Ritter lead the team

with two a piece, a double and triple for Bailey

and a double and home run for Ritter.

#### **NEW YEAR, SAME KEELY**

• Starting two out of the three games at Kennesaw State, pitcher Keely Rochard threw two complete game shutouts and struck out 18 batter while doing so.

• Rochard led the country in 2020 in strikeouts (183), wins (15) and shutouts (7).

• In the 14.0 innings pitched this year, Rochard has

allowed only five hits and walked ust two batters.

#### **SECOND TIMES THE CHARM**

• Freshmen Addy Greene and Emma Ritter both homered in their second career at-bats in Game 1 of the series at Kennesaw State.

• Ritter launched a lead-off solo shot in the fourth inning to increase Tech's lead to 3-0 and two batters later Greene hit a two-run bomb that gave the Hokies a 5-0 lead.

Both Greene and Ritter started all three games of

the series at second base and left field, respectively.

#### **QUITE THE DEBUT**

• Freshman Ivy Rosenberry made her first start Saturday in Game 2 at Kennesaw State, throwing a complete game shutout.

• The Virginia native allowed just three hits, no walks and struck out two.

• Rosenberry retired 21 of the 24 batters she faced.

#### **HOT START**

Freshman Cameron Fagan leads the Hokies in batting average at .455 with five hits on the season after making her collegiate debut at Kennesaw State.
Fagan started all three games at shortstop and was the only Hokie to record a hit in all three games.
The Florida native is also tied for the team lead with

two stolen bases and three runs scored.

#### THEY'RE BACK

• The Hokies bring back eight starters from last season's 21-4 team, including Keely Rochard, Kelsey Bennett, Jayme Bailey and Darby Trull.

• Kelsey Brown is also back after leading the team in stolen bases last season with 18 in 25 games.

Catcher Mackenzie Lawter, Designated Player Grace

Chavez and First Base Meredith Slaw are also back.

#### **IT'S BEEN A WHILE**

• Virginia Tech is ranked No. 15 to start the season the USA Today/NFCA Coaches Poll, its highest preseason ranking since 2008.

• The only higher ranking Tech has ever held at any time was No. 13 for one week in 2007.

#### **NEED A BIGGER SHELF**

• Junior pitcher Keely Rochard racked in preseason awards before the 2021 season earning Preseason All-ACC Team, D1Softball & Justin's World of Softball Preseason All-American and named to the USA Softball Collegiate Player of the Year watchlist, to name a few.

• Rochard led the country in strikeouts (183), wins (15) and shutouts (7) in 2020.

97 Cameron Fagan 90 Emma Ritter

2 Jayme Bailey TEAM

#### MISCELLANEOUS Multiple Hit Games

Preseason Coaches Poll.

the Hokies by a 18-point margin.

receiving nine and VT four.

HITTING EXPLOSION

ly.

for eighth at .525.

history.

batting average on the current roster.

on-base percentage in school history.

**ROCHARD MOVING UP** 

time on the VT strikeout list.

Heinz for eighth on the list.

possesion of fourth.

Break Challenge.

Florida State's 141.

• Tech received 136 points in the poll, just five behind

• The two teams were picked to finish first and second,

respectively in the 2020 poll, but the Seminoles led

• The Hokies and Seminoles were the only teams in

the conference to garner first-place votes with FSU

• The Hokies have three of their four all-time leaders in

• Jayme Bailey (.382), Kelsey Bennett (.368) and Darby

Trull (.362) are Nos. 2-4 on the all-time list, respective-

· Four out of the top-nine in highest slugging percent-

age in school history are also currently on the roster.

At 444 career strikeouts, Keely Rochard is ninth all-

She is just 23 strikeouts away from passing Kelly

Rochard is second on the all-time strikeouts per

for the ninth-most winningest pitcher in Hokies

· She needs just five more wins to pass Carrie Eberle

Currently fifth on the all-time VT shutouts leaders,

Rochard needs two more to pass Maggie Tyler for sole

Tech went 4-1 in Jacksonville at the JU/UNF Spring

• The Spring Break Challenge was the second time this

season the Hokies made the trip to Florida. Tech went 3-2 at the St. Pete/Clearwater Elite Invitational.

· Keely Rochard threw her fourth-career no-hitter at

Jacksonville, throwing seven innings and striking out

• A first-inning walk was the difference in the no-hitter and a perfect game, which would have been the

seven innings list, registering 8.8 Ks/7 IP.

HOKIES STAY HOT IN FLORIDA

**ROCHARD NEARLY PERFECT** 

Bennett and Bailey are Nos. 1-2 at .746 and .636, respectively, while Trull and Mackenzie Lawter are tied

• The same three are also in the top-four of all-time

#### **TECH SWEEPS IN CHARLESTON**

- The Hokies went 5-0 at the Charleston Invitational last week, winning all five by at least five runs and two by run-rule.
- Tech beat Dartmouth 12-2 [5], Army 8-3, Bradley 9-1, North Carolina A&T 16-0 [5] and College of Charleston 5-0.

• Meredith Slaw led the team in RBIs for the weekend with eight in just seven at-bats. She set career-highs in RBIs (4), hits (2) and runs scored (2) vs. North Carolina A&T.

Kaylee Hewitt threw her first career no-hitter.

#### **HEWITT THROWS NO-NO**

- Freshman Kaylee Hewitt threw her first career
- no-hitter against North Carolina A&T.

 She accomplished the feat with only 59 pitched thrown through five innings.

 Hewitt was one walk from a perfect game after she allowed a base on balls in the first inning and retired every batter after.

 She finished the game with seven strikeouts, one short of her career high.

#### HOKIES IMPRESS IN CLEARWATER

• Tech defeated three ranked opponents at the St. Pete/Clearwater Elite Invitational.

The Hokies took down #18/17 South Carolina,

#14/13 Minnesota and #21/23 Northwestern in Florida

 Minnesota was the highest ranked opponent that Tech beat at a neutral site since No. 8 Georgia on March 1, 2019.

• The Hokies were ranked No. 24/25 following the weekend.

the Hokies last year.

#### SOMETHING ABOUT THE OPENER

 For the second straight season under Pete D'Amour's direction, the Hokies broke the school record for stolen bases in the season-opening weekend in 2020.

• Tech put together eight steals at Coastal Carolina last Friday night, topping the previous high of seven set versus Purdue last year.

• The Hokies, as stated on the first page, rank 10th in the country in steals per game (3.0).

#### RACK 'EM UP

 When pitcher Keely Rochard threw 15 chairs against lowa, it marked the first time a Hokie had 15 Ks since Feb. 27, 2016, when Maggie Tyler had 15 of her own versus USC Upstate.

Hitting Streaks	Longest	Current
97 Cameron Fagan	3	3
26 Addy Greene	2	-
2 Jayme Bailey	2	-
28 Grace Chavez	1	1
8 Kelsey Bennett	1	1
16 Meredith Slaw	1	-
90 Emma Ritter	1	1
11 Cana Davis	1	1
21 Kelsey Brown	1	1

3

1


0 0

Multiple RBI Games 2 Jayme Bailey 26 Addy Greene 90 Emma Ritter TEAM 0 1 0

#### Reached Base Streaks Longest Current

Reached buse bulleans	Longest	Current
97 Cameron Fagan	3	3
18 Mackenzie Lawter	3	3
2 Jayme Bailey	3	3
90 Emma Ritter	3	3
26 Addy Greene	2	-
16 Meredith Slaw	2	-
28 Grace Chavez	1	1
19 Maddie Rountree	1	1
8 Kelsey Bennett	1	1
11 Cana Davis	1	1
21 Kelsey Brown	1	1





Rochard nearly threw back-to-back no-hitters

- against Stony Brook. The Seawolves got a hit with two outs in the bottom of the seventh to break up almost 14-straight innings of no-hit ball.

second of her career.

13 batters

**HOKIES IN THE POLLS** 

#### **2021 HONORS & AWARDS**

#### Preseason

Jayme Bailey, Preseason All-ACC Team Kelsey Bennett, Preseason All-ACC Team Keely Rochard, Preseason All-ACC Team Keely Rochard, JWOS Preseason First Team All-Ámerican

Keely Rochard, USA Softball Collegiate Player of the Year Watchlist

Keely Rochard, D1Softball Preseason Second Team All-American

Kelsey Bennett, Softball America Top-25 Sophomores

Keely Rochard, Softball America Top-25 Juniors Keely Rochard, D1Softball Preseason ACC

Pitcher of the Year Kelsey Bennett, Softball America Top 100 Players

Keely Rochard, Softball America Top 100 Players

#### 2020 HONORS & AWARDS

#### **Preseason**

Jayme Bailey, JWOS Preseason Top 150 Player Jayme Bailey, Preseason All-ACC Team Keely Rochard, JWOS Preseason Top 150 Player Keely Rochard, Preseason All-ACC Team Darby Trull, JWOS Preseason Top 150 Player Darby Trull, Preseason All-ACC Team Darby Trull, Softball America Top 100 Kelsey Bennett, JWOS Preseason Top 150 Player Kelsey Bennett, Preseason All-ACC Team Kelsey Bennett, Softball America Top 100

ACC Weekly Honors Keely Rochard, Pitcher of the Week (Feb. 25) Keely Rochard, Pitcher of the Week (March 3) Keely Rochard, Pitcher of the Week (March 10)

NFCA Honors Keely Rochard, Pitcher of the Week (March 3)

<u>VaSID Awards</u> Keely Rochard, Pitcher of the Year Kaylee Hewitt, Rookie of the Year Pete D'Amour, Coach of the Year Jayme Bailey, First Team All-State Kelsey Bennett, First Team All-State Grace Chavez, First Team All-State Mackenzie Lawter, First Team All-State Keely Rochard, First Team All-State Kelsey Brown, Second Team All-State

#### Softball America

Keely Rochard, First Team All-American Keely Rochard, Top 100 Player Kelsey Bennett, Top 100 Player Jayme Bailey, Top 100 Player

#### LITTLE CRAY TO SAY THE LEAST

 The improvement in numbers from 2018 to 2019 are pretty drastic to say the least thanks to a new coaching staff and players playing up to their potential. Below are just a few of the guite contrast in hitting and pitching numbers.

Statistics	'2018	'2019	Dif.
Batting average	.242	.334	+.092
Hits	341	515	+174
Runs	172	395	+223
Home runs	35	97	+62
Doubles	69	98	+29
Pitcher strikeouts	316	359	+43
ERA	2.34	1.98	0.36
Shutouts	8	22	+14
Errors	48	47	+1

#### A HISTORY LESSON

 Tech has been to nine regionals in its storied history, including five of the last nine years, and owns an overall record of 14-17 in regionals.

• The kicker is that it hasn't made it out of one since 2008, when it went onto the Ann Arbor Super Regional and eventually the WCWS.

Of the nine NCAA regional trips, eight of the nine have been on SEC campuses.

 Below are the Hokies' nine regional appearances and how they turned out.

Site	Year	Record	<b>Regional Winner</b>
Lexington, Ky.	2019	2-2	Kentucky
Knoxville, Tenn.	2015	0-2	Tennessee
Knoxville, Tenn.	2014	1-2	Tennessee
Lexington, Ky.	2013	3-2	Kentucky
Knoxville, Tenn.	2012	2-2	Tennessee
Knoxville, Tenn.	2008	3-1	Virginia Tech
Columbus, Ohio	2007	1-2	Cal State Fullerton
Knoxville, Tenn.	2006	1-2	Tennessee
Knoxville, Tenn.	2005	1-2	Tennessee

#### **TALK ABOUT A TURNAROUND**

 Under Tech coach Pete D'Amour's guidance, Tech cracked the NCAA record book for biggest turnarounds.

 The minimum is 20 more wins than the previous season. Tech's 21 1/2-win differential is tied for the 18th-most in NCAA history and most since 2011, when Indiana had a 21 1/2-game turnaround.

#### ACC REGULAR-SEASON CHAMPS

 For the first time since 2007 and only the second time in school history, the Hokies came away with the best record in the ACC during the regular season.

• Tech's 20-4 record in ACC play topped Florida State's clip of 19-5, giving them a one-game advantage and the crown. It also won the Coastal Division for the first time in program history.

• But the Seminoles would get it done in the ACC Championship, winning the 10-team tournament on their home field.

#### THE BEST IN THE ACC

• In 2019, Tech led the ACC in a few categories when it came to the plate and the circle.

 The Hokies boasted three team categories that sat atop the league's stats.

• As a team, Tech had the best batting average (.334), fewest hits allowed (293) and shutouts (22).

#### US & OU

• Tech, made up of an elite pitching staff and a bunch of sound batters, was one of only two teams in the nationin 2019 to be in the top six nationally in shutouts (22) and batting average (.334).

• The other school was Oklahoma, the Big 12 champion and the WCWS runner-up.

• A comparison of the two juggernauts is below with the (#) signifying where the mark ranked in the land.

School	BA	HR/PG	R/PG	SHO	ERA
OU	.344 (#1)	1.83 (#1)	7.30 (#3)	28 (#1)	1.40 (#1)
VT	.334 (#4)	1.67 (#3)	6.81 (#6)	22 (#4)	1.98 (#20)

#### **OUT AHEAD**

• The Hokies in 2019 typically got off to a fast start, outscoring their opponents 235-32 in the first three innings of games in Year 1 of the Pete D'Amour era. • They outscored their opponents 90-10 in the first inning, 62-11 in the second and 83-11 in the third. • Tech went 45-3 when it scored first last year and an underwhelming 2-8 when its opponent scored first.

#### THE MOUNTAINTOP

 After winning all three of its games at Boston College for their final ACC series, the Hokies finished with the most ACC wins in school history, boasting 20 in 2019.

• Of those 20, 12 came on the road with Tech owning a perfect 12-0 record in ACC road games.

Year	ACC wins	<b>Overall Record</b>	Postseason
2019	20	45-9 (20-4 ACC)	Regionals (Lexington)
2014	19	36-23 (19-9 ACC)	Regionals (Knoxville)
2008	16	49-19 (16-5 ACC)	WCWS (Oklahoma City)
2007	15	49-16 (15-5 ACC)	Regionals (Columbus)

#### I'M A MAN, I'M 40

• With getting a W vs. the Tar Heels, Tech eclipsed the 40-win plateau for the first time since 2012.

 It has only happened eight times in program history out of 24 years of being a program (1996). Below are the most wins in school history.

Year	Wins	Overall Record	Postseason
1999	54	54-16 (14-2 A-10)	L, A-10 title game
2008	49	49-19 (16-5 ACC)	WCWS (Oklahoma City)
2007	49	49-16 (15-5 ACC)	Regionals (Columbus)
2019	47	47-11 (20-4 ACC)	<b>Regionals (Lexington)</b>
2005	44	44-25 (4-13 ACC)	Regionals (Knoxville)
2012	42	42-21 (12-8 ACC)	Regionals (Knoxville)
2002	42	42-18 (12-8 BIG EAST)	L, BIG EAST title games
2000	41	41-22 (12-4 A-10)	L, A-10 title game

#### SHUT 'EM DOWN

 Pitcher Keely Rochard had a knack for not allowing an opponent to sniff the plate in 2019.

 She was one of only 19 players to have 10 or more shutouts and finished tied for eighth in the land with 11 on the season.

• The Hokies have a chance of seeing a player who was also one of the top 19 players in Northwestern's Danielle Williams (13 shutouts) on Sunday.

#### **A SENSE OF URGENCY**

• The Hokies batted a sizzling .598 (79 of 132) with a runner on third base and there are less than two outs in 2019. Having a sense of urgency, Tech typically knocked that runner in - and then some.

#### THEY DIG THE LONG BALL

• Tech set a school record for the most home runs hit in a season in 2019, boasting 97 for the fifth most in the nation.

• What puts it in perspective is that they only hit 35 last season, including the team high for a player being just eight. Last season, the Hokies had four players with eight or more homers.

School	G	HR	HR p/g
Oklahoma (Big 12)	63	115	1.83
Arizona (Pac-12)	62	110	1.77
Virginia Tech (ACC)	58	97	1.67
JMU (CAA)	61	102	1.67
Arizona State (Pac-12)	55	91	1.65

#### **DIAPER DANDIES**

• Kelsey Bennett and Jayme Bailey were named to the Schutt Sports/NFCA National Freshman of the Year Top 25 list on April 18, 2019, becoming the first-ever Hokies to make the list.

• With them making the list, they were one of only two schools to boast two players (UCLA).

• Bennett would make the top 10 list, as announced on May 9, 2019, the only freshie out of the ACC.

#### REJECTED

Tech blanked in-state rival Virginia in all three games of the series in 2019, clinching a point in the Commonwealth Clash, as well as holding the Wahoos to never reaching third base or home plate.
It marked the second straight year that the Hokies swept the Cavaliers and the first time ever holding an opponent scoreless in a three-game series.

#### **ROCHARD SPINS PERFECT GAME**

• After taking a loss to then-No. 8/8 Georgia in March, pitcher Keely Rochard got another chance in the circle versus a ranked team and did not disappoint.

• Rochard, who was quoted after the game saying she wanted another shot versus a top opponent, put together her best game yet against then-No. 20/17 JMU in Blacksburg, throwing a perfect game.

• The righty finished with 60 pitches in five innings of work, getting her 15 outs by nine pop ups, two grounders and four Ks.

• It marked the seventh perfect game in program history and first since Jasmine Harrell's on May 1, 2012, in a 9-0 win over Liberty in five innings.

#### JOINING ELITE COMPANY

• Pitcher Keely Rochard became just the fifth Hokie to pitch a perfect game, joining Angela Tincher (2), Ashlee Dobbe (2), Katie Maynard (1) and Jasmine Harrell (1).

• It also marked Rochard's third no-hit game of the season, as she threw two no-nos in February of 2019.

• Her three no-nos made her one of only five players in school history to have three or more no-hitters, joining Angela Tincher (14), Ashlee Dobbe (8), Clarisa Crowell (4) and Kelly Heinz (3).

#### **RUN-RULIN' THE BEST**

• Before Tech's 12-0 [5] victory over then-No. 20/17 JMU, the last time Tech run-ruled a ranked team takes you all the way back to April 1, 2007, when it defeated No. 24 NC State 8-0 [5].

• But that was the only time previously in history that's happened, making the JMU accomplishment just the second time in school history.

#### **NOT IN OUR HOUSE**

• The win over nationally ranked JMU on April 10 marked the first time Tech had won at home versus a top-25 team since April 6, 2016, which was ironically versus JMU.

Week 2: Clemson & Florida State

The last time Tech played in a game when both teams were ranked and won at home was on April 26, 2008, against No. 14 North Carolina. It also marked Coach D'Amour's first ranked win at TSP.
It was Tech's 18th win at home against a ranked team.

#### SAY IT AIN'T SO

• The school record at Tech for consecutive games played without an error was six, which was set Feb. 28-March 8, 2007.

• After their series at Duke in 2019, the record fell with the Hokies playing nine straight errorless games before making one in the series finale. Tech went 8-1 during that stretch.

#### WHEN THE BIG DOGS SHOW UP

Tech has had its fair share of ranked opponents come through Tech Softball Park (49 games).
The Hokies are 18-33 (.353) in those games and are 5-7 (.417) when Tech is ranked, too.

 Before April 10, 2019, the last time Tech was ranked and beat a ranked team at home was on April 26, 2008, when it took down No. 14 North Carolina 5-2 [10] when the Hokies were ranked No. 18.

• Tech's last six wins at home versus ranked opponents are below in chronological order.

Date	Opponent	Score	VT Ranked
April 10, 2019	No. 20/17 JMU	W, 12-0 [5]	No. 22/20
April 6, 2016	No. 6 JMU	W, 2-1	NR
March 15, 2014	No. 22 Notre Dame	W, 5-4	NR
March 15, 2014	No. 22 Notre Dame	W, 3-2	NR
April 6, 2012	No. 21 Florida State	W, 11-5 [6]	NR
April 9, 2011	No. 25 Georgia Tech	W, 4-2	NR

							STAF	RTEF	RS SI	UMI	MAF	Υ									
Position													Batti	ng O	rder						
Player	GS	р	с	1b	2b	3b	SS	lf	cf	rf	of	dh	1st	2nd	3rd	4th	5th	6th	7th	8th	<u>9th</u>
16 Meredith Slaw	3			3									.			2	1				
2 Jayme Bailey	3									3			.	2		1					
26 Addy Greene	3				3														1	1	1
18 Mackenzie Law	3		3										.							2	1
90 Emma Ritter	3							3					.				1	1	1		
8 Kelsey Bennett	3					3							.				1	2			
97 Cameron Faga	3						3						2	1							
3 Keely Rochard	2	2																			
21 Kelsey Brown	2								2				1								1
11 Cana Davis	2											2			2						
28 Grace Chavez	1											1			1						
34 Ivy Rosenberry	1	1																			
4 Darby Trull	1								1										1		

#### SHUFFLE AND FOLD

• The Hokies dealt a pretty good hand to the Cards in late March of 2019, winning the series over Louisville, 2-1, and outscoring the Cards 28-13 in Blacksburg.

• The two wins for Tech were run-rules, marking only the second time in school history the Hokies have run-ruled an ACC team in back-to-back games.

• The last time that happened was against Boston College on April 11, 2009, in a doubleheader. Tech won the first game 14-6 in six innings and the second game 9-1 in six innings.

#### **HOT CORNER**

• Kelsey Bennett was one of a select few to start at third base in every game as freshmen in the Power Five in 2019.

• The few are three players, including Baylor's Kassidy Krupit, Oregon's Rachel Cid and Virginia Tech's Kelsey Bennett.

Name	Assists	Hits	RBI	HR	BA
Kelsey Bennett (VT)	102	59	45	14	.369
Kassidy Krupit (Baylor)	66	35	29	10	.236
Rachel Cid (Oregon)	51	37	31	9	.268

#### ACC WEEKLY HONORS

Three times in 2019 the Hokies swept the weekly awards honored by the league office.
After opening weekend, Caitlyn Nolan earned Player of the Week while Keely Rochard was tabbed Co-Pitcher of the Week on Feb. 12.
The ACC selected two Hokies on March 12 - Kelsey Bennett (Player) and Carrie Eberle (Pitcher).

 On April 2, Bennett earned her second ACC Co-Player of the Week.

• Tech swept the ACC weekly awards again, this time doing it on April 16 when Keely Rochard won Pitcher of the Week and Emma Strouth was Co-Player of the Week.

#### **IT'S BEEN A MINUTE**

When the Hokies beat then-eighth-ranked Georgia on March 1, 2019, it marked their first win over a top 10-opponent since 2016 vs. No. 6 JMU.
It also marked Tech's first road win over a ranked opponent since May 19, 2013, when Tech beat No. 17 Kentucky in an NCAA Regional.

• Darby Trull hit the would be game-winning RBI in the top of the eighth to win it versus the Bulldogs, knocking in Maddi Banks.

#### **ROCHARD MAKES HISTORY**

• Sophomore Keely Rochard was on her A-game in the circle the week of Feb. 15-17, 2019, facing 38 batters and not surrendering a hit and only allowing three walks to Detroit Mercy and Charleston Southern.

• Her two no-hitters made her the third player in school history to have consecutive no-nos, joining Clarisa Crowell (1999) and Ashlee Dobbe (2000).

• She also became the first player since 2000 to accomplish the feat and only the sixth Hokie to post two or more no-hitters, as well as the first no-hitter since Feb. 24, 2017, when Aysha Richardson did it against Seton Hall in five innings.

• Rochard later threw a perfect game on April 10 against No. 20/17 JMU, bringing her no-hitter total to three games.

Name	No-nos	Ex. Inn.	7 IP	5/6 IP	P5
Anglea Tincher (05-08)	14	2	9	3	5
Ashlee Dobbe (99-02)	8	0	5	2	2
Clarissa Crowell (99-02)	4	0	4	0	1
Keely Rochard (18-19)	3	0	1	2	0
Kelly Heinz (13-15)	3	0	0	3	0
Katie Maynard (03-06)	2	1	1	0	0

#### **TECH SOFTBALL PARK**



Grass outfield, dirt infield

841-579 (59%) Games: 1,420

295-159 (65%) Games: 454

253-229 (52%) Games: 479

45-112 (29%) Games: 157

March 25, 1998, W, 8-6 (8 Inn.) vs. Charlotte

200-220-200

22nd Season

#### **QUICK FACTS**

Surface Dimensions (LF-CF-RF) First Game Seasons in Use Overall Record At Home Conference Record vs. Ranked Teams

#### **UNDER D'AMOUR**

At TSP	15-5
ACC Record at home	8-4
vs. Nonconference at home	7-1
vs. Ranked Teams at home	1-1

The Virginia Tech softball team has the luxury of playing and practicing in some of the finest facilities on the East Coast. Using the Tech Softball Park, Softball Indoor Facility and a state-of-the-art weight room, the Hokies train in terrific facilities designed to help them win championships. Combined with a new locker room and one of the best scoreboard and video boards in the country, the Hokies have it all when it comes to what they need to win.

Tech Softball Park, which was completed in the fall of 1997, has dimensions of 200 feet down the lines and 220 feet to center field. In January of 2008, an additional 746 permanent seats were installed, bringing the capacity up from 336 to 1,024. The new bleachers match the ones that were already in place and now extend down to the end of both dugouts.

Thanks to an anonymous donation, TSP now has seatbacks in the section behind home plate, which was completed in fall 2017.

RESULTS										
Date	Opponent		Score	Inns	Overall	Conferenc	e Pitcher of record	Attend	Time	
Feb 13, 2021	at Kennesaw State-1	W	6-0	7	1-0-0	0-0-0	K. Rochard (W 1-0)	80	2:35	
Feb 13, 2021	at Kennesaw State-2	W	6-0	7	2-0-0	0-0-0	Rosenberry (W 1-0)	80	1:48	
Feb 14, 2021	at Kennesaw State	w	4-0	7	3-0-0	0-0-0	K. Rochard (W 2-0)	80	1:43	

#### 2008 WOMEN'S COLLEGE WORLD SERIES TEAM



#### **QUICK FACTS**

Record	49-19 (.721)
ACC Record	16-5 (.752)
Home	15-5 (.750)
Away	18-5 (.782)
Neutral	16-9 (.640)
vs. Ranked Teams	8-9
Highest Ranking	No. 8 in final NFCA Poll
Lowest Ranking	No. 24 in Week 3 NFCA Poll

#### THE RUN

ACC ChampionshipW, 7-4 Maryland | W, 2-0 Florida State | W 2-0 NC StateNCAA RegionalsW, 1-0 [10] Louisville | W, 4-0 Tennessee | L, 7-1 UT | W 4-2 UTNCAA Super RegionalsL, 1-0 Michigan | W, 1-0 Michigan | W, 6-1 MichiganWCWSL, 1-0 Texas A&M | L, 2-0 [9] Florida

In 2008, the Hokies reached new levels, culminating with a trip to Oklahoma City for the Women's College World Series. After finishing second in the regular season, the Hokies rolled through the ACC Tournament for the second time in a row, guaranteeing them their fourth straight NCAA Regional appearance.

Pitcher Angela Tincher led the way in the circle, winning All-America honors and National Player of the Year. She became only the third person at the time in NCAA softball history to rack up over 2,000 career strikeouts.

The Hokies made their first trip ever to the WCWS and finished the season with a school-record 50 wins, program-best 16 ACC wins and highest-ever finish in the NFCA poll with a No. 8 ranking in the final poll.

Tech also had a historic upset of the U.S. National Team, breaking the Red, White & Blue's 185-game, pre-Olympic exhibition tour winning streak with a 1-0 win on March 26.

#### THE LAST TIME VIRGINIA TECH..

Recorded 10+ hits in a game	12 at George Mason (3/11/20)	
Recorded 15+ hits in a game	15 vs. ETSU (2/17/19)	
Scored 10+ runs in a game	12 vat George Mason (3/11/20)	
Scored 15+ runs in a game	16 vs. North Carolina A&T (2/22/20)	
Drew eight walks or more in a game	8 vs. Dartmouth (2/21/20)	
Stole five or more bases in a game	8 at Coastal Carolina (2/7/20)	
Hit 3 home runs in a game	3 at George Mason (3/11/20)	
Hit 4 home runs in a game	4 vs. No. 20/17 JMU (4/10/19)	
Hit 4+ home runs in a game	5 at Pitt [1] (3/23/19)	
Had 3+ players with 3+ hits in a game	3-Lauren Duff, 3-Emma Strouth & 3-Carolina Schoenewald, WCU [1] (4/25/17)	
Turned a triple play	No. 1 Florida State, L, 12-5 [5] [1] (3/10/17)	
Highest ranked opponent defeated	No. 4 Michigan, 6-2, at Gainseville, Fla. (2/20/99)	
Defeated ranked opponent at home	No. 20/17, 12-0 [5] (4/10/19)	
Highest ranked opponent defeated at h	me No. 6 JMU, 2-1 (4/6/16)	
Defeated ranked opponent on the road	No. 8 Georgia, 7-6 [8] (3/1/19)	
Highest ranked opponent defeated on t	e road No. 6 Michigan, 6-1 (5/25/08)	
Defeated ranked opponent at neutral sit	vs. No. 21 Northwestern, 6-5 [8], in Clearwater, Fla. (2/16/20)	
Highest ranked opponent defeated at n	utral site No. 4 Michigan, 6-2, at Gainesville, Fla. (2/20/99)	
Defeated a top-10 team	No. 8 Georgia, 7-6 [8] (3/1/19)	
Won a run-rule game	at George Mason, 12-1 [5] (3//20)	
Lost a run-rule game	No. 16 Oklahoma St., 14-6 [6] (2/13/20)	
Won an extra-inning game	No. 21 Northwestern, 6-5 [8] (2/16/20)	
Lost an extra-inning game	vs. Iowa, 4-3 [8] (2/9/20)	
Was no-hit by	Alexa Romero, vs. Syracuse, L, 2-0 (3/9/18)	

#### THE LAST TIME A TECH PLAYER..

Recorded five hits in a game	Caroline Schoenewald, vs. Lamar (2/8/18)
Recorded four hits in a game	Darby Trull, vs. Army (2/21/20)
Drove in 5+ runs in a game	5, Kelsey Bennett vs. North Carolina A&T (2/22/20)
Scored 4+ runs in a game	Caroline Schoenewald, vs. Lamar (2/8/18)
Hit a grand slam	Mackenzie Lawter at Pitt [1] (3/23/19)
Hit 2+ home runs in a game	2, Kelsey Bennett at George Mason (3/11/20)
Player hit back-to-back home runs	2 inn. & 4 inn., Kelsey Bennett at George Mason (3/11/20)
Players hit back-to-back home runs	Grace Chavez and Jayme Bailey at Virginia (3/6/20)
Players hit back-to-back-to-back home runs	2nd inn. K. McGoldrick, K. Smith and K. Mericka vs. Seton Hall (2/21/15)
Hit for the cycle	Never
Had 2+ doubles in a game	2, Meredith Slaw vs. North Carolina A&T (2/22/20)
Had 2+ triples in a game	2, Courtney Brinkman at ETSU (4/25/02)
Drew 4+ walks in a game	4, Courtney Liddle vs. Miami (3/10/12)
Stole 3+ bases in a game	3, Kat Banks vs. Boston College (3/27/11)
Had a walk-off home run	Mackenzie Lawter vs. Virginia, 8-0 [5] (4/12/19)
Had a walk-off grand slam	Betty Rose vs. Cornell, 8-4 (3/20/12)
Had a walk-off hit	Caroline Schoenewald vs. Liberty 1-0 [8] (4/10/18)

#### THE LAST TIME A TECH PLAYER..

Struck out 15+ batters 15, Keely Rochard vs. Iowa (2/9/20) Struck out 10+ batters 11, Keely Rochard at Kennesaw State [1] (2/13/21) Threw a no-hitter Keely Rochard at Virginia (3/8/20) Keely Rochard at Virginia (3/8/20) Threw a 7-inning no-hitter Angela Tincher vs. Florida State (5/10/08) Threw a 7-plus-inning no hitter Keely Rochard vs. No. 20/17 JMU [5 Inn.] (4/10/19) Threw a perfect game Threw a 7-plus-inning perfect game Angela Tincher vs. Florida State [8 Inn.] (3/24/07)

#### THE LONGEST TECH GAMES..

14 Innings Virginia Tech 3, Florida State 2; First Round of 2005 ACC Championship (College Park, Md.) Virginia Tech 3, Marshall 2; 2013 NCAA Tournament (Lexington, Ky.) 13 Innings 12 Innings BC 2, VT 1; 2003 (Chestnut Hill), VT 1, Louisville 0; 2005 NCAAs (Knoxville), Arizona 4, VT 3; 2008 (Tucson) VT 2, Liberty 1; 2000 (Chattanooga); VT 6, Nevada 5; 2005 (Las Vegas) 11 Innings 10 times; last: Virginia Tech 6, Pitt 3; 2015 (Pittsburgh, Pa. 10 Innings 25 times; last: Lamar 10, Virginia Tech 9 (Gulf Shores, Ala .) 9 Innings

#### **HOME RUN TRACKER**

Who What Solo HR to LC Emma Ritter 2-run HR to RF Addy Greene

# Count

When 1-0 (4 inn.) at Kennesaw State [1] (2/13/21) 0-0 (4 inn.) at Kennesaw State [1] (2/13/21)

#### **Home Run Totals**

Ritter (1) | Greene (1)

#### **HR Tidbits**

Total team HRs: 2 | First-pitch HRs: 1 | Full-count HRs: 0 | Leadoff HRs: 1

#### What's a Hokie?



The answer leads all the way back to 1896 when Virginia Agricultural and Mechanical College changed its name to Virginia Polytechnic Institute. With the change came the necessity for writing a new cheer and a contest for such a purpose was held by the student body.

Senior O.M. Stull won first prize for his "Hokie" yell which is still used today. Later, when asked if "Hokie" had any special meaning, Stull explained the word was solely the product of his imagination and was used only as an attention-getter for his yell. It soon became a nickname for all Tech teams and for those people loyal to Tech athletics.

The official university school colors - Chicago Maroon and Burnt Orange - also were introduced in 1896. The colors were chosen by a committee because they made a 'unique combination' not worn elsewhere at the time. The official definition of "Hokie" is "a loyal Virginia Tech Fan".

#### **'19 CLASS OF ACC COACHES**

 The Atlantic Coast Conference entered 2019 with five new softball head coaches from its then-12 member institutions, including Louisville's Holly Aprile, NC State's Jennifer Patrick-Swift, Pitt's Jodi Hermanek, Syracuse's Shannon Doepking and Virginia Tech's Pete D'Amour.

· Previously, Aprile was the head coach at Pitt, Patrick-Swift was the head coach at St. Francis, Hermanek was the head coach at Ohio, Doepking was the head coach at Dartmouth and D'Amour was the head coach at Kennesaw State.

Name	Team	Overall	ACC
Pete D'Amour	Virginia Tech	71-15	23-4
Holly Aprile	Louisville	45-38	12-12
Jennifer Patrick-Swift	NC State	50-34	12-15
Shannon Doepking	Syracuse	32-42	10-17
Jodi Hermanek	Pitt	21-55	9-21

#### SOFTBALL INDOOR FACILITY

• The facility, which is attached to Rector Field House (track & field) and immediately adjacent to Tech Softball Park, opened the fall 2018 and provides the Hokies with an indoor infield for practice during inclement weather, along with four cages for hitting and pitching practice.

• The one-story building also features two coaches rooms, an equipment room, a team room, a film room, a mudroom and team facilities. The facility will be available to the program year-round and will have uses for practice, team events and gameday necessities. The new facility will encompass more than 16,000 square feet.

• The facility was designed by Cannon Designs and was built by Branch Associates of Salem, Virginia. This project was a part of a larger plan that vastly improved Rector Field House (track & field) and all of the adjacent athletics facilities. Total cost was roughly \$18 million.



3-0 0-0 0-0 0-0 0-0 0-0 0-0 0-0

0-0 2-0 0-0 1-0 3-0 0-0 0-0 1-0 1-0 1-0 0-0 1-0 2-0

3-0 0-0 0-0

10+ 0-0

10+ 0-0

General Notes									vveel	k 2: Cie	mson &
D'AMOUR'S RECORD WHEN				GA	МЕ	s sur	л м /	\ D\	,		
Total:	150-52			GA		3 301	VIIV17		_		
Conference:	48-13										
Nonconference:	102-39	Score by innings	1	2	<b>3</b> 2 0	<b>4 5</b> 6 2 0 0	6	7	То	tal	
Home:	60-21	Virginia Tech	2 0	0	2	6 2 0 0	4 0	0		16 0	
Away:	49-18	Opponents	0	0	0	0 0	0	0		0	
Neutral:	41-13	Recor	d when								
Day:	112-37		Overall		3-0				After	6 lead	ing
Night:	38-15		Conference		0-0					trail	
1-Run games:	28-18		Conference		3-0				After	t	
2-Run games:	17-5		ome games way games		0-0 3-0					7 lead	
5+Run games:	75-17		Neutral site		0-0					ti ui ui ui	
Extra innings:	8-6		Day games		2-0				After	8 lead	
Shutouts:	54-11		ight games		1-0					trail	
Scoring 0-2 runs:	13-27		Left starter		1-0 2-0					t	ied
Scoring 3-5 runs:	44-20		ight starter Run games		2-0				Hit 0 F	nome ru	ins
Scoring 6-9 runs:	65-4		Run games		0-0					home	
Scoring 10+ runs:	28-0	5+	Run games		2-0					nome ru	
Opponent 0-2 runs:	112-6	E>	ktra innings		0-0		_				
Opponent 3-5 runs:	32-17		Shutouts		3-0		Op			nome ru	
Opponent 6-9 runs:	7-22	Scorir	ng 0-2 runs		0-0					home r 2+ F	
Opponent 10+ runs:	0-7		3-5 runs		1-0					2 + 1	111.5
Scored in 1st inning:	71-8		6-9 runs		2-0				Mad	le 0 err	ors
Scores first:	124-17		10+ runs		0-0					1 er	
Opp. scores first:	26-35	0			2 0					2+ err	ors
After 4 leading:	113-6		nt 0-2 runs 3-5 runs		3-0 0-0			On	n mad	e 0 err	orc
After 4 trailing:	10-35		6-9 runs		0-0			Op		1 er	
After 4 tied:	21-11		10+ runs		0-0					2+ err	
After 5 leading:	110-5										
After 5 trailing:	7-36		n 1st inning		1-0					oppone	
After 5 tied:	15-9		cored in 1st Scores first		0-0 3-0			Out		oppone ts are t	
After 6 leading:	104-3		scores first		0-0					is are t	lea
After 6 trailing:	4-35	орр.	500105 11 50		5.0						
After 6 tied:	11-7	Record when tean									
Hit 0 home runs:	44-33	Runs 0 1		3	4	5	_6	5	7	8	9
Hit 1 home run:	45-15	W-L 0-0 0-0	0-0 0-	-0	1-0	0-0	2-	0	0-0	0-0	0-0
Hit 2+ home runs:	61-4	Record when oppo	onent score	s:							
Opponent 0 home runs:	109-22	Runs 0 1		3	4	5	e	5	7	8	9
Opponent 1 home run:	32-19	W-L 3-0 0-0		-0	0-0	0-0	0-		0-0	0-0	0-0
Opponent 2+ HRs:	10-11						1				
Made 0 errors:	73-21	Record when lead		4	5	6				IEY AT	
Made 1 error:	47-15	Inn. 1 2 W-L 1-0 1-0		4 -0	5 3-0	б 3-0					n the squa
Made 2+ errors:	28-16		20 5	0	5-0	5-0					g three ou
Opp. made 0 errors:	45-19	Record when trail									t and Nort
Opp. made 1 error:	52-14	Inn. 1 2		4	5	6					most playe
Opp. made 2+ errors:	53-19	W-L 0-0 0-0	0-0 0-	-0	0-0	0-0					p 58 perce
Out-hit opponent:	127-7	Record when tied	after								ar spot, th
Out-hit by opponent:	14-37	Inn. 1 2		4	5	6			vith mor	re than o	ne player,
Hits are tied:	8-8	W-L 2-0 2-0		-0	0-0	0-0	tw	/0.			



WHEN THE LONG BALL... • If a player under Coach D'Amour hits a home run, the outcome is likely over. D'Amour is 45-15 when there is one homer and 61-4 if two or more.

#### STATES

۱

Virginia	a (15)		
#3	Keely Rochard	#5	Jenna Pearson
#10	Mackenzie Osborne	#11	Cana Davis
#15	Emma Yates	#16	Meredith Slaw
#18	Mackenzie Lawter	#19	Maddie Rountree
#20	Maddy Federico	#21	Kelsey Brown
#22	Maija Louko	#26	Addy Greene
#27	Rebecca Ludowig	#31	Kayleigh Addington
#34	Ivy Rosenberry		

#### uad who repreout West and two

rtheast. yers (15) are from cent.

he only other

r, is Georgia with

#### STATES

Georgi	ia (2)		
#7	Keara Napoli	#8	Kelsey Bennett
	<u>cticut (1)</u> Alexa Milius	<u>Florida</u> #97	<u>(1)</u> Cameron Fagan
<u>lowa (1</u> #17		<u>Marylaı</u> #90	
Michig	an (1)	Nevada	<u>ı (1)</u>
#24	Morgan Overaitis	#28	Grace Chavez
<u>South</u> #4	<u>Carolina (1)</u> Darby Trull	<u>Tennes</u> #33	
West V	irginia (1)		

West Virginia (1) Jayme Bailey #2



#### 2019 RECORDS

#### **TEAM BATTING**

 Tech had its best season at the plate in school history, being in its 24th season.

• The Hokies broke seven school records in the team batting category for a single season.

- Batting average: .334
- Slugging percentage: .598
- On-base percentage: .417
- Runs scored: 395
- Home runs: 97
- RBIs: 368
- Total bases: 922

• They also broke and tied some records for most in a single game.

• Home runs in a game : Tied at No. 1 with five set twice in 2019 (at NC State on March 16 and at Pitt on March 23).

• Most stolen bases in a game: Seven versus Purdue on Feb. 10.

• Most home runs hit in a game by an individual: Two done by Kelsey Bennett (vs. Texas State on Feb. 23), Caitlyn Nolan (at Radford on Feb. 27 and vs. UAB on March 2), Mackenzie Lawter vs. Binghamton (March 19) and Lauren Duff (vs. JMU on March 10).

#### SEASON LEADERS

• The record book for season leaders took a big hit in 2019.

• The offensive end was where most of the damage was made, but there were some records in the circle.

• This slugging percentage stat is insane - the top five slugging percentages in school history had four in one season.

• No. 1 Kelsey Bennett (.725), No. 2 Caitlyn Nolan (.720) No. 3 Emma Strouth (.705) and No. 4 Darby Trull (.642).

• Runs scored: Tied No. 1 Emma Strouth (50) and No. 1 Al Velazquez (50).

- Home runs: No. 1 Caitlyn Nolan (19)
- RBIs: No. 1 Emma Strouth (68), No. 2 Caitlyn Nolan (55).

Sacrifice Flies: Tied No. 1 Caitlyn Nolan (6)
 Pitching winning percentage: No. 1 Keely

Rochard (.880). • On-base percentage: No. 2 Jayme Bailey (.497).

#### **BY CLASS LEADERS**

• The Hokies rewrote the record book for accomplishments broken up by their year in school.

• The freshman records:

- Home runs: Kelsey Bennett (14)
- Total bases: Kelsey Bennett (116)
- Batting average: No. 1 Jayme Bailey (.380)
  Slugging percentage: No. 1 Kelsey Bennett
- (.725)
- The sophomore records:
- Runs scored: Al Velazquez (50)
- Batting average: No. 1 Darby Trull (.406)
- Slugging percentage: No. 1 Darby Trull (.642)
- Shutouts: Keely Rochard (11)
- The senior records:
- Runs scored: Emma Strouth (50)
- Hits: Emma Strouth (74)
- Home runs: Caitlyn Nolan (19)
- RBIs: Emma Strouth (68)
- Batting average: No. 1 Emma Strouth (.404)
- Slugging percentage: No. 1 Caitlyn Nolan
- (.720)
- Sacrifice flies: Caitlyn Nolan (6)

### **TEAM/INDIVIDUAL HIGHS**

#### INDIVIDUAL GAME HIGHS

	Batting	
At bats: Runs scored: Hits: RBIs: Doubles: Triples: Home runs: Total bases: Walks: Stolen bases: Hit by pitch: Caught stealing: Runners LOB:	<ul> <li>4 - (13 times )</li> <li>2 - Cameron Fagan at Kennesaw State (Feb 13, 2021)</li> <li>3 - Jayme Bailey at Kennesaw State (Feb 13, 2021)</li> <li>4 - Jayme Bailey at Kennesaw State (Feb 13, 2021)</li> <li>1 - Jayme Bailey at Kennesaw State (Feb 13, 2021)</li> <li>1 - Addy Greene at Kennesaw State (Feb 13, 2021)</li> <li>1 - Addy Greene at Kennesaw State (Feb 13, 2021)</li> <li>3 - Maredith Slaw at Kennesaw State (Feb 13, 2021)</li> <li>3 - Meredith Slaw at Kennesaw State (Feb 13, 2021)</li> <li>4 - Addy Greene at Kennesaw State (Feb 13, 2021)</li> <li>3 - Meredith Slaw at Kennesaw State (Feb 13, 2021)</li> <li>4 - Addy Greene at Kennesaw State (Feb 13, 2021)</li> <li>2 - Emma Ritter at Kennesaw State (Feb 13, 2021)</li> <li>4 - Emma Ritter at Kennesaw State (Feb 13, 2021)</li> <li>1 - Cameron Fagan at Kennesaw State (Feb 13, 2021)</li> <li>4 - Grace Chavez at Kennesaw State (Feb 13, 2021)</li> </ul>	
	Fielding	
Putouts: Assists: Errors:	16         - Meredith Slaw at Kennesaw State (Feb 13, 2021)           6         - Kelsey Bennett at Kennesaw State (Feb 13, 2021)           1         - Ivy Rosenberry at Kennesaw State (Feb 13, 2021)           1         - Kelsey Bennett at Kennesaw State (Feb 13, 2021)           1         - Morgan Overaitis at Kennesaw State (Feb 14, 2021)	
	Pitching	
Innings pitched:	<ul> <li>7.0 - Keely Rochard at Kennesaw State (Feb 13, 2021)</li> <li>7.0 - Ivy Rosenberry at Kennesaw State (Feb 13, 2021)</li> <li>7.0 - Keely Rochard at Kennesaw State (Feb 14, 2021)</li> </ul>	
Walks allowed: Strikeouts: Hits allowed:	<ol> <li>Keely Rochard at Kennesaw State (Feb 13, 2021)</li> <li>Keely Rochard at Kennesaw State (Feb 13, 2021)</li> <li>Keely Rochard at Kennesaw State (Feb 13, 2021)</li> </ol>	
Doubles allowed:	<ol> <li>Ivy Rosenberry at Kennesaw State (Feb 13, 2021)</li> <li>Ivy Rosenberry at Kennesaw State (Feb 13, 2021)</li> </ol>	

At bats:	30	-	at Kennesaw State (Feb 13, 2021)
Runs scored:	6	-	at Kennesaw State (Feb 13, 2021)
	6	-	
Hits:	8	-	at Kennesaw State (Feb 13, 2021)
RBIs:	6	-	at Kennesaw State (Feb 13, 2021)
	6	-	at Kennesaw State (Feb 13, 2021)
Doubles:	2	-	at Kennesaw State (Feb 13, 2021)
	2	-	at Kennesaw State (Feb 14, 2021)
Triples:	1	-	at Kennesaw State (Feb 13, 2021)
Home runs:	2	-	at Kennesaw State (Feb 13, 2021)
Total bases:	15	-	at Kennesaw State (Feb 13, 2021)
Walks:	6	-	at Kennesaw State (Feb 13, 2021)
Strikeouts:	3	-	at Kennesaw State (Feb 13, 2021)
	3	-	at Kennesaw State (Feb 14, 2021)
Stolen bases:	2	-	
Hit by pitch:	1	-	
Caught stealing:	1	-	
Runners LOB:	9		
Hit into DP:	1	-	at Kennesaw State (Feb 13, 2021)
			Fielding
D. t. t.	21		
Putouts:	21 21	-	
	21	Ĵ	
Assists:	17	2	
Assists: Errors:	2	2	at Kennesaw State (Feb 13, 2021)
EITOIS:	2	-	at Kellilesaw State (Feb 15, 2021)
			Pitching
			i icening
Innings pitched:	7.0	-	at Kennesaw State (Feb 13, 2021)
	7.0	-	at Kennesaw State (Feb 13, 2021)
	7.0	-	
Walks allowed:	2	-	at Kennesaw State (Feb 13, 2021)
Strikeouts:	11	-	at Kennesaw State (Feb 13, 2021)
Hits allowed:	3	-	at Kennesaw State (Feb 13, 2021)
	3	-	at Kennesaw State (Feb 13, 2021)
Doubles allowed:	1	-	at Kennesaw State (Feb 13, 2021)
			,

TEAM GAME HIGHS

Batting

#### **OPPONENT TEAM/INDIVIDUAL HIGHS**

#### OPPONENT TEAM GAME HIGHS

#### Batting

26 3 1 4 2 11 2 5		at Kennesaw State (Feb 13, 2021) at Kennesaw State (Feb 13, 2021)
5	-	
		Fielding
21 21 21	-	at Kennesaw State (Feb 13, 2021) at Kennesaw State (Feb 14, 2021)
13	-	at Kennesaw State (Feb 13, 2021)
		at Kennesaw State (Feb 13, 2021)
1	-	at Kennesaw State (Feb 13, 2021)
		Pitching
		5
		at Kennesaw State (Feb 13, 2021)
		at Kennesaw State (Feb 14, 2021)
		at Kennesaw State (Feb 13, 2021) at Kennesaw State (Feb 13, 2021)
		at Kennesaw State (Feb 13, 2021) at Kennesaw State (Feb 13, 2021)
-		at Kennesaw State (Feb 13, 2021) at Kennesaw State (Feb 13, 2021)
		at Kennesaw State (Feb 13, 2021)
	-	at Kennesaw State (Feb 14, 2021)
8	-	at Kennesaw State (Feb 13, 2021)
2	-	at Kennesaw State (Feb 13, 2021)
2	-	at Kennesaw State (Feb 14, 2021)
1	-	at Kennesaw State (Feb 13, 2021)
		at Kennesaw State (Feb 13, 2021)
	-	at Kennesaw State (Feb 13, 2021)
1	-	at Kennesaw State (Feb 13, 2021)
	3 3 1 1 4 2 1 11 2 2 5 5 5 21 21 21 21 21 13 3 1 1 1 7.0 7.0 6 6 6 6 3 3 8 2 2 2 1	$\begin{array}{cccccccccccccccccccccccccccccccccccc$

Innings pitched:	7.0 7.0 7.0	
Runs allowed:	6	
Earned runs:	6	
Walks allowed:	6	
Strikeouts:	3	
	3	
Hits allowed:	8	
Doubles allowed:	2	
	2	
Triples allowed:	1	
Homers allowed:	2	
Wild pitches:	2	
Hit batters:	1	

OPPONENT	TFAM	GAME	HIGHS

#### Batting

At bats: Hits: Doubles: Total bases: Walks: Strikeouts: Stolen bases: Runners LOB:	26 3 1 4 2 11 2 5 5		at Kennesaw State (Feb 13, 2021) at Kennesaw State (Feb 13, 2021)
			Fielding
Putouts: Assists: Errors: Passed balls: DPs turned:	21 21 13 3 1 1		at Kennesaw State (Feb 13, 2021) at Kennesaw State (Feb 13, 2021) at Kennesaw State (Feb 14, 2021) at Kennesaw State (Feb 13, 2021)
			Pitching
nnings pitched:	7.0 7.0 7.0	-	at Kennesaw State (Feb 13, 2021) at Kennesaw State (Feb 13, 2021) at Kennesaw State (Feb 14, 2021)
Runs allowed:	6 6	-	at Kennesaw State (Feb 13, 2021) at Kennesaw State (Feb 13, 2021)
Earned runs:	6	-	at Kennesaw State (Feb 13, 2021)
Walks allowed: Strikeouts:	6 3 3	Ì	at Kennesaw State (Feb 13, 2021) at Kennesaw State (Feb 13, 2021) at Kennesaw State (Feb 14, 2021)
Hits allowed: oubles allowed:	8 2 2	-	at Kennesaw State (Feb 13, 2021) at Kennesaw State (Feb 13, 2021) at Kennesaw State (Feb 14, 2021)
Triples allowed: omers allowed: Wild pitches: Hit batters:	1 2 2 1	-	at Kennesaw State (Feb 13, 2021) at Kennesaw State (Feb 13, 2021) at Kennesaw State (Feb 13, 2021) at Kennesaw State (Feb 13, 2021)

		TEAM G	iAME-E	3Y-GAN	<b>NE SITU</b>	ATION	S (BATT	ING)				
		Total	VS	VS	With	Bases	Bases	With	With	Reach as	3rd and	
Date	Opponent	h/ab	Left	Right	Runners	Empty	Loaded	2-outs	RBI-op	Leadoff	LT 2out	LOB
Feb 13	at Kennesaw State	8-30	2-11	6-19	5-16	3-14	0-0	2-10	4-11	4-7	1-1	7
Feb 13	at Kennesaw State	7-29	5-18	2-11	4-21	3-8	1-4	2-9	3-14	5-7	3-7	9
Feb 14	at Kennesaw State	6-28	1-5	5-23	3-16	3-12	0-0	4-12	2-8	3-7	0-0	6
Totals		21-87	8-34	13-53	12-53	9-34	1-4	8-31	9-33	12-21	4-8	22
		.241	.235	.245	.226	.265	.250	.258	.273	.571	.500	

#### TEAM GAME-BY-GAME SITUATIONS (PITCHING)

		Score	Total	VS	VS	With	Bases	With	Reach as	Gnd	Fly	
Date	Opponent	Score	h/ab	Left	Right	Runners	Empty	2-outs	Leadoff	Out	Out	ERA
Feb 13	at Kennesaw State	6-0	3-24	3-13	0-11	1-8	2-16	1-8	1-7	1	9	0.00
Feb 13	at Kennesaw State	6-0	3-26	1-14	2-12	0-7	3-19	2-9	1-7	17	2	0.00
Feb 14	at Kennesaw State	4-0	2-24	1-13	1-11	0-6	2-18	0-7	0-7	4	10	0.00
Totals		16-0	8-74	5-40	3-34	1-21	7-53	3-24	2-21	22	21	0.00
			.108	.125	.088	.048	.132	.125	.095			

#### **TEAM GAME-BY-GAME HITTING**

Date	Opponent	ab	r	h	rbi	2b	3b	hr	tb	bb	ibb	sb	CS	hbp :	sac	sf	gdp	k	ро	а	е	lob	avg
Feb 13	at Kennesaw State	30	6	8	6	1	0	2	15	4	0	1	1	0	0	0	0	3	21	1	0	7	.267
Feb 13	at Kennesaw State	29	6	7	6	2	1	0	11	6	0	2	0	1	0	0	1	2	21	17	2	9	.254
Feb 14	at Kennesaw State	28	4	6	3	2	0	0	8	3	0	1	0	0	0	0	0	3	21	3	1	6	.241
Totals		87	16	21	15	5	1	2	34	13	0	4	1	1	0	0	1	8	63	21	3	22	.241

#### **TEAM GAME-BY-GAME PITCHING**

Date	Opponent	ip	h	r	er	bb	SO	2b	3b	hr	wp	bk	hbp	dp	ibb	score	w-l	SV	era
Feb 13	at Kennesaw State	7.0	3	0	0	2	11	0	0	0	0	0	0	0	0	6-0	1-0	0	0.00
Feb 13	at Kennesaw State	7.0	3	0	0	0	2	1	0	0	0	0	0	0	0	6-0	2-0	0	0.00
Feb 14	at Kennesaw State	7.0	2	0	0	0	7	0	0	0	0	0	0	0	0	4-0	3-0	0	0.00
Totals		21.0	8	0	0	2	20	1	0	0	0	0	0	0	0	16-0	3-0	0	0.00

#### **OPPONENT GAME-BY-GAME BATTING**

Date	Opponent	ab	r	h	rbi	2b	3b	hr	tb	bb	ibb	sb	CS	hbp :	sac	sf	gdp	k	ро	а	е	lob	avg
Feb 13	at Kennesaw State	24	0	3	0	0	0	0	3	2	0	1	0	0	0	0	0	11	21	4	2	5	.125
Feb 13	at Kennesaw State	26	0	3	0	1	0	0	4	0	0	0	0	0	0	0	0	2	21	13	3	5	.120
Feb 14	at Kennesaw State	24	0	2	0	0	0	0	2	0	0	2	0	0	0	0	0	7	21	9	1	3	.108
Totals		74	0	8	0	1	0	0	9	2	0	3	0	0	0	0	0	20	63	26	6	13	.108

#### **OPPONENT GAME-BY-GAME PITCHING**

Date	Opponent	ip	h	r	er	bb	SO	2b	3b	hr	wp	bk	hbp	dp	ibb	score	w-l	SV	era
Feb 13	at Kennesaw State	7.0	8	6	6	4	3	1	0	2	2	0	0	0	0	0-6	0-1	0	7.71
Feb 13	at Kennesaw State	7.0	7	6	5	6	2	2	1	0	1	0	1	1	0	0-6	0-2	0	7.07
Feb 14	at Kennesaw State	7.0	6	4	3	3	3	2	0	0	0	0	0	0	0	0-4	0-3	0	6.00
Totals		21.0	21	16	14	13	8	5	1	2	3	0	1	1	0	0-16	0-3	0	6.00

#### **GAME-BY-GAME LEADERS** Hits Runs BB RBI HR SB Ks IP Opponent Date Kennesaw State [1] 2 - Ritter 2/13/21 1 - (6 players) 3 - Slaw 2 - (2 players) 1 - (2 players) 1 - Fagan 11 - Rochard 7.0 - Rochard Kennesaw State [2] 2/13/21 3 - Bailey 2 - Fagan 3 - Lawter 4 - Bailey None 2 - Ritter 2 - Rosenberry 7.0 - Rosenberry 1 - (4 players) 1 - (3 players) 1 - (3 players) 7.0 - Rochard Kennesaw State 2/14/21 2 - Fagan None 1 - Fagan 7 - Rochard

				GAME	-BY-GAM	E STARTE	RS				
Opponent	Date	Р	С	1B	2B	3B	SS	LF	CF	RF	DP
Kennesaw State [1]	2/13/21	Rochard	Lawter	Slaw	Greene	Bennett	Fagan	Ritter	Trull	Bailey	Davis
Kennesaw State [2] Kennesaw State	2/13/21 2/14/21	Rosenberry Rochard	Lawter Lawter	Slaw Slaw	Greene Greene	Bennett Bennett	Fagan Fagan	Ritter Ritter	Brown Brown	Bailey Bailey	Chavez Davis



#### Pete gu D'AMOUR (Duh-more) • Third season at Virginia Tech • 2019 ACC Coach of the Year

5th as a head coach in Division I

• Led Kennesaw State to its first NCAA Regional apperance

Went to five super regionals and three Women's CWS at Missouri

## The D'Amour File

#### PERSONAL

BORN: Jan. 7, 1980 HOMETOWN: Monrovia, Maryland FAMILY: Wife, Anna COACHING RECORD AT VIRGINIA TECH: 71-15 (3rd year) CAREER HEAD COACHING RECORD: 150-52 (.743)

#### **EDUCATION**

Missouri - Bachelor's Degree in General Studies Missouri - Master's Degree in Sports Psychology JOINED TECH STAFF: May 31, 2018 YEARS OF COLLEGIATE HEAD COACHING: 5 YEARS OF COLLEGIATE COACHING: 14

#### **COACHING HISTORY**

2019- Virginia Tech (Head Coach)
2017-18 Kennesaw State (Head Coach)
2015-16 Missouri (Associate Head Coach)
2009-14 Missouri (Assistant Coach)
2007-08 Missouri (Volunteer Assistant Coach)

#### **PLAYING HISTORY**

Played SS and P in men's fastpitch for seven seasons MVP of the 2007 NSA World Series Played baseball at Texas A&M-Corpus Christi & Frostburg State

#### **POSTSEASON EXPERIENCE**

- VT 2019 (Regional Lexington, Ky.)
- KSU 2018 (Regional Tallahassee, Fla.) 2017 (NISC Semifinals - Lynchburg, Tenn.)

Missouri 2016 (Supers - Ann Arbor, Mich.) 2015 (Supers - Los Angleles, Calif.) 2014 (Regional - Columbia, Mo.) 2013 (Supers - Columbia, Mo.) 2012 (Supers - Columbia, Mo.) 2011 (WCWS - Oklahoma City, Okla.) 2010 (WCWS - Oklahoma City, Okla.) 2009 (WCWS - Oklahoma City, Okla.) In his second season leading the Hokies, Coach Pete D'Amour led the team to a 21-4 record and was in first place in the ACC when the season ended. He helped guide the team to an impressive 3-2 record at the St. Pete/ Clearwater Elite Invitational against five top-25 opponents, including wins over #14 Minnesota and #17 South Carolina. D'Amour guided the progression of pitcher Keely Rochard, who was one of the nation's top pitchers in 2020, and also helped the Hokies' offense to the highest scoring in the ACC.

Guiding Virginia Tech to one of the biggest turnarounds in NCAA softball history, Pete D'Amour led the Hokies in his first year to a 24-game win improvement in 2019 after posting a 47-11 record, including a 20-4 mark in ACC play.

The 47 wins were the fourth most in school history while the 20 ACC wins were the most in program history. On Tech's way to 20 league wins, it earned an ACC regular-season title and a Coastal Division crown after being picked 10th in the ACC preseason poll. By doing so, it also earned the Hokies their first trip to the NCAA Tournament since 2015, winning two games at the Lexington Regional to pick up their first NCAA win since 2014.

No stranger to success, D'Amour, out of the new 11 Power Five head coaches in 2019, picked up the most wins of the group. The 2019 ACC Coach of the Year earned the nod to mark just Tech's second time winning it, while a school-record five Hokies made an All-ACC first team. Under D'Amour's direction, pitcher Carrie Eberle was named ACC Pitcher of the Year and third baseman Kelsey Bennett was tabbed Freshman of the Year.

He also tutored two Softball America All-Americans in outfielders Emma Strouth and Darby Trull, who both hit over .400 and tallied 60-plus putouts, as well as a school-record seven NFCA All-Region (Mid-Atlantic) selections and a school-record eight VaSID all-staters. D'Amour also was tabbed VaSID Coach of the Year.

Under his watch, Tech became ranked during the season, something that hadn't been done since 2015, and got up to as high as No. 19 in the ESPN.com/USA Softball poll and No. 22 in the USA Today/NFCA poll. The Hokies were ranked for 11 consecutive weeks in the ESPN.com/USA Softball poll, breaking the program record set in 2007 of 10 weeks, and picked up two ranked wins on the year, beating then-No. 8/8 Georgia and then-No. 20/17 JMU.

Tech took big strides at the plate in '19, resetting over 20 individual and team school records, including batting average (.334) and home runs (97), just to name a few. The Hokies led the ACC in batting average and home runs per game (1.67), while also getting it done in the circle with shutouts (22). D'Amour had the Hokies ready to play against in-state rival Virginia in the Commonwealth Clash presented by Virginia529, sweeping the Cavaliers 3-0 and not allowing a runner to touch third base or home plate in the series, a first in program history, for three shutout wins.

D'Amour joined the Hokies after two seasons as the head coach at Kennesaw State, where he led the Owls to a 79-37 record and two postseason appearances. Before taking over the Kennesaw State program in 2017, he earned a reputation as one of the nation's premier recruiters during his 10-year tenure as assistant coach at the University of Missouri, a perennial NCAA tournament participant.

D'Amour coached Kennesaw State to the 2018 Atlantic Sun Conference regular season and tournament championships en route to the program's first NCAA Regional appearance since transitioning to the Division I level in 2006, as the Owls finished the year with a 39-17 record. In his inaugural year as head coach at Kennesaw State in 2017, he guided the Owls to a 40-20 overall record and a berth in the National Invitational Softball Championship.

Kennesaw State went 39-17 and 14-3 in the ASUN in 2018 and earned a No. 3 seed in the Tallahassee Regional. D'Amour was named ASUN Coach of the Year and seven Owls earned ASUN all-conference accolades, including ASUN Pitcher of the Year Alley Cutting and ASUN Freshman of the Year Patricia Awald. Awald was one of 25 finalists up for NFCA National Freshman of the Year.

RECORD vs. OPPONENTS	
Akron	1-0
Army	1-0
Auburn Austin Peay	0-3 0-1
Belmont	3-0
Bethune-Cookman	1-0
Binghamton	2-0
Boston College Bradley	3-0 1-0
Bucknell	2-0
Campbell	1-0
Central Michigan Charleston Southern	1-0 2-0
Charlotte	2-0
Coastal Carolina	1-0
College of Charleston	2-0
Dartmouth DePaul	3-0 0-2
Detroit Mercy	3-0
Duke	3-0
East Carolina East Tennessee State	1-0 2-0
Eastern Illinois	1-1
Florida Gulf Coast	4-3
Florida A&M	1-0 2-0
Fort Wayne George Mason	2-0 1-0
George Washington	1-0
Georgia	1-2
Georgia State Georgia Tech	7-1 3-3
Hofstra	0-1
Illinois	3-1
lowa IUPUI	1-1
Jacksonville	1-0 6-2
Jacksonville State	1-2
UML	1-1
Kennesaw State	3-0 0-2
Kentucky Lamar	0-2
Liberty	1-2
Lipscomb	6-0
LIU Brooklyn Longwood	1-0 2-0
Louisville	2-0
Marist	2-0
Michigan State	2-0
Minnesota Missouri	1-0 0-1
Morehead State	2-1
NC State	4-2
North Carolina North Carolina A&T	1-2 1-0
North Florida	0-1
Northwestern	1-0
Oklahoma State	0-1
Omaha-Nebraska Niagara	1-0 1-0
North Florida	5-2
Northern Iowa	0-1
Pitt Purdue	3-0 4-0
Quinnipiac	4-0 0-1
Radford	4-1
Rutgers	0-2
Samford South Carolina	1-0 1-0
South Carolina State	1-0
Southeast Missouri State	1-0
St. Louis	1-0
Stetson Stony Brook	5-1 1-0
Tennessee Tech	1-0
Texas State	1-1
UAB	5-0
UConn UNC Greensboro	2-0 0-1
USC Upstate	5-3
USF	0-1
Virginia Weber State	6-0 1-0
Weber State Wichita State	1-0 1-0
WKU	1-0



#### JAYME BAILEY (JAY-me)

Sophomore | 5-5 U | R/R

Hurricane HS Scott Depot, W.Va.

Major: Public Health

#### 2x Preseason All-ACC

2020 VaSID First-Team All-State 2019 VaSID Second-Team All-State **JWOS All-Freshman Team** Second-Team NFCA All-Region (Mid-Atlantic) Schutt Sports/NFCA National Freshman of the Year Top 25 First-Team All-ACC **ACC All-Freshmen Team** 

#### 2018-19 ACC Academic Honor Roll AT THE PLATE

• Went 3 for 4 with four runs batted in the second leg of the doubleheader at Kennesaw State (2/13).

- Started all 25 games in 2020.
- Had her first career mulit-homer game at Virginia (3/6/20).
- Went 2 for 2 with a run scored vs. Purdue (2/28/20).
- Set a career high with four RBIs against Bradley (2/22/20).
- Had an RBI double in the win over Army (2/21/20).
- Had an RBI vs. No. 19/18 Missouri (2/15/20).

• Went off versus East Carolina (2/8/20), going 3 for 3 with three RBIs, one home run and a double.

• Played in 55 games in 2019 and started at first base in 49 of those games and four games at second base.

• Finished with the second-best on-base percentage (.497) and fourth-best batting average (.380) in school history, while her batting average was the highest ever by a freshman.

#### **SEASON HIGHS**

Hits	3 at Kennesaw State [2] (2/13/21)
Runs	1 at Kennesaw State (2/14/21)
RBIs	4 at Kennesaw State [2] (2/13/21)
HRs	
Walks	1 at Kennesaw State (2/14/21)
Stolen Bases	
Hitting Streak	2 games (2/13/21)


#### **CAREER HIGHS** Hits

HRs

3, 3x, last at Kennesaw State [2] (2/13/21) Runs 3, 3x, last vs. Virginia [1] (4/12/19) RBIs 4, 2x, last at Kennesaw State [2] (2/23/21) 2 at Virginia (3/6/20) Walks 2, 4x, last vs. Virginia [1] (4/12/19) Stolen Bases 1, 3x, last vs. Purdue (2/28/20) Hitting Streak 11 games (3/10/19 - 3/27/19)

#### **GAME-BY-GAME STATS**

Date Feb 13 Feb 13 Feb 14	Opponent at Kennesaw State-1 at Kennesaw State-2 at Kennesaw State	Pos *of *of *of	AB 4 4 3	R 0 0	H 1 3 0	RBI 0 4 0	2B 0 1	3B 0 1		BB 0 0	SB 0 0	CS O O O	HBP 0 0	SAC O O	SF	GDP 0 0	K 1 0	PO 0 0			Avg .250 .500 .364
Totals		3gs	11	1	4	4	1	1	0	1	0	0	0	0	0	0	1	0	0	0	.364



#### KEELY ROCHARD (KEY-lee row-SHARD)

Junior | 5-8 P | R/R

Warhill HS

Williamsburg, Va. Major: Sociology

2x Preseason All-ACC 2021 USA Softball Collegiate Player of the Year Watchlist 2021 JWOS Preseason First-Team All-American 2021 D1Softball Preseason Second-Team All-American 2020 VaSID Pitcher of the Year Fastpitch News All-America Honorable Mention First-Team NFCA All-Region (Mid-Atlantic) First-Team All-ACC **3x NFCA DI National Pitcher of the Week** 2x Fastpitch News DI Pitcher of the Week USA Softball Collegiate Player of the Week (4/16/19) ACC Pitcher of the Week (4/16/19), (2/25/20), (3/3/20) & (3/10/20)

ACC Co-Pitcher of the Week (2/12/19) & (2/19/19) **IN THE CIRCLE** 

 Threw two complete game shutouts at Kennesaw State totaling 18 strikeouts and allowing just five hits in the two games started (2/13 -2/14).

• Started 16 games in the circle and led the country in strikeouts (183), wins (15) and shutouts (7) in 2020.

 Finished her fifth-career no-hitter and second of 2020 at Virginia (3/8/20).

- Threw her fourth career no-hitter against Jacksonville (2/29/20), striking out 13.
- Threw back-to-back complete-game shutouts vs. Purdue (2/29/20) and at Jacksonville (2/29).
- Posted a career-high 15 Ks and allowed just one walk and two earned runs versus lowa (2/9/20) in her most recent outing.

• Set the school record for winning percentage in 2019 with a .880 clip, going 22-3, while her 11 shutouts were tied for the most by a sophomore in program history.

 Perfect game against No. 20/17 JMU (4/10/19), becoming the first Hokie to do it versus a ranked opponent.

 Threw two no-hitters in consecutive days on Feb. 16-17, becoming only the third player in school history to do it.

#### **SEASON HIGHS**

Innings (High) Strikeouts (High) Hits (Low) (Min. 5 IP) Runs (Low) (Min. 5 IP) Earned Runs (Low) (Min. 5 IP) Walks (Low) (Min. 5 IP) Number of Pitches (High)

7.0, 2x, last at Kennesaw State (2/14/21) 11 at Kennesaw State [1] (2/13/21) 2 at Kennesaw State (2/14/21) 0, 2x, last at Kennesaw State (2/14/21) 0, 2x, last at Kennesaw State (2/14/21) 0 at Kennesaw State (2/14/21) 112 at Kennesaw State [1] (2/13/21)

#### **CAREER HIGHS**

Innings	7.1 vs. lowa (2/9/20)
Strikeouts	15 vs. Iowa (2/9/20)
Hits (Low) (Min. 5 IP)	0, 5x, last at Virginia (3/8/20)
Runs (Low) (Min. 5 IP)	0, 21x, last at Kennesaw State (2/14/21)
Earned Runs (Low) (Min. 5 IP)	0, 23x, last at Kennesaw State (2/14/21)
Walks (Low) (Min. 5 IP)	0, 14x, last at Kennesaw State (2/14/21)
Number of Pitches (High) 15	50 vs. No. 18/17 South Carolina (2/14/20)

Date Feb 13	Opponent at Kennesaw State-1	GS	70	H	R	ER	BB	S0	2B	3B	HR	WP	BK	HBP	IBB	Score 6-0	W-L 1-0	Sv	ERA 0.00	NP 112
Feb 14	at Kennesaw State	•	7.0	2	ŏ	ŏ	ó	7	ŏ	ŏ	ŏ	ŏ	ŏ	ŏ	ŏ	4-0	2-0	ŏ	0.00	86
Totals		2	14.0	5	0	0	2	18	0	0	0	0	0	0	0	10-0	2-0	0	0.00	-



### DARBY TRULL

Junior | 5-3 OF | L/L

Nation Ford HS Fort Mill, S.C.

Major: Consumer Studies

#### 2020 Preseason All-ACC 2019 VaSID First-Team All-State Softball America Honorable Mention All-America First-Team NFCA All-Region (Mid-Atlantic) College Sports Madness ACC Player of the Week (2/18/19)

#### 2018-19 ACC Academic Honor Roll AT THE PLATE

• Started the first game of the 2021 season at center field (2/13) and scored a run as a pinch runner in the third game of the Kennesaw State series (2/14).

- Had two multi-hit games at the 2020 Spring Break Challenge.
- · Had her third career four-hit game, including her third double of the year, an RBI and scored two runs versus Army (2/21/20).
- Went 3 for 4 with two RBIs and two runs scored vs. No. 19/18 Missouri (2/15).
- Had two RBIs and a double vs. #18/17 South Carolina (2/14/20).
- Went 2 for 4 with a run scored and stolen base at Coastal Carolina (2/7/20).

• Hit a double versus lowa (2/7/20) in the season opener. Played in 55 games, drawing 54 starts in center field.

• Posted the second-best batting average (.406) in school history and the highest ever by a sophomore, while her slugging percentage (.642) ranks fourth all-time at Tech.

• Racked up five hits, including three doubles, at the Lexington Regional (5/17-19), and made four putouts vs. Illinois (5/18).

1 at Kennesaw State (2/14/21)

#### **SEASON HIGHS**

Hits Runs RBIs HRs Walks Stolen Bases **Hitting Streak** 

**CAREER HIGHS** Hits

4, 3x, last vs. Army (2/21/20)
3 vs. UAB (3/2/19)
3, 5x, last at Charlotte (4/17/19)
1, 7x, last vs. North Carolina (4/21/19)
3 vs. Lamar (2/8/18)
1, 9x, last at North Florida (2/28/20)
9 games (2/9/19 - 2/23/19)

#### **GAME-BY-GAME STATS**

Date Feb 13	Opponent at Kennesaw State-1	*of	AB 4	R	H 0	RBI 0	2B 0	3B 0	HR 0	BB 0	SB 0	CS 0	HBP 0	SAC 0	SF 0	GDP 0	К 1	PO 0	A 0	Ē	Avg .000
Feb 14	at Kennesaw State	pr	0	1	0	0	0	0	0	0	0	0	0	0	0	0	0	0	0	0	.000
Totals		1ġs	4	1	0	0	0	0	0	0	0	0	0	0	0	0	1	0	0	0	.000



#### JENNA PEARSON

Freshman | 5-8 U | R/R

North Stafford HS

North Stafford, Va.

Major: Science Undeclared

#### AT THE PLATE

• Four-year letterwinner at North Stafford High School.

- Played travel ball for Virginia Glory and was coached by Suzy Willemssen and Kevin Bednoski.
- Earned all-area and all-conference honors.
- Led her high school team in batting average and hits her junior year.
- Led Virginia Glory to a ninth-place finish at the 2019 TCS/USA Nationals.

#### **SEASON/CAREER HIGHS**

Hits Runs RBIs HRs Walks Stolen Bases Hitting Streak



#### KEARA NAPOLI (KEER-UH)

Junior | 5-6 P | R/R

Cambridge HS / Georgia Alpharetta, Ga.

Masters: Marketing

#### 2018-19 ACC Academic Honor Roll 2017-18 SEC Academic Honor Roll

#### IN THE CIRCLE

• Pitched in four games in 2019.

• Came in the final inning versus Binghamton (3/19), allowing two hits and earning her first strikeout of the season to preserve the shutout win.

- Pitched in one inning against UAB (3/2).
- Came in the final inning at Radford (2/27), getting three outs and allowing only one hit to preserve the shutout.
- Debut as a Hokie came in the seventh inning vs. Purdue (2/9).
- Pitched in 8.1 innings in Athens, fanning three batters and only allowing two earned runs.
- Led Cambridge High School to a 102-19 record with a career 1.04 ERA and 908 strikeouts.
- Guided the Bears to a GHSA state championship in 2016.
- Georgia's Gatorade Player of the Year.
- Won the Atlanta Journal Constitution (AJC) Player of the Year.
- Played on the 2016 USA Elite Select All-America Team.
- Played travel ball with the Ohana Tigers and Atlanta Vipers.
- Father, Joseph, was a body builder.
- Mother, Kerrie, competes in CrossFit Games and is currently ranked No. 43 in the world.

#### **SEASON HIGHS**

Innings (High) Strikeouts (High) Hits (Low) (Min. 1 IP) Runs (Low) (Min. 1 IP) Earned Runs (Low) (Min. 1 IP) Walks (Low) (Min. 1 IP) Number of Pitches (High):

#### **CAREER HIGHS**

 Innings (High)
 2.0 at Kentucky (4/21/18)

 Strikeouts (High)
 2 vs. Alabama (4/29/18)

 Hits (Low) (Min. 1 IP)
 0 at USC Upstate (4/18/18)

 Runs (Low) (Min. 1 IP)
 0, 6x, last vs. Binghamton [1] (3/19/19)

 Earned Runs (Low) (Min. 1 IP)
 0, 6x, last vs. BING [1] (3/19/19)

 Walks (Low) (Min. 1 IP)
 0, 6x, last vs. Binghamton [1] (3/19/19)

 Number of Pitches (High):
 27 at Northwestern (5/19/18)

#### **GAME-BY-GAME STATS**



#### KELSEY BENNETT

Sophomore | 5-5 IF | R/R

| K/ K

Buford HS Jefferson, Ga.

Major: Public Relations

2x Preseason All-ACC 2021 Softball America Top 100 Players 2019 VaSID Rookie of the Year 2x VaSID First-Team All-State JWOS All-Freshman Team Schutt Sports/NFCA National Freshman of the Year Top 10 ACC Freshman of the Year First-Team All-ACC ACC All-Freshman Team

#### 2x ACC Co-Player of the Week (3/5/19) & (4/2/19) AT THE PLATE

- Had an RBI double and scored a run in the series finale at Kennesaw State (2/14).
- Started all 25 games in 2020.
- Had a career game at George Mason (3/11/20) with two home runs, three runs scored and a stolen base.

• Had two hits, including a double, an RBI and a run scored at Jackson-ville (2/29).

- Had a career game versus North Carolina A&T (2/22), knocking in five runs on a home run and triple and scored two runs.
- Went 2 for 2 with a home run, three RBIs and two walks vs. No. 18/17 South Carolina (2/14).
- Started all 58 games at third base and was one of only three Power Five third basemen to start every game at third.
- Broke the school record for slugging percentage (.725) and was the second Hokie to be named ACC Freshman of the Year.
- Also set the freshman program record for home runs (14), slugging percentage (.725) and total bases (116).

#### SEASON HIGHS

Hits
Runs
RBIs
HRs
Walks
Stolen Bases
Hitting Streak

#### 1, 2x, last at Kennesaw State (2/14/21) 1 at Kennesaw State (2/14/21) 1 at Kennesaw State (2/14/21)

#### CAREER HIGHS Hits

Hits	3, 3x, last at George Mason (3/11/20)
Runs	3, 3x, last at George Mason (3/11/20)
RBIs	5 vs. North Carolina A&T (2/22/20)
HRs	2, 2x, last at George Mason (3/11/20)
Walks	3 at Pitt (3/23/19)
Stolen Bases	1, 2x, last at George Mason (3/11/20)
Hitting Streak	8 games (3/20/19 - 3/31/19)

#### **GAME-BY-GAME STATS**



8



#### MACKENZIE OSBORNE

Freshman | 5-9 P | R/R

**Richlands HS** Richlands, Va.

Major: Biological Sciences


#### **IN THE CIRCLE**

- Four-year letterwinner.
- Coached by Ronnie Davis at Richlands High School.
- · Played travel ball for Storm, Lady Hornets and was coached by Brandon Smith.
- Three-time first-team Region D Pitcher and Player of the year.
- Three-time first-team all-southwest district team.
- Three-time first-team all-state pitcher.
- Two-time Virginia player of the year.
- Three-time Bristol Herald Courier all-area team.
- Two-time Bristol Herald Courier player of the year.
- Led Richlands to two state title appearances and a 2019 state title.
- Threw a perfect game in six innings with 18 strikeouts.
- Has racked up over 750 strikeouts in her prep career

#### **SEASON HIGHS**

Innings (High) Strikeouts (High) Hits (Low) (Min. 1 IP) Runs (Low) (Min. 1 IP) Earned Runs (Low) (Min. 1 IP) Walks (Low) (Min. 1 IP) Number of Pitches (High)

#### **GAME-BY-GAME STATS**



#### CANA DAVIS

Junior | 5-9 OF | R/R

Major: Multimedia Journalism

#### **AT THE PLATE**

 Doubled down the left field line to drive in Tech's first run of the season in the first game of the Kennesaw State doubleheader (2/13).

Missed 2020 due to injury.

 Played in 25 games in 2019, starting 13 of them with five in the outfield and eight as the designated player.

• Hit the first home run of her career at Boston College (4/28), a three-run shot to center, following her double to right center.

- Pinch hit and ripped a double versus Radford (3/27).
- Tallied one hit and scored one run at Pitt (3/23).
- Was hit by a pitch and scored a run versus Binghamton (3/19).
- Earned a walk in the second matchup with UAB (3/3).
- Recorded an RBI double at No. 8 Georgia (3/1).
- Owned one hit at USF (2/22) and vs. [RV] Texas State (2/23).
- Posted one run and one hit vs. [RV] Wichita State (2/8).
- Registered 25 starts in 34 games played in 2018.

• Ranked second on the team with a .250 batting average in ACC play.

#### **SEASON HIGHS**

HRs

Hits 1, 2x, last at Kennesaw State (2/14/21) Runs RBIs 1 at Kennesaw State [1] (2/13/21) Walks Stolen Bases Hitting Streak

#### **CAREER HIGHS**

HITS	2, 6X, last at Boston College (4/28/19)
Runs	1, 13x, last at Boston College (4/28/19)
RBIs	3 at Boston College (4/28/19)
HRs	1 at Boston College (4/28/19)
Walks	2 vs. Florida A&M (2/9/18)
Stolen Bases	
Hitting Streak	4 games, 2x, last (2/8/19 – 2/23/19)



### ALEXA MILIUS

Thomaston HS / Central Connecticut St

Sophomore U | R/R

Major: Criminology

Thomaston, Conn.

#### AT THE PLATE

 Scored a run as a pinch runner in her first appearance as a Hokie in the second game of the Kennesaw State doubleheader (2/13).

 Did not appear for the Blue Devils in their four games of 2020 prior to the season being cancelled due to COVID-19.

- Appeared in 34 games as a freshman.
- Had a .374 batting average with 18 runs batted in.
- Selected to the All-NEC Rookie Team.
- Four-year letterwinner.

 Four-time All-Berkshire League first team selection at Thomaston High School.

- Two-time All-State first team selection.
- All-time hits leader at Thomaston.
- Selected to All-Star game her junior and senior year.

#### **SEASON HIGHS**

Hits Runs 1 at Kennesaw State [2] (2/13/21) RBIs HRs Walks Stolen Bases **Hitting Streak** 

#### **CAREER HIGHS**

Hits 3, 3x, last at Wagner [1] (4/28/19) Runs 3 vs. Rider [2] (3/24/19) RBIs 3, 2x, last vs. Hartford [2] (3/16/19) HRs 1 vs. Hartford [2] (3/16/19) Walks 2 at Sacred Heart [1] (4/7/19) Stolen Bases 1, 2x, last vs. Rider [2] (3/24/19) **Hitting Streak** 14 games (3/14/19 - 4/4/19)

**GAME-BY-GAME STATS** 

Date	Opponent	Pos	AB	R	н	RBI	2B	38	HR	BB	SB	CS	HBP	SAC	SE	GDP	— К. –	PO	A	E	Avg
Feb 13	at Kennesaw State-2	pr	0	1	0	0	0	0	0	0	0	0	0	0	0	0	0	0	0	0	.000
Feb 14	at Kennesaw State	ph	1	0	0	0	0	0	0	0	0	0	0	0	0	0	0	0	0	0	.000
Totals		Ogs	1	1	0	0	0	0	0	0	0	0	0	0	0	0	0	0	0	0	.000



#### EMMA YATES

Freshman | 5-6 C | R/R

South County HS

Fairfax Station, Va.

Major: Criminology

#### **AT THE PLATE**

- · Missed 2020 due to injury.
- Three-year letterwinner.
- Coached by Gary Dillow at South County HS.
- Played travel ball for Williamsburg Starz.
- Two-time all-conference.
- Two-time all-state.
- Second-team All-Met.
- · Led the Stallions to two conference championships.
- · Chose the Hokies over George Mason and Christopher Newport.
- Hopes to be a technical analyst for the FBI.

#### **SEASON/CAREER HIGHS**

Hits Runs RBIs HRs Walks **Stolen Bases Hitting Streak** 



#### MEREDITH SLAW

Sophomore | 5-11 IF | L/R

Rappahannock HS

Warsaw, Va.

Major: Accounting

#### **AT THE PLATE**

Drew a career-high three walks in the first game of the season at Kennesaw State (2/13) and also had an RBI single in the game.

- Drove in four runs in the 7-0 win over Virginia (3/8/20).
- Hit .636 in four games at the Spring Break Challenge.

• Had back-to-back three-hit games at Jacksonville (2/29) and against Stony Brook (3/1).

• Had eight RBIs in seven at-bats at the Charleston Invitational.

- Went 2 for 3 with two doubles, four RBIs and two runs scored versus North Carolina A&T (2/22).
- Had her first career steal against Dartmouth (2/21).
- Had a hit against No. 16/16 Oklahoma State (2/13).
- Smacked a double at Coastal Carolina (2/7).
- Played in 37 games 2019, drawing 13 starts as the designated player and three at first base.
- Had a base knock versus No. 23/20 Kentucky (5/18) in the Lexington Regional.
- Hit her first home run at the college level at Charleston Southern (2/17), a three-run shot to right center.
- Three-sport athlete in high school, playing softball, basketball and volleyball.
- · Four-year letterwinner in softball and basketball.
- Two-time all-state selection.
- Three-time conference Player of the Year.
- VHSL Player of the Year.
- Comes from an athletic family uncle played for the Los Angeles Dodgers' AAA team.

Has a cousin currently playing catcher for Wake Forest.

#### **SEASON HIGHS**

Hits Runs RBIs HRs Walks Stolen Bases Hitting Streak

#### **CAREER HIGHS**

Hits Runs RBIs HRs Walks Stolen Bases **Hitting Streak** 

3, 2x, last vs. Stony Brook (3/1/20) 2 vs. North Carolina A&T (2/22/20) 4, 2x, last at Virginia (3/8/20) 1, 6x, last at George Mason (3/11/20) 3 at Kennesaw State [1] (2/13/21) 1 vs. Dartmouth (2/21/20) 5 games (2/9/19 - 2/17/19)

1 at Kennesaw State [1] (2/13/21)

1 at Kennesaw State [1] (2/13/21)

1 at Kennesaw State [1] (2/13/21)

3 at Kennesaw State [1] (2/13/21)

#### **GAME-BY-GAME STATS**

Date	Opponent	Pos	AB	R	Н	RBI	2B	3B	HR	BB	SB	CS	HBP	SAC	SF	GDP	K	PO	A	E	Ava
Feb 13	at Kennesaw State-1	*1b	1	1	1	1	0	0	0	3	0	0	0	0	0	0	0	3	0	0	1.000
	at Kennesaw State-2	*1b	3	0	0	0	0	0	0	1	0	0	0	0	0	0	0	16	0	0	.250
Feb 14	at Kennesaw State	*1b	4	0	0	0	0	0	0	0	0	0	0	0	0	0	0	3	0	0	.125
Totals		3gs	8	1	1	1	0	0	0	4	0	0	0	0	0	0	0	22	0	0	.125



#### MOLLY JACOBSON

Freshman | 6-0

P | R/R

Waukee HS Waukee, Iowa

Major: Criminology

**AT THE PLATE**  Appeared for one inning at George Mason (3/11/20) allowing only one hit.

Made her first career appearance against Dartmouth (2/21),

pitching two scoreless innings and allowing just one hit.

- Five-year letterwinner.
- Coached by Carrie Eby at Waukee High School.
- Earned first-team all-conference.
- · Selected as a first-team all-district pick.
- Named to the first-team IHSAA all-state team.

 Her father played basketball at Omaha and her siblings play basketball at the Division I level too, with Michael at Iowa State and Reilly at Western Michigan.

#### **SEASON HIGHS**

Innings (High) Strikeouts (High) Hits (Low) Runs (Low) Earned Runs (Low) Walks (Low)

#### **CAREER HIGHS**

Innings (High) Strikeouts (High) Hits (Low) Runs (Low) Earned Runs (Low) Walks (Low)

2.0 vs. Dartmouth (2/21/20) 1, 2x, last at George Mason (3/11/20) 1, 2x, last at George Mason (3/11/20) 0, 2x, last at George Mason (3/11/20) 0, 2x, last at George Mason (3/11/20) 0, 2x, last at George Mason (3/11/20)



#### MACKENZIE LAWTER

Junior | 5-5 C | R/R

Halifax County HS South Boston, Va.

Major: Multimedia Journalism & Political Science

#### 2020 VaSID First-Team All-State

#### **AT THE PLATE**

Scored a run in every game at Kennesaw State (2/13 - 2/14) and also drew a career-high three walks in the second game of the doubleheader (2/13).

- Had a home run and a double versus Stony Brook (3/1) for two RBIs and a run scored.
- Went 2 for 3 with two runs scored and a stolen base against Bradley (2/22).
- Had her first double of the year vs. No. 18/17 South Carolina (2/14).
- Went 2 for 3 with a home run and three RBIs against No. 16/16 Oklahoma State
- Opened the season with two hits versus lowa (2/7).
- Played in 46 games 2019, drawing 45 starts at catcher.
- Had a hit in both games against Illinois (5/18-19) at the Lexington Regional.
- Lifted a homer to dead center versus NC State (5/9) at ACCs.
- Hit a grand slam and had a career-high five RBIs at Pitt (3/23).
- Graduated high school a semester early and joined Jan. '18.
- Father played baseball at Longwood University and was recognized as Virginia Player of the Year in 1985.

#### **SEASON HIGHS**

Hits	
Runs	1, 3x, last at Kennesaw State (2/14/21)
RBIs	
HRs	
Walks	3 at Kennesaw State [2] (2/13/21)
Stolen Bases	
Hitting Streak	

#### **CAREER HIGHS**

Hits	3, 2x, last vs. Binghamton [1] (3/19/19)
Runs	3 vs. ETSU (2/17/19)
RBIs	5 at Pitt (3/23/19)
HRs	2 vs. Binghamton [1] (3/19/19)
Walks	3 at Kennesaw State [2] (2/13/21)
Stolen Bases	1, 4x, last vs. Bradley (2/22/20)
Hitting Streak	6 games (2/13/20 – 2/22/20)

#### **GAME-BY-GAME STATS**

Date Feb 13 Feb 13 Feb 14	Opponent at Kennesaw State-1 at Kennesaw State-2 at Kennesaw State	Pos *c *c *c/pr	AB 2 1	R 1 1		RBI O O O	2B 0 0	38 0 0		BB 1 3	SB 0 0	CS O O O	HBP 1 0 0	SAC 0 0	SF O O O	GDP 0 0	K 0 0 0	PO 12 3 7		0 0 0	Avg .000 .000 .000
Totals		3gs	4	3	0	0	0	0	0	5	0	0	0	0	0	0	0	22	0	0	.000



#### MADDIE ROUNTREE

Freshman | 5-11 IF | R/R

Isle of Wight Academy Smithfield, Va.

Major: Sports Media & Analytics

#### **AT THE PLATE**

- Drew a walk as a pinch-hitter in her only at-bat at Kennesaw State (2/14).
- Had a pinch-hit RBI double against Stony Brook (3/1/20) for her first career extra-base hit.
- Began her career with two hits and two RBIs versus lowa (2/7/20) in the season opener.
- Four-year letterwinner.
- Coached by Jill Owens Edwards at Isle of Wight Academy.
- Played travel ball for Williamsburg Starz Gold-Bunn.
- Four-time all-state.
- Four-time all-conference.
- Five-time Offensive Player of the Year.
- · Led the Chargers to the 2018 VISAA DII State Championship, owning a home run in the title game.
- Had eight home runs, 29 hits and 35 RBIs her junior year.
- Chose the Hokies over Clemson and North Carolina.
- Her father played football at Clemson and was the first player in school history to play more than 3,000 snaps in a season, while he was also All-ACC first-team in 1997.
- Hopes to work for the NFL office in New York City.

#### **SEASON HIGHS**

Hits
Runs
RBIs
HRs
Walks
Stolen Bases
Hitting Streak

1 at Kennesaw State (2/14/21)

#### **CAREER HIGHS**

Hits	2 vs. lowa (2/7/20)
Runs	1 vs. North Carolina A&T (2/22/20)
RBIs	2 vs. lowa (2/7/20)
HRs	
Walks	1, 3x, last at Kennesaw State (2/14/21)
Stolen Bases	
Hitting Streak	2 games (2/7/20 - 2/8/20)

#### **GAME-BY-GAME STATS**

Feb 14 at Kennesaw State



#### MADDY FEDERICO

Manchester HS Midlothian, Va.

Freshman | 5-6

OF | R/R

Major: Human Nutrition, Foods and Exercise

#### AT THE PLATE

Four-year letterwinner.

- Coached by Jessica Sullivan at Manchester High School.
- Played travel ball for Starz Gold and was coached by Tom Bunn and will play for the Stars National and was coached by Kyle Marable.
- Manchester student-athlete of the year.
- Second-team all-state.
- Second-team all-conference.

• Led Manchester to the state title game in 2018 and the state semifi-

- nals in 2019, while winning two regional championships both years. Owned the most stolen bases on the team and batted above .400 each year.
- Led Starz Gold to a second-place finish at JO Cup and Legacy.
- Helped Starz Gold win ASA state three times and a seventh-place finish at USA National.
- Led Starz Gold with the most stolen bases on the team and hit around .400 each season.

Chose the Hokies over JMU and Longwood.

#### **SEASON/CAREER HIGHS**

Hits Runs RBIs HRs Walks Stolen Bases **Hitting Streak** 

#### **GAME-BY-GAME STATS**



#### KELSEY BROWN

Sophomore | 5-6 OF | L/R

Battlefield HS / JMU

Haymarket, Va.

Major: Finance

#### 2020 VaSID Second-Team All-State

#### **AT THE PLATE**

- Drove in a run and scored a run in the second game of the Kennesaw State doubleheader (2/13).
- Ended 2020 on a career-high 14-game hitting streak.
- Had five multi-steal games this season.
- Had a hit in all five games at the Spring Break Challenge.
- Had five stolen bases in five games at the Charleston Invitational.
- Went 2 for 3 with two steals and two runs scored against North Carolina A&T (2/22).
- Went 2 for 3 with a triple, two RBIs and a stolen base vs. No. 18/17 South Carolina (2/14).
- Went 3 for 4 with a solo home run and two stolen bases versus East Carolina (2/8).
- Was all over the base paths vs. Campbell (2/8), getting two steals. scoring three times and getting two hits and a walk.
- Owned a 3 for 5 clip from the plate with two RBIs and a stolen base at Coastal Carolina (2/7).
- Played in 44 games, earning 13 starts at JMU.
- Owned a team-high 10 stolen bases and owned 23 runs.
- Played at Battlefield High School.
- Four-time all-conference first team.
- Holds VSHL career stolen bases record with 133.
- Broke VHSL state record or most stolen bases in a season (45) and hits in a single season (61) as a junior.
- Father, Jim, played baseball at George Mason.
- Has one brother, Collin, who plays baseball at Catholic.
- Her uncle, Michael, played baseball for Clemson and then went on to play for the Boston Red Sox and Seattle Mariners.

#### **SEASON HIGHS**

Hits	1 at Kennesaw State (2/14/21)
Runs	1 at Kennesaw State [2] (2/13/21)
RBIs	1 at Kennesaw State [2] (2/13/21)
HRs	
Walks	
Stolen Bases	
Hitting Streak	

#### **CAREER HIGHS**

Hits	3, 3x, last at George Washington (3/10/20)
Runs	3 vs. Campbell (2/8/20)
RBIs	2, 2x, last vs. No. 21/23 Northwestern (2/7/20)
HRs	1 vs. East Carolina (2/8/20)
Walks	1, 6x, last vs. Dartmouth (2/21/20)
Stolen Bases	2, 6x, last vs. Stony Brook (3/1/20)
Hitting Streak	14 games (2/21/20 – 3/11/20)

Date	Opponent	Pos	AB	R	H	RBI	2B	- 38	HR	BB	SB	CS	HBD	SAC	SE	GDP	— К –	PO	A	E.	Ava
Feb 13	at Kennesaw State-1	pr	0	0	0	0	0	0	0	0	0	0	0	0	0	0	0	0	0	0	.000
Feb 13	at Kennesaw State-2	*of	4	1	0	1	0	0	0	0	0	0	0	0	0	0	0	0	0	0	.000
Feb 14	at Kennesaw State	*of	2	0	1	0	0	0	0	0	0	0	0	0	0	0	0	3	0	0	.167
Totals		2gs	6	1	1	1	0	0	0	0	0	0	0	0	0	0	0	3	Ō	0	.167



## MAIJA **LOUKO**

Freshman | 5-7 IF | R/R

South Lakes HS Reston, Va.



Major: Business

#### AT THE PLATE

- Four-year letterwinner.
- Coached by Carlos Soto at South Lakes High School.
- Played travel ball for Lady Lightning Gold, coached by Ryan Buchanan.
- 2019 All-District Player of the Year.
- Two-time first team all-district and region.
- 2019 Washington Post All-Met first team.
- Played four years at the USA Softball Gold Nationals.
- · Led travel team in home runs in 2018 and 2019.

#### SEASON/CAREER HIGHS

Hits Runs RBIs HRs Walks Stolen Bases Hitting Streak

#### **GAME-BY-GAME STATS**

#### Sophomore | 5-4 IF | L/R

IF | L/R Salem HS / Michigan

Canton, Mich.

MORGAN OVERAITIS

24

Major: Public Health

#### AT THE PLATE

• Scored a run as a pinch runner in the opening game of the season at Kennesaw State (2/13).

- Had a career-best .277 batting average in 2020 as a sophomore.
- Appeared in 32 games for the Wolverines as a freshman, starting nine as the designated player.
- Four-year letterwinner.
- Four-time All-State first team at Salem High School.
- Named the 2018 Detroit Free Press Softball Player of the Year.
- 2017-18 Salem High School Athlete of the Year.
- Set a Salem school record with 38 career home runs.
- Ended high school career with a .586 batting average and 223 runs batted in.
- Named the No. 18 prospect in FloSoftball's 2018 Hot 100 Rankings.
- Played travel ball for the Beverly Bandits.
- Helped the team to a 2017 PGF national championship and hit .415 at the tournament.
- 2018 PGF Central Region All-American.

#### **SEASON HIGHS**

Hits Runs RBIs HRs Walks Stolen Bases Hitting Streak

1 at Kennesaw State [1] (2/13/21)

#### CAREER HIGHS

Hits	3 vs. Florida (2/8/20)
Runs	2, 3x, last vs. Texas Tech (2/29/20)
RBIs	2, 2x, last at Michigan State (4/16/19)
HRs	1 at Michigan State (4/16/19)
Walks	1, 10x, last vs. Louisville (2/16/20)
Stolen Bases	1, 5x, last at South Florida (2/8/20)
Hitting Streak	6 games (2/7/20 - 2/14/20)





#### ADDY GREENE

Freshman | 5-9

IF | L/R

Nansemond-Suffolk Academy Suffolk, Va.

26

Major: Human Nutrition, Foods and Exercise

#### **AT THE PLATE**

 Started all three games at Kennesaw State at second base (2/13 - 2/14) recording two hits, including a two-run home run in the first game of the season (2/13).

• Five-year letterwinner.

 Coached by Brittany Thornburg at Nansemond-Suffolk Academy.

 Played travel ball for Orion Hunter Elite and was coached by Larry Murphy.

- Four-time TCIS all-conference pick.
- Two-time first-team VISAA selection.
- Second-team all-Tidewater.
- Suffolk News-Herald Player of the Week.

• Led the Lady Saints a conference title in 2018 and a state title in 2019.

• Has led her travel ball team to over 80 tournament championships, including a national title.

Top 250 player according to Extra Innings.

#### **SEASON/CAREER HIGHS**

Hits	1, 2x, last at Kennesaw State [2] (2/13/21)
Runs	1 at Kennesaw State [1] (2/13/21)
RBIs	2 at Kennesaw State [1] (2/13/21)
HRs	1 at Kennesaw State [1] (2/13/21)
Walks	
Stolen Bases	
Hitting Streak	2 games (2/13/21)

**GAME-BY-GAME STATS** 

Date	Opponent	Pos	AB	R	Н	RBI	2B	3B	HR	BB	SB	CS	HBP :	SAC	SF	GDP	Κ	PO	A	E	Ava
Feb 13	at Kennesaw State-1	*2b	3	1	1	2	0	0	1	0	0	0	0	0	0	0	0	3	0	0	.333
Feb 13	at Kennesaw State-2	*2b	3	0	1	0	0	0	0	0	0	0	0	0	0	0	2	1	2	0	.333
Feb 14	at Kennesaw State	*2b	2	0	0	0	0	0	0	0	0	0	0	0	0	0	1	2	1	0	.250
Totals		3gs	8	1	2	2	0	0	1	0	0	0	0	0	0	0	3	6	3	0	.250



#### REBECCA LUDOWIG (LUD-oh-wig)

Freshman | 5-10 IF | R/R

Rock Ridge HS Ashburn, Va.

Major: University Studies

#### **AT THE PLATE**

- Had a stolen base and two runs at the Spring Break Classic.
- Stole her first career base and scored a run against North Carolina A&T (2/22/20).
- Scored a run in an extra-inning win over No. 21/23 Northwestern
- Scored a run versus in both Campbell (2/8) and East Carolina (2/8/20) games.
- Four-year letterwinner.
- Coached by Christine Keyser at Rock Ridge High School.
- Played travel ball for the Loudoun Storm 18U.
- Three-time all-conference.
- Two-time all-region.
- Also played basketball at Rock Ridge.
- RISE award winner for character.
- Four-time honor roll.
- Chose the Hokies over Lafayette College (Pa.).

#### **SEASON HIGHS**

Hits Runs RBIs HRs Walks Stolen Bases Hitting Streak

#### **CAREER HIGHS**

Hits	
Runs	1, 9x, last at George Washington (3/10/20)
RBIs	
HRs	
Walks	
Stolen Bases	1, 2x, last vs. Purdue (2/29/20)
Hitting Streak	



#### GRACE CHAVEZ (SHAW-vez)

Sophomore | 5-9 C | R/R



Major: Multimedia Journalism

#### AT THE PLATE

• Hit a double in her only start of the season at designated player in the second leg of the doubleheader at Kennesaw State (2/13).

- Had her first career multi-homer game with two at George Washington (3/10/20).
- Crushed a two-run homer well over the left-field wall against Purdue (2/28)

· Went 4 for 10 with five RBIs in three games at the Charleston Invitational.

- Had a home-run and three RBIs against Bradley (2/22).
- Drew two walks vs. No. 21/23 Northwestern (2/16).
- Had two hits for two RBIs and a home run against No. 19/18 Missouri (2/15).
- Hit a home run vs. No. 18/17 South Carolina (2/14).
- Tallied a two-run single at Coastal Carolina (2/7).

· Played in 33 games in 2019, drawing 20 starts as the designated player.

· Gained two starts in the Lexington Regional, earning a walk versus Illinois (5/17).

• Recorded three RBIs and one home run during the doubleheader at Charlotte (4/17).

• Racked up three hits and four RBIs in the Binghamton (3/19) doubleheader, including a three-run home run to right center as well as an RBI single for her first multi-hit game.

1 at Kennesaw State [2] (2/13/21)

• Notched a two-run homer in at NC State (3/16).

Four-year letterwinner for coach Kelly Glass at Palo Verde.

Three-time All-Northwest League selection.

#### **SEASON HIGHS**

Hits Runs RBIs HRs Walks Stolen Bases Hitting Streak

#### **CAREER HIGHS**

Hits 2, 7x, last at George Washington (3/10/20) Runs 2, 2x, last at George Washington (3/10/20) 3, 2x, last vs. Bradley (2/22/20) RBIs HRs 2 at George Washington (3/10/20) Walks 2, 2x, last vs. No. 21/23 Northwestern (2/22/20) Stolen Bases **Hitting Streak** 11 games (3/16/19 - 4/6/19)

#### **GAME-BY-GAME STATS**

H KBI 28 38 HR BB Feb 13 at Kennesaw State-2 \*dh



#### KAYLEIGH ADDINGTON

Junior | 5-7 C | R/R

Rockbridge HS Lexington, Va.

Major: Meteorology

#### 2017-18 ACC Academic Honor Roll

#### **AT THE PLATE**

 Appeared as a pinch hitter against North Carolina A&T (2/22/20).

- Played in three games in 2019.
- Had a plate apperance versus Virginia (4/13/19).
- Came in as a pinch hitter versus Binghamton (3/19/19).
- Pinched hit against Radford (2/27/19), blooping one behind
- third base but the shortstop dove and made the catch.
- Appeared in two games in 2018.
- Drew a walk vs. Florida A&M (2/9/19).
- Registered an at-bat vs. Hampton (5/2/19).

#### **SEASON HIGHS**

Hits
Runs
RBIs
HRs
Walks
Stolen Bases
Hitting Streak

#### **CAREER HIGHS**

Hits Runs RBIs HRs Walks **Stolen Bases Hitting Streak** 

1 vs. Florida A&M (2/9/18)



### KAYLEE **HEWITT**

Freshman | 6-2 P | R/R

Riverdale HS Murfreesboro, Tenn.

Major: Human Development

#### 2020 VaSID Rookie of the Year

#### IN THE CIRCLE

• Threw her first career no-hitter against North Carolina A&T (2/22)

• Allowed one earned run and had two strikeouts against No. 21/23 Northwestern (2/16).

• Picked up her first win over a ranked opponent against No.

- 14/13 Minnesota (2/15) with one run allowed and five Ks.
- Posted a career-high eight strikeouts and allowed three runs versus Campbell (2/8) in six innings of work.

• In her first start, held Iowa (2/7) to one run and struck out

- three batters while allowing only three hits in five innings. • Two-year letterwinner.
- Coached by Christy Bingham at Riverdale High School.
- Played travel ball for Gametime Stars U18U Gold.
- All-state.
- All-District.
- Best Newcomer of the Year.
- Player of the Week honors.
- All-County Team.

• Was a part of being ranked in the top 10 on FloSoftball with the Gametime Stars 18U Gold squad.

- Under Armour Player of the Year contender.
- Chose the Hokies over Oregon, Oklahoma State and Pitt.

#### **SEASON HIGHS**

Innings Strikeouts Hits (Low) (Min. 5 IP) Runs (Low) (Min. 5 IP) Earned Runs (Low) (Min. 5 IP) Walks (Low) (Min. 5 IP) Number of Pitches (High)

#### **CAREER HIGHS**

Innings 6.0, 2x Strikeouts Hits (Low) (Min. 5 IP) Runs (Low) (Min. 5 IP) Earned Runs (Low) (Min. 5 IP) Walks (Low) (Min. 5 IP) Number of Pitches (High)

6.0, 2x, last vs. No. 14/13 Minnesota (2/15/20) 8 vs. Campbell (2/8/20) 0 vs. North Carolina A&T (2/22/20) 0 vs. North Carolina A&T (2/22/20) 0 vs. North Carolina A&T (2/22/20) 1 vs. North Carolina A&T (2/22/20) 97 vs. No. 14/13 Minnesota (2/15/20)

#### **GAME-BY-GAME STATS**



#### IVY ROSENBERRY

Freshman | 5-8 P | R/R

James Wood HS Winchester, Va.

Major: Public Relations

#### IN THE CIRCLE

• Had a stellar debut in the second game of the Kennesaw State doubleheader (2/13) throwing a complete game shutout and allowing just three hits while doing so for the first win of her career.

• Four-year letterwinner.

• Coached by Todd Baker at James Wood High School and by Mandee Madden at Millbrook High School.

• Played travel ball for Tri State Thunder and was coached by Missy Cutchall.

- Class 4 NW district player of the year and first-team pitcher.
- Region 4C player of the year and first-team pitcher.
- First-team all-state pitcher.
- Winchester Start player of the year.
- James Wood softball MVP.
- Class 4 NW district all-academic award.

• Broke numerous school records, including most wins in the circle, strikeouts in a season and single game, and most walks earned, while tying the most no-hitters and batting average in a season, just to name a few.

• Was a two-time captain for the Tri State Thunder, leading them to a top-100 ranking on FloSoftball and Extra Inning.

#### SEASON/CAREER HIGHS

Innings	7.0 at Kennesaw State [2] (2/13/21)
Strikeouts	2 at Kennesaw State [2] (2/13/21)
Hits (Low) (Min. 5 IP)	3 at Kennesaw State [2] (2/13/21)
Runs (Low) (Min. 5 IP)	0 at Kennesaw State [2] (2/13/21)
Earned Runs (Low) (Min. 5 IP)	0 at Kennesaw State [2] (2/13/21)
Walks (Low) (Min. 5 IP)	0 at Kennesaw State [2] (2/13/21)
Number of Pitches (High)	94 at Kennesaw State [2] (2/13/21)

#### **GAME-BY-GAME STATS**

Date	Opponent	GŞ	IP	Н	R	ER	BB	SQ	2B	3B	HR	WP	ΒĶ	HBP	IBB	Score	W-L	Sv	ERA	NP
Feb 13	at Kennesaw State-2		7.0	3	0	0	0	- 2	1	0	0	0	0	0	0	6-0	1-0	0	0.00	94
Totals		1	7.0	3	0	0	0	2	1	0	0	0	0	0	0	6-0	1-0	0	0.00	-

34



## EMMA RITTER

Freshman | 5-9 OF | R/R

John Carroll HS

Perryville, Md.

Major: Human Development

#### AT THE PLATE

• Started all three games of the Kennesaw State series in the outfield (2/13 - 2/14) and hit a solo home run in her second career at-bat (2/13). She also stole two bases in the second game of the doubleheader.

- Four-year letterwinner.
- Coached by Sherry Hudson at John Carroll High School.
- Played travel ball for Rock Gold Wave and was coached by Rick Wave.
- Four-time all-conference, all-region and all-Metro picks.
- Two-time Varsity Sports Network player of the year.

• Led John Carroll to a state championship her freshman year and would later bring them back to the title game her junior season.

• Known as a speedster, led the team in stolen bases.

• Led her travel ball team, Rock Gold Wave, to winning USA Gold Nationals in 2018.

• And followed it up with a fourth-place finish at the JO Cup in 2019.

- Led the team in batting average all four years for travel ball.
- Chose the Hokies over Kentucky and USF.

#### SEASON/CAREER HIGHS

Hits	2 at Kennesaw State [1] (2/13/21)
Runs	1, 2x, last at Kennesaw State [2] (2/13/21)
RBIs	2 at Kennesaw State [1] (2/13/21)
HRs	1 at Kennesaw State [1] (2/13/21)
Walks	1 at Kennesaw State [2] (2/13/21)
Stolen Bases	2 at Kennesaw State [2] (2/13/21)
Hitting Streak	

#### **GAME-BY-GAME STATS**

Date	Opponent	Pos	AB	R	Н	RBI	2B	3B	HR	BB	SB	CS	HBP	SAC	SF	GDP	K	PO	Α	E	Ava
Feb 13	at Kennesaw State-1	*of	4	1	2	2	0	0	1	0	0	0	0	0	0	0	0	2	0	0	.500
Feb 13	at Kennesaw State-2	*of	2	1	0	0	0	0	0	1	2	0	1	0	0	1	0	1	0	0	.333
Feb 14	at Kennesaw State	*of	3	0	1	1	1_	0	0	0	0	0	0	0	0	0	0	2	0	0	.333
Totals		3gs	9	2	3	3	1	0	1	1	2	0	1	0	0	1	0	5	0	0	.333



#### CAMERON FAGAN

Freshman | 5-8 IF | L/R

Dunnellon HS Dunnellon, Fla. 97

Major: Human Nutrition, Foods and Exercise

#### AT THE PLATE

• Started all three games at shortstop in the Kennesaw State series, recording a hit in every game.

- Leads the team in batting average at .455 and hits with five.
- Four-year letterwinner.
- Coached by Dennis Jenkins at Dunnellon High School.
- Played travel ball for Gainesville Gold.
- All-state and all-region selections.
- Led the state of Florida (FHSAA) 6A in batting average and runs scored, while being second in steals.
- A 2019 All-USA preseason team selection.
- Chose the Hokies over Missouri and Liberty.

• Father, Kevin, played college football at Miami (Fla.) and would go on to become a fourth-round pick by the 49ers, with winning two Super Bowls and being named all-pro.

- Her three sisters all went on to play Power Five softball.
- Kasey was the national Gatorade player of the year and twotime Florida Gatorade player of the year.
- Kasey played college softball at Arkansas.
- Sami, who currently works on Virginia Tech's softball staff, was also the Florida Gatorade player of the year.
- Sami played at Missouri, becoming an All-American, and would go on to play professionally in the U.S. (NPF Rookie of the Year) and in Japan.

• Haley played college softball at Arkansas, leading the Razorbacks to two Women's College World Series appearances.

• Her brother Cole played college football at Air Force and led the team in rushing in 2018.

#### **SEASON/CAREER HIGHS**

Hits	2, 2x, last at Kennesaw State (2/14/21)
Runs	2 at Kennesaw State [2] (2/13/21)
RBIs	1, 2x, last at Kennesaw State (2/14/21)
HRs	
Walks	1 at Kennesaw State [2] (2/13/21)
Stolen Bases	1, 2x, last at Kennesaw State (2/14/21)
Hitting Streak	3 games (2/13/21 - 2/14/21)



2

## NCAA STATS

Statistic	Player	National Rank	Conference Rank	Value	National Leader	Value	Conference Leader	Value
Batting Average (146 ranked)					Kate Gordon, James Madison	0.557	Taty Forbes, NC State	0.538
Doubles (25 ranked)					Cameryn O'Grady, New Mexico	15	Grace Mattimore, Clemson	10
Doubles Per Game (142 ranked)					Ryan Eigenmann, Central Conn. St. Kaitlin Paterson, Central Conn. St.	0.75	Grace Mattimore, Clemson	0.38
Earned Run Average (150 ranked)	Keely Rochard Kaylee Hewitt	58 145	6 11	1.52 2.08	Courtney Coppersmith, UMBC	0.19	Brianna Butler, Duke	0.95
Hit Batters (20 ranked)					8 players tied	1	Alexis Holloway, Notre Dame	3
Hit by Pitch per Game (140 ranked)	Jayme Bailey	140	5	0.20	Baylee Goddard, Florida	0.67	Gabby Teran, Syracuse	0.40
Hits (133 ranked)	Kelsey Brown Jayme Bailey	27 87	3 5		Alyse Rojas, UC Davis	50	Taty Forbes, NC State	43
Hits Allowed Per Seven Innings (150 ranked)	Keely Rochard Kaylee Hewitt	28 55	2 5		Emily Williams, Mississippi St.	2.30	Blake Neleman, Georgia Tech	3.91
Home Runs (46 ranked)	Kelsey Bennett Grace Chavez	46 46	4 4		Paige Rauch, Villanova Mya Stevenson, Marshall Bailey Vannoy, Charlotte	12 12 12		11
Home Runs Per Game (148 ranked)	Grace Chavez Kelsey Bennett	32 84	3		Kate Gordon, James Madison	0.53	Marissa Guimbarda, Clemson	0.41
On Base Percentage (150 ranked)	Kelsey Bennett	91	3	0.511	Kate Gordon, James Madison	0.627	Taty Forbes, NC State	0.593
RBIs (20 ranked)					Alex Martens, Kentucky	47	Valerie Cagle, Clemson	36
Runs Batted In Per Game (149 ranked)	Meredith Slaw Kelsey Bennett Grace Chavez	39 78 117	4 6 8	1.00		1.96	Valerie Cagle, Clemson	1.33
Runs per Game (145 ranked)	Jayme Bailey	127	5	0.88	Kate Gordon, James Madison	1.68	Jameson Kavel, Duke	1.12
Sacrifice Bunts per game (148 ranked)					Sam Alm, Creighton	0.54	Alexis Holloway, Notre Dame	0.18
Sacrifice Flies (57 ranked)	Grace Chavez	57	7	2	Maddi Hackbarth, Arizona St.	6	Dani Morgan, Florida St.	4
Saves (23 ranked)					Natalie Lugo, Florida	6	Kathryn Sandercock, Florida St. Alexis Holloway, Notre Dame	2
Shutouts (20 ranked)	Keely Rochard	1	1	7	Leanna Johnson, Troy Keely Rochard, Virginia Tech	7	Keely Rochard, Virginia Tech	7
Slugging Percentage (300 ranked)	Kelsey Bennett	52	2		Kate Gordon, James Madison	1.180	Marissa Guimbarda, Clemson	0.868
	Jayme Bailey Grace Chavez	157 170	6 7	0.679 0.667				
Stolen Bases Per Game (149 ranked)	Kelsey Brown	15	3		Kayla Crutchmer, Central Ark.	1.15	Sam Russ, NC State	0.88
Strikeout-to-Walk Ratio (150 ranked)	Keely Rochard	10	2		Megan Faraimo, UCLA		Shelby Walters, Duke	10.00
Strikeouts (148 ranked)	Keely Rochard	1	1		Keely Rochard, Virginia Tech		Keely Rochard, Virginia Tech	183
Strikeouts Per Seven Innings (149 ranked)	Keely Rochard	15	1		Courtney Coppersmith, UMBC		Keely Rochard, Virginia Tech	10.7
Total Bases (145 ranked)	Kelsey Bennett Jayme Bailey	63 65	4	54	Alyse Rojas, UC Davis		Valerie Cagle, Clemson	70
Toughest to Strike Out (147 ranked)					11 players tied	0.0	Abby Sweet, Notre Dame	68.0
Triples (21 ranked)	Jayme Bailey	21	2	3	Kayla Kowalik, Kentucky		Deja Davis, Duke	4
Triples Per Game (140 ranked)	Jayme Bailey	57	4		Kayla Kowalik, Kentucky	0.33	Celene Funke, Louisville	0.13
Victories (37 ranked)	Keely Rochard	1	1		Keely Rochard, Virginia Tech	15	Keely Rochard, Virginia Tech	15
Walks Allowed Per Seven Innings (150 ranked	Keely Rochard	82	5	1.40	Courtney Day, Texas	0.00	Shelby Walters, Duke	0.58
Walks Per Game (149 ranked)	Kelsey Bennett Mackenzie Lawter	43 74	3 7		Logan Newton, James Madison	1.11	Sydney Sherrill, Florida St.	1.08

Statistic	National	Conference	Value	National Leader	Value Conference	e <sub>Valua</sub>
Statistic	Rank	Rank	value		Leader	value
Batting Average (295 ranked)	21	1	0.324	Texas	0.376 Virginia Tech	0.324
Double Plays per Game (294 ranked)	130	10	0.28	UTEP	0.95 Florida St.	0.58
Doubles (294 ranked)	87	4	31	Texas	62 Clemson	45
Doubles per Game (295 ranked)	134	6	1.24	Central Conn. St.	2.75 Clemson	1.67
Earned Run Average (295 ranked)	12	2	1.63	LSU	0.95 Duke	1.61
Fielding Percentage (295 ranked)	47	4	0.969	Stony Brook	0.995 Florida St.	0.977
Hit Batters (294 ranked)	28	2		St. Bonaventure Hampton Hartford	1 Duke 1 1	4
Home Runs per game (291 ranked)	13	2	1.28	Marshall	1.92 NC State	1.52
On Base Percentage (295 ranked)	34	3	0.403	Kentucky	0.457 NC State	0.405
Scoring (295 ranked)	12	1	6.92	Kentucky	9.04 Virginia Tech	6.92
Shutouts (170 ranked)	8	1	-	Arizona St. UCLA	13 Virginia Tech 13	9
Slugging Percentage (295 ranked)	16	2	0.533	Arizona St.	0.648 NC State	0.544
Stolen Bases per Game (292 ranked)	25	3	1.80	Southeastern La.	2.87 North Carolir	a 2.58
Strikeout-to-Walk Ratio (295 ranked)	21	2	3.64	UCLA	10.52 Duke	4.18
Triple Plays (1 ranked)				UNCW Utah St. New Mexico St.	1 1 1	
Triples per Game (268 ranked)	14	1	0.40	Fresno St.	0.92 Virginia Tech	0.40
WL Percentage (294 ranked)	12	2	0.840	UCLA	0.962 Duke	0.852
Walks (28 ranked)	28	2	89	Arizona St.	133 Florida St.	93

¥

26 0 3 0

0 0 0 0 0 0 0 1 0

0 2 21 13

 $\begin{array}{cccc} 2 & 4 \\ 0 & 0 \\ 5 & 2 \\ 0 & 0 \\ 7 & 0 \\ 2 & 0 \\ 0 & 2 \\ 0 & 0 \\ 1 & 5 \\ 0 & 0 \end{array}$ 

a lob 1 0

0 0 1

3 0

#### LAST BOX SCORES



<u>Player</u> Cameron Fagan ss Jayme Bailey rf

Meredith Slaw 1b Kelsey Brown pr

Kelsey Bennett 3b Emma Ritter If

Mackenzie Lawter c Addy Greene 2b

Score by Innings Virginia Tech Kennesaw State

Virginia Tech Keely Rochard

WP - Bennett(1); Kyte(1).

Fagan(1); Dickey(1). CS - C. Fagan(1).

Keely Rochard p

Totals

Darby Trull cf

Morgan Overaitis pr

Cana Davis dh

Virginia Tech 6 (1-0)

30 6 8 6

 ip
 h
 r
 er
 bb
 so
 ab
 bf

 7.0
 3
 0
 0
 2
 11
 24
 26

Win - K. Rochard (1-0). Loss - Bennett (0-1). Save - None

Umpires - HP: Jim Cooper 1B: Tyler Riggs 3B: Bob Daughtry Start: 3:30 pm Time: 2:35 Attendance: 80 Weather: Rainy

4 4 0

1

0

**bb so** 

0 0 0 0 0 0

 4
 0
 0
 0
 1
 0
 0
 1

 4
 0
 0
 0
 1
 0
 0
 1

 2
 1
 0
 0
 1
 0
 12
 0
 0

 3
 1
 1
 2
 0
 0
 3
 0
 2

 0
 0
 0
 0
 0
 0
 0
 0
 0

 1
 2
 3
 4
 5
 6
 7
 R
 H
 E

 0
 0
 2
 3
 1
 0
 0
 6
 8
 0

 0
 0
 0
 0
 0
 0
 0
 3
 2

4 3 21 1

E - Cates(1); Alexander(1). LOB - VT 7; KSU 5. 2B - C. Davis(1). HR - E. Ritter(1); A. Greene(1). SB - C.

po a lob 1 0 0

0

1 0

0

0

3 0

@HokiesSoftball #15 Virginia Tech at Kennesaw State (Game 1) Feb 13, 2021 at Kennesaw, Ga. (Bailey Park)

Kennesaw State 0 (0-1)

Player DICKEY, Brea If

FLORENCE, Christen 2b LOPEZ, Marcela ph SOLORZANO, Lexi 1b

SALES, Cheyanne c Cates,Taylor 3b WILLIAMS, Raleigh rf

BAILEY, Brinava ph

VANNAVONG, Kylie dh ALEXANDER, Faith ss

Bennett, Melanie p

KYTE, Lindsey p

Kennesaw State Bennett, Melanie

KYTE, Lindsey

GREEP, Katie cf



lob 0

0 1 0

0

0 0 0 0 0 0

r h rbi 0 2 0

0 0 0 0 24 0 3 0

 ip
 h
 r
 er
 bs
 so
 ab
 bf

 4.0
 6
 5
 5
 2
 3
 19
 21

 3.0
 2
 1
 1
 2
 0
 11
 13



ACC @HokiesSoftball #15 Virginia Tech at Kennesaw State (Game 2) Feb 13, 2021 at Kennesaw, Ga. (Bailey Park)

Kennesaw State 0 (0-2)

Virginia Tech 6 (2-0)

<b>j</b>	,									
Player	ab	r	h	rbi	ьь	50	ро	а	lob	Player
Kelsey Brown cf	4	1	0	1	0	0	0	0	0	THOMASON, Hannah cf
Cameron Fagan ss	3	2	2	1	1	0	0	5	0	FLORENCE, Christen 2b
Grace Chavez dh	4	0	1	0	0	0	0	0	4	DICKEY, Brea lf/dh
Alexa Milius pr	0	1	0	0	0	0	0	0	0	SALES, Cheyanne c
Jayme Bailey rf	4	0	3	4	0	0	0	0	0	JILES, Hope pr
Meredith Slaw 1b	3	0	0	0	1	0	16	0	1	SOLORZANO, Lexi 1b
Kelsey Bennett 3b	4	0	0	0	0	0	0	6	1	WILLIAMS, Raleigh rf
Emma Ritter If	2	1	0	0	1	0	1	0	0	Cates, Taylor 3b
Addy Greene 2b	3	0	1	0	0	2	1	2	0	VANNAVONG, Kylie dh
Cana Davis ph	1	0	0	0	0	0	0	0	2	LOPEZ, Marcela dh/lf
Mackenzie Lawter c	1	1	0	0	3	0	3	0	1	ALEXANDER, Faith ss
Ivy Rosenberry p	0	0	0	0	0	0	0	4	0	ELZEY, Peyton p
Totals	29	6	7	6	6	2	21	17	9	DAVIS, Kristen p
										Totals

Score by Innings	1	2	3	4	5	6	7	R	н	Е
Virginia Tech	2	0	0	2	0	2	0	6	7	2
Kennesaw State	0	0	0	0	0	0	0	0	3	3

E - A. Greene; Rosenberry; Cates 2; Alexander. DP - KSU 1. LOB - VT 9; KSU 5. 2B - G. Chavez; J. Bailey; Dickey. 3B - J. Bailey. HBP - E. Ritter. SB - E. Ritter 2.

Virginia Tech	ip	h	r	er	bb	50	ab	bf	Kennesaw State ip	h	r	er	bb	so	ab	bf
Ivy Rosenberry	7.0	3	0	0	0	2	26	26		-				_		
									DAVIS, Kristen 3.0	2	2	1	2	0	11	13

Win - Rosenberry (1-0). Loss - Elzey (0-1). Save - None. WP - Elzey. HBP - by Elzey (E. Ritter).

Umpires - HP: Tyler Riggs 1B: Bob Daughtry 3B: Jim Cooper Start: 6:10 Time: 1:48 Attendance: 80 Weather: Overast, 43 degrees Elzey faced 2 batters in the Sth.

@HokiesSoftball #15 Virginia Tech at Kennesaw State Feb 14, 2021 at Kennesaw, Ga. (Bailey Park)



Virginia Tech 4 (3-0	"									Kennesaw State 0	(0-3	)							
Player	ab	r	h	rbi	bb	so	ро	а	lob	Player	ab	r	h	rbi	bb	so	ро	а	lob
Cameron Fagan ss	4	0	2	1	0	0	3	1	1	DICKEY, Brea If	3	0	0	0	0	0	1	0	0
Jayme Bailey rf	3	1	0	0	1	0	0	0	1	FLORENCE, Christen 2b	3	0	0	0	0	0	1	3	1
Cana Davis dh	4	0	1	0	0	1	0	0	0	SOLORZANO, Lexi 1b	3	0	0	0	0	0	10	0	1
Darby Trull pr	0	1	0	0	0	0	0	0	0	SALES, Cheyanne c	3	0	0	0	0	1	2	1	0
Meredith Slaw 1b	4	0	0	0	0	0	3	0	1	Cates, Taylor 3b	3	0	1	0	0	1	1	3	0
Emma Ritter If	3	0	1	1	0	0	2	0	0	VANNAVONG, Kylie dh	3	0	0	0	0	1	0	0	0
Kelsey Bennett 3b	3	1	1	1	0	1	1	1	1	WILLIAMS, Raleigh rf	2	0	0	0	0	2	1	0	1
Addy Greene 2b	2	0	0	0	0	1	2	1	0	GREEP, Katie cf	1	0	0	0	0	1	4	0	0
Morgan Overaitis ph/2b	1	0	0	0	0	0	0	0	0	BAILEY, Brinaya ph	1	0	0	0	0	0	0	0	0
Mackenzie Lawter c/pr	1	1	0	0	1	0	7	0	0	ALEXANDER, Faith ss	2	0	1	0	0	1	1	1	0
Maddie Rountree ph	0	0	0	0	1	0	0	0	0	Bennett, Melanie p	0	0	0	0	0	0	0	1	0
Kelsey Brown cf	2	0	1	0	0	0	3	0	0	KYTE, Lindsey p	0	0	0	0	0	0	0	0	0
Alexa Milius ph	1	0	0	0	0	0	0	0	2	Totals	24	0	2	0	0	7	21	9	3
Keely Rochard p	0	0	0	0	0	0	0	0	0										
Totals	28	4	6	3	3	3	21	3	6										
Score by Innings	1 2	3		4	56		7	R	٤н	E									

Score by minings	1	- 2	<u> </u>		-	•		~			
Virginia Tech	0	0	0	1	1	2	0	4	6	1	
Kennesaw State	0	0	0	0	0	0	0	0	2	1	

E - M. Overaitis; Florence. LOB - VT 6; KSU 3. 2B - E. Ritter; K. Bennett. SB - C. Fagan; Alexander 2.

Virginia Tech	ip	h	r	er	bb	so	ab	bf	Kennesaw State	ip	h	r	er	bb	so	ab	bf
Keely Rochard	7.0	2	0	0	0	7	24	24	Bennett, Melanie KYTE, Lindsey	5.2 1.1							

Win - K. Rochard (2-0). Loss - Bennett (0-2). Save - None. PB - Sales.

Umpires - HP: Bob Daughtry 1B: Jim Cooper 3B: Tyler Riggs Start: 12 PM Time: 1:43 Attendance: 80

2

#### SEASON STATS

Player	avg	gp-gs	ab	r	h	2b	3b	hr	rbi	tb	slg%	bb	hp	so g	dp	ob%	sf	sh	sb-att	ро	а	e fld%
97 Cameron Fagan	.455	3-3	11	3	5	0	0	0	2	5	.455	1	0	0	0	.500	0	0	2-3	4	6	0 1.000
2 Jayme Bailey	.364	3-3	11	1	4	1	1	0	4	7	.636	1	0	1	0	.417	0	0	0-0	0	0	0 .000
90 Emma Ritter	.333	3-3	9	2	3	1	0	1	3	7	.778	1	1	0	1	.455	0	0	2-2	5	0	0 1.000
26 Addy Greene	.250	3-3	8	1	2	0	0	1	2	5	.625	0	0	3	0	.250	0	0	0-0	6	3	0 1.000
28 Grace Chavez	.250	1-1	4	0	1	1	0	0	0	2	.500	0	0	0	0	.250	0	0	0-0	0	0	0 .000
11 Cana Davis	.222	3-2	9	0	2	1	0	0	1	3	.333	0	0	2	0	.222	0	0	0-0	0	0	0 .000
8 Kelsey Bennett	.182	3-3	11	1	2	1	0	0	1	3	.273	0	0	1	0	.182	0	0	0-0	1	8	1 .900
21 Kelsey Brown	.167	3-2	6	1	1	0	0	0	1	1	.167	0	0	0	0	.167	0	0	0-0	3	0	0 1.000
16 Meredith Slaw	.125	3-3	8	1	1	0	0	0	1	1	.125	4	0	0	0	.417	0	0	0-0	22	0	0 1.000
18 Mackenzie Lawter	.000	3-3	4	3	0	0	0	0	0	0	.000	5	0	0	0	.556	0	0	0-0	22	0	0 1.000
4 Darby Trull	.000	2-1	4	1	0	0	0	0	0	0	.000	0	0	1	0	.000	0	0	0-0	0	0	0 .000
12 Alexa Milius	.000	2-0	1	1	0	0	0	0	0	0	.000	0	0	0	0	.000	0	0	0-0	0	0	0 .000
24 Morgan Overaitis	.000	2-0	1	1	0	0	0	0	0	0	.000	0	0	0	0	.000	0	0	0-0	0	0	1 .000
19 Maddie Rountree	.000	1-0	0	0	0	0	0	0	0	0	.000	1	0	0	0	1.000	0	0	0-0	0	0	0 .000
Totals	.241	3	87	16	21	5	1	2	15	34	.391	13	1	8	1	.347	0	0	4-5	63	21	3 .966
Opponents	.108	3	74	0	8	1	0	0	0	9	.122	2	0	20	0	.132	0	0	3-3	63	26	6 .937

LOB - Team (22), Opp (13). DPs turned - Team (0), Opp (1).

#### (All games Sorted by Earned run avg)

Player	era	w-l	app gs	cg	sho	sv	ip	h	r	er	bb	so	2b	Зb	hr	b/avg	wp	hp	bk s	sfa s	sha
3 Keely Rochard	0.00	2-0	22	2	2/0	0	14.0	5	0	0	2	18	0	0	0	.104	0	0	0	0	0
34 Ivy Rosenberry	0.00	1-0	1 1	1	1/0	0	7.0	3	0	0	0	2	1	0	0	.115	0	0	0	0	0
Totals	0.00	3-0	3 3	3	3/0	0	21.0	8	0	0	2	20	1	0	0	.108	0	0	0	0	0
Opponents	6.00	0-3	3 3	0	0/0	0	21.0	21	16	14	13	8	5	1	2	.241	3	1	0	0	0

PB - Team (0), Opp (1). SBA/ATT - K. Rochard (3-3), M. Lawter (3-3).

Player	c	ро	а	е	fld%	dp	sba	csb	sba%	pb	ci
18 Mackenzie Lawter	22	22	0	0	1.000	0	3	0	1.000	0	0
16 Meredith Slaw	22	22	0	0	1.000	0	0	0		0	0
97 Cameron Fagan	10	4	6	0	1.000	0	0	0		0	0
26 Addy Greene	9	6	3	0	1.000	0	0	0		0	0
90 Emma Ritter	5	5	0	0	1.000	0	0	0		0	0
21 Kelsey Brown	3	3	0	0	1.000	0	0	0		0	0
8 Kelsey Bennett	10	1	8	1	.900	0	0	0		0	0
34 Ivy Rosenberry	5	0	4	1	.800	0	0	0		0	0
24 Morgan Overaitis	1	0	0	1	.000	0	0	0		0	0
2 Jayme Bailey	0	0	0	0	.000	0	0	0		0	0
4 Darby Trull	0	0	0	0	.000	0	0	0		0	0
19 Maddie Rountree	0	0	0	0	.000	0	0	0		0	0
12 Alexa Milius	0	0	0	0	.000	0	0	0		0	0
11 Cana Davis	0	0	0	0	.000	0	0	0		0	0
28 Grace Chavez	0	0	0	0	.000	0	0	0		0	0
3 Keely Rochard	0	0	0	0	.000	0	3	0	1.000	0	0
Totals	87	63	21	3	.966	0	3	0	1.000	0	0
Opponents	95	63	26	6	.937	1	4	1	.800	1	0



Jayme BAILEY U | 5-5 | So. Scott Depot, W.Va. JAY-me



Mackenzie OSBORNE P | 5-9 | Fr. Richlands, Va.



Mackenzie LAWTER C | 5-5 | Jr. South Boston, Va.



Addy GREENE IF | 5-9 | Fr. Suffolk, Va.



OF | 5-9 | Fr. Perryville, Md.



**Keely ROCHARD** P | 5-8 | Jr. Williamsburg, Va. **KEY-lee row-SHARD** 



Cana DAVIS OF | 5-9 | Jr. Harrisonburg, Va. KAY-nuh



Maddie ROUNTREE IF | 5-11 | Fr. Smithfield, Va.



Rebecca LUDOWIG IF | 5-10 | Fr. Ashburn, Va. LUD-oh-wig



Emma RITTER Cameron FAGAN IF | 5-8 | Fr. Dunnellon, Fla.



Darby TRULL OF | 5-3 | Jr. Fort Mill, S.C.



Alexa MILIUS C | So. Thomaston, Conn. MILL-ee-us



Maddy FEDERICO OF | 5-6 | Fr. Midlothian, Va.



Grace CHAVEZ C | 5-9 | So. Las Vegas, Nev. SHAW-vez

Pete D'AMOUR

Head Coach

Third Season

Duh-More



Doug GILLIS Assistant Coach Third Season



Jenna PEARSON U | 5-8 | Fr. North Stafford, Va.



**Emma YATES** C | 5-6 | Fr. Fairfax Station, Va.



**Kelsey BROWN** OF | 5-6 | So. Haymarket, Va.



Kayleigh ADDINGTON C | 5-7 | Jr. Lexington, Va.



Mike LEWIS First Season



Keara NAPOLI P | 5-6 | Jr. Alpharetta, Ga. KEER-uh



Meredith SLAW IF | 5-11 | So. Warsaw, Va.



Maija LOUKO IF | 5-7 | Fr. Reston, Va. MAI-ah LOO-koh



Kaylee HEWITT P|6-2|Fr. Murfreesboro, Tenn.



Andrew STOVER Assistant Coach Volunteer Assistant Second Season





Caitlyn NOLAN Student Assistant Second Season



**Kelsey BENNETT** IF | 5-5 | So. Jefferson, Ga.



Molly JACOBSON P | 6-0 | Fr. Waukee, Iowa



Morgan OVERAITIS IF | 5-4 | So. Canton, Mich. OH-ver-Al-tis



Ivy ROSENBERRY P | 5-6 | Fr. Winchester, Va.

32