
7 VIRGINIA TECH 2021-22 WOMEN'S BASKETBALL



PROJECTED STARTERS

Virgini	ia Tech Hokies	Ht.	Yr.	Hometown	PPG	RPG	Other
G 5	Georgia Amoore	5-6	So.	Victoria, Australia	7.8	2.8	ACC All-Freshman Team member
G 2	Aisha Sheppard	5-9	Gr.	Alexandira, Va.	12.5	3.0	VT's all-time leader in 3FG (330)
G 22	Cayla King	6-0	Jr.	Greensboro, N.C.	9.1	4.3	Career-high 9 rebounds vs. Campbell
G 24	Emily Lytle	5-11	Gr.	Memphis, Tenn.	6.9	3.3	1,000-point scorer at Liberty
C 33	Elizabeth Kitley	6-6	Jr.	Summerfield, N.C.	19.6	9.4	Lisa Leslie Award Watch List member
Tennes	ssee Lady Vols	Ht.	Yr.	Hometown	PPG	RPG	Other
F 2	Alexus Dye	Ht. 6-0	Yr. Gr.	Hometown Birmingham, Ala.	PPG 10.1	RPG 8.6	Other Averages 25.9 minutes per game
F 2	Alexus Dye	6-0	Gr.	Birmingham, Ala.	10.1	8.6	Averages 25.9 minutes per game
F 2 C 20	Alexus Dye Tamari Key	6-0 6-6	Gr. Jr.	Birmingham, Ala. Cary, N.C.	10.1 8.6	8.6 9.9	Averages 25.9 minutes per game Averages 26.0 minutes per game

KEY STORYLINES

THE SERIES

- Virginia Tech is 2-7 all-time against Tennessee, winning each of the last two meetings in 2015 and 2016.
- The last meeting (November 17, 2016) was a 67-63 contest at Cassell Coliseum, Coach Brooks' first victory over a ranked opponent as a Hokie.

A WIN WOULD...

- Be the Hokies' first ranked victory at Cassell Coliseum since defeating second ranked NC State January 31, 2021.
- Represent consecutive victories over Power Five opponents in different conferences for the Hokies.
- Move Coach Brooks' record against P5 schools not in the ACC to 14-5 and 5-1 against the SEC.
- Be VT's 64th consecutive victory at home against a non-conference opponent. The 63-game streak is a program record.

WHAT TO WATCH FOR...

• Center Elizabeth Kitley is 13 points away from scoring her 1,000th in a Hokie uniform. She will become the 29th woman in program history to accomplish the feat.



2021-22 SCHEDULE

ACC Non-C			
NON-C			0-0
		7-1	
HOME			3-0
AWAY			3-0
NEUTI			H
Date	Opponent	TV	TIME
N9	Davidson	ACCNX	W, 76-57
N11	at George Washington	ESPN+	W, 75-38
N14	at George Mason	ESPN+	W, 81-52
N17	Coppin State	ACCNX	W, 85-32
N20	Campbell	ACCNX	W, 84-39
N26	Missouri State [^]	FloHoops	L, 68-76
N27	UT-Martin [^]	FloHoops	W, 54-49
D1	at Wisconsin	BTN+	W, 70-60
D5	No. 11 Tennessee	ACCN	2 PM
D7	at Liberty	ESPN+	7 PM
D12	Radford	ACCNX	2 PM
D19	at Florida State*	ACCNX	2 PM
D30	Duke*	ACCN	8 PM
J2	at Wake Forest*	ACCN	4 PM
J6	Virginia*	ACCNX	7 PM
J9	at North Carolina*	ACCN	6 PM
J13	at Duke*	ACCN	6 PM
J16	Clemson*	ACCN	6 PM
J20	Pitt*	ACCN	6 PM
J23	at NC State*	ACCN	4 PM
J27	at Virginia*	ACCNX	7 PM
F3	at Notre Dame*	ACCN	8 PM
F6	Boston College*	RSN	2 PM
F10	Georgia Tech*	RSN	8 PM
F13	North Carolina*	ACCNX	1 PM
F17	at Syracuse*	ACCNX	7 PM
F20	at Louisville*	ACCN	2 PM
F24	Miami*	RSN	6 PM
F27	NC State*	ACCN	6 PM
M3-6	ACC Tournament		

- All time Eastern
- * denotes ACC contests
- ^denotes San Juan Shootout in San Juan, Puerto Rico



GAME

OUICK FACTS

THE BASICS

INE BASICS University Name: Virginia Tech Location: Blacksburg, Va. Founded : 1872 Enrollment: 36,000+ President: Dr. Timothy Sands Director of Athletics: Whit Babcock Nickname: Hokies Mascot: Hokie Bird Colors: Chicago Maroon and Burnt Orange Affiliation: NCAA Division I Conference: Atlantic Coast

FACILITY FACTS

CASSELL COLISEUM Capacity: 8,925 Record in Arena: 436-207 (.676)

TEAM INFORMATION

2020-21 Record: 15-10 Home/Away/Neutral: 9-5/4-3/2-2 Conference Record: 8-8 Home/Away: 4-5/4-3 Conference Linish: 7th Conference Linish: 7th Conference Finish: 7(1) Conference Tournament: Lost in quarterfinals Starters Returning/Lost: 5/0 Letterwinners Returning/Lost: 8/4 Newcomers: 5

Total seasons; 46 First season: 1976/77 All-Time Record: 730-60 All-Time ACC Record: 79-183 All-Time ACC Tournament Record: 7-17 ACC Championship Game Appearances: 0 NCAA Tournament Appearances (Last): 10 (2021) All-Time NCAA Record: 9-10



MEDIA INFORMATION

CREDENTIALS

Outlets interested in obtaining credentials to cover Virginia Tech women's basketball home games must apply for credentials via email:

cart315@vt.edu

All credentials for Virginia Tech home games this season will be issued on a single-game basis, and media seating is limited.

INTERVIEW POLICY

Gamedays: Coach Kenny Brooks and requested student-athletes will be available to the media after the game and following a 10-minute cooling off period. For home games, interviews of Coach Brooks and players will be conducted in-person in the Cassell Coliseum media center.

Non-Gamedays: All coach and player interview requests need to be arranged through the Virginia Tech Creative Communications Office - contact Carter W. Brown (c: 804-551-0457; e: cart315@vt.edu). Players and coaches should not be contacted directly under any circumstances.



2021-22 VIRGINIA TECH NUMERICAL ROSTER

No.	Name	CI.	Pos.	Ht.	Hometown	Previous School
2	Aisha Sheppard	Gr.	G	5-10	Alexandria, Va.	St. John's
3	Chloe Brooks	r-Jr.	G	5-9	Harrisonburg,Va.	Spotswood
5	Georgia Amoore	So.	G	5-6	Ballarat, Victoria, Australia	Loretto College Ballarat (Ballarat Rush)
11	D'asia Gregg	Sr.	F	6-2	Florence, S.C.	Wilson (Georgia Tech/Gulf Coast State)
15	Azana Baines	Jr.	G	6-1	Blackwood, N.J.	Gloucester Catholic (Duke)
21	Shamarla King	r-Fr.	G	6-0	Hartford, Ct.	The Watkinson School
22	Cayla King	Jr.	G	6-0	Greensboro, N.C.	Northwest Guilford
23	Kayana Traylor	Sr.	G	5-10	Martinsville, Ind.	Martinsville (Purdue)
24	Emily Lytle	Gr.	G/F	5-11	Memphis, Tenn.	Evangelical Christian School (Liberty)
31	Rochelle Norris	r-So.	С	6-5	Stafford, Va.	New Hope Academy (West Virginia)
33	Elizabeth Kitley	Jr.	С	6-6	Summerfield, N.C.	Northwest Guilford
35	Taylor Geiman	Jr.	G/F	6-0	Hanover, Pa.	South Western

COACHING & SUPPORT STAFF

Head Coach: Kenny Brooks (James Madison, 1992) Record at VT: 105-59 (6th Year) Overall Record: 442-181 (20th Year) Associate Head Coach: Shawn Poppie (6th Year) Assistant Coach: Lindsey Hicks (2nd Year) Assistant Coach: Camille Collier (1st Year) Director of Operations: Tim Clark (6th Year) Player Personnel Specialist: Radvile Autukaite (4th Year) Video Coordinator: Chase Sanchez (1st Year) Assistant Director of Operations: Kendyl Brooks (1st Year) Assistant to the Head Coach: Abby Daniels (6th Year) Strength & Conditioning: Greg Werner (6th Year) Athletic Trainer: Erin Cash (6th Year)

PRONUNCIATION GUIDE

AISHA Sheppard	Asia
Georgia AMOORE	Aye-more
D'ASIA Gregg	Dee-asia
AZANA Baines	Uh-zohn-uh
KAYANA Traylor	Kay-on-nuh Tray-lor
Emily LYTLE	Light-ul
ROCHELLE Norris	Row-shell
Taylor GEIMAN	Guy-man

ROSTER BY CLASS			
Freshmen (1)	Sophomores (2)	Juniors (5)	Seniors (4)
Shamarla King*	Georgia Amoore	Azana Baines	D'asia Gregg
	Rochelle Norris*	Chloe Brooks*	Emily Lytle [^]
		Taylor Geiman	Aisha Sheppard [^]
		Cayla King	Kayana Traylor
		Elizabeth Kitley	
* = Redshirt			

^ = Graduate Student

NOTEWORTHY

MORE ON TECH IN THE NON-CONFERENCE

- Since his arrival in 2016, Coach Brooks has owned the non-conference portion of the schedule, accumulating a 78-13 record.
- He has reached the ACC season unbeaten in the non-conference four times at VT.
- VT is 12-5 against schools from the other Power Five conferences during his tenure, including an impressive 7-2 mark vs. the Big Ten, 4-1 vs. the SEC and a 1-2 record vs. the Big 12. He is yet to face a squad from the Pac 12.

BROOKS LEADS A VETERAN GROUP

 Virginia Tech's roster heads into the 2020-21 season with a combined 14,343 minutes of D1 action under its belt; Sheppard (3,349), Lytle (2,679), Traylor (2,431), Kitley (1,695), Cayla King (1,189), Baines (886), Amoore (787), Norris (607), Gregg (422), Geiman (251), Brooks (47).

MORE ON SHEPPARD AND KITLEY

- The Hokies could boast two All-Americans by March in guard Aisha Sheppard and center Elizabeth Kitley. Sheppard was an AP Honorable Mention selection in 2021. That duo is one of the best in the nation, combining for an ACChigh 35.9 points per game last season.
- They combined to score 30 or more in 20 of Tech's 25 games last season, helping the team go 14-6 in those situations.
 When they were held below 30, Tech was just 1-4. Their combined point total was between 21 and 54 points in every game.
- Kitley will once again be in the conversation for the Lisa Leslie Award, honoring the nation's top center, which she was a finalist for in 2021. During that season, Kitley averaged 18.2 points, 10.4 rebounds and shot better than 53% from the field. In fact, she was the only Power Five sophomore to average 18 and 10 and furthermore was one of six P5 athletes to score 455 points and pull down 259 rebounds.
- Sheppard led the ACC and was fifth nationally with 87 made 3's on the season, breaking her own VT singleseason record. Already a 1,000-point scorer, Sheppard moved into sixth alltime at VT with 1,445 career points and stands 347 points away from breaking Hall of Famer Renee Dennis' (Class of 1987) record of 1,791 points.

MULTIPLE 1,000-POINT SCORERS THIS YEAR

 In addition to Sheppard and Emily Lytle who have already reached the plateau, VT's Kitley (987) and Kayana Traylor (878) could reach the milestone this season. It will be the first time in three seasons that the Hokies have put multiple 1,000-point scorers on the court at the same time.

BIG TEN/ACC CHALLENGE RENEWED

- After a one-year hiatus, the Big Ten/ACC Challenge will be renewed this season with a full slate of matchups.
- Tech will take its five-game winning streak in the competition on the road to Madison, Wisconsin as the Hokies take on the Badgers for the first time since a 2012 meeting in the same competition.
- The Hokies are one of two programs across the leagues to boast a five-game streak in The Challenge (Florida State).
- Coach Brooks is 4-0 in the competition, owning wins over Nebraska, Illinois, Rutgers and Purdue by an average margin of 21.3 points.

SPECIALTY STATS ON CENTER ELIZABETH KITLEY

- Tech is 10-5 when Kitley scores 20+
- Tech is 21-4 when Kitley records 10+ rebounds
- Tech is 18-4 when Kitley records a double-double
- Tech is 25-15 when Kitley shoots 10+ FGs
- Tech is 14-10 when Kitey shoots 5+ FTs

SPECIALTY STATS ON GUARD AISHA SHEPPARD

- Tech is 7-8 when Sheppard scores 20+
- Tech is 11-6 when Sheppard scores 5+ 3FG
- Tech is 16-12 when Sheppard shoots 15+ FGs
- Tech is 10-4 when Sheppard shoots 5+ FTs

VT ALL-TIME SCORING LEADERS	POINTS	YEARS
Renee Dennis	1,791	83-87
Tere Williams	1,750	97-01
Regan Magarity	1,661	14-19
leva Kublina	1,647	00-04
Jenny Root	1,582	91-95
Aisha Sheppard	1,545	17-pres
Christi Osbourne	1,500	91-95
Amy Wetzel	1,444	96-01
Vanessa Panousis	1,379	13-17
a 1.14	1 7 0 0	00.00
Carrie Mason	1,369	02-06
BROOKS' HOKIES	1,369 2021-22	02-06 VT CAREER
	,	
BROOKS' HOKIES	2021-22	VT CAREER
BROOKS' HOKIES When scoring 49 or less	2021-22 0-0	VT CAREER 0-3
BROOKS' HOKIES When scoring 49 or less When scoring 50-59	2021-22 0-0 0-0	VT CAREER 0-3 4-18
BROOKS' HOKIES When scoring 49 or less When scoring 50-59 When scoring 60-69	2021-22 0-0 0-0 0-1	VT CAREER 0-3 4-18 22-24
BROOKS' HOKIES When scoring 49 or less When scoring 50-59 When scoring 60-69 When scoring 70-79	2021-22 0-0 0-0 0-1 3-0	VT CAREER 0-3 4-18 22-24 40-13
BROOKS' HOKIES When scoring 49 or less When scoring 50-59 When scoring 60-69 When scoring 70-79 When scoring 80-89	2021-22 0-0 0-0 0-1 3-0 3-0	VT CAREER 0-3 4-18 22-24 40-13 29-2



	TEAM	ACC	PCT	OVERALL
1.	Notre Dame	1-0	1.000	6-1
2.	Wake Forest	0-0	.000	7-0
3.	Duke	0-0	.000	6-0
4.	North Carolina	0-0	.000	6-0
5.	NC State	0-0	.000	6-1
6.	Virginia Tech	0-0	.000	6-1
7.	Boston College	0-0	.000	5-1
8.	Georgia Tech	0-0	.000	5-1
9.	Louisville	0-0	.000	5-1
10.	Pitt	0-0	.000	5-2
11.	Clemson	0-0	.000	4-2
12.	Florida State	0-0	.000	4-2
13.	Miami	0-0	.000	4-2
14.	Virginia	0-0	.000	1-6
15	Svracuca	N-1	nnn	3-4

PREDICTED ORDER OF FINISH

	TEAM (FIRST-PLACE VOTES)	POINTS
1.	NC State (50)	847
2.	Louisville (7)	789
3.	Georgia Tech	691
4.	Virginia Tech	644
5.	Florida State	607
6.	Notre Dame	580
7.	North Carolina	488
8.	Duke	464
9.	Miami	355
10.	Clemson	324
11.	Boston College	297
12.	Wake Forest	250
13.	Syracuse	227
14.	Pitt	160
15.	Virginia	117

PRESEASON ALL-ACC TEAM

Ten-member Team Taylor Soule, Boston College

Delicia Washington, Clemson Lorela Cubaj, Georgia Tech Lotta-Maj Lahtinen, Georgia Tech Hailey Van Lith, Louisville Jakia Brown-Turner, NC State Elissa Cunane, NC State Maddy Westbeld, Notre Dame Elizabeth Kitley, Virginia Tech Aisha Sheppard, Virginia Tech

PRESEASON ACC PLAYER OF THE YEAR

Elissa Cunane, NC State

NEWCOMER WATCH LIST

Payton Verhulst, Louisville Teonni Key, North Carolina Diamond Johnson, NC State Olivia Miles, Notre Dame Sonia Citron, Notre Dame



LISA LESLIE IS WATCHING

- For the second conseuctive season, C Elizabeth Kitley is on the Lisa Leslie Award Watch List, which honors the nation's top center. In 2020-21 she played her way onto the list and was a finalist in March for the accolade.
- Now in her junior season, Kitley is on the initial Watch List of the season along with 19 other student-athletes from across the country.

TECH EARNS VALIDATION AFTER SENSATIONAL 2020-21 SEASON

- For the first time since 1999, VT is ranked in the preseason AP Poll, coming in at No. 24.
- It is the first time that the Hokies have been ranked since January 23, 2017, which was Coach Brooks' first season in charge in Blacksburg.
- The Hokies not only earned the respect of the national media, but they were voted fourth in the preseason ACC Poll, representing the highest preseason predicted order of finish for the program since joining the conference in 2004. Tech has never earned the four seed at the ACC Tournament, although they did finish T-4 in 2019-20 when they set a program record with 11 ACC victories.

DANCING AGAIN

- Tech ended a 15-year drought with its 2021 NCAA Tournament appearance, the program's 10th overall.
- In a unique Tournament played in the greater San Antonio region, the Hokies, a seven seed matchup up with Marquette in the first round. The Hokies earned a 70-63 victory behind 23 points and eight rebounds from Elizabeth Kitley and timely 3-point shooting from Da'Ja Green who made her only two shots of the game. Tech led by 15 with 5:28 to play in the game but the Eagles made a furious rally to cut the lead to just three in the final minute before Tech put the game away from the free throw line.
- Tech was beaten 90-48 in the second round by defending NCAA Champs Baylor who shot 50% from the field and had a +30 advantage on the glass. In that game Georgia Amoore led the Hokies with 18 points on 4-for-9 shooting from beyond the arc.

KITLEY A DOUBLE-DOUBLE MACHINE

- The ACC's leader in that category for much of the season, Kitley recorded 13 double-doubles her sophomore season, taking her career tally to 19 in 55 games. That mark ranks her sixth all-time in VT history in that category.
- Kitley put together a streak of five consecutive games with a double-double twice last season, the first five games and then again in the middle of the ACC season, which encompassed her program-record tying 21 rebound performance against Wake Forest and the Hokies' victory over No. 2 NC State.
- Tech is 16-4 in games in which the Summerfield, North Carolina native registers a double-double.
- She had not recorded one in seven games dating back to last season, her longest stretch without one since her freshman season until registering a 23-point, 10-rebound effort at George Mason (11/14). Kitley posted another one vs. Coppin State (13 points and 13 rebounds).

CAYLA THE KING OF THE LONG BALL

- Junior G Cayla King scored 60 3-pointers last season and upped her scoring average to 8.7 points per game.
- For her career, 106 of her 114 field goals have come from beyond the arc where she shoots better than 37%.
- After not registering a game of 10+ points in her freshman

season, King eclipsed double figures nine times in 2020-21. In those games VT is 8-1, with the only loss coming at No. 2 NC State by two points.

SHEPPARD'S CAREER SENIOR SEASON

- Aisha Sheppard scored 20 or more points in nine contests last season, second-most in the conference behind only ACC Player of the Year Dana Evans. Like Evans, she scored in double figures in every regular season contest prior to playing the conference tournament in Greensboro.
- Her Honorable Mention All-America nod made her the first Hokie to earn the accolade since 1999 and just the fourth overall.

D'ASIA MAKES AN IMPACT OFF THE BENCH

- F D'asia Gregg suffered several DNP's (coaches decision) early in the 2020-21 season as she became acclimated with the Hokies' system on the court.
- Coach Brooks later praised Gregg, affectionately called D-Mo, for her patience and perseverance. She is frequently the loudest player on the bench, calling out plays, screens and cheering on her teammates.
- She began to play a greater role on the court in the middle of the season and ended up securing her first career doubledouble in the ACC Tournament victory over Miami with 13 points and 10 rebounds.
- VT is 5-2 when D-Mo plays 20+ minutes.
- VT is 4-1 when D-Mo grabs 5+ rebounds.

JUNIOR TAYLOR GEIMAN BACK ON THE FLOOR FOR BROOKS AND CO.

- Hanover, Pennsylvania native Taylor Geiman has played in just 19 career games, suffering season-ending knee injuries in both of her seasons in Blacksburg.
- Back healthy, the G/F is poised to make an impact once again on the court for the Hokies.
- Praised as a 'Swiss Army' knife by Coach Brooks, Geiman can play nearly any poistion on the floor.

EMILY LYTLE, A FAMILIAR FACE NOW IN MAROON AND ORANGE


- Graduate student Emily Lytle joined the Hokies in the summer of 2021 after a stellar career at nearby Liberty. While with the Flames, she faced the Hokies three times.
- In those contests, all VT victories, Lytle averaged 15.3 points and 3.6 rebounds.
- This season Lytle and the Hokies will play at Liberty on Tuesday, December 7 at 7 p.m.

KITLEY ON NUMEROUS WATCH LISTS THIS SEASON

• C Elizabeth Kitley has been included in the following already this year; Preseason All-ACC, Lisa Leslie Award Watch List, ESPN Top 25, Wade Watch List, Wooden Award Top 50, Naisimith Trophy Women's Watch List.

SHEPPARD ON THE WOODEN AWARD AS WELL

 G Aisha Sheppard is also a Preseason All-ACC selection and was placed on the Wooden Award Top 50, making VT one of 12 schools and three in the ACC with multiple athletes on the list.



BROOKS BY SITUATION	2021-22	VT CAREER
vs. ranked opp	0-0	3-25
Day games	2-1	51-35
Night games (tip 5 p.m.)	5-0	56-25
In November	6-1	34-4
In December	1-0	27-4
In January	0-0	14-25
In February	0-0	19-17
In March	0-0	15-10
On Monday	0-0	5-0
On Tuesday	1-0	9-1
On Wednesday	2-0	11-3
On Thursday	1-0	29-23
On Friday	0-1	12-4
On Saturday	2-0	9-4
On Sunday	1-0	33-25
White uniforms	4-0	60-18
Maroon uniforms	1-0	22-20
Orange uniforms	0-0	16-6
Black uniforms	2-1	9-16

CAREER RECORDS

Overall Record	445-182
Conference Games	228-104
Non-Conference Games	217-78
Conference Tournament	30-14
ACC Tournament	3-5
NCAA Tournament	2-7
WNIT	20-7
Overtime Games	19-12

KENNY vs. THE ACC

Cohool	Deserved	Church
<u>School</u>	Record	Streak
Boston College	4-0	W4
Clemson	4-3	W2
Duke	2-3	W1
Florida State	0-5	L5
Georgia Tech	2-3	L1
Louisville	0-6	L6
Miami	4-5	W4
NC State	1-7	L1
North Carolina	6-2	L1
Notre Dame	1-5	L2
Pitt	5-1	W5
Syracuse	3-3	W1
Virginia	2-6	L1
Wake Forest	4-3	L2
Total	38-52	L1

KENNY AT CASSELL

Year	Record	ACC
2016-17	14-6	2-6
2017-18	15-9	4-4
2018-19	13-5	3-5
2019-20	13-2	7-2
2020-21	9-5	4-5
2021-22	3-0	0-0
Total	67-22	20-22
Overall Record	1	67-22 (.748)
Conference Ga	ames	20-22 (.476)
Non-Conferen	ce Games	47-0 (1.000)

COACH BROOKS: CAREER BREAKDOWN

Season	School	Ove	erall	Confe	erence	Finish	Postseason	Final AP	RPI/NET
2002-03	JMU	16-10	.615	11-7	.611	4th	-	-	134
2003-04	JMU	13-18	.419	7-11	.389	7th	-	-	170
2004-05	JMU	18-11	.620	10-8	.556	4th	-	-	105
2005-06	JMU	24-7	.774	14-4	.778	2nd	WNIT First Round	-	55
2006-07	JMU	27-6	.818	16-2	.889	2nd	NCAA First Round	-	26
2007-08	JMU	24-10	.705	14-4	.778	2nd	WNIT Round of 16	-	45
2008-09	JMU	24-10	.705	14-4	.778	3rd	WNIT Second Round	-	57
2009-10	JMU	26-7	.787	13-5	.722	2nd	NCAA First Round	-	44
2010-11	JMU	26-8	.764	16-2	.889	1st	NCAA First Round	-	37
2011-12	JMU	29-8	.783	14-4	.778	2nd	WNIT Finals	-	29
2012-13	JMU	25-11	.694	15-3	.824	2nd	WNIT Quarterfinals	-	63
2013-14	JMU	29-6	.828	15-1	.938	1st	NCAA Second Round	-	38
2014-15	JMU	29-4	.878	17-1	.944	1st	NCAA First Round	-	31
2015-16	JMU	27-6	.818	17-1	.944	1st	NCAA First Round	-	34
Totals	14 Seasons	337-122	.734	193-57	.772				
2016-17	Virginia Tech	20-14	.588	4-12	.250	T11th	WNIT Round of 16		77
2010-17	Virginia Tech	23-14	.621	6-10	.375	T9th	WNIT Finals	-	47
2017-18	Virginia Tech	22-12	.647	6-10	.375	T10th	WNIT Round of 16		66
2019-20	Virginia Tech	21-9	.700	11-7	.611	T4th	*No postseason played	-	38
2020-21	Virginia Tech	15-10	.600	8-8	.500	7th	NCAA Second Round	-	33
2020-21	Virginia Tech	7-1	.875	0-0	.000	-	-	-	
		108-60	.875	<u>35-47</u>	.000	-	-	-	
<u>Totals</u>	6 Seasons	108-60	.045	33-4/	.42/				

Overall 20 Seasons 445-182 .709 229-104 .686

► THE BROOKS FILE

Born		12/20/1968
Hometown	Waynes	<u>boro, Virginia</u>
Wife		Chrissy
Children	Kendyl, Chloe, Ga	<u>bby, Nicholas</u>
Education		JMU, 1992
Joined Tech St	taff	3/28/2016
Years as Colleg	ge Head Coach	25
Years as Colleg	ge Coach	20

Coaching Career

<u>1994-98</u>	Assistant Coach, VMI (men's)
1998-02	Assistant Coach, JMU
2002-03	Interim Head Coach, JMU
2003-16	Head Coach, JMU
2016-pr.	Head Coach, Virginia Tech

ACCOMPLISHMENTS \triangleright

Seven NCAA Tournaments 2007, 2010, 2011, 2014, 2015, 2016, 2021

Five CAA Tournament Championships 2010, 2011, 2014, 2015, 2016

Four CAA Regular Season Titles 2011, 2014, 2015, 2016

Four-time CAA Coach of the Year 2007, 2014, 2015, 2016

Six CAA Players of the Year

Meredith Alexis (07), Tamera Young (08), Dawn Evans (11), Kirby Burkholder (14), Precious Hall (15) & Jazmon Gwathmey (16)



BIOGRAPHY IN BULLETS

- Kenny Brooks was named the seventh head women's basketball coach in Virginia Tech women's basketball history on March 28, 2016 and concluded his fifth season at the helm of the Hokies' program in 2021. He won his 100th game as a Hokie at the 2021 ACC Tournament with a 72-64 victory over Miami.
- Since Brooks' arrival in Blacksburg, the Hokies have enjoyed five consecutive winning seasons, and made a return to the NCAA Tournament in 2021 after a 15-year absence.
- Tech's 2020-21 season was a special one in several regards, with the Hokies winning their First Round NCAA Tournament game against Marquette, the team securing the program's first win over an AP top four team, a program record six-game winning streak in ACC play, and for the first time, two student-athletes were honored as First Team All-ACC performers.
- The Hokies set numerous program records in 2019-20, most notably winning 11 ACC games for the first time and earning the five seed at the conference's tournament.
- To begin his tenure, Brooks and the Hokies reeled off 15 straight wins to open the 2016-17 season, Tech's strongest start to a season in 18 years. Behind that strong start, Tech climbed to as high as No. 15 in the AP Poll.
- Brooks has ushered in a new era of uptempo basketball at Virginia Tech, as his Hokies have reset the program scoring record twice and surpassed the mark for 3-pointers made.
- During his time in Blacksburg, brooks has recruited and developed All-ACC performer Taylor Emery, who set the single season scoring record in 2017-18 at 667 points. She also scored the most field goals in a single campaign with 236. She became the fastest player to 1,000 points (55 games) and was the first Hokie to earn first team All-ACC honors when she did so in 2019.
- Four Hokies have reached 1,000 points since Brooks joined Tech including All-ACC performers Emery, Regan Magarity and guard Aisha Sheppard. Magarity graduated in 2019 with her name imprinted all throughout the record book, with over 1,600 points and an ACC record 1,299 rebounds.
- Brooks joined the Hokies after an impressive 14-seasons at his alma mater, James Madison. He compiled a record of 337-122 (.756) making him the winningest coach in JMU program history. He guided the Dukes to 11 consecutive postseason appearances that included six NCAA bids and five trips to the WNIT.
- Over an 11-year stretch (2005-16), Brooks' squads never won fewer than 24 games, averaging 26.3 wins per year. The Dukes won three consecutive CAA championships under Brooks' tutelage (2014-16) and captured a total of five conference titles.
- During those final three seasons in Harrisonburg, Brooks and the Dukes compiled an impressive 60-3 record in conference play.
- He was named CAA Coach of the Year for a fourth time in 2015-16, while his student-athletes also garnered CAA Player and Rookie of the Year

honors.

- Under Brooks, JMU tallied six CAA Players of the Year, three Rookies of the Year and two Defensive Players of the Year. The Dukes also recorded 31 All-CAA selection, 11 Defensive Team and 10 All-Rookie Team selections during his tenure.
- The Waynesboro, Virginia native has coached four WNBA Draft picks; Tamera Young, Lauren Okafor anf Jazmon Gwathmey from JMU and Regan Magarity from Tech (2019).
- BA 1992 graduate of JMU, Brooks played for three seasons under legendary coach Lefty Driessel and made two NIT appearances while earning a degree in business management. He began his coaching career as a part-time assistant for the 1993-94 JMU men's squad that won the CAA Tournament and advanced to the NCAA Tournament.
- After four seasons as an assistant for the men's program at VMI (1994-98), he moved back to his alma mater as a men's assistant from 1998-2002. He was named interim women's head coach on Dec. 6, 2002 before taking over those duties on a full-time basis on March 21, 2003.

STATISTICALLY THE BEST

 Brooks has coached his team to leading the nation in a statistical category at both schools: JMU led D1 in rebound margin (+12.9) in 2008 and VT led D1 in free throw percentage in 2019 at 80%.

DEFENDING CASSELL, KENNY'S FORTRESS

- In his six seasons in Blacksburg, Coach Brooks has enjoyed a 67-22 (.748) record in home games played on Carilion Clinic Court at Cassell Coliseum.
- His teams have yet to lose to a non-conference foe at home in 47 tries and own 20 victories by 30+ points.

COMMONWEALTH COMPETITION

- Brooks is 12-7 against the eight in-state foes that he has faced while at VT.
- This season the Hokies will face George Mason, Liberty and Virginia.
- He is 3-0 against Liberty, Radford and George Mason, 2-0 vs. Richmond, 1-0 against Longwood and VCU, 2-6 vs. Virginia and 0-1 against JMU.
- Including games played at Cassell, Brooks is 69-26 (.726) in the state of Virginia as the head coach of the Hokies.

MR. DECEMBER

- Brooks' career record in the month of December is 85-32 (.867).
- In his 19 completed seasons of being a head coach he has finished December unbeaten three times, including twice with the Hokies in 2016 and 2018.
- Brooks entered the season 142-50 (.740) before the New Year.

VT BY THE NUMBERS



The 2021-22 season will be the **20th** of Kenny Brooks' head coaching career. He has logged a 445-182 (.709) career record as the head whistle. Brooks owns 106 wins at VT and a recored 337 at his alma mater, JMU.



The Hokies have won **63 straight** home non-conference games at Cassell Coliseum dating back to 2014. Kenny Brooks is a perfect 47-0 since his arrival. That streak is a school record and four times longer than the program's next best home winning streak in the non-conference.



VT returns **79%** of its point production for a season ago, where they were fourth in the ACC at 72.04 points per game. In 2020-21 Tech was led by; Kitley (18.2), Sheppard (17.7), Amoore (11.8), Cayla King (8.7), Azana Baines (6.5), and D'asia Gregg (3.4).

MILESTONE TRACKER

- Elizabeth Kitley is 13 points away from 1,000 for her career.
- Kayana Traylor is 122 points away from 1,000 for her career.
- Aisha Sheppard is 247 points away from becoming VT's all-time leader in scoring.

NATIONAL POLLS

ASSOCIATED PRESS POLL

U	р	d	a	te	a	Ν	0	v.	29)

opual	eu. 1407. 29		
Rank	School	Record	Points
1	South Carolina (30)) 7-0	750
2	NC State	6-1	704
	UConn	3-1	704
4	Stanford	5-2	607
5	Baylor	6-1	593
6	Indiana	5-1	577
7	Arizona	7-0	540
8	Maryland	6-2	526
9	lowa	4-0	517
<u>10</u>	Louisville	5-1	483
<u>11</u>	Tennessee	6-0	461
12	Michigan	7-0	430
13	South Florida	5-2	417
14	Iowa State	7-0	394
15	Texas	4-1	342
<u>16</u>	Kentucky	4-1	234
17	Texas A&M	7-0	221
18	Oregon	3-2	204
	Ohio State	5-0	204
20	Georgia	6-0	167
21	BYU	7-0	148
22	FGCU	7-0	141
23	Oregon State	3-2	78
24	Notre Dame	6-1	52
25	Florida State	4-2	51

Receiving Votes: West Virginia, Virginia Tech, Colorado, UCLA, Georgia Tech, Duke, Arkansas, Gonzaga, DePaul, Washington State, North Carolina, Missouri State, Purdue, Oklahoma

USA TODAY COACHES' POLL

Updat	ed: Nov. 30		
Rank	School	Record	Points
1	South Carolina (32)	8-0	800
2	UConn	3-1	749
3	NC State	6-1	746
4	Stanford	5-2	661
5	Louisville	5-1	616
6	Indiana	5-1	615
7	Baylor	6-1	584
8	Maryland	6-2	561
9	Michigan	7-0	541
10	Tennessee	6-0	523
11	Arizona	7-0	507
12	lowa	4-0	455
13	Iowa State	7-0	393
14	Texas	4-1	342
15	Texas A&M	7-0	309
16	Oregon	3-2	308
17	South Florida	5-2	300
18	Kentucky	4-1	258
19	Georgia	6-0	244
20	Ohio State	5-0	179
<u>21</u>	Oregon State	3-2	97
22	FGCU	7-0	94
<u>23</u>	BYU	7-0	89
24	UCLA	4-2	80
<u>25</u>	Notre Dame	6-1	59

Receiving Votes: Georgia Tech, Gonzaga, West Virginia, North Carolina, Florida State, Virginia Tech, Arkansas, Colorado, UCF, Missouri State, Oklahoma, Wake Forest, Washington State, Mississippi, Coastal Carolina, Tulane



Center Elizabeth Kitley was the **only** P5 sophomore to average 18 points and 10 rebounds during the 2020-21 season. The Summerfield, North Carolina native has started all 55 of her career games averaging 15.1 points, 8.8 rebounds and shooting 54.5% from the field.



Aisha Sheppard's 330 career 3-pointers are the **4th** amongst active NCAA D1 players in that category. She ranks first all-time at Virginia Tech and seventh in the annals of the ACC.



Kitley's **eight** double-doubles in ACC play last season tied for the league lead along with Georgia Tech's Lorela Cubaj and Wake Forest's Ivana Raca.

VT went 4-4 in those contents. The Hokies were 4-4 in ACC games in which she did not tally a double-double as well.

TRACKING TECH

	AP	Coaches
Preseason	24	RV
11/15	25	No Poll
11/23	24	RV
11/29	RV	RV
12/6	-	-
12/13	-	-
12/20	-	-
12/27	-	-
1/3	-	-
1/10	-	-
1/17	-	-
1/24	-	-
1/31 2/7	-	-
2/14	-	-
2/21	_	-
2/28	_	_
3/7	_	-
3/14	-	-
Final	-	-

2020-21 RANKING SUMMARY

NCAA Statistics

Virginia Tech - 2021-22 Women's Basketball Ranking Summary thru games 11/28/2021

Statistic	National	Conference	Value	National Leader	Value	Conference	Value
	Rank	Rank	value			Leader	value
Assist Turnover Ratio (348 ranked)	13	1	1.37	'Kansas St.		Virginia Tech	1.37
				Kentucky	1.67		
Assists (348 ranked)	17	1		Michigan St.		Notre Dame	135
Assists Per Game (348 ranked)	27	4		Oklahoma	20.7	Notre Dame	19.3
Blocked Shots (348 ranked)	28	1	-	South Carolina		Florida St.	42
Blocked Shots Per Game (348 ranked)	42	1	-	Georgia		Florida St.	7.0
Defensive Rebounds per Game (30 ranked)	29	5	30.1	Nebraska	36.3	Pittsburgh	31.9
Fewest Fouls (345 ranked)	164	8	99	IUPUI	35	Louisville	82
Fewest Turnovers (348 ranked)	121	4	90	Southern III.	26	Georgia Tech	80
Field-Goal Percentage (348 ranked)	22	6	47.2	UConn	53.0	NC State	48.6
Field-Goal Percentage Defense (348 ranked)	12	4	31.1	Coastal Carolina	28.2	North Carolina	29.0
Free Throw Attempts (348 ranked)	240	13	80	Arkansas St.	193	Pittsburgh	183
Free Throws Made (348 ranked)	289	15	46	Arkansas St.	137	Pittsburgh	113
Free-Throw Percentage (348 ranked)	331	15	57.5	Southern III.	90.0	Syracuse	79.5
Offensive Rebounds per Game (29 ranked)				Texas	18.6	Pittsburgh	17.9
Personal Fouls Per Game (348 ranked)	39	5	14.1	Wyoming	10.0	NC State	13.3
Rebound Margin (348 ranked)	22	7	11.7	Coastal Carolina	18.3	Wake Forest	13.7
Rebounds (348 ranked)	31	5	292	Minnesota	358	Pittsburgh	348
Rebounds Per Game (348 ranked)	67	10	41.71	Troy	50.00	Pittsburgh	49.71
Scoring Defense (348 ranked)	13	5	49.0	Coastal Carolina	41.7	Louisville	42.8
Scoring Margin (348 ranked)	13	2	25.7	Ohio St.	36.0	North Carolina	35.5
Scoring Offense (348 ranked)	57	5	74.7	Ohio St.	89.4	Duke	81.7
Steals (348 ranked)	277	15	36	SFA	113	Syracuse	76
Steals Per Game (348 ranked)	339	15	5.1	Grand Canyon	17.8	Syracuse	10.9
Three Pt FG Defense (348 ranked)	211	10	31.5	IUPUI	14.9	Wake Forest	18.1
Three-Point Field Goals Attempted (145 ranked)	19	1	181	FGCU	241	Virginia Tech	181
Three-Point Field Goals Made (348 ranked)	7	1	73	lowa St.	87	Virginia Tech	73
Three-Point Field Goals Per Game (348 ranked)	9	1	10.4	lowa St.	12.4	Virginia Tech	10.4
Three-Point Field-Goal Percentage (348 ranked)	13	2	40.3	Texas A&M	44.7	NC State	41.4
Turnover Margin (348 ranked)	132	8	1.86	Texas	13.80	North Carolina	8.00
Turnovers Forced (348 ranked)	283	14	14.71	Grand Canyon	29.40	Miami (FL)	22.00
Turnovers Per Game (348 ranked)	27	2	12.9	Colorado St.	9.7	NC State	12.4
Won-Lost Percentage (325 ranked)	27	4	85.7	23 teams tied	100.0	Wake Forest	100.0
						Duke	100.0
						North Carolina	100.0

CAREER GAMES STARTED

	Streak	21-22	Career	ACC
Aisha Sheppard	73	8	84	42
Chloe Brooks	0	0	0	0
Georgia Amoore	23	8	31	14
D'Asia Gregg	0	0	0	0
Azana Baines ¹	0	2	22	15
Shamarla King	0	0	0	0
Cayla King	1	7	30	14
Kayana Traylor ²	0	1	71	0
Emily Lytle ³	6	6	95	0
Rochelle Norris ⁴	0	0	11	0
Elizabeth Kitley	63	8	63	34
Taylor Geiman	0	-	0	0

¹ includes games played for Duke

² includes games played for Purdue

³ includes games played for Liberty

⁴ includes games played for West Virginia



NON-CONFERENCE BREAKDOWN

Team	NET	Result
Davidson		W, 76-57
at George Washington		W, 75-38
at George Mason		W, 81-52
Coppin State		W, 85-32
Campbell		W, 84-39
vs. Missouri State*		L, 68-76
vs. UT-Martin*		W, 54-49
at Wisconsin		W, 70-60
Tennessee		
at Liberty		
Radford		

Tech will play in San Juan, Puerto Rico for the second time in three years.



Elizabeth Kitley led the Hokies in scoring 12 times and rebounds 20 times in 2020-21.





Official Basketball Box Score -- Game Totals -- Final Statistics Tennessee vs Virginia Tech November 27, 2016 2:00 PM Cassell Coliseum, Blacksburg, Va.



Tennessee 63 · 3-2

Ier	1nessee 63 · 3-2														
			Total	3-Ptr	I	Re	boun	ds ,							
##	Player		FG-FGA	FG-FGA	FT-FTA	Off	Def	Tot	PF	ΤP	Α	ТО	Blk	Stl	Min
11	Diamond DeShields	*	6-16	0-3	3-4	1	8	9	1	15	5	10	2	0	37
31	Jaime Nared	*	4-10	1-3	2-2	2	8	10	2	11	0	5	1	2	38
21	Mercedes Russell	*	7-15	0-0	3-3	7	7	14	1	17	1	1	3	0	37
00	Jordan Reynolds	*	5-13	1-1	0-1	2	6	8	3	11	3	1	2	1	27
33	Alexa Middleton	*	1-7	0-2	0-0	0	3	3	3	2	1	1	0	0	32
04	Schaquilla Nunn		1-3	0-0	0-0	0	2	2	1	2	0	0	0	0	3
10	Meme Jackson		2-4	1-1	0-1	1	1	2	5	5	1	3	1	1	23
13	Kortney Dunbar		0-2	0-2	0-0	0	0	0	1	0	0	0	1	0	3
	Team					1	4	5							
	Totals		26-70	3-12	8-11	14	39	53	17	63	11	21	10	4	200
-	G % 1st Half: 13-36		Half: 13-34	4 38.2%	Game:	26-7		7.1%							eadball
	G % 1st Half: 3-8		Half: 0-4	0.0%	Game:	3-12		5.0%						Re	ebounds
F	-T % 1st Half: 2-2	100.0% 2nd	Half: 6-9	66.7%	Game:	8-1	1 72	2.7%							3,2

Virginia Tech 67 · 6-0

VII	$q_{1111}a_{1}ecn_{0}a_{7}\cdot o$ -	0														
	•			Total	3-Ptr		Re	bound	ds ,							
##	Player			FG-FGA	FG-FGA	FT-FTA	Off	Def	Tot	PF	ΤP	Α	ТО	Blk	Stl	Min
12	Chanette Hicks		*	8-17	1-1	7-11	1	4	5	2	24	3	5	0	8	38
11	Regan Magarity		*	7-14	0-0	2-2	3	2	5	3	16	0	1	1	0	31
25	Samantha Hill		*	1-14	0-8	2-4	2	4	6	2	4	0	1	0	2	35
02	Sidney Cook		*	7-13	0-3	0-2	2	10	12	1	14	0	1	0	2	37
05	Vanessa Panousis		*	2-8	1-4	1-2	1	2	3	2	6	3	1	0	0	30
03	Diandra DaRosa			1-4	0-2	1-2	0	2	2	3	3	1	0	0	0	6
10	Kendyl Brooks			0-2	0-2	0-0	0	1	1	0	0	0	1	0	0	15
14	Kaela Kinder			0-0	0-0	0-0	0	1	1	1	0	0	0	0	0	8
	Team						4	4	8							
	Totals			26-72	2-20	13-23	13	30	43	14	67	7	10	1	12	200
I	-G % 1st Half: 12-39	30.8%	2nd I	Half: 14-3	3 42.4%	Game:	26-7	2 36	6.1%						D	eadball
31	G % 1st Half: 1-13	7.7%	2nd I	Half: 1-7	14.3%	Game:	2-20) 10).0%						Re	ebounds
	FT % 1st Half: 3-6	50.0%	2nd I	Half: 10-1	7 58.8%	Game:	13-2	3 56	6.5%							2

Officials: Eric Brewton, Bruce Morris, Talisa Green Technical fouls: Tennessee-None. Virginia Tech-None. Attendance: 3,159

Notes: 7:53 4th - Flagrant I foul on VT #2

Score by periods	1st	2nd	3rd	4th	Total
Tennessee	10	21	13	19	63
Virginia Tech	18	10	27	12	67

Last FG - UT 4th-00:03, VT 4th-00:30 Largest lead - UT by 5 3rd-08:26, VT by 13 4th-08:50 UT led for 4:59. VT led for 31:57. Game was tied for 3:04.

Off 2nd Fast In Points Paint T/O Chance Break Bench UT VT 12 7 3 34 13 6 46 21 9 11

> Score tied - 5 times. Lead changed - 9 times.

2 AISHA SHEPPARD GRAD STUDENT Guard | 5 Alexandria, VA (St. John's)



SEASON/CI	AREER BESTS
POINTS Season Career	25, vs. Davidson (11/9/21) 32, vs. UVA (2/23/20)
REBOUNDS Season Career	7, at George Mason (11/14/21) 7 (4x), last at George Mason (11/14/21)
ASSISTS Season Career	6, at George Wash. (11/11/21) 6 (5x), last at George Wash. (11/11/21)
BLOCKS Season Career	- 3, at Monmouth (12/12/17)
STEALS Season Career	3, at George Wash. (11/11/21) 3 (11x), last at George Wash. (11/11/21)
MINUTES Season Career	40, vs. UT-Martin (11/27/21) 42 (2x), last vs. GT (2/13/20)
FIELD GOAL Season Career	8 MADE 8, vs. Davidson (11/9/21) 10 (2x), last vs. UVA (2/23/20)
FIELD GOAL Season Career	S ATTEMPTED 17, vs. Davidson (11/9/21) 26, vs. Notre Dame (1/21/20)
3-PT. FIELD Season Career	GOALS MADE 7, vs. Davidson (11/9/21) 8 (2x), last vs. UVA (2/23/20)
3-PT. FIELD Season Career	GOALS ATTEMPTED 10, vs. Davidson (11/9/21) 20, vs. Notre Dame (1/21/20)
FREE THRON Season Career	18 MADE 3, vs. Campbell (11/20/21) 12, vs. NC State (1/28/21)
FREE THRON Season Career	VS ATTEMPTED 3, vs. Campbell (11/20/21) 14, vs. NC State (1/28/21)

CAREER HONORS

• Preseason All-ACC

• Recognized as a Skelton Award winner for Academic Excellence in Athletics in 2021

GRAD STUDENT Guard | 5-10

- 2021 AP All-America Honorable Mention
- First Team All-ACC 2020 (Coaches) and 2021 (Blue Ribbon Panel and Coaches)
- 2021 VaSID First Team selection
- One of eight Hokies all-time to score 1,400 career points
- ACC All-Academic 2020, 2021
- Ranks first all-time in 3-point field goals made in school history (306)
- Set the program record with 87 made 3's in a single season in 2020-21

2021-22 GAME-BY-GAME STATS

2020-21 (SENIOR)

- Started all 25 games averaging 17.7 points, 2.7 rebounds and 3.0 assists.
- Scored 20 or more points in nine games.
- Broke her own single season 3-point record with 87. Ranked fifth in NCAA in that category.
- Scored 28 points, including 18 in the overtime period of the program's highest AP ranked win, over No. 2 NC State on Jan. 28, 2021.

PERSONAL

- Born on Nov. 13, the daughter of Darlene Sheppard, she has three siblings.
- Sheppard owns a bachelor's degree in broadcast journalism and is enrolled in grad school studying agricultural and life sciences.

OPPONENT	DATE	GP	GS	MIN	FG-FGA	РСТ	3FG-FGA	РСТ	FT-FTA	PCT	OFF	DEF	тот	Α	T/0	BLK	STL	PTS
Davidson	Nov. 9	Y	Υ	31:59	8-17	.470	7-10	.700	2-2	1.000	0	1	0	4	1	0	1	25
at George Wash	Nov. 11	Y	Y	31:53	4-10	.400	2-7	.285	0-0	.000	0	3	3	6	3	0	3	10
at George Mason	Nov. 14	Y	Υ	30:57	6-14	.428	4-7	.428	0-0	.000	3	4	7	4	4	0	1	16
Coppin State	Nov. 17	Y	Υ	22:15	6-12	.500	4-7	.428	1-1	1.000	1	5	6	0	1	0	0	17
Campbell	Nov. 20	Υ	Υ	26:39	5-8	.625	3-4	.750	3-3	1.000	0	3	3	4	2	0	0	16
vs. Missouri St.	Nov. 26	Y	Υ	31:35	3-10	.300	3-8	.375	0-0	.000	0	2	2	3	4	0	1	9
vs. UT-Martin	Nov. 27	Y	Υ	40:00	1-9	.111	0-7	.000	0-0	.000	0	1	1	3	2	0	0	2
at Wisconsin	Dec. 1	Y	Y	16:45	2-8	.250	1-7	.142	0-0	.000	1	0	1	1	1	0	0	5
Tennessee	Dec. 5																	
at Liberty	Dec. 7																	
Radford	Dec. 12																	
at Florida State*	Dec. 19																	
Duke*	Dec. 30																	
at Wake Forest*	Jan. 2																	
Virginia*	Jan. 6																	
at North Carolina*	Jan. 9																	
at Duke*	Jan. 13																	
Clemson*	Jan. 16																	
Pitt*	Jan. 20																	
at NC State*	Jan. 23																	
at Virginia*	Jan. 27																	
at Notre Dame*	Feb. 3																	
Boston College*	Feb. 6																	
Georgia Tech*	Feb. 10																	
North Carolina*	Feb. 13																	
at Syracuse*	Feb. 17																	
at Louisville*	Feb. 20																	
Miami*	Feb. 24																	
NC State*	Feb. 27																	

PRODUCTION TRACKER

	This Season	Career
Scored 10+ Points	5	75
Scored 20+ Points	1	15
Scored 30+ Points	0	1
Led Tech in Scoring	2	24
Made 5+ 3FGs	1	17
Led Tech in 3FGM	3	61
Shot over 40% on 3FG	4	60
Had a Double-Double	0	0
Had 5+ Assists	1	8
Had Multiple Steals	1	35



CAREER STATS

	GP-GS	MIN	AVG	FG-FGA	FG%	3FG-FGA	3FG%	FT-FTA	FT%	OFF-DEF-TOT	AVG	AST	AVG	TO	BLK	STL	PTS	AVG
2017-18	37-11	743	20.3	103-265	.389	76-203	.374	26-35	.743	7-54-61	1.6	46	1.2	64	16	30	308	8.3
2018-19	34-11	801	21.8	80-211	.379	59-156	.378	33-40	.825	8-58-66	1.9	67	1.5	66	9	23	252	7.4
2019-20	30-30	995	33.1	149-385	.387	84-227	.370	61-79	.772	25-69-94	3.1	47	1.6	72	4	36	443	14.8
2020-21	25-25	812	32.5	135-353	.382	87-246	.354	85-101	.842	11-57-68	2.7	75	2.7	53	3	27	442	17.7
2021-22	8-8	231	28.8	45-88	.398	24-57	.421	6-6	1.000	5-19-24	3.0	25	3.1	18	0	6	100	12.5
TOTAL	134-84	3582	26.7	502-1302	.385	330-889	.371	211-266	.808	56-257-313	2.3	268	1.8	273	32	122	1545	11.5

3 CHLOE BROOKS



SEASON/CAREER BESTS

POINTS

Season -Career 3, vs. Miami (2/2/20)

REBOUNDS

Season -Career 3, vs. Gardner-Webb (12/6/20)

ASSISTS

Season -Career 3, vs. Richmond (11/25/20)

BLOCKS

Season -Career 1 (2x), last vs. G-Webb (12/6/20)

STEALS

Season -Career Never

MINUTES

Season -Career 10, vs. Gardner-Webb (12/6/20)

FIELD GOALS MADE

Season -Career 1, vs. Miami (2/2/20)

FIELD GOALS ATTEMPTED

Season -Career 2, vs. Richmond (11/25/20)

3-PT. FIELD GOALS MADE

Season -Career 1, vs. Miami (2/2/20)

3-PT. FIELD GOALS ATTEMPTED

Season -Career 2, vs. Richmond (11/25/20)

FREE THROWS MADE Season -

Career Never

FREE THROWS ATTEMPTED

Season -Career Never

CAREER STATS

R-JR Guard 5-10	
Harrisonburg, VA (Spotswood)

where she pulled down three rebounds.

• Brooks had three assists in Tech's win over

• Appeared in seven games, playing a career-high 10

• Made her first career appearance in a contest vs.

Wichita State at the Cogui Classic in Puerto Rico.

· Sat out due to injury and earned a medical redshirt.

• Knocked down her only shot attempt, a 3-pointer

in transition in the win over Miami.

minutes in the Hokies' victory over Gardner-Webb

2020-21 (R-SOPHOMORE)

Richmond.

2020-21 (R-FRESHMAN)

2020-21 (FRESHMAN)

PERSONAL

- Born on April 15, she is the second daughter of Kenny and Chrissy Brooks. She has three siblings, including Kendyl, a former guard on the Virginia Tech women's basketball team.
- Her father Kenny is the head coach of the Hokies, in his sixth year following a highly successful tenure at his alma mater James Madison.
- Her uncle Cory Alexander played basketball at the University of Virginia before playing in the NBA and her father Kenny played hoops at James Madison.
- Brooks is studying human development.

2021-22 GAME-BY-GAME STATS

OPPONENT	DATE	GP	GS	MIN	FG-FGA	PCT	3FG-FGA	PCT	FT-FTA	PCT	OFF	DEF	TOT	Α	T/0	BLK	STL	PT
Davidson	Nov. 9	Ν	Ν	DNP														
at George Wash.	Nov. 11	Ν	Ν	DNP														
at George Mason	Nov. 14	Ν	Ν	DNP														
Coppin State	Nov. 17	Ν	Ν	DNP														
Campbell	Nov. 20	Ν	Ν	DNP														
vs. Missouri St.	Nov. 26	Ν	Ν	DNP														
vs. UT-Martin	Nov. 27	Ν	Ν	DNP														
at Wisconsin	Dec. 1	Ν	Ν	DNP														
Tennessee	Dec. 5																	
at Liberty	Dec. 7																	
Radford	Dec. 12																	
at Florida State*	Dec. 19																	
Duke*	Dec. 30																	
at Wake Forest*	Jan. 2																	
Virginia*	Jan. 6																	
at North Carolina*	Jan. 9																	
at Duke*	Jan. 13																	
Clemson*	Jan. 16																	
Pitt*	Jan. 20																	
at NC State*	Jan. 23																	
at Virginia*	Jan. 27																	
at Notre Dame*	Feb. 3																	
Boston College*	Feb. 6																	
Georgia Tech*	Feb. 10																	
North Carolina*	Feb. 13																	
at Syracuse*	Feb. 17																	
at Louisville*	Feb. 20																	
Miami*	Feb. 24																	
NC State*	Feb. 27																	

	This Season	Career
Scored 10+ Points	-	0
Scored 20+ Points	-	0
Scored 30+ Points	-	0
Led Tech in Scoring	-	0
Made 5+ 3FGs	-	0
Led Tech in 3FGM	-	0
Shot over 40% on 3FG	-	1
Had a Double-Double	-	0
Had 5+ Assists	-	0
Had Multiple Steals	-	0



	GP-GS	MIN	AVG	FG-FGA	FG%	3FG-FGA	3FG%	FT-FTA	FT%	OFF-DEF-TOT	AVG	AST	AVG	то	BLK	STL	PTS	AVG
2018-19	0-0	0.0	0.0	0-0	.000	0-0	.000	0-0	.000	0-0-0	0.0	0	0.0	0	0	0	0	0.0
2019-20	4-0	12	3.0	1-1	1.000	1-1	1.000	0-0	.000	0-1-1	0.3	1	0.3	1	0	0	3	0.8
2020-21	7-0	35	5.0	0-5	.000	0-5	.000	0-0	.000	1-3-4	0.6	4	0.6	3	2	0	0	0.0
2021-22	0-0	0	0.0	0-0	.000	0-0	.000	0-0	.000	0-0-0	0.0	0	0.0	0	0	0	0	0.0
TOTAL	11-0	47	4.3	1-6	.167	1-6	.167	0-0	.000	1-4-5	0.5	5	0.5	4	2	0	3	0.3

5 GEORGIA AMOORE



SEASON/CAREER BESTS

SEASON/C	AREER BESTS
POINTS Season Career	14, vs. Campbell (11/20/21) 23, at Notre Dame (12/17/20)
REBOUNDS Season Career	5, vs. Davidson (11/9/21) 5 (2x) last 1, vs. Davidson (11/9/21)
Assists Season Career	9, at George Mason (11/14/21) 7 (2x), last at NC State (1/24/21)
BLOCKS Season Career	- 2, vs. North Carolina (1/31/21)
STEALS Season Career	2 (3x), last vs. Miissouri St. (11/26/21) 4, at Miami (2/11/21)
MINUTES Season Career	33, at George Wash. (11/11/21) 40 (4x), last vs. Baylor (3/23/21)
FIELD GOAI Season Career	.5 MADE 5, vs. Campbell (11/20/21) 9, at Notre Dame (12/17/20)
	A ATTEMPTED

FIELD GUA	LS AI TEMPTED
Season	12, vs. Coppin St. (11/17/21)
Career	19. at Notre Dame (12/17/20)

3-PT. FIELD GOALS MADE

3-PT. FIELD GOALS ATTEMPTED

Season	7, vs. Coppin St. (11/17/21)
Career	12, at Notre Dame (12/17/20)

FREE THROWS MADE

Season -Career 4 (4x), last vs. Mquette (3/21/21)

FREE THROWS ATTEMPTED

Season -Career 4 (4x), last vs. Mquette

areer 4 (4x), last vs. Mquette (3/21/21)

CAREER STATS

SOPHOMORE Guard 5-6
Ballarat, Victoria, Australia (Ballarat Rush)

Last name pronounced: Aye-more Majoring in sociology

CAREER HONORS

- 2021 ACC All-Freshman Team
- 2021 ACC All-Academic Team

2020-21 (FRESHMAN)

- Started in 23 of 25 games and averaged 11.8 points, 4.6 assists and 2.4 rebounds per game.
- Was fourth among ACC players in assists on the season.
- Named ACC Freshman of the Week on Feb. 15, 2021.
- Amongst the league leaders with 57 3's, shooting at a 39.6% rate.

PRIOR TO TECH

 Competed for the Australian National Team at different youth levels winning a gold medal at the U-16 Asian Cup and a bronze medal at the U-18 World Cup. She played for Ballarat Rush and earned the Rising Star Award in 2019.

2021-22 GAME-BY-GAME STATS

OPPONENT	DATE	GP	GS	MIN	FG-FGA	PCT	3FG-FGA	РСТ	FT-FTA	РСТ	OFF	DEF	тот	A	T/0	BLK	STL	PTS
Davidson	Nov. 9	Υ	Y	30:39	4-10	.400	2-5	.400	0-0	.000	0	5	5	6	3	0	0	10
at George Wash	Nov. 11	Υ	Υ	33:11	2-5	.400	1-2	.500	0-0	.000	0	1	1	6	2	0	1	5
at George Mason	Nov. 14	Υ	Υ	29:43	0-4	.000	0-2	.000	0-0	.000	0	3	3	9	2	0	2	0
Coppin State	Nov. 17	Y	Y	27:01	4-12	.333	2-7	.285	1-2	.500	0	3	3	8	4	0	1	11
Campbell	Nov. 20	Y	Y	25:56	5-8	.625	4-6	.666	0-0	.000	0	4	4	4	1	0	2	14
vs. Missouri St.	Nov. 26	Υ	Υ	29:13	4-14	.285	1-6	.166	0-0	.000	0	0	0	5	4	0	1	9
vs. UT-Martin	Nov. 27	Y	Y	30:07	2-4	.500	0-0	.000	0-0	.000	0	3	3	2	1	0	2	4
at Wisconsin	Dec. 1	Υ	Υ	32:16	3-8	.375	3-6	.500	0-0	.000	0	3	3	3	3	0	0	9
Tennessee	Dec. 5																	
at Liberty	Dec. 7																	
Radford	Dec. 12																	
at Florida State*	Dec. 19																	
Duke*	Dec. 30																	
at Wake Forest*	Jan. 2																	
Virginia*	Jan. 6																	
at North Carolina*	Jan. 9																	
at Duke*	Jan. 13																	
Clemson*	Jan. 16																	
Pitt*	Jan. 20																	
at NC State*	Jan. 23																	
at Virginia*	Jan. 27																	
at Notre Dame*	Feb. 3																	
Boston College*	Feb. 6																	
Georgia Tech*	Feb. 10																	
North Carolina*	Feb. 13																	
at Syracuse*	Feb. 17																	
at Louisville*	Feb. 20																	
Miami*	Feb. 24																	
NC State*	Feb. 27																	
DDODUCTTO		VCC																

	This Season	Career
Scored 10+ Points	3	17
Scored 20+ Points	0	2
Scored 30+ Points	0	0
Led Tech in Scoring	0	4
Made 5+ 3FGs	0	1
Led Tech in 3FGM	2	8
Shot over 40% on 3FG	4	17
Had a Double-Double	0	0
Had 5+ Assists	5	20
Had Multiple Steals	3	7



	GP-GS	MIN	AVG	FG-FGA	FG%	3FG-FGA	3FG%	FT-FTA	FT%	OFF-DEF-TOT	AVG	AST	AVG	то	BLK	STL	PTS	AVG
2020-21	25-23	788	31.5	102-262	.389	57-144	.396	34-41	.829	8-52-60	2.4	115	4.6	75	4	20	295	11.8
2021-22	8-8	239	29.8	24-65	.369	13-34	.382	1-2	.500	0-22-22	2.8	43	5.4	20	0	9	62	7.8
TOTAL	33-31	1027	31.1	126-327	.385	70-178	.393	35-43	.814	8-74-82	2.5	158	4.8	95	4	29	357	10.8

11 D'ASIA GREGG



SEASON/VT CAREER BESTS

POINTS Season Career	7, vs. UT-Martin (11/27/21) 13, vs. Miami (3/4/21)
REBOUNDS Season Career	6, vs. Coppin St. (11/17/21) 10, vs. Miami (3/4/21)
ASSISTS Season Career	2, vs. Coppin St. (11/17/21) 4, vs. Syracuse (2/21/21)
BLOCKS Season Career	2, vs. UT-Martin (11/27/21) 1, vs. Miami (3/4/21)
STEALS Season Career	1 (2x), last at George Wash. (11/11/21) 1 (3x), last at George Wash. (11/11/21)
MINUTES Season Career	20, vs. Coppin St. (11/17/21) 29, vs. Miami (3/4/21)
FIELD GOA Season Career	LS MADE 2 (2x), last vs. UT-Martin (11/27/21) 3, vs. Miami (3/4/21)
Season Career	2 (2x), last vs. UT-Martin (11/27/21)
Season Career FIELD GOA Season Career	2 (2x), last vs. UT-Martin (11/27/21) 3, vs. Miami (3/4/21) LS ATTEMPTED 6, vs. Coppin St. (11/17/21)
Season Career FIELD GOA Season Career Season Career	2 (2x), last vs. UT-Martin (11/27/21) 3, vs. Miami (3/4/21) LS ATTEMPTED 6, vs. Coppin St. (11/17/21) 6, at NC State (1/24/21) D GOALS MADE 1, vs. UT-Martin (11/27/21)
Season Career FIELD GOA Season Career S-PT. FIELI Season Career S-PT. FIELI Season	2 (2x), last vs. UT-Martin (11/27/21) 3, vs. Miami (3/4/21) IS ATTEMPTED 6, vs. Coppin St. (11/17/21) 6, at NC State (1/24/21) I GOALS MADE 1, vs. UT-Martin (11/27/21) 1 (8x), last vs. vs. UT-Martin (11/27/21) I GOALS ATTEMPTED 2 (2x), last vs. UT-Martin (11/27/21) 3 (3x), last vs. Baylor (3/23/21)

VT CAREER STATS

SENIOR Forward | 6-2 Florence, SC (Wilson High/Georgia Tech/Gulf Coast State)

2020-21 (JUNIOR)

- Gregg played in 17 contests, contributing 3.4 points and 3.6 rebounds.
- Recorded a double-double with season-high totals in points (13) and rebounds (10) in the Hokies' win at Miami.

PRIOR TO TECH

- Gregg spent a season at Georgia Tech averaging 2.5 points and 1.2 rebounds before transferring to Gulf Coast State where she helped the Commodores to a top 10 ranking and a bye in the NJCAA Division I Women's National Championship.
- In 2019-20 she averaged 15.3 points per game while shooting 47% from the field and 6.1 rebounds per contest.

PERSONAL

• Enrolled in public health courses.

2021-22 GAME-BY-GAME STATS

OPPONENT	DATE	GP	GS	MIN	FG-FGA	РСТ	3FG-FGA	РСТ	FT-FTA	РСТ	OFF	DEF	тот	A	T/0	BLK	STL	PTS
Davidson	Nov. 9	Y	Ν	16:45	0-1	.000	0-1	.000	0-0	.000	0	3	3	0	1	0	0	0
at George Wash	Nov. 11	Υ	Ν	6:50	0-1	.000	0-1	.000	0-0	.000	0	4	4	0	0	0	1	0
at George Mason	Nov. 14	Υ	Ν	7:54	1-3	.333	0-2	.000	0-0	.000	1	3	4	0	0	0	0	2
Coppin State	Nov. 17	Υ	Ν	20:15	2-6	.333	0-2	.000	0-0	.000	1	5	6	2	1	0	0	5
Campbell	Nov. 20	Υ	Ν	13:22	0-0	.000	0-0	.000	3-4	.750	0	1	1	1	1	0	0	3
vs. Missouri St.	Nov. 26	Υ	Ν	7:26	0-0	.000	0-0	.000	0-0	.000	0	1	1	1	0	0	0	0
vs. UT-Martin	Nov. 27	Υ	Ν	13:29	2-4	.500	1-2	.500	2-2	1.000	0	3	3	0	2	2	0	7
at Wisconsin	Dec. 1	Y	Ν	0:59	0-0	.000	0-0	.000	0-0	.000	0	0	0	0	1	0	0	0
Tennessee	Dec. 5																	
at Liberty	Dec. 7																	
Radford	Dec. 12																	
at Florida State*	Dec. 19																	
Duke*	Dec. 30																	
at Wake Forest*	Jan. 2																	
Virginia*	Jan. 6																	
at North Carolina*	Jan. 9																	
at Duke*	Jan. 13																	
Clemson*	Jan. 16																	
Pitt*	Jan. 20																	
at NC State*	Jan. 23																	
at Virginia*	Jan. 27																	
at Notre Dame*	Feb. 3																	
Boston College*	Feb. 6																	
Georgia Tech*	Feb. 10																	
North Carolina*	Feb. 13																	
at Syracuse*	Feb. 17																	
at Louisville*	Feb. 20																	
Miami*	Feb. 24																	
NC State*	Feb. 27																	
		KEI																


PRODUCTION TRACKER

	This Season	VT Career
Scored 10+ Points	0	1
Scored 20+ Points	0	0
Scored 30+ Points	0	0
Led Tech in Scoring	0	0
Had 10+ Rebounds	0	1
Led Tech in Rebounds	0	1
Had a Double-Double	0	1
Had 5+ Assists	0	0
Had Multiple Steals	0	0
Had Multiple Blocks	1	1



FG% 3FG-FGA 3FG% FT-FTA FT% OFF-DEF-TOT AVG AST BLK STL PTS AVG GP-GS MIN AVG FG-FGA AVG то 2020-21 17-0 274 161 16-49 .327 7-27 .259 18-22 .818 14-47-61 3.6 15 08 13 57 3.4 1 1 2021-22 10.6 5-15 .333 1-7 .143 .750 2-20-22 2.8 4 17 2.1 8-0 85 6-8 0.5 6 2 2 TOTAL 25-0 359 14.3 21-64 .328 8-34 .235 24-30 .800 16-67-83 3.3 19 0.8 19 3 3 74 3.0

15 AZANA BAINES



JEAJUN/	TI GANLEN DESTS
POINTS Season Career	19, at Wisconsin (12/1/21) 19, at Wisconsin (12/1/21)
REBOUNDS Season Career	10, at Wisconsin (12/1/21) 11, vs. North Carolina (2/28/21)
ASSISTS Season Career	1 (5x), last vs. UT-Martin (11/27/21) 4, at NC State (1/28/21)
BLOCKS Season Career	2, at Wisconsin (12/1/21) 2, at Wisconsin (12/1/21)
STEALS Season Career	1 (3x), last at Wisconsin (12/1/21) 4, at North Carolina (1/14/21)
MINUTES Season Career	29, at Wisconsin (12/1/21) 37, vs. NC State (1/28/21)
FIELD GOA Season Career	L S MADE 8, at Wisconsin (12/1/21) 8, at Wisconsin (12/1/21)
FIELD GOA Season Career	L S ATTEMPTED 11, at Wisconsin (12/1/21) 12, vs. NC State (1/28/21)
3-PT. FIELI Season Career) GOALS MADE - 1 (6x), last vs. UNC (1/28/21)
3-PT. FIELI Season Career	GOALS ATTEMPTED - 4, at North Carolina (1/14/21)
FREE THRO Season Career	WS MADE 3, at Wisconsin (12/1/21) 4, vs. NC State (1/28/21)

FREE THROWS ATTEMPTED

 Season
 7, at Wisconsin (12/1/21)

 Career
 7, at Wisconsin (12/1/21)

CAREER STATS

JUNIOR Guard | 6-1 Blackwood, NJ (Gloucester Catholic/Duke)

2020-21 (SOPHOMORE)

- Could not participate for the first seven games of the season until her waiver was approved. Made her debut vs. Florida State scoring nine points in 18 minutes.
- Started for the first time as as Hokie against second-ranked Louisville, scoring eight points.
- Had 16 starts in 18 games, averaging 6.5 points and 5.9 rebounds.
- Scored 16 points in the Hokies' OT victory over No. 2 NC State.
- Recorded her first career double-double against North Carolina (Feb. 28) with 12 points and 11 rebounds.

2019-20 (FRESHMAN AT DUKE)

Started four of 29 contests, averaging 4.8 points and 3.2 rebounds per game. She posted five double-digit scoring performances including a career-high 15 twice and a 12-point effort at sixth-ranked Texas A&M. Baines played a season-high 35 minutes at seventh-ranked Louisville.

PERSONAL

- Born on September 23 in Vorhees, N.J. Is the daughter of Charles Cordy and Erika Baines and has six sisters; Mystique, Khaaliyah, Anisa, Ajan'ee, Alonsa and Adaya.
- She is enrolled in sociology courses.

2021-22 GAME-BY-GAME STATS

OPPONENT	DATE	GP	GS	MIN	FG-FGA	PCT	3FG-FGA	PCT	FT-FTA	PCT	OFF	DEF	тот	Α	T/0	BLK	STL	PTS
Davidson	Nov. 9	Y	Y	22:13	2-3	.666	0-0	.000	0-0	.000	2	6	8	0	3	0	0	2
at George Wash	Nov. 11	Y	Y	17:00	0-3	.000	0-0	.000	0-0	.000	0	1	1	0	2	0	1	C
at George Mason	Nov. 14	Y	Ν	13:24	3-4	.750	0-0	.000	0-0	.000	2	5	7	0	2	0	0	6
Coppin State	Nov. 17	Y	Ν	20:26	2-4	.500	0-0	.000	0-3	.000	1	5	6	1	2	1	0	4
Campbell	Nov. 20	Y	Ν	11:19	1-2	.500	0-0	.000	1-4	.250	2	2	4	1	1	0	0	4
vs. Missouri St.	Nov. 26	Y	Ν	22:21	3-7	.428	0-0	.000	0-1	.000	5	2	7	1	1	0	1	6
vs. UT-Martin	Nov. 27	Y	Ν	14:50	2-2	1.000	0-0	.000	0-0	.000	0	5	5	1	3	0	0	4
at Wisconsin	Dec. 1	Y	Ν	29:26	8-11	.727	0-0	.000	3-7	.428	3	7	10	0	1	2	1	19
Tennessee	Dec. 5																	
at Liberty	Dec. 7																	
Radford	Dec. 12																	
at Florida State*	Dec. 19																	
Duke*	Dec. 30																	
at Wake Forest*	Jan. 2																	
Virginia*	Jan. 6																	
at North Carolina*	Jan. 9																	
at Duke*	Jan. 13																	
Clemson*	Jan. 16																	
Pitt*	Jan. 20																	
at NC State*	Jan. 23																	
at Virginia*	Jan. 27																	
at Notre Dame*	Feb. 3																	
Boston College*	Feb. 6																	
Georgia Tech*	Feb. 10																	
North Carolina*	Feb. 13																	
at Syracuse*	Feb. 17																	
at Louisville*	Feb. 20																	
Miami*	Feb. 24																	
NC State*	Feb. 27																	

	This Season	VT Career
Scored 10+ Points	1	4
Scored 20+ Points	0	0
Scored 30+ Points	0	0
Led Tech in Scoring	1	1
Had 10+ Rebounds	1	2
Led Tech in Rebounds	1	2
Had a Double-Double	1	2
Had 5+ Assists	0	0
Had Multiple Steals	0	1
Had Multiple Blocks	1	1



	GP-GS	MIN	AVG	FG-FGA	FG%	3FG-FGA	3FG%	FT-FTA	FT%	OFF-DEF-TOT	AVG	AST	AVG	то	BLK	STL	PTS	AVG
2019-20	29-4	432	14.9	49-133	.368	5-29	.172	35-54	.648	30-62-92	3.2	23	0.8	46	14	16	138	4.8
2020-21	18-16	454	25.2	50-118	.424	6-25	.240	11-23	.478	31-75-106	5.9	31	1.7	33	3	9	117	6.5
2021-22	8-2	152	19.0	21-36	.583	0-0	.000	4-15	.267	15-33-48	6.0	5	0.6	15	3	3	46	5.8
TOTAL	55-22	1038	18.8	120-287	.418	11-54	.204	50-92	.543	76-170-246	4.4	59	1.07	94	20	28	301	5.4

21 SHAMARLAKING

SEASON/CAREER BESTS

- <u>5</u> -	Ш	101	IK.
	1	. /	

Season -Career Same

REBOUNDS Season 2, vs. Campbell (11/20/21) Career Same

ASSISTS Season

Career

BLOCKS

Season 1, vs. Campbell (11/20/21) Career Same

Same

STEALS

Season -Career Same

MINUTES

Season 3, vs. Coppin St. (11/17/21) Career Same

FIELD GOALS MADE

Season -Career Same

FIELD GOALS ATTEMPTED

Season -Career Sai

Career Same

3-PT. FIELD GOALS MADE Season -

Career Same

3-PT. FIELD GOALS ATTEMPTED

Season -Career Same

FREE THROWS MADE

Season -Career Same

FREE THROWS ATTEMPTED

Season -Career Same

Hartford, CT (The Watkinson School)

R-FRESHMAN Guard | 6-0

2020-21 (FRESHMAN)

• Did not play as she recovered from an injury.

HIGH SCHOOL

- A 6-foot guard from Hartford, Connecticut, King played club ball for CT Heights.
- For the Watkinson School, King has won three varsity letters, winning MVP awards in 2016 and 2017.
- Last season she collected the Coaches Award.

PERSONAL

- Born on October 28, she is the daughter of Shawnette Guthrie and has two siblings, Ravan and Yumiko.
- King wants to give back to the community by helping students.
- She is enrolled in liberal arts and is undecided on a specific major.

2021-22 GAME-BY-GAME STATS

OPPONENT	DATE	GP	GS	MIN	FG-FGA	PCT	3FG-FGA	PCT	FT-FTA	PCT	OFF	DEF	TOT	Α	T/0	BLK	STL	PTS
Davidson	Nov. 9	Ν	Ν	DNP														
at George Wash	Nov. 11	Y	Ν	2:41	0-0	.000	0-0	.000	0-0	.000	0	1	1	0	0	0	0	C
at George Mason	Nov. 14	Y	Ν	1:34	0-0	.000	0-0	.000	0-0	.000	0	0	0	0	0	0	0	0
Coppin State	Nov. 17	Y	Ν	3:21	0-1	.000	0-1	.000	0-0	.000	0	0	0	0	0	0	0	0
Campbell	Nov. 20	Y	Ν	3:45	0-0	.000	0-1	.000	0-0	.000	0	2	2	0	0	1	0	0
vs. Missouri St.	Nov. 26	Ν	Ν	DNP														
vs. UT-Martin	Nov. 27	Ν	Ν	DNP														
at Wisconsin	Dec. 1	Ν	Ν	DNP														
Tennessee	Dec. 5																	
at Liberty	Dec. 7																	
Radford	Dec. 12																	
at Florida State*	Dec. 19																	
Duke*	Dec. 30																	
at Wake Forest*	Jan. 2																	
Virginia*	Jan. 6																	
at North Carolina*	Jan. 9																	
at Duke*	Jan. 13																	
Clemson*	Jan. 16																	
Pitt*	Jan. 20																	
at NC State*	Jan. 23																	
at Virginia*	Jan. 27																	
at Notre Dame*	Feb. 3																	
Boston College*	Feb. 6																	
Georgia Tech*	Feb. 10																	
North Carolina*	Feb. 13																	
at Syracuse*	Feb. 17																	
at Louisville*	Feb. 20																	
Miami*	Feb. 24																	
NC State*	Feb. 27																	

PRODUCTION TRACKER

	This Season	Career
Scored 10+ Points	-	-
Scored 20+ Points	-	-
Scored 30+ Points	-	-
Led Tech in Scoring	-	-
Made 5+ 3FGs	-	-
Led Tech in 3FGM	-	-
Shot over 40% on 3FG	-	-
Had a Double-Double	-	-
Had 5+ Assists	-	-
Had Multiple Steals	-	-



CAREER STATS

	GP-GS	MIN	AVG	FG-FGA	FG%	3FG-FGA	3FG%	FT-FTA	FT%	OFF-DEF-TOT	AVG	AST	AVG	то	BLK	STL	PTS	AVG
2020-21	0-0	0.0	0.0	0-0	.000	0-0	.000	0-0	.000	0-0-0	0.0	0	0.0	0	0	0	0	0.0
2021-22	4-0	12	3.0	0-1	.000	0-1	.000	0-0	.000	0-3-3	.75	0	0.0	1	1	0	0	0.0
TOTAL	4-0	12.0	3.0	0-1	.000	0-1	.000	0-0	.000	0-3-3	.75	0	0.0	1	1	0	0	0.0

22 CAYLA KING



POINTS Season 15, at George Mason (11/14/21) 29, vs. Pitt (12/10/21) Career REBOUNDS Season 9, vs. Campbell (11/20/21) 8, at George Wash. (11/11/21) Career ASSISTS Season 3, at George Mason (11/14/21) Career 4, vs. GWashington (12/1/20) BLOCKS Season 1, vs. Coppin St. (11/17/21) 1 (10x), last vs. Coppin St. (11/17/21) Career STEALS 2, at George Mason (11/14/21) Season 2 (6x), last vs. Miami (3/4/21) Career MINUTES 34, vs. Missouri State (11/27/21) Season 40, vs. NC State (3/5/21) Career FIELD GOALS MADE 5, at George Mason (11/14/21) Season 7, vs. Pitt (12/10/20) Career **FIELD GOALS ATTEMPTED** Season 9, at George Mason (11/14/21) Career 12, vs. Pitt (12/10/20) **3-PT. FIELD GOALS MADE** Season 5, at George Mason (11/14/21) 7, vs. Pitt (12/10/20) Career **3-PT. FIELD GOALS ATTEMPTED** Season 8, vs. Coppin St. (11/17/21) 12, vs. Pitt (12/10/20) Career **FREE THROWS MADE** 4, at Wisconsin (12/1/21) Season 8, vs. Pitt (12/10/20) Career **FREE THROWS ATTEMPTED**

4, at Wisconsin (12/1/21)

10, vs. Pitt (12/10/20)

CAREER STATS

Season Career

JUNIOR Guard | 6-0 Greensboro, NC (Northwest Guilford)

CAREER HONORS

• 2021 ACC All-Academic Team

2020-21 (SOPHOMORE)

- Started 23 of 25 contests and averaged 8.7 points and 3.0 rebounds.
- One of the best shooters in the league, she made 60 3-pointers while shooting 38.5% from beyond the arc.
- Dropped 29 points and hit seven 3's in Tech's home win over Pitt on December 10, 2020. That game was her first career ACC start.

2019-20 (FRESHMAN)

- Played in all 30 games averaging 2.9 points and 1.3 rebounds.
- Scored a career-best nine points on 3-4 shooting beyond the arc in the win against Rice at the Coqui Classic in Puerto Rico.

PERSONAL

- Born on Jan. 9, King is the daughter of Tom and Elda King. She has one brother, Ryan King.
- King is enrolled in human nutrition, foods and exercise.

2021-22 GAME-BY-GAME STATS

OPPONENT	DATE	GP	GS	MIN	FG-FGA	PCT	3FG-FGA	PCT	FT-FTA	PCT	OFF	DEF	тот	Α	T/0	BLK	STL	PTS
Davidson	Nov. 9	Y	Y	23:14	3-7	.428	3-7	.428	0-0	.000	0	0	0	0	1	0	0	9
at George Wash	Nov. 11	Υ	Υ	28:24	3-6	.500	3-6	.500	0-0	.000	0	8	8	0	1	0	0	9
at George Mason	Nov. 14	Υ	Y	24:48	5-9	.555	5-7	.714	0-0	.000	3	1	4	3	3	0	2	15
Coppin State	Nov. 17	Y	Y	25:57	3-8	.375	3-8	.375	0-0	.000	1	4	5	1	0	1	0	9
Campbell	Nov. 20	Y	Y	28:19	2-4	.500	2-4	.500	0-0	.000	1	8	9	2	1	1	1	6
vs. Missouri St.	Nov. 26	Υ	Y	34:46	2-5	.400	2-5	.400	0-0	.000	0	1	1	1	2	0	1	6
vs. UT-Martin	Nov. 27	Ν	Ν	DNP														
at Wisconsin	Dec. 1	Υ	Y	37:21	2-5	.400	2-5	.400	4-4	1.000	0	3	3	1	0	0	0	10
Tennessee	Dec. 5																	
at Liberty	Dec. 7																	
Radford	Dec. 12																	
at Florida State*	Dec. 19																	
Duke*	Dec. 30																	
at Wake Forest*	Jan. 2																	
Virginia*	Jan. 6																	
at North Carolina*	Jan. 9																	
at Duke*	Jan. 13																	
Clemson*	Jan. 16																	
Pitt*	Jan. 20																	
at NC State*	Jan. 23																	
at Virginia*	Jan. 27																	
at Notre Dame*	Feb. 3																	
Boston College*	Feb. 6																	
Georgia Tech*	Feb. 10																	
North Carolina*	Feb. 13																	
at Syracuse*	Feb. 17																	
at Louisville*	Feb. 20																	
Miami*	Feb. 24																	
NC State*	Feb. 27																	

	This Season	Career
Scored 10+ Points	2	11
Scored 20+ Points	0	1
Scored 30+ Points	0	0
Led Tech in Scoring	0	1
Made 5+ 3FGs	1	4
Led Tech in 3FGM	2	9
Shot over 40% on 3FG	6	30
Had a Double-Double	0	0
Had 5+ Assists	0	0
Had Multiple Steals	1	7



	GP-GS	MIN	AVG	FG-FGA	FG%	3FG-FGA	3FG%	FT-FTA	FT%	OFF-DEF-TOT	AVG	AST	AVG	то	BLK	STL	PTS	AVG
2019-20	30-0	413	13.7	28-90	.311	26-80	.325	5-7	.714	21-19-40	1.3	13	0.4	17	3	9	87	2.9
2020-21	25-23	773	30.9	66-171	.386	60-156	.385	25-32	.781	20-55-75	3.0	29	1.2	19	6	18	217	8.7
2021-22	7-7	202	28.8	20-44	.455	20-42	.476	4-4	1.000	5-25-30	4.3	8	1.1	8	2	5	64	9.1
TOTAL	62-30	1388	22.4	114-305	.374	106-278	.381	34-43	.791	46-99-145	2.3	50	0.8	44	11	32	368	5.9

23 KAYANA TRAYLOR



SEASON/CAREER BESTS

POINTS

Season Career	18, vs. Davidson (11/9/21) 31, at Michigan State (2/21/21)
REBOUNDS Season Career	6, vs. Campbell (11/20/21) 8, vs. Valparaiso (12/6/20)
ASSISTS	

Season 4 (2x), last vs. Campbell (11/20/21) Career 9, vs. Northern Illinois (11/24/19)

Produce	
Season	

Career 2 (3x), last vs. Wisco (1/21/21)

51	2	<u>, 1</u>	ŕ	ï
~				

Season 2, vs. Davidson (11/9/21) Career 4, at Indiana (3/3/19)

MINUTES

Season	38, vs. UT-Martin (11/27/21)
Career	40, vs. Iowa (3/10/21)

FIELD GOALS MADE

Season	7, vs. Davidson (11/9/21)
Career	10, at Michigan State (2/21/21)

FIELD GOALS ATTEMPTED

Season	10, vs. Davidson (11/9/21)
Career	20, at Michigan State (2/21/21)

3-PT. FIELD GOALS MADE

Season	3 (3x), last vs. Coppin St. (11/17/21)
Career	4 (2x), last at Mich. St. (2/21/21)

3-PT. FIELD GOALS ATTEMPTED

Season	5 (2x), last at George Wash. (11/11/21)
Career	7 (4x)

FREE THROWS MADE

Season	4 (2x), last vs. Missouri State (11/26/21)
Career	10, at Michigan State (2/21/21)

FREE THROWS ATTEMPTED

Season	5, vs. Missouri State (11/27/21)
Career	13, at Michigan State (2/21/21)

CAREER HONORS (PURDUE)

• Appeared in 88 games with 70 starts

SENIOR Guard | 5-9

• Averaged 8.8 points, 3.5 assists and 2.2 rebounds over 27.6 minutes per game

Martinsville, IND (Martinsville/Purdue)

- Moved up to 17th in program history with 311 career assists, just the 18th player to top 300 assists at Purdue
- Ranked 14th in program history with a career assist-to-turnover ratio at 1.25
- Dished out 221 assists over the first two seasons, becoming the sixth player in program history to amass 100 dimes as a freshman and a sophomore
- Career 38.8% shooter from the field with a 29.8% clip from distance
- Topped 10 points in 34 career games, with four over 20 points
- Notched 29 games with at least five assists, 39

2021-22 GAME-BY-GAME STATS

OPPONENT DA	ATE	GP	GS	MIN	FG-FGA	PCT	3FG-FGA	PCT	FT-FTA	PCT	OFF	DEF	TOT	Α	т/о	BLK	STL	PTS
Davidson No	ov. 9	Υ	Ν	20:28	7-10	.700	3-5	.600	1-3	.333	0	2	2	1	0	0	2	18
at George Wash No	ov. 11	Y	Ν	20:37	3-8	.375	3-5	.600	2-2	1.000	0	1	1	3	1	0	0	11
at George Mason No	ov. 14	Y	Ν	24:50	1-6	.166	1-4	.250	3-4	.750	0	3	3	4	1	0	1	6
Coppin State No	ov. 17	Υ	Ν	21:50	6-7	.857	3-4	.750	0-0	.000	0	3	3	2	1	0	0	15
Campbell No	ov. 20	Y	Ν	29:11	1-6	.166	0-2	.000	4-4	1.000	1	5	6	4	0	0	0	6
vs. Missouri St. No	ov. 26	Υ	Ν	27:20	3-5	.600	2-2	1.000	4-5	.800	0	2	2	1	2	0	1	12
vs. UT-Martin No	ov. 27	Υ	Y	38:16	4-14	.285	2-8	.250	1-2	.500	1	2	3	2	0	0	1	11
at Wisconsin De	ec. 1	Y	Ν	34:48	4-7	.571	1-2	.500	1-2	.500	0	3	3	2	0	0	0	10
Tennessee De	ec. 5																	
at Liberty De	ec. 7																	
Radford De	ec. 12																	
at Florida State* De	ec. 19																	
Duke* De	ec. 30																	
at Wake Forest* Ja	an. 2																	
Virginia* Ja	an. 6																	
at North Carolina* Ja	an. 9																	
at Duke* Ja	an. 13																	
Clemson* Ja	an. 16																	
Pitt* Ja	an. 20																	
at NC State* Ja	an. 23																	
at Virginia* Ja	an. 27																	
at Notre Dame* Fe	eb. 3																	
Boston College* Fe	eb. 6																	
Georgia Tech* Fe	eb. 10																	
North Carolina* Fe	eb. 13																	
at Syracuse* Fe	eb. 17																	
at Louisville* Fe	eb. 20																	
Miami* Fe	eb. 24																	
NC State* Fe	eb. 27																	

PRODUCTION TRACKER

	This Season	VT Career
Scored 10+ Points	6	Same
Scored 20+ Points	0	Same
Scored 30+ Points	0	Same
Led Tech in Scoring	0	Same
Made 5+ 3FGs	0	Same
Led Tech in 3FGM	2	Same
Shot over 40% on 3FG	5	Same
Had a Double-Double	0	Same
Had 5+ Assists	0	Same
Had Multiple Steals	0	Same



CAREER STATS

	GP-GS	MIN	AVG	FG-FGA	FG%	3FG-FGA	3FG%	FT-FTA	FT%	OFF-DEF-TOT	AVG	AST	AVG	TO	BLK	STL	PTS	AVG
2018-19	33-22	846	25.6	68-178	.382	17-60	.283	64-90	.711	15-49-64	1.9	119	3.7	88	7	32	217	6.6
2019-20	32-25	783	24.5	67-169	.396	18-54	.333	58-79	.734	10-58-68	2.1	109	3.2	91	2	19	210	6.6
2020-21	23-23	802	34.9	111-287	.387	26-91	.286	96-120	.800	12-52-64	2.8	90	3.9	69	5	27	344	15.0
2021-22	8-1	218	27.2	29-63	.460	15-32	.469	16-22	.727	2-21-23	2.9	19	2.4	5	0	5	89	11.1
TOTAL	96-71	2649	27.6	275-697	.394	76-237	.320	234-311	.752	39-180-219	2.2	330	3.4	254	14	83	860	8.9

Name pronounced: Kay-on-uh Tray-lor

Majoring in criminology

- games with a 3-pointer and 17 with multiple triples • Led the team in scoring 17 times, rebounds twice,
- assists 43 times, steals 18 times and blocks three times
- Second Team All-Big Ten by the coaches and Honorable Mention All-Big Ten by the media
- Two-time Academic All-Big Ten honoree

QUOTING COACH BROOKS

 I'm super excited with the addition of Kayana Traylor to our program. She brings a wealth of experience and knowledge that can propel our program to the next level. She's a versatile guard that can play multiple positions. Her skill set fits our philosophy and I think that she will blend in very nicely with our current group.

24 EMILY LYTLE



SEASUN/CI	AREER BESTS
POINTS Season Career	13, at George Mason (11/14/21) 30, at Memphis (12/6/20)
REBOUNDS Season Career	6, at George Wash. (11/11/21) 10 (3x), last at Hampton (12/14/19)
ASSISTS Season Career	3, at George Wash. (11/11/21) 6, vs. Lipscomb (1/2/21)
BLOCKS Season Career	- 2 (5x)
STEALS Season Career	1, vs. UT-Martin (11/27/21) 4, at Memphis (12/6/20)
MINUTES Season Career	27, vs. Campbell (11/20/21) *Unavailable
FIELD GOAL Season Career	S MADE 5, at George Mason (11/14/21) 12, at Memphis (12/6/20)
FIELD GOAL Season Career	S ATTEMPTED 10, at George Mason (11/14/21) 20, at Memphis (12/6/20)
3-PT. FIELD Season Career	GOALS MADE 3, at George Mason (11/14/21) 6, vs. Stetson (2/28/21)
3-PT. FIELD Season Career	GOALS ATTEMPTED 7, at George Mason (11/14/21) 12 (4x)
FREE THRON Season Career	VS MADE 4, vs. Coppin St. (11/17/21) 12 (2x), last vs Kenn. St. (3/7/20)
FREE THRO	NS ATTEMPTED

FREE THRUWS ATTEMPTED

Season	4 (2X), last vs. Campbell (11/20/21)
Career	16, vs. Kennesaw State (3/7/20)

Lytle starred at Liberty for the past three years scoring 1,153 points and shooting better than 42% from the field. Adept at the long ball, Lytle scored 171 3's during her time with the Flames.

"I choose Tech because I've played against them the past three years and I've always admired their style of play," Lytle said of signing with the Hokies. "I know that Coach Brooks is a family man, a man of faith and I felt at peace throughout the whole recruiting process at Virginia Tech. I am excited to start this next chapter!" Lytle, a 5-foot-11 guard/forward from Memphis, led the Flames to a 19-8 record in 2020-21, earning First Team All-Conference honors after averaging 14.7 points per game and 5.0 rebounds, both career highs. For her career in Lynchburg, Lytle started in 86 of 90 games played, scored 12.8 points per game and pulled down 4.4 rebounds. She has a career shooting percentage of 42%, which includes 35% from 3-point range. Lytle suited up against the Hokies in each of the last three seasons, scoring 13, 19 and 14 points respectively in those contests.

Her name is plastered across the Flame record books as she occupies 13th all-time in scoring, owns the single season record for 3-pointers with 64 in 2019, her 39.1% mark from beyond the arc in 2021 is the best for a single campaign and her 34 consecutive made free throws in 2020 are also a program best.

2021-22 GAME-BY-GAME STATS

OPPONENT	DATE	GP	GS	MIN	FG-FGA	PCT	3FG-FGA	PCT	FT-FTA	PCT	OFF	DEF	TOT	Α	T/0	BLK	STL	PT
Davidson	Nov. 9	Υ	Ν	17:28	2-4	.500	0-2	.000	0-0	.000	1	1	2	2	1	0	0	
at George Wash	Nov. 11	Υ	Ν	23:43	3-5	.600	0-1	.000	0-0	.000	2	4	6	3	2	0	0	(
at George Mason	Nov. 14	Y	Y	26:36	5-10	.500	3-7	.428	0-0	.000	2	3	5	0	1	0	0	13
Coppin State	Nov. 17	Y	Υ	19:10	2-7	.285	1-5	.200	4-4	1.000	2	1	3	2	0	0	0	ç
Campbell	Nov. 20	Y	Υ	27:53	2-8	.250	1-2	.500	2-4	.500	3	2	5	1	1	0	0	7
vs. Missouri St.	Nov. 26	Υ	Υ	12:16	1-3	.333	0-2	.000	3-3	1.000	1	0	1	0	2	0	1	5
vs. UT-Martin	Nov. 27	Υ	Υ	21:17	3-6	.500	1-4	.250	0-0	.000	1	1	2	1	1	0	1	7
at Wisconsin	Dec. 1	Υ	Υ	21:23	2-5	.400	0-2	.000	0-1	.000	1	1	2	2	2	0	0	2
Tennessee	Dec. 5																	
at Liberty	Dec. 7																	
Radford	Dec. 12																	
at Florida State*	Dec. 19																	
Duke*	Dec. 30																	-
at Wake Forest*	Jan. 2																	
Virginia*	Jan. 6																	
at North Carolina*	Jan. 9																	-
at Duke*	Jan. 13																	
Clemson*	Jan. 16																	
Pitt*	Jan. 20																	
at NC State*	Jan. 23																	
at Virginia*	Jan. 27																	
at Notre Dame*	Feb. 3																	
Boston College*	Feb. 6																	
Georgia Tech*	Feb. 10																	
North Carolina*	Feb. 13																	
at Syracuse*	Feb. 17																	
at Louisville*	Feb. 20																	
Miami*	Feb. 24																	
NC State*	Feb. 27																	

PRODUCTION TRACKER

	This Season	VT Career
Scored 10+ Points	1	Same
Scored 20+ Points	0	Same
Scored 30+ Points	0	Same
Led Tech in Scoring	0	Same
Made 5+ 3FGs	0	Same
Led Tech in 3FGM	0	Same
Shot over 40% on 3FG	1	Same
Had a Double-Double	0	Same
Had 5+ Assists	0	Same
Had Multiple Steals	0	Same



CAREER STATS

	GP-GS	MIN	AVG	FG-FGA	FG%	3FG-FGA	3FG%	FT-FTA	FT%	OFF-DEF-TOT	AVG	AST	AVG	то	BLK	STL	PTS	AVG
2016-17	22-3	222	10.1	16-50	.320	7-28	.250	7-10	.700	17-7-24	1.1	10	0.5	24	2	4	46	2.1
2017-18	0-0	0.0	0.0	0-0	.000	0-0	.000	0-0	.000	0-0-0	0.0	0	0.0	0	0	0	0	0.0
2018-19	32-32	862	26.9	122-296	.412	64-172	.372	89-118	.754	49-71-120	3.8	31	0.9	74	12	31	397	12.4
2019-20	31-27	902	29.1	118-328	.360	53-174	.305	71-87	.816	48-100-148	4.8	42	1.3	75	6	23	360	11.6
2020-21	27-27	692	25.6	139-277	.502	54-138	.391	64-74	.865	41-94-135	5.0	36	1.3	46	4	20	396	14.7
2021-22	8-6	167	20.8	20-48	.417	6-25	.240	9-12	.750	13-13-26	3.3	11	1.4	10	1	2	55	6.9
TOTAL	120-95	2846	23.7	415-999	.415	184-537	.342	240-301	.797	168-285-453	3.7	130	1.1	229	25	80	1254	10.4

31 ROCHELLE NORRIS



SEASON/CAREER BESTS

POINTS Season

10 (3x), last vs. Norfolk St (12/15/19) Career

REBOUNDS

Season	-
Career	9, vs. Oklahoma State (1/16/21)

ASSISTS

Season Career	- 2, vs. James Madison (12/13/20)
BLOCKS Season Career	- 3 (3x), last at low St. (2/29/20)
STEALS Season	-

Career 2, vs. Michigan State (12/21/19)

MINUTES

```
Season
Career
         -
```

FIELD GOALS MADE

Season	-
Career	5 (2x), last vs. New Mexico (11/29/19)

FIELD GOALS ATTEMPTED

Season	-
Career	8, vs. Saint Francis (11/7/19)

3-PT. FIELD GOALS MADE

Season -Career

3-PT. FIELD GOALS ATTEMPTED

Season Career

-FREE THROWS MADE

Season

2 (4x) Career

FREE THROWS ATTEMPTED

Season Career 3, vs. James Madison (12/13/20)

CAREER STATS

R-SOPHOMORE Center | 6-5 Stafford, VA (New Hope Academy/West Virginia)

First name pronounced: Row-shell Majoring in sociology

Norris, a 6-foot-5 center from Stafford, Virginia, played for three seasons at West Virginia where she featured in 39 games, starting 11 times.

"I chose Virginia Tech because I believe they have the ability to get me to where I need to be," Norris said of her commitment. "It's a family atmosphere and I'm excited to get started."

This past season, she suited up 13 times for the Mountaineers scoring 42 points and pulling down 46 rebounds. She also posted 11 blocks in limited action.

For her WVU career, Norris averaged 3.4 points, shooting 53.7% and had 4.0 rebounds per contest.

During her prep career, Norris was rated the No. 70 overall recruit in the 2018 HoopGurlz Recruiting rankings and 15th for post players.

2021-22 GAME-BY-GAME STATS

OPPONENT	DATE	GP	GS	MIN	FG-FGA	PCT	3FG-FGA	PCT	FT-FTA	PCT	OFF	DEF	тот	Α	T/0	BLK	STL	PT
Davidson	Nov. 9	Ν	Ν	DNP														
at George Wash	Nov. 11	Ν	Ν	DNP														
at George Mason	Nov. 14	Ν	Ν	DNP														
Coppin State	Nov. 17	Ν	Ν	DNP														
Campbell	Nov. 20	Ν	Ν	DNP														
vs. Missouri St.	Nov. 26	Ν	Ν	DNP														
vs. UT-Martin	Nov. 27	Ν	Ν	DNP														
at Wisconsin	Dec. 1	Ν	Ν	DNP														
Tennessee	Dec. 5																	
at Liberty	Dec. 7																	
Radford	Dec. 12																	
at Florida State*	Dec. 19																	
Duke*	Dec. 30																	
at Wake Forest*	Jan. 2																	
Virginia*	Jan. 6																	
at North Carolina*	Jan. 9																	
at Duke*	Jan. 13																	
Clemson*	Jan. 16																	
Pitt*	Jan. 20																	
at NC State*	Jan. 23																	
at Virginia*	Jan. 27																	
at Notre Dame*	Feb. 3																	
Boston College*	Feb. 6																	
Georgia Tech*	Feb. 10																	
North Carolina*	Feb. 13																	
at Syracuse*	Feb. 17																	
at Louisville*	Feb. 20																	
Miami*	Feb. 24																	
NC State*	Feb. 27																	

	This Season \	/T Career
Scored 10+ Points	-	-
Scored 20+ Points	-	-
Scored 30+ Points	-	-
Led Tech in Scoring	-	-
Made 5+ 3FGs	-	-
Led Tech in 3FGM	-	-
Shot over 40% on 3FG	-	-
Had a Double-Double	-	-
Had 5+ Assists	-	-
Had Multiple Steals	-	-



	GP-GS	MIN	AVG	FG-FGA	FG%	3FG-FGA	3FG%	FT-FTA	FT%	OFF-DEF-TOT	AVG	AST	AVG	то	BLK	STL	PTS	AVG
2018-19	0-0	0.0	0.0	0-0	.000	0-0	.000	0-0	.000	0-0-0	0.0	0	0.0	0	0	0	0	0.0
2019-20	26-9	429	16.5	40-72	.556	0-0	.000	11-19	.579	29-81-110	4.2	2	0.1	36	31	6	91	3.5
2020-21	13-2	177	13.6	18-36	.500	0-0	.000	6-13	.462	15-31-46	3.5	4	0.3	12	11	3	42	3.2
2021-22	0-0	0	0.0	0-0	.000	0-0	.000	0-0	.000	0-0-0	0.0	0	0.0	0	0	0	0	0.0
TOTAL	39-11	608	15.6	58-108	.537	0-0	.000	17-32	.531	44-112-156	4.0	6	0.2	48	42	9	133	3.4

33 ELIZABETH KITLEY



SEASON/CAREER BESTS

POINTS Season Career	34, at George Wash. (11/11/21) 34, at George Wash. (11/11/21)
REBOUNDS Season Career	14, vs. UT-Martin (11/27/21) 21, vs. Wake Forest (1/17/21)
Assists Season Career	4, at George Mason (11/14/21) 6, vs. Pitt (12/10/21)
BLOCKS Season Career	6, vs. Davidson (11/9/21) 8, at Notre Dame (2/20/20)
STEALS Season Career	2 vs. Missouri State (11/26/21) 3 (10x), last vs. Louisville (1/7/20)
MINUTES Season Career	38 (2x), last vs. UT-Martin (11/27/21) 43, vs. NC State (1/28/21)
FIELD GOA Season Career	L S MADE 17, at George Wash. (11/11/21) 17, at George Wash. (11/11/21)
FIELD GOA Season Career	L S ATTEMPTED 21, at George Wash. (11/11/21) 22, at NC State (1/24/21)
3-PT. FIELI Season Career) GOALS MADE 1, vs. Campbell (11/20/21) 1 (5x), last vs. Campbell (11/20/21)
3-PT. FIELI Season Career) GOALS ATTEMPTED 1, vs. Campbell (11/20/21) 2, vs. Boston College (1/23/20)
FREE THRO Season Career	WS MADE 3, vs. Campbell (11/20/21) 8, vs. North Carolina (1/31/21)
FREE THRO Season Career	WS ATTEMPTED 6 (2x), last at Wisconsin (12/1/21) 10 (2x), last vs. UNC (1/31/21)

JUNIOR Center | 6-6 Summerfield, NC (Northwest Guilford)

CAREER HONORS

- On the Lisa Leslie Award Watch List
- Preseason All-ACC
- 2021 First Team All-ACC
- 2021 finalist for the Lisa Leslie Award
- 2021 VaSID Player of the Year
- 2021 ACC All-Tournament Team second team
- 2020 ACC Freshman of the Year
- ACC All-Academic Team 2020, 2021
- Three-time ACC Freshman of the Week (Nov. 11, Feb. 17, Feb. 24)
- Set the program record with a .573 FG% for an ACC season and 41 blocks

2020-21 (SOPHOMORE)

OPPONENT

• Led the Hokies in scoring at 18.2 points per game and averaged 10.4 rebounds.

2021-22 GAME-BY-GAME STATS

DATE

- Registered 12 double-doubles, the most in the ACC and was amongst the league leaders in points, rebounds, blocks, free throws and field goal percentage. Kitley was one of two ACC athletes to record a 20-rebound game and was the only one to score 30 points twice.
- All-ACC Tournament Second Team

2019-20 (FRESHMAN)

- Started all 30 contests and averaged 12.5 points and 7.5 rebounds. She shot 56% from the field.
- Tallied six double-doubles on the season.
- Scored a season-high 27 points in her collegiate debut in Tech's blowout victory over Saint Francis.

PERSONAL

GP GS MIN FG-FGA PCT 3FG-FGA PCT FT-FTA PCT OFF DEF TOT A T/O BLK STL PTS

• Born on Sept. 17, Kitley is the daughter of Ralph and Loretta Kitley.

••••••		•.									••••				., •			
Davidson	Nov. 9	Υ	Υ	30:27	3-11	.272	0-0	.000	0-4	.000	3	7	10	1	0	6	0	6
at George Wash	Nov. 11	Y	Y	27:08	17-21	.809	0-0	.000	0-0	.000	4	5	9	3	1	2	0	34
at George Mason	Nov. 14	Υ	Υ	32:06	11-17	.647	0-0	.000	1-2	.500	0	10	10	4	1	4	0	23
Coppin State	Nov. 17	Y	Y	23:06	6-10	.600	0-0	.000	1-2	.500	6	7	13	1	0	4	0	13
Campbell	Nov. 20	Y	Y	24:43	12-17	.705	1-1	1.000	3-4	.750	4	3	7	2	3	2	1	28
vs. Missouri St.	Nov. 26	Υ	Υ	38:42	10-18	.555	0-0	.000	1-6	.166	3	6	9	3	4	2	2	21
vs. UT-Martin	Nov. 27	Υ	Y	38:16	9-13	.692	0-0	.000	1-3	.333	7	7	14	2	2	5	1	19
at Wisconsin	Dec. 1	Y	Y	26:53	5-8	.625	0-0	.000	3-6	.500	1	2	3	3	5	1	0	13
Tennessee	Dec. 5																	
at Liberty	Dec. 7																	
Radford	Dec. 12																	
at Florida State*	Dec. 19																	
Duke*	Dec. 30																	
at Wake Forest*	Jan. 2																	
Virginia*	Jan. 6																	
at North Carolina*	Jan. 9																	
at Duke*	Jan. 13																	
Clemson*	Jan. 16																	
Pitt*	Jan. 20																	
at NC State*	Jan. 23																	
at Virginia*	Jan. 27																	
at Notre Dame*	Feb. 3																	
Boston College*	Feb. 6																	
Georgia Tech*	Feb. 10																	
North Carolina*	Feb. 13																	
at Syracuse*	Feb. 17																	
at Louisville*	Feb. 20																	
Miami*	Feb. 24																	

PRODUCTION TRACKER

	This Season	Career
Scored 10+ Points	7	48
Scored 20+ Points	4	15
Scored 30+ Points	1	3
Led Tech in Scoring	5	26
Had 10+ Rebounds	4	24
Led Tech in Rebounds	6	34
Shot over 50% on FG	7	42
Had a Double-Double	3	22
Had 5+ Assists	0	1
Had Multiple Blocks	7	25



GP-GS MIN AVG FG-FGA FG% 3FG-FGA 3FG% FT-FTA FT% OFF-DEF-TOT AVG AST AVG то BLK STL PTS AVG 2019-20 154-274 66-99 12.5 30-30 802 26.7 .562 1-5 .200 .667 64-162-226 7.5 22 0.7 65 63 6 375 2020-21 25-25 892 35.7 180-339 .531 3-7 .429 92-118 .780 61-198-259 10.4 49 2.0 69 47 13 455 18.2 1-1 2021-22 8-8 30.4 73-115 1000 10-27 370 28-47-75 94 19 157 19.6 243 635 24 16 26 4 TOTAL 63-63 1937 30.7 407-728 .559 5-13 .385 168-244 .689 153-407-560 8.9 90 150 136 23 987 15.7 1.4

CAREER STATS

35 TAYLOR GEIMAN JUNIOR Guard/Forward | 6-0 Hanover, PA (South Western)



SEASON/CAREER BESTS

JEAJUN/G	AREER DEJIJ
POINTS Season Career	2, vs. Coppin St. (11/17/21) 11, vs. Wichita State (12/21/19)
REBOUNDS Season Career	4, vs. Coppin St. (11/17/21) 7 (3x), last at Clemson (2/25/21)
Assists Season Career	1, vs. Coppin St. (11/17/21) 6 (4x), last vs. ND (1/21/20)
BLOCKS Season Career	2, vs. Davidson (11/9/21) 3, at Monmouth (12/12/17)
STEALS Season Career	1, vs. Davidson (11/9/21) 3 (10x), last vs. Louisville (1/7/20)
MINUTES Season Career	16, vs. Coppin St. (11/17/21) 22, vs. App State (12/4/21)
FIELD GOAI Season Career	L S MADE 1, vs. Coppin St. (11/17/21) 4, vs. Wichita State (12/21/19)
FIELD GOAI Season Career	S ATTEMPTED - 6, vs. Wichita State (12/21/19)
3-PT. FIELD Season Career	GOALS MADE - 3, vs. Wichita State (12/21/19)
3-PT. FIELD Season Career	50ALS ATTEMPTED 1 (2x), last vs. Campbell (11/20/21) 5, vs. Wichita State (12/21/19)
FREE THRO	WS MARF

FREE THROWS MADE

Season	1, vs. Campbell (11/20/21)
Career	3, vs. Belmont (11/30/19)

FREE THROWS ATTEMPTED

Season 2 (2x), last vs. UT-Martin (11/26/21) Career 4, vs. Belmont (11/30/19)

CAREER STATS

2020-21 (SOPHOMORE)

- Played in the first eight games of the season before an injury sidelined her.
- Averaged 0.9 points, 1.8 rebounds and 1.3 assists.

2019-20 (FRESHMAN)

- Played in 11 games before her season was cut short due to injury.
- Averaged 2.1 points and 1.5 rebounds.
- Scored 11 points on 3-5 shooting beyond the arc in 20 minutes (all season highs) in the win over Wichita State at the Coqui Classic in Puerto Rico.

PERSONAL

- Born on Aug. 22, she is the daughter of Jeff and Shannon Geiman.
- Her brother Brock Geiman plays basketball at Christopher Newport.
- Her mother, Shannon, played basketball for West Virginia University.
- Geiman is majoring in biomedical engineering.

2021-22 GAME-BY-GAME STATS

OPPONENT	DATE	GP	GS	MIN	FG-FGA	PCT	3FG-FGA	PCT	FT-FTA	PCT	OFF	DEF	тот	Α	T/0	BLK	STL	PTS
Davidson	Nov. 9	Υ	Ν	6:47	0-0	.000	0-0	.000	0-0	.000	0	0	0	0	0	2	1	0
at George Wash	Nov. 11	Y	Ν	8:03	0-0	.000	0-0	.000	0-0	.000	0	1	1	0	0	2	1	0
at George Mason	Nov. 14	Υ	Ν	8:08	0-0	.000	0-0	.000	0-0	.000	0	0	0	0	0	0	0	0
Coppin State	Nov. 17	Υ	Ν	16:38	1-2	.500	0-1	.000	0-0	.000	2	2	4	1	2	1	0	2
Campbell	Nov. 20	Y	Ν	8:53	0-1	.000	0-1	.000	1-2	.500	1	2	3	0	0	0	0	1
vs. Missouri St.	Nov. 26	Υ	Ν	3:45	0-1	.000	0-1	.000	0-2	.000	0	1	1	0	0	0	0	0
vs. UT-Martin	Nov. 27	Ν	Ν	DNP														
at Wisconsin	Dec. 1	Ν	Ν	DNP														
Tennessee	Dec. 5																	
at Liberty	Dec. 7																	
Radford	Dec. 12																	
at Florida State*	Dec. 19																	
Duke*	Dec. 30																	
at Wake Forest*	Jan. 2																	
Virginia*	Jan. 6																	
at North Carolina*	Jan. 9																	
at Duke*	Jan. 13																	
Clemson*	Jan. 16																	
Pitt*	Jan. 20																	
at NC State*	Jan. 23																	
at Virginia*	Jan. 27																	
at Notre Dame*	Feb. 3																	
Boston College*	Feb. 6																	
Georgia Tech*	Feb. 10																	
North Carolina*	Feb. 13																	
at Syracuse*	Feb. 17																	
at Louisville*	Feb. 20																	
Miami*	Feb. 24																	
NC State*	Feb. 27																	

This Season	Career
0	1
0	0
0	0
0	0
0	0
0	0
0	3
0	0
0	0
0	1
	This Season 0



	GP-GS	MIN	AVG	FG-FGA	FG%	3FG-FGA	3FG%	FT-FTA	FT%	OFF-DEF-TOT	AVG	AST	AVG	то	BLK	STL	PTS	AVG
2019-20	11-0	131	11.9	7-29	.241	6-23	.261	3-4	.750	5-12-17	1.5	6	0.5	10	2	6	23	2.1
2020-21	8-0	115	14.4	3-20	.150	1-17	.059	0-2	.000	5-9-14	1.8	10	1.3	8	1	1	7	0.9
2021-22	6-0	51	8.5	1-5	.250	0-4	.000	1-4	.250	3-6-9	1.5	1	0.2	2	3	1	3	0.5
TOTAL	25-0	297	11.8	11-54	.204	7-44	.159	4-10	.400	13-27-40	1.6	17	0.7	20	6	8	33	1.3

THE HOKIES UNDER BROOKS	2021-22	VT CAREER
Home	3-0	67-22
Road	3-0	28-28
Neutral	1-1	12-10
In non-conference games	7-1	72-13
In ACC games	0-0	35-47
Won opening tip	6-0	58-19
Lost opening tip	1-1	50-41
After a win	5-1	75-32
After a loss	1-0	27-28
Longest win streak	5 games	15
Longest losing streak	1 game	11
When scoring first	7-1	68-32
Opponent scores first	0-0	39-27
Leading after 1st quarter	7-0	76-25
Trailing after 1st quarter	0-1	23-32
Tied after first quarter	0-0	9-2
Leading at halftime	7-0	85-16
Trailing at halftime	0-1	21-39
Tied at halftime	0-0	2-4
Leading after 3rd quarter	6-0	94-10
Trailing after 3rd quarter	0-1	12-44
Tied after 3rd quarter	1-0	3-2
When margin is <5	1-0	13-20
When margin is 6-10	1-1	27-19
When margin is 11-15	0-0	16-5
When margin is 16-20	1-0	14-7
When margin is 21+	4-0	38-9
In OT games	0-0	3-3
HIGHS AND LOWS	2021-22	VT CAREER
FG made	32	44
FG attempts	69	76
3FG made	15	18
3FG attempts	34	39
FT made	17	31
FT attempts	25	40
Rebounds	55	56
Assists	24	28
Steals	6	14
Blocks	8	10
Turnovers	19	28
Largest halftime lead	30	37
Largest halftime deficit	10	27
Most pointst scored in a half	46	60
Fewest points scored in a half	26	9
Most points scored	85	105
Fewest points scored	54	27
Opp most points scored	76	107
Opp fewest points scored	32	32
Highest scoring quarter	28	39
Lowest scoring quarter	9	2
Opp highest scoring quarter	22	32
Opp lowest scoring quarter	4	4
opp iowest scoring quarter	+	4



STARTING LINEUPS W/L

2-0

4-1

Wins

Losses

Virginia Tech

Virginia Tech

Opponents

Virginia Tech

Opponents

Opponents

- Amoore, Sheppard, C. King, Baines, Kitley
- Amoore, Sheppard, C. King, Lytle, Kitley

1

46 (vs. Davidson 11/9)

25 (at George Wash. 11/11/21)

26 (vs. Missouri State 11/26/21)

30 (vs. Coppin State 11/17/21)

10 (vs. Missouri State 11/26/21)

12 (vs. Coppin St. 11/17/21)

1-0 Amoore, Traylor, Sheppard, Lytle, Kitley

Margin of Victory/Defeat 1-5

1

_ **Most First Half Points**

Fewest First Half Points

Largest Halftime Lead

6-10	11-15	16-20	
1	-	1	

	-			-
	· ·			
Moct	Sacond	Halt	Doint	tc.

FIOST SECOND Hall	Politis
Virginia Tech	43 (vs. Coppin State 11/17/21)
Opponents	35 (vs. Davidson 11/9)

20+

4

Fewest Second Half Points

24 (vs. UT-Martin 11/27/21) Virginia Tech Opponents 15 (at George Wash. 11/11/21)

Largest Margin of Victory

Virginia Tech 53 (vs. Coppin State 11/17/21) Opponents 8 (vs. Missouri State 11/26/21)

MISCELLANEOUS

Scored VT's 1st Points Kitley (2) Lytle (1) Amoore (2) Sheppard (1) Traylor (1) Cayla King (1)

First Off VT Bench Traylor (7) Lytle (1) Baines (3)

Geiman (1) **Double-Doubles**

Kitley (3) Baines (1) Lead VT in scoring Kitley (5) Sheppard (2) Baines (1)

10+ Points Sheppard (5)

Traylor (6) Amoore (3) Kitley (7) Lytle (1) Cayla King (2) Baines (1)

20+ Points Sheppard (3) Kitley (3)

30+ Points Kitley (1)

Lead VT in rebounds Kitley (6) Cayla King (1) Baines (1)

10+ Rebounds Kitley (4) Baines (1)

15+ Rebounds

20+ Rebounds

Lead VT in blocks Kitley (7) Baines (1)

5+ Blocks Kitley (2)

Lead VT in assists Amoore (7) Sheppard (2) Traylor (1) Kitley (1)

5+ Assists Amoore (5)

10+ Assists

Lead VT in steals

Traylor (1) Sheppard (1) Amoore (4) Cayla King (1) Kitley (1) Baines (1)

5+ Steals

2021-22 VIRGINIA TECH SINGLE GAME SUPERLATIVES BY CATEGORY

	TOTAL	PLAYER	GAME
POINTS	34	Elizabeth Kitley	at George Washington (11/11/21)
REBOUNDS	13	Elizabeth Kitley	VS.
ASSISTS	9	Georgia Amoore	at George Mason (11/14/21)
BLOCKS	6	Elizabeth Kitley	vs. Davidson (11/9/21)
STEALS	3	Aisha Sheppard	at George Washington (11/11/21)
FG MADE	17	Elizabeth Kitley	at George Washington (11/11/21)
FG ATTEMPTS	21	Elizabeth Kitley	at George Washington (11/11/21)
3FG MADE	7	Aisha Sheppard	vs. Davidson (11/9/21)
3FG ATTEMPTS	10	Aisha Sheppard	vs. Davidson (11/9/21)
FT MADE	4	Emily Lytle/Kayana Traylor/ Cayla King	-
FT ATTEMPTS	7	Azana Baines	at Wisconsin (12/1/21)
MINUTES	40:00	Aisha Sheppard	vs. UT-Martin (11/27/21)

TV/RADIO ROSTER



AISHA SHEPPARD GR. • G • 5-10 ALEXANDRIA, VA ST. JOHN'S



AZANA BAINES JR. • G • 6-1 BLACKWOOD, N.J. GLOUCESTER CATHOLIC



EMILY LYTLE GR. • G/F • 6-1 MEMPHIS, TENN. EVANGELICAL CHRISTIAN (LIBERTY)



KENNY BROOKS Head Coach 6th Season



CHLOE BROOKS R-JR. • G • 5-10 HARRISONBURG, VA SPOTSWOOD



SHAMARLA KING R-FR. • G • 6-0 HARTFORD, CT. THE WATKINSON SCHOOL



ROCHELLE NORRIS R-SO. • C • 6-5 STAFFORD, VA. NEW HOPE ACADEMY



SHAWN POPPIE Associate Head Coach 6th Season



GEORGIA AMOORE SO. • G • 5-4 Victoria, Ballarat, Australia Ballarat Rush



CAYLA KING JR. • G • 5-11 GREENSBORO, N.C. NORTHWEST GUILFORD



ELIZABETH KITLEY JR. • C • 6-6 GREENSBORO, N.C. NORTHWEST GUILFORD



LINDSEY HICKS Assistant coach 2ND SEASON



D'ASIA GREGG SR. • F • 6-2 FLORENCE, S.C. WILSON (GA TECH/GULF COAST STATE)



KAYANA TRAYLOR Sr. • G • 5-9 MARTINSVILLE, IND. MARTINSVILLE (PURDUE)



TAYLOR GEIMAN JR. • G/F • 6-0 HANOVER, PA SOUTH WESTERN



CAMILLE COLLIER Assistant coach 1ST SEASON

2021-2022 Virginia Tech Women's Basketball Overall Statistics (as of Nov 27, 2021)

Overall Record: 6-1 Conf: 0-0 Home: 3-0 Away: 2-0 Neutral: 1-1

					FG		3P1	-	FT			Rebo	ounds									
#	Player	GP-GS	MIN	AVG	FG-FGA	FG%	3FG-FGA	3FG%	FT-FTA	FT%	OFF	DEF	тот	AVG	PF	DQ	Α	то	BLK	STL	PTS	AVG
33	Kitley, Elizabeth	7-7	216	30.9	68-107	.636	1-1	1.000	7-21	.333	27	45	72	10.3	17	1	16	11	25	4	144	20.6
02	Sheppard, Aisha	7-7	214	30.6	33-80	.413	23-50	.460	6-6	1.000	4	19	23	3.3	10	0	24	17	0	6	95	13.6
23	Traylor, Kayana	7-1	183	26.1	25-56	.446	14-30	.467	15-20	.750	2	18	20	2.9	16	0	17	5	0	5	79	11.3
22	King, Cayla	6-6	165	27.5	18-39	.462	18-37	.486	0-0	.000	5	22	27	4.5	10	0	7	8	2	5	54	9.0
05	Amoore, Georgia	7-7	207	29.6	21-57	.368	10-28	.357	1-2	.500	0	19	19	2.7	16	0	40	17	0	9	53	7.6
24	Lytle, Emily	7-5	145	20.7	18-43	.419	6-23	.261	9-11	.818	12	12	24	3.4	8	0	9	8	0	2	51	7.3
15	Baines, Azana	7-2	123	17.6	13-25	.520	0-0	.000	1-8	.125	12	26	38	5.4	13	0	5	14	1	2	27	3.9
11	Gregg, D'asia	7-0	84	12.0	5-15	.333	1-7	.143	6-8	.750	2	20	22	3.1	8	0	4	5	2	2	17	2.4
35	Geiman, Taylor	6-0	51	8.5	1-5	.200	0-4	.000	1-4	.250	3	6	9	1.5	1	0	1	2	3	1	3	0.5
21	King, Shamarla	4-0	12	3.0	0-1	.000	0-1	.000	0-0	.000	0	3	3	0.8	0	0	0	1	1	0	0	0.0
Tot	al	7	1400	200.0	202-428	.472	73-181	.403	46-80	.575	81	211	292	41.7	99	1	123	90	34	36	523	74.71
Орј	ponents		1400	200.0	118-380	.311	41-130	.315	66-91	.725	55	155	210	30.0	115	2	67	103	12	41	343	49.00

Team Statistics	Hokies	OPP	Conf	Date	Opponent	W/L	Score	Att.
SCORING	523	343		11/09/21	DAVIDSON	W	76-57	1,487
Points Per Game	74.7	49.0		11/11/21	at George Washington	W	75-38	366
Scoring Margin	25.7	-		11/14/21	at George Mason	W	81-52	1,239
FIELD GOALS-ATT	202-428	118-380		11/17/21	COPPIN ST.	W	85-32	1,202
Field Goal Pct	.472	.311		11/20/21	CAMPBELL	W	84-39	1,263
3 POINT FG-ATT	73-181	41-130		11/26/21	vs Missouri St.	L	68-76	200
3PT FG Pct	.403	.315		11/27/21	vs UT Martin	W	54-49	200
3PT Made Per Game	10.4	5.9						

* = Conference game

Score by Periods	1st	2nd	3rd	4th	Total
Virginia Tech	138	124	135	126	523
Opponents	83	76	103	81	343

46-80

.575

6.6

292

41.7

11.7

123

17.6

12.9

1.8

1.4

36

5.1

34

4.9

3,952

3-1,317

90

66-91

.725

9.4

210

30.0

-

67

9.6

103

14.7

0.7

41 5.9

12

1.7

1,605

2-803

2-200

FREE THROWS-ATT

FT Made Per Game

Rebounds Per Game

Rebounds Margin

Assists Per Game

Turnovers Per Game

Turnovers Margin

Assist/Turnover Ratio

Steals Per Game

Blocks Per Game

Dates/Avg Per Date

Neutral Site #/Avg

FT Pct

REBOUNDS

ASSISTS

STEALS

BLOCKS

ATTENDANCE

TURNOVERS

GAME ONE



CASSELL COLISEUM • BLACKSBURG, VA • NOV. 9, 2021 • ATTENDANCE: 1,487 BLACKSBURG – The Virginia Tech women's basketball team shot 50% from beyond the arc on the way to a 76-57 win against the Davidson Wildcats at home Tuesday.

The Hokies (1-0) had three players score in double figures, led by Aisha Sheppard, who had 25 points and four assists. Kayana Traylor added 18 points and two steals from the bench and Georgia Amoore helped out with 10 points and six assists.

Virginia Tech shared the ball well in Tuesday's game, racking up 15 assists on 29 made field goals. Individually, Amoore led the way for the Hokies with six assists.

The Virginia Tech defense held Davidson shooters to only 31.7 percent from the field.

How It Happened

After jumping out to a 4-2 advantage, Virginia Tech went on a 13-0 run with 6:16 left in the first quarter, culminating in a bucket from Traylor, to increase its lead to 17-2. The Hokies then added one point to that lead by the end of the period and entered the quarter break with a 21-5 advantage. Virginia Tech relied on its three-point shooting in the period, knocking down four shots to account for 12 of its 21 points.

Virginia Tech kept its first quarter lead intact before going on a 6-0 run starting at the 3:24 mark in the second period, highlighted by a bucket from Traylor, to increase its lead to 41-20. The Hokies proceeded to tack on three points to that lead and enjoyed a 46-22 advantage heading into halftime. Virginia Tech was strong from deep in the period, knocking down five three-point shots to account for 15 of its 25 points.

Virginia Tech continued to preserve its halftime lead before going on a 5-0 run, punctuated by a basket from Amoore, to expand its lead further to 65-44 with three seconds to go in the third, a score which remained until the end of the third quarter. Virginia Tech knocked down five three-pointers in the quarter to score 15 of its 19 total points.

Virginia Tech kept its lead intact before going on a 7-0 run, finished off by Azana Baines' jumper, to grow the lead to 72-48 with 5:47 to go in the contest. The Wildcats narrowed the margin somewhat before the game was over, but the Hokies still cruised the rest of the way for the 76-57 win. Virginia Tech took advantage of its opportunities in the post, scoring six of its 11 points in the paint.

Game Notes

» The Hokies made half of their attempts from three point range, knocking down 15 of 30 shots.

- » The Hokies held the Wildcats to only 31.7 percent shooting from the field.
- » The Hokies never trailed after taking a 21-5 first quarter lead.
- » Virginia Tech recorded 15 total assists in the game.
- » Aisha Sheppard was lethal from behind the three point line, knocking down seven treys.
- » The Virginia Tech defense forced 17 turnovers.

» The Hokies were active in affecting shots on the defensive end, tallying eight blocks as a team.

» Aisha Sheppard led the Hokies with a game-high 25 points.

- » Virginia Tech got a team-high 10 rebounds from Elizabeth Kitley.
- * virginia reen get a team nigh re rebounds nom Eizabeth titley.



NO. 24 VIRGINIA TECH 75 GEORGE WASHINGTON 38

SMITH CENTER • WASHINGTON, DC • NOV. 11, 2021 • ATTENDANCE: 366

WASHINGTON, DC --Elizabeth Kitley totaled 34 points to help lead the Virginia Tech women's basketball team over the George Washington Colonials 75-38 on the road Thursday.

The Hokies (2-0) had three players score in double figures, led by Kitley, who had 34 points, nine rebounds and two blocks. Kayana Traylor added 11 points from the bench and Aisha Sheppard chipped in as well with 10 points, six assists and three steals.

Virginia Tech out-rebounded George Washington 39-26 in Thursday's game, paced by Kitley's nine boards.

Virginia Tech's defense held George Washington to only 10 percent shooting from beyond the arc and 31.5 percent from the field. The Colonials did not have much luck cleaning up their misses on the offensive glass either, as they finished with six offensive rebounds and managed four second chance points while Virginia Tech cleared 32 defensive rebounds.

How It Happened

Virginia Tech started off strong, putting together a 19-14 lead heading into the second quarter.

Virginia Tech built that first quarter lead to 26-20 before going on a 9-0 run starting at the 2:58 mark in the second period, highlighted by a bucket from Kitley, to increase its lead to 35-20. The Colonials cut into that lead, but the Hokies still enjoyed a 35-23 advantage heading into halftime. Virginia Tech dominated in the paint, scoring eight of its 16 points close to the basket.

Virginia Tech continued to preserve its halftime lead before going on a 12-0 run, punctuated by a basket from Kitley, to expand its lead further to 53-30 with 2:10 to go in the third. Before the third period was over, the Hokies added six points to that lead and entered the fourth quarter with a 61-32 edge. Virginia Tech knocked down four three-pointers in the quarter to score 12 of its 26 total points.

Virginia Tech kept widening that lead, expanding it to 66-35 before going on a 5-0 run, finished off by Kitley's jumper, to grow the lead to 71-35 with 6:22 to go in the contest. The Hokies kept expanding the margin and coasted the rest of the way for the 75-38 win. Virginia Tech fired away from deep in the quarter, knocking down two shots to account for six of its 14 points.

Game Notes

- » Virginia Tech found success from three point land, knocking down nine treys in the game.
- » The Hokies held the Colonials to only 31.5 percent shooting from the field.
- » The Hokies never trailed after taking a 19-14 first quarter lead.
- » Virginia Tech tallied 21 total assists in the game.

» Elizabeth Kitley and Kayana Traylor carried the load for the Hokies, accounting for 60 percent their points.

» Virginia Tech had a stellar day defensively, holding George Washington to 10 percent from beyond the arc on 10 attempts.

- » Virginia Tech had a 39-26 edge on the boards in the win.
- » The Virginia Tech defense forced 16 turnovers.
- » Elizabeth Kitley led the Hokies with a game-high 34 points.
- » Virginia Tech got a game-high nine rebounds from Elizabeth Kitley.



EAGLE BANK ARENA = FAIRFAX, VA = NOV. 14, 2021 = ATTENDANCE: 1,239

FAIRFAX, VA --Elizabeth Kitley secured a double-double with 23 points and 10 rebounds to help the Virginia Tech women's basketball team knock off the George Mason Patriots 81-52 on the road Sunday.

In addition to Kitley's impressive showing, the Hokies (3-0) were led by Aisha Sheppard, who had 16 points, seven rebounds and four assists, and by Cayla King, who added 15 points and two steals.

Virginia Tech grabbed 46 rebounds in Sunday's game compared to George Mason's 28, led by Kitley's 10 boards. The Hokies also cleaned up the offensive glass, turning 13 rebounds into eight second chance points.

Virginia Tech forced 16 George Mason turnovers while committing 14 themselves in Sunday's game. The Hokies turned those takeaways into 26 points on the other end of the floor. King's two steals led the way for Virginia Tech.

How It Happened

After jumping out to an 11-10 advantage, Virginia Tech went on a 10-0 run with 4:09 left in the first quarter, culminating in a bucket from Azana Baines, to increase its lead to 21-10. The Hokies then lost some of that lead, but still entered the quarter break with a 21-13 advantage. Virginia Tech relied on its three-point shooting in the period, knocking down five shots to account for 15 of its 21 points.

Virginia Tech kept its first quarter lead intact before going on a 15-0 run starting at the 5:27 mark in the second period, highlighted by a bucket from Kitley, to increase its lead to 39-21, a score that would hold until halftime. Virginia Tech was strong from deep in the period, knocking down four three-point shots to account for 12 of its 18 points.

Virginia Tech continued to preserve its halftime lead before going on a 7-0 run, punctuated by a basket from Kitley, to expand its lead further to 53-30 with 2:03 to go in the third. Before the third period was over, the Hokies added two points to that lead and entered the fourth quarter with a 58-33 edge. Virginia Tech played well near the basket, scoring 12 of its 19 points in the paint.

Virginia Tech kept its lead intact before going on a 9-0 run to grow the lead to 77-47 with 3:37 to go in the contest. The Patriots narrowed the margin somewhat before the game was over, but the Hokies still cruised the rest of the way for the 81-52 win. Virginia Tech took advantage of its opportunities in the post, scoring 14 of its 23 points in the paint.

Game Notes

» Elizabeth Kitley notched an impressive double-double for the Hokies with 23 points and 10 rebounds.

- » The Hokies shot well from three point range, knocking down 13 of 29 long range attempts.
- » The Hokies held the Patriots to only 30.8 percent shooting from the field.
- » The Hokies never trailed after taking a 21-13 first quarter lead.
- » The Hokies shared the ball well, recording an assist on 75 percent of made field goals.
- » Virginia Tech had a 46-28 edge on the boards in the win.
- » The Virginia Tech defense forced 16 turnovers.
- » Virginia Tech cleaned up on the offensive glass, collecting 13 offensive boards in the game.
- » Elizabeth Kitley led the Hokies with a game-high 23 points.
- » Virginia Tech got a game-high 10 rebounds from Elizabeth Kitley.
- » Georgia Amoore's nine assists are a career-high.

COPPIN STATE 32 NO. 25 VIRGINIA TECH 85

CASSELL COLISEUM • BLACKSBURG, VA • NOV. 17, 2021 • ATTENDANCE: 1,202

BLACKSBURG, VA --Virginia Tech held Coppin State to only 19.6 percent shooting from the field and the Hokies defeated the Lady Eagles 85-32 at home Wednesday.

The Hokies (4-0) had four players score in double figures, led by Aisha Sheppard, who had 17 points and six rebounds. Kayana Traylor tacked on 15 points off of the bench and Elizabeth Kitley helped out with a double-double with 13 points and 13 rebounds.

The Virginia Tech offense was strong from beyond the arc, knocking down 13 threes on 34 attempts. Sheppard hit four treys for the Hokies in the contest.

Virginia Tech's defense held Coppin State to only 13.3 percent shooting from beyond the arc and 19.6 percent from the field. The Lady Eagles did not have much luck cleaning up their misses on the offensive glass either, as they finished with eight offensive rebounds and managed seven second chance points while Virginia Tech cleared 38 defensive rebounds.

How It Happened

After jumping out to a 4-2 advantage, Virginia Tech went on an 18-0 run with 8:53 left in the first quarter, culminating in a three from Traylor, to increase its lead to 22-2. The Hokies then added two points to that lead by the end of the period and entered the quarter break with a 26-4 advantage. Virginia Tech relied on its three-point shooting in the period, knocking down four shots to account for 12 of its 26 points.

Virginia Tech kept its first quarter lead intact before going on a 6-0 run starting at the 9:10 mark in the second period, highlighted by a bucket from Kitley, to increase its lead to 32-6. The Hokies proceeded to tack on four points to that lead and enjoyed a 42-12 advantage heading into halftime. Virginia Tech dominated in the paint, scoring eight of its 16 points close to the basket.

Virginia Tech wasted no time building on its lead, going on an 8-0 run, punctuated by a three from Sheppard, to expand its lead further to 50-12 with 8:23 to go in the third. Before the third period was over, the Hokies added nine points to that lead and entered the fourth quarter with a 70-23 edge. Virginia Tech knocked down five three-pointers in the quarter to score 15 of its 28 total points.

Virginia Tech kept its lead intact before going on a 13-0 run, finished off by Taylor Geiman's jumper, to grow the lead to 85-32 with two seconds to go in the contest, a score which would hold for the rest of the game. Virginia Tech fired away from deep in the quarter, knocking down two shots to account for six of its 15 points.

Game Notes

- » Elizabeth Kitley notched a double-double for the Hokies with 13 points and 13 rebounds.
- » Virginia Tech lit it up from three point land, knocking down 13 treys in the game.
- » The Hokies put together a stellar defensive performance, holding the Lady Eagles to only
- 19.6 percent shooting from the field.
- » The Hokies never trailed after taking a 26-4 first quarter lead.
- » Virginia Tech recorded 18 total assists in the game.
- » Virginia Tech had a stellar day defensively, holding Coppin State to 13 percent from beyond the arc on 15 attempts.
- » The Virginia Tech bench came alive by scoring 26 points to its scoring output.
- » Virginia Tech had a 55-30 edge on the boards in the win.
- » The Virginia Tech defense forced 14 turnovers.
- » The Hokies were active in affecting shots on the defensive end, recording seven blocks as a team.
- » Virginia Tech cleaned up on the offensive glass, collecting 17 offensive boards in the game.
- » Aisha Sheppard led the Hokies with a game-high 17 points.
- » Virginia Tech got a game-high 13 rebounds from Elizabeth Kitley.



CASSELL COLISEUM • BLACKSBURG, VA • NOV. 20, 2021 • ATTENDANCE: 1,263

BLACKSBURG, VA --The Virginia Tech women's basketball team shot 55 percent from threepoint range on the way to an 84-39 win over the Campbell Camels at home Saturday.

The Hokies (5-0) had three players score in double figures, led by Elizabeth Kitley, who had 28 points, seven rebounds and two blocks. Aisha Sheppard added 16 points and four assists and Georgia Amoore chipped in as well with 14 points, four assists and two steals.

Virginia Tech out-rebounded Campbell 47-20 in Saturday's game, led by nine boards from Cayla King, a career-high. The Hokies also collected 13 offensive rebounds and scored 11 second chance points.

Virginia Tech's defense held Campbell to only 25.5 percent shooting from the field. The Lady Camels did not have much luck cleaning up their misses on the offensive glass either, as they finished with four offensive rebounds and managed three second chance points while Virginia Tech cleared 34 defensive rebounds.

How It Happened

After jumping out to a 7-6 advantage, Virginia Tech went on a 10-0 run with 6:57 left in the first quarter, culminating in a bucket from Kitley, to increase its lead to 17-6. The Hokies then added two points to that lead by the end of the period and entered the quarter break with a 26-13 advantage. Virginia Tech relied on its three-point shooting in the period, knocking down five shots to account for 15 of its 26 points.

Virginia Tech kept its first quarter lead intact before going on a 12-0 run starting at the 9:12 mark in the second period, highlighted by a bucket from Kitley, to increase its lead to 38-13. The Lady Camels cut into that lead, but the Hokies still enjoyed a 44-21 advantage heading into halftime. Virginia Tech dominated in the paint, scoring 10 of its 18 points close to the basket.

Following intermission, Virginia Tech continued to expand its advantage, pushing it to 51-27 before going on a 10-0 run, punctuated by a three from King, to expand its lead further to 61-27 with 3:10 to go in the third. Before the conclusion of the third period, the Lady Camels had cut into that lead somewhat, but the Hokies still entered the fourth quarter with a 61-34 edge. Virginia Tech knocked down three three-pointers in the quarter to score nine of its 17 total points.

Virginia Tech kept its lead intact before going on a 12-0 run to grow the lead to 75-37 with 5:21 to go in the contest. The Hokies kept expanding the margin and coasted the rest of the way for the 84-39 win. Virginia Tech took advantage of its opportunities in the post, scoring 12 of its 23 points in the paint.

Game Notes

» The Hokies made over half of their attempts from three point range, knocking down 11 of 20 shots.

- » The Hokies held the Lady Camels to only 25.5 percent shooting from the field.
- » The Hokies never trailed after taking a 26-13 first quarter lead.
- » Virginia Tech tallied 19 total assists in the game.
- » Virginia Tech had a 47-20 edge on the boards in the win.
- » Virginia Tech cleaned up on the offensive glass, collecting 13 offensive boards in the game.
- » Elizabeth Kitley led the Hokies with a game-high 28 points.
- » Virginia Tech got a game-high nine rebounds from Cayla King.



MISSOURI STATE 76 No. 24 Virginia tech 68

GAME SIX

COLISEO ROBERTO CLEMENTE • SAN JUAN, PUERTO RICO • NOV. 26, 2021

San Juan, Puerto Rico --Elizabeth Kitley scored 21 points, but the Virginia Tech women's basketball team fell to the Missouri State Lady Bears 76-68 at Friday.

Kitley added nine rebounds to her 21 point game to lead the Hokies (5-1). Kayana Traylor helped out with 12 points and Azana Baines chipped in with six points and seven rebounds coming off the bench.

Baines pulled down five offensive rebounds to pace an offense that racked up second chance opportunities for Virginia Tech, grabbing 13 boards and turning them into 16 second chance points.

Virginia Tech forced 18 Missouri State turnovers. The Hokies turned those takeaways into 10 points on the offensive end of the floor. Kitley's two steals were a team high.

How It Happened

Virginia Tech struggled out of the gate, falling behind 23-9 at the end of the first quarter.

Virginia Tech kept the Lady Bears from increasing their lead before going on a 9-0 run, highlighted by a bucket from Baines, to narrow its deficit to 28-23. Missouri State responded and expanded its lead, leaving the Hokies trailing 36-26 heading into halftime.

Missouri State continued to increase its lead after halftime, building a 52-35 advantage before Virginia Tech went on a 5-0 run, punctuated by a three from Traylor, to trim its deficit to 52-40 with 53 seconds to go in the third. Missouri State countered and stretched its lead to 54-40 heading into the fourth. Virginia Tech knocked down two three-pointers in the quarter to score six of its 14 total points.

Virginia Tech kept the Lady Bears from increasing their lead before going on a 6-0 run, finished off by Baines' layup, to shrink the deficit to 56-48 with 4:42 to go in the contest. The Hokies were unable to cut further into the deficit by the end of the game, losing 76-68. Virginia Tech took advantage of its opportunities in the post, scoring 14 of its 28 points in the paint.

Game Notes

- » Virginia Tech knocked down eight treys in the game, a season low.
- » Virginia Tech recorded 15 total assists in the game.
- » The Virginia Tech defense forced 18 turnovers.
- » Virginia Tech cleaned up on the offensive glass, collecting 13 offensive boards in the game.
- » Elizabeth Kitley led the Hokies with 21 points.
- » Virginia Tech got a team-high 9 rebounds from Elizabeth Kitley.



COLISEO ROBERTO CLEMENTE • SAN JUAN, PUERTO RICO • NOV. 27, 2021

San Juan, Puerto Rico --The Virginia Tech women's basketball team broke open a 42-42 tie to end the third quarter and beat the UT Martin Skyhawks 54-49, aided by a standout defensive performance at Saturday.

The Hokies (6-1) had two players score in double figures, led by Elizabeth Kitley, who notched a double-double with 19 points and 14 rebounds. Kayana Traylor tacked on 11 points and D'asia Gregg added seven points and two blocks.

Led by Kitley's seven offensive rebounds, Virginia Tech did a great job crashing the offensive glass, pulling down 10 boards that resulted in 15 second chance points.

The Virginia Tech defense held UT Martin shooters to just 36 percent from the field. The Skyhawks did not get many second opportunities on the offensive end, as they grabbed only eight offensive rebounds and scored eight second chance points while Virginia Tech pulled down 26 defensive rebounds.

How It Happened

After jumping out to a 3-1 advantage, Virginia Tech went on a 5-0 run with 8:40 left in the first quarter, culminating in a bucket from Traylor, to increase its lead to 8-1. The Hokies then lost some of that lead, but still entered the quarter break with a 16-11 advantage. Virginia Tech did most of its first quarter damage in the paint, scoring eight of its 16 points close to the basket.

The Hokies used the second period to increase their lead and entered halftime with a 30-24 edge. Virginia Tech dominated in the paint, scoring eight of its 14 points close to the basket.

The Hokies had lost that lead by the end of the third quarter and entered the fourth frame with the score tied 42-42. Virginia Tech knocked down two three-pointers in the quarter to score six of its 12 total points.

Virginia Tech kept it close before going on a 6-0 run, finished off by Georgia Amoore's jumper, to seize a 50-44 lead with 3:18 to go in the contest. The Skyhawks narrowed the margin somewhat before the game was over, but the Hokies still held on for the 54-49 win. Virginia Tech took advantage of its opportunities in the post, scoring 10 of its 12 points in the paint.

Game Notes

» Elizabeth Kitley notched a double-double for the Hokies with 19 points and 14 rebounds.

- » The Hokies held the Skyhawks to only 36 percent shooting from the field.
- » The Hokies never trailed after taking a 16-11 first quarter lead.
- » Virginia Tech had a 36-29 edge on the boards in the win.
- » The Hokies were active in affecting shots on the defensive end, recording seven blocks as a team.
- » Virginia Tech cleaned up on the offensive glass, collecting 10 offensive boards in the game.
- » Elizabeth Kitlev led the Hokies with 19 points.
- » Virginia Tech got a game-high 14 rebounds from Elizabeth Kitley.



KOHL CENTER • MADISON, WISC. • DEC. 1, 2021 • ATTENDANCE: 2,096

MADISON, WI --The Virginia Tech women's basketball team got a 29-point showing from the bench on the way to a 70-60 victory over the Wisconsin Badgers on the road Wednesday.

The Hokies (7-1) had four players score in double figures, led by Azana Baines, who notched a double-double with 19 points and 10 rebounds. Elizabeth Kitley tacked on 13 points and Kayana Traylor helped out with 10 points off the bench.

Virginia Tech forced 14 Wisconsin turnovers while committing 13 themselves in Wednesday's game. The Hokies turned those takeaways into 13 points on the offensive end of the floor. Baines' one steal led the way for Virginia Tech.

How It Happened

After playing to a 3-3 tie early in the game, Virginia Tech went on an 8-0 run with 8:42 left in the first quarter, culminating in a three from Aisha Sheppard, to take an 11-3 lead. The Hokies then added two points to that lead by the end of the period and entered the quarter break with a 27-17 advantage. Virginia Tech relied on its three-point shooting in the period, knocking down six shots to account for 18 of its 27 points.

Virginia Tech kept its first quarter lead intact before going on an 8-0 run starting at the 6:26 mark in the second period to increase its lead to 37-23. The Hokies kept that lead for the remainder of the period and enjoyed a 41-27 advantage heading into halftime. Virginia Tech forced three Wisconsin turnovers in the period and turned them into four points.

Virginia Tech continued to preserve its halftime lead before going on a 5-0 run, punctuated by a basket from Kitley, to expand its lead further to 57-43 with 1:21 to go in the third. Before the conclusion of the third period, the Badgers had cut into that lead somewhat, but the Hokies still entered the fourth quarter with a 57-45 edge. Virginia Tech played well near the basket, scoring 14 of its 16 points in the paint.

Virginia Tech kept its lead intact before going on a 5-0 run, finished off by Cayla King's three, to grow the lead to 62-47 with 5:44 to go in the contest. The Badgers narrowed the margin somewhat before the game was over, but the Hokies still cruised the rest of the way for the 70-60 win. Virginia Tech took advantage of its opportunities in the post, scoring eight of its 13 points in the paint.

Game Notes

- » Azana Baines notched a double-double for the Hokies with 19 points and 10 rebounds.
- » The Hokies never trailed after taking a 27-17 first quarter lead.
- » The Virginia Tech bench made an impact by adding 29 points to its scoring output.
- » Azana Baines and Kayana Traylor came off the bench to score 19 and 10 points, respectively.
- » The Virginia Tech defense forced 14 turnovers.
- » Azana Baines led the Hokies with a game-high 19 points.
- » Virginia Tech got a game-high 10 rebounds from Azana Baines.