# VIRGINIA TECH

2021-22 WOMEN'S BASKETBALL

GAME

#### **VIRGINIA TECH HOKIES**

6-1, O-O ACC

Head Coach: Kenny Brooks (James Madison, 1992) Record at VT: 107-60 (6th season) Career Record: 444-182 (20th season) Record vs. Opp at VT: 0-0

#### **WISCONSIN BADGERS**

2-5, 0-0 BIG TEN

Head Coach: Marisa Moseley (Boston, 2004) Record at Wisconsin: 2-5 (First season) Career Record: 47-44 (Fourth season) Record vs. Opp: 0-0

GAME 8 | No. 24 VIRGINIA TECH at WISCONSIN - DEC. 1, 2021 | 7:30 PM ET | MADISON, WISCONSIN | KOHL CENTER (17, 230)

VS.



## **BROADCAST INFORMATION**

TV | Big Ten Network +

VIDEO STREAM

**RADIO** | VT Sports Network Evan Hughes, PxP

LIVE STATS

stats.hokiesports.com



@HokiesWBB

#### **PROJECTED STARTERS**

Virgini	a Tech Hokies	Ht.	Yr.	Hometown	PPG	RPG	Other
G 5	Georgia Amoore	5-6	So.	Victoria, Australia	7.6	2.7	ACC All-Freshman Team member
G 2	Aisha Sheppard	5-9	Gr.	Alexandira, Va.	13.6	3.3	VT's all-time leader in 3FG (329)
G 22	Cayla King	6-0	Jr.	Greensboro, N.C.	9.0	4.5	Career-high 9 rebounds vs. Campbell
G 24	Emily Lytle	5-11	Gr.	Memphis, Tenn.	7.3	3.4	Started last five games
C 33	Elizabeth Kitley	6-6	Jr.	Summerfield, N.C.	20.6	10.3	Lisa Leslie Award Watch List member
Wisco	nsin Badgers	Ht.	Yr.	Hometown	PPG	RPG	Other
Wiscon F 30	nsin Badgers Sydney Hilliard	<b>Ht.</b> 5-11	<b>Yr.</b> Jr.	Hometown Monroe, Wisc.	<b>PPG</b> 15.7	<b>RPG</b> 5.1	Other Averages 34.7 minutes per game
F 30	Sydney Hilliard	5-11	Jr.	Monroe, Wisc.	15.7	5.1	Averages 34.7 minutes per game
F 30 G 3	Sydney Hilliard Brooke Schramek	5-11 6-0	Jr. So.	Monroe, Wisc. Naperville, Illinois	15.7 4.9	5.1 3.6	Averages 34.7 minutes per game Averages 21.9 minutes per game

#### **KEY STORYLINES**

#### **THE SERIES**

- Virginia Tech is 2-1 all-time against Wisconsin and 1-1 in The Challenge against the Badgers.
- The last meeting came in 2012 at Cassell Coliseum with the Hokies earning a 47-38 victory.

#### A WIN WOULD...

- Be the Hokies' sixth straight in the Big Ten/ACC Challenge and fifth consecutive victory in the competition under Kenny Brooks.
- VT is one of two ACC squads heading into the week with a 5+ game winning streak in The Challenge, with the other being Florida State.

#### WHO AND WHAT TO WATCH FOR

 Center Elizabeth Kitley has shown why is she one of the premier players in the ACC and indeed the nation so far this season.
 The junior leads the conference in points

- (20.57), blocks (3.57), double-doubles (3), 20-point games (4), 10-rebound games (4) and is second in rebounds and FG%.
- Guard Kayana Traylor made her first start in a VT uniform in the Hokies' last contest vs. UT-Martin scoring 12 points. She has five games scoring in double figures this season the joint-second most behind Kitley and tied with Aisha Sheppard.
- The Hokiess struggled shooting 3's at the San Juan Shootout, going 12 for 45 (.266). They still lead the ACC in that category at 10.43 per game and have some of the best individual performances. Sheppard, Cayla King and Traylor are all in the top four of the conference in terms of 3FG%. Sheppard leads the way with 23 on the season while King has 18 and Traylor 14.
- Rebounding could be key in the matchup.
   VT averages 41.71 per game led by Kitley's better than 10 per game average. The Badgers have collected 32.6 boards per contest this season.

# **2021-22 SCHEDULE**

6-1
0-0
6-1
3-0
2-0
Н

Date	Opponent	TV	Time ET
11/9	Davidson	ACCNX	W, 76-57
11/11	at George Washington	ESPN+	W, 75-38
11/14	at George Mason	ESPN+	W, 81-52
11/17	Coppin State	ACCNX	W, 85-32
11/20	Campbell	ACCNX	W, 84-39
11/26	vs. Missouri State 1		L, 68-76
11/27	vs. UT-Martin <sup>1</sup>		W, 54-49
12/1	at Wisconsin <sup>2</sup>	BTN+	7:30 PM
12/5	Tennessee	ACCN	2 PM
12/7	at Liberty	ESPN+	7 PM
12/12	Radford	ACCNX	2 PM
12/19	at Florida State*	ACCN	2 PM
12/30	Duke*	ACCN	8 PM
1/2	at Wake Forest*	ACCN	4 PM
1/6	Virginia*	ACCNX	7 PM
1/9	at North Carolina*	ACCN	6 PM
1/13	at Duke*	ACCN	6 PM
1/16	Clemson*	ACCN	6 PM
1/20	Pitt*	ACCN	6 PM
1/23	at NC State*	ACCN	4 PM
1/27	at Virginia*	ACCNX	7 PM
2/3	at Notre Dame*	ACCN	8 PM
2/6	Boston College*	RSN	2 PM
2/10	Georgia Tech*	RSN	8 PM
2/13	North Carolina*	ACCNX	1 PM
2/17	at Syracuse*	ACCNX	7 PM
2/20	at Louisville*	ACCN	2 PM
2/24	Miami*	RSN	6 PM
2/27	NC State*	ACCN	6 PM
March 2-6	ACC Tournament		

#### All Times Eastern

- \* ACC Game
- 1 San Juan Shootout (San Juan, Puerto Rico)
- 2 Big Ten/ACC Challenge (Madison, Wisconsin)
- 3 ACC Tournament (Greensboro Coliseum)

# **FOLLOW THE HOKIES**









**@HOKIESWBB** 

# **MEDIA CONTACT INFO**

#### **Carter W. Brown**

Associate Director, Creative Communications Phone: (804) 551-0457 Email: cart315@vt.edu



# **OUICK FACTS**

#### THE BASICS

University Name: Virginia Tech Location: Blacksburg, Va. Founded: 1872 Enrollment: 36,000+ President: Dr. Timothy Sands Director of Athletics: Whit Babcock Nickname: Hokies Mascot: Hokie Bird Colors: Chicago Maroon and Burnt Orange Affiliation: NCAA Division I Conference: Atlantic Coast

#### **FACILITY FACTS**

CASSELL COLISEUM Capacity: 8,925 Record in Arena: 436-207 (.676)

#### **TEAM INFORMATION**

2020-21 Record: 15-10
Home/Away/Neutral: 9-5/4-3/2-2
Conference Record: 8-8
Home/Away: 4-5/4-3
Conference Finish: 7th
Conference Tournament: Lost in quarterfinals
Starters Returning/Lost: 5/0
Letterwinners Returning/Lost: 8/4
Newcomers: 5

Total seasons: 46
First season: 1976/77
All-Time Record: 729-60
All-Time ACC Record: 79-183
All-Time ACC Tournament Record: 7-17
ACC Championship Game Appearances: 0
NCAA Tournament Appearances (Last): 10 (2021)
All-Time NCAA Record: 9-10



# **MEDIA INFORMATION**

#### **CREDENTIALS**

Outlets interested in obtaining credentials to cover Virginia Tech women's basketball home games must apply for credentials via email:

#### cart315@vt.edu

All credentials for Virginia Tech home games this season will be issued on a single-game basis, and media seating is limited.

#### **INTERVIEW POLICY**

Gamedays: Coach Kenny Brooks and requested student-athletes will be available to the media after the game and following a 10-minute cooling off period. For home games, interviews of Coach Brooks and players will be conducted in-person in the Cassell Coliseum media center.

Non-Gamedays: All coach and player interview requests need to be arranged through the Virginia Tech Creative Communications Office - contact Carter W. Brown (c: 804-551-0457; e: cart315@vt.edu). Players and coaches should not be contacted directly under any circumstances.



#### 2021-22 VIRGINIA TECH NUMERICAL ROSTER

No.	Name	CI.	Pos.	Ht.	Hometown	Previous School
2	Aisha Sheppard	Gr.	G	5-10	Alexandria, Va.	St. John's
3	Chloe Brooks	r-Jr.	G	5-9	Harrisonburg,Va.	Spotswood
5	Georgia Amoore	So.	G	5-6	Ballarat, Victoria, Australia	Loretto College Ballarat (Ballarat Rush)
11	D'asia Gregg	Sr.	F	6-2	Florence, S.C.	Wilson (Georgia Tech/Gulf Coast State)
15	Azana Baines	Jr.	G	6-1	Blackwood, N.J.	Gloucester Catholic (Duke)
21	Shamarla King	r-Fr.	G	6-0	Hartford, Ct.	The Watkinson School
22	Cayla King	Jr.	G	6-0	Greensboro, N.C.	Northwest Guilford
23	Kayana Traylor	Sr.	G	5-10	Martinsville, Ind.	Martinsville (Purdue)
24	Emily Lytle	Gr.	G/F	5-11	Memphis, Tenn.	Evangelical Christian School (Liberty)
31	Rochelle Norris	r-So.	С	6-5	Stafford, Va.	New Hope Academy (West Virginia)
33	Elizabeth Kitley	Jr.	С	6-6	Summerfield, N.C.	Northwest Guilford
35	Taylor Geiman	Jr.	G/F	6-0	Hanover, Pa.	South Western

#### COACHING & SUPPORT STAFF

Head Coach: Kenny Brooks (James Madison, 1992) Record at VT: 105-59 (6th Year)

Overall Record: 442-181 (20th Year)

Associate Head Coach: Shawn Poppie (6th Year) Assistant Coach: Lindsey Hicks (2nd Year) Assistant Coach: Camille Collier (1st Year) Director of Operations: Tim Clark (6th Year)

Player Personnel Specialist: Radvile Autukaite (4th Year) Video Coordinator: Chase Sanchez (1st Year)

Assistant Director of Operations: Kendyl Brooks (1st Year) **Assistant to the Head Coach:** Abby Daniels (6th Year) Strength & Conditioning: Greg Werner (6th Year)

Athletic Trainer: Erin Cash (6th Year)

#### PRONUNCIATION GUIDE

AISHA Sheppard	Asia
Georgia AMOORE	Aye-more
D'ASIA Gregg	Dee-asia
AZANA Baines	Uh-zohn-uh
KAYANA Traylor	Kay-on-nuh Tray-lor
Emily LYTLE	Light-ul
ROCHELLE Norris	Row-shell
Taylor GEIMAN	Guy-man
Emily LYTLE ROCHELLE Norris	Light-ul Row-shell

ROSTER BY CLASS			
Freshmen (1)	Sophomores (2)	Juniors (5)	Seniors (4)
Shamarla King*	Georgia Amoore	Azana Baines	D'asia Gregg
	Rochelle Norris*	Chloe Brooks*	Emily Lytle <sup>^</sup>
		Taylor Geiman	Aisha Sheppard <sup>^</sup>
		Cayla King	Kayana Traylor
		Elizabeth Kitley	
* = Redshirt			

^ = Graduate Student

#### MORE ON TECH IN THE NON-CONFERENCE

- Since his arrival in 2016, Coach Brooks has owned the non-conference portion of the schedule, accumulating a 71-12 record.
- He has reached the ACC season unbeaten in the non-conference four times at VT.
- VT is 11-5 against schools from the other Power Five conferences during his tenure, including an impressive 6-2 mark vs. the Big Ten, 4-1 vs. the SEC and a 1-2 record vs. the Big 12. He is yet to face a squad from the Pac 12.

#### **BROOKS LEADS A VETERAN GROUP**

• Virginia Tech's roster heads into the 2020-21 season with a combined 14,343 minutes of D1 action under its belt; Sheppard (3,349), Lytle (2,679), Traylor (2,431), Kitley (1,695), Cayla King (1,189), Baines (886), Amoore (787), Norris (607), Gregg (422), Geiman (251), Brooks (47).

#### **MORE ON SHEPPARD AND KITLEY**

- The Hokies could boast two All-Americans by March in guard Aisha Sheppard and center Elizabeth Kitley. Sheppard was an AP Honorable Mention selection in 2021. That duo is one of the best in the nation, combining for an ACChigh 35.9 points per game last season.
- They combined to score 30 or more in 20 of Tech's 25 games last season, helping the team go 14-6 in those situations.
   When they were held below 30, Tech was just 1-4. Their combined point total was between 21 and 54 points in every game.
- Kitley will once again be in the conversation for the Lisa Leslie Award, honoring the nation's top center, which she was a finalist for in 2021. During that season, Kitley averaged 18.2 points, 10.4 rebounds and shot better than 53% from the field. In fact, she was the only Power Five sophomore to average 18 and 10 and furthermore was one of six P5 athletes to score 455 points and pull down 259 rebounds.
- Sheppard led the ACC and was fifth nationally with 87 made 3's on the season, breaking her own VT singleseason record. Already a 1,000-point scorer, Sheppard moved into sixth alltime at VT with 1,445 career points and stands 347 points away from breaking Hall of Famer Renee Dennis' (Class of 1987) record of 1,791 points.

#### **MULTIPLE 1,000-POINT SCORERS THIS YEAR**

 In addition to Sheppard and Emily Lytle who have already reached the plateau, VT's Kitley (980) and Kayana Traylor (868) could reach the milestone this season. It will be the first time in three seasons that the Hokies have put multiple 1,000-point scorers on the court at the same time.

#### **BIG TEN/ACC CHALLENGE RENEWED**

- After a one-year hiatus, the Big Ten/ACC Challenge will be renewed this season with a full slate of matchups.
- Tech will take its five-game winning streak in the competition on the road to Madison, Wisconsin as the Hokies take on the Badgers for the first time since a 2012 meeting in the same competition.
- The Hokies are one of two programs across the leagues to boast a five-game streak in The Challenge (Florida State).
- Coach Brooks is 4-0 in the competition, owning wins over Nebraska, Illinois, Rutgers and Purdue by an average margin of 21.3 points.

#### **SPECIALTY STATS ON CENTER ELIZABETH KITLEY**

- Tech is 10-5 when Kitley scores 20+
- Tech is 21-4 when Kitley records 10+ rebounds
- Tech is 18-4 when Kitley records a double-double
- Tech is 25-15 when Kitley shoots 10+ FGs
- Tech is 13-10 when Kitey shoots 5+ FTs

#### SPECIALTY STATS ON GUARD AISHA SHEPPARD

- Tech is 7-8 when Sheppard scores 20+
- Tech is 11-6 when Sheppard scores 5+ 3FG
- Tech is 16-12 when Sheppard shoots 15+
- Tech is 10-4 when Sheppard shoots 5+ FTs

<b>VT ALL-TIME SCORING LEADERS</b>	<b>POINTS</b>	YEARS
Renee Dennis	1,791	83-87
Tere Williams	1,750	97-01
Regan Magarity	1,661	14-19
Ieva Kublina	1,647	00-04
Jenny Root	1,582	91-95
Aisha Sheppard	1,540	17-pres
Christi Osbourne	1,500	91-95
Amy Wetzel	1,444	96-01
Vanessa Panousis	1,379	13-17
Carrie Mason	1,369	02-06
BROOKS' HOKIES	2021-22	VT CAREER
When scoring 49 or less	0-0	0-3
When scoring 50-59	0-0	4-18
	0-0	4 10
When scoring 60-69	0-0	22-24
When scoring 60-69 When scoring 70-79		
	0-1	22-24
When scoring 70-79	0-1 2-0	22-24 39-13
When scoring 70-79 When scoring 80-89	0-1 2-0 3-0	22-24 39-13 29-2



#### STANDINGS AS OF 8 AM NOV. 29

	TEAM	ACC	PCT	OVERALL
1.	Notre Dame	1-0	1.000	6-1
2.	Wake Forest	0-0	.000	7-0
3.	Duke	0-0	.000	6-0
4.	North Carolina	0-0	.000	6-0
5.	NC State	0-0	.000	6-1
6.	Virginia Tech	0-0	.000	6-1
7.	Boston College	0-0	.000	5-1
8.	Georgia Tech	0-0	.000	5-1
9.	Louisville	0-0	.000	5-1
10.	Pitt	0-0	.000	5-2
11.	Clemson	0-0	.000	4-2
12.	Florida State	0-0	.000	4-2
13.	Miami	0-0	.000	4-2
14.	Virginia	0-0	.000	1-6
15.	Syracuse	0-1	.000	3-4

#### PREDICTED ORDER OF FINISH

	TEAM (FIRST-PLACE VOTES)	POINTS
1.	NC State (50)	847
2.	Louisville (7)	789
3.	Georgia Tech	691
4.	Virginia Tech	644
5.	Florida State	607
6.	Notre Dame	580
7.	North Carolina	488
8.	Duke	464
9.	Miami	355
10.	Clemson	324
11.	Boston College	297
12.	Wake Forest	250
13.	Syracuse	227
14.	Pitt	160
15.	Virginia	117

#### PRESEASON ALL-ACC TEAM

#### Ten-member Team

Taylor Soule, Boston College Delicia Washington, Clemson Lorela Cubaj, Georgia Tech Lotta-Maj Lahtinen, Georgia Tech Hailey Van Lith, Louisville Jakia Brown-Turner, NC State Elissa Cunane, NC State Maddy Westbeld, Notre Dame Elizabeth Kitley, Virginia Tech Aisha Sheppard, Virginia Tech

#### PRESEASON ACC PLAYER OF THE YEAR

Elissa Cunane, NC State

#### **NEWCOMER WATCH LIST**

Payton Verhulst, Louisville Teonni Key, North Carolina Diamond Johnson, NC State Olivia Miles, Notre Dame Sonia Citron, Notre Dame



#### **LISA LESLIE IS WATCHING**

- For the second conseuctive season, C Elizabeth Kitley is on the Lisa Leslie Award Watch List, which honors the nation's top center. In 2020-21 she played her way onto the list and was a finalist in March for the accolade.
- Now in her junior season, Kitley is on the initial Watch List of the season along with 19 other student-athletes from across the country.

#### **TECH EARNS VALIDATION AFTER SENSATIONAL 2020-21 SEASON**

- For the first time since 1999, VT is ranked in the preseason AP Poll, coming in at No. 24.
- It is the first time that the Hokies have been ranked since January 23, 2017, which was Coach Brooks' first season in charge in Blacksburg.
- The Hokies not only earned the respect of the national media, but they were voted fourth in the preseason ACC Poll, representing the highest preseason predicted order of finish for the program since joining the conference in 2004. Tech has never earned the four seed at the ACC Tournament, although they did finish T-4 in 2019-20 when they set a program record with 11 ACC victories.

#### **DANCING AGAIN**

- Tech ended a 15-year drought with its 2021 NCAA Tournament appearance, the program's 10th overall.
- In a unique Tournament played in the greater San Antonio region, the Hokies, a seven seed matchup up with Marquette in the first round. The Hokies earned a 70-63 victory behind 23 points and eight rebounds from Elizabeth Kitley and timely 3-point shooting from Da'Ja Green who made her only two shots of the game. Tech led by 15 with 5:28 to play in the game but the Eagles made a furious rally to cut the lead to just three in the final minute before Tech put the game away from the free throw line.
- Tech was beaten 90-48 in the second round by defending NCAA Champs Baylor who shot 50% from the field and had a +30 advantage on the glass. In that game Georgia Amoore led the Hokies with 18 points on 4-for-9 shooting from beyond the arc.

#### **KITLEY A DOUBLE-DOUBLE MACHINE**

- The ACC's leader in that category for much of the season, Kitley recorded 13 double-doubles her sophomore season, taking her career tally to 19 in 55 games. That mark ranks her sixth all-time in VT history in that category.
- Kitley put together a streak of five consecutive games with a
  double-double twice last season, the first five games and then
  again in the middle of the ACC season, which encompassed
  her program-record tying 21 rebound performance against
  Wake Forest and the Hokies' victory over No. 2 NC State.
- Tech is 16-4 in games in which the Summerfield, North Carolina native registers a double-double.
- She had not recorded one in seven games dating back to last season, her longest stretch without one since her freshman season until registering a 23-point, 10-rebound effort at George Mason (11/14). Kitley posted another one vs. Coppin State (13 points and 13 rebounds).

#### **CAYLA THE KING OF THE LONG BALL**

- Junior G Cayla King scored 60 3-pointers last season and upped her scoring average to 8.7 points per game.
- For her career, 104 of her 112 field goals have come from beyond the arc where she shoots better than 37%.
- After not registering a game of 10+ points in her freshman

season, King eclipsed double figures nine times in 2020-21. In those games VT is 8-1, with the only loss coming at No. 2 NC State by two points.

#### **SHEPPARD'S CAREER SENIOR SEASON**

- Aisha Sheppard scored 20 or more points in nine contests last season, second-most in the conference behind only ACC Player of the Year Dana Evans. Like Evans, she scored in double figures in every regular season contest prior to playing the conference tournament in Greensboro.
- Her Honorable Mention All-America nod made her the first Hokie to earn the accolade since 1999 and just the fourth overall.

#### D'ASIA MAKES AN IMPACT OFF THE BENCH

- F D'asia Gregg suffered several DNP's (coaches decision) early in the 2020-21 season as she became acclimated with the Hokies' system on the court.
- Coach Brooks later praised Gregg, affectionately called D-Mo, for her patience and perseverance. She is frequently the loudest player on the bench, calling out plays, screens and cheering on her teammates.
- She began to play a greater role on the court in the middle of the season and ended up securing her first career doubledouble in the ACC Tournament victory over Miami with 13 points and 10 rebounds.
- VT is 4-2 when D-Mo plays 20+ minutes.
- VT is 3-1 when D-Mo grabs 5+ rebounds.

#### JUNIOR TAYLOR GEIMAN BACK ON THE FLOOR FOR BROOKS AND CO.

- Hanover, Pennsylvania native Taylor Geiman has played in just 19 career games, suffering season-ending knee injuries in both of her seasons in Blacksburg.
- Back healthy, the G/F is poised to make an impact once again on the court for the Hokies.
- Praised as a 'Swiss Army' knife by Coach Brooks, Geiman can play nearly any poistion on the floor.

#### EMILY LYTLE. A FAMILIAR FACE NOW IN MAROON AND ORANGE

- Graduate student Emily Lytle joined the Hokies in the summer of 2021 after a stellar career at nearby Liberty. While with the Flames, she faced the Hokies three times.
- In those contests, all VT victories, Lytle averaged 15.3 points and 3.6 rebounds.
- This season Lytle and the Hokies will play at Liberty on Tuesday, December 7 at 7 p.m.

#### **KITLEY ON NUMEROUS WATCH LISTS THIS SEASON**

 C Elizabeth Kitley has been included in the following already this year; Preseason All-ACC, Lisa Leslie Award Watch List, ESPN Top 25, Wade Watch List, Wooden Award Top 50, Naisimith Trophy Women's Watch List.

#### **SHEPPARD ON THE WOODEN AWARD AS WELL**

 G Aisha Sheppard is also a Preseason All-ACC selection and was placed on the Wooden Award Top 50, making VT one of 12 schools and three in the ACC with multiple athletes on the list.



vs. ranked opp     0-0     3-25       Day games     2-1     51-35       Night games (tip 5 p.m.)     4-0     55-25       In November     6-1     34-4       In December     0-0     26-4       In January     0-0     14-25       In February     0-0     19-17       In March     0-0     15-10       On Monday     0-0     5-0       On Tuesday     1-0     9-1
Night games (tip 5 p.m.)       4-0       55-25         In November       6-1       34-4         In December       0-0       26-4         In January       0-0       14-25         In February       0-0       19-17         In March       0-0       15-10         On Monday       0-0       5-0         On Tuesday       1-0       9-1
In November     6-1     34-4       In December     0-0     26-4       In January     0-0     14-25       In February     0-0     19-17       In March     0-0     15-10       On Monday     0-0     5-0       On Tuesday     1-0     9-1
In December         0-0         26-4           In January         0-0         14-25           In February         0-0         19-17           In March         0-0         15-10           On Monday         0-0         5-0           On Tuesday         1-0         9-1
In January         0-0         14-25           In February         0-0         19-17           In March         0-0         15-10           On Monday         0-0         5-0           On Tuesday         1-0         9-1
In February         0-0         19-17           In March         0-0         15-10           On Monday         0-0         5-0           On Tuesday         1-0         9-1
In March         0-0         15-10           On Monday         0-0         5-0           On Tuesday         1-0         9-1
On Monday         0-0         5-0           On Tuesday         1-0         9-1
On Tuesday 1-0 9-1
•
On Wednesday 1-0 10-3
On Thursday 1-0 29-23
On Friday 0-1 12-4
On Saturday 2-0 9-4
On Sunday 1-0 33-25
White uniforms 4-0 60-18
Maroon uniforms 0-0 21-20
Orange uniforms 0-0 16-6
Black uniforms 2-1 9-16

# **CAREER RECORDS**

Overall Record	444-182
Conference Games	228-104
Non-Conference Games	216-78
Conference Tournament	30-14
ACC Tournament	3-5
NCAA Tournament	2-7
WNIT	20-7
Overtime Games	19-12

# **KENNY VS. THE ACC**

School	Record	Streak
Boston College	4-0	W4
Clemson	4-3	W2
Duke	2-3	W1
Florida State	0-5	L5
Georgia Tech	2-3	L1
Louisville	0-6	L6
Miami	4-5	W4
NC State	1-7	L1
North Carolina	6-2	L1
Notre Dame	1-5	L2
Pitt	5-1	W5
Syracuse	3-3	W1
Virginia	2-6	L1
Wake Forest	4-3	L2
Total	38-52	L1

# **KENNY AT CASSELL**

Year	Record	ACC
2016-17	14-6	2-6
2017-18	15-9	4-4
2018-19	13-5	3-5
2019-20	13-2	7-2
2020-21	9-5	4-5
2021-22	3-0	0-0
Total	67-22	20-22
Overall Record		67-22 (.748)
Conference Ga	mes	20-22 (.476)
Non-Conference	ce Games	47-0 (1.000)

# COACH BROOKS: CAREER BREAKDOWN

Season	School	Ove	erall	Confe	rence	Finish	Postseason	Final AP	RPI/NET
2002-03	JMU	16-10	.615	11-7	.611	4th	-	-	134
2003-04	JMU	13-18	.419	7-11	.389	7th	-	-	170
2004-05	JMU	18-11	.620	10-8	.556	4th	-	-	105
2005-06	JMU	24-7	.774	14-4	.778	2nd	WNIT First Round	-	55
2006-07	JMU	27-6	.818	16-2	.889	2nd	NCAA First Round	-	26
2007-08	JMU	24-10	.705	14-4	.778	2nd	WNIT Round of 16	-	45
2008-09	JMU	24-10	.705	14-4	.778	3rd	WNIT Second Round	-	57
2009-10	JMU	26-7	.787	13-5	.722	2nd	NCAA First Round	-	44
2010-11	JMU	26-8	.764	16-2	.889	1st	NCAA First Round	-	37
2011-12	JMU	29-8	.783	14-4	.778	2nd	WNIT Finals	-	29
2012-13	JMU	25-11	.694	15-3	.824	2nd	WNIT Quarterfinals	-	63
2013-14	JMU	29-6	.828	15-1	.938	1st	NCAA Second Round	-	38
2014-15	JMU	29-4	.878	17-1	.944	1st	NCAA First Round	-	31
2015-16	JMU	27-6	.818	17-1	.944	1st	NCAA First Round	-	34
Totals	14 Seasons	337-122	.734	193-57	.772				
2016-17	Virginia Tech	20-14	.588	4-12	.250	T11th	WNIT Round of 16	-	77
2017-18	Virginia Tech	23-14	.621	6-10	.375	T9th	WNIT Finals	-	47
2018-19	Virginia Tech	22-12	.647	6-10	.375	T10th	WNIT Round of 16	-	66
2019-20	Virginia Tech	21-9	.700	11-7	.611	T4th	*No postseason played	-	38
2020-21	Virginia Tech	15-10	.600	8-8	.500	7th	NCAA Second Round	-	33
2021-22	Virginia Tech	6-1	.857	0-0	.000	-	-	-	-
Totals	6 Seasons	107-60	.640	35-47	.427				
Overall	20 Seasons 4	144-182	.709	229-104	.686				

# ► THE BROOKS FILE

Born		12/20/1968
Hometown	Waynes	boro, Virginia
Wife		Chrissy
Children	Kendyl, Chloe, Ga	bby, Nicholas
Education		JMU, 1992
Joined Tech St	aff	3/28/2016
Years as College	ge Head Coach	25
Years as College	ge Coach	20

#### **Coaching Career**

1994-98	Assistant Coach, VMI (men's)
1998-02	Assistant Coach, JMU
2002-03	Interim Head Coach, JMU
2003-16	Head Coach, JMU
2016-pr.	Head Coach, Virginia Tech

# **►** ACCOMPLISHMENTS

#### Seven NCAA Tournaments

2007, 2010, 2011, 2014, 2015, 2016, 2021

**Five CAA Tournament Championships** 2010, 2011, 2014, 2015, 2016

**Four CAA Regular Season Titles** 2011, 2014, 2015, 2016

Four-time CAA Coach of the Year 2007, 2014, 2015, 2016

#### Six CAA Players of the Year

Meredith Alexis (07), Tamera Young (08), Dawn Evans (11), Kirby Burkholder (14), Precious Hall (15) & Jazmon Gwathmey (16)



#### **BIOGRAPHY IN BULLETS**

- Kenny Brooks was named the seventh head women's basketball coach in Virginia Tech women's basketball history on March 28, 2016 and concluded his fifth season at the helm of the Hokies' program in 2021. He won his 100th game as a Hokie at the 2021 ACC Tournament with a 72-64 victory over Miami.
- Since Brooks' arrival in Blacksburg, the Hokies have enjoyed five consecutive winning seasons, and made a return to the NCAA Tournament in 2021 after a 15-year absence.
- Tech's 2020-21 season was a special one in several regards, with the Hokies winning their First Round NCAA Tournament game against Marquette, the team securing the program's first win over an AP top four team, a program record six-game winning streak in ACC play, and for the first time, two student-athletes were honored as First Team All-ACC performers.
- The Hokies set numerous program records in 2019-20, most notably winning 11 ACC games for the first time and earning the five seed at the conference's tournament.
- To begin his tenure, Brooks and the Hokies reeled off 15 straight wins to open the 2016-17 season, Tech's strongest start to a season in 18 years. Behind that strong start, Tech climbed to as high as No. 15 in the AP Poll.
- Brooks has ushered in a new era of uptempo basketball at Virginia Tech, as his Hokies have reset the program scoring record twice and surpassed the mark for 3-pointers made.
- During his time in Blacksburg, brooks has recruited and developed All-ACC performer Taylor Emery, who set the single season scoring record in 2017-18 at 667 points. She also scored the most field goals in a single campaign with 236. She became the fastest player to 1,000 points (55 games) and was the first Hokie to earn first team All-ACC honors when she did so in 2019.
- Four Hokies have reached 1,000 points since Brooks joined Tech including All-ACC performers Emery, Regan Magarity and guard Aisha Sheppard. Magarity graduated in 2019 with her name imprinted all throughout the record book, with over 1,600 points and an ACC record 1,299 rebounds.
- Brooks joined the Hokies after an impressive 14-seasons at his alma mater, James Madison. He compiled a record of 337-122 (.756) making him the winningest coach in JMU program history. He guided the Dukes to 11 consecutive postseason appearances that included six NCAA bids and five trips to the WNIT.
- Over an 11-year stretch (2005-16), Brooks' squads never won fewer than 24 games, averaging 26.3 wins per year. The Dukes won three consecutive CAA championships under Brooks' tutelage (2014-16) and captured a total of five conference titles.
- During those final three seasons in Harrisonburg, Brooks and the Dukes compiled an impressive 60-3 record in conference play.
- He was named CAA Coach of the Year for a fourth time in 2015-16, while his student-athletes also garnered CAA Player and Rookie of the Year

honors

- Under Brooks, JMU tallied six CAA Players of the Year, three Rookies
  of the Year and two Defensive Players of the Year. The Dukes also
  recorded 31 All-CAA selection, 11 Defensive Team and 10 All-Rookie
  Team selections during his tenure.
- The Waynesboro, Virginia native has coached four WNBA Draft picks; Tamera Young, Lauren Okafor anf Jazmon Gwathmey from JMU and Regan Magarity from Tech (2019).
- BA 1992 graduate of JMU, Brooks played for three seasons under legendary coach Lefty Driessel and made two NIT appearances while earning a degree in business management. He began his coaching career as a part-time assistant for the 1993-94 JMU men's squad that won the CAA Tournament and advanced to the NCAA Tournament.
- After four seasons as an assistant for the men's program at VMI (1994-98), he moved back to his alma mater as a men's assistant from 1998-2002. He was named interim women's head coach on Dec. 6, 2002 before taking over those duties on a full-time basis on March 21, 2003.

#### STATISTICALLY THE BEST

 Brooks has coached his team to leading the nation in a statistical category at both schools: JMU led D1 in rebound margin (+12.9) in 2008 and VT led D1 in free throw percentage in 2019 at 80%.

#### **DEFENDING CASSELL, KENNY'S FORTRESS**

- In his six seasons in Blacksburg, Coach Brooks has enjoyed a 67-22 (.748) record in home games played on Carilion Clinic Court at Cassell Coliseum.
- His teams have yet to lose to a non-conference foe at home in 47 tries and own 20 victories by 30+ points.

#### COMMONWEALTH COMPETITION

- Brooks is 12-7 against the eight in-state foes that he has faced while at VT.
- This season the Hokies will face George Mason, Liberty and Virginia
- He is 3-0 against Liberty, Radford and George Mason, 2-0 vs. Richmond, 1-0 against Longwood and VCU, 2-6 vs. Virginia and 0-1 against JMU.
- Including games played at Cassell, Brooks is 69-26 (.726) in the state of Virginia as the head coach of the Hokies.

#### MR. NOVEMBEI

- Brooks' career record in the month of November is 80-23 (.776).
- In his 19 completed seasons of being a head coach he has finished the opening month of the season unblemished six times including three times with the Hokies; 2016, 2018 and 2020.

#### **VT BY THE NUMBERS**



The 2021-22 season will be the **20th** of Kenny Brooks' head coaching career. He has logged a 444-182 (.709) career record as the head whistle. Brooks owns 106 wins at VT and a recored 337 at his alma mater. JMU.



Center Elizabeth Kitley was the **only** P5 sophomore to average 18 points and 10 rebounds during the 2020-21 season. The Summerfield, North Carolina native has started all 55 of her career games averaging 15.1 points, 8.8 rebounds and shooting 54.5% from the field.



The Hokies have won **63 straight** home non-conference games at Cassell Coliseum dating back to 2014. Kenny Brooks is a perfect 47-0 since his arrival. That streak is a school record and four times longer than the program's next best home winning streak in the



Aisha Sheppard's 329 career 3-pointers are the **4th** amongst active NCAA D1 players in that category. She ranks first all-time at Virginia Tech and seventh in the annals of the ACC.



VT returns **79%** of its point production for a season ago, where they were fourth in the ACC at 72.04 points per game. In 2020-21 Tech was led by; Kitley (18.2), Sheppard (17.7), Amoore (11.8), Cayla King (8.7), Azana Baines (6.5), and D'asia Gregg (3.4).



Kitley's **eight** double-doubles in ACC play last season tied for the league lead along with Georgia Tech's Lorela Cubaj and Wake Forest's Ivana Raca.

VT went 4-4 in those contents. The Hokies were 4-4 in ACC games in which she did not tally a double-double as well.

## MILESTONE TRACKER

- Elizabeth Kitley is 20 points away from 1,000 for her career.
- Kayana Traylor is 132 points away from 1,000 for her career.
- Aisha Sheppard is 252 points away from becoming VT's all-time leader in scoring.

#### **NATIONAL POLLS**

# **ASSOCIATED PRESS POLL**

Updat	ed: Nov. 29		
Rank	School	Record	Points
1	South Carolina (3)	0) 7-0	750
2	NC State	6-1	704
	UConn	3-1	704
4	Stanford	5-2	607
5	Baylor	6-1	593
6	Indiana	5-1	577
7	Arizona	7-0	540
8	Maryland	6-2	526
9	lowa	4-0	517
10	Louisville	5-1	483
11	Tennessee	6-0	461
12	Michigan	7-0	430
13	South Florida	5-2	417
14	Iowa State	7-0	394
<u>15</u>	Texas	4-1	342
16	Kentucky	4-1	234
17	Texas A&M	7-0	221
<u>18</u>	Oregon	3-2	204
	Ohio State	5-0	204
20	Georgia	6-0	167
21	BYU	7-0	148
22	FGCU	7-0	141
23	Oregon State	3-2	<u>78</u>
24	Notre Dame	6-1	52
25	Florida State	4-2	51

Receiving Votes: West Virginia, Virginia Tech, Colorado, UCLA, Georgia Tech, Duke, Arkansas, Gonzaga, DePaul, Washington State, North Carolina, Missouri State, Purdue, Oklahoma

# **USA TODAY COACHES' POLL**

Undated: Nov 27

Opuai	eu. 140v. 23		
Rank	School	Record	Points
1	South Carolina (31)	6-0	799
2	UConn	3-1	741
3	Maryland	6-0	730
4	NC State	4-1	686
5	Stanford	3-1	672
6	Indiana	4-0	653
7	Louisville	3-1	590
8	Baylor	3-1	526
9	Michigan	5-0	493
10	Tennessee	4-0	488
<u>11                                   </u>	lowa	4-0	469
12	Arizona	4-0	450
13	Oregon State	3-2	393
14	Iowa State	4-0	327
<u>15</u>	UCLA	3-0	324
<u>16</u>	Texas	3-1	290
17	Kentucky	3-1	287
<u>18</u>	Texas A&M	4-0	259
19	Oregon State	3-0	223
20	South Florida	4-2	193
21	Georgia	4-0	179
22	Florida State	4-0	116
23	West Virginia	3-0	104
24	Ohio State	3-0	89
25	Georgia Tech	4-1	75

Receiving Votes: Virginia Tech, FGCU, Gonzaga, Notre Dame, North Carolina, Missouri State, Colorado, UCF, Michigan State, Washington State, BYU, Wake Forest, Oklahoma, Mississippi, Tulane, Utah, Arkansas, Belmont.

# TRACKING TECH

	AP	Coaches
Preseason	24	RV
11/15	25	-
11/23	24	RV
11/29	RV	-
12/6	-	-
12/13	-	-
12/20	-	-
12/27	-	-
1/3	-	-
1/10	-	-
1/17	-	-
1/24	-	-
1/31	-	-
2/7	-	-
2/14	-	-
2/21	-	-
2/28	-	-
3/7	-	-
3/14	-	-
Final	-	-

## **2020-21 RANKING SUMMARY**

#### **NCAA Statistics**

Virginia Tech - 2021-22 Women's Basketball Ranking Summary thru games 11/28/2021

Statistic	National Conference			National Leader	Value	Conference	Volue
Statistic	Rank	Rank	value	National Leader	value	Leader	value
Assist Turnover Ratio (348 ranked)	13	1	1.37	Kansas St.	1.67	Virginia Tech	1.37
				Kentucky	1.67	·	
Assists (348 ranked)	17	2	123	Michigan St.	163	Notre Dame	135
Assists Per Game (348 ranked)	27	4	17.6	Oklahoma	20.7	Notre Dame	19.3
Blocked Shots (348 ranked)	28	4	34	South Carolina	55	Florida St.	42
Blocked Shots Per Game (348 ranked)	42	5	4.9	Georgia	8.5	Florida St.	7.0
Defensive Rebounds per Game (30 ranked)	29	5	30.1	Nebraska	36.3	Pittsburgh	31.9
Fewest Fouls (345 ranked)	164	8	99	IUPUI	35	Louisville	82
Fewest Turnovers (348 ranked)	121	4	90	Southern III.	26	Georgia Tech	80
Field-Goal Percentage (348 ranked)	22	6	47.2	UConn	53.0	NC State	48.6
Field-Goal Percentage Defense (348 ranked)	12	4	31.1	Coastal Carolina	28.2	North Carolina	29.0
Free Throw Attempts (348 ranked)	240	13	80	Arkansas St.	193	Pittsburgh	183
Free Throws Made (348 ranked)	289	15	46	Arkansas St.	137	Pittsburgh	113
Free-Throw Percentage (348 ranked)	331	15	57.5	Southern III.	90.0	Syracuse	79.5
Offensive Rebounds per Game (29 ranked)				Texas	18.6	Pittsburgh	17.9
Personal Fouls Per Game (348 ranked)	39	5	14.1	Wyoming	10.0	NC State	13.3
Rebound Margin (348 ranked)	22	7	11.7	Coastal Carolina	18.3	Wake Forest	13.7
Rebounds (348 ranked)	31	5	292	Minnesota	358	Pittsburgh	348
Rebounds Per Game (348 ranked)	67	10	41.71	Troy	50.00	Pittsburgh	49.71
Scoring Defense (348 ranked)	13	5	49.0	Coastal Carolina	41.7	Louisville	42.8
Scoring Margin (348 ranked)	13	2	25.7	Ohio St.	36.0	North Carolina	35.5
Scoring Offense (348 ranked)	57	5	74.7	Ohio St.	89.4	Duke	81.7
Steals (348 ranked)	277	15	36	SFA	113	Syracuse	76
Steals Per Game (348 ranked)	339	15	5.1	Grand Canyon	17.8	Syracuse	10.9
Three Pt FG Defense (348 ranked)	211	10	31.5	IUPUI	14.9	Wake Forest	18.1
Three-Point Field Goals Attempted (145 ranked)	19	1	181	FGCU	241	Virginia Tech	181
Three-Point Field Goals Made (348 ranked)	7	1	73	Iowa St.	87	Virginia Tech	73
Three-Point Field Goals Per Game (348 ranked)	9	1	10.4	Iowa St.	12.4	Virginia Tech	10.4
Three-Point Field-Goal Percentage (348 ranked)	13	2	40.3	Texas A&M	44.7	NC State	41.4
Turnover Margin (348 ranked)	132	8	1.86	Texas	13.80	North Carolina	8.00
Turnovers Forced (348 ranked)	283	14	14.71	Grand Canyon	29.40	Miami (FL)	22.00
Turnovers Per Game (348 ranked)	27	2	12.9	Colorado St.	9.7	NC State	12.4
Won-Lost Percentage (325 ranked)	27	4	85.7	23 teams tied	100.0	Wake Forest	100.0
						Duke	100.0
						North Carolina	100.0

# **CAREER GAMES STARTED**

	Streak	21-22	Career	ACC
Aisha Sheppard	72	7	83	42
Chloe Brooks	0	0	0	0
Georgia Amoore	22	7	30	14
D'Asia Gregg	0	0	0	0
Azana Baines <sup>1</sup>	0	2	22	15
Shamarla King	0	0	0	0
Cayla King	0	6	29	14
Kayana Traylor <sup>2</sup>	1	1	71	0
Emily Lytle <sup>3</sup>	5	5	94	0
Rochelle Norris <sup>4</sup>	0	0	11	0
Elizabeth Kitley	62	7	62	34
Taylor Geiman	0	-	0	0

- <sup>1</sup> includes games played for Duke
- <sup>2</sup> includes games played for Purdue <sup>3</sup> includes games played for Liberty
- <sup>4</sup> includes games played for West Virginia



# **NON-CONFERENCE BREAKDOWN**

Team	NET	Result
Davidson		W, 76-57
at George Washington		W, 75-38
at George Mason		W, 81-52
Coppin State		W, 85-32
Campbell		W, 84-39
vs. Missouri State*		L, 68-76
vs. UT-Martin*		W, 54-49
at Wisconsin		
<u>Tennessee</u>		
at Liberty		
Radford		
T   '''   C		5. 6

Tech will play in San Juan, Puerto Rico for the second time in three years.





# **2 AISHA SHEPPARD**



#### **POINTS**

Season 25, vs. Davidson (11/9/21) Career 32, vs. UVA (2/23/20)

#### REBOUNDS

Season 7, at George Mason (11/14/21) Career 7 (4x), last at George Mason (11/14/21)

#### **ASSISTS**

Season 6, at George Wash. (11/11/21) Career 6 (5x), last at George Wash. (11/11/21)

#### **BLOCKS**

Season

Career 3, at Monmouth (12/12/17)

#### STEALS

Season 3, at George Wash. (11/11/21) Career 3 (11x), last at George Wash. (11/11/21)

#### **MINUTES**

Season 40, vs. UT-Martin (11/27/21) Career 42 (2x), last vs. GT (2/13/20)

#### FIELD GOALS MADE

Season 8, vs. Davidson (11/9/21) Career 10 (2x), last vs. UVA (2/23/20)

#### FIELD GOALS ATTEMPTED

Season 17, vs. Davidson (11/9/21) Career 26, vs. Notre Dame (1/21/20)

#### 3-PT. FIELD GOALS MADE

Season 7, vs. Davidson (11/9/21) Career 8 (2x), last vs. UVA (2/23/20)

#### **3-PT. FIELD GOALS ATTEMPTED**

Season 10, vs. Davidson (11/9/21) Career 20, vs. Notre Dame (1/21/20)

#### **FREE THROWS MADE**

Season 3, vs. Campbell (11/20/21) Career 12, vs. NC State (1/28/21)

#### FREE THROWS ATTEMPTED

Season 3, vs. Campbell (11/20/21) Career 14, vs. NC State (1/28/21)

#### **CAREER HONORS**

- Preseason All-ACC
- Recognized as a Skelton Award winner for Academic Excellence in Athletics in 2021
- 2021 AP All-America Honorable Mention
- First Team All-ACC 2020 (Coaches) and 2021 (Blue Ribbon Panel and Coaches)
- 2021 VaSID First Team selection
- One of eight Hokies all-time to score 1,400 career points
- ACC All-Academic 2020, 2021
- Ranks first all-time in 3-point field goals made in school history (306)
- Set the program record with 87 made 3's in a single season in 2020-21

#### 2020-21 (SENIOR)

- Started all 25 games averaging 17.7 points, 2.7 rebounds and 3.0 assists.
- Scored 20 or more points in nine games.
- Broke her own single season 3-point record with 87. Ranked fifth in NCAA in that category.
- Scored 28 points, including 18 in the overtime period of the program's highest AP ranked win, over No. 2 NC State on Jan. 28, 2021.

#### PERSONAL

- Born on Nov. 13, the daughter of Darlene Sheppard, she has three siblings.
- Sheppard owns a bachelor's degree in broadcast journalism and is enrolled in grad school studying agricultural and life sciences.

#### 2021-22 GAME-BY-GAME STATS

OPPONENT	DATE	GP	GS	MIN	FG-FGA	PCT	3FG-FGA	PCT	FT-FTA	PCT	OFF	DEF	TOT	Α	T/O	BLK	STL	PTS
Davidson	Nov. 9	Υ	Υ	31:59	8-17	.470	7-10	.700	2-2	1.000	0	1	0	4	1	0	1	25
at George Wash	Nov. 11	Υ	Υ	31:53	4-10	.400	2-7	.285	0-0	.000	0	3	3	6	3	0	3	10
at George Mason	Nov. 14	Υ	Υ	30:57	6-14	.428	4-7	.428	0-0	.000	3	4	7	4	4	0	1	16
Coppin State	Nov. 17	Υ	Υ	22:15	6-12	.500	4-7	.428	1-1	1.000	1	5	6	0	1	0	0	17
Campbell	Nov. 20	Υ	Υ	26:39	5-8	.625	3-4	.750	3-3	1.000	0	3	3	4	2	0	0	16
vs. Missouri St.	Nov. 26	Υ	Υ	31:35	3-10	.300	3-8	.375	0-0	.000	0	2	2	3	4	0	1	9
vs. UT-Martin	Nov. 27	Υ	Υ	40:00	1-9	.111	0-7	.000	0-0	.000	0	1	1	3	2	0	0	2
at Wisconsin	Dec. 1																	
Tennessee	Dec. 5																	
at Liberty	Dec. 7																	
Radford	Dec. 12																	
at Florida State*	Dec. 19																	
Duke*	Dec. 30																	
at Wake Forest*	Jan. 2																	
Virginia*	Jan. 6																	
at North Carolina*	Jan. 9																	
at Duke*	Jan. 13																	
Clemson*	Jan. 16																	
Pitt*	Jan. 20																	
at NC State*	Jan. 23																	
at Virginia*	Jan. 27																	
at Notre Dame*	Feb. 3																	
Boston College*	Feb. 6																	
Georgia Tech*	Feb. 10																	
North Carolina*	Feb. 13																	
at Syracuse*	Feb. 17																	
at Louisville*	Feb. 20																	
Miami*	Feb. 24																	
NC State*	Feb. 27																	

### **PRODUCTION TRACKER**

	This Season	Career
Scored 10+ Points	5	75
Scored 20+ Points	1	15
Scored 30+ Points	0	1
Led Tech in Scoring	2	24
Made 5+ 3FGs	1	17
Led Tech in 3FGM	3	61
Shot over 40% on 3FG	4	60
Had a Double-Double	0	0
Had 5+ Assists	1	8
Had Multiple Steals	1	35



	GP-GS	MIN	AVG	FG-FGA	FG%	3FG-FGA	3FG%	FT-FTA	FT%	OFF-DEF-TOT	AVG	AST	AVG	TO	BLK	STL	PTS	AVG
2017-18	37-11	743	20.3	103-265	.389	76-203	.374	26-35	.743	7-54-61	1.6	46	1.2	64	16	30	308	8.3
2018-19	34-11	801	21.8	80-211	.379	59-156	.378	33-40	.825	8-58-66	1.9	67	1.5	66	9	23	252	7.4
2019-20	30-30	995	33.1	149-385	.387	84-227	.370	61-79	.772	25-69-94	3.1	47	1.6	72	4	36	443	14.8
2020-21	25-25	812	32.5	135-353	.382	87-246	.354	85-101	.842	11-57-68	2.7	75	2.7	53	3	27	442	17.7
TOTAL	126-76	3349	26.5	467-1214	.385	306-832	.367	205-255	.803	51-238-289	2.3	218	1.7	255	32	116	1445	11.5

# **3 CHLOE BROOKS**



## **POINTS**

Season

3, vs. Miami (2/2/20) Career

#### REBOUNDS Season

Career

3, vs. Gardner-Webb (12/6/20)

## **ASSTSTS**

Season Career

3, vs. Richmond (11/25/20)

#### **BLOCKS**

Season

Career 1 (2x), last vs. G-Webb (12/6/20)

#### STEALS

Season

Career Never

## MINUTES

Season Career

10, vs. Gardner-Webb (12/6/20)

#### **FIELD GOALS MADE**

Season Career

1, vs. Miami (2/2/20)

#### FIELD GOALS ATTEMPTED

Season

2, vs. Richmond (11/25/20) Career

#### **3-PT. FIELD GOALS MADE**

Season

1, vs. Miami (2/2/20) Career

#### **3-PT. FIELD GOALS ATTEMPTED**

Season Career

2, vs. Richmond (11/25/20)

#### FREE THROWS MADE

Season

Career Never

#### **FREE THROWS ATTEMPTED**

Season

Career Never

#### **2020-21 (R-SOPHOMORE)**

- Appeared in seven games, playing a career-high 10 minutes in the Hokies' victory over Gardner-Webb where she pulled down three rebounds.
- Brooks had three assists in Tech's win over Richmond.

#### 2020-21 (R-FRESHMAN)

- Made her first career appearance in a contest vs. Wichita State at the Coqui Classic in Puerto Rico.
- Knocked down her only shot attempt, a 3-pointer in transition in the win over Miami.

#### 2020-21 (FRESHMAN)

· Sat out due to injury and earned a medical redshirt.

#### **PERSONAL**

- Born on April 15, she is the second daughter of Kenny and Chrissy Brooks. She has three siblings, including Kendyl, a former guard on the Virginia Tech women's basketball team.
- Her father Kenny is the head coach of the Hokies, in his sixth year following a highly successful tenure at his alma mater James Madison.
- Her uncle Cory Alexander played basketball at the University of Virginia before playing in the NBA and her father Kenny played hoops at James Madison.
- Brooks is studying human development.

#### 2021-22 GAME-BY-GAME STATS


OPPONENT	DATE	GP	GS	MIN	FG-FGA	PCT	3FG-FGA	PCT	FT-FTA	PCT	OFF	DEF	TOT	Α	T/O	BLK	STL	PTS
Davidson	Nov. 9	Ν	Ν	00:00	0-0	.000	0-0	.000	0-0	.000	0	0	0	0	0	0	0	0
at George Wash	Nov. 11	N	Ν	00:00	0-0	.000	0-0	.000	0-0	.000	0	0	0	0	0	0	0	0
at George Mason	Nov. 14	N	Ν	00:00	0-0	.000	0-0	.000	0-0	.000	0	0	0	0	0	0	0	0
Coppin State	Nov. 17	N	Ν															
Campbell	Nov. 20	N	N															
vs. Missouri St.	Nov. 26																	
vs. UT-Martin	Nov. 27																	
at Wisconsin	Dec. 1																	
Tennessee	Dec. 5																	
at Liberty	Dec. 7																	
Radford	Dec. 12																	
at Florida State*	Dec. 19																	
Duke*	Dec. 30																	
at Wake Forest*	Jan. 2																	
Virginia*	Jan. 6																	
at North Carolina*	Jan. 9																	
at Duke*	Jan. 13																	
Clemson*	Jan. 16																	
Pitt*	Jan. 20																	
at NC State*	Jan. 23																	
at Virginia*	Jan. 27																	
at Notre Dame*	Feb. 3																	
Boston College*	Feb. 6																	
Georgia Tech*	Feb. 10																	
North Carolina*	Feb. 13																	
at Syracuse*	Feb. 17																	
at Louisville*	Feb. 20																	
Miami*	Feb. 24																	
NC State*	Feb. 27																	

#### **PRODUCTION TRACKER**

	IIIIS Seasoii	Career
Scored 10+ Points	-	0
Scored 20+ Points	-	0
Scored 30+ Points	-	0
Led Tech in Scoring	-	0
Made 5+ 3FGs	-	0
Led Tech in 3FGM	-	0
Shot over 40% on 3FG	-	1
Had a Double-Double	-	0
Had 5+ Assists	-	0
Had Multiple Steals	-	0



	GP-GS	MIN	AVG	FG-FGA	FG%	3FG-FGA	3FG%	FT-FTA	FT%	OFF-DEF-TOT	AVG	AST	AVG	TO	BLK	STL	PTS	AVG
2018-19	0-0	0.0	0.0	0-0	.000	0-0	.000	0-0	.000	0-0-0	0.0	0	0.0	0	0	0	0	0.0
2019-20	4-0	12	3.0	1-1	1.000	1-1	1.000	0-0	.000	0-1-1	0.3	1	0.3	1	0	0	3	0.8
2020-21	7-0	35	5.0	0-5	.000	0-5	.000	0-0	.000	1-3-4	0.6	4	0.6	3	2	0	0	0.0
TOTAL	11-0	47	4.3	1-6	.167	1-6	.167	0-0	.000	1-4-5	0.5	5	0.5	4	2	0	3	0.3



Season 14, vs. Campbell (11/20/21) Career 23, at Notre Dame (12/17/20)

#### REBOUNDS

Season 5, vs. Davidson (11/9/21) Career 5 (2x) last 1, vs. Davidson (11/9/21)

#### **ASSISTS**

Season 9, at George Mason (11/14/21) Career 7 (2x), last at NC State (1/24/21)

#### **BLOCKS**

Season

Career 2, vs. North Carolina (1/31/21)

#### STEALS

Season 2 (3x), last vs. Miissouri St. (11/26/21) Career 4, at Miami (2/11/21)

#### **MINUTES**

Season 33, at George Wash. (11/11/21) Career 40 (4x), last vs. Baylor (3/23/21)

#### **FIELD GOALS MADE**

Season 5, vs. Campbell (11/20/21) Career 9, at Notre Dame (12/17/20)

#### FIELD GOALS ATTEMPTED

Season 12, vs. Coppin St. (11/17/21) Career 19, at Notre Dame (12/17/20)

#### 3-PT. FIELD GOALS MADE

Season 4, vs. Campbell (11/20/21) Career 5 (2x), last at Miami (2/11/21)

#### 3-PT. FIELD GOALS ATTEMPTED

Season 7, vs. Coppin St. (11/17/21) Career 12, at Notre Dame (12/17/20)

#### **FREE THROWS MADE**

Season

Career 4 (4x), last vs. Mquette (3/21/21)

#### FREE THROWS ATTEMPTED

Season

Career 4 (4x), last vs. Mquette (3/21/21)

#### **CAREER HONORS**

- 2021 ACC All-Freshman Team
- 2021 ACC All-Academic Team

#### 2020-21 (FRESHMAN)

- Started in 23 of 25 games and averaged 11.8 points, 4.6 assists and 2.4 rebounds per game.
- Was fourth among ACC players in assists on the season.
- Named ACC Freshman of the Week on Feb. 15, 2021.
- Amongst the league leaders with 57 3's, shooting at a 39.6% rate.

#### **PRIOR TO TECH**

Competed for the Australian National Team at different youth levels winning a gold medal at the U-16
 Asian Cup and a bronze medal at the U-18 World Cup. She played for Ballarat Rush and earned the Rising
 Star Award in 2019.

#### 2021-22 GAME-BY-GAME STATS

OPPONENT	DATE	GP	GS	MIN	FG-FGA	PCT	3FG-FGA	PCT	FT-FTA	PCT	OFF	DEF	TOT	Α	T/O	BLK	STL	PTS
Davidson	Nov. 9	Υ	Υ	30:39	4-10	.400	2-5	.400	0-0	.000	0	5	5	6	3	0	0	10
at George Wash	Nov. 11	Υ	Υ	33:11	2-5	.400	1-2	.500	0-0	.000	0	1	1	6	2	0	1	5
at George Mason	Nov. 14	Υ	Υ	29:43	0-4	.000	0-2	.000	0-0	.000	0	3	3	9	2	0	2	0
Coppin State	Nov. 17	Υ	Υ	27:01	4-12	.333	2-7	.285	1-2	.500	0	3	3	8	4	0	1	11
Campbell	Nov. 20	Υ	Υ	25:56	5-8	.625	4-6	.666	0-0	.000	0	4	4	4	1	0	2	14
vs. Missouri St.	Nov. 26	Υ	Υ	29:13	4-14	.285	1-6	.166	0-0	.000	0	0	0	5	4	0	1	9
vs. UT-Martin	Nov. 27	Υ	Υ	30:07	2-4	.500	0-0	.000	0-0	.000	0	3	3	2	1	0	2	4
at Wisconsin	Dec. 1																	
Tennessee	Dec. 5																	
at Liberty	Dec. 7																	
Radford	Dec. 12																	
at Florida State*	Dec. 19																	
Duke*	Dec. 30																	
at Wake Forest*	Jan. 2																	
Virginia*	Jan. 6																	
at North Carolina*	Jan. 9																	
at Duke*	Jan. 13																	
Clemson*	Jan. 16																	
Pitt*	Jan. 20																	
at NC State*	Jan. 23																	
at Virginia*	Jan. 27																	
at Notre Dame*	Feb. 3																	
Boston College*	Feb. 6																	
Georgia Tech*	Feb. 10																	
North Carolina*	Feb. 13																	
at Syracuse*	Feb. 17																	
at Louisville*	Feb. 20																	
Miami*	Feb. 24																	
NC State*	Feb. 27																	

#### **PRODUCTION TRACKER**

	This Season	Career
Scored 10+ Points	3	17
Scored 20+ Points	0	2
Scored 30+ Points	0	0
Led Tech in Scoring	0	4
Made 5+ 3FGs	0	1
Led Tech in 3FGM	1	7
Shot over 40% on 3FG	3	16
Had a Double-Double	0	0
Had 5+ Assists	5	20
Had Multiple Steals	3	7



	GP-GS	MIN	AVG	FG-FGA	FG%	3FG-FGA	3FG%	FT-FTA	FT%	OFF-DEF-TOT	AVG	AST	AVG	TO	BLK	STL	PTS	AVG
2020-21	25-23	788	31.5	102-262	.389	57-144	.396	34-41	.829	8-52-60	2.4	115	4.6	75	4	20	295	11.8
TOTAL	25-23	788	31.5	102-262	.389	57-144	.396	34-41	.829	8-52-60	2.4	115	4.6	75	4	20	295	11.8



Season 7, vs. UT-Martin (11/27/21) Career 13, vs. Miami (3/4/21)

REBOUNDS

Season 6, vs. Coppin St. (11/17/21) Career 10, vs. Miami (3/4/21)

**ASSISTS** 

Season 2, vs. Coppin St. (11/17/21) Career 4, vs. Syracuse (2/21/21)

**BLOCKS** 

Season 2, vs. UT-Martin (11/27/21) Career 1, vs. Miami (3/4/21)

STEALS

Season 1 (2x), last at George Wash. (11/11/21) Career 1 (3x), last at George Wash. (11/11/21)

**MINUTES** 

Season 20, vs. Coppin St. (11/17/21) Career 29, vs. Miami (3/4/21)

**FIELD GOALS MADE** 

Season 2 (2x), last vs. UT-Martin (11/27/21) Career 3, vs. Miami (3/4/21)

FIELD GOALS ATTEMPTED

Season 6, vs. Coppin St. (11/17/21) Career 6, at NC State (1/24/21)

**3-PT. FIELD GOALS MADE** 

Season 1, vs. UT-Martin (11/27/21) Career 1 (8x), last vs. vs. UT-Martin (11/27/21)

**3-PT. FIELD GOALS ATTEMPTED** 

Season 2 (2x), last vs. UT-Martin (11/27/21) Career 3 (3x), last vs. Baylor (3/23/21)

**FREE THROWS MADE** 

Season 3, vs. Campbell (11/20/21) Career 6, vs. Miami (3/4/21)

FREE THROWS ATTEMPTED

Season 4, vs. Campbell (11/20/21) Career 7, vs. Miami (3/4/21)

#### 2020-21 (JUNIOR)

- Gregg played in 17 contests, contributing 3.4 points and 3.6 rebounds.
- Recorded a double-double with season-high totals in points (13) and rebounds (10) in the Hokies' win at Miami

#### **PRIOR TO TECH**

- Gregg spent a season at Georgia Tech averaging 2.5 points and 1.2 rebounds before transferring to Gulf Coast State where she helped the Commodores to a top 10 ranking and a bye in the NJCAA Division I Women's National Championship.
- In 2019-20 she averaged 15.3 points per game while shooting 47% from the field and 6.1 rebounds per contest.

#### **PERSONAL**

Enrolled in public health courses.

#### 2021-22 GAME-BY-GAME STATS

OPPONENT	DATE	GP	GS	MIN	FG-FGA	PCT	3FG-FGA	PCT	FT-FTA	PCT	OFF	DEF	TOT	Α	T/O	BLK	STL	PTS
Davidson	Nov. 9	Υ	Ν	16:45	0-1	.000	0-1	.000	0-0	.000	0	3	3	0	1	0	0	0
at George Wash	Nov. 11	Υ	N	6:50	0-1	.000	0-1	.000	0-0	.000	0	4	4	0	0	0	1	0
at George Mason	Nov. 14	Υ	N	7:54	1-3	.333	0-2	.000	0-0	.000	1	3	4	0	0	0	0	2
Coppin State	Nov. 17	Υ	N	20:15	2-6	.333	0-2	.000	0-0	.000	1	5	6	2	1	0	0	5
Campbell	Nov. 20	Υ	N	13:22	0-0	.000	0-0	.000	3-4	.750	0	1	1	1	1	0	0	3
vs. Missouri St.	Nov. 26	Υ	N	7:26	0-0	.000	0-0	.000	0-0	.000	0	1	1	1	0	0	0	0
vs. UT-Martin	Nov. 27	Υ	N	13:29	2-4	.500	1-2	.500	2-2	1.000	0	3	3	0	2	2	0	7
at Wisconsin	Dec. 1																	
Tennessee	Dec. 5																	
at Liberty	Dec. 7																	
Radford	Dec. 12																	
at Florida State*	Dec. 19																	
Duke*	Dec. 30																	
at Wake Forest*	Jan. 2																	
Virginia*	Jan. 6																	
at North Carolina*	Jan. 9																	
at Duke*	Jan. 13																	
Clemson*	Jan. 16																	
Pitt*	Jan. 20																	
at NC State*	Jan. 23																	
at Virginia*	Jan. 27																	
at Notre Dame*	Feb. 3																	
Boston College*	Feb. 6																	
Georgia Tech*	Feb. 10																	
North Carolina*	Feb. 13																	
at Syracuse*	Feb. 17																	
at Louisville*	Feb. 20																	
Miami*	Feb. 24																	
NC State*	Feb. 27																	


### **PRODUCTION TRACKER**

	This Season	VT Career
Scored 10+ Points	0	1
Scored 20+ Points	0	0
Scored 30+ Points	0	0
Led Tech in Scoring	0	0
Had 10+ Rebounds	0	1
Led Tech in Rebounds	0	1
Had a Double-Double	0	1
Had 5+ Assists	0	0
Had Multiple Steals	0	0
Had Multiple Blocks	1	1



#### **VT CAREER STATS**

	GP-GS	MIN	AVG	FG-FGA	FG%	3FG-FGA	3FG%	FT-FTA	FT%	OFF-DEF-TOT	AVG	AST	AVG	то	BLK	STL	PTS	AVG
2020-21	17-0	274	16.1	16-49	.327	7-27	.259	18-22	.818	14-47-61	3.6	15	8.0	13	1	1	57	3.4
TOTAL	17-0	274	16.1	16-49	.327	7-27	.259	18-22	.818	14-47-61	3.6	15	0.8	13	1	1	57	3.4



Season 6 (2x), last vs. Missouri State (11/26/21) Career 16, vs. NC State (1/28/21)

#### REBOUNDS

Season 8, vs. Davidson (11/9/21) Career 11, vs. North Carolina (2/28/21)

#### **ASSISTS**

Season 1 (5x), last vs. UT-Martin (11/27/21) Career 4, at NC State (1/28/21)

#### **BLOCKS**

Season 1, vs. Coppin St. (11/17/21) Career 1 (3x), last vs. UNC (2/28/21)

#### STEALS

Season 1 (2x), last vs. Missouri State (11/26/21) Career 4, at North Carolina (1/14/21)

#### **MINUTES**

Season 22, last vs. Missouri State (11/26/21)
Career 37, vs. NC State (1/28/21)

#### **FIELD GOALS MADE**

Season 3 (2x), last vs. Missouri State (11/26/21)
Career 6 (2x), last vs. Mquette (3/21/21)

#### FIELD GOALS ATTEMPTED

Season 7, vs. Missouri State (11/26/21) Career 12, vs. NC State (1/28/21)

#### **3-PT. FIELD GOALS MADE**

Season -

Career 1 (6x), last vs. UNC (1/28/21)

#### **3-PT. FIELD GOALS ATTEMPTED**

Season -Career 4

4, at North Carolina (1/14/21)

#### **FREE THROWS MADE**

Season 1, vs. Campbell (11/20/21) Career 4, vs. NC State (1/28/21)

#### FREE THROWS ATTEMPTED

Season 4, vs. Campbell (11/20/21) Career 5, vs. NC State (1/28/21)

#### **2020-21 (SOPHOMORE)**

- Could not participate for the first seven games of the season until her waiver was approved. Made her debut vs. Florida State scoring nine points in 18 minutes.
- Started for the first time as as Hokie against second-ranked Louisville, scoring eight points.
- Had 16 starts in 18 games, averaging 6.5 points and 5.9 rebounds.
- Scored 16 points in the Hokies' OT victory over No. 2 NC State.
- Recorded her first career double-double against North Carolina (Feb. 28) with 12 points and 11 rebounds.

#### 2019-20 (FRESHMAN AT DUKE)

Started four of 29 contests, averaging 4.8 points and 3.2 rebounds per game. She posted five double-digit
scoring performances including a career-high 15 twice and a 12-point effort at sixth-ranked Texas A&M.
 Baines played a season-high 35 minutes at seventh-ranked Louisville.

#### PERSONA

- Born on September 23 in Vorhees, N.J. Is the daughter of Charles Cordy and Erika Baines and has six sisters;
   Mystique, Khaaliyah, Anisa, Ajan'ee, Alonsa and Adaya.
- She is enrolled in sociology courses.

#### 2021-22 GAME-BY-GAME STATS

OPPONENT	DATE	GP	GS	MIN	FG-FGA	PCT	3FG-FGA	PCT	FT-FTA	PCT	OFF	DEF	TOT	Α	T/O	BLK	STL	PTS
Davidson	Nov. 9	Υ	Υ	22:13	2-3	.666	0-0	.000	0-0	.000	2	6	8	0	3	0	0	4
at George Wash	Nov. 11	Υ	Υ	17:00	0-3	.000	0-0	.000	0-0	.000	0	1	1	0	2	0	1	0
at George Mason	Nov. 14	Υ	Ν	13:24	3-4	.750	0-0	.000	0-0	.000	2	5	7	0	2	0	0	6
Coppin State	Nov. 17	Υ	Ν	20:26	2-4	.500	0-0	.000	0-3	.000	1	5	6	1	2	1	0	4
Campbell	Nov. 20	Υ	N	11:19	1-2	.500	0-0	.000	1-4	.250	2	2	4	1	1	0	0	4
vs. Missouri St.	Nov. 26	Υ	Ν	22:21	3-7	.428	0-0	.000	0-1	.000	5	2	7	1	1	0	1	6
vs. UT-Martin	Nov. 27	Υ	Ν	14:50	2-2	1.000	0-0	.000	0-0	.000	0	5	5	1	3	0	0	4
at Wisconsin	Dec. 1																	
Tennessee	Dec. 5																	
at Liberty	Dec. 7																	
Radford	Dec. 12																	
at Florida State*	Dec. 19																	
Duke*	Dec. 30																	
at Wake Forest*	Jan. 2																	
Virginia*	Jan. 6																	
at North Carolina*	Jan. 9																	
at Duke*	Jan. 13																	
Clemson*	Jan. 16																	
Pitt*	Jan. 20																	
at NC State*	Jan. 23																	
at Virginia*	Jan. 27																	
at Notre Dame*	Feb. 3																	
Boston College*	Feb. 6																	
Georgia Tech*	Feb. 10																	
North Carolina*	Feb. 13																	
at Syracuse*	Feb. 17																	
at Louisville*	Feb. 20																	
Miami*	Feb. 24																	
NC State*	Feb. 27																	

#### **PRODUCTION TRACKER**

	This Season	VT Career
Scored 10+ Points	0	3
Scored 20+ Points	0	0
Scored 30+ Points	0	0
Led Tech in Scoring	0	0
Had 10+ Rebounds	0	1
Led Tech in Rebounds	0	1
Had a Double-Double	0	1
Had 5+ Assists	0	0
Had Multiple Steals	0	1
Had Multiple Blocks	0	0



	GP-GS	MIN	AVG	FG-FGA	FG%	3FG-FGA	3FG%	FT-FTA	FT%	OFF-DEF-TOT	AVG	AST	AVG	TO	BLK	STL	PTS	AVG
2019-20	29-4	432	14.9	49-133	.368	5-29	.172	35-54	.648	30-62-92	3.2	23	0.8	46	14	16	138	4.8
2020-21	18-16	454	25.2	50-118	.424	6-25	.240	11-23	.478	31-75-106	5.9	31	1.7	33	3	9	117	6.5
TOTAL	47-20	886	10.0	99-251	394	11-54	204	46-77	597	61-137-108	12	5/	11	70	17	25	255	E 4

# 21 SHAMARLA KING

R-FRESHMAN Guard | 6-0 Hartford, CT (The Watkinson School)



POINTS

Season -Career Same

REBOUNDS

Season 2, vs. Campbell (11/20/21)

Career Same

ASSISTS Season

Career Same

**BLOCKS** 

Season 1, vs. Campbell (11/20/21)

Career Same

**STEALS** 

Season -Career Same

**MINUTES** 

Season 3, vs. Coppin St. (11/17/21)

Career Same

FIELD GOALS MADE

Season -Career Same

FIELD GOALS ATTEMPTED

Season -Career Same

3-PT. FIELD GOALS MADE

Season -

Career Same

**3-PT. FIELD GOALS ATTEMPTED** 

Season -Career Same

**FREE THROWS MADE** 

Season -Career Same

**FREE THROWS ATTEMPTED** 

Season -Career Same

#### 2020-21 (FRESHMAN)

• Did not play as she recovered from an injury.

#### **HIGH SCHOOL**

- A 6-foot guard from Hartford, Connecticut, King played club ball for CT Heights.
- For the Watkinson School, King has won three varsity letters, winning MVP awards in 2016 and 2017.
- Last season she collected the Coaches Award.

#### **PERSONAL**

- Born on October 28, she is the daughter of Shawnette Guthrie and has two siblings, Ravan and Yumiko.
- King wants to give back to the community by helping students.
- She is enrolled in liberal arts and is undecided on a specific major.

#### 2021-22 GAME-BY-GAME STATS

OPPONENT	DATE	GP	GS	MIN	FG-FGA	PCT	3FG-FGA	PCT	FT-FTA	PCT	OFF	DEF	TOT	Α	T/O	BLK	STL	PTS
Davidson	Nov. 9	Ν	Ν	DNP														
at George Wash	Nov. 11	Υ	N	2:41	0-0	.000	0-0	.000	0-0	.000	0	1	1	0	0	0	0	0
at George Mason	Nov. 14	Υ	N	1:34	0-0	.000	0-0	.000	0-0	.000	0	0	0	0	0	0	0	0
Coppin State	Nov. 17	Υ	Ν	3:21	0-1	.000	0-1	.000	0-0	.000	0	0	0	0	0	0	0	0
Campbell	Nov. 20	Υ	Ν	3:45	0-0	.000	0-1	.000	0-0	.000	0	2	2	0	0	1	0	0
vs. Missouri St.	Nov. 26	Ν	N	DNP														
vs. UT-Martin	Nov. 27	Ν	Ν	DNP														
at Wisconsin	Dec. 1																	
Tennessee	Dec. 5																	
at Liberty	Dec. 7																	
Radford	Dec. 12																	
at Florida State*	Dec. 19																	
Duke*	Dec. 30																	
at Wake Forest*	Jan. 2																	
Virginia*	Jan. 6																	
at North Carolina*	Jan. 9																	
at Duke*	Jan. 13																	
Clemson*	Jan. 16																	
Pitt*	Jan. 20																	
at NC State*	Jan. 23								_									
at Virginia*	Jan. 27																	
at Notre Dame*	Feb. 3																	
Boston College*	Feb. 6																	
Georgia Tech*	Feb. 10																	
North Carolina*	Feb. 13																	
at Syracuse*	Feb. 17								_									
at Louisville*	Feb. 20																	
Miami*	Feb. 24																	
NC State*	Feb. 27																	

#### **PRODUCTION TRACKER**

	This Season	Career
Scored 10+ Points	-	-
Scored 20+ Points	-	-
Scored 30+ Points	-	-
Led Tech in Scoring	-	-
Made 5+ 3FGs	-	-
Led Tech in 3FGM	-	-
Shot over 40% on 3FG	-	-
Had a Double-Double	-	-
Had 5+ Assists	-	-
Had Multiple Steals	_	_



	GP-GS	MIN	AVG	FG-FGA	FG%	3FG-FGA	3FG%	FT-FTA	FT%	OFF-DEF-TOT	AVG	AST	AVG	TO	BLK	STL	PTS	AVG
2020-21	0-0	0.0	0.0	0-0	.000	0-0	.000	0-0	.000	0-0-0	0.0	0	0.0	0	0	0	0	0.0
TOTAL	0-0	0.0	0.0	0-0	.000	0-0	.000	0-0	.000	0-0-0	0.0	0	0.0	0	0	0	0	0.0

# **22 CAYLA KING**



POINTS

Season 15, at George Mason (11/14/21) Career 29, vs. Pitt (12/10/21)

**REBOUNDS** 

Season 9, vs. Campbell (11/20/21) Career 8, at George Wash. (11/11/21)

**ASSISTS** 

Season 3, at George Mason (11/14/21) Career 4, vs. GWashington (12/1/20)

**BLOCKS** 

Season 1, vs. Coppin St. (11/17/21) Career 1 (10x), last vs. Coppin St. (11/17/21)

STEALS

Season 2, at George Mason (11/14/21) Career 2 (6x), last vs. Miami (3/4/21)

**MINUTES** 

Season 34, vs. Missouri State (11/27/21) Career 40, vs. NC State (3/5/21)

**FIELD GOALS MADE** 

Season 5, at George Mason (11/14/21) Career 7, vs. Pitt (12/10/20)

FIELD GOALS ATTEMPTED

Season 9, at George Mason (11/14/21) Career 12, vs. Pitt (12/10/20)

3-PT. FIELD GOALS MADE

Season 5, at George Mason (11/14/21)

Career 7, vs. Pitt (12/10/20)

**3-PT. FIELD SOALS ATTEMPTED**Season 8, vs. Coppin St. (11/17/21)
Career 12, vs. Pitt (12/10/20)

**FREE THROWS MADE** 

Season -

Career 8, vs. Pitt (12/10/20)

FREE THROWS ATTEMPTED

Season

Career 10, vs. Pitt (12/10/20)

#### **CAREER HONORS**

2021 ACC All-Academic Team

#### **2020-21 (SOPHOMORE)**

- Started 23 of 25 contests and averaged 8.7 points and 3.0 rebounds.
- One of the best shooters in the league, she made 60 3-pointers while shooting 38.5% from beyond the arc.
- Dropped 29 points and hit seven 3's in Tech's home win over Pitt on December 10, 2020. That game was her first career ACC start.

#### 2019-20 (FRESHMAN)

- Played in all 30 games averaging 2.9 points and 1.3 rebounds.
- Scored a career-best nine points on 3-4 shooting beyond the arc in the win against Rice at the Coqui Classic in Puerto Rico.

#### **PERSONAL**

- Born on Jan. 9, King is the daughter of Tom and Elda King. She has one brother, Ryan King.
- King is enrolled in human nutrition, foods and exercise.

#### 2021-22 GAME-BY-GAME STATS

OPPONENT	DATE	GP	GS	MIN	FG-FGA	PCT	3FG-FGA	PCT	FT-FTA	PCT	OFF	DEF	TOT	Α	T/O	BLK	STL	PTS
Davidson	Nov. 9	Υ	Υ	23:14	3-7	.428	3-7	.428	0-0	.000	0	0	0	0	1	0	0	9
at George Wash	Nov. 11	Υ	Υ	28:24	3-6	.500	3-6	.500	0-0	.000	0	8	8	0	1	0	0	9
at George Mason	Nov. 14	Υ	Υ	24:48	5-9	.555	5-7	.714	0-0	.000	3	1	4	3	3	0	2	15
Coppin State	Nov. 17	Υ	Υ	25:57	3-8	.375	3-8	.375	0-0	.000	1	4	5	1	0	1	0	9
Campbell	Nov. 20	Υ	Υ	28:19	2-4	.500	2-4	.500	0-0	.000	1	8	9	2	1	1	1	6
vs. Missouri St.	Nov. 26	Υ	Υ	34:46	2-5	.400	2-5	.400	0-0	.000	0	1	1	1	2	0	1	6
vs. UT-Martin	Nov. 27	Ν	Ν	DNP														
at Wisconsin	Dec. 1																	
Tennessee	Dec. 5																	
at Liberty	Dec. 7																	
Radford	Dec. 12																	
at Florida State*	Dec. 19																	
Duke*	Dec. 30																	
at Wake Forest*	Jan. 2																	
Virginia*	Jan. 6																	
at North Carolina*	Jan. 9																	
at Duke*	Jan. 13																	
Clemson*	Jan. 16																	
Pitt*	Jan. 20																	
at NC State*	Jan. 23																	
at Virginia*	Jan. 27																	
at Notre Dame*	Feb. 3																	
Boston College*	Feb. 6																	
Georgia Tech*	Feb. 10																	
North Carolina*	Feb. 13																	
at Syracuse*	Feb. 17																	
at Louisville*	Feb. 20																	
Miami*	Feb. 24																	
NC State*	Feb. 27																	

#### **PRODUCTION TRACKER**

	i ilis Season	Career
Scored 10+ Points	1	10
Scored 20+ Points	0	1
Scored 30+ Points	0	0
Led Tech in Scoring	0	1
Made 5+ 3FGs	1	4
Led Tech in 3FGM	2	9
Shot over 40% on 3FG	5	29
Had a Double-Double	0	0
Had 5+ Assists	0	0
Had Multiple Steals	1	7

This Season Career



	GP-GS	MIN	AVG	FG-FGA	FG%	3FG-FGA	3FG%	FT-FTA	FT%	OFF-DEF-TOT	AVG	AST	AVG	TO	BLK	STL	PTS	AVG
2019-20	30-0	413	13.7	28-90	.311	26-80	.325	5-7	.714	21-19-40	1.3	13	0.4	17	3	9	87	2.9
2020-21	25-23	773	30.9	66-171	.386	60-156	.385	25-32	.781	20-55-75	3.0	29	1.2	19	6	18	217	8.7
TOTAL	55-23	1186	21.5	94-261	.360	86-236	.364	30-39	.769	41-74-115	2.1	42	0.8	36	9	27	304	5.5



Season 18, vs. Davidson (11/9/21) Career 31, at Michigan State (2/21/21)

#### REBOUNDS

Season 6, vs. Campbell (11/20/21) Career 8, vs. Valparaiso (12/6/20)

#### **ASSISTS**

Season 4 (2x), last vs. Campbell (11/20/21)
Career 9, vs. Northern Illinois (11/24/19)

#### **BLOCKS**

Season

Career 2 (3x), last vs. Wisco (1/21/21)

#### **STEALS**

Season 2, vs. Davidson (11/9/21) Career 4, at Indiana (3/3/19)

## MINUTES

Season 38, vs. UT-Martin (11/27/21) Career 40, vs. Iowa (3/10/21)

#### **FIELD GOALS MADE**

Season 7, vs. Davidson (11/9/21) Career 10, at Michigan State (2/21/21)

#### FIELD GOALS ATTEMPTED

Season 10, vs. Davidson (11/9/21) Career 20, at Michigan State (2/21/21)

#### 3-PT. FIELD GOALS MADE

Season 3 (3x), last vs. Coppin St. (11/17/21) Career 4 (2x), last at Mich. St. (2/21/21)

#### **3-PT. FIELD GOALS ATTEMPTED**

Season 5 (2x), last at George Wash. (11/11/21) Career 7 (4x)

#### **FREE THROWS MADE**

Season 4 (2x), last vs. Missouri State (11/26/21) Career 10, at Michigan State (2/21/21)

#### FREE THROWS ATTEMPTED

Season 5, vs. Missouri State (11/27/21) Career 13, at Michigan State (2/21/21)

#### **CAREER HONORS (PURDUE)**

- Appeared in 88 games with 70 starts
- Averaged 8.8 points, 3.5 assists and 2.2 rebounds over 27.6 minutes per game
- Moved up to 17th in program history with 311 career assists, just the 18th player to top 300 assists at Purdue
- Ranked 14th in program history with a career assist-to-turnover ratio at 1.25
- Dished out 221 assists over the first two seasons, becoming the sixth player in program history to amass 100 dimes as a freshman and a sophomore
- Career 38.8% shooter from the field with a 29.8% clip from distance
- Topped 10 points in 34 career games, with four over 20 points
- Notched 29 games with at least five assists, 39

games with a 3-pointer and 17 with multiple triples

- Led the team in scoring 17 times, rebounds twice, assists 43 times, steals 18 times and blocks three times
- Second Team All-Big Ten by the coaches and Honorable Mention All-Big Ten by the media
- Two-time Academic All-Big Ten honoree

#### **QUOTING COACH BROOKS**

 I'm super excited with the addition of Kayana Traylor to our program. She brings a wealth of experience and knowledge that can propel our program to the next level. She's a versatile guard that can play multiple positions. Her skill set fits our philosophy and I think that she will blend in very nicely with our current group.

#### 2021-22 GAME-BY-GAME STATS

OPPONENT	DATE	GP	GS	MIN	FG-FGA	PCT	3FG-FGA	PCT	FT-FTA	PCT	OFF	DEF	TOT	Α	T/O	BLK	STL	PTS
Davidson	Nov. 9	Υ	Ν	20:28	7-10	.700	3-5	.600	1-3	.333	0	2	2	1	0	0	2	18
at George Wash	Nov. 11	Υ	N	20:37	3-8	.375	3-5	.600	2-2	1.000	0	1	1	3	1	0	0	11
at George Mason	Nov. 14	Υ	Ν	24:50	1-6	.166	1-4	.250	3-4	.750	0	3	3	4	1	0	1	6
Coppin State	Nov. 17	Υ	N	21:50	6-7	.857	3-4	.750	0-0	.000	0	3	3	2	1	0	0	15
Campbell	Nov. 20	Υ	N	29:11	1-6	.166	0-2	.000	4-4	1.000	1	5	6	4	0	0	0	6
vs. Missouri St.	Nov. 26	Υ	N	27:20	3-5	.600	2-2	1.000	4-5	.800	0	2	2	1	2	0	1	12
vs. UT-Martin	Nov. 27	Υ	Υ	38:16	4-14	.285	2-8	.250	1-2	.500	1	2	3	2	0	0	1	11
at Wisconsin	Dec. 1																	
Tennessee	Dec. 5																	
at Liberty	Dec. 7																	
Radford	Dec. 12																	
at Florida State*	Dec. 19																	
Duke*	Dec. 30																	
at Wake Forest*	Jan. 2																	
Virginia*	Jan. 6																	
at North Carolina*	Jan. 9																	
at Duke*	Jan. 13																	
Clemson*	Jan. 16																	
Pitt*	Jan. 20																	
at NC State*	Jan. 23																	
at Virginia*	Jan. 27																	
at Notre Dame*	Feb. 3																	
Boston College*	Feb. 6																	
Georgia Tech*	Feb. 10																	
North Carolina*	Feb. 13																	
at Syracuse*	Feb. 17																	
at Louisville*	Feb. 20																	
Miami*	Feb. 24																	
NC State*	Feb. 27																	


This Season VT Career

#### **PRODUCTION TRACKER**

	iiiis Seasoii	VI Career
Scored 10+ Points	5	Same
Scored 20+ Points	0	Same
Scored 30+ Points	0	Same
Led Tech in Scoring	0	Same
Made 5+ 3FGs	0	Same
Led Tech in 3FGM	2	Same
Shot over 40% on 3FG	4	Same
Had a Double-Double	0	Same
Had 5+ Assists	0	Same
Had Multiple Steals	0	Same



	GP-GS	MIN	AVG	FG-FGA	FG%	3FG-FGA	3FG%	FT-FTA	FT%	OFF-DEF-TOT	AVG	AST	AVG	то	BLK	STL	PTS	AVG
2018-19	33-22	846	25.6	68-178	.382	17-60	.283	64-90	.711	15-49-64	1.9	119	3.7	88	7	32	217	6.6
2019-20	32-25	783	24.5	67-169	.396	18-54	.333	58-79	.734	10-58-68	2.1	109	3.2	91	2	19	210	6.6
2020-21	23-23	802	34.9	111-287	.387	26-91	.286	96-120	.800	12-52-64	2.8	90	3.9	69	5	27	344	15.0
TOTAL	88-70	2431	27.6	246-634	.388	61-205	.298	218-289	.754	37-159-196	2.2	311	3.5	249	14	78	771	8.8



Season 13, at George Mason (11/14/21) Career 30, at Memphis (12/6/20)

REBOUNDS

Season 6, at George Wash. (11/11/21) Career 10 (3x), last at Hampton (12/14/19)

**ASSISTS** 

Season 3, at George Wash. (11/11/21) Career 6, vs. Lipscomb (1/2/21)

**BLOCKS** 

Season -Career 2 (5x)

STEALS

Season 1, vs. UT-Martin (11/27/21) Career 4, at Memphis (12/6/20)

MINUTES

Season 27, vs. Campbell (11/20/21) Career \*Unavailable

**FIELD GOALS MADE** 

Season 5, at George Mason (11/14/21) Career 12, at Memphis (12/6/20)

FIELD GOALS ATTEMPTED

Season 10, at George Mason (11/14/21) Career 20, at Memphis (12/6/20)

3-PT. FIELD GOALS MADE

Season 3, at George Mason (11/14/21) Career 6, vs. Stetson (2/28/21)

**3-PT. FIELD GOALS ATTEMPTED** 

Season 7, at George Mason (11/14/21) Career 12 (4x)

**FREE THROWS MADE** 

Season 4, vs. Coppin St. (11/17/21) Career 12 (2x), last vs Kenn. St. (3/7/20)

FREE THROWS ATTEMPTED

Season 4 (2x), last vs. Campbell (11/20/21) Career 16, vs. Kennesaw State (3/7/20) Lytle starred at Liberty for the past three years scoring 1,153 points and shooting better than 42% from the field. Adept at the long ball, Lytle scored 171 3's during her time with the Flames.

"I choose Tech because I've played against them the past three years and I've always admired their style of play," Lytle said of signing with the Hokies. "I know that Coach Brooks is a family man, a man of faith and I felt at peace throughout the whole recruiting process at Virginia Tech. I am excited to start this next chapter!"

Lytle, a 5-foot-11 guard/forward from Memphis, led the Flames to a 19-8 record in 2020-21, earning First Team All-Conference honors after averaging 14.7 points per game and 5.0 rebounds, both career highs.

For her career in Lynchburg, Lytle started in 86 of 90 games played, scored 12.8 points per game and pulled down 4.4 rebounds. She has a career shooting percentage of 42%, which includes 35% from 3-point range. Lytle suited up against the Hokies in each of the last three seasons, scoring 13, 19 and 14 points respectively in those contests.

Her name is plastered across the Flame record books as she occupies 13th all-time in scoring, owns the single season record for 3-pointers with 64 in 2019, her 39.1% mark from beyond the arc in 2021 is the best for a single campaign and her 34 consecutive made free throws in 2020 are also a program best.

#### 2021-22 GAME-BY-GAME STATS

OPPONENT	DATE	GP	GS	MIN	FG-FGA	PCT	3FG-FGA	PCT	FT-FTA	PCT	OFF	DEF	TOT	Α	T/O	BLK	STL	PTS
Davidson	Nov. 9	Υ	Ν	17:28	2-4	.500	0-2	.000	0-0	.000	1	1	2	2	1	0	0	4
at George Wash	Nov. 11	Υ	N	23:43	3-5	.600	0-1	.000	0-0	.000	2	4	6	3	2	0	0	6
at George Mason	Nov. 14	Υ	Υ	26:36	5-10	.500	3-7	.428	0-0	.000	2	3	5	0	1	0	0	13
Coppin State	Nov. 17	Υ	Υ	19:10	2-7	.285	1-5	.200	4-4	1.000	2	1	3	2	0	0	0	9
Campbell	Nov. 20	Υ	Υ	27:53	2-8	.250	1-2	.500	2-4	.500	3	2	5	1	1	0	0	7
vs. Missouri St.	Nov. 26	Υ	Υ	12:16	1-3	.333	0-2	.000	3-3	1.000	1	0	1	0	2	0	1	5
vs. UT-Martin	Nov. 27	Υ	Υ	21:17	3-6	.500	1-4	.250	0-0	.000	1	1	2	1	1	0	1	7
at Wisconsin	Dec. 1																	
Tennessee	Dec. 5																	
at Liberty	Dec. 7																	
Radford	Dec. 12																	
at Florida State*	Dec. 19																	
Duke*	Dec. 30																	
at Wake Forest*	Jan. 2																	
Virginia*	Jan. 6																	
at North Carolina*	Jan. 9																	
at Duke*	Jan. 13																	
Clemson*	Jan. 16																	
Pitt*	Jan. 20																	
at NC State*	Jan. 23																	
at Virginia*	Jan. 27																	
at Notre Dame*	Feb. 3																	
Boston College*	Feb. 6																	
Georgia Tech*	Feb. 10																	
North Carolina*	Feb. 13																	
at Syracuse*	Feb. 17																	
at Louisville*	Feb. 20																	
Miami*	Feb. 24																	
NC State*	Feb. 27																	

This Season VT Career

#### PRODUCTION TRACKER

	i ilia Seasoni	VI Career
Scored 10+ Points	1	Same
Scored 20+ Points	0	Same
Scored 30+ Points	0	Same
Led Tech in Scoring	0	Same
Made 5+ 3FGs	0	Same
Led Tech in 3FGM	0	Same
Shot over 40% on 3FG	1	Same
Had a Double-Double	0	Same
Had 5+ Assists	0	Same
Had Multiple Steals	0	Same



	GP-GS	MIN	AVG	FG-FGA	FG%	3FG-FGA	3FG%	FT-FTA	FT%	OFF-DEF-TOT	AVG	AST	AVG	TO	BLK	STL	PTS	AVG
2016-17	22-3	222	10.1	16-50	.320	7-28	.250	7-10	.700	17-7-24	1.1	10	0.5	24	2	4	46	2.1
2017-18	0-0	0.0	0.0	0-0	.000	0-0	.000	0-0	.000	0-0-0	0.0	0	0.0	0	0	0	0	0.0
2018-19	32-32	862	26.9	122-296	.412	64-172	.372	89-118	.754	49-71-120	3.8	31	0.9	74	12	31	397	12.4
2019-20	31-27	902	29.1	118-328	.360	53-174	.305	71-87	.816	48-100-148	4.8	42	1.3	75	6	23	360	11.6
2020-21	27-27	692	25.6	139-277	.502	54-138	.391	64-74	.865	41-94-135	5.0	36	1.3	46	4	20	396	14.7
TOTAL	112-89	2679	23.9	395-951	.451	178-512	.348	231-289	.799	155-272-427	3.8	119	1.1	219	24	78	1199	10.7



Season

Career 10 (3x), last vs. Norfolk St (12/15/19)

REBOUNDS Season

Career 9, vs. Oklahoma State (1/16/21)

ASSISTS

Season Career

2, vs. James Madison (12/13/20)

**BLOCKS** 

Season

Career 3 (3x), last at low St. (2/29/20)

STEALS

Season

Career 2, vs. Michigan State (12/21/19)

MINUTES

Season Career

FIELD GOALS MADE Season -

Career 5 (2x), last vs. New Mexico (11/29/19)

FIELD GOALS ATTEMPTED

Season

Career 8, vs. Saint Francis (11/7/19)

**3-PT. FIELD GOALS MADE** 

Season -

Career -

**3-PT. FIELD GOALS ATTEMPTED** 

Season -

Career -

FREE THROWS MADE

Season -

Career 2 (4x)

**FREE THROWS ATTEMPTED** 

Season

Career 3, vs. James Madison (12/13/20)

Norris, a 6-foot-5 center from Stafford, Virginia, played for three seasons at West Virginia where she featured in 39 games, starting 11 times.

"I chose Virginia Tech because I believe they have the ability to get me to where I need to be," Norris said of her commitment. "It's a family atmosphere and I'm excited to get started."

This past season, she suited up 13 times for the Mountaineers scoring 42 points and pulling down 46 rebounds. She also posted 11 blocks in limited action.

For her WVU career, Norris averaged 3.4 points, shooting 53.7% and had 4.0 rebounds per contest.

During her prep career, Norris was rated the No. 70 overall recruit in the 2018 HoopGurlz Recruiting rankings and 15th for post players.

#### 2021-22 GAME-BY-GAME STATS

OPPONENT	DATE	GP	GS	MIN	FG-FGA	PCT	3FG-FGA	PCT	FT-FTA	PCT	OFF	DEF	TOT	Α	T/O	BLK	STL	PTS
Davidson	Nov. 9	Ν	Ν	00:00	0-0	.000	0-0	.000	0-0	.000	0	0	0	0	0	0	0	0
at George Wash	Nov. 11	N	N	00:00	0-0	.000	0-0	.000	0-0	.000	0	0	0	0	0	0	0	0
at George Mason	Nov. 14	N	N	00:00	0-0	.000	0-0	.000	0-0	.000	0	0	0	0	0	0	0	0
Coppin State	Nov. 17																	
Campbell	Nov. 20																	
vs. Missouri St.	Nov. 26																	
vs. UT-Martin	Nov. 27																	
at Wisconsin	Dec. 1																	
Tennessee	Dec. 5																	
at Liberty	Dec. 7																	
Radford	Dec. 12																	
at Florida State*	Dec. 19																	
Duke*	Dec. 30																	
at Wake Forest*	Jan. 2																	
Virginia*	Jan. 6																	
at North Carolina*	Jan. 9																	
at Duke*	Jan. 13																	
Clemson*	Jan. 16																	
Pitt*	Jan. 20																	
at NC State*	Jan. 23																	
at Virginia*	Jan. 27																	
at Notre Dame*	Feb. 3																	
Boston College*	Feb. 6																	
Georgia Tech*	Feb. 10																	
North Carolina*	Feb. 13								_									
at Syracuse*	Feb. 17																	
at Louisville*	Feb. 20																	
Miami*	Feb. 24																	
NC State*	Feb. 27																	

#### **PRODUCTION TRACKER**

	This Season	VT Career
Scored 10+ Points	-	-
Scored 20+ Points	-	-
Scored 30+ Points	-	-
Led Tech in Scoring	-	-
Made 5+ 3FGs	-	-
Led Tech in 3FGM	-	-
Shot over 40% on 3FG	-	-
Had a Double-Double	-	-
Had 5+ Assists	-	-
Had Multiple Steals	-	-



	GP-GS	MIN	AVG	FG-FGA	FG%	3FG-FGA	3FG%	FT-FTA	FT%	OFF-DEF-TOT	AVG	AST	AVG	TO	BLK	STL	PTS	AVG
2018-19	0-0	0.0	0.0	0-0	.000	0-0	.000	0-0	.000	0-0-0	0.0	0	0.0	0	0	0	0	0.0
2019-20	26-9	429	16.5	40-72	.556	0-0	.000	11-19	.579	29-81-110	4.2	2	0.1	36	31	6	91	3.5
2020-21	13-2	177	13.6	18-36	.500	0-0	.000	6-13	.462	15-31-46	3.5	4	0.3	12	11	3	42	3.2
TOTAL	39-11	608	15.6	58-108	.537	0-0	.000	17-32	.531	44-112-156	4.0	6	0.2	48	42	9	133	3.4

# 33 ELIZABETH KITLEY

#### JUNIOR Center | 6-6 Summerfield, NC (Northwest Guilford)



### POINTS

Season 34, at George Wash. (11/11/21) Career 34, at George Wash. (11/11/21)

#### REBOUNDS

Season 14, vs. UT-Martin (11/27/21) Career 21, vs. Wake Forest (1/17/21)

#### **ASSISTS**

Season 4, at George Mason (11/14/21) Career 6, vs. Pitt (12/10/21)

#### **BLOCKS**

Season 6, vs. Davidson (11/9/21) Career 8, at Notre Dame (2/20/20)

#### STEALS

Season 2 vs. Missouri State (11/26/21) Career 3 (10x), last vs. Louisville (1/7/20)

#### MINUTES

Season 38 (2x), last vs. UT-Martin (11/27/21) Career 43, vs. NC State (1/28/21)

#### **FIELD GOALS MADE**

Season 17, at George Wash. (11/11/21) Career 17, at George Wash. (11/11/21)

#### FIELD GOALS ATTEMPTED

Season 21, at George Wash. (11/11/21) Career 22, at NC State (1/24/21)

#### 3-PT. FIELD GOALS MADE

Season 1, vs. Campbell (11/20/21) Career 1 (5x), last vs. Campbell (11/20/21)

#### **3-PT. FIELD GOALS ATTEMPTED**

Season 1, vs. Campbell (11/20/21) Career 2, vs. Boston College (1/23/20)

#### **FREE THROWS MADE**

Season 3, vs. Campbell (11/20/21) Career 8, vs. North Carolina (1/31/21)

#### FREE THROWS ATTEMPTED

Season 6, vs. Missouri State (11/26/21) Career 10 (2x), last vs. UNC (1/31/21)

#### **CAREER HONORS**

- On the Lisa Leslie Award Watch List
- Preseason All-ACC
- 2021 First Team All-ACC
- 2021 finalist for the Lisa Leslie Award
- 2021 VaSID Player of the Year
- 2021 ACC All-Tournament Team second team
- 2020 ACC Freshman of the Year
- ACC All-Academic Team 2020, 2021
- Three-time ACC Freshman of the Week (Nov. 11, Feb. 17, Feb. 24)
- Set the program record with a .573 FG% for an ACC season and 41 blocks

#### 2020-21 (SOPHOMORE)

 Led the Hokies in scoring at 18.2 points per game and averaged 10.4 rebounds.

- Registered 12 double-doubles, the most in the ACC and was amongst the league leaders in points, rebounds, blocks, free throws and field goal percentage. Kitley was one of two ACC athletes to record a 20-rebound game and was the only one to score 30 points twice.
- All-ACC Tournament Second Team

#### 2019-20 (FRESHMAN)

- Started all 30 contests and averaged 12.5 points and 7.5 rebounds. She shot 56% from the field.
- Tallied six double-doubles on the season.
- Scored a season-high 27 points in her collegiate debut in Tech's blowout victory over Saint Francis.

#### PERSONAI

• Born on Sept. 17, Kitley is the daughter of Ralph and Loretta Kitley.

#### 2021-22 GAME-BY-GAME STATS

OPPONENT	DATE	GP	GS	MIN	FG-FGA	PCT	3FG-FGA	PCT	FT-FTA	PCT	OFF	DEF	TOT	Α	T/O	BLK	STL	PTS
Davidson	Nov. 9	Υ	Υ	30:27	3-11	.272	0-0	.000	0-4	.000	3	7	10	1	0	6	0	6
at George Wash	Nov. 11	Υ	Υ	27:08	17-21	.809	0-0	.000	0-0	.000	4	5	9	3	1	2	0	34
at George Mason	Nov. 14	Υ	Υ	32:06	11-17	.647	0-0	.000	1-2	.500	0	10	10	4	1	4	0	23
Coppin State	Nov. 17	Υ	Υ	23:06	6-10	.600	0-0	.000	1-2	.500	6	7	13	1	0	4	0	13
Campbell	Nov. 20	Υ	Υ	24:43	12-17	.705	1-1	1.000	3-4	.750	4	3	7	2	3	2	1	28
vs. Missouri St.	Nov. 26	Υ	Υ	38:42	10-18	.555	0-0	.000	1-6	.166	3	6	9	3	4	2	2	21
vs. UT-Martin	Nov. 27	Υ	Υ	38:16	9-13	.692	0-0	.000	1-3	.333	7	7	14	2	2	5	1	19
at Wisconsin	Dec. 1																	
Tennessee	Dec. 5																	
at Liberty	Dec. 7																	
Radford	Dec. 12																	
at Florida State*	Dec. 19																	
Duke*	Dec. 30																	
at Wake Forest*	Jan. 2																	
Virginia*	Jan. 6																	
at North Carolina*	Jan. 9																	
at Duke*	Jan. 13																	
Clemson*	Jan. 16																	
Pitt*	Jan. 20																	
at NC State*	Jan. 23																	
at Virginia*	Jan. 27																	
at Notre Dame*	Feb. 3																	
Boston College*	Feb. 6																	
Georgia Tech*	Feb. 10																	
North Carolina*	Feb. 13																	
at Syracuse*	Feb. 17																	
at Louisville*	Feb. 20																	
Miami*	Feb. 24																	
NC State*	Feb. 27																	

#### PRODUCTION TRACKER

	inis Season	Career
Scored 10+ Points	6	47
Scored 20+ Points	4	15
Scored 30+ Points	1	3
Led Tech in Scoring	5	26
Had 10+ Rebounds	4	24
Led Tech in Rebounds	6	34
Shot over 50% on FG	6	41
Had a Double-Double	3	22
Had 5+ Assists	0	1
Had Multiple Blocks	7	25



	GP-GS	MIN	AVG	FG-FGA	FG%	3FG-FGA	3FG%	FT-FTA	FT%	OFF-DEF-TOT	AVG	AST	AVG	TO	BLK	STL	PTS	AVG
2019-20	30-30	802	26.7	154-274	.562	1-5	.200	66-99	.667	64-162-226	7.5	22	0.7	65	63	6	375	12.5
2020-21	25-25	892	35.7	180-339	.531	3-7	.429	92-118	.780	61-198-259	10.4	49	2.0	69	47	13	455	18.2
TOTAL	55-55	1694	30.8	334-613	.545	4-12	.333	158-217	.728	125-360-485	8.8	71	1.3	134	110	19	830	15.1



Season 2, vs. Coppin St. (11/17/21) Career 11, vs. Wichita State (12/21/19)

REBOUNDS

Season 4, vs. Coppin St. (11/17/21) Career 7 (3x), last at Clemson (2/25/21)

**ASSISTS** 

Season 1, vs. Coppin St. (11/17/21) Career 6 (4x), last vs. ND (1/21/20)

**BLOCKS** 

Season 2, vs. Davidson (11/9/21) Career 3, at Monmouth (12/12/17)

STEALS

Season 1, vs. Davidson (11/9/21) Career 3 (10x), last vs. Louisville (1/7/20)

**MINUTES** 

Season 16, vs. Coppin St. (11/17/21) Career 22, vs. App State (12/4/21)

**FIELD GOALS MADE** 

Season 1, vs. Coppin St. (11/17/21) Career 4, vs. Wichita State (12/21/19)

**FIELD GOALS ATTEMPTED** 

Season

Career 6, vs. Wichita State (12/21/19)

**3-PT. FIELD GOALS MADE** 

Season -

Career 3, vs. Wichita State (12/21/19)

3-PT. FIELD GOALS ATTEMPTED

Season 1 (2x), last vs. Campbell (11/20/21) Career 5, vs. Wichita State (12/21/19)

FREE THROWS MADE

Season 1, vs. Campbell (11/20/21) Career 3, vs. Belmont (11/30/19)

**FREE THROWS ATTEMPTED** 

Season 2 (2x), last vs. UT-Martin (11/26/21) Career 4, vs. Belmont (11/30/19)

#### **2020-21 (SOPHOMORE)**

- Played in the first eight games of the season before an injury sidelined her.
- Averaged 0.9 points, 1.8 rebounds and 1.3 assists.

#### 2019-20 (FRESHMAN)

- Played in 11 games before her season was cut short due to injury.
- Averaged 2.1 points and 1.5 rebounds.
- Scored 11 points on 3-5 shooting beyond the arc in 20 minutes (all season highs) in the win over Wichita State at the Coqui Classic in Puerto Rico.

#### **PERSONAL**

- Born on Aug. 22, she is the daughter of Jeff and Shannon Geiman.
- Her brother Brock Geiman plays basketball at Christopher Newport.
- Her mother, Shannon, played basketball for West Virginia University.
- Geiman is majoring in biomedical engineering.

#### 2021-22 GAME-BY-GAME STATS

OPPONENT	DATE	GP	GS	MIN	FG-FGA	PCT	3FG-FGA	PCT	FT-FTA	PCT	OFF	DEF	TOT	Α	T/O	BLK	STL	PTS
Davidson	Nov. 9	Υ	Ν	6:47	0-0	.000	0-0	.000	0-0	.000	0	0	0	0	0	2	1	0
at George Wash	Nov. 11	Υ	N	8:03	0-0	.000	0-0	.000	0-0	.000	0	1	1	0	0	2	1	0
at George Mason	Nov. 14	Υ	N	8:08	0-0	.000	0-0	.000	0-0	.000	0	0	0	0	0	0	0	0
Coppin State	Nov. 17	Υ	N	16:38	1-2	.500	0-1	.000	0-0	.000	2	2	4	1	2	1	0	2
Campbell	Nov. 20	Υ	N	8:53	0-1	.000	0-1	.000	1-2	.500	1	2	3	0	0	0	0	1
vs. Missouri St.	Nov. 26	Υ	N	3:45	0-1	.000	0-1	.000	0-2	.000	0	1	1	0	0	0	0	0
vs. UT-Martin	Nov. 27																	
at Wisconsin	Dec. 1																	
Tennessee	Dec. 5																	
at Liberty	Dec. 7																	
Radford	Dec. 12																	
at Florida State*	Dec. 19																	
Duke*	Dec. 30																	
at Wake Forest*	Jan. 2																	
Virginia*	Jan. 6																	
at North Carolina*	Jan. 9																	
at Duke*	Jan. 13																	
Clemson*	Jan. 16																	
Pitt*	Jan. 20																	
at NC State*	Jan. 23																	
at Virginia*	Jan. 27																	
at Notre Dame*	Feb. 3																	
Boston College*	Feb. 6																	
Georgia Tech*	Feb. 10																	
North Carolina*	Feb. 13																	
at Syracuse*	Feb. 17																	
at Louisville*	Feb. 20																	
Miami*	Feb. 24																	
NC State*	Feb. 27																	

#### PRODUCTION TRACKER

	inis Season	Career
Scored 10+ Points	0	1
Scored 20+ Points	0	0
Scored 30+ Points	0	0
Led Tech in Scoring	0	0
Made 5+ 3FGs	0	0
Led Tech in 3FGM	0	0
Shot over 40% on 3FG	0	3
Had a Double-Double	0	0
Had 5+ Assists	0	0
Had Multiple Steals	0	1



	GP-GS	MIN	AVG	FG-FGA	FG%	3FG-FGA	3FG%	FT-FTA	FT%	OFF-DEF-TOT	AVG	AST	AVG	TO	BLK	STL	PTS	AVG
2019-20	11-0	131	11.9	7-29	.241	6-23	.261	3-4	.750	5-12-17	1.5	6	0.5	10	2	6	23	2.1
2020-21	8-0	115	14.4	3-20	.150	1-17	.059	0-2	.000	5-9-14	1.8	10	1.3	8	1	1	7	0.9
TOTAL	19-0	246	12.9	10-49	.204	7-40	.175	3-6	.500	10-21-31	1.6	16	0.8	18	3	7	30	1.6

THE HOKIES UNDER BROOKS	2021-22	VT CAREER
Home	3-0	67-22
Road	2-0	27-28
Neutral	1-1	12-10
In non-conference games	6-1	71-13
In ACC games	0-0	35-47
Won opening tip	5-0	57-19
Lost opening tip	1-1	50-41
After a win	4-1	74-32
After a loss	1-0	27-28
Longest win streak	5 games	15
Longest losing streak	1 game	11
When scoring first	6-1	67-32
Opponent scores first	0-0	39-27
Leading after 1st quarter	6-0	75-25
Trailing after 1st quarter	0-1	23-32
Tied after first quarter	0-0	9-2
Leading at halftime	6-0	84-16
Trailing at halftime	0-1	21-39
Tied at halftime	0-0	2-4
Leading after 3rd quarter	5-0	93-10
Trailing after 3rd quarter	0-1	12-44
Tied after 3rd quarter	1-0	3-2
When margin is <5	1-0	13-20
When margin is 6-10	0-1	26-19
When margin is 11-15	0-0	16-5
When margin is 16-20	1-0	14-7
When margin is 21+	4-0	38-9
In OT games	0-0	3-3
HIGHS AND LOWS	2021-22	VT CAREER
FG made	32	44
FG attempts	69	76
3FG made	15	18
3FG attempts	34	39
FT made	17	31
FT attempts	25	40
Rebounds	55	56
Assists	24	28
Steals	6	14
Blocks	8	10
Turnovers	19	28
Largest halftime lead	30	37
Largest halftime deficit	10	27
Most pointst scored in a half	46	60
Fewest points scored in a half	26	9
Most points scored	85	105
Fewest points scored	76	27
Opp most points scored	57	107
Opp fewest points scored	32	32
Highest scoring quarter	28	39
Lowest scoring quarter	9	2
Opp highest scoring quarter	22	32
Opp lowest scoring quarter	4	4
opp tomest scotting quarter	T	7



#### **STARTING LINEUPS**

W/L

2-0 Amoore, Sheppard, C. King, Baines, Kitley
3-1 Amoore, Sheppard, C. King, Lytle, Kitley
1-0 Amoore, Traylor, Sheppard, Lytle, Kitley

# Margin of Victory/Defeat

	1-5	6-10	11-15	16-20	20+
Wins	1	-	-	1	4
Losses	_	1	_	_	_

Most First Half Points Most Second Half Points

Virginia Tech46 (vs. Davidson 11/9)Virginia Tech43 (vs. Coppin State 11/17/21)Opponents25 (at George Wash. 11/11/21)Opponents35 (vs. Davidson 11/9)

Fewest First Half Points Fewest Second Half Points

Virginia Tech26 (vs. Missouri State 11/26/21)Virginia Tech24 (vs. UT-Martin 11/27/21)Opponents21 (vs. Campbell 11/20/21)Opponents15 (at George Wash. 11/11/21)

Largest Halftime Lead Largest Margin of Victory

Virginia Tech 30 (vs. Coppin State 11/17/21) Virginia Tech 53 (vs. Coppin State 11/17/21) Opponents 10 (vs. Missouri State 11/26/21) Opponents 8 (vs. Missouri State 11/26/21)

#### **MISCELLANEOUS**

Scored VT's 1st Points Kitley (2) Lytle (1) Amoore (2)	<b>Lead VT in scoring</b> Kitley (5) Sheppard (2)	<b>Lead VT in rebounds</b> Kitley (6) Cayla King (1)	Lead VT in assists Amoore (6) Sheppard (2) Traylor (1)
Sheppard (1)	10+ Points	10+ Rebounds	
Traylor (1)	Sheppard (5)	Kitley (4)	5+ Assists
	Traylor (5)		Amoore (5)
First Off VT Bench	Amoore (3)	15+ Rebounds	
Traylor (6)	Kitley (6)	-	10+ Assists
Lytle (1)	Lytle (1)		-
Baines (3)	Cayla King (1)	20+ Rebounds	
Geiman (1)		-	Lead VT in steals
	20+ Points		Traylor (1)
<b>Double-Doubles</b>	Sheppard (3)	Lead VT in blocks	Sheppard (1)
Kitley (3)	Kitley (3)	Kitley (7)	Amoore (4)
			Cayla King (1)
	30+ Points	5+ Blocks	Kitley (1)
	Kitley (1)	Kitley (2)	
			5+ Steals

#### 2021-22 VIRGINIA TECH SINGLE GAME SUPERLATIVES BY CATEGORY

	TOTAL	PLAYER	GAME
POINTS	34	Elizabeth Kitley	at George Washington (11/11/21)
REBOUNDS	13	Elizabeth Kitley	VS.
ASSISTS	9	Georgia Amoore	at George Mason (11/14/21)
BLOCKS	6	Elizabeth Kitley	vs. Davidson (11/9/21)
STEALS	3	Aisha Sheppard	at George Washington (11/11/21)
FG MADE	17	Elizabeth Kitley	at George Washington (11/11/21)
FG ATTEMPTS	21	Elizabeth Kitley	at George Washington (11/11/21)
3FG MADE	7	Aisha Sheppard	vs. Davidson (11/9/21)
3FG ATTEMPTS	10	Aisha Sheppard	vs. Davidson (11/9/21)
FT MADE	4	Emily Lytle/Kayana Traylor	-
FT ATTEMPTS	4	multiple	-
MINUTES	40:00	Aisha Sheppard	vs. UT-Martin (11/27/21)

#### TV/RADIO ROSTER



ATSHA SHEPPARD GR. • G • 5-10 ALEXANDRIA, VA ST. JOHN'S



R-JR. • G • 5-10

HARRISONBURG, VA

SPOTSWOOD



GEORGIA AMOORE \$0. • G • 5-4 VICTORIA, BALLARAT, AUSTRALIA BALLARAT RUSH



D'ASTA GREGG

SR • F • 6-2

FLORENCE, S.C.

WILSON (GA TECH/GULF COAST STATE)



AZANA BAINES

JR. • G • 6-1

BLACKWOOD, N.J.

GLOUCESTER CATHOLIC



SHAMARLA KING

R-FR. • G • 6-0

HARTFORD, CT.

THE WATKINSON SCHOOL



CAYLA KING
JR. • G • 5-11
GREENSBORO, N.C.
NORTHWEST GUILFORD



KAYANA TRAYLOR SR. • G • 5-9 MARTINSVILLE, IND. MARTINSVILLE (PURDUE)



EMILY LYTLE

GR. • G/F • 6-1

MEMPHIS, TENN.

EVANGELICAL CHRISTIAN (LIBERTY)



ROCHELLE NORRIS

R-SO. • C • 6-5

STAFFORD, VA.

NEW HOPE ACADEMY



JR. • C • 6-6

GREENSBORO, N.C.

NORTHWEST GUILFORD



TAYLOR GEIMAN
JR.• G/F.• 6-0
HANOVER, PA
SOUTH WESTERN



KENNY BROOKS
HEAD COACH
6TH SEASON



SHAWN POPPIE ASSOCIATE HEAD COACH 6TH SEASON



ASSISTANT COACH
2ND SEASON



CAMILLE COLLIER
ASSISTANT COACH
1ST SEASON

# 2021-2022 Virginia Tech Women's Basketball Overall Statistics (as of Nov 27, 2021)

Overall Record: 6-1 Conf: 0-0 Home: 3-0 Away: 2-0 Neutral: 1-1

					FG		3РТ	.	FT			Rebo	ounds									
#	Player	GP-GS	MIN	AVG	FG-FGA	FG%	3FG-FGA	3FG%	FT-FTA	FT%	OFF	DEF	TOT	AVG	PF	DQ	Α	то	BLK	STL	PTS	AVG
33	Kitley, Elizabeth	7-7	216	30.9	68-107	.636	1-1	1.000	7-21	.333	27	45	72	10.3	17	1	16	11	25	4	144	20.6
02	Sheppard, Aisha	7-7	214	30.6	33-80	.413	23-50	.460	6-6	1.000	4	19	23	3.3	10	0	24	17	0	6	95	13.6
23	Traylor, Kayana	7-1	183	26.1	25-56	.446	14-30	.467	15-20	.750	2	18	20	2.9	16	0	17	5	0	5	79	11.3
22	King, Cayla	6-6	165	27.5	18-39	.462	18-37	.486	0-0	.000	5	22	27	4.5	10	0	7	8	2	5	54	9.0
05	Amoore, Georgia	7-7	207	29.6	21-57	.368	10-28	.357	1-2	.500	0	19	19	2.7	16	0	40	17	0	9	53	7.6
24	Lytle, Emily	7-5	145	20.7	18-43	.419	6-23	.261	9-11	.818	12	12	24	3.4	8	0	9	8	0	2	51	7.3
15	Baines, Azana	7-2	123	17.6	13-25	.520	0-0	.000	1-8	.125	12	26	38	5.4	13	0	5	14	1	2	27	3.9
11	Gregg, D'asia	7-0	84	12.0	5-15	.333	1-7	.143	6-8	.750	2	20	22	3.1	8	0	4	5	2	2	17	2.4
35	Geiman, Taylor	6-0	51	8.5	1-5	.200	0-4	.000	1-4	.250	3	6	9	1.5	1	0	1	2	3	1	3	0.5
21	King, Shamarla	4-0	12	3.0	0-1	.000	0-1	.000	0-0	.000	0	3	3	0.8	0	0	0	1	1	0	0	0.0
Tot	al	7	1400	200.0	202-428	.472	73-181	.403	46-80	.575	81	211	292	41.7	99	1	123	90	34	36	523	74.71
Opi	oonents		1400	200.0	118-380	.311	41-130	.315	66-91	.725	55	155	210	30.0	115	2	67	103	12	41	343	49.00

Team Statistics	Hokies	OPP
SCORING	523	343
Points Per Game	74.7	49.0
Scoring Margin	25.7	-
FIELD GOALS-ATT	202-428	118-380
Field Goal Pct	.472	.311
3 POINT FG-ATT	73-181	41-130
3PT FG Pct	.403	.315
3PT Made Per Game	10.4	5.9
FREE THROWS-ATT	46-80	66-91
FT Pct	.575	.725
FT Made Per Game	6.6	9.4
REBOUNDS	292	210
Rebounds Per Game	41.7	30.0
Rebounds Margin	11.7	-
ASSISTS	123	67
Assists Per Game	17.6	9.6
TURNOVERS	90	103
Turnovers Per Game	12.9	14.7
Turnovers Margin	1.8	-
Assist/Turnover Ratio	1.4	0.7
STEALS	36	41
Steals Per Game	5.1	5.9
BLOCKS	34	12
Blocks Per Game	4.9	1.7
ATTENDANCE	3,952	1,605
Dates/Avg Per Date	3-1,317	2-803
Neutral Site #/Avg	-	2-200

Score by Periods	1st	2nd	3rd	4th	Total
Virginia Tech	138	124	135	126	523
Opponents	83	76	103	81	343

Conf	Date	Opponent	W/L	Score	Att.
	11/09/21	DAVIDSON	W	76-57	1,487
	11/11/21	at George Washington	W	75-38	366
	11/14/21	at George Mason	W	81-52	1,239
	11/17/21	COPPIN ST.	W	85-32	1,202
	11/20/21	CAMPBELL	W	84-39	1,263
	11/26/21	vs Missouri St.	L	68-76	200
	11/27/21	vs UT Martin	W	54-49	200

<sup>\* =</sup> Conference game

#### CASSELL COLISEUM • BLACKSBURG, VA • NOV. 9, 2021 • ATTENDANCE: 1,487

BLACKSBURG – The Virginia Tech women's basketball team shot 50% from beyond the arc on the way to a 76-57 win against the Davidson Wildcats at home Tuesday.

The Hokies (1-0) had three players score in double figures, led by Aisha Sheppard, who had 25 points and four assists. Kayana Traylor added 18 points and two steals from the bench and Georgia Amoore helped out with 10 points and six assists.

Virginia Tech shared the ball well in Tuesday's game, racking up 15 assists on 29 made field goals. Individually, Amoore led the way for the Hokies with six assists.

The Virginia Tech defense held Davidson shooters to only 31.7 percent from the field.

#### How It Happened

After jumping out to a 4-2 advantage, Virginia Tech went on a 13-0 run with 6:16 left in the first quarter, culminating in a bucket from Traylor, to increase its lead to 17-2. The Hokies then added one point to that lead by the end of the period and entered the quarter break with a 21-5 advantage. Virginia Tech relied on its three-point shooting in the period, knocking down four shots to account for 12 of its 21 points.

Virginia Tech kept its first quarter lead intact before going on a 6-0 run starting at the 3:24 mark in the second period, highlighted by a bucket from Traylor, to increase its lead to 41-20. The Hokies proceeded to tack on three points to that lead and enjoyed a 46-22 advantage heading into halftime. Virginia Tech was strong from deep in the period, knocking down five three-point shots to account for 15 of its 25 points.

Virginia Tech continued to preserve its halftime lead before going on a 5-0 run, punctuated by a basket from Amoore, to expand its lead further to 65-44 with three seconds to go in the third, a score which remained until the end of the third quarter. Virginia Tech knocked down five three-pointers in the quarter to score 15 of its 19 total points.

Virginia Tech kept its lead intact before going on a 7-0 run, finished off by Azana Baines' jumper, to grow the lead to 72-48 with 5:47 to go in the contest. The Wildcats narrowed the margin somewhat before the game was over, but the Hokies still cruised the rest of the way for the 76-57 win. Virginia Tech took advantage of its opportunities in the post, scoring six of its 11 points in the paint.

#### Game Notes

- $\ensuremath{^{\text{"}}}$  The Hokies made half of their attempts from three point range, knocking down 15 of 30 shots.
- » The Hokies held the Wildcats to only 31.7 percent shooting from the field.
- » The Hokies never trailed after taking a 21-5 first quarter lead.
- » Virginia Tech recorded 15 total assists in the game.
- » Aisha Sheppard was lethal from behind the three point line, knocking down seven treys.
- » The Virginia Tech defense forced 17 turnovers.
- » The Hokies were active in affecting shots on the defensive end, tallying eight blocks as a team.
- » Aisha Sheppard led the Hokies with a game-high 25 points.
- » Virginia Tech got a team-high 10 rebounds from Elizabeth Kitley.

**GAME TWO** 



# NO. 24 VIRGINIA TECH 75 GEORGE WASHINGTON 38

#### SMITH CENTER • WASHINGTON. DC • NOV. 11. 2021 • ATTENDANCE: 366

WASHINGTON, DC --Elizabeth Kitley totaled 34 points to help lead the Virginia Tech women's basketball team over the George Washington Colonials 75-38 on the road Thursday.

The Hokies (2-0) had three players score in double figures, led by Kitley, who had 34 points, nine rebounds and two blocks. Kayana Traylor added 11 points from the bench and Aisha Sheppard chipped in as well with 10 points, six assists and three steals.

Virginia Tech out-rebounded George Washington 39-26 in Thursday's game, paced by Kitley's nine boards.

Virginia Tech's defense held George Washington to only 10 percent shooting from beyond the arc and 31.5 percent from the field. The Colonials did not have much luck cleaning up their misses on the offensive glass either, as they finished with six offensive rebounds and managed four second chance points while Virginia Tech cleared 32 defensive rebounds.

#### How It Happened

Virginia Tech started off strong, putting together a 19-14 lead heading into the second quarter.

Virginia Tech built that first quarter lead to 26-20 before going on a 9-0 run starting at the 2:58 mark in the second period, highlighted by a bucket from Kitley, to increase its lead to 35-20. The Colonials cut into that lead, but the Hokies still enjoyed a 35-23 advantage heading into halftime. Virginia Tech dominated in the paint, scoring eight of its 16 points close to the basket.

Virginia Tech continued to preserve its halftime lead before going on a 12-0 run, punctuated by a basket from Kitley, to expand its lead further to 53-30 with 2:10 to go in the third. Before the third period was over, the Hokies added six points to that lead and entered the fourth quarter with a 61-32 edge. Virginia Tech knocked down four three-pointers in the quarter to score 12 of its 26 total points.

Virginia Tech kept widening that lead, expanding it to 66-35 before going on a 5-0 run, finished off by Kitley's jumper, to grow the lead to 71-35 with 6:22 to go in the contest. The Hokies kept expanding the margin and coasted the rest of the way for the 75-38 win. Virginia Tech fired away from deep in the quarter, knocking down two shots to account for six of its 14 points.

#### Game Notes

- » Virginia Tech found success from three point land, knocking down nine treys in the game.
- » The Hokies held the Colonials to only 31.5 percent shooting from the field.
- » The Hokies never trailed after taking a 19-14 first quarter lead.
- » Virginia Tech tallied 21 total assists in the game.
- » Elizabeth Kitley and Kayana Traylor carried the load for the Hokies, accounting for 60 percent their points.
- » Virginia Tech had a stellar day defensively, holding George Washington to 10 percent from beyond the arc on 10 attempts.
- » Virginia Tech had a 39-26 edge on the boards in the win.
- » The Virginia Tech defense forced 16 turnovers.
- » Elizabeth Kitley led the Hokies with a game-high 34 points.
- » Virginia Tech got a game-high nine rebounds from Elizabeth Kitley.



# NO. 24 VIRGINIA TECH 81 GEORGE MASON 52

#### EAGLE BANK ARENA • FAIRFAX, VA • NOV. 14, 2021 • ATTENDANCE: 1,239

FAIRFAX, VA --Elizabeth Kitley secured a double-double with 23 points and 10 rebounds to help the Virginia Tech women's basketball team knock off the George Mason Patriots 81-52 on the road Sunday.

In addition to Kitley's impressive showing, the Hokies (3-0) were led by Aisha Sheppard, who had 16 points, seven rebounds and four assists, and by Cayla King, who added 15 points and two steals.

Virginia Tech grabbed 46 rebounds in Sunday's game compared to George Mason's 28, led by Kitley's 10 boards. The Hokies also cleaned up the offensive glass, turning 13 rebounds into eight second chance points.

Virginia Tech forced 16 George Mason turnovers while committing 14 themselves in Sunday's game. The Hokies turned those takeaways into 26 points on the other end of the floor. King's two steals led the way for Virginia Tech.

#### How It Happened

After jumping out to an 11-10 advantage, Virginia Tech went on a 10-0 run with 4:09 left in the first quarter, culminating in a bucket from Azana Baines, to increase its lead to 21-10. The Hokies then lost some of that lead, but still entered the quarter break with a 21-13 advantage. Virginia Tech relied on its three-point shooting in the period, knocking down five shots to account for 15 of its 21 points.

Virginia Tech kept its first quarter lead intact before going on a 15-0 run starting at the 5:27 mark in the second period, highlighted by a bucket from Kitley, to increase its lead to 39-21, a score that would hold until halftime. Virginia Tech was strong from deep in the period, knocking down four three-point shots to account for 12 of its 18 points.

Virginia Tech continued to preserve its halftime lead before going on a 7-0 run, punctuated by a basket from Kitley, to expand its lead further to 53-30 with 2:03 to go in the third. Before the third period was over, the Hokies added two points to that lead and entered the fourth quarter with a 58-33 edge. Virginia Tech played well near the basket, scoring 12 of its 19 points in the paint.

Virginia Tech kept its lead intact before going on a 9-0 run to grow the lead to 77-47 with 3:37 to go in the contest. The Patriots narrowed the margin somewhat before the game was over, but the Hokies still cruised the rest of the way for the 81-52 win. Virginia Tech took advantage of its opportunities in the post, scoring 14 of its 23 points in the paint.

#### Game Notes

- » Elizabeth Kitley notched an impressive double-double for the Hokies with 23 points and 10 rebounds.
- » The Hokies shot well from three point range, knocking down 13 of 29 long range attempts.
- » The Hokies held the Patriots to only 30.8 percent shooting from the field.
- » The Hokies never trailed after taking a 21-13 first quarter lead.
- $\ensuremath{\text{\tiny{"}}}$  The Hokies shared the ball well, recording an assist on 75 percent of made field goals.
- » Virginia Tech had a 46-28 edge on the boards in the win.
- » The Virginia Tech defense forced 16 turnovers.
- » Virginia Tech cleaned up on the offensive glass, collecting 13 offensive boards in the game.
- » Elizabeth Kitley led the Hokies with a game-high 23 points.
- » Virginia Tech got a game-high 10 rebounds from Elizabeth Kitley.
- » Georgia Amoore's nine assists are a career-high.

# COPPIN STATE 32 NO. 25 VIRGINIA TECH 85

#### CASSELL COLISEUM • BLACKSBURG, VA • NOV. 17, 2021 • ATTENDANCE: 1,202

BLACKSBURG, VA --Virginia Tech held Coppin State to only 19.6 percent shooting from the field and the Hokies defeated the Lady Eagles 85-32 at home Wednesday.

The Hokies (4-0) had four players score in double figures, led by Aisha Sheppard, who had 17 points and six rebounds. Kayana Traylor tacked on 15 points off of the bench and Elizabeth Kitley helped out with a double-double with 13 points and 13 rebounds.

The Virginia Tech offense was strong from beyond the arc, knocking down 13 threes on 34 attempts. Sheppard hit four treys for the Hokies in the contest.

Virginia Tech's defense held Coppin State to only 13.3 percent shooting from beyond the arc and 19.6 percent from the field. The Lady Eagles did not have much luck cleaning up their misses on the offensive glass either, as they finished with eight offensive rebounds and managed seven second chance points while Virginia Tech cleared 38 defensive rebounds.

#### How It Happened

After jumping out to a 4-2 advantage, Virginia Tech went on an 18-0 run with 8:53 left in the first quarter, culminating in a three from Traylor, to increase its lead to 22-2. The Hokies then added two points to that lead by the end of the period and entered the quarter break with a 26-4 advantage. Virginia Tech relied on its three-point shooting in the period, knocking down four shots to account for 12 of its 26 points.

Virginia Tech kept its first quarter lead intact before going on a 6-0 run starting at the 9:10 mark in the second period, highlighted by a bucket from Kitley, to increase its lead to 32-6. The Hokies proceeded to tack on four points to that lead and enjoyed a 42-12 advantage heading into halftime. Virginia Tech dominated in the paint, scoring eight of its 16 points close to the basket.

Virginia Tech wasted no time building on its lead, going on an 8-0 run, punctuated by a three from Sheppard, to expand its lead further to 50-12 with 8:23 to go in the third. Before the third period was over, the Hokies added nine points to that lead and entered the fourth quarter with a 70-23 edge. Virginia Tech knocked down five three-pointers in the quarter to score 15 of its 28 total points.

Virginia Tech kept its lead intact before going on a 13-0 run, finished off by Taylor Geiman's jumper, to grow the lead to 85-32 with two seconds to go in the contest, a score which would hold for the rest of the game. Virginia Tech fired away from deep in the quarter, knocking down two shots to account for six of its 15 points.

#### Game Notes

- » Elizabeth Kitley notched a double-double for the Hokies with 13 points and 13 rebounds.
- » Virginia Tech lit it up from three point land, knocking down 13 treys in the game.
- » The Hokies put together a stellar defensive performance, holding the Lady Eagles to only 19.6 percent shooting from the field.
- » The Hokies never trailed after taking a 26-4 first quarter lead.
- » Virginia Tech recorded 18 total assists in the game.
- » Virginia Tech had a stellar day defensively, holding Coppin State to 13 percent from beyond the arc on 15 attempts.
- » The Virginia Tech bench came alive by scoring 26 points to its scoring output.
- » Virginia Tech had a 55-30 edge on the boards in the win.
- » The Virginia Tech defense forced 14 turnovers.
- » The Hokies were active in affecting shots on the defensive end, recording seven blocks as a team.
- » Virginia Tech cleaned up on the offensive glass, collecting 17 offensive boards in the game.
- » Aisha Sheppard led the Hokies with a game-high 17 points.
- » Virginia Tech got a game-high 13 rebounds from Elizabeth Kitley.



# CAMPBELL 3 NO. 25 VIRGINIA TECH 8

#### CASSELL COLISEUM • BLACKSBURG, VA • NOV. 20, 2021 • ATTENDANCE: 1,263

BLACKSBURG, VA --The Virginia Tech women's basketball team shot 55 percent from three-point range on the way to an 84-39 win over the Campbell Camels at home Saturday.

The Hokies (5-0) had three players score in double figures, led by Elizabeth Kitley, who had 28 points, seven rebounds and two blocks. Aisha Sheppard added 16 points and four assists and Georgia Amoore chipped in as well with 14 points, four assists and two steals.

Virginia Tech out-rebounded Campbell 47-20 in Saturday's game, led by nine boards from Cayla King, a career-high. The Hokies also collected 13 offensive rebounds and scored 11 second chance points.

Virginia Tech's defense held Campbell to only 25.5 percent shooting from the field. The Lady Camels did not have much luck cleaning up their misses on the offensive glass either, as they finished with four offensive rebounds and managed three second chance points while Virginia Tech cleared 34 defensive rebounds.

#### How It Happened

After jumping out to a 7-6 advantage, Virginia Tech went on a 10-0 run with 6:57 left in the first quarter, culminating in a bucket from Kitley, to increase its lead to 17-6. The Hokies then added two points to that lead by the end of the period and entered the quarter break with a 26-13 advantage. Virginia Tech relied on its three-point shooting in the period, knocking down five shots to account for 15 of its 26 points.

Virginia Tech kept its first quarter lead intact before going on a 12-0 run starting at the 9:12 mark in the second period, highlighted by a bucket from Kitley, to increase its lead to 38-13. The Lady Camels cut into that lead, but the Hokies still enjoyed a 44-21 advantage heading into halftime. Virginia Tech dominated in the paint, scoring 10 of its 18 points close to the basket.

Following intermission, Virginia Tech continued to expand its advantage, pushing it to 51-27 before going on a 10-0 run, punctuated by a three from King, to expand its lead further to 61-27 with 3:10 to go in the third. Before the conclusion of the third period, the Lady Camels had cut into that lead somewhat, but the Hokies still entered the fourth quarter with a 61-34 edge. Virginia Tech knocked down three three-pointers in the quarter to score nine of its 17 total points.

Virginia Tech kept its lead intact before going on a 12-0 run to grow the lead to 75-37 with 5:21 to go in the contest. The Hokies kept expanding the margin and coasted the rest of the way for the 84-39 win. Virginia Tech took advantage of its opportunities in the post, scoring 12 of its 23 points in the paint.

#### Game Notes

- » The Hokies made over half of their attempts from three point range, knocking down 11 of 20 shots.
- » The Hokies held the Lady Camels to only 25.5 percent shooting from the field.
- » The Hokies never trailed after taking a 26-13 first quarter lead.
- » Virginia Tech tallied 19 total assists in the game.
- » Virginia Tech had a 47-20 edge on the boards in the win.
- » Virginia Tech cleaned up on the offensive glass, collecting 13 offensive boards in the game.
- » Elizabeth Kitley led the Hokies with a game-high 28 points.
- » Virginia Tech got a game-high nine rebounds from Cayla King.



#### COLISEO ROBERTO CLEMENTE - SAN JUAN, PUERTO RICO - NOV. 26, 2021

San Juan, Puerto Rico --Elizabeth Kitley scored 21 points, but the Virginia Tech women's basketball team fell to the Missouri State Lady Bears 76-68 at Friday.

Kitley added nine rebounds to her 21 point game to lead the Hokies (5-1). Kayana Traylor helped out with 12 points and Azana Baines chipped in with six points and seven rebounds coming off the bench.

Baines pulled down five offensive rebounds to pace an offense that racked up second chance opportunities for Virginia Tech, grabbing 13 boards and turning them into 16 second chance points.

Virginia Tech forced 18 Missouri State turnovers. The Hokies turned those takeaways into 10 points on the offensive end of the floor. Kitley's two steals were a team high.

#### How It Happened

Virginia Tech struggled out of the gate, falling behind 23-9 at the end of the first quarter.

Virginia Tech kept the Lady Bears from increasing their lead before going on a 9-0 run, highlighted by a bucket from Baines, to narrow its deficit to 28-23. Missouri State responded and expanded its lead, leaving the Hokies trailing 36-26 heading into halftime.

Missouri State continued to increase its lead after halftime, building a 52-35 advantage before Virginia Tech went on a 5-0 run, punctuated by a three from Traylor, to trim its deficit to 52-40 with 53 seconds to go in the third. Missouri State countered and stretched its lead to 54-40 heading into the fourth. Virginia Tech knocked down two three-pointers in the quarter to score six of its 14 total points.

Virginia Tech kept the Lady Bears from increasing their lead before going on a 6-0 run, finished off by Baines' layup, to shrink the deficit to 56-48 with 4:42 to go in the contest. The Hokies were unable to cut further into the deficit by the end of the game, losing 76-68. Virginia Tech took advantage of its opportunities in the post, scoring 14 of its 28 points in the paint.

#### Game Notes

- » Virginia Tech knocked down eight treys in the game, a season low.
- » Virginia Tech recorded 15 total assists in the game.
- » The Virginia Tech defense forced 18 turnovers.
- » Virginia Tech cleaned up on the offensive glass, collecting 13 offensive boards in the game.
- » Elizabeth Kitley led the Hokies with 21 points.
- » Virginia Tech got a team-high 9 rebounds from Elizabeth Kitley.