

/IRGINIA TECH

2021-22 MEN'S BASKETBALI

12 NCAA APPEARANCES / 13 NIT APPEARANCES (2 CHAMPIONSHIPS) / 17 ALL-ACC SELECTIONS / 10 ALL-AMERICANS / 20 NBA DRAFT PICKS

GAME

THE MATCHUP

[RV/RV] VIRGINIA TECH HOKIES

3-0. 0-0 ACC

SAINT FRANCIS (PA.) RED FLASH 1-1. O-0 NEC

Head Coach: Mike Young (Emory & Henry, 1986) Record at Virginia Tech: 34-23 (3rd Season) Career Record: 333-267 (20th Season) vs. Saint Francis (PA.): First Meeting

Head Coach: Rob Krimmel (Saint Francis (Pa.), 2000) Record at Saint Francis (Pa.): 126-150 (10th Season) Career Record: Same vs. Virginia Tech: 0-1

GAME 4 | VIRGINIA TECH vs. ST. FRANCIS (PA.) - NOV. 18, 2021 | 8PM | ACCN | BLACKSBURG, VA. | CASSELL COLISEUM (8,925)



BROADCAST INFORMATION

TV I ACCN Mike Monaco, PxP Paul Biancardi, Analyst

VIDEO STREAM ESPN.com and ESPN app RADIO | VT Sports Network Jon Laaser, PxP Mike Burnop, Analyst

LIVE STATS

stats.hokiesports.com



@RedFlashMBB

@HokiesMBB

PROJECTED STARTERS

Virginia Tech	Ht.	Wt.	Yr.	Hometown	PPG	RPG	Other
G 5 Storm Murphy	6-0	185	Gr.	Middleton, Wis.	11.0	3.3	2020-21 First Team All-SoCon
G O Hunter Cattoor	6-3	200	Jr.	Orlando, Fla.	10.3	5.3	Career-high 19 points at Navy
G 4 Nahiem Alleyne	6-4	195	Jr.	Buford, Ga.	7.7	3.7	Team-high 42 3FG last season
F 25 Justyn Mutts	6-7	230	Gr.	Millville, N.J.	11.7	7.3	Young man brings the energy!
F 22 Keve Aluma	6-9	235	r-Sr.	Berlin, Md.	12.7	3.3	2020-21 Second Team All-ACC
Saint Francis (Pa.)	Ht.	Wt.	Yr.	Hometown	PPG	RPG	Other
G 2 Ramiir Dixon-Conover	6-3	185	r-Sr.	Newark, N.J.	15.0	7.0	Season-high 17 points at GW
0 4 5 11 611 1							
G 4 Ronell Giles, Jr.	6-4	185	So.	Brandywine, Md.	11.5	3.0	Started the last eight games
G 4 Ronell Giles, Jr. G 11 Maxwell Land	6-4 6-4	185 185		Brandywine, Md. Cincinnati, Ohio	11.5 14.0	3.0 5.0	Started the last eight games Game-high 19 points vs. Franciscan
				Cincinnati, Ohio			

KEY STORYLINES

THE SERIES

- The all-time series between Virginia Tech and Saint Francis (Pa.) is tied at one game apiece.
- The two sides are meeting for the first time since Nov. 24, 2018.
- Tech lost to the Red Flash. 73-65 on Dec. 5, 1950 in Johnstown, Pa. (more on page 6).

A WIN WOULD...

- Improve the Hokies to 2-1 in the series, which started in 1950-51.
- Put Tech at program win No. 1.499.
- Move the Hokies to 4-0 for the fourth consecutive season.

WHO TO WATCH

- · Justyn Mutts has turned into a "Human Highlight Reel" with his two tomahawk slams in the past two games.
- The Storm Murphy to Justyn Mutts lob and finish against Radford was No. 1 on SportsCenter's Top 10 the morning of Nov. 16.
- Mutts' energy is infectious as well. During free throws at the 12:10 mark of the second half vs. Radford, Mutts yelled out, "Let's Go!" And of course, the Cassell Guard responded with "Hokies!"

MR. 600

- Mike Young, who is in his 20th season as a college head coach, appeared in his 600th career game - a 65-39 Tech win over
 - Radford.
- He has compiled a 333-267 (.555) career ledger as a head coach.



2021-22 SCHEDULE

RECORD	3-0
ACC	0-0
NON-CONFERENCE	3-0
HOME	2-0
AWAY	1-0
NEUTRAL	0-0

Date	Opponent	TV	Time/Result
11/9	Maine	ACCNX	W, 82-47
11/12	at Navy ¹	CBSSN	W, 77-57
11/15	Radford	ACCNX	W, 65-39
11/18	St. Francis (Pa.)	ACCN	8 PM
11/21	Merrimack	RSN	4 PM
11/24	Memphis ²	ESPN2	9:30 PM
11/26	Xavier/Iowa State ²	-	

ESPN/2

7:15 PM

7 PM

6 PM

at Maryland ³

12/4	Wake Forest *	ACCN	2 PM
12/8	Cornell	ACCN	9 PM
12/12	at Dayton	ESPN2	2 PM
12/17	St. Bonaventure 4	ESPN2	4 PM
12/22	at Duke *	ESPN2	9 PM
12/29	at North Carolina *	ESPN2	7 PM
1/1	Pittsburgh *	ESPNU	4 PM
1/4	NC State *	ACCN	7 PM
1/12	at Virginia *	ESPN2	9 PM
1/15	Notre Dame *	ACCN	6 PM
1/19	at NC State *	ACCN	7 PM
1/22	at Boston College *	RSN	12 PM
1/26	Miami *	ACCN	7 PM
1/29	at Florida State *	ABC	3 PM
212	Georgia Tech *	ACCN	9 PM

2/14	Virginia *	ESPN	7 PM
2/19	North Carolina *	ESPN/2	4 PM
2/23	at Georgia Tech *	ESPN/2	9 PM
2/26	at Miami *	RSN	3 PM
2/1	Louisvillo *	FCDN/9	о рм

ACCN

at Clemson RSN 2 PM 3/8-12 **ACC Tournament**

All Times Eastern

* - ACC Game

2/12

12/1

1 - Veterans Classic (Annapolis, Md.)

at Pittsburgh

- 2 NIT Season Tip-Off (Brooklyn, N.Y.)
- 3 Big Ten/ACC Challenge (College Park, Md.) 4 - Basketball Hall of Fame Shootout (Charlotte, N.C.)
- 5 New York Life ACC Tournament (Brooklyn, N.Y.)

CONTACT INFO

Brian Cox | Phone: (540) 250-0624 Fmail: bcox90@vt edu Associate AD, Creative Communications

Will Copeland | Phone: (757) 814-0930 Email: cwill99@vt.edu Creative Communications Coordinator

OUICK FACTS

THE BASICS

University Name: Virginia Tech Location: Blacksburg, Va. **Founded**: 1872 Enrollment: 37,000
President: Dr. Timothy Sands
Director of Athletics: Whit Babcock Nickname: Hokies Mascot: Hokie Bird

Colors: Chicago Maroon and Burnt Orange Affiliation: NCAA Division I Conference: Atlantic Coast (18th Season)

Carillon Clinic Court at Cassell Coliseum Normal Capacity: 8,925 Record in Årena: 626-204 Largest Crowd: 11,500 (vs. Purdue; Dec. 3, 1966)

INFORMATION

2020-21 Record: 15-7 Home/Away/Neutral: 10-2/3-3/2-2 Conference Record: 9-4 Home/Away: 6-1/3-3 Conference Finish: 3rd Conference Tournament: Lost in quarterfinals Starters Returning/Lost: 3/2 Letterwinners Returning/Lost: 7/5 Newcomers: 6

Total seasons: 114
First season: 1908-09
All-Time Record: 1,498-1,243
All-Time ACC Record: 127-160
All-Time ACC Tournament Record: 10-17
ACC Championship Game Appearances: 0
NCAA Tournament Appearances (Last): 12 (2021)
All-Time NCAA Record: 8-12



MEDIA INFORMATION

Outlets interested in obtaining credentials to cover Virginia Tech basketball home games must apply for credentials via: media.hokiesports.com/credentials.

You may also email: bcox90@vt.edu.

All credentials for Virginia Tech home games this season will be issued on a single-game basis, and media seating is extremely limited.

INTERVIEW POLICY

During ACC play, Mike Young conducts weekly media press conferences, via Zoom. To request the Zoom link for a particular week, please email Brian Cox (bcox90@vt.edu).

Gamedays: Coach Mike Young and requested players will be available to the media following a 10-minute cooling off period after the game. For home games, interviews of Coach Young and players will be conducted in-person in the Cassell Coliseum media center.

Non-Gamedays: All coach and player interview requests need to be arranged through the Virginia Tech Creative Communications Office - contact Brian Cox (c: 540-250-0624; e: bcox90@vt.edu). Players and coaches should not be contacted directly under any circumstances.



2021-22 VIRGINIA TECH NUMERICAL ROSTER

No.	Name	CI.	Pos.	Ht.	Wt.	Hometown	Previous School
0	Hunter Cattoor	Jr.	G	6-3	200	Orlando, Fla.	Bishop Moore
1	David N'Guessan	So.	F	6-9	205	De Lier, The Netherlands	Mt. Zion Prep
3	Sean Pedulla	Fr.	G	6-1	190	Edmond, Okla.	Edmond Memorial
4	Nahiem Alleyne	Jr.	G	6-4	195	Buford, Ga.	Mountain View
5	Storm Murphy	Gr.	G	6-0	185	Middleton, Wis.	Wofford
10	Camden Johnson	Fr.	G	6-1	175	Waxhaw, N.C.	Metrolina Christian Academy
11	Jalen Haynes	Fr.	F	6-8	250	Ft. Lauderdale, Fla.	Montverde Academy
13	Darius Maddox	So.	G	6-5	185	Bowie, Md.	Oak Hill Academy
14	Ben Varga	Fr.	G	5-10	170	Louisville, Ky.	St. Xavier
15	Lynn Kidd	So.	С	6-10	240	Gainesville, Fla.	Clemson
21	John Ojiako	Jr.	С	6-10	245	Lagos, Nigeria	Admiral Farragut (Fla.)
22	Keve Aluma	r-Sr.	F	6-9	235	Berlin, Md.	Wofford
25	Justyn Mutts	Gr.	F	6-7	230	Millville, N.J.	Delaware

COACHING & SUPPORT STAFF

Head Coach: Mike Young (Emory & Henry, 1986)

Record at VT: 34-23 (3rd Year) Overall Record: 333-267 (20th Year)

Associate Head Coach: Mike Jones (1st Year) Assistant Coach: Christian Webster (6th Year) **Assistant Coach:** Kevin Giltner (3rd Year) Chief of Staff: Stephanie Ballein (3rd Year)

Special Assistant for Recruiting: Matt Olinger (3rd Year) Director of Player Personnel: Ryan Nadeu (4th Year) Special Assistant to the Head Coach: Ace Custis (3rd Year) Strength & Conditioning: David Jackson (14th Year)

Athletic Trainer: Hisham Ziyout (3rd Year)

PRONUNCIATION GUIDE

Hunter Cattoor	cuh-TOUR
David N'Guessan	GUH-sahn
Sean Pedulla	puh-DOOL-uh
Nahiem Alleyne	nah-HEEM ah-LEAN
Jalen Haynes	JAY-lin HAY-nes
Ben Varga	VAR-guh
John Ojiako	oh-GEE-ah-koh
Keve Aluma	kev-AYE ah-LOU-muh
Justyn Mutts	JUST-in

ROSTER BY CLASS					
Freshmen (4)	Sophomores (3)	Juniors (3)	Seniors (3)		
Jalen Haynes	Lynn Kidd	Nahiem Alleyne	Keve Aluma*		
Camden Johnson	Darius Maddox	Hunter Cattoor	Storm Murphy [^]		
Sean Pedulla	David N'Guessan	John Ojiako	Justyn Mutts^		
Pon Varga					

Ben Varga * = Redshirt

^ = Graduate Student

SOCIAL



BY THE NUMBERS

20

The 2021-22 season will be the **20th** of Mike Young's head coaching career. He has logged a 333-267 (.555) career record as the head whistle.



The Hokies have advanced to the NCAA Tournament a program-record **four** straight times. Tech has now earned 12 NCAA bids in school history.

2

Virginia Tech is **two** wins away from program win No. 1,500. The Hokies' all-time record stands at 1.498-1.243.

NOTEWORTHY

TECH RIDING SIX-GAME WIN STREAK IN NONCONFERENCE GAMES

- The Hokies are riding a six-game win streak in regular-season nonconference action.
- Tech was 7-1 in regular-season nonconference play last season, highlighted by wins over Villanova and USF in the Air Force Reserve Basketball Hall of Fame Tip-Off Tournament in Uncasville, Conn.

THANKSGIVING IN BROOKLYN ON THE HORIZON

- Following a three-game homestand this week, the Hokies embark on their second MTE (multi-team event) of the season.
- The NIT Season Tip-Off will feature lowa State and Xavier in the first game next Wednesday at Barclays Center, followed by Virginia Tech and Memphis at 9:30 p.m. ET on ESPN2. The winners of each contest will meet in the championship game Friday, Nov. 26, following the losers playing a consolation game.

STORM WARNING

- Grad student Storm Murphy takes over the reins at point guard following the graduation of Wabissa Bede.
- The Wofford transfer averaged 17.8 points, 3.3 rebounds and 4.3 assists last season. He was one of only 11 players to average that stat line or better nationally.
- Murphy tallied double figures in 21 of 24 contests, including 10 20-point performances, and dished over five assists on eight occasions.
- He concluded his Wofford career with 1,315 points to finish 24th on the program's alltime scoring list.
- The First-Team All-SoCon selection will provide a scoring threat from outside, as he shot 40 percent from three last season.
- Murphy knocked down 70 3-pointers a year ago. In comparison, Bede connected on 12 with a 24.5 percent clip.
- With the addition of Murphy, Tech is able to stretch defenses even more now that opponents must respect the long range shot from the point guard position.

DANCIN' IN YEAR TWO

 In previous seasons in Virginia Tech history, the fastest head coach to make the NCAA Tournament was in Year Three. Those Hokies were Howie Shannon, Charlie Moir and Buzz Williams.

 Therefore, with Mike Young doing so in Year Two, he became the fastest Tech coach to make The Dance.

HOKIE CENSUS

- Tech has 13 players on the squad who represent eight states and two international countries (Netherlands, Nigeria).
- Florida leads the way with three players Hunter Cattoor, Lynn Kidd and Jalen Haynes – while Maryland has two players – Keve Aluma and Darius Maddox.

BOUNCEBACK MENTALITY

- Young and the Hokies were 5-1 last season after a loss with their lone back-to-back losing skid coming at the end of the season to North Carolina in the ACC Tournament and Florida in the NCAA Tournament.
- In 2019-20, Young had five wins following a loss.

50 SPOT

- Tech shot over 50 percent in a game five times during the 2020-21 season - going 5-0
- Since Young got to Blacksburg, the Hokies are 11-1 in contests shooting 50 percent or greater, with the lone loss coming to BYU on Nov. 27, 2019 in the fifth-place game of the Maui Jim Maui Invitational.
- Over the last decade (2010-11 season to present), Tech is 82-12 when shooting 50 percent or better.

LEADING AT THE BREAK

- Over the last two seasons, Tech is 15-2 when leading at halftime, with the two losses coming against North Carolina and Florida to end the 2020-21 season.
- The Hokies are 28-6 in the Mike Young era when up at half.

MOMENTUM ON OUR SIDE

- With its third-place finish in the regularseason standings in 2020-21, Tech has finished in the top five of the ACC two of the last three seasons.
- Placing third tied for the highest ACC finish in school history as the Hokies tied for third in 2006-07 and 2009-10.
- If Tech can post a top-five ACC finish this season, it would mark the third time in four years accomplishing that feat.

Season	Head Coach	Record (Conf.)	Finish
2018-19	Buzz Williams	26-9 (12-6)	5th
2019-20	Mike Young	16-16 (7-13)	T10th
2020-21	Mike Young	15-7 (9-4)	3rd
2021-22	Mike Young	-	-

 The Hokies charted five top-five ACC finishes in seven years from 2004-05 to 2011-12.

GREEN-LIGHTED FROM THREE

- With the potential lineup of Storm Murphy, Hunter Cattoor, Nahiem Alleyne, Justyn Mutts and Keve Aluma, all five of those players have the green light from distance.
- The last team Coach Young had with this type of threat from deep was his 2018-19 Wofford squad, which ranked second nationally in 3-point accuracy (41.4). The Terriers finished 30-5 that season, including an unbeaten mark in SoCon action, and reached the second round of the 2019 NCAA Tournament.

RANKED WINS BECOMIN' COMMON

• Tech had four ranked wins last season, tying the most-ever in school history (set 2017-18).

REACH OUR POTENTIAL

- When asked how he'd define success for this season, Coach Young expressed he wanted the Hokies to reach their potential.
- "That will be a real success for me," he said,
 "And I'll get back to the mountains of North
 Carolina this spring and fish with a big smile
 on my face."

ACC POY CONVERSATION

- Keve Aluma is undoubtedly in the conversation for ACC Player of the Year heading into the 2021-22 season.
- The 6-foot-9 forward was a Second-Team All-ACC pick last season, four points behind Virginia's Sam Hauser for the final spot on the first team.
- With the entire All-ACC first team gone, Aluma is the leading returning point getter from the all-conference voting a year ago.

Finish	Player	School
6th	Keve Aluma	Virginia Tech
12th	Isaiah Wong	Miami
14th	Prentiss Hubb	Notre Dame
15th	Armando Bacot	North Carolina

DEGREES ON DEGREES

- Storm Murphy and Justyn Mutts are both in grad school at Virginia Tech.
- Murphy graduated from Wofford with a finance degree in May 2021 and is currently pursuing
 a graduate degree in leadership studies within the Agricultural and Life Sciences program at
 Virginia Tech.
- Mutts graduated with a psychology degree from Delaware and completed his master's degree
 at Tech in agricultural and life sciences with a concentration in education in May 2021. He's
 currently pursuing his second master's degree in educational psychology.
- Keve Aluma earned his first undergraduate degree in human development from Virginia Tech in May 2021 and is currently working on his second undergraduate degree in sociology.

NOVEMBER SUCCESS

- Tech has won 21 of its last 24 games in the month of November for an 87.5 percent win clip.
- The Hokies are 33-7 (.825) since 2015 and 53-14 (.791) since 2011.
- Since 2011, Tech has only lost back-to-back games in November three times.
- In the past three seasons alone, the Hokies have registered two top-three wins in November (vs. No. 3 Villanova in 2020 and vs. No. 3 Michigan State in 2019).
- Tech is 12-2 under Coach Young in November.

PUT THE CLAMPS ON 'EM

• Through three games, the Hokies have held both their opponents below 60 points. Their 47.7 scoring defense average ranks first in the ACC and fifth nationally.

Rank	School	Games Played	Points Allowed	Average
1	Virginia Tech	3	143	47.7
2	Notre Dame	2	113	56.5
3	Boston College	3	176	58.7
4	Duke	4	235	58.8
5	Syracuse	2	123	61.5

- The last time Tech opened the season holding its first three opponents below 60 points was the 1998-99 season (vs. William & Mary 59-50; vs. ETSU 48-57; at Liberty 85-51). If the Hokies can manage to hold Saint Francis (Pa.) below 60 points Thursday night, it would be the first time Tech has held its first four opponents below that mark since the 1993-94 season.
- In addition to their scoring defense, the Hokies rank first in the ACC in field-goal percentage defense (.333).

OWNING THE ARC

The 3-point line has been under new management three games into the 2021-22 season. Tech
has owned both sides of the arc, ranking first in 3FG% defense (.127) and third in 3FG% (.429)
among ACC programs. The Hokies are also tied for second in 3-pointers made per game (9.0).

TECH SIGNS NO. 26 CLASS IN THE COUNTRY

 Coach Young announced the signing of three standout recruits during the early signing period, which began on Nov. 10. The Hokies are set to welcome MJ Collins (Rock Hill, S.C.), Patrick Wessler (Matthews, N.C.) and Rodney Rice (Clinton, Md.) to Blacksburg next summer as part of Tech's 26th-ranked recruiting class according to 247Sports.





STANDINGS

	TEAM	OVERALL	ACC	PCT
1.	No. 7 Duke	4-0	0-0	1.000
2.	[RV] Virginia Tech	3-0	0-0	1.000
	Boston College	3-0	0-0	1.000
	Clemson	3-0	0-0	1.000
	NC State	3-0	0-0	1.000
	No. 18 North Carolina	3-0	0-0	1.000
7.	[RV] Syracuse	2-0	0-0	1.000
	Wake Forest	2-0	0-0	1.000
	Notre Dame	2-0	0-0	1.000
10.	Louisville	2-1	0-0	.667
	Miami	2-1	0-0	.667
	Georgia Tech	2-1	0-0	.667
13.	[RV] Florida State	1-1	0-0	.500
14.	[RV] Virginia	1-2	0-0	.333
	Pitt	1-2	0-0	.333

PREDICTED ORDER OF FINISH

	TEAM (FIRST-PLACE VOTES)	POINTS
1.	Duke (47)	1132
2.	Florida State (14)	1034
3.	North Carolina (5)	1001
4.	Virginia (9)	949
5.	Virginia Tech (5)	857
6.	Louisville (1)	791
7.	Syracuse	781
8.	Notre Dame	599
9.	NC State	555
10.	Georgia Tech	524
11.	Clemson	430
12.	Miami	428
13.	Wake Forest	274
14.	Pitt	253
15.	Boston College	112

PRESEASON ALL-ACC TEAM

<u>First Team</u>

Buddy Boeheim, Syracuse

Keve Aluma, Virginia Tech

Paolo Banchero, Duke Armando Bacot, North Carolina Isaiah Wong, Miami (Fla.)

Second Team

Michael Devoe, Georgia Tech Kihei Clark, Virginia Prentiss Hubb, Notre Dame Mark Williams, Duke Wendell Moore Jr., Duke Malik Williams, Louisville Caleb Love, North Carolina

PRESEASON ACC PLAYER OF THE YEAR

Paolo Banchero, Duke

PRESEASON ACC FRESHMAN OF THE YEAR

Paolo Banchero, Duke



REUNITED IN BLACKSBURG

- Keve Aluma, Storm Murphy and Coach Young spent two seasons (2017-19) together at Wofford, highlighted by their 2018-19 season that included a first-round win (84-68) over Seton Hall in the 2019 NCAA Tournament.
- Upon Aluma's and Young's departure from Wofford, Murphy stuck around in Spartanburg, South Carolina, guiding the Terriers to a 34-25 record.
- While together at Wofford, the trio combined for a 51-18 (.739) mark.

WHO IS THIS GUY?

- Keve Aluma only attempted one 3-pointer in his two seasons at Wofford. In Coach Young's words, "it wasn't even close."
- Fast forward two seasons and Aluma has become a post player with range from beyond the arc. He attempted 57 threes in his Hokie debut in 2020-21, knocking down 20 of them for a 35.1 percent clip.

JUSTYN TIME

- Coach Young has gone on record saying, "Justyn Mutts was probably the key to our year last year."
- The Delaware transfer was the Hokies' fourth-leading scorer from last season (9.5) and second-leading rebounder (6.4).
- From Dec. 29, 2020 through the end of the season, Mutts scored at least nine points in 11 of Tech's 14 games. The Millville, New Jersey native twice broke the 20-point plateau - at Miami (Fla.) (22) and vs. North Carolina (24) - during that stretch.

LOGGING THE MINUTES

- Storm Murphy logged 3,723 minutes in his career entering this season, which is the 16th-most of anyone in the country returning for 2021-22.
- He ranked ninth in that category among point guards.

Rk	Name	School	Minutes
1	Jacob Gilyard	Richmond	4,372
2	Jordan Bohannon	Iowa	4,304
3	Jahlil Jenkins	Stony Brook	4,287
4	Marreon Jackson	Arizona State	4,158
5	Jarrod West	Louisville	4,096
6	Holland Woods	Grand Canyon	3,973
7	Pinky Wiley	Hampton	3,917
8	Kevin Johnson	UIC	3,793
9	Storm Murphy	Virginia Tech	3,723
10	Geo Baker	Rutgers	3,686

GOOD THINGS COME IN THREES

- Tech has three fifth-year seniors on its roster in Keve Aluma, Storm Murphy and Justyn Mutts.
- They have combined for 8,264 minutes played, 308 games played and 2,858 points scored.

DTALED FROM DEEP

- The Hokies were 11-2 when they shot at least 31 percent from three last season.
- There were seven games where Tech shot above 40 percent from downtown, including a season-high 54.2 percent vs. Wake Forest (2/27/21).

ALUMA-NATING

- After sitting out the 2019-20 season due to NCAA transfer policy, Keve Aluma bursted onto the scene in Blacksburg.
- He has steadily expanded his game to the point where he led the Hokies in multiple categories last season.

Total	Team Rank
22	T1st
118	1st
78	1st
334	1st
174	1st
29	1st
674	1st
	22 118 78 334 174 29

IT'S IN THE NAME

 Storm Murphy's first name comes from his Mom's maiden name - Storm, in addition to being born in January during a snowstorm in Wisconsin.

TRACKING THE TREY

- Coach Young's last four teams at Wofford all finished inside the top 10, nationally, in 3-point field-goal percentage.
- With the addition of Storm Murphy, Tech will look to make a big jump in this category in 2021-22.

Season	School	3FG%	Rank
2021-22	Virginia Tech	42.9	26th
2020-21	Virginia Tech	35.4	95th
2019-20	Virginia Tech	35.2	81st
2018-19	Wofford	41.4	2nd
2017-18	Wofford	41.3	5th
2016-17	Wofford	40.3	7th
2015-16	Wofford	40.8	8th

BOLD PREDICTION

- During the Oct. 26 airing of "Nothing But Net," basketball analyst Luke Hancock picked Virginia Tech as his bold prediction to win the ACC regular season championship.
- Hancock cited bringing back a ton of veterans, including Keve Aluma, who he believes will make a run at ACC Player of the Year.



SPECIALTY STAT TRACKER

Opponent	Off TOs	Paint	2nd Chance	FB	Bench
Maine	22	42	8	5	36
at Navy	19	36	9	6	10
Radford	12	26	6	1	18
St. Francis (Pa.)					
Merrimack					
vs. Memphis					
vs. Xavier/Iowa St.					
at Maryland					
Wake Forest					
Cornell					
at Dayton					
vs. St. Bonaventure					
at Duke					
at North Carolina					
Pittsburgh					
NC State					
at Virginia					
Notre Dame					
at NC State					
at Boston College					
Miami					
at Florida State					
Georgia Tech					
at Pittsburgh					
Syracuse					
Virginia					
North Carolina					
at Georgia Tech					
at Miami					
Louisville					
at Clemson					
ACC Tournament					
Total +/-	+30	+32	+6	-6	+9

FAST BREAK

Season Highs

Tech has registered **two** wins over Top-5 programs under head coach Mike Young - most recently an 81-73 win over No. 3 Villanova on Nov. 28, 2020.

THE OPPONENT

SCOUTING THE RED FLASH



STAT LEADERS

Scoring	G-GS	Pts.	PPG
Ramiir Dixon-Conover	2-2	30	15.0
Mark Flagg	2-2	28	14.0

Rebounding	G-GS	Rebs.	RPG
Mark Flagg	2-2	27	13.5
Ramiir Dixon-Conover	2-2	14	7.0

Assists	G-GS	Asts.	APG
Ramiir Dixon-Conover	2-2	10	5.0
Zahree Harrison	2-0	6	3.0

Blocks	G-GS	Blks.	BPG
Mark Flagg	2-2	4	2.0
Ramiir Dixon-Conover	2-2	2	1.0

Steals	G-GS	Stls.	SPG
Ramiir Dixon-Conover	2-2	4	2.0
Mark Flagg	2-2	4	2.0

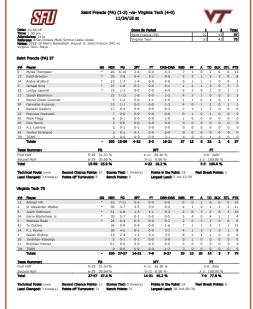
ABOUT SAINT FRANCIS (PA.)

- Saint Francis (Pa.) sits at 1-1 following a 100-54 win over Franciscan University on Monday night. On Nov. 9, the Red Flash dropped a close contest to George Washington, 75-72.
- Leading Saint Francis in scoring is Ramiir Dixon-Conover, who is averaging 15 points per game while shooting 50 percent from the field. Perhaps the Red Flash's most versatile threat is Mark Flagg, a 6-foot-9 forward, who is averaging 14 points and 13.5 boards through two games.
- Saint Francis is led by head coach Rob Krimmel, who is the second all-time winningest head coach in program history with 126 victories. Krimmel graduated from Saint Francis in 2000 and holds the fifth spot in all-time 3-point shooting accuracy for the Red Flash (38.9 percent). In 2019, Krimmel was named the 2018-19 Northeast Conference Coach of the Year.
- The Red Flash are coming off a 6-16 campaign in 2020-21, in which they faced two ACC opponents. In its season opener, Saint Francis downed Pitt on the road, then fell to Virginia in Charlottesville, Va.

LAST MEETING WITH SAINT FRANCIS (PA.)

- Ahmed Hill scored 19 points to lead No.
 13 Virginia Tech to a 75-37 nonconference victory over Saint Francis on Nov. 24, 2018 at Carilion Clinic Court.
- Hill, a redshirt senior, scored 13 of his points in the second half to pace the Hokies, who moved to 5-0 on the season. He made 7 of 11 from the floor, including five 3-pointers. After a bit of a slow start in the first half, Hill connected on 5 of 6 from the floor in the second half.
- Tech trailed a little more than seven minutes into the game, but got untracked by using a 12-0 run to take the lead for good. Hill started the run with a 3-pointer, P.J. Horne added two baskets, and Kerry Blackshear Jr. finished it with a bucket, as the Hokies built a 10-point lead.
- Tech then closed the half with a 10-2 run a run that started and ended with 3-pointers from Ty Outlaw. The Hokies led 33-22 at halftime and then scored on five of their first six possessions to start the second half, hitting 3-pointers on three of those possessions to pull away.
- Outlaw scored 15 all on 3-pointers to lead a balanced Tech attack that saw four players reach double figures. The Hokies shot 47.4 percent from the floor and hit 14 3-pointers.
- Nickeil Alexander-Walker and Justin Robinson, who now are both on NBA rosters, started the game against the Red Flash.
- Myles Thompson led the Red Flash with 14 points. St. Francis scored just 15 points in the second half and made just six field goals.
 For the game, St. Francis made 25.9 percent from the floor.

BOX SCORE



2021-22 HONORS WATCH



Keve Aluma

Naismith Memorial Basketball Hall of Fame

• Karl Malone Award Watch List

ACC Preseason Voting

First-Team All-ACC

The Athletic

• College Basketball's Top-20 Bigs - No. 18

ESPI

• MBB Top-25 Players for 2021-22 - No. 19

Lute Olson Award

• Lute Olson Award Preseason Watch List

Wooden Award

Wooden Award Preseason Watch List



THIS IS HOME

 Shout-out to David Cunningham of Tech Sideline for the below excerpt from an interview he had with Justyn Mutts.



CHALLENGING NONCON

- Coach Young's nonconference scheduling philosophy is quite different from his predecessor - one in which should provide plenty of Quadrant 1 and Quadrant 2 opportunities for the NCAA Tournament resume.
- The Hokies have the potential to play up to six Quadrant 1 or 2 games in their nonconference slate, highlighted by games vs. Memphis, at Maryland and vs. St. Bonaventure.
- It's important to note, Tech secured two Quadrant 1 wins all of last season (vs. Villanova and vs. Virginia).
- Six of the Hokies' 11 nonconference games will be played either on the road or at neutral sites.
- Three of Tech's nonconference opponents appeared in the AP preseason poll: No. 12 Memphis, No. 21 Maryland and No. 23 St. Bonaventure.

HOKIES IN PRIMETIME

- If you're a night owl, then the Hokies' 2021-22 schedule will be right up your ally.
- Tech is set to appear in at least 10 games this season with an official start time of 8 p.m. or later. Seven of those games will tip at 9 p.m. or later.

DONE WITH THE CLOSING ACT (FOR NOW)

- Monday night's game between Tech and Radford was the first time this season the Hokies did not play as part of a doubleheader.
- On Nov. 9, Tech played the second game of a doubleheader with the women's basketball team.
- On Nov. 12 at Navy, the Hokies were the second game of the Veterans Classic.
- Tech is set to play in at least one more scenario where its the second game of a doubleheader. The Hokies will take on Memphis at 9:30 PM ET following Xavier/ Iowa State on Nov. 24 in the NIT Season Tip-Off in Brooklyn, N.Y.

NATIONAL POLLS

ASSOCIATED PRESS POLL

Updat	ed: Nov. 15		
Rank	School	Record	Points
1	Gonzaga (55)	2-0	1517
2	UCLA (6)	2-0	1450
3	Kansas	2-0	1400
4	Michigan	2-0	1252
5	Villanova	1-1	1232
6	Purdue	2-0	1223
7	Duke	3-0	1143
8	Texas	1-1	1058
9	Baylor	1-0	1010
10	Illinois	2-0	920
11	Memphis	2-0	886
12	Oregon	2-0	802
13	Kentucky	1-1	773
14	Alabama	2-0	743
<u>15</u>	Houston	2-0	655
<u>16</u>	Arkansas	2-0	646
17	Tennessee	2-0	575
<u>18</u>	North Carolina	2-0	506
19	Ohio State	2-0	438
20	Maryland	3-0	306
21	Auburn	2-0	286
22	St. Bonaventure	2-0	280
23	UConn	2-0	236
24	Florida	2-0	141
25	USC	2-0	63

Receiving Votes: Virginia Tech 50, Indiana 35, Texas Tech 27, BYU 26, Michigan State 18, Florida State 15, Colorado State 15, Arizona 15, Iowa 13, Xavier 12, Syracuse 12, Oklahoma State 10, Seton Hall 7, Rutgers 7, Mississippi State 6, St. John's 4, Drake 3, LSU 3, Virginia 2, Furman 2, Loyola Chicago 1, Ohio 1

Dropped from Rankings: Florida State 20, Virginia 25

USA TODAY COACHES' POLL

Undated: Oct 27

Upuai	eu. Oct. 27		
Rank	School	Record	Points
1	Gonzaga (29)	0-0	771
2	UCLA (2)	0-0	709
3	Kansas	0-0	705
4	Villanova	0-0	658
5	Texas	0-0	634
6	Michigan	0-0	627
7	Purdue	0-0	578
8	Baylor	0-0	542
9	Duke	0-0	490
10	Illinois	0-0	466
<u>11 </u>	Kentucky	0-0	438
12	Oregon	0-0	382
<u>13</u>	Alabama	0-0	360
14	Houston	0-0	343
<u>15</u>	Arkansas	0-0	340
16	Memphis	0-0	337
<u>17</u>	Ohio State	0-0	280
	Tennessee	0-0	280
19	Florida State	0-0	225
20	North Carolina	0-0	224
21	Maryland	0-0	150
22	Auburn	0-0	87
23	Connecticut	0-0	73
24	St. Bonaventure	0-0	71
25	Virginia	0-0	60

Receiving Votes: Michigan State 55, Texas Tech 46, Southern California 38, West Virginia 18, Indiana 13, Virginia Tech 9, Loyola-Chicago 9, Oklahoma State 8, Arizona 8, Creighton 7, Syracuse 6, Colorado State 5, Drake 4, Richmond 3, Notre Dame 3, Iowa 3, Rutgers 2, LSU 2, Colorado 2, Xavier 1, Nevada 1, Butler 1, Boise St. 1

Dropped from Rankings: -


TRACKING TECH

	AP	Coaches
Preseason	RV	RV
11/15	RV	-
11/22	-	-
11/29	-	-
12/6	-	-
12/13	-	-
12/20	-	-
12/27	-	-
1/3	-	-
1/10	-	-
1/17	-	-
1/24	-	-
1/31	-	-
2/7	-	-
2/14	-	-
2/21	-	-
2/28	-	-
3/7	-	-
3/14	-	-
Final	-	-

Ratings Tracker (through Nov. 17)ESPN.com BPI32KenPom.com28NCAA NET Rankings-Sagarin28

Virginia Tech's "Best" NET Wins:

The first NET rankings will be released Dec. 6.



CASSELL COLISEUM - RENDERING OF PROPOSED \$75 MILLION-PLUS RENOVATION OF VIRGINIA TECH'S HOME VENUE

REACH FOR EXCELLENCE

- Virginia Tech announced on April 20, 2021 a \$400 million fundraising campaign to propel Hokie sports to the forefront of the Atlantic Coast Conference, prepare generations of student-athletes for success in life, and raise the university's profile nationwide.
- The campaign will leverage the momentum of recent successes on the field and in fundraising, such as adding about 10,000 more Hokie Club members in the past five years and opening the Student-Athlete Performance Center, thanks to a record gift. Still, leaders acknowledged that the athletics enterprise needs an infusion of revenue in order to compete at the top of the ACC.
- The budget increase will support athletics in three primary areas: facilities, coaching, and the student-athlete experience.



- The Reach for Excellence campaign has five main pillars, which are:
 - A football enhancement fund to build a program that consistently competes at the top of the ACC, by allotting \$30 million over time for recruiting, assistant coaches' salaries, quality-control coaches, player development, and capital needs.
 - Renovations to improve Cassell Coliseum, with at least \$50 million to be raised privately.
 - The Drive for 25 initiative to increase Hokie Club membership to 25,000 and raise \$20 million annually for student-

- athlete scholarships.
- Striving for comprehensive excellence for all sports by providing operating expenses, facility improvements, nutritional and strength and conditioning programs, and more.
- Increasing the number of student-athlete scholarship endowments to expand capacity to support students and broaden reach in recruiting.
- When it's filled with nearly 10,000 fans cheering the Hokies to victory in the last seconds of a basketball game, Cassell Coliseum is an amazing sight. But when it's empty, the home of Virginia Tech basketball, volleyball, and wrestling shows its age. Built in the early 1960s, the Coliseum is due for an extensive renovation.
- Plans call for a completely redesigned experience, including:
 - A new glass entrance along Washington Street
 - Extended concourse areas along both sides to allow fans easier access to different sections of the coliseum
 - The addition of high-end premium seating areas, including club seating and luxury suites on both sides
- This much-needed \$75 million-plus project, helped by at least \$50 million in private support, would create one of the best home venues in the ACC.



"HOKIE TRACKS"



COMMENTS THAT LEFT AN IMPRESSION

- "This team isn't getting the same amount of attention as other teams in the ACC, but it's likely going to start three fifth-year seniors and two juniors. That type of experience can't be understated."
- Jon Rothstein, College Hoops Today
- "Keep an eye baby on the Hokies."
- Dick Vitale, ESPN

"Just so good to have him here. He affects a lot of things. He affects the energy of practice, he affects the winning culture and he's been a part of a lot of winning. I've so thoroughly enjoyed coaching him for his first two years. He's a star. You'll see him coming here in a second and he'll look like your paper boy [...]."

- Mike Young on Storm Murphy

"He has as high a basketball IQ as I've been around in 36 years. He's a dynamic athlete. He came to us as a good basketball player, but he's grown by leaps and bounds through his game, his ability to shoot, his ability to make plays off the bounce. [...] Justyn Mutts was probably the key to our year last year. As good as Keve was, as good as Wabissa Bede was. Justyn Mutts is a difference maker."

- Mike Young on Justyn Mutts

2021-22 RANKING SUMMARY

	National	Conference			Value Conference	
Statistic	Rank	Rank	Value	National Leader	Value Leader	² Value
3-pt Field Goal Attempts (349 ranked)	110	3	63	Coppin St.	136 Louisville	81
Assist Turnover Ratio (350 ranked)	87	6	1.31	Northwestern	4.09 Syracuse	2.15
Assists Per Game (350 ranked)	161	9	14.0	Baylor	27.5 Syracuse	21.5
Blocked Shots Per Game (342 ranked)	225	10	2.7	Memphis	12.0 Virginia	5.5
Defensive Rebounds per Game (350 ranked)	96	3	29.00	Seton Hall	39.00 Georgia Tech	31.67
Fewest Fouls (350 ranked)	191	11	42	Coastal Carolina	9 Notre Dame	15
Fewest Turnovers (350 ranked)	178	10	32	Coastal Carolina	5 Notre Dame	12
Field-Goal Percentage (350 ranked)	75	7	48.9	Purdue Fort Wayne	63.8 Syracuse	54.9
Field-Goal Percentage Defense (350 ranked)	23	1	33.3	Seton Hall	26.2 Virginia Tech	33.3
Free Throw Attempts (350 ranked)	275	13	30	Lipscomb	119 Boston Colleg Clemson	je 72 72
Free Throws Made (350 ranked)	250	13	23	Lipscomb	92 Clemson	48
Free-Throw Percentage (350 ranked)	68	3	76.7	Vermont	100.0 Virginia	78.3
Offensive Rebounds Per Game (348 ranked)	284	11	8.00	Sam Houston	21.50 Florida St.	16.50
Personal Fouls Per Game (350 ranked)	51	4	14.0	Coastal Carolina	9.0 Syracuse	11.0
Rebound Margin (350 ranked)	155	8	4.3	TCU DePaul	24.5 Georgia Tech 24.5	10.3
Scoring Defense (350 ranked)	5	1	47.7	Louisiana Wyoming	46.0 Virginia Tech 46.0	47.7
Scoring Margin (350 ranked)	34	1	27.0	Saint Louis James Madison	50.0 Virginia Tech 50.0	27.0
Scoring Offense (350 ranked)	164	10	74.7	St. John's (NY)	105.0 North Carolina	a 88.5
Steals Per Game (350 ranked)	282	12	5.3	Morgan St.	17.0 Wake Forest	13.0
Three Pt FG Defense (350 ranked)	3	1	12.7	James Madison	8.3 Virginia Tech	12.7
Three-Point Field Goals Per Game (350 ranked)	98	3	9.0	VMI	17.0 Notre Dame	11.0
Three-Point Field-Goal Percentage (350 ranked)	28	3	42.9	Purdue Fort Wayne	52.0 Syracuse	50.0
Total 3-point FGM (350 ranked)	42	1	27	Furman	46 Clemson Virginia Tech	27 27
Total Assists (350 ranked)	84	6	42	Furman	69 Georgia Tech	55
Total Blocks (341 ranked)	161	8	3	Colorado St. Memphis San Francisco	24 Duke 24 Louisville 24	12 12
Total Rebounds (350 ranked)	84	3	111	Kennesaw St.	162 Georgia Tech	129
Total Rebounds Per Game (350 ranked)	190	6	37.00	TCU	55.00 Georgia Tech	43.00
Total Steals (350 ranked)	190	11	16	Prairie View	59 Duke	29
Turnover Margin (326 ranked)	60	3	5.0	Morgan St.	14.7 NC State	7.0

GAMES STARTED

	Streak	21-22	Career	ACC
Hunter Cattoor	3	3	8	3
David N'Guessan	-	-	-	
Sean Pedulla	-	-	-	
Nahiem Alleyne	23	3	51	28
Storm Murphy	86*	3	123	
Camden Johnson	-	-	-	
Jalen Haynes	-	-	-	
Darius Maddox	-	-	-	
Ben Varga	-	-	-	-
Lynn Kidd	-	-	-	
John Ojiako	-	-	2	2
Keve Aluma	33^	3	61	13
Justyn Mutts	24	3	74	13
* 97 games at We	fford			

* 83 games at Wofford

^ 8 games at Wofford



NON-CONFERENCE BREAKDOWN

Team	NET	Result
Maine	-	W, 82-47
at Navy	-	W, 77-57
Radford	-	W, 65-39
St. Francis (Pa.)		
Merrimack		
vs. Memphis		
vs. Xavier/Iowa St.		
at Maryland		
Cornell		
at Dayton		
vs. St. Bonaventure		





SEASON BREAKDOWN

TECH'S RECORD WHEN...

0 "	2021-22
Overall ACC	3-(
ACC At home	<u>0-(</u> 2-(
On the road	1-(
At neutral sites	0-0
After a win	2-0
After a loss	0-0
In overtime	0-0
vs. ranked opponents	0-0
Winning the opening tip	3-(
Losing the opening tip	0-0
Decided by 1-4 points or OT	0-0
Decided by 5-10 points	0-0
Decided by 11-20 points	1-(
Decided by 21+ points	2-0
Leading at half	3-(
Tied at half	0-0
Trailing at half	0-0
VT shoots 50% or better	2-(
VT shoots 40-49.9% VT shoots less than 40%	1-(0-(
VT out-shoots opponent	
Opp. out-shoots VT	0-(
Opp. shoots 40% or better	0-0
Opp. shoots less than 40%	3-(
VT out-rebounds opponent	2-(
Opp. out-rebounds VT	
Rebounds are tied	0-0
VT has more FT attempts	1-(
Opp. has more FT attempts	1-(
VT makes more 3-pointers	
Opp. makes more 3-pointers	
VT wins turnover battle	3-(
Opp. wins turnover battle	0-0
Turnovers are tied VT scores 100+	0-(0-(
VT scores 90-99 points	0-(
VT scores 80-89 points	1-(
VT scores 70-79 points	1-(
VT scores 60-69 points	1-(
VT scores 50-59 points	0-0
VT scores < 50 points	0-0
Opp. scores > 99 points	0-0
Opp. scores 90-99 points	0-0
Opp. scores 80-89 points	0-0
Opp. scores 70-79 points	
Opp. scores 60-69 points	0-0
Opp. scores 50-59 points	1-(
Opp. scores < 50 points	2-0
Playing on Monday	1-(
Playing on Tuesday	1-0
Playing on Wednesday	0-0
Playing on Thursday Playing on Friday	0-(1-(
Playing on Saturday	0-(
Playing on Sunday	0-(
In November	
In December	0-(
In January	0-0
In February	0-0
In March	0-0
Playing during the day	0-0
Playing at night	3-(
Wearing White	2-0
Wearing Maroon	1-(
Wearing Orange	0-0
Wearing Gray	0-0

STARTING LINEUPS

W/L

3-0 Murphy, Cattoor, Alleyne, Mutts, Aluma

Margin of Victory/Defeat

	- 1	2	3	4	5	ь	/	8	9	10	11-19	20+
Wins	-	-	-	-	-	-	-	-	-	-	-	3
Losses	-	-	-	-	-	-	-	-	-	-	-	-
Most Firs	t Half I	Points				Mos	t Secon	d Half	Points			
Virginia T	ech	46	VS.	Maine (11/9/21)	Virg	jinia Tec	:h	40	vs. Ra	dford (11/	(15/21)
Opponen	ts	27	at	Navy (11	/12/21)	Opp	onents		30	at Nav	ry (11/12/2	21)
Fewest F	irst Ha	If Points				Few	est Sec	ond H	alf Point	ts		
Virginia T	ech	25	VS.	Radford	1 (11/15/21)	Virg	jinia Tec	:h	32	at Nav	y (11/12/2	21)
Opponen	ts	18	VS.	Radford	d (11/15/21)	Opp	onents		21	vs. Ra	dford (11/	(15/21)
Largest F	lalftim	e Lead				Larg	gest Mai	rgin of	Victory	,		
Virginia T	ech	24	VS.	Maine (11/9/21)	Virg	jinia Tec	:h	35	vs. Ma	ine (11/9/	[/] 21)
Opponen	ts	-	-			Opp	onents		-	-		

MISCELLANEOUS

ı	MISCELLANEOUS							
	How 1st Points Were So	ored	Rebounds Leader		Blocks Leader		15+ Rebounds	
	Layup	1	Nahiem Alleyne	1	Keve Aluma	3	-	-
	3FG	1	Hunter Cattoor	1	Justyn Mutts	1		
	Jumper	1	Justyn Mutts	2	David N'Guessan	1	20+ Rebounds	
	Dunk	-			John Ojiako	1	-	-
	Free-Throw	-	Assists Leader					
	Tip-in	-	Nahiem Alleyne	1	10+ Points		5+ Assists	
			Hunter Cattoor	1	Nahiem Alleyne	1	Hunter Cattoor	1
	Scored VT's 1st Poi	nts	Storm Murphy	1	Keve Aluma	2	Justyn Mutts	1
	Nahiem Alleyne	1	Justyn Mutts	1	Hunter Cattoor	1		
	Keve Aluma	1			Storm Murphy	2	10+ Assists	
	Justyn Mutts	1	Steals Leader		Justyn Mutts	2	-	-
			Hunter Cattoor	2	David N'Guessan	1		
	First Off VT Bench		Justyn Mutts	1			5+ Steals	
	Darius Maddox	2	David N'Guessan	1	20+ Points		-	-
	David N'Guessan	2			Keve Aluma	1		
	John Ojiako	3					5+ Blocks	
	Sean Pedulla	1			30+ Points		-	-
					-	-		
	Points Leader						Double-Doubles	
	Keve Aluma	1			10+ Rebounds		-	-
	Storm Murphy	1			-	-		
	Justyn Mutts	1						
Į	David N'Guessan	1						
l								
ı								

THE LAST TIME

LAST TIME VIRGINIA TECH...

FW21 ITME ATVOTATA LEGU	
Scored 100+ points and won	100-64, vs. Delaware State, 11/20/19
Scored 100+ points and lost	100-104 (20T), vs. Maryland, 2/27/10
Played in OT	70-75 (OT), vs. Florida, 3/19/21
Played in consecutive OTs	82-77 (OT), vs. UAB, 11/28/15;
	79-81 (OT), vs. Northwestern, 12/1/15
Played in 2OT	79-77 (20T), vs. North Carolina, 1/22/20
Played in 3OT	95-102 (30T), vs. Miami (Fla.), 1/19/20
Scored 100+ points	100-64, vs. Delaware State, 11/20/19
Scored 90-99 points	97-57, vs. Coppin State, 12/29/20
Scored 80-89 points	82-47, vs. Maine, 11/9/21
Scored 70-79 points	77-57, at Navy, 11/12/21
Scored 60-69 points	65-39, vs. Radford, 11/15/21
Scored 50-59 points	53-69, vs. Georgia Tech, 2/23/21
Scored 40-49 points	47-24, at No. 23/22 NC State, 2/2/19
Scored 30-39 points	39-65, at No. 19/19 Virginia, 1/4/20
Scored 20-29 points	27-40, at McGuire Hospital, 2/2/46
Scored 10-19 points	16-45, at Virginia, 1/30/39
Scored less than 10 points	9-29, vs. North Carolina, 1/12/35
Allowed 100+ points	95-102 (30T), vs. Miami (Fla.), 1/19/20
Allowed 90-99 points	77-90, vs. BYU, 11/27/19
Allowed 80-89 points	73-81, vs. North Carolina, 3/11/21
Allowed 70-79 points	70-75 (OT), vs. Florida, 3/19/21
Allowed 60-69 points	53-69, vs. Georgia Tech, 2/23/21
Allowed 50-59 points	77-57, at Navy, 11/12/21
Allowed 40-49 points	82-47, vs. Maine, 11/9/21
Allowed 30-39 points	65-39, vs. Radford, 11/15/21
Allowed 20-29 points	47-24, at No. 23/22 NC State, 2/2/19
Allowed 10-19 points	60-19, vs. Lynchburg, 1/9/46
Allowed less than 10 points	28-9, vs. Hampden-Sydney, 1/17/23
Scored at least 60 points in a half	66, 2nd Half, vs. The Citadel, 11/12/17
Largest margin of victory	83 points, vs. Randolph-Macon (87-4), 1/10/1911
Largest margin of victory in ACC	38 points, vs. Wake Forest (84-46), 2/27/21
Defeated a ranked opponent on the road	47-24, at No. 23/22 NC State, 2/2/19
Defeated a ranked opponent at home	65-51, vs. No. 8/8 Virginia, 1/30/21
Defeated a ranked opponent on a neutral court	81-73 (OT), vs. No. 3/3 Villanova, 11/28/20
Defeated a defending national champion	65-51, vs. No. 8/8 Virginia, 1/30/21
Held opponent without a double-figure scorer	65-39, vs. Radford, 11/15/21
Failed to have a double-figure scorer	41-57, vs. Temple, 2/25/96
Had six players score in double figures	at Boston College, 2/25/17
Had seven players score in double figures	vs. The Citadel, 12/17/16
Did not make a 3FG	at Providence, 2/1/03
Opponent did not make a 3FG	at NC State, 2/10/10
Did not shoot a FT in the first half	vs. No. 3/3 Villanova, 11/28/20
Did not shoot a FT in the second half	vs. Virginia, 12/5/10
Opponent did not shoot a FT	vs. VMI, 12/21/19
Held an opponent under 10 points in a half	9 points, vs. Eastern Michigan, 12/22/11
Held an opponent under 20 points in a half	18 points, vs. Radford, 11/15/21
Had double-figure blocked shots	10, 84-46, vs. Wake Forest, 2/27/21
Came back from a double-figure deficit to win	10 points, vs. No. 8/8 Virginia, 1/30/21
Lost a double-digit lead	10 points, vs. Florida, 3/19/21
Led by 20 or more points at halftime	24 points, vs. Maine, 11/9/21
Had 20-29 assists in a game	21, vs. Pitt, 2/15/20
Had 30 or more assists	36, vs. The Citadel, 11/12/17
Held a team under 20 percent from the floor	16.7%, at No. 23/22 NC State, 2/2/19
	2 EC va Notra Dama 1/10/21
Held a team under three made FGs in a half Won an NCAA Tournament game	2 FG, vs. Notre Dame, 1/10/21 67-58, vs. Liberty, 3/24/19

WHAT'S A HOKIE?

The answer leads all the way back to 1896 when Virginia Agricultural and Mechanical College changed its name to Virginia Polytechnic Institute. With the change came the necessity for writing a new cheer and a contest for such a purpose was held by the student body.

Senior O.M. Stull won first prize for his "Hokie" yell which is still used today. Later, when asked if "Hokie" had any special meaning, Stull explained the word was solely the product of

his imagination and was used only as an attention-getter for his yell. It soon became a nickname for all Tech teams and for those people loyal to Tech athletics.

The official university school colors - Chicago Maroon and Burnt Orange - also were introduced in 1896. The colors were chosen by a committee because they made a 'unique combination' not worn elsewhere at the time. The official definition of "Hokie" is "a loyal Virginia Tech Fan."



OUR NAME

When referring to our name, we ask that you use Virginia Tech, Hokies or Tech - and not 'Vah Tech.' Thank you!

THE LAST TIME

LAST TIME A VIRGINIA TECH PLAYER...

LAST TIME A VIROINIA LEGIT PLATER	
Recorded a double-double	Keve Aluma (12 pts./14 rebs), vs. Georgia Tech, 2/23/21
Recorded a triple-double	Chris Clarke (13 pts./12 rebs./10 ast.), vs. The Citadel, 2/27/10
Two Tech players recorded double-doubles in same game	Keve Aluma (14 pts./12 rebs.) & Justyn Mutts (14 pts./11 rebs.),
	at Notre Dame, 1/27/21
Two Tech players recorded double-doubles in consecutive games	vs. North Carolina (ACC Tournament), 3/13/09;
	vs. Duquesne (NIT), 3/18/09
Had five or more steals	Nickeil Alexander-Walker (6), vs. Miami (Fla.), 1/30/19
Had 10 or more assists in a game	Wabissa Bede (10), vs. Delaware State, 11/20/19
Had 20 or more rebounds in a game	Jeff Allen (21), vs. Longwood, 12/14/08
Two Tech players with double-figure rebounds	Keve Aluma (12) & Justyn Mutts (11), at Notre Dame, 1/27/21
Two Tech players had five or more assists	Justyn Mutts (6) & Hunter Cattoor (5), vs. Maine, 11/9/21
Three Tech players had five or more assists	Chris Clarke (10), Justin Robinson (6) & Seth Allen (6),
	vs. The Citadel, 12/17/16
Four Tech players had five or more assists	Kerry Blackshear Jr. (8), Devin Wilson (7), Justin Robinson (7) &
	Chris Clarke (5), vs. The Citadel, 1/30/21
Three Tech players made five or more 3FG	Nahiem Alleyne (5), Jalen Cone (5) & Isaiah Wilkins (5),
	vs. Delaware State, 11/20/19
Eight or more Tech players made a 3FG	8 players, vs. Coppin State, 12/19/20
Two Tech players scored 20 or more points	Keve Aluma (23) & Nahiem Alleyne (20), vs. No. 3/3 Villanova, 11/28/20
Three Tech players scored 20 or more points	Nickeil Alexander-Walker (25), Ahmed Hill (23) & Justin Robinson (23),
	vs. No. 23/22 Purdue, 11/18/18
Two Tech players scored 20 or more points in consecutive games	Nickeil Alexander-Walker & Kerry Blackshear Jr., 11/10/17 & 11/12/17
Tech freshman scored 20 or more points in a game	Tyrece Radford (26) & Jalen Cone (20), vs. Miami (Fla.), 2/19/20
Three Tech freshmen scored in double figures in a game	Hunter Cattoor (14), Jalen Cone (11) & Lander Nolley II (10),
	vs. North Carolina, 3/10/20
Four Tech freshmen scored in double figures in a game	Landers Nolley II (21), Tyrece Radford (21), Jalen Cone (15) &
	Nahiem Alleyne (10), at Wake Forest, 1/14/20
Tech player scored 30-39 points in a game	Keve Aluma (30), at Pittsburgh, 2/3/21
Tech player scored 40-49 points in a game	Dorenzo Hudson (41), vs. Seton Hall, 1/2/10
Tech player scored 50+ points in a game	Bimbo Coles (51), vs. Southern Miss, 2/6/88
Tech player had consecutive double-doubles	Keve Aluma, 1/27/21, 1/30/21, 2/3/21
Tech player had three consecutive double-doubles	Keve Aluma, 1/27/21, 1/30/21, 2/3/21
Tech freshman had consecutive double-doubles	Kerry Blackshear Jr., 12/13/15, 12/19/15
Tech allowed a triple-double	Dennis Smith Jr. (27 pts./11 rebs./11 ast.), at NC State, 1/4/17
Tech had a walk-on score double figures	Christian Beyer (13), vs. Alabama A&M, 12/14/14



NAW IN YEAR 3

- Nickeil Alexander-Walker left his mark on Virginia Tech and is working on making a name for himself at the next level with the New Orleans Pelicans.
- A first-round draft pick in 2019, the Toronto native played in 46 games last season, averaging 21.9 minutes per game and 11 points per game.
- Recorded a season-high 37 points in a 111-106 loss to the Clippers on Jan. 13, 2021.

J-ROB HOOPIN' WITH THE BUCKS

- Justin Robinson played nine games for the Oklahoma City Thunder (all in April 2021) before playing Summer League for the Lakers.
- The Manassas, Virginia native is currently on a two-way contract with the defending NBA champion Milwaukee Bucks.





CAREER RECORDS

Overall Record	333-267
Conference Games	191-141
Non-Conference Games	142-126
Conference Tournament	20-14
NCAA Tournament	1-6
Overtime Games	19-16
One-Point Games	10-13
vs. AP Top 25	5-21

VS. CURRENT ACC HEAD COACHES

Coach	All	VT	Wofford
Earl Grant	-	-	-
Brad Brownell	3-2	3-0	0-2
Mike Krzyzewski	1-3	1-2	0-1
Leonard Hamilton	0-1	0-1	-
Josh Pastner	1-3	0-2	1-1
Chris Mack	1-3	0-2	1-1
Jim Larrañaga	3-3	2-2	1-1
Kevin Keatts	1-0	1-0	
Hubert Davis	-	-	-
Mike Brey	2-2	2-1	0-1
Jeff Capel III	1-1	1-1	-
Jim Boeheim	1-2	1-2	-
Tony Bennett	1-3	1-2	0-1
Steve Forbes	8-3	2-0	6-3
Total	23-26	14-15	9-11

vs. Coach Young

vs. couch roung	
Earl Grant	
Brad Brownell	2-3 at Clemson
Mike Krzyzewski	3-1 at Duke
Leonard Hamilton	1-0 at Florida State
Josh Pastner	3-1 at Georgia Tech
Chris Mack	1-1 at Xavier; 2-0 at UofL
Jim Larrañaga	0-1 at GMU; 3-2 at Miami
Kevin Keatts	0-1 at NC State
<u>Hubert Davis</u>	
Mike Brey	2-2 at Notre Dame
Jeff Capel III	1-1 at Pitt
Jim Boeheim	2-1 at Syracuse
Tony Bennett	3-1 at UVA
Steve Forbes	3-6 at ETSU; 0-2 at Wake

► COACH YOUNG: CAREER BREAKDOWN

Season	School 14		erall	Confe	erence	Finish	Postseason	Ranking	RPI/NET
2002-03	Wofford	14-15	.483	8-8	.500	T6th	-	-/-	219
2003-04	Wofford	9-20	.310	4-12	.250	T10th	-	-/-	273
2004-05	Wofford	14-14	.500	7-9	.438	8th	-	-/-	225
2005-06	Wofford	11-18	.379	6-9	.400	9th	-	-/-	287
2006-07	Wofford	10-20	.333	5-13	.278	T9th	-	-/-	295
2007-08	Wofford	16-16	.500	8-12	.400	8th	-	-/-	191
2008-09	Wofford	16-14	.533	12-8	.600	4th	-	-/-	177
2009-10	Wofford	26-9	.743	15-3	.833	1st	NCAA First Round	-/-	73
2010-11	Wofford	21-13	.618	14-4	.778	T1st	NCAA First Round	-/-	105
2011-12	Wofford	19-14	.576	12-6	.667	T2nd	CBI	-/-	178
2012-13	Wofford	13-19	.406	7-11	.389	T8th	-	-/-	253
2013-14	Wofford	20-13	.606	11-5	.688	T3rd	NCAA First Round	-/-	152
2014-15	Wofford	28-7	.800	16-2	.889	1st	NCAA First Round	RV/-	49
2015-16	Wofford	15-17	.469	11-7	.611	T3rd	-	-/-	202
2016-17	Wofford	16-17	.485	10-8	.556	T4th	-	-/-	189
2017-18	Wofford	21-13	.618	11-7	.611	T4th	CIT	-/-	141
2018-19	Wofford	30-5	.857	18-0	1.000	1st	NCAA Second Round	19/18	14
<u>Totals</u>	17 Seasons 2	99-244	.551 17	75-124	.585				
2019-20	Virginia Tech	16-16	.500	7-13	.350	T10th		-/-	92
2020-21	Virginia Tech	15-7	.682	9-4	.692	3rd	NCAA First Round	25/RV	51
2021-22	Virginia Tech	2-0	1.000	0-0	.000	-	-	-/-	
Totals	3 Seasons	34-23	.596	16-17	.485				
Overell	20 Consons 7	77 267	CCC 1	01 141	F7F				
Overall	20 Seasons 3	33-267	.555 1	91-141	.575				

► THE YOUNG FILE

Born	5/1/1963
Hometown	Radford, Virginia
Wife	Margaret
Children	Cooper, Davis
Education	Emory & Henry, 1986
Joined Tech Staff	4/7/2019
Years as College Head Co	ach 20
Years as College Coach	35

Coaching Career

1986-88	Assistant Coach, Emory & Henry
1988-89	Assistant Coach, Radford
1989-02	Assistant Coach, Wofford
2002-19	Head Coach, Wofford
2019-pr.	Head Coach, Virginia Tech

► ACCOMPLISHMENTS

Six NCAA Tournaments

2021, 2019, 2015, 2014, 2011, 2010

Five SoCon Tournament Championships 2019, 2015, 2014, 2011, 2010

Four SoCon Regular-Season Titles 2019, 2015, 2011, 2010

Two-time National Coach of the Year 2019 (Sporting News), 2010 (Hugh Durham)

Three AP All-America Selections

Fletcher Magee (2018-19), Karl Cochran (2014-15), Noah Dahlman (2009-10)

O HUNTER CATTOOR

JUNIOR Guard | 6-3 | 200 | Human Development Orlando, Florida | Bishop Moore



SEASON/CAREER BESTS

POINTS

Season 19 at Navy (11/12/21) Career 19 at Navy (11/12/21)

REBOUNDS

Season 9 vs. Radford (11/15/21) Career 9 vs. Radford (11/15/21)

ASSISTS

Season 5 vs. Maine (11/9/21) Career 5 (2x), last vs. Maine (11/9/21)

BLOCKS

Season

Career 3 vs. Wake Forest (2/27/21)

STEALS

Season 2 (2x), last vs. Radford (11/15/21) Career 3 (3x), last at Notre Dame (1/27/21)

MINUTES

Season 33 at Navy (11/12/21) Career 35 at Miami (2/6/21)

FIELD GOALS MADE

Season 7 at Navy (11/12/21) Career 7 at Navy (11/12/21)

FIELD GOALS ATTEMPTED

Season 10 at Navy (11/12/21) Career 11 (2x), last at Miami (2/6/21)

3-PT. FIELD GOALS MADE

Season 5 at Navy (11/12/21) Career 5 (2x), last at Navy (11/12/21)

3-PT. FIELD GOALS ATTEMPTED

Season 7 at Navy (11/12/21) Career 10 vs. North Carolina (3/10/20)

FREE THROWS MADE

Season 2 vs. Radford (11/15/21) Career 6 vs. South Florida (11/29/20)

FREE THROWS ATTEMPTED

Season 2 vs. Radford (11/15/21) Career 8 vs. South Florida (11/29/20) • One of Tech's top threats from three.

Last name pronounced: cuh-TOUR

Had 12 games of hitting three or more 3FGs during the 2020-21 season.

• Reached double-figure scoring 11 times as a sophomore.

- Made the game-tying 3-pointer to send the Miami (Fla.) (2/6) game into overtime, and then hit two
 clutch free throws in the final four seconds of OT to make it a two-possession game and preserve the
 win finishing with 14 points and three rebounds.
- Played in 31 games, drawing three starts in 2019-20.
- Originally committed to Wofford, but signed with the Hokies after Virginia Tech's hiring of Mike Young.
- Four-year letterwinner at Bishop Moore High School.
- FHSAA 6A first-team All-State and District Player of the Year.
- Scored 1,420 points in high school. Was a 3-star (247 Sports).
- Also played quarterback on Bishop Moore's football team.

2021-22 GAME-BY-GAME STATS

OPPONENT	DATE	ST	MIN	FG-FGA	PCT	3FG-FGA	PCT	FT-FTA	PCT	OFF	DEF	TOT	PF	Α	T/O	BLK	STL	PTS
Maine	11/9/21	*	31	2-4	.500	1-3	.333	0-0	.000	0	4	4	0	5	0	0	0	5
at Navy	11/12/21	*	33	7-10	.700	5-7	.714	0-0	.000	1	2	3	2	4	0	0	2	19
Radford	11/15/21	*	32	2-9	.222	1-6	.167	2-2	1.000	0	9	9	0	1	2	0	2	7
St. Francis (Pa.)	11/18/21																	
Merrimack	11/21/21																	
vs. Memphis	11/24/21																	
TBD	11/26/21																	
at Maryland	12/1/21																	
Wake Forest	12/4/21																	
Cornell	12/8/21																	
at Dayton	12/12/21																	
vs. St. Bonaventure	12/17/21																	
at Duke	12/22/21																	
at North Carolina	12/29/21																	
Pittsburgh	1/1/22																	
NC State	1/4/22																	
at Virginia	1/12/22																	
Notre Dame	1/15/22																	
at NC State	1/19/22																	
at Boston College	1/22/22																	
Miami	1/26/22																	
at Florida State	1/29/22																	
Georgia Tech	2/2/22																	
at Pittsburgh	2/5/22																	
Syracuse	2/12/22																	
Virginia	2/14/22																	
North Carolina	2/19/22																	
at Georgia Tech	2/23/22																	
at Miami	2/26/22																	
Louisville	3/1/22																	
at Clemson	3/5/22																	

PRODUCTION TRACKER

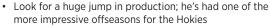
	This Season	Career
Scored 10+ Points	1	22
Scored 20+ Points	-	-
Led Tech in Scoring	1	3
Made 3+ 3FGs	1	13
Led Tech in 3FGM	1	10
Shot over 40% from 3	1	32
Had a Double-Double	-	-
Had Multiple Assists	2	20
Had Multiple Steals	2	16



	GP-GS	MIN	AVG	FG-FGA	FG%	3FG-FGA	3FG%	FT-FTA	FT%	OFF-DEF-TOT	AVG	PF-FO	AST	TO	BLK	STL	PTS	AVG
2019-20	31-3	629	20.3	69-165	.418	51-127	.402	14-22	.636	4-73-77	2.5	44-0	35	16	4	31	203	6.5
2020-21	22-2	489	22.2	57-125	.456	39-90	.433	34-43	.791	2-39-41	1.9	34-1	30	26	11	20	187	8.5
2021-22	3-3	96	32.0	11-23	.478	7-16	.438	2-2	1.000	1-15-16	5.3	2-0	10	2	0	4	31	10.3
TOTAL	56-8	1214	21.7	137-313	.438	97-233	.416	50-67	.746	7-127-134	2.4	80-1	75	44	15	55	421	7.5

1 DAVID N'GUESSAN

SOPHOMORE Forward | 6-9 | 205 | Sociology De Lier, The Netherlands | Mt. Zion Prep



Last name pronounced: GUH-sahn



- · Appeared in 21 of 22 games as a freshman.
- Reached double-figure scoring in back-to-back games at Wake Forest (1/17/21) and at Syracuse
- Totaled a career-high 13 points in 14 minutes in the 64-60 win at Wake Forest (1/17/21).
- A consensus three-star recruit by Rivals and 247 Sports.
- Averaged 15 points, seven rebounds and three assists per game at Mt. Zion Prep during the 2019-20 season.
- Chose the Hokies over St. Joseph's, VCU and Washington State.

SEASON/CAREER BESTS

POINTS

Season 15 vs. Maine (11/9/21) 15 vs. Maine (11/9/21) Career

REBOUNDS

Season 4 at Navy (11/12/21) 7 vs. Longwood (12/21/20) Career

ASSTSTS

1 at Navy (11/12/21) Season Career 2 (2x), last at Miami (2/6/21)

BLOCKS

Season 1 vs. Maine (11/9/21) 1 (3x), last vs. Maine (11/9/21) Career

2 vs. Radford (11/15/21) Season 2 (3x), last vs. Radford (11/15/21) Career

MINUTES

18 (2x), last vs. Radford (11/15/21) Season 20 vs. Wake Forest (2/27/21) Career

FIELD GOALS MADE

7 vs. Maine (11/9/21) Season 7 vs. Maine (11/9/21) Career

FIELD GOALS ATTEMPTED

Season 7 vs. Maine (11/9/21) Career 7 vs. Maine (11/9/21)

3-PT. FIELD GOALS MADE

Season 1 (2x), last vs. Radford (11/15/21) 1 (2x), last vs. Radford (11/15/21) Career

3-PT. FIELD GOALS ATTEMPTED

1 (2x), last vs. Radford (11/15/21) Season 1 (4x), last vs. Radford (11/15/21)

FREE THROWS MADE

Season

Career 3 at Wake Forest (1/17/21)

FREE THROWS ATTEMPTED

Season 2 at Navy (11/12/21)

5 (2x), last vs. Wake Forest (2/27/21)

2021-22 GAME-BY-GAME STATS

OPPONENT	DATE	ST	MIN	FG-FGA	PCT	3FG-FGA	PCT	FT-FTA	PCT	OFF	DEF	TOT	PF	Α	T/O	BLK	STL	PTS
Maine	11/9/21		18	7-7	1.000	1-1	1.000	0-1	.000	0	0	0	1	0	0	0	0	15
at Navy	11/12/21		14	0-4	.000	0-0	.000	0-2	.000	0	4	4	2	1	0	0	1	0
Radford	11/15/21		18	3-5	.600	1-1	1.000	0-0	.000	1	2	3	3	0	2	0	2	7
St. Francis (Pa.)	11/18/21																	
Merrimack	11/21/21																	
vs. Memphis	11/24/21																	
TBD	11/26/21																	
at Maryland	12/1/21																	
Wake Forest	12/4/21																	
Cornell	12/8/21																	
at Dayton	12/12/21																	
vs. St. Bonaventure	12/17/21																	
at Duke	12/22/21																	
at North Carolina	12/29/21																	
Pittsburgh	1/1/22																	
NC State	1/4/22																	
at Virginia	1/12/22																	
Notre Dame	1/15/22																	
at NC State	1/19/22																	
at Boston College	1/22/22																	
Miami	1/26/22																	
at Florida State	1/29/22																	
Georgia Tech	2/2/22																	
at Pittsburgh	2/5/22																	
Syracuse	2/12/22																	
Virginia	2/14/22																	
North Carolina	2/19/22																	
at Georgia Tech	2/23/22																	
at Miami	2/26/22																	
Louisville	3/1/22																	
at Clemson	3/5/22																	

PRODUCTION TRACKER

	inis season	Career
Scored 10+ Points	1	3
Scored 20+ Points	-	-
Led Tech in Scoring	1	1
Made multiple 3FGs	-	-
Had 5+ Rebounds	-	4
Had a Double-Double	-	-
Had Multiple Assists	-	2
Had Multiple Steals	1	3
Had Multiple Blocks	-	-



	GP-GS	MIN	AVG	FG-FGA	FG%	3FG-FGA	3FG%	FT-FTA	FT%	OFF-DEF-TOT	AVG	PF-FO	AST	TO	BLK	STL	PTS	AVG
2020-21	21-0	202	9.6	21-36	.583	0-2	.000	13-31	.419	15-33-48	2.3	33-1	8	9	2	6	55	2.6
2021-22	3-0	50	16.7	10-16	.625	2-2	1.000	0-3	.000	1-6-7	2.3	6-0	1	2	1	3	22	7.3
TOTAL	24-0	252	10.5	31-52	596	2-4	500	13-34	382	16-39-55	23	39-1	9	11	3	9	77	32

3 SEAN PEDULLA

FRESHMAN Guard | 6-1 | 190 | Sports Media and Analytics Edmond, Oklahoma | Edmond Memorial



Last name pronounced: puh-DOOL-uh



- Guided Edmond Memorial to three state tournaments.
- · Two-time all-state selection and COAC Offensive Player of the Year that averaged 17.6 points a game as a senior
- Rated the 165th-best prospect in the 2021 class on 247Sports.
- Tabbed the second-best player in the state of Oklahoma and the 25th-best point guard nationally, according to 247Sports.
- · Chose the Hokies over Minnesota and Oklahoma State.



POINTS

Season 5 vs. Radford (11/15/21) 5 vs. Radford (11/15/21) Career

REBOUNDS

Season 2 vs. Maine (11/9/21) 2 vs. Maine (11/9/21) Career

ASSTSTS

Season 1 (2x), last at Navy (11/12/21) Career 1 (2x), last at Navy (11/12/21)

BLOCKS

Season Career

Season

1 vs. Radford (11/15/21) 1 vs. Radford (11/15/21) Career

MINUTES

11 vs. Maine (11/9/21) Season 11 vs. Maine (11/9/21) Career

FIELD GOALS MADE

Season 2 vs. Radford (11/15/21) 2 vs. Radford (11/15/21) Career

FIELD GOALS ATTEMPTED

Season 4 vs. Maine (11/9/21) Career 4 vs. Maine (11/9/21)

3-PT. FIELD GOALS MADE

Season 1 (2x), last vs. Radford (11/15/21) 1 (2x), last vs. Radford (11/15/21) Career

3-PT. FIELD GOALS ATTEMPTED

Season 2 vs. Maine (11/9/21) 2 vs. Maine (11/9/21)

FREE THROWS MADE

Season Career

FREE THROWS ATTEMPTED

Season Career

2021-22 GAME-BY-GAME STATS

OPPONENT	DATE	ST	MIN	FG-FGA	PCT	3FG-FGA	PCT	FT-FTA	PCT	OFF	DEF	TOT	PF	Α	T/O	BLK	STL	PTS
Maine	11/9/21		11	1-4	.250	1-2	.500	0-0	.000	1	1	2	1	1	1	0	0	3
at Navy	11/12/21		7	0-0	.000	0-0	.000	0-0	.000	0	1	1	0	1	0	0	0	0
Radford	11/15/21		8	2-2	1.000	1-1	1.000	0-0	.000	0	1	1	0	0	0	0	1	5
St. Francis (Pa.)	11/18/21																	
Merrimack	11/21/21																	
vs. Memphis	11/24/21																	
TBD	11/26/21																	
at Maryland	12/1/21																	
Wake Forest	12/4/21																	
Cornell	12/8/21																	
at Dayton	12/12/21																	
vs. St. Bonaventure	12/17/21																	
at Duke	12/22/21																	
at North Carolina	12/29/21																	
Pittsburgh	1/1/22																	
NC State	1/4/22																	
at Virginia	1/12/22																	
Notre Dame	1/15/22																	
at NC State	1/19/22																	
at Boston College	1/22/22																	
Miami	1/26/22																	
at Florida State	1/29/22																	
Georgia Tech	2/2/22																	
at Pittsburgh	2/5/22																	
Syracuse	2/12/22																	
Virginia	2/14/22																	
North Carolina	2/19/22																	
at Georgia Tech	2/23/22																	
at Miami	2/26/22																	
Louisville	3/1/22																	
at Clemson	3/5/22																	

PRODUCTION TRACKER

	This Season
Scored 10+ Points	-
Scored 20+ Points	-
Led Tech in Scoring	-
Made 3+ 3FGs	-
Led Tech in 3FGM	-
Shot over 40% from 3	2
Had a Double-Double	-
Had Multiple Assists	-
Had Multiple Steals	-



	GP-GS	MIN	AVG	FG-FGA	FG%	3FG-FGA	3FG%	FT-FTA	FT%	OFF-DEF-TOT	AVG	PF-FO	AST	TO	BLK	STL	PTS	AVG
2021-22	3-0	26	8.7	3-6	.500	2-3	.667	0-0	.000	1-3-4	1.3	1-0	2	1	0	1	8	2.7
TOTAL	3-0	26	8.7	3-6	.500	2-3	.667	0-0	.000	1-3-4	1.3	1-0	2	1	0	1	8	2.7

4 NAHIEM ALLEYNE

JUNIOR Guard | 6-4 | 195 | Human Development Buford, Georgia | Mountain View



Name pronounced: nah-HEEM ah-LEAN

- Had seven games of hitting three or more 3FGs during the 2020-21 season.
- Reached double-figure scoring 13 times as a sophomore.
- Made the game-tying 3-pointer to send the Florida (3/19) game into overtime in the first round of the 2021 NCAA Tournament.
- Started 21 of 22 games in 2020-21.
- Shot 40.8 percent from three last season, which was second on the team.
- Two-time ACC Men's Basketball All-Academic Team honoree.
- Averaged 17.2 points per game and made 63 three-pointers in the 2018-19 season at Mountain View.
- A three-star recruit by 247 Sports that was ranked as the 21st-best player in the state of Georgia.
- Born in Long Island, New York; family moved to Georgia when he was in middle school.
- Into anime, and in his opinion, J. Cole is the best rapper of all-time it's not up for debate.

SEASON/CAREER BESTS

POINTS

Season 13 vs. Maine (11/9/21) 28 vs. Florida (3/19/21) Career

REBOUNDS

Season 7 vs. Maine (11/9/21) 9 at Notre Dame (1/27/21) Career

ASSTSTS

Season 4 vs. Maine (11/9/21) Career 5 (2x), last vs. Wake Forest (2/27/21)

BLOCKS

Season

Career 2 vs. Delaware State (11/20/19)

1 (2x), last vs. Radford (11/15/21) Season 3 at Louisville (1/6/21) Career

MINUTES

32 vs. Radford (11/15/21) Season 38 vs. Florida (3/19/21) Career

FIELD GOALS MADE

5 vs. Maine (11/9/21) Season 8 vs. Florida (3/19/21) Career

FIELD GOALS ATTEMPTED

Season 10 vs. Maine (11/9/21) Career 18 vs. Florida (3/19/21)

3-PT. FIELD GOALS MADE

3 vs. Maine (11/9/21) Season

5 (4x), last at Syracuse (1/23/21) Career

3-PT. FIELD GOALS ATTEMPTED 6 vs. Maine (11/9/21)

Career 10 (3x), last vs. Florida (3/19/21)

FREE THROWS MADE

Season

3 at Navy (11/12/21) Season 8 vs. Florida (3/19/21) Career

FREE THROWS ATTEMPTED

3 at Navy (11/12/21) Season 11 vs. Florida (3/19/21)

2021-22 GAME-BY-GAME STATS

OPPONENT	DATE	ST	MIN	FG-FGA	PCT	3FG-FGA	PCT	FT-FTA	PCT	OFF	DEF	TOT	PF	Α	T/O	BLK	STL	PTS
Maine	11/9/21	*	29	5-10	.500	3-6	.500	0-0	.000	0	7	7	0	4	2	0	1	13
at Navy	11/12/21	*	31	2-9	.222	1-4	.250	3-3	1.000	0	0	0	2	3	3	0	0	8
Radford	11/15/21	*	32	0-6	.000	0-2	.000	2-2	1.000	0	4	4	2	3	4	0	1	2
St. Francis (Pa.)	11/18/21																	
Merrimack	11/21/21																	
vs. Memphis	11/24/21																	
TBD	11/26/21																	
at Maryland	12/1/21																	
Wake Forest	12/4/21																	
Cornell	12/8/21																	
at Dayton	12/12/21																	
vs. St. Bonaventure	12/17/21																	
at Duke	12/22/21																	
at North Carolina	12/29/21																	
Pittsburgh	1/1/22																	
NC State	1/4/22																	
at Virginia	1/12/22																	
Notre Dame	1/15/22																	
at NC State	1/19/22																	
at Boston College	1/22/22																	
Miami	1/26/22																	
at Florida State	1/29/22																	
Georgia Tech	2/2/22																	
at Pittsburgh	2/5/22																	
Syracuse	2/12/22																	
Virginia	2/14/22																	
North Carolina	2/19/22																	
at Georgia Tech	2/23/22																	
at Miami	2/26/22																	
Louisville	3/1/22																	
at Clemson	3/5/22																	

PRODUCTION TRACKER

	inis season	Career
Scored 10+ Points	1	26
Scored 20+ Points	-	5
Led Tech in Scoring	-	9
Made 3+ 3FGs	1	16
Led Tech in 3FGM	1	14
Shot over 40% from 3	1	27
Had a Double-Double	-	-
Had Multiple Assists	3	25
Had Multiple Steals	-	4



	GP-GS	MIN	AVG	FG-FGA	FG%	3FG-FGA	3FG%	FT-FTA	FT%	OFF-DEF-TOT	AVG	PF-FO	AST	TO	BLK	STL	PTS	AVG
2019-20	32-27	832	26.0	92-237	.388	49-126	.389	48-63	.762	6-69-75	2.3	51-1	46	27	6	12	281	8.8
2020-21	22-21	623	28.3	78-199	.392	42-103	.408	46-57	.807	4-54-58	2.6	47-0	37	33	2	15	244	11.1
2021-22	3-3	92	30.7	7-25	.280	4-12	.333	5-5	1.000	0-11-11	3.7	4-0	10	9	0	2	23	7.7
TOTAL	57-51	1549	27.2	177-461	.384	95-241	.394	99-125	.792	10-134-144	2.5	102-1	93	69	8	29	548	9.6

5 STORM MURPHY

GRADUATE STUDENT Guard | 6-0 | 185 | Leadership Studies Middleton, Wisconsin | Wofford



- First-Team All-SoCon and named to SoCon All-Tournament Team last season.
- Averaged 17.8 points, 3.3 rebounds and 4.3 assists as a senior at Wofford one of only 11 players to average that stat line or better nationally.
- NABC All-District 21 First Team selection who was featured on the Lou Henson Award Mid-Season Watch List.
- Started all 24 games in 2020-21.
- Tallied double figures in 21 of 24 contests, including 10 20-point performances, and dished over five assists on eight occasions.
- Graduated from Wofford with 1,315 career points, which rank 24th all-time in program history.

SEASON/CAREER BESTS

POINTS

Season 17 vs. Radford (11/15/21)

28 vs. Western Carolina (1/23/21) Career

REBOUNDS

Season 6 at Navy (11/12/21)

8 vs. South Florida (12/12/20) Career

ASSTSTS

Season 3 vs. Radford (11/15/21) Career 11 vs. Samford (1/2/21)

BLOCKS

Season

Career 1 (3x), last at Samford (3/2/19)

1 (2x), last vs. Radford (11/15/21) Season

4 vs. Mercer (3/3/18) Career

MINUTES

32 at Navy (11/12/21) Season Career

40 at UNC Greensboro (2/19/20)

FIELD GOALS MADE

6 vs. Radford (11/15/21) Season Career 10 vs. Western Carolina (1/23/21)

FIELD GOALS ATTEMPTED

9 at Navy (11/12/21) Season

Career 19 at Chattanooga (1/16/21)

3-PT. FIELD GOALS MADE

4 vs. Radford (11/15/21) Season

5 (6x), last at VMI (1/13/21) Career

3-PT. FIELD GOALS ATTEMPTED

5 (2x), last vs. Radford (11/15/21) Season 10 (6x), last vs. VMI (2/3/21)

FREE THROWS MADE

2 at Navy (11/12/21) Season

Career 8 (3x), last vs. The Citadel (2/17/21)

FREE THROWS ATTEMPTED

Season 3 at Navy (11/12/21)

10 vs. The Citadel (2/17/21)

2021-22 GAME-BY-GAME STATS

OPPONENT	DATE	ST	MIN	FG-FGA	PCT	3FG-FGA	PCT	FT-FTA	PCT	OFF	DEF	TOT	PF	Α	T/O	BLK	STL	PTS
Maine	11/9/21	*	26	2-7	.286	1-4	.250	0-0	.000	0	3	3	1	2	0	0	1	5
at Navy	11/12/21	*	32	4-9	.444	1-5	.200	2-3	.667	0	6	6	2	1	2	0	0	11
Radford	11/15/21	*	29	6-7	.857	4-5	.800	1-2	.500	0	1	1	0	3	3	0	1	17
St. Francis (Pa.)	11/18/21																	
Merrimack	11/21/21																	
vs. Memphis	11/24/21																	
TBD	11/26/21																	
at Maryland	12/1/21																	
Wake Forest	12/4/21																	
Cornell	12/8/21																	
at Dayton	12/12/21																	
vs. St. Bonaventure	12/17/21																	
at Duke	12/22/21																	
at North Carolina	12/29/21																	
Pittsburgh	1/1/22																	
NC State	1/4/22																	
at Virginia	1/12/22																	
Notre Dame	1/15/22																	
at NC State	1/19/22																	
at Boston College	1/22/22																	
Miami	1/26/22																	
at Florida State	1/29/22																	
Georgia Tech	2/2/22																	
at Pittsburgh	2/5/22																	
Syracuse	2/12/22																	
Virginia	2/14/22																	
North Carolina	2/19/22																	
at Georgia Tech	2/23/22																	
at Miami	2/26/22																	
Louisville	3/1/22																	
at Clemson	3/5/22																	

PRODUCTION TRACKER

	This Season	Career
Scored 10+ Points	2	61
Scored 20+ Points	-	12
Led Tech in Scoring	1	1
Made 3+ 3FGs	1	34
Led Tech in 3FGM	1	1
Shot over 40% from 3	1	72
Had a Double-Double	-	1
Had 5+ Assists	-	35
Had Multiple Steals	-	23



	GP-GS	MIN	AVG	FG-FGA	FG%	3FG-FGA	3FG%	FT-FTA	FT%	OFF-DEF-TOT	AVG	PF-FO	AST	TO	BLK	STL	PTS	AVG
2017-18	34-29	932	27.4	70-160	.438	41-107	.383	32-38	.842	7-68-75	2.2	44-0	135	56	1	30	213	6.3
2018-19	34-33	890	26.2	98-196	.500	50-106	.472	27-32	.844	4-58-62	1.8	59-0	112	41	1	24	273	8.0
2019-20	34-34	1071	31.5	147-318	.462	64-152	.421	45-52	.865	10-80-90	2.6	56-1	121	75	1	25	403	11.9
2020-21	24-24	830	34.6	143-304	.470	70-175	.400	70-83	.843	14-64-78	3.3	29-0	104	65	-	23	426	17.8
2021-22	3-3	87	29.0	12-23	.522	6-14	.429	3-5	.600	0-10-10	3.3	3-0	6	5	0	2	33	11.0
TOTAL	129-123	3808	29.5	470-996	.472	236-557	.424	177-210	.843	35-280-319	2.5	185-1	473	241	5	110	1348	10.4

10 CAMDEN JOHNSON

FRESHMAN Guard | 6-1 | 175 | Business, Undecided Waxhaw, North Carolina | Metrolina Christian Academy



- Recruited as a preferred walk-on.
- Averaged 14 points, 6.6 rebounds, 3.2 assists and 2.3 steals per game his senior season at Metrolina.
- Parents, Joey and Cindy Johnson, both attended Virginia Tech.

SEASON/CAREER BESTS

POINTS

- Season
- Career -

REBOUNDS

- Season -
- Career -

ASSISTS

- Season -
- Career

BLOCKS

- Season
- Career -

STEALS

- Season
- Career

MINUTES

Season 2 vs. Maine (11/9/21) Career 2 vs. Maine (11/9/21)

FIELD GOALS MADE

Season ·

Career -

FIELD GOALS ATTEMPTED

Season

Career

3-PT. FIELD GOALS MADE

Season

Career -

3-PT. FIELD GOALS ATTEMPTED

Season

Career -

FREE THROWS MADE

Season

Career

FREE THROWS ATTEMPTED

Season -

Career

2021-22 GAME-BY-GAME STATS

OPPONENT	DATE	ST	MIN	FG-FGA	PCT	3FG-FGA	PCT	FT-FTA	PCT	OFF	DEF	TOT	PF	Α	T/O	BLK	STL	PTS
Maine	11/9/21		2	0-0	.000	0-0	.000	0-0	.000	0	0	0	0	0	0	0	0	0
at Navy	11/12/21							DNP										
Radford	11/15/21		1	0-0	.000	0-0	.000	0-0	.000	0	0	0	0	0	0	0	0	0
St. Francis (Pa.)	11/18/21																	
Merrimack	11/21/21																	
vs. Memphis	11/24/21																	
TBD	11/26/21																	
at Maryland	12/1/21																	
Wake Forest	12/4/21																	
Cornell	12/8/21																	
at Dayton	12/12/21																	
vs. St. Bonaventure	12/17/21																	
at Duke	12/22/21																	
at North Carolina	12/29/21																	
Pittsburgh	1/1/22																	
NC State	1/4/22																	
at Virginia	1/12/22																	
Notre Dame	1/15/22																	
at NC State	1/19/22																	
at Boston College	1/22/22																	
Miami	1/26/22																	
at Florida State	1/29/22																	
Georgia Tech	2/2/22																	
at Pittsburgh	2/5/22																	
Syracuse	2/12/22																	
Virginia	2/14/22																	
North Carolina	2/19/22																	
at Georgia Tech	2/23/22																	
at Miami	2/26/22																	
Louisville	3/1/22																	
at Clemson	3/5/22																	

PRODUCTION TRACKER

	This Season
Scored 5+ Points	-
Scored 10+ Points	-
Made Multiple 3FGs	-
Made 3+ 3FGs	-
Led Tech in 3FGM	-
Shot over 40% from 3	-
Played 5+ Minutes	-
Had Multiple Assists	-
Had Multiple Steals	-



	GP-GS	MIN	AVG	FG-FGA	FG%	3FG-FGA	3FG%	FT-FTA	FT%	OFF-DEF-TOT	AVG	PF-FO	AST	TO	BLK	STL	PTS	AVG
2021-22	2-0	3	1.5	0-0	.000	0-0	.000	0-0	.000	0-0-0	0.0	0-0	0	0	0	0	0	0.0
TOTAL	2.0	7	1.5	0.0	000	0.0	000	0.0	000	0.0.0	0.0	0.0	^	_	_	_	_	

11 JALEN HAYNES

FRESHMAN Forward | 6-8 | 250 | Human Development Ft. Lauderdale, Florida | Montverde Academy



- Played a postgraduate season at Montverde Academy during the 2020-21 season for head coach Ben Wisniewski; averaged 20.2 points and 10.6 rebounds.
- Before Montverde, played at Dillard High School for legendary head coach Darryl Burrows.
- At Dillard in 2019-20, averaged 18 points, 10 rebounds and two blocks, while leading the Panthers to a 24-8 record and to the state title game.
- Three-star recruit by 247Sports.
- Chose the Hokies over Mississippi State, Boston College and UCF.

SEASON/CAREER BESTS

POINTS

Season

Career

REBOUNDS

Season 2 vs. Radford (11/15/21) Career 2 vs. Radford (11/15/21)

ASSISTS

Season

Career -

BLOCKS

Season Career

STEALS

Season -Career -

MINUTES

Season 5 vs. Maine (11/9/21) Career 5 vs. Maine (11/9/21)

FIELD GOALS MADE

Season -Career -

FIELD GOALS ATTEMPTED

Season 3 vs. Radford (11/15/21) Career 3 vs. Radford (11/15/21)

3-PT. FIELD GOALS MADE

Season -Career -

3-PT. FIELD GOALS ATTEMPTED

Season - Career -

FREE THROWS MADE

Season -Career -

FREE THROWS ATTEMPTED

Season 1 vs. Maine (11/9/21) Career 1 vs. Maine (11/9/21)

2021-22 GAME-BY-GAME STATS

OPPONENT	DATE	ST	MIN	FG-FGA	PCT	3FG-FGA	PCT	FT-FTA	PCT	OFF	DEF	TOT	PF	Α	T/O	BLK	STL	PTS
Maine	11/9/21		5	0-0	.000	0-0	.000	0-1	.000	0	0	0	1	0	0	0	0	0
at Navy	11/12/21		1	0-0	.000	0-0	.000	0-0	.000	0	0	0	0	0	0	0	0	0
Radford	11/15/21		4	0-3	.000	0-0	.000	0-0	.000	1	1	2	0	0	0	0	0	0
St. Francis (Pa.)	11/18/21																	
Merrimack	11/21/21																	
vs. Memphis	11/24/21																	
TBD	11/26/21																	
at Maryland	12/1/21																	
Wake Forest	12/4/21																	
Cornell	12/8/21																	
at Dayton	12/12/21																	
vs. St. Bonaventure	12/17/21																	
at Duke	12/22/21																	
at North Carolina	12/29/21																	
Pittsburgh	1/1/22																	
NC State	1/4/22																	
at Virginia	1/12/22																	
Notre Dame	1/15/22																	
at NC State	1/19/22																	
at Boston College	1/22/22																	
Miami	1/26/22																	
at Florida State	1/29/22																	
Georgia Tech	2/2/22																	
at Pittsburgh	2/5/22																	
Syracuse	2/12/22																	
Virginia	2/14/22																	
North Carolina	2/19/22																	
at Georgia Tech	2/23/22																	
at Miami	2/26/22																	
Louisville	3/1/22																	
at Clemson	3/5/22																	

PRODUCTION TRACKER

	This Season
Scored 10+ Points	-
Had 5+ Rebounds	-
Had Multiple Blocks	-
Led Tech in Blocks	-
Had Multiple Steals	-
Shot over 50% from the floor	-
Played 10+ Minutes	-
Shot 5+ Free Throws	-
Had Multiple Dunks	-



	GP-GS	MIN	AVG	FG-FGA	FG%	3FG-FGA	3FG%	FT-FTA	FT%	OFF-DEF-TOT	AVG	PF-FO	AST	TO	BLK	STL	PTS	AVG
2021-22	3-0	10	3.3	0-3	.000	0-0	.000	0-1	.000	1-1-2	0.7	1-0	0	0	0	0	0	0.0
TOTAL	3-0	10	3.3	0-3	.000	0-0	.000	0-1	.000	1-1-2	0.7	1-0	0	0	0	0	0	0.0

13 DARIUS MADDOX

SOPHOMORE Guard | 6-5 | 185 | Sports Media and Analytics Bowie, Maryland | Oak Hill Academy







SEASON/CAREER BESTS

POINTS

Season 9 vs. Maine (11/9/21)

9 (2x), last vs. Maine (11/9/21) Career

REBOUNDS

Season 3 at Navy (11/12/21) Career 3 at Navy (11/12/21)

ASSISTS

Season 1 (2x), last vs. Radford (11/15/21) Career 1 (5x), last vs. Radford (11/15/21)

BLOCKS

Season

1 vs. Miami (12/29/20) Career

Season

Career

MINUTES

19 vs. Maine (11/9/21) Season 19 vs. Maine (11/9/21) Career

FIELD GOALS MADE

4 vs. Maine (11/9/21) Season 4 vs. Maine (11/9/21) Career

FIELD GOALS ATTEMPTED

Season 7 vs. Maine (11/9/21) Career 7 vs. Maine (11/9/21)

3-PT. FIELD GOALS MADE

2 vs. Radford (11/15/21) Season 3 vs. Coppin State (12/19/20) Career

3-PT. FIELD GOALS ATTEMPTED

3 vs. Radford (11/15/21) Season 3 vs. Coppin State (12/19/20)

FREE THROWS MADE

Season Career

FREE THROWS ATTEMPTED

1 at Navy (11/12/21) Season 1 at Navy (11/12/21)

2021-22 GAN	NE-RA-	GAN	IE 5	TAT5														
OPPONENT	DATE	ST	MIN	FG-FGA	PCT	3FG-FGA	PCT	FT-FTA	PCT	OFF	DEF	TOT	PF	Α	T/O	BLK	STL	PTS
Maine	11/9/21		19	4-7	.571	1-1	1.000	0-0	.000	0	2	2	1	0	2	0	0	9
at Navy	11/12/21		15	2-5	.400	0-2	.000	0-1	.000	1	2	3	2	1	0	0	0	4
Radford	11/15/21		16	2-3	.667	2-3	.667	0-0	.000	0	1	1	0	1	1	0	0	6
St. Francis (Pa.)	11/18/21																	
Merrimack	11/21/21																	
vs. Memphis	11/24/21																	
TBD	11/26/21																	
at Maryland	12/1/21																	
Wake Forest	12/4/21																	
Cornell	12/8/21																	
at Dayton	12/12/21																	
vs. St. Bonaventure	12/17/21																	
at Duke	12/22/21																	
at North Carolina	12/29/21																	
Pittsburgh	1/1/22																	
NC State	1/4/22																	
at Virginia	1/12/22																	
Notre Dame	1/15/22																	
at NC State	1/19/22																	
at Boston College	1/22/22																	
Miami	1/26/22																	
at Florida State	1/29/22																	
Georgia Tech	2/2/22																	
at Pittsburgh	2/5/22																	
Syracuse	2/12/22																	
Virginia	2/14/22																	
North Carolina	2/19/22																	
at Georgia Tech	2/23/22																	
at Miami	2/26/22																	
Louisville	3/1/22																	

PRODUCTION TRACKER

3/5/22

at Clemson

	i nis Season	Career
Scored 10+ Points	-	-
Scored 20+ Points	-	-
Led Tech in Scoring	-	-
Made 3+ 3FGs	-	1
Led Tech in 3FGM	-	-
Shot over 40% from 3	2	3
Had a Double-Double	-	-
Had Multiple Assists	-	-
Had Multiple Steals	-	-



	GP-GS	MIN	AVG	FG-FGA	FG%	3FG-FGA	3FG%	FT-FTA	FT%	OFF-DEF-TOT	AVG	PF-FO	AST	TO	BLK	STL	PTS	AVG
2020-21	11-0	35	3.2	3-11	.273	3-7	.429	0-0	.000	2-0-2	0.2	3-0	3	1	1	0	9	8.0
2021-22	3-0	50	16.7	8-15	.533	3-6	.500	0-1	.000	1-5-6	2.0	3-0	2	3	0	0	19	6.3
TOTAL	14-0	85	6.1	11-26	.423	6-13	.462	0-1	.000	3-5-8	0.6	6-0	5	4	1	0	28	2.0

14 BEN VARGA

FRESHMAN Guard | 5-10 | 170 | Business, Undecided Louisville, Kentucky | St. Xavier



· Recruited as a preferred walk-on.

- Last name pronounced: VAR-guh
- Played four years at St. Xavier High School for head coach Kevin Klein.
- Holds school record for career 3-pointers made, school record for 3-pointers made in a game and school record for 3-pointers made in a season.
- Led Kentucky in 3-pointers his senior year averaged 18 ppg and four 3-pointers per game.
- · Dad played tennis at the University of Kentucky.

SEASON/CAREER BESTS

POINTS

- Season
- Career -

REBOUNDS

- Season
- Career -

ASSISTS

- Season -
- Career -

BLOCKS

- Season
- Career -

STEALS

- Season Career -
- MINUTES

Season 2 vs. Maine (11/9/21) Career 2 vs. Maine (11/9/21)

FIELD GOALS MADE

Season -

Career -

FIELD GOALS ATTEMPTED

Season

Career -

3-PT. FIELD GOALS MADE

Season

Career -

3-PT. FIELD GOALS ATTEMPTED

Season Career

FREE THROWS MADE

Season

Career

FREE THROWS ATTEMPTED

Season

Career

2021-22 GAME-BY-GAME STATS

Maine 11/9/21	OPPONENT	DATE	ST	MIN	FG-FGA	PCT	3FG-FGA	PCT	FT-FTA	PCT	OFF	DEF	TOT	PF	Α	T/O	BLK	STL	PTS
Radford 11/15/21 1 0-0 0.00 0-0 0.00 0-0 0.00 0 0 0 0 0 0	Maine	11/9/21		2	0-0	.000	0-0	.000	0-0	.000	0	0	0	0	0	0	0	0	0
St. Francis (Pa.) 11/18/21 Merrimack 11/21/21 vs. Memphis 11/26/21 at Maryland 12/1/21 Wake Forest 12/4/21 Cornell 12/8/21 at Duke 12/12/12 vs. St. Bonaventure 12/17/21 at Duke 12/22/21 at North Carolina 12/29/21 Pittsburgh 1/1/22 NC State 1/4/22 at Virginia 1/1/22 Notre Dame 1/15/22 at NC State 1/19/22 at Boston College 1/22/22 Miami 1/26/22 at Florida State 1/19/22 at Florida State 1/29/22 at Florida State 1/29/22 at Florida State 1/29/22 syracuse 2/2/22 at Other Dame 2/15/22 Syracuse 2/12/22 At Carolina 2/14/22 North Carolina 2/14/22 North Carolina 2/14/22 At Gardia State	at Navy	11/12/21							DNP										
Merrimack 11/21/21 vs. Memphis 11/24/21 TBD 11/26/21 at Maryland 12/1/21 Wake Forest 12/4/21 Cornell 12/8/21 at Dayton 12/12/21 vs. St. Bonaventure 12/17/21 at Duke 12/22/21 at North Carolina 12/29/21 Pittsburgh 1/1/22 NC State 1/4/22 at Virginia 1/12/22 Notre Dame 1/15/22 at State 1/19/22 Miami 1/26/22 at Florida State 1/29/22 Georgia Tech 2/2/22 at Pittsburgh 2/5/22 Syracuse 2/12/22 Virginia 2/12/22 At Order Dame 2/12/22 at Elizabor College 1/22/22 At Florida State 1/29/22 at Florida State 1/29/22 at Georgia Tech 2/2/22 Virginia 2/1/22 Virginia 2/1/22	Radford	11/15/21		1	0-0	.000	0-0	.000	0-0	.000	0	0	0	0	0	0	0	0	0
vs. Memphis 11/24/21 TBD 11/26/21 at Maryland 12/1/21 Wake Forest 12/4/21 Cornell 12/8/21 at Dayton 12/18/21 vs. St. Bonaventure 12/17/21 at Duke 12/22/21 at North Carolina 12/29/21 Pittsburgh 17/22 NC State 17/4/22 Notre Dame 17/15/22 at NC State 17/19/22 at Norts Caste 17/19/22 at Norte Dame 17/15/22 at Norte Dame 17/15/22 at NC State 17/19/22 at Norte Dame 17/15/22 at NC State 17/19/22 at Fordia State 17/19/22 at Florida State 17/29/22 Wingini 27/26/22 at Florida State 17/29/22 at Georgia Tech 27/2/22 byrignia 27/4/22 byrignia 27/25/22 at Miami 27/25/22 buisville 37/12/2	St. Francis (Pa.)	11/18/21																	
TBD II/26/21 at Maryland 12/1/21 Wake Forest 12/4/21 Cornell 12/8/21 at Dayton 12/12/21 vs. St. Bonaventure 12/17/21 at Duke 12/22/21 at North Carolina 12/29/21 Pittsburgh 11/22 NC State 1/4/22 NC State 1/4/22 At NC State 1/15/22 Notre Dame 1/15/22 at NC State 1/19/22 at Roston College 1/22/22 Miami 1/26/22 at Florida State 1/29/22 Georgia Tech 2/2/22 at Pittsburgh 2/5/22 Syracuse 2/12/22 Virginia 2/14/22 North Carolina 2/19/22 at Georgia Tech 2/29/22 at Georgia Tech 2/29/22 st Georgia Tech 2/26/22 Louisville 3/1/22	Merrimack	11/21/21																	
at Maryland 12/1/21 Wake Forest 12/4/21 Cornell 12/8/21 at Dayton 12/12/21 vs St. Bonaventur 12/17/21 at Duke 12/22/21 at North Carolina 12/29/21 Pittsburgh 1/1/22 NC State 1/4/22 at Virginia 1/12/22 NC State 1/4/22 at NC State 1/15/22 at NC State 1/19/22 at ROSTAN 1/19/22 at Boston College 1/22/22 Miami 1/26/22 at Florida State 1/29/22 at Florida State 1/29/22 at Florida State 1/29/22 di Florida State 1/29/22 at Pittsburgh 2/5/22 Syracuse 2/12/22 dr Pittsburgh 2/5/22 syracuse 2/12/22 dr Georgia Tech 2/2/22 at Georgia Tech 2/2/22 brignia 2/14/22 brignia 2/14/24 brignia 2/14/24 brignia 2/14/24 brignia 2/14/24 brignia	vs. Memphis	11/24/21																	
Wake Forest 12/4/21 Cornell 12/8/21 at Dayton 12/12/21 vs. St. Bonaventure 12/17/21 at Duke 12/22/21 at North Carolina 12/29/21 Pittsburgh 1/1/22 NC State 1/4/22 at Virginia 1/12/22 Notre Dame 1/15/22 at NC State 1/19/22 at Boston College 1/22/22 Miami 1/26/22 at Florida State 1/29/22 Georgia Tech 2/2/22 styracuse 2/12/22 Virginia 2/14/22 North Carolina 2/19/22 at Georgia Tech 2/23/22 at Georgia Tech 2/23/22 at Miami 2/26/22 Louisville 3/1/22	TBD	11/26/21																	
Cornell 12/8/21 at Dayton 12/12/21 vs. St. Bonaventure 12/17/21 at Duke 12/22/21 at North Carolina 12/29/21 pittsburgh 1/1/22 NC State 1/4/22 at Virginia 1/15/22 Notre Dame 1/15/22 at NC State 1/19/22 at Boston College 1/22/22 Miami 1/26/22 at Florida State 1/29/22 Georgia Tech 2/2/22 syracuse 2/12/22 Virginia 2/14/22 North Carolina 2/19/22 syracuse 2/12/22 virginia 2/14/22 North Carolina 2/19/22 syracuse 2/19/22 syracuse 2/19/22 virginia 2/23/22 at Georgia Tech 2/23/22 at Miami 2/26/22 Louisville 3/1/22	at Maryland	12/1/21																	
at Dayton 12/12/21 vs. St. Bonaventure 12/17/21 at Duke 12/22/21 at North Carolina 12/29/21 Pittsburgh 17/22 NC State 1/4/22 At Virginia 1/15/22 Notre Dame 1/15/22 at Boston College 1/22/22 Miami 1/26/22 at Boston College 1/22/22 Miami 1/26/22 at Florida State 1/29/22 At Florida State 1/29/22 At Porta 2/2/2 At Florida State 1/29/22 At Porta 2/2/2 At Florida State 1/29/22 At Miami 2/26/22	Wake Forest	12/4/21																	
vs. St. Bonaventure 12/17/21 at Duke 12/22/21 at North Carolina 12/29/21 Pittsburgh 1/1/22 NC State 1/4/22 at Virginia 1/12/22 Notre Dame 1/15/22 at NC State 1/19/22 at Boston College 1/22/22 Miami 1/26/22 at Florida State 1/19/22 at Florida State 1/29/22 Seorgia Tech 2/2/22 at Pittsburgh 2/5/22 Syracuse 2/12/22 Virginia 2/14/22 North Carolina 2/19/22 at Georgia Tech 2/2/22 dt Georgia Tech 2/2/22 dt Florida State 1/29/22 dt Respectively 2/2/22 lat Miami 2/26/22 lat Miami 2/26/22 dt Miami 2/26/22 lat Miami 2/26/22	Cornell	12/8/21																	
at Duke 12/22/21 at North Carolina 12/29/21 Pittsburgh 1/1/22 NC State 1/4/22 at Virginia 1/12/22 Notre Dame 1/15/22 at NC State 1/19/22 at Roston College 1/22/22 Miami 1/26/22 at Florida State 1/29/22 deorgia Tech 2/2/22 at Pittsburgh 2/5/22 syracuse 2/12/22 Virginia 2/14/22 North Carolina 2/19/22 at Georgia Tech 2/2/22 dt Georgia Tech 2/2/22 dt Florida State 1/29/22 dt Miami 2/14/22 North Carolina 2/19/22 at Georgia Tech 2/23/22 at Miami 2/26/22 Louisville 3/1/22	at Dayton	12/12/21																	
at North Carolina 12/29/21 Pittsburgh 1/1/22 NC State 1/4/22 at Virginia 1/12/22 Notre Dame 1/15/22 at NC State 1/19/22 at Boston College 1/22/22 Miami 1/26/22 at Florida State 1/29/22 Georgia Tech 2/2/22 at Pittsburgh 2/5/22 Syracuse 2/12/22 Virginia 2/14/22 North Carolina 2/19/22 at Georgia Tech 2/2/22 at Georgia Tech 2/2/22 at Georgia Tech 2/2/22 At Pittsburgh 2/5/22 Syracuse 2/12/22 Virginia 2/14/22 North Carolina 2/19/22 at Georgia Tech 2/23/22 at Miami 2/26/22 Louisville 3/1/22	vs. St. Bonaventure	12/17/21																	
Pittsburgh 1/1/22 NC State 1/4/22 at Virginia 1/12/22 Notre Dame 1/15/22 at NC State 1/19/22 at Boston College 1/22/22 Miami 1/26/22 at Florida State 1/29/22 Georgia Tech 2/2/22 st Pittsburgh 2/5/22 Syracuse 2/12/22 Virginia 2/14/22 North Carolina 2/19/22 at Georgia Tech 2/23/22 at Miami 2/26/22 Louisville 3/1/22	at Duke	12/22/21																	
NC State 1/4/22 at Virginia 1/12/22 Notre Dame 1/15/22 at NC State 1/19/22 at Boston College 1/22/22 Miami 1/26/22 at Florida State 1/29/22 Georgia Tech 2/2/22 st Pittsburgh 2/5/22 Syracuse 2/12/22 Virginia 2/14/22 North Carolina 2/19/22 at Georgia Tech 2/23/22 at Miami 2/26/22 Louisville 3/1/22	at North Carolina	12/29/21																	
at Virginia 1/12/22 Notre Dame 1/15/22 at NC State 1/19/22 at Boston College 1/22/22 Miami 1/26/22 at Florida State 1/29/22 Georgia Tech 2/2/22 at Pittsburgh 2/5/22 Syracuse 2/12/22 Virginia 2/14/22 North Carolina 2/19/22 at Georgia Tech 2/23/22 at Georgia Tech 2/2/22 Uirginia 2/14/22 North Carolina 2/19/22 at Georgia Tech 2/23/22 at Miami 2/26/22 Louisville 3/1/22	Pittsburgh	1/1/22																	
Notre Dame 1/15/22 at NC State 1/19/22 at Boston College 1/22/22 Miami 1/26/22 at Florida State 1/29/22 Georgia Tech 2/2/22 at Pittsburgh 2/5/22 Syracuse 2/12/22 Virginia 2/14/22 North Carolina 2/19/22 at Georgia Tech 2/23/22 at Miami 2/26/22 Louisville 3/1/22	NC State	1/4/22																	
at NC State 1/19/22 at Boston College 1/22/22 Miami 1/26/22 at Florida State 1/29/22 Georgia Tech 2/2/22 at Pittsburgh 2/5/22 Syracuse 2/12/22 Virginia 2/14/22 North Carolina 2/19/22 at Georgia Tech 2/23/22 at Miami 2/26/22 Louisville 3/1/22	at Virginia	1/12/22																	
at Boston College 1/22/22 Miami 1/26/22 at Florida State 1/29/22 Georgia Tech 2/2/22 at Pittsburgh 2/5/22 Syracuse 2/12/22 Virginia 2/14/22 North Carolina 2/19/22 at Georgia Tech 2/23/22 at Miami 2/26/22 Louisville 3/1/22	Notre Dame	1/15/22																	
Miami 1/26/22 at Florida State 1/29/22 Georgia Tech 2/2/22 at Pittsburgh 2/5/22 Syracuse 2/12/22 Virginia 2/14/22 North Carolina 2/19/22 at Georgia Tech 2/23/22 at Miami 2/26/22 Louisville 3/1/22	at NC State	1/19/22																	
at Florida State 1/29/22 Georgia Tech 2/2/22 at Pittsburgh 2/5/22 Syracuse 2/12/22 Virginia 2/14/22 North Carolina 2/19/22 at Georgia Tech 2/23/22 at Miami 2/26/22 Louisville 3/1/22	at Boston College	1/22/22																	
Georgia Tech 2/2/22 at Pittsburgh 2/5/22 Syracuse 2/12/22 Virginia 2/14/22 North Carolina 2/19/22 at Georgia Tech 2/23/22 at Miami 2/26/22 Louisville 3/1/22	Miami	1/26/22																	
at Pittsburgh 2/5/22 Syracuse 2/12/22 Virginia 2/14/22 North Carolina 2/19/22 at Georgia Tech 2/23/22 at Miami 2/26/22 Louisville 3/1/22	at Florida State	1/29/22																	
Syracuse 2/12/22 Virginia 2/14/22 North Carolina 2/19/22 at Georgia Tech 2/23/22 at Miami 2/26/22 Louisville 3/1/22	Georgia Tech	2/2/22																	
Virginia 2/14/22 North Carolina 2/19/22 at Georgia Tech 2/23/22 at Miami 2/26/22 Louisville 3/1/22	at Pittsburgh	2/5/22																	
North Carolina 2/19/22 at Georgia Tech 2/23/22 at Miami 2/26/22 Louisville 3/1/22	Syracuse	2/12/22																	
at Georgia Tech 2/23/22 at Miami 2/26/22 Louisville 3/1/22	Virginia	2/14/22																	
at Miami 2/26/22 Louisville 3/1/22	North Carolina	2/19/22																	
Louisville 3/1/22	at Georgia Tech	2/23/22																	
	at Miami	2/26/22																	
at Clemson 3/5/22	Louisville	3/1/22																	
	at Clemson	3/5/22																	

PRODUCTION TRACKER

	This Season
Scored 5+ Points	-
Scored 10+ Points	-
Made Multiple 3FGs	-
Made 3+ 3FGs	-
Led Tech in 3FGM	-
Shot over 40% from 3	-
Played 5+ Minutes	-
Had Multiple Assists	-
Had Multiple Steals	-



	GP-GS	MIN	AVG	FG-FGA	FG%	3FG-FGA	3FG%	FT-FTA	FT%	OFF-DEF-TOT	AVG	PF-FO	AST	TO	BLK	STL	PTS	AVG
2021-22	2-0	3	1.5	0-0	.000	0-0	.000	0-0	.000	0-0-0	0.0	0-0	0	0	0	0	0	0.0
TOTAL	2-0	3	1.5	0-0	.000	0-0	.000	0-0	.000	0-0-0	0.0	0-0	0	0	0	0	0	0.0

15 LYNN KIDD

SOPHOMORE Center | 6-10 | 240 | Public Health Gainesville, Florida | Clemson



- Played in seven games, totaling eight points in 33 minutes of action as a freshman at Clemson.
- Reclassified from the 2021 recruiting class to 2020.
- No. 77 overall prospect on ESPN's Top-100 list of high school juniors; four-star recruit.
- Chose Clemson over Virginia Tech, Miami, Wake Forest, Auburn and Florida during his initial recruitment.

SEASON/CAREER BESTS

POINTS Season

4 vs. Florida State (1/23/21) Career

REBOUNDS

Season 3 vs. Maine (11/9/21)

4 vs. South Carolina State (12/2/20) Career

ASSISTS

Season Career

1 vs. Mississippi State (11/25/20)

BLOCKS

Season

Career 2 vs. South Carolina State (12/2/20)

Season

Career

MINUTES

4 vs. Maine (11/9/21) Season

12 vs. South Carolina State (12/2/20) Career

FIELD GOALS MADE

Season

Career 1 (2x), last vs. Florida State (1/23/21)

FIELD GOALS ATTEMPTED

Season 1 (2x), last vs. Radford (11/15/21) 5 vs. South Carolina State (12/2/20) Career

3-PT. FIELD GOALS MADE

Season

Career

3-PT. FIELD GOALS ATTEMPTED

Season

Career

FREE THROWS MADE

Season

2 (2x), last vs. Florida State (1/23/21) Career

FREE THROWS ATTEMPTED

Season

2 (2x), last vs. Florida State (1/23/21)

2021-22 GAME-BY-GAME STATS

OPPONENT	DATE	ST	MIN	FG-FGA	PCT	3FG-FGA	PCT	FT-FTA	PCT	OFF	DEF	TOT	PF	Α	T/O	BLK	STL	PTS
Maine	11/9/21		4	0-1	.000	0-0	.000	0-0	.000	2	1	3	0	0	2	0	0	0
at Navy	11/12/21							DNP										
Radford	11/15/21		1	0-1	.000	0-0	.000	0-0	.000	0	0	0	0	0	0	0	0	0
St. Francis (Pa.)	11/18/21																	
Merrimack	11/21/21																	
vs. Memphis	11/24/21																	
TBD	11/26/21																	
at Maryland	12/1/21																	
Wake Forest	12/4/21																	
Cornell	12/8/21																	
at Dayton	12/12/21																	
vs. St. Bonaventure	12/17/21																	
at Duke	12/22/21																	
at North Carolina	12/29/21																	
Pittsburgh	1/1/22																	
NC State	1/4/22																	
at Virginia	1/12/22																	
Notre Dame	1/15/22																	
at NC State	1/19/22																	
at Boston College	1/22/22																	
Miami	1/26/22																	
at Florida State	1/29/22																	
Georgia Tech	2/2/22																	
at Pittsburgh	2/5/22																	
Syracuse	2/12/22																	
Virginia	2/14/22																	
North Carolina	2/19/22																	
at Georgia Tech	2/23/22																	
at Miami	2/26/22																	
Louisville	3/1/22																	
at Clemson	3/5/22																	

PRODUCTION TRACKER

	Inis Season	Career
Scored 10+ Points	-	-
Had 5+ Rebounds	-	-
Had Multiple Blocks	-	1
Led Tech in Blocks	-	-
Had Multiple Steals	-	-
Shot over 50% from the floor	-	1
Played 10+ Minutes	-	1
Shot 5+ Free Throws	-	-
Had Multiple Dunks	-	-



	GP-GS	MIN	AVG	FG-FGA	FG%	3FG-FGA	3FG%	FT-FTA	FT%	OFF-DEF-TOT	AVG	PF-FO	AST	TO	BLK	STL	PTS	AVG
2020-21	7-0	33	4.7	2-6	.333	0-0	.000	4-4	1.000	4-3-7	1.0	6-0	1	2	2	0	8	1.1
2021-22	2-0	5	2.5	0-2	.000	0-0	.000	0-0	.000	2-1-3	1.5	0-0	0	2	0	0	0	0.0
TOTAL	9-0	38	4.2	2-8	.250	0-0	.000	4-4	1.000	6-4-10	1.1	6-0	1	4	2	0	8	0.9

21 JOHN OJIAKO

JUNIOR Center | 6-10 | 245 | Public Health Lagos, Nigeria | Admiral Farragut (Fla.)



- · Battled through injuries most of 2020-21.
- Last name pronounced: oh-GEE-ah-koh
- Played in six games last season, throwing down a dunk for his lone bucket of the year.
- Played at Admiral Farragut High School in Florida during 2018-19.
- Originally from Nigeria, played his high school basketball first in Kentucky and then in St. Petersburg, Florida.

MIN EG-EGA DCT ZEG-EGA DCT ET-ETA DCT OEE DEE TOT DE A T/O DIK STI DTS

- Rated as the No. 25 center in the nation and No. 10 player in Florida by ESPN.
- Three-star prospect on 247 Sports and Rivals.com.
- · Hopes to become a medical doctor.

SEASON/CAREER BESTS

POINTS

Season 9 vs. Maine (11/9/21) Career 15 vs. UMES (12/29/19)

REBOUNDS

Season 5 vs. Radford (11/15/21)

Career 9 (2x), last vs. Pittsburgh (2/15/20)

ASSISTS

Season Career

1 (2x), last at Louisville (3/1/20)

BLOCKS

Season 1 at Navy (11/12/21) Career 5 vs. Miami (2/19/20)

STEALSSeason

Career 2 vs. USC Upstate (11/13/19)

MINUTES

Season 12 vs. Maine (11/9/21) Career 23 vs. Miami (2/19/20)

FIELD GOALS MADE

Season 4 vs. Maine (11/9/21) Career 5 vs. UMES (12/29/19)

FIELD GOALS ATTEMPTED

Season 8 vs. Maine (11/9/21) Career 10 vs. UMES (12/29/19)

3-PT. FIELD GOALS MADE

Season -Career -

3-PT. FIELD GOALS ATTEMPTED

Season -Career -

FREE THROWS MADE

Season 1 vs. Maine (11/9/21) Career 5 vs. UMES (12/29/19)

FREE THROWS ATTEMPTED

Season 1 vs. Maine (11/9/21) Career 6 vs. UMES (12/29/19)

2021-22 GAME-BY-GAME STATS

ODDONENT

at Navy 11/12/21 9 3-3 1.000 0-0 .000 0-0 .000 1 1 2 1 0 1 1	ONENT I	DATE	S	T MIN	FG-FGA	PCT	3FG-FGA	PCT	FT-FTA	PCT	OFF	DEF	TOT	PF	Α	T/0	BLK	STL	PTS
Radford 11/15/21 10 0-1 .000 0-0 .000 0-0 .000 1 4 5 3 0 0 0 St. Francis (Pa.) 11/18/21 Merrimack 11/21/21 vs. Memphis 11/24/21 TBD 11/26/21 at Maryland 12/1/21 Wake Forest 12/4/21 Cornell 12/8/21 at Dayton 12/12/21 vs. St. Bonaventure 12/17/21 at Duke 12/22/21 at North Carolina 12/29/21 Pittsburgh 1/1/22 Notre Dame 1/15/22 at NC State 1/19/22 at Roston College 1/22/22 Miami 1/26/22 at Pittsburgh 2/5/22 Georgia Tech 2/2/22 dat Pittsburgh 2/5/22 Syracuse 2/12/22 Virginia 2/14/22 North Carolina 2/19/22 Virginia 2/14/22 North Carolina 2/19/22	e 1	11/9/21		12	4-8	.500	0-0	.000	1-1	1.000	2	2	4	2	0	0	0	0	9
St. Francis (Pa.) 11/18/21 Merrimack 11/21/21 vs. Memphis 11/24/21 TBD 11/26/21 at Maryland 12/1/21 Wake Forest 12/4/21 Cornell 12/8/21 at Dayton 12/12/21 vs. St. Bonaventure 12/17/21 at Duke 12/22/21 at North Carolina 12/29/21 Pittsburgh 1/1/22 NC State 1/4/22 at Virginia 1/12/22 Notre Dame 1/15/22 at Roston College 1/22/22 Miami 1/26/22 at Florida State 1/29/22 Georgia Tech 2/2/22 at Pittsburgh 2/5/22 Syracuse 2/12/22 Virginia 2/14/22 North Carolina 2/19/22	avy 1	11/12/21		9	3-3	1.000	0-0	.000	0-0	.000	1	1	2	1	0	1	1	0	6
Merrimack 11/21/21 vs. Memphis 11/24/21 TBD 11/26/21 at Maryland 12/1/21 Wake Forest 12/4/21 Cornell 12/8/21 at Dayton 12/12/21 vs. St. Bonaventure 12/17/21 at Duke 12/22/21 at North Carolina 12/29/21 Pittsburgh 1/1/22 NC State 1/4/22 at Virginia 1/12/22 Notre Dame 1/15/22 at NC State 1/19/22 at Boston College 1/22/22 Miami 1/26/22 at Florida State 1/29/22 Georgia Tech 2/2/22 at Pittsburgh 2/5/22 Syracuse 2/12/22 Virginia 2/14/22 North Carolina 2/19/22	ord 1	11/15/21		10	0-1	.000	0-0	.000	0-0	.000	1	4	5	3	0	0	0	0	0
vs. Memphis 11/24/21 TBD 11/26/21 at Maryland 12/1/21 Wake Forest 12/4/21 Cornell 12/8/21 at Dayton 12/12/21 vs. St. Bonaventure 12/17/21 at Duke 12/22/21 at North Carolina 12/29/21 Pittsburgh 11/22 NC State 11/4/22 at Virginia 11/12/22 Notre Dame 11/15/22 at NC State 11/19/22 at Boston College 1/22/22 at Boston College 1/22/22 at Florida State 1/29/22 Georgia Tech 2/2/22 at Pittsburgh 2/5/22 syracuse 2/12/22 Virginia 2/14/22 North Carolina 2/19/22	rancis (Pa.) 1	11/18/21																	
TBD 11/26/21 at Maryland 12/1/21 Wake Forest 12/4/21 Cornell 12/8/21 at Dayton 12/12/21 vs. St. Bonaventure 12/17/21 at Duke 12/22/21 at North Carolina 12/29/21 Pittsburgh 1/1/22 NC State 1/4/22 at Virginia 1/12/22 Notre Dame 1/15/22 at NC State 1/19/22 at Not State 1/19/22 at Not State 1/19/22 at Not State 1/19/22 at Not State 1/19/22 at Roston College 1/22/22 dat Florida State 1/29/22 dat Florida State 1/29/22 dat Florida State 1/29/22 dat Pittsburgh 2/5/22 syracuse 2/12/22 Virginia 2/14/22 North Carolina 2/19/22	imack 1	11/21/21																	
at Maryland 12/1/21 Wake Forest 12/4/21 Cornell 12/8/21 at Dayton 12/12/21 ys. St. Bonaventure 12/17/21 at Duke 12/22/21 at North Carolina 12/29/21 Pittsburgh 1/1/22 NC State 1/4/22 at Virginia 1/12/22 Notre Dame 1/15/22 at NC State 1/19/22 at Boston College 1/22/22 Miami 1/26/22 at Florida State 1/29/22 Georgia Tech 2/2/22 at Pittsburgh 2/5/22 st Pittsburgh 2/5/22 Syracuse 2/12/22 Virginia 2/14/22 North Carolina 2/19/22	emphis 1	11/24/21																	
Wake Forest 12/4/21 Cornell 12/8/21 at Dayton 12/12/21 vs. St. Bonaventure 12/17/21 at Duke 12/22/21 at North Carolina 12/29/21 Pittsburgh 1/1/22 NC State 1/4/22 at Virginia 1/12/22 Notre Dame 1/15/22 at NC State 1/19/22 at Boston College 1/22/22 Miami 1/26/22 at Florida State 1/29/22 Georgia Tech 2/2/22 at Pittsburgh 2/5/22 Syracuse 2/12/22 Virginia 2/14/22 North Carolina 2/19/22	1	11/26/21																	
Cornell 12/8/21 at Dayton 12/12/21 vs. St. Bonaventure 12/17/21 at Duke 12/22/21 at North Carolina 12/29/21 Pittsburgh 1/1/22 NC State 1/4/22 at Virginia 1/12/22 Notre Dame 1/15/22 at NC State 1/19/22 at Boston College 1/22/22 Miami 1/26/22 at Florida State 1/29/22 Georgia Tech 2/2/22 dat Pittsburgh 2/5/22 Syracuse 2/12/22 Virginia 2/14/22 North Carolina 2/19/22	aryland 1	12/1/21																	
at Dayton 12/12/21 vs. St. Bonaventure 12/17/21 at Duke 12/22/21 at North Carolina 12/29/21 Pittsburgh 1/1/22 NC State 1/4/22 at Virginia 1/12/22 Notre Dame 1/15/22 at NC State 1/19/22 at Boston College 1/22/22 Miami 1/26/22 at Florida State 1/29/22 Georgia Tech 2/2/22 at Pittsburgh 2/5/22 Syracuse 2/12/22 Virginia 2/14/22 North Carolina 2/19/22	e Forest 1	12/4/21																	
vs. St. Bonaventure 12/17/21 at Duke 12/22/21 at North Carolina 12/29/21 Pittsburgh 1/1/22 NC State 1/4/22 at Virginia 1/12/22 Notre Dame 1/15/22 at NC State 1/19/22 at Soston College 1/22/22 Miami 1/26/22 at Florida State 1/29/22 Georgia Tech 2/2/22 at Pittsburgh 2/5/22 Syracuse 2/12/22 Virginia 2/14/22 North Carolina 2/19/22	ell 1	12/8/21																	
at Duke 12/22/21 at North Carolina 12/29/21 Pittsburgh 1/1/22 NC State 1/4/22 at Virginia 1/12/22 Notre Dame 1/15/22 at NC State 1/19/22 at Boston College 1/22/22 Miami 1/26/22 at Florida State 1/29/22 Georgia Tech 2/2/22 at Pittsburgh 2/5/22 Syracuse 2/12/22 Virginia 2/14/22 North Carolina 2/19/22	ayton 1	12/12/21																	
at North Carolina 12/29/21 Pittsburgh 1/1/22 NC State 1/4/22 at Virginia 1/12/22 Notre Dame 1/15/22 at NC State 1/19/22 at Boston College 1/22/22 Miami 1/26/22 at Florida State 1/29/22 Georgia Tech 2/2/22 at Pittsburgh 2/5/22 Syracuse 2/12/22 Virginia 2/14/22 North Carolina 2/19/22	. Bonaventure 1	12/17/21																	
Pittsburgh 1/1/22 NC State 1/4/22 at Virginia 1/12/22 Notre Dame 1/15/22 at NC State 1/19/22 at Boston College 1/22/22 Miami 1/26/22 at Florida State 1/29/22 Georgia Tech 2/2/22 at Pittsburgh 2/5/22 Syracuse 2/12/22 Virginia 2/14/22 North Carolina 2/19/22	uke 1	12/22/21																	
NC State 1/4/22 at Virginia 1/12/22 Notre Dame 1/15/22 at NC State 1/19/22 at NC State 1/19/22 at Boston College 1/22/22 Miami 1/26/22 at Florida State 1/29/22 Georgia Tech 2/2/22 at Pittsburgh 2/5/22 Syracuse 2/12/22 Virginia 2/14/22 North Carolina 2/19/22	orth Carolina 1	12/29/21																	
at Virginia 1/12/22 Notre Dame 1/15/22 at NC State 1/19/22 at Boston College 1/22/22 Miami 1/26/22 at Florida State 1/29/22 Georgia Tech 2/2/22 at Pittsburgh 2/5/22 Syracuse 2/12/22 Virginia 2/14/22 North Carolina 1/12/22	burgh 1	1/1/22																	
Notre Dame 1/15/22 at NC State 1/19/22 at Boston College 1/22/22 Miami 1/26/22 at Florida State 1/29/22 Georgia Tech 2/2/22 at Pittsburgh 2/5/22 Syracuse 2/12/22 Virginia 2/14/22 North Carolina 2/19/22	tate 1	1/4/22																	
at NC State 1/19/22 at Boston College 1/22/22 Miami 1/26/22 at Florida State 1/29/22 Georgia Tech 2/2/22 at Pittsburgh 2/5/22 Syracuse 2/12/22 Virginia 2/14/22 North Carolina 2/19/22	rginia 1	1/12/22																	
at Boston College 1/22/22 Miami 1/26/22 at Florida State 1/29/22 Georgia Tech 2/2/22 at Pittsburgh 2/5/22 Syracuse 2/12/22 Virginia 2/14/22 North Carolina 2/19/22	e Dame 1	1/15/22																	
Miami 1/26/22 at Florida State 1/29/22 Georgia Tech 2/2/22 at Pittsburgh 2/5/22 Syracuse 2/12/22 Virginia 2/14/22 North Carolina 2/19/22	C State 1	1/19/22																	
at Florida State 1/29/22 Georgia Tech 2/2/22 at Pittsburgh 2/5/22 Syracuse 2/12/22 Virginia 2/14/22 North Carolina 2/19/22	ston College 1	1/22/22																	
Georgia Tech 2/2/22 at Pittsburgh 2/5/22 Syracuse 2/12/22 Virginia 2/14/22 North Carolina 2/19/22	ni 1	1/26/22																	
at Pittsburgh 2/5/22 Syracuse 2/12/22 Virginia 2/14/22 North Carolina 2/19/22	orida State 1	1/29/22																	
Syracuse 2/12/22 Virginia 2/14/22 North Carolina 2/19/22	gia Tech 2	2/2/22																	
Virginia 2/14/22 North Carolina 2/19/22	tsburgh 2	2/5/22																	
North Carolina 2/19/22	cuse 2	2/12/22																	
	nia 2	2/14/22																	
at Georgia Tech 2/23/22	h Carolina 2	2/19/22																	
	eorgia Tech 2	2/23/22																	
at Miami 2/26/22	ami 2	2/26/22																	
Louisville 3/1/22	sville 3	3/1/22																	
at Clemson 3/5/22	emson 3	3/5/22																	

PRODUCTION TRACKER

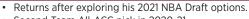
	This Season	Career
Scored 10+ Points	-	1
Had 5+ Rebounds	1	7
Had Multiple Blocks	-	7
Led Tech in Blocks	1	9
Had Multiple Steals	-	1
Shot over 50% from the floor	2	22
Played 10+ Minutes	2	17
Shot 5+ Free Throws	-	2
Had Multiple Dunks	-	-



	GP-GS	MIN	AVG	FG-FGA	FG%	3FG-FGA	3FG%	FT-FTA	FT%	OFF-DEF-TOT	AVG	PF-FO	AST	TO	BLK	STL	PTS	AVG
2019-20	31-2	325	10.5	33-61	.541	0-0	.000	19-28	.679	35-50-85	2.7	47-2	2	17	23	6	85	2.7
2020-21	6-0	16	2.7	1-4	.250	0-0	.000	0-2	.000	0-1-1	0.2	4-0	0	1	2	0	2	0.3
2021-22	3-0	31	10.3	7-12	.583	0-0	.000	1-1	1.000	5-7-12	4.0	6-0	0	1	1	0	15	5.0
TOTAL	40-2	371	9.3	41-77	.532	0-0	.000	20-31	.645	40-58-98	2.5	56-1	2	19	26	6	102	2.6

22 KEVE ALUMA

R-SENIOR Forward | 6-9 | 235 | Sociology (2nd undergraduate degree) Berlin, Maryland | Wofford



Name pronounced: kev-AYE ah-LOU-muh

- Second-Team All-ACC pick in 2020-21.
- Only Hokie to start all 22 games Tech played.
- Averaged a team-high 15.2 points per game, which ranked ninth in the ACC.
- Posted a team-best six double-doubles last season.
- Two-time ACC Player of the Week (11/30/20, 2/1/21).
- Earned his first undergraduate degree in human development from Virginia Tech in May 2021.
- · Currently working on his second undergraduate degree in sociology.



SEASON/CAREER BESTS

POINTS

Season 20 at Navy (11/12/21) 30 at Pittsburgh (2/3/21) Career

REBOUNDS

Season 6 at Navy (11/12/21) 14 vs. Georgia Tech (2/23/21) Career

ASSTSTS

1 (2x), last vs. Radford (11/15/21) Season Career 5 (3x), last vs. Georgia Tech (2/23/21)

BLOCKS

Season 2 vs. Radford (11/15/21) 4 at Wake Forest (1/17/21) Career

1 at Navy (11/12/21) Season 3 vs. Samford (1/24/19) Career

MINUTES

24 at Navy (11/12/21) Season 43 at Miami (2/6/21) Career

FIELD GOALS MADE

5 (2x), last vs. Radford (11/15/21) Season 10 (2x), last at Pittsburgh (2/3/21) Career

FIELD GOALS ATTEMPTED

Season 9 at Navy (11/12/21)

16 (2x), last at Pittsburgh (2/3/21) Career

3-PT. FIELD GOALS MADE

Season

5 vs. Wake Forest (2/27/21) Career

3-PT. FIELD GOALS ATTEMPTED

2 vs. Radford (11/15/21) Season Career 7 at Pittsburgh (2/3/21)

FREE THROWS MADE

10 at Navy (11/12/21) Season 10 at Navy (11/12/21) Career

FREE THROWS ATTEMPTED

Season 10 at Navy (11/12/21) 13 vs. VMI (12/3/20)

2021-22 GAME-BY-GAME STATS

Maine 11/9/ at Navy 11/12, Radford 11/15, St. Francis (Pa.) 11/18, Merrimack 11/21, vs. Memphis 11/24 TBD 11/26 at Maryland 12/1/ Wake Forest 12/4/ Cornell 12/8/	2/21 5/21 8/21 8/21 21/21 24/21 26/21 1/21	*	18 24 23	3-5 5-9 5-8	.600 .556 .625	0-1 0-0 0-2	.000	2-2 10-10 0-0	1.000	0 2 0	0 4 4	6	3 4 3	1	0	1	1	20
Radford 11/15, St. Francis (Pa.) 11/18, Merrimack 11/21, vs. Memphis 11/24 TBD 11/26 at Maryland 12/1/ Wake Forest 12/4/ Cornell 12/8/	5/21 8/21 21/21 24/21 26/21 1/21																	
St. Francis (Pa.) 11/18, Merrimack 11/21, vs. Memphis 11/24 TBD 11/26 at Maryland 12/1/ Wake Forest 12/4/ Cornell 12/8/	8/21 21/21 24/21 26/21 1/21	*	23	5-8	.625	0-2	.000	0-0	.000	0	4	4	7		_			
Merrimack 11/21, vs. Memphis 11/24 TBD 11/26 at Maryland 12/1/ Wake Forest 12/4/ Cornell 12/8/	21/21 24/21 26/21 1/21 4/21											-4	- 5	1	2	2	0	10
vs. Memphis 11/24 TBD 11/26 at Maryland 12/1/ Wake Forest 12/4/ Cornell 12/8/	24/21 26/21 1/21 4/21																	
TBD 11/26 at Maryland 12/1/ Wake Forest 12/4/ Cornell 12/8/	26/21 1/21 4/21																	
at Maryland 12/1/ Wake Forest 12/4/ Cornell 12/8/	1/21 1/21																	
Wake Forest 12/4/ Cornell 12/8/	1/21																	
Cornell 12/8/																		
	0 /01																	
10 /10	3/21																	
at Dayton 12/12	12/21																	
vs. St. Bonaventure 12/17	17/21																	
at Duke 12/22	22/21																	
at North Carolina 12/29	29/21																	
Pittsburgh 1/1/2	22																	
NC State 1/4/2	/22																	
at Virginia 1/12/	2/22																	
Notre Dame 1/15/	5/22																	
at NC State 1/19/	9/22																	
at Boston College 1/22/	2/22																	
Miami 1/26/	6/22																	
at Florida State 1/29/	9/22																	
Georgia Tech 2/2/2	/22																	
at Pittsburgh 2/5/2	/22																	
Syracuse 2/12/	2/22																	
Virginia 2/14,	4/22																	
North Carolina 2/19/	9/22																	
at Georgia Tech 2/23	3/22																	
at Miami 2/26	6/22																	
Louisville 3/1/2	/22																	
at Clemson 3/5/2	/22																	

PRODUCTION TRACKER

	This Season	Career
Scored 10+ Points	2	27
Scored 20+ Points	1	6
Led Tech in Scoring	1	9
Had 10+ Rebounds	-	15
Led Tech in Rebounding	-	12
Had a Double-Double	-	8
Shot over 50% from the floor	3	62
Made 3+ 3FGs	-	3
Shot 5+ Free Throws	1	19



		GP-GS	MIN	AVG	FG-FGA	FG%	3FG-FGA	3FG%	FT-FTA	FT%	OFF-DEF-TOT	AVG	PF-FO	AST	TO	BLK	STL	PTS	AVG
20	17-18	33-2	439	13.3	30-53	.566	0-0	.000	24-42	.571	45-68-113	3.4	63-2	18	20	13	6	84	2.5
20	18-19	35-34	930	26.6	94-141	.667	0-1	.000	54-94	.574	92-147-239	6.8	81-3	34	36	31	23	242	6.9
20	19-20									DNP									
20	20-21	22-22	674	30.6	118-241	.490	20-57	.351	78-108	.722	56-118-174	7.9	52-1	48	41	29	15	334	15.2
20	21-22	3-3	65	21.7	13-22	.591	0-3	.000	12-12	1.000	2-8-10	3.3	10-0	2	3	4	1	38	12.7
то	TAL	93-61	2109	22.7	255-457	.558	20-61	.328	168-256	.656	195-341-536	5.8	206-6	102	100	77	45	698	7.5

25 JUSTYN MUTTS

GRADUATE STUDENT Forward | 6-7 | 230 | Educational Psychology (2nd master's degree) Millville, New Jersey | Delaware

First name pronounced: JUST-in



SEASON/CAREER BESTS

POINTS

Season 15 vs. Maine (11/9/21) 30 at Hofstra (1/23/20) Career

REBOUNDS

Season 8 vs. Radford (11/15/21) 16 vs. UMES (11/29/19) Career

ASSTSTS

Season 6 vs. Maine (11/9/21) Career 7 at Miami (2/6/21)

BLOCKS

Season 1 (2x), last vs. Radford (11/15/21) Career 4 (3x), last vs. Hofstra (3/9/20)

2 vs. Maine (11/9/21) Season 5 at Pittsburgh (11/28/17) Career

MINUTES

34 at Navy (11/12/21) Season 39 (2x), last at Miami (2/6/21) Career

FIELD GOALS MADE

Season 7 vs. Maine (11/9/21) Career 14 at Hofstra (1/23/20)

FIELD GOALS ATTEMPTED

13 (2x), last vs. Radford (11/15/21) Season

Career 17 at Hofstra (1/23/20)

3-PT. FIELD GOALS MADE

1 (3x), last vs. Radford (11/15/21) Season 3 (2x), last vs. North Carolina (3/11/21) Career

3-PT. FIELD GOALS ATTEMPTED

3 (2x), last vs. Radford (11/15/21) Season 5 (3x), last vs. North Carolina (3/11/21)

FREE THROWS MADE

Season 8 vs. UMES (11/29/19) Career

FREE THROWS ATTEMPTED

Season

8 (3x), last vs. Columbia (12/2/19)

- Focused on improving his shooting form in the offseason.
- Has been impressive in offseason workouts and is due for a breakout season.
- Started 21 of 22 games he played in last season.
- Reached double-figure scoring nine times in his first season as a Hokie.
- ACC All-Academic Team member in 2020-21.
- At Delaware, led the Blue Hens in rebounding and was fifth in the CAA in rebounds per game with 8.4 in 2019-20.
- Second on the team in points per game (12.2) and turned in 11 double-doubles the third most in the
- Had 19 double-digit scoring outings and 13 double-figure rebounding efforts in 2019-20.
- Sat out the 2018-19 season due to NCAA transfer policy.
- As a freshman at High Point, Big South All-Freshman Team honoree.
- Chose the Hokies over Mississippi State and Houston.
- Earned his master's degree from Virginia Tech's OMALS program in May 2021.
- Currently working on his second graduate degree in educational psychology.

2021-22 GAME-BY-GAME STATS

OPPONENT	DATE	ST	MIN	FG-FGA	PCT	3FG-FGA	PCT	FT-FTA	PCT	OFF	DEF	TOT	PF	Α	T/O	BLK	STL	PTS
Maine	11/9/21	*	23	7-13	.538	1-3	.333	0-0	.000	2	5	7	1	6	1	1	2	15
at Navy	11/12/21	*	34	4-5	.800	1-1	1.000	0-0	.000	1	6	7	2	2	2	0	1	9
Radford	11/15/21	*	25	5-13	.385	1-3	.333	0-0	.000	2	6	8	3	1	1	1	0	11
St. Francis (Pa.)	11/18/21																	
Merrimack	11/21/21																	
vs. Memphis	11/24/21																	
TBD	11/26/21																	
at Maryland	12/1/21																	
Wake Forest	12/4/21																	
Cornell	12/8/21																	
at Dayton	12/12/21																	
vs. St. Bonaventure	12/17/21																	
at Duke	12/22/21																	
at North Carolina	12/29/21																	
Pittsburgh	1/1/22																	
NC State	1/4/22																	
at Virginia	1/12/22																	
Notre Dame	1/15/22																	
at NC State	1/19/22																	
at Boston College	1/22/22																	
Miami	1/26/22																	
at Florida State	1/29/22																	
Georgia Tech	2/2/22																	
at Pittsburgh	2/5/22																	
Syracuse	2/12/22																	
Virginia	2/14/22																	
North Carolina	2/19/22																	
at Georgia Tech	2/23/22																	
at Miami	2/26/22																	
Louisville	3/1/22																	
at Clemson	3/5/22																	

PRODUCTION TRACKER

	This Season	Career
Scored 10+ Points	2	35
Scored 20+ Points	-	7
Led Tech in Scoring	1	3
Had 10+ Rebounds	-	15
Led Tech in Rebounding	2	8
Had a Double-Double	-	12
Shot over 50% from the floor	2	49
Made 3+ 3FGs	-	2
Shot 5+ Free Throws	-	14



	GP-GS	MIN	AVG	FG-FGA	FG%	3FG-FGA	3FG%	FT-FTA	FT%	OFF-DEF-TOT	AVG	PF-FO	AST	TO	BLK	STL	PTS	AVG
2017-18	28-18	568	20.3	71-132	.538	0-1	.000	26-47	.553	38-74-112	4.0	86-2	39	42	32	30	168	6.0
2018-19									DNP									
2019-20	33-32	1047	31.7	162-301	.538	2-18	.111	75-102	.735	66-210-276	8.4	110-7	72	82	34	44	401	12.2
2020-21	22-21	650	29.5	83-162	.512	15-45	.333	27-53	.509	37-104-141	6.4	62-2	49	51	17	13	208	9.5
2021-22	3-3	82	27.3	16-31	.516	3-7	.429	0-0	.000	4-17-21	7.0	6-0	9	4	2	3	35	11.7
TOTAL	26-74	23/17	27.7	772-626	530	20-71	282	128-202	634	145-405-550	6.4	26.4-11	160	170	25	90	212	9.4

COMBINED TEAM STATS

Game Records

Record	Overall	Home	Away	Neutral
ALL GAMES	3-0	2-0	1-0	0-0
CONFERENCE	0-0	0-0	0-0	0-0
NON-CONFERENCE	3-0	2-0	1-0	0-0

Score by Periods

Team	1st	2nd	ОТ	тот
Virginia Tech	116	108	0	224
Opponents	67	76	0	143

Team Box Score

Na	Player				Tota	al	3-Poi	nt	F-Th	row		Reb	ound	5								
NO.	Player	GP-GS	MIN	AVG	FG-FGA	FG%	3FG-3FGA	3FG%	FT-FTA	FT%	OFF	DEF	TOT	AVG	PF	DQ	Α	то	BLK:	STL	PTS	AVG
22	ALUMA, Keve	3-3	63:23	21.1	13-22	.591	0-3	.000	12-12	1.000	2	8	10	3.3	10	0	2	3	4	1	38	12.7
25	MUTTS, Justyn	3-3	81:43	27.2	16-31	.516	3-7	.429	0-0	.000	5	17	22	7.3	6	0	9	4	2	3	35	11.7
5	MURPHY, Storm	3-3	86:25	28.8	12-23	.522	6-14	.429	3-5	.600	0	10	10	3.3	3	0	6	5	0	2	33	11.0
0	CATTOOR, Hunter	3-3	97:25	32.5	11-23	.478	7-16	.438	2-2	1.000	1	15	16	5.3	2	0	10	2	0	4	31	10.3
4	ALLEYNE, Nahiem	3-3	92:10	30.7	7-25	.280	4-12	.333	5-5	1.000	0	11	11	3.7	4	0	10	9	0	2	23	7.7
1	N'GUESSAN, David	3-0	50:33	16.8	10-16	.625	2-2	1.000	0-3	.000	1	6	7	2.3	6	0	1	2	1	3	22	7.3
13	MADDOX, Darius	3-0	49:36	16.5	8-15	.533	3-6	.500	0-1	.000	1	5	6	2.0	3	0	2	3	0	0	19	6.3
21	OJIAKO, John	3-0	32:12	10.7	7-12	.583	0-0	.000	1-1	1.000	4	7	11	3.7	6	0	0	1	1	0	15	5.0
3	PEDULLA, Sean	3-0	25:45	8.6	3-6	.500	2-3	.667	0-0	.000	1	3	4	1.3	1	0	2	1	0	1	8	2.7
15	KIDD, Lynn	2-0	04:55	2.5	0-2	.000	0-0	.000	0-0	.000	2	1	3	1.5	0	0	0	2	0	0	0	0.0
10	JOHNSON, Camden	2-0	03:20	1.7	0-0	.000	0-0	.000	0-0	.000	0	0	0	0.0	0	0	0	0	0	0	0	0.0
14	VARGA, Ben	2-0	03:20	1.7	0-0	.000	0-0	.000	0-0	.000	0	0	0	0.0	0	0	0	0	0	0	0	0.0
11	HAYNES, Jalen	3-0	09:13	3.1	0-3	.000	0-0	.000	0-1	.000	1	1	2	0.7	1	0	0	0	0	0	0	0.0
Tea	ım										6	3	9									
Tot	:al	3	600		87-178	.489	27-63	.429	23-30	.767	24	87	111	37.0	42	0	42	32	8	16	224	74.7
Ор	ponents	3	600		54-162	.333	9-71	.127	26-37	.703	27	71	98	32.7	42	0	26	47	8	20	143	47.7

Team Statistics

	HOKIES	OPF
Scoring	224	143
Points per game	74.7	47.7
Scoring margin	+27.0	-
Field goals-att	87-178	54-162
Field goal pct	.489	.333
3 point fg-att	27-63	9-71
3-point FG pct	.429	.127
3-pt FG made per game	9.0	3.0
Free throws-att	23-30	26-37
Free throw pct	.767	.703
F-Throws made per game	7.7	8.7
Rebounds	111	98
Rebounds per game	37.0	32.7
Rebounding margin	+4.3	-
Assists	42	26
Assists per game	14.0	8.7
Turnovers	32	47
Turnovers per game	10.7	15.7
Turnover margin	+5.0	-
Assist/turnover ratio	1.3	0.6
Steals	16	20
Steals per game	5.3	6.7
Blocks	8	8
Blocks per game	2.7	2.7
Winning streak	3	
Home win streak	2	-
Attendance	13308	4784
Home games-Avg/Game	2-6654	1-4784
Neutral site-Avg/Game	- 1	0-0

Team Results

Date	Opponent		Score	Att.
11/09/2021	Maine	w	82-47	6473
11/12/2021	at Navy	l w	77-57	4784
11/15/2021	Radford	w	65-39	6835

TEAM GAME-BY-GAME

			Tota					Free throws		Reb	ounds	5							
Opponent	Date	Score	FG-FGA	PCT	3FG-3FGA	PCT	FT-FTA	PCT	OFF	DEF	TOT	AVG	PF	Α	то	BLK	STL	PTS	AVG
Maine	11/09/2021	82-47 W	35-66	.530	9-21	.429	3-5	.600	9	26	35	35.0	11	18	8	3	4	82	82.0
at Navy	11/12/2021	77-57 W	27-54	.500	8-19	.421	15-19	.789	8	27	35	35.0	17	14	9	2	5	77	79.5
Radford	11/15/2021	65-39 W	25-58	.431	10-23	.435	5-6	.833	7	34	41	37.0	14	10	15	3	7	65	74.7
Total		224	87-178	.489	27-63	.429	23-30	.767	24	87	111	37.0	42	42	32	8	16	224	74.7
Opponents		143	54-162	.333	9-71	.127	26-37	.703	27	71	98	32.7	42	26	47	8	20	143	47.7

Virginia Tech Averages

Games Played	Points/ game	FG Pct	3FG Pct	FT Pct	Rebounds/ game	Assists/ game	Turnovers/ game	Assist/Turnover ratio	Steals/ game	Blocks/ game
3	74.7	48.9	42.9	76.7	37.0	14.0	10.7	1.3	5.3	2.7

OPPONENTS GAME-BY-GAME

			Tota	al	3-Point	ers	Free tl	irows		Reb	ound	S							
Opponent	Date	Score	FG-FGA	PCT	3FG-3FGA	PCT	FT-FTA	PCT	OFF	DEF	TOT	AVG	PF	Α	то	BLK	STL	PTS	AVG
Maine	11/09/2021	82-47 W	20-61	.328	4-22	.182	3-3	1.000	13	24	37	37.0	11	9	19	3	3	47	47.0
at Navy	11/12/2021	77-57 W	20-51	.392	3-25	.120	14-19	.737	7	22	29	33.0	18	9	10	3	6	57	52.0
Radford	11/15/2021	65-39 W	14-50	.280	2-24	.083	9-15	.600	7	25	32	32.7	13	8	18	2	11	39	47.7
Total		143	54-162	.333	9-71	.127	26-37	.703	27	71	98	32.7	42	26	47	8	20	143	47.7
Virginia Tech		224	87-178	.489	27-63	.429	23-30	.767	24	87	111	37.0	42	42	32	8	16	224	74.7

Opponents Averages

Games Played	Points/ game	FG Pct	3FG Pct	FT Pct	Rebounds/ game	Assists/ game	Turnovers/ game	Assist/Turnover ratio	Steals/ game	Blocks/ game
3	47.7	33.3	12.7	70.3	32.7	8.7	15.7	0.6	6.7	2.7

TEAM CATEGORY LEADERS

Points

##	Player	G	Pts	Pts/G
22	Aluma, Keve	3	38	12.7
25	Mutts, Justyn	3	35	11.7
5	Murphy, Storm	3	33	11.0
0	Cattoor, Hunter	3	31	10.3
4	Alleyne, Nahiem	3	23	7.7
1	N'Guessan, David	3	22	7.3
13	Maddox, Darius	3	19	6.3
21	Ojiako, John	3	15	5.0
3	Pedulla, Sean	3	8	2.7

Field Goal Percentage

##	Player	FG	Att	Pct
1	N'Guessan, David	10	16	.625
22	Aluma, Keve	13	22	.591
21	Ojiako, John	7	12	.583
13	Maddox, Darius	8	15	.533
5	Murphy, Storm	12	23	.522
25	Mutts, Justyn	16	31	.516
3	Pedulla, Sean	3	6	.500
0	Cattoor, Hunter	11	23	.478
4	Alleyne, Nahiem	7	25	.280

3-Point FG Percentage

##	Player	3FG	Att	Pct
1	N'Guessan, David	2	2	1.000
3	Pedulla, Sean	2	3	.667
13	Maddox, Darius	3	6	.500
0	Cattoor, Hunter	7	16	.438
25	Mutts, Justyn	3	7	.429
5	Murphy, Storm	6	14	.429
4	Alleyne, Nahiem	4	12	.333

Scoring Average

##	Player	G	Pts	Pts/G
22	Aluma, Keve	3	38	12.7
25	Mutts, Justyn	3	35	11.7
5	Murphy, Storm	3	33	11.0
0	Cattoor, Hunter	3	31	10.3
4	Alleyne, Nahiem	3	23	7.7
1	N'Guessan, David	3	22	7.3
13	Maddox, Darius	3	19	6.3
21	Ojiako, John	3	15	5.0
3	Pedulla, Sean	3	8	2.7

Field Goal Attempts

##	Player	G	Att	Att/G
25	Mutts, Justyn	3	31	10.3
4	Alleyne, Nahiem	3	25	8.3
5	Murphy, Storm	3	23	7.7
0	Cattoor, Hunter	3	23	7.7
22	Aluma, Keve	3	22	7.3

Field Goals Made

##	Player	G	Made	Made/G
25	Mutts, Justyn	3	16	5.3
22	Aluma, Keve	3	13	4.3
5	Murphy, Storm	3	12	4.0
0	Cattoor, Hunter	3	11	3.7
1	N'Guessan, David	3	10	3.3

3-Point FG Attempts

##	Player	G	Att	Att/G
0	Cattoor, Hunter	3	16	5.3
5	Murphy, Storm	3	14	4.7
4	Alleyne, Nahiem	3	12	4.0
25	Mutts, Justyn	3	7	2.3
13	Maddox, Darius	3	6	2.0

3-Point FG Made

##	Player	G	Made	Made/G
0	Cattoor, Hunter	3	7	2.3
5	Murphy, Storm	3	6	2.0
4	Alleyne, Nahiem	3	4	1.3
25	Mutts, Justyn	3	3	1.0
13	Maddox, Darius	3	3	1.0

TEAM CATEGORY LEADERS

Free Throw Percentage

##	Player	Made	Att	Pct
22	Aluma, Keve	12	12	1.000
0	Cattoor, Hunter	2	2	1.000
4	Alleyne, Nahiem	5	5	1.000
21	Ojiako, John	1	1	1.000
5	Murphy, Storm	3	5	.600

Free Throw Attempts

##	Player	G	Att	Att/G
22	Aluma, Keve	3	12	4.0
5	Murphy, Storm	3	5	1.7
4	Alleyne, Nahiem	3	5	1.7
1	N'Guessan, David	3	3	1.0
0	Cattoor, Hunter	3	2	0.7

Free Throws Made

##	Player	G	Made	Made/G
22	Aluma, Keve	3	12	4.0
4	Alleyne, Nahiem	3	5	1.7
5	Murphy, Storm	3	3	1.0
0	Cattoor, Hunter	3	2	0.7
21	Ojiako, John	3	1	0.3

Rebounds

##	Player	G	Reb	Reb/G
25	Mutts, Justyn	3	22	7.3
0	Cattoor, Hunter	3	16	5.3
4	Alleyne, Nahiem	3	11	3.7
21	Ojiako, John	3	11	3.7
22	Aluma, Keve	3	10	3.3

Assists

##	Player	G	Ast	Ast/G
0	Cattoor, Hunter	3	10	3.3
4	Alleyne, Nahiem	3	10	3.3
25	Mutts, Justyn	3	9	3.0
5	Murphy, Storm	3	6	2.0
22	Aluma, Keve	3	2	0.7

Rebounds Average

##	Player	G	Reb	Reb/G
25	Mutts, Justyn	3	22	7.3
0	Cattoor, Hunter	3	16	5.3
4	Alleyne, Nahiem	3	11	3.7
21	Ojiako, John	3	11	3.7
22	Aluma, Keve	3	10	3.3

Steals

##	Player	G	Stl	StI/G
0	Cattoor, Hunter	3	4	1.3
25	Mutts, Justyn	3	3	1.0
1	N'Guessan, David	3	3	1.0
5	Murphy, Storm	3	2	0.7
4	Alleyne, Nahiem	3	2	0.7

Offensive Rebounds

##	Player	G	OReb	OReb/G
25	Mutts, Justyn	3	5	1.7
21	Ojiako, John	3	4	1.3
22	Aluma, Keve	3	2	0.7
15	Kidd, Lynn	2	2	1.0
0	Cattoor, Hunter	3	1	0.3

Blocked Shots

##	Player	G	Blk	Blk/G
22	Aluma, Keve	3	4	1.3
25	Mutts, Justyn	3	2	0.7
1	N'Guessan, David	3	1	0.3
21	Ojiako, John	3	1	0.3

Defensive Rebounds

##	Player	G	DReb	DReb/G
25	Mutts, Justyn	3	17	5.7
0	Cattoor, Hunter	3	15	5.0
4	Alleyne, Nahiem	3	11	3.7
5	Murphy, Storm	3	10	3.3
22	Aluma, Keve	3	8	2.7

Minutes

##	Player	G	Min	Min/G
0	Cattoor, Hunter	3	97	32:28
4	Alleyne, Nahiem	3	92	30:43
5	Murphy, Storm	3	86	28:48
25	Mutts, Justyn	3	82	27:14
22	Aluma, Keve	3	63	21:08

TEAM GAME HIGHS

Virginia Tech - Game Highs

virginia recii - Gaine nigiis			
POINTS	82		Maine (11/09/2021)
	77		at Navy (11/12/2021)
	65		Radford (11/15/2021)
FIELD GOALS MADE	35		Maine (11/09/2021)
	27		at Navy (11/12/2021)
FIELD GOAL ATTEMPTS	66		Maine (11/09/2021)
	58		Radford (11/15/2021)
FIELD GOAL PERCENTAGE	.530	(35-66)	Maine (11/09/2021)
	.500	(27-54)	at Navy (11/12/2021)
3 PT FG MADE	10		Radford (11/15/2021)
	9		Maine (11/09/2021)
3 PT FG ATTEMPTS	23		Radford (11/15/2021)
	21		Maine (11/09/2021)
3 PT FG PERCENTAGE	.435	(10-23)	Radford (11/15/2021)
	.429	(9-21)	Maine (11/09/2021)
FREE THROWS MADE	15		at Navy (11/12/2021)
	5		Radford (11/15/2021)
FREE THROW ATTEMPTS	19		at Navy (11/12/2021)
	6		Radford (11/15/2021)
FREE THROW PERCENTAGE	.833	(5-6)	Radford (11/15/2021)
	.789	(15-19)	at Navy (11/12/2021)
REBOUNDS	41		Radford (11/15/2021)
	35		at Navy (11/12/2021)
	35		Maine (11/09/2021)
ASSISTS	18		Maine (11/09/2021)
	14		at Navy (11/12/2021)
STEALS	7		Radford (11/15/2021)
	5		at Navy (11/12/2021)
BLOCKED SHOTS	3		Radford (11/15/2021)
	3		Maine (11/09/2021)
TURNOVERS	15		Radford (11/15/2021)
	9		at Navy (11/12/2021)
FOULS	17		at Navy (11/12/2021)
	14		Radford (11/15/2021)

OPPONENT GAME HIGHS

Opponent - Game Highs

Maine (11/09/2021) Radford (11/15/2021) Radford (11/15/2021) Maine (11/09/2021) Mai	Opponent - Game Highs			
Section Sect	POINTS	57		at Navy (11/12/2021)
The color of the		47		Maine (11/09/2021)
Description		39		Radford (11/15/2021)
FIELD GOAL ATTEMPTS	FIELD GOALS MADE	20		at Navy (11/12/2021)
S1		20		Maine (11/09/2021)
Section Sect	FIELD GOAL ATTEMPTS	61		Maine (11/09/2021)
328 (20-61) Maine (11/09/2021) 3 PT FG MADE 4 Maine (11/09/2021) 3 at Navy (11/12/2021) 3 at Navy (11/12/2021) 3 at Navy (11/12/2021) 3 at Navy (11/12/2021) 3 PT FG ATTEMPTS 25 24 Radford (11/15/2021) 3 PT FG PERCENTAGE .182 (4-22) Maine (11/09/2021) 3 20 20 3-25) at Navy (11/12/2021) 3 20 20 20 20 20 20 20		51		at Navy (11/12/2021)
A	FIELD GOAL PERCENTAGE	.392	(20-51)	at Navy (11/12/2021)
3 at Navy (11/12/2021) 3 PT FG ATTEMPTS 25 at Navy (11/12/2021) 3 PT FG PERCENTAGE 3 PT FG PERCENTAGE 3 PT FG PERCENTAGE 3 PT FG PERCENTAGE 4 PROWS MADE 5 PREE THROWS MADE 5 PREE THROW ATTEMPTS 5 PREE THROW ATTEMPTS 6 PREE THROW PERCENTAGE 7 PREE THROW PERCENTAGE 8 PREE THROW PERCENTAGE 9 PREE THROW PERCENTAGE 1,000 (3-3) PRINCIPATION PRI		.328	(20-61)	Maine (11/09/2021)
3 PT FG ATTEMPTS	3 PT FG MADE	4		Maine (11/09/2021)
24 Radford (11/15/2021) Radford (11/15/2021) Radford (11/109/2021) Radford (11/109/2021) Radford (11/109/2021) Radford (11/15/2021) Radford (11/		3		at Navy (11/12/2021)
3 PT FG PERCENTAGE	3 PT FG ATTEMPTS	25		•
1.20 (3-25) at Navy (11/12/2021)		24		Radford (11/15/2021)
FREE THROWS MADE 14 at Navy (11/12/2021) FREE THROW ATTEMPTS 19 at Navy (11/12/2021) FREE THROW PERCENTAGE 1.000 (3-3) Maine (11/09/2021) FREBOUNDS 37 Maine (11/09/2021) REBOUNDS 37 Maine (11/09/2021) ASSISTS 9 at Navy (11/12/2021) Maine (11/09/2021) Maine (11/09/2021) STEALS 11 Radford (11/15/2021) BLOCKED SHOTS 3 at Navy (11/12/2021) BLOCKED SHOTS 3 at Navy (11/12/2021) TURNOVERS 19 Maine (11/09/2021) FOULS 18 at Navy (11/12/2021)	3 PT FG PERCENTAGE	.182	(4-22)	Maine (11/09/2021)
9 Radford (11/15/2021) FREE THROW ATTEMPTS 19 at Navy (11/12/2021) Radford (11/15/2021) FREE THROW PERCENTAGE 1.000 (3-3) Maine (11/09/2021) at Navy (11/12/2021) REBOUNDS 37 Maine (11/09/2021) Radford (11/15/2021) Radford (11/15/2021) Radford (11/15/2021) Radford (11/15/2021) Radford (11/15/2021) Radford (11/15/2021) Maine (11/09/2021) STEALS 11 Radford (11/15/2021) Radford (11/15/20		.120	(3-25)	at Navy (11/12/2021)
FREE THROW ATTEMPTS 19 at Navy (11/12/2021) Radford (11/15/2021) Radford (11/15/2021) FREE THROW PERCENTAGE 1.000 (3-3) Maine (11/09/2021) .737 (14-19) at Navy (11/12/2021) REBOUNDS 37 Maine (11/09/2021) ASSISTS 9 at Navy (11/12/2021) 9 Maine (11/09/2021) STEALS 11 Radford (11/15/2021) 6 at Navy (11/12/2021) BLOCKED SHOTS 3 at Navy (11/12/2021) TURNOVERS 19 Maine (11/09/2021) 18 at Navy (11/12/2021) FOULS 18 at Navy (11/12/2021)	FREE THROWS MADE	14		at Navy (11/12/2021)
15		9		Radford (11/15/2021)
The process of the	FREE THROW ATTEMPTS	19		at Navy (11/12/2021)
1.737 (14-19) at Navy (11/12/2021)		15		Radford (11/15/2021)
REBOUNDS 37 Maine (11/09/2021) 32 Radford (11/15/2021) ASSISTS 9 at Navy (11/12/2021) 9 Maine (11/09/2021) STEALS 11 Radford (11/15/2021) 6 at Navy (11/12/2021) BLOCKED SHOTS 3 at Navy (11/12/2021) 3 Maine (11/09/2021) TURNOVERS 19 Maine (11/09/2021) 6 Radford (11/15/2021) 7 Radford (11/15/2021) 8 Radford (11/15/2021)	FREE THROW PERCENTAGE	1.000	(3-3)	Maine (11/09/2021)
STEALS 9 At Navy (11/12/2021)		.737	(14-19)	at Navy (11/12/2021)
ASSISTS 9 at Navy (11/12/2021) Maine (11/09/2021) Maine (11/09/2021) STEALS 11 Radford (11/15/2021) 6 at Navy (11/12/2021) BLOCKED SHOTS 3 at Navy (11/12/2021) Maine (11/09/2021) Maine (11/09/2021) TURNOVERS 19 Maine (11/09/2021) Radford (11/15/2021) Radford (11/15/2021) FOULS 18 at Navy (11/12/2021)	REBOUNDS	37		Maine (11/09/2021)
STEALS 11 Radford (11/15/2021) 6 at Navy (11/12/2021) BLOCKED SHOTS 3 at Navy (11/12/2021) 7 Maine (11/09/2021) 8 Radford (11/15/2021) 9 Radford (11/15/2021) 19 Radford (11/15/2021) 10 Radford (11/15/2021) 10 Radford (11/15/2021) 10 All Navy (11/12/2021)		32		Radford (11/15/2021)
STEALS 11 Radford (11/15/2021) 6 at Navy (11/12/2021) BLOCKED SHOTS 3 at Navy (11/12/2021) 3 Maine (11/09/2021) TURNOVERS 19 Maine (11/09/2021) 18 Radford (11/15/2021) FOULS 18 at Navy (11/12/2021)	ASSISTS	9		at Navy (11/12/2021)
6 at Navy (11/12/2021) BLOCKED SHOTS 3 at Navy (11/12/2021) Maine (11/09/2021) TURNOVERS 19 Maine (11/09/2021) Radford (11/15/2021) FOULS 18 at Navy (11/12/2021)		9		Maine (11/09/2021)
BLOCKED SHOTS 3 at Navy (11/12/2021) Maine (11/09/2021) TURNOVERS 19 Maine (11/09/2021) Radford (11/15/2021) Radford (11/15/2021) FOULS 18 at Navy (11/12/2021)	STEALS	11		Radford (11/15/2021)
3 Maine (11/09/2021) TURNOVERS 19 Maine (11/09/2021) 18 Radford (11/15/2021) FOULS 18 at Navy (11/12/2021)		6		at Navy (11/12/2021)
TURNOVERS 19 Maine (11/09/2021) 18 Radford (11/15/2021) FOULS 18 at Navy (11/12/2021)	BLOCKED SHOTS	3		at Navy (11/12/2021)
18 Radford (11/15/2021) FOULS 18 at Navy (11/12/2021)		3		Maine (11/09/2021)
FOULS 18 at Navy (11/12/2021)	TURNOVERS	19		Maine (11/09/2021)
		18		Radford (11/15/2021)
13 Radford (11/15/2021)	FOULS	18		at Navy (11/12/2021)
		13		Radford (11/15/2021)

TEAM GAME LOWS

Virginia Tech - Game Lows

POINTS	65		Radford (11/15/2021)
	77		at Navy (11/12/2021)
	82		Maine (11/09/2021)
FIELD GOALS MADE	25		Radford (11/15/2021)
	27		at Navy (11/12/2021)
FIELD GOAL ATTEMPTS	54		at Navy (11/12/2021)
	58		Radford (11/15/2021)
FIELD GOAL PERCENTAGE	.431	(25-58)	Radford (11/15/2021)
	.500	(27-54)	at Navy (11/12/2021)
3 PT FG MADE	8		at Navy (11/12/2021)
	9		Maine (11/09/2021)
3 PT FG ATTEMPTS	19		at Navy (11/12/2021)
	21		Maine (11/09/2021)
3 PT FG PERCENTAGE	.421	(8-19)	at Navy (11/12/2021)
	.429	(9-21)	Maine (11/09/2021)
FREE THROWS MADE	3		Maine (11/09/2021)
	5		Radford (11/15/2021)
FREE THROW ATTEMPTS	5		Maine (11/09/2021)
	6		Radford (11/15/2021)
FREE THROW PERCENTAGE	.600	(3-5)	Maine (11/09/2021)
	.789	(15-19)	at Navy (11/12/2021)
REBOUNDS	35		at Navy (11/12/2021)
	35		Maine (11/09/2021)
ASSISTS	10		Radford (11/15/2021)
	14		at Navy (11/12/2021)
STEALS	4		Maine (11/09/2021)
	5		at Navy (11/12/2021)
BLOCKED SHOTS	2		at Navy (11/12/2021)
	3		Radford (11/15/2021)
	3		Maine (11/09/2021)
TURNOVERS	8		Maine (11/09/2021)
	9		at Navy (11/12/2021)
FOULS	11		Maine (11/09/2021)
	14		Radford (11/15/2021)

OPPONENT GAME LOWS

Opponent - Game Lows

Opponent - Game Lows			
POINTS	39		Radford (11/15/2021)
	47		Maine (11/09/2021)
	57		at Navy (11/12/2021)
FIELD GOALS MADE	14		Radford (11/15/2021)
	20		at Navy (11/12/2021)
	20		Maine (11/09/2021)
FIELD GOAL ATTEMPTS	50		Radford (11/15/2021)
	51		at Navy (11/12/2021)
FIELD GOAL PERCENTAGE	.280	(14-50)	Radford (11/15/2021)
	.328	(20-61)	Maine (11/09/2021)
3 PT FG MADE	2		Radford (11/15/2021)
	3		at Navy (11/12/2021)
3 PT FG ATTEMPTS	22		Maine (11/09/2021)
	24		Radford (11/15/2021)
3 PT FG PERCENTAGE	.083	(2-24)	Radford (11/15/2021)
	.120	(3-25)	at Navy (11/12/2021)
FREE THROWS MADE	3		Maine (11/09/2021)
	9		Radford (11/15/2021)
FREE THROW ATTEMPTS	3		Maine (11/09/2021)
	15		Radford (11/15/2021)
FREE THROW PERCENTAGE	.600	(9-15)	Radford (11/15/2021)
	.737	(14-19)	at Navy (11/12/2021)
REBOUNDS	29		at Navy (11/12/2021)
	32		Radford (11/15/2021)
ASSISTS	8		Radford (11/15/2021)
	9		at Navy (11/12/2021)
	9		Maine (11/09/2021)
STEALS	3		Maine (11/09/2021)
	6		at Navy (11/12/2021)
BLOCKED SHOTS	2		Radford (11/15/2021)
	3		at Navy (11/12/2021)
	3		Maine (11/09/2021)
TURNOVERS	10		at Navy (11/12/2021)
	18		Radford (11/15/2021)
FOULS	11		Maine (11/09/2021)
	13		Radford (11/15/2021)



HUNTER CATTOOR

JR. • G • 6-3 • 200

ORLANDO, FLA.

BISHOP MOORE



DAVID N'GUESSAN \$0. • F • 6-9 • 205 DE LIER, THE NETHERLANDS MT. ZION PREP



SEAN PEDULLA FR. • G • 6-1 • 190 EDMOND, OKLA. EDMOND MEMORIAL



NAHIEM ALLEYNI JR. • G • 6-4 • 195 BUFORD, GA. MOUNTAIN VIEW



GR. • G • 6-0 • 185 MIDDLETON, WIS. WOFFORD



CAMDEN JOHNSON
FR. • G • 6-1 • 175
WAXHAW, N.C.
METROLINA CHRISTIAN ACADEMY



JALEN HAYNES
FR. • F • 6-8 • 250
FT. LAUDERDALE, FLA.
MONTVERDE ACADEMY



DARIUS MADDO SO. • G • 6-5 • 185 BOWIE, MD. OAK HILL ACADEMY



BEN VARGA FR. • G • 5-10 • 170 LOUISVILLE, KY. ST. XAVIER



SO. • C • 6-10 • 240 GAINESVILLE, FLA. IMG ACADEMY



JOHN OJTAKO JR. • C • 6-10 • 245 LAGOS, NIGERIA ADMIRAL FARRAGUT (FLA.)



KEVE ALUMA R-SR. • F • 6-9 • 235 BERLIN, MD. WOFFORD



JUSTYN MUTTS GR.•F•6-7•230 MILLVILLE, N.J. DELAWARE



MIKE YOUNG
HEAD COACH
3RD SEASON



MIKE JONES
ASSOCIATE HEAD COACH
1ST SEASON



CHRISTIAN WEBSTER
ASSISTANT COACH
6TH SEASON



KEVIN GILTNER
ASSISTANT COACH
3RD SEASON