VIRGINIA TECH (6-2, 1-2) Jan. 7 · 8 PM · RSN · Cassell Coliseum · Blacksburg, Va. #2 LOUISVILLE (8-0, 1-0)

GAME NINE

Turnover margin

Steals per game

Blocks per game

Assist/Turnover ratio

KENNY BROOKS

Alma Mater: James Madison (1999) Record at VT: 92-51 (5th Season) Career Record: 429-173 (19th Season) Record vs. Louisville at VT: 0-5





JEFF WALZ

Alma Mater: Northern Kentucky (1995) Record at Louisville: 366-104 (14th season)

Career Record: same

Record vs. VT at Louisville: 10-1

STAT COMPARISON			
	<u>VT</u>	LOU	
Points per game	80.5	89.5	
Scoring margin	16.4	30.4	
FG%	.480	.483	
3-PT FG%	.403	.326	
FT%	.717	.753	
Rebounds per game	41.3	47.0	
Rebound margin	8.7	13.9	
Assists per game	17.4	17.3	
Turnovers per game	17.6	12.8	

-3.2

1.0

4.3

5.6

5.5

14

9.4

6.5

KEY SCORING STATS ON THE HOKIES

- Under Kenny Brooks, the Hokies are averaging 72.11 points per game in his five seasons at the helm.
- In 2020-21 Tech scored 70 or more in each game. except for the Dec. 31 loss to FSU (63 points).

The Hokies' record by scoring total under Brooks:

Scores 49 or less	0-2	
Scores 50-59	4-16	
Scores 60-69	21-19	
Scores 70-79	29-13	
Scores 80-89	25-1	
Scores 90-99	11-0	
Scores 100+	1-0	

COACH BROOKS IN THE NEW YEAR

- Brooks' career record in the month of January is 98-51 (.657)
- In the 17 seasons of head coaching that he has completed, his teams have gone unbeaten in the month of January twice (2006-07 and again in 2014-15 with James Madison.)

KITLEY ONE OF TOP CENTERS IN AMERICA

 Sophomore Elizabeth Kitley, the reigning ACC Freshman of the Year was tabbed as a candidate for the Lisa Leslie award honoring the nation's top center.

CONFERENCE SLATE INCLUDES 20 GAMES

- The ACC added two games to the slate to bring the total of confrence matchups to 20.
- Tech begins with Pitt, then has an open date before competing each Thursday and Sunday throughout February.

VIRGINIA TECH & LOUISVILLE

- Virginia Tech and Virginia have met 39 times previously with the Cardinals owning 22 victories, including each of the last seven meetinas.
- In the last matchup, the Cardinals won a 70-53 contest on their home floor, in the final regular season contest of the 2019-20 season
- Since Louisville joined the conference in 2014, the Hokies have note beaten the Cardinals. Tech's last victory in the series came on Feb. 26, 1995.

NOTABLE ACC FACTS & FIGURES

- •The Hokies have the highest scoring duo in the conference when looking at C Elizabeth Kitley (18.8) and G Aisha Sheppard (17.8) who combine to produce 36.6 ppg. Those two All-ACC performers are second and third respectively in the conference.
- •Tech leads the conference in assists (17.38), 3-point FG% (.408) and in 3's made (89). The Hokies third in FG% (.480) and blocks (5.63) and rank fourth in scoring (80.5) and scoring margin (16.4).
- •Kitley leads the conference in double-doubles with six this season, with her closest competition tallying just three.
- •Kitley also leads the conference in FG% (.648) and rebounds per game (12.0).
- Three Hokies are amongst the top six in 3FG% with Georgia Amoore leading the league (.512) and Sheppard (.418) and Cayla King (.408) ranking third and sixth respectively.
- Sheppard who is closing in on the all-time 3-point record at Tech leads the conference in both 3's made (33) and 3's per game (4.1).

THE TWO TOWERS

• Tech boasts the only front court in the ACC with two players, F Asiah Jones (2.1) and Kitley (2.4) inside the top six in blocks per game.

BOUNCING BACK UNDER BROOKS

- Under Kenny Brooks, the Hokies are 22-24 after a loss.
- The Hokies did not suffer a three-game losing stretch last season inm 2019-20.

SERIES HISTORY
Games Played
SeriesVT trails 17-22
Series Began
Home
Away7-10
Neutral0-4
Current StreakLouisville - seven wins
Under Brooks
Last Meeting Louisville 70-53
in Louisville (3/1/2020)
BROADCAST INFORMATION
Television
Play-by-Play Tom Werme
AnalystKelley Deyo
Local Radio . Virginia Tech Sports Properties
Play-by-PlayBryant Johnson
Flagship
Digital
(VT feed; free on downloaded apps)
SOCIAL MEDIA: #HOKIES
Twitter/Instagram@HokiesWBB
STRATEGIC COMMUNICATIONS
Media ContactCarter Brown (cart315@vt.edu)

2020-21 VIRGINIA TECH SINGLE GAME SUPERLATIVES

Points	Elizabeth Kitley	30, vs. App State (12/4/20)
Rebounds	Elizabeth Kitley	17, (twice)
Assists	Aisha Sheppard	6, (twice)
	Da'Ja Green	6, vs. Liberty (11/28/20)
	Elizabeth Kitley	6, vs. Pitt (12/10/20)
Blocks	Asiah Jones	5, vs. App State (12/4/20)
	Elizabeth Kitley	5, vs. App State (12/4/20)
Steals	Aisha Sheppard	3, (twice)
FG Attempts	Aisha Sheppard	20, vs. Liberty (11/28/20)
FGs	Elizabeth Kitley	14, vs. App State (12/4/20)
3FG Attempts	Aisha Sheppard	16, vs. Liberty (11/28/20)
3FGs	Cayla King	7, vs. Pitt (12/10/20)
FT Attempts	Elizabeth Kitley	10, vs. Gardner-Webb (12/6/20)
	Cayla King	10, vs. Pitt (12/10/20)
FTs	Cayla King	8, vs. Pitt (12/10/20)
Minutes	Elizabeth Kitley	38, at Notre Dame (12/17/20)

PICKED IN THE TOP HALF OF THE CONFERENCE

- · Both the league's head coaches and the Blue Ribbon Panel of media members chose the Hokies to finish seventh in the 15-team conference. This comes after an 11-6 mark in the league a season ago that saw Tech pick up the five seed at the conference tournament in March.
- The Hokies have made a habit of finishing higher than expected, after being chosen 10th before the T-4 finish in 2019-20
- Under Coach Brooks, the Hokies are 1-3 in ACC openers, with the lone victory coming in his initial season 2016-17.

HEAD COACH KENNY BROOKS SUPERLATIVES

SITUATION	2020-21	At Tech
Scores 49 or less	0-0	0-2
Scores 50-59	0-0	4-16
Scores 60-69	0-1	21-19
Scores 70-79	1-1	30-13
Scores 80-89	4-0	25-1
Scores 90-99	1-0	11-0
Scores 100+	0-0	1-0
At home	6-0	61-17
On the road	0-1	21-26
Leading at halftime	4-0	69-12
In games decided by <5 points	0-0	11-14
In games decided by 6-10 point	s 0-1	22-17
In games decided by 11-15 pts	1-0	14-4
In games decided by 16-20 pts	1-0	11-7
In games decided by 21+ points	4-0	34-8
In day games	4-0	45-29
In night games (tip after 5 p.m.)	2-1	46-21

INSIDE THE SERIES: VIRGINIA TECH VS. NC STATE

- Virginia Tech and Virginia have met 39 times previously with the Cardinals owning 22 victories, including each of the last seven meetings.
- In the last matchup, the Cardinals won a 70-53 contest on their home floor, in the final regular season contest of the 2019-20 season.
- Since Louisville joined the conference in 2014, the Hokies have note beaten the Cardinals. Tech's last victory in the series came on Feb. 26, 1995.

Games Played - in the series: 39 First Meeting: Jan. 10, 1981

Overall Record: 17-22 Home: 10-8 Away: 7-10 Neutral: 0-4

LAST 5 MEETINGS (TECH IS 0-5)

Date	Ranked VT/Opp	Location	Score
Sun., March 1, 2020) NR/5	Louisville, Ky.	L, 53-70
Sun., Feb. 10, 2019	NR/NR	Blacksburg, Va.	L, 63-72
Fri., March 2, 2018	NR/4	Greensboro, NC	L, 70-73
Sun., Jan. 7, 2018	NR/3	Blacksburg, Va.	L, 56-67
Thurs., Feb. 9, 2017	NR/2	Louisville, Ky.	L, 70-88

ALL MEETINGS

	<u>Tech</u>	<u>Louisville</u>
Total Points (Average)	2529 (66)	2732 (70)
Most Points Scored	93 (1983)	93 (1991)
Fewest Points Scored	44 (1991)	53 (1993)
Largest Margin of Victory	32 (1983)	49 (1991)
Smallest Margin of Victory	1 (1987)	2 (1984)

CONNECTIONS: VIRGINIA TECH - LOUISVILLE

- The Hokies' roster features freshman G Shelby Calhoun a Louisville, Kentucky native. Calhoun starred at Christian Academy of Louisville where she won a 2A State title.
- No Cardinal hails from Virginia.

WHAT'S INSIDE

- Page 3 Last time vs. Opp & Quick Facts
- Page 4 Active Starts Chart
- Page 5 ACC standings & AP Poll
- Page 6 Head Coach Kenny Brooks
- Page 8 Virginia Tech roster & TV/Radio Chart
- Page 10 2019-20 Season Statistics
- Page 12 Player pages

2020-21 SCHEDULE				
NOVEM	BER (2-0)			
Nov. 25	RICHMOND	W, 85-64	ACCNX	
Nov. 28	LIBERTY	W, 81-66	ACCNX	
DECEMI	BER (4-1)			
Dec. 1	GEORGE WASHINGTO	N W, 92-57	ACCNX	
Dec. 4	APPALACHIAN STATE	W, 84-59	ACCN	
Dec. 6	GARDNER-WEBB	W, 73-39	ACCNX	
Dec. 10	PITT*	W, 88-71	ACCNX	
Dec. 17	at Notre Dame*	L, 78-84	ACCN	
Dec. 20	VIRGINIA*	postponed	ACCN	
Dec. 31	FLORIDA STATE*	L, 63-73	ACCNX	
<u>JANUAR</u>	Y (0-0)			
Jan. 3	at Duke*	cancelled	ACCNX	
Jan. 7	NC STATE*	postponed	RSN	
Jan. 7	LOUISVILLE*	8 PM	RSN	
Jan. 10	at Georgia Tech*	2 PM	ACCNX	
Jan. 14	at North Carolina*	6 PM	ACCNX	
Jan. 17	WAKE FOREST*	4 PM	ACCN	
Jan. 21	NOTRE DAME*	7 PM	RSN	
Jan. 24	at NC State*	4 PM	ACCN	
Jan. 31	NORTH CAROLINA*	2 PM	ACCNX	
FEBRUA	ARY (0-0)			
Feb. 7	VIRGINIA*	6 PM	TBA	
Feb. 4	at Pitt*	7 PM	RSN	
Feb. 7	FLORIDA STATE*	TBA	ESPNU	
Feb. 11	at Miami*	6 PM	ACCN	
Feb. 14	at Boston College*	2 PM	ACCNX	
Feb. 18	DUKE*	6 PM	ACCNX	
Feb. 21	SYRACUSE*	12 PM	RSN	
Feb. 25	at Clemson*	6 PM	ACCN	
Feb. 28	at Virginia*	1 PM	ACCNX	

HOME GAMES IN BOLD CAPS

ACC contests designated with*

UNDEFEATED IN THE NON-CON

- Tech rolled through the abbreviated non-conference portion of the schedule averaging 83.0 points while averaging just 57.0.
- The Hokies also extended their winning streak at Cassell against non-con opposition to 60 games, which dates all the way back to 2014.

QUICK FACTS

Location:
Founded:
Enrollment: 34,000+
President:
Director of Athletics: Whit Babcock
Nickname: Hokies
Colors: Chicago Maroon & Burnt Orange
Venue: Cassell Coliseum
Head Coach: Kenny Brooks – 5th season
2019-20 Record: 21-9

WBB HISTORY

All-Time Tech Record (1976-; 44 seasons)

Overall 714-597
Conference
Home432-202
On the road
Neutral sites
Overtime games
When ranked 58-34
Opponent ranked
Both teams ranked2-12
VT ranked higher
Opponent ranked higher 27-132

	<u>Tech</u>	Opp.
Total points scored (Avg.)	90,188 (66)	84,410 (64)
Most Points Scored	117 (1986)	108 (1977)
Fewest Points Scored	26 (2012)	12 (2014)
Largest Margin of Victory	67 (2017)	60 (1977)
Smallest Margin of Victory	1 (2017)	1 (2018)

TECH IN OVERTIME (23-25)

Last 10 overtime games (3-7)

	_				
<u>Date</u>	<u>Орр.</u>	<u>Tech</u>	<u>Opp</u>	Result	<u>In</u>
2/13/19	Ga. Tech	64	61	W	OT
1/12/19	at Duke	67	72	L	OT
1/20/19	at NC Stat	e 61	70	L	OT
1/6/19	Syracuse	73	75	L	OT
12/18/16	at Auburn	92	87	W	OT
2/21/16	at Miami	56	67	L	OT
2/9/14	NC State	71	72	L	OT
2/2/14	BC Eagles	70	63	W	OT
2/3/12	Clemson	51	55	L	OT
12/16/11	Charlotte	65	71	L	OT
				_	

*underlined games represent the Kenny Brooks era (2-3 in overtime games)

LAST MEETING (2020)



#5 LOUISVILLE

VIRGINIA TECH

JJ

KFC YUM! CENTER - LOUISVILLE, KY. - MARCH 1, 2020 - ATT: 10,423

The Virginia Tech women's basketball team fell to the ACC regular season champion Louisville, 70-53 Sunday afternoon in the regular season finale. With the result, the Hokies are 21-8 (11-7) and in position for a bye into the second round of the ACC Tournament.

Louisville, the nation's fifth-ranked team is 27-3 (16-2). The Cardinals jumped out to a 7-0 lead early and did not let up, holding a 14-point lead at the half, Tech's largest deficit of the season.

On Senior Day, the Cards were led by Jazmine Jones and Kylee Shook, who combined for 33 points, and point guard Dana Evans went for 11.

Louisville shot 42% and only turned the ball over eight times.

Tech was led by ACC Freshman of the Week Elizabeth Kitley who once again had a team-high with 17 points while pulling down eight rebounds. Trinity Baptiste was also in double figures with 10 points in the game.

Taja Cole scored 10 points and had 10 rebounds to register a double-double for the second consecutive game.

INSIDE THE BOX SCORE

Tech shot 50% from the field, on 48 attempts while the Cardinals had 68 shot attempts.

The Hokies outscored the Cardinals in the paint 32-26.

Tech was just 3 for 15 from beyond the arc while Louisville made nine 3's.

GAME NOTES

Aisha Sheppard scored four points, pushing her career total to 1,001, becoming the 28th player in Virginia Tech women's basketball history to record 1,000.

Tech used the same starting lineup for the 22nd straight game – Cole, Mabrey, Sheppard, Rivers and Kitley. Taja Cole's double-double was her fourth of the season.

Chloe Brooks played a career-best six minutes in the game.

Virginia Tech (21-8,11-7 ACC) -vs- Louisville (27-3,16-2 ACC) 93/01/20 et KFC Yurni Center, Louisville, KY

Debts: 03/01/20 Time: 12:00 PM Attackence: 10423 Sibs: IGC Yand Center, Louisville, KY Refuree: Neggie Themon, Mark Berger, Eric Brewton

Score By Period	1	2	3	- 4	Total
Virginia Tech	8	16	8	21	63
Louisville	19	18	16	17	70

Virginia Tech 53

•	Player	66	ИШН	PØ	ær	FT	ORB-DRB	NEG	Æ		TQ	BLK	STL	PTS
33	(Otley, Elizabeth		31	8-12	0-1	1-2	2-6		0	ø	0	۰	0	17
05	Cole, Taja	*	32	5-12	1-5	1-4	2-8	10	1	3	4	0	0	12
02	Sheppard, Aleka	•	28	2-4	0-1	0-2	0-0	۰	D	2	2	۰	0	4
04	Mabrey, Dara	*	19	1-4	1-4	0-0	0-3	3	1	1	2	0	0	3
21	Rivers, Lydio	•	17	1-2	0-0	0-0	1-3	4	1	0	2	۰	D	2
00	Baptiste, Trinity		27	5-10	0-1	0-0	0-2	2	1	1	4	0	2	10
22	(Ong. Cayle		23	1-3	1-3	0-0	0-2	2	1	2	0	۰	0	3
40	Obouh Fegue, Alex		11	1-1	0-0	0-0	0-1	1	3	0	2	1	0	2
03	Brooks,Chice		6	0-0	0-0		0-1	1	0	1	1	۰	0	ø
15	Ennis, Makayla		6	0-0	0-0	0-0	0-0	0	0	0	0	0	0	0
TM	TEAM		۰	0-0	0-0	0-0	0-0	۰	0	0	0	۰	0	0
	Totals	-	200	24-48	8-15	2-4	6-24	31	8	10	17	1	2	63
_														

Теки Заинтегу	PG .	3PT	FT
1st Quarter	3-12 25.00 %	2-6 88.83 %	0-0 0.00%
2nd Querter	0-14 57.14 %	0-4 0.00 %	0-1 0.00 %
3rd Quarter	3-9 88.83 W	0-8 0.00 %	2-6 88.83 %
4th Quarter	10-13 76.92 %	1-2 60.00 %	0-1 0,00 %
Total	24-48 50.0 %	3-15 20.0 %	2-8 25.0 %

Technical Foels: name Securel Chence Points: 4 Scores Tied: 0 times(s) Points in the Paint: 32 Feet Break Points: 4
Lead Changed: 0 times(s) Points off Temporers: 7 Bench Points: 15 Largest Lead: 0 0

Louisville 70

	Mayer	(8)	МШН	160	æ	- FI	QIGB-DRB	NE6	_	_ ^	10	BLK	SIL	PIŞ
23	Jones, Joznine	+	34	8-17	2-6	₽	1-1	2	0	3	1	•	0	18
21	Shook,Kylee	*	37	6-13	3-7	0-1	2-10	12	1	3	0	1	1	15
02	Disp, Yedine	•	31	4-10	0-1	⊶	2-0	2	2	3	1	۰	2	
33	Dunham,Bionca	*	27	4-8	0-1	0-0	2-7	9	4	1	3	0	0	8
24	Learnenie, Jessica		- 6	1-3	0-2	0-0	1-0	1	0	1	0	۰	0	2
01	Evans, Dana		25	3-9	3-6	2-2	1-1	2	3	4	2	0	1	11
05	Robinson, Mykasa		16	2-2	0-0	1-1	2-2	4	0	3	0	۰	1	- 5
04	Balogun,Elizabeth		15	1-3	1-2	0-0	1-0	1	2	0	0	1	0	3
22	Okean, Elizabeth		5	0-1	0-0	0-0	1-0	1	0	0	1	1	0	0
12	Duvall, Lindsey		2	0-2	0-1	0-0	0-0	0	0	0	0	0	0	0
30	Lockhert, Molly		2	0-0	0-0	••	0-1	1	0	0	0	۰	0	0
TM	TEAM		0	0-0	0-0	0-0	1-0	1	0	0	0	0	0	0
	Totals		200	29-60	9-25	3-4	14-22	34	12	18	4	3	6	70

17700	200 27 00	700 04 2422 0	
Team Sammery	PG	\$ F /T	FI
1st Quarter	0-16 53.33 %	3-6 60.00 W	0-0 0.00%
2nd Querter	0-19 42.11 %	2-4 60.00 %	0-1 0.00 %
3rd Quarter	7-19 36.84 %	1-5 20.00 %	1-1 100.00 %
4th Quarter	6-16 40,00 %	3-10 30,00 %	2-2 100,00 %
Total	29-68 42.4 %	9-25 88,0 %	3-4 75.0 %



INTERNATIONAL FLAVOR IN A SMALL TOWN

- Tech's roster features a few well-traveled student-athletes, with three international athletes.
- Sophomore G/F Makayla Ennis comes from Canada, r-Sr. C Alex Obouh-Fegue is a native of Chatearoux, France near Paris and Fr. G Georgia Amoore is from down under, in Ballarat, Australia.

60 STRAIGHT WINS AT CASSELL COLISEUM

- The Hokies have won 60 straight home game against non-conference opposition which includes the Big Ten/ACC Challenge and postseason contests. Kenny Brooks owns a 44-game streak since taking over the program in 2016-17.
- Tech's last home loss to a non-conference foe came on December 4, 2014 against Northwestern.
- The 2020-21 season will begin with four home games against non-conference oppposition before the Hokies begin ACC play on December 10 vs. Pitt.

HOKIES DOMINATING NON-CONFERENCE SLATES

- Since his arrival in 2016, Kenny Brooks has owned the non-conference portion of the season. In two of his four seasons he has led the Hokies to perfect records heading into ACC play.
- Including the postseason, the Hokies are 62-10 under Brooks in the non-conference.
- Brooks is 11-4 against schools from the other Power Five conferences during his tenure in Blacksburg and is 4-0 in the Big Ten/ACC Challenge.

BIG TEN/ACC CHALLENGE CANCELLED

- The Big Ten/ACC Challenge has been cancelled for women's basketball in 2020.
- The Hokies have been highly successful in the competition, winning five straight with an average margin of victory of 18 points thanks in part to a 47-point destruction of Illinois in 2017.
- Tech has defeated Penn State (2015), Nebraska (2016), Illinois (2017), Rutgers (2018) and Purdue (2019) in consecutive seasons.
- Overall, the Hokies are 7-6 in the competition.

THE ULTIMATE GOAL: RETURN TO 'THE BIG DANCE'

• Tech has not heard its name called in 14 years to the top tournament in college basketball, despite a stellar season a year ago, where the Hokies were in position to compete during March Madness.

VIRGINIA TECH'S NCAA HISTORY

YEAR	<u>SEED</u>
1994	8 seed
1995	8 seed
1998	11 seed
1999	4 seed (reach Sweet 16)
2001	7 seed
2003	7 seed
2004	8 seed
2005	12 seed
2006	7 seed

• All-time, the Hokies are 8-9 in the NCAA tournament and have advanced to the second round of the competition seven times.

ONE OF THE BEST IN THE BUSINESS

- Kenny Brooks has been a head coach for 18 seasons and in 15 of those, each of the last 15, he has won 20 or more contests. That stretch makes him the only head coach in the ACC with such an active streak.
- In Blacksburg, his win totals have been 20, 23, 22 and 21 last season which did not feature a postseason competition due to COVID-19.

ACTIVE STARTS CHART

	<u>20-21</u>	Streak	VT Career
Georgia Amoore	8	8	8
Azana Baines	0	0	0
Chloe Brooks	0	0	0
Shelby Calhoun	0	0	0
Nevaeh Dean	0	0	0
Makayla Ennis	0	0	0
Taylor Geiman	0	0	0
Da'Ja Green	0	0	0
D'asia Gregg	0	0	0
Asiah Jones	8	8	8
Cayla King	8	8	8
Shamarla King	0	0	0
Elizabeth Kitley	8	38	38
Alex Obouh Fegue	0	0	0
Aisha Sheppard	8	48	59

LONGEST ACTIVE STREAKS

- Sheppard 48
- Kitley 38

CAREER 3-POINT FG MADE

ayer	FG Made	Years
Vanessa Panousis	269	2013-17
Aisha Sheppard	252	2017-pres
Carrie Mason	200	2002-06
Lindsay Biggs	188	2006-10
Kendyl Brooks	160	2016-20
	Vanessa Panousis Aisha Sheppard Carrie Mason Lindsay Biggs	Vanessa Panousis 269 Aisha Sheppard 252 Carrie Mason 200 Lindsay Biggs 188

ALL-TIME LEADING SCORERS

Player	Points	Years
16. Aisha Sheppard	1.145	2017-pres

RECORD BY CONFERENCE

Conference	Record
Atlantic Coast	1-2
Atlantic 10 (Richmond, GW)	2-0
Atlantic Sun (Liberty)	1-0
Sun Belt (Appalachian State)	1-0
Big South (Gardner-Webb)	1-0

SHEPPARD'S SHOOTING STREAK

- Senior guard Aisha Sheppard holds the program record with 35 consecutive games with a 3-point FG. The streak began on Feb. 28, 2019 and went through Feb. 27, 2020 a stretch of 364 days.
- The Hokies owned a record of 26-9 during that span.

ACC STANDINGS *1.4.20

	Conf.	Overall
NC State	5-0	10-0
Louisville	1-0	7-0
Florida State	3-1	4-1
Syracuse	2-1	5-1
Clemson	3-2	8-2
Notre Dame	3-2	5-4
North Carolina	2-2	7-2
Georgia Tech	2-2	4-3
Miami	2-3	5-3
Virginia Tech	1-2	6-2
Wake Forest	1-2	4-3
Pitt	1-2	3-3
Duke	0-1	3-1
Virginia	0-2	0-5
Boston College	0-4	4-4

AP POLL *1.4.20

	Record	Pv Rank
1. Stanford (27)	9-0	1
2. Louisville (1)	7-0	2
3. NC State (2)	10-0	3
3. Connecticut (1)	6-0	4
5. South Carolina	6-1	5
6. Baylor	8-1	7
7. Arizona	8-1	6
8. Texas A&M	10-0	9
9. UCLA	6-2	11
10. Kentucky	9-1	13
11. Oregon	8-1	8
12. Maryland	6-1	14
13. Arkansas	10-2	10
14. Mississippi State	6-2	12
15. Michigan	7-0	16
16. Ohio State	4-0	17
17. Texas	8-1	19
18. South Florida	7-1	21
19. Indiana	5-2	20
20. DePaul	5-3	18
21. Gonzaga	8-2	23
22. Northwestern	4-2	15
23. Michigan State	8-0	25
24. Syracuse	5-1	22
25. Missouri State	4-2	24
Receiving Votes: North (Carolina, South D	akota State.

Receiving Votes: North Carolina, South Dakota State, Georgia, Iowa, Tennessee, Rice, Alabama, Arizona State, Washington State, Oregon State, Iowa State

REPREAT 20-WIN CLUB MEMBERS

- The Hokies have won 20 or more games in each of head coach Kenny Brooks' four seasons at the helm in Blacksburg.
- A fifth consecutive 20-win campaign would mark the first such streak since the program enjoyed seven straight under Bonnioe Hendrickson between 1998-2004.

KITLEY IN A CLASS OF HER OWN IN THE ACC

- The 2020 ACC Freshman of the Year had a monster debut season, scoring 27 points in her first game and earning Freshman of the Week honors on three separate occasions.
- Kitley tallied six double-doubles, all in Hokie victories.
- The center averaged 12.5 points and 7.5 rebounds per contest, one of just three freshman in the nation to do so while recording 63 blocks.

FRESHMAN AVG. 12 POINTS, 7.5 REB & RECORDING 63 BLOCKS IN 2019-20

Player	PTS	REB	BLK	
1. Ayoka Lee, Kansas State	15.7	11.4	91	
2. Aliyah Boston, South Carolina	12.5	9.4	86	
3. Liz Kitley, Virginia Tech	12.5	7.5	63	

SPECIALTY STATS FOR LIZ KITLEY AND THE HOKIES

Situation	W-L
Scores 20+	4-2
10+ Rebounds	13-1
Double-Double	12-1
Shoots 10+ FGs	11-7
Shoots 5+ FTs	9-5

AISHA SHEPPARD'S SENIOR SEASON AWAITS

- A First Team All-ACC selection in 2020, senior guard Aisha Sheppard returns to the floor after leading the Hokies at 14.8 points per game and she became the 28th woman in program history to eclipse 1,000 career points.
- The sharpshooter ranks second all-time in 3-point field goals and enters the season 50 behind the career mark of Vanessa Panousis' 269 triples.

SPECIALTY STATS ON AISHA SHEPPARD AND THE HOKIES

Situation	W-L
Scores 20+	3-4
Scores 5+ 3-pt FG	7-4
Shoots 15+ FGs	12-7
Shoots 5+ FT	8-0

DYNAMIC DUO: SHEPPARD AND KITLEY

- Tech's two leading scorers from a season ago, Aisha Sheppard (14.8) and Elizabeth Kitley (12.5) represent the second-best scoring duo (27.3 ppg.) to return to the ACC in 2020-21. Only Notre Dame's combo of Walker and Brunelle (28.4 ppg.) eclipses the Hokies' mark.
- The Hokies are one of only three ACC schools to return their two highest scorers from a season ago, with the others being Syracuse (Lewis and Engstler 26.6 ppg) and the Fighting Irish.

HOKIES ADD HEIGHT TO THE ROSTER

- This season's squad has nine players listed at 6 feet tall or above up led by the 6-foot-5 Elizabeth Kitley. That total is up from seven a season ago.
- Only Virginia has more 6-footers listed amongst ACC schools with 11. NC State also lists nine players at 6 feet tall or above.

NEW FACES IN THE LOCKER ROOM

- The Hokies' coaching staff has two new additions this season in Christal Caldwell and Lindsey Hicks. Caldwell made the move to Blacksburg from her alma mater West Virginia while Caldwell spent last season as the associate head coach of the Lousiana Tech Lady Techsters.
- In addition, the Hokies' roster features a plethora of newcomers, seven.
- The Hokies once again took adavantage of the graduate transfer rule as well as the transfer portal welcoming Da'Ja Green from Wofford, D'asia Gregg from Gulf Coast State and Azana Baines from Duke.
- Tech has four true freshmen; G Shelby Calhoun, G, Shemarla King, F Nevaeh Dean and G Georgia Amoore. Amoore, an Australia native enrolled in January of 2020 and practiced with the team, but did not play in any games to preserve her eligibility. A 5-foot-5 guard from Ballarat, she is one of the top prospects in her country and has competed in youth international tournaments and has helped the Aussies win gold at the U-18 FIBA 3x3's and U-16 Asia Cup.

BEGINNING A NEW JOURNEY

• Following a sensational 2019-20 season that saw the Hokies go 21-9 and in position for their first NCAA invite in 14 seasons, before the COVID-19 pandemic forced the premature close of the season, Virginia Tech is ready to hit the floor again in a competitive setting.

Kenny Brooks

HEAD COACH ■ 5TH SEASON ● @CoachBrooksVT



THE **BROOKS** FILE

Coaching Experience: 24rd season/5th at Virginia Tech 19th season, 5th at Virginia Tech Head Coach:

Record at Tech: 92-51 Record at JMU: 337-122 **Overall Record:** 429-173

Hometown: Waynesboro, Virginia High School: Waynesboro (1987) College: James Madison (1992) James Madison (1988-92) Playing Exp:

COACHING HISTORY

Year	School	Position
2016-pres	Virginia Tech	Head Coach
2003-16	James Madison	Head Coach
2002-03	James Madison	Interim Head Cach
1998-02	James Madison	Assistant Coach
1994-98	VMI	Men's Assistant Coach

POSTSEASON EXPERIENCE

WNIT Rd. of 16	Virginia Tech
WNIT Finals	Virginia Tech
WNIT Rd. of 16	Virginia Tech
NCAA First Rd.	James Madison
NCAA First Rd.	James Madison
NCAA 2nd Rd.	James Madison
WNIT Qtrs	James Madison
WNIT Finals	James Madison
NCAA First Rd.	James Madison
NCAA First Rd.	James Madison
WNIT 2nd Rd.	James Madison
WNIT 3rd Rd.	James Madison
NCAA First Rd.	James Madison
WNIT First Rd.	James Madison
	WNIT Finals WNIT Rd. of 16 NCAA First Rd. NCAA First Rd. NCAA 2nd Rd. WNIT Otrs WNIT Finals NCAA First Rd. NCAA First Rd. WNIT 2nd Rd. WNIT 3rd Rd. NCAA First Rd.

Brooks has guided his squads to the postseason in each of the last 14 seasons and has amassed 20 or more wins

MOST COACHING WINS AT VT

THROUGH FIRST FOUR SEASONS

Coach		Wins	Seasons
1.	Bonnie Hendrickson	92	1997-01
2.	Kenny Brooks	87	2016-20
3.	Beth Dunkenberger	67	2004-08
4.	Carol Alfano	55	1978-82
5.	Dennis Wolff	43	2011-15

BROOKS' PUPILS GOING PRO

- Throughout his career, Brooks has sent several players to play in the professional ranks. Among those are Meredith Alexis, Tamera Young, Dawn Evans, Lauren Jimenez, Jasmine Gill, Lauren Okafor, Kirby Burkholder, Toia Giggetts and Jazmon Gwathmey from JMU.
- Since moving to Blacksburg, Brooks has helped Vanessa Panousis, Sidney Cook, Sami Hill, Regan Magarity, Taylor Emery, Taja Cole and Lydia Rivers find professional basketball success.

MR. JANUARY

- Brooks' career record in the month of January is 98-51
- In the 17 seasons of head coaching that he has completed, his teams have gone unbeaten in the month of January twice (2006-07 and again in 2014-15 with James Madison.)

- Kenny Brooks was named the seventh head women's basketball coach at Virginia Tech on March 28, 2016. He enters his fifth season at the helm of the Hokies' program heading into the 2020-21 season.
- Since Brooks' arrival in Blacksburg, the Hokies have enjoyed four consecutive 20-plus win seasons, all culminating with tournament runs in March. He had the Hokies in position to make the program's first NCAA Tournament appearance since 2006 in 2020, before COVI-19 led to the cancellation of the event. The Hokies made a WNIT Championship game appearance in 2018 and made it to the WNIT's Sweet Sixteen in 2017 and
- The Hokies set numerous program records in 2019-20, most notably winning 11 ACC games for the first time and earning the five seed at the conference's tournament.
- To begin his tenure, Brooks and the Hokies reeled off 15 straight wins to open the 2016-17 season, Tech's strongest start to a season in 18 years. Behind that strong start, Tech climbed to as high as No. 15 in the AP
- Brooks has ushered in a new era of uptempo basketball at Virginia Tech, as his Hokies have reset the program scoring record twice and surpassed the mark for 3-pointers made.
- During his time in Blacksburg, brooks has recruited and developed All-ACC performer Taylor Emery, who set the single season scoring record in 2017-18 at 667 points. She also scored the most field goals in a single campaign with 236. She became the fastest player to 1,000 points (55 games) and was the first Hokie to earn first team All-ACC honors when she did so in 2019.
- Four Hokies have reached 1,000 points since Brooks joined Tech including All-ACC performers Emery, Regan Magarity and senior guard Aisha Sheppard.
- Magarity graduated in 2019 with her name imprinted all throughout the record book, with over 1,600 points and an ACC record 1,299 rebounds.
- Brooks joined the Hokies after an impressive 14-seasons at his alma mater, James Madison. He compiled a record of 337-122 (.756) making him the winningest coach in JMU program history. He guided the Dukes to 11 consecutive postseason appearances that included six NCAA bids and five trips to the WNIT.
- Over an 11-year stretch (2005-16), Brooks' squads never won fewer than 24 games, averaging 26.3 wins per year. The Dukes won three consecutive CAA championships under Brooks' tutelage (2014-16) and captured a total of five conference titles.
- During those final three seasons in Harrisonburg, Brooks and the Dukes compiled an impressive 60-3 record in conference play.





- He was named CAA Coach of the Year for a fourth time in 2015-16, while his student-athletes also garnered CAA Player and Rookie of the Year honors.
- Under Brooks, JMU tallied six CAA Players of the Year, three Rookies of the Year and two Defensive Players of the Year. The Duke also recorded 31 All-CAA selection, 11 Defensive Team and 10 All-Rookie Team selections during his tenure
- The Waynesboro, Virginia native has coached four WNBA Draft picks; Tamera Young, Lauren Okafor anf Jazmon Gwathmey from JMU and Regan Magarity from Tech (2019).
- BA 1992 graduate of JMU, Brooks played for three seasons under legendary coach Lefty Driessel and made two NIT appearances while earning a degree in business manbagement. He began his coaching career as a part-time assistant for the 1993-94 JMU men's squad that won the CAA Tournament and advanced to the NCAA Tournament.
- After four seasons as an assistant for the men's program at VMI (1994-98) he moved back to his alma mater as a men's assistant from 1998-2002. He was named interim women's head coach on Dec. 6, 2002 before taking over those duties on a full-time basis on March 21, 2003.



COMMONWEALTH COMPETITION

- Since taking over in 2016, Kenny Brooks has faced eight different programs from Virginia and owns a 11-7 record against those teams.
- In total games played in Virginia, he has led the Hokies to a 60-21 (.740) mark.

CONDENSED NON-CON IN 2020

- The Hokies have just four non-conference contests on their schedule in 2020-21, in part due to the expanded 20-game ACC schedule and in part because the start of the season was pushed back three weeks later than usual to November 25.
- After competing against Richmond (11/25), the Hokies are slated to play vs. Liberty (11/28), George Washington (12/1), Appalachian State (12/4) and the Runnin' Bulldogs of Gardner-Webb (12/6) all at Cassell Coliseum.

PUTTING THE PIECES TOGETHER

- Tech's roster only features seven players who had seen minutes in a Hokies uniform priot to the season opener (Sheppard, Kitley, C. King, Geiman, Brooks, Obouh Fegue and Ennis) and just two who had starting experience Sheppard and Kitley.
- •The Hokies' bench has averaged 13.6 points per game through the opening week of contests.

GREEN AMONGST D1'S BEST

- G Da'Ja Green ranks 4th amongst active D1 players in career assists wth 464.
- She recorded 435 at Wofford in her threee seasons there, where she graduated with the third-most in program history.

FAMILY ATMOSPHERE IN BLACKSBURG

• Coach Brooks' second daughter Chloe is a r-So. G on the team. The Hokies are one of at least two programs in D1 in which the head coach has their daughter on the roster in 2020-21 (Southern Utah).

ACTIVE CAREER LEADERS IN 3-POINTERS

Player	TEAM	3FGS
 Kendall Spray 	Clemson	326
2. Katie Benzan	Maryland	314
3. Kendrea Williams	Saint Peter's	280
4. Taylor Robertson	Oklahoma	261
5. Aisha Sheppard	Virginia Tech	252

THE HOKIES UNDER BROOKS

THE HORIES UNDER		_
Home	<u>2020-21</u> 6-1	at Tech
Road		
Neutral	0-0	10-7
In non-conference games		
In ACC games		
Won opening tip		
Lost opening tip After a win		
After a loss		
Longest win streak		
Longest losing streak		
Brooks' Record When		
Scores first		
Opponent scores first		
Leading after the 1st quarter		
Trailing after the 1st quarter Tied after the 1st quarter		
Leading at halftime		
Trailing at halftime		
Tied at halftime	0-0	2-4
Leading after 3rd quarter		
Trailing after 3rd quarter		
Tied after 3rd quarter In games decided by <5 points	1-0	2-2
In games decided by 6-10 points		
In games decided by 11-15 points.	0-2 : 1-0	14-4
In games decided by 16-20 points		
In games decided by 21+ points	4-0	34-8
In overtime games	0-0	2-3
Brooks' Team's High & Low Wa		
FG made		
FG att		
3FG att		
FT made		
FT att		
Rebounds	58	56
Assists		
Steals		
Blocks		
Largest halftime lead		
Largest halftime deficit		
Most points scored in a half		
Fewest points scored in a half	31	9
Most points scored		
Fewest points scored	63	27
Opponent most points scored		
Opponent fewest points scored Highest scoring quarter		
Lowest scoring quarter		
Opponent highest scoring quarter		
Opponent lowest scoring quarter.		
Brooks' Teams For		
vs. ranked opponents		
vs. ranked ACC opponents		
Day GamesNight Games (5 p.m. tip-off or late	4-1	45-30
Month of November	r) 2-1 2-∩	40-21
Month of December		
Month of January		
Month of February		
Month of March		
On Monday	0-0	5-0
On Tuesday		
On Wednesday On Thursday	1-0 1-0	9-3
On Friday		
On Saturday		
On Sunday	1-0	29-21
Wearing White		
Wearing Maroon	1-0	14-18
Wearing Orange		
Wearing Black	0-1	7-12

2020 VIRGINIA TECH ROSTERS

No.	Name	Pos.	No.	Name	vl	Pos.	Ht.	CI.	Hometown	High School/Last School
5	Amoore, Georgia	G	0	Makayla Ennis	1	G/F	6-0	So.	Brampton, Ontario, Canda	Lincoln Prep
15	Baines, Azana	G	2	Aisha Sheppard	3	G	5-9	Sr.	Alexandria, Va.	St. John's (High School)
3	Brooks, Chloe	G	3	Chloe Brooks	1	G	5-10	r-So.	Harrisonburg, Va.	Spotswood
12	Calhoun, Shelby	G	5	Georgia Amoore	-	G	5-5	So.	Ballarat, Victoria, Australia	Loretto College Ballarat
31	Dean, Nevaeh	G	10	Da'Ja Green	-	G	5-6	Sr.	Ellenwood, Ga.	Morrow (Wofford)
0	Ennis, Makayla	G/F	11	D'asia Gregg	-	F	6-2	Jr.	Florence, S.C.	Wilson (GT/Gulf Coast State)
35	Geiman, Taylor	G/F	12	Shelby Calhoun	-	G	5-11	Fr.	Louisville, Ky.	Christian Academy of Louisville
10	Green. Da'Ja	G	15	Azana Baines	-	G	6-1	So.	Blackwood, N.J.	Gloucester Catholic (Duke)
11	Gregg, D'asia	F	21	Shamarla King	-	G	6-0	Fr.	Hartford, Ct.	The Watkinson School
23	Jones, Asiah	F	22	Cayla King	1	G	5-11	So.	Greensboro, North Carolina	Northwest Guilford
22	King, Cayla	G	23	Asiah Jones	-	F	6-3	r-Sr.	Sacramento, California	Woodmont/USC
21	King, Shamarla	G	31	Nevaeh Dean	-	F	6-2	Fr.	Hamilton, Ohio	Lakota West
33	Kitley, Elizabeth	C	33	Elizabeth Kitley	1	С	6-5	So.	Summerfield, North Carolina	Northwest Guilford
40	Obouh Fegue, Alex	x C	35	Taylor Geiman	1	G/F	6-0	So.	Hannover, Pennsylvania	South Western
2	Sheppard, Aisha	Ğ	40	Alex Obouh Fegue	1	С	6-4	r-Sr.	Chateroux, France	Pierre de Coubertin (Calais)

PRONUNCIATIONS

MAKAYLA Ennis Muh-kayla	D'ASIA GreggDee-Asia	Taylor GEIMAN
AISHA Sheppard Asia	AZANA Baines	Alex OBOUH FEGUE Oboe Feh-gee
Georgia AMOORE Aye-more	ASIAH Jones Asia	
DA'JA Green	NEVEAH Dean Nuh-vey-uh	

WHERE WE COME FROM

VIRGINIA 2 (Brooks, , Sheppard)	CONNECTICUT	OHIO
NORTH CAROLINA 2 (C. King, Kitley)	FRANCE 1 (Obouh Fegue)	PENNSYLVANIA 1 (Geiman)
AUSTRALIA 1 (Amoore)	GEORGIA	SOUTH CAROLINA 1 (Gregg)
CALIFORNIA 1 (Jones)	KENTUCKY	
CANADA	NEW JERSEY 1 (Baines)	

HOKIES BY CLASS

FRESHMEN (4)	SOPHOMORES (6)	JUNIORS (1)	SENIORS (4)
Shelby Calhoun	Chloe Brooks	D'asia Gregg	Asiah Jones
Shamarla King	Elizabeth Kitley		Da'Ja Green
Nevaeh Dean	Taylor Geiman		Alex Obouh Fegue
Georgia Amoore	Cayla King		Aisha Sheppard
	Makayla Ennis		
	Azana Baines		
1	ı		



KENNY BROOKS

Head Coach
(5th season)



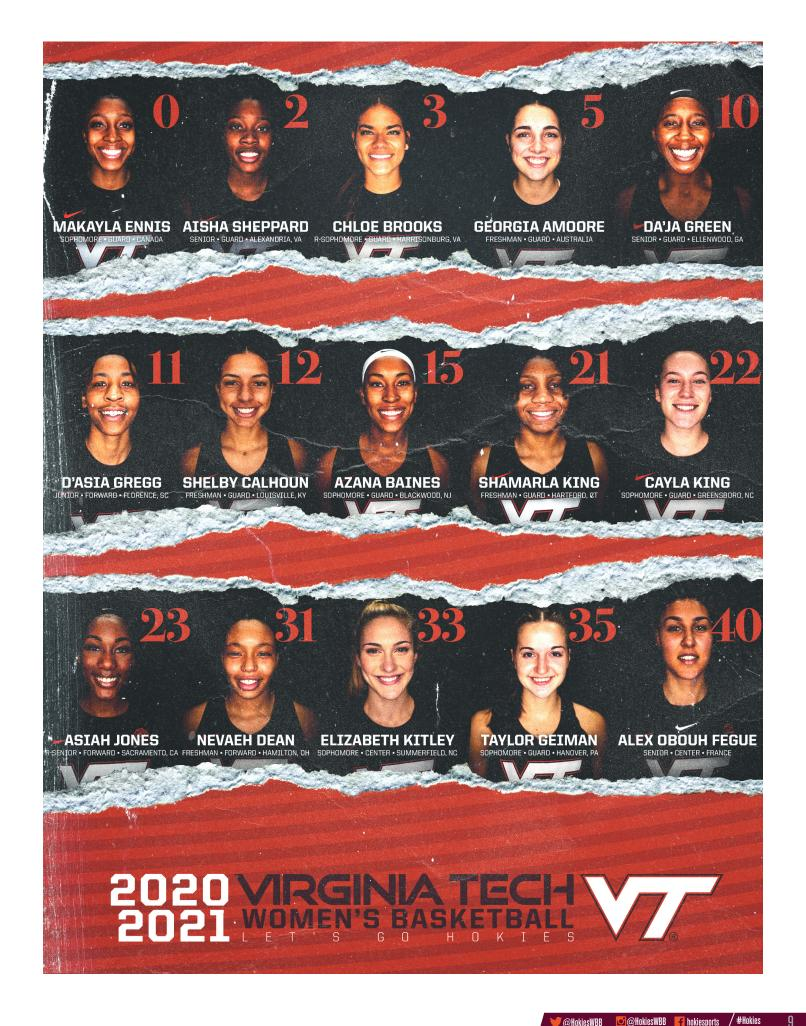
SHAWN POPPIE Associate Head Coach (5th season)



CHRISTALL CALDWELL
Assistant Coach
(1st season)



LINDSEY HICKS
Assistant Coach
(1st season)



2020-2021 Virginia Tech Women's Basketball Overall Statistics (as of Dec 31, 2020)

Overall Record: 6-2 Conf: 1-2 Home: 6-1 Away: 0-1 Neutral: 0-0

					FG		3PT	-	FT			Rebo	ounds									
#	Player	GP-GS	MIN	AVG	FG-FGA	FG%	3FG-FGA	3FG%	FT-FTA	FT%	OFF	DEF	TOT	AVG	PF	DQ	Α	то	BLK	STL	PTS	AVG
33	Kitley, Elizabeth	8-8	248	31.0	57-88	.648	1-2	.500	35-46	.761	20	76	96	12.0	14	0	21	28	19	1	150	18.8
02	Sheppard, Aisha	8-8	251	31.4	45-107	.421	33-79	.418	19-21	.905	0	16	16	2.0	19	1	22	19	2	10	142	17.8
05	Amoore, Georgia	8-8	190	23.8	38-75	.507	21-41	.512	7-11	.636	0	15	15	1.9	22	1	31	24	2	3	104	13.0
23	Jones, Asiah	8-8	181	22.6	36-67	.537	0-3	.000	8-13	.615	14	32	46	5.8	21	1	7	23	17	3	80	10.0
15	Baines, Azana	1-0	18	18.0	4-8	.500	1-1	1.000	0-0	.000	1	3	4	4.0	2	0	3	3	0	0	9	9.0
22	King, Cayla	8-8	203	25.4	21-50	.420	20-49	.408	9-12	.750	5	22	27	3.4	23	0	11	4	1	2	71	8.9
10	Green, Da'Ja	8-0	184	23.0	16-27	.593	8-12	.667	1-2	.500	3	18	21	2.6	9	0	29	16	0	6	41	5.1
40	Obouh Fegue, Alex	7-0	49	7.0	9-19	.474	0-0	.000	1-2	.500	9	17	26	3.7	8	0	0	8	1	4	19	2.7
00	Ennis, Makayla	8-0	83	10.4	6-14	.429	4-6	.667	0-0	.000	9	12	21	2.6	11	0	1	1	0	2	16	2.0
35	Geiman, Taylor	8-0	115	14.4	3-20	.150	1-17	.059	0-2	.000	5	9	14	1.8	12	0	10	8	1	1	7	0.9
12	Calhoun, Shelby	4-0	21	5.3	1-5	.200	0-0	.000	1-4	.250	2	2	4	1.0	4	0	0	1	0	2	3	0.8
11	Gregg, D'asia	4-0	22	5.5	1-9	.111	0-6	.000	0-0	.000	4	3	7	1.8	1	0	0	1	0	0	2	0.5
03	Brooks, Chloe	6-0	35	5.8	0-5	.000	0-5	.000	0-0	.000	1	3	4	0.7	4	0	4	2	2	0	0	0.0
Tot	al	8	1600	200.0	237-494	.480	89-221	.403	81-113	.717	88	242	330	41.3	150	3	139	141	45	34	644	80.50
Opp	ponents		1600	200.0	184-497	.370	51-151	.338	94-145	.648	88	173	261	32.6	137	3	85	115	25	66	513	64.13

Team Statistics	Hokies	OPP
SCORING	644	513
Points Per Game	80.5	64.1
Scoring Margin	16.4	_
FIELD GOALS-ATT	237-494	184-497
Field Goal Pct	.480	.370
3 POINT FG-ATT	89-221	51-151
3PT FG Pct	.403	.338
3PT Made Per Game	11.1	6.4
FREE THROWS-ATT	81-113	94-145
FT Pct	.717	.648
FT Made Per Game	10.1	11.8
REBOUNDS	330	261
Rebounds Per Game	41.3	32.6
Rebounds Margin	8.7	-
ASSISTS	139	85
Assists Per Game	17.4	10.6
TURNOVERS	141	115
Turnovers Per Game	17.6	14.4
Turnovers Margin	-3.2	_
Assist/Turnover Ratio	1.0	0.7
STEALS	34	66
Steals Per Game	4.3	8.3
BLOCKS	45	25
Blocks Per Game	5.6	3.1
ATTENDANCE	1,750	64
Dates/Avg Per Date	7-250	1-64
Neutral Site #/Avg	_	0-0

Score by Periods	1st	2nd	3rd	4th	Total
Virginia Tech	188	148	163	145	644
Opponents	128	134	120	131	513

Conf	Date	Opponent	W/L	Score	Att.
	11/25/20	RICHMOND	W	85-64	250
	11/28/20	LIBERTY	W	81-66	250
	12/01/20	GEORGE WASHINGTON	W	92-57	250
	12/04/20	APPALACHIAN ST.	W	84-59	250
	12/06/20	GARDNER-WEBB	W	73-39	250
*	12/10/20	PITTSBURGH	W	88-71	250
*	12/17/20	at Notre Dame	L	78-84	64
*	12/31/20	FLORIDA ST.	L	63-73	250

^{* =} Conference game

2020-2021 Virginia Tech Women's Basketball Overall Statistics (as of Dec 31, 2020)

Conference Games Only

Conf: 1-2 Home: 1-1 Away: 0-1 Neutral: 0-0

					FG		ЗРТ	.	FT			Rebo	ounds									
#	Player	GP-GS	MIN	AVG	FG-FGA	FG%	3FG-FGA	3FG%	FT-FTA	FT%	OFF	DEF	TOT	AVG	PF	DQ	Α	то	BLK	STL	PTS	AVG
33	Kitley, Elizabeth	3-3	108	36.0	22-38	.579	0-0	.000	12-15	.800	12	17	29	9.7	5	0	10	12	8	0	56	18.7
02	Sheppard, Aisha	3-3	98	32.7	16-41	.390	11-30	.367	9-9	1.000	0	3	3	1.0	9	1	4	9	1	5	52	17.3
05	Amoore, Georgia	3-3	78	26.0	14-32	.438	9-20	.450	4-4	1.000	0	5	5	1.7	7	0	15	9	0	3	41	13.7
22	King, Cayla	3-3	84	28.0	8-23	.348	8-23	.348	8-10	.800	2	8	10	3.3	10	0	1	0	0	0	32	10.7
15	Baines, Azana	1-0	18	18.0	4-8	.500	1-1	1.000	0-0	.000	1	3	4	4.0	2	0	3	3	0	0	9	9.0
23	Jones, Asiah	3-3	70	23.3	9-20	.450	0-0	.000	1-2	.500	6	6	12	4.0	10	0	1	9	4	2	19	6.3
10	Green, Da'Ja	3-0	67	22.3	5-8	.625	3-5	.600	1-2	.500	1	7	8	2.7	4	0	13	6	0	3	14	4.7
00	Ennis, Makayla	3-0	38	12.7	1-3	.333	1-1	1.000	0-0	.000	5	4	9	3.0	8	0	1	0	0	0	3	1.0
35	Geiman, Taylor	3-0	32	10.7	1-7	.143	1-6	.167	0-0	.000	2	1	3	1.0	4	0	3	3	0	0	3	1.0
03	Brooks, Chloe	1-0	2	2.0	0-1	.000	0-1	.000	0-0	.000	0	0	0	0.0	0	0	0	0	0	0	0	0.0
40	Obouh Fegue, Alex	2-0	5	2.5	0-0	.000	0-0	.000	0-0	.000	0	2	2	1.0	2	0	0	1	0	1	0	0.0
Tot	al	3	600	200.0	80-181	.442	34-87	.391	35-42	.833	34	60	94	31.3	61	1	51	53	13	14	229	76.33
Opi	onents		600	200.0	76-166	.458	27-47	.574	49-60	.817	31	63	94	31.3	56	1	40	53	12	23	228	76.00

Team Statistics	Hokies	OPP
SCORING	229	228
Points Per Game	76.3	76.0
Scoring Margin	0.3	_
FIELD GOALS-ATT	80-181	76-166
Field Goal Pct	.442	.458
3 POINT FG-ATT	34-87	27-47
3PT FG Pct	.391	.574
3PT Made Per Game	11.3	9.0
FREE THROWS-ATT	35-42	49-60
FT Pct	.833	.817
FT Made Per Game	11.7	16.3
REBOUNDS	94	94
Rebounds Per Game	31.3	31.3
Rebounds Margin	0.0	-
ASSISTS	51	40
Assists Per Game	17.0	13.3
TURNOVERS	53	53
Turnovers Per Game	17.7	17.7
Turnovers Margin	0.0	_
Assist/Turnover Ratio	1.0	0.8
STEALS	14	23
Steals Per Game	4.7	7.7
BLOCKS	13	12
Blocks Per Game	4.3	4.0
ATTENDANCE	500	64
Dates-Avg Per Date	2-250	1-64
Neutral Site #-Avg	-	0-0

Score by Periods	1st	2nd	3rd	4th	Total
Virginia Tech	66	43	56	64	229
Opponents	62	66	57	43	228

Date	Opponent	W/L	Score	Att.
12/10/20	PITTSBURGH	W	88-71	250
12/17/20	at Notre Dame	L	78-84	64
12/31/20	FLORIDA ST.	L	63-73	250

0 MAKAYLA ENNIS

• G/F | 6-0 | Fr. Brampton, Ontario, Canada (Lincoln Prep)



SEASON HIGHS (2020-21)

 Points
 6, vs. George Washington, 12/1/20

 Minutes
 19, vs. Pitt, 12/10/20

 FG Made
 2, vs. George Washington, 12/1/20

 FG Attempts
 4, vs. Gardner-Webb, 12/6/20

 3-pt FG Made
 2, vs. George Washington, 12/1/20

 3-pt FG Attempts
 3, vs. George Washington, 12/1/20

FT Made -FT Attempts -

Rebounds 6, 2x, vs. Pitt, 12/10/20 **Assists** 1, at Notre Dame, 12/17/20

Blocks -Steals -

CAREER HIGHS

Points 6, vs. George Washington, 12/1/20

Minutes 19, vs. Pitt, 12/10/20

 FG Made
 2, 4x, vs. George Washington, 12/1/20

 FG Attempts
 4, 2x, vs. Gardner-Webb, 12/6/20

 3-pt FG Made
 2, vs. George Washington, 12/1/20

 3-pt FG Attempts
 3, vs. George Washington, 12/1/20

 FT Made
 2, vs. Davidson, 11/24/19

 FT Attempts
 2, 2x last at Florida State, 12/29/19

Rebounds 6, 2x, vs. Pitt, 12/10/20

Assists 1, 5x last at Notre Dame, 12/17/20

Blocks 3, vs. Davidson, 11/24/19

Steals 2, vs. Maryland Eastern Shore, 11/19/19

					Total			3-Poin	t	F	-Thro	w	Re	bour	ıds									
Year	GP	GS	Min	Avg	FG	FGA	Pct	FG	FGA	Pct	FT	FTA	Pct	Off	Def	Tot	Avg	Ast	Avg.	TO	Stl	Blk	Pts	Avg
2019-20	15	0	87	5.8	6	14	.429	1	7	.143	3	4	.750	7	10	17	1.1	4	.3	2	4	3	16	1.1
2020-21	8	0	83	10.3	6	14	.429	4	6	.667	0	0	.000	9	12	21	2.6	1	0.1	1	2	0	16	2.0
TOTAL	23	0	170	7.4	12	28	.429	5	13	.385	3	4	.750	16	22	38	1.7	5	0.2	3	6	3	32	1.4

NOTES ON MAKAYLA ENNIS

2020-21 (SOPHOMORE)

•Scored a career-high six points vs. George Washington, hitting two 3-pointers.

2019-20 (FRESHMAN)

- •Played in 15 contests, coming off of the bench each time.
- Averaged 1.1 points and 1.1 rebounds, scoring a carre-best four points on three separate occasions.
- •Played for a season-high 15 minutes in the Hokies' victory over Davidson.

HIGH SCHOOL

- •Rated a 4-star recruit according to Prospect Nation. She was the OSBA League MVP and First Team All-Stars in 2017 and 2018.
- •Also named TRC Academy MVP in 2018 and is a two-time Biosteel All-Canadian selection.
- •Won a silver medal at the FIBA Americas U-16 and was also a member of the Canadian U-17 National Team in 2018.
- Earned OSBA Second Team All-Star accolades her senior season.

MAJOR OF STUDY

Creative writing

2 AISHA SHEPPARD

• G | 5-9 | Sr. Alexandria, Virginia (St. John's)



SEASON HIGHS (2019-20)

Points 22, vs. George Washington, 12/1/20 Minutes 39, vs. Florida State, 12/31/20 7, vs. George Washington, 12/1/20 FG Made **FG Attempts** 21, vs. Liberty, 11/28/20 3-pt FG Made 6, vs. Florida State, 12/31/20 3-pt FG Attempts 16, 2x, vs. Florida State, 12/31/20 FT Made 4 vs Pitt 12/10/20 FT Attempts 4, 3x, vs. Pitt, 12/10/20 Rebounds 3, vs. George Washington, 12/1/20 Assists 6, vs. Liberty, 11/28/20 **Blocks** 1, 2x, vs. Florida State, 12/31/20 Steals 3. 2x. vs. Pitt. 12/10/20

CAREER HIGHS

Points 32 vs. Virginia, 2/23/20 Minutes 42, 2x last vs. Georgia Tech, 2/13/20 10, 2x last vs. Virginia, 2/23/20 FG Made **FG Attempts** 22, vs. Virginia, 2/23/20 3-pt FG Made 8, 2x last vs. Virginia, 2/23/20 3-pt FG Attempts 16, vs. Liberty, 11/28/20 FT Made 9, vs. Liberty, 11/15/19 FT Attempts 10, vs. Liberty, 11/15/19 Rebounds 7, 2x last vs. Belmont, 11/30/19 Assists 6, 2x last vs. Liberty, 11/28/20 **Blocks** 3, at Monmouth, 12/12/17 Steals 3. 9x last vs. Pitt. 12/10/20

					Total			3-Poin	t	F	-Thro	W	Re	bour	ıds										
Year	GP	GS	Min	Avg	FG	FGA	Pct	FG	FGA	Pct	FT	FTA	Pct	Off	Def	Tot	Avg	Ast	Avg.	TO	Stl	Blk	Pts	Avg	
2017-18	37	10	743	20.1	103	265	.389	76	203	.374	26	35	.743	7	54	61	1.6	46	1.2	64	30	16	308	8.3	
2018-19	34	11	801	23.5	80	211	.379	59	156	.378	33	40	.825	8	58	66	1.9	50	1.5	66	23	9	252	7.4	
2019-20	30	30	995	33.1	149	385	.387	84	227	.370	61	79	.772	25	69	94	3.1	47	1.6	72	36	4	443	14.8	
2020-21	8	8	251	31.3	45	107	.421	33	79	.418	19	21	.905	0	16	16	2.0	22	2.8	19	10	2	142	17.8	
TOTAL	109	59	2790	25.6	377	968	.389	252	665	.379	138	174	.794	40	197	237	2.2	165	1.5	221	99	31	1145	10.5	

NOTES ON AISHA SHEPPARD

CAREER HONORS

- First Team All-ACC 2020
- ACC All-Academic
- Ranks second all-time in 3-point FG in school history (219)
- •Set the program record with 84 3-point FGs in a singl season in 2019-20

2020-21 (SENIOR)

Named to the Preseason All-ACC Team.

2019-20 (JUNIOR)

- Started all 30 contests and led the Hokies at 14.8 ppg while adding 3.1 rebounds
- •Shot 39% from the field and 37% from beyond the arc
- •Knocked down eight triples twice, first in a 28-point effort at NC State, then again in a 32-point effort vs. Virginia

2018-19 (SOPHOMORE

- •Started 11 games during the season and appeared off the bench in every other contest
- Scored a season-high 17 points twice, including in the Hokies' upset of No.
 13 Miami on Feb. 21
- •Knocked down 59 triples to climb to eighth place all-time in program history

2017-18 (FRESHMAN)

- •Appeared in all 37 games, making 10 start. She led the team with 76 3's, at the time a freshman record at Virginia Tech
- •Tied the program record at the time for most 3's in an ACC contest with seven at eventual national champion Notre Dame. She scored a season-high 21 points in the contest.
- •Had 10 points in her first game and scored in double figures 15 times, averaging 8.2 ppg

HIGH SCHOOL

- Rated a 4-star recruit according to Prospect Nation. She was the OSBA League MVP and First Team All-Stars in 2017 and 2018.
- -Also named TRC Academy MVP in 2018 and is a two-time Biosteel All-Canadian selection.
- •Won a silver medal at the FIBA Americas U-16 and was also a member of the Canadian U-17 National Team in 2018.
- Earned OSBA Second Team All-Star accolades her senior season.

MAJOR OF STUDY

•Owns a degree in broadcast journalism and is enrolled in graduate school studying agricultural and life sciences.

3 CHLOE BROOKS

• G | 5-10 | r-So. Harrisonburg, Virginia (Spotswood)



SEASON HIGHS (2020-21)

Points - 10, vs. Gardner-Webb, 12/6/20

FG Made - 2, vs. Richmond, 11/25/20

3-pt FG Made -

3-pt FG Attempts 2, vs. Richmond, 11/25/20

FT Made -FT Attempts -

 Rebounds
 3, vs. Gardner-Webb, 12/6/20

 Assists
 3, vs. Richmond, 11/25/20

 Blocks
 1, 2x, vs. Gardner-Webb, 12/6/20

Steals -

CAREER HIGHS

Minutes

Points 3, vs. Miami, 2/2/20

 FG Made
 1, vs. Miami, 2/2/20

 FG Attempts
 2, vs. Richmond, 11/25/20

 3-pt FG Made
 1, vs. Miami, 2/2/20

 3-pt FG Attempts
 2, vs. Richmond, 11/25/20

10, vs. Gardner-Webb, 12/6/20

FT Made -FT Attempts -

 Rebounds
 3, vs. Gardner-Webb, 12/6/20

 Assists
 3, vs. Richmond, 11/25/20

 Blocks
 1, 2x, vs. Gardner-Webb, 12/6/20

Steals -

					Total		;	3-Poin	ıt	F	-Thro	w	Re	bour	ds									
Year	GP	GS	Min	Avg	FG	FGA	Pct	FG	FGA	Pct	FT	FTA	Pct	Off	Def	Tot	Avg	Ast	Avg.	TO	Stl	Blk	Pts	Avg
2018-19	0	0	0	0	0	0	0	0	0	0	0	0	0	0	0	0	0	0	0	0	0	0	0	0.0
2019-20	4	0	12	3.0	1	1	1.000	1	1	1.000	0	0	.000	0	1	1	0.3	1	.3	1	0	0	3	8.0
2020-21	6	0	35	5.8	0	5	.000	0	5	.000	0	0	.000	1	3	4	0.7	4	0.7	2	0	2	0	0.0
TOTAL	10	0	47	5.6	1	6	.167	1	6	.167	0	0	.000	1	4	5	0.5	5	0.5	3	0	2	3	0.3

NOTES ON CHLOE BROOKS

2019-20 (R-FRESHMAN)

- •Averaged 3.0 minutes in four games played.
- •Made her first basket in the Hokies' win over Miami (2/2/20) hitting a
- 3-pointer in transition.
- •Saw her first action as a Hokie at the Coqui Classic vs. Wichita State recording two minutes.

2018-19 (FRESHMAN)

•Redshirted her freshman season due to injury.

HIGH SCHOOL

- •A Virginia state champion with Spotswood in 2016.
- •Older sister Kendyl played for the Hokies from 2016-20 and ranks fifth all-time in 3-pointers made with 160.
- •Father Kenny is the head coach.

MAJOR OF STUDY

•Human development

5 GEORGIA AMOORE

■ G | 5-5 | Fr. Ballarat, Victoria, Australia



SEASON HIGHS (2020-21)

Points 23, at Notre Dame, 12/17/20 Minutes 36, at Notre Dame, 12/17/20 FG Made 9. at Notre Dame, 12/17/20 **FG Attempts** 19, at Notre Dame, 12/17/20 3-pt FG Made 5, at Notre Dame, 12/17/20 3-pt FG Attempts 12, at Notre Dame, 12/17/20 FT Made 2, 2x, vs. Florida State, 12/31/20 FT Attempts 3, vs. Gardner-Webb, 12/6/20 3, 2x, last vs. Pitt, 12/12/20 Rebounds **Assists** 5, 4x, vs. Florida State, 12/31/20 **Blocks** 1, 2x, vs. Gardner-Webb, 12/6/20 Steals 3, at Notre Dame, 12/17/20

CAREER HIGHS

Points 23, at Notre Dame, 12/17/20 Minutes 36, at Notre Dame, 12/17/20 9, at Notre Dame, 12/17/20 FG Made **FG** Attempts 19, at Notre Dame, 12/17/20 3-pt FG Made 5, at Notre Dame, 12/17/20 3-pt FG Attempts 12, at Notre Dame, 12/17/20 FT Made 2. 2x. vs. Florida State, 12/31/20 FT Attempts 3, vs. Gardner-Webb, 12/6/20 Rebounds 3, 2x, last vs. Pitt, 12/12/20 Assists 5, 4x, vs. Florida State, 12/31/20 **Blocks** 1, 2x, vs. Gardner-Webb, 12/6/20 Steals 3, at Notre Dame, 12/17/20

					Total			3-Poin	ıt	F	-Thro	w	Re	bour	ds									
Year	GP	GS	Min	Avg	FG	FGA	Pct	FG	FGA	Pct	FT	FTA	Pct	Off	Def	Tot	Avg	Ast	Avg.	TO	Stl	Blk	Pts	Avg
2020-21	8	8	190	23.7	38	75	.507	21	41	.512	7	11	.636	0	15	15	1.9	31	3.9	24	3	2	104	13.0
TOTAL	8	8	190	23.7	38	75	.507	21	41	.512	7	11	.636	0	15	15	1.9	31	3.9	24	3	2	104	13.0

NOTES ON GEORGIA AMOORE

2019-20 (FRESHMAN)

•Enrolled at Virginia Tech in January and trained with the team. Did not compete and retained eligibility.

PRIOR TO TECH

Competed for the Australian National Team at different youth levels, winning a gold medal at the U-16 Asian Cup and a bronze at the U-18 World Cup.
 She played for the Ballarat Rush and earned the Rising Star Award in 2019.

MAJOR OF STUDY

•Communication science and social inquiry.

10 DA'JA GREEN

• G | 5-6 | Sr. Ellenwood, Georgia (Wofford)



SEASON HIGHS (2020-21)

Blocks

Steals

0_A0011 1110110 (2	020 2.,
Points	10, vs. Liberty, 11/28/20
Minutes	30, at Notre Dame, 12/17/20
FG Made	4, vs. Liberty, 11/28/20
FG Attempts	7, vs. Liberty, 11/28/20
3-pt FG Made	2, 3x last at Notre Dame, 12/17/20
3-pt FG Attempts	3, 2x, last at Notre Dame, 12/17/20
FT Made	1, at Notre Dame, 12/17/20
FT Attempts	2, at Notre Dame, 12/17/20
Rebounds	5, at Notre Dame, 12/17/20
Assists	6, vs. Liberty, 11/28/20

2, 2x, last at Notre Dame, 12/17/20

CAREER HIGHS

 Points
 35, at Samford, 2/1/18

 Minutes
 45, vs. UNCG, 2/9/18

 FG Made
 14, at Samford, 2/1/18

 FG Attempts
 22, vs. UNC Greensboro, 1/25/20

 3-pt FG Made
 5, last at Furman, 2/29/20

 3-pt FG Attempts
 10, vs. UNC Greensboro, 1/25/20

 FT Made
 12, vs. N.C. Central, 11/21/17

 FT Attempts
 12, vs. N.C. Central, 11/21/17

 Rebounds
 12, vs. Samford, 2/2/19

Assists 12, last vs. Southern Wesleyan, 1/3/19
Blocks 1, last vs. UNC Greensboro, 1/25/20

Steals 4, vs. ETSU, 3/7/19

					Total			3-Poir	nt	F	-Thro	w	Re	bour	ıds									
Year	GP	GS	Min	Avg	FG	FGA	Pct	FG	FGA	Pct	FT	FTA	Pct	Off	Def	Tot	Avg	Ast	Avg.	TO	Stl	Blk	Pts	Avg
2020-21	8	0	184	23.0	16	27	.593	8	12	.667	1	2	.500	3	18	21	2.6	29	3.6	16	6	0	41	5.1
ΤΟΤΔΙ	8	0	184	23.0	16	27	593	8	12	-667	1	2	.500	3	18	21	2.6	29	3.6	16	6	0	41	5.1

NOTES ON DA'JA GREEN

CAREER HONORS

- SoCon All-Tournament Second Team 2019
- Second Team All-SoCon 2019 & 2018
- SoCon Player of the Week (2/26/19)
- SoCon All-Freshman Team 2018
- Ranks third all-time at Wofford in assists with 435

2019-20 (JUNIOR AT WOFFORD)

Averaged 12.7 points, 4.1 rebounds ans 4.7 assists.

2018-19 (SOPHOMORE AT WOFFORD)

- Averaged 8.9 points, 4.5 rebounds and 5.4 assists.
- •Started all 31 contests, scoring in double figures 15 times and recording four double-doubles.

2017-18 (FRESHMAN AT WOFFORD)

- Averaged 12.7 points, 5.7 rebounds ans 5.6 assists.
- Set a school record for minutes played in a season (1,087) and led the team in points and assists.
- •Scored in double figures 17 times, including two games of 30+.

HIGH SCHOOL

- •Played for four years at Morrow, reaching the playoffs once.
- •Was named First Team All-Region, All-County and Southern Crescent.
- •Named to honor roll all four years and ranked 13 out of 357 in her class.


MAJOR OF STUDY

•Earned an undergraduate degree in psychology from Wofford and is studying agriculture and life sciences at Tech.

11 D'ASIA GREGG

■ F | 6-2 | Jr.

Florence, South Carolina (Georgia Tech/Gulf Coast State)



SEASON HIGHS	(2020-21)	CAREER HIGHS A	AT VIRGINIA TECH
Points	-	Points	-
Minutes	5, 2x, vs. George Washington, 12/1/20	Minutes	5, 2x, vs. George Washington, 12/1/20
FG Made	-	FG Made	-
FG Attempts	2, vs. Richmond, 11/25/20	FG Attempts	2, vs. Richmond, 11/25/20
3-pt FG Made	-	3-pt FG Made	-
3-pt FG Attempts	2, vs. Richmond, 11/25/20	3-pt FG Attempts	2, vs. Richmond, 11/25/20
FT Made	-	FT Made	-
FT Attempts	-	FT Attempts	-
Rebounds	3, vs. George Washington, 12/1/20	Rebounds	3, vs. George Washington, 12/1/20
Assists	-	Assists	-
Blocks	-	Blocks	-
Steals	-	Steals	-

					Total			3-Poir	ıt	F	-Thro	w	Re	bour	ıds									
Year	GP	GS	Min	Avg	FG	FGA	Pct	FG	FGA	Pct	FT	FTA	Pct	Off	Def	Tot	Avg	Ast	Avg.	TO	Stl	Blk	Pts	Avg
2020-21	4	0	22	5.5	1	9	.111	0	6	.000	0	0	.000	4	3	7	1.8	0	0.0	1	0	0	2	0.5
TOTAL	4	0	22	5.5	1	9	.111	0	6	.000	0	0	.000	4	3	7	1.8	0	0.0	1	0	0	2	0.5

NOTES ON D'ASIA GREGG

2019-20 (SOPHOMORE AT GULF COAST STATE)

•Averaged 15.3 points and 6.1 rebounds per game. Shot 47% from the field.

2018-19 (FRESHMAN AT GEORGIA TECH)

- Averaged 2.45 points in 22 appearances for the Yellow Jackets.
- Scored a season-high 15 points against GSU.

HIGH SCHOOL

- •Attended Wilson High and helped lead them to a S.C. State Finalist Class 4A and Final Four.
- •Tabbed First Team All-Conference as a junior and was named All-Area by Florence Morning News in 2016.
- *As a lower state finalist in 215-16, she picked up All-Conference honors.
- •Was ranked No. 88 by All Star Girls Report, 89 by Prospect Nation and 99 by Collegiate Girls Basketball Report.

MAJOR OF STUDY

■Public health

12 SHELBY CALHOUN

• G | 5-11 | Fr. Louisville, Kentucky (Christian Academy of Louisville)



SEASON HIGHS (2020-21)

Points2, vs. George Washington, 12/1/20Minutes4, vs. Richmond, 11/25/20FG Made1, vs. George Washington, 12/1/20FG Attempts4, vs. George Washington, 12/1/203-pt FG Made-3-pt FG Attempts-

 FT Made
 1, vs. Gardner-Webb, 12/6/20

 FT Attempts
 2, vs. Richmond, 11/25/20

 Rebounds
 3, vs. Richmond, 11/25/20

Assists -Blocks -

Steals 1, 2x, 1, vs. Gardner-Webb, 12/6/20

CAREER HIGHS

 Points
 2, vs. George Washington, 12/1/20

 Minutes
 4, vs. Richmond, 11/25/20

 FG Made
 1, vs. George Washington, 12/1/20

 FG Attempts
 4, vs. George Washington, 12/1/20

3-pt FG Made -3-pt FG Attempts -

 FT Made
 1, vs. Gardner-Webb, 12/6/20

 FT Attempts
 2, vs. Richmond, 11/25/20

 Rebounds
 3, vs. Richmond, 11/25/20

Assists -Blocks -

Steals 1, 2x, 1, vs. Gardner-Webb, 12/6/20

					Total			3-Poin	ıt	F	-Thro	w	Re	bour	ıds									
Year	GP	GS	Min	Avg	FG	FGA	Pct	FG	FGA	Pct	FT	FTA	Pct	Off	Def	Tot	Avg	Ast	Avg.	TO	Stl	Blk	Pts	Avg
2020-21	4	0	21	5.2	1	5	.200	0	0	.000	1	4	.250	2	2	4	1.0	0	0.0	1	2	0	3	8.0
TOTAL	4	0	21	5.2	1	5	.200	0	0	.000	1	4	.250	2	2	4	1.0	0	0.0	1	2	0	3	0.8

NOTES ON SHELBY CALHOUN

HIGH SCHOOL

- Calhoun is a guard hailing from Louisville, Kentucky where she is a 2A State Champion (2019), and earned State Tournament MVP honors along the way.
 She was also named the NAAPS Region 4 Kentucky Player of the Year & Defensive Player of the Year in 2018. She has guided her AAU team, Indy Gym Rats, to the 2018 EYBL Final Four and earned a spot on the 2018 EYBL All-Tourney team.
- •The versatile guard was an AP second team All-State honoree in 2018.
- •Calhoun has earned All-District, All-Region and All-Metro each season in high school at Christian Academy of Louisville. In addition, Calhoun has been an Academic All-State selection three times.
- •She posted over 1,800 points and 1,200 rebounds for her career and has also been recognized as honorable mention All-State in 2017 and AP second team All-State in 2018.

MAJOR OF STUDY

•Currently enrolled in university studies.

15 AZANA BAINES

G | 6-0 | So. Blackwood, New Jersey (Duke)



SEASON HIGHS (2020-21)

Points	9, vs. Florida State, 12/31/20
Minutes	18, vs. Florida State, 12/31/20
FG Made	4, vs. Florida State, 12/31/20
FG Attempts	8, vs. Florida State, 12/31/20
3-pt FG Made	1, vs. Florida State, 12/31/20
3-pt FG Attempts	1, vs. Florida State, 12/31/20

FT Made -FT Attempts -

 Rebounds
 4, vs. Florida State, 12/31/20

 Assists
 3, vs. Florida State, 12/31/20

Blocks Steals -

CAREER HIGHS

 Points
 15, at Louisville, 1/5/20

 Minutes
 35, at Louisville, 1/5/20

 FG Made
 7, at Louisville, 1/5/20

 FG Attempts
 14, at Louisville, 1/5/20

 3-pt FG Made
 1, 2x, vs. Florida State, 12/31/20

 3-pt FG Attempts
 4, at Louisville, 1/5/20

 FT Made
 6, at South Carolina, 12/19/19

 FT Attempts
 6, at South Carolina, 12/19/19

 Rebounds
 8, vs. High Point, 11/5/19

 Assists
 3, at Nebraska, 12/4/19

 Blocks
 2 vs. North Carolina, 2/6/20

 Steals
 2, vs. Georgia Tech, 1/26/20

					Total			3-Poin	ıt	F	-Thro	w	Re	bour	ıds									
Year	GP	GS	Min	Avg	FG	FGA	Pct	FG	FGA	Pct	FT	FTA	Pct	Off	Def	Tot	Avg	Ast	Avg.	TO	Stl	Blk	Pts	Avg
2020-21	1	0	18	18.0	4	8	.500	1	1	1.000	0	0	.000	1	3	4	4.0	3	3.0	3	0	0	9	9.0
TOTAL	1	0	18	18.0	4	8	.500	1	1	1.000	0	0	.000	1	3	4	4.0	3	3.0	3	0	0	9	9.0

NOTES ON AZANA BAINES

2020-21 (SOPHOMORE)

- •Could not participate for the first seven games of the season until her waiver was approved.
- •Made her debut vs. Florida State scoring nine points in 18 minutes.

2019-20 (FRESHMAN AT DUKE)

- Started four of 29 contests, averaging 4.8 points and 3.2 rebounds per game.
- •She posted five double-digit scoring performances including a career-high 15 points twice and a 12-point effort at sixth-ranked Texas A&M.
- Baines played a season-high 35 minutes at seventh-ranked Louisville.

HIGH SCHOOL

- •Had a decorated career with numerous accolades that included; The 2019 Courier Post, Gloucester County Times and Al Carino Basketball Club Player of the Year. She was one of five finalists for the New Jersey State Player of the Year and closed her high school career with 1,751 points averaging 20 points, 9.8 rebounds, 1.4 steals and 3.7 assists as a senior.
- •In 2017-18 she was the South Jersey Times Girls Basketball and Courier Post Player of the Year as well as South Jersey MVP in 2017-18.
- Baines earned Second Team All-State in 2018 and led her squad to the Books & Basketball Association Run 4 Roses Platinum Division
 Championship in 2018, in addition to being selected to the Run 4 Roses
 U-16 Attitude Division 2018 All-Tournament Team and Most Valuable Player.

MAJOR OF STUDY

Sociology

21 SHAMARLA KING

• G | 6-0 | Fr. Hartford, Connecticut (The Watkinson School)



SEASON HIGHS (2020-21) Points Minutes FG Made 3-pt FG Made 3-pt FG Attempts FT Made FT Attempts Rebounds Assists Blocks Steals

CAREER HIGHS	
Points	-
Minutes	-
FG Made	-
FG Attempts	-
3-pt FG Made	-
3-pt FG Attempts	-
FT Made	-
FT Attempts	-
Rebounds	-
Assists	-
Blocks	-
Steals	-

					Total			3-Poin	ıt	F	-Thro	w	Re	node	ıds									
Year	GP	GS	Min	Avg	FG	FGA	Pct	FG	FGA	Pct	FT	FTA	Pct	Off	Def	Tot	Avg	Ast	Avg.	TO	Stl	Blk	Pts	Avg
2020-21	0	0	0	0.0	0	0	.000	0	0	.000	0	0	.000	0	0	0	0.0	0	0.0	0	0	0	0	0.0
TOTAL	0	0	0	0.0	0	0	.000	0	0	.000	0	0	.000	0	0	0	0.0	0	0.0	0	0	0	0	0.0

NOTES ON SHAMARLA KING

HIGH SCHOOL

- •Played club ball for CT Heights.
- •Won four varsity letters at The Watkinson School and won MVP awards in 2016 & 2017.
- •Collected the Coaches Award.

MAJOR OF STUDY

•Enrolled in liberal arts and has not selected a single major of study.

22 CAYLA KING

• G | 5-11 | So. Greensboro, North Carolina (Northwest Guilford)



SEASON HIGHS (2020-21)

Points 29, vs. Pitt, 12/10/20 Minutes 37, vs. Pitt, 12/10/20 7. vs. Pitt. 12/10/20 FG Made **FG Attempts** 12, vs. Pitt, 12/10/20 3-pt FG Made 7, vs. Pitt, 12/10/20 **3-pt FG Attempts** 12, vs. Pitt, 12/10/20 8, vs. Pitt, 12/10/20 FT Made FT Attempts 10, vs. Pitt, 12/10/20 Rebounds 6, 3x, last vs. Pitt, 12/10/20 **Assists** 4, vs. George Washington, 12/1/20 **Blocks** 1, vs. George Washington, 12/1/20 Steals 1, 2x last vs. Liberty, 11/28/20

CAREER HIGHS

Points 29, vs. Pitt, 12/10/20 Minutes 37, vs. Pitt, 12/10/20 FG Made 7. vs. Pitt. 12/10/20 12, vs. Pitt, 12/10/20 **FG** Attempts 3-pt FG Made 7, vs. Pitt, 12/10/20 3-pt FG Attempts 12, vs. Pitt, 12/10/20 8, vs. Pitt, 12/10/20 FT Made FT Attempts 10, vs. Pitt, 12/10/20 Rebounds 6, 3x, last vs. Pitt, 12/10/20 Assists 4, vs. George Washington, 12/1/20 **Blocks** 1, 4x vs. George Washington, 12/1/20 Steals 2, 2x last at Wake Forest, 2/16/20

					Total			3-Poin	ıt	F	-Thro	W	Re	bour	ıds									
Year	GP	GS	Min	Avg	FG	FGA	Pct	FG	FGA	Pct	FT	FTA	Pct	Off	Def	Tot	Avg	Ast	Avg.	TO	Stl	Blk	Pts	Avg
2019-20	30	0	413	13.7	28	90	.311	26	80	.325	5	7	.714	21	19	40	1.3	13	0.4	17	9	3	87	2.9
2020-21	8	8	203	25.5	21	50	.420	20	49	.408	9	12	.750	5	22	27	3.4	11	1.4	4	2	1	71	8.9
TOTAL	38	8	616	16.2	49	140	.350	46	129	.357	14	19	.737	26	41	67	1.8	24	0.6	21	11	4	158	4.2

NOTES ON CAYLA KING

2019-20 (FRESHMAN)

- •Played in all 30 games averaging 2.9 points and 1.3 rebounds.
- •Scored a season-high nine points on 3-for-4 shooting beyond the arc in the win against Rice in the Coqui Classic in puerto Rico.

HIGH SCHOOL

- •Won two state titles in high school with teammate Elizabeth Kitley.
- •McDonald's All-American nominee and the North Carolina Basketball

Coaches Association Player of the Year.

Ranked 60th overall in her class by Prospect Nation.

MAJOR OF STUDY

•Human nutrition, foods and exercise

23 ASIAH JONES

F | 6-3 | r-Sr. Sacramento, California (USC)



SEASON HIGHS (2020-21)

 Points
 17, vs. Richmond, 11/25/20

 Minutes
 27, vs. Richmond, 11/25/20

 FG Made
 8, vs. Richmond, 11/25/20

 FG Attempts
 14, vs. Richmond, 11/25/20

3-pt FG Made

 3-pt FG Attempts
 1, 3x, vs. Gardner-Webb, 12/6/20

 FT Made
 3, vs. Gardner-Webb, 12/6/20

 FT Attempts
 2, 2x vs. George Washington, 12/1/20

 Rebounds
 8, vs. George Washington, 12/1/20

 Assists
 3, vs. Appalachian State, 12/4/20

 Blocks
 5, vs. Appalachian State, 12/4/20

 Steals
 1, 3x, vs. Florida State, 12/31/20

CAREER HIGHS

 Points
 17, vs. Richmond, 11/25/20

 Minutes
 36, vs. Mississispip State, 12/18/16

 FG Made
 8, vs. Richmond, 11/25/20

 FG Attempts
 14, vs. Richmond, 11/25/20

3-pt FG Made

 3-pt FG Attempts
 1, 3x, vs. Gardner-Webb, 12/6/20

 FT Made
 3, 2x, vs. Gardner-Webb, 12/6/20

 FT Attempts
 10, vs. Fresno State, 11/28/18

Rebounds 7, at UCLA, 1/22/17

 Assists
 3, vs. Appalachian State, 12/4/20

 Blocks
 8, vs. Mississippi State, 12/18/16

 Steals
 4. vs. California, 3/2/17

					Total			3-Poir	ıt	F	-Thro	w	Re	bour	ıds										
Year	GP	GS	Min	Avg	FG	FGA	Pct	FG	FGA	Pct	FT	FTA	Pct	Off	Def	Tot	Avg	Ast	Avg.	TO	Stl	Blk	Pts	Avg	
2019-20	0	0	0	0.0	0	0	.000	0	0	.000	0	0	.000	0	0	0	0.0	0	0.0	0	0	0	0	0.0	
2020-21	8	8	181	22.6	36	67	.537	0	3	.000	8	13	.615	14	32	46	5.8	7	0.9	23	3	17	80	10.0	
TOTAL	8	8	181	22.6	36	67	.537	0	3	.000	8	13	.615	14	32	46	5.8	7	0.9	23	3	17	80	10.0	

NOTES ON ASIAH JONES

2020-21 (R-SENIOR)

- •Has started each contest this season averaging 10.0 ppg and 5.8 rebounds.
- •Recorded her first double-double as a Hokie against Appalachian State (12/4/20) with 14 points and 10 rebounds. She also swatted five shots in that contest, the most by a Hokie this season.

2019-20 (R-JUNIOR)

Sat out due to NCAA transfer rules.

2018-19 (R-SOPHOMORE AT USC)

- •Played in 26 games with four starts.
- Averaged 4.7 points and 3.2 rebounds.

2017-18 (SOPHOMORE AT USC)

Reshirted due to injury.

2016-17 (FRESHMAN AT USC)

- •Appeared in 29 games, starting seven as a true freshman.
- •Had eight blocks in a contest vs. Mississippi State, the most since Lisa Leslie had eight in 1993 and the third most blocks ever by a Trojan in a single contest.

HIGH SCHOOL

- •Three-time All-Region and two-time All-State honoree in Woodmont High in Piedmont, South Carolina.
- •Played in the North Carolina vs. South Carolina All Star Game in 2016.
- Named the MVP of the County All-Star Game in 2016.
- •Played for the SC 76ers in club ball.

MAJOR OF STUDY

•Graduated in the fall of 2020 with a degree in sociology.

31 NAVAEH DEAN

■ F | 6-2 | Fr. Hamilton, Ohio (Lakota West)



SEASON HIGHS (2020-21) Points Minutes FG Made 3-pt FG Made 3-pt FG Attempts FT Made FT Attempts Rebounds Assists Blocks Steals

CAREER HIGHS	
Points	-
Minutes	-
FG Made	-
FG Attempts	-
3-pt FG Made	-
3-pt FG Attempts	-
FT Made	-
FT Attempts	-
Rebounds	-
Assists	-
Blocks	-
Steals	-

					Total			3-Poir	nt	F	-Thro	w	Re	node	nds									
Year	GP	GS	Min	Avg	FG	FGA	Pct	FG	FGA	Pct	FT	FTA	Pct	Off	Def	Tot	Avg	Ast	Avg.	TO	Stl	Blk	Pts	Avg
2020-21	0	0	0	0.0	0	0	.000	0	0	.000	0	0	.000	0	0	0	0.0	0	0.0	0	0	0	0	0.0
TOTAL	0	0	0	0.0	0	0	.000	0	0	.000	0	0	.000	0	0	0	0.0	0	0.0	0	0	0	0	0.0

NOTES ON NAVAEH DEAN

HIGH SCHOOL


- Dean is a 6-foot-2 forward from Hamilton, Ohio.
- •She has earned four varsity letters at Lakota West High where she has been named first team GMC, honorable mention All-State and first team All-District.
- •She competed for Sports City U, which is annually one of the top club teams on the AAU circuit.

MAJOR OF STUDY

•Human nutrition, foods and exercise

33 ELIZABETH KITLEY

C | 6-5 | So.
 Summerfield, North Carolina (Northwest Guilford)



SEASON HIGHS (2020-21)

Blocks

Steals

Points 30, vs. Appalachian State, 12/4/20 38, vs. Pitt, 12/10/20 Minutes FG Made 14, vs. Appalachian State, 12/4/20 **FG Attempts** 20, vs. Appalachian State, 12/4/20 3-pt FG Made 1, vs. Liberty, 11/28/20 3-pt FG Attempts 1, 2x, vs. Appalachian State, 12/4/20 FT Made 7, vs. Liberty, 11/28/20 FT Attempts 8, vs. Liberty, 11/28/20 Rebounds 17, 2x, vs. Gardner-Webb, 12/6/20 Assists 6, vs. Pitt, 12/10/20

 FT Attempts
 9, vs. Virginia, 2/23/20

 Rebounds
 17, vs. Richmond, 11/25/20

 Assists
 6, vs. Pitt, 12/10/20

 Blocks
 8, at Notre Dame, 2/20/20

 Steals
 1, 7x last vs. Richmond, 11/25/20

30, vs. Appalachian State, 12/4/20

14. vs. Appalachian State, 12/4/20

20, vs. Appalachian State, 12/4/20

6. 2x last vs. Witchita State, 12/21/19

1, 2x last vs. Liberty, 11/28/20

2, vs. Boston College, 1/23/20

38. vs. Pitt. 12/10/20

					Total			3-Poin	ıt	F	-Thro	w	Re	bour	ıds									
Year	GP	GS	Min	Avg	FG	FGA	Pct	FG	FGA	Pct	FT	FTA	Pct	Off	Def	Tot	Avg	Ast	Avg.	TO	Stl	Blk	Pts	Avg
2019-20	30	30	802	26.7	154	274	.562	1	5	.250	66	99	.667	64	162	226	7.5	22	0.7	65	6	63	375	12.5
2020-21	8	8	248	31.0	57	88	.648	1	2	.500	35	46	.761	20	76	96	12.0	21	2.6	28	1	19	150	18.8
TOTAL	38	38	1050	27.4	211	362	.583	2	7	.286	101	145	.697	84	238	322	8.5	43	1.1	93	7	82	525	13.8

5, vs. Appalachian State, 12/4/20

1, vs. Richmond, 11/25/20

NOTES ON ELIZABETH KITLEY

CAREER HONORS

- •2020 ACC Freshman of the Year
- ACC All-Academic Team 2020
- •Three-time ACC Freshman of the Week (11/11/19, 2/17/20, 2/24/20)
- •Set the program record with a .573 FG% for an ACC season and 41 blocks

2020-21 (SOPHOMORE)

- Named to the Preseason All-ACC Team.
- A candidate for the Lisa Leslie Award.
- *Leads the ACC with six double-doubles in eight contests.
- Scored a career-high 30 points vs. Appalachian State (12/4/20).

2019-20 (FRESHMAN)

- •Started all 30 contests and averaged 12.5 points and 7.5 rebounds, shooting 56% from the field.
- •She recorded six double-doubles on the season, all Hokie victories.
- •Scored a season-high 27 points in her collegiate debut in Tech's blowout victory over Saint Francis.

HIGH SCHOOL

•Kitley is a 5-star rated center, ranked 33rd overall in her class.

CAREER HIGHS

Points

Minutes

FG Made

FT Made

FG Attempts

3-pt FG Made

3-pt FG Attempts

- •She is a two-time state champion along with teammate Cayla King.
- Named 4A State Tournament MVP and AP 4A All-State in 2017 and 2018.
- •Also named to USA Today's First Team NC in 2018 and was a McDonald's All-American nominee, scoring over 1,000 points in high school.
- Participated in the Carolinas Classic where she recorded 13 points and 8 rebounds.
- •Member of the National Honor Society and was ranked 18th in her graduating class of 535 students.

35 TAYLOR GEIMAN

■ G/F | 6-0 | So. Hanover, Pennsylvania (South Western)



SEASON HIGHS (2020-21)

 Points
 4, vs. Appalachian State, 12/4/20

 Minutes
 22, vs. Appalachian State, 12/4/20

 FG Made
 2, vs. Appalachian State, 12/4/20

 FG Attempts
 4, 2x, last vs. Pitt, 12/10/20

 3-pt FG Made
 1, vs. Pitt, 12/10/20

 3-pt FG Attempts
 4, vs. Pitt, 12/10/20

FT Made -FT Attempts -

 Rebounds
 4, vs. Appalachian State, 12/4/20

 Assists
 3, vs. George Washington, 12/1/20

 Blocks
 1, vs. Appalchian State, 12/4/20

 Steals
 1, vs. Gardner-Webb, 12/6/20

CAREER HIGHS

Points 11. vs. Witchita State, 12/21/19 Minutes 20. vs. Witchita State, 12/21/19 FG Made 4. vs. Witchita State, 12/21/19 **FG Attempts** 6, vs. Witchita State, 12/21/19 3-pt FG Made 3, vs. Witchita State, 12/21/19 3-pt FG Attempts 5, vs. Witchita State, 12/21/19 FT Made 3 vs Belmont 11/30/19 FT Attempts 3. vs. Belmont, 11/30/19

 Rebounds
 4, 2x, vs. Appalachian State, 12/4/20

 Assists
 3, vs. George Washington, 12/1/20

 Blocks
 1, 3x, vs. Appalchian State, 12/4/20

 Steals
 2, vs. Witchita State, 12/21/19

					Total			3-Poin	t	F	-Thro	w	Re	bour	ıds									
Year	GP	GS	Min	Avg	FG	FGA	Pct	FG	FGA	Pct	FT	FTA	Pct	Off	Def	Tot	Avg	Ast	Avg.	TO	Stl	Blk	Pts	Avg
2019-20	11	0	131	11.9	7	29	.241	6	23	.261	3	4	.750	5	12	17	1.5	6	0.5	10	6	2	23	2.1
2020-21	8	0	115	14.8	3	20	.150	1	17	.059	0	2	.000	5	9	14	1.8	10	1.3	8	1	1	7	0.9
TOTAL	19	0	246	12.9	10	49	.204	7	40	.175	3	6	.500	10	21	31	1.6	16	0.8	18	7	3	30	1.6

NOTES ON TAYLOR GEIMAN

2019-20 (FRESHMAN)

- •Played in 11 games before her season was cut short due to injury. Geiman tore her ACL at Duke (1/12/20).
- Averaged 2.1 points and 1.5 rebounds in just under 12 minutes per contest.
- •At the Coqui Classic in Puertoi Rico, registered season highs in points (11), minutes (20) and FGs (4).

HIGH SCHOOL

- •Geiman was the YAIAA Player of the Year in addition to being First Team All-County and Second Team All-State and her team's captain her senior year. She eclipsed the 1,000-point threshold as well.
- •Rated a 3-star recruit by ESPN.
- •Also played soccer and track. On the soccer field she was a First Team All-County player and named a GameTime PA YAIAA First Team All-Star. In track, she was a silver medalist at the county meet and district qualifier for javelin. She graduated high school with 12 varsity letters.
- •Was a member of the National Honor Society, Studetn Council and was president of the Varsity Club. She was also nominated for the Lewis Atwater Youth Award for outstanding contributions to human relations and was ranked second academically in her class out of 330 students.

MAJOR OF STUDY

Biomedical engineering

40 ALEX OBOUH FEGUE

■ C | 6-4 | r-Jr. Chateroux, France (Eastern Florida State)



SEASON HIGHS (2020-21)

Points 6, vs. Richmond, 11/25/20 Minutes 13, vs. George Washinton, 12/1/20 FG Made 3. vs. Richmond, 11/25/20 FG Attempts 5, 2x, vs. Gardner-Webb, 12/6/20

3-pt FG Made 3-pt FG Attempts

1, vs. Liberty, 11/28/20 FT Made FT Attempts 2, vs. Liberty, 11/28/20 8, vs. Gardner-Webb, 12/6/20 Rebounds

Assists

Blocks

1, vs. Liberty, 11/28/20 Steals

1, 3x,vs. Gardner-Webb, 12/6/20

CAREER HIGHS AT VIRGINIA TECH

Points 14, vs. Saint Francis, 11/5/19 Minutes 21, vs. Miami, 2/2/20 FG Made 6. vs. Saint Francis, 11/5/19 **FG Attempts** 10, vs. Saint Francis, 11/5/19

3-pt FG Made 3-pt FG Attempts

2, 3x last vs. MD East. Shore, 11/19/19 FT Made

FT Attempts 4. vs. Saint Francis, 11/5/19 8, vs. Gardner-Webb, 12/6/20 Rebounds Assists 2, at North Carolina, 2/9/20 **Blocks** 3, at North Carolina, 2/9/20 2, 2x last vs. NC State, 2/6/20 Steals

					Total			3-Poin	ıt	F	-Thro	w	Re	boun	ıds										
Year	GP	GS	Min	Avg	FG	FGA	Pct	FG	FGA	Pct	FT	FTA	Pct	Off	Def	Tot	Avg	Ast	Avg.	TO	Stl	Blk	Pts	Avg	
2018-19	0	0	0	0.0	0	0	.000	0	0	.000	0	0	.000	0	0	0	0.0	0	0.0	0	0	0	0	0.0	
2019-20	17	0	142	8.3	27	48	.563	0	0	.000	7	12	.583	10	32	42	2.5	3	0.2	8	5	9	61	3.6	
2020-21	7	0	49	7.0	9	19	.474	0	0	.000	1	2	.500	9	17	26	3.7	0	0.0	8	4	1	19	2.7	
ΤΟΤΔΙ	24	0	191	79	36	67	537	0	0	000	8	14	571	19	49	68	28	3	0.1	16	9	10	80	3.3	

NOTES ON ALEX OBOUH FEGUE

2019-20 (R-JUNIOR)

- •Played in 17 games coming off of the bench
- Averaged 3.6 points and 2.5 rebounds on the season
- Recorded 16 points on 6-of-10 shooting in her first game for Tech in the season-opening victory over Saint Francis.

PRIOR TO TECH

- Played at Eastern Florida State where she earned First Team All-Suncoast Conference honors.
- She was also on the All-State Team, the 2018 All-Tournament Team and was honorable mention All-American.
- •Obouh Fegue has represented France as well, helping the 3v3 U-18 team to a second place finish at the European Championships.
- •With France, she also helped the U-16 team place fifth at the Euros and earn qualification to the World Championships.

MAJOR OF STUDY

•Graduated in the fall of 2020 with a degree in sociology.

2020-21 GAME RECAPS

GAME ONE



GAME TWO

LIBERTY RGINIA TECH

66

CASSELL COLISEUM • BLACKSBURG, VA • NOV. 28, 2020 • ATTENDANCE: 250

BLACKSBURG - Cayla King hit three 3's in the first quarter and after the Hokies opened up a double-digit lead, they would not look back as Tech moved to 2-0 on the young season with an 81-66 victory over Liberty Saturday on Carilion Clinic Court.

The loss moved Liberty to 0-2.

King, in her second career start scored the nine points in a three-minute span, part of a 15-2 spurt by Tech in the opening frame to take a commanding 13-point lead. By the half, she had 12 points on four triples, both career-bests.

Tech shared the ball exceptionally well, assisting on 13 of 16 first half field goals, including a rare three-pointer from center Elizabeth Kitley who connected on her second career triple.

In the second half, guard Aisha Sheppard got going, finishing with a team-high 17 points and also contributing six assists.

Off the bench, Da'Ja Green, on her birthday scored 10 points and dished out six helpers.

Liberty went on a 13-2 run in the fourth to bring it back to a 12-point game, but that was as close as the Flames would get. They were led by Emily Lytle's 14 points in the game.

INSIDE THE BOX SCORE

- •Tech shot nearly 46% from the floor and 41% from beyond the arc
- •The Hokies had an advantage on the glass 41-39
- •Tech's defense registered eight blocks
- Liberty owned the paint with a 36-22 advantage

CASSELL COLISEUM • BLACKSBURG, VA • NOV. 25, 2020 • ATTENDANCE: 250

BLACKSBURG - The Virginia Tech women's basketball team started its 2020-21 campaign with a convincing 85-64 victory over Richmond Wednesday at Cassell Coliseum behind five players in double figures led by Georgia Amoore's 19.

Tech begins the season 1-0 for the fifth straight season, while Richmond opens 0-1.

Senior guard Aisha Sheppard scored the game's first basket, a 3-pointer and from there the Hokies began the game up 7-3 before a 12-point run extended the cushion. Sheppard had herself one of her better halves of basketball scoring-wise making five triples including one at the buzzer heading into the half to lead all scorers with 15 points at the time.

But it was her teammates who kept the momentum after the intermission with, with reigning ACC Freshman of the Year Elizabeth Kitley tallying a double-double and securing 17 rebounds a career-best. Her frontcourt partner Asiah Jones, who started at power forward, had 17 points in her debut and added five boards and a block.

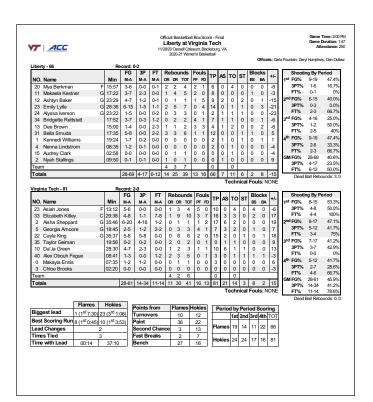
The Hokies pulled away from the Spiders with timely shots, particularly from the perimeter. In addition to Sheppard's five triples, Cayla King added three and Amoore, in her first collegiate contest, scored four.

Richmond closed to as many as 15 in the second half behind 14 points from Kate Klimkiewicz and a dozen apiece from Addie Budnik and Claire Holt.

INSIDE THE BOX SCORE

- *Tech shot better than 49% from the floor
- •The Hokies made 12 triples, while Richmond hit just 5 of 25 from beyond the arc
- *Tech owned a 40-31 rebound margin
- •Richmond turned it over 16 times and the Hokies capitalized with 18 points.
- •The Hokies had a 1.21 assist to turnover ratio while Richmond's was just 0.69
- •The points in the paint battle was also won by Tech 36-32

7 <u>ACC</u>						25/20	Cass	ell Coli: 1 Worr	eum	Black	ksburg				Offi	riste:	Boran	Bri malla	lannifa	Att	Duration: 1 endance: 2 Kevin Sparre
Richmond - 64		R	ecord: (0-1											Oili	uais.	Diyan	bruileue,	Jerrine	i rezau, r	veviii apaiii
			FG	3P	FT		bou		Fo		ΤP	AS	то	ет	Blo		+/-			ng By Pe	
NO. Name		Min	M-A	M-A	M-A		DR			FD					BS	BA		1st F		5-15	33.3%
31 Elaina Chap			3-10	1-5	1-1	2	3	5	3	3	8	3	2	3	0	3	-20		PT%	3-7	42.9%
12 Claire Holt	G		4-10	2-4	2-4	3	1	4	0	2	12	3	4	0	0	1	-20		Т%	1-1	100%
13 Alex Parson		17:54	2-3	0-1	0-0	0	1	1	1	0	4	0	2	0	0	0	-17	2 nd F		2-13	15.4%
24 Kate Klimki		30:24	5-16	0-6	4-5	0	4	4	2	4	14	0	2	4	1	0	-19		PT% T%	0-6 2-2	0.0%
32 Siobhan Ry		30:14	4-7	1-3	0-0	0	2	2	0	0	9	3	0	0	1	0	-13	3rd F		7-19	36.8%
20 Addie Budn		26:02	4-10	1-5	3-3	1	2	3	3	4	12	1	2	0	2	0	-17		G% PT%	1-10	10.0%
1 Grace Tow		16:11	0-1	0-0	3-4	1	5	6	2	3	3	0	2	0	0	0	-3		P1% T%	6-9	66.7%
Aniyah Carp		07:46	0-0	0-0	0-0	0	2	2	0	1	0	0	1	0	0	0	-3	₄th F		9-13	69.2%
41 Angel Burgi		07:06	1-1	0-0	0-0	1	0	1	2	2	2	1	1	0	0	0	-1		G% PT%	1-2	50.0%
21 Kylee Lewa	ndowski	04:14	0-2	0-1	0-0	0	0	0	0	0	0	0	0	0	0	0	3		P1% T%	1-2 4-5	80%
33 Maya Ettle		01:11	0-0	0-0	0-0	0	0	0	0	0	0	0	0	0	0	0	5	GMF		23-60	38.3%
Team						0	3	3			0		0						PT%	5-25	20.0%
Totals			23-60	5-25	13-17	8	23	31	13	19	64	11	16	7	4	4	-21		T%	13-17	76.5%
												Т	echr	nical	Fou	ls: N	ONE		Dead E	Ball Rebo	ounds: 4, 0
Virginia Tech - 85		R	cord:			_			_		_	_	_		_			_			
			FG	3P	FT		bou		Fo		ΤP	AS	то	ST		cks	+/-			10-19	
NO. Name		Min	M-A	M-A	M-A		DR		_	FD				-	BS	BA		1 st F			52.6%
23 Asiah Jones			8-14	0-0	1-2	2	3	5	0	1	17	2	1	0	1	1	21		PT% T%	3-6 1-2	50.0% 50%
33 Elizabeth K		30:13	5-9	0-0	5-6	2	15	17	2	7	15	2	4	1	2	2	26	2nd F		7-14	50.0%
2 Aisha Shep		33:50	5-12	5-8	0-0	0	0	0	3	1	15	2	1	3	1	0	15		O% PT%	4-9	44.4%
5 Georgia Am		23:55	7-11	4-7	1-2	0	2	2	3	3	19	4	4	0	0	1	15		T%	0-0	44.4%
22 Cayla King	G	24:06	4-8	3-7	0-0	1	0	1	3	0	11	2	1	1	0	0	23	3rd F		7-13	53.8%
10 Da'Ja Gree		14:12	1-1 0-3	0-0	0-0	0	3	3	2	0	2	1	2	0	0	0	8 12		O% PT%	2-5	40.0%
															0	0					
35 Taylor Gein		16:03			0-0	0	2	2	2	0	0	1		0					T%	3.4	75%
40 Alex Obouh	Fegue	06:51	3-5	0-0	0-0	1	2	3	2	0	6	0	0	0	0	0	-5		T%	3-4	75%
40 Alex Obouh 3 Chloe Broo	Fegue	06:51 08:54	3-5 0-2	0-0 0-2	0-0 0-0	1	2	3	2	0	6	0	0	0	0	0	-5 -3	4th F	G%	9-21	42.9%
40 Alex Obouh 3 Chloe Broo 0 Makayla En	Fegue ks nis	06:51 08:54 05:07	3-5 0-2 0-0	0-0 0-2 0-0	0-0 0-0 0-0	1 0 1	0 0	3 0 1	2 1 1	0 0	6 0 0	0 3 0	0	0 0	0	0	-5 -3 2	4 th F	G% PT%		42.9% 33.3%
40 Alex Obouh 3 Chloe Broo 0 Makayla En 12 Shelby Call	Fegue ks nis noun	06:51 08:54 05:07 04:04	3-5 0-2 0-0 0-0	0-0 0-2 0-0 0-0	0-0 0-0 0-0 0-2	1 0 1 2	0 0 1	3 0 1 3	2 1 1 0	0 0 0 1	6 0 0	0 3 0 0	0 0 0	0 0 0	0 0 0	0	-5 -3 2 -4	4 th F	G% PT% T%	9-21 3-9	42.9%
40 Alex Obouh 3 Chloe Broo 0 Makayla En 12 Shelby Call 11 D'asia Greg	Fegue ks nis noun	06:51 08:54 05:07	3-5 0-2 0-0	0-0 0-2 0-0	0-0 0-0 0-0	1 0 1 2	2 0 0 1	3 0 1 3	1 1	0 0	60000	0 3 0	0 0 0 0	0 0	0	0	-5 -3 2	4 th F 3 F GM F	G% PT% T%	9-21 3-9 3-6	42.9% 33.3% 50%
40 Alex Obouh 3 Chloe Broo 0 Makayla En 12 Shelby Call 11 D'asia Greo Team	Fegue ks nis noun	06:51 08:54 05:07 04:04	3-5 0-2 0-0 0-0 0-2	0-0 0-2 0-0 0-0 0-0	0-0 0-0 0-0 0-2 0-0	1 0 1 2 1	2 0 0 1 0	3 0 1 3 1	1 1 0 0	0 0 0 1 0	6 0 0 0 0	0 3 0 0	0 0 0 0 0	0 0 0 0 0	0 0 0 0 0	0 0 0	-5 -3 2 -4 -5	4 th F 3 F GM F	G% PT% T% G%	9-21 3-9 3-6 33-67	42.9% 33.3% 50% 49.3%
40 Alex Obouh 3 Chloe Broo 0 Makayla En 12 Shelby Call 11 D'asia Greg	Fegue ks nis noun	06:51 08:54 05:07 04:04	3-5 0-2 0-0 0-0	0-0 0-2 0-0 0-0 0-0	0-0 0-0 0-0 0-2 0-0	1 0 1 2	2 0 0 1	3 0 1 3	1 1 0 0	0 0 0 1	60000	0 3 0 0 0	0 0 0 0 0 0	0 0 0 0 0	0 0 0 0 0	0 0 0 0	-5 -3 2 -4 -5	4 th F 3 F GM F 3	G% PT% T% G% PT%	9-21 3-9 3-6 33-67 12-29 7-12	42.9% 33.3% 50% 49.3% 41.4%
40 Alex Obouh 3 Chloe Broo 0 Makayla En 12 Shelby Call 11 D'asia Greo Team	Fegue ks nis noun	06:51 08:54 05:07 04:04 04:59	3-5 0-2 0-0 0-0 0-2 33-67	0-0 0-2 0-0 0-0 0-0	0-0 0-0 0-0 0-2 0-0	1 0 1 2 1	2 0 0 1 0	3 0 1 3 1	1 1 0 0	0 0 0 1 0	6 0 0 0 0	0 3 0 0 0	0 0 0 0 0 0	0 0 0 0 0	0 0 0 0 0	0 0 0 0	-5 -3 2 -4 -5	4 th F 3 F GM F 3	G% PT% T% G% PT%	9-21 3-9 3-6 33-67 12-29 7-12	42.9% 33.3% 50% 49.3% 41.4% 58.3%
40 Alex Obouh 3 Chloe Broo 0 Makayla En 12 Shelby Call 11 D'asia Greg Team Totals	Fegue ks nis noun lig	06:51 08:54 05:07 04:04 04:59	3-5 0-2 0-0 0-0 0-2 33-67	0-0 0-2 0-0 0-0 0-2	0-0 0-0 0-0 0-2 0-0	1 0 1 2 1	2 0 0 1 0 1 29	3 0 1 3 1	2 1 1 0 0	0 0 0 1 0	6 0 0 0 0 85	0 3 0 0 0	0 0 0 0 0 0	0 0 0 0 0	0 0 0 0 0	0 0 0 0 4	-5 -3 2 -4 -5 21	4 th F 3 F GM F 3	G% PT% T% G% PT%	9-21 3-9 3-6 33-67 12-29 7-12	42.9% 33.3% 50% 49.3% 41.4% 58.3%
40 Alex Obouh 3 Chloe Broo 0 Makayla En 12 Shelby Call 11 D'asia Greg Team Totals	Fegue ks nis noun	06:51 08:54 05:07 04:04 04:59	3-5 0-2 0-0 0-0 0-2 33-67	0-0 0-2 0-0 0-0 0-2	0-0 0-0 0-0 0-2 0-0 7-12	1 0 1 2 1	2 0 0 1 0 1 29	3 0 1 3 1 2	2 1 1 0 0	0 0 0 1 0	6 0 0 0 0 85	0 3 0 0 0	0 0 0 0 0 0 14 echr	0 0 0 0 0 5 nical	0 0 0 0 0 7	0 0 0 0 4 Is: N	-5 -3 2 -4 -5 21	4 th F 3 F GM F 3	G% PT% T% G% PT%	9-21 3-9 3-6 33-67 12-29 7-12	42.9% 33.3% 50% 49.3% 41.4% 58.3%
40 Alex Obouh 3 Chloe Broo 0 Makayla En 12 Shelby Call 11 D'asia Greg Team Totals Biggest lead Best Scoring Ri	Fegue ks nis noun lg Spider 0 (1st 10:00)	06:51 08:54 05:07 04:04 04:59 Hokie	3-5 0-2 0-0 0-0 0-2 33-67	0-0 0-2 0-0 0-0 0-2 12-29 Points Turno	0-0 0-0 0-0 0-2 0-0 7-12 s from	1 0 1 2 1 1 1 1 1 1 1 1	2 0 0 1 0 1 29	3 0 1 3 1 2 40	1 1 0 0	0 0 0 1 0	6 0 0 0 0 85	0 0 0 0 17	0 0 0 0 0 0 14 echr	0 0 0 0 0 5 nical	0 0 0 0 0 0	0 0 0 0 4 Is: N	-5 -3 2 -4 -5 21 ONE	4 th F 3 F GM F 3	G% PT% T% G% PT%	9-21 3-9 3-6 33-67 12-29 7-12	42.9% 33.3% 50% 49.3% 41.4% 58.3%
40 Alex Obouh 3 Chloe Broo 0 Makayla En 12 Shelby Call 11 D'asia Greo Team Totals	Fegue ks nis noun lg Spider 0 (1st 10:00)	06:51 08:54 05:07 04:04 04:59 Hokie	3-5 0-2 0-0 0-0 0-2 33-67	0-0 0-2 0-0 0-0 0-2 12-29 Points Turno Paint Secon	0-0 0-0 0-0 0-2 0-0 7-12 s from	1 0 1 2 1 1 1 1 1 1 1 1 1 1 1 1 1 1 1 1	2 0 0 1 0 1 29	3 0 1 3 1 2 40	2 1 0 0 19	0 0 0 1 0	6 0 0 0 0 85	0 3 0 0 0	0 0 0 0 0 0 14 echr	0 0 0 0 0 5 nical	0 0 0 0 0 7	0 0 0 0 4 Is: N	-5 -3 2 -4 -5 21 ONE	4 th F 3 F GM F 3	G% PT% T% G% PT%	9-21 3-9 3-6 33-67 12-29 7-12	42.9% 33.3% 50% 49.3% 41.4% 58.3%
40 Alex Obouh 3 Chloe Broo 0 Makayla En 12 Shelby Call 11 D'asia Greg Team Totals Biggest lead Best Scoring Ri Lead Changes	Fegue cs nis noun gg Spider 0 (1st 10:00); in 6 (3rd 7:36)	06:51 08:54 05:07 04:04 04:59 Hokie	3-5 0-2 0-0 0-0 0-2 33-67	0-0 0-2 0-0 0-0 0-2 12-29 Points Turno Paint Secon	0-0 0-0 0-0 0-2 0-0 7-12 s from	1 0 1 2 1 1 1 1 1 1 1 1 1 1 1 1 1 1 1 1	2 0 0 1 0 1 29	3 0 1 3 1 2 40	2 1 1 0 0 19 Hok	0 0 0 1 1 0	6 0 0 0 0 85	0 0 0 0 17 T	0 0 0 0 0 0 0 14 echr	0 0 0 0 0 0 5 mical	0 0 0 0 0 0 Fou	0 0 0 0 4 Is: N	-5 -3 2 -4 -5 21 ONE TOT 64	4 th F 3 F GM F 3	G% PT% T% G% PT%	9-21 3-9 3-6 33-67 12-29 7-12	42.9% 33.3% 50% 49.3% 41.4% 58.3%
40 Alex Obouh 3 Chloe Broo 0 Makayla En 12 Shelby Call 11 D'asia Greg Team Totals Biggest lead Best Scoring Ri	Fegue ss nois sooun lg Spider 0 (1st 10:00) an 6 (3rd 7:36) 0	06:51 08:54 05:07 04:04 04:59 Hokie	3-5 0-2 0-0 0-0 0-2 33-67 98 3:49)	0-0 0-2 0-0 0-0 0-2 12-29 Points Turno Paint Secon	0-0 0-0 0-0 0-2 0-0 7-12 s from overs	1 0 1 2 1 1 1 1 1 1 1 1 1 1 1 1 1 1 1 1	2 0 0 1 0 1 29	3 0 1 3 1 2 40 ider 4	2 1 1 0 0 19 Hok 18 36	0 0 0 1 0 13	6 0 0 0 0 85	0 0 0 0 17	0 0 0 0 0 0 0 14 echr	0 0 0 0 0 0 5 mical	0 0 0 0 0 0	0 0 0 0 4 Is: N	-5 -3 2 -4 -5 21 ONE	4 th F 3 F GM F 3	G% PT% T% G% PT%	9-21 3-9 3-6 33-67 12-29 7-12	42.9% 33.3% 50% 49.3% 41.4% 58.3%





GAME THREE



GEORGE WASHINGTON 64 VIRGINIA TECH 85

CASSELL COLISEUM - BLACKSBURG, VA - DEC. 1, 2020 - ATTENDANCE: 250

BLACKSBURG – Georgia Amoore scored the game's first two baskets on layups and Tech sprinted out to a 13-0 lead that would be indicative of the evening as the Hokie defeated George Washington 92-57 Tuesday night on Carilion Clinic Court at Cassell Coliseum to move to 3-0 on the young season.

The Colonials dropped to 2-1.

Senior guard Aisha Sheppard continued her tear to open the season by knocking down four 3-pointers in the opening 20 minutes, helping the Hokies take a 49-27 advantage into the locker room. She had 18 points on 6 of 9 shooting and keyed a 12-4 run to end the half.

Tech also received a big night from its other All-ACC performer as center Elizabeth Kitley registered a double-double with 16 points and 12 rebounds. She made all seven of her field goal attempts.

In the third quarter the Hokies used a 15-0 run to grab a 39-point lead with timely contributions from Alex Obouh Fegue and Makayla Ennis off the bench, who hit two triples in the contest.

Tech's 92 points were 17 more than the Colonials had given up in its first two contests combined.

INSIDE THE BOX SCORE

- •Tech owned the glass with a 48-19 margin
- •The Hokies made a season-high 16 triples while the Colonials made just two
- •GW was 50% from the free throw line (11-22)
- •Tech's assist to turnover ratio was 1.0 (18-18)

GAME NOTES

- •Virginia Tech is now 12-10 against the Colonials.
- •Kenny Brooks' record moves to 89-49 at Virginia Tech and 426-171 in his career.
- •Tech is 11-2 all-time on December 1.
- •The win was the Hokies' 58th straight against non-conference opposition inside Cassell.
- *Tech's starting lineup of Amoore, Sheppard, Cayla King, Jones and Kitley, accounted for 72 points
- •Kitley registered a double-double (16 points, 12 rebounds), her third consecutive to open the season and the first time in her career that she has had three in a row.
- •The 22-point output was Sheppard's first 20-point game since scoring 32 vs. Virginia (Feb. 23, 2020)

Georg	ge Washington	- 57	Re	cord: 2																	
				FG	3P	FT		bou	nds TOT	Fo	uls	TP	AS	то	ST	Blo	cks RA	+/-	Shooti	ng By Pe	eriod 35.3%
	Name		Min	M-A	M-A	M-A				• •		_							151 FG% 3PT%	0-17	0.0%
	Faith Blethen Neila Luma	F	26:11	2-6 1-5	1-3 0-1	0-0	0	0	2	5	0	5	3	0	1	0	1	-19 -7	FT%	1-4	25%
			15:19 22:54	3-10	0-0		0	3	0	3		8	0	0	1 2	0	1	-/ -20	2nd FG%	7-17	41.2%
0	Mayowa Taiw Jasmine Whit			5-10	1-3	2-8	1	1	1	2	4	13	3	1	1	1	0	-34	3PT%	0-1	0.0%
	Maddie Loder	iley G	22:48	2-6	0-2	4.4	0	3	3	1	3	8	4	1	2	0	0	-15	FT%	0-2	0%
1	Ali Brigham		24:02	6-10	0-0	1-2	0	3	3	0	2	13	0	3	2	1	0	-20	3rd FG%	2-11	18.2%
	Essence Brov	wn	22:51	1-2	0-0	1-2	0	0	0	1	1	3	1	1	0	0	0	-23	3PT%	0-3	0.0%
3	Aurea Gingras		22:11	1-1	0-0	1-4	0	1	1	0	2	3	1	0	2	0	0	-13	FT%	5-6	83.3%
	Caranda Pere		14:59	1-3		0-0	0	0	0	1	0	2	1	2	0	0	0	-21	4th FG%	7-11	63.6%
4	Piper Macke		01:35	0-1	0-0	0-0	1	0	1	0	0	0	0	0	0	0	1	-3	3PT%	2-4	50.0%
Tear			,				2	2	4	Ť	_	0	Ť	0	Γ,	_	_	_	FT%	5-10	50%
Tota	ıls			22-56	2-9 1	11-22	4	15	19	13	17	57	13	8	11	2	4	-35	GM FG% 3PT%	22-56 2-9	39.3% 22.2%
							_			_			Т	ech	nical	Fou	ls: N	ONE	3P1% FT%	11-22	50.0%
																					ounds: 6, 0
/irgir	nia Tech - 92		R	cord: 3	1-0														Deau	Dali Nebu	Julius. 0, 0
				FG	3P	FT		ebou			ouls	TP	AS	то	ST		cks	+/-		ng By Pe	
	Name		Min	M-A	M-A	M-A		DR			FD					BS	BA	·	1st FG%	10-16	62.5%
	Asiah Jones	F	22:33	2-7	0-1	1-2	2	6	8	3	2	5	1	6	0	1	0	11	3PT% FT%	2-6 3-4	33.3% 75%
	Elizabeth Kitle		26:25	7-7	0-0	2-3	2	10	12	1	6	16	2	2	0	1	0	28	2nd FG%	9-14	
2	Aisha Sheppa		26:16	7-12	5-10	3-4	0	3	3	3	3	22	4	2	1	0	1	24	3PT%	6-8	64.3% 75.0%
5	Georgia Amod			7-13	3-6	0-0	0	2	2	1	0	17	2	1	0	0	0	17	FT%	0-0	75.0%
	Cayla King	G		4-7	4-7	0-0	1	2	3	1	1	12	4	2	0	1	0	26	3rd FG%	10-17	58.8%
10	Da'Ja Green		17:21	3-4 2-3	0-0	0-0	1	2	3	0	0	8	2	1	0	0	0	23	3PT%	5-9	55.6%
40 35	Alex Obouh F Taylor Geima		12:00 17:42	0-1	0-0	0-0	1	1	2	2	0	0	3	2	0	0	0	13	FT%	2-3	66.7%
0	Makavla Ennis		08:07	2-3	2-2	0-0	1	1	2	1	0	6	0	0	0	0	0	17	4th FG%	6-16	37.5%
3	Chloe Brooks		07:58	0-1	0-1	0-0	0	0	0	2	0	0	0	0	0	1	0	10	3PT%	3-8	37.5%
12	Shelby Calho		06:49	1-4	0-0	0-0	0	1	1	1	0	2	0	0	1	0	1	2	FT%	1-2	50%
11	D'asia Gregg	uii	04:53	0-1	0-1	0-0	1	2	3	0	0	0	0	1	0	0	0	0	GM FG%	35-63	55.6%
Tear			04.00	0.	0.	00	3	2	5	·	-	0	١	0		•		Ü	3PT%	16-31	51.6%
Tota				35-63	16-31	6-9	13	_	48	17	13	92	18	18	3	4	2	35	FT%	6-9	66.7%
. 000				00 00	10 01	00	10	00	-10			UL						ONE	Dead	Ball Rebo	ounds: 3, 0
		GW	Hokie	96							_										
Bigg	est lead	0 (1 st 10:00) 4	_	_	Points		1			loki	_	P	erio	<u> </u>	Perio						
-	Scoring Run			-	Turno	vers			5	15		\perp		1st	2nd	3rd	4th 7	ОТ			
			15 (3 rd 1	:53)	Paint Secor	-101-			8	34		G	w	13	14	9	21	57			
	d Changes es Tied	0		_	Secor Fast E				1	11	4	Ľ				-					
	s ried with Lead	Ÿ	39:4		Fast E Bench		5		2	8	-1	Hol	kies	25	24	27	16	92			
		00:00						1 2		20											

GAME FOUR



APPALACHIAN STATE 59 VIRGINIA TECH 84

CASSELL COLISEUM - BLACKSBURG, VA - DEC. 4, 2020 - ATTENDANCE: 250

BLACKSBURG – The Virginia Tech women's basketball team jumped out to a 9-0 lead in the opening minutes and would go on to score 50 first half points in a 84-59 rout of Appalachian State Friday afternoon to move to 4-0 on the season.

All-ACC performers Aisha Sheppard (19 points) and Elizabeth Kitley (30 points) led the way for the program's 59th consecutive victory over non-conference opposition on Carillon Clinic Court at Cassell Coliseum.

GAME NOTES

- •Virginia Tech is now 13-2 against the Mountaineers.
- *Kenny Brooks' record moves to 90-49 at Virginia Tech and 427-171 in his career.
- •Tech is 10-5 all-time on December 4.
- •The win was the Hokies' 59th straight against non-conference opposition inside Cassell.
- *Tech's starting lineup of Amoore, Sheppard, Cayla King, Jones and Kitley, accounted for 69 points.
- •Kitley registered a double-double (30 points, 11 rebounds), her fourth consecutive to open the season and the first time in her career that she has had four in a row.
- •The bench accounted for 15 points against the Mountaineers, the best output of the young season for that group.
- •The 50 first half points represent the most Tech has scored in a half this season.

3P FT M-A M-A 1-8 0-3 2-3 0-0 1-1 4-6 1-5 1-2 4-7 1-2 0-0 1-6 0-1 0-0 0-0 0-0 0-0 2-2 1-2 0-0	A OR DR TOT B 1 4 5 D 0 3 3 G 3 3 6 D 2 2 2 4 D 1 3 4 D 0 0 0 D 0 0 0	Fouls PF FD TF 2 3 7 0 1 6 2 5 17 5 1 4 0 3 17 1 5 1 0 0 0	7 1 1 0 6 0 1 0 7 0 2 0 1 0 0 2 7 1 5 0 2 2 1	BS BA 1 1 2 -18 1 0 1 -19 1 0 2 -17 1 0 3 -20 1 0 2 -14	Shooting By Period 1st FG% 4-18 22.29 3PT% 1-7 14.39 FT% 1-4 259 2nd FG% 8-21 38.19 3PT% 4-8 50.09 FT% 1-2 509 3rd FG% 5-15 33.39
1-8 0-3 2-3 0-0 1-1 4-6 1-5 1-2 4-7 1-2 0-0 1-6 0-1 0-0 0-0 0-0 0-0 2-2 1-2 0-0	3 1 4 5 0 0 3 3 3 3 6 2 2 2 4 2 1 3 4 3 0 0 0	2 3 7 0 1 6 2 5 17 5 1 4 0 3 17 1 5 1	0 1 0 7 0 2 0 0 0 2 7 1 5 0 2 2 1	1 2 -18 0 1 -19 0 0 2 -17 1 0 3 -20 1 0 2 -14	3PT% 1-7 14.39 FT% 1-4 259 2nd FG% 8-21 38.19 3PT% 4-8 50.09 FT% 1-2 509
2-3 0-0 1-1 4-6 1-5 1-2 4-7 1-2 0-0 1-6 0-1 0-0 0-0 0-0 0-0 2-2 1-2 0-0	0 0 3 3 6 3 3 6 2 2 2 4 2 1 3 4 6 0 0 0	0 1 6 2 5 17 5 1 4 0 3 17 1 5 1	0 1 0 7 0 2 0 0 0 2 7 1 5 0 2 2 1	0 1 -19 0 2 -17 0 3 -20 0 0 2 -14	FT% 1-4 259 2nd FG% 8-21 38.19 3PT% 4-8 50.09 FT% 1-2 509
1-1 4-6 1-5 1-2 4-7 1-2 0-0 1-6 0-1 0-0 0-0 0-0 0-0 2-2 1-2 0-0	3 3 3 6 2 2 2 4 2 1 3 4 3 0 0 0	2 5 17 5 1 4 0 3 17 1 5 1	7 0 2 0 0 0 2 7 1 5 0 2 2 1	0 2 -17 0 3 -20 0 2 -14	2 nd FG% 8-21 38.19 3PT% 4-8 50.09 FT% 1-2 509
1-5 1-2 4-7 1-2 0-0 1-6 0-1 0-0 0-0 0-0 0-0 2-2 1-2 0-0	2 2 2 4 2 1 3 4 3 0 0 0 0 0 0 0	5 1 4 0 3 17 1 5 1	0 0 2 7 1 5 0 2 2 1	0 3 -20 0 2 -14	3PT% 4-8 50.09 FT% 1-2 509
4-7 1-2 0-0 1-6 0-1 0-0 0-0 0-0 0-0 2-2 1-2 0-0	1 3 4 3 0 0 0 0 0 0 0	0 3 17 1 5 1	7 1 5 0 2 2 1	0 2 -14	FT% 1-2 509
0-0 1-6 0-1 0-0 0-0 0-0 0-0 2-2 1-2 0-0	0 0 0	1 5 1	2 2 1		ard FG% 5-15 33.39
0-1 0-0 0-0 0-0 0-0 2-2 1-2 0-0	0 0 0				
0-0 0-0 0-0 2-2 1-2 0-0			0 0 0	0 0 -9	3PT% 4-8 50.09
0-0 2-2 1-2 0-0		3 0 0			FT% 4-6 66.79
1-2 0-0	2 2 1 3	3 1 4			4th FG% 3-17 17.69
		1 2 3			3PT% 1-4 25.09
0-0 0-0		0 0 0			FT% 3-9 33.39
0-0 0-0	6 3 9	0 0 0		0 0 1	GM FG% 20-71 28.29
10.27 0.21				1 41 25	3PT% 10-27 37.09
10-21 9-21	1 10 22 30	17 21 38			FT% 9-21 42.99
0			recnnic	ai Fouls: NONE	Dead Ball Rebounds: 7,
	Rehounds	Fouls		Blocks	Shooting By Period
M-A M-A	OR DR TOT	PF FD TP	AS TO S	T BS BA +/-	1st FG% 12-18 66.79
0-1 2-4	3 7 10	1 2 14	3 1 1	5 0 15	3PT% 2-4 50.09
0-1 2-4	3 8 11	1 6 30			FT% 3-3 1009
3-6 4-4	0 5 5	3 4 19		0 0 22	2nd FG% 9-14 64.39
1-1 0-0	0 1 1	5 0 5	2 4 0	0 0 3	3PT% 1-4 25.09
0-3 1-2	0 6 6	4 1 1	1 0 0	0 0 21	FT% 3-6 509
1-1 0-0	0 1 1	1 2 3	2 2 2	0 0 21	3rd FG% 7-16 43.89
0-0 0-0	1 1 2	0 0 2		0 1 8	3PT% 1-4 25.09
0-2 0-0	0 4 4	2 2 4	2 1 0	1 0 8	FT% 2-4 509
0-0 0-0	1 3 4	1 0 4	0 4 0		4th FG% 7-17 41.29
0-0 0-0	0 1 1	1 0 0	0 1 0	0 0 2	3PT% 1-4 25.09
0-0 0-0	0 0 0	2 0 0		0 0 1	FT% 1-1 1009 GM FG% 35-65 53.89
0-1 0-0	0 0 0	0 0 2	0 0 0	0 0 -1	GM FG% 35-65 53.89 3PT% 5-16 31.39
	2 2 4	0	0		FT% 9-14 64.39
5-16 9-14	10 39 49	21 17 84	17 18 6	11 1 25	Dead Ball Rebounds: 3,
			Technic	al Fouls: NONE	Dodd Dail recoolids. 0,
Dainta from	n Ann Ct	Hakiaa			1
Points fron				eriod Scoring	
Turnovers	15	24		eriod Scoring nd 3rd 4th TOT	
Furnovers Paint	15 16	24 48	1st 2		
Turnovers	15 16 nance 9	24 48	1st 2st 2st 4pp St 10 2	nd 3rd 4th TOT	
0	3P FT M-A M-A 0-1 2-4 0-1 2-4 3-6 4-4 1-1 0-0 0-3 1-2 1-1 0-0 0-0 0-0 0-0 0-0 0-0 0-0 0-0 0-0 0-1 0-0	3P FT Rebounds MA MA CR RE 170 0-1 2-4 3 8 11 1-6 0-6 0 1 1 1-7 0-6 0 1 1 1-7 0-6 0 1 1 1-7 0-7 0 1 1 1-7 0-7 0 1 1 1-7 0-7 0 1 1 1-7 0-7 0 1 1 1-7 0-7 0 1 1-7 0-7 0 1 1-7 0-7 0 1 1-7 0-7 0 1 1-7 0-7 0 1 1-7 0-7 0 1 1-7 0-7 0 1 1-7 0-7 0 1 1-7 0-7 0 1 1-7 0-7 0 1 1-7 0-7 0 1 1-7 0-7 0 1 1-7 0-7 0 1 1-7 0-7 0 1 1-7 0-7 0 1 1-7 0-7 0 1 1-7 0-7 0 1 1-7 0-7 0 1 1-7 0-7 0 1 1 1-7 0 1 1 1-7 0 1 1 1 1 1 1 1 1 1 1 1 1 1 1 1 1 1 1 1	3P FT Rebounds Fouls 14	Technic Table 1	Technical Fouls: NONE Tech



GARDNER-WEBB VIRGINIA TECH

39 73

CASSELL COLISEUM - BLACKSBURG, VA - DEC. 6, 2020 - ATTENDANCE: 250

BLACKSBURG – The Virginia Tech women's basketball team moved to 5-0 with a 73-39 victory over the visiting Gardner-Webb Runnin' Bulldogs on Carilion Clinic Court at Cassell Coliseum Sunday afternoon behind another double-double from center Elizabeth Kitley and three other starters who scored in double figures.

Tech got out to an 11-2 lead early and had an efficient 46% day shooting from the field that included eight 3-pointers, five coming from senior guard Aisha Sheppard.

Gardner-Webb fell to 0-4 on the season.

The Hokies are 5-0 for the fifth straight season under head coach Kenny Brooks.

GAME NOTES

- •Virginia Tech is now 5-0 against the Runnin' Bulldogs.
- *Kenny Brooks' record moves to 91-49 at Virginia Tech and 428-171 in his career.
- •Tech is 8-6 all-time on December 6.
- •The win was the Hokies' 60th straight against non-conference opposition inside Cassell.
- *Tech's starting lineup of Amoore, Sheppard, Cayla King, Jones and Kitley, accounted for 64 points.
- •Kitley registered a double-double (17 points, 17 rebounds), her fifth consecutive to open the season

PITT VIRGINIA TECH

<u>/ I</u>

CASSELL COLISEUM - BLACKSBURG, VA - DEC. 10, 2020 - ATTENDANCE: 250

BLACKSBURG – The Virginia Tech women's basketball team was down early and trailed by as many as 11, but regrouped at halftime and earned an 88-71 victory over Pitt Thursday night on Carilion Clinic Court at Cassell Coliseum. The win moves the Hokies to 6-0 and 1-0 in the league.

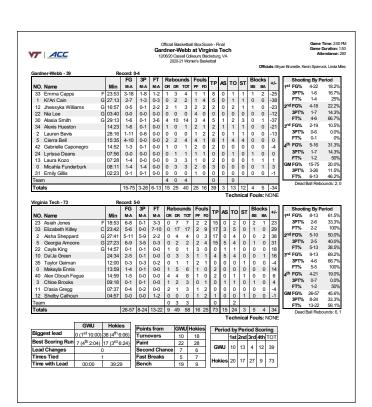
The Hokies were led by 29 points from sophomore Cayla King, who hit seven 3's, and fellow starters Aisha Sheppard (17), Elizabeth Kitley (15) and Georgia Amoore (13) were also in double figures.

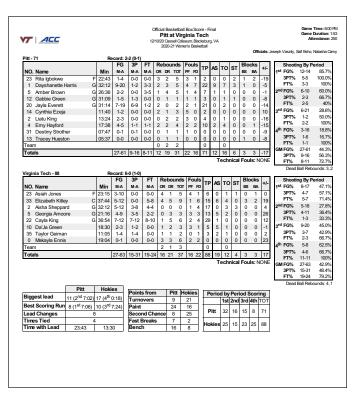
Pitt, who was led by 22 points from Dayshanette Harris fell to 2-2 (0-1) on the season.

The Hokies are now 8-9 all-time in ACC openers and 9-8 in ACC home openers

GAME NOTES

- •Virginia Tech is now 11-5 against the Panthers
- *Kenny Brooks' record moves to 92-49 at Virginia Tech and 429-171 in his career.
- •Tech is 6-3 all-time on December 10 and 0-0 in conference play on this date.
- •Tech's starting lineup of Amoore, Sheppard, Cayla King, Jones and Kitley, accounted for 80 points, a season best.
- •King's 29 points are a career-best as were her 37 minutes played, seven field goals and eight free throws made. She also registered six rebounds for the second time this season, her highest single game output in that category.





29



GAME SEVEN



VIRGINIA TECH NOTRE DAME

78

U

PURCELL PAVILION • NOTRE DAME, IND. • DEC. 17, 2020 • ATTENDANCE: 64

NOTRE DAME, IND. – The Virginia Tech women's basketball team fell on the road to Notre Dame 84-78 Thursday night. The loss was the team's first of the season (6-1, 1-1), on a night where it played just its first road contest.

Notre Dame, who was led by 23 points from Maddy Westbeld improved to 3-3, 1-1.

Tech struggled initially in the contest but found a rhythm late in the opening frame, ending on an 11-3 run to carry a nine-point advantage into the second quarter. But the Irish had a run of their own, 15-3 to retake the lead heading into the break.

In a back-and-forth second half, the Fighting Irish did enough to stifle the Hokies, who committed 21 turnovers in the game.

Point guard Georgia Amoore had a career-best 23 points in the game and center Elizabeth Kitley registered a game-high 25 points and pulled down seven rebounds.

GAME NOTES

- •Virginia Tech is now 2-12 against the Fighting Irish.
- •Kenny Brooks' record moves to 92-50 at Virginia Tech and 429-172 in his career.
- •Tech is 2-3 all-time on December 17.
- Virginia Tech is 2-15 in the first ACC road contest of the season.
- •Tech's starting lineup of Amoore, Sheppard, Cayla King, Jones and Kitley, accounted for 66 points.

Official Basketball Box Score - Final Virginia Tech at Notre Dame NC44 NO. Name BS BA 11-18 2-6 2-2 5-11 2-6 0-0 9-16 3-5 3-4 5-15 3-10 3-3 30-60 10-27 23 Asiah Jones 33 Elizabeth Kitley 2 Aisha Sheppard 5 Georgia Amoore 22 Cayla King 0 Makayla Ennis F 23:56 C 38:44 G 26:00 G 35:57 G 25:40 13:11 29:46 03:58 3PT% FT% 33.3% 100% 45.5% 33.3% 0% 56.3% 60.0% 75% 33.3% 100% 50.0% 37.0% 0-0 2-6 5-12 0-4 1-1 2-3 0-0 3PT% FT% d FG% 3PT% FT% h FG% 3PT% FT% M FG% 3PT% 5 Georgia Amoore 22 Cayla King 0 Makayla Ennis 10 Da'Ja Green 40 Alex Obouh Fegue 35 Taylor Geima NO. Name

34 Maddy Westbeld
30 Mikayla Vaughn
1 Dara Mabrey
10 Katlyn Gilbert 7-16 3-3 2-4 1-5 6-10 1-2 7-9 0-0 2-2 3-4 2-6 2-2 0-0 4-4 0-0 0-0 0-0 1-1 0-0 5-9 13:36 G 22:28 G 30:27 G 34:12 20:07 53.3% 66.7% 100% FG% 3PT% FT% FG% 3PT% FT% FG% 8-15 4-6 6-6 7-13 2-4 4-4 6-12 53.8% 50.0% 100% 50.0% 66.7% 50% 52.8% 53.3% 3PT% FT% M FG% 3PT% FT% 11 (2nd 8:09) 7 (3rd 9:46) 24 19 30 34 Best Scoring Run 8(1st 0:35) 15(2nd 1:50) ead Changes

GAME EIGHT



FLORIDA STATE VIRGINIA TECH

<u>70</u>

CASSELL COLISEUM - BLACKSBURG, VA - DEC. 31, 2020 - ATTENDANCE: 250

BLACKSBURG – In their return to the court after the holidays, the Virginia Tech women's basketball team fell 73-63 to visiting Florida State on Carilion Clinic Court at Cassell Coliseum Thursday afternoon. Tech will enter the New Year on a two-game skid after a loss to Notre Dame in their last outing, two weeks ago.

Florida State, (4-1, 1-1) earned the win with timely shooting, taking advantage of the free throw line and forcing the Hokies into mistakes as Tech finished with 20 turnovers in the contest. Sammi Puisis knocked down five of the Seminoles' 10 3-pointers and as a team, FSU converted 21-22 free throws.

After the 'Noles opened a 22-point advantage with 8:12 to go in the fourth, the Hokies responded with an 18-3 run of their own, with baskets from Azana Baines, Aisha Sheppard and Elizabeth Kitley to cut the margin to 10. From there the Hokies continued to apply pressure in the backcourt and a Sheppard three briefly brought the score to 69-63 under a minute but the Hokies would get no closer.

Virginia Tech, (6-2, 1-2) committed 20 turnovers, were outrebounded and took just nine free throws in the game.

Sheppard led all scorers with 21 points.

GAME NOTES

- •Virginia Tech is now 10-30 against the Seminoles.
- *Kenny Brooks' record moves to 92-1 at Virginia Tech and 429-173 in his career.
- *Tech is 2-2 all-time on December 31.
- •Azana Baines made her Virginia Tech debut against the 'Noles. The Duke transfer had nine points in 18 minutes in the contest.
- •Center Elizabeth Kitley recorded a double-double with 16 points and 10 rebounds. She leads the conference with six on the season.
- •Tech's starting lineup of Amoore, Sheppard, Cayla King, Jones and Kitley, accounted for 54 points.

NO. Name 32 Valencia Myers 0 Bianca Jackson 2 Sammie Puisis		Min	Record	± 4-1 (3-1)																
32 Valencia Myers 0 Bianca Jackson 2 Sammie Puisis		Min		3P	F		Doh	ound	le E	ouls	. 1	_		_	BI	ocks			na By P	oriod
Bianca Jackson Sammie Puisis					M-			DR TO		F FE		AS	то	ST	BS		+/-	1st FG%	5-13	38.5%
2 Sammie Puisis	(F 24:4	8 3-6	0-0	2-:	2	0 :	5 5	5 4	4	8	0	2	1	2	0	-2	3PT%	2-4	50.0%
		G 35:0	4 3-1	1 1-1	4-	4	0	1 1	0	5	11	3	5	1	0	- 1	7	FT%	1-2	50%
	(0-			2 3			15			2	0	1	10	2 nd FG%	7-14	50.0%
10 Kourtney Weber		G 26:0			4-			2 4			14			0	0	0	-2	3PT%	4-7	57.1%
24 Morgan Jones	(G 25:5			8-			5 5			15			1	2	1	1	FT%	6-6	100%
 River Baldwin 		18:2			0-			2 6			2	1	0	2	1	1	12	3 rd FG%	7-14	50.0%
33 Izabela Nicoletti		15:1			0-			1 1			0	1	1	0	0	0	14	3PT% FT%	2-3 6-6	66.7% 100%
5 Sara Bejedi		14:5			3-			2 3			8	3		0	0	- 1	10	4th FG%	2-11	18 2%
3 Sayawni Lassiter	r	02:4	7 0-0	0-0	0-			0 0		0	0	0	1	0	0	0	0	4" FG% 3PT%	2-11	100.0%
Team							2	3 5	į .		0		0					SPT%	2-2 8-8	100.0%
Totals			21-5	52 10-16	21-	22 1	10 2	23 33	3 1	7 21	73	12	17	7	5	5	10	GM FG%	21-52	40.4%
												T	echi	nical	Fou	ls: N	ONE	3PT%	10-16	62.5%
																		FT%	21-22	95.5%
																		Dead	Ball Reb	ounds: 1.0
/irginia Tech - 63			Record	1: 6-2 (1-2																
		_				_			_			_								
NO Name			FC	G 3P	FT			ınds	Fou		TP .	AS	то	ST	Blo		+/-		ng By P	
NO. Name		Mir	FC n M-	G 3P A M-A	FT M-A	OR	DR	TOT	PF	FD		_			BS	ВА	•	1st FG%	5-13	38.5%
23 Asiah Jones		Mir F 23:0	FC n M-	G 3P A M-A 5 0-0	FT M-A 1-2	OR 0	DR 2	тот 2	PF 4	FD 3	9	1	6	1	BS 1	BA 0	2	1 st FG% 3PT%	5-13 3-6	38.5% 50.0%
23 Asiah Jones 33 Elizabeth Kitley	(Mir F 23:0 C 30:3	FC n M- 05 4- 96 7-1	G 3P A M-A 5 0-0 11 0-0	FT M-A 1-2 2-2	OR 0 6	DR 2 7	тот 2 13	PF 4 2	FD 3 5	9	1 2	6 2	1 0	BS 1 3	BA 0 0	2 -3	1 st FG% 3PT% FT%	5-13 3-6 2-2	38.5% 50.0% 100%
23 Asiah Jones 33 Elizabeth Kitley 2 Aisha Sheppard	0	Mir F 23:0 C 30:3 G 38:2	FC n M- 05 4- 06 7-1 22 6-1	G 3P A M-A 5 0-0 11 0-0 18 6-16	FT M-A 1-2 2-2 3-3	0R 0 6 0	DR 2 7 2	2 13 2	PF 4 2 3	3 5 3	9 16 21	1 2 4	6 2 2	1 0 2	1 3 1	0 0 1	2 -3 -7	1 st FG% 3PT%	5-13 3-6	38.5% 50.0%
23 Asiah Jones 33 Elizabeth Kitley 2 Aisha Sheppard 5 Georgia Amoore		Mir F 23:0 C 30:3 G 38:2 G 19:3	FC M- 05 4- 06 7-1 22 6-1 34 1-	G 3P A M-A 5 0-0 11 0-0 18 6-16 4 1-3	FT M-A 1-2 2-2 3-3 2-2	OR 0 6 0 0	DR 2 7 2 1	13 2 13 2	4 2 3 1	FD 3 5 3	9 16 21 5	1 2 4 5	6 2 2 3	1 0 2 0	1 3 1 0	0 0 1 1	2 -3 -7 -9	1 st FG% 3PT% FT% 2 nd FG%	5-13 3-6 2-2 5-13	38.5% 50.0% 100% 38.5%
23 Asiah Jones 33 Elizabeth Kitley 2 Aisha Sheppard 5 Georgia Amoore 22 Cayla King		Mir F 23:0 C 30:3 G 38:2 G 19:3 G 22:1	FC M- 05 4- 86 7-1 22 6-1 34 1- 10 1-	G 3P A M-A 5 0-0 11 0-0 18 6-16 4 1-3 7 1-7	FT M-A 1-2 2-2 3-3 2-2 0-0	OR 0 6 0 0 0	DR 2 7 2 1 2	13 2 1 1 2	PF 4 2 3 1 4	3 5 3 1	9 16 21 5 3	1 2 4 5	6 2 2 3 0	1 0 2 0 0	1 3 1 0 0	0 0 1 1 0	-3 -7 -9 -2	1st FG% 3PT% FT% 2nd FG% 3PT%	5-13 3-6 2-2 5-13 3-8	38.5% 50.0% 100% 38.5% 37.5%
23 Asiah Jones 33 Elizabeth Kitley 2 Aisha Sheppard 5 Georgia Amoore 22 Cayla King 10 Da'Ja Green		Mir F 23:0 C 30:3 G 38:2 G 19:3 G 22:1 18:4	n M- 05 4- 86 7-1 22 6-1 34 1- 10 1-	G 3P A M-A 5 0-0 11 0-0 18 6-16 4 1-3 -7 1-7 1 0-0	FT M-A 1-2 2-2 3-3 2-2 0-0 0-0	OR 0 6 0 0 0 0	DR 2 7 2 1 2 0	TOT 2 13 2 1 2 0	PF 4 2 3 1 4 0	FD 3 5 3 1 1 4	9 16 21 5 3	1 2 4 5 0 3	6 2 2 3 0 2	1 0 2 0 0	BS 1 3 1 0 0 0 0	BA 0 0 1 1 1 0 1 1	2 -3 -7 -9 -2	1st FG% 3PT% FT% 2nd FG% 3PT% FT%	5-13 3-6 2-2 5-13 3-8 3-3	38.5% 50.0% 100% 38.5% 37.5% 100%
23 Asiah Jones 33 Elizabeth Kitley 2 Aisha Sheppard 5 Georgia Amoore 22 Cayla King 10 Da'Ja Green 15 Azana Baines		Mir F 23:0 C 30:3 G 38:2 G 19:3 G 22:1 18:4 17:2	FC M- 05 4- 86 7-1 22 6-1 34 1- 10 1- 10 0- 28 4-	G 3P A M-A 5 0-0 11 0-0 18 6-16 4 1-3 7 1-7 1 0-0 8 1-1	FT M-A 1-2 2-2 3-3 2-2 0-0 0-0 0-0	OR 0 0 0 0 1	DR 2 7 2 1 2 0 3	13 2 1 1 2 1 2 0 4	PF 4 2 3 1 4 0 2	FD 3 5 3 1 1 4 0	9 16 21 5 3 0	1 2 4 5 0 3	6 2 2 3 0 2 3	1 0 2 0 0 1	BS 1 3 1 0 0 0 0 0 0	BA 0 0 1 1 1 0 1 1 1	2 -3 -7 -9 -2 -18	1st FG% 3PT% FT% 2nd FG% 3PT% FT% 3rd FG%	5-13 3-6 2-2 5-13 3-8 3-3 4-15	38.5% 50.0% 100% 38.5% 37.5% 100% 26.7%
23 Asiah Jones 33 Elizabeth Kitley 2 Aisha Sheppard 5 Georgia Amoore 22 Cayla King 10 Da'Ja Green 15 Azana Baines 35 Taylor Geiman		Mir F 23:0 C 30:3 G 38:2 G 19:3 G 22:1 18:4 17:2 19:0	FC Max 105 4-1 106 7-1 122 6-1 134 1-1 10 1-1 10 0-1 10 0-1 10 0-1 10 0-1	G 3P A M-A 5 0-0 11 0-0 18 6-16 4 1-3 -7 1-7 1 0-0 8 1-1 -2 0-1	FT M-A 1-2 2-2 3-3 2-2 0-0 0-0 0-0 0-0	OR 0 6 0 0 0 1 0	DR 2 7 2 1 2 0 3 0	13 2 1 2 0 4 0 0	PF 4 2 3 1 4 0 2 3	FD 3 5 3 1 1 4 0 0 0	9 16 21 5 3 0 9	1 2 4 5 0 3 3	6 2 2 3 0 2 3 1	1 0 2 0 0 1 0	BS 1 3 1 0 0 0 0 0 0 0 0	BA 0 0 1 1 1 0 1 1 1 1 1	2 -3 -7 -9 -2 -18 -5 2	1st FG% 3PT% FT% 2nd FG% 3PT% FT% 3rd FG% 3PT%	5-13 3-6 2-2 5-13 3-8 3-3 4-15 0-7	38.5% 50.0% 100% 38.5% 37.5% 100% 26.7% 0.0%
23 Asiah Jones 33 Elizabeth Kitley 2 Aisha Sheppard 5 Georgia Amoore 22 Cayla King 10 Da'Ja Green 15 Azana Baines 35 Taylor Geiman 0 Makayla Ennis		Mir F 23:0 C 30:3 G 38:2 G 19:3 G 22:1 18:4 17:2 19:0 06:4	FC n M- 05 4- 06 7-1 22 6-1 34 1- 10 1- 10 0- 28 4- 00 0- 12 0-	G 3P A M-A 5 0-0 11 0-0 18 6-16 4 1-3 7 1-7 1 0-0 8 1-1 -2 0-1 1 0-0	FT M-A 1-2 2-2 3-3 2-2 0-0 0-0 0-0 0-0	OR 0 6 0 0 0 1 0 0 0	DR 2 7 2 1 2 0 3 0 1	TOT 2 13 2 1 2 0 4 0 1	PF 4 2 3 1 4 0 2 3 2	3 5 3 1 1 4 0 0 0 0	9 16 21 5 3 0 9 0	1 2 4 5 0 3 1 0	6 2 2 3 0 2 3 1	1 0 2 0 0 1 0 0	BS 1 3 1 0 0 0 0 0 0 0 0 0	BA 0 0 1 1 1 0 1 1 1 0 0	2 -3 -7 -9 -2 -18 -5 2	1st FG% 3PT% FT% 2nd FG% 3PT% FT% 3rd FG% 3PT% FT%	5-13 3-6 2-2 5-13 3-8 3-3 4-15 0-7 1-2	38.5% 50.0% 100% 38.5% 37.5% 100% 26.7% 0.0% 50%
23 Asiah Jones 33 Elizabeth Kitley 2 Aisha Sheppard 5 Georgia Amoore 22 Cayla King 10 Da'Ja Green 15 Azana Baines 35 Taylor Geiman 0 Makayla Ennis 3 Chioe Brooks	(Mir F 23:0 C 30:3 G 38:2 G 19:3 G 22:1 18:4 17:2 19:0 06:4 02:1	FC M-05 4-106 7-122 6-134 1-10 0-28 4-100 0-122 0-15 0-15	G 3P A M-A 5 0-0 11 0-0 18 6-16 4 1-3 7 1-7 1 0-0 8 1-1 2 0-1 1 0-0 1 0-0	FT M-A 1-2 2-2 3-3 2-2 0-0 0-0 0-0 0-0 0-0	OR 0 0 0 0 1 0 0 0 0	DR 2 7 2 1 2 0 3 0 1 0	TOT 2 13 2 1 2 0 4 0 1 1 0	PF 4 2 3 1 4 0 2 3 2 0	FD 3 5 3 1 1 4 0 0 0 0 0 0	9 16 21 5 3 0 9 0 0	1 2 4 5 0 3 3 1 0	6 2 2 3 0 2 3 1 0	1 0 2 0 0 1 0 0 0	BS 1 3 1 0 0 0 0 0 0 0 0 0 0 0	BA 0 0 1 1 1 0 1 1 0 0 0	2 -3 -7 -9 -2 -18 -5 2 0 -5	1st FG% 3PT% FT% 2nd FG% 3PT% FT% 3rd FG% 3PT% FT% 4th FG%	5-13 3-6 2-2 5-13 3-8 3-3 4-15 0-7 1-2 9-17	38.5% 50.0% 100% 38.5% 37.5% 100% 26.7% 0.0% 50%
23 Asiah Jones 33 Elizabeth Killey 2 Aisha Sheppard 5 Georgia Amoore 22 Cayla King 10 Da'Ja Green 15 Azana Baines 35 Taylor Geiman 0 Makayla Ennis 0 Choe Brooks 40 Alex Obouh Fegi	(Mir F 23:0 C 30:3 G 38:2 G 19:3 G 22:1 18:4 17:2 19:0 06:4	FC M-05 4-106 7-122 6-134 1-10 0-28 4-100 0-122 0-15 0-15	G 3P A M-A 5 0-0 11 0-0 18 6-16 4 1-3 7 1-7 1 0-0 8 1-1 2 0-1 1 0-0 1 0-0	FT M-A 1-2 2-2 3-3 2-2 0-0 0-0 0-0 0-0	OR 0 0 0 0 0 0 0 0	DR 2 7 2 1 2 0 3 0 1 0 0 0	13 2 1 2 1 2 0 4 0 1 0 0	PF 4 2 3 1 4 0 2 3 2	3 5 3 1 1 4 0 0 0 0	9 16 21 5 3 0 9 0 0	1 2 4 5 0 3 1 0	6 2 3 0 2 3 1 0 0 0	1 0 2 0 0 1 0 0	BS 1 3 1 0 0 0 0 0 0 0 0 0	BA 0 0 1 1 1 0 1 1 1 0 0	2 -3 -7 -9 -2 -18 -5 2	1st FG% 3PT% FT% 2nd FG% 3PT% FT% 3rd FG% 3PT% FT% 4th FG% 3PT% FT% GM FG%	5-13 3-6 2-2 5-13 3-8 3-3 4-15 0-7 1-2 9-17 3-8 2-2 23-58	38.5% 50.0% 100% 38.5% 37.5% 100% 26.7% 0.0% 50% 52.9% 100% 37.5% 100%
23 Asiah Jones 33 Elizabeth Kitley 2 Aisha Sheppard 5 Georgia Amoore 22 Cayla King 10 Da'Ja Green 15 Azana Baines 35 Taylor Geiman 0 Makayla Ennis 3 Chioe Brooks 40 Aex Obouh Fegi	(Mir F 23:0 C 30:3 G 38:2 G 19:3 G 22:1 18:4 17:2 19:0 06:4	FC M-05 4-105 4-105 1-10	G 3P A M-A 5 0-0 11 0-0 18 6-16 4 1-3 7 1-7 1 0-0 8 1-1 2 0-1 1 0-0 1 0-0	FT M-A 1-2 2-2 3-3 2-2 0-0 0-0 0-0 0-0 0-0 0-0	OR 0 0 0 0 0 0 0 0 0 0 0 0 0 0 0 0 0 0 0	2 7 2 1 2 0 3 0 1 0 0 2	TOT 2 13 2 1 2 0 4 0 1 0 0 0 4	PF 4 2 3 1 4 0 2 3 2 0 0	FD 3 5 3 1 1 4 0 0 0 0 0 0 0 0	9 16 21 5 3 0 9 0 0 0	1 2 4 5 0 3 3 1 0 0 0	6 2 2 3 0 2 3 1 0 0 0 0	1 0 2 0 0 1 0 0 0 0	8S 1 3 1 0 0 0 0 0 0 0 0 0 0 0 0 0 0 0 0 0	BA 0 0 1 1 1 0 1 1 1 0 0 0 0 0	2 -3 -7 -9 -2 -18 -5 2 0 -5 -5	1st FG% 3PT% FT% 2nd FG% 3PT% FT% 3rd FG% 3PT% FT% 4th FG% 3PT% FT% GM FG% 3PT%	5-13 3-6 2-2 5-13 3-8 3-3 4-15 0-7 1-2 9-17 3-8 2-2 23-58 9-29	38.5% 50.0% 100% 38.5% 37.5% 100% 26.7% 0.0% 50% 52.9% 100% 37.5% 100% 31.0%
23 Asiah Jones 33 Elizabeth Killey 2 Aisha Sheppard 5 Georgia Amoore 22 Cayla King 10 Da'Ja Green 15 Azana Baines 35 Taylor Geiman 0 Makayla Ennis 10 Choe Brooks 10 Alex Obouh Feg	(Mir F 23:0 C 30:3 G 38:2 G 19:3 G 22:1 18:4 17:2 19:0 06:4	FC M-05 4-106 7-122 6-134 1-10 0-28 4-100 0-122 0-15 0-15	G 3P A M-A 5 0-0 11 0-0 18 6-16 4 1-3 7 1-7 1 0-0 8 1-1 2 0-1 1 0-0 1 0-0	FT M-A 1-2 2-2 3-3 2-2 0-0 0-0 0-0 0-0 0-0 0-0	OR 0 0 0 0 0 0 0 0 0 0 0 0 0 0 0 0 0 0 0	DR 2 7 2 1 2 0 3 0 1 0 0 0	TOT 2 13 2 1 2 0 4 0 1 0 0 0 4	PF 4 2 3 1 4 0 2 3 2 0	FD 3 5 3 1 1 4 0 0 0 0 0 0 0 0	9 16 21 5 3 0 9 0 0 0	1 2 4 5 0 3 3 1 0 0 0 0 19	6 2 2 3 0 2 3 1 0 0 0 0 1	1 0 2 0 0 1 0 0 0 0 0 0	8S 1 3 1 0 0 0 0 0 0 0 0 0 0 0 0 5	BA 0 0 1 1 1 0 1 1 1 0 0 0 0 0 5	2 -3 -7 -9 -2 -18 -5 2 0 -5 -5 -5	1st FG% 3PT% FT% 2nd FG% 3PT% FT% 3rd FG% 3PT% FT% 4th FG% 3PT% FT% GM FG% 3PT% FT% FT%	5-13 3-6 2-2 5-13 3-8 3-3 4-15 0-7 1-2 9-17 3-8 2-2 23-58 9-29 8-9	38.5% 50.0% 100% 38.5% 37.5% 100% 26.7% 0.0% 52.9% 37.5% 100% 39.7% 31.0% 88.9%
23 Asiah Jones 33 Elizabeth Kitley 2 Aisha Sheppard 5 Georgia Amoore 22 Cayla King 10 Da'Ja Green 15 Azana Baines 35 Taylor Geiman 0 Makayla Ennis 3 Chioe Brooks 40 Aex Obouh Fegi	(() () ()	Mir F 23:0 C 30:3 G 38:2 G 19:3 G 22:1 18:4 17:2 19:0 06:4 02:1	FC M- M- 05 4 05 4 05 4 05 1 1- 1- 10 0 12 0- 12 0- 15 0- 08 0-1 23-1	G 3P A M-A 5 0-0 11 0-0 18 6-16 4 1-3 7 1-7 1 0-0 8 1-1 2 0-1 1 0-0 1 0-0	FT M-A 1-2 2-2 3-3 2-2 0-0 0-0 0-0 0-0 0-0 0-0	OR 0 0 0 0 0 0 0 0 0 0 0 0 0 0 0 0 0 0 0	2 7 2 1 2 0 3 0 1 0 0 2	TOT 2 13 2 1 2 0 4 0 1 0 0 0 4	PF 4 2 3 1 4 0 2 3 2 0 0	FD 3 5 3 1 1 4 0 0 0 0 0 0 0 0	9 16 21 5 3 0 9 0 0 0	1 2 4 5 0 3 3 1 0 0 0 0 19	6 2 2 3 0 2 3 1 0 0 0 0	1 0 2 0 0 1 0 0 0 0 0 0	8S 1 3 1 0 0 0 0 0 0 0 0 0 0 0 0 5	BA 0 0 1 1 1 0 1 1 1 0 0 0 0 0 5	2 -3 -7 -9 -2 -18 -5 2 0 -5 -5 -5	1st FG% 3PT% FT% 2nd FG% 3PT% FT% 3rd FG% 3PT% FT% 4th FG% 3PT% FT% GM FG% 3PT% FT% FT%	5-13 3-6 2-2 5-13 3-8 3-3 4-15 0-7 1-2 9-17 3-8 2-2 23-58 9-29 8-9	38.5% 50.0% 100% 38.5% 37.5% 100% 26.7% 0.0% 50% 52.9% 100% 37.5% 100% 31.0%
23 Asiah Jones 33 Elizabeth Kitley 2 Aisha Sheppard 5 Georgia Amoore 22 Cayla King 10 Da'Ja Green 15 Azana Baines 35 Taylor Geiman 0 Makayla Ennis 3 Chioe Brooks 40 Alex Obouh Fegi	ue	Mir F 23:0 C 30:3 G 38:2 G 19:3 G 22:1 18:4 17:2 19:0 06:4 02:1	FC M- 05 4- 06 7-1 22 6-1 34 1- 10 1- 10 0- 28 4- 00 0- 12 0- 15 0- 08 0- 23- kies	G 3P A M-A 5 0-0 11 0-0 18 6-16 4 1-3 7 1-7 1 0-0 8 1-1 2 0-1 1 0-0 1 0-1 0 0-0 Point	FT M-A 1-2 2-2 3-3 2-2 0-0 0-0 0-0 0-0 0-0 0-0 8-9	OR 0 6 0 0 0 0 0 0 0 0 0 0 0 0 0 0 0 0 0	2 7 2 1 2 0 3 0 1 0 0 2 2 2 2 2 2 0 2 2 0 2 0 1 0 0 0 0	TOT 2 13 2 1 2 0 4 0 1 0 0 0 4	PF 4 2 3 1 4 0 2 3 2 0 0 0	FD 3 5 3 1 1 4 0 0 0 0 0 0 17	9 16 21 5 3 0 9 0 0 0 0	1 2 4 5 0 3 3 1 0 0 0	6 2 2 3 0 2 3 1 0 0 0 0 1	1 0 2 0 0 1 0 0 0 0 0 0	8S 1 3 1 0 0 0 0 0 0 0 0 0 5 Four	BA 0 0 1 1 1 0 1 1 1 0 0 0 0 5 sils: N	2 -3 -7 -9 -2 -18 -5 2 0 -5 -5 -5	1st FG% 3PT% FT% 2nd FG% 3PT% FT% 3rd FG% 3PT% FT% 4th FG% 3PT% FT% GM FG% 3PT% FT% FT%	5-13 3-6 2-2 5-13 3-8 3-3 4-15 0-7 1-2 9-17 3-8 2-2 23-58 9-29 8-9	38.5% 50.0% 100% 38.5% 37.5% 100% 26.7% 0.0% 52.9% 37.5% 100% 39.7% 31.0% 88.9%
23 Asiah Jones 33 Elizabeth Kitley 2 Asha Sheppard 5 Georgia Amoore 22 Cayla King 10 Da'la Green 15 Azana Baines 35 Taylor Geiman 0 Makayla Ernis 3 Chioe Brooks 40 Alex Obouh Feg Team Totals	Noles 2 (4 th 8:12)	Mir F 23:0 C 30:3 G 38:2 G 19:3 G 22:1 18:4 17:2 19:0 06:4 02:1 02:0	FC M-	G 3P A M-A 5 0-0 11 0-0 11 0-0 14 1-3 7 1-7 1 0-0 8 1-1 1 0-0 1 0-0 1 0-0 58 9-29 Point Turn	FT M-A 1-2 2-2 3-3 2-2 0-0 0-0 0-0 0-0 0-0 0-0 8-9 8-9	OR 0 6 0 0 0 0 0 0 0 0 0 0 0 0 0 0 0 0 0	2 7 2 1 2 0 3 0 1 0 0 2 2 2 2 2 2 0 2 2 0 2 0 1 0 0 0 0	13 2 1 2 0 4 0 0 1 0 0 4 29 Noles 18	PF 4 2 3 1 4 0 2 3 2 0 0 0 PHONE 21	FD 3 5 3 1 1 4 0 0 0 0 0 0 17 17 kies 1	9 16 21 5 3 0 9 0 0 0 0	1 2 4 5 0 3 3 1 0 0 0	6 2 2 3 0 2 3 1 0 0 0 1 20 Technood by	1 0 2 0 0 0 1 1 0 0 0 0 0 0 0 4 1 nical	8S 1 3 1 0 0 0 0 0 0 0 0 0 0 Four field	BA 0 0 1 1 1 0 1 1 1 0 0 0 0 5 sils: N	2 -3 -7 -9 -2 -18 -5 2 0 -5 -5 -5	1st FG% 3PT% FT% 2nd FG% 3PT% FT% 3rd FG% 3PT% FT% 4th FG% 3PT% FT% GM FG% 3PT% FT% FT%	5-13 3-6 2-2 5-13 3-8 3-3 4-15 0-7 1-2 9-17 3-8 2-2 23-58 9-29 8-9	38.5% 50.0% 100% 38.5% 37.5% 100% 26.7% 0.0% 52.9% 37.5% 100% 39.7% 31.0% 88.9%
23 Asiah Jones 2 Elzaheth Killey 3 Elzaheth Killey 3 Elzaheth Killey 4 Saha Sheppard 5 Georgia Amoore 10 Da'sa Green 10 Da'sa Green 15 Azana Baines 35 Tajkor Geiman 0 Makayla Ennis 3 Chlos Brooks 40 Alex Obouh Feg Team Totals Biggest lead 2 Z Best Scoring Run 10	Noles 2 (4 th 8:12)	Min F 23:00 (23:	FC M- 05 4- 06 7-1 22 6-1 34 1- 10 1- 10 0- 28 4- 00 0- 12 0- 15 0- 08 0- 23- kies	G 3P A M-A 5 0-0 11 0-0 11 0-0 11 0-0 11 0-0 11 0-0 11 0-1 11 0-0 11 0-0 11 0-0 11 0-0 11 0-1 11 0-0 11 0-1 11 0-1 11 0-1 11 0-1 11 0-1 11 0-1 11 0-1 11 0-1 11 0-1 11 0-1	FT M-A 1-2 2-2 3-3 2-2 0-0 0-0 0-0 0-0 0-0 0-0 0-0 8-9	OR 0 6 0 0 0 0 1 0 0 0 0 2 9 9	2 7 2 1 2 0 3 0 1 0 0 2 20	13 2 1 2 0 4 0 1 1 0 0 0 4 29 Noles 18 16	9F 4 2 3 1 4 0 2 3 2 0 0 0 21 PHOP	FD 3 5 3 1 1 4 0 0 0 0 0 0 17 17 xies 1 2	9 16 21 5 3 0 9 0 0 0 0 63	1 2 4 5 0 3 3 1 0 0 0 19 T	6 2 2 3 0 0 2 3 1 0 0 0 1 20 Technood by	1 0 2 0 0 1 0 0 0 0 0 0 0 0 0 0 0 0 0 0	88 1 3 1 0 0 0 0 0 0 0 0 0 5 Fou	BA 0 0 1 1 1 0 1 1 1 0 0 0 0 5 lds: N Scor	2 -3 -7 -9 -2 -18 -5 2 0 -5 -5 -5 ONE	1st FG% 3PT% FT% 2nd FG% 3PT% FT% 3rd FG% 3PT% FT% 4th FG% 3PT% FT% GM FG% 3PT% FT% FT%	5-13 3-6 2-2 5-13 3-8 3-3 4-15 0-7 1-2 9-17 3-8 2-2 23-58 9-29 8-9	38.5% 50.0% 100% 38.5% 37.5% 100% 26.7% 0.0% 52.9% 37.5% 100% 39.7% 31.0% 88.9%
23 Asiah Janes 23 Asiah Janes 24 Asiah Shieppard 25 Asiah Shieppard 26 Asiah Shieppard 27 Asiah Shieppard 28 Asiah Shieppard 28 Asiah Shieppard 29 Asiah Shieppard 29 Asiah Shieppard 29 Asiah Shieppard 29 Asiah Shieppard 20 Asiah Shieppard 26 Asiah Shieppard 26 Asiah Shieppard 27 Asiah Shieppard 28 Asiah Shieppard 28 Asiah Shieppard 29 Asiah Shieppard 29 Asiah Shieppard 20 Asiah Shieppard 21 Asiah Shieppard 22 Asiah Shieppard 23 Asiah Shieppard 24 Asiah Shieppard 25 Asiah Shieppard 26 Asiah Shieppard 27 Asiah Shieppard 28	Noles 2 (4 th 8:12)	Mirr F 23:0 C 30:3 G 38:2:2 G 19:3 18:4 17:2 19:0 06:4 02:1 10:0 06:4 10:0 10:0 10:0 10:0 10:0 10:0 10:0 10	FC M-	G 3P A M-A 5 0-0 18 6-16 4 1-3 7 1-7 1 0-0 1 0-1 1 0-1 1 0-1 0 0-0 Point Furn Paint Seco	FT M-A 1-2 2-2 3-3 2-2 0-0 0-0 0-0 0-0 0-0 0-0 0-0 0-0 0-0	OR 0 0 0 0 0 0 0 0 0 0 0 0 0 0 0 0 0 0 0	2 7 2 1 2 0 3 0 1 0 0 2 20	13 2 1 2 0 4 0 0 1 1 0 0 0 4 29 Noles 18 16 8	PF 4 2 3 1 4 0 2 3 2 0 0 0 21 PHote	FD 3 5 3 1 1 4 0 0 0 0 0 0 17 17 17 17	9 16 21 5 3 0 9 0 0 0 0 63	1 2 4 5 0 3 3 1 0 0 0	6 2 2 3 0 0 2 3 1 0 0 0 1 20 Technood by	1 0 2 0 0 1 0 0 0 0 0 0 0 0 0 0 0 0 0 0	8S 1 3 1 0 0 0 0 0 0 0 0 0 0 Four field	BA 0 0 1 1 1 0 1 1 1 0 0 0 0 5 lds: N Scor	2 -3 -7 -9 -2 -18 -5 2 0 -5 -5 -5	1st FG% 3PT% FT% 2nd FG% 3PT% FT% 3rd FG% 3PT% FT% 4th FG% 3PT% FT% GM FG% 3PT% FT% FT%	5-13 3-6 2-2 5-13 3-8 3-3 4-15 0-7 1-2 9-17 3-8 2-2 23-58 9-29 8-9	38.5% 50.0% 100% 38.5% 37.5% 100% 26.7% 0.0% 52.9% 37.5% 100% 39.7% 31.0% 88.9%
23 Asiah Jones 2 Elzaheth Killey 3 Elzaheth Killey 3 Elzaheth Killey 4 Saha Sheppard 5 Georgia Amoore 10 Da'sa Green 10 Da'sa Green 15 Azana Baines 35 Tajkor Geiman 0 Makayla Ennis 3 Chlos Brooks 40 Alex Obouh Feg Team Totals Biggest lead 2 Z Best Scoring Run 10	Noles 2 (4 th 8:12)	Mirr F 23:0 C 30:3 G 38:2 G 19:3 G 22:1 18:4 17:2 19:0 06:4 02:1 02:0 Hoo 6 (1 ⁸)	FC M-	G 3P A M-A 5 0-0 11 0-0 11 0-0 11 0-0 11 0-0 11 0-0 11 0-1 11 0-0 11 0-0 11 0-0 11 0-0 11 0-1 11 0-0 11 0-1 11 0-1 11 0-1 11 0-1 11 0-1 11 0-1 11 0-1 11 0-1 11 0-1 11 0-1	FT M-A 1-2 2-2 3-3 2-2 0-0 0-0 0-0 0-0 0-0 0-0 0-0 0-0 0-0	OR 0 0 0 0 0 0 0 0 0 0 0 0 0 0 0 0 0 0 0	2 7 2 1 2 0 3 0 1 0 0 2 20	13 2 1 2 0 4 0 1 1 0 0 0 4 29 Noles 18 16	9F 4 2 3 1 4 0 2 3 2 0 0 0 21 PHOP	FD 3 5 3 1 1 4 0 0 0 0 0 0 177 xies 1 2 1 7	9 16 21 5 3 0 9 0 0 0 0 63	1 2 4 5 0 3 3 1 0 0 0 19 T	6 2 2 3 0 2 3 1 0 0 0 1 1 20 Techi	1 0 2 0 0 0 1 0 0 0 0 0 0 0 0 0 0 0 0 0	88 1 3 1 0 0 0 0 0 0 0 0 0 0 5 Four field 22	BA 0 0 1 1 1 0 1 1 1 0 0 0 0 5 lds: N Scor	2 -3 -7 -9 -2 -18 -5 2 0 -5 -5 -5 ONE	1st FG% 3PT% FT% 2nd FG% 3PT% FT% 3rd FG% 3PT% FT% 4th FG% 3PT% FT% GM FG% 3PT% FT% FT%	5-13 3-6 2-2 5-13 3-8 3-3 4-15 0-7 1-2 9-17 3-8 2-2 23-58 9-29 8-9	38.5% 50.0% 100% 38.5% 37.5% 100% 26.7% 0.0% 52.9% 37.5% 100% 39.7% 31.0% 88.9%