VIRGINIA TECH WOMEN'S BASKETBALL

VIRGINIA TECH (7-6, 2-6) Jan. 24 • 4 PM • ACCN • Reynolds Coliseum • Raleigh, NC #2 NC STATE (10-0, 5-0)

GAME 14

KENNY BROOKS

Alma Mater: James Madison (1999) Record at VT: 93-55 (5th Season) Career Record: 430-177 (19th Season) Record vs. NC State at VT: 0-5





WES MOORE

Alma Mater: Notre Dame (2000)

Record at NC State: 178-65 (Eighth season)

Career Record: 736-231 Record vs. VT at NC State: 8-1

STAT COMPARISON

	<u>VT</u>	NC STATE
Points per game	73.5	82.1
Scoring margin	9.9	23.4
FG%	.430	.490
3-PT FG%	.365	.372
FT%	.713	.715
Rebounds per game	40.9	46.2
Rebound margin	5.9	11.6
Assists per game	16.0	17.0
Turnovers per game	16.2	14.0
Turnover margin	-2.2	0.0
Assist/Turnover ratio	1.0	1.2
Steals per game	4.2	7.9
Blocks per game	5.4	4.4

KEY SCORING STATS ON THE HOKIES

 Under Kenny Brooks, the Hokies are averaging 71.78 points per game in his five seasons at the helm.

The Hokies' record by scoring total under Brooks:

Scores 49 or less	0-2
Scores 50-59	4-17
Scores 60-69	22-22
Scores 70-79	29-13
Scores 80-89	25-1
Scores 90-99	11-0
Scores 100+	1-0

COACH BROOKS IN THE NEW YEAR

- Brooks' career record in the month of January is 99-55 (.642)
- In the 17 seasons of head coaching that he has completed, his teams have gone unbeaten in the month of January twice (2006-07 and again in 2014-15 with James Madison.)

KITLEY ONE OF TOP CENTERS IN AMERICA

- Sophomore Elizabeth Kitley, the reigning ACC
 Freshman of the Year was tabbed as a candidate for the Lisa Leslie award honoring the nation's top center.
- *She earned ACC Co-Player of the Week honors on Jan. 18 following a week where she averaged 18.0 points and 17.5 rebounds in two contests, tallying her seventh and eighth double-doubles of the season.
- *Against Wake Forest (1/17) she tied a program mark securing 21 rebounds.
- The Summerfield, N.C. native is averaging 17.7 points, 11.8 rebounds and 2.17 blocks per game.

VIRGINIA TECH & NC STATE

- Virginia Tech and Virginia have met 22 times previously with the Wolfpack owning 21 victories, including each of the last six meetings.
- In the last matchup, the Wolfpack won a 71-59 contest at Cassell Coliseum, one of just two home losses that the Hokies suffered during the 2019-20 season.
- Since joining the conference in 2004, the Hokies' lone victory over NC State came in 2015 at the ACC Tournament.
- The two programs are scheduled to meet on Thursday, January 28 in Blacksburg for their second meeting of the season.
 That game will tip at 4 p.m. from Cassell Coliseum.
- In each of the last three meetings, the Wolfpack have entered as a top 10 team, and that will continue with NC State ranked second nationally this week.

AISHA SHEPPARD FIRST IN AMERICA

- Senior guard Aisha Sheppard not only leads the conferece but leads the nation in 3's made with 50 thus far in 2020-21. She is also tops in the nation amongst student-athletes participating in 11 or more games with 3.85 3's per game.
- She is tied for the program record at Virginia Tech in triples (269). The Alexandria, Virginia native already owns the highest single season total for 3's in a season with her 84 from a season ago.

ACC'S DOUBLE-DOUBLE LEADER, #33

- Center Elizabeth Kitley who owns nine doubledoubles ranks first in the ACC and nationally.
- •Kitley now has 15 for her career, a mark that is joint tenth most in Virginia Tech history.

ENNIS PROVIDES BENCH BOOST

- Sophomore G/F Maayla Ennis has had career games in the Hokies' last few outings, playing 29 minutes against Wake Forest and scoring 12 points on 5 of 10 shooting that included a pair of triples. She also added three rebounds, a block and an assist.
- Against Notre Dame, the Toronto, Ontario, Canada native recorded eight rebounds, a career best.

SERIES HISTORY
Games Played
SeriesVT trails 1-21
Series Began11/24/1980
Home
Away0-10
Neutral
Current Streak NC State - six wins
Under Brooks
Last MeetingNC State 71-59
in Blacksburg (2/6/2020)
BROADCAST INFORMATION
Television
Play-by-Play Sam Ravech
Analyst
Local Radio . Virginia Tech Sports Properties
Play-by-Play Bryant Johnson
Flagship
Digital
(VT feed; free on downloaded apps)

2020-21 VIRGINIA TECH SINGLE GAME SUPERLATIVES

Twitter/Instagram......@HokiesWBB

Media Contact.....Carter Brown (cart315@vt.edu)

SOCIAL MEDIA: #HOKIES

STRATEGIC COMMUNICATIONS

LULU LI TIIN	IIIIA ILUII UIIIULI	UNITE OUI ENLATIVE
Points	Elizabeth Kitley	30, vs. App State (12/4/20)
Rebounds	Elizabeth Kitley	21, vs. Wake Forest (1/17/20)
Assists	Georgia Amoore	7, at North Carolina (1/14/20)
Blocks	Asiah Jones	5, vs. App State (12/4/20)
	Elizabeth Kitley	5, vs. App State (12/4/20)
Steals	Azana Baines	4, at North Carolina (1/14/20)
FG Attempts	Aisha Sheppard	26, vs. Notre Dame (1/21/20)
FGs	Elizabeth Kitley	14, vs. App State (12/4/20)
3FG Attempts	Aisha Sheppard	20, vs. Notre Dame (1/21/20)
3FGs	Cayla King	7, vs. Pitt (12/10/20)
FT Attempts	Aisha Sheppard	12, vs. Louisville (1/7/21)
FTs	Aisha Sheppard	9, vs. Louisville (1/7/21)
Minutes	Aisha Sheppard	39:05, vs. Wake Forest (1/17/21

PICKED IN THE TOP HALF OF THE CONFERENCE

- Both the league's head coaches and the Blue Ribbon Panel of media members chose the Hokies to finish seventh
 in the 15-team conference. This comes after an 11-6 mark in the league a season ago that saw Tech pick up the five
 seed at the conference tournament in March.
- The Hokies have made a habit of finishing higher than expected, after being chosen 10th before the T-4 finish in 2019-20.

HEAD COACH KENNY BROOKS SUPERLATIVES

SITUATION	2020-21	At Tech
Scores 49 or less	0-0	0-2
Scores 50-59	0-1	4-17
Scores 60-69	1-4	22-22
Scores 70-79	1-1	30-13
Scores 80-89	4-0	25-1
Scores 90-99	1-0	11-0
Scores 100+	0-0	1-0
At home	6-4	61-21
On the road	1-2	22-27
Leading at halftime	5-1	70-13
In games decided by <5 points	0-4	11-18
In games decided by 6-10 points	s 0-1	22-17
In games decided by 11-15 pts	2-0	15-4
In games decided by 16-20 pts	1-0	11-7
In games decided by 21+ points	4-0	34-8
In day games	4-3	45-32
In night games (tip after 5 p.m.)	3-3	47-23

INSIDE THE SERIES: VIRGINIA TECH VS. NC STATE

- Virginia Tech and Virginia have met 22 times previously with the Wolfpack owning 21 victories, including each of the last six meetings.
- In the last matchup, the Wolfpack won a 71-59 contest at Cassell Coliseum, one of just two home losses that the Hokies suffered during the 2019-20 season.
- Since joining the conference in 2004, the Hokies' lone victory over NC State came in 2015 at the ACC Tournament.
- The two programs are scheduled to meet on Thursday, January 28 in Blacksburg for their second meeting of the season. That game will tip at 4 p.m. from Cassell Coliseum.

Games Played - in the series: 22 First Meeting: Nov. 24, 1980

Overall Record: 1-21 Home: 0-10 Away: 0-10 Neutral: 1-1

LAST 5 MEETINGS (TECH IS 0-5)

Date	Ranked VT/Opp	Location	Score
Thurs., Feb. 6, 2020	NR/7	Blacksburg, Va.	L, 59-71
Thurs., Jan. 2, 2020	NR/NR	Raleigh, NC	L, 69-76
Sun., Jan. 20, 2019	NR/NR	Raleigh, NC	L, 61-70 (OT)
Thurs., Dec. 28, 201	7 NR/NR	Blacksburg, Va.	L, 51-68
Sun., Feb. 12, 2017	NR/NR	Raleigh, NC	L, 71-85

ALL MEETINGS

	<u>Tech</u>	NC State
Total Points (Average)	1292 (59)	1529 (69)
Most Points Scored	75 (2004)	94 (1980)
Fewest Points Scored	39 (2012)	48 (1981)
Largest Margin of Victory	1 (2014)	26 (1980)
Smallest Margin of Victory	1 (2014)	1 (2013)

CONNECTIONS: VIRGINIA TECH - NC STATE

• Virginia has two student-athletes on the roster from North Carolina, G Cayla King (Greensboro) and C Elizabeth Kitley (Summerfield). That duo was AAU teammates with NC State C Elissa Cunane.

WHAT'S INSIDE

- Page 3 Last time vs. Opp & Quick Facts
- Page 4 Active Starts Chart
- Page 5 ACC standings & AP Poll
- Page 6 Head Coach Kenny Brooks
- Page 8 Virginia Tech roster & TV/Radio Chart
- Page 10 2019-20 Season Statistics
- Page 12 Player pages

2020-	21 SCHEDULE		
NOVEM	BER (2-0)		
Nov. 25	RICHMOND	W, 85-64	ACCNX
Nov. 28	LIBERTY	W, 81-66	ACCNX
DECEMI	BER (4-2)		
Dec. 1	GEORGE WASHINGTO	N W, 92-57	ACCNX
Dec. 4	APPALACHIAN STATE	W, 84-59	ACCN
Dec. 6	GARDNER-WEBB	W, 73-39	ACCNX
Dec. 10	PITT*	W, 88-71	ACCNX
Dec. 17	at Notre Dame*	L, 78-84	ACCN
Dec. 20	VIRGINIA*	postponed	ACCN
Dec. 31	FLORIDA STATE*	L, 63-73	ACCNX
<u>JANUAR</u>	Y (1-3)		
Jan. 3	at Duke*	cancelled	ACCNX
Jan. 7	NC STATE*	postponed	RSN
Jan. 7	#2 LOUISVILLE*	L, 67-71	RSN
Jan. 10	at Georgia Tech*	L, 54-56	ACCN
Jan. 14	at North Carolina*	W, 66-54	ACCN
Jan. 17	WAKE FOREST*	L, 64-67	ACCN
Jan. 21	NOTRE DAME*	7 PM	RSN
Jan. 24	at NC State*	4 PM	ACCN
Jan. 31	NORTH CAROLINA*	2 PM	ACCNX
FEBRUA	NRY (0-0)		
Feb. 7	VIRGINIA*	6 PM	TBA
Feb. 4	at Pitt*	7 PM	RSN
Feb. 7	FLORIDA STATE*	TBA	ESPNU
Feb. 11	at Miami*	6 PM	ACCN
Feb. 14	at Boston College*	2 PM	ACCNX
Feb. 18	DUKE*	6 PM	ACCNX
Feb. 21	SYRACUSE*	12 PM	RSN
Feb. 25	at Clemson*	6 PM	ACCN
Feb. 28	NORTH CAROLINA*	2 PM	TBD

HOME GAMES IN BOLD CAPS

ACC contests designated with*

UNDEFEATED IN THE NON-CON

- Tech rolled through the abbreviated non-conference portion of the schedule averaging 83.0 points while averaging just 57.0.
- The Hokies also extended their winning streak at Cassell against non-con opposition to 60 games, which dates all the way back to 2014.

QUICK FACTS

Location:
Founded:
Enrollment: 34,000+
President:
Director of Athletics: Whit Babcock
Nickname: Hokies
Colors: Chicago Maroon & Burnt Orange
Venue: Cassell Coliseum
Head Coach: Kenny Brooks – 5th season
2019-20 Record: 21-9

WBB HISTORY

All-Time Tech Record (1976-; 44 seasons)

Overall 715-601
Conference
Home 432-205
On the road
Neutral sites
Overtime games
When ranked 58-34
Opponent ranked
Both teams ranked
VT ranked higher
Opponent ranked higher 27-132

	<u>Tech</u>	Opp.
Total points scored (Avg.)	90,504 (66)	84,718 (64)
Most Points Scored	117 (1986)	108 (1977)
Fewest Points Scored	26 (2012)	12 (2014)
Largest Margin of Victory	67 (2017)	60 (1977)
Smallest Margin of Victory	1 (2017)	1 (2018)

TECH IN OVERTIME (23-25)

Last 10 overtime games (3-7)

<u>Date</u>	Opp.	<u>Tech</u>	Орр	Result	<u>In</u>
2/13/19	Ga. Tech	64	61	W	OT
1/12/19	at Duke	67	72	L	OT
1/20/19	at NC Stat	e 61	70	L	OT
1/6/19	Syracuse	73	75	L	OT
12/18/16	at Auburn	92	87	W	OT
2/21/16	at Miami	56	67	L	OT
2/9/14	NC State	71	72	L	OT
2/2/14	BC Eagles	70	63	W	OT
2/3/12	Clemson	51	55	L	OT
12/16/11	Charlotte	65	71	L	OT

*underlined games represent the Kenny Brooks era (2-3 in overtime games)

LAST MEETING (2020)



VIRGINIA TECH

#7 NC STATE

10

CASSELL COLISEUM • BLACKBURG, VA • FEB. 6, 2020 • ATTENDANCE: 2271

Despite 19 points from point guard Taja Cole, the Virginia Tech women's basketball team struggled shooting from the floor, and the Hokies fell 71-59 to No. 7 NC State in an ACC game Thursday night at Carilion Clinic Court.

With the loss, the Hokies dropped to 16-6 overall on the season, 6-5 in the ACC. The Wolfpack won their eighth straight game and moved to 22-1, 11-1 in the ACC.

Elissa Cunane scored 17 points and grabbed 16 rebounds to lead Wolfpack, who snapped the Hokies' 16-game home winning streak. Cunane registered her Atlantic Coast Conference-leading 12th double-double, and both Aislinn Konig and Jakia Brown-Turner added 11 points each for NC State.

Virginia Tech trailed the entire second half, falling behind by as many as 14, but the Hokies cut the lead to 40-39 on two free throws by Aisha Sheppard with 54.5 seconds remaining in the third period. NC State, though, answered with an 8-0 run – a run capped by three-point plays from Kai Crutchfield and Jada Boyd that pushed the Wolfpack lead to 48-39 with 9:44 left. Tech got no closer than six the rest of the game.

NC State, which leads the ACC in field-goal percentage defense, held the Hokies to a season-low 30.3% (20 of 66). The Wolfpack also finished 23 for 28 from the free throw line, including 17 for 22 in the final period.

Cole made 6 of 17 from the floor and 6 of 7 from the free-throw line. Dara Mabrey added 15 points for the Hokies.

QUOTES TO NOTE

Virginia Tech head coach Kenny Brooks

(On Tech's performance)

"We give credit where credit is due. I thought they outplayed us. They were the better basketball team tonight. They did a good job of taking us out of some of the things we're accustomed to doing, and we didn't answer the bell. We allowed ourselves to be played a certain way, and we've got to learn to play through it and be more of the aggressor."

INSIDE THE BOX SCORE

The Hokies only turned the ball over eight times in the game, the fewest since committing seven against Belmont in the Daytona Beach Invitational in November. NC State had 10 turnovers.

The Wolfpack held an advantage in the paint 32-20.

Tech knocked down 14 of their 19 free throws (74%) and the Wolfpack also took advantage of their opportunities going 23-28 (82%).

Both squads finished with 41 rebounds in the game.

NC State (22-1,11-1 ACC) -vs- Virginia Tech (16-6,6-5 ACC) 02/06/20 at Cassell Collseum, Blacksburg, VA

Score By Period

Site: Cassell Coliseum, Blacksburg, VA Referees: Brandon Enterline, Luis Gonzalez, Pualani Spurlock				Virginia	Tech		1	0	7	22	2 :	20	59
State 71													
Player	GS	MIN	FG	ЗРТ	FT	ORB-DRB	REB	PF	A	то	BLK	STL	PTS
Cunane, Elissa	*	34	4-15	1-2	8-10	3-13	16	4	0	0	1	0	17
Konig, Aislinn	*	38	2-8	2-6	5-7	0-4	4	1	2	3	0	0	11
	rees: Brandon Enterline, Luis Gonzalez, State 71 Player Cunane,Elissa	Cassell Collseum, Blacksburg, VA reess: Brandon Enterline, Luis Gonzalez, Pualani Spur state 71 Player GS cunane, Elissa *	Casseli Coliseum, Blacksburg, VA reces: Brandon Enterline, Luis Gonzalez, Pualani Spurlock tate 71 Player GS MIN Cunane, Elissa * 34	Cässeli Coliseum, Blacksburg, VA reess: Brandon Enterline, Luis Gonzalez, Pualani Spurlock state 71 Player GS MIN FG cunane, Elissa * 34 4-15	Cässeli Coliseum, Blacksburg, VA Virginia Preess: Brandon Enterline, Luis Gonzalez, Pualani Spuriock Virginia Istate 71 S MIN PG 3PT Cunane, Elissa * 34 4-15 1-2	Crassel Collseum, Blacksburg, VA Virginia Tech Virginia	Crassel Collseum, Blacksburg, VA Virginia Tech Virginia	Cässeit Collseum, Blacksburg, VA Virginia Tech 1 reess: Brandon Enterline, Luis Gonzalez, Pualani Spurlock Virginia Tech 1 state 71 8 MIN FG 3PT FT ORB-DRB REB cunane, Elissa * 34 4-15 1-2 8-10 3-13 16	Cässeit Collegum, Blacksburg, VA Virginia Tech 10 reess: Brandon Enterline, Luis Gonzalez, Pualani Spurlock Virginia Tech 10 kate 71 S MIN FG 3PT FT ORB-DRB REB PF Cunane, Elissa * 34 4-15 1-2 8-10 3-13 16 4	Cässeit Collegum, Blacksburg, VA Virginia Tech 10 7 reess: Brandon Enterline, Luis Gonzalez, Pualani Spurlock State 71 Player GS MIN FG 3PT FT ORD-DRB REB PF A Cunane, Elissa * 34 4-15 1-2 8-10 3-13 16 4 0	Cässeit Collegum, Blacksburg, VA Virginia Tech 10 7 2.2 zeress: Brandon Enterline, Luis Gonzalez, Pualani Spurlock State 71 FT ORB-DRB REB PF A TO Cubare, Elissa * 34 4-15 1-2 8-10 3-13 16 4 0 0	Cässeit Collseum, Blacksburg, VA Virginia Tech 10 7 22 22 reess: Brandon Enterline, Luis Gonzalez, Pualani Spurlock State 71 Res MIN FG 3PT FT ORB-DRB REB PF A TO BLK Cunane, Elissa * 34 4-15 1-2 8-10 3-13 16 4 0 0 1	Cässeit Collseum, Blacksburg, VA Virginia Tech 10 7 22 20 reses: Brandon Enterline, Luis Gonzalez, Pualani Spurlock state 71 Player GS MIN FG 3PT FT ORB-DRB REB PF A TO BLK STL Cunane, Elissa * 34 4-15 1-2 8-10 3-13 16 4 0 0 1 0

	Totals	-	200	22-55	4-15	23-28	9-32	41	17	6	10	5	0	71
TM	TEAM		0	0-0	0-0	0-0	2-0	2_	0	0	0	0	0	0
24	Cassell,Erika		5	1-3	0-0	0-0	0-0	0	0	0	0	0	0	2
02	Ealey,Kaila		6	1-1	0-0	0-0	0-0	0	2	0	0	0	0	2
23	Hunter, Grace		11	1-2	0-0	0-0	2-1	3	3	2	1	0	0	2
05	Boyd,Jada		13	4-6	0-1	2-2	0-4	4	2	0	2	1	0	10
25	Jones,Kayla	*	31	2-8	1-4	2-2	1-3	4	0	1	1	1	0	7
03	Crutchfield,Kai	*	29	3-6	0-0	3-3	0-1	1	3	0	2	0	0	9
11	Brown-Turner, Jakia	*	33	4-6	0-2	3-4	1-6	7	2	1	1	2	0	11
01	Konig, Aislinn	*	38	2-8	2-6	5-7	0-4	4	1	2	3	0	0	11
33	Cunane, Elissa	*	34	4-15	1-2	8-10	3-13	16	4	0	0	1	0	17

Team Summary	FG	3РТ	FT
1st Quarter	6-14 42.86 %	1-4 25.00 %	2-2 100.00 %
2nd Quarter	5-17 29.41 %	1-6 16.67 %	2-2 100.00 %
3rd Quarter	7-17 41.18 %	1-3 33.33 %	2-2 100.00 %
4th Quarter	4-7 57.14 %	1-2 50.00 %	17-22 77.27 %
Total	22-55 40.0 %	4-15 26.7 %	23-28 82.1 %

Technical Fouls: none Second Chance Points: 11 Scores Tied: 1 times(s) Points in the Paint: 32 Fast Break Points: 9 Largest Lead: 0 0

Virginia Tech 59

#	Player	GS	MIN	FG	ЗРТ	FT	ORB-DRB	REB	PF	Α	то	BLK	STL	PTS
05	Cole,Taja	*	38	6-17	1-2	6-7	1-4	5	2	2	2	0	0	19
04	Mabrey,Dara	*	34	4-11	2-5	5-6	1-1	2	5	0	0	0	0	15
02	Sheppard, Aisha	*	36	3-10	2-7	2-2	2-1	3	1	3	1	0	0	10
33	Kitley,Elizabeth	*	17	1-9	0-1	0-0	1-4	5	2	1	3	2	0	2
21	Rivers,Lydia	*	23	0-4	0-0	1-4	4-6	10	5	0	0	0	1	1
00	Baptiste,Trinity		28	4-7	0-1	0-0	1-4	5	3	1	1	0	0	8
40	Obouh Fegue, Alex		14	2-5	0-0	0-0	2-5	7	4	0	1	1	2	4
22	King,Cayla		10	0-3	0-3	0-0	0-1	1	2	0	0	0	0	0
TM	TEAM		0	0-0	0-0	0-0	3-0	. 3	0	0	0	0	0	0
	Totals		200	20-66	5-19	14-19	15-26	41	24	7	8	3	3	59

rous	200 20-00	515 1715 1516 41	24 / 0 3 3 33
Team Summary	FG	3РТ	FT
1st Quarter	3-15 20.00 %	1-5 20.00 %	3-4 75.00 %
2nd Quarter	3-15 20.00 %	0-6 0.00 %	1-1 100.00 %
3rd Quarter	7-17 41.18 %	2-4 50.00 %	6-6 100.00 %
4th Quarter	7-19 36.84 %	2-4 50.00 %	4-8 50.00 %
Total	20-66 30.3 %	5-19 26.3 %	14-19 73.7 %

Technical Fouls: none Second Chance Points: 10 Scores Tied: 1 times(s) Points in the Paint: 20 Fast Break Points: 3 Laged Changed: 3 times(s) Points off Turnovers: 11 Bench Points: 12 Largest Lead: 0 0

1 2 3 4 15 13 17 26



INTERNATIONAL FLAVOR IN A SMALL TOWN

- Tech's roster features a few well-traveled student-athletes, with three international athletes.
- Sophomore G/F Makayla Ennis comes from Canada, r-Sr. C Alex Obouh-Fegue is a native of Chatearoux, France near Paris and Fr. G Georgia Amoore is from down under, in Ballarat, Australia.

60 STRAIGHT WINS AT CASSELL COLISEUM

- The Hokies have won 60 straight home game against non-conference opposition which includes the Big Ten/ACC Challenge and postseason contests. Kenny Brooks owns a 44-game streak since taking over the program in 2016-17.
- Tech's last home loss to a non-conference foe came on December 4, 2014 against Northwestern.
- The 2020-21 season will begin with four home games against non-conference oppposition before the Hokies begin ACC play on December 10 vs. Pitt.

HOKIES DOMINATING NON-CONFERENCE SLATES

- Since his arrival in 2016, Kenny Brooks has owned the non-conference portion of the season. In two of his four seasons he has led the Hokies to perfect records heading into ACC play.
- Including the postseason, the Hokies are 62-10 under Brooks in the non-conference.
- Brooks is 11-4 against schools from the other Power Five conferences during his tenure in Blacksburg and is 4-0 in the Big Ten/ACC Challenge.

BIG TEN/ACC CHALLENGE CANCELLED

- The Big Ten/ACC Challenge has been cancelled for women's basketball in 2020.
- The Hokies have been highly successful in the competition, winning five straight with an average margin of victory of 18 points thanks in part to a 47-point destruction of Illinois in 2017.
- Tech has defeated Penn State (2015), Nebraska (2016), Illinois (2017), Rutgers (2018) and Purdue (2019) in consecutive seasons.
- Overall, the Hokies are 7-6 in the competition.

THE ULTIMATE GOAL: RETURN TO 'THE BIG DANCE'

• Tech has not heard its name called in 14 years to the top tournament in college basketball, despite a stellar season a year ago, where the Hokies were in position to compete during March Madness.

VIRGINIA TECH'S NCAA HISTORY

YEAR	SEED
1994	8 seed
1995	8 seed
1998	11 seed
1999	4 seed (reach Sweet 16)
2001	7 seed
2003	7 seed
2004	8 seed
2005	12 seed
2006	7 seed

• All-time, the Hokies are 8-9 in the NCAA tournament and have advanced to the second round of the competition seven times.

ONE OF THE BEST IN THE BUSINESS

- Kenny Brooks has been a head coach for 18 seasons and in 15 of those, each of the last 15, he has won 20 or more contests. That stretch makes him the only head coach in the ACC with such an active streak.
- In Blacksburg, his win totals have been 20, 23, 22 and 21 last season which did not feature a postseason competition due to COVID-19.

ACTIVE STARTS CHART

	20-21	Streak	VT Career
Georgia Amoore	11	3	11
Azana Baines	4	1	4
Chloe Brooks	0	0	0
Shelby Calhoun	0	0	0
Nevaeh Dean	0	0	0
Makayla Ennis	0	0	0
Taylor Geiman	0	0	0
Da'Ja Green	1	0	1
D'asia Gregg	0	0	0
Asiah Jones	12	0	12
Cayla King	11	3	11
Shamarla King	0	0	0
Elizabeth Kitley	13	43	43
Alex Obouh Fegue	0	0	0
Aisha Sheppard	13	53	64

LONGEST ACTIVE STREAKS

- Sheppard 53
- Kitley 43

CAREER 3-POINT FG MADE

Pla	ayer	FG Made	Years
1.	Aisha Sheppard	269	2017-pres
	Vanessa Panousis	269	2013-17
3.	Carrie Mason	200	2002-06
4.	Lindsay Biggs	188	2006-10
5.	Kendyl Brooks	160	2016-20

ALL-TIME LEADING SCORERS

Player	Points	Years
11.Monet Tellier	1,331	2010-2014
12.Taylor Emery	1,313	2017-2019
13.Amy Byrne	1,291	1986-1990
14. Aisha Sheppard	1,243	2017-pres
15.Utaha Drye	1,166	2006-2010

RECORD BY CONFERENCE

Conference	Record
Atlantic Coast	2-6
Atlantic 10 (Richmond, GW)	2-0
Atlantic Sun (Liberty)	1-0
Sun Belt (Appalachian State)	1-0
Big South (Gardner-Webb)	1-0

SHEPPARD'S SHOOTING STREAK

- Senior guard Aisha Sheppard holds the program record with 35 consecutive games with a 3-point FG. The streak began on Feb. 28, 2019 and went through Feb. 27, 2020 a stretch of 364 days.
- The Hokies owned a record of 26-9 during that span.
- Her current streak is 12 games, spanning the entire 2020-21 season.

ACC STANDINGS - JAN. 22, 2021

	Conf.	Overal
Lousville	6-0	13-0
NC State	5-0	10-0
Georgia Tech	5-2	7-3
Notre Dame	6-3	8-5
Syracuse	4-2	7-2
Florida State	4-2	5-2
Wake Forest	4-4	7-5
Miami	4-5	7-5
Clemson	3-5	8-5
North Carolina	2-5	7-5
Virginia Tech	2-6	7-6
Pitt	1-3	3-4
Boston College	1-7	5-7
Duke	0-1	3-1
Virginia	0-2	0-5

AP POLL - JAN. 18, 2021

		,	
		Record	Pv Rank
1.	Louisville (20)	12-0	2
2.	NC State (5)	10-0	3
3.	Connecticut (1)	7-0	4
4.	South Carolina (2)	9-1	5
5.	Stanford (1)	11-1	1
6.	UCLA	8-2	8
7.	Maryland	11-1	9
8.	Texas A&M	13-1	7
9.	Baylor	8-2	6
10.	Arizona	10-2	11
11.	Michigan	10-0	13
12.	Kentucky	10-3	12
13.	Oregon	9-3	10
14.	South Florida	10-1	16
15.	Arkansas	11-4	17
16.	Indiana	8-3	18
17.	Ohio State	7-1	15
18.	DePaul	8-3	19
19.	Mississippi State	8-4	14
20.	Gonzaga	12-2	20
21.	Northwestern	7-2	22
22.	Georgia	12-1	-
23.	Syracuse	6-1	24
24.	Iowa State	9-4	-
25.	Tennessee	9-2	23
_			

Receiving Votes: South Dakota State, Texas, Missouri State, West Virginia, Washington State, Alabama, Nebraska, Rice, Arizona State, IUPUI.

REPREAT 20-WIN CLUB MEMBERS

- The Hokies have won 20 or more games in each of head coach Kenny Brooks' four seasons at the helm in Blacksburg.
- A fifth consecutive 20-win campaign would mark the first such streak since the program enjoyed seven straight under Bonnioe Hendrickson between 1998-2004.

KITLEY IN A CLASS OF HER OWN IN THE ACC

- The 2020 ACC Freshman of the Year had a monster debut season, scoring 27 points in her first game and earning Freshman of the Week honors on three separate occasions.
- Kitley tallied six double-doubles, all in Hokie victories.
- The center averaged 12.5 points and 7.5 rebounds per contest, one of just three freshman in the nation to do so while recording 63 blocks.

FRESHMAN AVG. 12 POINTS, 7.5 REB & RECORDING 63 BLOCKS IN 2019-20

Player	PTS	REB	BLK
1. Ayoka Lee, Kansas State	15.7	11.4	91
2. Aliyah Boston, South Carolina	12.5	9.4	86
3. Liz Kitley, Virginia Tech	12.5	7.5	63

SPECIALTY STATS FOR LIZ KITLEY AND THE HOKIES

Situation	W-L
Scores 20+	4-2
10+ Rebounds	14-3
Double-Double	13-3
Shoots 10+ FGs	12-10
Shoots 5+ FTs	10-7

AISHA SHEPPARD'S SENIOR SEASON AWAITS

- A First Team All-ACC selection in 2020, senior guard Aisha Sheppard returns to the floor after leading the Hokies at 14.8 points per game and she became the 28th woman in program history to eclipse 1,000 career points.
- The sharpshooter ranks second all-time in 3-point field goals and enters the season 50 behind the career mark of Vanessa Panousis' 269 triples.

SPECIALTY STATS ON AISHA SHEPPARD AND THE HOKIES

W-L	
3-7	
7-5	
12-10	
8-3	
	3-7 7-5 12-10

DYNAMIC DUO: SHEPPARD AND KITLEY

- Tech's two leading scorers from a season ago, Aisha Sheppard (14.8) and Elizabeth Kitley (12.5) represent the second-best scoring duo (27.3 ppg.) to return to the ACC in 2020-21. Only Notre Dame's combo of Walker and Brunelle (28.4 ppg.) eclipses the Hokies' mark.
- The Hokies are one of only three ACC schools to return their two highest scorers from a season ago, with the others being Syracuse (Lewis and Engstler 26.6 ppg) and the Fighting Irish.

HOKIES ADD HEIGHT TO THE ROSTER

- This season's squad has nine players listed at 6 feet tall or above up led by the 6-foot-5 Elizabeth Kitley. That total is up from seven a season ago.
- Only Virginia has more 6-footers listed amongst ACC schools with 11. NC State also lists nine players at 6 feet tall or above.

NEW FACES IN THE LOCKER ROOM

- The Hokies' coaching staff has two new additions this season in Christal Caldwell and Lindsey Hicks. Caldwell made the move to Blacksburg from her alma mater West Virginia while Caldwell spent last season as the associate head coach of the Lousiana Tech Lady Techsters.
- In addition, the Hokies' roster features a plethora of newcomers, seven.
- The Hokies once again took adavantage of the graduate transfer rule as well as the transfer portal welcoming Da'Ja Green from Wofford, D'asia Gregg from Gulf Coast State and Azana Baines from Duke.
- Tech has four true freshmen; G Shelby Calhoun, G, Shemarla King, F Nevaeh Dean and G Georgia Amoore. Amoore, an Australia native enrolled in January of 2020 and practiced with the team, but did not play in any games to preserve her eligibility. A 5-foot-5 guard from Ballarat, she is one of the top prospects in her country and has competed in youth international tournaments and has helped the Aussies win gold at the U-18 FIBA 3x3's and U-16 Asia Cup.

BEGINNING A NEW JOURNEY

• Following a sensational 2019-20 season that saw the Hokies go 21-9 and in position for their first NCAA invite in 14 seasons, before the COVID-19 pandemic forced the premature close of the season, Virginia Tech is ready to hit the floor again in a competitive setting.

Kenny Brooks

HEAD COACH ■ 5TH SEASON ● @CoachBrooksVT



THE **BROOKS** FILE

Coaching Experience: 24rd season/5th at Virginia Tech 19th season, 5th at Virginia Tech Head Coach:

93-55 (.628) Record at Tech: Record at JMU: 337-122 (.734) **Overall Record:** 430-177 (.708) Hometown: Waynesboro, Virginia Waynesboro (1987) High School: James Madison (1992) College: James Madison (1988-92) Playing Exp:

COACHING HISTORY

Year	School	Position
2016-pres	Virginia Tech	Head Coach
2003-16	James Madison	Head Coach
2002-03	James Madison	Interim Head Cach
1998-02	James Madison	Assistant Coach
1994-98	VMI	Men's Assistant Coach

POSTSEASON EXPERIENCE

2019	WNIT Rd. of 16	Virginia Tech
2018	WNIT Finals	Virginia Tech
2017	WNIT Rd. of 16	Virginia Tech
2016	NCAA First Rd.	James Madison
2015	NCAA First Rd.	James Madison
2014	NCAA 2nd Rd.	James Madison
2013	WNIT Qtrs	James Madison
2012	WNIT Finals	James Madison
2011	NCAA First Rd.	James Madison
2010	NCAA First Rd.	James Madison
2009	WNIT 2nd Rd.	James Madison
2008	WNIT 3rd Rd.	James Madison
2007	NCAA First Rd.	James Madison
2006	WNIT First Rd.	James Madison

Brooks has guided his squads to the postseason in each of the last 14 seasons and has amassed 20 or more wins

MOST COACHING WINS AT VT

THROUGH FIRST FOUR SEASONS

Co	oach	Wins	Seasons
1.	Bonnie Hendrickson	92	1997-01
2.	Kenny Brooks	87	2016-20
3.	Beth Dunkenberger	67	2004-08
4.	Carol Alfano	55	1978-82
5.	Dennis Wolff	43	2011-15

BROOKS' PUPILS GOING PRO

- Throughout his career, Brooks has sent several players to play in the professional ranks. Among those are Meredith Alexis, Tamera Young, Dawn Evans, Lauren Jimenez, Jasmine Gill, Lauren Okafor, Kirby Burkholder, Toia Giggetts and Jazmon Gwathmey from JMU.
- Since moving to Blacksburg, Brooks has helped Vanessa Panousis, Sidney Cook, Sami Hill, Regan Magarity, Taylor Emery, Taja Cole and Lydia Rivers find professional basketball success.

MR. JANUARY

- Brooks' career record in the month of January is 99-55
- In the 17 seasons of head coaching that he has completed, his teams have gone unbeaten in the month of January twice (2006-07 and again in 2014-15 with James Madison.)

- Kenny Brooks was named the seventh head women's basketball coach at Virginia Tech on March 28, 2016. He enters his fifth season at the helm of the Hokies' program heading into the 2020-21 season.
- Since Brooks' arrival in Blacksburg, the Hokies have enjoyed four consecutive 20-plus win seasons, all culminating with tournament runs in March. He had the Hokies in position to make the program's first NCAA Tournament appearance since 2006 in 2020, before COVI-19 led to the cancellation of the event. The Hokies made a WNIT Championship game appearance in 2018 and made it to the WNIT's Sweet Sixteen in 2017 and
- The Hokies set numerous program records in 2019-20, most notably winning 11 ACC games for the first time and earning the five seed at the conference's tournament.
- To begin his tenure, Brooks and the Hokies reeled off 15 straight wins to open the 2016-17 season, Tech's strongest start to a season in 18 years. Behind that strong start, Tech climbed to as high as No. 15 in the AP
- Brooks has ushered in a new era of uptempo basketball at Virginia Tech, as his Hokies have reset the program scoring record twice and surpassed the mark for 3-pointers made.
- During his time in Blacksburg, brooks has recruited and developed All-ACC performer Taylor Emery, who set the single season scoring record in 2017-18 at 667 points. She also scored the most field goals in a single campaign with 236. She became the fastest player to 1,000 points (55 games) and was the first Hokie to earn first team All-ACC honors when she did so in 2019.
- Four Hokies have reached 1,000 points since Brooks joined Tech including All-ACC performers Emery, Regan Magarity and senior guard Aisha Sheppard.
- Magarity graduated in 2019 with her name imprinted all throughout the record book, with over 1,600 points and an ACC record 1,299 rebounds.
- Brooks joined the Hokies after an impressive 14-seasons at his alma mater, James Madison. He compiled a record of 337-122 (.756) making him the winningest coach in JMU program history. He guided the Dukes to 11 consecutive postseason appearances that included six NCAA bids and five trips to the WNIT.
- Over an 11-year stretch (2005-16), Brooks' squads never won fewer than 24 games, averaging 26.3 wins per year. The Dukes won three consecutive CAA championships under Brooks' tutelage (2014-16) and captured a total of five conference titles.
- During those final three seasons in Harrisonburg, Brooks and the Dukes compiled an impressive 60-3 record in conference play.





- He was named CAA Coach of the Year for a fourth time in 2015-16, while his student-athletes also garnered CAA Player and Rookie of the Year honors.
- Under Brooks, JMU tallied six CAA Players of the Year, three Rookies of the Year and two Defensive Players of the Year. The Duke also recorded 31 All-CAA selection, 11 Defensive Team and 10 All-Rookie Team selections during his tenure
- The Waynesboro, Virginia native has coached four WNBA Draft picks; Tamera Young, Lauren Okafor anf Jazmon Gwathmey from JMU and Regan Magarity from Tech (2019).
- BA 1992 graduate of JMU, Brooks played for three seasons under legendary coach Lefty Driessel and made two NIT appearances while earning a degree in business manbagement. He began his coaching career as a part-time assistant for the 1993-94 JMU men's squad that won the CAA Tournament and advanced to the NCAA Tournament.
- After four seasons as an assistant for the men's program at VMI (1994-98) he moved back to his alma mater as a men's assistant from 1998-2002. He was named interim women's head coach on Dec. 6, 2002 before taking over those duties on a full-time basis on March 21, 2003.



COMMONWEALTH COMPETITION

- Since taking over in 2016, Kenny Brooks has faced eight different programs from Virginia and owns a 11-7 record against those teams.
- In total games played in Virginia, he has led the Hokies to a 60-21 (.740) mark.

CONDENSED NON-CON IN 2020

- The Hokies have just four non-conference contests on their schedule in 2020-21, in part due to the expanded 20-game ACC schedule and in part because the start of the season was pushed back three weeks later than usual to November 25.
- After competing against Richmond (11/25), the Hokies are slated to play vs. Liberty (11/28), George Washington (12/1), Appalachian State (12/4) and the Runnin' Bulldogs of Gardner-Webb (12/6) all at Cassell Coliseum.

GREEN AMONGST D1'S BEST

- G Da'Ja Green ranks sixth amongst active D1 players in career assists wth 469.
- She recorded 435 at Wofford in her threee seasons there, where she graduated with the third-most in program history.

FAMILY ATMOSPHERE IN BLACKSBURG

• Coach Brooks' second daughter Chloe is a r-So. G on the team. The Hokies are one of at least two programs in D1 in which the head coach has their daughter on the roster in 2020-21 (Southern Utah).

ACTIVE CAREER LEADERS IN 3-POINTERS ENTERING THE WEEK

	Player	TEAM	3FGS
1.	Katie Benzan	Maryland	330
2.	Kendall Spray	Clemson	326
3.	Kendrea Williams	Saint Peter's	286
4.	Taylor Robertson	Oklahoma	268
5.	Aisha Sheppard	Virginia Tech	264

THE HOKIES UNDER BROOKS

THE HOKIES UNDER		
Home	<u>2020-21</u>	at Tech
Road		
Neutral		
In non-conference games		
In ACC games		
Won opening tip		
Lost opening tip		
After a win		
Longest win streak		
Longest losing streak		
Brooks' Record When		1 1
Scores first	6-6	56-30
Opponent scores first	1-0	36-24
Leading after the 1st quarter		
Trailing after the 1st quarter		
Tied after the 1st quarter		
Leading at halftime		
Trailing at halftime	1-4	20-36
Tied at halftime		
Leading after 3rd quarter	6-1	82-8
Trailing after 3rd quarter		
Tied after 3rd quarter		
In games decided by <5 points	0-4	11-18
In games decided by 6-10 points	0-2	22-18
In games decided by 11-15 points	s 2-0	15-4
In games decided by 16-20 points	s 1-0	11-7
In games decided by 21+ points	4-0	34-8
In overtime games	0-0	2-3
Brooks' Team's High & Low Wa	ater Mark	S
FG made		
FG att	68	76
3FG made	16	18
3FG att		
FT made	19	31
FT att		
Rebounds	58	56
Assists		
Steals		
Blocks		
Turnovers		
Largest halftime lead		
Largest halftime deficit	9	27
Most points scored in a half	51	60
Fewest points scored in a half		
Most points scored		
Fewest points scored	54	27
Opponent most points scored	84	107
Opponent fewest points scored		
Highest scoring quarter		
Lowest scoring quarter		
Opponent highest scoring quarter. Opponent lowest scoring quarter		
Brooks' Teams For	4	4
vs. ranked opponents	0-1	0-00
vs. ranked ACC opponents	0 1 0-1	1-91
Day Games		
Night Games (5 p.m. tip-off or late		
Month of November	2-0	28-3
Month of December		
Month of January		
Month of February		
Month of March		
On Monday		
On Tuesday		
On Wednesday		
On Thursday		
On Friday		
On Saturday		
On Sunday		
Wearing White		
Wearing Maroon	2-1	15-19
Wearing Orange	0-0	16-6
Wearing Black	0-1	7-12

2020 VIRGINIA TECH ROSTERS

No.	Name	Pos.	No.	Name	νl	Pos.	Ht.	CI.	Hometown	High School/Last School
5	Amoore, Georgia	G	0	Makayla Ennis	1	G/F	6-0	So.	Brampton, Ontario, Canda	Lincoln Prep
15	Baines, Azana	G	2	Aisha Sheppard	3	G	5-9	Sr.	Alexandria, Virginia	St. John's (High School)
3	Brooks, Chloe	G	3	Chloe Brooks	1	G	5-10	r-So.	Harrisonburg, Virginia	Spotswood
0	Ennis, Makayla	G/F	5	Georgia Amoore	-	G	5-5	Fr.	Ballarat, Victoria, Australia	Loretto College Ballarat
35	Geiman, Taylor	G/F	10	Da'Ja Green	-	G	5-6	Sr.	Ellenwood, Georgia	Morrow (Wofford)
10	Green. Da'Ja	G	11	D'asia Gregg	-	F	6-2	Jr.	Florence, South Carolina	Wilson (GT/Gulf Coast State)
11	Gregg, D'asia	F	15	Azana Baines	-	G	6-1	So.	Blackwood, New Jersey	Gloucester Catholic (Duke)
23	Jones, Asiah	F	21	Shamarla King	-	G	6-0	Fr.	Hartford, Connecticut	The Watkinson School
22	King, Cayla	G	22	Cayla King	1	G	5-11	So.	Greensboro, North Carolina	Northwest Guilford
21	King, Shamarla	G	23	Asiah Jones	-	F	6-3	r-Sr.	Sacramento, California	Woodmont/USC
33	Kitley, Elizabeth	C	33	Elizabeth Kitley	1	С	6-5	So.	Summerfield, North Carolina	Northwest Guilford
40	Obouh Fegue, Alex	x C	35	Taylor Geiman	1	G/F	6-0	So.	Hannover, Pennsylvania	South Western
2	Sheppard, Aisha	G	40	Alex Obouh Fegue	1	С	6-4	r-Sr.	Chateroux, France	Pierre de Coubertin (Calais)

PRONUNCIATIONS

MAKAYLA Ennis Muh-kayla	D'ASIA Gregg Dee-Asia	Alex OBOUH FEGUE Oboe Feh-gee
AISHA Sheppard Asia	AZANA Baines	
Georgia AMOORE Aye-more	ASIAH Jones	
DA'JA Green	Taylor GEIMAN	

WHERE WE COME FROM

VIRGINIA 2 (Brooks, , Sheppard)	CONNECTICUT	SOUTH CAROLINA 1 (Gregg)
NORTH CAROLINA 2 (C. King, Kitley)	FRANCE	
AUSTRALIA	GEORGIA	
CALIFORNIA 1 (Jones)	NEW JERSEY 1 (Baines)	
CANADA 1 (Ennis)	PENNSYLVANIA 1 (Geiman)	

HOKIES BY CLASS

FRESHMEN (4)	SOPHOMORES (6)	JUNIORS (1)	SENIORS (4)
Shelby Calhoun	Chloe Brooks	D'asia Gregg	Asiah Jones
Shamarla King	Elizabeth Kitley		Da'Ja Green
Nevaeh Dean	Taylor Geiman		Alex Obouh Fegue
Georgia Amoore	Cayla King		Aisha Sheppard
	Makayla Ennis		
	Azana Baines		



KENNY BROOKS

Head Coach
(5th season)



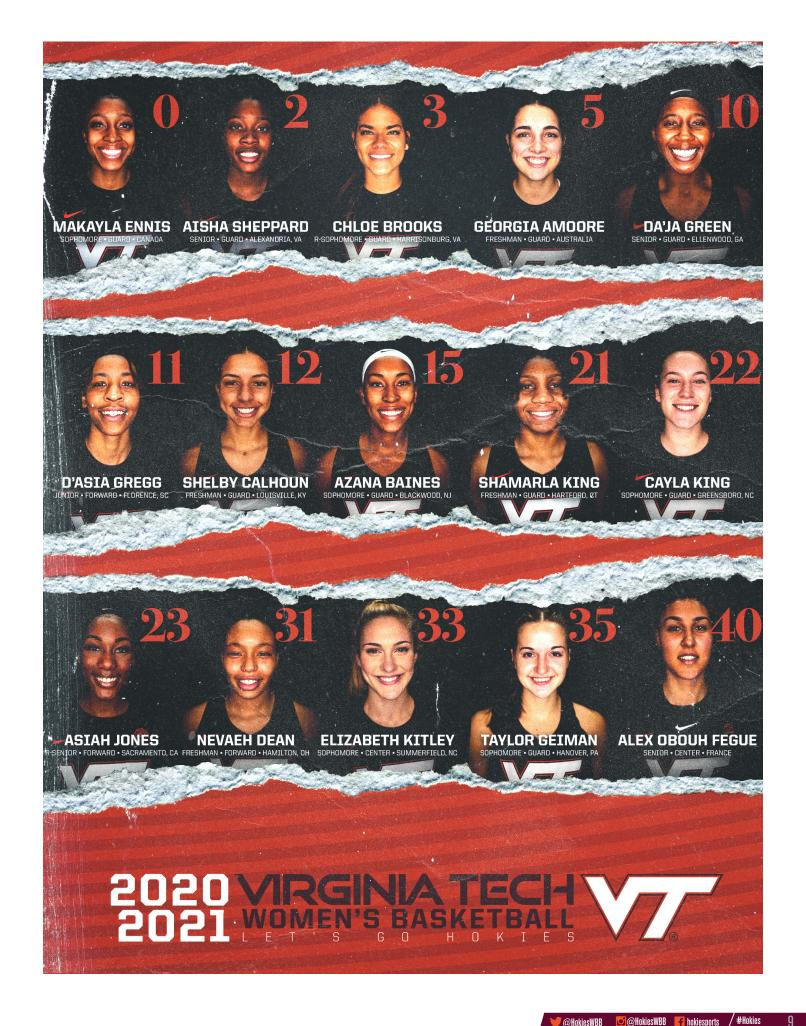
SHAWN POPPIE Associate Head Coach (5th season)



CHRISTALL CALDWELL
Assistant Coach
(1st season)



LINDSEY HICKS
Assistant Coach
(1st season)



2020-2021 Virginia Tech Women's Basketball Overall Statistics (as of Jan 21, 2021)

Overall Record: 7-6 Conf: 2-6 Home: 6-4 Away: 1-2 Neutral: 0-0

					FG		3P1	-	FT			Rebo	ounds									
#	Player	GP-GS	MIN	AVG	FG-FGA	FG%	3FG-FGA	3FG%	FT-FTA	FT%	OFF	DEF	тот	AVG	PF	DQ	Α	то	BLK	STL	PTS	AVG
02	Sheppard, Aisha	13-13	429	33.0	73-190	.384	50-136	.368	44-52	.846	6	25	31	2.4	30	1	39	27	3	15	240	18.5
33	Kitley, Elizabeth	13-13	424	32.6	89-158	.563	2-4	.500	47-65	.723	36	117	153	11.8	25	0	28	40	28	2	227	17.5
05	Amoore, Georgia	13-11	343	26.4	49-118	.415	26-62	.419	13-19	.684	3	26	29	2.2	36	2	54	40	2	5	137	10.5
22	King, Cayla	13-11	368	28.3	35-87	.402	32-81	.395	14-19	.737	12	34	46	3.5	40	0	14	6	4	4	116	8.9
23	Jones, Asiah	12-12	264	22.0	47-90	.522	0-3	.000	10-17	.588	23	46	69	5.8	32	1	10	28	25	6	104	8.7
15	Baines, Azana	6-4	107	17.8	11-37	.297	2-9	.222	1-2	.500	6	22	28	4.7	13	1	7	13	0	6	25	4.2
10	Green, Da'Ja	13-1	231	17.8	16-35	.457	8-14	.571	2-4	.500	4	20	24	1.8	14	0	34	20	0	7	42	3.2
00	Ennis, Makayla	13-0	154	11.8	11-28	.393	6-10	.600	0-0	.000	12	21	33	2.5	23	2	6	6	1	2	28	2.2
40	Obouh Fegue, Alex	11-0	72	6.5	10-22	.455	0-0	.000	2-4	.500	13	27	40	3.6	13	0	0	11	4	4	22	2.0
35	Geiman, Taylor	8-0	115	14.4	3-20	.150	1-17	.059	0-2	.000	5	9	14	1.8	12	0	10	8	1	1	7	0.9
12	Calhoun, Shelby	4-0	21	5.3	1-5	.200	0-0	.000	1-4	.250	2	2	4	1.0	4	0	0	1	0	2	3	0.8
11	Gregg, D'asia	5-0	37	7.4	2-12	.167	0-7	.000	0-0	.000	4	3	7	1.4	3	0	2	1	0	0	4	0.8
03	Brooks, Chloe	7-0	35	5.0	0-5	.000	0-5	.000	0-0	.000	1	3	4	0.6	4	0	4	3	2	0	0	0.0
Tot	al	13	2600	200.0	347-807	.430	127-348	.365	134-188	.713	151	381	532	40.9	249	7	208	211	70	54	955	73.46
Opt	onents		2600	200.0	296-802	.369	75-232	.323	159-230	.691	139	316	455	35.0	219	5	132	182	45	105	826	63.54

Team Statistics	Hokies	OPP
SCORING	955	826
Points Per Game	73.5	63.5
Scoring Margin	10.0	_
FIELD GOALS-ATT	347-807	296-802
Field Goal Pct	.430	.369
3 POINT FG-ATT	127-348	75-232
3PT FG Pct	.365	.323
3PT Made Per Game	9.8	5.8
FREE THROWS-ATT	134-188	159-230
FT Pct	.713	.691
FT Made Per Game	10.3	12.2
REBOUNDS	532	455
Rebounds Per Game	40.9	35.0
Rebounds Margin	5.9	-
ASSISTS	208	132
Assists Per Game	16.0	10.2
TURNOVERS	211	182
Turnovers Per Game	16.2	14.0
Turnovers Margin	-2.2	_
Assist/Turnover Ratio	1.0	0.7
STEALS	54	105
Steals Per Game	4.2	8.1
BLOCKS	70	45
Blocks Per Game	5.4	3.5
ATTENDANCE	2,500	1,264
Dates/Avg Per Date	10-250	3-421
Neutral Site #/Avg	-	0-0

Score by Periods	1st	2nd	3rd	4th	Total
Virginia Tech	264	221	253	217	955
Opponents	208	211	194	213	826

Conf	Date	Opponent	W/L	Score	Att.
	11/25/20	RICHMOND	W	85-64	250
	11/28/20	LIBERTY	W	81-66	250
	12/01/20	GEORGE WASHINGTON	W	92-57	250
	12/04/20	APPALACHIAN ST.	W	84-59	250
	12/06/20	GARDNER-WEBB	W	73-39	250
*	12/10/20	PITTSBURGH	W	88-71	250
*	12/17/20	at Notre Dame	L	78-84	64
*	12/31/20	FLORIDA ST.	L	63-73	250
*	01/07/21	LOUISVILLE	L	67-71	250
*	01/10/21	at Georgia Tech	L	54-56	1,200
*	01/14/21	at North Carolina	W	66-54	0
*	01/17/21	WAKE FOREST	L	64-67	250
*	01/21/21	NOTRE DAME	L	60-65	250

^{* =} Conference game

2020-2021 Virginia Tech Women's Basketball Overall Statistics (as of Jan 21, 2021)

Conference Games Only

Conf: 2-6 Home: 1-4 Away: 1-2 Neutral: 0-0

					FG		3P1	-	FT			Rebo	ounds									
#	Player	GP-GS	MIN	AVG	FG-FGA	FG%	3FG-FGA	3FG%	FT-FTA	FT%	OFF	DEF	тот	AVG	PF	DQ	Α	то	BLK	STL	PTS	AVG
02	Sheppard, Aisha	8-8	276	34.5	44-124	.355	28-87	.322	34-40	.850	6	12	18	2.3	20	1	21	17	2	10	150	18.8
33	Kitley, Elizabeth	8-8	284	35.5	54-108	.500	1-2	.500	24-34	.706	28	58	86	10.8	16	0	17	24	17	1	133	16.6
22	King, Cayla	8-6	249	31.1	22-60	.367	20-55	.364	13-17	.765	9	20	29	3.6	27	0	4	2	3	2	77	9.6
05	Amoore, Georgia	8-6	231	28.9	25-75	.333	14-41	.341	10-12	.833	3	16	19	2.4	21	1	38	25	0	5	74	9.3
23	Jones, Asiah	7-7	153	21.9	20-43	.465	0-0	.000	3-6	.500	15	20	35	5.0	21	0	4	14	12	5	43	6.1
15	Baines, Azana	6-4	107	17.8	11-37	.297	2-9	.222	1-2	.500	6	22	28	4.7	13	1	7	13	0	6	25	4.2
11	Gregg, D'asia	1-0	15	15.0	1-3	.333	0-1	.000	0-0	.000	0	0	0	0.0	2	0	2	0	0	0	2	2.0
10	Green, Da'Ja	8-1	114	14.3	5-16	.313	3-7	.429	2-4	.500	2	9	11	1.4	9	0	18	10	0	4	15	1.9
00	Ennis, Makayla	8-0	109	13.6	6-17	.353	3-5	.600	0-0	.000	8	13	21	2.6	20	2	6	5	1	0	15	1.9
35	Geiman, Taylor	3-0	32	10.7	1-7	.143	1-6	.167	0-0	.000	2	1	3	1.0	4	0	3	3	0	0	3	1.0
40	Obouh Fegue, Alex	6-0	28	4.7	1-3	.333	0-0	.000	1-2	.500	4	12	16	2.7	7	0	0	4	3	1	3	0.5
03	Brooks, Chloe	2-0	2	1.0	0-1	.000	0-1	.000	0-0	.000	0	0	0	0.0	0	0	0	1	0	0	0	0.0
Tota	al	8	1600	200.0	190-494	.385	72-214	.336	88-117	.752	97	199	296	37.0	160	5	120	123	38	34	540	67.50
Opp	onents		1600	200.0	188-471	.399	51-128	.398	114-145	.786	82	206	288	36.0	138	3	87	120	32	62	541	67.63

Team Statistics	Hokies	OPP
SCORING	540	541
Points Per Game	67.5	67.6
Scoring Margin	-0.1	-
FIELD GOALS-ATT	190-494	188-471
Field Goal Pct	.385	.399
3 POINT FG-ATT	72-214	51-128
3PT FG Pct	.336	.398
3PT Made Per Game	9.0	6.4
FREE THROWS-ATT	88-117	114-145
FT Pct	.752	.786
FT Made Per Game	11.0	14.3
REBOUNDS	296	288
Rebounds Per Game	37.0	36.0
Rebounds Margin	1.0	-
ASSISTS	120	87
Assists Per Game	15.0	10.9
TURNOVERS	123	120
Turnovers Per Game	15.4	15.0
Turnovers Margin	-0.4	-
Assist/Turnover Ratio	1.0	0.7
STEALS	34	62
Steals Per Game	4.3	7.8
BLOCKS	38	32
Blocks Per Game	4.8	4.0
ATTENDANCE	1,250	1,264
Dates-Avg Per Date	5-250	3-421
Neutral Site #-Avg	-	0-0

Score by Periods	1st	2nd	3rd	4th	Total
Virginia Tech	142	116	146	136	540
Opponents	142	143	131	125	541

Date	Opponent	W/L	Score	Att.
12/10/20	PITTSBURGH	W	88-71	250
12/17/20	at Notre Dame	L	78-84	64
12/31/20	FLORIDA ST.	L	63-73	250
01/07/21	LOUISVILLE	L	67-71	250
01/10/21	at Georgia Tech	L	54-56	1200
01/14/21	at North Carolina	W	66-54	0
01/17/21	WAKE FOREST	L	64-67	250
01/21/21	NOTRE DAME	L	60-65	250

0 MAKAYLA ENNIS

• G/F | 6-0 | Fr. Brampton, Ontario, Canada (Lincoln Prep)



SEASON HIGHS (2020-21)

Assists

Blocks

Steals

Points 12, vs. Wake Forest, 1/17/21 Minutes 29, vs. Wake Forest, 1/17/21 FG Made 5. vs. Wake Forest, 1/17/21 **FG Attempts** 10, vs. Wake Forest, 1/17/21 3-pt FG Made 2, 2x, vs. Wake Forest, 1/17/21 3-pt FG Attempts 3, 2x, vs. Wake Forest, 1/17/21 FT Made **FT Attempts** Rebounds 8, vs. Notre Dame, 1/21/21

CAREER HIGHS Points

12, vs. Wake Forest, 1/17/21 Minutes 29, vs. Wake Forest, 1/17/21 FG Made 5. vs. Wake Forest, 1/17/21 **FG** Attempts 10, vs. Wake Forest, 1/17/21 3-pt FG Made 2, vs. George Washington, 12/1/20 3-pt FG Attempts 3, vs. George Washington, 12/1/20 FT Made 2, vs. Davidson, 11/24/19 **FT Attempts** 2, 2x last at Florida State, 12/29/19 Rebounds 8, vs. Notre Dame, 1/21/21 **Assists** 1, 8x last vs. Notre Dame, 1/21/21

Blocks 3, vs. Davidson, 11/24/19 Steals 2, 2x, vs. Appalachian State, 12/4/20

					Total			3-Poin	t	F	-Thro	w	Re	bour	ıds									
Year	GP	GS	Min	Avg	FG	FGA	Pct	FG	FGA	Pct	FT	FTA	Pct	Off	Def	Tot	Avg	Ast	Avg.	TO	Stl	Blk	Pts	Avg
2019-20	15	0	87	5.8	6	14	.429	1	7	.143	3	4	.750	7	10	17	1.1	4	0.3	2	4	3	16	1.1
2020-21	13	0	154	11.8	11	28	.393	6	10	.600	0	0	.000	12	21	33	2.5	6	0.5	6	2	2	28	2.2
TOTAL	28	0	241	8.6	17	42	.405	7	17	.412	3	4	.750	19	31	50	1.8	10	0.4	8	6	5	44	1.6

1, 5x vs. Notre Dame, 1/21/21

2, vs. Appalachian State, 12/4/20

1, vs. Wake Forest, 1/17/21

NOTES ON MAKAYLA ENNIS

2020-21 (SOPHOMORE)

•Came off the bench against Wake Forest (1/17/21) to score a career-best

12 points in 29 minutes of action.

2019-20 (FRESHMAN)

- •Played in 15 contests, coming off of the bench each time.
- Averaged 1.1 points and 1.1 rebounds, scoring a carre-best four points on three separate occasions.
- •Played for a season-high 15 minutes in the Hokies' victory over Davidson.

HIGH SCHOOL

- Rated a 4-star recruit according to Prospect Nation. She was the OSBA League MVP and First Team All-Stars in 2017 and 2018.
- *Also named TRC Academy MVP in 2018 and is a two-time Biosteel All-Canadian selection.
- •Won a silver medal at the FIBA Americas U-16 and was also a member of the Canadian U-17 National Team in 2018.
- Earned OSBA Second Team All-Star accolades her senior season.

MAJOR OF STUDY

Creative writing

2 AISHA SHEPPARD

• G | 5-9 | Sr. Alexandria, Virginia (St. John's)



SEASON HIGHS (2019-20)

Points 29, vs. Notre Dame, 1/21/20 Minutes 39. 3x. last vs. Wake Forest, 1/17/21 FG Made 8. vs. Notre Dame, 1/21/20 **FG Attempts** 26, vs. Notre Dame, 1/21/20 6, vs. Florida State, 12/31/20 3-pt FG Made 3-pt FG Attempts 20, vs. Notre Dame, 1/21/20 FT Made 9 vs Louisville 1/7/20 FT Attempts 12, vs. Louisville, 1/7/20 Rebounds 6, vs. Notre Dame, 1/21/20 Assists 6, 3x last vs. Notre Dame, 1/21/20 **Blocks** 1, 2x, vs. Florida State, 12/31/20 Steals 3, 3x, last vs. Louisville, 1/7/20

CAREER HIGHS

Points 32 vs. Virginia, 2/23/20 Minutes 42, 2x last vs. Georgia Tech, 2/13/20 FG Made 10. 2x last vs. Virginia, 2/23/20 **FG Attempts** 26, vs. Notre Dame, 1/21/20 8, 2x last vs. Virginia, 2/23/20 3-pt FG Made 3-pt FG Attempts 20, vs. Notre Dame, 1/21/20 FT Made 9 vs Louisville 1/7/20 FT Attempts 12. vs. Louisville, 1/7/20 Rebounds 7, 2x last vs. Belmont, 11/30/19 Assists 6, 4x last vs. vs. Notre Dame, 1/21/20 **Blocks** 3, at Monmouth, 12/12/17 Steals 3. 10x last vs. Louisville. 1/7/20

					Total			3-Poin	t	F	-Thro	w	Re	bour	ıds									
Year	GP	GS	Min	Avg	FG	FGA	Pct	FG	FGA	Pct	FT	FTA	Pct	Off	Def	Tot	Avg	Ast	Avg.	TO	Stl	Blk	Pts	Avg
2017-18	37	10	743	20.1	103	265	.389	76	203	.374	26	35	.743	7	54	61	1.6	46	1.2	64	30	16	308	8.3
2018-19	34	11	801	23.5	80	211	.379	59	156	.378	33	40	.825	8	58	66	1.9	50	1.5	66	23	9	252	7.4
2019-20	30	30	995	33.1	149	385	.387	84	227	.370	61	79	.772	25	69	94	3.1	47	1.6	72	36	4	443	14.8
2020-21	13	13	429	33.0	73	190	.384	50	136	.368	44	52	.846	6	25	31	2.4	39	3.0	27	15	3	240	18.5
ΤΟΤΔΙ	114	64	2968	26.0	405	1051	.385	269	722	.373	164	206	.796	46	206	252	2.2	182	1.6	229	104	32	1243	10.9

NOTES ON AISHA SHEPPARD

•Scored 20 or more in three consecutive games for the first time in her career (FSU 21, Louisville 20, Georgia Tech 20).

CAREER HONORS

- Ranks second all-time in 3-point FG in school history (262)
- First Team All-ACC 2020
- **ACC** All-Academic
- •Set the program record with 84 3-point FGs in a single season in 2019-20
- •The 28th woman in program history to score 1,000 points.

2020-21 (SENIOR)

Named to the Preseason All-ACC Team.

2019-20 (JUNIOR)

- Started all 30 contests and led the Hokies at 14.8 ppg while adding 3.1 rebounds
- Shot 39% from the field and 37% from beyond the arc
- •Knocked down eight triples twice, first in a 28-point effort at NC State, then again in a 32-point effort vs. Virginia

2018-19 (SOPHOMORE

- Started 11 games during the season and appeared off the bench in every other contest
- •Scored a season-high 17 points twice, including in the Hokies' upset of No. 13 Miami on Feb. 21
- •Knocked down 59 triples to climb to eighth place all-time in program history

2017-18 (FRESHMAN)

- Appeared in all 37 games, making 10 start. She led the team with 76 3's, at the time a freshman record at Virginia Tech
- •Tied the program record at the time for most 3's in an ACC contest with seven at eventual national champion Notre Dame. She scored a season-high 21 points in the contest.
- Had 10 points in her first game and scored in double figures 15 times, averaging 8.2 ppg

HIGH SCHOOL

- •Was the first commit of Coach Brooks' tenure at Virginia Tech.
- •The Gatorade Player of the Year for Washington, D.C., Sheppard lettered at St. John's Catholic for coach Jonathan Scribner. She was also recognized as the MVP at the She's Got Game and Art Turner Tournaments, USA Today High School All-American, first team WCAC, All-USA Washington D.C. first team, All-Metro Player of the Year, second team D.C. All-Tournament and Sheppard was an ESPN HoopGurlz 5-star recruit

MAJOR OF STUDY

•Owns a degree in broadcast journalism and is enrolled in graduate school studying agricultural and life sciences.

3 CHLOE BROOKS

• G | 5-10 | r-So. Harrisonburg, Virginia (Spotswood)



SEASON HIGHS (2020-21)

Points Minutes 10, vs. Gardner-Webb, 12/6/20
FG Made -

FG Attempts 2, vs. Richmond, 11/25/20 **3-pt FG Made** -

3-pt FG Attempts 2, vs. Richmond, 11/25/20

FT Made -FT Attempts -

 Rebounds
 3, vs. Gardner-Webb, 12/6/20

 Assists
 3, vs. Richmond, 11/25/20

 Blocks
 1, 2x, vs. Gardner-Webb, 12/6/20

Steals -

CAREER HIGHS

Points 3, vs. Miami, 2/2/20

Minutes 10, vs. Gardner-Webb, 12/6/20 FG Made 1. vs. Miami. 2/2/20

FG Attempts 2, vs. Richmond, 11/25/20
3-pt FG Made 1, vs. Miami, 2/2/20
3-pt FG Attempts 2, vs. Richmond, 11/25/20

FT Made -FT Attempts -

 Rebounds
 3, vs. Gardner-Webb, 12/6/20

 Assists
 3, vs. Richmond, 11/25/20

 Blocks
 1, 2x, vs. Gardner-Webb, 12/6/20

Steals -

					Total		;	3-Poir	ıt	F	-Thro	w	Re	bour	ıds									
Year	GP	GS	Min	Avg	FG	FGA	Pct	FG	FGA	Pct	FT	FTA	Pct	Off	Def	Tot	Avg	Ast	Avg.	TO	Stl	Blk	Pts	Avg
2018-19	0	0	0	0	0	0	0	0	0	0	0	0	0	0	0	0	0	0	0	0	0	0	0	0.0
2019-20	4	0	12	3.0	1	1	1.000	1	1	1.000	0	0	.000	0	1	1	0.3	1	.3	1	0	0	3	8.0
2020-21	7	0	35	5.8	0	5	.000	0	5	.000	0	0	.000	1	3	4	0.7	4	0.7	2	0	2	0	0.0
TOTAL	11	0	47	4.2	1	6	.167	1	6	.167	0	0	.000	1	4	5	0.5	5	0.5	3	0	2	3	0.3

NOTES ON CHLOE BROOKS

2019-20 (R-FRESHMAN)

- -Averaged 3.0 minutes in four games played.
- •Made her first basket in the Hokies' win over Miami (2/2/20) hitting a 3-pointer in transition.
- •Saw her first action as a Hokie at the Coqui Classic vs. Wichita State recording two minutes.

2018-19 (FRESHMAN)

•Redshirted her freshman season due to injury.

HIGH SCHOOL

- •A Virginia state champion with Spotswood in 2016.
- •Older sister Kendyl played for the Hokies from 2016-20 and ranks fifth all-time in 3-pointers made with 160.
- •Father Kenny is the head coach.

MAJOR OF STUDY

•Human development

5 GEORGIA AMOORE

■ G | 5-5 | Fr. Ballarat, Victoria, Australia



SEASON HIGHS (2020-21)

Points 23, at Notre Dame, 12/17/20 Minutes 36, 2x, last vs. Wake Forest, 1/17/21 FG Made 9. at Notre Dame, 12/17/20 **FG Attempts** 19, at Notre Dame, 12/17/20 3-pt FG Made 5, at Notre Dame, 12/17/20 3-pt FG Attempts 12, at Notre Dame, 12/17/20 FT Made 4, at North Carolina, 1/14/21 FT Attempts 4, at North Carolina, 1/14/21 Rebounds 4, at Georgia Tech. 1/10/21 Assists 7, 4, at North Carolina, 1/14/21 Blocks 1, 2x, vs. Gardner-Webb, 12/6/20 Steals 3, at Notre Dame, 12/17/20

CAREER HIGHS

Points 23, at Notre Dame, 12/17/20 Minutes 36, 2x, last vs. Wake Forest, 1/17/21 FG Made 9. at Notre Dame, 12/17/20 **FG Attempts** 19, at Notre Dame, 12/17/20 3-pt FG Made 5, at Notre Dame, 12/17/20 3-pt FG Attempts 12, at Notre Dame, 12/17/20 FT Made 4. at North Carolina, 1/14/21 FT Attempts 4, at North Carolina, 1/14/21 Rebounds 4, at Georgia Tech. 1/10/21 Assists 7, 4, at North Carolina, 1/14/21 **Blocks** 1, 2x, vs. Gardner-Webb, 12/6/20 Steals 3, at Notre Dame, 12/17/20

					Total			3-Poin	ıt	F	-Thro	w	Re	bour	ds									
Year	GP	GS	Min	Avg	FG	FGA	Pct	FG	FGA	Pct	FT	FTA	Pct	Off	Def	Tot	Avg	Ast	Avg.	TO	Stl	Blk	Pts	Avg
2020-21	13	11	343	26.3	49	118	.415	26	62	.419	13	19	.684	3	26	29	2.2	54	4.2	40	5	2	137	10.5
TOTAL	13	11	343	26.3	49	118	415	26	62	419	13	19	684	3	26	29	2.2	54	4.2	40	5	2	137	10.5

NOTES ON GEORGIA AMOORE

2020-21 (FRESHMAN)

- •Started the first eight games of her career before a minor back injury kept her out of the first five against No. 2 Louisville.
- •Returned to the starting lineup at UNC (1/14) providing seven assists.

2019-20

•Enrolled at Virginia Tech in January and trained with the team. Did not compete and retained eligibility.

PRIOR TO TECH

- •Competed for the Australian National Team at different youth levels, winning a gold medal at the U-16 Asian Cup and a bronze at the U-18 World Cup.
- •She played for the Ballarat Rush and earned the Rising Star Award in 2019.

MAJOR OF STUDY

Communication science and social inquiry.

10 DA'JA GREEN

• G | 5-6 | Sr. Ellenwood, Georgia (Wofford)



SEASON HIGHS (2020-21)

Blocks

Steals

	V-V/
Points	10, vs. Liberty, 11/28/20
Minutes	30, at Notre Dame, 12/17/20
FG Made	4, vs. Liberty, 11/28/20
FG Attempts	7, vs. Liberty, 11/28/20
3-pt FG Made	2, 3x last at Notre Dame, 12/17/20
3-pt FG Attempts	3, 2x, last at Notre Dame, 12/17/20
FT Made	1, 2x last vs. Louisville, 1/7/21
FT Attempts	2, 2x last vs. Louisville, 1/7/21
Rebounds	5, at Notre Dame, 12/17/20
Assists	6, vs. Liberty, 11/28/20

2, 2x, last at Notre Dame, 12/17/20

CAREER HIGHS

Points 35, at Samford, 2/1/18 Minutes 45. vs. UNCG, 2/9/18 FG Made 14. at Samford, 2/1/18 22, vs. UNC Greensboro, 1/25/20 **FG Attempts** 3-pt FG Made 5, last at Furman, 2/29/20 3-pt FG Attempts 10, vs. UNC Greensboro, 1/25/20 12, vs. N.C. Central, 11/21/17 FT Made FT Attempts 12, vs. N.C. Central, 11/21/17 Rebounds 12, vs. Samford, 2/2/19

Assists 12, last vs. Southern Wesleyan, 1/3/19
Blocks 1, last vs. UNC Greensboro, 1/25/20

Steals 4, vs. ETSU, 3/7/19

					Total			3-Poin	ıt	F	-Thro	W	Re	node	ıds									
Year	GP	GS	Min	Avg	FG	FGA	Pct	FG	FGA	Pct	FT	FTA	Pct	Off	Def	Tot	Avg	Ast	Avg.	TO	Stl	Blk	Pts	Avg
2020-21	13	1	231	17.7	16	35	.457	8	14	.571	2	4	.500	4	20	24	1.8	34	2.6	20	7	0	42	3.2
TOTAL	13	1	231	17.7	16	35	.457	8	14	.571	2	4	.500	4	20	24	1.8	34	2.6	20	7	0	42	3.2

NOTES ON DA'JA GREEN

Is fourth among active players in assists with 468

CAREER HONORS

- SoCon All-Tournament Second Team 2019
- Second Team All-SoCon 2019 & 2018
- SoCon Player of the Week (2/26/19)
- SoCon All-Freshman Team 2018
- Ranks third all-time at Wofford in assists with 435

2020-21 (SENIOR)

Came off the bench for the first eight games of the season before starting against No. 2 Louisville.

2019-20 (JUNIOR AT WOFFORD)

Averaged 12.7 points, 4.1 rebounds ans 4.7 assists.

2018-19 (SOPHOMORE AT WOFFORD)

- •Averaged 8.9 points, 4.5 rebounds and 5.4 assists.
- Started all 31 contests, scoring in double figures 15 times and recording four double-doubles.

2017-18 (FRESHMAN AT WOFFORD)

- Averaged 12.7 points, 5.7 rebounds ans 5.6 assists.
- •Set a school record for minutes played in a season (1,087) and led the team in points and assists.
- •Scored in double figures 17 times, including two games of 30+.

HIGH SCHOOL

- •Played for four years at Morrow, reaching the playoffs once.
- •Was named First Team All-Region, All-County and Southern Crescent.
- •Named to honor roll all four years and ranked 13 out of 357 in her class.

MAJOR OF STUDY

•Earned an undergraduate degree in psychology from Wofford and is studying agriculture and life sciences at Tech.

11 D'ASIA GREGG

■ F | 6-2 | Jr.

Florence, South Carolina (Georgia Tech/Gulf Coast State)



SEASON HIGHS (2020-21)

Points 2, 2x, last vs. Notre Dame, 1/21/21 Minutes 15, vs. Notre Dame, 1/21/21 FG Made 1. 2x last vs. Notre Dame, 1/21/21 **FG Attempts** 4, vs. Gardner-Webb, 12/6/21

3-pt FG Made

3-pt FG Attempts 2, 2x last vs. Gardner-Webb, 12/6/21

FT Made FT Attempts

Rebounds 3, 2x last vs. Gardner-Webb, 12/6/21 Assists 2, vs. Notre Dame, 1/21/21

Blocks

Steals

CAREER HIGHS AT VIRGINIA TECH

Points 2, 2x, last vs. Notre Dame, 1/21/21 Minutes 15, vs. Notre Dame, 1/21/21 FG Made 1. 2x last vs. Notre Dame, 1/21/21 **FG Attempts** 4, vs. Gardner-Webb, 12/6/21

3-pt FG Made

3-pt FG Attempts 2, 2x last vs. Gardner-Webb, 12/6/21

FT Made FT Attempts

Rebounds 3, 2x last vs. Gardner-Webb, 12/6/21

Assists 2, vs. Notre Dame, 1/21/21

Blocks Steals

					Total			3-Poin	ıt	F	-Thro	w	Re	bour	ıds									
Year	GP	GS	Min	Avg	FG	FGA	Pct	FG	FGA	Pct	FT	FTA	Pct	Off	Def	Tot	Avg	Ast	Avg.	TO	Stl	Blk	Pts	Avg
2020-21	5	0	37	7.4	2	12	.167	0	7	.000	0	0	.000	4	3	7	1.4	2	0.4	1	0	0	4	8.0
TOTAL	5	0	37	7.4	2	12	.167	0	7	.000	0	0	.000	4	3	7	1.4	2	0.4	1	0	0	4	0.8

NOTES ON D'ASIA GREGG

2019-20 (SOPHOMORE AT GULF COAST STATE)

Averaged 15.3 points and 6.1 rebounds per game. Shot 47% from the field.

2018-19 (FRESHMAN AT GEORGIA TECH)

- Averaged 2.45 points in 22 appearances for the Yellow Jackets.
- Scored a season-high 15 points against GSU.

HIGH SCHOOL

- *Attended Wilson High and helped lead them to a S.C. State Finalist Class 4A and Final Four.
- •Tabbed First Team All-Conference as a junior and was named All-Area by Florence Morning News in 2016.
- •As a lower state finalist in 215-16, she picked up All-Conference honors.
- •Was ranked No. 88 by All Star Girls Report, 89 by Prospect Nation and 99 by Collegiate Girls Basketball Report.

MAJOR OF STUDY

Public health

15 AZANA BAINES

G | 6-0 | So. Blackwood, New Jersey (Duke)



SEASON HIGHS (2020-21)

Points 9, vs. Florida State, 12/31/20

Minutes 25, vs. Louisville, 1/7/21

FG Made 4, 2x last vs. Louisville, 1/7/21

FG Attempts 10, vs. Louisville, 1/7/21

3-pt FG Made 1, 2x last at North Carolina, 1/14/21

3-pt FG Attempts 2, vs. Louisville, 1/7/21 **FT Made** -

FT Attempts - Rebounds 8,

Rebounds8, vs. Louisville, 1/7/21Assists3, vs. Florida State, 12/31/20

Blocks -Steals 4

4, at North Carolina, 1/14/21

CAREER HIGHS

 Points
 15, at Louisville, 1/5/20

 Minutes
 35, at Louisville, 1/5/20

 FG Made
 7, at Louisville, 1/5/20

 FG Attempts
 14, at Louisville, 1/5/20

3-pt FG Made 1, 3x last at North Carolina, 1/14/21

 3-pt FG Attempts
 4, at Louisville, 1/5/20

 FT Made
 6, at South Carolina, 12/19/19

 FT Attempts
 6, at South Carolina, 12/19/19

 Rebounds
 8, 2x last vs. Louisville, 1/7/21

 Assists
 3, 2x last vs. Florida State, 12/31/220

Blocks 2 vs. North Carolina, 2/6/20
Steals 4. at North Carolina. 1/14/21

					Total			3-Poin	ıt	F	-Thro	w	Re	bour	ıds									
Year	GP	GS	Min	Avg	FG	FGA	Pct	FG	FGA	Pct	FT	FTA	Pct	Off	Def	Tot	Avg	Ast	Avg.	TO	Stl	Blk	Pts	Avg
2020-21	6	4	107	17.8	11	37	.297	2	9	.222	1	2	.500	6	22	28	4.7	7	1.2	13	6	0	25	4.2
TOTAL	6	4	107	17.8	11	37	.297	2	9	.222	1	2	.500	6	22	28	4.7	7	1.2	13	6	0	25	4.2

NOTES ON AZANA BAINES

2020-21 (SOPHOMORE)

- •Could not participate for the first seven games of the season until her waiver was approved.
- •Made her debut vs. Florida State scoring nine points in 18 minutes.
- Started for the first time as as Hokie against second-ranked Louisville, scoring eight points.

2019-20 (FRESHMAN AT DUKE)

- •Started four of 29 contests, averaging 4.8 points and 3.2 rebounds per game.
- •She posted five double-digit scoring performances including a career-high
- 15 points twice and a 12-point effort at sixth-ranked Texas A&M.
- Baines played a season-high 35 minutes at seventh-ranked Louisville.

HIGH SCHOOL

- •Had a decorated career with numerous accolades that included; The 2019 Courier Post, Gloucester County Times and Al Carino Basketball Club Player of the Year. She was one of five finalists for the New Jersey State Player of the Year and closed her high school career with 1,751 points averaging 20 points, 9.8 rebounds, 1.4 steals and 3.7 assists as a senior.
- •In 2017-18 she was the South Jersey Times Girls Basketball and Courier Post Player of the Year as well as South Jersey MVP in 2017-18.
- •Baines earned Second Team All-State in 2018 and led her squad to the Books & Basketball Association Run 4 Roses Platinum Division Championship in 2018, in addition to being selected to the Run 4 Roses U-16 Attitude Division 2018 All-Tournament Team and Most Valuable Player.

MAJOR OF STUDY

Sociology

21 SHAMARLA KING

• G | 6-0 | Fr. Hartford, Connecticut (The Watkinson School)



SEASON HIGHS (2020-21) Points Minutes FG Made 3-pt FG Made 3-pt FG Attempts FT Made FT Attempts Rebounds Assists Blocks Steals

CAREER HIGHS	
Points	-
Minutes	-
FG Made	-
FG Attempts	-
3-pt FG Made	-
3-pt FG Attempts	-
FT Made	-
FT Attempts	-
Rebounds	-
Assists	-
Blocks	-
Steals	-

					Total			3-Poin	ıt	F	-Thro	W	Re	node	ıds									
Year	GP	GS	Min	Avg	FG	FGA	Pct	FG	FGA	Pct	FT	FTA	Pct	Off	Def	Tot	Avg	Ast	Avg.	TO	Stl	Blk	Pts	Avg
2020-21	0	0	0	0.0	0	0	.000	0	0	.000	0	0	.000	0	0	0	0.0	0	0.0	0	0	0	0	0.0
TOTAL	0	0	0	0.0	0	0	.000	0	0	.000	0	0	.000	0	0	0	0.0	0	0.0	0	0	0	0	0.0

NOTES ON SHAMARLA KING

HIGH SCHOOL

- •Played club ball for CT Heights.
- •Won four varsity letters at The Watkinson School and won MVP awards in 2016 & 2017.
- •Collected the Coaches Award.

MAJOR OF STUDY

•Enrolled in liberal arts and has not selected a single major of study.

22 CAYLA KING

G | 5-11 | So. Greensboro, North Carolina (Northwest Guilford)



SEASON HIGHS (2020-21)

Points 29, vs. Pitt, 12/10/20 Minutes 38, vs. Wake Forest, 1/17/21 FG Made 7. vs. Pitt. 12/10/20 FG Attempts 12, vs. Pitt, 12/10/20 3-pt FG Made 7, vs. Pitt, 12/10/20 3-pt FG Attempts 12, vs. Pitt, 12/10/20 8, vs. Pitt, 12/10/20 FT Made FT Attempts 10, vs. Pitt, 12/10/20 Rebounds 7, at North Carolina, 1/14/21 Assists 4, vs. George Washington, 12/1/20 **Blocks** 1, 3x last vs. Wake Forest, 1/17/21 Steals 1, 3x last vs. Wake Forest, 1/17/21

CAREER HIGHS

Points 29, vs. Pitt, 12/10/20 Minutes 38, vs. Wake Forest, 1/17/21 FG Made 7. vs. Pitt. 12/10/20 **FG Attempts** 12, vs. Pitt, 12/10/20 3-pt FG Made 7, vs. Pitt, 12/10/20 3-pt FG Attempts 12, vs. Pitt, 12/10/20 8, vs. Pitt, 12/10/20 FT Made FT Attempts 10, vs. Pitt, 12/10/20 Rebounds 7, at North Carolina, 1/14/21 **Assists** 4, vs. George Washington, 12/1/20 **Blocks** 1, 6x last vs. Wake Forest, 1/17/21 Steals 2. 2x last at Wake Forest, 2/16/20

					Total			3-Poin	ıt	F	-Thro	w	Re	bour	ıds									
Year	GP	GS	Min	Avg	FG	FGA	Pct	FG	FGA	Pct	FT	FTA	Pct	Off	Def	Tot	Avg	Ast	Avg.	TO	Stl	Blk	Pts	Avg
2019-20	30	0	413	13.7	28	90	.311	26	80	.325	5	7	.714	21	19	40	1.3	13	0.4	17	9	3	87	2.9
2020-21	13	11	368	28.3	35	87	.402	32	81	.395	14	19	.737	12	34	46	3.5	14	1.1	6	4	4	116	8.9
TOTAL	43	11	781	18.1	63	177	.356	58	161	.360	19	26	.731	33	53	86	2.0	27	0.6	23	13	7	203	4.7

NOTES ON CAYLA KING

2020-21 (SOPHOMORE)

- •Started the first eight games of the season.
- •Dropped a career-best 29 points in a win vs. Pitt that included seven made 3's.

2019-20 (FRESHMAN)

- •Played in all 30 games averaging 2.9 points and 1.3 rebounds.
- •Scored a season-high nine points on 3-for-4 shooting beyond the arc in the win against Rice in the Coqui Classic in puerto Rico.

HIGH SCHOOL

- •Won two state titles in high school with teammate Elizabeth Kitley.
- •McDonald's All-American nominee and the North Carolina Basketball

Coaches Association Player of the Year.

Ranked 60th overall in her class by Prospect Nation.

MAJOR OF STUDY

•Human nutrition, foods and exercise

23 ASIAH JONES

F | 6-3 | r-Sr. Sacramento, California (USC)



SEASON HIGHS (2020-21)

 Points
 17, vs. Richmond, 11/25/20

 Minutes
 29, at Georgia Tech, 1/10/21

 FG Made
 8, vs. Richmond, 11/25/20

 FG Attempts
 14, vs. Richmond, 11/25/20

 3-pt FG Made

 3-pt FG Attempts
 1, 3x, vs. Gardner-Webb, 12/6/20

 FT Made
 3, vs. Gardner-Webb, 12/6/20

 FT Attempts
 4, vs. Louisville, 1/7/21

 Rebounds
 8, vs. George Washington, 12/1/20

 Assists
 3, vs. Appalachian State, 12/4/20

 Blocks
 5, vs. Appalachian State, 12/4/20

 Steals
 2, at Georgia Tech, 1/10/21

CAREER HIGHS

 Points
 17, vs. Richmond, 11/25/20

 Minutes
 36, vs. Mississispip State, 12/18/16

 FG Made
 8, vs. Richmond, 11/25/20

 FG Attempts
 14, vs. Richmond, 11/25/20

3-pt FG Made

 3-pt FG Attempts
 1, 3x, vs. Gardner-Webb, 12/6/20

 FT Made
 3, 2x, vs. Gardner-Webb, 12/6/20

 FT Attempts
 10, vs. Fresno State, 11/28/18

Rebounds 7, at UCLA, 1/22/17

 Assists
 3, vs. Appalachian State, 12/4/20

 Blocks
 8, vs. Mississippi State, 12/18/16

 Steals
 4. vs. California. 3/2/17

					Total			3-Poin	ıt	F	-Thro	w	Re	bour	ıds										
Year	GP	GS	Min	Avg	FG	FGA	Pct	FG	FGA	Pct	FT	FTA	Pct	Off	Def	Tot	Avg	Ast	Avg.	TO	Stl	Blk	Pts	Avg	
2019-20	0	0	0	0.0	0	0	.000	0	0	.000	0	0	.000	0	0	0	0.0	0	0.0	0	0	0	0	0.0	
2020-21	12	12	264	22.0	47	90	.522	0	3	.000	10	17	.588	23	46	69	5.8	10	8.0	28	6	25	104	8.7	
TOTAL	12	12	264	22.0	47	90	.522	0	3	.000	10	17	.588	23	46	69	5.8	10	0.8	28	6	25	104	8.7	

NOTES ON ASIAH JONES

2020-21 (R-SENIOR)

- •Has started each contest this season.
- •Recorded her first double-double as a Hokie against Appalachian State (12/4/20) with 14 points and 10 rebounds. She also swatted five shots in that contest, the most by a Hokie this season.

2019-20 (R-JUNIOR)

Sat out due to NCAA transfer rules.

2018-19 (R-SOPHOMORE AT USC)

- •Played in 26 games with four starts.
- Averaged 4.7 points and 3.2 rebounds.

2017-18 (SOPHOMORE AT USC)

Reshirted due to injury.

2016-17 (FRESHMAN AT USC)

- •Appeared in 29 games, starting seven as a true freshman.
- •Had eight blocks in a contest vs. Mississippi State, the most since Lisa Leslie had eight in 1993 and the third most blocks ever by a Trojan in a single contest.

HIGH SCHOOL


- •Three-time All-Region and two-time All-State honoree in Woodmont High in Piedmont, South Carolina.
- •Played in the North Carolina vs. South Carolina All Star Game in 2016.
- Named the MVP of the County All-Star Game in 2016.
- •Played for the SC 76ers in club ball.

MAJOR OF STUDY

•Graduated in the fall of 2020 with a degree in sociology.

33 ELIZABETH KITLEY

C | 6-5 | So.
 Summerfield, North Carolina (Northwest Guilford)



SEASON HIGHS (2020-21)

Points 30, vs. Appalachian State, 12/4/20 38, vs. Pitt, 12/10/20 Minutes FG Made 14, vs. Appalachian State, 12/4/20 **FG Attempts** 20, vs. Appalachian State, 12/4/20 3-pt FG Made 1, 2x last vs. Notre Dame, 1/21/21 3-pt FG Attempts 1, 3x, last at North Carolina, 1/14/21 FT Made 7, vs. Liberty, 11/28/20 FT Attempts 8, vs. Liberty, 11/28/20 Rebounds 21, vs. Wake Forest, 1/17/21 Assists 6, vs. Pitt, 12/10/20 **Blocks** 5, vs. Appalachian State, 12/4/20 Steals 1, 2x last vs. Louisville, 1/7/21

CAREER HIGHS

Points 30, vs. Appalachian State, 12/4/20

Minutes 38, vs. Pitt, 12/10/20

FG Made 14, vs. Appalachian State, 12/4/20
FG Attempts 20, vs. Appalachian State, 12/4/20
3-pt FG Made 1, 3x, 1, 2x last vs. Notre Dame, 1/21/21
3-pt FG Attempts 2, vs. Boston College, 1/23/20
FT Made 6, 2x last vs. Witchita State, 12/21/19

 FT Attempts
 9, vs. Virginia, 2/23/20

 Rebounds
 21, vs. Wake Forest, 1/17/21

 Assists
 6, vs. Pitt, 12/10/20

 Blocks
 8, at Notre Dame, 2/20/20

 Steals
 1, 8x last vs. Louisville, 1/7/21

					Total			3-Poin	t	F	-Thro	w	Re	bour	ıds									
Year	GP	GS	Min	Avg	FG	FGA	Pct	FG	FGA	Pct	FT	FTA	Pct	Off	Def	Tot	Avg	Ast	Avg.	TO	Stl	Blk	Pts	Avg
2019-20	30	30	802	26.7	154	274	.562	1	5	.250	66	99	.667	64	162	226	7.5	22	0.7	65	6	63	375	12.5
2020-21	13	13	424	32.6	89	158	.563	2	4	.500	47	65	.723	36	117	153	11.8	28	2.2	40	2	28	227	17.5
TOTAL	43	43	1226	28.5	243	432	.563	3	9	.333	113	164	.689	100	279	379	8.8	50	1.2	105	8	91	602	14.0

NOTES ON ELIZABETH KITLEY

CAREER HONORS

- •2020 ACC Freshman of the Year
- ACC All-Academic Team 2020
- •Three-time ACC Freshman of the Week (11/11/19, 2/17/20, 2/24/20)
- •Set the program record with a .573 FG% for an ACC season and 41 blocks

2020-21 (SOPHOMORE)

- •Named to the Preseason All-ACC Team.
- A candidate for the Lisa Leslie Award.
- Leads the ACC with six double-doubles in nine contests.
- Scored a career-high 30 points vs. Appalachian State (12/4/20).

2019-20 (FRESHMAN)

- •Started all 30 contests and averaged 12.5 points and 7.5 rebounds, shooting 56% from the field.
- •She recorded six double-doubles on the season, all Hokie victories.
- •Scored a season-high 27 points in her collegiate debut in Tech's blowout victory over Saint Francis.

HIGH SCHOOL

- •Kitley is a 5-star rated center, ranked 33rd overall in her class.
- •She is a two-time state champion along with teammate Cayla King.
- Named 4A State Tournament MVP and AP 4A All-State in 2017 and 2018.
- •Also named to USA Today's First Team NC in 2018 and was a McDonald's All-American nominee, scoring over 1,000 points in high school.
- •Participated in the Carolinas Classic where she recorded 13 points and 8 rebounds.
- •Member of the National Honor Society and was ranked 18th in her graduating class of 535 students.

35 TAYLOR GEIMAN

• G/F | 6-0 | So. Hanover, Pennsylvania (South Western)



SEASON HIGHS (2020-21)

 Points
 4, vs. Appalachian State, 12/4/20

 Minutes
 22, vs. Appalachian State, 12/4/20

 FG Made
 2, vs. Appalachian State, 12/4/20

 FG Attempts
 4, 2x, last vs. Pitt, 12/10/20

 3-pt FG Made
 1, vs. Pitt, 12/10/20

 3-pt FG Attempts
 4, vs. Pitt, 12/10/20

FT Made -FT Attempts -

 Rebounds
 4, vs. Appalachian State, 12/4/20

 Assists
 3, vs. George Washington, 12/1/20

 Blocks
 1, vs. Appalchian State, 12/4/20

 Steals
 1, vs. Gardner-Webb, 12/6/20

CAREER HIGHS

Points 11. vs. Witchita State, 12/21/19 Minutes 20. vs. Witchita State, 12/21/19 FG Made 4. vs. Witchita State, 12/21/19 **FG Attempts** 6, vs. Witchita State, 12/21/19 3-pt FG Made 3, vs. Witchita State, 12/21/19 3-pt FG Attempts 5, vs. Witchita State, 12/21/19 FT Made 3 vs Belmont 11/30/19 FT Attempts 3. vs. Belmont, 11/30/19

 Rebounds
 4, 2x, vs. Appalachian State, 12/4/20

 Assists
 3, vs. George Washington, 12/1/20

 Blocks
 1, 3x, vs. Appalchian State, 12/4/20

 Steals
 2, vs. Witchita State, 12/21/19

					Total			3-Poin	t	F	-Thro	w	Re	bour	ıds									
Year	GP	GS	Min	Avg	FG	FGA	Pct	FG	FGA	Pct	FT	FTA	Pct	Off	Def	Tot	Avg	Ast	Avg.	TO	Stl	Blk	Pts	Avg
2019-20	11	0	131	11.9	7	29	.241	6	23	.261	3	4	.750	5	12	17	1.5	6	0.5	10	6	2	23	2.1
2020-21	8	0	115	14.8	3	20	.150	1	17	.059	0	2	.000	5	9	14	1.8	10	1.3	8	1	1	7	0.9
TOTAL	19	0	246	12.9	10	49	.204	7	40	.175	3	6	.500	10	21	31	1.6	16	0.8	18	7	3	30	1.6

NOTES ON TAYLOR GEIMAN

•Has not played since suffering an injury before the Louisville game (1/7/21).

2019-20 (FRESHMAN)

•Played in 11 games before her season was cut short due to injury. Geiman tore her ACL at Duke (1/12/20).

Averaged 2.1 points and 1.5 rebounds in just under 12 minutes per contest.

•At the Coqui Classic in Puertoi Rico, registered season highs in points (11), minutes (20) and FGs (4).

HIGH SCHOOL

•Geiman was the YAIAA Player of the Year in addition to being First Team All-County and Second Team All-State and her team's captain her senior year. She eclipsed the 1,000-point threshold as well.

•Rated a 3-star recruit by ESPN.

•Also played soccer and track. On the soccer field she was a First Team All-County player and named a GameTime PA YAIAA First Team All-Star. In track, she was a silver medalist at the county meet and district qualifier for javelin. She graduated high school with 12 varsity letters.

•Was a member of the National Honor Society, Studetn Council and was president of the Varsity Club. She was also nominated for the Lewis Atwater Youth Award for outstanding contributions to human relations and was ranked second academically in her class out of 330 students.

MAJOR OF STUDY

Biomedical engineering

40 ALEX OBOUH FEGUE

■ C | 6-4 | r-Jr. Chateroux, France (Eastern Florida State)



SEASON HIGHS (2020-21)

Blocks

Steals

Points 6, vs. Richmond, 11/25/20 Minutes 13, vs. George Washinton, 12/1/20 FG Made 3. vs. Richmond, 11/25/20 FG Attempts 5, 2x, vs. Gardner-Webb, 12/6/20 3-pt FG Made 3-pt FG Attempts 1, 2x, last vs. Wake Forest, 1/17/21 FT Made FT Attempts 2, 3x last vs. Wake Forest, 1/17/21 8, vs. Gardner-Webb, 12/6/20 Rebounds Assists

CAREER HIGHS AT VIRGINIA TECH
Points 14, vs. Saint Francis, 11/5/19

 Minutes
 21, vs. Miami, 2/2/20

 FG Made
 6, vs. Saint Francis, 11/5/19

 FG Attempts
 10, vs. Saint Francis, 11/5/19

3-pt FG Made -3-pt FG Attempts -

FT Made 2, 3x last vs. MD East. Shore, 11/19/19

 FT Attempts
 4, vs. Saint Francis, 11/5/19

 Rebounds
 8, vs. Gardner-Webb, 12/6/20

 Assists
 2, at North Carolina, 2/9/20

 Blocks
 3, at North Carolina, 2/9/20

 Steals
 2, 2x last vs. NC State, 2/6/20

					Total			3-Poin	ıt	F	-Thro	w	Re	bour	ıds									
Year	GP	GS	Min	Avg	FG	FGA	Pct	FG	FGA	Pct	FT	FTA	Pct	Off	Def	Tot	Avg	Ast	Avg.	TO	Stl	Blk	Pts	Avg
2018-19	0	0	0	0.0	0	0	.000	0	0	.000	0	0	.000	0	0	0	0.0	0	0.0	0	0	0	0	0.0
2019-20	17	0	142	8.3	27	48	.563	0	0	.000	7	12	.583	10	32	42	2.5	3	0.2	8	5	9	61	3.6
2020-21	11	0	72	7.2	10	22	.455	0	0	.000	2	4	.500	13	27	40	3.6	0	0.0	11	4	4	22	22
TOTAL	28	0	214	7.6	37	70	.529	0	0	.000	9	16	.563	23	59	82	2.9	3	0.1	18	9	13	83	3.0

2, at Georgia Tech, 1/10/21

1, 3x,vs. Gardner-Webb, 12/6/20

NOTES ON ALEX OBOUH FEGUE

2019-20 (R-JUNIOR)

- Played in 17 games coming off of the bench
- Averaged 3.6 points and 2.5 rebounds on the season
- •Recorded 16 points on 6-of-10 shooting in her first game for Tech in the season-opening victory over Saint Francis.

PRIOR TO TECH

- •Played at Eastern Florida State where she earned First Team All-Suncoast Conference honors.
- •She was also on the All-State Team, the 2018 All-Tournament Team and was honorable mention All-American.
- •Obouh Fegue has represented France as well, helping the 3v3 U-18 team to a second place finish at the European Championships.
- •With France, she also helped the U-16 team place fifth at the Euros and earn qualification to the World Championships.

MAJOR OF STUDY

•Graduated in the fall of 2020 with a degree in sociology.

2020-21 GAME RECAPS

GAME ONE



CASSELL COLISEUM • BLACKSBURG, VA • NOV. 25, 2020 • ATTENDANCE: 250

BLACKSBURG - The Virginia Tech women's basketball team started its 2020-21 campaign with a convincing 85-64 victory over Richmond Wednesday at Cassell Coliseum behind five players in double figures led by Georgia Amoore's 19.

Tech begins the season 1-0 for the fifth straight season, while Richmond opens 0-1.

Senior guard Aisha Sheppard scored the game's first basket, a 3-pointer and from there the Hokies began the game up 7-3 before a 12-point run extended the cushion. Sheppard had herself one of her better halves of basketball scoring-wise making five triples including one at the buzzer heading into the half to lead all scorers with 15 points at the time.

But it was her teammates who kept the momentum after the intermission with, with reigning ACC Freshman of the Year Elizabeth Kitley tallying a double-double and securing 17 rebounds a career-best. Her frontcourt partner Asiah Jones, who started at power forward, had 17 points in her debut and added five boards and a block.

The Hokies pulled away from the Spiders with timely shots, particularly from the perimeter. In addition to Sheppard's five triples, Cayla King added three and Amoore, in her first collegiate contest, scored four.

Richmond closed to as many as 15 in the second half behind 14 points from Kate Klimkiewicz and a dozen apiece from Addie Budnik and Claire Holt.

INSIDE THE BOX SCORE

- *Tech shot better than 49% from the floor
- •The Hokies made 12 triples, while Richmond hit just 5 of 25 from beyond the arc
- *Tech owned a 40-31 rebound margin
- •Richmond turned it over 16 times and the Hokies capitalized with 18 points.
- •The Hokies had a 1.21 assist to turnover ratio while Richmond's was just 0.69
- •The points in the paint battle was also won by Tech 36-32

Official Basketball Box Score - Final Richmond at Virginia Tech **VT** | <u>ACC</u> NO. Name 31 Elaina Chapman 12 Claire Holt 1st FG%
3PT%
FT%
2nd FG%
3PT%
FT%
3rd FG%
3PT%
FT%
4th FG%
3PT%
FT%
GM FG%
3PT%
FT%
FT% 5-15 3-7 1-1 2-13 0-6 2-2 7-19 1-10 6-9 9-13 1-2 4-5 23-60 5-25 13-17 42.9% 100% 15.4% 0.0% 100% 3-10 4-10 1-1 2-4 0-0 4-5 0-0 3-3 3-4 0-0 0-0 12 Claire Holt
13 Alex Parson
24 Kate Klimkiewicz
25 Siobhan Ryan
20 Addie Budnik
1 Grace Townsend
2 Aniyah Carpenter
41 Angel Burgos
21 Kylee Lewandowsk
3 Maya Ettle 31:13 4-10 17:54 2-3 30:24 5-16 30:14 4-7 26:02 4-10 16:11 0-1 07:46 0-0 07:06 1-1 36.8% 10.0% 66.7% 69.2% 50.0% 80% 38.3% 20.0% 76.5% Maya Ettle Virginia Tech - 85 TP AS TO ST Blocks ng By 1 10-19 3-6 1-2 7-14 4-9 0-0 7-13 2-5 3-4 9-21 3-9 3-6 33-67 12-29 FT Rebounds Fouls
M-A OR DR TOT PF FD Shooti 1st FG% 3PT% FT% 2nd FG% 3PT% 3rd FG% 3PT% FT% 4th FG% 3PT% FT% NO. Name 50.0% 50.0% 50.0% 44.4% 0% 53.8% 40.0% 75% 42.9% 33.3% 50% 8-14 5-9 5-12 7-11 4-8 1-1 0-3 3-5 0-2 0-0 0-0 0-2 2 3 2 15 0-0 5-8 4-7 3-7 0-0 0-3 0-0 0-2 0-0 0-0 0-2 1-2 5-6 0-0 1-2 0-0 0-0 0-0 0-0 0-0 33 Elizabeth Kitley
2 Aisha Sheppard
5 Georgia Amoore
22 Cayla King
10 Da'Ja Green
35 Taylor Geiman
40 Alex Obouh Fegue 2 06:51 3 Chloe Brooks
0 Makayla Ennis
12 Shelby Calhoun
11 D'asia Gregg 08:54 05:07 04:04 04:59 Spider Hokies 0 (1st 10:00) 28 (4th 4:49) Best Scoring Run Lead Changes Times Tied st Scoring Run 6 (3rd 7:36) 11 (1st 2:05

GAME TWO 66



LIBERTY RGINIA TECH

CASSELL COLISEUM • BLACKSBURG, VA • NOV. 28, 2020 • ATTENDANCE: 250

BLACKSBURG - Cayla King hit three 3's in the first quarter and after the Hokies opened up a double-digit lead, they would not look back as Tech moved to 2-0 on the young season with an 81-66 victory over Liberty Saturday on Carilion Clinic Court.

The loss moved Liberty to 0-2.

King, in her second career start scored the nine points in a three-minute span, part of a 15-2 spurt by Tech in the opening frame to take a commanding 13-point lead. By the half, she had 12 points on four triples, both career-bests.

Tech shared the ball exceptionally well, assisting on 13 of 16 first half field goals, including a rare three-pointer from center Elizabeth Kitley who connected on her second career triple.

In the second half, guard Aisha Sheppard got going, finishing with a team-high 17 points and also contributing six assists.

Off the bench, Da'Ja Green, on her birthday scored 10 points and dished out six helpers.

Liberty went on a 13-2 run in the fourth to bring it back to a 12-point game, but that was as close as the Flames would get. They were led by Emily Lytle's 14 points in the game.

INSIDE THE BOX SCORE

- •Tech shot nearly 46% from the floor and 41% from beyond the arc
- •The Hokies had an advantage on the glass 41-39
- •Tech's defense registered eight blocks
- Liberty owned the paint with a 36-22 advantage

7	ACC						Libe /28/20	erty at 1	all Box So Virginia diseum, Bla men's Bask	Te	ech ourg, VA							Game Att	Time: 200 Duration: 1 endance: 2
Liber	rty - 66		R	ecord:	0-2									•	Officia	als: Ca	rta Fountain, Da	ryl Humphre	ey, Dan Outi
	. Name		Min	FG M-A	3P M-A	FT M-A		ounds	Fouls	TF	P AS	то	ST	Blo	cks BA	+/-	Shoot	ing By P	eriod 47.4%
20	Mva Berkman	F	15:57	3-6	0-0	M-A 0-1		2 4	2 1	6	. 0	4	0	0	n n	-8	3PT%		16.7%
11		G	17:22	3-6	2-3	0-0		4 5	2 0	8		0	0	1	0	-3	FT%	0-1	0%
12	Ashtvn Baker	G	23:29	4-7	1-2	0-1		1 1	1 5	9		0	2	0	1	-15	2nd FG%	6-15	40.0%
23		G	28:36	6-15	1-5	1-1		5 7	0 4	14		1	1	0	3	-21	3PT%		0.0%
24	Alyssa Iverson	G	23:22	1-5	0-0	0-2	0	3 3	0 1	2	1	1	1	0	0	-23	FT%	2-3	66.7%
34	Bridgette Rettstatt		17:52	3-7	0-3	1-2	0	2 2	4 1	7	1	1	0	0	1	-6	3rd FG%	4-16	25.0%
13	Dee Brown		15:00	1-4	0-0	2-3	1	1 2	3 3	4		2	0	0	2	-6	3PT%		50.0%
31			17:35	5-8	0-0	2-2		3 6	1 1	12		0	1	1	0	5	FT% ath FG%	2-5 9-19	40%
1	Kennedi Williams		19:24	1-7	0-2	0-0	0	0 0	0 0	2		0	1	0	1	1			47.4%
4	Nenna Lindstrom		08:35	1-2	0-1	0-0		0 0	0 0	2		1	0	0	0	-4	3PT% FT%	2-6 2-3	33.3% 66.7%
15	Audrey Clark		02:58	0-0	0-0	0-0		1 1	0 0	0		1	0	0	0	-4	GM FG%	28-69	40.6%
2	Nyah Stallings		09:50	0-1	0-1	0-0		0 1	0 0	0		0	0	0	0	9	3PT%		23.5%
Tear							_	3 7		0	_	0					FT%	6-12	50.0%
Tota	als			28-69	4-17	6-12	14 2	25 39	13 16	66		11	6	2 Fou	8	-15	Dead	Ball Reb	ounds: 3, 0
Virgi	nia Tech - 81		R	FG	2-0 3P	FT	Re	bound	s Foul	2				Blo	cks		Shoot	ing By P	eriod
NO.	Name		Min	M-A	M-A	M-A		DR TO			TP AS	TO	ST	BS	BA	+/-	1st FG%	8-15	53.3%
23	Asiah Jones	F	13:12	5-6	0-0	0-0	1	3 4	5 (1 1	10 0	4	0	4	0	-6	3PT%		50.0%
22	Elizabeth Kitlev	С	29:38	4-8	1-1	7-8	1	9 1	0 3 7		16 3	3	0	2	0	17	FT%	4-4	100%
33																			
2	Aisha Sheppard	G	35:46	6-20	4-16	1-2	0	1 1	1 2	1	17 6	2	0	0	0	19	2 nd FG%	8-17	47.1%
2	Georgia Amoore	G	18:45	2-5	4-16 1-2	2-2	0	1 1	1 2	1	17 6 7 3	2	0	1	0	19 7	3PT%	5-12	41.7%
2 5 22	Georgia Amoore Cayla King	G	18:45 35:37	2-5 5-8	4-16 1-2 5-8	2-2 0-0	0 0	1 1 3 3 6 6	1 2 4 1	: 1 	17 6 7 3 15 2	2	0 0 1	1 0	0 0 1	19 7 18	3PT% FT%	5-12 3-4	41.7% 75%
2 5 22 35	Georgia Amoore Cayla King Taylor Geiman	G	18:45 35:37 19:56	2-5 5-8 0-2	4-16 1-2 5-8 0-2	2-2 0-0 0-0	0 0 0 2	1 1 3 3 6 6 0 2	1 2 3 4 1 5 2 0 1	1	17 6 7 3 15 2 0 1	0	0 0 1 0	1 0	0 0 1 0	19 7 18 9	3PT% FT% 3 rd FG%	5-12 3-4 7-17	41.7% 75% 41.2%
2 5 22 35 10	Georgia Amoore Cayla King Taylor Geiman Da'Ja Green	G	18:45 35:37 19:56 28:30	2-5 5-8 0-2 4-7	4-16 1-2 5-8 0-2 2-3	2-2 0-0 0-0 0-0	0 0 0 2 1	1 1 3 3 6 6 0 2 2 3	1 2 4 1 5 2 0 1 8 1 1 1	! 1 '	17 6 7 3 15 2 0 1 10 6	0 1 1	0 0 1 0 1	1 0 0	0 1 0 0	19 7 18 9 13	3PT% FT%	5-12 3-4 7-17	41.7% 75% 41.2% 42.9%
2 5 22 35 10 40	Georgia Amoore Cayla King Taylor Geiman Da'Ja Green Alex Obouh Fegue	G	18:45 35:37 19:56 28:30 08:41	2-5 5-8 0-2 4-7 1-3	4-16 1-2 5-8 0-2 2-3 0-0	2-2 0-0 0-0 0-0 1-2	0 0 0 2 1 2	1 1 3 3 6 6 0 2 2 3 3 5	1 2 3 4 1 5 2 0 1 1 3 1 1 1 1 1 1 1 1 1 1 1 1 1 1 1 1	! 1 1 1 1	17 6 7 3 15 2 0 1 10 6 3 0	2 0 1 1	0 1 0 1 1	1 0 0 0	0 0 1 0 0	19 7 18 9 13 -3	3PT% FT% 3rd FG% 3PT% FT%	5-12 3-4 7-17 3-7	41.7% 75% 41.2% 42.9% 0%
2 5 22 35 10 40 0	Georgia Amoore Cayla King Taylor Geiman Da'Ja Green Alex Obouh Fegue Makayla Ennis	G	18:45 35:37 19:56 28:30 08:41 07:35	2-5 5-8 0-2 4-7 1-3 1-2	4-16 1-2 5-8 0-2 2-3 0-0 1-2	2-2 0-0 0-0 0-0 1-2 0-0	0 0 0 2 1 2 0	1 1 1 3 3 6 6 6 0 2 2 3 3 5 1 1 1	1 2 3 4 1 5 2 0 1 5 1 1 1 1 1 1 1 1 1 1 1 1 1 1 1 1 1	1 1 1 1 1 1 1 1 1 1 1 1 1 1 1 1 1 1 1	17 6 7 3 15 2 0 1 10 6 3 0 3 0	2 0 1 1 1 0	0 1 0 1 1 1	1 0 0 0 1	0 0 1 0 0 1	19 7 18 9 13 -3 6	3PT% FT% 3rd FG% 3PT%	5-12 3-4 7-17 3-7 0-0 5-12	41.7% 75% 41.2% 42.9%
2 5 22 35 10 40 0 3	Georgia Amoore Cayla King Taylor Geiman Da'Ja Green Alex Obouh Fegue Makayla Ennis Chloe Brooks	G	18:45 35:37 19:56 28:30 08:41	2-5 5-8 0-2 4-7 1-3	4-16 1-2 5-8 0-2 2-3 0-0	2-2 0-0 0-0 0-0 1-2	0 0 0 2 1 2 0 0	1 1 1 3 3 6 6 6 0 2 2 3 3 5 1 1 1 0 0 0	1 2 3 4 1 5 2 0 1 5 1 1 1 0 0 0 0 0 0 0 0 0 0 0 0 0 0		17 6 7 3 15 2 0 1 10 6 3 0 3 0 0 0	2 0 1 1 1 0 0	0 1 0 1 1	1 0 0 0	0 0 1 0 0	19 7 18 9 13 -3	3PT% FT% 3rd FG% 3PT% FT% 4th FG%	5-12 3-4 7-17 3-7 0-0 5-12	41.7% 75% 41.2% 42.9% 0% 41.7%
2 5 22 35 10 40 0 3 Tear	Georgia Amoore Cayla King Taylor Geiman Da'Ja Green Alex Obouh Fegue Makayla Ennis Chloe Brooks	G	18:45 35:37 19:56 28:30 08:41 07:35	2-5 5-8 0-2 4-7 1-3 1-2 0-0	4-16 1-2 5-8 0-2 2-3 0-0 1-2 0-0	2-2 0-0 0-0 0-0 1-2 0-0 0-0	0 0 0 2 1 2 0 0 0 4	1 1 1 3 3 3 6 6 6 0 2 2 3 3 5 1 1 0 0 0 2 6	1 2 3 4 1 5 2 0 1 1 1 2 1 1 1 1 1 1 1 1 1 1 1 1 1 1	1 1	17 6 7 3 15 2 0 1 10 6 3 0 0 0	2 0 1 1 1 0 0	0 0 1 0 1 1 0 0	1 0 0 0 1 0	0 0 1 0 0 1 0	19 7 18 9 13 -3 6 -3	3PT% FT% 3rd FG% 3PT% FT% 4th FG% 3PT% FT% GM FG%	5-12 3-4 7-17 3-7 0-0 5-12 2-7 4-6 28-61	41.7% 75% 41.2% 42.9% 0% 41.7% 28.6% 66.7% 45.9%
2 5 22 35 10 40 0 3	Georgia Amoore Cayla King Taylor Geiman Da'Ja Green Alex Obouh Fegue Makayla Ennis Chloe Brooks	G	18:45 35:37 19:56 28:30 08:41 07:35	2-5 5-8 0-2 4-7 1-3 1-2	4-16 1-2 5-8 0-2 2-3 0-0 1-2	2-2 0-0 0-0 0-0 1-2 0-0 0-0	0 0 0 2 1 2 0 0 0 4	1 1 1 3 3 3 6 6 6 0 2 2 3 3 5 1 1 0 0 0 2 6	1 2 3 4 1 5 2 0 1 5 5 5 5 6 5 6 6 6 6 6 6 6 6 6 6 6 6 6	1 1	117 6 7 3 115 2 0 1 110 6 3 0 0 0 0 0	2 0 1 1 1 0 0	0 0 1 0 1 1 0 0	1 0 0 0 1 0 0	0 0 1 0 0 1 0 0	19 7 18 9 13 -3 6 -3	3PT% FT% 3rd FG% 3PT% FT% 4th FG% 3PT% FT% GM FG% 3PT%	5-12 3-4 7-17 3-7 0-0 5-12 2-7 4-6 28-61 14-34	41.7% 75% 41.2% 42.9% 0% 41.7% 28.6% 66.7% 45.9% 41.2%
2 5 22 35 10 40 0 3 Tear	Georgia Amoore Cayla King Taylor Geiman Da'Ja Green Alex Obouh Fegue Makayla Ennis Chloe Brooks	G	18:45 35:37 19:56 28:30 08:41 07:35	2-5 5-8 0-2 4-7 1-3 1-2 0-0	4-16 1-2 5-8 0-2 2-3 0-0 1-2 0-0	2-2 0-0 0-0 0-0 1-2 0-0 0-0	0 0 0 2 1 2 0 0 0 4	1 1 1 3 3 3 6 6 6 0 2 2 3 3 5 1 1 0 0 0 2 6	1 2 3 4 1 5 2 0 1 1 1 2 1 1 1 1 1 1 1 1 1 1 1 1 1 1	1 1	117 6 7 3 115 2 0 1 110 6 3 0 0 0 0 0	2 0 1 1 1 0 0	0 0 1 0 1 1 0 0	1 0 0 0 1 0	0 0 1 0 0 1 0 0	19 7 18 9 13 -3 6 -3	3PT% FT% 3rd FG% 3PT% FT% 4th FG% 3PT% FT% GM FG% 3PT% FT%	5-12 3-4 7-17 3-7 0-0 5-12 2-7 4-6 28-61 14-34 11-14	41.7% 75% 41.2% 42.9% 0% 41.7% 28.6% 66.7% 45.9% 41.2% 78.6%
2 5 22 35 10 40 0 3 Tear	Georgia Amoore Cayla King Taylor Geiman Da'Ja Green Alex Obouh Fegue Makayla Ennis Chloe Brooks	G G G	18:45 35:37 19:56 28:30 08:41 07:35	2-5 5-8 0-2 4-7 1-3 1-2 0-0	4-16 1-2 5-8 0-2 2-3 0-0 1-2 0-0	2-2 0-0 0-0 0-0 1-2 0-0 0-0	0 0 0 2 1 2 0 0 4 4 11	1 1 1 3 3 6 6 6 0 2 2 3 3 5 1 1 0 0 0 2 6 3 0 4	1 1 2 3 4 1 6 2 0 2 0 1 3 1 1 6 0 1 0 0 0 6 3	1 1	17 6 7 3 15 2 0 1 10 6 3 0 3 0 0 0 0 0	2 0 1 1 1 0 0 0	0 0 1 0 1 1 0 0	1 0 0 0 1 0 0	0 0 1 0 0 1 0 0	19 7 18 9 13 -3 6 -3 15	3PT% FT% 3rd FG% 3PT% FT% 4th FG% 3PT% FT% GM FG% 3PT% FT%	5-12 3-4 7-17 3-7 0-0 5-12 2-7 4-6 28-61 14-34 11-14	41.7% 75% 41.2% 42.9% 0% 41.7% 28.6% 66.7% 45.9% 41.2%
2 5 22 35 10 40 0 3 Tear	Georgia Amoore Cayla King Taylor Geiman Da'Ja Green Alex Obouh Fegue Makayla Ennis Chloe Brooks m als	G G G	18:45 35:37 19:56 28:30 08:41 07:35 02:20	2-5 5-8 0-2 4-7 1-3 1-2 0-0	4-16 1-2 5-8 0-2 2-3 0-0 1-2 0-0	2-2 0-0 0-0 0-0 1-2 0-0 0-0	0 0 0 2 1 2 0 0 4 4 11	1 1 1 3 3 6 6 6 0 2 2 3 3 5 1 1 1 0 0 2 6 3 0 4	1 2 3 4 1 1 6 2 0 1 1 1 1 1 1 1 1 1 1 1 1 1 1 1 1 1 1	1 1	117 6 7 3 115 2 0 1 110 6 3 0 0 0 0 0	2 0 1 1 1 0 0 0 14 echi	0 0 1 0 1 1 0 0 3	1 0 0 0 1 0 0 8 Fou	0 0 1 0 0 1 0 0	19 7 18 9 13 -3 6 -3 15 ONE	3PT% FT% 3rd FG% 3PT% FT% 4th FG% 3PT% FT% GM FG% 3PT% FT%	5-12 3-4 7-17 3-7 0-0 5-12 2-7 4-6 28-61 14-34 11-14	41.7% 75% 41.2% 42.9% 0% 41.7% 28.6% 66.7% 45.9% 41.2% 78.6%
2 5 22 35 10 40 0 3 Tean	Georgia Amoore Cayla King Taylor Geiman Da'la Green Alex Obouh Fegue Makayla Ennis Chloe Brooks m als Flam gest lead 1 (18 ¹ 7)	G G G	18:45 35:37 19:56 28:30 08:41 07:35 02:20 Hokie:	2-5 5-8 0-2 4-7 1-3 1-2 0-0 28-61	4-16 1-2 5-8 0-2 2-3 0-0 1-2 0-0	2-2 0-0 0-0 0-0 1-2 0-0 0-0	0 0 0 2 1 2 0 0 4 4 11	1 1 1 3 3 6 6 6 0 2 2 3 3 5 1 1 0 0 0 2 6 30 4	1 2 3 4 5 6 2 0 6 2 0 5 6 6 6 6 6 6 6 6 6 6 6 6 6 6 6 6 6 6	1 1	17 6 7 3 15 2 0 1 10 6 3 0 3 0 0 0 0 0	2 0 1 1 1 0 0 0 14 echi	0 0 1 0 1 1 0 0 3	1 0 0 0 1 0 0	0 0 1 0 0 1 0 0	19 7 18 9 13 -3 6 -3 15 ONE	3PT% FT% 3rd FG% 3PT% FT% 4th FG% 3PT% FT% GM FG% 3PT% FT%	5-12 3-4 7-17 3-7 0-0 5-12 2-7 4-6 28-61 14-34 11-14	41.7% 75% 41.2% 42.9% 0% 41.7% 28.6% 66.7% 45.9% 41.2% 78.6%
2 5 22 35 10 40 0 3 Teal Tota	Georgia Amoore Cayla King Taylor Geiman Da'Ja Green Alex Obouh Fegue Makayla Ennis Chloe Brooks m als	G G G	18:45 35:37 19:56 28:30 08:41 07:35 02:20	2-5 5-8 0-2 4-7 1-3 1-2 0-0 28-61 s 06) 53)	4-16 1-2 5-8 0-2 2-3 0-0 1-2 0-0 14-34	2-2 0-0 0-0 0-0 1-2 0-0 0-0	0 0 0 0 2 1 1 2 0 0 0 4 4 11	1 1 1 3 3 6 6 6 0 2 2 3 3 5 1 1 1 0 0 2 6 3 0 4	1 2 3 4 1 1 6 2 0 1 1 1 1 1 1 1 1 1 1 1 1 1 1 1 1 1 1	33 8	17 6 7 3 15 2 0 1 10 6 3 0 3 0 0 0 0 0	2 0 1 1 1 0 0 0 14 Fechi	0 0 1 0 1 1 0 0 3	1 0 0 0 1 0 0 8 Fou	0 0 1 0 0 1 0 0	19 7 18 9 13 -3 6 -3 15 ONE	3PT% FT% 3rd FG% 3PT% FT% 4th FG% 3PT% FT% GM FG% 3PT% FT%	5-12 3-4 7-17 3-7 0-0 5-12 2-7 4-6 28-61 14-34 11-14	41.7% 75% 41.2% 42.9% 0% 41.7% 28.6% 66.7% 45.9% 41.2% 78.6%
2 5 22 35 10 40 0 3 Tear Tota Bigg Bes	Georgia Amoore Cayla King Taylor Geiman Da'Ja Green Alex Obouth Fegue Makayla Ennis Chloe Brooks m als Flam gest lead 1 (18 ¹) t Scoring Run 8 (18 ¹)	es ::30) 23	18:45 35:37 19:56 28:30 08:41 07:35 02:20 Hokie:	2-5 5-8 0-2 4-7 1-3 1-2 0-0 28-61 s 06)	4-16 1-2 5-8 0-2 2-3 0-0 1-2 0-0 14-34 Points	2-2 0-0 0-0 0-0 1-2 0-0 0-0	0 0 0 0 2 1 1 2 0 0 0 4 4 11	1 1 1 3 3 6 6 6 0 2 2 3 3 5 1 1 0 0 0 2 6 3 0 4 4 Flames	1 2 3 4 1 5 2 0 1 1 1 1 1 1 1 1 1 1 1 1 1 1 1 1 1 1	1 1 1 1 1 1 1 1 1 1 1 1 1 1 1 1 1 1 1	117 6 6 7 3 15 2 0 1 10 6 6 3 3 0 0 0 0 0 Perio	2 0 1 1 1 1 0 0 0 0 14 Technood by 1st	0 0 1 0 1 1 1 0 0 0 3 mical	1 0 0 0 1 0 0 0 1 1 0 0 0 1 1 1 1 1 1 1	0 0 1 0 0 1 0 0 2 (s: N	19 7 18 9 13 -3 6 -3 15 ONE	3PT% FT% 3rd FG% 3PT% FT% 4th FG% 3PT% FT% GM FG% 3PT% FT%	5-12 3-4 7-17 3-7 0-0 5-12 2-7 4-6 28-61 14-34 11-14	41.7% 75% 41.2% 42.9% 0% 41.7% 28.6% 66.7% 45.9% 41.2% 78.6%
2 5 22 35 10 40 0 3 Tean Tota Bes Lear Tim	Georgia Amoore Cayla King Taylor Geiman Da'Ja Green Alex Obouh Fegue Makayla Ennis Chiloe Brooks m als Flam gest lead 1 (18 ¹ 1 1 (18 ¹ 1 1 Changes	es (:30) 2:	18:45 35:37 19:56 28:30 08:41 07:35 02:20 Hokie:	2-5 5-8 0-2 4-7 1-3 1-2 0-0 28-61 s 06)	4-16 1-2 5-8 0-2 2-3 0-0 1-2 0-0 14-34 Points Turnov Paint Second	2-2 0-0 0-0 0-0 1-2 0-0 0-0	0 0 0 0 2 1 1 2 0 0 0 4 4 11	1 1 1 3 3 6 6 6 6 0 2 2 3 3 5 1 1 1 0 0 0 2 6 3 3 0 4 4 5 5 1 1 1 1 1 1 1 1 1 1 1 1 1 1 1 1	1 2 3 4 1 1 1 1 1 1 1 1 1 1 1 1 1 1 1 1 1 1	1 1 1 1 1 1 1 1 1 1 1 1 1 1 1 1 1 1 1	17 6 7 3 15 2 0 1 10 6 3 0 0 0 0 0 0 Perio	2 0 1 1 1 1 0 0 0 0 14 Technood by 1st	0 0 1 0 1 1 0 0 0	1 0 0 0 1 1 0 0 0 8 Four riod \$	0 0 1 0 0 1 0 0 2	19 7 18 9 13 -3 6 -3 15 ONE	3PT% FT% 3rd FG% 3PT% FT% 4th FG% 3PT% FT% GM FG% 3PT% FT%	5-12 3-4 7-17 3-7 0-0 5-12 2-7 4-6 28-61 14-34 11-14	41.7% 75% 41.2% 42.9% 0% 41.7% 28.6% 66.7% 45.9% 41.2% 78.6%

V7/

GAME THREE



GEORGE WASHINGTON 64 VIRGINIA TECH 85

CASSELL COLISEUM • BLACKSBURG, VA • DEC. 1, 2020 • ATTENDANCE: 250

BLACKSBURG – Georgia Amoore scored the game's first two baskets on layups and Tech sprinted out to a 13-0 lead that would be indicative of the evening as the Hokie defeated George Washington 92-57 Tuesday night on Carilion Clinic Court at Cassell Coliseum to move to 3-0 on the young season.

The Colonials dropped to 2-1.

Senior guard Aisha Sheppard continued her tear to open the season by knocking down four 3-pointers in the opening 20 minutes, helping the Hokies take a 49-27 advantage into the locker room. She had 18 points on 6 of 9 shooting and keyed a 12-4 run to end the half.

Tech also received a big night from its other All-ACC performer as center Elizabeth Kitley registered a double-double with 16 points and 12 rebounds. She made all seven of her field goal attempts.

In the third quarter the Hokies used a 15-0 run to grab a 39-point lead with timely contributions from Alex Obouh Fegue and Makayla Ennis off the bench, who hit two triples in the contast

Tech's 92 points were 17 more than the Colonials had given up in its first two contests combined.

INSIDE THE BOX SCORE

- •Tech owned the glass with a 48-19 margin
- •The Hokies made a season-high 16 triples while the Colonials made just two
- •GW was 50% from the free throw line (11-22)
- •Tech's assist to turnover ratio was 1.0 (18-18)

GAME NOTES

- •Virginia Tech is now 12-10 against the Colonials.
- •Kenny Brooks' record moves to 89-49 at Virginia Tech and 426-171 in his career.
- •Tech is 11-2 all-time on December 1.
- •The win was the Hokies' 58th straight against non-conference opposition inside Cassell.
- •Tech's starting lineup of Amoore, Sheppard, Cayla King, Jones and Kitley, accounted for 72 points.
- *Kitley registered a double-double (16 points, 12 rebounds), her third consecutive to open the season and the first time in her career that she has had three in a row.
- •The 22-point output was Sheppard's first 20-point game since scoring 32 vs. Virginia (Feb. 23, 2020)

	ACC				(Georg 12	01/2	Vash 0 Cass 2020-2	el Col	iseun	, Blan	ksbur		Tech	1	~	ficials	· Milese	ha Thompson. Ti	Att	Ouration: 1:45 endance: 250 ant No Carne
George	e Washington - 57		R	cord: 2	4											٠.			na manpaan, n	nouny cary	an, rec cappo
				FG	3P	FT		bou			uls	TP	AS	то	ST		ocks	+/-		ng By Pe	
	Name		Min	M-A	M-A	M-A		DR		PF	FD	•••			٥.	ß	BA		1st FG%	6-17	35.3%
	Faith Blethen	F	26:11	2-6	1-3	0-0	0	2	2	0	0	5	3	0	1	0	1	-19	3PT% FT%	0-1	0.0% 25%
	Neila Luma	F	15:19	1-5	0-1	0-0	0	0	0	5	3	2	0	0	1	0	-1	-7		1-4 7-17	41.2%
	Mayowa Taiwo	F	22:54	3-10	0-0	2-8	1	3	4	3	4	8	0	1	2	0	1	-20	2 nd FG% 3PT%	7-17 0-1	41.2% 0.0%
	Jasmine Whitney	G	27:10	5-12	1-3	2-2	0	1	1	2	2	13	3	0	1	1	0	-34	3P1% FT%	0-1	0.0%
	Maddie Loder	G	22:48	2-6	0-2	4-4	0	3	3	1	2	8	4	1	2	0	0	-15	ard FG%	2-11	18.2%
	Ali Brigham		24:02	6-10	0-0	1-2	0	3	3	0		13	0	3		1	0	-20	3PT%	0-3	0.2%
	Essence Brown		22:51	1-2	0-0	1-2	0	0	0	1	1	3	1	1	0	0	0	-23	FT%	5-6	83.3%
	Aurea Gingras Caranda Perea		22:11	1-1	0-0	1-4	0	1	1	0	0	3	1	0	0	0	0	-13 -21	₄th FG%	7-11	63.6%
	Caranda Perea Piper Macke		01:35	0-1	0-0	0-0	1	0	1	0	0	0	0	0	0	0	1	-21	3PT%	2-4	50.0%
Team			01:35	0-1	0-0	0-0	2	2	4	U	U	0	U	0	U	U	-1	-3	FT%	5-10	50%
				22-56	2-9	11-22	_		_			57		_			-	-35	GM FG%	22-56	39.3%
Total	s			22-56	2-9	11-22	4	15	19	13	17	5/	13	8	11	2	4		3PT%	2-9	22.2%
													1	ech	nica	Fou	uls: I	ONE	FT%	11-22	50.0%
/iraini	ia Tech - 92		р.	cord: 3															Dead	Ball Rebo	ounds: 6, 0
viigiiii	ia recir-az		IN	FG.	3P	FT	R	ebou	nds	Fc	uls					Ble	ocks		Shootii	na Bv Pe	priod
NO. I	Name		Min	M-A	M-A	M-A	OR	DR	TOT		FD	TP	AS	то	ST	BS	BA	+/-	1st FG%	10-16	62.5%
23 /	Asiah Jones	F	22:33	2-7	0-1	1-2	2	6	8	3	2	5	1	6	0	1	0	11	3PT%	2-6	33.3%
33 1	Elizabeth Kitlev	C	26:25	7-7	0-0	2-3	2	10	12	1	6	16	2	2	0	1	0	28	FT%	3-4	75%
	Aisha Sheppard	G	26:16	7-12	5-10		0	3	3	3	3	22	4	2	1	0	1	24	2 nd FG%	9-14	64.3%
5 (Georgia Amoore	G	25:38	7-13	3-6	0-0	0	2	2	1	0	17	2	1	0	0	0	17	3PT%	6-8	75.0%
22 (Cayla King	G	24:18	4-7	4-7	0-0	1	2	3	1	1	12	4	2	0	1	0	26	FT%	0-0	0%
10 I	Da'Ja Green		17:21	3-4	2-2	0-0	1	2	3	0	0	8	2	1	0	0	0	23	3rd FG%	10-17	58.8%
40 /	Alex Obouh Fegue		12:00	2-3	0-0	0-0	1	3	4	2	1	4	0	1	1	0	0	4	3PT%	5-9	55.6%
	Taylor Geiman		17:42	0-1	0-1	0-0	1	1	2	2	0	0	3	2	0	0	0	13	FT%	2-3	66.7%
35	Makayla Ennis		08:07	2-3	2-2	0-0	1	1	2	1	0	6	0	0	0	0	0	17	4 th FG%	6-16	37.5%
0 1			07:58	0-1	0-1	0-0	0	0	0	2	0	0	0	0	0	1	0	10	3PT% FT%	3-8 1-2	37.5% 50%
3 (Chloe Brooks			1-4	0-0	0-0	0	1	1	1	0	2	0	0	1	0	1	2	GM FG%	35-63	55.6%
0 I 3 I 12 S	Shelby Calhoun		06:49				1		3	0	0	0	0	1	0	0	0	0	3PT%	16-31	51.6%
0 I 3 I 12 I	Shelby Calhoun D'asia Gregg		06:49 04:53	0-1	0-1	0-0		2		0									FT%	6-9	
0 I 3 (12 : 11 I Team	Shelby Calhoun D'asia Gregg			0-1			3	2	5			0		0		_					66.7%
0 I 3 I 12 I	Shelby Calhoun D'asia Gregg				0-1 16-3			2			13	0 92	18	18	3	4	2	35			66.7% ounds: 3, 0
0 I 3 (12 : 11 I Team	Shelby Calhoun D'asia Gregg			0-1			3	2	5		13	_		18				35 NONE			
0 I 3 (12 : 11 I Team	Shelby Calhoun D'asia Gregg	GW		0-1 35-63		1 6-9	3 13	35	5 48			92	1	18 ech	nica	Fou	uls: 1	ONE			
0 I 3 (12 : 11 I Team Total:	Shelby Calhoun D'asia Gregg		04:53	0-1 35-63	16-3	1 6-9	3 13	35	5 48 W H	17		92	1	18 ech	nica Peri	Fou	uls: 1	NONE			
0 I 3 I 12 I 11 I Team Total:	Shelby Calhoun D'asia Gregg I Is set lead 0 (1	st 10:00) 4	04:53 Hokie	0-1 35-63 ss 1:26)	16-3	1 6-9	3 13	2 35 G	5 48 W H	17 loki		92	1	18 ech	nica Peri	Fou	uls: 1	NONE			
0 I 3 I 12 S 11 I Team Total:	Shelby Calhoun D'asia Gregg s s sest lead 0 (1 Scoring Run 9 (4	st 10:00) 4 I th 7:34) 1	04:53 Hokie	0-1 35-63 ss 1:26)	16-3 Point Turno Paint	1 6-9 s from	3 13	2 35 G 1	5 48 W H	17 loki 15 34		92 Po	1	18 ech	nica Peri	Fou	uls: 1	NONE			
0 I 3 I 12 S 11 I Team Total: Bigge Best: Lead	Shelby Calhoun D'asia Gregg Is	st 10:00) 4	04:53 Hokie	0-1 35-63 ss 1:26)	Point Turno Paint Seco	1 6-9 s from	3 13	2 35 G 1 1	5 48 W H 5 8	17 15 34 11		92 Pe	T erio	18 ech d by 1st	Peri 2nd 14	od S 3rd	uls: I Scori 4th	ng TOT 57			
0 I 3 I 12 I 11 I Team Total: Bigge Best I Lead Times	Shelby Calhoun D'asia Gregg Is	st 10:00) 4 th 7:34) 1 0	Hokie 12 (3 rd (0-1 35-63 98 0:26)	Point Turno Paint Seco	s from	3 13	2 35 G 1 1	5 48 W H 5 8	17 15 34 11 8		92 Pe	Terio	18 ech d by 1st	nica Peri 2nd	od S	uls: 1 Scori 4th	ng TOT			
0 I 3 I 12 I 11 I Team Total: Bigge Best I Lead Times	Shelby Calhoun D'asia Gregg Is	st 10:00) 4 1 th 7:34) 1	04:53 Hokie	0-1 35-63 98 0:26)	Point Turno Paint Secon	s from	3 13	2 35 G 1 1	5 48 W H 5 8	17 15 34 11		92 Pe	T erio	18 ech d by 1st	Peri 2nd 14	od S 3rd	uls: I Scori 4th	ng TOT 57			

GAME FOUR



APPALACHIAN STATE 59 VIRGINIA TECH 84

CASSELL COLISEUM • BLACKSBURG, VA • DEC. 4, 2020 • ATTENDANCE: 250

BLACKSBURG – The Virginia Tech women's basketball team jumped out to a 9-0 lead in the opening minutes and would go on to score 50 first half points in a 84-59 rout of Appalachian State Friday afternoon to move to 4-0 on the season.

All-ACC performers Aisha Sheppard (19 points) and Elizabeth Kitley (30 points) led the way for the program's 59th consecutive victory over non-conference opposition on Carillon Clinic Court at Cassell Coliseum.

- •Virginia Tech is now 13-2 against the Mountaineers.
- *Kenny Brooks' record moves to 90-49 at Virginia Tech and 427-171 in his career.
- •Tech is 10-5 all-time on December 4.
- •The win was the Hokies' 59th straight against non-conference opposition inside Cassell.
- *Tech's starting lineup of Amoore, Sheppard, Cayla King, Jones and Kitley, accounted for 69 points.
- •Kitley registered a double-double (30 points, 11 rebounds), her fourth consecutive to open the season and the first time in her career that she has had four in a row.
- •The bench accounted for 15 points against the Mountaineers, the best output of the young season for that group.
- •The 50 first half points represent the most Tech has scored in a half this season.

Appal	lachian St 59		R	cord:																	
	Name		Min	FG M-A	3P M-A	FT M-A	Re	bou	ınds TOT	Fc	ouls FD	TP	AS	то	ST	Blo	cks BA	+/-	Shooti	ng By P 4-18	eriod 22.2%
30	Lainev Gosnel	I F		3-11	1-8	0-3	1	4	5	2	3	7	1	1	0	1	2	-18	3PT%	1-7	14.3%
3	Tierra Wilson	ı F		2-6	2-3	0-0	0	3	3	0	1	6	0	1	0	0	1	-19	FT%	1-4	25%
5	Pre Stanley	G		6-16	1-1	4-6	3	3	6	2	5	17	0	2	0	0	2	-17	and FG%	8-21	38 1%
10	Michaela Porte			1-11	1-5	1-2	2	2	4	5	1	4	0	0	2	0	3	-20	3PT%	4-8	50.0%
20	Brooke Bigott			6-12	4-7	1-2	1	3	4	0	3	17	1	5	0	0	2	-14	FT%	1-2	50%
24	Janay Sander		10:56	0-1	0-0	1-6	0	0	0	1	5	1	2	2	1	0	0	-16	3rd FG%	5-15	33.3%
4	Dane Bertolina		06:19	0-3	0-1	0-0	0	0	0	0	0	0	0	0	0	0	0	-9	3PT%	4-8	50.0%
50	Jackie Christ	_	10:32	0-1	0-0	0-0	0	2	2	3	0	0	0	1	1	0	1	-9	FT%	4-6	66.7%
1	Maya Calder		13:38	1-2	0-0	2-2	2	1	3	3	1	4	0	0	1	0	0	-4	4th FG%	3-17	17.6%
11	Faith Alston		18:35	1-6	1-2	0-0	1	1	2	1	2	3	7	2	2	0	0	0	3PT%	1-4	25.0%
44	Haile McDona	ld	03:29	0-2	0-0	0-0	0	0	0	0	0	0	0	0	0	0	0	1	FT%	3-9	33.3%
Tean	n						6	3	9			0		0					GM FG% 3PT%	20-71 10-27	28.2%
Tota	ıls			20-71	10-27	9-21	16	22	38	17	21	59	11	14	7	1	11	-25	3P1% FT%	9-21	37.0% 42.9%
													Т	echr	nical	Fou	ls: N	ONE			ounds: 7.0
Virgir	nia Tech - 84		R	cord:																	
NO	Name		Min	FG M-A	3P M-A	FT M-A		bou DR		Fo PF	uls FD	TP	AS	то	ST	Blo	cks BA	+/-	Shooti	ng By P 12-18	eriod 66.7%
23	Asiah Jones	F		6-12	0-1	2-4	3	7	10	1	2	14	3	1	1	5	0	15	3PT%	2-4	50.7%
	Elizabeth Kitle			14-20		2-4	3	8	11	1	6	30	1	2	0	5	0	13	FT%	3-3	100%
2	Aisha Sheppa			6-11	3-6	4-4	0	5	5	3	4	19	6	1	1	0	0	22	2 nd FG%	9-14	64.3%
5	Georgia Amod			2-5	1-1	0-0	0	1	1	5	0	5	2	4	0	0	0	3	3PT%	1-4	25.0%
22	Cavla King	G		0-3	0-3	1-2	0	6	6	4	1	1	1	0	0	0	0	21	FT%	3-6	50%
10	Da'Ja Green		28:27	1-2	1-1	0-0	0	1	1	1	2	3	2	2	2	0	0	21	3rd FG%	7-16	43.8%
0	Makayla Ennis	3	08:03	1-2	0-0	0-0	1	1	2	0	0	2	0	1	2	0	1	8	3PT%	1-4	25.0%
35	Taylor Geiman	n	21:20	2-4	0-2	0-0	0	4	4	2	2	4	2	1	0	1	0	8	FT%	2-4	50%
40	Alex Obouh Fe	egue	09:18	2-3	0-0	0-0	1	3	4	1	0	4	0	4	0	0	0	12	4th FG%	7-17	41.2%
3	Chloe Brooks		04:51	0-0	0-0	0-0	0	1	1	1	0	0	0	1	0	0	0	2	3PT%	1-4	25.0%
12	Shelby Calhou	ın	04:18	0-1	0-0	0-0	0	0	0	2	0	0	0	1	0	0	0	1	FT% GM FG%	1-1 35-65	100% 53.8%
11	D'asia Gregg		03:29	1-2	0-1	0-0	0	0	0	0	0	2	0	0	0	0	0	-1	3PT%	5-16	31.3%
Tear							2	2	4			0		0					FT%	9-14	64.3%
Tota	ils			35-65	5-16	9-14	10	39	49	21	17	84	17	18	6	11	1	25	Dead	Ball Reb	ounds: 3, 1
													Т	echr	nical	Fou	ls: N	ONE			
		App St	Hokid	_	Points	s from	1	Aр	p St	Hok	cies	F	Perio	od bo	/ Pei	riod	Scor	ina			
	jest lead	0 (1 st 10:00)	. (Turno	vers		1	15	2	4	Ħ				1 3rd		TOT			
	Scoring Run		10 (1 st (1:44)	Paint				16	4		^	op S	t 10	21	18	10	59			
Leac	d Changes	0		_	Secon			_	9	1-			pp o	. 10	21	10	10	33			
	s Tied	0		_	Fast E		3		6	- 1		н	okie	s 29	22	17	16	84			
Time	with Lead	00:00	39:2	6	Benc	h		L	8	1	5	Е		1	二	Ι	Ľ				
	with Lead	00:00	39:2	6	Benci				8	1:		He	okie	s 29	22	17	16	84			



GARDNER-WEBB VIRGINIA TECH

39 73

CASSELL COLISEUM - BLACKSBURG, VA - DEC. 6, 2020 - ATTENDANCE: 250

BLACKSBURG – The Virginia Tech women's basketball team moved to 5-0 with a 73-39 victory over the visiting Gardner-Webb Runnin' Bulldogs on Carilion Clinic Court at Cassell Coliseum Sunday afternoon behind another double-double from center Elizabeth Kitley and three other starters who scored in double figures.

Tech got out to an 11-2 lead early and had an efficient 46% day shooting from the field that included eight 3-pointers, five coming from senior guard Aisha Sheppard.

Gardner-Webb fell to 0-4 on the season.

The Hokies are 5-0 for the fifth straight season under head coach Kenny Brooks.

GAME NOTES

- •Virginia Tech is now 5-0 against the Runnin' Bulldogs.
- *Kenny Brooks' record moves to 91-49 at Virginia Tech and 428-171 in his career.
- •Tech is 8-6 all-time on December 6.
- •The win was the Hokies' 60th straight against non-conference opposition inside Cassell.
- *Tech's starting lineup of Amoore, Sheppard, Cayla King, Jones and Kitley, accounted for 64 points.
- •Kitley registered a double-double (17 points, 17 rebounds), her fifth consecutive to open the season

PITT VIRGINIA TECH

71

00

CASSELL COLISEUM • BLACKSBURG, VA • DEC. 10, 2020 • ATTENDANCE: 250

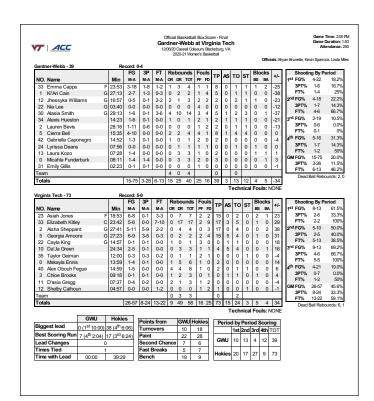
BLACKSBURG – The Virginia Tech women's basketball team was down early and trailed by as many as 11, but regrouped at halftime and earned an 88-71 victory over Pitt Thursday night on Carilion Clinic Court at Cassell Coliseum. The win moves the Hokies to 6-0 and 1-0 in the league.

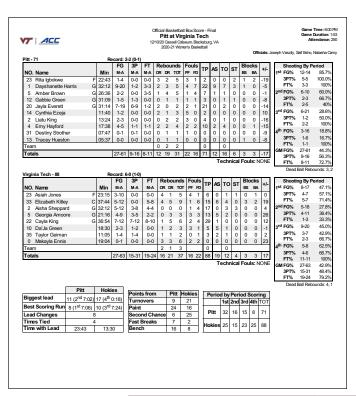
The Hokies were led by 29 points from sophomore Cayla King, who hit seven 3's, and fellow starters Aisha Sheppard (17), Elizabeth Kitley (15) and Georgia Amoore (13) were also in double figures.

Pitt, who was led by 22 points from Dayshanette Harris fell to 2-2 (0-1) on the season.

The Hokies are now 8-9 all-time in ACC openers and 9-8 in ACC home openers

- •Virginia Tech is now 11-5 against the Panthers
- *Kenny Brooks' record moves to 92-49 at Virginia Tech and 429-171 in his career.
- •Tech is 6-3 all-time on December 10 and 0-0 in conference play on this date.
- •Tech's starting lineup of Amoore, Sheppard, Cayla King, Jones and Kitley, accounted for 80 points, a season best.
- •King's 29 points are a career-best as were her 37 minutes played, seven field goals and eight free throws made. She also registered six rebounds for the second time this season, her highest single game output in that category.







GAME SEVEN



VIRGINIA TECH NOTRE DAME

78

PURCELL PAVILION • NOTRE DAME, IND. • DEC. 17, 2020 • ATTENDANCE: 64

NOTRE DAME, IND. – The Virginia Tech women's basketball team fell on the road to Notre Dame 84-78 Thursday night. The loss was the team's first of the season (6-1, 1-1), on a night where it played just its first road contest.

Notre Dame, who was led by 23 points from Maddy Westbeld improved to 3-3, 1-1.

Tech struggled initially in the contest but found a rhythm late in the opening frame, ending on an 11-3 run to carry a nine-point advantage into the second quarter. But the Irish had a run of their own, 15-3 to retake the lead heading into the break.

In a back-and-forth second half, the Fighting Irish did enough to stifle the Hokies, who committed 21 turnovers in the game.

Point guard Georgia Amoore had a career-best 23 points in the game and center Elizabeth Kitley registered a game-high 25 points and pulled down seven rebounds.

GAME NOTES

- •Virginia Tech is now 2-12 against the Fighting Irish.
- •Kenny Brooks' record moves to 92-50 at Virginia Tech and 429-172 in his career.
- •Tech is 2-3 all-time on December 17.
- Virginia Tech is 2-15 in the first ACC road contest of the season.
- •Tech's starting lineup of Amoore, Sheppard, Cayla King, Jones and Kitley, accounted for 66 points.

Official Basketball Box Score - Final Virginia Tech at Notre Dame NC44 NO. Name BS BA 11-18 2-6 2-2 5-11 2-6 0-0 9-16 3-5 3-4 5-15 3-10 3-3 30-60 10-27 23 Asiah Jones 33 Elizabeth Kitley 2 Aisha Sheppard 5 Georgia Amoore 22 Cayla King 0 Makayla Ennis F 23:56 C 38:44 G 26:00 G 35:57 G 25:40 13:11 29:46 03:58 3PT% FT% 2-5 10-15 5-11 9-19 0-4 1-1 3-4 0-0 33.3% 100% 45.5% 33.3% 0% 56.3% 60.0% 75% 33.3% 100% 50.0% 37.0% 0-0 2-6 5-12 0-4 1-1 2-3 0-0 3PT% FT% d FG% 3PT% FT% h FG% 3PT% FT% M FG% 3PT% 5 Georgia Amoore 22 Cayla King 0 Makayla Ennis 10 Da'Ja Green 40 Alex Obouh Fegue 35 Taylor Geima NO. Name

34 Maddy Westbeld
30 Mikayla Vaughn
1 Dara Mabrey
10 Katlyn Gilbert 7-16 3-3 2-4 1-5 6-10 1-2 7-9 0-0 2-2 3-4 2-6 2-2 0-0 4-4 0-0 0-0 0-0 1-1 0-0 5-9 13:36 G 22:28 G 30:27 G 34:12 20:07 53.3% 66.7% 100% FG% 3PT% FT% FG% 3PT% FT% 8-15 4-6 6-6 7-13 2-4 4-4 6-12 53.8% 50.0% 100% 50.0% 66.7% 50% 52.8% 53.3% 3PT% FT% M FG% 3PT% FT% 11 (2nd 8:09) 7 (3rd 9:46) 24 19 30 34 Best Scoring Run 8(1st 0:35) 15(2nd 1:50) ead Changes

GAME EIGHT



FLORIDA STATE VIRGINIA TECH

<u>70</u>

CASSELL COLISEUM - BLACKSBURG, VA - DEC. 31, 2020 - ATTENDANCE: 250

BLACKSBURG – In their return to the court after the holidays, the Virginia Tech women's basketball team fell 73-63 to visiting Florida State on Carilion Clinic Court at Cassell Coliseum Thursday afternoon. Tech will enter the New Year on a two-game skid after a loss to Notre Dame in their last outing, two weeks ago.

Florida State, (4-1, 1-1) earned the win with timely shooting, taking advantage of the free throw line and forcing the Hokies into mistakes as Tech finished with 20 turnovers in the contest. Sammi Puisis knocked down five of the Seminoles' 10 3-pointers and as a team, FSU converted 21-22 free throws.

After the 'Noles opened a 22-point advantage with 8:12 to go in the fourth, the Hokies responded with an 18-3 run of their own, with baskets from Azana Baines, Aisha Sheppard and Elizabeth Kitley to cut the margin to 10. From there the Hokies continued to apply pressure in the backcourt and a Sheppard three briefly brought the score to 69-63 under a minute but the Hokies would get no closer.

Virginia Tech, (6-2, 1-2) committed 20 turnovers, were outrebounded and took just nine free throws in the game.

Sheppard led all scorers with 21 points.

- •Virginia Tech is now 10-30 against the Seminoles.
- *Kenny Brooks' record moves to 92-1 at Virginia Tech and 429-173 in his career.
- •Tech is 2-2 all-time on December 31.
- Azana Baines made her Virginia Tech debut against the 'Noles. The Duke transfer had nine points in 18 minutes in the contest.
- •Center Elizabeth Kitley recorded a double-double with 16 points and 10 rebounds. She leads the conference with six on the season.
- •Tech's starting lineup of Amoore, Sheppard, Cayla King, Jones and Kitley, accounted for 54 points.

	ACC								issell C 3-21 W									Officia	als: Jos	eph Vasz	ily, Car	ta Fountai	in, Dee Kant
Florid	da State - 73		R	ecord: 4	-1 (3-1) 3P	F	- 1	Dal	oun	do	Fou	lo l					DI	ocks	_			na Bv P	
NO.	Name		Min	M-A	M-A	M-			DR T		PF		TP	AS	то	ST	BS	BA	+/-	1st F		5-13	38.5%
	Valencia Myen	s F	24:48	3-6	0-0	2-	2	0	5	5	4	4	8	0	2	1	2	0	-2	31	PT%	2-4	50.0%
	Bianca Jackso		35:04	3-11	1-1	4-	4	0	1	1	0	5	11	3	5	1	0	1	7		Т%	1-2	50%
2	Sammie Puisi	s G	36:44	5-12	5-9	0-	0	1	2	3	1	1	15	2	1	2	0	- 1	10	2 nd F		7-14	50.0%
10	Kourtney Web		26:02	4-6	2-2	4-	4			4		2	14	0	3	0	0	0	-2		PT%	4-7	57.1%
		G	25:53	3-6	1-1	8-				5		5	15	2	1	1	2	1	1		T%	6-6	100%
1	River Baldwin		18:28	1-4	0-0	0-	- 1		_	6		0	2	1	0	2	1	1	12	3rd F	G% PT%	7-14	50.0% 66.7%
33	Izabela Nicole	tti	15:17	0-1	0-1	0-				1		0	0	1	1	0	0	0	14		P1% T%	6-6	100%
5	Sara Bejedi		14:57	2-6	1-2	3-				3		4	8	3	3	0	0	1	10	₄th F		2-11	18 2%
	Sayawni Lass	iter	02:47	0-0	0-0	0-	υ		_	0	1	0	0	0	1	0	0	0	0		PT%	2-2	100.0%
Tear								2	_	5		_	0		0			_			T%	8-8	100%
Tota	als			21-52	10-16	21-	22	10	23 3	33	17 :	21	73	12	17	7	5	5	10	GM F	G%	21-52	40.4%
														Т	echr	nical	Fou	ıls: N	ONE		PT%	10-16	62.5%
																					T%	21-22	95.5%
	nia Tech - 63			ecord: 6	242															-	Dead E	Ball Reb	ounds: 1, 0
virgii	nia recn - 63		- R	FG.	3P	FT	R	abo	unds	F	ouls	Т					Blo	cks		S	hootir	ng By P	eriod
NO.	Name		Min	M-A	M-A	M-A			TOT		F FD	Т	P	S	то	ST	BS	BA	+/-	1st F		5-13	38.5%
23	Asiah Jones	F		4-5	0-0	1-2	0	2	2	4	3	9	9	1	6	1	1	0	2	31	PT%	3-6	50.0%
33	Elizabeth Kitle	w C	30:36	7-11	0-0	2-2	6	7	13	2	5	10	6	2	2	0	3	0	-3		Т%	2-2	100%
2	Aisha Sheppa	rd G	38:22	6-18	6-16	3-3	0	2	2	3	3	2	1	4	2	2	1	1	-7	2 nd F		5-13	38.5%
5	Georgia Amod	ore G	19:34	1-4	1-3	2-2	0	1	- 1	1	1	5	5	5	3	0	0	1	-9		PT%	3-8	37.5%
22	Cayla King	G	22:10	1-7	1-7	0-0	0	2	2	4	1	3		0	0	0	0	0	-2		Т%	3-3	100%
10	Da'Ja Green		18:40		0-0	0-0	0	0	0	0		(3	2	1	0	1	-18	3rd F		4-15	26.7%
15	Azana Baines		17:28		1-1	0-0	1	3	4	2		5		3	3	0	0	1	-5		PT% T%	0-7 1-2	0.0% 50%
35	Taylor Geima		19:00		0-1	0-0	0	0	0	3		0		1	1	0	0	1	2	⊿th F		9-17	52.9%
0	Makayla Ennis	1	06:42		0-0	0-0	0	1	- 1	2		C		0	0	0	0	0	0		PT%	3-8	37.5%
3	Chloe Brooks		02:15		0-1	0-0	0	0	0	0		0		0	0	0	0	0	-5		T%	2-2	100%
40	Alex Obouh F	egue	02:08	0-0	0-0	0-0	2	2	0	С	0	0		0	0	0	0	0	-5	GM F		23-58	39.7%
Tear				23-58	9-29	8-9	9	_	29	0.	1 17	6			•		_	-	40		PT%	9-29	31.0%
Tota	us			23-38	9-29	8-9	9	20	29	2	1 1/	ь	3	_	20	4	5	5	-10		Т%	8-9	88.9%
														- 1	echr	nical	Fou	IIS: N	ONE	-	Dead B	Ball Reb	ounds: 4, 1
		Noles	Hoki		Point	s fro	m		Noles	sН	okie	s	Р	eric	d by	Pe	riod	Scor	ina				
	jest lead	22 (4 th 8:12)	6 (1 st 4	1:08)	Turne	over	5		18	Т	21	1	Ė						TOT				
Best	t Scoring Run	10 (2 nd 2:20)	12 (4 th	4:09)	Paint				16	Т	22	1											
Leac	d Changes	1			Seco	nd C	han	ice	8	Т	11	1	No	oles	13	24	22	14	73				
Time	es Tied	1			Fast I	Brea	ks		6	Т	17	1					_						
Time	with Lead	23:27	14:5	59	Benc	h			10	Τ	9	1	Ho	KIE	15	16	19	23	63				
			14:5	59			ks						Но	kie	s 15	16	9	23	63				



#2 LOUISVILLE VIRGINIA TECH

71 67

CASSELL COLISEUM • BLACKSBURG, VA • JAN. 7, 2021 • ATTENDANCE: 250

BLACKSBURG – After facing a 12-point deficit in the second half, the Virginia Tech women's basketball team battled back to take a lead late, but ultimately fell to second-ranked Louisville 71-67 on Carilion Clinic Court at Cassell Coliseum.

Tech falls to 6-3 (1-3) on the season ahead of a trip to Atlanta to take on Georgia Tech this weekend.

The trailed 42-33 at the half despite shooting better than 44% from the field, as the Cardinals shot 50% and made one more triple than Tech did. But the third quarter belonged to Tech as they utilized a 1-3-1 zone and held the Cardinals to one field goal in over six minutes as the Hokies went on a 16-2 run to erase the deficit and take a one-point lead.

In all, the third frame saw Tech outscore the Cardinals 20-12 to trail by a single point heading into the fourth.

Down the stretch Aisha Sheppard hit a triple to take a two-point advantage with 2:26 to play, but those would be the final points scored by the team as guard Dana Evans closed the game with back-to-back baskets and Hailey Van Lith added two free throws to seal it with four seconds to play.

Louisville, (9-0, 2-0) was led by All-American Evans who scored 22 points in the contest. The Cardinals shot 48% from the field.

Sheppard once again led the Hokies with 20 points and was joined in double figures by Elizabeth Kitley who added 17 and seven rebounds.

GAME NOTES

- •Virginia Tech is now 17-23 against the Cardinals.
- *Kenny Brooks' record moves to 92-52 at Virginia Tech and 429-174 in his career.
- •Tech is 3-10 all-time on January 7.
- •Azana Baines and Da'Ja Green each made their first starts for the Hokies in the contest.
- •The game was the first time in 2020-21 that Coach Brooks utilized the lineup of Green, Sheppard, Baines, Jones and Kitley to begin a game.
- *Tech's starting lineup of Green, Sheppard, Baines, Jones and Kitley, accounted for 54 points.
- The Hokies held the Cardinal to their lowest scoring output of the season.

7 ACC					- 1	Lou 1/07/2	isvi 1 Cas	sketba Ile at sell Co 21 Wor	Vin	gini Blac	ksbur	ch				Offic	ials: De	e Kantner. Tho	Game At	Time: 8:0 Duration: tendance: er. Jules G
Louisville - 71		Re	cord: 9						_											
			FG	3P	FT		bou	nds TOT	Fo	uls	TP	AS	то	ST	Blo	CKS RA	+/-	Shoo	ing By P	eriod 55.0%
NO. Name		Min	M-A	M-A	M-A	•									-			151 FG% 3PT%		33.39
44 Olivia Cochran		23:12	3-5	0-0	2-2	1	1	2	3	3	8	0	3	1	2	0	12	3P1%	2-3	66.79
1 Dana Evans	G	38:18	11-22	0-5	0-0	0	3	3	1	3	22	3	3	3	0	0	4	2nd FG%	7-16	43.89
4 Elizabeth Balog			0-0	0-0	0-0	0	6	6	5	1	0	2	0	0	1	0	4	3PT%		42.99
10 Hailey Van Lith 14 Kianna Smith	G	37:45	5-11 2-9	1-3	0-0	0	5	7	1 5	6	15 5	2	3	3	0	1	0	FT%	0-0	09
14 Kianna Smith 22 Flizabeth Dixor		25:35	3-5	0-0	0-0	0	2	2	2	0	6	0	4	0	1	2	-5	3rd FG%	5-10	50.09
5 Mykasa Robins		10:46	1-3	0-0	0-0	1	1	2	1	1	2	0	0	1	0	2	-1	3PT%	0-1	0.09
2 Ahlana Smith	son	13:58	2-2	0-0	0-0	0	0	0	0	1	4	0	0	0	0	0	3	FT%	2-2	1009
11 Norika Konno		09:42	2-2	2-3	0-0	0	0	0	0	0	6	0	0	0	0	0	2	₄th FG%	7-16	43.89
13 Merissah Russ	noll .	02:34	1-2	1-1	0-0	0	0	0	1	0	3	0	0	0	0	0	-3	3PT%	1-6	16.79
Team	o Cii	02.54	1-2	1-1	0-0	3	6	9		U	0	0	0	0	U	U	-5	FT%	2-2	1009
Totals			30-62	5-17	6-7	7	26	33	19	45	71	10	15	8	4	5	4	GM FG%	30-62	48.49
Totals			30-02	D-17	0-7	1	20	33	19	15	71					_		3PT%		29.49
												Т	ech	nical	Fou	ıls: N	ONE	FT%	6-7	85.79
/irginia Tech - 67		Re	cord: 6	-3 (1-3)														Dea	d Ball Reb	ounds: 1
/irginia Tech - 67		Re	cord: 6	-3 (1-3) 3P	FT			unds		ouls	Тъ	AC	то	ет		cks	41	Shoo	ing By P	
Virginia Tech - 67		Re Min			FT M-A			unds		ouls FD	TP	AS	то	ST	Blo	cks BA	+/-			eriod 35.79
	F		FG	3P			R DR				TP 8	AS 0	TO	ST 0			+/-	Shoo 1st FG% 3PT%	5-14 2-5	eriod 35.79 40.09
NO. Name		Min	FG M-A	3P M-A	M-A	O	R DR	тот	PF	FD	TP				BS	BA		Shoo 1st FG% 3PT% FT%	5-14 2-5 1-2	95.79 40.09 509
NO. Name 23 Asiah Jones	, C	Min 24:35 35:36	FG M-A 3-4	3P M-A 0-0	M-A 2-4	2	R DR	TO1	PF 1	FD 2	8	0 1 3	1	0	BS 3	BA	13	Shoo 1st FG% 3PT% FT% 2nd FG%	5-14 2-5 1-2 8-15	9eriod 35.79 40.09 509 53.39
NO. Name 23 Asiah Jones 33 Elizabeth Kitley	, C	Min 24:35 35:36 38:52	FG M-A 3-4 6-14	3P M-A 0-0 0-0	M-A 2-4 5-8	2	8 DF	5 7	1 2 2 0	2 5 9	8 17 20 1	0 1 3 2	1 0 2 1	0	3 1	0 2	13 -10 0 -1	Shoo 1st FG% 3PT% FT% 2nd FG% 3PT%	5-14 2-5 1-2 8-15 1-5	35.79 40.09 509 53.39 20.09
NO. Name 23 Asiah Jones 33 Elizabeth Kitley 2 Alsha Sheppan	, C d G	Min 24:35 35:36 38:52 11:15	FG M-A 3-4 6-14 4-13	3P M-A 0-0 0-0 3-8	M-A 2-4 5-8 9-12	2 2	8 DF 3	5 7 4	1 2 2 0 3	2 5 9 1 2	8 17 20 1 8	0 1 3 2 0	1 0 2 1 3	0 1 3	3 1 0	0 2 1	13 -10 0 -1 -9	Shoo 1st FG% 3PT% FT% 2nd FG% 3PT% FT%	5-14 2-5 1-2 8-15 1-5 3-6	95.79 40.09 509 53.39 20.09
NO. Name 23 Asiah Jones 33 Elizabeth Kitley 2 Aisha Sheppan 10 Da'Ja Green	/ C d G G	Min 24:35 35:36 38:52 11:15	FG M-A 3-4 6-14 4-13 0-2	3P M-A 0-0 0-0 3-8 0-0 0-2 1-5	M-A 2-4 5-8 9-12 1-2	2 2 2	R DF 3	5 7 4	1 2 2 0	2 5 9 1 2 0	8 17 20 1 8 5	0 1 3 2 0 4	1 0 2 1	0 1 3 0	3 1 0 0	0 2 1 0	13 -10 0 -1 -9	Shoo 1st FG% 3PT% FT% 2nd FG% 3PT% FT% 3rd FG%	5-14 2-5 1-2 8-15 1-5 3-6 4-14	9eriod 35.79 40.09 509 53.39 20.09 509 28.69
NO. Name 23 Asiah Jones 33 Elizabeth Kitley 2 Aisha Sheppar 10 Da'Ja Green 15 Azana Baines 5 Georgia Amoor 22 Cayla King	/ C d G G	Min 24:35 35:36 38:52 11:15 24:45 32:02 30:13	FG M-A 3-4 6-14 4-13 0-2 4-10 2-6 3-7	3P M-A 0-0 0-0 3-8 0-0 0-2 1-5 2-5	M-A 2-4 5-8 9-12 1-2 0-0	2 2 2 0 1	R DF 3	5 7 4 1 8 2 3	1 2 2 0 3 3	2 5 9 1 2 0	8 17 20 1 8 5 8	0 1 3 2 0 4 2	1 0 2 1 3 3	0 1 3 0 0 1 1	3 1 0 0	BA 0 2 1 0 0 0 1	13 -10 0 -1 -9 -3 -6	Shoo 1st FG% 3PT% FT% 2nd FG% 3PT% FT% 3rd FG% 3PT%	5-14 2-5 1-2 8-15 1-5 3-6 4-14 1-4	9eriod 35.79 40.09 509 53.39 20.09 509 28.69 25.09
NO. Name 23 Asiah Jones 33 Elizabeth Kitley 2 Aisha Sheppan 10 Da'Ja Green 15 Azana Baines 5 Georgia Amoor	/ C d G G	Min 24:35 35:36 38:52 11:15 24:45 32:02 30:13 02:23	FG M-A 3-4 6-14 4-13 0-2 4-10 2-6	3P M-A 0-0 0-0 3-8 0-0 0-2 1-5 2-5 0-0	M-A 2-4 5-8 9-12 1-2 0-0 0-0 0-0 0-0	2 2 2 2 0 1	R DF 3	5 7 4 1 8 2	1 2 2 0 3 3 4 0	5 9 1 2 0 0	8 17 20 1 8 5 8	0 1 3 2 0 4 2	1 0 2 1 3 3	0 1 3 0 0 1 1 1	3 1 0 0 0	0 2 1 0 0 0 1	13 -10 0 -1 -9 -3 -6 0	Shoot 1st FG% 3PT% FT% 2nd FG% 3PT% FT% 3rd FG% 3PT% FT%	5-14 2-5 1-2 8-15 1-5 3-6 4-14 11-14	25.79 40.09 509 53.39 20.09 28.69 25.09 78.69
NO. Name 23 Asiah Jones 33 Elizabeth Kitley 2 Aisha Sheppar 10 Da'Ja Green 15 Azana Baines 5 Georgia Amoor 22 Cayla King	/ C d G G	Min 24:35 35:36 38:52 11:15 24:45 32:02 30:13	FG M-A 3-4 6-14 4-13 0-2 4-10 2-6 3-7	3P M-A 0-0 0-0 3-8 0-0 0-2 1-5 2-5	M-A 2-4 5-8 9-12 1-2 0-0 0-0 0-0	2 2 2 2 0 1 0 1 0 0	R DR 2 3 2 5 2 1 1 7 0 2 2 0 0 0	5 7 4 1 8 2 3	1 2 2 0 3 3	2 5 9 1 2 0	8 17 20 1 8 5 8 0	0 1 3 2 0 4 2	1 0 2 1 3 3 1 1	0 1 3 0 0 1 1	3 1 0 0 0 1	BA 0 2 1 0 0 0 1	13 -10 0 -1 -9 -3 -6	Shoot 1st FG% 3PT% FT% 2nd FG% 3PT% FT% 3PT FG% 4th FG%	5-14 2-5 1-2 8-15 1-5 3-6 4-14 11-14 5-13	28.69 28.69 28.69 28.69 28.69 28.69 28.69
NO. Name 23 Asiah Jones 33 Elizabeth Kitley 2 Aisha Sheppan 10 Da'Ja Green 15 Azana Baines 6 Georgia Amoor 22 Cayla King 0 Makayla Ennis	/ C d G G	Min 24:35 35:36 38:52 11:15 24:45 32:02 30:13 02:23	FG M-A 3-4 6-14 4-13 0-2 4-10 2-6 3-7 0-0	3P M-A 0-0 0-0 3-8 0-0 0-2 1-5 2-5 0-0	M-A 2-4 5-8 9-12 1-2 0-0 0-0 0-0 0-0	2 2 2 2 0 1 0 1	R DR 3 : 3 : 5 : 2 : 1 : 1 : 7 : 2 : 2 : 2 : 1 : 0 : 0 : 0 : 2 : 2 : 2 : 2 : 2 : 2 : 2	5 7 4 1 8 2 3 0 0	1 2 2 0 3 3 4 0	5 9 1 2 0 0	8 17 20 1 8 5 8	0 1 3 2 0 4 2	1 0 2 1 3 3 1	0 1 3 0 0 1 1 1	8S 3 1 0 0 0 0 1 0 0 0 0 0 0 0 0 0 0 0 0 0	0 2 1 0 0 0 1	13 -10 0 -1 -9 -3 -6 0	Shoot 1st FG% 3PT% FT% 2nd FG% 3PT% FT% 3rd FG% 3PT% FT% 4th FG% 3PT%	5-14 2-5 1-2 8-15 1-5 3-6 4-14 1-4 11-14 5-13 2-6	25.09 25.09 26.09 27.09 28.69 25.09 78.69 38.59
NO. Name 23 Asiah Jones 33 Elizabeth Kitley 2 Aisha Sheppan 10 Da'Ja Green 15 Azana Baines 5 Georgia Amoor 22 Cayla King 0 Makayla Ennis 3 Chloe Brooks Team	/ C d G G	Min 24:35 35:36 38:52 11:15 24:45 32:02 30:13 02:23	FG M-A 3-4 6-14 4-13 0-2 4-10 2-6 3-7 0-0 0-0	3P M-A 0-0 0-0 3-8 0-0 0-2 1-5 2-5 0-0 0-0	M-A 2-4 5-8 9-12 1-2 0-0 0-0 0-0 0-0	2 2 2 2 0 1 0 1 0 0	R DR 3 1 5 2 1 1 7 7 0 2 2 0 0 0 1 0 0 1 2	5 7 4 1 8 2 3 0 0	1 2 2 0 3 3 4 0	5 9 1 2 0 0	8 17 20 1 8 5 8 0	0 1 3 2 0 4 2 1 0	1 0 2 1 3 3 1 1	0 1 3 0 0 1 1 1	8S 3 1 0 0 0 0 1 0 0 0 0 0 0 0 0 0 0 0 0 0	0 2 1 0 0 0 1	13 -10 0 -1 -9 -3 -6 0	Shoo 1st FG% 3PT% FT% 2nd FG% 3PT% FT% 3rd FG% 3PT% FT% 4th FG% 3PT% FF%	5-14 2-5 1-2 8-15 1-5 3-6 4-14 1-4 11-14 5-13 2-6 2-4	25.09 25.09 50.09 50.09 50.09 50.09 28.69 25.09 78.69 38.59 33.39
NO. Name 23 Asiah Jones 33 Elizabeth Kitley 2 Aisha Sheppan 10 Da'Ja Green 15 Azana Baines 5 Georgia Amoor 22 Cayla King 0 Makayla Ennis 3 Chloe Brooks Team	/ C d G G	Min 24:35 35:36 38:52 11:15 24:45 32:02 30:13 02:23	FG M-A 3-4 6-14 4-13 0-2 4-10 2-6 3-7 0-0 0-0	3P M-A 0-0 0-0 3-8 0-0 0-2 1-5 2-5 0-0 0-0	M-A 2-4 5-8 9-12 1-2 0-0 0-0 0-0 0-0	2 2 2 2 0 1 0 1 0 0	R DR 3 : 3 : 5 : 2 : 1 : 1 : 7 : 2 : 2 : 2 : 1 : 0 : 0 : 0 : 2 : 2 : 2 : 2 : 2 : 2 : 2	5 7 4 1 8 2 3 0 0	1 2 2 0 3 3 4 0	2 5 9 1 2 0 0 0	8 17 20 1 8 5 8 0 0	0 1 3 2 0 4 2 1 0	1 0 2 1 3 3 1 1 1 1 1	0 1 3 0 0 1 1 0 0	BS 3 1 0 0 0 0 1 0 0 0 0 5	BA 0 2 1 0 0 0 1 0 0 0 4	13 -10 0 -1 -9 -3 -6 0 -4	Shoot 1st FG% 3PT% FT% 2nd FG% 3PT% FT% 3rd FG% 3PT% FT% 4th FG% 3PT%	5-14 2-5 1-2 8-15 1-5 3-6 4-14 11-14 5-13 2-6 2-4 22-56	9eriod 35.79 40.09 509 53.39 20.09 28.69 25.09 78.69 38.59 33.39 509 39.39
NO. Name 23 Asiah Jones 33 Elizabeth Kitley 2 Aisha Sheppan 10 Da'Ja Green 15 Azana Baines 5 Georgia Amoor 22 Cayla King 0 Makayla Ennis 3 Chloe Brooks Team	/ C d G G	Min 24:35 35:36 38:52 11:15 24:45 32:02 30:13 02:23	FG M-A 3-4 6-14 4-13 0-2 4-10 2-6 3-7 0-0 0-0	3P M-A 0-0 0-0 3-8 0-0 0-2 1-5 2-5 0-0 0-0	M-A 2-4 5-8 9-12 1-2 0-0 0-0 0-0 0-0	2 2 2 2 0 1 0 1 0 0	R DR 3 : 3 : 5 : 2 : 1 : 1 : 7 : 2 : 2 : 2 : 1 : 0 : 0 : 0 : 2 : 2 : 2 : 2 : 2 : 2 : 2	5 7 4 1 8 2 3 0 0	1 2 2 0 3 3 4 0	2 5 9 1 2 0 0 0	8 17 20 1 8 5 8 0 0	0 1 3 2 0 4 2 1 0	1 0 2 1 3 3 1 1 1 1 1	0 1 3 0 0 1 1 0 0	BS 3 1 0 0 0 0 1 0 0 0 0 5	BA 0 2 1 0 0 0 1 0 0 0 4	13 -10 0 -1 -9 -3 -6 0 -4	Shoo 1st FG% 3PT% FT% 2nd FG% 3PT% FT% 3rd FG% 3PT% FT% 4th FG% 3PT% FT%	5-14 2-5 1-2 8-15 1-5 3-6 4-14 11-14 5-13 2-6 2-4 22-56	9 (eriod) 35.7% 40.0% 50% 50% 50% 50% 50% 28.6% 25.0% 78.6% 33.3% 50% 39.3% 30.0%
NO. Name 23 Asiah Jones 33 Elizabeth Kitley 2 Aisha Sheppan 10 Da'Ja Green 15 Azana Baines 5 Georgia Amoor 22 Cayla King 0 Makayla Ennis 3 Chloe Brooks Team	/ C d G G	Min 24:35 35:36 38:52 11:15 24:45 32:02 30:13 02:23	FG M-A 3-4 6-14 4-13 0-2 4-10 2-6 3-7 0-0 0-0	3P M-A 0-0 0-0 3-8 0-0 0-2 1-5 2-5 0-0 0-0	M-A 2-4 5-8 9-12 1-2 0-0 0-0 0-0 0-0	2 2 2 2 0 1 0 1 0 0	R DR 3 : 3 : 5 : 2 : 1 : 1 : 7 : 2 : 2 : 2 : 1 : 0 : 0 : 0 : 2 : 2 : 2 : 2 : 2 : 2 : 2	5 7 4 1 8 2 3 0 0	1 2 2 0 3 3 4 0	2 5 9 1 2 0 0 0	8 17 20 1 8 5 8 0 0	0 1 3 2 0 4 2 1 0	1 0 2 1 3 3 1 1 1 1 1	0 1 3 0 0 1 1 0 0	BS 3 1 0 0 0 0 1 0 0 0 0 5	BA 0 2 1 0 0 0 1 0 0 0 4	13 -10 0 -1 -9 -3 -6 0 -4	Shoo 1st FG% 3PT% FT% 2nd FG% 3PT% FT% 3rd FG% 3PT% FT% 4th FG% 3PT% FT% GM FG% 3PT% FT%	5-14 2-5 1-2 8-15 1-5 3-6 4-14 11-14 5-13 2-6 2-4 22-56 6-20	9 (eriod) 35.7% 40.0% 50% 50% 50% 50% 50% 25.0% 78.6% 38.5% 39.3% 30.0% 65.4%
NO. Name 23 Asiah Jones 33 Elizabeth Kitley 2 Aisha Sheppan 10 Da'Ja Green 15 Azana Baines 5 Georgia Amoor 22 Cayla King 0 Makayla Ennis 3 Chloe Brooks Team	/ C d G G	Min 24:35 35:36 38:52 11:15 24:45 32:02 30:13 02:23	FG M-A 3-4 6-14 4-13 0-2 4-10 2-6 3-7 0-0 0-0	3P M-A 0-0 0-0 3-8 0-0 0-2 1-5 2-5 0-0 0-0	M-A 2-4 5-8 9-12 1-2 0-0 0-0 0-0 0-0 17-26	OH 22 22 0 0 1 0 0 0 0 0 0 0 0 0 0 0 0 0 0	R DIR : 3 : 5 : 2 : 1 : 1 : 7 : 2 : 2 : 2 : 1 : 1 : 7 : 0 : 2 : 2 : 1 : 1 : 0 : 0 : 0 : 0 : 0 : 0 : 0 : 0 : 0 : 0	5 7 4 1 8 2 3 0 0 4 4 34	1 2 2 0 3 3 4 4 0 0 0 15	5 9 1 2 0 0 0 0 0 0 1 19	8 17 20 1 8 5 8 0 0 0 67	0 1 3 2 0 4 2 1 0	1 0 2 1 3 3 1 1 1 1 1 1 1 1 1 1 1 1 1 1 1 1	0 1 3 0 0 1 1 0 0	88 3 1 0 0 0 0 1 0 0 0 0 0 Fou	BA 0 2 1 0 0 0 1 0 0 0 4 dis: N	13 -10 0 -1 -9 -3 -6 0 -4	Shoo 1st FG% 3PT% FT% 2nd FG% 3PT% FT% 3rd FG% 3PT% FT% 4th FG% 3PT% FT% GM FG% 3PT% FT%	5-14 2-5 1-2 8-15 1-5 3-6 4-14 11-14 5-13 2-6 2-4 22-56 6-20 17-26	9 (eriod) 35.7% 40.0% 50% 50% 50% 50% 50% 25.0% 78.6% 38.5% 39.3% 30.0% 65.4%
NO. Name 23 Asiah Jones 33 Elizabeth Killey 2 Aisha Sheppan 10 Da'Ja Green 15 Azana Baines 5 Georgia Amoor 22 Cayla King 0 Makayla Ennis 3 Chloe Brooks Team Totals	/ Cd GG GG	Min 24:35 35:36 38:52 11:15 24:45 32:02 30:13 02:23 00:19	FG M-A 3-4 6-14 4-13 0-2 4-10 2-6 3-7 0-0 0-0 22-56	3P M-A 0-0 0-0 3-8 0-0 0-2 1-5 2-5 0-0 0-0	M-A 2-4 5-8 9-12 1-2 0-0 0-0 0-0 0-0 17-26	OH 22 22 0 0 1 0 0 0 0 0 0 0 0 0 0 0 0 0 0	R DIF	5 7 4 1 8 2 3 0 0 4 4 34	1 2 2 0 3 3 3 4 0 0 0 15 15 Hoki	2 5 9 1 2 0 0 0 0	8 17 20 1 8 5 8 0 0 0 67	0 1 3 2 0 4 2 1 0	1 0 2 1 3 3 1 1 1 1 1 1 1 4 ech	0 1 3 0 0 1 1 1 0 0	88 3 1 0 0 0 0 1 0 0 0 5 Fou	BA 0 2 1 0 0 0 1 0 0 0 4 uls: N	13 -10 0 -1 -9 -3 -6 0 -4	Shoo 1st FG% 3PT% FT% 2nd FG% 3PT% FT% 3rd FG% 3PT% FT% 4th FG% 3PT% FT% GM FG% 3PT% FT%	5-14 2-5 1-2 8-15 1-5 3-6 4-14 11-14 5-13 2-6 2-4 22-56 6-20 17-26	25.79 40.09 50.99 50.99 20.09 50.99 28.69 25.09 78.69 38.39 50.99 39.39 30.09 65.49
NO. Name 23 Asiah Jones 33 Elizabeth Killey 2 Aisha Sheppan 10 Da'Ja Green 15 Azana Baines 5 Georgia Amoor 22 Cayla King 0 Makayla Ennis 3 Chloe Brooks Toam Totals	Cards 16 (2 nd 3:51)	Min 24:35 35:36 38:52 11:15 24:45 32:02 30:13 02:23 00:19 Hokie 3 (1 st 9)	FG M-A 3-4 6-14 4-13 0-2 4-10 2-6 3-7 0-0 0-0 22-56	3P M-A 0-0 0-0 0-0 3-8 0-0 0-2 1-5 2-5 0-0 0-0 6-20	M-A 2-4 5-8 9-12 1-2 0-0 0-0 0-0 0-0 17-26	OH 22 22 0 0 1 0 0 0 0 0 0 0 0 0 0 0 0 0 0	R DR DR DR Ca	5 7 4 1 8 2 3 0 0 4 4 3 4 3 4	1 2 2 2 0 3 3 3 4 0 0 0 15 15 Hoki	2 5 9 1 2 0 0 0 0	8 17 20 1 8 5 8 0 0 0 67	0 1 3 2 0 4 2 1 0	1 0 2 1 3 3 1 1 1 1 1 1 1 4 ech	0 1 3 0 0 1 1 1 0 0	88 3 1 0 0 0 0 1 0 0 0 0 Fou	BA 0 2 1 0 0 0 1 0 0 0 4 uls: N	13 -10 0 -1 -9 -3 -6 0 -4	Shoo 1st FG% 3PT% FT% 2nd FG% 3PT% FT% 3rd FG% 3PT% FT% 4th FG% 3PT% FT% GM FG% 3PT% FT%	5-14 2-5 1-2 8-15 1-5 3-6 4-14 11-14 5-13 2-6 2-4 22-56 6-20 17-26	25.79 40.09 50.99 50.99 20.09 50.99 28.69 25.09 78.69 38.39 50.99 39.39 30.09 65.49
NO. Name 23 Asiah Jones 33 Elizabeth Kitles 33 Elizabeth Kitles 2 Asha Sheppan 10 Da'Ja Green 15 Azana Baines 5 Georgia Amor 22 Cayla King 0 Makayla Ennis 3 Chloe Brooks Team Totals Biggest lead Best Scoring Run	Cards [6 (2 nd 3:51) 7 (2 nd 6:08)	Min 24:35 35:36 38:52 11:15 24:45 32:02 30:13 02:23 00:19	FG M-A 3-4 6-14 4-13 0-2 4-10 2-6 3-7 0-0 0-0 22-56	3P M-A 0-0 0-0 3-8 0-0 0-2 1-5 2-5 0-0 0-0 6-20	M-A 2-4 5-8 9-12 1-2 0-0 0-0 0-0 17-26 from	OH O	R DF 1 3 3 1 5 5 1 2 1 1 1 7 7 2 1 2 2 1 1 2 2 1 2 2 1 1 1 0 0 1 0 0 2 4 1 2 2 1 2 1 2 1 2 1 2 1 2 1 2 1 2 1	5 7 4 1 8 2 3 0 0 4 4 34 34	1 2 2 2 0 3 3 3 4 4 0 0 0 15 15 16 16 28	2 5 9 1 2 0 0 0 0	8 17 20 1 8 5 8 0 0 0 67	0 1 3 2 0 4 2 1 0	1 0 2 1 3 3 1 1 1 1 1 1 1 4 ech	0 1 3 0 0 1 1 1 0 0	88 3 1 0 0 0 0 1 0 0 0 5 Fou	BA 0 2 1 0 0 0 1 0 0 0 4 uls: N	13 -10 0 -1 -9 -3 -6 0 -4	Shoo 1st FG% 3PT% FT% 2nd FG% 3PT% FT% 3rd FG% 3PT% FT% 4th FG% 3PT% FT% GM FG% 3PT% FT%	5-14 2-5 1-2 8-15 1-5 3-6 4-14 11-14 5-13 2-6 2-4 22-56 6-20 17-26	25.79 40.09 50.99 50.99 20.09 50.99 28.69 25.09 78.69 38.39 50.99 39.39 30.09 65.49
NO. Name 23 Asiah Jones 23 Asiah Jones 23 Asiah Jones 23 Elizabeth Killey 2 Alsha Sheppan 15 Azana Balines 5 Georgia Amoor 22 Cayla King 0 Makayla Ennis 3 Chice Brooks Team Totals Biggest lead Best Scorring Run Lead Changes	Cards 16 (2 nd 3:51) 7 (2 nd 6:05) 9	Min 24:35 35:36 38:52 11:15 24:45 32:02 30:13 02:23 00:19 Hokie 3 (1 st 9)	FG M-A 3-4 6-14 4-13 0-2 4-10 2-6 3-7 0-0 0-0 22-56	3P M-A 0-0 0-0 3-8 0-0 0-2 1-5 2-5 0-0 0-0 6-20	M-A 2-4 5-8 9-12 1-2 0-0 0-0 0-0 17-26 from vers	OI 22 2 2 2 0 0 1 1 0 0 0 0 0 2 2 3 1 1 0 0 0 0 0 0 0 0 0 0 0 0 0 0 0 0 0	R DF 2 3 1 5 1 7 7 7 1 1 1 1 1 1 1 1 1 1 1 1 1 1	5 7 4 1 8 2 3 0 0 4 4 34 34 34 34 34 34 34 34 34 34 34 34	1 2 2 0 3 3 3 4 0 0 0 0 15 15 16 16 28 10	2 5 9 1 2 0 0 0 0	8 17 20 1 8 5 8 0 0 0 67	0 1 3 2 0 4 2 1 0	1 0 2 1 3 3 1 1 1 1 1 1 1 4 ech	0 1 3 0 0 1 1 1 0 0	88 3 1 0 0 0 0 1 0 0 0 5 Fou	BA 0 2 1 0 0 0 1 0 0 0 4 lls: N	13 -10 0 -1 -9 -3 -6 0 -4	Shoo 1st FG% 3PT% FT% 2nd FG% 3PT% FT% 3rd FG% 3PT% FT% 4th FG% 3PT% FT% GM FG% 3PT% FT%	5-14 2-5 1-2 8-15 1-5 3-6 4-14 11-14 5-13 2-6 2-4 22-56 6-20 17-26	25.79 40.09 50.99 50.99 20.09 50.99 28.69 25.09 78.69 38.39 50.99 39.39 30.09 65.49
23 Asiah Jones 23 Asiah Jones 32 Eitzadeth Killej 32 Aisha Sheppan 10 Davla Green 10 Davla Green 15 Azana Baines 5 Georgia Amoor 22 Cayla King 0 Makaryla Ennis 3 Chloe Brooks Team Totals Biggest lead Best Scoring Run	Cards [6 (2 nd 3:51) 7 (2 nd 6:08)	Min 24:35 35:36 38:52 11:15 24:45 32:02 30:13 02:23 00:19 Hokie 3 (1 st 9)	FG M-A 3-4 6-14 4-13 0-2 4-10 2-6 3-7 0-0 0-0 22-56	3P M-A 0-0 0-0 3-8 0-0 0-2 1-5 2-5 0-0 0-0 6-20	M-A 2-4 5-8 9-12 1-2 0-0 0-0 0-0 17-26 ifrom vers	OI 22 2 2 2 0 0 1 1 0 0 0 0 0 2 2 3 1 1 0 0 0 0 0 0 0 0 0 0 0 0 0 0 0 0 0	R DF 1 3 3 1 5 5 1 5 1 7 7 1 7 1 7 1 7 1 7 1 7 1 7	5 7 4 1 8 2 3 0 0 4 4 34 34	1 2 2 2 0 3 3 3 4 4 0 0 0 15 15 16 16 28	2 5 9 1 2 0 0 0 0 0	8 177 200 1 8 5 8 0 0 0 67	0 1 3 2 0 4 2 1 0	1 0 2 1 3 3 1 1 1 1 1 1 1 4 ech	0 1 3 0 0 1 1 1 0 0	88 3 1 0 0 0 0 1 0 0 0 5 Fou	BA 0 2 1 0 0 0 1 0 0 0 4 lls: N	13 -10 0 -1 -9 -3 -6 0 -4	Shoo 1st FG% 3PT% FT% 2nd FG% 3PT% FT% 3rd FG% 3PT% FT% 4th FG% 3PT% FT% GM FG% 3PT% FT%	5-14 2-5 1-2 8-15 1-5 3-6 4-14 11-14 5-13 2-6 2-4 22-56 6-20 17-26	25.79 40.09 50.99 50.99 20.09 50.99 28.69 25.09 78.69 38.39 50.99 39.39 30.09 65.49



VIRGINIA TECH GEORGIA TECH

<u>56</u>

MCCAMISH PAVILION • ATLANTA, GA • JAN. 10, 2021 • ATTENDANCE: 1200

ATLANTA - The Virginia Tech women's basketball team suffered a narrow two-point loss Sunday afternoon in a back and forth affair against Georgia Tech.

With the loss, Virginia Tech falls to 6-4 (1-4) on the season and Georgia Tech moved to 6-3 (4-2) with the result.

Aisha Sheppard led all scorers with 20 points in the contest.

GAME NOTES

- •Virginia Tech is now 7-12 against the Yellow Jackets.
- •Kenny Brooks' record moves to 92-53 at Virginia Tech and 429-175 in his career.
- •Tech is 6-10 all-time on January 10.
- •The game was the first time in 2020-21 that Coach Brooks utilized the lineup of Sheppard, Cayla King, Baines, Jones and Kitley to begin a game. The starting five accounted for 44 points.

NEXT TIME ON THE COURT

- •The Hokies will travel to Chapel Hill to take on the North Carolina Tar Heels on Thursday, January 14 for a 6 pm tipoff on ACC Network Extra.
- *Virginia Tech trails 8-19 in the all-time series. Last season the Hokies swept the Tar Heels with 72-63 and 76-70 victories.

NC	'4 4					Vir	fficial Ba ginia T 01/10/21 Georg	ech:	at C	eor	gia , Ada	Tecl		icials	: Bruci	e Morr	s, Fato	u Ciss	oko-Steph	Game Di Atten	ime: 2:00 P uration: 1:4 dance: 1,20 ndon Enterlin
/irgir	nia Tech - 54		Re	cord: 6-																	
				FG	3P	FT	Rebou			uls	TP	AS	то	ST	Blo		+/-			ng By P	eriod
	Name		Min	M-A	M-A		OR DR								BS	BA		1 st	FG%	4-15	26.7%
	Asiah Jones	F	28:45	4-7	0-0	0-0	2 5	7	2	1	8	1	1	2	0	0	7		3PT%	1-3	33.3%
	Elizabeth Kitle		27:52	4-13	0-0	1-2	1 2	3	3	2	9	1	1	0	1	2	-10		FT%	2-2	100%
2	Aisha Sheppa		30:01	5-16	4-10	6-6	1 3	4	3	5	20	2	1	1	1	1	-2	2 ^{nc}	FG%	5-12	41.7%
	Azana Baines		25:22	1-5	0-1	0-0	1 3	4	1	0	2	0	1	1	0	0	8		3PT%	1-5	20.0%
	Cayla King	G	27:51	2-4	1-2	0-0	1 0	1	4	1	5	0	0	0	0	0	0		FT%	2-2	100%
5	Georgia Amod	ore	23:22	3-8	1-2	1-2	3 1	4	2	1	8	3	4	1	0	0	-4	3 rd	FG%	8-23	34.8%
	Da'Ja Green		15:22	0-4	0-1	0-0	0 0	0	2	0	0	1	2	0	0	0	-14		3PT%	3-6	50.0%
0	Makayla Enni:		10:53	0-2	0-1	0-0	0 0	0	2	0	0	1	0	0	0	0	4		FT%	0-0	0%
40	Alex Obouh F	egue	10:32	1-1	0-0	0-0	0 6	6	1	0	2	0	0	0	2	0	1	4 th	FG%	3-10	30.0%
Tear							3 2	5			0		2						3PT%	1-3	33.3%
Tota	ls			20-60	6-17	8-10	12 22	34	20	10	54	9	12	5	4	3	-2		FT%	4-6	66.7%
												To	echn	ical	Fou	ls::N	ONE	GM	FG%	20-60	33.3%
																			3PT%	6-17	35.3%
																			3P1%	0-17	
Seorg	gia Tech - 56		Re	cord: 6-	3 (4-2)	FT	Rebo	unds	l Fe	nuls			1		Blo	ncks		L	FT% Dead	8-10 Ball Reb	80.0% ounds: 2, 1
	gia Tech - 56		Re Min			FT M-A	Rebo or pr		Fo		TP	AS	то	ST	Blo	ocks BA	+/-	1st	FT% Dead	8-10	80.0% ounds: 2, 1
NO.		F		FG	3P			тот			TP	AS 2	TO	ST 2			+/-	1 st	FT% Dead	8-10 Ball Reb	80.0% ounds: 2, 1
NO.	Name		Min	FG M-A	3P M-A	M-A	OR DE	тот	PF	3 FD					BS	ВА		1 st	PT% Dead Shootin FG%	8-10 Ball Reb ng By P 6-14	80.0% ounds: 2, 1 'eriod 42.9%
NO. 13 20	Name Lorela Cubaj		Min 32:35	FG M-A 3-12	3P M-A 0-0	M-A 4-4	OR DE	13	PF	3 FD	10	2	2	2	BS 0	BA 1	-6	ľ	Dead Shootii FG% 3PT%	8-10 Ball Reb ng By P 6-14 1-1	80.0% ounds: 2, 1 eriod 42.9% 100.0%
NO. 13 20 3	Name Lorela Cubaj Nerea Hermos	sa C G	Min 32:35 37:20	FG M-A 3-12 3-6	3P M-A 0-0 0-0	M-A 4-4 1-2	OR DE	13 8	1 3	3 2 1	10	2	2	2	8s 0 2	BA 1 1	-6 2	ľ	PT% Dead Shootin FG% 3PT% FT%	8-10 Ball Reb ng By P 6-14 1-1 0-0	80.0% ounds: 2, 1 eriod 42.9% 100.0% 0%
NO. 13 20 3	Name Lorela Cubaj Nerea Hermos Sarah Bates	sa C G tinen G	Min 32:35 37:20 32:42	FG M-A 3-12 3-6 2-6	3P M-A 0-0 0-0 2-5	M-A 4-4 1-2 0-0	OR DF 2 11 7 1 0 0	13 8 0	1 3 1	3 2 1 6	10 7 6	2 0 1	2 3 0	2 1 0	0 2 0	1 1 0	-6 2 -2	ľ	Shootii FG% 3PT% FT%	8-10 Ball Reb ng By P 6-14 1-1 0-0 1-14	80.0% ounds: 2, 1 eriod 42.9% 100.0% 0% 7.1%
NO. 13 20 3 31 41	Name Lorela Cubaj Nerea Hermo: Sarah Bates Lotta-Maj Lahi	sa C G tinen G	Min 32:35 37:20 32:42 34:56	FG M-A 3-12 3-6 2-6 7-14	3P M-A 0-0 0-0 2-5 0-2	M-A 4-4 1-2 0-0 3-4	OR DF 2 11 7 1 0 0 1 4	13 8 0 5	1 3 1 2	3 2 1 6 5	10 7 6 17	2 0 1 2	2 3 0 2	2 1 0 1	0 2 0 0	1 1 0 1	-6 2 -2 3	2 ^{nc}	PT% Dead Shootii FG% 3PT% FT% FG% 3PT%	8-10 Ball Reb ng By P 6-14 1-1 0-0 1-14 1-8	80.0% ounds: 2, 1 eriod 42.9% 100.0% 0% 7.1% 12.5%
NO. 13 20 3 31 41 24	Name Lorela Cubaj Nerea Hermos Sarah Bates Lotta-Maj Laht Kierra Fletche	sa C G tinen G r G	Min 32:35 37:20 32:42 34:56 38:46	FG M-A 3-12 3-6 2-6 7-14 3-11	3P M-A 0-0 0-0 2-5 0-2 1-2	M-A 4-4 1-2 0-0 3-4 7-9	OR DR 2 11 7 1 0 0 1 4 2 3	13 8 0 5	1 3 1 2	3 2 1 6 5	10 7 6 17	2 0 1 2 4	2 3 0 2 1	2 1 0 1 0 2	0 2 0 0 0	1 1 0 1	-6 2 -2 3 4 1	2 ^{nc}	Dead Shootin FG% 3PT% FT% FG% 3PT% FF%	8-10 Ball Reb ng By P 6-14 1-1 0-0 1-14 1-8 6-8	80.0% ounds: 2, 1 eriod 42.9% 100.0% 0% 7.1% 12.5% 75%
NO. 13 20 3 31 41 24 00	Name Lorela Cubaj Nerea Hermo: Sarah Bates Lotta-Maj Laht Kierra Fletche Eylia Love	sa C G tinen G ir G	Min 32:35 37:20 32:42 34:56 38:46 09:37	FG M-A 3-12 3-6 2-6 7-14 3-11 0-1	3P M-A 0-0 0-0 2-5 0-2 1-2 0-1	M-A 4-4 1-2 0-0 3-4 7-9 0-0	OR DF 2 11 7 1 0 0 1 4 2 3 0 3	13 8 0 5 5 3	1 3 1 2 0 0 1	3 2 1 6 5 2 1	10 7 6 17 14 0	2 0 1 2 4 0 0	2 3 0 2 1 1 1 0	2 1 0 1 0 2 0	0 2 0 0 0	1 1 0 1 1 0	-6 2 -2 3 4	2 ^{nc}	Dead Shootin FG% 3PT% FT% FG% 3PT% FT% FF%	8-10 Ball Reb ng By P 6-14 1-1 0-0 1-14 1-8 6-8 4-13	80.0% ounds: 2, 1 'eriod 42.9% 100.0% 0% 7.1% 12.5% 75% 30.8%
NO. 13 20 3 31 41 24 00	Name Lorela Cubaj Nerea Hermo: Sarah Bates Lotta-Maj Lahl Kierra Fletche Eylia Love Loyal McQuee	sa C G tinen G ir G	Min 32:35 37:20 32:42 34:56 38:46 09:37 07:41	FG M-A 3-12 3-6 2-6 7-14 3-11 0-1 1-4	3P M-A 0-0 0-0 2-5 0-2 1-2 0-1 0-2	M-A 4-4 1-2 0-0 3-4 7-9 0-0 0-0	OR DE 2 11 7 1 0 0 0 1 4 2 3 0 3 0 2	13 8 0 5 5 3 2	1 3 1 2 0 0	3 2 1 6 5 2 1	10 7 6 17 14 0 2	2 0 1 2 4 0	2 3 0 2 1 1	2 1 0 1 0 2	0 2 0 0 0 0 0 0 0	BA 1 1 0 1 1 0 0	-6 2 -2 3 4 1	2 nd	Dead Shootin FG% 3PT% FT% FG% 3PT% FT% FG% 3PT%	8-10 Ball Reb ng By P 6-14 1-1 0-0 1-14 1-8 6-8 4-13 0-0	80.0% ounds: 2, 1 eriod 42.9% 100.0% 0% 7.1% 12.5% 75% 30.8% 0.0%
NO. 13 20 3 31 41 24 00 15	Name Lorela Cubaj Nerea Hermo: Sarah Bates Lotta-Maj Lahl Kierra Fletche Eylia Love Loyal McQuet Avyonce Cart Anaya Boyd	sa C G tinen G ir G	Min 32:35 37:20 32:42 34:56 38:46 09:37 07:41 01:14	FG M-A 3-12 3-6 2-6 7-14 3-11 0-1 1-4 0-0	3P M-A 0-0 0-0 2-5 0-2 1-2 0-1 0-2 0-0	M-A 4-4 1-2 0-0 3-4 7-9 0-0 0-0 0-0	OR DF 2 11 7 1 0 0 1 4 2 3 0 3 0 2 0 0	13 8 0 5 5 3 2	1 3 1 2 0 0 1	3 2 1 6 5 2	10 7 6 17 14 0 2	2 0 1 2 4 0 0	2 3 0 2 1 1 1 0	2 1 0 1 0 2 0	0 2 0 0 0 0 0 0 0 0	BA 1 1 0 1 1 0 0 0	-6 2 -2 3 4 1 0	2 nd	FT% Dead Shootin FG% 3PT% FG% 3PT% FT% FG% 3PT% FT% FG% 3PT% FG% 3PT% FT%	8-10 Ball Reb ng By P 6-14 1-1 0-0 1-14 1-8 6-8 4-13 0-0 3-5	80.0% ounds: 2, 1 eriod 42.9% 100.0% 0% 7.1% 12.5% 75% 30.8% 0.0% 60%
NO. 13 20 3 31 41 24 00 15 4	Name Lorela Cubaj Nerea Hermor Sarah Bates Lotta-Maj Lahi Kierra Fletche Eylia Love Loyal McQuee Avyonce Cart Anaya Boyd	sa C G tinen G ir G	Min 32:35 37:20 32:42 34:56 38:46 09:37 07:41 01:14	FG M-A 3-12 3-6 2-6 7-14 3-11 0-1 1-4 0-0	3P M-A 0-0 0-0 2-5 0-2 1-2 0-1 0-2 0-0	M-A 4-4 1-2 0-0 3-4 7-9 0-0 0-0 0-0	OR DF 2 11 7 1 0 0 1 4 2 3 0 3 0 2 0 0 0 1	13 8 0 5 5 3 2 0 1	1 3 1 2 0 0 1 0 2	3 2 1 6 5 2	10 7 6 17 14 0 2 0	2 0 1 2 4 0 0	2 3 0 2 1 1 1 0 2	2 1 0 1 0 2 0	0 2 0 0 0 0 0 0 0 0	BA 1 1 0 1 1 0 0 0	-6 2 -2 3 4 1 0	2 nd	FT% Dead Shootii FG% 3PT% FT% 3PT% FT% FG% 3PT% FT% FG% 3PT% FG% FF% FG%	8-10 Ball Reb ng By P 6-14 1-1 0-0 1-14 1-8 6-8 4-13 0-0 3-5 8-15	80.0% ounds: 2, 1 eriod 42.9% 100.0% 0% 7.1% 12.5% 75% 30.8% 0.0% 60%
NO. 13 20 3 31 41 24 00 15 4 Tear	Name Lorela Cubaj Nerea Hermor Sarah Bates Lotta-Maj Lahi Kierra Fletche Eylia Love Loyal McQuee Avyonce Cart Anaya Boyd	sa C G tinen G ir G	Min 32:35 37:20 32:42 34:56 38:46 09:37 07:41 01:14	FG M-A 3-12 3-6 2-6 7-14 3-11 0-1 1-4 0-0 0-2	3P M-A 0-0 0-0 2-5 0-2 1-2 0-1 0-2 0-0 0-1	M-A 4-4 1-2 0-0 3-4 7-9 0-0 0-0 0-0	OR DF 2 11 7 1 0 0 1 4 2 3 0 3 0 2 0 0 1 1 1 2	13 8 0 5 5 3 2 0 1	1 3 1 2 0 0 1 0 2	3 2 1 6 5 2 1 0	10 7 6 17 14 0 2 0 0	2 0 1 2 4 0 0 0 2	2 3 0 2 1 1 1 0 2 1	2 1 0 1 0 2 0 0 0	0 2 0 0 0 0 0 1 1 3	BA 1 1 0 1 1 0 0 0 0	-6 2 -2 3 4 1 0 -2 10	2 ^{nc} 3 rd	FT% Dead Shootii FG% 3PT% FT% 3PT% FT% FG% 3PT% FG% 3PT% FG% 3PT% FG% 3PT%	8-10 Ball Reb ng By P 6-14 1-1 0-0 1-14 1-8 6-8 4-13 0-0 3-5 8-15 1-4	80.0% ounds: 2, 1 eriod 42.9% 100.0% 0% 7.1% 12.5% 75% 30.8% 0.0% 60% 53.3% 25.0%
NO. 13 20 3 31 41 24 00 15 4 Tear	Name Lorela Cubaj Nerea Hermor Sarah Bates Lotta-Maj Lahi Kierra Fletche Eylia Love Loyal McQuee Avyonce Cart Anaya Boyd	sa C G tinen G ir G	Min 32:35 37:20 32:42 34:56 38:46 09:37 07:41 01:14	FG M-A 3-12 3-6 2-6 7-14 3-11 0-1 1-4 0-0 0-2	3P M-A 0-0 0-0 2-5 0-2 1-2 0-1 0-2 0-0 0-1	M-A 4-4 1-2 0-0 3-4 7-9 0-0 0-0 0-0	OR DF 2 11 7 1 0 0 1 4 2 3 0 3 0 2 0 0 1 1 1 2	13 8 0 5 5 3 2 0 1	1 3 1 2 0 0 1 0 2	3 2 1 6 5 2 1 0	10 7 6 17 14 0 2 0 0	2 0 1 2 4 0 0 0 2	2 3 0 2 1 1 1 0 2 1	2 1 0 1 0 2 0 0 0	0 2 0 0 0 0 0 1 1 3	BA 1 1 0 1 1 0 0 0 0	-6 2 -2 3 4 1 0 -2 10	2 ^{nc} 3 rd	FT% Dead Shootin FG% 3PT% FT% FG% 3PT% FT% FG% 3PT% FG% 3PT% FG% 3PT% FF%	8-10 Ball Reb ng By P 6-14 1-1 0-0 1-14 1-8 6-8 4-13 0-0 3-5 8-15 1-4 6-6	80.0% ounds: 2, 1 eriod 42.9% 100.0% 0% 7.1% 12.5% 75% 0.0% 60% 53.3% 25.0% 100%
NO. 13 20 3 31 41 24 00 15 4 Tear	Name Lorela Cubaj Nerea Hermor Sarah Bates Lotta-Maj Lahi Kierra Fletche Eylia Love Loyal McQuee Avyonce Cart Anaya Boyd	sa C G tinen G ir G	Min 32:35 37:20 32:42 34:56 38:46 09:37 07:41 01:14	FG M-A 3-12 3-6 2-6 7-14 3-11 0-1 1-4 0-0 0-2	3P M-A 0-0 0-0 2-5 0-2 1-2 0-1 0-2 0-0 0-1	M-A 4-4 1-2 0-0 3-4 7-9 0-0 0-0 0-0	OR DF 2 11 7 1 0 0 1 4 2 3 0 3 0 2 0 0 1 1 1 2	13 8 0 5 5 3 2 0 1	1 3 1 2 0 0 1 0 2	3 2 1 6 5 2 1 0	10 7 6 17 14 0 2 0 0	2 0 1 2 4 0 0 0 2	2 3 0 2 1 1 1 0 2 1	2 1 0 1 0 2 0 0 0	0 2 0 0 0 0 0 1 1 3	BA 1 1 0 1 1 0 0 0 0	-6 2 -2 3 4 1 0 -2 10	2 ^{nc} 3 rd	FT% Dead Shootin FG% 3PT% FT% FG% 3PT% FG% 3PT% FG% 3PT% FG% 3PT% FG% 3PT% FG%	8-10 Ball Reb ng By P 6-14 1-1 0-0 1-14 1-8 6-8 4-13 0-0 3-5 8-15 1-4 6-6 19-56	80.0% ounds: 2, 1 eriod 42.9% 100.0% 0% 7.1% 12.5% 75% 30.8% 0.0% 60% 53.3% 25.0% 33.9%
NO. 13 20 3 31 41 24 00 15 4 Tear	Name Lorela Cubaj Nerea Hermor Sarah Bates Lotta-Maj Lahi Kierra Fletche Eylia Love Loyal McQuee Avyonce Cart Anaya Boyd	sa C G tinen G or G	Min 32:35 37:20 32:42 34:56 38:46 09:37 07:41 01:14 05:09	FG M-A 3-12 3-6 2-6 7-14 3-11 0-1 1-4 0-0 0-2	3P M-A 0-0 0-0 2-5 0-2 1-2 0-1 0-2 0-0 0-1	M-A 4-4 1-2 0-0 3-4 7-9 0-0 0-0 0-0	OR DF 2 11 7 1 0 0 1 4 2 3 0 3 0 2 0 0 1 1 1 2	13 8 0 5 5 3 2 0 1	1 3 1 2 0 0 1 0 2	3 2 1 6 5 2 1 0	10 7 6 17 14 0 2 0 0	2 0 1 2 4 0 0 0 2	2 3 0 2 1 1 1 0 2 1	2 1 0 1 0 2 0 0 0	0 2 0 0 0 0 0 1 1 3	BA 1 1 0 1 1 0 0 0 0	-6 2 -2 3 4 1 0 -2 10	2 ^{nc} 3 rd	Dead Shootin FG% 3PT% FG% 3PT% FT% FG% 3PT% FT% FG% 3PT% FT% FG% 3PT% FF% FF% FF%	8-10 Ball Reb ng By P 6-14 1-1 0-0 1-14 1-8 6-8 4-13 0-0 3-5 8-15 1-4 6-6 19-56 3-13 15-19	80.0% ounds: 2, 1 eriod 42.9% 100.0% 0% 7.1% 12.5% 75% 30.8% 0.0% 60% 53.3% 25.0% 100% 33.9% 23.1% 78.9%
NO. 13 20 3 31 41 24 00 15 4 Tear	Name Lorela Cubaj Nerea Hermor Sarah Bates Lotta-Maj Lahi Kierra Fletche Eylia Love Loyal McQuee Avyonce Cart Anaya Boyd	sa C G tinen G ir G	Min 32:35 37:20 32:42 34:56 38:46 09:37 07:41 01:14	FG M-A 3-12 3-6 2-6 7-14 3-11 0-1 1-4 0-0 0-2	3P M-A 0-0 0-0 2-5 0-2 1-2 0-1 0-2 0-0 0-1	M-A 4-4 1-2 0-0 3-4 7-9 0-0 0-0 0-0 0-0	OR DR 2 11 7 1 0 0 1 4 2 3 0 3 0 2 0 0 0 1 1 1 2	13 8 0 5 5 3 2 0 1 3 3 7 40	1 3 1 2 0 0 1 0 2	3 2 1 6 5 2 1 0 0	10 7 6 17 14 0 2 0 0 56	2 0 1 2 4 0 0 0 2	2 3 0 2 1 1 1 0 2 1 13	2 1 0 1 0 2 0 0 0	8S 0 2 0 0 0 0 0 0 1 1	BA 1 1 0 1 1 1 0 0 0 0 0	-6 2 -2 3 4 1 0 -2 10	2 ^{nc} 3 rd	Dead Shootin FG% 3PT% FG% 3PT% FT% FG% 3PT% FT% FG% 3PT% FT% FG% 3PT% FF% FF% FF%	8-10 Ball Reb ng By P 6-14 1-1 0-0 1-14 1-8 6-8 4-13 0-0 3-5 8-15 1-4 6-6 19-56 3-13 15-19	80.0% ounds: 2, 1 eriod 42.9% 100.0% 7.1% 12.5% 75% 30.8% 0.0% 60% 53.3% 25.0% 100% 33.9% 23.1%
NO. 13 20 3 31 41 24 00 15 4 Tear	Name Lorela Cubaj Nerea Hermor Sarah Bates Lotta-Maj Lahi Kierra Fletche Eylia Love Loyal McQuee Avyonce Cart Anaya Boyd	sa C G tinen G G G G G G G G G G G G G G G G G G	Min 32:35 37:20 32:42 34:56 38:46 09:37 07:41 01:14 05:09	FG M-A 3-12 3-6 2-6 7-14 3-11 0-1 1-4 0-0 0-2	3P M-A 0-0 0-0 2-5 0-2 1-2 0-1 0-2 0-0 0-1	M-A 4-4 1-2 0-0 3-4 7-9 0-0 0-0 0-0 15-19	OR DF 2 11 7 1 0 0 1 4 2 3 0 3 0 2 0 0 1 1 1 2	13 8 0 5 5 3 2 0 1 1 3 7 40	PF 1 3 1 2 0 0 0 1 1 0 2 1 1 0 1 1 0 1 1 0	3 2 1 6 5 2 1 0 0	10 7 6 17 14 0 2 0 0 56	2 0 1 2 4 0 0 0 2	2 3 0 2 1 1 1 0 2 1 13 echn	2 1 0 1 0 2 0 0 0 0	88 0 2 0 0 0 0 0 0 1	BA 1 1 0 0 1 1 1 0 0 0 0 0 4 4 ls::N	-6 2 -2 3 4 1 0 -2 10	2 ^{nc} 3 rd	Dead Shootin FG% 3PT% FG% 3PT% FT% FG% 3PT% FT% FG% 3PT% FT% FG% 3PT% FF% FF% FF%	8-10 Ball Reb ng By P 6-14 1-1 0-0 1-14 1-8 6-8 4-13 0-0 3-5 8-15 1-4 6-6 19-56 3-13 15-19	80.0% ounds: 2, 1 eriod 42.9% 100.0% 0% 7.1% 12.5% 75% 30.8% 0.0% 60% 53.3% 25.0% 100% 33.9% 23.1% 78.9%
NO. 13 20 3 31 41 24 00 15 4 Tear Tota	Name Lorela Cubaj Nerea Hermor Sarah Bates Lotta-Maj Lahi Kierra Fletche Eylia Love Loyal McQuet Avyonce Carb Anaya Boyd n Ils	SA C G G tinen G G G G G G G G G G G G G G G G G G	Min 32:35 37:20 32:42 34:56 38:46 09:37 07:41 01:14 05:09	FG M-A 3-12 3-6 2-6 7-14 3-11 0-1 1-4 0-0 0-2 19-56	3P M-A 0-0 0-0 2-5 0-2 1-2 0-1 0-2 0-0 0-1 3-13	M-A 4-4 1-2 0-0 3-4 7-9 0-0 0-0 0-0 15-19	OR DF 2 11 7 1 0 0 1 4 2 3 0 3 0 2 0 0 0 1 1 1 2 13 27	13 8 0 5 5 3 2 0 1 3 7 40	1 3 1 2 0 0 0 1 0 2 1 1 C	3 2 1 6 5 2 1 0 0 0 Per	10 7 6 17 14 0 2 0 0 0 56	2 0 1 2 4 0 0 0 2 11 To	2 3 0 2 1 1 1 0 2 1 13 echn	2 1 0 1 0 2 0 0 0 6 iical	85 0 2 0 0 0 0 0 0 1 1 3 Fou	BA 1 1 0 0 1 1 1 0 0 0 0 0 4 4 ls::N	-6 2 -2 3 4 1 0 -2 10	2 ^{nc} 3 rd	Dead Shootin FG% 3PT% FG% 3PT% FT% FG% 3PT% FT% FG% 3PT% FT% FG% 3PT% FF% FF% FF%	8-10 Ball Reb ng By P 6-14 1-1 0-0 1-14 1-8 6-8 4-13 0-0 3-5 8-15 1-4 6-6 19-56 3-13 15-19	80.0% ounds: 2, 1 eriod 42.9% 100.0% 0% 7.1% 12.5% 75% 30.8% 0.0% 60% 53.3% 25.0% 100% 33.9% 23.1% 78.9%
NO. 13 20 3 31 41 24 00 15 4 Tear	Name Lorela Cubaj Nerea Hermo: Sarah Bates Lotta-Maj Lahi Kierra Fletche Eylia Love Loyal McQuex Avyonce Cart Anaya Boyd Is Is	SA C G G tinen G G G G G G G G G G G G G G G G G G	Min 32:35 37:20 32:42 34:56 38:46 09:37 07:41 01:14 05:09	FG M-A 3-12 3-6 2-6 7-14 3-11 0-1 1-4 0-0 0-2 19-56	3P M-A 0-0 0-0 2-5 0-2 1-2 0-1 0-2 0-0 0-1 3-13	M-A 4-4 1-2 0-0 3-4 7-9 0-0 0-0 0-0 15-19	OR DF DF DF A T A T A T A T A T A T A T A T A T A	13 8 0 5 5 3 2 0 1 3 7 40	1 3 1 2 0 0 0 1 0 2 1 1 C	3 2 1 6 5 2 1 0 0	10 7 6 17 14 0 2 0 0 56	2 0 1 2 4 0 0 0 2	2 3 0 2 1 1 1 0 2 1 13 echn	2 1 0 1 0 2 0 0 0 0	88 0 2 0 0 0 0 0 0 1	BA 1 1 0 0 1 1 1 0 0 0 0 0 4 4 ls::N	-6 2 -2 3 4 1 0 -2 10	2 ^{nc} 3 rd	Dead Shootin FG% 3PT% FG% 3PT% FT% FG% 3PT% FT% FG% 3PT% FT% FG% 3PT% FF% FF% FF%	8-10 Ball Reb ng By P 6-14 1-1 0-0 1-14 1-8 6-8 4-13 0-0 3-5 8-15 1-4 6-6 19-56 3-13 15-19	80.0% ounds: 2, 1 eriod 42.9% 100.0% 0% 7.1% 12.5% 75% 30.8% 0.0% 60% 53.3% 25.0% 100% 33.9% 23.1% 78.9%
NO. 13 20 3 31 41 24 00 15 4 Tear Tota	Name Lorela Cubaj Nerea Hermor Sarah Bates Lotta-Maj Lahi Kierra Fletche Eylia Love Loyal McQuec Cart Anaya Boyd n lis	Sa C G G G G G G G G G G G G G G G G G G	Min 32:35 37:20 32:42 34:56 38:46 09:37 07:41 01:14 05:09	FG M-A 3-12 3-6 2-6 7-14 0-1 1-4 0-0 0-2 19-56	3P M-A 0-0 0-0 2-5 0-2 1-2 0-1 0-2 0-0 0-1 3-13	M-A 4-4 1-2 0-0 3-4 7-9 0-0 0-0 0-0 0-0 15-19	OR DF DF DF A T A T A T A T A T A T A T A T A T A	13 8 0 5 5 3 2 0 1 1 3 7 40	1 3 1 2 0 0 0 1 0 2 1 1 0 1 1 1 1 1 1 1 1 1	3 2 1 6 5 2 1 0 0 0 Per	10 7 6 17 14 0 2 0 0 0 56	2 0 1 2 4 0 0 0 2 11 To	2 3 0 2 1 1 1 0 2 1 13 echn	2 1 0 1 0 2 0 0 0 6 iical	85 0 2 0 0 0 0 0 0 1 1 3 Fou	BA 1 1 0 0 1 1 1 0 0 0 0 0 4 4 ls::N	-6 2 -2 3 4 1 0 -2 10	2 ^{nc} 3 rd	Dead Shootin FG% 3PT% FG% 3PT% FT% FG% 3PT% FT% FG% 3PT% FT% FG% 3PT% FF% FF% FF%	8-10 Ball Reb ng By P 6-14 1-1 0-0 1-14 1-8 6-8 4-13 0-0 3-5 8-15 1-4 6-6 19-56 3-13 15-19	80.0% ounds: 2, 1 eriod 42.9% 100.0% 0% 7.1% 12.5% 75% 30.8% 0.0% 60% 53.3% 25.0% 100% 33.9% 23.1% 78.9%

GAME 11



VIRGINIA TECH NORTH CAROLINA

66 54

WAKE FOREST VIRGINIA TECH

67

GAME 12

<u>0/</u>

CARMICHAEL ARENA - CHAPEL HILL, NC - JAN. 14, 2021

CHAPEL HIL, NC – The Virginia Tech women's basketball team got back into the win column Thursday night with an emphatic 66-54 victory over North Carolina snapping a four-game skid in conference play. Tech got inspired performances from North Carolina natives, Elizabeth Kitley and Cayla King who combined for 33 points in the contest that included timely shots during a second half run where the Hokies took control of the game.

Virginia Tech improved to 7-4 (2-4) with the result, the program's third consecutive victory inside historic Carmichael Arena, extending a program record.

Tech utilized a 12-2 run to end the first half and erase Carolina's lead. With the clock counting down, Kitley made a shot at the buzzer to give the Hokies a 27-24 advantage.

Coming out of the locker room, Tech scored the first six points to extend the advantage, one they would not relinquish the rest of the way as the Hokies closed out the game with back-to-back 3's from King and two Georgia Amoore free throws.

North Carolina fell to 7-4 (2-4)

GAME NOTES

- •Virginia Tech is 9-19 against the Tar Heels. The Hokies have won three straight in Chapel Hill for the first time in program history.
- •Kenny Brooks' record moves to 93-53 at Virginia Tech and 430-175 in his career.
- •Tech is 5-3 all-time on January 14.
- •The game was the first time in 2020-21 that Coach Brooks utilized the lineup of Georgia Amoore, Aisha Sheppard, Azana Baines, Asiah Jones and Elizabeth Kitley from the opening tip. That starting five accounted for 50 points.
 - •Tech is 6-2 with Amoore, Sheppard, Cayla King, Jones and Kitley.
 - •Tech is 0-1 with Green, Sheppard, Baines, Jones and Kitley.
 - •Tech is 0-1 with Sheppard, Cayla King, Baines, Jones and Kitley.
- •Kitley registered her seventh double-double of the season with 18 points and 14 rebounds. She leads the conference in that category.
- Amoore dished out seven assists a career-high.
- •The Hokies held a big advantage on the glass 50-35.

			Virgi	ficial Basketball I inia Tech vs 1/14/21 Carmichael	North	Caro	ina							me Time: 6:00 P me Duration: 1:4
Virginia Tech - 66 • 7-4 (2-4)														
## Player		Total FG-FGA	3-Ptr FG-FGA	FT-FTA	Off	oound Def	Tot	PF	TP		то	B i k		Min
23 Asiah Jones 33 Elizabeth Kitley 2 Aisha Sheppard 5 Georgia Armoore 15 Azana Baines 22 Cayla King 10 Da ¹ Ja Green 40 Alex Obouh Fegue 0 Makayla Ennis Team	FOGGG	1-5 6-13 6-13 3-10 1-9 5-10 0-1 0-2 0-0	0-0 0-1 3-9 2-4 1-4 5-10 0-0 0-0	0-0 6-7 0-0 4-4 0-0 0-0 0-0 1-2 0-0	2 1 0 2 2 0 2 0 2	3 12 0 3 5 5 1 3 1 4	5 14 1 3 7 7 1 5 1 6	4 2 2 5 2 3 2 2 0	2 18 15 12 3 15 0 1	0 1 7 2 1 1 0 1	1 1 4 4 3 1 0 1 1 1	1 2 0 0 0 0 0 1 0	0 0 0 4 0 0 0	16:27 35:54 33:57 35:56 19:58 32:38 10:04 08:14 06:52
3PT% 1st: 3-11 27.3% 2nd: FT% 1st: 0-0 0.0% 2nd:	3-5 6	22-63 26.7% 3rd: 30.0% 3rd: 50.0% 3rd:	11-28 8-15 53 3-6 50 6-7 85		30.8 33.3 100.0	% Ga	50 me: me: me:	22 22-63 11-28 11-13	66 34.99 39.39 84.69	6	16	4	4	200:00 DeadBall Rebounds 4,0
North Carolina - 54 • 7-4 (2-4)		Total	3-Ptr		Dob	ound	. 1		ı					
## Player		FG-FGA	5-Ptr FG-FGA	FT-FTA	Off	Def	Tot	PF	TP	Α	TO	B i k	St	Min
21 Malu Tshitenge 44 Janelle Bailey 1 Alyssa Ustby 5 Stephanie Watts 25 Deja Kelly 2 Petra Holesinská 31 Anya Poole 3 Kennedy Todd-William 11 Ariel Young 0 Alexandra Zelaya Team	F C G G G	0-1 3-9 1-8 1-8 4-13 3-9 1-7 3-5 1-2 0-1	0-0 0-2 0-1 0-2 0-1 3-7 0-1 2-2 1-1 0-1	0-0 5-5 0-0 0-0 7-8 1-2 0-0 1-2 0-0	2 1 1 1 2 0 1 0 0 0 0	3 0 0 1	3 5 2 3 4 2 10 3 0 0 3	4 3 0 2 0 2 1 2 1	0 11 2 15 10 2 9 3 0	0 0 3 1 3 0 0 2 1 0	1 0 2 1 2 2 1 0 2 0	1 1 0 0 0 0 2 1 1	0 1 2 1 3 1 0 1 1	12:49 29:45 29:56 19:38 29:08 23:40 20:48 19:20 12:48 02:08
3PT% 1st: 2-5 40.0% 2nd: FT% 1st: 3-4 75.0% 2nd:	1-5 0-0	17-63 28.6% 3rd: 20.0% 3rd: 0.0% 3rd:		14-17 7% 4th: 4-17 0% 4th: 2-6 4% 4th: 6-6	10 23.5 33.3 100.0	% Ga % Ga	35 me: me: me:	16 17-63 6-18 14-17	54 27.09 33.39 82.49	6	11	6	10	200:00 DeadBall Rebounds 2, 1
Officials: Karen Preato, Angelica Suffren, Technical fouls: Virginia Tech - NONE No Attendance: 0														
		3rd 4th		1		Poir	nte	In Pain	O1		2nd Chanc		ast reak	Bench
Virginia Tech 15	12	25 14	66	1		VT	ııo	16	. 17		15		2	16
North Carolina 15	9	14 16	54	J		UNC		18	12		12		4	24
Last FG - VT 4th-1:05. UNC 4th - 1:46. Largest lead - VT by 16 3rd - 1:00, UNC b VT led for 25:58. UNC led for 11:35. Gam						2.10	-	.0		_			ne tied -	2 times. ged - 3 times.

VIRGINIA TECH

CASSELL COLISEUM • BLACKSBURG, VA • JAN. 17, 2021 • ATTENDANCE: 250
BLACKSBURG - Elizabeth Kitley scored 18 points and tied a program record with 21 rebounds Sunday afternoon, but it was not enough for the Hokies to overcome the Wake

rebounds Sunday afternoon, but it was not enough for the Hokies to overcome the Wake Forest Demon Deacons, falling 67-64 at Cassell Coliseum. The Hokies are now 7-5 (2-5) ahead of Thursday night's matchup against Notre Dame, the second time those teams have clashes this season.

Kitley got the Hokies out to a good start, scoring eight of the team's first 10 points and after a Makayla Ennis 3-pointer Tech held a nine-point advantage in the opening frame. Behind great defense – nine blocks, and an advantage on the glass, Tech carried a 40-33 lead into the locker room. Kitley owned a double-double with 12 points and 10 boards to that point.

The Deacons utilized a 14-2 run in the third quarter to erase the Hokies' largest lead of the night (10 points) and from there the game was a back and forth affair, hinging on each possession.

Down the stretch, Wake (7-4, 4-3) made more plays and their effort was led by 17 points and 19 rebounds from forward Ivana Raca and an 18-point night from guard Gina Conti. Christina Morra added 17 points and the Deacons went 16-23 from the line over the course of the game.

Tech saw a career night off the bench from sophomore Makayla Ennis who scored 12 points in 29 minutes and pulled down three rebounds. Aisha Sheppard scored 14 points and added five assists in the game and Georgia Amoore accounted for six assists.

- •Virginia Tech is now 16-15 against the Demon Deacons.
- •Kenny Brooks' record moves to 93-54 at Virginia Tech and 430-176 in his career.
- Tech is 3-7 all-time on January 17.
- •The starting lineup of Georgia Amoore, Aisha Sheppard, Cayla King, Asiah Jones and Elizabeth Kitley accounted for 46 points.
- •Kitley registered her eighth double-double of the season with 18 points and 21 rebounds. She leads the conference in that category.

11 Ivana Raca F 23 Christina Morra F 5 Gina Conti G 24 Jewel Spear G	Min 37:20	cord: 7-					21 With		Blac	ksbur	g, VA								
NO. Name 11 Ivana Raca F. 23 Christina Morra F. 5 Gina Conti G. 24 Jewel Spear G.	Min 37:20	FG										Of	fficials	: Edwa	ard Si	flasky,	Erika Herriman-C	Camerota, i	Kevin Sparn
11 Ivana Raca F 23 Christina Morra F 5 Gina Conti G 24 Jewel Spear G	37:20		3P M-A	FT MA		ebou	unds TOT	Fo		TP	AS	то	ST	Blo	cks RA	+/-	Shooti	ng By P	eriod 43.8%
23 Christina Morra F 5 Gina Conti G 24 Jewel Spear G		6-18	1-4	4-4	4		19	0	7	17	2	2	2	1	3	5	3PT%	1-5	20.0%
5 Gina Conti G 24 Jewel Spear G	32:56	7-12	0-0	3-4	1	2	3	2	4	17	1	3	1	0	2	2	FT%	3-3	100%
24 Jewel Spear G	29:24	5-9	2-4	6-8	0	3	3	4	5	18	3	2	0	1	1	0	2nd FG%	6-17	35.3%
00 11	32:54	3-8	0-4	2-3	0	1	1	3	2	8	1	2	1	0	1	3	3PT%	1-3	33.3%
32 Alexandria Scruggs G	36:56	2-5	0-2	0-0	0	2	2	1	0	4	0	0	1	0	0	4	FT%	2-3	66.7%
20 Olivia Summiel	07:01	1-3	0-1	0-2	2	3	5	4	1	2	0	1	0	0	0	1	3rd FG%	5-11	45.5%
	21:44	0-3	0-0	1-2	0		- 1	3	1	1	0	1	0	0	1	1	3PT% FT%	1-4 9-14	25.0% 64.3%
	01:28	0-1	0-0	0-0	0		0	0	0	0	0	0	0	0	1	-2	₄th FG%	6-15	40.0%
	00:17	0-0	0-0	0-0	0	0	0	0	0	0	0	0	0	0	0	1	4 ⁴¹¹ FG%	0-15	40.0%
Team					2	6	8			0	_	0					3P1% FT%	2-3	66.7%
Totals		24-59	3-15	16-23	9	33	42	17	20	67	7	11	5	2	9	3	GM FG%	24-59	40.7%
											Т	ech	nical	Fou	ls: N	ONE	3PT%	3-15	20.0%
																	FT%	16-23	69.6%
Virginia Tech - 64	n-	cord: 7-	F (2) E)														Dead	Ball Rebo	ounds: 4, 0
virginia recn - 64	ree	FG .	3P	FT	Re	bou	nds	Fou	ıls					Blo	cks		Shooti	ng By P	eriod
NO. Name	Min	M-A	M-A	M-A	OR	DR	TOT	PF	FD	TP	AS	то	ST	BS	BA	+/-	1st FG%	10-21	47.6%
23 Asiah Jones F	11:41	3-7	0-0	0-0	3	3	6	4	0	6	2	2	1	4	0	1	3PT%		25.0%
33 Elizabeth Kitley C	37:54	9-18	0-0	0-2	6													1-4	
2 Aisha Sheppard G	39:05	5-15			ю	15	21	3	7	18	3	3	0	3	1	-1	FT%	0-0	0%
		3-13	2-10	2-2	0	15 0	21 0	2	7	14	3 5	3	0	3	1		FT% 2 nd FG%	0-0 6-15	0% 40.0%
5 Georgia Amoore G	36:14	2-9	0-4	2-2 1-2		0		2	3 5	14 5	5 6	0			0	-1 -3 3	FT% 2 nd FG% 3PT%	0-0 6-15 2-6	0% 40.0% 33.3%
22 Cayla King G	38:15	2-9 2-6	0-4 2-6	2-2 1-2 3-3	0 0 1	0 3 2	3	2 3 2	3 5 2	14 5 9	5 6 0	0 0	0 0 1	0 0 1	0 1 0	-1 -3 3 -3	FT% 2 nd FG% 3PT% FT%	0-0 6-15 2-6 5-5	0% 40.0% 33.3% 100%
22 Cayla King G 15 Azana Baines	38:15 01:29	2-9 2-6 0-2	0-4 2-6 0-0	2-2 1-2 3-3 0-0	0 0 1	0 3 2 0	0 3 3 0	2 3 2 0	3 5 2 0	14 5 9	5 6 0 0	0 0 0	0 0 1	0 0 1	0 1 0	-1 -3 -3 -3 -2	FT% 2nd FG% 3PT% FT% 3rd FG%	0-0 6-15 2-6 5-5 4-15	0% 40.0% 33.3% 100% 26.7%
22 Cayla King G 15 Azana Baines 0 Makayla Ennis	38:15 01:29 29:29	2-9 2-6 0-2 5-10	0-4 2-6 0-0 2-2	2-2 1-2 3-3 0-0 0-0	0 0 1 0	0 3 2 0 3	0 3 3 0 3	2 3 2 0 5	3 5 2 0	14 5 9 0 12	5 6 0 1	0 0 0 3	0 0 1 0	0 0 1 0	0 1 0 0	-1 -3 3 -3 -2 -1	2 nd FG% 3PT% FT% 3 rd FG% 3PT%	0-0 6-15 2-6 5-5	0% 40.0% 33.3% 100% 26.7% 12.5%
22 Cayla King G 15 Azana Baines 0 Makayla Ennis 10 Da'Ja Green	38:15 01:29 29:29 03:47	2-9 2-6 0-2 5-10 0-1	0-4 2-6 0-0 2-2 0-1	2-2 1-2 3-3 0-0 0-0 0-0	0 0 1 0 0	0 3 2 0 3 0	0 3 3 0 3	2 3 2 0 5	3 5 2 0 0	14 5 9 0 12 0	5 6 0 1 1	0 0 0 0 3	0 0 1 0 0	0 0 1 0 1 0	0 1 0 0 0	-1 -3 3 -3 -2 -1 -7	2 nd FG% 3PT% FT% 3 rd FG% 3PT% FT%	0-0 6-15 2-6 5-5 4-15 1-8 1-4	0% 40.0% 33.3% 100% 26.7% 12.5% 25%
22 Cayla King G 15 Azana Baines 0 Makayla Ennis 10 Da'Ja Green 40 Alex Obouh Fegue	38:15 01:29 29:29	2-9 2-6 0-2 5-10	0-4 2-6 0-0 2-2	2-2 1-2 3-3 0-0 0-0	0 0 1 0 0 0	0 3 2 0 3 0 0	0 3 3 0 3 0 1	2 3 2 0 5	3 5 2 0	14 5 9 0 12 0	5 6 0 1	0 0 0 0 3 0	0 0 1 0	0 0 1 0	0 1 0 0	-1 -3 3 -3 -2 -1	2nd FG% 3PT% FT% 3rd FG% 3PT% FT% 4th FG%	0-0 6-15 2-6 5-5 4-15 1-8 1-4 6-17	0% 40.0% 33.3% 100% 26.7% 12.5% 25% 35.3%
22 Cayla King G 15 Azana Baines 0 Makayla Ennis 10 Da'Ja Green 40 Alex Obouh Fegue Team	38:15 01:29 29:29 03:47	2-9 2-6 0-2 5-10 0-1 0-0	0-4 2-6 0-0 2-2 0-1 0-0	2-2 1-2 3-3 0-0 0-0 0-0 0-0	0 0 1 0 0 0 1	0 3 2 0 3 0 0 0	0 3 3 0 3 0 1	2 3 2 0 5 1	3 5 2 0 0 0 0	14 5 9 0 12 0 0	5 6 0 1 1 0	0 0 0 0 3 0 1	0 0 1 0 0 1 0	0 0 1 0 1 0 0	0 1 0 0 0 0	-1 -3 3 -3 -2 -1 -7 -2	2 nd FG% 3PT% FT% 3 rd FG% 3PT% FT%	0-0 6-15 2-6 5-5 4-15 1-8 1-4	0% 40.0% 33.3% 100% 26.7% 12.5% 25%
22 Cayla King G 15 Azana Baines 0 Makayla Ennis 10 Da'Ja Green 40 Alex Obouh Fegue	38:15 01:29 29:29 03:47	2-9 2-6 0-2 5-10 0-1	0-4 2-6 0-0 2-2 0-1	2-2 1-2 3-3 0-0 0-0 0-0 0-0	0 0 1 0 0 0 1	0 3 2 0 3 0 0	0 3 3 0 3 0 1	2 3 2 0 5 1	3 5 2 0 0 0 0	14 5 9 0 12 0 0 0	5 6 0 1 1 0	0 0 0 0 3 0 1	0 0 1 0 0 1 0	0 0 1 0 1 0 0	0 1 0 0 0 0 0	-1 -3 3 -3 -2 -1 -7 -2	2nd FG% 3PT% FT% 3rd FG% 3PT% FT% 4th FG% 3PT%	0-0 6-15 2-6 5-5 4-15 1-8 1-4 6-17 2-5	0% 40.0% 33.3% 100% 26.7% 12.5% 25% 35.3% 40.0%
22 Cayla King G 15 Azana Baines 0 Makayla Ennis 10 Da'Ja Green 40 Alex Obouh Fegue Team	38:15 01:29 29:29 03:47	2-9 2-6 0-2 5-10 0-1 0-0	0-4 2-6 0-0 2-2 0-1 0-0	2-2 1-2 3-3 0-0 0-0 0-0 0-0	0 0 1 0 0 0 1	0 3 2 0 3 0 0 0	0 3 3 0 3 0 1	2 3 2 0 5 1	3 5 2 0 0 0 0	14 5 9 0 12 0 0 0	5 6 0 1 1 0	0 0 0 0 3 0 1	0 0 1 0 0 1 0	0 0 1 0 1 0 0	0 1 0 0 0 0 0	-1 -3 3 -3 -2 -1 -7 -2	2nd FG% 3PT% FT% 3rd FG% 3PT% FT% 4th FG% 3PT% FT% GM FG% 3PT%	0-0 6-15 2-6 5-5 4-15 1-8 1-4 6-17 2-5 0-0 26-68 6-23	0% 40.0% 33.3% 100% 26.7% 12.5% 25% 35.3% 40.0% 0% 38.2% 26.1%
22 Cayla King G 15 Azana Baines 0 Makayla Ennis 10 Da'Ja Green 40 Alex Obouh Fegue Team	38:15 01:29 29:29 03:47	2-9 2-6 0-2 5-10 0-1 0-0	0-4 2-6 0-0 2-2 0-1 0-0	2-2 1-2 3-3 0-0 0-0 0-0 0-0	0 0 1 0 0 0 1	0 3 2 0 3 0 0 0	0 3 3 0 3 0 1	2 3 2 0 5 1	3 5 2 0 0 0 0	14 5 9 0 12 0 0 0	5 6 0 1 1 0	0 0 0 0 3 0 1	0 0 1 0 0 1 0	0 0 1 0 1 0 0	0 1 0 0 0 0 0	-1 -3 3 -3 -2 -1 -7 -2	2nd FG% 3PT% FT% 3rd FG% 3PT% FT% 4th FG% 3PT% FT% GM FG% 3PT% FT%	0-0 6-15 2-6 5-5 4-15 1-8 1-4 6-17 2-5 0-0 26-68 6-23 6-9	0% 40.0% 33.3% 100% 26.7% 12.5% 25% 35.3% 40.0% 0% 38.2% 26.1% 66.7%
22 Cayla King G 15 Azana Baines 0 Makayla Ennis 10 Da'Ja Green 40 Alex Obouh Fegue Team	38:15 01:29 29:29 03:47	2-9 2-6 0-2 5-10 0-1 0-0	0-4 2-6 0-0 2-2 0-1 0-0	2-2 1-2 3-3 0-0 0-0 0-0 0-0 6-9	0 0 1 0 0 0 1 0	0 3 2 0 3 0 0 3 29	0 3 3 0 3 0 1 3 40	2 3 2 0 5 1 1	3 5 2 0 0 0 0	14 5 9 0 12 0 0 64 Tech	5 6 0 1 1 0	0 0 0 3 0 1 1 10	0 0 1 0 0 1 0	0 0 1 0 1 0 0	0 1 0 0 0 0 0	-1 -3 3 -3 -2 -1 -7 -2 -2 7:01	2nd FG% 3PT% FT% 3rd FG% 3PT% FT% 4th FG% 3PT% FT% GM FG% 3PT% FT%	0-0 6-15 2-6 5-5 4-15 1-8 1-4 6-17 2-5 0-0 26-68 6-23 6-9	0% 40.0% 33.3% 100% 26.7% 12.5% 25% 35.3% 40.0% 0% 38.2% 26.1%
22 Cayla King G 15 Azana Baines 0 Makayla Ernis 10 Dala Green 40 Alex Obouh Fegue Team Totals	38:15 01:29 29:29 03:47 02:06	2-9 2-6 0-2 5-10 0-1 0-0 26-68	0-4 2-6 0-0 2-2 0-1 0-0	2-2 1-2 3-3 0-0 0-0 0-0 0-0 6-9	0 0 1 0 0 0 1 0	0 3 2 0 3 0 0 3 29	0 3 0 3 0 1 3 40	2 3 2 0 5 1 1	3 5 2 0 0 0 0	14 5 9 0 12 0 0 64 Tech	5 6 0 1 1 0	0 0 0 0 3 0 1 1 10	0 0 1 0 0 1 0 3	0 0 1 0 1 0 0 0	0 1 0 0 0 0 0	-1 -3 3 -3 -2 -1 -7 -2 -3 7:01	2nd FG% 3PT% FT% 3rd FG% 3PT% FT% 4th FG% 3PT% FT% GM FG% 3PT% FT%	0-0 6-15 2-6 5-5 4-15 1-8 1-4 6-17 2-5 0-0 26-68 6-23 6-9	0% 40.0% 33.3% 100% 26.7% 12.5% 25% 35.3% 40.0% 0% 38.2% 26.1% 66.7%
22 Cayla King G 15 Azana Baines 0 Makayla Ernis 10 Da'ila Green 40 Alax Obouhl Fegue Team Totals WF	38:15 01:29 29:29 03:47 02:06 Hokie	2-9 2-6 0-2 5-10 0-1 0-0 26-68	0-4 2-6 0-0 2-2 0-1 0-0 6-23	2-2 1-2 3-3 0-0 0-0 0-0 0-0 6-9	0 0 1 0 0 0 1 0	0 3 2 0 3 0 0 3 29	0 3 3 0 3 0 1 3 40	2 3 2 0 5 1 1 21	3 5 2 0 0 0 0	14 5 9 0 12 0 0 64 Tech	5 6 0 1 1 0	0 0 0 0 3 0 1 1 10	0 0 1 0 0 1 0	0 0 1 0 1 0 0 0	0 1 0 0 0 0 0	-1 -3 3 -3 -2 -1 -7 -2 -3 7:01	2nd FG% 3PT% FT% 3rd FG% 3PT% FT% 4th FG% 3PT% FT% GM FG% 3PT% FT%	0-0 6-15 2-6 5-5 4-15 1-8 1-4 6-17 2-5 0-0 26-68 6-23 6-9	0% 40.0% 33.3% 100% 26.7% 12.5% 25% 35.3% 40.0% 0% 38.2% 26.1% 66.7%
22 Cayla King G 15 Azana Baines 0 Makayla Ernis 10 Da'la Green 40 Alex Obouh Fegue Team Totals WF	38:15 01:29 29:29 03:47 02:06	2-9 2-6 0-2 5-10 0-1 0-0 26-68	0-4 2-6 0-0 2-2 0-1 0-0 6-23	2-2 1-2 3-3 0-0 0-0 0-0 0-0 0-0 6-9	0 0 1 0 0 0 1 0	0 3 2 0 3 0 0 3 2 9	0 3 3 0 3 0 1 3 40	2 3 2 0 5 1 1 21	3 5 2 0 0 0 0	14 5 9 0 12 0 0 0 64	5 6 0 1 1 0	0 0 0 0 3 0 1 1 10	0 0 1 0 0 1 0 3	0 0 1 0 1 0 0 0	0 1 0 0 0 0 0	-1 -3 3 -3 -2 -1 -7 -2 -3 7:01	2nd FG% 3PT% FT% 3rd FG% 3PT% FT% 4th FG% 3PT% FT% GM FG% 3PT% FT%	0-0 6-15 2-6 5-5 4-15 1-8 1-4 6-17 2-5 0-0 26-68 6-23 6-9	0% 40.0% 33.3% 100% 26.7% 12.5% 25% 35.3% 40.0% 0% 38.2% 26.1% 66.7%
22 Cayla King G 15 Azana Baines 0 Mekayla Ernis 10 Da'ila Green 40 Alex Obouh Fegue Team Totals Biggest lead 5 (4 th 8.03) 10 Best Scoring Run 10 (3 ^{td} 4.07) 7 Lead Changes	38:15 01:29 29:29 03:47 02:06 Hokie	2-9 2-6 0-2 5-10 0-1 0-0 26-68	0-4 2-6 0-0 2-2 0-1 0-0 6-23 Point Turns Paint Seco	2-2 1-2 3-3 0-0 0-0 0-0 0-0 0-0 6-9	0 0 1 0 0 0 1 0	0 3 2 0 3 0 0 3 29	0 3 3 0 3 0 1 3 40	2 3 2 0 5 1 1 21	3 5 2 0 0 0 0	14 5 9 0 12 0 0 64 Tech	5 6 0 0 1 1 0 18	0 0 0 3 0 1 1 10 al Fo	0 0 1 0 0 1 0 3 Peri	0 0 1 0 1 0 0 0 9 Jone	0 1 0 0 0 0 0 0	-1 -3 3 -3 -2 -1 -7 -2 -3 7:01	2nd FG% 3PT% FT% 3rd FG% 3PT% FT% 4th FG% 3PT% FT% GM FG% 3PT% FT%	0-0 6-15 2-6 5-5 4-15 1-8 1-4 6-17 2-5 0-0 26-68 6-23 6-9	0% 40.0% 33.3% 100% 26.7% 12.5% 25% 35.3% 40.0% 0% 38.2% 26.1% 66.7%
22 Cayla King G 15 Azana Baines 0 Makayla Ernis 10 Da'la Green 40 Alex Obouh Fegue Team Totals WF	38:15 01:29 29:29 03:47 02:06 Hokie	2-9 2-6 0-2 5-10 0-1 0-0 26-68	0-4 2-6 0-0 2-2 0-1 0-0 6-23	2-2 1-2 3-3 0-0 0-0 0-0 0-0 0-0 6-9	0 0 1 0 0 0 1 0	0 3 2 0 3 0 0 0 3 29	0 3 3 0 3 0 1 3 40	2 3 2 0 5 1 1 21	3 5 2 0 0 0 0	14 5 9 0 12 0 0 64 Tech	5 6 0 1 1 1 0	0 0 0 3 0 1 1 10 al Fo	0 0 1 0 0 1 0 3	0 0 1 0 1 0 0 0 9 Jone	0 1 0 0 0 0 0 0	-1 -3 3 -3 -2 -1 -7 -2 -3 7:01	2nd FG% 3PT% FT% 3rd FG% 3PT% FT% 4th FG% 3PT% FT% GM FG% 3PT% FT%	0-0 6-15 2-6 5-5 4-15 1-8 1-4 6-17 2-5 0-0 26-68 6-23 6-9	0% 40.0% 33.3% 100% 26.7% 12.5% 25% 35.3% 40.0% 0% 38.2% 26.1% 66.7%

65



CASSELL COLISEUM • BLACKSBURG, VA • JAN. 21, 2021 • ATTENDANCE: 250

BLACKSBURG - Aisha Sheppard scored a season-best 29 points and the Hokies battled back from a 21-point second half deficit to cut the lead to two before the Notre Dame Fighting Irish closed the game at the free throw line. For the Hokies, it was the second consecutive loss and the result was the second loss to Notre Dame this season, dropping the squad to 7-6 (2-6).

Tech jumped out to a lead in the opening frame behind solid defense, holding a 16-9 advantage at the end of the opening 10 minutes. But it would be the Irish who would find their footing in the second quarter, outscoring the Hokies 27-9 and taking the lead for good.

Notre Dame scored the first 13 points of the second half before D'asia Gregg hit a field goal, the Hokies' first in seven minutes of game time, during which the Irish held their largest lead, 21 with 6:54 in the third quarter.

Down the stretch, Tech found its way back into the game behind Sheppard, who was just 5 for 20 from 3-point range but the Alexandria, Virginia native attacked the paint as well, getting to the free throw line 11 times. A Cayla King 3-pointer with 1:34 left in the fourth cut the Irish advantage to just two, and that would be the closest that the Hokies would come.

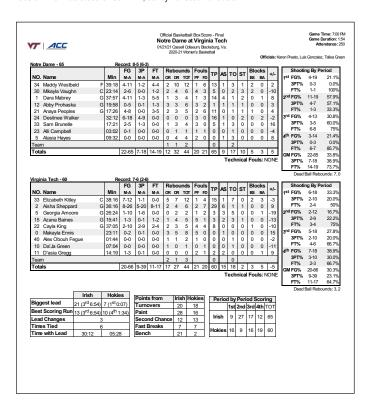
Maddy Westbeld (13 points, 12 rebounds) and Destinee Walker (16 points) paced the Irish on the night.

The only other Hokie in double figures was center Elizabeth Kitley who notched a third successive double-double with 15 points and 12 rebounds.

Tech shot just 30.3% from the field and was 9 for 39 from beyond the arc.

GAME NOTES

- •Virginia Tech is now 2-13 against the Fighting Irish.
- *Kenny Brooks' record moves to 93-55 at Virginia Tech and 430-177 in his career.
- •Tech is 5-10 all-time on January 21.
- •The starting lineup of Georgia Amoore, Aisha Sheppard, Cayla King, Azana Baines and Elizabeth Kitley accounted for 58 points. It was the first game of the season that this combination had been utilized from the opening tip.
- •Kitley registered her ninth double-double of the season with 15 points and 12 rebounds. She leads the conference in that category after securing her third consecutive one.
- Aisha Sheppard scored five 3-pointers, taking her career total to 269, matching the program record which has stood since 2017, set by Vanessa Panousis.



31