

Official Basketball Box Score - Final Wake Forest at Virginia Tech

01/17/21 Cassell Coliseum, Blacksburg, VA 2020-21 Women's Basketball Game Time: 4:00 PM Game Duration: 1:56 Attendance: 250

Officials: Edward Sidlasky, Erika Herriman-Camarota, Kevin Sparrock

| Vake Forest - 67 | Record: 7-4 (4-3) |
|------------------|-------------------|
| | |

| | | | FG | 3P | FT | Re | bou | ınds | Fo | uls | TP | ۸C | то | СТ | Blo | cks | +/- |
|------|----------------------|-------|-------|------|-------|----|-----|------|----|-----|----|----|----|----|-----|-----|-----------------|
| NO. | Name | Min | M-A | M-A | M-A | OR | DR | TOT | PF | FD | IF | AS | 10 | 31 | BS | BA | - /- |
| 11 | Ivana Raca F | 37:20 | 6-18 | 1-4 | 4-4 | 4 | 15 | 19 | 0 | 7 | 17 | 2 | 2 | 2 | 1 | 3 | 5 |
| 23 | Christina Morra F | 32:56 | 7-12 | 0-0 | 3-4 | 1 | 2 | 3 | 2 | 4 | 17 | 1 | 3 | 1 | 0 | 2 | 2 |
| 5 | Gina Conti G | 29:24 | 5-9 | 2-4 | 6-8 | 0 | 3 | 3 | 4 | 5 | 18 | 3 | 2 | 0 | 1 | 1 | 0 |
| 24 | Jewel Spear G | 32:54 | 3-8 | 0-4 | 2-3 | 0 | 1 | 1 | 3 | 2 | 8 | 1 | 2 | 1 | 0 | 1 | 3 |
| 32 | Alexandria Scruggs G | 36:56 | 2-5 | 0-2 | 0-0 | 0 | 2 | 2 | 1 | 0 | 4 | 0 | 0 | 1 | 0 | 0 | 4 |
| 20 | Olivia Summiel | 07:01 | 1-3 | 0-1 | 0-2 | 2 | 3 | 5 | 4 | 1 | 2 | 0 | 1 | 0 | 0 | 0 | 1 |
| 2 | Kaia Harrison | 21:44 | 0-3 | 0-0 | 1-2 | 0 | 1 | 1 | 3 | 1 | 1 | 0 | 1 | 0 | 0 | 1 | 1 |
| 1 | Anaia Hoard | 01:28 | 0-1 | 0-0 | 0-0 | 0 | 0 | 0 | 0 | 0 | 0 | 0 | 0 | 0 | 0 | 1 | -2 |
| 15 | Nevaeh Brown | 00:17 | 0-0 | 0-0 | 0-0 | 0 | 0 | 0 | 0 | 0 | 0 | 0 | 0 | 0 | 0 | 0 | 1 |
| Tean | n | | • | | • | 2 | 6 | 8 | | • | 0 | | 0 | | , | • | |
| Tota | ls | | 24-59 | 3-15 | 16-23 | 9 | 33 | 42 | 17 | 20 | 67 | 7 | 11 | 5 | 2 | 9 | 3 |

Technical Fouls: NONE

| | Shooti | ng By P | eriod |
|-----------------|--------|---------|-------|
| 1 st | FG% | 7-16 | 43.8% |
| | 3PT% | 1-5 | 20.0% |
| | FT% | 3-3 | 100% |
| 2 nd | FG% | 6-17 | 35.3% |
| | 3PT% | 1-3 | 33.3% |
| | FT% | 2-3 | 66.7% |
| 3 rd | FG% | 5-11 | 45.5% |
| | 3PT% | 1-4 | 25.0% |
| | FT% | 9-14 | 64.3% |
| 4 th | FG% | 6-15 | 40.0% |
| | 3PT% | 0-3 | 0.0% |
| | FT% | 2-3 | 66.7% |
| GM | FG% | 24-59 | 40.7% |
| | 3PT% | 3-15 | 20.0% |
| | FT% | 16-23 | 69.6% |

Dead Ball Rebounds: 4, 0

Virginia Tech - 64 Record: 7-5 (2-5)

| | | | | FG | 3P | FT | Re | bou | nds | Fo | uls | TP | ۸۵ | то | СТ | Blo | cks | +/- |
|------|------------------|---|-------|-------|------|-----|----|-----|-----|----|-----|----|----|----|----|-----|-----|-----|
| NO. | Name | | Min | M-A | M-A | M-A | OR | DR | TOT | PF | FD | IF | 2 | 2 | 31 | BS | BA | + |
| 23 | Asiah Jones | F | 11:41 | 3-7 | 0-0 | 0-0 | 3 | 3 | 6 | 4 | 0 | 6 | 2 | 2 | 1 | 4 | 0 | 1 |
| 33 | Elizabeth Kitley | С | 37:54 | 9-18 | 0-0 | 0-2 | 6 | 15 | 21 | 3 | 7 | 18 | 3 | 3 | 0 | 3 | 1 | -1 |
| 2 | Aisha Sheppard | G | 39:05 | 5-15 | 2-10 | 2-2 | 0 | 0 | 0 | 2 | 3 | 14 | 5 | 0 | 0 | 0 | 0 | -3 |
| 5 | Georgia Amoore | G | 36:14 | 2-9 | 0-4 | 1-2 | 0 | 3 | 3 | 3 | 5 | 5 | 6 | 0 | 0 | 0 | 1 | 3 |
| 22 | Cayla King | G | 38:15 | 2-6 | 2-6 | 3-3 | 1 | 2 | 3 | 2 | 2 | 9 | 0 | 0 | 1 | 1 | 0 | -3 |
| 15 | Azana Baines | | 01:29 | 0-2 | 0-0 | 0-0 | 0 | 0 | 0 | 0 | 0 | 0 | 0 | 0 | 0 | 0 | 0 | -2 |
| 0 | Makayla Ennis | | 29:29 | 5-10 | 2-2 | 0-0 | 0 | 3 | 3 | 5 | 0 | 12 | 1 | 3 | 0 | 1 | 0 | -1 |
| 10 | Da'Ja Green | | 03:47 | 0-1 | 0-1 | 0-0 | 0 | 0 | 0 | 1 | 0 | 0 | 1 | 0 | 1 | 0 | 0 | -7 |
| 40 | Alex Obouh Fegue | | 02:06 | 0-0 | 0-0 | 0-0 | 1 | 0 | 1 | 1 | 0 | 0 | 0 | 1 | 0 | 0 | 0 | -2 |
| Tean | n | | | • | | | 0 | 3 | 3 | | | 0 | | 1 | | | | |
| Tota | ls | | | 26-68 | 6-23 | 6-9 | 11 | 29 | 40 | 21 | 17 | 64 | 18 | 10 | 3 | 9 | 2 | -3 |

Technical Fouls: Jones 3rd 7:01

| | Shooti | ng By Pe | eriod |
|-----------------|-------------|----------|-------|
| 1st | FG% | 10-21 | 47.6% |
| | 3PT% | 1-4 | 25.0% |
| | FT% | 0-0 | 0% |
| 2 nd | FG% | 6-15 | 40.0% |
| | 3PT% | 2-6 | 33.3% |
| | FT% | 5-5 | 100% |
| 3rd | FG% | 4-15 | 26.7% |
| | 3PT% | 1-8 | 12.5% |
| | FT% | 1-4 | 25% |
| 4th | FG% | 6-17 | 35.3% |
| | 3PT% | 2-5 | 40.0% |
| | FT% | 0-0 | 0% |
| GM | FG% | 26-68 | 38.2% |
| | 3PT% | 6-23 | 26.1% |
| | FT% | 6-9 | 66.7% |
| | _ | | |

Dead Ball Rebounds: 1, 0

| | WF | Hokies |
|------------------|---------------------------|---------------------------|
| Biggest lead | 5 (4 th 8:03) | 10 (2 nd 2:49) |
| Best Scoring Run | 10 (3 rd 4:07) | 7 (1 st 2:52) |
| Lead Changes | | 1 |
| Times Tied | 9 | 9 |
| Time with Lead | 08:27 | 25:10 |

| Points from | WF | Hokies |
|---------------|----|--------|
| Turnovers | 5 | 13 |
| Paint | 32 | 34 |
| Second Chance | 11 | 6 |
| Fast Breaks | 2 | 8 |
| Bench | 3 | 12 |

| Period | Period by Period Scoring | | | | | | | | | | | | | |
|--------|--------------------------|----|----|----|----|--|--|--|--|--|--|--|--|--|
| | 1st 2nd 3rd 4th TO | | | | | | | | | | | | | |
| WF | 18 | 15 | 20 | 14 | 67 | | | | | | | | | |
| Hokies | 21 | 19 | 10 | 14 | 64 | | | | | | | | | |





Official Basketball Play by Play - 1st Period Wake Forest at Virginia Tech 01/17/21 Cassell Coliseum Blacksburg, VA

01/17/21 Cassell Coliseum, Blacksburg, VA 2020-21 Women's Basketball Game Time: 4:00 PM Game Duration: 1:56 Attendance: 250

Officials: Edward Sidlasky, Erika Herriman-Camarota, Kevin Sparrock

Period 1

Period Starters:

 Hokies
 2 Sheppard A
 5 Amoore G
 22 King C
 23 Jones A
 33 Kitley E

 WF
 5 Conti G
 11 Raca I
 23 Morra C
 24 Spear J
 32 Scruggs A

| WF | 5 Conti G 11 Raca I | 2 | 23 Morra C | 24 Spear J 32 Scruggs A |
|-----------|-----------------------------------------------------------------|-------------|----------------|---------------------------------------------------------------|
| Game Time | Hokies | Score | Diff | WF |
| 10:00 | 23 JONES Ajumpball won | | | 23 MORRA C jumpball lost |
| 09:48 | 23 JONES A2pt FG in the paint, layup missed | | | |
| 09:45 | 23 JONES A offensive rebound (1) | | | |
| 09:45 | 23 JONES A2pt FG second chance in the paint, layup missed | | | |
| 09:42 | 23 JONES A offensive rebound (2) | | | |
| 09:42 | 23 JONES A2pt FG second chance in the paint, jump shot made (2) | 2-0 | 2 | |
| 09:25 | | | | 11 RACA I 2pt FG in the paint, floating jump shot missed |
| 09:20 | 23 JONES Adefensive rebound (3) | | | |
| 09:07 | 33 KITLEYE 2pt FG in the paint, turnaround jump shot missed | | | |
| 09:04 | | | | 11 RACA I defensive rebound (1) |
| 08:57 | 23 JONES Afoul personal (1 - 1) | | | 11 RACA I foul drawn (1) |
| 08:56 | | 2-2 | 0 | 11 RACA I 2pt FG outside the paint, jump shot made (2) |
| 08:56 | | | | 5 CONTI G assist (1) |
| 08:42 | 33 KITLEY E 2pt FG in the paint, layup made (2) | 4-2 | 2 | |
| 08:42 | 23 JONES Aassist (1) | | | |
| 08:29 | | | | 11 RACAI 3pt FG, jump shot missed |
| 08:26 | 5 AMOORE G defensive rebound (1) | | | |
| 08:20 | 5 AMOORE G 2pt FG in the paint, driving layup missed | | | |
| 08:15 | 33 KITLEY E offensive rebound (1) | | | |
| 08:16 | 33 KITLEYE 2pt FG second chance in the paint, layup missed | | | |
| 08:16 | | | | defensive rebound (2) |
| 08:16 | | | | 23 MORRAC substitution out |
| 08:16 | | | | 20 SUMMEL O substitution in |
| 07:57 | | | | 11 RACAI 3pt FG, jump shot missed |
| 07:55 | defensive rebound (6) | | | |
| 07:33 | 33 KITLEY E foul drawn (1) | | | 20 SUMMEL Ofoul personal (1 - 1) |
| 07:33 | 23 JONES A substitution out | | | |
| 07:33 | 15 BAINES A substitution in | | | |
| 07:33 | | | | 20 SUMMEL O substitution out |
| 07:33 | | | | 23 MORRAC substitution in |
| 07:30 | 5 AMOORE G 3pt FG, jump shot missed | | | |
| 07:27 | 7 | | | 11 RACAI defensive rebound (2) |
| 07:17 | | 4-4 | 0 | 23 MORRA C 2pt FG in the paint, turnaround jump shot made (2) |
| 06:59 | 15 BAINES A 2pt FG outside the paint, jump shot missed | | | |
| 06:59 | | | | defensive rebound (4) |
| 06:59 | 15 BAINES Asubstitution out | | | , |
| 06:59 | 0 ENNIS M substitution in | | | |
| 06:45 | | | | 24 SPEAR J 3pt FG, jump shot missed |
| 06:42 | 5 AWOORE G defensive rebound (2) | | | |
| 06:20 | 33 KITLEYE 2pt FG in the paint, layup made (4) | 6-4 | 2 | |
| 06:20 | 2 SHEPPARD Aassist (1) | | † - | |
| 06:04 | | | | 23 MORRA C 2pt FG outside the paint, jump shot blocked |
| 06:04 | 33 KITLEY E block (1) | | | 25 a v to zpti o oddido alo paint, jamp onot blocked |





Official Basketball Play by Play - 1st Period Wake Forest at Virginia Tech

01/17/21 Cassell Coliseum, Blacksburg, VA 2020-21 Women's Basketball

Game Duration: 1:56 Attendance: 250

Game Time: 4:00 PM

| | | | | Officials: Edward Sidlasky, Erika Herriman-Camarota, Kevin Span |
|-----------|--------------------------------------------------------------------------------------------------------------------------------------------------------------------------------------------------------------------------------------------------------------------------------------------------------------------------------------------------------------------------------------------------------------------------------------------------------------------------------------------------------------------------------------------------------------------------------------------------------------------------------------------------------------------------------------------------------------------------------------------------------------------------------------------------------------------------------------------------------------------------------------------------------------------------------------------------------------------------------------------------------------------------------------------------------------------------------------------------------------------------------------------------------------------------------------------------------------------------------------------------------------------------------------------------------------------------------------------------------------------------------------------------------------------------------------------------------------------------------------------------------------------------------------------------------------------------------------------------------------------------------------------------------------------------------------------------------------------------------------------------------------------------------------------------------------------------------------------------------------------------------------------------------------------------------------------------------------------------------------------------------------------------------------------------------------------------------------------------------------------------------|--------|----------|---------------------------------------------------------------------------|
| Game Time | Hokies | Score | Diff | WF |
| 06:04 | | | | offensive rebound (5) |
| 06:04 | 0 ENNIS Mfoul personal (1 - 2) | | | 11 RACA I foul drawn (2) |
| 05:56 | | | | 23 MORRAC 2pt FG second chance in the paint, turnaround jump shot blocked |
| 05:56 | 33 KITLEYE block (2) | | | |
| 05:56 | defensive rebound (8) | | | |
| 05:43 | 33 KITLEYE foul drawn (2) | | | 23 MORRA C foul personal (1 - 2) |
| 05:41 | 33 KITLEYE 2pt FG outside the paint, jump shot made (6) | 8-4 | 4 | |
| 05:41 | 5 AMOORE Gassist (1) | | | |
| 05:15 | 22 KING C foul shooting (1 - 3) | | | 5 CONTI G foul drawn (1) |
| 05:15 | | 8-5 | 3 | 5 CONTI G free throw 1 - 2 made (1) |
| 05:15 | | 8-6 | 2 | 5 CONTI G free throw 2 - 2 made (2) |
| 05:00 | 33 KITLEY E 2pt FG in the paint, turnaround jump shot made (8) | 10-6 | 4 | |
| 05:00 | 2 SHEPPARD Aassist (2) | | | |
| 04:41 | | | | 23 MORRA C turnover bad pass (1) |
| 04:41 | | Timeou | ıt media | |
| 04:41 | | | | 23 MORRAC substitution out |
| 04:41 | | | | 20 SUMMEL O substitution in |
| 04:30 | 33 KITLEY E foul drawn (3) | | | 20 SUMMEL O foul personal (2 - 3) |
| 04:16 | 0 ENNIS M2pt FG from turnover outside the paint, jump shot missed | | | |
| 04:13 | | | | 5 CONTI G defensive rebound (1) |
| 03:50 | | | | 24 SPEAR J 3pt FG, step back jump shot missed |
| 03:46 | 33 KITLEY E defensive rebound (2) | | | |
| 03:39 | 5 AMOORE G 2pt FG outside the paint, jump shot made (2) | 12-6 | 6 | |
| 03:39 | 0 ENNIS Massist (1) | | | |
| 03:19 | | | | 5 CONTI G 2pt FG in the paint, driving layup blocked |
| 03:19 | 33 KITLEYE block (3) | | | |
| 03:14 | 33 KITLEYE defensive rebound (3) | | | |
| 03:12 | 2 SHEPPARD A3pt FG, jump shot missed | | | |
| 03:11 | | | | 11 RACAI defensive rebound (3) |
| 03:06 | 5 AMOORE G foul drawn (1) | | | 5 CONTI G foul offensive (1 - 4) |
| 03:06 | | | | 5 CONTI G turnover offensive (1) |
| 03:06 | | | | 20 SUMMEL O substitution out |
| 03:06 | | | | 24 SPEAR J substitution out |
| 03:06 | | | | 2 HARRISON K substitution in |
| 03:06 | | | | 23 MORRAC substitution in |
| 02:52 | 0 ENNIS M3pt FG from turnover, jump shot made (3) | 15-6 | 9 | |
| 02:52 | 33 KITLEYE assist (1) | | | |
| 02:49 | | | | Timeout 30 Sec |
| 02:23 | | 15-8 | 7 | 5 CONTI G 2pt FG outside the paint, jump shot made (4) |
| 02:02 | 2 SHEPPARD A 2pt FG in the paint, driving layup made (2) | 17-8 | 9 | |
| 01:49 | | 17-10 | 7 | 23 MORRAC 2pt FG in the paint, layup made (4) |
| 01:49 | | | | 5 CONTI G assist (2) |
| 01:35 | 33 KITLEY E 2pt FG outside the paint, jump shot missed | | | · · · · · · · · · · · · · · · · · · · |
| 01:33 | p | | | 11 RACA I defensive rebound (4) |
| 01:27 | | 17-13 | 4 | 5 CONTI G 3pt FG , jump shot made (7) |
| 01:05 | 0 ENNIS M2pt FG in the paint, layup made (5) | 19-13 | 6 | |
| 00:46 | | 19-15 | 4 | 32 SCRUGGS A 2pt FG in the paint, driving layup made (2) |
| 00:31 | 5 AMOORE G2pt FG in the paint, driving layup made (4) | 21-15 | 6 | == == == == == == == == == == == == == |
| 00:31 | The state of the s | | + | 11 RACA I 2pt FG in the paint, driving layup missed |





Official Basketball Play by Play - 1st Period Wake Forest at Virginia Tech M47/21 Cospell Clienter Bladsbyrg VA

01/17/21 Cassell Coliseum, Blacksburg, VA 2020-21 Women's Basketball Game Time: 4:00 PM Game Duration: 1:56 Attendance: 250

Officials: Edward Sidlasky, Erika Herriman-Camarota, Kevin Sparrock

| Game Time | Hokies | Score | Diff | WF |
|-----------|-----------------------------------------------|-----------------|------|--------------------------------------------------------------|
| 00:18 | | | | 23 MORRAC offensive rebound (1) |
| 00:16 | | 21-17 | 4 | 23 MORRA C 2pt FG second chance in the paint, layup made (6) |
| 00:16 | 33 KITLEYE foul shooting (1 - 4) | | | 23 MORRAC foul drawn (1) |
| 00:16 | 0 ENNIS M substitution out | | | |
| 00:16 | 5 AMOORE G substitution out | | | |
| 00:16 | 33 KITLEYE substitution out | | | |
| 00:16 | 10 GREEN D substitution in | | | |
| 00:16 | 23 JONES Asubstitution in | | | |
| 00:16 | 40 OBOUH FEGUE Asubstitution in | | | |
| 00:16 | | | | 5 CONTI G substitution out |
| 00:16 | | | | 32 SCRUGGS Asubstitution out |
| 00:16 | | | | 1 HOARD A substitution in |
| 00:16 | | | | 15 BROWN N substitution in |
| 00:16 | | 21-18 | 3 | 23 MORRA C free throw 1 - 1 made (7) |
| 00:03 | 2 SHEPPARD A 3pt FG, pull up jump shot missed | | | |
| 00:01 | 40 OBOUH FEGUE A offensive rebound (1) | | | |
| 00:00 | 40 OBOUH FEGUE A turnover travel (1) | | | |
| | | END OF PERIOD | | |
| | | Hokies 21-18 WF | | |





Official Basketball Box Score - 1st Period Wake Forest at Virginia Tech

01/17/21 Cassell Coliseum, Blacksburg, VA 2020-21 Women's Basketball Game Time: 4:00 PM Game Duration: 1:56 Attendance: 250

Officials: Edward Sidlasky, Erika Herriman-Camarota, Kevin Sparrock

Wake Forest - 18

| | | | FG | 3P | FT | Re | Rebounds | | Fo | uls | TP | AS | то | СТ | Blo | cks | +/- |
|------|----------------------|-------|------|-----|-----|----|----------|-----|----|-----|----|----|----|----|-----|-----|-----------------|
| NO. | Name | Min | M-A | M-A | M-A | OR | DR | TOT | PF | FD | IF | 2 | 2 | 31 | BS | BA | - /- |
| 11 | Ivana Raca F | 10:00 | 1-5 | 0-2 | 0-0 | 0 | 4 | 4 | 0 | 2 | 2 | 0 | 0 | 0 | 0 | 0 | -3 |
| 23 | Christina Morra F | 07:42 | 3-5 | 0-0 | 1-1 | 1 | 0 | 1 | 1 | 1 | 7 | 0 | 1 | 0 | 0 | 2 | -1 |
| 5 | Gina Conti G | 09:43 | 2-3 | 1-1 | 2-2 | 0 | 1 | 1 | 1 | 1 | 7 | 2 | 1 | 0 | 0 | 1 | -4 |
| 24 | Jewel Spear G | 06:54 | 0-2 | 0-2 | 0-0 | 0 | 0 | 0 | 0 | 0 | 0 | 0 | 0 | 0 | 0 | 0 | -6 |
| 32 | Alexandria Scruggs G | 09:43 | 1-1 | 0-0 | 0-0 | 0 | 0 | 0 | 0 | 0 | 2 | 0 | 0 | 0 | 0 | 0 | -4 |
| 20 | Olivia Summiel | 02:18 | 0-0 | 0-0 | 0-0 | 0 | 0 | 0 | 2 | 0 | 0 | 0 | 0 | 0 | 0 | 0 | -2 |
| 2 | Kaia Harrison | 03:06 | 0-0 | 0-0 | 0-0 | 0 | 0 | 0 | 0 | 0 | 0 | 0 | 0 | 0 | 0 | 0 | 3 |
| 1 | Anaia Hoard | 00:17 | 0-0 | 0-0 | 0-0 | 0 | 0 | 0 | 0 | 0 | 0 | 0 | 0 | 0 | 0 | 0 | 1 |
| 15 | Nevaeh Brown | 00:17 | 0-0 | 0-0 | 0-0 | 0 | 0 | 0 | 0 | 0 | 0 | 0 | 0 | 0 | 0 | 0 | 1 |
| Tean | 1 | | | | | 1 | 2 | 3 | , | | 0 | | 0 | | | | |
| Tota | ls | | 7-16 | 1-5 | 3-3 | 2 | 7 | 9 | 4 | 4 | 18 | 2 | 2 | 0 | 0 | 3 | -3 |

| Shootii | ng By P | eriod | | | | | |
|---------------------|---------|--------|--|--|--|--|--|
| 1 st FG% | 7-16 | 43.8% | | | | | |
| 3PT% | 1-5 | 20.0% | | | | | |
| FT% | 3-3 | 100% | | | | | |
| GM FG% | 7-16 | 43.8% | | | | | |
| 3PT% | 1-5 | 20.0% | | | | | |
| FT% | 3-3 | 100.0% | | | | | |

Dead Ball Rebounds: 0, 0

Technical Fouls: NONE

Virginia Tech - 21

| | | | FG | 3P | FT | Re | bou | ınds | Fo | uls | TP | ۸C | то | ст | Blo | cks | +/- |
|------|--------------------|-------|-------|-----|-----|----|-----|------|----|-----|----|----|----|----|-----|-----|-----|
| NO. | Name | Min | M-A | M-A | M-A | OR | DR | TOT | PF | FD | IF | 2 | 2 | 5 | BS | BA | Τ/- |
| 23 | Asiah Jones F | 02:44 | 1-3 | 0-0 | 0-0 | 2 | 1 | 3 | 1 | 0 | 2 | 1 | 0 | 0 | 0 | 0 | 1 |
| 33 | Elizabeth Kitley C | 09:43 | 4-7 | 0-0 | 0-0 | 1 | 2 | 3 | 1 | 3 | 8 | 1 | 0 | 0 | 3 | 0 | 4 |
| 2 | Aisha Sheppard G | 10:00 | 1-3 | 0-2 | 0-0 | 0 | 0 | 0 | 0 | 0 | 2 | 2 | 0 | 0 | 0 | 0 | 3 |
| 5 | Georgia Amoore G | 09:43 | 2-4 | 0-1 | 0-0 | 0 | 2 | 2 | 0 | 1 | 4 | 1 | 0 | 0 | 0 | 0 | 4 |
| 22 | Cayla King G | 10:00 | 0-0 | 0-0 | 0-0 | 0 | 0 | 0 | 1 | 0 | 0 | 0 | 0 | 0 | 0 | 0 | 3 |
| 15 | Azana Baines | 00:34 | 0-1 | 0-0 | 0-0 | 0 | 0 | 0 | 0 | 0 | 0 | 0 | 0 | 0 | 0 | 0 | -2 |
| 0 | Makayla Ennis | 06:42 | 2-3 | 1-1 | 0-0 | 0 | 0 | 0 | 1 | 0 | 5 | 1 | 0 | 0 | 0 | 0 | 4 |
| 10 | Da'Ja Green | 00:17 | 0-0 | 0-0 | 0-0 | 0 | 0 | 0 | 0 | 0 | 0 | 0 | 0 | 0 | 0 | 0 | -1 |
| 40 | Alex Obouh Fegue | 00:17 | 0-0 | 0-0 | 0-0 | 1 | 0 | 1 | 0 | 0 | 0 | 0 | 1 | 0 | 0 | 0 | -1 |
| Tean | Team | | | | | 0 | 2 | 2 | | | 0 | | 0 | | | | |
| Tota | ls | | 10-21 | 1-4 | 0-0 | 4 | 7 | 11 | 4 | 4 | 21 | 6 | 1 | 0 | 3 | 0 | 3 |

| | Shooti | ng By P | eriod |
|-----------------|-------------|---------|-------|
| 1 st | FG% | 10-21 | 47.6% |
| | 3PT% | 1-4 | 25.0% |
| | FT% | 0-0 | 0% |
| GM | FG% | 10-21 | 47.6% |
| | 3PT% | 1-4 | 25.0% |
| | FT% | 0-0 | 0.0% |

Dead Ball Rebounds: 0, 0

Technical Fouls: NONE

| | WF | Hokies | | | | |
|------------------|---------------------------|--------------------------|--|--|--|--|
| Biggest lead | 0 (1 st 10:00) | 9 (1 st 2:52) | | | | |
| Best Scoring Run | 5 (1 st 1:27) | 7 (1 st 2:52) | | | | |
| Lead Changes | 0 | | | | | |
| Times Tied | 2 | | | | | |
| Time with Lead | 00:00 | 08:31 | | | | |

| Points from | WF | Hokies |
|---------------|----|--------|
| Turnovers | 0 | 3 |
| Paint | 8 | 14 |
| Second Chance | 3 | 2 |
| Fast Breaks | 0 | 0 |
| Bench | 0 | 5 |

| Period | Period by Period Scoring | | | | | | | | | | | | | |
|--------|--------------------------|-----|-----|-----|-----|--|--|--|--|--|--|--|--|--|
| | 1st | 2nd | 3rd | 4th | TOT | | | | | | | | | |
| WF | 18 | 15 | 20 | 14 | 67 | | | | | | | | | |
| Hokies | 21 | 19 | 10 | 14 | 64 | | | | | | | | | |





Official Basketball PlaybyPlay-2nd Period **Wake Forest at Virginia Tech** 01/17/21 Cassell Coliseum, Blacksburg, VA

2020-21 Women's Basketball

Game Time: 4:00 PM Game Duration: 1:56 Attendance: 250

Officials: Edward Sidlasky, Erika Herriman-Camarota, Kevin Sparrock

Period 2

Period Starters:

2 Sheppard A 10 Green D 22 King C 40 Obouh Fegue A **Hokies** 23 Jones A

WF 1 Hoard A 2 Harrison K 5 Conti G 11 Raca I 23 Morra C

| Game Time | Hokies | Score | Diff | WF |
|-----------|---------------------------------------------------|-------|------|-------------------------------------------------------------------|
| 10:00 | | | | 15 BROWN N substitution out |
| 10:00 | | | | 5 CONTI G substitution in |
| 09:51 | | | | 1 HOARD A 2pt FG in the paint, driving layup blocked |
| 09:51 | 22 KING C block (1) | | | |
| 09:50 | defensive rebound (12) | | | |
| 09:37 | 23 JONES Aturnover travel (1) | | | |
| 09:19 | | | | 11 RACAI 2pt FG from turnover in the paint, driving layup blocked |
| 09:19 | 23 JONES Ablock (1) | | | |
| 09:16 | 22 KING C defensive rebound (1) | | | |
| 09:12 | 22 KING C 3pt FG fast break, jump shot made (3) | 24-18 | 6 | |
| 09:12 | 10 GREEN D assist (1) | | | |
| 08:49 | 10 GREEN D foul shooting (1 - 1) | | | 5 CONTI G foul drawn (2) |
| 08:49 | | | | 1 HOARD A substitution out |
| 08:49 | | | | 2 HARRISON K substitution out |
| 08:49 | | | | 24 SPEAR J substitution in |
| 08:49 | | | | 32 SCRUGGS A substitution in |
| 08:49 | | 24-19 | 5 | 5 CONTI G free throw 1 - 2 made (8) |
| 08:49 | | 24-20 | 4 | 5 CONTI G free throw 2 - 2 made (9) |
| 08:39 | 2 SHEPPARD A 3pt FG , step back jump shot missed | | | |
| 08:34 | 23 JONES A offensive rebound (4) | | | |
| 08:32 | 10 GREEN D 3pt FG second chance, jump shot missed | | | |
| 08:27 | | | | 32 SCRUGGS Adefensive rebound (1) |
| 08:11 | | 24-22 | 2 | 23 MORRA C 2pt FG in the paint, turnaround jump shot made (9) |
| 08:11 | 40 OBOUH FEGUE A foul shooting (1 - 2) | | | 23 MORRAC foul drawn (2) |
| 08:11 | 10 GREEN D substitution out | | | |
| 08:11 | 40 OBOUH FEGUE A substitution out | | | |
| 08:11 | 5 AMOORE G substitution in | | | |
| 08:11 | 33 KITLEYE substitution in | | | |
| 08:11 | | | | 23 MORRAC free throw 1 - 1 missed |
| 08:10 | 33 KITLEY E defensive rebound (4) | | | |
| 07:55 | 23 JONES A2pt FG in the paint, jump shot missed | | | |
| 07:53 | | | | 11 RACA I defensive rebound (5) |
| 07:33 | | | | 5 CONTI G 2pt FG in the paint, step back jump shot missed |
| 07:29 | 33 KITLEY E defensive rebound (5) | | | |
| 07:27 | 33 KITLEY E turnover bad pass (1) | | | 32 SCRUGGS Asteal (1) |
| 07:23 | | 24-24 | 0 | 32 SCRUGGS A2pt FG from turnover in the paint, layup made (4) |
| 07:13 | 22 KING C 3pt FG, jump shot made (6) | 27-24 | 3 | |
| 07:13 | 2 SHEPPARD Aassist (3) | | | |
| 06:52 | | | | 11 RACA I 2pt FG in the paint, layup blocked |
| 06:52 | 23 JONES Ablock (2) | | | |
| 06:49 | | | | 11 RACAI offensive rebound (6) |
| 06:48 | | | | 11 RACA I 2pt FG second chance in the paint, layup blocked |





Official Basketball Play by Play - 2nd Period **Wake Forest at Virginia Tech** 01/17/21 Cassell Coliseum, Blacksburg, VA 2020-21 Women's Basketball

Game Time: 4:00 PM Game Duration: 1:56 Attendance: 250

| | | Officials: Edward Sidlasky, Erika Herriman-Camarota, Kevin Spa | | |
|-----------|-------------------------------------------------------------------------------------------------------------------------------------------------------------------------------------------------------------------------------------------------------------------------------------------------------------------------------------------------------------------------------------------------------------------------------------------------------------------------------------------------------------------------------------------------------------------------------------------------------------------------------------------------------------------------------------------------------------------------------------------------------------------------------------------------------------------------------------------------------------------------------------------------------------------------------------------------------------------------------------------------------------------------------------------------------------------------------------------------------------------------------------------------------------------------------------------------------------------------------------------------------------------------------------------------------------------------------------------------------------------------------------------------------------------------------------------------------------------------------------------------------------------------------------------------------------------------------------------------------------------------------------------------------------------------------------------------------------------------------------------------------------------------------------------------------------------------------------------------------------------------------------------------------------------------------------------------------------------------------------------------------------------------------------------------------------------------------------------------------------------------------|----------------------------------------------------------------|----------------------|-----------------------------------------------------------------------|
| Game Time | Hokies | Score | Diff | WF |
| 06:48 | 23 JONES Ablock (3) | | 1 | |
| 06:45 | 23 JONES Adefensive rebound (5) | | | |
| 06:42 | 2 SHEPPARD A foul drawn (1) | | | 24 SPEAR J foul shooting (1 - 1) |
| 06:42 | | | | 11 RACA I substitution out |
| 06:42 | | | | 2 HARRISON K substitution in |
| 06:42 | 2 SHEPPARD A free throw fast break 1 - 2 made (3) | 28-24 | 4 | |
| 06:42 | 2 SHEPPARD A free throw fast break 2 - 2 made (4) | 29-24 | 5 | |
| 06:42 | 2 SHEPPARD A substitution out | | | |
| 06:42 | 15 BAINES Asubstitution in | | | |
| 06:28 | | | | 32 SCRUGGS A 3pt FG, jump shot missed |
| 06:25 | 33 KITLEY E defensive rebound (6) | | | |
| 06:12 | 5 AMOORE G 3pt FG, jump shot missed | | | |
| 06:10 | | | | 5 CONTI G defensive rebound (2) |
| 06:04 | | | | 24 SPEAR J 2pt FG in the paint, layup blocked |
| 06:04 | 23 JONES Ablock (4) | | | |
| 05:59 | 33 KITLEYE defensive rebound (7) | | | |
| 05:48 | 15 BAINES A 2pt FG in the paint, turnaround jump shot missed | | | |
| 05:47 | 2 | | † | defensive rebound (14) |
| 05:47 | 15 BAINES A substitution out | | | asisticitie repeatra (11) |
| 05:47 | 22 KING C substitution out | | | |
| 05:47 | 0 ENNIS Msubstitution in | | | |
| 05:47 | 2 SHEPPARD A substitution in | | | |
| 05:36 | | | | 5 CONTI G foul drawn (3) |
| | 5 AVOORE G foul personal (1 - 3) | | | . , |
| 05:27 | O FAINIO MILLS (4) | | | 2 HARRISON K 2pt FG in the paint, driving layup blocked |
| 05:27 | 0 ENNIS Mblock (1) | | | |
| 05:24 | 33 KITLEY E defensive rebound (8) | 24.24 | _ | |
| 05:19 | 23 JONES A2pt FG in the paint, layup made (4) | 31-24 | 7 | _ |
| 05:19 | 5 AMOORE Gassist (2) | | | |
| 04:58 | | 31-26 | 5 | 23 MORRA C 2pt FG outside the paint, turnaround jump sho made (11) |
| 04:40 | 33 KITLEYE 2pt FG in the paint, layup made (10) | 33-26 | 7 | |
| 04:40 | 23 JONES Aassist (2) | | • | |
| 04:16 | 23 30NEO Ad33131 (2) | 33-28 | 5 | 5 CONTI G 2pt FG in the paint, driving layup made (11) |
| 04:02 | 2 SHEPPARD Afoul drawn (2) | 33-20 | - | 2 HARRISON K foul personal (1 - 2) |
| 04:02 | 2 31 IEFFAND AIOUI UIAWIT (2) | Timoo | <u>l</u> ut media | 2 TIANNISON N Ioui personal (1 - 2) |
| | 22 IONICS A substitution out | IIIIeo | T | |
| 04:02 | 23 JONES A substitution out 22 KING C substitution in | | | |
| 04:02 | 22 KING C SUDSULUIOTITI | | | 2 LIADDICONIV as haffy fine and |
| 04:02 | | | | 2 HARRISON K substitution out |
| 04:02 | O CHEDDADD A ONE FOR HEAD A CONTROL | 07.00 | | 11 RACAI substitution in |
| 03:42 | 2 SHEPPARD A 2pt FG in the paint, driving layup made (6) | 35-28 | 7 | 00 MODDA O (1990) |
| 03:16 | 201000000000000000000000000000000000000 | | 1 | 23 MORRAC turnover travel (2) |
| 02:49 | 22 KING C foul drawn (1) | | 1 | 24 SPEAR J foul shooting (2 - 3) |
| 02:49 | | | 1 | 24 SPEAR J substitution out |
| 02:49 | | | 1 | 2 HARRISON K substitution in |
| 02:49 | 22 KING C free throw 1 - 3 made (7) | 36-28 | 8 | |
| 02:49 | 22 KING C free throw 2 - 3 made (8) | 37-28 | 9 | |
| 02:49 | 22 KING C free throw 3 - 3 made (9) | 38-28 | 10 | |
| 02:30 | | | | 2 HARRISON K 2pt FG in the paint, driving layup missed |
| 02:27 | 33 KITLEYE defensive rebound (9) | | | |
| 02:27 | 33 KITLEYE foul drawn (4) | | | 2 HARRISON K foul personal (2 - 4) |
| 02:14 | 2 SHEPPARD A 3pt FG, jump shot missed | | | |
| | | | | |





Official Basketball PlaybyPlay-2nd Period Wake Forest at Virginia Tech

01/17/21 Cassell Coliseum, Blacksburg, VA 2020-21 Women's Basketball Game Time: 4:00 PM Game Duration: 1:56 Attendance: 250

Officials: Edward Sidlasky, Erika Herriman-Camarota, Kevin Sparrock

| Game Time | Hokies | Score | Diff | WF |
|-----------|----------------------------------------------------------------|---------------|------|------------------------------------------------------------|
| 02:11 | | | | 11 RACAI defensive rebound (7) |
| 02:03 | | 38-31 | 7 | 11 RACA I 3pt FG, jump shot made (5) |
| 02:03 | | | | 5 CONTI G assist (3) |
| 01:40 | 0 ENNIS M2pt FG in the paint, layup missed | | | |
| 01:39 | | | | 11 RACAI defensive rebound (8) |
| 01:39 | 2 SHEPPARD A foul personal (1 - 4) | | | 11 RACA I foul drawn (3) |
| 01:23 | | | | 5 CONTI G 3pt FG, jump shot missed |
| 01:20 | 33 KITLEY E defensive rebound (10) | | | |
| 01:03 | 0 ENNIS M2pt FG in the paint, layup missed | | | |
| 01:01 | | | | 2 HARRISON K defensive rebound (1) |
| 00:45 | | | | 23 MORRAC 2pt FG outside the paint, jump shot missed |
| 00:42 | | | | 11 RACAI offensive rebound (9) |
| 00:42 | | 38-33 | 5 | 11 RACAI 2pt FG second chance in the paint, layup made (7) |
| 00:19 | 5 AMOORE G 2pt FG outside the paint, jump shot missed | | | |
| 00:14 | 33 KITLEY E offensive rebound (11) | | | |
| 00:14 | 33 KITLEY E 2pt FG second chance in the paint, layup made (12) | 40-33 | 7 | |
| | B) | ID OF PERIOD | | |
| | Но | kies 40-33 WF | | |





Official Basketball Box Score - 2nd Period Wake Forest at Virginia Tech 01/17/21 Cassell Colicer im Blacksburg VA

01/17/21 Cassell Coliseum, Blacksburg, VA 2020-21 Women's Basketball Game Time: 4:00 PM Game Duration: 1:56 Attendance: 250

Officials: Edward Sidlasky, Erika Herriman-Camarota, Kevin Sparrock

Wake Forest - 15

| | | | FG | 3P | FT | Re | Rebounds | | Fo | uls | TP | AS | то | СТ | Blo | cks | +/- |
|------|----------------------|-------|------|-----|-----|----|----------|-----|----|-----|----|----|----|----|-----|-----|-----|
| NO. | Name | Min | M-A | M-A | M-A | OR | DR | TOT | PF | FD | IF | AS | 10 | 31 | BS | BA | T/- |
| 11 | Ivana Raca F | 07:20 | 2-5 | 1-1 | 0-0 | 2 | 3 | 5 | 0 | 1 | 5 | 0 | 0 | 0 | 0 | 3 | -2 |
| 23 | Christina Morra F | 10:00 | 2-3 | 0-0 | 0-1 | 0 | 0 | 0 | 0 | 1 | 4 | 0 | 1 | 0 | 0 | 0 | -4 |
| 5 | Gina Conti G | 10:00 | 1-3 | 0-1 | 2-2 | 0 | 1 | 1 | 0 | 2 | 4 | 1 | 0 | 0 | 0 | 0 | -4 |
| 24 | Jewel Spear G | 06:00 | 0-1 | 0-0 | 0-0 | 0 | 0 | 0 | 2 | 0 | 0 | 0 | 0 | 0 | 0 | 1 | -1 |
| 32 | Alexandria Scruggs G | 08:49 | 1-2 | 0-1 | 0-0 | 0 | 1 | 1 | 0 | 0 | 2 | 0 | 0 | 1 | 0 | 0 | -1 |
| 1 | Anaia Hoard | 01:11 | 0-1 | 0-0 | 0-0 | 0 | 0 | 0 | 0 | 0 | 0 | 0 | 0 | 0 | 0 | 1 | -3 |
| 15 | Nevaeh Brown | 00:00 | | | | | | | | | | | | | | | |
| 2 | Kaia Harrison | 06:40 | 0-2 | 0-0 | 0-0 | 0 | 1 | 1 | 2 | 0 | 0 | 0 | 0 | 0 | 0 | 1 | -5 |
| Team | | | | | 0 | 1 | 1 | | | 0 | | 0 | | | | | |
| Tota | ls | | 6-17 | 1-3 | 2-3 | 2 | 7 | 9 | 4 | 4 | 15 | 1 | 1 | 1 | 0 | 6 | -4 |

| Shooting By Period | | | | | | | | | | | | |
|---------------------|------|-------|--|--|--|--|--|--|--|--|--|--|
| 2 nd FG% | 6-17 | 35.3% | | | | | | | | | | |
| 3PT% | 1-3 | 33.3% | | | | | | | | | | |
| FT% | 2-3 | 66.7% | | | | | | | | | | |
| GM FG% | 6-17 | 35.3% | | | | | | | | | | |
| 3PT% | 1-3 | 33.3% | | | | | | | | | | |
| FT% | 2-3 | 66.7% | | | | | | | | | | |

Dead Ball Rebounds: 0, 0

Technical Fouls: NONE

Virginia Tech - 19

| | | | FG | 3P | FT | Re | Rebounds | | Fo | uls | TP | ۸۵ | то | ет | Blo | cks | +/- |
|------|--------------------|-------|------|-----|-----|----|----------|-----|----|-----|----|----|----|----|-----|-----|------------|
| NO. | Name | Min | M-A | M-A | M-A | OR | DR | TOT | PF | FD | IP | 2 | 2 | 31 | BS | BA | T/- |
| 23 | Asiah Jones F | 05:58 | 1-2 | 0-0 | 0-0 | 1 | 1 | 2 | 0 | 0 | 2 | 1 | 1 | 0 | 4 | 0 | 2 |
| 33 | Elizabeth Kitley C | 08:11 | 2-2 | 0-0 | 0-0 | 1 | 7 | 8 | 0 | 1 | 4 | 0 | 1 | 0 | 0 | 0 | 5 |
| 2 | Aisha Sheppard G | 09:05 | 1-3 | 0-2 | 2-2 | 0 | 0 | 0 | 1 | 2 | 4 | 1 | 0 | 0 | 0 | 0 | 4 |
| 5 | Georgia Amoore G | 08:11 | 0-2 | 0-1 | 0-0 | 0 | 0 | 0 | 1 | 0 | 0 | 1 | 0 | 0 | 0 | 0 | 5 |
| 22 | Cayla King G | 08:15 | 2-2 | 2-2 | 3-3 | 0 | 1 | 1 | 0 | 1 | 9 | 0 | 0 | 0 | 1 | 0 | 4 |
| 10 | Da'Ja Green | 01:49 | 0-1 | 0-1 | 0-0 | 0 | 0 | 0 | 1 | 0 | 0 | 1 | 0 | 0 | 0 | 0 | -1 |
| 40 | Alex Obouh Fegue | 01:49 | 0-0 | 0-0 | 0-0 | 0 | 0 | 0 | 1 | 0 | 0 | 0 | 0 | 0 | 0 | 0 | -1 |
| 15 | Azana Baines | 00:55 | 0-1 | 0-0 | 0-0 | 0 | 0 | 0 | 0 | 0 | 0 | 0 | 0 | 0 | 0 | 0 | 0 |
| 0 | Makayla Ennis | 05:47 | 0-2 | 0-0 | 0-0 | 0 | 0 | 0 | 0 | 0 | 0 | 0 | 0 | 0 | 1 | 0 | 2 |
| Tean | Team | | | | | 0 | 1 | 1 | | | 0 | | 0 | | | • | |
| Tota | ls | | 6-15 | 2-6 | 5-5 | 2 | 10 | 12 | 4 | 4 | 19 | 4 | 2 | 0 | 6 | 0 | 4 |

| Shooti | Shooting By Period | | | | | | | | | | | |
|---------------------|--------------------|--------|--|--|--|--|--|--|--|--|--|--|
| 2 nd FG% | 6-15 | 40.0% | | | | | | | | | | |
| 3PT% | 2-6 | 33.3% | | | | | | | | | | |
| FT% | 5-5 | 100% | | | | | | | | | | |
| GM FG% | 6-15 | 40.0% | | | | | | | | | | |
| 3PT% | 2-6 | 33.3% | | | | | | | | | | |
| FT% | 5-5 | 100.0% | | | | | | | | | | |

Dead Ball Rebounds: 0, 0

| | WF | Hokies | Deinte from |
|--------------|---------------|--------------|-------------|
| Diggoet load | a (48t 40 00) | to cond o to | Points from |

| biggest lead | 0 (1 st 10:00) | 10 (2 nd 2:49) |
|------------------|---------------------------|---------------------------|
| Best Scoring Run | 6 (2 nd 7:23) | 7 (2 nd 5:19) |
| Lead Changes | (| 0 |
| Times Tied | | 1 |
| Time with Lead | 00:00 | 09:41 |

| Points from | WF | Hokies |
|---------------|----|--------|
| Turnovers | 2 | 3 |
| Paint | 8 | 8 |
| Second Chance | 2 | 2 |
| Fast Breaks | 0 | 5 |
| Bench | 0 | 0 |

| Period by Period Scoring | | | | | | | | | | | | |
|--------------------------|---------------------|----|----|----|----|--|--|--|--|--|--|--|
| | 1st 2nd 3rd 4th TOT | | | | | | | | | | | |
| WF | 18 | 15 | 20 | 14 | 67 | | | | | | | |
| Hokies | 21 | 19 | 10 | 14 | 64 | | | | | | | |

Technical Fouls: NONE





Official Basketball Box Score - First Half Wake Forest at Virginia Tech

01/17/21 Cassell Coliseum, Blacksburg, VA 2020-21 Women's Basketball Game Time: 4:00 PM Game Duration: 1:56 Attendance: 250

Officials: Edward Sidlasky, Erika Herriman-Camarota, Kevin Sparrock

Wake Forest - 33

| | | | FG | 3P | FT | Re | bou | ınds | Fo | uls | TP | AS | то | СТ | Blo | cks | +/- |
|------|----------------------|-------|-------|-----|-----|----|-----|------|----|-----|----|----|----|----|-----|-----|-----------------|
| NO. | Name | Min | M-A | M-A | M-A | OR | DR | TOT | PF | FD | IF | AS | 10 | 31 | BS | BA | - /- |
| 11 | Ivana Raca F | 17:20 | 3-10 | 1-3 | 0-0 | 2 | 7 | 9 | 0 | 3 | 7 | 0 | 0 | 0 | 0 | 3 | -5 |
| 23 | Christina Morra F | 17:42 | 5-8 | 0-0 | 1-2 | 1 | 0 | 1 | 1 | 2 | 11 | 0 | 2 | 0 | 0 | 2 | -5 |
| 5 | Gina Conti G | 19:43 | 3-6 | 1-2 | 4-4 | 0 | 2 | 2 | 1 | 3 | 11 | 3 | 1 | 0 | 0 | 1 | -8 |
| 24 | Jewel Spear G | 12:54 | 0-3 | 0-2 | 0-0 | 0 | 0 | 0 | 2 | 0 | 0 | 0 | 0 | 0 | 0 | 1 | -7 |
| 32 | Alexandria Scruggs G | 18:32 | 2-3 | 0-1 | 0-0 | 0 | 1 | 1 | 0 | 0 | 4 | 0 | 0 | 1 | 0 | 0 | -5 |
| 20 | Olivia Summiel | 02:18 | 0-0 | 0-0 | 0-0 | 0 | 0 | 0 | 2 | 0 | 0 | 0 | 0 | 0 | 0 | 0 | -2 |
| 2 | Kaia Harrison | 09:46 | 0-2 | 0-0 | 0-0 | 0 | 1 | 1 | 2 | 0 | 0 | 0 | 0 | 0 | 0 | 1 | -2 |
| 1 | Anaia Hoard | 01:28 | 0-1 | 0-0 | 0-0 | 0 | 0 | 0 | 0 | 0 | 0 | 0 | 0 | 0 | 0 | 1 | -2 |
| 15 | Nevaeh Brown | 00:17 | 0-0 | 0-0 | 0-0 | 0 | 0 | 0 | 0 | 0 | 0 | 0 | 0 | 0 | 0 | 0 | 1 |
| Tean | n | | | | | 1 | 3 | 4 | | | 0 | | 0 | | | | |
| Tota | lls | | 13-33 | 2-8 | 5-6 | 4 | 14 | 18 | 8 | 8 | 33 | 3 | 3 | 1 | 0 | 9 | -7 |

| Shooting By Period | | | | | | | | | | | | |
|---------------------|-------|-------|--|--|--|--|--|--|--|--|--|--|
| 1 st FG% | 7-16 | 43.8% | | | | | | | | | | |
| 3PT% | 1-5 | 20.0% | | | | | | | | | | |
| FT% | 3-3 | 100% | | | | | | | | | | |
| 2 nd FG% | 6-17 | 35.3% | | | | | | | | | | |
| 3PT% | 1-3 | 33.3% | | | | | | | | | | |
| FT% | 2-3 | 66.7% | | | | | | | | | | |
| GM FG% | 13-33 | 39.4% | | | | | | | | | | |
| 3PT% | 2-8 | 25.0% | | | | | | | | | | |
| FT% | 5-6 | 83.3% | | | | | | | | | | |

Dead Ball Rebounds: 0, 0

Technical Fouls: NONE

Virginia Tech - 40

Time with Lead

| | | | FG | 3P | FT | Re | bou | ınds | Fo | uls | TP | ۸C | то | СТ | Blo | cks | +/- |
|------|--------------------|-------|-------|------|-----|----|-----|------|----|-----|----|----|----|----|-----|-----|-----|
| NO. | Name | Min | M-A | M-A | M-A | OR | DR | TOT | PF | FD | IF | ? | 2 | 5 | BS | BA | +/- |
| 23 | Asiah Jones F | 08:42 | 2-5 | 0-0 | 0-0 | 3 | 2 | 5 | 1 | 0 | 4 | 2 | 1 | 0 | 4 | 0 | 3 |
| 33 | Elizabeth Kitley C | 17:54 | 6-9 | 0-0 | 0-0 | 2 | 9 | 11 | 1 | 4 | 12 | 1 | 1 | 0 | 3 | 0 | 9 |
| 2 | Aisha Sheppard G | 19:05 | 2-6 | 0-4 | 2-2 | 0 | 0 | 0 | 1 | 2 | 6 | 3 | 0 | 0 | 0 | 0 | 7 |
| 5 | Georgia Amoore G | 17:54 | 2-6 | 0-2 | 0-0 | 0 | 2 | 2 | 1 | 1 | 4 | 2 | 0 | 0 | 0 | 0 | 9 |
| 22 | Cayla King G | 18:15 | 2-2 | 2-2 | 3-3 | 0 | 1 | 1 | 1 | 1 | 9 | 0 | 0 | 0 | 1 | 0 | 7 |
| 15 | Azana Baines | 01:29 | 0-2 | 0-0 | 0-0 | 0 | 0 | 0 | 0 | 0 | 0 | 0 | 0 | 0 | 0 | 0 | -2 |
| 0 | Makayla Ennis | 12:29 | 2-5 | 1-1 | 0-0 | 0 | 0 | 0 | 1 | 0 | 5 | 1 | 0 | 0 | 1 | 0 | 6 |
| 10 | Da'Ja Green | 02:06 | 0-1 | 0-1 | 0-0 | 0 | 0 | 0 | 1 | 0 | 0 | 1 | 0 | 0 | 0 | 0 | -2 |
| 40 | Alex Obouh Fegue | 02:06 | 0-0 | 0-0 | 0-0 | 1 | 0 | 1 | 1 | 0 | 0 | 0 | 1 | 0 | 0 | 0 | -2 |
| Tean | n | | | | | 0 | 3 | 3 | | | 0 | | 0 | | | | |
| Tota | ls | | 16-36 | 3-10 | 5-5 | 6 | 17 | 23 | 8 | 8 | 40 | 10 | 3 | 0 | 9 | 0 | 7 |

| | Shooting By Period | | | | | | | | | | | |
|-----------------|--------------------|-------|--------|--|--|--|--|--|--|--|--|--|
| 1 st | FG% | 10-21 | 47.6% | | | | | | | | | |
| | 3PT% | 1-4 | 25.0% | | | | | | | | | |
| | FT% | 0-0 | 0% | | | | | | | | | |
| 2 nd | FG% | 6-15 | 40.0% | | | | | | | | | |
| | 3PT% | 2-6 | 33.3% | | | | | | | | | |
| | FT% | 5-5 | 100% | | | | | | | | | |
| GM | FG% | 16-36 | 44.4% | | | | | | | | | |
| | 3PT% | 3-10 | 30.0% | | | | | | | | | |
| | FT% | 5-5 | 100.0% | | | | | | | | | |

Dead Ball Rebounds: 0, 0

| | WF | Hokies | | | | |
|------------------|---------------------------|---------------------------|--|--|--|--|
| Biggest lead | 0 (1 st 10:00) | 10 (2 nd 2:49) | | | | |
| Best Scoring Run | 6 (2 nd 7:23) | 7 (1 st 2:52) | | | | |
| Lead Changes | 0 | | | | | |
| Times Tied | | 3 | | | | |

00:00

18:21

| Points from | WF | Hokies |
|---------------|----|--------|
| Turnovers | 2 | 6 |
| Paint | 16 | 22 |
| Second Chance | 5 | 4 |
| Fast Breaks | 0 | 5 |
| Bench | Ω | 5 |

| Period by Period Scoring | | | | | | | | | | | | |
|--------------------------|---------------------|----|----|----|----|--|--|--|--|--|--|--|
| | 1st 2nd 3rd 4th TOT | | | | | | | | | | | |
| WF | 18 | 15 | 20 | 14 | 67 | | | | | | | |
| Hokies | 21 | 19 | 10 | 14 | 64 | | | | | | | |

Technical Fouls: NONE



Official Basketball Play by Play - 3rd Period **Wake Forest at Virginia Tech** 01/17/21 Cassell Coliseum Blacksburg, VA

01/17/21 Cassell Coliseum, Blacksburg, VA 2020-21 Women's Basketball Game Time: 4:00 PM Game Duration: 1:56 Attendance: 250

Officials: Edward Sidlasky, Erika Herriman-Camarota, Kevin Sparrock

Period 3

Period Starters:

 Hokies
 2 Sheppard A
 5 Amoore G
 22 King C
 23 Jones A
 33 Kitley E

 WF
 5 Conti G
 11 Raca I
 23 Morra C
 24 Spear J
 32 Scruggs A

| | | | 3 Morra C | 24 Spear J 32 Scruggs A |
|-----------|------------------------------------------------------------------------------------|-------|-----------|------------------------------------------------------------------|
| Game Time | Hokies | Score | Diff | WF |
| 10:00 | 0 ENNIS M substitution out | | | |
| 10:00 | 23 JONES Asubstitution in | | | |
| 10:00 | | | | 2 HARRISON K substitution out |
| 10:00 | | | | 24 SPEAR J substitution in |
| 09:51 | 2 SHEPPARD A 3pt FG, jump shot made (9) | 43-33 | 10 | |
| 09:51 | 5 AMOORE G assist (3) | | | |
| 09:29 | | 43-35 | 8 | 24 SPEAR J 2pt FG outside the paint, jump shot made (2) |
| 09:29 | | | | 23 MORRA C assist (1) |
| 09:12 | 23 JONES A 2pt FG outside the paint, jump shot made (6) | 45-35 | 10 | |
| 09:12 | 33 KITLEYE assist (2) | | | |
| 08:53 | | 45-37 | 8 | 11 RACA I 2pt FG in the paint, layup made (9) |
| 08:34 | 33 KITLEY E foul drawn (5) | | | 5 CONTI G foul shooting (2 - 1) |
| 08:34 | 33 KITLEY E free throw 1 - 2 missed | | | |
| 08:34 | offensive dead ball rebound (1) | | | |
| 08:33 | 33 KITLEY E free throw 2 - 2 missed | | | |
| 08:32 | | | | 11 RACA I defensive rebound (10) |
| 08:22 | 23 JONES Afoul personal (2 - 1) | | | 11 RACA I foul drawn (4) |
| 08:14 | | | | 23 MORRA C 2pt FG outside the paint, turnaround jump shot missed |
| 08:13 | 23 JONES Adefensive rebound (6) | | | |
| 08:12 | jump ball situation | | | |
| 08:12 | 23 JONES Aturnover lost ball (2) | | | 11 RACAI steal (1) |
| 07:56 | 23 JONES Asteal (1) | | | 23 MORRA C turnover bad pass (3) |
| 07:52 | 2 SHEPPARD A 2pt FG fast break from turnover in the paint, driving layup made (11) | 47-37 | 10 | |
| 07:37 | | 47-40 | 7 | 5 CONTI G 3pt FG, jump shot made (14) |
| 07:11 | 23 JONES A 2pt FG in the paint, jump shot missed | | | |
| 07:08 | | | | 11 RACAI defensive rebound (11) |
| 07:01 | 23 JONES Afoul shooting (3 - 2) | | | 23 MORRAC foul drawn (3) |
| 07:01 | | 47-41 | 6 | 23 MORRA C free throw 1 - 2 made (12) |
| 07:01 | | 47-42 | 5 | 23 MORRA C free throw 2 - 2 made (13) |
| 07:01 | 23 JONES A foul player technical (4 - 3) | | | |
| 07:01 | 23 JONES A substitution out | | | |
| 07:01 | 0 ENNIS Msubstitution in | | | |
| 07:01 | | 47-43 | 4 | 5 CONTI G free throw 1 - 2 made (15) |
| 07:01 | | | | 5 CONTI G free throw 2 - 2 missed |
| 07:01 | | | | offensive dead ball rebound (1) |
| 06:40 | | | | 5 CONTI G turnover bad pass (2) |
| 06:22 | 22 KING C 3pt FG from turnover, jump shot missed | | | |
| 06:16 | 33 KITLEY E offensive rebound (12) | | | |
| 06:04 | 5 AMOORE G foul drawn (2) | | | 5 CONTI G foul personal (3 - 2) |
| 06:02 | 5 AWOORE G3pt FG from turnover second chance, jump shot blocked | | | |
| 06:02 | | | | 5 CONTI G block (1) |
| 05:58 | | | | 24 SPEAR J defensive rebound (1) |





Official Basketball PlaybyPlay-3rd Period Wake Forest at Virginia Tech

01/17/21 Cassell Coliseum, Blacksburg, VA 2020-21 Women's Basketball

Officials: Edward Sidlasky, Erika Herriman-Camarota, Kevin Sparrock

Game Time: 4:00 PM

Game Duration: 1:56

Attendance: 250

| Game Time | Hokies | Score | Diff | WF |
|-----------|------------------------------------------------------------------------------------------------|--------|---------|---------------------------------------------------------------------------------------------------------------------------------------|
| 05:44 | | 47-45 | 2 | 5 CONTI G 2pt FG in the paint, driving layup made (17) |
| 05:32 | 5 AMOORE G foul drawn (3) | | | 32 SCRUGGS Afoul personal (1 - 3) |
| 05:32 | | | | 32 SCRUGGS Asubstitution out |
| 05:32 | | | | 2 HARRISON K substitution in |
| 05:28 | 22 KING C 3pt FG, jump shot missed | | | |
| 05:26 | | | | 11 RACA I defensive rebound (12) |
| 05:20 | | | | 5 CONTI G 3pt FG, pull up jump shot missed |
| 05:17 | 33 KITLEY E defensive rebound (13) | | | |
| 05:05 | 33 KITLEY E 2pt FG in the paint, turnaround jump shot missed | | | |
| 05:03 | | | | defensive rebound (23) |
| 04:43 | | | | 24 SPEAR J 3pt FG, jump shot missed |
| 04:39 | 5 AMOORE G defensive rebound (3) | | | |
| 04:34 | 5 AMOORE G foul drawn (4) | | | 5 CONTI G foul personal (4 - 4) |
| 04:34 | | Timeou | t media | |
| 04:34 | | | | 5 CONTI G substitution out |
| 04:34 | | | | 32 SCRUGGS A substitution in |
| 04:22 | 2 SHEPPARD A3pt FG, pull up jump shot missed | | | |
| 04:20 | | | | defensive rebound (24) |
| 04:07 | 0 ENNIS Mfoul shooting (2 - 4) | | | 11 RACA I foul drawn (5) |
| 04:07 | | 47-46 | 1 | 11 RACA I free throw 1 - 2 made (10) |
| 04:07 | | 47-47 | 0 | 11 RACAI free throw 2 - 2 made (11) |
| 03:47 | 0 ENNIS M2pt FG in the paint, driving layup made (7) | 49-47 | 2 | |
| 03:47 | 5 AMOORE Gassist (4) | | | |
| 03:24 | 5 AMOORE G foul shooting (2 - 5) | | | 24 SPEAR J foul drawn (1) |
| 03:24 | | 49-48 | 1 | 24 SPEAR J free throw 1 - 2 made (3) |
| 03:24 | | | - | 24 SPEAR J free throw 2 - 2 missed |
| 03:23 | 33 KITLEYE defensive rebound (14) | | | |
| 03:14 | turnover 10 sec back court (5) | | | |
| 03:14 | lamera is consum (c) | | | 23 MORRAC substitution out |
| 03:14 | | | | 20 SUMMEL O substitution in |
| 03:09 | 5 AMOORE G foul personal (3 - 6) | | | 2 HARRISON K foul drawn (1) |
| 03:09 | or week at the local periodital (c o) | | | 2 HARRISON K free throw fast break 1 - 2 missed |
| 03:09 | | | | offensive dead ball rebound (2) |
| 03:09 | | 49-49 | 0 | 2 HARRISON K free throw fast break 2 - 2 made (1) |
| 02:50 | 22 KING C 3pt FG, jump shot missed | 43-43 | U | 21 M (130) Trifee tillow last bleak 2 - 2 made (1) |
| 02:47 | 22 MNO C Spt. C., jump snotmissed | | | 11 RACA I defensive rebound (13) |
| 02:47 | | | | 11 RACAI 3pt FG, jump shot missed |
| 02:25 | | | | 20 SUMMEL O offensive rebound (1) |
| 02:24 | 33 KITLEY E foul shooting (2 - 7) | | | 20 SUMMEL Ofoul drawn (1) |
| 02:24 | SO TATLET E TOUT STROUTING (2 - 1) | | | 20 SUMMEL O four drawn (1) 20 SUMMEL O free throw 1 - 2 missed |
| 02:24 | | | | offensive dead ball rebound (3) |
| 02:24 | | | | 20 SUMMEL Ofree throw 2 - 2 missed |
| 02:23 | 33 KITLEVE defensive rehound (15) | | | 20 GOIVIVILL OTIES BITOW 2 - 2 ITHS SEU |
| 02:23 | 33 KITLEY E defensive rebound (15) 5 AMOORE G foul drawn (5) | | | 2 HARRISON K foul personal (3 - 5) |
| | `` | 50.40 | 4 | 2 i Prinioch in loui personal (3 - 3) |
| 02:07 | 5 AMOORE G free throw fast break 1 - 2 made (5) 5 AMOORE G free throw fast break 2 - 2 missed | 50-49 | 1 | |
| 02:07 | JANNOONE GILEE UILOW IAST DIEAK Z - Z MISSED | | | 20 SUMMEL O defension rehound (2) |
| U3.0c | | | | 20 SUMMEL O defensive rebound (2) |
| 02:06 | | | | 44 DACA LOnd FO in the maint in the state of |
| 01:52 | | | | 11 RACAI 2pt FG in the paint, jump shot missed |
| | | | | 11 RACAI 2pt FG in the paint, jump shot missed 20 SUMMEL O offensive rebound (3) 20 SUMMEL O 2pt FG second chance in the paint, layup |





Official Basketball Play by Play - 3rd Period Wake Forest at Virginia Tech 01/17/21 Cassell Colicer im Blacksburg VA

Game Time: 4:00 PM Game Duration: 1:56 Attendance: 250

01/17/21 Cassell Coliseum, Blacksburg, VA 2020-21 Women's Basketball

Officials: Edward Sidlasky, Erika Herriman-Camarota, Kevin Sparrock

| Game Time | Hokies | Score | Diff | WF |
|-----------|------------------------------------------------------------------|---------------|------|----------------------------------------------------------|
| 01:49 | | | | offensive rebound (29) |
| 01:49 | 0 ENNIS M foul personal (3 - 8) | | | 11 RACA I foul drawn (6) |
| 01:49 | 5 AMOORE G substitution out | | | |
| 01:49 | 10 GREEN D substitution in | | | |
| 01:49 | | 50-50 | 0 | 11 RACA I free throw 1 - 2 made (12) |
| 01:49 | | 50-51 | -1 | 11 RACA I free throw 2 - 2 made (13) |
| 01:34 | 2 SHEPPARD A 2pt FG in the paint, driving layup missed | | | |
| 01:30 | | | | 32 SCRUGGS A defensive rebound (2) |
| 01:20 | 22 KING C foul drawn (2) | | | 20 SUMMEL O foul offensive (3 - 6) |
| 01:20 | | | | 20 SUMMEL O turnover offensive (1) |
| 01:10 | 22 KING C 3pt FG from turnover, jump shot missed | | | |
| 01:06 | | | | 11 RACAI defensive rebound (14) |
| 00:53 | | 50-53 | -3 | 20 SUMMEL O 2pt FG outside the paint, jump shot made (2) |
| 00:53 | | | | 11 RACAI assist (1) |
| 00:34 | 33 KITLEYE 2pt FG outside the paint, turnaround jump shot missed | | | |
| 00:32 | | | | 20 SUMMEL O defensive rebound (4) |
| 80:00 | 10 GREEN D steal (1) | | | 2 HARRISON K turnover lost ball (1) |
| 80:00 | 10 GREEN D substitution out | | | |
| 80:00 | 5 AMOORE G substitution in | | | |
| 00:02 | 2 SHEPPARD A 3pt FG from turnover, step back jump shot missed | | | |
| 00:00 | | | | defensive rebound (33) |
| | B | ND OF PERIOD | | |
| | Но | kies 50-53 WF | 1 | |





Official Basketball Box Score - 3rd Period Wake Forest at Virginia Tech

01/17/21 Cassell Coliseum, Blacksburg, VA 2020-21 Women's Basketball Game Time: 4:00 PM Game Duration: 1:56 Attendance: 250

Officials: Edward Sidlasky, Erika Herriman-Camarota, Kevin Sparrock

Wake Forest - 20

| | | | FG | 3P | FT | Re | bou | ınds | Fo | uls | TP AS | | то | СТ | Blo | cks | 1/ |
|------|----------------------|-------|------|-----|------|----|-----|------|----|-----|-------|----|----|----|-----|-----|-----|
| NO. | Name | Min | M-A | M-A | M-A | OR | DR | TOT | PF | FD | IF | AS | 10 | 31 | BS | BA | +/- |
| 11 | Ivana Raca F | 10:00 | 1-3 | 0-1 | 4-4 | 0 | 5 | 5 | 0 | 3 | 6 | 1 | 0 | 1 | 0 | 0 | 10 |
| 23 | Christina Morra F | 06:46 | 0-1 | 0-0 | 2-2 | 0 | 0 | 0 | 0 | 1 | 2 | 1 | 1 | 0 | 0 | 0 | 6 |
| 5 | Gina Conti G | 05:26 | 2-3 | 1-2 | 1-2 | 0 | 0 | 0 | 3 | 0 | 6 | 0 | 1 | 0 | 1 | 0 | 5 |
| 24 | Jewel Spear G | 10:00 | 1-2 | 0-1 | 1-2 | 0 | 1 | 1 | 0 | 1 | 3 | 0 | 0 | 0 | 0 | 0 | 10 |
| 32 | Alexandria Scruggs G | 09:02 | 0-0 | 0-0 | 0-0 | 0 | 1 | 1 | 1 | 0 | 0 | 0 | 0 | 0 | 0 | 0 | 10 |
| 2 | Kaia Harrison | 05:32 | 0-0 | 0-0 | 1-2 | 0 | 0 | 0 | 1 | 1 | 1 | 0 | 1 | 0 | 0 | 0 | 5 |
| 20 | Olivia Summiel | 03:14 | 1-2 | 0-0 | 0-2 | 2 | 2 | 4 | 1 | 1 | 2 | 0 | 1 | 0 | 0 | 0 | 4 |
| Tean | n | • | • | | • | 1 | 3 | 4 | | | 0 | | 0 | | | • | |
| Tota | ls | | 5-11 | 1-4 | 9-14 | 3 | 12 | 15 | 6 | 7 | 20 | 2 | 4 | 1 | 1 | 0 | 10 |

| Shooti | ng By Po | eriod |
|---------------------|----------|-------|
| 3 rd FG% | 5-11 | 45.5% |
| 3PT% | 1-4 | 25.0% |
| FT% | 9-14 | 64.3% |
| GM FG% | 5-11 | 45.5% |
| 3PT% | 1-4 | 25.0% |
| FT% | 9-14 | 64.3% |

Dead Ball Rebounds: 3, 0

Technical Fouls: NONE

Virginia Tech - 10

| J | | | FG | 3P | FT | Re | bou | nds | Fo | uls | TP | ۸۵ | то | СТ | Blo | cks | +/- |
|------|--------------------|-------|------|-----|-----|----|-----|-----|----|-----|----|----|----|----|-----|-----|-----|
| NO. | Name | Min | M-A | M-A | M-A | OR | DR | TOT | PF | FD | IF | 2 | 2 | 5 | BS | BA | +/- |
| 23 | Asiah Jones F | 02:59 | 1-2 | 0-0 | 0-0 | 0 | 1 | 1 | 3 | 0 | 2 | 0 | 1 | 1 | 0 | 0 | -2 |
| 33 | Elizabeth Kitley C | 10:00 | 0-2 | 0-0 | 0-2 | 1 | 3 | 4 | 1 | 1 | 0 | 1 | 0 | 0 | 0 | 0 | -10 |
| 2 | Aisha Sheppard G | 10:00 | 2-5 | 1-3 | 0-0 | 0 | 0 | 0 | 0 | 0 | 5 | 0 | 0 | 0 | 0 | 0 | -10 |
| 5 | Georgia Amoore G | 08:20 | 0-1 | 0-1 | 1-2 | 0 | 1 | 1 | 2 | 4 | 1 | 2 | 0 | 0 | 0 | 1 | -6 |
| 22 | Cayla King G | 10:00 | 0-4 | 0-4 | 0-0 | 0 | 0 | 0 | 0 | 1 | 0 | 0 | 0 | 0 | 0 | 0 | -10 |
| 0 | Makayla Ennis | 07:01 | 1-1 | 0-0 | 0-0 | 0 | 0 | 0 | 2 | 0 | 2 | 0 | 0 | 0 | 0 | 0 | -8 |
| 10 | Da'Ja Green | 01:40 | 0-0 | 0-0 | 0-0 | 0 | 0 | 0 | 0 | 0 | 0 | 0 | 0 | 1 | 0 | 0 | -4 |
| Tean | า | | | | | 0 | 0 | 0 | | | 0 | | 1 | | | | |
| Tota | ls | | 4-15 | 1-8 | 1-4 | 1 | 5 | 6 | 8 | 6 | 10 | 3 | 2 | 2 | 0 | 1 | -10 |

| | Shooti | ng By P | eriod |
|-----------------|--------|---------|-------|
| 3 rd | FG% | 4-15 | 26.7% |
| | 3PT% | 1-8 | 12.5% |
| | FT% | 1-4 | 25% |
| GM | FG% | 4-15 | 26.7% |
| | 3PT% | 1-8 | 12.5% |
| | FT% | 1-4 | 25.0% |

Dead Ball Rebounds: 1, 0

| Technical | Fouls: Jones | 3rd 7.01 |
|------------|---------------------|----------|
| i echnicai | Fours: Jones | 3 7:01 |

| | WF Hokies | | | | | |
|------------------|---------------------------|---------------------------|--|--|--|--|
| Biggest lead | 3 (3 rd 0:53) | 10 (3 rd 9:51) | | | | |
| Best Scoring Run | 10 (3 rd 4:07) | 3 (3 rd 9:51) | | | | |
| Lead Changes | • | 1 | | | | |
| Times Tied | 3 | 3 | | | | |
| Time with Lead | 01:49 | 06:40 | | | | |

| Points from | WF | Hokies |
|---------------|----|--------|
| Turnovers | 1 | 2 |
| Paint | 4 | 4 |
| Second Chance | 2 | 0 |
| Fast Breaks | 1 | 3 |
| Bench | 3 | 2 |

| Period by Period Scoring | | | | | | | |
|--------------------------|-----|-----|-----|-----|-----|--|--|
| | 1st | 2nd | 3rd | 4th | TOT | | |
| WF | 18 | 15 | 20 | 14 | 67 | | |
| Hokies | 21 | 19 | 10 | 14 | 64 | | |





Official Basketball Play by Play - 4th Period **Wake Forest at Virginia Tech** 01/17/21 Cassell Coliseum, Blacksburg, VA

2020-21 Women's Basketball

Game Time: 4:00 PM Game Duration: 1:56 Attendance: 250

Officials: Edward Sidlasky, Erika Herriman-Camarota, Kevin Sparrock

Period 4

Period Starters:

0 Ennis M 2 Sheppard A 5 Amoore G 22 King C 33 Kitley E **Hokies** WF 2 Harrison K 11 Raca I 20 Summiel O 24 Spear J 32 Scruggs A

| Game Time | Hokies | Score | Diff | WF |
|-----------|-------------------------------------------------------------------|--------|---------|---------------------------------------------------------------------------|
| 09:47 | 2 SHEPPARD A 3pt FG , jump shot made (14) | 53-53 | 0 | AAL |
| 09:47 | 33 KITLEYE assist (3) | | | |
| 09:31 | 001412212 000101(0) | | | 32 SCRUGGS A2pt FG in the paint, driving lawp missed |
| 09:29 | 0 ENNIS Mdefensive rebound (1) | | | oz del 10 dec / tzpti din ale pant, arving tayap mesed |
| 09:21 | 2 SHEPPARD A 2pt FG in the paint, driving layup missed | | | |
| 09:18 | 2 of 12. 171 to 7 (2pt) of 11 the paint, arriving layap microsco | | | 20 SUMMEL O defensive rebound (5) |
| 09:11 | | | | 20 SUMMEL O 3pt FG, jump shot missed |
| 09:08 | | | | 11 RACAI offensive rebound (15) |
| 09:07 | | 53-55 | -2 | 11 RACAI 2pt FG second chance in the paint, layup made (15) |
| 08:44 | 5 AMOORE G 2pt FG outside the paint, step back jump shot missed | | _ | |
| 08:41 | 22 KING C offensive rebound (2) | | | |
| 08:31 | 33 KITLEY E foul drawn (6) | | | 20 SUMMEL O foul personal (4 - 1) |
| 08:31 | , , | | | 20 SUMMEL O substitution out |
| 08:31 | | | | 23 MORRAC substitution in |
| 08:19 | 0 ENNIS M2pt FG second chance outside the paint, jump shot missed | | | |
| 08:16 | | | | 11 RACAI defensive rebound (16) |
| 08:03 | | 53-57 | -4 | 24 SPEAR J 2pt FG in the paint, pull up jump shot made (5) |
| 08:03 | 2 SHEPPARD A foul shooting (2 - 1) | | | 24 SPEAR J foul drawn (2) |
| 08:03 | | 53-58 | -5 | 24 SPEAR J free throw 1 - 1 made (6) |
| 07:43 | 33 KITLEYE 2pt FG in the paint, layup made (14) | 55-58 | -3 | |
| 07:43 | 2 SHEPPARD Aassist (4) | | | |
| 07:25 | · · | | | 11 RACAI 2pt FG in the paint, driving layup missed |
| 07:22 | 0 ENNIS M defensive rebound (2) | | | |
| 07:08 | 2 SHEPPARD A 3pt FG , jump shot missed | | | |
| 07:05 | | | | 23 MORRA C defensive rebound (2) |
| 06:52 | | 55-60 | -5 | 24 SPEAR J 2pt FG in the paint, driving layup made (8) |
| 06:51 | | | | Timeout 30 Sec |
| 06:51 | | Timeou | t media | |
| 06:24 | 0 ENNIS M2pt FG in the paint, layup made (9) | 57-60 | -3 | |
| 06:24 | 2 SHEPPARD Aassist (5) | | | |
| 05:55 | · · | | | 24 SPEAR J turnover bad pass (1) |
| 05:36 | 0 ENNIS M3pt FG from turnover, jump shot made (12) | 60-60 | 0 | |
| 05:36 | 5 AMOORE Gassist (5) | | | |
| 05:14 | \ \ \ \ \ \ \ \ \ \ \ \ \ \ \ \ \ \ \ | | | 24 SPEAR J 3pt FG, jump shot missed |
| 05:11 | 22 KING C defensive rebound (3) | | | |
| 04:58 | 0 ENNIS Mturnover bad pass (1) | | | 23 MORRA C steal (1) |
| 04:52 | | | | 2 HARRISON K 2pt FG from turnover in the paint, driving layup missed |
| 04:48 | | | | 11 RACAI offensive rebound (17) |
| 04:48 | | 60-62 | -2 | 11 RACAI 2pt FG from turnover second chance in the paint, layup made (17) |
| 04:26 | 33 KITLEY E 2pt FG in the paint, jump shot made (16) | 62-62 | 0 | |
| 04:26 | 5 AMOORE Gassist (6) | | | |
| 04:25 | Timeout 30 Sec | | | |





Official Basketball Play by Play - 4th Period **Wake Forest at Virginia Tech** 01/17/21 Cassell Coliseum, Blacksburg, VA 2020-21 Women's Basketball

Game Duration: 1:56 Attendance: 250

Game Time: 4:00 PM

| | Officials: Edward Sidlasky, Erika Herriman-Camarota, Kevin Span | | | | | | | | | | | |
|-----------|--------------------------------------------------------------------------------|--------|----------|------------------------------------------------------------------|--|--|--|--|--|--|--|--|
| Game Time | Hokies | Score | Diff | WF | | | | | | | | |
| 04:25 | | Timeou | ıt media | Toponomia | | | | | | | | |
| 04:25 | | | | 32 SCRUGGS Asubstitution out | | | | | | | | |
| 04:25 | | | | 5 CONTI G substitution in | | | | | | | | |
| 04:01 | | | | 23 MORRAC 2pt FG outside the paint, jump shot missed | | | | | | | | |
| 03:58 | 33 KITLEYE defensive rebound (16) | | | | | | | | | | | |
| 03:47 | 33 KITLEY E foul drawn (7) | | | 23 MORRAC foul personal (2 - 2) | | | | | | | | |
| 03:47 | | | | 2 HARRISON K substitution out | | | | | | | | |
| 03:47 | | | | 32 SCRUGGS A substitution in | | | | | | | | |
| 03:40 | 0 ENNIS Mturnover bad pass (2) | | | 11 RACA I steal (2) | | | | | | | | |
| 03:29 | | | | 11 RACA I 2pt FG from turnover in the paint, layup missed | | | | | | | | |
| 03:26 | 33 KITLEY E defensive rebound (17) | | | | | | | | | | | |
| 03:16 | 0 ENNIS M2pt FG in the paint, driving layup missed | | | | | | | | | | | |
| 03:13 | | | | 11 RACA I defensive rebound (18) | | | | | | | | |
| 03:04 | | | | 32 SCRUGGS A3pt FG, jump shot missed | | | | | | | | |
| 03:01 | 0 ENNIS Mdefensive rebound (3) | | | | | | | | | | | |
| 02:44 | Timeout 30 Sec | | | | | | | | | | | |
| 02:42 | 2 SHEPPARD A 3pt FG, jump shot missed | | | | | | | | | | | |
| 02:39 | 2 S. III. 1710 Mopel S., Jump Shortmissou | | | 5 CONTI G defensive rebound (3) | | | | | | | | |
| 02:32 | | 62-64 | -2 | 23 MORRAC 2pt FG in the paint, jump shot made (15) | | | | | | | | |
| 02:32 | | 02-04 | | 11 RACA I assist (2) | | | | | | | | |
| 02:32 | 22 MT DVF foul offension (2 2) | | | 23 MORRAC foul drawn (4) | | | | | | | | |
| | 33 KITLEY E foul offensive (3 - 2) | | | 23 WORRAC IOUI drawii (4) | | | | | | | | |
| 02:17 | 33 KITLEY E turnover offensive (2) | | | 44 5404 10 4 50 5 4 | | | | | | | | |
| 01:46 | | | | 11 RACAI 2pt FG from turnover in the paint, driving layup missed | | | | | | | | |
| 01:43 | 33 KITLEYE defensive rebound (18) | | | | | | | | | | | |
| 01:27 | 0 ENNIS M turnover travel (3) | | | | | | | | | | | |
| 01:06 | | | | 11 RACAI turnover lost ball (1) | | | | | | | | |
| 01:01 | Timeout 30 Sec | | | | | | | | | | | |
| 00:50 | 33 KITLEYE 2pt FG from turnover outside the paint, turnaround jump shot missed | | | | | | | | | | | |
| 00:46 | | | | 23 MORRA C defensive rebound (3) | | | | | | | | |
| 00:27 | | 62-66 | -4 | 23 MORRAC 2pt FG in the paint, turnaround jump shot mad (17) | | | | | | | | |
| 00:27 | | | | 24 SPEAR J assist (1) | | | | | | | | |
| 00:27 | Timeout 60 Sec | | | | | | | | | | | |
| 00:27 | | | | 5 CONTI G substitution out | | | | | | | | |
| 00:27 | | | | 2 HARRISON K substitution in | | | | | | | | |
| 00:18 | 33 KITLEYE 2pt FG in the paint, turnaround jump shot missed | | | | | | | | | | | |
| 00:17 | | | | 11 RACAI defensive rebound (19) | | | | | | | | |
| 00:17 | 22 KING C foul personal (2 - 3) | | | 11 RACA I foul drawn (7) | | | | | | | | |
| 00:17 | | | | 2 HARRISON K substitution out | | | | | | | | |
| 00:17 | | | | 5 CONTI G substitution in | | | | | | | | |
| 00:17 | 2 SHEPPARD Afoul drawn (3) | | | 24 SPEAR J foul offensive (3 - 3) | | | | | | | | |
| 00:17 | (-) | | 1 | 24 SPEAR J turnover offensive (2) | | | | | | | | |
| 00:12 | 33 KITLEYE 2pt FG from turnover in the paint, turnaround jump shot missed | | | 21 St. 2 VV dimensi dilandina (2) | | | | | | | | |
| 00:09 | 33 KITLEYE offensive rebound (19) | | | | | | | | | | | |
| 00:09 | 33 KITLEYE turnover lost ball (3) | | | 24 SPEAR J steal (1) | | | | | | | | |
| 00:09 | (*) | | | 23 MORRAC substitution out | | | | | | | | |
| 00:09 | | | | 2 HARRISON K substitution in | | | | | | | | |
| 00.00 | | | ļ | | | | | | | | | |
| 00:08 | 22 KING C steal (1) | | | 11 RACA I turnover lost ball (2) | | | | | | | | |





Official Basketball Play by Play - 4th Period Wake Forest at Virginia Tech M47/21 Coscell Clica yn Playfethyra VA

01/17/21 Cassell Coliseum, Blacksburg, VA 2020-21 Women's Basketball Game Time: 4:00 PM Game Duration: 1:56 Attendance: 250

Officials: Edward Sidlasky, Erika Herriman-Camarota, Kevin Sparrock

| Game Time | Hokies | Score | Diff | WF |
|-----------|-----------------------------------------------------------------------------|--------------|------|-------------------------------------------------|
| 80:00 | | | | 23 MORRA C substitution in |
| 00:04 | 5 AMOORE G 3pt FG from turnover, jump shot missed | | | |
| 00:01 | 33 KITLEY E offensive rebound (20) | | | |
| 00:01 | 33 KITLEY E 2pt FG in the paint, layup blocked | | | |
| 00:01 | | | | 11 RACA I block (1) |
| 00:01 | 33 KITLEY E offensive rebound (21) | | | |
| 00:01 | 33 KITLEYE 2pt FG from turnover second chance in the paint, layup made (18) | 64-66 | -2 | |
| 00:01 | 0 ENNIS Mfoul personal (4 - 4) | | | 5 CONTI G foul drawn (4) |
| 00:00 | 0 ENNIS M foul personal (5 - 5) | | | 5 CONTI G foul drawn (5) |
| 00:00 | 0 ENNIS Msubstitution out | | | |
| 00:00 | 10 GREEN D substitution in | | | |
| 00:00 | | | | 32 SCRUGGS A substitution out |
| 00:00 | | | | 2 HARRISON K substitution in |
| 00:00 | | | | 5 CONTI G free throw fast break 1 - 2 missed |
| 00:00 | | | | offensive dead ball rebound (4) |
| 00:00 | | 64-67 | -3 | 5 CONTI G free throw fast break 2 - 2 made (18) |
| 00:00 | | | | 23 MORRA C substitution out |
| 00:00 | | | | 32 SCRUGGS A substitution in |
| | В | ND OF GAME | | |
| | Hol | ies 64-67 WF | | |





Official Basketball Box Score - 4th Period Wake Forest at Virginia Tech

01/17/21 Cassell Coliseum, Blacksburg, VA 2020-21 Women's Basketball

Game Time: 4:00 PM Game Duration: 1:56 Attendance: 250

Officials: Edward Sidlasky, Erika Herriman-Camarota, Kevin Sparrock

Wake Forest - 14

| | | | FG | 3P | FT | Re | | | bounds | | bounds | | ebounds | | ebounds | | Rebounds | | Rebounds | | Rebounds | | Rebounds | | Rebounds | | Rebounds | | Rebounds | | Rebounds | | Fo | uls | TP | AC | то | СТ | Blo | cks | +/- |
|--------|----------------------|-------|------|-----|-----|----|----|-----|--------|----|--------|----|---------|----|---------|----|----------|--|----------|--|----------|--|----------|--|----------|--|----------|--|----------|--|----------|--|----|-----|----|----|----|----|-----|-----|-----|
| NO. | Name | Min | M-A | M-A | M-A | OR | DR | TOT | PF | FD | IF | AS | 10 | 31 | BS | BA | +/- | | | | | | | | | | | | | | | | | | | | | | | | |
| 11 | Ivana Raca F | 10:00 | 2-5 | 0-0 | 0-0 | 2 | 3 | 5 | 0 | 1 | 4 | 1 | 2 | 1 | 1 | 0 | 0 | | | | | | | | | | | | | | | | | | | | | | | | |
| 23 | Christina Morra F | 08:28 | 2-3 | 0-0 | 0-0 | 0 | 2 | 2 | 1 | 1 | 4 | 0 | 0 | 1 | 0 | 0 | 1 | | | | | | | | | | | | | | | | | | | | | | | | |
| 5 | Gina Conti G | 04:15 | 0-0 | 0-0 | 1-2 | 0 | 1 | 1 | 0 | 2 | 1 | 0 | 0 | 0 | 0 | 0 | 3 | | | | | | | | | | | | | | | | | | | | | | | | |
| 24 | Jewel Spear G | 10:00 | 2-3 | 0-1 | 1-1 | 0 | 0 | 0 | 1 | 1 | 5 | 1 | 2 | 1 | 0 | 0 | 0 | | | | | | | | | | | | | | | | | | | | | | | | |
| 32 | Alexandria Scruggs G | 09:22 | 0-2 | 0-1 | 0-0 | 0 | 0 | 0 | 0 | 0 | 0 | 0 | 0 | 0 | 0 | 0 | -1 | | | | | | | | | | | | | | | | | | | | | | | | |
| 20 | Olivia Summiel | 01:29 | 0-1 | 0-1 | 0-0 | 0 | 1 | 1 | 1 | 0 | 0 | 0 | 0 | 0 | 0 | 0 | -1 | | | | | | | | | | | | | | | | | | | | | | | | |
| 2 | Kaia Harrison | 06:26 | 0-1 | 0-0 | 0-0 | 0 | 0 | 0 | 0 | 0 | 0 | 0 | 0 | 0 | 0 | 0 | -2 | | | | | | | | | | | | | | | | | | | | | | | | |
| Team | | | | | | 0 | 0 | 0 | | | 0 | | 0 | | | | | | | | | | | | | | | | | | | | | | | | | | | | |
| Totals | | | 6-15 | 0-3 | 2-3 | 2 | 7 | 9 | 3 | 5 | 14 | 2 | 4 | 3 | 1 | 0 | 0 | | | | | | | | | | | | | | | | | | | | | | | | |

| | Shooti | ng By P | eriod |
|-----------------|-------------|---------|-------|
| 4 th | FG% | 6-15 | 40.0% |
| | 3PT% | 0-3 | 0.0% |
| | FT% | 2-3 | 66.7% |
| GM | FG% | 6-15 | 40.0% |
| | 3PT% | 0-3 | 0.0% |
| | FT% | 2-3 | 66.7% |

Dead Ball Rebounds: 1, 0

Technical Fouls: NONE

Virginia Tech - 14

| | | | FG | 3P | FT | Re | Rebounds | | Fo | uls | TP | AS | то | СТ | Blo | cks | +/- |
|------|-----------------------|-------|------|-----|-----|----|----------|-----|----|-----|----|----|----|----|-----|-----|-----------------|
| NO. | Name | Min | M-A | M-A | M-A | OR | DR | TOT | PF | FD | IF | AS | 10 | 31 | BS | BA | - /- |
| 23 | Asiah Jones F | 00:00 | | | | | | | | | | | | | | | |
| 33 | Elizabeth Kitley C | 10:00 | 3-7 | 0-0 | 0-0 | 3 | 3 | 6 | 1 | 2 | 6 | 1 | 2 | 0 | 0 | 1 | 0 |
| 2 | Aisha Sheppard G | 10:00 | 1-4 | 1-3 | 0-0 | 0 | 0 | 0 | 1 | 1 | 3 | 2 | 0 | 0 | 0 | 0 | 0 |
| 5 | Georgia Amoore | 10:00 | 0-2 | 0-1 | 0-0 | 0 | 0 | 0 | 0 | 0 | 0 | 2 | 0 | 0 | 0 | 0 | 0 |
| 22 | Cayla King G | 10:00 | 0-0 | 0-0 | 0-0 | 1 | 1 | 2 | 1 | 0 | 0 | 0 | 0 | 1 | 0 | 0 | 0 |
| 0 | Makayla Ennis | 09:59 | 2-4 | 1-1 | 0-0 | 0 | 3 | 3 | 2 | 0 | 5 | 0 | 3 | 0 | 0 | 0 | 1 |
| 10 | Da'Ja Green | 00:01 | 0-0 | 0-0 | 0-0 | 0 | 0 | 0 | 0 | 0 | 0 | 0 | 0 | 0 | 0 | 0 | -1 |
| Tean | 1 | | | | | 0 | 0 | 0 | | | 0 | | 0 | | | | |
| Tota | ls | | 6-17 | 2-5 | 0-0 | 4 | 7 | 11 | 5 | 3 | 14 | 5 | 5 | 1 | 0 | 1 | 0 |
| | Technical Fouls: NONE | | | | | | | | | | | | | | | | |

| | Shooting By Period | | | | | | | | | | | | | | |
|-----------------|--------------------|------|-------|--|--|--|--|--|--|--|--|--|--|--|--|
| 4 th | FG% | 6-17 | 35.3% | | | | | | | | | | | | |
| | 3PT% | 2-5 | 40.0% | | | | | | | | | | | | |
| | FT% | 0-0 | 0% | | | | | | | | | | | | |
| GM | FG% | 6-17 | 35.3% | | | | | | | | | | | | |
| | 3PT% | 2-5 | 40.0% | | | | | | | | | | | | |
| | FT% | 0-0 | 0.0% | | | | | | | | | | | | |

Dead Ball Rebounds: 0, 0

| | WF | Hokies |
|------------------|--------------------------|---------------------------|
| Biggest lead | 5 (4 th 8:03) | 0 (1 st 10:00) |
| Best Scoring Run | 5 (4 th 8:03) | 5 (4 th 5:36) |
| Lead Changes | | 0 |
| Times Tied | | 3 |
| Time with Lead | 06:25 | 00:00 |

| Points from | WF | Hokies |
|---------------|----|--------|
| Turnovers | 2 | 5 |
| Paint | 12 | 8 |
| Second Chance | 4 | 2 |
| Fast Breaks | 1 | 0 |
| Bench | 0 | 5 |

| Period by Period Scoring | | | | | | | | | | | | | |
|--------------------------|---------------------|----|----|----|----|--|--|--|--|--|--|--|--|
| | 1st 2nd 3rd 4th TOT | | | | | | | | | | | | |
| WF | 18 | 15 | 20 | 14 | 67 | | | | | | | | |
| Hokies | 21 | 19 | 10 | 14 | 64 | | | | | | | | |



Official Basketball Box Score - Second Half Wake Forest at Virginia Tech

01/17/21 Cassell Coliseum, Blacksburg, VA 2020-21 Women's Basketball Game Time: 4:00 PM Game Duration: 1:56 Attendance: 250

Officials: Edward Sidlasky, Erika Herriman-Camarota, Kevin Sparrock

Wake Forest - 34

| | | | FG | 3P | FT | Re | bou | ınds | Fo | uls | TP | ۸۵ | то | ет | Blo | cks | +/- |
|------|----------------------|-------|-------|-----|-------|----|-----|------|----|-----|----|----|----|----|-----|-----|-----|
| NO. | Name | Min | M-A | M-A | M-A | OR | DR | TOT | PF | FD | IF | AS | 10 | 31 | BS | BA | +/- |
| 11 | Ivana Raca | 20:00 | 3-8 | 0-1 | 4-4 | 2 | 8 | 10 | 0 | 4 | 10 | 2 | 2 | 2 | 1 | 0 | 10 |
| 23 | Christina Morra | 15:14 | 2-4 | 0-0 | 2-2 | 0 | 2 | 2 | 1 | 2 | 6 | 1 | 1 | 1 | 0 | 0 | 7 |
| 5 | Gina Conti | 09:41 | 2-3 | 1-2 | 2-4 | 0 | 1 | 1 | 3 | 2 | 7 | 0 | 1 | 0 | 1 | 0 | 8 |
| 24 | Jewel Spear | 20:00 | 3-5 | 0-2 | 2-3 | 0 | 1 | 1 | 1 | 2 | 8 | 1 | 2 | 1 | 0 | 0 | 10 |
| 32 | Alexandria Scruggs C | 18:24 | 0-2 | 0-1 | 0-0 | 0 | 1 | 1 | 1 | 0 | 0 | 0 | 0 | 0 | 0 | 0 | 9 |
| 2 | Kaia Harrison | 11:58 | 0-1 | 0-0 | 1-2 | 0 | 0 | 0 | 1 | 1 | 1 | 0 | 1 | 0 | 0 | 0 | 3 |
| 20 | Olivia Summiel | 04:43 | 1-3 | 0-1 | 0-2 | 2 | 3 | 5 | 2 | 1 | 2 | 0 | 1 | 0 | 0 | 0 | 3 |
| Tear | Team | | | | | 1 | 3 | 4 | | | 0 | | 0 | | | | |
| Tota | nls | | 11-26 | 1-7 | 11-17 | 5 | 19 | 24 | 9 | 12 | 34 | 4 | 8 | 4 | 2 | 0 | 10 |

| | Shooti | ng By P | eriod |
|-----------------|-------------------------------------------------|---------|-------|
| 3 rd | FG% 3PT% FT% FG% 3PT% FT% FG% | 5-11 | 45.5% |
| | 3PT% | 1-4 | 25.0% |
| | FT% | 9-14 | 64.3% |
| 4 th | FG% | 6-15 | 40.0% |
| | 3PT% | 0-3 | 0.0% |
| | FT% | 2-3 | 66.7% |
| GM | FG% | 11-26 | 42.3% |
| | 3PT% | 1-7 | 14.3% |
| | FT% | 11-17 | 64.7% |

Dead Ball Rebounds: 4, 0

Technical Fouls: NONE

Virginia Tech - 24

| | | | FG | 3P | FT | Re | bou | ınds | Fo | uls | TD | ۸C | то | СТ | Blo | cks | +/- |
|------|--------------------|-------|-------|------|-----|----|-----|------|----|-----|----|----|----|----|-----|-----|-----|
| NO. | Name | Min | M-A | M-A | M-A | OR | DR | TOT | PF | FD | IF | AS | 10 | 31 | BS | BA | T/- |
| 23 | Asiah Jones F | 02:59 | 1-2 | 0-0 | 0-0 | 0 | 1 | 1 | 3 | 0 | 2 | 0 | 1 | 1 | 0 | 0 | -2 |
| 33 | Elizabeth Kitley C | 20:00 | 3-9 | 0-0 | 0-2 | 4 | 6 | 10 | 2 | 3 | 6 | 2 | 2 | 0 | 0 | 1 | -10 |
| 2 | Aisha Sheppard G | 20:00 | 3-9 | 2-6 | 0-0 | 0 | 0 | 0 | 1 | 1 | 8 | 2 | 0 | 0 | 0 | 0 | -10 |
| 5 | Georgia Amoore G | 18:20 | 0-3 | 0-2 | 1-2 | 0 | 1 | 1 | 2 | 4 | 1 | 4 | 0 | 0 | 0 | 1 | -6 |
| 22 | Cayla King G | 20:00 | 0-4 | 0-4 | 0-0 | 1 | 1 | 2 | 1 | 1 | 0 | 0 | 0 | 1 | 0 | 0 | -10 |
| 0 | Makayla Ennis | 17:00 | 3-5 | 1-1 | 0-0 | 0 | 3 | 3 | 4 | 0 | 7 | 0 | 3 | 0 | 0 | 0 | -7 |
| 10 | Da'Ja Green | 01:41 | 0-0 | 0-0 | 0-0 | 0 | 0 | 0 | 0 | 0 | 0 | 0 | 0 | 1 | 0 | 0 | -5 |
| Tean | Team | | | | | 0 | 0 | 0 | | | 0 | | 1 | | | | |
| Tota | ls | | 10-32 | 3-13 | 1-4 | 5 | 12 | 17 | 13 | 9 | 24 | 8 | 7 | 3 | 0 | 2 | -10 |

| | Shooti | ng By P | eriod |
|-----------------|-------------|---------|-------|
| 3 rd | FG% | 4-15 | 26.7% |
| | 3PT% | 1-8 | 12.5% |
| | FT% | 1-4 | 25% |
| 4 th | FG% | 6-17 | 35.3% |
| | 3PT% | 2-5 | 40.0% |
| | FT% | 0-0 | 0% |
| GM | FG% | 10-32 | 31.3% |
| | 3PT% | 3-13 | 23.1% |
| | FT% | 1-4 | 25.0% |
| | | | |

Dead Ball Rebounds: 1, 0

| | | rd |
|-----------|--------------|------------------------|
| Technical | Fouls: Jones | : 3 ^{iu} 7·01 |

| | WF | Hokies | | | | |
|------------------|---------------------------|---------------------------|--|--|--|--|
| Biggest lead | 5 (4 th 8:03) | 10 (3 rd 9:51) | | | | |
| Best Scoring Run | 10 (3 rd 4:07) | 5 (4 th 5:36) | | | | |
| Lead Changes | • | 1 | | | | |
| Times Tied | 6 | | | | | |
| Time with Lead | 08:27 06:40 | | | | | |

| Points from | WF | Hokies |
|---------------|----|--------|
| Turnovers | 3 | 7 |
| Paint | 16 | 12 |
| Second Chance | 6 | 2 |
| Fast Breaks | 2 | 3 |
| Bench | 3 | 7 |

| Period by Period Scoring | | | | | | | | | |
|--------------------------|-----|----|----|----|----|--|--|--|--|
| | TOT | | | | | | | | |
| WF | 18 | 15 | 20 | 14 | 67 | | | | |
| Hokies | 21 | 19 | 10 | 14 | 64 | | | | |





Official Basketball Rotations Summary - Final **Wake Forest at Virginia Tech** 01/17/21 Cassell Coliseum, Blacksburg, VA 2020-21 Women's Basketball

Game Time: 4:00 PM Game Duration: 1:56 Attendance: 250

Officials: Edward Sidlasky, Erika Herriman-Camarota, Kevin Sparrock

Wake Forest

| Lineup | Quarter On | Time On | Quarter Off | Time Off | Time on Court | Score | Score Diff | Reb | Stl | Tov | Ast | PPP |
|-----------------------------------------------------------------------|------------|---------|-------------|----------|---------------|-------|------------|-----|-----|-----|-----|--------|
| 5- Conti G/ 11- Raca I/ 23- Morra C/ 24- Spear J/ 32- Scruggs A/ | 1 | 10:00 | 1 | 08:16 | 01:44 | 2-4 | -2 | 2 | 0 | 0 | 1 | 0.6667 |
| 5- Conti G/ 11- Raca I/ 20- Summiel O/ 24- Spear J/ 32- Scruggs A/ | 1 | 08:16 | 1 | 07:33 | 00:43 | 0-0 | 0 | 0 | 0 | 0 | 0 | 0.0000 |
| 5- Conti G/ 11- Raca I/ 23- Morra C/ 24- Spear J/ 32- Scruggs A/ | 1 | 07:33 | 1 | 04:41 | 02:52 | 4-6 | -2 | 3 | 0 | 1 | 0 | 0.8197 |
| 5- Conti G/ 11- Raca I/ 20- Summiel O/ 24- Spear J/ 32- Scruggs A/ | 1 | 04:41 | 1 | 03:06 | 01:35 | 0-2 | -2 | 2 | 0 | 1 | 0 | 0.0000 |
| 2- Harrison K/ 5- Conti G/ 11- Raca I/ 23- Morra C/ 32- Scruggs A/ | 1 | 03:06 | 1 | 00:16 | 02:49 | 11-9 | 2 | 2 | 0 | 0 | 1 | 2.2000 |
| 1- Hoard A/2- Harrison K/11- Raca I/15- Brown N/23- Morra C/ | 1 | 00:16 | 2 | 10:00 | 00:17 | 1-0 | 1 | 0 | 0 | 0 | 0 | 2.2727 |
| 1- Hoard A/2- Harrison K/5- Conti G/11- Raca I/23- Morra C/ | 2 | 10:00 | 2 | 08:49 | 01:11 | 0-3 | -3 | 0 | 0 | 0 | 0 | 0.0000 |
| 5- Conti G/ 11- Raca I/ 23- Morra C/ 24- Spear J/ 32- Scruggs A/ | 2 | 08:49 | 2 | 06:42 | 02:07 | 6-3 | 3 | 3 | 1 | 0 | 0 | 1.1278 |
| 2- Harrison K/ 5- Conti G/ 23- Morra C/ 24- Spear J/ 32- Scruggs A/ | 2 | 06:42 | 2 | 04:02 | 02:40 | 4-6 | -2 | 2 | 0 | 0 | 0 | 0.8000 |
| 5- Conti G/ 11- Raca I/ 23- Morra C/ 24- Spear J/ 32- Scruggs A/ | 2 | 04:02 | 2 | 02:49 | 01:13 | 0-2 | -2 | 0 | 0 | 1 | 0 | 0.0000 |
| 2- Harrison K/ 5- Conti G/ 11- Raca I/ 23- Morra C/ 32- Scruggs A/ | 2 | 02:49 | 3 | 10:00 | 02:49 | 5-5 | 0 | 4 | 0 | 0 | 1 | 1.2500 |
| 5- Conti G/ 11- Raca I/ 23- Morra C/ 24- Spear J/ 32- Scruggs A/ | 3 | 10:00 | 3 | 05:32 | 04:28 | 12-7 | 5 | 3 | 1 | 2 | 1 | 1.3699 |
| 2- Harrison K/ 5- Conti G/ 11- Raca I/ 23- Morra C/ 24- Spear J/ | 3 | 05:32 | 3 | 04:34 | 00:58 | 0-0 | 0 | 2 | 0 | 0 | 0 | 0.0000 |
| 2- Harrison K/ 11- Raca I/ 23- Morra C/ 24- Spear J/ 32- Scruggs A/ | 3 | 04:34 | 3 | 03:14 | 01:20 | 3-2 | 1 | 1 | 0 | 0 | 0 | 1.7045 |
| 2- Harrison K/ 11- Raca I/ 20- Summiel O/ 24- Spear J/ 32- Scruggs A/ | 3 | 03:14 | 4 | 08:31 | 04:43 | 7-4 | 3 | 11 | 0 | 2 | 1 | 0.9162 |
| 2- Harrison K/ 11- Raca I/ 23- Morra C/ 24- Spear J/ 32- Scruggs A/ | 4 | 08:31 | 4 | 04:25 | 04:06 | 7-9 | -2 | 3 | 1 | 1 | 0 | 1.0870 |
| 2- Harrison K/ 5- Conti G/ 11- Raca I/ 23- Morra C/ 24- Spear J/ | 4 | 04:25 | 4 | 03:47 | 00:38 | 0-0 | 0 | 0 | 0 | 0 | 0 | 0.0000 |
| 5- Conti G/ 11- Raca I/ 23- Morra C/ 24- Spear J/ 32- Scruggs A/ | 4 | 03:47 | 4 | 00:27 | 03:20 | 4-0 | 4 | 3 | 1 | 1 | 2 | 0.6667 |
| 2- Harrison K/ 11- Raca I/ 23- Morra C/ 24- Spear J/ 32- Scruggs A/ | 4 | 00:27 | 4 | 00:17 | 00:10 | 0-0 | 0 | 1 | 0 | 0 | 0 | 0.0000 |
| 5- Conti G/ 11- Raca I/ 23- Morra C/ 24- Spear J/ 32- Scruggs A/ | 4 | 00:17 | 4 | 00:09 | 00:07 | 0-0 | 0 | 0 | 1 | 1 | 0 | 0.0000 |
| 2- Harrison K/ 5- Conti G/ 11- Raca I/ 24- Spear J/ 32- Scruggs A/ | 4 | 00:09 | 4 | 00:08 | 00:02 | 0-0 | 0 | 0 | 0 | 1 | 0 | 0.0000 |
| 5- Conti G/ 11- Raca I/ 23- Morra C/ 24- Spear J/ 32- Scruggs A/ | 4 | 80:00 | 4 | 00:00 | 00:07 | 0-2 | -2 | 0 | 0 | 0 | 0 | 0.0000 |
| 2- Harrison K/ 5- Conti G/ 11- Raca I/ 23- Morra C/ 24- Spear J/ | 4 | 00:00 | 4 | 00:00 | 00:00 | 1-0 | 1 | 0 | 0 | 0 | 0 | 1.1364 |
| 2- Harrison K/ 5- Conti G/ 11- Raca I/ 24- Spear J/ 32- Scruggs A/ | 4 | 00:00 | 4 | 00:00 | 00:01 | 0-0 | 0 | 0 | 0 | 0 | 0 | 0.0000 |





Official Basketball Rotations Summary - Final **Wake Forest at Virginia Tech** 01/17/21 Cassell Coliseum, Blacksburg, VA 2020-21 Women's Basketball

Game Time: 4:00 PM Game Duration: 1:56 Attendance: 250

Officials: Edward Sidlasky, Erika Herriman-Camarota, Kevin Sparrock

Virginia Tech

| Lineup | Quarter On | Time On | Quarter Off | Time Off | Time on Court | Score | Score Diff | Reb | Stl | Tov | Ast | PPP |
|-------------------------------------------------------------------------|---------------|------------|----------------|-------------|------------------|-------|---------------|-----|-----|-----|-----|--------|
| 2- Sheppard A/ 5- Amoore G/ 22- King C/ 23- Jones A/ 33- Kitley E/ | 1 | 10:00 | 1 | 07:33 | 02:27 | 4-2 | 2 | 6 | 0 | 0 | 1 | 1.0000 |
| 2- Sheppard A/5- Amoore G/15- Baines A/22- King C/33- Kitley E/ | 1 | 07:33 | 1 | 06:59 | 00:34 | 0-2 | -2 | 0 | 0 | 0 | 0 | 0.0000 |
| 0- Ennis W 2- Sheppard A/5- Amoore G/22- King C/33- Kitley E/ | 1 | 06:59 | 1 | 00:16 | 06:42 | 17-13 | 4 | 4 | 0 | 0 | 5 | 1.5455 |
| 2- Sheppard A/ 10- Green D/ 22- King C/ 23- Jones A/ 40- Obouh Fegue A/ | 1 | 00:16 | 2 | 08:11 | 02:06 | 3-5 | -2 | 4 | 0 | 2 | 1 | 0.7500 |
| 2- Sheppard A/ 5- Amoore G/ 22- King C/ 23- Jones A/ 33- Kitley E/ | 2 | 08:11 | 2 | 06:42 | 01:29 | 5-2 | 3 | 3 | 0 | 1 | 1 | 1.2887 |
| 5- Amoore G/ 15- Baines A/ 22- King C/ 23- Jones A/ 33- Kitley E/ | 2 | 06:42 | 2 | 05:47 | 00:55 | 0-0 | 0 | 2 | 0 | 0 | 0 | 0.0000 |
| 0- Ennis M 2- Sheppard A 5- Amoore G/23- Jones A 33- Kitley E/ | 2 | 05:47 | 2 | 04:02 | 01:45 | 4-4 | 0 | 1 | 0 | 0 | 2 | 2.0000 |
| 0- Ennis W 2- Sheppard A/5- Amoore G/22- King C/33- Kitley E/ | 2 | 04:02 | 3 | 10:00 | 04:02 | 7-5 | 2 | 3 | 0 | 0 | 0 | 1.1076 |
| 2- Sheppard A/ 5- Amoore G/ 22- King C/ 23- Jones A/ 33- Kitley E/ | 3 | 10:00 | 3 | 07:01 | 02:59 | 7-9 | -2 | 1 | 1 | 1 | 2 | 1.1905 |
| 0- Ennis M 2- Sheppard A 5- Amoore G/22- King C/33- Kitley E/ | 3 | 07:01 | 3 | 01:49 | 05:12 | 3-7 | -4 | 5 | 0 | 1 | 1 | 0.3807 |
| 0- Ennis W 2- Sheppard A/ 10- Green D/ 22- King C/ 33- Kitley E/ | 3 | 01:49 | 3 | 80:00 | 01:40 | 0-4 | -4 | 0 | 1 | 0 | 0 | 0.0000 |
| 0- Ennis M 2- Sheppard A 5- Amoore G/ 22- King C/ 33- Kitley E/ | 3 | 80:00 | 4 | 00:00 | 10:08 | 14-13 | 1 | 11 | 1 | 5 | 5 | 0.7368 |
| 2- Sheppard A/ 5- Amoore G/ 10- Green D/ 22- King C/ 33- Kitley E/ | 4 | 00:00 | 4 | 00:00 | 00:01 | 0-1 | -1 | 0 | 0 | 0 | 0 | 0.0000 |





Official Basketball Line Up Analysis - Final Wake Forest at Virginia Tech

01/17/21 Cassell Coliseum, Blacksburg, VA 2020-21 Women's Basketball Game Time: 4:00 PM Game Duration: 1:56 Attendance: 250

Officials: Edward Sidlasky, Erika Herriman-Camarota, Kevin Sparrock

Wake Forest

| Lineup | Time | Score | Score Diff | Pts/Min | Reb | StI | Tov | Ast | PPP |
|-----------------------------------------------------------------------|-------|-------|------------|---------|-----|-----|-----|-----|--------|
| 5- Conti G/ 11- Raca I/ 23- Morra C/ 24- Spear J/ 32- Scruggs A/ | 15:58 | 28-24 | 4 | 1.7537 | 14 | 4 | 6 | 4 | 0.9346 |
| 2- Harrison K/ 5- Conti G/ 11- Raca I/ 23- Morra C/ 32- Scruggs A/ | 05:38 | 16-14 | 2 | 2.8402 | 6 | 0 | 0 | 2 | 1.7778 |
| 2- Harrison K/ 11- Raca I/ 23- Morra C/ 24- Spear J/ 32- Scruggs A/ | 05:36 | 10-11 | -1 | 1.7857 | 5 | 1 | 1 | 0 | 1.2195 |
| 2- Harrison K/ 11- Raca I/ 20- Summiel O/ 24- Spear J/ 32- Scruggs A/ | 04:43 | 7-4 | 3 | 1.4841 | 11 | 0 | 2 | 1 | 0.9162 |
| 2- Harrison K/ 5- Conti G/ 23- Morra C/ 24- Spear J/ 32- Scruggs A/ | 02:40 | 4-6 | -2 | 1.5000 | 2 | 0 | 0 | 0 | 0.8000 |
| 5- Conti G/ 11- Raca I/ 20- Summiel O/ 24- Spear J/ 32- Scruggs A/ | 02:18 | 0-2 | -2 | 0.0000 | 2 | 0 | 1 | 0 | 0.0000 |
| 2- Harrison K/ 5- Conti G/ 11- Raca I/ 23- Morra C/ 24- Spear J/ | 01:36 | 1-0 | 1 | 0.6250 | 2 | 0 | 0 | 0 | 0.2577 |
| 1- Hoard A/2- Harrison K/5- Conti G/11- Raca I/23- Morra C/ | 01:11 | 0-3 | -3 | 0.0000 | 0 | 0 | 0 | 0 | 0.0000 |
| 1- Hoard A/ 2- Harrison K/ 11- Raca I/ 15- Brown N/ 23- Morra C/ | 00:17 | 1-0 | 1 | 3.5294 | 0 | 0 | 0 | 0 | 2.2727 |
| 2- Harrison K/ 5- Conti G/ 11- Raca I/ 24- Spear J/ 32- Scruggs A/ | 00:03 | 0-0 | 0 | 0.0000 | 0 | 0 | 1 | 0 | 0.0000 |





Official Basketball Line Up Analysis - Final Wake Forest at Virginia Tech

01/17/21 Cassell Coliseum, Blacksburg, VA 2020-21 Women's Basketball Game Time: 4:00 PM Game Duration: 1:56 Attendance: 250

Officials: Edward Sidlasky, Erika Herriman-Camarota, Kevin Sparrock

Virginia Tech

| Lineup | Time | Score | Score Diff | Pts/Min | Reb | StI | Tov | Ast | PPP |
|-------------------------------------------------------------------------|-------|-------|------------|---------|-----|-----|-----|-----|--------|
| 0- Ennis M 2- Sheppard A 5- Amoore G/22- King C/33- Kitley E/ | 26:04 | 41-38 | 3 | 1.5729 | 23 | 1 | 6 | 11 | 0.9276 |
| 2- Sheppard A/ 5- Amoore G/ 22- King C/ 23- Jones A/ 33- Kitley E/ | 06:55 | 16-13 | 3 | 2.3133 | 10 | 1 | 2 | 4 | 1.1628 |
| 2- Sheppard A/ 10- Green D/ 22- King C/ 23- Jones A/ 40- Obouh Fegue A/ | 02:06 | 3-5 | -2 | 1.4286 | 4 | 0 | 2 | 1 | 0.7500 |
| 0- Ennis M 2- Sheppard A 5- Amoore G/23- Jones A/33- Kitley E/ | 01:45 | 4-4 | 0 | 2.2857 | 1 | 0 | 0 | 2 | 2.0000 |
| 0- Ennis M 2- Sheppard A 10- Green D/ 22- King C/ 33- Kitley E/ | 01:40 | 0-4 | -4 | 0.0000 | 0 | 1 | 0 | 0 | 0.0000 |
| 5- Amoore G/ 15- Baines A/ 22- King C/ 23- Jones A/ 33- Kitley E/ | 00:55 | 0-0 | 0 | 0.0000 | 2 | 0 | 0 | 0 | 0.0000 |
| 2- Sheppard A/5- Amoore G/15- Baines A/22- King C/33- Kitley E/ | 00:34 | 0-2 | -2 | 0.0000 | 0 | 0 | 0 | 0 | 0.0000 |
| 2- Sheppard A/ 5- Amoore G/ 10- Green D/ 22- King C/ 33- Kitley E/ | 00:01 | 0-1 | -1 | 0.0000 | 0 | 0 | 0 | 0 | 0.0000 |



2020-21 Women's Basketball

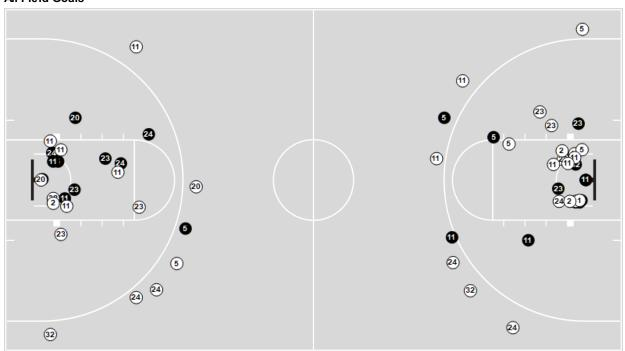
Game Time: 4:00 PM Game Duration: 1:56 Attendance: 250

Officials: Edward Sidlasky, Erika Herriman-Camarota, Kevin Sparrock

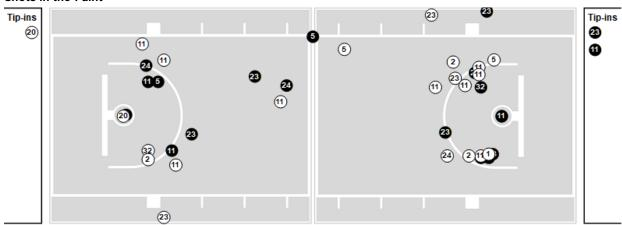
Players => All FG Types => All ; Results => All ;

Wake Forest

All Field Goals



Shots in the Paint



| N Made | (N) Mi | | N - Player Number |
|--------|--------|-----|-------------------|
| M/A | % | Wak | e Forest |

| Wake Forest | M/A | % |
|-------------|-------|----|
| Field Goals | 24/59 | 41 |
| 2 Points | 21/44 | 48 |
| 3 Points | 3/15 | 20 |
| Free Throws | 16/23 | 70 |

| Wake Forest | M/A | % |
|----------------------|--------------|----|
| Points in the Paint | 32 (16 / 35) | 46 |
| Fast Break Points | 2 (2/4) | 50 |
| Second Chance Points | 11 (7/12) | 58 |
| Effective FG% | 43 | |





Official Basketball Shot Chart - Final Wake Forest at Virginia Tech

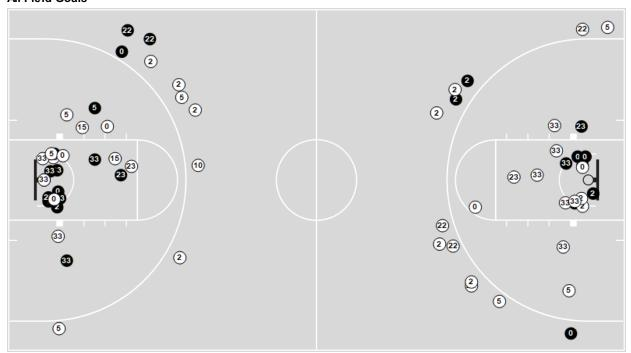
01/17/21 Cassell Coliseum, Blacksburg, VA 2020-21 Women's Basketball Game Duration: 1:56 Attendance: 250

Game Time: 4:00 PM

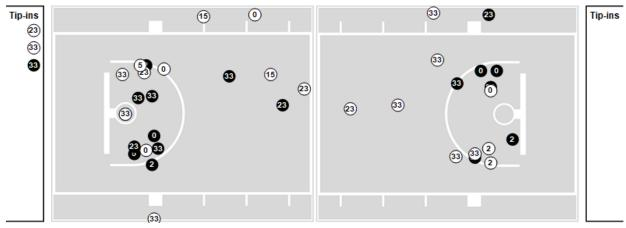
Officials: Edward Sidlasky, Erika Herriman-Camarota, Kevin Sparrock

 $\begin{aligned} \text{Players} &\Rightarrow \text{Al FG Types} \Rightarrow \text{Al ; Results} \Rightarrow \text{Al ;} \\ &\textbf{Virginia Tech} \end{aligned}$

All Field Goals



Shots in the Paint



| A | | |
|----------|------------|------------------|
| Made | (N) Missed | N - Player Numbe |

| Virginia Tech | M/A | % |
|---------------|-------|----|
| Field Goals | 26/68 | 38 |
| 2 Points | 20/45 | 44 |
| 3 Points | 6/23 | 26 |
| Free Throws | 6/9 | 67 |

| Virginia Tech | M/A | % |
|----------------------|--------------|----|
| Points in the Paint | 34 (17 / 34) | 50 |
| Fast Break Points | 8 (5/6) | 83 |
| Second Chance Points | 6 (3/8) | 38 |
| Effective FG% | 43 | |





Official Basketball Shot Areas - Final Wake Forest at Virginia Tech

01/17/21 Cassell Coliseum, Blacksburg, VA 2020-21 Women's Basketball

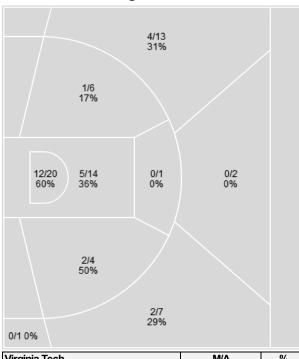
Game Time: 4:00 PM Game Duration: 1:56 Attendance: 250

Officials: Edward Sidlasky, Erika Herriman-Camarota, Kevin Sparrock

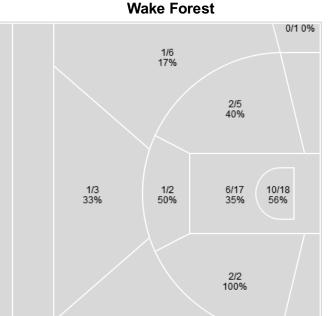
Players => Al; FG Types => Al; Results => Al;

Players => AI; FG Types => AI; Results => AI;

Virginia Tech



| Virginia Tech | M/A | % |
|---------------|-------|----|
| Field Goals | 26/68 | 38 |
| 2 Points | 20/45 | 44 |
| 3 Points | 6/23 | 26 |
| Free Throws | 6/9 | 67 |



| Wake Forest | M/A | % |
|-------------|-------|----|
| Field Goals | 24/59 | 41 |
| 2 Points | 21/44 | 48 |
| 3 Points | 3/15 | 20 |
| Free Throws | 16/23 | 70 |

1/5 20%





Official Basketball Player Plus/Mnus Summary- Final Wake Forest at Virginia Tech

01/17/21 Cassell Coliseum, Blacksburg, VA 2020-21 Women's Basketball Attendance: 250

Game Time: 4:00 PM

Game Duration: 1:56

Officials: Edward Sidlasky, Erika Herriman-Camarota, Kevin Sparrock

Wake Forest

| No Name | Mi | ns | Sc | ore | Poin | ts Diff | Points | per Min | Ass | sists | Rebo | ounds | Ste | als | Turn | overs | |
|---------|--------------------|-------|-------|-------|-------|---------|--------|---------|------|-------|------|-------|-----|-----|------|-------|-----|
| NO | Name | On | Off | On | Off | On | Off | On | Off | On | Off | On | Off | On | Off | On | Off |
| 1 | Anaia Hoard | 01:28 | 38:32 | 1-3 | 66-61 | -2 | 5 | 0.68 | 1.71 | 0 | 7 | 0 | 42 | 0 | 5 | 0 | 11 |
| 2 | Kaia Harrison | 21:44 | 18:16 | 39-38 | 28-26 | 1 | 2 | 1.79 | 1.53 | 3 | 4 | 26 | 16 | 1 | 4 | 4 | 7 |
| 5 | Gina Conti | 29:24 | 10:36 | 49-49 | 18-15 | 0 | 3 | 1.67 | 1.70 | 6 | 1 | 26 | 16 | 4 | 1 | 8 | 3 |
| 11 | Ivana Raca | 37:20 | 02:40 | 63-58 | 4-6 | 5 | -2 | 1.69 | 1.50 | 7 | 0 | 40 | 2 | 5 | 0 | 11 | 0 |
| 15 | Nevaeh Brown | 00:17 | 39:43 | 1-0 | 66-64 | 1 | 2 | 3.53 | 1.66 | 0 | 7 | 0 | 42 | 0 | 5 | 0 | 11 |
| 20 | Olivia Summiel | 07:01 | 32:59 | 7-6 | 60-58 | 1 | 2 | 1.00 | 1.82 | 1 | 6 | 13 | 29 | 0 | 5 | 3 | 8 |
| 23 | Christina Morra | 32:56 | 07:04 | 60-58 | 7-6 | 2 | 1 | 1.82 | 0.99 | 6 | 1 | 29 | 13 | 5 | 0 | 7 | 4 |
| 24 | Jewel Spear | 32:54 | 07:06 | 50-47 | 17-17 | 3 | 0 | 1.52 | 2.39 | 5 | 2 | 36 | 6 | 5 | 0 | 11 | 0 |
| 32 | Alexandria Scruggs | 36:56 | 03:04 | 65-61 | 2-3 | 4 | -1 | 1.76 | 0.65 | 7 | 0 | 40 | 2 | 5 | 0 | 11 | 0 |

Virginia Tech

| No Name | | Mins Mins | | Score | | Points Diff | | Points per Min | | Assists | | Rebounds | | Steals | | Turnovers | |
|---------|------------------|-----------|-------|-------|-------|-------------|-----|----------------|------|---------|-----|----------|-----|--------|-----|-----------|-----|
| INO | Name | On | Off | On | Off | On | Off | On | Off | On | Off | On | Off | On | Off | On | Off |
| 0 | Makayla Ennis | 29:29 | 10:31 | 45-46 | 19-21 | -1 | -2 | 1.53 | 1.81 | 13 | 5 | 24 | 16 | 2 | 1 | 6 | 4 |
| 2 | Aisha Sheppard | 39:05 | 00:55 | 64-67 | 0-0 | -3 | 0 | 1.64 | 0.00 | 18 | 0 | 38 | 2 | 3 | 0 | 10 | 0 |
| 5 | Georgia Amoore | 36:14 | 03:46 | 61-58 | 3-9 | 3 | -6 | 1.68 | 0.80 | 17 | 1 | 36 | 4 | 2 | 1 | 8 | 2 |
| 10 | Da'Ja Green | 03:47 | 36:13 | 3-10 | 61-57 | -7 | 4 | 0.79 | 1.68 | 1 | 17 | 4 | 36 | 1 | 2 | 2 | 8 |
| 15 | Azana Baines | 01:29 | 38:31 | 0-2 | 64-65 | -2 | -1 | 0.00 | 1.66 | 0 | 18 | 2 | 38 | 0 | 3 | 0 | 10 |
| 22 | Cayla King | 38:15 | 01:45 | 60-63 | 4-4 | -3 | 0 | 1.57 | 2.29 | 16 | 2 | 39 | 1 | 3 | 0 | 10 | 0 |
| 23 | Asiah Jones | 11:41 | 28:19 | 23-22 | 41-45 | 1 | -4 | 1.97 | 1.45 | 7 | 11 | 17 | 23 | 1 | 2 | 4 | 6 |
| 33 | Elizabeth Kitley | 37:54 | 02:06 | 61-62 | 3-5 | -1 | -2 | 1.61 | 1.43 | 17 | 1 | 36 | 4 | 3 | 0 | 8 | 2 |
| 40 | Alex Obouh Fegue | 02:06 | 37:54 | 3-5 | 61-62 | -2 | -1 | 1.43 | 1.61 | 1 | 17 | 4 | 36 | 0 | 3 | 2 | 8 |

