# 

#### 2021 Virginia Tech Softball Game Notes

# **Game Info**

April 28 | Game 40 Kamphuis Field | Lynchburg, Va.

#### **INFORMATION**

#### No. 20/19 Virginia Tech

| Hokies                 |                  |
|------------------------|------------------|
| Record                 | 28-11, 19-11 ACC |
| Streak                 | L4               |
| Head Coach             | Pete D'Amour     |
| Record at Tech (Years) | 96-26 (3rd)      |
|                        |                  |

#### [RV/RV]Libertv

| Ladv | Flames |  |
|------|--------|--|

| Lady Flames              |                  |
|--------------------------|------------------|
| Record                   | 33-12, 13-2 ASUN |
| Streak                   | W12              |
| Head Coach               | Dot Richardson   |
| Record at School (Years) | )                |

#### NUMBERS TO KNOW



• With another vs. Notre Dame, Kelsey Brown is up to four triples this season, tying the school record for triples in a single season by a sophomore.



• Kelsey Brown and Cameron Fagan tied for the team lead in hits in the Notre Dame series, each going 7 for 16 in the fourgame stretch.



• Keely Rochard set a new career high vs. Notre Dame (4/24) throwing 9.0 innings in the Hokies' extra-inning loss to the Irish.

#### PROBABLE LINEUP (BASED OFF LAST GAME)

| #  | Name                  | BA   | н    | R  | RBI | HR  |
|----|-----------------------|------|------|----|-----|-----|
|    | Kelsey Brown (LF)     | .416 | 52   | 38 | 16  | 0   |
|    | Cameron Fagan (DP)    | .411 | 30   | 14 | 13  | 2   |
|    | Jayme Bailey (RF)     | .325 | 40   | 24 | 37  | 6   |
|    | Meredith Slaw (1B)    | .188 | 6    | 2  | 10  | 1   |
| 8  | Kelsey Bennett (SS)   | .278 | 30   | 18 | 29  | 10  |
| 26 | Addy Greene (2B)      | .342 | 26   | 14 | 17  | 3   |
| 12 | Alexa Milius (3B)     | .274 | 17   | 12 | 10  | 3   |
| 18 | Mackenzie Lawter (C)  | .241 | 14   | 18 | 8   | 2   |
| 4  | Darby Trull (CF)      | .253 | 24   | 13 | 15  | 0   |
|    |                       | ERA  | IP   | Κ  | BB  | W-L |
| 10 | Mackenzie Osborne (P) | 2.79 | 42.2 | 20 | 10  | 2-1 |

# **On the Call**

Rett McGibbon (PxP) Paul Wetmore (Analyst)

ESPN <del>†</del>

Kelsey Brown had

her sixth three-

hit game of the

season Sunday vs.

Notre Dame. The

nine such games in her career, and is currently leading

average at .416.

sophomore has had

the Hokies in batting

#### **BASE TO BASE**


• After its first series loss of the season, the No. 20/19 Virginia Tech softball team visits in-state foe Liberty for the first of two scheduled vs. the Lady Flames.

• Liberty took the last meeting between these two in Lynchburg as part of a home-and-home split in 2018.

• Tech leads the all-time series versus the Flames 36-15 and is 6-4 in its last 10 games against Liberty.

The Hokies are 18-9 in Lynchburg but have lost the last two meetings at Kamphuis Field.
Tech coach Pete D'Amour is 1-2 vs. Liberty in his coaching career, but has yet to face the Lady Flames as a Hokie.

#### WHO TO WATCH



 Cameron Fagan returned to play in the Notre Dame series after missing the previous 15 games and went 7 for 16 with two RBIs and run scored. The freshman is hitting .411 through 21 games.

#### LAST TIME OUT

• The Hokies lost a close 3-1 contest in the series finale to Notre Dame at Tech Softball Park in Blacksburg.

• The game finished out a four-game sweep for the Irish and handed the Hokies their first series loss of the season, snapping a leaguebest seven ACC series winning streak.

• Believe it or not, Sunday was the largest score differential of the series, as Tech lost the series by a combined five runs.

# Schedule

| FEBRU      |   |                                     |           |
|------------|---|-------------------------------------|-----------|
| 13         | at Kennesaw State (DH)                      |                                     | ); W, 6-  |
| 14         | at Kennesaw State                           | Kennesaw, Ga.                       | W, 4-     |
| 18         | at [RV/RV] Clemson*1                        | Clemson, S.C.                       | L, 8-     |
| 19         | at [RV/RV] Clemson* (DH) <sup>1</sup>       | Clemson, S.C. W, 9-0 (5 inn.)       | ); W, 4-  |
| 20         | vs. #13/14 Florida State* (DH) <sup>2</sup> | Atlanta, Ga. L, 7-1; W, 9-1         | (5 inn    |
| 21         | vs. #13/14 Florida State*2                  | Atlanta, Ga.                        | W, 6-     |
| 27         | ARMY (DH)                                   | Blacksburg, Va.                     | PPI       |
| MARC       | н   |                                     |           |
| 5          | BOSTON COLLEGE*                             | Blacksburg, Va.                     | PPI       |
| 5          | BOSTON COLLEGE* (DH)                        | Blacksburg, Va.                     | PPI       |
| 7          | BOSTON COLLEGE*                             | Blacksburg, Va.                     | PPI       |
| 12         | at NC State*                                | Raleigh, N.C.                       | W, 4-     |
| 13         | at NC State* (DH)                           | Raleigh, N.C.L, 8-0 (5 inn.); W, 12 | -2 (6 inr |
| 14         | at NC State*                                | Raleigh, N.C. W, 17-4               |           |
| 17         | RADFORD (DH)                                | Blacksburg, Va.W, 11-1 (5 inn.); W, |           |
| 19         | PITT*                                       | Blacksburg, Va. W, 9-0              |           |
| 20         | PITT* (DH)                                  |                                     | 3; W, 5-  |
| 21         | PITT*                                       | Blacksburg, Va.                     | W, 2-     |
| 24         | VIRGINIA                                    | Blacksburg, Va.                     | W, 7-     |
| 26         | at Louisville*                              | Louisville, Ky.                     | W, 3-     |
| 27         | at Louisville* (DH)                         |                                     | -0; L 3-  |
| 28         | at Louisville*                              |                                     | (5 inn    |
| 30         | at Virginia                                 | Charlottesville, Va.                | W, 9-     |
| 50         | at virginia                                 | Charlottesville, va.                | vv, 9-    |
| APRIL      |   |                                     |           |
| 2          | at #12/14 Duke*                             | Durham, N.C.                        | W, 4-     |
| 3          | at #12/14 Duke* (DH)                        | Durham, N.C. W, 7-3; W, 4-2         | (8 inn    |
| 1          | at #12/14 Duke*                             | Durham, N.C.                        | L, 3-     |
| 7          | LONGWOOD (DH)                               | Blacksburg, Va. W, 2-0;             | W, 11-    |
| 14         | LIBERTY                                     | Blacksburg, Va. Pos                 | tpone     |
| 16         | GEORGIA TECH*                               | Blacksburg, Va.                     | L, 6-     |
| 17         | GEORGIA TECH* (DH)                          | Blacksburg, Va. W, 4-3;             | W. 10-    |
| 18         | GEORGIA TECH*                               | Blacksburg, Va. W, 12-0             |           |
| 23         | NOTRE DAME* (DH)                            |                                     | 1; L, 6-  |
| 24         | NOTRE DAME*                                 | <b>.</b> .                          | (9 inn    |
| 25         | NOTRE DAME*                                 | Blacksburg, Va.                     | L, 3-     |
| 28         | at Liberty                                  | Lynchburg, Va.                      | 6 p.n     |
| 30         | at Syracuse*                                | Syracuse, N.Y.                      | 4 p.n     |
|            |   |                                     |           |
|            | at Syracuse* (DH)                           | Syracuse, N.Y. 1 p.m. 8             | 23 n n    |
| 2          | at Syracuse*                                |                                     | 12 p.m    |
| 5          | LIBERTY                                     | Blacksburg, Va.                     |           |
| )<br>12-15 | ACC Championship                            | Louisville, Ky.                     | 6 p.n     |
| 12-13      | ACC Championship                            | Louisville, Ky.                     |           |

1 ACC Pod at Clemson 2 ACC Pod at Georgia Tech

RANKINGS = USA TODAY/NFCA COACHES' POLL / ESPN.COM/USA SOFTBALL POLL

VIRGINIA TECH CONTACT Sean Torney Assistant, Strategic Communications Phone: (508) 562-0638 Email: storney5@vt.edu



e at Tech Softball four-game sweep he Hokies their first

|      | <b>CA Week 12 Top</b><br>27   Opponents in it |         | 11     |      |
|------|---|---------|--------|------|
| Tear | n (1st place)                                 | Record  | Points | Last |
| 1    | Oklahoma (32)                                 | 37-1    | 800    | 1    |
| 2    | UCLA  | 28-3    | 768    | 2    |
| 3    | Florida                                       | 35-7    | 720    | 3    |
| 4    | Alabama                                       | 36-7    | 698    | 5    |
| 5    | Washington                                    | 35-9    | 674    | 4    |
| 6    | Florida State                                 | 33-7-1  | 606    | 7    |
| 7    | Texas   | 35-6    | 564    | 9    |
| 8    | Oregon  | 30-10   | 559    | 6    |
| 9    | Arizona                                       | 31-8    | 535    | 10   |
| 10   | Arkansas                                      | 37-7    | 514    | 8    |
| 11   | Oklahoma State                                | 36-5    | 497    | 11   |
| 12   | Arizona State                                 | 28-11   | 473    | 12   |
| T-13 | Clemson                                       | 37-4    | 376    | 16   |
| T-13 | Louisiana                                     | 35-9    | 376    | 13   |
| 15   | Missouri                                      | 34-10   | 335    | 18   |
| 16   | LSU   | 28-15   | 310    | 17   |
| 17   | Kentucky                                      | 32-12   | 300    | 14   |
| 18   | Tennessee                                     | 35-8    | 251    | 19   |
| 19   | Michigan                                      | 24-5    | 201    | 20   |
| 20   | Virginia Tech                                 | 28-11   | 182    | 15   |
| 21   | Georgia                                       | 29-14   | 179    | 21   |
| 22   | Duke  | 34-10   | 159    | 22   |
| 23   | Minnesota                                     | 25-7    | 82     | 24   |
| 24   | James Madison                                 | 27-1    | 61     | T-25 |
| 25   | UCF   | 34-12-1 | 49     | T-25 |
|      |   |         |        |      |

**Receiving Votes:** Wichita State (43), Fresno State (24), *Liberty* (15), *Notre Dame* (12), Texas State (12), Ole Miss (8), Miami University (5), USF (5), Auburn (4), BYU (2), Cal State Fullerton (1).

#### USA Softball Week 12 Top 25 Poll

April 27 | Opponents in italics

| Теан | n (1st place)  | Record  | Points | Last |
|------|----------------|---------|--------|------|
| 1.   | Oklahoma (18)  | 37-1    | 498    | 1    |
| 2.   | UCLA (2)       | 28-3    | 482    | 2    |
| 3.   | Florida        | 35-7    | 454    | 3    |
| 4.   | Alabama        | 36-7    | 429    | 5    |
| 5.   | Washington     | 35-9    | 422    | 4    |
| б.   | Florida State  | 33-7-1  | 366    | T7   |
| 7.   | Arkansas       | 37-7    | 360    | 6    |
| 8.   | Arizona State  | 28-11   | 342    | T9   |
| 9.   | Oklahoma State | 36-5    | 332    | T9   |
| 10.  | Oregon         | 30-10   | 322    | T7   |
| 11.  | Arizona        | 31-8    | 303    | 11   |
| 12.  | Texas          | 35-6    | 275    | 12   |
| 13.  | Clemson        | 37-4    | 244    | 16   |
| 14.  | LSU            | 28-15   | 241    | 15   |
| 15.  | Missouri       | 34-10   | 195    | 19   |
| 16.  | Tennessee      | 35-8    | 192    | 17   |
| 17.  | Kentucky       | 32-12   | 186    | 14   |
| 18.  | Louisiana      | 35-9    | 160    | 18   |
| 19.  | Virginia Tech  | 28-11   | 128    | 13   |
| 20.  | Michigan       | 24-5    | 122    | 20   |
| 21.  | Duke           | 34-10   | 105    | 21   |
| 22.  | Georgia        | 29-14   | 80     | 22   |
| 23.  | James Madison  | 27-1    | 63     | 24   |
| T24. | Minnesota      | 25-7    | 35     | 25   |
| T24. | UCF            | 34-12-1 | 35     | RV   |

Receiving Votes: Ole Miss (32), *Notre Dame (22)*, Wichita State (22), Boston (20), Auburn (9), Fresno State (9), *Liberty (6)*, Northwestern (4), *Louisville (3)*, Eastern Kentucky (1)

| GENERAL INFORMATION               |                                 |
|-----------------------------------|---------------------------------|
| University Name                   | Virginia Tech                   |
| Location<br>Founded<br>Enrollment | Blacksburg, Va.                 |
| Founded                           |                                 |
| Enrollment                        |                                 |
| President                         | Dr Timothy Sands                |
| Director of Athletics             | Whit Babcock                    |
| Nickname                          | Hokies                          |
| Mascot                            | Hokie Bird                      |
| Colors                            | Chicago Maroon and Burnt Orange |
| Affilliation                      | NCAA Division I                 |
| Conference                        | Atlantic Coast                  |
| Home Field                        | Tech Softball Park (TSP)        |
| Capacity                          |                                 |

#### INFORMATION

| 2020 Record                     |  |
|---------------------------------|--|
| 2020 Conference Record / Finish |  |
| Starters Returning / Lost       |  |
| Newcomers                       |  |

#### CTAFE

| STAFF                        |  |
|------------------------------|--|
|                              |  |
| Virginia Tech Record / Years |  |
| Overall Record / Years       |  |
| Assistant Coach              | Doug Gillis (Northwood)                            |
| Assistant Coach              | Mike Lewis (Missouri-Kansas City)                  |
| Volunteer Assistant Coach    | Andrew Stover (Virginia Western Community College) |
| Student Assistant            | Caitlyn Nolan (Virginia Tech)                      |
| Director of Operations       | Whitney Showalter (Virginia Tech)                  |
| Athletic Trainer             | Kristen Matthis (Pitt, UCF)                        |
| Strength & Conditioning      | Kelly Murphy (Cornell, Columbia)                   |
|                              |  |

| Roster |       |  |  |  |
|--------|-------|--|--|--|
| No.    | Name  |  |  |  |
| 2      | Jayme |  |  |  |
| 3      | Keely |  |  |  |

| 1105 | NOSTER             |     |     |      |      |                     |  |
|------|--------------------|-----|-----|------|------|---------------------|--|
| No.  | Name               | Yr. | B/T | Pos. | Ht.  | Hometown            | High School / Previous School          |
| 2    | Jayme Bailey       | So. | R/R | U    | 5-5  | Scott Depot, W.Va   | . Hurricane                            |
| 3    | Keely Rochard      | Jr. | R/R | Р    | 5-8  | Williamsburg, Va.   | Warhill                                |
| 4    | Darby Trull        | Jr. | L/L | OF   | 5-3  | Fort Mill, S.C.     | Nation Ford                            |
| 5    | Jenna Pearson      | Fr. | R/R | U    | 5-8  | North Stafford, Va  | . North Stafford                       |
| 7    | Keara Napoli       | Jr. | R/R | Р    | 5-6  | Alpharetta, Ga.     | Cambridge / Georgia                    |
| 8    | Kelsey Bennett     | So. | R/R | IF   | 5-5  | Buford, Ga.         | Buford                                 |
| 10   | Mackenzie Osborne  | Fr. | R/R | Р    | 5-9  | Richlands, Va.      | Richlands                              |
| 11   | Cana Davis         | Jr. | R/R | OF   | 5-9  | Harrisonburg, Va.   | Turner Ashby                           |
| 12   | Alexa Milius       | So. | R/R | U    | 5-2  | Thomaston, Conn     | n. Thomaston / Central Connecticut St. |
| 15   | Emma Yates         | Fr. | R/R | С    | 5-6  | Fairfax Station, Va | . South County                         |
| 16   | Meredith Slaw      | So. | L/R | IF   | 5-11 | Warsaw, Va.         | Rappahannock                           |
| 17   | Molly Jacobson     | Fr. | R/R | Р    | 6-0  | Waukee, Iowa        | Waukee                                 |
| 18   | Mackenzie Lawter   | Jr. | R/R | С    | 5-5  | South Boston, Va.   | Halifax County                         |
| 19   | Maddie Rountree    | Fr. | R/R | IF   | 5-11 | Smithfield, Va.     | Isle of Wight Academy                  |
| 20   | Maddy Federico     | Fr. | R/R | OF   | 5-6  | Midlothian, Va.     | Manchester                             |
| 21   | Kelsey Brown       | So. | L/R | OF   | 5-6  | Haymarket, Va.      | Battlefield / JMU                      |
| 22   | Maija Louko        | Fr. | R/R | IF   | 5-7  | Reston, Va.         | South Lakes                            |
| 24   | Morgan Overaitis   | So. | L/R | IF   | 5-4  | Canton, Mich.       | Salem / Michigan                       |
| 26   | Addy Greene        | Fr. | L/R | IF   | 5-9  | Suffolk, Va.        | Nansemond-Suffolk Academy              |
| 27   | Rebecca Ludowig    | Fr. | R/R | U    | 5-10 | Ashburn, Va.        | Rock Ridge                             |
| 28   | Grace Chavez       | So. | R/R | С    | 5-9  | Las Vegas, Nev.     | West Career & Technical Academy        |
| 31   | Kayleigh Addington | Jr. | R/R | С    | 5-7  | Lexington, Va.      | Rockbridge                             |
| 33   | Kaylee Hewitt      | Fr. | R/R | Р    | 6-2  | Murfreesboro, Ter   | nn. Riverdale                          |
| 34   | Ivy Rosenberry     | Fr. | R/R | Р    | 5-8  | Winchester, Va.     | James Wood                             |
| 90   | Emma Ritter        | Fr. | R/R | OF   | 5-9  | Perryville, Md.     | John Carroll                           |
| 97   | Cameron Fagan      | Fr. | L/R | IF   | 5-8  | Dunnellon, Fla.     | Dunnellon                              |
|      |                    |     |     |      |      |                     |  |



#### ACC Standings

| Team                    | Overall ACC Pct.   |
|-------------------------|--------------------|
| No. 13/13 Clemson       | 37-4 26-4 .902     |
| No. 6/6 Florida State   | 33-7-1 21-3-1 .817 |
| No. 22/21 Duke          | 34-10 22-10 .773   |
| No. 20/19 Virginia Tech | 28-11 19-11.718    |
| [RV/RV] Notre Dame      | 26-12 17-10 .684   |
| NC State                | 24-17 14-15 .585   |
| Syracuse                | 18-16 11-13 .529   |
| [/RV] Louisville        | 17-23-111-17-1.427 |
| Pitt                    | 16-27 11-22 .372   |
| North Carolina          | 12-23 8-17 .343    |
| Virginia                | 15-29 10-23 .341   |
| Georgia Tech            | 15-25 7-19 .375    |
| Boston College          | 10-27 6-19 .270    |
|                         |                    |

#### 2021 ACC Softball Preseason Coaches Poll

Florida State (141 points, nine first-place votes) Virginia Tech (136 points, four first-place votes)

Notre Dame (114 points) Duke (99 points) North Carolina (96 points) Clemson (88 points) Louisville (81 points) NC State (78 points) Georgia Tech (61 points) Syracuse (39 points) Pitt (31 points) Virginia (28 points) Boston College (22 points)

#### 2021 Preseason All-ACC Softball Team

Hannah Goodwin, Clemson, Fr., INF DJ Davis, Duke, Sr., INF Sydney Sherril, Florida State, Jr., INF Katie Marino, Notre Dame, Gr., INF **Kelsey Bennett, Virginia Tech, So., INF** Marissa Guimbarda, Clemson, Jr., OF Dani Morgan, Florida State, Sr., OF Taty Forbes, NC State, Sr., OF Jayme Bailey, Virginia Tech, So., OF Caylan Arnold, Florida State, Sr., P Brittany Pickett, North Carolina, Sr., P Keely Rochard, Virginia Tech, Jr., P Anna Shelnutt, Florida State, Sr., C Valerie Cagle, Clemson, Fr., UT

**GREENSBORO, N.C.** – Florida State leads all ACC teams with four selections to the 2021 Preseason All-ACC Softball Team and has been selected as the 2021 ACC preseason favorite in a vote of the league's 13 head coaches.

The Seminoles, who have won the last six ACC Softball Championships, received nine first-place votes. Coaches were not allowed to vote for their own teams.

Virginia Tech finished second in the poll with 136 points and four first-place votes, while Notre Dame was picked third with 114 points. Duke (99 points), North Carolina (96 points) and Clemson (88 points) were slated fourth, fifth and sixth, respectively. Louisville was picked seventh with 81 points, followed by NC State (78 points), Georgia Tech (61 points) and Syracuse in 10th with 39 points. Pitt finished with 31 points for 11th, and Virginia (28 points) and Boston College (22 points) rounded out the voting.

#### **US AND LU**

• Offensively, the Hokies and Flames are strikingly similar this season in a couple categories.

• The teams' batting averages are separated by one one-thousandth, as Tech is batting .300 and Liberty bats .299.

• Tech and Liberty have also put runs on the board at a similar clip this year with the Hokies scoring 5.59 runs per game while the Lady Flames average 5.49 runs.

#### **ROCHARD IN 25 FINALISTS**

 Pitcher Keely Rochard has been named a USA Softball Collegiate Player of the Year Top 25 Finalist.

• Rochard would be just the second Hokie to ever win the prestigious award behind Angela Tincher in 2008.

• The junior leads the country in shutouts (11), third in strikeouts (240) and fourth in wins (20) after leading the NCAA in all three categories in 2020.

#### **TRIPLING INTO HISTORY**

• Outfielder Kelsey Brown hit her fourth triple of the season versus Notre Dame [2] (4/23).

• The Haymarket, Virginia native is now tied for the sophomore school record in triples with Emma Strouth from 2017.

• Her four triples are good enough for third in the ACC in the category.

#### WELCOME BACK

• Shortstop Cameron Fagan returned to the Hokies' lineup vs. Notre Dame after missing the previous 15 games.

• The freshman did not look like she missed any time as she went 7 for 16 in the series with two runs batted in and a run scored.

• Fagan, hailing from Dunnellon, Florida, is hitting .411 this season in 21 games.

#### **STILL SOLID IN LOSSES**

• Despite an 0-2 weekend, pitcher Keely Rochard still put up some impressive numbers against Notre Dame.

• The junior maintained an 0.82 earned runs average in 17.0 innings versus the Fighting Irish and struck out 26 batters, including a 14-strikeout performance in Game 3 (4/24).

#### **FIRST TIME FOR EVERYTHING**

• When the Hokies suffered a four-game sweep at the hands of Notre Dame, it became the first time head coach Pete D'Amour had been swept in his head coaching career including his two-year tenure at Kennesaw State.

• In fact, it was just the third series D'Amour has lost, second as Virginia Tech head coach, and holds a 26-3-1 record in series of three games or

more, and has swept nine series.

#### FOUR AWAY FROM A HUN'DO

• Tech coach Pete D'Amour is four wins away from his 100th victory at Tech.

• The third-year skipper is sitting at 96 wins and would become the fastest Tech coach to 100 wins.

#### **SWIPIN' WITH EASE**

• Tech outfielder Kelsey Brown has had her fair share of steals with season, with racking up 25 on the year and has yet to be thrown out.

• That came to fruition on April 17 in Game 2 of Tech's doubleheader with Georgia Tech, when 'Brownie' got three steals in the contest.

• In doing so, she became the first Hokie in a decade to turn in three or more steals in a game. The last Hokie to do it was Kat Banks, who had three as well, versus Boston College on March 27, 2011.

#### **FIRST-INNING BONANZA**

• Tech scored eight runs in the first inning against Longwood in Game 2 of the doubleheader, batting around the order.

• The eight-run explosion marked the second-highest scoring inning this season for the Hokies, with the top mark being 12 that came in the fifth inning when they run-ruled NC State in Raleigh 17-4.

• Versus the Lancers, an RBI single started it then four doubles happened on scoring plays consecutively that was capped off with a run off of a fielder's choice.

#### **BETTER WITH THE PRESSURE**

• When the Hokies have runners on base, they sure know how to capitalize.

• They are batting .332 with runners in scoring position, which is actually better than their bases-empty batting average of .300.

• And to take it one step further, Tech is batting .653 (!) when there is a runner on third and less than two outs.

#### MACK ON ANOTHER LEVEL

• Catcher Mackenzie Lawter came into the Duke series batting .208, with going 5 of 24.

• Then after her career weekend, batting .500 and going 6 for 12 with a home run, double, three runs and a walk, she moved her season batting average up by almost a full point (!), with an improvement of .098 to be exact and was hitting .306 heading into the Longwood series, respectably.

#### **MOVING UP**

• Junior pitcher Keely Rochard passed Jasmin Harrell (2010-13, 588 Ks) for fifth on the Virginia Tech alltime strikeouts list at Louisville.

• She then passed Katie Maynard (2003-06, 650 Ks) to be fourth on the list this past weekend against Georgia Tech.

• The righty is 16 away from passing Maggie Tyler (2013-16, 700 Ks), as she has 684 Ks in her career.

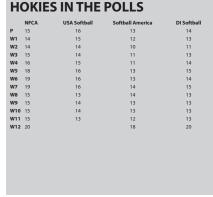
| MISCELLANEOU          | IS         |     |      |     |                                      |
|-----------------------|------------|-----|------|-----|--------------------------------------|
| Multiple Hit Games    | 2          | 3   | 4    | 5+  | Total                                |
| 21 Kelsey Brown       | 10         | 6   | -    | -   | 16                                   |
| 97 Cameron Fagan      | 9          | 1   | -    | -   | 10                                   |
| 2 Jayme Bailey        | 7          | 2   | -    | -   | 9                                    |
| 90 Emma Ritter        | 7          | -   | -    | -   | 7                                    |
| 8 Kelsey Bennett      | 4          | 2   | -    | -   | 6                                    |
| 4 Darby Trull         | 5          | -   | -    | -   | 5                                    |
| 11 Cana Davis         | 5          | -   | -    | -   | 5                                    |
| 26 Addy Greene        | 2          | 2   | -    | -   | 4                                    |
| 18 Mackenzie Lawter   | 2          | -   | -    | -   | 2<br>2                               |
| 24 Morgan Overaitis   | 2          | -   | -    | -   | 2                                    |
| 12 Alexa Milius       | 2          | -   | -    | -   | 2                                    |
| TEAM                  | 55         | 13  | 0    | 0   | 68                                   |
| Hitting Streaks       | Long       | est | Curr | ent |                                      |
| 97 Cameron Fagan      | 11         |     | 1    | 1   |                                      |
| 21 Kelsey Brown       | 11         |     | 4    |     |                                      |
| 2 Jayme Bailey        | 8          |     | -    |     |                                      |
| 4 Darby Trull         | 8          |     | -    |     |                                      |
| 12 Alexa Milius       | 6          |     | -    |     |                                      |
| 28 Grace Chavez       | 6          |     | -    |     |                                      |
| 18 Mackenzie Lawter   | 5          |     | -    |     |                                      |
| 26 Addy Greene        | 5          |     | -    |     |                                      |
| 24 Morgan Overaitis   | 4          |     | -    |     |                                      |
| 11 Cana Davis         | 4          |     | -    |     |                                      |
| 8 Kelsey Bennett      | 4          |     | 1    |     |                                      |
| 90 Emma Ritter        | 3          |     | -    |     |                                      |
| 16 Meredith Slaw      | 2          |     | -    |     |                                      |
| 31 Kayleigh Addington | 1          |     | -    |     |                                      |
| 19 Maddie Rountree    | 1          |     | -    |     |                                      |
|                       |            |     |      |     |                                      |
| Multiple RBI Games    | 2          | 3   | 4    | 5+  | Total                                |
| 2 Jayme Bailey        | 5          | 3   | 1    | -   | 9                                    |
| 8 Kelsey Bennett      | 3          | 2   | 1    | 1   | 7                                    |
| 11 Cana Davis         | 5          | -   | -    | -   |                                      |
| 26 Addy Greene        | 4          | 1   | -    | -   | 5                                    |
| 21 Kelsey Brown       | 3 -        |     | 1    | -   | 4                                    |
| 16 Meredith Slaw      | 2          | -   | 1    | -   | 3                                    |
| 97 Cameron Fagan      | 2 -<br>2 1 |     | -    | _   | 5<br>5<br>4<br>3<br>3<br>3<br>3<br>2 |
| 28 Grace Chavez       | 2          | 1   | _    | _   | 3                                    |
| 90 Emma Ritter        | 3          | -   | -    | -   | 3                                    |
| 4 Darby Trull         | 2          | _   | _    | _   | 2                                    |
|                       | 2          | -   |      | _   | 2                                    |

12 Alexa Milius 31 Kayleigh Addington 24 Morgan Overaitis 2 1 1 18 Mackenzie Lawter ΤΕΔΜ 5 49 8 1

#### Reached Base Streaks Longest Current 21 Kelsey Brown

| 8 Kelsey Bennett      | 15 | 2  |  |
|-----------------------|----|----|--|
| 97 Cameron Fagan      | 11 | 11 |  |
| 2 Jayme Bailey        | 10 | -  |  |
| 4 Darby Trull         | 8  | 1  |  |
| 18 Mackenzie Lawter   | 8  | -  |  |
| 28 Grace Chavez       | 7  | -  |  |
| 12 Alexa Milius       | 7  | -  |  |
| 26 Addy Greene        | 5  | -  |  |
| 11 Cana Davis         | 5  | -  |  |
| 24 Morgan Overaitis   | 4  | -  |  |
| 90 Emma Ritter        | 3  | -  |  |
| 16 Meredith Slaw      | 2  | -  |  |
| 31 Kayleigh Addington | 2  | 2  |  |
| 19 Maddie Rountree    | 2  | 1  |  |
| 22 Maija Louko        | 1  | 1  |  |
| 20 Maddy Federico     | 1  | 1  |  |
|                       |    |    |  |

X Softball•America



#### WHAT DO THEY DO WELL?

 Tech ranks highly in the nation in a few categories that has led to its success.

• The Hokies are eighth overall in shutouts (14), 34th in slugging percentage (.502), 26th in home runs per game (1.13) and 41st in batting average (.300).

• How do those stack up amongst its ACC peers? It is second in shutouts and batting average, third in slugging percentage and fourth in home runs per game. Individually, Keely Rochard ranks first in the ACC in hits allowed per seven innings (3.46), shutouts (11), strikeouts (240), while being second in wins (20) and ERA (1.07).

• Jayme Bailey is third in the ACC for RBIs per game (.95) and first in sac flies (4), while Kelsey Brown is third in batting average (.416) and in hits (52), and third for stolen bases per game (0.64).

#### **GET THAT DUB**

 Tech pitcher Keely Rochard is one of the best in the circle and is especially good at getting the win as well. • The Williamsburg, Virginia native is second in the country in wins, owning 20 on the year.

| Name (School)                      | INN   | w  | L | РСТ  |
|------------------------------------|-------|----|---|------|
| Kassidy Wilbur (Stephen F. Austin) | 174.2 | 25 | 3 | .893 |
| Gabbie Plain (Washington)          | 161.1 | 24 | 1 | .960 |
| Valerie Cagle (Clemson)            | 163.1 | 23 | 3 | .875 |
| Keely Rochard (Virginia Tech)      | 164.0 | 20 | б | .769 |
| Mary Haff (Arkansas)               | 147.1 | 20 | 4 | .833 |

#### SHUTOUT QUEEN

 Queen Keelz is tough to get a run on, ranking as the top pitcher in the country for shutouts so far this season.

• Rochard is tied for first nationally with 11 shutouts this year.

 Last season, the righty racked up seven and has 29 so far in her storied career.

| Name (School)                  | ERA  | к   | W-L  | so |
|--------------------------------|------|-----|------|----|
| Keely Rochard (Virginia Tech)  | 1.07 | 240 | 20-6 | 11 |
| Hailey Dolcini (Fresno State)  | 0.92 | 187 | 16-3 | 11 |
| Grace Vesco (St. Francis, Pa.) | 1.04 | 133 | 15-3 | 10 |

#### HITTING EXPLOSION

• The Hokies have four of their six all-time leaders in career batting average on the current roster (minimum 150 at-bats).

· Kelsey Brown (.400), Jayme Bailey (.362), Kelsey Bennett (.339) and Darby Trull (.334) are Nos. 1, 3, 5 and 6 on the all-time list, respectively.

| Name (Years)                  | BA   |
|-------------------------------|------|
| Kelsey Brown (2020-present)   | .400 |
| Jenna Rhodes (2006-09)        | .384 |
| Jayme Bailey (2019-present)   | .362 |
| Michelle Meadows (1997-00)    | .347 |
| Kelsey Bennett (2019-present) | .339 |
| Darby Trull (2018-present)    | .334 |

#### **ROCHARD VERSUS THE BEST**

 Keely Rochard has seen her fair share of ranked foes, with 10 to be exact.

• In those games, the junior is 6-4 and is coming off going 2-1 at then-No. 12/14 Duke.

· In the Duke series, she held the nationally-ranked Blue Devils, who averaged the most runs a game (6) in the ACC coming into the series, to just one run in the first game, three in the second game and three in the fourth - all well below their average.

#### **D'AMOUR HOLDS OWN VS. TOP 25**

• Tech coach Pete D'Amour is 10-8 versus the NFCA/ USA Today and USA Softball/ESPN.com Top 25 polls since his arrival to Tech.

 This season, he is 5-2 with winning two series against the two top-25 foes of then-No. 13/14 Florida State and then-No. 12/14 Duke.

#### **BEEN A MINUTE**

• When Tech took down No. 12/14 Duke on the road, it marked the first time it had won on the road against a ranked opponent since March 1, 2019, when it defeated then-No. 8/8 Georgia 7-6 in eight innings in Athens.

#### ALL GOOD THINGS COME TO AN END

· For the Hokies, they got to boast one of the crazier stats you'll ever find on the diamond.

 They got to hold their in-state rival Virginia to not reaching third base for seven straight games, which obviously means seven consecutive contests of shutout ball.

 But, as the saying goes, all good things must come to an end, and that incredible streak was snapped Wednesday at UVA in the bottom of the fifth inning.

• A runner would reach third on a wild pitch and then later score.

· How many UVA batters did that streak last on? It lasted on 173.

· Keely Rochard pitched in five of those games, while Carrie Eberle (now at Oklahoma State) pitched two.

#### GOING BACK TO BACK

 In the doubleheader vs. Radford on March 17, the Hokies went back-to-back multiple times.

• In Game 1, Cana Davis and Alexa Milius hit backto-back solo homers, each players' second homer of the year.

• In Game 2, Jayme Bailey, Kelsey Bennett and Morgan Overaitis went back-to-back-to-back, marking the first time Tech had accomplished the feat since Feb. 21, 2015.

#### WALK IT OFF

• Up 8-1 in the bottom of the fifth inning in Game 2 vs. Radford, Grace Chavez entered the game as a pinch hitter with two outs and belted one over the left field wall to end the game 9-1.

• It was the Hokies' first walk-off home run of the season and first since April 12, 2019 when Mackenzie Lawter walked off Virginia after five innings.

The homer was Chavez's fifth of the year and first

since Game 3 vs. No. 13/13 Florida State.

#### **BENNETT BOMBS**

• Since March 13, Kelsey Bennett has hit nine home runs, including her school record three homers in Sunday's win at NC State.

• The sophomore is leading the team with 10 homers on the season.

#### **2021 HONORS & AWARDS**

#### Inseason

Keely Rochard, USA Softball Collegiate Player of the Year Top 25 Finalist Keely Rochard, ACC Pitcher of the Week (March

30) Keely Rochard, ACC Pitcher of the Week (March

24) Keely Rochard, NFCA Pitcher of the Week (March 23)

Keely Rochard, NFCA Pitcher of the Week (Feb. 23)

Preseason Jayme Bailey, Preseason All-ACC Team Kelsey Bennett, Preseason All-ACC Team Keely Rochard, Preseason All-ACC Team Keely Rochard, JWOS Preseason First Team

All-American Keely Rochard, USA Softball Collegiate Player of the Year Watchlist

Keely Rochard, D1Softball Preseason Second

Team All-American Kelsey Bennett, Softball America Top-25 Sophomores

Keely Rochard, Softball America Top-25 Juniors Keely Rochard, D1Softball Preseason ACC Pitcher of the Year

Kelsey Bennett, Softball America Top 100 Players

Keely Rochard, Softball America Top 100 Players

#### **2020 HONORS & AWARDS**

#### ACC Weekly Honors

Keely Rochard, Pitcher of the Week (Feb. 25) Keely Rochard, Pitcher of the Week (March 3) Keely Rochard, Pitcher of the Week (March 10)

NFCA Honors Keely Rochard, Pitcher of the Week (March 3)

#### VaSID Awards

Keely Rochard, Pitcher of the Year Kaylee Hewitt, Rookie of the Year Pete D'Amour, Coach of the Year Jayme Bailey, First Team All-State Kelsey Bennett, First Team All-State Grace Chavez, First Team All-State Mackenzie Lawter, First Team All-State Keely Rochard, First Team All-State Kelsey Brown, Second Team All-State

#### Softball America

Keely Rochard, First Team All-American Keely Rochard, Top 100 Player Kelsey Bennett, Top 100 Player Jayme Bailey, Top 100 Player

#### Preseason

Jayme Bailey, JWOS Preseason Top 150 Player Jayme Bailey, Preseason All-ACC Team Keely Rochard, JWOS Preseason Top 150 Player Keely Rochard, Preseason All-ACC Team Darby Trull, JWOS Preseason Top 150 Player Darby Trull, Preseason All-ACC Team Darby Trull, Softball America Top 100 Kelsey Bennett, JWOS Preseason Top 150 Player Kelsey Bennett, Preseason All-ACC Team Kelsey Bennett, Softball America Top 100

#### **BAILEY ON ST. PATRICK'S DAY**

 In the doubleheader vs. Radford, sophomore Jayme Bailey went 4 for 5 with a double, triple and a home run for five runs batted in.

The West Virginia native leads the Hokies in both batting average at .417 and RBIs with 20.

 Bailey was second on the team last season in RBIs with 21 in 25 games.

#### **HAVE A DAY, HOKIES**

With eight home runs in the series finale at NC State, Tech set a new school record for home runs in a game.

- The team shattered the previous record of five home runs, hitting that in one inning vs. the Wolfpack.
- Sophomore Kelsey Bennett also broke the school

record for home runs in a game for a single player with three.

• Tech set a new record for most players to hit a home run in a game with six Hokies going yard.

#### **ROCHARD EARNS NATIONAL HONOR**

• After going 3-1 in the Clemson and Florida State series, beating the Seminoles twice including a one-hit shutout, Keely Rochard was named the Wilson NFCA Pitcher of the Week on Feb. 23.

 This is the fourth time in her career that Rochard was named the national pitcher of the week after accomplishing the feat once in 2020 and twice in 2019.

Rochard is currently 5-1 with a 0.57 ERA in 37.0

innings pitched, holding opponents to a .142 batting average.

#### FOUR BASES, FOUR TIMES

· Sophomore Grace Chavez has hit a home run in four straight games played, starting with the last game of the Clemson series and every game of the Florida State series.

 The Las Vegas native is second on the team with four home runs after ending last season with a team high seven home runs in 25 games.

#### I'll TAKE TWO

• Entering the day without turning a double play on the season, the Hokies infield turned five in the Clemson doubleheader (2/19), helping lead the team to back-to-back wins.

· Freshman second baseman Addy Greene had a hand in all five as Tech's defense and pitching held the Tigers to just one run on the day.

#### WHAT A RELIEF

 In Game 1 vs. Florida State, freshman pitcher Mackenzie Osborne relieved fellow freshman Ivy Rosenberry and held the Seminoles to just one hit in 4.0 innings.

• The Richlands, Virginia native allowed just two baserunners the entire outing, shutting FSU down the rest of the way.

 Osborne has appeared in two games this season, pitching 5.0 innings and allowing just one hit and one walk.

#### **PARTY LIKE ITS 2007**

 The Hokies were ranked No. 14 in the Week 2 USA Today/NFCA Coaches Poll it's highest ranking since 2007 and second-highest ranking ever.

• Tech was ranked No. 13 in the poll for one week in 2007, marking its highest rank in program history.

 The Hokies check in at No. 14 in the Week 2 ESPN. com/USA Softball Poll.

#### LOCKDOWN PITCHING

 Keely Rochard and Ivy Rosenberry did not allow a run to Kennesaw State in the three-game series to open the season.

• The Owls were seventh in the nation in 2020 in bat-

ting average, batting .350 as a team for the season.

 Rochard and Rosenberry held KSU to a .108 batting average, allowing just eight hits combined.

#### **EXTRA EXTRA**

• The Hokies hit eight extra-base hits at Kennesaw State, averaging over two per game, with five doubles, two home runs and one triple.

 Jayme Bailey and Emma Ritter lead the team with two a piece, a double and triple for Bailey and a double and home run for Ritter.

#### **NEW YEAR, SAME KEELY**

 Starting two out of the three games at Kennesaw State, pitcher Keely Rochard threw two complete game shutouts and struck out 18 batter while doing SO.

• Rochard led the country in 2020 in strikeouts (183), wins (15) and shutouts (7).

• In the 14.0 innings pitched this year, Rochard has allowed only five hits and walked ust two batters.

#### **SECOND TIMES THE CHARM**

 Freshmen Addy Greene and Emma Ritter both homered in their second career at-bats in Game 1 of the series at Kennesaw State.

 Ritter launched a lead-off solo shot in the fourth inning to increase Tech's lead to 3-0 and two batters later Greene hit a two-run bomb that gave the Hokies a 5-0 lead.

· Both Greene and Ritter started all three games of the series at second base and left field, respectively.

#### **QUITE THE DEBUT**

• Freshman Ivy Rosenberry made her first start in Game 2 at Kennesaw State, throwing a complete game shutout.

• The Virginia native allowed just three hits, no walks and struck out two.

• Rosenberry retired 21 of the 24 batters she faced.

#### THEY'RE BACK

 The Hokies bring back eight starters from last season's 21-4 team, including Keely Rochard, Kelsey Bennett, Jayme Bailey and Darby Trull.

 Kelsey Brown is also back after leading the team in stolen bases last season with 18 in 25 games.

 Catcher Mackenzie Lawter, Designated Player Grace Chavez and First Base Meredith Slaw are also back.

#### **IT'S BEEN A WHILE**

• Virginia Tech was ranked No. 15 to start the season the USA Today/NFCA Coaches Poll, its highest preseason ranking since 2008.

#### **NEED A BIGGER SHELF**

 Junior pitcher Keely Rochard racked in preseason awards before the 2021 season earning Preseason All-ACC Team, D1Softball & Justin's World of Softball Preseason All-American and named to the USA Softball Collegiate Player of the Year watchlist, to name a few.

• Rochard led the country in strikeouts (183), wins (15) and shutouts (7) in 2020.

#### **CLOSING THE GAP**

• Virginia Tech was picked to finish second in the conference behind Florida State in the 2021 ACC Preseason Coaches Poll.

• Tech received 136 points in the poll, just five behind Florida State's 141.

• The two teams were picked to finish first and second, respectively in the 2020 poll, but the Seminoles led the Hokies by a 18-point margin.

• The Hokies and Seminoles were the only teams in the conference to garner first-place votes with FSU receiving nine and VT four.

#### HOKIES STAY HOT IN FLORIDA

• Tech went 4-1 in Jacksonville at the JU/UNF Spring Break Challenge.

• The Spring Break Challenge was the second time this season the Hokies made the trip to Florida. Tech went 3-2 at the St. Pete/Clearwater Elite Invitational.

#### **ROCHARD NEARLY PERFECT**

• Keely Rochard threw her fourth-career no-hitter at Jacksonville, throwing seven innings and striking out 13 batters.

• A first-inning walk was the difference in the no-hitter and a perfect game, which would have been the second of her career.

• Rochard nearly threw back-to-back no-hitters against Stony Brook. The Seawolves got a hit with two outs in the bottom of the seventh to break up almost 14-straight innings of no-hit ball.

#### **TECH SWEEPS IN CHARLESTON**

• The Hokies went 5-0 at the Charleston Invitational last week, winning all five by at least five runs and two by run-rule.

• Tech beat Dartmouth 12-2 [5], Army 8-3, Bradley 9-1, North Carolina A&T 16-0 [5] and College of Charleston 5-0.

• Meredith Slaw led the team in RBIs for the weekend with eight in just seven at-bats. She set career-highs in RBIs (4), hits (2) and runs scored (2) vs. North Carolina A&T.

· Kaylee Hewitt threw her first career no-hitter.

#### **HEWITT THROWS NO-NO**

• Freshman Kaylee Hewitt threw her first career no-hitter against North Carolina A&T.

• She accomplished the feat with only 59 pitched thrown through five innings.

• Hewitt was one walk from a perfect game after she allowed a base on balls in the first inning and retired every batter after.

• She finished the game with seven strikeouts, one short of her career high.

#### **HOKIES IMPRESS IN CLEARWATER**

• Tech defeated three ranked opponents at the St. Pete/Clearwater Elite Invitational.

• The Hokies took down #18/17 South Carolina, #14/13 Minnesota and #21/23 Northwestern in Florida.

• Minnesota was the highest ranked opponent that Tech beat at a neutral site since No. 8 Georgia on March 1, 2019.

• The Hokies were ranked No. 24/25 following the weekend.

the Hokies last year.

#### SOMETHING ABOUT THE OPENER

Midweek 5: Liberty

• For the second straight season under Pete D'Amour's direction, the Hokies broke the school record for stolen bases in the season-opening weekend in 2020.

• Tech put together eight steals at Coastal Carolina last Friday night, topping the previous high of seven set versus Purdue last year.

• The Hokies, as stated on the first page, rank 10th in the country in steals per game (3.0).

#### RACK 'EM UP

• When pitcher Keely Rochard threw 15 chairs against Iowa, it marked the first time a Hokie had 15 Ks since Feb. 27, 2016, when Maggie Tyler had 15 of her own versus USC Upstate.

#### LITTLE CRAY TO SAY THE LEAST

• The improvement in numbers from 2018 to 2019 are pretty drastic to say the least thanks to a new coaching staff and players playing up to their potential.

• Below are just a few of the quite contrast in hitting and pitching numbers.

| Statistics         | '2018 | '2019 | Dif.  |
|--------------------|-------|-------|-------|
| Batting average    | .242  | .334  | +.092 |
| Hits               | 341   | 515   | +174  |
| Runs               | 172   | 395   | +223  |
| Home runs          | 35    | 97    | +62   |
| Doubles            | 69    | 98    | +29   |
| Pitcher strikeouts | 316   | 359   | +43   |
| ERA                | 2.34  | 1.98  | 0.36  |
| Shutouts           | 8     | 22    | +14   |
| Errors             | 48    | 47    | +1    |

#### STARTERS SUMMARY

|                   |    |    |    |    |    | Po | sitio | n  |    |    |    |    | 1   |     |     | Batti | ng O | rder |     |     |            |
|-------------------|----|----|----|----|----|----|-------|----|----|----|----|----|-----|-----|-----|-------|------|------|-----|-----|------------|
| Player            | GS | р  | с  | 1b | 2b | 3b | SS    | lf | cf | rf | of | dh | 1st | 2nd | 3rd | 4th   | 5th  | 6th  | 7th | 8th | <u>9th</u> |
| 8 Kelsey Bennett  | 39 |    |    |    |    | 26 | 13    |    |    |    |    |    |     |     |     | 5     | 25   | 3    | 5   | 1   |            |
| 2 Jayme Bailey    | 39 |    |    | 29 |    |    |       |    |    | 10 |    |    |     | 3   | 8   | 23    | 1    | 1    | 1   | 2   |            |
| 21 Kelsey Brown   | 37 |    |    |    |    |    |       | 35 | 2  |    |    |    | 36  |     |     |       |      |      |     |     | 1          |
| 4 Darby Trull     | 37 |    |    |    |    |    |       |    | 37 |    |    |    | .   | 7   | 1   |       | 1    | 14   | 6   | 1   | 7          |
| 26 Addy Greene    | 31 |    |    |    | 25 |    | 6     |    |    |    |    |    | .   | 7   |     |       |      | 3    | 2   | 8   | 11         |
| 18 Mackenzie Law  | 29 |    | 29 |    |    |    |       |    |    |    |    |    | .   | 3   | 1   |       | 2    | 1    | 2   | 6   | 14         |
| 90 Emma Ritter    | 27 |    |    |    |    |    |       | 4  |    | 23 |    |    |     |     |     |       | 3    | 4    | 13  | 5   | 2          |
| 3 Keely Rochard   | 25 | 25 |    |    |    |    |       |    |    |    |    |    |     |     |     |       |      |      |     |     |            |
| 12 Alexa Milius   | 22 |    | 10 |    |    | 10 |       |    |    |    |    | 2  |     |     | 5   | 1     | 1    | 1    | 4   | 7   | 3          |
| 97 Cameron Faga   | 21 |    |    |    |    |    | 20    |    |    |    |    | 1  | 3   | 18  |     |       |      |      |     |     |            |
| 11 Cana Davis     | 20 |    |    |    |    |    |       |    |    | 5  |    | 15 |     |     | 7   | 3     | 1    | 1    | 2   | 5   | 1          |
| 28 Grace Chavez   | 19 |    |    |    |    |    |       |    |    |    |    | 19 |     |     | 15  | 1     |      | 1    |     | 2   |            |
| 24 Morgan Overait | 19 |    |    |    | 14 | 3  |       |    |    | 1  |    | 1  |     | 1   | 2   |       | 4    | 9    | 2   | 1   |            |
| 16 Meredith Slaw  | 10 |    |    | 10 |    |    |       |    |    |    |    |    |     |     |     | 6     | 1    | 1    | 2   |     |            |
| 34 Ivy Rosenberry | 9  | 9  |    |    |    |    |       |    |    |    |    |    |     |     |     |       |      |      |     |     |            |
| 10 Mackenzie Osb  | 5  | 5  |    |    |    |    |       |    |    |    |    |    |     |     |     |       |      |      |     |     |            |
| 19 Maddie Rountr  | 1  |    |    | •  |    | •  | •     | •  | i  | •  | •  | 1  |     | •   | •   |       | •    |      |     | 1   |            |

#### A HISTORY LESSON

• Tech has been to nine regionals in its storied history, including five of the last nine years, and owns an overall record of 14-17 in regionals.

The kicker is that it hasn't made it out of one since 2008, when it went onto the Ann Arbor Super Regional and eventually the WCWS.
Of the nine NCAA regional trips, eight of the nine

have been on SEC campuses.

 Below are the Hokies' nine regional appearances and how they turned out.

| Site             | Year | Record | <b>Regional Winner</b> |
|------------------|------|--------|------------------------|
| Lexington, Ky.   | 2019 | 2-2    | Kentucky               |
| Knoxville, Tenn. | 2015 | 0-2    | Tennessee              |
| Knoxville, Tenn. | 2014 | 1-2    | Tennessee              |
| Lexington, Ky.   | 2013 | 3-2    | Kentucky               |
| Knoxville, Tenn. | 2012 | 2-2    | Tennessee              |
| Knoxville, Tenn. | 2008 | 3-1    | Virginia Tech          |
| Columbus, Ohio   | 2007 | 1-2    | Cal State Fullerton    |
| Knoxville, Tenn. | 2006 | 1-2    | Tennessee              |
| Knoxville, Tenn. | 2005 | 1-2    | Tennessee              |

#### TALK ABOUT A TURNAROUND

Under Tech coach Pete D'Amour's guidance, Tech cracked the NCAA record book for biggest turn-arounds.

• The minimum is 20 more wins than the previous season. Tech's 21 1/2-win differential is tied for the 18th-most in NCAA history and most since 2011, when Indiana had a 21 1/2-game turnaround.

#### ACC REGULAR-SEASON CHAMPS

• For the first time since 2007 and only the second time in school history, the Hokies came away with the best record in the ACC during the regular season.

Tech's 20-4 record in ACC play topped Florida State's clip of 19-5, giving them a one-game advantage and the crown. It also won the Coastal Division for the first time in program history.
But the Seminoles would get it done in the ACC Championship, winning the 10-team tournament on their home field.

#### THE BEST IN THE ACC

In 2019, Tech led the ACC in a few categories

when it came to the plate and the circle. • The Hokies boasted three team categories that

sat atop the league's stats.

• As a team, Tech had the best batting average (.334), fewest hits allowed (293) and shutouts (22).

#### US & OU

• Tech, made up of an elite pitching staff and a bunch of sound batters, was one of only two teams in the nationin 2019 to be in the top six nationally in shutouts (22) and batting average (.334).

• The other school was Oklahoma, the Big 12 champion and the WCWS runner-up.

• A comparison of the two juggernauts is below with the (#) signifying where the mark ranked in the land.

| School | BA        | HR/PG     | R/PG      | SHO     | ERA        |
|--------|-----------|-----------|-----------|---------|------------|
| OU     | .344 (#1) | 1.83 (#1) | 7.30 (#3) | 28 (#1) | 1.40 (#1)  |
| VT     | .334 (#4) | 1.67 (#3) | 6.81 (#6) | 22 (#4) | 1.98 (#20) |

## **TECH SOFTBALL PARK**



#### **QUICK FACTS**

Surface Dimensions (LF-CF-RF) First Game Seasons in Use Record at TSP vs. Ranked Teams Grass outfield, dirt infield 200-220-200 March 25, 1998, W, 8-6 (8 Inn.) vs. Charlotte 24th Season 288-141 (.671) Games: 429 18-33 (.353) Games: 51

#### **UNDER D'AMOUR**

| At TSP                    | 25-11 |
|---------------------------|-------|
| ACC Record at home        | 14-10 |
| vs. Nonconference at home | 11-1  |
| vs. Ranked Teams at home  | 1-1   |

The Virginia Tech softball team has the luxury of playing and practicing in some of the finest facilities on the East Coast. Using the Tech Softball Park, Softball Indoor Facility and a state-of-the-art weight room, the Hokies train in terrific facilities designed to help them win championships. Combined with a new locker room and one of the best scoreboard and video boards in the country, the Hokies have it all when it comes to what they need to win.

Tech Softball Park, which was completed in the fall of 1997, has dimensions of 200 feet down the lines and 220 feet to center field. In January of 2008, an additional 746 permanent seats were installed, bringing the capacity up from 336 to 1,024. The new bleachers match the ones that were already in place and now extend down to the end of both dugouts.

Thanks to an anonymous donation, TSP now has seatbacks in the section behind home plate, which was completed in fall 2017.

#### **OUT AHEAD**

• The Hokies in 2019 typically got off to a fast start, outscoring their opponents 235-32 in the first three innings of games in Year 1 of the Pete D'Amour era.

• They outscored their opponents 90-10 in the first inning, 62-11 in the second and 83-11 in the third.

• Tech went 45-3 when it scored first last year and an underwhelming 2-8 when its opponent scored first.

#### THE MOUNTAINTOP

• After winning all three of its games at Boston College for their final ACC series, the Hokies finished with the most ACC wins in school history, boasting 20 in 2019.

• Of those 20, 12 came on the road with Tech owning a perfect 12-0 record in ACC road games.

| Year | ACC Ws | <b>Overall Record</b> | Postseason            |
|------|--------|-----------------------|-----------------------|
| 2019 | 20     | 45-9 (20-4 ACC)       | Regionals (Lexington) |
| 2014 | 19     | 36-23 (19-9 ACC)      | Regionals (Knoxville) |
| 2008 | 16     | 49-19 (16-5 ACC)      | WCWS (Oklahoma City)  |
| 2007 | 15     | 49-16 (15-5 ACC)      | Regionals (Columbus)  |

#### I'M A MAN, I'M 40

• With getting a W vs. the Tar Heels, Tech eclipsed the 40-win plateau for the first time since 2012.

• It has only happened eight times in program history out of 24 years of being a program (1996). Below are the most wins in school history.

| Year | Wins | Overall Record        | Postseason             |
|------|------|-----------------------|------------------------|
| 1999 | 54   | 54-16 (14-2 A-10)     | L, A-10 title game     |
| 2008 | 49   | 49-19 (16-5 ACC)      | WCWS (OKC)             |
| 2007 | 49   | 49-16 (15-5 ACC)      | Regionals (Columbus)   |
| 2019 | 47   | 47-11 (20-4 ACC)      | Regionals (Lexington)  |
| 2005 | 44   | 44-25 (4-13 ACC)      | Regionals (Knoxville)  |
| 2012 | 42   | 42-21 (12-8 ACC)      | Regionals (Knoxville)  |
| 2002 | 42   | 42-18 (12-8 BIG EAST) | L, BIG EAST title game |
| 2000 | 41   | 41-22 (12-4 A-10)     | L, A-10 title game     |

#### SHUT 'EM DOWN

• Pitcher Keely Rochard had a knack for not allowing an opponent to sniff the plate in 2019.

• She was one of only 19 players to have 10 or more shutouts and finished tied for eighth in the land with 11 on the season.

• The Hokies have a chance of seeing a player who was also one of the top 19 players in Northwestern's Danielle Williams (13 shutouts) on Sunday.

#### A SENSE OF URGENCY

• The Hokies batted a sizzling .598 (79 of 132) with a runner on third base and there are less than two outs in 2019. Having a sense of urgency, Tech typically knocked that runner in - and then some.

#### THEY DIG THE LONG BALL

• Tech set a school record for the most home runs hit in a season in 2019, boasting 97 for the fifth most in the nation.

• What puts it in perspective is that they only hit 35 last season, including the team high for a player being just eight. Last season, the Hokies had four players with eight or more homers.

| School                 | G  | HR  | HR p/g |
|------------------------|----|-----|--------|
| Oklahoma (Big 12)      | 63 | 115 | 1.83   |
| Arizona (Pac-12)       | 62 | 110 | 1.77   |
| Virginia Tech (ACC)    | 58 | 97  | 1.67   |
| JMU (CAA)              | 61 | 102 | 1.67   |
| Arizona State (Pac-12) | 55 | 91  | 1.65   |

#### **DIAPER DANDIES**

• Kelsey Bennett and Jayme Bailey were named to the Schutt Sports/NFCA National Freshman of the Year Top 25 list on April 18, 2019, becoming the first-ever Hokies to make the list.

• With them making the list, they were one of only two schools to boast two players (UCLA).

• Bennett would make the top 10 list, as announced on May 9, 2019, the only freshie out of the ACC.

#### REJECTED

• Tech blanked in-state rival Virginia in all three games of the series in 2019, clinching a point in the Commonwealth Clash, as well as holding the Wahoos to never reaching third base or home plate.

• It marked the second straight year that the Hokies swept the Cavaliers and the first time ever holding an opponent scoreless in a three-game series.

#### **ROCHARD SPINS PERFECT GAME**

• After taking a loss to then-No. 8/8 Georgia in March, pitcher Keely Rochard got another chance in the circle versus a ranked team and did not disappoint.

• Rochard, who was quoted after the game saying she wanted another shot versus a top opponent, put together her best game yet against then-No. 20/17 JMU in Blacksburg, throwing a perfect game.

• The righty finished with 60 pitches in five innings of work, getting her 15 outs by nine pop ups, two grounders and four Ks.

• It marked the seventh perfect game in program history and first since Jasmine Harrell's on May 1, 2012, in a 9-0 win over Liberty in five innings.

# 2008 WOMEN'S COLLEGE WORLD SERIES TEAM



#### **QUICK FACTS**

| Record           | 49-19 (.721)               |
|------------------|----------------------------|
| ACC Record       | 16-5 (.752)                |
| Home             | 15-5 (.750)                |
| Away             | 18-5 (.782)                |
| Neutral          | 16-9 (.640)                |
| vs. Ranked Teams | 8-9                        |
| Highest Ranking  | No. 8 in final NFCA Poll   |
| Lowest Ranking   | No. 24 in Week 3 NFCA Poll |
|                  |                            |

#### THE RUN

ACC ChampionshipW, 7-4 Maryland | W, 2-0 Florida State | W 2-0 NC StateNCAA RegionalsW, 1-0 [10] Louisville | W, 4-0 Tennessee | L, 7-1 UT | W 4-2 UTNCAA Super RegionalsL, 1-0 Michigan | W, 1-0 Michigan | W, 6-1 MichiganWCWSL, 1-0 Texas A&M | L, 2-0 [9] Florida

In 2008, the Hokies reached new levels, culminating with a trip to Oklahoma City for the Women's College World Series. After finishing second in the regular season, the Hokies rolled through the ACC Tournament for the second time in a row, guaranteeing them their fourth straight NCAA Regional appearance.

Pitcher Angela Tincher led the way in the circle, winning All-America honors and National Player of the Year. She became only the third person at the time in NCAA softball history to rack up over 2,000 career strikeouts.

The Hokies made their first trip ever to the WCWS and finished the season with a school-record 50 wins, program-best 16 ACC wins and highest-ever finish in the NFCA poll with a No. 8 ranking in the final poll.

Tech also had a historic upset of the U.S. National Team, breaking the Red, White & Blue's 185-game, pre-Olympic exhibition tour winning streak with a 1-0 win on March 26.

| RESULTS        |                        |   |       |      |         |            |                     |        |      |  |
|----------------|------------------------|---|-------|------|---------|------------|---------------------|--------|------|--|
| Date           | Opponent               |   | Score | Inns | Overall | Conference | Pitcher of record   | Attend | Time |  |
| Feb 13, 2021   | at Kennesaw State-1    | w | 6-0   | 7    | 1-0-0   | 0-0-0      | K. Rochard (W 1-0)  | 80     | 2:35 |  |
| Feb 13, 2021   | at Kennesaw State-2    | w | 6-0   | 7    | 2-0-0   | 0-0-0      | Rosenberry (W 1-0)  | 80     | 1:48 |  |
| Feb 14, 2021   | at Kennesaw State      | w | 4-0   | 7    | 3-0-0   | 0-0-0      | K. Rochard (W 2-0)  | 80     | 1:43 |  |
| *Feb 18, 2021  | at Clemson             | L | 1-8   | 7    | 3-1-0   | 0-1-0      | K. Rochard (L 2-1)  | 234    | 1:59 |  |
| * Feb 19, 2021 | at Clemson-1           | w | 9-0   | 5    | 4-1-0   | 1-1-0      | Rosenberry (W 2-0)  | 372    | 1:31 |  |
| * Feb 19, 2021 | at Clemson             | W | 4-1   | 7    | 5-1-0   | 2-1-0      | K. Rochard (W 3-1)  | 372    | 1:55 |  |
| * Feb 20, 2021 | vs #13 Florida State-1 | L | 1-7   | 7    | 5-2-0   | 2-2-0      | Rosenberry (L 1-1)  | 88     | 2 ho |  |
| * Feb 20, 2021 | vs #13 Florida State-2 | W | 9-1   | 5    | 6-2-0   | 3-2-0      | K. Rochard (W 4-1)  | 88     | 1:45 |  |
| * Feb 21, 2021 | vs #13 Florida State   | w | 6-0   | 7    | 7-2-0   | 4-2-0      | K. Rochard (W 5-1)  | 88     | 2:11 |  |
| * Mar 12, 2021 | at NC State            | w | 4-2   | 7    | 8-2-0   | 5-2-0      | K. Rochard (W 6-1)  | 0      | 2:16 |  |
| * Mar 13, 2021 | at NC State-1          | L | 0-8   | 5    | 8-3-0   | 5-3-0      | Rosenberry (L 2-2)  | -      | 1:30 |  |
| * Mar 13, 2021 | at NC State-2          | W | 12-2  | 6    | 9-3-0   | 6-3-0      | K. Rochard (W 7-1)  | -      | 2:29 |  |
| * Mar 14, 2021 | at NC State            | w | 17-4  | 5    | 10-3-0  | 7-3-0      | K. Rochard (W 8-1)  | 0      | 2:05 |  |
| Mar 17, 2021   | RADFORD-1              | W | 11-1  | 5    | 11-3-0  | 7-3-0      | Rosenberry (W 3-2)  | 300    | 1:20 |  |
| Mar 17, 2021   | RADFORD-2              | w | 9-1   | 5    | 12-3-0  | 7-3-0      | M. Osborne (W 1-0)  | 300    | 1:35 |  |
| * Mar 19, 2021 | PITT                   | W | 9-0   | 5    | 13-3-0  | 8-3-0      | K. Rochard (W 8-1)  | 300    | 1:40 |  |
| * Mar 20, 2021 | PITT-1                 | L | 3-5   | 7    | 13-4-0  | 8-4-0      | Rosenberry (L 3-3)  | 300    | 2:10 |  |
| * Mar 20, 2021 | PITT-2                 | w | 5-0   | 7    | 14-4-0  | 9-4-0      | K. Rochard (W 10-1) | 300    | 2:10 |  |
| * Mar 21, 2021 | PITT                   | w | 2-0   | 7    | 15-4-0  | 10-4-0     | K. Rochard (W 11-1) | 300    | 1:50 |  |
| Mar 24, 2021   | VIRGINIA               | W | 7-0   | 7    | 16-4-0  | 10-4-0     | K. Rochard (W 12-1) | 300    | 2:04 |  |
| * Mar 26, 2021 | at Louisville          | w | 3-0   | 7    | 17-4-0  | 11-4-0     | K. Rochard (W 13-1) | 232    | 2:03 |  |
| * Mar 27, 2021 | at Louisville-1        | W | 2-0   | 7    | 18-4-0  | 12-4-0     | K. Rochard (W 14-1) | -      | 1:43 |  |
| * Mar 27, 2021 | at Louisville-2        | L | 2-3   | 7    | 18-5-0  | 12-5-0     | K. Rochard (L 14-2) | 256    | 1:40 |  |
| * Mar 28, 2021 | at Louisville          | W | 8-0   | 5    | 19-5-0  | 13-5-0     | K. Rochard (W 15-2) | 189    | 1:37 |  |
| Mar 30, 2021   | at Virginia            | w | 9-1   | 7    | 20-5-0  | 13-5-0     | K. Rochard (W 16-2) | 95     | 2;34 |  |
| * Apr 2, 2021  | at #12 Duke            | W | 4-1   | 7    | 21-5-0  | 14-5-0     | K. Rochard (W 17-2) | 0      | 2:16 |  |
| * Apr 3, 2021  | at #12 Duke-1          | w | 7-3   | 7    | 22-5-0  | 15-5-0     | K. Rochard (W 18-2) | -      | 2:17 |  |
| * Apr 3, 2021  | at #12 Duke-2          | W | 4-2   | (8)  | 23-5-0  | 16-5-0     | Rosenberry (W 2-0)  | -      | 2:17 |  |
| * Apr 04, 2021 | at #12 Duke            | L | 1-3   | 7    | 23-6-0  | 16-6-0     | K. Rochard (L 18-3) | 0      | 1:51 |  |
| Apr 07, 2021   | LONGWOOD-1             | W | 2-0   | 7    | 24-6-0  | 16-6-0     | K. Rochard (W 19-3) | -      | 1:24 |  |
| Apr 07, 2021   | LONGWOOD-2             | w | 11-6  | 7    | 25-6-0  | 16-6-0     | Rosenberry (W 5-3)  | 300    | 2:07 |  |
| * Apr 16, 2021 | GEORGIA TECH           | L | 4-6   | 7    | 25-7-0  | 16-7-0     | K. Rochard (L 19-4) | 300    | 2:12 |  |
| * Apr 17, 2021 | GEORGIA TECH-1         | w | 4-3   | 7    | 26-7-0  | 17-7-0     | Rosenberry (W 6-3)  | -      | 1:53 |  |
| * Apr 17, 2021 | GEORGIA TECH-2         | W | 10-4  | 7    | 27-7-0  | 18-7-0     | M. Osborne (W 2-0)  | 300    | 1:49 |  |
| * Apr 18, 2021 | GEORGIA TECH           | W | 12-0  | 5    | 28-7-0  | 19-7-0     | K. Rochard (W 20-4) | 300    | 1:31 |  |
| * Apr 23, 2021 | NOTRE DAME-1           | L | 1-2   | 7    | 28-8-0  | 19-8-0     | K. Rochard (L 20-5) | 150    | 2:10 |  |
| * Apr 23, 2021 | NOTRE DAME-2           | L | 5-6   | 7    | 28-9-0  | 19-9-0     | Rosenberry (L 6-4)  | 150    | 2:05 |  |
| * Apr 24, 2021 | NOTRE DAME             | L | 3-4   | (9)  | 28-10-0 | 19-10-0    | K. Rochard (L 20-6) | 150    | 2:55 |  |
| * Apr 25, 2021 | NOTRE DAME             | L | 1-3   | 7    | 28-11-0 | 19-11-0    | M. Osborne (L 2-1)  | 150    | 1:39 |  |

() extra inning game

#### THE LAST TIME VIRGINIA TECH..

| Recorded 10+ hits in a game                          | 12 vs. Georgia Tech [2] (4/17/21)                          |
|--|--|
| Recorded 15+ hits in a game                          | 16 at NC State (3/14/21)                                   |
| Scored 10+ runs in a game                            | 12 vs. Georgia Tech (4/18/21)                              |
| Scored 15+ runs in a game                            | 17 at NC State (3/14/21)                                   |
| Drew eight walks or more in a game                   | 8 vs. Dartmouth (2/21/20)                                  |
| Stole five or more bases in a game                   | 5 vs. Pitt [2] (3/20/21)                                   |
| Hit just 3 home runs in a game                       | 3 at George Mason (3/11/20)                                |
| Hit just 4 home runs in a game                       | 4 vs. Radford [2] (3/17/21)                                |
| Hit 4+ home runs in a game                           | 5 vs. Georgia Tech (4/18/21)                               |
| Had 3+ players with 3+ hits in a game 3-Lauren Duff, | 3-Emma Strouth & 3-Carolina Schoenewald, WCU [1] (4/25/17) |
| Turned a triple play                                 | No. 1 Florida State, L, 12-5 [5] [1] (3/10/17)             |
| Highest ranked opponent defeated                     | No. 4 Michigan, 6-2, at Gainseville, Fla. (2/20/99)        |
| Defeated ranked opponent at home                     | No. 20/17 JMU, 12-0 [5] (4/10/19)                          |
| Highest ranked opponent defeated at home             | No. 6 JMU, 2-1 (4/6/16)                                    |
| Defeated ranked opponent on the road                 | No. 12/14 Duke, 4-2 [2] (4/3/21)                           |
| Highest ranked opponent defeated on the road         | No. 6 Michigan, 6-1 (5/25/08)                              |
| Defeated ranked opponent at neutral site             | vs. No. 13/14 Florida State, 6-0, in Alanta, Ga. (2/21/21) |
| Highest ranked opponent defeated at neutral site     | No. 4 Michigan, 6-2, at Gainesville, Fla. (2/20/99)        |
| Defeated a top-10 team                               | No. 8 Georgia, 7-6 [8 inn.] (3/1/19)                       |
| Won a run-rule game                                  | vs. Georgia Tech, 12-0 [5 inn.] (4/18/21)                  |
| Lost a run-rule game                                 | at NC State [1], 8-0 [5 inn.] (3/13/21)                    |
| Won an extra-inning game                             | at No. 12/14 Duke [2], 4-2 [8 inn.] (4/3/21)               |
| Lost an extra-inning game                            | vs. Notre Dame, 4-3 [9 inn.] (4/24/21)                     |
| Was no-hit by  | Alexa Romero, vs. Syracuse, L, 2-0 (3/9/18)                |
|  |  |

#### THE LAST TIME A TECH PLAYER..

Recorded five hits in a game Caroline Schoenewald, vs. Lamar (2/8/18) Recorded four hits in a game Darby Trull, vs. Army (2/21/20) Drove in 5+ runs in a game 7. Kelsev Bennett at NC State (3/14/21) 4, Jayme Bailey at NC State (3/14/21) Scored 4+ runs in a game Alexa Milius at NC State (3/14/21) Hit a grand slam Hit 2+ home runs in a game 3, Kelsey Bennett at NC State (3/14/21) Player hit back-to-back home runs 2 inn. & 3 inn., Kelsey Bennett at NC State (3/14/21) Players hit back-to-back home runs Cana Davis and Alexa Milius vs. Radford [1] (3/17/21) Players hit back-to-back-to-back home runs 3rd inn. J. Bailey, K. Bennett and M. Overaitis vs. Radford [2] (3/17/21) Hit for the cycle Never Had 2+ doubles in a game 2, Kelsey Brown vs. Longwood [2] (4/7/21) Had 2+ triples in a game 2, Courtney Brinkman at ETSU (4/25/02) Drew 4+ walks in a game 4, Courtney Liddle vs. Miami (3/10/12) Stole 3+ bases in a game 3, Kelsey Brown vs. Georgia Tech [2] (4/17/21) Had a walk-off home run Grace Chavez vs. Radford [2], 9-1 [5] (3/17/21) Had a walk-off grand slam Betty Rose vs. Cornell, 8-4 (3/20/12) Had a walk-off hit Caroline Schoenewald vs. Liberty 1-0 [8] (4/10/18)

#### THE LAST TIME A TECH PLAYER..

| Struck out 15+ batters             | 16, Keely Rochard at Louisville (3/26/21)           |
|------------------------------------|---|
| Struck out 10+ batters             | 14, Keely Rochard vs. Notre Dame (4/24/21)          |
| Threw a no-hitter                  | Keely Rochard vs. Georgia Tech (4/18/21)            |
| Threw a 7-inning no-hitter         | Keely Rochard at Virginia (3/8/20)                  |
| Threw a 7-plus-inning no hitter    | Angela Tincher vs. Florida State (5/10/08)          |
| Threw a perfect game               | Keely Rochard vs. No. 20/17 JMU [5 Inn.] (4/10/19)  |
| Threw a 7-plus-inning perfect game | Angela Tincher vs. Florida State [8 Inn.] (3/24/07) |

#### THE LONGEST TECH GAMES..

| 14 Innings | Virginia Tech 3, Florida State 2; First Round of 2005 ACC Championship (College Park, Md.)                   |
|------------|--|
| 13 Innings | Virginia Tech 3, Marshall 2; 2013 NCAA Tournament (Lexington, Ky.)   |
| 12 Innings | BC 2, VT 1; 2003 (Chestnut Hill), VT 1, Louisville 0; 2005 NCAAs (Knoxville), Arizona 4, VT 3; 2008 (Tucson) |
| 11 Innings | VT 2, Liberty 1; 2000 (Chattanooga); VT 6, Nevada 5; 2005 (Las Vegas)  |
| 10 Innings | 10 times; last: Virginia Tech 6, Pitt 3; 2015 (Pittsburgh, Pa.)  |
| 9 Innings  | 26 times; last: Notre Dame 4, Virginia Tech 3; 4/24/21 (Blacksburg, Va.)                                     |

#### What's a Hokie?



The answer leads all the way back to 1896 when Virginia Agricultural and Mechanical College changed its name to Virginia Polytechnic Institute. With the change came the necessity for writing a new cheer and a contest for such a purpose was held by the student body.

Senior O.M. Stull won first prize for his "Hokie" yell which is still used today. Later, when asked if "Hokie" had any special meaning, Stull explained the word was solely the product of his imagination and was used only as an attention-getter for his yell. It soon became a nickname for all Tech teams and for those people loyal to Tech athletics.

The official university school colors - Chicago Maroon and Burnt Orange - also were introduced in 1896. The colors were chosen by a committee because they made a 'unique combination' not worn elsewhere at the time. The official definition of "Hokie" is "a loyal Virginia Tech Fan".

#### **'19 CLASS OF ACC COACHES**

• The Atlantic Coast Conference entered 2019 with five new softball head coaches from its then-12 member institutions, including Louisville's Holly Aprile, NC State's Jennifer Patrick-Swift, Pitt's Jodi Hermanek, Syracuse's Shannon Doepking and Virginia Tech's Pete D'Amour.

• Previously, Aprile was the head coach at Pitt, Patrick-Swift was the head coach at St. Francis, Hermanek was the head coach at Ohio, Doepking was the head coach at Dartmouth and D'Amour was the head coach at Kennesaw State.

| Name                   | Team          | Overall | Win.% |
|------------------------|---------------|---------|-------|
| Pete D'Amour           | Virginia Tech | 96-26   | .787  |
| Jennifer Patrick-Swift | NC State      | 74-50   | .597  |
| Holly Aprile           | Louisville    | 62-59-1 | .512  |
| Shannon Doepking       | Syracuse      | 50-58   | .463  |
| Jodi Hermanek          | Pitt          | 37-80   | .316  |

#### SOFTBALL INDOOR FACILITY

• The facility, which is attached to Rector Field House (track & field) and immediately adjacent to Tech Softball Park, opened the fall 2018 and provides the Hokies with an indoor infield for practice during inclement weather, along with four cages for hitting and pitching practice.

• The one-story building also features two coaches rooms, an equipment room, a team room, a film room, a mudroom and team facilities. The facility will be available to the program year-round and will have uses for practice, team events and gameday necessities. The new facility will encompass more than 16,000 square feet.

• The facility was designed by Cannon Designs and was built by Branch Associates of Salem, Virginia. This project was a part of a larger plan that vastly improved Rector Field House (track & field) and all of the adjacent athletics facilities. Total cost was roughly \$18 million.



| HOME RUN TRACKER                |                                 |                               |  |  |  |
|---------------------------------|---------------------------------|-------------------------------|--|--|--|
| Who                             | What                            | Count                         | When   |  |  |
| Emma Ritter                     | Solo HR to LC                   | 1-0 (4 inn.)                  | at Kennesaw State [1] (2/13/21)                              |  |  |
| Addy Greene                     | 2-run HR to RF                  | 0-0 (4 inn.)                  | at Kennesaw State [1] (2/13/21)                              |  |  |
| Jayme Bailey                    | 3-run HR to RF                  | 1-1 (3 inn.)                  | at Clemson [1] (2/19/21)                                     |  |  |
| Meredith Slaw                   | 3-run HR to RC                  | 1-1 (3 inn.)                  | at Clemson [1] (2/19/21)                                     |  |  |
| Grace Chavez                    | Solo HR to LL                   | 3-1 (3 inn.)                  | at Clemson [2] (2/19/21)                                     |  |  |
| Grace Chavez                    | Solo HR to LF                   | 1-0 (1 inn.)                  | vs. No. 13/14 Florida State [1] (2/20/21)                    |  |  |
| Grace Chavez                    | 3-run HR                        | 1-0 (3 inn.)                  | vs. No. 13/14 Florida State [2] (2/20/21)                    |  |  |
| Kelsey Bennett                  | 2-run HR                        | 0-0 (3 inn.)                  | vs. No. 13/14 Florida State [2](2/20/21)                     |  |  |
| Cameron Fagan                   | 3-run HR                        | 1-1 (5 inn.)                  | vs. No. 13/14 Florida State (2/21/21)                        |  |  |
| Grace Chavez                    | Solo HR                         | 3-2 (5 inn.)                  | vs. No. 13/14 Florida State (2/21/21)                        |  |  |
| Kelsey Bennett                  | Solo HR                         | 0-1 (4 inn.)                  | at NC State [2] (3/13/21)                                    |  |  |
| Kelsey Bennett                  | 2-run HR                        | 2-2 (2 inn.)                  | at NC State (3/14/21)  |  |  |
| Cana Davis                      | Solo HR                         | 0-0 (2 inn.)                  | at NC State (3/14/21)  |  |  |
| Kelsey Bennett                  | 2-run HR                        | 2-0 (3 inn.)                  | at NC State (3/14/21)  |  |  |
| Jayme Bailey                    | 2-run HR                        | 1-1 (5 inn.)                  | at NC State (3/14/21)  |  |  |
| Alexa Milius                    | Grand Slam                      | 3-2 (5 inn.)                  | at NC State (3/14/21)  |  |  |
| Cameron Fagan                   | Solo HR                         | 1-2 (5 inn.)                  | at NC State (3/14/21)  |  |  |
| Kelsey Bennett                  | 3-run HR                        | 0-0 (5 inn.)                  | at NC State (3/14/21)  |  |  |
| Morgan Overaitis                | Solo HR                         | 1-2 (5 inn.)                  | at NC State (3/14/21)  |  |  |
| Cana Davis                      | Solo HR to LF                   | 0-2 (3 inn.)                  | vs. Radford [1] (3/17/21)                                    |  |  |
| Alexa Milius                    | Solo HR to LC                   | 1-1 (3 inn.)                  | vs. Radford [1] (3/17/21)                                    |  |  |
| Kelsey Bennett                  | Solo HR to RF                   | 0-0 (4 inn.)                  | vs. Radford [1] (3/17/21)                                    |  |  |
| Kayleigh Addington              | 2-run HR to LC                  | 0-0 (4 inn.)                  | vs. Radford [1] (3/17/21)                                    |  |  |
| Jayme Bailey                    | 2-run HR to LF                  | 0-0 (4 inii.)<br>0-0 (3 inn.) | vs. Radford [2] (3/17/21)                                    |  |  |
| Kelsey Bennett                  | Solo HR to CF                   | 0-0 (3 inn.)                  | vs. Radford [2] (3/17/21)                                    |  |  |
| Morgan Overaitis                | Solo HR to RC                   | 1-1 (3 inn.)                  | vs. Radford [2] (3/17/21)                                    |  |  |
| Grace Chavez                    | Solo HR to LF                   | 2-0 (5 inn.)                  | vs. Radford [2] (3/17/21)                                    |  |  |
| Grace Chavez                    | Solo HR to CF                   | 2-2 (4 inn.)                  | vs. Virginaia (3/24/21)                                      |  |  |
| Morgan Overaitis                | Solo HR to RC                   | 0-1 (6 inn.)                  | vs. Virginia (3/24/21)<br>vs. Virginia (3/24/21)             |  |  |
| 5                               | 2-run HR to RC                  |                               | at Louisville (3/28/21)                                      |  |  |
| Cana Davis                      | Solo HR to LF                   | 0-1 (2 inn.)                  |  |  |  |
| Jayme Bailey<br>Kalsay Bannatt  |                                 | 3-1 (3 inn.)                  | at Louisville (3/28/21)                                      |  |  |
| Kelsey Bennett                  | Solo HR to CF                   | 2-2 (7 inn.)                  | at No. 12/14 Duke [1] (4/3/21)                               |  |  |
| Emma Ritter<br>Mackenzie Lawter | 2-run HR to LL<br>Solo HR to LF | 0-1 (8 inn.)<br>0-0 (5 inn.)  | at No. 12/14 Duke [2] (4/3/21)<br>at No. 12/14 Duke (4/4/21) |  |  |
| Jayme Bailey                    | Solo HR to LL                   | 0-0 (3 mil.)<br>0-1 (1 inn.)  | vs. Longwood [1] (4/7/21)                                    |  |  |
| Alexa Milius                    | Solo HR to LE                   | 1-0 (4 inn.)                  | vs. Longwood [1] (4/7/21)                                    |  |  |
| Cana Davis                      | 2-run HR to LF                  | 0-0 (3 inn.)                  | vs. Georgia Tech (4/16/21)                                   |  |  |
| Addy Greene                     | Solo HR to LC                   | 0-0 (2 inn.)                  | vs. Georgia Tech [1] (4/17/21)                               |  |  |
| Kelsey Bennett                  | 3-run HR to LC                  | 0-0 (2 inn.)                  | vs. Georgia Tech [2] (4/17/21)                               |  |  |
| Jayme Bailey                    | 2-run HR to LC                  | 0-1 (2 inn.)                  | vs. Georgia Tech (4/18/21)                                   |  |  |
| Cana Davis                      | 2-run HR to CF                  | 0-2 (3 inn.)                  | vs. Georgia Tech (4/18/21)                                   |  |  |
| Kelsey Bennett                  | 3-run to LC                     | 0-0 (3 inn.)                  | vs. Georgia Tech (4/18/21)                                   |  |  |
| Addy Greene<br>Maakanzia Lautar | 3-run to RC                     | 1-0 (3 inn.)                  | vs. Georgia Tech (4/18/21)                                   |  |  |
| Mackenzie Lawter                | Solo HR to LC                   | 3-2 (4 inn.)                  | vs. Georgia Tech (4/18/21)                                   |  |  |

#### **Home Run Totals**

Bennett (10) | Chavez (6) | Bailey (6) | Davis (5) | Overaitis (3) | Milius (3) | Greene (3) | Fagan (2) | Ritter (2) | Lawter (2) | Slaw (1) | Addington (1)

#### **HR Tidbits**

Total team HRs: 44 | First-pitch HRs: 13 | Full-count HRs: 3 | Leadoff HRs: 5 | Walkoff HRs: 1

25-2 0-9 3-0 18-2 1-7 1-1

18-1 0-9 1-0

11-8 6-3 11-0

23-5 2-1 3-5

15-4 6-1 7-6

12-4 9-4 7-3

28-3 0-7 0-1

10+ 6-0

10+ 0-0

| General Notes         |        |   |  |          |                        |          |              |          |                |                               |        |          |          | Midv       |
|-----------------------|--------|---|--|----------|------------------------|----------|--------------|----------|----------------|-------------------------------|--------|----------|----------|------------|
| D'AMOUR'S RECORD WHEN |        |   |  |          |                        | GAM      |              | CIIN     | л N Л Л        | DV                            |        |          |          |            |
| Total:                | 175-63 |   |  |          |                        |          | JAIV         | IE2      | 201            | /1101/4                       |        |          |          |            |
| Conference:           | 67-24  |   |  |          | -                      | _        | -            | _        | _              | -                             |        | -        | -        |            |
| Nonconference:        | 108-39 | Score b   |  | ngs      | 1                      | 2        | 3            | 4        | <b>5</b><br>35 | <b>6</b>                      | 7      | 8        | 9        | Total      |
| Home:                 | 71-27  | Virginia<br>Opponer   |  |          | 36<br>6                | 28<br>14 | 61<br>17     | 31<br>14 | 35<br>23       | 19<br>8                       | 6<br>4 | 2        | 0<br>1   | 218<br>87  |
| Away:                 | 61-22  | Opponei   | 11.5   |          | 0                      | 14       | 17           | 14       | 25             | 0                             | -      | 0        | 1        | 07         |
| Neutral:              | 43-14  |   | F  | Record   | when                   |          |              |          |                |                               |        |          |          |            |
| Day:                  | 128-47 |   |  |          | Overa                  |          | 28-1         |          |                |                               |        |          | 4 lea    |            |
| Night:                | 47-16  |   |  |          | onferen                |          | 19-1         |          |                |                               |        |          | tra      |            |
| 1-Run games:          | 29-22  |   | Non-Conference 9-0 tied<br>Home games 11-6 After 5 leading |          |                        |          |              |          | tied           |                               |        |          |          |            |
| 2-Run games:          | 22-9   |   |  |          | ay game                |          | 15-4         |          |                |                               |        |          | tra      |            |
| 5+Run games:          | 90-20  |   |  |          | eutral si              |          | 2-:          |          |                |                               |        |          |          |            |
| Extra innings:        | 9-7    |   |  |          | ay game                |          | 22-10        |          |                |                               |        | After    | 6 lea    |            |
| Shutouts:             | 65-12  |   |  |          | ht game                |          | 6-           |          |                |                               |        |          | tra      | iling      |
| Scoring 0-2 runs:     | 16-34  |   |  |          | eft start              |          | 3-(          |          |                |                               |        |          |          | tied       |
| Scoring 3-5 runs:     | 51-24  |   |  | VS KIC   | ght start<br>un game   | er       | 25-1:<br>1-4 |          |                |                               | L      | Hit 0 F  | omo      | runc       |
| Scoring 6-9 runs:     | 74-4   |   |  | 2-R      | un game                | 25<br>29 | 5-4          |          |                |                               | ſ      |          | home     |            |
| Scoring 10+ runs:     | 34-0   |   |  |          | un game                |          | 17-3         |          |                |                               |        | . 2+ ł   |          |            |
| Opponent 0-2 runs:    | 132-7  |   |  |          | ra inning              |          | 1-:          | 1        |                |                               |        |          |          |            |
| Opponent 3-5 runs:    | 36-22  |   |  |          | Shutou                 | ts       | 14-:         | 1        |                | Opp                           |        | nt 0 h   |          |            |
| Opponent 6-9 runs:    | 8-27   |   |  | <b>C</b> | 0.0                    |          | <u> </u>     | -        |                |                               |        | 1        |          |            |
| Opponent 10+ runs:    | 0-7    |   |  |          | ) 0-2 rui<br>. 3-5 rui |          | 3-1<br>8-4   |          |                |                               |        |          | 2+       | HKS        |
| Scored in 1st inning: | 84-10  |   |  |          | . 6-9 rui              |          | 11-(         |          |                |                               |        | Mad      | e 0 e    | rors       |
| Scores first:         | 148-20 |   |  |          | 10+ rui                |          | -6-0         |          |                | 1 error                       |        |          |          |            |
| Opp. scores first:    | 27-43  |   |  |          |                        |          |              |          |                |                               |        |          | 2+ e     | rrors      |
| After 4 leading:      | 135-8  |   | Op   |          | t 0-2 rui              |          | 23-          |          |                |                               |        |          |          |            |
| After 4 trailing:     | 10-44  |   |  |          | . 3-5 rui<br>. 6-9 rui |          | 4-!<br>1-!   |          |                | Opp. made 0 errors<br>1 error |        |          | rors     |            |
| After 4 tied:         | 24-11  |   |  |          | 10+ rui                |          | 0-0          |          |                |                               |        | ·····    |          |            |
| After 5 leading:      | 127-7  |   |  |          | 101 101                | 15       | 0.           | 0        |                |                               |        |          | 210      | 1013       |
| After 5 trailing:     | 8-43   |   | Sco  | ored in  | 1st innir              | ng       | 14-2         | 2        |                |                               | 0      | ut-hit   | oppo     | nent       |
| After 5 tied:         | 16-10  |   | 0  |          | red in 1               |          | 2-2          |          |                | Out-hit by opponent           |        |          |          |            |
| After 6 leading:      | 119-4  |   |  |          | cores fir              |          | 27-3         |          |                |                               |        | Hit      | ts are   | tied       |
| After 6 trailing:     | 4-44   |   |  | opp. s   | cores fir              | st       | 1-8          | D        |                |                               |        |          |          |            |
| After 6 tied:         | 12-7   | Record  | when   | team     | scores                 |          |              |          |                |                               |        |          |          |            |
| Hit 0 home runs:      | 53-41  | Runs  | 0  | 1        | 2                      | 3        | 4            | Ļ        | 5              | 6                             |        | 7        | 8        | 9          |
| Hit 1 home run:       | 51-18  | W-L   | 0-1  | 0-5      | 3-1                    | 1-2      | 6-           | 1        | 1-1            | 3-                            |        | 2-0      | 1-0      | 5-0        |
| Hit 2+ home runs:     | 71-4   | - ·   |  |          |                        |          |              |          |                |                               |        |          |          |            |
| Opponent 0 home runs: | 128-27 | Record  |  |          |                        |          |              |          | 5              | c                             |        | 7        | 0        | 0          |
| Opponent 1 home run:  | 35-20  | Runs<br>W-L   | 0<br>14-0  | 1<br>6-0 | 2<br>3-1               | 3<br>2-3 | 4<br>2-      |          | 5<br>0-1       | 6<br>1-                       |        | 7<br>0-1 | 8<br>0-2 | 9<br>0-0   |
| Opponent 2+ HRs:      | 14-16  | VV-L  | 14-0   | 0-0      | <b>J</b> -1            | 2-3      | 2            | 1        | 0-1            | 1-                            | 2      | 0-1      | 0-2      | . 0-0      |
| Made 0 errors:        | 85-25  | Record  | when   | leadir   | ng after               | :        |              |          |                | W                             | HE     | RE TH    |          | т          |
| Made 1 error:         | 52-17  | Inn.  | 1  | 2        | 3                      | 4        | 5            |          | 6              |                               |        |          |          | on the sq  |
|                       | 34-22  | W-L   | 13-1   | 16-1     | 22-4                   | 25-2     | 2 18         | -2       | 18-1           |                               |        |          |          | ing three  |
| Made 2+ errors:       |        | Basard  | <b>b</b> =   | -        |                        |          |              |          |                |                               |        | ,        |          | est and No |
| Opp. made 0 errors:   | 58-22  | Record when trailing after:each from the MidwestInn.123456Virginia is where the n |  |          |                        |          |              |          |                |                               |        |          |          |            |
| Opp. made 1 error:    | 60-18  | W-L 1-1 2-5 0-6 0-9 1-7 0-9 on the team, making up 58 pe                          |  |          |                        |          |              |          |                |                               |        |          |          |            |
| Opp. made 2+ errors:  | 58-22  |   |  |          |                        | 0 5      | -            | •        | 55             |                               |        |          |          | ular spot, |
| Out-hit opponent:     | 152-10 | Record  |  |          |                        |          |              |          |                |                               |        |          |          | one playe  |
| Out-hit by opponent:  | 14-44  | Inn.  | 1  | 2        | 3                      | _4       | _5           |          | 6              | tw                            |        |          | euidi    | one playe  |
| Hits are tied:        | 8-9    | W-L   | 14-9   | 10-5     | 6-1                    | 3-0      | 1-           | 1        | 1-0            |                               | 0.     |          |          |            |



WHEN THE LONG BALL... • If a player under Coach D'Amour hits a home run, the outcome is likely over. D'Amour is 51-18 when there is one homer and 71-4 if two or more.

#### STATES

| Virginia (15) |                   |     |                    |  |  |  |  |
|---------------|-------------------|-----|--------------------|--|--|--|--|
| #3            | Keely Rochard     | #5  | Jenna Pearson      |  |  |  |  |
| #10           | Mackenzie Osborne | #11 | Cana Davis         |  |  |  |  |
| #15           | Emma Yates        | #16 | Meredith Slaw      |  |  |  |  |
| #18           | Mackenzie Lawter  | #19 | Maddie Rountree    |  |  |  |  |
| #20           | Maddy Federico    | #21 | Kelsey Brown       |  |  |  |  |
| #22           | Maija Louko       | #26 | Addy Greene        |  |  |  |  |
| #27           | Rebecca Ludowig   | #31 | Kayleigh Addington |  |  |  |  |
| #34           | Ivy Rosenberry    |     |                    |  |  |  |  |

squad who repree out West and two lortheast.

players (15) are from ercent.

t, the only other yer, is Georgia with

#### **STATES**

| Georg                | ia (2)                              |                       |                                |
|----------------------|-------------------------------------|-----------------------|--------------------------------|
| #7                   | Keara Napoli                        | #8                    | Kelsey Bennett                 |
| <u>Conne</u><br>#12  | e <u>cticut (1)</u><br>Alexa Milius | <u>Florida</u><br>#97 | <u>(1)</u><br>Cameron Fagan    |
| <u>lowa (</u><br>#17 | <u> </u>                            | <u>Maryla</u><br>#90  |                                |
| <u>Michic</u><br>#24 |                                     | <u>Nevada</u><br>#28  |                                |
| <u>South</u><br>#4   | <u>Carolina (1)</u><br>Darby Trull  | <u>Tennes</u><br>#33  | <u>see(1)</u><br>Kaylee Hewitt |
| West V               | <u> (irginia (1)</u>                |                       |                                |

Jayme Bailey #2



#### 2019 RECORDS

#### **TEAM BATTING**

 Tech had its best season at the plate in school history, being in its 24th season.

• The Hokies broke seven school records in the team batting category for a single season.

- Batting average: .334
- Slugging percentage: .598
- On-base percentage: .417
- Runs scored: 395
- Home runs: 97
- RBIs: 368
- Total bases: 922

• They also broke and tied some records for most in a single game.

• Home runs in a game : Tied at No. 1 with five set twice in 2019 (at NC State on March 16 and at Pitt on March 23).

• Most stolen bases in a game: Seven versus Purdue on Feb. 10.

• Most home runs hit in a game by an individual: Two done by Kelsey Bennett (vs. Texas State on Feb. 23), Caitlyn Nolan (at Radford on Feb. 27 and vs. UAB on March 2), Mackenzie Lawter vs. Binghamton (March 19) and Lauren Duff (vs. JMU on March 10).

#### SEASON LEADERS

• The record book for season leaders took a big hit in 2019.

• The offensive end was where most of the damage was made, but there were some records in the circle.

• This slugging percentage stat is insane - the top five slugging percentages in school history had four in one season.

• No. 1 Kelsey Bennett (.725), No. 2 Caitlyn Nolan (.720) No. 3 Emma Strouth (.705) and No. 4 Darby Trull (.642).

• Runs scored: Tied No. 1 Emma Strouth (50) and No. 1 Al Velazquez (50).

• Home runs: No. 1 Caitlyn Nolan (19)

• RBIs: No. 1 Emma Strouth (68), No. 2 Caitlyn Nolan (55).

Sacrifice Flies: Tied No. 1 Caitlyn Nolan (6)
 Pitching winning percentage: No. 1 Keely

- Rochard (.880).
- On-base percentage: No. 2 Jayme Bailey (.497).

#### **BY CLASS LEADERS**

• The Hokies rewrote the record book for accomplishments broken up by their year in school.

• The freshman records:

- Home runs: Kelsey Bennett (14)
- Total bases: Kelsey Bennett (116)
- Batting average: No. 1 Jayme Bailey (.380)
  Slugging percentage: No. 1 Kelsey Bennett
- (.725)
- The sophomore records:
- Runs scored: Al Velazquez (50)
- Batting average: No. 1 Darby Trull (.406)
- Slugging percentage: No. 1 Darby Trull (.642)
- Shutouts: Keely Rochard (11)
- The senior records:
- Runs scored: Emma Strouth (50)
- Hits: Emma Strouth (74)
- Home runs: Caitlyn Nolan (19)
- RBIs: Emma Strouth (68)
- Batting average: No. 1 Emma Strouth (.404)
- Slugging percentage: No. 1 Caitlyn Nolan
- (.720)
  - Sacrifice flies: Caitlyn Nolan (6)

## **TEAM/INDIVIDUAL HIGHS**

At bats:

#### TEAM GAME HIGHS

#### INDIVIDUAL GAME HIGHS

#### Batting 5 - Kelsey Brown vs Notre Dame (Apr 24, 2021)

|   | Dating  |
|---|---|
| At bats:<br>Runs scored:<br>Hits:<br>RBIs:<br>Doubles:<br>Triples:<br>Home runs:<br>Total bases:<br>Walks:<br>Strikeouts:<br>Sac hits:<br>Sac hits:<br>Stolen bases:<br>Hit by pitch:<br>Caught stealing:<br>Runners LOB: | 35       vs Notre Dame (Apr 24, 2021)         17       at NC State (Mar 14, 2021)         16       at NC State (Mar 14, 2021)         17       at NC State (Mar 14, 2021)         4       vs Longwood (Apr 07, 2021)         2       at Duck (Apr 3, 2021)         8       at NC State (Mar 14, 2021)         11       at NC State (Mar 14, 2021)         8       at NC State (Mar 14, 2021)         9       vs Longwood (Apr 07, 2021)         9       vs Iorida State (Feb 20, 2021 at Atlanta. Ga.)         1       (T fimes)         2       vs Virginia (Mar 24, 2021)         3       at Virginia (Mar 24, 2021)         4       vs Virginia (Mar 30, 2021)         5       vs Corrgin Ech (Apr 7, 2021)         6       vs Pitt (Mar 19, 2021)         16       vs Georgia Tech (Apr 16, 2021)         17       vimes/out (Apr 30, 2021)         18       vs Georgia Tech (Apr 16, 2021)         19       at Kennesaw State (Feb 13, 2021)         19       at Kennesaw State (Feb 13, 2021)         19       vs Notre Dame (Apr 24, 2021)         19       vs Notre Dame (Apr 24, 2021) |
| Hit into DP:  | 2 - at Louisville (Mar 27, 2021)  |
|   | Fielding  |
| Putouts:<br>Assists:<br>Errors:<br>Passed balls:  | 27       - vs Notre Dame (Apr 24, 2021)         17       - at Kennesaw State (Feb 13, 2021)         3       - at Clemson (Feb 18, 2021)         3       - at Virginia (Mar 30, 2021)         3       - vs Notre Dame (Apr 24, 2021)         1       - (4 times)   |
| DPs turned:   | 3 - at Clemson (Feb 19, 2021)   |
|   | Pitching  |
| Innings pitched:<br>Runs allowed:<br>Earned runs:<br>Walks allowed:<br>Strikeouts:  | 9.0 - vs Notre Dame (Apr 24, 2021)<br>8 - at Clemson (Feb 18, 2021)<br>8 - at NC State (Mar 13, 2021)<br>8 - at NC State (Mar 13, 2021)<br>8 - at NC State (Mar 13, 2021)<br>9 - vs Pitt (Mar 20, 2021)   |
| Hits allowed:<br>Doubles allowed:<br>Triples allowed:   | 19       vs Fitt (Mar 21, 2021)         13       vs Notre Dame (Apr 23, 2021)         2       (5 times)         1       - at NC State (Mar 13, 2021)         1       - at NC State (Mar 13, 2021)   |
|   | - A second second second  |

| AL Dats.         | 5   |   | Reisey Brown vs Notre Dame (Apr 24, 2021)              |
|------------------|-----|---|--|
|                  | 5   | - |  |
| Runs scored:     |     | - |  |
| Hits:            | 3   | - | (13 times )  |
| RBIs:            | 7   | - | Kelsey Bennett at NC State (Mar 14, 2021)              |
| Doubles:         | 2   | - | Morgan Overaitis vs Pitt (Mar 20, 2021)                |
|                  | 2   | - | Kelsey Brown vs Longwood (Apr 07, 2021)                |
| Triples:         | 1   | - | (11 times )  |
| Home runs:       | 3   | - | Kelsey Bennett at NC State (Mar 14, 2021)              |
| Total bases:     | 12  | - | Kelsey Bennett at NC State (Mar 14, 2021)              |
| Walks:           |     | - | Meredith Slaw at Kennesaw State (Feb 13, 2021)         |
|                  | 3   | - | Mackenzie Lawter at Kennesaw State (Feb 13, 2021)      |
| Strikeouts:      |     | - | Darby Trull at Virginia (Mar 30, 2021)                 |
| Sac hits:        |     | - | (7 times )   |
| Sac flies:       | 1   | - | (16 times )  |
| Stolen bases:    | 3   | - | Kelsey Brown vs Georgia Tech (Apr 17, 2021)            |
| Hit by pitch:    | 2   | - | Mackenzie Lawter vs Georgia Tech (Apr 16, 2021)        |
| Caught stealing: | 1   | - | (7 times )   |
| Runners LOB:     | 5   | - | Kelsey Bennett vs Georgia Tech (Apr 16, 2021)          |
|                  |     |   | Fielding   |
|                  |     |   |  |
| Putouts:         | 19  | - | Alexa Milius vs Pitt (Mar 21, 2021)                    |
| Assists:         | 6   |   |  |
|                  | 6   | - |  |
| Errors:          | 2   | - | (4 times )   |
| Passed balls:    | 1   | - | (4 times )   |
|                  |     |   | Pitching   |
|                  |     |   | Fitching   |
| Innings pitched: | 9.0 | - | Keely Rochard vs Notre Dame (Apr 24, 2021)             |
| Runs allowed:    |     | - | Ivy Rosenberry vs Florida State (Feb 20, 2021 at Atlan |
| Earned runs:     | 4   | - | (6 times )   |
| Mallin allauradi | 0   |   | Kooly Dechard at NC State (Mar 12, 2021)               |

inta. Ga.) 
 4
 - (6 times)

 8
 - Keely Rochard at NC State (Mar 13, 2021)

 9
 - Keely Rochard vs Pitt (Mar 20, 2021)

 19
 - Keely Rochard vs Pitt (Mar 21, 2021)

 11
 - Ivy Rosenberry vs Notre Dame (Apr 23, 2021)

 2
 - (4 times)

 1
 - Ivy Rosenberry at NC State (Mar 13, 2021)

 1
 - Keely Rochard at NC State (Mar 13, 2021)

 2
 - (6 times)

 2
 - (6 times)

 2
 - Keely Rochard at Duke (Apr 2, 2021)

 3
 - Keely Rochard at Duke (Apr 2, 2021)
 Walks allowed: Strikeouts: 8 19 19 11 Hits allowed: Doubles allowed: Triples allowed: Homers allowed: Wild pitches: Hit batters:

OPPONENT TEAM GAME HIGHS

Batting

#### **OPPONENT TEAM/INDIVIDUAL HIGHS**

#### OPPONENT TEAM GAME HIGHS

#### Batting

| At bats:         | 35  | - | vs Notre Dame (Apr 23, 2021)                    |
|------------------|-----|---|---|
| Runs scored:     |     |   | at Clemson (Feb 18, 2021)                       |
|                  | 8   | - | at NC State (Mar 13, 2021)                      |
| Hits:            | 13  | - | vs Notre Dame (Apr 23, 2021)                    |
| RBIs:            | 8   | - | at NC State (Mar 13, 2021)                      |
| Doubles:         | 2   | - | (5 times )                                      |
| Triples:         | 1   | - | at NC State (Mar 13, 2021)                      |
|                  | 1   | - | at NC State (Mar 13, 2021)                      |
| Home runs:       | 3   | - | at NC State (Mar 13, 2021)                      |
| Total bases:     | 22  | - | at NC State (Mar 13, 2021)                      |
| Walks:           | 8   | - | at NC State (Mar 13, 2021)                      |
| Strikeouts:      |     |   | vs Pitt (Mar 20, 2021)                          |
|                  |     | - | vs Pitt (Mar 21, 2021)                          |
| Sac hits:        | 2   | - | at Duke (Apr 2, 2021)                           |
|                  |     |   | vs Notre Dame (Apr 24, 2021)                    |
| Sac flies:       |     |   | (8 times )                                      |
| Stolen bases:    | 3   |   | at NC State (Mar 13, 2021)                      |
|                  |     |   | vs Pitt (Mar 21, 2021)                          |
|                  | 3   |   |   |
| Hit by pitch:    | 3   |   | at Duke (Apr 2, 2021)                           |
| Caught stealing: |     |   | (7 times )                                      |
| Runners LOB:     | 9   |   |   |
| Hit into DP:     | 3   | - | at Clemson (Feb 19, 2021)                       |
|                  |     |   |   |
|                  |     |   | Fielding  |
| Putouts:         | 27  |   | vs Notre Dame (Apr 24, 2021)                    |
| Assists:         |     |   | at Kennesaw State (Feb 13, 2021)                |
| Errors:          |     |   | at Louisville (Mar 28, 2021)                    |
| Passed balls:    |     |   | (6 times )                                      |
| DPs turned:      | 2   |   | at Louisville (Mar 27, 2021)                    |
| bi s tamea.      | 2   |   |   |
|                  |     |   | Pitching  |
| Innings pitched: | 9.0 | _ | vs Notre Dame (Apr 24, 2021)                    |
| Runs allowed:    | 17  |   | at NC State (Mar 14, 2021)                      |
| Earned runs:     | 17  |   | at NC State (Mar 14, 2021)                      |
| Walks allowed:   |     |   | vs Longwood (Apr 07, 2021)                      |
| Strikeouts:      | 9   |   | vs Florida State (Feb 20, 2021 at Atlanta. Ga.) |
| Hits allowed:    | 16  |   | at NC State (Mar 14, 2021)                      |
| Doubles allowed: |     |   | vs Longwood (Apr 07, 2021)                      |
| Triples allowed: | 2   |   | at Duke (Apr 3, 2021)                           |
| Homers allowed:  | 8   |   | at NC State (Mar 14, 2021)                      |
| Wild nitches     | 2   |   | (4 times )                                      |

| ubles allowed:  | 4 | - | vs Longwood (Apr 07, 2021) |
|-----------------|---|---|----------------------------|
| riples allowed: | 2 | - | at Duke (Apr 3, 2021)      |
| mers allowed:   | 8 | - | at NC State (Mar 14, 2021) |
| Wild pitches:   |   |   | (4 times )                 |
| Hit batters:    | 3 | - | at Virginia (Mar 30, 2021) |
|                 | 2 |   | (Ann. 07, 2021)            |

3 - vs Longwood (Apr 07, 2021) 3 - vs Georgia Tech (Apr 16, 2021)

#### 35 vs Notre Dame (Apr 23, 2021) 8 at Clemson (Feb 18, 2021) 8 at NC State (Mar 13, 2021) 13 vs Notre Dame (Apr 23, 2021) 9 vb NC State (Mar 12, 2021) At bats: Runs scored: Hits:

| RBIs:            | 8  | - | at NC State (Mar 13, 2021)       |
|------------------|----|---|----------------------------------|
| Doubles:         | 2  | - | (5 times )                       |
| Triples:         | 1  | - | at NC State (Mar 13, 2021)       |
|                  | 1  | - |                                  |
| Home runs:       | 3  | - | at NC State (Mar 13, 2021)       |
| Total bases:     | 22 | - | at NC State (Mar 13, 2021)       |
| Walks:           | 8  | - | at NC State (Mar 13, 2021)       |
| Strikeouts:      | 19 | - | vs Pitt (Mar 20, 2021)           |
|                  | 19 | - | vs Pitt (Mar 21, 2021)           |
| Sac hits:        | 2  | - | at Duke (Apr 2, 2021)            |
|                  | 2  | - | vs Notre Dame (Apr 24, 2021)     |
| Sac flies:       | 1  | - | (8 times )                       |
| Stolen bases:    | 3  |   | at NC State (Mar 13, 2021)       |
|                  | 3  | - | vs Pitt (Mar 21, 2021)           |
|                  | 3  | - | at Duke (Apr 04, 2021)           |
| Hit by pitch:    | 3  | - | at Duke (Apr 2, 2021)            |
| Caught stealing: | 1  | - | (7 times )                       |
| Runners LOB:     |    | - | at NC State (Mar 13, 2021)       |
| Hit into DP:     | 3  | - | at Clemson (Feb 19, 2021)        |
|                  |    |   |                                  |
|                  |    |   | Fielding                         |
| Putouts:         | 27 | - | vs Notre Dame (Apr 24, 2021)     |
| Assists:         | 13 | - | at Kennesaw State (Feb 13, 2021) |
| Errors:          | 5  | - | at Louisville (Mar 28, 2021)     |
| Passed balls:    |    | - | (6 times )                       |
| DPs turned:      | 2  | - | at Louisville (Mar 27, 2021)     |
|                  |    |   |                                  |

#### Pitching

| Runs allowed: 1<br>Earned runs: 1<br>Walks allowed:<br>Strikeouts: | 17<br>8<br>9<br>16<br>4<br>2<br>8<br>2<br>3<br>3 |  | vs Notre Dame (Apr 24, 2021)<br>at NC State (Mar 14, 2021)<br>at NC State (Mar 14, 2021)<br>vs Longwood (Apr 07, 2021)<br>vs Florida State (Feb 20, 2021 at Atlanta. Ga.)<br>at NC State (Mar 14, 2021)<br>vs Longwood (Apr 07, 2021)<br>at Duke (Apr 3, 2021)<br>at NC State (Mar 14, 2021)<br>(4 times )<br>at Virginia (Mar 30, 2021)<br>vs Longwood (Apr 07, 2021)<br>vs Georgia Tech (Apr 16, 2021) |
|--|--|--|--|
|--|--|--|--|

# **TEAM GAME-BY-GAME HITTING**

| Date    | Opponent          | ab   | r   | h   | rbi | 2b | 3b | hr | tb  | bb | ibb | sb | CS | hbp : | sac | sf | gdp | k   | ро  | а   | е  | lob | avg  |
|---------|-------------------|------|-----|-----|-----|----|----|----|-----|----|-----|----|----|-------|-----|----|-----|-----|-----|-----|----|-----|------|
| Feb 13  | at Kennesaw State | 30   | 6   | 8   | 6   | 1  | 0  | 2  | 15  | 4  | 0   | 1  | 1  | 0     | 0   | 0  | 0   | 3   | 21  | 1   | 0  | 7   | .267 |
| Feb 13  | at Kennesaw State | 29   | 6   | 7   | 6   | 2  | 1  | 0  | 11  | 6  | 0   | 2  | 0  | 1     | 0   | 0  | 1   | 2   | 21  | 17  | 2  | 9   | .254 |
| Feb 14  | at Kennesaw State | 28   | 4   | 6   | 3   | 2  | 0  | 0  | 8   | 3  | 0   | 1  | 0  | 0     | 0   | 0  | 0   | 3   | 21  | 3   | 1  | 6   | .241 |
| *Feb 18 | at Clemson        | 28   | 1   | 7   | 1   | 1  | 0  | 0  | 8   | 1  | 0   | 0  | 1  | 0     | 0   | 0  | 0   | 6   | 18  | 5   | 3  | 7   | .243 |
| *Feb 19 | at Clemson        | 21   | 9   | 9   | 9   | 2  | 0  | 2  | 17  | 5  | 0   | 2  | 0  | 0     | 0   | 0  | 0   | 3   | 15  | 12  | 0  | 5   | .272 |
| *Feb 19 | at Clemson        | 29   | 4   | 8   | 4   | 2  | 0  | 1  | 13  | 1  | 0   | 2  | 0  | 1     | 0   | 0  | 0   | 2   | 21  | 8   | 1  | 6   | .273 |
| *Feb 20 | vs Florida State  | 24   | 1   | 3   | 1   | 0  | 0  | 1  | 6   | 1  | 0   | 0  | 0  | 1     | 0   | 0  | 0   | 9   | 21  | 3   | 2  | 4   | .254 |
| *Feb 20 | vs Florida State  | 28   | 9   | 13  | 9   | 2  | 0  | 2  | 21  | 3  | 0   | 1  | 0  | 0     | 0   | 0  | 0   | 5   | 15  | 2   | 0  | 7   | .281 |
| *Feb 21 | vs Florida State  | 22   | 6   | 5   | 6   | 1  | 0  | 2  | 12  | 5  | 0   | 1  | 0  | 0     | 0   | 0  | 0   | 5   | 21  | 3   | 0  | 3   | .276 |
| *Mar 12 | at NC State       | 25   | 4   | 5   | 4   | 1  | 0  | 0  | 6   | 4  | 0   | 3  | 0  | 0     | 0   | 0  | 0   | 2   | 21  | 4   | 0  | 4   | .269 |
| *Mar 13 | at NC State       | 20   | 0   | 5   | 0   | 0  | 0  | 0  | 5   | 1  | 0   | 0  | 0  | 0     | 0   | 0  | 0   | 2   | 14  | 6   | 0  | 6   | .268 |
| *Mar 13 | at NC State       | 30   | 12  | 12  | 12  | 3  | 0  | 1  | 18  | 4  | 0   | 4  | 0  | 0     | 1   | 1  | 0   | 1   | 18  | 9   | 1  | 6   | .280 |
| *Mar 14 | at NC State       | 31   | 17  | 16  | 17  | 1  | 0  | 8  | 41  | 3  | 0   | 3  | 0  | 1     | 0   | 0  | 0   | 3   | 15  | 2   | 0  | 3   | .301 |
| Mar 17  | RADFORD           | 23   | 11  | 11  | 11  | 3  | 1  | 4  | 28  | 4  | 0   | 1  | 0  | 0     | 0   | 0  | 0   | 1   | 15  | 7   | 2  | 4   | .312 |
| Mar 17  | RADFORD           | 25   | 9   | 12  | 9   | 2  | 0  | 4  | 26  | 3  | 0   | 2  | 0  | 1     | 0   | 0  | 0   | 0   | 15  | 4   | 2  | 6   | .323 |
| *Mar 19 | PITT              | 20   | 9   | 10  | 8   | 2  | 0  | 0  | 12  | 5  | 0   | 6  | 1  | 1     | 0   | 1  | 0   | 0   | 15  | 2   | 0  | 6   | .332 |
| *Mar 20 | PITT              | 26   | 3   | 7   | 3   | 0  | 0  | 0  | 7   | 0  | 0   | 0  | 1  | 0     | 0   | 1  | 1   | 5   | 21  | 11  | 0  | 3   | .328 |
| *Mar 20 | PITT              | 27   | 5   | 10  | 5   | 3  | 0  | 0  | 13  | 0  | 0   | 5  | 0  | 1     | 0   | 1  | 0   | 3   | 21  | 1   | 0  | 6   | .330 |
| *Mar 21 | PITT              | 24   | 2   | 5   | 2   | 0  | 1  | 0  | 7   | 2  | 0   | 2  | 0  | 1     | 0   | 0  | 0   | 5   | 21  | 0   | 2  | 7   | .324 |
| Mar 24  | VIRGINIA          | 26   | 7   | 10  | 6   | 1  | 1  | 2  | 19  | 2  | 0   | 1  | 0  | 0     | 0   | 2  | 1   | 3   | 21  | 3   | 0  | 5   | .328 |
| *Mar 26 | at Louisville     | 26   | 3   | 4   | 3   | 0  | 0  | 0  | 4   | 3  | 0   | 3  | 0  | 1     | 1   | 0  | 1   | 6   | 21  | 1   | 0  | 7   | .319 |
| *Mar 27 | at Louisville     | 24   | 2   | 6   | 2   | 1  | 0  | 0  | 7   | 0  | 0   | 3  | 0  | 0     | 1   | 1  | 1   | 0   | 21  | 1   | 0  | 3   | .316 |
| *Mar 27 | at Louisville     | 26   | 2   | 5   | 1   | 2  | 0  | 0  | 7   | 1  | 0   | 0  | 0  | 0     | 0   | 1  | 0   | 1   | 18  | 10  | 2  | 5   | .311 |
| *Mar 28 | at Louisville     | 27   | 8   | 11  | 5   | 2  | 0  | 2  | 19  | 2  | 0   | 0  | 1  | 0     | 0   | 1  | 0   | 2   | 15  | 3   | 1  | 7   | .315 |
| Mar 30  | at Virginia       | 34   | 9   | 11  | 8   | 3  | 1  | 0  | 16  | 2  | 0   | 2  | 0  | 3     | 0   | 0  | 0   | 6   | 21  | 4   | 3  | 9   | .315 |
| *Apr 2  | at Duke           | 26   | 4   | 6   | 4   | 2  | 1  | 0  | 10  | 2  | 0   | 1  | 0  | 1     | 1   | 1  | 0   | 4   | 21  | 6   | 0  | 6   | .312 |
| *Apr 3  | at Duke           | 30   | 7   | 10  | 6   | 0  | 0  | 1  | 13  | 2  | 0   | 2  | 0  | 0     | 0   | 1  | 0   | 5   | 21  | 5   | 0  | 5   | .313 |
| *Apr 3  | at Duke           | 30   | 4   | 9   | 4   | 1  | 2  | 1  | 17  | 1  | 0   | 2  | 1  | 0     | 0   | 2  | 0   | 8   | 24  | 13  | 2  | 5   | .313 |
| *Apr 04 | at Duke           | 29   | 1   | 8   | 1   | 1  | 0  | 1  | 12  | 1  | 0   | 0  | 0  | 0     | 0   | 0  | 0   | 2   | 18  | 12  | 0  | 8   | .311 |
| Apr 07  | LONGWOOD          | 23   | 2   | 5   | 2   | 1  | 0  | 2  | 12  | 0  | 0   | 1  | 0  | 0     | 0   | 0  | 0   | 0   | 21  | 6   | 0  | 3   | .308 |
| Apr 07  | LONGWOOD          | 26   | 11  | 7   | 10  | 4  | 0  | 0  | 11  | 8  | 0   | 1  | 0  | 3     | 0   | 0  | 0   | 2   | 21  | 13  | 2  | 8   | .307 |
| *Apr 16 | GEORGIA TECH      | 29   | 4   | 7   | 4   | 2  | 0  | 1  | 12  | 0  | 0   | 0  | 0  | 3     | 0   | 0  | 0   | 4   | 21  | 2   | 1  | 7   | .305 |
| *Apr 17 | GEORGIA TECH      | 23   | 4   | 7   | 3   | 2  | 1  | 1  | 14  | 2  | 0   | 1  | 0  | 0     | 1   | 1  | 0   | 5   | 21  | 9   | 1  | 5   | .305 |
| *Apr 17 | GEORGIA TECH      | 30   | 10  | 12  | 9   | 1  | 1  | 1  | 18  | 1  | 0   | 4  | 0  | 1     | 0   | 0  | 0   | 1   | 21  | 10  | 0  | 4   | .308 |
| *Apr 18 | GEORGIA TECH      | 19   | 12  | 9   | 12  | 1  | 0  | 5  | 25  | 5  | 0   | 2  | 0  | 0     | 0   | 1  | 0   | 0   | 15  | 4   | 1  | 1   | .312 |
| *Apr 23 | NOTRE DAME        | 23   | 1   | 3   | 1   | 0  | 0  | 0  | 3   | 5  | 0   | 0  | 1  | 0     | 1   | 0  | 0   | 5   | 21  | 3   | 2  | 7   | .307 |
| *Apr 23 | NOTRE DAME        | 30   | 5   | 8   | 5   | 0  | 1  | 0  | 10  | 1  | 0   | 0  | 0  | 1     | 0   | 1  | 0   | 2   | 21  | 8   | 2  | 7   | .306 |
| *Apr 24 | NOTRE DAME        | 35   | 3   | 8   | 2   | 2  | 0  | 0  | 10  | 3  | 0   | 0  | 0  | 0     | 1   | 0  | 0   | 6   | 27  | 3   | 3  | 9   | .303 |
| *Apr 25 | NOTRE DAME        | 26   | 1   | 5   | 1   | 0  | 0  | 0  | 5   | 1  | 0   | 2  | 0  | 0     | 0   | 0  | 0   | 4   | 21  | 8   | 0  | 5   | .300 |
| Totals  |                   | 1032 | 218 | 310 | 205 | 54 | 11 | 44 | 518 | 97 | 0   | 61 | 7  | 21    | 7   | 16 | 5   | 126 | 761 | 224 | 36 | 221 | .300 |

¥.

| TEAM GAME-BY-GAME PITCHING           Date         Opponent         ip         h         r         er         bb         so         2b         3b         hr         wp         bk         hbp         dp         ibb         score         w-l         sv |                   |       |     |    |    |    |     |    |   |    |   |   |    |    |   |        |       |    |      |
|---|-------------------|-------|-----|----|----|----|-----|----|---|----|---|---|----|----|---|--------|-------|----|------|
| Date  |                   |       |     |    |    |    |     |    |   |    |   |   |    |    |   | score  | W-l   | SV | era  |
| Feb 13  | at Kennesaw State | 7.0   | 3   | 0  | 0  | 2  | 11  | 0  | 0 | 0  | 0 | 0 | 0  | 0  | 0 | 6-0    | 1-0   | 0  | 0.00 |
| Feb 13  | at Kennesaw State | 7.0   | 3   | 0  | 0  | 0  | 2   | 1  | 0 | 0  | 0 | 0 | 0  | 0  | 0 | 6-0    | 2-0   | 0  | 0.00 |
| Feb 14  | at Kennesaw State | 7.0   | 2   | 0  | 0  | 0  | 7   | 0  | 0 | 0  | 0 | 0 | 0  | 0  | 0 | 4-0    | 3-0   | 0  | 0.00 |
| *Feb 18   | at Clemson        | 6.0   | 7   | 8  | 3  | 3  | 5   | 1  | 0 | 1  | 0 | 0 | 1  | 0  | 0 | 1-8    | 3-1   | 0  | 0.78 |
| *Feb 19   | at Clemson        | 5.0   | 3   | 0  | 0  | 0  | 2   | 1  | 0 | 0  | 0 | 0 | 0  | 2  | 0 | 9-0    | 4-1   | 0  | 0.66 |
| *Feb 19   | at Clemson        | 7.0   | 3   | 1  | 1  | 2  | 4   | 1  | 0 | 0  | 0 | 0 | 2  | 3  | 0 | 4-1    | 5-1   | 0  | 0.72 |
| *Feb 20   | vs Florida State  | 7.0   | 7   | 7  | 4  | 1  | 4   | 1  | 0 | 0  | 0 | 0 | 0  | 0  | 0 | 1-7    | 5-2   | 0  | 1.22 |
| *Feb 20   | vs Florida State  | 5.0   | 3   | 1  | 1  | 0  | 7   | 1  | 0 | 0  | 1 | 0 | 0  | 0  | 0 | 9-1    | 6-2   | 0  | 1.24 |
| *Feb 21   | vs Florida State  | 7.0   | 1   | 0  | 0  | 5  | 9   | 0  | 0 | 0  | 1 | 0 | 1  | 0  | 0 | 6-0    | 7-2   | 0  | 1.09 |
| *Mar 12   | at NC State       | 7.0   | 4   | 2  | 2  | 4  | 12  | 0  | 0 | 1  | 0 | 0 | 0  | 0  | 0 | 4-2    | 8-2   | 0  | 1.18 |
| *Mar 13   | at NC State       | 4.2   | 9   | 8  | 8  | 1  | 2   | 2  | 1 | 3  | 0 | 0 | 1  | 0  | 0 | 0-8    | 8-3   | 0  | 1.91 |
| *Mar 13   | at NC State       | 6.0   | 3   | 2  | 1  | 8  | 4   | 0  | 1 | 0  | 0 | 0 | 0  | 0  | 0 | 12-2   | 9-3   | 0  | 1.85 |
| *Mar 14   | at NC State       | 5.0   | 5   | 4  | 4  | 2  | 6   | 1  | 0 | 2  | 0 | 0 | 1  | 0  | 0 | 17-4   | 10-3  | 0  | 2.08 |
| Mar 17  | RADFORD           | 5.0   | 5   | 1  | 1  | 0  | 4   | 1  | 0 | 0  | 0 | 0 | 1  | 1  | 0 | 11-1   | 11-3  | 0  | 2.04 |
| Mar 17  | RADFORD           | 5.0   | 3   | 1  | 1  | 2  | 4   | 0  | 0 | 1  | 0 | 0 | 1  | 2  | 0 | 9-1    | 12-3  | 0  | 2.01 |
| *Mar 19   | PITT              | 5.0   | 1   | 0  | 0  | 0  | 10  | 0  | 0 | 0  | 0 | 0 | 0  | 0  | 0 | 9-0    | 13-3  | 0  | 1.90 |
| *Mar 20   | PITT              | 7.0   | 10  | 5  | 5  | 3  | 4   | 0  | 0 | 0  | 0 | 0 | 0  | 1  | 0 | 3-5    | 13-4  | 0  | 2.11 |
| *Mar 20   | PITT              | 7.0   | 1   | 0  | 0  | 1  | 19  | 0  | 0 | 0  | 0 | 0 | 1  | 0  | 0 | 5-0    | 14-4  | 0  | 1.98 |
| *Mar 21   | PITT              | 7.0   | 1   | 0  | 0  | 2  | 19  | 0  | 0 | 0  | 0 | 0 | 0  | 0  | 0 | 2-0    | 15-4  | 0  | 1.86 |
| Mar 24  | VIRGINIA          | 7.0   | 1   | 0  | 0  | 2  | 9   | 0  | 0 | 0  | 0 | 0 | 0  | 0  | 0 | 7-0    | 16-4  | 0  | 1.75 |
| *Mar 26   | at Louisville     | 7.0   | 3   | 0  | 0  | 1  | 16  | 1  | 0 | 0  | 0 | 0 | 0  | 0  | 0 | 3-0    | 17-4  | 0  | 1.66 |
| *Mar 27   | at Louisville     | 7.0   | 2   | 0  | 0  | 0  | 12  | 0  | 0 | 0  | 0 | 0 | 1  | 0  | 0 | 2-0    | 18-4  | 0  | 1.58 |
| *Mar 27   | at Louisville     | 6.0   | 6   | 3  | 3  | 0  | 6   | 0  | 0 | 2  | 0 | 0 | 0  | 1  | 0 | 2-3    | 18-5  | 0  | 1.66 |
| *Mar 28   | at Louisville     | 5.0   | 1   | 0  | 0  | 1  | 6   | 1  | 0 | 0  | 1 | 0 | 1  | 0  | 0 | 8-0    | 19-5  | 0  | 1.60 |
| Mar 30  | at Virginia       | 7.0   | 5   | 1  | 1  | 2  | 12  | 1  | 0 | 0  | 1 | 0 | 1  | 1  | 0 | 9-1    | 20-5  | 0  | 1.57 |
| *Apr 2  | at Duke           | 7.0   | 4   | 1  | 1  | 3  | 7   | 0  | 0 | 0  | 2 | 0 | 3  | 1  | 0 | 4-1    | 21-5  | 0  | 1.55 |
| *Apr 3  | at Duke           | 7.0   | 7   | 3  | 3  | 0  | 8   | 0  | 0 | 2  | 0 | 0 | 0  | 0  | 0 | 7-3    | 22-5  | 0  | 1.61 |
| *Apr 3  | at Duke           | 8.0   | 6   | 2  | 1  | 0  | 3   | 1  | 0 | 0  | 1 | 0 | 0  | 0  | 0 | 4-2    | 23-5  | 0  | 1.58 |
| *Apr 04   | at Duke           | 6.0   | 3   | 3  | 3  | 3  | 5   | 1  | 0 | 0  | 1 | 0 | 0  | 0  | 0 | 1-3    | 23-6  | 0  | 1.64 |
| Apr 07  | LONGWOOD          | 7.0   | 2   | 0  | 0  | 0  | 10  | 0  | 0 | 0  | 0 | 0 | 0  | 0  | 0 | 2-0    | 24-6  | 0  | 1.58 |
| Apr 07  | LONGWOOD          | 7.0   | 6   | 6  | 4  | 2  | 3   | 1  | 0 | 2  | 0 | 0 | 0  | 1  | 0 | 11-6   | 25-6  | 0  | 1.66 |
| *Apr 16   | GEORGIA TECH      | 7.0   | 6   | 6  | 3  | 3  | 12  | 0  | 0 | 2  | 1 | 0 | 0  | 0  | 0 | 4-6    | 25-7  | 0  | 1.71 |
| *Apr 17   | GEORGIA TECH      | 7.0   | 5   | 3  | 3  | 2  | 4   | 2  | 0 | 0  | 0 | 0 | 0  | 2  | 0 | 4-3    | 26-7  | 0  | 1.75 |
| *Apr 17   | GEORGIA TECH      | 7.0   | 9   | 4  | 4  | 1  | 2   | 2  | 0 | 0  | 0 | 0 | 2  | 1  | 0 | 10-4   | 27-7  | 0  | 1.82 |
| *Apr 18   | GEORGIA TECH      | 5.0   | 0   | 0  | 0  | 2  | 3   | 0  | 0 | 0  | 0 | 0 | 0  | 0  | 0 | 12-0   | 28-7  | 0  | 1.78 |
| *Apr 23   | NOTRE DAME        | 7.0   | 7   | 2  | 0  | 1  | 10  | 2  | 0 | 0  | 0 | 0 | 0  | 0  | 0 | 1-2    | 28-8  | 0  | 1.73 |
| *Apr 23   | NOTRE DAME        | 7.0   | 13  | 6  | 3  | 0  | 4   | 2  | 0 | 0  | 0 | 0 | 0  | 0  | 0 | 5-6    | 28-9  | 0  | 1.77 |
| *Apr 24   | NOTRE DAME        | 9.0   | 5   | 4  | 2  | 3  | 14  | 0  | 0 | 2  | 0 | 0 | 0  | 0  | 0 | 3-4    | 28-10 | 0  | 1.76 |
| *Apr 25   | NOTRE DAME        | 7.0   | 9   | 3  | 3  | 0  | 4   | 1  | 0 | 2  | 0 | 0 | 0  | 0  | 0 | 1-3    | 28-11 | 0  | 1.79 |
| Totals  |                   | 253.2 | 174 | 87 | 65 | 62 | 285 | 25 | 2 | 20 | 9 | 0 | 17 | 16 | 0 | 218-87 | 28-11 | 0  | 1.79 |

+

|         |                   | TEAM O   | SAME-  | BY-GAN  | IE SITU | ATION:  | 5 (BATT | ING)   |            |          |         |          |
|---------|-------------------|----------|--------|---------|---------|---------|---------|--------|------------|----------|---------|----------|
|         |                   | Total    | VS     | VS      | With    | Bases   | Bases   | With   | With       | Reach as | 3rd and |          |
| Date    | Opponent          | h/ab     | Left   | Right   | Runners | Empty   | Loaded  | 2-outs | RBI-op     | Leadoff  | LT 2out | LOE      |
| Feb 13  | at Kennesaw State | 8-30     | 2-11   | 6-19    | 5-16    | 3-14    | 0-0     | 2-10   | 4-11       | 4-7      | 1-1     | 7        |
| Feb 13  | at Kennesaw State | 7-29     | 5-18   | 2-11    | 4-21    | 3-8     | 1-4     | 2-9    | 3-14       | 5-7      | 3-7     | ç        |
| Feb 14  | at Kennesaw State | 6-28     | 1-5    | 5-23    | 3-16    | 3-12    | 0-0     | 4-12   | 2-8        | 3-7      | 0-0     | 6        |
| *Feb 18 | at Clemson        | 7-28     | 0-0    | 7-28    | 2-17    | 5-11    | 0-0     | 3-10   | 1-7        | 5-7      | 0-0     | 7        |
| *Feb 19 | at Clemson        | 9-21     | 0-0    | 9-21    | 7-15    | 2-6     | 0-2     | 1-5    | 5-10       | 3-4      | 3-5     | 5        |
| *Feb 19 | at Clemson        | 8-29     | 5-14   | 3-15    | 4-13    | 4-16    | 0-0     | 1-8    | 4-12       | 2-7      | 0-0     | 6        |
| *Feb 20 | vs Florida State  | 3-24     | 0-0    | 3-24    | 1-5     | 2-19    | 0-0     | 1-8    | 0-4        | 0-7      | 0-0     | 4        |
| *Feb 20 | vs Florida State  | 13-28    | 0-0    | 13-28   | 8-17    | 5-11    | 1-1     | 4-9    | 5-12       | 2-5      | 3-5     | 7        |
| *Feb 21 | vs Florida State  | 5-22     | 0-0    | 5-22    | 3-8     | 2-14    | 0-0     | 2-7    | 3-4        | 1-6      | 0-0     | 3        |
| *Mar 12 | at NC State       | 5-25     | 0-0    | 5-25    | 5-8     | 0-17    | 1-1     | 3-9    | 4-6        | 0-7      | 0-0     | 2        |
| *Mar 13 | at NC State       | 5-20     | 0-0    | 5-20    | 3-8     | 2-12    | 0-1     | 3-8    | 1-4        | 0-5      | 0-0     | 6        |
| *Mar 13 | at NC State       | 12-30    | 4-10   | 8-20    | 7-16    | 5-14    | 1-5     | 6-12   | 7-15       | 2-6      | 3-5     | 6        |
| *Mar 14 | at NC State       | 16-31    | 3-5    | 13-26   | 10-13   | 6-18    | 2-2     | 4-9    | 6-9        | 2-5      | 2-2     | 3        |
| Mar 17  | RADFORD           | 11-23    | 3-9    | 8-14    | 6-14    | 5-9     | 0-1     | 2-6    | 4-9        | 2-4      | 3-3     | 4        |
| Mar 17  | RADFORD           | 12-25    | 1-5    | 11-20   | 6-16    | 6-9     | 0-2     | 2-5    | 3-10       | 3-5      | 2-4     | 6        |
| *Mar 19 | PITT              | 10-20    | 0-0    | 10-20   | 7-15    | 3-5     | 3-5     | 3-5    | 6-13       | 3-4      | 3-4     | 5        |
| *Mar 20 | PITT              | 7-26     | 0-0    | 7-26    | 2-12    | 5-14    | 0-0     | 0-6    | 2-6        | 4-7      | 2-3     | 3        |
| *Mar 20 | PITT              | 10-27    | 0-0    | 10-27   | 6-15    | 4-12    | 0-1     | 3-9    | 4-12       | 2-6      | 1-3     | 6        |
| *Mar 21 | PITT              | 5-24     | 0-0    | 5-24    | 2-14    | 3-10    | 0-1     | 1-7    | 1-8        | 4-7      | 1-1     | 7        |
| Mar 24  | VIRGINIA          | 10-26    | 2-3    | 8-23    | 4-12    | 6-14    | 0-1     | 1-7    | 2-6        | 3-6      | 2-2     | 5        |
| *Mar 26 | at Louisville     | 4-26     | 0-0    | 4-26    | 2-16    | 2-10    | 0-0     | 2-9    | 1-12       | 4-7      | 2-5     | 7        |
| *Mar 27 | at Louisville     | 6-24     | 0-0    | 6-24    | 3-7     | 3-17    | 0-0     | 3-9    | 3-4        | 3-7      | 2-2     | 2        |
| *Mar 27 | at Louisville     | 5-26     | 0-0    | 5-26    | 1-12    | 4-14    | 0-0     | 0-8    | 0-6        | 4-7      | 1-2     | 5        |
| *Mar 28 | at Louisville     | 11-27    | 0-0    | 11-27   | 5-16    | 6-11    | 0-1     | 4-12   | 2-11       | 2-5      | 2-2     | 7        |
| Mar 30  | at Virginia       | 11-34    | 1-4    | 10-30   | 9-25    | 2-9     | 1-3     | 3-11   | 5-14       | 3-7      | 2-3     | 9        |
| *Apr 2  | at Duke           | 6-26     | 0-0    | 6-26    | 3-13    | 3-13    | 0-0     | 3-11   | 2-6        | 3-7      | 1-2     | 6        |
| *Apr 3  | at Duke           | 10-30    | 2-13   | 8-17    | 7-17    | 3-13    | 0-0     | 1-8    | 4-13       | 3-7      | 2-4     | 5        |
| *Apr 3  | at Duke           | 9-30     | 0-0    | 9-30    | 2-9     | 7-21    | 0-0     | 2-9    | 1-7        | 3-8      | 2-2     | 5        |
| *Apr 04 | at Duke           | 8-29     | 0-0    | 8-29    | 3-9     | 5-20    | 0-1     | 4-11   | 1-7        | 0-7      | 0-0     | 8        |
| Apr 07  | LONGWOOD          | 5-23     | 0-0    | 5-23    | 0-6     | 5-17    | 0-0     | 3-9    | 0-4        | 1-6      | 0-0     | 3        |
| Apr 07  | LONGWOOD          | 7-26     | 3-20   | 4-6     | 6-16    | 1-10    | 3-3     | 3-10   | 6-13       | 1-6      | 2-3     | 8        |
| *Apr 16 | GEORGIA TECH      | 7-29     | 0-0    | 7-29    | 4-12    | 3-17    | 0-2     | 5-12   | 1-6        | 1-7      | 0-1     | 7        |
| *Apr 17 | GEORGIA TECH      | 7-23     | 3-4    | 4-19    | 1-8     | 6-15    | 0-0     | 2-8    | 1-5        | 2-6      | 2-2     | 5        |
| *Apr 17 | GEORGIA TECH      | 12-30    | 0-0    | 12-30   | 8-13    | 4-17    | 0-0     | 7-14   | 6-7        | 1-6      | 0-0     | 4        |
| *Apr 18 | GEORGIA TECH      | 9-19     | 1-1    | 8-18    | 5-8     | 4-17    | 0-0     | 1-5    | 3-4        | 3-4      | 2-2     | 1        |
| *Apr 23 | NOTRE DAME        | 3-23     | 0-0    | 3-23    | 0-10    | 3-13    | 0-0     | 0-7    | 0-4        | 2-7      | 1-1     | 7        |
| *Apr 23 | NOTRE DAME        | 8-30     | 0-0    | 8-30    | 5-18    | 3-13    | 0-0     | 1-8    | 3-10       | 2-7      | 3-3     | 7        |
| *Apr 24 | NOTRE DAME        | 8-35     | 0-0    | 8-35    | 2-17    | 6-18    | 0-0     | 2-11   | 2-7        | 3-9      | 1-1     | 9        |
| *Apr 25 | NOTRE DAME        | 5-26     | 0-0    | 5-26    | 2-17    | 3-14    | 0-0     | 2-11   | 2-7<br>1-8 | 3-9      | 0-1     |          |
| Totals  |                   | 310-1032 | 36-122 | 274-910 | 163-515 | 147-517 | 13-38   | 96-342 | 109-328    | 94-246   | 54-81   | 5<br>217 |
| IUIdis  |                   |          |        |         |         |         |         |        |            |          |         | 217      |
|         |                   | .300     | .295   | .301    | .317    | .284    | .342    | .281   | .332       | .382     | .667    |          |

ł

|         |                   | TEAM G | GAME-B  | Y-GAM  |         | ATIONS  | (PITCH  | ING)   |          |     |     |      |
|---------|-------------------|--------|---------|--------|---------|---------|---------|--------|----------|-----|-----|------|
|         |                   | Score  | Total   | VS     | VS      | With    | Bases   | With   | Reach as | Gnd | Fly |      |
| Date    | Opponent          | Score  | h/ab    | Left   | Right   | Runners | Empty   | 2-outs | Leadoff  | Out | Out | ERA  |
| Feb 13  | at Kennesaw State | 6-0    | 3-24    | 3-13   | 0-11    | 1-8     | 2-16    | 1-8    | 1-7      | 1   | 9   | 0.00 |
| Feb 13  | at Kennesaw State | 6-0    | 3-26    | 1-14   | 2-12    | 0-7     | 3-19    | 2-9    | 1-7      | 17  | 2   | 0.00 |
| Feb 14  | at Kennesaw State | 4-0    | 2-24    | 1-13   | 1-11    | 0-6     | 2-18    | 0-7    | 0-7      | 4   | 10  | 0.00 |
| *Feb 18 | at Clemson        | 1-8    | 7-25    | 2-5    | 5-20    | 6-13    | 1-12    | 4-10   | 2-6      | 4   | 8   | 0.78 |
| *Feb 19 | at Clemson        | 9-0    | 3-16    | 1-3    | 2-13    | 1-4     | 2-12    | 0-4    | 1-5      | 10  | 1   | 0.66 |
| *Feb 19 | at Clemson        | 4-1    | 3-22    | 1-6    | 2-16    | 1-11    | 2-11    | 1-7    | 3-7      | 6   | 8   | 0.72 |
| *Feb 20 | vs Florida State  | 1-7    | 7-32    | 3-12   | 4-20    | 4-15    | 3-17    | 1-8    | 1-7      | 5   | 12  | 1.22 |
| *Feb 20 | vs Florida State  | 9-1    | 3-18    | 2-6    | 1-12    | 1-6     | 2-12    | 0-5    | 1-5      | 1   | 7   | 1.24 |
| *Feb 21 | vs Florida State  | 6-0    | 1-21    | 0-8    | 1-13    | 0-7     | 1-14    | 0-7    | 2-7      | 3   | 9   | 1.09 |
| *Mar 12 | at NC State       | 4-2    | 4-25    | 2-11   | 2-14    | 1-8     | 3-17    | 2-9    | 1-7      | 4   | 5   | 1.18 |
| *Mar 13 | at NC State       | 0-8    | 9-22    | 3-11   | 6-11    | 4-9     | 5-13    | 3-7    | 3-5      | 9   | 2   | 1.91 |
| *Mar 13 | at NC State       | 12-2   | 3-19    | 2-10   | 1-9     | 3-11    | 0-8     | 1-6    | 2-6      | 8   | 5   | 1.85 |
| *Mar 14 | at NC State       | 17-4   | 5-19    | 3-11   | 2-8     | 1-7     | 4-12    | 2-7    | 1-5      | 2   | 6   | 2.08 |
| Mar 17  | RADFORD           | 11-1   | 5-20    | 4-6    | 1-14    | 2-12    | 3-8     | 3-7    | 3-5      | 9   | 1   | 2.04 |
| Mar 17  | RADFORD           | 9-1    | 3-18    | 1-5    | 2-13    | 1-12    | 2-6     | 1-4    | 3-6      | 4   | 5   | 2.01 |
| *Mar 19 | PITT              | 9-0    | 1-16    | 0-3    | 1-13    | 0-2     | 1-14    | 0-5    | 0-5      | 2   | 3   | 1.90 |
| *Mar 20 | PITT              | 3-5    | 10-28   | 3-7    | 7-21    | 5-15    | 5-13    | 4-9    | 2-7      | 10  | 5   | 2.11 |
| *Mar 20 | PITT              | 5-0    | 1-23    | 0-5    | 1-18    | 0-6     | 1-17    | 0-7    | 0-7      | 1   | 2   | 1.98 |
| *Mar 21 | PITT              | 2-0    | 1-23    | 0-4    | 1-19    | 0-8     | 1-15    | 0-7    | 2-7      | 0   | 2   | 1.86 |
| Mar 24  | VIRGINIA          | 7-0    | 1-22    | 0-5    | 1-17    | 0-7     | 1-15    | 1-8    | 2-7      | 3   | 9   | 1.75 |
| *Mar 26 | at Louisville     | 3-0    | 3-24    | 1-10   | 2-14    | 0-7     | 3-17    | 1-8    | 1-7      | 1   | 4   | 1.66 |
| *Mar 27 | at Louisville     | 2-0    | 2-23    | 0-10   | 2-13    | 1-3     | 1-20    | 0-7    | 0-7      | 2   | 7   | 1.58 |
| *Mar 27 | at Louisville     | 2-3    | 6-23    | 2-12   | 4-11    | 2-10    | 4-13    | 1-5    | 3-6      | 8   | 3   | 1.66 |
| *Mar 28 | at Louisville     | 8-0    | 1-16    | 0-7    | 1-9     | 0-5     | 1-11    | 1-6    | 0-5      | 3   | 5   | 1.60 |
| Mar 30  | at Virginia       | 9-1    | 5-27    | 0-2    | 5-25    | 2-14    | 3-13    | 1-7    | 3-7      | 2   | 5   | 1.57 |
| *Apr 2  | at Duke           | 4-1    | 4-21    | 3-8    | 1-13    | 1-13    | 3-8     | 1-8    | 5-7      | 6   | 7   | 1.55 |
| *Apr 3  | at Duke           | 7-3    | 7-28    | 6-15   | 1-13    | 1-10    | 6-18    | 1-8    | 3-7      | 6   | 7   | 1.61 |
| *Apr 3  | at Duke           | 4-2    | 6-29    | 2-13   | 4-16    | 2-9     | 4-20    | 3-11   | 4-8      | 13  | 7   | 1.58 |
| *Apr 04 | at Duke           | 1-3    | 3-19    | 1-11   | 2-8     | 2-8     | 1-11    | 1-6    | 3-6      | 8   | 3   | 1.64 |
| Apr 07  | LONGWOOD          | 2-0    | 2-22    | 0-2    | 2-20    | 0-3     | 2-19    | 1-7    | 1-7      | 5   | 5   | 1.58 |
| Apr 07  | LONGWOOD          | 11-6   | 6-27    | 1-3    | 5-24    | 2-9     | 4-18    | 2-8    | 1-8      | 11  | 6   | 1.66 |
| *Apr 16 | GEORGIA TECH      | 4-6    | 6-27    | 3-15   | 3-12    | 4-12    | 2-15    | 2-9    | 2-7      | 2   | 7   | 1.71 |
| *Apr 17 | GEORGIA TECH      | 4-3    | 5-24    | 2-11   | 3-13    | 3-8     | 2-16    | 1-6    | 1-7      | 9   | 6   | 1.75 |
| *Apr 17 | GEORGIA TECH      | 10-4   | 9-27    | 6-13   | 3-14    | 6-14    | 3-13    | 2-7    | 1-7      | 12  | 5   | 1.82 |
| *Apr 18 | GEORGIA TECH      | 12-0   | 0-16    | 0-9    | 0-7     | 0-4     | 0-12    | 0-5    | 0-5      | 6   | 6   | 1.78 |
| *Apr 23 | NOTRE DAME        | 1-2    | 7-27    | 1-6    | 6-21    | 3-12    | 4-15    | 2-8    | 1-7      | 2   | 8   | 1.73 |
| *Apr 23 | NOTRE DAME        | 5-6    | 13-35   | 2-8    | 11-27   | 7-20    | 6-15    | 7-15   | 2-7      | 11  | 5   | 1.77 |
| *Apr 24 | NOTRE DAME        | 3-4    | 5-30    | 2-8    | 3-22    | 2-7     | 3-23    | 0-9    | 2-9      | 5   | 8   | 1.76 |
| *Apr 25 | NOTRE DAME        | 1-3    | 9-30    | 2-7    | 7-23    | 3-9     | 6-21    | 5-12   | 1-7      | 9   | 8   | 1.79 |
| Totals  |                   | 218-87 | 174-918 | 66-328 | 108-590 | 72-351  | 102-567 | 58-293 | 65-256   | 224 | 223 | 1.79 |

.183

¥

.205

.180

.201

.190

.198

.254

|   | OPPONENT GAME-BY-GAME BATTING |    |     |    |    |   |    |     |    |   |    |   |    |   |    |     |     |     |     |    |     |      |
|---|-------------------------------|----|-----|----|----|---|----|-----|----|---|----|---|----|---|----|-----|-----|-----|-----|----|-----|------|
| Date Opponent ab r h rbi 2b 3b hr tb bb ibb sb cs hbp sac sf gdp k po a e lob avg |                               |    |     |    |    |   |    |     |    |   |    |   |    |   | sf | qdp | k   | po  | а   | е  | lob | avg  |
| Feb 13 at Kennesaw Stat   | e 24                          | 0  | 3   | 0  | 0  | 0 | 0  | 3   | 2  | 0 | 1  | 0 | 0  | 0 | 0  | 0   | 11  | 21  | 4   | 2  | 5   | .125 |
| Feb 13 at Kennesaw Stat   | e 26                          | 0  | 3   | 0  | 1  | 0 | 0  | 4   | 0  | 0 | 0  | 0 | 0  | 0 | 0  | 0   | 2   | 21  | 13  | 3  | 5   | .120 |
| Feb 14 at Kennesaw Stat   | e 24                          | 0  | 2   | 0  | 0  | 0 | 0  | 2   | 0  | 0 | 2  | 0 | 0  | 0 | 0  | 0   | 7   | 21  | 9   | 1  | 3   | .108 |
| *Feb 18 at Clemson  | 25                            | 8  | 7   | 5  | 1  | 0 | 1  | 11  | 3  | 0 | 2  | 0 | 1  | 0 | 0  | 0   | 5   | 21  | 10  | 1  | 3   | .152 |
| *Feb 19 at Clemson  | 16                            | 0  | 3   | 0  | 1  | 0 | 0  | 4   | 0  | 0 | 0  | 0 | 0  | 0 | 0  | 2   | 2   | 12  | 5   | 0  | 1   | .157 |
| *Feb 19 at Clemson  | 22                            | 1  | 3   | 1  | 1  | 0 | 0  | 4   | 2  | 0 | 0  | 0 | 2  | 0 | 0  | 1   | 4   | 21  | 3   | 0  | 4   | .153 |
| *Feb 20 vs Florida State  | 32                            | 7  | 7   | 6  | 1  | 0 | 0  | 8   | 1  | 0 | 0  | 0 | 0  | 0 | 0  | 0   | 4   | 21  | 9   | 0  | 5   | .166 |
| *Feb 20 vs Florida State  | 18                            | 1  | 3   | 1  | 1  | 0 | 0  | 4   | 0  | 0 | 0  | 0 | 0  | 0 | 0  | 0   | 7   | 15  | 0   | 0  | 2   | .166 |
| *Feb 21 vs Florida State  | 21                            | 0  | 1   | 0  | 0  | 0 | 0  | 1   | 5  | 0 | 1  | 0 | 1  | 1 | 0  | 0   | 9   | 18  | 8   | 0  | 7   | .154 |
| *Mar 12 at NC State   | 25                            | 2  | 4   | 2  | 0  | 0 | 1  | 7   | 4  | 0 | 1  | 0 | 0  | 0 | 0  | 0   | 12  | 21  | 9   | 0  | 6   | .155 |
| *Mar 13 at NC State   | 22                            | 8  | 9   | 8  | 2  | 1 | 3  | 22  | 1  | 0 | 0  | 1 | 1  | 0 | 0  | 0   | 2   | 15  | 5   | 0  | 2   | .176 |
| *Mar 13 at NC State   | 19                            | 2  | 3   | 2  | 0  | 1 | 0  | 5   | 8  | 0 | 3  | 0 | 0  | 0 | 1  | 0   | 4   | 18  | 5   | 2  | 9   | .175 |
| *Mar 14 at NC State   | 19                            | 4  | 5   | 4  | 1  | 0 | 2  | 12  | 2  | 0 | 0  | 0 | 1  | 0 | 0  | 0   | 6   | 15  | 4   | 0  | 3   | .181 |
| Mar 17 RADFORD  | 20                            | 1  | 5   | 1  | 1  | 0 | 0  | 6   | 0  | 0 | 1  | 0 | 1  | 0 | 0  | 1   | 4   | 12  | 3   | 0  | 5   | .185 |
| Mar 17 RADFORD  | 18                            | 1  | 3   | 1  | 0  | 0 | 1  | 6   | 2  | 0 | 0  | 0 | 1  | 0 | 0  | 1   | 4   | 14  | 3   | 0  | 5   | .184 |
| *Mar 19 PITT  | 16                            | 0  | 1   | 0  | 0  | 0 | 0  | 1   | 0  | 0 | 0  | 0 | 0  | 0 | 0  | 0   | 10  | 12  | 5   | 1  | 1   | .179 |
| *Mar 20 PITT  | 28                            | 5  | 10  | 4  | 0  | 0 | 0  | 10  | 3  | 0 | 2  | 0 | 0  | 0 | 1  | 1   | 4   | 21  | 10  | 2  | 6   | .192 |
| *Mar 20 PITT  | 23                            | 0  | 1   | 0  | 0  | 0 | 0  | 1   | 1  | 0 | 1  | 0 | 1  | 0 | 0  | 0   | 19  | 18  | 8   | 0  | 4   | .183 |
| *Mar 21 PITT  | 23                            | 0  | 1   | 0  | 0  | 0 | 0  | 1   | 2  | 0 | 3  | 0 | 0  | 0 | 0  | 0   | 19  | 18  | 6   | 1  | 4   | .176 |
| Mar 24 VIRGINIA   | 22                            | 0  | 1   | 0  | 0  | 0 | 0  | 1   | 2  | 0 | 1  | 0 | 0  | 0 | 0  | 0   | 9   | 18  | 8   | 1  | 3   | .169 |
| *Mar 26 at Louisville   | 24                            | 0  | 3   | 0  | 1  | 0 | 0  | 4   | 1  | 0 | 0  | 0 | 0  | 0 | 0  | 0   | 16  | 21  | 10  | 1  | 4   | .167 |
| *Mar 27 at Louisville   | 23                            | 0  | 2   | 0  | 0  | 0 | 0  | 2   | 0  | 0 | 1  | 0 | 1  | 0 | 0  | 0   | 12  | 21  | 11  | 2  | 3   | .163 |
| *Mar 27 at Louisville   | 23                            | 3  | 6   | 3  | 0  | 0 | 2  | 12  | 0  | 0 | 0  | 0 | 0  | 1 | 0  | 0   | 6   | 21  | 11  | 1  | 3   | .168 |
| *Mar 28 at Louisville   | 16                            | 0  | 1   | 0  | 1  | 0 | 0  | 2   | 1  | 0 | 1  | 1 | 1  | 0 | 0  | 0   | 6   | 15  | 9   | 5  | 3   | .164 |
| Mar 30 at Virginia  | 27                            | 1  | 5   | 1  | 1  | 0 | 0  | 6   | 2  | 0 | 0  | 1 | 1  | 0 | 0  | 1   | 12  | 21  | 5   | 4  | 8   | .165 |
| *Apr 2 at Duke  | 21                            | 1  | 4   | 1  | 0  | 0 | 0  | 4   | 3  | 0 | 1  | 0 | 3  | 2 | 1  | 0   | 7   | 21  | 4   | 1  | 8   | .166 |
| *Apr 3 at Duke  | 28                            | 3  | 7   | 3  | 0  | 0 | 2  | 13  | 0  | 0 | 1  | 0 | 0  | 0 | 0  | 0   | 8   | 21  | 3   | 1  | 4   | .170 |
| *Apr 3 at Duke  | 29                            | 2  | 6   | 1  | 1  | 0 | 0  | 7   | 0  | 0 | 1  | 1 | 0  | 1 | 0  | 0   | 3   | 24  | 3   | 0  | 4   | .172 |
| *Apr 04 at Duke   | 19                            | 3  | 3   | 2  | 1  | 0 | 0  | 4   | 3  | 0 | 3  | 0 | 0  | 0 | 0  | 0   | 5   | 21  | 10  | 0  | 1   | .172 |
| Apr 07 LONGWOOD   | 22                            | 0  | 2   | 0  | 0  | 0 | 0  | 2   | 0  | 0 | 0  | 1 | 0  | 0 | 0  | 0   | 10  | 18  | 3   | 0  | 1   | .169 |
| Apr 07 LONGWOOD   | 27                            | 6  | 6   | 5  | 1  | 0 | 2  | 13  | 2  | 0 | 2  | 0 | 0  | 0 | 1  | 0   | 3   | 18  | 5   | 1  | 3   | .171 |
| *Apr 16 GEORGIA TECH  | 27                            | 6  | 6   | 6  | 0  | 0 | 2  | 12  | 3  | 0 | 0  | 0 | 0  | 0 | 1  | 0   | 12  | 21  | 3   | 1  | 4   | .173 |
| *Apr 17 GEORGIA TECH  | 24                            | 3  | 5   | 3  | 2  | 0 | 0  | 7   | 2  | 0 | 0  | 0 | 0  | 0 | 1  | 1   | 4   | 18  | 3   | 0  | 3   | .174 |
| *Apr 17 GEORGIA TECH  | 27                            | 4  | 9   | 4  | 2  | 0 | 0  | 11  | 1  | 0 | 0  | 0 | 2  | 0 | 1  | 1   | 2   | 18  | 6   | 2  | 6   | .179 |
| *Apr 18 GEORGIA TECH  | 16                            | 0  | 0   | 0  | 0  | 0 | 0  | 0   | 2  | 0 | 0  | 0 | 0  | 0 | 0  | 0   | 3   | 12  | 4   | 1  | 3   | .176 |
| *Apr 23 NOTRE DAME  | 27                            | 2  | 7   | 2  | 2  | 0 | 0  | 9   | 1  | 0 | 1  | 1 | 0  | 0 | 1  | 0   | 10  | 21  | 11  | 1  | 6   | .179 |
| *Apr 23 NOTRE DAME  | 35                            | 6  | 13  | 6  | 2  | 0 | 0  | 15  | 0  | 0 | 1  | 1 | 0  | 0 | 0  | 0   | 4   | 21  | 9   | 2  | 8   | .186 |
| *Apr 24 NOTRE DAME  | 30                            | 4  | 5   | 3  | 0  | 0 | 2  | 11  | 3  | 0 | 2  | 0 | 0  | 2 | 0  | 0   | 14  | 27  | 10  | 3  | 4   | .186 |
| *Apr 25 NOTRE DAME  | 30                            | 3  | 9   | 3  | 1  | 0 | 2  | 16  | 0  | 0 | 0  | 0 | 0  | 0 | 0  | 0   | 4   | 21  | 11  | 0  | 6   | .190 |
| Totals  | 918                           | 87 | 174 | 78 | 25 | 2 | 20 | 263 | 62 | 0 | 32 | 7 | 17 | 7 | 8  | 9   | 285 | 734 | 258 | 40 | 165 | .190 |

¥

|         | OPPONENT GAME-BY-GAME PITCHING           Date         Opponent         ip         n         er         bb         so         2b         3b         hr         wp         bk         hbp         dp         ibb         score         w-l         sv         era           Feb 13         at Kennesaw State         7.0         8         6         4         3         1         0         2         2         0         0         0         0-6         0-1         0         6.00 |       |     |     |     |    |     |    |    |    |    |    |     |    |     |        |       |    |      |
|---------|---|-------|-----|-----|-----|----|-----|----|----|----|----|----|-----|----|-----|--------|-------|----|------|
| Date    | Opponent  | ip    | h   | r   | er  | bb | SO  | 2b | 3b | hr | wp | bk | hbp | dp | ibb | score  | w-l   | SV | era  |
| Feb 13  | at Kennesaw State   | 7.0   | 8   | 6   | 6   | 4  | 3   | 1  | 0  | 2  | 2  | 0  | 0   | 0  | 0   | 0-6    | 0-1   | 0  | 6.00 |
| Feb 13  | at Kennesaw State   | 7.0   | 7   | 6   | 5   | 6  | 2   | 2  | 1  | 0  | 1  | 0  | 1   | 1  | 0   | 0-6    | 0-2   | 0  | 5.50 |
| Feb 14  | at Kennesaw State   | 7.0   | 6   | 4   | 3   | 3  | 3   | 2  | 0  | 0  | 0  | 0  | 0   | 0  | 0   | 0-4    | 0-3   | 0  | 4.67 |
| *Feb 18 | at Clemson  | 7.0   | 7   | 1   | 0   | 1  | 6   | 1  | 0  | 0  | 1  | 0  | 0   | 1  | 0   | 8-1    | 1-3   | 0  | 3.50 |
| *Feb 19 | at Clemson  | 4.0   | 9   | 9   | 9   | 5  | 3   | 2  | 0  | 2  | 0  | 0  | 0   | 0  | 0   | 0-9    | 1-4   | 0  | 5.03 |
| *Feb 19 | at Clemson  | 7.0   | 8   | 4   | 4   | 1  | 2   | 2  | 0  | 1  | 0  | 0  | 1   | 0  | 0   | 1-4    | 1-5   | 0  | 4.85 |
| *Feb 20 | vs Florida State  | 7.0   | 3   | 1   | 1   | 1  | 9   | 0  | 0  | 1  | 0  | 0  | 1   | 0  | 0   | 7-1    | 2-5   | 0  | 4.26 |
| *Feb 20 | vs Florida State  | 5.0   | 13  | 9   | 9   | 3  | 5   | 2  | 0  | 2  | 0  | 0  | 0   | 0  | 0   | 1-9    | 2-6   | 0  | 5.08 |
| *Feb 21 | vs Florida State  | 6.0   | 5   | 6   | 6   | 5  | 5   | 1  | 0  | 2  | 1  | 0  | 0   | 1  | 0   | 0-6    | 2-7   | 0  | 5.28 |
| *Mar 12 | at NC State   | 7.0   | 5   | 4   | 4   | 4  | 2   | 1  | 0  | 0  | 0  | 0  | 0   | 0  | 0   | 2-4    | 2-8   | 0  | 5.14 |
| *Mar 13 | at NC State   | 5.0   | 5   | 0   | 0   | 1  | 2   | 0  | 0  | 0  | 0  | 0  | 0   | 0  | 0   | 8-0    | 3-8   | 0  | 4.77 |
| *Mar 13 | at NC State   | 6.0   | 12  | 12  | 7   | 4  | 1   | 3  | 0  | 1  | 0  | 0  | 0   | 0  | 0   | 2-12   | 3-9   | 0  | 5.04 |
| *Mar 14 | at NC State   | 5.0   | 16  | 17  | 17  | 3  | 3   | 1  | 0  | 8  | 0  | 0  | 1   | 0  | 0   | 4-17   | 3-10  | 0  | 6.21 |
| Mar 17  | Radford   | 4.0   | 11  | 11  | 11  | 4  | 1   | 3  | 1  | 4  | 0  | 0  | 0   | 0  | 0   | 1-11   | 3-11  | 0  | 6.83 |
| Mar 17  | Radford   | 4.2   | 12  | 9   | 9   | 3  | 0   | 2  | 0  | 4  | 0  | 0  | 1   | 0  | 0   | 1-9    | 3-12  | 0  | 7.18 |
| *Mar 19 | Pitt  | 4.0   | 10  | 9   | 9   | 5  | 0   | 2  | 0  | 0  | 0  | 0  | 1   | 1  | 0   | 0-9    | 3-13  | 0  | 7.55 |
| *Mar 20 | Pitt  | 7.0   | 7   | 3   | 1   | 0  | 5   | 0  | 0  | 0  | 0  | 0  | 0   | 1  | 0   | 5-3    | 4-13  | 0  | 7.09 |
| *Mar 20 | Pitt  | 6.0   | 10  | 5   | 5   | 0  | 3   | 3  | 0  | 0  | 0  | 0  | 1   | 0  | 0   | 0-5    | 4-14  | 0  | 7.02 |
| *Mar 21 | Pitt  | 6.0   | 5   | 2   | 2   | 2  | 5   | 0  | 1  | 0  | 0  | 0  | 1   | 0  | 0   | 0-2    | 4-15  | 0  | 6.77 |
| Mar 24  | Virginia  | 6.0   | 10  | 7   | 6   | 2  | 3   | 1  | 1  | 2  | 1  | 0  | 0   | 1  | 0   | 0-7    | 4-16  | 0  | 6.78 |
| *Mar 26 | at Louisville   | 7.0   | 4   | 3   | 3   | 3  | 6   | 0  | 0  | 0  | 0  | 0  | 1   | 1  | 0   | 0-3    | 4-17  | 0  | 6.57 |
| *Mar 27 | at Louisville   | 7.0   | 6   | 2   | 0   | 0  | 0   | 1  | 0  | 0  | 0  | 0  | 0   | 2  | 0   | 0-2    | 4-18  | 0  | 6.22 |
| *Mar 27 | at Louisville   | 7.0   | 5   | 2   | 1   | 1  | 1   | 2  | 0  | 0  | 1  | 0  | 0   | 0  | 0   | 3-2    | 5-18  | 0  | 5.96 |
| *Mar 28 | at Louisville   | 5.0   | 11  | 8   | 5   | 2  | 2   | 2  | 0  | 2  | 1  | 0  | 0   | 0  | 0   | 0-8    | 5-19  | 0  | 5.99 |
| Mar 30  | at Virginia   | 7.0   | 11  | 9   | 6   | 2  | 6   | 3  | 1  | 0  | 1  | 0  | 3   | 0  | 0   | 1-9    | 5-20  | 0  | 5.99 |
| *Apr 2  | at Duke   | 7.0   | 6   | 4   | 4   | 2  | 4   | 2  | 1  | 0  | 1  | 0  | 1   | 0  | 0   | 1-4    | 5-21  | 0  | 5.90 |
| *Apr 3  | at Duke   | 7.0   | 10  | 7   | 6   | 2  | 5   | 0  | 0  | 1  | 2  | 0  | 0   | 0  | 0   | 3-7    | 5-22  | 0  | 5.91 |
| *Apr 3  | at Duke   | 8.0   | 9   | 4   | 4   | 1  | 8   | 1  | 2  | 1  | 0  | 0  | 0   | 0  | 0   | 2-4    | 5-23  | 0  | 5.80 |
| *Apr 04 | at Duke   | 7.0   | 8   | 1   | 1   | 1  | 2   | 1  | 0  | 1  | 0  | 0  | 0   | 0  | 0   | 3-1    | 6-23  | 1  | 5.61 |
| Apr 07  | Longwood  | 6.0   | 5   | 2   | 2   | 0  | 0   | 1  | 0  | 2  | 0  | 0  | 0   | 0  | 0   | 0-2    | 6-24  | 1  | 5.50 |
| Apr 07  | Longwood  | 6.0   | 7   | 11  | 10  | 8  | 2   | 4  | 0  | 0  | 2  | 0  | 3   | 0  | 0   | 6-11   | 6-25  | 1  | 5.70 |
| *Apr 16 | Georgia Tech  | 7.0   | 7   | 4   | 2   | 0  | 4   | 2  | 0  | 1  | 0  | 0  | 3   | 0  | 0   | 6-4    | 7-25  | 1  | 5.57 |
| *Apr 17 | Georgia Tech  | 6.0   | 7   | 4   | 4   | 2  | 5   | 2  | 1  | 1  | 2  | 0  | 0   | 0  | 0   | 3-4    | 7-26  | 1  | 5.54 |
| *Apr 17 | Georgia Tech  | 6.0   | 12  | 10  | 4   | 1  | 1   | 1  | 1  | 1  | 0  | 0  | 1   | 0  | 0   | 4-10   | 7-27  | 1  | 5.52 |
| *Apr 18 | Georgia Tech  | 4.0   | 9   | 12  | 9   | 5  | 0   | 1  | 0  | 5  | 0  | 0  | 0   | 0  | 0   | 0-12   | 7-28  | 1  | 5.71 |
| *Apr 23 | Notre Dame  | 7.0   | 3   | 1   | 1   | 5  | 5   | 0  | 0  | 0  | 1  | 0  | 0   | 0  | 0   | 2-1    | 8-28  | 1  | 5.56 |
| *Apr 23 | Notre Dame  | 7.0   | 8   | 5   | 4   | 1  | 2   | 0  | 1  | 0  | 0  | 0  | 1   | 0  | 0   | 6-5    | 9-28  | 2  | 5.51 |
| *Apr 24 | Notre Dame  | 9.0   | 8   | 3   | 1   | 3  | 6   | 2  | 0  | 0  | 1  | 0  | 0   | 1  | 0   | 4-3    | 10-28 | 2  | 5.33 |
| *Apr 25 | Notre Dame  | 7.0   | 5   | 1   | 1   | 1  | 4   | 0  | 0  | 0  | 0  | 0  | 0   | 0  | 0   | 3-1    | 11-28 | 2  | 5.21 |
| Totals  |   | 244.2 | 310 | 218 | 182 | 97 | 126 | 54 | 11 | 44 | 18 | 0  | 21  | 10 | 0   | 87-218 | 11-28 | 2  | 5.21 |

#### **GAME-BY-GAME LEADERS** Ks IP Hits Runs BB RBI HR SB Opponent Date Kennesaw State [1] 2/13/21 2 - Ritter 1 - (6 players) 3 - Slaw 2 - (2 players) 1 - (2 players) 1 - Fagan 11 - Rochard 7.0 - Rochard 3 - Bailey 4 - Bailey 2 - Ritter Kennesaw State [2] 2/13/21 2 - Fagan 3 - Lawter 2 - Rosenberry 7.0 - Rosenberry None 7.0 - Rochard Kennesaw State 2/14/21 2 - Fagan 1 - (4 players) 1 - (3 players) 1 - (3 players) None 1 - Fagan 7 - Rochard 1 - (7 players) 4.0 - Rochard Clemson 2/18/21 1 - Ludowia 1 - Milius 1 - Trull None None 4 - Rochard Clemson [1] 2/19/21 2 - (2 players) 2 - Bailev 1 - (5 plavers) 4 - Slaw 1 - (2 players) 1 - (2 players) 2 - Rosenberry 5.0 - Rosenberry Clemson [2] 2/19/21 3 - Brown 2 - Brown 1 - Bennett 2 - Fagan 1 - Chavez 2 - Brown 4 - Rochard 7.0 - Rochard No. 13/14 Florida St [1] 2/20/21 2 - Trull 1 - Chavez 1 - Bennett 1 - Chavez 1 - Chavez None 3 - Rosenberry 4.0 - Osborne No. 13/14 Florida St [2] 2/20/21 2 - (2 players) 2 - Bailey 1 - (3 players) 3 - Chavez 1 - (2 players) 1 - Brown 7 - Rochard 5.0 - Rochard No. 13/14 Florida St 2/21/21 2 - Fagan 2 - Brown 2 - (2 players) 3 - Fagan 1 - (2 players) 1 - Brown 9 - Rochard 7.0 - Rochard 1 - (3 players) 12 - Rochard 7.0 - Rochard 3/12/21 NC State 1 - (5 players) 1 - (4 players) 1 - (4 players) 2 - Bailey None NC State [1] 3/13/21 2 - Fagan None 1 - Bennett None None None 2 - Rosenberry 4.0 - Rosenberry NC State [2] 3/13/21 2 - (4 players) 2 - (3 players) 2 - Milius 2 - (5 players) 1 - Bennett 2 - Trull 4 - Rochard 6.0 - Rochard NC State 3/14/21 3 - (2 players) 4 - Bailev 2 - Ritter 7 - Bennett 3 - Bennett 1 - (3 players) 6 - Rochard 50 - Rochard Radford [1] 3/17/21 2 - (2 players) 2 - (2 players) 1 - (4 players) 2 - (4 players) 1 - (4 players) 1 - Trull 4 - Rosenberry 5.0 - Rosenberry 3/17/21 Radford [2] 3 - Bennett 2 - Bailey 1 - (3 players) 3 - (2 players) 1 - (4 players) 1 - (2 players) 4 - Osborne 5.0 - Osborne Pitt 3/19/21 2 - (2 players) 2 - (2 players) 1 - (5 players) 2 - (2 players) None 2 - (2 players) 8 - Rochard 4.0 - Rochard Pitt [1] 3/20/21 2 - (2 players) 1 - (3 players) None 1 - (3 players) None None 3 - Rosenberry 4.0 - Rosenberry Pitt [2] 3/20/21 2 - (3 players) 2 - Brown 7.0 - Rochard 1 - (5 players) None None 2 - (2 players) 19 - Rochard Pitt 3/21/21 2 - Fagan 1 - (2 players) 1 - (2 players) 2 - Fagan None 1 - (2 players) 19 - Rochard 7.0 - Rochard Virginia 3/24/21 3 - Brown 2 - Ritter 1 - (2 players) 2 - (2 players) (2 players) 1 - Ritter 9 - Rochard 7.0 - Rochard 1 -2 - Brown Louisville 3/26/21 2 - Ritter 1 - (3 players) 1 - (3 players) 1 - (3 players) None 16 - Rochard 7.0 - Rochard Louisville [1] 3/27/21 3 - Brown 1 - (2 players) None 1 (2 players) None 2 - Brown 12 - Rochard 7.0 - Rochard Louisville [2] 3/27/21 1 - (5 players) 1 - (2 players) 1 - Trull 1 - Bailey None None 3 - (2 players) 5.0 - Osborne 1 - (8 players) 5.0 - Rochard Louisville 3/28/21 2 - (3 players) 1 - (2 players) 2 - Davis 1 - (2 players) 6 - Rochard None Virginia 6.0 - Rochard 3/30/21 3 - (2 players) 2 - (2 players) 2 - Lawter 3 - Bailev None 1 - (2 players) 11 - Rochard No. 12/14 Duke 4/2/21 1 - (4 players) 7 - Rochard 7.0 - Rochard 1 - (6 playes) 1 - (4 players) 1 - (2 players) None 1 - Trull No. 12/14 Duke [1] 4/3/21 2 - (2 players) 2 - Brown 2 - Trull 1 - (2 players) 1 - (2 players) 8 - Rochard 7.0 - Rochard 1 - (2 players) No. 12/14 Duke [2] 4/3/21 2 - (2 players) 1 - (4 players) 1 - Bennett 2 - Ritter 1 - Ritter 1 - (2 players) 2 - Osborne 5.0 - Osborne No. 12/14 Duke 4/4/21 2 - (2 players) 1 - Lawter 1 - Chavez 1 - Lawter 1 - Lawter None 5 - Rochard 6.0 - Rochard Longwood [1] 4/7/21 2 - Milius 1 - (2 players) None 1 - (2 players) 1 - (2 players) 1 - Brown 10 - Rochard 7.0 - Rochard Longwood [2] 4/7/21 2 - Brown 2 - (3 players) 1 - (8 players) 4 - Brown None 1 - Trull 2 - Rosenberry 3.0 - (2 players) Georgia Tech 4/16/21 2 - Davis 2 - (2 players) 1 - Davis None 12 - Rochard 7.0 - Rochard 1 - (4 players) None Georgia Tech [1] 4/17/21 2 - (2 players) 1 - (4 players) 1 - (2 players) 1 - (3 players) 1 - Greene 1 - Brown 4 - Rosenberry 7.0 - Rosenberry Georgia Tech [2] 4/17/21 3 - (2 players) 3 - Brown 1 - Lawter 4 - Bennett 1 - Bennett 3 - Brown 2 - Rochard 5.0 - Osborne 5.0 - Rochard Georgia Tech 4/18/21 2 - (2 players) 1 - (5 players) 3 - (2 players) 1 - (2 players) 3 - Rochard 2 - (4 players) 1 - (5 players) Notre Dame [1] 4/23/21 1 - Brown 10 - Rochard 7.0 - Rochard 1 - (3 players) 1 - Lawter 1 - (5 players) None None Notre Dame [2] 4/23/21 3 - Fagan 1 - (5 players) 1 - Lawter 2 - Lawter None None 2 - (2 players) 4.0 - Rosenberry 2 - (2 players) Notre Dame 4/24/21 2 - Bennett 14 - Rochard 9.0 - Rochard 1 - (3 players) 1 - (2 players) None None Notre Dame 4/25/21 3 - Brown 1 - Brown 1 - Trull 1 - Fagan None 2 - Brown 2 - (2 players) 6.0 - Osborne

|                         |            |            |        | GAME   | -BY-GAM   | E STARTE  | RS      |         |       |           |           |
|-------------------------|------------|------------|--------|--------|-----------|-----------|---------|---------|-------|-----------|-----------|
| Opponent                | Date       | Р          | С      | 1B     | 2B        | 3B        | SS      | LF      | CF    | RF        | DP        |
| Kennesaw State [1]      | 2/13/21    | Rochard    | Lawter | Slaw   | Greene    | Bennett   | Fagan   | Ritter  | Trull | Bailey    | Davis     |
| Kennesaw State [2]      | 2/13/21    | Rosenberry | Lawter | Slaw   | Greene    | Bennett   | Fagan   | Ritter  | Brown | Bailey    | Chavez    |
| Kennesaw State          | 2/14/21    | Rochard    | Lawter | Slaw   | Greene    | Bennett   | Fagan   | Ritter  | Brown | Bailey    | Davis     |
| Clemson                 | 2/18/21    | Rochard    | Lawter | Slaw   | Greene    | Bennett   | Fagan   | Ritter  | Trull | Bailey    | Chavez    |
| Clemson [1]             | 2/19/21    | Rosenberry | Lawter | Slaw   | Greene    | Bennett   | Fagan   | Brown   | Trull | Bailey    | Overaitis |
| Clemson [2]             | 2/19/21    | Rochard    | Lawter | Slaw   | Greene    | Bennett   | Fagan   | Brown   | Trull | Bailey    | Chavez    |
| No. 13/14 Florida St [  | 1] 2/20/21 | Rosenberry | Lawter | Slaw   | Greene    | Bennett   | Fagan   | Brown   | Trull | Bailey    | Chavez    |
| No. 13/14 Florida St [2 | 2] 2/20/21 | Rochard    | Lawter | Bailey | Greene    | Bennett   | Fagan   | Brown   | Trull | Ritter    | Chavez    |
| No. 13/14 Florida St    | 2/21/21    | Rochard    | Lawter | Bailey | Greene    | Bennett   | Fagan   | Brown   | Trull | Ritter    | Chavez    |
| NC State                | 3/12/21    | Rochard    | Lawter | Bailey | Greene    | Bennett   | Fagan   | Brown   | Trull | Ritter    | Chavez    |
| NC State [1]            | 3/13/21    | Rosenberry | Lawter | Bailey | Greene    | Bennett   | Fagan   | Brown   | Trull | Ritter    | Chavez    |
| NC State [2]            | 3/13/21    | Rochard    | Lawter | Bailey | Overaitis | Bennett   | Fagan   | Brown   | Trull | Davis     | Milius    |
| NC State                | 3/14/21    | Rochard    | Milius | Bailey | Overaitis | Bennett   | Fagan   | Brown   | Trull | Davis     | Chavez    |
| Radford [1]             | 3/17/21    | Rosenberry | Milius | Bailey | Overaitis | Bennett   | Greene  | Brown   | Trull | Davis     | Chavez    |
| Radford [2]             | 3/17/21    | Osborne    | Milius | Bailey | Overaitis | Bennett   | Greene  | Brown   | Trull | Ritter    | Rountree  |
| Pitt                    | 3/19/21    | Rochard    | Milius | Bailey | Overaitis | Bennett   | Fagan   | Brown   | Trull | Davis     | Chavez    |
| Pitt [1]                | 3/20/21    | Rosenberry | Milius | Bailey | Greene    | Bennett   | Fagan   | Brown   | Trull | Overaitis | Davis     |
| Pitt [2]                | 3/20/21    | Rochard    | Milius | Bailey | Overaitis | Bennett   | Fagan   | Brown   | Trull | Ritter    | Chavez    |
| Pitt                    | 3/21/21    | Rochard    | Milius | Bailey | Overaitis | Bennett   | Fagan   | Brown   | Trull | Ritter    | Chavez    |
| Virginia                | 3/24/21    | Rochard    | Lawter | Bailey | Overaitis | Milius    | Bennett | Brown   | Trull | Ritter    | Chavez    |
| Louisville              | 3/26/21    | Rochard    | Lawter | Bailey | Overaitis | Milius    | Bennett | Brown   | Trull | Ritter    | Chavez    |
| Louisville [1]          | 3/27/21    | Rochard    | Milius | Bailey | Overaitis | Bennett   | Greene  | Brown   | Trull | Ritter    | Chavez    |
| Louisville [2]          | 3/27/21    | Osborne    | Lawter | Bailey | Overaitis | Bennett   | Greene  | Brown   | Trull | Ritter    | Chavez    |
| Louisville              | 3/28/21    | Rochard    | Milius | Bailey | Overaitis | Bennett   | Greene  | Brown   | Trull | Ritter    | Davis     |
| Virginia                | 3/30/21    | Rochard    | Lawter | Bailey | Overaitis | Bennett   | Greene  | Brown   | Trull | Ritter    | Davis     |
| No. 12/14 Duke          | 4/2/21     | Rochard    | Lawter | Bailey | Greene    | Overaitis | Bennett | Brown   | Trull | Ritter    | Davis     |
| No. 12/14 Duke [1]      | 4/3/21     | Rochard    | Lawter | Bailey | Greene    | Milius    | Bennett | Brown   | Trull | Ritter    | Davis     |
| No. 12/14 Duke [2]      | 4/3/21     | Osborne    | Lawter | Bailey | Greene    | Milius    | Bennett | Brown   | Trull | Davis     | Chavez    |
| No. 12/14 Duke          | 4/4/21     | Rochard    | Lawter | Bailey | Greene    | Milius    | Bennett | Brown   | Trull | Ritter    | Davis     |
| Longwood                | 4/7/21     | Rochard    | Milius | Bailey | Greene    | Overaitis | Bennett | Brown   | Trull | Ritter    | Davis     |
| Longwood                | 4/7/21     | Rosenberry | Lawter | Bailey | Greene    | Milius    | Bennett | Brown   | Trull | Ritter    | Chavez    |
| Georgia Tech            | 4/16/21    | Rochard    | Lawter | Bailey | Greene    | Milius    | Bennett | Brown   | Trull | Ritter    | Davis     |
| Georgia Tech [1]        | 4/17/21    | Rosenberry | Lawter | Bailey | Greene    | Milius    | Bennett | Brown   | Trull | Ritter    | Davis     |
| Georgia Tech [2]        | 4/17/21    | Osborne    | Lawter | Bailey | Greene    | Milius    | Bennett | Brown   | Trull | Ritter    | Davis     |
| Georgia Tech            | 4/18/21    | Rochard    | Lawter | Bailey | Greene    | Milius    | Bennett | Brown   | Trull | Ritter    | Davis     |
| Notre Dame [1]          | 4/23/21    | Rochard    | Lawter | Bailey | Greene    | Bennett   | Fagan   | Brown   | Trull | Ritter    | Davis     |
| Notre Dame [2]          | 4/23/21    | Rosenberry | Lawter | Slaw   | Overaitis | Bennett   | Fagan   | Brown   | Trull | Bailey    | Davis     |
| Notre Dame              | 4/24/21    | Rochard    | Lawter | Slaw   | Greene    | Bennett   | Fagan   | Brown   | Trull | Bailey    | Milius    |
| Notre Dame              | 4/25/21    | Osborne    | Lawter | Slaw   | Greene    | Milius    | Bennett | Brown   | Trull | Bailey    | Fagan     |
|                         | 1, 23, 21  | 05001110   |        | 51411  | Greene    | minas     | Dennett | Diottil |       | Duncy     | ragan     |

↓\_



# Pete D'AMOUR (Duh-more) Third season at Virginia Tech 2019 ACC Coach of the Year

- 5th as a head coach in Division I
- Led Kennesaw State to its first NCAA Regional apperance
- Went to five super regionals and three Women's CWS at Missouri

# The D'Amour File

#### PERSONAL

BORN: Jan. 7, 1980 HOMETOWN: Monrovia, Maryland FAMILY: Wife, Anna COACHING RECORD AT VIRGINIA TECH: 96-26 (3rd year) CAREER HEAD COACHING RECORD: 175-63 (.735)

## **EDUCATION**

Missouri - Bachelor's Degree in General Studies Missouri - Master's Degree in Sports Psychology JOINED TECH STAFF: May 31, 2018 YEARS OF COLLEGIATE HEAD COACHING: 5 YEARS OF COLLEGIATE COACHING: 14

## COACHING HISTORY

2019-Virginia Tech (Head Coach) 2017-18 Kennesaw State (Head Coach) 2015-16 Missouri (Associate Head Coach) 2009-14 Missouri (Assistant Coach) 2007-08 Missouri (Volunteer Assistant Coach)

# **PLAYING HISTORY**

Played SS and P in men's fastpitch for seven seasons MVP of the 2007 NSA World Series Played baseball at Texas A&M-Corpus Christi & Frostburg State

## **POSTSEASON EXPERIENCE**

- VT 2019 (Regional - Lexington, Ky.)
- KSU 2018 (Regional - Tallahassee, Fla.) 2017 (NISC Semifinals - Lynchburg, Tenn.)

Missouri 2016 (Supers - Ann Arbor, Mich.) 2015 (Supers - Los Angleles, Calif.) 2014 (Regional - Columbia, Mo.) 2013 (Supers - Columbia, Mo.) 2012 (Supers - Columbia, Mo.) 2011 (WCWS - Oklahoma City, Okla.) 2010 (WCWS - Oklahoma City, Okla.) 2009 (WCWS - Oklahoma City, Okla.) In his second season leading the Hokies, Coach Pete D'Amour led the team to a 21-4 record and was in first place in the ACC when the season ended. He helped guide the team to an impressive 3-2 record at the St. Pete/ Clearwater Elite Invitational against five top-25 opponents, including wins over #14 Minnesota and #17 South Carolina. D'Amour guided the progression of pitcher Keely Rochard, who was one of the nation's top pitchers in 2020, and also helped the Hokies' offense to the highest scoring in the ACC.

Guiding Virginia Tech to one of the biggest turnarounds in NCAA softball history, Pete D'Amour led the Hokies in his first year to a 24-game win improvement in 2019 after posting a 47-11 record, including a 20-4 mark in ACC play.

The 47 wins were the fourth most in school history while the 20 ACC wins were the most in program history. On Tech's way to 20 league wins, it earned an ACC regular-season title and a Coastal Division crown after being picked 10th in the ACC preseason poll. By doing so, it also earned the Hokies their first trip to the NCAA Tournament since 2015, winning two games at the Lexington Regional to pick up their first NCAA win since 2014.

No stranger to success, D'Amour, out of the new 11 Power Five head coaches in 2019, picked up the most wins of the group. The 2019 ACC Coach of the Year earned the nod to mark just Tech's second time winning it, while a school-record five Hokies made an All-ACC first team. Under D'Amour's direction, pitcher Carrie Eberle was named ACC Pitcher of the Year and third baseman Kelsey Bennett was tabbed Freshman of the Year.

He also tutored two Softball America All-Americans in outfielders Emma Strouth and Darby Trull, who both hit over .400 and tallied 60-plus putouts, as well as a school-record seven NFCA All-Region (Mid-Atlantic) selections and a school-record eight VaSID all-staters. D'Amour also was tabbed VaSID Coach of the Year.

Under his watch, Tech became ranked during the season, something that hadn't been done since 2015, and got up to as high as No. 19 in the ESPN.com/USA Softball poll and No. 22 in the USA Today/NFCA poll. The Hokies were ranked for 11 consecutive weeks in the ESPN.com/USA Softball poll, breaking the program record set in 2007 of 10 weeks, and picked up two ranked wins on the year, beating then-No. 8/8 Georgia and then-No. 20/17 JMU.

Tech took big strides at the plate in '19, resetting over 20 individual and team school records, including batting average (.334) and home runs (97), just to name a few. The Hokies led the ACC in batting average and home runs per game (1.67), while also getting it done in the circle with shutouts (22). D'Amour had the Hokies ready to play against in-state rival Virginia in the Commonwealth Clash presented by Virginia529, sweeping the Cavaliers 3-0 and not allowing a runner to touch third base or home plate in the series, a first in program history, for three shutout wins.

D'Amour joined the Hokies after two seasons as the head coach at Kennesaw State, where he led the Owls to a 79-37 record and two postseason appearances. Before taking over the Kennesaw State program in 2017, he earned a reputation as one of the nation's premier recruiters during his 10-year tenure as assistant coach at the University of Missouri, a perennial NCAA tournament participant.

D'Amour coached Kennesaw State to the 2018 Atlantic Sun Conference regular season and tournament championships en route to the program's first NCAA Regional appearance since transitioning to the Division I level in 2006, as the Owls finished the year with a 39-17 record. In his inaugural year as head coach at Kennesaw State in 2017, he guided the Owls to a 40-20 overall record and a berth in the National Invitational Softball Championship.

Kennesaw State went 39-17 and 14-3 in the ASUN in 2018 and earned a No. 3 seed in the Tallahassee Regional. D'Amour was named ASUN Coach of the Year and seven Owls earned ASUN all-conference accolades, including ASUN Pitcher of the Year Alley Cutting and ASUN Freshman of the Year Patricia Awald. Awald was one of 25 finalists up for NFCA National Freshman of the Year.

| _ |                                     |            |
|---|-------------------------------------|------------|
| l | RECORD vs. OPPONENTS                |            |
|   | Akron<br>Army                       | 1-0<br>1-0 |
|   | Auburn                              | 0-3        |
|   | Austin Peay                         | 0-1        |
|   | Belmont                             | 3-0        |
|   | Bethune-Cookman                     | 1-0        |
|   | Binghamton<br>Boston College        | 2-0<br>3-0 |
|   | Bradley                             | 1-0        |
|   | Bucknell                            | 2-0        |
|   | Campbell                            | 1-0        |
|   | Central Michigan                    | 1-0        |
|   | Charleston Southern<br>Charlotte    | 2-0<br>2-0 |
|   | Clemson                             | 2-0        |
|   | Coastal Carolina                    | 1-0        |
|   | College of Charleston               | 2-0        |
|   | Dartmouth                           | 3-0        |
|   | DePaul<br>Detroit Manue             | 0-2        |
|   | Detroit Mercy<br>Duke               | 3-0<br>6-1 |
|   | East Carolina                       | 1-0        |
|   | East Tennessee State                | 2-0        |
|   | Eastern Illinois                    | 1-1        |
|   | Florida A&M                         | 1-0        |
|   | Florida Gulf Coast<br>Florida State | 4-3<br>2-1 |
|   | Fort Wayne                          | 2-0        |
|   | George Mason                        | 1-0        |
|   | George Washington                   | 1-0        |
|   | Georgia                             | 1-2        |
|   | Georgia State<br>Georgia Tech       | 7-1<br>3-3 |
|   | Hofstra                             | 0-1        |
|   | Illinois                            | 3-1        |
|   | lowa                                | 1-1        |
|   | IUPUI                               | 1-0        |
|   | Jacksonville<br>Jacksonville State  | 6-2<br>1-2 |
|   | JMU                                 | 1-2        |
|   | Kennesaw State                      | 3-0        |
|   | Kentucky                            | 0-2        |
|   | Lamar                               | 0-1        |
|   | Liberty                             | 1-2        |
|   | Lipscomb<br>LIU Brooklyn            | 6-0<br>1-0 |
|   | Longwood                            | 4-0        |
|   | Louisville                          | 5-2        |
|   | Marist                              | 2-0        |
|   | Michigan State                      | 2-0<br>1-0 |
|   | Minnesota<br>Missouri               | 0-1        |
|   | Morehead State                      | 2-1        |
|   | NC State                            | 7-3        |
|   | North Carolina                      | 1-2        |
|   | North Carolina A&T<br>North Florida | 1-0<br>0-1 |
|   | Northwestern                        | 1-0        |
|   | Notre Dame                          | 0-4        |
|   | Oklahoma State                      | 0-1        |
|   | Omaha-Nebraska                      | 1-0        |
|   | Niagara<br>North Florida            | 1-0<br>5-2 |
|   | Northern Iowa                       | 0-1        |
|   | Pitt                                | 6-1        |
|   | Purdue                              | 4-0        |
|   | Quinnipiac                          | 0-1        |
|   | Radford                             | 6-1<br>0-2 |
|   | Rutgers<br>Samford                  | 1-0        |
|   | South Carolina                      | 1-0        |
|   | South Carolina State                | 1-0        |
|   | Southeast Missouri State            | 1-0        |
|   | St. Louis<br>Stetson                | 1-0<br>5-1 |
|   | Stony Brook                         | 1-0        |
|   | Tennessee Tech                      | 1-0        |
|   | Texas State                         | 1-1        |
|   | UAB                                 | 5-0        |
|   | UConn<br>UNC Greensboro             | 2-0<br>0-1 |
|   | USC Upstate                         | 5-3        |
|   | USF                                 | 0-1        |
|   | Virginia                            | 8-0        |
|   | Weber State                         | 1-0<br>1-0 |
|   | Wichita State<br>WKU                | 1-0<br>1-0 |



#### JAYME BAILEY (JAY-me)

Sophomore | 5-5 U | R/R

Hurricane HS Scott Depot, W.Va.

Major: Public Health

#### 2x Preseason All-ACC

2020 VaSID First-Team All-State 2019 VaSID Second-Team All-State JWOS All-Freshman Team Second-Team NFCA All-Region (Mid-Atlantic) Schutt Sports/NFCA National Freshman of the Year Top 25 First-Team All-ACC **ACC All-Freshmen Team** 

#### 2018-19 ACC Academic Honor Roll

#### AT THE PLATE

Has started all 39 games, 29 at first base, 10 in the outfield.

• Went 2 for 4 with a double, an RBI and a run scored vs. Notre Dame (4/24).

- Owned a double, HR, two RBIs and two runs versus Georgia Tech (4/18).
- Hit a first-inning, solo home run in Game 1 against Longwood (4/7).
- · Racked up three hits, including two doubles, three RBIs, two runs and a steal at No. 12/14 Duke (4/2-4).

· Went 6 for 12 with six RBIs and six runs scored in the NC State series, including a four-run game in the series finale when she also hit her second home run of the year contributing to the Hokies' school record eight home runs.

- Started all 25 games in 2020.
- Had her first career mulit-homer game at Virginia (3/6/20).

• Set a career high with four RBIs against Bradley (2/22/20).

 Played in 55 games in 2019 and started at first base in 49 of those games and four games at second base.

· Finished with the second-best on-base percentage (.497) and fourth-best

batting average (.380) in school history, while her batting average was the highest ever by a freshman.

#### **SEASON HIGHS**

Runs

RBIs

HRs

Walks

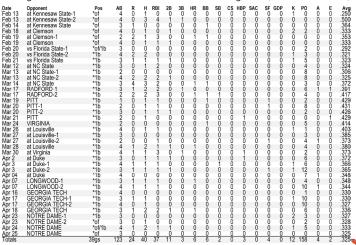
Stolen Bases

**Hitting Streak** 

Hits 3, 2x, last at NC State (3/14/21) Runs RBIs 4 at Kennesaw State [2] (2/13/21) 1, 6x, last vs. Georgia Tech (4/18/21) HRs Walks 1, 6x, last vs. Virginia (3/24/21) 1, 2x, last at No. 12/14 Duke [1] (4/3/21) Stolen Bases **Hitting Streak** 8 games (3/13/21 - 3/21/21) **CAREER HIGHS** Hits

3, 4x, last at NC State (3/14/21) 4 at NC State (3/14/21) 4, 2x, last at Kennesaw State [2] (2/23/21) 2 at Virginia (3/6/20) 2, 4x, last vs. Virginia [1] (4/12/19) 1, 5x, last at No. 12/14 Duke [1] (4/3/21) 11 games (3/10/19 - 3/27/19)

4 at NC State (3/14/21)





#### KEELY ROCHARD (KEY-lee row-SHARD)

Junior | 5-8 P | R/R Warhill HS Williamsburg, Va.

8x ACC Pitcher of the Week (twice this season; 3/24/21, 3/30/21) 5x NFCA DI National Pitcher of the Week (twice this season; 2/23/21, 3/22/21) 2x Preseason All-ACC

Major: Sociology

2021 USA Softball Collegiate Player of the Year Watchlist 2021 JWOS Preseason First-Team All-American

2021 D1Softball Preseason Second-Team All-American

Fastpitch News All-America Honorable Mention

First-Team NFCA All-Region (Mid-Atlantic)

First-Team All-ACC

2x Fastpitch News DI Pitcher of the Week USA Softball Collegiate Player of the Week (4/16/19)

#### **IN THE CIRCLE**

- Has started 25 games in the circle and appeared in 28 contests.
- Tossed a no-hitter against Georgia Tech (4/18) with three Ks and two walks.
- Threw a 10-K, 2-hit shutout against Longwood (4/7) with no walks in 7.0 IP.
- Went 2-1 in the circle at No. 12/14 Duke (4/2-4), striking out 20 and allowing
- 13 hits, seven runs and six walks with a 1.75 ERA.

 Threw three shutouts at Louisville (3/26-28) and racked up 37 strikeouts, surrendering only eight hits and two runs in 20.0 innings.

- · Struck out a career-high 19 batters in consecutive starts vs. Pitt and totaled 46 Ks in 18.0 innings while allowing just three hits and no runs.
- Threw a one-hit complete game shutout in the rubber match vs. No. 13/14 Florida State (2/21) while striking out nine batters to win the series.
  - Started 16 games in the circle and led the country in strikeouts (183), wins (15) and shutouts (7) in 2020.
  - Finished her fifth-career no-hitter and second of 2020 at Virginia (3/8/20).
  - Set the school record for winning percentage in 2019 with a .880 clip, going
  - 22-3, while her 11 shutouts were tied for the most by a sophomore.

 Perfect game against No. 20/17 JMU (4/10/19), becoming the first Hokie to do it versus a ranked opponent.

Threw two no-hitters in consecutive days on Feb. 16-17, 2019, becoming only the third player in school history to do it.

#### **SEASON HIGHS**

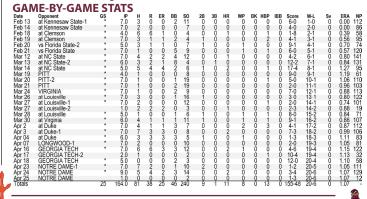
Innings (High) Strikeouts (High) Hits (Low) (Min. 5 IP) Runs (Low) (Min. 5 IP) Earned Runs (Low) (Min. 5 IP) Walks (Low) (Min. 5 IP) Number of Pitches (High)

#### **CAREER HIGHS**

Innings Strikeouts Hits (Low) (Min. 5 IP) Runs (Low) (Min. 5 IP) Earned Runs (Low) (Min. 5 IP) Walks (Low) (Min. 5 IP) Number of Pitches (High)

9.0 vs. Notre Dame (4/24/21) 19, 2x, last vs. Pitt (3/21/21) 0 vs. Georgia Tech (4/18/21) 0, 11x, last vs. Georgia Tech (4/18/21) 0, 12x, last vs. Notre Dame [1] (4/23/21) 0, 5x, last vs. Longwood [1] (4/7/21) 141 at NC State (3/12/21)

9.0 vs. Notre Dame (4/24/21) 19, 2x, last vs. Pitt (3/21/21) 0, 6x, last vs. Georgia Tech (4/18/21) 0, 30x, last vs. Georgia Tech (4/18/21) 0, 33x, last vs. Notre Dame [1] (4/23/21) 0, 18x, last vs. Longwood [1] (4/7/21) 150 vs. No. 18/17 South Carolina (2/14/20)





# DARBY TRULL

Junior | 5-3 OF | L/L

Nation Ford HS Fort Mill, S.C.

Major: Consumer Studies

2020 Preseason All-ACC 2019 VaSID First-Team All-State Softball America Honorable Mention All-America First-Team NFCA All-Region (Mid-Atlantic) College Sports Madness ACC Player of the Week (2/18/19)

#### 2018-19 ACC Academic Honor Roll

#### **AT THE PLATE**

• Has appeared in 34 games, starting 33 in the outfield.

• Hit an RBI double against Georgia Tech (4/17).

- Scored a run, earned a walk and a stolen base in Game 2 vs. Longwood (4/7). • Tallied a triple, a single, three RBIs, two runs scored, two walks and a sac fly at
- No. 12/14 Duke (4/2-4) in the four-game series.

• Hit a double at Louisville (3/28) and threw out a runner at the plate from center (3/27).

- Stole a career-high two bases in Game 2 of NC State doubleheader (3/13). • Had her first multi-hit games of the season in Game 1 vs. No. 13/14 Florida
- State (2/20) and was the only Hokie with multiple hits in that game.

• Played in 55 games, drawing 54 starts in center field in 2019.

· Posted the second-best batting average (.406) in school history and the highest ever by a sophomore, while her slugging percentage (.642) ranks fourth all-time at Tech.

• Racked up five hits, including three doubles, at the Lexington Regional (5/17-19), and made four putouts vs. Illinois (5/18).

#### **SEASON HIGHS**

Hits Runs RBIs HRs Walks Stolen Bases **Hitting Streak** 

#### **CAREER HIGHS**

Hits Runs RBIs HRs Walks Stolen Bases Hitting Streak

2 at NC State [2] (3/13/21) 8 games (3/13/21 - 3/20/21) 4, 3x, last vs. Army (2/21/20) 3 vs. UAB (3/2/19) 3, 5x, last at Charlotte (4/17/19) 1, 7x, last vs. North Carolina (4/21/19) 3 vs. Lamar (2/8/18) 2 at NC State [2] (3/13/21) 9 games (2/9/19 - 2/23/19)

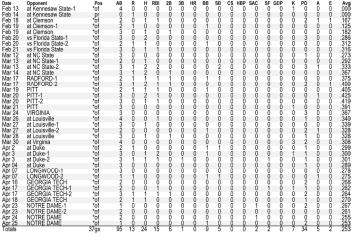
2, 5x, last vs. Pitt [1] (3/20/21)

1, 11x, last vs. Longwood [2] (4/7/21)

1, 9x, last vs. Notre Dame (4/25/21)

2, 2x, last at No. 12/14 Duke [1] (4/3/21)

#### **GAME-BY-GAME STATS**





# JENNA PEARSON

Freshman | 5-8 U | R/R

North Stafford HS

North Stafford, Va.

Major: Science Undeclared

#### AT THE PLATE

- Has not appeared this season.
- Four-year letterwinner at North Stafford High School.
- Played travel ball for Virginia Glory and was coached by Suzy Willemssen and Kevin Bednoski.
- Earned all-area and all-conference honors.
- Led her high school team in batting average and hits her junior year.
- Led Virginia Glory to a ninth-place finish at the 2019 TCS/USA Nationals.

#### SEASON/CAREER HIGHS

Hits Runs RBIs HRs Walks Stolen Bases **Hitting Streak** 



#### KEARA NAPOLI (KEER-UH)

Junior | 5-6 P | R/R

Cambridge HS / Georgia Alpharetta, Ga.

Masters: Marketing

#### 2018-19 ACC Academic Honor Roll 2017-18 SEC Academic Honor Roll

#### IN THE CIRCLE

- Has not appeared in 2021.
- Pitched in four games in 2019.

Came in the final inning versus Binghamton (3/19), allowing two hits and earning her first strikeout of the season to preserve the shutout win.

- Pitched in one inning against UAB (3/2).
- Came in the final inning at Radford (2/27), getting three outs and allowing only one hit to preserve the shutout.
- Debut as a Hokie came in the seventh inning vs. Purdue (2/9).
- Pitched in 8.1 innings in Athens, fanning three batters and only allowing two earned runs.
- Led Cambridge High School to a 102-19 record with a career 1.04 ERA and 908 strikeouts.
- Guided the Bears to a GHSA state championship in 2016. Georgia's Gatorade Player of the Year.
- Won the Atlanta Journal Constitution (AJC) Player of the Year.
- Played on the 2016 USA Elite Select All-America Team.
- Played travel ball with the Ohana Tigers and Atlanta Vipers.
- Father, Joseph, was a body builder.

 Mother, Kerrie, competes in CrossFit Games and is currently ranked No. 43 in the world.

#### **SEASON HIGHS**

Innings (High) Strikeouts (High) Hits (Low) (Min. 1 IP) Runs (Low) (Min. 1 IP) Earned Runs (Low) (Min. 1 IP) Walks (Low) (Min. 1 IP) Number of Pitches (High):

#### **CAREER HIGHS**

Innings (High) 2.0 at Kentucky (4/21/18) Strikeouts (High) 2 vs. Alabama (4/29/18) Hits (Low) (Min. 1 IP) 0 at USC Upstate (4/18/18) 0, 6x, last vs. Binghamton [1] (3/19/19) Runs (Low) (Min. 1 IP) Earned Runs (Low) (Min. 1 IP) 0, 6x, last vs. BING [1] (3/19/19) Walks (Low) (Min. 1 IP) 0, 6x, last vs. Binghamton [1] (3/19/19) Number of Pitches (High): 27 at Northwestern (5/19/18)

#### **GAME-BY-GAME STATS**



#### **KELSEY BENNETT**

Sophomore | 5-5 IF | R/R

**Buford HS** 

Jefferson, Ga.

Major: Public Relations

2x Preseason All-ACC 2021 Softball America Top 100 Players 2019 VaSID Rookie of the Year 2x VaSID First-Team All-State JWOS All-Freshman Team Schutt Sports/NFCA National Freshman of the Year Top 10 ACC Freshman of the Year First-Team All-ACC ACC All-Freshman Team

2x ACC Co-Player of the Week (3/5/19) & (4/2/19) AT THE PLATE

- Has started all 39 games, with 26 at third base and 13 at shortstop.
- Had two three-run homers versus Georgia Tech (4/17-18). • Had one hit in each game of the doubleheader against Longowod (4/7),
- including a double and scoring two runs in Game 2.
- Turned in a triple and a solo home run in the series at No. 12/14 Duke (4/2-4). • Hit two home runs in the Radford doubleheader and tied her career-high with three hits in Game 2 (3/17).
- Set a school record with three home runs in Game 4 at NC State (3/14) and was just one RBI short (7) of tying the school record of eight RBIs.
- Started all 25 games in 2020.
- Started all 58 games at third base and was one of only three Power Five third basemen to start every game at third.
- Broke the school record for slugging percentage (.725) and was the second Hokie to be named ACC Freshman of the Year.
- · Also set the freshman program record for home runs (14), slugging percentage (.725) and total bases (116).

#### **SEASON HIGHS**

Hits Runs RBIs HRs Walks Stolen Bases Hitting Streak

#### **CAREER HIGHS**

Hits Runs RBIs HRs Walks Stolen Bases Hitting Streak

3 at NC State (3/14/21) 7 at NC State (3/14/21) 3 at NC State (3/14/21) 2, 2x, last vs. Notre Dame (4/24/21)

3, 2x, last vs. Radford [2] (3/17/21)

4 games (3/13/21 - 3/17/21)

3, 5x, last vs. Radford [2] (3/17/21) 3, 4x, last at NC State (3/14/21) 7 at NC State (3/14/21) 3 at NC State (3/14/21) 3 at Pitt (3/23/19) 1, 2x, last at George Mason (3/11/20) 8 games (3/20/19 - 3/31/19)

**GAME-BY-GAME STATS** 

| Pate<br>Feb 13 | Opponent<br>at Kennesaw State-1 | Pos<br>*3b | AB<br>4 | R<br>0 | H<br>1 | RBI | 2B | 3B<br>0 | HR  | BB | SB | cs<br>0  | HBP | SAC      | SF  | GDP<br>0 | <b>к</b><br>0 | PO<br>0 | A<br>1 | E<br>0 | Avg<br>.250 |
|----------------|---------------------------------|------------|---------|--------|--------|-----|----|---------|-----|----|----|----------|-----|----------|-----|----------|---------------|---------|--------|--------|-------------|
| eb 13          | at Kennesaw State-2             | *3b        | 4       | ő      | Ö      | ő   | ő  | ő       | ő   | ő  | ő  | 0        | ő   | ő        | 0   | ő        | Ő             | ő       | 6      | ő      | .1250       |
| eb 13          | at Kennesaw State               | *3b        | 3       | 1      | 1      | 1   | 1  | ŏ       | 0   | ŏ  | ő  | ő        | ŏ   | ŏ        | ő   | ő        | 1             | 1       | 1      | ő      | .123        |
| eb 14          | at Clemson                      | *3b        | 3       | ó      | - 4    | ó   | ó  | ŏ       | ő   | ŏ  | ŏ  | ŏ        | ŏ   | ŏ        | ŏ   | ŏ        | ó             | ó       | 3      | ŏ      | .214        |
| eb 19          | at Clemson-1                    | *3b        | 0       | 4      | 2      | ő   | 0  | ŏ       | 0   | 1  | ő  | ő        | 0   | ő        | ő   | ő        | ő             | 0       | 0      | 0      | .312        |
| eb 19          | at Clemson                      | *3b        | 4       | ó      | ő      | ŏ   | ő  | ŏ       | Ő   |    | ŏ  | ő        | 1   | ŏ        | Ő   | ő        | ŏ             | 9       | Ó      | ŏ      | .312        |
| eb 19          | at clerification                | *3b        |         | ŏ      | 0      | ő   | 0  | ŏ       | ő   |    | 0  | ő        | 0   | ő        | ő   | ő        | ő             |         | ő      | ő      | .294        |
| -eb 20         | vs Florida State-1              | -30        | 4       | ų.     | ų      |     |    |         | ų   |    |    |          |     |          |     |          |               |         |        |        | .203        |
| eb 20          | vs Florida State-2              | *3b        | 3       | 1      | 0      | 2   | 0  | 0       | 1   | 0  | 0  | 0        | 0   | 0        | 0   | 0        | 0             | 0       | 0      | 0      | .273        |
| eb 21          | vs Florida State                | *3b        | 1       | 0      | Ū.     | 0   | 0  | 0       | 0   | 2  | 0  | 0        | 0   | 0        | 0   |          | 0             | 3       | 0      | 0      | .261        |
| Aar 12         | at NC State                     | *3b        | 3       | 0      | 1      | 0   | 0  | 0       | 0   | 0  | 0  | 0        | 0   | 0        | 0   | 0        | 1             | 1       | 1      | 0      | .269        |
| Aar 13         | at NC State-1                   | *3b        | 1       | 0      | 0      | 0   | 0  | 0       | 0   |    | 0  | 0        | 0   | 0        | 0   | 0        | 0             | 1       | 2      | 0      | .259        |
| Aar 13         | at NC State-2                   | *3b        | 4       | 2      | 2      | 2   | 0  | 0       | 1   | 0  | 0  | 0        | 0   | 0        | 0   | 0        | 1             | 1       | 2      | 0      | .290        |
| Aar 14         | at NC State                     | *3b        | 3       | 3      | 3      | 7   | 0  | 0       | 3   | 0  | 0  | 0        | - 1 | 0        | 0   | 0        | 0             | 1       | 0      | 0      | .353        |
| Aar 17         | RADFORD 1                       | *3b        | 2       | 1      | 1      | 2   | 0  | 0       | 1   | 1  | 0  | 0        | 0   | 0        | 0   | 0        | 0             | 1       | 2      | 0      | .361        |
| Aar 17         | RADFORD-2                       | *3b        | 3       | 1      | 3      | 3   | 1  | 0       | - 1 | 0  | 0  | 0        | 0   | 0        | 0   | 0        | 0             | 0       | 2      | - 1    | .410        |
| Aar 19         | PITT                            | *3b        | 1       | 1      | 0      | 0   | 0  | 0       | 0   | 1  | 0  | 0        | 1   | 0        | 0   | 0        | 0             | 0       | 1      | 0      | .400        |
| Aar 20         | PITT-1                          | *3b        | 3       | 0      | 1      | 0   | 0  | 0       | 0   | 0  | 0  | 0        | 0   | 0        | 0   | 0        | 2             | 2       | 3      | 0      | .395        |
| Mar 20         | PITT-2                          | *3b        | 3       | 0      | 0      | 0   | 0  | 0       | 0   | 0  | 0  | 0        | 0   | 0        | 0   | 0        | 0             | 1       | 0      | 0      | .370        |
| Mar 21         | PITT                            | *3b        | 3       | 0      | 0      | 0   | 0  | 0       | 0   | 0  | 0  | 0        | 0   | 0        | 0   | 0        | 1             | 1       | 0      | 0      | .347        |
| Mar 24         | VIRGINIA                        | *ss        | 3       | 0      | 1      | 0   | 0  | 1       | 0   | 0  | 0  | 0        | 0   | 0        | 0   | 0        | 1             | 0       | 0      | 0      | .346        |
| Mar 26         | at Louisville                   | *ss        | 3       | 0      | 0      | 0   | 0  | 0       | 0   | 0  | 0  | 0        | 0   | 0        | 0   | 0        | 0             | 1       | 0      | 0      | .327        |
| Mar 27         | at Louisville-1                 | *3b        | 3       | 0      | 0      | 0   | 0  | 0       | 0   | 0  | 0  | 0        | 0   | 0        | 0   | 0        | 0             | 3       | 0      | 0      | .310        |
| Mar 27         | at Louisville-2                 | *3b        | 3       | 0      | 1      | 0   | 1  | 0       | 0   | 0  | 0  | 0        | 0   | 0        | 0   | 0        | 0             | 0       | 1      | 1      | .311        |
| Mar 28         | at Louisville                   | *3b        | 2       | 0      | 0      | 1   | 0  | 0       | 0   | 0  | 0  | 0        | 0   | 0        | 1   | 0        | 0             | 0       | 0      | 0      | .302        |
| Mar 30         | at Virginia                     | *3b        | 4       | 0      | 1      | 1   | 0  | 0       | 0   | 0  | 0  | 0        | 0   | 0        | 0   | 0        | 0             | 0       | 1      | 1      | .299        |
| Apr 2          | at Duke                         | *ss        | 4       | 0      | 1      | 0   | 0  | 1       | 0   | 0  | 0  | 0        | 0   | 0        | 0   | 0        | 1             | 0       | 0      | 0      | .296        |
| Apr 3          | at Duke-1                       | *ss        | 4       | 1      | 1      | 1   | 0  | 0       | 1   | 0  | 0  | 0        | 0   | 0        | 0   | 0        | 0             | 0       | 0      | 0      | .293        |
| Apr 3          | at Duke-2                       | *SS        | 3       | 0      | 0      | 0   | Ó  | Ó       | 0   | 1  | Ó  | Ó        | Ó   | Ó        | Ó   | Ó        | 1             | 1       | 2      | 1      | .282        |
| Apr 04         | at Duke                         | *SS        | 3       | 0      | 0      | 0   | 0  | 0       | 0   | 0  | 0  | 0        | 0   | 0        | 0   | 0        | 0             | - 1     | ž      | 0      | .272        |
| Apr 07         | LONGWOOD-1                      | *ss        | 2       | 0      | 1      | 0   | 0  | 0       | 0   | 0  | 0  | 0        | 0   | 0        | 0   | 0        | 0             | 1       | 1      | 0      | .277        |
| Apr 07         | LONGWOOD-2                      | *SS        | 3       | 2      | 1      | 1   | 1  | 0       | 0   | 1  | 0  | 0        | 0   | 0        | 0   | 0        | 0             | 0       | 4      | 0      | .279        |
| or 16          | GEORGIA TECH                    | *SS        | 4       | Ö      | 1      | 0   | 0  | Ő       | Ő   | Ó  | Ő  | Ő        | Ő   | Ó        | Ő   | Ő        | 1             | Ő       | 1      | Ő      | .278        |
| Apr 17         | GEORGIA TECH-1                  | *SS        | ź       | Õ      | Ó      | Õ   | Ō  | Õ       | Ō   | 1  | Õ  | Õ        | Õ   | Õ        | Õ   | Õ        | 1             | 2       | 3      | 1      | .272        |
| Apr 17         | GEORGIA TECH-2                  | *SS        | 3       | 2      | 2      | 4   | Õ  | Ő       | 1   | Ó  | Ő  | Ő        | Ő   | Ő        | Ő   | Ő        | Ó             | 2       | 4      | Ó      | .284        |
| Apr 18         | GEORGIA TECH                    | *ss        | 3       | 2      | 2      | 3   | ō  | Õ       | 1   | Õ  | Ō  | Õ        | Ō   | Õ        | Ō   | Õ        | Õ             | 1       | Ó      | Õ      | .296        |
| Apr 23         | NOTRE DAME-1                    | *3b        | 3       | ō      | ō      | ŏ   | Ő  | ŏ       | Ó   | ŏ  | ŏ  | Ŏ        | ŏ   | ŏ        | ŏ   | ŏ        | ŏ             | Ó       | ž      | Ŏ      | .287        |
| Apr 23         | NOTRE DAME-2                    | *3b        | 2       | ŏ      | ŏ      | ĭ   | ŏ  | ŏ       | ŏ   | ŏ  | ŏ  | ŏ        | ŏ   | ŏ        | ĭ   | ŏ        | ĭ             | 3       | 2      | ŏ      | .282        |
| Apr 24         | NOTRE DAME                      | *3b        | 2       | ŏ      | ŏ      | Ó   | ŏ  | ŏ       | ŏ   | ž  | ŏ  | ŏ        | ŏ   | ŏ        | Ó   | ŏ        | - i           | ĭ       | ō      | ŏ      | .276        |
| Apr 25         | NOTRE DAME                      | *ss        | 3       | ő      | 1      | ŏ   | ň  | ŏ       | ŏ   | ñ  | ő  | ŏ        | ň   | ŏ        | ŏ   | ŏ        | ó             | 2       | 4      | ň      | 278         |
| Totals         | NOTINE DAWLE                    | 39gs       | 108     | 18     | 30     | 29  | 5  | - 2     | 10  | 13 | ň  | <u> </u> | - 3 | <u> </u> | - 2 | <u> </u> | 13            | 33      | 52     | 5      | .278        |
| 01013          |                                 | Juga       | 100     | 10     | 00     | 23  | J  | 2       | 10  | 10 | 0  | 0        | 3   | 0        | 4   | 0        | 13            | 00      | 52     | 9      | .210        |



#### MACKENZIE OSBORNE

Freshman | 5-9 P | R/R

**Richlands HS** Richlands, Va.

Major: Biological Sciences

#### **IN THE CIRCLE**

- Has appeared in 13 games, starting five in the circle.
- Pitched a career-high 6.0 innings vs. Notre Dame (4/25).
- Earned her first ACC win, pitching 5.0 innings against Georgia Tech (4/17) with eight hits, four runs and one walk allowed.
- Pitched 3.0 innings in relief againat Longwood (4/7) in Game 2 of the doubleheader, allowing four runs and three hits and getting 1 K.
- Had a guality start at No. 12/14 Duke [2] (4/3), pitching 5.0 innings,
- allowing 4 four hits and two runs, while striking out two.
- Came in as relief at Virginia (3/30) in the top of the seventh, striking out one and allowing one hit and no runs in 1.0 innings of work.

Made her first start in the circle in an ACC game and was solid, striking out three in 5.0 innings of work at Louisville (3/27) and only

allowing one run and four hits with zero walks. Appeared in relief in two games vs. Pitt, throwing 4.0 innings and allowing just one run off one hit.

- Started her first career game in Game 2 vs. Radford (3/17), throwing
- a complete game and allowing just one run.
- Threw four innings vs. No. 13/14 Florida State and allowed just one hit, one walk and no runs to the Seminoles (2/20)
- Made her first career appearance at Clemson (2/18), retiring all three batters faced.
- · Four-year letterwinner.
- Coached by Ronnie Davis at Richlands High School.
- Played travel ball for Storm, Lady Hornets and was coached by Brandon Smith.
- Three-time first-team Region D Pitcher and Player of the year.
- Three-time first-team all-southwest district team.
- Three-time first-team all-state pitcher.
- Two-time Virginia player of the year.
- Three-time Bristol Herald Courier all-area team.
- Two-time Bristol Herald Courier player of the year.
- Led Richlands to two state title appearances and a 2019 state title.
- Threw a perfect game in six innings with 18 strikeouts.
- Has racked up over 750 strikeouts in her prep career

#### **SEASON HIGHS**

Innings (High) 6.0 vs. Notre Dame (4/25/21) Strikeouts (High) 4 vs. Radford [2] (3/17/21) Hits (Low) (Min. 5 IP) 3 vs. Radford [2] (3/17/21) Runs (Low) (Min. 5 IP) 1, 2x, last at Louisville [2] (3/27/21) Earned Runs (Low) (Min. 5 IP) 1, 3x, last at No. 12/14 Duke [2] (4/3/21) Walks (Low) (Min. 5 IP) 0, 3x, last vs. Notre Dame (4/25/21) Number of Pitches (High) 65 vs. Georgia Tech [2] (4/17/21)

#### **GAME-BY-GAME STATS**

| Date   | Opponent           | GS | IP   | н  | R  | ER | BB | SO | 2B | 3B | HR | WP | BK | HBP | IBB | Score | W-L | Sv | ERA  | NP |  |
|--------|--------------------|----|------|----|----|----|----|----|----|----|----|----|----|-----|-----|-------|-----|----|------|----|--|
| Feb 18 | at Clemson         |    | 1.0  | 0  | 0  | 0  | 0  | 1  | 0  | 0  | 0  | 0  | 0  | 0   | 0   | 1-8   | 0-0 | 0  | 0.00 | 14 |  |
| Feb 20 | vs Florida State-1 |    | 4.0  | 1  | 0  | 0  | 1  | 1  | 0  | 0  | 0  | 0  | 0  | 0   | 0   | 1-7   | 0-0 | 0  | 0.00 | 55 |  |
| Mar 13 | at NC State-1      |    | 0.2  | 4  | 4  | 4  | 1  | 0  | 0  | 0  | 2  | 0  | 0  | 0   | 0   | 0-8   | 0-0 | 0  | 4.94 | 17 |  |
| Mar 17 | RADFORD-2          | *  | 5.0  | 3  | 1  | 1  | 2  | 4  | 0  | 0  | 1  | 0  | 0  | 1   | 0   | 9-1   | 1-0 | 0  | 3.28 | 62 |  |
| Mar 19 | PITT               |    | 1.0  | 0  | 0  | 0  | 0  | 2  | 0  | 0  | 0  | 0  | 0  | 0   | 0   | 9-0   | 1-0 | 0  | 3.00 | 16 |  |
| Mar 20 | PITT-1             |    | 3.0  | 1  | 1  | 1  | 3  | 1  | 0  | 0  | 0  | 0  | 0  | 0   | 0   | 3-5   | 1-0 | 0  | 2.86 | 54 |  |
| Mar 27 | at Louisville-2    | *  | 5.0  | 4  | 1  | 1  | 0  | 3  | 0  | 0  | 1  | 0  | 0  | 0   | 0   | 2-3   | 1-0 | 0  | 2.49 | 51 |  |
| Mar 30 | at Virginia        |    | 1.0  | 1  | 0  | 0  | 1  | 1  | 0  | 0  | 0  | 0  | 0  | 0   | 0   | 9-1   | 1-0 | 0  | 2.37 | 20 |  |
| Apr 3  | at Duke-2          | *  | 5.0  | 4  | 2  | 1  | 0  | 2  | 1  | 0  | 0  | 1  | 0  | 0   | 0   | 4-2   | 1-0 | 0  | 2.18 | 58 |  |
| Apr 07 | LONGWOOD-2         |    | 3.0  | 3  | 4  | 2  | 1  | 1  | 1  | 0  | 1  | 0  | 0  | 0   | 0   | 11-6  | 1-0 | 0  | 2.44 | 57 |  |
| Apr 17 | GEORGIA TECH-2     | *  | 5.0  | 8  | 4  | 4  | 1  | 0  | 2  | 0  | 0  | 0  | 0  | 1   | 0   | 10-4  | 2-0 | 0  | 2.91 | 65 |  |
| Apr 23 | NOTRE DAME-2       |    | 3.0  | 2  | 0  | 0  | 0  | 2  | 1  | 0  | 0  | 0  | 0  | 0   | 0   | 5-6   | 2-0 | 0  | 2.67 | 32 |  |
| Apr 25 | NOTRE DAME         | *  | 6.0  | 9  | 3  | 3  | 0  | 2  | 1  | 0  | 2  | 0  | 0  | 0   | 0   | 1-3   | 2-1 | 0  | 2.79 | 60 |  |
| Totale |                    | 5  | 42.2 | 40 | 20 | 17 | 10 | 20 | 6  | 0  | 7  | 1  | 0  | 2   | 0   | 65.54 | 2.1 | 0  | 2.70 | _  |  |



#### CANA DAVIS

Junior | 5-9 OF | R/R Turner Ashby HS Harrisonburg, Va.

Major: Multimedia Journalism

#### **AT THE PLATE**

 Has appeared in 28 games, starting 20 with five in the outfield and 15 as the designated player.

Racked up six hits and got a hit in every game of the series against Georgia Tech (4/16-18), including two home runs and a double.

• Went 2 for 3 at No. 12/14 Duke (4/4).

• Posted a multi-hit game at Louisville (3/28), hitting a two-run home one and earning a single, while reaching base again on a walk.

- Crushed her second homer of the year in Game 1 vs. Radford (3/17).
- Hit her second career home run and contributed to the Hokies' school record eight home runs in Game 4 of the NC State series (3/14).
- · Missed 2020 due to injury.
- Played in 25 games in 2019, starting 13 of them with five in the outfield and eight as the designated player.

• Hit the first home run of her career at Boston College (4/28), a three-run shot to center, following her double to right center.

- Pinch hit and ripped a double versus Radford (3/27).
- Tallied one hit and scored one run at Pitt (3/23).
- Was hit by a pitch and scored a run versus Binghamton (3/19).
- Earned a walk in the second matchup with UAB (3/3).
- · Registered 25 starts in 34 games played in 2018.
- Ranked second on the team with a .250 batting average in ACC play.

#### **SEASON HIGHS**

| Hits           | 2, 5x, last vs. Georgia Tech [1] (4/17/21) |
|----------------|--|
| Runs           | 2 at NC State (3/14/21)                    |
| RBIs           | 2, 4x, last vs. Georgia Tech (4/18/21)     |
| HRs            | 1, 3x, last at Louisville (3/28/21)        |
| Walks          | 1, 5x, last vs. Notre Dame [1] (4/23/21)   |
| Stolen Bases   |  |
| Hitting Streak | 4 games, 2x, last (4/16/21 - 4/18/21)      |
|                |  |

#### **CAREER HIGHS**

Hits Runs RBIs HRs Walks

Stolen Bases

Hitting Streak

1, 5x, last vs. Georgia Tech (4/18/21)

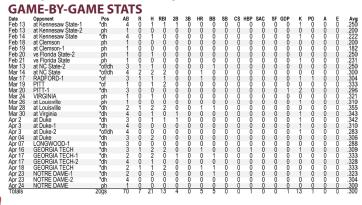
4 games, 2x, last (4/16/21 - 4/18/21)

2, 11x, last vs. Georgia Tech [1] (4/17/21)

2 at NC State (3/14/21)

3 at Boston College (4/28/19)

2 vs. Florida A&M (2/9/18)



15



#### ALEXA MILIUS (MILL-ee-us)

Sophomore | 5-2 U | R/R

Thomaston, Conn.

Thomaston HS / Central Connecticut St



Major: Criminology

#### **AT THE PLATE**

· Has apperared in 32 games this season, starting 22 with 10 at catcher, 10 at third and two as the designated player.

- Had an RBI double and a run against Georgia Tech (4/17).
- Hit a home run and a double in Game 1 against Longwood (4/7),
- tying her season high for hits in a game with two.
- Had a hit in both games of the Radford doubleheader, including her second homer of the year, and scored a season-high two runs in Game 1 (3/17).
- Hit the first Hokie grand slam since March 23, 2019 for her second career home run.
- Did not appear for the Blue Devils in their four games of 2020 prior
- to the season being cancelled due to COVID-19.
- Appeared in 34 games as a freshman.
- Had a .374 batting average with 18 runs batted in.
- Selected to the All-NEC Rookie Team.
- Four-year letterwinner.
- All-time hits leader at Thomaston.

#### SEASON HIGHS

| Hits           | 2, 2x, last vs. Longwood [1] (4/7/21) |
|----------------|---------------------------------------|
| Runs           | 2, 2x, last vs. Longwood [1] (4/7/21) |
| RBIs           | 4 at NC State (3/14/21)               |
| HRs            | 1, 3x, last vs. Longwood [1] (4/7/21) |
| Walks          | 2 at NC State [2] (3/13/21)           |
| Stolen Bases   |                                       |
| Hitting Streak | 6 games (4/3/21 - 4/17/21)            |
| CAREER HIGHS   |                                       |
| Hits           | 3, 3x, last at Wagner [1] (4/28/19)   |

Hits Runs RBIs HRs Walks

1, 4x, last vs. Longwood [1] (4/7/21) 2, 2x, last at NC State [2] (3/13/21) Stolen Bases 1, 2x, last vs. Rider [2] (3/24/19) Hitting Streak 14 games (3/14/19 - 4/4/19)

#### **GAME-BY-GAME STATS**

| Date         Opponent         Pps         AB         R         R         RB         28         38         HR         BB         SE         SE         HP         BAC         SF         PP         A         Pp         Pp         A         D         O   | Avg<br>.000<br>.000<br>.000<br>.000<br>.000<br>.250<br>.333<br>.333<br>.357<br>.294 |
|---|---|
| Feb 14         at Kennesaw State         ph         1         0   | .000<br>.000<br>.000<br>.000<br>.250<br>.333<br>.333<br>.357<br>.294                |
| Feb 14         at Kennesaw State         ph         1         0   | .000<br>.000<br>.000<br>.250<br>.333<br>.333<br>.357<br>.294                        |
| Feb 18         at Clemson         ph         0  | .000<br>.000<br>.000<br>.250<br>.333<br>.333<br>.357<br>.294                        |
| Feb 20         vs-Florida State-1         c         1         0   | .000<br>.000<br>.250<br>.333<br>.333<br>.357<br>.294                                |
| Feb 20         vs Florida State-2         dh         1         0 <td>.000<br/>.250<br/>.333<br/>.333<br/>.357<br/>.294</td> | .000<br>.250<br>.333<br>.333<br>.357<br>.294  |
| Mart 3         atNC State-2         *th/c         2         0         0         0         0         2         0   | .000<br>.250<br>.333<br>.333<br>.357<br>.294  |
| Mar14         atNCState         *c         3         1         2         4         0         1         0  | .250<br>.333<br>.333<br>.357<br>.294  |
| Mar 17         RAPFORD-1         *c         1         2         1         1         0         1         1         0   | .333<br>.333<br>.357<br>.294  |
| Mar 17         RADFORD-2         *c         3         1         1         0   | .333<br>.357<br>.294  |
| Mar 19         PITT         *c         2         0         1         0  | .357  |
| Mar 20 PITT-1 *c 3 0 0 0 0 0 0 0 0 0 0 0 0 0 0 0 0 0 0  | .294  |
| Mar 20 PITT-1 *c 3 0 0 0 0 0 0 0 0 0 0 0 0 0 0 0 0 0 0  | .294  |
|   |   |
| Mar 20 PITT-2 *c 3 1 1 0 0 0 0 0 0 0 0 0 0 1 18 0 0   | .300  |
| Mar 21 PITT *c 2 0 0 0 0 0 1 0 0 0 0 0 1 19 0 1   | .273  |
| Mar 24 VIRGINIA *3b 3 0 0 0 0 0 0 0 0 0 0 0 0 0 1 3 0   | .240  |
| Mar 26 at Louisville *3b 3 0 1 0 0 0 0 0 0 0 0 0 1 1 0 0 0  | .250  |
| Mar 27 at Louisville-1 *c 3 0 1 0 0 0 0 0 0 0 0 0 0 0 0 0 0 0 0 0   | .258  |
| Mar 27 at Louisville-2 ph 1 0 0 0 0 0 0 0 0 0 0 0 0 0 0 0 0 0 0   | .250  |
| Mar 28 at Louisville *C 2 0 0 0 0 0 0 0 0 0 0 0 0 0 1 3 1 0   | .235  |
| Apr2 at Duke 3b 0 0 0 0 0 0 0 0 0 0 0 0 0 0 0 0 1 1 0   | .235  |
| Aprá albuke-1 *3b 2 1 0 0 0 0 1 0 0 0 0 0 0 2 2 0   | .222  |
| Apr3 at Duke-1 3b 3 1 0 0 0 0 1 0 0 0 0 0 0 0 0 2 2 0<br>Apr3 at Duke-2 *3b 3 0 1 0 0 0 0 0 0 0 0 0 0 0 0 0 1 0 3 0   | .231  |
| Apr 3 at Duke-2 30 3 0 1 0 0 0 0 0 0 0 0 0 0 0 0 0 0 0  | .231  |
| Apr 04 at Duke *3b 2 0 1 0 0 0 0 0 0 0 0 0 0 0 0 0 0 0 3 0  | .244  |
| Apr 07 LONGWOOD-1 *c 2 1 2 1 1 0 1 0 0 0 0 0 0 0 11 1 0   | .279  |
| Ăproj <u>LONGWOOD-2</u> . *3b 2 2 1 0 0 0 0 0 0 1 0 0 0 0 4 2   | .289  |
| Apr 16         GEORGIA TECH         ph         1         0         1         0  | .304  |
| Apr17 GEORGIA TECH-1 *3b 3 1 1 1 1 0 0 0 0 0 0 0 0 0 0 0 3 0  | .306  |
| Apr 17 GEORGIA TECH-2 *3b 4 0 0 0 0 0 0 0 0 0 0 0 0 0 1 1 1 0   | .283  |
| Apr 18 GEORGIA TECH *3b 2 1 1 1 0 0 0 0 1 0 0 0 1 0 0 2 1   | .291  |
| Abr 23 NOTRE DAME-1 ph 0 0 0 0 0 0 0 1 0 0 0 0 0 0 0 0 0 0  | .291  |
| Apr 23 NOTRE DAME-2 bh 1 0 0 0 0 0 0 0 0 0 0 0 0 0 0 0 0 0 0  | .286  |
| Apr24 NOTREDAME *6h 3 0 1 0 0 0 0 0 0 0 0 0 0 0 0 0 0 0 0 0   | .288  |
| Apr 25 NOTRE DAME *3b 3 0 0 0 0 0 0 0 0 0 0 0 0 1 2 0 0   | .274  |
| Totals 22qs 62 12 17 10 3 0 3 8 1 0 1 0 1 1 9 100 24 4  | .274  |
|   |   |



#### EMMA YATES

Freshman | 5-6 C | R/R

South County HS

Fairfax Station, Va. Major: Criminology

**AT THE PLATE** 

- Has playes in two games this season, with both being a pinch runner.
- Came in as a pinch runner against Georgia Tech (4/17).
- Made her collegiate debut as a pinch runner in Game 2 vs.
- Radford (3/17).
- Missed 2020 due to injury.
- Three-year letterwinner.
- Coached by Gary Dillow at South County HS.
- Played travel ball for Williamsburg Starz.
- Two-time all-conference.
- Two-time all-state.
- Second-team All-Met.
- Led the Stallions to two conference championships.
- Chose the Hokies over George Mason and Christopher Newport.

• Hopes to be a technical analyst for the FBI.

#### **SEASON/CAREER HIGHS**

Hits Runs RBIs HRs Walks Stolen Bases Hitting Streak

3 vs. Rider [2] (3/24/19)

4 at NC State (3/14/21)





#### MEREDITH SLAW

Sophomore | 5-11 IF | L/R

Rappahannock HS

Warsaw, Va.

Major: Accounting

#### **AT THE PLATE**

· Has appeared in 15 games, starting 10 at first base.

· Appeared in all four games vs. Notre Dame, starting three, for her first game action since March 13.

• Had a pinch-hit two-run single in Game 2 vs. No. 13/14 Florida State (2/20).

- · Knocked in four runs for the third time in her career in Game 2 at Clemson, three of which coming on her first home run of the season (2/19).
- Drew a career-high three walks in the first game of the season at Kennesaw State (2/13) and also had an RBI single in the game.
- Drove in four runs in the 7-0 win over Virginia (3/8/20).
- Hit .636 in four games at the Spring Break Challenge.

 Had back-to-back three-hit games at Jacksonville (2/29) and against Stony Brook (3/1).

• Had eight RBIs in seven at-bats at the Charleston Invitational.

• Went 2 for 3 with two doubles, four RBIs and two runs scored versus North Carolina A&T (2/22).

- Had her first career steal against Dartmouth (2/21).
- Had a hit against No. 16/16 Oklahoma State (2/13).
- Smacked a double at Coastal Carolina (2/7).

· Played in 37 games 2019, drawing 13 starts as the designated player and three at first base.

• Hit her first home run at the college level at Charleston Southern (2/17), a three-run shot to right center.

- Three-sport athlete in high school, playing softball, basketball and volleyball.
- Four-year letterwinner in softball and basketball.
- Two-time all-state selection.
- Three-time conference Player of the Year.
- VHSL Player of the Year.
- Comes from an athletic family uncle played for the Los Angeles Dodgers' AAA team.

· Has a cousin currently playing catcher for Wake Forest.

#### **SEASON HIGHS**

| Hits   |   |  |                  |                  |                    |                   | 1,                | 6>                | κ, la             | st vs. Notre Dame (4/24/21                           | )                              |  |
|--|---|--|------------------|------------------|--------------------|-------------------|-------------------|-------------------|-------------------|--|--------------------------------|--|
| Runs   | 5   |  |                  |                  |                    |                   | 1                 | , 2               | х, І              | ist at Clemson [1] (2/19/2                           | 1)                             |  |
| RBIs   |   |  |                  |                  |                    |                   |                   |                   |                   | 4 at Clemson [1] (2/19/27                            | 1)                             |  |
| HRs  |   |  |                  |                  |                    |                   |                   |                   |                   | 1 at Clemson [1] (2/19/27                            | I)                             |  |
| Walk   | s   |  |                  |                  |                    |                   |                   | 3 a               | it K              | ennesaw State [1] (2/13/2                            | I)                             |  |
| Stole  | en Bases  |  |                  |                  |                    |                   |                   |                   |                   |  |                                |  |
| Hitti  | ng Streak   |  |                  |                  |                    |                   |                   |                   |                   | games (4/23/21 - 4/24/27                             | I)                             |  |
| CAR  | EER HIGHS   |  |                  |                  |                    |                   |                   |                   |                   |  |                                |  |
| Hits   |   |  |                  |                  |                    |                   | 1                 | 3, 2              | 2x,               | ast vs. Stony Brook (3/1/20                          | ))                             |  |
| Runs   | 5   | 2 vs. North Carolina A&T (2/22/20)         |                  |                  |                    |                   |                   |                   |                   |  |                                |  |
| RBIs   |   |  |                  |                  |                    |                   | 4                 | ŀ, 3              | x,                | st at Clemson [1] (2/19/2                            | I)                             |  |
| HRs  |   |  |                  |                  |                    |                   | 1                 | ,7                | x, I              | st at Clemson [1] (2/19/2                            | I)                             |  |
| Walk   | (S  |  |                  |                  |                    |                   |                   | 3 a               | nt K              | ennesaw State [1] (2/13/2                            | I)                             |  |
| Stole  | en Bases  |  |                  |                  |                    |                   |                   |                   |                   | 1 vs. Dartmouth (2/21/20                             | ))                             |  |
| Hitti  | ng Streak   | 5 games (2/9/19 - 2/17/19)                 |                  |                  |                    |                   |                   |                   |                   |  |                                |  |
| GAN  | <b>IE-BY-GAME</b>   | STATS                                      |                  |                  |                    |                   |                   |                   |                   |  |                                |  |
| Date<br>Feb 13<br>Feb 13<br>Feb 14<br>Feb 18 | Opponent<br>at Kennesaw State-1<br>at Kennesaw State-2<br>at Kennesaw State<br>at Clemson | Pos AB<br>*1b 1<br>*1b 3<br>*1b 4<br>*1b 3 | R<br>1<br>0<br>0 | H<br>1<br>0<br>0 | RBI<br>1<br>0<br>0 | 2B<br>0<br>0<br>0 | 3B<br>0<br>0<br>0 | HR<br>0<br>0<br>0 | BB<br>3<br>1<br>0 | $\begin{array}{cccccccccccccccccccccccccccccccccccc$ | Avg<br>000<br>250<br>25<br>091 |  |

| Date<br>Feb 13 | Opponent<br>at Kennesaw State-1 | Pos<br>*1b | AB<br>1 | <b>R</b><br>1 | н<br>1 | RBI<br>1 | 2B<br>0 | 3B<br>0 | HR<br>0 | BB<br>3 | <b>SB</b><br>0 | cs<br>0 | HBP<br>0 | SAC | SF<br>0 | GDP<br>0 | к<br>0 | РО<br>3 | <b>A</b><br>0 | E<br>0 | Avg<br>1.000 |
|----------------|---------------------------------|------------|---------|---------------|--------|----------|---------|---------|---------|---------|----------------|---------|----------|-----|---------|----------|--------|---------|---------------|--------|--------------|
| Feb 13         | at Kennesaw State-2             | *1b        | 3       | Ó             | 0      | Ó        | Ō       | Ō       | Ō       | 1       | Ō              | Ő       | Ō        | Ō   | Ō       | Ō        | Ō      | 16      | Ō             | Ō      | .250         |
| Feb 14         | at Kennesaw State               | *1b        | 4       | 0             | 0      | 0        | 0       | 0       | 0       | 0       | 0              | 0       | 0        | 0   | 0       | 0        | 0      | 3       | 0             | 0      | .125         |
| Feb 18         | at Clemson                      | *1b        | 3       | 0             | 0      | 0        | 0       | 0       | 0       | 0       | 0              | 0       | 0        | 0   | 0       | 0        | 0      | 4       | 0             | 0      | .091         |
| Feb 19         | at Clemson-1                    | *1b        | 3       | 1             | 1      | 4        | 0       | 0       | 1       | 0       | 0              | 0       | 0        | 0   | 0       | 0        | 1      | 10      | 0             | 0      | .143         |
| Feb 19         | at Clemson                      | *1b        | 3       | 0             | 0      | 0        | 0       | 0       | 0       | 0       | 0              | 0       | 0        | 0   | 0       | 0        | 0      | 6       | 1             | 0      | .118         |
| Feb 20         | vs Florida State-1              | *1b        | 0       | 0             | 0      | 0        | 0       | 0       | 0       | 0       | 0              | 0       | 1        | 0   | 0       | 0        | 0      | - 5     | 0             | 0      | .118         |
| Feb 20         | vs Florida State-2              | ph         | 1       | 0             | 1      | 2        | 0       | 0       | 0       | 0       | 0              | 0       | 0        | 0   | 0       | 0        | 0      | 0       | 0             | 0      | .167         |
| Feb 21         | vs Florida State                | ph         | 1       | 0             | 0      | 0        | 0       | 0       | 0       | 0       | 0              | 0       | 0        | 0   | 0       | 0        | 1      | 0       | 0             | 0      | .158         |
| Mar 13         | at NC State-1                   | ph         | 1       | 0             | 0      | 0        | 0       | 0       | 0       | 0       | 0              | 0       | 0        | 0   | 0       | 0        | 0      | 0       | 0             | 0      | .150         |
| Mar 13         | at NC State-2                   | ph         | 1       | 0             | - 1    | 2        | 1       | 0       | 0       | 0       | 0              | 0       | 0        | 0   | 0       | 0        | 0      | 0       | 0             | 0      | .190         |
| Apr 23         | NOTRE DAME-1                    | ph         | 1       | 0             | 0      | 0        | 0       | 0       | 0       | 0       | 0              | 0       | 0        | 0   | 0       | 0        | 0      | 0       | 0             | 0      | .182         |
| Apr 23         | NOTRE DAME-2                    | *1b        | 4       | 0             | 1      | 1        | 0       | 0       | 0       | 0       | 0              | 0       | 0        | 0   | 0       | 0        | 0      | 8       | 0             | 0      | .192         |
| Apr 24         | NOTRE DAME                      | *1b/dh     | 3       | 0             | 1      | 0        | 0       | 0       | 0       | 0       | 0              | 0       | 0        | 0   | 0       | 0        | 1      | 2       | 0             | 0      | .207         |
| Apr 25         | NOTRE DAME                      | *1b        | 22      | 2             | 0      | 10       | 0       | 0       | 0       | 0       | 0              | 0       | 0        | 0   | 0       | 0        | 0      | 9       | 0             | 0      | .188         |
|                |                                 |            |         |               |        |          |         |         |         |         |                |         |          |     |         |          |        |         |               |        |              |



## MOLLY JACOBSON

Freshman | 6-0 P | R/R Waukee HS

Waukee, Iowa

Major: Criminology

AT THE PLATE Came in for relief in Game 2 against Longwood (4/7), pitching one inning and allowing zero hits and runs on 10 pitches.

Appeared for one inning at George Mason (3/11/20) allowing only one hit.

 Made her first career appearance against Dartmouth (2/21), pitching two scoreless innings and allowing just one hit.

- Five-year letterwinner.
- Coached by Carrie Eby at Waukee High School.
- Earned first-team all-conference.
- Selected as a first-team all-district pick.
- Named to the first-team IHSAA all-state team.

• Her father played basketball at Omaha and her siblings play basketball at the Division I level too, with Michael at Iowa State and Reilly at Western Michigan.

#### **SEASON HIGHS**

Innings (High) Strikeouts (High) Hits (Low) Runs (Low) Earned Runs (Low) Walks (Low)

1.0 vs. Longwood [2] (4/7/21)

0 vs. Longwood [2] (4/7/21) 0 vs. Longwood [2] (4/7/21) 0 vs. Longwood [2] (4/7/21) 0 vs. Longwood [2] (4/7/21)

#### **CAREER HIGHS**

| Innings (High)    | 2.0 vs. Dartmouth (2/21/20)           |
|-------------------|---------------------------------------|
| Strikeouts (High) | 1, 2x, last at George Mason (3/11/20) |
| Hits (Low)        | 0 vs. Longwood [2] (4/7/21)           |
| Runs (Low)        | 0 vs. Longwood [2] (4/7/21)           |
| Earned Runs (Low) | 0 vs. Longwood [2] (4/7/21)           |
| Walks (Low)       | 0 vs. Longwood [2] (4/7/21)           |

| Date<br>Apr 07 | Opponent<br>LONGWOOD-2 | GS | <b>IР</b><br>1.0 | H<br>O | <b>R</b><br>0 | er<br>0 | <b>ВВ</b><br>0 | so<br>0 | 2B<br>0 | 3B<br>0 | HR<br>0 | <b>WP</b><br>0 |   | HBP<br>0 | IBB<br>0 | Score<br>11-6 | <b>W-L</b><br>0-0 | Sv<br>0 | ERA<br>0.00 | NP<br>10 |
|----------------|------------------------|----|------------------|--------|---------------|---------|----------------|---------|---------|---------|---------|----------------|---|----------|----------|---------------|-------------------|---------|-------------|----------|
| Totals         |                        | 0  | 1.0              | 0      | 0             | 0       | 0              | 0       | 0       | 0       | 0       | 0              | 0 | 0        | 0        | 11-6          | 0-0               | 0       | 0.00        | -        |



#### MACKENZIE LAWTER

Junior | 5-5 C | R/R

Halifax County HS South Boston, Va.

Major: Multimedia Journalism & Political Science

#### 2020 VaSID First-Team All-State AT THE PLATE

• Has played in 31 games, starting 29 games at catcher.

• Knocked in a season-high two runs vs. Notre Dame [2] (4/23).

• Hit a home run in Game 2 of the doubleheader against Georgia Tech (4/17), scored two runs and earned a walk.

• Earned a walk and scored a run against Longwood (4/7).

• Batted .500 in the Duke series (6 for 12), including hitting her first home run of the season.

• Singled up the middle for an RBI, scored two run, earned two walks and got hit by a pitch at Virginia (3/30).

• Scored a run in every game at Kennesaw State (2/13 - 2/14) and also drew a career-high three walks in the second game of the doubleheader (2/13).

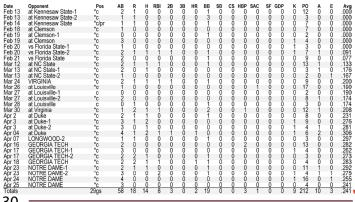
- Played in 46 games 2019, drawing 45 starts at catcher.
- Had a hit in both games against Illinois (5/18-19).
- Lifted a homer to dead center versus NC State (5/9) at ACCs.
- Hit a grand slam and had a career-high five RBIs at Pitt (3/23).
- Father played baseball at Longwood University and was recognized
- as Virginia Player of the Year in 1985.

#### SEASON HIGHS

| Hits           | 2, 2x, last at No. 12/14 Duke (4/4/21)   |
|----------------|--|
| Runs           | 2, 3x, last vs. Georgia Tech (4/18/21)   |
| RBIs           | 2 vs. Notre Dame [2] (4/23/21)           |
| HRs            | 1, 2x, last vs. Georgia Tech (4/18/21)   |
| Walks          | 3 at Kennesaw State [2] (2/13/21)        |
| Stolen Bases   |  |
| Hitting Streak | 5 games (3/30/21 - 4/4/21)               |
| CAREER HIGHS   |  |
| Hits           | 3, 2x, last vs. Binghamton [1] (3/19/19) |
| Runs           | 3 vs. ETSU (2/17/19)                     |
| RBIs           | 5 at Pitt (3/23/19)                      |
| HRs            | 2 vs. Binghamton [1] (3/19/19)           |
| Walks          | 3 at Kennesaw State [2] (2/13/21)        |
| Stolen Bases   | 1, 4x, last vs. Bradley (2/22/20)        |

#### Stolen Bases **Hitting Streak**

#### **GAME-BY-GAME STATS**



6 games (2/13/20 - 2/22/20)



# MADDIE ROUNTREE

Freshman | 5-11 IF | R/R

Isle of Wight Academy Smithfield, Va.

Major: Sports Media & Analytics

#### **AT THE PLATE**

18

- Has appeared in 11 games, starting one as the designated player.
- Earned a walk versus Longwood (4/7).
- Had a pinch-hit single in Game 1 at Clemson (2/18).
- Drew a walk as a pinch-hitter in her only at-bat at Kennesaw State (2/14).
- Had a pinch-hit RBI double against Stony Brook (3/1/20) for her first career extra-base hit.
- Began her career with two hits and two RBIs versus lowa (2/7/20) in the season opener.
- Four-year letterwinner.
- Coached by Jill Owens Edwards at Isle of Wight Academy.
- Played travel ball for Williamsburg Starz Gold-Bunn.
- Four-time all-state.
- Four-time all-conference.
- Five-time Offensive Player of the Year.
- · Led the Chargers to the 2018 VISAA DII State Championship, owning a home run in the title game.
- Had eight home runs, 29 hits and 35 RBIs her junior year.
- Chose the Hokies over Clemson and North Carolina.
- Her father played football at Clemson and was the first player in school history to play more than 3,000 snaps in a season, while he was also All-ACC first-team in 1997.
- Hopes to work for the NFL office in New York City.

#### **SEASON HIGHS** Hits


Runs RBIs HRs Walks Stolen Bases **Hitting Streak**  1 at Clemson (2/18/21)

1, 2x, last vs. Longwood [2] (4/7/21)

#### **CAREER HIGHS**

| Hits           | 2 vs. lowa (2/7/20)                   |
|----------------|---------------------------------------|
| Runs           | 1 vs. North Carolina A&T (2/22/20)    |
| RBIs           | 2 vs. lowa (2/7/20)                   |
| HRs            |                                       |
| Walks          | 1, 4x, last vs. Longwood [2] (4/7/21) |
| Stolen Bases   |                                       |
| Hitting Streak | 2 games (2/7/20 - 2/8/20)             |

#### GAME-BY-GAME S





## MADDY FEDERICO

Manchester HS Midlothian, Va.

Freshman | 5-6

OF | R/R

Major: Human Nutrition, Foods and Exercise

#### AT THE PLATE

 Has appeared in 18 games, with 17 as a pinch runner and one as a pinch hitter.

- Scored a run as a pinch runner vs. Notre Dame (4/24).
- Came in to pinch run twice against Georgia Tech (4/16-18).
- In her first career at-bat, earned a walk versus Longwood (4/7).
- Scored at No. 12/14 Duke (4/2) as a pinch runner.
- Has scored a run four games in a row.
- Crossed home at Virginia (3/30).
- Scored two times as a pinch runner in the Louisville (3/26-28).
- Came in as a pinch runner and scored against Virginia (3/24).
- Stole a base and scored a run in the NC State series.
- Scored her first career run in Game 3 vs. No. 13/14 Florida State (2/21).
- Four-year letterwinner.
- Coached by Jessica Sullivan at Manchester High School.

• Played travel ball for Starz Gold and was coached by Tom Bunn and will play for the Stars National and was coached by Kyle Marable.

- Manchester student-athlete of the year.
- Second-team all-state.
- Second-team all-conference.

• Led Manchester to the state title game in 2018 and the state semifinals in 2019, while winning two regional championships both years.

- Owned the most stolen bases on the team and batted above .400 each year.
- Led Starz Gold to a second-place finish at JO Cup and Legacy.
- Helped Starz Gold win ASA state three times and a seventh-place finish at USA National.

 Led Starz Gold with the most stolen bases on the team and hit around .400 each season.

Chose the Hokies over JMU and Longwood.

#### SEASON/CAREER HIGHS

| 1, 8x, last vs. Notre Dame (4/24/21) |
|--------------------------------------|
|                                      |
|                                      |
| 1 vs. Longwood [2] (4/7/21)          |
| 1 at NC State (3/14/21)              |
|                                      |
|                                      |

#### **GAME-BY-GAME STATS**

| Date<br>Feb 20 | Opponent<br>vs Florida State-1 | Pos<br>pr | AB | R | Н  | RBI | 2B | 3B | HR | BB | SB | cs | HBP | SAC | SF | GDP | ĸ | P0 | A  | E        | Avg<br>.000 |
|----------------|--------------------------------|-----------|----|---|----|-----|----|----|----|----|----|----|-----|-----|----|-----|---|----|----|----------|-------------|
| Feb 21         | vs Florida State               | pr        | ŏ  | ĭ | ŏ  | ŏ   | ŏ  | ŏ  | ŏ  | ŏ  | ŏ  | ŏ  | ŏ   | ŏ   | ŏ  | ŏ   | ŏ | ŏ  | ŏ  | ŏ        | .000        |
| Mar 13         | at NC State-1                  | pr        | ŏ  | Ó | ŏ  | ŏ   | ŏ  | ŏ  | ŏ  | ŏ  | ŏ  | ŏ  | ŏ   | ŏ   | ŏ  | ŏ   | ŏ | ŏ  | ŏ  | ŏ        | .000        |
| Mar 13         | at NC State-2                  | pr        | Ó  | 1 | Ó  | Ó   | Ó  | Ó  | Ó  | Ó  | Ó  | Ó  | Ó   | Ó   | Ó  | Ó   | Ó | Ó  | Ó  | Ó        | .000        |
| Mar 14         | at NC State                    | pr        | 0  | 0 | 0  | 0   | 0  | 0  | 0  | 0  | 1  | 0  | 0   | 0   | 0  | 0   | 0 | 0  | 0  | 0        | .000        |
| Mar 19         | PITT                           | pr        | 0  | 0 | 0  | 0   | 0  | 0  | 0  | 0  | 0  | 1  | 0   | 0   | 0  | 0   | 0 | 0  | 0  | 0        | .000        |
| Mar 20         | PITT-1                         | pr        | 0  | 0 | 0  | 0   | 0  | 0  | 0  | 0  | 0  | 0  | 0   | 0   | 0  | 0   | 0 | 0  | 0  | 0        | .000        |
| Mar 24         | VIRGINIA                       | pr        | 0  | 1 | 0  | 0   | 0  | 0  | 0  | 0  | 0  | 0  | 0   | 0   | 0  | 0   | 0 | 0  | 0  | 0        | .000        |
| Mar 26         | at Louisville                  | pr        | 0  | 1 | 0  | 0   | 0  | 0  | 0  | 0  | 0  | 0  | 0   | 0   | 0  | 0   | 0 | 0  | 0  | 0        | .000        |
| Mar 28         | at Louisville                  | pr        | 0  | 1 | 0  | 0   | 0  | 0  | 0  | 0  | 0  | 0  | 0   | 0   | 0  | 0   | 0 | 0  | 0  | 0        | .000        |
| Mar 30         | at Virginia                    | pr        | 0  | 1 | 0  | 0   | 0  | 0  | 0  | 0  | 0  | 0  | 0   | 0   | 0  | 0   | 0 | 0  | 0  | 0        | .000        |
| Apr 2          | at Duke                        | pr        | 0  | 1 | 0  | 0   | 0  | 0  | 0  | 0  | 0  | 0  | 0   | 0   | 0  | 0   | 0 | 0  | 0  | 0        | .000        |
| Apr 3          | at Duke-2                      | pr        | 0  | 0 | 0  | 0   | Q  | 0  | 0  | 0  | 0  | 1  | 0   | 0   | 0  | 0   | 0 | 0  | 0  | 0        | .000        |
| Apr 04         | at Duke                        | pr        | 0  | 0 | 0  | 0   | 0  | 0  | 0  | 0  | 0  | 0  | 0   | 0   | 0  | 0   | 0 | 0  | 0  | 0        | .000        |
| Apr 07         | LONGWOOD-2                     | ph/of     | 1  | 0 | Ŭ, | 0   | 0  | 0  | 0  | 1  | Ŭ, | 0  | Ŭ,  | 0   | 0  | 0   | 1 | 2  | Ŭ, | 0        | .000        |
| Apr 16         | GEORGIA TECH                   | pr        | 0  | 0 | 0  | 0   | 0  | 0  | 0  | 0  | 0  | 0  | 0   | 0   | 0  | 0   | 0 | 0  | 0  | 0        | .000        |
| Apr 18         | GEORGIA TECH                   | pr        | 0  | 0 | 0  | 0   | 0  | 0  | 0  | 0  | 0  | 0  | 0   | 0   | 0  | 0   | 0 | 0  | 0  | 0        | .000        |
| Apr 24         | NOTRE DAME                     | pr        | 0  | 1 | 0  | 0   | 0  | 0  | 0  | 0  | 0  | 0  | 0   | 0   | 0  | 0   | 0 | 0  | 0  | <u> </u> | .000        |



#### KELSEY BROWN

Sophomore | 5-6 OF | L/R

Battlefield HS / JMU Haymarket, Va.

Major: Finance

#### 2020 VaSID Second-Team All-State

#### **AT THE PLATE**

- Has appeared in all 39 games, starting 37 in the outfield.
- Had a day vs. Notre Dame (4/25), going 3 for 3 at the plate, stealing two bases and scoring a run.
- Went off in Game 2 of the doubleheader against Georgia Tech (4/17), tallying three hits, three runs, two RBIs and three stolen bases.
- Recorded a career-high four RBIs and season-high two doubles in Game 2 of the doubleheader against Longwood (4/7).
- Had two multi-hit games at No. 12/14 Duke (4/3), scoring two runs in the first game of the doubleheader and one run in the second..
- Recorded a hit in every game vs. Pitt to extend her hitting streak to 10 games.
- Went 6 for 12, including a triple, with five runs scored and two RBIs vs. Pitt.
- · Had a monster day in the Clemson doubleheader, recording five hits, three runs, three stolen bases and had two spectacular catches in left field (2/19).
- Ended 2020 on a career-high 14-game hitting streak.
- · Had five multi-steal games in 2020.
- Owned a team-high 10 stolen bases and owned 23 runs. Holds VSHL career stolen bases record with 133.
- Broke VHSL state record or most stolen bases in a season (45) and hits in a
- single season (61) as a junior.
- Father, Jim, played baseball at George Mason.
- Has one brother, Collin, who plays baseball at Catholic.

• Her uncle, Michael, played baseball for Clemson and then went on to play for the Boston Red Sox and Seattle Mariners.

#### **SEASON HIGHS** Hits

Walks

Stolen Bases

| Hits           | 3, 6x, last vs. Notre Dame (4/25/21)       |
|----------------|--|
| Runs           | 3 vs. Georgia Tech [2] (4/17/21)           |
| RBIs           | 4 vs. Longwood [2] (4/7/21)                |
| HRs            | -  |
| Walks          | 2 vs. No. 13/14 Florida State (2/21/21)    |
| Stolen Bases   | 3 vs. Georgia Tech [2] (4/17/21)           |
| Hitting Streak | 11 games (3/12/21 - 3/24/21)               |
| CAREER HIGHS   |  |
| Hits           | 3, 9x, last vs. Notre Dame (4/25/21)       |
| Runs           | 3, 2x, last vs. Georgia Tech [2] (4/17/21) |
| RBIs           | 4 vs. Longwood [2] (4/7/21)                |
| HRs            | 1 vs. East Carolina (2/8/20)               |

11 games (3/12/21 - 3/24/21) , last vs. Notre Dame (4/25/21) t vs. Georgia Tech [2] (4/17/21) 4 vs. Longwood [2] (4/7/21) 1 vs. East Carolina (2/8/20) 2 vs. No. 13/14 Florida State (2/21/21)

3 vs. Georgia Tech [2] (4/17/21) 14 games (2/21/20 - 3/11/20)

**Hitting Streak GAME-BY-GAME STATS** 

Date Feb 134 Feb 202 F lorida State vs Florida State vs Florida State at NC State at NC State-1 at NC State-2 at NC State b NC State 



#### MAIJA LOUKO (MAI-ah LOO-koh)

Freshman | 5-7 IF | R/R

South Lakes HS

Reston, Va.



Maior: Business

#### **AT THE PLATE**

• Has appeared in 18 games, 16 as a pinch runner and two as a pinch hitter.

- Scored a run as a pinch runner vs. Notre Dame [2] (4/23).
- Earned a walk againt Longwood (4/7).
- Off the bench came in as a pinch runner at No. 12/14 Duke (4/3).
- Came in as a pinch runner and scored a run against Virginia (3/24).
- Stole a base and scored a run as a pinch runner vs. Pitt (3/19).
- Scored her first two runs and had her first stolen base in the NC State series.
- Four-year letterwinner.
- Coached by Carlos Soto at South Lakes High School.
- Played travel ball for Lady Lightning Gold, coached by Ryan Buchanan.
- 2019 All-District Player of the Year.
- Two-time first team all-district and region.
- 2019 Washington Post All-Met first team.
- Played four years at the USA Softball Gold Nationals.
- Led travel team in home runs in 2018 and 2019.

#### **SEASON/CAREER HIGHS** Hits

1, 5x, last vs. Notre Dame [2] (4/23/21)

RBIs HRs Walks Stolen Bases **Hitting Streak** 

Runs

1 vs. Longwood [2] (4/7/21)

1, 2x, last vs. Pitt (3/19/21)

#### **GAME-BY-GAME STATS**

| Date   | Opponent           | Pos | AB | R | н | RBI | 2B | 3B | HR | BB | SB | CS | HBP | SAC | SF | GDP | к | PO | Α | E | Avg  |
|--------|--------------------|-----|----|---|---|-----|----|----|----|----|----|----|-----|-----|----|-----|---|----|---|---|------|
| Feb 18 | at Clemson         | pr  | 0  | 0 | 0 | 0   | 0  | 0  | 0  | 0  | 0  | 0  | 0   | 0   | 0  | 0   | 0 | 0  | 0 | 0 | .000 |
| Feb 20 | vs Florida State-1 | pr  | 0  | 0 | 0 | 0   | 0  | 0  | 0  | 0  | 0  | 0  | 0   | 0   | 0  | 0   | 0 | 0  | 0 | 0 | .000 |
| Feb 21 | vs Florida State   | pr  | 0  | 0 | 0 | 0   | 0  | 0  | 0  | 0  | 0  | 0  | 0   | 0   | 0  | 0   | 0 | 0  | 0 | 0 | .000 |
| Mar 12 | at NC State        | pr  | 0  | 0 | 0 | 0   | 0  | 0  | 0  | 0  | 0  | 0  | 0   | 0   | 0  | 0   | 0 | 0  | 0 | 0 | .000 |
| Mar 13 | at NC State-2      | pr  | 0  | 1 | 0 | 0   | 0  | 0  | 0  | 0  | 1  | 0  | 0   | 0   | 0  | 0   | 0 | 0  | 0 | 0 | .000 |
| Mar 14 | at NC State        | pr  | 0  | 1 | 0 | 0   | 0  | 0  | 0  | 0  | 0  | 0  | 0   | 0   | 0  | 0   | 0 | 0  | 0 | 0 | .000 |
| Mar 17 | RADFORD-1          | ph  | 1  | 0 | 0 | 0   | 0  | 0  | 0  | 0  | 0  | 0  | 0   | 0   | 0  | 0   | 0 | 0  | 0 | 0 | .000 |
| Mar 19 | PITT               | pr  | 0  | 1 | 0 | 0   | 0  | 0  | 0  | 0  | 1  | 0  | 0   | 0   | 0  | 0   | 0 | 0  | 0 | 0 | .000 |
| Mar 21 | PITT               | pr  | 0  | 0 | 0 | 0   | 0  | 0  | 0  | 0  | 0  | 0  | 0   | 0   | 0  | 0   | 0 | 0  | 0 | 0 | .000 |
| Mar 24 | VIRGINIA           | pr  | 0  | 1 | 0 | 0   | 0  | 0  | 0  | 0  | 0  | 0  | 0   | 0   | 0  | 0   | 0 | 0  | 0 | 0 | .000 |
| Mar 28 | at Louisville      | pr  | 0  | 0 | 0 | 0   | 0  | 0  | 0  | 0  | 0  | 0  | 0   | 0   | 0  | 0   | 0 | 0  | 0 | 0 | .000 |
| Mar 30 | at Virginia        | pr  | 0  | 0 | 0 | 0   | 0  | 0  | 0  | 0  | 0  | 0  | 0   | 0   | 0  | 0   | 0 | 0  | 0 | 0 | .000 |
| Apr 3  | at Duke-2          | pr  | 0  | 0 | 0 | 0   | 0  | 0  | 0  | 0  | 0  | 0  | 0   | 0   | 0  | 0   | 0 | 0  | 0 | 0 | .000 |
| Apr 07 | LONGWOOD 2         | ph  | 0  | 0 | 0 | 0   | 0  | 0  | 0  | 1  | 0  | 0  | 0   | 0   | 0  | 0   | 0 | 0  | 0 | 0 | .000 |
| Apr 16 | GEORGIA TECH       | pr  | 0  | 0 | 0 | 0   | 0  | 0  | 0  | 0  | 0  | 0  | 0   | 0   | 0  | 0   | 0 | 0  | 0 | 0 | .000 |
| Apr 17 | GEORGIA TECH-1     | pr  | 0  | 0 | 0 | 0   | 0  | 0  | 0  | 0  | 0  | 0  | 0   | 0   | 0  | 0   | 0 | 0  | 0 | 0 | .000 |
| Apr 23 | NOTRE DAME-1       | pr  | 0  | 0 | 0 | 0   | 0  | 0  | 0  | 0  | 0  | 0  | 0   | 0   | 0  | 0   | 0 | 0  | 0 | 0 | .000 |
| Apr 23 | NOTRE DAME-2       | pr  | 0  | 1 | 0 | 0   | 0  | 0  | 0  | 0  | 0  | 0  | 0   | 0   | 0  | 0   | 0 | 0  | 0 | 0 | .000 |
| Totals |                    | 0gs | 1  | 5 | 0 | 0   | 0  | 0  | 0  | 1  | 2  | 0  | 0   | 0   | 0  | 0   | 0 | 0  | 0 | 0 | .000 |



#### MORGAN **OVERAITIS** (Over-EYE-tis)

Sophomore | 5-4 IF | L/R

Salem HS / Michigan

Canton, Mich.

Maior: Public Health

#### **AT THE PLATE**

 Has appeared in 26 games, starting 14 at second base, three at third base, one as the designated player and one in the outfield.

- Hit a double against Georgia Tech (4/16) and scored a run.
- Went 1 for 3 at No. 12/14 Duke (4/2).
- Scored a run at Virginia (3/30).
- Tallied two hits and scored a run in the Louisville series (3/26-28).
- Sent a solo bomb to right center and had a sac fly for a total of two RBIs against Virginia (3/24).
- Went 2 for 3 with two doubles in Game 3 vs. Pitt (3/20).
- · Hit her first home run as a Hokie and contributed to Tech's school record eight home runs in Game 4 of the NC State series (3/14).
- Had a career-best .277 batting average in 2020 as a sophomore.
- Appeared in 32 games for the Wolverines as a freshman, starting nine as the designated player.
- Four-year letterwinner.
- Four-time All-State first team at Salem High School.
- Named the 2018 Detroit Free Press Softball Player of the Year.
- 2017-18 Salem High School Athlete of the Year.
- Set a Salem school record with 38 career home runs.
- Ended high school career with a .586 batting average and 223 runs batted in.
- Named the No. 18 prospect in FloSoftball's 2018 Hot 100 Rankings.
- Played travel ball for the Beverly Bandits.
- Helped the team to a 2017 PGF national championship and hit .415 at the tournament.
- 2018 PGF Central Region All-American.

**SEASON HIGHS** 

Hits Runs RBIs HRs Walks Stolen Bases **Hitting Streak** 

**CAREER HIGHS** 

Hits Runs RBIs HRs Walks Stolen Bases

**Hitting Streak** 

4 games (3/14/21 - 3/19/21) 3 vs. Florida (2/8/20) 2, 4x, last at NC State (3/14/21) 2, 3x, last vs. Virginia (3/24/21) 1, 4x, last vs. Virginia (3/24/21) 1, 12x, last vs. Pitt (3/19/21)


2, 2x, last vs. Pitt [2] (3/20/21)

2 at NC State (3/14/21)

2 vs. Virginia (3/24/21) 1, 3x, last vs. Virginia (3/24/21)

1, 2x, last vs. Pitt (3/19/21)

1, 5x, last at South Florida (2/8/20) 6 games (2/7/20 - 2/14/20)





# ADDY GREENE

Freshman | 5-9

IF | L/R

Nansemond-Suffolk Academy Suffolk, Va.

Major: Human Nutrition, Foods and Exercise

#### **AT THE PLATE**

• Has appeared in 33 games, starting 25 at second base and six at shortstop.

- Batted .600 in the Georgia Tech (4/16-18) series and slugged
- 1.400, while getting six RBIs and two home runs.

• Had a hit in both games vs. Longwood (4/7), including a tworun single to left, scored a run and had a walk and a HBP.

• Recorded two hits, an RBI and a run at No. 12/14 Duke (4/3).

• Posted a career-high three hits at Virginia (3/30), with one of those being a double, while owning an RBI and a run.

 Started all three games at Kennesaw State at second base (2/13 - 2/14) recording two hits, including a two-run home run in the first game of the season (2/13).

• Five-year letterwinner.

 Coached by Brittany Thornburg at Nansemond-Suffolk Academy.

 Played travel ball for Orion Hunter Elite and was coached by Larry Murphy.

- Four-time TCIS all-conference pick.
- Two-time first-team VISAA selection.

 Led the Lady Saints a conference title in 2018 and a state title in 2019.

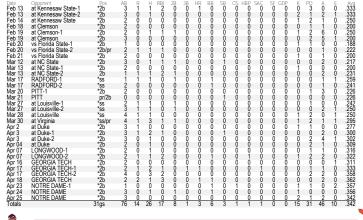
 Has led her travel ball team to over 80 tournament championships, including a national title.

Top 250 player according to Extra Innings.

#### **SEASON/CAREER HIGHS**

| Hits           | 3 at Virginia (3/30/21)                    |
|----------------|--|
| Runs           | 2 vs. Georgia Tech (4/18/21)               |
| RBIs           | 3 vs. Georgia Tech (4/18/21)               |
| HRs            | 1, 3x, last vs. Georgia Tech (4/18/21)     |
| Walks          | 1, 6x, last vs. Notre Dame (4/24/21)       |
| Stolen Bases   | 1, 3x, last at No. 12/14 Duke [1] (4/3/21) |
| Hitting Streak | 5 games (4/3/21 - 4/7/21)                  |
|                |  |

#### **GAME-BY-GAME STATS**





#### REBECCA LUDOWIG (LUD-wig)

Freshman | 5-10 IF | R/R

Rock Ridge HS

Ashburn, Va.

Major: University Studies

#### **AT THE PLATE**

26

- Has appeared in 10 games as a pinch runner, scoring a run in six games.
- Appeared in all four games vs. Notre Dame as a pinch runner and scored a run in Game 2 (4/23).
- Scored a run against Georgia Tech (4/16) as a pinch runner.
- Came in as a pinch runner versus Longwood (4/7).
- Stole her first base of the year in Game 2 vs. Radford (3/17).
- Had a stolen base and two runs at the Spring Break Classic.
- Stole her first career base and scored a run against North Carolina A&T (2/22/20).
- Scored a run in an extra-inning win over No. 21/23 Northwestern
- Scored a run versus in both Campbell (2/8) and East Carolina (2/8/20) games.
- Four-year letterwinner.
- Coached by Christine Keyser at Rock Ridge High School.
- Played travel ball for the Loudoun Storm 18U.
- Three-time all-conference.
- Two-time all-region.
- Also played basketball at Rock Ridge.
- RISE award winner for character.
- Four-time honor roll.
- Chose the Hokies over Lafayette College (Pa.).

#### **SEASON HIGHS**

Hits Runs 1, 6x, last vs. Notre Dame [2] (4/23/21) RBIs HRs Walks Stolen Bases 1 vs. Radford [2] (3/17/21) Hitting Streak **CAREER HIGHS** Hits Runs 1, 16x, last vs. Notre Dame [2] (4/23/21) RBIs HRs Walks Stolen Bases 1, 3x, last vs. Radford [2] (3/17/21) Hitting Streak

| Date   | Opponent     | Pos | AB | к | - н | KRI | 28 | 38 | нк | RR | SB | CS | HRb | SAC | S⊢ | GDP | ĸ | PO | A | E | Avg  |
|--------|--------------|-----|----|---|-----|-----|----|----|----|----|----|----|-----|-----|----|-----|---|----|---|---|------|
| Feb 18 | at Clemson   | pr  | 0  | 1 | 0   | 0   | 0  | 0  | 0  | 0  | 0  | 0  | 0   | 0   | 0  | 0   | 0 | 0  | 0 | 0 | .00Ō |
| Feb 19 | at Clemson-1 | pr  | 0  | 1 | 0   | 0   | 0  | 0  | 0  | 0  | 0  | 0  | 0   | 0   | 0  | 0   | 0 | 0  | 0 | 0 | .000 |
| Mar 17 | RADFORD-2    | pr  | 0  | 1 | 0   | 0   | 0  | 0  | 0  | 0  | 1  | 0  | 0   | 0   | 0  | 0   | 0 | 0  | 0 | 0 | .000 |
| Mar 20 | PITT-1       | pr  | 0  | 1 | 0   | 0   | 0  | 0  | 0  | 0  | 0  | 0  | 0   | 0   | 0  | 0   | 0 | 0  | 0 | 0 | .000 |
| Apr 07 | LONGWOOD-1   | pr  | 0  | 0 | 0   | 0   | 0  | 0  | 0  | 0  | 0  | 0  | 0   | 0   | 0  | 0   | 0 | 0  | 0 | 0 | .000 |
| Apr 16 | GEORGIA TECH | pr  | 0  | 1 | 0   | 0   | 0  | 0  | 0  | 0  | 0  | 0  | 0   | 0   | 0  | 0   | 0 | 0  | 0 | 0 | .000 |
| Apr 23 | NOTRE DAME-1 | pr  | 0  | 0 | 0   | 0   | 0  | 0  | 0  | 0  | 0  | 0  | 0   | 0   | 0  | 0   | 0 | 0  | 0 | 0 | .000 |
| Apr 23 | NOTRE DAME-2 | pr  | 0  | 1 | 0   | 0   | 0  | 0  | 0  | 0  | 0  | 0  | 0   | 0   | 0  | 0   | 0 | 0  | 0 | 0 | .000 |
| Apr 24 | NOTRE DAME   | pr  | 0  | 0 | 0   | 0   | 0  | 0  | 0  | 0  | 0  | 0  | 0   | 0   | 0  | 0   | 0 | 0  | 0 | 0 | .000 |
| Apr 25 | NOTRE DAME   | pr  | 0  | 0 | 0   | 0   | 0  | 0  | 0  | 0  | 0  | 0  | 0   | 0   | 0  | 0   | 0 | 0  | 0 | 0 | .000 |
| Totals |              | Ogs | 0  | 6 | 0   | 0   | 0  | 0  | 0  | 0  | 1  | 0  | 0   | 0   | 0  | 0   | 0 | 0  | 0 | 0 | .000 |
|        |              |     |    |   |     |     |    |    |    |    |    |    |     |     |    |     |   |    |   |   |      |



#### GRACE CHAVEZ (SHAW-vez)

Sophomore | 5-9 C | R/R



Major: Multimedia Journalism

West Career & Techincal Academy

#### AT THE PLATE

• Has appeared in 28 games, starting 19 as the designated player.

- Roped a two-run double to right center versus Longwood (4/7).
- Had an RBI single at No. 12/14 Duke (4/2).
- Laid down a textbook sac bunt to earn an RBI at Louisville (3/27).

• Hit a solo shot to straightaway center and tallied sac fly for a total of

two RBIs versus Virginia (2/24). • Hit a walkoff bomb in Game 2 vs. Radford to end the game after five

innings (3/17). Smashed a homer in every game of the series vs. No. 13/14 Florida State (2/20-2/21).

• Tied her career high in RBIs with three in Game 2 vs. No. 13/14 Florida State after a three-run home run (2/20).

· Hit a double in her only start of the season at designated player in the second leg of the doubleheader at Kennesaw State (2/13).

· Played in 33 games in 2019, drawing 20 starts as the designated player.

• Racked up three hits and four RBIs in the Binghamton (3/19) doubleheader, including a three-run home run to right center as well as an RBI single for her first multi-hit game.

Notched a two-run homer in at NC State (3/16).

#### **SEASON HIGHS**

Hits Runs RBIs HRs Walks Stolen Bases **Hitting Streak** 

**CAREER HIGHS** 

| Hits         | 2, 7x, last at George Washington (3/10/20)            |
|--------------|---|
| Runs         | 2, 2x, last at George Washington (3/10/20)            |
| RBIs         | 3, 3x, last vs. No. 13/14 Florida State [2] (2/20/21) |
| HRs          | 2 at George Washington (3/10/20)                      |
| Walks        | 2, 2x, last vs. No. 21/23 Northwestern (2/22/20)      |
| Stolen Bases |   |

**Hitting Streak GAME-BY-GAME STATS**  11 games (3/16/19 - 4/6/19)

1, 11x, last vs. Longwood [2] (4/7/21)

1, 4x, last at No. 12/14 Duke (4/4/21)

3 vs. No. 13/14 Florida State [2] (2/20/21)

1, 6x, last vs. Virginia (3/24/21)

1, 6x, last vs. Virginia (3/24/21)

6 games (2/18/21 - 2/21/21)

| UAI              |                                 |            |         |               |        |          |         |         |         |                |         |         |       |         |         |          |        |         |               |        |             |
|------------------|---------------------------------|------------|---------|---------------|--------|----------|---------|---------|---------|----------------|---------|---------|-------|---------|---------|----------|--------|---------|---------------|--------|-------------|
| Date<br>Feb 13   | Opponent<br>at Kennesaw State-2 | Pos<br>*dh | АВ<br>4 | <b>R</b><br>0 | н<br>1 | RBI<br>0 | 2B<br>1 | 3B<br>0 | HR<br>0 | <b>BB</b><br>0 | SB<br>0 | cs<br>0 | HBP S | AC<br>0 | SF<br>0 | GDP<br>0 | к<br>0 | PO<br>0 | <b>A</b><br>0 | E<br>0 | Avg<br>.250 |
| Feb 18           | at Clemson                      | *dh        | 2       | 0             | 1      | 0        | 0       | 0       | 0       | 0              | 0       | 0       | 0     | 0       | 0       | 0        | 0      | 0       | 0             | 0      | .333        |
| Feb 19           | at Clemson                      | *dh        | 4       | 1             | 1      | 1        | Ó       | Ó       | 1       | Ó              | Ó       | Ô.      | Ó     | Ô       | Ô       | Ó        | 1      | Ô.      | Ó             | Ó      | .300        |
| Feb 20           | vs Florida State-1              | *dh        | 3       | 1             | 1      | 1        | 0       | 0       | 1       | 0              | 0       | 0       | 0     | 0       | 0       | 0        | 1      | 0       | 0             | 0      | .308        |
| Feb 20           | vs Florida State-2              | *dh        | 3       | 1             | 1      | 3        | Ô       | Ô       | 1       | Ô              | Ô       | Ô       | Ô     | Ô       | Ô       | Ô        | 2      | Ô       | Ô             | Ô      | .312        |
| Feb 21           | vs Florida State                | *dh        | 3       | 1             | 1      | 1        | Ō       | Õ       | 1       | Ō              | Õ       | Ō       | Ő     | õ       | Õ       | Õ        | ō      | Ō       | Ō             | Õ      | .316        |
| Mar 12           | at NC State                     | *dh        | 2       | Ó             | Ó      | Ó        | Õ       | Ő       | Ó       | 1              | Õ       | Õ       | Õ     | Õ       | Õ       | Õ        | Õ      | Õ       | Õ             | Ő      | .286        |
| Mar 13           | at NC State-1                   | *dh        | 3       | Ő             | ŏ      | ŏ        | Ő       | ŏ       | Ő       | Ó              | Ő       | Ő       | Ő     | ŏ       | Ő       | ŏ        | 1      | Ő       | Ő             | Ŏ      | .250        |
| Mar 13           | at NC State-2                   | ph         | Õ       | Õ             | Õ      | 1        | Õ       | Õ       | Õ       | Õ              | Õ       | Õ       | Õ     | Õ       | 1       | Õ        | Ó      | Õ       | Õ             | Õ      | .250        |
| Mar 14           | at NC State                     | ph<br>*dh  | 2       | Õ             | Ő      | Ó        | Õ       | Ő       | Ő       | Õ              | Ő       | Ő       | Õ     | Õ       | Ó       | Õ        | 1      | Õ       | Ő             | Ő      | .231        |
| Mar 17           | RADFORD-1                       | *dh        | 3       | Õ             | Õ      | ŏ        | Ő       | Õ       | Õ       | Ő              | Õ       | Ő       | ŏ     | õ       | Ő       | ŏ        | Ó      | Ő       | Ő             | ŏ      | .207        |
| Mar 17           | RADFORD-2                       |            | 1       | 1             | 1      | 1        | Õ       | Ő       | 1       | Ō              | Õ       | Ō       | Õ     | Õ       | Õ       | Õ        | Ő      | Õ       | Ō             | Ő      | .233        |
| Mar 19           | PITT                            | ph<br>*dh  | 3       | Ó             | Ó      | 1        | ŏ       | ŏ       | Ó       | ŏ              | ŏ       | ŏ       | ŏ     | ŏ       | ŏ       | ŏ        | ŏ      | Ő       | ŏ             | ŏ      | .212        |
| Mar 20           | PITT-2                          | *dh        | 2       | Õ             | Õ      | 1        | Õ       | Õ       | Õ       | Õ              | Õ       | Ő       | ŏ     | õ       | 1       | ŏ        | 1      | Ő       | Ő             | ŏ      | .200        |
| Mar 21           | PITT                            | *dh        | 1       | 0             | 0      | 0        | 0       | 0       | 0       | 1              | 0       | 0       | 0     | 0       | 0       | 0        | 1      | 0       | 0             | 0      | .194        |
| Mar 24           | VIRGINIA                        | *dh        | 3       | 1             | 1      | 2        | Ő       | Ó       | 1       | Ó              | Ő       | Ő       | Ő     | Ó       | 1       | 1        | 1      | Ő       | Ő             | Ó      | .205        |
| Mar 26           | at Louisville                   | *dh        | 3       | 0             | 0      | 0        | 0       | 0       | 0       | 1              | 0       | 0       | 0     | 0       | 0       | 0        | 2      | 0       | 0             | 0      | .190        |
| Mar 27           | at Louisville-1                 | *dh        | 2       | Õ             | Ō      | 1        | Ō       | Ő       | Õ       | Ó              | Ō       | Ō       | Õ     | 1       | Õ       | 1        | ō      | Õ       | Ō             | Ő      | .182        |
| Mar 27           | at Louisville-2                 | *dh        | 1       | Ô             | Ó      | 0        | Ó       | Ó       | Ó       | Ó              | Ó       | Ô       | Ó     | 0       | Ó       | 0        | Ó      | Ô       | Ó             | Ó      | .178        |
| Mar 30           | at Virginia                     | ph         | 1       | 0             | 0      | 1        | 0       | 0       | 0       | 0              | 0       | 0       | 0     | 0       | 0       | 0        | 0      | 0       | 0             | 0      | .174        |
| Apr 2            | at Duke                         | ph         | 1       | Õ             | 1      | 1        | Ő       | Ō       | Ő       | Õ              | Ő       | Ő       | Õ     | Õ       | Õ       | Õ        | Ō      | Õ       | Ő             | Ő      | .191        |
| Apr 3            | at Duke-1                       | ph<br>*dh  | 1       | Ő             | 1      | 0        | Ó       | Ó       | Ó       | Ó              | Ó       | Ő       | Ō     | Ó       | Ó       | Ō        | Ó      | Ő       | Ó             | Ó      | .208        |
| Apr 3            | at Duke-2                       | *ḋh        | 2       | 0             | 0      | 0        | 0       | 0       | 0       | 0              | 0       | 0       | 0     | 0       | 0       | 0        | 2      | 0       | 0             | 0      | .200        |
| Apr 04<br>Apr 07 | at Duke                         | ph         | ō       | Ő             | Ó      | Ő        | Ő       | Ô       | Ő       | 1              | Ő       | Ő       | Ő     | Ô       | Ő       | Ő        | ō      | Ő       | Ő             | Ó      | .200        |
| Apr 07           | LONGWOOD-2                      | ph<br>*dh  | 4       | 0             | 1      | 2        | 1       | 0       | 0       | 0              | 0       | 0       | 0     | 0       | 0       | 0        | 0      | 0       | 0             | 0      | .204        |
| Apr 16           | GEORGIA TECH                    | ph         | 1       | Õ             | Ó      | ō        | Ó       | Ő       | Õ       | Ō              | Õ       | Ō       | Õ     | Õ       | Õ       | Õ        | 1      | Õ       | Ő             | Ő      | .200        |
| Apr 24           | NOTRE DAME                      | ph         | 1       | Ô             | Ô      | Ô        | Ô       | Ô       | Ô       | Ô              | Ô       | Ô       | Ô     | Ô       | Ô       | Ô        | Ó      | Ô       | Ô             | Ô      | .196        |
| Apr 25           | NOTRE DAME                      | ph         | 1       | Ó             | Õ      | Ō        | Ō       | Õ       | Õ       | Ō              | Ō       | Ō       | Ő     | 0       | Ō       | Ō        | Ō      | Ō       | Ō             | Ō      | .193        |
| Totals           |                                 | 19gs       | 57      | 6             | 11     | 17       | 2       | Û       | Ô       | 4              | Û       | 0       | Û     | 1       | 3       | 2        | 14     | Û       | Û             | Û      | .193        |



# KAYLEIGH ADDINGTON

Junior | 5-7 C | R/R

Rockbridge HS

Lexington, Va.

Major: Meteorology

#### 2017-18 ACC Academic Honor Roll

#### **AT THE PLATE**

- Has appeared in four games this season.
- Got her first career hit, crushing a two-run homer to left center field in Game 1 vs. Radford (3/17). Appeared as a pinch hitter against North Carolina A&T
- (2/22/20).
- Played in three games in 2019.
- Had a plate apperance versus Virginia (4/13/19).
- Came in as a pinch hitter versus Binghamton (3/19/19).
- Pinched hit against Radford (2/27/19), blooping one behind
- third base but the shortstop dove and made the catch.
- Appeared in two games in 2018.
- Drew a walk vs. Florida A&M (2/9/19).
- Registered an at-bat vs. Hampton (5/2/19).

#### **SEASON HIGHS**

| 1 vs. Radford [1] (3/17/21) |
|-----------------------------|
| 1 vs. Radford [1] (3/17/21) |
| 2 vs. Radford [1] (3/17/21) |
| 1 vs. Radford [1] (3/17/21) |
| 1 vs. Longwood [2] (4/7/21) |
|                             |
|                             |
|                             |

#### **CAREER HIGHS**

| Hits           | 1 vs. Radford [1] (3/17/21)             |
|----------------|---|
| Runs           | 1 vs. Radford [1] (3/17/21)             |
| RBIs           | 2 vs. Radford [1] (3/17/21)             |
| HRs            | 1 vs. Radford [1] (3/17/21)             |
| Walks          | 1, 2x, last 1 vs. Longwood [2] (4/7/21) |
| Stolen Bases   |   |
| Hitting Streak |   |





# KAYLEE HEWITT

Freshman | 6-2 P | R/R

**Riverdale HS** Murfreesboro, Tenn.

Major: Human Development

#### 2020 VaSID Rookie of the Year

#### **IN THE CIRCLE**

- Has appeared in one game this season.
- Pitched one inning in relief in Game 1 at Clemson (2/18).
- Threw her first career no-hitter against North Carolina A&T (2/22)
- Allowed one earned run and had two strikeouts against No. 21/23
- Northwestern (2/16).
- Picked up her first win over a ranked opponent against No. 14/13 Minnesota (2/15) with one run allowed and five Ks.
- Posted a career-high eight strikeouts and allowed three runs versus Campbell (2/8) in six innings of work.
- In her first start, held Iowa (2/7) to one run and struck out three
- batters while allowing only three hits in five innings.
- Two-year letterwinner.
- Coached by Christy Bingham at Riverdale High School.
- Played travel ball for Gametime Stars U18U Gold.
- All-state.
- All-District.
- Best Newcomer of the Year.
- · Player of the Week honors.
- All-County Team.

• Was a part of being ranked in the top 10 on FloSoftball with the Gametime Stars 18U Gold squad.

- Under Armour Player of the Year contender.
- · Chose the Hokies over Oregon, Oklahoma State and Pitt.

#### **SEASON HIGHS**

| Innings                       | 1.0 at Clemson (2/18/21) |
|-------------------------------|--------------------------|
| Strikeouts                    |                          |
| Hits (Low) (Min. 1 IP)        | 1 at Clemson (2/18/21)   |
| Runs (Low) (Min. 1 IP)        | 2 at Clemson (2/18/21)   |
| Earned Runs (Low) (Min. 1 IP) | 2 at Clemson (2/18/21)   |
| Walks (Low) (Min. 1 IP)       | 3 at Clemson (2/18/21)   |
| Number of Pitches (High)      |                          |

#### **CAREER HIGHS**

Innings

6.0, 2x, last vs. No. 14/13 Minnesota (2/15/20) 8 vs. Campbell (2/8/20) Strikeouts Hits (Low) (Min. 5 IP) 0 vs. North Carolina A&T (2/22/20) Runs (Low) (Min. 5 IP) 0 vs. North Carolina A&T (2/22/20) Earned Runs (Low) (Min. 5 IP) 0 vs. North Carolina A&T (2/22/20) Walks (Low) (Min. 5 IP) 1 vs. North Carolina A&T (2/22/20) Number of Pitches (High) 97 vs. No. 14/13 Minnesota (2/15/20)

#### **GAME-BY-GAME STATS**





## IVY ROSENBERRY

Freshman | 5-8 P | R/R

James Wood HS Winchester, Va.

Major: Public Relations

#### **IN THE CIRCLE**

• Has appeared in 10 games, starting nine in the circle.

• Earned her second ACC win, going an ACC-high 7.0 innings against Georgia Tech (4/17) and tallied four strikeouts, while allowing five hits, three runs and two walks.

• Started versus Longwood (4/7) and pitched 3.0 innings, striking out two and allowing her first walk of the year, while giving up three hits and two runs.

• Came in for relief at No. 12/14 Duke (4/3) and picked up the win, her first in an ACC game, pitching 3.0 innings, striking out one and allowing no runs and just two hits.

• Got her third win of the season with a complete game in Game 1 vs. Radford, allowing just one run and striking out a career-high four batters (3/17).

 Had a stellar debut in the second game of the Kennesaw State doubleheader (2/13), throwing a complete game shutout and allowing just three hits in her first win.

• Four-year letterwinner.

 Coached by Todd Baker at James Wood High School and by Mandee Madden at Millbrook High School.

 Played travel ball for Tri State Thunder and was coached by Missy Cutchall.


- Class 4 NW district player of the year and first-team pitcher.
- Region 4C player of the year and first-team pitcher.
- First-team all-state pitcher.
- Winchester Start player of the year.
- James Wood softball MVP.
- Class 4 NW district all-academic award.

• Broke numerous school records, including most wins in the circle, strikeouts in a season and single game, and most walks earned, while tying the most no-hitters and batting average in a season, just to name a few.

• Was a two-time captain for the Tri State Thunder, leading them to a top-100 ranking on FloSoftball and Extra Inning. **SEASON/CAREER HIGHS** 

| Innings                   | 7.0, |
|---------------------------|------|
| Strikeouts                | 4,   |
| Hits (Low) (Min. 5 IP)    |      |
| Runs (Low) (Min. 5 IP)    |      |
| Earned Runs (Low) (Min. 5 | IP)  |
| Walks (Low) (Min. 5 IP)   |      |
| Number of Pitches (High)  |      |

2x, last vs. Georgia Tech [1] (4/17/21) 2x, last vs. Georgia Texh [1] (4/17/21) 3, 2x, last at Clemson [1] (2/19/21) 0, 2x, last at Clemson [1] (2/19/21) 0, 2x, last at Clemson [1] (2/19/21) 0, 3x, last vs. Radford [1] (3/17/21) 97 vs. Georgia Tech [1] (4/17/21)





# EMMA RITTER

Freshman | 5-9 OF | R/R

John Carroll HS

Perryville, Md.

Major: Human Development

#### AT THE PLATE

• Has appeared in 36 games, starting 27 in the outfield.

• Hit a two-run double to straightaway center field in Game 1 of the series against Georgia Tech (4/16).

Scored two runs and was hit by a pitch vs. Longwood (4/7).

• Hit a game-winning, two-run home run in the eighth inning at No. 12/14 Duke (4/3).

• Hit an RBI double to right field, scored a run, was hit by a pitch and stole a base at Virginia (3/30).

• Scored a career-high two runs after drawing a career-high two walks in Game 4 at NC State (3/14).

• Four-year letterwinner.

Coached by Sherry Hudson at John Carroll High School.

• Played travel ball for Rock Gold Wave and was coached by Rick Wave.

• Four-time all-conference, all-region and all-Metro picks.

• Two-time Varsity Sports Network player of the year.

• Led John Carroll to a state championship her freshman year and would later bring them back to the title game (junior year).

Known as a speedster, led the team in stolen bases.

Led her travel ball team, Rock Gold Wave, to winning USA

Gold Nationals in 2018 and followed it up with a fourth-place finish at the JO Cup in 2019.

Chose the Hokies over Kentucky and USF.

#### SEASON/CAREER HIGHS

| Hits              | 2, 7x, last at No. 12/14 Duke [2] (4/3/21) |
|-------------------|--|
| Runs              | 2, 4x, last vs. Georgia Tech [2] (4/17/21) |
| RBIs              | 2, 2x, last vs. Georgia Tech (4/16/21)     |
| HRs               | 1, 2x, last at No. 12/14 Duke [2] (4/3/21) |
| Walks             | 2 at NC State (3/14/21)                    |
| Stolen Bases      | 2, 2x, last vs. Pitt [2] (3/20/21)         |
| Hitting Streak    | 3 games (3/27/21 - 3/30/21)                |
| CANE DV CANE CTAT | c  |

#### GAME-BY-GAME STATS

| Date<br>Feb 13<br>Feb 14<br>Feb 14<br>Feb 18<br>Feb 19<br>Feb 20<br>Feb 20<br>Feb 21<br>Mar 12<br>Mar 13<br>Mar 14<br>Mar 17<br>Mar 17<br>Mar 20<br>Mar 20 | Opponent<br>at Kennessw State-1<br>at Kennessw State-1<br>at Kennessw State<br>at Clemson<br>vs Florida State-1<br>vs Florida State-2<br>vs Florida State-2<br>at NC State<br>at NC State-1<br>at NC State-2<br>at NC State-2<br>at NC State-2<br>ptTT-1<br>PtTT-2<br>PtTT-2 | Pos<br>*of<br>*of<br>of<br>of<br>of<br>*of<br>*of<br>of<br>of<br>pr/of<br>of<br>of<br>*of<br>*of<br>*of | AB<br>423201222212032133 | R11000010100201011 | H20100020000011020 | RBI<br>20<br>10<br>00<br>00<br>00<br>00<br>00<br>00<br>00<br>00<br>00<br>00<br>00<br>00 | 2B<br>0<br>1<br>0<br>0<br>0<br>0<br>0<br>0<br>0<br>0<br>0<br>0<br>0<br>0<br>0<br>0<br>0<br>0<br>0 | 3B<br>0<br>0<br>0<br>0<br>0<br>0<br>0<br>0<br>0<br>0<br>0<br>0<br>0<br>0<br>0<br>0<br>0<br>0 | HR 1000000000000000000000000000000000000 | BB<br>0<br>0<br>0<br>0<br>0<br>0<br>0<br>0<br>0<br>0<br>0<br>0<br>0<br>0<br>0<br>0<br>0<br>0 | SB<br>000000000000000000000000000000000000 | CS<br>0<br>0<br>0<br>0<br>0<br>0<br>0<br>0<br>0<br>0<br>0<br>0<br>0<br>0<br>0<br>0<br>0<br>0<br>0 | HBP S<br>0<br>1<br>0<br>0<br>0<br>0<br>0<br>0<br>0<br>0<br>0<br>0<br>0<br>0<br>0<br>0<br>0<br>0<br>0 | 6AC<br>0<br>0<br>0<br>0<br>0<br>0<br>0<br>0<br>0<br>0<br>0<br>0<br>0<br>0<br>0<br>0<br>0<br>0<br>0 | SF<br>000000000000000000000000000000000000 | GDP<br>0<br>0<br>0<br>0<br>0<br>0<br>0<br>0<br>0<br>0<br>0<br>0<br>0<br>0<br>0<br>0<br>0<br>0<br>0 | K0000001000000000000000000000000000000 | PO2121002110001100 | A<br>0<br>0<br>0<br>0<br>0<br>0<br>0<br>0<br>0<br>0<br>0<br>0<br>0<br>0<br>0<br>0<br>0<br>0<br>0 | E0001000000000000000000000000000000000 | Avg<br>.500<br>.333<br>.273<br>.273<br>.250<br>.357<br>.312<br>.278<br>.263<br>.238<br>.238<br>.238<br>.250<br>.269<br>.259<br>.300<br>.273 |
|--|--|---|--------------------------|--------------------|--------------------|---|---|--|--|--|--|---|--|--|--|--|--|--------------------|--|--|---|
| Feb 18   | at Clemson   |   | 2                        | Ō                  | Ó                  | Ó   | Ó   | Ō  | Ō  | Õ  | Õ  | Õ   | Ō  |  | Õ  | Ō  | 2                                      | 1                  |  | 1                                      | .273  |
| Feb 19   |  | pr  | 0                        | 0                  | 0                  | 0   |   | 0  | 0  | 0  | 0  | 0   | 0  |  | 0  | 0  | 0                                      | 0                  |  |  | .273  |
| Feb 20   |  |   | 1                        | 0                  |                    | 0   |   | 0  |  | 0  | 0  | 0   |  |  | 0  |  | 0                                      | 0                  |  |  | .250  |
| Feb 20   |  |   | 2                        | 1                  |                    | 0   |   | 0  |  | 1  | 0  | 0   |  |  | 0  |  | 0                                      | 2                  |  |  | .357  |
|  | vs Florida State   |   | 2                        | 0                  |                    |   |   |  |  | 0  | 0  |   |  |  |  |  | 1                                      | 1                  |  |  | .312  |
|  |  |   | 2                        | 1                  |                    |   |   |  |  | 1  | 1  |   |  |  |  |  |  | 1                  |  |  | .278  |
| Mar 13   | at NC State-1  |   | 1                        |                    |                    |   | 0   |  | 0  |  | Q  |   |  | 0  |  |  |  | 0                  |  |  | .263  |
|  | at NC State-2  |   |                          |                    |                    |   |   |  |  |  | 0  |   |  |  |  |  |  | 1                  |  |  | .238  |
| Mar 14   | at NC State  |   | 0                        |                    | 0                  | 0   |   |  |  |  | 1  |   |  |  |  |  |  |                    |  |  | .238  |
| Mar 17   | RADFORD-2  |   | 3                        | Q                  | 1                  | 0   |   |  |  |  | 0  |   |  |  |  |  |  | Ū,                 |  |  |   |
| Mar 19   |  |   | 2                        | 1                  | 1                  | 1   |   | 0  | 0  | 0  | 1  | 0   |  |  | 0  |  | 0                                      | 1                  |  |  | .269  |
| Mar 20   |  |   | -                        | 0                  | 0                  | 0   |   | 0  | 0  | 0  | 0  | 0   |  |  | U U  |  | 0                                      | 4                  |  |  | .209  |
| Mar 21   |  |   | 2                        | - 1                | 2                  |   |   |  |  |  | 4  |   |  |  |  |  |  |                    |  |  | .300  |
| Mar 24   | VIRGINIA   | *of   | 3                        | 2                  | 2                  | 0   | ŏ   | Ő  | 0  | ŏ  | - 1  | Ő   | 0  | ő  | ŏ  | ő  | Ő                                      | 1                  | ő  | ő                                      | .306  |
| Mar 26   | at Louisville  | *of   | 2                        | 1                  | 2                  | 0   | ŏ   | ő  | ŏ  | ŏ  | - 1  | ŏ   | 1  | ŏ  | ŏ  | ŏ  | ŏ                                      | ó                  | ŏ  | ŏ                                      | .342  |
| Mar 27   | at Louisville-1  | *of   | 3                        | Ö                  | ő                  | ň   | ŏ   | ň  | ŏ  | ŏ  | 1  | ŏ   | Ó  | ŏ  | ŏ  | ŏ  | ŏ                                      | ŏ                  | ŏ  | ŏ                                      | .317  |
| Mar 27   | at Louisville-2  | *of   | 3                        | ŏ                  | 1                  | ŏ   | ŏ   | ŏ  | ŏ  | ŏ  | ó  | ŏ   | ŏ  | ŏ  | ŏ  | ŏ  | ŏ                                      | ŏ                  | ŏ  | ŏ                                      | .318  |
| Mar 28   | at Louisville  | *of   | 3                        | ĭ                  | 2                  | ĭ   | ŏ   | ŏ  | ŏ  | ŏ  | ŏ  | ĭ   | ŏ  | ŏ  | ŏ  | ŏ  | ŏ                                      | ŏ                  | ŏ  | ŏ                                      | .340  |
| Mar 30   | at Virginia  | *of   | 3                        | 1                  | ĩ                  | 1   | ĭ   | ŏ  | ŏ  | ŏ  | ĭ  | Ó   | ĭ  | ŏ  | ŏ  | ŏ  | ŏ                                      | ŏ                  | ŏ  | ŏ                                      | .340  |
| Apr 2  | at Duke  | *of   | ž                        | Ó                  | Ó                  | 1   | Ó   | Õ  | Ő  | Õ  | Ó  | Ő   | Ó  | Ő  | 1  | Ő  | Ő                                      | ž                  | Õ  | Ŏ                                      | .327  |
| Apr 3  | at Duke-1  | *of   | 3                        | Ô                  | Ô                  | 0   | Ô   | Ô  | Ô  | Ô  | Ó  | Ô   | Ô  | Ô  | 0  | Ó  | 1                                      | 1                  | Ô  | Ó                                      | .309  |
| Apr 3  | at Duke-2  | of  | 2                        | 1                  | 2                  | 2   | Ő   | Ő  | 1  | Ō  | 1  | Ő   | Ō  | Ō  | Ó  | Ô  | 0                                      | 4                  | Ó  | Ô                                      | .333  |
| Apr 04   | at Duke  | *of   | 3                        | 0                  | 1                  | 0   | 0   | 0  | 0  | 0  | 0  | 0   | 0  | 0  | 0  | 0  | 0                                      | 0                  | 1  | 0                                      | .333  |
| Apr 07<br>Apr 07   | LONGWOOD-1   | *of   | 3                        | 0                  | 0                  | 0   | 0   | 0  | 0  | 0  | 0  | 0   | 0  | 0  | 0  | 0  | 0                                      | 0                  | 0  | 0                                      | .317  |
| Apr 07   | LONGWOOD-2   | *of   | 3                        | 2                  | 0                  | 0   | 0   | 0  | 0  | 0  | 0  | 0   | 1  | 0  | 0  | 0  | 0                                      | 1                  | 0  | 0                                      | .303  |
| Apr 16   | GEORGIA TECH   | *of   | 3                        | 0                  | 1                  | 2   | 1   | 0  | 0  | 0  | 0  | 0   | 0  | 0  | 0  | 0  | 0                                      | 2                  | 1  | 0                                      | .304  |
| Apr 17   | GEORGIA TECH-1   | *of   | 3                        | 0                  | 0                  | 0   | 0   | 0  | 0  | 0  | 0  | 0   | 0  | 0  | 0  | 0  | 0                                      | 1                  | 0  | 0                                      | .292  |
| Apr 17   | GEORGIA TECH-2   | *of   | 2                        | 2                  | 0                  | 0   | 0   | 0  | 0  | 0  | 1  | 0   | 1  | 0  | 0  | 0  | 0                                      | 0                  | 0  | 0                                      | .284  |
| Apr 18   | GEORGIA TECH   | *of   | 1                        | 0                  | 0                  | 0   | 0   | 0  | 0  | 1  | 0  | 0   | 0  | 0  | 0  | 0  | 0                                      | 0                  | 0  | 0                                      | .280  |
| Apr 23   | NOTRE DAME-1   | *of/pr  | 1                        | 0                  | 0                  | 0   | 0   | 0  | 0  | 1  | 0  | 0   | 0  | 0  | 0  | 0  | 1                                      | 0                  | 0  | 0                                      | .276  |
| Apr 23   | NOTRE DAME-2<br>NOTRE DAME   | pr  | 0                        | 0                  | 0                  | 0   | 0   | 0  | 0  | 0  | 0  | 0   | 0  | 0  | 0  | 0  | 0                                      | 0                  | 0  | U                                      | .276  |
| Apr 24<br>Totals   | NUTREDAME  | 27gs  | 77                       | 19                 | 21                 | 11  | 3   | 0  | 2  | 7  | 14   | 1   | 5  | 0  | 1  | 1  | 5                                      | 25                 | 2  | 1                                      | .273  |
| rotals   |  | 2198  | 11                       | 19                 | 21                 |   | 3   | 0  | 2  | '  | 14   |   | 5  | U  |  |  | 5                                      | 20                 | 2  |  | .213  |
|  |  |   |                          |                    |                    |   |   |  |  |  |  |   |  |  |  |  |  |                    |  |  |   |



#### CAMERON FAGAN (Faye-gin)

Freshman | 5-8 IF | L/R

Dunnellon HS Dunnellon, Fla. 97

Major: Human Nutrition, Foods and Exercise

#### AT THE PLATE

- Has started 20 games at shortstop and one as the designated player.
- Has recorded a hit in 19 of 21 games, including 10 multi-hit games.
- Had a hit in all four games vs. Notre Dame including a career-high three hits in Game 2 (4/23).
- Went 7 for 13 in the series vs. Pitt scoring four games and knocking in two while stealing four bases.
- Hit her second home run of the season and contributed to the Hokies' school record eight home runs in Game 4 at NC State (3/14).

• Launched her first career home run in Game 3 vs. No. 13/14 Florida State and had three RBIs in the game (2/21).

• Started all three games at shortstop in the Kennesaw State series, recording a hit in every game.

- Four-year letterwinner.
- Coached by Dennis Jenkins at Dunnellon High School.
- Played travel ball for Gainesville Gold.
- All-state and all-region selections.

• Led the state of Florida (FHSAA) 6A in batting average and runs scored, while being second in steals.

- A 2019 All-USA preseason team selection.
- Chose the Hokies over Missouri and Liberty.

• Father, Kevin, played college football at Miami (Fla.) and would go on to become a fourth-round pick by the 49ers, with winning two Super Bowls and being named all-pro.

Her three sisters all went on to play Power Five softball.

• Kasey was the national Gatorade player of the year and two-time Florida Gatorade player of the year.

Kasey played college softball at Arkansas.

 Sami, who currently works on Virginia Tech's softball staff, was also the Florida Gatorade player of the year.

• Sami played at Missouri, becoming an All-American, and would go on to play professionally in the U.S. (NPF Rookie of the Year) and in Japan.

Haley played college softball at Arkansas, leading the Razorbacks to two
Women's College World Series appearances.

Her brother Cole played college football at Air Force and led the team in

#### rushing in 2018.

#### SEASON/CAREER HIGHS

| Hits   | 3 vs. Notre Dame [2] (4/23/21)   |
|--|--|
| Runs   | 2, 2x, last vs. Pitt (3/19/21)   |
| RBIs   | 3 vs. No. 13/14 Florida State (2/21/21)  |
| HRs  | 1, 2x, last at NC State (3/14/21)  |
| Walks  | 1, 3x, last at NC State [2] (3/13/21)  |
| Stolen Bases   | 2, 2x, last vs. Pitt [2] (3/20/21)   |
| Hitting Streak   | 11 games (3/13/21 - 4/25/21)   |
| GAME-BY-GAME STATS   |  |
| Date Opponent Pos AB R<br>Feb 13 at Kennesaw State-1 *ss 4 1 | H RBI 2B 3B HR BB SB CS HBP SAC SF GDP K PO A E Avg<br>1 0 0 0 0 0 1 1 0 0 0 0 0 1 0 0 250 |

| Feb 13 | at Kennesaw State-1 | *ss  | 4  | 1   | 1   | 0  | 0 | 0 | 0 | 0 | 1 | 1 | 0 | 0 | 0 | 0 | 0 | 1  | 0   | 0 | .250 |
|--------|---------------------|------|----|-----|-----|----|---|---|---|---|---|---|---|---|---|---|---|----|-----|---|------|
| Feb 13 | at Kennesaw State-2 | *ss  | 3  | 2   | 2   | 1  | 0 | 0 | 0 | 1 | 0 | 0 | 0 | 0 | 0 | 0 | 0 | 0  | 5   | 0 | .429 |
| Feb 14 | at Kennesaw State   | *ss  | 4  | 0   | 2   | 1  | 0 | 0 | 0 | 0 | 1 | 0 | 0 | 0 | 0 | 0 | 0 | 3  | 1   | 0 | .455 |
| Feb 18 | at Clemson          | *ss  | 4  | 0   | 1   | 0  | 0 | 0 | 0 | 0 | 0 | 1 | 0 | 0 | 0 | 0 | 1 | 0  | 0   | 1 | .400 |
| Feb 19 | at Clemson-1        | *ss  | 2  | 1   | 1   | 0  | 0 | 0 | 0 | 1 | 1 | 0 | 0 | 0 | 0 | 0 | 0 | 0  | 5   | 0 | .412 |
| Feb 19 | at Clemson          | *ss  | 4  | 1   | 2   | 2  | 0 | 0 | 0 | 0 | 0 | 0 | 0 | 0 | 0 | 0 | 0 | 2  | 2   | 0 | .429 |
| Feb 20 | vs Florida State-1  | *ss  | 3  | 0   | 0   | 0  | 0 | 0 | 0 | 0 | 0 | 0 | 0 | 0 | 0 | 0 | 1 | 2  | 1   | 0 | .375 |
| Feb 20 | vs Florida State-2  | *ss  | 4  | 0   | 1   | 0  | 1 | 0 | 0 | 0 | 0 | 0 | 0 | 0 | 0 | 0 | 0 | 0  | 0   | 0 | .357 |
| Feb 21 | vs Florida State    | *ss  | 3  | 1   | 2   | 3  | 0 | 0 | 1 | 0 | 0 | 0 | 0 | 0 | 0 | 0 | 0 | 2  | 0   | 0 | .387 |
| Mar 12 | at NC State         | *ss  | 4  | 1   | 0   | 0  | 0 | 0 | 0 | 0 | 0 | 0 | 0 | 0 | 0 | 0 | 0 | 0  | 0   | 0 | .343 |
| Mar 13 | at NC State-1       | *ss  | 3  | 0   | 2   | 0  | 0 | 0 | 0 | 0 | 0 | 0 | 0 | 0 | 0 | 0 | 0 | 2  | 0   | 0 | .368 |
| Mar 13 | at NC State-2       | *SS  | 2  | 1   | 1   | 0  | 0 | 0 | 0 | 1 | 0 | 0 | 0 | 1 | 0 | 0 | 0 | 0  | 2   | 0 | .375 |
| Mar 14 | at NC State         | *ss  | 4  | 1   | 1   | 1  | 0 | 0 | 1 | 0 | 0 | 0 | 0 | 0 | 0 | 0 | 1 | 1  | 0   | 0 | .364 |
| Mar 19 | PITT                | *88  | 3  | 2   | 2   | 0  | 0 | 0 | 0 | 0 | 2 | 0 | 0 | 0 | 0 | 0 | 0 | 0  | 1   | 0 | .383 |
| Mar 20 | PITT-1              | *ss  | 3  | 1   | 2   | 1  | 0 | 0 | 0 | 0 | 0 | 1 | 0 | 0 | 0 | 0 | 1 | 3  | - 4 | 0 | .400 |
| Mar 20 | PITT-2              | *SS  | 4  | - 1 | 1   | 0  | 0 | 0 | 0 | 0 | 2 | 0 | 0 | 0 | 0 | 0 | 1 | 0  | 1   | 0 | .389 |
| Mar 21 | PITT                | *ss  | 3  | 0   | 2   | 2  | 0 | 0 | 0 | 0 | 0 | 0 | 0 | 0 | 0 | 0 | 0 | 1  | 0   | 0 | .404 |
| Apr 23 | NOTRE DAME-1        | *ss  | 4  | 0   | - 1 | 0  | 0 | 0 | 0 | 0 | 0 | 0 | 0 | 0 | 0 | 0 | 0 | 1  | Q   | 0 | .393 |
| Apr 23 | NOTRE DAME-2        | *ss  | 4  | - 1 | 3   | 1  | 0 | 0 | 0 | 0 | 0 | 0 | 0 | 0 | 0 | 0 | 0 | 1  | 2   | 1 | .415 |
| Apr 24 | NOTRE DAME          | *SS  | 5  | 0   | 2   | 0  | 0 | 0 | 0 | 0 | 0 | 0 | 0 | 0 | 0 | 0 | 0 | 1  | 1   | 2 | .414 |
| Apr 25 | NOTRE DAME          | *dh  | 3  | 0   | 1   | 1  | 0 | 0 | 0 | 0 | 0 | 0 | 0 | 0 | 0 | 0 | 1 | 0  | 0   | 0 | .411 |
| Totals |                     | 21gs | 73 | 14  | 30  | 13 | 1 | 0 | 2 | 3 | 7 | 3 | 0 | 1 | 0 | 0 | 6 | 20 | 25  | 4 | .411 |

# NCAA STATS

| Statistic                                   | Player                          | National<br>Rank | Conference<br>Rank | Value | National Leader  | Value      | Conference<br>Leader          | Value |
|---|---------------------------------|------------------|--------------------|-------|--|------------|-------------------------------|-------|
| Batting Average (148 ranked)                | Kelsey Brown                    | 62               | 3                  | 0.416 | Mary Beth Cahalan, Dartmouth                               | 0.750      | Abby Sweet, Notre Dame        | 0.471 |
| Doubles (30 ranked)                         |                                 |                  |                    |       | Bailey Vannoy, Charlotte                                   | 19         | Abby Sweet, Notre Dame        | 15    |
| Doubles Per Game (150 ranked)               | Jayme Bailey                    | 133              | 4                  | 0.28  | Mary Beth Cahalan, Dartmouth                               | 1.50       | Abby Sweet, Notre Dame        | 0.39  |
| Earned Run Average (150 ranked)             | Keely Rochard                   | 18               | 2                  | 1.07  | Jodie Aguirre, Brown                                       | 0.00       | Valerie Cagle, Clemson        | 0.94  |
| Hit Batters (15 ranked)                     |                                 |                  |                    |       | 6 players tied   | 1          | Gabby Holloway, Louisville    | 1     |
| Hit by Pitch per Game (148 ranked)          |                                 |                  |                    |       | Maddy Vermejan, Southern III.                              | 0.64       | Gabby Teran, Syracuse         | 0.50  |
| Hits (133 ranked)                           | Kelsey Brown                    | 31               | 3                  | 52    | Kayla Kowalik, Kentucky                                    | 82         | Carmyn Greenwood, Louisville  | 59    |
| Hits Allowed Per Seven Innings (150 ranked) | Keely Rochard                   | 12               | 1                  | 3.46  | Courtney Coppersmith, UMBC                                 | 2.03       | Keely Rochard, Virginia Tech  | 3.46  |
| Home Runs (40 ranked)                       |                                 |                  |                    |       | Jocelyn Alo, Oklahoma                                      | 24         | Miranda Farricker, NC State   | 16    |
| Home Runs Per Game (150 ranked)             | Kelsey Bennett                  | 117              | 7                  | 0.26  | Jocelyn Alo, Oklahoma                                      | 0.63       | Miranda Farricker, NC State   | 0.39  |
| On Base Percentage (150 ranked)             |                                 |                  |                    |       | Mary Beth Cahalan, Dartmouth                               | 0.778      | Abby Sweet, Notre Dame        | 0.540 |
| RBIs (29 ranked)                            |                                 |                  |                    |       | Jocelyn Alo, Oklahoma                                      | 66         | Logan Morris, NC State        | 42    |
| Runs Batted In Per Game (150 ranked)        | Jayme Bailey                    | 91               | 3                  | 0.95  | Regan Weekly, Dartmouth                                    | 2.00       | Marissa Guimbarda, Clemson    | 1.03  |
| Runs per Game (150 ranked)                  | Kelsey Brown                    | 64               | 1                  | 0.97  | Mary Beth Cahalan, Dartmouth                               | 2.00       | Kelsey Brown, Virginia Tech   | 0.97  |
| Sacrifice Bunts per game (150 ranked)       |                                 |                  |                    |       | Courtney Ball, Chattanooga                                 | 0.38       | Katie Marino, Notre Dame      | 0.21  |
| Sacrifice Flies (132 ranked)                | Jayme Bailey                    | 15               | 1                  | 4     | Sammy Dees, Bowling Green                                  | 8          | Jayme Bailey, Virginia Tech   | 4     |
|   | Kelsey Bennett                  | 132              |                    | 2     |  |            |                               |       |
|   | Darby Trull                     | 132              | 8                  | 2     |  |            |                               |       |
| Saves (18 ranked)                           |                                 |                  |                    |       | Emma Nichols, Missouri                                     |            | Valerie Cagle, Clemson        | 5     |
| Shutouts (24 ranked)                        | Keely Rochard                   | 1                | 1                  | 11    | Hailey Dolcini, Fresno St.<br>Keely Rochard, Virginia Tech | 11<br>  11 | Keely Rochard, Virginia Tech  | 11    |
| Slugging Percentage (300 ranked)            | Kelsey Bennett                  | 204              | 12                 |       | Jocelyn Alo, Oklahoma                                      | 1.229      | Miranda Farricker, NC State   | 0.879 |
|   | Jayme Bailey                    | 262              | 17                 |       |  |            |                               |       |
|   | Addy Greene                     | 300              | 18                 |       |  |            |                               |       |
| Stolen Bases (98 ranked)                    | Kelsey Brown<br>Emma Ritter     | 14<br>98         | 4<br>9             |       | Macy McCall, Winthrop<br>Jenna Wildeman, Central Ark.      | 41         | Sam Russ, NC State            | 28    |
| Stolen Bases Per Game (150 ranked)          | Kelsey Brown<br>Emma Ritter     | 23<br>127        | 3<br>8             |       | Kara Paradowski, Canisius                                  | 1.19       | Sam Russ, NC State            | 0.68  |
| Strikeout-to-Walk Ratio (150 ranked)        | Ivy Rosenberry<br>Keely Rochard | 8<br>47          | 1                  |       | Jodie Aguirre, Brown                                       | 0.00       | Ivy Rosenberry, Virginia Tech | 8.33  |
| Strikeouts (149 ranked)                     | Keely Rochard                   | 3                | 1                  | 240   | Gabbie Plain, Washington                                   | 261        | Keely Rochard, Virginia Tech  | 240   |
| Strikeouts Per Seven Innings (150 ranked)   | Keely Rochard                   | 19               | 1                  | 10.2  | Courtney Coppersmith, UMBC                                 | 13.1       | Keely Rochard, Virginia Tech  | 10.2  |
| Total Bases (150 ranked)                    | Jayme Bailey                    | 131              | 13                 |       | Kayla Kowalik, Kentucky                                    |            | Valerie Cagle, Clemson        | 100   |
| Toughest to Strike Out (150 ranked)         | Kelsey Brown                    | 117              | 3                  |       | 8 players tied   |            | Emme Martinez, Boston College | 19.4  |
|   | Emma Ritter                     | 120              | 4                  | 15.4  |  |            |                               |       |
| Triples (22 ranked)                         | Kelsey Brown                    | 22               | 3                  | 4     | Kayla Wedl, UIC  | 8          | McKenzie Clark, Clemson       | 6     |
| Triples Per Game (146 ranked)               | Kelsey Brown                    | 59               | 3                  | 0.10  | Kelly Beaupre, Dartmouth                                   | 0.50       | McKenzie Clark, Clemson       | 0.15  |
|   | Jayme Bailey                    | 133              | 9                  | 0.08  | Katie O'Leary, Brown                                       | 0.50       |                               |       |
| Victories (50 ranked)                       | Keely Rochard                   | 4                | 2                  | 20    | Kassidy Wilbur, SFA  | 25         | Valerie Cagle, Clemson        | 23    |
| Walks Allowed Per Seven Innings (150 ranked |                                 | 3                | 1                  |       | Jodie Aguirre, Brown                                       | 0.00       | Ivy Rosenberry, Virginia Tech | 0.47  |
|   | Mackenzie Osborne               | 116              | 10                 | 1.64  |  |            |                               |       |
| Walks Per Game (148 ranked)                 | Mackenzie Lawter                | 76               | 5                  | 0.61  | Renee Trotman, Detroit Mercy                               | 1.75       | Sydney Sherrill, Florida St.  | 0.73  |

| Statistic                            | National<br>Rank | Conference<br>Rank | Value | National Leader  | Value | Conference<br>Leader | Value |
|--------------------------------------|------------------|--------------------|-------|------------------|-------|----------------------|-------|
| Batting Average (285 ranked)         | 41               | 2                  | 0.300 | Oklahoma         | 0.439 | Clemson              | 0.303 |
| Double Plays per Game (284 ranked)   | 35               | 2                  | 0.41  | McNeese          | 0.81  | Florida St.          | 0.56  |
| Doubles (283 ranked)                 | 42               | 2                  | 54    | Troy             | 85    | Duke                 | 69    |
| Doubles per Game (282 ranked)        | 67               | 2                  | 1.38  | Dartmouth        | 4.00  | Duke                 | 1.57  |
| Earned Run Average (285 ranked)      | 15               | 3                  | 1.79  | Cornell          | 0.00  | Clemson              | 1.43  |
| Fielding Percentage (285 ranked)     | 86               | 6                  | 0.965 | Brown            | 1.000 | Florida St.          | 0.977 |
| Hit Batters (282 ranked)             | 106              | 5                  | 17    | Dartmouth        | 2     | Louisville           | 10    |
|                                      |                  |                    |       | Fairfield        | 2     |                      |       |
|                                      |                  |                    |       | Hartford         | 2     |                      |       |
| Home Runs per game (284 ranked)      | 38               | 4                  | 1.13  | Oklahoma         | 2.92  | NC State             | 1.59  |
| On Base Percentage (285 ranked)      | 87               | 4                  | 0.367 | Oklahoma         | 0.523 | NC State             | 0.389 |
| Scoring (285 ranked)                 | 46               | 2                  | 5.59  | Oklahoma         | 11.71 | Clemson              | 5.63  |
| Shutouts (207 ranked)                | 8                | 2                  | 14    | Oklahoma         | 20    | Florida St.          | 15    |
| Slugging Percentage (285 ranked)     | 34               | 3                  | 0.502 | Oklahoma         | 0.844 | NC State             | 0.519 |
| Stolen Bases per Game (285 ranked)   | 50               | 5                  | 1.56  | Hofstra          | 3.04  | Florida St.          | 2.27  |
| Strikeout-to-Walk Ratio (285 ranked) | 6                | 1                  | 4.60  | UCLA             | 6.84  | Virginia Tech        | 4.60  |
| Triple Plays (1 ranked)              |                  |                    |       | 8 teams tied     | 1     | Georgia Tech         | 1     |
| Triples per Game (275 ranked)        | 33               | 1                  | 0.28  | South Dakota St. | 0.62  | Virginia Tech        | 0.28  |
| WL Percentage (283 ranked)           | 46               | 4                  | 0.718 | Oklahoma         | 0.974 | Clemson              | 0.902 |
| M-II- (00                            | 1 1              |                    |       | 0                |       |                      | 4.40  |

 ip
 h
 r
 er
 bb
 so
 ab
 bf
 np

 9.0
 5
 4
 2
 3
 14
 30
 35
 129

ACC

0 0

ACC

0 0 0

7

0

0 0 0 2 3 6 27 3

#### LAST FOUR BOX SCORES

| Virginia Tech 1 (28-11,19-11)         Piner       ab       r       h rbi       bb       so       po       a       bch         Abby Sweet G       4       0       0       0       1       1       0       0       Abby Sweet G       3       1       3       0       0       1       1       0       0       Abby Sweet G       4       0       0       0       1       1       0       0       Abby Sweet G       3       1       3       0       0       0       1       0   | Boame 4 (25-12,16-10)           ab         r         h rbi         bb         so         po         a         lob           Sweet G         2         1         0         0         1         1         0         0         1         1         0         0         1         1         0         0         1         1         0         0         1         1         0         0         1         1         0         0         1         1         0         0         1         1         0         0         1         1         0         0         1         1         0         0         1         1         0         0         1         1         0         0         1         1         0         0         0         1         1         1         0         0         0         1         1         1         0         0         1         0         1         1         1         1         0         1         0         1         0         1         1         1         1         0         0         1         1         1         0         1         1         0         0   | Virginia Tech 3 (28-10,19-10)           Player         ab         r         h rel           Kelsey Brown If         5         1         1           Cameron Fagan ss         5         0         2         0           Alexa Milus dp         3         0         1         0         0           Emma Ritter rf         1         0         0         0         0         0           Meredith Slaw Ib/dp         0         0         0         0         0         0           Maddy Federico pr         0         1         0         0         0         0           Mackenzie Lawter c         4         0         0         0         0         0           Addy Greene 2b         3         0         1         0         0         0           Addy Greene 2b         3         0         1         0         0         0           Addy Greene 2b         3         0         1         0         0         0           Morgan Overatils ph         4         1         2         1         0         0         0           Morgan Overatils ph         0         0         0         0 |
|---|---|--|
| Player         ab         r         h         bb         so         po         a         bb         bb | wweet         2         1         0         0         1         1         0         0         1         1         0         0         1         1         0         0         1         1         0         0         1         1         0         0         1         1         0         0         1         1         0         0         1         1         0         0         1         1         0         0         1         1         0         0         1         1         0         0         1         1         0         0         1         1         0         0         1         1         0         0         1         1         0         0         1         1         0         0         1 <th1< th="">         1         <th1< th=""> <th1< th=""></th1<></th1<></th1<> | Kelsey Brown If         5         1         1           Cameon Fagan ss         5         0         2         0           Alexa Milius dp         3         0         1         0           Emma Ritter rf         1         0         0         0           Cana Davis ph/p         3         0         1         0           Meredith Slaw 1b/dp         3         0         1         0           Meddy Federico pr         0         1         0         0           Grace Chavez ph         1         0         0         0         0           Addy Greene 2b         3         0         1         0         Kelsey Bennett 3b         2         0         0           Jayme Bailey rf/1b         4         1         2         1         Darby Truil cft         0         0           Morgan Overaitis ph         1         0         0         0         0         0         0   |
| Notre Dame         ip         n er ob so ab bf np         Virginia Tech         ip         n er ob so ab bf np         E - Mi           Notre Dame         ip         h r er bb so ab bf np         Virginia Tech         ip         h r er bb so ab bf np         E - Mi           Payton Tidd         7.0 5 1 1 1 4 26 27 85         Mackenzie Osborne         6.0 9 3 3 0 2 27 27 60         A . Gr           Keely Rochard         1.0 0 0 0 0 2 3 3 12         Hanks   |   | <u>R H E</u><br>4 5 3  |
|   | rino(7); Purcell; S. Grimm(4); C. Fagan 2(2); M. Lawter(2)<br>ene(8); J. Bailey(11). HR - Genz(1); Holloway(3). SH - Cla  |  |
| Umpires - HP: Bubba Ewald 18: John Hiltsch 38: Jim Cooper<br>Start: 12:02 PM Time: 1:39 Attendance: 150 Win -<br>WP - I<br>Umpir  | Holloway 9.0 8 3 1 3 6 35 39 153<br>Holloway (13-6). Loss - K. Rochard (20-6). Save - None.<br>Iolloway (6). Pitches/strikes: Holloway 153/90; K. Rochard<br>as - HP: John Hibsch 18: Bubba Ewald 38: Jim Cooper  | Virginia Tech ip h r er b<br>Keely Rochard 9.0 5 4 2<br>129/86.  |
|   | 9:00 am Time: 2:55 Attendance: 150<br>@Hoki<br>Notre Dame at #15  | esSoftball<br>Virginia Tech (Game 1)<br>urg, Va. (Tech Softball Park)  |

0 0 0 0 30 5 8 5

4 4 4

0

4 0

3 0

1 0 0 0 0 0 0 0 0 0 0 0 0 0 0

0

0 1

0 0

0 1

2 1 0 0 1 0 0 0 1 4 3 2 0 1 1 0 2 2

0 0 a 0 2

0 0 0 0

0 0

0

 ip
 h
 r
 er
 bb
 so
 ab
 bf
 np

 4.0
 11
 6
 3
 0
 2
 23
 23
 64

 3.0
 2
 0
 0
 0
 2
 12
 12
 32

0 0 0 2 21 8 0

0

1 0



| Player              |   | ab | r | h |   | bb | 50 | ро | а  | lob | Player                 | ab | r | h | rbi | bb | so | ро | а |
|---------------------|---|----|---|---|---|----|----|----|----|-----|------------------------|----|---|---|-----|----|----|----|---|
| Abby Sweet cf       |   | 4  | 0 | 2 | 1 | 0  | 0  | 4  | 0  | 0   | Kelsey Brown If        | 4  | 0 | 1 | 1   | 0  | 0  | 3  | 0 |
| Emma Clark rf       |   | 1  | 1 | 1 | 0 | 1  | 0  | 1  | 0  | 0   | Cameron Fagan ss       | 4  | 0 | 1 | 0   | 0  | 0  | 1  | 0 |
| Macie Eck ph/rf     |   | 2  | 0 | 0 | 0 | 0  | 2  | 0  | 0  | 2   | Cana Davis dp          | 2  | 0 | 0 | 0   | 1  | 1  | 0  | 0 |
| Katie Marino 2b     |   | 2  | 0 | 0 | 1 | 0  | 0  | 1  | 1  | 2   | Rebecca Ludowig pr     | 0  | 0 | 0 | 0   | 0  | 0  | 0  | 0 |
| Karina Gaskins dp   |   | 3  | 0 | 0 | 0 | 0  | 3  | 0  | 0  | 0   | Jayme Bailey 1b        | 3  | 0 | 0 | 0   | 0  | 2  | 3  | 0 |
| Leea Hanks If       |   | 3  | 0 | 0 | 0 | 0  | 1  | 0  | 0  | 0   | Kelsey Bennett 3b      | 3  | 0 | 0 | 0   | 0  | 0  | 0  | 2 |
| Sarah Genz 1b       |   | 3  | 0 | 1 | 0 | 0  | 1  | 9  | 0  | 0   | Maija Louko pr         | 0  | 0 | 0 | 0   | 0  | 0  | 0  | 0 |
| Alexis Holloway p   |   | 3  | 1 | 1 | 0 | 0  | 1  | 0  | 3  | 0   | Addy Greene 2b         | 1  | 0 | 0 | 0   | 1  | 1  | 1  | 0 |
| Chelsea Purcell ss  |   | 3  | 0 | 2 | 0 | 0  | 0  | 1  | 3  | 0   | Morgan Overaitis ph/2b | 1  | 0 | 0 | 0   | 0  | 0  | 0  | 0 |
| Cassidy Grimm 3b/pr |   | 2  | 0 | 0 | 0 | 0  | 2  | 0  | 3  | 2   | Mackenzie Lawter c     | 2  | 1 | 1 | 0   | 1  | 0  | 11 | 1 |
| Quinn Biggio ph     |   | 1  | 0 | 0 | 0 | 0  | 0  | 0  | 0  | 0   | Emma Ritter rf/pr      | 1  | 0 | 0 | 0   | 1  | 1  | 0  | 0 |
| Shelby Grimm c      |   | 0  | 0 | 0 | 0 | 0  | 0  | 5  | 1  | 0   | Alexa Milius ph        | 0  | 0 | 0 | 0   | 1  | 0  | 0  | 0 |
| Totals              |   | 27 | 2 | 7 | 2 | 1  | 10 | 21 | 11 | 6   | Darby Trull cf         | 1  | 0 | 0 | 0   | 0  | 0  | 2  | 0 |
|                     |   |    |   |   |   |    |    |    |    |     | Meredith Slaw ph       | 1  | 0 | 0 | 0   | 0  | 0  | 0  | 0 |
|                     |   |    |   |   |   |    |    |    |    |     | Keely Rochard p        | 0  | 0 | 0 | 0   | 0  | 0  | 0  | 0 |
|                     |   |    |   |   |   |    |    |    |    |     | Totals                 | 23 | 1 | 3 | 1   | 5  | 5  | 21 | 3 |
| Score by Innings    | 1 | 2  | 3 |   | 4 | 5  | 6  | 7  | R  | н   | E                      |    |   |   |     |    |    |    |   |
| Notre Dame          | 1 | 0  | 0 |   | 0 | 1  | 0  | 0  | 2  | . 7 | 1                      |    |   |   |     |    |    |    |   |
| Virginia Tech       | 0 | 0  | 0 |   | 0 | 0  | 0  | 1  | 1  | 3   | 2                      |    |   |   |     |    |    |    |   |

| Notre Dame      | ip  | h | r | er | bb | 50 | ab | bf | np  | Virginia Tech | ip  | h | r | er | bb | 50 | ab | bf | np  |
|-----------------|-----|---|---|----|----|----|----|----|-----|---------------|-----|---|---|----|----|----|----|----|-----|
| Alexis Holloway | 7.0 | 3 | 1 | 1  | 5  | 5  | 23 | 29 | 112 | Keely Rochard | 7.0 | 7 | 2 | 0  | 1  | 10 | 27 | 29 | 111 |

Win - Holloway (11-6). Loss - K. Rochard (20-5). Save - None. WP - Holloway(5). Pitches/strikes: Holloway 112/65; K. Rochard 111/80.

Umpires

Start: 2:02 pm Time: 2:10 Attendance: 150

Umpires - HP: Jim Cooper 1B: John Hibsch 3B: Bubba Ewald Start: 4:50 Time: 2:05 Attendance: 150

1 0

0 0

2 0

0 2

0

0 6 13 2 0 5 8 2

E - Hanks(6); Tidd(3); C. Fagan(5); M. Lawter(4). LOB - Irish 8; Hokies 7. 2B - Purcell(6); C. Grimm(3). 3B -

Win - Tidd (12-6). Loss - Rosenberry (6-4). Save - Ryan (2). HBP - by Ryan (M. Overaitis). Pitches/strikes: Tidd 67/44; Ryan 44/27; Rosenberry 64/47; M. Osborne 32/22.

0 0

0 0 0 1

0 0 0 0 1 0 10 0 0 0 0 1

0

0

0

4 5 6 7 R H Е

K. Brown(6). HBP - M. Overaitis. SF - K. Bennett(4). SB - Purcell(3). CS - Sweet(4).

 ip
 h
 r
 er
 bb
 so
 ab
 bf
 np

 4.0
 8
 5
 4
 1
 1
 20
 22
 67

 3.0
 0
 0
 0
 0
 1
 10
 11
 44

0 3 1 2 0 0 0 0 4 1 0 0

0 0 2 0 0

0 1

0000 1 2 2 3

10

4 4

4

4

4

0

З

1

0

35 6 13 6 0 4 21 9

1 2 3

Player Kelsey Brown If

Cana Davis dp

Cameron Fagan ss

Rebecca Ludowig pr

Meredith Slaw 1b Maija Louko pr Morgan Overaitis 2b

Emma Ritter pr

Mackenzie Lawter pr Mackenzie Lawter c Kelsey Bennett 3b Jayme Bailey rf

Alexa Milius ph

Ivy Rosenberry n

Virginia Tech Ivy Rosenberry

Mackenzie Osborne

Mackenzie Osborne p Totals

Darby Trull cf

Player Abby Sweet cf Emma Clark rf

Katie Marino 2b

Leea Hanks If Sarah Genz 1b

Carlli Kloss pr

Morgan Ryan p Chelsea Purcell ss Cassidy Grimm 3b

Shelby Grimm c/pr

Score by Innings

Notre Dame Virginia Tech

Notre Dame Payton Tidd

Morgan Ryan

Payton Tidd p

Totals

Karina Gaskins dp

# **SEASON STATS**



#### @HokiesSoftball Overall Statistics for Virginia Tech (as of Apr 25, 2021) (All games Sorted by Batting avg)



Record: 28-11 Home: 11-6 Away: 15-4 Neutral: 2-1 Conference: 19-11

| Player                | avg  | gp-gs | ab   | r   | h   | 2b | Зb | hr | rbi | tb  | slg%  | bb | hp | so g | jdp | ob%  | sf | sh | sb-att | ро  | а   | e fld%  |
|-----------------------|------|-------|------|-----|-----|----|----|----|-----|-----|-------|----|----|------|-----|------|----|----|--------|-----|-----|---------|
| 21 Kelsey Brown       | .416 | 39-37 | 125  | 38  | 52  | 3  | 4  | 0  | 16  | 63  | .504  | 5  | 1  | 8    | 0   | .439 | 1  | 1  | 25-25  | 47  | 2   | 0 1.000 |
| 97 Cameron Fagan      | .411 | 21-21 | 73   | 14  | 30  | 1  | 0  | 2  | 13  | 37  | .507  | 3  | 0  | 6    | 0   | .434 | 0  | 1  | 7-10   | 20  | 25  | 4 .918  |
| 26 Addy Greene        | .342 | 33-31 | 76   | 14  | 26  | 8  | 1  | 3  | 17  | 45  | .592  | 6  | 1  | 15   | 0   | .398 | 0  | 1  | 3-4    | 31  | 46  | 10 .885 |
| 31 Kayleigh Addington | .333 | 4-0   | 3    | 1   | 1   | 0  | 0  | 1  | 2   | 4   | 1.333 | 1  | 0  | 1    | 0   | .500 | 0  | 0  | 0-0    | 5   | 0   | 0 1.000 |
| 2 Jayme Bailey        | .325 | 39-39 | 123  | 24  | 40  | 11 | 3  | 6  | 37  | 75  | .610  | 6  | 3  | 12   | 0   | .360 | 4  | 0  | 2-2    | 158 | 4   | 2 .988  |
| 11 Cana Davis         | .300 | 28-20 | 70   | 7   | 21  | 4  | 0  | 5  | 13  | 40  | .571  | 5  | 1  | 13   | 1   | .355 | 0  | 0  | 0-0    | 1   | 0   | 0 1.000 |
| 8 Kelsey Bennett      | .278 | 39-39 | 108  | 18  | 30  | 5  | 2  | 10 | 29  | 69  | .639  | 13 | 3  | 13   | 0   | .365 | 2  | 0  | 0-0    | 33  | 52  | 5 .944  |
| 12 Alexa Milius       | .274 | 32-22 | 62   | 12  | 17  | 3  | 0  | 3  | 10  | 29  | .468  | 8  | 1  | 9    | 1   | .361 | 1  | 0  | 1-1    | 100 | 24  | 4 .969  |
| 90 Emma Ritter        | .273 | 36-27 | 77   | 19  | 21  | 3  | 0  | 2  | 11  | 30  | .390  | 7  | 5  | 5    | 1   | .367 | 1  | 0  | 14-15  | 25  | 2   | 1 .964  |
| 24 Morgan Overaitis   | .267 | 26-19 | 60   | 13  | 16  | 4  | 0  | 3  | 7   | 29  | .483  | 3  | 1  | 7    | 0   | .303 | 2  | 0  | 0-0    | 21  | 14  | 2 .946  |
| 4 Darby Trull         | .253 | 38-37 | 95   | 13  | 24  | 6  | 1  | 0  | 15  | 32  | .337  | 9  | 0  | 7    | 0   | .311 | 2  | 2  | 5-5    | 34  | 5   | 2 .951  |
| 18 Mackenzie Lawter   | .241 | 31-29 | 58   | 18  | 14  | 3  | 0  | 2  | 8   | 23  | .397  | 19 | 3  | 9    | 0   | .450 | 0  | 1  | 0-0    | 212 | 10  | 3 .987  |
| 28 Grace Chavez       | .193 | 28-19 | 57   | 6   | 11  | 2  | 0  | 6  | 17  | 31  | .544  | 4  | 0  | 14   | 2   | .234 | 3  | 1  | 0-0    | 0   | 0   | 0 .000  |
| 16 Meredith Slaw      | .188 | 15-10 | 32   | 2   | 6   | 1  | 0  | 1  | 10  | 10  | .313  | 4  | 1  | 3    | 0   | .297 | 0  | 0  | 0-0    | 66  | 1   | 0 1.000 |
| 19 Maddie Rountree    | .091 | 11-1  | 11   | 0   | 1   | 0  | 0  | 0  | 0   | 1   | .091  | 2  | 1  | 3    | 0   | .286 | 0  | 0  | 0-0    | 0   | 0   | 0 .000  |
| 20 Maddy Federico     | .000 | 18-0  | 1    | 8   | 0   | 0  | 0  | 0  | 0   | 0   | .000  | 1  | 0  | 1    | 0   | .500 | 0  | 0  | 1-3    | 2   | 0   | 0 1.000 |
| 22 Maija Louko        | .000 | 18-0  | 1    | 5   | 0   | 0  | 0  | 0  | 0   | 0   | .000  | 1  | 0  | 0    | 0   | .500 | 0  | 0  | 2-2    | 0   | 0   | 0 .000  |
|                       |      |       |      |     |     |    |    |    |     |     |       |    |    |      |     |      |    |    |        |     |     |         |
| 15 Emma Yates         | .000 | 2-0   | 0    | 0   | 0   | 0  | 0  | 0  | 0   | 0   | .000  | 0  | 0  | 0    | 0   | .000 | 0  | 0  | 0-0    | 0   | 0   | 0 .000  |
| 27 Rebecca Ludowig    | .000 | 10-0  | 0    | 6   | 0   | 0  | 0  | 0  | 0   | 0   | .000  | 0  | 0  | 0    | 0   | .000 | 0  | 0  | 1-1    | 0   | 0   | 0 .000  |
| Totals                | .300 | 39    | 1032 | 218 | 310 | 54 | 11 | 44 | 205 | 518 | .502  | 97 | 21 | 126  | 5   | .367 | 16 | 7  | 61-68  | 761 | 224 | 36 .965 |
| Opponents             | .190 | 39    | 918  | 87  | 174 | 25 | 2  | 20 | 78  | 263 | .286  | 62 | 17 | 285  | 9   | .252 | 8  | 7  | 32-39  | 734 | 258 | 40 .961 |

LOB - Team (221), Opp (165). DPs turned - Team (16), Opp (10). CI - Team (1), M. Lawter 1.

#### (All games Sorted by Earned run avg)

| Player               | era   | w-l   | app gs | cg | sho  | sv | ip    | h   | r   | er  | bb | so  | 2b | Зb | hr | b/avg | wp | hp | bk s | fas | ha |
|----------------------|-------|-------|--------|----|------|----|-------|-----|-----|-----|----|-----|----|----|----|-------|----|----|------|-----|----|
| 17 Molly Jacobson    | 0.00  | 0-0   | 1 0    | 0  | 0/0  | 0  | 1.0   | 0   | 0   | 0   | 0  | 0   | 0  | 0  | 0  | .000  | 0  | 0  | 0    | 0   | 0  |
| 3 Keely Rochard      | 1.07  | 20-6  | 28 25  | 22 | 11/1 | 0  | 164.0 | 81  | 38  | 25  | 46 | 240 | 9  | 1  | 11 | .144  | 8  | 13 | 0    | 4   | 5  |
| 10 Mackenzie Osborne | 2.79  | 2-1   | 13 5   | 1  | 0/1  | 0  | 42.2  | 40  | 20  | 17  | 10 | 20  | 6  | 0  | 7  | .245  | 1  | 2  | 0    | 2   | 2  |
| 34 Ivy Rosenberry    | 3.27  | 6-4   | 10 9   | 4  | 2/0  | 0  | 45.0  | 52  | 27  | 21  | 3  | 25  | 9  | 1  | 2  | .280  | 0  | 2  | 0    | 2   | 0  |
| 33 Kaylee Hewitt     | 14.00 | 0-0   | 1 0    | 0  | 0/0  | 0  | 1.0   | 1   | 2   | 2   | 3  | 0   | 1  | 0  | 0  | .250  | 0  | 0  | 0    | 0   | 0  |
| Totals               | 1.79  | 28-11 | 39 39  | 27 | 14/1 | 0  | 253.2 | 174 | 87  | 65  | 62 | 285 | 25 | 2  | 20 | .190  | 9  | 17 | 0    | 8   | 7  |
| Opponents            | 5.21  | 11-28 | 39 39  | 14 | 1/0  | 2  | 244.2 | 310 | 218 | 182 | 97 | 126 | 54 | 11 | 44 | .300  | 18 | 21 | 0    | 16  | 7  |

PB - Team (4), M. Lawter 2, A. Milius 2, Opp (6). SBA/ATT - K. Rochard (24-28), M. Lawter (21-26), A. Milius (9-11), M. Osborne (3-5), Rosenberry (4-5), K. Addington (2-2), K. Hewitt (1-1).

| Player                | c    | ро  | а   | е  | fld%  | dp | sba | csb | sba%  | pb | ci |
|-----------------------|------|-----|-----|----|-------|----|-----|-----|-------|----|----|
| 16 Meredith Slaw      | 67   | 66  | 1   | 0  | 1.000 | 5  | 0   | 0   |       | 0  | 0  |
| 21 Kelsey Brown       | 49   | 47  | 2   | 0  | 1.000 | 0  | 0   | 0   |       | 0  | 0  |
| 3 Keely Rochard       | 21   | 6   | 15  | 0  | 1.000 | 1  | 24  | 4   | .857  | 0  | 0  |
| 10 Mackenzie Osborne  | 11   | 0   | 11  | 0  | 1.000 | 0  | 3   | 2   | .600  | 0  | 0  |
| 31 Kayleigh Addington | 5    | 5   | 0   | 0  | 1.000 | 1  | 2   | 0   | 1.000 | 0  | 0  |
| 20 Maddy Federico     | 2    | 2   | 0   | 0  | 1.000 | 0  | 0   | 0   |       | 0  | 0  |
| 11 Cana Davis         | 1    | 1   | 0   | 0  | 1.000 | 0  | 0   | 0   |       | 0  | 0  |
| 2 Jayme Bailey        | 164  | 158 | 4   | 2  | .988  | 11 | 0   | 0   |       | 0  | 0  |
| 18 Mackenzie Lawter   | 225  | 212 | 10  | 3  | .987  | 2  | 21  | 5   | .808  | 2  | 1  |
| 12 Alexa Milius       | 128  | 100 | 24  | 4  | .969  | 0  | 9   | 2   | .818  | 2  | 0  |
| 90 Emma Ritter        | 28   | 25  | 2   | 1  | .964  | 0  | 0   | 0   |       | 0  | 0  |
| 4 Darby Trull         | 41   | 34  | 5   | 2  | .951  | 0  | 0   | 0   |       | 0  | 0  |
| 24 Morgan Overaitis   | 37   | 21  | 14  | 2  | .946  | 2  | 0   | 0   |       | 0  | 0  |
| 8 Kelsey Bennett      | 90   | 33  | 52  | 5  | .944  | 7  | 0   | 0   |       | 0  | 0  |
| 97 Cameron Fagan      | 49   | 20  | 25  | 4  | .918  | 3  | 0   | 0   |       | 0  | 0  |
| 26 Addy Greene        | 87   | 31  | 46  | 10 | .885  | 7  | 0   | 0   |       | 0  | 0  |
| 34 Ivy Rosenberry     | 16   | 0   | 13  | 3  | .813  | 0  | 4   | 1   | .800  | 0  | 0  |
| 19 Maddie Rountree    | 0    | 0   | 0   | 0  | .000  | 0  | 0   | 0   |       | 0  | 0  |
| 33 Kaylee Hewitt      | 0    | 0   | 0   | 0  | .000  | 0  | 1   | 0   | 1.000 | 0  | 0  |
| 15 Emma Yates         | 0    | 0   | 0   | 0  | .000  | 0  | 0   | 0   |       | 0  | 0  |
| 27 Rebecca Ludowig    | 0    | 0   | 0   | 0  | .000  | 0  | 0   | 0   |       | 0  | 0  |
| 28 Grace Chavez       | 0    | 0   | 0   | 0  | .000  | 0  | 0   | 0   |       | 0  | 0  |
| 17 Molly Jacobson     | 0    | 0   | 0   | 0  | .000  | 0  | 0   | 0   |       | 0  | 0  |
| 22 Maija Louko        | 0    | 0   | 0   | 0  | .000  | 0  | 0   | 0   |       | 0  | 0  |
| Totals                | 1021 | 761 | 224 | 36 | .965  | 16 | 32  | 7   | .821  | 4  | 1  |
| Opponents             | 1032 | 734 | 258 | 40 | .961  | 10 | 61  | 7   | .897  | 6  | 0  |
|                       |      |     |     | +  |       |    |     |     |       |    |    |

#### **CONFERENCE STATS**



#### @HokiesSoftball



Conference statistics for Virginia Tech (as of Apr 25, 2021) (Conference games only Sorted by Batting avg)

Record: 19-11 Home: 6-6 Away: 11-4 Neutral: 2-1 Conference: 19-11

| Discourse                 |      |                |                 | -   |                | 76      | 76             | <b>b</b>  |                 |     | -1-0/        |           | <b>.</b>       |                  |                 |      | -6     | - 1-           |                 |                 | _             |    | £1.40/        |
|---------------------------|------|----------------|-----------------|-----|----------------|---------|----------------|-----------|-----------------|-----|--------------|-----------|----------------|------------------|-----------------|------|--------|----------------|-----------------|-----------------|---------------|----|---------------|
| Player<br>21 Kelsey Brown | .408 | gp-gs<br>30-29 | <b>ab</b><br>98 | 31  | <u>h</u><br>40 | 2b<br>0 | <u>30</u><br>4 | <u>nr</u> | <u>rbi</u><br>8 | 48  | slg%<br>.490 | <b>bb</b> | <u>пр</u><br>1 | <u>so g</u><br>7 | <u>јар</u><br>0 | ob%  | 1<br>1 | <u>sn</u><br>1 | sb-att<br>23-23 | <b>ро</b><br>37 | <b>a</b><br>1 |    | fld%<br>1.000 |
|                           |      |                |                 |     |                | 1       |                | 0         |                 |     |              | -         | -              |                  | -               |      | -      | -              |                 |                 | -             |    |               |
| 97 Cameron Fagan          |      | 18-18          | 62              | 11  | 25             | 1       | 0              | 2         | 11              | 32  | .516         | 2         | 0              | 6                | 0               | .422 | 0      | 1              | 5-7             | 16              | 19            | 4  |               |
| 11 Cana Davis             |      | 21-15          | 50              | 6   | 16             | 2       | 0              | 4         | 11              | 30  | .600         | 5         | 1              | 9                | 1               | .393 | 0      | 0              | 0-0             | 0               | 0             | 0  | .000          |
| 26 Addy Greene            | .316 | 25-23          | 57              | 10  | 18             | 6       | 1              | 2         | 12              | 32  | .561         | 3         | 0              | 10               | 0               | .350 | 0      | 1              | 3-4             | 20              | 37            | 7  | .891          |
| 2 Jayme Bailey            | .309 | 30-30          | 94              | 17  | 29             | 10      | 0              | 4         | 23              | 51  | .543         | 3         | 2              | 11               | 0               | .330 | 4      | 0              | 1-1             | 127             | 2             | 1  | .992          |
| 24 Morgan Overaitis       | .283 | 19-14          | 46              | 8   | 13             | 4       | 0              | 1         | 4               | 20  | .435         | 2         | 1              | 7                | 0               | .320 | 1      | 0              | 0-0             | 12              | 9             | 0  | 1.000         |
| 4 Darby Trull             | .280 | 30-30          | 75              | 9   | 21             | 4       | 1              | 0         | 13              | 27  | .360         | 7         | 0              | 3                | 0               | .333 | 2      | 2              | 3-3             | 27              | 4             | 1  | .969          |
| 90 Emma Ritter            | .264 | 28-19          | 53              | 12  | 14             | 1       | 0              | 1         | 7               | 18  | .340         | 6         | 2              | 5                | 0               | .355 | 1      | 0              | 10-11           | 18              | 2             | 1  | .952          |
| 8 Kelsey Bennett          | .250 | 30-30          | 80              | 13  | 20             | 2       | 1              | 8         | 21              | 48  | .600         | 11        | 3              | 11               | 0               | .354 | 2      | 0              | 0-0             | 30              | 34            | 3  | .955          |
| 18 Mackenzie Lawter       | .240 | 25-23          | 50              | 11  | 12             | 2       | 0              | 2         | 6               | 20  | .400         | 10        | 2              | 9                | 0               | .387 | 0      | 1              | 0-0             | 166             | 9             | 3  | .983          |
| 12 Alexa Milius           | .240 | 25-17          | 50              | 5   | 12             | 2       | 0              | 1         | 8               | 17  | .340         | 7         | 0              | 9                | 1               | .328 | 1      | 0              | 1-1             | 80              | 16            | 2  | .980          |
| 16 Meredith Slaw          | .208 | 12-7           | 24              | 1   | 5              | 1       | 0              | 1         | 9               | 9   | .375         | 0         | 1              | 3                | 0               | .240 | 0      | 0              | 0-0             | 44              | 1             | 0  | 1.000         |
| 28 Grace Chavez           | .171 | 22-15          | 41              | 4   | 7              | 0       | 0              | 4         | 11              | 19  | .463         | 4         | 0              | 13               | 1               | .234 | 2      | 1              | 0-0             | 0               | 0             | 0  | .000          |
| 19 Maddie Rountree        | .143 | 6-0            | 7               | 0   | 1              | 0       | 0              | 0         | 0               | 1   | .143         | 0         | 0              | 2                | 0               | .143 | 0      | 0              | 0-0             | 0               | 0             | 0  | .000          |
| 31 Kayleigh Addington     | .000 | 2-0            | 1               | 0   | 0              | 0       | 0              | 0         | 0               | 0   | .000         | 0         | 0              | 1                | 0               | .000 | 0      | 0              | 0-0             | 3               | 0             | 0  | 1.000         |
|                           |      |                |                 |     |                |         |                |           |                 |     |              |           |                |                  |                 |      |        |                |                 |                 |               |    |               |
| 20 Maddy Federico         | .000 | 15-0           | 0               | 6   | 0              | 0       | 0              | 0         | 0               | 0   | .000         | 0         | 0              | 0                | 0               | .000 | 0      | 0              | 1-3             | 0               | 0             | 0  | .000          |
| 15 Emma Yates             | .000 | 1-0            | 0               | 0   | 0              | 0       | 0              | 0         | 0               | 0   | .000         | 0         | 0              | 0                | 0               | .000 | 0      | 0              | 0-0             | 0               | 0             | 0  | .000          |
| 22 Maija Louko            | .000 | 14-0           | 0               | 4   | 0              | 0       | 0              | 0         | 0               | 0   | .000         | 0         | 0              | 0                | 0               | .000 | 0      | 0              | 2-2             | 0               | 0             | 0  | .000          |
| 27 Rebecca Ludowig        | .000 | 8-0            | 0               | 5   | 0              | 0       | 0              | 0         | 0               | 0   | .000         | 0         | 0              | 0                | 0               | .000 | 0      | 0              | 0-0             | 0               | 0             | 0  | .000          |
| Totals                    | .296 | 30             | 788             | 153 | 233            | 35      | 7              | 30        | 144             | 372 | .472         | 65        | 13             | 106              | 3               | .353 | 14     | 7              | 49-55           | 584             | 166           | 24 | .969          |
| Opponents                 | .203 | 30             | 708             | 78  | 144            | 21      | 2              | 17        | 70              | 220 | .311         | 52        | 14             | 223              | 6               | .269 | 7      | 7              | 25-30           | 570             | 205           | 28 | .965          |

LOB - Team (164), Opp (127). DPs turned - Team (11), Opp (8). CI - Team (1), M. Lawter 1.

(Conference games only Sorted by Earned run avg)

| Player               | era   | w-l   | app gs | cg | sho | sv | ip    | h   | r   | er  | bb | so  | 2b | Зb | hr | b/avg | wp | hp | bk s | fas | sha |
|----------------------|-------|-------|--------|----|-----|----|-------|-----|-----|-----|----|-----|----|----|----|-------|----|----|------|-----|-----|
| 3 Keely Rochard      | 1.29  | 15-6  | 23 20  | 18 | 7/1 | 0  | 130.0 | 69  | 37  | 24  | 41 | 192 | 8  | 1  | 11 | .154  | 7  | 12 | 0    | 4   | 5   |
| 10 Mackenzie Osborne | 2.91  | 1-1   | 10 4   | 0  | 0/1 | 0  | 33.2  | 33  | 15  | 14  | 6  | 14  | 5  | 0  | 5  | .258  | 1  | 1  | 0    | 1   | 2   |
| 34 Ivy Rosenberry    | 4.20  | 3-4   | 76     | 2  | 1/0 | 0  | 30.0  | 41  | 24  | 18  | 2  | 17  | 7  | 1  | 1  | .318  | 0  | 1  | 0    | 2   | 0   |
| 33 Kaylee Hewitt     | 14.00 | 0-0   | 1 0    | 0  | 0/0 | 0  | 1.0   | 1   | 2   | 2   | 3  | 0   | 1  | 0  | 0  | .250  | 0  | 0  | 0    | 0   | 0   |
| Totals               | 2.09  | 19-11 | 30 30  | 20 | 9/1 | 0  | 194.2 | 144 | 78  | 58  | 52 | 223 | 21 | 2  | 17 | .203  | 8  | 14 | 0    | 7   | 7   |
| Opponents            | 4.57  | 11-19 | 30 30  | 13 | 1/0 | 2  | 190.0 | 233 | 153 | 124 | 65 | 106 | 35 | 7  | 30 | .296  | 11 | 13 | 0    | 14  | 7   |

PB - Team (3), A. Milius 2, M. Lawter 1, Opp (5). SBA/ATT - K. Rochard (20-22), M. Lawter (17-21), A. Milius (8-9), Rosenberry (3-4), M. Osborne (1-3), K. Hewitt (1-1).

| Player                | c   | ро  | а   | е  | fld%  | dp | sba | csb | sba%  | pb | ci |
|-----------------------|-----|-----|-----|----|-------|----|-----|-----|-------|----|----|
| 16 Meredith Slaw      | 45  | 44  | 1   | 0  | 1.000 | 5  | 0   | 0   |       | 0  | 0  |
| 21 Kelsey Brown       | 38  | 37  | 1   | 0  | 1.000 | 0  | 0   | 0   |       | 0  | 0  |
| 24 Morgan Overaitis   | 21  | 12  | 9   | 0  | 1.000 | 0  | 0   | 0   |       | 0  | 0  |
| 3 Keely Rochard       | 18  | 4   | 14  | 0  | 1.000 | 1  | 20  | 2   | .909  | 0  | 0  |
| 10 Mackenzie Osborne  | 10  | 0   | 10  | 0  | 1.000 | 0  | 1   | 2   | .333  | 0  | 0  |
| 31 Kayleigh Addington | 3   | 3   | 0   | 0  | 1.000 | 0  | 0   | 0   |       | 0  | 0  |
| 2 Jayme Bailey        | 130 | 127 | 2   | 1  | .992  | 6  | 0   | 0   |       | 0  | 0  |
| 18 Mackenzie Lawter   | 178 | 166 | 9   | 3  | .983  | 1  | 17  | 4   | .810  | 1  | 1  |
| 12 Alexa Milius       | 98  | 80  | 16  | 2  | .980  | 0  | 8   | 1   | .889  | 2  | 0  |
| 4 Darby Trull         | 32  | 27  | 4   | 1  | .969  | 0  | 0   | 0   |       | 0  | 0  |
| 8 Kelsey Bennett      | 67  | 30  | 34  | 3  | .955  | 4  | 0   | 0   |       | 0  | 0  |
| 90 Emma Ritter        | 21  | 18  | 2   | 1  | .952  | 0  | 0   | 0   |       | 0  | 0  |
| 97 Cameron Fagan      | 39  | 16  | 19  | 4  | .897  | 3  | 0   | 0   |       | 0  | 0  |
| 26 Addy Greene        | 64  | 20  | 37  | 7  | .891  | 6  | 0   | 0   |       | 0  | 0  |
| 34 Ivy Rosenberry     | 10  | 0   | 8   | 2  | .800  | 0  | 3   | 1   | .750  | 0  | 0  |
| 27 Rebecca Ludowig    | 0   | 0   | 0   | 0  | .000  | 0  | 0   | 0   |       | 0  | 0  |
| 28 Grace Chavez       | 0   | 0   | 0   | 0  | .000  | 0  | 0   | 0   |       | 0  | 0  |
| 11 Cana Davis         | 0   | 0   | 0   | 0  | .000  | 0  | 0   | 0   |       | 0  | 0  |
| 15 Emma Yates         | 0   | 0   | 0   | 0  | .000  | 0  | 0   | 0   |       | 0  | 0  |
| 22 Maija Louko        | 0   | 0   | 0   | 0  | .000  | 0  | 0   | 0   |       | 0  | 0  |
| 20 Maddy Federico     | 0   | 0   | 0   | 0  | .000  | 0  | 0   | 0   |       | 0  | 0  |
| 33 Kaylee Hewitt      | 0   | 0   | 0   | 0  | .000  | 0  | 1   | 0   | 1.000 | 0  | 0  |
| 19 Maddie Rountree    | 0   | 0   | 0   | 0  | .000  | 0  | 0   | 0   |       | 0  | 0  |
| Totals                | 774 | 584 | 166 | 24 | .969  | 11 | 25  | 5   | .833  | 3  | 1  |
| Opponents             | 803 | 570 | 205 | 28 | .965  | 8  | 49  | 6   | .891  | 5  | 0  |
|                       |     |     |     |    |       |    |     |     |       |    |    |

Ψ-



Jayme BAILEY U | 5-5 | So. Scott Depot, W.Va. JAY-me



Mackenzie OSBORNE P | 5-9 | Fr. Richlands, Va.



Mackenzie LAWTER C | 5-5 | Jr. South Boston, Va.



Addy GREENE IF | 5-9 | Fr. Suffolk, Va.



OF | 5-9 | Fr. Perryville, Md.



Emma RITTER Cameron FAGAN



**Keely ROCHARD** P | 5-8 | Jr. Williamsburg, Va. **KEY-lee row-SHARD** 



Cana DAVIS OF | 5-9 | Jr. Harrisonburg, Va. KAY-nuh



Maddie ROUNTREE IF | 5-11 | Fr. Smithfield, Va.



Rebecca LUDOWIG IF | 5-10 | Fr. Ashburn, Va.



IF | 5-8 | Fr. Dunnellon, Fla. Faye-gin



Darby TRULL OF | 5-3 | Jr. Fort Mill, S.C.



Alexa MILIUS C | 5-2 | So. Thomaston, Conn. MILL-ee-us



Maddy FEDERICO OF | 5-6 | Fr. Midlothian, Va.



Grace CHAVEZ C | 5-9 | So. Las Vegas, Nev. SHAW-vez



Pete D'AMOUR Head Coach Third Season Duh-More



Jenna PEARSON U | 5-8 | Fr. North Stafford, Va.



**Emma YATES** C | 5-6 | Fr. Fairfax Station, Va.



**Kelsey BROWN** OF | 5-6 | So. Haymarket, Va.



Kayleigh ADDINGTON C | 5-7 | Jr. Lexington, Va.



Doug GILLIS Assistant Coach Third Season



Keara NAPOLI P | 5-6 | Jr. Alpharetta, Ga. KEER-uh



Meredith SLAW IF | 5-11 | So. Warsaw, Va.



Maija LOUKO IF | 5-7 | Fr. Reston, Va. MAI-ah LOO-koh



Kaylee HEWITT P|6-2|Fr. Murfreesboro, Tenn.



Assistant Coach First Season





Andrew STOVER Volunteer Assistant Second Season



**Kelsey BENNETT** IF | 5-5 | So. Jefferson, Ga.



Molly JACOBSON P | 6-0 | Fr. Waukee, Iowa



Morgan OVERAITIS IF | 5-4 | So. Canton, Mich. OH-ver-EYE-tis



Ivy ROSENBERRY P | 5-6 | Fr. Winchester, Va.

