# **VIRGINIA TECH Women's Basketball**

# **VIRGINIA TECH** (20-7, 10-6) **vs DUKE** (17-10, 11-5)

	Kenny Brooks Coach Ioanne P	McCallie
28	Kenny Brooks	rn (1007)
	James Madison (1992)Ailia Matei	(1997)
=	86-46 (4th Season) <b>Record at School</b> 329-105 (13th	Season)
2	423-168 (18th Season) <b>Overall Record</b> 645-253 (28th	Season)
A	86-46 (4th Season)       Record at School       329-105 (13th 423-168 (18th Season)         Overall Record       645-253 (28th 1-3         Record vs. coach with current team	3-1

# THURSDAY, FEB. 27 ■ 7 PM ■ BLACKSBURG, VA ■ CASSELL COLISEUM ■ ACCNX

# TEN NOTCHES 10TH ACC WIN, KITLEY HONORED AS FRESHMAN OF THE WEEK (AGAIN)

- \*Virginia Tech has reached 10 ACC wins for the first time in program history following the 68-62 victory at Notre Dame last. With two games still to play, this year's squad could extend that mark much further and be on their way to the first NCAA appearance since 2006.
- •The Hokies feature the ACC's Freshman of the Week in center Elizabeth Kitley who received the honor for the third time this season and second week in a row. She averaged 17.5 points and 9.5 rebounds as well as 5.5 blocks. Against Notre Dame the Summerfield, North Carolina native recorded a double-double and also had eight blocks, a career-high. She is second in the conference in blocks this season.
- \*Kitley has averaged 12.0 points and 7.4 rebounds on the season while shooting the ball at a 55% clip.

# **COLE AMONG THE NATION'S BEST**

- •Graduate transfer Taja Cole leads the ACC and is among the national leaders in assists per game at 6.6. She ranks in the top 10 nationally in thay category.
- •She is on the Nancy Lieberman Award Watch List given to the nation's best points guard for the second season in a row after she led the SEC in assists in 2018-19.
- •Cole, who has set the program's record for assists in an ACC season at 108, continues to lead the ACC in that category with over 6 per game. In Tech's last four conetsts, Cole has averaged 8 assists per game, helping the Hokies win three of the four games.

# TWO HOKIES CLIMBING THE CHARTS

- "Guards Aisha Sheppard and Dara Mabrey are some of the best shooters to ever play for Virginia Tech. Both have ascended into the top 10 in program history in 3-pointers made.
- Sheppard, a junior ranks second with 208 and Mabrey, a sophomore is seventh at 148.
- Senior guard Kendyl Brooks ranks fifth all-time with 160 in her career. She has not played this season and will sit out due to injury.

## VIRGINIA TECH PROJECTED STARTERS



RPG 4.9

AST 6.6

FG% .39





RPG 2.8

AST 1.8

FG% .40



Aisha Sheppard 5-10 • Jr. • G PPG 15.7 RPG 3.3 AST 1.6

FG% .39



#33 Lydia Rivers Elizabeth Kitley 6-2 • Grad • F 6-5 • Fr. • C PPG 6.6 PPG 12.0 **RPG 8.3** RPG 7.4 AST 1.8 AST 0.7 FG% .55 FG% .47

	2019-20 SCHEDULE	
Nov. 5	SAINT FRANCIS	W, 105-41
Nov. 10	at George Mason	W, 77-58
Nov. 15	LIBERTY	W, 73-69
Nov. 19	MD EAST SHORE	W, 86-43
Nov. 24	DAVIDSON	W, 88-68
DAYTONA	A BEACH INVITATIONAL	
Nov. 29	^Belmont	W, 60-58
Nov. 30	^Georgia	L, 72-77
Dec. 5	#PURDUE	W, 67-54
Dec. 8	GARDNER-WEBB	W, 87-65
	LASSIC - San Juan, Pue	
Dec. 20		W, 54-45
Dec. 21	\$Wichita State	W, 84-63
Dec. 29	at Florida State [8]	L, 62-86
Jan. 2	at NC State [9]	L, 69-76
Jan. 5	NORTH CAROLINA	W, 76-70
Jan. 9	PITT	W, 68-56
Jan. 12	at Duke	L, 67-72(OT)
Jan. 19	at Virginia	W, 69-61
Jan. 23	BOSTON COLLEGE	W, 70-49
Jan. 26	CLEMSON	W, 71-50
Jan. 30	at Syracuse	L, 65-67
Feb. 2	MIAMI	W, 69-45
Feb. 6	NC STATE [7]	L, 59-71
Feb. 9	at North Carolina	W, 72-63
Feb. 13	GEORGIA TECH	W, 64-61(OT)
Feb. 16	at Wake Forest	W, 73-62
Feb. 20	at Notre Dame	W, 68-62
Feb. 23	VIRGINIA	L, 76-86
Feb. 27	DUKE	7 PM
March 1	at Louisville [5]	12 PM

# ACC TOURNAMENT - Greensboro, N.C.

March 4-8 Greensboro Coliseum

# **FOLLOW THE #HOKIES**

# TV: ACC Network Extra

» Play-by-play: Jon Laaser

» Analyst: Mack McCarthy

» Sideline: Evan Hughes

RADIO: Virginia Tech Sports Properties

Flagship Station: 100.7 FM

Digital: TuneIn and Hokiesports App

» Play-by-play: Bryant Johnson

» Analyst: Morgan Jones

# **SOCIAL MEDIA**

» Twitter: @HokiesWBB

» Instagram: @HokiesWBB

» Facebook: Virginia Tech Women's Basketball



# LAST MEETING

# VIRGINIA TECH

# DUKE

# CAMERON INDOOR STADIUM - DURHAM, N.C. - JAN. 12, 2020 - ATT: 3,088

The Virginia Tech women's basketball team couldn't stop a late rally from Duke to force overtime and in the extra session the Blue Devils outscored the Hokie 7-2 to secure a 72-67 victory Sunday afternoon at Cameron Indoor Stadium. Tech drops to 12-4 (2-3) and Duke improved to 8-8 (2-3).

It was a back and forth affair in the opening minutes as Elizabeth Kitley scored Tech's first three points of the afternoon including a jump shot from the elbow and Dara Mabrey hit a triple to give the Hokies a 6-2 lead. But Duke, in a game of runs, went on one through a variety of scorers including All-ACC guard Haley Gorecki to take a 21-12 advantage into the second frame.

The Hokies would steady themselves and race to a 13-2 run of their own behind solid defense and layups from Kitley, Lydia Rivers and Aisha Sheppard. The best player on the floor was dressed in Virginia Tech black, Taja Cole who controlled the game with her pace, timely shot making and defense.

Cole registered a double-double with 15 points and 10 rebounds while also adding five assists and four steals. She found Sheppard for an open 3-point shot at the 5:15 mark in the second to tie the game and force Duke into a timeout.

Tech's largest lead was nine in the second half, but Duke kept battling back with sparks coming off the bench in Mikayla Boykin and Miela Goodchild, a 3-point specialist who hit three in the game.

Duke closed out regulation with a 13-4 run, that included forcing several bad shots late in the shot clock as the Hokies could not find their rhythm.

Tech did score 32 points in the paint, thanks in part to Kitley who scored a game-high 21 on eight of 11 shooting. The freshman center just missed out on a double-double with nine rebounds.

#### **INSIDE THE BOX SCORE**

The Hokies had 18 turnovers, which Duke turned into 27 points on the other end.

Tech had the edge on the glass 39-33.

Tech assisted on 14 of their 26 made field goals.

Virginia Tech was only 6 of 25 from beyond the arc (24%).

Duke's bench scored 39 points, including three double figure scorers (Goodchild 14, Boykin 14, Williams 11) and Tech got five points off of the bench.

Aisha Sheppard scored in double figures for the 15th time in 16 games this season with her 13 points against the Blue Devils. She continues to lead the team at 16.9 points per game. With her one made 3-pointer at Duke, she's now hit 18 in the last four games.

Tech used the same starting lineup for the ninth straight game - Cole, Mabrey, Sheppard, Rivers and Kitley. Taja Cole score 10+ in consecutive games for the first time as a Hokie. First double-double at Tech Elizabeth Kitley scored in double figures for the first time since the NC State game (1/2). It was her Second 20-point game of the season, after registering 27 points on opening night vs. Saint Francis.

The game was the first overtime game in the series (30th game).

Official Basketball Box Score - Final Virginia Tech vs Duke 01/12/20 Cameron Indoor Stadium, Durhan

Game Time: 3:00 FM Game Duration: 2:07

Virginia Tech - 67 • 12-4 (2-3)	
---------------------------------	--

## Player		Total FG-FGA	3-Ptr FG-FGA	FT-FTA	Re	eboun	ds Tot	PF	TP	Α	TO E	3 <b>l</b> k	StI	Min
21 Lydia Rivers	F	2-4	0-0	0-0	0	4	4	1	4	2	2	1	1	25:59
33 Elizabeth Kitley	С	8-11	0-0	5-6	3	6	9	1	21	0	1	0	0	35:21
2 Aisha Sheppard	G	5-16	1-7	2-4	2	4	6	3	13	2	2	0	0	41:41
4 Dara Mabrey	G	3-11	3-10	0-0	0	2	2	2	9	2	4	0	0	35:46
5 Taja Cole	G	6-14	1-5	2-2	2	8	10	2	15	5	3	0	4	42:24
35 Taylor Geiman		0-1	0-0	0-0	1	1	2	1	0	1	0	0	0	07:07
00 Trinity Baptiste		1-5	0-1	0-0	2	2	4	3	2	0	3	0	0	24:51
22 Cayla King		1-2	1-2	0-0	0	0	0	0	3	2	0	0	0	11:51
Team					2	0	2	1			3			
Totals		26-64	6-25	9-12	12	27	39	13	67	14	18	1	5	225:00
FG % 1st: 5-12 41.7% 2nd:	8-14	57.1% 3	rd: 8-16			33.3%	OT:	0-7	0.0%	Game		40	.6%	DeadBall
3PT% 1st: 2-5 40.0% 2nd:			rd: 2 <del>-</del> 7	28.6% 4th:		20.0%	OT:	0-7	0.0%	Game			.0%	Rebounds
ET % 1et: 1-2 50.0% 2nd:	1_3	33 30/2 3	nd: 2-2	100 0% 4th:	3_3	100 0%	OT:	2-2	100 nº/-	Came	. 0.12	75	Nº/-	4.4

Duke	- 72	•	8-8	(2-3)
Duke	- 72	•	8-8	(2-3)

## Player	Total FG-FGA	3-Ptr FG-FGA	FT-FTA	Re	bour Def	nds Tot	PF	TP	Α	то	Blk	StI	Min
5 Leaonna Odom F	3-8	0-0	1-2	1	1	2	5	7	1	0	0	0	25:26
11 Azana Baines F	1-4	0-2	0-0	0	1	1	1	2	0	0	0	0	15:47
24 O. Akinbode-James F	2-4	0-0	0-0	1	3	4	3	4	2	3	2	1	26:20
2 Haley Gorecki G	5-13	1-5	6-8	2	10	12	2	17	3	4	0	3	44:22
15 Kyra Lambert G	1-4	1-1	0-0	0	3	3	1	3	0	0	0	0	29:05
12 Mikayla Boykin	6-10	1-2	1-2	0	0	0	2	14	3	3	0	1	21:55
25 Jade Williams	5-10	1-3	0-0	3	4	7	0	11	2	1	2	5	34:19
3 Miela Goodchild	4-8	3-6	3-3	0	1	1	0	14	1	1	0	1	27:08
13 Uchenna Nwoke	0-0	0-0	0-0	0	0	0	0	0	0	0	0	0	00:38
Team				1	2	3				1_			
Totals	27-61	7-19	11-15	8	25	33	14	72	12	13	4	11	225:00
FG % 1st: 9-14 64.3% 2nd: 6-18 3PT % 1st: 1-3 33.3% 2nd: 3-8 FT % 1st: 2-2 100.0% 2nd: 0-0	33.3% 3rd 37.5% 3rd 0.0% 3rd	3-5 6	0.0% 4th:	0-1 0	4.5% 1.0% 0.0%	OT: (	2 0	0% (	Game: Game: Game:	27-61 7-19 11-15	44.3° 36.8° 73.3°	%	DeadBall Rebounds 2, 0

Officials: Daryl Humphrey, Tiara Cruse, Kevin Dillard Technical fouls: Virginia Tech - NONE Duke - NONE

Autoridanico, 3000								
Score by periods	1st	2nd	3rd	4th	ОТ	Total		
Virginia Tech	13	18	20	14	2	67		
Duke	21	15	14	15	7	72		

Last FG- VT OT1-0:25, DU OT1 - 0:07. Largest lead - VT by 9 4th - 7:16, DU by 11 2nd - 9:23 VT led for 13:41. DU led for 26:09. Game was tied for 05:10

	In	Off	2nd	Fast	
Points	Paint	T/O	Chance	Break	Bench
VT	32	15	11	11	5
DU	30	27	6	15	39

# **QUICK FACTS**

Location:Blacksburg, Va.
Founded:
Enrollment: 34,000+
President:
Director of Athletics: Whit Babcock
Nickname: Hokies
Colors: Chicago Maroon & Burnt Orange
Venue: Cassell Coliseum
Head Coach: Kenny Brooks - 4th season
2018-19 Record:22-12 (WNIT Sweet 16)

# WBB HISTORY

# All-Time Tech Record (1976-; 44 seasons)

<b>Overall</b> 707-593
<b>Conference</b>
<b>Home</b> 425-201
On the road $\dots \dots 204\text{-}310$
<b>Neutral sites</b>
<b>Overtime games</b>
<b>When ranked</b>
<b>Opponent ranked</b>
Both teams ranked2-12
<b>VT ranked higher</b>
$\textbf{Opponent ranked higher} \dots \dots 27\text{-}132$

<u>Tech</u>	<u>Орр.</u>
86,346 (66)	83,713 (64)
117 (1986)	108 (1977)
26 (2012)	12 (2014)
67 (2017)	60 (1977)
1 (2017)	1 (2018)
	86,346 (66) 117 (1986) 26 (2012) 67 (2017)

# **TECH IN OVERTIME (23-25)**

## Last 10 overtime games (3-7)

<u>Date</u>	Opp.	<u>Tech</u>	<b>Opp</b>	Result	<u>In</u>
2/13/19	Ga. Tech	64	61	W	OT
1/12/19	at Duke	67	72	L	OT
1/20/19	at NC Stat	e 61	70	L	OT
1/6/19	Syracuse	73	75	L	OT
12/18/16	at Auburn	92	87	W	OT
2/21/16	at Miami	56	67	L	OT
2/9/14	NC State	71	72	L	OT
2/2/14	BC Eagles	70	63	W	OT
2/3/12	Clemson	51	55	L	OT
12/16/11	Charlotte	65	71	L	OT

\*underlined games represent the Kenny Brooks era (1-2 in overtime games)

# Kenny Brooks

# 



# THE **BROOKS** FILE

Coaching Experience: 23rd season/4th at Virginia Tech 18th season, 4th at Virginia Tech **Head Coach:** 

Record at Tech: 85-47 Record at JMU: 337-122 **Overall Record:** 422-169

Hometown: Waynesboro, Virginia **High School:** Waynesboro (1987) James Madison (1992) College: James Madison (1988-92) Playing Exp:

# COACHING HISTORY

Year	School	Position
2016-pres	Virginia Tech	Head Coach
2003-16	James Madison	Head Coach
2002-03	James Madison	Interim Head Cach
1998-02	James Madison	Assistant Coach
1994-98	VMI	Men's Assistant Coach

# POSTSEASON EXPERIENCE

2019	WNIT Rd. of 16	Virginia Tech
2018	WNIT Finals	Virginia Tech
2017	WNIT Rd. of 16	Virginia Tech
2016	NCAA First Rd.	James Madison
2015	NCAA First Rd.	James Madison
2014	NCAA 2nd Rd.	James Madison
2013	WNIT Qtrs	James Madison
2012	WNIT Finals	James Madison
2011	NCAA First Rd.	James Madison
2010	NCAA First Rd.	James Madison
2009	WNIT 2nd Rd.	James Madison
2008	WNIT 3rd Rd.	James Madison
2007	NCAA First Rd.	James Madison
2006	WNIT First Rd	lames Madison

Brooks has guided his squads to the postseason in each of the last 14 seasons and has amassed 20 or more wins

# MOST COACHING WINS AT VT

# THROUGH FIRST THREE SEASONS

Coach	Wins	Seasons
1. Bonnie Hendrickson	70	1997-00
2. Kenny Brooks	65	2016-19
3. Beth Dunkenberger	57	2004-07
4. Carol Alfano	39	1978-81
<ol><li>Dennis Wolff</li></ol>	31	2011-14

# BROOKS' PLAYERS GOING PRO

- Throughout his career, Brooks has sent several players to play in the professional ranks. Among those are Meredith Alexis, Tamera Young, Dawn Evans, Lauren Jimenez, Jasmine Gill, Lauren Okafor, Kirby Burkholder, Toia Giggetts and Jazmon Gwathmey from JMU.
- Since moving to Blacksburg, Brooks has helped Vanessa Panousis, Sidney Cook, Sami Hill, Regan Magarity and Taylor Emery find professional basketball success.

# MR. FEBRUARY

- Brooks' career record in the month of February is 104-39
- In the 17 seasons of head coaching that he has completed, his teams have gone unbeaten in the month of February once (2015-16 with James Madison.)

- Kenny Brooks was named the seventh head women's basketball coach at Virginia Tech on March 28, 2016. He enters his fourth season at the helm of the Hokies' program heading into the 2019-20 season.
- Since Brooks' arrival in Blacksburg, the Hokies have enjoyed three consecutive 20-plus win seasons, all culminating with tournament runs in March. The Hokies made a WNIT Championship game appearance in 2018 and made it to the WNIT's Sweet Sixteen in 2017 and
- To begin his tenure, Brooks and the Hokies reeled off 15 straight wins to open the 2016-17 season, Tech's strongest start to a season in 18 years. Behind that strong start, Tech climbed to as high as No. 15 in the AP
- Brooks has ushered in a new era of uptempo basketball at Virginia Tech, as his Hokies have reset the program scoring record twice and surpassed the mark for 3-pointers made in every season.
- During his time in Blacksburg, brooks has recruited and developed All-ACC performer Taylor Emery, who set the single season scoring record in 2017-18 at 667 points. She also scored the most field goals in a single campaign with 236. She became the fastest player to 1,000 points (55 games) and was the first Hokie to earn first team All-ACC honors when she did so in 2019.
- Three Hokies have reached 1,000 points since Brooks joined Tech including All-ACC performers Emery and Regan Magarity.
- Magarity graduated in 2019 with her name imprinted all throughout the record book, with over 1,600 points and an ACC record 1.299 rebounds.
- Brooks joined the Hokies after an impressive 14-seasons at his alma mater, James Madison. He compiled a record of 337-122 (.756) making him the winningest coach in JMU program history. He guided the Dukes to 11 consecutive postseason appearances that included six NCAA bids and five trips to the WNIT.
- Over an 11-year stretch (2005-16), Brooks' squads never won fewer than 24 games, averaging 26.3 wins per year. The Dukes won three consecutive CAA championships under Brooks' tutelage (2014-16) and captured a total of five conference titles.
- During those final three seasons in Harrisonburg, Brooks and the Dukes compiled an impressive 60-3 record in
- He was named CAA Coach of the Year for a fourth time in 2015-16, while his student-athletes also garnered CAA Player and Rookie of the Year honors.





- Under Brooks, JMU tallied six CAA Players of the Year, three Rookies of the Year and two Defensive Players of the Year. The Duke also recorded 31 All-CAA selection, 11 Defensive Team and 10 All-Rookie Team selections during his tenure.
- The Waynesboro, Virginia native has coached four WNBA Draft picks; Tamera Young, Lauren Okafor anf Jazmon Gwathmey from JMU and Regan Magarity from Tech (2019).
- BA 1992 graduate of JMU, Brooks played for three seasons under legendary coach Lefty Driessel and made two NIT appearances while earning a degree in business manbagement. He began his coaching career as a part-time assistant for the 1993-94 JMU men's squad that won the CAA Tournament and advanced to the NCAA Tournament.
- After four seasons as an assistant for the men's program at VMI (1994-98), he moved back to his alma mater as a men's assistant from 1998-2002. He was named interim women's head coach on Dec. 6, 2002 before taking over those duties on a full-time basis on March 21, 2003.



# ALPHABETICAL

# **NUMERICAL**

No.	Name	Pos.	No.	Name	vi	Pos.	Ht.	CI.	Hometown	High School/Last School
0	Baptiste, Trinity	F	0	Trinity Baptiste	1	F	6-0	Jr.	Tampa, Florida	Hillsborough/NW Florida St.
3	Brooks, Chloe	G	2	Aisha Sheppard	2	G	5-9	Jr.	Alexandria, Virginia	St. John's (High School)
10	Brooks, Kendyl	G	3	Chloe Brooks	-	G	5-10	r-Fr.	Harrisonburg, Virginia	Spotswood
5	Cole, Taja	G	4	Dara Mabrey	1	G	5-7	So.	Belmar, New Jersey	Manasquan
15	Ennis, Makayla	G/F	5	Taja Cole	-	G	5-8	Grad	Richmond, Virginia	L.C. Bird/Louisville/Georgia
35	Geiman, Taylor	G/F	10	Kendyl Brooks	3	G	5-10	r-Fr.	Harrisonburg, Virginia	Spotswood
23	Jones, Asiah	С	15	Makayla Ennis	-	G/F	6-0	Fr.	Brampton, Ontario, Canda	Lincoln Prep
22	King, Cayla	G	21	Lydia Rivers	-	F	6-2	Grad	Kinston, North Carolina	Kinston/Radford University
33	Kitley, Elizabeth	С	22	Cayla King	-	G	5-11	Fr.	Greensboro, North Carolina	Northwest Guilford
4	Mabrey, Dara	G	23	Asiah Jones	-	F	6-3	r-Jr.	Sacramento, California	Woodmont/USC
40	Obouh Fegue, Alex	С	33	Elizabeth Kitley	-	С	6-5	Fr.	Summerfield, North Carolina	Northwest Guilford
21	Rivers, Lydia	F	35	Taylor Geiman	-	G/F	6-0	Fr.	Hannover, Pennsylvania	South Western
2	Sheppard, Aisha	G	40	Alex Obouh Fegue	-	С	6-4	r-Jr.	Chateroux, France	Pierre de Coubertin (Calais)

# **PRONUNCIATIONS**


Trinity <b>BAPTISTE</b> Bap-teast	TAJA Cole	ASIAH Jones Asia
AISHA Sheppard Asia	KENDYL Brooks	Taylor <b>GEIMAN</b>
Dara MABREY Dare-uh May-bree	MAKAYLA Ennis Muh-kayla	Alex <b>OBOUH FEGUE</b> Oboe Feh-gee

# WHERE WE COME FROM

VIRGINIA4 (C.Brooks, K. Brooks, Cole,	NEW JERSEY1 (Mabrey)	CALIFORNIA 1 (Jones)
Sheppard)	FLORIDA1 (Baptiste)	<b>CANADA</b> 1 (Ennis)
NORTH CAROLINA 3 (Rivers, King, Kitley)	PENNSYLVANIA 1 (Geiman)	FRANCE

# **HOKIES BY CLASS**

FRESHMEN (5)	SOPHOMORES (1)	JUNIORS (4)	SENIORS (3)
Brooks, C.	Mabrey	Baptiste	Brooks, K.
Ennis		Jones	Cole
Geiman		Obouh Fegue	Rivers
King		Sheppard	
Kitley			



# TV/RADIO CHART



O TRINITY BAPTISTE
F | 6-0 | Jr.



2 AISHA SHEPPARD
G | 5-9 | Jr.
Alexandria, Va. (St. John's)



3 CHLOE BROOKS

• G | 5-10 | r-Fr.

Harrisonburg, Va. (Spotswood)



4 DARA MABREY
G | 5-7 | So.
Belmar, N.J. (Manasquan)



5 TAJA COLE
 G | 5-8 | Grad
 Richmond, Va. (L.C. Bird/Louisville/Georgia)



10 KENDYL BROOKS • G | 5-10 | Sr. Harrisonburg, Va. (Spotswood)



15 MAKAYLA ENNIS
G/F | 6-0 | Fr.
Brampton, Ontario, Canada (Lincoln Prep)



21 LYDIA RIVERS
F | 6-2 | Grad
Kinston, N.C. (Kinston/Radford)



22 CAYLA KING
G | 5-11 | Fr.
Greensboro, N.C. (Northwest Guildford)



23 ASIAH JONES

• F | 6-3 | r-Jr.

Sacramento, Calif. (Woodmont/USC)



33 ELIZABETH KITLEY

• C | 6-5 | Fr.

Summerfield, N.C. (Northewest Guilford)



35 TAYLOR GEIMAN
G/F | 6-0 | Fr.
Hannover, Pa. (South Western)



40 ALEX OBOUH FEGUE

■ C | 6-4 | r-Jr.

Chatearoux, France (Pierre de Coubertain/Eastern Florida)

**OVERALL: 20-7** 

**ACC**: 10-6

HOME: 12-2

AWAY: 5-4

NEUTRAL: 3-1

# HOKIES SELECTED 10TH IN PRESEASON BALLOT BY COACHES, MEDIA ALIKE

- •The ACC announced in October that Virginia Tech was picked in the preseason poll to finish 10th in the 15-team league as voted on by both the coaches and the Blue Ribbon Panel comprised of media members.
- •Tech finished the 2018-19 season in 10th position in the conference after going 6-10 in league play. The previous season, Tech was the nine seed and heading into the 2017 ACC Tournament, Tech was the 11-seed.
- •The Coaches votes were as follows; Louisville, NC State, Florida State, Miami, Notre Dame, Syracuse, Duke, Clemson, North Carolina, Virginia Tech, Georgia Tech, Virginia, Boston College, Pittsburgh, Wake Forest.
- •The Blue Ribbon panel voted as follows: Louisville, NC State, Florida State, Notre Dame, Miami, Syracuse, Duke, Clemson, North Carolina, Virginia Tech, Virginia, Georgia Tech, Boston College, Pittsburgh, Wake Forest.
- •Tech had no student-athletes placed on either preseason All-ACC Team, with Mabrey and Baptiste available on the ballot. No newcomer was included on the Newcomer Watch List either.

# COACH BROOKS' PGs HAVE SUCCESS

- •Taja Cole is the fifth player to be coached by Kenny Brooks to appear on the Nancy Lieberman Award Watch List following Dawn Evans, Tariq Hislop and Angela Mickens at JMU and Chanette Hicks at Virginia Tech.
- \*Brooks was a point guard at JMU under legendary Hall of Fame coach Lefty Driessel from 1987-91. During that span, the Dukes won 65 games as Brooks started 34 games and appeared in 107, averaging 5.7 points and 2 assists per game.

# THE BROOKS' ARE A BASKETBALL FAMILY

- •Head Coach Kenny Brooks' two oldest daughters are both members of the Virginia Tech women's basketball team, senior guard Kendyl and redshirt freshman guard Chloe Brooks
- •Brooks' wife Chrissy is a former basketball coach and coached her daughters at the youth level previously.

# KENDYL BROOKS TO MISS 2019-20 AS SHE RECOVERS FROM HIP SURGERY

- •Kenny Brooks announced on October 22nd just two weeks before the season that senior guard Kendyl Brooks will miss the entire 2019-20 season as she recovers from hip surgery.
- •Kendyl is the team's lone four-year player and is currently fourth all-time at Virginia Tech in 3-point field goals with 160. She has 47 starts on 103 career games and has been a part of 65 Hokie victories. For her career, Brooks averages 5.0 points per game and has a career shooting percentage of .292.

# INTERNATIONAL FLARE

- •Tech has two international players on the roster for 2019-20, freshman G/F Makayla Ennis and C Alex Obouh Fegue.
- •Ennis hails from Brampton, Ontario, Canada and has represented her country at the youth level, winning a silver medal at the FIBA Americas U-16 and she represented Canada at the U-17 level in 2018.
- •Obouh Fegue has played for the French U-16 team that placed fifth at the Euros and earned qualification to the World Championships. She has also played on the U-18 3v3 team that won second place at the European Championships.

# **GRAD TRANSFERS MAKE SOLID DEBUTS**

- •Point guard Taja Cole who is featured on the Nancy Lieberman Award Watch List, leads the ACC in assists at 7.3 per game. She dished out nine against Saint Francis (11/5), then had seven helpers at George Mason (11/10). She also averages 9.0 points and 4.3 rebounds.
- •Forward Lydia Rivers' energy off the bench has been huge for Tech already during the young season. She averages 9.3 points and is second in the ACC at 10.3 rebounds per contest. Against George Mason, the Kinston, North Carolina native registered her first double-double for the Hokies with 16 points and 15 rebounds.

# PROGRAM RECORDS SET UNDER COACH BROOKS

## 2016-17 Season

Team

- •Cracked the top 25 for the first time in a decade
- •Three players recorded double-doubles against North Carolina. It was the third time in program history and the first in an ACC contest that happened
- •Set the single game record for 3's at BC (15)
- Single season record for 3's with 247
- Single season points record (2,405) Individual
- •Vanessa Panousis became the program's leader in 3-pointers
- Regan Magarity recorded seven double-doubles in a row, the longest streak in program history
- •Chanette Hicks sets record for most steals in a single season (123)
- Regan Magarity set the single season rebound record with 316
- •Kendyl Brooks sets freshman class record with 62 3-ponters

## 2017-18 Season

Team

- •Single season record for 3's (295), points (2,673), field goals record (946) and rebounds (1,471).
- \*Largest margin of victory in program history (67) against Wagner

Individua

- •Taylor Emery sets single season scoring record (667 points), and field goals (236)
- Regan Magarity sets single season rebound record (357)
- •Taylor Emery's 28 points vs Syracuse in ACC tournament most in a single game in that competition
- Chanette Hicks becomes program's leader in steals
- •Chanette Hicks and Regan Magairity become 25th and 26th players to reach 1,000 points
- •Aisha Sheppard makes 76 3's the most for a freshman and second most all-time
- Regan Magarity becomes the all-time leading rebounder in program history (864)

## 2018-19 Season

Team

- \*Single season record for 3's (324)
- •Single game record for 3's (16 vs Longwood) Individual
- Regan Magarity sets single season rebound record (435) (also an ACC record)
- Regan Magarity graduates with program record 1,299 rebounds (also an ACC record)
- Dara Mabrey most 3's in a single season (80)
- Taylor Emery becomes the first Hokie to make first team All-ACC
- •Taylor Emery becomes 27th player to score 1,000 points (was the fastest to do so in 55 games)

# **ACC Awards under Brooks**

•All-Tournament Teams

Taylor Emery Second Team 2018 & 2019

-All-ACC

Taylor Emery First Team 2019, Second 2018 Regan Magarity Second Team 2019 Dara Mabrey All-Freshman 2019

# **ACTIVE STARTS CHART**

	19-20	Streak	VT Career
Trinity Baptiste	7	0	26
Chloe Brooks	0	0	0
Kendyl Brooks	-	0	47
Taja Cole	27	27	27
Makayla Ennis	0	0	0
Taylor Geiman	0	0	0
Asiah Jones	-	-	-
Cayla King	0	0	0
Elizabeth Kitley	27	27	27
Dara Mabrey	27	61	61
Alex Obouh Fegue	0	0	0
Lydia Rivers	20	20	20
Aisha Sheppard	27	37	48

- Sophomore guard Dara Mabrey overtook senior Kendyl Brooks for the team lead with 48 starts in a Virginia Tech uniform following the UNC game.
- Mabrey started all 34 of the Hokies' contests in 2018-19, the only returning player to do so.
- \*Streaks are calculated as such; games missed due to illness, injury or coaches decisions are counted as games that were not started by that student-athlete.

# **LONGEST ACTIVE STREAKS**

- Mabrey 59
- Sheppard 35

# **CAREER 3-POINT FG MADE**

Player	FG Made	Years
1. Vanessa Panousis	269	2013-17
2. Aisha Sheppard	216	2017-pres
3. Carrie Mason	200	2002-06
<ol><li>Lindsay Biggs</li></ol>	188	2006-10
5. Kendyl Brooks	160	2016-pres
<ol><li>Sarah Hicks</li></ol>	157	1997-02
7. Dara Mabrey	149	2018-pres
8. Taylor Emery	146	2017-19
9. Hannah Young	139	2012-16
10. Jeni Garber	127	1988-91

# RECORD BY CONFERENCE

Conference	Record
American Athletic (Wichita State)	1-0
Atlantic Coast	10-6
Atlantic Sun (Liberty)	1-0
Atlantic 10 (George Mason)	1-0
Big South (Davidson, Gardner-We	bb)2-0
Big Ten (Purdue)	1-0
Conference USA (Rice)	1-0
MEAC (Maryland Eastern Shore)	1-0
Northeast (Saint Francis)	1-0
Ohio Valley (Belmont)	1-0
SEC (Georgia)	0-1

Б	Games Played       30         Series       Virginia Tech trails 3-27         Series Began       1/24/1981
2	Series Began
SERIES I	Home1-12
ш	<b>Away</b> 2-14
	<b>Neutral</b>
	<b>Under Kenny Brooks</b>
S	<b>Last Meeting</b> Tech lost 67-72 (OT) (1/12/2019)

# WHAT A WAY TO GET NUMBER 700

•Tech's road victory over Virginia (1/19) was significant for a variety of reasons, including marking the 700th win in program history.

# GEIMAN SIDELINED WITH KNEE INJURY FOR REMAINDER OF THE SEASON

- •Coach Brooks announced on his radio show on January 14 that freshman G/F Taylor Geiman has suffered a torn ACL and will not compete for the remainder of the 2019-20 season as she recovers.
- •Geiman averaged 2.1 points in 11 games this season in nearly 12 minutes of action per contest. She missed the first five games of the season with a foot injury.

# A NEW FACE ON THE BENCH THIS SEMESTER

- Early enrollee Georgia Amoore has joined the Hokies for the spring semester.
- •She will not compete, but will be involved in practices and other team activities.
- •Amoore, a 5-foot-5 guard from Ballarat, Australia is one of the top prospects from her country. She has competed in youth international torunaments and has helped the Aussies win gold at the U-18 Fiba 3x3's and U-16 Asia Cup.

# **ACC NEWCOMERS**

- •The Hokies had six players earn their first minutes against ACC opposition in the league opener at No. 8 Florida State (12/28) Taja Cole, Lydia Rivers, Elizabeth Kitley, Taylor Geiman, Cayla King and Makayla Ennis.
- •That group combined to score 38 of the Hokies' 62 points in the contest.
- \*Tech's roster featured four players (Kendyl Brooks, Aisha Sheppard, Dara Mabrey and

Trinity Baptiste) who had ever played in an ACC game heading into the season.

# **58 STRAIGHT WINS AT CASSELL COLISEUM**

- •The Hokies have won each of the last 58 home games against non-conference opposition including postseason competition.
- •Tech's last home loss in the non-conference came December 6, 2014 against Longwood.
- •The Hokies begin the season with six home games out of 11 in the non-conference portion of the season leading up to the first ACC game 12/29 at Florida State.

# HOKIES DOMINATING NON-CONFERENCE PLAY

- •Since his arrival in Blacksburg in 2016, Coach Brooks has owned the non-conference portion of the season. In two of his three seasons, he has led the Hokies to perfect records heading into ACC play.
- •Including the postseason, the Hokies are 57-9 under Brooks in the non-conference.
- \*Brooks is 11-4 against schools from the other Power 4 conferences during his tenure in Blacksburg. He is now 4-0 in the Big Ten/ACC Challenge.

# CARRYING THE FLAG FOR THE CONFERENCE

- •The Hokies have been highly successful in the Big Ten/ACC Challenge winning five straight games in the competition. Over that span, Tech's average margin of victory has been 18 points, thanks in part to a dominant 47-point victory at Illinois in 2017.
- \*Tech has beaten Penn State (2015), Nebraska (2016), Illinois (2017), Rutgers (2018) and Purdue (2019) in consecutive seasons.
- Overall, the Hokies are 7-6 in the competition.

The Hokies Under Brooks	2019-20	Tech
The Hokies Under Brooks Home	2013 20	<u>10011</u>
Home	12-2	54-17
Road	5-4	21-24
Neutral	3-1	10-6
In non-conference games	10-1	57-9
In ACC games	10-6	06-20
III ACC garries	10-0	20-30
Won opening tip	12-3	39-10
Lost opening tip	0_1	16-26
After a win	14-6	60-25
After a loss		
Longest win streak	6	15
Longest losing streak	2	11
Donal - I Dan I Mile		
Brooks' Record When		
Scores first	13-4	49-23
000100111011111111111111111111111111111	10 7	40 20
Opponent scores first	7-3	35-23
Leading after the 1st quarter	15-2	56-19
To The office the determinant	· · · · · · · · · · · · · · · ·	01 00
Trailing after the 1st quarter	3-5	21-26
Tied after the 1st quarter	2-0	8-1
Leading at helfting	100	04.10
Leading at halftime	19-3	64-12
Trailing at halftime	1-4	19-31
Tied at halftime	0-0	2-3
Leading after 3rd quarter	19-3	75-7
Trailing after 3rd quarter	0.4	10.24
Trailing after 3rd quarter	0-4	10-34
Tied after 3rd quarter	1-0	1-2
In games decided by <5 points	2 2	11 10
in games decided by <5 points	٥-٥	11-13
In games decided by 6-10 points.	5-2	22-16
In games decided by 11-15 points	0.1	10.4
in games decided by 11-15 points	S 3-1	12-4
In games decided by 16-20 points	s 2-0	10-6
In games decided by 21+ points	7 1	20.0
In overtime games	1-1	2-3
Brooks' Team's High & Low Wa	otor Morks	
FG made	44	44
FG att		
3FG made	18	18
3FG att		
FT made	22	31
FT att	33	40
Rebounds	55	56
Assists	28	28
Steals	7	14
Blocks		
Turnovers	23	28
	OF	07
Largest halftime lead	35	37
Largest halftime deficit	12	27
Maat mainta annual in a half	60	60
Most points scored in a half	60	60
Fewest points scored in a half	18	9
Most points scored	105	105
Fewest points scored	62	27
Opponent most points scored		
Opponent most points scored	00	107
Opponent fewest points scored	41	32
Highest scoring quarter		
Lowest scoring quarter		
Opponent highest scoring quarter	25	32
Opponent lowest scoring quarter.	6	4
Brooks' Teams For		
vs. ranked opponents	0.3	0.00
vs. ranked ACC opponents	0-3	1-19
Day Camaa	11 /	41 07
Day Games	11-4	41-27
Night Games (5 p.m. tip-off or late	er) 9-3	43-20
Month of November		
Month of December	4-1	22-2
Month of January	0-3	11-20
Month of February	5-2	13-16
Month of March	0.0	12.6
Month of March		
On Monday	0-0	5-0
On Tuesday	0.0	7.0
On Tuesday	2-0	7-0
On Wednesday	0-0	8-3
On Thursday		
On Friday	3-0	11-9
0 - 0 - 1 - 1 - 1	5 5	2
On Saturday	1-1	6-4
On Sunday	9-3	28-20
Wearing White	10-2	49-13
Wearing Maroon	3-2	12-18
Wearing Orange		
Wearing Black		
=		

# NEW FACES IN MAROON AND ORANGE

- •Tech has seven newcomers to the program this season, including two graduate transfers who are eligible immediately and four freshmen.
- •The Hokies' roster now features seven student-athletes who are 6-feet tall or above.

# **EUROPEAN TRIP PAYS DIVIDENDS FOR HOKIES**

- •Tech had an exciting summer trip flying to Paris and visiting Rome, Florence and Venice.
- •The Hokies played three games during the course of the 12-day trip, winning each one comfortably.
- •While abroad, the group did plenty of sightseeing, taking tours of the Seine River, the Roman Senate and Colosseum, the Vatican and much more.

# KITLEY MAKES IMPACTFUL DEBUT

- •Freshman center Elizabeth Kitley stepped onto a collegiate court for the first time last week in the season opener vs. Saint Francis (11/5) and didn't miss a beat scoring 27 points on 13-15 shooting from the field.
- •It was the most points scored by a Tech freshmen in their first game and the second most, by just a point for any Virginia Tech player in their debut.
- •Kitley would add eight points and eight rebounds at George Mason (11/10) and would be recognized by the conference as the ACC Freshman of the Week.

# **WELCOMING THE NEXT WAVE OF HOKIES**

- Coach Brooks announced his 2020 signing class in November which includes four exceptional young women; Georgia Amoore, Nevaeh Dean, Shamarla King and Shelby Calhoun.
- Amoore has enrolled early and has joined the team in Blacksburg.
- In January it was announced that Dean, King and Calhoun are all nominees for the McDonald's All-American game.

# PROGRAM RECORDS SET THIS SEASON

- Program record 10 ACC wins.
- •Elizabeth Kitley has won ACC Freshman of the Week three times, the first Hokies to win an ACC award more than once in a single season.
- •Aisha Sheppard has set the single season 3-point record wth 81 so far, eclipsing the mark of 80 set by teammate Dara Mabrey a season ago.
- •Sheppard has tied the program record with eight 3's in a single game twice this season (at NC State 1/2 and vs. UVA 2/23).
- •As a team, Tech hit 18 3-pointers in the win over Wichita State at the Coqui Classic in San Juan, Puerto Rico. The previous mark was 16 set last season in a home win against Longwood.
- •Tied the program record with 105 points scored at Cassell in the season opener vs. Saint Francis.

For an ACC season, the team has set new records for points (1,098), field goals made (400), rebounds (642) and blocks (78).

- •Taja Cole's 11 assists at Notre Dame tied a program record for an ACC game.
- •Elizabeth Kitley's eight blocks at Notre Dame set a new program record for an ACC game.
- •Dara Mabrey's 12 for 12 performance at the free throw line at UNC set a new mark for most free throw attempts without a miss in ACC play for a Hokies.
- -Aisha Sheppard's 32 points vs. UVA tied a program record for points in an ACC game at Cassell Coliseum.
- •Cole has set the mark for most assists in an ACC season (108\*).
- •Kitley has set the mark for most blocks in an ACC season (40\*).
- Aisha Sheppard's 51\* 3's in an ACC season are the most ever.s

**GAME ONE** 



41 105

# CASSELL COLISEUM - BLACKSBURG, VA - NOV. 5, 2019 - ATTENDANCE: 1,209

Freshman center Elizabeth Kitley scored a game high 27 points on 13 of 15 shooting and the rest of the Hokies' women's basketball squad as they rolled to a convincing 105-41 victory on Carilion Clinic Court at Cassell Coliseum Tuesday.

With the win, head coach Kenny Brooks moves to 4-0 in season openers at Tech. Saint Francis starts the season 0-1 under first year head coach Keila Whittington.

Tech won the opening tip which led to an Aisha Sheppard 3-pointer which would be an indicator of things to come. The Hokies, who never trailed in the game closed the opening quarter on a 16-0 run, extended the advantage with a 16-2 run to open up the second quarter.

By halftime, Tech had 17 assists on 21 field goals and led 51-15.

All nine Hokies who dressed saw time on the court and scored a basket, with Kitley's 27 points leading the way and four others; Sheppard, Dara Mabrey, Alex Obouh Fegue and Trinity Baptiste also in double figures.

Tech dominated the glass to the tune of 46 rebounds while holding Saint Francis to 18.

The Red Flash were led in scoring be Jenna Mastellone's eight points and Sam Sebino's seven.

The Hokies tied several Cassell Coliseum records recording 105 points, 44 field goals and 28 assists.

#### **GAME NOTES**

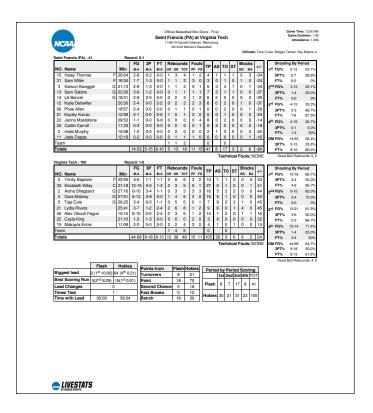
Tech topped 100 points for the first time since dropping 105 on visiting High Point in 2007. Six Hokies made their Virginia Tech debuts against the Red Flash, and all six scored buckets; Elizabeth Kitley (27 points, 5 rebounds), Taja Cole (7 points, 9 assists, 5 rebounds), Lydia Rivers (9 points, 8 rebounds, 6 assists), Cayla King (3 points), Alex Obouh Fegue (14 points, 5 rebounds), Makayla Ennis (4 points, 4 rebounds)

Five players were in double figures.

As a team, the Hokies shot 80% from the free throw line in 2018-19, tops in the nation. Tuesday Tech was 8 of 13 from the charity stripe.

Five different players connected on 3-pointers against the Red Flash.

Tech tied a school record with 28 assists at Cassell Coliseum. The Hokies' assist to turnover ratio was 3.11.



GAME TWO



# VIRGINIA TECH GEORGE MASON

<u>77</u>

# EAGLEBANK ARENA • FAIRFAX, VA • NOV. 10, 2019 • ATTENDANCE: 1,282

The Virginia Tech women's basketball team raced past George Mason 77-58 Sunday afternoon at EagleBank Arena, moving to 2-0 on the young season.

The game was a homecoming of sorts for junior guard Aisha Sheppard the Alexandria native who had over 70 family members and friends in the stands. She played inspired basketball, scoring a career best 22 points.

Mason fell to 1-1 with the loss. The Patriots were led by Jacy Bolton who scored 15 points and added five rebounds.

Dara Mabrey got the Hokies going on the offensive end early, starting 3 of 4 from beyond the arc in the first half. Behind her and Sheppard, the Hokies knocked down nine triples in the game.

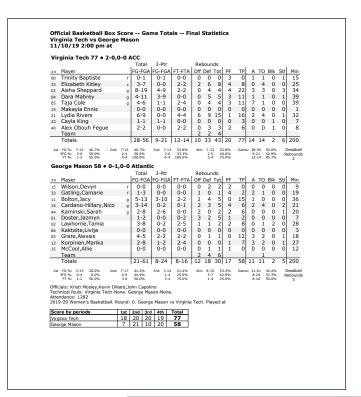
But the spark was Lydia Rivers, the grad transfer who registered her first double-double as a Hokie with 16 points and 15 rebounds. She was 6 of 9 from the field and converted all four of her opportunities from the free throw line. Perhaps her biggest impact however was on the glass, where she corralled 15, including six on the offensive end.

Mason threatened in the third quarter cutting the Hokies' advantage to single digits, but could get no closer than seven points.

Taja Cole scored in double figures with 11 points and dished out seven assists to go along with four rebounds. She played a game high 39 minutes.

#### **GAME NOTES**

- -Tech, who opened the season with a 58% shooting effort against Saint Francis on Tuesday shot 50% from the floor Sunday afternoon.
- -Four different Hokies were in double figures; Sheppard (22), Rivers (16), Mabrey (11) and Cole (11).
- -The Hokies had the advantage on the glass 43-30.
- -Both teams had an assist to turnover ratio of 1.0 (Virginia Tech 14-14 and George Mason 11-11).



#Hokies

**GAME THREE** 



# LIBERTY VIRGINIA TECH

69

CASSELL COLISEUM - BLACKSBURG, VA - NOV. 15, 2019 - ATTENDANCE: 1,422

The Virginia Tech women's program moved to 3-0 Friday evening with a 73-69 victory over in-state for Liberty.

Aisha Sheppard coming off a career best 22-point game last week at George Mason, continued her good form producing 20 points Friday to lead the team. The junior guard was 5 of 9 from the floor, but was clutch from the free throw line where she connected on 9 of 10 opportunities.

Tech's largest lead in the first half was just seven points as Liberty stayed within striking distance with timely buckets, especially from forward Keyene Green who scored 20 points before fouling out of the contest.

In the third quarter, a Cayla King 3-pointer capped an 8-0 Tech run to give the Hokies some breathing room in the form of an 11-point lead, and free throws from forward Trinity Baptiste extended the advantage to 14.

But Liberty wouldn't go away as the Flames strung together a 15-2 run to close the gap to just a single point at 3:28 in the fourth. From there, Sheppard and Dara Mabrey scored the Hokies' final 11 points to close the game and seal the victory.

Mabrey scored 19 in the game, including knocking down four 3-pointers and pulling down four rebounds. Taja Cole, the third member of the Hokies' starting backcourt added nine points, six assists and four boards.

Off the bench Lydia Rivers led the Hokies in rebounding with eight on the night.

Liberty fell to 1-3 with the result.

#### **GAME NOTES**

- -The Hokies were 22 of 33 from the free throw line the most attempts of the young season.
- -Liberty was 15 of 18 from the charity stripe.
- -The Flames outscored Tech in the paint 38-24
- -Tech got out in the open floor scoring 15 fast break points to Liberty's four.
- -The consecutive 20-points games for Sheppard was the first such two-game streak of her career.

NC44					1	1/16/	19 Ca	at V ssell C 0 Wom	olse	ım, B	Blacks									dance: 1,4
iberty - 69		Re	cord: 1-	3											Off	ficials	Dee K	antner, Edward	Sidlasky, i	Angel Stanto
			FG	3P	FT		bou		Fo		ΤP	AS	то	ST		cks	+/-		ng By P	
NO. Name		Min	M-A	M-A	M-A	•		TOT	PF	FD		_			BS	BA		1st FG%	6-16	37.5%
21 Keyen Green	F		9-13	0-0	2-2	4	3	7	5	3	20	1	1	0	3	1	14	3PT%	1-4	25.0%
34 Bridgette Rett	statt F		1-8	0-2	0-0	1	5	6	5	0	2	4	2	0	0	1	-10	FT%	2-2	100%
2 Ria Gulley			2-4	0-0	0-0	1	0	3	1	0	9	2	2	1	0	0	-6	2 <sup>nd</sup> FG%	7-16	43.8%
12 Ashtyn Baker	G		4-8	0-2	1-2	1				4				1		0	3	3PT%	2-7	28.6%
23 Emily Lytle 20 Mva McMilliar		32:38	4-13 2-3	0-0	9-10	0	7	10	5	7	19 5	0	2	2	0	0	-11	FT%	1-2	50%
<ol> <li>Mya McMilliar</li> <li>Kennedi Willia</li> </ol>		13:37	2-3	1-1	1-2	0	1	10	3	1	7	0	1	0	0	0	-13	3rd FG%	4-13	30.8%
14 Asia Todd	ıms	09:43	0-3	0-1	0-0	0	0	0	0	1	0	0	1	0	0	2	-13	3PT%	0-3	0.0%
4 Nenna Lindstr		11:07	1-6	1-4	0-0	0	1	1	0		3		1			2		FT%	4-6	66.7%
15 Audrey Clark	om	00:01	0-0	0-0	0-0	0	0	0	1	0	0	1	0	0	0	0	6	4th FG%	8-17	47.1%
		00:01	0-0	0-0	0-0	4	1	5	1	U	0	U	2	U	U	U	U	3PT%	1-2	50.0%
Team							_	_					_	_		_		FT%	8-8	100%
Totals			25-62	4-16	15-18	14	22	36	26	21	69	13	16	5	4	6	-4	GM FG%	25-62	40.3%
												T	echn	ical	Fou	ls::N	ONE	3PT% FT%	4-16 15-18	25.0% 83.3%
riigiina recii - ro				•																
			FG	3P	FT		bou			uls	TP	AS	то	ST		ocks	+/-		ng By P	
NO. Name		Min	M-A	M-A	M-A	OR	DR	тот	PF	FD		_			BS	BA		1st FG%	7-13	53.8%
NO. Name  0 Trinity Baptist		30:12	M-A 0-6	M-A 0-3	M-A 4-6	OR O	DR 4	тот	PF 3	FD 5	4	1	1	1	BS 0	BA O	0			53.8% 20.0%
NO. Name  0 Trinity Baptist 33 Elizabeth Kitle	y C	30:12 21:36	M-A 0-6 4-8	M-A 0-3 0-0	M-A 4-6 2-3	0 4	DR 4 0	тот 4 4	9F 3	5 2	4	1	1 4	1 0	0 1	0 2	0	1 <sup>st</sup> FG% 3PT% FT%	7-13 1-5 2-2	53.8% 20.0% 100%
NO. Name  O Trinity Baptist  33 Elizabeth Kitle  2 Aisha Sheppa	ry C	30:12 21:36 19:53	M-A 0-6 4-8 5-9	M-A 0-3 0-0 1-4	M-A 4-6 2-3 9-10	0 4 2	4 0 2	4 4 4	3 3 4	5 2 6	4 10 20	1 1 0	1 4 2	1 0 1	0 1 0	BA O	0 -5 0	1 <sup>st</sup> FG% 3PT% FT% 2 <sup>nd</sup> FG%	7-13 1-5 2-2 6-11	53.8% 20.0% 100% 54.5%
NO. Name  0 Trinity Baptist 33 Elizabeth Kitle 2 Aisha Sheppa 4 Dara Mabrey	y C	30:12 21:36 19:53 37:00	M-A 0-6 4-8	M-A 0-3 0-0	M-A 4-6 2-3	0 4 2 0	DR 4 0	тот 4 4	3 3 4 2	5 2	4 10 20 19	1 1 0	1 4	1 0	0 1	0 2 0	0	1 <sup>st</sup> FG% 3PT% FT%	7-13 1-5 2-2 6-11 3-6	53.8% 20.0% 100% 54.5% 50.0%
NO. Name  O Trinity Baptist  Blizabeth Kitle  Aisha Sheppa  Dara Mabrey  Taja Cole	rd G	30:12 21:36 19:53 37:00	M-A 0-6 4-8 5-9 5-11	M-A 0-3 0-0 1-4 4-9 0-0	M-A 4-6 2-3 9-10 5-6 1-3	0 4 2 0	4 0 2 4	4 4 4 4	3 3 4 2	5 2 6 4 4	4 10 20 19 9	1 1 0 1 6	1 4 2 3 1	1 0 1 2 0	0 1 0 1 0	0 2 0 0	0 -5 0 12 4	1st FG% 3PT% FT% 2nd FG% 3PT% FT%	7-13 1-5 2-2 6-11 3-6 4-5	53.8% 20.0% 100% 54.5% 50.0%
NO. Name  O Trinity Baptist 33 Elizabeth Kitle 2 Aisha Sheppa 4 Dara Mabrey 5 Taja Cole 21 Lydia Rivers	ey C Ird G G	30:12 21:36 19:53 37:00 40:00	M-A 0-6 4-8 5-9 5-11 4-5	M-A 0-3 0-0 1-4 4-9	M-A 4-6 2-3 9-10 5-6	0 4 2 0	DR 4 0 2 4 4	4 4 4 4 4 4	3 3 4 2	5 2 6 4	4 10 20 19	1 1 0	1 4 2 3	1 0 1 2	0 1 0	0 2 0 0	0 -5 0 12	1st FG% 3PT% FT% 2nd FG% 3PT% FT% 3rd FG%	7-13 1-5 2-2 6-11 3-6 4-5 5-13	53.8% 20.0% 100% 54.5% 50.0% 80% 38.5%
NO. Name  O Trinity Baptist  Blizabeth Kitle  Aisha Sheppa  Dara Mabrey  Taja Cole	ey C Ird G G	30:12 21:36 19:53 37:00 40:00 29:26	M-A 0-6 4-8 5-9 5-11 4-5 1-6	M-A 0-3 0-0 1-4 4-9 0-0 0-1	M-A 4-6 2-3 9-10 5-6 1-3 1-5	0 4 2 0 0 4	DR 4 0 2 4 4 4	TOT 4 4 4 4 4 4 8	3 3 4 2 2 4	5 2 6 4 4 4	4 10 20 19 9 3	1 1 0 1 6	1 4 2 3 1 2	1 0 1 2 0	0 1 0 1 0 3	0 2 0 0 1	0 -5 0 12 4 6	1st FG% 3PT% FT% 2nd FG% 3PT% FT% 3rd FG% 3PT%	7-13 1-5 2-2 6-11 3-6 4-5 5-13 2-5	53.8% 20.0% 100% 54.5% 50.0% 80% 38.5% 40.0%
NO. Name  0 Trinity Baptish 33 Elizabeth Kitle 2 Aisha Sheppa 4 Dara Mabrey 5 Taja Cole 21 Lydia Rivers 40 Alex Obouh F	ey C Ird G G	30:12 21:36 19:53 37:00 40:00 29:26 02:13	M-A 0-6 4-8 5-9 5-11 4-5 1-6 1-1	M-A 0-3 0-0 1-4 4-9 0-0 0-1 0-0	M-A 4-6 2-3 9-10 5-6 1-3 1-5 0-0	0R 0 4 2 0 0 4 0	DR 4 0 2 4 4 4 0 0	4 4 4 4 4 4 8 0	3 3 4 2 2 4 3	5 2 6 4 4 4 0	4 10 20 19 9 3 2	1 1 0 1 6 1	1 4 2 3 1 2	1 0 1 2 0 0	0 1 0 1 0 3 0	0 2 0 0 1 1	0 -5 0 12 4 6 4	1st FG% 3PT% FT% 2nd FG% 3PT% FT% 3rd FG% 3PT% FT%	7-13 1-5 2-2 6-11 3-6 4-5 5-13 2-5 8-13	53.8% 20.0% 100% 54.5% 50.0% 80% 38.5% 40.0% 61.5%
NO. Name 0 Trinity Baptist 33 Elizabeth Kitle 2 Aisha Sheppa 4 Dara Mabrey 5 Taja Cole 21 Lydia Rivers 40 Alex Obouh F 22 Cayla King Team	ey C Ird G G	30:12 21:36 19:53 37:00 40:00 29:26 02:13	M-A 0-6 4-8 5-9 5-11 4-5 1-6 1-1	M-A 0-3 0-0 1-4 4-9 0-0 0-1 0-0	M-A 4-6 2-3 9-10 5-6 1-3 1-5 0-0	0R 4 2 0 0 4 0 0	DR 4 0 2 4 4 4 0 1	4 4 4 4 4 8 0	3 3 4 2 2 4 3 0	5 2 6 4 4 4 0	4 10 20 19 9 3 2 6	1 1 0 1 6 1 0	1 4 2 3 1 2 1	1 0 1 2 0 0	0 1 0 1 0 3 0	0 2 0 0 1 1	0 -5 0 12 4 6 4	1st FG% 3PT% FT% 2nd FG% 3PT% FT% 3rd FG% 3PT% FT% 4th FG%	7-13 1-5 2-2 6-11 3-6 4-5 5-13 2-5 8-13 4-12	53.8% 20.0% 100% 54.5% 50.0% 80% 38.5% 40.0% 61.5%
NO. Name 0 Trinity Baptist 3 Elizabeth Kitle 2 Aisha Sheppa 4 Dara Mabrey 5 Taja Cole 21 Lydia Rivers 40 Alex Obouh F 22 Cayla King	ey C Ird G G	30:12 21:36 19:53 37:00 40:00 29:26 02:13	M-A 0-6 4-8 5-9 5-11 4-5 1-6 1-1 2-3	M-A 0-3 0-0 1-4 4-9 0-0 0-1 0-0 2-3	M-A 4-6 2-3 9-10 5-6 1-3 1-5 0-0	0R 0 4 2 0 0 4 0 0	DR 4 0 2 4 4 4 0 1	4 4 4 4 4 4 8 0 1	3 3 4 2 2 4 3 0	5 2 6 4 4 4 0 1	4 10 20 19 9 3 2 6	1 1 0 1 6 1 0 1	1 4 2 3 1 2 1 1 0	1 0 1 2 0 0 0 2	0 1 0 1 0 3 0 1	BA 0 2 0 0 1 1 0 0	0 -5 0 12 4 6 4 -1	1st FG% 3PT% FT% 2nd FG% 3PT% FT% 3rd FG% 3PT% FT%	7-13 1-5 2-2 6-11 3-6 4-5 5-13 2-5 8-13	53.8% 20.0% 100% 54.5% 50.0% 80% 38.5% 40.0% 61.5%
NO. Name 0 Trinity Baptist 33 Elizabeth Kitle 2 Aisha Sheppa 4 Dara Mabrey 5 Taja Cole 21 Lydia Rivers 40 Alex Obouh F 22 Cayla King Team	ey C Ird G G	30:12 21:36 19:53 37:00 40:00 29:26 02:13	M-A 0-6 4-8 5-9 5-11 4-5 1-6 1-1 2-3	M-A 0-3 0-0 1-4 4-9 0-0 0-1 0-0 2-3	M-A 4-6 2-3 9-10 5-6 1-3 1-5 0-0	0R 0 4 2 0 0 4 0 0	DR 4 0 2 4 4 4 0 1	4 4 4 4 4 4 8 0 1	3 3 4 2 2 4 3 0	5 2 6 4 4 4 0 1	4 10 20 19 9 3 2 6	1 1 0 1 6 1 0 1	1 4 2 3 1 2 1 1 0	1 0 1 2 0 0 0 2	0 1 0 1 0 3 0 1	BA 0 2 0 0 1 1 0 0	0 -5 0 12 4 6 4 -1	1st FG% 3PT% FT% 2nd FG% 3PT% FT% 3rd FG% 3PT% FT% 4th FG% 3PT%	7-13 1-5 2-2 6-11 3-6 4-5 5-13 2-5 8-13 4-12 1-4	53.8% 20.0% 100% 54.5% 50.0% 80% 40.0% 61.5% 33.3% 25.0%
NO. Name 0 Trinity Baptist 33 Elizabeth Kitle 2 Aisha Sheppa 4 Dara Mabrey 5 Taja Cole 21 Lydia Rivers 40 Alex Obouh F 22 Cayla King Team	ey C Ird G G	30:12 21:36 19:53 37:00 40:00 29:26 02:13	M-A 0-6 4-8 5-9 5-11 4-5 1-6 1-1 2-3	M-A 0-3 0-0 1-4 4-9 0-0 0-1 0-0 2-3	M-A 4-6 2-3 9-10 5-6 1-3 1-5 0-0	0R 0 4 2 0 0 4 0 0	DR 4 0 2 4 4 4 0 1	4 4 4 4 4 4 8 0 1	3 3 4 2 2 4 3 0	5 2 6 4 4 4 0 1	4 10 20 19 9 3 2 6	1 1 0 1 6 1 0 1	1 4 2 3 1 2 1 1 0	1 0 1 2 0 0 0 2	0 1 0 1 0 3 0 1	BA 0 2 0 0 1 1 0 0	0 -5 0 12 4 6 4 -1	1st FG% 3PT% FT% 2nd FG% 3PT% FT% 3rd FG% 3PT% FT% 4th FG% 3PT% FT%	7-13 1-5 2-2 6-11 3-6 4-5 5-13 2-5 8-13 4-12 1-4 8-13	53.8% 20.0% 100% 54.5% 50.0% 80% 38.5% 40.0% 61.5% 25.0% 61.5%
NO. Name 0 Trinity Baptist 33 Elizabeth Kitle 2 Aisha Sheppa 4 Dara Mabrey 5 Taja Cole 21 Lydia Rivers 40 Alex Obouh F 22 Cayla King Team	ey C Ird G G	30:12 21:36 19:53 37:00 40:00 29:26 02:13	M-A 0-6 4-8 5-9 5-11 4-5 1-6 1-1 2-3	M-A 0-3 0-0 1-4 4-9 0-0 0-1 0-0 2-3	M-A 4-6 2-3 9-10 5-6 1-3 1-5 0-0	0R 0 4 2 0 0 4 0 0	DR 4 0 2 4 4 4 0 1	4 4 4 4 4 4 8 0 1	3 3 4 2 2 4 3 0	5 2 6 4 4 4 0 1	4 10 20 19 9 3 2 6	1 1 0 1 6 1 0 1	1 4 2 3 1 2 1 1 0	1 0 1 2 0 0 0 2	0 1 0 1 0 3 0 1	BA 0 2 0 0 1 1 0 0	0 -5 0 12 4 6 4 -1	1st FG% 3PT% FT% 2nd FG% 3PT% FT% 3rd FG% 3PT% FT% 4th FG% 3PT% FT% GM FG%	7-13 1-5 2-2 6-11 3-6 4-5 5-13 2-5 8-13 4-12 1-4 8-13 22-49	53.8% 20.0% 100% 54.5% 50.0% 38.5% 40.0% 61.5% 25.0% 61.5%
NO. Name 0 Trinity Baptist 33 Elizabeth Kitle 2 Aisha Sheppa 4 Dara Mabrey 5 Taja Cole 21 Lydia Rivers 40 Alex Obouh F 22 Cayla King Team	ey C Ird G G	30:12 21:36 19:53 37:00 40:00 29:26 02:13	M-A 0-6 4-8 5-9 5-11 4-5 1-6 1-1 2-3	M-A 0-3 0-0 1-4 4-9 0-0 0-1 0-0 2-3	M-A 4-6 2-3 9-10 5-6 1-3 1-5 0-0	0R 0 4 2 0 0 4 0 0	DR 4 0 2 4 4 4 0 1	4 4 4 4 4 4 8 0 1	3 3 4 2 2 4 3 0	5 2 6 4 4 4 0 1	4 10 20 19 9 3 2 6	1 1 0 1 6 1 0 1	1 4 2 3 1 2 1 1 0	1 0 1 2 0 0 0 2	0 1 0 1 0 3 0 1	BA 0 2 0 0 1 1 0 0	0 -5 0 12 4 6 4 -1	1st FG% 3PT% FT% 2nd FG% 3PT% FT% 3rd FG% 3PT% FT% 4st FG% 3PT% FT% GM FG% 3PT% FT% FT% FT%	7-13 1-5 2-2 6-11 3-6 4-5 5-13 2-5 8-13 4-12 1-4 8-13 22-49 7-20 22-33	53.8% 20.0% 100% 54.5% 50.0% 80% 38.5% 40.0% 61.5% 25.0% 61.5% 44.9% 35.0%
NO. Name  0 Trinity Baptist 33 Elizabeth Kilg 21 Aisha Shepta 4 Dara Mabrey 5 Taja Cole 21 Lydia Rivers 40 Alex Obouh F 22 Cayla King Team Totals	ey C ard G G G egue	30:12 21:36 19:53 37:00 40:00 29:26 02:13 19:40	M-A 0-6 4-8 5-9 5-11 4-5 1-6 1-1 2-3	M-A 0-3 0-0 1-4 4-9 0-0 0-1 0-0 2-3	M-A 4-6 2-3 9-10 5-6 1-3 1-5 0-0 0-0	0R 0 4 2 0 0 4 0 0 1 1	DR 4 0 2 4 4 4 0 1 1 20	4 4 4 4 4 4 8 0 1	PF 3 3 4 2 2 4 3 0 0 21	5 2 6 4 4 4 0 1 1 26	4 10 20 19 9 3 2 6 0 73	1 1 0 1 6 1 0 1 1 To	1 4 2 3 1 2 1 1 0 15 echn	1 0 1 2 0 0 0 2 6 ical	8S 0 1 0 1 0 3 0 1 1 6 Foul	BA 0 2 0 0 1 1 0 0 0 4 Is::N	0 -5 0 12 4 6 4 -1	1st FG% 3PT% FT% 2nd FG% 3PT% FT% 3rd FG% 3PT% FT% 4st FG% 3PT% FT% GM FG% 3PT% FT% FT% FT%	7-13 1-5 2-2 6-11 3-6 4-5 5-13 2-5 8-13 4-12 1-4 8-13 22-49 7-20 22-33	53.8% 20.0% 100% 54.5% 50.0% 80% 40.0% 61.5% 25.0% 61.5% 44.9% 35.0% 66.7%
NO. Name  0 Trinity Baptist 33 Elizabeth Kitle 33 Elizabeth Kitle 2 Aisha Sheppa 4 Dara Mabrey 5 Taja Cob 21 Lyda Rivers 40 Alex Obouh F 22 Cayla King Team Totals	ey C G G G G G Flames 5 (1 <sup>st</sup> 8:33) 1	30:12 21:36 19:53 37:00 40:00 29:26 02:13 19:40 Hokie 4 (3 <sup>rd</sup> 0	M-A 0-6 4-8 5-9 5-11 4-5 1-6 1-1 2-3 22-49	M-A 0-3 0-0 1-4 4-9 0-0 0-1 0-0 2-3	M-A 4-6 2-3 9-10 5-6 1-3 1-5 0-0 0-0	0R 0 4 2 0 0 4 0 0 1 1	DR 4 0 2 4 4 4 0 1 1 20	10T 4 4 4 4 4 4 8 0 1 2 31	PF 3 3 4 2 2 4 3 0 0 21	5 2 6 4 4 4 0 1 1 26	4 10 20 19 9 3 2 6 0 73	1 1 0 1 6 1 0 1	1 4 2 3 1 2 1 1 0 15 echn	1 0 1 2 0 0 0 2 6 ical	8S 0 1 0 1 0 3 0 1 1 6 Foul	BA 0 2 0 0 1 1 0 0 0 4 Is::N	0 -5 0 12 4 6 4 -1	1st FG% 3PT% FT% 2nd FG% 3PT% FT% 3rd FG% 3PT% FT% 4st FG% 3PT% FT% GM FG% 3PT% FT% FT% FT%	7-13 1-5 2-2 6-11 3-6 4-5 5-13 2-5 8-13 4-12 1-4 8-13 22-49 7-20 22-33	53.8% 20.0% 100% 54.5% 50.0% 80% 40.0% 61.5% 25.0% 61.5% 44.9% 35.0% 66.7%
NO. Name  0 Trinity Baptists 33 Elizabeth Kitle 43 Elizabeth Kitle 2 Alsha Shape 4 Dara Mabrey 5 Taja Cole 21 Lyda Riwes 40 Alex Obouh F 22 Cayla King Team Totals  Biggest lead Best Scoring Run	Flames 5 (1st 8:33) 1 10(4st 4:33) 8	30:12 21:36 19:53 37:00 40:00 29:26 02:13 19:40	MA 0-6 4-8 5-9 5-11 4-5 1-6 1-1 2-3 22-49	M-A 0-3 0-0 1-4 4-9 0-0 0-1 0-0 2-3 7-20 Points	M-A 4-6 2-3 9-10 5-6 1-3 1-5 0-0 0-0 22-33	0R 0 4 2 0 0 4 0 0 1 111	DR 4 0 2 4 4 4 4 0 1 1 20 Flam 17 38	TOT 4 4 4 4 4 4 8 0 1 2 31	3 3 4 2 2 4 3 0 21 21 24	5 2 6 4 4 4 0 1 1 26	4 10 20 19 9 3 2 6 0 73	1 1 0 1 6 1 0 1 1 To	1 4 2 3 1 2 1 1 1 0 15 echn	1 0 1 2 0 0 0 2 6 ical	85 0 1 0 1 0 3 0 1 1 6 Foul	BA 0 2 0 0 0 1 1 0 0 0 4 Is::N	0 -5 0 12 4 6 4 -1 4 ONE	1st FG% 3PT% FT% 2nd FG% 3PT% FT% 3rd FG% 3PT% FT% 4st FG% 3PT% FT% GM FG% 3PT% FT% FM FG% 3PT% FT%	7-13 1-5 2-2 6-11 3-6 4-5 5-13 2-5 8-13 4-12 1-4 8-13 22-49 7-20 22-33	53.8% 20.0% 100% 54.5% 50.0% 80% 40.0% 61.5% 25.0% 61.5% 44.9% 35.0% 66.7%
NO. Name  0 Trinity Baptist 33 Elizabeth Kitle 33 Elizabeth Kitle 2 Aisha Sheppa 4 Dara Mabrey 5 Taja Cob 21 Lyda Rivers 22 Cayla King Team Totals  Biggest lead Best Scoring Run Lead Changes	Flames 5 (158 8-33) 1 1 10(4 <sup>51</sup> 4:33) 8	30:12 21:36 19:53 37:00 40:00 29:26 02:13 19:40 Hokie 4 (3 <sup>rd</sup> 0	MA 0-6 4-8 5-9 5-11 4-5 1-6 1-1 2-3 22-49	M-A 0-3 0-0 1-4 4-9 0-0 0-1 0-0 2-3 7-20 Points Second	MA 4-6 2-3 9-10 5-6 1-3 1-5 0-0 0-0 22-33	0R 0 4 2 0 0 4 0 0 1 111	DR 4 0 2 4 4 4 0 1 1 20 Flam 17 38 12	TOT 4 4 4 4 4 4 8 0 1 2 31	9F 3 3 4 2 2 4 3 0 0 21 21 24 7	5 2 6 4 4 4 0 1 1 26	4 10 20 19 9 3 2 6 0 73	1 1 0 1 6 1 0 1 1 To	1 4 2 3 1 2 1 1 1 0 15 echn	1 0 1 2 0 0 0 2 6 ical	85 0 1 0 1 0 3 0 1 1 6 Foul	BA 0 2 0 0 0 1 1 0 0 0 4 Is::N	0 -5 0 12 4 6 4 -1	1st FG% 3PT% FT% 2nd FG% 3PT% FT% 3rd FG% 3PT% FT% 4st FG% 3PT% FT% GM FG% 3PT% FT% FM FG% 3PT% FT%	7-13 1-5 2-2 6-11 3-6 4-5 5-13 2-5 8-13 4-12 1-4 8-13 22-49 7-20 22-33	53.8% 20.0% 100% 54.5% 50.0% 80% 40.0% 61.5% 25.0% 61.5% 44.9% 35.0% 66.7%
0 Trinity Baptish 33 Elizabeth Kitle 2 Aisha Sheppa 4 Dara Mabrey 5 Taja Cole 21 Lydia Rivers 40 Alex Obouh F 22 Cayla King	Flames 5 (1st 8:33) 1 10(4st 4:33) 8	30:12 21:36 19:53 37:00 40:00 29:26 02:13 19:40 Hokie 4 (3 <sup>rd</sup> 0	MA 0-6 4-8 5-9 5-11 4-5 1-6 1-1 2-3 22-49	M-A 0-3 0-0 1-4 4-9 0-0 0-1 0-0 2-3 7-20 Points	MA 4-6 2-3 9-10 5-6 1-3 1-5 0-0 0-0 22-33 from vers	0R 0 4 2 0 0 4 0 0 1 111	DR 4 0 2 4 4 4 4 0 1 1 20 Flam 17 38	TOT 4 4 4 4 4 4 8 8 0 1 2 31	3 3 4 2 2 4 3 0 21 21 24	5 2 6 4 4 4 0 1 1 26	4 10 20 19 9 3 2 6 0 73	1 1 0 1 6 1 0 1 To	1 4 2 3 1 2 1 1 1 0 15 echn	1 0 1 2 0 0 0 2 6 ical	85 0 1 0 1 0 3 0 1 1 Foul	BA 0 2 2 0 0 1 1 0 0 0 4 4 Is::N	0 -5 0 12 4 6 4 -1 4 ONE	1st FG% 3PT% FT% 2nd FG% 3PT% FT% 3rd FG% 3PT% FT% 4st FG% 3PT% FT% GM FG% 3PT% FT% FM FG% 3PT% FT%	7-13 1-5 2-2 6-11 3-6 4-5 5-13 2-5 8-13 4-12 1-4 8-13 22-49 7-20 22-33	53.8% 20.0% 100% 54.5% 50.0% 80% 40.0% 61.5% 25.0% 61.5% 44.9% 35.0% 66.7%

GAME FOUR



# THE SHORE VIRGINIA TEC

43

# CASSELL COLISEUM • BLACKSBURG, VA • NOV. 19, 2019 • ATTENDANCE: 1,110

Balanced scoring from all positions and an unselfish effort with 22 assists helped the Virginia Tech women's basketball team to an 86-43 victory over Maryland Eastern Shore Tuesday night on Carilion Clinic Court at Cassell Coliseum.

The win moves Tech to 4-0, the fourth consecutive season that the Hokies have reached that mark. The Hawks move to 1-4 with the loss.

The Hokies used a 9-0 spurt in the first quarter to seize control of the game early and would extend the lead early in the second quarter where they scored the first nine points.

Maryland Eastern Shore was led by 13 points from Makayla Adams, but struggled to find a rhythm on the offensive end, shooting just 25% for the night. The Hawks also turned the ball over 16 times.

Trinity Baptiste broke out of what might be described as a slump with no field goals over the course of the last two games, scoring a season best 20 points and adding eight rebounds. She was 7 of 10 from the field and also capitalized on the free throw line making all six attempts

Four other Tech players reached double figures, representing a balanced offensive effort where the Hokies shot 46% from the field.

Aisha Sheppard continued her excellent start to the season, scoring 18 points, on another efficient night, 7 of 10 from the field. Like Baptiste, she was 6 of 6 from the free throw line as well and grabbed seven rebounds a new career best.

Elizabeth Kitley flirted with a double-double, scoring 10 points and securing nine boards while Alex Obouh Fegue contributed 12 points off of the bench in 16 minutes and had seven rebounds of her own.

In the backcourt, Dara Mabrey added 10 points and five assists and point guard Taja Cole, the ACC leader in helpers got everyone involved, dishing out eight assists on the night.

#### GAME NOTES

-The Hokies advanced to 4-0 for the fourth consecutive season and 11th time overall. Five players recorded double digit scoring nights for the second time this season; (Baptiste 20, Sheppard 18, Obouh Fegue 12, Mabrey 10, Kitley 10).

- -Off the bench, freshmen Cayla King added eight points and four rebounds and Makayla Ennis chipped in with four points and five boards.
- -Tech owned the glass 52-27.
- -The Hokies were 14 of 15 from the free throw line, their best percentage of the season.

NC44				Ma	ırylan	11/19	V19 C	ern S assell C 20 Won	olise	um, E	lacks		a Te	ch	Off	lolals	: Brvan I	Burnette, Ashley	Attend	iration: 1:3 lance: 1,11
Maryland-Eastern Sh	nore - 43	Re	cord: 1	-4													,	,		,
			FG	3P	FT		bou		Fo		TP	AS	то	ST	Blo		+/-		ng By Pe	
NO. Name		Min	M-A	M-A	M-A	•	DR			FD	-			•	BS	BA		1st FG%	3-13	23.1%
Chioma Nkpu			0-1	0-0	0-0	1	1	2	3	0	0	0	1	1	0	1	-16	3PT% FT%	2-6 2-2	33.3%
13 Ksenia Popov 3 Brooklyn Bail		28:09	1-1 4-12	0-0	0-0	1	2	1 2	1	1	9	0	1	1	0	0	-21 -28	and FG%	4-17	23.5%
11 Adrienne Jon		23:17	1-10		0-0	1	2	3	3	1	2	0	0	0	0	0	-23	2 <sup>110</sup> FG% 3PT%		
22 Porsha Synd		23:56	1-8	0-1	5-8	0	1	1	1	4	7	2	2	2	0	3	-24	3P1% FT%	1-9 3-3	11.1%
14 Makayla Ada		22:38	5-10		0-0	0	1	1	3	0	13	0	3	0	2	0	-29	3rd FG%		
33 Amanda Carr		21:09	2-7	2-6	3-3	1	2	3	0	1	9	1	3	0	0	0	-26		5-14	35.7%
12 Rose Smith	icy	13:05	0-1	0-0	0-0	1	2	3	3	0	0	0	2	0	0	1	-15	3PT% FT%	3-6 1-2	50.0% 50%
Davona Gody	erin.	06:16	0-1	0-1	0-0	1	0	1	1	0	0	0	0	1	0	0	-8			
15 Angelique Ta		08:31	0-1	0-0	0-0	1	0	1	1	0	0	0	2	0	0	0	-5	4th FG%	2-12	16.7%
10 Jamava Blan		12:48	0-1	0-0	0-0	0	2	2	0	0	0	0	2	0	0	0	-19	3PT%	0-6	0.0%
24 Kenetria Red		04:25	0-2	0-1	1-2	0	1	1	0	1	1	0	0	0	0	0	-1	FT% GM FG%	3-6 14-56	50%
Team		0				3	3	6		Ė	0	-	0	- 1	-	-	_	GM FG%	6-27	25.0%
Totals			14-56	6-27	9-13		-	27	19	9	43	8	16	6	2	7	-43	3P1% FT%	9-13	69.2%
Totals			14-0	0-27	9-13	10	17	21	10	9	40	٠			_	-	ONE			09.2% ounds: 3. 1
/irginia Tech - 86		Re	cord: 4	L.O									Cilli	licai	· ou	iov	ONL	Della	Den Heer	zunua. o,
riigiiila reen - co		- 110	FG	3P	FT	R	eho	unds	Fo	nuls					Blo	ncks		Shootin	na By Pe	eriod
NO. Name		Min	M-A	M-A	M-A	OF	R DE	тот	PF	FD	TP	AS	то	ST	BS	BA	+/-	1st FG%	6-15	40.0%
0 Trinity Baptis	te F	22:51	7-10	0-3	6-6	3	5	8	0	4	20	2	1	0	0	0	31	3PT%	2-6	33.3%
33 Elizabeth Kitle	ey C	23:52	5-8	0-0	0-0	3	6	9	1	3	10	0	2	0	4	0	32	FT%	4-4	100%
2 Aisha Sheppa	ard G	27:17	6-11	4-8	2-2	1	6	7	1	3	18	2	4	0	0	- 1	30	2 <sup>nd</sup> FG%	9-15	60.0%
4 Dara Mabrey	G	29:31	3-9	2-8	2-2	0	- 1	- 1	1	-1	10	5	1	1	2	0	31	3PT%	2-6	33.3%
5 Taja Cole	G	26:11	0-1	0-0	0-0	0	4	4	1	3	0	8	4	0	0	0	33	FT%	4-4	100%
21 Lydia Rivers		17:09	1-8	0-1	2-2	4	2	6	0	1	4	4	0	0	1	1	12	3rd FG%	11-20	55.0%
22 Cayla King		23:41	3-11	2-9	0-0	3	1	4	3	0	8	0	0	1	0	0	20	3PT%	3-8	37.5%
40 Alex Obouh F	egue	16:08	5-8	0-0	2-3	3		7	1	2	12	0	1	1	0	0	11	FT%	4-4	100%
15 Makayla Enn	is	13:20	2-4	0-1	0-0	3	2	5	1	2	4	1	0	2	0	0	15	4th FG%	6-20	30.0%
Team						0	1	1			0		1					3PT%	1-10	10.0%
Totals			32-70	8-30	14-15	20	32	52	9	19	86	22	14	5	7	2	43	FT%	2-3	66.7%
												T	echn	nical	Fou	ls::N	ONE	GM FG%	32-70	45.7%
																		3PT%	8-30	26.7%
																		FT%	14-15	93.3%
																		Dead I	Ball Rebo	ounds: 1, 1
	Hawks	Hokie	-	Points	from		Hav	vks H	loki	es	P	eriod	by F	Perio	d S	corir	na			
Biggest lead	- 4	3 (4 <sup>th</sup> 0		Turnov	/ers		9	9	20		Ė			nd 3			OT			
Best Scoring Run	5(1 <sup>st</sup> 2:53) 1	1(2 <sup>nd</sup> 7	:36)	Paint			- 6		38		ш	wks	10	12	14	7	43			
Lead Changes	0			Secon		nce	- 6		18	_	па	WKS	10	12	14	′	43			
Times Tied	0			Fast B	reaks				6	_	Hol	kies	18	24	29	15	86			
Time with Lead	00:00	39:20	)	Bench			2	3	28	Ц							00			



# DAVIDSON VIRGINIA TECH

68

# A TECH

# CASSELL COLISEUM • BLACKSBURG, VA • NOV. 24, 2019 • ATTENDANCE: 1,256

BLACKSBURG – Four Hokies were in double figures Sunday, led by sophomore Dara Mabrey's 18 and the Virginia Tech women's basketball team outpaced Davidson 88-68 Sunday afternoon on Carilion Clinic Court at Cassell Coliseum.

With the win, the Hokies move to 5-0 for the fourth consecutive season under Kenny Brooks and the ninth time in the program's history.

#### Davidson fell to 4-2.

In what felt like a track meet in the first half, the teams but up a combined 91 points, with the Hokies holding a 17-point advantage. Tech had hit 19 of its first 29 shots from the floor, which included connecting on all four shots from beyond the arc to lead them to the advantage.

Tech's backcourt had a stellar afternoon with Mabrey leading the club in points for the first time in 2019-20, but also seeing Aisha Sheppard score 17, and Taja Cole added nine. The Hokies have come to expect around 40 points per game from the starting trio, but saw a slight uptick thanks in part to Cole's aggressive moves towards the basket. The grad student had a season high eight field goal attempts.

The pace slowed in the second half, with neither team grasping momentum.

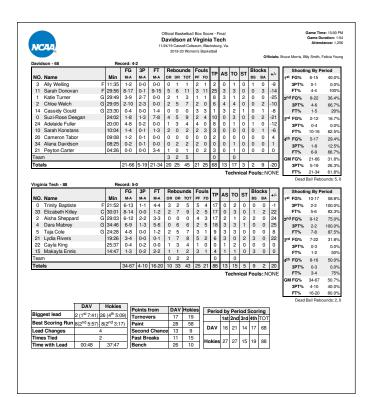
Elizabeth Kitley flirted with her first double-double, scoring 17 points and also corralling nine boards. Off the bench Lydia Rivers made her impact felt in a lot of areas, scoring just six points but recording eight rebounds, three assists, three blocks and two steals.

As a team, Tech had nine blocks, the most in a single contest this season.

Davidson's Sarah Donovan was the game's high scorer with 25. She also had 11 rebounds.

#### **GAME NOTES**

- -Dara Mabrey scored in double figures for the fifth time this season
- -Aisha Sheppard has scored 16 or more in every game this season. Her five-game streak in double digits is her career long and the most since beginning her career in 2016-17 with three straight.
- -Trinity Baptiste followed up her 20-point performance Tuesday night with another solid effort against the Wildcats with 17 points and five rebounds.





# VIRGINIA TECH BEI MONT

<u>60</u>

# OCEAN CENTER - DAYTONA BEACH, FLA. - NOV. 29, 2019 - ATTENDANCE: 173

Forward Trinity Baptiste recorded a double-double Friday afternoon as the Virginia Tech women's basketball team earned a 60-58 victory against Belmont.

With the win, the Hokies move to 6-0 for the third time under head coach Kenny Brooks. The Bruins fall to 3-3 with the loss.

Baptiste got the ball rolling for the Hokies with her four points and two rebounds in the opening minutes of play. Tech would use that start to leap out to 11-2 run for their largest lead of the first half. Belmont would hang tough and keep it close into the end of the half with the Hokies due in large part to Maura Muensterman, who would lead the Bruins with 16 points.

Tech would use the third quarter to extend their lead as two made free throws by Taja Cole caped off a 11-3 run, giving the Hokies a nine-point lead heading into the forth.

Belmont would once again battle back as they used a 9-2 run to cut Tech's lead to two with 6:49 remaining. A timely layup by Lydia Rivers, two made free throws by Aisha Sheppard and a made three by Taylor Geiman would give the Hokies seven-point lead that the Bruins could not overtake

Baptiste took her hot start and turned in an 11 point, 13 rebound performance for here first double-double of the season. Sheppard (18) and Mabrey (10) both finished the day in double figures, as Cole tallied a team high seven rebounds to go along with her four rebounds and two points.

#### **GAME NOTES**

- -Dara Mabrey scored in double figures for the fifth time this season.
- -Aisha Sheppard has scored 16 or more in every game this season. Her streak of scoring double digits in games moves to six and extends her career-long streak.
- -Trinity Baptiste has recorded double figures in scoring for the third straight game. Her 13 rebounds were also a season high and the third-highest total of her career.
- -Taylor Geiman tallied six points in the first game of her career
- -Lydia Rivers lead Tech off bench with 7 points on 3 of 4 shooting, adding five rebounds and three assists

11/29/	2019 at	Virg	inia Te	etball E ch vs. E tona Bea	Belmon'	t	Ocean	Cen	ter					
VISITORS: Virginia Tech (6-0)														
# Player Name		FGM-A	3PM-A	FTM-A	OREB	DREB	REB	PF	TP	AST	то	BLK	STL	MIN
00 Baptiste, Trinity	*	5-12	0-1	1-2	3	10	13	2	11	0	0	0	0	29
02 Sheppard, Aisha	*	6-16	1-6	5-6	0	7	7	4	18	1	1	0	0	37
04 Mabrey,Dara	*	4-8	0-2	2-2	0	2	2	0	10	2	2	0	0	29
05 Cole, Taja	*	0-10	0-3	2-2	1	3	4	2	2	7	1	0	1	35
33 Kitley,Elizabeth	*	3-7	0-0	0-0	0	2	2	4	6	0	1	0	0	18
15 Ennis,Makayla		0-0	0-0	0-0	1	0	1	0	0	0	1	0	0	5
21 Rivers,Lydia		3-4	1-1	0-0	1	4	5	1	7	3	1	3	2	27
22 King,Cayla		0-3	0-3	0-0	0	0	0	1	0	0	0	0	0	8
35 Geiman, Taylor		1-3	1-3	3-4	2	0	2	1	6	0	0	0	1	12
TM TEAM					0	1	1	0			0			
Totals		22-63	3-19	13-16	8	29	37	15	60	13	7	3	4	200
TOTAL FG% 1st Qtr : 35.3%	2nd Q	tr : 46	.7%	3rd Qti	r : 27	.8%	4th	Qti	r : :	30.8%		Game	: 34.	9%
3-Pt. FG% 1st Qtr : 14.3%	2nd Q	tr : 0%		3rd Qti	r : 50	.0%	4th	Qti	r : :	20.0%		Game	: 15.	8%
F Throw% 1st Qtr : 0%	2nd Q	tr : 10	0.0%	3rd Qti	r : 10	0.0%	4th	Qti	r : 1	70.0%		Game	: 81.	3%
HOME TEAM: Belmont (3-3)														
HOME TEAM: Belmont (3-3) # Player Name		FGM-A	3PM-A	FTM-A	OREB	DREB	REB	PF	TP	AST	то	BLK	STL	MIN
	*	FGM-A 0-1	3PM-A 0-0	FTM-A 1-2	OREB 3	6	9	2	1	AST 0	3	BLK 0	STL 0	MIN 28
# Player Name	*													
# Player Name 20 Chinn,Conley		0-1	0-0	1–2	3	6	9	2	1	0	3	0	0	28
# Player Name  20 Chinn,Conley 22 Cook,Maddie 30 Harmeyer,Ellie 31 Muensterman,Maura	*	0-1 4-10 3-15 4-9	0-0 0-0 2-8 3-7	1-2 0-0 2-2 5-7	3 0 0	6 3 10 1	9 3 10 1	2 4 2	1 8 10 16	0 2 1 3	3 3 4 1	0 0 0	0 0 1 1	28 31 34 34
# Player Name  20 Chinn,Conley 22 Cook,Maddie 30 Harmeyer,Ellie	*	0-1 4-10 3-15	0-0 0-0 2-8	1-2 0-0 2-2	3 0 0	6 3 10	9 3 10	2 4 2	1 8 10	0 2	3 3 4	0 0	0 0 1	28 31 34
# Player Name 20 Chinn,Conley 22 Cook,Maddie 30 Harmeyer,Ellie 31 Muensterman,Maura 55 Wright,Maddie 23 Baird,Nikki	*	0-1 4-10 3-15 4-9 3-8 0-0	0-0 0-0 2-8 3-7 1-3 0-0	1-2 0-0 2-2 5-7 0-0 0-0	3 0 0	6 3 10 1 3 2	9 3 10 1 5	2 4 2 1 2	1 8 10 16 7 0	0 2 1 3 1	3 3 4 1 2 0	0 0 0 0 0	0 0 1 1	28 31 34 34 25 9
# Player Name  20 Chinn, Conley 22 Cook, Maddie 30 Harmeyer, Ellie 31 Muensterman, Maura 55 Wright, Maddie 23 Baird, Nikki 24 Britzmann, Kiki	*	0-1 4-10 3-15 4-9 3-8 0-0 3-4	0-0 0-0 2-8 3-7 1-3 0-0 0-0	1-2 0-0 2-2 5-7 0-0 0-0 1-2	3 0 0 2 0	6 3 10 1 3 2 4	9 3 10 1 5 2 4	2 4 2 1 2 0 3	1 8 10 16 7 0 7	0 2 1 3 1 0	3 3 4 1 2 0	0 0 0 0 0 0 0 0	0 0 1 1 0 0	28 31 34 34 25 9 22
# Player Name  20 Chinn,Conley	*	0-1 4-10 3-15 4-9 3-8 0-0 3-4 0-2	0-0 0-0 2-8 3-7 1-3 0-0 0-0	1-2 0-0 2-2 5-7 0-0 0-0 1-2 0-0	3 0 0 2 0 0	6 3 10 1 3 2 4 0	9 3 10 1 5 2 4 0	2 4 2 1 2 0 3	1 8 10 16 7 0 7	0 2 1 3 1 0 1	3 3 4 1 2 0 0	0 0 0 0 0 0 0 0 0 0 0 0	0 0 1 1 0 0 0	28 31 34 34 25 9 22 4
# Player Name  20 Chinn,Conley. 22 Cook,Maddie. 30 Harmsyer,Ellie. 31 Muensternan,Maura. 55 Wright,Maddie. 22 Baird,Nikki. 24 Britzmann,Kiki. 25 Smith,Grace. 34 Browning,Cam.	*	0-1 4-10 3-15 4-9 3-8 0-0 3-4	0-0 0-0 2-8 3-7 1-3 0-0 0-0	1-2 0-0 2-2 5-7 0-0 0-0 1-2	3 0 0 0 2 0 0	6 3 10 1 3 2 4 0	9 3 10 1 5 2 4 0	2 4 2 1 2 0 3 1	1 8 10 16 7 0 7	0 2 1 3 1 0	3 3 4 1 2 0 0	0 0 0 0 0 0 0 0	0 0 1 1 0 0	28 31 34 34 25 9 22
# Player Name  28 Chinn,Conley. 22 Cook,Waddie. 30 Harmeyer,Ellie. 31 Muensternan,Maura. 55 Wright, Maddie. 22 Baird,Nikki. 23 Baird,Nikki. 24 Britzmann,Kiki. 35 Smith,Grace. 36 Bromning,Cam.	*	0-1 4-10 3-15 4-9 3-8 0-0 3-4 0-2 4-7	0-0 0-0 2-8 3-7 1-3 0-0 0-0 0-2 1-2	1-2 0-0 2-2 5-7 0-0 0-0 1-2 0-0 0-0	3 0 0 2 0 0 0 2	6 3 10 1 3 2 4 0 1 4	9 3 10 1 5 2 4 0 1 7	2 4 2 1 2 0 3 1 2	1 8 10 16 7 0 7 0 9	0 2 1 3 1 0 1 0	3 3 4 1 2 0 0 0 2	0 0 0 0 0 0	0 0 1 1 0 0 0	28 31 34 34 25 9 22 4 13
# Player Name  20 Chinn,Conley. 22 Cook,Maddie. 30 Harmsyer,Ellie. 31 Muensternan,Maura. 55 Wright,Maddie. 22 Baird,Nikki. 24 Britzmann,Kiki. 25 Smith,Grace. 34 Browning,Cam.	*	0-1 4-10 3-15 4-9 3-8 0-0 3-4 0-2	0-0 0-0 2-8 3-7 1-3 0-0 0-0	1-2 0-0 2-2 5-7 0-0 0-0 1-2 0-0	3 0 0 0 2 0 0	6 3 10 1 3 2 4 0	9 3 10 1 5 2 4 0	2 4 2 1 2 0 3 1	1 8 10 16 7 0 7 0 9	0 2 1 3 1 0 1	3 3 4 1 2 0 0	0 0 0 0 0 0 0 0 0 0 0 0	0 0 1 1 0 0 0	28 31 34 34 25 9 22 4
# Player Name  20 Chinn, Conley	* * * *	0-1 4-10 3-15 4-9 3-8 0-0 3-4 0-2 4-7 21-56	0-0 0-0 2-8 3-7 1-3 0-0 0-0 0-2 1-2 7-22	1-2 0-0 2-2 5-7 0-0 0-0 1-2 0-0 0-0	3 0 0 2 0 0 0 3 8	6 3 10 1 3 2 4 0 1 4 3 4	9 3 10 1 5 2 4 0 1 7	2 4 2 1 2 0 3 1 2 0 17	1 8 10 16 7 0 7 0 9	0 2 1 3 1 0 1 0	3 3 4 1 2 0 0 0 2	0 0 0 0 0 0 0 0	0 0 1 1 0 0 0	28 31 34 34 25 9 22 4 13
# Player Name  20 Chinn, Conley	* * * * 2nd 2nd	0-1 4-10 3-15 4-9 3-8 0-0 3-4 0-2 4-7 21-56 Qtr: 4	0-0 0-0 2-8 3-7 1-3 0-0 0-0 0-2 1-2 7-22	1-2 0-0 2-2 5-7 0-0 0-0 1-2 0-0 0-0 9-13 3rd Qt 3rd Qt	3 0 0 2 0 0 0 3 8	6 3 10 1 3 2 4 0 1 4 34	9 3 10 1 5 2 4 0 1 7 42 4th	2 4 2 1 2 0 3 1 2 0 17 Qtr	1 8 10 16 7 0 7 0 9 58 : : 5 5 : : 5 5 5 5 5 5 5 5 5 5 5 5	0 2 1 3 1 0 1 0 8 i7.1%	3 3 4 1 2 0 0 0 2	0 0 0 0 0 0 0 0 0	0 0 1 1 0 0 0 1 0 3	28 31 34 34 25 9 22 4 13 200
# Player Name  20 Chinn, Conley. 22 Cook, Maddie. 30 Harmeyer, Ellie. 31 Muensterman, Maura. 55 Wright, Maddie. 23 Baird, Nikki. 24 Britzmann, Kiki. 25 Smith, Grace. 34 Browning, Cam. Totals.  TOTAL FG% 1st Otr : 33.3%	* * * * 2nd 2nd	0-1 4-10 3-15 4-9 3-8 0-0 3-4 0-2 4-7 21-56	0-0 0-0 2-8 3-7 1-3 0-0 0-0 0-2 1-2 7-22	1-2 0-0 2-2 5-7 0-0 0-0 1-2 0-0 0-0 9-13	3 0 0 2 0 0 0 3 8	6 3 10 1 3 2 4 0 1 4 34	9 3 10 1 5 2 4 0 1 7 42 4th	2 4 2 1 2 0 3 1 2 0 17 Qtr	1 8 10 16 7 0 7 0 9 58 : : 5 5 : : 5 5 5 5 5 5 5 5 5 5 5 5	0 2 1 3 1 0 1 0 8	3 3 4 1 2 0 0 0 2	0 0 0 0 0 0 0 0 0	0 0 1 1 0 0 0 1 0	28 31 34 34 25 9 22 4 13 200
20 Chinn, Conley	* * * * 2nd 2nd	0-1 4-10 3-15 4-9 3-8 0-0 3-4 0-2 4-7 21-56 Qtr: 4	0-0 0-0 2-8 3-7 1-3 0-0 0-0 0-2 1-2 7-22	1-2 0-0 2-2 5-7 0-0 0-0 1-2 0-0 0-0 9-13 3rd Qt 3rd Qt	3 0 0 2 0 0 0 3 8	6 3 10 1 3 2 4 0 1 4 34	9 3 10 1 5 2 4 0 1 7 42 4th	2 4 2 1 2 0 3 1 2 0 17 Qtr	1 8 10 16 7 0 7 0 9 58 : : 5 5 : : 5 5 5 5 5 5 5 5 5 5 5 5	0 2 1 3 1 0 1 0 8 i7.1%	3 3 4 1 2 0 0 0 2	0 0 0 0 0 0 0 0 0	0 0 1 1 0 0 0 1 0 3	28 31 34 34 25 9 22 4 13 200



**GAME SEVEN** 



# OCEAN CENTER - DAYTONA BEACH, FLA. - NOV. 30, 2019 - ATTENDANCE: 213

Dara Mabrey knocked down six 3-pointers and Tech made a late push, but ultimately were could not overcome Georgia, falling 77-72 in the second game of the Daytona Beach Invitational Saturday afternoon.

The loss was Tech's first of the season moving the Hokies' record to 6-1, while Georgia advanced to 6-2 with its second win in as many days.

The game got off to a sloppy start for the Hokies who racked up eight turnovers in the opening 10 minutes, a trend that would plague the squad all afternoon.

After trailing much of the game, Tech made a push in the second quarter to retake the lead and head into the locker room up a couple of buckets, 33-29. Mabrey scored the team's final 10 points of the half.

But Georgia would be the aggressor in the third quarter, opening up an 8-0 run and starting the quarter by making five of its first six shots.

All afternoon, the Bulldogs took advantage of their opportunities from the free throw line, going 20 of 26.

The Hokies ultimately turned the ball over 22 times, a season-high which allowed Georgia to have 20 points off turnovers, curiously one of the only categories where they had an advantage. Tech had more rebounds (44-26), shot a better percentage from the floor (46% to 44%) and had a huge advantage from beyond the arc with 10 triples to the Bulldogs' one. Georgia scored 44 points in the paint to Tech's 26.

Taja Cole (17) and Aisha Sheppard (12) were also in double figures for the Hokies, while forwards Trinity Baptiste and Elizabeth Kitley combined to add 17. Tech got just two points from its bench on 0-6 shooting.

Georgia was led by point guard Gabby Conally who scored an efficient 22 points, going 7 of 12 from the floor and a perfect 7 of 7 from the free throw line. Jenna Staiti and Que Morrison were also in double figures with 16 and 10 points respectively.

#### **GAME NOTES**

-Dara Mabrey's 24 points is her second highest single game and the six tripled tied her career best. The sophomore is averaging 14.6 points per game and now has 99 career 3's.

-Aisha Sheppard continued her streak of double digits games with her 12-point effort Saturday. Her seven-game streak in double digits is her career long and the most since beginning her career in 2016-17 with three straight.

	Offic	cial Bask	etball B		Game Virginia			· Fir	al St	atisti	cs				
	1	1/30/19	1:15 PM					)cea	ın Ce	nter					
Ge	eorgia 77 • 6-2														
			Total	3-Ptr			ound	ds							
##	Player		FG-FGA	FG-FGA	FT-FTA	Off	Def	Tot	PF	TP	Α	ТО	Blk	StI	Min
02	Gabby Connally		7-12	1-2	7-7	0	2	2	3	22	3	2	0	3	40
03	Stephanie Paul		3-10	0-0	3-4	4	1	5	4	9	2	0	0	1	28
10	Caitlin Hose		0-1	0-1	1-2	0	1	1	0	1	1	1	0	2	12
11	Maya Caldwell		3-13	0-3	3-3	1	1	2	3	9	3	0	0	2	33
14	Jenna Staiti		7-12	0-1	2-4	0	1	1	2	16	0	3	1	1	26
12	Kaila Hubbard		3-5	0-0	0-0	0	1	1	0	6	0	- 1	0	0	12
22	Malury Bates		1-3	0-0	0-0	0	5	5	0	2	0	1	2	0	10
23	Que Morrison		3-6	0-0	4-5	0	3	3	2	10	4	1	0	2	35
35	Javyn Nicholson		1-2	0-0	0-1	2	0	2	1	2	0	1	0	1	4
	Team					2	2	4							
	Totals		28-64	1-7	20-26	9	17	26	15	77	13	10	3	12	200
															3.1
Vii	rginia Tech 72 • 6-1		T-4-1	2 Dt-		D-1									
	•		Total	3-Ptr			ound	1	DE	TO		то.	DIII	oul	
##	Player		FG-FGA	FG-FGA	FT-FTA	Off	Def	Tot		TP	A	TO	Blk	Stl	Min
##	Player Baptiste,Trinity	:	FG-FGA 4-8	FG-FGA 1-2	0-0	Off 3	Def 7	Tot 10	5	9	3	3	1	1	Min 23
## 00 02	Player Baptiste,Trinity Sheppard,Aisha	*	FG-FGA 4-8 4-7	FG-FGA 1-2 2-4	0-0 2-2	Off 3 0	Def 7 2	Tot 10 2	5	9	3	3	1	1	Min 23 33
## 00 02 04	Player Baptiste,Trinity Sheppard,Aisha Mabrey,Dara		FG-FGA 4-8 4-7 9-13	FG-FGA 1-2 2-4 6-9	0-0 2-2 0-0	Off 3 0 0	7 2 0	Tot 10 2 0	5 2 4	9 12 24	3 1 0	3 1	1 0 0	1 0 0	Min 23 33 33
## 00 02 04 05	Player Baptiste,Trinity Sheppard,Aisha Mabrey,Dara Cole,Taja	:	FG-FGA 4-8 4-7 9-13 7-15	FG-FGA 1-2 2-4 6-9 1-2	0-0 2-2 0-0 2-4	Off 3 0 0	7 2 0 4	Tot 10 2 0 4	5 2 4 3	9 12 24 17	3 1 0 6	3 1 5	1 0 0	1 0 0	Min 23 33 33 38
## 00 02 04 05 33	Player Baptiste,Trinity Sheppard,Aisha Mabrey,Dara Cole,Taja Kitley,Elizabeth	:	FG-FGA 4-8 4-7 9-13 7-15 2-7	1-2 2-4 6-9 1-2 0-0	0-0 2-2 0-0 2-4 4-8	Off 3 0 0 0 3	7 2 0 4 6	Tot 10 2 0 4 9	5 2 4 3 4	9 12 24 17 8	3 1 0 6 1	3 1 5 5	1 0 0 1 1	1 0 0 1	Min 23 33 33 38 27
## 00 02 04 05 33 21	Player Baptiste,Trinity Sheppard,Aisha Mabrey,Dara Cole,Taja Kitley,Elizabeth Rivers,Lydia	:	FG-FGA 4-8 4-7 9-13 7-15	FG-FGA 1-2 2-4 6-9 1-2	0-0 2-2 0-0 2-4	Off 3 0 0	7 2 0 4	Tot 10 2 0 4	5 2 4 3	9 12 24 17	3 1 0 6	3 1 5	1 0 0	1 0 0	Min 23 33 33 38
## 00 02 04 05 33	Player Baptiste,Trinity Sheppard,Aisha Mabrey,Dara Cole,Taja Kitley,Elizabeth	:	FG-FGA 4-8 4-7 9-13 7-15 2-7 0-4	FG-FGA 1-2 2-4 6-9 1-2 0-0 0-0	0-0 2-2 0-0 2-4 4-8 2-4	Off 3 0 0 0 3 3	Def 7 2 0 4 6 4	Tot 10 2 0 4 9 7	5 2 4 3 4 4	9 12 24 17 8 2	3 1 0 6 1 2	3 1 5 5 3	1 0 0 1 1 1	1 0 0 1 0	Min 23 33 33 38 27 29
## 00 02 04 05 33 21 22	Player Baptiste, Trinity Sheppard, Aisha Mabrey, Dara Cole, Taja Kitley, Elizabeth Rivers, Lydia King, Cayla	:	FG-FGA 4-8 4-7 9-13 7-15 2-7 0-4 0-0	FG-FGA 1-2 2-4 6-9 1-2 0-0 0-0	0-0 2-2 0-0 2-4 4-8 2-4 0-0	Off 3 0 0 0 3 3 2	7 2 0 4 6 4	Tot 10 2 0 4 9 7 3	5 2 4 3 4 4 0	9 12 24 17 8 2	3 1 0 6 1 2	3 3 1 5 5 3 0	1 0 0 1 1 0 0	1 0 0 1 0 0	Min 23 33 33 38 27 29 6
## 00 02 04 05 33 21 22	Player Baptiste, Trinity Sheppard, Aisha Mabrey, Dara Cole, Taja Kitley, Elizabeth Rivers, Lydia King, Cayla Geiman, Taylor	:	FG-FGA 4-8 4-7 9-13 7-15 2-7 0-4 0-0	FG-FGA 1-2 2-4 6-9 1-2 0-0 0-0	0-0 2-2 0-0 2-4 4-8 2-4 0-0	Off 3 0 0 0 3 3 2	7 2 0 4 6 4 1	Tot 10 2 0 4 9 7 3	5 2 4 3 4 4 0	9 12 24 17 8 2	3 1 0 6 1 2	3 3 1 5 5 3 0	1 0 0 1 1 0 0	1 0 0 1 0 0	Min 23 33 38 27 29 6 11
## 00 02 04 05 33 21 22 35	Player Baptiste, Trinity Sheppard, Aisha Mabrey, Dara Cole, Taja Kitley, Elizabeth Rivers, Lydia King, Cayla Geiman, Taylor Team	:	FG-FGA 4-8 4-7 9-13 7-15 2-7 0-4 0-0 0-2	FG-FGA 1-2 2-4 6-9 1-2 0-0 0-0 0-0	0-0 2-2 0-0 2-4 4-8 2-4 0-0 0-0	Off 3 0 0 0 3 3 2 0 4	Def 7 2 0 4 6 4 1 1	Tot 10 2 0 4 9 7 3 1 8	5 2 4 3 4 4 0 1	9 12 24 17 8 2 0	3 1 0 6 1 2 1 0	3 3 1 5 5 3 0 2	1 0 0 1 1 0 0	1 0 0 0 1 1 3	Min 23 33 33 38 27 29 6 11
## 00 02 04 05 33 21 22 35	Player Baptiste, Trinity Sheppard, Aisha Mabrey, Dara Cole, Taja Kitley, Elizabeth Riivers, Lydia King, Cayla Geiman, Taylor Team Totals	2nd: 9-17	FG-FGA 4-8 4-7 9-13 7-15 2-7 0-4 0-0 0-2 26-56	FG-FGA 1-2 2-4 6-9 1-2 0-0 0-0 0-0 0-2 10-19 3rd: 5-13	0-0 2-2 0-0 2-4 4-8 2-4 0-0 0-0	Off 3 0 0 0 3 3 2 0 4	Def 7 2 0 4 6 4 1 1 4 29	Tot 10 2 0 4 9 7 3 1 8 44	5 2 4 3 4 4 0 1	9 12 24 17 8 2 0 0	3 1 0 6 1 2 1 0	3 3 1 5 5 3 0 2	1 0 0 1 1 1 0 0 0	1 0 0 0 1 1 3	Min 23 33 33 38 27 29 6 11
## 00 02 04 05 33 21 22 35 Offii Tec Atte	Player Baptiste, Trinity Sheppard, Aisha Mabrey, Dara Cole, Taja Kitley, Elizabeth Rivers, Lydia King, Cayla Geiman, Taylor Team Totals 18-15 (6: 4-12 33.3% 58-56 4-11 100.0%	2nd: 9-17 3-8 1-2 stensen, Al	FG-FGA 4-8 4-7 9-13 7-15 2-7 0-4 0-0 0-2 26-56 52-9% 80.0% exis Perez	FG-FGA 1-2 2-4 6-9 1-2 0-0 0-0 0-2 10-19 3rd: 5-13 2-4 4-10	0-0 2-2 0-0 2-4 4-8 2-4 0-0 0-0	Off 3 0 0 0 3 3 2 0 4	Def 7 2 0 4 6 4 1 1 4 29	Tot 10 2 0 4 9 7 3 1 8 44	5 2 4 3 4 4 0 1	9 12 24 17 8 2 0 0	3 1 0 6 1 2 1 0	3 3 1 5 5 3 0 2	1 0 0 1 1 1 0 0 0	1 0 0 0 1 1 3	Min 23 33 33 38 27 29 6 11 200 Deadball lebounds
## 00 02 04 05 33 21 22 35 Offfii Tec Atte	Player Baptiste, Trinity Sheppard, Aisha Mabrey, Dara Cole, Taja Kitley, Elizabeth Rivers, Lydia King, Cayla Geiman, Taylor Team Totals Lst-F6 & 412 33.3% 56 %: 1-1 100.0% FT %: 2-2 100.0% Localiss Billy Smith, Meta Chris	2nd: 9-17 3-8 1-2 stensen, Al	FG-FGA 4-8 4-7 9-13 7-15 2-7 0-4 0-0 0-2 26-56 52-9% 80.0% exis Perez	FG-FGA 1-2 2-4 6-9 1-2 0-0 0-0 0-0 0-2 10-19 3rd: 5-13 2-4 4-10 a.	0-0 2-2 0-0 2-4 4-8 2-4 0-0 0-0	Off 3 0 0 0 3 3 2 0 4	Def 7 2 0 4 6 4 1 1 4 29	Tot 10 2 0 4 9 7 3 1 8 44	5 2 4 3 4 4 0 1	9 12 24 17 8 2 0 0	3 1 0 6 1 2 1 0	3 3 1 5 5 3 0 2	1 0 0 1 1 1 0 0 0	1 0 0 0 1 1 3	Min 23 33 33 38 27 29 6 11 200 Deadball lebounds
## 00 02 04 05 33 21 22 35 Offlic Tec Atte	Player Baptiste, Trinity Sheppard, Aisha Mabrey, Dara Cole, Taja Kitley, Elizabeth Rivers, Lydia Geiman, Taylor Team Totals Ls- EG & 6-12 33.3% 50 %: 6-1 100.0% FT %: 22 100.0% Louisc Billy Smith, Meta Chrishnical fouls: Georgia-None. Indiance: 213 9 Daylona Beach Invitationa	2nd: 9-17 3-8 3-8 stensen, Al	FG-FGA 4-8 4-7 9-13 7-15 2-7 0-4 0-0 0-2 26-56 52.9% 50.0% exis Perez ch-Cole, Taj	FG-FGA 1-2 2-4 6-9 1-2 0-0 0-0 0-0 0-2 10-19 3rd: 5-13 2-4 4-10 a.	0-0 2-2 0-0 2-4 4-8 2-4 0-0 0-0 10-18	Off 3 0 0 0 3 3 2 0 4	Def 7 2 0 4 6 4 1 1 4 29	Tot 10 2 0 4 9 7 3 1 8 44	5 2 4 3 4 4 0 1	9 12 24 17 8 2 0 0	3 1 0 6 1 2 1 0	3 3 1 5 5 3 0 2	1 0 0 1 1 1 0 0 0	1 0 0 0 1 1 3	Min 23 33 33 38 27 29 6 11 200 Deadball lebounds

# **GAME EIGHT - BIG TEN/ACC CHALLENGE**



# PURDUE VIRGINIA TECH

# CASSELL COLISEUM • BLACKSBURG, VA • DEC. 5, 2019 • ATTENDANCE: 1,282

The Virginia Tech women's basketball team ran away from Purdue 67-54 Thursday night in the Big Ten/ACC Challenge against Purdue on Carilion Clinic Court at Cassell Coliseum.

The win brings the program's record to 7-6 in the competition all-time and advanced Kenny Brooks' squad to 7-1 on the season.

Purdue fell to 6-2.

Tech would never trail Thursday, as the Hokies got off to a quick start, scoring a basket on the first possession of the game through Elizabeth Kitley's jumper in the post and would go on to score nine of the game's first 13 points.

Sophomore Dara Mabrey connected on two first quarter 3's as she continues to climb the charts in that category.

At the half, the teams were seperated by just two points, after the Hokies were held to their lowest total after 20 minutes. In the third, the Hokies scored the first nine points behind buckets from Taja Cole, Mabrey, Lydia Rivers and Kitley. The Boilermakers would counter with a run of their own to keep the game close.

The game tilted firmly in the favor of the Hokies in the third quarter when Aisha Sheppard sparked a 10-2 run with seven points of her own. The junior, who leads the team in scoring finished with 17, with 15 coming after the break.

Tech sealed the victory with a 10-0 run in the fourth to take a 15-point lead, the largest of the night and Cole and Sheppard both scored late to salt it away.

Tamara Farquhar led all scorers in the game with 18 points and also added six rebounds. As a team, the Boilermakers shot 40% and committed 16 turnovers.

#### INSIDE THE BOX SCORE

Tech did not allow a 3-point field goal for the first time this season. Purdue went 0 for 3 from beyond the arc. The Hokies knocked down seven triples in the game.

The Boilermakers outscored Tech 34-36 in the paint.

The Hokies won the battle on the boards 39-31.

#### **GAME NOTES**

- -Lydia Rivers, a grad transfer from nearby Radford earned her first start as a Hokie in the contest. She had five points and six rebounds.
- -Freshman G/F Taylor Geiman made her Cassell Coliseum debut and registered an assist in nine minutes of game time.
- -With her 17 points, guard Dara Mabrey has now scored in double figures in all eight games this season. Mabrey climbed the charts to number nine all-time at Virginia Tech with 103 made 3-pointers in her career. She ascended to that position in just 42 games.
- -Trinity Baptiste recorded the second double-double of the season and her 10th overall with 13 points and a game-high 12 rebounds off of the bench.

NO.	ue - 54							urdu 19 Cas	e at	Virg	jinia m, Bla	Te acksb	urg, VA									iration: 1:4 dance: 1,28
NO. 32 1								2019-	20 Wo	men's	Basi	cetbal				Officia	als: De	enise B	rooks, Thor	nas D	anaher, L	uis Gonzale
32 1	M		Re	cord: 6	-2 3P	FT	Re	bour	nds	Fo	uls					Blo	cks		Sh	ootir	ng By P	eriod
1	Name		Min	M-A	M-A	M-A	OR	DR	тот	PF	FD	TP	AS	то	ST	BS	ВА	+/-	1 <sup>st</sup> FG	96	6-12	50.0%
	Ae'Rianna Ha		30:40		0-0	2-2	1	6	7	4	2	12	1	2	1	3	0	-5	3P		0-0	0.0%
11	Karissa McLa					2-2	0	1	1	0	1	6	7	2	0	0	0	-9	FT	-	1-2	50%
	Dominique O					0-1	2	3	5	4	1	6	0	2	2	0	2	-8	2 <sup>nd</sup> FG		6-18	33.3%
	Kayana Trayl			1-1	0-0	2-2	0	2	2	3	1	4	3	5	0	0	0	1	3P		0-3	0.0%
25	Tamara Farq					2-3	4	2	6	0	3	18	1	2	0	1	1	-6	FT		2-2	100%
12	Roxane Make		22:55		0-0	0-2	0	3	3	3	4	2	2	0	1	0	0	-4	3 <sup>rd</sup> FG		6-12	50.0%
45 5	Fatou Diagne Cassidy Hard		18:02		0-0	0-0	1	2	3	2	0	6	0	1	1	0	0	-11 -13	3P		0-1	0.0%
35	Rickie Woltm		01:27	0-1	0-0	0-0	0	0	0	2	0	0	0	1	0	0	0	-13	FT		5-8	62.5%
22	Jenelle Grant		05:51	0-0	0-0	0-0	0	1	1	0	0	0	0	0	0	0	0	-7	4 <sup>th</sup> FG	-	5-15	33.3%
	Nyagoa Gony		00:42		0-0	0-0	0	0	0	0	1	0	0	0	0	0	0	-/	3P		0-3	0.0%
Tean		<u> </u>	00.42	0-0	0-0	0-0	1	2	3	0	-	0	U	0	U	U	U	U	FT		0-0	0%
				23-57	7 0-7	8-12	9	22	31	19		54		16	5	6	3	40	GM FG		23-57	40.4%
Tota	lis			23-5	0-7	8-12	9	22	31	19	14	54	14			_	_	-13 ONE	3P		0-7 8-12	0.0%
	Name Lydia Rivers		Min 16:32	M-A 2-5	M-A	M-A		R DR	1 TO	T PI		TF 5	AS 1	TO 1	ST	BS O	BA 1	+/-	1 <sup>st</sup> FG		8-14 2-5	57.1% 40.0%
21										2		7							3P			40.0% 100%
	Elizabeth Kitle Aisha Sheppa			3-10	0-0	1-2		1 4	5				2	1	1	2	2					
								1 2	- 4				7 1	5			0	16			2-2	00.40/
				6-13	2-8			1 3	4	1	2	17		5	2	0	0	12	2 <sup>nd</sup> FG	%	3-13	23.1%
4	Dara Mabrey	0	36:29	6-12	4-8	1-2	1	0 1	- 1	1	4	17 17	7 3	1	2 0	0	2	12 13	2 <sup>nd</sup> FG 3P	% <b>T</b> %	3-13 1-6	16.7%
4 5	Dara Mabrey Taja Cole	0	36:29 33:00	6-12 3-9	4-8 0-1			0 1	1 4	1 1	4 3	17 17 8	7 3 5	1 3	2 0 3	0 0	0	12 13 8	2 <sup>nd</sup> FG 3P FT	% T% %	3-13 1-6 2-2	16.7% 100%
4 5 0	Dara Mabrey	0	36:29	6-12	4-8	1-2	1 1	0 1	- 1	1 1	4 3	17 17	7 3 5 3 1	1	2 0	0	2	12 13	2 <sup>nd</sup> FG 3P FT 3 <sup>rd</sup> FG	% T% % %	3-13 1-6 2-2 8-15	16.7% 100% 53.3%
4 5 0 22	Dara Mabrey Taja Cole Trinity Baptist Cayla King	e G	36:29 33:00 29:44 06:49	6-12 3-9 4-7	4-8 0-1 1-2	1-2 2-2 4-4		0 1 1 3 9	1 4	1 1 1 3	4 3	17 17 8	7 3 5 5 3 1 0	3	2 0 3 0	0 0 0	0	12 13 8 2	2 <sup>nd</sup> FG 3P FT 3 <sup>rd</sup> FG 3P	% T% % % T%	3-13 1-6 2-2 8-15 3-6	16.7% 100% 53.3% 50.0%
4 5 0 22 35	Dara Mabrey Taja Cole Trinity Baptist Cayla King Taylor Geima	e n	36:29 33:00 29:44	6-12 3-9 4-7 0-0	4-8 0-1 1-2 0-0	1-2 2-2 4-4 0-0	: :	0 1 1 3 3 9 0 0	1 4 12 0	1 1 1 2 3	2 4 3 4 0	17 17 8 13	7 3 5 3 1 0 1 1	1 3 3 0	2 0 3 0	0 0 0 1	2 0 1 0	12 13 8 2 -3	2 <sup>nd</sup> FG 3P' FT' 3 <sup>rd</sup> FG 3P FT'	% T% % % T%	3-13 1-6 2-2 8-15 3-6 3-6	16.7% 100% 53.3% 50.0% 50%
4 5 0 22 35	Dara Mabrey Taja Cole Trinity Baptist Cayla King Taylor Geima Makayla Enni	e n	36:29 33:00 29:44 06:49 09:03	6-12 3-9 4-7 0-0 0-3	4-8 0-1 1-2 0-0 0-1	1-2 2-2 4-4 0-0		0 1 1 3 3 9 0 0	1 4 12 0	1 1 1 2 3 1	2 4 3 4 0	17 17 8 13 0	7 3 5 3 1 0 1 0 0	1 3 3 0 0	2 0 3 0 0	0 0 0 1 0	2 0 1 0	12 13 8 2 -3 8	2 <sup>nd</sup> FG 3P FT 3 <sup>rd</sup> FG 3P FT 4 <sup>th</sup> FG	% T% % % T% %	3-13 1-6 2-2 8-15 3-6 3-6 5-17	16.7% 100% 53.3% 50.0% 50% 29.4%
4 5 0 22 35 15	Dara Mabrey Taja Cole Trinity Baptist Cayla King Taylor Geima Makayla Enni	e n	36:29 33:00 29:44 06:49 09:03	6-12 3-9 4-7 0-0 0-3	4-8 0-1 1-2 0-0 0-1 0-0	1-2 2-2 4-4 0-0 0-0	: :	0 1 1 3 3 9 0 0 0 0	1 4 12 0 0 0	1 1 1 2 3 1 1 0	2 4 3 4 0 1	17 17 8 13 0 0 0	7 3 5 3 1 0 1 0 0 0 0 0 0 0 0 0 0 0 0 0 0 0 0	1 3 3 0 0	2 0 3 0 0	0 0 0 1 0	2 0 1 0	12 13 8 2 -3 8	2 <sup>nd</sup> FG 3P' FT' 3 <sup>rd</sup> FG 3P FT'	% T% % % T% % T%	3-13 1-6 2-2 8-15 3-6 3-6	16.7% 100% 53.3% 50.0% 50%
4 5 0 22 35 15 Tean	Dara Mabrey Taja Cole Trinity Baptist Cayla King Taylor Geima Makayla Enni	e n	36:29 33:00 29:44 06:49 09:03	6-12 3-9 4-7 0-0 0-3 0-0	4-8 0-1 1-2 0-0 0-1 0-0	1-2 2-2 4-4 0-0 0-0	: :	0 1 1 3 3 9 0 0 0 0 0 0	1 4 12 0 0 0	1 1 1 2 3 1 1 0	2 4 3 4 0 1 0	17 17 8 13 0 0 0 0	7 3 5 5 3 1 0 1 0 1 0 7 14	1 3 3 0 0 0 1 15	2 0 3 0 0 0 0	0 0 0 1 0 0 0	2 0 1 0 0 0	12 13 8 2 -3 8 -2	2 <sup>nd</sup> FG 3P' FT' 3 <sup>rd</sup> FG 3P' FT' 4 <sup>th</sup> FG 3P' FT'	% T% % % T% T% % T%	3-13 1-6 2-2 8-15 3-6 3-6 5-17 1-3	16.7% 100% 53.3% 50.0% 50% 29.4% 33.3%
4 5 0 22 35 15 Tean	Dara Mabrey Taja Cole Trinity Baptist Cayla King Taylor Geima Makayla Enni	e n	36:29 33:00 29:44 06:49 09:03	6-12 3-9 4-7 0-0 0-3 0-0	4-8 0-1 1-2 0-0 0-1 0-0	1-2 2-2 4-4 0-0 0-0	: :	0 1 1 3 3 9 0 0 0 0 0 0	1 4 12 0 0 0	1 1 1 2 3 1 1 0	2 4 3 4 0 1 0	17 17 8 13 0 0 0 0	7 3 5 3 1 0 1 0 0 0 0 0 0 0 0 0 0 0 0 0 0 0 0	1 3 3 0 0 0 1 15	2 0 3 0 0 0 0	0 0 0 1 0 0 0	2 0 1 0 0 0	12 13 8 2 -3 8 -2	2 <sup>nd</sup> FG 3P' FT' 3 <sup>rd</sup> FG 3P' FT' 4 <sup>th</sup> FG 3P' FT'	% T% % % T% % T% T% %	3-13 1-6 2-2 8-15 3-6 3-6 5-17 1-3 5-6	16.7% 100% 53.3% 50.0% 50% 29.4% 33.3% 83.3%
4 5 0 22 35 15 Tean	Dara Mabrey Taja Cole Trinity Baptist Cayla King Taylor Geima Makayla Enni	e n	36:29 33:00 29:44 06:49 09:03	6-12 3-9 4-7 0-0 0-3 0-0	4-8 0-1 1-2 0-0 0-1 0-0	1-2 2-2 4-4 0-0 0-0	: :	0 1 1 3 3 9 0 0 0 0 0 0	1 4 12 0 0 0	1 1 1 2 3 1 1 0	2 4 3 4 0 1 0	17 17 8 13 0 0 0 0	7 3 5 5 3 1 0 1 0 1 0 7 14	1 3 3 0 0 0 1 15	2 0 3 0 0 0 0	0 0 0 1 0 0 0	2 0 1 0 0 0	12 13 8 2 -3 8 -2	2 <sup>nd</sup> FG 3P FT 3 <sup>rd</sup> FG 3P FT 4 <sup>th</sup> FG 3P FT GM FG	% T% % 7% T% % T% T% T%	3-13 1-6 2-2 8-15 3-6 3-6 5-17 1-3 5-6 24-59	16.7% 100% 53.3% 50.0% 50% 29.4% 33.3% 83.3% 40.7%
4 5 0 22 35 15 Tean	Dara Mabrey Taja Cole Trinity Baptist Cayla King Taylor Geima Makayla Enni	e n is	36:29 33:00 29:44 06:49 09:03	6-12 3-9 4-7 0-0 0-3 0-0	4-8 0-1 1-2 0-0 0-1 0-0	1-2 2-2 4-4 0-0 0-0	: :	0 1 1 3 3 9 0 0 0 0 0 0	1 4 12 0 0 0	1 1 1 2 3 1 1 0	2 4 3 4 0 1 0	17 17 8 13 0 0 0 0	7 3 5 5 3 1 0 1 0 1 0 7 14	1 3 3 0 0 0 1 15	2 0 3 0 0 0 0	0 0 0 1 0 0 0	2 0 1 0 0 0	12 13 8 2 -3 8 -2	2 <sup>nd</sup> FG 3P FT 3 <sup>rd</sup> FG 3P FT 4 <sup>th</sup> FG 3P FT GM FG 3P	% 17% 96 96 17% 96 96 17% 96 17%	3-13 1-6 2-2 8-15 3-6 3-6 5-17 1-3 5-6 24-59 7-20 12-16	16.7% 100% 53.3% 50.0% 50% 29.4% 33.3% 83.3% 40.7% 35.0%
4 5 0 22 35 15 Tean	Dara Mabrey Taja Cole Trinity Baptist Cayla King Taylor Geima Makayla Enni	e n	36:29 33:00 29:44 06:49 09:03	6-12 3-9 4-7 0-0 0-3 0-0	4-8 0-1 1-2 0-0 0-1 0-0 7-20	1-2 2-2 4-4 0-0 0-0 0-0	6 1	0 1 1 3 3 9 0 0 0 0 0 0 3 4 14 25	1 4 12 0 0 0 7 5 39	11 11 11 11 11 11 00	2 4 3 3 1 1 1 0 0 5 1 5	17 17 8 13 0 0 0 0 0 0 67	7 3 5 3 1 0 1 0 1 0 7 14 nical	1 3 0 0 0 1 15	2 0 3 0 0 0 0 0	0 0 0 1 0 0 0 0	2 0 1 0 0 0	12 13 8 2 -3 8 -2 13	2 <sup>nd</sup> FG 3P FT 3 <sup>rd</sup> FG 3P FT 4 <sup>th</sup> FG 3P FT GM FG 3P	% 17% 96 96 17% 96 96 17% 96 17%	3-13 1-6 2-2 8-15 3-6 3-6 5-17 1-3 5-6 24-59 7-20 12-16	16.7% 100% 53.3% 50.0% 50.0% 29.4% 33.3% 40.7% 35.0% 75.0%
4 5 0 22 35 15 Team	Dara Mabrey Taja Cole Trinity Baptist Cayla King Taylor Geima Makayla Enni	e n is	3 36:29 3 33:00 29:44 06:49 09:03 01:57	6-12 3-9 4-7 0-0 0-3 0-0 24-59	4-8 0-1 1-2 0-0 0-1 0-0 7-20	1-2 2-2 4-4 0-0 0-0 0-0	6 1	0 1 1 3 3 9 0 0 0 0 0 0 3 4 14 25	1 4 12 0 0 0 7 7 3 39	1 1 1 1 1 1 1 1 1 1 1 1 1 1 1 1 1 1 1	2 4 3 3 1 4 0 1 1 0 5 15 T	17 17 8 13 0 0 0 0 0 0 67	7 3 5 5 3 1 0 1 0 1 0 7 14	1 3 3 0 0 0 0 1 1 15 Fou	2 0 3 0 0 0 0 0	0 0 0 1 0 0 0 0 3 aptis	2 0 1 0 0 0 0	12 13 8 2 -3 8 -2 13	2 <sup>nd</sup> FG 3P FT 3 <sup>rd</sup> FG 3P FT 4 <sup>th</sup> FG 3P FT GM FG 3P	% 17% 96 96 17% 96 96 17% 96 17%	3-13 1-6 2-2 8-15 3-6 3-6 5-17 1-3 5-6 24-59 7-20 12-16	16.7% 100% 53.3% 50.0% 50.0% 29.4% 33.3% 40.7% 35.0% 75.0%
4 5 0 22 35 15 Team	Dara Mabrey Taja Cole Trinity Baptist Cayla King Taylor Geima Makayla Enni n Ils	Purdue 0 (1 <sup>st</sup> 10:00)	3 36:29 3 33:00 29:44 06:49 09:03 01:57	6-12 3-9 4-7 0-0 0-3 0-0 24-59	4-8 0-1 1-2 0-0 0-1 0-0 7-20	1-2 2-2 4-4 0-0 0-0 0-0	6 1	0 1 3 3 9 0 0 0 0 0 0 3 4 14 25	1 4 12 0 0 0 7 7 3 39	11 11 11 11 11 11 11 11 11 11	2 4 3 3 1 4 0 0 1 1 0 0 5 15 15 T	17 17 8 13 0 0 0 0 0 0 67	7 3 5 3 1 0 1 0 1 0 7 14 nical	1 3 3 0 0 0 0 1 1 15 Fou	2 0 3 0 0 0 0 0	0 0 0 1 0 0 0 0	2 0 1 0 0 0 0	12 13 8 2 -3 8 -2 13	2 <sup>nd</sup> FG 3P FT 3 <sup>rd</sup> FG 3P FT 4 <sup>th</sup> FG 3P FT GM FG 3P	% 17% 96 96 17% 96 96 17% 96 17%	3-13 1-6 2-2 8-15 3-6 3-6 5-17 1-3 5-6 24-59 7-20 12-16	16.7% 100% 53.3% 50.0% 50.0% 29.4% 33.3% 40.7% 35.0% 75.0%
4 5 0 22 35 15 Team Tota	Dara Mabrey Taja Cole Trinity Baptist Cayla King Taylor Geima Makayla Enni n Isls  gest lead	Purdue 0 (1st 10:00) 8(3'd 4:52)	36:39 33:00 29:44 06:49 09:03 01:57 Hokie 15 (4 <sup>th</sup> 4	6-12 3-9 4-7 0-0 0-3 0-0 24-59	4-8 0-1 1-2 0-0 0-1 0-0 7-20 Points Turno	1-2 2-2 4-4 0-0 0-0 0-0	6 1	0 1 3 3 9 0 0 0 0 0 0 0 0 0 0 0 0 0 0 0 0 0	1 4 12 0 0 0 7 7 39	11 11 11 11 11 11 11 11 11 11 11 11 11	2 4 3 3 4 0 0 1 1 0 5 15 TT	177 177 8 133 0 0 0 0 0 0 67	7 3 5 3 1 0 1 0 1 0 7 14 nical	1 3 3 0 0 0 1 15 Fou	2 0 3 0 0 0 0 0	0 0 0 1 0 0 0 0 3 aptis	2 0 1 0 0 0 0	12 13 8 2 -3 8 -2 13	2 <sup>nd</sup> FG 3P FT 3 <sup>rd</sup> FG 3P FT 4 <sup>th</sup> FG 3P FT GM FG 3P	% 17% 96 96 17% 96 96 17% 96 17%	3-13 1-6 2-2 8-15 3-6 3-6 5-17 1-3 5-6 24-59 7-20 12-16	16.7% 100% 53.3% 50.0% 50.0% 29.4% 33.3% 40.7% 35.0% 75.0%
4 5 0 22 35 15 Team Tota Bigg	Dara Mabrey Taja Cole Trinity Baptist Cayla King Taylor Geima Makayla Ennin  Best lead Scoring Run Changes	Purdue 0 (1st 10:00) 8(3rd 4:52)	3 36:29 3 33:00 29:44 06:49 09:03 01:57 Hokie 15 (4 <sup>th</sup> 4	6-12 3-9 4-7 0-0 0-3 0-0 24-59 8-28)	4-8 0-1 1-2 0-0 0-1 0-0 7-20	1-2 2-2 4-4 0-0 0-0 0-0 12-1	6 1	0 1 1 3 3 9 0 0 0 0 0 0 0 0 0 0 0 0 0 0 0 0 0	1 4 12 0 0 0 7 5 39	11 11 11 11 11 11 11 11 11 11 11 11 11	2 4 3 3 1 1 1 1 0 1 1 1 1 1 1 1 1 1 1 1 1 1	17 17 8 13 0 0 0 0 0 0 0 0 0 0 0 0 0 0 0 0 0	7 3 5 5 1 0 0 1 1 0 0 7 14 nnical	1 3 3 0 0 0 1 15 Fou	2 0 3 0 0 0 0 0 1 6 Is:B	0 0 0 1 0 0 0 0 3 aptis	2 0 1 0 0 0 0 6 tte 2 <sup>n</sup>	12 13 8 2 -3 8 -2 13 dd0:03	2 <sup>nd</sup> FG 3P FT 3 <sup>rd</sup> FG 3P FT 4 <sup>th</sup> FG 3P FT GM FG 3P	% 17% 96 96 17% 96 96 17% 96 17%	3-13 1-6 2-2 8-15 3-6 3-6 5-17 1-3 5-6 24-59 7-20 12-16	16.7% 100% 53.3% 50.0% 50.0% 29.4% 33.3% 40.7% 35.0% 75.0%
4 5 0 22 35 15 Tean	Dara Mabrey Taja Cole Trinity Baptist Cayla King Taylor Geima Makayla Enni	e n	36:29 33:00 29:44 06:49 09:03	6-12 3-9 4-7 0-0 0-3 0-0	4-8 0-1 1-2 0-0 0-1 0-0	1-2 2-2 4-4 0-0 0-0	: :	0 1 1 3 3 9 0 0 0 0 0 0	1 4 12 0 0 0	1 1 1 2 3 1 1 0	2 4 3 4 0 1 0	17 17 8 13 0 0 0 0	7 3 5 5 3 1 0 1 0 0 7 14	1 3 3 0 0 0 1 15	2 0 3 0 0 0 0	0 0 0 1 0 0 0	2 0 1 0 0 0	12 13 8 2 -3 8 -2	2 <sup>nd</sup> FG 3P FT 3 <sup>rd</sup> FG 3P FT 4 <sup>th</sup> FG 3P FT GM FG	% T% % % T% % T% T% %	3-13 1-6 2-2 8-15 3-6 3-6 5-17 1-3 5-6 24-59	16.7% 100% 53.3% 50.0% 50% 29.4% 33.3% 83.3% 40.7%
4 5 0 22 35 15 Tean Tota	Dara Mabrey Taja Cole Trinity Baptist Cayla King Taylor Geima Makayla Enni n Ils	Purdue 0 (1 <sup>st</sup> 10:00)	3 36:29 3 33:00 29:44 06:49 09:03 01:57	6-12 3-9 4-7 0-0 0-3 0-0 24-59	4-8 0-1 1-2 0-0 0-1 0-0 7-20	1-2 2-2 4-4 0-0 0-0 0-0	6 1	0 1 3 3 9 0 0 0 0 0 0 3 4 14 25	1 4 12 0 0 0 7 7 3 39	11 11 11 11 11 11 11 11 11 11	2 4 3 3 1 4 0 0 1 1 0 0 5 15 15 T	177 177 8 133 0 0 0 0 0 0 67	7 3 5 3 1 0 1 0 1 7 14 nical	1 3 3 0 0 0 1 15 Fou	2 0 3 0 0 0 0 0	0 0 0 1 0 0 0 0 3 aptis	2 0 1 0 0 0 6 tte 2 <sup>n</sup>	12 13 8 2 -3 8 -2 13 dd0:03	2 <sup>nd</sup> FG 3P FT 3 <sup>rd</sup> FG 3P FT 4 <sup>th</sup> FG 3P FT GM FG 3P	% 17% 96 96 17% 96 96 17% 96 17%	3-13 1-6 2-2 8-15 3-6 3-6 5-17 1-3 5-6 24-59 7-20 12-16	16.7% 100% 53.3% 50.0% 50.0% 29.4% 33.3% 40.7% 35.0% 75.0%
4 5 0 22 35 15 Team Tota	Dara Mabrey Taja Cole Trinity Baptist Cayla King Taylor Geima Makayla Enni n Isls  gest lead	Purdue 0 (1st 10:00) 8(3'd 4:52)	36:39 33:00 29:44 06:49 09:03 01:57 Hokie 15 (4 <sup>th</sup> 4	6-12 3-9 4-7 0-0 0-3 0-0 24-59	4-8 0-1 1-2 0-0 0-1 0-0 7-20 Points Turno	1-2 2-2 4-4 0-0 0-0 0-0	6 1	0 1 3 3 9 0 0 0 0 0 0 0 0 0 0 0 0 0 0 0 0 0	1 4 12 0 0 0 7 7 39	11 11 11 11 11 11 11 11 11 11 11 11 11	2 4 3 3 4 0 0 1 1 0 5 15 TT	177 177 8 133 0 0 0 0 0 0 67	7 3 5 3 1 0 1 0 1 7 14 nical	1 3 3 0 0 0 1 15 Fou	2 0 3 0 0 0 0 6 8	0 0 0 1 0 0 0 0 3 aptis	2 0 1 0 0 0 6 tte 2 <sup>n</sup>	12 13 8 2 -3 8 -2 13 dd0:03	2 <sup>nd</sup> FG 3P FT 3 <sup>rd</sup> FG 3P FT 4 <sup>th</sup> FG 3P FT GM FG 3P	% 17% 96 96 17% 96 96 17% 96 17%	3-13 1-6 2-2 8-15 3-6 3-6 5-17 1-3 5-6 24-59 7-20 12-16	16.7% 100% 53.3% 50.0% 50.0% 29.4% 33.3% 40.7% 35.0% 75.0%
4 5 0 22 35 15 Tean Tota Bigg Best Lead	Dara Mabrey Taja Cole Trinity Baptist Cayla King Taylor Geima Makayla Enni n Isls  gest lead	Purdue 0 (1st 10:00) 8(3'd 4:52)	3 36:29 3 33:00 29:44 06:49 09:03 01:57 Hokie 15 (4 <sup>th</sup> 4	6-12 3-9 4-7 0-0 0-3 0-0 24-59	4-8 0-1 1-2 0-0 0-1 0-0 7-20 Points Turno	1-2 2-2 4-4 0-0 0-0 0-0 12-1 12-1	6 1	0 1 1 3 3 9 0 0 0 0 0 0 0 0 0 0 1 1 3 3 4 4 25 Pur	1 4 12 0 0 0 7 7 39	11 11 11 11 11 11 11 11 11 11 11 11 11	2 4 3 3 1 1 1 1 1 1 1 1 1 1 1 1 1 1 1 1 1	17 17 8 13 0 0 0 0 0 0 0 0 0 0 0 0 0 0 0 0 0	7 3 5 3 1 0 1 0 1 7 14 nical	1 3 3 0 0 0 1 15 Fou	2 0 3 0 0 0 0 6 8	0 0 0 1 0 0 0 0 3 aptis	2 0 1 0 0 0 6 tte 2 <sup>n</sup>	12 13 8 2 -3 8 -2 13 dd0:03	2 <sup>nd</sup> FG 3P FT 3 <sup>rd</sup> FG 3P FT 4 <sup>th</sup> FG 3P FT GM FG 3P	% 17% 96 96 17% 96 96 17% 96 17%	3-13 1-6 2-2 8-15 3-6 3-6 5-17 1-3 5-6 24-59 7-20 12-16	16.7% 100% 53.3% 50.0% 50.0% 29.4% 33.3% 40.7% 35.0% 75.0%



# GARDNER-WEBB VIRGINIA TECH

65 87

# CASSELL COLISEUM • BLACKSBURG, VA • DEC. 8, 2019 • ATTENDANCE: 1,291

Four players registered double figures and Tech's defense ramped up in the second half as the Hokies defeated Gardner-Webb 87-65 at Cassell Coliseum Sunday afternoon. The win, Tech's eighth of the season, signaled the final home game of 2019, where the Hokies have now defeated 58 consecutive non-conference opponents.

The Runnin' Bulldogs fell to 3-3 on the season.

It wasn't always a blowout on Carilion Clinic Court as Gardner-Webb started the game making shots, to which the Hokies had to respond and did so, leading by three after the first quarter. Carley Plentovich, and her sister Savannah kept the Bulldogs within arm's reach as the pair combined for 34 points in the game.

Tech held a four-point lead at halftime a product of their high shooting percentage (48%) but they also turned the ball over 13 times, allowing Gardner-Webb to hang around.

The Hokies were back to their best after the break, scoring 13 of the first 15 points in the third quarter and would not look back, leading by as many as 24 in the game.

Tech saw four players (Dara Mabrey 22, Elizabeth Kitley 18, Trinity Baptiste 17 and Aisha Sheppard 14) score in double figures.

#### INSIDE THE BOX SCORE

The Hokies dominated on the glass, holding a 55-35 advantage.

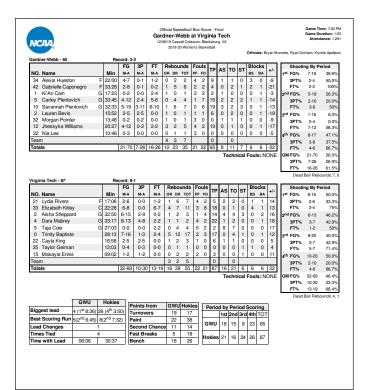
Tech finished with 21 turnovers in the game and also forced the Bulldogs into 21.

The Hokies hit 10 3-pointers in the game to Gardner-Webb's seven.

#### The mokies fill 10 3-pointers in the game to Gardner-Webb's sever

#### **GAME NOTES**

- -Tech used the same starting lineup as they did in the Big Ten/ACC Challenge game vs. Purdue with Lydia Rivers starting at forward.
- -Aisha Sheppard continued her streak of nine straight games with 10+ points
- -Tech had two players record double-doubles, Trinity Baptiste (17 points, 17 rebounds) and Elizabeth Kitley (18 points, 11 rebounds). It is the duo's first time accomplishing that feat and for Kitley, a freshman, it was her first career double-double.





# VIRGINIA TECH

54

# MARIO MORALES COLISEO - SAN JUAN - DEC. 20, 2019 - ATTENDANCE: 100

The Virginia Tech women's basketball team opened the Coqui with a 54-45 victory over the Rice Owls at Mario Morales Coliseo on Friday afternoon. It marked the ninth win of the season in 10 games for the Hokies, and dropped Rice's record to 5-5.

Dara Mabrey started the game with a trademark 3-pointer, but the Hokies would go on to struggle offensively for much of the first half. All told, both teams found points hard to come by, the byproduct of sloppy offense as well as good defensive efforts. Mabrey scored a layup at the buzzer to give the Hokies the lead back as the first half ended 24-23.

Off of the bench, true freshman Cayla King turned in a career-high with nine points on 3 of 4 shooting from beyond the arc. She and junior guard Aisha Sheppard, who finished the game with 18 points breathed life into the offense that struggled to get into a rhythm especially when Rice was trapping the ball to try and speed up the game.

Still, Tech shot 41% from the floor and help the opposition to sub-30 percent.

Rice was led by guard Erica Ogwumike who had a game-high 23 points on 22 shots.

#### INSIDE THE BOX SCORE

- -Tech turned it over 23 times, the Owls just 12. For the Hokies, that total is the most of the season.
- -The Hokies outrebounded Rice 42-32.
- -One of the national leaders in 3's, Tech buried nine in the game while Rice only connected on one shot from beyond the arc.
- -Rice won the battle in the paint, outscoring the Hokies 30-16 in that category.
- -The Owls were also better in transition scoring 17 points to the Hokies' six.

#### **GAME NOTES**

- -Tech used the same starting lineup for the third straight game all victories by an average of 14.67 points.
- -Aisha Sheppard continued her streak of 10 straight games with 10+ points, a career-long. She continues to lead the team in scoring at 17.2 points per game. With her three made 3-pointers this afternoon, Sheppard moved into fifth place all-time at Virginia Tech with 159. She trails teammate Kendyl Brooks by one.
- -Elizabeth Kitley, after recording a double-double last time out, registered a career-best 14 rebounds in the game. She also had four blocks for the fourth time this season.
- -Forward Lydia Rivers recorded double figure rebounds for the second time in her Tech career, hauling in 10.

Mo. Name	Shooling By Period   14 FG% 6-14 42.9%   15   15   15   15   15   15   15   1
Mo. Name	1
Min	15   160
33 Eizabeth Kitley C   31:39   47   0-0   0-1   4   10   14   2   2   8   0   3   1   4   2   10   FFK   1-3   3   2   2   2   2   3   3   1   0   0   4   2   10   FFK   1-3   3   3   2   2   3   3   3   1   0   0   4   2   2   3   6   3   3   3   3   3   3   3   0   0   0	0   FT%   1-3   33.3%   4-10   40.0%   8-10   4-10   40.0%   8-10   4-10   40.0%   8-10   4-1
2 Alsha Sheppard G 31303 6-13 28 - 28 - 28 - 28 - 28 - 28 - 28 - 28	4 g ref Gost. 4-10 40.0% 8 4 FT% 0-2 0.0% 1 5 FT% 0-2 0.0% 1 5 G spT% 4-6 66.7% 6-12 50.0% 1 5 FT% 0-3 0% 0-3 0% 1 6 PF6% 3-10 30.0% 9 6 PF7% 6-8 75%
4. Dara Mabrey G 38:14 5:13 2-6 0-2 1 2 3 1 3 1 2 1 1 1 1 0 2 8 5 75 3 2 0 0 0 1 0 2 2 3 1 3 1 2 1 1 1 1 0 1 0 2 8 75 8 0 0 0 0 1 0 2 2 1 0 0 0 1 1 0 0 1 1 4 0 1 1 0 0 1 1 4 0 1 1 0 0 1 1 0 1 0	8   3   3PT% 0.2   0.0%   1   3   5   5   0.0   0.0   1   1   5   5   0.0   0.0   1   1   5   5   0.0   0.0   1   5   5   5   5   5   5   5   5   5
5 Taja Cole G 13:55 0.1 0.0 0.0 0.2 2 1 0.0 0 1 4 0 1 0.0 4 90 0 0 0 0 0 0 0 0 0 0 0 0 0 0 0 0 0	4   FT% 0-0 0% 15   15   15   15   15   15   15   15
00 Trinky Papisise   2041   1.2   1.1   4.4   1   3   4.   2   2   7   2   3   0   0   0   1   1   2   2   2 Cayla King   1623   34   34   0   0   1   1   3   4   2   2   7   2   3   0   0   0   1   0   0   0   1   3   3   3   2   2   2   1   1   0   0   2   2   1   1   0   0   0   6   6   7   3   3   3   5   5   3   3   5   5   3   3	1   grd FG% 6-12 S0.0%   grd
22 Cayla King 1623 3-4 9-4 0-0 0 1 1 3 0 9 0 1 0 0 0 5 8 1775, 4-6 0 18 18 18 18 18 18 18 18 18 18 18 18 18	5 6 977% 4-6 66.7% 677% 677% 677% 677% 677% 677% 67
35 Taylor Geiman   33.05   0.1   0.1   0.0   0.2   2   1   1   0   0   2   1   0   0   0   0   0   0   0   0   0	9 No. 2 No.
Technology   Tec	4  FGSs 3-10 30.0%     39T% 2-4 50.0%     39T% 6-8 75%     0M FGSs 77.14 50.0%     Dead Ball Relevance 4, 0     14  FGSs 8-18 44.4%     7  29T% 1-1 100.0%     9  29f FGSs 2-13 15.4%     3  39T% 0-1 0.0%     4  39f FGSs 2-10 20.0%     6  4  4  5  5  6  6  6  6  6  6  6  6  6  6  6  6  6
19-46   9-17   7-14   10 32 42   17 16   54 8   23 5   5 5 9     Technical Fouls: NONE   FFW   604   67   67   67   67   67   67   67   6	9   3   3PT% 2-4   50.0%; NE   FF% 6-8   75%; ST   50.0%; ST   50.
Technical Fouls::NOSE   FT%   6-8   SM F0%   19-46   SM	NE 17% 6.8 75%  OM FGs 1,946 41 39   OM FGs 1,946 94 39   FF% 9-17 82.9%  FF% 9-17 82.9%  FF% 1-14 50.0%  7 18 FGS 8-18 44.4%  7 2 FF% 1-1 100%  FF% 1-1 100%  9 296 FGS 2-13 15.4%  9 397 FGS 1-2 50%  4 398 FGS 2-10 20.0%
Gos 45   Record: 56   Record: 57   Rebounds   Fouls   Foul	M FGs
3PTs   917   2   3PTs   917   2   3PTs   917   2   3PTs   918   3PTs   918   2   3PTs   918   2   3PTs   918   2   3PTs   918   3PTs   918   2   3PTs   918   2   3PTs   918   2   3PTs   918   3PTs   918   2   3PTs   918   2   3PTs   918   2   3PTs   918   3PTs   918   2   3PTs   918   2   3PTs   918   2   3PTs   918   3PTs	### 8-17 82.9% FT% 7-14 50.0% Dead Ball Rebounds 4, 0    1
Dead Ball Rebound   Period Ball Rebound   Dead Ball Rebound   De	Dead Ball Rebounds: 4, 0   Shootling By Period   11F FG% 8-18 44.4%   7   3PT% 1-4 25.0% 2   FT% 1-1 100% 3   2nd FG% 2-13 15.4% 3   3PT% 0-1 2   50% 4   3   3   3   3   3   3   3   3   3
No. Name   FG   SP   FT   Rebounds   Fouls	
FG   SP   FT   Rebounds   Fouls   To   To   To   To   To   To   To   T	1st FG% 8-18 44.4% 7 3PT% 1-4 25.0% FT% 1-1 100% 9 2nd FG% 2-13 15.4% 3 3PT% 0-1 0.0% 7 FT% 1-2 50% 4 3rd FG% 2-10 20.0%
NO. Name Min MA MA MA OR OR TOT PF FD TP AS TO ST 85 88 4* 14 FG% 0-18 4 25 15 Lauren Schwartz F 3653 2-8 1-4 0-0 2-2 4 3 1 5 -2 1 1 1 0 0 -7 375% 1-4 2 32 Nancy Mulkey C 24:12 3-10 0-0 0-0 1 2 3 4 1 6 2 2 0 3 1 1 2 5 75% 1-4 2 2 Sydne Wignins G 3553 1-4 0-2 3-4 0 0 0 0 1 2 5 1 1 2 5 0 0 0 -9 204 FG% 2-13 1	1st FG% 8-18 44.4% 7 3PT% 1-4 25.0% FT% 1-1 100% 9 2nd FG% 2-13 15.4% 3 3PT% 0-1 0.0% 7 FT% 1-2 50% 4 3rd FG% 2-10 20.0%
15 Lauren Schwartz F 9653 28 1-4 00 2 2 4 3 1 5 2 1 1 0 0 7-7 30% 14 2 2 Nancy Mulkey C 24:12 3-10 0-0 0-0 1 2 3 4 1 6 2 2 0 3 1 2 FT% 1-1 2 Sydno Wignins G 3553 1-4 0-2 3-4 0 0 0 0 1 2 5 1 2 5 0 0 0 9 2 4 2 6 6 6 2 3 6	7 3PT% 1-4 25.0% 2 FT% 1-1 100% 3 3PT% 0-1 0.0% 3PT% 0-1 0.0% 4 3rd FG% 2-10 20.0%
32 Nancy Mulkey C 24:12 3-10 0-0 0-0 1 2 3 4 1 6 2 2 0 0 3 1 2 FT% 1-1 2 Sydne Wiggins G 35:53 1-4 0-2 3-4 0 0 0 0 1 2 5 1 2 5 0 0 0 9 2nd FG% 2-13 1	2 FT% 1-1 100% 9 2nd FG% 2-13 15.4% 3 3PT% 0-1 0.0% 7 FT% 1-2 50% 4 3rd FG% 2-10 20.0%
2 Sydne Wiggins G 35:53 1-4 0-2 3-4 0 0 0 1 2 5 1 2 5 0 0 -9 2nd FG% 2-13 1	9 2nd FG% 2-13 15.4% 3 3PT% 0-1 0.0% 7 FT% 1-2 50% 4 3rd FG% 2-10 20.0%
	3 3PT% 0-1 0.0% 7 FT% 1-2 50% 4 3 <sup>rd</sup> FG% 2-10 20.0%
	7 FT% 1-2 50% 4 3 <sup>rd</sup> FG% 2-10 20.0%
	3 10/0 2 10 20.070
5 Destiny Jackson 28:41 2-9 0-1 0-0 0 1 1 2 3 4 2 1 2 0 2 -4 3rd FG% 2-10 2	
	15 3PT% 0-5 0.0%
	D FT% 5-5 100%
22 Ashlee Austin 03:07 0-1 0-0 0-0 0 2 2 0 0 0 0 1 0 0 0 -2 3PT% 0-2	2 3PT% 0-2 0.0%
23 Alexah Chrisman 00:48 0-0 0-0 0-0 0 0 0 0 0 0 0 0 0 0 2 FT% 3-4	
GM PG% 17-59 2	3P176 U-2 U.U76
	2 FT% 3-4 75% GM FG% 17-59 28.8%
Technical Folia: NOTICE	2 FT% 0-2 0.0% FT% 3-4 75% GM FG% 17-59 28.8% 9 3PT% 1-12 8.3%
VAT BIC	2 FT% 3-4 75% GM FG% 17-59 28.8% 9 3PT% 1-12 8.3% FT% 10-12 83.3%
	2 FT% 0-2 0.0% FT% 3-4 75% GM FG% 17-59 28.8% 3PT% 1-12 8.3%
Points from VAT RIC Period by Period Scoring	2 FT% 3-4 75% GM FG% 17-59 28.8% 9 3PT% 1-12 8.3% FT% 10-12 83.3%
Points from   VAT   RIC   Period by Period Scoring	2 FT% 3-4 75% GM FG% 17-59 28.8% 9 3PT% 1-12 8.3% FT% 10-12 83.3%
Siggest lead   12 (4th 7.28) 4 (1tt 4.21)   Points from   VAT   RIC	2 FT% 3-4 75% GM FG% 17-59 28.8% 9 3PT% 1-12 8.3% FT% 10-12 83.3%
Biggest lead 12 (4 <sup>17</sup> 7.28) 4 (1 <sup>14</sup> 4.21) Turnovers 12 14 14 14 19 14 14 21) Sees Scoring Run   10(3 <sup>18</sup> 5.03)   7(1 <sup>14</sup> 4.21)   Paint   16 30   Seed Changes 4   Second Chance 7   4   Second Chance   7   4   Second Chan	2 FT% 3-4 75% GM FG% 17-59 28.8% 9 3PT% 1-12 8.3% FT% 10-12 83.3%
Siggest lead   12 (4th 7.28) 4 (1tt 4.21)   Points from   VAT   RIC	2 FT% 3-4 75% GM FG% 17-59 28.8% 9 3PT% 1-12 8.3% FT% 10-12 83.3%
Totals   17-59   1-12   10-12   12   20   32   16   17   45   13   12   11   5   5   -9   1   17-59   1-12   10-12   12   20   32   16   17   45   13   12   11   5   5   5   9   17-59   1-12   17-59	
	2 FT% 0-2 0.0% FT% 3-4 75% GM FG% 17-59 28.8% 3PT% 1-12 8.3%

@HokiesWBB

**GAME 11 - COOUI CLASSIC** 



63

**GAME 12** 

# MARIO MORALES COLISEO • SAN JUAN • DEC. 21, 2019 • ATTENDANCE: 100

Hot shooting from up and down the roster keyed the Virginia Tech women's basketball program's 84-63 victory against Wichita State in their second game of the Coqui Classic Saturday afternoon. Tech notched its 10th victory of the season and in the process set a program record with 18 made 3-pointers breaking the mark of 16 set last season vs. Longwood.

Junior guard Aisha Sheppard made six herself, vaulting her past teammate Kendyl Brooks into fourth place all-time in Tech history, now standing at 165.

She wasn't the only Hokie connecting from downtown, as Trinity Baptiste, Taylor Geiman and Taja Cole each added three in the game and guards Dara Mabrey and Cayla King combined for the other three. As a team, the Hokies were 18 of 30 from beyond the arc.

Wichita fell to 7-5 on the season. Maya Brewer and Ashlei Kirven came off the bench to lead the Shockers in scoring with 14 and 12 points respectively, and the duo was joined in double figures by Mariah McCully who added 10.

#### INSIDE THE BOX SCORE

- -Tech shot 49% from the field and 60% from beyond the arc.
- -The Hokies knocked down 18 triples, while surrendering just three.
- -The Shockers had the advantage in the paint 38-16.
- -Both benches produced for both clubs, with the Hokies' bench scoring 28 points and the Shockers' supplying 30.

#### **GAME NOTES**

- -Tech used the same starting lineup for the fourth straight game all victories by an average of 16.2 points.
- -Aisha Sheppard continued her streak of 11 straight games with 10+ points, a career-long. She continues to lead the team in scoring at 17.2 points per game.
- -Taylor Geiman recorded a career-high with 11 points and three 3-pointers made in 20 minutes.
- -Lydia Rivers registered her second double-double of the season with 11 points and 12 rebounds
- -Chloe Brooks featured in the game for two minutes, the first collegiate action of her career.

# **VIRGINIA TECH #8 FLORIDA STATE**

# TUCKER CENTER • TALLAHASSEE, FLA. • DEC. 29, 2019 • ATTENDANCE: 2,969

Fourteen points on 7 of 12 shooting from freshman Elizabeth Kitley was not enough Sunday as the Virginia Tech women's basketball team fell at No. 8 FSU 86-62. The loss is Tech's second of the season and moves the program's record to 10-2 (0-1).

Florida State improved to 13-0 (2-0) for the first time in program history.

Tech began the second quarter with a huge 10-2 run to take the lead and seize momentum with two Lydia Rivers field goals, a 3-pointer from Cayla King and Mabrey's triple. FSU took a timeout and would close the half on a 17-2 run to end the half and take a 10-point lead into

The Hokies were led by Kitley's 14 as well as Mabrey who went 4 of 7 from downtown. Rivers scored 11 points and grabbed eight rebounds, while Baptiste led the Hokies with nine boards in the game.

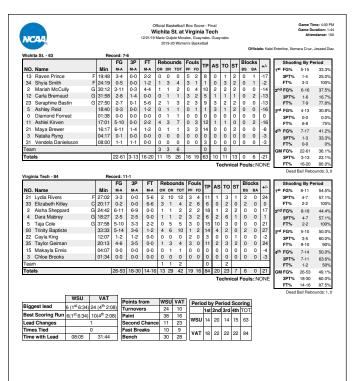
The Seminoles had five players in double figures led by Nausia Woolfolk's 21. Nicki Ekhomu added 16 and Mo Jones had 11. As a team, the 'Noles shot 48% from the field and 35% from beyond the arc, making eight shots.

#### INSIDE THE BOX SCORE

- -The Hokies had just 13 turnovers in the game after having 23 in consecutive games at the Coqui Classic.
- -FSU held a 50-30 advantage in the paint.
- -The 'Noles scored 16 points off of turnovers, while Tech scored two points.
- -The Hokies' bench scored six points; Baptiste (2), Ennis (1) and King (3).
- -Dara Mabrey went 4 of 7 from the 3-point line, the fifth time this season that she has registered four or more triples in a single game.

#### **GAME NOTES**

- -Tech used the same starting lineup for the fifth straight game Cole, Mabrey, Sheppard, Rivers and Kitley.
- -Aisha Sheppard was held under 10 points for the first time this season, scoring eight points on 3-15 shooting from the floor. She continues to lead the team in scoring at 16.5 points per



VC44						irgi	nia 1		at	Flor	ida ir, Tal	State							Game Di Atten	ime: 7:00 PM uration: 1:41 dance: 2,969
/irginia Tech - 62		Red	ord: 10	-2 (O-1)												Offi	icials: [	Denise Brooks, B	tilly Smith,	Talsa Green
ngina recii - cz		1100	FG	3P	FT	Re	bou	nds	Fo	uls	TP	AS	то	ST	Blo	cks	,	Shootii	ng By P	eriod
NO. Name		Min	M-A	M-A	M-A	OR	DR	тот	PF	FD	IP	AS	10	51	BS	BA	+/-	1st FG%	6-17	35.3%
21 Lydia Rivers	Т	28:22	5-8	1-1	0-0	1	7	8	2	2	11	3	3	0	1	0	-12	3PT%	2-9	22.2%
33 Elizabeth Kitley	С	28:54	7-12	0-0	0-0	1	4	5	2	0	14	0	0	0	3	3	-24	FT%	2-2	100%
<ol> <li>Aisha Sheppard</li> </ol>	G	25:44	3-15	2-12	0-0	0	0	0	4	0	8	0	2	0	1	1	-9	2 <sup>nd</sup> FG%	6-21	28.6%
4 Dara Mabrey	G	27:11	5-11	4-7	0-0	0	3	3	1	4	14	3	0	1	0	1	-23	3PT%	2-7	28.6%
5 Taja Cole	G	30:22	3-5	0-0	3-4	0	3	3	2	3	9	5	4	1	0	1	-10	FT%	0-0	0%
00 Trinity Baptiste		22:48	1-10	0-1	0-0	2	7	9	1	1	2	0	1	0	0	1	-17	3rd FG%	7-16	43.8%
35 Taylor Geiman		18:46	0-5	0-4	0-0	1	0	1	0	0	0	2	2	0	0	0	-18	3PT%	3-8	37.5%
22 Cayla King		13:39	1-3	1-2	0-0	0	1	1	3	0	3	1	1	0	0	0	-4	FT%	1-2	50%
15 Makayla Ennis		04:14	0-0	0-0	1-2	0	0	0	1	1	1	0	0	0	0	0	-3	4th FG%	6-15	40.0%
leam .						8	3	11			0		0					3PT%	1-3	33.3%
Totals			25-69	8-27	4-6	13	28	41	16	11	62	14	13	2	5	7	-24	FT%	1-2	50%
												T	echr	nical	Fou	ls::N	IONE	GM FG%	25-69	36.2%
																		3PT%	8-27	29.6%
																		FT%	4-6	66.7%
																		Dead	Ball Reb	ounds: 2, 0
lorida State - 86		Red	ord: 13	-0 (2-0)																
						-			-	_										
NO N			FG	3P	FT			unds		ouls	TP	AS	то	ST		ocks	+/-		ng By P	
	_	Min	FG M-A	3P M-A	FT M-A	OF	DR	тот	PF	FD				-	BS	ВА		1 <sup>st</sup> FG%	10-17	58.8%
15 Kiah Gillespie	F	Min 30:04	FG M-A 5-13	3P M-A 0-4	M-A 0-0	0F	DR 1	тот	PF	FD 0	10	3	1	0	BS 0	BA 1	10	1 <sup>st</sup> FG% 3PT%	10-17 3-7	58.8% 42.9%
15 Kiah Gillespie 32 Valencia Myers	F	Min 30:04 23:04	FG M-A 5-13 0-3	3P M-A 0-4 0-0	FT M-A 0-0 1-2	0F 2 1	1 5	3 6	1 3	0 3	10	3	1	0	0 0	1 0	10 28	1 <sup>st</sup> FG% 3PT% FT%	10-17 3-7 0-0	58.8% 42.9% 0%
15 Kiah Gillespie 32 Valencia Myers 12 Nicki Ekhomu	F	Min 30:04 23:04 32:56	FG M-A 5-13 0-3 6-12	3P M-A 0-4 0-0 2-4	FT M-A 0-0 1-2 2-2	2 1 0	1 5 2	3 6 2	1 3 0	0 3 3	10 1 16	3 1 8	1 1 0	0 0 1	0 0 1	1 0 0	10 28 12	1 <sup>st</sup> FG% 3PT% FT% 2 <sup>nd</sup> FG%	10-17 3-7 0-0 8-19	58.8% 42.9% 0% 42.1%
15 Kiah Gillespie 32 Valencia Myers 12 Nicki Ekhomu 13 Nausia Woolfolk	F G G	Min 30:04 23:04 32:56 30:00	FG M-A 5-13 0-3 6-12 8-12	3P M-A 0-4 0-0 2-4 3-5	0-0 1-2 2-2 2-2	2 1 0 2	1 5 2	3 6 2 3	1 3 0	0 3 3	10 1 16 21	3 1 8 2	1 1 0	0 0 1 3	0 0 1 0	1 0 0	10 28 12 19	1 <sup>st</sup> FG% 3PT% FT% 2 <sup>nd</sup> FG% 3PT%	10-17 3-7 0-0 8-19 1-6	58.8% 42.9% 0% 42.1% 16.7%
15 Kiah Gillespie 32 Valencia Myers 12 Nicki Ekhomu 13 Nausia Woolfolk 24 Mo. Jones	F	Min 30:04 23:04 32:56 30:00 16:45	FG M-A 5-13 0-3 6-12 8-12 5-7	3P M-A 0-4 0-0 2-4 3-5 0-0	0-0 1-2 2-2 2-2 1-1	0F 2 1 0 2	1 5 2 1 7	3 6 2 3 8	1 3 0 0 3	0 3 3 1 4	10 1 16 21 11	3 1 8 2 1	1 1 0 1	0 0 1 3	0 0 1 0 2	1 0 0 1 0	10 28 12 19 15	1 <sup>st</sup> FG% 3PT% FT% 2 <sup>nd</sup> FG% 3PT% FT%	10-17 3-7 0-0 8-19 1-6 2-2	58.8% 42.9% 0% 42.1% 16.7% 100%
15 Kiah Gillespie 32 Valencia Myers 12 Nicki Ekhomu 13 Nausia Woolfolk 24 Mo. Jones 1 River Baldwin	F G G	Min 30:04 23:04 32:56 30:00 16:45 21:43	FG M-A 5-13 0-3 6-12 8-12 5-7 5-10	3P M-A 0-4 0-0 2-4 3-5 0-0 0-0	0-0 1-2 2-2 2-2 1-1 0-1	0F 2 1 0 2 1 2	1 5 2 1 7 7	3 6 2 3 8 9	1 3 0 0 3 1	0 3 3 1 4 2	10 1 16 21 11 10	3 1 8 2 1	1 1 0 1 1 1	0 0 1 3 1	0 0 1 0 2 3	1 0 0 1 0 2	10 28 12 19 15 5	1st FG% 3PT% FT% 2nd FG% 3PT% FT% 3rd FG%	10-17 3-7 0-0 8-19 1-6 2-2 9-18	58.8% 42.9% 0% 42.1% 16.7% 100% 50.0%
15 Kiah Gillespie 32 Valencia Myers 12 Nicki Ekhomu 13 Nausia Woolfolk 24 Mo. Jones 1 River Baldwin 10 Kourtney Weber	F G G	Min 30:04 23:04 32:56 30:00 16:45 21:43 13:31	FG M-A 5-13 0-3 6-12 8-12 5-7 5-10 1-6	3P M-A 0-4 0-0 2-4 3-5 0-0 0-0 0-3	FT M-A 0-0 1-2 2-2 2-2 1-1 0-1	0F 1 0 2 1 2	1 5 2 1 7 7 2	3 6 2 3 8 9 3	1 3 0 0 3 1 2	0 3 3 1 4 2	10 1 16 21 11 10 2	3 1 8 2 1 1 0	1 1 0 1 1 0	0 0 1 3 1 1	0 0 1 0 2 3	1 0 0 1 0 2 0	10 28 12 19 15 5	1st FG% 3PT% FT% 2nd FG% 3PT% FT% 3rd FG% 3PT%	10-17 3-7 0-0 8-19 1-6 2-2 9-18 3-5	58.8% 42.9% 0% 42.1% 16.7% 100% 50.0%
15 Kiah Gillespie 32 Valencia Myers 12 Nicki Ekhomu 13 Nausia Woolfolk 24 Mo. Jones 1 River Baldwin 10 Kourtney Weber 2 Sammie Puisis	F G G	Min 30:04 23:04 32:56 30:00 16:45 21:43 13:31 19:33	FG M-A 5-13 0-3 6-12 8-12 5-7 5-10 1-6 3-7	3P M-A 0-4 0-0 2-4 3-5 0-0 0-0 0-3 3-7	FT M-A 0-0 1-2 2-2 2-2 1-1 0-1 0-0	0F 2 1 0 2 1 2 1	1 5 2 1 7 7 2 0	3 6 2 3 8 9 3	1 3 0 0 3 1 2	0 3 3 1 4 2 1	10 1 16 21 11 10 2 9	3 1 8 2 1 1 0 0	1 1 0 1 1 0 1	0 0 1 3 1 1 0	0 0 1 0 2 3 1	1 0 0 1 0 2 0	10 28 12 19 15 5 5	1st FG% 3PT% FT% 2nd FG% 3PT% FT% 3rd FG% 3PT% FT%	10-17 3-7 0-0 8-19 1-6 2-2 9-18 3-5 2-5	58.8% 42.9% 0% 42.1% 16.7% 100% 50.0% 60.0% 40%
15 Kiah Gillespie 32 Valencia Myers 12 Nicki Ekhomu 13 Nausia Woolfolk 24 Mo. Jones 1 River Baldwin 10 Kourtney Weber 2 Sammie Puisis 34 London Clarkson	F G G	Min 30:04 23:04 32:56 30:00 16:45 21:43 13:31 19:33 04:55	FG M-A 5-13 0-3 6-12 8-12 5-7 5-10 1-6 3-7 2-2	3P M-A 0-4 0-0 2-4 3-5 0-0 0-0 0-3 3-7 0-0	FT M-A 0-0 1-2 2-2 2-2 1-1 0-1 0-1 0-0 2-2	0F 2 1 0 2 1 2 1 1	1 5 2 1 7 7 2 0 0	3 6 2 3 8 9 3 1	1 3 0 0 3 1 2 0	0 3 3 1 4 2 1 0	10 1 16 21 11 10 2 9 6	3 1 8 2 1 1 0 0	1 1 0 1 1 0 1 1 0	0 0 1 3 1 1 0 0	0 0 1 0 2 3 1 0	1 0 0 1 0 2 0 0 0 0	10 28 12 19 15 5 5 15 7	1st FG% 3PT% FT% 2nd FG% 3PT% FT% 3rd FG% 3PT% FT% 4th FG%	10-17 3-7 0-0 8-19 1-6 2-2 9-18 3-5 2-5 8-19	58.8% 42.9% 0% 42.1% 16.7% 100% 50.0% 60.0% 40% 42.1%
15 Kiah Gillespie 32 Valencia Myers 12 Nicki Ekhomu 13 Nausia Woolfolk 24 Mo. Jones 1 River Baldwin 10 Kourtney Weber 2 Sammile Puisis 3 London Clarkson 4 Amaya Brown	F G G	Min 30:04 23:04 32:56 30:00 16:45 21:43 13:31 19:33	FG M-A 5-13 0-3 6-12 8-12 5-7 5-10 1-6 3-7	3P M-A 0-4 0-0 2-4 3-5 0-0 0-0 0-3 3-7	FT M-A 0-0 1-2 2-2 2-2 1-1 0-1 0-0	0F 2 1 0 2 1 2 1 1 1 1	1 5 2 1 7 7 2 0 0 0	3 6 2 3 8 9 3 1 1	1 3 0 0 3 1 2	0 3 3 1 4 2 1 0	10 1 16 21 11 10 2 9 6	3 1 8 2 1 1 0 0	1 1 0 1 1 0 1 1 0 0	0 0 1 3 1 1 0	0 0 1 0 2 3 1	1 0 0 1 0 2 0	10 28 12 19 15 5 5	1st FG% 3PT% FT% 2nd FG% 3PT% FT% 3rd FG% 3PT% FT% 4th FG% 3PT%	10-17 3-7 0-0 8-19 1-6 2-2 9-18 3-5 2-5 8-19 1-5	58.8% 42.9% 0% 42.1% 16.7% 100% 50.0% 60.0% 40% 42.1% 20.0%
15 Klah Gillespie 32 Valencia Myers 12 Nicki Ekhomu 13 Nausia Woolfolk 24 Mo. Jones 1 River Baldwin 10 Kourtney Weber 2 Sammie Puisis 34 London Clarkson 4 Amaya Brown	F G G	Min 30:04 23:04 32:56 30:00 16:45 21:43 13:31 19:33 04:55	FG M-A 5-13 0-3 6-12 8-12 5-7 5-10 1-6 3-7 2-2 0-1	3P M-A 0-4 0-0 2-4 3-5 0-0 0-0 0-3 3-7 0-0 0-0	0-0 1-2 2-2 2-2 1-1 0-1 0-0 2-2 0-0	0F 2 1 0 2 1 2 1 1 1 1 1 1	1 5 2 1 7 7 2 0 0 0 5	3 6 2 3 8 9 3 1 1 1	1 3 0 0 3 1 2 0 1 0	0 3 3 1 4 2 1 0 2	10 1 16 21 11 10 2 9 6 0	3 1 8 2 1 1 0 0 0	1 1 0 1 1 0 1 1 0 0 0	0 0 1 3 1 1 0 0 2	0 0 1 0 2 3 1 0 0	BA 1 0 0 1 0 2 0 0 0	10 28 12 19 15 5 5 15 7 4	1st FG% 3PT% FT% 2nd FG% 3PT% FT% 3rd FG% 3PT% FT% 4th FG% 3PT% FT%	10-17 3-7 0-0 8-19 1-6 2-2 9-18 3-5 2-5 8-19 1-5 4-4	58.8% 42.9% 0% 42.1% 16.7% 100% 50.0% 60.0% 40% 42.1% 20.0% 100%
15 Klah Gillespie 32 Valencia Myers 12 Nicki Ekhomu 13 Nausia Woolfolk 24 Mo. Jones 1 River Baldwin 10 Kourtney Weber 2 Sammie Puisis 34 London Clarkson 4 Amaya Brown	F G G	Min 30:04 23:04 32:56 30:00 16:45 21:43 13:31 19:33 04:55	FG M-A 5-13 0-3 6-12 8-12 5-7 5-10 1-6 3-7 2-2	3P M-A 0-4 0-0 2-4 3-5 0-0 0-0 0-3 3-7 0-0 0-0	FT M-A 0-0 1-2 2-2 2-2 1-1 0-1 0-1 0-0 2-2	0F 2 1 0 2 1 2 1 1 1 1 1 1	1 5 2 1 7 7 2 0 0 0 5	3 6 2 3 8 9 3 1 1 1	1 3 0 0 3 1 2 0 1 0	0 3 3 1 4 2 1 0	10 1 16 21 11 10 2 9 6	3 1 8 2 1 1 0 0 0	1 1 0 1 1 0 1 1 0 0 0 0	0 0 1 3 1 1 0 0 2 0	8S 0 0 1 0 2 3 1 0 0 0	BA 1 0 0 1 0 2 0 0 0 1	10 28 12 19 15 5 5 15 7 4	1st FG% 3PT% FT% 2nd FG% 3PT% FT% 3rd FG% 3PT% FT% 4th FG% 3PT% FT% GM FG%	10-17 3-7 0-0 8-19 1-6 2-2 9-18 3-5 2-5 8-19 1-5 4-4 35-73	58.8% 42.9% 0% 42.1% 16.7% 100% 50.0% 60.0% 40% 42.1% 20.0% 100% 47.9%
15 Klah Gillespie 32 Valencia Myers 12 Nicki Ekhomu 13 Nausia Woolfolk 24 Mo. Jones 1 River Baldwin 10 Kourtney Weber 2 Sammie Puisis 34 London Clarkson 4 Amaya Brown	F G G	Min 30:04 23:04 32:56 30:00 16:45 21:43 13:31 19:33 04:55	FG M-A 5-13 0-3 6-12 8-12 5-7 5-10 1-6 3-7 2-2 0-1	3P M-A 0-4 0-0 2-4 3-5 0-0 0-0 0-3 3-7 0-0 0-0	0-0 1-2 2-2 2-2 1-1 0-1 0-0 2-2 0-0	0F 2 1 0 2 1 2 1 1 1 1 1 1	1 5 2 1 7 7 2 0 0 0 5	3 6 2 3 8 9 3 1 1 1	1 3 0 0 3 1 2 0 1 0	0 3 3 1 4 2 1 0 2	10 1 16 21 11 10 2 9 6 0	3 1 8 2 1 1 0 0 0	1 1 0 1 1 0 1 1 0 0 0 0	0 0 1 3 1 1 0 0 2 0	8S 0 0 1 0 2 3 1 0 0 0	BA 1 0 0 1 0 2 0 0 0 1	10 28 12 19 15 5 5 15 7 4	1st FG% 3PT% FT% 2nd FG% 3PT% FT% 3rd FG% 3PT% FT% 4th FG% 3PT% FT% GM FG% 3PT%	10-17 3-7 0-0 8-19 1-6 2-2 9-18 3-5 2-5 8-19 1-5 4-4 35-73 8-23	58.8% 42.9% 0% 42.1% 16.7% 100% 50.0% 60.0% 42.1% 20.0% 47.9% 34.8%
15 Klah Gillespie 32 Valencia Myers 12 Nicki Ekhomu 13 Nausia Woolfolk 24 Mo. Jones 1 River Baldwin 10 Kourtney Weber 2 Sammie Puisis 34 London Clarkson 4 Amaya Brown	F G G	Min 30:04 23:04 32:56 30:00 16:45 21:43 13:31 19:33 04:55	FG M-A 5-13 0-3 6-12 8-12 5-7 5-10 1-6 3-7 2-2 0-1	3P M-A 0-4 0-0 2-4 3-5 0-0 0-0 0-3 3-7 0-0 0-0	0-0 1-2 2-2 2-2 1-1 0-1 0-0 2-2 0-0	0F 2 1 0 2 1 2 1 1 1 1 1 1	1 5 2 1 7 7 2 0 0 0 5	3 6 2 3 8 9 3 1 1 1	1 3 0 0 3 1 2 0 1 0	0 3 3 1 4 2 1 0 2	10 1 16 21 11 10 2 9 6 0	3 1 8 2 1 1 0 0 0	1 1 0 1 1 0 1 1 0 0 0 0	0 0 1 3 1 1 0 0 2 0	8S 0 0 1 0 2 3 1 0 0 0	BA 1 0 0 1 0 2 0 0 0 1	10 28 12 19 15 5 5 15 7 4	1st FG% 3PT% FT% 2nd FG% 3PT% FT% 3rd FG% 3PT% FT% 4th FG% 3PT% FT% GM FG% 3PT% FT%	10-17 3-7 0-0 8-19 1-6 2-2 9-18 3-5 2-5 8-19 1-5 4-4 35-73 8-23 8-11	58.8% 42.9% 0% 42.1% 16.7% 100% 50.0% 60.0% 42.1% 20.0% 47.9% 34.8% 72.7%
15 Kiah Gillespie 32 Valencia Myers 12 Nicki Ekhomu 13 Nausia Woolfolk 24 Mo. Jones 1 River Baldwin 10 Kourtney Weber 2 Sammie Puisis 34 London Clarkson 4 Amaya Brown eam	F G G	Min 30:04 23:04 32:56 30:00 16:45 21:43 13:31 19:33 04:55 07:29	FG M-A 5-13 0-3 6-12 8-12 5-7 5-10 1-6 3-7 2-2 0-1	3P M-A 0-4 0-0 2-4 3-5 0-0 0-0 0-3 3-7 0-0 0-0	0-0 1-2 2-2 2-2 1-1 0-1 0-0 2-2 0-0	0F 2 1 0 2 1 2 1 1 1 1 1 1	1 5 2 1 7 7 2 0 0 0 5	3 6 2 3 8 9 3 1 1 1	1 3 0 0 3 1 2 0 1 0	0 3 3 1 4 2 1 0 2	10 1 16 21 11 10 2 9 6 0	3 1 8 2 1 1 0 0 0	1 1 0 1 1 0 1 1 0 0 0 0	0 0 1 3 1 1 0 0 2 0	8S 0 0 1 0 2 3 1 0 0 0	BA 1 0 0 1 0 2 0 0 0 1	10 28 12 19 15 5 5 15 7 4	1st FG% 3PT% FT% 2nd FG% 3PT% FT% 3rd FG% 3PT% FT% 4th FG% 3PT% FT% GM FG% 3PT% FT%	10-17 3-7 0-0 8-19 1-6 2-2 9-18 3-5 2-5 8-19 1-5 4-4 35-73 8-23 8-11	58.8% 42.9% 0% 42.1% 16.7% 100% 50.0% 60.0% 42.1% 20.0% 47.9% 34.8%
15 Klah Gillespie 22 Valencia Myers 12 Nicki Ekhomu 13 Nausia Woolfolk 24 Mo. Jones 1 River Baldwin 1 River Baldwin 1 River Baldwin 2 Sammie Pulsis 34 London Clarkson 4 Amaya Brown eam  Totals	G G G	Min 30:04 23:04 32:56 30:00 16:45 21:43 13:31 304:55 07:29	FG M-A 5-13 0-3 6-12 8-12 5-7 5-10 1-6 3-7 2-2 0-1 35-73	3P M-A 0-4 0-0 2-4 3-5 0-0 0-0 0-3 3-7 0-0 0-0	FT M-A 0-0 1-2 2-2 2-2 1-1 0-1 0-0 2-2 0-0 8-11	0F 2 1 0 2 1 1 1 1 1 0 0	1 5 2 1 7 7 2 0 0 0 5	3 6 2 3 8 9 3 1 1 1 5 42	1 3 0 0 3 1 2 0 1 0	0 3 3 3 1 4 2 1 0 2 0	10 1 16 21 11 10 2 9 6 0 0	3 1 8 2 1 1 0 0 0	1 1 0 1 1 0 0 0 6 echr	0 0 1 3 1 1 0 0 2 0	8S 0 0 1 0 2 3 1 0 0 0 7	1 0 0 1 0 2 0 0 0 1 1 5 1s::N	10 28 12 19 15 5 5 15 7 4	1st FG% 3PT% FT% 2nd FG% 3PT% FT% 3rd FG% 3PT% FT% 4th FG% 3PT% FT% GM FG% 3PT% FT%	10-17 3-7 0-0 8-19 1-6 2-2 9-18 3-5 2-5 8-19 1-5 4-4 35-73 8-23 8-11	58.8% 42.9% 0% 42.1% 16.7% 100% 50.0% 60.0% 42.1% 20.0% 47.9% 34.8% 72.7%
15 Kiah Gillespie 32 Valencia Myers 12 Nicki Ekhomu 13 Nausia Woollok 24 Mc Jones 1 River Baldwin 1 River Baldwin 1 River Baldwin 2 Sammie Puisis 34 London Clarkson 4 Amaya Brown Foatals	G G G	Min 30:04 23:04 32:56 30:00 16:45 21:43 13:31 19:33 04:55 07:29	FG M-A 5-13 0-3 6-12 8-12 5-7 5-10 1-6 3-7 2-2 0-1	3P M-A 0-4 0-0 2-4 3-5 0-0 0-3 3-7 0-0 0-0 8-23	FT M-A 0-0 1-2 2-2 2-2 1-1 0-1 0-0 2-2 0-0 8-11	0F 2 1 0 2 1 1 1 1 1 0 0	1 5 2 1 7 7 2 0 0 0 5 30	3 6 2 3 8 9 3 1 1 1 5 5 42	1 3 0 0 0 3 1 2 0 0 1 0 0 1 1 1 1 1 1 1 1 1	0 3 3 3 1 4 2 1 0 2 0	10 1 16 21 11 10 2 9 6 0 0	3 1 8 2 1 1 0 0 0 0 0	1 1 0 1 1 0 0 0 0 6 echr	0 0 1 3 1 1 0 0 2 0	8S 0 0 1 1 0 2 3 1 0 0 0 0 7	BA 1 0 0 1 0 2 0 0 0 1 1 5 Is::N	10 28 12 19 15 5 5 15 7 4	1st FG% 3PT% FT% 2nd FG% 3PT% FT% 3rd FG% 3PT% FT% 4th FG% 3PT% FT% GM FG% 3PT% FT%	10-17 3-7 0-0 8-19 1-6 2-2 9-18 3-5 2-5 8-19 1-5 4-4 35-73 8-23 8-11	58.8% 42.9% 0% 42.1% 16.7% 100% 50.0% 60.0% 42.1% 20.0% 47.9% 34.8% 72.7%
15 Kiah Gillespie 22 Valencia Myers 12 Nicki Ekhomu 13 Nausia Woollök 24 Mo, Jones 10 Routney Weber 25 Sammler Buldwin 10 Koutney Weber 25 Sammler Buldwin 4 Amaya Brown Fotals  VT.  Biggest lead 3 (2 <sup>rd</sup> 6	G G G	Min 30:04 23:04 32:56 30:00 16:45 21:43 13:31 304:55 07:29	FG M-A 5-13 0-3 6-12 8-12 5-7 5-10 1-6 3-7 2-2 0-1 35-73	3P M-A 0-4 0-0 2-4 3-5 0-0 0-0 0-3 3-7 0-0 0-0 8-23	FT M-A 0-0 1-2 2-2 2-2 1-1 0-1 0-0 2-2 0-0 8-11	0F 2 1 0 2 1 1 1 1 1 0 0	1 5 2 1 7 7 2 0 0 0 5 5 30 VT	3 6 2 3 8 9 3 1 1 1 5 5 42	1 3 0 0 0 3 1 2 0 0 1 1 0 0 0 0 1 1 1 1 1 1 1 1 1 1	0 3 3 3 1 4 4 2 1 0 0 2 0 Pe	10 1 16 21 11 10 2 9 6 0 0 86	3 1 8 2 1 1 0 0 0 0 0 T	1 1 1 0 1 1 1 0 0 0 6 echr	0 0 1 3 1 1 0 0 2 0	85 0 0 1 0 2 3 1 0 0 0 7	BA 1 0 0 1 0 2 0 0 0 1 1 5 Is::N	10 28 12 19 15 5 5 15 7 4	1st FG% 3PT% FT% 2nd FG% 3PT% FT% 3rd FG% 3PT% FT% 4th FG% 3PT% FT% GM FG% 3PT% FT%	10-17 3-7 0-0 8-19 1-6 2-2 9-18 3-5 2-5 8-19 1-5 4-4 35-73 8-23 8-11	58.8% 42.9% 0% 42.1% 16.7% 100% 50.0% 60.0% 42.1% 20.0% 47.9% 34.8% 72.7%
15 Kish Gillespie   32 Valencia Myers   12 Nicki Ethornu   12 Nicki Ethornu   13 Nausia Woollok   24 Mo. Jones   1 River Baldwin   10 Kourthey Weber   2 Sammile Puisis   34 London Clarkson   4 Amaya Brown   10 Cam   1	G G G	Min 30:04 23:04 32:56 30:00 16:45 21:43 13:31 13:33 04:55 07:29	FG MAA 5-13 0-3 6-12 8-12 5-7 5-10 1-6 3-7 2-2 0-1 35-73	3P M-A 0-4 0-0 2-4 3-5 0-0 0-3 3-7 0-0 0-0 8-23	FT M-A 0-0 1-2 2-2 2-2 1-1 0-1 0-0 2-2 0-0 8-11	OF 2 1 0 2 1 2 1 1 1 1 1 0 2 1 1 1 1 1 1 1	1 5 2 1 7 7 2 0 0 0 5 2 30 VTT 2 30	3 6 2 3 8 9 3 1 1 1 5 5 42 FS	1 3 0 0 0 3 1 1 2 0 0 1 1 0 0 0 1 1 1 1 1 1 1 1 1 1	0 3 3 3 1 4 2 1 0 2 0	10 1 16 21 11 10 2 9 6 0 0 86	3 1 8 2 1 1 0 0 0 0 0 T	1 1 1 0 1 1 1 0 0 0 6 echr	0 0 1 3 1 1 0 0 2 0	85 0 0 1 0 2 3 1 0 0 0 7	BA 1 0 0 1 0 2 0 0 0 1 1 5 Is::N	10 28 12 19 15 5 5 15 7 4	1st FG% 3PT% FT% 2nd FG% 3PT% FT% 3rd FG% 3PT% FT% 4th FG% 3PT% FT% GM FG% 3PT% FT%	10-17 3-7 0-0 8-19 1-6 2-2 9-18 3-5 2-5 8-19 1-5 4-4 35-73 8-23 8-11	58.8% 42.9% 0% 42.1% 16.7% 100% 50.0% 60.0% 42.1% 20.0% 47.9% 34.8% 72.7%
15 Kah Gillespie   32 Valencia Myers   12 Nicki Ekhomu   12 Nicki Ekhomu   13 Nausia Woolfok   24 Mo, Jones   14 River Baldwin   10 Kourtney Weber   2 Sammie Puisis   34 London Clarkson   4 Amaya Brown   Totals   13 Court   14 Pair   15 Court   15 Cou	F G G G G G G G 5 15) 24	Min 30:04 23:04 32:56 30:00 16:45 21:43 13:31 13:33 04:55 07:29	FG MA 5-13 0-3 6-12 8-12 8-12 5-7 5-10 1-6 3-7 2-2 0-1 35-73 35-73	3P M-A 0-4 0-0 2-4 3-5 0-0 0-3 3-7 0-0 0-0 8-23	FT M-A 0-0 1-2 2-2 2-2 1-1 0-1 0-0 2-2 0-0 8-11	0F 2 1 0 2 1 1 1 1 1 1 1 1 1 1 1 2	1 5 2 1 7 7 2 0 0 0 5 30 VT 2 30 30	3 6 2 3 8 9 3 1 1 1 5 5 42	1 3 0 0 3 3 1 2 0 1 0 0 1 1 1 1 1 1 1 1 1 1 1 1 1 1	0 3 3 3 1 1 4 2 1 1 0 2 0 0 Pe	10 1 16 21 11 10 2 9 6 0 0 86	3 1 8 2 1 1 0 0 0 0 0 T	1 1 1 0 1 1 1 0 0 0 0 6 6 echr	0 0 1 3 1 1 0 0 2 0 0 8 mical	85 0 0 1 0 2 3 1 0 0 0 0 7 Fou	BA 1 0 0 1 0 0 0 0 1 1 5 Is::N	10 28 12 19 15 5 5 15 7 4	1st FG% 3PT% FT% 2nd FG% 3PT% FT% 3rd FG% 3PT% FT% 4th FG% 3PT% FT% GM FG% 3PT% FT%	10-17 3-7 0-0 8-19 1-6 2-2 9-18 3-5 2-5 8-19 1-5 4-4 35-73 8-23 8-11	58.8% 42.9% 0% 42.1% 16.7% 100% 50.0% 60.0% 42.1% 20.0% 47.9% 34.8% 72.7%
32 Valencia Myers 12 Nicki Ethoru 13 Nausia Woolfolk 24 Mo. Jones 16 River Baldwin 10 Kourtney Weber 2 Sammie Puisis 34 London Clarkson 4 Amaya Brown Totats  VT.  Biggest lead 3 (2 <sup>nd</sup> 6 3 (2 <sup>nd</sup> 6	F G G G G G G G G G G G G G G G G G G G	Min 30:04 23:04 32:56 30:00 16:45 21:43 13:31 13:33 04:55 07:29	FG MA 5-13 0-3 6-12 5-7 5-10 1-6 3-7 2-2 0-1 35-73 Pi Ti Wasses Fi Selication of the selection of the selecti	3P M-A 0-4 0-0 2-4 3-5 0-0 0-0 0-3 3-7 0-0 0-0 8-23	FT M-A 0-0 1-2 2-2 2-2 1-1 0-1 0-0 2-2 0-0 8-11	0F 2 1 0 2 1 1 1 1 1 1 1 1 1 1 1 2	1 5 2 1 7 7 2 0 0 0 5 2 30 VT 2 30 5	3 6 2 3 8 9 3 1 1 1 5 5 42	9FF 1 3 0 0 0 3 1 1 2 2 0 0 1 1 1 1 1 1 1 1 1 1 1 1 1 1	0 3 3 3 1 4 4 2 1 0 0 2 0 Pe	10 1 16 21 11 10 2 9 6 0 0 86	3 1 8 2 1 1 0 0 0 0 0 T	1 1 1 0 1 1 1 0 0 0 0 6 6 echr	0 0 1 3 1 1 0 0 2 0 0 8 mical	85 0 0 1 0 2 3 1 0 0 0 0 7 Fou	BA 1 0 0 1 0 0 0 0 1 1 5 Is::N	10 28 12 19 15 5 5 15 7 4	1st FG% 3PT% FT% 2nd FG% 3PT% FT% 3rd FG% 3PT% FT% 4th FG% 3PT% FT% GM FG% 3PT% FT%	10-17 3-7 0-0 8-19 1-6 2-2 9-18 3-5 2-5 8-19 1-5 4-4 35-73 8-23 8-11	58.8% 42.9% 0% 42.1% 16.7% 100% 50.0% 60.0% 42.1% 20.0% 47.9% 34.8% 72.7%



# VIRGINIA TECH #9 NC STATE

69 76

# REYNOLDS COLISEUM • RALEIGH, NC • JAN. 2, 2020 • ATTENDANCE: 4,153

Aisha Sheppard tied a school record with eight made 3-pointers Thursday night at No. 9 NC State, but it was not enough to overcome the Wolfpack, as Tech suffered its second consecutive loss to begin ACC play 76-69. The Hokies now stand at 10-3 (0-2) ahead of Sunday's contest vs North Carolina.

NC State improved to 13-0 (2-0).

Tech got off to a hot start with freshman center Elizabeth Kitley settling in and scoring the team's first two buckets, giving the Hokies some momentum that they would carry to a two-point lead at the first media timeout. In total, the Hokies went on an 11-0 run spanning two-and-a-half-minute span.

Midway through the second quarter, the Hokies owned a 14-point lead, their largest. NC State fought back going on a 16-5 run to close the gap before the halftime interval at which point the Hokies lead 33-28.

At the break, Tech was 5 of 10 from beyond the arc, keyed by junior Aisha Sheppard who was 3 for 3

In the second half, NC State had a 10-5 run in the third to tie the game and from there the Wolfpack were able to take the lead with Kayla Jones triple with 4:41 in the third, a part of a 15-2 run.

State's largest lead in the contest was nine, but Tech stayed close, thanks in part to Sheppard who had a career night. Her eight made 3's set a Tech ACC record, surpassing the seven she made in her freshman season at Notre Dame. Those eight also tied a program record.

Point guard Taja Cole had a solid performance as well scoring 13 points and registering seven rebounds, six assists and two steals.

Kitley was the other Hokie in double figures with 11 points.

NC State was led by 28 points and nine rebounds from center Elissa Cunane, while Jones recorded a double-double with 11 points and 11 rebounds and guard Aislinn Konig had 18 points in the game.

#### INSIDE THE BOX SCORE

- -Tech won the battle of the boards 36-33
- -State connected on 13 of 17 free throws, while Tech only attempted five.
- -The Hokies turned the ball over 19 times, the Wolfpack 11.

## GAME NOTES

-Aisha Sheppard scored 10+ points, the 12th time in 13 games this season. She continues to lead the team at 17.4 points per game.

NC44						Virgi 01/03/2	Baskett nia Te 20 Reyno 19-20 W	ch a	t NC	Sta , Raleig	te								Game D	me: 12:00 / uration: 1: dance: 4,1
Virginia Tech - 69		Re	cord: 10	r3 (U-3)											Offi	cials: D	ee Kar	ntner, Kare	en Preato,	, Mark Berg
Virginia recir - 65			FG	3P	FT	Reb	ounds	Fo		TP	AS .	то	ST	Blo	cks	+/-		Shooti	ng By P	eriod
NO. Name		Min	M-A	M-A	M-A		R TOT		FD		-	-	31	BS	BA		1 <sup>st</sup>	FG%	7-16	43.8%
21 Lydia Rivers	F	28:39	0-3	0-1	0-0		7 7	5	1	0	3	2	1	2	0	-12		3PT%	2-3	66.7%
33 Elizabeth Kitle		29:57	5-8	0-0	1-1		1 3	5	2	11	1	2	0	1	1	2		FT%	0-0	0%
<ol><li>Aisha Sheppa</li></ol>		35:46	10-18	8-15	0-0		3 3	1	1	28	1	3	0	0	1	-10	2 <sup>nd</sup>	FG%	7-14	50.0%
4 Dara Mabrey	G	33:22	3-9	1-3	0-0		2 2	1	2	7	2	2	2	0	1	5		3PT%	3-7	42.9%
5 Taja Cole	G	29:25	5-10	0-2	3-4		5 7 7 7	2	4	13	6	4	3	0	0	-6		FT%	0-0	0%
00 Trinity Baptist 35 Taylor Geima		23:25 07:06	3-5 0-1	1-2 0-1	0-0		7 7	1 3	0	7	0	3	0	0	0	-5 -2	3rd	FG%	6-9	66.7%
22 Cayla King	n	07:06	1-2	1-2	0-0		1 1	0	0	3	0	1	0	0	0	-10		3PT%	3-4	75.0%
15 Makayla Enni		03:17	0-2	0-1	0-0	-	0 0	1	0	0	0	0	0	0	0	3		FT%	1-1	100%
Team	5	03.17	0-2	0-1	0-0		3 5	۰	U	0	U	1	U	U	U	3	4 <sup>th</sup>	FG%	7-19	36.8%
Totals			27.50	11-27	4-5		3 3	10	10		13	19	6	4	3	-7		3PT%	3-13 3-4	23.1%
			27-58	11-27	4-5															75%
lotais									10	69		_	_		_	_		FT%		
Iotals								1.0	10	69		_	_		_	ONE	GM	IFG%	27-58	
Totals								1.00	10	69		_	_		_	_	GM	FG% 3PT%	27-58 11-27	40.7%
Totals									10	69		_	_		_	_	GM	FG% 3PT% FT%	27-58 11-27 4-5	40.7% 80.0%
		Re	cord: 13	3-0 (2-0)					10	69		_	_		_	_	GM	FG% 3PT% FT%	27-58 11-27 4-5	40.7% 80.0%
NC State - 76			FG	3P	FT		bound	s F	ouls		Те	chn	ical	Fou	ls::N	ONE		FG% 3PT% FT% Dead	27-58 11-27 4-5 Ball Reb	40.7% 80.0% ounds: 1,
NC State - 76		Min	FG M-A	3P M-A	M-A	OR	bound DR TO	s F	ouls FD	TP	Te	TO	st	Blo BS	ls::N	ONE		FG% 3PT% FT% Dead Shootin	27-58 11-27 4-5 Ball Reb	40.7% 80.0% ounds: 1, 'eriod 26.7%
NC State - 76  NO. Name  25 Kayla Jones	F	Min 33:13	FG M-A 4-10	3P M-A 3-6	M-A 0-0	OR 1	DR TO	S F	ouls FD	<b>TP</b>	AS 6	TO 2	ST 0	Blo BS 0	ls::N	+/- 12		PG% 3PT% FT% Dead Shootli FG% 3PT%	27-58 11-27 4-5 Ball Reb ng By P 4-15 1-6	40.7% 80.0% ounds: 1, 'eriod 26.7% 16.7%
NC State - 76  NO. Name 25 Kayla Jones 33 Elissa Cunane	e C	Min 33:13 37:36	FG M-A 4-10 9-15	3P M-A 3-6 1-2	M-A 0-0 9-11	OR 1 3	bound DR TO 10 1:	s For	ouls FD 1	TP 11 28	AS 6 3	TO 2	ST 0 1	Blo BS 0	ocks BA 3	+/- 12 13	1 <sup>st</sup>	PG% 3PT% FT% Dead Shootli FG% 3PT% FT%	27-58 11-27 4-5 Ball Reb ng By P 4-15 1-6 1-3	40.7% 80.0% ounds: 1, 'eriod 26.7% 16.7% 33.3%
NC State - 76  NO. Name  25 Kayla Jones 33 Elissa Cunane 1 Aislinn Konig	e C G	Min 33:13 37:36 40:00	FG M-A 4-10 9-15 7-12	3P M-A 3-6 1-2 4-7	M-A 0-0 9-11 0-0	OR 1 3 1	bound DR TO 10 1: 6 9 3 4	5 Fr 7 PF 1 2	1 10 2	TP 11 28 18	AS 6 3 3	TO 2 2 1	ST 0 1 3	Blo BS 0 1	Is::N	+/- 12 13 7	1 <sup>st</sup>	PG% 3PT% Dead Shootin FG% 3PT% FT% FT% FG%	27-58 11-27 4-5 Ball Reb ng By P 4-15 1-6 1-3 5-13	40.7% 80.0% ounds: 1, 'eriod 26.7% 16.7% 33.3% 38.5%
NC State - 76  NO. Name 25 Kayla Jones 3 Elissa Cunane 1 Aislinn Konig 3 Kai Crutchfield	G G	Min 33:13 37:36 40:00 36:24	FG M-A 4-10 9-15 7-12 4-14	3P M-A 3-6 1-2 4-7 1-5	M-A 0-0 9-11 0-0 3-4	OR 1 3 1 0	bound DR TO 10 1: 6 9 3 4 3 3	5 Fr T PF 1 2	1 10 2 3	TP 11 28 18 12	AS 6 3 3 2	TO 2 2 1 2	ST 0 1 3 1	BIC BS 0 1 0	DCKS BA 3 0 1	+/- 12 13 7	1 <sup>st</sup>	FG% Dead Shootlin FG% 3PT% FT% 3PT% FT% 3PT% 3PT% 3PT%	27-58 11-27 4-5 Ball Reb ng By P 4-15 1-6 1-3 5-13 3-6	40.7% 80.0% ounds: 1, 'eriod 26.7% 16.7% 33.3% 38.5% 50.0%
NC State - 76  NO. Name 25 Kayla Jones 33 Elissa Cunane 1 Alslinn Konig 3 Kai Crutchfiele 11 Jakia Brown-	G G	Min 33:13 37:36 40:00 36:24 26:39	FG M-A 4-10 9-15 7-12 4-14 2-5	3P M-A 3-6 1-2 4-7 1-5 0-2	M-A 0-0 9-11 0-0 3-4 1-2	OR 1 3 1 0 0	00 00 00 00 00 00 00 00 00 00 00 00 00	5 Fr 1 PF 1 2 1 2	1 10 2 3	TP 11 28 18 12 5	AS 6 3 3 2 2	TO 2 2 1 2 1	ST 0 1 3 1 1	Blo BS 0 1 0 1 0	3 0 1 0	+/- 12 13 7 11 9	1 <sup>st</sup>	PERSONAL SHOOTH SHOTH SHOOTH SHOTH SHOTH SHOOTH SHOOTH SHOTH SHOTH SHOOTH SHOOTH SHOOTH SHOOTH SHOOTH SHOOTH SHOOTH SHOOT	27-58 11-27 4-5 Ball Reb 4-15 1-6 1-3 5-13 3-6 5-5	40.7% 80.0% ounds: 1, 'eriod 26.7% 16.7% 33.3% 50.0% 100%
NC State - 76  NO. Name 25 Kayla Jones 33 Elissa Cunane 1 Aislinn Konig 3 Kai Crutchfield 11 Jakia Brown-1 5 Jada Boyd	G G	Min 33:13 37:36 40:00 36:24 26:39 07:21	FG M-A 4-10 9-15 7-12 4-14 2-5 1-4	3P M-A 3-6 1-2 4-7 1-5 0-2 0-1	M-A 0-0 9-11 0-0 3-4 1-2 0-0	OR 1 3 1 0 0 1 1	50und DR TO 10 1: 6 9 3 4 3 3 0 0 2 3	5 Fr PF 1 2 1 2 3 3 1 1	1 10 2 3 3 0	TP 11 28 18 12 5	AS 6 3 3 2 2 0	TO 2 2 1 2 1 0	ST 0 1 3 1 1 0	Bic BS 0 1 0 1 0	3 0 1 0 0	+/- 12 13 7 11 9 -7	1 <sup>st</sup>	FG% 3PT% FT% Dead Shootlif FG% 3PT% FT% 3PT% FF% 1 FG% 3PT% FF%	27-58 11-27 4-5 Ball Reb 4-15 1-6 1-3 5-13 3-6 5-5 9-17	40.7% 80.0% ounds: 1, 'eriod 26.7% 16.7% 33.3% 50.0% 100% 52.9%
NC State - 76  NO. Name  25 Kayla Jones 33 Elissa Cunam 1 Alsinn Konig 3 Kai Crutchflek 11 Jakia Brown-1 5 Jada Boyd 23 Grace Hunter	G G	Min 33:13 37:36 40:00 36:24 26:39 07:21 03:36	FG M-A 4-10 9-15 7-12 4-14 2-5 1-4 0-1	3P M-A 3-6 1-2 4-7 1-5 0-2 0-1 0-0	0-0 9-11 0-0 3-4 1-2 0-0 0-0	OR 1 3 1 0 0 1 1 1	50 und 58 TO 10 1: 6 9 3 4 3 3 0 0 2 3 0 1	1 1 2 1 1 2 2 3 1 1 0	1 10 2 3 3 0 0	TP 11 28 18 12 5 2	AS 6 3 3 2 2 0 0	TO 2 2 1 2 1 0 0	ST 0 1 3 1 1 0 0	Bic BS 0 1 0 1 0 1 0	0 0 0 0	+/- 12 13 7 11 9 -7	1 <sup>st</sup>	FG% 3PT% FG% 3PT% FG% 3PT% FG% 3PT% FG% 3PT% FG% 3PT%	27-58 11-27 4-5 Ball Reb ng By P 4-15 1-6 1-3 5-13 3-6 5-5 9-17 3-5	40.7% 80.0% ounds: 1, 'eriod 26.7% 16.7% 33.3% 50.0% 100% 52.9% 60.0%
NC State - 76  NO. Name 25 Kayla Jones 33 Elissa Cunant 1 Aislinn Konig 3 Kai Crusthilei 11 Jakia Brown-1 5 Jada Boyd 23 Grace Hunter 24 Erika Cassell	G G	Min 33:13 37:36 40:00 36:24 26:39 07:21 03:36 01:50	FG M-A 4-10 9-15 7-12 4-14 2-5 1-4 0-1 0-0	3P M-A 3-6 1-2 4-7 1-5 0-2 0-1 0-0 0-0	M-A 0-0 9-11 0-0 3-4 1-2 0-0 0-0 0-0	OR 1 3 1 0 0 1 1 1 0 0	00 00 00 00 00 00 00 00 00 00 00 00 00	S F1 PPP 1 1 2 1 1 2 3 3 1 0 0 0	0 0 0 0 0 0 0 0 0 0 0 0 0 0 0 0 0 0 0	TP 11 28 18 12 5 2 0	AS 6 3 2 2 0 0 0 0	TO 2 2 1 2 1 0 0 0 0	ST 0 1 3 1 1 0 0 0 0	Blc BS 0 1 0 1 0 0 0 0	3 0 1 0 0 0	+/- 12 13 7 11 9 -7 -4	1 <sup>st</sup> 2 <sup>nd</sup> 3 <sup>rd</sup>	FG% 3PT% FT% 3PT% FT% 3PT% FT% FG% 3PT% FT% FF% 3PT% FF% 3PT% FF% 3PT% FF% 3PT% FF% 3PT% FF% FF% FF% FF% FF% FF% FF% FF% FF% F	27-58 11-27 4-5 Ball Reb ng By P 4-15 1-6 1-3 5-13 3-6 5-5 9-17 3-5 1-1	40.7% 80.0% ounds: 1, 'eriod 26.7% 16.7% 33.3% 38.5% 50.0% 100% 60.0% 100%
NC State - 76  NO. Name 25 Kayla Jones 33 Elissa Cunana 1 Aislinn Konig 3 Kai Crutchfliek 11 Jakia Brown 23 Grace Hunter 24 Erika Cassell 2 Kaila Ealey	G G	Min 33:13 37:36 40:00 36:24 26:39 07:21 03:36	FG M-A 4-10 9-15 7-12 4-14 2-5 1-4 0-1	3P M-A 3-6 1-2 4-7 1-5 0-2 0-1 0-0	0-0 9-11 0-0 3-4 1-2 0-0 0-0	OR 1 3 1 0 0 1 1 1 0 0 0	00 00 00 00 00 00 00 00 00 00 00 00 00	1 1 2 1 1 2 2 3 1 1 0	0 0 0 0 0 0 0 0 0 0 0 0 0 0 0 0 0 0 0	TP 11 28 18 12 5 2 0 0 0	AS 6 3 3 2 2 0 0	TO 2 2 1 2 1 0 0 0 1	ST 0 1 3 1 1 0 0	Bic BS 0 1 0 1 0 1 0	0 0 0 0	+/- 12 13 7 11 9 -7	1 <sup>st</sup> 2 <sup>nd</sup> 3 <sup>rd</sup>	FG% 3PT% FG% 3PT% FG% 3PT% FG% 3PT% FF% FG% 3PT% FG% 3PT% FG% 3PT% FG% 3PT% FG% 3PT% FG% 3PT% FG%	27-58 11-27 4-5 Ball Reb ng By P 4-15 1-6 1-3 5-13 3-6 5-5 9-17 3-5 1-1 9-17	26.7% 16.7% 33.3% 38.5% 50.0% 100% 52.9% 60.0% 100%
NC State - 76  NO. Name  25 Kayla Jones 33 Elissa Cunam 1 Aislan Konig 3 Kai Crutchfale 11 Jakia Erfown- 15 Jada Boyd 23 Grace Hunter 24 Erika Cassell 24 Erika Cassell 25 Erika Cassell 26 Erika Cassell 27 Erika Cassell	G G	Min 33:13 37:36 40:00 36:24 26:39 07:21 03:36 01:50	FG M-A 4-10 9-15 7-12 4-14 2-5 1-4 0-1 0-0 0-1	3P M-A 3-6 1-2 4-7 1-5 0-2 0-1 0-0 0-0	M-A 0-0 9-11 0-0 3-4 1-2 0-0 0-0 0-0	OR 1 3 1 0 0 1 1 1 0 0 0 1 1	00 00 00 00 00 00 00 00 00 00 00 00 00	1 1 2 1 1 2 2 3 1 1 0 0 0 0	0 0 0 0	TP 11 28 18 12 5 2 0 0 0	AS 6 3 2 2 0 0 0 3	TO 2 2 1 2 1 0 0 0 1 2	ST 0 1 3 1 1 0 0 0 2	Bic BS 0 1 0 1 0 0 0	3 0 0 0 0 0	+/- 12 13 7 11 9 -7 -4 -4	1 <sup>st</sup> 2 <sup>nd</sup> 3 <sup>rd</sup>	FG% 3PT% FG% 3PT% FT% FG% 3PT% FG% 3PT% FG% 3PT%	27-58 11-27 4-5 Ball Reb 1-8 1-6 1-3 5-13 3-6 5-5 9-17 3-5 1-1 9-17 2-6	40.7% 80.0% ounds: 1, 'eriod 26.7% 16.7% 33.3% 50.0% 100% 52.9% 60.0% 100% 52.9% 33.3%
NC State - 76  NO. Name 25 Kayla Jones 33 Elissa Cunana 1 Aislinn Konig 3 Kai Crutchfliek 11 Jakia Brown 23 Grace Hunter 24 Erika Cassell 2 Kaila Ealey	G G	Min 33:13 37:36 40:00 36:24 26:39 07:21 03:36 01:50	FG M-A 4-10 9-15 7-12 4-14 2-5 1-4 0-1 0-0	3P M-A 3-6 1-2 4-7 1-5 0-2 0-1 0-0 0-0	M-A 0-0 9-11 0-0 3-4 1-2 0-0 0-0 0-0	OR 1 3 1 0 0 1 1 1 0 0 0 1 1	00 00 00 00 00 00 00 00 00 00 00 00 00	1 1 2 1 1 2 2 3 1 1 0 0 0 0	0 0 0 0 0 0 0 0 0 0 0 0 0 0 0 0 0 0 0	TP 11 28 18 12 5 2 0 0 0	AS 6 3 3 2 2 0 0 0 0 3 19	TO 2 2 1 0 0 0 1 2 11	ST 0 1 3 1 1 0 0 0 2 8	Bic BS 0 1 0 1 0 0 0 0	3 0 0 0 0 0 0	+/- 12 13 7 11 9 -7 -4 -4 -2	1st 2nd 3rd 4th	FG% 3PT% FG% 3PT% FT% FG% 3PT% FT% FG% 3PT% FT% FF% FF% 3PT% FT% FG% 3PT% FT% FF%	27-58 11-27 4-5 Ball Reb 4-15 1-6 1-3 3-6 5-13 3-6 5-5 9-17 3-5 1-1 9-17 2-6 6-8	40.7% 80.0% ounds: 1, 16.7% 33.3% 38.5% 50.0% 100% 52.9% 60.0% 100% 52.9% 33.3% 75%
NC State - 76  NO. Name  25 Kayla Jones 33 Elissa Cunam 1 Aislan Konig 3 Kai Crutchfale 11 Jakia Erfown- 15 Jada Boyd 23 Grace Hunter 24 Erika Cassell 24 Erika Cassell 25 Erika Cassell 26 Erika Cassell 27 Erika Cassell	G G	Min 33:13 37:36 40:00 36:24 26:39 07:21 03:36 01:50	FG M-A 4-10 9-15 7-12 4-14 2-5 1-4 0-1 0-0 0-1	3P M-A 3-6 1-2 4-7 1-5 0-2 0-1 0-0 0-0	M-A 0-0 9-11 0-0 3-4 1-2 0-0 0-0 0-0	OR 1 3 1 0 0 1 1 1 0 0 0 1 1	00 00 00 00 00 00 00 00 00 00 00 00 00	1 1 2 1 1 2 2 3 1 1 0 0 0 0	0 0 0 0	TP 11 28 18 12 5 2 0 0 0	AS 6 3 3 2 2 0 0 0 0 3 19	TO 2 2 1 0 0 0 1 2 11	ST 0 1 3 1 1 0 0 0 2 8	Bic BS 0 1 0 1 0 0 0 0	3 0 0 0 0 0 0	+/- 12 13 7 11 9 -7 -4 -4	1st 2nd 3rd 4th	FG% 3PT% FT% 3PT% FG% 3PT% FG% 3PT% FT% FG% 3PT% FT% FG% 3PT% FT% FG% 3PT% FT% FG% 3PT% FG% APT% FG% 3PT% FG% 3PT% FG% 3PT% FG% 3PT% FG% 3PT% FG% 3PT% FG% APT% FG% A	27-58 11-27 4-5 Ball Reb 1-8 1-6 1-3 5-13 3-6 5-5 9-17 3-5 1-1 9-17 2-6 6-8 27-62	40.7% 80.0% ounds: 1, 26.7% 16.7% 33.3% 50.0% 100% 52.9% 60.0% 100% 52.9% 33.3% 43.5%
NC State - 76  NO. Name  25 Kayla Jones 33 Elissa Cunam 1 Aislan Konig 3 Kai Crutchfale 11 Jakia Erfown- 15 Jada Boyd 23 Grace Hunter 24 Erika Cassell 24 Erika Cassell 25 Erika Cassell 26 Erika Cassell 27 Erika Cassell	G G	Min 33:13 37:36 40:00 36:24 26:39 07:21 03:36 01:50	FG M-A 4-10 9-15 7-12 4-14 2-5 1-4 0-1 0-0 0-1	3P M-A 3-6 1-2 4-7 1-5 0-2 0-1 0-0 0-0	M-A 0-0 9-11 0-0 3-4 1-2 0-0 0-0 0-0	OR 1 3 1 0 0 1 1 1 0 0 0 1 1	00 00 00 00 00 00 00 00 00 00 00 00 00	1 1 2 1 1 2 2 3 1 1 0 0 0 0	0 0 0 0	TP 11 28 18 12 5 2 0 0 0	AS 6 3 3 2 2 0 0 0 0 3 19	TO 2 2 1 0 0 0 1 2 11	ST 0 1 3 1 1 0 0 0 2 8	Bic BS 0 1 0 1 0 0 0 0	3 0 0 0 0 0 0	+/- 12 13 7 11 9 -7 -4 -4 -2	1st 2nd 3rd 4th	FG% 3PT% FT% 3PT% FG% 3PT% FT% FG% 3PT% FT% FG% 3PT% FT% FG% 3PT% FG% 3PT% FG% 3PT% FG% 3PT% FG% 3PT% FG% 3PT%	27-58 11-27 4-5 Ball Reb ng By P 4-15 1-6 1-3 5-13 3-6 5-5 9-17 3-5 1-1 9-17 2-6 6-8 27-62 9-23	40.7% 80.0% ounds: 1, 26.7% 16.7% 33.3% 38.5% 50.0% 100% 52.9% 60.0% 100% 52.9% 43.5% 43.5%
NC State - 76  NO. Name  25 Kayla Jones 33 Elissa Cunam 1 Aislan Konig 3 Kai Crutchfale 11 Jakia Erfown- 15 Jada Boyd 23 Grace Hunter 24 Erika Cassell 24 Erika Cassell 25 Erika Cassell 26 Erika Cassell 27 Erika Cassell	G G	Min 33:13 37:36 40:00 36:24 26:39 07:21 03:36 01:50	FG M-A 4-10 9-15 7-12 4-14 2-5 1-4 0-1 0-0 0-1	3P M-A 3-6 1-2 4-7 1-5 0-2 0-1 0-0 0-0	M-A 0-0 9-11 0-0 3-4 1-2 0-0 0-0 0-0	OR 1 3 1 0 0 1 1 1 0 0 0 1 1	00 00 00 00 00 00 00 00 00 00 00 00 00	1 1 2 1 1 2 2 3 1 1 0 0 0 0	0 0 0 0	TP 11 28 18 12 5 2 0 0 0	AS 6 3 3 2 2 0 0 0 0 3 19	TO 2 2 1 0 0 0 1 2 11	ST 0 1 3 1 1 0 0 0 2 8	Bic BS 0 1 0 1 0 0 0 0	3 0 0 0 0 0 0	+/- 12 13 7 11 9 -7 -4 -4 -2	1st 2nd 3rd 4th	FG% 3PT% FT% FG% 3PT% FT% FT% FFG% 3PT% FT% FT% FFG% 3PT% FT% FT%	27-58 11-27 4-5 Ball Reb ng By P 4-15 1-6 1-3 5-13 3-6 5-5 9-17 3-5 1-1 9-17 2-6 6-8 27-62 9-23 13-17	40.79% 80.09% ounds: 1, reriod 26.79% 16.79% 33.39% 50.09% 1009% 52.99% 33.39% 759% 43.59% 39.19% 76.59%
NC State - 76  NO. Name 25 Kayla Jones 33 Elissa Cunami 1 AsisInn Konig 3 Kai Crutchiski 1 Jakia Erown- 5 Jada Boyd 23 Grace Hunter 24 Erika Cassell 24 Erika Cassell 25 Erika Cassell 26 Erika Cassell 27 Erika Cassell	G G	Min 33:13 37:36 40:00 36:24 26:39 07:21 03:36 01:50	FG M-A 4-10 9-15 7-12 4-14 2-5 1-4 0-1 0-0 0-1	3P M-A 3-6 1-2 4-7 1-5 0-2 0-1 0-0 0-0 0-0	M-A 0-0 9-11 0-0 3-4 1-2 0-0 0-0 0-0 0-0	OR 1 3 1 0 0 0 1 1 0 0 0 1 1 8	bound bb to 110 11 6 9 3 4 3 3 0 0 2 3 0 1 0 1 1 1 0 1 25 3	5 F PP 1 1 2 1 1 2 3 3 1 1 0 0 0 0 0 1 1 1 1 1 1 1 1 1 1 1	1 10 2 3 3 0 0 0 0	TP 11 28 18 12 5 2 0 0 76	AS 6 3 3 2 2 0 0 0 3 3 19 Te	TO 2 2 1 2 1 0 0 0 1 2 11 chn	ST 0 1 3 1 1 0 0 0 2 8 iical	Bic BS 0 1 0 1 0 0 0	3 0 0 0 0 0 0 0	+/- 12 13 7 11 9 -7 -4 -4 -2	1st 2nd 3rd 4th	FG% 3PT% FT% FG% 3PT% FT% FT% FFG% 3PT% FT% FT% FFG% 3PT% FT% FT%	27-58 11-27 4-5 Ball Reb ng By P 4-15 1-6 1-3 5-13 3-6 5-5 9-17 3-5 1-1 9-17 2-6 6-8 27-62 9-23 13-17	40.7% 80.0% ounds: 1, reriod 26.7% 16.7% 33.3% 50.0% 100% 52.9% 60.0% 100% 52.9% 33.3% 75% 43.5% 39.1% 76.5%
NC State - 76  NO. Name 25 Ksyla Jones 33 Elissa Cunan 1 Alsian Konig 3 Kai Crutchian 1 Jakis Profit 1 Jakis Profit 1 Jakis Profit 2 Grace Huse 24 Erika Cassell 24 Erika Cassell 25 Grace Huse 15 Jakis Ealey 16 Jakis Ealey 17 Jakis Ealey 18 Jakis Ealey	e C G d G Turner G	Min 33:13 37:36 40:00 36:24 26:39 07:21 03:36 01:50 13:21	FG M-A 4-10 9-15 7-12 4-14 2-5 1-4 0-1 0-0 0-1	3P M-A 3-6 1-2 4-7 1-5 0-2 0-1 0-0 0-0 0-0 9-23	M-A 0-0 9-11 0-0 3-4 1-2 0-0 0-0 0-0 0-0 13-17	OR 1 3 1 0 0 0 1 1 0 0 0 1 1 8	bound  DR TO  10 1: 6 9 3 4 3 3 3 0 0 0 2 3 0 1 1 1 1 0 1 25 3:	S F PP PP 1 1 2 1 1 2 2 3 3 1 1 0 0 0 0 0 0 0 0 0 0 0 0 0 0 0 0	1 10 2 3 3 0 0 0 0	TP 11 28 18 12 5 2 0 0 76	AS 6 3 3 2 2 0 0 0 3 3 19 Te	TO 2 2 1 2 1 0 0 0 1 2 11 chn	ST 0 1 3 1 1 0 0 0 2 8 iical	Bic BS 0 1 0 1 0 0 0 0 Time Foul	3 0 0 0 0 0 0 0 0 0 0 0 0 0 0 0 0 0 0 0	+/- 12 13 7 11 9 -7 -4 -4 -2	1st 2nd 3rd 4th	FG% 3PT% FT% FG% 3PT% FT% FT% FFG% 3PT% FT% FT% FFG% 3PT% FT% FT%	27-58 11-27 4-5 Ball Reb ng By P 4-15 1-6 1-3 5-13 3-6 5-5 9-17 3-5 1-1 9-17 2-6 6-8 27-62 9-23 13-17	40.7% 80.0% ounds: 1, 16.7% 33.3% 38.5% 50.0% 100% 52.9% 60.0% 100% 52.9% 33.3% 75%
NC State - 76  NO. Name  25 Kayla Jones 33 Elissa Cunan 3 Elissa Cunan 3 Kissa Crutchfield 3 Kai Crutchfield 3 Kai Crutchfield 2 Agrac Hunter 24 Erika Cassell 2 Kalla Ealey Team Totals	e C G G d G Turner G	Min 33:13 37:36 40:00 36:24 26:39 07:21 03:36 01:50 13:21	FG M-A 4-10 9-15 7-12 4-14 2-5 1-4 0-1 0-0 0-1 27-62	3P M-A 3-6 1-2 4-7 1-5 0-2 0-1 0-0 0-0 0-0 9-23	M-A 0-0 9-11 0-0 3-4 1-2 0-0 0-0 0-0 0-0 13-17	OR 1 3 1 0 0 0 1 1 0 0 0 1 1 8	OOUNDER TO 1:0 1:0 1:0 1:0 1:0 1:0 1:0 1:0 1:0 1:0	S F PP PP 1 1 2 1 1 2 2 3 3 1 1 0 0 0 0 0 0 0 0 0 0 0 0 0 0 0 0	1 10 2 3 3 0 0 0 0	TP 11 28 18 12 5 2 0 0 76	AS 6 3 3 2 2 0 0 0 3 3 19 Te	TO 2 2 1 2 1 0 0 0 1 2 11 chn	ST 0 1 3 1 1 0 0 0 2 8 iical	Bic BS 0 1 0 1 0 0 0 0 Time Foul	3 0 0 0 0 0 0 0 0 0 0 0 0 0 0 0 0 0 0 0	+/- 12 13 7 11 9 -7 -4 -4 -2	1st 2nd 3rd 4th	FG% 3PT% FT% FG% 3PT% FT% FT% FFG% 3PT% FT% FT% FFG% 3PT% FT% FT%	27-58 11-27 4-5 Ball Reb ng By P 4-15 1-6 1-3 5-13 3-6 5-5 9-17 3-5 1-1 9-17 2-6 6-8 27-62 9-23 13-17	40.7% 80.0% ounds: 1, reriod 26.7% 16.7% 33.3% 50.0% 100% 52.9% 60.0% 100% 52.9% 33.3% 75% 43.5% 39.1% 76.5%
NC State - 76  NC S Kayle Jones 33 Elissa Cursansa 33 Elissa Cursansa 31 Elissa Cursansa 31 Islas Cursansa 31 Islas Cursansa 31 Islas Cursansa 32 Erika Cassell 23 Erika Cassell 24 Erika Cassell 25 Erika Cassell 26 Elissa	P C G G G G G G G G G G G G G G G G G G	Min 33:13 37:36 40:00 36:24 26:39 07:21 03:36 01:50 13:21	FG M-A 4-10 9-15 7-12 4-14 2-5 1-4 0-1 0-0 0-1 27-62	3P M-A 3-6 1-2 4-7 1-5 0-2 0-1 0-0 0-0 0-0 9-23	M-A 0-0 9-11 0-0 3-4 1-2 0-0 0-0 0-0 13-17 from	OR 1 3 1 0 0 0 1 1 0 0 0 1 1 8	Dound DR TO 1: 10 1: 6 9 3 4 4 3 3 3 0 1 1 0 0 0 1 1 1 0 1 1 25 3: 5 3: 5 4 4 7 1 1 1 1 3 0	5 F7 PF 1 1 2 2 3 3 1 1 0 0 0 0 0 0 0 0 0 0 0 0 0 0 0 0	1 10 2 3 3 0 0 0 0	111 28 18 12 5 2 0 0 0 76 riod   1s	AS 6 3 3 2 2 0 0 0 3 19 Te	TO 2 2 1 2 1 0 0 0 1 2 11 chn	ST  0 1 3 1 0 0 2 8 ical	Bic BS 0 1 0 0 1 0 0 0 0 0 0 0 0 0 0 0 0 0 0	0 0 0 0 0 0 0 0 0 0 0 0 0 0 0 0 0 0 0	+/- 12 13 7 11 9 -7 -4 -4 -2	1st 2nd 3rd 4th	FG% 3PT% FT% FG% 3PT% FT% FT% FFG% 3PT% FT% FT% FFG% 3PT% FT% FT%	27-58 11-27 4-5 Ball Reb ng By P 4-15 1-6 1-3 5-13 3-6 5-5 9-17 3-5 1-1 9-17 2-6 6-8 27-62 9-23 13-17	40.7% 80.0% ounds: 1, reriod 26.7% 16.7% 33.3% 50.0% 100% 52.9% 60.0% 100% 52.9% 33.3% 75% 43.5% 39.1% 76.5%
NC State - 76  NO. Name  25 Kayla Jones 33 Elissa Cunani 3 Kilissa Cunani 3 Kilissa Cunani 3 Kaia Crutchilida 3 Kaia Crutchilida 1 Jakia Frown- 5 Jada Boyd 24 Erika Cassall 2 Kalla Ealey Tearn Totals  Biggest lead Best Scoring Run Lead Changes	VAT  14 (2 <sup>nd</sup> 7-27)  11(1 <sup>st</sup> 6:02)  6	Min 33:13 37:36 40:00 36:24 26:39 07:21 03:36 01:50 13:21	FG MAA 4-10 9-15 7-12 4-14 2-5 1-4 0-1 0-0 0-1 27-62 3-21)	3P M-A 3-6 1-2 4-7 1-5 0-2 0-1 0-0 0-0 0-0 0-0 0-0 9-23	M-A 0-0 9-11 0-0 0-0 1-2 0-0 0-0 0-0 0-0 13-17 from	OR 1 3 1 0 0 0 1 1 0 0 0 1 1 8	bound  bo	1 1 2 1 1 2 2 3 3 1 1 0 0 0 0 0 0 0 0 0 0 0 0 0 0 0 0	Duls: FD 1 10 2 3 3 0 0 0 0 0 19	111 28 18 12 5 2 0 0 0 76 riod   1s	AS 6 3 3 2 2 0 0 0 3 19 Te	TO 2 2 1 2 1 0 0 0 1 2 11 chn	ST  0 1 3 1 0 0 2 8 ical	Bic BS 0 1 0 0 1 0 0 0 0 0 0 0 0 0 0 0 0 0 0	0 0 0 0 0 0 0 0 0 0 0 0 0 0 0 0 0 0 0	+/- 12 13 7 11 9 -7 -4 -4 -2	1st 2nd 3rd 4th	FG% 3PT% FT% FG% 3PT% FT% FT% FFG% 3PT% FT% FT% FFG% 3PT% FT% FT%	27-58 11-27 4-5 Ball Reb ng By P 4-15 1-6 1-3 5-13 3-6 5-5 9-17 3-5 1-1 9-17 2-6 6-8 27-62 9-23 13-17	40.7% 80.0% ounds: 1, reriod 26.7% 16.7% 33.3% 50.0% 100% 52.9% 60.0% 100% 52.9% 33.3% 75% 43.5% 39.1% 76.5%
NC State - 76  NO. Nme  Stayla Jones  33 Elissa Cunant  1 Alsinn Konig  3 Kai Crutchfowl  1 Jakin Konig  3 Kai Crutchfowl  1 Jakin Ender Vital  4 Erika Cassell  24 Erika Cassell  25 Erika Cassell  26 Erika Cassell  Best Scoring Run  Best Scoring Run	P C G G G G G G G G G G G G G G G G G G	Min 33:13 37:36 40:00 36:24 26:39 07:21 03:36 01:50 13:21	FG MA 4-10 9-15 7-12 4-14 2-5 1-4 0-1 0-0 0-1 27-62	3P M-A 3-6 1-2 4-7 1-5 0-2 0-1 0-0 0-0 0-0 9-23	M-A 0-0 9-11 0-0 0-0 1-2 0-0 0-0 0-0 0-0 13-17 from	OR 1 3 1 0 0 0 1 1 0 0 0 1 1 8	bound  bound  bound  control	5 F7 PF 1 1 2 2 3 3 1 1 0 0 0 0 0 0 0 0 0 0 0 0 0 0 0 0	Duls: FD 1 10 2 3 3 0 0 0 0 0 19	TP 11 28 18 12 5 2 0 0 0 76	AS 6 3 2 2 0 0 0 3 3 19 Te	TO 2 2 1 2 1 0 0 0 1 2 11 chn	ST 0 1 3 1 1 0 0 0 0 2 8 iical   8 iical   8 20	Bic BS 0 1 0 1 0 0 0 0 0 0 0 0 0 0 0 0 0 0 0	3 0 1 0 0 0 0 0 0 0 1 1 1 1 1 1 1 1 1 1	+/- 12 13 7 11 9 -7 -4 -4 -2	1st 2nd 3rd 4th	FG% 3PT% FT% FG% 3PT% FT% FT% FFG% 3PT% FT% FT% FFG% 3PT% FT% FT%	27-58 11-27 4-5 Ball Reb ng By P 4-15 1-6 1-3 5-13 3-6 5-5 9-17 3-5 1-1 9-17 2-6 6-8 27-62 9-23 13-17	40.7% 80.0% ounds: 1, reriod 26.7% 16.7% 33.3% 50.0% 100% 52.9% 60.0% 100% 52.9% 33.3% 75% 43.5% 39.1% 76.5%



# NORTH CAROLINA VIRGINIA TECH

# CASSELL COLISEUM • BLACKSBURG, VA • JAN. 5, 2020 • ATTENDANCE: 1,939

Behind strong scoring runs in the second half, the Virginia Tech women's basketball team earned their first league victory of the season, defeating visiting North Carolina 76-70 Sunday afternoon at Carilion Clinic Court at Cassel Coliseum. The Hokies move to 11-3 on the season and 1-2 in conference play while the Heels fell to 11-3 and 2-1.

Trinity Baptiste came off the bench and was the catalyst in the first half scoring back-to-back buckets in the first quarter to tie the game and then adding 10 more points in the second quarter alone. The junior forward finished the game with 16 points and nine rebounds and helped the Hokies' front court to contain Carolina's Janelle Bailey who took just six shots and scored seven points in the game.

The Hokies held a four-point lead at the break, thanks in part to shooting 50% from the floor. In the third, the team picked up where it left off, making three triples from Aisha Sheppard and Dara Mabrey in the opening minutes to force a UNC timeout. Tech kept the momentum, owning 15-2 run that saw the lead balloon to as much as 18.

But Carolina would not go away and would battle back to within three points in the fourth quarter behind a 26-point performance from guard Shayla Bennett and 15 from Taylor Koenen. The Hokies used a quick 8-0 spurt to find some breathing room and would go on to close out the game at the free throw line where they made 14 of 19 in the game.

Taja Cole narrowly missed out on a double-double, with nine points and nine assists, while forward Lydia Rivers was efficient again going 5 for 8 from the floor and registering 11 points and seven rebounds.

#### INSIDE THE BOX SCORE

- -The Hokies caused 11 turnovers and only committed 10 in the game.
- -Tech scored 16 points off of the Heels' turnovers, while allowing just seven.
- -Virginia Tech outscored the Tar Heels in the paint 36-30.
- -The Hokies and Heels each took 19 free throws in the game. In Tech's first two ACC games, they had been outshot at the line 28 to 11.
- -The Tar Heels had zero points off the bench, while Tech had 19, 16 of which came from Baptiste.

## GAME NOTES

-Aisha Sheppard scored in double figures for the 12th time in 13 games this season. She continues to lead the team at 17.3 points per game. She made four 3's versus the Tar Heels one game after hitting a program best eight at NC State. Her 12 in two games is the most in program history.

-Trinity Baptiste scored 16 points, her eighth double digit game of the season and the first since scoring 14 vs. Wichita State at the Coqui Classic in San Juan.

-Tech used the same starting lineup for the seventh straight game - Cole, Mabrey, Sheppard,

							1/05/2	20 Ca	lina ssell Co Wom	oliseu	um, B	lacksb		h								lance: 1,939
lorth Carolina - 70			Door	ord: 11	2 /2 1	,											Of	ficials:	Maj Forsbe	rg, Jo	offrey Smi	th, Saif Esho
iorui Caronna - 70			neci	FG	3P	FT	Re	bou	nds	Fo	uls					Blo	cks		Sho	otin	g By Pe	eriod
NO. Name		М	in	M-A	M-A	M-A	OR	DR	тот	PF	FD	TP	AS	то	ST	BS	ВА	+/-	1 <sup>st</sup> FG <sup>9</sup>		6-15	40.0%
21 Malu Tshiten	ge	F 26:	16	6-7	0-0	0-0	4	3	7	4	0	12	0	2	1	0	1	-3	3РТ	96	1-4	25.0%
30 Janelle Baile	y	C 31:	08	2-6	0-0	3-4	1	8	9	2	2	7	4	2	1	1	1	-12	FT9	6	4-5	80%
1 Taylor Koene		G 37:		6-18	1-3	2-3	2	4	6	4	2	15	6	3	1	0	1	-2	2 <sup>nd</sup> FG	16	6-14	42.9%
3 Madinah Mul	nammad	G 32:	24	3-13	0-7	4-5	0	2	2	5	4	10	2	3	1	1	1	-1	3РТ	%	1-4	25.0%
22 Shayla Benn	ett	G 40:	00	9-19	4-9	4-7	2	6	8	2	5	26	2	1	1	0	2	-6	FT9	6	2-4	50%
4 Kennady Tuo	ker	20:		0-1	0-1	0-0	1	4	5	1	0	0	1	0	0	0	0	-1	3rd FG	16	7-17	41.2%
20 Leah Church		12:		0-3	0-3	0-0	0	0	0	0	2	0	0	0	0	0	0	-6	3PT	%	1-4	25.0%
33 Lexi Duckett		00:	15	0-0	0-0	0-0	1	0	1	0	0	0	0	0	0	0	0	1	FT9	6	2-2	100%
Team							2	3	5			0		0					4th FG	16	7-21	33.3%
Totals			- 2	26-67	5-23	13-19	13	30	43	18	15	70	15	11	5	2	9	-6	зрт	'%	2-11	18.2%
													Τe	chni	ical	Foul	s::N	ONE	FT9	6	5-8	62.5%
																					26-67	38.8%
																			GM FG	6	26-67	
																			зРТ	%	5-23	21.7%
																			3PT FT9	% 6	5-23 13-19	68.4%
irginia Tech - 76			Rece	ord: 11	-3 (1-2	)													3PT FT9	% 6	5-23 13-19	
		_		FG	3P	FT		bou			ouls	т.	46	TO	ет	Blo			3PT FT9 De	% 6 ead E	5-23 13-19	68.4% ounds: 5, 0
NO. Name		м	in	FG M-A	3P M-A		OR	bou DR	тот	PF	ouls	ТР	AS	-	ST	BS	cks BA	+/-	SPT FT9	% 6 ead E	5-23 13-19 Ball Rebo	68.4% ounds: 5, 0
		F 29:	in	FG	3P	FT				PF 2		11	2	<b>TO</b>	0	BS 1		-1	Sho 1st FG9	% 6 nad E notin 6 %	5-23 13-19 Ball Rebo 19 By Pe 7-14 1-2	68.4% ounds: 5, 0
NO. Name 21 Lydia Rivers 33 Elizabeth Kitl		F 29: C 23:	in 20 21	FG M-A 5-8 2-5	3P M-A 0-0 0-0	FT M-A 1-2 2-2	0R 2 1	DR 5	7 7	PF 2 2	FD 1 5	11	2	2	0	1 2	0 0	-1 15	Sho 1st FG9 3PT FT9	% 6 nad E otin 6 %	5-23 13-19 Ball Rebo 19 By Pe 7-14	68.4% bunds: 5, 0 eriod 50.0%
NO. Name 21 Lydia Rivers 33 Elizabeth Kitl 2 Aisha Shepp	ard	F 29: C 23: G 32:	in 20 21 31	FG M-A 5-8 2-5 6-11	3P M-A 0-0 0-0 4-8	FT M-A 1-2 2-2 0-0	0R 2 1 0	5 6 3	7 7 3	2 2 2	1 5 0	11 6 16	2 0 1	2 0 2	0 0	1 2 0	0 0 1	-1 15 4	Sho 1st FG9	% 6 nad E otin 6 %	5-23 13-19 Ball Rebo 19 By Pe 7-14 1-2	68.4% ounds: 5, 0 eriod 50.0% 50.0%
NO. Name 21 Lydia Rivers 33 Elizabeth Kitl 2 Aisha Shepp 4 Dara Mabrey	ard	F 29: C 23: G 32: G 29:	in 20 21 31 43	FG M-A 5-8 2-5 6-11 4-10	3P M-A 0-0 0-0 4-8 2-8	FT M-A 1-2 2-2 0-0 5-6	OR 2 1 0 0	5 6 3	7 7 3 1	2 2 2 2 4	1 5 0 5	11 6 16 15	2 0 1 0	2 0 2 0	0 0 0	1 2 0 0	0 0 1 0	-1 15 4 5	Sho 1st FG9 3PT FT9 2nd FG9 3PT	% ad E	5-23 13-19 Ball Rebo 9g By Pe 7-14 1-2 2-2 8-16 2-6	68.4% bunds: 5, 0 eriod 50.0% 50.0% 100% 50.0% 33.3%
NO. Name 21 Lydia Rivers 33 Elizabeth Kitl 2 Aisha Shepp 4 Dara Mabrey 5 Taja Cole	ard	F 29: C 23: G 32: G 29: G 37:	in 20 21 31 43 29	FG M-A 5-8 2-5 6-11 4-10 2-9	3P M-A 0-0 0-0 4-8 2-8 0-1	FT M-A 1-2 2-2 0-0 5-6 5-7	OR 2 1 0 0 0	5 6 3 1 2	7 7 3 1 2	2 2 2 4 1	1 5 0 5 5	11 6 16 15	2 0 1 0 9	2 0 2 0 4	0 0 0 0	1 2 0 0 2	0 0 1 0	-1 15 4 5 4	3PT FT9 De She 1st FG9 3PT FT9 2nd FG9 3PT FT9	% sad E  otin  6 % 6 % 6 %	5-23 13-19 Ball Rebo 7-14 1-2 2-2 8-16	68.4% bunds: 5, 0 eriod 50.0% 50.0% 100% 50.0%
NO. Name  21 Lydia Rivers 33 Elizabeth Kitl 2 Aisha Shepp 4 Dara Mabrey 5 Taja Cole 0 Trinity Baptis	ard	F 29: C 23: G 32: G 29: G 37: 27:	in 20 21 31 43 29	FG M-A 5-8 2-5 6-11 4-10 2-9 7-15	3P M-A 0-0 0-0 4-8 2-8 0-1 1-2	FT M-A 1-2 2-2 0-0 5-6 5-7 1-2	0R 2 1 0 0 0 3	5 6 3 1 2 6	7 7 3 1 2 9	2 2 2 4 1 2	1 5 0 5 5 2	11 6 16 15 9 16	2 0 1 0 9	2 0 2 0 4	0 0 0 0 1	1 2 0 0 2 1	0 0 1 0 0	-1 15 4 5 4	Shot 1st FG9 3PT FT9 2nd FG9 3PT FT9 3rd FG9 3	% 6 ead E eotin 6 % 6 %	5-23 13-19 Ball Rebo 9g By Pe 7-14 1-2 2-2 8-16 2-6	68.4% bunds: 5, 0 eriod 50.0% 50.0% 100% 50.0% 33.3%
NO. Name 21 Lydia Rivers 33 Elizabeth Kitl 2 Aisha Sheprey 4 Dara Mabrey 5 Taja Cole 0 Trinity Baptis 35 Taylor Geima	ard	F 29: C 23: G 32: G 29: G 37: 27:	in 20 21 31 43 29 19	FG M-A 5-8 2-5 6-11 4-10 2-9 7-15 1-1	3P M-A 0-0 0-0 4-8 2-8 0-1 1-2 1-1	FT M-A 1-2 2-2 0-0 5-6 5-7 1-2 0-0	0R 2 1 0 0 0 3 0	5 6 3 1 2 6 2	7 7 7 3 1 2 9	PF 2 2 2 4 1 2 1	1 5 0 5 5 2 0	11 6 16 15 9 16 3	2 0 1 0 9 0	2 0 2 0 4 1	0 0 0 0 1 1	1 2 0 0 2 1 0 0	0 0 1 0 0 1 0	-1 15 4 5 4 -2	Shot shot state of the state of	% sad E sad	5-23 13-19 3all Rebo 7-14 1-2 2-2 8-16 2-6 1-2 9-16 4-9	68.4% bunds: 5, 0 eriod 50.0% 100% 50.0% 50.0% 50.0% 44.4%
NO. Name 21 Lydia Rivers 33 Elizabeth Kitl 2 Aisha Shepp 4 Dara Mabrey 5 Taja Cole 0 Trinity Baptis 35 Taylor Geim: 22 Cayla King	ard	F 29: C 23: G 32: G 29: G 37: 27:	in 20 21 31 43 29 19	FG M-A 5-8 2-5 6-11 4-10 2-9 7-15	3P M-A 0-0 0-0 4-8 2-8 0-1 1-2	FT M-A 1-2 2-2 0-0 5-6 5-7 1-2	OR 2 1 0 0 0 3 0 1	5 6 3 1 2 6 2	7 7 3 1 2 9 2 2	2 2 2 4 1 2	1 5 0 5 5 2	11 6 16 15 9 16 3	2 0 1 0 9	2 0 2 0 4 1 0	0 0 0 0 1	1 2 0 0 2 1	0 0 1 0 0	-1 15 4 5 4	Shot 1st FG9 3PT FT9 2nd FG9 3PT FT9 3rd FG9 3	% sad E sad	5-23 13-19 3all Rebo 7-14 1-2 2-2 8-16 2-6 1-2 9-16	68.4% punds: 5, 0 eriod 50.0% 100% 50.0% 33.3% 50% 56.3%
NO. Name 21 Lydia Rivers 33 Elizabeth Kitt 2 Aisha Shepp 4 Dara Mabrey 5 Taja Cole 0 Trinity Baptis 35 Taylor Geims 22 Cayla King Team	ard	F 29: C 23: G 32: G 29: G 37: 27:	in 20 21 31 43 29 19 17	FG M-A 5-8 2-5 6-11 4-10 2-9 7-15 1-1 0-2	3P M-A 0-0 0-0 4-8 2-8 0-1 1-2 1-1 0-2	FT M-A 1-2 2-2 0-0 5-6 5-7 1-2 0-0 0-0	0R 2 1 0 0 0 3 0 1	DR 5 6 3 1 2 6 2 1 2	7 7 7 3 1 2 9 2 2 2	PF 2 2 4 1 2 1 1	1 5 0 5 5 2 0	11 6 16 15 9 16 3 0	2 0 1 0 9 0 0	2 0 2 0 4 1 0 1	0 0 0 0 1 1 0	1 2 0 0 2 1 0	BA 0 0 1 0 0 1 0 0	-1 15 4 5 4 -2 1 4	Shot shot state of the state of	% sotin 6 % 6 % 6 %	5-23 13-19 3all Rebo 7-14 1-2 2-2 8-16 2-6 1-2 9-16 4-9	68.4% bunds: 5, 0 eriod 50.0% 100% 50.0% 50.0% 50.0% 44.4%
NO. Name 21 Lydia Rivers 33 Elizabeth Kitl 2 Aisha Shepp 4 Dara Mabrey 5 Taja Cole 0 Trinity Baptis 35 Taylor Geim: 22 Cayla King	ard	F 29: C 23: G 32: G 29: G 37: 27:	in 20 21 31 43 29 19 17	FG M-A 5-8 2-5 6-11 4-10 2-9 7-15 1-1 0-2	3P M-A 0-0 0-0 4-8 2-8 0-1 1-2 1-1	FT M-A 1-2 2-2 0-0 5-6 5-7 1-2 0-0	OR 2 1 0 0 0 3 0 1	5 6 3 1 2 6 2	7 7 3 1 2 9 2 2	PF 2 2 4 1 2 1 1	1 5 0 5 5 2 0	11 6 16 15 9 16 3	2 0 1 0 9 0 0 0	2 0 2 0 4 1 0 1	0 0 0 0 1 1 0 0	1 2 0 0 2 1 0 0	0 0 1 0 0 1 0 0 0	-1 15 4 5 4 -2 1 4	3PT FT**  2nd FG** 3pt FT** 2nd FG** 3pt FT** 3rd FG** 3pt FT** 4th FG** 3pt FG** 3pt FT**	% 6 sad E sotin 6 % 6 % 6 % 6 % 6 % 6 % 6 % 6 % 6 % 6	5-23 13-19 3all Rebo 7-14 1-2 2-2 8-16 2-6 1-2 9-16 4-9 0-0 3-15 1-5	68.4% punds: 5, 0 eriod 50.0% 100% 50.0% 50.0% 50.0% 50.0% 50.0% 50.0% 50.0% 50.0% 50.0% 20.0% 20.0%
NO. Name 21 Lydia Rivers 33 Elizabeth Kitt 2 Aisha Shepp 4 Dara Mabrey 5 Taja Cole 0 Trinity Baptis 35 Taylor Geims 22 Cayla King Team	ard	F 29: C 23: G 32: G 29: G 37: 27:	in 20 21 31 43 29 19 17	FG M-A 5-8 2-5 6-11 4-10 2-9 7-15 1-1 0-2	3P M-A 0-0 0-0 4-8 2-8 0-1 1-2 1-1 0-2	FT M-A 1-2 2-2 0-0 5-6 5-7 1-2 0-0 0-0	0R 2 1 0 0 0 3 0 1	DR 5 6 3 1 2 6 2 1 2	7 7 7 3 1 2 9 2 2 2	PF 2 2 4 1 2 1 1	1 5 0 5 5 2 0	11 6 16 15 9 16 3 0	2 0 1 0 9 0 0 0	2 0 2 0 4 1 0 1	0 0 0 0 1 1 0 0	1 2 0 0 2 1 0 0	0 0 1 0 0 1 0 0 0	-1 15 4 5 4 -2 1 4	3PT FT9 D6 Shc 1st FG9 3PT FT9 2nd FG9 3PT FT9 3rd FG9 3PT FT9 4th FG9 3PT FT9	% 6 sad E sottin 6 % 6 % 6 % 6 % 6 % 6 % 6 % 6 % 6 % 6	5-23 13-19 3all Rebo 7-14 1-2 2-2 8-16 2-6 1-2 9-16 4-9 0-0 3-15 1-5 11-15	68.4% punds: 5, 0 eriod 50.0% 100% 50.0% 100% 50.0% 50.0% 20.0% 20.0% 20.0% 73.3%
NO. Name 21 Lydia Rivers 33 Elizabeth Kitt 2 Aisha Shepp 4 Dara Mabrey 5 Taja Cole 0 Trinity Baptis 35 Taylor Geims 22 Cayla King	ard	F 29: C 23: G 32: G 29: G 37: 27:	in 20 21 31 43 29 19 17	FG M-A 5-8 2-5 6-11 4-10 2-9 7-15 1-1 0-2	3P M-A 0-0 0-0 4-8 2-8 0-1 1-2 1-1 0-2	FT M-A 1-2 2-2 0-0 5-6 5-7 1-2 0-0 0-0	0R 2 1 0 0 0 3 0 1	DR 5 6 3 1 2 6 2 1 2	7 7 7 3 1 2 9 2 2 2	PF 2 2 4 1 2 1 1	1 5 0 5 5 2 0	11 6 16 15 9 16 3 0	2 0 1 0 9 0 0 0	2 0 2 0 4 1 0 1	0 0 0 0 1 1 0 0	1 2 0 0 2 1 0 0	0 0 1 0 0 1 0 0 0	-1 15 4 5 4 -2 1 4	3PT FT9  Shot 1st FG9 3PT FT9 2nd FG9 3PT FT9 3rd FG9 3PT FT9 4th FG9 3PT FT9 GM FG9	% 6 sad E sotin 6 % 6 % 6 % 6 % 6 % 6 % 6 % 6 % 6 % 6	5-23 13-19 3all Rebo 19 By Pe 7-14 1-2 2-2 8-16 2-6 1-2 9-16 4-9 0-0 3-15 1-5 11-15 27-61	68.4% bunds: 5, 0 eriod 50.0% 50.0% 50.0% 50.0% 50.9% 50.9% 20.0% 20.0% 44.3% 44.3%
NO. Name 21 Lydia Rivers 33 Elizabeth Kitt 2 Aisha Shepp 4 Dara Mabrey 5 Taja Cole 0 Trinity Baptis 35 Taylor Geims 22 Cayla King	ard	F 29: C 23: G 32: G 29: G 37: 27:	in 20 21 31 43 29 19 17	FG M-A 5-8 2-5 6-11 4-10 2-9 7-15 1-1 0-2	3P M-A 0-0 0-0 4-8 2-8 0-1 1-2 1-1 0-2	FT M-A 1-2 2-2 0-0 5-6 5-7 1-2 0-0 0-0	0R 2 1 0 0 0 3 0 1	DR 5 6 3 1 2 6 2 1 2	7 7 7 3 1 2 9 2 2 2	PF 2 2 4 1 2 1 1	1 5 0 5 5 2 0	11 6 16 15 9 16 3 0	2 0 1 0 9 0 0 0	2 0 2 0 4 1 0 1	0 0 0 0 1 1 0 0	1 2 0 0 2 1 0 0	0 0 1 0 0 1 0 0 0	-1 15 4 5 4 -2 1 4	3PT FT9 De She 1st FG9 3PT FT9 2nd FG3 3PT FT9 3rd FG3 3PT FT9 4th FG3 3PT FT9 GM FG3	% 6 6 86 % 6 % 6 % 6 % 6 % 6 % 6 % 6 % 6	5-23 13-19 3all Rebo 19 By Pe 7-14 1-2 2-2 8-16 2-6 1-2 9-16 4-9 0-0 3-15 1-5 11-15 27-61 8-22	68.4% bunds: 5, 0 eriod 50.0% 50.0% 50.0% 50.0% 50.9% 50.3% 44.4% 0% 20.0% 20.0% 44.3% 36.4%
NO. Name 21 Lydia Rivers 33 Elizabeth Kitt 2 Aisha Shepp 4 Dara Mabrey 5 Taja Cole 0 Trinity Baptis 35 Taylor Geims 22 Cayla King	ard	F 29: C 23: G 32: G 29: G 37: 27:	in 20 21 31 43 29 19 17	FG M-A 5-8 2-5 6-11 4-10 2-9 7-15 1-1 0-2	3P M-A 0-0 0-0 4-8 2-8 0-1 1-2 1-1 0-2	FT M-A 1-2 2-2 0-0 5-6 5-7 1-2 0-0 0-0	0R 2 1 0 0 0 3 0 1	DR 5 6 3 1 2 6 2 1 2	7 7 7 3 1 2 9 2 2 2	PF 2 2 4 1 2 1 1	1 5 0 5 5 2 0	11 6 16 15 9 16 3 0	2 0 1 0 9 0 0 0	2 0 2 0 4 1 0 1	0 0 0 0 1 1 0 0	1 2 0 0 2 1 0 0	0 0 1 0 0 1 0 0 0	-1 15 4 5 4 -2 1 4	3PT FT9 Do Sho 1st FG9 3PT FT9 3rd FG9 3PT FT9 4th FG9 3PT FT9 GM FG9 3PT FT9	% 6 6 8 6 8 6 8 6 8 6 8 6 8 6 8 6 8 6 8	5-23 13-19 3all Rebo 7-14 1-2 2-2 8-16 2-6 1-2 9-16 4-9 0-0 3-15 1-5 11-15 27-61 8-22 14-19	68.4% punds: 5, 0 eriod 50.0% 100% 50.0% 50.0% 44.4% 0% 20.0% 73.3% 44.3% 673.7%
NO. Name 21 Lydia Rivers 33 Elizabeth Kitt 2 Aisha Shepp 4 Dara Mabrey 5 Taja Cole 0 Trinity Baptis 35 Taylor Geims 22 Cayla King	te an	F 29: C 23: G 32: G 29: G 37: 27: 10:	in 20 21 31 43 29 19 17 000	FG M-A 5-8 2-5 6-11 4-10 2-9 7-15 1-1 0-2 27-61	3P M-A 0-0 0-0 4-8 2-8 0-1 1-2 1-1 0-2 8-22	FT M-A 1-2 2-2 0-0 5-6 5-7 1-2 0-0 0-0	OR 2 1 0 0 0 3 0 1 0 7	5 6 3 1 2 6 2 1 2 28	7 7 7 3 1 2 9 2 2 2 2 35	PF 2 2 2 4 1 2 1 1 1 15	1 5 0 5 5 2 0	11 6 16 15 9 16 3 0	2 0 1 0 9 0 0 0	2 0 2 0 4 1 0 1	0 0 0 0 1 1 0 0	1 2 0 0 2 1 0 0	0 0 1 0 0 1 0 0 0	-1 15 4 5 4 -2 1 4	3PT FT9 Do Sho 1st FG9 3PT FT9 3rd FG9 3PT FT9 4th FG9 3PT FT9 GM FG9 3PT FT9	% 6 6 8 6 8 6 8 6 8 6 8 6 8 6 8 6 8 6 8	5-23 13-19 3all Rebo 7-14 1-2 2-2 8-16 2-6 1-2 9-16 4-9 0-0 3-15 1-5 11-15 27-61 8-22 14-19	68.4% bunds: 5, 0 eriod 50.0% 50.0% 50.0% 50.0% 50.9% 50.3% 44.4% 0% 20.0% 20.0% 44.3% 36.4%
NO. Name 21 Lydia Rivers 33 Elizabeth kild 21 Aisha Shepp 4 Dara Mabrey 5 Taja Cole 0 Trinity Baptis 35 Taylor Geim: 22 Cayla King Team	te an	F 29: C 23: G 32: G 29: G 37: 10: 10:	in 20 21 31 43 29 19 17 000	FG M-A 5-8 2-5 6-11 4-10 2-9 7-15 1-1 0-2 27-61	3P M-A 0-0 0-0 4-8 2-8 0-1 1-2 1-1 0-2 8-22	FT M-A 1-2 2-2 0-0 5-6 5-7 1-2 0-0 0-0	OR 2 1 0 0 0 3 0 1 0 7	5 6 3 1 2 6 2 1 2 28	TOT 7 7 3 1 2 9 2 2 2 2 355	PF 2 2 2 4 1 2 1 1 1 15	FD 1 5 0 5 5 2 0 0 0	111 6 16 15 9 16 3 0 0	2 0 1 0 9 0 0 0	2 0 2 0 4 1 0 1 0 10 echni	0 0 0 0 1 1 0 0	8S 1 2 0 0 2 1 0 0 6 Foul	BA 0 0 1 0 0 1 0 0 0 0 2 s::No	-1 15 4 5 4 -2 1 4	3PT FT9 Do Sho 1st FG9 3PT FT9 3rd FG9 3PT FT9 4th FG9 3PT FT9 GM FG9 3PT FT9	% 6 6 8 6 8 6 8 6 8 6 8 6 8 6 8 6 8 6 8	5-23 13-19 3all Rebo 7-14 1-2 2-2 8-16 2-6 1-2 9-16 4-9 0-0 3-15 1-5 11-15 27-61 8-22 14-19	68.4% punds: 5, 0 eriod 50.0% 100% 50.0% 50.0% 44.4% 0% 20.0% 73.3% 44.3% 673.7%
33 Elizabeth Kitl 2 Aisha Shepp 4 Dara Mabrey 5 Taja Cole 0 Trinity Batpis 35 Taylor Geim: 22 Cayla King Team Totals	te an Heels 6 (1st 3:28)	F 29: 29: 32: 32: 32: 32: 32: 32: 32: 32: 32: 32	in 20 21 31 43 29 19 17 000 21 43 29 19 17 000 21 21 21 21 21 21 21 21 21 21 21 21 21	FG M-A 5-8 2-5 6-11 4-10 2-9 7-15 1-1 0-2 27-61	3P M-A 0-0 0-0 4-8 2-8 0-1 1-2 1-1 0-2 8-22	FT M-A 1-2 2-2 0-0 5-6 5-7 1-2 0-0 0-0	OR 2 1 0 0 0 3 0 1 0 7	5 6 3 1 2 6 2 1 2 28 eels 7	7 7 7 3 1 2 9 2 2 2 35 Hoke 16	2 2 2 4 1 2 1 1 1 15 iies	FD 1 5 0 5 5 2 0 0 0	111 6 16 15 9 16 3 0 0	2 0 1 0 9 0 0 0	2 0 2 0 4 1 0 1 0 10 echni	0 0 0 0 1 1 0 0	8S 1 2 0 0 2 1 0 0 0 Foul	BA 0 0 1 0 0 1 0 0 0 0 2 s::No	-1 15 4 5 4 -2 1 4	3PT FT9 Do Sho 1st FG9 3PT FT9 3rd FG9 3PT FT9 4th FG9 3PT FT9 GM FG9 3PT FT9	% 6 6 8 6 8 6 8 6 8 6 8 6 8 6 8 6 8 6 8	5-23 13-19 3all Rebo 7-14 1-2 2-2 8-16 2-6 1-2 9-16 4-9 0-0 3-15 1-5 11-15 27-61 8-22 14-19	68.4% punds: 5, 0 eriod 50.0% 100% 50.0% 50.0% 44.4% 0% 20.0% 73.3% 44.3% 673.7%
NO. Name 21 Lydia Rivers 33 Elizabeth kild 22 Aisha Shepp 4 Dara Mabrey 5 Taja Cabrey 5 Taja Coroninity Baptis 35 Taylor Geim. 22 Cayla King Team Totals  Biggest lead Best Scoring Rur	Heels 6 (1st 3:28) 8 (1st 3:28)	F 29: 25: 25: 25: 25: 25: 25: 25: 25: 25: 25	in 20 21 31 43 29 19 17 000 21 43 29 19 17 000 21 21 21 21 21 21 21 21 21 21 21 21 21	FG M-A 5-8 2-5 6-11 4-10 2-9 7-15 1-1 0-2 27-61	3P M-A 0-0 0-0 4-8 2-8 0-1 1-2 1-1 0-2 8-22 8-22	FT M-A 1-2 2-2 0-0 5-6 5-7 1-2 0-0 0-0 14-19	OR 2 1 0 0 0 3 0 1 0 7	5 6 3 1 2 6 2 1 2 2 28	7 7 7 3 1 2 9 9 2 2 2 35 Hoke 16 36	2 2 4 1 2 1 1 1 15 dies 6 6 6	FD 1 5 0 5 5 2 0 0 0 18	111 6 16 15 9 16 3 0 0	2 0 1 0 9 0 0 0 0 Te	2 0 2 0 4 1 0 1 0 10 echni	0 0 0 0 1 1 0 0	8S 1 2 0 0 2 1 0 0 6 Foul	BA 0 0 1 0 0 1 0 0 0 0 2 s::No	-1 15 4 5 4 -2 1 4	3PT FT9 Do Sho 1st FG9 3PT FT9 3rd FG9 3PT FT9 4th FG9 3PT FT9 GM FG9 3PT FT9	% 6 6 8 6 8 6 8 6 8 6 8 6 8 6 8 6 8 6 8	5-23 13-19 3all Rebo 7-14 1-2 2-2 8-16 2-6 1-2 9-16 4-9 0-0 3-15 1-5 11-15 27-61 8-22 14-19	68.4% punds: 5, 0 eriod 50.0% 100% 50.0% 50.0% 44.4% 0% 20.0% 73.3% 44.3% 673.7%
NO. Name 21 Lydia Rivers 33 Elizabeth kill 2 Aisha Shepp 4 Dara Mabrey 5 Taja Cole 0 Trinity Baptis 35 Taylor Geim: 22 Cayla King Team Totals	te an Heels 6 (1st 3:28)	F 299 C 233 G 32: G 29: 10: 10: 10: 10: 10: 10: 10: 10: 10: 10	in 20 21 31 43 29 19 17 000 21 43 29 19 17 000 21 21 21 21 21 21 21 21 21 21 21 21 21	FG M-A 5-8 2-5 6-11 4-10 2-9 7-15 1-1 0-2 27-61	3P M-A 0-0 0-0 4-8 2-8 0-1 1-2 1-1 0-2 8-22 8-22	FT M-A 1-2 2-2 0-0 5-6 5-7 1-2 0-0 0-0 14-19	OR 2 1 0 0 0 3 0 1 0 7	5 6 3 1 2 6 2 1 2 28 eels 7	7 7 7 3 1 2 9 2 2 2 35 Hoke 16	PF 2 2 2 4 1 2 1 1 1 15	FD 1 5 0 5 5 5 2 0 0 0 1 18	11 6 16 15 9 16 3 0 0 76	2 0 1 0 9 0 0 0 12 Te	2 0 2 0 4 1 0 1 0 10 echni	0 0 0 0 1 1 0 0 2	8S 1 2 0 0 2 1 0 0 0 Foul	BA 0 0 1 0 0 1 0 0 0 0 0 0 0 0 0 0 0 0 0	-1 15 4 5 4 -2 1 4	3PT FT9 Do Sho 1st FG9 3PT FT9 3rd FG9 3PT FT9 4th FG9 3PT FT9 GM FG9 3PT FT9	% 6 6 8 6 8 6 8 6 8 6 8 6 8 6 8 6 8 6 8	5-23 13-19 3all Rebo 7-14 1-2 2-2 8-16 2-6 1-2 9-16 4-9 0-0 3-15 1-5 11-15 27-61 8-22 14-19	68.4% punds: 5, 0 eriod 50.0% 100% 50.0% 50.0% 44.4% 0% 20.0% 73.3% 44.3% 673.7%

@HokiesWBB

# VIRGINIA TECH

56

# CASSELL COLISEUM • BLACKSBURG, VA • JAN. 9, 2020 • ATTENDANCE: 1,332

The 3-point shot wasn't on for Virginia Tech Thursday night, but a terrific performance from grad transfer Taja Cole led the Hokies to their second consecutive ACC victory as they defeated Pitt 68-56 at Cassell Coliseum.

Tech improved to 12-3 (2-2) and Pitt dropped to 3-12 (0-4) on the season.

After Pitt scored the game's first points, the Hokies went on an 8-0 run to seize control and never looked back. Cole was the spark initially in the first quarter and she continued that momentum all game long, scoring nine points in the opening frame and finishing with a Virginia Tech career-best and game-high 21.

The Hokies used a 9-0 spurt in the second quarter to take an 18-point lead, their largest before it was trimmed to 13 heading into the break.

Seven different Hokies scored points in the first half.

But Pitt would not go away, beginning the second half with 7-0 run to cut the lead into single digits and hanging around with timely shots made from the perimeter from Gabbie Green who made three triples and Aysia Bugg who added 10 points.

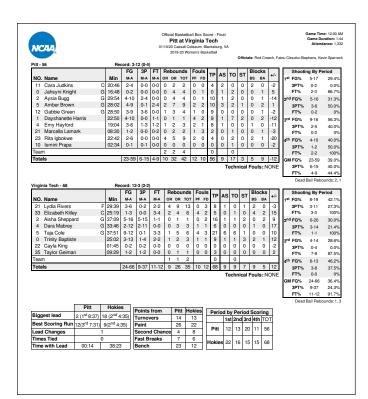
Tech was able to close it out down the stretch with 3-pointers from Aisha Sheppard in the fourth quarter as she continues to find the bottom of the net from distance. She finished the game with 16 points.

Lydia Rivers secured a game-high 13 rebounds and added eight points. Cole added six assists and six rebounds.

#### INSIDE THE BOX SCORE

- -Tech took 37 3-pointers in the game, setting a new record for a single game at Cassell Coliseum
- -The Hokies earned more free throws than the Panthers and were 11-12 from the line.
- -Pitt had the edge on the glass 42-35.
- -Tech forced 17 turnovers and committed just nine, six below the team's season average.

- -Aisha Sheppard scored in double figures for the 13th time in 14 games this season. She continues to lead the team at 17.2 points per game. With her five made 3's vs. Pitt, she's now hit 17 in the last three games, the most in program history in any three-game stretch.
- -Lydia Rivers registered double figure rebounds for the fourth time this season with her 13. She leads the Hokies in boards at 8.5 per contest.
- -Tech used the same starting lineup for the eighth straight game Cole, Mabrey, Sheppard, Rivers and Kitley. Rivers and Kitley.





# CAMERON INDOOR STADIUM - DURHAM, N.C. - JAN. 12, 2020 - ATTENDANCE: 3,088

The Virginia Tech women's basketball team couldn't stop a late rally from Duke to force overtime and in the extra session the Blue Devils outscored the Hokie 7-2 to secure a 72-67 victory Sunday afternoon at Cameron Indoor Stadium. Tech drops to 12-4 (2-3) and Duke improved to 8-8 (2-3).

It was a back and forth affair in the opening minutes as Elizabeth Kitley scored Tech's first three points of the afternoon including a jump shot from the elbow and Dara Mabrey hit a triple to give the Hokies a 6-2 lead. But Duke, in a game of runs, went on one through a variety of scorers including All-ACC guard Haley Gorecki to take a 21-12 advantage into the second

The Hokies would steady themselves and race to a 13-2 run of their own behind solid defense and layups from Kitley, Lydia Rivers and Aisha Sheppard. The best player on the floor was dressed in Virginia Tech black, Taja Cole who controlled the game with her pace, timely shot making and defense.

Cole registered a double-double with 15 points and 10 rebounds while also adding five assists and four steals. She found Sheppard for an open 3-point shot at the 5:15 mark in the second to tie the game and force Duke into a timeout.

Tech's largest lead was nine in the second half, but Duke kept battling back with sparks coming off the bench in Mikayla Boykin and Miela Goodchild, a 3-point specialist who hit three

Duke closed out regulation with a 13-4 run, that included forcing several bad shots late in the shot clock as the Hokies could not find their rhythm.

Tech did score 32 points in the paint, thanks in part to Kitley who scored a game-high 21 on eight of 11 shooting. The freshman center just missed out on a double-double with nine rebounds.

#### **INSIDE THE BOX SCORE**

- -The Hokies had 18 turnovers, which Duke turned into 27 points on the other end.
- -Tech had the edge on the glass 39-33.
- -Tech assisted on 14 of their 26 made field goals.
- -Virginia Tech was only 6 of 25 from beyond the arc (24%).
- -Duke's bench scored 39 points, including three double figure scorers (Goodchild 14, Boykin 14, Williams 11) and Tech got five points off of the bench.

# **GAME NOTES**

-Aisha Sheppard scored in double figures for the 15th time in 16 games this season with her 13 points against the Blue Devils. She continues to lead the team at 16.9 points per game. With her one made 3-pointer at Duke, she's now hit 18 in the last four games.

- -Tech used the same starting lineup for the ninth straight game Cole, Mabrey, Sheppard, Rivers and Kitley
- -Taja Cole score 10+ in consecutive games for the first time as a Hokie. First double-double at Tech
- -Elizabeth Kitley scored in double figures for the first time since the NC State game (1/2). It was her Second 20-point game of the season, after registering 27 points on opening night vs.
- was the first evertime game in the series (20th game)

VC	aa						Vir /12/20	l Basker r <b>ginia</b> Camero 019-20 V	Tech	at E	Duke um D.									Game Atte	Time: 3:00 Duration: 2 ndance: 3)
Virgin	nia Tech - 67		Re	ecord: 1	24(2:	3)										Offi	cials: I	Daryl Hu	mphrey, '	Tiara Crus	ie, Kevin Dil
				FG	3P	FT	Rel	bound	s Fo	ouls	TP	AS	то	ST	Blo	cks	+/-		Shooti	ng By P	eriod
NO.	Name		Min	M-A	M-A	M-A	OR	DR TO	T PF	FD	-			31	BS	BA			FG%	5-12	41.7%
	Lydia Rivers	F		2-4	0-0	0-0	0	4 4		- 1	4	2	2	1	1	0	-8		зрт%	2-5	40.0%
	Elizabeth Kitley	C		8-11	0-0	5-6	3	6 9		5	21	0	1	0	0	2	-1		FT%	1-2	50%
	Aisha Sheppard			5-16	1-7	2-4	2	4 €		2	13	2	2	0	0	1	-11		FG%	8-14	57.1%
	Dara Mabrey	G		3-11	3-10	0-0	0	2 2		0	9	2	4	0	0	0	-5		3PT%	1-1	100.0%
	Taja Cole	G		6-14	1-5	2-2	2	8 1		4	15	5	3	4	0	0	1		FT%	1-3	33.3%
	Taylor Geiman		07:07	0-1	0-0	0-0	1	1 2		0	0	1	0	0	0	0	1		FG%	8-16	50.0%
	Trinity Baptiste		24:51	1-5	0-1	0-0	2	2 4		-1	2	0	3	0	0	1	-5		3PT% FT%	2-7 2-2	28.6%
22	Cayla King		11:51	1-2	1-2	0-0	0	0 0		1	3	2	0	0	0	0	3		FG%	5-15	
Tean	n						2	0 2			0		3						3PT%		33.3%
Tota	is			26-64	6-25	9-12	12	27 3	13	14	67	14	18	5	1	4	-5		3PT% FT%	1-5 3-3	20.0%
												7	echi	nical	Fou	ıls: N	ONE		FG%	0-7	0.0%
																			3PT%	0-7	
																			3PT% FT%	0-7 2-2	0.0%
																		GM	FT%	2-2	100%
Duke				ecord: 8	3P	FT		boun		ouls	ТР	AS	то	ST		ocks	+/-	GM	FT% FG% 3PT% FT% Dead I	2-2 26-64 6-25 9-12 Ball Reb	100% 40.6% 24.0% 75.0% ounds: 4,
	-72 Name		Min	FG M-A	3P M-A			DR T	OT P	FD		AS		ST	BS	ВА	.,	GM	FT% FG% 3PT% FT% Dead	2-2 26-64 6-25 9-12 Ball Reb ng By P 9-14	100% 40.6% 24.0% 75.0% ounds: 4, eriod 64.3%
NO.	Name Leaonna Odom	F	Min 25:26	FG M-A 3-8	3P M-A 0-0	FT M-A 1-2	OR 1	DR T	OT P	FD 2	7	1	0	0	BS 0	0	8	GM 1 <sup>st</sup>	FT% FG% 3PT% FT% Dead I Shootin FG% 3PT%	2-2 26-64 6-25 9-12 Ball Reb ng By P 9-14 1-3	100% 40.6% 24.0% 75.0% ounds: 4, Period 64.3% 33.3%
NO. 5 11	Name Leaonna Odom Azana Baines	F	Min 25:26 15:47	FG M-A 3-8 1-4	3P M-A 0-0 0-2	FT M-A 1-2 0-0	OR 1 0	DR T	от Р 2 5 1 1	2 2	7 2	1 0	0	0	0	0 0	8	GM	FT% FG% 3PT% FT% Dead I Shootii FG% 3PT% FT%	2-2 26-64 6-25 9-12 Ball Reb ng By P 9-14 1-3 2-2	100% 40.6% 24.0% 75.0% ounds: 4, 'eriod 64.3% 33.3% 100%
NO. 5 11 24	Name Leaonna Odom Azana Baines O. Akinbode-Jar	nes F	Min 25:26 15:47 26:20	FG M-A 3-8 1-4 2-4	3P M-A 0-0 0-2 0-0	FT M-A 1-2 0-0 0-0	0R 1 0 1	DR T	OT P	2 2 0	7 2 4	1 0 2	0 0 3	0 0 1	0 0 2	0 0 1	8 -6 -1	GM 1st	FT% FG% 3PT% FT% Dead1 Shootin FG% 3PT% FT% FG%	2-2 26-64 6-25 9-12 Ball Reb ng By P 9-14 1-3 2-2 6-18	100% 40.6% 24.0% 75.0% ounds: 4, eriod 64.3% 33.3% 100% 33.3%
NO. 5 11 24 2	Name Leaonna Odom Azana Baines O. Akinbode-Jar Haley Gorecki	mes F G	Min 25:26 15:47 26:20 44:22	FG M-A 3-8 1-4 2-4 5-13	3P M-A 0-0 0-2 0-0 1-5	FT M-A 1-2 0-0 0-0 6-8	0R 1 0 1 2	1 1 3 4 10 10 10 10 10 10 10 10 10 10 10 10 10	OT P	2 2 0 5	7 2 4 17	1 0 2 3	0 0 3 4	0 0 1 3	0 0 2 0	0 0 1 0	8 -6 -1 8	GM 1st 2nd	FT% FG% 3PT% Dead1 Shootin FG% 3PT% FT% FG% 3PT%	2-2 26-64 6-25 9-12 Ball Reb ng By P 9-14 1-3 2-2 6-18 3-8	100% 40.6% 24.0% 75.0% ounds: 4, eriod 64.3% 33.3% 100% 33.3% 37.5%
NO. 5 11 24 2 15	Name Lesonna Odom Azana Baines O. Akinbode-Jar Haley Gorecki Kyra Lambert	nes F	Min 25:26 15:47 26:20 44:22 29:05	FG M-A 3-8 1-4 2-4 5-13 1-4	3P M-A 0-0 0-2 0-0 1-5 1-1	FT M-A 1-2 0-0 0-0 6-8 0-0	0R 1 0 1 2 0	1 : 1 : 3 : 10 : 1 : 3 : 1 : 3 : 1	or P	2 2 0 5	7 2 4 17 3	1 0 2 3 0	0 0 3 4 0	0 0 1 3 0	0 0 2 0 0	0 0 1 0 0	8 -6 -1 8 -4	GM 1st 2nd	FT% FG% 3PT% Dead1 Shootin FG% 3PT% FT% FG% 3PT% FF% FF%	2-2 26-64 6-25 9-12 Ball Reb 1-3 2-2 6-18 3-8 0-0	100% 40.6% 24.0% 75.0% ounds: 4, 'eriod 64.3% 33.3% 100% 33.3% 37.5% 0%
NO. 5 11 24 2 15 12	Name Leaonna Odom Azana Baines O. Akinbode-Jar Haley Gorecki Kyra Lambert Mikayla Boykin	mes F G	Min 25:26 15:47 26:20 44:22 29:05 21:55	FG M-A 3-8 1-4 2-4 5-13 1-4 6-10	3P M-A 0-0 0-2 0-0 1-5 1-1 1-2	FT M-A 1-2 0-0 0-0 6-8 0-0 1-2	0R 1 0 1 2 0 0	DR T	OT P	2 2 0 5 1	7 2 4 17 3	1 0 2 3 0 3	0 0 3 4 0 3	0 0 1 3 0	0 0 2 0 0 0	0 0 1 0 0	8 -6 -1 8 -4 13	GM 1st 2nd 3rd	FT% FG% 3PT% FT% Dead Shootis FG% 3PT% FT% FG% 3PT% FF% FF% FF% FF%	2-2 26-64 6-25 9-12 Ball Reb 9-14 1-3 2-2 6-18 3-8 0-0 5-13	100% 40.6% 24.0% 75.0% ounds: 4, eriod 64.3% 33.3% 100% 33.3% 37.5% 0%
NO. 5 11 24 2 15 12 25	Name Leaonna Odom Azana Baines O. Akinbode-Jar Haley Gorecki Kyra Lambert Mikayla Boykin Jade Williams	mes F G	Min 25:26 15:47 26:20 44:22 29:05 21:55 34:19	FG M-A 3-8 1-4 2-4 5-13 1-4 6-10 5-10	3P M-A 0-0 0-2 0-0 1-5 1-1 1-2 1-3	FT M-A 1-2 0-0 0-0 6-8 0-0 1-2 0-0	0R 1 0 1 2 0 0 3	DR T	or P 2 5 1 1 3 3 2 2 3 1 3 1 7 0	2 2 0 5 1	7 2 4 17 3 14	1 0 2 3 0 3 2	0 0 3 4 0 3 1	0 0 1 3 0 1 5	0 0 2 0 0 0 0	0 0 1 0 0 0	8 -6 -1 8 -4 13	GM 1st 2nd 3rd	FT% FG% 3PT% FT% Dead Shootin FG% 3PT% FT% FG% 3PT% FT% FG% 3PT% FF%	2-2 26-64 6-25 9-12 Ball Reb ng By P 9-14 1-3 2-2 6-18 3-8 0-0 5-13 3-5	100% 40.6% 24.0% 75.0% ounds: 4, leriod 64.3% 33.3% 100% 33.5% 60.0%
NO. 5 11 24 2 15 12 25 3	Name Leaonna Odom Azana Baines O. Akinbode-Jar Haley Gorecki Kyra Lambert Mikayla Boykin Jade Williams Miela Goodchild	mes F G	Min 25:26 15:47 26:20 44:22 29:05 21:55 34:19 27:08	FG M-A 3-8 1-4 2-4 5-13 1-4 6-10 5-10 4-8	3P M-A 0-0 0-2 0-0 1-5 1-1 1-2 1-3 3-6	FT M-A 1-2 0-0 0-0 6-8 0-0 1-2 0-0 3-3	0R 1 0 1 2 0 0 3 0	DR T	OT P 2 5 1 1 4 3 2 2 3 1 5 1 7 0 1 0	2 2 0 5 1 1	7 2 4 17 3 14 11	1 0 2 3 0 3 2 1	0 0 3 4 0 3 1	0 0 1 3 0 1 5	0 0 2 0 0 0 0 2	0 0 1 0 0 0 0	8 -6 -1 8 -4 13 9	GM 1st 2nd 3rd	FT% FG% 3PT% Dead   Shootin FG% 3PT% FG% 3PT% FG% 3PT% FG% 3PT% FG% 3PT% FF%	2-2 26-64 6-25 9-12 Ball Reb 9-14 1-3 2-2 6-18 3-8 0-0 5-13 3-5 1-2	100% 40.6% 24.0% 75.0% ounds: 4, leriod 64.3% 33.3% 100% 33.5% 60.0% 50%
NO. 5 11 24 2 15 12 25 3 13	Name Leaonna Odom Azana Baines O. Akinbode-Jar Haley Gorecki Kyra Lambert Mikayla Boykin Jade Williams Miela Goodchild Uchenna Nwoke	mes F G	Min 25:26 15:47 26:20 44:22 29:05 21:55 34:19	FG M-A 3-8 1-4 2-4 5-13 1-4 6-10 5-10	3P M-A 0-0 0-2 0-0 1-5 1-1 1-2 1-3	FT M-A 1-2 0-0 0-0 6-8 0-0 1-2 0-0	0R 1 0 1 2 0 0 3 0 0 0	DR T	OT P 2 5 1 1 1 3 2 2 2 3 1 7 0 1 0 0 0	2 2 0 5 1 1	7 2 4 17 3 14 11 14 0	1 0 2 3 0 3 2	0 0 3 4 0 3 1 1	0 0 1 3 0 1 5	0 0 2 0 0 0 0	0 0 1 0 0 0	8 -6 -1 8 -4 13	GM 1st 2nd 3rd 4th	FT% FG% 3PT% Dead   Shootin FG% 3PT% FG% 3PT% FF% FG% 3PT% FG% 3PT% FG% 3PT% FG% FF% FG%	2-2 26-64 6-25 9-12 Ball Reb 9-14 1-3 2-2 6-18 3-8 0-0 5-13 3-5 1-2 6-11	100% 40.6% 24.0% 75.0% ounds: 4, 'eriod 64.3% 33.3% 100% 33.3% 37.5% 0% 38.5% 60.0% 50.0%
NO. 5 11 24 2 15 12 25 3 13 Tean	Name Leaonna Odom Azana Baines O. Akinbode-Jar Haley Gorecki Kyra Lambert Mikayla Boykin Jade Williams Miela Goodchild Uchenna Nwoke	mes F G	Min 25:26 15:47 26:20 44:22 29:05 21:55 34:19 27:08	FG M-A 3-8 1-4 2-4 5-13 1-4 6-10 5-10 4-8 0-0	3P M-A 0-0 0-2 0-0 1-5 1-1 1-2 1-3 3-6 0-0	FT M-A 1-2 0-0 0-0 6-8 0-0 1-2 0-0 3-3 0-0	0R 1 0 1 2 0 0 3 0 0 1	DR T	OT P 2 5 1 1 3 2 2 3 1 0 2 7 0 1 0 0 3	2 2 0 5 1 1 1	7 2 4 17 3 14 11 14 0	1 0 2 3 0 3 2 1 0	0 0 3 4 0 3 1 1 0	0 0 1 3 0 1 5 1	0 0 2 0 0 0 0 2 0 0	0 0 1 0 0 0 0 0	8 -6 -1 8 -4 13 9 1 -3	GM 1st 2nd 3rd 4th	FT% FG% 3PT% FDead1 Shootin FG% 3PT% FT% FG% 3PT% FF% FG% 3PT% FG% 3PT% FG% 3PT%	2-2 26-64 6-25 9-12 Ball Reb 9-14 1-3 2-2 6-18 3-8 0-0 5-13 3-5 1-2 6-11 0-1	100% 40.6% 24.0% 75.0% ounds: 4, reriod 64.3% 33.3% 100% 33.5% 60.0% 54.5% 0.0%
NO. 5 11 24 2 15 12 25 3 13	Name Leaonna Odom Azana Baines O. Akinbode-Jar Haley Gorecki Kyra Lambert Mikayla Boykin Jade Williams Miela Goodchild Uchenna Nwoke	mes F G	Min 25:26 15:47 26:20 44:22 29:05 21:55 34:19 27:08	FG M-A 3-8 1-4 2-4 5-13 1-4 6-10 5-10 4-8	3P M-A 0-0 0-2 0-0 1-5 1-1 1-2 1-3 3-6 0-0	FT M-A 1-2 0-0 0-0 6-8 0-0 1-2 0-0 3-3	0R 1 0 1 2 0 0 3 0 0 1	DR T	OT P 2 5 1 1 3 2 2 3 1 0 2 7 0 1 0 0 3	2 2 0 5 1 1	7 2 4 17 3 14 11 14 0	1 0 2 3 0 3 2 1 0	0 0 3 4 0 3 1 1 0 1	0 0 1 3 0 1 5 1 0	0 0 2 0 0 0 2 0 0 0	0 0 1 0 0 0 0 0	8 -6 -1 8 -4 13 9 1 -3	GM 1st 2nd 3rd 4th	FT% FG% 3PT% FG% 3PT% FG% 3PT% FG% 3PT% FFG% 3PT% FFG% 3PT% FFG% 3PT% FFF% FFF%	2-2 26-64 6-25 9-12 Ball Reb 1-3 2-2 6-18 3-8 0-0 5-13 3-6 1-2 6-11 0-1 3-3	100% 40.6% 24.0% 75.0% ounds: 4, eriod 64.3% 33.3% 100% 33.3% 37.5% 60.0% 50.0% 50.0% 50.0% 100%
NO. 5 11 24 2 15 12 25 3 13 Tean	Name Leaonna Odom Azana Baines O. Akinbode-Jar Haley Gorecki Kyra Lambert Mikayla Boykin Jade Williams Miela Goodchild Uchenna Nwoke	mes F G	Min 25:26 15:47 26:20 44:22 29:05 21:55 34:19 27:08	FG M-A 3-8 1-4 2-4 5-13 1-4 6-10 5-10 4-8 0-0	3P M-A 0-0 0-2 0-0 1-5 1-1 1-2 1-3 3-6 0-0	FT M-A 1-2 0-0 0-0 6-8 0-0 1-2 0-0 3-3 0-0	0R 1 0 1 2 0 0 3 0 0 1	DR T	OT P 2 5 1 1 3 2 2 3 1 0 2 7 0 1 0 0 3	2 2 0 5 1 1 1	7 2 4 17 3 14 11 14 0	1 0 2 3 0 3 2 1 0	0 0 3 4 0 3 1 1 0 1	0 0 1 3 0 1 5 1 0	0 0 2 0 0 0 2 0 0 0	0 0 1 0 0 0 0 0	8 -6 -1 8 -4 13 9 1 -3	GM 1st 2nd 3rd 4th	FT% FG% 3PT% FDead1 Shootin FG% 3PT% FT% FG% 3PT% FF% FG% 3PT% FG% 3PT% FG% 3PT%	2-2 26-64 6-25 9-12 Ball Reb 9-14 1-3 2-2 6-18 3-8 0-0 5-13 3-5 1-2 6-11 0-1	100% 40.6% 24.0% 75.0% ounds: 4, reriod 64.3% 33.3% 100% 33.5% 60.0% 54.5% 0.0%
NO. 5 11 24 2 15 12 25 3 13 Tean	Name Leaonna Odom Azana Baines O. Akinbode-Jar Haley Gorecki Kyra Lambert Mikayla Boykin Jade Williams Miela Goodchild Uchenna Nwoke	mes F G	Min 25:26 15:47 26:20 44:22 29:05 21:55 34:19 27:08	FG M-A 3-8 1-4 2-4 5-13 1-4 6-10 5-10 4-8 0-0	3P M-A 0-0 0-2 0-0 1-5 1-1 1-2 1-3 3-6 0-0	FT M-A 1-2 0-0 0-0 6-8 0-0 1-2 0-0 3-3 0-0	0R 1 0 1 2 0 0 3 0 0 1	DR T	OT P 2 5 1 1 3 2 2 3 1 0 2 7 0 1 0 0 3	2 2 0 5 1 1 1	7 2 4 17 3 14 11 14 0	1 0 2 3 0 3 2 1 0	0 0 3 4 0 3 1 1 0 1	0 0 1 3 0 1 5 1 0	0 0 2 0 0 0 2 0 0 0	0 0 1 0 0 0 0 0	8 -6 -1 8 -4 13 9 1 -3	GM  1st  2nd  3rd  4th  OT	FT% FG% 3PT% FT% Dead I Shootin FG% 3PT% FG% 3PT% FG% 3PT% FG% 3PT% FF% FF% FF% FF% FG% FF% FG% FF% FG%	2-2 26-64 6-25 9-12 Ball Reb 9-14 1-3 2-2 6-18 3-8 0-0 5-13 3-5 1-2 6-11 0-1 3-3 1-5	100% 40.6% 24.0% 75.0% counds: 4, 'eriod 64.3% 33.3% 100% 33.75% 0% 38.5% 60.0% 50.0% 54.5% 0.0% 20.0%
NO. 5 11 24 2 15 12 25 3 13 Tean	Name Leaonna Odom Azana Baines O. Akinbode-Jar Haley Gorecki Kyra Lambert Mikayla Boykin Jade Williams Miela Goodchild Uchenna Nwoke	mes F G	Min 25:26 15:47 26:20 44:22 29:05 21:55 34:19 27:08	FG M-A 3-8 1-4 2-4 5-13 1-4 6-10 5-10 4-8 0-0	3P M-A 0-0 0-2 0-0 1-5 1-1 1-2 1-3 3-6 0-0	FT M-A 1-2 0-0 0-0 6-8 0-0 1-2 0-0 3-3 0-0	0R 1 0 1 2 0 0 3 0 0 1	DR T	OT P 2 5 1 1 3 2 2 3 1 0 2 7 0 1 0 0 3	2 2 0 5 1 1 1	7 2 4 17 3 14 11 14 0	1 0 2 3 0 3 2 1 0	0 0 3 4 0 3 1 1 0 1	0 0 1 3 0 1 5 1 0	0 0 2 0 0 0 2 0 0 0	0 0 1 0 0 0 0 0	8 -6 -1 8 -4 13 9 1 -3	GM  1st  2nd  3rd  4th  OT	FT% FG% 3PT% FG% 3PT% FG% 3PT% FT% FG% 3PT% FT% FF% FF% FF% FF% FF% FF% FF% FF% F	2-2 26-64 6-25 9-12 Ball Reb 9-14 1-3 2-2 6-18 3-8 0-0 5-13 3-5 1-2 6-11 0-1 3-3 1-5 0-2 5-8 27-61	100% 40.6% 24.0% 75.0% ounds: 4, 'eriod 64.3% 33.3% 37.5% 60.0% 54.5% 60.0% 54.5% 60.0% 62.5% 44.43%
NO. 5 11 24 2 15 12 25 3 13 Tean	Name Leaonna Odom Azana Baines O. Akinbode-Jar Haley Gorecki Kyra Lambert Mikayla Boykin Jade Williams Miela Goodchild Uchenna Nwoke	mes F G	Min 25:26 15:47 26:20 44:22 29:05 21:55 34:19 27:08	FG M-A 3-8 1-4 2-4 5-13 1-4 6-10 5-10 4-8 0-0	3P M-A 0-0 0-2 0-0 1-5 1-1 1-2 1-3 3-6 0-0	FT M-A 1-2 0-0 0-0 6-8 0-0 1-2 0-0 3-3 0-0	0R 1 0 1 2 0 0 3 0 0 1	DR T	OT P 2 5 1 1 3 2 2 3 1 0 2 7 0 1 0 0 3	2 2 0 5 1 1 1	7 2 4 17 3 14 11 14 0	1 0 2 3 0 3 2 1 0	0 0 3 4 0 3 1 1 0 1	0 0 1 3 0 1 5 1 0	0 0 2 0 0 0 2 0 0 0	0 0 1 0 0 0 0 0	8 -6 -1 8 -4 13 9 1 -3	1st 2nd 3rd 4th OT GM	FT% FG% Dead I  Dead I  Dead I  Shootin FG% 3PT%	2-2 26-64 6-25 9-12 Ball Reb mg By P 9-14 1-3 2-2 6-18 3-8 0-0 5-13 3-5 1-2 6-11 0-1 3-3 1-5 0-2 5-8 27-61 7-19	100% 40.6% 24.0% 75.0% ounds: 4, "eriod 64.3% 33.3% 100% 33.5% 60.0% 50.0% 50.0% 50.0% 60.0% 60.0% 62.5% 44.3% 38.8%
NO. 5 11 24 2 15 12 25 3 13 Tean	Name Leaonna Odom Azana Baines O. Akinbode-Jar Haley Gorecki Kyra Lambert Mikayla Boykin Jade Williams Miela Goodchild Uchenna Nwoke	mes F G	Min 25:26 15:47 26:20 44:22 29:05 21:55 34:19 27:08	FG M-A 3-8 1-4 2-4 5-13 1-4 6-10 5-10 4-8 0-0	3P M-A 0-0 0-2 0-0 1-5 1-1 1-2 1-3 3-6 0-0	FT M-A 1-2 0-0 0-0 6-8 0-0 1-2 0-0 3-3 0-0	0R 1 0 1 2 0 0 3 0 0 1	DR T	OT P 2 5 1 1 3 2 2 3 1 0 2 7 0 1 0 0 3	2 2 0 5 1 1 1	7 2 4 17 3 14 11 14 0	1 0 2 3 0 3 2 1 0	0 0 3 4 0 3 1 1 0 1	0 0 1 3 0 1 5 1 0	0 0 2 0 0 0 2 0 0 0	0 0 1 0 0 0 0 0	8 -6 -1 8 -4 13 9 1 -3	1st 2nd 3rd 4th OT GM	FT% FG% Shootin FG% 3PT% FT%  FG% 3PT% FF% 3PT% FF% FG% 3PT% FF% FG% 3PT% FF% FG% 3PT% FF% FF% FF% FF% FF% FF% FF% FF% FF% F	2-2 26-64 6-25 9-12 Ball Reb 9-14 1-3 2-2 6-18 3-8 0-0 5-13 3-5 1-2 6-11 3-3 1-5 5-8 27-61 7-19 11-15	100% 40.6% 24.0% 75.0% ounds: 4, 'eriod 64.3% 100% 33.3% 100% 33.5% 60.0% 50.0% 60.0% 60.0% 44.5% 46.3% 46.3% 46.3% 46.3%
NO. 5 11 24 2 15 12 25 3 13 Tean	Name Leaonna Odom Azana Baines O. Akinbode-Jar Haley Gorecki Kyra Lambert Mikayla Boykin Jade Williams Miela Goodchild Uchenna Nwoke	Fmes F G G	Min 25:26 15:47 26:20 44:22 29:05 21:55 34:19 27:08 00:38	FG M-A 3-8 1-4 2-4 5-13 1-4 6-10 5-10 4-8 0-0	3P M-A 0-0 0-2 0-0 1-5 1-1 1-2 1-3 3-6 0-0	FT M-A 1-2 0-0 0-0 6-8 0-0 1-2 0-0 3-3 0-0	0R 1 0 1 2 0 0 3 0 0 1	DR T	OT P 2 5 1 1 3 2 2 3 1 0 2 7 0 1 0 0 3	2 2 0 5 1 1 1	7 2 4 17 3 14 11 14 0	1 0 2 3 0 3 2 1 0	0 0 3 4 0 3 1 1 0 1	0 0 1 3 0 1 5 1 0	0 0 2 0 0 0 2 0 0 0	0 0 1 0 0 0 0 0	8 -6 -1 8 -4 13 9 1 -3	1st 2nd 3rd 4th OT GM	FT% FG% Shootin FG% 3PT% FT%  FG% 3PT% FF% 3PT% FF% FG% 3PT% FF% FG% 3PT% FF% FG% 3PT% FF% FF% FF% FF% FF% FF% FF% FF% FF% F	2-2 26-64 6-25 9-12 Ball Reb 9-14 1-3 2-2 6-18 3-8 0-0 5-13 3-5 1-2 6-11 3-3 1-5 5-8 27-61 7-19 11-15	100% 40.6% 24.0% 75.0% ounds: 4, " eriod 64.3% 33.3% 100% 33.3% 50% 60.0% 50% 54.5% 100% 20.0% 44.3% 36.8% 36.8%
NO. 5 11 24 2 15 12 25 3 13 Team	Name Leaonna Odom Azana Baines O, Akinbode-Jar Haley Gorecki Kyra Lambert Mikayla Boykin Jade Williams Miela Goodchild Uchenna Nwoke n Is	mes F G G	Min 25:26 15:47 26:20 44:22 29:05 21:55 34:19 27:08 00:38	FG M-A 3-8 1-4 2-4 5-13 1-4 6-10 5-10 4-8 0-0	3P M-A 0-0 0-2 0-0 1-5 1-1 1-2 1-3 3-6 0-0	FT M-A 1-2 0-0 0-0 6-8 0-0 1-2 0-0 3-3 0-0	0R 1 0 1 2 0 0 3 0 0 0 1 1 8	DR T	OT P 2 5 1 1 3 2 2 3 1 0 2 7 0 1 0 0 3	2 2 0 5 1 1 1	7 2 4 17 3 14 11 14 0 0	1 0 2 3 0 3 2 1 0 0 TZ	0 0 3 4 0 3 1 1 0 1 13	0 0 1 3 0 1 5 1 0	88 0 0 0 2 0 0 0 0 2 0 0 0 0 Four	BA 0 0 0 1 1 0 0 0 0 0 0 0 0 0 0 0 0 0 0	8 -6 -1 8 -4 13 9 1 -3	1st 2nd 3rd 4th OT GM	FT% FG% Shootin FG% 3PT% FT%  FG% 3PT% FF% 3PT% FF% FG% 3PT% FF% FG% 3PT% FF% FG% 3PT% FF% FF% FF% FF% FF% FF% FF% FF% FF% F	2-2 26-64 6-25 9-12 Ball Reb 9-14 1-3 2-2 6-18 3-8 0-0 5-13 3-5 1-2 6-11 3-3 1-5 5-8 27-61 7-19 11-15	100% 40.6% 24.0% 75.0% ounds: 4, ''eriod 64.3% 33.3% 100% 33.5% 60.0% 50.0% 50.0% 20.0% 20.0% 62.5% 44.3% 38.8%
NO. 5 11 24 2 15 12 25 3 13 Tean Tota	Name Lesonna Odom Azana Baines O, Akinbode-Jar Haley Gorecki Kyra Lamber Mikayla Boykin Jade Williams Miela Goodchild Lochenna Nwoke m Iss	VI (4 <sup>th</sup> 7:16) 1	Min 25:26 15:47 26:20 44:22 29:05 21:55 21:56 34:19 27:08 00:38	FG M-A 3-8 1-4 5-13 1-4 6-10 5-10 4-8 0-0	3P M-A 0-0 0-2 0-0 1-5 1-1 1-2 1-3 3-6 0-0	FT M-A 1-2 0-0 0-0 6-8 0-0 1-2 0-0 3-3 0-0	0R 1 0 1 2 0 0 3 0 0 0 1 1 8	DR T	2 5 1 1 1 3 2 2 2 2 3 3 1 1 0 0 0 0 0 0 0 0 0 0 0 0 0 0 0 0	2 2 0 5 1 1 1	7 2 4 177 3 144 111 144 0 0 722 Per	1 0 2 3 0 3 2 1 0 0 12 T	0 0 3 4 0 3 1 1 1 0 1 13	0 0 1 3 0 1 5 1 0	88 0 0 0 2 2 0 0 0 0 2 2 0 0 0 0 4 Fou	BA 0 0 0 1 1 0 0 0 0 0 0 0 0 0 0 0 0 0 0	8 -6 -1 8 -4 13 9 1 -3	1st 2nd 3rd 4th OT GM	FT% FG% Shootin FG% 3PT% FT%  FG% 3PT% FF% 3PT% FF% FG% 3PT% FF% FG% 3PT% FF% FG% 3PT% FF% FF% FF% FF% FF% FF% FF% FF% FF% F	2-2 26-64 6-25 9-12 Ball Reb 9-14 1-3 2-2 6-18 3-8 0-0 5-13 3-5 1-2 6-11 3-3 1-5 5-8 27-61 7-19 11-15	100% 40.6% 24.0% 75.0% ounds: 4, " eriod 64.3% 33.3% 100% 33.3% 50% 60.0% 50% 54.5% 100% 20.0% 44.3% 36.8% 36.8%
NO. 5 11 24 2 15 12 25 3 13 Tean Tota	Name Lesonna Odom Azana Baines O, Akinbode-Jar Haley Gorecki Kyra Lamber Mikayla Boykin Jade Williams Miela Goodchild Lochenna Nwoke m Iss	mes F G G	Min 25:26 15:47 26:20 44:22 29:05 21:55 21:56 34:19 27:08 00:38	FG M-A 3-8 1-4 5-13 1-4 6-10 5-10 4-8 0-0	3P M-A 0-0 0-2 0-0 1-5 1-1 1-2 1-3 3-6 0-0 7-19	FT M-A 1-2 0-0 0-0 6-8 0-0 1-2 0-0 3-3 0-0	0R 1 0 1 2 0 0 3 0 0 0 1 1 8	DR T	DU	2 2 2 2 0 1 1 1 1 1 1 1 1 1 1 1 1 1 1 1	7 2 4 17 3 144 11 14 0 0 72 Per	1 0 2 3 0 3 2 1 0 12 Triod st 2r	0 0 3 4 0 3 1 1 0 1 1 3 7 echi	0 0 1 3 0 1 5 1 0	88 0 0 0 2 2 0 0 0 0 2 2 0 0 0 0 0 0 0 0	0 0 0 1 0 0 0 0 0 0 0 0 1 1 1 1 1 1 1 1	8 -6 -1 8 -4 13 9 1 -3 5 ONE	1st 2nd 3rd 4th OT GM	FT% FG% Shootin FG% 3PT% FT%  FG% 3PT% FF% 3PT% FF% FG% 3PT% FF% FG% 3PT% FF% FG% 3PT% FF% FF% FF% FF% FF% FF% FF% FF% FF% F	2-2 26-64 6-25 9-12 Ball Reb 9-14 1-3 2-2 6-18 3-8 0-0 5-13 3-5 1-2 6-11 3-3 1-5 5-8 27-61 7-19 11-15	100% 40.6% 24.0% 75.0% ounds: 4, 'eriod 64.3% 100% 33.3% 100% 33.5% 60.0% 50.0% 60.0% 60.0% 44.5% 46.3% 46.3% 46.3% 46.3%
NO. 5 11 24 2 15 12 25 3 13 Tean Tota	Name Lesonna Odom Azana Baines O, Akinbode-Jar Haley Gorecki Kyra Lamber Mikayla Boykin Jade Williams Miela Goodchild Lochenna Nwoke m Iss	VI (4 <sup>th</sup> 7:16) 1	Min 25:26 15:47 26:20 44:22 29:05 21:55 21:56 34:19 27:08 00:38	FG M-A 3-8 1-4 5-13 1-4 6-10 5-10 4-8 0-0 27-61	3P M-A 0-0 0-2 0-0 1-5 1-1 1-2 1-3 3-6 0-0 7-19	FT M-A 1-2 0-0 0-0 6-8 0-0 1-2 0-0 3-3 0-0	0R 1 0 1 2 0 0 0 3 0 0 0 1 8	DR T	DU 27	2 2 2 2 0 1 1 1 1 1 1 1 1 1 1 1 1 1 1 1	7 2 4 177 3 144 111 144 0 0 722 Per	1 0 2 3 0 3 2 1 0 12 Triod st 2r	0 0 3 4 0 3 1 1 1 0 1 13	0 0 1 3 0 1 5 1 0	88 0 0 0 2 2 0 0 0 0 2 7 0 0 0 0 0 0 0 0 0	0 0 0 1 0 0 0 0 0 0 0 0 1 1 1 1 1 1 1 1	8 -6 -1 8 -4 13 9 1 -3	1st 2nd 3rd 4th OT GM	FT% FG% Shootin FG% 3PT% FT%  FG% 3PT% FF% 3PT% FF% FG% 3PT% FF% FG% 3PT% FF% FG% 3PT% FF% FF% FF% FF% FF% FF% FF% FF% FF% F	2-2 26-64 6-25 9-12 Ball Reb 9-14 1-3 2-2 6-18 3-8 0-0 5-13 3-5 1-2 6-11 3-3 1-5 5-8 27-61 7-19 11-15	100% 40.6% 24.0% 75.0% ounds: 4, " eriod 64.3% 33.3% 100% 33.3% 50% 60.0% 50% 54.5% 100% 20.0% 44.3% 36.8% 36.8%
NO. 5 11 24 2 15 12 25 3 13 Tean Tota	Name Leacnna Odom Azana Baines O, Akinbode-Jar Haley Gorecki Kyra Lambert Mikayla Boykin Jade Williams Mela Goodchild Uchenna Nwoke T Is Jest lead  g Scoring Run	Fines F G G G G VT (2 <sup>th</sup> 7:16) 1 (2 <sup>rd</sup> 6:04) 1	Min 25:26 15:47 26:20 44:22 29:05 21:55 21:56 34:19 27:08 00:38	FG M-A 3-8 1-4 2-4 5-13 1-4 6-10 5-10 4-8 0-0 27-61	7-19 Points Paint Secon	FT M-A 1-2 0-0 0-0 0-0 6-8 0-0 1-2 0-0 3-3 0-0 11-15	OR 1 0 1 2 0 0 3 0 0 0 1 1 8	DR T	DU DU 52 7 30 50 50 50 50 50 50 50 50 50 50 50 50 50	2 2 2 2 0 0 1 1 1 1 1 1 1 1 1 1 1 1 1 1	7 2 4 17 3 144 11 14 0 0 72 Per	1 0 2 3 0 3 2 1 1 0 0 12 T	0 0 3 4 0 3 1 1 0 1 1 3 7 echi	0 0 1 3 0 1 1 5 1 1 0 1 1 1 1 1 1 1 1 1 1 1 1 1	88 0 0 0 2 0 0 0 0 0 0 0 0 0 0 0 0 0 0 0	0 0 0 0 0 0 0 0 0 0 0 0 0 0 0 0 0 0 0	8 -6 -1 8 -4 13 9 1 -3 5 ONE	1st 2nd 3rd 4th OT GM	FT% FG% Shootin FG% 3PT% FT%  FG% 3PT% FF% 3PT% FF% FG% 3PT% FF% FG% 3PT% FF% FG% 3PT% FF% FF% FF% FF% FF% FF% FF% FF% FF% F	2-2 26-64 6-25 9-12 Ball Reb 9-14 1-3 2-2 6-18 3-8 0-0 5-13 3-5 1-2 6-11 3-3 1-5 5-8 27-61 7-19 11-15	100% 40.6% 24.0% 75.0% ounds: 4, " eriod 64.3% 33.3% 100% 33.3% 50% 60.0% 50% 54.5% 100% 20.0% 44.3% 36.8% 36.8%



<u>69</u>

# JPJ ARENA • CHARLOTTESVILLE, VA • JAN. 19, 2020 • ATTENDANCE: 4,313

Virginia Tech took the lead with 5:45 on a transition three from Dara Mabrey and would not relinquish it as the squad earned the program's first win at John Paul Jones arena since 2016. The win propels the Hokies to 13-4 (3-3) on the season ahead of a two-game homestand next

Virginia fell to 7-11 (2-5).

Both teams struggled in the first 20 minutes, with Virginia holding a 29-18 advantage at the intermission. Tech shot just 7 of 25 and 2-12 from deep during that period and had turned it over 12 times.

But the mood changed quickly in the second half as the team went on a 9-1 run early in the third to come back into the game and force a Cavalier timeout. From there, the teams would battle as the 'Hoos were led by guard Jocelyn Willoughby's 17 points, though she was held to just two in the second half.

Tech had all five starters score in double figures, led by 15 from sophomore guard Mabrey who was an efficient 4 for 6 from the floor, with all four made field goals coming from beyond the arc.

In the post, Elizabeth Kitley recorded a double-double and Trinity Baptiste secured 10 rebounds, while Lydia Rivers corralled eight.

The Commonwealth Clash presented by Virginia529 stands in the favor of Virginia 4.5-2.5 Virginia529 is the official college savings plan of Virginia Tech Athletics and the University of Virginia Athletics. To learn more about Virginia529 and the competition, visit www. thecommonwealthclash.com.

Virginia will visit Cassell Coliseum on Sunday, February 23 for a 2 p.m. contest on ACC Network.

#### INSIDE THE BOX SCORE

- -Tech forced 16 turnovers in the game and gave it away 17 times.
- -The Hokies won the battle on the boards 41-30.
- -Tech was 18-22 from the free throw line, while allowing just 11 attempts by the Cavaliers. -Both squads got just six points from their benches.

#### GAME NOTES

- -The Hokies won at John Paul Jones Arena for the first time since February 7, 2016 snapping a three-game losing streak. The all-time series now stands at 12-50 in favor of the Cavaliers.
- -The win marks the first back-to-back victories in the series for the Hokies since sweeping the Cavaliers during the 2015-16 season.
- -Aisha Sheppard scored in double figures for the 16th time in 17 games this season with her 13 points against the Cavaliers. She continues to lead the team at 16.7 points per game.
- -Tech used the same starting lineup for the tenth straight game Cole, Mabrey, Sheppard, Rivers and Kitley.
- -Elizabeth Kitley registered the second double-double of her career in the game.
- -Lydia Rivers scored 10+ points for the fifth time this season.

21 I 33 I	Name Lydia Rivers	F	Min 34:00	M-A	M-A	M-A	OF	DR	тот	PF	FD	TP	AS	TO	ST	BS	BA	+/-	1st FG%	4-13	30.8%
33 I		F	24-00													БЭ	DA		1 PG76	4-13	30.6%
				4-5	0-0	5-6	2	6	8	3	4	13	0	1	0	2	0	7	3PT%	1-4	25.0%
2	Elizabeth Kitley	y C	29:33	6-8	0-1	0-0	4	6	10	3	2	12	2	4	0	1	0	-2	FT%	2-2	100%
	Aisha Sheppar	rd G	35:06	3-15	3-10	4-4	1	2	3	4	6	13	1	3	1	0	1	10	2 <sup>nd</sup> FG%	3-12	25.0%
4 1	Dara Mabrey	G	27:50	4-6	4-5	3-4	0	2	2	2	2	15	0	4	1	0	0	8	3PT%	1-8	12.5%
5 '	Taja Cole	G	38:48	4-11	0-2	2-4	0	3	3	1	4	10	8	3	3	1	0	8	FT%	0-0	0%
0 "	Trinity Baptiste	•	19:53	1-6	0-2	4-4	2	8	10	1	2	6	0	1	1	0	0	11	3rd FG%	8-17	47.1%
22 (	Cayla King		14:50	0-3	0-2	0-0	2	1	3	3	1	0	0	1	1	0	1	-2	3PT%	3-6	50.0%
Team	1						1	- 1	2			0		0					FT%	7-8	87.5%
Totals	s			22-54	7-22	18-22	12	29	41	17	21	69	11	17	7	4	2	8	4th FG%	7-12	58.3%
_							_			_			Te	chn	ical	Foul	ls::N	ONE	3PT%	2-4	50.0%
																			FT%	9-12	75%
																			GM FG%	22-54	40.7%
																			3PT%	7-22	31.8%
																			FT%	18-22	81.8%
																			Dead	Ball Rebo	ounds: 3, 0
/irgini	ia - 61		Re	cord: 7																	
				FG	3P	FT		bour		Fo		TP	AS	то	ST	Blo		+/-		ng By Pe	
	Name		Min	M-A	M-A	M-A	-	DR		PF		•••		- 1		BS	BA		1st FG%	7-15	46.7%
	Carole Miller	G		1-1	0-0	1-2	0	0	0	4	1	3	1	2	0	0	0	-6	3PT%	0-4	0.0%
	Dominique Tou			6-14	1-6	2-2	1	2	3	5	2	15	1	4	2	1	1	-7	FT%	0-0	0%
	Jocelyn Willou			7-18	1-5	2-2	2	4	6	4	7	17	1	1	0	0	2	-9	2 <sup>nd</sup> FG%	6-16	37.5%
	Lisa Jablonow:			3-7	0-1	2-2	2		2	5	3	8	4	4	1	0	1	-6	3PT%	1-3	33.3%
	Amandine Toi	G		5-6	2-3	0-1	1	3	4	1	1	12	3	1	0	1	0	-5	FT%	2-2	100%
	Shemera Willia		30:29	1-9	0-4	0-2	1		8	2	3	2	4	3	1	0	0	-10	3rd FG%	6-15	40.0%
	Tihana Stojsav		03:37	0-1	0-0	0-0	0	0	0	0	0	0	0	0	0	0	0	0	3PT%	2-4	50.0%
	Kylie Kornegay	/-Lucas	16:47	2-6	0-1	0-0	1	3	4	0	0	4	1	1	0	0	0	0	FT%	1-3	33.3%
	Dylan Horton		01:46	0-1	0-0	0-0	0	0	0	0	0	0	0	0	0	0	0	3	4th FG%	6-17	35.3%
Team							1	2	3			0		0					3PT%	1-9	11.1%
Totals	s			25-63	4-20	7-11	9	21	30	21	17	61	15	16	4	2	4	-8	FT%	4-6	66.7%
													Te	echn	ical	Fou	ls::N	ONE	GM FG%	25-63	39.7%
																			3PT%	4-20	20.0%
																			FT%	7-11	63.6%
	_																		Dead	Ball Rebo	ounds: 4, 0
		VT	UVA	-	Points	s from	1	VI	U۱	/A	De	riod	hv I	Perio	40	corin	20				
Bigge	est lead	10 (4 <sup>th</sup> 0:07)	13 (2 <sup>nd</sup> )		Turno			9	1		re			nd 3r							
Best S	Scoring Run	7(3 <sup>rd</sup> 6:58)	8(2 <sup>nd</sup> 3		Paint			24			+	_		-		_	_				
	Changes	7(0 0.00)		/	Secor	nd Cha	ance			2	٧	T 1	1 7	7 2	6 2	5 6	9				
	s Tied	8		_	Fast F			2	1 2		+	+	+	+	+	+	$\dashv$				
	with Lead	05:04	27:3	1	Bench		_	6	- 6		U٧	/A 1	4 1	5 1	5 1	7 6	1				
·······	II Leau	00.04	21.3		Seria	•		1 0	1.		_						_				



# BOSTON COLLEGE VIRGINIA TECH

# CASSELL COLISEUM • BLACKSBURG, VA • JAN. 23, 2020 • ATTENDANCE: 1,428

The Virginia Tech women's basketball team improved to 4-3 in league play with a convincing 21-point victory over Boston College Thursday night on Carilion Clinic Court behind a 20-point performance from forward Trinity Baptiste off the bench. The win, Tech's 14th, helps the Hokies tie the program's best start to an ACC season and set a new record, as this marks the first time that Tech has won each of its first three ACC games at home in a season. With the loss, Boston College's record moves to 10-9 (3-5).

The Eagles scored the game's first basket, but Tech would counter with an 11-1 run to take the lead and eventually control of the game and never look back. Lydia Rivers had back-to-back buckets in the post before Baptiste and Kitley added interior baskets to jumpstart the Hokias' offense.

In the second quarter junior guard Aisha Sheppard got loose, hitting three triples, including an acrobatic four-point play that she converted to give Tech a 14-point lead just before the half. Makayla Dickens led a charge by the Eagles out of the locker room by scoring seven straight points, part of her team-high 12, but ultimately Tech's defense would be too much for Boston College who shot just 28.8% from the floor. They made just two of 16 attempts beyond the

Baptiste, registered her fourth career 20-point game and first since dropping 20 on Maryland Eastern Shore in November. She was efficient in the post, going 9 of 12 and pulling down six rebounds.

Rivers finished with 10 points on 5 for 5 shooting and corralled four boards. Freshman Elizabeth Kitley registered a second consecutive double-double with 14 points and 11 rebounds and she showed off her range, scoring the first 3-pointer of her career.

## INSIDE THE BOX SCORE

- -Tech held an advantage on the glass 41-35
- -The Hokies assisted on half of their field goals, registering 13 helpers
- -Boston College turned the ball over 15 times to the Hokies' 13.
- -Tech had 20 points off the bench, all from Baptiste. The Eagles had five bench points.
- -In the paint, Tech outscored Boston College 34-36.

# **GAME NOTES**

- -With the win, Tech moves to 4-3 in the league, matching the best start in league play set by the 2006-07 team.
- -The win was the Hokies' third at home in conference play. It marks the first time that -Tech has started the ACC season 3-0 at home.
- -Aisha Sheppard scored in double figures for the 17th time in 18 games this season with her 13 points against the Cavaliers. She continues to lead the team at 16.8 points per game.
- -Sheppard took over sole possession of third place all-time with 192 made 3's.
- -Sophomore guard Dara Mabrey moved into ninth place all-time in 3's with her made triple vs. Boston College, now with 128.
- -Tech used the same starting lineup for the tenth straight game Cole, Mabrey, Sheppard, Rivers and Kitley.
- -Center Alex Obouh-Fegue played for the first time in 12 games after sitting out with a wrist injury. She logged four minutes and had one rebound and one block in the contest.
- -Freshman center Elizabeth Kitley registered her second consecutive double-double with 14 and 11. She now has three such games in her career.

NC	AA.					Bos	ton 24/20	Coll	ege Il Coli	at '	Virg	ore - Fi ginia acksbur setball	Tec	h			Officia	als: Jef	frey Sn		Game Du Attend	ne: 12:00 A pration: 1: dance: 1,4:
Bosto	n College - 49		Re	cord: 10															_			
				FG	3P	FT		bour		Fo		TP	AS	то	ST	Blo		+/-			ng By Pe	
	Name		Min	M-A	M-A	M-A			тот		FD		- 1			BS	ВА		1 <sup>st</sup>	FG%	3-15	20.0%
	Emma Guy	F	33:42	2-9	0-0	2-4	1	8	9	4	3	6	2	2	1	3	0	-17		3PT%	0-3 1-2	0.0%
	Taylor Soule Cameron Swar	tz G	31:36	3-5 1-15	0-1	5-6	1	4	5	3	9	11	0	2	0	0	1	-9 -21		FT%	5-18	27.8%
	Makavla Dicke		31:30	5-13	1-4	1-2	1	5	6	2	1	12	0	4	0	0	4	-15	2110			
	Marayla Dicke		37:30	4-13	1-4	1-2	0	2	2	2	3	10	2	3	1	3	0	-15		3PT% FT%	0-5	0.0%
	Taylor Ortlepp	uu G	06:30	0-0	0-0	0-0	0	1	1	0	0	0	0	0	0	0	0	-6				
	Jaelyn Batts		19:11	2-3	0-0	0-0	3	0	3	3	1	4	0	2	1	2	0	-18	310	FG% 3PT%	6-13 2-5	46.2%
	Georgia Pineau		04:29	0-1	0-0	0-0	0	0	0	0	0	0	0	0	0	0	0	-5		3PT%	2-5	40.0%
	Milan Bolden-M		02:08	0-0	0-0	0-0	0	0	0	0	0	0	0	0	0	0	0	0				
	Sydney Lowery		01:49	0-0	0-0	0-0	0	0	0	0	0	0	0	0	0	0	0	0	4 <sup>th</sup>	FG% 3PT%	3-13	23.1%
	Clara Ford		01:49	0-0	0-0	1-4	0	0	0	0	2	1	0	0	0	0	0	1		SPT%	0-3 7-12	0.0%
Tean							5	1	6	Ť	-	0		0		÷	_	-		F1%	17-59	28.8%
Tota				17-59	2-16	13-22	11	24	35	16	22		5	15	3	9	6	-21	GM	3PT%	2-16	12.5%
ota	15			17-58	2-10	13-22		24	JJ	10	22	40				-		ONE		3P1%	13-22	59.1%
'irgin	nia Tech - 70		Re	cord: 14	I-4 (4-3 I 3P	) FT	Re	boui	nds	Fo	uls	I I					cks		_	Dead B	all Rebou	unds: 12,
NO.	Name		Min	FG M-A	3P M-A	FT M-A	OR	DR	тот	PF	FD	TP	AS	то	ST	Blo	cks BA	+/-	1 <sup>st</sup>	Dead B Shootii FG%	ng By Po	unds: 12, eriod 42.1%
NO. 21	Name Lydia Rivers	F	Min 16:13	FG M-A 5-5	3P M-A 0-0	FT M-A 0-1	OR 1	DR 3	тот 4	PF 4	FD 1	10	AS 1	<b>TO</b>	ST 1	BIO BS	BA 0	+/-	1 <sup>st</sup>	Shootin FG% 3PT%	ng By Pe 8-19 2-5	unds: 12, eriod 42.1% 40.0%
NO. 21 33	Name Lydia Rivers Elizabeth Kitley	C	Min 16:13 32:34	FG M-A 5-5 4-9	3P M-A 0-0 1-2	FT M-A 0-1 5-6	0R 1	3 10	тот 4 11	PF 4 3	1 6	10 14	AS 1 1	TO 1 1	ST 1 0	BIG BS 0 3	BA 0 2	+/- -2 16	ľ	Shootin FG% 3PT% FT%	8-19 2-5 0-0	eriod 42.1% 40.0%
NO. 21 33 2	Name Lydia Rivers Elizabeth Kitley Aisha Sheppare	C d G	Min 16:13 32:34 35:35	FG M-A 5-5 4-9 6-18	3P M-A 0-0 1-2 4-8	FT M-A 0-1 5-6 3-3	1 1 1	3 10 0	4 11 1	9F 4 3 1	1 6 4	10 14 19	AS 1 1 2	TO 1 1 2	ST 1 0 2	BIG BS 0 3	BA 0 2 4	+/- -2 16 20	ľ	Shootii FG% 3PT% FT%	8-19 2-5 0-0 7-14	unds: 12, eriod 42.1% 40.0% 0% 50.0%
NO. 21 33 2 4	Name Lydia Rivers Elizabeth Kitley Aisha Sheppard Dara Mabrey	G G	Min 16:13 32:34 35:35 29:22	FG M-A 5-5 4-9 6-18 2-9	3P M-A 0-0 1-2 4-8 1-3	FT M-A 0-1 5-6 3-3 0-0	1 1 1 1	3 10 0 2	4 11 1 3	4 3 1 3	1 6 4	10 14 19 5	1 1 2 2	TO 1 1 2 1	ST 1 0 2 1	BIO BS 0 3 0	0 2 4 0	+/- -2 16 20 8	ľ	Shootii FG% 3PT% FT% FG% 3PT%	8-19 2-5 0-0 7-14 2-4	42.1% 40.0% 50.0%
NO. 21 33 2 4 5	Name Lydia Rivers Elizabeth Kitley Aisha Sheppare Dara Mabrey Taja Cole	C d G	Min 16:13 32:34 35:35 29:22 35:32	FG M-A 5-5 4-9 6-18 2-9 0-9	3P M-A 0-0 1-2 4-8 1-3 0-2	FT M-A 0-1 5-6 3-3 0-0 2-2	OR 1 1 1 1 1 1 1	3 10 0 2 6	4 11 1 3 7	9F 4 3 1 3 2	1 6 4 1	10 14 19 5 2	1 1 2 2 5	TO 1 1 2 1 5	ST 1 0 2 1 1 1	BIC BS 0 3 0 0	0 2 4 0	+/- -2 16 20 8 17	2 <sup>nd</sup>	Shootii FG% 3PT% FT% FG% 3PT% FT%	8-19 2-5 0-0 7-14 2-4 1-1	42.1% 40.0% 50.0% 100%
NO. 21 33 2 4 5	Name Lydia Rivers Elizabeth Kitley Aisha Sheppard Dara Mabrey Taja Cole Trinity Baptiste	G G	Min 16:13 32:34 35:35 29:22 35:32 24:37	FG M-A 5-5 4-9 6-18 2-9 0-9 9-12	3P M-A 0-0 1-2 4-8 1-3 0-2 1-2	FT M-A 0-1 5-6 3-3 0-0 2-2 1-2	OR 1 1 1 1 1 2	3 10 0 2 6 4	4 11 1 3 7 6	9F 4 3 1 3 2 4	1 6 4 1 1 2	10 14 19 5 2	1 1 2 2 5 1	TO  1 1 2 1 5 1	ST 1 0 2 1 1 0 0	Bio BS 0 3 0 0 2	0 2 4 0 1	+/- -2 16 20 8 17 24	2 <sup>nd</sup>	Shootin FG% 3PT% FT% FG% 3PT% FT% FT%	8-19 2-5 0-0 7-14 2-4 1-1 6-18	42.1% 40.0% 50.0% 100% 33.3%
NO. 21 33 2 4 5 0 22	Name Lydia Rivers Elizabeth Kitley Aisha Sheppart Dara Mabrey Taja Cole Trinity Baptiste Cayla King	d G G	Min 16:13 32:34 35:35 29:22 35:32	FG M-A 5-5 4-9 6-18 2-9 0-9	3P M-A 0-0 1-2 4-8 1-3 0-2	FT M-A 0-1 5-6 3-3 0-0 2-2	OR 1 1 1 1 1 2 2	3 10 0 2 6	4 11 1 3 7	PF 4 3 1 3 2 4 2	1 6 4 1	10 14 19 5 2 20 0	1 1 2 2 5 1	TO 1 1 2 1 5 1	ST 1 0 2 1 1 0 0	BIO BS 0 3 0 0 2 0	0 2 4 0	+/- -2 16 20 8 17	2 <sup>nd</sup>	Dead B Shootin FG% 3PT% FT% FG% 3PT% FT% FG% 3PT%	8-19 2-5 0-0 7-14 2-4 1-1 6-18 2-7	eriod 42.1% 40.0% 50.0% 50.0% 100% 33.3% 28.6%
NO. 21 33 2 4 5 0 22 40	Name Lydia Rivers Elizabeth Kitley Aisha Sheppare Dara Mabrey Taja Cole Trinity Baptiste Cayla King Alex Obouh Fe	d G G	Min 16:13 32:34 35:35 29:22 35:32 24:37 20:04	FG M-A 5-5 4-9 6-18 2-9 0-9 9-12 0-5 0-1	3P M-A 0-0 1-2 4-8 1-3 0-2 1-2 0-4	FT M-A 0-1 5-6 3-3 0-0 2-2 1-2 0-0	OR 1 1 1 1 1 2	3 10 0 2 6 4 0	4 11 1 3 7 6	9F 4 3 1 3 2 4	1 6 4 1 1 2	10 14 19 5 2	1 1 2 2 5 1	TO  1 1 2 1 5 1	ST 1 0 2 1 1 0 0	Bio BS 0 3 0 0 2	0 2 4 0 1 0	+/- -2 16 20 8 17 24 19	2 <sup>nd</sup>	Shootii FG% 3PT% FT% FG% 3PT% FF% FG% 3PT% FG% 3PT%	8-19 2-5 0-0 7-14 2-4 1-1 6-18 2-7 5-7	42.1% 40.0% 50.0% 50.0% 100% 33.3% 28.6% 71.4%
NO. 21 33 2 4 5 0 22 40	Name Lydia Rivers Elizabeth Kitley Aisha Sheppard Dara Mabrey Taja Cole Trinity Baptiste Cayla King Alex Obouh Fe Makayla Ennis	d G G	Min 16:13 32:34 35:35 29:22 35:32 24:37 20:04 04:11	FG M-A 5-5 4-9 6-18 2-9 0-9 9-12 0-5	3P M-A 0-0 1-2 4-8 1-3 0-2 1-2 0-4 0-0	FT M-A 0-1 5-6 3-3 0-0 2-2 1-2 0-0 0-0	OR 1 1 1 1 1 2 2	3 10 0 2 6 4 0	4 11 1 3 7 6 2	PF 4 3 1 3 2 4 2 3	1 6 4 1 1 2 1 0	10 14 19 5 2 20 0	1 1 2 2 5 1 1 0	TO 1 1 2 1 5 1 1 0	ST 1 0 2 1 1 0 0 0 0	Blo BS 0 3 0 0 2 0 1	0 2 4 0 1 0 1	+/- -2 16 20 8 17 24 19 4	2 <sup>nd</sup>	Shootii FG% 3PT% FG% 3PT% FG% 3PT% FG% 3PT% FF% FF%	ng By Pe 8-19 2-5 0-0 7-14 2-4 1-1 6-18 2-7 5-7	eriod 42.1% 40.0% 60.0% 50.0% 50.0% 100% 33.3% 28.6% 71.4% 29.4%
NO. 21 33 2 4 5 0 22 40 15 Tean	Name Lydia Rivers Elizabeth Kitley Aisha Sheppard Dara Mabrey Taja Cole Trinity Baptiste Cayla King Alex Obouh Ferenda Makayla Ennis	d G G	Min 16:13 32:34 35:35 29:22 35:32 24:37 20:04 04:11	FG M-A 5-5 4-9 6-18 2-9 0-9 9-12 0-5 0-1	3P M-A 0-0 1-2 4-8 1-3 0-2 1-2 0-4 0-0	FT M-A 0-1 5-6 3-3 0-0 2-2 1-2 0-0 0-0	OR 1 1 1 1 1 2 2 0 0	DR 3 10 0 2 6 4 0 1	4 11 1 3 7 6 2 1	PF 4 3 1 3 2 4 2 3 0	1 6 4 1 1 2 1 0	10 14 19 5 2 20 0 0 0	1 1 2 2 5 1 1 0	TO  1 1 2 1 5 1 1 0 0	ST 1 0 2 1 1 0 0 0 0	Blo BS 0 3 0 0 2 0 1	0 2 4 0 1 0 1	+/- -2 16 20 8 17 24 19 4	2 <sup>nd</sup>	Dead B Shootin FG% 3PT% FT% FG% 3PT% FG% 3PT% FG% 3PT% FG% 3PT%	8-19 2-5 0-0 7-14 2-4 1-1 6-18 2-7 5-7 1-5	42.1% 40.0% 50.0% 50.0% 50.0% 100% 33.3% 28.6% 71.4% 29.4%
NO. 21 33 2 4 5 0 22 40 15 Tean	Name Lydia Rivers Elizabeth Kitley Aisha Sheppard Dara Mabrey Taja Cole Trinity Baptiste Cayla King Alex Obouh Ferenda Makayla Ennis	d G G	Min 16:13 32:34 35:35 29:22 35:32 24:37 20:04 04:11	FG M-A 5-5 4-9 6-18 2-9 0-9 9-12 0-5 0-1 0-0	3P M-A 0-0 1-2 4-8 1-3 0-2 1-2 0-4 0-0 0-0	FT M-A 0-1 5-6 3-3 0-0 2-2 1-2 0-0 0-0 0-0	OR 1 1 1 1 1 2 2 0 0	DR 3 10 0 2 6 4 0 1 1	11 1 3 7 6 2 1 1	PF 4 3 1 3 2 4 2 3 0	1 6 4 1 1 2 1 0	10 14 19 5 2 20 0 0 0	AS 1 1 2 2 5 1 1 0 0 13	TO  1 1 2 1 5 1 1 0 0 1 13	ST 1 0 2 1 1 0 0 0 0 0 5	BIO BS 0 3 0 0 2 0 1 0 0	0 2 4 0 1 0 1 1 0	+/2 16 20 8 17 24 19 4 -1	2 <sup>nd</sup> 3 <sup>rd</sup> 4 <sup>th</sup>	Shootii FG% 3PT% FG% 3PT% FG% 3PT% FG% 3PT% FF% FF%	ng By Pe 8-19 2-5 0-0 7-14 2-4 1-1 6-18 2-7 5-7	seriod 42.1% 40.0% 50.0% 50.0% 33.3% 28.6% 71.4% 29.4% 20.0% 83.3%
NO. 21 33 2 4 5 0 22 40 15 Tean	Name Lydia Rivers Elizabeth Kitley Aisha Sheppard Dara Mabrey Taja Cole Trinity Baptiste Cayla King Alex Obouh Ferenda Makayla Ennis	d G G	Min 16:13 32:34 35:35 29:22 35:32 24:37 20:04 04:11	FG M-A 5-5 4-9 6-18 2-9 0-9 9-12 0-5 0-1 0-0	3P M-A 0-0 1-2 4-8 1-3 0-2 1-2 0-4 0-0 0-0	FT M-A 0-1 5-6 3-3 0-0 2-2 1-2 0-0 0-0 0-0	OR 1 1 1 1 1 2 2 0 0	DR 3 10 0 2 6 4 0 1 1	11 1 3 7 6 2 1 1	PF 4 3 1 3 2 4 2 3 0	1 6 4 1 1 2 1 0	10 14 19 5 2 20 0 0 0	AS 1 1 2 2 5 1 1 0 0 13	TO  1 1 2 1 5 1 1 0 0 1 13	ST 1 0 2 1 1 0 0 0 0 0 5	BIO BS 0 3 0 0 2 0 1 0 0	0 2 4 0 1 0 1 1 0	+/2 16 20 8 17 24 19 4 -1	2 <sup>nd</sup> 3 <sup>rd</sup> 4 <sup>th</sup>	Shootin FG% 3PT% FT% FG% 3PT% FT% FG% 3PT% FT% FG% 3PT% FT%	8-19 2-5 0-0 7-14 2-4 1-1 6-18 2-7 5-7 5-17 1-5 5-6	seriod 42.1% 40.0% 60.0% 50.0% 100% 33.3% 28.6% 71.4% 29.4% 20.0% 83.3% 38.2%
NO. 21 33 2 4 5 0 22 40 15 Tean	Name Lydia Rivers Elizabeth Kitley Aisha Sheppard Dara Mabrey Taja Cole Trinity Baptiste Cayla King Alex Obouh Ferenda Makayla Ennis	d G G	Min 16:13 32:34 35:35 29:22 35:32 24:37 20:04 04:11	FG M-A 5-5 4-9 6-18 2-9 0-9 9-12 0-5 0-1 0-0	3P M-A 0-0 1-2 4-8 1-3 0-2 1-2 0-4 0-0 0-0	FT M-A 0-1 5-6 3-3 0-0 2-2 1-2 0-0 0-0 0-0	OR 1 1 1 1 1 2 2 0 0	DR 3 10 0 2 6 4 0 1 1	11 1 3 7 6 2 1 1	PF 4 3 1 3 2 4 2 3 0	1 6 4 1 1 2 1 0	10 14 19 5 2 20 0 0 0	AS 1 1 2 2 5 1 1 0 0 13	TO  1 1 2 1 5 1 1 0 0 1 13	ST 1 0 2 1 1 0 0 0 0 0 5	BIO BS 0 3 0 0 2 0 1 0 0	0 2 4 0 1 0 1 1 0	+/2 16 20 8 17 24 19 4 -1	2 <sup>nd</sup> 3 <sup>rd</sup> 4 <sup>th</sup>	Dead B Shootin FG% 3PT% FT% FG% 3PT% FG% 3PT% FG% 3PT% FG% 5PT% FG%	8-19 2-5 0-0 7-14 2-4 1-1 6-18 2-7 5-7 5-17 1-5 5-6 26-68	unds: 12, eriod 42, 1% 40, 0% 50, 0% 50, 0% 100% 33, 3% 28, 6% 71, 4% 20, 0% 83, 3% 38, 2% 33, 3%
NO. 21 33 2 4 5 0 22 40 15 Tean	Name Lydia Rivers Elizabeth Kitley Aisha Sheppard Dara Mabrey Taja Cole Trinity Baptiste Cayla King Alex Obouh Ferenda Makayla Ennis	d G G G	Min 16:13 32:34 35:35 29:22 35:32 24:37 20:04 04:11 01:52	FG M-A 5-5 4-9 6-18 2-9 0-9 9-12 0-5 0-1 0-0	3P M-A 0-0 1-2 4-8 1-3 0-2 1-2 0-4 0-0 0-0	FT M-A 0-1 5-6 3-3 0-0 2-2 1-2 0-0 0-0 0-0	OR 1 1 1 1 1 2 2 0 0	DR 3 10 0 2 6 4 0 1 1	11 1 3 7 6 2 1 1	PF 4 3 1 3 2 4 2 3 0	1 6 4 1 1 2 1 0	10 14 19 5 2 20 0 0 0	AS 1 1 2 2 5 1 1 0 0 13	TO  1 1 2 1 5 1 1 0 0 1 13	ST 1 0 2 1 1 0 0 0 0 0 5	BIO BS 0 3 0 0 2 0 1 0 0	0 2 4 0 1 0 1 1 0	+/2 16 20 8 17 24 19 4 -1	2 <sup>nd</sup> 3 <sup>rd</sup> 4 <sup>th</sup>	Dead B Shootii FG% 3PT% FT% FG% 3PT% FF% FG% 3PT% FF% FF% 3PT% FF% FF% FF% FF% FF% FF% FF%	all Rebot 8-19 2-5 0-0 7-14 2-4 1-1 6-18 2-7 5-7 5-7 1-5 5-6 26-68 7-21	unds: 12, eriod 42, 1% 40, 0% 0% 50, 0% 100% 33, 3% 28, 6% 71, 4% 20, 0% 83, 3% 38, 2% 33, 3% 78, 6%
NO. 21 33 2 4 5 0 22 40 15 Tean	Name Lydia Rivers Elizabeth Kitley Alisha Sheppar Dara Mabrey Taja Cole Trinity Baptiste Cayla King Alex Obouh Fe Makayla Ennis n	d G G G gue	Min 16:13 32:34 35:35 29:22 35:32 24:37 20:04 04:11 01:52	FG M-A 5-5 4-9 6-18 2-9 0-9 9-12 0-5 0-1 0-0	3P M-A 0-0 1-2 4-8 1-3 0-2 1-2 0-4 0-0 0-0	FT M-A 0-1 5-6 3-3 0-0 2-2 1-2 0-0 0-0 0-0	0R 1 1 1 1 1 2 2 0 0 4	DR 3 10 0 2 6 4 0 1 1	4 11 1 3 7 6 2 1 1 5 41	PF 4 3 1 3 2 4 2 3 0 0 22	1 6 4 1 1 2 1 0 0	10 14 19 5 2 20 0 0 0	AS 1 1 2 2 5 1 1 0 0 13 Te	1 1 2 1 5 1 1 0 0 0 1 13 echn	ST 1 0 2 1 1 0 0 0 0 0 5 ical	BIO BS 0 3 0 0 2 0 1 0 0 0 Foul	0 BA 0 2 4 0 1 1 0 1 1 0 0 1 1 1 0 0 1 1 1 0 1 1 1 0 1 1 1 1 0 1	+/2 16 20 8 17 24 19 4 -1	2 <sup>nd</sup> 3 <sup>rd</sup> 4 <sup>th</sup>	Dead B Shootii FG% 3PT% FT% FG% 3PT% FF% FG% 3PT% FF% FF% 3PT% FF% FF% FF% FF% FF% FF% FF%	all Rebot 8-19 2-5 0-0 7-14 2-4 1-1 6-18 2-7 5-7 1-5 5-6 26-68 7-21 11-14	seriod 42.1% 40.0% 0% 50.0% 100% 33.3% 28.6% 71.4% 20.0% 83.3% 38.2% 33.3% 78.6%
NO. 21 33 2 4 5 0 22 40 15 Team	Name Lydia Rivers Elizabeth Kitley Alisha Sheppard Dara Mabrey Taja Cole Trinity Baptiste Cayla King Alex Obouh Fer Makayla Ennis n Is	G G G G G G G G G G G G G G G G G G G	Min 16:13 32:34 35:35 29:22 35:32 24:37 20:04 04:11 01:52 Hokies (4 <sup>th</sup> 1:0	FG M-A 5-5 4-9 6-18 2-9 0-9 9-12 0-5 0-1 0-0 26-68	3P M-A 0-0 1-2 4-8 1-3 0-2 1-2 1-2 0-4 0-0 0-0	FT M-A 0-1 5-6 3-3 0-0 2-2 1-2 0-0 0-0 0-0	0R 1 1 1 1 1 2 2 0 0 4	DR 3 10 0 2 6 4 0 1 1 1 28 agles 9	11 1 3 7 6 2 1 1 5 41	PF 4 3 1 3 2 4 2 3 0 22 kiles	1 6 4 1 1 2 1 0 0	10 14 19 5 2 20 0 0 0 0 0	AS 1 1 2 2 5 1 1 0 0 0 13 Te	TO  1 1 2 1 5 1 1 0 0 1 13 schn	ST 1 0 2 1 1 0 0 0 0 0 5 ical	BIO BS 0 3 0 0 2 0 1 1 0 0 Foul	0 BA 0 2 4 0 0 1 1 1 0 0 9 Is::N	+/2 16 20 8 17 24 19 4 -1	2 <sup>nd</sup> 3 <sup>rd</sup> 4 <sup>th</sup>	Dead B Shootii FG% 3PT% FT% FG% 3PT% FF% FG% 3PT% FF% FF% 3PT% FF% FF% FF% FF% FF% FF% FF%	all Rebot 8-19 2-5 0-0 7-14 2-4 1-1 6-18 2-7 5-7 1-5 5-6 26-68 7-21 11-14	seriod 42.1% 40.0% 0% 50.0% 100% 33.3% 28.6% 71.4% 20.0% 83.3% 38.2% 33.3% 78.6%
NO. 21 33 2 4 5 0 22 40 15 Team Total	Name Lydia Rivers Elizabeth Kitley Alisha Sheppar Dara Mabrey Taja Cole Trinity Baptiste Cayla King Alex Obouh Fer Makayla Ennis n Is  est lead 2 Scoring Run	G G G G G G G G G G G G G G G G G G G	Min 16:13 32:34 35:35 29:22 35:32 24:37 20:04 04:11 01:52	FG M-A 5-5 4-9 6-18 2-9 0-9 9-12 0-5 0-1 0-0 26-68	3P M-A 0-0 1-2 4-8 1-3 0-2 1-2 1-2 0-4 0-0 0-0	FT M-A 0-1 5-6 3-3 0-0 2-2 1-2 0-0 0-0 0-0 11-14	OR 1 1 1 1 1 1 2 2 0 0 4 13	3 10 0 2 6 4 0 1 1 1 28	70T 4 11 1 1 3 7 6 2 1 1 5 41	PF 4 3 1 3 2 4 2 3 0 0 22 kies 17 34	1 6 4 1 1 2 1 0 0 0 16	10 14 19 5 2 20 0 0 0 0 0	AS 1 1 2 2 5 1 1 0 0 0 13 Te	TO  1 1 2 1 5 1 1 0 0 1 13 chn	ST 1 0 2 1 1 0 0 0 0 5 ical	Blo BS 0 3 0 0 2 0 1 0 0 6 Foul	9 s::N	+/2 16 20 8 17 24 19 4 -1 21 ONE	2 <sup>nd</sup> 3 <sup>rd</sup> 4 <sup>th</sup>	Dead B Shootii FG% 3PT% FT% FG% 3PT% FF% FG% 3PT% FF% FF% 3PT% FF% FF% FF% FF% FF% FF% FF%	all Rebot 8-19 2-5 0-0 7-14 2-4 1-1 6-18 2-7 5-7 1-5 5-6 26-68 7-21 11-14	seriod 42.1% 40.0% 0% 50.0% 100% 33.3% 28.6% 71.4% 20.0% 83.3% 38.2% 33.3% 78.6%
NO. 21 33 2 4 5 0 22 40 15 Team Total Bigg Best Lead	Name Lydia Rivers Elizabeth Kittley Alisha Sheppar Dara Mabrey Taja Cole Trinity Baptiste Cayla King Alex Obouh Fe Makayla Ennis n est lead 2 Scoring Run ; Changes	Eagles 2 (1 <sup>21</sup> 8.44) 23 7(3 <sup>24</sup> 8.06) 10	Min 16:13 32:34 35:35 29:22 35:32 24:37 20:04 04:11 01:52 Hokies (4 <sup>th</sup> 1:0	FG M-A 5-5 4-9 6-18 2-9 0-9 9-12 0-5 0-1 0-0 26-68	3P M-A 0-0 1-2 4-8 1-3 0-2 1-2 0-4 0-0 0-0 7-21	FT M-A 0-1 5-6 3-3 0-0 2-2 1-2 0-0 0-0 0-0 11-14	OR 1 1 1 1 1 1 2 2 0 0 4 13	3 10 0 2 6 4 0 1 1 1 28 agles 9 26 12	70T 4 11 1 3 7 6 2 1 1 5 41	PF 4 3 1 3 2 4 2 3 0 22 22 kiles	1 6 4 1 1 2 1 0 0 0 16	10 14 19 5 2 20 0 0 0 0 0	AS 1 1 2 2 5 1 1 0 0 0 13 Te	TO  1 1 2 1 5 1 1 0 0 1 13 schn	ST 1 0 2 1 1 0 0 0 0 5 ical	Blo BS 0 3 0 0 2 0 1 0 0 6 Foul	9 s::N	+/2 16 20 8 17 24 19 4 -1 21 ONE	2 <sup>nd</sup> 3 <sup>rd</sup> 4 <sup>th</sup>	Dead B Shootii FG% 3PT% FT% FG% 3PT% FF% FG% 3PT% FF% FF% 3PT% FF% FF% FF% FF% FF% FF% FF%	all Rebot 8-19 2-5 0-0 7-14 2-4 1-1 6-18 2-7 5-7 1-5 5-6 26-68 7-21 11-14	seriod 42.1% 40.0% 0% 50.0% 100% 33.3% 28.6% 71.4% 20.0% 83.3% 38.2% 33.3% 78.6%
NO. 21 33 2 4 5 0 22 40 15 Team Total Bigg Best Lead Time	Name Lydia Rivers Elizabeth Kitley Alisha Sheppar Dara Mabrey Taja Cole Trinity Baptiste Cayla King Alex Obouh Fer Makayla Ennis n Is  est lead 2 Scoring Run	Eagles 2 (1st 8:44) 23 (7(3rd 8:06) 10	Min 16:13 32:34 35:35 29:22 35:32 24:37 20:04 04:11 01:52 Hokies (4 <sup>th</sup> 1:0	FG M-A 5-5 4-9 6-18 2-9 9-12 0-5 0-1 0-0 26-68	3P M-A 0-0 1-2 4-8 1-3 0-2 1-2 1-2 0-4 0-0 0-0	FT M-A 0-1 5-6 3-3 0-0 2-2 1-2 0-0 0-0 0-0 11-14	OR 1 1 1 1 1 1 2 2 0 0 4 13	3 10 0 2 6 4 0 1 1 1 28	70T 4 11 1 3 7 6 2 1 1 5 41	PF 4 3 1 3 2 4 2 3 0 0 22 kies 17 34	1 6 4 1 1 2 1 0 0 0 16	10 14 19 5 2 20 0 0 0 0 0	AS  1 1 2 2 5 1 1 0 0 13 Te	1 1 2 1 5 1 1 0 0 1 1 3 echn	ST 1 0 2 1 1 0 0 0 0 0 5 ical	Blo BS 0 3 0 0 1 0 0 0 Foul	9 Is::N	+/2 16 20 8 17 24 19 4 -1 21 ONE	2 <sup>nd</sup> 3 <sup>rd</sup> 4 <sup>th</sup>	Dead B Shootii FG% 3PT% FT% FG% 3PT% FF% FG% 3PT% FF% FF% 3PT% FF% FF% FF% FF% FF% FF% FF%	all Rebot 8-19 2-5 0-0 7-14 2-4 1-1 6-18 2-7 5-7 1-5 5-6 26-68 7-21 11-14	seriod 42.1% 40.0% 0% 50.0% 100% 33.3% 28.6% 71.4% 20.0% 83.3% 38.2% 33.3% 78.6%

**GAME 19** 



50

# CASSELL COLISEUM - BLACKSBURG, VA - JAN. 26, 2020 - ATTENDANCE: 1,839

Virginia Tech assisted on 17 of their 29 field goals Sunday afternoon, but it was once again a stellar defensive effort that enabled the Hokies to earn the win – their third consecutive and move to 15-4 (5-3) with a 71-50 victory over the Clemson Tigers.

Clemson fell to 7-13 (3-6).

The Hokies, who are off to their best start since going 16-4 in 2016-17, took a nine-point advantage into the locker room before racing out to 20-point lead in the third quarter as five different players made baskets, indicative of the balanced effort.

Tech was led by Taja Cole, who narrowly missed out a double-double with 15 points and nine assists in the game and she was joined in double figures by Aisha Sheppard (12) and Lydia Rivers (10).

Rivers pulled down a game-high 15 rebounds, including eight on the offensive end, to register her first career ACC double-double and third overall on the season. She held Clemson's Kobi Thornton to just 2 of 8 shooting from the floor and helped the Hokies have an advantage in the paint (30-22) and on the glass (50-38).

Freshman Elizabeth Kitley had eight boards and a career-high five blocks on the defensive end.

Tech's leading scorer Aisha Sheppard got loose for two 3-pointers in the game as did freshman guard Cayla King as well as Dara Mabrey.

#### **GAME NOTES**

- -With the win, Tech moves to 5-3 in the ACC marking the best 8-game start to the league campaign since joining the conference.
- -The win was the Hokies' fourth at home in conference play. It marks the first time that Tech has started the ACC season 4-0 at Cassell Coliseum.
- -Aisha Sheppard scored in double figures for the 18th time in 19 games this season with her 12 points against the Tigers. She continues to lead the team at 16.6 points per game.
- -Tech used the same starting lineup for the 11th straight game Cole, Mabrey, Sheppard, Rivers and Kitlev.
- -Forward Lydia Rivers registered her third double-double of the season.

NC	<b>744</b>					a	Cle	mso 0 Cas	sketba in at sell Co 20 Won	Virg	gini n, Bla	a Te	ch			Offic	ials: E	Bruce N	forris. T	'homas D	Game Ti Game Di Attend	uration: dance: 1
Clem	son - 50		Rec	cord: 7-	13 (3-6)	,																
				FG	3P	FT			ınds		uls	ТР	AS	то	ST		cks	+/-			ng By P	
	Name		Min	M-A	M-A	M-A	_	DR	_	PF		Ι	-	_		BS	BA			FG%	5-15	33.3
5	Amari Robins			1-5	0-1	4-4	5	6	11	2	4	6	3	1	1	1	2	-12		3PT%	0-3	0.0
	Kobi Thornton		18:54	2-8	0-0	3-4	1		4	2	2	7	0	1	0	0	3	-17		FT%	4-4	100
	Hannah Hank			3-14	0-1	0-0			0	2	0	6	0	1	1	1	0	-15	-	FG%	5-14	35.7
1	Destiny Thom			1-5	0-1	0-0			1	3	0	2	2	3	0	1	1	-18		3PT%	1-3	33.3
3	Kendall Spray			1-5	1-4	3-3			2	1	1	6	2	3	0	0	0	-13		FT%	2-3	66.7
24	Mikayla Haye		22:12	6-9	0-0	1-3			1	4	2	13	0	0	1	3	0	-8	3rd	FG%	2-13	15.4
31	Shania Meerte		11:22	0-3	0-0	0-0			1	1	0	0	0	2	1	0	1	-5		3PT%	1-1	100.0
	Chyna Cotton		00:35	0-0	0-0	0-0	-	-	0	0	0	0	0	0	0	0	0	0		FT%	1-4	25
	Tylar Bennett		00:35	0-0	0-0	0-0			0	0	0	0	0	0	0	0	0	0	4 <sup>th</sup>	FG%	6-19	31.6
	Nique Cherry		17:13	0-1	0-0	0-2			6	0	1	0	0	0	0	0	1	-2		3PT%	1-3	33.3
22	Danae McNea	al	12:16	2-6	0-0	0-0			3	1	0	4	2	1	0	1	0	-6		FT%	4-7	57.1
11	Isis Lopes		04:50	1-2	1-1	0-0			0	0	1	3	0	1	0	1	0	-8	GM	FG%	18-61	29.5
2	Kaylee Sticke		04:34	1-3	1-2	0-2			0	0	1	3	0	0	1	0	0	-1		3PT%	3-10	30.0
21	Skylar Blacks	stock	00:19	0-0	0-0	0-0		_	0	0	0	0	0	0	0	0	0	0		FT%	11-18	61.1
							3	6	9			0		1								ounds: 4
Tear																				Dead	Ball Reb	
Tota			Rec	cord: 15	-4 (5-3)	_			38	16		50	9 To	14 echn	5 ical			-21 ONE				
Tota	nia Tech - 71			cord: 15	3P		Re	bour	38 nds	Fou	ıls	50 TP				Fou	ls::N			Shootii	ng By P	eriod
Virgir NO.	nia Tech - 71	F	Min	FG M-A	5-4 (5-3) 3P M-A	FT M-A	Re	bour	38 nds TOT	Fou	ıls FD	TP	AS	TO	st	Fou Blo BS	ls::N	ONE	1 <sup>st</sup>	Shootli FG%	ng By P	eriod 55.6
Virgir NO.	nia Tech - 71  Name  Lydia Rivers	F C	Min 29:57	cord: 15	3P M-A 0-0	FT M-A 0-0	Re or 8	bour DR 7	38 nds тот 15	Fou PF	uls FD	<b>TP</b>	AS 1	TO 2	ST 0	Blo BS	ls::N cks BA	+/- 17	1 <sup>st</sup>	Shootii	ng By P	eriod 55.6 42.9
Virgir NO. 21 33	nia Tech - 71  Name Lydia Rivers Elizabeth Kitle	эу С	Min 29:57 23:43	FG M-A 5-11 4-9	3P M-A 0-0 0-0	FT M-A 0-0 1-3	Re or 8	bour DR 7	38 nds тот 15 8	Fou PF	IIS FD 1	TP 10 9	AS 1 2	TO 2	ST 0 0	Blo BS 3 5	ls::N	+/- 17 14	1 <sup>st</sup>	Shootli FG% 3PT% FT%	ng By Pi 10-18 3-7 0-0	eriod 55.6 42.9
Virgir NO. 21 33 2	nia Tech - 71  Name  Lydia Rivers Elizabeth Kitle Aisha Sheppa	ey C	Min 29:57 23:43 34:03	FG M-A 5-11 4-9 5-15	3P M-A 0-0 0-0 2-6	FT M-A 0-0 1-3 0-0	Re or 8 0 2	bour pr 7 8 3	38 105 107 15 8 5	Fou PF	Ils FD 1 6 2	TP 10 9 12	AS 1 2 0	TO 2 1 0	ST 0 0	Blo BS 3 5 0	ls::N	+/- 17 14 10	1 <sup>st</sup> 2 <sup>nd</sup>	Shootii FG% 3PT% FT% FG%	ng By P 10-18 3-7 0-0 4-21	eriod 55.6 42.9 0
NO. 21 33 2 4	nia Tech - 71  Name  Lydia Rivers  Elizabeth Kitle  Aisha Sheppa  Dara Mabrey	ey C ard G	Min 29:57 23:43 34:03 30:24	FG M-A 5-11 4-9 5-15 2-11	3P M-A 0-0 0-0 2-6 2-10	FT M-A 0-0 1-3 0-0 0-0	Re or 8 0 2 1	bour pr 7 8 3	38 TOT 15 8 5 4	FOL PF 1 3 1 1 1	1 6 2 0	TP 10 9 12 6	1 2 0 4	TO 2 1 0 3	ST 0 0 0	Blo BS 3 5 0	Is::N BA 3 2 1	+/- 17 14 10 16	1 <sup>st</sup> 2 <sup>nd</sup>	Shootii FG% 3PT% FT% FG% 3PT%	ng By P 10-18 3-7 0-0 4-21 1-4	eriod 55.6 42.9 0 19.0 25.0
NO. 21 33 2 4 5	nia Tech - 71  Name Lydia Rivers Elizabeth Kitle Aisha Sheppa Dara Mabrey Taja Cole	ey C ard G G	Min 29:57 23:43 34:03 30:24 36:45	FG M-A 5-11 4-9 5-15	3P M-A 0-0 0-0 2-6 2-10 1-3	FT M-A 0-0 1-3 0-0 0-0 0-0	Re on 8 0 2 1 0	5 bour 7 8 3 3 5	38 nds TOT 15 8 5 4 5	FOL PF 1 3 1 1 2	1 6 2 0 4	TP 10 9 12 6 15	1 2 0 4 9	TO 2 1 0 3 5	ST 0 0 0 1 3	Blo BS 3 5 0 0	3 2 1 0	+/- 17 14 10 16 21	1 <sup>st</sup> 2 <sup>nd</sup>	Shootin FG% 3PT% FT% FG% 3PT% FT%	ng By P 10-18 3-7 0-0 4-21 1-4 4-4	eriod 55.6 42.9 0 19.0 25.0
NO. 21 33 2 4 5 0	nia Tech - 71  Name Lydia Rivers Elizabeth Kitle Aisha Sheppa Dara Mabrey Taja Cole Trinity Baptist	ey C ard G G	Min 29:57 23:43 34:03 30:24	FG M-A 5-11 4-9 5-15 2-11 7-14	3P M-A 0-0 0-0 2-6 2-10	FT M-A 0-0 1-3 0-0 0-0	Re or 8 0 2 1	bour pr 7 8 3	38 TOT 15 8 5 4	FOL PF 1 3 1 1 1	1 6 2 0	TP 10 9 12 6 15 9	1 2 0 4	TO 2 1 0 3	ST 0 0 0	Blo BS 3 5 0	Is::N BA 3 2 1	+/- 17 14 10 16	1 <sup>st</sup> 2 <sup>nd</sup> 3 <sup>rd</sup>	Shootli FG% 3PT% FT% FG% 3PT% FT% FT%	ng By P 10-18 3-7 0-0 4-21 1-4 4-4 8-17	eriod 55.6 42.9 0 19.0 25.0 100 47.1
NO. 21 33 2 4 5 0 22	nia Tech - 71  Name  Lydia Rivers Elizabeth Kitle Aisha Sheppa Dara Mabrey Taja Cole Trinity Baptist Cayla King	ey C Gard G G G	Min 29:57 23:43 34:03 30:24 36:45 19:36 18:34	FG M-A 5-11 4-9 5-15 2-11 7-14 2-6 2-4	3P M-A 0-0 0-0 2-6 2-10 1-3 1-3 2-3	FT M-A 0-0 1-3 0-0 0-0 0-0 4-4 0-0	Re OR 8 0 2 1 0 2 1	5 3 3 2	38 TOT 15 8 5 4 5 5 3	For 1 3 1 1 2 2 1	1 6 2 0 4 2 1	TP 10 9 12 6 15 9 6	1 2 0 4 9 1 0	TO 2 1 0 3 5 2 0	ST 0 0 1 3 0 0	Blo BS 3 5 0 0 0	3 2 1 0 1	+/- 17 14 10 16 21 5	1 <sup>st</sup> 2 <sup>nd</sup> 3 <sup>rd</sup>	Shootin FG% 3PT% FT% FG% 3PT% FT% FG% 3PT%	10-18 3-7 0-0 4-21 1-4 4-4 8-17 3-8	eriod 55.6 42.9 0 19.0 25.0 100 47.1 37.5
NO. 21 33 2 4 5 0 22 40	nia Tech - 71  Name  Lydia Rivers Elizabeth Kitle Aisha Sheppa Dara Mabrey Taja Cole Trinity Baptist Cayla King Alex Obouh F	ey C Gard G G G	Min 29:57 23:43 34:03 30:24 36:45 19:36 18:34 06:09	5-11 4-9 5-15 2-11 7-14 2-6 2-4 2-3	5-4 (5-3) 3P M-A 0-0 0-0 2-6 2-10 1-3 1-3 2-3 0-0	FT M-A 0-0 1-3 0-0 0-0 0-0 4-4 0-0 0-0	Re OR 8 0 2 1 0 2 1 0	5 3 3 5 3 2 2	38 TOT 15 8 5 4 5 5 3 2	FoL PF 1 3 1 1 2 2 1	1 6 2 0 4 2 1 0	TP 10 9 12 6 15 9 6 4	1 2 0 4 9 1 0 0	TO 2 1 0 3 5 2 0 0	ST 0 0 0 1 3 0 0 0 0	Blo BS 3 5 0 0 0 0	3 2 1 0 1 0	+/- 17 14 10 16 21 5 14 6	1 <sup>st</sup> 2 <sup>nd</sup> 3 <sup>rd</sup>	Shootli FG% 3PT% FG% 3PT% FG% 3PT% FG% 3PT%	10-18 3-7 0-0 4-21 1-4 4-4 8-17 3-8 0-0	eriod 55.6° 42.9° 0° 19.0° 25.0° 100° 47.1° 37.5°
NO. 21 33 2 4 5 0 22 40 15	nia Tech - 71  Name Lydia Rivers Elizabeth Kitle Aisha Sheppa Dara Mabrey Taja Cole Trinity Baptist Cayla King Alex Obouh F Makayla Enni	ey C Gard G G G	Min 29:57 23:43 34:03 30:24 36:45 19:36 18:34	FG M-A 5-11 4-9 5-15 2-11 7-14 2-6 2-4	3P M-A 0-0 0-0 2-6 2-10 1-3 1-3 2-3	FT M-A 0-0 1-3 0-0 0-0 0-0 4-4 0-0	Re or 8 0 2 1 0 2 1 0 0 0	7 8 3 3 5 3 2 2	38 nds tot 15 8 5 4 5 5 3 2 1	For 1 3 1 1 2 2 1	1 6 2 0 4 2 1	TP 10 9 12 6 15 9 6 4 0	1 2 0 4 9 1 0	TO 2 1 0 3 5 2 0	ST 0 0 1 3 0 0	Blo BS 3 5 0 0 0	3 2 1 0 1	+/- 17 14 10 16 21 5	1 <sup>st</sup> 2 <sup>nd</sup> 3 <sup>rd</sup>	Shootli FG% 3PT% FG% 3PT% FT% FG% 3PT% FT% FG%	ng By Pi 10-18 3-7 0-0 4-21 1-4 4-4 8-17 3-8 0-0 7-17	eriod 55.6 42.9 0 19.0 25.0 100 47.1 37.5 0 41.2
NO. 21 33 2 4 5 0 22 40 15 Tear	Name Lydia Rivers Elizabeth Kille Aisha Sheppa Dara Mabrey Taja Cole Trinity Baptist Cayla King Alex Obouh F Makayla Enni	ey C Gard G G G	Min 29:57 23:43 34:03 30:24 36:45 19:36 18:34 06:09	5-11 4-9 5-15 2-11 7-14 2-6 2-4 2-3 0-0	5-4 (5-3) 3P M-A 0-0 0-0 2-6 2-10 1-3 1-3 2-3 0-0 0-0	FT M-A 0-0 1-3 0-0 0-0 0-0 4-4 0-0 0-0	Re OR 8 0 2 1 0 2 1 0 0 2 2	7 8 3 3 5 3 2 2 1	38 nds TOT 15 8 5 4 5 5 3 2 1 2	For PF 1 3 1 1 2 2 1 1 0	1 6 2 0 4 2 1 0 0	TP 10 9 12 6 15 9 6 4 0 0	AS 1 2 0 4 9 1 0 0 0	TO 2 1 0 3 5 2 0 0 0 1 1	ST 0 0 0 1 3 0 0 0 0	Bic BS 3 5 0 0 0 0 0 0 0 0 0	3 2 1 0 1 0 1 0 0	+/- 17 14 10 16 21 5 14 6 2	1 <sup>st</sup> 2 <sup>nd</sup> 3 <sup>rd</sup> 4 <sup>th</sup>	Shootli FG% 3PT% FT% FG% 3PT% FG% 3PT% FG% 3PT%	ng By Pi 10-18 3-7 0-0 4-21 1-4 4-4 8-17 3-8 0-0 7-17 1-6	eriod 55.6 42.9 0 19.0 25.0 100 47.1 37.5 0 41.2
NO. 21 33 2 4 5 0 22 40 15	Name Lydia Rivers Elizabeth Kille Aisha Sheppa Dara Mabrey Taja Cole Trinity Baptist Cayla King Alex Obouh F Makayla Enni	ey C Gard G G G	Min 29:57 23:43 34:03 30:24 36:45 19:36 18:34 06:09	5-11 4-9 5-15 2-11 7-14 2-6 2-4 2-3	5-4 (5-3) 3P M-A 0-0 0-0 2-6 2-10 1-3 1-3 2-3 0-0	FT M-A 0-0 1-3 0-0 0-0 0-0 4-4 0-0 0-0	Re or 8 0 2 1 0 2 1 0 0 0	7 8 3 3 5 3 2 2	38 nds tot 15 8 5 4 5 5 3 2 1	FoL PF 1 3 1 1 2 2 1	1 6 2 0 4 2 1 0 0	TP 10 9 12 6 15 9 6 4 0	AS 1 2 0 4 9 1 0 0 0 0 17	TO 2 1 0 3 5 2 0 0 0 1 14	ST 0 0 0 1 3 0 0 0 0 0	Blo BS 3 5 0 0 0 0 0 0 0 0 0 0 0 0 0 0 0 0 0 0	3 2 1 0 1 0 1 0 0 8	+/- 17 14 10 16 21 5 14 6 2	1 <sup>st</sup> 2 <sup>nd</sup> 3 <sup>rd</sup> 4 <sup>th</sup>	Shootli FG% 3PT% FT% FG% 3PT% FG% 3PT% FT% FG% 3PT% FG%	ng By P 10-18 3-7 0-0 4-21 1-4 4-4 8-17 3-8 0-0 7-17 1-6 1-3	eriod 55.6 42.9 0 19.0 25.0 100 47.1 37.5 0 41.2 16.7 33.3
NO. 21 33 2 4 5 0 22 40 15 Tear	Name Lydia Rivers Elizabeth Kille Aisha Sheppa Dara Mabrey Taja Cole Trinity Baptist Cayla King Alex Obouh F Makayla Enni	ey C Gard G G G	Min 29:57 23:43 34:03 30:24 36:45 19:36 18:34 06:09	5-11 4-9 5-15 2-11 7-14 2-6 2-4 2-3 0-0	5-4 (5-3) 3P M-A 0-0 0-0 2-6 2-10 1-3 1-3 2-3 0-0 0-0	FT M-A 0-0 1-3 0-0 0-0 0-0 4-4 0-0 0-0	Re OR 8 0 2 1 0 2 1 0 0 2 2	7 8 3 3 5 3 2 2 1	38 nds TOT 15 8 5 4 5 5 3 2 1 2	For PF 1 3 1 1 2 2 1 1 0	1 6 2 0 4 2 1 0 0	TP 10 9 12 6 15 9 6 4 0 0	AS 1 2 0 4 9 1 0 0 0 0 17	TO 2 1 0 3 5 2 0 0 0 1 14	ST 0 0 0 1 3 0 0 0 0 0	Blo BS 3 5 0 0 0 0 0 0 0 0 0 0 0 0 0 0 0 0 0 0	3 2 1 0 1 0 1 0 0 8	+/- 17 14 10 16 21 5 14 6 2	2 <sup>nd</sup> 3 <sup>rd</sup> 4 <sup>th</sup>	Shootli FG% 3PT% FG% 3PT% FF% FG% 3PT% FF% FG% 3PT% FF% FG%	ng By P 10-18 3-7 0-0 4-21 1-4 4-4 8-17 3-8 0-0 7-17 1-6 1-3 29-73	eriod 55.6' 42.9' 0' 19.0' 25.0' 100' 47.1' 37.5' 0' 41.2' 16.7' 33.3' 39.7'
NO. 21 33 2 4 5 0 22 40 15 Tear	Name Lydia Rivers Elizabeth Kille Aisha Sheppa Dara Mabrey Taja Cole Trinity Baptist Cayla King Alex Obouh F Makayla Enni	ey C Gard G G G	Min 29:57 23:43 34:03 30:24 36:45 19:36 18:34 06:09	5-11 4-9 5-15 2-11 7-14 2-6 2-4 2-3 0-0	5-4 (5-3) 3P M-A 0-0 0-0 2-6 2-10 1-3 1-3 2-3 0-0 0-0	FT M-A 0-0 1-3 0-0 0-0 0-0 4-4 0-0 0-0	Re OR 8 0 2 1 0 2 1 0 0 2 2	7 8 3 3 5 3 2 2 1	38 nds TOT 15 8 5 4 5 5 3 2 1 2	For PF 1 3 1 1 2 2 1 1 0	1 6 2 0 4 2 1 0 0	TP 10 9 12 6 15 9 6 4 0 0	AS 1 2 0 4 9 1 0 0 0 0 17	TO 2 1 0 3 5 2 0 0 0 1 14	ST 0 0 0 1 3 0 0 0 0 0	Blo BS 3 5 0 0 0 0 0 0 0 0 0 0 0 0 0 0 0 0 0 0	3 2 1 0 1 0 1 0 0 8	+/- 17 14 10 16 21 5 14 6 2	2 <sup>nd</sup> 3 <sup>rd</sup> 4 <sup>th</sup>	Shootii FG% 3PT% FG% 3PT% FG% 3PT% FG% 3PT% FG% 3PT% FG% 3PT%	ng By P 10-18 3-7 0-0 4-21 1-4 4-4 8-17 3-8 0-0 7-17 1-6 1-3 29-73 8-25	eriod 55.6 42.9 0 19.0 25.0 100 47.1 37.5 0 41.2 16.7 33.3 39.7 32.0
NO. 21 33 2 4 5 0 22 40 15 Tear	Name Lydia Rivers Elizabeth Kille Aisha Sheppa Dara Mabrey Taja Cole Trinity Baptist Cayla King Alex Obouh F Makayla Enni	ey C Gard G G G	Min 29:57 23:43 34:03 30:24 36:45 19:36 18:34 06:09	5-11 4-9 5-15 2-11 7-14 2-6 2-4 2-3 0-0	5-4 (5-3) 3P M-A 0-0 0-0 2-6 2-10 1-3 1-3 2-3 0-0 0-0	FT M-A 0-0 1-3 0-0 0-0 0-0 4-4 0-0 0-0	Re OR 8 0 2 1 0 2 1 0 0 2 2	7 8 3 3 5 3 2 2 1	38 nds TOT 15 8 5 4 5 5 3 2 1 2	For PF 1 3 1 1 2 2 1 1 0	1 6 2 0 4 2 1 0 0	TP 10 9 12 6 15 9 6 4 0 0	AS 1 2 0 4 9 1 0 0 0 0 17	TO 2 1 0 3 5 2 0 0 0 1 14	ST 0 0 0 1 3 0 0 0 0 0	Blo BS 3 5 0 0 0 0 0 0 0 0 0 0 0 0 0 0 0 0 0 0	3 2 1 0 1 0 1 0 0 8	+/- 17 14 10 16 21 5 14 6 2	2 <sup>nd</sup> 3 <sup>rd</sup> 4 <sup>th</sup>	Shootling FG% 3PT% FF%	ng By P 10-18 3-7 0-0 4-21 1-4 4-4 8-17 3-8 0-0 7-17 1-6 1-3 29-73 8-25 5-7	55.6. 42.9. 0 19.0. 25.0. 100 47.1. 37.5. 0 41.2. 16.7. 33.3. 39.7. 32.0. 71.4.
NO. 21 33 2 4 5 0 22 40 15 Tear	Name Lydia Rivers Elizabeth Kille Aisha Sheppa Dara Mabrey Taja Cole Trinity Baptist Cayla King Alex Obouh F Makayla Enni	ey C ard G G G te	Min 29:57 23:43 34:03 30:24 36:45 19:36 18:34 06:09 00:49	5-11 4-9 5-15 2-11 7-14 2-6 2-4 2-3 0-0	5-4 (5-3) 3P M-A 0-0 0-0 2-6 2-10 1-3 1-3 2-3 0-0 0-0	FT M-A 0-0 1-3 0-0 0-0 0-0 4-4 0-0 0-0	Re OR 8 0 2 1 0 2 1 0 0 2 2	7 8 3 3 5 3 2 2 1	38 nds TOT 15 8 5 4 5 5 3 2 1 2	For PF 1 3 1 1 2 2 1 1 0	1 6 2 0 4 2 1 0 0	TP 10 9 12 6 15 9 6 4 0 0	AS 1 2 0 4 9 1 0 0 0 0 17	TO 2 1 0 3 5 2 0 0 0 1 14	ST 0 0 0 1 3 0 0 0 0 0	Blo BS 3 5 0 0 0 0 0 0 0 0 0 0 0 0 0 0 0 0 0 0	3 2 1 0 1 0 1 0 0 8	+/- 17 14 10 16 21 5 14 6 2	2 <sup>nd</sup> 3 <sup>rd</sup> 4 <sup>th</sup>	Shootling FG% 3PT% FF%	ng By P 10-18 3-7 0-0 4-21 1-4 4-4 8-17 3-8 0-0 7-17 1-6 1-3 29-73 8-25	55.6. 42.9. 0 19.0. 25.0. 100 47.1. 37.5. 0 41.2. 16.7. 33.3. 39.7. 32.0. 71.4.
NO. 21 33 2 4 5 0 22 40 15 Tear Tota	nla Tech - 71  Name Lydia Rivers Elizabeth Kille Akiha Sheppa Dara Mabrey Taja Cole Trinity Baptist Cayla King Alex Obouh F Makayla Enni T	ey C ard G G G G Tigers	Min 29:57 23:43 34:03 30:24 36:45 19:36 18:34 06:09 00:49	5-11 4-9 5-15 2-11 7-14 2-6 2-4 2-3 0-0	5-4 (5-3) 3P M-A 0-0 0-0 0-0 2-6 2-10 1-3 1-3 2-3 0-0 0-0 8-25	FT M-A 0-0 1-3 0-0 0-0 0-0 4-4 0-0 0-0 0-0 5-7	Re on 8 0 2 1 0 2 1 0 0 2 1 16	7 8 3 3 5 3 2 2 1 0 34	38 nds tot 15 8 5 4 5 3 2 1 2	For PF 1 3 1 1 2 2 1 1 1 0 0 12	1 6 2 0 4 2 1 0 0 0 16	TP 10 9 12 6 15 9 6 4 0 71	AS 1 2 0 4 9 1 0 0 0 0 17 To	TO 2 1 0 3 5 2 0 0 0 1 14	ST 0 0 0 1 3 0 0 0 0 0 0 4 iical	Bio BS 3 5 0 0 0 0 0 0 0 0 0 0 0 Four B Four	SECKS BA 3 2 1 0 0 1 1 0 0 0 8 8 Is::N	+/- 17 14 10 16 21 5 14 6 2	2 <sup>nd</sup> 3 <sup>rd</sup> 4 <sup>th</sup>	Shootling FG% 3PT% FF%	ng By P 10-18 3-7 0-0 4-21 1-4 4-4 8-17 3-8 0-0 7-17 1-6 1-3 29-73 8-25 5-7	55.6. 42.9. 0 19.0. 25.0. 100 47.1. 37.5. 0 41.2. 16.7. 33.3. 39.7. 32.0. 71.4.
Virgir NO. 21 33 2 4 5 0 22 40 15 Tear Tota	Is I	rigers 2 (1st 8:26) 24	Min 29:57 23:43 34:03 30:24 36:45 19:36 18:34 06:09 00:49	5-11 4-9 5-15 2-11 7-14 2-6 2-4 2-3 0-0	5-4 (5-3) 3 P M-A 0-0 0-0 2-6 2-10 1-3 1-3 2-3 0-0 0-0	FT M-A 0-0 1-3 0-0 0-0 0-0 4-4 0-0 0-0 0-0 5-7	Re on 8 0 2 1 0 2 1 0 0 2 1 16	7 8 3 5 3 2 2 1 0 34	38 nds tot 15 8 5 4 5 3 2 1 2	FOL PF 1 3 1 1 2 2 1 1 0 0	1 6 2 0 4 2 1 0 0 0 16	TP 10 9 12 6 15 9 6 4 0 71	AS 1 2 0 4 9 1 0 0 0 0 17 To	TO 2 1 0 3 5 2 0 0 0 1 14 eechn	ST 0 0 0 1 3 0 0 0 0 0 4 iical	Blo BS 3 5 0 0 0 0 0 0 0 0 0 0 0 0 0 0 0 0 0 0	SECKS BA 3 2 1 0 0 1 1 0 0 0 8 8 Is::N	+/- 17 14 10 16 21 5 14 6 2	2 <sup>nd</sup> 3 <sup>rd</sup> 4 <sup>th</sup>	Shootling FG% 3PT% FF%	ng By P 10-18 3-7 0-0 4-21 1-4 4-4 8-17 3-8 0-0 7-17 1-6 1-3 29-73 8-25 5-7	55.6. 42.9. 0 19.0. 25.0. 100 47.1. 37.5. 0 41.2. 16.7. 33.3. 39.7. 32.0. 71.4.
Virgir NO. 21 33 2 4 5 0 22 40 15 Tear Tota	nla Tech - 71  Name Lydia Rivers Elizabeth Kille Akiha Sheppa Dara Mabrey Taja Cole Trinity Baptist Cayla King Alex Obouh F Makayla Enni T	rigers 2 (1st 8:26) 24	Min 29:57 23:43 34:03 30:24 36:45 19:36 18:34 06:09 00:49	5-11 4-9 5-15 2-11 7-14 2-6 2-4 2-3 0-0	5-4 (5-3) 3P M-A 0-0 0-0 0-0 2-6 2-10 1-3 1-3 2-3 0-0 0-0 8-25	FT M-A 0-0 1-3 0-0 0-0 0-0 4-4 0-0 0-0 0-0 5-7	Re on 8 0 2 1 0 2 1 0 0 2 1 16	7 8 3 3 5 3 2 2 1 0 34	38 nds rot 15 8 5 4 5 5 3 2 1 2 50	For PF 1 3 1 1 2 2 1 1 1 0 0 12	1 6 2 0 4 2 1 0 0 16	TP 10 9 12 6 15 9 6 4 0 71	AS 1 2 0 4 9 1 0 0 0 17 To	TO 2 1 0 3 5 2 0 0 1 14 eechn	ST 0 0 0 1 3 0 0 0 0 0 0 0 0 0 0 0 0 0 0 0	Bio BS 3 5 0 0 0 0 0 0 0 0 0 0 0 0 0 0 0 0 0 0	S::N   Cks   BA   3   2   1   0   1   0   0   1   0   0   0   1   0   0   0   0   0   0   0   0   0   0	+/- 17 14 10 16 21 5 14 6 2 21 ONE	2 <sup>nd</sup> 3 <sup>rd</sup> 4 <sup>th</sup>	Shootling FG% 3PT% FF%	ng By P 10-18 3-7 0-0 4-21 1-4 4-4 8-17 3-8 0-0 7-17 1-6 1-3 29-73 8-25 5-7	55.6. 42.9. 0 19.0. 25.0. 100 47.1. 37.5. 0 41.2. 16.7. 33.3. 39.7. 32.0. 71.4.
NO. 21 33 2 4 5 0 22 40 15 Team Tota	Is I	rigers 2 (1st 8:26) 24	Min 29:57 23:43 34:03 30:24 36:45 19:36 18:34 06:09 00:49	5-11 4-9 5-15 2-11 2-6 2-4 2-3 0-0 29-73	6-4 (5-3) M-A 0-0 0-0 2-6 2-10 1-3 1-3 2-3 0-0 0-0 8-25	FT M-A 0-0 1-3 0-0 0-0 0-0 4-4 0-0 0-0 0-0 5-7	Re or 8 0 2 1 0 0 2 1 1 0 0 2 1 1 6	7 8 3 5 3 2 2 1 0 34	38 nds rot 15 8 5 4 5 5 3 2 1 2 50 50	For PF 1 3 1 1 2 2 1 1 0 0 12	1 6 2 0 4 2 1 0 0 16	TP 10 9 12 6 15 9 6 4 0 71	AS 1 2 0 4 9 1 0 0 0 17 To	TO 2 1 0 3 5 2 0 0 0 1 14 eechn	ST 0 0 0 1 3 0 0 0 0 0 0 0 0 0 0 0 0 0 0 0	Bio BS 3 5 0 0 0 0 0 0 0 0 0 0 0 0 0 0 0 0 0 0	S::N   Cks   BA   3   2   1   0   1   0   0   1   0   0   0   1   0   0   0   0   0   0   0   0   0   0	+/- 17 14 10 16 21 5 14 6 2 21 ONE	2 <sup>nd</sup> 3 <sup>rd</sup> 4 <sup>th</sup>	Shootling FG% 3PT% FF%	ng By P 10-18 3-7 0-0 4-21 1-4 4-4 8-17 3-8 0-0 7-17 1-6 1-3 29-73 8-25 5-7	55.6. 42.9. 0 19.0. 25.0. 100 47.1. 37.5. 0 41.2. 16.7. 33.3. 39.7. 32.0. 71.4.
Virgir NO. 21 33 2 4 5 0 22 40 15 Tear Tota  Bigg Best Lead	nia Tech - 71  Name Lydia Rivers Elizabeth Kille Alsha Sheppo Dara Mabrey Taja Cole Trinity Baptist Cayla Kinj Alex Obouh F Makayla Ernin als  gest lead	Pay C G G G G G G G G G G G G G G G G G G	Min 29:57 23:43 34:03 30:24 36:45 19:36 18:34 06:09 00:49	FG M-A 5-11 1 4-9 5-15 2-11 7-14 2-6 2-4 2-3 0-0 29-73	6-4 (5-3) M-A 0-0 0-0 0-0 2-6 2-10 1-3 1-3 2-3 0-0 0-0 8-25	FT M-A 0-0 1-3 0-0 0-0 0-0 4-4 0-0 0-0 0-0 5-7	Re or 8 0 2 1 0 0 2 1 1 0 0 2 1 1 6	7 8 3 3 5 3 2 2 1 0 34	38 nds trot 15 8 5 4 5 3 2 1 2 5 50	For PF 1 3 1 1 2 2 1 1 0 0 12 12 16 30	1 6 2 0 4 2 1 0 0 16	TP 10 9 12 6 15 9 6 4 0 71	AS 1 2 0 4 9 1 0 0 0 17 To 15 16 16 16 17 To 15 16 16 17 To 15 16 16 17 To 15 17 To 15 16 17 To 15 17	TO 2 1 0 3 5 2 0 0 0 1 14 echn	ST 0 0 0 1 3 0 0 0 0 0 4 4 4 4 4 3 4 5 6 6 6 6 6 6 6 6 6 6 6 6 6 6 6 6 6 6	Bid BS 3 5 0 0 0 0 0 0 0 8 Fou	3 2 1 0 1 1 0 0 0 1 1 1 0 0 0 0 1 1 1 0 0 0 0 1 1 1 0 0 0 0 1 1 1 0 0 0 0 1 1 1 0 0 0 0 1 1 1 0 0 0 0 1 1 1 0 0 0 0 1 1 1 0 0 0 0 1 1 1 0	+/- 17 14 10 16 21 5 14 6 2 21 ONE	2 <sup>nd</sup> 3 <sup>rd</sup> 4 <sup>th</sup>	Shootling FG% 3PT% FF%	ng By P 10-18 3-7 0-0 4-21 1-4 4-4 8-17 3-8 0-0 7-17 1-6 1-3 29-73 8-25 5-7	55.6. 42.9. 0 19.0. 25.0. 100 47.1. 37.5. 0 41.2. 16.7. 33.3. 39.7. 32.0. 71.4.

GAME 20



# VIRGINIA TECH SYRACUSE

00

# CARRIER DOME - SYRACUSE, NY - JAN. 30, 2020 - ATTENDANCE: 1,096

Virginia Tech held a lead late, but was unable to hang on as Syracuse mounted a furious comeback to earn a 67-65 victory at the Carrier Dome Thursday evening.

Virginia Tech falls to 15-5 (5-4) on the season at the halfway point through the ACC slate and will head home to face Miami on Sunday afternoon.

Tech was balanced all night long, with freshman center Elizabeth Kitley leading the team with 10 points and a host of teammates following closely behind – Taja Cole, Dara Mabrey and Aisha Sheppard all had nine.

In the first half, Tech saw 21 points poured in off the bench, including eight points on 4-4 shooting from center Alex Obouh-Fegue, Trinity Baptiste had seven and freshman Cayla King knocked down a couple of 3-point field goals.

On the night, Cole was the catalyst, tallying a near triple-double and facilitating the offense.

Syracuse snapped a two-game skid and improved to 10-10 (4-5).

The Orange was led by guard Kiara Lewis, the team's leading scorer who turned in a gamehigh 19 points on 19 shots. She was backed up by Amaya Finklea-Guity who added 13.

# INSIDE THE BOX SCORE

- -Tech got 21 points off the bench, all in the first half of play.
- -The Hokies owned the glass all night with a 50-36 advantage.
- -The Orange took advantage of their free throw opportunities where they had 16 shots and the Hokies took just five.
- -Syracuse had the advantage on the paint 40-32.
- -Tech turned it over 17 times while the Orange did just seven times.

#### **GAME NOTES**

- -Aisha Sheppard was held in single digits for just the second time in 20 games this season with her nine points against the Orange. She continues to lead the team at 16.2 points per game. Sheppard has hit a 3-pointer in 27 consecutive games, dating back to January 29, 2019, a school record.
- -Tech used the same starting lineup for the 12th straight game Cole, Mabrey, Sheppard, Rivers and Kitley.
- -Point guard Taja Cole narrowly missed out on a triple double in the game, which would have been the program's first, and was even closer to her second double-double of the season with her final stat line nine points, 10 rebounds and nine assists.

WCAA!							11/20 Ca 019-20 V								Offic	ials: 1	Denise	Brooks, Angelo		dance: 1,09
'irginia Tech - 65		Rec	ord: 15	-5 (5-4)	)															,
			FG	3P	FT	Reb	ounds	s F	ouls	-	РΑ	е т	0	ST	Blo	cks	+/-	Shoot	ling By P	eriod
NO. Name		Min	M-A	M-A	M-A	OR E			F FC	Ľ			0	31	BS	BA		1st FG%	6-18	33.3%
21 Lydia Rivers	F	29:13	3-7	0-0	1-2		4 8	3		H			4	1	1	2	-9	3PT%		16.7%
33 Elizabeth Kitley	С	26:47	5-8	0-0	0-0		6 9	4		1				1	3	1	-2	FT%	0-0	0%
2 Aisha Sheppard	G	36:57	4-16	1-9	0-0		4 5	0		9			6	1	0	3	0	2 <sup>nd</sup> FG%	10-16	62.5%
4 Dara Mabrey 5 Taia Cole	G	31:01 40:00	3-10 4-10	3-9	0-0 1-2		4 5 8 10	1 3		9				0	0	1	-13 -2	3PT%		60.0%
5 Taja Cole 00 Trinity Baptiste	G	19:49	3-6	0-0	0-0		8 10 1 4	3		1				1	0	0	3	FT%	0-1	0%
22 Cayla King		12:08	2-6	2-6	0-0		0 0		2 1	L				0	0	0	9	3rd FG%	9-20	45.0%
40 Alex Obouh Fegue		04:05	4-4	0-0	0-0		1 1		3 1	l i			0	0	0	0	4	3PT%	2-8 0-0	25.0% 0%
Team	_	04.00		0.0	٠.		6 8	+		H		,	1	v		v	-	4th FG%	3-13	
Totals	_		28-67	7-27	2-5	_	4 50	1	9 11		5 1	_		4	5	8	-2	4" FG% 3PT%		23.1%
iotais	_		20 01	,			,, 00		<u> </u>	-	· .	_	-	_	-	-	ONE	5P1%	2-4	50%
												160	CHILI	ICai	roui	isiv	OIVE	GM FG%	28-67	41.8%
																		3PT%		25.9%
																		FT%	2-5	40.0%
																		Dear	Ball Reb	ounds: 0, 0
yracuse - 67		Re	cord: 10							_				_						
NO. Name		Min	FG M-A	3P M·A	FT M-A		boun DR T	ds or	Fou		TP.	AS	то	ST	Blo	ocks BA	+/-	Shoot	ting By P	20.0%
45 Digna Strautmane	F	35:10	2-9	M-A 2-6	0-0	2		7		2	6	3	2	0	0	0	4	1º4 FG%		20.0%
22 Amaya Finklea-Guity		21:48	6-9	0-0	1-2	0		1			13	0	2	0	3	0	0	3P1%	0-0	25.0%
11 Gabrielle Cooper		33:54	1-5	1-2	5-6	0		3		4	8	4	0	2	1	1	5	2nd FG%	6-19	31.6%
21 Emily Engstler		33:38	3-8	1-2	0-1	1		9		2	7	3	1	2	3	0	2	3PT%		16.7%
23 Kiara Lewis	G	40:00	6-19	1-3	6-7	2	2	4	1	6	19	5	0	1	0	2	2	FT%	7-8	87.5%
3 Maeva Djaldi-Tabdi		16:16	6-12	0-1	0-0	2	3	5	3	3	12	0	0	1	1	1	2	3rd FG%	7-17	41.2%
5 Teisha Hyman		19:14	1-5	0-3	0-0	0	1	1	3	1	2	0	2	2	0	1	-5	3PT%	2-5	40.0%
Team						3	3	6		П	0		0					FT%	2-3	66.7%
Totals			25-67	5-17	12-16	10	26 3	36	11 1	9	67	15	7	8	8	5	2	4th FG%	9-16	56.3%
												Tec	chni	ical	Foul	ls::N	ONE	3PT%	1-2	50.0%
																		FT%	3-5	60%
																		GM FG%	25-67	37.3%
																		3PT%		29.4%
																		FT%	12-16	75.0%
																		Dear	Ball Reb	ounds: 2, 0
VT	_	eve						SYR	1 =	. wile	d by	Por	hoi	Sco	oring	1				
_VT	Ŧ	SYR		oints f					1 IP	3110										
Biggest lead 16 (3 <sup>rd</sup> 2:4		(4 <sup>th</sup> 0:0	)5) Tu	ırnov		ŀ	2	11	P						TOT	Г				
Biggest lead 16 (3 <sup>rd</sup> 2:4: Best Scoring Run 8(2 <sup>nd</sup> 2:55	5) 8	•	05) Tu	urnov	ers		2	11 40	ļĖ		1st 2	2nd	3rd	4th						
Biggest lead 16 (3 <sup>rd</sup> 2:48  Best Scoring Run 8(2 <sup>nd</sup> 2:55  Lead Changes	5) 8 7	(4 <sup>th</sup> 0:0	05) Tu 40) Pa Se	urnove aint econd	ers Char		2 32 11	11 40 11	ļĖ		1st 2	2nd			TOT 65					
16 (3 <sup>rd</sup> 2:4)   Best Scoring Run	5) 8	(4 <sup>th</sup> 0:0	05) Tu 40) Pa Se Fa	urnove aint econd ast Br	ers Char	ice	2 32 11 6	11 40 11 8			1st 2	2nd :	3rd	4th						
Biggest lead 16 (3 <sup>rd</sup> 2:48  Best Scoring Run 8(2 <sup>nd</sup> 2:55  Lead Changes	5) 8 7	(4 <sup>th</sup> 0:0	05) Tu 40) Pa Se Fa	urnove aint econd	ers Char	ice	2 32 11 6	11 40 11		/т	1st 2	2nd :	<b>3rd</b> 20	<b>4th</b> 9	65					



# MIAMI IRGINIA TECH

45

# CASSELL COLISEUM • BLACKSBURG, VA • FEB. 2, 2020 • ATTENDANCE: 1,629

The Virginia Tech women's basketball team extended their home winning streak to 16 Sunday afternoon after defeating the Miami Hurricanes 69-45 on Carilion Clinic Court. The win moves the Hokies to 16-5 (6-4) on the season ahead of a clash with a top-10 NC State program on Thursday night.

Tech's six league wins tie the program record since joining the ACC.

Sunday's win was the third consecutive at home by 20 or more points and was predicated on the defensive end of the floor, where Miami shot just 21%. The Hurricanes became the fifth straight opponent to shoot below 40% and the third to be below 30%.

Miami is 13-9 (5-6).

After a slow opening frame and a half, the Hokies got things going offensively during a 10-0 run to close the second quarter to take a 24-16 lead into the locker room. On the other side of the intermission, Aisha Sheppard and Lydia Rivers opened the quarter with quick buckets to

The key run came in the latter part of the third as Sheppard closed the guarter with a buzzerbeating triple in front of the Hokies' bench, part of a 14-1 run.

Off the bench, Trinity Baptiste scored 17 points, a game-high and pulled down eight rebounds

Taja Cole had nine assists in the game, her third consecutive contest with nine.

Miami was led by 13 points from Destiny Harden and 11 from Sydnee Roby off the bench.

#### INSIDE THE BOX SCORE

Tech held Miami to just 23% shooting.

Both clubs had 23 attempts from the foul line, but the Hokies took advantage with 19 conversions to the 'Canes' 11.

Tech had a 22-18 edge in the painted area.

The Hokies got out in transition with 17 points on the break. Miami had three.

Both teams had 20-plus turnovers. The Hokies scored 23 points off of Miami's, while the 'Canes scored nine.

#### **GAME NOTES**

The win was the Hokies' fifth at home in conference play. It marks the first time that Tech has started the ACC season 5-0 at Cassell Coliseum.

Aisha Sheppard scored in double figures for the 19th time in 21 games this season with her 14 against Miami. She continues to lead the team at 16.1 points per game. Sheppard has hit a 3-pointer in 28 consecutive games, dating back to January 29, 2019, a school record. Dara Mabrey hit 3 or more 3's for the second straight game

Tech used the same starting lineup for the 13th straight game - Cole, Mabrey, Sheppard, Rivers and Kitley

Chloe Brooks made her second appearance for the Hokies and first at home, making a 3-point field goal.

NC	<b>74</b> 4						Mia 02/20	Baskett ami at ' Cassel C 019-20 W	/irgi	nia n, Bla	Tecl	1								uration: 2 dance: 1,6
Miam	i - 45		Re	cord:	12-10 (4-	7)										Offic	ials: Ro	od Creech, Jules	Gallien, K	atie Lukan
				FG	3P	FT		bound		ouls	TP	AS	то	ST		cks	+/-		ng By P	eriod
	Name		Min	M-A	M-A	M-A	OR								BS	BA		1 <sup>st</sup> FG%	3-16	18.8%
3	Destiny Harde		26:23	4-8	3-4	2-6	4	1 5	4	4	13	0	2	1	0	0	-12	3PT%	2-5	40.0%
21			21:26	1-4	0-0	2-4	5	4 9	2	5	4	1	1	0	2	0	-14	FT%	0-2	0%
4	Endia Banks	G	27:49	1-6	0-1	0-0	0	3 3	1	0	2	1	4	0	0	0	-27	2 <sup>nd</sup> FG%	3-13	23.1%
5	Mykea Gray	G	19:09	0-9	0-5	0-0	1	1 2	3	-1	0	1	1	2	0	0	-14	3PT%	2-4	50.0%
20	Kelsey Marsh	all G	10:18	0-4	0-3	0-0	0	1 1	2	0	0	0	2	0	0	0	-7	FT%	0-0	0%
	Jamir Huston		21:50	1-5	0-0	1-2	3	4 7	1	2	3	2	3	4	0	2	-12	3rd FG%	1-12	8.3%
13	Taylor Mason		27:53	2-14		2-2	1	0 1	2	2	8	2	4	0	0	0	-1	3PT%	0-7	0.0%
12			10:42	0-2	0-0	1-2	1	1 2	2	1	1	0	2	2	0	0	-11	FT%	4-8	50%
0	Kenza Salgue	is	11:13	1-3	1-3	0-0	0	1 1	0	0	3	0	1	0	0	0	-11	4th FG%	7-20	35.0%
44			12:37	4-4	0-0	3-7	3	1 4	4	4	11	0	1	0	0	0	-7	3PT%	2-7	28.6%
22		ang	10:40	0-2	0-0	0-0	0	2 2	2	1	0	3	0	0	0	0	-4	FT%	7-13	53.8%
Tear							4	1 5			0		0					GM FG%	14-61	23.0%
Tota	ils			14-61	1 6-23	11-23	22	20 42	23	20	45	10	21	9	2	2	-24	3PT%	6-23	26.1%
Virgi	nia Tech - 69		Re	cord: 1	16-5 (6-4 3P	) FT	Re	bound	: F	ouls					Ble	cks		Shooti	ng By P	eriod
NO.	Name		Min	M-A	M-A	M-A		DR TO		FD		AS	то	ST	BS	BA	+/-	1st FG%	6-12	50.0%
21	Lydia Rivers	F	18:13	2-4	0-0	1-2	3	_	_		+		-	-	-					
22	Elizabeth Kitle	v C						4 7			1.5	1	2	10	0	0	11	3PT%	0-2	0.0%
			17-27	3-4					5		5		2	0	0	0	11	3PT% FT%	0-2 2-2	0.0%
2	Aisha Sheppa		17:27 35:57	3-4 4-10	0-0	2-2	3		5	3	8 14	0 2	5 2	0	0	1 0	11 15 23			
					0-0	2-2	3	3 6	5	3	8	0	5	0	0	1	15	FT%	2-2	100%
2	Aisha Sheppa	rd G	35:57	4-10	0-0	2-2 5-7	3	3 6	5	3	8 14	0	5	0	0	1	15 23	FT% 2 <sup>nd</sup> FG%	2-2 2-15	100%
2	Aisha Sheppa Dara Mabrey	ird G G G	35:57 33:21	4-10 4-11	0-0 1-3 3-7	2-2 5-7 0-0	3 3 1	3 6 1 4 3 4	5 1 0	3 3 5	8 14 11	0 2 1	5 2 5	0 3 3	0 0	1 0 0	15 23 15	FT% 2 <sup>nd</sup> FG% 3PT% FT%	2-2 2-15 2-7 4-6	100% 13.3% 28.6% 66.7%
2 4 5	Aisha Sheppa Dara Mabrey Taja Cole	ird G G G	35:57 33:21 30:24	4-10 4-11 1-7	0-0 1-3 3-7 0-2	2-2 5-7 0-0 6-6	3 3 1 0	3 6 1 4 3 4 1 1	5 1 0 3	3 3 5 5	8 14 11 8	0 2 1 9	5 2 5 3	0 3 3	0 0 0	1 0 0	15 23 15 27	FT% 2 <sup>nd</sup> FG% 3PT%	2-2 2-15 2-7	100% 13.3% 28.6%
2 4 5 0	Aisha Sheppa Dara Mabrey Taja Cole Trinity Baptist	ird G G G	35:57 33:21 30:24 23:27	4-10 4-11 1-7 5-8	0-0 1-3 3-7 0-2 2-3	2-2 5-7 0-0 6-6 5-6	3 1 0 0	3 6 1 4 3 4 1 1 8 8	5 1 0 3	3 3 5 5 0	8 14 11 8 17	0 2 1 9	5 2 5 3 2	0 3 3 1	0 0 0 0	1 0 0 0	15 23 15 27 7	FT% 2 <sup>nd</sup> FG% 3PT% FT% 3 <sup>rd</sup> FG%	2-2 2-15 2-7 4-6 8-13	13.39 28.69 66.79 61.59
2 4 5 0 40 22	Aisha Sheppa Dara Mabrey Taja Cole Trinity Baptist Alex Obouh F	ird G G G e e egue	35:57 33:21 30:24 23:27 20:53	4-10 4-11 1-7 5-8 0-2	0-0 1-3 3-7 0-2 2-3 0-0	2-2 5-7 0-0 6-6 5-6 0-0	3 3 1 0 0	3 6 1 4 3 4 1 1 8 8 4 4	5 1 0 3 3	3 3 5 5 0	8 14 11 8 17 0	0 2 1 9 0	5 2 5 3 2 1	0 3 3 1 1 2	0 0 0 0 0	1 0 0 0 0	15 23 15 27 7 15	FT% 2 <sup>nd</sup> FG% 3PT% FT% 3 <sup>rd</sup> FG% 3PT% FT%	2-2 2-15 2-7 4-6 8-13 3-4 4-5	100% 13.3% 28.6% 66.7% 61.5% 75.0% 80%
2 4 5 0 40 22	Aisha Sheppa Dara Mabrey Taja Cole Trinity Baptist Alex Obouh F Cayla King	ird G G G e e egue	35:57 33:21 30:24 23:27 20:53 14:58	4-10 4-11 1-7 5-8 0-2 1-4	0-0 1-3 3-7 0-2 2-3 0-0 1-4	2-2 5-7 0-0 6-6 5-6 0-0 0-0	3 3 1 0 0 0	3 6 1 4 3 4 1 1 8 8 4 4 0 0	5 1 0 3 3 2 2	3 3 5 5 0 1 0	8 14 11 8 17 0 3	0 2 1 9 0 0	5 2 5 3 2 1 0	0 3 3 1 1 2 0	0 0 0 0 0 2	1 0 0 0 0 1	15 23 15 27 7 15 2	FT% 2nd FG% 3PT% FT% 3rd FG% 3PT% FT% 4th FG%	2-2 2-15 2-7 4-6 8-13 3-4 4-5 5-11	100% 13.3% 28.6% 66.7% 61.5% 75.0% 80%
2 4 5 0 40 22 15	Aisha Sheppa Dara Mabrey Taja Cole Trinity Baptist Alex Obouh F Cayla King Makayla Enni Chloe Brooks	ird G G G e e egue	35:57 33:21 30:24 23:27 20:53 14:58 03:25	4-10 4-11 1-7 5-8 0-2 1-4 0-0	0-0 1 1-3 3-7 0-2 2-3 0-0 1-4 0-0	2-2 5-7 0-0 6-6 5-6 0-0 0-0	3 3 1 0 0 0 0	3 6 1 4 3 4 1 1 8 8 4 4 0 0	5 1 0 3 3 2 2	3 3 5 5 0 1 0	8 14 11 8 17 0 3 0	0 2 1 9 0 0 0	5 2 5 3 2 1 0	0 3 3 1 1 2 0	0 0 0 0 0 2 0	1 0 0 0 0 1 0	15 23 15 27 7 15 2 2	FT% 2nd FG% 3PT% FT% 3rd FG% 3PT% FT% 4th FG% 3PT%	2-2 2-15 2-7 4-6 8-13 3-4 4-5 5-11 3-7	100% 13.3% 28.6% 66.7% 61.5% 75.0% 80% 45.5% 42.9%
2 4 5 0 40 22 15 3	Aisha Sheppa Dara Mabrey Taja Cole Trinity Baptist Alex Obouh F Cayla King Makayla Enni Chloe Brooks	ird G G G e e egue	35:57 33:21 30:24 23:27 20:53 14:58 03:25	4-10 4-11 1-7 5-8 0-2 1-4 0-0	0-0 1 1-3 3-7 0-2 2-3 0-0 1-4 0-0 1-1	2-2 5-7 0-0 6-6 5-6 0-0 0-0	3 3 1 0 0 0 0 0	3 6 1 4 3 4 1 1 8 8 4 4 0 0 0 0	5 1 0 3 3 2 2 1 0	3 3 5 5 0 1 0	8 14 11 8 17 0 3 0 3	0 2 1 9 0 0 0	5 2 5 3 2 1 0 0	0 3 3 1 1 2 0	0 0 0 0 0 2 0	1 0 0 0 0 1 0	15 23 15 27 7 15 2 2	FT% 2nd FG% 3PT% FT% 3rd FG% 3PT% FT% 4th FG% 3PT% FT%	2-2 2-15 2-7 4-6 8-13 3-4 4-5 5-11 3-7 9-10	100% 13.3% 28.6% 66.7% 61.5% 75.0% 80% 45.5% 42.9% 90%
2 4 5 0 40 22 15 3 Tear	Aisha Sheppa Dara Mabrey Taja Cole Trinity Baptist Alex Obouh F Cayla King Makayla Enni Chloe Brooks	ird G G G e e egue	35:57 33:21 30:24 23:27 20:53 14:58 03:25	4-10 4-11 1-7 5-8 0-2 1-4 0-0 1-1	0-0 1 1-3 3-7 0-2 2-3 0-0 1-4 0-0 1-1	2-2 5-7 0-0 6-6 5-6 0-0 0-0 0-0	3 3 1 0 0 0 0 0	3 6 1 4 3 4 1 1 8 8 4 4 0 0 0 0 0 0 4 4	5 1 0 3 3 2 2 1 0	3 3 5 5 0 1 0	8 14 11 8 17 0 3 0 3	0 2 1 9 0 0 0 0	5 2 5 3 2 1 0 0	0 3 3 1 1 2 0 0 0	0 0 0 0 0 2 0 0 0	1 0 0 0 0 1 0 0 0	15 23 15 27 7 15 2 2 3	FT% 2nd FG% 3PT% FT% 3rd FG% 3PT% FT% 4th FG% 3PT%	2-2 2-15 2-7 4-6 8-13 3-4 4-5 5-11 3-7	100% 13.3% 28.6% 66.7% 61.5% 75.0% 80% 45.5% 42.9%
2 4 5 0 40 22 15 3 Tear	Aisha Sheppa Dara Mabrey Taja Cole Trinity Baptist Alex Obouh F Cayla King Makayla Enni Chloe Brooks	ird G G G e e egue	35:57 33:21 30:24 23:27 20:53 14:58 03:25	4-10 4-11 1-7 5-8 0-2 1-4 0-0 1-1	0-0 1 1-3 3-7 0-2 2-3 0-0 1-4 0-0 1-1	2-2 5-7 0-0 6-6 5-6 0-0 0-0 0-0	3 3 1 0 0 0 0 0	3 6 1 4 3 4 1 1 8 8 4 4 0 0 0 0 0 0 4 4	5 1 0 3 3 2 2 1 0	3 3 5 5 0 1 0	8 14 11 8 17 0 3 0 3	0 2 1 9 0 0 0 0	5 2 5 3 2 1 0 0 0 0	0 3 3 1 1 2 0 0 0	0 0 0 0 0 2 0 0 0	1 0 0 0 0 1 0 0 0	15 23 15 27 7 15 2 2 3	FT% 2nd FG% 3PT% FT% 3rd FG% 3PT% FT% 4th FG% 3PT% FT% GM FG% 3PT% FT%	2-2 2-15 2-7 4-6 8-13 3-4 4-5 5-11 3-7 9-10 21-51 8-20 19-23	1009 13.39 28.69 66.79 61.59 75.09 809 45.59 42.99 909 41.29 40.09 82.69
2 4 5 0 40 22 15 3 Tear	Aisha Sheppa Dara Mabrey Taja Cole Trinity Baptist Alex Obouh F Cayla King Makayla Enni Chloe Brooks	ird G G G e e egue	35:57 33:21 30:24 23:27 20:53 14:58 03:25	4-10 4-11 1-7 5-8 0-2 1-4 0-0 1-1	0-0 1 1-3 3-7 0-2 2-3 0-0 1-4 0-0 1-1	2-2 5-7 0-0 6-6 5-6 0-0 0-0 0-0 19-23	3 3 1 0 0 0 0 0 0 0	3 6 1 4 3 4 1 1 8 8 4 4 0 0 0 0 0 0 4 4 28 3	5 1 0 3 3 2 2 2 1 0	3 3 5 5 0 1 0 0	8 14 11 8 17 0 3 0 3 0	0 2 1 9 0 0 0 0 0	5 2 5 3 2 1 0 0 0 0 20	0 3 3 1 1 2 0 0 0	0 0 0 0 0 2 0 0 0	1 0 0 0 0 1 0 0 0	15 23 15 27 7 15 2 2 3 24 ONE	FT% 2nd FG% 3PT% FT% 3rd FG% 3PT% FT% 4th FG% 3PT% FT% GM FG% 3PT% FT%	2-2 2-15 2-7 4-6 8-13 3-4 4-5 5-11 3-7 9-10 21-51 8-20 19-23	100% 13.3% 28.6% 66.7% 61.5% 75.0% 80% 45.5% 42.9% 90% 41.2% 40.0%
2 4 5 0 40 22 15 3 Tear	Aisha Sheppa Dara Mabrey Taja Cole Trinity Baptist Alex Obouh F Cayla King Makayla Enni Chloe Brooks	rd G G G e egue s	35:57 33:21 30:24 23:27 20:53 14:58 03:25 01:55	4-10 4-11 1-7 5-8 0-2 1-4 0-0 1-1 21-5	0-0 1-3 3-7 0-2 2-3 0-0 1-4 0-0 1-1 1 8-20	2-2 5-7 0-0 6-6 5-6 0-0 0-0 0-0 19-23	3 3 1 0 0 0 0 0 0 0	3 6 1 4 3 4 1 1 8 8 4 4 4 0 0 0 0 0 0 4 4 28 3	5 1 0 3 3 2 2 1 0	3 3 5 5 0 1 0 0	8 14 11 8 17 0 3 0 3 0	0 2 1 9 0 0 0 0 0	5 2 5 3 2 1 0 0 0 0 20	0 3 3 1 1 2 0 0 0	0 0 0 0 0 0 2 0 0 0	1 0 0 0 0 1 0 0 0	15 23 15 27 7 15 2 2 2 3	FT% 2nd FG% 3PT% FT% 3rd FG% 3PT% FT% 4th FG% 3PT% FT% GM FG% 3PT% FT%	2-2 2-15 2-7 4-6 8-13 3-4 4-5 5-11 3-7 9-10 21-51 8-20 19-23	1009 13.39 28.69 66.79 61.59 75.09 809 45.59 42.99 909 41.29 40.09 82.69
2 4 5 0 40 22 15 3 Tear	Aisha Sheppa Dara Mabrey Taja Cole Trinity Baptist Alex Obouh F Cayla King Makayla Enni Chloe Brooks	rd G G G e egue s Miami 2 (2 <sup>nd</sup> 4:02) 2	35:57 33:21 30:24 23:27 20:53 14:58 03:25 01:55 Hokie	4-10 4-11 1-7 5-8 0-2 1-4 0-0 1-1 21-5	0-0 1-3 3-7 0-2 2-3 0-0 1-4 0-0 1-1 8-20	2-2 5-7 0-0 6-6 5-6 0-0 0-0 0-0 19-23	3 3 1 0 0 0 0 0 0 0	3 6 1 4 3 4 1 1 8 8 4 4 4 0 0 0 0 0 0 4 4 4 28 3	5 1 0 3 3 2 2 1 0 0 0 0 0 0 0 0 0 0 0 0 0 0 0 0 0	3 3 5 5 0 1 0 0	8 14 11 8 17 0 3 0 3 0	0 2 1 9 0 0 0 0 0 1 13	5 2 5 3 2 1 0 0 0 0 20 Fechnology Per st 2nd	0 3 3 1 1 2 0 0 0	0 0 0 0 0 2 0 0 0 0	1 0 0 0 0 1 0 0 0	15 23 15 27 7 15 2 2 2 3	FT% 2nd FG% 3PT% FT% 3rd FG% 3PT% FT% 4th FG% 3PT% FT% GM FG% 3PT% FT%	2-2 2-15 2-7 4-6 8-13 3-4 4-5 5-11 3-7 9-10 21-51 8-20 19-23	1009 13.39 28.69 66.79 61.59 75.09 809 45.59 42.99 909 41.29 40.09 82.69
2 4 5 0 40 22 15 3 Tear Tota	Aisha Sheppa Dara Mabrey Taja Cole Trinity Baptist Alex Obouh F Cayla King Makayla Enni Chloe Brooks Talls	Miami 2 (2 <sup>nd</sup> 4:02) 2 8(2 <sup>nd</sup> 4:02) 2	35:57 33:21 30:24 23:27 20:53 14:58 03:25 01:55	4-10 4-11 1-7 5-8 0-2 1-4 0-0 1-1 21-5	0-0 1-3 3-7 0-2 2-3 0-0 1-4 0-0 1-1 1 8-20 Points Turnov	2-2 5-7 0-0 6-6 5-6 0-0 0-0 0-0 19-23	3 3 1 0 0 0 0 0 0 0 10	3 6 1 4 3 4 4 1 1 1 8 8 8 4 4 4 0 0 0 0 0 0 0 0 0 0 0 0 0 0	5 1 0 3 3 2 2 1 0 0 8 2 2 2 1 0 0 0 0 0 0 0 0 0 0 0 0 0 0 0 0	3 3 3 5 5 0 1 0 0	8 14 11 8 17 0 3 0 3 0	0 2 1 9 0 0 0 0 0 1 13	5 2 5 3 2 1 0 0 0 0 20	0 3 3 1 1 2 0 0 0 0	0 0 0 0 0 0 2 0 0 0	1 0 0 0 0 1 0 0 0	15 23 15 27 7 15 2 2 3 24 ONE	FT% 2nd FG% 3PT% FT% 3rd FG% 3PT% FT% 4th FG% 3PT% FT% GM FG% 3PT% FT%	2-2 2-15 2-7 4-6 8-13 3-4 4-5 5-11 3-7 9-10 21-51 8-20 19-23	1009 13.39 28.69 66.79 61.59 75.09 809 45.59 42.99 909 41.29 40.09 82.69
2 4 5 0 40 22 15 3 Tear Tota	Aisha Sheppa Dara Mabrey Taja Cole Trinity Baptist Alex Obouh F Cayla King Makayla Enni Chloe Brooks m Jest lead	Miami 2 (2 <sup>nd</sup> 4:02) 2 8(2 <sup>nd</sup> 4:02) 4	35:57 33:21 30:24 23:27 20:53 14:58 03:25 01:55 Hokie	4-10 4-11 1-7 5-8 0-2 1-4 0-0 1-1 21-5 s ::07)	0-0 1-3 3-7 0-2 2-3 0-0 1-4 0-0 1-1 1 8-20 Points Turnov Paint Second	2-2 5-7 0-0 6-6 5-6 0-0 0-0 0-0 19-23 from	3 3 1 0 0 0 0 0 0 0 10	3 6 1 4 3 4 4 1 1 1 8 8 8 4 4 4 0 0 0 0 0 0 0 0 0 0 0 0 0 0	5 1 0 3 3 2 2 2 1 0 0 0 0 0 0 0 0 0 0 0 0 0 0 0 0	3 3 3 5 5 0 1 0 0	8 14 11 8 17 0 3 0 3 0 3	0 2 1 9 0 0 0 0 0 1 13	5 2 5 3 2 1 0 0 0 0 20 Fechnology Per st 2nd	0 3 3 1 1 2 0 0 0 0	0 0 0 0 0 2 0 0 0 0	1 0 0 0 0 1 0 0 0	15 23 15 27 7 15 2 2 3 24 ONE	FT% 2nd FG% 3PT% FT% 3rd FG% 3PT% FT% 4th FG% 3PT% FT% GM FG% 3PT% FT%	2-2 2-15 2-7 4-6 8-13 3-4 4-5 5-11 3-7 9-10 21-51 8-20 19-23	1009 13.39 28.69 66.79 61.59 75.09 809 45.59 42.99 909 41.29 40.09 82.69
2 4 5 0 40 22 15 3 Tear Tota Bigg Best	Aisha Sheppa Dara Mabrey Taja Cole Trinity Baptist Alex Obouh F Cayla King Makayla Enni Chloe Brooks Talls	Miami 2 (2 <sup>nd</sup> 4:02) 2 8(2 <sup>nd</sup> 4:02) 2	35:57 33:21 30:24 23:27 20:53 14:58 03:25 01:55 Hokie	4-10 4-11 1-7 5-8 0-2 1-4 0-0 1-1 21-5 s ::07)	0-0 1-3 3-7 0-2 2-3 0-0 1-4 0-0 1-1 1 8-20 Points Turnov	2-2 5-7 0-0 6-6 5-6 0-0 0-0 0-0 19-23 from	3 3 1 0 0 0 0 0 0 0	3 6 1 4 3 4 4 1 1 1 8 8 8 4 4 4 0 0 0 0 0 0 0 0 0 0 0 0 0 0	5 1 0 3 3 2 2 1 0 0 8 2 2 2 1 0 0 0 0 0 0 0 0 0 0 0 0 0 0 0 0	3 3 5 5 0 1 0 0	8 14 11 8 17 0 3 0 3 0 3	0 2 1 9 0 0 0 0 0 13 T	5 2 5 3 2 1 0 0 0 0 20 Fechnology Per st 2nd	0 3 3 1 1 2 0 0 0 10 iical	0 0 0 0 0 2 0 0 0 0	1 0 0 0 0 1 0 0 0 0 2 1s::N	15 23 15 27 7 15 2 2 2 3 24 ONE	FT% 2nd FG% 3PT% FT% 3rd FG% 3PT% FT% 4th FG% 3PT% FT% GM FG% 3PT% FT%	2-2 2-15 2-7 4-6 8-13 3-4 4-5 5-11 3-7 9-10 21-51 8-20 19-23	1009 13.39 28.69 66.79 61.59 75.09 809 45.59 42.99 909 41.29 40.09 82.69



# **NC STATE VIRGINIA TECH**

# CASSELL COLISEUM • BLACKSBURG, VA • JAN. 5, 2020 • ATTENDANCE: 2,271

Despite 19 points from point guard Taja Cole, the Virginia Tech women's basketball team struggled shooting from the floor, and the Hokies fell 71-59 to No. 7 NC State in an ACC game Thursday night at Carilion Clinic

With the loss, the Hokies dropped to 16-6 overall on the season, 6-5 in the ACC. The Wolfpack won their eighth straight game and moved to 22-1, 11-1 in the ACC.

Elissa Cunane scored 17 points and grabbed 16 rebounds to lead Wolfpack, who snapped the Hokies 16-game home winning streak. Cunane registered her Atlantic Coast Conference-leading 12th double-double, and both Aislinn Konig and Jakia Brown-Turner added 11 points each for NC State.

Virginia Tech trailed the entire second half, falling behind by as many as 14, but the Hokies cut the lead to 40-39 on two free throws by Aisha Sheppard with 54.5 seconds remaining in the third period. NC State, though, answered with an 8-0 run - a run capped by three-point plays from Kai Crutchfield and Jada Boyd that pushed the Wolfpack lead to 48-39 with 9:44 left. Tech got no closer than six the rest of the game.

NC State, which leads the ACC in field-goal percentage defense, held the Hokies to a season-low 30.3% (20 of 66). The Wolfpack also finished 23 for 28 from the free throw line, including 17 for 22 in the final period. Cole made 6 of 17 from the floor and 6 of 7 from the free-throw line. Dara Mabrey added 15 points for the Hokies

#### INSIDE THE BOX SCORE

The Hokies only turned the ball over eight times in the game, the fewest since committing seven against Belmont in the Daytona Beach Invitational in November. NC State had 10 turnovers.

The Wolfpack held an advantage in the paint 32-20.

Tech knocked down 14 of their 19 free throws (74%) and the Wolfpack also took advantage of their opportunities going 23-28 (82%).

Both squads finished with 41 rebounds in the game.

#### GAME NOTES

Cole's 19 points were her second-most this season (21 vs. Pittsburgh).

Mabrey's 15 points were her most in a game since the Hokies' win over Virginia on Jan. 19 – a span of five

The Hokies' five 3-pointers were their fewest in an ACC game this season and the third-fewest in a game overall.

The Hokies' eight turnovers were their fewest in an ACC game this season and the second-fewest in a game

Aisha Sheppard scored in double figures for the 20th time in 22 games this season with her 10 against NC State. She continues to lead the team at 15.8 points per game. Sheppard has hit a 3-pointer in 29 consecutive games, dating back to January 29, 2019, a school record.

Tech used the same starting lineup for the 14th straight game - Cole, Mabrey, Sheppard, Rivers and Kitley. Taja Cole scored in double figures for the ninth time this season.

The loss snapped the Hokies' 16-game home winning streak which was the third-longest in the nation. Tech went 361 days between home losses.

				02/				eum, B	lia Te									
					21	119-20	vvoine	II S Dell	-Ketoaii			Off	icials	Puale	ıni Spu	flock, Luis Gonz	alez, Bran	don Enterline
_	Rec				Da	ha	ada	Eard		_			Dia	aka		01	D. D.	and an all
	Min									AS	то	ST			+/-			42.9%
					-		-		_	1	1	n	-		7			25.0%
		4-15	1-2	8-10	3		16					0	1	3	6	FT%	2-2	100%
	38:09	2-8	2-6	5-7	0	4	4	1 4		2	3	0	0	0	10	and FG%	5-17	29.4%
		3-6	0-0	3-3	0	1	1			0	2	0	0	0	9			16.7%
G 3	32:29	4-6	0-2	3-4	1	6	7	2 4	1 11	1	1	0	2	0	11	FT%	2-2	100%
1	12:11	1-2	0-0	0-0	2	1	3	3 (	) 2	2	1	0	0	0	8	ard FG%	7-17	41.2%
0	05:53	1-3	0-0	0-0	0	0	0	0 0	) 2	0	0	0	0	0	4	3DT%	1.3	33.3%
0	05:41	1-1	0-0	0-0	0	0	0	2 (	2	0	0	0	0	0	2	FT%	2-2	100%
1	13:43	4-6	0-1	2-2	0	4	4	2 4	10	0	2	0	1	0	3	4th FG%	4-7	57.1%
					2	0	2		0		0					3DT%	1.2	50.0%
		22-55	4-15	23-28	9	32	41	17 2	4 71	6	10	0	5	3	12	FT%	17-22	77.3%
_										Te	chn	ical	Foul	s::N	ONE	GM FG%	22-55	40.0%
																		26.7%
																3PT%	4-15	
																3PT% FT%	4-15 23-28	82.1%
	Pos	ord: 16	e /e =													FT%	23-28	82.1% ounds: 3, 1
_	Rec	ord: 16	-6 (6-5 3P	) FT	Rei	bour	nds	Foul	s I				Blo	cks		FT% Dead	23-28 Ball Rebo	ounds: 3, 1
Π,						bour		Foul		AS	то	ST	Blo	cks	+/-	FT% Dead	23-28 Ball Rebo	ounds: 3, 1
	Min	FG M-A	3P M-A	FT M-A	OR	DR 1	тот	PF F	TP	_		-	BS	ВА		FT% Dead Shooti	23-28 Ball Rebo ng By Pe 3-15	ounds: 3, 1 eriod 20.0%
F 2	Min 23:26	FG M-A 0-4	3P M-A 0-0	FT M-A 1-4	OR 4	DR 1	тот 10	PF F	TP	0	0	1	BS 0	BA 1	-9	FT% Dead	23-28 Ball Rebo	ounds: 3, 1
F 2	Min	FG M-A	3P M-A	FT M-A	OR	DR 1	тот	PF F	1 1 2 2	_		-	BS	ВА		FT% Dead Shooti 1st FG% 3PT%	23-28 Ball Rebo ng By Pe 3-15 1-5	eriod 20.0% 20.0%
F 2 C 1 G 3	Min 23:26 16:26	FG M-A 0-4 1-9	3P M-A 0-0 0-1	FT M-A 1-4 0-0	OR 4 1	DR 1	10 5	PF F	1 1 2 2 3 10	0	0	1 0	8S 0 2	BA 1 2	-9 -10	FT% Dead Shooti 1st FG% 3PT% FT% 2nd FG%	23-28 Ball Rebo ng By Pe 3-15 1-5 3-4 3-15	ounds: 3, 1 eriod 20.0% 20.0% 75% 20.0%
F 2 C 1 G 3 G 3	Min 23:26 16:26 35:30	FG M-A 0-4 1-9 3-10	3P M-A 0-0 0-1 2-7	FT M-A 1-4 0-0 2-2	OR 4 1 2	DR 1	10 5 3	PF FI 5 2 2 2 1 3	1 1 2 2 3 10 15	0 1 3	0 3	1 0 0	0 2 0	BA 1 2 1	-9 -10 -17	FT% Dead Shooti 1st FG% 3PT% FT%	23-28 Ball Rebo ng By Pe 3-15 1-5 3-4	ounds: 3, 1 eriod 20.0% 20.0% 75%
F 2 C 1 G 3 G 3 G 3	Min 23:26 16:26 35:30 34:29	FG M-A 0-4 1-9 3-10 4-11	3P M-A 0-0 0-1 2-7 2-5	FT M-A 1-4 0-0 2-2 5-6	OR 4 1 2	6 4 1	10 5 3 2	5 2 2 2 1 3 5 4	TP 2 1 2 2 3 10 4 15 5 19	0 1 3 0	0 3 1 0	1 0 0	0 2 0	1 2 1 0	-9 -10 -17 -3	FT% Dead Shooti 1st FG% 3PT% FT% 2nd FG% 3PT%	23-28 Ball Rebo ng By Pe 3-15 1-5 3-4 3-15 0-6	20.0% 20.0% 20.0% 75% 20.0% 0.0% 100%
F 2 C 1 G 3 G 3 G 3	Min 23:26 16:26 35:30 34:29 38:09	FG M-A 0-4 1-9 3-10 4-11 6-17	3P M-A 0-0 0-1 2-7 2-5 1-2	FT M-A 1-4 0-0 2-2 5-6 6-7	OR 4 1 2 1 1	DR 1 6 4 1 1 4	10 5 3 2 5	5 2 2 1 3 5 4 2 6	TP 2 1 2 2 3 10 15 19 8	0 1 3 0 2	0 3 1 0 2	1 0 0 0	0 2 0 0 0	1 2 1 0	-9 -10 -17 -3 -10	FT% Dead  Shooti 1st FG% 3PT% FT% 2nd FG% 3PT% FT% 3rd FG%	23-28 Ball Rebo 3-15 1-5 3-4 3-15 0-6 1-1 7-17	20.0% 20.0% 20.0% 75% 20.0% 0.0% 100% 41.2%
F 2 C 1 G 3 G 3 G 3	Min 23:26 16:26 35:30 34:29 38:09 27:28	FG M-A 0-4 1-9 3-10 4-11 6-17 4-7	3P M-A 0-0 0-1 2-7 2-5 1-2 0-1	FT M-A 1-4 0-0 2-2 5-6 6-7 0-0	OR 4 1 2 1 1 1 1	DR 1 6 4 1 1 4 4 4	10 5 3 2 5 5	PF FI 5 2 2 2 1 3 5 4 2 6 3 0	TP 2 1 2 2 3 10 4 15 6 19 8 4	0 1 3 0 2	0 3 1 0 2	1 0 0 0 0	0 2 0 0 0	BA 1 2 1 0 1 0 0	-9 -10 -17 -3 -10 -2	FT% Dead Shooti 1st FG% 3PT% FT% 2nd FG% 3PT% FT%	23-28 Ball Rebo 3-15 1-5 3-4 3-15 0-6 1-1	20.0% 20.0% 20.0% 75% 20.0% 0.0% 100%
F 2 C 1 G 3 G 3 G 3	Min 23:26 16:26 35:30 34:29 38:09 27:28 15:06	FG M-A 0-4 1-9 3-10 4-11 6-17 4-7 2-5	3P M-A 0-0 0-1 2-7 2-5 1-2 0-1 0-0	FT M-A 1-4 0-0 2-2 5-6 6-7 0-0 0-0	OR 4 1 2 1 1 1 2	DR 1 6 4 1 1 4 4 5	10 5 3 2 5 5 7	5 2 2 2 1 3 5 4 2 6 3 0 4 0	TP 2 1 2 2 3 10 4 15 6 19 8 4	0 1 3 0 2 1	0 3 1 0 2 1	1 0 0 0 0 0	0 2 0 0 0 0 1	BA 1 2 1 0 1 0 0 0	-9 -10 -17 -3 -10 -2 2	FT% Dead  Shooti 1st FG% 3PT% 2nd FG% 3PT% FT% 3rd FG% 3PT% 3rd FG% 3PT%	23-28 Ball Rebo 3-15 1-5 3-4 3-15 0-6 1-1 7-17 2-4	20.0% 20.0% 20.0% 75% 20.0% 0.0% 100% 41.2% 50.0%
F 2 C 1 G 3 G 3 G 3	Min 23:26 16:26 35:30 34:29 38:09 27:28 15:06 09:26	FG M-A 0-4 1-9 3-10 4-11 6-17 4-7 2-5 0-3	3P M-A 0-0 0-1 2-7 2-5 1-2 0-1 0-0 0-3	FT M-A 1-4 0-0 2-2 5-6 6-7 0-0 0-0	OR 4 1 2 1 1 2 0	DR 1 6 4 1 1 4 4 5 1	10 5 3 2 5 5 7 1	5 2 2 2 1 3 5 4 2 6 3 0 4 0	TP 2 1 2 2 3 10 4 15 6 19 8 4 0 0 0	0 1 3 0 2 1	0 3 1 0 2 1 1	1 0 0 0 0 0	0 2 0 0 0 0 1	BA 1 2 1 0 1 0 0 0	-9 -10 -17 -3 -10 -2 2	FT%  Dead  Shooti 1st FG% 3PT% 2nd FG% 3PT% FT% 3rd FG% 3PT% FT%	23-28 Ball Rebo ng By Pe 3-15 1-5 3-4 3-15 0-6 1-1 7-17 2-4 6-6 7-19	20.0% 20.0% 20.0% 75% 20.0% 100% 41.2% 50.0% 100% 36.8%
F 2 C 1 G 3 G 3 G 3	Min 23:26 16:26 35:30 34:29 38:09 27:28 15:06 09:26	FG M-A 0-4 1-9 3-10 4-11 6-17 4-7 2-5 0-3	3P M-A 0-0 0-1 2-7 2-5 1-2 0-1 0-0 0-3	FT M-A 1-4 0-0 2-2 5-6 6-7 0-0 0-0	OR 4 1 2 1 1 1 2 0 3	DR 1 6 4 1 1 4 4 5 1	10 5 3 2 5 5 7 1	PF FI 5 2 2 2 1 3 5 4 2 6 3 0 4 0 2 0	TP 2 1 2 2 3 10 4 15 6 19 8 4 0 0 0	0 1 3 0 2 1 0 0	0 3 1 0 2 1 1 0	1 0 0 0 0 0 2 0	8S 0 2 0 0 0 0 1 0	BA 1 2 1 0 1 0 0 0 0 5	-9 -10 -17 -3 -10 -2 2 -11	FT%  Dead  Shooti 1st FG% 3PT% FT%  2nd FG% 3PT% FT%  3rd FG% 3PT% FT% 4th FG%	23-28 Ball Rebo ng By Pe 3-15 1-5 3-4 3-15 0-6 1-1 7-17 2-4 6-6	20.0% 20.0% 75% 20.0% 100% 41.2% 50.0%
F 2 C 1 G 3 G 3 G 3	Min 23:26 16:26 35:30 34:29 38:09 27:28 15:06 09:26	FG M-A 0-4 1-9 3-10 4-11 6-17 4-7 2-5 0-3	3P M-A 0-0 0-1 2-7 2-5 1-2 0-1 0-0 0-3	FT M-A 1-4 0-0 2-2 5-6 6-7 0-0 0-0	OR 4 1 2 1 1 1 2 0 3	DR 1 6 4 1 1 4 4 5 1	10 5 3 2 5 5 7 1	PF FI 5 2 2 2 1 3 5 4 2 6 3 0 4 0 2 0	TP 2 1 2 2 3 10 4 15 6 19 8 4 0 0 0	0 1 3 0 2 1 0 0	0 3 1 0 2 1 1 0 0	1 0 0 0 0 0 2 0	8S 0 2 0 0 0 0 1 0	BA 1 2 1 0 1 0 0 0 0 5	-9 -10 -17 -3 -10 -2 2 -11	FT% Dead Shooti 1st FG% 3PT% FT% 2nd FG% 3PT% FT% 3rd FG% 3PT% 5PT% 4th FG% 3PT%	23-28 Ball Rebo ng By Pe 3-15 1-5 3-4 3-15 0-6 1-1 7-17 2-4 6-6 7-19 2-4	20.0% 20.0% 20.0% 75% 20.0% 100% 41.2% 50.0% 100% 36.8% 50.0%
F 2 C 1 G 3 G 3 G 3	Min 23:26 16:26 35:30 34:29 38:09 27:28 15:06 09:26	FG M-A 0-4 1-9 3-10 4-11 6-17 4-7 2-5 0-3	3P M-A 0-0 0-1 2-7 2-5 1-2 0-1 0-0 0-3	FT M-A 1-4 0-0 2-2 5-6 6-7 0-0 0-0	OR 4 1 2 1 1 1 2 0 3	DR 1 6 4 1 1 4 4 5 1	10 5 3 2 5 5 7 1	PF FI 5 2 2 2 1 3 5 4 2 6 3 0 4 0 2 0	TP 2 1 2 2 3 10 4 15 6 19 8 4 0 0 0	0 1 3 0 2 1 0 0	0 3 1 0 2 1 1 0 0	1 0 0 0 0 0 2 0	8S 0 2 0 0 0 0 1 0	BA 1 2 1 0 1 0 0 0 0 5	-9 -10 -17 -3 -10 -2 2 -11	FT% Dead  Shooti 1st FG% 3PT% FT% 2nd FG% 3PT% 5T% 3rd FG% 3PT% FT% 4th FG% 3PT% 5FT% 3PT% 5FT%	23-28 Ball Rebo ng By Pe 3-15 1-5 3-4 3-15 0-6 1-1 7-17 2-4 6-6 7-19 2-4 4-8	20.0% 20.0% 20.0% 75% 20.0% 0.0% 100% 41.2% 50.0% 50.0% 50.0%
F 2 C 1 G 3 G 3 G 3	Min 23:26 16:26 35:30 34:29 38:09 27:28 15:06 09:26	FG M-A 0-4 1-9 3-10 4-11 6-17 4-7 2-5 0-3	3P M-A 0-0 0-1 2-7 2-5 1-2 0-1 0-0 0-3	FT M-A 1-4 0-0 2-2 5-6 6-7 0-0 0-0	OR 4 1 2 1 1 1 2 0 3	DR 1 6 4 1 1 4 4 5 1	10 5 3 2 5 5 7 1	PF FI 5 2 2 2 1 3 5 4 2 6 3 0 4 0 2 0	TP 2 1 2 2 3 10 4 15 6 19 8 4 0 0 0	0 1 3 0 2 1 0 0	0 3 1 0 2 1 1 0 0	1 0 0 0 0 0 2 0	8S 0 2 0 0 0 0 1 0	BA 1 2 1 0 1 0 0 0 0 5	-9 -10 -17 -3 -10 -2 2 -11	FT% Dead Shooti 1st FG% 3PT% FT% 2nd FG% 3PT% FT% 3rd FG% 3PT% FT% 4th FG% 3PT% FT% GM FG%	23-28 Ball Rebo ng By Pe 3-15 1-5 3-4 3-15 0-6 1-1 7-17 2-4 6-6 7-19 2-4 4-8 20-66	20.0% 20.0% 20.0% 75% 20.0% 100% 41.2% 50.0% 100% 36.8% 50.0% 30.3%
F 2 C 1 G 3 G 3 G 3 2 1	Min 23:26 16:26 35:30 34:29 38:09 27:28 15:06 09:26	FG M-A 0-4 1-9 3-10 4-11 6-17 4-7 2-5 0-3 20-66	3P M-A 0-0 0-1 2-7 2-5 1-2 0-1 0-0 0-3	FT M-A 1-4 0-0 2-2 5-6 6-7 0-0 0-0	OR 4 1 2 1 1 1 2 0 3	DR 1 6 4 1 1 4 4 5 1	10 5 3 2 5 5 7 1	PF FI 5 2 2 2 1 3 5 4 2 6 3 0 4 0 2 0	TP 2 1 2 2 3 10 4 15 6 19 8 4 0 0 0	0 1 3 0 2 1 0 0	0 3 1 0 2 1 1 0 0	1 0 0 0 0 0 2 0	8S 0 2 0 0 0 0 1 0	BA 1 2 1 0 1 0 0 0 0 5	-9 -10 -17 -3 -10 -2 2 -11	FT% Dead Shootilat FG% 3PT% FT% 2nd FG% 3PT% FT% 3rd FG% 3PT% FT% 4th FG% 3PT% FT% GM FG% 3PT% FT%	23-28 Ball Rebo ng By Pe 3-15 1-5 3-4 3-15 0-6 1-1 7-17 2-4 6-6 7-19 2-4 4-8 20-66 5-19 14-19	20.0% 20.0% 20.0% 20.0% 75% 20.0% 100% 41.2% 50.0% 100% 36.8% 50.0% 30.3% 26.3%
F 2 C 1 G 3 G 3 G 3 E 1 D D D D D D D D D D D D D D D D D D	Min 23:26 16:26 35:30 34:29 38:09 27:28 15:06 09:26	FG M-A 0-4 1-9 3-10 4-11 6-17 4-7 2-5 0-3 20-66	3P M-A 0-0 0-1 2-7 2-5 1-2 0-1 0-0 0-3	FT M-A 1-4 0-0 2-2 5-6 6-7 0-0 0-0 0-0	OR 4 1 2 1 1 1 2 0 3 15	DR 1 6 4 1 1 4 4 5 1 0 26	10 5 3 2 5 5 7 1	PF FI 5 2 2 2 1 3 5 4 0 2 0 0 2 0 0 2 1 1 1 1 1 1 1 1 1 1 1 1	TP T	0 1 3 0 2 1 0 0	0 3 1 0 2 1 1 0 0 8	1 0 0 0 0 0 0 2 0	0 2 0 0 0 0 0 1 0	BA 1 2 1 0 0 0 0 5 s::No	-9 -10 -17 -3 -10 -2 2 -11	FT% Dead Shootilat FG% 3PT% FT% 2nd FG% 3PT% FT% 3rd FG% 3PT% FT% 4th FG% 3PT% FT% GM FG% 3PT% FT%	23-28 Ball Rebo ng By Pe 3-15 1-5 3-4 3-15 0-6 1-1 7-17 2-4 6-6 7-19 2-4 4-8 20-66 5-19 14-19	ounds: 3, 1  eriod  20.0%  20.0%  20.0%  75%  20.0%  100%  41.2%  50.0%  50.0%  50.0%  50.0%  50.0%  75.0%  73.7%
F 2 C 1 G 3 G 3 G 3 2 1 0 0 0 0 0 0 0 0 0 0 0 0 0 0 0 0 0 0	Min 23:26 16	FG M-A 0-4 1-9 3-10 4-11 6-17 4-7 2-5 0-3 20-66	3P M-A 0-0 0-1 2-7 2-5 1-2 0-1 0-0 0-3 5-19	FT M-A 1-4 0-0 2-2 5-6 6-7 0-0 0-0 0-0	OR 4 1 2 1 1 1 2 0 3 15	DR 1 6 4 1 1 1 4 4 5 1 0 26 ack 6	10 5 3 2 5 5 7 1 3 41	PF FI 5 2 2 2 1 3 5 4 0 2 0 0 2 0 0 2 1 1 1 1 1 1 1 1 1 1 1 1	TP T	0 1 3 0 2 1 0 0 7	0 3 1 0 2 1 1 0 0 8	1 0 0 0 0 0 0 2 0 0 ical	0 2 0 0 0 0 1 0 Scor	BA 1 2 1 0 0 0 0 5 s::No	-9 -10 -17 -3 -10 -2 2 -11	FT% Dead Shootilat FG% 3PT% FT% 2nd FG% 3PT% FT% 3rd FG% 3PT% FT% 4th FG% 3PT% FT% GM FG% 3PT% FT%	23-28 Ball Rebo ng By Pe 3-15 1-5 3-4 3-15 0-6 1-1 7-17 2-4 6-6 7-19 2-4 4-8 20-66 5-19 14-19	ounds: 3, 1  eriod  20.0%  20.0%  20.0%  75%  20.0%  100%  41.2%  50.0%  50.0%  50.0%  50.0%  50.0%  75.0%  73.7%
F 2 C 1 G 3 G 3 G 3 C 2 C 1 D 0 D 0 D 0 D 0 D 0 D 0 D 0 D 0 D 0 D	Min 23:26 16:26 35:30 34:29 38:09 27:28 15:06 09:26	FG M-A 0-4 1-9 3-10 4-11 6-17 4-7 2-5 0-3 20-66 Tu Tu Tu Tu Pe	3P M-A 0-0 0-1 2-7 2-5 1-2 0-1 0-0 0-3 5-19	FT M-A 1-4 0-0 2-2 5-6 6-7 0-0 0-0 14-19	OR 4 1 2 1 1 1 2 0 3 15	DR 1 6 4 1 1 4 4 5 1 0 26 ack 6 32	10 5 3 2 5 5 7 1 3 41	PF FI 5 2 2 2 2 1 3 5 4 4 0 2 0 2 4 1	TP T	0 1 3 0 2 1 0 0 7	0 3 1 0 2 1 1 0 0 8 echn	1 0 0 0 0 0 0 2 0 0 3 ical	85 0 2 0 0 0 0 0 1 0 3 Foul	BA 1 2 1 0 0 0 0 5 s::No	-9 -10 -17 -3 -10 -2 2 -11	FT% Dead Shootilat FG% 3PT% FT% 2nd FG% 3PT% FT% 3rd FG% 3PT% FT% 4th FG% 3PT% FT% GM FG% 3PT% FT%	23-28 Ball Rebo ng By Pe 3-15 1-5 3-4 3-15 0-6 1-1 7-17 2-4 6-6 7-19 2-4 4-8 20-66 5-19 14-19	ounds: 3, 1  eriod  20.0%  20.0%  20.0%  75%  20.0%  100%  41.2%  50.0%  50.0%  50.0%  50.0%  50.0%  75.0%  73.7%
F 2 C 1 G 3 G 3 G 3 2 1 0 0 0 0 0 0 0 0 0 0 0 0 0 0 0 0 0 0	Min 23:26 16	FG M-A 0-4 1-9 3-10 4-11 4-7 2-5 0-3 20-66 Tull 11) Tull 11 Pa	3P M-A 0-0 0-1 2-7 2-5 1-2 0-1 0-0 0-3 5-19	FT M-A 1-4 0-0 2-2 5-6 6-7 0-0 0-0 14-19 rrom ers	OR 4 1 2 1 1 1 2 0 3 15	DR 1 6 4 1 1 1 4 4 5 1 0 26 ack 6	10 5 3 2 5 5 7 1 3 41	PF FI 5 2 2 2 2 1 3 5 4 4 0 2 0 2 4 1	TP T	0 1 3 0 2 1 0 0 7	0 3 1 0 2 1 1 0 0 8	1 0 0 0 0 0 0 2 0 0 ical	0 2 0 0 0 0 1 0 Scor	BA 1 2 1 0 0 0 0 5 ss::No	-9 -10 -17 -3 -10 -2 2 -11	FT% Dead Shootilat FG% 3PT% FT% 2nd FG% 3PT% FT% 3rd FG% 3PT% FT% 4th FG% 3PT% FT% GM FG% 3PT% FT%	23-28 Ball Rebo ng By Pe 3-15 1-5 3-4 3-15 0-6 1-1 7-17 2-4 6-6 7-19 2-4 4-8 20-66 5-19 14-19	ounds: 3, 1  eriod  20.0%  20.0%  20.0%  75%  20.0%  100%  41.2%  50.0%  50.0%  50.0%  50.0%  50.0%  75.0%  73.7%
	F C G G G G G G G G G G G G G G G G G G	Min F 30:59 C 32:32 G 38:09 G 28:23	Min FG MA F 30:59 2-8 C 32:32 4-15 G 38:09 2-8 G 28:23 3-6 G 32:29 4-6 12:11 1-2 05:53 1-3 05:41 1-1 13:43 4-6	Min MA MA MA MA C MA C MA C MA C MA C MA C	Min 84 84 84 84 F 30:59 2-8 1-12 81:00 1 9:3	FG   SP   FG   Re   Re   Re   Re   Re   Re   Re   R	FG   SP   FT   Reboul   Man   Man   Man   Man   FS   1059   2-8   1-4   2-2   1   3   3   3   3   3   3   3   3   3	FG   3P   FR   Rebound   FR   Rebound   Rebo	FG   3P   FT   Rebounds   Foul	FG   3P   FT   Rebounds   Fouls   TP   F   90.90   2-8   1-4   2-2   1 -3   4   0   2   7   G   32-32   4-15   1-2   8-10   3   15   6   8   17   G   35.00   2-8   2-6   5-7   0   4   4   1   4   11   G   35.00   2-8   2-6   5-7   0   4   4   1   4   11   G   35.20   4-6   0-3   3   0   1   3   3   0   G   32-23   4-6   0-2   3-4   1   6   7   2   4   11   D   12-11   1-2   0   0-0   0   1   3   3   3   G   55.51   1-3   0-0   0-0   0   0   0   0   G   55.41   1-1   0-0   0-0   0   0   0   0   D   34.34   4-6   0-1   2-2   0   4   4   2   4   10   D   34.34   4-6   0-1   2-2   0   4   4   2   4   10   D   34.34   4-6   0-1   2-2   0   4   4   2   4   10   D   34.34   4-6   0-1   2-2   0   4   4   2   4   10   D   34.34   4-6   0-1   2-2   0   4   4   2   4   10   D   34.34   4-6   0-1   2-2   0   4   4   2   4   10   D   34.34   4-6   0-1   2-2   0   4   4   2   4   10   D   34.34   4-6   0-1   2-2   0   4   4   2   4   10   D   34.34   4-6   0-1   2-2   0   4   4   2   4   10   D   34.34   4-6   0-1   2-2   0   4   4   2   4   10   D   34.34   4-6   0-1   2-2   0   4   4   2   4   10   D   34.34   4-6   0-1   2-2   0   4   4   2   4   10   D   34.34   4-6   0-1   2-2   0   4   4   2   4   10   D   34.34   4-6   0-1   2-2   0   4   4   2   4   10   D   34.34   4-6   0-1   2-2   0   4   4   2   4   10   D   34.34   4-6   0-1   2-2   0   4   4   2   4   10   D   34.34   4-6   0-1   2-2   0   4   4   2   2   4   10   D   34.34   4-6   0-1   2-2   2   2   4   10   D   34.34   4-6   0-1   2-2   2   2   4   10   D   34.34   4-6   0-1   2-2   2   2   2   2   4   10   D   34.34   4-6   0-1   2-2   2   2   2   2   2   2   2   2	FG   3P   FT   Rebounds Fouls   TP   AS	FG   3P   FT   Rebounds   Fouts   TP   AS TO	Nin	FG 3P   FT   Rebounds   Fouls   TP   As TO ST   Blomman   Founds   Founds	Fig. 3P   FT   Rebounds Fouls   TP   AS   TO   ST   Bibs: same   F   20:59   2.8   1.4   2.2   1.3   4.0   2.5   7.   1.0   1.5   3.5	FG 3P   FT   Rebounds   Fouls   TP   AS   TO   ST   Blocks   F   1059   2.8   1.4   2.2   1.3   4.0   2.7   7.1   1.0   1.3   5.2   1.3   4.0   2.7   7.1   1.0   1.3   5.2   1.3   4.0   2.7   7.1   1.0   1.3   5.2   1.3   4.0   2.7   7.1   7.0   0.0   0.1   1.3   5.2   5.3	No.   Fo.   39   FT   Rebounds   Fouls   TP   AS   TO   ST   Blocks   AS   FT   For   FT   FT   TO   FT   FT   TO   TT   FT   TO   TT   FT   TO   TT   TT	FG   3P   FT   Rebounds   Fouls   To   As   To   ST   Blocks   F   St   ST   ST   ST   ST   ST   ST   ST

**GAME 23** 



# VIRGINIA TECH 72 NORTH CAROLINA 63

# CARMICHAEL ARENA - CHAPEL HILL, N.C. - FEB. 9, 2020 - ATTENDANCE: 2,536

The Virginia Tech women's basketball team earned a milestone win with a 72-63 victory on the road at Carmichael Arena Sunday afternoon behind a stellar defensive effort and clutch free throws from Dara Mabrey down the stretch.

The Hokies improved to 17-6 (7-5) on the season with the sweep of Carolina, setting the program mark for most ACC wins in the process.

The Hokies, who led by three at the half, went on a run thanks to the play of freshman center Elizabeth Kitley who finished the game with 17 points on 10 shots and pulled down five rebounds.

Tech used a 10-2 run to start the third quarter and earn some breathing room thanks to Kitley and Aisha Sheppard who combined to score all of Tech's points in the run.

The Tar Heels would answer back with an 11-2 run of their own to cut the lead to just a single point, but that was as close as they would come.

Guard Dara Mabrey, finished with a team-best 18 points in the game and helped close it out by going 12-12 from the free throw line, the second most free throws in an ACC game by a Virginia Tech player. She and her backcourt mate Sheppard, both threats from the outside, continued their climb up the all-time charts by making two and three triples respectively on the day.

Trinity Baptiste and Taja Cole each had eight rebounds, in the game and forward Lydia Rivers collected seven.

Carolina fell to 16-8 (7-6).

The Heels were led by Taylor Koenen's double-double with 19 points and 10 rebounds and center Janelle Bailey added 13 before fouling out with about five minutes to go in the game.

#### **INSIDE THE BOX SCORE**

Tech held the Heels to their lowest point total (63) and fewest 3-point field goals (1) Tech had a slight edge on the glass 45-44.

The Hokies had seven blocks in the game with three coming from center Alex Obouh Fegue.

Tech had 15 second chance points.

In the paint, the Hokies battled and outscored the Tar Heels 28-26.

#### **GAME NOTES**

Aisha Sheppard scored in double figures for the 21st time in 23 games this season with her 15 against North Carolina. She continues to lead the team at 15.8 points per game. Sheppard has hit a 3-pointer in 30 consecutive games, dating back to January 29, 2019, a school record. This afternoon she moved into second place all-time at Tech with 201 3-point field goals.

Tech used the same starting lineup for the 15th straight game – Cole, Mabrey, Sheppard, Rivers and Kitley.

Sophomore guard Dara Mabrey also moved up the charts Sunday afternoon, taking sole possession of eighth place all-time with her 140 made 3-pointers.

				Virg	Official Basketball <b>jinia Tech vs</b> 02/09/20 Carmichae	North	Car	olina							ame Time: 20 ame Duration:
Virginia Tech - 72 • 17-6	(7-5)				ı.										
## Plaver			Total		FT-FTA	Re	boun ⊯	ds Tot	PF	TP	Α	TO	Blk	Stl	Min
21 Lydia Rivers		F	2-8	0-1	0-0	3	4	7	3	4	1	0	2	2	22:48
33 Elizabeth Kitley		С	7-10		3-6	2	3	5	4	17	0	0	2	0	25:23
<ol><li>Aisha Sheppard</li></ol>	l	G	6-17	3-11	0-0	2	2	4	4	15	2	3	0	2	30:08
4 Dara Mabrey		G	2-9	2-7	12-12	0	3 7	3 8	2	18	2	0	0	0	39:03
5 Taja Cole 00 Trinity Baptiste		G	2-9	0-1 0-0	4-8 3-4	4	4	8	4	8	2	6	0	1	37:02 21:34
22 Cavla King			1-1	1-1	0-0	0	0	ő	1	3	0	2	0	ó	12:59
40 Alex Obouh Fed	ue		0-2	0-0	0-0	ő	3	3	2	õ	2	ō	3	ő	11:03
Team	,					2	5	7	_	-	_	1	-	-	
Totals			22-63	6-21	22-30	14	31	45	24	72	12	14	7	6	200:00
FG % 1st: 6-19 31.69								Game:							DeadBa
3PT% 1st: 2-6 33.39 FT% 1st: 3-4 75.09			40.0% 3 60.0% 3		5.0% 4th: 1 00.0% 4th: 13			Game: Game:		28.6 73.3					Rebound 4, 2
North Carolina - 63 • 16-	8 (7-6)				1										
## Player			Total FGFGA		FT-FTA	Re	boun ⊯	ds Tot	PF	TP	Α	ТО	Blk	Stl	Min
21 Malu Tshitenge		F	2-6	0-0	4-9	3	5	8	2	8	1	1	0	0	34:35
30 Janelle Bailey		C	6-15		1-1	0	6	6	5	13	3	4	1	1	34:16
1 Taylor Koenen		G	6-14		6-8	1	9	10	5	19	1	2	0	2	39:09
<ol> <li>Madinah Muham</li> <li>Shavla Bennett</li> </ol>	ımad	G	0-4 5-20	0-1 0-4	0-0 4-5	0	1	1 5	4	0 14	6	4	0	2	14:43 40:00
20 Leah Church		G	1-2	0-4	6-7	0	0	0	3	8	0	0	0	ó	15:41
32 Nia Daniel			0-0	0-0	0-0	ő	1	1	1	õ	ŏ	1	ő	ő	04:31
4 Kennady Tucke	r		0-1	0-0	1-2	3	2	5	3	1	ō	Ó	ō	2	17:05
Team						5	3	8				0			
Totals			20-62		22-32	13	31	44	25	63	11	14	1	8	200:00
FG % 1st: 6-16 37.59 3PT % 1st: 0-1 0.0% FT % 1st: 3-5 60.09	2nd:		33.3% 3		3.3% 4th: 3-1 1.0% 4th: 0- 5.0% 4th: 10-	6 0.0	0% G		20-62 1-11 22-32	32.39 9.1% 68.89					DeadBa Rebound 6, 0
Officials: Edward Sidlasky, Kati Technical fouls: Virginia Tech - Attendance: 2536				oker.											
Score by periods	1st	2nd	3rd 4	th Tota	ī				In	0		2nd	F	ast	
Virginia Tech	17	17	16 2	2 72	1				Pain	t T/	0 0	Chanc	e B	reak	Bench
North Carolina	15	16		6 63	1		VT		28	11	1	15		6	10
				- 1			UN	С	26	9		8		10	9
Last FG - VT 4th-0:19. UNC 4th Largest lead - VT by 11 4th - 0:1 VT led for 30:11. UNC led for 4:	19, UNC	by 5 1st ne was tie	- 8:33 ed for 05:39												- 7 times. iged - 3 times.

**GAME 24** 



# GEORGIA TECH (OT) ( VIRGINIA TECH (OT) (

# CASSELL COLISEUM • BLACKSBURG, VA • FEB. 12, 2020 • ATTENDANCE: 1,326

The Virginia Tech women's basketball team erased an eight-point Yellow Jacket lead in the second half and went on to claim a 64-61 victory in overtime Thursday night on Carilion Clinic Court at Cassell Coliseum. With the victory, the Hokies improve to 18-6 on the season and 8-5 in the ACC, tied for fourth in the league standings.

"Very good win for us," head coach Kenny Brooks stated in his postgame press conference. "I'm very excited for the kids. The big picture is that we are tied for fourth. I think we're one game behind Florida State. It's not about the NCAA Tournament. It's not about anything other than controlling our own destiny. We want to get the fourth spot. We're in position to do that if we just win. We don't need help from anyone else. Our thought process is we just take care of business one game at a time to try to get that fourth spot. Then everything else will take care of itself."

Georgia Tech fell to 16-9 (7-7).

After a slow opening quarter in terms of scoring, the Jackets took control of the game with a 10-0 run in the second behind consecutive buckets from Francesca Pan, Kierra Fletcher and Lorela Cubaj. The Hokies traded baskets until the halftime buzzer when Cayla King hit a shot from well beyond the arc that fell in to cut the Jackets' advantage to six points.

Coming out of the break, Virginia Tech went on an 11-2 run fueled by the long-range shooting of guards Aisha Sheppard and Dara Mabrey. Sheppard, the Hokies' leading scorer was held scoreless throughout the first half, but would respond with five triple and 17 points in the second to lead the team.

Georgia Tech held a five-point advantage after Lotta-Maj Lahtinen scored a layup with 1:31 on the clock, but that was all that the Jackets could muster as Elizabeth Kitley knocked down two big free throws and then the Hokies got the ball one more time to draw up a play. Out of the timeout, Sheppard was found on the wing by Kitley and the junior from Alexandria, Virginia drained it to tie the ballcame at 55, the score after regulation.

In the extra frame, Dara Mabrey scored the opening bucket, followed by five consecutive points from Sheppard and free throws would salt away the program's eighth ACC win. Forward Lydia Rivers nearly tallied a double-double with eight points and a team-best 13 rebounds and point guard Taja Cole came close to a triple-double again, finishing with eight points, eight rebounds and eight assists in the game.

The Yellow Jackets were led by 19 points from Pan and guard Fletcher registered a double-double with 17 points and 13 rebounds.

## **INSIDE THE BOX SCORE**

Virginia Tech won the battle in the paint 30-22.

The Hokies had 14 second chance points, the product of 10 offensive rebounds.

The Hokies forced 20 turnovers and turned those into 21 points on the other end of the floor. The Yellow Jackets were 3 of 10 from beyond the arc while the Hokies were 9 for 20.

NC	<b>744</b>						eor	gia 20 Ca	asketb Tech issel C i-20 Wo	at \	Virg	inia icksbu	Tec								Game Di Atten	ne: 12:00 A) uration: 1:5 dance: 1,32
Georg	gia Tech - 61		Re	cord: 16	-9 (7-7)												Offi	ials: D	lee Kan	tner, Pual	ani Spurio	ck, Saif Esh
				FG	3P	FT			ınds		uls	TP	AS	то	ST		cks	+/-			ng By P	eriod
	Name		Min	M-A	M-A	M-A			TOT	PF	FD					BS	BA		1 <sup>st</sup>	FG%	5-12	41.7%
4	Anne Francoise			0-0	0-0	0-0	0	1	1	0	0	0	0	0	0	1	0	-6		3PT% FT%	2-3 0-0	66.7%
13		F		3-9	0-0	0-0	1	9	10	3	2	6	1	4	2	1	0	-4				4.14
31	Lotta-Maj Lahtir Francesca Pan			4-9 7-18	1-3 0-5	0-0 5-5	0	4	4	3	2	9	2	3	2	0	0	-3	2 <sup>nc</sup>	FG%	6-13	46.2%
41	Kierra Fletcher	ı G	43:23	8-16	0-0	1-3	5	8	13	1	3	17	3	3	0	1	2	1		3PT% FT%	0-1 2-3	0.0% 66.7%
2	Jasmine Carso		14:12	3-16	2-2	0-0	0	5	5	1	0	8	0	6	0	0	0	3	Ш.			
20	Nerea Hermosa		22:13	1-2	0-0	0-0	2	2	4	3	0	2	0	1	1	2	0	-4	3ra	FG%	8-14	57.1%
	Kondalia Montg		00:55	0-0	0-0	0-0	0	0	0	0	0	0	0	0	0	0	0	-3		3PT% FT%	0-1 2-3	0.0% 66.7%
00	Daiiah Jeffersor		15:20	0-0	0-0	0-0	0	1	1	1	0	0	0	0	0	0	0	-2				0011110
Tear		"	10.20		00	100	0	0	0	÷	Ť	0	Ů	0	·	·		-	4111	FG%	4-13	30.8%
Tota				26-59	3-10	6-8	8	32	40	16	11	61	6	20	5	5	2	-3		3PT% FT%	1-4	25.0%
1018	113			20-33	3-10	0-0	O	JZ	40	10		01				_		ONE		FG%	3-7	42.9%
													٠,	ecnr	ııcaı	rou	IS::IN	ONE	:01	3PT%	0-1	0.0%
																				FT%	0-0	0.0%
																			OM	FG%	26-59	44 1%
																			Gir	3PT%	3-10	30.0%
																				01 170		
																				FT%	6-8	75.0%
																				FT% Dead	6-8 Ball Reb	75.0% ounds: 2. 0
/irgir	nia Tech - 64		Re	cord: 18	-6 (8-5)	,																75.0% ounds: 2, 0
				FG	3P	FT			unds		uls	тр	ΔS	то	ST		cks	±/-		Dead Shootin		ounds: 2, 0
NO.	Name		Min	FG M-A	3P M-A	M-A	OF	R DR	тот	PF	FD	TP	AS	то	ST	BS	ВА	+/-	1 <sup>St</sup>	Shootii FG%	Ball Reb ng By P 5-14	ounds: 2, 0 eriod 35.7%
<b>NO</b> .	Name Lydia Rivers	F	Min 31:58	FG M-A 4-5	3P M-A 0-0	M-A 0-0	OF 5	B DR	13	PF	FD 3	8	0	5	2	BS 0	BA O	12	1 <sup>st</sup>	Shootii FG% 3PT%	Ball Reb ng By P 5-14 1-3	ounds: 2, 0 eriod 35.7% 33.3%
NO. 21 33	Name Lydia Rivers Elizabeth Kitley	C	Min 31:58 32:06	FG M-A 4-5 5-11	3P M-A 0-0 0-0	M-A 0-0 4-7	0F	8 8 4	13 4	PF 1 2	FD 3 5	8	0 2	5	2	0 1	0 3	12		Shootii FG% 3PT% FT%	Ball Reb ng By P 5-14	ounds: 2, 0 eriod 35.7%
NO. 21 33 2	Name Lydia Rivers Elizabeth Kitley Aisha Sheppard	C d G	Min 31:58 32:06 42:42	FG M-A 4-5 5-11 5-15	3P M-A 0-0 0-0 5-9	M-A 0-0 4-7 2-2	0F 5 0	8 4 2	13 4 2	PF 1 2 1	3 5	8 14 17	0 2 2	5 1 2	2 1 0	0 1 0	0 3 2	12 1 0		Shootii FG% 3PT% FT%	Ball Reb ng By P 5-14 1-3 0-0 4-16	eriod 35.7% 33.3% 0% 25.0%
NO. 21 33 2 4	Name Lydia Rivers Elizabeth Kitley Aisha Sheppard Dara Mabrey	G G	Min 31:58 32:06 42:42 37:59	FG M-A 4-5 5-11 5-15 4-12	3P M-A 0-0 0-0 5-9 2-6	M-A 0-0 4-7 2-2 0-0	0F 5 0 0	8 4 2 2	13 4 2 3	1 2 1 3	3 5 1 2	8 14 17 10	0 2 2 0	5 1 2 3	2 1 0	0 1 0 0	0 3 2 0	12 1 0 0		Shootii FG% 3PT% FT% FG% 3PT%	Ball Reb ng By P 5-14 1-3 0-0 4-16 1-5	eriod 35.7% 33.3% 0% 25.0% 20.0%
NO. 21 33 2 4 5	Name Lydia Rivers Elizabeth Kitley Aisha Sheppard Dara Mabrey Taja Cole	C d G	Min 31:58 32:06 42:42 37:59 39:41	FG M-A 4-5 5-11 5-15 4-12 3-11	3P M-A 0-0 0-0 5-9 2-6 1-3	M-A 0-0 4-7 2-2 0-0 1-3	0F 5 0 0 1	8 B 4 2 2 7	13 4 2 3 8	1 2 1 3 2	3 5 1 2 4	8 14 17 10 8	0 2 2 0 8	5 1 2 3 4	2 1 0 1 3	0 1 0 0	0 3 2 0	12 1 0 0 4	2 <sup>nc</sup>	Shootii FG% 3PT% FT% FG% 3PT% FT%	Ball Reb 5-14 1-3 0-0 4-16 1-5 0-0	ounds: 2, 0 eriod 35.7% 33.3% 0% 25.0% 20.0% 0%
NO. 21 33 2 4 5	Name Lydia Rivers Elizabeth Kitley Aisha Sheppard Dara Mabrey Taja Cole Trinity Baptiste	G G	Min 31:58 32:06 42:42 37:59 39:41 23:12	FG M-A 4-5 5-11 5-15 4-12 3-11 2-6	3P M-A 0-0 0-0 5-9 2-6 1-3 0-0	M-A 0-0 4-7 2-2 0-0 1-3 0-0	0F 5 0 0 1 1	8 DR 8 4 2 2 7 0	13 4 2 3 8 1	1 2 1 3 2 2 2	3 5 1 2 4 0	8 14 17 10 8 4	0 2 2 0 8 0	5 1 2 3 4 2	2 1 0 1 3 0	0 1 0 0 1 0	0 3 2 0 0	12 1 0 0 4 -10	2 <sup>nc</sup>	Shootii FG% 3PT% FT% FG% 3PT% FT% FG%	Ball Reb 1-3 0-0 4-16 1-5 0-0 11-18	ounds: 2, 0 eriod 35.7% 33.3% 0% 25.0% 20.0% 0% 61.1%
NO. 21 33 2 4 5 0 22	Name Lydia Rivers Elizabeth Kitley Aisha Shepparc Dara Mabrey Taja Cole Trinity Baptiste Cayla King	G G	Min 31:58 32:06 42:42 37:59 39:41 23:12 14:38	FG M-A 4-5 5-11 5-15 4-12 3-11 2-6 1-2	3P M-A 0-0 0-0 5-9 2-6 1-3 0-0 1-2	M-A 0-0 4-7 2-2 0-0 1-3 0-0 0-0	0F 5 0 0 1 1 1	8 DR 8 4 2 2 7 0	13 4 2 3 8 1	1 2 1 3 2 2 0	3 5 1 2 4 0	8 14 17 10 8 4 3	0 2 2 0 8 0	5 1 2 3 4 2	2 1 0 1 3 0	0 1 0 0 1 0 0	BA 0 3 2 0 0 0 0 0 0	12 1 0 0 4 -10 5	2 <sup>nc</sup>	Shootii FG% 3PT% FT% FG% 3PT% FG% 3PT%	Ball Reb 1-3 0-0 4-16 1-5 0-0 11-18 5-5	ounds: 2, 0 eriod 35.7% 33.3% 0% 25.0% 20.0% 0% 61.1% 100.0%
NO. 21 33 2 4 5 0 22 40	Name Lydia Rivers Elizabeth Kitley Aisha Shepparc Dara Mabrey Taja Cole Trinity Baptiste Cayla King Alex Obouh Feg	G G	Min 31:58 32:06 42:42 37:59 39:41 23:12	FG M-A 4-5 5-11 5-15 4-12 3-11 2-6	3P M-A 0-0 0-0 5-9 2-6 1-3 0-0	M-A 0-0 4-7 2-2 0-0 1-3 0-0	0F 0 0 1 1 1 0 0	8 DR 4 2 2 7 0 0	13 4 2 3 8 1 0	1 2 1 3 2 2 2	3 5 1 2 4 0	8 14 17 10 8 4 3 0	0 2 2 0 8 0	5 1 2 3 4 2 0	2 1 0 1 3 0	0 1 0 0 1 0	0 3 2 0 0	12 1 0 0 4 -10	2 <sup>nc</sup>	Shootin FG% 3PT% FG% 3PT% FT% FG% 3PT% FG% 3PT% FF%	Ball Reb 1-3 0-0 4-16 1-5 0-0 11-18	ounds: 2, 0 eriod 35.7% 33.3% 0% 25.0% 20.0% 0% 61.1%
NO. 21 33 2 4 5 0 22 40 Tear	Name Lydia Rivers Elizabeth Kitley Aisha Shepparc Dara Mabrey Taja Cole Trinity Baptiste Cayla King Alex Obouh Feg	G G	Min 31:58 32:06 42:42 37:59 39:41 23:12 14:38	FG M-A 4-5 5-11 5-15 4-12 3-11 2-6 1-2 0-1	3P M-A 0-0 0-0 5-9 2-6 1-3 0-0 1-2 0-0	M-A 0-0 4-7 2-2 0-0 1-3 0-0 0-0	0F 5 0 0 1 1 1 0 0	8 4 2 2 7 0 0	13 4 2 3 8 1 0 0	1 2 1 3 2 2 0 0	5 1 2 4 0 1	8 14 17 10 8 4 3 0	0 2 2 0 8 0 0	5 1 2 3 4 2 0 0	2 1 0 1 3 0 0	0 1 0 0 1 0 0 0	0 3 2 0 0 0 0	12 1 0 0 4 -10 5 3	2 <sup>nc</sup>	Shootin FG% 3PT% FG% 3PT% FT% FG% 3PT% FT% FG%	Ball Reb ng By P 5-14 1-3 0-0 4-16 1-5 0-0 11-18 5-5 0-1 2-10	ounds: 2, 0 eriod 35.7% 33.3% 0% 25.0% 20.0% 61.1% 100.0% 0% 20.0%
NO. 21 33 2 4 5 0 22 40	Name Lydia Rivers Elizabeth Kitley Aisha Shepparc Dara Mabrey Taja Cole Trinity Baptiste Cayla King Alex Obouh Feg	G G	Min 31:58 32:06 42:42 37:59 39:41 23:12 14:38	FG M-A 4-5 5-11 5-15 4-12 3-11 2-6 1-2	3P M-A 0-0 0-0 5-9 2-6 1-3 0-0 1-2	M-A 0-0 4-7 2-2 0-0 1-3 0-0 0-0	0F 5 0 0 1 1 1 0 0	8 4 2 2 7 0 0	13 4 2 3 8 1 0 0	1 2 1 3 2 2 0 0	3 5 1 2 4 0	8 14 17 10 8 4 3 0	0 2 2 0 8 0 0 0	5 1 2 3 4 2 0 0 0	2 1 0 1 3 0 0 0	0 1 0 0 1 0 0 0	0 3 2 0 0 0 0 0	12 1 0 0 4 -10 5 3	2 <sup>nc</sup> 3 <sup>rd</sup>	Shootii FG% 3PT% FT% FG% 3PT% FT% FG% 3PT% FT% FG% 3PT%	Ball Reb ng By P 5-14 1-3 0-0 4-16 1-5 0-0 11-18 5-5 0-1 2-10 1-4	ounds: 2, 0 eriod 35.7% 33.3% 0% 25.0% 20.0% 61.1% 100.0% 20.0% 20.0% 25.0%
NO. 21 33 2 4 5 0 22 40 Tear	Name Lydia Rivers Elizabeth Kitley Aisha Shepparc Dara Mabrey Taja Cole Trinity Baptiste Cayla King Alex Obouh Feg	G G	Min 31:58 32:06 42:42 37:59 39:41 23:12 14:38	FG M-A 4-5 5-11 5-15 4-12 3-11 2-6 1-2 0-1	3P M-A 0-0 0-0 5-9 2-6 1-3 0-0 1-2 0-0	M-A 0-0 4-7 2-2 0-0 1-3 0-0 0-0	0F 5 0 0 1 1 1 0 0	8 4 2 2 7 0 0	13 4 2 3 8 1 0 0	1 2 1 3 2 2 0 0	5 1 2 4 0 1	8 14 17 10 8 4 3 0	0 2 2 0 8 0 0 0	5 1 2 3 4 2 0 0 0	2 1 0 1 3 0 0 0	0 1 0 0 1 0 0 0	0 3 2 0 0 0 0 0	12 1 0 0 4 -10 5 3	2 <sup>nc</sup> 3 <sup>rd</sup>	Shootii FG% 3PT% FT% FG% 3PT% FT% FG% 3PT% FG% 3PT% FG% 3PT% FG%	Ball Reb  5-14  1-3  0-0  4-16  1-5  0-0  11-18  5-5  0-1  2-10  1-4  3-5	ounds: 2, 0 eriod 35.7% 33.3% 0% 25.0% 20.0% 61.1% 100.0% 0% 20.0% 25.0% 60%
NO. 21 33 2 4 5 0 22 40 Tear	Name Lydia Rivers Elizabeth Kitley Aisha Shepparc Dara Mabrey Taja Cole Trinity Baptiste Cayla King Alex Obouh Feg	G G	Min 31:58 32:06 42:42 37:59 39:41 23:12 14:38	FG M-A 4-5 5-11 5-15 4-12 3-11 2-6 1-2 0-1	3P M-A 0-0 0-0 5-9 2-6 1-3 0-0 1-2 0-0	M-A 0-0 4-7 2-2 0-0 1-3 0-0 0-0	0F 5 0 0 1 1 1 0 0	8 4 2 2 7 0 0	13 4 2 3 8 1 0 0	1 2 1 3 2 2 0 0	5 1 2 4 0 1	8 14 17 10 8 4 3 0	0 2 2 0 8 0 0 0	5 1 2 3 4 2 0 0 0	2 1 0 1 3 0 0 0	0 1 0 0 1 0 0 0	0 3 2 0 0 0 0 0	12 1 0 0 4 -10 5 3	2 <sup>nc</sup> 3 <sup>rd</sup>	Shootii FG% 3PT% FT% FG% 3PT% FG% 3PT% FG% 3PT% FG% 3PT% FG%	Ball Reb  1-3 1-3 0-0 4-16 1-5 0-0 11-18 5-5 0-1 2-10 1-4 3-5 2-5	ounds: 2, 0 eriod 35.7% 33.3% 0% 25.0% 20.0% 61.1% 100.0% 20.0% 25.0% 40.0%
NO. 21 33 2 4 5 0 22 40 Tear	Name Lydia Rivers Elizabeth Kitley Aisha Shepparc Dara Mabrey Taja Cole Trinity Baptiste Cayla King Alex Obouh Feg	G G	Min 31:58 32:06 42:42 37:59 39:41 23:12 14:38	FG M-A 4-5 5-11 5-15 4-12 3-11 2-6 1-2 0-1	3P M-A 0-0 0-0 5-9 2-6 1-3 0-0 1-2 0-0	M-A 0-0 4-7 2-2 0-0 1-3 0-0 0-0	0F 5 0 0 1 1 1 0 0	8 4 2 2 7 0 0	13 4 2 3 8 1 0 0	1 2 1 3 2 2 0 0	5 1 2 4 0 1	8 14 17 10 8 4 3 0	0 2 2 0 8 0 0 0	5 1 2 3 4 2 0 0 0	2 1 0 1 3 0 0 0	0 1 0 0 1 0 0 0	0 3 2 0 0 0 0 0	12 1 0 0 4 -10 5 3	2 <sup>nc</sup> 3 <sup>rd</sup>	Shootii FG% 3PT% FT% FG% 3PT% FG% 3PT% FG% 3PT% FG% 3PT%	Ball Reb  1-3 1-3 0-0 4-16 1-5 0-0 11-18 5-5 0-1 2-10 1-4 3-5 2-5 1-3	ounds: 2, 0 eriod 35.7% 33.3% 0% 25.0% 20.0% 61.1% 100.0% 0% 20.0% 40.0% 33.3%
NO. 21 33 2 4 5 0 22 40 Tear	Name Lydia Rivers Elizabeth Kitley Aisha Shepparc Dara Mabrey Taja Cole Trinity Baptiste Cayla King Alex Obouh Feg	G G	Min 31:58 32:06 42:42 37:59 39:41 23:12 14:38	FG M-A 4-5 5-11 5-15 4-12 3-11 2-6 1-2 0-1	3P M-A 0-0 0-0 5-9 2-6 1-3 0-0 1-2 0-0	M-A 0-0 4-7 2-2 0-0 1-3 0-0 0-0	0F 5 0 0 1 1 1 0 0	8 4 2 2 7 0 0	13 4 2 3 8 1 0 0	1 2 1 3 2 2 0 0	5 1 2 4 0 1	8 14 17 10 8 4 3 0	0 2 2 0 8 0 0 0	5 1 2 3 4 2 0 0 0	2 1 0 1 3 0 0 0	0 1 0 0 1 0 0 0	0 3 2 0 0 0 0 0	12 1 0 0 4 -10 5 3	2 <sup>nd</sup> 3 <sup>rd</sup> 4 <sup>th</sup>	Shootin FG% 3PT% FT% FG% 3PT% FT% FG% 3PT% FG% 3PT% FG% 3PT% FG% 3PT% FG%	Ball Reb  1-3 0-0 4-16 1-5 0-0 11-18 5-5 0-1 2-10 1-4 3-5 2-5 1-3 4-6	ounds: 2, 0 eriod 35.7% 33.3% 0% 25.0% 20.0% 61.1% 100.0% 0% 20.0% 60.0% 40.0% 33.3% 66.7%
NO. 21 33 2 4 5 0 22 40 Tear	Name Lydia Rivers Elizabeth Kitley Aisha Shepparc Dara Mabrey Taja Cole Trinity Baptiste Cayla King Alex Obouh Feg	G G	Min 31:58 32:06 42:42 37:59 39:41 23:12 14:38	FG M-A 4-5 5-11 5-15 4-12 3-11 2-6 1-2 0-1	3P M-A 0-0 0-0 5-9 2-6 1-3 0-0 1-2 0-0	M-A 0-0 4-7 2-2 0-0 1-3 0-0 0-0	0F 5 0 0 1 1 1 0 0	8 4 2 2 7 0 0	13 4 2 3 8 1 0 0	1 2 1 3 2 2 0 0	5 1 2 4 0 1	8 14 17 10 8 4 3 0	0 2 2 0 8 0 0 0	5 1 2 3 4 2 0 0 0	2 1 0 1 3 0 0 0	0 1 0 0 1 0 0 0	0 3 2 0 0 0 0 0	12 1 0 0 4 -10 5 3	2 <sup>nd</sup> 3 <sup>rd</sup> 4 <sup>th</sup>	Dead   Shootin   FG%   3PT%   4PT%   4PT%	Ball Reb  ng By P  5-14  1-3  0-0  4-16  1-5  0-0  11-18  5-5  0-1  2-10  1-4  3-5  2-5  1-3  4-6  24-63	eriod 35.7% 33.3% 0% 25.0% 20.0% 61.1% 100.0% 20.0% 40.0% 33.3% 66.7% 38.1%
NO. 21 33 2 4 5 0 22 40 Tear	Name Lydia Rivers Elizabeth Kitley Aisha Shepparc Dara Mabrey Taja Cole Trinity Baptiste Cayla King Alex Obouh Feg	G G	Min 31:58 32:06 42:42 37:59 39:41 23:12 14:38	FG M-A 4-5 5-11 5-15 4-12 3-11 2-6 1-2 0-1	3P M-A 0-0 0-0 5-9 2-6 1-3 0-0 1-2 0-0	M-A 0-0 4-7 2-2 0-0 1-3 0-0 0-0	0F 5 0 0 1 1 1 0 0	8 4 2 2 7 0 0	13 4 2 3 8 1 0 0	1 2 1 3 2 2 0 0	5 1 2 4 0 1	8 14 17 10 8 4 3 0	0 2 2 0 8 0 0 0	5 1 2 3 4 2 0 0 0	2 1 0 1 3 0 0 0	0 1 0 0 1 0 0 0	0 3 2 0 0 0 0 0	12 1 0 0 4 -10 5 3	2 <sup>nd</sup> 3 <sup>rd</sup> 4 <sup>th</sup>	Dead Shootii FG% 3PT% FT% FG% 3PT% FF% FG% 3PT% FF% FF% FF% SPT% FF% FF% FG% 3PT% FF% FF% FF%	Ball Reb  ng By P  5-14  1-3  0-0  4-16  1-5  0-0  11-18  5-5  0-1  2-10  1-4  3-5  2-5  1-3  4-6  24-63  9-20	eriod 35.7% 33.3% 0% 25.0% 20.0% 61.1% 100.0% 20.0% 25.0% 40.0% 33.3% 66.7% 38.1% 45.0%
NO. 21 33 2 4 5 0 22 40 Tear	Name Lydia Rivers Elizabeth Kitley Aisha Shepparc Dara Mabrey Taja Cole Trinity Baptiste Cayla King Alex Obouh Feg	G G	Min 31:58 32:06 42:42 37:59 39:41 23:12 14:38	FG M-A 4-5 5-11 5-15 4-12 3-11 2-6 1-2 0-1	3P M-A 0-0 0-0 5-9 2-6 1-3 0-0 1-2 0-0	M-A 0-0 4-7 2-2 0-0 1-3 0-0 0-0	0F 5 0 0 1 1 1 0 0	8 4 2 2 7 0 0	13 4 2 3 8 1 0 0	1 2 1 3 2 2 0 0	5 1 2 4 0 1	8 14 17 10 8 4 3 0	0 2 2 0 8 0 0 0	5 1 2 3 4 2 0 0 0	2 1 0 1 3 0 0 0	0 1 0 0 1 0 0 0	0 3 2 0 0 0 0 0	12 1 0 0 4 -10 5 3	2 <sup>nd</sup> 3 <sup>rd</sup> 4 <sup>th</sup>	Dead  Shootil FG% 3PT% FT% SPT% FG% 3PT% FG% 3PT% FT% FG% 3PT% FG% 3PT% FG% 3PT% FG% 3PT% FF% FF% FF% FF%	Ball Reb  5-14 1-3 0-0 4-16 1-5 0-0 11-18 5-5 0-1 2-10 1-4 3-5 2-5 1-3 4-6 24-63 9-20 7-12	eriod 35.7% 0% 25.0% (1% 100.0% 0% 20.0% 40.0% 33.3% 66.7% 38.1% 45.0% 58.3%
NO. 21 33 2 4 5 0 22 40 Tear	Name Lydia Rivers Elizabeth Kitley Aisha Shepparc Dara Mabrey Taja Cole Trinity Baptiste Cayla King Alex Obouh Feg	C C C C C C C C C C C C C C C C C C C	Min 31:58 32:06 42:42 37:59 39:41 23:12 14:38 02:44	FG M-A 4-5 5-11 5-15 4-12 3-11 2-6 1-2 0-1	3P M-A 0-0 0-0 5-9 2-6 1-3 0-0 1-2 0-0	M-A 0-0 4-7 2-2 0-0 1-3 0-0 0-0	0F 5 0 0 1 1 1 0 0	8 4 2 2 7 0 0	13 4 2 3 8 1 0 0	1 2 1 3 2 2 0 0	5 1 2 4 0 1	8 14 17 10 8 4 3 0	0 2 2 0 8 0 0 0	5 1 2 3 4 2 0 0 0	2 1 0 1 3 0 0 0	0 1 0 0 1 0 0 0	0 3 2 0 0 0 0 0	12 1 0 0 4 -10 5 3	2 <sup>nd</sup> 3 <sup>rd</sup> 4 <sup>th</sup>	Dead  Shootil FG% 3PT% FT% SPT% FG% 3PT% FG% 3PT% FT% FG% 3PT% FG% 3PT% FG% 3PT% FG% 3PT% FF% FF% FF% FF%	Ball Reb  5-14 1-3 0-0 4-16 1-5 0-0 11-18 5-5 0-1 2-10 1-4 3-5 2-5 1-3 4-6 24-63 9-20 7-12	eriod 35.7% 33.3% 0% 25.0% 20.0% 61.1% 100.0% 20.0% 25.0% 40.0% 33.3% 66.7% 38.1% 45.0%
NO. 21 33 2 4 5 0 22 40 Tear	Name Lydia Rivers Lydia Rivers Elizabeth Visa Alsha Sheppar Alsha Sheppar Taja Cole Trinity Baptiste Cayla King Alex Obouh Fer Is	d G G G	Min 31:58 32:06 42:42 37:59 39:41 23:12 14:38 02:44	FG M-A 4-5 5-11 5-15 4-12 3-11 2-6 1-2 0-1 24-63	3P M-A 0-0 0-0 5-9 2-6 1-3 0-0 1-2 0-0	M-A 0-0 4-7 2-2 0-0 1-3 0-0 0-0	OFF 5 0 0 0 1 1 1 1 0 0 0 2 2 1 1 0	8 4 2 2 7 0 0	13 4 2 3 8 1 0 0	1 2 1 3 2 2 0 0	5 1 2 4 0 1 0	8 14 17 10 8 4 3 0	0 2 2 0 8 0 0 0	5 1 2 3 4 2 0 0 0 0 17	2 1 0 1 3 0 0 0 7	8S 0 1 0 0 0 1 0 0 0 0 PFour	BA 0 3 2 0 0 0 0 0 0 5 1s::N	12 1 0 0 4 -10 5 3	2 <sup>nd</sup> 3 <sup>rd</sup> 4 <sup>th</sup>	Dead  Shootil FG% 3PT% FT% SPT% FG% 3PT% FG% 3PT% FT% FG% 3PT% FG% 3PT% FG% 3PT% FG% 3PT% FF% FF% FF% FF%	Ball Reb  5-14 1-3 0-0 4-16 1-5 0-0 11-18 5-5 0-1 2-10 1-4 3-5 2-5 1-3 4-6 24-63 9-20 7-12	eriod 35.7% 0% 25.0% (1% 100.0% 0% 20.0% 40.0% 33.3% 66.7% 38.1% 45.0% 58.3%
NO. 21 33 2 4 5 0 22 40 Tear Tota	Name Lydia Rivers Lydia Rivers Elizabeth Visa Alsha Sheppar Dara Mabra Taja Cole Trininy Baptiste Cayla King Alse Obouh Fer Ill Iss	G G G G G G G G G G G G G G G G G G G	Min 31:58 32:06 42:42 37:59 39:41 23:12 14:38 02:44 Hoki 7 (1 <sup>st</sup> O'	FG M-A 4-5 5-11 5-15 4-12 3-11 2-6 1-2 0-1 24-63	3P M-A 0-0 0-0 5-9 2-6 1-3 0-0 1-2 0-0	M-A 0-0 4-7 2-2 0-0 1-3 0-0 0-0 7-12	OF 5 0 0 0 1 1 1 1 0 0 0 2 2 1 1 1 1 1 1 1 1	8 4 2 2 7 0 0	13 4 2 3 8 1 0 0 4 4 1 3 8 1 0 0 4 1 3 1 3 1 3 1 3 1 3 1 3 1 1 1 1 1 1 1	PF 1 2 1 3 2 2 0 0 0 111	3 5 1 2 4 0 1 0 16	8 14 17 10 8 4 3 0	0 2 2 0 8 0 0 0	5 1 2 3 4 2 0 0 0 17 echr	2 1 0 1 3 0 0 0 7	8S 0 1 0 0 0 1 0 0 0 0 0 Four	BA 0 3 2 0 0 0 0 0 0 5 1s::N	12 1 0 0 4 -10 5 3 3 ONE	2 <sup>nd</sup> 3 <sup>rd</sup> 4 <sup>th</sup>	Dead  Shootil FG% 3PT% FT% SPT% FG% 3PT% FG% 3PT% FT% FG% 3PT% FG% 3PT% FG% 3PT% FG% 3PT% FF% FF% FF% FF%	Ball Reb  5-14 1-3 0-0 4-16 1-5 0-0 11-18 5-5 0-1 2-10 1-4 3-5 2-5 1-3 4-6 24-63 9-20 7-12	eriod 35.7% 0% 25.0% (1% 100.0% 0% 20.0% 40.0% 33.3% 66.7% 38.1% 45.0% 58.3%
NO. 21 33 2 4 5 0 22 40 Tear Tota	Name Lydia Rivers Lydia Rivers Elizabeth Visa Alsha Sheppar Dara Mabra Taja Cole Trininy Baptiste Cayla King Alse Obouh Fer Ill Iss	G G G G G G G G G G G G G G G G G G G	Min 31:58 32:06 42:42 37:59 39:41 23:12 14:38 02:44	FG M-A 4-5 5-11 5-15 4-12 3-11 2-6 1-2 0-1 24-63	3P M-A 0-0 0-0 5-9 2-6 1-3 0-0 1-2 0-0 9-20	M-A 0-0 4-7 2-2 0-0 1-3 0-0 0-0 7-12	OF 5 0 0 0 1 1 1 1 0 0 0 2 2 1 1 1 1 1 1 1 1	8 4 2 2 7 0 0	13 4 2 3 8 1 0 0 4 4 i 35	PF 1 2 1 3 2 2 0 0 0 111	3 5 1 2 4 0 1 0 16 Kies 1	8 14 17 10 8 4 3 0 0 64	0 2 2 0 8 0 0 0	5 1 2 3 4 2 0 0 0 17 rechr	2 1 0 1 3 0 0 0 7 nical	85 0 1 0 0 1 0 0 0 0 2 Fou	BA 0 3 2 0 0 0 0 0 0 0 5 1s::N	12 1 0 0 4 -10 5 3 3 ONE	2nd 3rd 4th :OT	Dead  Shootil FG% 3PT% FT% SPT% FG% 3PT% FG% 3PT% FT% FG% 3PT% FG% 3PT% FG% 3PT% FG% 3PT% FF% FF% FF% FF%	Ball Reb  5-14 1-3 0-0 4-16 1-5 0-0 11-18 5-5 0-1 2-10 1-4 3-5 2-5 1-3 4-6 24-63 9-20 7-12	eriod 35.7% 0% 25.0% (1% 100.0% 0% 20.0% 40.0% 33.3% 66.7% 38.1% 45.0% 58.3%
NO. 21 33 2 4 5 0 22 40 Tear Tota	Name Lydia Rivers Lydia Rivers Elizabeth Visa Alsha Sheppar Dara Mabra Taja Cole Trininy Baptiste Cayla King Alse Obouh Fer Ill Iss	G G G G G G G G G G G G G G G G G G G	Min 31:58 32:06 42:42 37:59 39:41 23:12 14:38 02:44 Hoki	FG M-A 4-5 5-11 5-15 4-12 3-11 2-6 1-2 0-1 24-63	3P M-A 0-0 0-0 5-9 2-6 1-3 0-0 1-2 0-0 9-20	M-A 0-0 4-7 2-2 0-0 1-3 0-0 0-0 7-12	0F 5 0 0 1 1 1 1 0 0 0 2 2 1 10 0 m s	8 8 4 2 2 7 0 0 0 0 25 D 25	13 4 2 3 8 1 0 0 4 4 1 35	PF 1 2 1 3 2 2 0 0 0 111	5 1 2 4 0 1 0 16 16 16 16 16 16 16 16 16 16 16 16 16	8 14 17 10 8 4 3 0 0 64	0 2 2 0 8 0 0 0	5 1 2 3 4 2 0 0 0 17 echr	2 1 0 1 3 0 0 0 7	8S 0 1 0 0 0 1 0 0 0 0 0 Four	BA 0 3 2 0 0 0 0 0 0 5 Is::N	12 1 0 0 4 -10 5 3 3 ONE	2 <sup>nc</sup> 3 <sup>rd</sup> 4 <sup>th</sup> :O1	Dead  Shootil FG% 3PT% FT% SPT% FG% 3PT% FG% 3PT% FT% FG% 3PT% FG% 3PT% FG% 3PT% FG% 3PT% FF% FF% FF% FF%	Ball Reb  5-14 1-3 0-0 4-16 1-5 0-0 11-18 5-5 0-1 2-10 1-4 3-5 2-5 1-3 4-6 24-63 9-20 7-12	eriod 35.7% 0% 25.0% (1% 100.0% 0% 20.0% 40.0% 33.3% 66.7% 38.1% 45.0% 58.3%
NO. 21 33 2 4 5 0 22 40 Tear Total	Name Lydia Rivers Elizabeth Ritley Elizabeth Ritley Alsha Shappara Dara Mabrey Taja Cole Trinity Baptiste Cayla King Alex Obouh Feq Isl Isl Scoring Run   1	GT 9 (2rd 2:37) 0(2rd 2:37) 0(2rd 2:37) 1	Min 31:58 32:06 42:42 37:59 39:41 23:12 14:38 02:44 Hok: 7 (1st O' 22(1st O' 22)	FG M-A 4-5 5-11 5-15 4-12 3-11 2-6 1-2 0-1 24-63	3P M-A 0-0 0-0 5-9 2-6 1-3 0-0 1-2 0-0 9-20	M-A 0-0 4-7 2-2 0-0 1-3 0-0 0-0 0-0 7-12	5 0 0 1 1 1 1 0 0 2 2 1 1 0 Char	8 8 4 2 2 7 0 0 0 0 25 D 25	13 4 2 3 8 1 0 0 4 4 3 3 5 GT	PF 1 2 1 3 2 2 0 0 0 111 111 Hold 2 3 3	5 1 2 4 0 1 0 16 16 16 16 16 16 16 16 16 16 16 16 16	8 14 17 10 8 4 3 0 0 64	0 2 2 0 8 0 0 0	5 1 2 3 4 2 0 0 0 17 rechr	2 1 0 1 3 0 0 0 7 nical	85 0 1 0 0 1 0 0 0 0 2 Fou	BA 0 3 2 0 0 0 0 0 0 0 5 1s::N	12 1 0 0 4 -10 5 3 3 ONE	2nd 3rd 4th :OT	Dead  Shootil FG% 3PT% FT% SPT% FG% 3PT% FG% 3PT% FT% FG% 3PT% FG% 3PT% FG% 3PT% FG% 3PT% FF% FF% FF% FF%	Ball Reb  5-14 1-3 0-0 4-16 1-5 0-0 11-18 5-5 0-1 2-10 1-4 3-5 2-5 1-3 4-6 24-63 9-20 7-12	eriod 35.7% 33.3% 0% 25.0% 61.1% 100.0% 20.0% 40.0% 33.3% 66.7% 38.1% 45.0% 58.3%



# VIRGINIA TECH WAKE FOREST

73

# LJVM COLISEUM • WINSTON-SALEM, NC • FEB. 16, 2020 • ATTENDANCE: 1,509

Freshman Elizabeth Kitley and graduate student Taja Cole combined to score 41 points Sunday afternoon at LIVM Coliseum as the Virginia Tech women's basketball program won its third consecutive game 73-62 over Wake Forest. The win takes the Hokies' record to 19-6 and 9-5 in the ACC.

Wake Forest fell to 13-13 (6-9).

Kitley scored the game's opening basket and would go on to score seven points in the first quarter as she asserted herself on the block all afternoon. After Aisha Sheppard and Dara Mabrey both connected on 3-point baskets before the media timeout, Virginia Tech took hold of a lead that the Hokies would not relinquish en route to their record ninth ACC victory. The Summerfield, North Carolina native finished the game with 21 and pulled down 14 rebounds tying her career-high.

Point guard Taja Cole nearly had a double-double in the game as she got her teammates involved early on, registering nine assists and later took advantage of her athleticism to get to the rim, scoring 20 points on 9 of 16 shooting.

Junior guard Dara Mabrey also connected on four 3-pointers Sunday afternoon, breaking out of a mini slump, scoring 14 points.

Wake Forest cut the lead to six with just under eight minutes to play in the game, but that would be as close as they would come as Tech went on a 9-0 run to extend the lead.

The Deacons were led in scoring by guard Ivana Raca's 24 points. She was held in check from the floor going 7 for 18, but she did her damage at the free throw line where she was 8 of 10.

Forward Alex Sharp had a team-best eight rebounds.

Tech moved into a three-way tie for third place in the ACC with the results of Sunday's games, ahead of a trip to Notre Dame on Thursday night on ACC Network.

#### **INSIDE THE BOX SCORE**

Points in the paint were nearly even with the Hokies scoring 40 and the Demon Deacons getting 38.

Second chance points and points off turnovers were identical with both squads getting 12 and 13 respectively in each category.

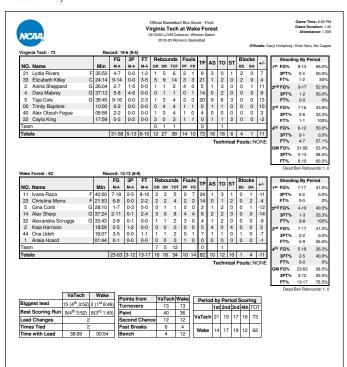
Tech held an edge on the glass 39-34.

The Hokies led for 38 minutes.

## GAME NOTES

Aisha Sheppard was held below 10 points for just the third time this season with her five against the Demon Deacons. She continues to lead the team at 15.4 points per game. Sheppard has hit a 3-pointer in 32 consecutive games, dating back to January 29, 2019, a school record. After climbing to second place all-time at Virginia Tech in 3's last week, she added one more to her tally which now stands at 207.

Tech used the same starting lineup for the 18th straight game – Cole, Mabrey, Sheppard, Rivers and Kitlev.





# NOTRE DAME VIRGINIA TECH

62

# PURCELL PAVILION - SOUTH BEND, IND - FEB. 20, 2020 - ATTENDANCE: 7,401

The Virginia Tech women's basketball team secured a 68-62 victory at Purcell Pavilio - the program's first, behind another stellar performance from freshman Elizabeth Kitley who recorded a double-double with 19 points and 10 rebounds Thursday night.

With the win, Virginia Tech moves to 20-6 (10-5) ahead of Sunday's Senior Day clash with rival Virginia.

Kitley, the reigning ACC Freshman of the Week took over the game down the stretch receiving the ball in the post, often into a double team and turning her shoulder to elevate to the rim. She also stepped outside and knocked down several jumpers.

Her eight blocks were one shy of tying the school record.

Taja Cole, the ACC's leader in assists had 11 in the game, part of a complete game -eight points, 11 assists, four rebounds and five steals.

Tech built a 22-point lead early in the fourth, before Notre Dame found their touch beyond the arc with Sam Brunelle who knocked down six triples in the game. She led the Irish with a game-high 20 points, but Notre Dame couldn't get closer than five points late in the game, as they fell to 10-17 (5-10).

Dara Mabrey was the other Hokie in double figures with 11 in the game and Trinity Baptiste added nine off of the bench.

#### **INSIDE THE BOX SCORE**

The Hokies held an edge on the boards 43-37.

Tech assisted on 20 of 26 field goals in the game, led by Taja Cole's 11 helpers.

Virginia Tech got to the free throw line more than the Irish did, taking 16 while Notre Dame had 12 attempts.

The Hokies converted 17 Irish turnovers into 19 points.

#### **GAME NOTES**

Tech used the same starting lineup for the 19th straight game – Cole, Mabrey, Sheppard, Rivers and Kitlev.

Freshman center Elizabeth Kitley registered her fifth double-double of the season in the game and fourth in ACC play with 19 points and 10 rebounds. She also recorded eight blocks against the Irish.

## WITH THE WIN:

Coach Brooks registers his 15th consecutive 20-win season. He has reached that plateau in each of his first four seasons at Virginia Tech.

Virginia Tech's four-year 20-win streak is the longest since a six-season streak from 1997-98 to 2002-03.

21         Lydia Rivers         F         21           33         Elizabeth Kitley         G         33           2         Aisha Sheppard         G         38           4         Dara Mabrey         G         46           5         Taja Cole         G         36           0         Trinity Baptiste         18           22         Cayla King         05	Min 1:10	ord: 20 FG M-A 4-6 8-14	-6 (10- 3P M-A	5) FT		019-2	) Wom	en's			ame , Notre		u			ale: Fr	ic Brewton, Ro	od Creech, H	
NO. Name	Min 1:10 3:11 8:58 0:00 6:01	FG M-A 4-6	3P						ваѕк	HOMI					Offici				atie Lukanich
21     Lydia Rivers     F       23     Elizabeth Kitley     C       23     2     Aisha Sheppard     G       34     Dara Mabrey     G       4     Dara Mabrey     G       5     Taja Cole     G       0     Trinitly Baptiste     18       22     Cayla King     0	1:10 3:11 8:58 0:00 6:01	4-6	M-A		ΙR	ebou	nds	Fo	ouls					Blo	cks		Shoo	ting By P	eriod
33     Elizabeth Kitley     C       2     Aisha Sheppard     G       4     Dara Mabrey     G       5     Taja Cole     G       6     O     Trinity Baptiste       12     Cayla King     05	3:11 8:58 0:00 6:01			M-A	OF	DR	тот		FD	TP	AS	то	ST	BS	BA	+/-	1st FG%		50.0%
2 Aisha Sheppard G 4 Dara Mabrey G 5 Taja Cole G 00 Trinity Baptiste 18 22 Cayla King 05	8:58 0:00 6:01	8-14	0-0	0-1	6	2	8	2	3	8	0	2	0	0	0	-6	3PT9	6 1-5	20.0%
4 Dara Mabrey G 40 5 Taja Cole G 36 00 Trinity Baptiste 18 22 Cayla King 05	0:00 6:01		0-0	3-4	0	10	10	2	3	19	4	3	1	8	1	-2	FT%	1-2	50%
5 Taja Cole G 36 00 Trinity Baptiste 18 22 Cayla King 05	6:01	1-9	1-8	3-3	0	5	5	2		6	2	0	2	1	0	8	2 <sup>nd</sup> FG%	4-17	23.5%
00 Trinity Baptiste 18 22 Cayla King 05		4-11	2-8	1-2	0	5	5	0	2	11	2	3	3	0	1	6	3PT9	6 1-7	14.3%
22 Cayla King 05	8:29	4-11	0-3	0-0	0		4	4	1	8	11	4	5	0	0	4	FT%	7-7	100%
		3-7	1-1	2-2	2	3	5	1	2	9	1	3	1	0	0	10	3rd FG%	7-12	58.3%
	5:30	0-0	0-0	2-2	2	0	2	1	1	2	0	3	1	0	0	0	3PT9	6 1-4	25.0%
40 Alex Obouh Fegue 06	6:41	2-4	0-0	1-2	2	1	3	0	1	5	0	0	0	0	0	10	FT%	2-3	66.7%
Team					1	0	1			0		0					4th FG%	6-15	40.0%
Totals		26-62	4-20	12-16	13	30	43	12	16	68	20	18	13	9	2	9	3PT9	6 1-4	25.0%
											Te	echn	ical	Foul	s::N	ONE	FT%	2-4	50%
																	GM FG%	26-62	41.9%
																	3PT9	6 4-20	20.0%
																	FT%	12-16	75.0%
	_																Dea	d Ball Reb	ounds: 3, 0
otre Dame - 62	нес	ord: 10 FG	-17 (5- 3P	10) FT	Do	bour	nde	For	ule	_				Blo	oke		Char	ting By P	orlad
NO. Name	Min	M-A	M-A	M-A		DR		PF		TP	AS	то	ST	BS	BA	+/-	1st FG%		23.5%
33 Sam Brunelle F 36	6:21	7-12	6-10	0-0	0	1	1	2	0	20	1	2	3	1	0	-3	3PT9	6 2-5	40.0%
	1:23	1-6	0-0	1-2	3	3	6	1	2	3	0	4	1	0	2	-12	FT%		0%
	9:04	2-16	0-1	2-2	2	6	-		1	6	4							0-0	
		1-3	0-0				8	4				3	3	1	2	3	2nd FG%		28.6%
13 Marta Sniezek G 39	9:21			3-4	0	4	4	3	4	5	8	5	3					4-14	
	9:21	8-22	0-5	3-4	0				4					1	2	3	2 <sup>nd</sup> FG%	4-14 6 0-3	28.6% 0.0% 85.7%
24 Destinee Walker G 39		8-22 1-2				4	4	3	4	5	8	5	3	1	2	3 -7	2 <sup>nd</sup> FG% 3PT%	4-14 6 0-3 6-7	0.0%
24 Destinee Walker G 39 2 Kaitlin Cole 17	9:35		0-5	3-4	4	4	4	3	4 5	5 19	8	5	3	0	2 1 4	3 -7 -7	2 <sup>nd</sup> FG% 3PT% FT% 3 <sup>rd</sup> FG%	4-14 6 0-3 6-7 4-16	0.0% 85.7% 25.0%
24 Destinee Walker G 39 2 Kaitlin Cole 17	9:35 7:43	1-2	0-5	3-4 0-0	4	4 3 3	4 7 6	3 4 1	4 5 0	5 19 2	8 2 0	5 3 0	3 1 1	1 0 0	2 1 4 0	3 -7 -7 -12	2 <sup>nd</sup> FG% 3PT% FT%	4-14 6 0-3 6-7 4-16 6 2-5	0.0% 85.7%
24         Destinee Walker         G           2         Kaitlin Cole         17           22         Danielle Cosgrove         16           Team         Team	9:35 7:43 6:33	1-2	0-5	3-4 0-0	4 3 1	4 3 3 1	4 7 6 2	3 4 1	4 5 0 0	5 19 2 7	8 2 0	5 3 0	3 1 1	1 0 0	2 1 4 0	3 -7 -7 -12	2 <sup>nd</sup> FG% 3PT% FT% 3 <sup>rd</sup> FG% 3PT%	4-14 6 0-3 6-7 4-16 6 2-5 0-0	0.0% 85.7% 25.0% 40.0%
24         Destinee Walker         G           2         Kaitlin Cole         17           22         Danielle Cosgrove         16           Team         Team	9:35 7:43 6:33	1-2 3-5	0-5 0-0 1-3	3-4 0-0 0-0	4 3 1	4 3 3 1	4 7 6 2	3 4 1 1	4 5 0 0	5 19 2 7	8 2 0 0	5 3 0 0 0	3 1 1 0	1 0 0 0 0	2 1 4 0 0	3 -7 -7 -12 8	2 <sup>nd</sup> FG% 3PT% FT% 3 <sup>rd</sup> FG% 3PT% FT%	4-14 6 0-3 6-7 4-16 6 2-5 0-0 11-19	0.0% 85.7% 25.0% 40.0% 0%
24         Destinee Walker         G           2         Kaitlin Cole         17           22         Danielle Cosgrove         16           Team         Team	9:35 7:43 6:33	1-2 3-5	0-5 0-0 1-3	3-4 0-0 0-0	4 3 1	4 3 3 1	4 7 6 2	3 4 1 1	4 5 0 0	5 19 2 7	8 2 0 0	5 3 0 0 0	3 1 1 0	1 0 0 0 0	2 1 4 0 0	3 -7 -7 -12 8	2 <sup>nd</sup> FG% 3PT% FT% 3 <sup>rd</sup> FG% 3PT% FT%	4-14 6 0-3 6-7 4-16 6 2-5 0-0 11-19 6 3-6	0.0% 85.7% 25.0% 40.0% 0% 57.9%
24         Destinee Walker         G           2         Kaitlin Cole         17           22         Danielle Cosgrove         16           Team         Team	9:35 7:43 6:33	1-2 3-5	0-5 0-0 1-3	3-4 0-0 0-0	4 3 1	4 3 3 1	4 7 6 2	3 4 1 1	4 5 0 0	5 19 2 7	8 2 0 0	5 3 0 0 0	3 1 1 0	1 0 0 0 0	2 1 4 0 0	3 -7 -7 -12 8	2nd FG% 3PT% FT% 3rd FG% 3PT% FT% 4th FG% 3PT%	4-14 6 0-3 6-7 4-16 6 2-5 0-0 11-19 6 3-6 3-5	0.0% 85.7% 25.0% 40.0% 0% 57.9% 50.0%
24         Destinee Walker         G           2         Kaitlin Cole         17           22         Danielle Cosgrove         16           Team         Team	9:35 7:43 6:33	1-2 3-5	0-5 0-0 1-3	3-4 0-0 0-0	4 3 1	4 3 3 1	4 7 6 2	3 4 1 1	4 5 0 0	5 19 2 7	8 2 0 0	5 3 0 0 0	3 1 1 0	1 0 0 0 0	2 1 4 0 0	3 -7 -7 -12 8	2nd FG% 3PT9 FT% 3rd FG% 3PT9 FT% 4th FG% 3PT9 FT%	4-14 6 0-3 6-7 4-16 6 2-5 0-0 11-19 6 3-6 3-5 23-66	0.0% 85.7% 25.0% 40.0% 0% 57.9% 50.0%
24         Destinee Walker         G           2         Kaitlin Cole         17           22         Danielle Cosgrove         16           Team         Team	9:35 7:43 6:33	1-2 3-5	0-5 0-0 1-3	3-4 0-0 0-0	4 3 1	4 3 3 1	4 7 6 2	3 4 1 1	4 5 0 0	5 19 2 7	8 2 0 0	5 3 0 0 0	3 1 1 0	1 0 0 0 0	2 1 4 0 0	3 -7 -7 -12 8	2nd FG% 3PT% FT% 3rd FG% 3PT% FT% 4th FG% 3PT% FT% GM FG%	4-14 6 0-3 6-7 4-16 6 2-5 0-0 11-19 6 3-6 3-5 23-66	0.0% 85.7% 25.0% 40.0% 0% 57.9% 50.0% 60% 34.8%
24 Destinee Walker G 33 2 Kaltin Cole 17 22 Danielle Cosgrove 16 Feam Otals	9:35 7:43 6:33	1-2 3-5	0-5 0-0 1-3	3-4 0-0 0-0	4 3 1	4 3 3 1	4 7 6 2	3 4 1 1	4 5 0 0	5 19 2 7	8 2 0 0	5 3 0 0 0	3 1 1 0	1 0 0 0 0	2 1 4 0 0	3 -7 -7 -12 8	2nd FG% 3PT9 FT% 3rd FG% 3PT9 FT% 4th FG% 3PT9 FT% GM FG% 3PT9 FT%	4-14 6 0-3 6-7 4-16 6 2-5 0-0 11-19 6 3-6 3-5 23-66 6 7-19	0.0% 85.7% 25.0% 40.0% 0% 57.9% 50.0% 60% 34.8% 36.8% 75.0%
24 Destrine Walker G 33 2 Kattlin Cole 17 22 Danhelle Cosgrove 16 Fearm 17 Totals	9:35 7:43 6:33	1-2 3-5 23-66	0-5 0-0 1-3	3-4 0-0 0-0 9-12	4 3 1	4 3 3 1	4 7 6 2	3 4 1 1 1	4 5 0 0	5 19 2 7 0 62	8 2 0 0 15	5 3 0 0 0 17 echr	3 1 1 0	1 0 0 0 0 0	2 1 4 0 0 9	3 -7 -7 -12 8	2nd FG% 3PT9 FT% 3rd FG% 3PT9 FT% 4th FG% 3PT9 FT% GM FG% 3PT9 FT%	4-14 6 0-3 6-7 4-16 6 2-5 0-0 11-19 6 3-6 3-5 23-66 6 7-19 9-12	0.0% 85.7% 25.0% 40.0% 0% 57.9% 50.0% 60% 34.8% 36.8% 75.0%
24 Destrine Walker G 38 2 Katilin Code 1 18 22 Danielle Cosgrove 1 18 Team   Totals   Trans   Totals   Trans   Trans	9:35 7:43 6:33 ND	1-2 3-5 23-66	0-5 0-0 1-3 7-19	3-4 0-0 0-0 9-12	4 3 1	4 3 3 1 3 24	4 7 6 2 3 37	3 4 1 1 16	4 5 0 0	5 19 2 7 0 62	8 2 0 0 15	5 3 0 0 0 17 echn	3 1 1 0 12 iical	1 0 0 0 0 0 0 Foul	2 1 4 0 0 9	3 -7 -7 -12 8	2nd FG% 3PT9 FT% 3rd FG% 3PT9 FT% 4th FG% 3PT9 FT% GM FG% 3PT9 FT%	4-14 6 0-3 6-7 4-16 6 2-5 0-0 11-19 6 3-6 3-5 23-66 6 7-19 9-12	0.0% 85.7% 25.0% 40.0% 0% 57.9% 50.0% 60% 34.8% 36.8% 75.0%
24 Destrince Walker G 38 2 Katilin Cole 1 11 22 Danielle Cosgrove 1 16 Totals    VI	9:35 7:43 6:33	1-2 3-5 23-66 23-66	0-5 0-0 1-3 7-19 oints urnov	3-4 0-0 0-0 9-12 from	4 3 1 0 13	4 3 3 1 3 24 VT 19 30	4 7 6 2 3 3 37	3 4 1 1 1 16	4 5 0 0 12	5 19 2 7 0 62	8 2 0 0 0 15 Te	5 3 0 0 0 17 echn	3 1 1 0 12 iical	1 0 0 0 0 0 2 Foul	2 1 4 0 0 9	3 -7 -7 -12 8	2nd FG% 3PT9 FT% 3rd FG% 3PT9 FT% 4th FG% 3PT9 FT% GM FG% 3PT9 FT%	4-14 6 0-3 6-7 4-16 6 2-5 0-0 11-19 6 3-6 3-5 23-66 6 7-19 9-12	0.0% 85.7% 25.0% 40.0% 0% 57.9% 50.0% 60% 34.8% 36.8% 75.0%
24 Destrine Walker	9:35 7:43 6:33 ND	1-2 3-5 23-66 5) Ti 05) Pi	0-5 0-0 1-3 7-19 oints urnov aint	3-4 0-0 0-0 9-12 from ers	4 3 1 0 13	4 3 3 1 3 24 VT 19 30 7	4 7 6 2 3 3 37	3 4 1 1 1 16	4 5 0 0	5 19 2 7 0 62	8 2 0 0 15 Te	5 3 0 0 0 17 echn	3 1 1 0 12 iical	1 0 0 0 0 0 0 Foul	2 1 4 0 0 9	3 -7 -7 -12 8	2nd FG% 3PT9 FT% 3rd FG% 3PT9 FT% 4th FG% 3PT9 FT% GM FG% 3PT9 FT%	4-14 6 0-3 6-7 4-16 6 2-5 0-0 11-19 6 3-6 3-5 23-66 6 7-19 9-12	0.0% 85.7% 25.0% 40.0% 0% 57.9% 50.0% 60% 34.8% 36.8% 75.0%
24 Destrine Walker	9:35 7:43 6:33 ND	1-2 3-5 23-66 23-66 5) Ti 5) Fi	0-5 0-0 1-3 7-19 oints urnov	3-4 0-0 0-0 9-12 from ers	4 3 1 0 13	4 3 3 1 3 24 VT 19 30	4 7 6 2 3 3 37	3 4 1 1 1 16	4 5 0 0 12	5 19 2 7 0 62	8 2 0 0 0 15 Te	5 3 0 0 0 17 echn	3 1 1 0 12 iical	1 0 0 0 0 0 2 Foul	2 1 4 0 0 9	3 -7 -7 -12 8	2nd FG% 3PT9 FT% 3rd FG% 3PT9 FT% 4th FG% 3PT9 FT% GM FG% 3PT9 FT%	4-14 6 0-3 6-7 4-16 6 2-5 0-0 11-19 6 3-6 3-5 23-66 6 7-19 9-12	0.0% 85.7% 25.0% 40.0% 0% 57.9% 50.0% 60% 34.8% 36.8% 75.0%
24         Destinee Walker         G           2         Kaitlin Cole         17           22         Danielle Cosgrove         16           Team         Team	9:35 7:43 6:33	1-2 3-5	0-5 0-0 1-3	3-4 0-0 0-0	4 3 1	4 3 3 1	4 7 6 2	3 4 1 1	4 5 0 0	5 19 2 7	8 2 0 0	5 3 0 0	3 1 1 0	1 0 0 0 0 0	2 1 4 0 0	3 -7 -7 -12 8	2 <sup>nd</sup> FG% 3PT% FT% 3 <sup>rd</sup> FG% 3PT% FT%	4-14 6 0-3 6-7 4-16 6 2-5 0-0	0.0% 85.7% 25.0% 40.0% 0%
24 Destinee Walker G 35 2 Kaitlin Cole 17 22 Danielle Cosgrove 16	9:35 7:43 6:33	1-2 3-5	0-5 0-0 1-3	3-4 0-0 0-0	4 3 1	4 3 3 1	4 7 6 2	3 4 1 1	4 5 0 0	5 19 2 7	8 2 0 0	5 3 0 0 0	3 1 1 0	1 0 0 0 0	2 1 4 0 0	3 -7 -7 -12 8	2nd FG% 3PT% FT% 3rd FG% 3PT% FT% 4th FG% 3PT% FT% GM FG%	4-14 6 0-3 6-7 4-16 6 2-5 0-0 11-19 6 3-6 3-5 23-66	0.0% 85.7% 25.0% 40.0% 0% 57.9% 50.0% 60% 34.8%
24         Destinee Walker         G           2         Kaitlin Cole         17           22         Danielle Cosgrove         16           Team         Team	9:35 7:43 6:33	1-2 3-5	0-5 0-0 1-3	3-4 0-0 0-0	4 3 1	4 3 3 1	4 7 6 2	3 4 1 1	4 5 0 0	5 19 2 7	8 2 0 0	5 3 0 0 0	3 1 1 0	1 0 0 0 0	2 1 4 0 0	3 -7 -7 -12 8	2nd FG% 3PT9 FT% 3rd FG% 3PT9 FT% 4th FG% 3PT9 FT% GM FG% 3PT9 FT%	4-14 6 0-3 6-7 4-16 6 2-5 0-0 11-19 6 3-6 3-5 23-66 6 7-19 9-12	0.0% 85.7% 25.0% 40.0% 0% 57.9% 50.0% 60% 34.8% 36.8% 75.0%
24 Destinee Walker G 33 2 Kaltin Cole 17 22 Danielle Cosgrove 16 Feam Otals	9:35 7:43 6:33	1-2 3-5 23-66	0-5 0-0 1-3 7-19	3-4 0-0 0-0 9-12	4 3 1	4 3 3 1 3 24	4 7 6 2 3 37	3 4 1 1 1	4 5 0 0	5 19 2 7	8 2 0 0	5 3 0 0 0	3 1 1 0	1 0 0 0 0	2 1 4 0 0	3 -7 -7 -12 8	2nd FG% 3PT9 FT% 3rd FG% 3PT9 FT% 4th FG% 3PT9 FT% GM FG% 3PT9 FT%	4-14 6 0-3 6-7 4-16 6 2-5 0-0 11-19 6 3-6 3-5 23-66 6 7-19 9-12	0.0% 85.7% 25.0% 40.0% 0% 57.9% 50.0% 60% 34.8% 36.8% 75.0%
24 Destrine Walker G 33 2 Kattlin Cole 17 22 Danhelle Cosgrove 16 Fearm 17 Totals	9:35 7:43 6:33	1-2 3-5 23-66	0-5 0-0 1-3 7-19	3-4 0-0 0-0 9-12	4 3 1	4 3 3 1 3 24	4 7 6 2 3 37	3 4 1 1 1	4 5 0 0	5 19 2 7 0 62	8 2 0 0 15	5 3 0 0 0 17 echr	3 1 1 0	1 0 0 0 0 0	2 1 4 0 0 9	3 -7 -7 -12 8	2nd FG% 3PT9 FT% 3rd FG% 3PT9 FT% 4th FG% 3PT9 FT% GM FG% 3PT9 FT%	4-14 6 0-3 6-7 4-16 6 2-5 0-0 11-19 6 3-6 3-5 23-66 6 7-19 9-12	0.0% 85.7% 25.0% 40.0% 0% 57.9% 50.0% 60% 34.8% 36.8% 75.0%
24 Destrine Walker G 33 2 Kattlin Cole 17 22 Danhelle Cosgrove 16 Fearm 17 Totals	9:35 7:43 6:33	1-2 3-5 23-66	0-5 0-0 1-3 7-19	3-4 0-0 0-0 9-12	4 3 1	4 3 3 1 3 24	4 7 6 2 3 37	3 4 1 1 16	4 5 0 0	5 19 2 7 0 62	8 2 0 0 15 Te	5 3 0 0 0 17 echn	3 1 1 0 12 iical	1 0 0 0 0 0 0 Foul	2 1 4 0 0 9	3 -7 -7 -12 8	2nd FG% 3PT9 FT% 3rd FG% 3PT9 FT% 4th FG% 3PT9 FT% GM FG% 3PT9 FT%	4-14 6 0-3 6-7 4-16 6 2-5 0-0 11-19 6 3-6 3-5 23-66 6 7-19 9-12	0.0% 85.7% 25.0% 40.0% 0% 57.9% 50.0% 60% 34.8% 36.8% 75.0%
24 Destrine Walker G 38 2 Katilin Code 1 18 22 Danielle Cosgrove 1 18 Team   Totals   Trans   Totals   Trans   Trans	9:35 7:43 6:33 ND	1-2 3-5 23-66	0-5 0-0 1-3 7-19	3-4 0-0 0-0 9-12	4 3 1	4 3 3 1 3 24 VT 19	4 7 6 2 3 3 37	3 4 1 1 1 16	4 5 0 0 12	5 19 2 7 0 62	8 2 0 0 0 15 Te	5 3 0 0 0 17 echn	3 1 1 0 12 iical	1 0 0 0 0 0 2 Foul	2 1 4 0 0 9	3 -7 -7 -12 8	2nd FG% 3PT9 FT% 3rd FG% 3PT9 FT% 4th FG% 3PT9 FT% GM FG% 3PT9 FT%	4-14 6 0-3 6-7 4-16 6 2-5 0-0 11-19 6 3-6 3-5 23-66 6 7-19 9-12	0.0% 85.7% 25.0% 40.0% 0% 57.9% 50.0% 60% 34.8% 36.8% 75.0%
24 Destrince Walker G 38 2 Katilin Cole 1 11 22 Danielle Cosgrove 1 16 Totals    VI	9:35 7:43 6:33 ND	1-2 3-5 23-66 23-66	0-5 0-0 1-3 7-19 oints urnov	3-4 0-0 0-0 9-12 from	4 3 1 0 13	4 3 3 1 3 24 VT 19 30	4 7 6 2 3 3 37	3 4 1 1 1 16	4 5 0 0 12	5 19 2 7 0 62	8 2 0 0 0 15 Te	5 3 0 0 0 17 echn	3 1 1 0 12 iical	1 0 0 0 0 0 2 Foul	2 1 4 0 0 9	3 -7 -7 -12 8	2nd FG% 3PT9 FT% 3rd FG% 3PT9 FT% 4th FG% 3PT9 FT% GM FG% 3PT9 FT%	4-14 6 0-3 6-7 4-16 6 2-5 0-0 11-19 6 3-6 3-5 23-66 6 7-19 9-12	0.0% 85.7% 25.0% 40.0% 0% 57.9% 50.0% 60% 34.8% 36.8% 75.0%
24 Destrine Walker	9:35 7:43 6:33 ND	1-2 3-5 23-66 5) Ti 05) Pi	0-5 0-0 1-3 7-19 oints urnov aint	3-4 0-0 0-0 9-12 from ers	4 3 1 0 13	4 3 3 1 3 24 VT 19 30 7	4 7 6 2 3 3 37 15 26 10 7	3 4 1 1 1 16	4 5 0 0 12	5 19 2 7 0 62 iod l 1st	8 2 0 0 0 15 Te	5 3 0 0 0 17 echn	3 1 1 0 12 iical 15	1 0 0 0 0 0 0 Foul	2 1 4 0 0 9	3 -7 -7 -12 8	2nd FG% 3PT9 FT% 3rd FG% 3PT9 FT% 4th FG% 3PT9 FT% GM FG% 3PT9 FT%	4-14 6 0-3 6-7 4-16 6 2-5 0-0 11-19 6 3-6 3-5 23-66 6 7-19 9-12	0.0% 85.7% 25.0% 40.0% 0% 57.9% 50.0% 60% 34.8% 36.8% 75.0%

@HokiesWBB

**GAME 27** 



76

RA

# CASSELL COLISEUM • BLACKSBURG, VA • FEB. 23, 2020 • ATTENDANCE: 2,597

Junior guard Aisha Sheppard recorded 32 points and eight 3-pointers, but it was not enough to overcome a hot-shooting Virginia squad that earned an 86-76 victory Sunday afternoon at Cassell Coliseum

The loss snaps a program-best four-game ACC winning streak and moves the Hokies' record to 20-7 (10-6) ahead of a rematch with Duke on Thursday evening.

Virginia, who was led by 29-point performances from both Dominique Toussaint and Jocelyn Willoughby improved to 12-15 (7-9)

Virginia jumped out to an advantage early in the game with a 12-0 run heading into the first quarter media timeout that was only slowed briefly by a Sheppard triple until the Hoos scored the next five points in the game. The Cavaliers sustained their momentum in the second frame and took a five-point advantage into the locker room.

In the third, Sheppard did most of her damage connecting on a 3-pointer on the first possession and would go on to score 15 including a three as time expired to pull Tech to within a point.

The Hokies battled and regained the lead for the first time since 7:25 in the first when Elizabeth Kitley scored a layup at the 9:04 mark in the fourth. It would be the last time that Tech held the lead as UVA scored a layup to take the lead back and would seal the game late at the free throw line.

Kitley nearly registered a double-double with 16 points and nine rebounds and Dara Mabrey who scored nine points, had five assists, tying a season high.

The Commonwealth Clash presented by Virginia529 stands in the favor of Virginia 6-3.5 Virginia529 is the official college savings plan of Virginia Tech Athletics and the University of Virginia Athletics. To learn more about Virginia529 and the competition, visit www. thecommonwealthclash.com.

#### **INSIDE THE BOX SCORE**

Virginia held a large advantage in the paint 36-20.

Both squads had 13 turnovers in the game.

The Cavaliers shot 57% from the field, while Tech hit 37% of its field goal attempts. The game featured 51 fouls with Tech going 22-32 and Virginia converting 20-26 free throw attempts.

## **GAME NOTES**

Aisha Sheppard scored in double figures for the 23rd time in 27 games this season with her 32 against Virginia. She continues to lead the team at 15.7 points per game. Sheppard has hit a 3-pointer in 34 consecutive games, dating back to January 29, 2019, a school record. She sits in second place all-time at Tech with 216 3-point field goals.

Her last 20-point game was at NC State where she scored 28

She set the Cassell Coliseum record with eight 3's tying her own program record for any game.

Tech used the same starting lineup for the 20th straight game – Cole, Mabrey, Sheppard,

NC	<b>744</b>						Vir	al Bas ginia 0 Cass 2019-2	a at \	/irg	inia , Blas	Tec	ch				Offi	cials: J	oseph V		Game Du Attend	me: 2:00 Pl uration: 1:5 dance: 2,59 a, Bobby Ra
irgir	nia - 86		Re	cord: 12	2-15 (7	7-9)													,			
				FG	3P	FT		bou		Fou		TP	AS	то	ST		cks	+/-			ng By Pe	
	Name		Min	M-A	M-A	M-A		DR			FD	••				BS	BA			FG%	10-14	71.4%
1	Carole Miller Dominique To	ussaint G		4-6 11-17	0-0 2-4	1-2	1	1	2	3	6	9	7	0	0	0	0	17		3PT% FT%	2-4 5-5	50.0%
4	Jocelyn Willou			8-14	1-1	5-5 12-14	2	8	6		ь 11	29	2	6	1	1	2	16 14				
	Lisa Jablonow			4-5	0-0	1-3	2	2	4	4	2	9	1	1	1	4	0	19		FG% 3PT%	5-14 1-3	35.7%
	Amandine Toi			1-6	1-4	0-0	0	0	0	2	1	3	3	1	1	0	1	16		3P1% FT%	1-3 7-8	33.3% 87.5%
	Shemera Willia		08:02	0-0	0-0	0-0	0	1	1	3	1	0	0	1	1	0	0	-14		FG%	7-14	50.0%
	Kylie Kornega		12:22	2-4	0-0	1-2	2	2	4	3	2	5	0	1	1	0	o	-12		7U% 3PT%	1-2	50.0%
	Tihana Stojsav		00:12	0-0	0-0	0-0	0	0	0	0	0	0	0	0	0	0	0	-2		FT%	4-5	80%
21	Dani Lawson	•	06:09	1-2	0-0	0-0	1	3	4	4	0	2	0	0	0	0	0	-4		FG%	9-12	75.0%
Tear	n						0	3	3			0		0					-	3PT%	0-0	0.0%
Tota	ls			31-54	4-9	20-26	8	26	34	26	25	86	14	13	5	8	3	10		FT%	4-8	50%
													Т	echr	ical	Fou	ıls::N	ONE	GM	FG%	31-54	57.4%
																				3PT%	4-9	44.4%
																				FT%	20-26	76.9%
			_																	Dead I	Ball Rebo	ounds: 3, 0
ırgır	nia Tech - 76		не	cord: 20	3P	)-6) FT	10	Reboi	unda	E	uls				_	DI	ocks			0h#-	ng By Pe	
NΩ	Name		Min	M-A	M-A			R DR			FD	TP	AS	то	ST	BS	RΔ	+/-		FG%	6-14	42.9%
	Lydia Rivers	F		1-5	0-0	0-0	F	5 2	7	4	3	2	2	0	1	0	1	-10		3PT%	4-8	50.0%
	Elizabeth Kitle	v C	33:57	6-11	0-0	4-9	2		9	4	9	16	0	4	1	3	4	-13		FT%	2-2	100%
	Aisha Sheppar	rd G	40:00	10-22	8-15	4-4	1	1 2	3	1	3	32	2	5	3	0	2	-10	2 <sup>nd</sup>	FG%	7-14	50.0%
	Aisha Sheppai Dara Mabrey	rd G		10-22 1-6	8-15 1-5		1		3	1 5					3	0	0	-10 -8			7-14 2-4	50.0% 50.0%
2 4 5	Dara Mabrey Taja Cole	G G	39:27			6-6		) 1		5	3 4 5	32 9 5	2 5 4	5	1					FG%		
2 4 5 0	Dara Mabrey Taja Cole Trinity Baptiste	G G	39:27 19:32 12:42	1-6 0-4 2-6	1-5 0-0 0-0	6-6 5-8 0-0	2	0 1 2 0	1 2 4	5 3 4	3 4 5 0	32 9 5 4	2 5 4 0	5 0 2 1	1 1 0	0 0	0 0 1	-8 -13 1		FG% 3PT%	2-4	50.0%
2 4 5 0 22	Dara Mabrey Taja Cole Trinity Baptiste Cayla King	G G	39:27 19:32 12:42 21:10	1-6 0-4 2-6 2-5	1-5 0-0 0-0 1-3	6-6 5-8 0-0 3-5	1 3	0 1 2 0 1 3 3 1	1 2 4 4	5 3 4 3	3 4 5 0 2	32 9 5 4 8	2 5 4 0	5 0 2 1 0	1 1 0 1	0 0 0	0 0 1 0	-8 -13 1 4	3rd	FG% 3PT% FT% FG% 3PT%	2-4 6-11 5-13 3-4	50.0% 54.5%
2 4 5 0 22 15	Dara Mabrey Taja Cole Trinity Baptiste Cayla King Makayla Ennis	G G	39:27 19:32 12:42 21:10 07:55	1-6 0-4 2-6 2-5 0-1	1-5 0-0 0-0 1-3 0-1	6-6 5-8 0-0 3-5 0-0	1 3	0 1 2 0 1 3 3 1 0 0	1 2 4 4 0	5 3 4 3 0	3 4 5 0 2	32 9 5 4 8 0	2 5 4 0 0	5 0 2 1 0	1 1 0 1 0	0 0 0 0	0 0 1 0	-8 -13 1 4 3	3rd	FG% 3PT% FT% FG%	2-4 6-11 5-13	50.0% 54.5% 38.5%
2 4 5 0 22 15 40	Dara Mabrey Taja Cole Trinity Baptiste Cayla King Makayla Ennis Alex Obouh Fe	G G	39:27 19:32 12:42 21:10	1-6 0-4 2-6 2-5	1-5 0-0 0-0 1-3	6-6 5-8 0-0 3-5 0-0	11 3	0 1 2 0 1 3 3 1 0 0	1 2 4 4 0 1	5 3 4 3	3 4 5 0 2	32 9 5 4 8 0	2 5 4 0	5 0 2 1 0 0	1 1 0 1	0 0 0	0 0 1 0	-8 -13 1 4	3 <sup>rd</sup>	FG% 3PT% FT% FG% 3PT% FT%	2-4 6-11 5-13 3-4 10-11 4-19	50.0% 54.5% 38.5% 75.0% 90.9% 21.1%
2 4 5 0 22 15 40	Dara Mabrey Taja Cole Trinity Baptiste Cayla King Makayla Ennis Alex Obouh Fe	G G	39:27 19:32 12:42 21:10 07:55	1-6 0-4 2-6 2-5 0-1 0-0	1-5 0-0 0-0 1-3 0-1 0-0	6-6 5-8 0-0 3-5 0-0 0-0	1 3 0 0	0 1 2 0 1 3 3 1 0 0 0 1	1 2 4 4 0 1	5 3 4 3 0 1	3 4 5 0 2 0	32 9 5 4 8 0 0	2 5 4 0 0 1	5 0 2 1 0 0 0	1 1 0 1 0 0	0 0 0 0 0	0 0 1 0 0	-8 -13 1 4 3 -4	3 <sup>rd</sup>	FG% 3PT% FT% FG% 3PT% FT% FG% 3PT%	2-4 6-11 5-13 3-4 10-11 4-19 1-8	50.0% 54.5% 38.5% 75.0% 90.9% 21.1% 12.5%
2 4 5 0 22 15 40	Dara Mabrey Taja Cole Trinity Baptiste Cayla King Makayla Ennis Alex Obouh Fe	G G	39:27 19:32 12:42 21:10 07:55	1-6 0-4 2-6 2-5 0-1 0-0	1-5 0-0 0-0 1-3 0-1	6-6 5-8 0-0 3-5 0-0 0-0	1 3 0 0	0 1 2 0 1 3 3 1 0 0 0 1	1 2 4 4 0 1	5 3 4 3 0 1	3 4 5 0 2	32 9 5 4 8 0	2 5 4 0 0 1 0	5 0 2 1 0 0 0 1	1 1 0 1 0 0	0 0 0 0	0 0 1 0 0 0	-8 -13 1 4 3 -4	3 <sup>rd</sup>	FG% 3PT% FT% FG% 3PT% FT% FG% 3PT% FF%	2-4 6-11 5-13 3-4 10-11 4-19 1-8 4-8	50.0% 54.5% 38.5% 75.0% 90.9% 21.1% 12.5% 50%
2 4 5 0 22 15 40	Dara Mabrey Taja Cole Trinity Baptiste Cayla King Makayla Ennis Alex Obouh Fe	G G	39:27 19:32 12:42 21:10 07:55	1-6 0-4 2-6 2-5 0-1 0-0	1-5 0-0 0-0 1-3 0-1 0-0	6-6 5-8 0-0 3-5 0-0 0-0	1 3 0 0	0 1 2 0 1 3 3 1 0 0 0 1	1 2 4 4 0 1	5 3 4 3 0 1	3 4 5 0 2 0	32 9 5 4 8 0 0	2 5 4 0 0 1 0	5 0 2 1 0 0 0 1	1 1 0 1 0 0	0 0 0 0	0 0 1 0 0 0	-8 -13 1 4 3 -4	3 <sup>rd</sup> 4 <sup>th</sup>	FG% 3PT% FT% FG% 3PT% FT% FG% 3PT% FT%	2-4 6-11 5-13 3-4 10-11 4-19 1-8 4-8 22-60	50.0% 54.5% 38.5% 75.0% 90.9% 21.1% 12.5% 50% 36.7%
2 4 5 0 22 15 40	Dara Mabrey Taja Cole Trinity Baptiste Cayla King Makayla Ennis Alex Obouh Fe	G G	39:27 19:32 12:42 21:10 07:55	1-6 0-4 2-6 2-5 0-1 0-0	1-5 0-0 0-0 1-3 0-1 0-0	6-6 5-8 0-0 3-5 0-0 0-0	1 3 0 0	0 1 2 0 1 3 3 1 0 0 0 1	1 2 4 4 0 1	5 3 4 3 0 1	3 4 5 0 2 0	32 9 5 4 8 0 0	2 5 4 0 0 1 0	5 0 2 1 0 0 0 1	1 1 0 1 0 0	0 0 0 0	0 0 1 0 0 0	-8 -13 1 4 3 -4	3 <sup>rd</sup> 4 <sup>th</sup>	FG% 3PT% FG% 3PT% FF% FG% 3PT% FG% 3PT% FT% FG% 3PT%	2-4 6-11 5-13 3-4 10-11 4-19 1-8 4-8 22-60 10-24	50.0% 54.5% 38.5% 75.0% 90.9% 21.1% 12.5% 50% 36.7% 41.7%
2 4 5 0 22 15 40	Dara Mabrey Taja Cole Trinity Baptiste Cayla King Makayla Ennis Alex Obouh Fe	G G	39:27 19:32 12:42 21:10 07:55	1-6 0-4 2-6 2-5 0-1 0-0	1-5 0-0 0-0 1-3 0-1 0-0	6-6 5-8 0-0 3-5 0-0 0-0	1 3 0 0	0 1 2 0 1 3 3 1 0 0 0 1	1 2 4 4 0 1	5 3 4 3 0 1	3 4 5 0 2 0	32 9 5 4 8 0 0	2 5 4 0 0 1 0	5 0 2 1 0 0 0 1	1 1 0 1 0 0	0 0 0 0	0 0 1 0 0 0	-8 -13 1 4 3 -4	3 <sup>rd</sup> 4 <sup>th</sup>	FG% 3PT% FG% 3PT% FF% FG% 3PT% FF% FG% 3PT% FF% FG% 3PT%	2-4 6-11 5-13 3-4 10-11 4-19 1-8 4-8 22-60 10-24 22-32	50.0% 54.5% 38.5% 75.0% 90.9% 21.1% 50% 36.7% 41.7% 68.8%
2 4 5 0 22 15 40	Dara Mabrey Taja Cole Trinity Baptiste Cayla King Makayla Ennis Alex Obouh Fe	G G	39:27 19:32 12:42 21:10 07:55	1-6 0-4 2-6 2-5 0-1 0-0	1-5 0-0 0-0 1-3 0-1 0-0	6-6 5-8 0-0 3-5 0-0 0-0	0 2 1 3 0 0 0 0	0 1 2 0 1 3 3 1 0 0 0 1 1 1	1 2 4 4 0 1 2	5 3 4 3 0 1	3 4 5 0 2 0 0	32 9 5 4 8 0 0 76	2 5 4 0 0 1 0 1 7	5 0 2 1 0 0 0 1 1 13	1 1 0 1 0 0 8	0 0 0 0 0 0	0 0 1 0 0 0 8	-8 -13 1 4 3 -4	3 <sup>rd</sup> 4 <sup>th</sup>	FG% 3PT% FG% 3PT% FF% FG% 3PT% FF% FG% 3PT% FF% FG% 3PT%	2-4 6-11 5-13 3-4 10-11 4-19 1-8 4-8 22-60 10-24 22-32	50.0% 54.5% 38.5% 75.0% 90.9% 21.1% 12.5% 50% 36.7% 41.7%
2 4 5 0 22 15 40 Tearr	Dara Mabrey Taja Cole Trinity Baptiste Cayla King Makayla Ennis Alex Obouh Fe n	G G G G G G G G G G G G G G G G G G G	39:27 19:32 12:42 21:10 07:55 03:28	1-6 0-4 2-6 2-5 0-1 0-0	1-5 0-0 0-0 1-3 0-1 0-0	6-6 5-8 0-0 3-5 0-0 0-0 4 22-3	0 2 1 3 0 0 0 0	0 1 2 0 1 3 3 1 0 0 0 1 1 1 5 18	1 2 4 4 0 1 2 33	5 3 4 3 0 1	3 4 5 0 2 0 0	32 9 5 4 8 0 0 76	2 5 4 0 0 1 0 1 1 7	5 0 2 1 0 0 0 1 1 13	1 1 0 1 0 0 8 8	0 0 0 0 0 0 0	0 0 1 0 0 0 8 sils::N	-8 -13 1 4 3 -4 -10 ONE	3 <sup>rd</sup> 4 <sup>th</sup>	FG% 3PT% FG% 3PT% FF% FG% 3PT% FF% FG% 3PT% FF% FG% 3PT%	2-4 6-11 5-13 3-4 10-11 4-19 1-8 4-8 22-60 10-24 22-32	50.0% 54.5% 38.5% 75.0% 90.9% 21.1% 50% 36.7% 41.7% 68.8%
2 4 5 0 22 15 40 Tear Tota	Dara Mabrey Taja Cole Trinity Baptiste Cayla King Makayla Ennis Alex Obouh Fe n Is	G G G G G G G G G G G G G G G G G G G	39:27 19:32 12:42 21:10 07:55 03:28 Hokies 3 (1 <sup>st</sup> 7:2	1-6 0-4 2-6 2-5 0-1 0-0 22-60	1-5 0-0 0-0 1-3 0-1 0-0 10-2-	6-6 5-8 0-0 3-5 0-0 0-0 4 22-3	0 2 1 3 0 0 0 0	0 1 2 0 1 3 3 1 3 1 0 0 0 1 1 1 1 5 18	1 2 4 4 0 1 1 2 33	5 3 4 3 0 1 25	3 4 5 0 2 0 0	32 9 5 4 8 0 0 76	2 5 4 0 0 1 0 1 1 7	5 0 2 1 0 0 0 1 1 13	1 1 0 1 0 0 8 8	0 0 0 0 0 0 0	0 0 1 0 0 0 8	-8 -13 1 4 3 -4 -10 ONE	3 <sup>rd</sup> 4 <sup>th</sup>	FG% 3PT% FG% 3PT% FF% FG% 3PT% FF% FG% 3PT% FF% FG% 3PT%	2-4 6-11 5-13 3-4 10-11 4-19 1-8 4-8 22-60 10-24 22-32	50.0% 54.5% 38.5% 75.0% 90.9% 21.1% 50% 36.7% 41.7% 68.8%
2 4 5 0 22 15 40 Tear Tota	Dara Mabrey Taja Cole Trinity Baptiste Cayla King Makayla Ennis Alex Obouh Fe n Is est lead Scoring Run	Cavs 13 (1st 2:51) 3 12(1st 5:18) 8	39:27 19:32 12:42 21:10 07:55 03:28	1-6 0-4 2-6 2-5 0-1 0-0 22-60 22-60	1-5 0-0 0-0 1-3 0-1 0-0 10-2	6-6 5-8 0-0 3-5 0-0 0-0 4 22-3:	0 2 1 3 0 0 0 1 1 2 1 1 3	22 0 1 3 1 3 1 1 1 1 5 18 18 22 36	1 2 4 4 0 1 2 33	5 3 4 3 0 1	3 4 5 0 2 0 0	32 9 5 4 8 0 0 76	2 5 4 0 0 1 0 1 1 7	5 0 2 1 0 0 0 1 1 13	1 1 0 1 0 0 8 8	0 0 0 0 0 0 0 0	0 0 1 0 0 0 8 sils::N	-8 -13 1 4 3 -4 -10 ONE	3 <sup>rd</sup> 4 <sup>th</sup>	FG% 3PT% FG% 3PT% FF% FG% 3PT% FF% FG% 3PT% FF% FG% 3PT%	2-4 6-11 5-13 3-4 10-11 4-19 1-8 4-8 22-60 10-24 22-32	50.0% 54.5% 38.5% 75.0% 90.9% 21.1% 50% 36.7% 41.7% 68.8%
2 4 5 0 22 15 40 Tear Tota	Dara Mabrey Taja Cole Trinity Baptiste Cayla King Makayla Ennis Alex Obouh Fen Is  est lead Scoring Run Changes	Cavs 13 (1st 2:51) 2 12(1st 5:18) 8	39:27 19:32 12:42 21:10 07:55 03:28 Hokies 3 (1 <sup>st</sup> 7:2	1-6 0-4 2-6 2-5 0-1 0-0 22-60 22-60 Tu 35) Pe	1-5 0-0 0-0 1-3 0-1 0-0 10-2	6-6 5-8 0-0 3-5 0-0 0-0 4 22-3:	0 2 1 3 0 0 0 1 1 2 1 1 3	22 0 1 3 3 1 0 0 0 1 1 1 1 1 5 18	1 2 4 4 0 1 2 33 33 Hoke 16 20 18	5 3 4 3 0 1 25	3 4 5 0 2 0 0	32 9 5 4 8 0 0 76	2 5 4 0 0 1 0 14 T	5 0 2 1 0 0 0 1 13 echr	1 1 0 1 0 0 8 nical	0 0 0 0 0 0 0 0	0 0 1 0 0 0 8 suls::N	-8 -13 1 4 3 -4 -10 ONE	3 <sup>rd</sup> 4 <sup>th</sup>	FG% 3PT% FG% 3PT% FF% FG% 3PT% FF% FG% 3PT% FF% FG% 3PT%	2-4 6-11 5-13 3-4 10-11 4-19 1-8 4-8 22-60 10-24 22-32	50.0% 54.5% 38.5% 75.0% 90.9% 21.1% 50% 36.7% 41.7% 68.8%
2 4 5 0 22 15 40 Team Tota Bigg Best Lead Time	Dara Mabrey Taja Cole Trinity Baptiste Cayla King Makayla Ennis Alex Obouh Forn Is  est lead Scoring Run Ichanges Is Tied	G G G G G G G G G G G G G G G G G G G	39:27 19:32 12:42 21:10 07:55 03:28 Hokies 3 (1 <sup>st</sup> 7:3 8(3 <sup>rd</sup> 9:3	1-6 0-4 2-6 2-5 0-1 0-0 22-60 22-60 <b>s</b> Pe Tu Pe Se Fe	1-5 0-0 0-0 1-3 0-1 0-0 10-2 ints	6-6 5-8 0-0 3-5 0-0 0-0 4 22-3:	0 2 1 3 0 0 0 1 1 2 1 1 3	2 0 1 3 3 1 0 0 1 1 1 1 5 18 22 36 7	1 2 4 4 0 0 1 2 33 33 Hoke 16 20 18 10 10 10 10 10 10 10 10 10 10 10 10 10	5 3 4 3 0 1 25	3 4 5 0 2 0 0	32 9 5 4 8 0 0 76	2 5 4 0 0 1 0 1 14 T	5 0 2 1 0 0 0 1 13 echr	1 1 0 1 0 0 8 nical	0 0 0 0 0 0 0 7 8 8 8 9 9 9 9 9 9 9 9 9 9 9 9 9 9 9 9	0 0 1 0 0 0 8 suls::N	-8 -13 1 4 3 -4 -10 ONE	3 <sup>rd</sup> 4 <sup>th</sup>	FG% 3PT% FG% 3PT% FF% FG% 3PT% FF% FG% 3PT% FF% FG% 3PT%	2-4 6-11 5-13 3-4 10-11 4-19 1-8 4-8 22-60 10-24 22-32	50.0% 54.5% 38.5% 75.0% 90.9% 21.1% 50% 36.7% 41.7% 68.8%
2 4 5 0 22 15 40 Team Tota Bigg Best Lead Time	Dara Mabrey Taja Cole Trinity Baptiste Cayla King Makayla Ennis Alex Obouh Fen Is  est lead Scoring Run Changes	Cavs 13 (1st 2:51) 2 12(1st 5:18) 8	39:27 19:32 12:42 21:10 07:55 03:28 Hokies 3 (1 <sup>st</sup> 7:2	1-6 0-4 2-6 2-5 0-1 0-0 22-60 22-60 <b>s</b> Pe Tu Pe Se Fe	1-5 0-0 0-0 1-3 0-1 0-0 10-2	6-6 5-8 0-0 3-5 0-0 0-0 4 22-3:	0 2 1 3 0 0 0 1 1 2 1 1 3	22 0 1 3 3 1 0 0 0 1 1 1 1 1 5 18	1 2 4 4 0 1 2 33 33 Hoke 16 20 18	5 3 4 3 0 1 25	3 4 5 0 2 0 0	32 9 5 4 8 0 0 76	2 5 4 0 0 1 0 1 14 T	5 0 2 1 0 0 0 1 13 echr	1 1 0 1 0 0 8 nical	0 0 0 0 0 0 0 7 8 8 8 9 9 9 9 9 9 9 9 9 9 9 9 9 9 9 9	0 0 1 0 0 0 0 8 suls::N	-8 -13 1 4 3 -4 -10 ONE	3 <sup>rd</sup> 4 <sup>th</sup>	FG% 3PT% FG% 3PT% FF% FG% 3PT% FF% FG% 3PT% FF% FG% 3PT%	2-4 6-11 5-13 3-4 10-11 4-19 1-8 4-8 22-60 10-24 22-32	50.0% 54.5% 38.5% 75.0% 90.9% 21.1% 50% 36.7% 41.7% 68.8%



# 2019-20 Virginia Tech Women's Basketball Season Box Score All games

Page 1/1 as of Feb 25, 2020

# **Game Records**

Record	Overall	Home	Away	Neutral
ALL GAMES	20-7	12-2	5-4	3-1
CONFERENCE	10-6	6-2	4-4	0-0
NON-CONFERENCE	10-1	6-0	1-0	3-1

# **Team Box Score**

N.a	Dlaver				Tota	I	3-Poi	nt	F-Thre	w		Reb	ounds									
NO.	Player	GP-GS	MIN	AVG	FG-FGA	FG%	3FG-FGA	3FG%	FT-FTA	FT%	OFF	DEF	TOT	AVG	PF	DQ	Α	то	BLK	STL	PTS	AVG
2	SHEPPARD, Aisha	27-27	895:42	33.2	143-366	.391	81-216	.375	56-69	.812	23	66	89	3.3	59	0	44	67	4	32	423	15.7
4	MABREY, Dara	27-27	895:33	33.2	110-273	.403	69-185	.373	49-58	.845	10	65	75	2.8	55	2	49	50	4	21	338	12.5
33	KITLEY, Elizabeth	27-27	710:06	26.3	132-239	.552	1-4	.250	59-88	.670	58	143	201	7.4	76	2	19	56	59	6	324	12.0
5	COLE, Taja	27-27	908:44	33.7	95-238	.399	9-37	.243	60-85	.706	18	114	132	4.9	63	1	178	99	10	38	259	9.6
00	BAPTISTE, Trinity	27-7	623:06	23.1	91-215	.423	18-49	.367	49-59	.831	51	130	181	6.7	65	2	26	47	7	13	249	9.2
21	RIVERS, Lydia	27-20	702:25	26.0	73-157	.465	3-10	.300	30-52	.577	80	144	224	8.3	73	4	49	45	34	20	179	6.6
40	OBOUH FEGUE, Alex	14-0	125:43	9.0	26-45	.578	0-0	.000	7-12	.583	10	31	41	2.9	24	0	3	6	8	5	59	4.2
22	KING, Cayla	27-0	371:46	13.8	25-82	.305	23-72	.319	5-7	.714	21	17	38	1.4	36	0	9	16	3	9	78	2.9
35	GEIMAN, Taylor	11-0	131:09	11.9	7-29	.241	6-23	.261	3-4	.750	5	12	17	1.5	12	0	6	10	2	6	23	2.1
3	BROOKS, Chloe	2-0	03:29	1.7	1-1	1.000	1-1	1.000	0-0	.000	0	0	0	0.0	0	0	0	0	0	0	3	1.5
15	ENNIS, Makayla	14-0	82:18	5.9	6-14	.429	1-7	.143	3-4	.750	7	10	17	1.2	11	0	4	2	3	4	16	1.1
Tea	ım										47	54	101					17				
Tot	al	27	5450		709-1659	.427	212-604	.351	321-438	.733	330	786	1116	41.3	474	11	387	415	134	154	1951	72.3
Op	ponents	27	5450		609-1657	.368	124-453	.274	336-484	.694	304	648	952	35.3	460	10	306	369	104	177	1678	62.1

# **Score by Periods**

Team	1st	2nd	3rd	4th	ОТ	тот
Virginia Tech	491	465	534	450	11	1951
Opponents	387	435	380	463	13	1678





# 2019-20 Virginia Tech Women's Basketball Team Overall Conference All games

Page 1/1 as of Feb 25, 2020

Summary

				Over	all Sta	atistic	5						(	Confer	ence S	tatisti	ics			
Player	GP-GS	MIN/G	FG%	3FG%	FT%	R/G	A/G	STL	BLK	PTS/G	GP-GS	MIN/G	FG%	3FG%	FT%	R/G	A/G	STL	BLK	PTS/G
SHEPPARD, Aisha	27-27	33.2	.391	.375	.812	3.3	1.6	32	4	15.7	16-16	35.2	.339	.345	.867	3.1	1.5	16	2	14.6
MABREY, Dara	27-27	33.2	.403	.373	.845	2.8	1.8	21	4	12.5	16-16	33.7	.331	.345	.889	2.8	1.6	14	1	10.9
KITLEY, Elizabeth	27-27	26.3	.552	.250	.670	7.4	0.7	6	59	12.0	16-16	27.4	.555	.250	.655	7.6	0.9	4	40	12.4
COLE, Taja	27-27	33.7	.399	.243	.706	4.9	6.6	38	10	9.6	16-16	35.5	.385	.148	.714	5.3	6.8	31	7	11.2
BAPTISTE, Trinity	27-7	23.1	.423	.367	.831	6.7	1.0	13	7	9.2	16-0	21.5	.397	.360	.846	5.8	0.7	9	3	7.9
RIVERS, Lydia	27-20	26.0	.465	.300	.577	8.3	1.8	20	34	6.6	16-16	26.7	.510	.200	.545	8.3	1.3	12	17	6.9
OBOUH FEGUE, Alex	14-0	9.0	.578	.000	.583	2.9	0.2	5	8	4.2	10-0	8.4	.500	.000	.333	2.6	0.2	4	6	2.5
KING, Cayla	27-0	13.8	.305	.319	.714	1.4	0.3	9	3	2.9	16-0	13.0	.261	.275	.714	1.4	0.3	5	1	2.5
GEIMAN, Taylor	11-0	11.9	.241	.261	.750	1.5	0.5	6	2	2.1	5-0	10.6	.200	.250	.000	1.4	0.6	0	1	1.2
BROOKS, Chloe	2-0	1.7	1.000	1.000	.000	0.0	0.0	0	0	1.5	1-0	1.9	1.000	1.000	.000	0.0	0.0	0	0	3.0
ENNIS, Makayla	14-0	5.9	.429	.143	.750	1.2	0.3	4	3	1.1	6-0	3.6	.000	.000	.500	0.3	0.2	0	0	0.2
Totals	27		.427	.351	.733	41.3	14.3	154	134	72.3	16		.399	.319	.738	40.1	13.4	95	78	68.6
Opponent	27		.368	.274	.694	35.3	11.3	177	104	62.1	16		.385	.291	.690	37.8	11.7	104	72	64.8

			Over	all Stat	istics						Confere	ence St	atistics			
Player	FG-FGA	FG%	3FG-3FGA	3FG%	FT-FTA	FT%	PTS	PTS/G	FG-FGA	FG%	3FG-3FGA	3FG%	FT-FTA	FT%	PTS	PTS/G
SHEPPARD, Aisha	143-366	.391	81-216	.375	56-69	.812	423	15.7	78-230	.339	51-148	.345	26-30	.867	233	14.6
MABREY, Dara	110-273	.403	69-185	.373	49-58	.845	338	12.5	52-157	.331	38-110	.345	32-36	.889	174	10.9
KITLEY, Elizabeth	132-239	.552	1-4	.250	59-88	.670	324	12.0	81-146	.555	1-4	.250	36-55	.655	199	12.4
COLE, Taja	95-238	.399	9-37	.243	60-85	.706	259	9.6	65-169	.385	4-27	.148	45-63	.714	179	11.2
BAPTISTE, Trinity	91-215	.423	18-49	.367	49-59	.831	249	9.2	48-121	.397	9-25	.360	22-26	.846	127	7.9
RIVERS, Lydia	73-157	.465	3-10	.300	30-52	.577	179	6.6	49-96	.510	1-5	.200	12-22	.545	111	6.9
OBOUH FEGUE, Alex	26-45	.578	0-0	.000	7-12	.583	59	4.2	12-24	.500	0-0	.000	1-3	.333	25	2.5
KING, Cayla	25-82	.305	23-72	.319	5-7	.714	78	2.9	12-46	.261	11-40	.275	5-7	.714	40	2.5
GEIMAN, Taylor	7-29	.241	6-23	.261	3-4	.750	23	2.1	2-10	.200	2-8	.250	0-0	.000	6	1.2
BROOKS, Chloe	1-1	1.000	1-1	1.000	0-0	.000	3	1.5	1-1	1.000	1-1	1.000	0-0	.000	3	3.0
ENNIS, Makayla	6-14	.429	1-7	.143	3-4	.750	16	1.1	0-3	.000	0-2	.000	1-2	.500	1	0.2
Totals	709-1659	.427	212-604	.351	321-438	.733	1951	72.3	400-1003	.399	118-370	.319	180-244	.738	1098	68.6
Opponent	609-1657	.368	124-453	.274	336-484	.694	1678	62.1	382-992	.385	77-265	.291	196-284	.690	1037	64.8

# Totals

		Overall Statistics							Conference Statistics									
Player	O-REB	D-REB	TOTAL	PF	FO	Α	то	A/TO	HI PTS	O-REB	D-REB	TOTAL	PF	FO	Α	то	A/TO	HI PTS
SHEPPARD, Aisha	23	66	89	59	0	44	67	0.7	32	16	34	50	30	0	24	37	0.6	32
MABREY, Dara	10	65	75	55	2	49	50	1.0	24	6	38	44	31	2	25	28	0.9	18
KITLEY, Elizabeth	58	143	201	76	2	19	56	0.3	27	30	91	121	49	2	15	29	0.5	21
COLE, Taja	18	114	132	63	1	178	99	1.8	21	14	71	85	39	0	108	65	1.7	21
BAPTISTE, Trinity	51	130	181	65	2	26	47	0.6	20	26	66	92	36	0	11	26	0.4	20
RIVERS, Lydia	80	144	224	73	4	49	45	1.1	16	49	83	132	41	2	20	26	0.8	13
OBOUH FEGUE, Alex	10	31	41	24	0	3	6	0.5	14	5	21	26	17	0	2	2	1.0	8
KING, Cayla	21	17	38	36	0	9	16	0.6	9	14	8	22	22	0	5	11	0.5	8
GEIMAN, Taylor	5	12	17	12	0	6	10	0.6	11	2	5	7	5	0	3	3	1.0	3
BROOKS, Chloe	0	0	0	0	0	0	0	0.0	3	0	0	0	0	0	0	0	0.0	3
ENNIS, Makayla	7	10	17	11	0	4	2	2.0	4	0	2	2	3	0	1	0	1.0	1
Totals	330	786	1116	474	11	387	415	0.9	105	193	449	642	273	6	214	237	0.9	76
Opponent	304	648	952	460	10	306	369	0.8	86	182	422	604	262	6	187	217	0.9	86



# POSITION NOTES THE BACK COURT

# **2 AISHA SHEPPARD**

• G | 5-9 | Jr.

Alexandria, Va. (St. John's)

- •Has hit a 3-pointer in 33 straight games, a program record.
- •Ranks second all-time in 3-pointers made at Virginia Tech with 216.
- •Made eight 3's vs. Virginia to tie the program mark for a single contest and scored a new career-high 32 points.
- •Set the program record with eight 3's in an ACC contest at NC State (1/2/20). That mark ties the program record for a single game. She scored 28 in the game, setting a new career best at the time.
- •Dropped a then career best 22 points in a homecoming game vs. George Mason (11/11).
- Began her career by breaking teammate Kendyl Brooks' record with 76 3's made her freshman season.
- •Started 11 games as a sophomore and 10 as a freshman. Scored a career best 21 points by knocking down seven triples at Notre Dame (2/22/18). Her seven threes in that game are tied for the most in an ACC contest by a VT player.
- •The Gatorade Player of the Year out of Washington D.C. her senior year. Also recognized as a USA Today High School All-American and an ESPN HoopGurlz 5 star.

#### **SCORING STATS**

YEAR	GP/GS	FG/ATT	PCT. 3/ATT PCT.	FT/ATT PCT. PTS AVG.
17-18	37/10	103/265	.39 76/202.37	26/35 .74 308 8.3
18-19	34/11	80-211	.3859/156.38	33/40 .83 252 7.4
19-20	27/27	143/366	.3981/216.38	56/69 .81 423 15.7
TOTALS	98/48	326/842	.39216/575.38	115/144.80 951 10.0

## **DEFENSIVE STATS**

		REBOUND	S	ASSISTS					
YEAR	OFF	DEF	TOTAL	AVG	TOT.	AVG	TO	BLK	STL
17-18	7	54	61	1.6	46	1.2	64	16	30
18-19	8	58	66	1.9	50	1.5	66	9	23
19-20	23	66	89	3.3	44	1.6	67	4	32
TOTALS	38	178	216	2.2	140	1.4	197	29	85

## MINUTES PLAYED

YEAR	MIN	AVG
17-18	743	20.08
18-19	801	23.55
19-20	897	33.22
TOTALS	2441	24.91

# **SEASON HIGHS**

32 vs. Virginia, 2/23/20
42, at Duke, 1/12/20
10, last vs. Virginia, 2/23/20
22 vs. Virginia, 2/23/20
8, 2x last vs. Virginia, 2/23/20
15, 2x last vs. Virginia, 2/23/20
9 vs. Liberty, 11/10/19
10 vs. Liberty, 11/10/19
7, 2x last vs. Belmont, 11/29/19
5 vs. Saint Francis, 11/5/19
2 vs. Davidson, 11/24/19
3, last vs. Virginia, 2/23/20

# **CAREER HIGHS**

Points 32 vs. Virginia, 2/23/20 Minutes 42, at Duke, 1/12/20 **FG Made** 10, last vs. Virginia, 2/23/20 **FG** Attempts 22 vs. Virginia, 2/23/20 3FG Made 8, 2x last vs. Virginia, 2/23/20 **3FG Attempts** 15, 2x last vs. Virginia, 2/23/20 FT Made 9 vs. Liberty, 11/10/19 **FT Attempts** 10 vs. Liberty, 11/10/19 Rebounds 7 2x last vs. Belmont, 11/29/19 **Assists** 6 vs. Chattanooga, 11/19/18 Blocks 3 at Monmouth, 12/12/17 Steals 3, last vs. Virginia, 2/23/20

# **3 CHLOE BROOKS**

■ G | 5-10 | r-Fr.

Harrisonburg, Va. (Spotswood)

•Made her first basket in the Hokies' win over Miami (2/2). Saw her first action as a Hokie at the Coqui Classic vs. Wichita State recording two minutes.

Redshirted her freshman season due to injury. A Virginia state champion with Spotswood in 2016.

Older sister Kendyl is a senior guard on the Hokies, and father Kenny is the head coach.

#### **SCORING STATS**

YEAR	GP/GS	FG/ATT	PCT.	3/ATT	PCT.	FT/ATT	PCT.	PTS	AVG.
18-19	0	0	0	0	0	0	0	0	0
19-20	2/0	1/1	1.00	1/1	1.00	0	0	3	1.5
TOTALS	2/0	1/1	1.00	1/1	1.00	0	0	3	1.5

#### **DEFENSIVE STATS**

	F	REBOUND	os		ASS				
YEAR	OFF	DEF	TOTAL	AVG	TOT.	AVG	TO	BLK	STL
18-19	0	0	0	0	0	0	0	0	0
19-20	0	0	0	0	0	0	0	0	0
TOTALS	0	0	0	0	0	0	0	0	0

# MINUTES PLAYED

YEAR	MIN	AVG
18-19	0	0
19-20	4	2
TOTALS	4	2

# **SEASON HIGHS**

Points	3, vs. Miami, 2/2/20
Minutes	2 vs. Wichita State, 12/21/19
FG Made	1, vs. Miami, 2/2/20
FG Attempts	1, vs. Miami, 2/2/20
3FG Made	1, vs. Miami, 2/2/20
3FG Attempts	1, vs. Miami, 2/2/20
FT Made	-
FT Attempts	-
Rebounds	-
Assists	-
Blocks	-
Steals	-

# 4 DARA MABREY

G | 5-7 | So.

Belmar, N.J. (Manasquan)

Sits in seventh place all-time in 3-point field goals

ACC All-Freshman Team member in 2019. Set the program record with 80 3-pointers made her freshman season, breaking teammate Aisha Sheppard's mark of 76.

Earned ACC Freshman of the Week honors on 2/4/19.

•Was also on the ACC All-Academic Team in 2019.

She was third in the nation in 3-point field goal percentage (.462) and tops in the conference.

•Won two state titles in New Jersey with Manasquan and was named the Gatorade Player of the Year in both 2017

Older sisters Marina and Michaela played at Notre Dame where Michaela is an assistant coach. Marina plays in the WNBA for the Los Angeles Sparks.

#### SCORING STATS

YEAR	GP/GS	FG/ATT	PCT. 3/ATT PCT.	FT/ATT PCT. PTS AVG.
18-19	34/34	126/285	.4480/173.46	50/60 .83 382 11.2
19-20	27/27	110/273	.40 69/185 .37	49/58 .85 338 12.5
TOTALS	61/61	236/558	.42 149/358	.42 99/118.84 720
11.8				

#### DEFENSIVE STATS

	F	REBOUND	S		ASS				
YEAR	OFF	DEF	TOTAL	AVG	TOT.	AVG	TO	BLK	STL
18-19	6	51	57	1.7	92	2.7	86	3	24
19-20	10	65	75	2.8	49	1.8	50	4	21
TOTALS	16	116	132	2.2	141	2.3	136	7	45

## **MINUTES PLAYED**

YEAR	MIN	AVG
18-19	951	27.97
19-20	894	33.11
TOTALS	1845	30.25

## **SEASON HIGHS**

Points	24 vs. Georgia, 11/30/19
Minutes	40 at Notre Dame, 2/20/20
FG Made	9 vs. Georgia, 11/30/19
FG Attempts	13 last vs. Rice, 12/21/19
3FG Made	6 vs. Georgia, 11/30/19
3FG Attempts	11 vs. Pitt, 1/9/20
FT Made	12 at North Carolina, 2/9/20
FT Attempts	12 at North Carolina, 2/9/20
Rebounds	6 vs Davidson, 11/24/19
Assists	5, last vs. Virginia, 2/23/20
Blocks	2 vs. UMES, 11/19/19
Steals	3 at Notre Dame, 2/20/20

# **CAREER HIGHS**

Points	26 last at Boston College, 2/3/19
Minutes	40 at Notre Dame, 2/20/20
FG Made	9, 3x last vs. Georgia, 11/30/19
FG Attempts	14, last vs. Louisville, 2/10/19
3FG Made	6, 3x last vs. Georgia, 11/30/19
3FG Attempts	11 vs. Pitt, 1/9/20
FT Made	12 at North Carolina, 2/9/20
FT Attempts	12 at North Carolina, 2/9/20
Rebounds	7 vs. Monmouth, 11/16/18
Assists	6, last at Clemson, 2/26/19
Blocks	2 vs. UMES, 11/19/19
Steals	3, 2x last at Notre Dame, 2/20/20

# **5 TAJA COLE**

■ G | 5-8 | Grad

Richmond, Va. (L.C. Bird/Louisville/Georgia)

- •Set the program record for most assists in an ACC season with 93.
- •Leads the ACC at 6.5 assists per game.
- •Nancy Lieberman Award Watch List member.
- Recorded six career double-doubles at Georgia, all last season. Five were points-assists and one was pointsrebounds.
- Graduate transfer from Georgia.
- •Started all 28 games for the Bulldogs, averaging 11 points, 5.3 rebounds and a league best 7 assists.
- •She was a Nancy Lieberman Award Watch List member for the nation's top point guard in 2018-19 where she led the SEC and was fifth nationally in assists per game. She was also fifth in the SEC in assist-turnover ratio (2.17).
  •Ranked first in the SEC and eighth in NCAA with 202 assists in 18-19. That mark was the third-most in a single season in UGA program history.

#### **SCORING STATS**

YEAR GP/GS FG/ATT PCT. 3/ATT PCT. FT/ATT PCT. PTS AVG. 19-20 27/27 95/238 .40 9/37 .24 60/85 .71 259 9.6

## **DEFENSIVE STATS**

	REBOUNDS				ASS				
YEAR	OFF	DEF	TOTAL	AVG	TOT.	AVG	TO	BLK	STL
19-20	18	114	132	4.9	178	6.6	99	10	38

# **MINUTES PLAYED**

YEAR	MIN	AVG		
19-20	909	33 67		

## **SEASON HIGHS**

Points	21 vs. Pitt, 1/9/20
Minutes	43 at Duke, 1/12/20
FG Made	9, last at Wake Forest, 2/16/20
FG Attempts	16 at Wake Forest, 2/16/20
3FG Made	3 vs. Wichita State, 12/21/19
3FG Attempts	5 at Duke, 1/12/20
FT Made	5 vs. Virginia, 2/23/20
FT Attempts	8 vs. Virginia, 2/23/20
Rebounds	10 at Duke, 1/12/20
Assists	11 at Notre Dame, 2/20/20
Blocks	2, last vs. Boston College, 1/23/20
Steals	5 at Notre Dame, 2/20/20

# **CAREER HIGHS**

Points	22 at UCLA, 11/14/18
Minutes	43 at Duke, 1/12/20
FG Made	9, last at Wake Forest, 2/16/20
FG Attempts	20 vs. Maryland, 11/24/18
3FG Made	3, last vs. Wichita State, 12/21/19
3FG Attempts	8 vs Tennessee, 1/13/19
FT Made	5, last vs. Virginia, 2/23/20
FT Attempts	10 at UCLA, 11/14/18
Rebounds	10, last at Syracuse, 1/30/20
Assists	12 vs. Florida, 2/10/19
Blocks	2, last vs. Boston College, 1/23/20
Steals	5, 2x last at Notre Dame, 2/20/20

# **10 KENDYL BROOKS**

• G | 5-10 | Sr.

Harrisonburg, Va. (Spotswood)

 Will miss the entire 2019-20 season as she recovers from hip surgery.

•Fifth all-time in 3's at Virginia Tech with 160.

•Set the freshmen record for triples in a season with 62 before teammates Aisha Sheppard and Dara Mabrey broke it in subserguent seasons.

•Her seven threes against Boston College in 2017 are tied for the most in an ACC contest by a VT player.

•Younger sister Chloe is a redshirt freshmen guard for the Hokies and father Kenny is the head coach.

Won a state title her senior year of high school (2016).
Was rated the seventh best guard in the state of Virginia.

#### **SCORING STATS**

YEAR	GP/GS	FG/ATT	PCT.	3/ATT	PCT.	FT/ATT	PCT.	PTS	AVG.
15-17	32/4	67/215	.31	62/188	.33	4/9	.44	200	6.3
17-18	37/24	57/202	.28	56/197	.28	8/12	.67	178	4.8
18-19	34/19	43/154	.28	42/142	.29	7/10	.70	135	4.0
19-20	0	0	0	0	0	0	0	0	0
TOTALS	103/47	167/571	.291	60/52	7.30	19/31	.61	513	5.0

#### **DEFENSIVE STATS**

		REBOUND	S		ASS	ISTS			
YEAR	OFF	DEF	TOTAL	AVG	TOT.	AVG	TO	BLK	STL
16-17	14	47	61	1.9	18	.6	26	4	11
17-18	12	53	65	1.8	32	.9	26	4	12
18-19	3	68	71	2.1	29	.9	29	7	19
19-20	0	0	0	0	0	0	0	0	0
TOTALS	29	168	197	1.9	79	.8	81	15	42

# **MINUTES PLAYED**

YEAR	MIN	AVG
16-17	721	22.53
17-18	869	23.48
18-19	779	22.91
19-20	0	0
TOTALS	2369	23.0

# SEASON HIGHS

Points	-
Minutes	-
FG Made	-
FG Attempts	-
3FG Made	-
3FG Attempts	-
FT Made	-
FT Attempts	-
Rebounds	-
Assists	-
Blocks	-
Steals	-

# **CAREER HIGHS**

07111111111111	
Points	23 at Boston College, 2/26/17
Minutes	41 vs. Syracuse, 1/6/19
FG Made	7 at Boston College, 2/26/17
FG Attempts	14 vs. Garner-Webb, 12/5/18
3FG Made	7 at Boston College, 2/26/17
3FG Attempts	12 last at Boston College, 2/26/17
FT Made	3 last vs. Rutgers, 11/29/18
FT Attempts	5 at Boston College, 2/26/17
Rebounds	6 last vs. Wake Forest, 3/6/19
Assists	4 last vs. USC Upstate, 11/6/18
Blocks	2 last vs. Radford, 12/4/18
Steals	3 vs. Mount St. Mary's, 12/16/18

# **22 CAYLA KING**

- G | 5-11 | F

Greensboro, N.C. (Northwest Guildford)

•Won two state titles in high school with teammate Elizabeth Kitley.

•McDonald's All-American nominee and the North Carolina Basketball Coaches Association Player of the Year.

•Ranked 60th overall in her class by Prospect Nation.

#### **SCORING STATS**

 YEAR
 GP/GS
 FG/ATT
 PCT.
 3/ATT
 PCT.
 FT/ATT
 PCT.
 TP.S
 AVG.

 19-20
 27/0
 25/82
 .30
 23/72
 .32
 5/7
 .71
 78
 2.9

#### **DEFENSIVE STATS**

	REBOUNDS				ASS				
YEAR	OFF	DEF	TOTAL	AVG	TOT.	AVG	TO	BLK	STL
19-20	21	17	38	1.4	9	0.3	16	3	9

#### **MINUTES PLAYED**

YEAR	MIN	AVG
19-20	371	13.74

# **SEASON HIGHS**

Points	9 vs. Rice, 12/20/19
Minutes	25 vs. Davidson, 11/24/19
FG Made	3, last vs. vs. Rice, 12/20/19
FG Attempts	11 vs. UMES, 11/19/19
3FG Made	3 vs. Rice, 12/20/19
3FG Attempts	9 vs. UMES, 11/19/19
FT Made	3 vs. Virginia, 2/23/20
FT Attempts	5 vs. Virginia, 2/23/20
Rebounds	4, last vs. Virginia, 2/23/20
Assists	2 at Duke, 1/12/20
Blocks	1, last vs. Boston College, 1/23/20
Steals	2, last at Wake Forest, 2/16/20

# THE FRONT COURT

# **0 TRINITY BAPTISTE**

■ F | 6-0 | Jr.

Tampa, Fla. (Hillsborough/Northwest Florida St.)

•Came off the bench to score 20 points vs. Boston College (1/23).

•Pulled down a career best 17 rebounds in the Hokies' win over Gardner-Webb.

\*Led the Hokies who were first in the nation in free throw percentage at a .856 clip in 2018-19. Tech shot .800 from the line

•Started 19 of 34 games in her first season with the Hokies.

 Recorded eight double-doubles including an 11-point, 16-rebound oerformance against No. 1 Notre Dame at Cassell Coliseum.

•Shot the ball at a high percetnage from all around the court; .496 on field goals, .553 from beyond the arc and .856 from the free throw line.

•Prior to Tech, played one season at Northwest Florida State College earning All-Conference honors.

#### SCORING STATS

 YEAR
 GP/GS
 FG/ATT
 PCT.
 3/ATT
 PCT.
 FT/ATT
 PCT. PTS
 AVG.

 18-19
 3/4/19
 125/252
 .49
 21/38
 .55
 83/97
 .86
 354
 10.4

 19-20
 27/7
 91/215
 .42
 18/49
 .37
 49/59
 .83
 249
 9.2

 TOTALS
 61/26
 216/467
 .46
 39/87
 .45
 132/156.85
 603
 9.9

#### **DEFENSIVE STATS**

	REBOUNDS				ASS				
YEAR	OFF	DEF	TOTAL	AVG	TOT.	AVG	TO	BLK	STL
18-19	88	169	257	7.6	50	1.5	72	8	28
19-20	51	130	181	6.7	26	1.0	47	7	13
TOTALS	139	299	438	7.2	76	1.2	119	15	41

## MINUTES PLAYED

YEAR	MIN	AVG
18-19	937	27.55
19-20	627	23.22
TOTALS	1564	25.64

# SEASON HIGHS

Points	20, last vs. Boston College, 1/23/20
Minutes	34 vs. Wichita State, 12/20/19
FG Made	9, vs. Boston College, 1/23/20
FG Attempts	16 vs Gardner-Webb, 12/8/19
3FG Made	3, vs. Wichita State, 12/20/19
3FG Attempts	6, vs. Wichita State, 12/20/19
FT Made	6 vs. UMES, 11/19/19
FT Attempts	6, last vs. Miami, 2/2/20
Rebounds	17 vs. Gardner-Webb, 12/8/19
Assists	4, vs. Wichita State, 12/20/19
Blocks	2, last vs. Pitt, 1/9/20
Steals	3, vs. Pitt, 1/9/20

## **CAREER HIGHS**

• • • • • • • • • • • • • • • • • • • •	
Points	24 vs. Richmond, 11/26/18
Minutes	41 at NC State, 1/20/19
FG Made	9, last vs. Boston College, 1/23/20
FG Attempts	15 last vs. Longwood, 12/29/18
3FG Made	3, last vs. Wichita State, 12/20/19
3FG Attempts	6 vs. Wichita State, 12/20/19
FT Made	10 at Miami, 2/21/19
FT Attempts	12 at Miami, 2/21/19
Rebounds	17 vs. Gardner-Webb, 12/8/19
Assists	5 vs. Furman, 3/21/19
Blocks	2 vs. Georgia Southern, 11/10/18
Steals	3, last vs. Pitt, 1/9/20

# 15 MAKAYLA ENNIS

■ G/F | 6-0 | Fr.

Brampton, Ontario, Canada (Lincoln Prep)

•Rated a 4-star recruit according to Prospect Nation. She was the OSBA League MVP and First Team All-Stars in 2017 and 2018.

•Also named TRC Academy MVP in 2018 and is a two-time Biosteel All-Canadian selection.

•Won a silver medal at the FIBA Americas U-16 and was also a member of the Canadian U-17 National Team in 2018

 Earned OSBA Second Team All-Star accolades her senior season.

#### SCORING STATS

YEAR	GP/GS	FG/ATT	PCT.	3/ATT	PCT.	FT/ATT	PCT.	PTS	AVG.
19-20	14/0	6/14	.43	1/7	.14	3/4	.75	16	1.1
TOTALS	14/0	6/14	.43	1/7	.14	3/4	.75	16	1.1

# **DEFENSIVE STATS**

	REBOUNDS				ASS				
YEAR	OFF	DEF	TOTAL	AVG	TOT.	AVG	TO	BLK	STL
19-20 TOTALS	7	10	17	1.2	4	0.3	2	3	4
TOTALS	7	10	17	1.2	4	0.3	2	3	4

#### **MINUTES PLAYED**

YEAR	MIN	AVG
19-20	81	5.79
TOTALS	81	5.79

# **SEASON HIGHS**

Points	4, 3x last vs. Davidson, 11/24/19
Minutes	15 vs. Davidson, 11/24/19
FG Made	2, 2x last vs. UMES, 11/19/19
FG Attempts	4 vs. UMES, 11/19/19
3FG Made	1 vs. Gardner-Webb, 12/8/19
3FG Attempts	2, last vs. Gardner-Webb, 12/8/19
FT Made	2 vs. Davidson, 11/24/19
FT Attempts	2 at Florida State, 12/28/19
Rebounds	5 vs. UMES, 11/19/19
Assists	1, last vs. Virginia, 2/23/2020
Blocks	3 vs. Davidson, 11/24/19
Steals	2 vs. UMES, 11/19/19

# 21 LYDIA RIVERS

■ F | 6-2 | Grad

Kinston, N.C. (Kinston/Radford)

# \*Tallied 22 double-doubles in her career at Radford.

Graduate transfer from nearby Radford Unviersity.
 Rivers appeared in 98 career games for the Highlanders, tallying 67 starts. She averaged 7.7 points and 8.6 rebounds for her career.

•Her senior season in 2018-19, Rivers earned Big South First Team honors after averaging career bests in points (12.2) and rebounds (10.4).

 She totaled 15 double-doubles in 2018-19, leading the Highlanders to a Big South title and the NCAA tournament.
 Her father John Rivers played football and basketball for Virginia Tech in the 80's.

#### **SCORING STATS**

YEAR GP/GS FG/ATT PCT. 3/ATT PCT. FT/ATT PCT. PTS AVG. 19-20 27/20 73/157 .47 3/10 .30 30/52 .58 179 6.6

#### **DEFENSIVE STATS**

	REBOUNDS			ASSISTS				
YEAR	OFF	DEF	TOTAL	AVG	TOT.	AVG	TO BLK ST	ſL
19-20	80	144	224	83	10	1.8	45 34 9	Λ

## **MINUTES PLAYED**

YEAR	MIN	AVG
19-20	704	26.07

#### **SEASON HIGHS**

16 at George Mason, 11/10/19
35 vs. Rice, 12/20/19
6 at George Mason, 11/10/19
11, vs. Clemson, 1/26/20
1, last at Florida State, 12/28/19
2, last vs. Pitt, 1/9/20
5, last at Virginia, 1/19/20
6, last at Virginia, 1/19/20
15, last vs. Clemson, 1/26/20
6 vs. Saint Francis, 11/5/19
4 vs. Saint Francis, 11/5/19
2, 4x last vs. Georgia Tech, 2/13/20

## CAREER HIGHS

CARLER HIGHS	
Points	25 vs. Presbyterian, 3/14/19
Minutes	39 at High Point, 2/9/19
FG Made	9 vs. Presbyterian, 1/20/18
FG Attempts	16 vs. Campbell, 3/17/19
3FG Made	1 vs. Saint Francis, 11/5/19
3FG Attempts	1 vs. Winthrop, 1/9/16
FT Made	15 vs. Presbyterian, 3/14/19
FT Attempts	18 vs. Presbyterian, 3/14/19
Rebounds	16 last at High Point, 2/9/19
Assists	5 vs Winthrop, 1/9/16
Blocks	6 vs Presbyterian, 3/14/19
Steals	5 at Western Carolina, 12/7/17

# 23 ASIAH JONES

■ F | 6-3 | r-Jr.

Sacramento, Calif. (Woodmont/USC)

# Is sitting the 2019-20 season out due to NCAA transfer rules

•Jones spent the last three season at USC, competing in two and sitting out one due to injury.

•In 2018-19, she averaged 4.7 points and 3.2 rebounds for the Trojans.

•For her career in Los Angeles, she appeared in 55 contests, makign 11 starts. She averaged 3.6 points and 3.2 rebounds in 13.2 minutes per game.

#### **SCORING STATS**

YEAR	GP/GS	FG/ATT	PCT.	3/ATT	PCT.	FT/ATT	PCT.	PTS	AVG.
19-20	0	0	0	0	0	0	0	0	0
TOTALS	0	0	0	0	0	0	0	0	0

#### **DEFENSIVE STATS**

		REBOUND	S		ASS	ISTS			
YEAR	OFF	DEF	TOTAL	AVG	TOT.	AVG	TO	BLK	STL
19-20	0	0	0	0	0	0	0	0	0
TOTALS	0	0	0	0	0	0	0	0	0

# **MINUTES PLAYED**

YEAR	MIN	AVG
19-20	0	0
TOTALS	0	0

# **SEASON HIGHS**

OLAGOII IIIGIIG	
Points	-
Minutes	-
FG Made	-
FG Attempts	-
3FG Made	-
3FG Attempts	-
FT Made	-
FT Attempts	-
Rebounds	-
Assists	-
Blocks	-
Steals	-

## **VIRGINIA TECH CAREER HIGHS**

Points	same
Minutes	same
FG Made	same
FG Attempts	same
3FG Made	same
3FG Attempts	same
FT Made	same
FT Attempts	same
Rebounds	same
Assists	same
Blocks	same
Steals	same

# **33 ELIZABETH KITLEY**

■ C | 6-5 | Fr.

Summerfield, N.C. (Northwest Guilford)

•Named the ACC Freshman of the Week (2/24/20).
•Named the ACC Freshman of the Week (2/17/20).
•Registered consecutive double-doubles in the games at Virginia (1/19) and vs. Boston College (1/23).

at Virginia (1/19) and vs. Boston College (1/23).

Named the ACC Freshman of the Week (11/11/19).

•Kitley is a 5-star rated center, ranked 33rd overall in her class.

•She is a two-time state champion along with teammate Cayla King.

Named 4A State Tournament MVP and AP 4A All-State in 2017 and 2018.

•Also named to USA Today's First Team NC in 2018 and was a McDonald's All-American nominee, scoring over 1,000 points in high school.

•Participated in the Carolinas Classic where she recorded 13 points and 8 rebounds.

 Member of the National Honor Society and was ranked 18th in her graduating class of 535 students.

#### **SCORING STATS**

YEAR GP/GS FG/ATT PCT. 3/ATT PCT. FT/ATT PCT. PTS AVG.
19-20 27/27 132/239 .55 1/4 .25 59/88 .67 324 12.0

# **DEFENSIVE STATS**

	F	ASSISTS							
YEAR	OFF	DEF	TOTAL	AVG	TOT.	AVG	TO	BLK	STL
19-20	58	143	201	7.4	19	0.7	56	59	6

## MINUTES PLAYED

YEAR	MIN	AVG		
19-20	706	26.15		

## **SEASON HIGHS**

Points	27 vs. Saint Francis, 11/5/19
Minutes	35 at Duke, 1/12/20
FG Made	12 vs. Saint Francis, 11/5/19
FG Attempts	14, last at Notre Dame, 2/20/20
3FG Made	1, vs. Boston College, 1/23/20
3FG Attempts	2, vs. Boston College, 1/23/20
FT Made	6, last vs. Wichita State, 12/21/19
FT Attempts	9 vs. Virginia, 2/23/20
Rebounds	14, last at Wake Forest, 2/16/20
Assists	4 at Notre Dame, 2/20/20
Blocks	8 at Notre Dame, 2/20/20
Steals	1, last at Notre Dame, 2/20/20

# **35 TAYLOR GEIMAN**

■ G/F | 6-0 | Fr.

Hanover, Pa. (South Western)

•Will not compete for the remainder of the season after suffering an ACL tear at Duke (1/12).

•Geiman was the YAIAA Player of the Year in addition to being First Team All-County and Second Team All-State and her team's captain her senior year. She eclipsed the 1,000-point threshold as well.

Rated a 3-star recruit by ESPN.

\*Also played soccer and track. On the soccer field she was a First Team All-County player and named a GameTime PA YAIAA First Team All-Star. In track, she was a silver medalist at the county meet and district qualifier for javelin. She graduated high school with 12 varsity letters.

\*Was a member of the National Honor Society, Studetn Council and was president of the Varsity Club. She was

Council and was president of the Varsity Club. She was also nominated for the Lewis Atwater Youth Award for outstanding contributions to human relations and was ranked second academically in her class out of 330 students.

#### SCORING STATS

YEAR	GP/GS	FG/ATT	PCT.	3/ATT	PCT.	FT/ATT	PCT.	PTS	AVG.
19-20	11/0	7/29	.24	6/23	.26	3/4	.75	23	2.1

# **DEFENSIVE STATS**

REBOUNDS			ASSISTS						
YEAR	OFF	DEF	TOTAL	AVG	TOT.	AVG	TO	BLK	STL
19-20	5	12	17	1.5	6	0.5	10	2	6

## MINUTES PLAYED

YEAR	MIN	AVG
19-20	131	110

## **SEASON HIGHS**

FG Made         4 vs. Wichita State, 12/21/19           FG Attempts         6 vs. Wichita State, 12/21/19           3FG Made         3 vs. Wichita State, 12/21/19           3FG Attempts         5 vs. Wichita State, 12/21/19           FT Made         3 vs. Belmont, 11/29/19           FT Attempts         4 vs. Belmont, 11/29/19           Rebounds         4 vs. Wichita State, 12/21/19           Assists         2 vs. Wichita State, 12/21/19           Blocks         1 vs. Gardner-Webb, 12/8/19	Points	11 vs. Wichita State, 12/21/19
FG Attempts         6 vs. Wichita State, 12/21/19           3FG Made         3 vs. Wichita State, 12/21/19           3FG Attempts         5 vs. Wichita State, 12/21/19           FT Made         3 vs. Belmont, 11/29/19           FT Attempts         4 vs. Belmont, 11/29/19           Rebounds         4 vs. Wichita State, 12/21/19           Assists         2 vs. Wichita State, 12/21/19           Blocks         1 vs. Gardner-Webb, 12/8/19	Minutes	20 vs. Wichita State, 12/21/19
3FG Made       3 vs. Wichita State, 12/21/19         3FG Attempts       5 vs. Wichita State, 12/21/19         FT Made       3 vs. Belmont, 11/29/19         FT Attempts       4 vs. Belmont, 11/29/19         Rebounds       4 vs. Wichita State, 12/21/19         Assists       2 vs. Wichita State, 12/21/19         Blocks       1 vs. Gardner-Webb, 12/8/19	FG Made	4 vs. Wichita State, 12/21/19
3FG Attempts         5 vs. Wichita State, 12/21/19           FT Made         3 vs. Belmont, 11/29/19           FT Attempts         4 vs. Belmont, 11/29/19           Rebounds         4 vs. Wichita State, 12/21/19           Assists         2 vs. Wichita State, 12/21/19           Blocks         1 vs. Gardner-Webb, 12/8/19	FG Attempts	6 vs. Wichita State, 12/21/19
FT Made         3 vs. Belmont, 11/29/19           FT Attempts         4 vs. Belmont, 11/29/19           Rebounds         4 vs. Wichita State, 12/21/19           Assists         2 vs. Wichita State, 12/21/19           Blocks         1 vs. Gardner-Webb, 12/8/19	3FG Made	3 vs. Wichita State, 12/21/19
FT Attempts         4 vs. Belmont, 11/29/19           Rebounds         4 vs. Wichita State, 12/21/19           Assists         2 vs. Wichita State, 12/21/19           Blocks         1 vs. Gardner-Webb, 12/8/19	3FG Attempts	5 vs. Wichita State, 12/21/19
Rebounds         4 vs. Wichita State, 12/21/19           Assists         2 vs. Wichita State, 12/21/19           Blocks         1 vs. Gardner-Webb, 12/8/19	FT Made	3 vs. Belmont, 11/29/19
Assists         2 vs. Wichita State, 12/21/19           Blocks         1 vs. Gardner-Webb, 12/8/19	FT Attempts	4 vs. Belmont, 11/29/19
Blocks 1 vs. Gardner-Webb, 12/8/19	Rebounds	4 vs. Wichita State, 12/21/19
	Assists	2 vs. Wichita State, 12/21/19
Steals 2 vs. Wichita State, 12/21/19	Blocks	1 vs. Gardner-Webb, 12/8/19
	Steals	2 vs. Wichita State, 12/21/19

# **40 ALEX OBOUH FEGUE**

■ C | 6-4 | r-Jr.

Chatearoux, France (Pierre de Coubertain, Eastern Florida State)

- •Returned to the floor vs. Boston College (1/23) after missing 13 games with a wrist injury..
- •Had not played since the Maryland Eastern Shore game (Nov. 19).
- •Played at Eastern Florida State where she earned First Team All-Suncoast Conference honors.
- •She was also on the All-State Team, the 2018
- All-Tournament Team and was honorable mention All-American.

711171110110411.

- •Obouh Fegue has represented France as well, helping the 3v3 U-18 team to a second place finish at the European Championships.
- •With France, she also helped the U-16 team place fifth at the Euros and earn qualification to the World Championships.

# **SCORING STATS**

 YEAR
 GP/GS
 FG/ATT
 PCT.
 3/ATT
 PCT.
 FT/ATT
 PCT.
 PTS.
 AVG.

 19-20
 14/0
 26/45
 .58
 0
 0
 7/12
 .58
 59
 4.2

 TOTALS
 14/0
 26/45
 .58
 0
 0
 7/12
 .58
 59
 4.2

# **DEFENSIVE STATS**

	REBOUNDS			ASSISTS					
YEAR	OFF	DEF	TOTAL	AVG	TOT.	AVG	TO	BLK	STL
19-20	10	31	41	2.9	3	0.2	6	8	5
TOTALS	10	31	41	2.9	3	0.2	6	8	5

# **MINUTES PLAYED**

YEAR	MIN	AVG		
19-20	126	9.00		
TOTALS	126	9.00		

# **SEASON HIGHS**

**Points** 

Minutes	21 vs. Miami, 2/2/20
FG Made	6 vs. Saint Francis, 11/5/19
FG Attempts	10 vs. Saint Francis, 11/5/19
3FG Made	-
3FG Attempts	-
FT Made	2 last vs. UMES, 11/19/19
FT Attempts	4 vs. Saint Francis, 11/5/19
Rebounds	7, last vs. NC State, 2/6/20
Assists	2 at North Carolina, 2/9/20
Blocks	3 at North Carolina, 2/9/20
Steals	2 last vs. NC State, 2/6/20

14 vs. Saint Francis, 11/5/19