2019-20 Virginia Tech Men's Basketball Game Notes

Game Info

Wednesday, Feb. 26 | Game 28 Cassell Coliseum | Blacksburg, Va.

On the Call

Mike Couzens (PxP) Jon Crispin (Analyst)



Schedule

INFORMATION

Virginia Tech

Hokies



[RV/RV] Virginia

Cavaliers



Record	19-7, 11-5 ACC
Starters R/L	2/3
Head Coach	Tony Bennett
Record at School (Years)	273-96 (11th)

NUMBERS TO KNOW

- After committing eight turnovers in Durham on Saturday, Tech's average a game is now 9.70, which is third in the nation behind fellow ACC foe Notre Dame (9.67) and Liberty (9.69).
- In three out of its last four games, Tech has scored exactly 15 fastbreak points. Having more of a since of urgency as of late, Tech's average is 9.5 fastbreak points a game.

 Tech was held to 39 points the last time it faced Virginia, marking its fewest points in a game since 1967 (East Carolina) and its fewest in the rivalry since 1946.

PROJECTED STARTERS (Based off last game)

#	Name	Р	R	Α	В	S
2	Landers Nolley (G/F)	16.7	6.1	2.5	0.3	0.7
3	Wabissa Bede (G)	5.4	3.9	5.7	0.4	1.1
4	Nahiem Alleyne (G)	9.4	2.4	1.5	0.2	0.3
14	P.J. Horne (F)	7.1	4.3	0.4	0.7	0.6
23	Tyrece Radford (6)	10.4	6.3	1.6	0.4	1.0

AT THE RIM

- · After going on the road for the first time since Feb. 4, the Virginia Tech men's basketball team is back at home to face in-state rival [RV/ RV] Virginia on Wednesday at 7 p.m. ET.
- · The two schools have faced each other every single year since 1922 and the Cavaliers own a 94-56 lead in the series.
- · Out of the last six games, Tech has needed overtime on both occasions to walk away with a win, as UVA leads 4-2.
- · The last time these two faced off, the Cavaliers got the best of Tech, 65-39. (More on page 5)
- · Tech's Mike Young is 0-2 against UVA's Tony Bennett, losing 74-39 in 2012 in Charlottesville and then this past January. This will be Young's first time taking on UVA inside Cassell.

WHO TO WATCH



- Playing arguably his best game all year, Isaiah Wilkins logged his most minutes in an ACC game this season (24) and chipped in a variety of ways vs.
- He led the team in assists (5) and steals (3) and had 11 points and six rebounds.

Duke.



· Leading the team in

scoring for the second

straight game, Tyrece

team-high 16 points

versus No. 6/6 Duke.

· The redshirt fresh-

man also pulled down nine rebounds, in-

cluding two offensive,

and dished out four

Radford owned a

LAST TIME OUT

- Tech gave up a season-high 51 points at halftime and then-No. 6/6 Duke never looked back, winning by a score of 88-64 in Cameron.
- · The Hokies' bench outscored the Blue Devils' reserves 33-27, while Duke won the boards by out-rebounding Tech 49-31.

NOVEMEBER W, 67-60 AT CLEMSON* (ESPNU) COPPIN STATE (ACCNX) 8 W, 74-42 **USC** UPSTATE (ACCNX) W, 80-57 13 W, 79-53 LEHIGH (ACCNX) 16 20 DELAWARE STATE (ACCNX) W, 100-64 25 (1) vs. No. 3/3 MICHIGAN STATE (ESPN2) W, 71-66 (1) vs. [RV/--] DAYTON (ESPN) 26 L, 89-62

DECEMBER

(1) vs. BYU (ESPN2)

27

6	No. 10/8 Duke* (ACCN)	L, 77-63
11	Chattanooga (accn)	W, 63-58
15	GARDNER-WEBB (ACCNX)	W, 73-46
21	VMI (ACCN)	W, 64-55
29	MARYLAND EASTERN SHORE (RSN)	W, 92-37

L, 90-77

JANU	AKI	
4	AT No. 19/19 VIRGINIA* (RSN)	L, 65-39
7	AT SYRACUSE* (ACCN)	W, 67-63
11	NC STATE* (RSN)	W, 72-58
14	AT WAKE FOREST* (ACCN)	W, 80-70
18	SYRACUSE* (RSN)	L, 71-69
22	North Carolina* (accn)	W, 79-77 (2OT)
25	AT BOSTON COLLEGE* (ESPNU)	L, 61-56
28	AT MIAMI (FLA.)* (ACCN)	L, 71-61

FERRIIARY

I LDIV	UAINI	
1	No. 5/6 FLORIDA STATE* (RSN)	L, 74-63
4	AT GEORGIA TECH* (ACCN)	L, 57-76
8	Boston College* (RSN)	L, 77-73 (OT)
15	PITT* (ACCN)	W, 67-57
19	MIAMI (FLA.)* (RSN)	L, 102-95 (3OT)
22	AT No. 6/6 DUKE* (ESPN2)	L, 88-64
26	[RV/RV] VIRGINIA* (ESPN2)	7 P.M.

MARCH

1	AT No. 11/11 Louisville* (ACCN)	6 р.м.
4	CLEMSON* (ACCN)	7 P.M.
7	at Notre Dame* (accn)	2 р.м.
10-14	(2) VS. TBA (ESPN/ESPN2/ACCN)	TBA

- * ACC GAME | AP POLL RANKING/COACHES POLL RANKING
- 1 Maui Jim Maui Invitational (Maui, Hawai'i)
- 2 ACC TOURNAMENT (GREENSBORO, N.C.)

VIRGINIA TECH CONTACT INFO

Lance Dozier | Phone: (507) 993-1898 | Email: lance17@vt.edu Assistant Director, Strategic Communications Matt Johnson | Phone: (336) 692-2690 | Email: mattj3@vt.edu Student Assistant, Strategic Communications

Social









@HokiesMBB



Key Information Game 28 - [RV/RV] Virginia

AP Top 25 Poll - Week 17

Feb. 24 | Opponents in italics

	1 - 7 7		
#	Team (1st place)	Record	Points
1	Kansas (62)	24-3	1598
2	Baylor (2)	24-2	1532
3	Gonzaga	27-2	1442
4	Dayton	25-2	1413
5	San Diego State	26-1	1287
6	Florida State	23-4	1247
7	Duke	23-4	1186
8	Kentucky	22-5	1130
9	Maryland	22-5	1124
10	Creighton	22-6	986
11	Louisville	23-5	966
12	Villanova	21-6	928
13	Seton Hall	20-7	842
14	Oregon	21-7	653
15	Auburn	23-4	643
16	Penn State	20-7	618
17	BYU	23-7	598
18	lowa	19-8	489
19	Michigan	18-9	329
20	West Virginia	19-8	313
21	Colorado	21-7	291
22	Texas Tech	18-9	226
23	Ohio State	18-9	210
24	Michigan State	18-9	160
25	Houston	21-7	102

Receiving Votes: Arizona State 95, Illinois 82, Arizona 71, Butler 51, *Virginia 50*, Marquette 41, Stephen F. Austin 29, LSU 24, ETSU 13, Utah State 9, Florida 8, Wisconsin 7, New Mexico State 2, Liberty 2, UNI 2, UCLA 1

Coaches' Top 25 Poll - Week 17

Feb. 24 | Opponents in italics

#	Team (1st place)	Record	Points
1	Kansas (30)	24-3	798
2	Baylor (2)	24-2	760
3	Dayton	25-2	723
4	Gonzaga	27-2	704
5	San Diego State	26-1	631
6	Florida State	23-4	597
7	Duke	23-4	579
8	Maryland	22-5	553
9	Kentucky	22-5	543
10	Louisville	23-5	531
11	Creighton	22-6	462
12	Villanova	21-6	449
13	Seton Hall	20-7	423
14	Penn State	20-7	318
15	Auburn	23-4	316
16	Oregon	21-7	276
17	lowa	19-8	264
18	BYU	23-7	240
19	West Virginia	19-8	194
20	Colorado	21-7	155
21	Texas Tech	18-9	153
22	Michigan	18-9	139
23	Ohio State	18-9	132
T-24	Arizona	19-8	118
T-24	Michigan State	18-9	118

Receiving Votes: Houston 58, Butler 48, Arizona State 27, Illinois 25, Marquette 19, *Virginia 13*, LSU 12, Saint Mary's 7, ETSU 6, UNI 3, Wisconsin 3, Stephen F. Austin 3

OUR NAME

When referring to our name, we ask that you use Virginia Tech, Hokies or Tech - and not 'Vah Tech'. Thank you!

GE	NERAL INFORMATION	ON						
Uni	versity Name						Virginia Tech	
Loc	ation						Blacksburg, Va.	
Fou	nded						1872	
Enr	ollment						34,000	
Pres	sident						Dr. Timothy Sands	
Dire	ector of Athletics						Whit Babcock	
Nic	kname						Hokies	
Mas	scot						Hokie Bird	
Col	ors					Cl	hicago Maroon and Burnt Orange	
Affi	lliation						NCAA Division I	
Cor	nference						Atlantic Coast	
Hor	ne Court						Cassell Coliseum	
Cap	acity						9,275	
	INFORMATION							
							26-9	
							12-6 (5th in ACC)	
							1/4	
							4/5	
							, 2 redshirts, 1 transfer, 1 walk-on)	
_						(1.1.63.11.16.1	, 2	
ST/								
							Aike Young (Emery & Henry, 1986)	
Virg	jinia Tech Record/Ye	ars					15-11 / First season	
Ove	erall Record/Years						314-255 / 18 years	
Ass	ociate Head Coach						Chester Frazier (Illinois, 2009)	
Ass	istant Coach						. Antwon Jackson (Pikeville, 1993)	
							Christian Webster (Harvard, 2013)	
Chi	ef of Staff					Stephanie	Ballein (Virginia Tech, 1990, 1995)	
Spe	cial Assistant to the	Head	l Coad	:h			Kevin Giltner (Wofford, 2012)	
							Matt Olinger (Liberty, 2007)	
Dire	ector of Player Perso	nnel.				Rya	an Nadeau (Michigan State, 2016)	
Dire	ector, Sports Medicir	ne					Hisham Ziyout (Salisbury, 2015)	
Coc	ordinator of Basketba	all Re	lation	s			Ace Custis (Virginia Tech, 1997)	
Sen	ior Director, Strengt	h & C	ondit	ionin	g		David Land (App State, 2011)	
Ass	istant Director, Equip	omer	nt Serv	vices		Bruce	Garnes (Virginia Tech, 1994, 1996)	
Gra	duate Assistant						Chakiris Moss (Greensboro, 2013)	
Gra	duate Assistant						Will Stigall (Wofford, 2019)	
Adr	ministrative Assistan	t				Isabelle Sc	chneiderman (Virginia Tech, 2019)	
Da							_	
	STER	Doc	Ht.	14/4	CI.	Uamataum	High School/Last School	
	Name			Wt.		Hometown	_	
0	Hunter Cattoor	G	6-3	205	Fr.	Orlando, Fla.	Bishop Moore	
1	Isaiah Wilkins	G	6-4	225	So.	Winston-Salem, N.C.	Mount Tabor	
2	Landers Nolley II	G/F	6-7	225	r-Fr.	Atlanta, Ga.	Langston Hughes	
3	Wabissa Bede	G	6-0	200	Jr.	North Andover, Mass.	Cushing Academy	
4	Nahiem Alleyne	G	6-3	195	Fr.	Buford, Ga.	Mountain View	
10	Jonathan Kabongo		6-4	195	So.	Toronto, Canada	Thornlea Secondary	
11	Brendan Palmer	G	6-4	195	So.	Winston-Salem, N.C.	Forsythe Country Day	
13	Grant Yates	F	6-8	210	So.	Gainesville, Va.	Battlefield/Christopher Newport	
14	P.J. Horne	F	6-6	225	Jr.	Tifton, Ga.	Tift County	
15	Jalen Cone	G	5-10		Fr.	Walkertown, N.C.	Walkertown	
21	John Ojiako	F	6-10		Fr.	Lagos, Nigeria	Admiral Farragut	
22	Keve Aluma	F	6-9	240	Jr.	Berlin, Md.	Stephen Decatur/Wofford	
23	Tyrece Radford	G	6-1	205	r-Fr.	Baton Rouge, La.	McKinley	
24	Branden Johnson	F	6-8	230	Gr.	Garfield Heights, Ohio	Garfield Heights/Alabama St.	
25	Ryan Payne	F	6-8	220	Jr.	Mechanicsville, Va.	Hanover	

Jonathan Kabongokuh-BONGO

Landers Nolley IINAH-lee

John Ojiako.....OH-gee-ah-co

Tyrece Radford......TIE-reese

Nahiem Alleyne.....na-HEEM ah-LEAN

Keve Aluma.....Kev-aye

Wabissa Bedewa-BEE-sah BEE-dee

Hunter Cattoorcuh-TOUR

Pronunciations

Game 28 - [RV/RV] Virginia General Notes



2019-20 ACC Standings

	T	0		D -4
#	Team	Overall		Pct.
1.	No. 11/109 Louisville	23-5	14-3	.821
2.	No. 6/6 Florida State	23-4	13-3	.852
	No. 7/7 Duke	23-4	13-3	.852
4.	[RV/RV] Virginia	19-7	11-5	.731
5.	NC State	17-10	8-8	.630
	Syracuse	15-12	8-8	.556
	Clemson	14-12	8-8	.538
	Notre Dame	17-10	8-8	.615
9.	Georgia Tech	13-14	7-9	.481
10.	Boston College	13-15	7-10	.464
11.	Virginia Tech	15-12	6-10	.556
13.	Pitt	15-13	6-11	.536
	Miami (Fla.)	14-13	6-11	.519
14.	Wake Forest	11-15	4-12	.423
15.	North Carolina	10-17	3-13	.370
15.	North Carolina	10-17	3-13	.370

2019-20 Preseason ACC Coaches' Poll

#	Team (First-place votes)	Points
1.	Duke (51)	1564
2.	North Carolina (19)	1493
3.	Louisville (29)	1448
4.	Virginia (12)	1405
5.	Florida State	1157
6.	NC State	1038
7.	Notre Dame	915
8.	Syracuse	910
9.	Miami (Fla.)	768
10.	Pitt	577
11.	Clemson	564
12.	Georgia Tech	437
13.	Boston College	382
14.	Virginia Tech	334
15.	Wake Forest	328

Preseason All-ACC Team

First Team

Jordan Nwora, Louisville, 95 Tre Jones, Duke, 89 Cole Anthony, North Carolina, 81 John Mooney, Notre Dame, 51 Mamadi Diakite, Virginia, 49

Second Team

Markell Johnson, NC State, 39 Vernon Carey Jr., Duke, 19 Chris Lykes, Miami, 18 Garrison Brooks, North Carolina, 11 Trent Forrest, Florida State, 11

Preseason ACC Freshman of the Year

Cole Anthony, North Carolina, 89 Vernon Carey Jr., Duke, 8 Wendell Moore Jr., Duke, 5 Casey Morsell, Virginia, 3 Cassius Stanley, Duke, 3 Matthew Hurt, Duke, 3

Preseason ACC Player of the Year

Jordan Nwora, Louisville, 55 Cole Anthony, North Carolina, 31 Tre Jones, Duke, 19 John Mooney, Notre Dame, 3 Mamadi Diakite, Virginia, 2 Markell Johnson, NC State, 1

A WIN WOULD

- Snap a three-game slide to the Cavaliers after getting swept in the 2018-19 season and the 26-point setback in January.
- Mark the Hokies' first time beating a defending national champion since Jan. 22, 2018, when it defeated then-No. 10 North Carolina 80-69.
- Make the Hokies 30-23 (.566) at home and 17-38 (.309) in conference games versus Virginia.

THE CLASH

- Heading into the second men's basketball game of the Commonwealth Clash presented by Virginia529 in 2019-20 stands in the favor of the Cavaliers 6.0-3.5.
- Tech has won in both men's and women's cross country, wrestling, while UVA has been victorious in men's and women's soccer, volleyball, football and women's swimming & diving. The two schools split in women's basketball.
- The MBB matchup on Wednesday will count for half a point in The Clash, with UVA taking half a point the first time around back in January.

LEADIN' OFF THE BENCH

- This past Saturday in Durham, the Hokies had two players score in double figures off the bench, with Isaiah Wilkins (11 points) and Hunter Cattoor (10) accomplishing the feat.
- That marked the first time since Jan. 25 at Boston College two reserves had done so and the third time in ACC play (at Wake Forest, Jan. 14).
- Interestingly enough, Tech has done it seven times in the Mike Young era, while it did not happen at all last year and just once the year before in 2017-18 (vs. Iowa in ACC/B1G Challenge).

RECAPPIN' DUKE

- Tech gave up a 3-pointer on Duke's first possession and the Blue Devils would lead for the rest of the game, cruising to a 24-point victory.
- The Hokies had three players in double figures scoring, while the bench combined for quite a bit of minutes (85 of the 200) on its way to scoring 33, which is its most in an ACC game this season.
- Duke was able to keep the Hokies in check offensively, as they were only able to muster six straight points in their longest run of the game (8:11, 2H).
- Though it was Tech's seventh time this season of losing a double-digit game, it had a +5 assist-turn-over ratio (13 AST, 8 TO), which is one of its highest ratios (4th/16 games) in ACC play this season.

LITTLE BUMPY, BUT STEADY AFTER

- Similar to when a teenager gets quite a bit of acne and eventually gets it under control as they get older, the Hokies had a similar story against Miami (Fla.) in the turnover department.
- Tech had seven miscues in the opening 20 minutes against the Hurricanes, but had just one (!) the rest of the way, which was 35 minutes almost an entire game itself.
- Reminiscent of their game versus Maryland Eastern Shore on Dec. 29 when they had zero turnovers the first 35 minutes before coughing up two the final five minutes, Tech's one of the best of the nation of limiting TOs hence the third-best average in the country at 9.7.

STREAKY FROM DOWNTOWN

- Freshman Nahiem Alleyne has made a name for himself when it comes to shooting the rock from 3-point land, making 43 this season for a 37.7% clip.
- But the freshman has been the most steady as of late for Tech, as he has made at least one 3-pointer 13 games in a row dating back to Jan. 7 at Syracuse.
- During that 13-game stretch, he is shooting 39.7 percent from downtown on 23-of-58 shooting. His streak is the longest on the team with the next-best being Hunter Cattoor and Jalen Cone at three apiece.

LAST TIME UPDATE

- The last time section of the notes took a dent after Wednesday night's triple-overtime thriller versus Miami (Fla.) that got over at 11:46 p.m.
- The Hokies scored 90-plus points for the second time this season and first since their 55-point win over Maryland Eastern Shore on Dec. 29, 92-37.
- On the other end of the spectrum, Tech gave up over 100 points for the first time since Jan. 21, 2019 at North Carolina, a 103-82 loss. Fourty-two games had passed in between that time frame.
- The last time two Hokies scored 20 points in the same game takes you back to Jan. 14 at Wake Forest, when both Landers Nolley and Tyrece Radford had 21.

DOUBLE TROUBLE

- Both Landers Nolley (18 PTS, 11 REB) and Tyrece Radford (26 PTS, 10 REB) tallied double-doubles against Miami (Fla.) on Wednesday, marking the first time that's happened at Tech since 2017.
- That game came against The Citadel on Nov. 12 when Kerry Blackshear Jr. (now at Florida) and Chris Clarke (now at Texas Tech) accomplished the feat.

OVERTIME HISTORY LESSON

- With the Hokies playing in their first overtime game in 2019-20, it had been a while since they last played some 'free basketball.'
- The extra session vs. UNC on Jan. 22 marked the first time Tech played OT since the 2019 ACC Tournament against Florida State, a 65-63 loss.
- When the Tar Heels and Hokies went into double overtime, it marked the first time since 2017 versus Virginia, an 80-78 win, that it went into two OTs.
- Tech two weeks later played in overtime with Boston College and fell at home.
- Then this past Wednesday, the Hokies went into triple overtime for the first time since 1983, a four-point loss at West Virginia. 90-86.
- It was Tech's fourth triple overtime (it has never been to four or more), tying its longest game ever. In real time, the game went 2 hours & 41 minutes.
- The contest was the longest game ever at Cassell, as the other three 3OT games were not at home.

STEPPING UP

- Guard Tyrece Radford has been putting together his best stretch yet, leading the Hokies in scoring five of their last seven games since at Miami (Fla.) on Jan. 28.
- Radford has been well above his averages over the last seven games, especially in scoring, with being more aggressive (hence the uptick in attempts).

Player	PPG	FG%	FGA
Tyrece Radford (First 20 Gs)	8.4	64.1	6.1
Tyrece Radford (Last 7 Gs)	16.0	56.6	11.9



General Notes Game 28 - [RV/RV] Virginia

LAST TIME TEAM...

Tech scored 100 points and won: 103-79, vs. Washington, 11-17-17 Tech scored 100 points and lost: 100-104 2OT vs. Maryland, 2-27-10

Tech played in overtime: 79-77, 2OT, vs. North Carolina, 1-22-20

Tech played in consecutive overtime games: 82-77 vs. UAB, 11-28-15 & 79-81 vs. Northwestern. 12-1-15

Tech played 2 OT: 79-77, 2OT, vs. North Carolina, 1-22-20

Tech played 3 OT: 95-102, 3OT, vs. Miami (Fla.), 1-19-20 Tech scored 100+ points: 100-64 vs. Delaware State, 11-20-19

Tech scored 90-99 points: 95-102, 3OT, vs. Miami (Fla.), 1-19-20

Tech scored 80-89 points: 80-70 at Wake Forest, 1-14-20 Tech scored 70-79 points: 73-77 vs. Boston College, 2-8-20

Tech scored 60-69 points: 64-88 at No. 6/6 Duke, 2-22-20

Tech scored 50-59 points: 56-76 at Georgia Tech, 2-4-20 Tech scored 40-49 points: 47-24 at NC State, 2-2-19

Tech scored 30-39 points: 39-65 at No. 19/19 Virginia, 1-4-20

Tech scored 20-29 points: 27-40 at McGuire Hospital, 2-2-46 Tech scored 10-19 points: 16-45 at Virginia, 1-30-39

Tech scored less than 10 points: 9-29 vs. North Carolina, 1-12-35

Tech allowed 100+ points: 95-102, 30T, vs. Miami (Fla.), 1-19-20 Tech allowed 90-99 points: 77-90 vs. BYU, 11-27-19

Tech allowed 80-89 points: 64-88 at No. 6/6 Duke, 2-22-20

Tech allowed 70-79 points: 73-77 vs. Boston College, 2-8-20 Tech allowed 60-69 points: 56-61 at Boston College, 1-25-20

Tech allowed 50-59 points: 67-57 vs. Pitt, 2-15-20
Tech allowed 40-49 points: 73-46 vs. Gardner-Webb, 12-15-19
Tech allowed 30-39 points: 92-37 vs. Maryland Eastern Shore, 12-29-19

Tech allowed 20-29 points: 47-24 at NC State, 2-2-19 Tech allowed 10-19 points: 60-19 vs. Lynchburg College, 1-9-46 Tech allowed less than 10 points: 28-9 vs. Hampden-Sydney, 1-17-23

Tech scored at least 60 points in a half: 66, 2nd half, vs. The Citadel, 11-12-17

Largest margin of victory: 83 points vs. Randolph Macon Academy, 87-4, 1-10-1911 Largest margin of victory in an ACC game: 29 points vs. Wake Forest, 94-65, 1-15-11

Tech defeated a ranked opponent on the road: 47-24 at No. 23/22 NC State, 2-2-19 Tech defeated a ranked opponent at home: 77-72 vs. No. 3/2 Duke, 2-26-19

Tech defeated a ranked opponent on a neutral court: 71-66 vs. No. 3 Michigan State, 11-25-19, Maui

Tech defeated a defending national champion: 80-69 vs. North Carolina, 1-22-18
Tech held opponent without a double-figure scorer: 65-47 vs. Miami, ACC Tournament, 3-12-09

No Tech player scored in double figures: 41-57 vs. Temple, 2-25-96

Tech had six players score in double figures: at Boston College, 2-25-17 Tech had seven players score in double figures: vs. The Citadel, 12-17-16 Tech did not make a 3-point field goal: at Providence, 2-1-03

Tech's opponent did not make a 3-point field goal: at NC State, 2-10-10 Tech did not shoot a free throw in the first half: vs. No. 5/6 Florida State, 2-4-20

Tech did not shoot a free throw in the second half: vs. Virginia, 12-5-10

Tech's opponent did not shoot a free throw: vs. VMI, 12-21-19 Tech held an opponent under 10 points in a half: 9 points, vs. Eastern Michigan, 12-22-11

Tech held an opponent under 20 points in a half: 12 points, vs. Coppin State , 11-8-19

Tech had double figures in blocked shots: 13, 87-82, vs. West Virginia, 11-12-13 Tech came back from a double-figure deficit to win: 12 points vs. North Carolina, 1-22-20

Lost a double-digit lead: 12 points vs. Boston College, 2-8-20
Tech led by 20 or more points at half time of a game: 23 points vs. Maryland Eastern Shore, 12-29-19
Tech had 20-29 assists in a game: 21 vs. Pitt, 2-15-20

Tech had 30 or more assists: 36 vs. The Citadel, 11-12-17

Tech won a neutral-court game (no tourney): 73-61 vs. Washington (Atlantic City, N.J.), 12-15-18 Tech held a team under 20 percent from the field: 16.7% at NC State, 2-2-19

Tech won an NCAA Tournament game: 67-58 vs. Liberty (NCAA Tournament), 3-24-19

LAST TIME PLAYER...

A Tech player recorded a triple-double: Chris Clarke (13 pts./12 rebs./10 ast.) vs. The Citadel, 12-17-16 Two Tech players recorded double-doubles in a game: Landers Nolley II (18 pts./12 rebs.) & Tyrece Radford (26 pts./10 rebs.) vs. Miami (Fla.), 2-19-20

Two Tech players recorded double-doubles in consecutive games: vs. UNC, ACC Tournament, 3-13-09 and vs. Duquesne, NIT, 3-18-09

Tech player had five or more steals: Nickeil Alexander-Walker (6) vs. Miami (Fla.), 1-30-19 Tech player had 10 or more assists in a game: Wabissa Bede (10) vs. Delaware State, 11-20-19

Tech player had 20 or more rebounds in a game: Jeff Allen (21) vs. Longwood, 12-14-08

Two Tech players had double figures in rebounds: Landers Nolley II (12 rebs.) & Tyrece Radford (10 rebs.) vs. Miami (Fla.), 2-19-20

Two Tech players had five or more assists: Wabissa Bede (6) & Tyrece Radford (5) vs. UMES 12-29-19 Three Tech players had five or more assists: Chris Clarke (10) Justin Robinson (6), Seth Allen (6) vs. The

Four Tech players had five or more assists: Kerry Blackshear (8), Devin Wilson (7), Justin Robinson (7), Chris Clarke (5) vs. The Citadel, 11-12-17

Three Tech players had five or more 3-pointers: Nahiem Alleyne (5), Jalen Cone (5), Isaiah Wilkins (5) vs. Delaware State, 11-20-19

Two Tech players scored 20 or more points: Tyrece Radford (26 points) & Jalen Cone (20 points) vs. Miami

Three Tech players scored 20 or more points: Nickeil Alexander-Walker (25 points), Ahmed Hill (23 points) and Justin Robinson (23 points) vs. Purdue, 11-18-18

Same two Tech players scored 20 or more points in consecutive games: Nickeil Alexander-Walker & Kerry Blackshear Jr., 11-10 & 11-12-17

Tech freshman scored 20 or more points in a game: Tyrece Radford (26 points) & Jalen Cone (20) vs. Two Tech freshmen scored in double figures in a game: Tyrece Radford (16 points), Hunter Cattoor (10)

at No. 6/6 Duke, 2-22-20 Three Tech freshmen scored in double figures in a game: Tyrece Radford (26 points), Jalen Cone (20)

Landers Nolley (18) vs. Miami (Fla.), 2-19-20 Four Tech freshmen scored in double figures in a game: Landers Nolley II (21 points), Tyrece Radford

(21) Jalen Cone (15) and Nahiem Alleyne (10) at Wake Forest, 1-14-20

Tech player scored 30-39 points in a game: 30, Landers Nolley at Clemson, 11-5-19 Tech player scored 40-49 points in a game: 41, Dorenzo Hudson vs. Seton Hall, 1-2-10

Tech player scored 50+ points in a game: 51, Bimbo Coles vs. Southern Miss., 2-6-88

Tech player had consecutive double-doubles: Kerry Blackshear Jr., 2-18-19, 2-23-19 & 2-26-19
Tech player had three consecutive double-doubles: Kerry Blackshear Jr., 2-18-19, 2-23-19 & 2-26-19

Tech freshman had consecutive double-doubles: Kerry Blackshear Jr., 12-13-15 & 12-19-15 Tech allowed a triple-double: Dennis Smith Jr. (27 pts., 11 rebs., 11 assists), at NC State, 1-4-17 Tech had a walk-on score in double figures: Christian Beyer, 13 pts., vs. Alabama A&M, 12-14-14

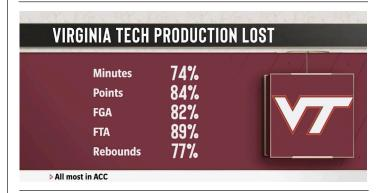
What's a Hokie?



The answer leads all the way back to 1896 when Virginia Agricultural and Mechanical College changed its name to Virginia Polytechnic Institute. With the change came the necessity for writing a new cheer and a contest for such a purpose was held by

Senior O.M. Stull won first prize for his "Hokie" yell which is still used today. Later, when asked if "Hokie" had any special meaning, Stull explained the word was solely the product of his imagination and was used only as an attention-getter for his yell. It soon became a nickname for all Tech teams and for those people loyal to Tech athletics.

The official university school colors - Chicago Maroon and Burnt Orange - also were introduced in 1896. The colors were chosen by a committee because they made a 'unique combination' not worn elsewhere at the time. The official definition of "hokie" is "a loyal Virginia Tech Fan".



'19 CLASS OF HIGH-MAJOR COACHES

- Out of the seven high-major conferences (ACC, American, BIG EAST, B1G, Big 12, Pac-12 and SEC), there are 14 new head coaches for the 2019-20 season.
- Virginia Tech coach Mike Young is just one of six coaches that were a mid-major coach to jump up to the big leagues, joining Alabama's Nate Oats (Buffalo), Arkansas' Eric Musselman (Nevada), Tulane's Ron Hunter (Georgia State) and Washington State's Kyle Smith (San Francisco).
- · Of the 14 new coaches, Young was the longest-tenured coach to leave, following his 17-year stint as the head guy at Wofford.
- The NBA saw three of its coaches jump into the college ranks, with Michigan's Juwon Howard (Miami Heat), Nebraska's Fred Hoiberg (Chicago Bulls) and Vanderbilt's Jerry Stackhouse (Memphis Grizzlies).
- In this cycle, only one assistant coach was promoted from within and that was Temple's Aaron McKie, who served as an assistant under Fran Dunphy for five seasons in Philadelphia.
- While former Hokie coach Buzz Williams, who is now at Texas A&M, was one of just two coaches this offseason to jump ship and go high-major for high-major, with UCLA's Mick Cronin (Cincinnati) being the other.
- A full breakdown of the 14 coaches this cycle is below, with the SEC welcoming the most among the seven leagues with four. The Big 12 was the lone conference not to have a new head coach this offseason.

School	Name	Previous Team
Alabama	Nate Oats	Buffalo (HC)
Arkansas	Eric Musselman	Nevada (HC)
Cal	Mark Fox	*Georgia (HC)
Cincinnati	John Brannen	Northern Kentucky (HC)
Michigan	Juwon Howard	Miami Heat (NBA Assistant)
Nebraska	Fred Hoiberg	Chicago Bulls (NBA HC)
St. John's	Mike Anderson	Arkansas (HC)
Temple	Aaron McKie	Temple (Assistant)
Texas A&M	Buzz Williams	Virginia Tech (HC)
Tulane	Ron Hunter	Georgia State (HC)
UCLA	Mick Cronin	Cincinnati (HC)
Vanderbilt	Jerry Stackhouse	Memphis Grizzlies (NBA Assistant)
Virginia Tech	Mike Young	Wofford (HC)
Washington State	Kyle Smith	San Francisco (HC)

^{*} Coach Mark Fox last coached Georgia in 2017-18.



4

Game 28 - [RV/RV] Virginia General Notes

RECORD WHEN...

Leading at the half:	12-4
Trailing at the half:	3-8
Tied at the half:	0-0
Playing Overtime:	1-1
Shooting 50% or better:	2-1
Shooting between 40-49.9%:	7-7
Shooting less than 40%:	5-4
Opponents shoot 50% or better:	0-3
Opponents shoot less than 50%:	15-8
VT outrebounds its opponent:	7-1
Opponent outrebounds VT:	8-11
Teams are tied in rebounds:	0-0
VT shoots 70% FT or better:	10-4
VT shoots less than 70% FT:	5-8
Scoring less than 50 points:	0-1
Scoring 50-59 points:	0-2
Scoring 60-69 points:	5-6
Scoring 70-79 points:	6-2
Scoring 80-89 points:	2-0
Scoring 90 or more points:	2-1
Allowing less than 30 points:	0-0
Allowing 30-39 points:	1-0
Allowing 40-49 points:	2-0
Allowing 50-59 points:	6-0
Allowing 60-69 points:	4-2
Allowing 70-79 points:	3-5
Allowing 80-89 points:	0-2
Allowing 90 or more points:	0-2
Game decided by 1-4 points or OT:	2-3
Game decided by 5-10 points:	6-2
Game decided by 11+ points:	7-7
Playing in the morning:	0-0
Playing at night:	10-6
Playing in the afternoon:	5-6
Playing on Monday:	1-0
Playing on Tuesday:	3-3
Playing on Wednesday:	4-2
Playing on Thursday:	0-0
Playing on Friday:	1-1
Playing on Saturday:	4-6
Playing on Sunday:	2-0
Playing in November:	6-2
Playing in December	4-1
Playing in January	4-4
Playing in February	1-5
Playing in March	0-0

TEAM AVERAGES

- Of the 14 categories below, Tech and Virginia are split at seven apiece.
- · The majority of the offensive categories belong to Tech with owning 12.9 points per game more than UVA, while the Cavaliers hold their opponents to 14.1 points per game less than Tech.

	<u>V</u>	V /
KenPom Ranking	48	99
Points per game	57.7	70.6
Field-goal percentage	41.4	42.5
3-point percentage	30.4	35.4
Free-throw percentage	71.1	70.9
Rebounds per game	34.2	35.0
Assists per game	11.6	15.0
Blocks per game	4.7	3.0
Steals per game	5.4	5.9
Points allowed per game	52.7	66.8
Defensive field-goal perentage	37.2	41.5
Defensive 3-point percentage	29.2	32.1
Rebound margin	+3.5	-1.9
Assist/turnover ratio	0.9	1.6

LAST TIME OUT VS. VIRGINIA



Official Basketball Box Score - Final Virginia Tech at Virginia 01/04/20 John Paul Jones Arena, Charlottesville, Va. Virginia vs. Virginia Tech

Game Time: 7:00 PM Attendance: 14,629

Officials: Ted Valentine, Bert Smith, Nathan Farrell

Virgi	nia Tech - 39	Re	cord: 10	-4 (1-2))													-	-	
			FG	3P	FT	Rebounds		Fouls		TD	AS	Τ0	CT	Blocks		+/-	Shooti	ng By Pe	eriod	
NO.	Name	Min	M-A	M-A	M-A	OR	DR	тот	PF	FD	15	AS	10	31	BS	ВА	+/-	1st FG%	7-24	29.2%
2	Landers Nolley II F	33:02	7-16	3-8	1-1	1	4	5	2	2	18	2	5	0	0	0	-28	3PT%	2-12	16.7%
14	P.J. Horne F	32:03	2-12	0-9	0-0	1	4	5	3	0	4	0	1	0	0	0	-20	FT%	1-1	100%
3	Wabissa Bede G	30:23	0-2	0-1	0-0	0	4	4	3	1	0	2	2	2	0	0	-16	2 nd FG%	6-24	25.0%
4	Nahiem Alleyne G	22:14	1-9	0-1	0-0	0	2	2	2	0	2	0	0	1	0	2	-14	3PT%	2-13	15.4%
23	Tyrece Radford G	26:42	2-2	0-0	4-6	1	2	3	0	5	8	0	1	2	0	0	-24	FT%	8-10	80%
0	Hunter Cattoor	22:37	0-1	0-1	4-4	0	1	1	0	3	4	1	0	2	0	0	-9	GM FG%	13-48	27.1%
15	Jalen Cone	09:30	0-3	0-2	0-0	0	1	1	2	0	0	0	2	0	0	0	-8	3PT%	4-25	16.0%
21	John Ojiako	07:57	0-0	0-0	0-0	0	1	1	0	0	0	0	0	0	0	0	-6	FT%	9-11	81.8%
1	Isaiah Wilkins	15:32	1-3	1-3	0-0	0	0	0	0	0	3	1	0	0	0	0	-5	Dead	Ball Rebo	ounds: 0, 1
Tear	n					2	1	3			0		2							
Tota	ls		13-48	4-25	9-11	5	20	25	12	11	39	6	13	7	0	2	-26			

1 st	FG%	7-24	29.2%
	3PT%	2-12	16.7%
	FT%	1-1	100%
2 nd	FG%	6-24	25.0%
	3PT%	2-13	15.4%
	FT%	8-10	80%
GM	FG%	13-48	27.1%
	3PT%	4-25	16.0%
	FT%	9-11	81.8%
	Dead	Ball Rebo	unds: 0. 1

Virginia - 65 Record: 11-2 (3-0)

			FG	3P	FT	Re	Rebounds		Fo	uls	TP	۸.	то	CΤ	Blo	cks	+/-
NO.	Name	Min	M-A	M-A	M-A	OR	DR	TOT	PF	FD	-	2	2	5	BS	ВА	+/-
25	Mamadi Diakite F	33:49	3-9	0-2	0-0	1	9	10	0	2	6	3	0	0	0	0	24
0	Kihei Clark G	33:46	5-9	1-2	7-8	0	2	2	0	5	18	6	4	1	0	0	21
2	Braxton Key G	31:48	8-12	2-4	0-0	1	9	10	2	2	18	0	0	2	1	0	25
13	Casey Morsell G	31:33	2-7	1-4	0-0	0	1	1	3	0	5	0	1	1	0	0	27
23	Kody Stattmann G	33:29	4-10	1-4	1-2	3	5	8	2	1	10	2	1	1	0	0	22
30	Jay Huff	12:16	1-2	0-1	0-0	1	2	3	3	0	2	2	2	0	1	0	1
53	Tomas Woldetensae	11:01	1-3	1-3	0-0	0	1	1	1	0	3	0	1	0	0	0	1
12	Chase Coleman	08:04	1-1	1-1	0-0	0	1	1	0	2	3	1	0	1	0	0	5
4	Justin McKoy	02:07	0-1	0-0	0-0	0	0	0	0	0	0	0	0	0	0	0	2
5	Jayden Nixon	02:07	0-0	0-0	0-0	0	0	0	0	0	0	0	0	0	0	0	2
Team						0	2	2			0		2				
Totals				7-21	8-10	6	32	38	11	12	65	14	11	6	2	0	26

Sho	oting By F	Period
1st FG%	6 12-26	46.2%
3PT	% 3-10	30.0%
FT%	3-4	75%
2 nd FG%	6 13-28	46.4%
3PT	% 4-11	36.4%
FT%	5-6	83.3%
GM FG%	6 25-54	46.3%
3PT	% 7-21	33.3%
FT%	8-10	80.0%

Dead Ball Rebounds: 4, 0

	VT	UVA
Biggest lead	0 (1 st 20:00)	26 (2 nd 0:43)
Best Scoring Run	6(2 nd 8:28)	7(2 nd 0:43)
Lead Changes	-	0
Times Tied)

00:00

39:27

Time with Lead

Points from	VT	UVA	Period by Period Scorin										
Turnovers	5	14		1st	2nd	TOT							
Paint	16	34	VT	17	22	20							
Second Chance	2	9	V I	17	22	39							
Fast Breaks	5	4	UVA	30	35	CF.							
Bench	7	8	UVA	30	33	65							

Technical Fouls::NONE

Technical Fouls::NONE

LAST TIME OUT VS. VIRGINIA

· Tech couldn't really get it going offensively the last time it faced Virginia, scoring only 39 points to mark the fewest it had scored since 1967 versus East Carolina.

The Hokies got punched in the face early, mustering just nine points the first 16 minutes of the game to trail 21-9 at the under-four media timeout in the first half.

- Of Tech's 17 points in the first half when it trailed 30-17, Landers Nolley had 15 of the 17 and shot 6 of 10 with three rebounds the first 20 minutes. He cooled off in the second half, though, netting just three points.
- The Cavaliers controlled the paint, outscoring the Hokies 34-16, and the glass, collecting a 39-25 advantage.
- The Hokies did not shoot it well from the floor, with going 13 of 48 (27.1%) and 4 of 25 (16%) from 3.

SCOUTING VIRGINIA

- The Cavaliers are coming off a close three-point win at Pitt (15-13, 6-11) this past Saturday despite having 16 turnovers, overcoming the miscues with four players scoring in double figures.
- · Tony Bennett enters his 11th season as the head coach in Charlottesville, following his three-year stint at Washington State where he led the Cougars to consecutive NCAA Tournaments for the first time in school history. At UVA, Bennett has earned three National Coach of the Year awards and won the '19 NCAA title.
- Virginia is paced by Mamadi Diakite, who owns a team-high 13.4 points and 6.7 rebounds per game. A preseason All-ACC pick, Diakite has caused quite a bit of havoc the defensive end, forcing 53 opponent turnovers (32 blocks, 21 steals).
- · Arguably the best defense in the country, the Cavaliers rank first in scoring defense (52.7 points allowed per game) and second in defensive field-goal percentage (37.2 percent). On the other end of the spectrum, UVA ranks No. 346 out of 353 Division I teams in scoring (57.7 points per game).



General Notes Game 28 - [RV/RV] Virginia

LET IT GO

• Tech is 13-2 this year when holding a lead with five minutes to go. The two losses came at Boston College on Jan. 25 and Wednesday vs. Miami (Fla.).

FOUR FROM BEYOND THE ARC

- When Jalen Cone hit four 3s vs. Pitt last Saturday, it made Tech one of six high-majors to have two players on a team with six or more games of making four 3s.
- Cone did it again this Wednesday versus Miami (Fla.) for his seventh game of four-plus triples, while Landers Nolley has six to his name as well.
- The other five high-majors are Alabama (2 players), Arkansas (2), Notre Dame (2), St. John's (2) and Syracuse (3).

IN OTHER WAYS

- Though Landers Nolley is known for his scoring, with him being Tech's leading scorer at 17.3 points a game, he contributed in a variety of other ways vs. Pitt.
- Nolley led the team in rebounds (12), assists (6), steals (2) and tied for blocks (1), marking his first game this season of leading the Hokies in four categories in a game.
- The Atlanta native's six assists marked his third game this year of owning five or more assists in a game, with Tech being 2-1 in those contest.

A LIFT

- When Tech coach Mike Young when to the bench for the first time in the Pitt game, he decided to just bring in forward John Ojiako.
- That marked the first time Ojiako subbed in as the first one off the bench this season and the freshman did not disappoint, tying his career high in rebounds with nine in just 13 minutes of action.
- He also chipped in four points, including a thundering two-handed slam dunk.
- Ojiako has kept it going and had a career-high five blocks, six rebound and six points versus Miami (Fla.) and six points, four rebounds and a block at No. 6/6 Duke.

BACK TO THE BASICS

- Versus Pitt last Saturday, Tech had 21 assists and 10 turnovers for a impressive +11 differential.
- The Hokies have only had double-digit plus differentials in five of their 27 games this season, including the Pitt game being just the second time in ACC play (Syracuse, Jan. 18).
- During Tech's five-game losing streak, it never got above +2, with not sharing the rock as well.
- Last Wednesday against the 'Canes, the Hokies had a +3 mark with 11 assists and eight TOs and followed with a +5 mark (13/8) vs. No. 6/6 Duke.

HOLD 'EM

- Tech held Pitt to under 60 points last Saturday, marking the ninth time this season the Hokies have done so to an opponent. In those games, the Hokies are 10-0.
- In ACC games, Tech has held two opponents to 60 or fewer points, including Clemson (60) in the season opener and Pitt (57) this past Saturday.
- The last time Tech held its ACC opponent to 57 points or fewer was actually against its next foe Miami on Jan. 13, 2019 in the ACC Tournament, a 71-56 win for the Hokies in Charlotte.

DISHIN' THE ROCK

- The Hokies racked up over 20 assists versus Pitt for the first time since Jan. 18 vs. Syracuse, when they had 22 in a two-point loss at home.
- This season, the Hokies have had five games of 20plus assists and are 4-1 in those games. Ironically, likely due to playing a zone defense, the other two ACC games were against Syracuse.

THERE IT GOES

- Entering their last loss, the Hokies were 7-0 when out-rebounding their opponent.
- But on Feb. 8, they out-rebounded Boston College 33-32 and ended the contest with a loss, marking its first loss this season when out-rebounding an opponent.
- All nine players that played in the game for Tech had a rebound and Landers Nolley turned in a then-career high with 11 boards, including three offensive.

STARTERS GAME-BY-GAME

Opponent Clemson (W, 67-60)	Date Nov. 5	Guard Wabissa Bede	Guard Hunter Cattoor	Guard Isaiah Wilkins	Guard Landers Nolley II	Forward P.J. Horne	First off the Bench Tyrece Radford
Coppin State (W, 74-42)	Nov. 8	Wabissa Bede	Nahiem Alleyne	Isaiah Wilkins	Landers Nolley II	P.J. Horne	4 players
USC Upstate (W, 80-57)	Nov. 13	Wabissa Bede Wabissa Bede	Nahiem Alleyne	Tyrece Radford	Landers Nolley II	P.J. Horne	2 players
Lehigh (W, 79-53)	Nov. 15	Wabissa Bede Wabissa Bede	Nahiem Alleyne	Tyrece Radford	Landers Nolley II	P.J. Horne	3 players
Delaware State (W, 100-64)	Nov. 20	Wabissa Bede Wabissa Bede	Nahiem Alleyne	Tyrece Radford	Landers Nolley II	P.J. Horne	Isaiah Wilkins
No. 3/3 Michigan St. (W, 71-66)	Nov. 25	Wabissa Bede Wabissa Bede	Nahiem Alleyne	Tyrece Radford	Landers Nolley II	P.J. Horne	2 players
Dayton (L, 89-62)	Nov. 25	Wabissa Bede Wabissa Bede	Nahiem Alleyne	Tyrece Radford	Landers Nolley II	P.J. Horne	2 players
BYU (L, 90-77)	Nov. 20	Wabissa Bede Wabissa Bede	Nahiem Alleyne	Tyrece Radford	Landers Nolley II	P.J. Horne	Hunter Cattoor
No. 10/8 Duke (L, 77-63)	Dec. 6	Wabissa Bede Wabissa Bede	Nahiem Alleyne	Tyrece Radford	Landers Nolley II	P.J. Horne	3 players
Chattanooga (W, 63-58)	Dec. 0	Wabissa Bede Wabissa Bede	Nahiem Alleyne	Tyrece Radford	Landers Nolley II	P.J. Horne	2 players
Gardner-Webb (W, 73-46)	Dec. 11	Wabissa Bede Wabissa Bede	Nahiem Alleyne	Tyrece Radford	Landers Nolley II	P.J. Horne	Hunter Cattoor
VMI (W, 64-55)	Dec. 13	Wabissa Bede Wabissa Bede	Nahiem Alleyne	Tyrece Radford	Landers Nolley II	P.J. Horne	Hunter Cattoor
UMES (W, 92-37)	Dec. 21	Wabissa Bede Wabissa Bede	Nahiem Alleyne	Tyrece Radford	Landers Nolley II	P.J. Horne	John Ojiako
No. 19/19 Virginia (L, 65-39)	Jan. 4	Wabissa Bede Wabissa Bede	Nahiem Alleyne	Tyrece Radford	Landers Nolley II	P.J. Horne	3 players
Syracuse (W, 67-63)	Jan. 7	Wabissa Bede Wabissa Bede	Nahiem Alleyne	Tyrece Radford	Landers Nolley II	P.J. Horne	Hunter Cattoor
NC State (W, 62-58)	Jan. 11	Wabissa Bede Wabissa Bede	Nahiem Alleyne	Tyrece Radford	Landers Nolley II	P.J. Horne	2 players
Wake Forest (W, 80-70)	Jan. 14	Wabissa Bede Wabissa Bede	Hunter Cattoor	Tyrece Radford	Landers Nolley II	P.J. Horne	2 players
Syracuse (L, 71-69)	Jan. 14	Wabissa Bede Wabissa Bede	Jalen Cone	Tyrece Radford	Landers Nolley II	P.J. Horne	Nahiem Alleyne
North Carolina (W, 79-77 2OT)	Jan. 18	Wabissa Bede Wabissa Bede	Jalen Cone	Tyrece Radford	Landers Nolley II	P.J. Horne	4 players
Boston College (L, 61-56)	Jan. 25	Wabissa Bede Wabissa Bede	Jalen Cone	Hunter Cattoor	Isaiah Wilkins	P.J. Horne	3 players
Miami (Fla.) (L, 71-61)	Jan. 28	Wabissa Bede Wabissa Bede	Nahiem Alleyne	Tyrece Radford	Landers Nolley II	P.J. Horne	2 players
No. 5/6 Florida State (L, 74-63)	Feb. 1	Wabissa Bede Wabissa Bede	Nahiem Alleyne	Tyrece Radford	Landers Nolley II	P.J. Horne	4 players
Georgia Tech (L, 76-57)	Feb. 1	Wabissa Bede Wabissa Bede	Nahiem Alleyne	Tyrece Radford	Landers Nolley II	P.J. Horne	2 players
Boston College (L, 77-74 OT)	Feb. 4	Wabissa Bede Wabissa Bede	Nahiem Alleyne	Tyrece Radford	Landers Nolley II	P.J. Horne	2 players
Pitt (W, 67-57)	Feb. 15	Wabissa Bede Wabissa Bede	Nahiem Alleyne	Tyrece Radford	Landers Nolley II	P.J. Horne	John Ojiako
Miami (Fla.) (L, 102-95 3OT)	Feb. 19	Wabissa Bede Wabissa Bede	Nahiem Alleyne	Tyrece Radford	Landers Nolley II	P.J. Horne	2 players
No. 6/6 Duke (L, 88-64)	Feb. 19	Wabissa Bede	Nahiem Alleyne	Tyrece Radford	Landers Nolley II	P.J. Horne	2 players 4 players
110. 0/0 Duke (L, 00-04)	Feb. 22	wanissa bede	mailleili Alleylle	Tyrece hadioid	Landers Noney II	r.J. Home	4 players

6

PRETTY RARE

- Tech, which is averaging roughly 70 points per game, is now 8-3 when it scores 70 or more.
- The Hokies scored 70-plus versus Boston College and lost, marking their first time doing so since Nov. 27 when they took on BYU at the Maui Jim Maui Invitational in a 90-77 setback.
- Then when they scored 95 against Miami (Fla.), it marks their third loss year in that fashion.

DÉJÀ VU

- The Hokies played Boston College twice this season and in each game they got out to a double-digit lead and would eventually lose it in two defeats.
- In the first matchup in Chestnut Hill last month, Tech went up 10 points at the eight-minute mark in the first half, while the second contest in Blacksburg last Saturday was a 12-point advantage at the 13-minute mark of the first half.
- But it has happened more than twice this year, as Tech got up 12 versus Duke at home in December at the 12-minute mark in the first half and would fall in the end as well.

CHECKING IN ON NET

- The NET rankings came out on Monday, Dec. 16 and the Hokies were at No. 62. Tech is 3-6 against quadrant I teams this year and went 4-9 last year.
- Tech's best win of the season came against then-No. 3/3 Michigan State, which ranks 13th in NET.
- As of Monday, Feb. 24, Tech sits at No. 83.
- Last season, the Hokies, after making a run to the Sweet 16, finished in the final NET rankings at 13.
- Ironically, Wofford, which was coached by Mike Young, came in two spots below at No. 14.

WELL DONE, NAW

- Former Hokie and New Orleans Pelicans' Nickeil Alexander-Walker was named to Team World in the 2020 NBA Rising Stars Game, which he played on Valentine's Day in Chicago last weekend.
- Alexander-Walker tallied six points, two rebounds, four assists one block and a steal in 20 minutes off the bench.
- Team USA won 151-131 in front of over 20,000.

DIAPER DANDIES

• The ACC has arguably the best two scorers in the nation among the freshman class, with Duke and Tech being in the mix, as Landers Nolley and the Vernon Carey Jr. are in the top eight.

Player	PPG	PTS	GP
Anthony Edwards (Georgia)	18.9	511	27
Vernon Carey Jr. (Duke)	17.9	483	27
Jordyn Adams (Austin Peay)	17.6	509	29
Joe Pridgen (Holy Cross)	17.4	469	27
Isaiah Stewart (Washington)	16.9	474	28
Tre Mitchell (UMass)	16.8	453	27
Landers Nolley (Virginia Tech)	16.7	452	27
Onyeka Okongwu (USC)	16.7	417	25

TEAM GAME-BY-GAME

Opponent	Date	Score		FG-FGA	PCT	3FG-FGA	PCT	FT-FTA	PCT	OFF	DEF	TOT	AVG	PF	Α	то	BLK	STL	PTS	AVG
at Clemson	11/05/2019	67-60	W	22-57	.386	9-27	.333	14-20	.700	9	35	44	44.0	15	11	13	1	4	67	67.0
Coppin St.	11/08/2019	74-42	W	27-61	.443	11-33	.333	9-12	.750	5	44	49	46.5	13	17	15	5	7	74	70.5
USC Upstate	11/13/2019	80-57	W	31-58	.534	13-27	.481	5-7	.714	6	25	31	41.3	11	19	8	6	6	80	73.7
Lehigh	11/16/2019	79-53	W	31-65	.477	14-37	.378	3-4	.750	12	24	36	40.0	8	19	10	4	8	79	75.0
Delaware St.	11/20/2019	100-64	W	35-62	.565	21-37	.568	9-14	.643	9	32	41	40.2	13	29	11	3	4	100	80.0
vs Michigan St.	11/25/2019	71-66	W	23-52	.442	10-21	.476	15-22	.682	8	19	27	38.0	16	16	9	6	8	71	78.5
vs Dayton	11/26/2019	62-89	L	22-51	.431	8-21	.381	10-18	.556	4	17	21	35.6	19	13	10	3	7	62	76.1
vs BYU	11/27/2019	77-90	L	31-58	.534	11-22	.500	4-7	.571	4	24	28	34.6	13	14	8	2	1	77	76.3
Duke	12/06/2019	63-77	L	27-56	.482	5-20	.250	4-6	.667	7	24	31	34.2	6	12	14	2	2	63	74.8
Chattanooga	12/11/2019	63-58	W	23-59	.390	6-21	.286	11-14	.786	13	23	36	34.4	10	12	7	2	5	63	73.6
Gardner-Webb	12/15/2019	73-46	W	25-57	.439	13-32	.406	10-15	.667	6	36	42	35.1	14	15	9	0	7	73	73.5
VMI	12/21/2019	64-55	W	21-61	.344	7-26	.269	15-24	.625	13	22	35	35.1	8	14	7	3	9	64	72.8
UMES	12/29/2019	92-37	W	32-72	.444	12-31	.387	16-19	.842	19	34	53	36.5	9	20	2	4	7	92	74.2
at Virginia	01/04/2020	39-65	L	13-48	.271	4-25	.160	9-11	.818	5	20	25	35.6	12	6	13	0	7	39	71.7
at Syracuse	01/07/2020	67-63	W	21-50	.420	10-36	.278	15-21	.714	8	25	33	35.5	18	20	11	0	6	67	71.4
NC State	01/11/2020	72-58	W	22-59	.373	9-22	.409	19-21	.905	7	34	41	35.8	14	13	8	3	6	72	71.4
at Wake Forest	01/14/2020	80-70	W	27-55	.491	9-25	.360	17-29	.586	5	27	32	35.6	24	13	9	4	11	80	71.9
Syracuse	01/18/2020	69-71	L	25-59	.424	15-37	.405	4-8	.500	7	26	33	35.4	14	22	7	1	1	69	71.8
North Carolina	01/22/2020	79-77	Wot2	24-65	.369	14-37	.378	17-21	.810	8	31	39	35.6	17	16	9	3	4	79	72.2
at Boston College	01/25/2020	56-61	L	22-55	.400	7-21	.333	5-10	.500	8	26	34	35.6	19	11	14	2	8	56	71.4
at Miami (FL)	01/28/2020	61-71	L	24-59	.407	8-22	.364	5-9	.556	7	24	31	35.3	19	14	12	5	11	61	70.9
Florida St.	02/01/2020	63-74	L	25-58	.431	7-30	.233	6-6	1.000	6	24	30	35.1	12	12	10	2	4	63	70.5
at Georgia Tech	02/04/2020	57-76	L	21-55	.382	4-23	.174	11-18	.611	8	22	30	34.9	17	12	10	3	4	57	69.9
Boston College	02/08/2020	73-77	Lot	29-66	.439	8-26	.308	7-11	.636	8	25	33	34.8	21	11	10	2	5	73	70.0
Pittsburgh	02/15/2020	67-57	W	25-57	.439	12-32	.375	5-6	.833	6	29	35	34.8	13	21	10	4	6	67	69.9
Miami (FL)	02/19/2020	95-102	Lot3	31-86	.360	9-30	.300	24-28	.857	13	32	45	35.2	23	11	8	8	6	95	70.9
at Duke	02/22/2020	64-88	L	25-67	.373	8-24	.333	6-7	.857	5	26	31	35.0	21	13	8	3	5	64	70.6
Total		1907		684-1608	.425	264-745	.354	275-388	.709	216	730	946	35.0	399	406	262	81	159	1907	70.6
Opponents		1804		655-1579	.415	216-673	.321	278-410	.678	242	753	995	36.9	394	346	323	91	109	1804	66.8

Virginia Tech Averages

Games Played	Points/ game	FG Pct	3FG Pct	FT Pct	Rebounds/ game	Assists/ game	Turnovers/ game	Assist/Turnover ratio	Steals/ game	Blocks/ game
27	70.6	42.5	35.4	70.9	35.0	15.0	9.7	1.5	5.9	3.0



General Notes Game 28 - [RV/RV] Virginia

GET IT GOING FROM DOWNTOWN

- Tech is one of the better shooting teams from beyond the arc in the country and a big reason why is because multiple guys that can stroke it.
- Tech ranks tied for 16th nationally in 3-point field goals made per game with 9.8 and is one of only four schools in a high-major conference to average 9.8 or more makes a game.

Team	3FG	3PG	G
Alabama	298	11.0	27
Villanova	268	9.9	27
Notre Dame	266	9.9	27
Virginia Tech	264	9.8	27

JUST THE YOUNG HOKIES & TIGERS

- Only two teams nationally have four freshmen that are averaging over eight points per game and that would be Tech and Memphis.
- The Hokies are led by Landers Nolley (17.3 ppg), Tyrece Radford (10.2) Nahiem Alleyne (9.4) and Jalen Cone (8.0).

BENCH MAKING STRIDES

- After Tech's bench was essentially non-existent vs. Chattanooga on Dec. 11 (season-low 5 points), it woke up and ripped off three straight games of scoring 30 or more points on Dec. 15, 21 & 29.
- During that stretch, the Hokies' reserves averaged 40.3 points per game after scoring a combined 121 points, including tying a season-high 49 vs. UMES.
- Tech's bench is made up of four players, with three of the four being freshmen.
- In ACC play, the Hokies' bench is averaging 20.6 points per game, with an ACC-high of 33 points at No. 6/6 Duke on Feb. 22.

DISHIN' IT OUT

- Tech's Wabissa Bede has showed his flashes of being one of the better point guards in the land, racking up seven games of owning eight or more assists this season.
- The mark makes him one of only 10 high-major players to do so, and is one of only two in the ACC. He is tied for 19th nationally among all DI players.

Player	8+ AST G
Zavier Simpson (Michigan)	14
Charlie Moore (DePaul)	10
Kendric Davis (SMU)	10
Ashton Hagans (Kentucky)	9
Cam Mack (Nebraska)	9
Markell Johnson (NC State)	8
Wabissa Bede (Virginia Tech)	7
Marcus Carr (Minnesota)	7
Nico Mannion (Arizona)	7
Tyrese Haliburton (Iowa State)	7

OPPONENT GAME-BY-GAME

				Total		3-Point	ers	Free th	rows		Rebo	ounds	1							
Opponent	Date	Score		FG-FGA	PCT	3FG-FGA	PCT	FT-FTA	PCT	OFF	DEF	TOT	AVG	PF	Α	то	BLK	STL	PTS	AVG
at Clemson	11/05/2019	67-60	W	22-64	.344	7-29	.241	9-15	.600	8	28	36	36.0	16	9	8	2	4	60	60.0
Coppin St.	11/08/2019	74-42	W	14-71	.197	6-39	.154	8-11	.727	15	30	45	40.5	14	6	16	1	8	42	51.0
USC Upstate	11/13/2019	80-57	W	20-53	.377	3-25	.120	14-18	.778	10	23	33	38.0	10	8	13	2	3	57	53.0
Lehigh	11/16/2019	79-53	W	21-53	.396	7-22	.318	4-5	.800	8	20	28	35.5	9	14	19	1	5	53	53.0
Delaware St.	11/20/2019	100-64	W	26-62	.419	9-27	.333	3-7	.429	7	19	26	33.6	12	15	12	1	5	64	55.2
vs Michigan St.	11/25/2019	71-66	W	24-59	.407	8-23	.348	10-14	.714	17	26	43	35.2	20	13	16	2	3	66	57.0
vs Dayton	11/26/2019	62-89	L	35-55	.636	11-24	.458	8-14	.571	8	30	38	35.6	21	22	14	1	2	89	61.6
vs BYU	11/27/2019	77-90	L	32-59	.542	17-34	.500	9-11	.818	4	25	29	34.8	16	22	6	2	3	90	65.1
Duke	12/06/2019	63-77	L	30-63	.476	7-26	.269	10-10	1.000	8	24	32	34.4	11	14	7	4	8	77	66.4
Chattanooga	12/11/2019	63-58	W	22-53	.415	9-27	.333	5-10	.500	9	24	33	34.3	14	12	10	2	1	58	65.6
Gardner-Webb	12/15/2019	73-46	W	16-55	.291	7-28	.250	7-16	.438	7	27	34	34.3	12	12	11	4	3	46	63.8
VMI	12/21/2019	64-55	W	21-51	.412	13-30	.433	0-0	.000	8	31	39	34.7	19	13	23	4	4	55	63.1
UMES	12/29/2019	92-37	W	14-59	.237	7-26	.269	2-5	.400	12	22	34	34.6	13	10	14	7	1	37	61.1
at Virginia	01/04/2020	39-65	L	25-54	.463	7-21	.333	8-10	.800	6	32	38	34.9	11	14	11	2	6	65	61.4
at Syracuse	01/07/2020	67-63	W	23-53	.434	6-17	.353	11-17	.647	9	25	34	34.8	17	6	9	1	6	63	61.5
NC State	01/11/2020	72-58	W	22-69	.319	6-30	.200	8-12	.667	13	30	43	35.3	16	15	9	5	4	58	61.3
at Wake Forest	01/14/2020	80-70	W	23-55	.418	7-20	.350	17-23	.739	8	29	37	35.4	27	10	18	3	1	70	61.8
Syracuse	01/18/2020	69-71	L	29-60	.483	6-24	.250	7-10	.700	5	30	35	35.4	14	10	4	2	6	71	62.3
North Carolina	01/22/2020	79-77	Wot2	28-64	.438	7-22	.318	14-20	.700	6	37	43	35.8	15	17	13	2	1	77	63.1
at Boston College	01/25/2020	56-61	L	21-48	.438	8-20	.400	11-27	.407	7	29	36	35.8	11	11	11	4	8	61	63.0
at Miami (FL)	01/28/2020	61-71	L	26-53	.491	6-15	.400	13-16	.813	6	30	36	35.8	12	10	16	4	5	71	63.3
Florida St.	02/01/2020	63-74	L	28-57	.491	10-22	.455	8-11	.727	6	27	33	35.7	8	16	9	5	4	74	63.8
at Georgia Tech	02/04/2020	57-76	L	29-55	.527	8-18	.444	10-21	.476	8	29	37	35.7	18	15	10	3	4	76	64.3
Boston College	02/08/2020	73-77	Lot	23-53	.434	11-29	.379	20-26	.769	6	26	32	35.6	14	17	13	6	3	77	64.9
Pittsburgh	02/15/2020	67-57	W	21-60	.350	5-21	.238	10-18	.556	12	25	37	35.6	12	11	9	4	5	57	64.6
Miami (FL)	02/19/2020	95-102	Lot3	33-79	.418	7-28	.250	29-32	.906	15	40	55	36.4	19	10	13	8	2	102	66.0
at Duke	02/22/2020	64-88	L	27-62	.435	11-26	.423	23-31	.742	14	35	49	36.9	13	14	9	9	4	88	66.8
Total		1804		655-1579	.415	216-673	.321	278-410	.678	242	753	995	36.9	394	346	323	91	109	1804	66.8
Virginia Tech		1907		684-1608	.425	264-745	.354	275-388	.709	216	730	946	35.0	399	406	262	81	159	1907	70.6

Opponents Averages

Games Played	Points/ game	FG Pct	3FG Pct	FT Pct	Rebounds/ game	Assists/ game	Turnovers/ game	Assist/Turnover ratio	Steals/ game	Blocks/ game
27	66.8	41.5	32.1	67.8	36.9	12.8	12.0	1.1	4.0	3.4



8

COMEBACK KIDS

- Though it's been painful on the fans, with all the ups and downs that come with digging yourself out of a hole, the Hokies have found a way to do so in three of their last four ACC wins, facing double-digit deficits in three of those games and completing the comeback.
- The Hokies came back from a 12-point disadvantage against North Carolina. And then previously double-digit deficits two games in a row (at 'Cuse, vs. NC State), marking the first time doing so since 2017.
- Tech trailed 10-0 to start the NC State contest, then ripped off a 13-0 run to take a lead it would not relent.
- Earlier in the week at Syracuse, the 11-point deficit was Tech's largest comeback of the season and marked its biggest comeback since Nov. 18, 2018 versus then-No. 23 Purdue (12 points).
- The last time Tech had consecutive games of trailing by 10 or more and coming back to win was on Feb. 12, 2017 versus Virginia (14 points) and Feb. 14, 2017 against Pitt (13).

NORTH CAROLINA WIN TIDBITS

- Marked Tech's second straight win over North Carolina in Blacksburg for just the second time in school history and first since 1917 and 1919.
- Marked Tech winning two out of its last three versus Carolina for the first time since 2006-07.
- Made Coach Young 2-2 record against the Tar Heels and Roy Williams.
- Gave the Hokies a 5-3 start to ACC play, marking the eighth time they have won five or more of their first eight league games since they joined the ACC.
- But, it was just the second time they've won at least five games through their first eight ACC contests over the last nine years (2011-present), with it happening last year with a 6-2 start.

DON'T MESS WITH 'EM

- Tech is one of just three teams in the ACC to boast three (or more) freshmen that have had a 20-point game, with Landers Nolley (9), Nahiem Alleyne (2) and Tyrece Radford (2).
- The other two schools are Duke (Vernon Carey w/ 12, Cassius Stanley w/ 5, Matthew Hurt w/3, Joey Baker w/ 1) and UNC (Cole Anthony w/ 7, Armando Bacot w/ 3, Brandon Robinson w/3).

RECAPPIN' NORTH CAROLINA

- Numerous players stood out for the Hokies vs. UNC, coming up big in clutch moments, as Carolina, which led for most of the game (39 minutes), let Tech take the lead in the first half (7-minute mark) and not again until the second overtime.
- But it took quite a bit to just even get to overtime, as Tech was trailing by seven points with four minutes left in regulation and held UNC to just one point those four minutes.
- Jalen Cone hit back-to-back 3-pointers to cut it one with three minutes to go and Carolina hit one free throw, setting up PJ. Horne to be the hero and make both from the line with 13 seconds left.
- Trailing by two with 40 seconds left in the first overtime, Tech's Landers Nolley drove and got a shot in the lane to fall to tie it up for overtime No. 2.
- Nolley would answer again to tie the game up with 23 seconds in the second OT with a reverse layup, then Tyrece Radford followed with a floater in the lane to make win it (0.4 seconds left).

FLOOR GENERALS

• Tech's Wabissa Bede is one of the best point guards in the nation in sharing the rock and limiting his miscues, boasting the third-best assist-turnover ratio nationally with a 3.48 mark to tie with Pacific's Pierre Crockrell II.

Player	Α	то	G	A/T R
Connor McCaffrey (Iowa)	102	24	27	4.25
Grayson Murphy (Belmont)	182	45	29	4.04
Pierre Crockrell II (Pacific)	102	30	30	3.40
Wabissa Bede (Virginia Tech)	155	46	27	3.37

FIVE-SPOT

• The Hokies are the only high-major school (87 total) to boast three players that have had at least two games of making five or more 3s, with Jalen Cone, who had six triples vs. UNC on Jan. 22, Nahiem Alleyne and Landers Nolley.

SOMETHING CLICKED

- When Jalen Cone subbed in at the Carrier Dome on Jan. 7, he caught fire and hasn't slowed down since.
- Cone went on to score a career-high 19 points on 5-of-7 shooting, with two four-point plays.
- Before he went scoreless at Miami (Fla.), he averaged 13.7 points and shot 50.0 percent over those six games, way up from his season total of 8.1 points per game and 46.4 percent from the field. He scored in double figures in five of the six games.
- So what clicked? Cone said in his postgame interview on ACC Network at Syracuse that he stayed patient and his confidence grew with each shot after preparing for moments like that.

WEEKLY AWARDS AMONG BEST

• Landers Nolley has won the ACC Freshman of the Week award five times this season, which is the second most among high-major players.

Player	Conf.	Н
Kofi Cockburn (Illinois)	B1G	6
Jeremiah Robinson-Earl (Nova)	BIG EAST	6
Landers Nolley (Virginia Tech)	ACC	5
Isaiah Stewart (Washington)	Pac-12	4

DUO THAT CAN SCORE

- When Tyrece Radford and Landers Nolley each dropped 21 points on Wake Forest on Jan. 14, it marked the first time two Hokies had 20-point outings in the same game since Jan. 5, 2019.
- On that day, Kerry Blackshear Jr. (now with Florida) and Nickeil Alexander-Walker (now with the Pelicans) both had 20-plus versus Boston College.
- During that span, 37 games had passed before Radford and Nolley accomplished the feat.

NBA & G-LEAGUE

NOT TOO SHABBY

- Nickeil Alexander-Walker has left his mark on Virginia Tech and has made a name for himself at the next level with the New Orleans Pelicans.
- A first-round draft pick this past summer, the Toronto native has played in 41 games for the Pels this NBA season.
- Now as a role player getting roughly 15 minutes off the bench, Alexander-Walker is finding his groove. He scored a career-high 27 points against the Miami Heat on Saturday, Nov. 16. He followed it up the next game on Sunday, Nov. 17 with 19 points, five rebounds and four assists versus the Warriors.
- The guard had a big summer with the team, starring on its NBA Summer League squad with having numerous 20-point performances in Las Vegas.



Season G P R A B S FG% M 2019-20 41 5.1 2.0 1.8 0.2 0.3 33.9 12.2

HANGIN' IN

- It's been a little bit of a whirlwind for Tech alums Justin Robinson and Ahmed Hill, with both each going up and down and all around on their quest to solidifying a roster spot in the NBA.
- Robinson, who signed as an undrafted free agent after the NBA Draft concluded with the Washington Wizards, was waived on Jan. 4.
- Hill signed with the Hornets this summer on a two-way deal, but was released in early November. However, he has landed nicely on his feet, with now playing on the NAZ Suns, the G-League affiliate of the Phoenix Suns. On Wednesday, Dec. 4, he had a career-high 27 points (9-18 FG, 4-9 3PT, 3-3 FT) with 5 boards.
- Justin Bibbs, who plays for the Boston Celtics' affiliate (Maine Red Claws), hit a game-winner on Jan. 19, finishing with 15 points and six assists.



General Notes Game 28 - [RV/RV] Virginia

GAME-BY-GAME HIGHS

Opponent Clemson (W, 67-60)	Date Nov. 5	Points 30 - Landers Nolley II	Rebounds 8 - Wabissa Bede	Assists 6 - Wabissa Bede	Steals 2 - Landers Nolley II	Blocks 1 - Wabissa Bede
Coppin State (W, 74-42)	Nov. 8	18 - Nahiem Alleyne	9 - Wabissa Bede	10 - Wabissa Bede	2 - Wabissa Bede	2 - Tyrece Radford
USC Upstate (W, 80-57)	Nov. 13	23 - Landers Nolley II	6 - Landers Nolley II	8 - Wabissa Bede	2 - (2 players)	2 - John Ojiako
Lehigh (W, 79-53)	Nov. 16	27 - Landers Nolley II	11 - Tyrece Radford	6 - Wabissa Bede	3 - Wabissa Bede	1 - (4 players)
Delaware State (W, 100-64)	Nov. 20	20 - Nahiem Alleyne	8 - Tyrece Radford	10 - Wabissa Bede	1 - (4 players)	2 - Nahiem Alleyne
No. 3/3 Michigan St. (W, 71-66)	Nov. 25	22 - Landers Nolley II	7 - P.J. Horne	5 - (2 players)	3 - Landers Nolley II	2 - Landers Nolley II
Dayton (L, 89-62)	Nov. 26	15- Landers Nolley II	6 - Landers Nolley II	6 - Wabissa Bede	3 - Wabissa Bede	2 - P.J. Horne
BYU (L, 90-77)	Nov. 27	22 - Landers Nolley II	7 - Landers Nolley II	7 - Wabissa Bede	1 - Landers Nolley II	1 - (2 players)
No. 10/8 Duke (L, 77-63)	Dec. 6	15 - P.J. Horne	8 - Landers Nolley II	5 - Wabissa Bede	1 - (2 players)	2 - P.J. Horne
Chattanooga (W, 63-58)	Dec. 11	22 - Nahiem Alleyne	8 - Wabissa Bede	7 - Wabissa Bede	2 - (2 players)	1 - (2 players)
Gardner-Webb (W, 73-46)	Dec. 15	18 - Landers Nolley II	10 - Tyrece Radford	5 - Wabissa Bede	3 - Hunter Cattoor	None
VMI (W, 64-55)	Dec. 21	14 - Hunter Cattoor	10 - Tyrece Radford	4 - Tyrece Radford	2 - (3 players)	2 - John Ojiako
UMES (W, 92-37)	Dec. 29	18 - Landers Nolley II	10 - Landers Nolley II	6 - Wabissa Bede	2 - Tyrece Radford	3 - John Ojiako
No. 19/19 Virginia (L, 65-39)	Jan. 4	18 Landers Nolley II	5 - (2 players)	2 - (2 players)	2 - (3 players)	None
Syracuse (W, 67-63)	Jan. 7	19 - Jalen Cone	9 - Tyrece Radford	8 - Wabissa Bede	2 - Wabissa Bede	None
NC State (W, 72-58)	Jan. 11	29 - Landers Nolley II	9 - Tyrece Radford	7 - Wabissa Bede	2 - Wabissa Bede	2 - Tyrece Radford
Wake Forest (W, 80-70)	Jan. 14	21 - 2 players	13 - Tyrece Radford	9 - Wabissa Bede	4 - Tyrece Radford	2 - 2 players
Syracuse (L, 71-69)	Jan. 18	17 - Jalen Cone	6 - 2 players	7 - Landers Nolley II	1 - P.J. Horne	1 - Landers Nolley II
North Carolina (W, 79-77, 2OT)	Jan. 22	22 - Landers Nolley II	7 - 2 players	8 - Wabissa Bede	2 - Wabissa Bede	1 - 3 players
Boston College (L, 61-56)	Jan. 25	15 - Landers Nolley II	9 - Tyrece Radford	5 - Wabissa Bede	4 - Wabissa Bede	1 - 2 players
Miami (Fla.) (L, 71-61)	Jan. 28	24 - Tyrece Radford	8 - Tyrece Radford	8 - Wabissa Bede	3 - Tyrece Radford	2 - 2 players
No. 5/6 Florida State (L, 74-63)	Feb. 1	18 - Tyrece Radford	7 - Landers Nolley II	6 - Wabissa Bede	2 - Hunter Cattoor	2 - P.J. Horne
Georgia Tech (L, 76-57)	Feb. 4	12 - Tyrece Radford	7 - Landers Nolley II	3 - Hunter Cattoor	4 - Isaiah Wilkins	2 - Wabissa Bede
Boston College (L, 77-73 OT)	Feb. 8	29 - Landers Nolley II	11 - Landers Nolley II	4 - Tyrece Radford	2 - (2 players)	1 - (2 players)
Pitt (W, 67-57)	Feb. 15	18 - P.J. Horne	12 - Landers Nolley II	6 - Landers Nolley II	2 - Landers Nolley II	1 - (4 players)
Miami (Fla.) (L, 102-95 3OT)	Feb. 19	26 - Tyrece Radford	11 - Landers Nolley II	6 - Wabissa Bede	3 - Tyrece Radford	5 - John Ojiako
No. 6/6 Duke (L, 88-64)	Feb. 22	16 - Tyrece Radford	9 - Tyrece Radford	5 - Isaiah Wilkins	3 - Isaiah Wilkins	1 - (3 players)

	SPECIALITY STATS								
Opponent	Date	2nd Chance Points	Points in the Paint	Fastbreak Points	Points off TOs	Bench Points			
Clemson (W, 67-60)	Nov. 5	10	16	11	<u>3</u>	18			
Coppin State (W, 74-42)	Nov. 8	7	22	9	18	26			
USC Upstate (W, 80-57)	Nov. 13	4	26	5	18	26			
Lehigh (W, 79-53)	Nov. 16	10	26	8	26	21			
Delaware State (W, 100-64)	Nov. 20	15	22	15	16	49			
No. 3/3 Michigan St. (W, 71-66)	Nov. 25	6	22	9	20	16			
Dayton (L, 89-62)	Nov. 26	<u>0</u>	24	5	11	19			
BYU (L, 90-77)	Nov. 27	4	30	2	11	10			
No. 10/8 Duke (L, 77-63)	Dec. 6	6	40	3	11	11			
Chattanooga (W, 63-58)	Dec. 11	18	26	7	7	<u>5</u>			
Gardner-Webb (W, 73-46)	Dec. 15	8	16	11	12	34			
VMI (W, 64-55)	Dec. 21	14	22	11	26	38			
UMES (W, 92-37)	Dec. 29	20	30	22	19	49			
No. 19/19 Virginia (L, 65-39)	Jan. 4	2	16	5	5	7			
Syracuse (W, 67-63)	Jan. 7	5	14	14	7	27			
NC State (W, 72-58)	Jan. 11	4	22	15	10	15			
Wake Forest (W, 80-70)	Jan. 14	7	30	19	19	25			
Syracuse (L, 71-69)	Jan. 18	6	<u>12</u>	<u>0</u>	3	22			
North Carolina (W, 79-77 2OT)	Jan. 22	10	20	9	4	23			
Boston College (L, 61-56)	Jan. 25	9	22	5	13	32			
Miami (Fla.) (L, 71-61)	Jan. 28	11	24	4	19	9			
No. 5/6 Florida State (L, 74-63)	Feb. 1	5	32	8	18	20			
Georgia Tech (L, 76-57)	Feb. 4	10	22	8	11	22			
Boston College (L, 77-74 OT)	Feb. 8	4	34	15	18	9			
Pitt (W, 67-57)	Feb. 15	5	16	6	9	25			
Miami (Fla.) (L, 102-95 3OT)	Feb. 19	17	38	15	12	32			
No. 6/6 Duke (L, 88-64)	Feb. 22	7	26	15	7	33			



Game 28 - [RV/RV] Virginia General Notes

2019-20 SUPERLATIVES						
DOUBLE FIGURES SCORING Landers Nolley Tyrece Radford Nahiem Alleyne Jalen Cone Hunter Cattoor P.J. Horne Isaiah Wilkins Wabissa Bede John Ojiako	23 12 11 10 8 6 4 3 1					
20-POINT GAMES Landers Nolley Tyrece Radford Nahiem Alleyne Jalen Cone	9 3 2 1					
SCORING LEADER Landers Nolley Tyrece Radford Nahiem Alleyne P.J. Horne Hunter Cattoor Jalen Cone	14 5 4 2 1					
REBOUNDING LEADER Landers Nolley Tyrece Radford Wabissa Bede P.J. Horne Jalen Cone	14 10 3 2 1					
ASSIST LEADER Wabissa Bede Landers Nolley Tyrece Radford Hunter Cattoor Isaiah Wilkins	21 4 2 1 1					
BLOCK LEADER P.J. Horne Landers Nolley John Ojiako Tyrece Radford Wabissa Bede Nahiem Alleyne Isaiah Wilkins Branden Johnson Hunter Cattoor Jalen Cone	10 6 7 5 5 3 1 1 1					
STEAL LEADER Wabissa Bede Tyrece Radford Hunter Cattoor Landers Nolley Isaiah Wilkins P.J. Horne Nahiem Alleyne John Ojiako Jalen Cone	9 9 5 4 4 3 2 1					
30-PLUS MINUTES Landers Nolley Wabissa Bede P.J. Horne Nahiem Alleyne Tyrece Radford Jalen Cone	17 14 12 10 8 3					

20 LIKE IT'S NOTHIN'

- Only 23 players in high-major conferences have racked up nine or more 20-point games this season, including Tech's Landers Nolley.
- Of the 23, four reside in the ACC with Landers Nolley having his most recent one versus UNC.

Player	20+ G	PPG	GP
Jordan Nwora (Louisville)	13	18.2	28
Vernon Carey Jr. (Duke)	12	17.9	27
Elijah Hughes (Syracuse)	12	18.6	27
Landers Nolley (Virginia Tech)	9	16.7	27
Buddy Boeheim (Syracuse)	9	15.5	27
Michael Devoe (Georgia Tech)	9	16.1	24

EFFICIENT AS THEY GET

• If you throw minimums out the window (at least 20% of possessions used, eg.), redshirt freshman Tyrece Radford ranks No. 8 in the country in offensive efficiency rating with a 128.9 clip, according to KenPom. He is shooting a team-high 61.0 percent.

SHARING IS CARING

• When the Hokies assisted on 20 of 21 made field goals in their win at Syracuse on Jan. 7, it marked the second-highest assist percentage (95.2%) in a DI game this season.

THE FIRST

- Since the Hokies joined in the ACC in 2004, Mike Young became the first Tech coach to win two of his first three road games.
- Young earned wins on the road at Clemson on Nov. 5 in the season opener and at Syracuse Jan.
 7.

Coach	W	L
Mike Young (2019-20)	at CLEM, at 'Cuse	at UVA
Buzz Williams (2014-15)		at FSU, at UofL, at UNC
James Johnson (2012-13)	at Miami (Fla.)	at ND, at UVA
Seth Greenberg (2004-05)	at GT	at Duke, at FSU

DON'T MAKE 'EM LIKE ME ANYMORE

- Landers Nolley is a rare breed when it comes to his stat line, as he is one of only five high-major players to average more than 16.5 points, 6.0 rebounds and 2.5 assists per game.
- He is one of 23 total players nationally with those averages as well.

Player	PTS	REB	AST
Tres Tinkle (Oregon State)	18.2	7.0	3.4
Lamar Stevens (Penn State)	18.0	6.8	2.2
Timmy Allen (Utah)	17.4	7.3	2.9
Reggie Perry (Mississippi St.)	17.3	9.8	2.4
Landers Nolley (Virginia Tech)	16.7	6.1	2.5

ONE OF THE BEST IN 2019

- Tech coach Mike Young fielded one of the better records in the 2019 calendar year, sitting tied for second in Division I versus Division I games.
- Young racked up 20 wins at Wofford, getting 16 in conference play, three in the SoCon tourney and one in the NCAA Tournament, while 10 Ws at Tech.

Coach	Team(s)	R	WP
Mark Few	Gonzaga	33-3	.917
Mike Young	VT/Wofford	30-4	.882
Ritchie McKay	Liberty	30-4	.882
Tony Bennett	Virginia	33-5	.868
Mike Krzyzewski	Duke	32-6	.842

HOME SWEET HOME

- Wrapping up nonconference play with a win over Maryland Eastern Shore, the Hokies extended their home nonconference winning streak to 32 games, which is a school record.
- Tech is in elite company among high-major schools, sitting with the third-best win streak.

Team	Conference	Streak
Butler	BIG EAST	58
Florida State	ACC	37
Virginia Tech	ACC	32
Auburn	SEC	28

VERY FEW MISCUES

- Over the last 10 seasons in Division I, there have been 80 games when a team commits two or less turnovers, including Tech's most recent game against Maryland Eastern Shore. It's only happened four times this season.
- Tech played 35 minutes of turnover-free basketball before it coughed up its first miscue, as it was on pace to be just the second team in the last decade to complete a game with zero TOs (Wisconsin, 2015 vs. Iowa).

FRESHMEN LEADING THE CHARGE

- Tech has had its freshmen carry the load this year, with the Hokies ranking fourth nationally in highest percentage of minutes played by freshmen (63.7%) and second among high-majors (Memphis).
- The Hokies also rank second nationally in percentage of points scored by freshmen (75.4%), which is first among high-major conference teams.

FRESHIES BEYOND THE ARC

- There is only one school that has four freshmen that have made at least 35 3-pointers this season.
- The Hokies are the lone program, with Elon (CAA) and Merrimack (NEC) being the only two teams that have three freshies with 39 triples or more.

Player	Team	Year	3s
Landers Nolley	Virginia Tech	r-Fr.	63
Jalen Cone	Virginia Tech	Fr.	53
Nahiem Alleyne	Virginia Tech	Fr.	43
Hunter Cattoor	Virginia Tech	Fr.	39



STREAKS...

Overall	Lost 2
Unranked teams anywhere	Lost 1
Ranked teams anywhere	Lost 4
Home	Lost 1
Home ACC	Lost 1
Home nonconference	Won 32
Home ranked teams	Lost 2
Home unranked teams	Lost 1
Road	Lost 4
Road ACC	Lost 4
Road ranked teams	Lost 3
Road unranked teams	Lost 3
Neutral	Lost 2
Neural ranked teams	Won 1
Neutral unranked teams	Lost 2

CONSECUTIVE STARTS...

Wabissa Bede	32 games
P.J. Horne	27 games
Landers Nolley II	7 games
Nahiem Alleyne	7 games
Tyrece Radford	7 games
Hunter Cattoor	
Isaiah Wilkins	
Jalen Cone	
John Ojiako	
Branden Johnson	

CONSECUTIVE GAMES WITH A 3...

Nahiem Alleyne	13 games
Hunter Cattoor	3 games
Jalen Cone	3 games
Wabissa Bede	2 games
Landers Nolley	1 game
Isaiah Wilkins	1 game

ACTIVE PROS... (according to Euro Basket)

Nickeil Alexander-	Walker	New Orleans Pelicans
Seth Allen		JuveCaserta
Jeff Allen	San Car	los in Dominican Rep. TBS
C.J. Barksdale		Salou in Spanish EBA
Justin Bibbs		Maine Red Claws
Malcolm Delaney		FC Barcelona Lassa
Zabian Dowdell		Pistoia
Jarell Eddie	Universi	dad Catolica de Murcia CB
Erick Green		Real Betis
Shane Henry	Reales	LV in Dominican Rep. LNB
Ahmed Hill		Northern Arizona Suns
Will Johnston		Sydney City Comets
Robert Krabbenda		erdam in Dutch Eredivisie
Zach LeDay		Žalgiris Kaunas - Lithuania
Malik Mueller		Hamburg in German BBL
Ty Outlaw		Lavrio in Greek A1
Cadarian Raines		Beroe in Bulgarian NBL
Justin Robinson		Delaware Blue Coats
Joey van Zegeren		Castello
A.D. Vassallo		Astros in Mexican LNBP
Deron Washington	1	Trieste

ON THIS DATE...

Overall		12-12 (.500)
Conference Re	cord	9-5 (.643)
Home		3-4 (.429)
Televised Games		4-1 (.800)
Opponent is ra	nked	3-2 (.600)
Streak		Won 3 (all vs. Duke)
Last	W, 77-	72 vs. No. 3 Duke, 2019
Last Five		4-1

ANOTHER ONE

- Landers Nolley earned his fifth ACC Freshman of the Week on Jan. 13, which is the most by a Tech freshman since the school joined the league in '04.
- He averaged 21 points, six boards and 2.5 assists a game vs. 'Cuse and NC State.
- It hasn't been that long since an ACC freshman has won the award five times, with Duke's Zion Williamson and North Carolina's Coby White each winning it five times last year.
- The record for most times winning it is 10, with North Carolina's Tyler Hansbrough (2005-06), Georgia Tech's Kenny Anderson (1989-90) and Duke's Jabari Parker (2013-14) all being tied (10).

RECAPPIN' THE MSU WIN

- The win over then-No. 3/3 Michigan State in Maui marked coach Mike Young's first ranked win at Tech, his first win over coach Tom Izzo and the Hokies' first-ever victory over Michigan State.
- It was Tech's second straight win over a ranked Big Ten team, ironically, following its win over then-No. 23/22 Purdue last season at the Charleston Classic in the title game.
- Marked Tech's second straight game of coming up with a win against the AP's No. 3 team, which it hadn't done since 1962 (Kentucky) and '64 (Vandy).
- First win over a top-10 team during a nonconference game since Dec. 3, 1983 vs. No. 7 NC State and its first over a top-five team since Dec. 12, 1964 vs. No. 3 Vanderbilt.

ACC REPPIN' WELL

- When the Hokies took down then-No. 3/3 Michigan State in Maui, they joined two other ACC teams that have taken down a top-10 foe, joining then-No. 4/4 Duke over then-No. 3/3 Kansas and then-[RV/RV] Florida State over then-No. 6/6 Florida
- However, Tech was the only team of the three to not be in either (AP, Coaches) Top 25 poll or receiving votes, thus the biggest upset.

Team	Opponent	Score	Location
Virginia Tech	#3/3 MSU	71-66	Maui
#4/4 Duke	#3/3 Kansas	68-66	New York
[RV/RV] FSU	#6/6 Florida	63-51	Gainesville

JUST HOLD ON

When the Hokies went up double digits against then-No. 10/8 Duke, they let it slip away, which is something they haven't done in quite some time.
The last time Tech blew a double-digit lead in a loss was on March 5, 2019 at Florida State. It held a 14-point lead, which was two more points than it owned versus the Blue Devils (12).

ON COVER OF LETHAL WEAPON

- With the Hokies starting 5-0 in back-to-back seasons, it marked the first time Tech has done that since the falls of 1981 and 1982.
- The starts for those teams were 9-0 ('81) and 7-0 ('82), while Tech began last season 5-0 before falling at Penn State in the ACC/B1G Challenge.
- Tech started this season 6-0 before losing to Dayton in the semifinals of the Maui invite.

560 AND COUNTING

- Tech has hit a 3-pointer in 560 straight games.
- Since the 3-point arc was added for the 1986-87 season, the Hokies have hit at least one 3 in all but three games.
- The last time Tech didn't record a 3-pointer in a game was at Providence on Feb. 1, 2003.

EIGHT-HUNDID

 In November when the Hokies took down USC Upstate, it marked the 800th men's basketball contest in Cassell Coliseum.

RAINING 3s

- To say the Hokies have been pretty good from downtown might be an understatement.
- On Nov. 20, they broke two records with their 21 triples against Delaware State in Blacksburg.
- The school record, which stood at 18 against Central Connecticut State on Dec. 1, 2018, fell, while the ACC record of 20 set by Florida State against Maine on Dec. 8, 2007, was broken too.
- And, to top it off, Tech did its feat of 21 with a longer way to go, with the new 3-point line distance put into play this season.

Team	3FG	ATT	%	3 Line
Virginia Tech (2019-20)	21	37	56.8	22'11/4"
Florida State (2007-08)	20	35	57.1	19'9"
Virginia Tech (2018-19)	18	33	54.5	20'9"

CARRY THE LOAD

- When Tech had three players (Jalen Cone, Nahiem Alleyne, Isaiah Wilkins) hit five 3-pointers against Delaware State, it marked the first time that three players have hit at least four 3s in a game since Nov. 17, 2017, when Tech beat Washington 103-79 in Madison Square Garden.
- It also was the first time in at least a decade Tech had three players with five triples to their name.
- It marked the first time a high-major has had three players with five or more 3s in a game since March 4, 2019, when Virginia had Kyle Guy (8), De'Andre Hunter (5) and Ty Jerome (5) accomplished the feat against Syracuse in the Dome.

CAN THEY OVERCOME IT?

- Tech lacks two things that can be pretty important in basketball a lack of experience and height.
- The Hokies rank near the bottom out of the 353 teams in Division I for those two categories, sitting with shortest roster out of the high-majors (333rd overall) and the second-youngest out of the high-majors (Utah) and No. 349 overall, according to KenPom.
- Be on the lookout for how Tech responds with composure in key situations and winning the boards and paint.

DECADE PLUS

- It's been at least over a decade since the last time two Tech freshmen scored in double figures in the Hokies' first two games of the season.
- The two freshmen were Nahiem Alleyne, who had 11 points at Clemson (11/5) and 18 versus Coppin State (11/8), and Landers Nolley, who tallied 30 points at Clemson and 11 vs. Coppin State.



Game 28 - [RV/RV] Virginia General Notes

POINTS, REBOUNDS & ASSISTS GAME-BY-GAME

Opponent	Date	Score		0	1	2	3	4	11	14	15	21	23	24
Opponent	Date	Score		CATTOOR,HU	WILKINS,IS	NOLLEY II,	BEDE, WABIS	ALLEYNE,NA	PALMER,BRE	HORNE,P.J.	CONE, JALEN	OJIAKO,JOH	RADFORD,TY	JOHNSON,BR
at Clem	11/05/2019	67-60	W	0-4-0	4-6-2	30-5-0	7-8-6	11-3-1	DNP	8-7-2	3-1-0	0-1-0	4-4-0	DNP
Coppin	11/08/2019	74-42	W	5-8-3	7-7-0	11-7-1	3-9-10	18-2-0	0-1-0	9-3-2	5-1-0	6-2-0	10-8-1	0-1-0
USCU	11/13/2019	80-57	W	9-0-1	2-4-2	23-6-3	7-2-8	9-2-4	DNP	9-4-0	11-1-0	4-3-0	6-4-1	DNP
Lehigh	11/16/2019	79-53	W	11-1-2	2-4-0	27-5-4	4-3-6	5-2-1	DNP	14-5-0	8-1-4	0-2-0	8-11-2	0-1-0
DSU	11/20/2019	100-64	W	8-6-4	15-6-7	10-1-3	5-5-10	20-4-1	DNP	7-2-1	17-1-1	9-7-0	9-8-2	0-0-0
vs MSU	11/25/2019	71-66	W	10-2-3	2-1-1	22-4-5	11-3-5	10-3-1	DNP	12-7-1	2-2-0	2-2-0	0-1-0	DNP
vs UD	11/26/2019	62-89	L	12-1-0	3-3-1	15-6-1	6-2-6	9-2-3	DNP	7-3-1	0-0-0	4-1-0	6-2-1	DNP
vs BYU	11/27/2019	77-90	L	3-4-0	3-1-0	22-7-1	11-4-7	12-3-4	DNP	13-4-1	2-0-0	2-2-0	9-2-1	DNP
Duke	12/06/2019	63-77	L	0-0-0	7-4-2	7-8-4	12-4-5	6-2-1	DNP	15-6-0	2-0-0	2-0-0	12-7-0	DNP
UTC	12/11/2019	63-58	W	DNP	0-1-1	19-6-3	7-8-7	22-5-0	DNP	2-5-0	3-1-0	2-1-0	8-7-1	DNP
GW	12/15/2019	73-46	W	11-1-2	13-2-3	18-9-3	8-1-5	0-2-1	DNP	3-5-0	6-1-1	4-9-0	10-10-0	0-1-0
VMI	12/21/2019	64-55	W	14-5-1	13-4-2	4-2-2	4-3-2	5-2-2	DNP	6-4-0	9-1-0	2-0-1	7-10-4	0-0-0
UMES	12/29/2019	92-37	W	17-4-1	4-4-2	18-10-3	0-3-6	5-1-2	2-3-0	7-5-0	11-4-1	15-8-0	13-2-5	0-2-0
at UVa	01/04/2020	39-65	L	4-1-1	3-0-1	18-5-2	0-4-2	2-2-0	DNP	4-5-0	0-1-0	0-1-0	8-3-0	DNP
at Syr	01/07/2020	67-63	W	3-0-3	3-3-1	13-5-4	2-3-8	6-3-1	DNP	12-2-0	19-1-1	2-2-0	7-9-2	DNP
NCSU	01/11/2020	72-58	W	5-4-2	0-3-0	29-7-1	2-2-7	5-4-2	DNP	3-6-0	10-1-0	0-1-0	18-9-1	DNP
at Wake	01/14/2020	80-70	W	0-1-0	0-2-1	21-3-2	6-3-9	10-2-0	DNP	7-5-0	15-0-0	0-2-0	21-13-1	0-1-0
Syr	01/18/2020	69-71	L	0-0-0	5-3-2	13-6-7	9-5-3	17-3-4	DNP	9-5-0	14-0-1	DNP	2-6-5	DNP
UNC	01/22/2020	79-77	Wot2	5-2-1	2-1-0	22-7-2	8-5-8	11-2-3	DNP	6-5-0	18-7-2	5-2-0	2-3-0	DNP
at BC	01/25/2020	56-61	L	3-3-2	3-2-0	15-2-2	9-5-5	10-3-0	DNP	3-6-1	6-0-1	0-2-0	7-9-0	DNP
at Miami	01/28/2020	61-71	L	6-4-1	3-1-1	14-5-2	1-2-8	7-2-0	DNP	6-4-1	0-2-0	0-1-0	24-8-1	DNP
FSU	02/01/2020	63-74	L	10-2-2	7-1-0	14-7-2	4-5-6	7-0-1	DNP	0-3-0	3-1-0	0-1-0	18-6-1	DNP
at GaTech	02/04/2020	57-76	L	2-2-3	7-3-1	10-7-2	3-1-2	5-2-2	DNP	5-3-0	7-0-1	2-1-0	12-3-1	4-5-0
BC	02/08/2020	73-77	Lot	0-1-1	3-1-0	29-11-1	5-2-3	16-5-2	DNP	4-4-0	6-1-0	0-1-0	10-4-4	DNP
Pitt	02/15/2020	67-57	W	6-1-0	3-2-2	7-12-6	2-3-3	7-1-4	DNP	18-1-1	12-1-1	4-9-0	8-3-4	DNP
Miami	02/19/2020	95-102	Lot3	6-1-0	0-0-0	18-11-1	8-5-6	9-3-0	DNP	2-4-0	20-0-2	6-6-0	26-10-2	DNP
at Duke	02/22/2020	64-88	L	10-1-0	11-6-5	3-1-0	3-4-2	9-1-1	DNP	0-2-0	6-2-1	6-4-0	16-9-4	0-0-0

LET'S KEEP IT GOING

- Tech hasn't lost a home nonconference game since Dec. 30, 2015 against West Virginia (88-63), owning a 32-game streak.
- The previous best was 23, which was set twice from 1980-84 and 2005-09. The current streak began on Nov. 11, 2016, against Maine.

MAKE IT RAIN

- Tech was coming off quite the three-game stretch, racking up 47 3s before it went to Maui, with a multitude of players that made 3s.
- Tech had six guys hit a 3 against Coppin State (11/8) and USC Upstate (11/13), marking the first time that has happened in consecutive games since December 2018 versus Central Connecticut State (1st) and VMI (5th).
- Since 2010, the Hokies have had 28 games in which they have had at least six players make a 3. In those games, they are 24-4.
- The most they've had hit a 3 is eight players in a game, which has happened just once since 2010 (Houston Baptist on Nov. 21, 2017).

SHARING THE ROCK

- According to KenPom, a Virginia Tech alum by the way, Wabissa Bede is one of the best in the nation in assist rate (assists divided by FGs made by player's teammates while he is on the court.)
- He ranks 30th nationally and eighth among high-majors with a 34.6 assist rate.

SO, WHY ARE THEY PLAYING WELL?

- If you look at how the Hokies have played in the Mike Young era, one thing sticks out few TOs.
- According to KenPom, Tech has a turnover percentage of 14.2, good for fourth nationally.
- Tech gets a good amount of its points from the 3-point line, sitting No. 6 for averaging 41.5 percent of its points distribution from 3-land.

IT'S BEEN A MINUTE

- The last time the Hokies started the season with a conference game was on Nov. 30, 1963 versus Richmond, a 77-53 win, spanning 56 years and making Tech 2-0 its last two instances.
- With Landers Nolley's 30 points against Clemson, it marked the most points scored by a Tech freshman since 2013 (Jalen Hudson, 32 vs. Wake).

HOME IS WHERE THE HEART IS

- Mike Young grew up in Radford, Virginia, which is approximately 20 minutes away from Blacksburg, the home of the Hokies.
- Ironically enough, one of Young's first-ever college basketball games as a kid was a Virginia Tech game inside Cassell Coliseum, a place where Young now calls his home.

THE FEW, THE PROUD

- There are 208 instances that a player has scored 30 or more points in a DI game on the road.
- Of the 208, only 14 players have done it in a high-major road conference game (Nolley).

Player	Opponent	Score
Luka Garza (Iowa)	Michigan	44
Markus Howard (Marquette)	Georgetown	42
Payton Pritchard (Oregon)	Arizona	38
Markus Howard (Marquette)	Providence	38
Luka Garza (Iowa)	Indiana	38
Jordan Nwora (Louisville)	BC	37
Kira Lewis Jr. (Alabama)	Georgia	37
David Duke (Providence)	Creighton	36
Trevion Williams (Purdue)	Michigan	36
Isaiah Joe (Arkansas)	Ole Miss	34
Moses Wright (Georgia Tech)	Syracuse	33
Elijah Hughes (Syracuse)	Georgia Tech	33
Daniel Oturu (Minnesota)	Penn State	32
Landers Nolley (Virginia Tech)	Clemson	30
Mason Jones (Arkansas)	Alabama	30
Skylar Mays (LSU)	Auburn	30
Brad Davison (Wisconsin)	Nebraska	30

HE'S MORE THAN A POINT GUARD

- Junior Wabissa Bede, who has only scored in double figures six times in his career out of 76 games, has gotten it done in other ways so far.
- Known as a stocky guy, weighing 200 pounds and being called a fire hydrant by Jay Bilas, Bede has been a force on the boards so far, as well as playing the distributor role, a role he played sparingly the last two years with the all-time assists leader. Justin Robinson, running the point.
- In his game against Coppin State, Bede almost did something that hasn't happened in three years, a double-double with just rebounds and assists, collecting 10 assists and nine rebounds. (Chris Clarke on Dec. 17, 2016, triple-double).
- And speaking of Robinson, the last time a player had 10 assists after Bede's night versus Coppin
 State was when Robinson tallied the single-game school record with 13 versus Central Connecticut
 State on Dec. 1, 2018. Bede dished out 10 again a few weeks later vs. Delaware State on Nov. 20.

ELITE COMPANY

- After scoring a little under half of the Hokies' points against Clemson, Landers Nolley found himself in elite company among league peers.
- The small forward scored the fourth-most points by an ACC freshman in a debut, joining preseason ACC Freshman of the Year Cole Anthony of North Carolina this week with each totaling at least 30.

Player	Opponent	Date	PTS
Cole Anthony (UNC)	Notre Dame	Nov. 6, 2019	34
RJ Barrett (Duke)	Kentucky	Nov. 6, 2018	33
J.J. Hickson (NC State)	William & Mary	Nov. 15, 2007	31
Landers Nolley (VT)	Clemson	Nov. 5, 2019	30
Ishua Benjamin (NC State)	Prairie View	Nov. 26, 1994	29
Ivan Wagner (NC State)	VMI	Nov. 25, 1995	29
Zion Williamson (Duke)	Kentucky	Nov. 6, 2018	28
Sylven Landesberg (UVA)	VMI	Nov. 16, 2008	28
Rashad McCants (UNC)	Penn State	Nov. 18, 2002	28



DYNAMIC TRIO

- Against Coppin State, the Hokies had three freshmen in double figures, marking the first time since Feb. 25, 2015, when they took on Duke.
- The three versus the Eagles were Nahiem Alleyne (18 points), Landers Nolley (11) and Tyrece Radford (10).
- The trio against Duke was Jalen Hudson (23 points), Ahmed Hill (10) and Justin Bibbs (10).

THE BEST IS YET TO COME

- Coach Young, known as one of the better X's and O's coaches in the country, had his Terriers in some of the top categories nationally over his 17-year span.
- This past season, which was Wofford's best in school history, the Terriers were 16th in assist/turnover ratio (1.39), 11th in field-goal percentage (49.0), second in 3-point field-goal percentage (41.4) and second in scoring margin (16.7).

YOUNG & PRETTY GOOD

- Tech has had the luxury of having some solid first-year players since freshmen became eligible to play in 1974, and has no shortage this year.
- Landers Nolley's 30 points were tied for the third most by a freshman, trailing Jalen Hudson and Larry Cooke's 32 points. He followed it up with a 29-point performance against NC State, which is tied for the fifth most.

Player	Opponent	Date	Points
Larry Cooke	EKU	Feb. 3, 1975	32
Jalen Hudson	Wake Forest	March 10, 2013	32
Landers Nolley	Clemson	Nov. 5, 2019	30
Russell Davis	Vermont	Dec. 31, 1974	30
Landers Nolley	BC	Feb. 8, 2020	29
Landers Nolley	NC State	Jan. 11, 2020	29
Nickeil Alexander-Walker	The Citadel	Nov. 12, 2017	29

TIME TO STEP UP

- With the Hokies losing three players now playing in the NBA or G-League and the SEC Preseason Player of the Year, Tech returns just one starter from a year ago in guard Wabissa Bede.
- That means four role players or newcomers will have to step up and contribute big minutes right away for Mike Young.

WELL, THIS IS NEW

- A new staff is in place for Tech and there are also quite a few freshmen with six.
- The six freshies make Tech one of only 20 schools to have six or more, including one of 13 in high-major conferences.

FEW AND FAR BETWEEN

- Tech returns only 13.3 points per game from its team last year that average 73.5, which is made up of four letterwinners.
- That accounts for the Hokies bringing back just 18.1 percent of its scoring total, making them one of only six schools in the nation to return less than 20 percent of its scoring.

School	Points p/g	% of Scoring
Nebraska	2.9 PPG	1.9%
Tulane	10.8 PPG	12.2%
South Dakota St.	15.8 PPG	16.9%
Virginia Tech	13.3 PPG	18.1%
Washington	13.9 PPG	19.8%
UCF	14.5 PPG	20.0%

TEAM HIGHS & LOWS

POINTS	100		Delaware St. (11/20/2019)
	95		Miami (FL) (02/19/2020)
	92		UMES (12/29/2019)
	80		at Wake Forest (01/14/2020)
	80		USC Upstate (11/13/2019)
FIELD GOALS MADE	35		Delaware St. (11/20/2019)
	32		UMES (12/29/2019)
FIELD GOAL ATTEMPTS	86		Miami (FL) (02/19/2020)
	72		UMES (12/29/2019)
FIELD GOAL PERCENTAGE	.565	(35-62)	Delaware St. (11/20/2019)
	.534	(31-58)	vs BYU (N) (11/27/2019)
	.534	(31-58)	USC Upstate (11/13/2019)
3 PT FG MADE	21		Delaware St. (11/20/2019)
	15		Syracuse (01/18/2020)
3 PT FG ATTEMPTS	37		North Carolina (01/22/2020)
	37		Syracuse (01/18/2020)
	37		Delaware St. (11/20/2019)
	37		Lehigh (11/16/2019)
3 PT FG PERCENTAGE	.568		
	.500	(11-22)	vs BYU (N) (11/27/2019)
FREE THROWS MADE	24		Miami (FL) (02/19/2020)
	19		NC State (01/11/2020)
FREE THROW ATTEMPTS	29		at Wake Forest (01/14/2020)
	28		Miami (FL) (02/19/2020)
FREE THROW PERCENTAGE	1.000	(6-6)	Florida St. (02/01/2020)
	.905	(19-21)	NC State (01/11/2020)
REBOUNDS	53		UMES (12/29/2019)
	49		Coppin St. (11/08/2019)
ASSISTS	29		Delaware St. (11/20/2019)
	22		Syracuse (01/18/2020)
STEALS	11		at Miami (FL) (01/28/2020)
	11		at Wake Forest (01/14/2020)
BLOCKED SHOTS	8		Miami (FL) (02/19/2020)
	6		vs Michigan St. (N) (11/25/20
	6		USC Upstate (11/13/2019)
TURNOVERS	15		Coppin St. (11/08/2019)
	14		at Boston College (01/25/202
	14		Duke (12/06/2019)
FOULS	24		Miami (FL) (02/19/2020)
	24		at Wake Forest (01/14/2020)

Opponent - Game Highs			
POINTS	102		Miami (FL) (02/19/2020)
	90		vs BYU (N) (11/27/2019)
	89		vs Dayton (N) (11/26/2019)
	88		at Duke (02/22/2020)
	77		Boston College (02/08/2020)
	77		North Carolina (01/22/2020)
	77		Duke (12/06/2019)
FIELD GOALS MADE	35		vs Dayton (N) (11/26/2019)
	33		Miami (FL) (02/19/2020)
FIELD GOAL ATTEMPTS	79		Miami (FL) (02/19/2020)
	71		Coppin St. (11/08/2019)
FIELD GOAL PERCENTAGE	.636	(35-55)	vs Dayton (N) (11/26/2019)
	.542	(32-59)	vs BYU (N) (11/27/2019)
3 PT FG MADE	17		vs BYU (N) (11/27/2019)
	13		VMI (12/21/2019)
3 PT FG ATTEMPTS	39		Coppin St. (11/08/2019)
	34		vs BYU (N) (11/27/2019)
3 PT FG PERCENTAGE	.500	(17-34)	vs BYU (N) (11/27/2019)
	.458	(11-24)	vs Dayton (N) (11/26/2019)
FREE THROWS MADE	29		Miami (FL) (02/19/2020)
	23		at Duke (02/22/2020)
FREE THROW ATTEMPTS	32		Miami (FL) (02/19/2020)
	31		at Duke (02/22/2020)
FREE THROW PERCENTAGE	1.000	(10-10)	Duke (12/06/2019)
	.906	(29-32)	Miami (FL) (02/19/2020)
REBOUNDS	55		Miami (FL) (02/19/2020)
	49		at Duke (02/22/2020)
ASSISTS	22		vs BYU (N) (11/27/2019)
	22		vs Dayton (N) (11/26/2019)
STEALS	8		at Boston College (01/25/202
	8		Duke (12/06/2019)
	8		Coppin St. (11/08/2019)
BLOCKED SHOTS	9		at Duke (02/22/2020)
	8		Miami (FL) (02/19/2020)
TURNOVERS	23		VMI (12/21/2019)
	19		Lehigh (11/16/2019)
FOULS	27		at Wake Forest (01/14/2020)
	21		vs Dayton (N) (11/26/2019)

POINTS	39		at Virginia (01/04/2020)
	56		at Boston College (01/25/202
	57		at Georgia Tech (02/04/2020
	61		at Miami (FL) (01/28/2020)
	62		vs Dayton (N) (11/26/2019)
FIELD GOALS MADE	13		at Virginia (01/04/2020)
	21		at Georgia Tech (02/04/2020
	21		at Syracuse (01/07/2020)
	21		VMI (12/21/2019)
FIELD GOAL ATTEMPTS	48		at Virginia (01/04/2020)
	50		at Syracuse (01/07/2020)
FIELD GOAL PERCENTAGE	.271	(13-48)	at Virginia (01/04/2020)
	.344	(21-61)	VMI (12/21/2019)
3 PT FG MADE	4		at Georgia Tech (02/04/2020
	4		at Virginia (01/04/2020)
3 PT FG ATTEMPTS	20		Duke (12/06/2019)
	21		at Boston College (01/25/202
	21		Chattanooga (12/11/2019)
	21		vs Dayton (N) (11/26/2019)
	21		vs Michigan St. (N) (11/25/20
3 PT FG PERCENTAGE	.160	(4-25)	at Virginia (01/04/2020)
	.174	(4-23)	at Georgia Tech (02/04/2020
FREE THROWS MADE	3		Lehigh (11/16/2019)
	4		Syracuse (01/18/2020)
	4		Duke (12/06/2019)
	4		vs BYU (N) (11/27/2019)
FREE THROW ATTEMPTS	4		Lehigh (11/16/2019)
	6		Pittsburgh (02/15/2020)
	6		Florida St. (02/01/2020)
	6		Duke (12/06/2019)
FREE THROW PERCENTAGE	.500	(5-10)	at Boston College (01/25/202
	.500	(4-8)	Syracuse (01/18/2020)
REBOUNDS	21		vs Dayton (N) (11/26/2019)
	25		at Virginia (01/04/2020)
ASSISTS	6		at Virginia (01/04/2020)
	11		Miami (FL) (02/19/2020)
	11		Boston College (02/08/2020)
	11		at Boston College (01/25/202
	11		at Clemson (11/05/2019)
STEALS	1		Syracuse (01/18/2020)
	1		vs BYU (N) (11/27/2019)
BLOCKED SHOTS	0		at Syracuse (01/07/2020)
	0		at Virginia (01/04/2020)
	0		Gardner-Webb (12/15/2019)
TURNOVERS	2		UMES (12/29/2019)
	7		Syracuse (01/18/2020)
	7		VMI (12/21/2019)
	7		Chattanooga (12/11/2019)
FOULS	6		Duke (12/06/2019)
	8		VMI (12/21/2019)

Opponent - Game Lows			
POINTS	37		UMES (12/29/2019)
	42		Coppin St. (11/08/2019)
	46		Gardner-Webb (12/15/2019)
	53		Lehigh (11/16/2019)
	55		VMI (12/21/2019)
FIELD GOALS MADE	14		UMES (12/29/2019)
	14		Coppin St. (11/08/2019)
FIELD GOAL ATTEMPTS	48		at Boston College (01/25/202
	51		VMI (12/21/2019)
FIELD GOAL PERCENTAGE	.197	(14-71)	Coppin St. (11/08/2019)
	.237	(14-59)	UMES (12/29/2019)
3 PT FG MADE	3		USC Upstate (11/13/2019)
	5		Pittsburgh (02/15/2020)
3 PT FG ATTEMPTS	15		at Miami (FL) (01/28/2020)
	17		at Syracuse (01/07/2020)
3 PT FG PERCENTAGE	.120	(3-25)	USC Upstate (11/13/2019)
	.154	(6-39)	Coppin St. (11/08/2019)
FREE THROWS MADE	0		VMI (12/21/2019)
	2		UMES (12/29/2019)
FREE THROW ATTEMPTS	0		VMI (12/21/2019)
	5		UMES (12/29/2019)
	5		Lehigh (11/16/2019)
FREE THROW PERCENTAGE	.400	(2-5)	UMES (12/29/2019)
REBOUNDS	26		Delaware St. (11/20/2019)
	28		Lehigh (11/16/2019)
ASSISTS	6		at Syracuse (01/07/2020)
	6		Coppin St. (11/08/2019)
STEALS	1		North Carolina (01/22/2020)
	1		at Wake Forest (01/14/2020)
	1		UMES (12/29/2019)
	1		Chattanooga (12/11/2019)
BLOCKED SHOTS	1		at Syracuse (01/07/2020)
	1		vs Dayton (N) (11/26/2019)
	1		Delaware St. (11/20/2019)
	1		Lehigh (11/16/2019)
	1		Coppin St. (11/08/2019)
TURNOVERS	4		Syracuse (01/18/2020)
	6		vs BYU (N) (11/27/2019)
FOULS	8		Florida St. (02/01/2020)
	9		Lehigh (11/16/2019)

4

Lehigh (11/16/2019)

14

Game 28 - [RV/RV] Virginia General Notes

PROGRAM HISTORY First Year 1908 All-Time Record 1,481-1,230 (.547) Conference Record 458-636 (.419) Televised Games 244-228 (.517) Overtime Games 69-53 (.566) VT Ranked 86-42 (.672) NCAA Tournaments 9 (most recent 2018-19) NIT Appearances 13 (most recent 2015-16)

26 (2018-19)

No. 8 (1995)

Highest AP Ranking CASSELL COLISEUM

Most wins

9,275
59th seasor
613-201 (.753)
75-60 (.556)
421-71 (.856)
24-54 (.308)

2019-20 RECRUITING CLASS

- Coach Mike Young signed his first recruiting class in Blacksburg and it sure was a goodie, getting two ESPN top 100 players.
- The class, made up of two consensus fourstar guards, ranks No. 35 in the country according to 247 Sports and No. 33 on Rivals.
- Darius Maddox (top) preps at Oak Hill Academy, a place heq will have a one-year stint at after scoring over 350 points at St. John's High School and leading them to a 27-12 record and top-10 ranking in the state.
- Joe Bamisile (bottom) plays at Monacan High School, where he averaged 28 points, seven rebounds and two assists last year, earning VHSL all-state honors and the Region 4B Co-Player of the Year.
- Maddox ranks No. 93 and Bamisile sits at No. 64 on ESPN's recruiting site.









PLAYER HIGHS & LOWS

Virginia Tech - Individual Game Hi	ahs		
POINTS	30		Landers Nolley II at Clemson (11/05/2019)
	29		Landers Nolley II vs Boston College (02/08/202
	29		Landers Nolley II vs NC State (01/11/2020)
	27		Landers Nolley II vs Lehigh (11/16/2019)
	26		Tyrece Radford vs Miami (FL) (02/19/2020)
FIELD GOALS MADE	12		Landers Nolley II vs Boston College (02/08/202
	12		Landers Nolley II at Clemson (11/05/2019)
FIELD GOAL ATTEMPTS	23		Landers Nolley II at Clemson (11/05/2019)
	22		Landers Nolley II vs Boston College (02/08/202
FIELD GOAL PERCENTAGE (min 5 made)	.857	(6-7)	Nahiem Alleyne vs Syracuse (01/18/2020)
	.857	(6-7)	Tyrece Radford vs Duke (12/06/2019)
3 PT FG MADE	7		Landers Nolley II vs Lehigh (11/16/2019)
	6		Jalen Cone vs North Carolina (01/22/2020)
3 PT FG ATTEMPTS	13		Landers Nolley II vs Syracuse (01/18/2020)
	12		Landers Nolley II vs Lehigh (11/16/2019)
3 PT FG PERCENTAGE (min 2 made)	1.000	(3-3)	Jalen Cone vs USC Upstate (11/13/2019)
	1.000	(2-2)	P.J. Horne vs Michigan St. (N) (11/25/2019)
FREE THROWS MADE	10		Landers Nolley II vs North Carolina (01/22/2020
	9		Landers Nolley II vs Miami (FL) (02/19/2020)
	9		Landers Nolley II vs NC State (01/11/2020)
FREE THROW ATTEMPTS	12		Tyrece Radford at Wake Forest (01/14/2020)
	11		Landers Nolley II vs North Carolina (01/22/2020
FREE THROW PERCENTAGE (min 3 made)	1.000	(8-8)	Landers Nolley II vs Michigan St. (N) (11/25/20)
	1.000	(7-7)	Jalen Cone at Georgia Tech (02/04/2020)
	1.000	(6-6)	Tyrece Radford vs Miami (FL) (02/19/2020)
	1.000	(5-5)	Nahiem Alleyne vs Chattanooga (12/11/2019)
	1.000	(4-4)	Jalen Cone at Syracuse (01/07/2020)
	1.000	(4-4)	Hunter Cattoor at Virginia (01/04/2020)
	1.000	(3-3)	Nahiem Alleyne vs Boston College (02/08/2020
	1.000	(3-3)	Nahiem Alleyne vs UMES (12/29/2019)
	1.000	(3-3)	Jalen Cone vs VMI (12/21/2019)
	1.000	(3-3)	Isaiah Wilkins vs Gardner-Webb (12/15/2019)
REBOUNDS	13		Tyrece Radford at Wake Forest (01/14/2020)
	12		Landers Nolley II vs Pittsburgh (02/15/2020)
ASSISTS	10		Wabissa Bede vs Delaware St. (11/20/2019)
	10		Wabissa Bede vs Coppin St. (11/08/2019)
STEALS	4		Isaiah Wilkins at Georgia Tech (02/04/2020)
	4		Wabissa Bede at Boston College (01/25/2020)
	4		Tyrece Radford at Wake Forest (01/14/2020)
BLOCKED SHOTS	5		John Ojiako vs Miami (FL) (02/19/2020)
	3		John Ojiako vs UMES (12/29/2019)
TURNOVERS	9		Landers Nolley II vs Duke (12/06/2019)
FOUR	6		Wabissa Bede at Miami (FL) (01/28/2020)
FOULS	5		John Ojiako at Duke (02/22/2020)
	5		P.J. Horne vs Miami (FL) (02/19/2020)
	5		Nahiem Alleyne vs Boston College (02/08/2020
	- 1		Wabissa Bede at Boston College (01/25/2020)
	5 5		Landers Nolley II at Wake Forest (01/14/2020)
	5		John Ojiako at Wake Forest (01/14/2020) Isaiah Wilkins at Clemson (11/05/2019)
	5		isaian wiikins at Clemson (11/05/2019)

Opponent - Individual Game Highs	5			
POINTS	28		Garrison Brooks vs North Carolina (01/22/2020)	
	27		Isaiah Wong vs Miami (FL) (02/19/2020)	
	27		Devin Vassell vs Florida St. (02/01/2020)	
	26		Buddy Boeheim vs Syracuse (01/18/2020)	
	24		Obi Toppin vs Dayton (N) (11/26/2019)	
FIELD GOALS MADE	11		Garrison Brooks vs North Carolina (01/22/2020)	
	10		Buddy Boeheim vs Syracuse (01/18/2020)	
	10		Obi Toppin vs Dayton (N) (11/26/2019)	
FIELD GOAL ATTEMPTS	21		John Crosby vs Delaware St. (11/20/2019)	
	20		Buddy Boeheim vs Syracuse (01/18/2020)	
FIELD GOAL PERCENTAGE (min 5 made)	1.000	(5-5)	Kolby Lee vs BYU (N) (11/27/2019)	
	.857	(6-7)	Dalton Nixon vs BYU (N) (11/27/2019)	
3 PT FG MADE	7		Devin Vassell vs Florida St. (02/01/2020)	
	6		Travis Evee vs VMI (12/21/2019)	
3 PT FG ATTEMPTS	13		Buddy Boeheim vs Syracuse (01/18/2020)	
	12		Travis Evee vs VMI (12/21/2019)	
3 PT FG PERCENTAGE (min 2 made)	1.000	(7-7)	Devin Vassell vs Florida St. (02/01/2020)	
	1.000	(2-2)	Jonathan Scott vs Chattanooga (12/11/2019)	
	1.000	(2-2)	Dalton Nixon vs BYU (N) (11/27/2019)	
	1.000	(2-2)	Omari Peek-Green vs Delaware St. (11/20/2019)	
FREE THROWS MADE	14		Isaiah Wong vs Miami (FL) (02/19/2020)	
	9		Steffon Mitchell vs Boston College (02/08/2020)	
FREE THROW ATTEMPTS	14		Isaiah Wong vs Miami (FL) (02/19/2020)	
	11	(2.4.2.4)	Steffon Mitchell vs Boston College (02/08/2020)	
FREE THROW PERCENTAGE (min 3 made)	1.000	(14-14)	Isaiah Wong vs Miami (FL) (02/19/2020)	
	1.000	(7-7)	Everette Hammond vs USC Upstate (11/13/2019)	
	1.000	(4-4)	Tre Jones at Duke (02/22/2020)	
	1.000	(4-4)	Chris Lykes vs Miami (FL) (02/19/2020)	
	1.000	(4-4)	DJ Vasiljevic vs Miami (FL) (02/19/2020)	
	1.000 1.000	(4-4)	Devin Vassell vs Florida St. (02/01/2020)	
	1.000	(4-4)	Harlond Beverly at Miami (FL) (01/28/2020)	
	1.000	(4-4) (4-4)	Jairus Hamilton at Boston College (01/25/2020) Wendell Moore vs Duke (12/06/2019)	
	1.000	(4-4)	Vernon Carey vs Duke (12/06/2019)	
	1.000	(4-4)	Zac Seljaas vs BYU (N) (11/27/2019)	
	1.000	(4-4)	John Newman III at Clemson (11/05/2019)	
	1.000	(3-3)	Isaiah Wong at Miami (FL) (01/28/2020)	
	1.000	(3-3)	Armando Bacot vs North Carolina (01/22/2020)	
REBOUNDS	1.000	(3-3)	Keith Stone vs Miami (FL) (02/19/2020)	
REBOOKES	15		Steffon Mitchell vs Boston College (02/08/2020)	
	15		Aamir Simms at Clemson (11/05/2019)	
ASSISTS	9		Markell Johnson vs NC State (01/11/2020)	
7.00.010	9		Jalen Crutcher vs Dayton (N) (11/26/2019)	
STEALS	4		Au'Diese Toney vs Pittsburgh (02/15/2020)	
	4		Dejuan Clayton vs Coppin St. (11/08/2019)	
BLOCKED SHOTS	3		Devon Daniels vs NC State (01/11/2020)	
	3		Ty Gibson vs UMES (12/29/2019)	
	3		Ludovic Dufeal vs Gardner-Webb (12/15/2019)	
TURNOVERS	7		Travis Evee vs VMI (12/21/2019)	
	6		Derryck Thornton vs Boston College (02/08/2020)	
FOULS	5		Sam Waardenburg vs Miami (FL) (02/19/2020)	
	5		Xavier Johnson vs Pittsburgh (02/15/2020)	
	5		Jairus Hamilton vs Boston College (02/08/2020)	
	5		Luka Kraljevic vs Boston College (02/08/2020)	
	5		Armando Bacot vs North Carolina (01/22/2020)	
	5		Marek Dolezaj at Syracuse (01/07/2020)	
	5		Tyler Creammer vs VMI (12/21/2019)	
	5		Malik Hall vs Michigan St. (N) (11/25/2019)	



CATEGORY LEADERS

Poir	nts			
##	Player	G	Pts	Pts/G
2	Nolley II, Landers	27	452	16.7
23	Radford, Tyrece	27	281	10.4
4	Alleyne, Nahiem	27	253	9.4
15	Cone, Jalen	27	215	8.0
14	Horne, P.J.	27	191	7.1
0	Cattoor, Hunter	26	160	6.2
3	Bede, Wabissa	27	147	5.4
1	Wilkins, Isaiah	27	125	4.6
21	Ojiako, John	26	77	3.0
24	Johnson, Branden	9	4	0.4
11	Palmer, Brendan	2	2	1.0

Field Goal Percentage					
##	Player	FG	Att	Pc	
23	Radford, Tyrece	114	187	.610	
21	Ojiako, John	31	57	.544	
14	Horne, P.J.	74	162	.457	
15	Cone, Jalen	67	153	.438	
0	Cattoor, Hunter	54	133	.406	
4	Alleyne, Nahiem	84	211	.398	
2	Nolley II, Landers	157	411	.382	
3	Bede, Wabissa	56	157	.357	
1	Wilkins, Isaiah	44	127	.346	
24	Johnson, Branden	2	6	.333	
11	Palmer, Brendan	1	4	.250	

##	Player	3FG	Att	Pct
15	Cone, Jalen	53	104	.510
0	Cattoor, Hunter	39	101	.386
4	Alleyne, Nahiem	43	114	.377
14	Horne, P.J.	31	93	.333
2	Nolley II, Landers	63	191	.330
1	Wilkins, Isaiah	21	71	.296
3	Bede, Wabissa	13	57	.228
23	Radford, Tyrece	1	11	.091

##	Player	G	PF	PF/G
14	Horne, P.J.	27	57	2.1
2	Nolley II, Landers	27	54	2.0
3	Bede, Wabissa	27	53	2.0
23	Radford, Tyrece	27	45	1.7
4	Alleyne, Nahiem	27	41	1.5

Fou	Foul Outs				
##	Player	G	FO		
21	Ojiako, John	26	2		
14	Horne, P.J.	27	1		
2	Nolley II, Landers	27	1		
3	Bede, Wabissa	27	1		
4	Alleyne, Nahiem	27	1		

Sco	Scoring Average					
##	Player	G	Pts	Pts/G		
2	Nolley II, Landers	27	452	16.7		
23	Radford, Tyrece	27	281	10.4		
4	Alleyne, Nahiem	27	253	9.4		
15	Cone, Jalen	27	215	8.0		
14	Horne, P.J.	27	191	7.1		
0	Cattoor, Hunter	26	160	6.2		
3	Bede, Wabissa	27	147	5.4		
1	Wilkins, Isaiah	27	125	4.6		
21	Ojiako, John	26	77	3.0		
11	Palmer, Brendan	2	2	1.0		
24	Johnson, Branden	9	4	0.4		

##	Player	G	Att	Att/G
2	Nolley II, Landers	27	411	15.2
4	Alleyne, Nahiem	27	211	7.8
23	Radford, Tyrece	27	187	6.9
14	Horne, P.J.	27	162	6.0
3	Bede, Wabissa	27	157	5.8

_	Field Goals Made			
##	Player	G	Made	Made/G
2	Nolley II, Landers	27	157	5.8
23	Radford, Tyrece	27	114	4.2
4	Alleyne, Nahiem	27	84	3.1
14	Horne, P.J.	27	74	2.7
15	Cone Jalen	27	67	2.5

##	Player	G	Att	Att/G
2	Nolley II, Landers	27	191	7.1
4	Alleyne, Nahiem	27	114	4.2
15	Cone, Jalen	27	104	3.9
0	Cattoor, Hunter	26	101	3.9
14	Horne, P.J.	27	93	3.4

3-P	3-Point FG Made				
##	Player	G	Made	Made/G	
2	Nolley II, Landers	27	63	2.3	
15	Cone, Jalen	27	53	2.0	
4	Alleyne, Nahiem	27	43	1.6	
0	Cattoor, Hunter	26	39	1.5	
14	Horne, P.J.	27	31	1.1	

Free	ree Throw Percentage				
##	Player	Made	Att	Pct	
15	Cone, Jalen	28	31	.903	
2	Nolley II, Landers	75	96	.781	
4	Alleyne, Nahiem	42	57	.737	
1	Wilkins, Isaiah	16	22	.727	
23	Radford, Tyrece	52	73	.712	
0	Cattoor, Hunter	13	20	.650	
21	Ojiako, John	15	24	.625	
14	Horne, P.J.	12	20	.600	
3	Bede, Wabissa	22	44	.500	

Rebounds					
##	Player	G	Reb	Reb/G	
23	Radford, Tyrece	27	171	6.3	
2	Nolley II, Landers	27	165	6.1	
14	Horne, P.J.	27	115	4.3	
3	Bede, Wabissa	27	104	3.9	
1	Wilkins, Isaiah	27	75	2.8	

##	Player	G	Reb	Reb/G
23	Radford, Tyrece	27	171	6.3
2	Nolley II, Landers	27	165	6.1
14	Horne, P.J.	27	115	4.3
3	Bede, Wabissa	27	104	3.9
1	Wilkins, Isaiah	27	75	2.8

Offensive Rebounds					
##	Player	G	OReb	OReb/G	
23	Radford, Tyrece	27	64	2.4	
21	Ojiako, John	26	28	1.1	
2	Nolley II, Landers	27	22	0.8	
1	Wilkins, Isaiah	27	21	0.8	
14	Horne, P.J.	27	20	0.7	

Def	ensive Rebounds			
##	Player	G	DReb	DReb/G
2	Nolley II, Landers	27	143	5.3
23	Radford, Tyrece	27	107	4.0
14	Horne, P.J.	27	95	3.5
3	Bede, Wabissa	27	94	3.5
4	Alleyne, Nahiem	27	60	2.2

##	Player	G	Att	Att/G
2	Nolley II, Landers	27	96	3.6
23	Radford, Tyrece	27	73	2.7
4	Alleyne, Nahiem	27	57	2.1
3	Bede, Wabissa	27	44	1.6
15	Cone, Jalen	27	31	1.1

Player			
layer	G	Made	Made/G
Nolley II, Landers	27	75	2.8
Radford, Tyrece	27	52	1.9
Alleyne, Nahiem	27	42	1.6
Cone, Jalen	27	28	1.0
Bede, Wabissa	27	22	0.8
	Radford, Tyrece Alleyne, Nahiem Cone, Jalen	Radford, Tyrece 27 Alleyne, Nahiem 27 Cone, Jalen 27	Radford, Tyrece 27 52 Alleyne, Nahiem 27 42 Cone, Jalen 27 28

Assi	ists			
##	Player	G	Ast	Ast/G
3	Bede, Wabissa	27	155	5.7
2	Nolley II, Landers	27	67	2.5
23	Radford, Tyrece	27	44	1.6
4	Alleyne, Nahiem	27	41	1.5
1	Wilkins, Isaiah	27	37	1.4

Steals							
##	Player	G	Stl	StI/G			
3	Bede, Wabissa	27	30	1.1			
23	Radford, Tyrece	27	28	1.0			
0	Cattoor, Hunter	26	23	0.9			
1	Wilkins, Isaiah	27	22	0.8			
2	Nolley II, Landers	27	20	0.7			

##	Player	G	Blk	Blk/G
21	Ojiako, John	26	20	0.8
14	Horne, P.J.	27	18	0.7
3	Bede, Wabissa	27	11	0.4
23	Radford, Tyrece	27	10	0.4
2	Nolley II, Landers	27	9	0.3

##	Plaver	G	Min	Min/G
_			141111	
2	Nolley II, Landers	27	833	30:50
3	Bede, Wabissa	27	818	30:17
14	Horne, P.J.	27	755	27:57
4	Alleyne, Nahiem	27	725	26:51
23	Radford, Tyrece	27	699	25:53

Turnovers						
##	Player	G	то	TO/G		
2	Nolley II, Landers	27	73	2.7		
3	Bede, Wabissa	27	46	1.7		
14	Horne, P.J.	27	27	1.0		
15	Cone, Jalen	27	25	0.9		
4	Alleyne, Nahiem	27	20	0.7		

DOUBLE-DOUBLE TRACKER						
Date	Player	Points	Rebounds	Assists	Blocks	Steals
Dec. 15	Tyrece Radford	10	10	0	0	1
Dec. 29	Landers Nolley II	18	10	3	0	0
Jan. 14	Tyrece Radford	21	13	1	0	4
Feb. 8	Landers Nolley II	29	11	1	1	0
Feb. 19	Landers Nolley II	18	11	1	1	0
Feb. 19	Tyrece Radford	26	10	2	1	3
	Dec. 15 Dec. 29 Jan. 14 Feb. 8 Feb. 19	Date Player Dec. 15 Tyrece Radford Dec. 29 Landers Nolley II Jan. 14 Tyrece Radford Feb. 8 Landers Nolley II Feb. 19 Landers Nolley II	DatePlayerPointsDec. 15Tyrece Radford10Dec. 29Landers Nolley II18Jan. 14Tyrece Radford21Feb. 8Landers Nolley II29Feb. 19Landers Nolley II18	Date Player Points Rebounds Dec. 15 Tyrece Radford 10 10 Dec. 29 Landers Nolley II 18 10 Jan. 14 Tyrece Radford 21 13 Feb. 8 Landers Nolley II 29 11 Feb. 19 Landers Nolley II 18 11	Date Player Points Rebounds Assists Dec. 15 Tyrece Radford 10 10 0 Dec. 29 Landers Nolley II 18 10 3 Jan. 14 Tyrece Radford 21 13 1 Feb. 8 Landers Nolley II 29 11 1 Feb. 19 Landers Nolley II 18 11 1	Date Player Points Rebounds Assists Blocks Dec. 15 Tyrece Radford 10 10 0 0 Dec. 29 Landers Nolley II 18 10 3 0 Jan. 14 Tyrece Radford 21 13 1 0 Feb. 8 Landers Nolley II 29 11 1 1 Feb. 19 Landers Nolley II 18 11 1 1

THE BIG THREE-HUNDO

- When Mike Young and Co. took down the Tigers in Clemson, he became just one of 71 active coaches in Division I to have 300 or more wins.
- Since the season opener, seven coaches have joined the club in Richmond's Chris Mooney, Liberty's Ritchie McKay, Albany's Will Brown, St. Bonaventure's Mark Schmidt, Northwestern St.'s Mike McConathy, Iona's Tim Cluess and VCU's Mike Rhoades.

Record	Schools
317-269 (.541)	4
316-255 (.553)	2
315-244 (.564)	5
314-256 (.551)	2
	317-269 (.541) 316-255 (.553) 315-244 (.564)

• Of the 77 active head coaches, Young is one of only 28 to win at least 300 games at just two schools or less during a coaching tenure.

Coach	Record	Schools
22. Fran O'Hanlon (Lafayette)	340-405 (.456)	1
23. James Jones (Yale)	330-279 (.542)	1
24. Tod Kowalczyk (Toledo)	316-255 (.553)	2
25. Mike Young (Virginia Tech)	314-256 (.551)	2

SELLING OUT CASSELL

- The Hokies have sold out 11 games this season, including eight ACC games. Of the eight, seven have been played (Duke, NC State, Syracuse, UNC, Pitt, BC, FSU), while the other one (UVA) is on deck.
- Virginia Tech ACC home games against Virginia, Wake Forest, Syracuse, Duke, Louisville, Georgia Tech and Miami (Fla.) sold out in 2018-19.
- The Hokies sold out nine games in the 2017-18 season, including seven of the nine home ACC games, a mark that equaled 2018-19.

WHO TO LOOK UP TO

- Of the 26 teams that don't boast more than one senior, including six teams that don't have any seniors, Tech is one of just 13 high-majors.
- Of the 13, 10 return for their senior seasons, while three players, including Tech's Branden Johnson, will finish their last year at a new school.





Mike YOUNG

- First season at Virginia Tech
- 18th as a head coach in Division I
- Produced three AP All-America selections at Wofford
- Took Wofford to five NCAA Tournament appearances

The Young File

PERSONAL

BORN: May 1, 1963 HOMETOWN: Radford, Virginia FAMILY: Wife (Margaret), Children (Cooper & Davis) COACHING RECORD AT VIRGINIA TECH: 15-12 (1st year) CAREER HEAD COACHING RECORD: 314-256 (.551)

EDUCATION

Emory & Henry (1986)
JOINED TECH STAFF: April 7, 2019
YEARS OF COLLEGIATE HEAD COACHING: 18
YEARS OF COLLEGIATE COACHING: 33

COACHING CAREER

Year	School
1986-88	Assistant Coach, Emory & Henry
1988-89	Assistant Coach, Radford
1989-02	Assistant Coach, Wofford
2002-19	Head Coach, Wofford
2019-present	Head Coach, Virginia Tech

ACCOMPLISHMENTS

Five NCAA Tournaments

2019, 2015, 2014, 2011, 2010

Five SoCon Tournament Championships 2019, 2015, 2014, 2011, 2010

Four SoCon Regular-Season Titles 2019, 2015, 2011, 2010

Two-time National Coach of the Year 2019 (Sporting News), 2010 (Hugh Durham)

Three AP All-America Selections

Fletcher Magee (2018-19) Karl Cochran (2014-15) Noah Dahlman (2009-10)

Four SoCon Player of the Years

Fletcher Magee (2017-18, 2018-19) Karl Cochran (2014-15) & Noah Dahlman (2009-10)

All-SoCon

24 selections (Coaches) 34 selections (media)

Mike Young begins his first season as the head men's basketball coach at Virginia Tech. The veteran head coach comes home to the New River Valley with a wealth of experience and the desire and focus to lead this Hokies program in its quest to be among the best in the ACC and the nation.

Since arriving in Blacksburg, Young has worked diligently to assemble a top-level coaching staff. Along with that staff, Young has devoted countless hours toward putting together a competitive roster for the 2019-20 season and making a noticeable impact on the always evolving national recruiting community.

The Radford, Virginia native joins the Hokies after a record-setting 17-year tenure as the head coach at Wofford. The Terriers posted a 30-5 overall record in 2018-19, including a perfect 18-0 mark in Southern Conference play, and registered a convincing 84-68 win over Seton Hall in the first round of the 2019 NCAA Tournament.

The 2019 Sporting News Coach of the Year, Young finished third in last season's Associated Press Coach of the Year voting behind Texas Tech's Chris Beard and Houston's Kelvin Sampson. In his 17 seasons at the helm as head coach of Wofford College, Young built the Terriers into one of the Southern Conference's preeminent programs and a perennial NCAA Tournament participant. He guided Wofford to five NCAA Tournament berths over the past 10 seasons and five Southern Conference championships. In addition to the on-court success of his teams, 100 percent of Young's student-athletes at Wofford who completed their eligibility graduated.

In addition to owning numerous coaching accolades, Young currently serves as a member of the NCAA's Men's Basketball Ethics Committee.

Young compiled a 299-244 (.551) overall record at Wofford and earned Southern Conference Coach of the Year honors four times (2010, 2014, 2015 and 2019). Under his guidance, the Terriers registered an impressive list of nonconference wins, including ones over the likes of Auburn, Cincinnati, Clemson, Georgia, Georgia Tech, NC State, Purdue, Seton Hall, South Carolina, Virginia Tech, Xavier and Wake Forest. Arguably the most compelling nonconference victory of his tenure at Wofford came on Dec. 20, 2017 when the Terriers faced then-No. 5 North Carolina at the Dean Smith Center in Chapel Hill, North Carolina and registered a 79-75 victory over head coach Roy Williams and the Tar Heels.

Prior to assuming the head coaching reins for the Terriers in 2002-03, Young was an assistant coach to current Wofford Director of Athletics Richard Johnson. Young came to Wofford after serving as a graduate assistant for one year under Oliver Purnell at Radford University.

A 1986 graduate of Emory & Henry College, he was a four-year letterman in basketball for coach Bob Johnson and the team captain his junior and senior seasons. He credits Johnson for having a major influence on his playing and coaching career.

Upon his graduation, Young became a full-time assistant coach for two years at Emory & Henry before moving on to Radford. Another of Young's mentors is Fletcher Arritt, longtime coach of Fork Union (Va.) Military Academy. Young played one season for him before attending Emory & Henry. In the summer of 2015, Young was inducted into the Emory & Henry College Sports Hall of Fame, as well as the Radford High School Hall of Fame.

Young and wife Margaret have a daughter, Cooper, a student at the University of the South, and a son, Davis, who is attending Blacksburg High School.

YEAR BY YEAR

Year	School	Rec.	Conf.	Postseason
2019-20	Virginia Tech	15-12	6-10	
2018-19	Wofford	30-5	18-0	NCAA Round of 32
2017-18	Wofford	21-13	11-7	CIT
2016-17	Wofford	16-17	10-8	
2015-16	Wofford	15-17	11-7	
2014-15	Wofford	28-7	16-2	NCAA First Round
2013-14	Wofford	20-13	11-5	NCAA First Round
2012-13	Wofford	13-19	7-11	
2011-12	Wofford	19-14	12-6	CBI
2010-11	Wofford	21-13	14-4	NCAA First Round
2009-10	Wofford	26-9	15-3	NCAA First Round
2008-09	Wofford	16-14	12-8	
2007-08	Wofford	16-16	8-12	
2006-07	Wofford	10-20	5-13	
2005-06	Wofford	11-18	6-9	
2004-05	Wofford	14-14	7-9	
2003-04	Wofford	9-20	4-12	
2002-03	Wofford	14-15	8-8	






BOUNCE BACK TIME

- When Mike Young loses a basketball game, it rarely spills into the next game, with his teams bouncing back with a W, especially over the last five years with him being .610 by going 36-23.
- Young went 4-0 last year after a loss and 9-3 the year prior with the Terriers. He is 4-7 at Tech.

Season 2002-03	G 14	W 7	L 7	Pct. .500
2002-03	19	7	12	.368
2004-05	13	5	8	.385
2005-06	17	8	9	.471
2006-07	19	6	13	.316
2007-08	15	7	8	.467
2008-09	13	8	5	.615
2009-10	8	5	3	.625
2010-11	12	9	3	.750
2011-12	13	8	5	.615
2012-13	18	9	9	.500
2013-14	12	7	5	.583
2014-15	6	5	1	.833
2015-16	16	9	7	.563
2016-17	16	10	6	.625
2017-18	12	9	3	.750
2018-19	4	4	0	1.000
2019-20	11	4	7	.364
Total	238	127	111	.534



WHEN IT COUNTS


- Mike Young brings a polished resume from his time at Wofford and you can see that in the numbers he carries regarding finishing a lead when his teams have had one over his years of coaching, with 18 season to be exact.
- Over the last six years when Young has had a lead with five minutes to go, he usually holds on to it to preserve the win, boasting a .910 winning percentage to his name.
- Since his arrival to Tech, the Hokies have carried the trend also, owning a 13-2 record.


Year	G	w	L	Pct.
2014-15	25	23	2	.920
2015-16	17	14	3	.824
2016-17	17	15	2	.882
2017-18	21	19	2	.905
2018-19	27	27	0	1.000
2019-20	15	13	2	.867
Total	122	111	11	.910
Opponent	G	w	L	Pct.
Opponent High-Major	G 12	W 9	L 3	Pct. .750
• •	_		_	
High-Major	12	9	3	.750
High-Major Mid-Major	12 110	9	3	.750 .927

WHAT THEY'RE SAYING



So much for our No. 1 this week! That was quick. What a win for @HokiesMBB and first-year Virginia Tech coach Mike Young.







Today we saw why many NBA folks felt that Mike Young could be an offensive coordinator at the professional level. Guy is a genius offensively.



The best compliment I could give Mike Young is that when you talk to any coach from the Southern Conference, where he spent the previous 17 seasons, they all say the same thing: He's a GREAT basketball coach.

Ask @ForbesETSUhoops.





Mike Young can coach, people.



Game 28 - [RV/RV] Virginia Player Pages



HUNTER CATTOOR (cuh-TOUR)

Freshman | 6-3 | 205 G | Orlando, Fla.

High School Bishop Moore

Major: Business



ISAIAH WILKINS

Sophomore | 6-4 | 225 G | Winston-Salem, N.C.

High School Mount Tabor

Major: Communications

1

AT THE RIM

- Has played in 26 games, drawing three starts.
- Reached double figures in scoring for the first time five games (Feb. 1) at No. 6/6 Duke (2/22), tallying 10 points, one rebound and a steal.
- Posted six points for the second straight game and grabbed a rebound versus Miami (Fla.) (2/19).
- Hit back-to-back 3s for six points against Pitt (2/15).
- Set a career high in points for the second straight game, collecting 17 points, thanks to five 3-pointers, four rebounds, an assist and a steal versus Maryland Eastern Shore (12/29).
- Originally committed to Wofford, but signed with the Hokies after Virginia Tech's hiring of Mike Young.
- · Four-year letterwinner at Bishop Moore High School.
- FHSAA 6A first-team All-State and District Player of the Year.
- Scored 1,420 points in high school and a 3-star (247 Sports).
- Also played quarterback on Bishop Moore's football team for one season.

CAREER HIGHS

Statistic	Value	
Points	17	vs UMES 12/29/19
Rebounds	8	vs Coppin St. 11/08/19
Assists	4	vs Delaware St. 11/20/19
Steals	3	vs Gardner-Webb 12/15/19
Blocks	1	4 times
FG Made	6	vs UMES 12/29/19
FG Attempts	9	vs UMES 12/29/19
3FG Made	5	vs UMES 12/29/19
3FG Attempts	7	vs Lehigh 11/16/19, vs UMES 12/29/19
FT Made	4	vs VMI 12/21/19, at Virginia 01/04/20
FT Attempts	7	vs VMI 12/21/19

GAME-BY-GAME STATS

				Tota	ıl	3-Point	ers	Free ti	irows		Rebo	und	5							
Opponent	Date	GS	MIN	FG-FGA	PCT	3FG-3FGA	PCT	FT-FTA	PCT	OFF	DEF	тот	AVG	PF	Α	T/O	BLK	STL	PTS	AVG
at Clemson	11/05/2019	*	27:13	0-3	.000	0-2	.000	0-0	.000	0	4	4	4.0	1	0	1	0	0	0	0.0
Coppin St.	11/08/2019		22:03	2-6	.333	1-5	.200	0-0	.000	1	7	8	6.0	1	3	1	1	1	5	2.5
USC Upstate	11/13/2019		22:36	3-7	.429	3-6	.500	0-0	.000	0	0	0	4.0	0	1	1	0	0	9	4.7
Lehigh	11/16/2019		21:54	4-8	.500	3-7	.429	0-0	.000	0	1	1	3.3	0	2	0	1	2	11	6.3
Delaware St.	11/20/2019		23:07	3-6	.500	2-4	.500	0-0	.000	0	6	6	3.8	1	4	0	0	0	8	6.6
vs Michigan St.	11/25/2019		30:13	4-8	.500	2-5	.400	0-0	.000	0	2	2	3.5	3	3	0	1	1	10	7.2
vs Dayton	11/26/2019		30:30	4-7	.571	4-6	.667	0-2	.000	0	1	1	3.1	3	0	1	0	1	12	7.9
vs BYU	11/27/2019		21:01	1-2	.500	1-2	.500	0-1	.000	0	4	4	3.3	3	0	1	0	0	3	7.3
Duke	12/06/2019		17:36	0-2	.000	0-2	.000	0-0	.000	0	0	0	2.9	1	0	1	0	0	0	6.4
Gardner-Webb	12/15/2019		16:53	4-7	.571	2-4	.500	1-2	.500	0	1	1	2.7	2	2	0	0	3	11	6.9
VMI	12/21/2019		24:37	4-8	.500	2-6	.333	4-7	.571	1	4	5	2.9	1	1	0	0	2	14	7.5
UMES	12/29/2019		22:56	6-9	.667	5-7	.714	0-0	.000	1	3	4	3.0	1	1	0	0	1	17	8.3
at Virginia	01/04/2020		22:37	0-1	.000	0-1	.000	4-4	1.000	0	1	1	2.8	0	1	0	0	2	4	8.0
at Syracuse	01/07/2020		20:09	1-7	.143	1-6	.167	0-0	.000	0	0	0	2.6	2	3	1	0	1	3	7.6
NC State	01/11/2020		19:39	1-5	.200	1-4	.250	2-2	1.000	0	4	4	2.7	0	2	0	0	1	5	7.5
at Wake Forest	01/14/2020	*	18:30	0-2	.000	0-2	.000	0-0	.000	0	1	1	2.6	2	0	1	0	0	0	7.0
Syracuse	01/18/2020		08:41	0-3	.000	0-3	.000	0-0	.000	0	0	0	2.5	1	0	0	0	0	0	6.6
North Carolina	01/22/2020		15:49	1-3	.333	1-2	.500	2-2	1.000	0	2	2	2.4	1	1	0	0	1	5	6.5
at Boston College	01/25/2020	*	18:57	1-3	.333	1-2	.500	0-0	.000	0	3	3	2.5	2	2	1	0	1	3	6.3
at Miami (FL)	01/28/2020		23:18	2-3	.667	2-3	.667	0-0	.000	1	3	4	2.6	3	1	0	1	1	6	6.3
Florida St.	02/01/2020		23:47	4-7	.571	2-5	.400	0-0	.000	0	2	2	2.5	2	2	1	0	2	10	6.5
at Georgia Tech	02/04/2020		18:34	1-5	.200	0-2	.000	0-0	.000	0	2	2	2.5	0	3	0	0	0	2	6.3
Boston College	02/08/2020		15:03	0-3	.000	0-3	.000	0-0	.000	0	1	1	2.4	1	1	1	0	2	0	6.0
Pittsburgh	02/15/2020		13:49	2-7	.286	2-6	.333	0-0	.000	0	1	1	2.4	2	0	1	0	0	6	6.0
Miami (FL)	02/19/2020		11:33	2-5	.400	2-3	.667	0-0	.000	0	1	1	2.3	0	0	1	0	0	6	6.0
at Duke	02/22/2020		15:53	4-6	.667	2-3	.667	0-0	.000	0	1	1	2.3	2	0	1	0	1	10	6.2
Totals		3	526:58	54-133	.406	39-101	.386	13-20	.650	4	55	59	2.3	35	33	14	4	23	160	6.2

CAREER STATS

				Field G	oals	3-Poi	nt	F-Thr	ows	-	Rebo	und	5						Sco	ring
SEASON	TEAM	GP-GS	MIN/AVG	FG-FGA	FG%	3FG-FGA	3FG%	FT-FTA	FT%	OFF	DEF	тот	AVG	PF-FO	AST	то	BLK	STL	PTS	AVG
2019-20	Hokies	26-3	527/20.3	54-133	.406	39-101	.386	13-20	.650	4	55	59	2.3	35-0	33	14	4	23	160	6.2
тот	AL	26-3	527/20.3	54-133	.406	39-101	.386	13-20	.650	4	55	59	2.3	35-0	33	14	4	23	160	6.2

AT THE RIM

- Has played in all 27 games, starting three contests.
- Cracked double-digit points for the first time in 15 games (Dec. 21), tallying 11 points, six rebounds and five assists at No. 6/6 Duke (2/22).
- Was scoreless versus Miami (Fla.) (2/19), snapping his eightgame streak of scoring.
- Tallied a 3-pointer, two rebounds, two assists and a steal against Pitt (2/15).
- Posted his second-most points of the season with 13 versus Gardner-Webb (12/15).
- Turned in a season-high 15 points thanks to five 3-pointers, while collecting six rebounds and a career-high seven assists against Delaware State (11/20).
- Played in 34 games, starting one of those (Central Connecticut State on Dec 1) in 2018-19.

CAREER HIGHS

C1-11-11-	Malara	
Statistic	Value	
Points	21	vs Gardner-Webb 11/09/18
Rebounds	8	vs Saint Francis (PA) 11/24/18
Assists	7	vs Delaware St. 11/20/19
Steals	4	at Georgia Tech 02/04/20
Blocks	2	vs Northeastern 11/16/18
FG Made	7	vs Gardner-Webb 11/09/18
FG Attempts	11	at Georgia Tech 02/04/20
3FG Made	5	vs Gardner-Webb 11/09/18, vs Delaware St. 11/20/19
3FG Attempts	7	vs Gardner-Webb 11/09/18, vs Delaware St. 11/20/19
FT Made	3	5 times
FT Attempts	4	5 times

GAME-BY-GAME STATS

				Tot	al	3-Point	ers	Free ti	hrows	1	Rebo	und	5							
Opponent	Date	GS	MIN	FG-FGA	PCT	3FG-3FGA	PCT	FT-FTA	PCT	OFF	DEF	тот	AVG	PF	Α	T/O	BLK	STL	PTS	AVG
at Clemson	11/05/2019	*	20:35	1-7	.143	1-5	.200	1-3	.333	4	2	6	6.0	5	2	2	0	1	4	4.0
Coppin St.	11/08/2019	*	23:15	3-8	.375	1-3	.333	0-0	.000	1	6	7	6.5	2	0	3	0	1	7	5.5
USC Upstate	11/13/2019		19:37	1-5	.200	0-4	.000	0-0	.000	0	4	4	5.7	1	2	0	0	0	2	4.3
Lehigh	11/16/2019		15:13	1-5	.200	0-3	.000	0-0	.000	0	4	4	5.3	1	0	0	1	0	2	3.8
Delaware St.	11/20/2019		25:47	5-10	.500	5-7	.714	0-0	.000	1	5	6	5.4	1	7	0	0	0	15	6.0
vs Michigan St.	11/25/2019		09:53	1-4	.250	0-1	.000	0-0	.000	1	0	1	4.7	0	1	0	0	1	2	5.3
vs Dayton	11/26/2019		12:59	1-3	.333	0-1	.000	1-2	.500	0	3	3	4.4	1	1	0	1	0	3	5.0
vs BYU	11/27/2019		10:51	1-1	1.000	1-1	1.000	0-0	.000	0	1	1	4.0	1	0	0	0	0	3	4.8
Duke	12/06/2019		16:11	2-6	.333	1-4	.250	2-2	1.000	2	2	4	4.0	0	2	0	0	1	7	5.0
Chattanooga	12/11/2019		06:43	0-2	.000	0-2	.000	0-0	.000	1	0	1	3.7	1	1	0	0	0	0	4.5
Gardner-Webb	12/15/2019		19:32	4-7	.571	2-4	.500	3-3	1.000	0	2	2	3.5	1	3	1	0	2	13	5.3
VMI	12/21/2019		21:34	4-7	.571	2-4	.500	3-4	.750	1	3	4	3.6	1	2	0	0	2	13	5.9
UMES	12/29/2019		13:47	1-4	.250	0-2	.000	2-2	1.000	2	2	4	3.6	0	2	0	0	1	4	5.8
at Virginia	01/04/2020		15:32	1-3	.333	1-3	.333	0-0	.000	0	0	0	3.4	0	1	0	0	0	3	5.6
at Syracuse	01/07/2020		13:56	1-3	.333	1-3	.333	0-0	.000	1	2	3	3.3	0	1	1	0	1	3	5.4
NC State	01/11/2020		07:00	0-4	.000	0-1	.000	0-0	.000	1	2	3	3.3	1	0	0	0	0	0	5.1
at Wake Forest	01/14/2020		07:34	0-2	.000	0-1	.000	0-0	.000	0	2	2	3.2	1	1	1	0	2	0	4.8
Syracuse	01/18/2020		14:36	2-6	.333	1-2	.500	0-0	.000	1	2	3	3.2	3	2	2	0	0	5	4.8
North Carolina	01/22/2020		05:35	1-2	.500	0-1	.000	0-0	.000	0	1	1	3.1	0	0	0	0	0	2	4.6
at Boston College	01/25/2020	*	09:06	1-3	.333	0-2	.000	1-2	.500	1	1	2	3.1	0	0	0	0	0	3	4.6
at Miami (FL)	01/28/2020		13:14	1-8	.125	1-5	.200	0-0	.000	0	1	1	3.0	0	1	0	0	2	3	4.5
Florida St.	02/01/2020		14:39	3-4	.750	1-2	.500	0-0	.000	0	1	1	2.9	0	0	1	0	0	7	4.6
at Georgia Tech	02/04/2020		18:09	3-11	.273	0-3	.000	1-2	.500	1	2	3	2.9	0	1	0	0	4	7	4.7
Boston College	02/08/2020		12:10	1-1	1.000	1-1	1.000	0-0	.000	1	0	1	2.8	1	0	1	0	0	3	4.6
Pittsburgh	02/15/2020		08:27	1-3	.333	1-2	.500	0-0	.000	0	2	2	2.8	0	2	0	0	1	3	4.6
Miami (FL)	02/19/2020		07:58	0-0	.000	0-0	.000	0-0	.000	0	0	0	2.7	2	0	0	0	0	0	4.4
at Duke	02/22/2020		23:47	4-8	.500	1-4	.250	2-2	1.000	2	4	6	2.8	3	5	0	0	3	11	4.6
Totals		3	387:40	44-127	.346	21-71	.296	16-22	.727	21	54	75	2.8	26	37	12	2	22	125	4.6

				Field G	oals	3-Poi	nt	F-Thr	ows		Rebo	unds							Sco	ring
SEASON	TEAM	GP-GS	MIN/AVG	FG-FGA	FG%	3FG-FGA	3FG%	FT-FTA	FT%	OFF	DEF	TOT	AVG	PF-FO	AST	TO	BLK	STL	PTS	AVG
2018-19	Hokies	34-1	486/14.3	57-117	.487	22-54	.407	23-31	.742	31	47	78	2.3	37-0	20	20	2	18	159	4.7
2019-20	Hokies	27-3	388/14.4	44-127	.346	21-71	.296	16-22	.727	21	54	75	2.8	26-1	37	12	2	22	125	4.6
TOT	ΔI	61-4	874/14 3	101-244	414	43-125	3/1/1	20.52	736	52	101	153	2.5	63-1	57	32	4	40	284	4.7



LANDERS **NOLLEY II** (NAH-lee)

Redshirt Freshman | 6-7 | 225 G/F | Atlanta, Ga.

High School Langston Hughes

Major: Public Health



WABISSA **BEDE** (wa-BEE-sah BEE-dee)

Junior | 6-0 | 200 G | North Andover, Mass.

High School Cushing Academy

Major: Communications

3

5x ACC Freshman of the Week (Nov. 18, Dec. 2, 16, 30, Jan. 13) Maui Jim Maui Invitational All-Tournament Team 2018-19 ACC Academic Honor Roll

AT THE RIM

- Has played in all 27 games, drawing 26 starts.
- Fourth in the ACC in scoring (16.7 PPG), 12th in field-goal % (38.2), ninth in free-throw % (78.1), fifth in 3-pointers made per game (2.33) and 10th in defensive rebounds a game (5.30).
- Played a career-low 16 minutes at No. 6/6 Duke (2/22), recording three points and one rebound.
- Tallied his third double-double, and has accomplished the feat in two in his last three games, recording 18 points, 11 rebounds and one assist versus Miami (Fla.) (2/19).
- Had the best debut by a freshman in Tech history, breaking the school record of most points in a debut with a career-high 30, the fourth-most by an ACC freshman in a debut.
- · Led Langston Hughes HS to two state titles.
- His father, Landers Nolley Sr., played for Dale Brown at LSU.

CAREER HIGHS

Statistic	Value	
Points	30	at Clemson 11/05/19
Rebounds	12	vs Pittsburgh 02/15/20
Assists	7	vs Syracuse 01/18/20
Steals	3	vs Michigan St. 11/25/19
Blocks	2	vs Michigan St. 11/25/19
FG Made	12	at Clemson 11/05/19, vs Boston College 02/08/20
FG Attempts	23	at Clemson 11/05/19
3FG Made	7	vs Lehigh 11/16/19
3FG Attempts	13	vs Syracuse 01/18/20
FT Made	10	vs North Carolina 01/22/20
FT Attempts	11	vs North Carolina 01/22/20

GAME-BY-GAME STATS

				Tota	ı	3-Point	ers	Free t	nrows		Rebo	unds			F A T/O BLK STL					
Opponent	Date	GS	MIN	FG-FGA	PCT	3FG-3FGA	PCT	FT-FTA	PCT	OFF	DEF	TOT	AVG	PF	Α	T/O	BLK	STL	PTS	AVG
at Clemson	11/05/2019	*	36:57	12-23	.522	4-8	.500	2-4	.500	1	4	5	5.0	3	0	5	0	2	30	30.0
Coppin St.	11/08/2019	*	26:20	3-10	.300	0-5	.000	5-7	.714	0	7	7	6.0	1	1	3	1	1	11	20.5
USC Upstate	11/13/2019	*	33:35	8-14	.571	4-7	.571	3-4	.750	0	6	6	6.0	0	3	2	0	1	23	21.3
Lehigh	11/16/2019	*	29:46	10-19	.526	7-12	.583	0-0	.000	0	5	5	5.8	2	4	5	1	2	27	22.8
Delaware St.	11/20/2019	*	18:25	4-8	.500	2-5	.400	0-0	.000	0	1	1	4.8	1	3	2	0	0	10	20.2
vs Michigan St.	11/25/2019	*	36:30	5-12	.417	4-6	.667	8-8	1.000	0	4	4	4.7	0	5	3	2	3	22	20.5
vs Dayton	11/26/2019	*	24:28	5-13	.385	3-6	.500	2-2	1.000	0	6	6	4.9	3	1	3	0	1	15	19.7
vs BYU	11/27/2019	*	35:30	9-18	.500	3-4	.750	1-1	1.000	0	7	7	5.1	1	1	1	0	1	22	20.0
Duke	12/06/2019	*	29:19	3-7	.429	0-2	.000	1-2	.500	0	8	8	5.4	3	4	9	0	0	7	18.6
Chattanooga	12/11/2019	*	34:03	7-20	.350	1-7	.143	4-5	.800	1	5	6	5.5	1	3	2	0	0	19	18.6
Gardner-Webb	12/15/2019	*	30:13	6-14	.429	5-10	.500	1-2	.500	0	9	9	5.8	2	3	1	0	0	18	18.5
VMI	12/21/2019	*	18:26	1-11	.091	1-5	.200	1-2	.500	1	1	2	5.5	1	2	3	0	1	4	17.3
UMES	12/29/2019	*	22:56	6-13	.462	3-8	.375	3-4	.750	3	7	10	5.8	1	3	0	0	0	18	17.4
at Virginia	01/04/2020	*	33:02	7-16	.438	3-8	.375	1-1	1.000	1	4	5	5.8	2	2	5	0	0	18	17.4
at Syracuse	01/07/2020	*	36:20	4-14	.286	1-11	.091	4-6	.667	1	4	5	5.7	3	4	1	0	1	13	17.1
NC State	01/11/2020	*	33:00	8-19	.421	4-7	.571	9-10	.900	2	5	7	5.8	2	1	3	0	1	29	17.9
at Wake Forest	01/14/2020	*	31:32	7-19	.368	3-9	.333	4-5	.800	1	2	3	5.6	5	2	2	0	2	21	18.1
Syracuse	01/18/2020	*	39:14	5-16	.313	3-13	.231	0-0	.000	0	6	6	5.7	1	7	4	1	0	13	17.8
North Carolina	01/22/2020	*	44:25	5-17	.294	2-8	.250	10-11	.909	1	6	7	5.7	3	2	3	0	0	22	18.0
at Boston College	01/25/2020		32:32	7-17	.412	0-3	.000	1-2	.500	1	1	2	5.6	2	2	4	1	1	15	17.9
at Miami (FL)	01/28/2020	*	26:46	6-15	.400	2-6	.333	0-0	.000	1	4	5	5.5	3	2	1	0	1	14	17.7
Florida St.	02/01/2020	*	29:03	5-16	.313	2-8	.250	2-2	1.000	1	6	7	5.6	2	2	3	0	0	14	17.5
at Georgia Tech	02/04/2020	*	27:17	4-14	.286	1-9	.111	1-2	.500	2	5	7	5.7	3	2	3	0	0	10	17.2
Boston College	02/08/2020	*	36:26	12-22	.545	3-7	.429	2-4	.500	3	8	11	5.9	2	1	2	1	0	29	17.7
Pittsburgh	02/15/2020	*	31:33	3-15	.200	0-6	.000	1-2	.500	0	12	12	6.1	1	6	1	1	2	7	17.2
Miami (FL)	02/19/2020	*	38:47	4-21	.190	1-8	.125	9-10	.900	2	9	11	6.3	4	1	2	1	0	18	17.3
at Duke	02/22/2020	*	16:13	1-8	.125	1-3	.333	0-0	.000	0	1	1	6.1	2	0	0	0	0	3	16.7
Totals		26	832:37	157-411	.382	63-191	.330	75-96	.781	22	143	165	6.1	54	67	73	9	20	452	16.7

CAREER STATS

				Field G	oals	3-Poi	nt	F-Thr	ows		Rebo	unds							Sco	ring
SEASON	TEAM	GP-GS	MIN/AVG	FG-FGA	FG%	3FG-FGA	3FG%	FT-FTA	FT%	OFF	DEF	TOT	AVG	PF-FO	AST	то	BLK	STL	PTS	AVG
2019-20	Hokies	27-26	833/30.8	157-411	.382	63-191	.330	75-96	.781	22	143	165	6.1	54-1	67	73	9	20	452	16.7
TOT	20 Hokies 27-26 833/30.8 157-411		382	63-191	330	75-96	781	22	143	165	6.1	54-1	67	73	9	20	452	16.7		

2018-19 ACC Academic Honor Roll

AT THE RIM

- Has played in all 27 games, starting each contest.
- Fourth in the ACC in assists per game (5.74) and first in assist-turnover ratio (3.37). Then he is fourth in ACC-only games with 5.19 assists p/g and first with a 2.68 A/TO ratio.
- Recorded three points, four rebounds, two assists and a block at No. 6/6 Duke (2/22).
- Had his most points in six games (Jan. 25), posting eight points, five rebounds, six assists and two steals vs. Miami (Fla.) (2/19).
- Posted two points, three rebounds and three assists against Pitt (2/15.
- Put together a near double-double effort versus North Carolina (1/22), posting eight points, eight assists and five rebounds.
- Played in 35 games, starting 28 of those in 2018-19.

CAREER HIGHS

Statistic	Value	
Points	14	vs UMES 12/28/18
Rebounds	9	vs Coppin St. 11/08/19
Assists	10	vs Coppin St. 11/08/19, vs Delaware St. 11/20/19
Steals	4	4 times
Blocks	2	vs The Citadel 11/12/17, at Georgia Tech 02/04/20, at Miami (FL) 01/28/20
FG Made	6	vs Duke 12/06/19
FG Attempts	13	vs BYU 11/27/19
3FG Made	4	vs UMES 12/28/18
3FG Attempts	5	vs Duke 02/26/19, vs BYU 11/27/19
FT Made	6	vs Houston Baptist 11/21/17
FT Attempts	9	vs Michigan St. 11/25/19

GAME-BY-GAME STATS

				Tot	al	3-Point	ers	Free t	hrows		Rebo	ounds	5							
Opponent	Date	GS	MIN	FG-FGA	PCT	3FG-3FGA	PCT	FT-FTA	PCT	OFF	DEF	TOT	AVG	PF	Α	T/O	BLK	STL	PTS	AVG
at Clemson	11/05/2019	*	31:44	2-4	.500	0-1	.000	3-4	.750	0	8	8	8.0	3	6	3	1	0	7	7.0
Coppin St.	11/08/2019	*	24:15	1-4	.250	1-3	.333	0-0	.000	0	9	9	8.5	2	10	2	0	2	3	5.0
USC Upstate	11/13/2019	*	25:44	3-8	.375	1-2	.500	0-0	.000	0	2	2	6.3	2	8	2	1	1	7	5.7
Lehigh	11/16/2019	*	25:14	2-6	.333	0-2	.000	0-0	.000	0	3	3	5.5	1	6	1	0	3	4	5.3
Delaware St.	11/20/2019	*	23:15	2-3	.667	1-2	.500	0-2	.000	0	5	5	5.4	0	10	0	0	1	5	5.2
vs Michigan St.	11/25/2019	*	30:43	3-10	.300	0-3	.000	5-9	.556	0	3	3	5.0	4	5	2	1	0	11	6.2
vs Dayton	11/26/2019	*	33:34	2-9	.222	0-4	.000	2-3	.667	0	2	2	4.6	3	6	1	0	3	6	6.1
vs BYU	11/27/2019	*	34:07	5-13	.385	1-5	.200	0-1	.000	1	3	4	4.5	2	7	2	0	0	11	6.8
Duke	12/06/2019	*	35:03	6-10	.600	0-1	.000	0-0	.000	0	4	4	4.4	0	5	2	0	0	12	7.3
Chattanooga	12/11/2019	*	38:26	3-7	.429	1-1	1.000	0-0	.000	2	6	8	4.8	1	7	2	1	1	7	7.3
Gardner-Webb	12/15/2019	*	24:18	3-5	.600	1-2	.500	1-2	.500	1	0	1	4.5	1	5	2	0	0	8	7.4
VMI	12/21/2019	*	29:36	1-3	.333	0-1	.000	2-2	1.000	0	3	3	4.3	0	2	1	0	0	4	7.1
UMES	12/29/2019	*	19:55	0-4	.000	0-2	.000	0-0	.000	0	3	3	4.2	0	6	0	1	1	0	6.5
at Virginia	01/04/2020	*	30:23	0-2	.000	0-1	.000	0-0	.000	0	4	4	4.2	3	2	2	0	2	0	6.1
at Syracuse	01/07/2020	*	33:38	0-1	.000	0-0	.000	2-2	1.000	0	3	3	4.1	1	8	3	0	2	2	5.8
NC State	01/11/2020	*	27:40	0-3	.000	0-3	.000	2-2	1.000	0	2	2	4.0	2	7	2	0	2	2	5.6
at Wake Forest	01/14/2020	*	28:40	3-5	.600	0-2	.000	0-4	.000	1	2	3	3.9	4	9	2	0	0	6	5.6
Syracuse	01/18/2020	*	25:13	4-7	.571	1-3	.333	0-1	.000	2	3	5	4.0	4	3	0	0	0	9	5.8
North Carolina	01/22/2020	*	44:19	3-9	.333	1-2	.500	1-2	.500	0	5	5	4.1	2	8	1	0	2	8	5.9
at Boston College	01/25/2020	*	36:25	3-8	.375	1-2	.500	2-3	.667	0	5	5	4.1	5	5	2	0	4	9	6.1
at Miami (FL)	01/28/2020	*	37:11	0-5	.000	0-1	.000	1-4	.250	1	1	2	4.0	1	8	6	2	2	1	5.8
Florida St.	02/01/2020	*	32:02	2-6	.333	0-2	.000	0-0	.000	0	5	5	4.0	2	6	2	0	1	4	5.7
at Georgia Tech	02/04/2020	*	15:53	1-1	1.000	1-1	1.000	0-0	.000	0	1	1	3.9	3	2	1	2	0	3	5.6
Boston College	02/08/2020	*	32:36	2-6	.333	1-3	.333	0-0	.000	0	2	2	3.8	2	3	2	0	1	5	5.6
Pittsburgh	02/15/2020	*	21:06	1-3	.333	0-2	.000	0-0	.000	1	2	3	3.8	3	3	0	0	0	2	5.4
Miami (FL)	02/19/2020	*	48:01	3-9	.333	1-4	.250	1-3	.333	0	5	5	3.8	1	6	1	1	2	8	5.5
at Duke	02/22/2020	*	28:31	1-6	.167	1-2	.500	0-0	.000	1	3	4	3.9	1	2	2	1	0	3	5.4
Totals		27	817:32	56-157	.357	13-57	.228	22-44	.500	10	94	104	3.9	53	155	46	11	30	147	5.4

SEASON	TEAM	GP-GS	MIN/AVG	FG-FGA	FG%	3FG-FGA	3FG%	FT-FTA	FT%	OFF	DEF	TOT	AVG	PF-FO	AST	то	BLK	STL	PTS	AVG
2017-18	Hokies	28-0	233/8.3	25-51	.490	9-17	.529	11-18	.611	4	20	24	0.9	27-1	23	9	3	7	70	2.5
2018-19	Hokies	35-26	886/25.3	51-127	.402	23-65	.354	7-13	.538	8	78	86	2.5	58-0	82	37	3	38	132	3.8
2019-20	Hokies	27-27	818/30.3	56-157	.357	13-57	.228	22-44	.500	10	94	104	3.9	53-1	155	46	11	30	147	5.4
тот	AL	90-53	1937/21.5	132-335	.394	45-139	.324	40-75	.533	22	192	214	2.4	138-2	260	92	17	75	349	3.9

Game 28 - [RV/RV] Virginia Player Pages



NAHIEM ALLEYNE (na-HEEM ah-LEAN)

Freshman | 6-3 | 195 G | Buford, Ga.

High School Mountain View

Major: University Studies

JONATHAN KABONGO (kuh-BONGO)

Sophomore | 6-4 | 195 G | Toronto, Canada

High School Thornlea Secondary

Major: Creative Writing

10

AT THE RIM

- Has played in all 26 games, drawing 22 starts.
- Scored nine points for the second straight game and had one rebound and an assist at No. 6/6 Duke (2/22.
- Posted nine points & three boards versus Miami (Fla.) (2/19).
- Recorded seven points, one rebound and tied his career high of four assists against Pitt (2/15).
- Scored his most points since Jan. 18 with dropping 16 on Boston College (2/8) with five rebounds and two assists.
- Turned in his best scoring game, recording a career-high 22 points on 7-of-13 shooting, while going a perfect 5 for 5 from the charity stripe, and five rebounds vs. Chattanooga (12/11).
- Two-year letterwinner at Mountain View High School.
- GHSA All-State and All-Region.
- Averaged 17.2 points per game and made 63 three-pointers in the 2018-19 season.
- A three-star on 247 Sports.
- Ranked as the 21st-best player in the state of Georgia.

CAREER HIGHS

-,		
Statistic	Value	
Points	22	vs Chattanooga 12/11/19
Rebounds	5	vs Boston College 02/08/20, vs Chattanooga 12/11/19
Assists	4	4 times
Steals	2	vs Michigan St. 11/25/19
Blocks	2	vs Delaware St. 11/20/19
FG Made	7	vs Delaware St. 11/20/19, vs Chattanooga 12/11/19
FG Attempts	16	vs Boston College 02/08/20
3FG Made	5	vs Delaware St. 11/20/19, vs Syracuse 01/18/20
3FG Attempts	10	vs Boston College 02/08/20
FT Made	5	at Clemson 11/05/19, vs Chattanooga 12/11/19, at Wake Forest 01/14/20
FT Attempts	6	at Clemson 11/05/19, at Wake Forest 01/14/20

GAME-BY-GAME STATS

				Tota	al l	3-Point	ers	Free t	hrows		Rebo	und	s							
Opponent	Date	GS	MIN	FG-FGA	PCT	3FG-3FGA	PCT	FT-FTA	PCT	OFF	DEF	тот	AVG	PF	Α	T/O	BLK	STL	PTS	AVG
at Clemson	11/05/2019		22:44	2-9	.222	2-6	.333	5-6	.833	0	3	3	3.0	1	1	1	0	1	11	11.0
Coppin St.	11/08/2019	*	23:28	6-8	.750	4-6	.667	2-2	1.000	0	2	2	2.5	0	0	1	0	0	18	14.5
USC Upstate	11/13/2019	*	25:13	3-6	.500	1-3	.333	2-3	.667	0	2	2	2.3	0	4	0	1	0	9	12.7
Lehigh	11/16/2019	*	20:43	1-7	.143	0-3	.000	3-4	.750	0	2	2	2.3	0	1	0	0	0	5	10.8
Delaware St.	11/20/2019	*	31:15	7-11	.636	5-9	.556	1-1	1.000	0	4	4	2.6	0	1	0	2	1	20	12.6
vs Michigan St.	11/25/2019	*	33:51	3-10	.300	2-4	.500	2-3	.667	0	3	3	2.7	2	1	0	0	2	10	12.2
vs Dayton	11/26/2019	*	30:57	3-8	.375	0-1	.000	3-5	.600	0	2	2	2.6	2	3	1	0	0	9	11.7
vs BYU	11/27/2019	*	36:28	5-8	.625	2-4	.500	0-0	.000	0	3	3	2.6	1	4	2	1	0	12	11.8
Duke	12/06/2019	*	32:25	2-6	.333	1-3	.333	1-2	.500	2	0	2	2.6	0	1	1	0	1	6	11.1
Chattanooga	12/11/2019	*	35:32	7-13	.538	3-7	.429	5-5	1.000	1	4	5	2.8	1	0	2	0	0	22	12.2
Gardner-Webb	12/15/2019	*	23:15	0-4	.000	0-2	.000	0-0	.000	0	2	2	2.7	1	1	1	0	0	0	11.1
VMI	12/21/2019	*	27:43	2-7	.286	0-2	.000	1-3	.333	0	2	2	2.7	0	2	1	0	0	5	10.6
UMES	12/29/2019	*	25:05	1-10	.100	0-5	.000	3-3	1.000	1	0	1	2.5	0	2	1	0	0	5	10.2
at Virginia	01/04/2020	*	22:14	1-9	.111	0-1	.000	0-0	.000	0	2	2	2.5	2	0	0	0	1	2	9.6
at Syracuse	01/07/2020	*	22:55	2-6	.333	2-6	.333	0-2	.000	1	2	3	2.5	3	1	2	0	0	6	9.3
NC State	01/11/2020	*	21:18	1-6	.167	1-1	1.000	2-3	.667	0	4	4	2.6	2	2	0	0	0	5	9.1
at Wake Forest	01/14/2020		17:58	2-3	.667	1-2	.500	5-6	.833	0	2	2	2.6	2	0	0	0	1	10	9.1
Syracuse	01/18/2020		28:32	6-7	.857	5-6	.833	0-0	.000	0	3	3	2.6	1	4	0	0	0	17	9.6
North Carolina	01/22/2020		33:47	4-11	.364	3-9	.333	0-0	.000	0	2	2	2.6	0	3	0	0	0	11	9.6
at Boston College	01/25/2020		23:07	4-9	.444	2-4	.500	0-1	.000	0	3	3	2.6	3	0	1	1	0	10	9.7
at Miami (FL)	01/28/2020	*	17:51	3-4	.750	1-2	.500	0-0	.000	0	2	2	2.6	2	0	0	0	1	7	9.5
Florida St.	02/01/2020	*	21:56	2-6	.333	1-4	.250	2-2	1.000	0	0	0	2.5	3	1	1	0	0	7	9.4
at Georgia Tech	02/04/2020	*	30:03	2-5	.400	1-4	.250	0-0	.000	1	1	2	2.4	3	2	1	0	0	5	9.2
Boston College	02/08/2020	*	37:12	5-16	.313	3-10	.300	3-3	1.000	0	5	5	2.5	5	2	0	0	0	16	9.5
Pittsburgh	02/15/2020	*	29:43	3-6	.500	1-4	.250	0-0	.000	0	1	1	2.5	2	4	3	0	0	7	9.4
Miami (FL)	02/19/2020	*	29:03	4-8	.500	1-3	.333	0-0	.000	0	3	3	2.5	1	0	0	0	1	9	9.4
at Duke	02/22/2020	*	20:46	3-8	.375	1-3	.333	2-3	.667	0	1	1	2.4	4	1	1	0	0	9	9.4
Totals		22	725:05	84-211	.398	43-114	.377	42-57	.737	6	60	66	2.4	41	41	20	5	9	253	9.4

CAREER STATS

	,																			
				Field G	ioals	3-Poi	nt	F-Thr	ows		Rebo	und	s						Sco	ring
SEASON	TEAM	GP-GS	MIN/AVG	FG-FGA	FG%	3FG-FGA	3FG%	FT-FTA	FT%	OFF	DEF	TOT	AVG	PF-FO	AST	то	BLK	STL	PTS	AVG
2019-20	Hokies	27-22	725/26.9	84-211	.398	43-114	.377	42-57	.737	6	60	66	2.4	41-1	41	20	5	9	253	9.4
тот	19-20 Hokies 27-22 725/26 TOTAL 27-22 725/26		725/26.9	84-211	.398	43-114	.377	42-57	.737	6	60	66	2.4	41-1	41	20	5	9	253	9.4

AT THE RIM

- Has yet to see action.
- Played in 21 games in 2018-19.
- Hit a 3-pointer, pulled down two rebounds and swatted a shot against Miami (Fla) in the second round of the ACC Tournament.
- Tied a career high and scored an ACC-high six points at Pitt, while collecting ACC highs in three categories—two rebounds, one assist and a steal in his second-most minutes of the season with 13.
- Scored his first points in ACC action, coming off the bench in the final minute and making a layup versus Syracuse.
- · Played in his first league game against Wake Forest.
- Scored his first points as a Hokie against Central Connecticut State, nailing a 3-pointer.
- Played in the season opener against Gardner-Webb, earning his first assist.

CAREER HIGHS

Points	6	at Pittsburgh 02/16/19, vs UMES 12/28/18
Rebounds	2	at Pittsburgh 02/16/19, vs Northeastern 11/16/18, vs Miami (FL) 03/13/19
Assists	1	4 times
Steals	1	at Notre Dame 02/23/19, at Pittsburgh 02/16/19, vs South Carolina St. 12/09/18
Blocks	1	vs Miami (FL) 03/13/19
FG Made	2	at Pittsburgh 02/16/19, vs UMES 12/28/18
FG Attempts	5	vs UMES 12/28/18
3FG Made	2	at Pittsburgh 02/16/19
3FG Attempts	4	vs Central Conn. St. 12/01/18, vs UMES 12/28/18
FT Made	1	vs Virginia 02/18/19, vs UMES 12/28/18
FT Attempts	2	vs UMES 12/28/18

GAME-BY-GAME STATS

CAREER STATS

DEMOUN	IEMIT	UF-U3	MINAMA O	FU-FUA	FU 70	JEU-FUM	JF U /0	FITTIM	F170	UFF	DEL	101	MVU	FF-FU	MJI	ıv	DLR	JIL	FIJ	MVU
2018-19	Hokies	21-0	102/4.8	11-28	.393	7-22	.318	2-4	.500	0	12	12	0.6	10-0	4	4	1	3	31	1.5
тот	AL	21-0	102/4.8	11-28	.393	7-22	.318	2-4	.500	0	12	12	0.6	10-0	4	4	1	3	31	1.5

Single Game Highs

Player Pages Game 28 - [RV/RV] Virginia



BRENDAN PALMER

Sophomore | 6-4 | 195 G | Winston-Salem, N.C.

High School
Forsyth Country Day

Major: Public Health



P.J. HORNE

Junior | 6-6 | 225 F | Tifton, Ga.

High School Tift County

Major: Sociology

14

2018-19 ACC Academic Honor Roll

AT THE RIM

- Has played in two games.
- Scored the first basket of his career versus Maryland Eastern Shore (12/29), making a contested layup and finishing with a career-high three rebounds.
- Came in off the bench in the final two minutes against Coppin State (11/8) in the home opener, earning his first career rebound and a steal.
- Appeared in four games in the 2018-19 season.
- Played in his first ACC game against Miami (Fla.).
- · Appeared versus Central Connecticut State.
- · Came in against St. Francis (Pa.).
- · College debut was versus Northeastern.
- Member of the National Honor Society.
- Lettered previous season at Calvary Day School, where he also ran track.

CAREER HIGHS

Julianic	value	
Points	2	vs UMES 12/29/19
Rebounds	3	vs UMES 12/29/19
Steals	1	vs Coppin St. 11/08/19
FG Made	1	vs UMES 12/29/19
FG Attempts	2	vs Coppin St. 11/08/19, vs UMES 12/29/19
3FG Attempts	2	vs Coppin St. 11/08/19

RADFORD. Tvrece

GAME-BY-GAME STATS

				Tota	al	3-Point	ers	Free th	rows	1	Rebo	unds	5							
Opponent	Date	GS	MIN	FG-FGA	PCT	3FG-3FGA	PCT	FT-FTA	PCT	OFF	DEF	тот	AVG	PF	A	T/O	BLK	STL	PTS	AVG
Coppin St.	11/08/2019		02:09	0-2	.000	0-2	.000	0-0	.000	0	1	1	1.0	0	0	0	0	1	0	0.0
UMES	12/29/2019		06:19	1-2	.500	0-1	.000	0-0	.000	1	2	3	2.0	0	0	1	0	0	2	1.0
Totals		0	08:28	1-4	.250	0-3	.000	0-0	.000	1	3	4	2.0	0	0	1	0	1	2	1.0

CAREER STATS

SEASON	TEAM	GP-GS	MIN/AVG	FG-FGA	FG%	3FG-FGA	3FG%	FT-FTA	FT%	OFF	DEF	тот	AVG	PF-FO	AST	то	BLK	STL	PTS	AVC
2018-19	Hokies	4-0	3/0.7	0-0	.000	0-0	.000	0-0	.000	0	0	0	0.0	0-0	0	0	0	0	0	0.0
2019-20	Hokies	2-0	8/4.2	1-4	.250	0-3	.000	0-0	.000	1	3	4	2.0	0-0	0	1	0	1	2	1.0
TOT	'AI	6-0	11/1 0	1.4	250	0-3	000	0-0	nnn	1	- 2	4	0.7	0-0	_	1	Λ	1	2	U 3

Cinala Cama Hiahe

2018-19 ACC Academic Honor Roll

AT THE RIM

- Has played in all 27 games, starting each contest.
- Was held scoreless in 18 minutes of play at No. 6/6 Duke (2/22), while collecting two rebounds, one block and a steal.
- Had two points and four rebounds versus Miami (Fla.) (2/19).
- Played the best game of his career at Pitt (2/15), recording a career-high 18 points thanks to career-best four 3-pointers.
- Posted four points & four rebounds vs. Boston College (2/8).
- After only making one 3-pointer last year in 29 games, had his nine-game streak of making at least one this season snapped versus Chattanooga (12/11), with going 0 for 3 from downtown, but had five rebounds and a career-high two steals.
- Played in 29 games last season, starting four contests.

CAREER HIGHS

Statistic	Value	
Points	18	vs Pittsburgh 02/15/20
Rebounds	7	vs Miami (FL) 02/03/18, at Clemson 11/05/19, vs Michigan St. 11/25/19
Assists	3	vs Saint Francis (PA) 11/24/18
Steals	2	vs Chattanooga 12/11/19, vs VMI 12/21/19, at Boston College 01/25/20
Blocks	2	7 times
FG Made	6	5 times
FG Attempts	13	vs Duke 12/06/19
3FG Made	4	vs Pittsburgh 02/15/20
3FG Attempts	9	at Virginia 01/04/20
FT Made	4	vs Iowa 11/28/17, vs N.C. A&T 12/28/17, vs Clemson 02/21/18
FT Attempts	7	vs Miami (FL) 02/03/18

GAME-BY-GAME STATS

				Tot	al	3-Point	ers	Free t	hrows		Rebo	ounds	5							
Opponent	Date	GS	MIN	FG-FGA	PCT	3FG-3FGA	PCT	FT-FTA	PCT	OFF	DEF	TOT	AVG	PF	Α	T/O	BLK	STL	PTS	AVG
at Clemson	11/05/2019	*	35:41	3-7	.429	1-4	.250	1-1	1.000	0	7	7	7.0	1	2	1	0	0	8	8.0
Coppin St.	11/08/2019	*	22:36	3-5	.600	3-4	.750	0-0	.000	1	2	3	5.0	1	2	1	0	1	9	8.5
USC Upstate	11/13/2019	*	25:00	4-7	.571	1-2	.500	0-0	.000	0	4	4	4.7	3	0	1	1	0	9	8.7
Lehigh	11/16/2019	*	25:50	6-8	.750	2-4	.500	0-0	.000	4	1	5	4.8	1	0	2	0	0	14	10.0
Delaware St.	11/20/2019	*	15:21	3-6	.500	1-3	.333	0-0	.000	1	1	2	4.2	2	1	3	0	0	7	9.4
vs Michigan St.	11/25/2019	*	29:40	5-6	.833	2-2	1.000	0-1	.000	4	3	7	4.7	3	1	1	1	0	12	9.8
vs Dayton	11/26/2019	*	28:03	3-4	.750	1-2	.500	0-0	.000	1	2	3	4.4	2	1	1	2	1	7	9.4
vs BYU	11/27/2019	*	31:23	5-6	.833	3-4	.750	0-0	.000	0	4	4	4.4	1	1	1	1	0	13	9.9
Duke	12/06/2019	*	33:36	6-13	.462	3-8	.375	0-0	.000	0	6	6	4.6	1	0	1	2	0	15	10.4
Chattanooga	12/11/2019	*	32:17	1-6	.167	0-3	.000	0-0	.000	2	3	5	4.6	1	0	0	1	2	2	9.6
Gardner-Webb	12/15/2019	*	18:59	1-4	.250	1-3	.333	0-0	.000	0	5	5	4.6	4	0	2	0	1	3	9.0
VMI	12/21/2019	*	26:43	3-8	.375	0-4	.000	0-0	.000	1	3	4	4.6	1	0	1	0	2	6	8.8
UMES	12/29/2019	*	18:39	3-3	1.000	1-1	1.000	0-0	.000	1	4	5	4.6	0	0	0	0	1	7	8.6
at Virginia	01/04/2020	*	32:03	2-12	.167	0-9	.000	0-0	.000	1	4	5	4.6	3	0	1	0	0	4	8.3
at Syracuse	01/07/2020	*	23:28	5-8	.625	0-3	.000	2-2	1.000	1	1	2	4.5	3	0	1	0	1	12	8.5
NC State	01/11/2020	*	31:44	1-3	.333	1-2	.500	0-0	.000	1	5	6	4.6	4	0	1	0	1	3	8.2
at Wake Forest	01/14/2020	*	23:11	3-5	.600	1-3	.333	0-0	.000	0	5	5	4.6	2	0	2	2	0	7	8.1
Syracuse	01/18/2020	*	27:19	3-5	.600	1-2	.500	2-5	.400	0	5	5	4.6	0	0	0	0	1	9	8.2
North Carolina	01/22/2020	*	42:22	1-5	.200	1-4	.250	3-4	.750	0	5	5	4.6	4	0	2	1	1	6	8.1
at Boston College	01/25/2020	*	35:34	1-6	.167	1-4	.250	0-0	.000	0	6	6	4.7	2	1	1	0	2	3	7.8
at Miami (FL)	01/28/2020	*	36:39	2-7	.286	2-3	.667	0-0	.000	1	3	4	4.7	2	1	1	2	1	6	7.7
Florida St.	02/01/2020	*	26:21	0-6	.000	0-6	.000	0-0	.000	0	3	3	4.6	0	0	0	2	0	0	7.4
at Georgia Tech	02/04/2020	*	26:33	2-4	.500	1-2	.500	0-2	.000	0	3	3	4.5	3	0	1	1	0	5	7.3
Boston College	02/08/2020	*	32:38	1-2	.500	0-1	.000	2-3	.667	1	3	4	4.5	4	0	1	0	0	4	7.1
Pittsburgh	02/15/2020	*	25:52	6-9	.667	4-6	.667	2-2	1.000	0	1	1	4.4	2	1	0	1	0	18	7.6
Miami (FL)	02/19/2020	*	29:36	1-4	.250	0-3	.000	0-0	.000	0	4	4	4.3	5	0	1	0	0	2	7.3
at Duke	02/22/2020	*	17:39	0-3	.000	0-1	.000	0-0	.000	0	2	2	4.3	2	0	0	1	1	0	7.1
Totals		27	754:46	74-162	.457	31-93	.333	12-20	.600	20	95	115	4.3	57	11	27	18	16	191	7.1

				Field G	oals	3-Poi	nt	F-Thr	ows		Rebo	unds							Sco	ring
SEASON	TEAM	GP-GS	MIN/AVG	FG-FGA	FG%	3FG-FGA	3FG%	FT-FTA	FT%	OFF	DEF	TOT	AVG	PF-FO	AST	то	BLK	STL	PTS	AVG
2017-18	Hokies	28-1	327/11.7	49-83	.590	2-6	.333	28-42	.667	31	36	67	2.4	40-2	2	18	7	4	128	4.6
2018-19	Hokies	29-4	379/13.1	42-74	.568	1-8	.125	12-16	.750	32	33	65	2.2	49-0	10	26	8	5	97	3.3
2019-20	Hokies	27-27	755/28.0	74-162	.457	31-93	.333	12-20	.600	20	95	115	4.3	57-1	11	27	18	16	191	7.1
тот	AL	84-32	1460/17.4	165-319	.517	34-107	.318	52-78	.667	83	164	247	2.9	146-3	23	71	33	25	416	5.0





Game 28 - [RV/RV] Virginia Player Pages



JALEN CONE

Freshman | 5-10 | 170 G | Walkertown, N.C.

High School Walkertown

Major: Undecided

JOHN **OJIAKO** (OH-gee-ah-co)

Freshman | 6-10 | 240 F | Lagos, Nigeria

High School Admiral Farragut

Major: Undecided

21

AT THE RIM

- Has played in all 27 games, drawing three starts.
- Makes 2.19 triples per game in ACC play, which is seventh.
- Tallied six points and two rebounds at No. 6/6 Duke (2/22).
- Played his most minutes (36) and followed suit with a career-high 20 points, hitting four 3-pointers for the second straight game and six free throws versus Miami (Fla.) (2/19).
- Cracked the double-digit plateau for the first time since Jan.
 22, collecting 12 points off of four 3-pointers against Pitt (2/15).
- Hit a career-high six 3-pointers on his way to 18 points and pulled down a career-best seven rebounds vs. UNC (1/22).
- Top 100 prospect, ranked as the No. 8 point guard in the nation and a four-star prospect by 247Sports.com.
- Reclassified from the 2020 class and graduated from high school this past summer a year early.
- Ranked 53rd in the ESPN 100 rankings for the Class of 2020.
- · Has a daughter named Ivy Faithe Cone.

CAREER HIGHS

Statistic	Value	
Points	20	vs Miami (FL) 02/19/20
Rebounds	7	vs North Carolina 01/22/20
Assists	4	vs Lehigh 11/16/19
Steals	1	vs Delaware St. 11/20/19, vs Pittsburgh 02/15/20, at Wake Forest 01/14/20
Blocks	1	vs North Carolina 01/22/20
FG Made	6	vs North Carolina 01/22/20
FG Attempts	14	vs Miami (FL) 02/19/20
3FG Made	6	vs North Carolina 01/22/20
3FG Attempts	11	vs North Carolina 01/22/20
FT Made	7	at Georgia Tech 02/04/20
FT Attempts	7	vs Miami (FL) 02/19/20, at Georgia Tech 02/04/20

GAME-BY-GAME STATS

				Tot	al	3-Point	ers	Free t	irows		Rebo	und	s							
Opponent	Date	GS	MIN	FG-FGA	PCT	3FG-3FGA	PCT	FT-FTA	PCT	OFF	DEF	тот	AVG	PF	Α	T/O	BLK	STL	PTS	AVG
at Clemson	11/05/2019	П	08:16	1-2	.500	1-1	1.000	0-0	.000	0	1	1	1.0	0	0	0	0	0	3	3.0
Coppin St.	11/08/2019		15:45	2-7	.286	1-4	.250	0-0	.000	0	1	1	1.0	2	0	3	0	0	5	4.0
USC Upstate	11/13/2019		14:16	4-5	.800	3-3	1.000	0-0	.000	0	1	1	1.0	3	0	1	0	0	11	6.3
Lehigh	11/16/2019		14:46	3-5	.600	2-4	.500	0-0	.000	0	1	1	1.0	2	4	1	0	0	8	6.8
Delaware St.	11/20/2019		17:55	5-8	.625	5-7	.714	2-2	1.000	1	0	1	1.0	1	1	2	0	1	17	8.8
vs Michigan St.	11/25/2019		09:17	1-1	1.000	0-0	.000	0-1	.000	0	2	2	1.2	3	0	2	0	0	2	7.7
vs Dayton	11/26/2019		07:20	0-1	.000	0-0	.000	0-0	.000	0	0	0	1.0	2	0	1	0	0	0	6.6
vs BYU	11/27/2019		05:53	0-3	.000	0-2	.000	2-2	1.000	0	0	0	0.9	1	0	0	0	0	2	6.0
Duke	12/06/2019		04:57	1-3	.333	0-0	.000	0-0	.000	0	0	0	0.8	0	0	0	0	0	2	5.6
Chattanooga	12/11/2019		14:26	1-3	.333	1-1	1.000	0-0	.000	0	1	1	0.8	1	0	1	0	0	3	5.3
Gardner-Webb	12/15/2019		15:42	2-6	.333	1-5	.200	1-1	1.000	0	1	1	0.8	0	1	1	0	0	6	5.4
VMI	12/21/2019		12:38	2-6	.333	2-3	.667	3-3	1.000	0	1	1	0.8	1	0	0	0	0	9	5.7
UMES	12/29/2019		25:11	4-7	.571	3-4	.750	0-0	.000	0	4	4	1.1	2	1	0	0	0	11	6.1
at Virginia	01/04/2020		09:30	0-3	.000	0-2	.000	0-0	.000	0	1	1	1.1	2	0	2	0	0	0	5.6
at Syracuse	01/07/2020		18:46	5-7	.714	5-7	.714	4-4	1.000	0	1	1	1.1	1	1	1	0	0	19	6.5
NC State	01/11/2020		21:13	3-8	.375	2-4	.500	2-2	1.000	0	1	1	1.1	2	0	0	0	0	10	6.8
at Wake Forest	01/14/2020		22:14	5-8	.625	4-6	.667	1-2	.500	0	0	0	1.0	0	0	0	0	1	15	7.2
Syracuse	01/18/2020	*	32:08	5-11	.455	4-8	.500	0-0	.000	0	0	0	0.9	2	1	1	0	0	14	7.6
North Carolina	01/22/2020	*	35:15	6-13	.462	6-11	.545	0-0	.000	1	6	7	1.3	3	2	2	1	0	18	8.2
at Boston College	01/25/2020	*	22:48	2-5	.400	2-4	.500	0-0	.000	0	0	0	1.2	4	1	3	0	0	6	8.1
at Miami (FL)	01/28/2020		14:33	0-2	.000	0-2	.000	0-0	.000	0	2	2	1.2	3	0	1	0	0	0	7.7
Florida St.	02/01/2020		12:22	1-3	.333	1-2	.500	0-0	.000	0	1	1	1.2	0	0	0	0	0	3	7.5
at Georgia Tech	02/04/2020		24:28	0-3	.000	0-2	.000	7-7	1.000	0	0	0	1.2	1	1	1	0	0	7	7.4
Boston College	02/08/2020		15:22	3-4	.750	0-1	.000	0-0	.000	1	0	1	1.2	1	0	0	0	0	6	7.4
Pittsburgh	02/15/2020		18:54	4-6	.667	4-5	.800	0-0	.000	0	1	1	1.2	0	1	1	0	1	12	7.6
Miami (FL)	02/19/2020		35:51	5-14	.357	4-9	.444	6-7	.857	0	0	0	1.1	2	2	1	0	0	20	8.0
at Duke	02/22/2020		22:56	2-9	.222	2-7	.286	0-0	.000	0	2	2	1.1	1	1	0	0	0	6	8.0
Totals		3	472:43	67-153	.438	53-104	.510	28-31	.903	3	28	31	1.1	40	17	25	1	3	215	8.0

CAREER STATS

				Field G	ioals	3-Poi	int	F-Thr	ows	-	Rebo	unds	5						Sco	ring
SEASON	TEAM	GP-GS	MIN/AVG	FG-FGA	FG%	3FG-FGA	3FG%	FT-FTA	FT%	OFF	DEF	TOT	AVG	PF-FO	AST	то	BLK	STL	PTS	AVG
2019-20	Hokies	27-3	473/17.5	67-153	.438	53-104	.510	28-31	.903	3	28	31	1.1	40-0	17	25	1	3	215	8.0
тот	AL	27-3	473/17.5	67-153	.438	53-104	.510	28-31	.903	3	28	31	1.1	40-0	17	25	1	3	215	8.0

AT THE RIM

- Has played in 26 games.
- Played 20-plus minutes for the second straight game for the first time of his career, logging 20 minutes at No. 6/6 Duke (2/22) with six points, four points and a block.
- Played a career-high 23 minutes and swatted a career-best five blocks and had six rebounds & six points vs. Miami (2/19).
- Pulled down nine rebounds to tie his career high and chipped in four points, one block and a steal against Pitt (2/15).
- Exploded for a near double-double in 20 minutes of action versus Maryland Eastern Shore (12/29), collecting a career-high 15 points, eight rebounds and a career-best three blocks.
- Originally from Nigeria, played his high school basketball first in Kentucky and last year in St. Petersburg, Florida.
- Rated as No. 25 center in the nation and No. 10 player in Florida by ESPN.
- Three-star prospect on 247 Sports and Rivals.com.
- Hopes to become a medical doctor.

CAREER HIGHS

-,		
Statistic	Value	
Points	15	vs UMES 12/29/19
Rebounds	9	vs Pittsburgh 02/15/20, vs Gardner-Webb 12/15/19
Assists	1	vs VMI 12/21/19
Steals	2	vs USC Upstate 11/13/19
Blocks	5	vs Miami (FL) 02/19/20
FG Made	5	vs UMES 12/29/19
FG Attempts	10	vs UMES 12/29/19
FT Made	5	vs UMES 12/29/19
FT Attempts	6	vs UMES 12/29/19

GAME-BY-GAME STATS

				Tot	al:	3-Point	ers	Free th	irows	F	Rebo	unds	3							
Opponent	Date	GS	MIN	FG-FGA	PCT	3FG-3FGA	PCT	FT-FTA	PCT	OFF	DEF	тот	AVG	PF	A	T/O	BLK	STL	PTS	AVG
at Clemson	11/05/2019		04:19	0-0	.000	0-0	.000	0-0	.000	0	1	1	1.0	0	0	0	0	0	0	0.0
Coppin St.	11/08/2019		14:42	2-4	.500	0-0	.000	2-2	1.000	1	1	2	1.5	2	0	1	1	0	6	3.0
USC Upstate	11/13/2019		15:00	2-2	1.000	0-0	.000	0-0	.000	2	1	3	2.0	1	0	0	2	2	4	3.3
Lehigh	11/16/2019		13:02	0-1	.000	0-0	.000	0-0	.000	2	0	2	2.0	0	0	1	0	0	0	2.5
Delaware St.	11/20/2019		20:09	3-6	.500	0-0	.000	3-5	.600	3	4	7	3.0	4	0	2	1	0	9	3.8
vs Michigan St.	11/25/2019		10:06	1-1	1.000	0-0	.000	0-0	.000	1	1	2	2.8	0	0	0	1	0	2	3.5
vs Dayton	11/26/2019		11:57	2-3	.667	0-0	.000	0-2	.000	1	0	1	2.6	0	0	0	0	0	4	3.6
vs BYU	11/27/2019		04:56	1-2	.500	0-0	.000	0-0	.000	1	1	2	2.5	2	0	1	0	0	2	3.4
Duke	12/06/2019		06:24	1-2	.500	0-0	.000	0-0	.000	0	0	0	2.2	0	0	0	0	0	2	3.2
Chattanooga	12/11/2019		04:56	1-2	.500	0-0	.000	0-0	.000	0	1	1	2.1	1	0	0	0	0	2	3.1
Gardner-Webb	12/15/2019		21:01	1-2	.500	0-0	.000	2-3	.667	2	7	9	2.7	2	0	0	0	0	4	3.2
VMI	12/21/2019		10:44	1-2	.500	0-0	.000	0-1	.000	0	0	0	2.5	3	1	0	2	1	2	3.1
UMES	12/29/2019		20:03	5-10	.500	0-0	.000	5-6	.833	4	4	8	2.9	1	0	0	3	1	15	4.0
at Virginia	01/04/2020		07:57	0-0	.000	0-0	.000	0-0	.000	0	1	1	2.8	0	0	0	0	0	0	3.7
at Syracuse	01/07/2020		06:16	1-2	.500	0-0	.000	0-1	.000	2	0	2	2.7	1	0	0	0	0	2	3.6
NC State	01/11/2020		08:16	0-0	.000	0-0	.000	0-0	.000	0	1	1	2.6	0	0	1	1	1	0	3.4
at Wake Forest	01/14/2020		08:21	0-1	.000	0-0	.000	0-0	.000	1	1	2	2.6	5	0	0	2	0	0	3.2
North Carolina	01/22/2020		07:38	2-2	1.000	0-0	.000	1-2	.500	2	0	2	2.6	4	0	0	0	0	5	3.3
at Boston College	01/25/2020		03:22	0-0	.000	0-0	.000	0-0	.000	0	2	2	2.5	0	0	0	0	0	0	3.1
at Miami (FL)	01/28/2020		03:21	0-2	.000	0-0	.000	0-0	.000	0	1	1	2.5	1	0	1	0	0	0	3.0
Florida St.	02/01/2020		09:57	0-0	.000	0-0	.000	0-0	.000	1	0	1	2.4	0	0	0	0	0	0	2.8
at Georgia Tech	02/04/2020		04:53	1-1	1.000	0-0	.000	0-0	.000	0	1	1	2.3	1	0	0	0	0	2	2.8
Boston College	02/08/2020		06:13	0-1	.000	0-0	.000	0-0	.000	0	1	1	2.3	2	0	1	0	0	0	2.7
Pittsburgh	02/15/2020		14:08	2-3	.667	0-0	.000	0-0	.000	3	6	9	2.5	1	0	1	1	1	4	2.7
Miami (FL)	02/19/2020		23:28	2-4	.500	0-0	.000	2-2	1.000	2	4	6	2.7	4	0	1	5	0	6	2.8
at Duke	02/22/2020		19:57	3-4	.750	0-0	.000	0-0	.000	0	4	4	2.7	5	0	1	1	0	6	3.0
Totals		0	281:06	31-57	.544	0-0	.000	15-24	.625	28	43	71	2.7	40	1	11	20	6	77	3.0

				Field G	ioals	3-Poi	int	F-Thr	ows		Rebo	und	5						Sco	ring
SEASON	TEAM	GP-GS	MIN/AVG	FG-FGA	FG%	3FG-FGA	3FG%	FT-FTA	FT%	OFF	DEF	TOT	AVG	PF-FO	AST	то	BLK	STL	PTS	AVG
2019-20	Hokies	26-0	281/10.8	31-57	.544	0-0	.000	15-24	.625	28	43	71	2.7	40-2	1	11	20	6	77	3.0
TOT	AL	26-0	281/10.8	31-57	.544	0-0	.000	15-24	.625	28	43	71	2.7	40-2	1	11	20	6	77	3.0





TYRECE **RADFORD** (TIE-reese)

Redshirt Freshman | 6-1 | 205 Baton Rouge, La.

High School
Cushing Academy

Major: University Studies

BRANDEN JOHNSON

Graduate Student | 6-8 | 230 F | Garfield Heighs, Ohio

High School / Last School Garfield Heights / Alabama State

Major: Curriculum and Instruction

24

AT THE RIM

- Has played in all 27 games, drawing 24 starts.
- Ranks 11th in the ACC in offensive rebounds per game with a 2.37 average. He has 64 on the year.
- Posted a near double-double at No. 6/6 Duke (2/22) with two team highs for points (16) and rebounds (9).
- Played a career-high 50 minutes and did not disappoint, posting a career-best 26 points, 10 rebounds and three steals versus Miami (Fla.) (2/19) for his third career double-double.
- Recorded four assists for the second straight game, while adding eight points, three rebounds against Pitt (2/15).
- Redshirted last year after being a four-year starter in the state of Louisana during prep days.
- All-State at McKinley as a senior, averaging 22 points and six rebounds as a senior, leading Panthers to state semifinals.

CAREER HIGHS

Statistic	Value	
Points	26	vs Miami (FL) 02/19/20
Rebounds	13	at Wake Forest 01/14/20
Assists	5	vs UMES 12/29/19, vs Syracuse 01/18/20
Steals	4	at Wake Forest 01/14/20
Blocks	2	vs Coppin St. 11/08/19, vs NC State 01/11/20
FG Made	10	vs Miami (FL) 02/19/20, at Miami (FL) 01/28/20
FG Attempts	21	vs Miami (FL) 02/19/20
3FG Made	1	vs Gardner-Webb 12/15/19
3FG Attempts	2	vs Lehigh 11/16/19, vs Gardner-Webb 12/15/19
FT Made	7	at Wake Forest 01/14/20
FT Attempts	12	at Wake Forest 01/14/20

GAME-BY-GAME STATS

				Tota	al	3-Point	ers	Free t	hrows		Rebo	unds								
Opponent	Date	GS	MIN	FG-FGA	PCT	3FG-3FGA	PCT	FT-FTA	PCT	OFF	DEF	TOT	AVG	PF	Α	T/O	BLK	STL	PTS	AVG
at Clemson	11/05/2019	П	12:31	1-2	.500	0-0	.000	2-2	1.000	1	3	4	4.0	1	0	0	0	0	4	4.0
Coppin St.	11/08/2019		20:36	5-7	.714	0-1	.000	0-1	.000	1	7	8	6.0	2	1	0	2	0	10	7.0
USC Upstate	11/13/2019	*	18:59	3-4	.750	0-0	.000	0-0	.000	2	2	4	5.3	1	1	1	1	2	6	6.7
Lehigh	11/16/2019	*	29:03	4-6	.667	0-2	.000	0-0	.000	6	5	11	6.8	1	2	0	0	1	8	7.0
Delaware St.	11/20/2019	*	20:04	3-4	.750	0-0	.000	3-4	.750	3	5	8	7.0	2	2	1	0	1	9	7.4
vs Michigan St.	11/25/2019	*	09:47	0-0	.000	0-0	.000	0-0	.000	1	0	1	6.0	1	0	0	0	1	0	6.2
vs Dayton	11/26/2019	*	20:12	2-3	.667	0-1	.000	2-2	1.000	1	1	2	5.4	3	1	1	0	1	6	6.1
vs BYU	11/27/2019	*	19:51	4-5	.800	0-0	.000	1-2	.500	2	0	2	5.0	1	1	0	0	0	9	6.5
Duke	12/06/2019	*	24:29	6-7	.857	0-0	.000	0-0	.000	3	4	7	5.2	1	0	0	0	0	12	7.1
Chattanooga	12/11/2019	*	33:37	3-6	.500	0-0	.000	2-4	.500	4	3	7	5.4	3	1	0	0	2	8	7.2
Gardner-Webb	12/15/2019	*	26:35	4-7	.571	1-2	.500	1-2	.500	2	8	10	5.8	1	0	1	0	1	10	7.5
VMI	12/21/2019	*	26:21	3-9	.333	0-1	.000	1-2	.500	7	3	10	6.2	0	4	0	1	1	7	7.4
UMES	12/29/2019	*	18:00	5-8	.625	0-1	.000	3-4	.750	1	1	2	5.8	0	5	0	0	2	13	7.8
at Virginia	01/04/2020	*	26:42	2-2	1.000	0-0	.000	4-6	.667	1	2	3	5.6	0	0	1	0	2	8	7.9
at Syracuse	01/07/2020	*	24:32	2-2	1.000	0-0	.000	3-4	.750	1	8	9	5.9	4	2	1	0	0	7	7.8
NC State	01/11/2020	*	30:10	8-11	.727	0-0	.000	2-2	1.000	2	7	9	6.1	1	1	0	2	0	18	8.4
at Wake Forest	01/14/2020	*	34:33	7-9	.778	0-0	.000	7-12	.583	2	11	13	6.5	2	1	0	0	4	21	9.2
Syracuse	01/18/2020	*	24:17	0-4	.000	0-0	.000	2-2	1.000	2	4	6	6.4	2	5	0	0	0	2	8.8
North Carolina	01/22/2020	*	20:50	1-3	.333	0-0	.000	0-0	.000	1	2	3	6.3	0	0	1	1	0	2	8.4
at Boston College	01/25/2020		18:08	3-4	.750	0-0	.000	1-2	.500	5	4	9	6.4	1	0	2	0	0	7	8.4
at Miami (FL)	01/28/2020	*	27:08	10-13	.769	0-0	.000	4-5	.800	3	5	8	6.5	4	1	1	0	3	24	9.1
Florida St.	02/01/2020	*	29:53	8-10	.800	0-1	.000	2-2	1.000	2	4	6	6.5	3	1	2	0	1	18	9.5
at Georgia Tech	02/04/2020	*	26:18	5-9	.556	0-0	.000	2-4	.500	1	2	3	6.3	1	1	1	0	0	12	9.6
Boston College	02/08/2020	*	37:19	5-11	.455	0-0	.000	0-1	.000	2	2	4	6.2	3	4	1	1	2	10	9.6
Pittsburgh	02/15/2020	*	36:28	3-5	.600	0-1	.000	2-2	1.000	1	2	3	6.1	2	4	2	1	1	8	9.6
Miami (FL)	02/19/2020	*	50:43	10-21	.476	0-0	.000	6-6	1.000	5	5	10	6.2	4	2	1	1	3	26	10.2
at Duke	02/22/2020	*	31:54	7-15	.467	0-1	.000	2-2	1.000	2	7	9	6.3	1	4	3	0	0	16	10.4
Totals		24	698:60	114-187	.610	1-11	.091	52-73	.712	64	107	171	6.3	45	44	20	10	28	281	10.4

CAREER STATS

Ш					Field G	oals	3-Poi	nt	F-Thr	ows		Rebo	unds							Sco	ring
1	SEASON	TEAM	GP-GS	MIN/AVG	FG-FGA	FG%	3FG-FGA	3FG%	FT-FTA	FT%	OFF	DEF	TOT	AVG	PF-FO	AST	то	BLK	STL	PTS	AVG
Γ	2019-20	Hokies	27-24	699/25.9	114-187	.610	1-11	.091	52-73	.712	64	107	171	6.3	45-0	44	20	10	28	281	10.4
Ī	тот	AL	27-24	699/25.9	114-187	.610	1-11	.091	52-73	.712	64	107	171	6.3	45-0	44	20	10	28	281	10.4



- Has played in nine games.
- Logged two minutes at No. 6/6 Duke (2/22).
- At Georgia Tech (2/4), scored his first points with the Hokies with four and pulled down a career-high five rebounds.
- Played a career-high seven minutes and had a rebound and a steal at Wake Forest (1/14).
- Grabbed a career-best two rebounds in a career-high seven minutes of action versus Maryland Eastern Shore (12/29).
- Came in for the first half for two minutes against VMI (12/21).
- Took his first shot of the season versus Gardner-Webb (12/15), a contested layup on the right block.
- Played five minutes off the bench vs. Delaware State (11/20).
- Earned his first block as a Hokie versus Lehigh (11/16).
- Came in off the bench and played five minutes against Coppin State (11/8) in the home opener, grabbing a rebound.
- A grad transfer from Alabama State that played in 66 games with 46 starts.
- Averaged four points and four rebounds per game in 2018-19.
- Scored in double-figures in three games last season, including a double-double (11 points, 13 rebounds) against Birmingham-Southern.
- 2018-19 Preseason All-SWAC second team pick.

CAREER HIGHS

Statistic	Value	
Points	16	at Prairie View 02/24/18
Rebounds	17	at Prairie View 02/24/18
Assists	1	11 times
Steals	2	at Iowa 11/12/17, at South Dakota St. 11/14/17, at Jacksonville St. 11/30/17
Blocks	6	vs Jackson St. 03/01/18
FG Made	7	at Prairie View 02/24/18
FG Attempts	9	at Texas Southern 02/26/18
3FG Attempts	1	at ArkPine Bluff 02/05/18, vs Fort Valley St. 12/29/16
FT Made	6	at Alabama A&M 02/10/18
FT Attempts	12	vs Birmingham-So. 11/14/18

GAME-BY-GAME STATS

				Tot	al	3-Point	ers	Free th	rows	1	Rebo	und	5							
Opponent	Date	GS	MIN	FG-FGA	PCT	3FG-3FGA	PCT	FT-FTA	PCT	OFF	DEF	тот	AVG	PF	Α	T/O	BLK	STL	PTS	AVG
Coppin St.	11/08/2019		04:51	0-0	.000	0-0	.000	0-0	.000	0	1	1	1.0	0	0	0	0	0	0	0.0
Lehigh	11/16/2019		04:29	0-0	.000	0-0	.000	0-0	.000	0	1	1	1.0	0	0	0	1	0	0	0.0
Delaware St.	11/20/2019		04:42	0-0	.000	0-0	.000	0-0	.000	0	0	0	0.7	1	0	0	0	0	0	0.0
Gardner-Webb	12/15/2019		03:32	0-1	.000	0-0	.000	0-0	.000	1	0	1	0.8	0	0	0	0	0	0	0.0
VMI	12/21/2019		01:38	0-0	.000	0-0	.000	0-0	.000	0	0	0	0.6	0	0	0	0	0	0	0.0
UMES	12/29/2019		07:09	0-2	.000	0-0	.000	0-0	.000	1	1	2	0.8	4	0	0	0	0	0	0.0
at Wake Forest	01/14/2020		07:28	0-1	.000	0-0	.000	0-0	.000	0	1	1	0.9	1	0	0	0	1	0	0.0
at Georgia Tech	02/04/2020		07:52	2-2	1.000	0-0	.000	0-1	.000	2	3	5	1.4	2	0	0	0	0	4	0.5
at Duke	02/22/2020		02:24	0-0	.000	0-0	.000	0-0	.000	0	0	0	1.2	0	0	0	0	0	0	0.4
Totals		0	44:05	2-6	.333	0-0	.000	0-1	.000	4	7	11	1.2	8	0	0	1	1	4	0.4

				Field G	oals	3-Poi	int	F-Thre	ows		Rebo	unds							Sco	ring
SEASON	TEAM	GP-GS	MIN/AVG	FG-FGA	FG%	3FG-FGA	3FG%	FT-FTA	FT%	OFF	DEF	TOT	AVG	PF-FO	AST	то	BLK	STL	PTS	AVG
2016-17	ALST	4-0	8/2.0	0-3	.000	0-1	.000	0-0	.000	1	0	1	0.3	1-0	0	1	0	0	0	0.0
2017-18	ALST	31-31	752/24.3	99-154	.643	0-1	.000	40-108	.370	79	133	212	6.8	74-1	8	37	48	18	238	7.7
2018-19	ALST	31-15	525/16.9	53-85	.624	0-0	.000	27-70	.386	46	68	114	3.7	46-0	3	20	19	7	133	4.3
2019-20	Hokies	9-0	44/4.9	2-6	.333	0-0	.000	0-1	.000	4	7	11	1.2	8-0	0	0	1	1	4	0.4
TOTAL FO	R Hokies	9-0	44/4.9	2-6	.333	0-0	.000	0-1	.000	4	7	11	1.2	8-0	0	0	1	1	4	0.4
тот	AL	75-46	1329/17.7	154-248	.621	0-2	.000	67-179	.374	130	208	338	4.5	129-1	11	58	68	26	375	5.0







Game 28 - [RV/RV] Virginia Player Pages



GRANT YATES

Sophomore | 6-8 | 210 F | Gainesville, Va.

High School / Last School Battlefield / Christopher Newport

Major: Business



KEVE ALUMA ((Kev-aye)

Junior | 6-9 | 240 F | Berline, Md.

High School/Last School Stephen Dcatur / Wofford

Major: Human Development

22

AT THE RIM

- Due to NCAA transfer rules, will have to sit out this season.
- Walk-on after transferring from Christopher Newport University.
- At Christopher Newport, he appeared in 19 games as a freshman in the 2018-19 season.
- Scored 17 points and grabbed 11 rebounds on the season.

CAREER HIGHS

GAME-BY-GAME STATS



RYAN **PAYNE**

Junior | 6-8 | 220 F | Mechansville , Va.

High School Hanover

Major: Finance

25

AT THE RIM

- Team manager.
- Three-year letterwinner at Hanover High School under head coach Darren Thornton.
- VHSL 4A first-team all-state.
- Conference 20 Player of the Year.
- Three-time all-academic team.

CAREER HIGHS

GAME-BY-GAME STATS



- Due to NCAA transfer rules, will have to sit out this season.
- Played in 68 games, including starting 34 contests his sophomore season at Wofford.
- Averaged seven points and seven rebounds per game in 2018-19
- Racked up the second-most rebounds on the team with 239.
- Scored in double figures eight times and recorded two double-doubles
- Had a knack on the offensive glass, ranking fifth in the SoCon with 2.8 offensive rebounds per game in league action.
- In his free time, he enjoys playing soccer.

CAREER HIGHS

Points	14	vs Mars Hill 11/23/18, vs The Citadel 01/03/19
Rebounds	12	vs Samford 01/24/19
Assists	4	at Oklahoma 11/18/18
Steals	3	vs Samford 01/24/19
Blocks	3	at Furman 02/23/19, at ETSU 02/07/19, vs VMI 03/09/19
FG Made	6	vs Chattanooga 01/26/19, vs Samford 01/24/19
FG Attempts	9	vs Samford 01/24/19
3FG Attempts	1	at High Point 11/10/18
FT Made	6	vs Mars Hill 11/23/18, at Mercer 01/31/19, vs Seton Hall 03/21/19
FT Attempts	9	at Mercer 01/31/19

CAREER STATS

			1369/20.1					78-136		_	_	_	_		_	_	_	_	_	
TOTAL FOR	Hokies	0-0	0/0.0	0-0	.000	0-0	.000	0-0	.000	0	0	0	0.0	0-0	0	0	0	0	0	0.0
2018-19	WOF	35-34	930/26.6	94-141	.667	0-1	.000	54-94	.574	92	147	239	6.8	81-3	34	36	31	23	242	6.9
2017-18	WOF	33-2	439/13.3	30-53	.566	0-0	.000	24-42	.571	45	68	113	3.4	63-2	18	20	13	6	84	2.5

Single Game Highs

NCAA Rankings Game 28 - [RV/RV] Virginia

NCAA STATS

	National	Conference			Conference	
Statistic	Rank	Rank	Value National Leader	Value	Leader	Value
3-pt Field Goal Attempts (350 ranked)	29	2	745 North Florida	936	Notre Dame	767
Assist Turnover Ratio (350 ranked)	4	2	1.55 Notre Dame	1.75	Notre Dame	1.75
Assists Per Game (350 ranked)	37	3	15.0 Belmont	18.8	Notre Dame	16.9
Blocked Shots Per Game (350 ranked)	188	11	3.0 FIU	6.6	Duke	6.0
Defensive Rebounds per Game (350 ranked)	80	6	27.04 New Hampshire	30.27	North Carolina	28.67
Fewest Fouls (349 ranked)	19	4	399 Notre Dame	334	Notre Dame	334
Fewest Turnovers (350 ranked)	2	2	262 Notre Dame	261	Notre Dame	261
Field-Goal Percentage (350 ranked)	243	10	42.5 Dayton	52.1	Duke	47.7
Field-Goal Percentage Defense (350 ranked)	99	8	41.5 Memphis	36.6	Virginia	37.2
Free Throw Attempts (350 ranked)	334	14	388 Arkansas St.	751	Wake Forest	606
Free Throws Made (350 ranked)	328	14	275 Arkansas St.	530	Wake Forest	451
Free-Throw Percentage (350 ranked)	171	9	70.9 Northeastern	79.8	Florida St.	75.9
Offensive Rebounds Per Game (350 ranked)	309	15	8.00 West Virginia	15.11	North Carolina	13.89
Personal Fouls Per Game (350 ranked)	17	4	14.8 Notre Dame	12.4	Notre Dame	12.4
Rebound Margin (350 ranked)	263	13	-1.8 Houston	9.7	North Carolina	8.0
Scoring Defense (350 ranked)	107	7	66.8 Virginia	52.7	Virginia	52.7
Scoring Margin (350 ranked)	131	8	3.8 Gonzaga	20.0	Duke	16.0
Scoring Offense (350 ranked)	194	9	70.6 Gonzaga	87.6	Duke	82.6
Steals Per Game (350 ranked)	222	10	5.9 SFA	10.5	Florida St.	9.0
Three Pt FG Defense (350 ranked)	124	8	32.1 Arkansas	25.5	Virginia	29.2
Three-Point Field Goals Per Game (350 ranked)	16	2	9.8 North Florida	11.9	Notre Dame	9.9
Three-Point Field-Goal Percentage (350 ranked)	73	4	35.4 BYU	42.2	Louisville	38.3
Total 3-point FGM (350 ranked)	21	2	264 North Florida	357	Notre Dame	266
Total Assists (350 ranked)	66	3	406 Belmont	545	Notre Dame	457
Total Blocks (350 ranked)	200	11	81 FIU	179	Duke	161
Total Rebounds (350 ranked)	227	11	946 Wright St.	1,200	North Carolina	1,149
Total Rebounds Per Game (350 ranked)	197	10	35.04 Buffalo	42.74	North Carolina	42.56
Total Steals (350 ranked)	239	10	159 Nicholls St.	284	Florida St.	242
Turnover Margin (345 ranked)	49	4	2.3 UNC Greensboro	7.0	Pittsburgh	3.6
Turnovers Forced (350 ranked)	282	11	11.96 SFA	21.93	Florida St.	16.93
Turnovers Per Game (350 ranked)	3	2	9.7 Notre Dame	9.7	Notre Dame	9.7
Won-Lost Percentage (350 ranked)	138	7	55.6 San Diego St.	96.3	Duke	85.2
					Florida St.	85.2

Statistic	Player	National Rank	Conference Rank	Value	National Leader	Value	Conference Leader	Value
3-pt Field Goal Attempts (241 ranked)	Landers Nolley II	66	2	191	Antoine Davis, Detroit Mercy	288	Buddy Boeheim, Syracuse	228
Assist Turnover Ratio (250 ranked)	Wabissa Bede	4	1	3.37	Connor McCaffery, Iowa	4.25	Wabissa Bede, Virginia Tech	3.37
Assists Per Game (250 ranked)	Wabissa Bede	25	4	5.7	Javon Levi, UTRGV	8.1	Markell Johnson, NC State	6.4
Blocked Shots Per Game (250 ranked)					Osasumwen Osaghae, FIU	3.89	Manny Bates, NC State	2.92
Defensive Rebounds per Game (250 ranked)	Landers Nolley II	148	10	5.30	John Mooney, Notre Dame	9.04	John Mooney, Notre Dame	9.04
Double Doubles (207 ranked)					Nathan Knight, William & Mary John Mooney, Notre Dame	22 22	John Mooney, Notre Dame	22
Field-Goal Percentage (250 ranked)					Udoka Azubuike, Kansas	74.0	Vernon Carey, Duke	58.2
Free Throw Attempts (247 ranked)					Mason Jones, Arkansas	226	Vernon Carey, Duke	189
Free Throws Made (239 ranked)					Mason Jones, Arkansas	186	Vernon Carey, Duke	122
Free-Throw Percentage (249 ranked)	Landers Nolley II	216	9	78.1	Terrell Gomez, CSUN	94.1	Joseph Girard III, Syracuse	90.6
Minutes Per Game (250 ranked)					George Tinsley, Binghamton	38:19	Kihei Clark, Virginia	37:13
Offensive Rebounds Per Game (247 ranked)	Tyrece Radford	166	11	2.37	Cletrell Pope, Bethune-Cookman	4.58	John Mooney, Notre Dame	3.65
Points Per Game (250 ranked)	Landers Nolley II	133	4	16.7	Markus Howard, Marquette	27.1	Elijah Hughes, Syracuse	18.6
Rebounds Per Game (250 ranked)					Kevin Marfo, Quinnipiac	13.2	John Mooney, Notre Dame	12.7
Steals Per Game (249 ranked)					Jacob Gilyard, Richmond	3.15	Steffon Mitchell, Boston College	2.33
Three-Point Field Goals Per Game (250 ranked)	Landers Nolley II	130	6	2.33	Markus Howard, Marquette	4.00	Buddy Boeheim, Syracuse	3.26
Three-Point Field-Goal Percentage (88 ranked)					Stefan Gonzalez, UC Davis	48.4	T.J. Gibbs, Notre Dame	43.9
Total 3-point FGM (246 ranked)	Landers Nolley II Jalen Cone	123 246	5 10		Dru Kuxhausen, McNeese	106	Buddy Boeheim, Syracuse	88
Total Assists (248 ranked)	Wabissa Bede	25	4	155	Colbey Ross, Pepperdine	209	Markell Johnson, NC State	166
Total Blocks (233 ranked)					Osasumwen Osaghae, FIU	105	Manny Bates, NC State	73
Total Field Goal Attempts (250 ranked)	Landers Nolley II	38	1	411	Jhivvan Jackson, UTSA	587	Landers Nolley II, Virginia Tech	411
Total Field Goals Made (243 ranked)	Landers Nolley II	150	6	157	Terry Taylor, Austin Peay	251	Vernon Carey, Duke	177
Total Minutes (250 ranked)					Jordan Ford, Saint Mary's (CA)	1088:44	Elijah Hughes, Syracuse	999:19
Total Points (250 ranked)	Landers Nolley II	138	4	452	Jhivvan Jackson, UTSA	727	Jordan Nwora, Louisville	509
Total Rebounds (243 ranked)					Kevin Marfo, Quinnipiac	343	John Mooney, Notre Dame	330
Total Steals (226 ranked)					Jacob Gilyard, Richmond	85	Steffon Mitchell, Boston College	63
Triple Doubles (2 ranked)					Kameron Langley, N.C. A&T	2	Markell Johnson, NC State	1



LAST FOUR BOX SCORES



Official Basketball Box Score - Final Boston College at Virginia Tech 02/08/20 Cassell Collseum, Blacksburg, VA 2019-20 Men's Basketball Game Time: 5:00 PM Game Duration: 2:07

Attendance: 9,27

				FG	3P	FT	Re	bou	nds	Fo	uls					Blo	cks			Shootir	ng By Pe	riod
NO.	Name		Min	M-A	M-A	M-A	OR	DR	тот	PF	FD	IP	AS	10	SI	BS	BA	+/-	1 st	FG%	12-27	44.49
1	Jairus Hamilton	F	33:44	3-9	1-5	4-6	0	5	5	5	5	11	3	0	0	1	1	1		3PT%	5-13	38.59
41	Steffon Mitchell	F	43:24	5-10	2-4	9-11	4	11	15	1	7	21	6	0	1	2	1	10	- 1	FT%	4-6	66.79
3	Jared Hamilton	G	11:05	0-1	0-1	0-0	0	0	0	0	0	0	1	2	0	0	0	-9	2 nd	FG%	10-22	45.59
5	Jay Heath	G	41:27	6-10	3-7	3-4	0	4	4	2	4	18	4	2	1	0	0	7		3PT%	6-15	40.09
11	Derryck Thornton	G	45:00	2-12	2-6	4-5	0	0	0	1	4	10	2	6	0	0	0	4	- 1	FT%	7-10	709
21	Nik Popovic		17:16	4-6	1-2	0-0	0	4	4	0	1	9	1	2	1	2	0	-7	:OT	FG%	1-4	25.09
2	Julian Rishwain		04:59	0-1	0-1	0-0	0	1	1	0	0	0	0	0	0	0	0	3		3PT%	0-1	0.09
13	Luka Kraljevic		07:02	0-0	0-0	0-0	0	0	0	5	0	0	0	1	0	0	0	1	- 1	FT%	9-10	909
14	Kamari Williams		21:03	3-4	2-3	0-0	1	0	1	0	0	8	0	0	0	1	0	10	GM	FG%	23-53	43.49
Tear	n					•	1	1	2			0		0					:	3PT%	11-29	37.99
Tota	ils			23-53	11-29	20-26	6	26	32	14	21	77	17	13	3	6	2	4	- 1	FT%	20-26	76.99

												Т	echi	nical	Fou	ls::N	ONE	De	ad Ball Re	ebounds: 3
Virgi	nia Tech - 73	Re	cord: 14	-10 (5-	8)															
			FG	3P	FT	Re	bou	ınds	Fo	uls	TD	40	то	ет	Blo	cks	+/-	Sho	oting By	Period
NO.	Name	Min	M-A	M-A	M-A	OR	DR	TOT	PF	FD	110	AS	10	31	BS	BA	+/-	1 st FG9	6 16-30	53.39
2	Landers Nolley II	36:26	12-22	3-7	2-4	3	8	11	2	3	29	1	2	0	1	2	4	3PT	% 4-11	36.4
14	P.J. Horne F	32:38	1-2	0-1	2-3	1	3	4	4	4	4	0	1	0	0	0	1	FT%	2-4	50
3	Wabissa Bede G	32:35	2-6	1-3	0-0	0	2	2	2	1	5	3	2	1	0	0	-6	2 nd FG9	6 11-30	36.7
4	Nahiem Alleyne G	37:12	5-16	3-10	3-3	0	5	5	5	2	16	2	0	0	0	2	3	3РТ	% 2-10	20.0
23	Tyrece Radford G	37:19	5-11	0-0	0-1	2	2	4	3	1	10	4	1	2	1	1	-15	FT%	4-4	100
0	Hunter Cattoor	15:04	0-3	0-3	0-0	0	1	1	1	0	0	1	1	2	0	0	2	:OT FG9	6 2-6	33.3
1	Isaiah Wilkins	12:10	1-1	1-1	0-0	1	0	1	1	0	3	0	1	0	0	0	-6	3PT	% 2-5	40.0
15	Jalen Cone	15:23	3-4	0-1	0-0	1	0	1	1	2	6	0	0	0	0	0	-1	FT%	1-3	33.3
21	John Ojiako	06:13	0-1	0-0	0-0	0	1	1	2	1	0	0	1	0	0	1	-2	GM FG9	29-66	3 43.9
Tear	n					0	3	3			0		1					3PT	% 8-26	30.8
Tota	ils		29-66	8-26	7-11	8	25	33	21	14	73	11	10	5	2	6	-4	FT%	7-11	63.69

	Eagles	Hokies	P
Biggest lead	6 (2 nd 11:45)	12 (1 st 13:00)	F
Best Scoring Run	12(2 nd 11:45)	13(1 st 13:00)	P
Lead Changes	9	9	s
Times Tied		3	F
Time with Lead	12:41	28:00	В

its from	Eagles	Hokies	Period	by I	Perio	d Sc	oring
overs	13	18		1st	2nd	OT1	TOT
t	22	34	Eagles	22	22		77
ond Chance	7	4	Eagles	33	33		//
Breaks	15	15	Hokies	20	20	7	73
ch	17	9	HORIES	30	20	′	/3



Pitt at Virginia Tech
02/15/20 Cassell Coliseum, Blacksburg, VA

Game Time: 11:00 P Game Duration: 1: Attendance: 9.2

Officials: Brian Dorsey, Pat Driscoll, Ray Styons

Pitt -	57		Re	cord: 15	-11 (6	9)																
				FG	3P	FT	Re	bou	ınds	Fo	uls	ΤP	•	то	СТ	Blo	cks			Shootii	ng By Pe	riod
NO.	Name		Min	M-A	M-A	M-A	OR	DR	TOT	PF	FD	IP	AS	10	31	BS	BA	+/-	1 st	FG%	7-26	26.9%
11	Justin Champagnie	F	37:41	5-14	1-9	1-4	2	7	9	2	2	12	0	1	0	1	0	-7		3PT%	3-9	33.3%
21	Terrell Brown	C	20:38	2-6	0-0	0-0	0	2	2	1	0	4	0	1	0	2	0	1		FT%	6-12	50%
1	Xavier Johnson	G	26:49	3-7	1-2	4-6	1	3	4	5	5	11	1	1	0	0	1	-4	2 nd	FG%	14-34	41.2%
2	Trey McGowens	G	36:51	2-6	2-3	2-2	0	7	7	1	3	8	7	3	0	0	1	-13		3PT%	2-12	16.7%
5	Au'Diese Toney	G	38:26	4-13	1-4	3-6	3	2	5	1	3	12	2	2	4	0	0	-5		FT%	4-6	66.7%
12	Abdoul Karim Coulibaly		19:22	5-10	0-0	0-0	4	1	5	2	0	10	0	0	0	0	2	-11	GM	FG%	21-60	35.0%
24	Ryan Murphy		08:55	0-2	0-1	0-0	0	0	0	0	0	0	1	1	1	1	0	-8		3PT%	5-21	23.8%
4	Gerald Drumgoole Jr.		11:18	0-2	0-2	0-0	0	0	0	0	0	0	0	0	0	0	0	-3		FT%	10-18	55.6%
Tear	n				•		2	3	5			0		0						Dead	Ball Rebo	unds: 5, 0
Tota	ls			21-60	5-21	10-18	12	25	37	12	13	57	11	9	5	4	4	-10				

				FG	3P	FT	Re	bou	nds	Fo	uls	TP	AS	то	от	Blo	cks	+/
NO.	Name		Min	M-A	M-A	M-A	OR	DR	TOT	PF	FD	IP	AS	10	51	BS	BA	+/
2	Landers Nolley II	F	31:33	3-15	0-6	1-2	0	12	12	1	3	7	6	1	2	1	0	10
14	P.J. Horne	F	25:52	6-9	4-6	2-2	0	1	1	2	1	18	1	0	0	1	0	10
3	Wabissa Bede	G	21:05	1-3	0-2	0-0	1	2	3	3	0	2	3	0	0	0	0	4
4	Nahiem Alleyne	G	29:43	3-6	1-4	0-0	0	1	1	2	2	7	4	3	0	0	0	8
23	Tyrece Radford	G	36:28	3-5	0-1	2-2	1	2	3	2	2	8	4	2	1	1	1	1
21	John Ojiako		14:08	2-3	0-0	0-0	3	6	9	1	2	4	0	1	1	1	0	C
0	Hunter Cattoor		13:49	2-7	2-6	0-0	0	1	1	2	1	6	0	1	0	0	2	1
15	Jalen Cone		18:55	4-6	4-5	0-0	0	1	1	0	1	12	1	1	1	0	0	6
1	Isaiah Wilkins		08:27	1-3	1-2	0-0	0	2	2	0	0	3	2	0	1	0	1	C
Tean	n						1	1	2			0		1				
Tota	ls			25-57	12-32	5-6	6	29	35	13	12	67	21	10	6	4	4	1

+/-	Shooti	ng By Pe	eriod
+/-	1 st FG%	13-31	41.9%
10	3PT%	5-18	27.8%
10	FT%	1-2	50%
4	2 nd FG%	12-26	46.2%
8	3PT%	7-14	50.0%
11	FT%	4-4	100%
0	GM FG%	25-57	43.9%
1	3PT%	12-32	37.5%
6	FT%	5-6	83.3%
0	Dead	Ball Rebo	unds: 2, 1

Technical Fouls::NONE

	Pitt	Hokies	Points from	Ditt	Hokies		_		
Biggest lead	0 (48) 40 45)	19 (2 nd 16:28)			HUKIUS	Period by	y Per	lod S	coring
Diggest lead	3 (1 19:45)	19 (2 16:28)	Turnovers	6	9		1st	2nd	TOT
Best Scoring Run	9(2 nd 10:12)	10(2 nd 16:28)	Paint	30	16				
Lead Changes		3	Second Chance	6	5	Pitt	23	34	57
Times Tied		3	Fast Breaks	9	6	Hokies	32	35	67
Time with Lead	04:21	32:54	Bench	10	25	nokies	32	33	67



Official Basketball Box Score - Final **Miami at Virginia Tech** 02/20/20 Cassell Colseum, Blacksburg, VA 2019-20 Men's Basketball Game Time: 2:00 AM Game Duration: 2:39 Attendance: 8.428

Officials: James Breeding, Earl Watson, Keith Kimble

	M-A 5-10 5-10	M-A 1-3	M-A 1-2			тот	PF	ED	TP	AS					+/-			
		1-3	1.2	4				FD					BS	BA		1st FG%	14-31	45.2%
14 Rodney Miller C 34:58	E 10			4	14	18	3	3	12	1	2	0	2	2	20	3PT%	3-9	33.3%
	3-10	0-1	0-0	2	3	5	2	1	10	0	0	0	2	1	9	FT%	10-10	100%
0 Chris Lykes G 35:18	8-16	3-7	4-4	1	2	3	4	5	23	4	2	2	0	1	6	2 nd FG%	11-27	40.7%
1 DJ Vasiljevic G 43:34	1-9	0-6	4-4	1	4	5	0	1	6	1	0	0	0	1	18	3PT%	3-12	25.0%
2 Isaiah Wong G 42:12	6-16	1-4	14-14	3	9	12	2	8	27	1	5	0	1	2	11	FT%	11-11	100%
5 Harlond Beverly 08:57	0-0	0-0	0-0	0	1	1	0	0	0	2	0	0	0	0	-9	:OT FG%	8-21	38.1%
23 Kameron McGusty 43:58	7-14	1-5	6-8	0	4	4	1	5	21	1	4	0	1	1	4	3PT%	1-7	14.3%
11 Anthony Walker 03:06	0-0	0-0	0-0	0	1	1	2	0	0	0	0	0	0	0	-6	FT%	8-11	72.7%
21 Sam Waardenburg 16:06	1-4	1-2	0-0	0	1	1	5	0	3	0	0	0	2	0	-18	GM FG%	33-79	41.8%
eam				4	1	5			0		0					3PT%	7-28	25.0%
otals	33-79	7-28	29-32	15	40	55	19	23	102	10	13	2	8	8	7	FT%	29-32	90.6%

Technical Fouls: Waardenburg 1810:									¹ 0:50	Dead	ball nebc	ounds: 1,								
/irgir	nia Tech - 95	Re	cord: 15	5-11 (6-	9)															
			FG	3P	FT	Re	bou	nds	Fo	uls	TD	۸.	то	ст	Blo	cks	+/-	Shooti	ng By Pe	eriod
NO.	Name	Min	M-A	M-A	M-A	OR	DR	TOT	PF	FD	11-	AS	10	31	BS	BA	+/-	1 st FG%	10-27	37.0%
2	Landers Nolley II F	38:48	4-21	1-8	9-10	2	9	11	4	7	18	1	2	0	1	2	-11	3PT%	4-10	40.0%
14	P.J. Horne F	29:36	1-4	0-3	0-0	0	4	4	5	0	2	0	1	0	0	0	-19	FT%	8-11	72.7%
3	Wabissa Bede G	48:00	3-9	1-4	1-3	0	5	5	1	2	8	6	1	2	1	0	-14	2 nd FG%	13-36	36.1%
4	Nahiem Alleyne G	29:03	4-8	1-3	0-0	0	3	3	1	0	9	0	0	1	0	0	-9	3PT%	3-10	30.0%
23	Tyrece Radford G	50:43	10-21	0-0	6-6	5	5	10	4	6	26	2	1	3	1	4	-10	FT%	16-17	94.1%
15	Jalen Cone	35:51	5-14	4-9	6-7	0	0	0	2	2	20	2	1	0	0	0	6	:OT FG%	8-23	34.8%
21	John Ojiako	23:28	2-4	0-0	2-2	2	4	6	4	1	6	0	1	0	5	0	17	3PT%	2-10	20.0%
0	Hunter Cattoor	11:33	2-5	2-3	0-0	0	1	1	0	0	6	0	1	0	0	2	5	FT%	0-0	0%
1	Isaiah Wilkins	07:58	0-0	0-0	0-0	0	0	0	2	0	0	0	0	0	0	0	0	GM FG%	31-86	36.0%
Tear	n					4	1	5			0		0					3PT%	9-30	30.0%
Tota	ls		31-86	9-30	24-28	13	32	45	24	18	95	11	8	6	8	8	-7	FT%	24-28	85.7%
			•								Tec	hnic	al Fo	ule	Cna	ch 1	st ₁ .25	Dead	Ball Rebo	ounds: 5, 1

						Techni	cal	Foul	s:Coa	ach 1	st _{1:25}	i
	Canes	Hokies	Points from	Canes	Hokies	Pe	rior	hv	Perio	d Sc	orina	
Biggest lead	12 (1 st 1:04)	7 (2 nd 4:35)	Turnovers	11	12				OT1			
Best Scoring Run	9(1st 7:04)	11(2 nd 7:42)	Paint	36	38				-			
Lead Changes		8	Second Chance	19	17	Canes	41	36	/	6	12	102
Times Tied	1	10	Fast Breaks	6	15	Hokies	ŝ	AE.	7	6	_	95
Time with Lead	35:08	11:48	Bench	24	32	nokies	32	45	_ ′		3	90



Official Basketball Box Score - Final Virginia Tech at Duke 02/22/20 Cameron Indoor Stadium, Durham Virginia Tech at No. 6 Duke

Officiale: Ron Groover Mark Schour Tommy Marrisee

+/-	Shoo	ting By Pe	eriod
+/-	1st FG%	9-31	29.0%
-16	3PT%	3-10	30.0%
-9	FT%	4-4	100%
-26	2 nd FG%	16-36	44.4%
-22	3PT%	5-14	35.7%
-18	FT%	2-3	66.7%
0	GM FG%	25-67	37.3%
-8	3PT%	8-24	33.3%
-6	FT%	6-7	85.7%
-12	Dea	d Ball Rebo	ounds: 0, 0
0			

Ouke	- 88		Re	cord: 23	3-4 (13-3)												
				FG	3P	FT	Re	bou	nds	Fo	uls	тп	AS	то	ет	Blo	cks	+
NO.	Name		Min	M-A	M-A	M-A	OR	DR	тот	PF	FD	IP	AS	10	31	BS	ВА	+
0	Wendell Moore	F	26:21	0-5	0-2	3-4	0	4	4	0	2	3	3	1	1	1	0	1
1	Vernon Carey	С	22:30	4-8	1-2	7-9	1	8	9	0	7	16	0	2	0	1	1	1
2	Cassius Stanley	G	27:04	7-12	5-7	2-2	3	4	7	2	1	21	0	0	0	2	1	2
3	Tre Jones	G	29:27	4-12	2-4	4-4	1	2	3	1	3	14	4	2	0	1	0	1
14	Jordan Goldwire	G	27:17	3-6	0-2	1-2	2	4	6	2	2	7	4	0	1	0	0	1
12	Javin DeLaurier		14:20	0-1	0-0	0-0	1	1	2	2	0	0	0	1	0	1	1	١.
21	Matthew Hurt		23:41	4-7	2-4	6-10	3	7	10	1	6	16	1	2	1	2	0	2
15	Alex O'Connell		16:28	2-5	0-2	0-0	0	3	3	3	0	4	1	1	1	0	0	!
13	Joey Baker		05:08	0-2	0-1	0-0	0	0	0	0	0	0	1	0	0	0	0	-
41	Jack White		03:18	1-1	0-0	0-0	0	0	0	1	0	2	0	0	0	0	0	-
50	Justin Robinson		03:10	2-3	1-2	0-0	0	0	0	1	0	5	0	0	0	1	0	
51	Mike Buckmire		01:16	0-0	0-0	0-0	0	0	0	0	0	0	0	0	0	0	0	:
Tear	m						3	2	5			0		0				
Tota	ıls			27-62	11-26	23-31	14	35	49	13	21	88	14	9	4	9	3	2

1	Shooti	ng By Pe	eriod
1	1st FG%	18-37	48.6%
1	3PT%	8-15	53.3%
l	FT%	7-9	77.8%
l	2 nd FG%	9-25	36.0%
ı	3PT%	3-11	27.3%
ı	FT%	16-22	72.7%
ı	GM FG%	27-62	43.5%
ı	3PT%	11-26	42.3%
ı	FT%	23-31	74.2%
ı	Dead	Ball Rebo	unds: 3, 3

	VT	DUKE	n		D.111/E				
Biggest lead	0 (48) 00 00)	00 (ond 44 50)	Points from	VT	DUKE	Period b	y Pe	riod S	coring
		30 (2 nd 11:56)	Turnovers	7	11		1st	2nd	TOT
Best Scoring Run	6(2 nd 8:11)	7(1st 7:30)	Paint	26	30				
Lead Changes		0	Second Chance	7	10	VT	25	39	64
Times Tied		0	Fast Breaks	15	17	DUKE	51	37	88
Time with Lead	00:00	39:39	Bench	33	27	DUKE	51	3/	88



Season Stats Game 28 - [RV/RV] Virginia

COMBINED SEASON STATS

Game Records

Record	Overall	Home	Away	Neutral
ALL GAMES	15-12	11-5	3-5	1-2
CONFERENCE	6-10	3-5	3-5	0-0
NON-CONFERENCE	9-2	8-0	0-0	1-2

Score by Periods

Team	1st	2nd	ОТ	тот
Virginia Tech	872	991	44	1907
Opponents	863	888	53	1804

Team Box Score

NI.	Player				Total	ı	3-Poi	nt	F-Thre	ow		Rebo	unds	i								
NO.	Player	GP-GS	MIN	AVG	FG-FGA	FG%	3FG-FGA	3FG%	FT-FTA	FT%	OFF	DEF	TOT	AVG	PF	DQ	Α	то	BLK	STL	PTS	AVG
2	NOLLEY II, Landers	27-26	832:37	30.8	157-411	.382	63-191	.330	75-96	.781	22	143	165	6.1	54	1	67	73	9	20	452	16.7
23	RADFORD, Tyrece	27-24	698:60	25.9	114-187	.610	1-11	.091	52-73	.712	64	107	171	6.3	45	0	44	20	10	28	281	10.4
4	ALLEYNE, Nahiem	27-22	725:05	26.9	84-211	.398	43-114	.377	42-57	.737	6	60	66	2.4	41	1	41	20	5	9	253	9.4
15	CONE, Jalen	27-3	472:43	17.5	67-153	.438	53-104	.510	28-31	.903	3	28	31	1.1	40	0	17	25	1	3	215	8.0
14	HORNE, P.J.	27-27	754:46	28.0	74-162	.457	31-93	.333	12-20	.600	20	95	115	4.3	57	1	11	27	18	16	191	7.1
0	CATTOOR, Hunter	26-3	526:58	20.3	54-133	.406	39-101	.386	13-20	.650	4	55	59	2.3	35	0	33	14	4	23	160	6.2
3	BEDE, Wabissa	27-27	817:32	30.3	56-157	.357	13-57	.228	22-44	.500	10	94	104	3.9	53	1	155	46	11	30	147	5.4
1	WILKINS, Isaiah	27-3	387:40	14.4	44-127	.346	21-71	.296	16-22	.727	21	54	75	2.8	26	1	37	12	2	22	125	4.6
21	OJIAKO, John	26-0	281:06	10.8	31-57	.544	0-0	.000	15-24	.625	28	43	71	2.7	40	2	1	11	20	6	77	3.0
11	PALMER, Brendan	2-0	08:28	4.2	1-4	.250	0-3	.000	0-0	.000	1	3	4	2.0	0	0	0	1	0	1	2	1.0
24	JOHNSON, Branden	9-0	44:05	4.9	2-6	.333	0-0	.000	0-1	.000	4	7	11	1.2	8	0	0	0	1	1	4	0.4
Tea	am										33	41	74					13				
Tot	tal	27	5550		684-1608	.425	264-745	.354	275-388	.709	216	730	946	35.0	399	7	406	262	81	159	1907	70.6
Op	ponents	27	5550		655-1579	.415	216-673	.321	278-410	.678	242	753	995	36.9	394	9	346	323	91	109	1804	66.8

Team Statistics

	HOKIES	OPF
Scoring	1907	1804
Points per game	70.6	66.8
Scoring margin	+3.8	-
Field goals-att	684-1608	655-1579
Field goal pct	.425	.415
3 point fg-att	264-745	216-673
3-point FG pct	.354	.321
3-pt FG made per game	9.8	8.0
Free throws-att	275-388	278-410
Free throw pct	.709	.678
F-Throws made per game	10.2	10.3
Rebounds	946	995
Rebounds per game	35.0	36.9
Rebounding margin	-1.8	-
Assists	406	346
Assists per game	15.0	12.8
Turnovers	262	323
Turnovers per game	9.7	12.0
Turnover margin	+2.3	-
Assist/turnover ratio	1.5	1.1
Steals	159	109
Steals per game	5.9	4.0
Blocks	81	91
Blocks per game	3.0	3.4
Winning streak	0	-
Home win streak	0	-
Attendance	141571	69725
Home games-Avg/Game	16-8848	8-8716
Neutral site-Avg/Game	-	3-2400

Team Results

Date	Opponent		Score	Att.
11/05/2019	at Clemson	W	67-60	7500
11/08/2019	Coppin St.	W	74-42	9275
11/13/2019	USC Upstate	w	80-57	8536
11/16/2019	Lehigh	W	79-53	9275
11/20/2019	Delaware St.	w	100-64	8421
11/25/2019	vs Michigan St.	W	71-66	2400
11/26/2019	vs Dayton	L	62-89	2400
11/27/2019	vs BYU	L	77-90	2400
12/06/2019	Duke	L	63-77	9275
12/11/2019	Chattanooga	W	63-58	8348
12/15/2019	Gardner-Webb	w	73-46	9275
12/21/2019	VMI	W	64-55	7446
12/29/2019	UMES	w	92-37	7642
01/04/2020	at Virginia	L	39-65	14629
01/07/2020	at Syracuse	w	67-63	16504
01/11/2020	NC State	W	72-58	9275
01/14/2020	at Wake Forest	W	80-70	4873
01/18/2020	Syracuse	L	69-71	9275
01/22/2020	North Carolina	Wot2	79-77	9275
01/25/2020	at Boston College	L	56-61	6981
01/28/2020	at Miami (FL)	L	61-71	5197
02/01/2020	Florida St.	L	63-74	9275
02/04/2020	at Georgia Tech	L	57-76	4727
02/08/2020	Boston College	Lot	73-77	9275
02/15/2020	Pittsburgh	W	67-57	9275
02/19/2020	Miami (FL)	Lot3	95-102	8428
02/22/2020	at Duke	L	64-88	9314



CONFERENCE SEASON STATS

Game Records

Record	Overall	Home	Away	Neutral
ALL GAMES	6-10	3-5	3-5	0-0
CONFERENCE	6-10	3-5	3-5	0-0
NON-CONFERENCE	0-0	0-0	0-0	0-0

Score by Periods

Team	1st	2nd	ОТ	тот
Virginia Tech	480	548	44	1072
Opponents	564	530	53	1147

Team Box Score

No	Player				Tota	ıl	3-Point		F-Throw		Rebounds											
NO.	riayei	GP-GS	MIN	AVG	FG-FGA	FG%	3FG-FGA	3FG%	FT-FTA	FT%	OFF	DEF	TOT	AVG	PF	DQ	Α	то	BLK	STL	PTS	AVG
2	NOLLEY II, Landers	16-15	522:25	32.7	93-259	.359	30-116	.259	47-61	.770	17	85	102	6.4	41	1	38	48	5	10	263	16.4
23	RADFORD, Tyrece	16-14	455:55	28.5	78-128	.609	0-3	.000	39-52	.750	34	72	106	6.6	30	0	26	16	6	16	195	12.2
15	CONE, Jalen	16-3	319:33	20.0	43-101	.426	35-71	.493	20-22	.909	2	16	18	1.1	22	0	10	13	1	2	141	8.8
4	ALLEYNE, Nahiem	16-11	411:35	25.7	46-119	.387	26-68	.382	20-28	.714	4	34	38	2.4	34	1	22	11	1	6	138	8.6
14	HORNE, P.J.	16-16	480:16	30.0	37-99	.374	16-61	.262	12-19	.632	5	63	68	4.3	38	1	5	14	12	8	102	6.4
3	BEDE, Wabissa	16-16	508:25	31.8	31-85	.365	7-30	.233	12-25	.480	6	55	61	3.8	37	1	83	31	7	18	81	5.1
1	WILKINS, Isaiah	16-2	208:29	13.0	22-71	.310	10-39	.256	7-11	.636	14	24	38	2.4	16	1	18	8	0	15	61	3.8
0	CATTOOR, Hunter	16-3	291:08	18.2	19-65	.292	14-49	.286	8-8	1.000	1	26	27	1.7	20	0	16	10	1	12	60	3.8
21	OJIAKO, John	15-0	134:30	9.0	12-22	.545	0-0	.000	3-5	.600	11	23	34	2.3	24	2	0	6	10	2	27	1.8
24	JOHNSON, Branden	3-0	17:44	5.9	2-3	.667	0-0	.000	0-1	.000	2	4	6	2.0	3	0	0	0	0	1	4	1.3
Tea	m										21	28	49					9				
Tot	al	16	3350		383-952	.402	138-437	.316	168-232	.724	117	430	547	34.2	265	7	218	166	43	90	1072	67.0
Op	ponents	16	3350		410-949	.432	119-368	.323	208-299	.696	137	476	613	38.3	234	7	199	169	64	71	1147	71.7

Team Statistics

	HOKIES	OPF
Scoring	1072	1147
Points per game	67.0	71.7
Scoring margin	-4.7	-
Field goals-att	383-952	410-949
Field goal pct	.402	.432
3 point fg-att	138-437	119-368
3-point FG pct	.316	.323
3-pt FG made per game	8.6	7.4
Free throws-att	168-232	208-299
Free throw pct	.724	.696
F-Throws made per game	10.5	13.0
Rebounds	547	613
Rebounds per game	34.2	38.3
Rebounding margin	-4.1	-
Assists	218	199
Assists per game	13.6	12.4
Turnovers	166	169
Turnovers per game	10.4	10.6
Turnover margin	+0.2	-
Assist/turnover ratio	1.3	1.2
Steals	90	71
Steals per game	5.6	4.4
Blocks	43	64
Blocks per game	2.7	4.0
Winning streak	0	-
Home win streak	0	-
Attendance	73353	69725
Home games-Avg/Game	8-9169	8-8716
Neutral site-Avg/Game	-	0-0

Team Results

ream Results												
Date	Opponent		Score	Att.								
11/05/2019	at Clemson	W	67-60	7500								
12/06/2019	Duke	L	63-77	9275								
01/04/2020	at Virginia	L	39-65	14629								
01/07/2020	at Syracuse	w	67-63	16504								
01/11/2020	NC State	w	72-58	9275								
01/14/2020	at Wake Forest	w	80-70	4873								
01/18/2020	Syracuse	L	69-71	9275								
01/22/2020	North Carolina	Wot2	79-77	9275								
01/25/2020	at Boston College	L	56-61	6981								
01/28/2020	at Miami (FL)	L	61-71	5197								
02/01/2020	Florida St.	L	63-74	9275								
02/04/2020	at Georgia Tech	L	57-76	4727								
02/08/2020	Boston College	Lot	73-77	9275								
02/15/2020	Pittsburgh	w	67-57	9275								
02/19/2020	Miami (FL)	Lot3	95-102	8428								
02/22/2020	at Duke	L	64-88	9314								

TV/Broadcast Roster Game 28 - [RV/RV] Virginia



Hunter CATTOOR G | 6-3 | 205 | Fr. Orlando, Fla. (cuh-TOUR)



Isaiah WILKINS G | 6-4 | 225 | So. Winston-Salem, N.C.



Landers NOLLEY II G/F | 6-7 | 225 | r-Fr. Atlanta, Ga. (NAH-lee)



Wabissa BEDE G | 6-0 | 200 | Jr. North Andover, Mass. (wa-BEE-sah BEE-dee)



Nahiem ALLEYNE G | 6-3 | 195 | Fr. Buford, Ga. (na-HEEM ah-LEAN)



Jonathan KABONGO G | 6-4 | 195 | So. Toronto, Canada (kuh-BONGO)



Brendan PALMER G | 6-4 | 195 | So. Winston-Salem, N.C.



Grant YATES F | 6-8 | 210 | So. Gainesville, Va.



P.J. HORNE F | 6-6 | 225 | Jr. Tifton, Ga.



Jalen CONE G | 5-10 | 170 | Fr. Walkertown, N.C.



John OJIAKO F | 6-10 | 240 | Fr. Lagos, Nigera (OH-gee-ah-co)



Keve ALUMA F | 6-9 | 240 | Jr. Berlin, Md. (Kev-aye)



Tyrece RADFORD G | 6-1 | 205 | r-Fr. Baton Rouge, La. Garfield Heights, Ohio (TIE-reese)



Branden JOHNSON F | 6-8 | 230 | Gr.



Ryan PAYNE F | 6-8 | 220 | Jr. Mechanicsville, Va.



Mike YOUNG Emory & Henry, 1986 First season



Chester FRAZIER Head Coach Associate Head Coach Illinois, 2009 First season



Christian WEBSTER Assistant Coach Harvard, 2013 Fourth season



Antwon JACKSON **Assistant Coach** Pikeville, 1993 First season