2019-20 Virginia Tech Men's Basketball Game Notes

# **Game Info**

Wednesday, Feb. 19 | Game 26

Cassell Coliseum | Blacksburg, Va.

**On the Call** 

Tom Werme (PxP) Mike Gminski (Analyst)

# **RSN**

INF	ORMATION	

Virginia Tech			
Hokies			
Record Starters R/L Head Coach			
Record at School (Years)	15-10 (1st)		

Miami (Fla.) Hurricanes

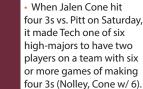


Record	13-12, 5-10 ACC
Starters R/L	
Head Coach	Jim Larrañaga
Record at School (Years)	188-109 (9th)

### NUMBERS TO KNOW



Tech, which has committed exactly 10 TOs in its last four games, ranks tied for first nationally in turnovers per game with an average of 9.8 a contest along with Notre Dame and Liberty.



 The Hokies are tied for 11th in the nation in 3-point field goals made per game, averaging 9.9 a contest, which is the thirdmost by a high-major team ('Bama, Marquette).

PROJ	ECTE	D STA	RTERS	(Based off last game

#	Name	Ρ	R	Α	В	S
2	Landers Nolley (G/F)	17.2	6.1	2.6	0.3	0.8
3	Wabissa Bede (G)	5.4	3.8	5.9	0.4	1.1
4	Nahiem Alleyne (G)	9.4	2.5	1.6	0.2	0.3
14	P.J. Horne (F)	7.6	4.4	0.4	0.7	0.6
23	Tyrece Radford (G)	9.6	6.1	1.5	0.3	1.0

• Wrapping up its three-game home stand, the Virginia Tech men's basketball team will play host to Miami (Fla.) on Wednesday at 9 p.m. ET at Carilion Clinic Court at Cassell Coliseum. • The Hurricanes lead the all-time series 23-17, but the Hokies have won three of the last four, including the last one in Blacksburg (2019). • The last time these two faced off, the 'Canes got the best of the Hokies, 71-61. (More on page 5) Tech coach Mike Young is 1-2 all-time versus Miami's Jim Larrañaga. When Young was at Wofford and Larrañaga at George Mason, Young's Terriers defeated the Patriots 82-79 in overtime in 2010 in Charleston. But Larrañaga got revenge, winning with the 'Canes 74-57 in '16 before they met again last month. WHO TO WATCH



Scoring in double

figures for the first

time since Jan. 22

(UNC), guard Jalen Cone scored 12 points

against Pitt Saturday.

• Collecting a rebound,

well, Cone drilled four

second Hokie to crack

3-pointers to be the

double digits.

e)

 For just the second time this season and first time since Dec. 6 vs. Duke, P.J. Horne led Tech in scoring, with an 18-point outing vs. Pitt. • He was clutch in the final moments Saturday, scoring Tech's final eight points to preserve the win.



### LAST TIME OUT

• Tech snapped its five-game losing streak this past Saturday with a 10-point win over Pitt. All nine players contributed, getting at least a rebound and scoring in a well-balanced attack, while Tech's bench outscored Pitt 25-10. • The Hokies got up by as many as 19 points.

# **Schedule**

	MEBER	
5	AT CLEMSON* (ESPNU)	W, 67-60
8	COPPIN STATE (ACCNX)	W, 74-42
13	USC UPSTATE (ACCNX)	W, 80-57
16	Lенідн (ACCNX)	W, 79-53
20	Delaware State (accnx)	W, 100-64
25	(1) vs. No. 3/3 Michigan State (espn2)	W, 71-66
26	(1) vs. [rv/] Dayton (espn)	L, 89-62
27	(1) vs. BYU (espn2)	L, 90-77
DECE	MBER	
6	No. 10/8 DUKE* (ACCN)	L, 77-63
11	CHATTANOOGA (ACCN)	W, 63-58
15	GARDNER-WEBB (ACCNX)	W, 73-46
21	VMI (ACCN)	W, 64-55
29	MARYLAND EASTERN SHORE (RSN)	W, 92-37
JANU		
4	at No. 19/19 Virginia* (rsn)	L, 65-39
7	AT SYRACUSE* (ACCN)	W, 67-63
, 11	NC STATE* (RSN)	W, 07-03
14	AT WAKE FOREST* (ACCN)	W, 80-70
14	Syracuse* (RSN)	L, 71-69
22		W, 79-77 (20T)
25	AT BOSTON COLLEGE* (ESPNU)	L, 61-56
23	AT MIAMI (FLA.)* (ACCN)	L, 01-50
	. , . ,	L, 71-01
FEBRU		
1	No. 5/6 Florida State* (rsn)	L, 74-63
4	AT GEORGIA TECH* (ACCN)	L, 57-76
8	BOSTON COLLEGE* (RSN)	L, 77-73 (OT)
15	Pitt* (accn)	W, 67-57
19	MIAMI (FLA.)* (RSN)	<b>9</b> P.M.
22	at No. 6/6 Duke* (espn2)	8 p.m.
26	[RV/RV] VIRGINIA* (ESPN/ESPN2/ESPNU	/ACCN) 7 P.M.
MARC	H	
1	AT NO. 11/11 LOUISVILLE* (ACCN)	6 р.м.
4	CLEMSON* (ACCN)	7 p.m.
7	AT NOTRE DAME* (ACCN)	2 р.м.
10-14	(2) vs. tba (espn/espn2/accn)	TBA
* ACC GAME   AP POLL RANKING/COACHES POLL RANKING		

2 - ACC TOURNAMENT (GREENSBORO, N.C.)

### VIRGINIA TECH CONTACT INFO

Lance Dozier | Phone: (507) 993-1898 | Email: lance17@vt.edu Assistant Director, Strategic Communications Matt Johnson | Phone: (336) 692-2690 | Email: mattj3@vt.edu Student Assistant, Strategic Communications



### AP Top 25 Poll - Week 16

Feb. 17 | Opponents in italics

#	Team (1st place)	Record	Points
# 1	•	23-1	1559
	Baylor (48)		
2	Gonzaga (14)	26-1	1518
3	Kansas (1)	22-3	1434
4	San Diego State	26-0	1404
5	Dayton	23-2	1294
6	Duke	22-3	1285
7	Maryland	21-4	1194
8	Florida State	21-4	1088
9	Penn State	20-5	1024
10	Kentucky	20-5	1011
11	Louisville	21-5	837
12	Villanova	19-6	824
13	Auburn	22-3	818
14	Oregon	20-6	742
15	Creighton	20-6	718
16	Seton Hall	18-7	672
17	West Virginia	18-7	552
18	Colorado	20-6	501
19	Marquette	17-7	404
20	lowa	18-8	254
21	Butler	19-7	242
22	Houston	20-6	237
23	BYU	21-7	188
24		18-7	102
25	Ohio State	17-8	95
25	onio state	17 0	25

Receiving Votes: Texas Tech 92, Michigan St. 87, Michigan 83, LSU 55, Rhode Island 39, Virginia 32, Cincinnati 14, Stephen F. Austin 14, Illinois 12, UNI 9, Utah St. 8, Florida 6, Rutgers 6, ETSU 5, St. Mary's 4, Richmond 3, Tulsa 3, New Mexico St. 2, SMU 2

#### Coaches' Top 25 Poll - Week 16 Feb. 17 | Opponents in italics

#	Team (1st place)	Record	Points
1	Baylor (21)	23-1	788
2	Gonzaga (11)	26-1	772
3	Kansas	22-3	723
4	San Diego State	26-0	717
5	Dayton	23-2	659
6	Duke	22-3	652
7	Maryland	21-4	601
8	Florida State	21-4	524
9	Penn State	20-5	503
10	Kentucky	20-5	488
11	Louisville	21-5	466
12	Auburn	22-3	398
13	Villanova	19-6	383
14	Seton Hall	18-7	355
15	Creighton	20-6	340
16	Oregon	20-6	311
17	Colorado	20-6	287
18	West Virginia	18-7	279
19	Marquette	17-7	171
20	lowa	18-8	168
21	Arizona	18-7	132
22	Houston	20-6	131
23	Butler	19-7	124
24	Ohio State	17-8	79
25	Michigan State	17-9	76

Receiving Votes: Texas Tech 59, BYU 56, Michigan 44, Illinois 24, Virginia 20, LSU 16, UNI 10, Rhode Island 9, SMU 6, Okla-homa 6, Florida 5, St. Mary's 5, Cincinnati 3, ETSU 3, Rutgers 3, Stephen F. Austin 2, Arizona State 1, Wisconsin 1

### **OUR NAME**

When referring to our name, we ask that you use Virginia Tech, Hokies or Tech - and not 'Vah Tech'. Thank you!

University Name	Virginia Tech
	Blacksburg, Va.
Founded	
Enrollment	
President	Dr. Timothy Sands
Director of Athletics	Whit Babcock
Nickname	Hokies
Mascot	Hokie Bird
Colors	Chicago Maroon and Burnt Orange
Affilliation	NCAA Division I
Conference	Atlantic Coast

### INFORMATION

Conference Record/Finish	
Starters Returning/Lost	
	4/5
-	
Stafe	

Home Court ......Cassell Coliseum 

### STAFF

JIAFF	
Head Coach	Mike Young (Emery & Henry, 1986)
Virginia Tech Record/Years	
Overall Record/Years	
Associate Head Coach	Chester Frazier (Illinois, 2009)
Assistant Coach	Antwon Jackson (Pikeville, 1993)
Assistant Coach	Christian Webster (Harvard, 2013)
Chief of Staff	Stephanie Ballein (Virginia Tech, 1990, 1995)
Special Assistant to the Head Coach	Kevin Giltner (Wofford, 2012)
Special Assistant for Recruiting	Matt Olinger (Liberty, 2007)
Director of Player Personnel	Ryan Nadeau (Michigan State, 2016)
Director, Sports Medicine	Hisham Ziyout (Salisbury, 2015)
Coordinator of Basketball Relations	Ace Custis (Virginia Tech, 1997)
Senior Director, Strength & Conditioning	David Land (App State, 2011)
Assistant Director, Equipment Services	Bruce Garnes (Virginia Tech, 1994, 1996)
Graduate Assistant	Chakiris Moss (Greensboro, 2013)
Graduate Assistant	Will Stigall (Wofford, 2019)
Administrative Assistant	Isabelle Schneiderman (Virginia Tech, 2019)

### ROSTER

110	STER						
No.	Name	Pos.	Ht.	Wt.	Cl.	Hometown	High School/Last School
0	Hunter Cattoor	G	6-3	205	Fr.	Orlando, Fla.	Bishop Moore
1	Isaiah Wilkins	G	6-4	225	So.	Winston-Salem, N.C.	Mount Tabor
2	Landers Nolley II	G/F	6-7	225	r-Fr.	Atlanta, Ga.	Langston Hughes
3	Wabissa Bede	G	6-0	200	Jr.	North Andover, Mass.	Cushing Academy
4	Nahiem Alleyne	G	6-3	195	Fr.	Buford, Ga.	Mountain View
10	Jonathan Kabongo	G	6-4	195	So.	Toronto, Canada	Thornlea Secondary
11	Brendan Palmer	G	6-4	195	So.	Winston-Salem, N.C.	Forsythe Country Day
13	Grant Yates	F	6-8	210	So.	Gainesville, Va.	Battlefield/Christopher Newport
14	P.J. Horne	F	6-6	225	Jr.	Tifton, Ga.	Tift County
15	Jalen Cone	G	5-10	170	Fr.	Walkertown, N.C.	Walkertown
21	John Ojiako	F	6-10	240	Fr.	Lagos, Nigeria	Admiral Farragut
22	Keve Aluma	F	6-9	240	Jr.	Berlin, Md.	Stephen Decatur/Wofford
23	Tyrece Radford	G	6-1	205	r-Fr.	Baton Rouge, La.	McKinley
24	Branden Johnson	F	6-8	230	Gr.	Garfield Heights, Ohio	Garfield Heights/Alabama St.
25	Ryan Payne	F	6-8	220	Jr.	Mechanicsville, Va.	Hanover

### **P**RONUNCIATIONS

Nahiem Alleyne	na-HEEM ah-LEAN
Keve Aluma	Kev-aye
Wabissa Bede	wa-BEE-sah BEE-dee
Hunter Cattoor	cuh-TOUR
	•

Jonathan Kabongo	kuh-BONGO
Landers Nolley II	NAH-lee
John Ojiako	OH-gee-ah-co
Tyrece Radford	TIE-reese



#### 2019-20 ACC Standings

#	Team	Overall	ACC	Pct.
1.	No. 6/6 Duke	22-3	12-2	.857
2.	No. 11/11 Louisville	21-5	12-3	.800
3.	No. 8/8 Florida State	21-4	11-3	.840
4.	[RV/RV] Virginia	17-7	9-5	.708
5.	Syracuse	14-11	7-7	.560
	NC State	16-9	7-7	.640
7.	Boston College	13-13	7-8	.500
	Clemson	13-12	7-8	.520
	Notre Dame	16-10	7-8	.615
9.	Georgia Tech	12-13	6-8	.480
	Virginia Tech	15-10	6-8	.600
12.	Pitt	15-11	6-9	.577
13.	Miami (Fla.)	13-12	5-10	.520
14.	Wake Forest	11-14	4-11	.440
15.	North Carolina	10-16	3-12	.385

#### 2019-20 Preseason ACC Coaches' Poll

#	Team (First-place votes)	Points
	•	
1.	Duke (51)	1564
2.	North Carolina (19)	1493
3.	Louisville (29)	1448
4.	Virginia (12)	1405
5.	Florida State	1157
6.	NC State	1038
7.	Notre Dame	915
8.	Syracuse	910
9.	Miami (Fla.)	768
10.	Pitt	577
11.	Clemson	564
12.	Georgia Tech	437
13.	Boston College	382
14.	Virginia Tech	334
	Wake Forest	328

### Preseason All-ACC Team

#### **First Team**

Jordan Nwora, Louisville, 95 Tre Jones, Duke, 89 Cole Anthony, North Carolina, 81 John Mooney, Notre Dame, 51 Mamadi Diakite, Virginia, 49

#### Second Team

Markell Johnson, NC State, 39 Vernon Carey Jr., Duke, 19 Chris Lykes, Miami, 18 Garrison Brooks, North Carolina, 11 Trent Forrest, Florida State, 11

#### **Preseason ACC Freshman of the Year**

Cole Anthony, North Carolina, 89 Vernon Carey Jr., Duke, 8 Wendell Moore Jr., Duke, 5 Casey Morsell, Virginia, 3 Cassius Stanley, Duke, 3 Matthew Hurt, Duke, 3

#### **Preseason ACC Player of the Year**

Jordan Nwora, Louisville, 55 Cole Anthony, North Carolina, 31 Tre Jones, Duke, 19 John Mooney, Notre Dame, 3 Mamadi Diakite, Virginia, 2 Markell Johnson, NC State, 1

### **A WIN WOULD**

• Give the Hokies their first two-game winning streak since Jan. 11-14 when they defeated Wake Forest on the road and NC State at home.

 Be Tech coach Mike Young's first win over Miami, getting him to 1-2, and even the series with him and Larrañaga.

• Make the Hokies 12-4 at home and an even 4-4 at home in ACC games.

### **BACK TO THE BASICS**

• Tech is coming off a game in which it had 21 assists and 10 turnovers for a +11 differential against Pitt this past Saturday.

• The Hokies have only had double-digit plus differentials in five of their 25 games this season,

including the Pitt game being just the second time in ACC play (Syracuse, Jan. 18).

• During Tech's five-game losing streak, it never got above +2, with not sharing the rock as well.

### **IN OTHER WAYS**

• Though Landers Nolley is known for his scoring, with him being Tech's leading scorer at 17.2 points per game, he contributed in a variety of other ways this past Saturday versus Pitt.

• Nolley led the team in rebounds (12), assists (6), steals (2) and tied for blocks (1), marking his first game this season of leading the Hokies in four categories in a game.

• The Atlanta native's six assists marked his third game this year of owning five or more assists in a

game, with Tech being 2-1 in those contest.

#### A LIFT

• When Tech coach Mike Young when to the bench for the first time in the Pitt game, he decided to just bring in forward John Ojiako.

That marked the first time Ojiako subbed in as the first one off the bench this season and the freshman did not disappoint, tying his career high in rebounds with nine in just 13 minutes of action.
He also chipped in four points, including a thundering two-handed slam dunk.

### HOLD 'EM

• Tech held Pitt to under 60 points on Saturday, marking the ninth time this season the Hokies have done so to an opponent. In those games, the Hokies are 10-0.

In ACC games, Tech has held two opponents to 60 or fewer points, including Clemson (60) in the season opener and Pitt (57) this past Saturday.
The last time Tech held its ACC opponent to 57 points or fewer was actually against its next foe -Miami on Jan. 13, 2019 in the ACC Tournament, a 71-56 win for the Hokies in Charlotte.

### **DISHIN' THE ROCK**

The Hokies racked up over 20 assists in their last game for the first time since Jan. 18 vs. Syracuse, when they had 22 in a two-point loss at home.
This season, the Hokies have had five games of 20-plus assists and are 4-1 in those games. Ironically, likely due to playing a zone defense, the other two ACC games were against Syracuse.

### THERE IT GOES

• Entering their last loss, the Hokies were 7-0 when out-rebounding their opponent.

• But on Feb. 8, they out-rebounded Boston College 33-32 and ended the contest with a loss, marking its first loss this season when out-rebounding an opponent.

• All nine players that played in the game for Tech had a rebound and Landers Nolley turned in a then-career high with 11 boards, including three offensive.

### **PRETTY RARE**

Tech, which is averaging roughly 70 points per game, is now 8-2 when it scores 70 or more.
The Hokies scored 70-plus versus Boston College and lost, marking their first time doing so since Nov.

27 when they took on BYU at the Maui Jim Maui Invitational in a 90-77 setback.

### DÉJÀ VU

• The Hokies played Boston College twice this season and in each game they got out to a double-digit lead and would eventually lose it in two defeats.

• In the first matchup in Chestnut Hill last month, Tech went up 10 points at the eight-minute mark in the first half, while the second contest in Blacksburg last Saturday was a 12-point advantage at the 13-minute mark of the first half.

• But it has happened more than twice this year, as Tech got up 12 versus Duke at home in December at the 12-minute mark in the first half and would fall in the end as well.

### **STEPPING UP**

• Guard Tyrece Radford has been putting together his best stretch yet, leading the Hokies in scoring three of their last five games since Miami (Fla.) on Jan. 28 in Coral Gables.

• Radford has been well above his averages over the last four games, especially in scoring, with being more aggressive (hence the uptick in attempts).

Player	PPG	FG%	FGA
Tyrece Radford (First 20 Gs)	8.4	64.1	6.1
Tyrece Radford (Last 5 Gs)	14.4	64.6	9.6

### **CHECKING IN ON NET**

• The NET rankings came out on Monday, Dec. 16 and the Hokies were at No. 62. Tech is 2-5 against quadrant I teams this year and went 4-9 last year.

• Tech's best win of the season came against then-No.

- 3/3 Michigan State, which ranks 13th in NET.
- As of Monday, Feb. 18, Tech sits at No. 76.
- Last season, the Hokies, after making a run to the

Sweet 16, finished in the final NET rankings at 12. • Ironically, Wofford, which was coached by Mike

Young, came in two spots below at No. 14.

## WELL DONE, NAW

• Former Hokie and New Orleans Pelicans' Nickeil Alexander-Walker was named to Team World in the 2020 NBA Rising Stars Game, which he played on Valentine's Day in Chicago last weekend.

• Alexander-Walker tallied six points, two rebounds, four assists one block and a steal in 20 minutes off the bench.

• Team USA won 151-131 in front of over 20,000.

#### LAST TIME TEAM...

Tech scored 100 points and won: 103-79, vs. Washington, 11-17-17 Tech scored 100 points and lost: 100-104 2OT vs. Maryland, 2-27-10 Tech played in overtime: 79-77, 2OT, vs. North Carolina, 1-22-20 Tech played in consecutive overtime games: 82-77 vs. UAB, 11-28-15 & 79-81 vs. Northwestern, 12-1-15 Tech played 2 OT: 79-77, 2OT, vs. North Carolina, 1-22-20 Tech played 3 OT: 86-90 at WVU, 2-2-83 Tech scored 100+ points: 100-64 vs. Delaware State, 11-20-19 Tech scored 90-99 points: 92-37 vs. Maryland Eastern Shore, 12-29-19 Tech scored 80-89 points: 80-70 at Wake Forest, 1-14-20 Tech scored 70-79 points: 73-77 vs. Boston College, 2-8-20 Tech scored 60-69 points: 67-57 vs. Pitt, 2-15-20 Tech scored 50-59 points: 56-76 at Georgia Tech, 2-4-20 Tech scored 40-49 points: 47-24 at NC State, 2-2-19 Tech scored 30-39 points: 39-65 at No. 19/19 Virginia, 1-4-20 Tech scored 20-29 points: 27-40 at McGuire Hospital, 2-2-46 Tech scored 10-19 points: 16-45 at Virginia, 1-30-39 Tech scored less than 10 points: 9-29 vs. North Carolina, 1-12-35 Tech allowed 100+ points: 82-103 at North Carolina, 1-21-19 Tech allowed 90-99 points: 77-90 vs. BYU, 11-27-19 Tech allowed 80-89 points: 62-89 vs. Dayton, 11-26-19 Tech allowed 70-79 points: 73-77 vs. Boston College, 2-8-20 Tech allowed 60-69 points: 56-61 at Boston College, 1-25-20 Tech allowed 50-59 points: 67-57 vs. Pitt, 2-15-20 Tech allowed 40-49 points: 73-46 vs. Gardner-Webb, 12-15-19 Tech allowed 30-39 points: 92-37 vs. Maryland Eastern Shore, 12-29-19 Tech allowed 20-29 points: 47-24 at NC State, 2-2-19 Tech allowed 10-19 points: 60-19 vs. Lynchburg College, 1-9-46 Tech allowed less than 10 points: 28-9 vs. Hampden-Sydney, 1-17-23 Tech scored at least 60 points in a half: 66, 2nd half, vs. The Citadel, 11-12-17 Largest margin of victory: 83 points vs. Randolph Macon Academy, 87-4, 1-10-1911 Largest margin of victory in an ACC game: 29 points vs. Wake Forest, 94-65, 1-15-11 Tech defeated a ranked opponent on the road: 47-24 at No. 23/22 NC State, 2-2-19 Tech defeated a ranked opponent at home: 77-72 vs. No. 3/2 Duke, 2-26-19 Tech defeated a ranked opponent on a neutral court: 71-66 vs. No. 3 Michigan State, 11-25-19, Maui Tech defeated a defending national champion: 80-69 vs. North Carolina, 1-22-18 Tech held opponent without a double-figure scorer: 65-47 vs. Miami, ACC Tournament, 3-12-09 No Tech player scored in double figures: 41-57 vs. Temple, 2-25-96 Tech had six players score in double figures: at Boston College, 2-25-17 Tech had seven players score in double figures: vs. The Citadel, 12-17-16 Tech did not make a 3-point field goal: at Providence, 2-1-03 Tech's opponent did not make a 3-point field goal: at NC State, 2-10-10 Tech did not shoot a free throw in the first half: vs. No. 5/6 Florida State, 2-4-20 Tech did not shoot a free throw in the second half: vs. Virginia, 12-5-10 Tech's opponent did not shoot a free throw: vs. VMI, 12-21-19 Tech held an opponent under 10 points in a half: 9 points, vs. Eastern Michigan, 12-22-11 Tech held an opponent under 20 points in a half: 12 points, vs. Coppin State , 11-8-19 Tech had double figures in blocked shots: 13, 87-82, vs. West Virginia, 11-12-13 Tech came back from a double-figure deficit to win: 12 points vs. North Carolina, 1-22-20 Tech led by 20 or more points at half time of a game: 23 points vs. Maryland Eastern Shore, 12-29-19 Tech led by 20 or more points at half time of a game: 23 points vs. Maryland Eastern Shore, 12-29-19 Tech had 20-29 assists in a game: 21 vs. Pitt, 2-15-20 Tech had 30 or more assists: 36 vs. The Citadel, 11-12-17

Tech won a neutral-court game (no tourney): 73-61 vs. Washington (Atlantic City, N.J.), 12-15-18 Tech held a team under 20 percent from the field: 16.7% at NC State, 2-2-19 Tech won an NCAA Tournament game: 67-58 vs. Liberty (NCAA Tournament), 3-24-19

#### LAST TIME PLAYER...

- A Tech player recorded a triple-double: Chris Clarke (13 pts./12 rebs./10 ast.) vs. The Citadel, 12-17-16 Two Tech players recorded double-doubles in a game: Kerry Blackshear Jr. (22 pts./15 rebs.) & Chris Clarke (15 pts./10 rebs.) vs. The Citadel, 11-12-17
- Two Tech players recorded double-doubles in consecutive games: vs. UNC, ACC Tournament, 3-13-09 and vs. Duquesne, NIT, 3-18-09

Tech player had five or more steals: Nickeil Alexander-Walker (6) vs. Miami (Fla.), 1-30-19 Tech player had 10 or more assists in a game: Wabissa Bede (10) vs. Delaware State, 11-20-19

Tech player had 20 or more rebounds in a game: Jeff Allen (21) vs. Longwood, 12-14-08 Two Tech players had double figures in rebounds: Kerry Blackshear Jr. (15 rebs.) & Chris Clarke (10 rebs.)

vs. The Citadel, 11-12-17 Two Tech players had five or more assists: Wabissa Bede (6) & Tyrece Radford (5) vs. UMES 12-29-19

Three Tech players had five or more assists: Chris Clarke (10) Justin Robinson (6), Seth Allen (6) vs. The Citadel, 12-17-16

Four Tech players had five or more assists: Kerry Blackshear (8), Devin Wilson (7), Justin Robinson (7), Chris Clarke (5) vs. The Citadel, 11-12-17 Three Tech players had five or more 3-pointers: Nahiem Alleyne (5), Jalen Cone (5), Isaiah Wilkins (5) vs.

Delaware State, 11-20-19 Two Tech players scored 20 or more points: Landers Nolley II (21 points) & Tyrece Radford (21 points) at

Wake Forest, 1-14-20 Three Tech players scored 20 or more points: Nickeil Alexander-Walker (25 points), Ahmed Hill (23 points) and Justin Robinson (23 points) vs. Purdue, 11-18-18

Same two Tech players scored 20 or more points in consecutive games: Nickeil Alexander-Walker &

Kerry Blackshear Jr., 11-10 & 11-12-17 Tech freshman scored 20 or more points in a game: 24, Tyrece Radford, at Miami (Fla.), 1-28-20

Two Tech freshmen scored in double figures in a game: Landers Nolley (29 points), Nahiem Alleyne (16) and Tyrece Radford (10) vs. Boston College, 2-8-20 Three Tech freshmen scored in double figures in a game: Landers Nolley (29 points), Nahiem Alleyne

(16) and Tyrece Radford (10) vs. Boston College, 2-8-20

Four Tech freshmen scored in double figures in a game: Landers Nolley II (21 points), Tyrece Radford (21) Jalen Cone (15) and Nahiem Alleyne (10) at Wake Forest, 1-14-20

Tech player scored 30-39 points in a game: 30, Landers Nolley at Clemson, 11-5-19 Tech player scored 40-49 points in a game: 41, Dorenzo Hudson vs. Seton Hall, 1-2-10 Tech player scored 50+ points in a game: 51, Bimbo Coles vs. Southern Miss., 2-6-88 Tech player had consecutive double-doubles: Kerry Blackshear Jr., 2-18-19, 2-23-19 & 2-26-19 Tech player had three consecutive double-doubles: Kerry Blackshear Jr., 2-18-19, 2-23-19 & 2-26-19 Tech freshman had consecutive double-doubles: Kerry Blackshear Jr., 12-13-15 & 12-19-15 Tech allowed a triple-double: Dennis Smith Jr. (27 pts., 11 rebs., 11 assists), at NC State, 1-4-17 Tech had a walk-on score in double figures: Christian Beyer, 13 pts., vs. Alabama A&M, 12-14-14





The answer leads all the way back to 1896 when Virginia Agricultural and Mechanical College changed its name to Virginia Polytechnic Institute. With the change came the necessity for writing a new cheer and a contest for such a purpose was held by the student body.

Senior O.M. Stull won first prize for his "Hokie" yell which is still used today. Later, when asked if "Hokie" had any special meaning, Stull explained the word was solely the product of his imagination and was used only as an attention-getter for his yell. It soon became a nickname for all Tech teams and for those people loyal to Tech athletics.

The official university school colors - Chicago Maroon and Burnt Orange - also were introduced in 1896. The colors were chosen by a committee because they made a 'unique combination' not worn elsewhere at the time. The official definition of "hokie" is "a loyal Virginia Tech Fan".

VIRGINIA TECH	PRODUCTIO	N LOST
Minutes	74%	
Points	84%	
FGA	82%	
FTA	89%	
Rebounds	77%	
All most in ACC	1110	Contract

All most in ACC

### **'19 CLASS OF HIGH-MAJOR COACHES**

• Out of the seven high-major conferences (ACC, American, BIG EAST, B1G, Big 12, Pac-12 and SEC), there are 14 new head coaches for the 2019-20 season.

 Virginia Tech coach Mike Young is just one of six coaches that were a mid-major coach to jump up to the big leagues, joining Alabama's Nate Oats (Buffalo), Arkansas' Eric Musselman (Nevada), Tulane's Ron Hunter (Georgia State) and Washington State's Kyle Smith (San Francisco).

 Of the 14 new coaches, Young was the longest-tenured coach to leave, following his 17-year stint as the head guy at Wofford.

• The NBA saw three of its coaches jump into the college ranks, with Michigan's Juwon Howard (Miami Heat), Nebraska's Fred Hoiberg (Chicago Bulls) and Vanderbilt's Jerry Stackhouse (Memphis Grizzlies).

• In this cycle, only one assistant coach was promoted from within and that was Temple's Aaron McKie, who served as an assistant under Fran Dunphy for five seasons in Philadelphia.

• While former Hokie coach Buzz Williams, who is now at Texas A&M, was one of just two coaches this offseason to jump ship and go high-major for high-major, with UCLA's Mick Cronin (Cincinnati) being the other.

 A full breakdown of the 14 coaches this cycle is below, with the SEC welcoming the most among the seven leagues with four. The Big 12 was the lone conference not to have a new head coach this offseason.

School	Name	Previous Team
Alabama	Nate Oats	Buffalo (HC)
Arkansas	Eric Musselman	Nevada (HC)
Cal	Mark Fox	*Georgia (HC)
Cincinnati	John Brannen	Northern Kentucky (HC)
Michigan	Juwon Howard	Miami Heat (NBA Assistant)
Nebraska	Fred Hoiberg	Chicago Bulls (NBA HC)
St. John's	Mike Anderson	Arkansas (HC)
Temple	Aaron McKie	Temple (Assistant)
Texas A&M	Buzz Williams	Virginia Tech (HC)
Tulane	Ron Hunter	Georgia State (HC)
UCLA	Mick Cronin	Cincinnati (HC)
Vanderbilt	Jerry Stackhouse	Memphis Grizzlies (NBA Assistant)
Virginia Tech	Mike Young	Wofford (HC)
Washington State	Kyle Smith	San Francisco (HC)

\* Coach Mark Fox last coached Georgia in 2017-18.

### **RECORD WHEN...**

Leading at the half:	12-4
Trailing at the half:	3-6
Tied at the half:	0-0
Playing Overtime:	1-1
Shooting 50% or better:	2-1
Shooting between 40-49.9%:	7-7
Shooting less than 40%:	5-2
Opponents shoot 50% or better:	0-3
Opponents shoot less than 50%:	15-7
VT outrebounds its opponent:	7-1
Opponent outrebounds VT:	8-9
Teams are tied in rebounds:	0-0
VT shoots 70% FT or better:	10-2
VT shoots less than 70% FT:	5-8
Scoring less than 50 points:	0-1
Scoring 50-59 points:	0-2
Scoring 60-69 points:	5-5
Scoring 70-79 points:	6-2
Scoring 80-89 points:	2-0
Scoring 90 or more points:	2-0
Allowing less than 30 points:	0-0
Allowing 30-39 points:	1-0
Allowing 40-49 points:	2-0
Allowing 50-59 points:	6-0
Allowing 60-69 points:	4-2
Allowing 70-79 points:	3-5
Allowing 80-89 points:	0-1
Allowing 90 or more points:	0-1
Game decided by 1-4 points or OT:	2-3
Game decided by 5-10 points:	6-1
Game decided by 11+ points:	7-6
Playing in the morning:	0-0
Playing at night:	10-4
Playing in the afternoon:	5-6
Playing on Monday:	1-0
Playing on Tuesday:	3-3
Playing on Wednesday:	4-1
Playing on Thursday:	0-0
Playing on Friday:	1-1
Playing on Saturday:	4-5
Playing on Sunday:	2-0
Playing in November:	6-2
Playing in December	4-1
Playing in January	4-4
Playing in February	1-3
Playing in March	0-0

LAST TIME OUT VS. MIAMI	
Official Baskelball Box Score - Final	

Virginia Tech at Miami 01/29/20 Watsco Center, Coral Gables, Fla. 2019-20 Men's Basketball Game Duration: 2:06 Attendance: 5,197

Game Time: 1:00 AM

Officials: Brian Dorsey, A.J. Desai, Clarence Armstron

				FG	3P	FT	Rel	bour	nds	Fou	ls .					Blo	cks	,	Shooti	ng By Pe	eriod
NO.	Name		Min	M-A	M-A	M-A	OR	DR	тот	PF	FD	TP	AS	то	SI	BS	ва	+/-	1 <sup>st</sup> FG%	9-26	34.6%
2	Landers Nolley II	F	26:46	6-15	2-6	0-0	1	4	5	3	0	14	2	1	1	0	0	-2	3PT%	4-9	44.4%
14	P.J. Horne	F	36:39	2-7	2-3	0-0	1	3	4	2	1	6	1	1	1	2	1	-7	FT%	3-3	1009
3	Wabissa Bede	G	37:11	0-5	0-1	1-4	1	1	2	1	4	1	8	6	2	2	0	-13	2 <sup>nd</sup> FG%	15-33	45.5
4	Nahiem Alleyne	G	17:50	3-4	1-2	0-0	0	2	2	2	1	7	0	0	1	0	0	-4	3PT%	4-13	30.8
23	Tyrece Radford	G	27:08	10-13	0-0	4-5	3	5	8	4	4	24	1	1	3	0	1	-3	FT%	2-6	33.3
15	Jalen Cone		14:33	0-2	0-2	0-0	0	2	2	3	0	0	0	1	0	0	1	-8	GM FG%	24-59	40.7
21	John Ojiako		03:21	0-2	0-0	0-0	0	1	1	1	0	0	0	1	0	0	1	-3	3PT%	8-22	36.4
0	Hunter Cattoor		23:18	2-3	2-3	0-0	1	3	4	3	2	6	1	0	1	1	0	-2	FT%	5-9	55.6
1	Isaiah Wilkins		13:14	1-8	1-5	0-0	0	1	1	0	0	3	1	0	2	0	0	-8	Dead	Ball Rebo	ounds: 2
							0	2	2			0		1							
Tear	n																				
Tota			Rec	24-59	8-22 -9 (3-7)		7	24	31	19	12	61	14 T	12 echr	11 lical	5 Foul		-10 ONE			
Tota	ls		Rec						31 unds	-	uls	<u> </u>	т	echr	ical	Foul		ONE	Shooti	ng By Pe	eriod
Tota liam	ls		Rec	cord: 11	-9 (3-7)		R	ebo		Fo		61 TP	т	echr	ical	Foul	s::N		Shooti 1 <sup>st</sup> FG%	ng By Pe 16-28	
Tota Aiam	ils i - 71	F		FG	-9 (3-7) 3P	FT	R	ebo R DR	unds	Fo	uls	<u> </u>	т	echr	ical	Foul	s::N	ONE		• •	57.1
Tota /liam NO.	ls i - 71 Name	F	Min	FG M-A	-9 (3-7) 3P M-A	FT M-A	R	ebo R DR	unds	Fo	uls FD	ТР	AS	TO	ical ST	Foul Blc BS	S::N	ONE +/-	1 <sup>st</sup> FG%	16-28	57.1 50.0
Tota /liam NO. 21	ils i - 71 Name Sam Waardenburg		<b>Min</b> 32:18	Cord: 11 FG M-A 3-4	-9 (3-7) 3P M-A 1-1	FT M-A 2-3	R OF	ebo R DR 6 8	unds TOT 6	Fo PF 2	uls FD 2	<b>TP</b> 9	T AS 1	TO	ical ST	Foul BIC BS 0	S::N OCKS BA 0	ONE +/- 7	1 <sup>st</sup> FG% 3PT%	16-28 4-8	57.1 50.0 88.9
Tota /liam NO. 21	i - 71 Name Sam Waardenburg Rodney Miller	C	Min 32:18 26:00	<b>FG</b> M-A 3-4 5-6	-9 (3-7) 3P M-A 1-1 0-0	FT M-A 2-3 1-1	8 01 0 1	ebo R DR 6 8	unds TOT 6	Fo PF 2 3	FD 2 3	<b>TP</b> 9	<b>AS</b> 1 0	TO	ical ST	Foul BIC BS 0 1	ocks BA 0 0	+/- 7 -1	1 <sup>st</sup> FG% 3PT% FT%	16-28 4-8 8-9	57.1 50.0 88.9 40.0
Tota /liam NO. 21	ils i - 71 Name Sam Waardenburg Rodney Miller DJ Vasiljevic	C G G	Min 32:18 26:00 37:38	<b>FG</b> <b>M-A</b> 3-4 5-6 7-16	-9 (3-7) 3P M-A 1-1 0-0 2-8	FT M-A 2-3 1-1 2-4	8 01 0 1 0	<b>ebo</b> R DR 6 8 7 0	unds TOT 6 9 7	<b>Fo</b> PF 2 3 1	FD 2 3 3	<b>TP</b> 9 11 18	<b>AS</b> 1 0 1	TO	1 1 1	Foul BIC BS 0 1 0	<b>s::</b> N <b>bcks</b> <b>BA</b> 0 0 1	+/- 7 -1 13	1 <sup>st</sup> FG% 3PT% FT% 2 <sup>nd</sup> FG%	16-28 4-8 8-9 10-25	57.1 50.0 88.9 40.0 28.6
<b>NO.</b> 21 14 1 2	i - 71 Name Sam Waardenburg Rodney Miller DJ Vasiljevic Isaiah Wong	C G G	Min 32:18 26:00 37:38 29:00	<b>FG</b> <b>M-A</b> 3-4 5-6 7-16 3-7	-9 (3-7) 3P M-A 1-1 0-0 2-8 1-2	FT M-A 2-3 1-1 2-4 3-3	8 01 0 1 0 1	<b>ebo</b> R DR 6 8 7 0 3	unds Tot 6 9 7 1	Fo PF 2 3 1 1	<b>FD</b> 2 3 3 5	<b>TP</b> 9 11 18 10	<b>AS</b> 1 0 1	echr 2 2 2 1	1 1 0 1 0	<b>Bio</b> BS 0 1 0	<b>s</b> ::N <b>bcks</b> <b>BA</b> 0 0 1 1	+/- 7 -1 13 7	1 <sup>st</sup> FG% 3PT% FT% 2 <sup>nd</sup> FG% 3PT%	16-28 4-8 8-9 10-25 2-7	57.1 50.0 88.9 40.0 28.6 71.4
<b>NO</b> . 21 14 1 2 5	is i - 71 Name Sam Waardenburg Rodney Miller DJ Vasiljevic Isaiah Wong Harlond Beverly	C G G	Min 32:18 26:00 37:38 29:00 31:45	<b>FG</b> <b>M-A</b> 3-4 5-6 7-16 3-7 4-8	-9 (3-7) 3P M-A 1-1 0-0 2-8 1-2 1-1	<b>FT</b> 2-3 1-1 2-4 3-3 4-4	R 01 1 0 1 0	<b>ebo</b> R DR 6 8 7 0 3	unds Tot 6 9 7 1	Fo PF 2 3 1 1 2	<b>FD</b> 2 3 3 5 3	<b>TP</b> 9 11 18 10 13	<b>AS</b> 1 0 1 1 6	<b>TO</b>	ical 5T 1 0 1 0 3	Foul BS 0 1 0 1 0	<b>bcks</b> <b>BA</b> 0 1 1 2	+/- 7 -1 13 7 10	1 <sup>st</sup> FG% 3PT% FT% 2 <sup>nd</sup> FG% 3PT% FT%	16-28 4-8 8-9 10-25 2-7 5-7	57.1 <sup>°</sup> 50.0° 88.9° 40.0° 28.6° 71.4° 49.1°
<b>NO</b> . 21 14 1 2 5 4	is i - 71 Sam Waardenburg Rodney Miller DJ Vasiljevic Isaiah Wong Harlond Beverly Keith Stone	C G G	Min 32:18 26:00 37:38 29:00 31:45 08:18	<b>FG</b> <b>M-A</b> 3-4 5-6 7-16 3-7 4-8 0-3	-9 (3-7) 3P M-A 1-1 0-0 2-8 1-2 1-1 0-1	<b>FT</b> 2-3 1-1 2-4 3-3 4-4 0-0	<b>R</b> 01 1 0 1 0 0 0	<b>ebo</b> <b>R D</b> 6 8 7 0 3 1 1	unds TOT 6 9 7 1 3 1	Fo PF 2 3 1 1 2 1 2 1	FD 2 3 3 5 3 0	<b>TP</b> 9 11 18 10 13 0	<b>AS</b> 1 1 1 1 6 0	<b>TO</b> 2 2 2 1 4 0	ical ST 1 0 1 0 3 0	<b>Bic</b> BS 0 1 0 1 0 0	<b>bcks</b> <b>BA</b> 0 1 1 2 0	+/- 7 -1 13 7 10 2	1 <sup>st</sup> FG% 3PT% FT% 2 <sup>nd</sup> FG% 3PT% FT% GM FG%	16-28 4-8 8-9 10-25 2-7 5-7 26-53	57.1 <sup>1</sup> 50.0 <sup>0</sup> 88.9 <sup>1</sup> 40.0 <sup>0</sup> 28.6 <sup>1</sup> 71.4 <sup>1</sup> 49.1 <sup>1</sup> 40.0 <sup>0</sup>
<b>NO.</b> 21 14 1 2 5 4 23	is i - 71 Name Sam Waardenburg Rodney Miller DJ Vasiljevic Isaiah Wong Harlond Beverly Keith Stone Kameron McGusty Anthony Walker	C G G	Min 32:18 26:00 37:38 29:00 31:45 08:18 22:12	<b>FG</b> <b>M-A</b> 3-4 5-6 7-16 3-7 4-8 0-3 1-3	-9 (3-7) 3P M-A 1-1 0-0 2-8 1-2 1-1 0-1 1-2	FT M-A 2-3 1-1 2-4 3-3 4-4 0-0 0-0	R 01 0 1 0 1 0 0 1	<b>ebo</b> <b>R D</b> 6 8 7 0 3 1 1	unds TOT 6 9 7 1 3 1 2	Fo PF 2 3 1 1 2 1 2 1 1	FD 2 3 3 5 3 0 2	<b>TP</b> 9 11 18 10 13 0 3	<b>AS</b> 1 1 1 1 6 0 1	<b>TO</b> 2 2 2 1 4 0 4	1 0 1 0 3 0 0	<b>Bio</b> BS 0 1 0 1 0 0 0 0	<b>bcks</b> <b>BA</b> 0 0 1 1 2 0 0	+/- 7 -1 13 7 10 2 -1	1 <sup>st</sup> FG% 3PT% FT% 2 <sup>nd</sup> FG% 3PT% FT% GM FG% 3PT% FT%	16-28 4-8 8-9 10-25 2-7 5-7 26-53 6-15	57.1 <sup>4</sup> 50.0 <sup>6</sup> 88.9 <sup>4</sup> 40.0 <sup>6</sup> 28.6 <sup>4</sup> 71.4 <sup>4</sup> 49.1 <sup>4</sup> 40.0 <sup>6</sup> 81.3 <sup>4</sup>

	VI	MIA	Points from	VT	MIA	Period by Period Scoring				
Biggest lead	3 (1 <sup>st</sup> 16:13)	22 (1 <sup>st</sup> 4:04)	Turnovers	19	16		1st	2nd	TOT	
Best Scoring Run	6(1 <sup>st</sup> 16:38)	13(1 <sup>st</sup> 4:04)	Paint	24	36					
Lead Changes	4	4	Second Chance	11	13	VI	25	36	61	
Times Tied	:	3	Fast Breaks	4	8	MIA	44	07	71	
Time with Lead	01:55	36:21	Bench	9	10	MIA	44	21	71	
Lead Changes Times Tied		4 3	Second Chance Fast Breaks	11 4	13 8	VT MIA	25 44	36 27		

### TEAM AVERAGES

Of the 14 categories below, the Hokies own 10 to their name, with the most glaring being assists a game (+5.0) and points allowed a game (+9.2).
On the other hand, the Panthers are better at causing havoc defensively, tallying more blocks (+0.7), and shooting free throws (+5.1)

	U	<b>V7</b>
KenPom Ranking	104	93
Points per game	72.0	69.9
Field-goal percentage	44.0	43.2
3-point percentage	33.5	35.7
Free-throw percentage	74.5	69.4
Rebounds per game	33.5	34.8
Assists per game	10.3	15.3
Blocks per game	3.5	2.8
Steals per game	5.9	5.9
Points allowed per game	73.8	64.6
Defensive field-goal perentage	45.3	41.4
Defensive 3-point percentage	34.7	32.0
Rebound margin	-4.7	-0.8
Assist/turnover ratio	0.9	1.6

### LAST TIME OUT VS. MIAMI

МСЛІ

• Tech got punched in the face the first 20 minutes in Coral Gables, getting down 44-25 at the break at the Watsco Center on a Wednesday night.

• But a might comeback started to take place in the second half around the 10-minute mark, as the Hokies began to chip away from being down 17 points at that time, to getting the deficit all the way to four with a minute remaining. However, Tech turned it over twice in the final minute and Miami made some clutch free throws to put the game away.

• Tyrece Radford had arguably his best game at Tech, tallying a career-high 24 points, eight rebounds and three steals. He scored 11 points in the final 10 minutes of the game to will Tech back into it.

#### **SCOUTING MIAMI**

• The Hurricanes are coming off a 17-point win over Wake Forest (11-14, 4-11) this past Saturday at home, jumping out to a 12-point lead at halftime and never looking back for the 71-54 victory. Four Hurricanes scored in double figures, while Rodney Miller had a near double-double with eight points and 10 rebounds.

• Jim Larrañaga enters his ninth season as the head coach in Coral Gables, following a 14-year stint at George Mason where he took the Patriots to the Final Four in 2006. With the 'Canes, he has led them to four NCAA Tournament appearances and an ACC title in 2013.

• Miami is paced by DJ Vasiljevic, who ranks fourth in the ACC in 3-pointers made per game with 2.44, and Chris Lykes, who owns a team-high 15.2 points per game, sitting ninth in the league.

• Similar to the Hokies with a high ranking in the fewest fouls committed per game category, the Hurricanes are 11th nationally and fourth in the ACC with 14.4 fouls a contest. Miami also rarely turns it over, with ranking sixth in the ACC and 75th overall with 12.1 turnovers per game.

#### Game 26 - Miami (Fla.)

### **DISHIN' IT OUT**

• Tech's Wabissa Bede has showed his flashes of being one of the better point guards in the land, racking up seven games of owning eight or more assists this season.

 The mark makes him one of only seven high-major players to do so, and is one of only two in the ACC. He is tied for 18th nationally among all DI players.

Player	8+ AST G
Zavier Simpson (Michigan)	14
Charlie Moore (DePaul)	10
Kendric Davis (SMU)	10
Ashton Hagans (Kentucky)	9
Cam Mack (Nebraska)	9
Markell Johnson (NC State)	8
Wabissa Bede (Virginia Tech)	7
Marcus Carr (Minnesota)	7
Tyrese Haliburton (Iowa State)	7

### **DIAPER DANDIES**

• The ACC has arguably the best two scorers in the nation among the freshman class, with Duke and Tech being in the mix.

• The Hokies' Landers Nolley and the Blue Devils' Vernon Carey Jr. are in the top five.

Player	PPG	PTS	GP
Anthony Edwards (Georgia)	19.0	474	25
Vernon Carey Jr. (Duke)	17.6	440	25
Landers Nolley (Virginia Tech)	17.2	431	25
Jordyn Adams (Austin Peay)	17.2	464	27
Isaiah Stewart (Washington)	17.1	445	26

### **GET IT GOING FROM DOWNTOWN**

Tech is one of the better shooting teams from beyond the arc in the country and a big reason why is because multiple guys that can stroke it.
Tech ranks tied for 11th nationally in 3-point field goals made per game with 9.9 and is one of only three schools in a high-major conference to average 9.9 or more makes a game.

Team	3FG	3PG	G
Alabama	269	10.8	25
Marquette	244	10.2	24
Virginia Tech	247	9.9	25

### **BENCH MAKING STRIDES**

• After Tech's bench was essentially non-existent versus Chattanooga on Dec. 11 (season-low five points), it woke up and ripped off three straight games of scoring 30 or more points on Dec. 15, 21 and 29.

 During that stretch, the Hokies' reserves averaged 40.3 points per game after scoring a combined 121 points, including tying a season-high 49 vs. UMES.
 Tech's bench is made up of four players, with

three of the four being freshmen.

• In ACC play, the Hokies' bench is averaging 18.9 points per game, with an ACC-high of 32 points at Boston College on Jan. 25. They had 25 points in their last outing versus Pitt.

### **JUST THE YOUNG HOKIES & TIGERS**

• Only two teams nationally have four freshmen that are averaging over 7.5 points per game (minimum 10 games played) and that would be Tech and Memphis.

• The Hokies are led by Landers Nolley (17.2 ppg), Tyrece Radford (9.6) Nahiem Alleyne (9.4) and Jalen Cone (7.6).

### **COMEBACK KIDS**

• Though it's been painful on the fans, with all the ups and downs that come with digging yourself out of a hole, the Hokies have found a way to do so in three of their last four ACC wins, facing double-digit deficits in three of those games and completing the comeback.

• The Hokies came back from a 12-point disadvantage against North Carolina. And then previously double-digit deficits two games in a row (at 'Cuse, vs. NC State), marking the first time doing so since 2017.

• Tech trailed 10-0 to start the NC State contest, then ripped off a 13-0 run to take a lead it would not relent.

• Earlier in the week at Syracuse, the 11-point deficit was Tech's largest comeback of the season and marked its biggest comeback since Nov. 18, 2018 versus then-No. 23 Purdue (12 points).

• The last time Tech had consecutive games of trailing by 10 or more and coming back to win was on Feb. 12, 2017 versus Virginia (14 points) and Feb. 14, 2017 against Pitt (13).

### NORTH CAROLINA WIN TIDBITS

• Marked Tech's second straight win over North Carolina in Blacksburg for just the second time in

school history and first since 1917 and 1919.

• Marked Tech winning two out of its last three versus Carolina for the first time since 2006-07.

• Made Coach Young 2-2 record against the Tar Heels and Roy Williams.

Gave the Hokies a 5-3 start to ACC play, marking the eighth time they have won five or more of their first eight league games since they joined the ACC.
But, it was just the second time they've won at least five games through their first eight ACC contests over the last nine years (2011-present), with it happening last year with a 6-2 start.

### **STARTERS GAME-BY-GAME**

Opponent	Date	Guard	Guard	Guard	Guard	Forward	First off the Bench
Clemson (W, 67-60)	Nov. 5	Wabissa Bede	Hunter Cattoor	Isaiah Wilkins	Landers Nolley II	P.J. Horne	Tyrece Radford
Coppin State (W, 74-42)	Nov. 8	Wabissa Bede	Nahiem Alleyne	Isaiah Wilkins	Landers Nolley II	P.J. Horne	4 players
USC Upstate (W, 80-57)	Nov. 13	Wabissa Bede Wabissa Bede	Nahiem Alleyne	Tyrece Radford	Landers Nolley II	P.J. Horne	
Lehigh (W, 79-53)	Nov. 15	Wabissa Bede	Nahiem Alleyne	Tyrece Radford	Landers Nolley II	P.J. Horne	2 players
Delaware State (W, 100-64)	Nov. 10	Wabissa Bede	Nahiem Alleyne	Tyrece Radford	Landers Nolley II	P.J. Home P.J. Horne	3 players Isaiah Wilkins
( ) )				,	,		
No. 3/3 Michigan St. (W, 71-66)	Nov. 25	Wabissa Bede	Nahiem Alleyne	Tyrece Radford	Landers Nolley II	P.J. Horne	2 players
Dayton (L, 89-62)	Nov. 26	Wabissa Bede	Nahiem Alleyne	Tyrece Radford	Landers Nolley II	P.J. Horne	2 players
BYU (L, 90-77)	Nov. 27	Wabissa Bede	Nahiem Alleyne	Tyrece Radford	Landers Nolley II	P.J. Horne	Hunter Cattoor
No. 10/8 Duke (L, 77-63)	Dec. 6	Wabissa Bede	Nahiem Alleyne	Tyrece Radford	Landers Nolley II	P.J. Horne	3 players
Chattanooga (W, 63-58)	Dec. 11	Wabissa Bede	Nahiem Alleyne	Tyrece Radford	Landers Nolley II	P.J. Horne	2 players
Gardner-Webb (W, 73-46)	Dec. 15	Wabissa Bede	Nahiem Alleyne	Tyrece Radford	Landers Nolley II	P.J. Horne	Hunter Cattoor
VMI (W, 64-55)	Dec. 21	Wabissa Bede	Nahiem Alleyne	Tyrece Radford	Landers Nolley II	P.J. Horne	Hunter Cattoor
UMES (W, 92-37)	Dec. 29	Wabissa Bede	Nahiem Alleyne	Tyrece Radford	Landers Nolley II	P.J. Horne	John Ojiako
No. 19/19 Virginia (L, 65-39)	Jan. 4	Wabissa Bede	Nahiem Alleyne	Tyrece Radford	Landers Nolley II	P.J. Horne	3 players
Syracuse (W, 67-63)	Jan. 7	Wabissa Bede	Nahiem Alleyne	Tyrece Radford	Landers Nolley II	P.J. Horne	Hunter Cattoor
NC State (W, 62-58)	Jan. 11	Wabissa Bede	Nahiem Alleyne	Tyrece Radford	Landers Nolley II	P.J. Horne	2 players
Wake Forest (W, 80-70)	Jan. 14	Wabissa Bede	Hunter Cattoor	Tyrece Radford	Landers Nolley II	P.J. Horne	2 players
Syracuse (L, 71-69)	Jan. 18	Wabissa Bede	Jalen Cone	Tyrece Radford	Landers Nolley II	P.J. Horne	Nahiem Alleyne
North Carolina (W, 79-77 2OT)	Jan. 22	Wabissa Bede	Jalen Cone	Tyrece Radford	Landers Nolley II	P.J. Horne	4 players
Boston College (L, 61-56)	Jan. 25	Wabissa Bede	Jalen Cone	Hunter Cattoor	Isaiah Wilkins	P.J. Horne	3 players
Miami (Fla.) (L, 71-61)	Jan. 28	Wabissa Bede	Nahiem Alleyne	Tyrece Radford	Landers Nolley II	P.J. Horne	2 players
No. 5/6 Florida State (L, 74-63)	Feb. 1	Wabissa Bede	Nahiem Alleyne	Tyrece Radford	Landers Nolley II	P.J. Horne	4 players
Georgia Tech (L, 76-57)	Feb. 4	Wabissa Bede	Nahiem Alleyne	Tyrece Radford	Landers Nolley II	P.J. Horne	2 players
Boston College (L, 77-74 OT)	Feb. 8	Wabissa Bede	Nahiem Alleyne	Tyrece Radford	Landers Nolley II	P.J. Horne	2 players
Pitt (W, 67-57)	Feb. 15	Wabissa Bede	Nahiem Alleyne	Tyrece Radford	Landers Nolley II	P.J. Horne	John Ojiako

### **RECAPPIN' NORTH CAROLINA**

 Numerous players stood out for the Hokies vs. UNC, coming up big in clutch moments, as Carolina, which led for most of the game (39 minutes), let Tech take the lead in the first half (7-minute mark) and not again until the second overtime.

 But it took guite a bit to just even get to overtime, as Tech was trailing by seven points with four minutes left in regulation and held UNC to just one point those four minutes.

• Jalen Cone hit back-to-back 3-pointers to cut it one with three minutes to go and Carolina hit one free throw, setting up P.J. Horne to be the hero and make both from the line with 13 seconds left.

 Trailing by two with 40 seconds left in the first overtime, Tech's Landers Nolley drove and got a shot in the lane to fall to tie it up for overtime No. 2.

 Nolley would answer again to tie the game up with 23 seconds in the second OT with a reverse layup, then Tyrece Radford followed with a floater in the lane to make win it (0.4 seconds left).

### **OVERTIME HISTORY LESSON**

• With the Hokies playing in their first overtime game in 2019-20, it had been a while since they last played some 'free basketball.'

• The extra session marked the first time Tech played OT since the 2019 ACC Tournament in Charlotte against Florida State, a 65-63 loss.

• When the Tar Heels and Hokies went into double overtime, it marked the first time since 2017 versus Virginia, an 80-78 win, that it went into two OTs.

• And if Tyrece Radford's shot didn't fall, it would've gone into a third overtime for the first time for Tech since 1983, a four-point loss at West Virginia, 90-86.

### **FLOOR GENERALS**

 When you break down the best assist-turnover ratios in the country, the majority of the top marks are players with less than 100 assists.

 Which makes Wabissa Bede's numbers even more impressive, with him sitting fourth nationally, as he is one of only four players nationally to own 100 or more assists and still have a greater average of 3.15.

Player	Α	то	G	A/T R
Grayson Murphy (Belmont)	167	41	27	4.07
Pierre Crockrell II (Pacific)	101	29	29	3.48
Wabissa Bede (Virginia Tech)	147	43	25	3.42

#### **DON'T MESS WITH 'EM**

• Tech is one of just three teams in the ACC to boast three (or more) freshmen that have had a 20-point game, with Landers Nolley (9), Nahiem Alleyne (2) and Tyrece Radford (2).

• The other two schools are Duke (Vernon Carey w/ 11, Cassius Stanley w/ 4, Matthew Hurt w/3, Joey Baker w/ 1) and UNC (Cole Anthony w/ 7, Armando Bacot w/ 3, Brandon Robinson w/3).

#### SOMETHING CLICKED

• When Jalen Cone subbed in at the Carrier Dome on Jan. 7, he caught fire and hasn't slowed down since.

 Cone went on to score a career-high 19 points on 5-of-7 shooting, with two four-point plays.

• Before he went scoreless at Miami (Fla.), he averaged 13.7 points and shot 50.0 percent over those six games, way up from his season total of 8.1 points per game and 46.4 percent from the field. He scored in double figures in five of the six games.

• So what clicked? Cone said in his postgame interview on ACC Network at Syracuse that he stayed patient and his confidence grew with each shot after preparing for moments like that.

### **TEAM GAME-BY-GAME**

Malachi Flynn (San Diego St.) 133 38 26 3.33

										,										
Opponent	Date	Score		FG-FGA	РСТ	3FG-FGA	РСТ	FT-FTA	PCT	OFF	DEF	тот	AVG	PF	Α	то	BLK	STL	PTS	AVG
at Clemson	11/05/2019	67-60	W	22-57	.386	9-27	.333	14-20	.700	9	35	44	44.0	15	11	13	1	4	67	67.0
Coppin St.	11/08/2019	74-42	W	27-61	.443	11-33	.333	9-12	.750	5	44	49	46.5	13	17	15	5	7	74	70.5
USC Upstate	11/13/2019	80-57	W	31-58	.534	13-27	.481	5-7	.714	6	25	31	41.3	11	19	8	6	6	80	73.7
Lehigh	11/16/2019	79-53	W	31-65	.477	14-37	.378	3-4	.750	12	24	36	40.0	8	19	10	4	8	79	75.0
Delaware St.	11/20/2019	100-64	W	35-62	.565	21-37	.568	9-14	.643	9	32	41	40.2	13	29	11	3	4	100	80.0
vs Michigan St.	11/25/2019	71-66	W	23-52	.442	10-21	.476	15-22	.682	8	19	27	38.0	16	16	9	6	8	71	78.5
vs Dayton	11/26/2019	62-89	L	22-51	.431	8-21	.381	10-18	.556	4	17	21	35.6	19	13	10	3	7	62	76.1
vs BYU	11/27/2019	77-90	L	31-58	.534	11-22	.500	4-7	.571	4	24	28	34.6	13	14	8	2	1	77	76.3
Duke	12/06/2019	63-77	L	27-56	.482	5-20	.250	4-6	.667	7	24	31	34.2	6	12	14	2	2	63	74.8
Chattanooga	12/11/2019	63-58	W	23-59	.390	6-21	.286	11-14	.786	13	23	36	34.4	10	12	7	2	5	63	73.6
Gardner-Webb	12/15/2019	73-46	W	25-57	.439	13-32	.406	10-15	.667	6	36	42	35.1	14	15	9	0	7	73	73.5
VMI	12/21/2019	64-55	W	21-61	.344	7-26	.269	15-24	.625	13	22	35	35.1	8	14	7	3	9	64	72.8
UMES	12/29/2019	92-37	W	32-72	.444	12-31	.387	16-19	.842	19	34	53	36.5	9	20	2	4	7	92	74.2
at Virginia	01/04/2020	39-65	L	13-48	.271	4-25	.160	9-11	.818	5	20	25	35.6	12	6	13	0	7	39	71.7
at Syracuse	01/07/2020	67-63	W	21-50	.420	10-36	.278	15-21	.714	8	25	33	35.5	18	20	11	0	6	67	71.4
NC State	01/11/2020	72-58	W	22-59	.373	9-22	.409	19-21	.905	7	34	41	35.8	14	13	8	3	6	72	71.4
at Wake Forest	01/14/2020	80-70	W	27-55	.491	9-25	.360	17-29	.586	5	27	32	35.6	24	13	9	4	11	80	71.9
Syracuse	01/18/2020	69-71	L	25-59	.424	15-37	.405	4-8	.500	7	26	33	35.4	14	22	7	1	1	69	71.8
North Carolina	01/22/2020	79-77	Wot2	24-65	.369	14-37	.378	17-21	.810	8	31	39	35.6	17	16	9	3	4	79	72.2
at Boston College	01/25/2020	56-61	L	22-55	.400	7-21	.333	5-10	.500	8	26	34	35.6	19	11	14	2	8	56	71.4
at Miami (FL)	01/28/2020	61-71	L	24-59	.407	8-22	.364	5-9	.556	7	24	31	35.3	19	14	12	5	11	61	70.9
Florida St.	02/01/2020	63-74	L	25-58	.431	7-30	.233	6-6	1.000	6	24	30	35.1	12	12	10	2	4	63	70.5
at Georgia Tech	02/04/2020	57-76	L	21-55	.382	4-23	.174	11-18	.611	8	22	30	34.9	17	12	10	3	4	57	69.9
Boston College	02/08/2020	73-77	Lot	29-66	.439	8-26	.308	7-11	.636	8	25	33	34.8	21	11	10	2	5	73	70.0
Pittsburgh	02/15/2020	67-57	W	25-57	.439	12-32	.375	5-6	.833	6	29	35	34.8	13	21	10	4	6	67	69.9
Total		1748		628-1455	.432	247-691	.357	245-353	.694	198	672	870	34.8	355	382	246	70	148	1748	69.9
Opponents		1614		595-1438	.414	198-619	.320	226-347	.651	213	678	891	35.6	362	322	301	74	103	1614	64.6

### Virginia Tech Averages

Games Played	Points/ game	FG Pct	3FG Pct	FT Pct	Rebounds/ game	Assists/ game	Turnovers/ game	Assist/Turnover ratio	Steals/ game	Blocks/ game
25	69.9	43.2	35.7	69.4	34.8	15.3	9.8	1.6	5.9	2.8

### WEEKLY AWARDS AMONG BEST

• Landers Nolley has won the ACC Freshman of the Week award five times this season, which is the second most among high-major players.

Player	Conf.	н
Kofi Cockburn (Illinois)	B1G	6
Landers Nolley (VT)	ACC	5
Jeremiah Robinson-Earl (Nova)	<b>BIG EAST</b>	5
Isaiah Stewart (Wash.)	Pac-12	4

### **FIVE-SPOT**

• The Hokies are the only high-major school (87 total) to boast three players that have had at least two games of making five or more 3s, with Jalen Cone, who had six triples vs. UNC on Jan. 22, Nahiem Alleyne and Landers Nolley.

### **DUO THAT CAN SCORE**

When Tyrece Radford and Landers Nolley each dropped 21 points on Wake Forest on Jan. 14, it marked the first time two Hokies had 20-point outings in the same game since Jan. 5, 2019.
On that day, Kerry Blackshear Jr. (now with Florida) and Nickeil Alexander-Walker (now with the Pelicans) both had 20-plus versus Boston College.
During that span, 37 games had passed before

Radford and Nolley accomplished the feat.

### 20 LIKE IT'S NOTHIN'

 Only 23 players in high-major conferences have racked up eight or more 20-point games this season, including Tech's Landers Nolley.

• Of the 23, three reside in the ACC with Landers Nolley having his most recent one versus UNC.

Player	20+ G	PPG	GP
Jordan Nwora (Louisville)	13	18.2	26
Vernon Carey Jr. (Duke)	11	17.6	25
Elijah Hughes (Syracuse)	11	18.9	25
Landers Nolley (Virginia Tech)	9	17.2	25

### **EFFICIENT AS THEY GET**

• If you throw minimums out the window (at least 20% of possessions used, eg.), redshirt freshman Tyrece Radford ranks No. 2 in the country in offensive efficiency rating with a 133.2 clip, according to KenPom. He is shooting a team-high 64.2 percent.

### **SHARING IS CARING**

• When the Hokies assisted on 20 of 21 made field goals in their win at Syracuse on Jan. 7, it marked the second-highest assist percentage (95.2%) in a DI game this season.

### THE FIRST

• Since the Hokies joined in the ACC in 2004, Mike Young became the first Tech coach to win two of his first three road games.

• Young earned wins on the road at Clemson on Nov. 5 in the season opener and at Syracuse Jan. 7.

Coach	W	L
Mike Young (2019-20)	at CLEM, at 'Cuse	at UVA
Buzz Williams (2014-15)		at FSU, at UofL, at UNC
James Johnson (2012-13)	at Miami (Fla.)	at ND, at UVA
Seth Greenberg (2004-05)	at GT	at Duke, at FSU

### DON'T MAKE 'EM LIKE ME ANYMORE

• Landers Nolley is a rare breed when it comes to his stat line, as he is one of only four high-major players to average more than 17.5 points, 5.5 rebounds and 2.5 assists per game.

• He is one of 14 total players nationally with those averages as well.

Player	PTS	REB	AST
Tres Tinkle (Oregon State)	18.3	7.1	3.5
Timmy Allen (Utah)	17.6	7.2	3.0
Landers Nolley (Virginia Tech)	17.2	6.1	2.6

### **OPPONENT GAME-BY-GAME**

						1														
				Total		3-Point	ers	Free th	rows		Rebo	ounds								
Opponent	Date	Score		FG-FGA	РСТ	3FG-FGA	РСТ	FT-FTA	PCT	OFF	DEF	тот	AVG	PF	Α	то	BLK	STL	PTS	AVG
at Clemson	11/05/2019	67-60	W	22-64	.344	7-29	.241	9-15	.600	8	28	36	36.0	16	9	8	2	4	60	60.0
Coppin St.	11/08/2019	74-42	W	14-71	.197	6-39	.154	8-11	.727	15	30	45	40.5	14	6	16	1	8	42	51.0
USC Upstate	11/13/2019	80-57	W	20-53	.377	3-25	.120	14-18	.778	10	23	33	38.0	10	8	13	2	3	57	53.0
Lehigh	11/16/2019	79-53	W	21-53	.396	7-22	.318	4-5	.800	8	20	28	35.5	9	14	19	1	5	53	53.0
Delaware St.	11/20/2019	100-64	W	26-62	.419	9-27	.333	3-7	.429	7	19	26	33.6	12	15	12	1	5	64	55.2
vs Michigan St.	11/25/2019	71-66	W	24-59	.407	8-23	.348	10-14	.714	17	26	43	35.2	20	13	16	2	3	66	57.0
vs Dayton	11/26/2019	62-89	L	35-55	.636	11-24	.458	8-14	.571	8	30	38	35.6	21	22	14	1	2	89	61.6
vs BYU	11/27/2019	77-90	L	32-59	.542	17-34	.500	9-11	.818	4	25	29	34.8	16	22	6	2	3	90	65.1
Duke	12/06/2019	63-77	L	30-63	.476	7-26	.269	10-10	1.000	8	24	32	34.4	11	14	7	4	8	77	66.4
Chattanooga	12/11/2019	63-58	W	22-53	.415	9-27	.333	5-10	.500	9	24	33	34.3	14	12	10	2	1	58	65.6
Gardner-Webb	12/15/2019	73-46	W	16-55	.291	7-28	.250	7-16	.438	7	27	34	34.3	12	12	11	4	3	46	63.8
VMI	12/21/2019	64-55	W	21-51	.412	13-30	.433	0-0	.000	8	31	39	34.7	19	13	23	4	4	55	63.1
UMES	12/29/2019	92-37	W	14-59	.237	7-26	.269	2-5	.400	12	22	34	34.6	13	10	14	7	1	37	61.1
at Virginia	01/04/2020	39-65	L	25-54	.463	7-21	.333	8-10	.800	6	32	38	34.9	11	14	11	2	6	65	61.4
at Syracuse	01/07/2020	67-63	W	23-53	.434	6-17	.353	11-17	.647	9	25	34	34.8	17	6	9	1	6	63	61.5
NC State	01/11/2020	72-58	W	22-69	.319	6-30	.200	8-12	.667	13	30	43	35.3	16	15	9	5	4	58	61.3
at Wake Forest	01/14/2020	80-70	W	23-55	.418	7-20	.350	17-23	.739	8	29	37	35.4	27	10	18	3	1	70	61.8
Syracuse	01/18/2020	69-71	L	29-60	.483	6-24	.250	7-10	.700	5	30	35	35.4	14	10	4	2	6	71	62.3
North Carolina	01/22/2020	79-77	Wot2	28-64	.438	7-22	.318	14-20	.700	6	37	43	35.8	15	17	13	2	1	77	63.1
at Boston College	01/25/2020	56-61	L	21-48	.438	8-20	.400	11-27	.407	7	29	36	35.8	11	11	11	4	8	61	63.0
at Miami (FL)	01/28/2020	61-71	L	26-53	.491	6-15	.400	13-16	.813	6	30	36	35.8	12	10	16	4	5	71	63.3
Florida St.	02/01/2020	63-74	L	28-57	.491	10-22	.455	8-11	.727	6	27	33	35.7	8	16	9	5	4	74	63.8
at Georgia Tech	02/04/2020	57-76	L	29-55	.527	8-18	.444	10-21	.476	8	29	37	35.7	18	15	10	3	4	76	64.3
Boston College	02/08/2020	73-77	Lot	23-53	.434	11-29	.379	20-26	.769	6	26	32	35.6	14	17	13	6	3	77	64.9
Pittsburgh	02/15/2020	67-57	W	21-60	.350	5-21	.238	10-18	.556	12	25	37	35.6	12	11	9	4	5	57	64.6
Total		1614		595-1438	.414	198-619	.320	226-347	.651	213	678	891	35.6	362	322	301	74	103	1614	64.6
Virginia Tech		1748		628-1455	.432	247-691	.357	245-353	.694	198	672	870	34.8	355	382	246	70	148	1748	69.9

### **Opponents Averages**

Games Played	Points/ game	FG Pct	3FG Pct	FT Pct	Rebounds/ game	Assists/ game	Turnovers/ game	Assist/Turnover ratio	Steals/ game	Blocks/ game
25	64.6	41.4	32.0	65.1	35.6	12.9	12.0	1.1	4.1	3.0

### **ONE OF THE BEST IN 2019**

Tech coach Mike Young fielded one of the better records in the 2019 calendar year, sitting tied for second in Division I versus Division I games.
Young racked up 20 wins at Wofford, getting 16 in conference play, three in the SoCon tourney and one in the NCAA Tournament, while 10 Ws at Tech.

Coach	Team(s)	R	WP
Mark Few	Gonzaga	33-3	.917
Mike Young	Virginia Tech/Wofford	30-4	.882
<b>Ritchie McKay</b>	Liberty	30-4	.882
Tony Bennett	Virginia	33-5	.868
Mike Krzyzewski	Duke	32-6	.842

### HOME SWEET HOME

• Wrapping up nonconference play with a win over Maryland Eastern Shore, the Hokies extended their home nonconference winning streak to 32 games, which is a school record.

• Tech is in elite company among high-major schools, sitting with the third-best win streak.

<b>Team</b> Butler	Conference BIG EAST	Streak 58
Florida State	ACC	37
Virginia Tech	ACC	32
Auburn	SEC	28

### **VERY FEW MISCUES**

• Over the last 10 seasons in Division I, there have been 80 games when a team commits two or less turnovers, including Tech's most recent game against Maryland Eastern Shore. It's only happened four times this season.

• Tech played 35 minutes of turnover-free basketball before it coughed up its first miscue, as it was on pace to be just the second team in the last decade to complete a game with zero TOs (Wisconsin, 2015 vs. Iowa).

### FRESHMEN LEADING THE CHARGE

• Tech has had its freshmen carry the load this year, with the Hokies ranking fourth nationally in highest percentage of minutes played by freshmen (63.4%) and second among high-majors (Memphis).

• The Hokies also rank second nationally in percentage of points scored by freshmen (74.5%), which is first among high-major conference teams.

### **FRESHIES BEYOND THE ARC**

There is only one school that has four freshmen that have made at least 35 3-pointers this season.
The Hokies are the lone program, with Elon (CAA) and Merrimack (NEC) being the only two teams that have three freshies with 35 triples or more.

Player	Team	Year	3s
Landers Nolley	Virginia Tech	r-Fr.	61
Jalen Cone	Virginia Tech	Fr.	47
Nahiem Alleyne	Virginia Tech	Fr.	41
Hunter Cattoor	Virginia Tech	Fr.	35

### **ANOTHER ONE**

• Landers Nolley earned his fifth ACC Freshman of the Week on Jan. 13, which is the most by a Tech freshman since the school joined the league in '04.

• He averaged 21 points, six rebounds and 2.5 assists per game two weeks ago vs. 'Cuse and NC State.

• It hasn't been that long since an ACC freshman has won the award five times, with Duke's Zion Williamson and North Carolina's Coby White each winning it five times last year.

• The record for most times winning it is 10, with North Carolina's Tyler Hansbrough (2005-06), Georgia Tech's Kenny Anderson (1989-90) and Duke's Jabari Parker (2013-14) all being tied (10).

### **RECAPPIN' THE MSU WIN**

• The win over then-No. 3/3 Michigan State in Maui marked coach Mike Young's first ranked win at Tech, his first win over coach Tom Izzo and the Hokies' first-ever victory over Michigan State.

• It was Tech's second straight win over a ranked Big Ten team, ironically, following its win over then-No. 23/22 Purdue last season at the Charleston Classic in the title game.

• Marked Tech's second straight game of coming up with a win against the AP's No. 3 team, which it hadn't done since 1962 (Kentucky) and '64 (Vandy).

• First win over a top-10 team during a nonconference game since Dec. 3, 1983 vs. No. 7 NC State and its first over a top-five team since Dec. 12, 1964 vs. No. 3 Vanderbilt.

### ACC REPPIN' WELL

• When the Hokies took down then-No. 3/3 Michigan State in Maui, they joined two other ACC teams that have taken down a top-10 foe, joining then-No. 4/4 Duke over then-No. 3/3 Kansas and then-[RV/RV] Florida State over then-No. 6/6 Florida.

• However, Tech was the only team of the three to not be in either (AP, Coaches) Top 25 poll or receiving votes, thus the biggest upset.

Team	Opponent	Score	Location
Virginia Tech	#3/3 MSU	71-66	Maui
#4/4 Duke	#3/3 Kansas	68-66	New York
[RV/RV] FSU	#6/6 Florida	63-51	Gainesville

### JUST HOLD ON

When the Hokies went up double digits against then-No. 10/8 Duke, they let it slip away, which is something they haven't done in quite some time.
The last time Tech blew a double-digit lead in a loss was on March 5, 2019 at Florida State. It held a 14-point lead, which was two more points than it owned versus the Blue Devils (12).

### NOT TOO SHABBY

• Nickeil Alexander-Walker has left his mark on Virginia Tech and has made a name for himself at the next level with the New Orleans Pelicans.

• A first-round draft pick this past summer, the Toronto native has played in 41 games for the Pels this NBA season.

• Now as a role player getting roughly 15 minutes off the bench, Alexander-Walker is finding his groove. He scored a career-high 27 points against the Miami Heat on Saturday, Nov. 16. He followed it up the next game on Sunday, Nov. 17 with 19 points, five rebounds and four assists versus the Warriors.

• The guard had a big summer with the team, starring on its NBA Summer League squad with having numerous 20-point performances in Las Vegas.



**NBA & G-LEAGUE** 

 Season
 G
 P
 R
 A
 B
 S
 FG%
 M

 2019-20
 41
 5.1
 2.0
 1.8
 0.2
 0.3
 33.9
 12.2

### HANGIN' IN

 It's been a little bit of a whirlwind for Tech alums Justin Robinson and Ahmed Hill, with both each going up and down and all around on their quest to solidifying a roster spot in the NBA. Robinson, who signed as an undrafted free agent after the NBA Draft concluded with the Washington Wizards, was waived on Jan. 4. Hill signed with the Hornets this summer on a two-way deal, but was released in early November. However, he has landed nicely on his feet, with now playing on the NAZ Suns, the G-League affiliate of the Phoenix Suns. On Wednesday, Dec. 4, he had a career-high 27 points (9-18 FG, 4-9 3PT, 3-3 FT) with 5 boards. Justin Bibbs, who plays for the Boston Celtics' affiliate (Maine Red Claws), hit a game-winner on Jan. 19, finishing with 15 points and six assists.

### **ON COVER OF LETHAL WEAPON**

• With the Hokies starting 5-0 in back-to-back seasons, it marked the first time Tech has done that since the falls of 1981 and 1982.

The starts for those teams were 9-0 ('81) and 7-0 ('82), while Tech began last season 5-0 before falling at Penn State in the ACC/B1G Challenge.
Tech started this season 6-0 before losing to

Dayton in the semifinals of the Maui invite.

### **558 AND COUNTING**

Tech has hit a 3-pointer in 558 straight games.
Since the 3-point arc was added for the 1986-87 season, the Hokies have hit at least one 3 in all but three games.

• The last time Tech didn't record a 3-pointer in a game was at Providence on Feb. 1, 2003.

### EIGHT-HUNDID

• In November when the Hokies took down USC Upstate, it marked the 800th men's basketball contest in Cassell Coliseum.

## **GAME-BY-GAME HIGHS**

Opponent	Date	Points	Rebounds	Assists	Steals	Blocks
Clemson (W, 67-60)	Nov. 5	30 - Landers Nolley II	8 - Wabissa Bede	6 - Wabissa Bede	2 - Landers Nolley II	1 - Wabissa Bede
Coppin State (W, 74-42)	Nov. 8	18 - Nahiem Alleyne	9 - Wabissa Bede	10 - Wabissa Bede	2 - Wabissa Bede	2 - Tyrece Radford
USC Upstate (W, 80-57)	Nov. 13	23 - Landers Nolley II	6 - Landers Nolley II	8 - Wabissa Bede	2 - (2 players)	2 - John Ojiako
Lehigh (W, 79-53)	Nov. 16	27 - Landers Nolley II	11 - Tyrece Radford	6 - Wabissa Bede	3 - Wabissa Bede	1 - (4 players)
Delaware State (W, 100-64)	Nov. 20	20 - Nahiem Alleyne	8 - Tyrece Radford	10 - Wabissa Bede	1 - (4 players)	2 - Nahiem Alleyne
No. 3/3 Michigan St. (W, 71-66)	Nov. 25	22 - Landers Nolley II	7 - P.J. Horne	5 - (2 players)	3 - Landers Nolley II	2 - Landers Nolley II
Dayton (L, 89-62)	Nov. 26	15- Landers Nolley II	6 - Landers Nolley II	6 - Wabissa Bede	3 - Wabissa Bede	2 - P.J. Horne
BYU (L, 90-77)	Nov. 27	22 - Landers Nolley II	7 - Landers Nolley II	7 - Wabissa Bede	1 - Landers Nolley II	1 - (2 players)
No. 10/8 Duke (L, 77-63)	Dec. 6	15 - P.J. Horne	8 - Landers Nolley II	5 - Wabissa Bede	1 - (2 players)	2 - P.J. Horne
Chattanooga (W, 63-58)	Dec. 11	22 - Nahiem Alleyne	8 - Wabissa Bede	7 - Wabissa Bede	2 - (2 players)	1 - (2 players)
Gardner-Webb (W, 73-46)	Dec. 15	18 - Landers Nolley II	10 - Tyrece Radford	5 - Wabissa Bede	3 - Hunter Cattoor	None
VMI (W, 64-55)	Dec. 21	14 - Hunter Cattoor	10 - Tyrece Radford	4 - Tyrece Radford	2 - (3 players)	2 - John Ojiako
UMES (W, 92-37)	Dec. 29	18 - Landers Nolley II	10 - Landers Nolley II	6 - Wabissa Bede	2 - Tyrece Radford	3 - John Ojiako
No. 19/19 Virginia (L, 65-39)	Jan. 4	18 Landers Nolley II	5 - (2 players)	2 - (2 players)	2 - (3 players)	None
Syracuse (W, 67-63)	Jan. 7	19 - Jalen Cone	9 - Tyrece Radford	8 - Wabissa Bede	2 - Wabissa Bede	None
NC State (W, 72-58)	Jan. 11	29 - Landers Nolley II	9 - Tyrece Radford	7 - Wabissa Bede	2 - Wabissa Bede	2 - Tyrece Radford
Wake Forest (W, 80-70)	Jan. 14	21 - 2 players	13 - Tyrece Radford	9 - Wabissa Bede	4 - Tyrece Radford	2 - 2 players
Syracuse (L, 71-69)	Jan. 18	17 - Jalen Cone	6 - 2 players	7 - Landers Nolley II	1 - P.J. Horne	1 - Landers Nolley II
North Carolina (W, 79-77, 2OT)	Jan. 22	22 - Landers Nolley II	7 - 2 players	8 - Wabissa Bede	2 - Wabissa Bede	1 - 3 players
Boston College (L, 61-56)	Jan. 25	15 - Landers Nolley II	9 - Tyrece Radford	5 - Wabissa Bede	4 - Wabissa Bede	1 - 2 players
Miami (Fla.) (L, 71-61)	Jan. 28	24 - Tyrece Radford	8 - Tyrece Radford	8 - Wabissa Bede	3 - Tyrece Radford	2 - 2 players
No. 5/6 Florida State (L, 74-63)	Feb. 1	18 - Tyrece Radford	7 - Landers Nolley II	6 - Wabissa Bede	2 - Hunter Cattoor	2 - P.J. Horne
Georgia Tech (L, 76-57)	Feb. 4	12 - Tyrece Radford	7 - Landers Nolley II	3 - Hunter Cattoor	4 - Isaiah Wilkins	2 - Wabissa Bede
Boston College (L, 77-73 OT)	Feb. 8	29 - Landers Nolley II	11 - Landers Nolley II	4 - Tyrece Radford	2 - (2 players)	1 - (2 players)
Pitt (W, 67-57)	Feb. 15	18 - P.J. Horne	12 - Landers Nolley II	6 - Landers Nolley II	2 - Landers Nolley II	1 - (4 players)

### **SPECIALITY STATS**

Opponent	Date	2nd Chance Points	Points in the Paint	Fastbreak Points	Points off TOs	Bench Points
Clemson (W, 67-60)	Nov. 5	10	16	11	<u>3</u>	18
Coppin State (W, 74-42)	Nov. 8	7	22	9	18	26
USC Upstate (W, 80-57)	Nov. 13	4	26	5	18	26
Lehigh (W, 79-53)	Nov. 16	10	26	8	26	21
Delaware State (W, 100-64)	Nov. 20	15	22	15	16	49
No. 3/3 Michigan St. (W, 71-66)	Nov. 25	6	22	9	20	16
Dayton (L, 89-62)	Nov. 26	<u>0</u>	24	5	11	19
BYU (L, 90-77)	Nov. 27	4	30	2	11	10
No. 10/8 Duke (L, 77-63)	Dec. 6	6	40	3	11	11
Chattanooga (W, 63-58)	Dec. 11	18	26	7	7	<u>5</u>
Gardner-Webb (W, 73-46)	Dec. 15	8	16	11	12	34
VMI (W, 64-55)	Dec. 21	14	22	11	26	38
UMES (W, 92-37)	Dec. 29	20	30	22	19	49
No. 19/19 Virginia (L, 65-39)	Jan. 4	2	16	5	5	7
Syracuse (W, 67-63)	Jan. 7	5	14	14	7	27
NC State (W, 72-58)	Jan. 11	4	22	15	10	15
Wake Forest (W, 80-70)	Jan. 14	7	30	19	19	25
Syracuse (L, 71-69)	Jan. 18	6	<u>12</u>	<u>0</u>	3	22
North Carolina (W, 79-77 2 OT)	Jan. 22	10	20	9	4	23
Boston College (L, 61-56)	Jan. 25	9	22	5	13	32
Miami (Fla.) (Ĺ, 71-61)	Jan. 28	11	24	4	19	9
No. 5/6 Florida State (L, 74-63)	Feb. 1	5	32	8	18	20
Georgia Tech (L, 76-57)	Feb. 4	10	22	8	11	22
Boston College (L, 77-74 OT)	Feb. 8	4	34	15	18	9
Pitt (W, 67-57)	Feb. 15	5	16	6	9	25

¥.

## 2019-20 SUPERLATIVES

2019-20 SUPERLATIVES	5
DOUBLE FIGURES SCORING Landers Nolley Nahiem Alleyne Tyrece Radford Jalen Cone Hunter Cattoor P.J. Horne Wabissa Bede Isaiah Wilkins John Ojiako	
<b>20-POINT GAMES</b> Landers Nolley Nahiem Alleyne Tyrece Radford	
SCORING LEADER Landers Nolley Nahiem Alleyne Tyrece Radford P.J. Horne Hunter Cattoor Jalen Cone	
REBOUNDING LEADER Landers Nolley Tyrece Radford Wabissa Bede P.J. Horne Jalen Cone	
ASSIST LEADER Wabissa Bede Landers Nolley Tyrece Radford Hunter Cattoor	
BLOCK LEADER P.J. Horne Landers Nolley John Ojiako Tyrece Radford Wabissa Bede Nahiem Alleyne Isaiah Wilkins Branden Johnson Hunter Cattoor Jalen Cone	
STEAL LEADER Wabissa Bede Tyrece Radford Hunter Cattoor Landers Nolley P.J. Horne Isaiah Wilkins Nahiem Alleyne John Ojiako Jalen Cone	

### **30-PLUS MINUTES**

Landers Nolley
Wabissa Bede
P.J. Horne
Nahiem Alleyne
Tyrece Radford
Hunter Cattoor
Jalen Cone

#### RAINING 3s

22

11

10

9

7

6

3

3

1

9

2 2

14

4

3

2

1

1

13

9

3

2

1

20

4

2

1

9

6

5

5

4

3

1

1

1

1

9

8

5

4

3

3 2

1

1

16

13

To say the Hokies have been pretty good from downtown might be an understatement.
On Nov. 20, they broke two records with their 21 triples against Delaware State in Blacksburg.
The school record, which stood at 18 against Central Connecticut State on Dec. 1, 2018, fell, while the ACC record of 20 set by Florida State against Maine on Dec. 8, 2007, was broken too.
And, to top it off, Tech did its feat of 21 with a longer way to go, with the new 3-point line distance put into play this season.

Team	3FG	ATT	%	3 Line
Virginia Tech (2019-20)	21	37	56.8	22'1¼"
Florida State (2007-08)	20	35	57.1	19'9"
Virginia Tech (2018-19)	18	33	54.5	20'9"

### **CARRY THE LOAD**

• When Tech had three players (Jalen Cone, Nahiem Alleyne, Isaiah Wilkins) hit five 3-pointers against Delaware State, it marked the first time that three players have hit at least four 3s in a game since Nov. 17, 2017, when Tech beat Washington 103-79 in Madison Square Garden.

• It also was the first time in at least a decade Tech had three players with five triples to their name.

 It marked the first time a high-major has had three players with five or more 3s in a game since March 4, 2019, when Virginia had Kyle Guy (8), De'Andre Hunter (5) and Ty Jerome (5) accomplished the feat against Syracuse in the Dome.

### **CAN THEY OVERCOME IT?**

• Tech lacks two things that can be pretty important in basketball - a lack of experience and height.

 The Hokies rank near the bottom out of the 353 teams in Division I for those two categories, sitting with shortest roster out of the high-majors (333rd overall) and the second-youngest out of the high-majors (Utah) and No. 349 overall,

according to KenPom.

• Be on the lookout for how Tech responds with composure in key situations and winning the boards and paint.

### **DECADE PLUS**

It's been at least over a decade since the last time two Tech freshmen scored in double figures in the Hokies' first two games of the season.
The two freshmen were Nahiem Alleyne, who had 11 points at Clemson (11/5) and 18 versus Coppin State (11/8), and Landers Nolley, who tallied 30 points at Clemson and 11 vs. Coppin State.

### LET'S KEEP IT GOING

• Tech hasn't lost a home nonconference game since Dec. 30, 2015 against West Virginia (88-63), owning a 32-game streak.

• The previous best was 23, which was set twice from 1980-84 and 2005-09. The current streak began on Nov. 11, 2016, against Maine.

#### MAKE IT RAIN

• Tech was coming off quite the three-game stretch, racking up 47 3s before it went to Maui, with a multitude of players that made 3s.

• Tech had six guys hit a 3 against Coppin State (11/8) and USC Upstate (11/13), marking the first time that has happened in consecutive games since December 2018 versus Central Connecticut State (1st) and VMI (5th).

• Since 2010, the Hokies have had 27 games in which they have had at least six players make a 3. In those games, they are 24-3.

• The most they've had hit a 3 is eight players in a game, which has happened just once since 2010 (Houston Baptist on Nov. 21, 2017).

### **SHARING THE ROCK**

According to KenPom, a Virginia Tech alum by the way, Wabissa Bede is one of the best in the nation in assist rate (assists divided by FGs made by player's teammates while he is on the court.)
He ranks 25th nationally and eighth among high-majors with a 36.2 assist rate.

#### SO, WHY ARE THEY PLAYING WELL?

If you look at how the Hokies have played in the Mike Young era, one thing sticks out - few TOs.
According to KenPom, Tech has a turnover per-

centage of 14.6, good for fifth nationally. • Tech gets a good amount of its points from the

3-point line, sitting No. 6 for averaging 42.4 percent of its points distribution from 3-land.

### **IT'S BEEN A MINUTE**

• The last time the Hokies started the season with a conference game was on Nov. 30, 1963 versus Richmond, a 77-53 win, spanning 56 years and making Tech 2-0 its last two instances.

• With Landers Nolley's 30 points against Clemson, it marked the most points scored by a Tech freshman since 2013 (Jalen Hudson, 32 vs. Wake).

### HOME IS WHERE THE HEART IS

• Mike Young grew up in Radford, Virginia, which is approximately 20 minutes away from Blacksburg, the home of the Hokies.

 Ironically enough, one of Young's first-ever college basketball games as a kid was a Virginia Tech game inside Cassell Coliseum, a place where Young now calls his home.

### THE FEW, THE PROUD

• There are 183 instances that a player has scored 30 or more points in a DI game on the road.

• Of the 183, only 12 players have done it in a

high-major road conference game (Nolley).

Player	Opponent	Score
Luka Garza (Iowa)	Michigan	44
Markus Howard (Marquette)	Georgetown	42
Luka Garza (lowa)	Indiana	38
Jordan Nwora (Louisville)	BC	37
Kira Lewis Jr. (Alabama)	Georgia	37
David Duke (Providence)	Creighton	36
Trevion Williams (Purdue)	Michigan	36
Isaiah Joe (Arkansas)	Ole Miss	34
Elijah Hughes (Syracuse)	Georgia Tech	33
Daniel Oturu (Minnesota)	Penn State	32
Landers Nolley (Virginia Tech)	Clemson	30
Mason Jones (Arkansas)	Alabama	30
Skylar Mays (LSU)	Auburn	30

11

General Notes

#### STREAKS...

Overall	Won 1
Unranked teams anywhere	Won 1
Ranked teams anywhere	Lost 3
Home	Won 1
Home ACC	Won 1
Home nonconference	Won 32
Home ranked teams	Lost 2
Home unranked teams	Won 1
Road	Lost 3
Road ACC	Lost 3
Road ranked teams	Lost 2
Road unranked teams	Lost 3
Neutral	Lost 2
Neural ranked teams	Won 1
Neutral unranked teams	Lost 2

### **CONSECUTIVE STARTS...**

30 games
25 games
5 games
5 games
5 games

### **CONSECUTIVE GAMES WITH A 3...**

Nahiem Alleyne	11 games
Isaiah Wilkins	2 games
Hunter Cattoor	1 game
P.J. Horne	1 game
Jalen Cone	1 game

ACTIVE PROS... (according to Euro Basket)

Nickeil Alexander-	Walker	New Orleans Pelicans
Seth Allen		JuveCaserta
Jeff Allen	San Carl	os in Dominican Rep. TBS
C.J. Barksdale		Salou in Spanish EBA
Justin Bibbs		Maine Red Claws
Malcolm Delaney		FC Barcelona Lassa
Zabian Dowdell		Pistoia
Jarell Eddie	Universio	ad Catolica de Murcia CB
Erick Green		Real Betis
Shane Henry	Reales	LV in Dominican Rep. LNB
Ahmed Hill		Northern Arizona Suns
Will Johnston		Sydney City Comets
Robert Krabbenda	m Rotte	erdam in Dutch Eredivisie
Zach LeDay	Ž	algiris Kaunas - Lithuania
Malik Mueller		Hamburg in German BBL
Ty Outlaw		Lavrio in Greek A1
Cadarian Raines		Beroe in Bulgarian NBL
Justin Robinson		Delaware Blue Coats
Joey van Zegeren		Castello
A.D. Vassallo		Astros in Mexican LNBP
Deron Washington	۱	Trieste

#### **ON THIS DATE...**

Overall	20-13 (.606)
Conference Record	11-7 (.611)
Home	13-3 (.812)
Televised Games	0-1 (.000)
<b>Overtime Games</b>	1-1 (.500)
Streak	Lost 1
Last	L, 61-54 at Virginia, 2011
Last Five	3-2

### **HE'S MORE THAN A POINT GUARD**

• Junior Wabissa Bede, who has only scored in double figures six times in his career out of 76 games, has gotten it done in other ways so far. Known as a stocky guy, weighing 200 pounds and being called a fire hydrant by Jay Bilas, Bede has been a force on the boards so far, as well as playing the distributor role, a role he played sparingly the last two years with the all-time assists leader, Justin Robinson, running the point. In his game against Coppin State, Bede almost did something that hasn't happened in three years, a double-double with just rebounds and assists, collecting 10 assists and nine rebounds. (Chris Clarke on Dec. 17, 2016, triple-double). · And speaking of Robinson, the last time a player had 10 assists after Bede's night versus Coppin State was when Robinson tallied the single-game school record with 13 versus Central Connecticut State on Dec. 1, 2018. Bede dished out 10 again a few weeks later vs. Delaware State on Nov. 20.

### **ELITE COMPANY**

 After scoring a little under half of the Hokies' points against Clemson, Landers Nolley found himself in elite company among league peers. • The small forward scored the fourth-most points by an ACC freshman in a debut, joining preseason ACC Freshman of the Year Cole Anthony of North Carolina this week with each totaling at least 30.

Player	Opponent	Date	PTS
Cole Anthony (UNC)	Notre Dame	Nov. 6, 2019	34
RJ Barrett (Duke)	Kentucky	Nov. 6, 2018	33
J.J. Hickson (NC State)	William & Mary	Nov. 15, 2007	31
Landers Nolley (VT)	Clemson	Nov. 5, 2019	30
Ishua Benjamin (NC State)	Prairie View	Nov. 26, 1994	29
Ivan Wagner (NC State)	VMI	Nov. 25, 1995	29
Zion Williamson (Duke)	Kentucky	Nov. 6, 2018	28
Sylven Landesberg (UVA)	VMI	Nov. 16, 2008	28
Rashad McCants (UNC)	Penn State	Nov. 18, 2002	28

### **DYNAMIC TRIO**

· Against Coppin State, the Hokies had three freshmen in double figures, marking the first time since Feb. 25, 2015, when they took on Duke. · The three versus the Eagles were Nahiem Alleyne (18 points), Landers Nolley (11) and Tyrece Radford (10).

 The trio against Duke was Jalen Hudson (23) points), Ahmed Hill (10) and Justin Bibbs (10).

### **YOUNG & PRETTY GOOD**

 Tech has had the luxury of having some solid first-year players since freshmen became eligible to play in 1974, and has no shortage this year. • Landers Nolley's 30 points were tied for the third most by a freshman, trailing Jalen Hudson and Larry Cooke's 32 points. He followed it up with a 29-point performance against NC State, which is tied for the fifth most.

Player	Opponent	Date	Points
Larry Cooke	EKU	Feb. 3, 1975	32
Jalen Hudson	Wake Forest	March 10, 2013	32
Landers Nolley	Clemson	Nov. 5, 2019	30
Russell Davis	Vermont	Dec. 31, 1974	30
Landers Nolley	BC	Feb. 8, 2020	29
Landers Nolley	NC State	Jan. 11, 2020	29
Nickeil Alexander-Walker	The Citadel	Nov. 12, 2017	29

#### TIME TO STEP UP

• With the Hokies losing three players now playing in the NBA or G-League and the SEC Preseason Player of the Year, Tech returns just one starter from a year ago in guard Wabissa Bede.

 That means four role players or newcomers will have to step up and contribute big minutes right away for Mike Young.

### **FEW AND FAR BETWEEN**

• Tech returns only 13.3 points per game from its team last year that average 73.5, which is made up of four letterwinners.

• That accounts for the Hokies bringing back just 18.1 percent of its scoring total, making them one of only six schools in the nation to return less than 20 percent of its scoring.

School	Points p/g	% of Scoring
Nebraska	2.9 PPG	1.9%
Tulane	10.8 PPG	12.2%
South Dakota St.	15.8 PPG	16.9%
Virginia Tech	13.3 PPG	18.1%
Washington	13.9 PPG	19.8%
UCF	14.5 PPG	20.0%

### THE BIG THREE-HUNDO

• When Mike Young and Co. took down the Tigers in Clemson, he became just one of 71 active coaches in Division I to have 300 or more wins. · Since the season opener, seven coaches have

joined the club in Richmond's Chris Mooney, Liberty's Ritchie McKay, Albany's Will Brown, St. Bonaventure's Mark Schmidt, Northwestern St.'s Mike McConathy, Iona's Tim Cluess and VCU's Mike Rhoades.

Coach	Record	Schools
68. James Jones (Yale)	328-279 (.540)	1
69. Jim Christian (Boston College)	317-267 (.543)	4
70. Tod Kowalczyk (Toledo)	315-255 (.553)	2
71. Mike Young (Virginia Tech)	314-254 (.553)	2

• Of the 77 active head coaches, Young is one of only 28 to win at least 300 games at just two schools or less during a coaching tenure.

Coach	Record	Schools
22. Fran O'Hanlon (Lafayette)	339-404 (.456)	1
23. James Jones (Yale)	328-279 (.543)	1
24. Tod Kowalczyk (Toledo)	315-255 (.553)	2
25. Mike Young (Virginia Tech)	314-254 (.553)	2

### WELL, THIS IS NEW

• A new staff is in place for Tech and there are also quite a few freshmen with six.

• The six freshies make Tech one of only 20

schools to have six or more, including one of 13 in high-major conferences.

### THE BEST IS YET TO COME

• Coach Young, known as one of the better X's and O's coaches in the country, had his Terriers in some of the top categories nationally over his 17-year span.

• This past season, which was Wofford's best in school history, the Terriers were 16th in assist/ turnover ratio (1.39), 11th in field-goal percentage (49.0), second in 3-point field-goal percentage (41.4) and second in scoring margin (16.7).

### **POINTS, REBOUNDS & ASSISTS GAME-BY-GAME**

-	_	-		0	1	2	3	4	11	14	15	21	23	24
Opponent	Date	Score		CATTOOR,HU	WILKINS,IS	NOLLEY II,	BEDE,WABIS	ALLEYNE,NA	PALMER, BRE	HORNE, P.J.	CONE, JALEN	ОЈІАКО,ЈОН	RADFORD,TY	JOHNSON, BR
at Clem	11/05/2019	67-60	W	0-4-0	4-6-2	30-5-0	7-8-6	11-3-1	DNP	8-7-2	3-1-0	0-1-0	4-4-0	DNP
Coppin	11/08/2019	74-42	W	5-8-3	7-7-0	11-7-1	3-9-10	18-2-0	0-1-0	9-3-2	5-1-0	6-2-0	10-8-1	0-1-0
USCU	11/13/2019	80-57	W	9-0-1	2-4-2	23-6-3	7-2-8	9-2-4	DNP	9-4-0	11-1-0	4-3-0	6-4-1	DNP
Lehigh	11/16/2019	79-53	W	11-1-2	2-4-0	27-5-4	4-3-6	5-2-1	DNP	14-5-0	8-1-4	0-2-0	8-11-2	0-1-0
DSU	11/20/2019	100-64	W	8-6-4	15-6-7	10-1-3	5-5-10	20-4-1	DNP	7-2-1	17-1-1	9-7-0	9-8-2	0-0-0
vs MSU	11/25/2019	71-66	W	10-2-3	2-1-1	22-4-5	11-3-5	10-3-1	DNP	12-7-1	2-2-0	2-2-0	0-1-0	DNP
vs UD	11/26/2019	62-89	L	12-1-0	3-3-1	15-6-1	6-2-6	9-2-3	DNP	7-3-1	0-0-0	4-1-0	6-2-1	DNP
vs BYU	11/27/2019	77-90	L	3-4-0	3-1-0	22-7-1	11-4-7	12-3-4	DNP	13-4-1	2-0-0	2-2-0	9-2-1	DNP
Duke	12/06/2019	63-77	L	0-0-0	7-4-2	7-8-4	12-4-5	6-2-1	DNP	15-6-0	2-0-0	2-0-0	12-7-0	DNP
UTC	12/11/2019	63-58	W	DNP	0-1-1	19-6-3	7-8-7	22-5-0	DNP	2-5-0	3-1-0	2-1-0	8-7-1	DNP
GW	12/15/2019	73-46	W	11-1-2	13-2-3	18-9-3	8-1-5	0-2-1	DNP	3-5-0	6-1-1	4-9-0	10-10-0	0-1-0
VMI	12/21/2019	64-55	W	14-5-1	13-4-2	4-2-2	4-3-2	5-2-2	DNP	6-4-0	9-1-0	2-0-1	7-10-4	0-0-0
UMES	12/29/2019	92-37	W	17-4-1	4-4-2	18-10-3	0-3-6	5-1-2	2-3-0	7-5-0	11-4-1	15-8-0	13-2-5	0-2-0
at UVa	01/04/2020	39-65	L	4-1-1	3-0-1	18-5-2	0-4-2	2-2-0	DNP	4-5-0	0-1-0	0-1-0	8-3-0	DNP
at Syr	01/07/2020	67-63	W	3-0-3	3-3-1	13-5-4	2-3-8	6-3-1	DNP	12-2-0	19-1-1	2-2-0	7-9-2	DNP
NCSU	01/11/2020	72-58	W	5-4-2	0-3-0	29-7-1	2-2-7	5-4-2	DNP	3-6-0	10-1-0	0-1-0	18-9-1	DNP
at Wake	01/14/2020	80-70	W	0-1-0	0-2-1	21-3-2	6-3-9	10-2-0	DNP	7-5-0	15-0-0	0-2-0	21-13-1	0-1-0
Syr	01/18/2020	69-71	L	0-0-0	5-3-2	13-6-7	9-5-3	17-3-4	DNP	9-5-0	14-0-1	DNP	2-6-5	DNP
UNC	01/22/2020	79-77	Wot2	5-2-1	2-1-0	22-7-2	8-5-8	11-2-3	DNP	6-5-0	18-7-2	5-2-0	2-3-0	DNP
at BC	01/25/2020	56-61	L	3-3-2	3-2-0	15-2-2	9-5-5	10-3-0	DNP	3-6-1	6-0-1	0-2-0	7-9-0	DNP
at Miami	01/28/2020	61-71	L	6-4-1	3-1-1	14-5-2	1-2-8	7-2-0	DNP	6-4-1	0-2-0	0-1-0	24-8-1	DNP
FSU	02/01/2020	63-74	L	10-2-2	7-1-0	14-7-2	4-5-6	7-0-1	DNP	0-3-0	3-1-0	0-1-0	18-6-1	DNP
at GaTech	02/04/2020	57-76	L	2-2-3	7-3-1	10-7-2	3-1-2	5-2-2	DNP	5-3-0	7-0-1	2-1-0	12-3-1	4-5-0
BC	02/08/2020	73-77	Lot	0-1-1	3-1-0	29-11-1	5-2-3	16-5-2	DNP	4-4-0	6-1-0	0-1-0	10-4-4	DNP
Pitt	02/15/2020	67-57	W	6-1-0	3-2-2	7-12-6	2-3-3	7-1-4	DNP	18-1-1	12-1-1	4-9-0	8-3-4	DNP

#### SELLING OUT CASSELL

• The Hokies have sold out 11 games this season, including eight ACC games. Of the eight, seven have been played (Duke, NC State, Syracuse, UNC, Pitt, BC, FSU), while the other one (UVA) is on deck.

• Virginia Tech ACC home games against Virginia, Wake Forest, Syracuse, Duke, Louisville, Georgia Tech and Miami (Fla.) sold out in 2018-19.

• The Hokies sold out nine games in the 2017-18 season, including seven of the nine home ACC games, a mark that equaled 2018-19.

### WHO TO LOOK UP TO

Of the 26 teams that don't boast more than one senior, including six teams that don't have any seniors, Tech is one of just 13 high-majors.
Of the 13, 10 return for their senior seasons, while three players, including Tech's Branden Johnson, will finish their last year at a new school.

School	Sr.	r-Sr.	Gr.	<b>Previous School</b>
Alabama			1	West Virginia
East Carolina		1		
Houston		1		
Kentucky			1	Bucknell
Memphis	1			
Oklahoma	1			
Ole Miss	1			
Stanford	1			
Syracuse	1			
Texas	1			
Virginia Tech			1	Alabama State
Wichita State	1			
Wisconsin			1	

### **HISTORIC IT WAS**

• Last year was arguably the best season in school history for the Hokies, notching many school records to their belt.

 To name a few, Tech earned a school-record 26 wins, program-best 12 ACC victories and made it to the Sweet 16 for the first time in program history since the tournament expanded to 64 teams.

• Tech also broke the record for most home nonconference victories in a row with 24 straight.

• The Hokies made the NCAA Tournament three consecutive years for the first time ever, and won two games in The Dance for the first time since 1967. They also earned a No. 4 seed, the highest in program history.

### WHAT ARE THEY DOING NOW

The Hokies have three players that are playing in the NBA or G-League, including Nickeil Alexander-Walker, Justin Robinson and Ahmed Hill.
Alexander-Walker, who was an All-ACC selection a year ago, was selected in the first round of the NBA Draft, becoming the second-ever in school history. He now stars with the Pelicans.

• Robinson, Tech's all-time assists career leader, plays with the Washington Wizards and their G-League affiliate (Capital City –) and has gone back and forth so far this season. But was waived on Jan. 4.

• Hill, who was vital in Tech's run to the Sweet 16 last season, signed a two-way deal with the Charlotte Hornets. He was waived by the Hornets and now the Phoenix Suns have acquired his rights, with Hill now playing for the NAZ Suns, who are located in Prescott Valley, Arizona. He had 16 points his first game.

#### **ABOUT ATTENDANCE**

- Last season, the Hokies saw increased attendance at Cassell, with Tech averaging 8,237 per game — up more than 1,500 fans per game from three years ago — and the largest attendance since the 2010-11 season.
- Eight games sold out, including seven ACCs.
  The Hokies averaged 8,882 for home ACC games, almost 400 fans per game ahead of the previous season.

### **613 IN CASSELL**

• After the win over pitt on Feb. 15, the Hokies have a 613-200 overall record in Cassell Coliseum, for a .754 winning percentage.

- The win over Florida State in 2011 was the 500th victory in Cassell and the win over Georgia Tech in 2018-19 was the 600th victory in the building.
- Tech went 14-2 in 2018-19 on its home court, which is tied for the fourth-most wins in a season at Cassell.
- To the right are the most wins in Cassell Coliseum history in a season.

Record	Year	Coach
17-2	2009-10	Seth Greenberg
16-1	1982-83	Charles Moir
15-2	2016-17	Buzz Williams
14-0	1975-76	Don DeVoe
14-1	1994-95	Bill Foster
14-2	2018-19	Buzz Williams
14-3	2007-08	Seth Greenberg
14-4	2017-18	Buzz Williams
14-5	2015-16	Buzz Williams

### **TEAM HIGHS & LOWS**

#### Virginia Tech - Game Highs

Virginia rech - Game Hig	3113		
POINTS	100		Delaware St. (11/20/2019)
	92		UMES (12/29/2019)
	80		at Wake Forest (01/14/2020)
	80		USC Upstate (11/13/2019)
	79		North Carolina (01/22/2020)
	79		Lehigh (11/16/2019)
FIELD GOALS MADE	35		Delaware St. (11/20/2019)
	32		UMES (12/29/2019)
FIELD GOAL ATTEMPTS	72		UMES (12/29/2019)
	66		Boston College (02/08/2020)
FIELD GOAL PERCENTAGE	.565	(35-62)	Delaware St. (11/20/2019)
	.534	(31-58)	vs BYU (N) (11/27/2019)
	.534	(31-58)	USC Upstate (11/13/2019)
3 PT FG MADE	21		Delaware St. (11/20/2019)
	15		Syracuse (01/18/2020)
3 PT FG ATTEMPTS	37		North Carolina (01/22/2020)
	37		Syracuse (01/18/2020)
	37		Delaware St. (11/20/2019)
	37		Lehigh (11/16/2019)
3 PT FG PERCENTAGE	.568	(21-37)	Delaware St. (11/20/2019)
	.500	(11-22)	vs BYU (N) (11/27/2019)
FREE THROWS MADE	19		NC State (01/11/2020)
	17		North Carolina (01/22/2020)
	17		at Wake Forest (01/14/2020)
FREE THROW ATTEMPTS	29		at Wake Forest (01/14/2020)
	24		VMI (12/21/2019)
FREE THROW PERCENTAGE	1.000	(6-6)	Florida St. (02/01/2020)
	.905	(19-21)	NC State (01/11/2020)
REBOUNDS	53		UMES (12/29/2019)
	49		Coppin St. (11/08/2019)
ASSISTS	29		Delaware St. (11/20/2019)
	22		Syracuse (01/18/2020)
STEALS	11		at Miami (FL) (01/28/2020)
	11		at Wake Forest (01/14/2020)
BLOCKED SHOTS	6		vs Michigan St. (N) (11/25/20
	6		USC Upstate (11/13/2019)
TURNOVERS	15		Coppin St. (11/08/2019)
	14		at Boston College (01/25/202
	14		Duke (12/06/2019)
FOULS	24		at Wake Forest (01/14/2020)
	21		Boston College (02/08/2020)

Virginia Tech - Game Lows

Opponent - Game Highs						
POINTS	90		vs BYU (N) (11/27/2019)			
	89		vs Dayton (N) (11/26/2019)			
	77		Boston College (02/08/2020)			
	77		North Carolina (01/22/2020)			
	77		Duke (12/06/2019)			
FIELD GOALS MADE	35		vs Dayton (N) (11/26/2019)			
	32		vs BYU (N) (11/27/2019)			
FIELD GOAL ATTEMPTS	71		Coppin St. (11/08/2019)			
	69		NC State (01/11/2020)			
FIELD GOAL PERCENTAGE	.636	(35-55)	vs Dayton (N) (11/26/2019)			
	.542	(32-59)	vs BYU (N) (11/27/2019)			
3 PT FG MADE	17		vs BYU (N) (11/27/2019)			
	13		VMI (12/21/2019)			
3 PT FG ATTEMPTS	39		Coppin St. (11/08/2019)			
	34		vs BYU (N) (11/27/2019)			
3 PT FG PERCENTAGE	.500	(17-34)	vs BYU (N) (11/27/2019)			
	.458	(11-24)	vs Dayton (N) (11/26/2019)			
FREE THROWS MADE	20		Boston College (02/08/2020)			
	17		at Wake Forest (01/14/2020)			
FREE THROW ATTEMPTS	27		at Boston College (01/25/202			
	26		Boston College (02/08/2020)			
FREE THROW PERCENTAGE	1.000	(10-10)	Duke (12/06/2019)			
	.818	(9-11)	vs BYU (N) (11/27/2019)			
REBOUNDS	45		Coppin St. (11/08/2019)			
	43		North Carolina (01/22/2020)			
	43		NC State (01/11/2020)			
	43		vs Michigan St. (N) (11/25/20			
ASSISTS	22		vs BYU (N) (11/27/2019)			
	22		vs Dayton (N) (11/26/2019)			
STEALS	8		at Boston College (01/25/202			
	8		Duke (12/06/2019)			
	8		Coppin St. (11/08/2019)			
BLOCKED SHOTS	7		UMES (12/29/2019)			
	6		Boston College (02/08/2020)			
TURNOVERS	23		VMI (12/21/2019)			
	19		Lehigh (11/16/2019)			
FOULS	27		at Wake Forest (01/14/2020)			
	21		vs Dayton (N) (11/26/2019)			

#### **Opponent - Game Lows**

opponent - Game Lows			
POINTS	37		UMES (12/29/2019)
	42		Coppin St. (11/08/2019)
	46		Gardner-Webb (12/15/2019)
	53		Lehigh (11/16/2019)
	55		VMI (12/21/2019)
FIELD GOALS MADE	14		UMES (12/29/2019)
	14		Coppin St. (11/08/2019)
FIELD GOAL ATTEMPTS	48		at Boston College (01/25/202
	51		VMI (12/21/2019)
FIELD GOAL PERCENTAGE	.197	(14-71)	Coppin St. (11/08/2019)
	.237	(14-59)	UMES (12/29/2019)
3 PT FG MADE	3		USC Upstate (11/13/2019)
	5		Pittsburgh (02/15/2020)
3 PT FG ATTEMPTS	15		at Miami (FL) (01/28/2020)
	17		at Syracuse (01/07/2020)
3 PT FG PERCENTAGE	.120	(3-25)	USC Upstate (11/13/2019)
	.154	(6-39)	Coppin St. (11/08/2019)
FREE THROWS MADE	0		VMI (12/21/2019)
	2		UMES (12/29/2019)
FREE THROW ATTEMPTS	0		VMI (12/21/2019)
	5		UMES (12/29/2019)
	5		Lehigh (11/16/2019)
FREE THROW PERCENTAGE	.400	(2-5)	UMES (12/29/2019)
REBOUNDS	26		Delaware St. (11/20/2019)
	28		Lehigh (11/16/2019)
ASSISTS	6		at Syracuse (01/07/2020)
	6		Coppin St. (11/08/2019)
STEALS	1		North Carolina (01/22/2020)
	1		at Wake Forest (01/14/2020)
	1		UMES (12/29/2019)
	1		Chattanooga (12/11/2019)
BLOCKED SHOTS	1		at Syracuse (01/07/2020)
	1		vs Dayton (N) (11/26/2019)
	1		Delaware St. (11/20/2019)
	1 1		
	1		Lehigh (11/16/2019)
	-		Lehigh (11/16/2019) Coppin St. (11/08/2019)
TURNOVERS	1		
TURNOVERS	1		Coppin St. (11/08/2019)
TURNOVERS	1 1 4		Coppin St. (11/08/2019) Syracuse (01/18/2020)

POINTS at Virginia (01/04/2020) 39 56 57 at Boston College (01/25/202 at Georgia Tech (02/04/2020 61 at Miami (FL) (01/28/2020) 62 vs Dayton (N) (11/26/2019) FIELD GOALS MADE 13 at Virginia (01/04/2020) at Georgia Tech (02/04/2020 21 at Syracuse (01/07/2020) VMI (12/21/2019) 21 21 FIELD GOAL ATTEMPTS at Virginia (01/04/2020) 48 50 at Syracuse (01/07/2020) FIELD GOAL PERCENTAGE .271 (13-48) at Virginia (01/04/2020) .344 (21-61) VMI (12/21/2019) 3 PT FG MADE at Georgia Tech (02/04/2020 4 4 at Virginia (01/04/2020) Duke (12/06/2019) **3 PT FG ATTEMPTS** 20 21 at Boston College (01/25/202 Chattanooga (12/11/2019) vs Dayton (N) (11/26/2019) 21 21 vs Michigan St. (N) (11/25/20 21 .160 .174 **3 PT FG PERCENTAGE** (4-25) at Virginia (01/04/2020) at Georgia Tech (02/04/2020 Lehigh (11/16/2019) (4-23) FREE THROWS MADE 4 Syracuse (01/18/2020) Duke (12/06/2019) 4 vs BYU (N) (11/27/2019) 4 FREE THROW ATTEMPTS Lehigh (11/16/2019) 4 Pittsburgh (02/15/2020) Florida St. (02/01/2020) 6 6 Duke (12/06/2019) at Boston College (01/25/202 Syracuse (01/18/2020) FREE THROW PERCENTAGE 500 (5-10) .500 (4-8) REBOUNDS vs Dayton (N) (11/26/2019) 21 25 at Virginia (01/04/2020) ASSISTS at Virginia (01/04/2020) Boston College (02/08/2020) 6 11 11 at Boston College (01/25/202 at Clemson (11/05/2019) Syracuse (01/18/2020) 11 STEALS 1 vs BYU (N) (11/27/2019) 1 BLOCKED SHOTS at Syracuse (01/07/2020) 0 0 at Virginia (01/04/2020) 0 Gardner-Webb (12/15/2019) TURNOVERS 27 UMES (12/29/2019) Syracuse (01/18/2020) VMI (12/21/2019) 7 Chattanooga (12/11/2019) Duke (12/06/2019) 7 FOULS 6 8 VMI (12/21/2019) 8 Lehigh (11/16/2019)

Game 26 - Miami (Fla.)

#### **PROGRAM HISTORY** First Year 1908 All-Time Record 1,481-1,228 (.547) Conference Record 458-634 (.419) Televised Games 244-226 (.519) **Overtime Games** 69-52 (.570) VT Ranked 86-42 (.672) NCAA Tournaments 9 (most recent 2018-19) NIT Appearances 13 (most recent 2015-16) Most wins 26 (2018-19) **Highest AP Ranking** No. 8 (1995)

### CASSELL COLISEUM

Capacity	9,275
Seasons in Use	59th season
Tech Record	613-200 (.754)
ACC Record	75-59 (.560)
vs. Nonconference	421-71 (.856)
vs. Ranked Teams	24-54 (.308)

### 2019-20 RECRUITING CLASS

 Coach Mike Young signed his first recruiting class in Blacksburg and it sure was a goodie, getting two ESPN top 100 players. • The class, made up of two consensus fourstar guards, ranks No. 35 in the country according to 247 Sports and No. 33 on Rivals. Darius Maddox (top) preps at Oak Hill Academy, a place heq will have a one-year stint at after scoring over 350 points at St. John's High School and leading them to a 27-12 record and top-10 ranking in the state. Joe Bamisile (bottom) plays at Monacan High School, where he averaged 28 points, seven rebounds and two assists last year, earning VHSL all-state honors and the Region 4B Co-Player of the Year. • Maddox ranks No. 93 and Bamisile sits at

No. 64 on ESPN's recruiting site.



## **PLAYER HIGHS & LOWS**

Virginia Tech - Individual Game Hi	ghs		
POINTS	30		Landers Nolley II at Clemson (11/05/2019)
	29		Landers Nolley II vs Boston College (02/08/202
	29		Landers Nolley II vs NC State (01/11/2020)
	27		Landers Nolley II vs Lehigh (11/16/2019)
	24		Tyrece Radford at Miami (FL) (01/28/2020)
FIELD GOALS MADE	12		Landers Nolley II vs Boston College (02/08/202
	12		Landers Nolley II at Clemson (11/05/2019)
FIELD GOAL ATTEMPTS	23		Landers Nolley II at Clemson (11/05/2019)
	22		Landers Nolley II vs Boston College (02/08/202
FIELD GOAL PERCENTAGE (min 5 made)	.857	(6-7)	Nahiem Alleyne vs Syracuse (01/18/2020)
3 PT FG MADE	.857	(6-7)	Tyrece Radford vs Duke (12/06/2019)
3 PT FG MADE	7		Landers Nolley II vs Lehigh (11/16/2019) Jalen Cone vs North Carolina (01/22/2020)
3 PT FG ATTEMPTS	13		Landers Nolley II vs Syracuse (01/18/2020)
S FI FG ATTEMPTS	13		Landers Nolley II vs Lehigh (11/16/2019)
3 PT FG PERCENTAGE (min 2 made)	1.000	(3-3)	Jalen Cone vs USC Upstate (11/13/2019)
S FTTG FERCENTAGE (mm 2 made)	1.000	(2-2)	P.J. Horne vs Michigan St. (N) (11/25/2019)
FREE THROWS MADE	1.000	(2 2)	Landers Nolley II vs North Carolina (01/22/2020
	9		Landers Nolley II vs NC State (01/11/2020)
FREE THROW ATTEMPTS	12		Tyrece Radford at Wake Forest (01/14/2020)
	11		Landers Nolley II vs North Carolina (01/22/2020)
FREE THROW PERCENTAGE (min 3 made)	1.000	(8-8)	Landers Nolley II vs Michigan St. (N) (11/25/20
	1.000	(7-7)	Jalen Cone at Georgia Tech (02/04/2020)
	1.000	(5-5)	Nahiem Alleyne vs Chattanooga (12/11/2019)
	1.000	(4-4)	Jalen Cone at Syracuse (01/07/2020)
	1.000	(4-4)	Hunter Cattoor at Virginia (01/04/2020)
	1.000	(3-3)	Nahiem Alleyne vs Boston College (02/08/2020
	1.000	(3-3)	Nahiem Alleyne vs UMES (12/29/2019)
	1.000	(3-3)	Jalen Cone vs VMI (12/21/2019)
	1.000	(3-3)	Isaiah Wilkins vs Gardner-Webb (12/15/2019)
REBOUNDS	13		Tyrece Radford at Wake Forest (01/14/2020)
ASSISTS	12		Landers Nolley II vs Pittsburgh (02/15/2020)
A551515	10 10		Wabissa Bede vs Delaware St. (11/20/2019) Wabissa Bede vs Coppin St. (11/08/2019)
STEALS	4		Isaiah Wilkins at Georgia Tech (02/04/2020)
STEALS	4		Wabissa Bede at Boston College (01/25/2020)
	4		Tyrece Radford at Wake Forest (01/14/2020)
BLOCKED SHOTS	3		John Ojiako vs UMES (12/29/2019)
	2		Wabissa Bede at Georgia Tech (02/04/2020)
	2		P.J. Horne vs Florida St. (02/01/2020)
	2		P.J. Horne at Miami (FL) (01/28/2020)
	2		Wabissa Bede at Miami (FL) (01/28/2020)
	2		P.J. Horne at Wake Forest (01/14/2020)
	2		John Ojiako at Wake Forest (01/14/2020)
	2		Tyrece Radford vs NC State (01/11/2020)
	2		John Ojiako vs VMI (12/21/2019)
	2		P.J. Horne vs Duke (12/06/2019)
	2		P.J. Horne vs Dayton (N) (11/26/2019) Landers Nolley II vs Michigan St. (N) (11/25/20)
	2		Nahiem Alleyne vs Delaware St. (11/20/2019)
	2		John Ojiako vs USC Upstate (11/13/2019)
	2		Tyrece Radford vs Coppin St. (11/08/2019)
TURNOVERS	9		Landers Nolley II vs Duke (12/06/2019)
	6		Wabissa Bede at Miami (FL) (01/28/2020)
FOULS	5		Nahiem Alleyne vs Boston College (02/08/2020
			Wabissa Bede at Boston College (01/25/2020)
10023	5		
TOOLS	5 5		John Ojiako at Wake Forest (01/14/2020)

Opponent - Individual Game Highs					
POINTS	28		Garrison Brooks vs North Carolina (01/22/2020		
	27		Devin Vassell vs Florida St. (02/01/2020)		
	26		Buddy Boeheim vs Syracuse (01/18/2020)		
	24		Obi Toppin vs Dayton (N) (11/26/2019)		
	23		Jairus Hamilton at Boston College (01/25/2020)		
FIELD GOALS MADE	11		Garrison Brooks vs North Carolina (01/22/2020		
	10		Buddy Boeheim vs Syracuse (01/18/2020)		
	10		Obi Toppin vs Dayton (N) (11/26/2019)		
FIELD GOAL ATTEMPTS	21		John Crosby vs Delaware St. (11/20/2019)		
	20		Buddy Boeheim vs Syracuse (01/18/2020)		
FIELD GOAL PERCENTAGE (min 5 made)	1.000	(5-5)	Kolby Lee vs BYU (N) (11/27/2019)		
	.857	(6-7)	Dalton Nixon vs BYU (N) (11/27/2019)		
3 PT FG MADE	7		Devin Vassell vs Florida St. (02/01/2020)		
	6		Travis Evee vs VMI (12/21/2019)		
3 PT FG ATTEMPTS	13		Buddy Boeheim vs Syracuse (01/18/2020)		
	12		Travis Evee vs VMI (12/21/2019)		
3 PT FG PERCENTAGE (min 2 made)	1.000	(7-7)	Devin Vassell vs Florida St. (02/01/2020)		
	1.000	(2-2)	Jonathan Scott vs Chattanooga (12/11/2019)		
	1.000	(2-2)	Dalton Nixon vs BYU (N) (11/27/2019)		
	1.000	(2-2)	Omari Peek-Green vs Delaware St. (11/20/201!		
FREE THROWS MADE	9	. ,	Steffon Mitchell vs Boston College (02/08/2020		
	7		Kihei Clark at Virginia (01/04/2020)		
	7		Everette Hammond vs USC Upstate (11/13/201		
FREE THROW ATTEMPTS	11		Steffon Mitchell vs Boston College (02/08/2020		
	9		Moses Wright at Georgia Tech (02/04/2020)		
FREE THROW PERCENTAGE (min 3 made)	1.000	(7-7)	Everette Hammond vs USC Upstate (11/13/201		
	1.000	(4-4)	Devin Vassell vs Florida St. (02/01/2020)		
	1.000	(4-4)	Harlond Beverly at Miami (FL) (01/28/2020)		
	1.000	(4-4)	Jairus Hamilton at Boston College (01/25/2020		
	1.000	(4-4)	Wendell Moore vs Duke (12/06/2019)		
	1.000	(4-4)	Vernon Carey vs Duke (12/06/2019)		
	1.000	(4-4)	Zac Seljaas vs BYU (N) (11/27/2019)		
	1.000	(4-4)	John Newman III at Clemson (11/05/2019)		
	1.000	(3-3)	Isaiah Wong at Miami (FL) (01/28/2020)		
	1.000	(3-3)	Armando Bacot vs North Carolina (01/22/2020)		
REBOUNDS	15		Steffon Mitchell vs Boston College (02/08/2020		
	15		Aamir Simms at Clemson (11/05/2019)		
ASSISTS	9		Markell Johnson vs NC State (01/11/2020)		
	9		Jalen Crutcher vs Dayton (N) (11/26/2019)		
STEALS	4		Au'Diese Toney vs Pittsburgh (02/15/2020)		
	4		Dejuan Clayton vs Coppin St. (11/08/2019)		
BLOCKED SHOTS	3		Devon Daniels vs NC State (01/11/2020)		
	3		Ty Gibson vs UMES (12/29/2019)		
	3		Ludovic Dufeal vs Gardner-Webb (12/15/2019)		
TURNOVERS	7		Travis Evee vs VMI (12/21/2019)		
	6		Derryck Thornton vs Boston College (02/08/20)		
FOULS	5		Xavier Johnson vs Pittsburgh (02/15/2020)		
	5		Jairus Hamilton vs Boston College (02/08/2020		
	5		Luka Kraljevic vs Boston College (02/08/2020)		
	5		Armando Bacot vs North Carolina (01/22/2020)		
	5		Marek Dolezaj at Syracuse (01/07/2020)		
	5		Tyler Creammer vs VMI (12/21/2019)		
	5		Malik Hall vs Michigan St. (N) (11/25/2019)		
	5		Tevin Mack at Clemson (11/05/2019)		

### **General Notes**

### Game 26 - Miami (Fla.)

## **CATEGORY LEADERS**

Poir	Points					
##	Player	G	Pts	Pts/G		
2	Nolley II, Landers	25	431	17.2		
23	Radford, Tyrece	25	239	9.6		
4	Alleyne, Nahiem	25	235	9.4		
15	Cone, Jalen	25	189	7.6		
14	Horne, P.J.	25	189	7.6		
0	Cattoor, Hunter	24	144	6.0		
3	Bede, Wabissa	25	136	5.4		
1	Wilkins, Isaiah	25	114	4.6		
21	Ojiako, John	24	65	2.7		
24	Johnson, Branden	8	4	0.5		
11	Palmer, Brendan	2	2	1.0		

##	Player	FG	Att	Pct
23	Radford, Tyrece	97	151	.642
21	Ojiako, John	26	49	.531
14	Horne, P.J.	73	155	.471
15	Cone, Jalen	60	130	.462
2	Nolley II, Landers	152	382	.398
4	Alleyne, Nahiem	77	195	.395
0	Cattoor, Hunter	48	122	.393
3	Bede, Wabissa	52	142	.366
1	Wilkins, Isaiah	40	119	.336
24	Johnson, Branden	2	6	.333
11	Palmer, Brendan	1	4	.250

#### 3-Point FG Percentage

	Foliti To Fercentage				
##	Player	3FG	Att	Pct	
15	Cone, Jalen	47	88	.534	
4	Alleyne, Nahiem	41	108	.380	
0	Cattoor, Hunter	35	95	.368	
14	Horne, P.J.	31	89	.348	
2	Nolley II, Landers	61	180	.339	
1	Wilkins, Isaiah	20	67	.299	
3	Bede, Wabissa	11	51	.216	
23	Radford, Tyrece	1	10	.100	

##	Player	G	PF	PF/G
3	Bede, Wabissa	25	51	2.0
14	Horne, P.J.	25	50	2.0
2	Nolley II, Landers	25	48	1.9
23	Radford, Tyrece	25	40	1.6
15	Cone, Jalen	25	37	1.5

#### Foul Outs

##	Player	G	FO		
3	Bede, Wabissa	25	1		
2	Nolley II, Landers	25	1		
4	Alleyne, Nahiem	25	1		
21	Ojiako, John	24	1		
1	Wilkins, Isaiah	25	1		

##	Player	G	Pts	Pts/G		
2	Nolley II, Landers	25	431	17.2		
23	Radford, Tyrece	25	239	9.6		
4	Alleyne, Nahiem	25	235	9.4		
15	Cone, Jalen	25	189	7.6		
14	Horne, P.J.	25	189	7.6		
0	Cattoor, Hunter	24	144	6.0		
3	Bede, Wabissa	25	136	5.4		
1	Wilkins, Isaiah	25	114	4.6		
21	Ojiako, John	24	65	2.7		
11	Palmer, Brendan	2	2	1.0		
24	Johnson, Branden	8	4	0.5		
Fiel	d Goal Attempts					
##	Player	G	Att	Att/G		
2	Nolley II, Landers	25	382	15.3		
4	Alleyne, Nahiem	25	195	7.8		
14	Horne, P.J.	25	155	6.2		
23	Radford, Tyrece	25	151	6.0		
3	Bede, Wabissa	25	142	5.7		
Fiel	d Goals Made					
##	Player	G	Made	Made/G		
2	Nolley II, Landers	25	152	6.1		
23	Radford, Tyrece	25	97	3.9		
4	Alleyne, Nahiem	25	77	3.1		
14	Horne, P.J.	25	73	2.9		
15	Cone, Jalen	25	60	2.4		
3-P(	oint FG Attempts					
##	Player	G	Att	Att/G		
2	Nolley II, Landers	25	180	7.2		
4	Alleyne, Nahiem	25	108	4.3		
0	Cattoor, Hunter	24	95	4.0		
14	Horne, P.J.	25	89	3.6		
15	rionic, rij.	25		3.5		

#### 3-Point FG Made ## Player G Made Made/G

		-		
2	Nolley II, Landers	25	61	2.4
15	Cone, Jalen	25	47	1.9
4	Alleyne, Nahiem	25	41	1.6
0	Cattoor, Hunter	24	35	1.5
14	Horne, P.J.	25	31	1.2

##	Player	Ma	de A	tt Pc
15	Cone, Jalen		22 2	4.917
2	Nolley II, Landers		56 8	6.767
4	Alleyne, Nahiem		40 5	4.741
1	Wilkins, Isaiah	1	14 2	.700
23	Radford, Tyrece		44 6	5.677
0	Cattoor, Hunter	1	13 2	.650
14	Horne, P.J.		12 2	.600
21	Ojiako, John	1	13 2	2.591
3	Bede, Wabissa		21 4	1.512
Reb	ounds			
##	Player	G	Reb	
2	Nolley II, Landers	25	153	
23	Radford, Tyrece	25	152	6.1
14	Horne, P.J.	25	109	4.4
3	Bede, Wabissa	25	95	3.8
1	Wilkins, Isaiah	25	69	2.8
Reb	ounds Average			
##	Player	G	Reb	Reb/C
2	Nolley II, Landers	25	153	6.1
23	Radford, Tyrece	25	152	6.1
14	Horne, P.J.	25	109	4.4
3	Bede, Wabissa	25	95	3.8
1	Wilkins, Isaiah	25	69	2.8
Offe	nsive Rebounds			
##	Player	G	OReb	OReb/0
23	Radford, Tyrece	25	57	2.3
21	Ojiako, John	24	26	1.1
2	Nolley II, Landers	25	20	0.8
14	Horne, P.J.	25	20	0.8
1	Wilkins, Isaiah	25	19	0.8
Def	ensive Rebounds			
##	Player	G	DReb	DReb/0
2	Nolley II, Landers	25	133	5.3
	Radford, Tyrece	25	95	3.8
23		25	89	3.6
23 14	Horne, P.J.			
	Horne, P.J. Bede, Wabissa	25	86	3.4

##	Player	G	Att	Att/G	
2	Nolley II, Landers	25	86	3.4	
23	Radford, Tyrece	25	65	2.6	
4	Alleyne, Nahiem	25	54	2.2	
3	Bede, Wabissa	25	41	1.6	
15	Cone, Jalen	25	24	1.0	
Fre	e Throws Made				
##	Player	G	Made	Made/G	
2	Nolley II, Landers	25	66	2.6	
23	Radford, Tyrece	25	44	1.8	
4	Alleyne, Nahiem	25	40	1.6	
15	Cone, Jalen	25	22	0.9	
3	Bede, Wabissa	25	21	0.8	
Ass	ists				
##	Player	G	Ast	Ast/G	
3	Bede, Wabissa	25	147	5.9	
2	Nolley II, Landers	25	66	2.6	
4	Alleyne, Nahiem	25	40	1.6	
23	Radford, Tyrece	25	25 38		
0	Cattoor, Hunter	24	24 33		
Stea	als				
##	r	G	Sti	Stl/G	
3	Bede, Wabissa	25	28	1.1	
23	Radford, Tyrece	25	25	1.0	
0	Cattoor, Hunter	24		0.9	
2	Nolley II, Landers	25	20	0.8	
1	Wilkins, Isaiah	25	19	0.8	
Blog	ked Shots				
##		G	Bik	Blk/G	
14	Horne, P.J.	25	17	0.7	
21	Ojiako, John	24	14	0.6	
3	Bede, Wabissa	25	9	0.4	
23	Radford, Tyrece	25	9	0.4	
2	Nolley II, Landers	25	8	0.3	
Min	utes				
##	Player	G	Min	Min/G	
2	Nolley II, Landers	25	778	31:06	
3	Bede, Wabissa	25	741	29:38	
14	Horne, P.J.	25	708	28:18	
4	Alleyne, Nahiem	25	675	27:01	
23	Radford, Tyrece	25	616	24:39	
Tur	novers				
	Player	6	то	TO/G	

lurnovers								
##	Player	G	то	TO/G				
2	Nolley II, Landers	25	71	2.8				
3	Bede, Wabissa	25	43	1.7				
14	Horne, P.J.	25	26	1.0				
15	Cone, Jalen	25	24	1.0				
4	Alleyne, Nahiem	25	19	0.8				

### **DOUBLE-DOUBLE TRACKER**

Opponent	Date	Player	Points	Rebounds	Assists	Blocks	Steals
Gardner-Webb (W, 73-46)	Dec. 15	Tyrece Radford	10	10	0	0	1
UMES (W, 82-37)	Dec. 29	Landers Nolley II	18	10	3	0	0
Wake Forest (W, 80-70)	Jan. 14	Tyrece Radford	21	13	1	0	4
Boston College (L, 77-73 OT)	Feb. 8	Landers Nolley II	29	11	1	1	0



### First season at Virginia Tech • 18th as a head coach in Division I Produced three AP All-America selections at Wofford Took Wofford to five NCAA Tournament appearances

# The Young File

YOUNG

### PERSONAL

BORN: May 1, 1963 HOMETOWN: Radford, Virginia FAMILY: Wife (Margaret), Children (Cooper & Davis) COACHING RECORD AT VIRGINIA TECH: 15-10 (1st year) CAREER HEAD COACHING RECORD: 314-254 (.553)

### **EDUCATION**

Emory & Henry (1986) JOINED TECH STAFF: April 7, 2019 YEARS OF COLLEGIATE HEAD COACHING: 18 YEARS OF COLLEGIATE COACHING: 33

### **COACHING CAREER**

Year School 1986-88 Assistant Coach, Emory & Henry Assistant Coach, Radford 1988-89 Assistant Coach, Wofford 1989-02 2002-19 Head Coach, Wofford 2019-present Head Coach, Virginia Tech

### ACCOMPLISHMENTS

**Five NCAA Tournaments** 2019, 2015, 2014, 2011, 2010

**Five SoCon Tournament Championships** 2019, 2015, 2014, 2011, 2010

Four SoCon Regular-Season Titles 2019, 2015, 2011, 2010

**Two-time National Coach of the Year** 2019 (Sporting News), 2010 (Hugh Durham)

**Three AP All-America Selections** Fletcher Magee (2018-19) Karl Cochran (2014-15) Noah Dahlman (2009-10)

Four SoCon Player of the Years Fletcher Magee (2017-18, 2018-19) Karl Cochran (2014-15) & Noah Dahlman (2009-10)

#### All-SoCon

24 selections (Coaches) 34 selections (media)

Mike Young begins his first season as the head men's basketball coach at Virginia Tech. The veteran head coach comes home to the New River Valley with a wealth of experience and the desire and focus to lead this Hokies program in its guest to be among the best in the ACC and the nation.

Since arriving in Blacksburg, Young has worked diligently to assemble a top-level coaching staff. Along with that staff, Young has devoted countless hours toward putting together a competitive roster for the 2019-20 season and making a noticeable impact on the always evolving national recruiting community.

The Radford, Virginia native joins the Hokies after a record-setting 17-year tenure as the head coach at Wofford. The Terriers posted a 30-5 overall record in 2018-19, including a perfect 18-0 mark in Southern Conference play, and registered a convincing 84-68 win over Seton Hall in the first round of the 2019 NCAA Tournament.

The 2019 Sporting News Coach of the Year, Young finished third in last season's Associated Press Coach of the Year voting behind Texas Tech's Chris Beard and Houston's Kelvin Sampson. In his 17 seasons at the helm as head coach of Wofford College, Young built the Terriers into one of the Southern Conference's preeminent programs and a perennial NCAA Tournament participant. He guided Wofford to five NCAA Tournament berths over the past 10 seasons and five Southern Conference championships. In addition to the on-court success of his teams, 100 percent of Young's student-athletes at Wofford who completed their eligibility graduated.

In addition to owning numerous coaching accolades, Young currently serves as a member of the NCAA's Men's Basketball Ethics Committee.

Young compiled a 299-244 (.551) overall record at Wofford and earned Southern Conference Coach of the Year honors four times (2010, 2014, 2015 and 2019). Under his guidance, the Terriers registered an impressive list of nonconference wins, including ones over the likes of Auburn, Cincinnati, Clemson, Georgia, Georgia Tech, NC State, Purdue, Seton Hall, South Carolina, Virginia Tech, Xavier and Wake Forest. Arguably the most compelling nonconference victory of his tenure at Wofford came on Dec. 20, 2017 when the Terriers faced then-No. 5 North Carolina at the Dean Smith Center in Chapel Hill, North Carolina and registered a 79-75 victory over head coach Roy Williams and the Tar Heels.

Prior to assuming the head coaching reins for the Terriers in 2002-03, Young was an assistant coach to current Wofford Director of Athletics Richard Johnson. Young came to Wofford after serving as a graduate assistant for one year under Oliver Purnell at Radford University.

A 1986 graduate of Emory & Henry College, he was a four-year letterman in basketball for coach Bob Johnson and the team captain his junior and senior seasons. He credits Johnson for having a major influence on his playing and coaching career.

Upon his graduation, Young became a fulltime assistant coach for two years at Emory & Henry before moving on to Radford. Another of Young's mentors is Fletcher Arritt, longtime coach of Fork Union (Va.) Military Academy. Young played one season for him before attending Emory & Henry. In the summer of 2015, Young was inducted into the Emory & Henry College Sports Hall of Fame, as well as the Radford High School Hall of Fame.

Young and wife Margaret have a daughter, Cooper, a student at the University of the South, and a son, Davis, who is attending Blacksburg High School.

### YEAR BY YEAR


Year	School	Rec.	Conf.	Postseason
2019-20	Virginia Tech	15-10	6-8	
2018-19	Wofford	30-5	18-0	NCAA Round of 32
2017-18	Wofford	21-13	11-7	CIT
2016-17	Wofford	16-17	10-8	
2015-16	Wofford	15-17	11-7	
2014-15	Wofford	28-7	16-2	NCAA First Round
2013-14	Wofford	20-13	11-5	NCAA First Round
2012-13	Wofford	13-19	7-11	
2011-12	Wofford	19-14	12-6	CBI
2010-11	Wofford	21-13	14-4	NCAA First Round
2009-10	Wofford	26-9	15-3	NCAA First Round
2008-09	Wofford	16-14	12-8	
2007-08	Wofford	16-16	8-12	
2006-07	Wofford	10-20	5-13	
2005-06	Wofford	11-18	6-9	
2004-05	Wofford	14-14	7-9	
2003-04	Wofford	9-20	4-12	
2002-03	Wofford	14-15	8-8	



### **BOUNCE BACK TIME**

• When Mike Young loses a basketball game, it rarely spills into the next game, with his teams bouncing back with a W, especially over the last five years with him being .627 by going 37-22. • Young went 4-0 last year after a loss and 9-3 the year prior with the Terriers. He is 4-6 at Tech.

Season	G	W	L	Pct.
2002-03	14	7	7	.500
2003-04	19	7	12	.368
2004-05	13	5	8	.385
2005-06	17	8	9	.471
2006-07	19	6	13	.316
2007-08	15	7	8	.467
2008-09	13	8	5	.615
2009-10	8	5	3	.625
2010-11	12	9	3	.750
2011-12	13	8	5	.615
2012-13	18	9	9	.500
2013-14	12	7	5	.583
2014-15	6	5	1	.833
2015-16	16	9	7	.563
2016-17	16	10	6	.625
2017-18	12	9	3	.750
2018-19	4	4	0	1.000
2019-20	10	4	6	.400
Total	237	127	110	.536



### WHEN IT COUNTS

• Mike Young brings a polished resume from his time at Wofford and you can see that in the numbers he carries regarding finishing a lead when his teams have had one over his years of coaching, with 18 season to be exact.

 Over the last six years when Young has had a lead with five minutes to go, he usually holds on to it to preserve the win, boasting a .917 winning percentage to his name.

· Since his arrival to Tech, the Hokies have carried the trend also, owning a 12-1 record.

Year	G	w	L	Pct.
2014-15	25	23	2	.920
2015-16	17	14	3	.824
2016-17	17	15	2	.882
2017-18	21	19	2	.905
2018-19	27	27	0	1.000
2019-20	14	13	1	.929
Total	121	111	10	.917
Opponent	G	w	L	Pct.
High-Major	11	9	2	.818
Mid-Major	110	102	8	.927
Conference	71	63	8	.887
Nonconference	50	48	2	.960
Postseason	9	7	2	.778

### WHAT THEY'RE SAYING



Andv Katz 🤣 @TheAndvKatz

So much for our No. 1 this week! That was guick. What a win for @HokiesMBB and first-year Virginia Tech coach Mike Young.



CBS Sports Men's Basketball Analyst

Today we saw why many NBA folks felt that Mike Young could be an offensive coordinator at the professional level. Guy is a genius offensively.



Gary Parrish 🤣 @GaryParrishCBS

Jon Rothstein 🥝

@JonRothstein

The best compliment I could give Mike Young is that when you talk to any coach from the Southern Conference, where he spent the previous 17 seasons, they all say the same thing: He's a GREAT basketball coach.

### Ask @ForbesETSUhoops.

🍘 Scott Van Pelt 🕗 @notthefakeSVP · Nov 25, 2019 Replying to @GaryParrishCBS I love watching his half court stuff. It's art.



Jeff Goodman 🕗 @GoodmanHoops

Mike Young can coach, people.



### HUNTER CATTOOR (cuh-TOUR)

Freshman | 6-3 | 205 G | Orlando, Fla.



Major: Business

High School

**Bishop Moore** 

### AT THE RIM

• Has played in 24 games, drawing three starts.

• Hit back-to-back 3s for six points and one rebound against Pitt (2/15).

• Swiped two steals and chipped in a rebound and an assist versus Boston College (2/8).

• Tallied his first double-digit scoring outing since Dec. 29, racking up 10 points off the bench – all in the first half –

against No. 5/6 Florida State (2/1), while collecting two steals. • Set a career high in points for the second straight game, collecting 17 points, thanks to five 3-pointers, four rebounds, an assist and a steal versus Maryland Eastern Shore (12/29).

• Originally committed to Wofford, but signed with the Hokies after Virginia Tech's hiring of Mike Young.

- · Four-year letterwinner at Bishop Moore High School.
- FHSAA 6A first-team All-State and District Player of the Year.
- Scored 1,420 points in high school and a 3-star (247 Sports).

Also played quarterback on Bishop Moore's football team for one season.

### **CAREER HIGHS**

Statistic	Value	
Points	17	vs UMES 12/29/19
Rebounds	8	vs Coppin St. 11/08/19
Assists	4	vs Delaware St. 11/20/19
Steals	3	vs Gardner-Webb 12/15/19
Blocks	1	4 times
FG Made	6	vs UMES 12/29/19
FG Attempts	9	vs UMES 12/29/19
3FG Made	5	vs UMES 12/29/19
3FG Attempts	7	vs Lehigh 11/16/19, vs UMES 12/29/19
FT Made	4	vs VMI 12/21/19, at Virginia 01/04/20
FT Attempts	7	vs VMI 12/21/19

### **GAME-BY-GAME STATS**

			Total			3-Pointe	ers				Rebo									
Opponent	Date	GS	MIN	FG-FGA	PCT	3FG-3FGA	PCT	FT-FTA	PCT	OFF	DEF	тот	AVG	PF	Α	T/O	BLK	STL	PTS	AVG
at Clemson	11/05/2019	*	27:13	0-3	.000	0-2	.000	0-0	.000	0	4	4	4.0	1	0	1	0	0	0	0.0
Coppin St.	11/08/2019		22:03	2-6	.333	1-5	.200	0-0	.000	1	7	8	6.0	1	3	1	1	1	5	2.5
USC Upstate	11/13/2019		22:36	3-7	.429	3-6	.500	0-0	.000	0	0	0	4.0	0	1	1	0	0	9	4.7
Lehigh	11/16/2019		21:54	4-8	.500	3-7	.429	0-0	.000	0	1	1	3.3	0	2	0	1	2	11	6.3
Delaware St.	11/20/2019		23:07	3-6	.500	2-4	.500	0-0	.000	0	6	6	3.8	1	4	0	0	0	8	6.6
vs Michigan St.	11/25/2019		30:13	4-8	.500	2-5	.400	0-0	.000	0	2	2	3.5	3	3	0	1	1	10	7.2
vs Dayton	11/26/2019		30:30	4-7	.571	4-6	.667	0-2	.000	0	1	1	3.1	3	0	1	0	1	12	7.9
vs BYU	11/27/2019		21:01	1-2	.500	1-2	.500	0-1	.000	0	4	4	3.3	3	0	1	0	0	3	7.3
Duke	12/06/2019		17:36	0-2	.000	0-2	.000	0-0	.000	0	0	0	2.9	1	0	1	0	0	0	6.4
Gardner-Webb	12/15/2019		16:53	4-7	.571	2-4	.500	1-2	.500	0	1	1	2.7	2	2	0	0	3	11	6.9
VMI	12/21/2019		24:37	4-8	.500	2-6	.333	4-7	.571	1	4	5	2.9	1	1	0	0	2	14	7.5
UMES	12/29/2019		22:56	6-9	.667	5-7	.714	0-0	.000	1	3	4	3.0	1	1	0	0	1	17	8.3
at Virginia	01/04/2020		22:37	0-1	.000	0-1	.000	4-4	1.000	0	1	1	2.8	0	1	0	0	2	4	8.0
at Syracuse	01/07/2020		20:09	1-7	.143	1-6	.167	0-0	.000	0	0	0	2.6	2	3	1	0	1	3	7.6
NC State	01/11/2020		19:39	1-5	.200	1-4	.250	2-2	1.000	0	4	4	2.7	0	2	0	0	1	5	7.5
at Wake Forest	01/14/2020	*	18:30	0-2	.000	0-2	.000	0-0	.000	0	1	1	2.6	2	0	1	0	0	0	7.0
Syracuse	01/18/2020		08:41	0-3	.000	0-3	.000	0-0	.000	0	0	0	2.5	1	0	0	0	0	0	6.6
North Carolina	01/22/2020		15:49	1-3	.333	1-2	.500	2-2	1.000	0	2	2	2.4	1	1	0	0	1	5	6.5
at Boston College	01/25/2020	*	18:57	1-3	.333	1-2	.500	0-0	.000	0	3	3	2.5	2	2	1	0	1	3	6.3
at Miami (FL)	01/28/2020		23:18	2-3	.667	2-3	.667	0-0	.000	1	3	4	2.6	3	1	0	1	1	6	6.3
Florida St.	02/01/2020		23:47	4-7	.571	2-5	.400	0-0	.000	0	2	2	2.5	2	2	1	0	2	10	6.5
at Georgia Tech	02/04/2020		18:34	1-5	.200	0-2	.000	0-0	.000	0	2	2	2.5	0	3	0	0	0	2	6.3
Boston College	02/08/2020		15:03	0-3	.000	0-3	.000	0-0	.000	0	1	1	2.4	1	1	1	0	2	0	6.0
Pittsburgh	02/15/2020		13:49	2-7	.286	2-6	.333	0-0	.000	0	1	1	2.4	2	0	1	0	0	6	6.0
Totals		3	499:32	48-122	.393	35-95	.368	13-20	.650	4	53	57	2.4	33	33	12	4	22	144	6.0

### **CAREER STATS**

 Field Goals
 33-Point
 F-Throws
 Rebounds
 Rebounds



### ISAIAH WILKINS

Sophomore | 6-4 | 225 G | Winston-Salem, N.C.

*High School* Mount Tabor

Major: Communications

### **AT THE RIM**

• Has played in all 25 games, starting three contests.

• Tallied a 3-pointer, two rebounds, two assists and a steal against Pitt (2/15).

• Hit a 3-pointer and pulled down a rebound versus Boston College (2/8).

• Playing in the middle of the Georgia Tech (2/4) zone, posted seven points, three rebounds and a career-high four steals.

• Went 3 for 4 from the field for seven points and grabbed a board against No. 5/6 Florida State (2/1).

• Posted his second-most points of the season with 13 versus Gardner-Webb (12/15), while recording two rebounds, three assists and two steals.

• Turned in a season-high 15 points thanks to five 3-pointers, while collecting six rebounds and a career-high seven assists against Delaware State (11/20).

• Played in 34 games, starting one of those (Central Connecticut State on Dec 1) in 2018-19.

### **CAREER HIGHS**

Statistic	Value	
Points	21	vs Gardner-Webb 11/09/18
Rebounds	8	vs Saint Francis (PA) 11/24/18
Assists	7	vs Delaware St. 11/20/19
Steals	4	at Georgia Tech 02/04/20
Blocks	2	vs Northeastern 11/16/18
FG Made	7	vs Gardner-Webb 11/09/18
FG Attempts	11	at Georgia Tech 02/04/20
3FG Made	5	vs Gardner-Webb 11/09/18, vs Delaware St. 11/20/19
3FG Attempts	7	vs Gardner-Webb 11/09/18, vs Delaware St. 11/20/19
FT Made	3	5 times
FT Attempts	4	5 times

### **GAME-BY-GAME STATS**

				Tot	al	3-Point	ers	Free t			Rebo									
Opponent	Date	GS	MIN	FG-FGA	PCT	3FG-3FGA	PCT	FT-FTA	PCT	OFF	DEF	тот	AVG	PF	Α	T/O	BLK	STL	PTS	AVG
at Clemson	11/05/2019	*	20:35	1-7	.143	1-5	.200	1-3	.333	4	2	6	6.0	5	2	2	0	1	4	4.0
Coppin St.	11/08/2019	*	23:15	3-8	.375	1-3	.333	0-0	.000	1	6	7	6.5	2	0	3	0	1	7	5.5
USC Upstate	11/13/2019		19:37	1-5	.200	0-4	.000	0-0	.000	0	4	4	5.7	1	2	0	0	0	2	4.3
Lehigh	11/16/2019		15:13	1-5	.200	0-3	.000	0-0	.000	0	4	4	5.3	1	0	0	1	0	2	3.8
Delaware St.	11/20/2019		25:47	5-10	.500	5-7	.714	0-0	.000	1	5	6	5.4	1	7	0	0	0	15	6.0
vs Michigan St.	11/25/2019		09:53	1-4	.250	0-1	.000	0-0	.000	1	0	1	4.7	0	1	0	0	1	2	5.3
vs Dayton	11/26/2019		12:59	1-3	.333	0-1	.000	1-2	.500	0	3	3	4.4	1	1	0	1	0	3	5.0
vs BYU	11/27/2019		10:51	1-1	1.000	1-1	1.000	0-0	.000	0	1	1	4.0	1	0	0	0	0	3	4.8
Duke	12/06/2019		16:11	2-6	.333	1-4	.250	2-2	1.000	2	2	4	4.0	0	2	0	0	1	7	5.0
Chattanooga	12/11/2019		06:43	0-2	.000	0-2	.000	0-0	.000	1	0	1	3.7	1	1	0	0	0	0	4.5
Gardner-Webb	12/15/2019		19:32	4-7	.571	2-4	.500	3-3	1.000	0	2	2	3.5	1	3	1	0	2	13	5.3
VMI	12/21/2019		21:34	4-7	.571	2-4	.500	3-4	.750	1	3	4	3.6	1	2	0	0	2	13	5.9
UMES	12/29/2019		13:47	1-4	.250	0-2	.000	2-2	1.000	2	2	4	3.6	0	2	0	0	1	4	5.8
at Virginia	01/04/2020		15:32	1-3	.333	1-3	.333	0-0	.000	0	0	0	3.4	0	1	0	0	0	3	5.6
at Syracuse	01/07/2020		13:56	1-3	.333	1-3	.333	0-0	.000	1	2	3	3.3	0	1	1	0	1	3	5.4
NC State	01/11/2020		07:00	0-4	.000	0-1	.000	0-0	.000	1	2	3	3.3	1	0	0	0	0	0	5.1
at Wake Forest	01/14/2020		07:34	0-2	.000	0-1	.000	0-0	.000	0	2	2	3.2	1	1	1	0	2	0	4.8
Syracuse	01/18/2020		14:36	2-6	.333	1-2	.500	0-0	.000	1	2	3	3.2	3	2	2	0	0	5	4.8
North Carolina	01/22/2020		05:35	1-2	.500	0-1	.000	0-0	.000	0	1	1	3.1	0	0	0	0	0	2	4.6
at Boston College	01/25/2020	*	09:06	1-3	.333	0-2	.000	1-2	.500	1	1	2	3.1	0	0	0	0	0	3	4.6
at Miami (FL)	01/28/2020		13:14	1-8	.125	1-5	.200	0-0	.000	0	1	1	3.0	0	1	0	0	2	3	4.5
Florida St.	02/01/2020		14:39	3-4	.750	1-2	.500	0-0	.000	0	1	1	2.9	0	0	1	0	0	7	4.6
at Georgia Tech	02/04/2020		18:09	3-11	.273	0-3	.000	1-2	.500	1	2	3	2.9	0	1	0	0	4	7	4.7
Boston College	02/08/2020		12:10	1-1	1.000	1-1	1.000	0-0	.000	1	0	1	2.8	1	0	1	0	0	3	4.6
Pittsburgh	02/15/2020		08:27	1-3	.333	1-2	.500	0-0	.000	0	2	2	2.8	0	2	0	0	1	3	4.6
Totals		3	355:55	40-119	.336	20-67	.299	14-20	.700	19	50	69	2.8	21	32	12	2	19	114	4.6

				Field G	oals	3-Poi	int	F-Thr	ows		Rebo	ounds	5						Sco	ring
SEASON	TEAM	GP-GS	MIN/AVG	FG-FGA	FG%	3FG-FGA	3FG%	FT-FTA	FT%	OFF	DEF	тот	AVG	PF-FO	AST	то	BLK	STL	PTS	AVG
2018-19	Hokies	34-1	486/14.3	57-117	.487	22-54	.407	23-31	.742	31	47	78	2.3	37-0	20	20	2	18	159	4.7
2019-20	Hokies	25-3	356/14.2	40-119	.336	20-67	.299	14-20	.700	19	50	69	2.8	21-1	32	12	2	19	114	4.6
тот	AL	59-4	842/14.3	97-236	.411	42-121	.347	37-51	.725	50	97	147	2.5	58-1	52	32	4	37	273	4.6



### LANDERS NOLLEY II (NAH-lee)

Redshirt Freshman | 6-7 | 225 G/F | Atlanta, Ga.



Major: Public Health

Langston Hughes

High School

5x ACC Freshman of the Week (Nov. 18, Dec. 2, 16, 30, Jan. 13) Maui Jim Maui Invitational All-Tournament Team 2018-19 ACC Academic Honor Roll

### **AT THE RIM**

• Has played in all 25 games, drawing 24 starts.

• Fourth in the ACC in scoring (17.2 PPG), 13th in field-goal % (39.8), ninth in free-throw % (76.7), fourth in 3-pointers made per game (2.44) and 10th in defensive rebounds a game (5.32).

 Had his streak of scoring in double figures (12 games) snapped against Pitt (2/15), owning seven points but pulled down a career-high 12 rebounds and dished out his most assists since Jan. 18 with six.

 Posted his second double-double of the season, tallying 29 points and a career-high 11 rebounds vs. Boston College (2/8).

 Had the best debut by a freshman in Tech history, breaking the school record of most points in a debut with a career-high 30, the fourth-most by an ACC freshman in a debut.

Led Langston Hughes HS to two state titles.

• His father, Landers Nolley Sr., played for Dale Brown at LSU.

### **CAREER HIGHS**

Statistic	Value	
Points	30	at Clemson 11/05/19
Rebounds	12	vs Pittsburgh 02/15/20
Assists	7	vs Syracuse 01/18/20
Steals	3	vs Michigan St. 11/25/19
Blocks	2	vs Michigan St. 11/25/19
FG Made	12	at Clemson 11/05/19, vs Boston College 02/08/20
FG Attempts	23	at Clemson 11/05/19
3FG Made	7	vs Lehigh 11/16/19
3FG Attempts	13	vs Syracuse 01/18/20
FT Made	10	vs North Carolina 01/22/20
FT Attempts	11	vs North Carolina 01/22/20

### **GAME-BY-GAME STATS**

				Tota	1	3-Point	ers	Free t	hrows		Rebo	unds								
Opponent	Date	GS	MIN	FG-FGA	РСТ	3FG-3FGA	PCT	FT-FTA	PCT	OFF	DEF	тот	AVG	PF	Α	T/0	BLK	STL	PTS	AVG
at Clemson	11/05/2019	*	36:57	12-23	.522	4-8	.500	2-4	.500	1	4	5	5.0	3	0	5	0	2	30	30.0
Coppin St.	11/08/2019	*	26:20	3-10	.300	0-5	.000	5-7	.714	0	7	7	6.0	1	1	3	1	1	11	20.5
USC Upstate	11/13/2019	*	33:35	8-14	.571	4-7	.571	3-4	.750	0	6	6	6.0	0	3	2	0	1	23	21.3
Lehigh	11/16/2019	*	29:46	10-19	.526	7-12	.583	0-0	.000	0	5	5	5.8	2	4	5	1	2	27	22.8
Delaware St.	11/20/2019	*	18:25	4-8	.500	2-5	.400	0-0	.000	0	1	1	4.8	1	3	2	0	0	10	20.2
vs Michigan St.	11/25/2019	*	36:30	5-12	.417	4-6	.667	8-8	1.000	0	4	4	4.7	0	5	3	2	3	22	20.5
vs Dayton	11/26/2019	*	24:28	5-13	.385	3-6	.500	2-2	1.000	0	6	6	4.9	3	1	3	0	1	15	19.7
vs BYU	11/27/2019	*	35:30	9-18	.500	3-4	.750	1-1	1.000	0	7	7	5.1	1	1	1	0	1	22	20.0
Duke	12/06/2019	*	29:19	3-7	.429	0-2	.000	1-2	.500	0	8	8	5.4	3	4	9	0	0	7	18.6
Chattanooga	12/11/2019	*	34:03	7-20	.350	1-7	.143	4-5	.800	1	5	6	5.5	1	3	2	0	0	19	18.6
Gardner-Webb	12/15/2019	*	30:13	6-14	.429	5-10	.500	1-2	.500	0	9	9	5.8	2	3	1	0	0	18	18.5
VMI	12/21/2019	*	18:26	1-11	.091	1-5	.200	1-2	.500	1	1	2	5.5	1	2	3	0	1	4	17.3
UMES	12/29/2019	*	22:56	6-13	.462	3-8	.375	3-4	.750	3	7	10	5.8	1	3	0	0	0	18	17.4
at Virginia	01/04/2020	*	33:02	7-16	.438	3-8	.375	1-1	1.000	1	4	5	5.8	2	2	5	0	0	18	17.4
at Syracuse	01/07/2020	*	36:20	4-14	.286	1-11	.091	4-6	.667	1	4	5	5.7	3	4	1	0	1	13	17.1
NC State	01/11/2020	*	33:00	8-19	.421	4-7	.571	9-10	.900	2	5	7	5.8	2	1	3	0	1	29	17.9
at Wake Forest	01/14/2020	*	31:32	7-19	.368	3-9	.333	4-5	.800	1	2	3	5.6	5	2	2	0	2	21	18.1
Syracuse	01/18/2020	*	39:14	5-16	.313	3-13	.231	0-0	.000	0	6	6	5.7	1	7	4	1	0	13	17.8
North Carolina	01/22/2020	*	44:25	5-17	.294	2-8	.250	10-11	.909	1	6	7	5.7	3	2	3	0	0	22	18.0
at Boston College	01/25/2020		32:32	7-17	.412	0-3	.000	1-2	.500	1	1	2	5.6	2	2	4	1	1	15	17.9
at Miami (FL)	01/28/2020	*	26:46	6-15	.400	2-6	.333	0-0	.000	1	4	5	5.5	3	2	1	0	1	14	17.7
Florida St.	02/01/2020	*	29:03	5-16	.313	2-8	.250	2-2	1.000	1	6	7	5.6	2	2	3	0	0	14	17.5
at Georgia Tech	02/04/2020	*	27:17	4-14	.286	1-9	.111	1-2	.500	2	5	7	5.7	3	2	3	0	0	10	17.2
Boston College	02/08/2020	*	36:26	12-22	.545	3-7	.429	2-4	.500	3	8	11	5.9	2	1	2	1	0	29	17.7
Pittsburgh	02/15/2020	*	31:33	3-15	.200	0-6	.000	1-2	.500	0	12	12	6.1	1	6	1	1	2	7	17.2
Totals		24	777:37	152-382	.398	61-180	.339	66-86	.767	20	133	153	6.1	48	66	71	8	20	431	17.2

### CAREER STATS

SEASON TEAM GP-GS MIN/AVG FG-FGA FG% 3FG-FGA3FG% FT-FTA FT% OFF DEF TOT AVG PF-FO AST TO BLK STL PTS AVG s 25-24 778/31.1 152-382 .398 61-180 .339 66-86 .767 20 133 153 61. 48-1 66 71 8 20 431 17.2 25-24 778/31.1 152-382 .398 61-180 .339 66-86 .767 20 133 153 6.1 48-1 66 71 8 20 431 17.2 TOTAL



### WABISSA BEDE (wa-BEE-sah BEE-dee)

Junior | 6-0 | 200 G | North Andover, Mass.

High School **Cushing Academy** 

Maior: Communications

### 2018-19 ACC Academic Honor Roll

### **AT THE RIM**

- Has played in all 25 games, starting each contest.
- Fourth in the ACC in assists per game (5.88) and first in assist-turnover ratio (3.42). Then he is fourth in ACC-only games with 5.36 assists p/g and first with a 2.68 A/TO ratio.
- Posted two points, three rebounds and three assists against Pitt (2/15.
- Tallied five points, two rebounds, three assists and a steal versus Boston College (2/8).
- Played his fewest minutes in a game this season at Georgia Tech (2/4), playing 16 minutes and getting three points, one rebound, two assists and two steals.
- Put together a near double-double effort versus North Caroli-
- na (1/22), posting eight points, eight assists and five rebounds.
- Played in 35 games, starting 28 of those in 2018-19.

### **CAREER HIGHS**

Statistic	Value	
Points	14	vs UMES 12/28/18
Rebounds	9	vs Coppin St. 11/08/19
Assists	10	vs Coppin St. 11/08/19, vs Delaware St. 11/20/19
Steals	4	4 times
Blocks	2	vs The Citadel 11/12/17, at Georgia Tech 02/04/20, at Miami (FL) 01/28/20
FG Made	6	vs Duke 12/06/19
FG Attempts	13	vs BYU 11/27/19
3FG Made	4	vs UMES 12/28/18
3FG Attempts	5	vs Duke 02/26/19, vs BYU 11/27/19
FT Made	6	vs Houston Baptist 11/21/17
FT Attempts	9	vs Michigan St. 11/25/19

### **GAME-BY-GAME STATS**

				Tot	al	3-Point	ers	Free t	hrows		Rebo	und	s							
Opponent	Date	GS	MIN	FG-FGA	PCT	3FG-3FGA	PCT	FT-FTA	PCT	OFF	DEF	тот	AVG	PF	Α	T/O	BLK	STL	PTS	AVG
at Clemson	11/05/2019	*	31:44	2-4	.500	0-1	.000	3-4	.750	0	8	8	8.0	3	6	3	1	0	7	7.0
Coppin St.	11/08/2019	*	24:15	1-4	.250	1-3	.333	0-0	.000	0	9	9	8.5	2	10	2	0	2	3	5.0
USC Upstate	11/13/2019	*	25:44	3-8	.375	1-2	.500	0-0	.000	0	2	2	6.3	2	8	2	1	1	7	5.7
Lehigh	11/16/2019	*	25:14	2-6	.333	0-2	.000	0-0	.000	0		3	5.5	1	6	1	0	3	4	5.3
Delaware St.	11/20/2019	*	23:15	2-3	.667	1-2	.500	0-2	.000	0	5	5	5.4	0	10	0	0	1	5	5.2
vs Michigan St.	11/25/2019	*	30:43	3-10	.300	0-3	.000	5-9	.556	0	3	3	5.0	4	5	2	1	0	11	6.2
vs Dayton	11/26/2019	*	33:34	2-9	.222	0-4	.000	2-3	.667	0	2	2	4.6	3	6	1	0	3	6	6.1
vs BYU	11/27/2019	*	34:07	5-13	.385	1-5	.200	0-1	.000	1	3	4	4.5	2	7	2	0	0	11	6.8
Duke	12/06/2019	*	35:03	6-10	.600	0-1	.000	0-0	.000	0	4	4	4.4	0	5	2	0	0	12	7.3
Chattanooga	12/11/2019	*	38:26	3-7	.429	1-1	1.000	0-0	.000	2	6	8	4.8	1	7	2	1	1	7	7.3
Gardner-Webb	12/15/2019	*	24:18	3-5	.600	1-2	.500	1-2	.500	1	0	1	4.5	1	5	2	0	0	8	7.4
VMI	12/21/2019	*	29:36	1-3	.333	0-1	.000	2-2	1.000	0	3	3	4.3	0	2	1	0	0	4	7.1
UMES	12/29/2019	*	19:55	0-4	.000	0-2	.000	0-0	.000	0	3	3	4.2	0	6	0	1	1	0	6.5
at Virginia	01/04/2020	*	30:23	0-2	.000	0-1	.000	0-0	.000	0	4	4	4.2	3	2	2	0	2	0	6.1
at Syracuse	01/07/2020	*	33:38	0-1	.000	0-0	.000	2-2	1.000	0	3	3	4.1	1	8	3	0	2	2	5.8
NC State	01/11/2020	*	27:40	0-3	.000	0-3	.000	2-2	1.000	0	2	2	4.0	2	7	2	0	2	2	5.6
at Wake Forest	01/14/2020	*	28:40	3-5	.600	0-2	.000	0-4	.000	1	2	3	3.9	4	9	2	0	0	6	5.6
Syracuse	01/18/2020	*	25:13	4-7	.571	1-3	.333	0-1	.000	2	3	5	4.0	4	3	0	0	0	9	5.8
North Carolina	01/22/2020	*	44:19	3-9	.333	1-2	.500	1-2	.500	0	5	5	4.1	2	8	1	0	2	8	5.9
at Boston College	01/25/2020	*	36:25	3-8	.375	1-2	.500	2-3	.667	0	5	5	4.1	5	5	2	0	4	9	6.1
at Miami (FL)	01/28/2020	*	37:11	0-5	.000	0-1	.000	1-4	.250	1	1	2	4.0	1	8	6	2	2	1	5.8
Florida St.	02/01/2020	*	32:02	2-6	.333	0-2	.000	0-0	.000	0	5	5	4.0	2	6	2	0	1	4	5.7
at Georgia Tech	02/04/2020	*	15:53	1-1	1.000	1-1	1.000	0-0	.000	0	1	1	3.9	3	2	1	2	0	3	5.6
Boston College	02/08/2020	*	32:36	2-6	.333	1-3	.333	0-0	.000	0	2	2	3.8	2	3	2	0	1	5	5.6
Pittsburgh	02/15/2020	*	21:06	1-3	.333	0-2	.000	0-0	.000	1	2	3	3.8	3	3	0	0	0	2	5.4
Totals		25	741:00	52-142	.366	11-51	.216	21-41	.512	9	86	95	3.8	51	147	43	9	28	136	5.4

SEASON	TEAM	GP-GS	MIN/AVG	FG-FGA	FG%	3FG-FGA	3FG%	FT-FTA	FT%	OFF	DEF	тот	AVG	PF-FO	AST	то	BLK	STL	PTS	AVG
2017-18	Hokies	28-0	233/8.3	25-51	.490	9-17	.529	11-18	.611	4	20	24	0.9	27-1	23	9	3	7	70	2.5
2018-19	Hokies	35-26	886/25.3	51-127	.402	23-65	.354	7-13	.538	8	78	86	2.5	58-0	82	37	3	38	132	3.8
2019-20	Hokies	25-25	741/29.6	52-142	.366	11-51	.216	21-41	.512	9	86	95	3.8	51-1	147	43	9	28	136	5.4
тот	AL	88-51	1860/21.1	128-320	.400	43-133	.323	39-72	.542	21	184	205	2.3	136-2	252	89	15	73	338	3.8



### NAHIEM ALLEYNE (na-HEEM ah-LEAN)

Freshman | 6-3 | 195 G | Buford, Ga.

High School

Mountain View

Major: University Studies

### **AT THE RIM**

• Has played in all 25 games, drawing 20 starts.

 Recorded seven points, one rebound and tied his career high of four assists against Pitt (2/15).

 Scored his most points since Jan. 18 with dropping 16 on Boston College (2/8) with five rebounds and two assists.

· Recorded five points, two rebounds and two assists at Georgia Tech (2/4).

• Turned in his best scoring game, recording a career-high 22 points on 7-of-13 shooting, while going a perfect 5 for 5 from the charity stripe, and five rebounds vs. Chattanooga (12/11).

- Two-year letterwinner at Mountain View High School.
- GHSA All-State and All-Region.
- Averaged 17.2 points per game and made 63 three-pointers in the 2018-19 season.
- A three-star on 247 Sports.
- Ranked as the 21st-best player in the state of Georgia.

### **CAREER HIGHS**

Statistic	Value	
Points	22	vs Chattanooga 12/11/19
Rebounds	5	vs Boston College 02/08/20, vs Chattanooga 12/11/19
Assists	4	4 times
Steals	2	vs Michigan St. 11/25/19
Blocks	2	vs Delaware St. 11/20/19
FG Made	7	vs Delaware St. 11/20/19, vs Chattanooga 12/11/19
FG Attempts	16	vs Boston College 02/08/20
3FG Made	5	vs Delaware St. 11/20/19, vs Syracuse 01/18/20
3FG Attempts	10	vs Boston College 02/08/20
FT Made	5	at Clemson 11/05/19, vs Chattanooga 12/11/19, at Wake Forest 01/14/20
FT Attempts	6	at Clemson 11/05/19, at Wake Forest 01/14/20

### **GAME-BY-GAME STATS**

				Tota	al 🛛	3-Point	ers	Free t	hrows		Rebo	und	s							
Opponent	Date	GS	MIN	FG-FGA	PCT	3FG-3FGA	PCT	FT-FTA	PCT	OFF	DEF	тот	AVG	PF	Α	T/O	BLK	STL	PTS	AVG
at Clemson	11/05/2019		22:44	2-9	.222	2-6	.333	5-6	.833	0	3	3	3.0	1	1	1	0	1	11	11.0
Coppin St.	11/08/2019	*	23:28	6-8	.750	4-6	.667	2-2	1.000	0	2	2	2.5	0	0	1	0	0	18	14.5
USC Upstate	11/13/2019	*	25:13	3-6	.500	1-3	.333	2-3	.667	0	2	2	2.3	0	4	0	1	0	9	12.7
Lehigh	11/16/2019	*	20:43	1-7	.143	0-3	.000	3-4	.750	0	2	2	2.3	0	1	0	0	0	5	10.8
Delaware St.	11/20/2019	*	31:15	7-11	.636	5-9	.556	1-1	1.000	0	4	4	2.6	0	1	0	2	1	20	12.6
vs Michigan St.	11/25/2019	*	33:51	3-10	.300	2-4	.500	2-3	.667	0	3	3	2.7	2	1	0	0	2	10	12.2
vs Dayton	11/26/2019	*	30:57	3-8	.375	0-1	.000	3-5	.600	0	2	2	2.6	2	3	1	0	0	9	11.7
vs BYU	11/27/2019	*	36:28	5-8	.625	2-4	.500	0-0	.000	0	3	3	2.6	1	4	2	1	0	12	11.8
Duke	12/06/2019	*	32:25	2-6	.333	1-3	.333	1-2	.500	2	0	2	2.6	0	1	1	0	1	6	11.1
Chattanooga	12/11/2019	*	35:32	7-13	.538	3-7	.429	5-5	1.000	1	4	5	2.8	1	0	2	0	0	22	12.2
Gardner-Webb	12/15/2019	*	23:15	0-4	.000	0-2	.000	0-0	.000	0	2	2	2.7	1	1	1	0	0	0	11.1
VMI	12/21/2019	*	27:43	2-7	.286	0-2	.000	1-3	.333	0	2	2	2.7	0	2	1	0	0	5	10.6
UMES	12/29/2019	*	25:05	1-10	.100	0-5	.000	3-3	1.000	1	0	1	2.5	0	2	1	0	0	5	10.2
at Virginia	01/04/2020	*	22:14	1-9	.111	0-1	.000	0-0	.000	0	2	2	2.5	2	0	0	0	1	2	9.6
at Syracuse	01/07/2020	*	22:55	2-6	.333	2-6	.333	0-2	.000	1	2	3	2.5	3	1	2	0	0	6	9.3
NC State	01/11/2020	*	21:18	1-6	.167	1-1	1.000	2-3	.667	0	4	4	2.6	2	2	0	0	0	5	9.1
at Wake Forest	01/14/2020		17:58	2-3	.667	1-2	.500	5-6	.833	0	2	2	2.6	2	0	0	0	1	10	9.1
Syracuse	01/18/2020		28:32	6-7	.857	5-6	.833	0-0	.000	0	3	3	2.6	1	4	0	0	0	17	9.6
North Carolina	01/22/2020		33:47	4-11	.364	3-9	.333	0-0	.000	0	2	2	2.6	0	3	0	0	0	11	9.6
at Boston College	01/25/2020		23:07	4-9	.444	2-4	.500	0-1	.000	0	3	3	2.6	3	0	1	1	0	10	9.7
at Miami (FL)	01/28/2020	*	17:51	3-4	.750	1-2	.500	0-0	.000	0	2	2	2.6	2	0	0	0	1	7	9.5
Florida St.	02/01/2020	*	21:56	2-6	.333	1-4	.250	2-2	1.000	0	0	0	2.5	3	1	1	0	0	7	9.4
at Georgia Tech	02/04/2020	*	30:03	2-5	.400	1-4	.250	0-0	.000	1	1	2	2.4	3	2	1	0	0	5	9.2
Boston College	02/08/2020	*	37:12	5-16	.313	3-10	.300	3-3	1.000	0	5	5	2.5	5	2	0	0	0	16	9.5
Pittsburgh	02/15/2020	*	29:43	3-6	.500	1-4	.250	0-0	.000	0	1	1	2.5	2	4	3	0	0	7	9.4
Totals		20	675:16	77-195	.395	41-108	.380	40-54	.741	6	56	62	2.5	36	40	19	5	8	235	9.4

### **CAREER STATS**

				Field G	ioals	3-Po	int	F-Thr	ows		Rebo	und	5						Sco	ring
SEASON	TEAM	GP-GS	MIN/AVG	FG-FGA	FG%	3FG-FGA	3FG%	FT-FTA	FT%	OFF	DEF	тот	AVG	PF-FO	AST	то	BLK	STL	PTS	AVG
2019-20	Hokies	25-20	675/27.0	77-195	.395	41-108	.380	40-54	.741	6	56	62	2.5	36-1	40	19	5	8	235	9.4
тот	TAL	25-20	675/27.0	77-195	.395	41-108	.380	40-54	.741	6	56	62	2.5	36-1	40	19	5	8	235	9.4



### JONATHAN KABONGO (kuh-BONGO)

Sophomore | 6-4 | 195 G | Toronto, Canada

Thornlea Secondary

High School

Major: Creative Writing

### AT THE RIM

- Has yet to see action.
- Played in 21 games in 2018-19.

 Hit a 3-pointer, pulled down two rebounds and swatted a shot against Miami (Fla) in the second round of the ACC Tournament.

 Tied a career high and scored an ACC-high six points at Pitt, while collecting ACC highs in three categories—two rebounds, one assist and a steal in his second-most minutes of the season with 13.

• Scored his first points in ACC action, coming off the bench in the final minute and making a layup versus Syracuse.

Played in his first league game against Wake Forest.

 Scored his first points as a Hokie against Central Connecticut State, nailing a 3-pointer.

Played in the season opener against Gardner-Webb, earning his first assist.

### **CAREER HIGHS**

Statistic	Value	
Points	6	at Pittsburgh 02/16/19, vs UMES 12/28/18
Rebounds	2	at Pittsburgh 02/16/19, vs Northeastern 11/16/18, vs Miami (FL) 03/13/19
Assists	1	4 times
Steals	1	at Notre Dame 02/23/19, at Pittsburgh 02/16/19, vs South Carolina St. 12/09/18
Blocks	1	vs Miami (FL) 03/13/19
FG Made	2	at Pittsburgh 02/16/19, vs UMES 12/28/18
FG Attempts	5	vs UMES 12/28/18
3FG Made	2	at Pittsburgh 02/16/19
3FG Attempts	4	vs Central Conn. St. 12/01/18, vs UMES 12/28/18
FT Made	1	vs Virginia 02/18/19, vs UMES 12/28/18
FT Attempts	2	vs UMES 12/28/18

### **GAME-BY-GAME STATS**

				Field G	ioals	3-Poi	int	F-Thr	ows	F	Rebo	und	5						Sco	ring
SEASON	TEAM	GP-GS	MIN/AVG	FG-FGA	FG%	3FG-FGA	3FG%	FT-FTA	FT%	OFF	DEF	тот	AVG	PF-FO	AST	то	BLK	STL	PTS	AVG
2018-19	Hokies	21-0	102/4.8	11-28	.393	7-22	.318	2-4	.500	0	12	12	0.6	10-0	4	4	1	3	31	1.5
тот	AL	21-0	102/4.8	11-28	.393	7-22	.318	2-4	.500	0	12	12	0.6	10-0	4	4	1	3	31	1.5



### BRENDAN PALMER

Sophomore | 6-4 | 195 G | Winston-Salem, N.C.

High School Forsyth Country Day

Major: Public Health

### 2018-19 ACC Academic Honor Roll

### **AT THE RIM**

• Has played in two games.

 Scored the first basket of his career versus Maryland Eastern Shore (12/29), making a contested layup and finishing with a career-high three rebounds.

· Came in off the bench in the final two minutes against Coppin State (11/8) in the home opener, earning his first career rebound and a steal.

- Appeared in four games in the 2018-19 season.
- Played in his first ACC game against Miami (Fla.).
- Appeared versus Central Connecticut State.
- Came in against St. Francis (Pa.).
- College debut was versus Northeastern.
- Member of the National Honor Society.

 Lettered previous season at Calvary Day School, where he also ran track.

### **CAREER HIGHS**

Statistic	Value	
Points	2	vs UMES 12/29/19
Rebounds	3	vs UMES 12/29/19
Steals	1	vs Coppin St. 11/08/19
FG Made	1	vs UMES 12/29/19
FG Attempts	2	vs Coppin St. 11/08/19, vs UMES 12/29/19
3FG Attempts	2	vs Coppin St. 11/08/19

### **GAME-BY-GAME STATS**

				Tota	al	3-Pointe	ers	Free th	rows	1	Rebo	unds	s							
Opponent	Date	GS	MIN	FG-FGA	РСТ	3FG-3FGA	РСТ	FT-FTA	PCT	OFF	DEF	тот	AVG	PF	A	т/о	BLK	STL	PTS	AVG
Coppin St.	11/08/2019		02:09	0-2	.000	0-2	.000	0-0	.000	0	1	1	1.0	0	0	0	0	1	0	0.0
UMES	12/29/2019		06:19	1-2	.500	0-1	.000	0-0	.000	1	2	3	2.0	0	0	1	0	0	2	1.0
Totals		0	08:28	1-4	.250	0-3	.000	0-0	.000	1	3	4	2.0	0	0	1	0	1	2	1.0

#### **CAREER STATS**

				Field G	oals	3-Poi	nt	F-Thr	ows		Rebo	und	5						Sco	ring
SEASON	TEAM	GP-GS	MIN/AVG	FG-FGA	FG%	3FG-FGA	3FG%	FT-FTA	FT%	OFF	DEF	тот	AVG	PF-FO	AST	то	BLK	STL	PTS	AVG
2018-19	Hokies	4-0	3/0.7	0-0	.000	0-0	.000	0-0	.000	0	0	0	0.0	0-0	0	0	0	0	0	0.0
2019-20	Hokies	2-0	8/4.2	1-4	.250	0-3	.000	0-0	.000	1	3	4	2.0	0-0	0	1	0	1	2	1.0
тот	AL	6-0	11/1.9	1-4	.250	0-3	.000	0-0	.000	1	3	4	0.7	0-0	0	1	0	1	2	0.3



### P.J. HORNE

Junior | 6-6 | 225 F | Tifton, Ga.

High School **Tift County** 

Major: Sociology

### 2018-19 ACC Academic Honor Roll

### **AT THE RIM**

- Has played in all 25 games, starting each contest.
- Played the best game of his career at Pitt (2/15), recording a career-high 18 points thanks to career-best four 3-pointers.
- Posted four points & four rebounds vs. Boston College (2/8).
- Tallied five points and three rebounds at Georgia Tech (2/4).

 Held scoreless for the first time this season, snapping his 21game streak of owning at least one bucket, and finished with three rebounds and two blocks vs. No. 5/6 Florida State (2/1).

· After only making one 3-pointer last year in 29 games, had his nine-game streak of making at least one this season snapped versus Chattanooga (12/11), with going 0 for 3 from downtown, but had five rebounds and a career-high two steals.

Played in 29 games last season, starting four contests.

### **CAREER HIGHS**

Statistic	Value	
Points	18	vs Pittsburgh 02/15/20
Rebounds	7	vs Miami (FL) 02/03/18, at Clemson 11/05/19, vs Michigan St. 11/25/19
Assists	3	vs Saint Francis (PA) 11/24/18
Steals	2	vs Chattanooga 12/11/19, vs VMI 12/21/19, at Boston College 01/25/20
Blocks	2	7 times
FG Made	6	5 times
FG Attempts	13	vs Duke 12/06/19
3FG Made	4	vs Pittsburgh 02/15/20
3FG Attempts	9	at Virginia 01/04/20
FT Made	4	vs Iowa 11/28/17, vs N.C. A&T 12/28/17, vs Clemson 02/21/18
FT Attempts	7	vs Miami (FL) 02/03/18

### **GAME-BY-GAME STATS**

				Tot	ai	3-Point	ers	Free t	nrows		Rebo	bund	5							
Opponent	Date	GS	MIN	FG-FGA	PCT	3FG-3FGA	PCT	FT-FTA	PCT	OFF	DEF	тот	AVG	PF	Α	T/O	BLK	STL	PTS	AVG
at Clemson	11/05/2019	*	35:41	3-7	.429	1-4	.250	1-1	1.000	0	7	7	7.0	1	2	1	0	0	8	8.0
Coppin St.	11/08/2019	*	22:36	3-5	.600	3-4	.750	0-0	.000	1	2	3	5.0	1	2	1	0	1	9	8.5
USC Upstate	11/13/2019	*	25:00	4-7	.571	1-2	.500	0-0	.000	0	4	4	4.7	3	0	1	1	0	9	8.7
Lehigh	11/16/2019	*	25:50	6-8	.750	2-4	.500	0-0	.000	4	1	5	4.8	1	0	2	0	0	14	10.0
Delaware St.	11/20/2019	*	15:21	3-6	.500	1-3	.333	0-0	.000	1	1	2	4.2	2	1	3	0	0	7	9.4
vs Michigan St.	11/25/2019	*	29:40	5-6	.833	2-2	1.000	0-1	.000	4	3	7	4.7	3	1	1	1	0	12	9.8
vs Dayton	11/26/2019	*	28:03	3-4	.750	1-2	.500	0-0	.000	1	2	3	4.4	2	1	1	2	1	7	9.4
vs BYU	11/27/2019	*	31:23	5-6	.833	3-4	.750	0-0	.000	0	4	4	4.4	1	1	1	1	0	13	9.9
Duke	12/06/2019	*	33:36	6-13	.462	3-8	.375	0-0	.000	0	6	6	4.6	1	0	1	2	0	15	10.4
Chattanooga	12/11/2019	*	32:17	1-6	.167	0-3	.000	0-0	.000	2	3	5	4.6	1	0	0	1	2	2	9.6
Gardner-Webb	12/15/2019	*	18:59	1-4	.250	1-3	.333	0-0	.000	0	5	5	4.6	4	0	2	0	1	3	9.0
VMI	12/21/2019	*	26:43	3-8	.375	0-4	.000	0-0	.000	1	3	4	4.6	1	0	1	0	2	6	8.8
UMES	12/29/2019	*	18:39	3-3	1.000	1-1	1.000	0-0	.000	1	4	5	4.6	0	0	0	0	1	7	8.6
at Virginia	01/04/2020	*	32:03	2-12	.167	0-9	.000	0-0	.000	1	4	5	4.6	3	0	1	0	0	4	8.3
at Syracuse	01/07/2020	*	23:28	5-8	.625	0-3	.000	2-2	1.000	1	1	2	4.5	3	0	1	0	1	12	8.5
NC State	01/11/2020	*	31:44	1-3	.333	1-2	.500	0-0	.000	1	5	6	4.6	4	0	1	0	1	3	8.2
at Wake Forest	01/14/2020	*	23:11	3-5	.600	1-3	.333	0-0	.000	0	5	5	4.6	2	0	2	2	0	7	8.1
Syracuse	01/18/2020	*	27:19	3-5	.600	1-2	.500	2-5	.400	0	5	5	4.6	0	0	0	0	1	9	8.2
North Carolina	01/22/2020	*	42:22	1-5	.200	1-4	.250	3-4	.750	0	5	5	4.6	4	0	2	1	1	6	8.1
at Boston College	01/25/2020	*	35:34	1-6	.167	1-4	.250	0-0	.000	0	6	6	4.7	2	1	1	0	2	3	7.8
at Miami (FL)	01/28/2020	*	36:39	2-7	.286	2-3	.667	0-0	.000	1	3	4	4.7	2	1	1	2	1	6	7.7
Florida St.	02/01/2020	*	26:21	0-6	.000	0-6	.000	0-0	.000	0	3	3	4.6	0	0	0	2	0	0	7.4
at Georgia Tech	02/04/2020	*	26:33	2-4	.500	1-2	.500	0-2	.000	0	3	3	4.5	3	0	1	1	0	5	7.3
Boston College	02/08/2020	*	32:38	1-2	.500	0-1	.000	2-3	.667	1	3	4	4.5	4	0	1	0	0	4	7.1
Pittsburgh	02/15/2020	*	25:52	6-9	.667	4-6	.667	2-2	1.000	0	1	1	4.4	2	1	0	1	0	18	7.6
Totals		25	707:31	73-155	.471	31-89	.348	12-20	.600	20	89	109	4.4	50	11	26	17	15	189	7.6

				Field G	oals	3-Poi	nt	F-Thr	ows		Rebo	unds							Sco	ring
SEASON	TEAM	GP-GS	MIN/AVG	FG-FGA	FG%	3FG-FGA	3FG%	FT-FTA	FT%	OFF	DEF	тот	AVG	PF-FO	AST	то	BLK	STL	PTS	AVG
2017-18	Hokies	28-1	327/11.7	49-83	.590	2-6	.333	28-42	.667	31	36	67	2.4	40-2	2	18	7	4	128	4.6
2018-19	Hokies	29-4	379/13.1	42-74	.568	1-8	.125	12-16	.750	32	33	65	2.2	49-0	10	26	8	5	97	3.3
2019-20	Hokies	25-25	708/28.3	73-155	.471	31-89	.348	12-20	.600	20	89	109	4.4	50-0	11	26	17	15	189	7.6
тот	AL	82-30	1413/17.2	164-312	.526	34-103	.330	52-78	.667	83	158	241	2.9	139-2	23	70	32	24	414	5.0



## JALEN CONE

Freshman | 5-10 | 170 G | Walkertown, N.C.

Major: Undecided

High School

Walkertown

### **AT THE RIM**

- Has played in all 25 games, drawing three starts.
- Makes 2.07 triples per game in ACC play, which is 12th.
- Cracked the double-digit plateau for the first time since Jan.
- 22, collecting 12 points off of four 3-pointers against Pitt (2/15).
- Made his most field goals in a game since Jan. 22 with three for a total of six points versus Boston College (2/8).
- Posted seven points all off free throws with a perfect 7-of-7 mark – and an assist at Georgia Tech (2/4).
- Hit a career-high six 3-pointers on his way to 18 points and pulled down a career-best seven rebounds vs. UNC (1/22).
- Top 100 prospect, ranked as the No. 8 point guard in the nation and a four-star prospect by 247Sports.com.

• Reclassified from the 2020 class and graduated from high school this past summer a year early.

- Ranked 53rd in the ESPN 100 rankings for the Class of 2020.
- Has a daughter named Ivy Faithe Cone.

### **CAREER HIGHS**

Statistic	Value	
Statistic	value	
Points	19	at Syracuse 01/07/20
Rebounds	7	vs North Carolina 01/22/20
Assists	4	vs Lehigh 11/16/19
Steals	1	vs Delaware St. 11/20/19, vs Pittsburgh 02/15/20, at Wake Forest 01/14/20
Blocks	1	vs North Carolina 01/22/20
FG Made	6	vs North Carolina 01/22/20
FG Attempts	13	vs North Carolina 01/22/20
3FG Made	6	vs North Carolina 01/22/20
3FG Attempts	11	vs North Carolina 01/22/20
FT Made	7	at Georgia Tech 02/04/20
FT Attempts	7	at Georgia Tech 02/04/20

### **GAME-BY-GAME STATS**

				Tot	al	3-Point	ers	Free th	irows		Rebo	und	s							
Opponent	Date	GS	MIN	FG-FGA	PCT	3FG-3FGA	PCT	FT-FTA	PCT	OFF	DEF	тот	AVG	PF	Α	т/о	BLK	STL	PTS	AVG
at Clemson	11/05/2019		08:16	1-2	.500	1-1	1.000	0-0	.000	0	1	1	1.0	0	0	0	0	0	3	3.0
Coppin St.	11/08/2019		15:45	2-7	.286	1-4	.250	0-0	.000	0	1	1	1.0	2	0	3	0	0	5	4.0
USC Upstate	11/13/2019		14:16	4-5	.800	3-3	1.000	0-0	.000	0	1	1	1.0	3	0	1	0	0	11	6.3
Lehigh	11/16/2019		14:46	3-5	.600	2-4	.500	0-0	.000	0	1	1	1.0	2	4	1	0	0	8	6.8
Delaware St.	11/20/2019		17:55	5-8	.625	5-7	.714	2-2	1.000	1	0	1	1.0	1	1	2	0	1	17	8.8
vs Michigan St.	11/25/2019		09:17	1-1	1.000	0-0	.000	0-1	.000	0	2	2	1.2	3	0	2	0	0	2	7.7
vs Dayton	11/26/2019		07:20	0-1	.000	0-0	.000	0-0	.000	0	0	0	1.0	2	0	1	0	0	0	6.6
vs BYU	11/27/2019		05:53	0-3	.000	0-2	.000	2-2	1.000	0	0	0	0.9	1	0	0	0	0	2	6.0
Duke	12/06/2019		04:57	1-3	.333	0-0	.000	0-0	.000	0	0	0	0.8	0	0	0	0	0	2	5.6
Chattanooga	12/11/2019		14:26	1-3	.333	1-1	1.000	0-0	.000	0	1	1	0.8	1	0	1	0	0	3	5.3
Gardner-Webb	12/15/2019		15:42	2-6	.333	1-5	.200	1-1	1.000	0	1	1	0.8	0	1	1	0	0	6	5.4
VMI	12/21/2019		12:38	2-6	.333	2-3	.667	3-3	1.000	0	1	1	0.8	1	0	0	0	0	9	5.7
UMES	12/29/2019		25:11	4-7	.571	3-4	.750	0-0	.000	0	4	4	1.1	2	1	0	0	0	11	6.1
at Virginia	01/04/2020		09:30	0-3	.000	0-2	.000	0-0	.000	0	1	1	1.1	2	0	2	0	0	0	5.6
at Syracuse	01/07/2020		18:46	5-7	.714	5-7	.714	4-4	1.000	0	1	1	1.1	1	1	1	0	0	19	6.5
NC State	01/11/2020		21:13	3-8	.375	2-4	.500	2-2	1.000	0	1	1	1.1	2	0	0	0	0	10	6.8
at Wake Forest	01/14/2020		22:14	5-8	.625	4-6	.667	1-2	.500	0	0	0	1.0	0	0	0	0	1	15	7.2
Syracuse	01/18/2020	*	32:08	5-11	.455	4-8	.500	0-0	.000	0	0	0	0.9	2	1	1	0	0	14	7.6
North Carolina	01/22/2020	*	35:15	6-13	.462	6-11	.545	0-0	.000	1	6	7	1.3	3	2	2	1	0	18	8.2
at Boston College	01/25/2020	*	22:48	2-5	.400	2-4	.500	0-0	.000	0	0	0	1.2	4	1	3	0	0	6	8.1
at Miami (FL)	01/28/2020		14:33	0-2	.000	0-2	.000	0-0	.000	0	2	2	1.2	3	0	1	0	0	0	7.7
Florida St.	02/01/2020		12:22	1-3	.333	1-2	.500	0-0	.000	0	1	1	1.2	0	0	0	0	0	3	7.5
at Georgia Tech	02/04/2020		24:28	0-3	.000	0-2	.000	7-7	1.000	0	0	0	1.2	1	1	1	0	0	7	7.4
Boston College	02/08/2020		15:22	3-4	.750	0-1	.000	0-0	.000	1	0	1	1.2	1	0	0	0	0	6	7.4
Pittsburgh	02/15/2020		18:54	4-6	.667	4-5	.800	0-0	.000	0	1	1	1.2	0	1	1	0	1	12	7.6
Totals		3	413:55	60-130	.462	47-88	.534	22-24	.917	3	26	29	1.2	37	14	24	1	3	189	7.6

### **CAREER STATS**

 SESSON
 TEAM
 GP-GS
 MINAVG
 Fer-GA
 Fer-GA</th



### JOHN OJIAKO (OH-gee-ah-co)

Freshman | 6-10 | 240 F | Lagos, Nigeria

High School Admiral Farragut

Major: Undecided

### **AT THE RIM**

• Has played in 24 games.

· Pulled down nine rebounds to tie his career high and chipped in four points, one block and a steal against Pitt (2/15)in his most minutes played in an ACC game (14).

- Grabbed a defensive rebound versus Boston College (2/8).
- Exploded for a near double-double in 20 minutes of action versus Maryland Eastern Shore (12/29), collecting a career-high 15 points, eight rebounds and a career-best three blocks.
- · Pulled down a career-high nine rebounds and four points versus Gardner-Webb (12/15).
- Had a near double-double against Delaware State (11/20),
- recording nine points and seven rebounds both career highs. Originally from Nigeria, played his high school basketball first in Kentucky and last year in St. Petersburg, Florida.
- Rated as No. 25 center in the nation and No. 10 player in Florida by ESPN.
- Three-star prospect on 247 Sports and Rivals.com.
- Hopes to become a medical doctor.

### **CAREER HIGHS**

Statistic	Value	
Points	15	vs UMES 12/29/19
Rebounds	9	vs Pittsburgh 02/15/20, vs Gardner-Webb 12/15/19
Assists	1	vs VMI 12/21/19
Steals	2	vs USC Upstate 11/13/19
Blocks	3	vs UMES 12/29/19
FG Made	5	vs UMES 12/29/19
FG Attempts	10	vs UMES 12/29/19
FT Made	5	vs UMES 12/29/19
FT Attempts	6	vs UMES 12/29/19

### **GAME-BY-GAME STATS**

				Tot	al	3-Pointe	ers	Free th	hrows	F	Repo	unds	5							
Opponent	Date	GS	MIN	FG-FGA	PCT	3FG-3FGA	PCT	FT-FTA	PCT	OFF	DEF	тот	AVG	PF	A	T/O	BLK	STL	PTS	AVG
at Clemson	11/05/2019		04:19	0-0	.000	0-0	.000	0-0	.000	0	1	1	1.0	0	0	0	0	0	0	0.0
Coppin St.	11/08/2019		14:42	2-4	.500	0-0	.000	2-2	1.000	1	1	2	1.5	2	0	1	1	0	6	3.0
USC Upstate	11/13/2019		15:00	2-2	1.000	0-0	.000	0-0	.000	2	1	3		1	0	0	2	2	4	3.3
Lehigh	11/16/2019		13:02	0-1	.000	0-0	.000	0-0	.000	2	0	2	2.0	0	0	1	0	0	0	2.5
Delaware St.	11/20/2019		20:09	3-6	.500	0-0	.000	3-5	.600	3	4	7	3.0	4	0	2	1	0	9	3.8
vs Michigan St.	11/25/2019		10:06	1-1	1.000	0-0	.000	0-0	.000	1	1	2	2.8	0	0	0	1	0	2	3.5
vs Dayton	11/26/2019		11:57	2-3	.667	0-0	.000	0-2	.000	1	0	1	2.6	0	0	0	0	0	4	3.6
vs BYU	11/27/2019		04:56	1-2	.500	0-0	.000	0-0	.000	1	1	2	2.5	2	0	1	0	0	2	3.4
Duke	12/06/2019		06:24	1-2	.500	0-0	.000	0-0	.000	0	0	0	2.2	0	0	0	0	0	2	3.2
Chattanooga	12/11/2019		04:56	1-2	.500	0-0	.000	0-0	.000	0	1	1	2.1	1	0	0	0	0	2	3.1
Gardner-Webb	12/15/2019		21:01	1-2	.500	0-0	.000	2-3	.667	2	7	9	2.7	2	0	0	0	0	4	3.2
VMI	12/21/2019		10:44	1-2	.500	0-0	.000	0-1	.000	0	0	0	2.5	3	1	0	2	1	2	3.1
UMES	12/29/2019		20:03	5-10	.500	0-0	.000	5-6	.833	4	4	8	2.9	1	0	0	3	1	15	4.0
at Virginia	01/04/2020		07:57	0-0	.000	0-0	.000	0-0	.000	0	1	1	2.8	0	0	0	0	0	0	3.7
at Syracuse	01/07/2020		06:16	1-2	.500	0-0	.000	0-1	.000	2	0	2	2.7	1	0	0	0	0	2	3.6
NC State	01/11/2020		08:16	0-0	.000	0-0	.000	0-0	.000	0	1	1	2.6	0	0	1	1	1	0	3.4
at Wake Forest	01/14/2020		08:21	0-1	.000	0-0	.000	0-0	.000	1	1	2	2.6	5	0	0	2	0	0	3.2
North Carolina	01/22/2020		07:38	2-2	1.000	0-0	.000	1-2	.500	2	0	2		4	0	0	0	0	5	3.3
at Boston College	01/25/2020		03:22	0-0	.000	0-0	.000	0-0	.000	0	2	2	2.5	0	0	0	0	0	0	3.1
at Miami (FL)	01/28/2020		03:21	0-2	.000	0-0	.000	0-0	.000	0	1	1	2.5	1	0	1	0	0	0	3.0
Florida St.	02/01/2020		09:57	0-0	.000	0-0	.000	0-0	.000	1	0	1	2.4	0	0	0	0	0	0	2.8
at Georgia Tech	02/04/2020		04:53	1-1	1.000	0-0	.000	0-0	.000	0	1	1	2.3	1	0	0	0	0	2	2.8
Boston College	02/08/2020		06:13	0-1	.000	0-0	.000	0-0	.000	0	1	1	2.3	2	0	1	0	0	0	2.7
Pittsburgh	02/15/2020		14:08	2-3	.667	0-0	.000	0-0	.000	3	6	9	2.5	1	0	1	1	1	4	2.7
Totals		0	237:41	26-49	.531	0-0	.000	13-22	.591	26	35	61	2.5	31	1	9	14	6	65	2.7

				Field G	ioals	3-Poi	int	F-Thr	ows		Rebo	unds	5						Sco	ring
SEASON	TEAM	GP-GS	MIN/AVG	FG-FGA	FG%	3FG-FGA	3FG%	FT-FTA	FT%	OFF	DEF	тот	AVG	PF-FO	AST	то	BLK	STL	PTS	AVG
2019-20	Hokies	24-0	238/9.9	26-49	.531	0-0	.000	13-22	.591	26	35	61	2.5	31-1	1	9	14	6	65	2.7
тот	AL	24-0	238/9.9	26-49	.531	0-0	.000	13-22	.591	26	35	61	2.5	31-1	1	9	14	6	65	2.7



### TYRECE **RADFORD** (TIE-reese)

Redshirt Freshman | 6-1 | 205 Baton Rouge, La.

23

Major: University Studies

### AT THE RIM

- Has played in all 25 games, drawing 22 starts.
- Ranks 13th in the ACC in offensive rebounds per game with a
- 2.28 average. He has 57 on the year.
- Recorded four assists for the second straight game, while adding eight points, three rebounds, one block and a steal against Pitt (2/15).

Hiah School

Cushing Academy

- Tallied 10 points, four rebounds, four assists and two steals versus Boston College (2/8).
- Led Tech in scoring for the third straight game, netting 12 points and had three rebounds at Georgia Tech (2/4).
- Recorded a career-high 24 points on 10-of-13 shooting with eight rebounds, one assist and three steals at Miami (1/28).
- Redshirted last year after being a four-year starter in the state of Louisana during prep days.
- All-State at McKinley as a senior, averaging 22 points and six rebounds as a senior, leading Panthers to state semifinals.

### CAREER HIGHS

Statistic	Value	
Points	24	at Miami (FL) 01/28/20
Rebounds	13	at Wake Forest 01/14/20
Assists	5	vs UMES 12/29/19, vs Syracuse 01/18/20
Steals	4	at Wake Forest 01/14/20
Blocks	2	vs Coppin St. 11/08/19, vs NC State 01/11/20
FG Made	10	at Miami (FL) 01/28/20
FG Attempts	13	at Miami (FL) 01/28/20
3FG Made	1	vs Gardner-Webb 12/15/19
3FG Attempts	2	vs Lehigh 11/16/19, vs Gardner-Webb 12/15/19
FT Made	7	at Wake Forest 01/14/20
FT Attempts	12	at Wake Forest 01/14/20

### **GAME-BY-GAME STATS**

				Tot	al	3-Point	ers	Free t	hrows		Rebo	ounds	5							
Opponent	Date	GS	MIN	FG-FGA	PCT	3FG-3FGA	PCT	FT-FTA	PCT	OFF	DEF	тот	AVG	PF	Α	T/O	BLK	STL	PTS	AVG
at Clemson	11/05/2019		12:31	1-2	.500	0-0	.000	2-2	1.000	1	3	4	4.0	1	0	0	0	0	4	4.0
Coppin St.	11/08/2019		20:36	5-7	.714	0-1	.000	0-1	.000	1	7	8	6.0	2	1	0	2	0	10	7.0
USC Upstate	11/13/2019	*	18:59	3-4	.750	0-0	.000	0-0	.000	2	2	4	5.3	1	1	1	1	2	6	6.7
Lehigh	11/16/2019	*	29:03	4-6	.667	0-2	.000	0-0	.000	6	5	11	6.8	1	2	0	0	1	8	7.0
Delaware St.	11/20/2019	*	20:04	3-4	.750	0-0	.000	3-4	.750	3	5	8	7.0	2	2	1	0	1	9	7.4
vs Michigan St.	11/25/2019	*	09:47	0-0	.000	0-0	.000	0-0	.000	1	0	1	6.0	1	0	0	0	1	0	6.2
vs Dayton	11/26/2019	*	20:12	2-3	.667	0-1	.000	2-2	1.000	1	1	2	5.4	3	1	1	0	1	6	6.1
vs BYU	11/27/2019	*	19:51	4-5	.800	0-0	.000	1-2	.500	2	0	2	5.0	1	1	0	0	0	9	6.5
Duke	12/06/2019	*	24:29	6-7	.857	0-0	.000	0-0	.000	3	4	7	5.2	1	0	0	0	0	12	7.1
Chattanooga	12/11/2019	*	33:37	3-6	.500	0-0	.000	2-4	.500	4	3	7	5.4	3	1	0	0	2	8	7.2
Gardner-Webb	12/15/2019	*	26:35	4-7	.571	1-2	.500	1-2	.500	2	8	10	5.8	1	0	1	0	1	10	7.5
VMI	12/21/2019	*	26:21	3-9	.333	0-1	.000	1-2	.500	7	3	10	6.2	0	4	0	1	1	7	7.4
UMES	12/29/2019	*	18:00	5-8	.625	0-1	.000	3-4	.750	1	1	2	5.8	0	5	0	0	2	13	7.8
at Virginia	01/04/2020	*	26:42	2-2	1.000	0-0	.000	4-6	.667	1	2	3	5.6	0	0	1	0	2	8	7.9
at Syracuse	01/07/2020	*	24:32	2-2	1.000	0-0	.000	3-4	.750	1	8	9	5.9	4	2	1	0	0	7	7.8
NC State	01/11/2020	*	30:10	8-11	.727	0-0	.000	2-2	1.000	2	7	9	6.1	1	1	0	2	0	18	8.4
at Wake Forest	01/14/2020	*	34:33	7-9	.778	0-0	.000	7-12	.583	2	11	13	6.5	2	1	0	0	4	21	9.2
Syracuse	01/18/2020	*	24:17	0-4	.000	0-0	.000	2-2	1.000	2	4	6	6.4	2	5	0	0	0	2	8.8
North Carolina	01/22/2020	*	20:50	1-3	.333	0-0	.000	0-0	.000	1	2	3	6.3	0	0	1	1	0	2	8.4
at Boston College	01/25/2020		18:08	3-4	.750	0-0	.000	1-2	.500	5	4	9	6.4	1	0	2	0	0	7	8.4
at Miami (FL)	01/28/2020	*	27:08	10-13	.769	0-0	.000	4-5	.800	3	5	8	6.5	4	1	1	0	3	24	9.1
Florida St.	02/01/2020	*	29:53	8-10	.800	0-1	.000	2-2	1.000	2	4	6	6.5	3	1	2	0	1	18	9.5
at Georgia Tech	02/04/2020	*	26:18	5-9	.556	0-0	.000	2-4	.500	1	2	3	6.3	1	1	1	0	0	12	9.6
Boston College	02/08/2020	*	37:19	5-11	.455	0-0	.000	0-1	.000	2	2	4	6.2	3	4	1	1	2	10	9.6
Pittsburgh	02/15/2020	*	36:28	3-5	.600	0-1	.000	2-2	1.000	1	2	3	6.1	2	4	2	1	1	8	9.6
Totals		22	616.23	97-151	642	1-10	100	44-65	677	57	95	152	61	40	38	16	9	25	239	96

### **CAREER STATS**

					Field G	ioals	3-Poi	nt	F-Thr	ows		Rebo	ounds	;						Sco	ring
SE/	SON	TEAM	GP-GS	MIN/AVG	FG-FGA	FG%	3FG-FGA	3FG%	FT-FTA	FT%	OFF	DEF	тот	AVG	PF-FO	AST	то	BLK	STL	PTS	AVG
201	L9-20	Hokies	25-22	616/24.7	97-151	.642	1-10	.100	44-65	.677	57	95	152	6.1	40-0	38	16	9	25	239	9.6
	тот	AL	25-22	616/24.7	97-151	.642	1-10	.100	44-65	.677	57	95	152	6.1	40-0	38	16	9	25	239	9.6



## BRANDEN JOHNSON

Graduate Student | 6-8 | 230 F | Garfield Heighs, Ohio

*High School / Last School* Garfield Heights / Alabama State 24

Major: Curriculum and Instruction

### AT THE RIM

- Has played in eight games.
- At Georgia Tech (2/4), scored his first points with the Hokies with four and pulled down a career-high five rebounds.
- Played a career-high seven minutes and had a rebound and a steal at Wake Forest (1/14).
- Grabbed a career-best two rebounds in a career-high seven minutes of action versus Maryland Eastern Shore (12/29).
- Came in for the first half for two minutes against VMI (12/21).
- Took his first shot of the season versus Gardner-Webb
- (12/15), a contested layup on the right block.
- Played five minutes off the bench against Delaware State (11/20).
- Earned his first block as a Hokie versus Lehigh (11/16).
- Came in off the bench and played five minutes against Coppin State (11/8) in the home opener, grabbing a rebound.
- A grad transfer from Alabama State that played in 66 games with 46 starts.
- Averaged four points and four rebounds per game in 2018-19.
- Scored in double-figures in three games last season, including a double-double (11 points, 13 rebounds) against Birmingham-Southern.
- 2018-19 Preseason All-SWAC second team pick.

### **CAREER HIGHS**

Statistic	Value	
Points	16	at Prairie View 02/24/18
Rebounds	17	at Prairie View 02/24/18
Assists	1	11 times
Steals	2	at Iowa 11/12/17, at South Dakota St. 11/14/17, at Jacksonville St. 11/30/17
Blocks	6	vs Jackson St. 03/01/18
FG Made	7	at Prairie View 02/24/18
FG Attempts	9	at Texas Southern 02/26/18
3FG Attempts	1	at ArkPine Bluff 02/05/18, vs Fort Valley St. 12/29/16
FT Made	6	at Alabama A&M 02/10/18
FT Attempts	12	vs Birmingham-So. 11/14/18

### **GAME-BY-GAME STATS**

				Tot	al	3-Pointe	ers	Free th	rows		Rebo	und	5							
Opponent	Date	GS	MIN	FG-FGA	PCT	3FG-3FGA	PCT	FT-FTA	PCT	OFF	DEF	тот	AVG	PF	A	T/O	BLK	STL	PTS	AVG
Coppin St.	11/08/2019		04:51	0-0	.000	0-0	.000	0-0	.000	0	1	1	1.0	0	0	0	0	0	0	0.0
Lehigh	11/16/2019		04:29	0-0	.000	0-0	.000	0-0	.000	0	1	1	1.0	0	0	0	1	0	0	0.0
Delaware St.	11/20/2019		04:42	0-0	.000	0-0	.000	0-0	.000	0	0	0	0.7	1	0	0	0	0	0	0.0
Gardner-Webb	12/15/2019		03:32	0-1	.000	0-0	.000	0-0	.000	1	0	1	0.8	0	0	0	0	0	0	0.0
VMI	12/21/2019		01:38	0-0	.000	0-0	.000	0-0	.000	0	0	0	0.6	0	0	0	0	0	0	0.0
UMES	12/29/2019		07:09	0-2	.000	0-0	.000	0-0	.000	1	1	2	0.8	4	0	0	0	0	0	0.0
at Wake Forest	01/14/2020		07:28	0-1	.000	0-0	.000	0-0	.000	0	1	1	0.9	1	0	0	0	1	0	0.0
at Georgia Tech	02/04/2020		07:52	2-2	1.000	0-0	.000	0-1	.000	2	3	5	1.4	2	0	0	0	0	4	0.5
Totals		0	41:41	2-6	.333	0-0	.000	0-1	.000	4	7	11	1.4	8	0	0	1	1	4	0.5

				Field G	oals	3-Po	int	F-Thre	ows		Rebo	unds							Sco	ring
SEASON	TEAM	GP-GS	MIN/AVG	FG-FGA	FG%	3FG-FGA	3FG%	FT-FTA	FT%	OFF	DEF	тот	AVG	PF-FO	AST	то	BLK	STL	PTS	AVG
2016-17	ALST	4-0	8/2.0	0-3	.000	0-1	.000	0-0	.000	1	0	1	0.3	1-0	0	1	0	0	0	0.0
2017-18	ALST	31-31	752/24.3	99-154	.643	0-1	.000	40-108	.370	79	133	212	6.8	74-1	8	37	48	18	238	7.7
2018-19	ALST	31-15	525/16.9	53-85	.624	0-0	.000	27-70	.386	46	68	114	3.7	46-0	3	20	19	7	133	4.3
2019-20	Hokies	8-0	42/5.2	2-6	.333	0-0	.000	0-1	.000	4	7	11	1.4	8-0	0	0	1	1	4	0.5
TOTAL FO	R Hokies	8-0	42/5.2	2-6	.333	0-0	.000	0-1	.000	4	7	11	1.4	8-0	0	0	1	1	4	0.5
TOT	AL	74-46	1327/17.9	154-248	.621	0-2	.000	67-179	.374	130	208	338	4.6	129-1	11	58	68	26	375	5.1



### **GRANT YATES**

Sophomore | 6-8 | 210 F | Gainesville, Va.

High School / Last School

Battlefield / Christopher Newport

**Major: Business** 

### AT THE RIM

• Due to NCAA transfer rules, will have to sit out this season.

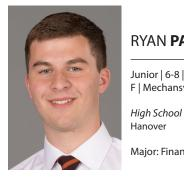
• Walk-on after transferring from Christopher Newport University.

• At Christopher Newport, he appeared in 19 games as a freshman in the 2018-19 season.

• Scored 17 points and grabbed 11 rebounds on the season.

### **CAREER HIGHS**

### **GAME-BY-GAME STATS**



RYAN PAYNE

Junior | 6-8 | 220 F | Mechansville , Va.



Major: Finance

### **AT THE RIM**

• Team manager.

 Three-year letterwinner at Hanover High School under head coach Darren Thornton.

- VHSL 4A first-team all-state.
- Conference 20 Player of the Year.
- Three-time all-academic team.

### **CAREER HIGHS**

### **GAME-BY-GAME STATS**



### KEVE ALUMA ((Kev-aye)

Junior | 6-9 | 240 F | Berline, Md.

High School/Last School Stephen Dcatur / Wofford ))

Major: Human Development

### **AT THE RIM**

- Due to NCAA transfer rules, will have to sit out this season.
- Played in 68 games, including starting 34 contests his sophomore season at Wofford.

• Averaged seven points and seven rebounds per game in 2018-19.

- Racked up the second-most rebounds on the team with 239.
- Scored in double figures eight times and recorded two double-doubles
- Had a knack on the offensive glass, ranking fifth in the SoCon with 2.8 offensive rebounds per game in league action.
- In his free time, he enjoys playing soccer.

### **CAREER HIGHS**

Statistic	Value	
Points	14	vs Mars Hill 11/23/18, vs The Citadel 01/03/19
Rebounds	12	vs Samford 01/24/19
Assists	4	at Oklahoma 11/18/18
Steals	3	vs Samford 01/24/19
Blocks	3	at Furman 02/23/19, at ETSU 02/07/19, vs VMI 03/09/19
FG Made	6	vs Chattanooga 01/26/19, vs Samford 01/24/19
FG Attempts	9	vs Samford 01/24/19
3FG Attempts	1	at High Point 11/10/18
FT Made	6	vs Mars Hill 11/23/18, at Mercer 01/31/19, vs Seton Hall 03/21/19
FT Attempts	9	at Mercer 01/31/19

				Field G	oals	3-Poi	nt	F-Thre	ows		Rebo	unds							Sco	ring
SEASON	TEAM	GP-GS	MIN/AVG	FG-FGA	FG%	3FG-FGA	3FG%	FT-FTA	FT%	OFF	DEF	тот	AVG	PF-FO	AST	то	BLK	STL	PTS	AVG
2017-18	WOF	33-2	439/13.3	30-53	.566	0-0	.000	24-42	.571	45	68	113	3.4	63-2	18	20	13	6	84	2.5
2018-19	WOF	35-34	930/26.6	94-141	.667	0-1	.000	54-94	.574	92	147	239	6.8	81-3	34	36	31	23	242	6.9
TOTAL FOR	Hokies	0-0	0/0.0	0-0	.000	0-0	.000	0-0	.000	0	0	0	0.0	0-0	0	0	0	0	0	0.0
TOTA	L	68-36	1369/20.1	124-194	.639	0-1	.000	78-136	.574	137	215	352	5.2	144-5	52	56	44	29	326	4.8

## NCAA STATS

04-41-41-	Nat <u>ional</u>	Conference		Value Conference Va	
Statistic	Rank	Rank	Value National Leader	Value Leader	alue
3-pt Field Goal Attempts (350 ranked)	32	2	691 North Florida	861 Notre Dame	736
Assist Turnover Ratio (350 ranked)	4	2	1.55 Notre Dame	1.72 Notre Dame	1.72
Assists Per Game (350 ranked)	33	3	15.3 Belmont	18.9 Notre Dame	16.8
Blocked Shots Per Game (350 ranked)	220	13	2.8 FIU	6.6 Duke	5.9
Defensive Rebounds per Game (350 ranked)	86	6	26.88 Yale	30.42 North Carolina 2	29.00
Fewest Fouls (350 ranked)	10	3	355 Penn	320 Notre Dame	324
Fewest Turnovers (350 ranked)	2	1	246 Cornell	245 Virginia Tech	246
Field-Goal Percentage (350 ranked)	212	8	43.2 Dayton	52.3 Duke	48.4
Field-Goal Percentage Defense (350 ranked)	100	8	41.4 Memphis	36.4 Virginia	36.7
Free Throw Attempts (350 ranked)	337	14	353 Arkansas St.	713 Wake Forest	573
Free Throws Made (350 ranked)	337	14	245 Arkansas St.	504 Wake Forest	427
Free-Throw Percentage (350 ranked)	217	11	69.4 Northeastern	79.9 Florida St.	76.9
Offensive Rebounds Per Game (350 ranked)	312	15	7.92 West Virginia	15.16 North Carolina 1	14.08
Personal Fouls Per Game (350 ranked)	9	3	14.2 Notre Dame	12.5 Notre Dame	12.5
Rebound Margin (350 ranked)	227	8	-0.8 Houston	9.7 North Carolina	8.7
Scoring Defense (350 ranked)	57	5	64.6 Virginia	52.0 Virginia	52.0
Scoring Margin (350 ranked)	98	5	5.4 Gonzaga	21.3 Duke	17.2
Scoring Offense (350 ranked)	218	10	69.9 Gonzaga	88.6 Duke	83.0
Steals Per Game (350 ranked)	221	10	5.9 SFA	10.7 Florida St.	9.2
Three Pt FG Defense (350 ranked)	125	7	32.0 Arkansas	25.3 Duke	28.3
Three-Point Field Goals Per Game (350 ranked)	13	1	9.9 North Florida	11.6 Virginia Tech	9.9
Three-Point Field-Goal Percentage (350 ranked)	59	3	35.7 BYU	42.6 Louisville	38.3
Total 3-point FGM (350 ranked)	20	2	247 North Florida	325 Notre Dame	252
Total Assists (350 ranked)	60	3	382 Belmont	509 Notre Dame	436
Total Blocks (350 ranked)	231	14	70 FIU	179 Duke	147
Total Rebounds (350 ranked)	248	11	870 Winthrop Wright St.	1,144 North Carolina 1 1,144	1,120
Total Rebounds Per Game (350 ranked)	218	11	34.80 North Carolina	43.08 North Carolina 4	43.08
Total Steals (350 ranked)	243	10	148 SFA St. John's (NY)	267 Florida St. 267	230
Turnover Margin (349 ranked)	55	7	2.2 UNC Greensboro	7.3 Florida St.	3.7
Turnovers Forced (350 ranked)	286	11	12.04 SFA	22.28 Florida St. 1	17.28
Turnovers Per Game (350 ranked)	3	2	9.8 Notre Dame	9.8 Notre Dame	9.8
Won-Lost Percentage (350 ranked)	116	7	60.0 San Diego St.	100.0 Duke	88.0

Statistic	Player	National Rank	Conference, Rank	Value	National Leader	Value	Conference Leader	Value
3-pt Field Goal Attempts (242 ranked)	Landers Nolley II	61	2	180	Jhivvan Jackson, UTSA	286	Buddy Boeheim, Syracuse	215
Assist Turnover Ratio (250 ranked)	Wabissa Bede	4	1	3.42	Connor McCaffery, Iowa	4.26	Wabissa Bede, Virginia Tech	3.42
Assists Per Game (250 ranked)	Wabissa Bede	25	4	5.9	Zavier Simpson, Michigan	8.2	Tre Jones, Duke	6.6
Blocked Shots Per Game (250 ranked)					Osasumwen Osaghae, FIU	3.89	Manny Bates, NC State	2.96
Defensive Rebounds per Game (248 ranked)	Landers Nolley II	151	10	5.32	John Mooney, Notre Dame	9.12	John Mooney, Notre Dame	9.12
Double Doubles (186 ranked)					Nathan Knight, William & Mary John Mooney, Notre Dame	21 21	John Mooney, Notre Dame	21
Field-Goal Percentage (250 ranked)					Udoka Azubuike, Kansas	73.3	Vernon Carey, Duke	59.1
Free Throw Attempts (248 ranked)					Mason Jones, Arkansas	208	Vernon Carey, Duke	168
Free Throws Made (243 ranked)					Mason Jones, Arkansas	172	Olivier Sarr, Wake Forest	113
Free-Throw Percentage (250 ranked)	Landers Nolley II	247	9	76.7	Terrell Gomez, CSUN	94.0	Joseph Girard III, Syracuse	92.3
Minutes Per Game (250 ranked)					Nate Darling, Delaware	38:31	Kihei Clark, Virginia	37:28
Offensive Rebounds Per Game (250 ranked)	Tyrece Radford	194	14	2.28	Cletrell Pope, Bethune-Cookman	4.52	John Mooney, Notre Dame	3.60
Points Per Game (249 ranked)	Landers Nolley II	99	4	17.2	Markus Howard, Marquette	27.3	Elijah Hughes, Syracuse	18.9
Rebounds Per Game (250 ranked)					Kevin Marfo, Quinnipiac	13.3	John Mooney, Notre Dame	12.7
Steals Per Game (250 ranked)					Jacob Gilyard, Richmond	3.24	Steffon Mitchell, Boston College	2.32
Three-Point Field Goals Per Game (230 ranked)	Landers Nolley II	105	4	2.44	Markus Howard, Marquette	4.09	Buddy Boeheim, Syracuse	3.36
Three-Point Field-Goal Percentage (94 ranked)					Stefan Gonzalez, UC Davis	49.0	Buddy Boeheim, Syracuse	39.1
Total 3-point FGM (242 ranked)	Landers Nolley II	111	5	61	Dru Kuxhausen, McNeese	101	Buddy Boeheim, Syracuse	84
Total Assists (250 ranked)	Wabissa Bede	25	3	147	Colbey Ross, Pepperdine	197	Markell Johnson, NC State	157
Total Blocks (240 ranked)					Osasumwen Osaghae, FIU	105	Manny Bates, NC State	68
Total Field Goal Attempts (248 ranked)	Landers Nolley II	43	1	382	Jhivvan Jackson, UTSA	587	Landers Nolley II, Virginia Tech	382
Total Field Goals Made (247 ranked)	Landers Nolley II	116	6	152	Jhivvan Jackson, UTSA	246	Vernon Carey, Duke	163
Total Minutes (250 ranked)					Jordan Ford, Saint Mary's (CA)	1012:44	Elijah Hughes, Syracuse	922:33
Total Points (250 ranked)	Landers Nolley II	114	4	431	Jhivvan Jackson, UTSA	727	Jordan Nwora, Louisville	474
Total Rebounds (248 ranked)					Elyjah Goss, IUPUI	322	John Mooney, Notre Dame	318
Total Steals (247 ranked)					Jacob Gilyard, Richmond	81	Steffon Mitchell, Boston College	58
Triple Doubles (2 ranked)					Kameron Langley, N.C. A&T	2	Markell Johnson, NC State	1

¥

### LAST FOUR BOX SCORES

NC	ZAA					F	orida	a Stat	te a Colis	Box So t Virg seum, Bi i's Baski	inia T acksbu	Tech				Officia	de: Do	n Gror	war Lark		aration: 1:4 dance: 9,27
loric	da State - 74		Re	cord: 18	-3 (8-2)											Jincia		in chioc	Weil, Lean		
				FG	3P	FT		boun		Foul		AS	то	ST		cks	+/-			ng By P	eriod
NO.	Name		Min	M-A	M-A	M-A	OR	DR T	тот	PF FC	,	~0		۰.	BS	BA	**	1 <sup>st</sup>	FG%	13-27	48.1%
1	RaiQuan Gray	F	20:10	3-5	1-1	0-0	1	0	1	0 0	7	0	0	2	0	0	8		3PT%	7-12	58.3%
10	Malik Osborne	F	10:13	0-0	0-0	1-2	0		2	0 1	1	0	0	0	0	0	1		FT%	1-2	50%
2	Anthony Polite	G	26:20	3-9	0-5	1-3	1	3	4	3 3	7	2	2	0	1	1	0	2 <sup>nc</sup>	FG%	15-30	50.0%
з	Trent Forrest	G	34:07	3-7	0-2	1-1	1	8	9	0 4	7	5	1	1	1	1	11		3PT%	3-10	30.0%
24	Devin Vassell	G	33:16	8-10	7-7	4-4	0	з	3	2 2	27	з	0	0	1	0	9		FT%	7-9	77.8%
4	Patrick Williams		24:14	3-10	0-2	1-1	1	3	4	2 1	7	1	1	0	0	0	7	GN	IFG%	28-57	49.1%
15	Dominik Olejniczal	k	16:26	2-5	0-0	0-0	0	2	2	1 1	4	0	2	1	2	0	4		3PT%	10-22	45.5%
0	RayQuan Evans		15:05	2-3	0-1	0-0	0	1	1	0 0	4	2	1	0	0	0	7		FT%	8-11	72.7%
5	Balsa Koprivica		10:12	1-3	0-0	0-0	0	0	0	0 0	2	1	0	0	0	0	5		Dead	Ball Reb	ounds: 2, 0
31	Wyatt Wilkes		09:57	3-5	2-4	0-0	0	1	1	0 0	8	2	1	0	0	0	3				
Tear	n						2	4	6		0		1								
													0								
	ils nia Tech - 63		Re	28-57					33	8 12	2 74	16 T	9 echn	4 ical	5 Foul	2 s::N	11 ONE				
irgir	nia Tech - 63			FG	-8 (5-6) 3P	FT	Reb	ound	s F	ouls	2 74		echn	· ·	Foul	s::N		15		ng By P	
irgii NO.	nia Tech - 63 Name		Min	FG M-A	-8 (5-6) 3P M-A	FT M-A	Reb or D	ound: R TO	S F	Fouls	ТР	AS	echn TO	ical ST	Foul Bloc BS	s::N ks BA	+/-	1 <sup>st</sup>	FG%	13-30	43.3%
irgir NO. 2	nia Tech - 63 Name Landers Nolley II	F	Min 29:03	FG M-A 5-16	-8 (5-6) 3P M-A 2-8	FT M-A 2-2	Reb or D	ounds R TO	S F T F	Fouls FFD 2 4	<b>TP</b>	2 T	TO 3	ical ST 0	Bloc BS 0	s::N ks BA 1	+/- -6	151	FG% 3PT%	13-30 3-13	43.3% 23.1%
irgir NO. 2 14	nia Tech - 63 . Name Landers Nolley II P.J. Horne	F	Min 29:03 26:21	FG M-A 5-16 0-6	-8 (5-6) 3P M-A 2-8 0-6	FT M-A 2-2 0-0	Reb or D 1 (	ounds R TO 6 7 3 3	S F T F	Fouls PF FD 2 4 0 0	<b>TP</b>	AS 2 0	TO 3 0	ical ST 0	Bloc BS 0 2	s::N ks BA 1 0	+/- -6 -7	ľ	FG% 3PT% FT%	13-30 3-13 0-0	43.3% 23.1% 0%
irgin NO. 2 14 3	nia Tech - 63 Name Landers Nolley II P.J. Horne Wabissa Bede	F	Min 29:03 26:21 32:02	FG M-A 5-16 0-6 2-6	<b>3P</b> M-A 2-8 0-6 0-2	FT M-A 2-2 0-0 0-0	Reb 0R D 1 ( 0 ( 0 (	ounds or to 6 7 3 3 5 5	S F	Fouls F FD 2 4 0 0 2 0	<b>TP</b> 14 0 4	AS 2 0 6	TO 3 0 2	ST 0 1	Bloo BS 0 2 0	s::N bA 1 0 2	+/- -6 -7 -11	ľ	FG% 3PT% FT%	13-30 3-13 0-0 12-28	43.3% 23.1% 0% 42.9%
NO. 2 14 3 4	nia Tech - 63 Name Landers Nolley II P.J. Horne Wabissa Bede Nahiem Alleyne	F G	Min 29:03 26:21 32:02 21:56	FG M-A 5-16 0-6 2-6 2-6	-8 (5-6) 3P M-A 2-8 0-6 0-2 1-4	FT M-A 2-2 0-0 0-0 2-2	Reb 0 R D 1 0 0 3 0 4 0 0	ounds 08 TO 6 7 3 3 5 5 0 0	S F	Fouls F FD 2 4 0 0 2 0 3 1	<b>TP</b> 14 0 4 7	AS 2 0 6 1	<b>TO</b> 3 0 2 1	ical ST 0 1 0	Foul Bloc BS 0 2 0 0 0	s::N BA 1 0 2 0	+/- -6 -7 -11 -5	ľ	FG% 3PT% FT% FG% 3PT%	13-30 3-13 0-0 12-28 4-17	43.3% 23.1% 0% 42.9% 23.5%
NO. 2 14 3 4 23	Name Landers Nolley II P.J. Horne Wabissa Bede Nahiem Alleyne Tyrece Radford	F	Min 29:03 26:21 32:02 21:56 29:53	<b>FG</b> M-A 5-16 0-6 2-6 2-6 8-10	-8 (5-6) 3P M-A 2-8 0-6 0-2 1-4 0-1	FT M-A 2-2 0-0 0-0 2-2 2-2	Reb 0 R D 1 0 0 3 0 4 0 0 2 4	ounds R TO 6 7 3 3 5 5 0 0 4 6	S F	Fouls FFF 2 4 0 0 2 0 3 1 3 2	TP 14 0 4 7 18	AS 2 0 6 1 1	TO 3 0 2 1 2	ical ST 0 1 0 1	Foul BIO BS 0 2 0 0 0 0	s::N ba 1 0 2 0 1	+/- -6 -7 -11 -5 -8	2 <sup>nc</sup>	FG% 3PT% FT% FG% 3PT% FT%	13-30 3-13 0-0 12-28 4-17 6-6	43.3% 23.1% 0% 42.9% 23.5% 100%
NO. 2 14 3 4 23 0	Name Landers Nolley II P.J. Horne Wabissa Bede Nahiem Alleyne Tyrece Radford Hunter Cattoor	F G	Min 29:03 26:21 32:02 21:56 29:53 23:47	<b>FG</b> M-A 5-16 0-6 2-6 2-6 8-10 4-7	-8 (5-6) 3P M-A 2-8 0-6 0-2 1-4 0-1 2-5	FT M-A 2-2 0-0 0-0 2-2	Reb 0 R D 1 0 0 3 0 0 2 4 0 3	ounds 08 TO 6 7 3 3 5 5 0 0	S F	Fouls FFD 2 4 0 0 2 0 3 1 3 2 2 1	<b>TP</b> 14 0 4 7 18 10	AS 2 0 6 1 1 2	TO 3 0 2 1 2 1 2	ical ST 0 1 0 1 2	Foul BIOG BS 0 2 0 0 0 0 0	s::N BA 1 0 2 0 1 0	+/- -6 -7 -11 -5 -8 -10	2 <sup>nc</sup>	FG% 3PT% FT% FG% 3PT% FT% FG%	13-30 3-13 0-0 12-28 4-17 6-6 25-58	43.3% 23.1% 0% 42.9% 23.5% 100% 43.1%
11 14 2 14 23 4 23 0	Name Landers Nolley II P.J. Horne Wabissa Bede Nahiem Alleyne Tyrece Radford Hunter Cattoor Isaiah Wilkins	F G	Min 29:03 26:21 32:02 21:56 29:53 23:47 14:39	FG M-A 5-16 0-6 2-6 2-6 8-10 4-7 3-4	-8 (5-6) 3P M-A 2-8 0-6 0-2 1-4 0-1 2-5 1-2	FT M-A 2-2 0-0 0-0 2-2 2-2 0-0 0-0 0-0	Reb 0 R D 1 0 0 2 0 2 0 2 0 2 0 2 0 2	ounds R TO 6 7 3 3 5 5 0 0 4 6 2 2	S F	Fouls F FD 2 4 0 0 2 0 3 1 3 2 2 1 0 0 0	TP 14 0 4 7 18 10 7	AS 2 0 6 1 1 2 0	TO 3 0 2 1 2 1 1 1 1	ical ST 0 1 0 1 2 0	<b>Bloc</b> <b>BS</b> 0 2 0 0 0 0 0 0 0 0 0 0 0 0 0	s::No BA 1 0 2 0 1 0 0 0	+/- -6 -7 -11 -5 -8 -10 -6	2 <sup>nc</sup>	FG% 3PT% FT% 3PT% 3PT% FG% 3PT%	13-30 3-13 0-0 12-28 4-17 6-6 25-58 7-30	43.3% 23.1% 0% 42.9% 23.5% 100% 43.1% 23.3%
14 2 14 3 4 23 0 1 15	Name Landers Nolley II P.J. Horne Wabissa Bede Nahiem Alleyne Tyrece Radford Hunter Cattoor Isaiah Wikins Jalen Cone	F G	Min 29:03 26:21 32:02 21:56 29:53 23:47 14:39 12:22	<b>FG</b> M-A 5-16 0-6 2-6 2-6 8-10 4-7	-8 (5-6) 3P M-A 2-8 0-6 0-2 1-4 0-1 2-5 1-2 1-2 1-2	FT M-A 2-2 0-0 0-0 2-2 2-2 2-2 0-0 0-0 0-0 0-0	Reb 0 R D 1 0 0 3 0 0 2 4 0 1 0 1 0 1 0 1 0 1 0 1 0 1 0 1	ounds R TO 6 7 3 3 5 5 0 0 4 6 2 2 1 1 1 1	S F	Fouls F FD 2 4 0 0 2 0 3 1 3 2 2 1 0 0 0 0 0 0 0 0	<b>TP</b> 14 0 4 7 18 10	AS 2 0 6 1 1 2 0 0	TO 3 0 2 1 2 1 1 2 1 1 0	ical ST 0 0 1 0 1 2 0 0	<b>Bloc</b> BS 0 2 0 0 0 0 0 0 0 0 0 0 0 0 0	s::No BA 1 0 2 0 1 0 0 1 0 1	+/- -6 -7 -11 -5 -8 -10 -6 1	2 <sup>nc</sup>	FG% 3PT% FT% 3PT% FT% FG% 3PT% FT%	13-30 3-13 0-0 12-28 4-17 6-6 25-58 7-30 6-6	43.3% 23.1% 0% 42.9% 23.5% 100% 43.1% 23.3% 100.0%
NO. 2 14 3 4 23 0 1	hia Tech - 63 Name Landers Nolley II P.J. Horne Wabissa Bede Nahiem Alleyne Tyrece Radford Hunter Cattoor Isaiah Wilkins Jalen Cone John Ojiako	F G	Min 29:03 26:21 32:02 21:56 29:53 23:47 14:39	<b>FG</b> M-A 5-16 0-6 2-6 8-10 4-7 3-4 1-3	-8 (5-6) 3P M-A 2-8 0-6 0-2 1-4 0-1 2-5 1-2	FT M-A 2-2 0-0 0-0 2-2 2-2 0-0 0-0 0-0	Reb 0 R D 1 0 0 3 0 0 2 4 0 1 0 1 0 1 0 1 0 1 0 1 0 1 0 1	ounds R TO 6 7 3 3 5 5 0 0 4 6 2 2 1 1 1 1	S F	Fouls F FD 2 4 0 0 2 0 3 1 3 2 2 1 0 0 0	TP 14 0 4 7 18 10 7 3	AS 2 0 6 1 1 2 0	TO 3 0 2 1 2 1 1 1 1	ical ST 0 1 0 1 2 0	<b>Bloc</b> <b>BS</b> 0 2 0 0 0 0 0 0 0 0 0 0 0 0 0	s::No BA 1 0 2 0 1 0 0 0	+/- -6 -7 -11 -5 -8 -10 -6	2 <sup>nc</sup>	FG% 3PT% FT% 3PT% FT% FG% 3PT% FT%	13-30 3-13 0-0 12-28 4-17 6-6 25-58 7-30 6-6	43.3% 23.1% 0% 42.9% 23.5% 100% 43.1% 23.3%
14 2 14 3 4 23 0 1 15 21	Inia Tech - 63 Name Landers Nolley II P.J. Horne Wabissa Bede Nahiem Alleyne Tyrece Radford Hunter Cattoor Isaiah Wilkins Jalen Cone John Ojiako T	F G	Min 29:03 26:21 32:02 21:56 29:53 23:47 14:39 12:22	<b>FG</b> M-A 5-16 0-6 2-6 8-10 4-7 3-4 1-3	-8 (5-6) 3P M-A 2-8 0-6 0-2 1-4 0-1 2-5 1-2 1-2 1-2 0-0	FT M-A 2-2 0-0 0-0 2-2 2-2 2-2 0-0 0-0 0-0 0-0	Reb 0 R D 1 0 0 2 0 2 0 2 0 1 0 2 1 0 2 2 0 1 0 2 1 0 0 2 0 2 0 2 0 1 0 2 0 2 0 2 0 2 0 2 0 2 0 2 0 2	ounds R TO 6 7 3 3 5 5 0 0 4 6 2 2 1 1 1 1 0 1		Fouls F FD 2 4 0 0 2 0 3 1 3 2 2 1 0 0 0 0 0 0 0 0	TP 14 0 4 7 18 10 7 3 0	AS 2 0 6 1 1 2 0 0	<b>TO</b> 3 0 2 1 2 1 1 0 0 0	ical ST 0 0 1 0 1 2 0 0	<b>Bloc</b> BS 0 2 0 0 0 0 0 0 0 0 0 0 0 0 0	s::No BA 1 0 2 0 1 0 0 1 0 1	+/- -6 -7 -11 -5 -8 -10 -6 1	2 <sup>nc</sup>	FG% 3PT% FT% 3PT% FT% FG% 3PT% FT%	13-30 3-13 0-0 12-28 4-17 6-6 25-58 7-30 6-6	43.3% 23.1% 0% 42.9% 23.5% 100% 43.1% 23.3% 100.0%
14 2 14 3 4 23 0 1 15 21 Tear	Inia Tech - 63 Name Landers Nolley II P.J. Horne Wabissa Bede Nahiem Alleyne Tyrece Radford Hunter Cattoor Isaiah Wilkins Jalen Cone John Ojiako T	F G	Min 29:03 26:21 32:02 21:56 29:53 23:47 14:39 12:22	<b>FG</b> M-A 5-16 0-6 2-6 2-6 8-10 4-7 3-4 1-3 0-0	-8 (5-6) 3P M-A 2-8 0-6 0-2 1-4 0-1 2-5 1-2 1-2 1-2 0-0	FT M-A 2-2 0-0 0-0 2-2 2-2 0-0 0-0 0-0 0-0 0-0	Reb 0 R D 1 0 0 2 0 2 0 2 0 1 0 2 1 0 2 2 0 1 0 2 1 0 0 2 0 2 0 2 0 1 0 2 0 2 0 2 0 2 0 2 0 2 0 2 0 2	ounds R TO 6 7 3 3 5 5 5 5 0 0 4 6 2 2 1 1 1 1 1 1 0 1 2 4		Fouls F FD 2 4 0 0 2 0 3 1 3 2 1 0 0 0 0 0 0 0 0 0 0	TP 14 0 4 7 18 10 7 3 0 0	AS 2 0 6 1 1 2 0 0 0 0 1 1 2 1 1 1 2 1 2 1 1 1 2 1 1 1 1 1 1 1 1 1 1 1 1 1	TO 3 0 2 1 2 1 1 0 0 0	ical ST 0 0 1 0 1 2 0 0 0 0 0 4	Foul Bloc BS 0 2 0 0 0 0 0 0 0 0 0 0 0 0 2 0 0 0 0 0 0 0 0 0 0 0 0 0	s::No basic	+/- -6 -7 -11 -5 -8 -10 -6 1 -3 -11	2 <sup>nc</sup>	FG% 3PT% FT% 3PT% FT% FG% 3PT% FT%	13-30 3-13 0-0 12-28 4-17 6-6 25-58 7-30 6-6	43.3% 23.1% 0% 42.9% 23.5% 100% 43.1% 23.3% 100.0%
14 2 14 3 4 23 0 1 15 21 Tear	nia Tech - 63 Name Landers Nolley II P.J. Horne Wabissa Bede Wabissa Bede Mahiem Alleyne Tyrece Radford Hunter Cathoor Isaiah Wikins Jalen Cone John Ojiako n Is	F G	Min 29:03 26:21 32:02 21:56 29:53 23:47 14:39 12:22	<b>FG</b> <b>M·A</b> 5-16 0-6 2-6 2-6 8-10 4-7 3-4 1-3 0-0 25-58	-8 (5-6) 3P M-A 2-8 0-6 0-2 1-4 0-1 2-5 1-2 1-2 1-2 0-0 7-30	FT M-A 2-2 0-0 0-0 2-2 2-2 2-2 0-0 0-0 0-0 0-0	Reb or 0 1 ( 0 3 0 ( 2 4 0 1 0 2 0 1 0 2 1 ( 2 4 6 2 0 1 0 2 0 1 0 1 0 1 0 1 0 1 0 1 0 1 0 1	ounds	S F F F ( ; ; ; ; ; ; ; ; ; ; ; ; ; ; ; ;	Fouls F FD 2 4 0 0 2 0 3 1 3 2 2 1 0 0 0 0 0 0 0 0 12 8	<b>TP</b> 14 0 4 7 18 10 7 3 0 0 63	AS 2 0 6 1 1 2 0 0 0 0 12 T	TO 3 0 2 1 1 2 1 1 0 0 0 10 echn	ical ST 0 0 1 0 1 2 0 0 0 0 0 0 4 ical	Foul Bloc BS 0 2 0 0 0 0 0 0 0 0 0 0 0 0 0	s::N ba 1 0 2 0 1 0 0 1 0 0 1 0 0 1 0 5 5 5	+/- -6 -7 -11 -5 -8 -10 -6 1 -3 -11	2 <sup>nc</sup>	FG% 3PT% FT% 3PT% FT% FG% 3PT% FT%	13-30 3-13 0-0 12-28 4-17 6-6 25-58 7-30 6-6	43.3% 23.1% 0% 42.9% 23.5% 100% 43.1% 23.3% 100.0%
NO. 2 14 3 4 23 0 1 15 21 Tear Tota	nia Tech - 63 Name Landers Nolley II P.J. Horne Wabissa Bode Nahiem Alleyne Justo Digako Tyrece Raddrd Hunter Catloor Isaiah Wilkins Jalen Cone John Ojako n	G	Min 29:03 26:21 32:02 21:56 29:53 23:47 14:39 12:22 09:57 Hoki	<b>FG</b> <b>M-A</b> 5-16 0-6 2-6 2-6 8-10 4-7 3-4 1-3 0-0 25-58 <b>25</b> -58	-8 (5-6) 3P M-A 2-8 0-6 0-2 1-4 0-1 2-5 1-2 1-2 1-2 0-0	FT M-A 2-2 0-0 0-0 2-2 2-2 2-2 0-0 0-0 0-0 0-0	Reb or 0 1 ( 0 3 0 ( 2 4 0 1 0 2 0 1 0 2 1 ( 2 4 6 2 0 1 0 2 0 1 0 1 0 1 0 1 0 1 0 1 0 1 0 1	ounds R TO 6 7 3 3 5 5 5 5 0 0 4 6 2 2 1 1 1 1 1 1 0 1 2 4	s F F 1 1 1 1 1 1 1 1 1 1 1 1 1 1 1 1 1	Fouls F FD 2 4 0 0 2 0 3 1 3 2 1 0 0 0 0 0 0 0 0 0 0	<b>TP</b> 14 0 4 7 18 10 7 3 0 0 63	AS 2 0 6 1 1 2 0 0 0 0 12 T	TO 3 0 2 1 2 1 1 0 0 0 10 w Pe	ical ST 0 0 1 0 1 2 0 0 0 0 0 4 ical	Foul Bloc BS 0 2 0 0 0 0 0 0 0 0 0 0 0 0 0	s::N basic b	+/- -6 -7 -11 -5 -8 -10 -6 1 -3 -11	2 <sup>nc</sup>	FG% 3PT% FT% 3PT% FT% FG% 3PT% FT%	13-30 3-13 0-0 12-28 4-17 6-6 25-58 7-30 6-6	43.3% 23.1% 0% 42.9% 23.5% 100% 43.1% 23.3% 100.0%
NO. 2 14 3 4 23 0 1 5 21 Tear Tota Bigg	Name Landers Nolley II Andres Nolley II P.J. Home Wabissa Bede Nahiem Alleyne Tyrece Radford Hunter Cattoor Isaiah Wikins Jalen Cone John Ojiako m tas Is	Koles 2 <sup>nd</sup> 9:25)	Min 29:03 26:21 32:02 21:56 29:53 23:47 14:39 12:22 09:57 Hoki	2007d: 14 FG M-A 5-16 0-6 2-6 2-6 8-10 4-7 3-4 1-3 0-0 25-58 25-58	-8 (5-6) 3P M-A 2-8 0-6 0-2 1-4 0-1 2-5 1-2 0-0 7-30 Points	FT M-A 2-2 0-0 0-0 2-2 2-2 2-2 0-0 0-0 0-0 0-0	Reb or 0 1 ( 0 3 0 ( 2 4 0 1 0 2 0 1 0 2 1 ( 2 4 0 2 1 ( 0 2 1 ( 0 3 0 1 0 1 0 1 0 1 0 1 0 1 0 1 0 1	ounds	s F F ( ) ; ; ; ; ; ; ; ; ; ; ; ; ; ; ; ; ; ;	Fouls F FD 2 4 0 0 2 0 3 1 3 2 2 1 0 0 0 0 0 0 0 0 12 8 0 kies	TP 14 0 4 7 18 10 7 3 0 0 63	AS 2 0 6 1 2 0 0 0 0 1 1 2 0 0 0 1 1 2 0 0 0 0 0 0 0 0 0 0 0 0 0	TO 3 0 2 1 2 1 1 0 0 0 10 10 11 10 10 11 11	ical ST 0 0 1 2 0 0 0 0 0 0 0 4 ical	<b>Bloc</b> <b>BS</b> 0 2 0 0 0 0 0 0 0 0 0 0 0 0 0	s::N base	+/- -6 -7 -11 -5 -8 -10 -6 1 -3 -11	2 <sup>nc</sup>	FG% 3PT% FT% 3PT% FT% FG% 3PT% FT%	13-30 3-13 0-0 12-28 4-17 6-6 25-58 7-30 6-6	43.3% 23.1% 0% 42.9% 23.5% 100% 43.1% 23.3% 100.0%
irgin 2 14 3 4 23 0 1 15 21 7 0 1 5 21 7 0 1 5 21 7 0 1 8 9 9 8 9 8 9 9 8 9 9 9 9 9 9 9 9 9 9	nia Tech - 63 Name Landers Nolley II P.J. Horne Wabissa Bede Nahiem Alleyne Isaiah Wikins Jalen Cone Jalon Cone Jalon Cone Jalon Cone Secting Run 16 (5 Coning Run 11(1 5 Changes	Koles 2 <sup>nd</sup> 9:25)	Min 29:03 26:21 32:02 21:56 29:53 23:47 14:39 12:22 09:57 Hokii 2 (1 <sup>st</sup> 18	25-58	-8 (5-6) 3P M-A 2-8 0-6 0-2 1-4 0-1 2-5 1-2 1-2 1-2 1-2 0-0 7-30 Points Turnov Paint Second	FT M-A 2-2 0-0 0-0 2-2 2-2 0-0 0-0 0-0 0-0 0-0	Reb 0 R 0 1 0 2 4 0 2 0 1 0 1 0 1 0 1 0 1 0 1 0 1 0	OUNDE           RR         TO           6         7           3         3           5         5           0         0           4         6           2         2           1         1           2         4           2         4           2         4           12         4           30         3	s F F : : : : : : : : : : : : : : : : : :	Fouls FF FD 2 4 0 0 2 0 3 1 3 2 2 1 0 0 0 0 0 0 0 0 0 0 0 0 0 0 0 0 0	TP 14 0 4 7 18 10 7 3 0 0 63	AS 2 0 6 1 1 2 0 0 0 0 12 T	TO 3 0 2 1 2 1 1 0 0 0 10 w Pe	ical ST 0 0 1 0 1 2 0 0 0 0 0 4 ical	<b>Bloc</b> <b>BS</b> 0 2 0 0 0 0 0 0 0 0 0 0 0 0 0	s::N basic b	+/- -6 -7 -11 -5 -8 -10 -6 1 -3 -11	2 <sup>nc</sup>	FG% 3PT% FT% 3PT% FT% FG% 3PT% FT%	13-30 3-13 0-0 12-28 4-17 6-6 25-58 7-30 6-6	43.3% 23.1% 0% 42.9% 23.5% 100% 43.1% 23.3% 100.0%
irgin 2 14 3 4 23 0 1 15 21 7 0 1 5 21 7 0 1 5 21 7 0 1 8 9 9 8 9 8 9 9 8 9 9 9 9 9 9 9 9 9 9	nia Tech - 63 Name Landers Nolley II P.J. Horne Wabissa Bede Nahiem Alleyne Invece Radford Hunter Cattoor Tureco Radford Jalen Cone John Ojako T Is Scoring Run 11(1 Scoring Run 11(1)	Koles 2 <sup>nd</sup> 9:25)	Min 29:03 26:21 32:02 21:56 29:53 23:47 14:39 12:22 09:57 Hokii 2 (1 <sup>st</sup> 18	Cord: 14 FG M-A 5-16 2-6 8-10 4-7 3-4 1-3 0-0 25-58 25-58 25-58 25-58	-8 (5-6) 3P M-A 2-8 0-6 0-2 1-4 0-1 2-5 1-2 1-2 1-2 0-0 7-30 Points Turnov Paint	FT M-A 2-2 0-0 0-0 2-2 2-2 0-0 0-0 0-0 0-0 0-0	Reb 0 R 0 1 0 2 4 0 2 0 1 0 1 0 1 0 1 0 1 0 1 0 1 0	ounds           R         To           6         7           3         3           5         5           0         0           4         6           2         2           1         1           2         4           2         4           30         0	s F F 2 1 1 1 1 1 1 1 1 1 1 1 1 1 1 1 1 1	Fouls F FD 2 4 0 0 2 0 3 1 3 2 2 1 0 0 0 0 0 0 0 0 0 0 0 0 0 0 0 0 0	TP 14 0 4 7 18 10 7 3 0 0 63 Peri Nc	AS 2 0 6 1 2 0 0 0 0 1 1 2 0 0 0 1 1 2 0 0 0 0 0 0 0 0 0 0 0 0 0	TO 3 0 2 1 2 1 1 0 0 0 10 10 11 10 10 11 11	ical ST 0 0 1 2 0 0 0 0 0 0 0 4 ical	Bloc           BS           0           2           0	s::N base	+/- -6 -7 -11 -5 -8 -10 -6 1 -3 -11	2 <sup>nc</sup>	FG% 3PT% FT% 3PT% FT% FG% 3PT% FT%	13-30 3-13 0-0 12-28 4-17 6-6 25-58 7-30 6-6	43.3% 23.1% 0% 42.9% 23.5% 100% 43.1% 23.3% 100.0%

NC	ад					Vir	gini 02/05	a Te	ketbal ech a lcCami 20 Mer	at Go sh Pa	vilion	gia Atlar	Tech	ı		Official	e: To	ny Henr	ierson T		Game Tin Game Du Attend	aration: dance: 4
Viraiı	nia Tech - 57		Re	cord: 14	1-9 (5-7	5												.,				
				FG	3P	FT	Re	bou	nds	Fou	ıls	ΤР	AS	то	<u>ст</u>	Bloc	ks	. 1	S	hootii	ng By P	eriod
NO.	Name		Min	M-A	M-A	M-A	OR	DR	тот	PF	FD	IP	AS	10	51	BS	BA	+/-	1 <sup>st</sup> F	G%	8-26	30.8
2	Landers Nolle	yll F	27:17	4-14	1-9	1-2	2	5	7	3	5	10	2	3	0	0	0	-28	38	PT%	2-13	15.4
14	P.J. Horne	F	26:33	2-4	1-2	0-2	0	3	3	3	1	5	0	1	0	1	0	-28	F	т%	0-4	0
3	Wabissa Bede		15:53	1-1	1-1	0-0	0	1	1	3	0	3	2	1	0	2	0	-13	2nd F	G%	13-29	44.8
4	Nahiem Alleyr	ne G	30:03	2-5	1-4	0-0	1	1	2	3	2	5	2	1	0	0	0	-12	3	РТ%	2-10	20.0
23	Tyrece Radfor	rd G	26:18	5-9	0-0	2-4	1	2	3	1	4	12	1	1	0	0	2	-24	F	Т%	11-14	78.6
0	Hunter Cattoo	r	18:34	1-5	0-2	0-0	0	2	2	0	1	2	3	0	0	0	0	-2	GM F	G%	21-55	38.2
15	Jalen Cone		24:28	0-3	0-2	7-7	0	0	0	1	3	7	1	1	0	0	0	-3	3	РТ%	4-23	17.4
1	Isaiah Wilkins		18:09	3-11	0-3	1-2	1	2	3	0	1	7	1	0	4	0	1	6	F	Т%	11-18	61.1
21	John Ojiako		04:53	1-1	0-0	0-0	0	1	1	1	0	2	0	0	0	0	0	2	-	Dead	Ball Rebo	ounds: 3
24	Branden John	son	07:52	2-2	0-0	0-1	2	3	5	2	1	4	0	0	0	0	0	7				
Tear	n						1	2	3	1		0		2								
Tota	lls			21-55	4-23	11-18	8	22	30	17	18	57	12	10	4	3	3	-19				
													Т	ochn	leal	Foul		_				
																		ONE				
· · · ·	ais Task 70				10 /6	70											5::IN	ONE				
Geor	gia Tech - 76		Re	cord: 11			Be	hou	undo	For	la		1					ONE		haatii	na By B	oriod
				FG	3P	FT		bou		For		ΤР	AS	то	ST	Blo	cks	0NE +/-			ng By P	
NO.	Name		Min	FG M-A	3P M-A	FT M-A	OR	DR	тот	PF	FD					Blo	CKS BA	+/-	1 <sup>st</sup> F	G%	16-29	55.2
NO. 4	Name Jordan Usher		Min 29:09	FG M-A 3-5	3P M-A 0-1	FT M-A 2-2	OR 0	DR 3	тот 3	PIF 3	FD 2	8	2	2	0	Blo BS	cks BA 0	+/- 15	1 <sup>st</sup> F 3i	G% PT%	16-29 4-8	55.2 50.0
NO. 4 5	Name Jordan Usher Moses Wright	F	Min 29:09 31:56	FG M-A 3-5 5-10	3P M-A 0-1 0-0	FT M-A 2-2 4-9	0R 0 4	DR 3 3	тот 3 7	<b>Р</b> Г З	FD 2 6	8 14	2	2	0	Blo BS 1 0	Cks BA 0 0	+/- 15 21	1 <sup>st</sup> F 3i F	G% PT% T%	16-29 4-8 2-2	55.2 50.0 100
NO. 4 5 1	Name Jordan Usher Moses Wright James Banks	F F	Min 29:09 31:56 29:18	FG M-A 3-5 5-10 3-5	3P M-A 0-1 0-0 0-0	FT M-A 2-2 4-9 0-2	0R 0 4 2	DR 3 3 5	тот 3 7 7	PF 3 3 2	FD 2 6 1	8 14 6	2 0 1	2 1 0	0 0 0	Blo BS 1 0 1	Cks BA 0 0 0	+/- 15 21 16	1 <sup>st</sup> F 31 F 2 <sup>nd</sup> F	G% PT% T% G%	16-29 4-8 2-2 13-26	55.2 50.0 100 50.0
NO. 4 5 1 0	Name Jordan Usher Moses Wright James Banks Michael Devo	i F III C e G	Min 29:09 31:56 29:18 32:04	FG M-A 3-5 5-10 3-5 5-9	3P M-A 0-1 0-0 0-0 2-5	FT M-A 2-2 4-9 0-2 0-0	0R 0 4 2 0	DR 3 3 5 5	тот 3 7 7 5	PF 3 3 2 2	FD 2 6 1	8 14 6 12	2 0 1 4	2 1 0 1	0 0 0	Blo BS 1 0 1 0	Cks BA 0 0 0 1	+/- 15 21 16 24	1 <sup>st</sup> F 31 F 2 <sup>nd</sup> F 31	G% PT% T% G% PT%	16-29 4-8 2-2 13-26 4-10	55.2 50.0 100 50.0 40.0
NO. 4 5 1 0 10	Name Jordan Usher Moses Wright James Banks Michael Devo Jose Alvarado	i F III C e G	Min 29:09 31:56 29:18 32:04 29:14	FG M-A 3-5 5-10 3-5 5-9 8-14	3P M-A 0-1 0-0 0-0 2-5 3-6	FT M-A 2-2 4-9 0-2 0-0 1-2	0 0 4 2 0 1	DR 3 5 5 2	тот 3 7 7 5 3	PF 3 3 2 2 2 2	FD 2 6 1 1 2	8 14 6 12 20	2 0 1 4 6	2 1 0 1	0 0 0 1 2	Blo BS 1 0 1 0 0	cks BA 0 0 0 1	+/- 15 21 16 24 23	1 <sup>st</sup> F 31 F 2 <sup>nd</sup> F 31 F	G% PT% T% G% PT% T%	16-29 4-8 2-2 13-26 4-10 8-19	55.2 50.0 100 50.0 40.0 42.1
NO. 4 5 1 0 10 11	Name Jordan Usher Moses Wright James Banks Michael Devor Jose Alvarado Bubba Parhan	i F III C e G	Min 29:09 31:56 29:18 32:04 29:14 29:14 21:27	FG M-A 3-5 5-10 3-5 5-9 8-14 4-7	3P M-A 0-1 0-0 0-0 2-5 3-6 2-4	FT M-A 2-2 4-9 0-2 0-0 1-2 0-0	0R 0 4 2 0 1 0	DR 3 5 5 2 2	TOT 3 7 7 5 3 2	PF 3 3 2 2 2 2 4	FD 2 6 1 1 2 1	8 14 6 12 20 10	2 0 1 4 6 1	2 1 0 1 1 2	0 0 1 2 1	Blo BS 1 0 1 0 0 0	Cks BA 0 0 0 1 1 0	+/- 15 21 16 24 23 9	1 <sup>st</sup> F 31 F 2 <sup>nd</sup> F 31 F GM F	G% PT% T% G% PT% T% G%	16-29 4-8 2-2 13-26 4-10 8-19 29-55	55.2 50.0 100 50.0 40.0 42.1 52.7
NO. 4 5 1 0 10 11 12	Name Jordan Usher Moses Wright James Banks Michael Devor Jose Alvarado Bubba Parhan Khalid Moore	III C e G b G	Min 29:09 31:56 29:18 32:04 29:14 21:27 16:48	FG M-A 3-5 5-10 3-5 5-9 8-14 4-7 0-2	3P M-A 0-1 0-0 0-0 2-5 3-6 2-4 0-0	FT M-A 2-2 4-9 0-2 0-0 1-2 0-0 3-4	0R 0 4 2 0 1 0 0 0	DR 3 5 5 2 2 3	TOT 3 7 7 5 3 2 3	PF 3 3 2 2 2 4 0	FD 2 6 1 1 2 1 3	8 14 6 12 20 10 3	2 0 1 4 6 1 1	2 1 0 1 1 2 1	0 0 1 2 1 0	Blo BS 1 0 1 0 0 0 0 1	Cks BA 0 0 1 1 1 0 1	+/- 15 21 16 24 23 9 2	1 <sup>st</sup> F 31 2 <sup>nd</sup> F 31 F GM F 31	G% PT% T% G% PT% G% PT%	16-29 4-8 2-2 13-26 4-10 8-19 29-55 8-18	55.2 50.0 100 50.0 40.0 42.1 52.7 44.4
NO. 4 5 1 0 10 11 12 2	Name Jordan Usher Moses Wright James Banks Michael Devor Jose Alvarado Bubba Parhan Khalid Moore Shembari Phill	III C e G o G n	Min 29:09 31:56 29:18 32:04 29:14 21:27 16:48 03:06	FG M-A 3-5 5-10 3-5 5-9 8-14 4-7 0-2 1-1	3P M-A 0-1 0-0 2-5 3-6 2-4 0-0 1-1	FT M-A 2-2 4-9 0-2 0-0 1-2 0-0 3-4 0-2	0R 0 4 2 0 1 0 0 0 0 0	DR 3 5 5 2 2 3 1	TOT 3 7 5 3 2 3 1	PF 3 2 2 2 4 0 0	FD 2 6 1 1 2 1 3 1	8 14 6 12 20 10 3 3	2 0 1 4 6 1 1 0	2 1 0 1 1 2 1 0	0 0 1 2 1 0 0	Blo BS 1 0 1 0 0 0 0 1 0	Cks BA 0 0 1 1 1 0 1 0	+/- 15 21 16 24 23 9 2 -7	1 <sup>st</sup> F 31 2 <sup>nd</sup> F 31 F GM F 31 F	G% PT% G% PT% T% G% PT% T%	16-29 4-8 2-2 13-26 4-10 8-19 29-55 8-18 10-21	55.2 50.0 100 50.0 40.0 42.1 52.7 44.4 47.6
NO. 4 5 1 0 10 11 12 2 14	Name Jordan Usher Moses Wright James Banks Michael Devoo Jose Alvarado Bubba Parhan Khalid Moore Shembari Phill David Didenko	III C e G o G n	Min 29:09 31:56 29:18 32:04 29:14 21:27 16:48 03:06 02:26	FG M-A 3-5 5-10 3-5 5-9 8-14 4-7 0-2 1-1 0-0	3P M-A 0-1 0-0 2-5 3-6 2-4 0-0 1-1 0-0	FT M-A 2-2 4-9 0-2 0-0 1-2 0-0 3-4 0-2 0-0	0R 0 4 2 0 1 0 0 0 0 0 0	DR 3 5 5 2 2 3 1 2	TOT 3 7 5 3 2 3 2 3 1 2	PF 3 2 2 2 4 0 0 0	FD 2 6 1 1 2 1 3 1 0	8 14 6 12 20 10 3 3 0	2 0 1 4 6 1 1 0 0	2 1 0 1 1 2 1 0 0 0	0 0 1 2 1 0 0 0	Blo BS 1 0 1 0 0 0 1 0 0 0	Cks BA 0 0 1 1 1 0 1 0 0	+/- 15 21 16 24 23 9 2 -7 -3	1 <sup>st</sup> F 31 2 <sup>nd</sup> F 31 F GM F 31 F	G% PT% G% PT% T% G% PT% T%	16-29 4-8 2-2 13-26 4-10 8-19 29-55 8-18	55.2 50.0 100 50.0 40.0 42.1 52.7 44.4 47.6
NO. 4 5 1 0 10 10 11 12 2 14 23	Name Jordan Usher Moses Wright James Banks Michael Devor Jose Alvarado Bubba Parhan Khalid Moore Shembari Phil David Didenko Asanti Price	III C e C o C n lips	Min 29:09 31:56 29:18 32:04 29:14 21:27 16:48 03:06 02:26 02:26	FG M-A 3-5 5-10 3-5 5-9 8-14 4-7 0-2 1-1 0-0 0-0	3P M-A 0-1 0-0 2-5 3-6 2-4 0-0 1-1 0-0 0-0	FT M-A 2-2 4-9 0-2 0-0 1-2 0-0 3-4 0-2 0-0 0-0 0-0	OR 0 4 2 0 1 0 0 0 0 0 0 0	DR 3 5 5 2 2 3 1 2 0	TOT 3 7 5 3 2 3 1 2 0	PF 3 3 2 2 2 4 0 0 0 0	FD 2 6 1 1 2 1 3 1 3 1 0 0 0	8 14 6 12 20 10 3 3 0 0	2 0 1 4 6 1 1 0 0 0	2 1 0 1 1 2 1 0 0 2	0 0 1 2 1 0 0 0 0 0	Blo BS 1 0 1 0 0 0 1 0 0 0 0 0 0 0 0	cks BA 0 0 0 1 1 1 0 1 0 0 0 0	+/- 15 21 16 24 23 9 2 -7 -3 -3 -3	1 <sup>st</sup> F 31 2 <sup>nd</sup> F 31 F GM F 31 F	G% PT% G% PT% T% G% PT% T%	16-29 4-8 2-2 13-26 4-10 8-19 29-55 8-18 10-21	55.2 50.0 100 50.0 40.0 42.1 52.7 44.4 47.6
NO. 4 5 1 0 10 11 12 2 14 23 13	Name Jordan Usher Moses Wright James Banks Michael Devor Jose Alvarado Bubba Parhan Khalid Moore Shembari Phili David Didenko Asanti Price Coleman Boyo	lll C e C o C n lips o	Min 29:09 31:56 29:18 32:04 29:14 21:27 16:48 03:06 02:26 02:26 01:03	FG M-A 3-5 5-10 3-5 5-9 8-14 4-7 0-2 1-1 0-0 0-0 0-0 0-1	3P M-A 0-1 0-0 2-5 3-6 2-4 0-0 1-1 0-0 0-0 0-1	FT M-A 2-2 4-9 0-2 0-0 1-2 0-0 3-4 0-2 0-0 0-0 0-0 0-0 0-0	OR 0 4 2 0 1 0 0 0 0 0 0 0 0 0 0	DR 3 5 5 2 2 3 1 2 0 1	TOT 3 7 5 3 2 3 1 2 0 1	PF 3 2 2 2 4 0 0 0 0 1	FD 2 6 1 1 2 1 3 1 3 1 0 0 0 0 0	8 14 6 12 20 10 3 3 0 0 0 0	2 0 1 4 6 1 1 0 0 0 0 0	2 1 0 1 1 2 1 0 0 2 0	0 0 1 2 1 0 0 0 0 0 0 0	Blo BS 1 0 1 0 0 0 1 0 0 0 0 0 0 0 0 0	Cks BA 0 0 0 1 1 1 0 1 0 0 0 0 0 0	+/- 15 21 16 24 23 9 2 -7 -3 -3 -1	1 <sup>st</sup> F 31 2 <sup>nd</sup> F 31 F GM F 31 F	G% PT% G% PT% T% G% PT% T%	16-29 4-8 2-2 13-26 4-10 8-19 29-55 8-18 10-21	55.2 50.0 100 50.0 40.0 42.1 52.7 44.4 47.6
NO. 4 5 1 0 10 11 12 2 14 23 13 34	Name Jordan Usher Moses Wright James Banks Michael Devo Jose Alvarado Bubba Parhan Khalid Moore Shembari Phill David Didenkk Asanti Price Coleman Boyt Niko Broadwa	lll C e C o C n lips o	Min 29:09 31:56 29:18 32:04 29:14 21:27 16:48 03:06 02:26 02:26	FG M-A 3-5 5-10 3-5 5-9 8-14 4-7 0-2 1-1 0-0 0-0	3P M-A 0-1 0-0 2-5 3-6 2-4 0-0 1-1 0-0 0-0	FT M-A 2-2 4-9 0-2 0-0 1-2 0-0 3-4 0-2 0-0 0-0 0-0	0R 0 4 2 0 1 0 0 0 0 0 0 0 0 1	DR 3 5 5 2 2 3 1 2 0 1 0	TOT 3 7 5 3 2 3 1 2 0 1 1 1	PF 3 3 2 2 2 4 0 0 0 0	FD 2 6 1 1 2 1 3 1 3 1 0 0 0	8 14 6 12 20 10 3 3 0 0 0 0 0 0	2 0 1 4 6 1 1 0 0 0	2 1 0 1 1 2 1 0 0 2 0 0	0 0 1 2 1 0 0 0 0 0	Blo BS 1 0 1 0 0 0 1 0 0 0 0 0 0 0 0	cks BA 0 0 0 1 1 1 0 1 0 0 0 0	+/- 15 21 16 24 23 9 2 -7 -3 -3 -3	1 <sup>st</sup> F 31 2 <sup>nd</sup> F 31 F GM F 31 F	G% PT% G% PT% T% G% PT% T%	16-29 4-8 2-2 13-26 4-10 8-19 29-55 8-18 10-21	55.2 50.0 100 50.0 40.0 42.1 52.7 44.4 47.6
NO. 4 5 1 0 10 11 12 2 14 23 13 34 Tear	Name Jordan Usher Moses Wright James Banks Michael Devoo Jose Alvarado Bubba Parhan Khalid Moore Shembari Phili David Didenkc Asanti Price Coleman Boyo Niko Broadwa n	lll C e C o C n lips o	Min 29:09 31:56 29:18 32:04 29:14 21:27 16:48 03:06 02:26 02:26 01:03	FG M-A 3-5 5-10 3-5 5-9 8-14 4-7 0-2 1-1 0-0 0-0 0-1 0-1 0-1	3P M-A 0-1 0-0 2-5 3-6 2-4 0-0 1-1 0-0 0-0 0-1 0-0 0-1 0-0	FT M-A 2-2 4-9 0-2 0-0 1-2 0-0 3-4 0-2 0-0 0-0 0-0 0-0 0-0 0-0 0-0	OR 0 4 2 0 1 0 0 0 0 0 0 0 0 0 0 1 0 0	DR 3 5 5 2 2 3 1 2 3 1 2 0 1 0 2	TOT 3 7 5 3 2 3 1 2 0 1 1 2 0 1 1 2	PF 3 3 2 2 2 2 4 0 0 0 0 0 1 1 1	FD 2 6 1 1 2 1 3 1 0 0 0 0 0	8 14 6 12 20 10 3 3 0 0 0 0 0 0 0 0	2 0 1 4 6 1 1 0 0 0 0 0 0	2 1 0 1 1 2 1 0 0 2 0 0 0 0	0 0 1 2 1 0 0 0 0 0 0 0 0	Bloo BS 1 0 1 0 0 0 0 0 0 0 0 0 0 0 0 0 0	Cks BA 0 0 1 1 1 0 1 0 0 0 0 0 0 0	+/- 15 21 16 24 23 9 2 -7 -3 -3 -1 -1	1 <sup>st</sup> F 31 2 <sup>nd</sup> F 31 F GM F 31 F	G% PT% G% PT% T% G% PT% T%	16-29 4-8 2-2 13-26 4-10 8-19 29-55 8-18 10-21	55.2 50.0 100 50.0 40.0 42.1 52.7 44.4 47.6
NO. 4 5 1 0 10 11 12 2 14 23 13 34	Name Jordan Usher Moses Wright James Banks Michael Devoo Jose Alvarado Bubba Parhan Khalid Moore Shembari Phili David Didenkc Asanti Price Coleman Boyo Niko Broadwa n	lll C e C o C n lips o	Min 29:09 31:56 29:18 32:04 29:14 21:27 16:48 03:06 02:26 02:26 01:03	FG M-A 3-5 5-10 3-5 5-9 8-14 4-7 0-2 1-1 0-0 0-0 0-0 0-1	3P M-A 0-1 0-0 2-5 3-6 2-4 0-0 1-1 0-0 0-0 0-1 0-0 0-1 0-0	FT M-A 2-2 4-9 0-2 0-0 1-2 0-0 3-4 0-2 0-0 0-0 0-0 0-0 0-0	0R 0 4 2 0 1 0 0 0 0 0 0 0 0 1	DR 3 5 5 2 2 3 1 2 0 1 0	TOT 3 7 5 3 2 3 1 2 0 1 1 1	PF 3 2 2 2 4 0 0 0 0 1	FD 2 6 1 1 2 1 3 1 0 0 0 0 0	8 14 6 12 20 10 3 3 0 0 0 0 0 0	2 0 1 4 6 1 1 0 0 0 0 0	2 1 0 1 1 2 1 0 0 2 0 0	0 0 1 2 1 0 0 0 0 0 0 0	Blo BS 1 0 1 0 0 0 1 0 0 0 0 0 0 0 0 0	Cks BA 0 0 0 1 1 1 0 1 0 0 0 0 0 0	+/- 15 21 16 24 23 9 2 -7 -3 -3 -1	1 <sup>st</sup> F 31 2 <sup>nd</sup> F 31 F GM F 31 F	G% PT% G% PT% T% G% PT% T%	16-29 4-8 2-2 13-26 4-10 8-19 29-55 8-18 10-21	55.2 50.0 100 50.0 40.0 42.1 52.7 44.4 47.6
NO. 4 5 1 0 10 11 12 2 14 23 13 34 Tear	Name Jordan Usher Moses Wright James Banks Michael Devoo Jose Alvarado Bubba Parhan Khalid Moore Shembari Phili David Didenkc Asanti Price Coleman Boyo Niko Broadwa n	lll C e C o C n lips o	Min 29:09 31:56 29:18 32:04 29:14 21:27 16:48 03:06 02:26 02:26 01:03	FG M-A 3-5 5-10 3-5 5-9 8-14 4-7 0-2 1-1 0-0 0-0 0-1 0-1 0-1	3P M-A 0-1 0-0 2-5 3-6 2-4 0-0 1-1 0-0 0-0 0-1 0-0 0-1 0-0	FT M-A 2-2 4-9 0-2 0-0 1-2 0-0 3-4 0-2 0-0 0-0 0-0 0-0 0-0 0-0 0-0	OR 0 4 2 0 1 0 0 0 0 0 0 0 0 0 0 1 0 0	DR 3 5 5 2 2 3 1 2 3 1 2 0 1 0 2	TOT 3 7 5 3 2 3 1 2 0 1 1 2 0 1 1 2	PF 3 3 2 2 2 2 4 0 0 0 0 0 1 1 1	FD 2 6 1 1 2 1 3 1 0 0 0 0 0	8 14 6 12 20 10 3 3 0 0 0 0 0 0 0 0	2 0 1 4 6 1 1 0 0 0 0 0 0 1 5	2 1 0 1 1 2 1 0 0 0 2 0 0 0 0 10	0 0 1 2 1 0 0 0 0 0 0 0 0 4	Bloo BS 1 0 1 0 0 0 0 0 0 0 0 0 0 0 0 0 0	Cks BA 0 0 0 1 1 1 0 1 0 0 0 0 0 0 0 3	+/- 15 21 16 24 23 9 2 -7 -3 -3 -1 -1 19	1 <sup>st</sup> F 31 2 <sup>nd</sup> F 31 F GM F 31 F	G% PT% G% PT% T% G% PT% T%	16-29 4-8 2-2 13-26 4-10 8-19 29-55 8-18 10-21	55.2 50.0 100 50.0 40.0 42.1 52.7 44.4 47.6
NO. 4 5 1 0 10 11 12 2 14 23 13 34 Tear	Name Jordan Usher Moses Wright James Banks Michael Devoo Jose Alvarado Bubba Parhan Khalid Moore Shembari Phili David Didenkc Asanti Price Coleman Boyo Niko Broadwa n	lll C e C o C n lips o	Min 29:09 31:56 29:18 32:04 29:14 21:27 16:48 03:06 02:26 02:26 01:03	FG M-A 3-5 5-10 3-5 5-9 8-14 4-7 0-2 1-1 0-0 0-0 0-1 0-1 29-55	3P M-A 0-1 0-0 2-5 3-6 2-4 0-0 1-1 0-0 0-0 0-1 0-0 8-18	FT M-A 2-2 4-9 0-2 0-0 1-2 0-0 3-4 0-2 0-0 3-4 0-2 0-0 0-0 0-0 0-0 10-21	08 04 2 0 1 0 0 0 0 0 0 0 0 0 0 0 1 0 0 8	DR 3 3 5 5 2 2 3 1 2 2 3 1 2 0 1 0 2 29	TOT 3 7 5 3 2 3 1 2 0 1 1 2 37	PF 3 3 2 2 2 4 0 0 0 0 1 1 1 1 8	FD 2 6 1 1 2 1 3 1 0 0 0 0 0 17	8 14 6 12 20 10 3 3 0 0 0 0 0 0 0 76	2 0 1 4 6 1 1 0 0 0 0 0 0 0 15	2 1 0 1 1 2 1 0 0 0 0 0 0 0 0 0 0 0 0 0	0 0 1 2 1 0 0 0 0 0 0 0 0 4	Blo BS 1 0 1 0 0 0 1 0 0 0 0 0 0 0 0 5 Fouls	Cks BA 0 0 0 1 1 0 1 0 0 0 0 0 0 0 0 3 3	+/- 15 21 16 24 23 9 2 -7 -3 -3 -1 -1 19 ONE	1 <sup>st</sup> F 31 2 <sup>nd</sup> F 31 F GM F 31 F	G% PT% G% PT% T% G% PT% T%	16-29 4-8 2-2 13-26 4-10 8-19 29-55 8-18 10-21	55.2 50.0 100 50.0 40.0 42.1 52.7 44.4 47.6
NO. 4 5 1 0 10 11 12 2 14 23 13 34 Tear Tota	Name Jordan Usher Moses Wright James Banks Michael Devor Jose Alvarado Bubba Parhan Khalid Moore Shembari Phili David Didenkk Asanti Price Coleman Boyo Niko Broadwa n	III C e C n lips o d y <b>VaTech</b>	Min 29:09 31:56 29:18 32:04 21:27 16:48 03:06 02:26 01:03 01:03 01:03	FG M-A 3-5 5-10 3-5 5-9 8-14 4-7 0-2 1-1 0-0 0-0 0-1 0-1 29-55 ech	3P M-A 0-1 0-0 0-0 2-5 3-6 2-4 0-0 1-1 0-0 0-0 0-1 0-0 8-18 Poin	FT M-A 2-2 4-9 0-2 0-0 1-2 0-0 3-4 0-2 0-0 0-0 0-0 0-0 0-0 10-21 ts from	08 04 2 0 1 0 0 0 0 0 0 0 0 0 0 0 1 0 0 8	DR 3 5 5 2 2 3 1 2 2 3 1 2 0 1 0 2 2 9 <b>Va</b>	Tor 3 7 5 3 2 3 1 2 0 1 1 2 37 Tech	PF 3 3 2 2 2 2 4 0 0 0 0 0 1 1 1 1 8 <b>Ga</b>	FD 2 6 1 1 2 1 3 1 0 0 0 0 0 0 0 17	8 14 6 12 20 10 3 3 0 0 0 0 0 0 0 76	2 0 1 4 6 1 1 0 0 0 0 0 0 0 15	2 1 0 1 1 2 1 0 0 0 0 0 0 0 0 0 0 0 0 0	0 0 1 2 1 0 0 0 0 0 0 0 0 4	Blov BS 1 0 1 0 0 0 0 1 0 0 0 0 0 0 0 0 0 0 0	Cks BA 0 0 0 1 1 0 1 0 0 0 0 0 0 0 0 3 3	+/- 15 21 16 24 23 9 2 -7 -3 -3 -1 -1 19 ONE	1 <sup>st</sup> F 31 2 <sup>nd</sup> F 31 F GM F 31 F	G% PT% G% PT% T% G% PT% T%	16-29 4-8 2-2 13-26 4-10 8-19 29-55 8-18 10-21	55.2 50.0 100 50.0 40.0 42.1 52.7 44.4 47.6
NO. 4 5 1 0 10 11 12 2 14 23 13 34 Tear Tota Bigg	Name Jordan Usher Moses Wright James Banks Michael Devo Jose Alvarado Bubba Parhan Khald Moore Shembari Phili David Diderk, Asanti Price Coleman Boyr Niko Broadwa m Is set lead	III C e C b C n lips c c v VaTech 0 (1 <sup>st</sup> 20:00)	Min 29:09 31:56 29:18 32:04 29:14 21:27 16:48 03:06 02:26 02:26 01:03 01:03 01:03 GaTe 30 (2 <sup>nd</sup>	FG M-A 3-5 5-10 3-5 5-9 8-14 4-7 0-2 1-1 0-0 0-0 0-1 0-1 29-55 29-55	3P M-A 0-1 0-0 2-5 3-6 2-4 0-0 1-1 0-0 0-1 0-0 8-18 Poin Turn	FT M-A 2-2 4-9 0-2 0-0 1-2 0-0 0-0 0-0 0-0 0-0 0-0 0-0 10-21 ts from overs	08 04 2 0 1 0 0 0 0 0 0 0 0 0 0 1 0 0 8	DR 3 5 5 2 2 3 1 2 2 3 1 2 0 1 0 2 2 9 <b>Va</b>	TOT 3 7 5 3 2 3 1 2 0 1 1 2 37 Tech 11	PF 3 3 2 2 2 4 0 0 0 0 0 1 1 1 1 8 <b>Ga</b>	FD 2 6 1 1 2 1 3 1 0 0 0 0 0 0 117 17	8 14 6 12 20 10 3 3 0 0 0 0 0 0 0 76	2 0 1 4 6 1 1 0 0 0 0 0 0 0 15	2 1 0 1 1 2 1 0 0 0 0 0 0 0 0 0 0 0 0 0	0 0 1 2 1 0 0 0 0 0 0 0 0 4	Blo BS 1 0 1 0 0 0 0 0 0 0 0 0 0 0 0 0 0 0 0	Cks BA 0 0 1 1 1 0 1 0 0 0 0 0 0 0 0 3 3 55::N	+/- 15 21 16 24 23 9 2 -7 -3 -3 -1 -1 19 ONE	1 <sup>st</sup> F 31 2 <sup>nd</sup> F 31 F GM F 31 F	G% PT% G% PT% T% G% PT% T%	16-29 4-8 2-2 13-26 4-10 8-19 29-55 8-18 10-21	55.2 50.0 100 50.0 40.0 42.1 52.7 44.4 47.6
NO. 4 5 1 0 10 11 12 2 14 23 13 34 Tear Tota Bigg	Name Jordan Usher Moses Wright James Banks Michael Devoi Jose Alvarado Bubba Parhan Bubba Parhan Bubba Parhan Bubba Parhan David Didenko Asanti Price Coleman Boya Niko Broadwa Is pest lead Scoring Run	III         C           IIII         C           IIII         C           IIII         C           IIII         C           IIII         C           IIII         C           IIIII         C           IIIIIIIIIIIIIIIIIIIIIIIIIIIIIIIIIIII	Min 29:09 31:56 29:18 32:04 29:14 21:27 16:48 03:06 02:26 02:26 01:03 01:03 01:03 01:03 01:03	FG M-A 3-5 5-10 3-5 5-9 8-14 4-7 0-2 1-1 0-0 0-0 0-1 0-1 29-55 29-55	3P M-A 0-1 0-0 2-5 3-6 2-4 0-0 1-1 0-0 0-1 0-0 8-18 Poin Turn Paint	FT M-A 2-2 4-9 0-2 0-0 1-2 0-0 3-4 0-2 0-0 0-0 0-0 0-0 0-0 10-21 ts from overs t	0R 0 4 2 0 1 0 0 0 0 0 0 0 0 0 0 0 1 0 0 8	DR 3 5 5 2 2 3 1 2 0 1 0 2 29 Va	Tor 3 7 7 5 3 2 3 1 2 0 1 1 2 37 Tech 11 22	PF 3 3 2 2 2 4 0 0 0 0 1 1 1 18 Ga	FD 2 6 1 1 2 1 3 1 0 0 0 0 0 17 17 17	8 14 6 12 20 10 3 3 0 0 0 0 0 0 0 76	2 0 1 4 6 1 1 0 0 0 0 0 0 0 1 5 Te	2 1 0 1 1 2 1 0 0 2 0 0 0 0 0 10 echn	0 0 1 2 1 0 0 0 0 0 0 0 0 0 0 0 0 0 0 0	Blov BS 1 0 1 0 0 0 0 0 0 0 0 0 0 0 0 0 0 0 0	Cks BA 0 0 1 1 0 1 0 0 0 0 0 0 0 0 0 0 0 0 0	+/- 15 21 16 24 23 9 2 -7 -3 -3 -1 -1 19 ONE ing OT	1 <sup>st</sup> F 31 2 <sup>nd</sup> F 31 F GM F 31 F	G% PT% G% PT% T% G% PT% T%	16-29 4-8 2-2 13-26 4-10 8-19 29-55 8-18 10-21	55.2 50.0 100 50.0 40.0 42.1 52.7 44.4 47.6
NO. 4 5 1 0 10 11 12 2 14 23 13 34 Tear Tota Bigg Bess	Name Jordan Usher Moses Wright James Banks Michael Devo Jose Alvarado Bubba Parhan Khalid Moore Shembar Phil David Didenk Asanti Price Coleman Boyo Nashi Parka Shembar Phil Basti Phil Sechard Rung Gasta Phil Sechard Rung Changes	VaTech           0 (1 <sup>st</sup> 20.00)           6(2 <sup>nd</sup> 3:12)	Min           29:09           31:56           29:18           32:04           29:14           21:27           16:48           03:06           02:26           01:03           01:03           01:03           01:03	FG M-A 3-5 5-10 3-5 5-9 8-14 4-7 0-2 1-1 0-0 0-0 0-1 0-1 29-55 29-55	3P M-A 0-1 0-0 0-0 2-5 3-6 2-4 0-0 1-1 0-0 0-0 0-1 0-0 8-18 Poin Turn Painl Seco	FT M-A 2-2 4-9 0-2 0-0 1-2 0-0 3-4 0-2 0-0 0-0 0-0 0-0 0-0 10-21 ts from overs t	0R 0 4 2 0 1 0 0 0 0 0 0 0 0 0 0 0 0 0 0 0 0 0	DR 3 5 5 2 2 3 1 2 0 1 0 2 29 Va	Tor 3 7 7 5 3 2 3 1 2 0 1 1 2 37 Tech 11 22 10	PF 3 3 2 2 2 4 0 0 0 1 1 1 18 Ga	FD 2 6 1 1 2 1 3 1 0 0 0 0 0 0 0 17 Fec 4 6	8 14 6 12 20 10 3 3 0 0 0 0 0 0 0 76	2 0 1 4 6 1 1 0 0 0 0 0 0 0 15	2 1 0 1 1 2 1 0 0 2 0 0 0 0 0 10 echn	0 0 1 2 1 0 0 0 0 0 0 0 0 4 ical	Blov BS 1 0 1 0 0 0 0 0 0 0 0 0 0 0 0 0 0 0 0	Cks BA 0 0 1 1 0 1 0 0 0 0 0 0 0 0 0 0 0 0 0	+/- 15 21 16 24 23 9 2 -7 -3 -1 -1 19 ONE ing	1 <sup>st</sup> F 31 2 <sup>nd</sup> F 31 F GM F 31 F	G% PT% G% PT% T% G% PT% T%	16-29 4-8 2-2 13-26 4-10 8-19 29-55 8-18 10-21	55.2 50.0 100 50.0 40.0 42.1 52.7 44.4 47.6
NO. 4 5 1 0 10 11 12 2 14 23 13 34 Tear Tota Bigg Bess	Name Jordan Usher Moses Wright James Banks Michael Devoi Jose Alvarado Bubba Parhan Bubba Parhan Bubba Parhan Bubba Parhan David Didenko Asanti Price Coleman Boya Niko Broadwa Is pest lead Scoring Run	VaTech           0 (1 <sup>st</sup> 20.00)           6(2 <sup>nd</sup> 3:12)	Min 29:09 31:56 29:18 32:04 29:14 21:27 16:48 03:06 02:26 02:26 01:03 01:03 01:03 01:03 01:03	FG M-A 3-5 5-10 3-5 5-9 8-14 4-7 0-2 1-1 0-0 0-0 0-1 0-1 29-55 29-55	3P M-A 0-1 0-0 0-0 2-5 3-6 2-4 0-0 1-1 0-0 0-0 0-1 0-0 8-18 Poin Turn Painl Seco	FT M-A 2-2 4-9 0-2 0-0 1-2 0-0 3-4 0-2 0-0 0-0 0-0 0-0 0-0 10-21 ts from overs t	0R 0 4 2 0 1 0 0 0 0 0 0 0 0 0 0 0 0 0 0 0 0 0	DR 3 5 5 2 2 3 1 2 0 1 0 2 29 Va	Tor 3 7 7 5 3 2 3 1 2 0 1 1 2 37 Tech 11 22	PF 3 3 2 2 2 4 0 0 0 1 1 1 18 Ga	FD 2 6 1 1 2 1 3 1 0 0 0 0 0 17 17 17	8 14 6 12 20 10 3 3 0 0 0 0 0 0 0 76	2 0 1 4 6 1 1 0 0 0 0 0 0 0 1 5 Te	2 1 0 1 1 2 1 0 0 2 0 0 0 0 0 0 0 0 0 0	0 0 1 2 1 0 0 0 0 0 0 0 0 0 0 0 0 0 0 0	Bloo BS 1 0 1 0 0 0 0 0 0 0 0 0 0 0 0 0 0 0 0	Cks BA 0 0 1 1 1 0 0 0 0 0 0 0 0 0 0 0 0 0 0	+/- 15 21 16 24 23 9 2 -7 -3 -3 -1 -1 19 ONE ing OT	1 <sup>st</sup> F 31 2 <sup>nd</sup> F 31 F GM F 31 F	G% PT% G% PT% T% G% PT% T%	16-29 4-8 2-2 13-26 4-10 8-19 29-55 8-18 10-21	55.2 50.0 100 50.0 40.0 42.1 52.7 44.4 47.6

N	744					<b>Bos</b> 02	ston /08/20		ge : Colis	Box Sc at Vir eum, Bi s Baske	ginia cksbu	Tec	h		Off	icials:	Jerry	Heater	, Doug Sir	Game Du Attend	me: 5:00 Pf iration: 2:0 lance: 9,27 tin Porerfiel
Bost	on College - 77		Re	cord: 12 FG	-12 (6- 3P	7) FT		bour		Foul	_	_	_	_			_	-			
	Name		Min	FG M-A	3P M-A	M·A		DR		PF F	ТТР	AS	то	ST	BIC	BA	+/-		FG%	12-27	enoa 44.4%
1	Jairus Hamilto	on F		3-9	M-A	M-A 4-6	0	5	5	5 f		3	0	0	1	BA 1	1	1-1	3PT%	5-13	38.5%
41	Steffon Mitche		43:24	5-10	2-4	9-11		11	15	1 7			0		2	1	10		SP1%	4-6	56.7%
41	Jared Hamilto		43:24	0-1	2-4 0-1	9-11	4	0	0	0 0		6	2	1	2	0	-9				
5	Jav Heath	n G G	41:27	6-10	3-7	3-4	0	4	4	2 4			2	1	0	0	-9	2 <sup>no</sup>	FG%	10-22	45.5%
		-		2-12	2-6	3-4	0	4	4	-			2	0	0	0			3PT%	6-15	40.0%
11	Derryck Thorr	nion G	45:00	4-6	2-0		-	4	4		9	2	2	1			4		FT%	7-10	70%
21	Nik Popovic Julian Rishwa	1	17:16	4-b 0-1	0-1	0-0	0	4	4	0 1		0	2	0	2	0	-/	:01	FG%	1-4	25.0%
-			07:02												~	0	-		3PT%	0-1	0.0%
13	Luka Kraljevic		····-	0-0	0-0	0-0	0	0	0	5 0		0	1	0	0		1		FT%	9-10	90%
14	Kamari Willian	ns	21:03	3-4	2-3	0-0	1	0	1	0 0		0	0	0	1	0	10	GN	FG%	23-53	43.4%
Tea							1	1	2		0		0						3PT%	11-29	37.9%
Fota	als			23-53	11-29	20-2	6 6	26	32	14 2	1 77	17	13	3	6	2	4		FT%	20-26	76.9%
	Name			FG	3P	FT	Reh	ound		Fouls									Shootin		
			Min								TP	AS	то	ST	Blo		+/-	4 51			
2		w II E	Min 36:26	M-A	M-A	M-A	OR D	OR TO	T F	F FD					BS	BA		1 <sup>st</sup>	FG%	16-30	53.3%
2	Landers Nolle		36:26				OR D		ат в 1 – С		29 4	1	2 1	0 0			+/- 4 1	1 <sup>st</sup>			
14	Landers Nolle P.J. Horne	F	36:26 32:38	M-A 12-22 1-2	м-а 3-7 0-1	M-A 2-4 2-3	0R 0	ов то 8 1 3 4	т в 1 :	PF FD 2 3 4 4	29 4	1 0	2	0	BS 1 0	ва 2 0	4	Ĺ	FG% 3PT% FT%	16-30 4-11 2-4	53.3% 36.4% 50%
	Landers Nolle P.J. Horne Wabissa Bede	F e G	36:26 32:38 32:35	M-A 12-22 1-2 2-6	M-A 3-7 0-1 1-3	M-A 2-4 2-3 0-0	0R 0 3 1 0	0R TO 8 1 3 4 2 2	т в 1 :	PF FD 2 3 4 4 2 1	29 4 5	1 0 3	2 1 2	0 0 1	BS 1 0 0	BA 2 0	4 1 -6	Ĺ	FG% 3PT% FT% FG%	16-30 4-11 2-4 11-30	53.3% 36.4% 50% 36.7%
14 3	Landers Nolle P.J. Horne	F e G ne G	36:26 32:38 32:35 37:12	M-A 12-22 1-2	м-а 3-7 0-1	M-A 2-4 2-3	0R 0 3 1 0 0	ов то 8 1 3 4	т в 1 :	PF FD 2 3 4 4	29 4	1 0	2	0	BS 1 0	ва 2 0	4	Ĺ	FG% 3PT% FT%	16-30 4-11 2-4	53.3% 36.4% 50% 36.7% 20.0%
14 3 4	Landers Nolle P.J. Horne Wabissa Bede Nahiem Alleyr	F e G ne G rd G	36:26 32:38 32:35 37:12	M-A 12-22 1-2 2-6 5-16	M-A 3-7 0-1 1-3 3-10	M-A 2-4 2-3 0-0 3-3	OR 1 3 1 0 2	8 1 3 4 2 2 5 5	т в 1 :	PF FD 2 3 4 4 2 1 5 2	29 4 5 16	1 0 3 2	2 1 2 0	0 0 1 0	BS 1 0 0	BA 2 0 0 2	4 1 -6 3	2 <sup>ne</sup>	FG% 3PT% FT% FG% 3PT%	16-30 4-11 2-4 11-30 2-10	53.3% 36.4% 50% 36.7% 20.0% 100%
14 3 4 23	Landers Nolle P.J. Horne Wabissa Bede Nahiem Alleyr Tyrece Radfor	F e G ne G rd G or	36:26 32:38 32:35 37:12 37:19	M-A 12-22 1-2 2-6 5-16 5-11	M-A 3-7 0-1 1-3 3-10 0-0	M-A 2-4 2-3 0-0 3-3 0-1	0R 0 3 1 0 2 0	0R TO 8 1 3 4 2 2 5 5 2 4	т в 1 :	PF FD 2 3 4 4 2 1 5 2 3 1	29 4 5 16 10	1 0 3 2 4	2 1 2 0	0 0 1 0 2	BS 1 0 0 0 1	BA 2 0 0 2 1	4 1 -6 3 -15	2 <sup>ne</sup>	FG% 3PT% FT% FG% 3PT% FT%	16-30 4-11 2-4 11-30 2-10 4-4	53.3% 36.4% 50% 36.7% 20.0%
14 3 4 23 0	Landers Nolle P.J. Horne Wabissa Bede Nahiem Alleyr Tyrece Radfor Hunter Cattoo	F e G ne G rd G or	36:26 32:38 32:35 37:12 37:19 15:04	M-A 12-22 1-2 2-6 5-16 5-11 0-3	M-A 3-7 0-1 1-3 3-10 0-0 0-3	M-A 2-4 2-3 0-0 3-3 0-1 0-0	0R 0 3 1 0 2 0 1	OR         TO           8         1           3         4           2         2           5         5           2         4           1         1	т в 1 : : : : : : : :	F         FD           2         3           4         4           2         1           5         2           3         1           1         0	29 4 5 16 10 0	1 0 3 2 4 1	2 1 2 0 1 1	0 0 1 0 2 2	BS 1 0 0 0 1 0	BA 2 0 2 1 0	4 -6 3 -15 2	2 <sup>ne</sup>	FG% 3PT% FT% FG% 3PT% FT%	16-30 4-11 2-4 11-30 2-10 4-4 2-6	53.3% 36.4% 50% 36.7% 20.0% 100% 33.3%
14 3 4 23 0 1	Landers Nolle P.J. Horne Wabissa Bede Nahiem Alleyr Tyrece Radfor Hunter Cattoo Isaiah Wilkins	F e G ne G rd G or	36:26 32:38 32:35 37:12 37:19 15:04 12:10	M-A 12-22 1-2 2-6 5-16 5-11 0-3 1-1	M-A 3-7 0-1 1-3 3-10 0-0 0-3 1-1	M-A 2-4 2-3 0-0 3-3 0-1 0-0 0-0	0R 0 3 1 0 2 0 1 1	OR         TO           8         1           3         4           2         2           5         5           2         4           1         1           0         1		F         FD           2         3           4         4           2         1           5         2           3         1           1         0           1         0	29 4 5 16 10 0 3	1 0 3 2 4 1 0	2 1 2 0 1 1 1	0 0 1 0 2 2 0	BS 1 0 0 0 1 0 0 0	BA 2 0 2 1 0 0 0	4 -6 3 -15 2 -6	2 <sup>ne</sup>	FG% 3PT% FT% FG% 3PT% FT% FG% 3PT%	16-30 4-11 2-4 11-30 2-10 4-4 2-6 2-5	53.3% 36.4% 50% 36.7% 20.0% 100% 33.3% 40.0%
14 3 4 23 0 1 15 21	Landers Nolle P.J. Horne Wabissa Bede Nahiem Alleyr Tyrece Radfo Hunter Cattoo Isaiah Wilkins Jalen Cone John Ojiako	F e G ne G rd G or	36:26 32:38 32:35 37:12 37:19 15:04 12:10 15:23	M-A 12-22 1-2 2-6 5-16 5-11 0-3 1-1 3-4	M-A 3-7 0-1 1-3 3-10 0-0 0-3 1-1 0-1	M-A 2-3 0-0 3-3 0-1 0-0 0-0 0-0 0-0	0R 1 3 1 0 2 0 1 1 1 0	OR         TC           8         1           3         4           2         2           5         5           2         4           1         1           0         1           0         1		F         FD           2         3           4         4           2         1           5         2           3         1           1         0           1         0           1         2	29 4 5 16 10 0 3 6	1 0 3 2 4 1 0 0	2 1 2 0 1 1 1 0	0 0 1 0 2 2 0 0	BS 1 0 0 1 0 0 0 0 0	BA 2 0 2 1 0 0 0 0 0 0	4 1 -6 3 -15 2 -6 -1	2 <sup>ne</sup>	FG% 3PT% FT% FG% 3PT% FT% FG% 3PT% FT%	16-30 4-11 2-4 11-30 2-10 4-4 2-6 2-5 1-3	53.3% 36.4% 50% 36.7% 20.0% 100% 33.3% 40.0% 33.3%
14 3 4 23 0 1 15 21 Tea	Landers Nolle P.J. Horne Wabissa Bede Nahiem Alleyr Tyrece Radfoo Hunter Cattoo Isaiah Wilkins Jalen Cone John Ojiako m	F e G ne G rd G or	36:26 32:38 32:35 37:12 37:19 15:04 12:10 15:23	M-A 12-22 1-2 2-6 5-16 5-11 0-3 1-1 3-4	M-A 3-7 0-1 1-3 3-10 0-0 0-3 1-1 0-1	M-A 2-3 0-0 3-3 0-1 0-0 0-0 0-0 0-0	OR 1 3 1 0 2 0 1 1 1 0 0	OR         TC           8         1           3         4           2         2           5         5           2         4           1         1           1         1		F         FD           2         3           4         4           2         1           5         2           3         1           1         0           1         0           1         2	29 4 5 16 10 0 3 6 0	1 0 3 2 4 1 0 0 0	2 1 2 0 1 1 1 1 0 1	0 0 1 0 2 2 0 0	BS 1 0 0 1 0 0 0 0 0	BA 2 0 2 1 0 0 0 0 0 0	4 1 -6 3 -15 2 -6 -1	2 <sup>ne</sup>	FG% 3PT% FT% 3PT% FT% 1FG% 3PT% FT% 1FG%	16-30 4-11 2-4 11-30 2-10 4-4 2-6 2-5 1-3 29-66	53.3% 36.4% 50% 36.7% 20.0% 100% 33.3% 40.0% 33.3% 43.9%
14 3 4 23 0 1 15 21 Tea	Landers Nolle P.J. Horne Wabissa Bede Nahiem Alleyr Tyrece Radfoo Hunter Cattoo Isaiah Wilkins Jalen Cone John Ojiako m	F e G ne G rd G or	36:26 32:38 32:35 37:12 37:19 15:04 12:10 15:23	M-A 12-22 1-2 2-6 5-16 5-11 0-3 1-1 3-4 0-1	M-A 3-7 0-1 1-3 3-10 0-0 0-3 1-1 0-1 0-0	M-A 2-4 2-3 0-0 3-3 0-1 0-0 0-0 0-0 0-0 0-0	OR 1 3 1 0 2 0 1 1 1 0 0	OR         TC           8         1           3         4           2         2           5         5           2         4           1         1           0         1           1         1           3         3		PF         FD           2         3           4         4           2         1           5         2           3         1           1         0           1         2           2         1	29 4 5 16 10 0 3 6 0 0	1 0 3 2 4 1 0 0 0 0	2 1 2 0 1 1 1 1 0 1 1 1 1 10	0 0 1 0 2 2 0 0 0 0 0 5	BS 1 0 0 1 0 0 0 0 0 0 2	BA 2 0 2 1 0 0 0 0 1	4 1 -6 3 -15 2 -6 -1 -2 -4	2 <sup>ne</sup>	FG% 3PT% FT% 3PT% FT% 1FG% 3PT% 5PT% 3PT% FT%	16-30 4-11 2-4 11-30 2-10 4-4 2-5 1-3 29-66 8-26 7-11	53.3% 36.4% 50% 36.7% 20.0% 33.3% 40.0% 33.3% 43.9% 30.8%
14 3 4 23 0 1 15 21 Tea	Landers Nolle P.J. Horne Wabissa Bede Nahiem Alleyr Tyrece Radfoo Hunter Cattoo Isaiah Wilkins Jalen Cone John Ojiako m	F e G rd G or	36:26 32:38 32:35 37:12 37:19 15:04 12:10 15:23 06:13	M-A 12-22 2-6 5-16 5-11 0-3 1-1 3-4 0-1 29-66	M-A 3-7 0-1 1-3 3-10 0-0 0-3 1-1 0-1 0-1 0-0 8-26	M-A 2-4 2-3 0-0 3-3 0-1 0-0 0-0 0-0 0-0 0-0 7-11	OR 1 3 1 0 2 0 1 1 1 0 0 8 2 8 2	DR         TO           8         1           3         4           2         2           5         5           2         4           1         1           0         1           1         1           3         3	т F	PF         FD           2         3           4         4           2         1           5         2           3         1           1         0           1         2           2         1           2         1	29 4 5 16 10 0 3 6 0 0 73	1 0 3 2 4 1 0 0 0 0	2 1 2 0 1 1 1 1 0 1 1 1 1 10	0 0 1 0 2 2 0 0 0 0 0 5	BS 1 0 0 1 0 0 0 0 0 0 2	BA 2 0 0 2 1 0 0 0 1 1 6	4 1 -6 3 -15 2 -6 -1 -2 -4	2 <sup>ne</sup>	FG% 3PT% FT% 3PT% FT% 1FG% 3PT% 5PT% 3PT% FT%	16-30 4-11 2-4 11-30 2-10 4-4 2-5 1-3 29-66 8-26 7-11	53.3% 36.4% 50% 20.0% 100% 33.3% 40.0% 33.3% 43.9% 30.8% 63.6%
14 3 4 23 0 1 15 21 Tea	Landers Nolle P.J. Horne Wabissa Beder Nahiem Alleyn Tyrece Radto Hunter Cattoo Isaiah Wilkins Jalen Cone John Ojiako m als	Fe G ne G rd G or Eagles	36:26 32:38 32:35 37:12 37:19 15:04 12:10 15:23 06:13 Hol	M-A 12-22 2-6 5-16 5-11 0-3 1-1 3-4 0-1 29-66 (ies	M-A 3-7 0-1 1-3 3-10 0-0 0-3 1-1 0-1 0-0 8-26 Poin	M-A 2-4 2-3 0-0 3-3 0-1 0-0 0-0 0-0 0-0 0-0 7-11 ts from	OR 1 3 1 0 2 0 1 1 1 0 0 8 2 0 1 1 1 0 0 8 2	B         TO           8         1           3         4           2         2           5         5           2         4           1         1           0         1           1         1           3         3           25         3           Eag         Eag	T F	PF         FD           2         3           4         4           2         1           5         2           3         1           1         0           1         2           2         1           2         1           4         4           4         4           5         2           3         1           0         1           2         1           2         1           4         4           4         4           4         4           5         2           3         1           0         1           2         1           4         4           4         4           5         2           6         1           7         1           4         4	29 4 5 16 10 0 3 6 0 73	1 0 3 2 4 1 0 0 0 0	2 1 2 0 1 1 1 1 0 1 1 1 10 chn	0 0 1 0 2 2 0 0 0 0 0 5 ical	BS 1 0 0 0 1 0 0 0 0 0 0 2 Foul	BA 2 0 0 2 1 0 0 0 1 0 0 1 5::N	4 1 -6 3 -15 2 -6 -1 -2 -4 ONE	2 <sup>ne</sup>	FG% 3PT% FT% 3PT% FT% 1FG% 3PT% 5PT% 3PT% FT%	16-30 4-11 2-4 11-30 2-10 4-4 2-5 1-3 29-66 8-26 7-11	53.3% 36.4% 50% 20.0% 100% 33.3% 40.0% 33.3% 43.9% 30.8% 63.6%
14 3 4 23 0 1 15 21 Tea Tota Bigg	Landers Nolle P.J. Horne Wabissa Bede Nahiem Alleyr Tyrece Radfol Hunter Cattoo Isaiah Wilkins Jalen Cone John Ojiako m als	F e G ne G rd G ar F <u>Eagles</u> 6 (2 <sup>nd</sup> 11:45)	36:26 32:38 32:35 37:12 37:19 15:04 12:10 15:23 06:13 Hol 12 (1 <sup>st</sup>	M-A 12-22 1-2 2-6 5-16 5-11 0-3 1-1 3-4 0-1 29-66 (ies 13:00)	M-A 3-7 0-1 1-3 3-10 0-0 0-3 1-1 0-1 0-1 0-0 8-26 Poin Turn	M-A 2-4 2-3 0-0 3-3 0-1 0-0 0-0 0-0 0-0 0-0 7-11 ts from	OR 1 3 1 0 2 0 1 1 1 0 0 8 2 0 1 1 1 0 0 8 2	DR         TO           8         1           3         4           2         2           5         5           2         4           1         1           1         1           3         3           25         3           25         3           25         3           25         3	T F 1	F         FD           2         3           4         4           2         1           5         2           3         1           1         0           1         2           2         1           2         1           2         1           2         1           2         1           2         1           2         1           2         1           4         4           1         2           2         1           4         1           4         1           5         2           4         1           5         2           4         1           5         2           4         1           5         2           1         1           4         1	29 4 5 16 10 0 3 6 0 73	1 0 3 2 4 1 0 0 0 0 11 Te	2 1 2 0 1 1 1 1 0 1 1 1 1 0 1 1 1 1 0 0 1 1 1 1 0 1 1 1 1 0 1 1 1 1 0 1 1 1 1 0 1 1 1 1 0 1 1 1 1 0 1	0 0 1 0 2 2 0 0 0 0 0 0 0 5 ical	BS 1 0 0 0 1 0 0 0 0 0 0 2 Foul	BA 2 0 2 1 0 0 2 1 0 0 0 1 6 (s::N	4 1 -6 3 -15 2 -6 -1 -2 -4 ONE	2 <sup>ne</sup>	FG% 3PT% FT% 3PT% FT% 1FG% 3PT% 5PT% 3PT% FT%	16-30 4-11 2-4 11-30 2-10 4-4 2-5 1-3 29-66 8-26 7-11	53.3% 36.4% 50% 20.0% 100% 33.3% 40.0% 33.3% 43.9% 30.8% 63.6%
14 3 4 23 0 1 15 21 Tea Tota Bigg	Landers Nolle P.J. Horne Wabissa Bede Nahiem Alleyr Tyrece Radfol Hunter Cattoo Isaiah Wilkins Jalen Cone John Ojiako m als gest lead t Scoring Run	F e G ne G rd G or Eagles 6 (2 <sup>nd</sup> 11:45) 12(2 <sup>nd</sup> 11:45)	36:26 32:38 32:35 37:12 37:19 15:04 12:10 15:23 06:13 Hol 12 (1 <sup>st</sup> 13(1 <sup>st</sup>	M-A 12-22 1-2 2-6 5-16 5-11 0-3 1-1 3-4 0-1 29-66 (ies 13:00)	M-A 3-7 0-1 1-3 3-10 0-0 0-3 1-1 0-1 0-0 8-26 Poin Turn Pain	M-A 2-4 2-3 0-0 3-3 0-1 0-0 0-0 0-0 0-0 0-0 7-11 ts from overs t	0 R 1 3 1 0 0 2 0 1 1 0 0 8 2 0 1 1 0 0 8 2 0 1 1 0 0 0 1 1 0 0 0 1 1 0 0 0 0 0 1 0 0 0 0 0 0 0 0 0 0 0 0 0	DR         TO           8         1           3         4           2         2           5         5           2         4           1         1           3         3           2         2           2         2           2         4           1         1           3         3           2         2           2         4           1         1           3         3           2         25           3         3           2         25           3         3           2         25           3         3           2         25           3         3           2         2           3         3           3         3           3         3           3         3           3         3           3         3           3         3           3         3           3         3           3         3 </td <td>T F 1</td> <td>F         FD           2         3           4         4           2         1           5         2           3         1           1         0           1         0           1         2           2         1           4         4           4         4           2         1           1         0           1         2           2         1           4         4           4         4           1         0           1         2           1         1           2         1           4         4           1         4           1         1           1         1           1         1           1         1           1         1           1         1           1         1           1         1           1         1           1         1           1         1           1         1</td> <td>29 4 5 16 10 0 3 6 0 0 73 8</td> <td>1 0 3 2 4 1 0 0 0 0 11 Te</td> <td>2 1 2 0 1 1 1 1 0 1 1 1 0 1 1 1 0 0 1 1 1 0 0 1 1 1 0 0 1 1 1 1 0 1 1 1 1 0 1 1 1 1 0 1 1 1 1 0 1 1 1 1 0 1 1 1 1 1 0 1</td> <td>0 0 1 0 2 2 0 0 0 0 0 0 0 5 ical</td> <td>BS 1 0 0 0 1 0 0 0 0 0 0 0 0 0 0 0 0 0</td> <td>BA 2 0 0 2 1 0 0 0 1 1 6 5 5 5 6 7 1 TC</td> <td>4 1 -6 3 -15 2 -6 -1 -2 -4 ONE</td> <td>2<sup>ne</sup></td> <td>FG% 3PT% FT% 3PT% FT% 1FG% 3PT% 5PT% 3PT% FT%</td> <td>16-30 4-11 2-4 11-30 2-10 4-4 2-5 1-3 29-66 8-26 7-11</td> <td>53.3% 36.4% 50% 20.0% 100% 33.3% 40.0% 33.3% 43.9% 30.8% 63.6%</td>	T F 1	F         FD           2         3           4         4           2         1           5         2           3         1           1         0           1         0           1         2           2         1           4         4           4         4           2         1           1         0           1         2           2         1           4         4           4         4           1         0           1         2           1         1           2         1           4         4           1         4           1         1           1         1           1         1           1         1           1         1           1         1           1         1           1         1           1         1           1         1           1         1           1         1	29 4 5 16 10 0 3 6 0 0 73 8	1 0 3 2 4 1 0 0 0 0 11 Te	2 1 2 0 1 1 1 1 0 1 1 1 0 1 1 1 0 0 1 1 1 0 0 1 1 1 0 0 1 1 1 1 0 1 1 1 1 0 1 1 1 1 0 1 1 1 1 0 1 1 1 1 0 1 1 1 1 1 0 1	0 0 1 0 2 2 0 0 0 0 0 0 0 5 ical	BS 1 0 0 0 1 0 0 0 0 0 0 0 0 0 0 0 0 0	BA 2 0 0 2 1 0 0 0 1 1 6 5 5 5 6 7 1 TC	4 1 -6 3 -15 2 -6 -1 -2 -4 ONE	2 <sup>ne</sup>	FG% 3PT% FT% 3PT% FT% 1FG% 3PT% 5PT% 3PT% FT%	16-30 4-11 2-4 11-30 2-10 4-4 2-5 1-3 29-66 8-26 7-11	53.3% 36.4% 50% 20.0% 100% 33.3% 40.0% 33.3% 43.9% 30.8% 63.6%
14 3 4 23 0 1 15 21 Tea Tota Bigg Bes	Landers Nolle P.J. Horne Wabissa Bede Nahiem Alleyr Tyrece Radfol Hunter Cattoo Isaiah Wilkins Jalen Cone John Ojiako m als gest lead t Scoring Run d Changes	F e G ne G rd G or <u>Eagles</u> 6 (2 <sup>nd</sup> 11:45) 12(2 <sup>nd</sup> 11:45)	36:26 32:38 32:35 37:12 37:19 15:04 12:10 15:23 06:13 12:(1 <sup>st</sup> 13(1 <sup>st</sup>	M-A 12-22 1-2 2-6 5-16 5-11 0-3 1-1 3-4 0-1 29-66 (ies 13:00)	M-A 3-7 0-1 1-3 3-10 0-0 0-3 1-1 0-0 8-26 Poin Turn Pain Secc	N-A 2-4 2-3 0-0 3-3 0-1 0-0 0-0 0-0 0-0 0-0 7-11 ts from overss t mod Cl	0 R I 3 1 0 2 0 1 1 0 0 8 2 0 1 1 0 0 8 2 0 1 1 0 0 0 1 1 0 0 0 1 1 0 0 0 1 0 0 0 0 0 0 0 0 0 0 0 0 0	DB         TC           8         1           3         4           2         2           3         3           2         2           3         3           2         2           3         3           3         3           2         2           3         3           3         3           3         3           3         3	T F	F         FD           2         3           4         4           2         1           5         2           3         1           1         0           1         2           2         1           4         4           1         0           1         2           2         1           4         4	29 4 5 16 10 0 3 6 0 0 73 8	1 0 3 2 4 1 0 0 0 0 11 11 Te	2 1 2 0 1 1 1 1 0 1 1 1 0 1 1 1 0 0 1 1 1 0 0 1 1 1 0 0 1 1 1 1 0 1 1 1 1 0 1 1 1 1 0 1 1 1 1 0 1 1 1 1 0 1 1 1 1 1 0 1	0 0 1 0 2 2 0 0 0 0 5 ical Peri	BS 1 0 0 0 1 0 0 0 0 0 0 0 0 0 0 0 0 0	BA 2 0 0 2 1 0 0 0 1 1 6 5 5 5 6 7 1 TC	4 1 -6 3 -15 2 -6 -1 -2 -4 ONE	2 <sup>ne</sup>	FG% 3PT% FT% 3PT% FT% 1FG% 3PT% 5PT% 3PT% FT%	16-30 4-11 2-4 11-30 2-10 4-4 2-5 1-3 29-66 8-26 7-11	53.3% 36.4% 50% 20.0% 100% 33.3% 40.0% 33.3% 43.9% 30.8% 63.6%
14 3 4 23 0 1 5 21 Tea Fota Bigg Bes Leas	Landers Nolle P.J. Horne Wabissa Bede Nahiem Alleyr Tyrece Radfol Hunter Cattoo Isaiah Wilkins Jalen Cone John Ojiako m als gest lead t Scoring Run	F e G ne G rd G or <u>Eagles</u> 6 (2 <sup>nd</sup> 11:45) 12(2 <sup>nd</sup> 11:45)	36:26 32:38 32:35 37:12 37:19 15:04 12:10 15:23 06:13 Hol 12 (1 <sup>st</sup> 13(1 <sup>st</sup>	M-A 12-22 1-2 2-6 5-16 5-11 0-3 1-1 3-4 0-1 29-66 (ies 13:00) 13:00)	M-A 3-7 0-1 1-3 3-10 0-0 0-3 1-1 0-0 8-26 Poin Turn Pain Secc	M-A 2-4 2-3 0-0 3-3 0-1 0-0 0-0 0-0 0-0 0-0 7-11 ts from overss t Break	0 R I 3 1 0 2 0 1 1 0 0 8 2 0 1 1 0 0 8 2 0 1 1 0 0 0 1 1 0 0 0 1 1 0 0 0 1 0 0 0 0 0 0 0 0 0 0 0 0 0	DR         TC           8         1           3         4           2         2           5         5           2         4           1         1           3         3           2         2           2         2           2         4           1         1           3         3           2         2           2         4           1         1           3         3           2         25           3         3           2         25           3         3           2         25           3         3           2         25           3         3           2         2           3         3           3         3           3         3           3         3           3         3           3         3           3         3           3         3           3         3           3         3 </td <td>I :</td> <td>F         FD           2         3           4         4           2         1           5         2           3         1           1         0           1         0           1         2           2         1           4         4           4         4           2         1           1         0           1         2           2         1           4         4           4         4           1         0           1         2           1         1           2         1           4         4           1         4           1         1           1         1           1         1           1         1           1         1           1         1           1         1           1         1           1         1           1         1           1         1           1         1</td> <td>29 4 5 16 10 0 3 6 0 0 73 <b>8</b></td> <td>1 0 3 2 4 1 0 0 0 0 11 11 Te</td> <td>2 1 2 0 1 1 1 1 0 1 1 1 1 0 1 1 1 1 0 1 1 1 1 0 1 1 1 1 1 0 1 1 1 1 1 0 1 1 1 1 1 0 1 1 1 1 1 0 1 1 1 1 1 0 1</td> <td>0 0 1 0 2 2 0 0 0 0 5 ical Peri</td> <td>BS 1 0 0 0 1 0 0 0 0 0 0 0 0 0 0 0 0 0</td> <td>BA 2 0 0 2 1 0 0 0 1 0 0 0 1 6 S::N Scori 1 7 1 7</td> <td>4 1 -6 3 -15 2 -6 -1 -2 -4 ONE</td> <td>2<sup>ne</sup></td> <td>FG% 3PT% FT% 3PT% FT% 1FG% 3PT% 5PT% 3PT% FT%</td> <td>16-30 4-11 2-4 11-30 2-10 4-4 2-5 1-3 29-66 8-26 7-11</td> <td>53.3% 36.4% 50% 36.7% 20.0% 100% 33.3% 40.0% 33.3% 43.9% 30.8% 63.6%</td>	I :	F         FD           2         3           4         4           2         1           5         2           3         1           1         0           1         0           1         2           2         1           4         4           4         4           2         1           1         0           1         2           2         1           4         4           4         4           1         0           1         2           1         1           2         1           4         4           1         4           1         1           1         1           1         1           1         1           1         1           1         1           1         1           1         1           1         1           1         1           1         1           1         1	29 4 5 16 10 0 3 6 0 0 73 <b>8</b>	1 0 3 2 4 1 0 0 0 0 11 11 Te	2 1 2 0 1 1 1 1 0 1 1 1 1 0 1 1 1 1 0 1 1 1 1 0 1 1 1 1 1 0 1 1 1 1 1 0 1 1 1 1 1 0 1 1 1 1 1 0 1 1 1 1 1 0 1	0 0 1 0 2 2 0 0 0 0 5 ical Peri	BS 1 0 0 0 1 0 0 0 0 0 0 0 0 0 0 0 0 0	BA 2 0 0 2 1 0 0 0 1 0 0 0 1 6 S::N Scori 1 7 1 7	4 1 -6 3 -15 2 -6 -1 -2 -4 ONE	2 <sup>ne</sup>	FG% 3PT% FT% 3PT% FT% 1FG% 3PT% 5PT% 3PT% FT%	16-30 4-11 2-4 11-30 2-10 4-4 2-5 1-3 29-66 8-26 7-11	53.3% 36.4% 50% 36.7% 20.0% 100% 33.3% 40.0% 33.3% 43.9% 30.8% 63.6%

Pitt -	57		Re	cord: 15	5-11 (6-	9)												
				FG	3P	FT	Re	bou	nds	Fo	Fouls .		AS	-	<b>ст</b>	Blo	cks	+/
NO.	Name		Min	M-A	M-A	M-A	OR	DR	тот	PF	FD	TP	AS	10	51	BS	BA	+/
11	Justin Champagnie	F	37:41	5-14	1-9	1-4	2	7	9	2	2	12	0	1	0	1	0	-7
21	Terrell Brown	С	20:38	2-6	0-0	0-0	0	2	2	1	0	4	0	1	0	2	0	1
1	Xavier Johnson	G	26:49	3-7	1-2	4-6	1	3	4	5	5	11	1	1	0	0	1	-4
2	Trey McGowens	G	36:51	2-6	2-3	2-2	0	7	7	1	3	8	7	3	0	0	1	-1
5	Au'Diese Toney	G	38:26	4-13	1-4	3-6	3	2	5	1	3	12	2	2	4	0	0	-5
12	Abdoul Karim Coulibaly		19:22	5-10	0-0	0-0	4	1	5	2	0	10	0	0	0	0	2	-1
24	Ryan Murphy		08:55	0-2	0-1	0-0	0	0	0	0	0	0	1	1	1	1	0	-8
4	Gerald Drumgoole Jr.		11:18	0-2	0-2	0-0	0	0	0	0	0	0	0	0	0	0	0	-3
Tear	n						2	3	5			0		0				
Tota	ls			21-60	5-21	10-18	12	25	37	12	13	57	11	9	5	4	4	-1

NCAA

	Technical Fouls::NONE																				
Virgin	iia Tech - 67		Rec	ord: 15	-10 (6-8	)															
				FG	3P	FT	Rebounds Fo		Fo	Fouls .		AS	то	ст	Blo	cks	+/-	Shootii	ng By Pe	eriod	
NO.	Name		Min	M-A	M-A	M-A	OR	DR	тот	PF	FD	TP	AS	10	31	BS	BA	+/-	1 <sup>st</sup> FG%	13-31	41.9%
2	Landers Nolley II	F	31:33	3-15	0-6	1-2	0	12	12	1	3	7	6	1	2	1	0	10	3PT%	5-18	27.8%
14	P.J. Horne	F	25:52	6-9	4-6	2-2	0	1	1	2	1	18	1	0	0	1	0	10	FT%	1-2	50%
3	Wabissa Bede	G	21:05	1-3	0-2	0-0	1	2	3	3	0	2	3	0	0	0	0	4	2nd FG%	12-26	46.2%
4	Nahiem Alleyne	G	29:43	3-6	1-4	0-0	0	1	1	2	2	7	4	3	0	0	0	8	3PT%	7-14	50.0%
23	Tyrece Radford	G	36:28	3-5	0-1	2-2	1	2	3	2	2	8	4	2	1	1	1	11	FT%	4-4	100%
21	John Ojiako		14:08	2-3	0-0	0-0	3	6	9	1	2	4	0	1	1	1	0	0	GM FG%	25-57	43.9%
0	Hunter Cattoor		13:49	2-7	2-6	0-0	0	1	1	2	1	6	0	1	0	0	2	1	3PT%	12-32	37.5%
15	Jalen Cone		18:55	4-6	4-5	0-0	0	1	1	0	1	12	1	1	1	0	0	6	FT%	5-6	83.3%
1	Isaiah Wilkins		08:27	1-3	1-2	0-0	0	2	2	0	0	3	2	0	1	0	1	0	Dead	Ball Rebo	ounds: 2, 1
Tean	n						1	1	2			0		1							
Tota	ls			25-57	12-32	5-6	6	29	35	13	12	67	21	10	6	4	4	10			

Official Basketball Box Score - Final Pitt at Virginia Tech 02/15/20 Cassell Colseum, Blacksburg, VA 2019-20 Men's Basketball

 1
 1
 2
 0
 1

 25-57
 12-32
 5-6
 6
 29
 35
 13
 12
 67
 21
 10
 6
 4
 4
 10

 Technical Fouls::NONE

	Pitt	Hokies	Points from	Pitt	Hokies		-		
Biggest lead	3 (1 <sup>st</sup> 19:45)	19 (2 <sup>nd</sup> 16:28)	Turnovers	6	9	Period by	_	100 S	TOT
Best Scoring Run	9(2 <sup>nd</sup> 10:12)	10(2 <sup>nd</sup> 16:28)	Paint	30	16				
Lead Changes		3	Second Chance	6	5	Pitt	23	34	57
Times Tied		3	Fast Breaks	9	6	Hokies	32	35	67
Time with Lead	04:21	32:54	Bench		25	nokies	32	35	67

Game Time: 11:00 PM Game Duration: 1:51 Attendance: 9,275

Officials: Brian Dorsey, Pat Driscoll, Ray Styons

 Shooting By Period

 1<sup>at</sup> F0%
 7.26
 26.9%

 3PT%
 3-9
 33.3%

 FT%
 6-12
 50%

 2<sup>nd</sup> F0%
 14.34
 41.2%

 3PT%
 2-12
 16.7%

 FT%
 4-6
 66.7%

 GM F0%
 21-8
 0.5%

 SPT%
 5-21
 23.6%

 SPT%
 5-21
 23.6%

 Dec8 Dell Rebond/5.50
 56.6%

 Dec8 dBall Rebond/5.50
 56.6%

Dead Ball Rebo

### **COMBINED SEASON STATS**

Game Records					Score by Periods				
Record	Overall	Home	Away	Neutral	Team	1st	2nd	ОТ	тот
ALL GAMES	15-10	11-4	3-4	1-2	Virginia Tech	815	907	26	1748
CONFERENCE	6-8	3-4	3-4	0-0	<b>J</b> · · ·				-
NON-CONFERENCE	9-2	8-0	0-0	1-2	Opponents	771	815	28	1614

Теа	m Box Score																					
No	Player				Total		3-Point		F-Throw		Rebounds											
NO.	Flayer	GP-GS	MIN	AVG	FG-FGA	FG%	3FG-FGA	3FG%	FT-FTA	FT%	OFF	DEF	тот	AVG	PF	DQ	Α	то	BLK	STL	PTS	AVG
2	NOLLEY II, Landers	25-24	777:37	31.1	152-382	.398	61-180	.339	66-86	.767	20	133	153	6.1	48	1	66	71	8	20	431	17.2
23	RADFORD, Tyrece	25-22	616:23	24.7	97-151	.642	1-10	.100	44-65	.677	57	95	152	6.1	40	0	38	16	9	25	239	9.6
4	ALLEYNE, Nahiem	25-20	675:16	27.0	77-195	.395	41-108	.380	40-54	.741	6	56	62	2.5	36	1	40	19	5	8	235	9.4
15	CONE, Jalen	25-3	413:55	16.6	60-130	.462	47-88	.534	22-24	.917	3	26	29	1.2	37	0	14	24	1	3	189	7.6
14	HORNE, P.J.	25-25	707:31	28.3	73-155	.471	31-89	.348	12-20	.600	20	89	109	4.4	50	0	11	26	17	15	189	7.6
0	CATTOOR, Hunter	24-3	499:32	20.8	48-122	.393	35-95	.368	13-20	.650	4	53	57	2.4	33	0	33	12	4	22	144	6.0
3	BEDE, Wabissa	25-25	741:00	29.6	52-142	.366	11-51	.216	21-41	.512	9	86	95	3.8	51	1	147	43	9	28	136	5.4
1	WILKINS, Isaiah	25-3	355:55	14.2	40-119	.336	20-67	.299	14-20	.700	19	50	69	2.8	21	1	32	12	2	19	114	4.6
21	OJIAKO, John	24-0	237:41	9.9	26-49	.531	0-0	.000	13-22	.591	26	35	61	2.5	31	1	1	9	14	6	65	2.7
11	PALMER, Brendan	2-0	08:28	4.2	1-4	.250	0-3	.000	0-0	.000	1	3	4	2.0	0	0	0	1	0	1	2	1.0
24	JOHNSON, Branden	8-0	41:41	5.2	2-6	.333	0-0	.000	0-1	.000	4	7	11	1.4	8	0	0	0	1	1	4	0.5
Tea	im										29	39	68					13				
Tot	al	25	5075		628-1455	.432	247-691	.357	245-353	.694	198	672	870	34.8	355	5	382	246	70	148	1748	69.9
Ор	ponents	25	5075		595-1438	.414	198-619	.320	226-347	.651	213	678	891	35.6	362	8	322	301	74	103	1614	64.6

## Team Statistics

	HOKIES	OPP	Date
Scoring	1748	1614	11/05/
Points per game	69.9	64.6	11/08/
Scoring margin	+5.4	-	11/13/
Field goals-att	628-1455	595-1438	11/16/
Field goal pct	.432	.414	11/20,
3 point fg-att	247-691	198-619	11/25/
3-point FG pct	.357	.320	11/26,
3-pt FG made per game	9.9	7.9	11/27
Free throws-att	245-353	226-347	12/06/
Free throw pct	.694	.651	12/11/
F-Throws made per game	9.8	9.0	12/15
Rebounds	870	891	12/21
Rebounds per game	34.8	35.6	12/29/
Rebounding margin	-0.8	-	01/04
Assists	382	322	01/07
Assists per game	15.3	12.9	01/11
Turnovers	246	301	01/14
Turnovers per game	9.8	12.0	01/18/
Turnover margin	+2.2	-	01/22
Assist/turnover ratio	1.6	1.1	01/25/
Steals	148	103	01/28/
Steals per game	5.9	4.1	02/01
Blocks	70	74	02/04
Blocks per game	2.8	3.0	02/08
Winning streak	1	-	02/15/
Home win streak	1	-	
Attendance	133143	60411	
Home games-Avg/Game	15-8876	7-8630	
Neutral site-Avg/Game	-	3-2400	

#### **Team Results** Score Opponent Att. 5/2019 W 67-60 7500 at Clemson 8/2019 Coppin St. W 74-42 9275 3/2019 USC Upstate 80-57 8536 W 6/2019 Lehigh W 79-53 9275 0/2019 Delaware St. W 100-64 8421 vs Michigan St. 5/2019 71-66 2400 W 5/2019 vs Dayton L 62-89 2400 7/2019 vs BYU 77-90 2400 L 5/2019 Duke L 63-77 9275 Chattanooga W 63-58 1/2019 8348 5/2019 Gardner-Webb W 73-46 9275 VMI L/2019 W 64-55 7446 9/2019 UMES W 92-37 7642 4/2020 at Virginia 39-65 14629 L 7/2020 at Syracuse W 67-63 16504 NC State L/2020 w 72-58 9275 4/2020 at Wake Forest W 80-70 4873 69-71 9275 8/2020 Syracuse 1 2/2020 North Carolina Wot2 79-77 9275 5/2020 at Boston College L 56-61 6981 8/2020 at Miami (FL) 61-71 5197 L L/2020 Florida St. L 63-74 9275 4727 4/2020 at Georgia Tech L 57-76 8/2020 Boston College Lot 73-77 9275 5/2020 Pittsburgh W 67-57 9275

Toom Boy Score

### **CONFERENCE SEASON STATS**

Game Records					Score by Periods				
Record	Overall	Home	Away	Neutral	Team	1st	2nd	ОТ	тот
ALL GAMES	6-8	3-4	3-4	0-0	Virginia Tech	423	464	26	913
CONFERENCE	6-8	3-4	3-4	0-0	5			-	
NON-CONFERENCE	0-0	0-0	0-0	0-0	Opponents	472	457	28	957

rea	m Box Score																					
No	Player				Tota	I	3-Poi	nt	F-Thr	ow		Rebo	ounds	;								
NO.	Flayer	GP-GS	MIN	AVG	FG-FGA	FG%	3FG-FGA	3FG%	FT-FTA	FT%	OFF	DEF	тот	AVG	PF	DQ	Α	то	BLK	STL	PTS	AVG
2	NOLLEY II, Landers	14-13	467:25	33.4	88-230	.383	28-105	.267	38-51	.745	15	75	90	6.4	35	1	37	46	4	10	242	17.3
23	RADFORD, Tyrece	14-12	373:18	26.7	61-92	.663	0-2	.000	31-44	.705	27	60	87	6.2	25	0	20	12	5	13	153	10.9
4	ALLEYNE, Nahiem	14-9	361:46	25.8	39-103	.379	24-62	.387	18-25	.720	4	30	34	2.4	29	1	21	10	1	5	120	8.6
15	CONE, Jalen	14-3	260:46	18.6	36-78	.462	29-55	.527	14-15	.933	2	14	16	1.1	19	0	7	12	1	2	115	8.2
14	HORNE, P.J.	14-14	433:01	30.9	36-92	.391	16-57	.281	12-19	.632	5	57	62	4.4	31	0	5	13	11	7	100	7.1
3	BEDE, Wabissa	14-14	431:53	30.8	27-70	.386	5-24	.208	11-22	.500	5	47	52	3.7	35	1	75	28	5	16	70	5.0
1	WILKINS, Isaiah	14-2	176:44	12.6	18-63	.286	9-35	.257	5-9	.556	12	20	32	2.3	11	1	13	8	0	12	50	3.6
0	CATTOOR, Hunter	14-3	263:42	18.8	13-54	.241	10-43	.233	8-8	1.000	1	24	25	1.8	18	0	16	8	1	11	44	3.1
24	JOHNSON, Branden	2-0	15:20	7.7	2-3	.667	0-0	.000	0-1	.000	2	4	6	3.0	3	0	0	0	0	1	4	2.0
21	OJIAKO, John	13-0	91:05	7.0	7-14	.500	0-0	.000	1-3	.333	9	15	24	1.8	15	1	0	4	4	2	15	1.2
Теа	am										17	26	43					9				
Tot	tal	14	2875		327-799	.409	121-383	.316	138-197	.701	99	372	471	33.6	221	5	194	150	32	79	913	65.2
Ор	ponents	14	2875		350-808	.433	101-314	.322	156-236	.661	108	401	509	36.4	202	6	175	147	47	65	957	68.4

### **Team Statistics**

	HOKIES	OPP
Scoring	913	957
Points per game	65.2	68.4
Scoring margin	-3.1	-
Field goals-att	327-799	350-808
Field goal pct	.409	.433
3 point fg-att	121-383	101-314
3-point FG pct	.316	.322
3-pt FG made per game	8.6	7.2
Free throws-att	138-197	156-236
Free throw pct	.701	.661
F-Throws made per game	9.9	11.1
Rebounds	471	509
Rebounds per game	33.6	36.4
Rebounding margin	-2.7	-
Assists	194	175
Assists per game	13.9	12.5
Turnovers	150	147
Turnovers per game	10.7	10.5
Turnover margin	-0.2	-
Assist/turnover ratio	1.3	1.2
Steals	79	65
Steals per game	5.6	4.6
Blocks	32	47
Blocks per game	2.3	3.4
Winning streak	1	-
Home win streak	1	-
Attendance	64925	60411
Home games-Avg/Game	7-9275	7-8630
Neutral site-Avg/Game		0-0

#### **Team Results** Date Opponent Score Att. 11/05/2019 at Clemson W 67-60 7500 12/06/2019 Duke L 63-77 9275 01/04/2020 at Virginia L 39-65 14629 W 67-63 01/07/2020 at Syracuse 16504 01/11/2020 NC State W 72-58 9275 01/14/2020 at Wake Forest W 80-70 4873 01/18/2020 69-71 9275 Syracuse L 01/22/2020 North Carolina Wot2 79-77 9275 at Boston College 01/25/2020 56-61 6981 L 01/28/2020 at Miami (FL) L 61-71 5197 02/01/2020 Florida St. 63-74 9275 L 02/04/2020 at Georgia Tech L 57-76 4727 02/08/2020 Boston College 73-77 Lot 9275 02/15/2020 Pittsburgh W 67-57 9275



Hunter CATTOOR G | 6-3 | 205 | Fr. Orlando, Fla. (cuh-TOUR)



Isaiah WILKINS G | 6-4 | 225 | So. Winston-Salem, N.C.



Landers NOLLEY II G/F | 6-7 | 225 | r-Fr. Atlanta, Ga. (NAH-lee)



Wabissa BEDE G | 6-0 | 200 | Jr. North Andover, Mass. (wa-BEE-sah BEE-dee)



Nahiem ALLEYNE G | 6-3 | 195 | Fr. Buford, Ga. (na-HEEM ah-LEAN)



Jonathan KABONGO G | 6-4 | 195 | So. Toronto, Canada (kuh-BONGO)



**Brendan PALMER** G | 6-4 | 195 | So. Winston-Salem, N.C.



Grant YATES F | 6-8 | 210 | So. Gainesville, Va.



P.J. HORNE F | 6-6 | 225 | Jr. Tifton, Ga.



Jalen CONE G | 5-10 | 170 | Fr. Walkertown, N.C.



John OJIAKO F | 6-10 | 240 | Fr. Lagos, Nigera (OH-gee-ah-co)



**Keve ALUMA** F | 6-9 | 240 | Jr. Berlin, Md. (Kev-aye)



Tyrece RADFORD G | 6-1 | 205 | r-Fr. (TIE-reese)



**Branden JOHNSON** F | 6-8 | 230 | Gr. Baton Rouge, La. Garfield Heights, Ohio



**Ryan PAYNE** F | 6-8 | 220 | Jr. Mechanicsville, Va.



**Mike YOUNG** Emory & Henry, 1986 First season



**Chester FRAZIER** Head Coach Associate Head Coach Illinois, 2009 First season



**Christian WEBSTER** Assistant Coach Harvard, 2013 Fourth season



Antwon JACKSON Assistant Coach Pikeville, 1993 First season

