## **VIRGINIA TECIH Women's Basketball**

## VIRGINIA TECH (18-6, 8-5) vs WAKE FOREST (13-12, 6-8)

10	Kenny Brooks	
2	Kenny Brooks	
ш	83-46 (4th Season) Record at School	
Σ	420-168 (18th Season) Overall Record 129-149 (Ninth Season)	
GА	83-46 (4th Season)         Record at School         111-136 (Eighth Season)           420-168 (18th Season)         Overall Record         129-149 (Ninth Season)           4-1         Record vs. coach with current team         1-4	

### SUNDAY, FEB. 16 = 1 PM = WINSTON-SALEM, NC = LJVM COLISEUM = ACCNX

### EIGHT WINS FOR THE FIRST TIME IN ACC HISTORY

•Virginia Tech has reached eight league wins for the first time in program history following the 64-61 overtime victory against Georgia Tech on Thursday night. With five games still to play, this year's squad could extend that mark much further and be on their way to the first NCAA appearance since 2006.

### COLE AMONG THE NATION'S BEST

Graduate transfer Taja Cole leads the ACC and is among the national leaders in assists per game at 6.5. She ranks in the top 10 nationally in thay category.

•She is on the Nancy Lieberman Award Watch List given to the nation's best points guard for the second season in a row after she led the SEC in assists in 2018-19.

## TWO HOKIES CLIMBING THE CHARTS

•Guards Aisha Sheppard and Dara Mabrey are some of the best shooters to ever play for Virginia Tech. Both have ascended into the top 10 in program history in 3-pointers made. Sheppard, a junior ranks second with 206 and Mabrey, a sophomore is eighth at 142. Senior guard Kendyl Brooks ranks fifth all-time with 160 in her career. She has not played this season and will sit out due to injury,\.

### NEXT TIME ON CARILION CLINIC COURT

•The Hokies are back at Cassell Coliseum on Sunday, February 23 to play host to the Virginia Cavaliers. Tipoff on ACC Network Extra is set for 7 p.m.

In the season's first meeting, Tech earned a 69-61 victory at John Paul Jones Arena behind a balanced offensive attack that saw all five starters record double figures. Dara Mabrey led the squad with 15 points, including a memorable 3-pointer from the logo as the shot clock wound down from an out of bounds play under the basket. The Hokies outrebounded the Cavaliers 41-30 and went 18-22 from the free throw line.

•That game will be Senior Day for the program as they recognize those graduates who have made contributions to the program.

5-10 • Jr. • G

PPG 15.8

**RPG 3.3** 

AST 1.6

FG% .40



#5 Taja Cole

PPG 9.4 RPG 5.1

FG% .40

5-8 • Grad • G

AST 6.4



Dara Mabrey 5-7 • So. • G

PPG 12.7 RPG 2.8 AST 1.8 FG% .40



**Aisha Sheppard** 

PPG 6.7 RPG 8.5 AST 1.8 FG% .46



#21 Lydia Rivers 6-2 • Grad • F

> PPG 11.2 **RPG 7.0** AST 0.6 FG% .55

#33

Elizabeth Kitlev

6-5 • Fr. • C

	2019-20 SCHEDUL	.E
Nov. 5	SAINT FRANCIS	W, 105-41
Nov. 10	at George Mason	W, 77-58
Nov. 15	LIBERTY	W, 73-69
Nov. 19	MD EAST SHORE	W, 86-43
<u>Nov. 24</u>	DAVIDSON	W, 88-68

### DAYTONA BEACH INVITATIONAL

Dec. 8

Nov. 29	^Belmont	W, 60-58
Nov. 30	^Georgia	L, 72-77
Dec. 5	#PURDUE	W, 67-54

#### COQUI CLASSIC - San Juan, Puerto Rico

GARDNER-WEBB

W. 87-65

Dec. 20	\$Rice	W, 54-45
Dec. 21	\$Wichita State	W, 84-63
	+ · · · · · · · · · · · · · · · · · · ·	

Dec. 29	at Florida State [8]	L, 62-86
Jan. 2	at NC State [9]	L, 69-76
Jan. 5	NORTH CAROLINA	W, 76-70
Jan. 9	PITT	W, 68-56
Jan. 12	at Duke	L, 67-72(OT)
Jan. 19	at Virginia	W, 69-61
Jan. 23	BOSTON COLLEGE	W, 70-49
Jan. 26	CLEMSON	W, 71-50
Jan. 30	at Syracuse	L, 65-67
Feb. 2	MIAMI	W, 69-45
Feb. 6	NC STATE [7]	L, 59-71
Feb. 9	at North Carolina	W, 72-63
Feb. 13	GEORGIA TECH	W, <u>64-61(OT)</u>
Feb. 16	at Wake Forest	1 PM
Feb. 20	at Notre Dame	8 PM
Feb. 23	VIRGINIA	2 PM
Feb. 27	DUKE	7 PM
March 1	at Louisville	1 PM

## ACC TOURNAMENT - Greensboro, N.C.

March 4-8 Greensboro Coliseum

FOLLOW THE #HOKIES

#### TV: ACC NETWORK EXTRA

**RADIO: Virginia Tech Sports Properties** Flagship Station: 100.7 FM Digital: TuneIn and Hokiesports App » Play-by-play: Bryant Johnson

#### SOCIAL MEDIA

- » Twitter: @HokiesWBB
- » Instagram: @HokiesWBB
- » Facebook: Virginia Tech Women's Basketball



### GREENSBORO COLISEUM = GREENSBORO, NC = MAR. 6, 2019 = ATT: 3,172

In the teams' second meeting in four days, Virginia Tech comfortably replicated the result from Sunday afternoon in Blacksburg, defeating Wake Forest 85-63 Wednesday afternoon in the ACC Tournament's First Round.

The win moves the Hokies to 20-10 on the season, while the Demon Deacons will end their season at 10-20.

"Obviously this time of the year it's survive and advance, but I thought our kids did a little bit more than that," head coach Kenny Brooks commented postgame. "I thought we really set the tone in the first quarter, then continued that in the second quarter."

Tech jumped out to a 27-10 lead after 10 minutes, thanks in large part to the aggressive play of First Team All-ACC guard Taylor Emery. The Tampa, Florida native scored Tech's first seven points and got off to a hot start with 12 in the first quarter setting the tone for the Hokies to take a big lead, one they would never relinquish.

The Hokies used a 10-0 run to tie the Deacons and regain the lead and then used another 10- stretch to finish the first quarter up 27-10.

That wouldn't be the only run of the day as the squad scored nine straight later in the second with buckets by Aisha Sheppard, Dara Mabrey and Magarity.

Magarity, who was named a Second Team All-Conference performer Tuesday, recorded another double-double her 21stwith 22 points and 17 rebounds. The redshirt senior shot a high percentage, 7 of 12 and converted 7 of 8 from the free throw line.

Emery, who looked like she could break her own team record for points in an ACC Tournament game, finished with 26, which included three 3-pointers.

Tech got a major contribution from sophomore Trinity Baptiste who recorded her seventh double-double of the season with 12 points and a game-high 15 rebounds. Baptsite, who does much of her work on the offensive glass, pulled down five offensive rebounds which lead to a three-point play on one occasion and an easy bucket on another.

"I thought we had a really good balance to us," Brooks said. "I thought the seniors did a tremendous job of getting us going. Taylor had a great bounce, got us going with some early shots. Regan did a tremendous job on the boards but also scoring. And they really set the tone. I think both of them had 17 points at the half. And then it just kind of propelled us into the second half."

The Hokies shared the ball extremely well, making the extra pass to the player in the corner on numerous occasions. At the end of the day, Tech racked up 19 assists on 28 made field goals.

Forward Alexis Jean had a season best nine points thanks to 3 of 4 shooting from beyond the arc. As a team, Tech made 11 of 27 attempts from distance.

Wake Forest, the 15-seed shot just 37 percent from the field and missed 11 free throws on the afternoon. The Deacons were led by 18 points and 12 rebounds from Alex Sharp. Three other players also tallied double figure scoring totals; Ivana Raca (14), Maya Banks (13) and Gina Conti (12).

Wake Forest 63 •	10 20 /1	15 400	••									
wake Forest 63 •	10-20 (1	Total	.) 3-Ptr		Date	ounds						
## Plaver			FG-FGA	ET ETA		ounas Def Tot	PF	тр	^	то	DIL	Stil
	ť	6-11	0-0	1-6	1	4 5	2	13	0	0	2	1
00 Banks, Maya			0-0		2						2	
11 Raca, Ivana	f	5-10	0-0	4-6 2-5	2	2 4	1	14	1	0	0	1
05 Conti, Gina	9	0-0	0-3	1-2	0	3 4	1	12	3	3	0	1
<ol> <li>Hahne, Ellen</li> <li>Sharp, Alex</li> </ol>	g	7-20	1-4	3-3	6	6 12	1	18	3	2	1	1
	9	1-5	1-4	0-0	0	4 4	1	3	0	4	0	1
		0-2	0-0	0-0	1	4 4	3	0	0	4	0	0
21 Branch, Raegyn		1-3	0-0	0-0	1	0 1	1	2	0	0	0	0
44 Udoh, Ona 50 Jarosinski, Linde	2014	0-1	0-0	0-0	0	0 0	1	2	0	0	0	0
50 Jarosinski, Linds Team	ьеу	0-1	0-0	0-0	1	0 1	1	0	0	U	U	U
Totals		25-67	2-9	11-22		21 34	12	63	7	10	3	5 2
			125		15	21 54	112	051	'		-	
1st - FG %: 5-19 26.3% 3FG %: 0-3 0.0%	2nd: 8-17 1-1	47.1% 100.0%	3rd: 4-14 0-2	0.0%	4th:	1-3 3	7.1%	Game	25-0	2	7.3%	De
FT %: 0-2 0.0%	3-7	42.9%	4-8	50.0%		4-5 8	0.0%		11-2	22 5	0.0%	
Virginia Tech 85	20-10 (6	-10 AC	C)									
	(-	Total	3-Ptr		Reb	ounds						
## Plaver		FG-FGA	FG-FGA	FT-FTA	Off [	Def Tot	PF	TP	А	то	Blk	Stl
00 Baptiste, Trinity	f	5-11	1-1	1-1		10 15	3	12	4	1	0	1
11 Magarity, Regar		7-12	1-1	7-8	5	9 14	3	22	3	1	1	1
01 Emery, Taylor	 q	8-14	3-6	7-8	0	1 1	1	26	1	1	0	Ô
02 Sheppard, Aisha		2-10	1-5	0-0	0	4 4	2	5	4	4	0	1
04 Mabrey, Dara	- 9 9	1-9	0-6	0-0	2	0 2	1	2	5	2	Õ	0
10 Brooks, Kendyl		2-5	2-4	0-0	0	6 6	2	6	1	1	0	2
23 Camp, Rachel		0-1	0-0	3-4	0	0 0	2	3	1	0	õ	0
25 Jean, Alexis		3-5	3-4	0-0	2	2 4	2	9	0	0	0	0
34 Brooks, Erinn		0-0	0-0	0-0	0	0 0	1	Ō	Õ	1	Õ	õ
Team					3	0 3						
Totals		28-67	11-27	18-21	17	32 49	17	85	19	11	1	5 2
1st - FG %: 8-14 57.1%	2nd: 10-17	58.8%	3rd: 6-18	33.3%	4th:	4-19 2	2.2%	Game	: 28-6	7 4	1.8%	De
3FG %: 4-8 50.0% FT %: 7-8 87.5%	3-4	75.0%	2-8	25.0%	400.	2-7 2	8.6%	Guine	11-2	27 4	0.7%	Ret
Officials: Dee Kantner, E Technical fouls: Wake Fo Attendance: 3172 2019 ACC Women's Tour	illy Smith, Ti prest-None. V mament - Op	ara Cruse irginia Tec ening Rou	:h-None.				5.0 %		10.		2.7 70	
	auvances to r	aue #7-se	eu ciems	un, inurs	uay at	oper						
#10-seed Virginia Tech				Total			In	01	¥.	2nd	Fa	et
	1st	2nd 3rd										
#10-seed Virginia Tech a	1st 10 27	2nd 3rd 20 12 28 17	21	63 85		Points WF	Paint 40	T/ 16	o ci	nance 16		ak B

## QUICK FACTS

Location:Blacksburg, Va.
Founded: 1872
Enrollment: 34,000+
President:Dr. Tim Sands
Director of Athletics: Whit Babcock
Nickname: Hokies
Colors: Chicago Maroon & Burnt Orange
Venue: Cassell Coliseum
Head Coach: Kenny Brooks – 4th season
2018-19 Record:

## WBB HISTORY

All-Time Tech Record (1976- ; 44 seasons)				
Overall				
Conference				
Home				
On the road 202-310				
Neutral sites				
Overtime games				
When ranked				
Opponent ranked 29-147				
Both teams ranked				
VT ranked higher 58-34				
Opponent ranked higher 27-132				

	<u>Tech</u>	<u>Орр.</u>
Total points scored (Avg.)	86,129 (66)	83,503 (64)
Most Points Scored	117 (1986)	108 (1977)
Fewest Points Scored	26 (2012)	12 (2014)
Largest Margin of Victory	67 (2017)	60 (1977)
Smallest Margin of Victory	1 (2017)	1 (2018)

## **TECH IN OVERTIME (23-25)**

#### Last 10 overtime games (3-7)

Lust to overtime games (o 7)							
Date	<u>Opp.</u>	<u>Tech</u>	<u> Opp</u>	Result	<u>In</u>		
2/13/19	Ga. Tech	64	61	W	OT		
1/12/19	at Duke	67	72	L	OT		
1/20/19	at NC State	e 61	70	L	OT		
1/6/19	Syracuse	73	75	L	OT		
12/18/16	at Auburn	92	87	W	OT		
2/21/16	at Miami	56	67	L	OT		
2/9/14	NC State	71	72	L	OT		
2/2/14	BC Eagles	70	63	W	OT		
2/3/12	Clemson	51	55	L	OT		
12/16/11	Charlotte	65	71	L	OT		

\*underlined games represent the Kenny Brooks era (1-2 in overtime games)



## THE **BROOKS** FILE

<b>Coaching Experience:</b>
Head Coach:
Record at Tech:
Record at JMU:
Overall Record:
Hometown:
High School:
College:
Playing Exp:

23rd season/4th at Virginia Tech 18th season, 4th at Virginia Tech 83-46 337-122 420-168 Waynesboro, Virginia Waynesboro (1987) James Madison (1992) James Madison (1988-92)

## **COACHING HISTORY**

Year	School	Position
2016-pres	Virginia Tech	Head Coach
2003-16	James Madison	Head Coach
2002-03	James Madison	Interim Head Cach
1998-02	James Madison	Assistant Coach
1994-98	VMI	Men's Assistant Coach

## **POSTSEASON EXPERIENCE**

2014NCAA 2nd Rd.James Madison2013WNIT QtrsJames Madison2012WNIT FinalsJames Madison2011NCAA First Rd.James Madison2010NCAA First Rd.James Madison2009WNIT 2nd Rd.James Madison2008WNIT 3rd Rd.James Madison2007NCAA First Rd.James Madison2006WNIT First Rd.James Madison	20 <sup>°</sup> 20 <sup>°</sup> 20 <sup>°</sup> 20 <sup>°</sup> 20 <sup>°</sup> 20 <sup>°</sup> 20 <sup>°</sup> 20 <sup>°</sup>	18 17 16 15 14 13 12 11 10 09 08 07	WNIT Otrs WNIT Finals NCAA First Rd. NCAA First Rd. WNIT 2nd Rd. WNIT 3rd Rd. NCAA First Rd.	Virginia Tech Virginia Tech James Madison James Madison James Madison James Madison James Madison James Madison James Madison James Madison	
---	--	--	--	--	--

Brooks has guided his squads to the postseason in each of the last 14 seasons and has amassed 20 or more wins each time.

## **MOST COACHING WINS AT VT**

## • THROUGH FIRST THREE SEASONS

Coach	Wins	Seasons
1. Bonnie Hendrickson	70	1997-00
2. Kenny Brooks	65	2016-19
3. Beth Dunkenberger	57	2004-07
4. Carol Alfano	39	1978-81
5. Dennis Wolff	31	2011-14

## **BROOKS' PLAYERS GOING PRO**

- Throughout his career, Brooks has sent several players to play in the professional ranks. Among those are Meredith Alexis, Tamera Young, Dawn Evans, Lauren Jimenez, Jasmine Gill, Lauren Okafor, Kirby Burkholder, Toia Giggetts and Jazmon Gwathmey from JMU.
- Since moving to Blacksburg, Brooks has helped Vanessa Panousis, Sidney Cook, Sami Hill, Regan Magarity and Taylor Emery find professional basketball success.

## **MR. FEBRUARY**


- Brooks' career record in the month of February is 102-38 (.728)
- In the 17 seasons of head coaching that he has completed, his teams have gone unbeaten in the month of February once (2015-16 with James Madison.)

- Kenny Brooks was named the seventh head women's basketball coach at Virginia Tech on March 28, 2016. He enters his fourth season at the helm of the Hokies' program heading into the 2019-20 season.
- Since Brooks' arrival in Blacksburg, the Hokies have enjoyed three consecutive 20-plus win seasons, all culminating with tournament runs in March. The Hokies made a WNIT Championship game appearance in 2018 and made it to the WNIT's Sweet Sixteen in 2017 and 2019.
- To begin his tenure, Brooks and the Hokies reeled off 15 straight wins to open the 2016-17 season, Tech's strongest start to a season in 18 years. Behind that strong start, Tech climbed to as high as No. 15 in the AP Poll.
- Brooks has ushered in a new era of uptempo basketball at Virginia Tech, as his Hokies have reset the program scoring record twice and surpassed the mark for 3-pointers made in every season.
- During his time in Blacksburg, brooks has recruited and developed All-ACC performer Taylor Emery, who set the single season scoring record in 2017-18 at 667 points. She also scored the most field goals in a single campaign with 236. She became the fastest player to 1,000 points (55 games) and was the first Hokie to earn first team All-ACC honors when she did so in 2019.
- Three Hokies have reached 1,000 points since Brooks joined Tech including All-ACC performers Emery and Regan Magarity.
- Magarity graduated in 2019 with her name imprinted all throughout the record book, with over 1,600 points and an ACC record 1,299 rebounds.
- Brooks joined the Hokies after an impressive 14-seasons at his alma mater, James Madison. He compiled a record of 337-122 (.756) making him the winningest coach in JMU program history. He guided the Dukes to 11 consecutive postseason appearances that included six NCAA bids and five trips to the WNIT.
- Over an 11-year stretch (2005-16), Brooks' squads never won fewer than 24 games, averaging 26.3 wins per year. The Dukes won three consecutive CAA championships under Brooks' tutelage (2014-16) and captured a total of five conference titles.
- During those final three seasons in Harrisonburg, Brooks and the Dukes compiled an impressive 60-3 record in conference play.
- He was named CAA Coach of the Year for a fourth time in 2015-16, while his student-athletes also garnered CAA Player and Rookie of the Year honors.





- Under Brooks, JMU tallied six CAA Players of the Year, three Rookies of the Year and two Defensive Players of the Year. The Duke also recorded 31 All-CAA selection, 11 Defensive Team and 10 All-Rookie Team selections during his tenure.
- The Waynesboro, Virginia native has coached four WNBA Draft picks; Tamera Young, Lauren Okafor anf Jazmon Gwathmey from JMU and Regan Magarity from Tech (2019).
- BA 1992 graduate of JMU, Brooks played for three seasons under legendary coach Lefty Driessel and made two NIT appearances while earning a degree in business manbagement. He began his coaching career as a part-time assistant for the 1993-94 JMU men's squad that won the CAA Tournament and advanced to the NCAA Tournament.
- After four seasons as an assistant for the men's program at VMI (1994-98), he moved back to his alma mater as a men's assistant from 1998-2002. He was named interim women's head coach on Dec. 6, 2002 before taking over those duties on a full-time basis on March 21, 2003.



## VT WOMEN'S BASKETBALL NOTES

## 2019-20 VIRGINIA TECH ROSTERS

No.	Name	Pos.	No.	Name	vl	Pos.	Ht.	CI.	Hometown	High School/Last School
0	Baptiste, Trinity	F	0	Trinity Baptiste	1	F	6-0	Jr.	Tampa, Florida	Hillsborough/NW Florida St.
3	Brooks, Chloe	G	2	Aisha Sheppard	2	G	5-9	Jr.	Alexandria, Virginia	St. John's (High School)
10	Brooks, Kendyl	G	3	Chloe Brooks	-	G	5-10	r-Fr.	Harrisonburg, Virginia	Spotswood
5	Cole, Taja	G	4	Dara Mabrey	1	G	5-7	So.	Belmar, New Jersey	Manasquan
15	Ennis, Makayla	G/F	5	Taja Cole	-	G	5-8	Grad	Richmond, Virginia	L.C. Bird/Louisville/Georgia
35	Geiman, Taylor	G/F	10	Kendyl Brooks	3	G	5-10	r-Fr.	Harrisonburg, Virginia	Spotswood
23	Jones, Asiah	С	15	Makayla Ennis	-	G/F	6-0	Fr.	Brampton, Ontario, Canda	Lincoln Prep
22	King, Cayla	G	21	Lydia Rivers	-	F	6-2	Grad	Kinston, North Carolina	Kinston/Radford University
33	Kitley, Elizabeth	C	22	Cayla King	-	G	5-11	Fr.	Greensboro, North Carolina	Northwest Guilford
4	Mabrey, Dara	G	23	Asiah Jones	-	F	6-3	r-Jr.	Sacramento, California	Woodmont/USC
40	Obouh Fegue, Alex	С	33	Elizabeth Kitley	-	С	6-5	Fr.	Summerfield, North Carolina	Northwest Guilford
21	Rivers, Lydia	F	35	Taylor Geiman	-	G/F	6-0	Fr.	Hannover, Pennsylvania	South Western
2	Sheppard, Aisha	G	40	Alex Obouh Fegue	-	С	6-4	r-Jr.	Chateroux, France	Pierre de Coubertin (Calais)


Trinity BAPTISTE Bap-teast	TAJA ColeTah-juh	ASIAH Jones Asia
AISHA Sheppard Asia	KENDYL BrooksKendall	Taylor <b>GEIMAN</b> Guy-man
Dara MABREY Dare-uh May-bree	MAKAYLA Ennis Muh-kayla	Alex OBOUH FEGUE Oboe Feh-gee

## WHERE WE COME FROM

VIRGINIA 4 (C.Brooks, K. Brooks, Cole,	NEW JERSEY1 (Mabrey)	CALIFORNIA 1 (Jones)
Sheppard)	FLORIDA1 (Baptiste)	CANADA 1 (Ennis)
NORTH CAROLINA 3 (Rivers, King, Kitley)	PENNSYLVANIA 1 (Geiman)	FRANCE 1 (Obouh Fegue)

## HOKIES BY CLASS

FRESHMEN (5)	SOPHOMORES (1)	JUNIORS (4)	SENIORS (3)
Brooks, C.	Mabrey	Baptiste	Brooks, K.
Ennis		Jones	Cole
Geiman		Obouh Fegue	Rivers
King		Sheppard	
Kitley			





• F | 6-0 | Jr. Tampa, Fla. (Hillsborough/Northwest Florida St.)



• G | 5-7 | So. Belmar, N.J. (Manasquan)



15 MAKAYLA ENNIS • G/F | 6-0 | Fr. Brampton, Ontario, Canada (Lincoln Prep)



23 ASIAH JONES • F | 6-3 | r-Jr. Sacramento, Calif. (Woodmont/USC)



## **TV/RADIO** CHART



 G | 5-9 | Jr. Alexandria, Va. (St. John's)



5 TAJA COLE • G | 5-8 | Grad Richmond, Va. (L.C. Bird/Louisville/Georgia)



21 LYDIA RIVERS • F | 6-2 | Grad Kinston, N.C. (Kinston/Radford)



33 ELIZABETH KITLEY • C | 6-5 | Fr. Summerfield, N.C. (Northewest Guilford)



3 CHLOE BROOKS • G | 5-10 | r-Fr. Harrisonburg, Va. (Spotswood)



10 KENDYL BROOKS • G | 5-10 | Sr. Harrisonburg, Va. (Spotswood)



22 CAYLA KING • G | 5-11 | Fr. Greensboro, N.C. (Northwest Guildford)



**35 TAYLOR GEIMAN** • G/F | 6-0 | Fr. Hannover, Pa. (South Western)

5

## **OVERALL: 18-6**

**ACC**: 8-5

HOME: 12-1

## HOKIES SELECTED 10TH IN PRESEASON BALLOT BY COACHES, MEDIA ALIKE

•The ACC announced in October that Virginia Tech was picked in the preseason poll to finish 10th in the 15-team league as voted on by both the coaches and the Blue Ribbon Panel comprised of media members.

•Tech finished the 2018-19 season in 10th position in the conference after going 6-10 in league play. The previous season, Tech was the nine seed and heading into the 2017 ACC Tournament, Tech was the 11-seed.

•The Coaches votes were as follows; Louisville, NC State, Florida State, Miami, Notre Dame, Syracuse, Duke, Clemson, North Carolina, Virginia Tech, Georgia Tech, Virginia, Boston College, Pittsburgh, Wake Forest.

The Blue Ribbon panel voted as follows: Louisville, NC State, Florida State, Notre

Dame, Miami, Syracuse, Duke, Clemson, North Carolina, Virginia Tech, Virginia, Georgia Tech, Boston College, Pittsburgh, Wake Forest.

•Tech had no student-athletes placed on either preseason All-ACC Team, with Mabrey and Baptiste available on the ballot. No newcomer was included on the Newcomer Watch List either.

## COACH BROOKS' PGs HAVE SUCCESS

•Taja Cole is the fifth player to be coached by Kenny Brooks to appear on the Nancy Lieberman Award Watch List following Dawn Evans, Tariq Hislop and Angela Mickens at JMU and Chanette Hicks at Virginia Tech.

•Brooks was a point guard at JMU under legendary Hall of Fame coach Lefty Driessel from 1987-91. During that span, the Dukes won 65 games as Brooks started 34 games and appeared in 107, averaging 5.7 points and 2 assists per game.

## THE BROOKS' ARE A BASKETBALL FAMILY

 Head Coach Kenny Brooks' two oldest daughters are both members of the Virginia Tech women's basketball team, senior guard Kendyl and redshirt freshman guard Chloe Brooks.

•Brooks' wife Chrissy is a former basketball coach and coached her daughters at the youth level previously.

## KENDYL BROOKS TO MISS 2019-20 AS SHE RECOVERS FROM HIP SURGERY

•Kenny Brooks announced on October 22nd just two weeks before the season that senior guard Kendyl Brooks will miss the entire 2019-20 season as she recovers from hip surgery.

•Kendyl is the team's lone four-year player and is currently fourth all-time at Virginia Tech in 3-point field goals with 160. She has 47 starts on 103 career games and has been a part of 65 Hokie victories. For her career, Brooks averages 5.0 points per game and has a career shooting percentage of .292.

## **INTERNATIONAL FLARE**

•Tech has two international players on the roster for 2019-20, freshman G/F Makayla Ennis and C Alex Obouh Fegue.

•Ennis hails from Brampton, Ontario, Canada and has represented her country at the youth level, winning a silver medal at the FIBA Americas U-16 and she represented Canada at the U-17 level in 2018.

•Obouh Fegue has played for the French U-16 team that placed fifth at the Euros and earned qualification to the World Championships. She has also played on the U-18 3v3 team that won second place at the European Championships.

## **GRAD TRANSFERS MAKE SOLID DEBUTS**

•Point guard Taja Cole who is featured on the Nancy Lieberman Award Watch List, leads the ACC in assists at 7.3 per game. She dished out nine against Saint Francis (11/5), then had seven helpers at George Mason (11/10). She also averages 9.0 points and 4.3 rebounds.

•Forward Lydia Rivers' energy off the bench has been huge for Tech already during the young season. She averages 9.3 points and is second in the ACC at 10.3 rebounds per contest. Against George Mason, the Kinston, North Carolina native registered her first double-double for the Hokies with 16 points and 15 rebounds.

## PROGRAM RECORDS SET UNDER COACH BROOKS

#### 2016-17 Season

Team

Cracked the top 25 for the first time in a decade
Three players recorded double-doubles against North Carolina. It was the third time in program history and the first in an ACC contest that happened

•Set the single game record for 3's at BC (15)

- Single season record for 3's with 247
- Single season points record (2,405)
- Individual
- •Vanessa Panousis became the program's leader in 3-pointers
- Regan Magarity recorded seven double-doubles in a row, the longest streak in program history
- •Chanette Hicks sets record for most steals in a single season (123)
- Regan Magarity set the single season rebound record with 316
- Kendyl Brooks sets freshman class record with
   62 3-ponters

## 2017-18 Season

Team

•Single season record for 3's (295), points (2,673), field goals record (946) and rebounds (1,471).

Largest margin of victory in program history (67) against Wagner

## Individual

•Taylor Emery sets single season scoring record (667 points), and field goals (236)

 Regan Magarity sets single season rebound record (357)

•Taylor Emery's 28 points vs Syracuse in ACC tournament most in a single game in that competition

•Chanette Hicks becomes program's leader in steals

Chanette Hicks and Regan Magairity become 25th and 26th players to reach 1,000 points
Aisha Sheppard makes 76 3's the most for a freshman and second most all-time
Regan Magarity becomes the all-time leading rebounder in program history (864)

#### 2018-19 Season

Team

- •Single season record for 3's (324)
- •Single game record for 3's (16 vs Longwood) Individual
- •Regan Magarity sets single season rebound record (435) (also an ACC record)
- •Regan Magarity graduates with program record 1,299 rebounds (also an ACC record)
- Dara Mabrey most 3's in a single season (80)
  Taylor Emery becomes the first Hokie to make first team All-ACC
- •Taylor Emery becomes 27th player to score 1,000 points (was the fastest to do so in 55 games)

#### ACC Awards under Brooks

- •All-Tournament Teams
- Taylor Emery Second Team 2018 & 2019 •All-ACC

Taylor Emery First Team 2019, Second 2018 Regan Magarity Second Team 2019 Dara Mabrey All-Freshman 2019

## **ACTIVE STARTS CHART**

	<u>19-20</u>	Streak	VT Career
Trinity Baptiste	7	0	26
Chloe Brooks	0	0	0
Kendyl Brooks	-	0	47
Taja Čole	24	24	24
Makayla Ennis	0	0	0
Taylor Geiman	0	0	0
Asiah Jones	-	-	-
Cayla King	0	0	0
Elizabeth Kitley	24	24	24
Dara Mabrey	24	58	58
Alex Obouh Fegue	0	0	0
Lydia Rivers	17	17	17
Aisha Sheppard	24	34	45

Sophomore guard Dara Mabrey overtook senior Kendyl Brooks for the team lead with 48 starts in a Virginia Tech uniform following the UNC game.
Mabrey started all 34 of the Hokies' contests in 2018-19, the only returning player to do so.

 \*Streaks are calculated as such; games missed due to illness, injury or coaches decisions are counted as games that were not started by that student-athlete.

### LONGEST ACTIVE STREAKS

- Mabrey 58
- Sheppard 34

## **CAREER 3-POINT FG MADE**

Player	FG Made	Years
1. Vanessa Panousis	269	2013-17
2. Aisha Sheppard	206	2017-pres
3. Carrie Mason	200	2002-06
<ol><li>Lindsay Biggs</li></ol>	188	2006-10
5. Kendyl Brooks	160	2016-pres
6. Sarah Hicks	157	1997-02
7. Taylor Emery	146	2017-19
8. Dara Mabrey	142	2018-pres
9. Hannah Young	139	2012-16
10. Jeni Garber	127	1988-91

## **RECORD BY CONFERENCE**

Conference	Record
American Athletic (Wichita State)	1-0
Atlantic Coast	8-5
Atlantic Sun (Liberty)	1-0
Atlantic 10 (George Mason)	1-0
Big South (Davidson, Gardner-Wel	ob)2-0
Big Ten (Purdue)	1-0
Conference USA (Rice)	1-0
MEAC (Maryland Eastern Shore)	1-0
Northeast (Saint Francis)	1-0
Ohio Valley (Belmont)	1-0
SEC (Georgia)	0-1

INFO	Games Played         29           Series         Virginia Tech leads 16-13           Series Began         12/9/1978
ES	Home
<b>SERIES I</b>	Neutral         2-2           Under Kenny Brooks         4-1           Last Meeting         Tech won 85-63 (3/6/19)

## WHAT A WAY TO GET NUMBER 700

•Tech's road victory over Virginia (1/19) was significant for a variety of reasons, including marking the 700th win in program history.

## GEIMAN SIDELINED WITH KNEE INJURY FOR REMAINDER OF THE SEASON

•Coach Brooks announced on his radio show on January 14 that freshman G/F Taylor Geiman has suffered a torn ACL and will not compete for the remainder of the 2019-20 season as she recovers.

•Geiman averaged 2.1 points in 11 games this season in nearly 12 minutes of action per contest. She missed the first five games of the season with a foot injury.

## A NEW FACE ON THE BENCH THIS SEMESTER

Early enrollee Georgia Amoore has joined the Hokies for the spring semester.
She will not compete, but will be involved in practices and other team activities.
Amoore, a 5-foot-5 guard from Ballarat, Australia is one of the top prospects from her country. She has competed in youth international torunaments and has helped the Aussies win gold at the U-18 Fiba 3x3's and U-16 Asia Cup.

## **ACC NEWCOMERS**

•The Hokies had six players earn their first minutes against ACC opposition in the league opener at No. 8 Florida State (12/28) - Taja Cole, Lydia Rivers, Elizabeth Kitley, Taylor Geiman, Cayla King and Makayla Ennis.

•That group combined to score 38 of the Hokies' 62 points in the contest.

•Tech's roster featured four players (Kendyl Brooks, Aisha Sheppard, Dara Mabrey and

Trinity Baptiste) who had ever played in an ACC game heading into the season.

## **58 STRAIGHT WINS AT CASSELL COLISEUM**

•The Hokies have won each of the last 58 home games against non-conference opposition including postseason competition.

•Tech's last home loss in the non-conference came December 6, 2014 against Longwood.

•The Hokies begin the season with six home games out of 11 in the non-conference portion of the season leading up to the first ACC game 12/29 at Florida State.

## HOKIES DOMINATING NON-CONFERENCE PLAY

•Since his arrival in Blacksburg in 2016, Coach Brooks has owned the non-conference portion of the season. In two of his three seasons, he has led the Hokies to perfect records heading into ACC play.

Including the postseason, the Hokies are 57-9 under Brooks in the non-conference.
Brooks is 11-4 against schools from the other Power 4 conferences during his tenure in Blacksburg. He is now 4-0 in the Big Ten/ACC Challenge.

## **CARRYING THE FLAG FOR THE CONFERENCE**

•The Hokies have been highly successful in the Big Ten/ACC Challenge winning five straight games in the competition. Over that span, Tech's average margin of victory has been 18 points, thanks in part to a dominant 47-point victory at Illinois in 2017. •Tech has beaten Penn State (2015), Nebraska (2016), Illinois (2017), Rutgers (2018) and Purdue (2019) in consecutive seasons.

•Overall, the Hokies are 7-6 in the competition.

The Helving Under Breeks	2010-20	Tech
The Hokies Under Brooks Home	2019-20	Tech
Home	12-1	.54-16
Road		
Neutral		
In non-conference games	10-1	57-9
In ACC games		
Won opening tip		
Lost opening tip	7-4	.45-36
After a win		
After a loss		
Longest win streak		15
Longest losing streak		
Longest losing streak	Z	! !
Brooks' Record When		
Scores first	11-3	47-99
		. 47 22
Opponent scores first		.35-23
Leading after the 1st quarter	13-2	.54-19
Trailing after the 1st quarter	3-1	01-05
		. 21 20
Tied after the 1st quarter	2-0	8-1
Leading at halftime	17-3	.62-12
Trailing at halftime	1_2	10-20
Tied at halftime	0-0	2-3
Leading after 3rd quarter	17-3	73-7
Trailing after 3rd quarter	0.0	10.00
Trailing after Sru quarter	0-3	. 10-33
Tied after 3rd quarter	1-0	1-2
In games decided by <5 points	3-3	11-13
In games decided by <0 points	4 4	01 15
In games decided by 6-10 points.	4-1	.21-15
In games decided by 11-15 points	s 2-1	11-4
In games decided by 16-20 points	° 2-0	10-6
In games decided by TO-20 points	5 2-0	10-0
In games decided by 21+ points.		30-8
In overtime games	1-1	2-3
Brooks' Team's High & Low W	otor Morke	
FG made	44	44
FG att	70	76
3FG made		
3FG att		37
FT made	22	31
FT att		
Rebounds	55	56
Assists		
Steals		14
Blocks	9	10
Turnovers		
Largest halftime lead		37
Largest halftime deficit		27
Most points scored in a half		
Fewest points scored in a half		9
Most points scored	105	105
Fewest points scored		
Opponent most points scored		107
Opponent fewest points scored	41	
Highest scoring quarter		
Lowest scoring quarter	7	2
Opponent highest scoring quarter	25	32
	6	4
Opponent lowest scoring quarter	0	4
Brooks' Teams For		
vs. ranked opponents	0-3	
vs. ranked ACC opponents	0.0	1 10
Day Games	10-3	.40-26
Night Games (5 p.m. tip-off or late	er) 8-3	42-20
Month of November	6 1	06.0
Month of December	4-1	22-2
Month of January	5-3	11-20
Month of February		
Month of March	0-0	13-6
On Monday		
On Tuesday		
On Wednesday	0-0	8-3
On Thursday	1-3	10-19
On Friday		
On Saturday	1-1	6-4
On Sunday		
Wearing White	10-1	.49-12
Wearing Maroon		.11-18
Wearing Orange	4.1	16.6
Wearing Black	2-2	6-10

## NEW FACES IN MAROON AND ORANGE

•Tech has seven newcomers to the program this season, including two graduate transfers who are eligible immediately and four freshmen.

•The Hokies' roster now features seven student-athletes who are 6-feet tall or above.

## EUROPEAN TRIP PAYS DIVIDENDS FOR HOKIES

Tech had an exciting summer trip flying to Paris and visiting Rome, Florence and Venice.
The Hokies played three games during the course of the 12-day trip, winning each one comfortably.
While abroad, the group did plenty of sightseeing, taking tours of the Seine River, the Roman Senate and Colosseum, the Vatican and much more.

## **KITLEY MAKES IMPACTFUL DEBUT**

•Freshman center Elizabeth Kitley stepped onto a collegiate court for the first time last week in the season opener vs. Saint Francis (11/5) and didn't miss a beat scoring 27 points on 13-15 shooting from the field. •It was the most points scored by a Tech freshmen in their first game and the second most, by just a point for any Virginia Tech player in their debut.

•Kitley would add eight points and eight rebounds at George Mason (11/10) and would be recognized by the conference as the ACC Freshman of the Week.

## WELCOMING THE NEXT WAVE OF HOKIES

Coach Brooks announced his 2020 signing class in November which includes four exceptional young women; Georgia Amoore, Nevaeh Dean, Shamarla King and Shelby Calhoun.

• Amoore has enrolled early and has joined the team in Blacksburg.

• In January it was announced that Dean, King and Calhoun are all nominees for the McDonald's All-American game.

## 2019-20 GAME RECAPS

**GAME TWO** 

## **GAME ONE**



### CASSELL COLISEUM • BLACKSBURG, VA • NOV. 5, 2019 • ATTENDANCE: 1,209

Freshman center Elizabeth Kitley scored a game high 27 points on 13 of 15 shooting and the rest of the Hokies' women's basketball squad as they rolled to a convincing 105-41 victory on Carilion Clinic Court at Cassell Coliseum Tuesday.

With the win, head coach Kenny Brooks moves to 4-0 in season openers at Tech. Saint Francis starts the season 0-1 under first year head coach Keila Whittington.

Tech won the opening tip which led to an Aisha Sheppard 3-pointer which would be an indicator of things to come. The Hokies, who never trailed in the game closed the opening quarter on a 16-0 run, extended the advantage with a 16-2 run to open up the second quarter.

By halftime, Tech had 17 assists on 21 field goals and led 51-15.

All nine Hokies who dressed saw time on the court and scored a basket, with Kitley's 27 points leading the way and four others; Sheppard, Dara Mabrey, Alex Obouh Fegue and Trinity Baptiste also in double figures.

Tech dominated the glass to the tune of 46 rebounds while holding Saint Francis to 18.

The Red Flash were led in scoring be Jenna Mastellone's eight points and Sam Sebino's seven.

The Hokies tied several Cassell Coliseum records recording 105 points, 44 field goals and 28 assists.

#### GAME NOTES

Tech topped 100 points for the first time since dropping 105 on visiting High Point in 2007. Six Hokies made their Virginia Tech debuts against the Red Flash, and all six scored buckets; Elizabeth Kitley (27 points, 5 rebounds), Taja Cole (7 points, 9 assists, 5 rebounds), Lydia Rivers (9 points, 8 rebounds, 6 assists), Cayla King (3 points), Alex Obouh Fegue (14 points, 5 rebounds), Makayla Ennis (4 points, 4 rebounds)

Five players were in double figures.

As a team, the Hokies shot 80% from the free throw line in 2018-19, tops in the nation. Tuesday Tech was 8 of 13 from the charity stripe.

Five different players connected on 3-pointers against the Red Flash.

Tech tied a school record with 28 assists at Cassell Coliseum. The Hokies' assist to turnover ratio was 3.11.

		Re	ord: 0-						-		_									
NO. Name		Min	FG M-A	3P M-A	FT M-A		bou DR		Fou PF		ΤР	AS	то	ST	Blo	CKS BA	+/-	1 <sup>st</sup> FG%	ng By P 3-13	eriod 23.1%
15 Haley Thomas	F		2-8	0-2	0-0	1	3	4		2	4	1	1	1	0	3	-34	3PT%	2.7	28.6%
31 Sam Miller	F	16:34	1-7	1-3	0-0	1	1	2		0	3	0	1	0	1	0	-24	ET%	0.0	20.0%
3 Karson Swogge	r G		2-8	1-3	0-0	1	1	2		1	5	0	4	1	0	1	-34	and EGS	3.13	23.1%
13 Sam Sabino	G		3-6	1-2	0-0	0	1	1	1	1	7	2	1	1	0	0	-37	3PT%	1.4	25.0%
14 Lii Benzel	G	18:31	2-8	2-5	0-0	0	2	2		2	6	2	0	0	0	0	-29	FT%	0-0	0%
12 Katie Dettwiller		20:30	2-4	0-0	2-2	0	2	2		3	6	0	2	0	1	0	-37	3rd FG%	4-12	33.3%
00 Phee Allen		18:57	0-4	0-0	0-0	0	1	1		1	0	0	2	0	0	1	-29	3PT%	2-3	66.7%
21 Kayley Kovac 22 Jenna Mastellor	~~	12:59 09:52	0-1	0-0	0-0	1	0	1		0	0	0	1	0	0	0	-24	FT%	7-8	87.5%
20 Caitlin Carroll	ic.	11:33	0-2	0-0	0-0	0	0	0		4	0	2	2	0	0	0	-14	4 <sup>th</sup> FG%	4-15	26.7%
2 Halie Murphy		15:08	1-2	0-0	0-0	0	0	0		0	2	1	3	0	0	0	-24	3PT% FT%	0-1	0.0%
11 Jada Dapaa		12:19	0-2	0-0	0-0	0	1	1		0	0	0	0	0	0	1	-16	GM EG%	1-2	26.4%
Team						1	1	2			0		0					3PT%	5-15	33.3%
Totals			14-53	5-15	8-10	5	13	18	11	15	41	8	17	3	2	6	-64	FT%	8-10	80.0%
												T	echr	nical	Fou	ls::N	ONE	Dead	Ball Reb	ounds:0,
Virginia Tech - 105		Re	FG	0 3P	FT		bou		Fou				_	_		ocks	_			
NO. Name		Min	M-A	M-A	MA		DB		PF I		ΤР	AS	то	ST	BS	BA	۰/-	1 <sup>st</sup> FG%	ng By P 12-18	66.7%
0 Trinity Baptiste	F		4-5	1-1	1-1	0	6	6		2	10	1	1	0	0	0	43	3PT%	24	50.0%
33 Elizabeth Kitley	C	21:18	13-15	0-0	1-2	2	3	5	0	1	27	0	1	0						66.7%
2 Aisha Sheppard	I G	27:16													0	1	41	FT%	4-6	
			6-10	3-4	1-1	0	3	3	3	3	16	5	2	2	0	0	44	PT% 2 <sup>nd</sup> FG%	4-6 9-15	60.0%
4 Dara Mabrey	G	27:51	6-12	3-8	0-0	1	4	3 5	3 3	3	16 15	5 5	2 1	2 0	0	0	44 40	2 <sup>nd FG%</sup> 3PT%		
5 Taja Cole		27:51 26:25	6-12 3-4	3-8 0-0	0-0 1-1	1 0	4	3 5 5	3 3 0	3 0 1	16 15 7	5 5 9	2 1 2	2 0 2	0 0 1	0	44 40 45	2 <sup>nd FG%</sup> 3PT% FT%	9-15 3-4 0-0	60.0% 75.0% 0%
5 Taja Cole 21 Lydia Rivers	G	27:51 26:25 25:41	6-12 3-4 3-7	3-8 0-0 1-2	0-0 1-1 2-4	1 0 2	4 5 6	3 5 5 8	3 3 0 1	3 0 1 2	16 15 7 9	5 5 9 6	2 1 2 0	2 0 2 1	0 0 1 4	0 0 0 0	44 40 45 45	2 <sup>nd</sup> FG% 3PT% FT% 3 <sup>rd</sup> FG%	9-15 3-4 0-0 13-21	60.0% 75.0% 0% 61.9%
5 Taja Cole 21 Lydia Rivers 40 Alex Obouh Feg	G	27:51 26:25 25:41 15:15	6-12 3-4 3-7 6-10	3-8 0-0 1-2 0-0	0-0 1-1 2-4 2-4	1 0 2 2	4 5 6 3	3 5 5 8 5	3 3 0 1	3 0 1 2 2	16 15 7 9 14	5 5 9 6 1	2 1 2 0 2	2 0 2 1 0	0 0 1 4 1	0 0 0 1	44 40 45 45 16	2 <sup>nd</sup> FG% 3PT% FT% 3 <sup>rd</sup> FG% 3PT%	9-15 3-4 0-0 13-21 3-6	60.0% 75.0% 0% 61.9% 50.0%
5 Taja Cole 21 Lydia Rivers 40 Alex Obouh Feg 22 Cayla King	G	27:51 26:25 25:41 15:15 21:10	6-12 3-4 3-7 6-10 1-3	3-8 0-0 1-2 0-0 1-3	0-0 1-1 2-4	1 0 2	4 5 6 3 0	3 5 5 8	3 0 1 2	3 0 1 2 2 0	16 15 7 9	5 5 9 6	2 1 2 0 2 0	2 0 2 1	0 0 1 4	0 0 0 0	44 40 45 45 16 32	2 <sup>nd</sup> FG% 3PT% FT% 3 <sup>rd</sup> FG% 3PT% FT%	9-15 3-4 0-0 13-21 3-6 2-3	60.0% 75.0% 0% 61.9% 50.0% 66.7%
5 Taja Cole 21 Lydia Rivers 40 Alex Obouh Feg	G	27:51 26:25 25:41 15:15	6-12 3-4 3-7 6-10	3-8 0-0 1-2 0-0	0-0 1-1 2-4 2-4 0-0	1 0 2 2 0	4 5 6 3	3 5 5 8 5 0	3 0 1 2	3 0 1 2 2	16 15 7 9 14 3	5 9 6 1 0	2 1 2 0 2	2 0 2 1 0 0	0 0 1 4 1 0	000000000000000000000000000000000000000	44 40 45 45 16	2 <sup>nd</sup> FG% 3PT% FT% 3 <sup>rd</sup> FG% 3PT% FT% 4 <sup>th</sup> FG%	9-15 3-4 0-0 13-21 3-6 2-3 10-14	60.0% 75.0% 61.9% 50.0% 66.7% 71.4%
5 Taja Cole 21 Lydia Rivers 40 Alex Obouh Feg 22 Cayla King 15 Makayla Ennis	G	27:51 26:25 25:41 15:15 21:10	6-12 3-4 3-7 6-10 1-3	3-8 0-0 1-2 0-0 1-3 0-0	0-0 1-1 2-4 2-4 0-0 0-0	1 2 2 0 2	4 5 6 3 0 2 4	3 5 5 8 5 0 4	3 0 1 2	3 0 1 2 2 0 0	16 15 7 9 14 3 4	5 9 6 1 0	2 1 2 0 2 0 0	2 0 2 1 0 0	0 0 1 4 1 0	000000000000000000000000000000000000000	44 40 45 45 16 32	2 <sup>nd</sup> FG% 3PT% FT% 3 <sup>rd</sup> FG% 3PT% FT%	9-15 3-4 0-0 13-21 3-6 2-3	60.0% 75.0% 0% 61.9% 50.0% 66.7%
5 Taja Cole 21 Lydia Rivers 40 Alex Obouh Feg 22 Cayla King 15 Makayla Ennis Team	G	27:51 26:25 25:41 15:15 21:10	6-12 3-4 3-7 6-10 1-3 2-2	3-8 0-0 1-2 0-0 1-3 0-0	0-0 1-1 2-4 2-4 0-0 0-0	1 2 2 0 2 1	4 5 6 3 0 2 4	3 5 5 8 5 0 4 5	3 3 1 1 2 2	3 0 1 2 2 0 0	16 15 7 9 14 3 4 0	5 9 6 1 0 1 28	2 1 2 0 2 0 0 0 9	2 0 2 1 0 0 1 6	0 0 1 4 1 0 0	00011000	44 40 45 45 16 32 14	2 <sup>nd</sup> FG% FT% 3 <sup>rd</sup> FG% 3PT% FT% 4 <sup>th</sup> FG% 3PT% FT% GM FG%	9-15 34 0-0 13-21 3-6 2-3 10-14 1-4 2-4 44-68	60.0% 75.0% 61.9% 50.0% 66.7% 71.4% 25.0% 50% 64.7%
5 Taja Cole 21 Lydia Rivers 40 Alex Obouh Feg 22 Cayla King 15 Makayla Ennis Team	G	27:51 26:25 25:41 15:15 21:10	6-12 3-4 3-7 6-10 1-3 2-2	3-8 0-0 1-2 0-0 1-3 0-0	0-0 1-1 2-4 2-4 0-0 0-0	1 2 2 0 2 1	4 5 6 3 0 2 4	3 5 5 8 5 0 4 5	3 3 1 1 2 2	3 0 1 2 2 0 0	16 15 7 9 14 3 4 0	5 9 6 1 0 1 28	2 1 2 0 2 0 0 0 9	2 0 2 1 0 1 1 6	0 0 1 4 1 0 0	00011000	44 40 45 45 16 32 14 64	2 <sup>nd</sup> FG% SPT% FT% 3 <sup>rd</sup> FG% 3PT% FT% 4 <sup>th</sup> FG% 3PT% GM FG% 3PT%	9-15 3-4 0-0 13-21 3-6 2-3 10-14 1-4 2-4 44-68 9-18	60.0% 75.0% 0% 61.9% 50.0% 66.7% 71.4% 25.0% 50% 64.7% 50.0%
5 Taja Cole 21 Lydia Rivers 40 Alex Obouh Feg 22 Cayla King 15 Makayla Ennis Team	G	27:51 26:25 25:41 15:15 21:10	6-12 3-4 3-7 6-10 1-3 2-2	3-8 0-0 1-2 0-0 1-3 0-0	0-0 1-1 2-4 2-4 0-0 0-0	1 2 2 0 2 1	4 5 6 3 0 2 4	3 5 5 8 5 0 4 5	3 3 1 1 2 2	3 0 1 2 2 0 0	16 15 7 9 14 3 4 0	5 9 6 1 0 1 28	2 1 2 0 2 0 0 0 9	2 0 2 1 0 1 1 6	0 0 1 4 1 0 0	00011000	44 40 45 45 16 32 14 64	2 <sup>nd</sup> FG% 3PT% FT% 3 <sup>nd</sup> FG% 3PT% FT% 4 <sup>th</sup> FG% 3PT% FT% GM FG% 3PT% FT%	9-15 3-4 0-0 13-21 3-6 2-3 10-14 1-4 2-4 44-68 9-18 8-13	60.0% 75.0% 0% 61.9% 50.0% 66.7% 71.4% 25.0% 64.7% 50.0% 61.5%
5 Taja Cole 21 Lydia Rivers 40 Alex Obouh Feg 22 Cayla King 15 Makayla Ennis Team	G	27:51 26:25 25:41 15:15 21:10	6-12 3-4 3-7 6-10 1-3 2-2 44-68	3-8 0-0 1-2 0-0 1-3 0-0 9-18	0-0 1-1 2-4 2-4 0-0 0-0	1 2 2 0 2 1	4 5 6 3 0 2 4 36	3 5 5 8 5 0 4 5 46	3 0 1 2 2	3 0 1 2 2 0 0	16 15 7 9 14 3 4 0 105	5 9 6 1 0 1 28 T	2 1 2 0 2 0 0 9 echn	2 0 2 1 0 0 1 6 6	0 0 1 4 1 0 0 <b>Fou</b>	0 0 0 1 0 0 2 1 5::N	44 40 45 45 16 32 14 64 ONE	2 <sup>nd</sup> FG% 3PT% FT% 3 <sup>nd</sup> FG% 3PT% FT% 4 <sup>th</sup> FG% 3PT% FT% GM FG% 3PT% FT%	9-15 3-4 0-0 13-21 3-6 2-3 10-14 1-4 2-4 44-68 9-18 8-13	60.0% 75.0% 0% 61.9% 50.0% 66.7% 71.4% 25.0% 64.7% 50.0% 61.5%
5 Taja Cole 21 Lydia Rivers 40 Alex Obouh Feg 22 Cayla King 15 Makayla Ennis Team Totals	G gue Flash	27:51 26:25 25:41 15:15 21:10 11:09 Hokie	6-12 3-4 3-7 6-10 1-3 2-2 44-68	3-8 0-0 1-2 0-0 1-3 0-0 9-18	0-0 1-1 2-4 2-4 0-0 0-0 8-13	1 2 2 0 2 1	4 5 6 3 0 2 4 36	3 5 5 8 5 0 4 5 46	3 0 1 2 2 15	3 0 1 2 2 0 0	16 15 7 9 14 3 4 0 105	5 9 6 1 0 1 28 <b>7</b> 0	2 1 2 0 2 0 0 0 9 echr	2 0 2 1 0 0 1 1 6 6 ical	0 0 1 4 1 0 0 <b>Fou</b>	0 0 0 1 0 0 1 0 0 0	44 40 45 45 16 32 14 64 ONE	2 <sup>nd</sup> FG% 3PT% FT% 3 <sup>nd</sup> FG% 3PT% FT% 4 <sup>th</sup> FG% 3PT% FT% GM FG% 3PT% FT%	9-15 3-4 0-0 13-21 3-6 2-3 10-14 1-4 2-4 44-68 9-18 8-13	60.0% 75.0% 61.9% 50.0% 66.7% 71.4% 50% 64.7% 50.0% 61.5%
5 Taja Cole 21 Lydia Rivers 40 Alex Obouh Feç 22 Cayla King 15 Makayla Ennis Team Totals Biggest lead 0	G gue Flash (1 <sup>st</sup> 10:00) (	27:51 26:25 25:41 15:15 21:10 11:09 Hokie 34 (4 <sup>th</sup> 0	6-12 3-4 3-7 6-10 1-3 2-2 44-68 <b>s</b>	3-8 0-0 1-2 0-0 1-3 0-0 9-18 9-18	0-0 1-1 2-4 2-4 0-0 0-0 8-13	1 2 2 0 2 1	4 5 6 3 0 2 4 36 Flas	3 5 5 8 5 0 4 5 4 6	3 0 1 2 2 15 5 0 kies 21	3 0 1 2 2 0 0	16 15 7 9 14 3 4 0 105	5 9 6 1 0 1 28 T	2 1 2 0 2 0 0 0 9 echr	2 0 2 1 0 0 1 1 6 6 ical	0 0 1 4 1 0 0 <b>Fou</b>	0 0 0 1 0 0 1 0 0 0	44 40 45 45 16 32 14 64 ONE	2 <sup>nd</sup> FG% 3PT% FT% 3 <sup>nd</sup> FG% 3PT% FT% 4 <sup>th</sup> FG% 3PT% FT% GM FG% 3PT% FT%	9-15 3-4 0-0 13-21 3-6 2-3 10-14 1-4 2-4 44-68 9-18 8-13	60.0% 75.0% 61.9% 50.0% 66.7% 71.4% 50% 64.7% 50.0% 61.5%
5 Taja Cole 21 Lydia Riivers 40 Alex Obouh Feg 22 Cayla King 15 Makayla Ennis Team Totals Biggest lead 0 Best Scoring Run g	G G gue (1 <sup>st</sup> 10:00) ( (2 <sup>nd</sup> 8:29)	27:51 26:25 25:41 15:15 21:10 11:09 Hokie	6-12 3-4 3-7 6-10 1-3 2-2 44-68 <b>s</b> (21) 01)	3-8 0-0 1-2 0-0 1-3 0-0 9-18 9-18	0-0 1-1 2-4 2-4 0-0 0-0 8-13	1 0 2 2 0 2 1 10	4 5 6 3 0 2 4 36 <b>Flas</b> 8 18	3 5 5 8 5 0 4 5 46	3 3 0 1 2 2 15 5 5 5 5 5 5 5 5 5 5 5 5 5	3 0 1 2 2 0 0	16 15 7 9 14 3 4 0 105	5 9 6 1 0 1 28 T	2 1 2 0 0 0 0 9 echn	2 0 2 1 0 0 1 1 6 hical	0 0 1 4 1 0 0 Fou	0 0 0 1 0 0 1 0 0 0 1 5 ::N	44 40 45 45 16 32 14 64 0NE	2 <sup>nd</sup> FG% 3PT% FT% 3 <sup>nd</sup> FG% 3PT% FT% 4 <sup>th</sup> FG% 3PT% FT% GM FG% 3PT% FT%	9-15 3-4 0-0 13-21 3-6 2-3 10-14 1-4 2-4 44-68 9-18 8-13	60.0% 75.0% 61.9% 50.0% 66.7% 71.4% 50% 64.7% 50.0% 61.5%
5 Taja Cole 21 Lydia Rivers 40 Alex Obcuh Feg 22 Cayla King 15 Makayla Ennis Team Totals Biggest lead 0 Best Scoring Run e Lead Changes	G G Jue (1 <sup>st</sup> 10:00) (6 (2 <sup>rd</sup> 8:29) 0	27:51 26:25 25:41 15:15 21:10 11:09 Hokie 34 (4 <sup>th</sup> 0	6-12 3-4 3-7 6-10 1-3 2-2 44-68 <b>s</b> <b>s</b> (1) <b>b</b> <b>s</b> (1) <b>b</b> <b>s</b> (1) <b>b</b> (1) <b>b</b> (1) (1) (1) (1) (1) (1) (1) (1)	3-8 0-0 1-2 0-0 1-3 0-0 9-18 9-18 9-18 Points Points Points Points Points	0-0 1-1 2-4 2-4 0-0 0-0 0-0 8-13 from /ers	1 0 2 2 0 2 1 10	4 5 6 3 0 2 4 36 <b>Flas</b> 8 8 18 5	3 5 5 8 5 0 4 5 46	3 3 0 1 1 2 2 15 5 5 5 5 5 5 5 5 5 5 5 5 5	3 0 1 2 2 0 0 1 1 1	16 15 7 9 14 3 4 0 105 Peri	5 9 6 1 0 1 28 T	2 1 2 0 2 0 0 9 echr	2 0 2 1 0 0 1 1 6 hical	0 0 1 4 1 0 0 <b>Fou</b>	0 0 0 1 0 0 2 1 5::N	44 40 45 45 16 32 14 64 0NE	2 <sup>nd</sup> FG% 3PT% FT% 3 <sup>nd</sup> FG% 3PT% FT% 4 <sup>th</sup> FG% 3PT% FT% GM FG% 3PT% FT%	9-15 3-4 0-0 13-21 3-6 2-3 10-14 1-4 2-4 44-68 9-18 8-13	60.0% 75.0% 61.9% 50.0% 66.7% 71.4% 50% 64.7% 50.0% 61.5%
5 Taja Cole 21 Lydia Rivers 40 Alex Obouh Feg 22 Cayla King 15 Makayla Ennis Team Totals Biggest lead 0 Best Scoring Run s	G G gue (1 <sup>st</sup> 10:00) ( (2 <sup>nd</sup> 8:29)	27:51 26:25 25:41 15:15 21:10 11:09 Hokie 34 (4 <sup>th</sup> 0	6-12 3-4 3-7 6-10 1-3 2-2 44-68 <b>s</b> <b>r</b> <b>r</b> <b>r</b> <b>s</b> <b>r</b> <b>r</b> <b>r</b> <b>r</b> <b>r</b> <b>r</b> <b>r</b> <b>r</b>	3-8 0-0 1-2 0-0 1-3 0-0 9-18 9-18	0-0 1-1 2-4 2-4 0-0 0-0 0-0 8-13 from vers d Cha reaks	1 0 2 2 0 2 1 10	4 5 6 3 0 2 4 36 <b>Flas</b> 8 18	3 5 5 8 5 0 4 5 46	3 3 0 1 2 2 15 5 5 5 5 5 5 5 5 5 5 5 5 5	3 0 1 2 2 0 0 1 1 1	16 15 7 9 14 3 4 0 105	5 9 6 1 0 1 28 T	2 1 2 0 2 0 0 9 echr	2 0 2 1 0 0 1 1 6 hical	0 0 1 4 1 0 0 <b>Fou</b>	0 0 0 1 0 0 2 1 5::N	44 40 45 45 16 32 14 64 0NE	2 <sup>nd</sup> FG% 3PT% FT% 3 <sup>nd</sup> FG% 3PT% FT% 4 <sup>th</sup> FG% 3PT% FT% GM FG% 3PT% FT%	9-15 3-4 0-0 13-21 3-6 2-3 10-14 1-4 2-4 44-68 9-18 8-13	60.0% 75.0% 0% 61.9% 50.0% 66.7% 71.4% 25.0% 50% 64.7% 50.0%



## VIRGINIA TECH 77 GEORGE MASON 58

#### EAGLEBANK ARENA = FAIRFAX, VA = NOV. 10, 2019 = ATTENDANCE: 1,282

The Virginia Tech women's basketball team raced past George Mason 77-58 Sunday afternoon at EagleBank Arena, moving to 2-0 on the young season.

The game was a homecoming of sorts for junior guard Aisha Sheppard the Alexandria native who had over 70 family members and friends in the stands. She played inspired basketball, scoring a career best 22 points.

Mason fell to 1-1 with the loss. The Patriots were led by Jacy Bolton who scored 15 points and added five rebounds.

Dara Mabrey got the Hokies going on the offensive end early, starting 3 of 4 from beyond the arc in the first half. Behind her and Sheppard, the Hokies knocked down nine triples in the game.

But the spark was Lydia Rivers, the grad transfer who registered her first double-double as a Hokie with 16 points and 15 rebounds. She was 6 of 9 from the field and converted all four of her opportunities from the free throw line. Perhaps her biggest impact however was on the glass, where she corralled 15, including six on the offensive end.

Mason threatened in the third quarter cutting the Hokies' advantage to single digits, but could get no closer than seven points.

Taja Cole scored in double figures with 11 points and dished out seven assists to go along with four rebounds. She played a game high 39 minutes.

#### GAME NOTES

-Tech, who opened the season with a 58% shooting effort against Saint Francis on Tuesday shot 50% from the floor Sunday afternoon.

-Four different Hokies were in double figures; Sheppard (22), Rivers (16), Mabrey (11) and Cole (11).

-The Hokies had the advantage on the glass 43-30.

-Both teams had an assist to turnover ratio of 1.0 (Virginia Tech 14-14 and George Mason 11-11).

#### Official Basketball Box Score -- Game Totals -- Final Statistics Virginia Tech vs George Mason 11/10/19 2:00 pm at

Virginia Tech 77 • 2-0,0-0 ACC

			Total	3-Ptr		Reb	oun	ds							
**	Plaver		EG-EGA	FG-FGA	FT-FTA	Off	Def :	Tot	PF	TP	A	то	Blk	Sti	Min
00	Trinity Baptiste	f	0-1	0-1	0-0	0	0	0	3	0	1	1	0	1	15
33	Elizabeth Kitley	c	3-7	0-0	2-2	2	6	8	4	8	0	4	0	0	25
02	Aisha Sheppard	q	8-19	4-9	2-2	õ	4	4	4	22	3	3		3	34
04	Dara Mabrev	g	4-11	3-9	0-0	0	5	5	3	11	1	1		1	39
05	Taja Cole	q	4-6	1-1	2-4	ő	4	4	3	11	7	1	ő	Ô	39
15	Makayla Ennis	,	0-0	0-0	0-0	0	0	0	0	0	0	0	0	Ō	1
21	Lvdia Rivers		6-9	0-0	4-4	6	9	15	1	16	2	4		1	32
22	Cayla King		1-1	1-1	0-0	Ő	Ő	0	0	3	õ	o		Ô	7
40	Alex Obouh Feque		2-2	0-0	2-2	Ő	3	3	2	6	0	0	1	ő	8
40	Team			00		2	2	4	~	Ŭ			-	Ŭ	
	Totals		28-56	9-21	12-14	10		43	20	77	14	14	2	6	200
													2		
1st	- FG %: 7-15 46.7% 2nd 3FG %: 3-6 50.0%	1: 7-15 2-4	46.7%	3rd: 7-13	53.8%	4th:	7-13		3.8%	Gam	e: 28		50.0%		Deadba
	FT %: 1-2 50.0%	4-4	100.0%	4-4	100.0%		3-4		5.0%		12	14	85.7%	к	2 2
60	orge Mason 58 • 0-1	1 0-0	Atlanti	~											
Ge	orge mason 58 • 0	1,0-0	Total	3-Ptr			oun								
				3-Ptr FG-FGA	I										
22	Player									TP			Blk		
15	Wilson, Devyn	f	0-0	0-0	0-0	0	2	2	2	0	0	0		0	9
33	Gatling,Camarie	f	1-3	0-0	0-0	1	0	1	4	2	2	1	0	0	19
11	Bolton, Jacy	g	5-13	3-10	2-2	1	4	5	0	15	1	0		0	36
14	Cardano-Hillary,Nico	g	3-14	0-2	0-1	2	3	5	4	6	2	4		2	21
44	Kaminski,Sarah	g	2-8	2-6	0-0	2	0	2	2	6	0	0		1	20
01	Doster, Jazmyn		1-2	0-0	0-2	3	2	5	1	2	0	0		0	7
02	Lawhorne,Tamia		3-8	0-2	2-5	1	1	2	2	8	0	1	2	0	28
04	Kaktaite,Livija		0-0	0-0	0-0	0	0	0	0	0	0	0		0	3
05	Grate, Alexsis		4-5	2-2	2-2	0	1	1	0	12	3	2		1	18
12	Korpinen, Marika		2-8	1-2	2-4	0	0	0	1	7	3	2		1	27
35	McCool,Allie		0-0	0-0	0-0	0	1	1	1	0	0	0	0	0	12
	Team					2	4	6				1			
	Totals		21-61	8-24	8-16	12	18	30	17	58	11	11	2	5	200
1.07	- FG %: 3-15 20.0% 2nd	: 7-17	41.2%	3rd: 3-14	21.4%	deb.	8-15		3.3%	Gam	e: 21	61	34 4%		Deadba
	3FG %: 0-4 0.0%	4-9	44.4%	1-4	25.0%	4.0.	3-7	4	2.9%	Gain	8-	24	33.3%		ebound
	FT %: 1-2 50.0%	3-6	50.0%	3-4	75.0%		1-4	2!	5.0%		8-	16	50.0%		3
	cials: Kristi Mosley,Kevin Di														
	hnical fouls: Virginia Tech-N	lone. G	ieorge Ma	son-None											
	ndance: 1282 9-20 Women's Basketball. I	Round-	0 Georg	e Macon v	e Virginia	Tech	Play	od :	at						
	5 20 Women's Dasketball. I	couliu.	o. Georg	c	-s • ginia	- cui	10 )	, cu e							
2013			2nd 3rd	i 4th	Total										
	ore by periods	1st	2na 3rc												
Sco	pre by periods ginia Tech	1st 18 7	20 20 21 10		77 58										

**GAME THREE** 



### CASSELL COLISEUM • BLACKSBURG, VA • NOV. 15, 2019 • ATTENDANCE: 1,422

The Virginia Tech women's program moved to 3-0 Friday evening with a 73-69 victory over in-state for Liberty.

Aisha Sheppard coming off a career best 22-point game last week at George Mason, continued her good form producing 20 points Friday to lead the team. The junior guard was 5 of 9 from the floor, but was clutch from the free throw line where she connected on 9 of 10 opportunities.

Tech's largest lead in the first half was just seven points as Liberty stayed within striking distance with timely buckets, especially from forward Keyene Green who scored 20 points before fouling out of the contest.

In the third quarter, a Cayla King 3-pointer capped an 8-0 Tech run to give the Hokies some breathing room in the form of an 11-point lead, and free throws from forward Trinity Baptiste extended the advantage to 14.

But Liberty wouldn't go away as the Flames strung together a 15-2 run to close the gap to just a single point at 3:28 in the fourth. From there, Sheppard and Dara Mabrey scored the Hokies' final 11 points to close the game and seal the victory.

Mabrey scored 19 in the game, including knocking down four 3-pointers and pulling down four rebounds. Taja Cole, the third member of the Hokies' starting backcourt added nine points, six assists and four boards.

Off the bench Lydia Rivers led the Hokies in rebounding with eight on the night.

Liberty fell to 1-3 with the result.

#### GAME NOTES

-The Hokies were 22 of 33 from the free throw line the most attempts of the young season. -Liberty was 15 of 18 from the charity stripe.

-The Flames outscored Tech in the paint 38-24

-Tech got out in the open floor scoring 15 fast break points to Liberty's four.

-The consecutive 20-points games for Sheppard was the first such two-game streak of her career.

vc	744						Lib	erty 19 Ca	ketbal at V ssell C 0 Wom	irgi olseu	nia m, B	Tec	h			0#	icials	· Dee H	antoer		Attend	ie: 12:00 A iration: 2:0 lance: 1,42 incel Stant:
ibert	ty - 69		Re	cord: 1-	3																	
				FG	3P	FT	Re	bou	nds	Fo	uls	ΤР	AS	то	ST	Blo	cks	+/-		Shooti	ng By Pe	riod
NO.	Name		Min	M-A	M-A	M-A	OR	DR	тот	PF	FD	IP	AS	10	51	BS	BA	+/-	1 <sup>st</sup>	FG%	6-16	37.5%
21	Keyen Green	F	22:00	9-13	0-0	2-2	4	3	7	5	3	20	1	1	0	3	1	14		3PT%	1-4	25.0%
34	Bridgette Rett			1-8	0-2	0-0	1	5	6	5	0	2	4	2	0	0	1	-10		FT%	2-2	100%
2	Ria Gulley	G		2-4	0-0	0-0	1	2	3	1	0	4	3	з	1	0	0	-6	2 <sup>nd</sup>	FG%	7-16	43.8%
12	Ashtyn Baker	G	35:45	4-8	0-2	1-2	1	0	1	4	4	9	2	2	1	0	0	3		3PT%	2-7	28.6%
23	Emily Lytle	G	32:38	4-13	2-6	9-10	0	2	2	2	7	19	2	2	2	0	0	-11		FT%	1-2	50%
20	Mya McMilliar	ı	22:27	2-3	0-0	1-2	3	7	10	5	5	5	0	1	1	1	0	1	3rd	FG%	4-13	30.8%
1	Kennedi Willia	ms	13:37	2-4	1-1	2-2	0	1	1	3	1	7	0	1	0	0	0	-13		3PT%	0-3	0.0%
14	Asia Todd		09:43	0-3	0-1	0-0	0	0	0	0	1	0	0	1	0	0	2	-4		FT%	4-6	66.7%
4	Nenna Lindstr	om	11:07	1-6	1-4	0-0	0	1	1	0	0	3	1	1	0	0	2	6	ath	FG%	8-17	47 1%
15	Audrey Clark		00:01	0-0	0-0	0-0	0	0	0	1	0	0	0	0	0	0	0	0		3PT%	1-2	50.0%
Fear	n						4	1	5			0		2						FT%	8-8	100%
	ls			25-62	4-16	15-18	14	22	36	26	21	69	13	16	5	4	6	-4	GM	FG%	25-62	40.3%
Fota							-					10000	T/	ohn	ical	Foul	le ··· N	ONE		3PT%	4-16	25.0%
fota														SCIIII							4-10	
fota																				FT%	15-18	83.3%
Fota																			L		15-18 Ball Rebo	83.3% ounds: 5.
	nia Tech - 73		Re	cord: 3-	0														L			
	nia Tech - 73		Re	cord: 3-	0 3P	FT	Re	ebou	inds	Fo	uls	-		70	07	Blo	ocks			Dead		ounds: 5,
'irgir	nia Tech - 73		Re Min		-	FT M-A			Inds TOT	Fo		тр	AS	то	ST	Blo	BA	+/-	1 <sup>st</sup>	Dead	Ball Rebo	ounds: 5, eriod
'irgir		e F	Min	FG	3P							TP 4	<b>AS</b>	<b>TO</b>	ST 1			+/-	1 <sup>st</sup>	Dead Shootin	Ball Rebo	ounds: 5, eriod 53.8%
irgir NO.	Name		Min 30:12	FG M-A	3P M-A	M-A	OR	DR	тот	PF	FD					BS	BA		1 <sup>st</sup>	Dead Shootin FG%	Ball Rebo ng By Pe 7-13	eriod 53.8% 20.0%
irgir NO.	Name Trinity Baptist	y C	Min 30:12 21:36	FG M-A 0-6	3P M-A 0-3	M-A 4-6	OR 0	DR 4	тот 4	PF 3	FD 5	4	1	1	1	BS 0	ва 0	0		Dead Shootin FG% 3PT%	Ball Rebo ng By Pe 7-13 1-5	eriod 53.8% 20.0% 100%
<sup>/irgir</sup> NO. 0 33	Name Trinity Baptist Elizabeth Kitle	y C	Min 30:12 21:36 19:53	FG M-A 0-6 4-8	3P M-A 0-3 0-0	M-A 4-6 2-3	0R 0 4	DR 4 0	тот 4 4	PF 3 3	FD 5 2	4	1	1 4	1 0	вs 0 1	ВА 0 2	0 -5		Dead Shootii FG% 3PT% FT%	Ball Rebo ng By Pe 7-13 1-5 2-2	eriod 53.8% 20.0% 100%
NO. 0 33 2	Name Trinity Baptist Elizabeth Kitle Aisha Sheppa	rd G	Min 30:12 21:36 19:53	FG M-A 0-6 4-8 5-9	3P M-A 0-3 0-0 1-4	M-A 4-6 2-3 9-10	0R 0 4 2	DR 4 0 2	тот 4 4 4	PF 3 3 4	FD 5 2 6	4 10 20	1 1 0	1 4 2	1 0 1	BS 0 1 0	BA 0 2 0	0 -5 0		Dead Shootin FG% 3PT% FT% FG%	Ball Rebo ng By Pe 7-13 1-5 2-2 6-11	eriod 53.8% 20.0% 100% 54.5%
1 irgir NO. 0 33 2 4	Name Trinity Baptist Elizabeth Kitle Aisha Sheppa Dara Mabrey Taja Cole	rd G	Min 30:12 21:36 19:53 37:00	FG M-A 0-6 4-8 5-9 5-11	3P M-A 0-3 0-0 1-4 4-9	M-A 4-6 2-3 9-10 5-6	0R 0 4 2 0	DR 4 0 2 4	тот 4 4 4 4	PF 3 3 4 2	FD 5 2 6 4	4 10 20 19	1 1 0 1	1 4 2 3	1 0 1 2	BS 0 1 0 1	BA 0 2 0 0	0 -5 0 12	2 <sup>nd</sup>	Dead Shootii FG% 3PT% FG% 3PT%	Ball Rebo 7-13 1-5 2-2 6-11 3-6	eriod 53.8% 20.0% 100% 54.5% 50.0% 80%
NO. 0 33 2 4 5	Name Trinity Baptist Elizabeth Kitle Aisha Sheppa Dara Mabrey Taja Cole	y C rd G G G	Min 30:12 21:36 19:53 37:00 40:00	FG M-A 0-6 4-8 5-9 5-11 4-5	3P M-A 0-3 0-0 1-4 4-9 0-0	M-A 4-6 2-3 9-10 5-6 1-3	0R 0 4 2 0 0	DR 4 0 2 4 4	тот 4 4 4 4 4 4	PF 3 3 4 2 2	FD 5 2 6 4 4	4 10 20 19 9	1 1 0 1 6	1 4 2 3 1	1 0 1 2 0	BS 0 1 0 1 0	BA 0 2 0 0 1	0 -5 0 12 4	2 <sup>nd</sup>	Dead Shootii FG% 3PT% FG% 3PT% FG% FG%	Ball Rebo 7-13 1-5 2-2 6-11 3-6 4-5 5-13	eriod 53.8% 20.0% 100% 54.5% 50.0% 80% 38.5%
1 1 1 1 1 1 1 1 1 1 1 1 1 1 1 1 1 1 1	Name Trinity Baptist Elizabeth Kitle Aisha Sheppa Dara Mabrey Taja Cole Lydia Rivers	y C rd G G G	Min 30:12 21:36 19:53 37:00 40:00 29:26	FG M-A 0-6 4-8 5-9 5-11 4-5 1-6	3P M-A 0-3 0-0 1-4 4-9 0-0 0-1	M-A 4-6 2-3 9-10 5-6 1-3 1-5	0R 0 4 2 0 0 4	DR 4 0 2 4 4 4 4	тот 4 4 4 4 4 4 8	PF 3 3 4 2 2 4	FD 5 2 6 4 4 4 4	4 10 20 19 9 3	1 1 0 1 6 1	1 4 2 3 1 2	1 0 1 2 0 0	BS 0 1 0 1 0 3	BA 0 2 0 0 1 1	0 -5 0 12 4 6	2 <sup>nd</sup>	Dead FG% 3PT% FT% FG% 3PT% FT%	Ball Rebo 7-13 1-5 2-2 6-11 3-6 4-5	eriod 53.8% 20.0% 100% 54.5% 50.0% 80% 38.5% 40.0%
1 1 1 1 1 1 1 1 1 1 1 1 1 1 1 1 1 1 1	Name Trinity Baptiste Elizabeth Kitle Aisha Sheppa Dara Mabrey Taja Cole Lydia Rivers Alex Obouh F Cayla King	y C rd G G G	Min 30:12 21:36 19:53 37:00 40:00 29:26 02:13	FG MA 0-6 4-8 5-9 5-11 4-5 1-6 1-1	3P M-A 0-3 0-0 1-4 4-9 0-0 0-1 0-0	M-A 4-6 2-3 9-10 5-6 1-3 1-5 0-0	0R 0 4 2 0 0 4 0 4 0	DR 4 0 2 4 4 4 4 0	TOT 4 4 4 4 4 4 8 0	PF 3 4 2 2 4 3	FD 5 2 6 4 4 4 4 0	4 10 20 19 9 3 2	1 1 0 1 6 1 0	1 4 2 3 1 2 1	1 0 1 2 0 0 0	BS 0 1 0 1 0 3 0	BA 0 2 0 0 1 1 1 0	0 -5 0 12 4 6 4	2 <sup>nd</sup> 3 <sup>rd</sup>	Dead FG% 3PT% FG% 3PT% FG% 3PT% FG% 3PT% FT%	Ball Rebo 7-13 1-5 2-2 6-11 3-6 4-5 5-13 2-5 8-13	eriod 53.8% 20.0% 100% 54.5% 50.0% 38.5% 40.0% 61.5%
1 irgir NO. 0 33 2 4 5 21 40 22 1 ear	Name Trinity Baptist Elizabeth Kitle Aisha Sheppa Dara Mabrey Taja Cole Lydia Rivers Alex Obouh F Cayla King m	y C rd G G G	Min 30:12 21:36 19:53 37:00 40:00 29:26 02:13	FG M-A 0-6 4-8 5-9 5-11 4-5 1-6 1-1 2-3	3P M-A 0-3 0-0 1-4 4-9 0-0 0-1 0-0 2-3	M-A 4-6 2-3 9-10 5-6 1-3 1-5 0-0 0-0 0-0	0R 0 4 2 0 0 4 0 4 0 0 1	DR 4 2 4 4 4 4 0 1	TOT 4 4 4 4 4 4 8 0 1 2	PF 3 4 2 4 2 4 3 0	FD 5 2 6 4 4 4 0 1	4 10 20 19 9 3 2 6 0	1 1 0 1 6 1 0 1	1 4 2 3 1 2 1 1 1 0	1 0 1 2 0 0 0 2	BS 0 1 0 1 0 3 0 1	BA 0 2 0 1 1 0 0	0 -5 0 12 4 6 4 -1	2 <sup>nd</sup> 3 <sup>rd</sup>	Dead FG% 3PT% FG% 3PT% FG% 3PT% FG% 3PT% FG%	Ball Rebo 7-13 1-5 2-2 6-11 3-6 4-5 5-13 2-5 8-13 4-12	eriod 53.8% 20.0% 100% 54.5% 50.0% 80% 38.5% 40.0% 61.5% 33.3%
1 irgir NO. 0 33 2 4 5 21 40 22 1 ear	Name Trinity Baptist Elizabeth Kitle Aisha Sheppa Dara Mabrey Taja Cole Lydia Rivers Alex Obouh F Cayla King m	y C rd G G G	Min 30:12 21:36 19:53 37:00 40:00 29:26 02:13	FG MA 0-6 4-8 5-9 5-11 4-5 1-6 1-1	3P M-A 0-3 0-0 1-4 4-9 0-0 0-1 0-0	M-A 4-6 2-3 9-10 5-6 1-3 1-5 0-0	0R 0 4 2 0 0 4 0 4 0 0 0	DR 4 2 4 4 4 0 1	TOT 4 4 4 4 4 4 8 0 1	PF 3 4 2 2 4 3	FD 5 2 6 4 4 4 0 1	4 10 20 19 9 3 2 6	1 1 0 1 6 1 0 1 1 1 1 1	1 4 2 3 1 2 1 1 2 1 1 0 15	1 0 1 2 0 0 0 2 6	BS 0 1 0 1 0 3 0 1 1	BA 0 2 0 0 1 1 1 0 0 0	0 -5 0 12 4 6 4 -1	2 <sup>nd</sup> 3 <sup>rd</sup>	Dead FG% 3PT% FG% 3PT% FG% 3PT% FG% 3PT% FG% 3PT%	Ball Rebo 7-13 1-5 2-2 6-11 3-6 4-5 5-13 2-5 8-13 4-12 1-4	eriod 53.8% 20.0% 100% 54.5% 50.0% 80% 38.5% 40.0% 61.5% 33.3% 25.0%
1 irgir NO. 0 33 2 4 5 21 40 22 1 ear	Name Trinity Baptist Elizabeth Kitle Aisha Sheppa Dara Mabrey Taja Cole Lydia Rivers Alex Obouh F Cayla King m	y C rd G G G	Min 30:12 21:36 19:53 37:00 40:00 29:26 02:13	FG M-A 0-6 4-8 5-9 5-11 4-5 1-6 1-1 2-3	3P M-A 0-3 0-0 1-4 4-9 0-0 0-1 0-0 2-3	M-A 4-6 2-3 9-10 5-6 1-3 1-5 0-0 0-0 0-0	0R 0 4 2 0 0 4 0 4 0 0 1	DR 4 2 4 4 4 4 0 1	TOT 4 4 4 4 4 4 8 0 1 2	PF 3 4 2 4 2 4 3 0	FD 5 2 6 4 4 4 0 1	4 10 20 19 9 3 2 6 0	1 1 0 1 6 1 0 1 1 1 1 1	1 4 2 3 1 2 1 1 2 1 1 0 15	1 0 1 2 0 0 0 2 6	BS 0 1 0 1 0 3 0 1 1	BA 0 2 0 0 1 1 1 0 0 0	0 -5 0 12 4 6 4 -1	2 <sup>nd</sup> 3 <sup>rd</sup> 4 <sup>th</sup>	Dead FG% 3PT% FT% FG% 3PT% FG% 3PT% FG% 3PT% FG% 3PT% FT%	Ball Rebo 7-13 1-5 2-2 6-11 3-6 4-5 5-13 2-5 8-13 4-12 1-4 8-13	eriod 53.8% 20.0% 100% 54.5% 50.0% 80% 38.5% 40.0% 61.5% 33.3% 25.0% 61.5%
1 irgir NO. 0 33 2 4 5 21 40 22 1 ear	Name Trinity Baptist Elizabeth Kitle Aisha Sheppa Dara Mabrey Taja Cole Lydia Rivers Alex Obouh F Cayla King m	y C rd G G G	Min 30:12 21:36 19:53 37:00 40:00 29:26 02:13	FG M-A 0-6 4-8 5-9 5-11 4-5 1-6 1-1 2-3	3P M-A 0-3 0-0 1-4 4-9 0-0 0-1 0-0 2-3	M-A 4-6 2-3 9-10 5-6 1-3 1-5 0-0 0-0 0-0	0R 0 4 2 0 0 4 0 4 0 0 1	DR 4 2 4 4 4 4 0 1	TOT 4 4 4 4 4 4 8 0 1 2	PF 3 4 2 4 2 4 3 0	FD 5 2 6 4 4 4 0 1	4 10 20 19 9 3 2 6 0	1 1 0 1 6 1 0 1 1 1 1 1	1 4 2 3 1 2 1 1 2 1 1 0 15	1 0 1 2 0 0 0 2 6	BS 0 1 0 1 0 3 0 1 1	BA 0 2 0 0 1 1 1 0 0 0	0 -5 0 12 4 6 4 -1	2 <sup>nd</sup> 3 <sup>rd</sup> 4 <sup>th</sup>	Dead FG% 3PT% FG% 3PT% FG% 3PT% FG% 3PT% FG% 3PT% FG% 3PT% FG%	Ball Rebo 7-13 1-5 2-2 6-11 3-6 4-5 5-13 2-5 8-13 4-12 1-4 8-13 22-49	eriod 53.8% 20.0% 100% 54.5% 50.0% 80% 38.5% 40.0% 61.5% 33.3% 25.0% 61.5% 44.9%
1 irgir NO. 0 33 2 4 5 21 40 22 1 ear	Name Trinity Baptist Elizabeth Kitle Aisha Sheppa Dara Mabrey Taja Cole Lydia Rivers Alex Obouh F Cayla King m	y C rd G G G	Min 30:12 21:36 19:53 37:00 40:00 29:26 02:13	FG M-A 0-6 4-8 5-9 5-11 4-5 1-6 1-1 2-3	3P M-A 0-3 0-0 1-4 4-9 0-0 0-1 0-0 2-3	M-A 4-6 2-3 9-10 5-6 1-3 1-5 0-0 0-0 0-0	0R 0 4 2 0 0 4 0 4 0 0 1	DR 4 2 4 4 4 4 0 1	TOT 4 4 4 4 4 4 8 0 1 2	PF 3 4 2 4 2 4 3 0	FD 5 2 6 4 4 4 0 1	4 10 20 19 9 3 2 6 0	1 1 0 1 6 1 0 1 1 1 1 1	1 4 2 3 1 2 1 1 2 1 1 0 15	1 0 1 2 0 0 0 2 6	BS 0 1 0 1 0 3 0 1 1	BA 0 2 0 1 1 1 0 0 2 4	0 -5 0 12 4 6 4 -1	2 <sup>nd</sup> 3 <sup>rd</sup> 4 <sup>th</sup>	Dead FG% 3PT% FG% 3PT% FG% 3PT% FG% 3PT% FG% 3PT%	Ball Rebo 7-13 1-5 2-2 6-11 3-6 4-5 5-13 2-5 8-13 4-12 1-4 8-13 22-49 7-20	eriod 53.8% 20.0% 100% 54.5% 50.0% 80% 38.5% 40.0% 61.5% 25.0% 61.5% 35.0%
1 irgir NO. 0 33 2 4 5 21 40 22 1 ear	Name Trinity Baptist Elizabeth Kitle Aisha Sheppa Dara Mabrey Taja Cole Lydia Rivers Alex Obouh F Cayla King m	y C rd G G G	Min 30:12 21:36 19:53 37:00 40:00 29:26 02:13	FG M-A 0-6 4-8 5-9 5-11 4-5 1-6 1-1 2-3	3P M-A 0-3 0-0 1-4 4-9 0-0 0-1 0-0 2-3	M-A 4-6 2-3 9-10 5-6 1-3 1-5 0-0 0-0 0-0	0R 0 4 2 0 0 4 0 4 0 0 1	DR 4 2 4 4 4 4 0 1	TOT 4 4 4 4 4 4 8 0 1 2	PF 3 4 2 4 2 4 3 0	FD 5 2 6 4 4 4 0 1	4 10 20 19 9 3 2 6 0	1 1 0 1 6 1 0 1 1 1 1 1	1 4 2 3 1 2 1 1 2 1 1 0 15	1 0 1 2 0 0 0 2 6	BS 0 1 0 1 0 3 0 1 1	BA 0 2 0 1 1 1 0 0 2 4	0 -5 0 12 4 6 4 -1	2 <sup>nd</sup> 3 <sup>rd</sup> 4 <sup>th</sup>	Dead FG% 3PT% FG% 3PT% FG% 3PT% FG% 3PT% FG% 3PT% FG% 3PT% FG% 3PT% FG%	Ball Rebo 7-13 1-5 2-2 6-11 3-6 4-5 5-13 2-5 8-13 4-12 1-4 8-13 22-49 7-20 22-33	eriod 53.8% 20.0% 100% 54.5% 50.0% 80% 38.5% 40.0% 61.5% 25.0% 61.5% 35.0% 66.7%
1 irgir NO. 0 33 2 4 5 21 40 22 1 ear	Name Trinity Baptist Elizabeth Kitle Aisha Sheppa Dara Mabrey Taja Cole Lydia Rivers Alex Obouh F Cayla King m	y C rd G egue	Min 30:12 21:36 19:53 37:00 40:00 29:26 02:13 19:40	FG M-A 0-6 4-8 5-9 5-11 4-5 1-6 1-1 2-3 22-49	3P M-A 0-3 0-0 1-4 4-9 0-0 0-1 0-0 2-3	M-A 4-6 2-3 9-10 5-6 1-3 1-5 0-0 0-0 0-0	0R 0 4 2 0 0 4 0 4 0 0 1	DR 4 2 4 4 4 4 0 1	TOT 4 4 4 4 4 4 8 0 1 2	PF 3 4 2 4 2 4 3 0	FD 5 2 6 4 4 4 0 1	4 10 20 19 9 3 2 6 0	1 1 0 1 6 1 0 1 1 1 1 1	1 4 2 3 1 2 1 1 2 1 1 0 15	1 0 1 2 0 0 0 2 6	BS 0 1 0 1 0 3 0 1 1	BA 0 2 0 1 1 1 0 0 2 4	0 -5 0 12 4 6 4 -1	2 <sup>nd</sup> 3 <sup>rd</sup> 4 <sup>th</sup>	Dead FG% 3PT% FG% 3PT% FG% 3PT% FG% 3PT% FG% 3PT% FG% 3PT% FG% 3PT% FG%	Ball Rebo 7-13 1-5 2-2 6-11 3-6 4-5 5-13 2-5 8-13 4-12 1-4 8-13 22-49 7-20	eriod 53.8% 20.0% 100% 54.5% 50.0% 80% 38.5% 40.0% 61.5% 25.0% 61.5% 35.0% 66.7%
(irgir NO. 33 2 4 5 21 40 22 7 Tear Tota	Name Trinity Baptist Elizabeth Kitle Aisha Sheppa Dara Mabrey Taja Cole Lyda Rivers Alex Obouh F Cayla King m Is	y C rd G egue Flames	Min 30:12 21:36 19:53 37:00 40:00 29:26 02:13 19:40 Hokie	FG M-A 0-6 4-8 5-9 5-11 4-5 1-6 1-1 2-3 22-49	3P M-A 0-3 0-0 1-4 4-9 0-0 0-1 0-0 2-3	M-A 4-6 2-3 9-10 5-6 1-3 1-5 0-0 0-0 22-33	0R 0 4 2 0 4 0 4 0 0 1 11	DR 4 0 2 4 4 4 4 4 0 1 1 1 20	TOT 4 4 4 4 4 4 8 0 1 2	PF 3 3 4 2 2 4 3 0 21	FD 5 2 6 4 4 4 0 1 26	4 10 20 19 9 3 2 6 0 73	1 1 0 1 6 1 0 1 1 1 1 1	1 4 2 3 1 2 1 1 1 0 15	1 0 1 2 0 0 0 2 6	BS 0 1 0 1 0 3 0 1 6 Fou	BA 0 2 0 0 1 1 0 0 4 4	0 -5 0 12 4 6 4 -1 0NE	2 <sup>nd</sup> 3 <sup>rd</sup> 4 <sup>th</sup>	Dead FG% 3PT% FG% 3PT% FG% 3PT% FG% 3PT% FG% 3PT% FG% 3PT% FG% 3PT% FG%	Ball Rebo 7-13 1-5 2-2 6-11 3-6 4-5 5-13 2-5 8-13 4-12 1-4 8-13 22-49 7-20 22-33	eriod 53.8% 20.0% 100% 54.5% 50.0% 80% 38.5% 40.0% 61.5% 25.0% 61.5% 35.0% 66.7%
1 Ingir NO. 0 33 2 4 5 21 40 22 Tear Tota	Name Trinity Baptist Elizabeth Kitle Aisha Sheppa Dara Mabrey Taja Cole Lydia Rivers Alex Obouh F Cayla King m	y C rd G egue Flames	Min 30:12 21:36 19:53 37:00 40:00 29:26 02:13 19:40	FG MA 0-6 4-8 5-9 5-11 4-5 1-6 1-1 2-3 22-49	3P M-A 0-3 0-0 1-4 4-9 0-0 0-1 0-0 2-3 7-20	M-A 4-6 2-3 9-10 5-6 1-3 1-5 0-0 0-0 22-33	0R 0 4 2 0 4 0 4 0 0 1 11	DR 4 0 2 4 4 4 4 4 0 1 1 1 20	TOT 4 4 4 4 4 4 4 4 4 4 4 1 2 31 1 1 2 31	PF 3 3 4 2 2 4 3 0 21	FD 5 2 6 4 4 4 0 1 26	4 10 20 19 9 3 2 6 0 73	1 1 0 1 6 1 0 1 1 1 1 1 1 1 1 Te	1 4 2 3 1 2 1 1 1 0 15	1 0 1 2 0 0 2 6 ical	BS 0 1 0 1 0 1 0 1 0 1 0 1 0 1 0 1 0 5 0 0 1	BA 0 2 0 0 1 1 0 0 4 4 is::N	0 -5 0 12 4 6 4 -1 4 0NE	2 <sup>nd</sup> 3 <sup>rd</sup> 4 <sup>th</sup>	Dead FG% 3PT% FG% 3PT% FG% 3PT% FG% 3PT% FG% 3PT% FG% 3PT% FG% 3PT% FG%	Ball Rebo 7-13 1-5 2-2 6-11 3-6 4-5 5-13 2-5 8-13 4-12 1-4 8-13 22-49 7-20 22-33	eriod 53.8% 20.0% 100% 54.5% 50.0% 80% 38.5% 40.0% 61.5% 25.0% 61.5% 35.0% 66.7%
Virgir NO. 0 33 2 4 5 21 40 22 Tear Tota Bigg	Name Trinity Baptist Elizabeth Kitle Aisha Sheppa Dara Mabrey Taja Cole Lyda Rivers Alex Obouh F Cayla King m Is	y C rd G G egue Flames 5 (1 <sup>st</sup> 8:33) 1	Min 30:12 21:36 19:53 37:00 40:00 29:26 02:13 19:40 Hokie	FG MA 0-6 4-8 5-9 5-11 4-5 1-6 1-1 2-3 22-49 22-49	3P M-A 0-3 0-0 1-4 4-9 0-0 0-1 0-0 0-1 0-0 2-3 7-20 7-20	M-A 4-6 2-3 9-10 5-6 1-3 1-5 0-0 0-0 22-33	0R 0 4 2 0 4 0 4 0 0 1 11	DR 4 0 2 4 4 4 4 0 1 1 20	TOT 4 4 4 4 4 4 4 4 4 4 4 8 0 1 2 31 Mes H	PF 3 3 4 2 2 4 3 0 21	FD 5 2 6 4 4 4 0 1 26	4 10 20 19 9 3 2 6 0 73 73	1 1 1 0 1 6 1 0 1 1 1 1 1 1 1 7 6	1 4 2 3 1 2 1 1 2 1 1 5 echr	1 0 1 2 0 0 0 2 6 ical	BS 0 1 0 1 0 1 0 3 0 1 1 6 Foul	BA 0 2 0 0 1 1 0 0 4 4 s::N	0 -5 0 12 4 6 4 -1 -1 4 0 NE	2 <sup>nd</sup> 3 <sup>rd</sup> 4 <sup>th</sup>	Dead FG% 3PT% FG% 3PT% FG% 3PT% FG% 3PT% FG% 3PT% FG% 3PT% FG% 3PT% FG%	Ball Rebo 7-13 1-5 2-2 6-11 3-6 4-5 5-13 2-5 8-13 4-12 1-4 8-13 22-49 7-20 22-33	eriod 53.8% 20.0% 100% 54.5% 50.0% 80% 38.5% 40.0% 61.5% 25.0% 61.5% 35.0% 66.7%
rirgir NO. 0 33 2 4 5 21 40 22 Tear Tota Bigg Best	Name Trinity Baptist Elizabeth Kitle Aisha Sheppa Dara Mabrey Taja Cole Lyďa Rivers Alex Obouh F Cayla King n Is	y C rd G G egue Flames 5 (1 <sup>st</sup> 8:33) 1	Min 30:12 21:36 19:53 37:00 40:00 29:26 02:13 19:40 Hokie 4 (3 <sup>rd</sup> 0	FG MA 0-6 4-8 5-9 5-11 4-5 1-6 1-1 2-3 22-49 22-49 5 5 1-7 7 7 7 7 7 7 7 7 7 7 7 7 7 7 7 7 7 7	3P M-A 0-3 0-0 1-4 4-9 0-0 0-1 0-0 2-3 7-20 7-20 7-20	M-A 4-6 2-3 9-10 5-6 1-3 1-5 0-0 0-0 22-33	0R 0 4 2 0 4 0 0 4 0 1 1 11	DR 4 0 2 4 4 4 0 1 1 20 Flam 17	TOT 4 4 4 4 4 4 4 4 4 4 4 8 0 1 2 31 1 1 2 31	PF 3 3 4 2 2 4 3 0 21	FD 5 2 6 4 4 4 0 1 26	4 10 20 19 9 3 2 6 0 73 73	1 1 1 0 1 6 1 0 1 1 1 1 1 1 1 7 6	1 4 2 3 1 2 1 1 1 0 15	1 0 1 2 0 0 2 6 ical	BS 0 1 0 1 0 1 0 3 0 1 1 6 Foul	BA 0 2 0 0 1 1 0 0 4 4 is::N	0 -5 0 12 4 6 4 -1 4 0NE	2 <sup>nd</sup> 3 <sup>rd</sup> 4 <sup>th</sup>	Dead FG% 3PT% FG% 3PT% FG% 3PT% FG% 3PT% FG% 3PT% FG% 3PT% FG% 3PT% FG%	Ball Rebo 7-13 1-5 2-2 6-11 3-6 4-5 5-13 2-5 8-13 4-12 1-4 8-13 22-49 7-20 22-33	eriod 53.8% 20.0% 100% 54.5% 50.0% 80% 38.5% 40.0% 61.5% 25.0% 61.5% 35.0% 66.7%
NO. 0 33 2 4 5 21 40 22 Tear Tota Bigg Best Lead	Name Trinity Baptist Elizabeth Kille Aisha Sheppa Dara Mabrey Taja Cole Lyda Rivers Alex Obouh F Cayla King n Is Sectoring Run	y C rd G G egue 5 (1 <sup>st</sup> 8.33) 1 10(4 <sup>th</sup> 4.33) 8	Min 30:12 21:36 19:53 37:00 40:00 29:26 02:13 19:40 Hokie 4 (3 <sup>rd</sup> 0	FG MA 0-6 4-8 5-9 5-11 4-5 1-6 1-1 2-3 22-49 22-49 5 5 1-7 T 5 5 5 5 5 5 5 5 5 5 5 5 5 5 5 5 5 5	3P M-A 0-3 0-0 1-4 4-9 0-0 0-1 0-0 2-3 7-20 7-20 7-20	MA 4-6 2-3 9-10 5-6 1-3 1-5 0-0 0-0 22-33 from vers	0R 0 4 2 0 4 0 0 4 0 1 1 11	DR 4 0 2 4 4 4 4 0 1 1 20 Flam 17 38	TOT 4 4 4 4 4 4 4 4 4 4 4 8 0 1 2 31 1 1 2 31	PF 3 3 4 2 2 4 3 0 21 21 0 kie 21 24	FD 5 2 6 4 4 4 0 1 26	4 10 20 19 9 3 2 6 0 73 73 <b>Pe</b>	1 1 1 0 1 6 1 0 1 1 1 1 1 1 1 1 1 Te eriod	1 4 2 3 1 2 1 1 2 1 1 5 echr	1 0 1 2 0 0 0 2 6 ical	BS 0 1 0 1 0 1 0 1 0 1 0 1 1 0 1 1 0 5 0 1 1 0 5 7 0 1 1 0 1 0 1 0 1 0 1 0 1 0 1 0 1 0 1	BA 0 2 0 0 1 1 0 0 4 4 s::N	0 -5 0 12 4 6 4 -1 -1 4 0 NE	2 <sup>nd</sup> 3 <sup>rd</sup> 4 <sup>th</sup>	Dead FG% 3PT% FG% 3PT% FG% 3PT% FG% 3PT% FG% 3PT% FG% 3PT% FG% 3PT% FG%	Ball Rebo 7-13 1-5 2-2 6-11 3-6 4-5 5-13 2-5 8-13 4-12 1-4 8-13 22-49 7-20 22-33	eriod 53.8% 20.0% 100% 54.5% 50.0% 80% 38.5% 40.0% 61.5% 25.0% 61.5% 35.0% 66.7%

**GAME FOUR** 

43



# CASSELL COLISEUM • BLACKSBURG, VA • NOV. 19, 2019 • ATTENDANCE: 1,110

THE SHORE

Balanced scoring from all positions and an unselfish effort with 22 assists helped the Virginia Tech women's basketball team to an 86-43 victory over Maryland Eastern Shore Tuesday night on Carilion Clinic Court at Cassell Coliseum.

The win moves Tech to 4-0, the fourth consecutive season that the Hokies have reached that mark. The Hawks move to 1-4 with the loss.

The Hokies used a 9-0 spurt in the first quarter to seize control of the game early and would extend the lead early in the second quarter where they scored the first nine points.

Maryland Eastern Shore was led by 13 points from Makayla Adams, but struggled to find a rhythm on the offensive end, shooting just 25% for the night. The Hawks also turned the ball over 16 times.

Trinity Baptiste broke out of what might be described as a slump with no field goals over the course of the last two games, scoring a season best 20 points and adding eight rebounds. She was 7 of 10 from the field and also capitalized on the free throw line making all six attempts.

Four other Tech players reached double figures, representing a balanced offensive effort where the Hokies shot 46% from the field.

Aisha Sheppard continued her excellent start to the season, scoring 18 points, on another efficient night, 7 of 10 from the field. Like Baptiste, she was 6 of 6 from the free throw line as well and grabbed seven rebounds a new career best.

Elizabeth Kitley flirted with a double-double, scoring 10 points and securing nine boards while Alex Obouh Fegue contributed 12 points off of the bench in 16 minutes and had seven rebounds of her own.

In the backcourt, Dara Mabrey added 10 points and five assists and point guard Taja Cole, the ACC leader in helpers got everyone involved, dishing out eight assists on the night.

#### GAME NOTES

-The Hokies advanced to 4-0 for the fourth consecutive season and 11th time overall. Five players recorded double digit scoring nights for the second time this season; (Baptiste 20, Sheppard 18, Obouh Fegue 12, Mabrey 10, Kitley 10).

-Off the bench, freshmen Cayla King added eight points and four rebounds and Makayla Ennis chipped in with four points and five boards.

-Tech owned the glass 52-27.

-The Hokies were 14 of 15 from the free throw line, their best percentage of the season.

NC	AA				Ma	ırylan	d-Ea	Baskett stern 9 Cassel 19-20 We	Sho	re a	t Virg Blacksb	jinia	a Te	ch						Game Du	e: 11:30 P tration: 1: lance: 1,1
Aanda	and-Eastern Shore -	- 43	Re	cord: 1	.4										0	fficials	a: Bryan	Burnette, A	shley	Gilpin, Ra	y Bullock .
		- 40		FG	3P	FT		ounds		uls	TP	AS	то	ST		ocks	+/-	Sh	ootir	ng By Pe	eriod
	Name		Min	M-A	M-A	M-A		DR TOT				-	-		BS	BA		1 <sup>st</sup> FG		3-13	23.1%
	Chioma Nkpuechi			0-1	0-0	0-0		12	3	0	0	0	1	1	0	1	-16	3P		2-6	33.3%
	Ksenia Popovich	F	20:41	1-1	0-0	0-0		0 1	3	1	2	0	1	1	0	0	-21	FT		2-2	100%
	Brooklyn Bailey	G	28:09 23:17	4-12	1-5	0-0		22	1	1	9 2	5 0	0	1	0	2	-28 -23	2 <sup>nd</sup> FG		4-17	23.5%
	Adrienne Jones	G	23:17	1-10	0-7	0-0		23	1	4	2	2	2	2	0	3	-23	3P FT	T%	1-9 3-3	11.1%
	Porsha Syndor Makayla Adams	G	23:56	5-10	3-6	5-8 0-0		1 1	3	4	13	2	2	0	2	0	-24				100%
	Amanda Carnev		22:38	2-7	2-6	3-3		23	0	1	9	1	3	0	2	0	-29	3rd FG		5-14	35.7%
	Rose Smith		13:05	0-1	0-0	0-0		23	3	0	0	0	2	0	0	1	-20	3P FT	T%	3-6	50.0%
	Davona Godwin		06.16	0-1	0-1	0-0		0 1	1	0	0	0	0	1	0	0	-8			1-2	50%
	Angelique Taylor		08:31	0-1	0-0	0-0		0 1	1	0	0	0	2	0	0	0	-0	4 <sup>th</sup> FG		2-12	16.7%
	Jamava Blanks		12:48	0-1	0-0	0-0		2 2	0	0	0	0	2	0	0	0	-19		Т%	0-6	0.0%
	Kenetria Redfern		04:25	0-2	0-1	1-2		1 1	0	1	1	0	0	0	0	0	-13	FT		3-6	50%
Tean			04.23	0.5	0.1	1-2		3 6	0	-	0	0	0	0	U	0	1.1	GM FG		14-56	25.0%
Tota				14-56	6-27	9-13		7 27	19	9	43	8	16	6	2	7	-43		T%	6-27	22.2%
lota	IS			14-50	0-27	9-13	10	1 21	19	9	43				-			FT		9-13 Ball Rebr	69.2%
			_									10	echi	nical	For	IIS::N	IONE		lead I	Ball Rebo	ounds: 3,
/irgin	ia Tech - 86		не	cord: 4	-0 3P	FT		bound	. In	ouls			1	1		ocks		01		ng By Pe	and an all
NO	Name		Min	PG M-A	3P M-A	FI M-A	OR					AS	тс	ST	BI			st FG		6-15	40.0%
	Trinity Baptiste	F		M+A 7-10	0-3	M-A 6-6	3	5 8			20	2	1	0	0	_	31	1** FG 3P		2-6	33.3%
	Elizabeth Kitley	c	23:52	5-8	0-0	0-0	3	6 9			10	0	2	0	4		32	FT		4-4	100%
	Aisha Sheppard	G	27.17	6-11	4-8	2-2	1								0	-	30	and FG			
																					60.09/
			29.31		2.8			6 7			18	2	4	0				2 20		9-15	
4	Dara Mabrey	G	29:31 26:11	3-9	2-8	2-2	0	1 1	1	1	10	5	1	1	2	0	31		Т%	2-6	33.3%
4 5	Dara Mabrey Taja Cole	G	29:31 26:11 17:09		0-0	2-2		1 1	1	1	10 0		1 4	1		0	31 33	FT	T% %	2-6 4-4	33.3% 100%
4 5 21	Dara Mabrey Taja Cole Lydia Rivers	G	26:11	3-9 0-1		2-2 0-0	0 0 4	1 1 4 4	1 1	1 3 1	10 0 4	5 8	1	1	2	0	31 33 12	FT 3 <sup>rd</sup> FG	T% %	2-6 4-4 11-20	33.3% 100% 55.0%
4 5 21 22	Dara Mabrey Taja Cole	G	26:11 17:09	3-9 0-1 1-8	0-0 0-1	2-2 0-0 2-2	0	1 1 4 4 2 6	1	1 3 1 0	10 0	5 8 4	1 4 0	1 0 0	2 0 1	0 0 1 0	31 33	3 <sup>rd</sup> FG 3P	T% % % T%	2-6 4-4	33.3% 100% 55.0% 37.5%
4 5 21 22 40	Dara Mabrey Taja Cole Lydia Rivers Cayla King	G	26:11 17:09 23:41	3-9 0-1 1-8 3-11	0-0 0-1 2-9	2-2 0-0 2-2 0-0	0 0 4 3	1 1 4 4 2 6 1 4	1 1 3	1 3 1 0 2	10 0 4 8	5 8 4 0	1 4 0 0	1 0 0	2 0 1 0	0 0 1 0 0 0 0	31 33 12 20	3 <sup>rd</sup> FG 3P FT	T% % 1% T% %	2-6 4-4 11-20 3-8 4-4	33.3% 100% 55.0% 37.5% 100%
4 5 21 22 40	Dara Mabrey Taja Cole Lydia Rivers Cayla King Alex Obouh Fegue Makayla Ennis	G	26:11 17:09 23:41 16:08	3-9 0-1 1-8 3-11 5-8	0-0 0-1 2-9 0-0	2-2 0-0 2-2 0-0 2-3	0 0 4 3 3	1 1 4 4 2 6 1 4 4 7	1 1 0 3 1 1	1 3 1 0 2	10 0 4 8 12	5 8 4 0	1 4 0 0	1 0 1 1	2 0 1 0 0	0 0 1 0 0 0 0	31 33 12 20 11	FT 3 <sup>rd</sup> FG 3P FT 4 <sup>th</sup> FG	T% % 1% T% %	2-6 4-4 11-20 3-8 4-4 6-20	37.5% 100% 30.0%
4 5 21 22 40 15 Tean	Dara Mabrey Taja Cole Lydia Rivers Cayla King Alex Obouh Fegur Makayla Ennis n	G	26:11 17:09 23:41 16:08	3-9 0-1 1-8 3-11 5-8	0-0 0-1 2-9 0-0 0-1	2-2 0-0 2-2 0-0 2-3	0 0 4 3 3 3 0	1 1 4 4 2 6 1 4 4 7 2 5	1 1 0 3 1 1	1 3 1 0 2 2	10 0 4 8 12 4 0	5 8 4 0	1 4 0 0 1 0	1 0 1 1 2	2 0 1 0 0	0 0 1 0 0 0 0	31 33 12 20 11 15	FT 3 <sup>rd</sup> FG 3P FT 4 <sup>th</sup> FG 3P	T% % 1% T% % 1% T%	2-6 4-4 11-20 3-8 4-4 6-20 1-10	33.3% 100% 55.0% 37.5% 100% 30.0%
4 5 21 22 40 15	Dara Mabrey Taja Cole Lydia Rivers Cayla King Alex Obouh Fegur Makayla Ennis n	G	26:11 17:09 23:41 16:08	3-9 0-1 1-8 3-11 5-8 2-4	0-0 0-1 2-9 0-0 0-1	2-2 0-0 2-2 0-0 2-3 0-0	0 0 4 3 3 3 0	1 1 4 4 2 6 1 4 4 7 2 5 1 1	1 1 0 3 1 1	1 3 1 0 2 2	10 0 4 8 12 4 0	5 8 4 0 1 22	1 4 0 1 0 1 1 14	1 0 1 1 2 5	2 0 1 0 0 0 7	0 0 1 0 0 0 2	31 33 12 20 11 15 43	FT 3 <sup>rd</sup> FG 3P FT 4 <sup>th</sup> FG 3P FT	T% % 1% T% % 1% T% %	2-6 4-4 11-20 3-8 4-4 6-20 1-10 2-3	33.3% 100% 55.0% 37.5% 100% 30.0% 10.0% 66.7%
4 5 21 22 40 15 Tean	Dara Mabrey Taja Cole Lydia Rivers Cayla King Alex Obouh Fegur Makayla Ennis n	G	26:11 17:09 23:41 16:08	3-9 0-1 1-8 3-11 5-8 2-4	0-0 0-1 2-9 0-0 0-1	2-2 0-0 2-2 0-0 2-3 0-0	0 0 4 3 3 3 0	1 1 4 4 2 6 1 4 4 7 2 5 1 1	1 1 0 3 1 1	1 3 1 0 2 2	10 0 4 8 12 4 0	5 8 4 0 1 22	1 4 0 1 0 1 1 14	1 0 1 1 2 5	2 0 1 0 0 0 7	0 0 1 0 0 0 2	31 33 12 20 11 15	FT 3 <sup>rd</sup> FG 3P FT 4 <sup>th</sup> FG 3P FT GM FG	T% % 1% T% % 1% T% %	2-6 4-4 11-20 3-8 4-4 6-20 1-10 2-3 32-70	33.3% 100% 55.0% 37.5% 100% 30.0% 10.0% 68.7% 45.7%
4 5 21 22 40 15 Tean	Dara Mabrey Taja Cole Lydia Rivers Cayla King Alex Obouh Fegur Makayla Ennis n	G	26:11 17:09 23:41 16:08	3-9 0-1 1-8 3-11 5-8 2-4	0-0 0-1 2-9 0-0 0-1	2-2 0-0 2-2 0-0 2-3 0-0	0 0 4 3 3 3 0	1 1 4 4 2 6 1 4 4 7 2 5 1 1	1 1 0 3 1 1	1 3 1 0 2 2	10 0 4 8 12 4 0	5 8 4 0 1 22	1 4 0 1 0 1 1 14	1 0 1 1 2 5	2 0 1 0 0 0 7	0 0 1 0 0 0 2	31 33 12 20 11 15 43	FT 3 <sup>rd</sup> FG 3P FT 4 <sup>th</sup> FG 3P FT GM FG	T% % % 7% % % 7% % % % 7%	2-6 4-4 11-20 3-8 4-4 6-20 1-10 2-3	33.3% 100% 55.0% 37.5% 100% 30.0% 66.7% 45.7% 26.7%
4 5 21 22 40 15 Tean	Dara Mabrey Taja Cole Lydia Rivers Cayla King Alex Obouh Fegur Makayla Ennis n	G	26:11 17:09 23:41 16:08	3-9 0-1 1-8 3-11 5-8 2-4	0-0 0-1 2-9 0-0 0-1	2-2 0-0 2-2 0-0 2-3 0-0	0 0 4 3 3 3 0	1 1 4 4 2 6 1 4 4 7 2 5 1 1	1 1 0 3 1 1	1 3 1 0 2 2	10 0 4 8 12 4 0	5 8 4 0 1 22	1 4 0 1 0 1 1 14	1 0 1 1 2 5	2 0 1 0 0 0 7	0 0 1 0 0 0 2	31 33 12 20 11 15 43	FT 3 <sup>rd</sup> FG 3P FT 4 <sup>th</sup> FG 3P FT GM FG 3P FT	T% % 1% T% % 1% T% % 1% T% %	2-6 4-4 11-20 3-8 4-4 6-20 1-10 2-3 32-70 8-30 14-15	33.3% 100% 55.0% 37.5% 100% 30.0% 66.7% 45.7% 26.7% 93.3%
4 5 21 22 40 15 Tean	Dara Mabrey Taja Cole Lydia Rivers Cayla King Alex Obouh Fegua Makayla Ennis n Is	G	26:11 17:09 23:41 16:08	3-9 0-1 1-8 3-11 5-8 2-4 32-70	0-0 0-1 2-9 0-0 0-1	2-2 0-0 2-2 0-0 2-3 0-0 14-15	0 0 4 3 3 3 0 20	1 1 4 4 2 6 1 4 4 7 2 5 1 1 32 5	1 1 0 3 1 1 1 1 1	1 3 1 2 2	10 0 4 8 12 4 0 86	5 8 4 0 1 22 T	1 4 0 1 0 1 14 ech	1 0 1 1 2 5	2 0 1 0 0 0 7	0 0 1 0 0 0 2 <b>uls:</b> :N	31 33 12 20 11 15 43 VONE	FT 3 <sup>rd</sup> FG 3P FT 4 <sup>th</sup> FG 3P FT GM FG 3P FT	T% % 1% T% % 1% T% % 1% T% %	2-6 4-4 11-20 3-8 4-4 6-20 1-10 2-3 32-70 8-30 14-15	33.3% 100% 55.0% 37.5% 100% 30.0% 66.7% 45.7% 26.7% 93.3%
4 5 21 22 40 15 Tean Tota	Dara Mabrey Taja Cole Lydia Rivers Cayla King Alex Obouh Fegur Makayla Ennis n Is	G G e	26:11 17:09 23:41 16:08 13:20 Hokie	3-9 0-1 1-8 3-11 5-8 2-4 32-70	0-0 0-1 2-9 0-0 0-1 8-30	2-2 0-0 2-2 0-0 2-3 0-0 14-15	0 0 4 3 3 3 0 20	1 1 4 4 2 6 1 4 4 7 2 5 1 1 32 5 32 5	1 1 1 3 3 1 1 1 1 1 2 2 9	1 3 1 2 2 19	10 0 4 8 12 4 0 86	5 8 4 0 1 22 Tr	1 4 0 1 1 14 ech	1 0 1 1 2 5 nical	2 0 1 0 0 0 0 0 0 0 0 0 0 0 0 0 0 0 0 0	0 0 1 0 0 2 1 1s::N	31 33 12 20 11 15 43 NONE	FT 3 <sup>rd</sup> FG 3P FT 4 <sup>th</sup> FG 3P FT GM FG 3P FT	T% % 1% T% % 1% T% % 1% T% %	2-6 4-4 11-20 3-8 4-4 6-20 1-10 2-3 32-70 8-30 14-15	33.3% 100% 55.0% 37.5% 100% 30.0% 66.7% 45.7% 26.7% 93.3%
4 5 21 22 40 15 Tean Tota	Dara Mabrey Taja Cole Lydia Rivers Cayla King Alex Obouh Feguu Makayla Ennis n Is Is Is	G G e tawks	26:11 17:09 23:41 16:08 13:20 Hokie 3 (4 <sup>th</sup> 0	3-9 0-1 1-8 3-11 5-8 2-4 32-70 32-70	0-0 0-1 2-9 0-0 0-1 8-30 Points Turnov	2-2 0-0 2-2 0-0 2-3 0-0 14-15	0 0 4 3 3 3 0 20	1 1 4 4 2 6 1 4 4 7 2 5 1 1 32 5 32 5 4 awks 9	1 1 3 3 1 1 1 1 1 1 2 2 2 5	1 3 1 0 2 2 19	10 0 4 8 12 4 0 86	5 8 4 0 1 22 Tr	1 4 0 1 1 14 ech	1 0 1 1 2 5 nical	2 0 1 0 0 0 0 0 0 0 0 0 0 0 0 0 0 0 0 0	0 0 1 0 0 0 2 <b>uls:</b> :N	31 33 12 20 11 15 43 NONE	FT 3 <sup>rd</sup> FG 3P FT 4 <sup>th</sup> FG 3P FT GM FG 3P FT	T% % 1% T% % 1% T% % 1% T% %	2-6 4-4 11-20 3-8 4-4 6-20 1-10 2-3 32-70 8-30 14-15	33.3% 100% 55.0% 37.5% 100% 30.0% 66.7% 45.7% 26.7%
4 5 21 22 40 15 Tean Tota Bigg Best	Dara Mabrey Taja Cole Lydia Rivers Cayla King Alex Obouh Fegu Makayla Ennis n Is est lead 0 (1 Scoring Run 5(1)	G G e fawks s <sup>st</sup> 10:00) 4 1 <sup>st</sup> 2:53) 1	26:11 17:09 23:41 16:08 13:20 Hokie	3-9 0-1 1-8 3-11 5-8 2-4 32-70 32-70	0-0 0-1 2-9 0-0 0-1 8-30 Points Turnov Paint	2-2 0-0 2-2 0-0 2-3 0-0 14-15	0 0 4 3 3 3 0 20	1 1 4 4 2 6 1 4 4 7 2 5 1 1 32 5 3 1 1 1 1 32 5 3 1 1 1 1 1 1 1 1 1 1 1 1 1 1 1 1 1 1 1	1 1 1 1 1 1 1 1 2 2 9 9 1 1 1 1 1 1 1 2 2 9 9 1 1 1 1	1 3 1 2 2 2 19 19	10 0 4 8 12 4 0 86	5 8 4 0 1 22 Tr	1 4 0 1 1 14 ech	1 0 1 1 2 5 nical	2 0 1 0 0 0 0 0 0 0 0 0 0 0 0 0 0 0 0 0	0 0 1 0 0 0 0 2 2 4lls::N	31 33 12 20 11 15 43 NONE	FT 3 <sup>rd</sup> FG 3P FT 4 <sup>th</sup> FG 3P FT GM FG 3P FT	T% % 1% T% % 1% T% % 1% T% %	2-6 4-4 11-20 3-8 4-4 6-20 1-10 2-3 32-70 8-30 14-15	33.3% 100% 55.0% 37.5% 100% 30.0% 66.7% 45.7% 26.7% 93.3%
4 5 21 22 40 15 Tean Tota Bigg Best Lead	Dara Mabrey Taja Cole Lydia Rivers Cayla King Alex Obouh Feguu Makayla Ennis n Is Pest Iead 0 (1 Scoring Run 5(1	G G e <sup>14</sup> <sup>151</sup> <sup>151</sup> <sup>151</sup> <sup>151</sup> <sup>151</sup> <sup>151</sup> <sup>151</sup> <sup>151</sup> <sup>151</sup> <sup>151</sup> <sup>151</sup> <sup>151</sup> <sup>151</sup> <sup>151</sup> <sup>151</sup> <sup>151</sup> <sup>151</sup> <sup>151</sup> <sup>151</sup> <sup>151</sup> <sup>151</sup> <sup>151</sup> <sup>151</sup> <sup>151</sup> <sup>151</sup> <sup>151</sup> <sup>151</sup> <sup>151</sup> <sup>151</sup> <sup>151</sup> <sup>151</sup> <sup>151</sup> <sup>151</sup> <sup>151</sup> <sup>151</sup> <sup>151</sup> <sup>151</sup> <sup>151</sup> <sup>151</sup> <sup>151</sup> <sup>151</sup> <sup>151</sup> <sup>151</sup> <sup>151</sup> <sup>151</sup> <sup>151</sup> <sup>151</sup> <sup>151</sup> <sup>151</sup> <sup>151</sup> <sup>151</sup> <sup>151</sup> <sup>151</sup> <sup>151</sup> <sup>151</sup> <sup>151</sup> <sup>151</sup> <sup>151</sup> <sup>151</sup> <sup>151</sup> <sup>151</sup> <sup>151</sup> <sup>151</sup> <sup>151</sup> <sup>151</sup> <sup>151</sup> <sup>151</sup> <sup>151</sup> <sup>151</sup> <sup>151</sup> <sup>151</sup> <sup>151</sup> <sup>151</sup> <sup>151</sup> <sup>151</sup> <sup>151</sup> <sup>151</sup> <sup>151</sup> <sup>151</sup> <sup>151</sup> <sup>151</sup> <sup>151</sup> <sup>151</sup> <sup>151</sup> <sup>151</sup> <sup>151</sup> <sup>151</sup> <sup>151</sup> <sup>151</sup> <sup>151</sup> <sup>151</sup> <sup>151</sup> <sup>151</sup> <sup>151</sup> <sup>151</sup> <sup>151</sup> <sup>151</sup> <sup>151</sup> <sup>151</sup> <sup>151</sup> <sup>151</sup> <sup>151</sup> <sup>151</sup> <sup>151</sup> <sup>151</sup> <sup>151</sup> <sup>151</sup> <sup>151</sup> <sup>151</sup> <sup>151</sup> <sup>151</sup> <sup>151</sup> <sup>151</sup> <sup>151</sup> <sup>151</sup> <sup>151</sup> <sup>151</sup> <sup>151</sup> <sup>151</sup> <sup>151</sup> <sup>151</sup> <sup>151</sup> <sup>151</sup> <sup>151</sup> <sup>151</sup> <sup>151</sup> <sup>151</sup> <sup>151</sup> <sup>151</sup> <sup>151</sup> <sup>151</sup> <sup>151</sup> <sup>151</sup> <sup>151</sup> <sup>151</sup> <sup>151</sup> <sup>151</sup> <sup>151</sup> <sup>151</sup> <sup>151</sup> <sup>151</sup> <sup>151</sup> <sup>151</sup> <sup>151</sup> <sup>151</sup> <sup>151</sup> <sup>151</sup> <sup>151</sup> <sup>151</sup> <sup>151</sup> <sup>151</sup> <sup>151</sup> <sup>151</sup> <sup>151</sup> <sup>151</sup> <sup>151</sup> <sup>151</sup> <sup>151</sup> <sup>151</sup> <sup>151</sup> <sup>151</sup> <sup>151</sup> <sup>151</sup> <sup>151</sup> <sup>151</sup> <sup>151</sup> <sup>151</sup> <sup>151</sup> <sup>151</sup> <sup>151</sup> <sup>151</sup> <sup>151</sup> <sup>151</sup> <sup>151</sup> <sup>151</sup> <sup>151</sup> <sup>151</sup> <sup>151</sup> <sup>151</sup> <sup>151</sup> <sup>151</sup> <sup>151</sup> <sup>151</sup> <sup>151</sup> <sup>151</sup> <sup>151</sup> <sup>151</sup> <sup>151</sup> <sup>151</sup> <sup>151</sup> <sup>151</sup> <sup>151</sup> <sup>151</sup> <sup>151</sup> <sup>151</sup> <sup>151</sup> <sup>151</sup> <sup>151</sup> <sup>151</sup> <sup>151</sup> <sup>151</sup> <sup>151</sup> <sup>151</sup> <sup>151</sup> <sup>151</sup> <sup>151</sup> <sup>151</sup> <sup>151</sup> <sup>151</sup> <sup>151</sup> <sup>151</sup> <sup>151</sup> <sup>151</sup> <sup>151</sup> <sup>151</sup> <sup>151</sup> <sup>151</sup> <sup>151</sup> <sup>151</sup> <sup>151</sup> <sup>151</sup> <sup>151</sup> <sup>151</sup> <sup>151</sup> <sup>151</sup> <sup>151</sup> <sup>151</sup> <sup>151</sup> <sup>151</sup> <sup>151</sup> <sup>151</sup> <sup>151</sup> <sup>151</sup> <sup>151</sup> <sup>151</sup> <sup>151</sup> <sup>151</sup> <sup>151</sup> <sup>151</sup> <sup>151</sup> <sup>151</sup> <sup>151</sup> <sup>151</sup> <sup>151</sup> <sup>151</sup> <sup>151</sup> <sup>151</sup> <sup>151</sup> <sup>151</sup> <sup>151</sup> <sup>151</sup> <sup>151</sup> <sup>151</sup> <sup>151</sup> <sup>151</sup> <sup>151</sup> <sup>151</sup> <sup>151</sup> <sup>151</sup> <sup>151</sup> <sup>151</sup> <sup>151</sup> <sup>151</sup> <sup>151</sup> <sup>151</sup> <sup>151</sup> <sup>151</sup> <sup>151</sup> <sup>151</sup> <sup>151</sup> <sup>151</sup> <sup>151</sup> <sup>151</sup> <sup>151</sup> <sup>151</sup> <sup>151</sup> <sup>151</sup> <sup>151</sup> <sup>151</sup> <sup>151</sup> <sup>151</sup> <sup>151</sup> <sup>151</sup> <sup>151</sup> <sup>151</sup> <sup>151</sup> <sup>151</sup> <sup>151</sup> <sup>151</sup> <sup>151</sup> <sup>151</sup> <sup>151</sup> <sup>151</sup> <sup>151</sup> <sup>151</sup> <sup>151</sup> <sup>151</sup> <sup>151</sup> <sup>151</sup> <sup>151</sup> <sup>151</sup> <sup>151</sup> <sup>151</sup> <sup>151</sup> <sup>151</sup> <sup>151</sup> <sup>151</sup> <sup>151</sup> <sup>151</sup> <sup>151</sup> <sup>151</sup> <sup>151</sup> <sup>151</sup> <sup>151</sup> <sup>151</sup> <sup>151</sup> <sup>151</sup> <sup>151</sup> <sup>151</sup> <sup>151</sup> <sup>151</sup> <sup>151</sup> <sup>151</sup> <sup>151</sup> <sup>151</sup> <sup>151</sup> <sup>151</sup> <sup>151</sup> <sup>151</sup> <sup>151</sup> <sup>151</sup> <sup>151</sup> <sup>151</sup> <sup>151</sup> <sup>151</sup> <sup>151</sup> <sup>151</sup> <sup>151</sup> <sup>151</sup> <sup></sup>	26:11 17:09 23:41 16:08 13:20 Hokie 3 (4 <sup>th</sup> 0	3-9 0-1 1-8 3-11 5-8 2-4 32-70 32-70	0-0 0-1 2-9 0-0 0-1 8-30 8-30 Points Turnov Paint Secon	2-2 0-0 2-3 0-0 14-15 from /ers	0 0 4 3 3 3 0 20	1 1 4 4 2 6 1 4 4 7 2 5 1 1 32 5 1 32 5 1 32 5 1 8 8 8 9 6 6	1 1 3 3 1 1 2 2 9 <b>Hok</b> 2 1 1 1 1 1 1	1 3 1 2 2 2 19 19 19	10 0 4 8 12 4 0 86	5 8 4 0 1 22 Tr	1 4 0 1 1 14 ech	1 0 1 1 2 5 nical	2 0 1 0 0 0 0 7 Fou	0 0 1 0 0 0 0 2 2 4lls::N	31 33 12 20 11 15 43 NONE	FT 3 <sup>rd</sup> FG 3P FT 4 <sup>th</sup> FG 3P FT GM FG 3P FT	T% % 1% T% % 1% T% % 1% T% %	2-6 4-4 11-20 3-8 4-4 6-20 1-10 2-3 32-70 8-30 14-15	33.3% 100% 55.0% 37.5% 100% 30.0% 66.7% 45.7% 26.7% 93.3%
4 5 21 22 40 15 Tean Tota Bigg Best Lead	Dara Mabrey Taja Cole Lydia Rivers Cayla King Alex Obouh Fegu Makayla Ennis n Is est lead 0 (1 Scoring Run 5(1 Changes s Tied	G G e #awks # <sup>st</sup> 10:00) 4 1 <sup>st</sup> 2:53) 1 0 0	26:11 17:09 23:41 16:08 13:20 Hokie 3 (4 <sup>th</sup> 0 1(2 <sup>nd</sup> 7	3-9 0-1 1-8 3-11 5-8 2-4 32-70 32-70	0-0 0-1 2-9 0-0 0-1 8-30 8-30 Points Turnov Paint Secon Fast B	2-2 0-0 2-3 0-0 14-15 from /ers	0 0 4 3 3 3 0 20	1 1 4 4 2 6 1 4 4 7 2 5 1 1 32 5 1 32 5 1 32 5 1 8 8 8 9 6 6 5	1 1 1 3 3 1 1 2 2 9 9 9 9 9 9 9 9 9 9 9 9 9 9 9 9	1 3 1 0 2 2 19 19 19	10 0 4 8 12 4 0 86	5 8 4 0 1 22 Tr	1 4 0 1 1 14 ech	1 0 1 1 2 5 nical	2 0 1 0 0 0 0 7 Fou	0 0 1 0 0 0 0 2 2 2 4 1 5 5 6 5 6 5 6 5 6 5 7	31 33 12 20 11 15 43 NONE	FT 3 <sup>rd</sup> FG 3P FT 4 <sup>th</sup> FG 3P FT GM FG 3P FT	T% % 1% T% % 1% T% % 1% T% %	2-6 4-4 11-20 3-8 4-4 6-20 1-10 2-3 32-70 8-30 14-15	33.3% 100% 55.0% 37.5% 100% 30.0% 66.7% 45.7% 26.7% 93.3%
4 5 21 22 40 15 Tean Tota Bigg Best Lead	Dara Mabrey Taja Cole Lydia Rivers Cayla King Alex Obouh Fegu Makayla Ennis n Is est lead 0 (1 Scoring Run 5(1 Changes s Tied	G G e <sup>14</sup> <sup>151</sup> <sup>151</sup> <sup>151</sup> <sup>151</sup> <sup>151</sup> <sup>151</sup> <sup>151</sup> <sup>151</sup> <sup>151</sup> <sup>151</sup> <sup>151</sup> <sup>151</sup> <sup>151</sup> <sup>151</sup> <sup>151</sup> <sup>151</sup> <sup>151</sup> <sup>151</sup> <sup>151</sup> <sup>151</sup> <sup>151</sup> <sup>151</sup> <sup>151</sup> <sup>151</sup> <sup>151</sup> <sup>151</sup> <sup>151</sup> <sup>151</sup> <sup>151</sup> <sup>151</sup> <sup>151</sup> <sup>151</sup> <sup>151</sup> <sup>151</sup> <sup>151</sup> <sup>151</sup> <sup>151</sup> <sup>151</sup> <sup>151</sup> <sup>151</sup> <sup>151</sup> <sup>151</sup> <sup>151</sup> <sup>151</sup> <sup>151</sup> <sup>151</sup> <sup>151</sup> <sup>151</sup> <sup>151</sup> <sup>151</sup> <sup>151</sup> <sup>151</sup> <sup>151</sup> <sup>151</sup> <sup>151</sup> <sup>151</sup> <sup>151</sup> <sup>151</sup> <sup>151</sup> <sup>151</sup> <sup>151</sup> <sup>151</sup> <sup>151</sup> <sup>151</sup> <sup>151</sup> <sup>151</sup> <sup>151</sup> <sup>151</sup> <sup>151</sup> <sup>151</sup> <sup>151</sup> <sup>151</sup> <sup>151</sup> <sup>151</sup> <sup>151</sup> <sup>151</sup> <sup>151</sup> <sup>151</sup> <sup>151</sup> <sup>151</sup> <sup>151</sup> <sup>151</sup> <sup>151</sup> <sup>151</sup> <sup>151</sup> <sup>151</sup> <sup>151</sup> <sup>151</sup> <sup>151</sup> <sup>151</sup> <sup>151</sup> <sup>151</sup> <sup>151</sup> <sup>151</sup> <sup>151</sup> <sup>151</sup> <sup>151</sup> <sup>151</sup> <sup>151</sup> <sup>151</sup> <sup>151</sup> <sup>151</sup> <sup>151</sup> <sup>151</sup> <sup>151</sup> <sup>151</sup> <sup>151</sup> <sup>151</sup> <sup>151</sup> <sup>151</sup> <sup>151</sup> <sup>151</sup> <sup>151</sup> <sup>151</sup> <sup>151</sup> <sup>151</sup> <sup>151</sup> <sup>151</sup> <sup>151</sup> <sup>151</sup> <sup>151</sup> <sup>151</sup> <sup>151</sup> <sup>151</sup> <sup>151</sup> <sup>151</sup> <sup>151</sup> <sup>151</sup> <sup>151</sup> <sup>151</sup> <sup>151</sup> <sup>151</sup> <sup>151</sup> <sup>151</sup> <sup>151</sup> <sup>151</sup> <sup>151</sup> <sup>151</sup> <sup>151</sup> <sup>151</sup> <sup>151</sup> <sup>151</sup> <sup>151</sup> <sup>151</sup> <sup>151</sup> <sup>151</sup> <sup>151</sup> <sup>151</sup> <sup>151</sup> <sup>151</sup> <sup>151</sup> <sup>151</sup> <sup>151</sup> <sup>151</sup> <sup>151</sup> <sup>151</sup> <sup>151</sup> <sup>151</sup> <sup>151</sup> <sup>151</sup> <sup>151</sup> <sup>151</sup> <sup>151</sup> <sup>151</sup> <sup>151</sup> <sup>151</sup> <sup>151</sup> <sup>151</sup> <sup>151</sup> <sup>151</sup> <sup>151</sup> <sup>151</sup> <sup>151</sup> <sup>151</sup> <sup>151</sup> <sup>151</sup> <sup>151</sup> <sup>151</sup> <sup>151</sup> <sup>151</sup> <sup>151</sup> <sup>151</sup> <sup>151</sup> <sup>151</sup> <sup>151</sup> <sup>151</sup> <sup>151</sup> <sup>151</sup> <sup>151</sup> <sup>151</sup> <sup>151</sup> <sup>151</sup> <sup>151</sup> <sup>151</sup> <sup>151</sup> <sup>151</sup> <sup>151</sup> <sup>151</sup> <sup>151</sup> <sup>151</sup> <sup>151</sup> <sup>151</sup> <sup>151</sup> <sup>151</sup> <sup>151</sup> <sup>151</sup> <sup>151</sup> <sup>151</sup> <sup>151</sup> <sup>151</sup> <sup>151</sup> <sup>151</sup> <sup>151</sup> <sup>151</sup> <sup>151</sup> <sup>151</sup> <sup>151</sup> <sup>151</sup> <sup>151</sup> <sup>151</sup> <sup>151</sup> <sup>151</sup> <sup>151</sup> <sup>151</sup> <sup>151</sup> <sup>151</sup> <sup>151</sup> <sup>151</sup> <sup>151</sup> <sup>151</sup> <sup>151</sup> <sup>151</sup> <sup>151</sup> <sup>151</sup> <sup>151</sup> <sup>151</sup> <sup>151</sup> <sup>151</sup> <sup>151</sup> <sup>151</sup> <sup>151</sup> <sup>151</sup> <sup>151</sup> <sup>151</sup> <sup>151</sup> <sup>151</sup> <sup>151</sup> <sup>151</sup> <sup>151</sup> <sup>151</sup> <sup>151</sup> <sup>151</sup> <sup>151</sup> <sup>151</sup> <sup>151</sup> <sup>151</sup> <sup>151</sup> <sup>151</sup> <sup>151</sup> <sup>151</sup> <sup>151</sup> <sup>151</sup> <sup>151</sup> <sup>151</sup> <sup>151</sup> <sup>151</sup> <sup>151</sup> <sup>151</sup> <sup>151</sup> <sup>151</sup> <sup>151</sup> <sup>151</sup> <sup>151</sup> <sup>151</sup> <sup>151</sup> <sup>151</sup> <sup>151</sup> <sup>151</sup> <sup>151</sup> <sup>151</sup> <sup>151</sup> <sup>151</sup> <sup>151</sup> <sup>151</sup> <sup>151</sup> <sup>151</sup> <sup>151</sup> <sup>151</sup> <sup>151</sup> <sup>151</sup> <sup>151</sup> <sup>151</sup> <sup>151</sup> <sup>151</sup> <sup>151</sup> <sup>151</sup> <sup>151</sup> <sup>151</sup> <sup>151</sup> <sup>151</sup> <sup>151</sup> <sup>151</sup> <sup>151</sup> <sup>151</sup> <sup>151</sup> <sup>151</sup> <sup>151</sup> <sup>151</sup> <sup>151</sup> <sup>151</sup> <sup>151</sup> <sup>151</sup> <sup>151</sup> <sup>151</sup> <sup>151</sup> <sup>151</sup> <sup>151</sup> <sup>151</sup> <sup>151</sup> <sup>151</sup> <sup>151</sup> <sup>151</sup> <sup>151</sup> <sup>151</sup> <sup>151</sup> <sup>151</sup> <sup>151</sup> <sup>151</sup> <sup>151</sup> <sup>151</sup> <sup>151</sup> <sup>151</sup> <sup>151</sup> <sup>151</sup> <sup>151</sup> <sup>151</sup> <sup>151</sup> <sup>151</sup> <sup>151</sup> <sup></sup>	26:11 17:09 23:41 16:08 13:20 Hokie 3 (4 <sup>th</sup> 0	3-9 0-1 1-8 3-11 5-8 2-4 32-70 32-70	0-0 0-1 2-9 0-0 0-1 8-30 8-30 Points Turnov Paint Secon	2-2 0-0 2-3 0-0 14-15 from /ers	0 0 4 3 3 3 0 20	1 1 4 4 2 6 1 4 4 7 2 5 1 1 32 5 1 32 5 1 32 5 1 8 8 8 9 6 6	1 1 3 3 1 1 2 2 9 <b>Hok</b> 2 1 1 1 1 1 1	1 3 1 0 2 2 19 19 19	10 0 4 8 12 4 0 86 86	5 8 4 0 1 22 Tr	1 4 0 1 1 14 ech	1 0 1 1 2 5 nical Peri 2nd	2 0 1 0 0 0 0 7 Fou 3rd 14	0 0 1 0 0 0 0 2 2 2 4 1 5 5 6 5 6 5 6 5 6 5 7	31 33 12 20 11 15 43 NONE	FT 3 <sup>rd</sup> FG 3P FT 4 <sup>th</sup> FG 3P FT GM FG 3P FT	T% % 1% T% % 1% T% % 1% T% %	2-6 4-4 11-20 3-8 4-4 6-20 1-10 2-3 32-70 8-30 14-15	33.3% 100% 55.0% 37.5% 100% 30.0% 66.7% 45.7% 26.7% 93.3%

GAME FIVE



#### CASSELL COLISEUM = BLACKSBURG, VA = NOV. 24, 2019 = ATTENDANCE: 1,256

BLACKSBURG – Four Hokies were in double figures Sunday, led by sophomore Dara Mabrey's 18 and the Virginia Tech women's basketball team outpaced Davidson 88-68 Sunday afternoon on Carilion Clinic Court at Cassell Coliseum.

With the win, the Hokies move to 5-0 for the fourth consecutive season under Kenny Brooks and the ninth time in the program's history.

Davidson fell to 4-2.

In what felt like a track meet in the first half, the teams but up a combined 91 points, with the Hokies holding a 17-point advantage. Tech had hit 19 of its first 29 shots from the floor, which included connecting on all four shots from beyond the arc to lead them to the advantage.

Tech's backcourt had a stellar afternoon with Mabrey leading the club in points for the first time in 2019-20, but also seeing Aisha Sheppard score 17, and Taja Cole added nine. The Hokies have come to expect around 40 points per game from the starting trio, but saw a slight uptick thanks in part to Cole's aggressive moves towards the basket. The grad student had a season high eight field goal attempts.

The pace slowed in the second half, with neither team grasping momentum.

Elizabeth Kitley flirted with her first double-double, scoring 17 points and also corralling nine boards. Off the bench Lydia Rivers made her impact felt in a lot of areas, scoring just six points but recording eight rebounds, three assists, three blocks and two steals.

As a team, Tech had nine blocks, the most in a single contest this season.

Davidson's Sarah Donovan was the game's high scorer with 25. She also had 11 rebounds.

#### GAME NOTES

-Dara Mabrey scored in double figures for the fifth time this season

-Aisha Sheppard has scored 16 or more in every game this season. Her five-game streak in double digits is her career long and the most since beginning her career in 2016-17 with three straight.

-Trinity Baptiste followed up her 20-point performance Tuesday night with another solid effort against the Wildcats with 17 points and five rebounds.

Min 11:35 29:56 29:49 29:05 23:30	FG M-A 1-2 8-17	3P M-A	FT															ng By Pe	
11:35 29:56 29:49 29:05	1-2		M-A	OR	bour	Ids TOT	Fol PF	JIS FD	ΤР	AS	то	ST	Blo	BA	+/-		FG%	6-15	eriod 40.0%
29:56 29:49 29:05		0-0	0-0	0	1	1	2	1	2	0	1	0	1	0	-9	1-	3PT%	0-15	40.0%
29:49 29:05		0-0	9-15	5		11		11	25	3	3	0	0	3	-14		FT%	4-4	100%
29:05	3-9	2-7	0-0	2	1	3	1	1	8	3	1	2	0	0	-25	and	FG%	8-22	36.4%
23:30	2-10	2-3	0-0	2	5	7	2	0	6	4	4	0	0	2	-10	2	3PT%	4-6	66.7%
	0-4	0-0	1-4	0	0	0	3	3	1	3	2	1	0	1	-8		FT%	1-5	20%
24:02	1-8	1-3	7-8	4	5	9	2	4	10	0	3	0	0	2	-21	bre	FG%	2-12	16.7%
20:00	4-8	0-2	0-0	1	3	4	4	0	8	0	1	0	1	0	-12	3	3PT%	0-4	0.0%
10:04	1-4	0-1	1-3	2	0	2	2	3	3	0	0	0	0	1	-6			10-16	62.5%
09:08	1-2	0-1	0-0	0	0	0	0	0	2	0	0	0	0	0	4	ath	EQ%	5.17	29.4%
08:25	0-2	0-1	0-0	0	2	2	2	0	0	0	1	0	0	0	1				12.5%
04:26	0-0	0-0	3-4	1	0	1	0	2	3	0	1	0	0	0	0				66.7%
				3	2	5			0		0					GM			31.8%
	21-66	5-19	21-34	20	25	45	21	25	68	13	17	3	2	9	-20			5-19	26.3%
										Tr	chn	ical	Foul	s: N	ONE		FT%	21-34	61.8%
																-	Dead I	Ball Rebo	ounds: 5,
Re																_			
									ΤР	AS	то	ST			+/-				
											-					150			58.8%
	6-13 8-14																		100.0%
30:01		0-0	1-2	2	7	9	2	5	17	0	3	Ō	1	2	22		FT%	5-6	83.3%
29:03	6-12	2-2	1-2 3-3	2 0	7 0	9 0	2 4	5 3	17 17	0	3 1	0	1 2	2 0	22 24	2 <sup>nd</sup>	FT% FG%	5-6 9-12	75.0%
29:03 34:46	6-12 6-9	2-2 1-3	1-2 3-3 5-6	2 0 0	7 0 6	9 0 6	2 4 2	5 3 5	17 17 18	0 2 3	3 1 3	0 2 1	1 2 0	2 0 0	22 24 25	2 <sup>nd</sup>	FT% FG% 3PT%	5-6 9-12 2-2	75.0% 100.0%
29:03 34:46 24:28	6-12 6-9 4-8	2-2 1-3 0-0	1-2 3-3 5-6 1-2	2 0 0 2	7 0 6 5	9 0 6 7	2 4 2 3	5 3 5 1	17 17 18 9	0 2 3 3	3 1 3 3	0 2 1	1 2 0 0	2 0 0	22 24 25 8	-	FT% FG% 3PT% FT%	5-6 9-12 2-2 7-8	75.0% 100.0% 87.5%
29:03 34:46 24:28 19:26	6-12 6-9 4-8 3-4	2-2 1-3 0-0 0-0	1-2 3-3 5-6 1-2 0-1	2 0 2 1	7 0 6 5 7	9 0 6 7 8	2 4 2 3 5	5 3 5 1 2	17 17 18 9 6	0 2 3 3 3	3 1 3 3 0	0 2 1 0 2	1 2 0 0 3	2 0 0 0	22 24 25 8 22	-	FT% FG% 3PT% FT% FG%	5-6 9-12 2-2 7-8 7-22	75.0% 100.0% 87.5% 31.8%
29:03 34:46 24:28 19:26 25:37	6-12 6-9 4-8 3-4 0-4	2-2 1-3 0-0 0-0 0-2	1-2 3-3 5-6 1-2 0-1 0-0	2 0 2 1	7 0 6 5	9 0 6 7 8 4	2 4 2 3 5 1	5 3 5 1	17 17 18 9 6 0	0 2 3 3	3 1 3 3 0 2	0 2 1	1 2 0 0 3 0	2 0 0 0 0 0	22 24 25 8 22 0	-	FT% FG% 3PT% FT% FG% 3PT%	5-6 9-12 2-2 7-8 7-22 0-3	75.0% 100.0% 87.5% 31.8% 0.0%
29:03 34:46 24:28 19:26	6-12 6-9 4-8 3-4	2-2 1-3 0-0 0-0	1-2 3-3 5-6 1-2 0-1	2 0 2 1	7 0 6 5 7 3	9 0 6 7 8 4 2	2 4 2 3 5	5 3 5 1 2 0	17 17 18 9 6	0 2 3 3 3 1	3 1 3 3 0	0 2 1 0 2 0	1 2 0 0 3	2 0 0 0	22 24 25 8 22	3 <sup>rd</sup>	FT% FG% 3PT% FT% FG% 3PT% FT%	5-6 9-12 2-2 7-8 7-22 0-3 1-2	75.0% 100.0% 87.5% 31.8% 0.0% 50%
29:03 34:46 24:28 19:26 25:37	6-12 6-9 4-8 3-4 0-4 1-3	2-2 1-3 0-0 0-0 0-2 0-2	1-2 3-3 5-6 1-2 0-1 0-0 2-2	2 0 2 1 1 1 0	7 0 6 5 7 3 1 2	9 0 6 7 8 4 2 2	2 4 2 3 5 1 3	5 3 5 1 2 0 1	17 17 18 9 6 0 4 0	0 2 3 3 3 1 1	3 1 3 0 2 1 0	0 2 1 0 2 0 0	1 2 0 3 0 3	2 0 0 0 0 0 0	22 24 25 8 22 0 0	3 <sup>rd</sup>	FT% FG% 3PT% FT% FG% 3PT% FT% FG%	5-6 9-12 2-2 7-8 7-22 0-3 1-2 8-16	75.0% 100.0% 87.5% 31.8% 0.0% 50% 50.0%
29:03 34:46 24:28 19:26 25:37	6-12 6-9 4-8 3-4 0-4	2-2 1-3 0-0 0-0 0-2	1-2 3-3 5-6 1-2 0-1 0-0 2-2	2 0 2 1 1 1 0	7 0 6 5 7 3 1	9 0 6 7 8 4 2	2 4 2 3 5 1	5 3 5 1 2 0 1	17 17 18 9 6 0 4	0 2 3 3 1 1 1 13	3 1 3 0 2 1 0 15	0 2 1 0 2 0 0 5	1 2 0 3 0 3 9	2 0 0 0 0 0 0 2	22 24 25 8 22 0 0 0	3 <sup>rd</sup>	FT% FG% 3PT% FG% 3PT% FG% 3PT%	5-6 9-12 2-2 7-8 7-22 0-3 1-2 8-16 0-3	75.0% 100.0% 87.5% 31.8% 0.0% 50% 50.0%
29:03 34:46 24:28 19:26 25:37	6-12 6-9 4-8 3-4 0-4 1-3	2-2 1-3 0-0 0-0 0-2 0-2	1-2 3-3 5-6 1-2 0-1 0-0 2-2	2 0 2 1 1 1 0	7 0 6 5 7 3 1 2	9 0 6 7 8 4 2 2	2 4 2 3 5 1 3	5 3 5 1 2 0 1	17 17 18 9 6 0 4 0	0 2 3 3 1 1 1 13	3 1 3 0 2 1 0 15	0 2 1 0 2 0 0 5	1 2 0 3 0 3 9	2 0 0 0 0 0 0 2	22 24 25 8 22 0 0	3rd 4 <sup>th</sup>	FT% FG% 3PT% FT% FG% 3PT% FG% 3PT% FG% FT%	5-6 9-12 2-2 7-8 7-22 0-3 1-2 8-16 0-3 3-4	75.0% 100.0% 87.5% 31.8% 0.0% 50% 50.0% 0.0% 75%
29:03 34:46 24:28 19:26 25:37	6-12 6-9 4-8 3-4 0-4 1-3	2-2 1-3 0-0 0-0 0-2 0-2	1-2 3-3 5-6 1-2 0-1 0-0 2-2	2 0 2 1 1 1 0	7 0 6 5 7 3 1 2	9 0 6 7 8 4 2 2	2 4 2 3 5 1 3	5 3 5 1 2 0 1	17 17 18 9 6 0 4 0	0 2 3 3 1 1 1 13	3 1 3 0 2 1 0 15	0 2 1 0 2 0 0 5	1 2 0 3 0 3 9	2 0 0 0 0 0 0 2	22 24 25 8 22 0 0 0	3rd 4 <sup>th</sup>	FT% FG% 3PT% FG% 3PT% FG% 3PT% FG% 3PT% FG% FG%	5-6 9-12 2-2 7-8 7-22 0-3 1-2 8-16 0-3 3-4 34-67	75.0% 100.0% 87.5% 31.8% 0.0% 50.0% 50.0% 50.0% 75% 50.7%
29:03 34:46 24:28 19:26 25:37	6-12 6-9 4-8 3-4 0-4 1-3	2-2 1-3 0-0 0-0 0-2 0-2	1-2 3-3 5-6 1-2 0-1 0-0 2-2	2 0 2 1 1 1 0	7 0 6 5 7 3 1 2	9 0 6 7 8 4 2 2	2 4 2 3 5 1 3	5 3 5 1 2 0 1	17 17 18 9 6 0 4 0	0 2 3 3 1 1 1 13	3 1 3 0 2 1 0 15	0 2 1 0 2 0 0 5	1 2 0 3 0 3 9	2 0 0 0 0 0 0 2	22 24 25 8 22 0 0 0	3rd 4 <sup>th</sup>	FT% FG% 3PT% FT% FG% 3PT% FG% 3PT% FG% 3PT%	5-6 9-12 2-2 7-8 7-22 0-3 1-2 8-16 0-3 3-4 34-67 4-10	75.0% 100.0% 87.5% 31.8% 0.0% 50% 50.0% 50.0% 50.7% 40.0%
29:03 34:46 24:28 19:26 25:37	6-12 6-9 4-8 3-4 0-4 1-3	2-2 1-3 0-0 0-0 0-2 0-2	1-2 3-3 5-6 1-2 0-1 0-0 2-2	2 0 2 1 1 1 0	7 0 6 5 7 3 1 2	9 0 6 7 8 4 2 2	2 4 2 3 5 1 3	5 3 5 1 2 0 1	17 17 18 9 6 0 4 0	0 2 3 3 1 1 1 13	3 1 3 0 2 1 0 15	0 2 1 0 2 0 0 5	1 2 0 3 0 3 9	2 0 0 0 0 0 0 2	22 24 25 8 22 0 0 0	3rd 4 <sup>th</sup>	FT% FG% 3PT% FG% 3PT% FG% 3PT% FG% 3PT% FG% 3PT% FT%	5-6 9-12 2-2 7-8 7-22 0-3 1-2 8-16 0-3 3-4 34-67 4-10 16-20	75.0% 100.0% 87.5% 31.8% 0.0% 50.0% 50.0% 50.0% 75% 50.7%
29:03 34:46 24:28 19:26 25:37	6-12 6-9 4-8 3-4 0-4 1-3 34-67	2-2 1-3 0-0 0-0 0-2 0-2 4-10	1-2 3-3 5-6 1-2 0-1 0-0 2-2 16-20	2 0 2 1 1 1 0 10	7 0 5 7 3 1 2 33	9 0 6 7 8 4 2 2 43	2 4 2 3 5 1 3 25	5 3 5 1 2 0 1 21	17 17 18 9 6 0 4 0 88	0 2 3 3 1 1 1 13 Te	3 1 3 0 2 1 0 15 echn	0 2 1 0 2 0 0 5	1 2 0 3 0 3 9 Foul	2 0 0 0 0 0 0 2 s::N	22 24 25 8 22 0 0 0	3rd 4 <sup>th</sup>	FT% FG% 3PT% FG% 3PT% FG% 3PT% FG% 3PT% FG% 3PT% FT%	5-6 9-12 2-2 7-8 7-22 0-3 1-2 8-16 0-3 3-4 34-67 4-10 16-20	75.0% 100.0% 87.5% 31.8% 0.0% 50.0% 50.0% 50.0% 50.7% 40.0% 80.0%
29:03 34:46 24:28 19:26 25:37 14:47	6-12 6-9 4-8 3-4 0-4 1-3 34-67	2-2 1-3 0-0 0-2 0-2 4-10	1-2 3-3 5-6 1-2 0-1 0-0 2-2 16-20	2 0 2 1 1 1 0 10	7 0 6 5 7 3 1 2 33	9 0 6 7 8 4 2 2 43	2 4 3 5 1 3 25 es	5 3 5 1 2 0 1 21	17 17 18 9 6 0 4 0 88	0 2 3 3 1 1 1 13 Te	3 1 3 0 2 1 0 15 echn	0 2 1 0 2 0 0 0 5 ical	1 2 0 3 0 3 9 Foul	2 0 0 0 0 0 0 2 s::N	22 24 25 8 22 0 0 0	3rd 4 <sup>th</sup>	FT% FG% 3PT% FG% 3PT% FG% 3PT% FG% 3PT% FG% 3PT% FT%	5-6 9-12 2-2 7-8 7-22 0-3 1-2 8-16 0-3 3-4 34-67 4-10 16-20	75.0% 100.0% 87.5% 31.8% 0.0% 50.0% 50.0% 50.0% 50.7% 40.0% 80.0%
29:03 34:46 24:28 19:26 25:37 14:47 Hokies 6 (4 <sup>th</sup> 5:0	6-12 6-9 4-8 3-4 0-4 1-3 34-67 34-67	2-2 1-3 0-0 0-2 0-2 4-10 oints turnov	1-2 3-3 5-6 1-2 0-1 0-0 2-2 16-20	2 0 2 1 1 1 0 10	7 0 6 5 7 3 1 2 33 33	9 0 6 7 8 4 2 2 43 43	2 4 3 5 1 3 25 es	5 3 5 1 2 0 1 21	17 17 18 9 6 0 4 0 88	0 2 3 3 1 1 1 13 Te	3 1 3 0 2 1 0 15 echn	0 2 1 0 2 0 0 0 5 ical	1 2 0 3 0 3 9 Foul	2 0 0 0 0 0 0 2 s::N	22 24 25 8 22 0 0 0	3rd 4 <sup>th</sup>	FT% FG% 3PT% FG% 3PT% FG% 3PT% FG% 3PT% FG% 3PT% FT%	5-6 9-12 2-2 7-8 7-22 0-3 1-2 8-16 0-3 3-4 34-67 4-10 16-20	75.0% 100.0% 87.5% 31.8% 0.0% 50.0% 50.0% 50.0% 50.7% 40.0% 80.0%
29:03 34:46 24:28 19:26 25:37 14:47 Hokies	6-12 6-9 4-8 3-4 0-4 1-3 34-67 7) Pa	2-2 1-3 0-0 0-2 0-2 4-10 oints urnov aint	1-2 3-3 5-6 1-2 0-1 0-0 2-2 16-20	2 0 2 1 1 1 0 10	7 0 5 7 3 1 2 33 33	9 0 6 7 8 4 2 4 3 4 4 2 4 3 4 5 8 4 5 8 4 2 4 5 8 4 5 8 4 5 8 4 5 8 4 5 8 4 5 8 4 5 8 4 5 8 4 5 8 4 5 8 8 8 8 8 8 8 8 8 8 8 8 8	2 4 3 5 1 3 25 es	5 3 5 1 2 0 1 21	17 17 18 9 6 0 4 0 88	0 2 3 3 1 1 1 13 Te	3 1 3 0 2 1 0 15 echn	0 2 1 0 2 0 0 0 5 ical	1 2 0 3 0 3 9 Foul	2 0 0 0 0 0 0 2 s::N	22 24 25 8 22 0 0 0	3rd 4 <sup>th</sup>	FT% FG% 3PT% FG% 3PT% FG% 3PT% FG% 3PT% FG% 3PT% FT%	5-6 9-12 2-2 7-8 7-22 0-3 1-2 8-16 0-3 3-4 34-67 4-10 16-20	75.0% 100.0% 87.5% 31.8% 0.0% 50.0% 50.0% 50.0% 50.7% 40.0% 80.0%
29:03 34:46 24:28 19:26 25:37 14:47 Hokies 6 (4 <sup>th</sup> 5:0	6-12 6-9 4-8 3-4 0-4 1-3 34-67 7) Pa Se	2-2 1-3 0-0 0-2 0-2 4-10 oints urnov aint	1-2 3-3 5-6 1-2 0-1 0-0 2-2 16-20	2 0 2 1 1 1 0 10 10	7 0 6 5 7 3 1 2 33 33	9 0 6 7 8 4 2 2 43 43	2 4 2 5 1 3 25 es	5 3 5 1 2 0 1 21	17 17 18 9 6 0 4 0 88	0 2 3 3 1 1 1 13 <b>T</b> e <b>d by</b> 1st	3 1 3 0 2 1 0 15 echn 2 nd	0 2 1 0 2 0 0 5 ical 3rd	1 2 0 3 0 3 9 Foul	2 0 0 0 0 0 0 2 s::N	22 24 25 8 22 0 0 0	3rd 4 <sup>th</sup>	FT% FG% 3PT% FG% 3PT% FG% 3PT% FG% 3PT% FG% 3PT% FT%	5-6 9-12 2-2 7-8 7-22 0-3 1-2 8-16 0-3 3-4 34-67 4-10 16-20	75.0% 100.0% 87.5% 31.8% 0.0% 50.0% 50.0% 50.0% 50.7% 40.0% 80.0%
	09:08 08:25 04:26 Re <u>Min</u> 21:52	09:08 1-2 08:25 0-2 04:26 0-0 21:66 Record: 5 FG Min MA 21:52 6-13	09:08 1-2 0-1 08:25 0-2 0-1 04:26 0-0 0-0 21:66 5-19 Record: 5-0 Min MA M-A	09:08 1-2 0-1 0-0 08:25 0-2 0-1 0-0 04:26 0-0 0-0 3-4 21:66 5-19 21:34 Record: 5-0 FG 3P FT Min MA MA MA	09:08 1-2 0-1 0-0 0 08:25 0-2 0-1 0-0 0 04:26 0-0 0-0 3-4 1 3 21:66 5-19 21:34 20 Record: 5-0 Min MA MA MA 0R	00:08         1-2         0-1         0-0         2         0 <th< th=""><th>0908         1.2         0.1         0.0         0</th><th>0908         1.2         0.1         0.0         0         0         0         0         0         0         0         0         0         2         2         0         0         2         2         0         0         0         0         0         0         0         0         2         2         0</th><th>0008         1.2         0.1         0.0         0</th><th>09:08         1:2         0:1         0:0         0         0         0         0         0         0         2         2         0         <td< th=""><th>0908         1-2         0-1         0-0         0         0         0         0         0         2         0           0825         0-2         0         0         0         0         0         2         0         0         0         0         0         0         0         1         0         0         0         0         0         0         0         0         0         0         0         0         0         0         0         0</th><th>0908         1.2         0.1         0.0         0         0         0         2         0         0         1         0         2         0         0         0         1         0         2         0         0         0         1         0         2         0         0         0         1         0         2         0         0         0         1         0         2         0         0         1         0         2         0         0         1         0         2         0         0         1         0         2         0         0         1         0         2         0         0         1         0         2         0         0         1         0         2         0         0         1         0         2         0         0         1         0         2         0         0         1         0         2         0         0         1         1         0         0         1         1         1         1         1         1         1         1         1         1         1         1         1         1         1         1         1         1</th><th>09:08         1.2         0.1         0.0         0         0         0         2         0         1         0         0         1         0         0         1         0         <td< th=""><th>0908         1.2         0.1         0.0         0         0         0         0         1         0         0         0         0         0         0         0         1         0</th><th>0908         1.2         0.1         0.0         0         0         0         2         0</th><th>0908         1.2         0.1         0.0         0         0         0         2         0</th><th>09:08         1.2         0.1         0.0         0         0         0         2         0         <td< th=""><th>0908         1.2         0.1         0.0         0         0         2         0         0         0         0         4           0825         0.2         0.0         0.0         2         2         0         1         0         0         0         4           0428         0.2         0.0         0.0         1         0</th><th>0908         1.2         0.1         0.0         0         0         2         0         0         0         1         1         1         1         1         1         1         1         0         2         0         0         0         0         1         1         0         0         1         0         <td< th=""></td<></th></td<></th></td<></th></td<></th></th<>	0908         1.2         0.1         0.0         0	0908         1.2         0.1         0.0         0         0         0         0         0         0         0         0         0         2         2         0         0         2         2         0         0         0         0         0         0         0         0         2         2         0	0008         1.2         0.1         0.0         0	09:08         1:2         0:1         0:0         0         0         0         0         0         0         2         2         0 <td< th=""><th>0908         1-2         0-1         0-0         0         0         0         0         0         2         0           0825         0-2         0         0         0         0         0         2         0         0         0         0         0         0         0         1         0         0         0         0         0         0         0         0         0         0         0         0         0         0         0         0</th><th>0908         1.2         0.1         0.0         0         0         0         2         0         0         1         0         2         0         0         0         1         0         2         0         0         0         1         0         2         0         0         0         1         0         2         0         0         0         1         0         2         0         0         1         0         2         0         0         1         0         2         0         0         1         0         2         0         0         1         0         2         0         0         1         0         2         0         0         1         0         2         0         0         1         0         2         0         0         1         0         2         0         0         1         0         2         0         0         1         1         0         0         1         1         1         1         1         1         1         1         1         1         1         1         1         1         1         1         1         1</th><th>09:08         1.2         0.1         0.0         0         0         0         2         0         1         0         0         1         0         0         1         0         <td< th=""><th>0908         1.2         0.1         0.0         0         0         0         0         1         0         0         0         0         0         0         0         1         0</th><th>0908         1.2         0.1         0.0         0         0         0         2         0</th><th>0908         1.2         0.1         0.0         0         0         0         2         0</th><th>09:08         1.2         0.1         0.0         0         0         0         2         0         <td< th=""><th>0908         1.2         0.1         0.0         0         0         2         0         0         0         0         4           0825         0.2         0.0         0.0         2         2         0         1         0         0         0         4           0428         0.2         0.0         0.0         1         0</th><th>0908         1.2         0.1         0.0         0         0         2         0         0         0         1         1         1         1         1         1         1         1         0         2         0         0         0         0         1         1         0         0         1         0         <td< th=""></td<></th></td<></th></td<></th></td<>	0908         1-2         0-1         0-0         0         0         0         0         0         2         0           0825         0-2         0         0         0         0         0         2         0         0         0         0         0         0         0         1         0         0         0         0         0         0         0         0         0         0         0         0         0         0         0         0	0908         1.2         0.1         0.0         0         0         0         2         0         0         1         0         2         0         0         0         1         0         2         0         0         0         1         0         2         0         0         0         1         0         2         0         0         0         1         0         2         0         0         1         0         2         0         0         1         0         2         0         0         1         0         2         0         0         1         0         2         0         0         1         0         2         0         0         1         0         2         0         0         1         0         2         0         0         1         0         2         0         0         1         0         2         0         0         1         1         0         0         1         1         1         1         1         1         1         1         1         1         1         1         1         1         1         1         1         1	09:08         1.2         0.1         0.0         0         0         0         2         0         1         0         0         1         0         0         1         0 <td< th=""><th>0908         1.2         0.1         0.0         0         0         0         0         1         0         0         0         0         0         0         0         1         0</th><th>0908         1.2         0.1         0.0         0         0         0         2         0</th><th>0908         1.2         0.1         0.0         0         0         0         2         0</th><th>09:08         1.2         0.1         0.0         0         0         0         2         0         <td< th=""><th>0908         1.2         0.1         0.0         0         0         2         0         0         0         0         4           0825         0.2         0.0         0.0         2         2         0         1         0         0         0         4           0428         0.2         0.0         0.0         1         0</th><th>0908         1.2         0.1         0.0         0         0         2         0         0         0         1         1         1         1         1         1         1         1         0         2         0         0         0         0         1         1         0         0         1         0         <td< th=""></td<></th></td<></th></td<>	0908         1.2         0.1         0.0         0         0         0         0         1         0         0         0         0         0         0         0         1         0	0908         1.2         0.1         0.0         0         0         0         2         0	0908         1.2         0.1         0.0         0         0         0         2         0	09:08         1.2         0.1         0.0         0         0         0         2         0 <td< th=""><th>0908         1.2         0.1         0.0         0         0         2         0         0         0         0         4           0825         0.2         0.0         0.0         2         2         0         1         0         0         0         4           0428         0.2         0.0         0.0         1         0</th><th>0908         1.2         0.1         0.0         0         0         2         0         0         0         1         1         1         1         1         1         1         1         0         2         0         0         0         0         1         1         0         0         1         0         <td< th=""></td<></th></td<>	0908         1.2         0.1         0.0         0         0         2         0         0         0         0         4           0825         0.2         0.0         0.0         2         2         0         1         0         0         0         4           0428         0.2         0.0         0.0         1         0	0908         1.2         0.1         0.0         0         0         2         0         0         0         1         1         1         1         1         1         1         1         0         2         0         0         0         0         1         1         0         0         1         0 <td< th=""></td<>



#### OCEAN CENTER • DAYTONA BEACH, FLA. • NOV. 29, 2019 • ATTENDANCE: 173

Forward Trinity Baptiste recorded a double-double Friday afternoon as the Virginia Tech women's basketball team earned a 60-58 victory against Belmont.

With the win, the Hokies move to 6-0 for the third time under head coach Kenny Brooks. The Bruins fall to 3-3 with the loss.

Baptiste got the ball rolling for the Hokies with her four points and two rebounds in the opening minutes of play. Tech would use that start to leap out to 11-2 run for their largest lead of the first half. Belmont would hang tough and keep it close into the end of the half with the Hokies due in large part to Maura Muensterman, who would lead the Bruins with 16 points.

Tech would use the third quarter to extend their lead as two made free throws by Taja Cole caped off a 11-3 run, giving the Hokies a nine-point lead heading into the forth.

Belmont would once again battle back as they used a 9-2 run to cut Tech's lead to two with 6:49 remaining. A timely layup by Lydia Rivers, two made free throws by Aisha Sheppard and a made three by Taylor Geiman would give the Hokies seven-point lead that the Bruins could not overtake.

Baptiste took her hot start and turned in an 11 point, 13 rebound performance for here first double-double of the season. Sheppard (18) and Mabrey (10) both finished the day in double figures, as Cole tallied a team high seven rebounds to go along with her four rebounds and two points.

#### GAME NOTES

-Dara Mabrey scored in double figures for the fifth time this season. -Aisha Sheppard has scored 16 or more in every game this season. Her streak of scoring

double digits in games moves to six and extends her career-long streak. -Trinity Baptiste has recorded double figures in scoring for the third straight game. Her 13 rebounds were also a season high and the third-highest total of her career.

-Taylor Geiman tallied six points in the first game of her career

-Lydia Rivers lead Tech off bench with 7 points on 3 of 4 shooting, adding five rebounds and three assists

11/29,	/2019 ;		inia Te	etball E ch vs. E tona Bea	elmont	t	)cean	Cen	ter					
/ISITORS: Virginia Tech (6–0)														
# Player Name		FGM-A	3PM-A	FTM-A	OREB	DREB	REB	PF	TP	AST	то	BLK	STL	MIN
00 Baptiste,Trinity	*	5-12	0-1	1-2	3	10	13	2	11	0	0	0	0	29
02 Sheppard, Aisha	*	6-16	1-6	5-6	0	7	7	4	18	1	1	0	0	37
04 Mabrey,Dara	*	4-8	0-2	2-2	0	2	2	0	10	2	2	0	0	29
05 Cole,Taja	*	0-10	0-3	2-2	1	3	4	2	2	7	1	0	1	35
33 Kitley,Elizabeth	*	3-7	0-0	0-0	0	2	2	4	6	0	1	0	0	18
15 Ennis,Makayla		0-0	0-0	0-0	1	0	1	0	0	0	1	0	0	5
21 Rivers,Lydia		3-4	1-1	0-0	1	4	5	1	7	3	1	3	2	27
22 King,Cayla		0-3	0-3	0-0	0	0	0	1	0	0	0	0	0	8
35 Geiman, Taylor		1-3	1-3	3-4	2	0	2	1	6	0	0	0	1	12
TM TEAM					0	1	1	0	-		0	÷	-	
Totals		22-63	3-19	13-16	8	29	37	15	60	13	7	3	4	200
TOTAL FG% 1st Qtr : 35.3%	2nd	Qtr : 46	.7%	3rd Qti	: 27	.8%	4th	Qti		30.8%		Game	: 34.	9%
3-Pt. FG% 1st Qtr : 14.3%	2nd	Qtr : 0%		3rd Qt	: 50	.0%	4th	Qti	• • •	20.0%		Game	: 15.	8%
F Throw% 1st Qtr : 0%	2nd	Qtr : 10	0.0%	3rd Qti	: 100	0.0%	4th	Qti		70.0%		Game	: 81.	3%
HOME TEAM: Belmont (3-3)														
HOME TEAM: Belmont (3–3) # Player Name		FGM-A	3PM-A	FTM-A	OREB	DREB	REB	PF	тр	AST	то	BLK	STL	MIN
	*	FGM-A 0-1	3PM-A 0-0	FTM-A 1-2	OREB 3	DREB	REB 9	<b>PF</b>	TP 1	AST 0	<b>T0</b>	BLK 0	STL	MIN 28
# Player Name	*													
<pre># Player Name 20 Chinn,Conley</pre>		0-1	0-0	1–2	3	6	9	2	1	0	3	0	0	28
<pre># Player Name 20 Chinn,Conley 22 Cook,Maddie</pre>	*	0-1 4-10	0-0 0-0	1-2 0-0	3	6 3	9 3	2 4	1 8	0 2	3	0 0	0	28 31
# Player Name 20 Chinn,Conley 22 Cook,Maddie 30 Harmeyer,Ellie	* *	0-1 4-10 3-15	0-0 0-0 2-8	1-2 0-0 2-2	3 0 0	6 3 10	9 3 10	2 4 2	1 8 10	0 2 1	3 3 4	0 0 0	0 0 1	28 31 34
<pre># Player Name 20 Chinn,Conley 22 Cook,Maddie 30 Harmeyer,Ellie 31 Muensterman,Maura</pre>	* * *	0-1 4-10 3-15 4-9	0-0 0-0 2-8 3-7	1-2 0-0 2-2 5-7	3 0 0	6 3 10 1	9 3 10 1	2 4 2 1	1 8 10 16	0 2 1 3	3 3 4 1	0 0 0 0	0 0 1 1	28 31 34 34
<pre># Player Name 20 Chinn,Conley 22 Cook,Maddie 30 Harmeyer,Ellie 31 Muensterman,Maura 55 Wright,Maddie</pre>	* * *	0-1 4-10 3-15 4-9 3-8	0-0 0-0 2-8 3-7 1-3	1-2 0-0 2-2 5-7 0-0	3 0 0 0 2	6 3 10 1 3	9 3 10 1 5	2 4 2 1 2	1 8 10 16 7	0 2 1 3 1	3 3 4 1 2	0 0 0 0	0 0 1 1 0	28 31 34 34 25
# Player Name 20 Chinn,Conley 22 Cook,Maddie 30 Harmeyer,Ellie 31 Muensterman,Maura 55 Wright,Maddie 23 Baird,Nikki	* * *	0-1 4-10 3-15 4-9 3-8 0-0	0-0 0-0 2-8 3-7 1-3 0-0	1-2 0-0 2-2 5-7 0-0 0-0	3 0 0 2 0	6 3 10 1 3 2	9 3 10 1 5 2	2 4 2 1 2 0	1 8 10 16 7 0	0 2 1 3 1 0	3 3 4 1 2 0	0 0 0 0 0	0 0 1 1 0 0	28 31 34 34 25 9
# Player Name 20 Chinn,Conley 21 Cook,Maddie 30 Harmeyer,Ellie 31 Muensterman,Maura 55 Wright,Maddie 23 Baird,Nikki 48 Britzmann,Kiki	* * *	0-1 4-10 3-15 4-9 3-8 0-0 3-4	0-0 0-0 2-8 3-7 1-3 0-0 0-0	1-2 0-0 2-2 5-7 0-0 0-0 1-2	3 0 0 2 0 0	6 3 10 1 3 2 4	9 3 10 1 5 2 4	2 4 2 1 2 0 3	1 8 10 16 7 0 7	0 2 1 3 1 0 1	3 3 4 1 2 0 0	0 0 0 0 0 0	0 0 1 1 0 0 0	28 31 34 34 25 9 22
# Player Name 20 Chinn,Conley 22 Cook,Maddie 30 Harneyer,Elle 31 Muensterman,Maura 25 Wright,Maddie 23 Bairto,Niski 24 Britzmann,Kiki 25 Saith,Grace	* * *	0-1 4-10 3-15 4-9 3-8 0-0 3-4 0-2	0-0 0-0 2-8 3-7 1-3 0-0 0-0 0-0 0-2	1-2 0-0 2-2 5-7 0-0 0-0 1-2 0-0	3 0 0 2 0 0 0 0	6 3 10 1 3 2 4 0	9 3 10 1 5 2 4 0	2 4 2 1 2 0 3 1	1 8 10 16 7 0 7 0	0 2 1 3 1 0 1 0	3 3 4 1 2 0 0 0	0 0 0 0 0 0 0	0 0 1 0 0 0 1	28 31 34 34 25 9 22 4
Player Name     Cok, Maddia     Cook, Maddia     Maraneyer, Elle     Muensterman, Mura     Stript, Naddia     Z Baird, Nikki     Z Baird, Nikki     S mith, Grace	* * *	0-1 4-10 3-15 4-9 3-8 0-0 3-4 0-2	0-0 0-0 2-8 3-7 1-3 0-0 0-0 0-0 0-2	1-2 0-0 2-2 5-7 0-0 0-0 1-2 0-0	3 0 0 2 0 0 0 0 0	6 3 10 1 3 2 4 0 1	9 3 10 1 5 2 4 0 1	2 4 2 1 2 0 3 1 2	1 8 10 16 7 0 7 0	0 2 1 3 1 0 1 0	3 3 4 1 2 0 0 2	0 0 0 0 0 0 0	0 0 1 0 0 0 1	28 31 34 34 25 9 22 4
# Player Name 20 Chinn, Conley 22 Cook, Maddie 33 Muensterman, Maura 35 Wright, Maddie 25 Smith, Grace 48 Britzmann, Kiki	* * *	0-1 4-10 3-15 4-9 3-8 0-0 3-4 0-2 4-7	0-0 0-0 2-8 3-7 1-3 0-0 0-0 0-2 1-2 7-22	1-2 0-0 2-2 5-7 0-0 0-0 1-2 0-0 0-0	3 0 0 2 0 0 0 0 3 3 8	6 3 10 1 3 2 4 0 1 4 34	9 3 10 1 5 2 4 0 1 7 42	2 4 2 1 2 0 3 1 2 0 17	1 8 10 16 7 0 9 58	0 2 1 3 1 0 1 0	3 3 4 1 2 0 0 0 2 0 15	0 0 0 0 0 0 0 0	0 0 1 0 0 0 1 0 3	28 31 34 25 9 22 4 13 200
Player Name     Player Name     Chinn, Conley     22 Cook, Maddie     Muensterman, Maura     Si Wright, Maddie     23 Baird, Nikki     24 Britzmann, Kiki     25 Snith, Grace     34 Browning, Cam     Totals  TOTAL FG% 1st Qtr : 33.3%	* * * 2n	0-1 4-10 3-15 4-9 3-8 0-0 3-4 0-2 4-7 21-56	0-0 0-0 2-8 3-7 1-3 0-0 0-0 0-2 1-2 7-22	1-2 0-0 2-2 5-7 0-0 0-0 1-2 0-0 0-0 0-0 9-13	3 0 0 2 0 0 0 0 3 8 8	6 3 10 1 3 2 4 0 1 4 34	9 3 10 1 5 2 4 0 1 7 42 4th	2 4 2 1 2 0 3 1 2 0 17 0 tr	1 8 10 16 7 0 9 58 : 5	0 2 1 3 1 0 1 0 8	3 3 4 1 2 0 0 2 0 15	0 0 0 0 0 0 0	0 1 1 0 0 1 0 3 3	28 31 34 25 9 22 4 13 200 5%
Player Name     Player Name     Cohinn, Conley     Z2 Cook, Maddie     Muensterman, Maura     Si Wright, Maddie     Z3 Baird, Nikki     Z3 Baird, Nikki     Z3 Baird, Nikki     Z5 Snith, Grace     X5 Snith, Grace     X6 Transmark, Kiki     Totals  T0TAL FG% 1st Qtr : 33.3%	* * * 2n 2n	0-1 4-10 3-15 4-9 3-8 0-0 3-4 0-2 4-7 21-56 d Qtr : 4	0-0 0-0 2-8 3-7 1-3 0-0 0-0 0-2 1-2 7-22 7-22	1-2 0-0 2-2 5-7 0-0 0-0 1-2 0-0 0-0 9-13 3rd Qt	3 0 0 2 0 0 0 3 8 7 : 16 r : 20	6 3 10 1 3 2 4 0 1 4 34 34	9 3 10 1 5 2 4 0 1 7 42 4th 4th	2 4 2 1 2 0 3 1 2 0 17 0 tr 0 tr	1 8 10 16 7 0 9 58 : 5	0 2 1 3 1 0 1 0 8	3 3 4 1 2 0 0 0 2 0 15	0 0 0 0 0 0 0 0 0 0 0 0 0 0 0 0 0	0 0 1 0 0 1 0 3 3 : 37. : 31.	28 31 34 25 9 22 4 13 200 5% 8%
# Player Name           20 Chinn, Conley	* * * 2n 2n	0-1 4-10 3-15 4-9 3-8 0-0 3-4 0-2 4-7 21-56 d Qtr : 2 d Qtr : 5	0-0 0-0 2-8 3-7 1-3 0-0 0-0 0-2 1-2 7-22 7-22	1-2 0-0 2-2 5-7 0-0 0-0 1-2 0-0 0-0 9-13 3rd Qt 3rd Qt	3 0 0 2 0 0 0 3 8 7 : 16 r : 20	6 3 10 1 3 2 4 0 1 4 34 34	9 3 10 1 5 2 4 0 1 7 42 4th 4th	2 4 2 1 2 0 3 1 2 0 17 0 tr 0 tr	1 8 10 16 7 0 9 58 : 5	0 2 1 3 1 0 1 0 8 57.1%	3 3 4 1 2 0 0 0 2 0 15	0 0 0 0 0 0 0 0 0 0 0 0 0 0 0 0 0 0 0	0 0 1 0 0 1 0 3 3 : 37. : 31.	28 31 34 25 9 22 4 13 200 5% 8%
# Player Name           28 Chinn, Conley	* * * 2n 2n 2n	0-1 4-10 3-15 4-9 3-8 0-0 3-4 0-2 4-7 21-56 d Qtr : 4 d Qtr : 5 d Qtr : 5 d Qtr : 5	0-0 0-0 2-8 3-7 1-3 0-0 0-0 0-2 1-2 7-22 10.0% 33.3% 50.0%	1-2 0-0 2-2 5-7 0-0 0-0 1-2 0-0 0-0 9-13 3rd Qt 3rd Qt 3rd Qt	3 0 0 2 0 0 0 3 8 7 : 16 r : 20	6 3 10 1 3 2 4 0 1 4 34 34	9 3 10 1 5 2 4 0 1 7 42 4th 4th	2 4 2 1 2 0 3 1 2 0 17 0 tr 0 tr	1 8 10 16 7 0 9 58 : 5	0 2 1 3 1 0 1 0 8 57.1%	3 3 4 1 2 0 0 0 2 0 15	0 0 0 0 0 0 0 0 0 0 0 0 0 0 0 0 0 0 0	0 0 1 0 0 1 0 3 3 : 37. : 31.	28 31 34 25 9 22 4 13 200 5% 8%

**GAME SEVEN** 



## OCEAN CENTER • DAYTONA BEACH, FLA. • NOV. 30, 2019 • ATTENDANCE: 213

Dara Mabrey knocked down six 3-pointers and Tech made a late push, but ultimately were could not overcome Georgia, falling 77-72 in the second game of the Daytona Beach Invitational Saturday afternoon.

The loss was Tech's first of the season moving the Hokies' record to 6-1, while Georgia advanced to 6-2 with its second win in as many days.

The game got off to a sloppy start for the Hokies who racked up eight turnovers in the opening 10 minutes, a trend that would plague the squad all afternoon.

After trailing much of the game, Tech made a push in the second quarter to retake the lead and head into the locker room up a couple of buckets, 33-29. Mabrey scored the team's final 10 points of the half.

But Georgia would be the aggressor in the third quarter, opening up an 8-0 run and starting the quarter by making five of its first six shots.

All afternoon, the Bulldogs took advantage of their opportunities from the free throw line, going 20 of 26.

The Hokies ultimately turned the ball over 22 times, a season-high which allowed Georgia to have 20 points off turnovers, curiously one of the only categories where they had an advantage. Tech had more rebounds (44-26), shot a better percentage from the floor (46% to 44%) and had a huge advantage from beyond the arc with 10 triples to the Bulldogs' one. Georgia scored 44 points in the paint to Tech's 26.

Taja Cole (17) and Aisha Sheppard (12) were also in double figures for the Hokies, while forwards Trinity Baptiste and Elizabeth Kitley combined to add 17. Tech got just two points from its bench on 0-6 shooting.

Georgia was led by point guard Gabby Conally who scored an efficient 22 points, going 7 of 12 from the floor and a perfect 7 of 7 from the free throw line. Jenna Staiti and Que Morrison were also in double figures with 16 and 10 points respectively.

#### GAME NOTES

-Dara Mabrey's 24 points is her second highest single game and the six tripled tied her career best. The sophomore is averaging 14.6 points per game and now has 99 career 3's. -Aisha Sheppard continued her streak of double digits games with her 12-point effort Saturday. Her seven-game streak in double digits is her career long and the most since beginning her career in 2016-17 with three straight.

					a. Dayto	na Beac	,									
Ge	orgia 77 • 6-2															
				otal	3-Ptr			oouno	· ·							
##	Player					FT-FTA		Def			TP	Α	то	Blk	Stl	M
02	Gabby Connally			-12	1-2	7-7	0	2	2	3	22	3	2	0	3	4
03	Stephanie Paul		• 3	-10	0-0	3-4	4	1	5	4	9	2	0	0	1	2
10	Caitlin Hose			D-1	0-1	1-2	0	1	1	0	1	1	1	0	2	1
11	Maya Caldwell			-13	0-3	3-3	1	1	2	3	9	3	0	0	2	3
14	Jenna Staiti			-12	0-1	2-4	0	1	1	2	16	0	3	1	1	2
12	Kaila Hubbard			3-5	0-0	0-0	0	1	1	0	6	0	1	0	0	1
22	Malury Bates			1-3	0-0	0-0	0	5	5	0	2	0	1	2	0	1
23	Que Morrison			3-6	0-0	4-5	0	3	3	2	10	4	1	0	2	3
35	Javyn Nicholson		1	1-2	0-0	0-1	2	0	2	1	2	0	1	0	1	
	Team						2	2	4						_	
	Totals		2	3-64	1-7	20-26	9	17	26	15	77	13	10	3	12	20
1																
		2nd: 7-15		.7%	3rd: 11-17	64.7%	4th:			8.5%	Game			43.8%		
	st-FG %: 5-19 28.3% 3FG %: 0-3 0.0% FT %: 5-8 62.5% rginia Tech 72 • 6-1	2nd: 7-18 0-3 0-0	1	1.0% 1.0%	0-0 4-5	64.7% 0.0% 80.0%		1-1 11-13	10 1 8	8.5% 0.0% 4.6%	Game	e: 28-4 1-7 20-3	7	43.8% 14.3% 76.9%		Deadt tebou 3,1
	3FG %: 0-3 0.0% FT %: 5-8 62.5%	0-3	T	.0% .0% otal <u>-FGA</u>	3-Ptr FG-FGA	0.0%	Ret	1-1 11-13	ds Tot	0.0% 4.6%	TP	1-3 20-3 A	7 26 TO	14.3%		ebou 3,1 M
Vir	3FG %:         0.3         0.0%           FT %:         5-8         62.5%           rginia Tech 72 • 6-1           Player           Baptiste,Trinity	0-3	T FG	otal -FGA 1-8	3-Ptr FG-FGA 1-2	0.0% 80.0% FT-FTA 0-0	Ret Off 3	1-1 11-13 Dound Def 7	ds Tot 10	0.0% 4.6% PF 5	TP 9	1-1 20-3 A 3	7 26 <u>TO</u> 3	14.3% 76.9% Blk 1	R Stl	2ebou 3,1 M
Vir ##	aFG %:         0.3         0.0%           FT %:         5-8         62.5%           rginia Tech 72 • 6-1           Player           Baptiste,Trinity           Sheppard,Aisha	0-3	T FG	otal -FGA 1-8 1-7	3-Ptr FG-FGA 1-2 2-4	0.0% 80.0% FT-FTA 0-0 2-2	Ret Off 3 0	1-1 11-13 Dound Def 7 2	10 10 10 10 10 2	0.0% 4.6% PF 5 2	TP 9 12	1.20.3 A 3 1	TO 3 3	14.3% 76.9% Blk 1 0	R Stl 1 0	M
Vir ## 00	aFG %:     0.3     0.0%       FT %:     5.8     62.5%       rginia Tech 72 • 6-1       Player       Baptiste, Trinity       Sheppard, Aisha       Mabrey, Dara	0-3 0-0	FG • •	otal -FGA 4-8 4-7 -13	3-Ptr FG-FGA 1-2 2-4 6-9	0.0% 80.0% FT-FTA 0-0 2-2 0-0	Ret Off 3 0	1-1 11-13 Def 7 2 0	is Tot 10 2 0	0.0% 4.6% PF 5 2 4	TP 9 12 24	A 3 0	TO 3 3 1	Blk 1 0 0	R Stl 1 0 0	M
Vir ## 00 02 04 05	sFG %: 0.3 0.0% FT %: 5.8 0.25% ginia Tech 72 • 6-1 Player Baptiste, Trinity Sheppard, Aisha Mabrey, Dara Cole, Taja	0-3 0-0	FG • • • • 9	otal -FGA 4-8 4-7 -13 -15	3-Ptr FG-FGA 1-2 2-4 6-9 1-2	0.0% 80.0% FT-FTA 0-0 2-2 0-0 2-4	Ret Off 3 0 0	1-1 11-13 Def 7 2 0 4	10 13 10 10 2 0 4	0.0% 4.6% PF 5 2 4 3	TP 9 12 24 17	A 3 1 0 6	TO 3 3 1 5	Blk 14.3% 76.9% Blk 1 0 0 1	R Stl 1 0 0	M
Vir ## 00 02 04	JFG %: 0.3 0.0% FT%: 5.8 0.25% ginia Tech 72 • 6-1 Player Baptiste, Trinity Sheppard, Aisha Mabrey, Dara Cole, Taja Kitley, Elizabeth	0-3 0-0	T FG • • • • • • • • •	otal -FGA 4-8 4-7 -13 -15 2-7	0-0 4-5 3-Ptr FG-FGA 1-2 2-4 6-9 1-2 0-0	0.0% 80.0% FT-FTA 0-0 2-2 0-0 2-4 4-8	Ret Off 3 0 0 0 3	1-1 11-13 Dound Def 7 2 0 4 6	10 8 Tot 10 2 0 4 9	0.0% 4.6% PF 5 2 4 3 4	TP 9 12 24 17 8	A 3 1 0 6	TO 3 3 1 5 5	Blk 1 0 0 1	R Stl 1 0 1 0	M 2 3 3 3 3 2
Vir ## 00 02 04 05	JFG %: 0-3 0.0% FT%: 5-8 0.25% Paptiste.Trinity Baptiste.Trinity Sheppard.Aisha Mabrey.Dara Cole,Taja Kitley.Elizabeth Rivers.Lydia	0-3 0-0	FG • • • • • • • • • •	otal -FGA 4-8 4-7 -13 -15 2-7 D-4	0-0 4-5 3-Ptr FG-FGA 1-2 2-4 6-9 1-2 0-0 0-0	0.0% 80.0% FT-FTA 0-0 2-2 0-0 2-4 4-8 2-4	Ret Off 3 0 0 0 3 3 3	1-1 11-13 Def 7 2 0 4 6 4	10 10 10 2 0 4 9 7	0.0% 4.6% PF 5 2 4 3 4 4 4	TP 9 12 24 17 8 2	A 3 1 0 6 1 2	TO 3 3 1 5 5 3	14.3% 76.9% Blk 1 0 0 1 1 1 0	R Stl 1 0 0 1 0	M
Vir ## 00 02 04 05 33	sFG %: 0.3 0.0% FT%: 5.8 0.25% Paptiste,Trinity Sheppard Aisha Mabrey,Dara Cole,Taja Kitley,Elizabeth Rivers,Lydia King,Cayla	0-3 0-0	FG • • • • 99 • 77 • 1	otal -FGA 4-8 4-7 -13 -15 2-7 0-4 0-0	3-Ptr FG-FGA 1-2 2-4 6-9 1-2 0-0 0-0 0-0	0.0% 80.0% FT-FTA 0-0 2-2 0-0 2-4 4-8 2-4 0-0	Ret Off 3 0 0 0 3 3 2	1-1 11-13 Def 7 2 0 4 6 4 1	10 8 Tot 10 2 0 4 9 7 3	0.0% 4.6% PF 5 2 4 3 4 3 4 4 0	TP 9 12 24 17 8 2 0	A 3 1 0 6 1 2 1	TO 3 3 1 5 5 3 0	Blk 14.3% 76.9% 1 0 1 1 0 0 0	R Stl 1 0 0 1 0 0 0	M 2 3 3 2 2 2 2
Vir ## 00 02 04 05 33 21	sröts: o3 0.0% Frt: 58 22% ginia Tech 72 • 6-1 Player Baptiste, Trinity Sheppard, Aisha Mabrey, Dara Cole, Taja Kitley, Elizabeth Rivers, Lydia King, Cayla Geiman, Taylor	0-3 0-0	FG • • • • 99 • 77 • 1	otal -FGA 4-8 4-7 -13 -15 2-7 D-4	0-0 4-5 3-Ptr FG-FGA 1-2 2-4 6-9 1-2 0-0 0-0	0.0% 80.0% FT-FTA 0-0 2-2 0-0 2-4 4-8 2-4	Ret Off 3 0 0 0 3 3 2 0	1-1 11-13 Def 7 2 0 4 6 4 6 4 1 1	10 8 Tot 10 2 0 4 9 7 3 1	0.0% 4.6% PF 5 2 4 3 4 4 4	TP 9 12 24 17 8 2	A 3 1 0 6 1 2	TO 3 3 1 5 5 3	14.3% 76.9% Blk 1 0 0 1 1 1 0	R Stl 1 0 0 1 0	M 2 3 3 2 2 2 2
Vir ## 00 02 04 05 33 21 22	3FG %: 0.3 0.0% FT %: 54 0.2% ginia Tech 72 • 6-1 Player Baptiste, Trinity Sheppard Aisha Mabrey, Dara Cole, Taja Kitley, Elizabeth Rivers, Lydia King, Cayla Geiman, Taylor Team	0-3 0-0	FG • • • • • • • • •	otal -FGA 4-8 4-7 -13 -15 2-7 0-4 0-0 0-2	3-Ptr FG-FGA 1-2 2-4 6-9 1-2 0-0 0-0 0-0 0-0 0-2	0.0% 80.0% FT-FTA 0-0 2-2 0-0 2-4 4-8 2-4 0-0 0-0	Ret Off 3 0 0 0 3 3 2 0 4	1-1 11-13 Def 7 2 0 4 6 4 1 1 1 4	10 10 2 0 4 9 7 3 1 8	0.0% 4.6% PF 5 2 4 3 4 4 0 1	TP 9 12 24 17 8 2 0 0 0	A 3 1 0 6 1 2 0	TO 3 3 1 5 5 3 0 2	Blk 1 0 0 1 1 0 0 0	R Stil 1 0 0 1 0 0 0 0 1	M 2 3 3 2 2 2 1
Vir ## 00 02 04 05 33 21 22	sröts: o3 0.0% Frt: 58 22% ginia Tech 72 • 6-1 Player Baptiste, Trinity Sheppard, Aisha Mabrey, Dara Cole, Taja Kitley, Elizabeth Rivers, Lydia King, Cayla Geiman, Taylor	0-3 0-0	FG • • • • • • • • •	otal -FGA 4-8 4-7 -13 -15 2-7 0-4 0-0	3-Ptr FG-FGA 1-2 2-4 6-9 1-2 0-0 0-0 0-0	0.0% 80.0% FT-FTA 0-0 2-2 0-0 2-4 4-8 2-4 0-0	Ret Off 3 0 0 0 3 3 2 0	1-1 11-13 Def 7 2 0 4 6 4 1 1	10 8 Tot 10 2 0 4 9 7 3 1	0.0% 4.6% PF 5 2 4 3 4 3 4 4 0	TP 9 12 24 17 8 2 0	A 3 1 0 6 1 2 1	TO 3 3 1 5 5 3 0	Blk 14.3% 76.9% 1 0 1 1 0 0 0	R Stl 1 0 0 1 0 0 0	M 2 3 3 2 2 2 1
Vir ## 00 02 04 05 33 21 22 35	3FG %: 0.3 0.0% FT%: 5.4 0.2% ginia Tech 72 • 6-1 Player Baptister, Trinity Sheppard, Aisha Mabrey, Dara Cole, Taja Kitley, Elizabeth Kitley, Elizabeth Kitley, Elizabeth Kitley, Cayla Geiman, Taylor Team Totals	0-3 0-0	T FG • • • • 99 • 77 • 1 • 1 • 1 • 1 • 1 • 1 • 1 • 1 • 1 • 1	otal <u>-FGA</u> 4-8 4-7 -13 -15 2-7 0-4 0-0 0-2 -56 -56	3-Ptr FG-FGA 1-2 2-4 6-9 1-2 0-0 0-0 0-0 0-0 0-2 10-19 3rd: 5-13	0.0% 80.0% FT-FTA 0-0 2-2 0-0 2-4 4-8 2-4 0-0 0-0 10-18 38.5%	Ret Off 3 0 0 0 3 3 2 0 4	1-1 11-13 Def 7 2 0 4 6 4 1 1 4 29 8-14	10 8 Tot 10 2 0 4 9 7 3 1 8 44	0.0% 4.6% PF 5 2 4 3 4 4 3 4 4 0 1 1 23 7.1%	TP 9 12 24 17 8 2 0 0 0	A 3 1 0 6 1 2 1 0 14 2 8:	TO 3 3 1 5 5 3 0 2 2 22 56	14.3% 76.9% 1 0 0 1 1 0 0 0 0 3 46.4%	R Stil 1 0 0 1 0 0 0 1 3	M 3,1 2 3 3 3 2 2 2 1 2 0 20 0 20
Vir ## 00 02 04 05 33 21 22 35	3FG %: 0.3 0.0% FT%: 5.8 0.2% ginia Tech 72 • 6-1 Player Baptise, Trinity Sheppard Aisha Mabrey, Dara Cole, Taja Kitley, Elizabeth Rivers, Lydia King, Cayla Geiman, Taylor Team Totals	0.3	T FG • • • • S • 77 • : • : • : • : • : • : • : • : • : • :	otal <u>-FGA</u> 4-8 4-7 -13 -15 2-7 0-4 0-0 0-2 -56	3-Ptr FG-FGA 1-2 2-4 6-9 1-2 0-0 0-0 0-0 0-0 0-2 10-19	0.0% 80.0% FT-FTA 0-0 2-2 0-0 2-4 4-8 2-4 0-0 0-0 10-18	Ret Off 3 0 0 3 3 2 0 4 15	1-1 11-13 000000 0 0 4 6 4 1 1 1 4 29	10 8 Tot 10 2 0 4 9 7 3 1 8 44	0.0% 4.6% PF 5 2 4 3 4 4 0 1 23	TP 9 12 24 17 8 2 0 0 0 72	A 3 1 0 6 1 2 1 0 1 2	TO 3 3 1 5 5 3 0 2 2 22 22	Blk 14.3% 76.9% 1 0 0 1 1 0 0 0 3	R Stil 1 0 0 1 0 0 0 1 3	M 3,1 2 3 3 3 3 2 2 2 2 1 2 2 0 2 0 2 0 2 0 2 0 2 0 2 0
Vir ## 00 02 04 05 33 21 22 35	3FG%:         0.3         0.0%           Tr%:         5.4         0.2%           ginia Tech 72 • 6-1         Player         Baptister, Trinity           Sheppard, Aisha         Mabrey, Dara         Cole, Taja           Kitley, Elizabeth         Rivers, Lydia         Kitey, Gayla           Geiman, Taylor         Team         Totals           Fr6%:         4.12         3.3%           3FG%:         1.1         0.00%	0.3 0.0 2nd: 9.11 3.8 1.2	T FG • • • • 99 • 77 • 21	otal -FGA 4-8 4-7 -13 -15 -2-7	0-0 4-5 3-Ptr FG-FGA 1-2 2-4 6-9 1-2 0-0 0-0 0-0 0-0 0-2 0-2 10-19 3rt: 5-13 2-4	0.0% 80.0% FT-FTA 0-0 2-2 0-0 2-4 4-8 2-4 0-0 0-0 10-18 38.5% 50.0%	Ret Off 3 0 0 3 3 2 0 4 15	1-1 11-13 Dound Def 7 2 0 4 6 4 1 1 1 4 29 8-14 4-6	10 8 Tot 10 2 0 4 9 7 3 1 8 44	0.0% 4.8% PF 5 2 4 3 4 4 0 1 23 7.1%	TP 9 12 24 17 8 2 0 0 0 72	A 3 1 0 6 1 2 1 0 1 2 1 0	TO 3 3 1 5 5 3 0 2 2 22 22	Blk 76.9% 1 0 0 1 1 1 0 0 0 3 46.4% 52.6%	R Stil 1 0 0 1 0 0 0 1 3	M 3,1 2 3 3 3 3 2 2 2 2 1 2 2 0 2 0 2 0 2 0 2 0 2 0 2 0
Vir ## 00 02 04 05 33 21 22 35	3FG 5::         0.36         0.0%           Th:::         5-4         0.0%           Player         Baptister, Trinity         Sheppard, Aisha           Mabrey, Dara         Cole, Taja         Kitey, Elizabeth           Kitey, Elizabeth         Kitey, Elizabeth         Kitey, Gara           Kitey, Elizabeth         Kitey, Gara         Cole, Taja           Kitey, Elizabeth         Shorpard, Aisha         Mabrey           Cole, Taja         Todals         Shorpard, Aisha           Mabrey, Dara         Cole, Taja         Shorpard, Aisha           Kitey, Elizabeth         Kitey, Elizabeth         Shorpard, Aisha           Shorpard, Taylor         Team         Todals         Shorpard, Aisha           Mabrey, Bara         Shorpard, Aisha         Shorpard, Aisha         Shorpard, Aisha	0.3 0.0 2nd: 9-11 3-8 1-2 itensen, :	T FG S S 7 7 2 1 1 1 1 1 1 1 1 1 1 1 1 1 1 1 1 1	otal -FGA 4-8 4-7 -13 -15 2-7 -15 2-7 -15 2-7 -0-4 0-0 0-2 -556 Perez	0-0 4-5 3-Ptr FG-FGA 1-2 2-4 6-9 1-2 0-0 0-0 0-0 0-0 0-2 10-19 3rd: 5-13 2-4 4-10	0.0% 80.0% FT-FTA 0-0 2-2 0-0 2-4 4-8 2-4 0-0 0-0 10-18 38.5% 50.0%	Ret Off 3 0 0 3 3 2 0 4 15	1-1 11-13 Dound Def 7 2 0 4 6 4 1 1 1 4 29 8-14 4-6	10 8 Tot 10 2 0 4 9 7 3 1 8 44	0.0% 4.8% PF 5 2 4 3 4 4 0 1 23 7.1%	TP 9 12 24 17 8 2 0 0 0 72	A 3 1 0 6 1 2 1 0 1 2 1 0	TO 3 3 1 5 5 3 0 2 2 22 22	Blk 76.9% 1 0 0 1 1 1 0 0 0 3 46.4% 52.6%	R Stil 1 0 0 1 0 0 0 1 3	M 3,1 2 3 3 3 3 2 2 2 1 2 2 0 2 0 2 0 2 0 2 0 2 0 2 0 2
Vir ## 00 02 04 05 33 21 22 35 1 0 Offic Tecl Atte	3FG %: 0.3         0.0%           Th::         5.4         0.0%           ginia Tech 72 • 6-1         Player         Baptisch Trinity           Baptisch Trinity         Sheppard Aisha         Mabrey, Dara           Cole, Taja         Kitley, Elizabeth         Rivers, Lydia           Kitley, Elizabeth         Kitley, Gayla         Geiman, Taylor           Team         100,0%         Ff % 21,00,0%           Brid, Sitt, Sitt, Matha, Metta Christinical folds: Georgia-None, Vindance: 213         100,0%	0.3 0-0 2nd: 9-11 3-8 1-2 :tensen, , /irginia T	T FG S S 7 7 2 1 1 1 1 1 1 1 1 1 1 1 1 1 1 1 1 1	otal -FGA 4-8 4-7 -13 -15 2-7 -15 2-7 -15 2-7 -0-4 0-0 0-2 -556 Perez	0-0 4-5 3-Ptr FG-FGA 1-2 2-4 6-9 1-2 0-0 0-0 0-0 0-0 0-2 10-19 3rd: 5-13 2-4 4-10	0.0% 80.0% FT-FTA 0-0 2-2 0-0 2-4 4-8 2-4 0-0 0-0 10-18 38.5% 50.0%	Ret Off 3 0 0 3 3 2 0 4 15	1-1 11-13 Dound Def 7 2 0 4 6 4 1 1 1 4 29 8-14 4-6	10 8 Tot 10 2 0 4 9 7 3 1 8 44	0.0% 4.8% PF 5 2 4 3 4 4 0 1 23 7.1%	TP 9 12 24 17 8 2 0 0 0 72	A 3 1 0 6 1 2 1 0 1 2 1 0	TO 3 3 1 5 5 3 0 2 2 22 22	Blk 76.9% 1 0 0 1 1 1 0 0 0 3 46.4% 52.6%	R Stil 1 0 0 1 0 0 0 1 3	M 3,1 2 3 3 3 3 2 2 2 1 2 2 0 2 0 2 0 2 0 2 0 2 0 2 0 2
Vir ## 00 02 04 05 33 21 22 35 1 0 Offic Tecl Atte	3/60 %: 0.3         0.0%           Trix: s.8         0.2%           ginia Tech 72 • 6-1         Player           Baptister, Trinity         Sheppard Aisha           Mabrey, Dara         Cole, Taja           Kitley, Elizabeth         Rivers, Lydia           Rivers, Lydia         Rivers, Lydia           Geiman, Taylor         Team           Totals         3/6 %: 11         3/30%           3/F %: 12         1000 %           Sife %: 12         1000 %           Trix: 22         0.00 %	0.3 0-0 2nd: 9-11 3-8 1-2 :tensen, , /irginia T	T FG S S 7 7 2 1 1 1 1 1 1 1 1 1 1 1 1 1 1 1 1 1	otal -FGA 4-8 4-7 -13 -15 2-7 -15 2-7 -15 2-7 -0-4 0-0 0-2 -556 Perez	0-0 4-5 3-Ptr FG-FGA 1-2 2-4 6-9 1-2 0-0 0-0 0-0 0-0 0-2 10-19 3rd: 5-13 2-4 4-10	0.0% 80.0% FT-FTA 0-0 2-2 0-0 2-4 4-8 2-4 0-0 0-0 10-18 38.5% 50.0%	Ret Off 3 0 0 3 3 2 0 4 15	1-1 11-13 Dound Def 7 2 0 4 6 4 1 1 1 4 29 8-14 4-6	10 8 Tot 10 2 0 4 9 7 3 1 8 44	0.0% 4.8% PF 5 2 4 3 4 4 0 1 23 7.1%	TP 9 12 24 17 8 2 0 0 0 72	A 3 1 0 6 1 2 1 0 1 2 1 0	TO 3 3 1 5 5 3 0 2 2 22 22	Blk 76.9% 1 0 0 1 1 1 0 0 0 3 46.4% 52.6%	R Stil 1 0 0 1 0 0 0 1 3	M 2 3 3 3 3 2 2 2 1
Vir ## 00 02 04 05 33 21 22 35 1 0 Offic Tecl Attee 2015	3FG %: 0.3         0.0%           Th::         5.4         0.0%           ginia Tech 72 • 6-1         Player         Baptisch Trinity           Baptisch Trinity         Sheppard Aisha         Mabrey, Dara           Cole, Taja         Kitley, Elizabeth         Rivers, Lydia           Kitley, Elizabeth         Kitley, Gayla         Geiman, Taylor           Team         100,0%         Ff % 21,00,0%           Brid, Sitt, Sitt, Matha, Metta Christinical folds: Georgia-None, Vindance: 213         100,0%	0.3 0-0 2nd: 9-11 3-8 1-2 :tensen, , /irginia T	T FG S S 7 7 2 1 1 1 1 1 1 1 1 1 1 1 1 1 1 1 1 1	otal -FGA 4-8 4-7 -13 -15 2-7 -2-7	0-0 4-5 3-Ptr FG-FGA 1-2 2-4 6-9 1-2 0-0 0-0 0-0 0-0 0-2 10-19 3rd: 5-13 2-4 4-10	0.0% 80.0% FT-FTA 0-0 2-2 0-0 2-4 4-8 2-4 0-0 0-0 10-18 38.5% 50.0%	Ret Off 3 0 0 3 3 2 0 4 15	1-1 11-13 Dound Def 7 2 0 4 6 4 1 1 1 4 29 8-14 4-6	10 8 Tot 10 2 0 4 9 7 3 1 8 44	0.0% 4.8% PF 5 2 4 3 4 4 0 1 23 7.1%	TP 9 12 24 17 8 2 0 0 0 72	A 3 1 0 6 1 2 1 0 1 2 1 0	TO 3 3 1 5 5 3 0 2 2 22 22	Blk 76.9% 1 0 0 1 1 1 0 0 0 3 46.4% 52.6%	R Stil 1 0 0 1 0 0 0 1 3	M 3,1 2 3 3 3 3 2 2 2 1 2 2 0 2 0 2 0 2 0 2 0 2 0 2 0 2
Vir ## 00 02 04 05 33 21 22 35 1 0 0 fic Tecl Atte 20 18 Sco	3FG %:         0.36         0.0%           TY:         5.46         0.2%           ginia Tech 72 • 6-1         Player         Baptister, Trinity           Sheppard, Aisha         Mabrey, Dara         Cole, Taja           Kitey, Elizabeth         Rivers, Lydia         Kitey, Cayla           Geiman, Taylor         Team         Team           Totals         Stream, Cayla, Stream, St	0-3 0-0 2nd: 9-11 3-8 1-2 itensen, . /irginia T	T FG S S S S S S S S S S S S S S S S S S	0.0% -FGA -FGA 4-8 4-7 -13 -15 2-7 -2-7 -2-7 -2-7 -2-7 -2-4 -0-0 -2-2 -3-56 2-9% -5% -2% -3% -3% -3% -3% -3% -3% -3% -3	3-Ptr FG-FGA 1-2 2-4 6-9 1-2 0-0 0-0 0-0 0-2 10-19 3rt: 5-13 2-4 4-10 a.	0.0% 80.0% FT-FTA 0-0 2-2 0-0 2-4 4-8 2-4 0-0 0-0 10-18 38.5% 50.0%	Ret Off 3 0 0 3 3 2 0 4 15	1-1 11-13 Dound Def 7 2 0 4 6 4 1 1 1 4 29 8-14 4-6	10 8 Tot 10 2 0 4 9 7 3 1 8 44	0.0% 4.8% PF 5 2 4 3 4 4 0 1 23 7.1%	TP 9 12 24 17 8 2 0 0 0 72	A 3 1 0 6 1 2 1 0 1 2 1 0	TO 3 3 1 5 5 3 0 2 2 22 22	Blk 76.9% 1 0 0 1 1 1 0 0 0 3 46.4% 52.6%	R Stil 1 0 0 1 0 0 0 1 3	M 3,1 2 3 3 3 3 2 2 2 1 2 2 0 2 0 2 0 2 0 2 0 2 0 2 0 2

## GAME EIGHT - BIG TEN/ACC CHALLENGE





### CASSELL COLISEUM • BLACKSBURG, VA • DEC. 5, 2019 • ATTENDANCE: 1,282

The Virginia Tech women's basketball team ran away from Purdue 67-54 Thursday night in the Big Ten/ACC Challenge against Purdue on Carilion Clinic Court at Cassell Coliseum. The win brings the program's record to 7-6 in the competition all-time and advanced Kenny Brooks' squad to 7-1 on the season.

Purdue fell to 6-2.

Tech would never trail Thursday, as the Hokies got off to a quick start, scoring a basket on the first possession of the game through Elizabeth Kitley's jumper in the post and would go on to score nine of the game's first 13 points.

Sophomore Dara Mabrey connected on two first quarter 3's as she continues to climb the charts in that category.

At the half, the teams were seperated by just two points, after the Hokies were held to their lowest total after 20 minutes. In the third, the Hokies scored the first nine points behind buckets from Taja Cole, Mabrey, Lydia Rivers and Kitley. The Boilermakers would counter with a run of their own to keep the game close.

The game tilted firmly in the favor of the Hokies in the third quarter when Aisha Sheppard sparked a 10-2 run with seven points of her own. The junior, who leads the team in scoring finished with 17, with 15 coming after the break.

Tech sealed the victory with a 10-0 run in the fourth to take a 15-point lead, the largest of the night and Cole and Sheppard both scored late to salt it away.

Tamara Farquhar led all scorers in the game with 18 points and also added six rebounds. As a team, the Boilermakers shot 40% and committed 16 turnovers.

#### INSIDE THE BOX SCORE

Tech did not allow a 3-point field goal for the first time this season. Purdue went 0 for 3 from beyond the arc. The Hokies knocked down seven triples in the game. The Boilermakers outscored Tech 34-36 in the paint.

The Hokies won the battle on the boards 39-31.

#### GAME NOTES

-Lydia Rivers, a grad transfer from nearby Radford earned her first start as a Hokie in the contest. She had five points and six rebounds.

-Freshman G/F Taylor Geiman made her Cassell Coliseum debut and registered an assist in nine minutes of game time.

-With her 17 points, guard Dara Mabrey has now scored in double figures in all eight games this season. Mabrey climbed the charts to number nine all-time at Virginia Tech with 103 made 3-pointers in her career. She ascended to that position in just 42 games.

-Trinity Baptiste recorded the second double-double of the season and her 10th overall with 13 points and a game-high 12 rebounds off of the bench.

No. Name															
NO. Name         Min         MA         MA         MA           32         Ae'Rianna Harris         F         30:40         5-9         0-0         2.2           1         Karissa McLaughlin         G         35:50         2-10         0-4         2.2															
32         Ae'Rianna Harris         F         30:40         5-9         0-0         2-2           1         Karissa McLaughlin         G         35:50         2-10         0-4         2-2	OB	boun		Fou			S TO	ST		icks	+/-			ng By Pe	
1 Karissa McLaughlin G 35:50 2-10 0-4 2-2				PF F	D				BS	BA			FG%	6-12	50.05
		6	7	4				1	3	0	-5		3PT%	0-0	0.05
		1	1	0				0	0	0	-9		FT%	1-2	509
11 Dominique Oden G 36:22 3-12 0-1 0-1 23 Kavana Traylor G 16:47 1-1 0-0 2-2	2	3	5	4				2	0	2	-8		FG%	6-18	33.35
											1		3PT%	0-3	0.05
25 Tamara Farquhar G 25:19 8-13 0-0 2-3		2	6	0				0	1	1	-6		FT%	2-2	1005
12 Roxane Makolo 22:55 1-4 0-0 0-2		3	3	3				1	0	0	-4		FG%	6-12	50.05
45 Fatou Diagne 18:02 3-6 0-0 0-0 5 Cassidy Hardin 06:05 0-1 0-1 0-0		0	0	2				1	0	0	-11		3PT%	0-1	0.05
35 Rickie Woltman 01:27 0-0 0-0 0-0		0	0	2				0	0	0	-13		FT%	5-8	62.5
22 Jenelle Grant 05:51 0-1 0-1 0-0		1	1	0				0	0	0	-3		FG%	5-15	33.35
22 Jenelle Grant 05:51 0-1 0-1 0-0 30 Nyagoa Gony 00:42 0-0 0-0 0-0		0	0	0				0	0	0	-/		3PT%	0-3	0.05
30 Nyagoa Gony 00.42 0-0 0-0 0-0	1	2	3	0	0		0	0	U	0	0		FT%	0-0	09
		_		10.1	_		-	5	6	3	40		FG%	23-57	40.49
Totals 23-57 0-7 8-12	2 9	22	31	19 1	4 54	1	4 16 Tech				-13		3PT% FT%	0-7	0.05
FG 3P F		lebou		Fo		TP /	AS TO	s		ocks	+/-		Shootin	Ball Rebo ng By Pe	eriod
NO. Name Min M-A M-A M-A		ebou R DR		Fo	IIS FD	rp /	AS TO	) si	Bla		+/-				eriod
NO. Name         Min         M-A         M-A         M-A           21 Lydia Rivers         F         16:32         2-5         0-0         1-1	A 08	R DR	тот 6	PF 5	FD 1	5	1 1	0	BS 0	ВА 1	11	1 <sup>st</sup>	Shootin FG% 3PT%	<b>1g By Pe</b> 8-14 2-5	57.19
NO. Name         Min         MA         MAA           21         Lydia Rivers         F         16:32         2-5         0-0         1-3           33         Elizabeth Kitley         C         30:09         3-10         0-0         1-4	A 08	R DR	тот 6 5	PF 5 2	FD 3	5 7	1 1 2 1	0	вs 0 2	ва 1 2	11 16	1 <sup>st</sup>	Shootin FG% 3PT% FT%	8-14 2-5 2-2	eriod 57.19 40.09 1009
NO. Name         Min         MA         MA         MA         MA           21         Lydia Rivers         F         16:32         2:5         0:0         1:           33         Elizabeth Kitley         C         30:09         3-10         0:0         1:           2         Aisha Sheppard         G         36:17         6-13         2:8         3:	A 08 2 5 2 1 4 1	R DR 1 4 3	тот 6 5 4	PF 5 2 1	FD 3 2 1	5 7 17	1 1 2 1 1 5	0 1 2	BS 0 2 0	BA 1 2 0	11 16 12	1 <sup>st</sup>	Shootin FG% 3PT% FT% FG%	ng By Pe 8-14 2-5 2-2 3-13	eriod 57.19 40.09 1009 23.19
NO. Name         Nin         IIIA         IIIIA         IIIIA         IIIIA         IIIIA         IIIIA         IIIIA         IIIIIA         IIIIIIIA         IIIIIIIIIIIIIIIIIIIIIIIIIIIIIIIIIIII	A 08 2 5 2 1 4 1 2 0	R DR 1 4 3	тот 6 5 4 1	PF 5 2 1 1	FD 3 2 2 4	5 7 17 17	1 1 2 1 1 5 3 1	0 1 2 0	BS 0 2 0 0 0 0 0 0 0 0 0 0 0 0 0 0 0 0 0	BA 1 2 0 2	11 16 12 13	1 <sup>st</sup> 2 <sup>nd</sup>	Shootin FG% 3PT% FT% FG% 3PT%	ng By Pe 8-14 2-5 2-2 3-13 1-6	eriod 57.19 40.09 1009 23.19 16.79
NO. Name         Min         #A         #A         #A           21         Lydia Rivers         F         16.32         2.5         0.0         1.           32         Eizzabeh Killey         C         30.09         3.10         0.00         1.           2         Aisha Sheppard         G         36:27         6.12         2.8         3.           4         Dara Mabrey         G         36:29         6.12         4.8         1.           5         Taja Cole         G         33.00         3.9         0.1         1.2	A 08 2 5 2 1 4 1 2 0 2 1	R DR 1 4 3 1 1 3	<b>TOT</b> 6 5 4 1 4	PF 5 2 1 1 1	FD 3 2 2 4 3	5 7 17 17 8	1 1 2 1 1 5 3 1 5 3	0 1 2 0 3	BS 0 2 0 0 0	BA 1 2 0 2 0	11 16 12 13 8	1 <sup>st</sup> 2 <sup>nd</sup>	Shootin FG% 3PT% FT% FG% 3PT% FT%	ng By Pe 8-14 2-5 2-2 3-13 1-6 2-2	eriod 57.19 40.09 1009 23.19 16.79 1009
NO. Name         Min         iii.a.         iii.a.           21         Lyda Rivers         F         16.32         2.5         0.0         1.           23         Elazaberi Kitley         03009         3.10         0.0         1.           2         Alana Sheppard         G 56.17         6.13         2.4         3.           4         Dara Mathematics         G 56.29         6.12         4.8         1.           5         Tagic Cole         G 3300         3.9         0.1         2.           0         Trinity Baptistic         2.944         4.7         1.2         4.	A 08 2 5 2 1 4 1 2 0 2 1 4 3	R DR 1 4 3 1 3 9	TOT 6 5 4 1 4 1 4 12	PF 5 2 1 1 1 3	FD 3 2 2 4 3 4	5 7 17 17 8 13	1 1 2 1 1 5 3 1 5 3 1 3	0 1 2 0 3 0	BBS 0 2 0 0 0 0 1	BA 1 2 0 2 0 1	11 16 12 13 8 2	1 <sup>st</sup> 2 <sup>nd</sup> 3 <sup>rd</sup>	Shootin FG% 3PT% FT% FG% 3PT% FT% FG%	<b>By Pe</b> 8-14 2-5 2-2 3-13 1-6 2-2 8-15	eriod 57.19 40.09 1009 23.19 16.79 1009 53.39
NO. Name         Min         Max         Max         Max           21         Lydia Rivers         F         F         C         0.0         1.           33         Etrabeth Killey         C         30.09         3.10         0.0         1.           34         Brazeheth Killey         C         30.09         3.61.7         6.13         2.81         3.4           4         Dara Mabroy         G         36229         6.17         6.13         2.8         3.           5         Taja Cole         G         30.03         3.9         0.1         2.         0.15         Taja Cole         G         30.03         3.9         1.2         2.8         3.           2         Cayla King         0.84.40         0.0         0.1         2.         9.7         1.2         1.2         1.2         1.2         1.2         2.         3.00         3.9         0.1         2.         0.1         1.0         1.2         2.         3.0         1.4         2.         2.         3.00         3.9         0.1         2.         2.         3.01         3.9         1.2         2.2         3.04         0.0         0.0         0.0         0.0 <td>A 08 2 5 2 1 4 1 2 0 2 1 4 3 0 0</td> <td>R DR 1 4 3 1 3 9 0</td> <td>TOT 6 5 4 1 4 12 0</td> <td>PF 5 2 1 1 1 3 1</td> <td>FD 3 2 1 2 1 4 1 3 4 4 1 0</td> <td>5 7 17 17 8 13 0</td> <td>1 1 2 1 1 5 3 1 5 3 1 3 0 0</td> <td>0 1 2 0 3 0 0</td> <td>BBS 0 2 0 0 0 0 1 0</td> <td>BA 1 2 0 2 0 1 0</td> <td>11 16 12 13 8 2 -3</td> <td>1<sup>st</sup> 2<sup>nd</sup> 3<sup>rd</sup></td> <td>Shootin FG% 3PT% FT% FG% 3PT% FG% 3PT%</td> <td>8-14 2-5 2-2 3-13 1-6 2-2 8-15 3-6</td> <td>eriod 57.11 40.05 1005 23.15 16.75 1005 53.35 50.05</td>	A 08 2 5 2 1 4 1 2 0 2 1 4 3 0 0	R DR 1 4 3 1 3 9 0	TOT 6 5 4 1 4 12 0	PF 5 2 1 1 1 3 1	FD 3 2 1 2 1 4 1 3 4 4 1 0	5 7 17 17 8 13 0	1 1 2 1 1 5 3 1 5 3 1 3 0 0	0 1 2 0 3 0 0	BBS 0 2 0 0 0 0 1 0	BA 1 2 0 2 0 1 0	11 16 12 13 8 2 -3	1 <sup>st</sup> 2 <sup>nd</sup> 3 <sup>rd</sup>	Shootin FG% 3PT% FT% FG% 3PT% FG% 3PT%	8-14 2-5 2-2 3-13 1-6 2-2 8-15 3-6	eriod 57.11 40.05 1005 23.15 16.75 1005 53.35 50.05
NO. Name         Min         iii.a.         iii.a.           21         Lydia Rivers         F         1632         2.5         0.6         1.7           32         Eltzabeth Kitley         C         30:09         3-10         0.0         1.2           2         Alsha Sheppard         G         56:17         6-13         2.4         3.4           4         Dara Machary         G         522         6-12         4.8         1.4           5         Taja Cole         G         33:00         3.9         0.1         2.4           20         Trinhy Baptiste         2.944         4.7         1.2         4.4           22         Cayak King         0.64:0         0.4         0.4         1.4           23         Taying Geiman         0.93:0         0.3         0.3         0.5         1.4	A 08 2 5 2 1 4 1 2 0 2 1 4 3 0 0 0 0	R DR 1 4 3 1 3 9 0 0	TOT 6 5 4 1 4 12 0 0	PF 5 2 1 1 1 3 1 1 3 1 1	FD 3 2 1 4 1 3 4 1 0 1	5 7 17 17 8 13 0 0	1 1 2 1 1 5 3 1 5 3 1 3 0 0 1 0	0 1 2 0 3 0 0 0 0	BBS 0 2 0 0 0 1 0 0 1 0 0 0	BA 1 2 0 2 0 1 0 0	11 16 12 13 8 2 -3 8	1 <sup>st</sup> 2 <sup>nd</sup> 3 <sup>rd</sup>	Shootin FG% 3PT% FG% 3PT% FG% 3PT% FG% 3PT% FT%	8-14 2-5 2-2 3-13 1-6 2-2 8-15 3-6 3-6	eriod 57.19 40.09 1009 23.19 16.79 1009 53.39 50.09 50.09
NO. Name         Min         No. A         No. A           21         Lydia Rivers         F         1632         2.5         0.0         1.           33         Eitzabeth Killey         C         30.09         3.10         0.0         1.           34         Eitzabeth Killey         C         30.09         3.01         0.0         1.           3         Eitzabeth Killey         G         36.27         6.12         2.8         3.           4         Dara Mabroy         G         36.29         6.17         6.13         2.8         3.           5         Taja Cole         G         30.0         3.9         0.1         2.         2.           0         Trinity Baptiste         2.8.44         4.7         1.2         4.2         Cayla King         0.644         0.0         0.0         0.0         35         Tajyor Geimann         0.933         0.41         0.0         0.0         3.         1.5         Makayjar Geimann         0.933         0.75         0.0         0.0         0.0         0.0         0.0         0.0         0.0         0.0         0.0         0.0         0.0         0.0         0.0         0.0         0.0	A 08 2 5 2 1 4 1 2 0 2 1 4 3 0 0 0 0 0 0 0 0	R DR 1 4 3 1 3 9 0 0 0 0	TOT 6 5 4 1 4 12 0 0 0 0	PF 5 2 1 1 1 3 1	FD 3 2 1 4 1 3 4 1 0 1 0	5 7 17 17 8 13 0 0 0	1 1 2 1 1 5 3 1 5 3 1 3 0 0	0 1 2 0 3 0 0 0 0	BBS 0 2 0 0 0 0 1 0	BA 1 2 0 2 0 1 0	11 16 12 13 8 2 -3	1 <sup>st</sup> 2 <sup>nd</sup> 3 <sup>rd</sup> 4 <sup>th</sup>	Shootin FG% 3PT% FT% FG% 3PT% FG% 3PT% FT% FG%	<b>By Pe</b> 8-14 2-5 2-2 3-13 1-6 2-2 8-15 3-6 3-6 3-6 5-17	eriod 57.19 40.09 1009 23.19 16.79 1009 53.39 50.09 50.99 50.99 29.49
NO. Name         Min         iii.a.         iii.a.           21         Lydia Rivers         F         1632         2.5         0.6         1.7           32         Eltzabeth Kitley         C         30:09         3-10         0.0         1.2           2         Alsha Sheppard         G         56:17         6-13         2.4         3.4           4         Dara Machary         G         522         6-12         4.8         1.4           5         Taja Cole         G         33:00         3.9         0.1         2.4           20         Trinhy Baptiste         2.944         4.7         1.2         4.4           22         Cayak King         0.64:0         0.4         0.4         1.4           23         Taying Geiman         0.93:0         0.3         0.3         0.5         1.4	A 08 2 5 2 1 4 1 2 0 2 1 4 3 0 0 0 0 0 0 0 0 3	R DR 1 4 3 1 3 9 0 0 0 0	TOT 6 5 4 1 4 12 0 0	PF 5 2 1 1 1 3 1 1 3 1 1	FD 3 2 2 1 3 4 1 3 4 1 0 1 0	5 7 17 17 8 13 0 0 0 0 0	1 1 2 1 1 5 3 1 5 3 1 3 0 0 1 0 0 0	0 1 2 0 3 0 0 0 0 0 0	BBS 0 2 0 0 0 1 0 0 0 0 0 0	BA 1 2 0 2 0 1 0 0	11 16 12 13 8 2 -3 8	1 <sup>st</sup> 2 <sup>nd</sup> 3 <sup>rd</sup> 4 <sup>th</sup>	Shootin FG% 3PT% FT% SPT% FG% 3PT% FG% 3PT%	<b>By Pe</b> 8-14 2-5 2-2 3-13 1-6 2-2 8-15 3-6 3-6 3-6 5-17 1-3	eriod 57.19 40.09 23.19 166.79 1009 53.39 50.09 50.09 50.09 29.49 33.39
NO. Name         Min         Max         Max         Max           21         Lydia Rivers         F 1632         25         0.0         1.3           32         Eitzabeth Kölley         C 3039         3-10         0.0         1.3           2         Asha Sheppard         G 3529         6-12         2.4         3.1           5         Tagi Cole         G 3300         3.9         0.1         2.2           0         Trinity Baptiste         2.944         4.7         1.2         4.4           20         Trinity Baptiste         0.649         0.0         0.0         1.0           25         Taylor Geiman         0.9330         0.3         0.3         0.1         1.4           22         Cayla King         0.157         0.0         0.0         0.0         1.1           15         Makayla Ernis         0.157         0.0         0.0         0.0         0.1	A 08 2 5 2 1 4 1 2 0 2 1 4 3 0 0 0 0 0 0 0 0 3	R DR 1 4 3 1 3 9 0 0 0 0 0 4	TOT 6 5 4 1 4 12 0 0 0 0 7	PF 5 2 1 1 1 3 1 1 1 0	FD 1 3 2 2 1 4 1 3 4 1 0 1 1 0 1 1 9 6	5 7 17 17 8 13 0 0 0 0 0 0 0 0 0	1 1 2 1 1 5 3 1 5 3 1 3 0 0 1 0 0 0 1 1 14 15	0 1 2 0 3 0 0 0 0 0 0 0 0 0 0 0	BBS 0 2 0 0 0 1 0 0 0 0 0 0	BA 1 2 0 2 0 1 0 0 0 0 0 0	11 16 12 13 8 2 -3 8 -2 13	1 <sup>st</sup> 2 <sup>nd</sup> 3 <sup>rd</sup> 4 <sup>th</sup>	Shootin FG% 3PT% FT% FG% 3PT% FG% 3PT% FT% FG%	<b>By Pe</b> 8-14 2-5 2-2 3-13 1-6 2-2 8-15 3-6 3-6 3-6 5-17	eriod 57.19 40.09 23.19 16.79 1009 53.39 50.09 509 29.49 33.39 83.39
NO. Name         Min         Max         Max         Max           21         Lydia Rivers         F 1632         25         0.0         1.3           32         Eitzabeth Kölley         C 3039         3-10         0.0         1.3           2         Asha Sheppard         G 3529         6-12         2.4         3.1           5         Tagi Cole         G 3300         3.9         0.1         2.2           0         Trinity Baptiste         2.944         4.7         1.2         4.4           20         Trinity Baptiste         0.649         0.0         0.0         1.0           25         Taylor Geiman         0.9330         0.3         0.3         0.1         1.4           22         Cayla King         0.157         0.0         0.0         0.0         1.1           15         Makayla Ernis         0.157         0.0         0.0         0.0         0.1	A 08 2 5 2 1 4 1 2 0 2 1 4 3 0 0 0 0 0 0 0 0 3	R DR 1 4 3 1 3 9 0 0 0 0 0 4	TOT 6 5 4 1 4 12 0 0 0 0 7	PF 5 2 1 1 1 1 3 1 1 1 0 0	FD 1 3 2 2 1 4 1 3 4 1 0 1 1 0 1 1 9 6	5 7 17 17 8 13 0 0 0 0 0 0 0 0 0	1 1 2 1 1 5 3 1 5 3 1 3 0 0 1 0 0 0 0 0 1 1	0 1 2 0 3 0 0 0 0 0 0 0 0 0 0 0	BBS 0 2 0 0 0 1 0 0 0 0 0 0	BA 1 2 0 2 0 1 0 0 0 0 0 0	11 16 12 13 8 2 -3 8 -2 13	1 <sup>st</sup> 2 <sup>nd</sup> 3 <sup>rd</sup> 4 <sup>th</sup> GM	Shootin FG% 3PT% FT% G% 3PT% FG% 3PT% FG% 3PT% FT% FT%	<b>By Pe</b> 8-14 2-5 2-2 3-13 1-6 2-2 8-15 3-6 3-6 5-17 1-3 5-6	
NO. Name         Min         Max         Max         Max           21         Lydia Rivers         F 1632         25         0.0         1.3           32         Eitzabeth Kölley         C 3039         3-10         0.0         1.3           2         Asha Sheppard         G 3529         6-12         2.4         3.1           5         Tagi Cole         G 3300         3.9         0.1         2.2           0         Trinity Baptiste         2.944         4.7         1.2         4.4           20         Trinity Baptiste         0.649         0.0         0.0         1.0           25         Taylor Geiman         0.9330         0.3         0.3         0.1         1.4           22         Cayla King         0.157         0.0         0.0         0.0         1.1           15         Makayla Ernis         0.157         0.0         0.0         0.0         0.1	A 08 2 5 2 1 4 1 2 0 2 1 4 3 0 0 0 0 0 0 0 0 3	R DR 1 4 3 1 3 9 0 0 0 0 0 4	TOT 6 5 4 1 4 12 0 0 0 0 7	PF 5 2 1 1 1 1 3 1 1 1 0 0	FD 1 3 2 2 1 4 1 3 4 1 0 1 1 0 1 1 9 6	5 7 17 17 8 13 0 0 0 0 0 0 0 0 0	1 1 2 1 1 5 3 1 5 3 1 3 0 0 1 0 0 0 1 1 14 15	0 1 2 0 3 0 0 0 0 0 0 0 0 0 0 0	BBS 0 2 0 0 0 1 0 0 0 0 0 0	BA 1 2 0 2 0 1 0 0 0 0 0 0	11 16 12 13 8 2 -3 8 -2 13	1 <sup>st</sup> 2 <sup>nd</sup> 3 <sup>rd</sup> 4 <sup>th</sup> GM	Shootin FG% 3PT% FT% FG% 3PT% FT% FG% 3PT% FT% FG% FF% FG%	<b>By Pe</b> 8-14 2-5 2-2 3-13 1-6 2-2 8-15 3-6 3-6 5-17 1-3 5-6 24-59	eriod 57.19 40.09 23.19 16.79 1009 53.39 50.09 50.09 29.49 33.39 83.39 83.39 40.79 35.09
NO. Name         Min         No. A         No. A           21         Lycia River         F 1652         2.5         0.0         1.           33<	A 08 2 5 2 1 4 1 2 0 2 1 4 3 0 0 0 0 0 0 0 0 3	R DR 1 4 3 1 3 9 0 0 0 0 0 4	TOT 6 5 4 1 4 12 0 0 0 0 7	PF 5 2 1 1 1 1 3 1 1 1 0 0	FD 1 3 2 2 1 4 1 3 4 1 0 1 1 0 1 1 9 6	5 7 17 17 8 13 0 0 0 0 0 0 0 0 0	1 1 2 1 1 5 3 1 5 3 1 3 0 0 1 0 0 0 1 1 14 15	0 1 2 0 3 0 0 0 0 0 0 0 0 0 0 0	BBS 0 2 0 0 0 1 0 0 0 0 0 0	BA 1 2 0 2 0 1 0 0 0 0 0 0	11 16 12 13 8 2 -3 8 -2 13	1 <sup>st</sup> 2 <sup>nd</sup> 3 <sup>rd</sup> 4 <sup>th</sup> GM	Shootin FG% 3PT% FT% FG% 3PT% FG% 3PT% FG% 3PT% FG% 3PT% FT%	<b>By Pe</b> 8-14 2-5 2-2 3-13 1-6 2-2 8-15 3-6 3-6 5-17 1-3 5-6 24-59 7-20	eriod 57.19 40.09 1009 23.19 16.79 1009 53.39 50.09 50 50 50 50 50 50 50 50 50 50 50 50 50
NO. Name         Min         Max         Ma	A         OF           2         5           2         1           4         1           2         0           2         1           4         3           0         0           0         0           0         0           0         0           16         14	R DR 1 4 3 9 0 0 0 0 4 25	тот 6 5 4 1 4 12 0 0 0 0 7 7 39	PF 5 2 1 1 1 1 3 1 1 1 0 0	FD 3 3 2 2 1 4 1 3 4 1 0 1 0 1 19 6 Tec	5 7 17 17 8 13 0 0 0 0 0 0 0 0 0 0 0 0 0 0 0 0 0 0	1 1 2 1 1 5 3 1 5 3 1 3 0 0 1 0 0 0 1 1 14 15 cal For	0 1 2 0 3 0 0 0 0 0 0 0 0 0 0 0 0 0 0 0 0 0	0 2 0 0 1 0 1 0 0 0 3 3 aptis	BA 1 2 0 1 0 0 1 0 0 0 1 0 0 0 1 1 0 0 1 1 2 1 1 2 0 1 1 2 0 1 1 0 1 1 1 1 0 1 1 1 1 1 1 1 1 1 1 1 1 1	11 16 12 13 8 2 -3 8 -2 13 d0:03	1 <sup>st</sup> 2 <sup>nd</sup> 3 <sup>rd</sup> 4 <sup>th</sup> GM	Shootin FG% 3PT% FT% FG% 3PT% FG% 3PT% FG% 3PT% FG% 3PT% FT%	By Pe           8-14           2-5           2-2           3-13           1-6           2-2           8-15           3-6           5-17           1-3           5-6           24-59           7-20           12-16	eriod 57.19 40.09 1009 23.19 16.79 1009 53.39 50.09 50 50 50 50 50 50 50 50 50 50 50 50 50
NO. Name         Min         Max         Ma	A 0F 2 5 2 1 4 1 2 0 2 1 4 3 0 0 0 0 0 0 0 0 0 0 16 1 4 m	R DR 1 4 3 1 3 9 0 0 0 0 4 4 25 Pur	тот 6 5 4 1 4 12 0 0 0 0 7 39 39	PF 5 2 1 1 1 1 1 3 1 1 1 0 0 15	FD 3 3 2 2 1 4 1 3 4 1 0 1 0 1 19 6 Tec	5 7 17 17 8 13 0 0 0 0 0 0 0 0 0 0 0 0 0 0 0 0 0 0	1 1 2 1 1 5 3 1 5 3 1 3 0 0 1 0 0 0 1 10 0 0 1 14 15 cal For	0 1 2 0 3 0 0 0 0 0 0 0 0 0 0 0 0 0 0 0 0 0	0 2 0 0 0 0 0 1 0 0 0 0 0 0 0 0 0 0 0 0	BA 1 2 0 1 0 0 1 0 0 0 1 0 0 0 1 1 0 0 1 1 2 1 1 2 0 1 1 2 0 1 1 0 1 1 1 1 0 1 1 1 1 1 1 1 1 1 1 1 1 1	11 16 12 13 8 2 -3 8 -2 13 d0:03	1 <sup>st</sup> 2 <sup>nd</sup> 3 <sup>rd</sup> 4 <sup>th</sup> GM	Shootin FG% 3PT% FT% FG% 3PT% FG% 3PT% FG% 3PT% FG% 3PT% FT%	By Pe           8-14           2-5           2-2           3-13           1-6           2-2           8-15           3-6           5-17           1-3           5-6           24-59           7-20           12-16	eriod 57.19 40.09 1009 23.19 16.79 1009 53.39 50.09 50 50 50 50 50 50 50 50 50 50 50 50 50
NO. Name         Min         Max         Ma	A 0F 2 5 2 1 4 1 2 0 2 1 4 1 2 0 2 1 4 3 0 0 0 0 0 0 0 0 0 0 0 0 3 3 16 14 4 4 4 4 4 4 4 4 4 4 4 4 4	R DR 1 4 3 9 0 0 0 0 4 4 25 Pure 1 3 9 0 0 0 0 0 0 0 0 0 0 0 0 0	TOT 6 5 4 1 4 12 0 0 0 0 7 7 39 0 0 0 7 39	PF 5 2 1 1 1 1 3 1 1 1 3 1 1 1 0 0 15 Hokii 16 26	50 1 3 2 2 2 4 1 3 4 1 0 19 6 Tec	5 7 17 17 8 13 0 0 0 0 0 0 0 0 0 0 0 0 0 0 0 0 0 0	1 1 2 1 1 5 3 1 5 3 1 3 0 0 1 0 0 0 1 0 0 0 1 1 14 15 cal For	0 1 2 0 3 0 0 0 0 0 0 0 0 0 0 0 0 0 0 0 0 0	0 2 0 0 0 1 0 0 0 0 1 0 0 0 0 0 1 0 0 0 0	BA 1 2 0 2 0 1 0 0 0 1 0 0 0 6 te 2 <sup>nit</sup> Scori	111 16 12 13 8 2 -3 8 -3 8 -3 8 -2 13 d0:03	1 <sup>st</sup> 2 <sup>nd</sup> 3 <sup>rd</sup> 4 <sup>th</sup> GM	Shootin FG% 3PT% FT% FG% 3PT% FG% 3PT% FG% 3PT% FG% 3PT% FT%	By Pe           8-14           2-5           2-2           3-13           1-6           2-2           8-15           3-6           5-17           1-3           5-6           24-59           7-20           12-16	eriod 57.19 40.09 1009 23.19 16.79 1009 53.39 50.09 50 50 50 50 50 50 50 50 50 50 50 50 50
NO. Name         Min         Max         Ma	A 04 2 5 2 1 4 1 2 0 2 1 4 1 2 0 2 1 4 3 0 0 0 0 0 0 0 0 0 0 0 0 3 16 14 m hance	R DR 1 4 3 9 0 0 0 0 4 4 25 Pure 1 1 3 1 1 1 1 3 1 1 1 3 1 1 3 1 1 3 1 1 3 1 1 3 1 1 1 3 1 1 1 1 1 1 1 1 1 1 1 1 1	TOT 6 5 4 1 4 12 0 0 0 7 7 39 0 0 7 39 0 0 0 7 8 4 4 4 4	PF 5 2 1 1 1 1 1 1 1 1 1 1 1 1 1 1 1 1 1 1	50 1 3 2 2 2 4 1 3 4 1 0 19 6 Tec	5 7 17 17 8 13 0 0 0 0 0 0 0 0 0 0 0 0 0 0 0 0 0 0	1 1 2 1 1 5 3 1 5 3 1 3 0 0 1 0 0 0 1 0 0 0 1 1 14 15 cal For	0 1 2 0 3 0 0 0 0 0 0 0 0 0 0 0 0 0 0 0 0 0	BS     0     2     0     0     0     1     0     0     0     1     0     0     0     1     1     0     0     1     1     3     1     3     1     3     1	BA 1 2 0 2 0 1 0 0 0 1 0 0 0 1 0 0 0 1 0 0 0 1 0 0 0 1 0 0 0 1 0 0 0 1 0 0 0 0 0 0 0 0 0 0 0 0 0	11 16 12 13 8 2 -3 8 -2 13 d0:03	1 <sup>st</sup> 2 <sup>nd</sup> 3 <sup>rd</sup> 4 <sup>th</sup> GM	Shootin FG% 3PT% FT% FG% 3PT% FG% 3PT% FG% 3PT% FG% 3PT% FT%	By Pe           8-14           2-5           2-2           3-13           1-6           2-2           8-15           3-6           5-17           1-3           5-6           24-59           7-20           12-16	eriod 57.19 40.09 1009 23.19 16.79 1009 53.39 50.09 50 50 50 50 50 50 50 50 50 50 50 50 50
NO. Name         Min         Max         Ma	A 04 2 5 2 1 4 1 2 0 2 1 4 1 2 0 2 1 4 3 0 0 0 0 0 0 0 0 0 0 0 0 3 16 14 m hance	R DR 1 4 3 9 0 0 0 0 4 4 25 Pure 1 3 9 0 0 0 0 0 0 0 0 0 0 0 0 0	TOT 6 5 4 1 1 4 12 0 0 0 7 39 0 7 39 0 0 7 39 0 0 7 39 0 0 4 4 4 4 4	PF 5 2 1 1 1 1 1 3 1 1 1 1 3 1 1 1 0 15 Hokii 16 26	FD 3 3 2 2 1 4 1 3 4 1 0 1 1 0 1 0 1 19 6 Tec	5 7 17 17 8 13 0 0 0 0 0 0 0 0 0 0 0 0 0 0 0 0 0 0	1 1 2 1 1 5 3 1 5 3 1 3 0 0 0 0 1 0 0 0 1 0 0 0 1 1 14 15 5 3 1 3 0 0 0 0 1 0 0 0 1 1 14 15 5 3 1 3 1 3 0 0 0 1 1 0 5 3 1	0 1 2 0 3 0 0 0 0 0 0 0 0 0 0 0 0 0 0 0 0 0	0 2 0 0 0 0 1 0 0 0 0 1 0 0 0 0 0 0 0 0 0 0 0 0 0	BA 1 2 0 2 0 1 0 0 0 1 0 0 0 6 te 2 <sup>nit</sup> Scori	111 16 12 13 8 2 -3 8 -3 8 -3 8 -2 13 d0:03	1 <sup>st</sup> 2 <sup>nd</sup> 3 <sup>rd</sup> 4 <sup>th</sup> GM	Shootin FG% 3PT% FT% FG% 3PT% FG% 3PT% FG% 3PT% FG% 3PT% FT%	By Pe           8-14           2-5           2-2           3-13           1-6           2-2           8-15           3-6           5-17           1-3           5-6           24-59           7-20           12-16	eriod 57.19 40.09 1009 23.19 16.79 1009 53.39 50.09 50 50 50 50 50 50 50 50 50 50 50 50 50

GAME NINE



## CASSELL COLISEUM • BLACKSBURG, VA • DEC. 8, 2019 • ATTENDANCE: 1,291

Four players registered double figures and Tech's defense ramped up in the second half as the Hokies defeated Gardner-Webb 87-65 at Cassell Coliseum Sunday afternoon. The win, Tech's eighth of the season, signaled the final home game of 2019, where the Hokies have now defeated 58 consecutive non-conference opponents.

The Runnin' Bulldogs fell to 3-3 on the season.

It wasn't always a blowout on Carilion Clinic Court as Gardner-Webb started the game making shots, to which the Hokies had to respond and did so, leading by three after the first quarter. Carley Plentovich, and her sister Savannah kept the Bulldogs within arm's reach as the pair combined for 34 points in the game.

Tech held a four-point lead at halftime a product of their high shooting percentage (48%) but they also turned the ball over 13 times, allowing Gardner-Webb to hang around.

The Hokies were back to their best after the break, scoring 13 of the first 15 points in the third quarter and would not look back, leading by as many as 24 in the game.

Tech saw four players (Dara Mabrey 22, Elizabeth Kitley 18, Trinity Baptiste 17 and Aisha Sheppard 14) score in double figures.

#### INSIDE THE BOX SCORE

The Hokies dominated on the glass, holding a 55-35 advantage. Tech finished with 21 turnovers in the game and also forced the Bulldogs into 21. The Hokies hit 10 3-pointers in the game to Gardner-Webb's seven.

#### GAME NOTES

-Tech used the same starting lineup as they did in the Big Ten/ACC Challenge game vs. Purdue with Lydia Rivers starting at forward.

-Aisha Sheppard continued her streak of nine straight games with 10+ points -Tech had two players record double-doubles, Trinity Baptiste (17 points, 17 rebounds) and Elizabeth Kitley (18 points, 11 rebounds). It is the duo's first time accomplishing that feat and for Kitley, a freshman, it was her first career double-double.

42 Gabrielle Caponegro	Bin	cord: 3-													ais: Bi	уал вг	unette, Ryan Du	rnam, kry	stie Apeiani
34 Alexis Hueston 42 Gabrielle Caponegro	Min		3																
34 Alexis Hueston 42 Gabrielle Caponegro		FG	3P	FT	Re	bou	nds	Fo	uls	ΤР	AS	то	ST	Blo	cks	,	Shootin	ng By P	eriod
42 Gabrielle Caponegro	MIIII	M-A	M-A	M-A	OR	DR	тот	PF	FD	IP	AS	10	51	BS	BA	+/-	1 <sup>st</sup> FG%	7-18	38.9%
	F 22:00	4-7	0-1	1-2	0	2	2	4	2	9	1	1	0	3	0	-9	3PT%	2-4	50.0%
	F 33:26		0-1	0-2	1	5	6	2	2	4	0	2	1	2	1	-21	FT%	2-2	100%
	G 17:23		0-0	2-4	1	0	1	3	2	2	1	0	0	0	1	-3	2 <sup>nd</sup> FG%	5-19	26.3%
5 Carley Plentovich 0			2-4	5-6	0	4	4	1	7	15	2	2	2	1	1	-14	3PT%	2-10	20.0%
	G 32:33	5-19	3-11	6-10	1		7	0	6	19	3	2	3	0	1	-13	FT%	3-6	50%
2 Lauren Bevis	15:52		2-5	0-0	1	0	1	1	1	6	0	2	0	0	1	-19	3rd FG%	1-16	6.3%
32 Morgan Pointer	13:48		0-2	0-0	1	0	1	3	0	0	1	1	1	0	0	-9	3PT%	0-4	0.0%
12 Jhessyka Williams	20:27	4-12	0-2	2-2	3	2	5	4	2	10	0	1	0	0	1	-17	FT%	7-12	58.3%
22 Nia Lee	10:46	0-3	0-0	0-0	0	1	1	3	0	0	0	0	0	0	0	-5	4 <sup>th</sup> FG%	8-17	47.1%
Team					4	3	7			0		0					3PT%	3-8	37.5%
Totals		21-70	7-26	16-26	12	23	35	21	22	65	8	11	7	6	6	-22	FT%	4-6	66.7%
											Te	chni	cal	Foul	s::N	ONE	GM FG%	21-70	30.0%
																	3PT%	7-26	26.9%
																	FT%	16-26	61.5%
irginia Tech - 87	R	cord: 8-	1																ounds: 7, 0
																	Dead	Ball Reb	
		FG	3P	FT	R	ebo	unds	Fo	ouls					Blo	cks			ng By P	eriod
NO. Name	Min	FG M-A		FT M-A			unds TOT		ouls FD	TP	AS	то	ST	Blo	BA	+/-			eriod 50.0%
	Min F 17:06		3P	1						<b>ТР</b> 5	<b>AS</b> 2	<b>TO</b> 2	ST 0			+/-	Shootin	ng By P	
	F 17:06	M-A	3P M-A	M-A	OF	R DR	тот	PF	FD		2	-		BS	BA		Shootir 1 <sup>st</sup> FG%	ng By P 8-16	50.0%
21 Lydia Rivers I 33 Elizabeth Kitley C 2 Aisha Sheppard C	F 17:06 22:28 3 32:50	M-A 2-6 6-8 6-15	3P M-A 0-0	M-A 1-2	0F	6 7	тот 7	РF 4 3 1	FD 2 8 4	5 18 14	2 0 4	2 1 4	0 0 3	BS 1 4 0	ва 1 1 2	14 13 16	Shootir 1 <sup>st</sup> FG% 3PT%	ng By P 8-16 2-6	50.0% 33.3%
21     Lydia Rivers     I       33     Elizabeth Kitley     O       2     Aisha Sheppard     O       4     Dara Mabrey     O	F 17:06 22:28 32:50 33:17	M-A 2-6 6-8 6-15 8-13	3P M-A 0-0 0-0 2-9 4-8	M-A 1-2 6-7 0-2 2-2	0F	6 7 2 1	тот 7 11	PF 4 3 1 4	FD 2 8 4 2	5 18 14 22	2 0 4 1	2 1 4 2	0 0 3 0	BS 1 4 0 0	BA 1 1 2 1	14 13 16 18	Shootir 1 <sup>st</sup> FG% 3PT% FT%	ng By P 8-16 2-6 3-4	50.0% 33.3% 75%
21     Lydia Rivers     I       33     Elizabeth Kitley     O       2     Aisha Sheppard     O       4     Dara Mabrey     O       5     Taja Cole     O	F 17:06 22:28 32:50 33:17 3 27:03	M-A 2-6 6-8 6-15 8-13 0-0	3P M-A 0-0 0-0 2-9 4-8 0-0	M-A 1-2 6-7 0-2 2-2 2-2	0F 1 4 1 1 0	6 7 2 1 4	тот 7 11 3 2 4	PF 4 3 1 4 5	FD 2 8 4 2 2	5 18 14 22 2	2 0 4 1 8	2 1 4 2 7	0 0 3 0	BS 1 4 0 0 0	BA 1 1 2 1 0	14 13 16 18 17	Shootin 1 <sup>st</sup> FG% 3PT% FT% 2 <sup>nd</sup> FG%	ng By P 8-16 2-6 3-4 6-13	50.0% 33.3% 75% 46.2%
33     Elizabeth Kitley     00       2     Aisha Sheppard     00       4     Dara Mabrey     00       5     Taja Cole     00       0     Trinity Baptiste	F 17:06 22:28 3 32:50 3 33:17 3 27:03 28:13	M-A 2-6 6-8 6-15 8-13 0-0 7-16	3P M-A 0-0 2-9 4-8 0-0 1-3	M-A 1-2 6-7 0-2 2-2 2-2 2-2 2-4	0F 1 4 1 1 0 5	6 7 2 1 4 12	тот 7 11 3 2 4 17	PF 4 3 1 4 5 2	FD 2 8 4 2 2 3	5 18 14 22 2 17	2 0 4 1 8 0	2 1 4 2	0 0 3 0 0	BS 1 4 0 0 0 0 0	BA 1 1 2 1 1 0 1 1 1 1 1 1 1 1 1 1 1 1 1 1	14 13 16 18 17 12	Shootir 1 <sup>st</sup> FG% 3PT% FT% 2 <sup>nd</sup> FG% 3PT%	ng By P 8-16 2-6 3-4 6-13 3-7	50.0% 33.3% 75% 46.2% 42.9%
21     Lydia Rivers     1       33     Elizabeth Kitley     0       2     Aisha Sheppard     0       4     Dara Mabrey     0       5     Taja Cole     0       0     Trinity Baptiste     2       22     Cayla King	F 17:06 22:28 32:50 33:17 3 27:03 28:13 16:58	M-A 2-6 6-8 6-15 8-13 0-0 7-16 2-5	3P M-A 0-0 2-9 4-8 0-0 1-3 2-5	M-A 1-2 6-7 0-2 2-2 2-2 2-2 2-4 0-0	0F 1 4 1 1 0 5 1	6 7 2 1 4 12 2	тот 7 11 3 2 4 17 3	PF 4 3 1 4 5 2 1	FD 2 8 4 2 2 3 0	5 18 14 22 2 17 6	2 0 4 1 8 0 1	2 1 4 2 7 4 1	0 0 3 0 0 1 0	BS 1 4 0 0 0 0 0 0	BA 1 1 2 1 0 1 0	14 13 16 18 17 12 5	Shootir 1 <sup>st</sup> FG% 3PT% FT% 2 <sup>nd</sup> FG% 3PT% FT%	ng By P 8-16 2-6 3-4 6-13 3-7 1-2	50.0% 33.3% 75% 46.2% 42.9% 50%
21     Lydia Rivers     1       33     Elizabath Kitley     0       2     Aisha Sheppard     0       4     Dara Mabrey     0       5     Taja Cole     0       0     Trinity Baptiste     22       22     Cayla King       35     Taylor Geiman	F 17:06 22:28 32:50 33:17 327:03 28:13 16:58 13:03	M-A 2-6 6-8 6-15 8-13 0-0 7-16 2-5 0-4	3P M-A 0-0 2-9 4-8 0-0 1-3 2-5 0-3	M-A 1-2 6-7 0-2 2-2 2-2 2-4 0-0 0-0	0F 1 4 1 1 0 5 1 0	6 7 2 1 4 12 2 1	тот 7 11 3 2 4 17 3 1	PF 4 3 1 4 5 2 1 0	FD 2 8 4 2 2 3 0 0 0	5 18 14 22 2 17 6 0	2 0 4 1 8 0 1 0	2 1 4 2 7 4 1 0	0 0 3 0 1 0 1	BS 1 4 0 0 0 0 0 0 1	BA 1 2 1 0 1 0 0 0	14 13 16 18 17 12 5 4	Shootir 1 <sup>st</sup> FG% 3PT% FT% 2 <sup>nd</sup> FG% 3PT% FT% 3 <sup>rd</sup> FG%	ng By P 8-16 2-6 3-4 6-13 3-7 1-2 8-20	50.0% 33.3% 75% 46.2% 42.9% 50% 40.0%
21     Lydia Rivers     1       32     Eitzabeth Kitley     C       33     Eitzabeth Kitley     C       4     Dara Mabrey     C       5     Taja Cole     C       0     Trinity Baptiste     C       22     Cayla King     35       35     Taylor Geiman     15       15     Makayla Ennis	F 17:06 22:28 32:50 33:17 3 27:03 28:13 16:58	M-A 2-6 6-8 6-15 8-13 0-0 7-16 2-5	3P M-A 0-0 2-9 4-8 0-0 1-3 2-5	M-A 1-2 6-7 0-2 2-2 2-2 2-2 2-4 0-0	0F 1 4 1 1 0 5 1 0 0 0	6 7 2 1 4 12 2 1 2	тот 7 11 3 2 4 17 3 1 2	PF 4 3 1 4 5 2 1	FD 2 8 4 2 2 3 0	5 18 14 22 17 6 0 3	2 0 4 1 8 0 1	2 1 4 2 7 4 1 0 0	0 0 3 0 0 1 0	BS 1 4 0 0 0 0 0 0	BA 1 1 2 1 0 1 0	14 13 16 18 17 12 5	Shootin 1 <sup>st</sup> FG% 3PT% FT% 2 <sup>nd</sup> FG% 3PT% 3 <sup>rd</sup> FG% 3PT%	ng By P 8-16 2-6 3-4 6-13 3-7 1-2 8-20 3-7	50.0% 33.3% 75% 46.2% 42.9% 50% 40.0% 42.9%
21     Lydia Rivers     1       33     Eitzabeth Kitley     0       34     Dara Mabrey     0       4     Dara Mabrey     0       5     Taja Cole     0       0     Trinity Baptiste     2       22     Cayla King     35       35     Tajor Geiman     15       15     Makayla Ennis       Team	F 17:06 22:28 32:50 33:17 327:03 28:13 16:58 13:03	M-A 2-6 6-8 6-15 8-13 0-0 7-16 2-5 0-4 1-2	3P M-A 0-0 2-9 4-8 0-0 1-3 2-5 0-3 1-2	M-A 1-2 6-7 0-2 2-2 2-2 2-4 0-0 0-0 0-0 0-0	0F 1 4 1 1 0 5 1 0 0 0 3	8 DR 6 7 2 1 4 12 2 1 2 2 2	TOT 7 11 3 2 4 17 3 1 2 5	PF 4 3 1 4 5 2 1 0 2	FD 2 8 4 2 2 3 0 0 0 0	5 18 14 22 17 6 0 3 0	2 0 4 1 8 0 1 0 0	2 1 4 2 7 4 1 0 0 0	0 0 3 0 1 0 1 1	BS 1 4 0 0 0 0 0 1 0	BA 1 1 2 1 0 1 0 0 0 0	14 13 16 18 17 12 5 4 11	Shootin 1 <sup>st</sup> FG% 3PT% FT% 2 <sup>nd</sup> FG% 3PT% FT% 3 <sup>rd</sup> FG% 3PT% FT%	ng By P 8-16 2-6 3-4 6-13 3-7 1-2 8-20 3-7 5-7	50.0% 33.3% 75% 46.2% 42.9% 50% 40.0% 42.9% 71.4%
21     Lydia Rivers     1       33     Eitzabeth Kitley     0       34     Dara Mabrey     0       4     Dara Mabrey     0       5     Taja Cole     0       0     Trinity Baptiste     2       22     Cayla King     35       35     Tajor Geiman     15       15     Makayla Ennis       Team	F 17:06 22:28 32:50 33:17 327:03 28:13 16:58 13:03	M-A 2-6 6-8 6-15 8-13 0-0 7-16 2-5 0-4	3P M-A 0-0 2-9 4-8 0-0 1-3 2-5 0-3	M-A 1-2 6-7 0-2 2-2 2-2 2-4 0-0 0-0 0-0 0-0	0F 1 4 1 1 0 5 1 0 0 0 3	8 DR 6 7 2 1 4 12 2 1 2 2 2	TOT 7 11 3 2 4 17 3 1 2 5	PF 4 3 1 4 5 2 1 0 2	FD 2 8 4 2 2 3 0 0 0	5 18 14 22 17 6 0 3	2 0 4 1 8 0 1 0	2 1 4 2 7 4 1 0 0	0 0 3 0 1 0 1	BS 1 4 0 0 0 0 0 0 1	BA 1 2 1 0 1 0 0 0	14 13 16 18 17 12 5 4	Shootin 1 <sup>st</sup> FG% 3PT% FT% 2 <sup>nd</sup> FG% 3PT% FT% 3 <sup>rd</sup> FG% 3PT% FT% 4 <sup>th</sup> FG%	ng By P 8-16 2-6 3-4 6-13 3-7 1-2 8-20 3-7 5-7 10-20	50.0% 33.3% 75% 46.2% 42.9% 50% 40.0% 42.9% 71.4% 50.0%
21     Lydia Rivers     1       33     Eitzabeth Kitley     0       34     Dara Mabrey     0       4     Dara Mabrey     0       5     Taja Cole     0       0     Trinity Baptiste     2       22     Cayla King     35       35     Tajor Geiman     15       15     Makayla Ennis       Team	F 17:06 22:28 32:50 33:17 327:03 28:13 16:58 13:03	M-A 2-6 6-8 6-15 8-13 0-0 7-16 2-5 0-4 1-2	3P M-A 0-0 2-9 4-8 0-0 1-3 2-5 0-3 1-2	M-A 1-2 6-7 0-2 2-2 2-2 2-4 0-0 0-0 0-0 0-0	0F 1 4 1 1 0 5 1 0 0 0 3	8 DR 6 7 2 1 4 12 2 1 2 2 2	TOT 7 11 3 2 4 17 3 1 2 5	PF 4 3 1 4 5 2 1 0 2	FD 2 8 4 2 2 3 0 0 0 0	5 18 14 22 17 6 0 3 0	2 0 4 1 8 0 1 0 0 0 16	2 1 4 2 7 4 1 0 0 0	0 0 3 0 0 1 0 1 1 1 6	BS 1 4 0 0 0 0 0 1 0 6	BA 1 1 2 1 0 1 0 0 0 0 6	14 13 16 18 17 12 5 4 11 22	Shootin 1 <sup>st</sup> FG% 3PT% FT% 2 <sup>nd</sup> FG% 3 <sup>rd</sup> FG% 3 <sup>rd</sup> FG% 3PT% 4 <sup>th</sup> FG% 3PT%	ng By P 8-16 2-6 3-4 6-13 3-7 1-2 8-20 3-7 5-7 10-20 2-10	50.0% 33.3% 75% 46.2% 42.9% 50% 40.0% 42.9% 71.4% 50.0% 20.0%
21     Lydia Rivers     1       33     Eitzabeth Kitley     0       34     Dara Mabrey     0       4     Dara Mabrey     0       5     Taja Cole     0       0     Trinity Baptiste     2       22     Cayla King     35       35     Tajor Geiman     15       15     Makayla Ennis       Team	F 17:06 22:28 32:50 33:17 327:03 28:13 16:58 13:03	M-A 2-6 6-8 6-15 8-13 0-0 7-16 2-5 0-4 1-2	3P M-A 0-0 2-9 4-8 0-0 1-3 2-5 0-3 1-2	M-A 1-2 6-7 0-2 2-2 2-2 2-4 0-0 0-0 0-0 0-0	0F 1 4 1 1 0 5 1 0 0 0 3	8 DR 6 7 2 1 4 12 2 1 2 2 2	TOT 7 11 3 2 4 17 3 1 2 5	PF 4 3 1 4 5 2 1 0 2	FD 2 8 4 2 2 3 0 0 0 0	5 18 14 22 17 6 0 3 0	2 0 4 1 8 0 1 0 0 0 16	2 1 4 2 7 4 1 0 0 0 21	0 0 3 0 0 1 0 1 1 1 6	BS 1 4 0 0 0 0 0 1 0 6	BA 1 1 2 1 0 1 0 0 0 0 6	14 13 16 18 17 12 5 4 11 22	Shootlin           1 <sup>st</sup> FG%         3PT%           FT%         3PT%           2 <sup>nd</sup> FG%         3PT%           3 <sup>rd</sup> FG%         3PT%           4 <sup>th</sup> FG%         3PT%           GM FG%         3PT%           3PT%         3PT%	ng By P 8-16 2-6 3-4 6-13 3-7 1-2 8-20 3-7 5-7 10-20 2-10 4-6 32-69 10-30	50.0% 33.3% 75% 46.2% 42.9% 50% 40.0% 42.9% 71.4% 50.0% 66.7% 46.4% 33.3%
21     Lydia Rivers     1       33     Eitzabeth Kitley     0       34     Dara Mabrey     0       4     Dara Mabrey     0       5     Taja Cole     0       0     Trinity Baptiste     2       22     Cayla King     35       35     Tajor Geiman     15       15     Makayla Ennis       Team	F 17:06 22:28 32:50 33:17 327:03 28:13 16:58 13:03	M-A 2-6 6-8 6-15 8-13 0-0 7-16 2-5 0-4 1-2	3P M-A 0-0 2-9 4-8 0-0 1-3 2-5 0-3 1-2	M-A 1-2 6-7 0-2 2-2 2-2 2-4 0-0 0-0 0-0 0-0	0F 1 4 1 1 0 5 1 0 0 0 3	8 DR 6 7 2 1 4 12 2 1 2 2 2	TOT 7 11 3 2 4 17 3 1 2 5	PF 4 3 1 4 5 2 1 0 2	FD 2 8 4 2 2 3 0 0 0 0	5 18 14 22 17 6 0 3 0	2 0 4 1 8 0 1 0 0 0 16	2 1 4 2 7 4 1 0 0 0 21	0 0 3 0 0 1 0 1 1 1 6	BS 1 4 0 0 0 0 0 1 0 6	BA 1 1 2 1 0 1 0 0 0 0 6	14 13 16 18 17 12 5 4 11 22	Shoodii           1 <sup>st</sup> FG%         3PT%           FT%         2nd FG%           2nd FG%         3PT%           577         FT%           3rd FG%         3PT%           FT%         FT%           6M FG%         3PT%           FT%         FT%	ng By P 8-16 2-6 3-4 6-13 3-7 1-2 8-20 3-7 5-7 10-20 2-10 4-6 32-69 10-30 13-19	50.0% 33.3% 75% 46.2% 42.9% 50% 40.0% 42.9% 71.4% 50.0% 66.7% 46.4% 33.3% 68.4%
21         Lyda Rivers         1           21         Lyda Rivers         1           23         Eizabeh Kittigu         0           2         Asha Sheppard         0           2         Asha Sheppard         0           5         Taja Cole         0           0         Trinky Bagiste         0           22         Cayla King         35           35         Taylor Caiman         1           15         Makaya Ernis         Feam           Feam         Totals         1	F 17:06 22:28 3 32:50 3 33:17 3 27:03 28:13 16:58 13:03 09:02	MA 2-6 6-8 6-15 8-13 0-0 7-16 2-5 0-4 1-2 32-69	3P M-A 0-0 2-9 4-8 0-0 1-3 2-5 0-3 1-2	M-A 1-2 6-7 0-2 2-2 2-2 2-4 0-0 0-0 0-0 0-0	0F 1 4 1 1 0 5 1 0 0 0 3	8 DR 6 7 2 1 4 12 2 1 2 2 2	TOT 7 11 3 2 4 17 3 1 2 5	PF 4 3 1 4 5 2 1 0 2	FD 2 8 4 2 2 3 0 0 0 0	5 18 14 22 17 6 0 3 0	2 0 4 1 8 0 1 0 0 0 16	2 1 4 2 7 4 1 0 0 0 21	0 0 3 0 0 1 0 1 1 1 6	BS 1 4 0 0 0 0 0 1 0 6	BA 1 1 2 1 0 1 0 0 0 0 6	14 13 16 18 17 12 5 4 11 22	Shoodii           1 <sup>st</sup> FG%         3PT%           FT%         2nd FG%           2nd FG%         3PT%           577         FT%           3rd FG%         3PT%           FT%         FT%           6M FG%         3PT%           FT%         FT%	ng By P 8-16 2-6 3-4 6-13 3-7 1-2 8-20 3-7 5-7 10-20 2-10 4-6 32-69 10-30 13-19	50.0% 33.3% 75% 46.2% 42.9% 50% 40.0% 42.9% 71.4% 50.0% 66.7% 46.4% 33.3%
21         Lyda Rivers           21         Lyda Rivers           23         Eizabeh Kitty         Cl           2         Aisha Sheppard         Cl           2         Aisha Sheppard         Cl           5         Taja Cole         O           0         Trinkly Baptiste         22           28         Tayko Celeman         15           15         Makryla Ernis         Team           Totals         GWU         GWU	F 17:06 22:28 32:50 33:17 27:03 28:13 16:58 13:03 09:02	MA 2-6 6-8 6-15 8-13 0-0 7-16 2-5 0-4 1-2 32-69	3P M-A 0-0 2-9 4-8 0-0 1-3 2-5 0-3 1-2	MA 1-2 6-7 0-2 2-2 2-2 2-4 0-0 0-0 0-0 0-0 0-0 0-0	0F 1 4 1 1 1 0 5 1 0 0 3 0 1 1 0 1 0 1 1 1 1 1 1 1 1 1 1 1 1 1	8 DR 6 7 2 1 4 12 2 1 2 2 2	TOT 7 11 3 2 4 17 3 1 2 5	PF 4 3 1 4 5 2 1 0 2 22	FD 2 8 4 2 2 3 0 0 0 0 2 2 21	5 18 14 22 17 6 0 3 0 87	2 0 4 1 8 0 1 0 0 16 Te	2 1 4 2 7 4 1 0 0 0 21	0 0 3 0 1 1 1 1 6 cal	BS 1 4 0 0 0 0 0 1 0 6 Foul	BA 1 1 2 1 0 1 0 0 0 0 6 s::No	14 13 16 18 17 12 5 4 11 22	Shoodii           1 <sup>st</sup> FG%         3PT%           FT%         2nd FG%           2nd FG%         3PT%           577         FT%           3rd FG%         3PT%           FT%         FT%           6M FG%         3PT%           FT%         FT%	ng By P 8-16 2-6 3-4 6-13 3-7 1-2 8-20 3-7 5-7 10-20 2-10 4-6 32-69 10-30 13-19	50.0% 33.3% 75% 46.2% 42.9% 50% 40.0% 42.9% 71.4% 50.0% 66.7% 46.4% 33.3% 68.4%
21         Lyda Rivers         1           21         Lyda Rivers         1           32         Eizabeht Kittley         Cl           2         Alsha Sheppard         C           2         Alsha Sheppard         C           5         Taja Cole         C           22         Cayla King         S           35         Taylor Celeman         15           15         Maksyla Ennis         Team           Totals	F 17:06 2 22:28 3 32:50 3 33:17 3 27:03 28:13 16:58 13:03 09:02 Hokie 26 (4 <sup>th</sup> 3	MA 2-6 6-8 6-15 8-13 0-0 7-16 2-5 0-4 1-2 32-69 50) TI	3P M-A 0-0 0-0 2-9 4-8 0-0 1-3 2-5 0-3 1-2 10-30 10-30	MA 1-2 6-7 0-2 2-2 2-4 0-0 0-0 0-0 0-0 13-19 from	0F 1 4 1 1 1 1 1 1 1 1 0 5 1 0 0 3 3 1 1 6 G	8 DR 6 7 2 1 4 12 2 2 1 2 2 3 39	тот 7 11 3 2 4 17 3 1 2 5 5 5 5 5 5 5 5 5 5 5 5 5 5 5 5 5	PF 4 3 1 4 5 2 1 0 2 22 ies	FD 2 8 4 2 2 3 0 0 0 0 2 2 21	5 18 14 22 17 6 0 3 0 87	2 0 4 1 8 0 1 0 0 16 Te	2 1 4 2 7 4 1 0 0 0 21	0 0 3 0 1 1 1 1 6 cal	BS 1 4 0 0 0 0 0 1 0 6 Foul	BA 1 1 2 1 0 1 0 0 0 0 6 s::N	14 13 16 18 17 12 5 4 11 22	Shoodii           1 <sup>st</sup> FG%         3PT%           FT%         2nd FG%           2nd FG%         3PT%           577         FT%           3rd FG%         3PT%           FT%         FT%           6M FG%         3PT%           FT%         FT%	ng By P 8-16 2-6 3-4 6-13 3-7 1-2 8-20 3-7 5-7 10-20 2-10 4-6 32-69 10-30 13-19	50.0% 33.3% 75% 46.2% 42.9% 50% 40.0% 42.9% 71.4% 50.0% 66.7% 46.4% 33.3% 68.4%
21         Lyda Rivers         1           21         Lyda Rivers         1           32         Etzabelh Kitley         0           2         Asha Sheppard         0           2         Asha Sheppard         0           5         Taja Cale         0           0         Trinity Baptiste         0           2         Cayla King         35           35         Taylor Geiman         35           15         Makryla Ernis         Erain           Totals         0         11/18           Biggest lead         4         (1/18         26           2         Best Scoring Rung         6         45	F 17:06 22:28 32:50 33:17 27:03 28:13 16:58 13:03 09:02	MA 2-6 6-8 6-15 8-13 0-0 7-16 2-5 0-4 1-2 32-69 8 50) 71 1-2 1-2 1-2 1-2 1-2 1-2 1-2 1-	3P M-A 0-0 0-0 2-9 4-8 0-0 1-3 2-5 0-3 1-2 10-30 10-30 00ints t	MA 1-2 6-7 0-2 2-2 2-2 2-4 0-0 0-0 0-0 0-0 13-19 from ers	0F 1 4 1 1 4 1 1 0 5 1 0 0 3 3 0 1 6 G	B DR 6 7 2 1 4 12 2 2 3 39 0 0 9 0 9 19 22	тот 7 11 3 2 4 17 3 1 2 5 5 5 5 5 5 5 5 5 5 5 5 5 5 5 5 5 5	PF 4 3 1 4 5 2 1 0 2 2 22	FD 2 8 4 2 2 3 0 0 0 0 0 2 21	5 18 14 22 17 6 0 3 0 87	2 0 4 1 8 0 1 0 0 1 6 Te	2 1 4 2 7 4 1 0 0 0 21 21 cchni 2nd	0 0 3 0 1 1 1 1 6 cal	BS 1 4 0 0 0 0 0 0 1 0 Foul Scor 4th	BA 1 1 1 2 1 0 1 0 0 0 0 6 s::N ing	14 13 16 18 17 12 5 4 11 22	Shoodii           1 <sup>st</sup> FG%         3PT%           FT%         2nd FG%           2nd FG%         3PT%           577         FT%           3rd FG%         3PT%           FT%         FT%           6M FG%         3PT%           FT%         FT%	ng By P 8-16 2-6 3-4 6-13 3-7 1-2 8-20 3-7 5-7 10-20 2-10 4-6 32-69 10-30 13-19	50.0% 33.3% 75% 46.2% 42.9% 50% 40.0% 42.9% 71.4% 50.0% 66.7% 46.4% 33.3% 68.4%
21         Lyda Rivers         1           21         Lyda Rivers         1           23         Eiszahert Mickley         1           24         Asha Sheppard         0           2         Asha Sheppard         0           5         Taja Cole         0           0         Trinky Baptiste         22           22         Ash King         25           35         Taykor Celman         15           15         Maksyla Ernis         Teals	F 17:06 22:28 32:50 33:17 22:703 28:13 16:58 13:03 09:02 Hokie 26 (4 <sup>th</sup> 3 8(2 <sup>nd</sup> 7:	MA           2-6           6-8           6-15           8-13           0-0           7-16           2-5           0-4           1-2           32-69           50)           50)           50)           50)           50)           50)           50)	3P M-A 0-0 0-0 2-9 4-8 0-0 1-3 2-5 0-3 1-2 10-30 0-3 1-2 1-2 1-2 1-2 1-2 1-2 1-2 1-2	MA           1-2           6-7           0-2           2-2           2-2           2-4           0-0           0-0           0-13-15           from           ers	0F 1 4 1 1 4 1 1 0 5 1 0 0 3 3 0 1 6 G	B DR 6 7 2 1 4 12 2 1 2 2 3 39 WU 19 22 11	Tor 7 11 3 2 4 17 3 1 2 5 55 Hok 17 38 14 14	PF 4 3 1 4 5 2 1 0 2 2 22 22	FD 2 8 4 2 2 3 0 0 0 0 0 2 21	5 18 14 22 17 6 0 3 0 87	2 0 4 1 8 0 1 0 0 16 Te	2 1 4 2 7 4 1 0 0 0 21 chni	0 0 3 0 1 1 1 1 6 cal 3rd	BS 1 4 0 0 0 0 0 1 0 6 Foul	BA 1 1 2 1 0 1 0 0 0 0 6 s::N	14 13 16 18 17 12 5 4 11 22	Shoodii           1 <sup>st</sup> FG%         3PT%           FT%         2nd FG%           2nd FG%         3PT%           577         FT%           3rd FG%         3PT%           FT%         FT%           6M FG%         3PT%           FT%         FT%	ng By P 8-16 2-6 3-4 6-13 3-7 1-2 8-20 3-7 5-7 10-20 2-10 4-6 32-69 10-30 13-19	50.0% 33.3% 75% 46.2% 42.9% 50% 40.0% 42.9% 71.4% 50.0% 66.7% 46.4% 33.3% 68.4%
21         Lyda Rivers         1           21         Lyda Rivers         1           32         Etzabelh Kitley         0           2         Asha Sheppard         0           2         Asha Sheppard         0           5         Taja Cale         0           0         Trinity Baptiste         0           2         Cayla King         35           35         Taylor Geiman         35           15         Makryla Ernis         Erain           Totals         0         11/18           Biggest lead         4         (1/18         26           2         Best Scoring Rung         6         45	F 17:06 22:28 32:50 33:17 22:703 28:13 16:58 13:03 09:02 Hokie 26 (4 <sup>th</sup> 3 8(2 <sup>nd</sup> 7:	A     A	3P M-A 0-0 0-0 2-9 4-8 0-0 1-3 2-5 0-3 1-2 10-30 10-30 00ints t	MA           1-2           6-7           0-2           2-2           2-2           2-4           0-0           0-0           0-13-15           from           ers	0F 1 4 1 1 0 5 1 0 0 0 3 0 16 G G C C C C C C C C C C C C C	B DR 6 7 2 1 4 12 2 2 3 39 0 0 9 0 9 19 22	тот 7 11 3 2 4 17 3 1 2 5 5 5 5 5 5 5 5 5 5 5 5 5 5 5 5 5 5	PF 4 3 1 4 5 2 1 0 2 22	FD 2 8 4 2 2 3 0 0 0 0 2 21	5 18 14 22 17 6 0 3 0 87	2 0 4 1 8 0 1 0 0 16 Te d by 18	2 1 4 2 7 4 1 0 0 0 21 21 cchni 2nd	0 0 3 0 1 1 1 1 6 cal 3rd	BS 1 4 0 0 0 0 0 0 1 0 Foul Scor 4th	BA 1 1 1 2 1 0 1 0 0 0 0 6 s::N ing	14 13 16 18 17 12 5 4 11 22	Shoodii           1 <sup>st</sup> FG%         3PT%           FT%         2nd FG%           2nd FG%         3PT%           577         FT%           3rd FG%         3PT%           FT%         FT%           6M FG%         3PT%           FT%         FT%	ng By P 8-16 2-6 3-4 6-13 3-7 1-2 8-20 3-7 5-7 10-20 2-10 4-6 32-69 10-30 13-19	50.0% 33.3% 75% 46.2% 42.9% 50% 40.0% 42.9% 71.4% 50.0% 66.7% 46.4% 33.3% 68.4%

**GAME 10 - COQUI CLASSIC** 



#### MARIO MORALES COLISEO • SAN JUAN • DEC. 20, 2019 • ATTENDANCE: 100

The Virginia Tech women's basketball team opened the Coqui with a 54-45 victory over the Rice Owls at Mario Morales Coliseo on Friday afternoon. It marked the ninth win of the season in 10 games for the Hokies, and dropped Rice's record to 5-5.

Dara Mabrey started the game with a trademark 3-pointer, but the Hokies would go on to struggle offensively for much of the first half. All told, both teams found points hard to come by, the byproduct of sloppy offense as well as good defensive efforts. Mabrey scored a layup at the buzzer to give the Hokies the lead back as the first half ended 24-23.

Off of the bench, true freshman Cayla King turned in a career-high with nine points on 3 of 4 shooting from beyond the arc. She and junior guard Aisha Sheppard, who finished the game with 18 points breathed life into the offense that struggled to get into a rhythm especially when Rice was trapping the ball to try and speed up the game.

Still, Tech shot 41% from the floor and help the opposition to sub-30 percent.

Rice was led by guard Erica Ogwumike who had a game-high 23 points on 22 shots.

#### INSIDE THE BOX SCORE

-Tech turned it over 23 times, the Owls just 12. For the Hokies, that total is the most of the season.

-The Hokies outrebounded Rice 42-32.

-One of the national leaders in 3's, Tech buried nine in the game while Rice only connected on one shot from beyond the arc.

-Rice won the battle in the paint, outscoring the Hokies 30-16 in that category. -The Owls were also better in transition scoring 17 points to the Hokies' six.

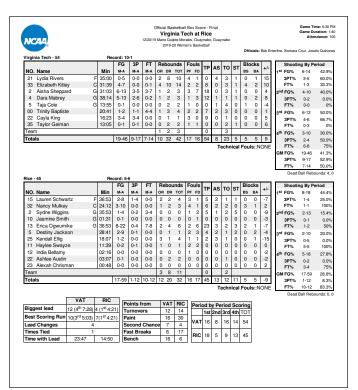
#### GAME NOTES

-Tech used the same starting lineup for the third straight game - all victories by an average of 14.67 points.

-Aisha Sheppard continued her streak of 10 straight games with 10+ points, a career-long. She continues to lead the team in scoring at 17.2 points per game. With her three made 3-pointers this afternoon, Sheppard moved into fifth place all-time at Virginia Tech with 159. She trails teammate Kendyl Brooks by one.

-Elizabeth Kitley, after recording a double-double last time out, registered a career-best 14 rebounds in the game. She also had four blocks for the fourth time this season. -Forward Lydia Rivers recorded double figure rebounds for the second time in her Tech career,

-horward Lydia Rivers recorded double figure rebounds for the second time in her Tech career, hauling in 10.



**GAME 11 - COQUI CLASSIC** 



## MARIO MORALES COLISEO • SAN JUAN • DEC. 21, 2019 • ATTENDANCE: 100

Hot shooting from up and down the roster keyed the Virginia Tech women's basketball program's 84-63 victory against Wichita State in their second game of the Coqui Classic Saturday afternoon. Tech notched its 10th victory of the season and in the process set a program record with 18 made 3-pointers breaking the mark of 16 set last season vs. Longwood.

Junior guard Aisha Sheppard made six herself, vaulting her past teammate Kendyl Brooks into fourth place all-time in Tech history, now standing at 165.

She wasn't the only Hokie connecting from downtown, as Trinity Baptiste, Taylor Geiman and Taja Cole each added three in the game and guards Dara Mabrey and Cayla King combined for the other three. As a team, the Hokies were 18 of 30 from beyond the arc.

Wichita fell to 7-5 on the season. Maya Brewer and Ashlei Kirven came off the bench to lead the Shockers in scoring with 14 and 12 points respectively, and the duo was joined in double figures by Mariah McCully who added 10.

#### INSIDE THE BOX SCORE

-Tech shot 49% from the field and 60% from beyond the arc.

-The Hokies knocked down 18 triples, while surrendering just three.

-The Shockers had the advantage in the paint 38-16.

-Both benches produced for both clubs, with the Hokies' bench scoring 28 points and the Shockers' supplying 30.

#### GAME NOTES

-Tech used the same starting lineup for the fourth straight game - all victories by an average of 16.2 points.

-Aisha Sheppard continued her streak of 11 straight games with 10+ points, a career-long. She continues to lead the team in scoring at 17.2 points per game.

-Taylor Geiman recorded a career-high with 11 points and three 3-pointers made in 20 minutes.

-Lydia Rivers registered her second double-double of the season with 11 points and 12 rebounds.

-Chloe Brooks featured in the game for two minutes, the first collegiate action of her career.

NC	'AA						Mario C	Basketb a St. a Quijote M 19-20 Wo	t Vi orales	rgin , Gua	ia Te	ech	nabo							Game Du	me: 4:00 P iration: 1:4 ndance: 10
Miabi	ta St 63		Po	cord: 7												Officia	ıls: Kal	ei Enterl	line, Xiom	iara Cruz,	Jessed Dia
menn	la 31 03		ne	FG	3P	FT	Reb	ounds	Fc	ouls	_				Blo	cks			Shootir	ng By Pe	eriod
NO.	Name		Min	M-A	M-A	M-A	OR D	DR TOT	PF	FD	TP	AS	то	ST	BS	BA	+/-	1 <sup>st</sup>	FG%	5-15	33.3%
13	Raven Prince	F	19:48	3-4	0-0	2-2	0	0 0	5	2	8	0	1	2	0	1	-17		3PT%	1-4	25.0%
34	Shyia Smith	F	24:19	0-5	0-0	1-2	1	3 4	3	1	1	0	3	2	0	1	-2	1	FT%	3-3	100%
2	Mariah McCu			3-11	0-3	4-4	1	1 2	0	4	10	2	2	2	0	0	-14	2nd	FG%	6-16	37.5%
12	Carla Bremau	ud G	31:58	2-8	1-4	0-0	0	1 1	3	2	5	1	1	1	0	2	-13		3PT%	1-6	16.7%
23	Seraphine Ba	stin G	27:50	2-7	0-1	5-6	2	1 3	2	3	9	з	2	2	0	0	-13		FT%	7-9	77.8%
5	Ashley Reid		18:40	0-3	0-0	1-2	0	1 1	0	1	1	3	1	2	0	0	-16	3rd	FG%	4-13	30.8%
0	Diamond Forr	rest	01:38	0-0	0-0	0-0	0	1 1	0	0	0	0	0	0	0	0	0		3PT%	0-0	0.0%
11	Ashlei Kirven		17:01	5-10	0-0	2-2	4	37	0	з	12	1	1	0	0	2	-16		FT%	6-8	75%
21	Maya Brewer		16:17	6-11	1-4	1-2	0	1 1	3	з	14	0	0	2	0	0	-8	ath	FG%	7-17	41.2%
3	Natalia Ryng		04:17	0-1	0-0	0-0	0	0 0	0	0	0	0	0	0	0	0	-3	~	3PT%	1-3	33.3%
31	Vendela Danie	elsson	08:00	1-1	1-1	0-0	0	0 0	0	0	3	0	0	0	0	0	-3		FT%	0-0	0%
Tear	n						3	36			0		0					GM	EG%	22-61	36.1%
Tota	ls			22-61	3-13	16-20	11 1	15 26	16	19	63	10	11	13	0	6	-21		3PT%	3-13	23.1%
	-								-	-		Т	ochn	ical	Foul	le…N	ONE		FT%	16-20	80.0%
																		L	Dead	Sall Rebo	ounds: 3.
firgir	nia Tech - 84		Re	cord: 1	1-1													-	Dead	Ball Rebo	ounds: 3, I
'irgir	nia Tech - 84		Re	cord: 1 FG	1-1 3P	FT		bound		ouls		10	то	ет		ocks			Shootir	Ball Rebo	
-	nia Tech - 84 Name		Re Min			FT M-A		bound DR TC		ouls		AS	то	ST	Blo	-	+/-				
NO. 21	Name Lydia Rivers	F	Min 27:02	FG M-A 3-3	3P M-A 0-0	M-A 5-6	0R 2	DR TO	1T P	F FD	11	1	3	1	вs 2	BA 0	<b>*/-</b> 24	1 <sup>st</sup>	Shootir FG% 3PT%	ng By Pe 6-11 4-7	54.5%
NO. 21 33	Name Lydia Rivers Elizabeth Kitle	ey C	Min 27:02 20:17	FG M-A 3-3 0-2	3P M-A 0-0 0-0	M-A 5-6 6-6	OR	DR TO	1T P	F FD 3 4 2 6	11 6	1	3	1	вs 2 2	BA 0 0	+/- 24 0	1 <sup>st</sup>	Shootir FG% 3PT% FT%	ng By Pe 6-11	eriod 54.5%
NO. 21 33	Name Lydia Rivers Elizabeth Kitle Aisha Sheppa	ay C ard G	Min 27:02 20:17 24:42	FG M-A 3-3 0-2 6-11	3P M-A 0-0 0-0 6-9	M-A 5-6 6-6 0-0	0R 2 3 1	DR TO 10 12 1 4 1 2	T P	F FD 3 4 2 6 2 2	11 6 18	1 0 1	3 2 2	1 0 2	BS 2 2 0	DCKS BA 0 0 0	+/- 24 0 17	1 <sup>st</sup>	Shootir FG% 3PT%	ng By Pe 6-11 4-7	54.5%
NO. 21 33	Name Lydia Rivers Elizabeth Kitle	ey C	Min 27:02 20:17 24:42 18:27	FG M-A 3-3 0-2	3P M-A 0-0 0-0	M-A 5-6 6-6 0-0 0-0	0R 2 3	DR TO 10 12 1 4 1 2 1 2	IT P	F FD 3 4 2 6 2 2 3 2	11 6 18 6	1 0 1 2	3 2 2 6	1 0 2 1	вs 2 2	BA 0 0	+/- 24 0 17 1	1 <sup>st</sup> 2 <sup>nd</sup>	Shootir FG% 3PT% FT%	ng By Pe 6-11 4-7 2-2	54.5% 57.1% 100%
NO. 21 33 2 4 5	Name Lydia Rivers Elizabeth Kitle Aisha Sheppa Dara Mabrey Taja Cole	ay C und G G	Min 27:02 20:17 24:42 18:27 37:58	FG M-A 3-3 0-2 6-11 2-5 5-10	3P M-A 0-0 0-0 6-9 2-5 3-3	M-A 5-6 6-6 0-0 0-0 2-2	0R 2 3 1 1 0	DR TO 10 1: 1 4 1 2 5 5	IT P 2 3 4 2 4 3 5 3	F FD 3 4 2 6 2 2 3 2 3 0	11 6 18 6 15	1 0 1 2 10	3 2 2 6 3	1 0 2 1 0	85 2 2 0 0 0 0	оскя ва 0 0 0 0 0	+/- 24 0 17 1 21	1 <sup>st</sup> 2 <sup>nd</sup>	Shootir FG% 3PT% FT% FG%	ng By Pe 6-11 4-7 2-2 8-18	eriod 54.5% 57.1% 100% 44.4%
NO. 21 33 2 4 5 00	Name Lydia Rivers Elizabeth Kitle Aisha Sheppa Dara Mabrey Taja Cole Trinity Baptist	ay C und G G	Min 27:02 20:17 24:42 18:27 37:58 33:33	FG M-A 3-3 0-2 6-11 2-5 5-10 5-14	3P M-A 0-0 0-0 6-9 2-5 3-3 3-6	M-A 5-6 6-6 0-0 0-0 2-2 1-2	08 2 3 1 1 0 4	DR TO 10 12 1 4 1 2 1 2 5 5 6 1	T P 2 3 4 2 2 3 4 3 5 3 0 1	F FD 3 4 2 6 2 2 3 2 3 0 1 2	11 6 18 6 15 14	1 0 1 2 10 4	3 2 2 6 3 2	1 0 2 1 0 0	BS 2 0 0 0 2	DCKS BA 0 0 0 0 0 0 0	+/- 24 0 17 1 21 27	1 <sup>st</sup> 2 <sup>nd</sup>	Shootir FG% 3PT% FT% FG% 3PT%	ng By Pe 6-11 4-7 2-2 8-18 4-7	eriod 54.5% 57.1% 100% 44.4% 57.1%
NO. 21 33 2 4 5 00 22	Name Lydia Rivers Elizabeth Kitle Aisha Sheppa Dara Mabrey Taja Cole Trinity Baptist Cayla King	ay C urd G G G	Min 27:02 20:17 24:42 18:27 37:58 33:33 12:07	FG MA 3-3 0-2 6-11 2-5 5-10 5-14 1-2	3P M-A 0-0 0-0 6-9 2-5 3-3 3-6 1-2	M-A 5-6 6-6 0-0 0-0 2-2	0R 2 3 1 1 0 4 0	DR TO 10 1: 1 4 1 2 1 2 5 5 6 1: 0 0	P P 2 3 4 2 2 3 4 2 2 3 4 2 2 3 4 2 2 3 4 2 3 3 4 2 3 4 2 3 4 2 3 4 2 3 4 2 3 4 2 3 3 4 2 3 4 2 3 4 2 3 4 2 3 4 2 3 4 2 3 4 2 3 3 4 2 3 4 2 3 3 4 3 4	F FD 3 4 2 6 2 2 3 2 3 0 1 2 2 0	11 6 18 6 15 14 3	1 0 1 2 10 4 0	3 2 2 6 3 2 0	1 0 2 1 0 0 1	85 2 0 0 0 2 0	DCKS BA 0 0 0 0 0 0 0 0 0	+/- 24 0 17 1 21 27 -2	1 <sup>st</sup> 2 <sup>nd</sup> 3 <sup>rd</sup>	Shootin FG% 3PT% FT% FG% 3PT% FT%	ng By Pe 6-11 4-7 2-2 8-18 4-7 2-2	eriod 54.5% 57.1% 100% 44.4% 57.1% 100%
NO. 21 33 2 4 5 00 22 35	Name Lydia Rivers Elizabeth Kitle Aisha Sheppa Dara Mabrey Taja Cole Trinity Baptist Cayla King Taylor Geima	ay C urd G G G e	Min 27:02 20:17 24:42 18:27 37:58 33:33 12:07 20:13	FG M-A 3-3 0-2 6-11 2-5 5-10 5-14 1-2 4-6	3P M-A 0-0 0-0 6-9 2-5 3-3 3-6 1-2 3-5	M-A 5-6 6-6 0-0 0-0 2-2 1-2 0-0 0-0 0-0	08 2 3 1 1 0 4 0 1	DR TO 10 12 1 4 1 2 5 5 6 11 0 0 3 4	T P 2 3 4 2 2 3 5 3 5 3 5 3 5 3 1 2 4 3	F FD 3 4 2 6 2 2 3 2 3 0 1 2 2 0 3 0 1 2 0 3 0	11 6 18 6 15 14 3 11	1 0 1 2 10 4 0 2	3 2 2 6 3 2 0 3	1 0 2 1 0 0 1 2	85 2 2 0 0 0 2 0 0 0 0 0	0 BA 0 0 0 0 0 0 0 0 0 0 0	+/- 24 0 17 1 21 27 -2 24	1 <sup>st</sup> 2 <sup>nd</sup> 3 <sup>rd</sup>	Shootir FG% 3PT% FG% 3PT% FT% FG%	ng By Pe 6-11 4-7 2-2 8-18 4-7 2-2 5-10	eriod 54.5% 57.1% 100% 44.4% 57.1% 100% 50.0%
NO. 21 33 2 4 5 00 22 35 15	Name Lydia Rivers Elizabeth Kitle Aisha Sheppa Dara Mabrey Taja Cole Trinity Baptist Cayla King Taylor Geima Makayla Enni	ay C urd G G G e	Min 27:02 20:17 24:42 18:27 37:58 33:33 12:07 20:13 04:07	FG M-A 3-3 0-2 6-11 2-5 5-10 5-14 1-2 4-6 0-0	3P M-A 0-0 0-0 6-9 2-5 3-3 3-6 1-2 3-5 0-0	M-A 5-6 6-6 0-0 2-2 1-2 0-0 0-0 0-0 0-0 0-0	OR 2 3 1 1 0 4 0 1 0	DR TO 10 12 1 4 1 2 5 5 6 11 0 0 3 4 1 1	T P 2 3 4 2 2 3 5 3 5 3 6 3 6 3 7 1 2 3 6 3 7 1 2 3 6 3 7 1 2 1 2 1 2 1 2 1 2 1 2 1 2 1 2 1 2 1 2	F FD 3 4 2 6 2 2 3 2 3 0 1 2 2 0 3 0 1 2 0 3 0 0 0 0 0	11 6 18 6 15 14 3 11 0	1 0 1 2 10 4 0 2 0	3 2 2 6 3 2 0 3 0 3 0	1 0 2 1 0 0 1 2 0 1 2 0	BS 2 2 0 0 0 2 0 0 0 0 0 0	оскз ва 0 0 0 0 0 0 0 0 0 0 0 0 0 0	+/- 24 0 17 1 21 27 -2 24 -4	1 <sup>st</sup> 2 <sup>nd</sup> 3 <sup>rd</sup>	Shootir FG% 3PT% FT% FG% 3PT% FG% 3PT%	ng By Pe 6-11 4-7 2-2 8-18 4-7 2-2 5-10 3-5	eriod 54.5% 57.1% 100% 44.4% 57.1% 100% 50.0% 60.0%
NO. 21 33 2 4 5 00 22 35 15 3	Name Lydia Rivers Elizabeth Kitle Aisha Sheppa Dara Mabrey Taja Cole Trinity Baptist Cayla King Taylor Geima Makayla Enni Chloe Brooks	ay C urd G G G e	Min 27:02 20:17 24:42 18:27 37:58 33:33 12:07 20:13	FG M-A 3-3 0-2 6-11 2-5 5-10 5-14 1-2 4-6	3P M-A 0-0 0-0 6-9 2-5 3-3 3-6 1-2 3-5	M-A 5-6 6-6 0-0 0-0 2-2 1-2 0-0 0-0 0-0	OR 2 3 1 1 0 4 0 1 0 0 1 0 0	DR TO 10 11 1 4 1 2 5 5 6 11 0 0 3 4 1 1 0 0	IT         P           2         3           4         2           5         3           6         3           1         2           4         3           0         1           1         0	F FD 3 4 2 6 2 2 3 2 3 0 1 2 2 0 3 0 1 2 0 3 0	11 6 18 6 15 14 3 11 0 0	1 0 1 2 10 4 0 2	3 2 6 3 2 0 3 0 3 0 0	1 0 2 1 0 0 1 2	85 2 2 0 0 0 2 0 0 0 0 0	0 BA 0 0 0 0 0 0 0 0 0 0 0	+/- 24 0 17 1 21 27 -2 24	1 <sup>st</sup> 2 <sup>nd</sup> 3 <sup>rd</sup> 4 <sup>th</sup>	Shootir FG% 3PT% FG% 3PT% FG% 3PT% FG% 3PT% FT%	ng By Pe 6-11 4-7 2-2 8-18 4-7 2-2 5-10 3-5 9-10	eriod 54.5% 57.1% 100% 44.4% 57.1% 100% 50.0% 60.0% 90%
NO. 21 33 2 4 5 00 22 35 15	Name Lydia Rivers Elizabeth Kitle Aisha Sheppa Dara Mabrey Taja Cole Trinity Baptist Cayla King Taylor Geima Makayla Enni Chloe Brooks	ay C urd G G G e	Min 27:02 20:17 24:42 18:27 37:58 33:33 12:07 20:13 04:07	FG M-A 3-3 0-2 6-11 2-5 5-10 5-14 1-2 4-6 0-0	3P M-A 0-0 0-0 6-9 2-5 3-3 3-6 1-2 3-5 0-0	M-A 5-6 6-6 0-0 2-2 1-2 0-0 0-0 0-0 0-0 0-0	OR 2 3 1 1 0 4 0 1 0	DR TO 10 12 1 4 1 2 5 5 6 11 0 0 3 4 1 1	IT         P           2         3           4         2           5         3           6         3           1         2           4         3           0         1           1         0	F FD 3 4 2 6 2 2 3 2 3 0 1 2 2 0 3 0 1 2 0 3 0 0 0 0 0	TP 11 6 18 6 15 14 3 11 0 0 0	1 0 1 2 10 4 0 2 0	3 2 2 6 3 2 0 3 0 0 2	1 0 2 1 0 0 1 2 0 1 2 0	BS 2 2 0 0 0 2 0 0 0 0 0 0	оскз ва 0 0 0 0 0 0 0 0 0 0 0 0 0 0	+/- 24 0 17 1 21 27 -2 24 -4	1 <sup>st</sup> 2 <sup>nd</sup> 3 <sup>rd</sup> 4 <sup>th</sup>	Shootin FG% 3PT% FG% 3PT% FG% 3PT% FG% 3PT% FT% FG%	ng By Pe 6-11 4-7 2-2 8-18 4-7 2-2 5-10 3-5 9-10 7-14	eriod 54.5% 57.1% 100% 44.4% 57.1% 100% 50.0% 60.0% 90% 50.0%
NO. 21 33 2 4 5 00 22 35 15 3 Tear	Name Lydia Rivers Elizabeth Kitle Aisha Sheppa Dara Mabrey Taja Cole Trinity Baptist Cayla King Taylor Geima Makayla Enni Chloe Brooks n	ay C urd G G G e	Min 27:02 20:17 24:42 18:27 37:58 33:33 12:07 20:13 04:07	FG M-A 3-3 0-2 6-11 2-5 5-10 5-14 1-2 4-6 0-0 0-0 0-0	3P M-A 0-0 0-0 6-9 2-5 3-3 3-6 1-2 3-5 0-0	M-A           5-6           6-6           0-0           2-2           1-2           0-0           0-0           0-0           0-0           0-0           0-0           0-0           0-0           0-0	OR 2 3 1 1 0 4 0 1 0 0 1 0 0 1	DR TO 10 1: 1 4 1 2 5 5 6 1: 0 0 3 4 1 1 0 0 1 2 1 2 1 2 1 2 1 2 1 2 1 2 1 2	IT         P           2         3           4         2           5         3           6         3           7         4           8         3           9         1           1         2           1         3           1         0           1         0	F FD 3 4 2 6 2 2 3 2 3 0 1 2 2 0 3 0 1 2 0 3 0 0 0 0 0	TP 11 6 18 6 15 14 3 11 0 0 0	1 0 1 2 10 4 0 2 0	3 2 6 3 2 0 3 0 3 0 0	1 0 2 1 0 0 1 2 0 1 2 0	BS 2 2 0 0 0 2 0 0 0 0 0 0	оскз ва 0 0 0 0 0 0 0 0 0 0 0 0 0 0	+/- 24 0 17 1 21 27 -2 24 -4	1 <sup>st</sup> 2 <sup>nd</sup> 3 <sup>rd</sup> 4 <sup>th</sup>	Shootlin FG% 3PT% FT% 3PT% FG% 3PT% FG% 3PT%	ng By Pe 6-11 4-7 2-2 8-18 4-7 2-2 5-10 3-5 9-10 7-14 7-11	eriod 54.5% 57.1% 100% 44.4% 57.1% 100% 50.0% 60.0% 90% 50.0% 63.6%
NO. 21 33 2 4 5 00 22 35 15 3 Tear	Name Lydia Rivers Elizabeth Kitle Aisha Sheppa Dara Mabrey Taja Cole Trinity Baptist Cayla King Taylor Geima Makayla Enni Chloe Brooks n	ay C urd G G G e	Min 27:02 20:17 24:42 18:27 37:58 33:33 12:07 20:13 04:07	FG M-A 3-3 0-2 6-11 2-5 5-10 5-14 1-2 4-6 0-0 0-0 0-0	3P M-A 0-0 0-0 6-9 2-5 3-3 3-6 1-2 3-5 0-0 0-0	M-A           5-6           6-6           0-0           2-2           1-2           0-0           0-0           0-0           0-0           0-0           0-0           0-0           0-0           0-0	OR 2 3 1 1 0 4 0 1 0 0 1 0 0 1	DR TO 10 1: 1 4 1 2 5 5 6 1: 0 0 3 4 1 1 0 0 1 2 1 2 1 2 1 2 1 2 1 2 1 2 1 2	IT         P           2         3           4         2           5         3           6         3           7         4           8         3           9         1           1         2           1         3           1         0           1         0	F FD 3 4 2 6 2 2 3 2 3 0 1 2 2 0 3 0 1 2 0 0 0 0 0 0 0 0	TP 11 6 18 6 15 14 3 11 0 0 0	1 0 1 2 10 4 0 2 0 0 0 20	3 2 2 6 3 2 0 3 0 0 2 23	1 0 2 1 0 0 1 2 0 0 0 7	BS 2 0 0 0 2 0 0 0 0 0 0 0 0 0	DCKS BA 0 0 0 0 0 0 0 0 0 0 0 0 0 0 0 0 0 0	+/- 24 0 17 1 21 27 -2 24 -4 -3	1 <sup>st</sup> 2 <sup>nd</sup> 3 <sup>rd</sup> 4 <sup>th</sup> GM	Shootir FG% 3PT% FT% 5G% 3PT% FG% 3PT% FG% 3PT% FT%	ng By Pe 6-11 4-7 2-2 8-18 4-7 2-2 5-10 3-5 9-10 7-14 7-11 1-2	eriod 54.5% 57.1% 100% 44.4% 57.1% 100% 50.0% 60.0% 90% 50.0% 63.6% 50%
NO. 21 33 2 4 5 00 22 35 15 3 Tear	Name Lydia Rivers Elizabeth Kitle Aisha Sheppa Dara Mabrey Taja Cole Trinity Baptist Cayla King Taylor Geima Makayla Enni Chloe Brooks n	ay C urd G G G e	Min 27:02 20:17 24:42 18:27 37:58 33:33 12:07 20:13 04:07	FG M-A 3-3 0-2 6-11 2-5 5-10 5-14 1-2 4-6 0-0 0-0 0-0	3P M-A 0-0 0-0 6-9 2-5 3-3 3-6 1-2 3-5 0-0 0-0	M-A           5-6           6-6           0-0           2-2           1-2           0-0           0-0           0-0           0-0           0-0           0-0           0-0           0-0           0-0	OR 2 3 1 1 0 4 0 1 0 0 1 0 0 1	DR TO 10 1: 1 4 1 2 5 5 6 1: 0 0 3 4 1 1 0 0 1 2 1 2 1 2 1 2 1 2 1 2 1 2 1 2	IT         P           2         3           4         2           5         3           6         3           7         1           1         2           1         3           1         0           1         0	F FD 3 4 2 6 2 2 3 2 3 0 1 2 2 0 3 0 1 2 0 0 0 0 0 0 0 0	TP 11 6 18 6 15 14 3 11 0 0 0	1 0 1 2 10 4 0 2 0 0 0 20	3 2 2 6 3 2 0 3 0 0 2 23	1 0 2 1 0 0 1 2 0 0 0 7	BS 2 0 0 0 2 0 0 0 0 0 0 0 0 0	DCKS BA 0 0 0 0 0 0 0 0 0 0 0 0 0 0 0 0 0 0	+/- 24 0 17 1 21 27 -2 24 -4 -3 21	1 <sup>st</sup> 2 <sup>nd</sup> 3 <sup>rd</sup> 4 <sup>th</sup> GM	Shootlir FG% 3PT% FG% 3PT% FG% 3PT% FG% 3PT% FG% 5PT% FG%	ng By Pe 6-11 4-7 2-2 8-18 4-7 2-2 5-10 3-5 9-10 7-14 7-11 1-2 26-53	eriod 54.5% 57.1% 100% 44.4% 57.1% 100% 50.0% 60.0% 90% 50.0% 63.6% 50% 49.1%
NO. 21 33 2 4 5 00 22 35 15 3 Tear	Name Lydia Rivers Elizabeth Kitle Aisha Sheppa Dara Mabrey Taja Cole Trinity Baptist Cayla King Taylor Geima Makayla Enni Chloe Brooks n	ey C rrd G G e n s	Min 27:02 20:17 24:42 18:27 37:58 33:33 12:07 20:13 04:07	FG M-A 3-3 0-2 6-11 2-5 5-10 5-14 1-2 4-6 0-0 0-0 0-0	3P M-A 0-0 0-0 6-9 2-5 3-3 3-6 1-2 3-5 0-0 0-0	M-A           5-6           6-6           0-0           2-2           1-2           0-0           0-0           0-0           0-0           0-0           0-0           0-0           0-0           0-0	OR 2 3 1 1 0 4 0 1 0 0 1 0 0 1	DR TO 10 1: 1 4 1 2 5 5 6 1: 0 0 3 4 1 1 0 0 1 2 1 2 1 2 1 2 1 2 1 2 1 2 1 2	IT         P           2         3           4         2           5         3           6         3           7         1           1         2           1         3           1         0           1         0	F FD 3 4 2 6 2 2 3 2 3 0 1 2 2 0 3 0 1 2 0 0 0 0 0 0 0 0	TP 11 6 18 6 15 14 3 11 0 0 0	1 0 1 2 10 4 0 2 0 0 0 20	3 2 2 6 3 2 0 3 0 0 2 23	1 0 2 1 0 0 1 2 0 0 0 7	BS 2 0 0 0 2 0 0 0 0 0 0 0 0 0	DCKS BA 0 0 0 0 0 0 0 0 0 0 0 0 0 0 0 0 0 0	+/- 24 0 17 1 21 27 -2 24 -4 -3 21	1 <sup>st</sup> 2 <sup>nd</sup> 3 <sup>rd</sup> 4 <sup>th</sup> GM	Shootlin FG% 3PT% FT% FG% 3PT% FG% 3PT% FG% 3PT% FG% 3PT% FG% 3PT% FT%	ng By Pe 6-11 4-7 2-2 8-18 4-7 2-2 5-10 3-5 9-10 7-14 7-11 1-2 26-53 18-30 14-16	eriod 54.5% 57.1% 100% 44.4% 57.1% 100% 50.0% 60.0% 63.6% 50% 49.1% 60.0% 87.5%
NO. 21 33 2 4 5 00 22 35 15 3	Name Lydia Rivers Elizabeth Kitle Aisha Sheppa Dara Mabrey Taja Cole Trinity Baptist Cayla King Taylor Geima Makayla Enni Chloe Brooks n	ay C urd G G G e	Min 27:02 20:17 24:42 18:27 37:58 33:33 12:07 20:13 04:07	FG M-A 3-3 0-2 6-11 2-5 5-10 5-14 1-2 4-6 0-0 0-0 26-53	3P M-A 0-0 0-0 2-5 3-3 3-6 1-2 3-5 0-0 0-0 18-30	M-A 5-6 6-6 0-0 2-2 1-2 0-0 0-0 0-0 0-0 0-0 0-0 0-0 0-0	08 2 3 1 1 0 4 0 1 0 0 1 1 1 3	DR TO 10 12 1 4 1 2 5 5 6 11 0 0 3 4 1 1 0 0 1 2 29 42	IT         P           2         2           2         2           2         2           3         2           3         3           1         2           1         2           1         2           1         2           1         2           1         2	F FD 3 4 2 6 2 2 3 2 3 0 1 2 2 0 3 0 0 0 0 0 9 16	TP 11 6 18 6 15 14 3 11 0 0 0 0 84	1 0 1 2 10 4 0 2 0 0 0 1 20 7	3 2 2 6 3 2 0 3 0 0 2 2 3 0 0 2 2 3 echn	1 0 2 1 0 1 2 0 0 1 2 0 0 0 7 7	BS 2 2 0 0 2 0 0 0 0 0 0 0 0 5 6	0 0 0 0 0 0 0 0 0 0 0 0 0 0 0 0 0 0 0	+/- 24 0 17 1 21 27 -2 24 -4 -3 21	1 <sup>st</sup> 2 <sup>nd</sup> 3 <sup>rd</sup> 4 <sup>th</sup> GM	Shootlin FG% 3PT% FT% FG% 3PT% FG% 3PT% FG% 3PT% FG% 3PT% FG% 3PT% FT%	ng By Pe 6-11 4-7 2-2 8-18 4-7 2-2 5-10 3-5 9-10 7-14 7-11 1-2 26-53 18-30 14-16	eriod 54.5% 57.1% 100% 44.4% 57.1% 100% 50.0% 60.0% 50.0% 63.6% 50% 49.1% 60.0% 87.5%
NO. 21 33 2 4 5 00 22 35 15 3 Tear Tota	Name Lydia Rivers Elizabeth Kitle Aisha Sheppa Dara Mabrey Taja Cole Trinity Baptist Cayla King Taylor Geima Makayla Enni Chloe Brooks n	ey C rd G G e s s	Min 27:02 20:17 24:42 18:27 37:58 33:33 12:07 20:13 04:07 01:34	FG M-A 3-3 0-2 6-11 2-5 5-10 5-14 1-2 4-6 0-0 0-0 26-53	3P M-A 0-0 6-9 2-5 3-3 3-6 1-2 3-5 0-0 0-0 18-30	MA 5-6 6-6 0-0 2-2 1-2 0-0 0-0 0-0 0-0 0-0 0-0 14-16	0R 2 3 1 1 0 4 0 1 0 0 1 1 5 13	DR TO 10 12 1 4 1 2 5 5 6 10 0 0 3 4 1 1 0 0 1 2 29 4 SU VA	T P 2 3 4 4 2 5 3 6 3 7 1 4 4 3 0 1 1 2 1 0 1 0 2 1	F FD 3 4 2 6 2 2 3 2 3 0 1 2 2 0 3 0 0 0 0 0 9 16	TP 111 6 188 6 15 14 3 11 0 0 0 0 84 0 0 0 0 0 0 0 0 0 0 0 0 0 0	1 0 1 2 10 4 0 2 0 0 20 Te	3 2 2 6 3 2 0 3 0 0 2 2 3 0 0 2 2 3 echn	1 0 2 1 0 0 1 2 0 0 1 2 0 0 0 7 ical	BS 2 2 0 0 0 2 0 0 0 0 0 0 0 0 0 0 0 0 0	00000000000000000000000000000000000000	+/- 24 0 17 1 21 27 -2 24 -4 -3 21	1 <sup>st</sup> 2 <sup>nd</sup> 3 <sup>rd</sup> 4 <sup>th</sup> GM	Shootlin FG% 3PT% FT% FG% 3PT% FG% 3PT% FG% 3PT% FG% 3PT% FG% 3PT% FT%	ng By Pe 6-11 4-7 2-2 8-18 4-7 2-2 5-10 3-5 9-10 7-14 7-11 1-2 26-53 18-30 14-16	eriod 54.5% 57.1% 100% 44.4% 57.1% 100% 50.0% 60.0% 50.0% 63.6% 50% 49.1% 60.0% 87.5%
NO. 21 33 2 4 5 00 22 35 15 3 Tear Tota Bigg	Name Lydia Rivers Elizabeth Kitle Aisha Sheppa Dara Mahrey Taja Cole Trinity Baptist Cole arooks Makayla Enni Chiloe Brooks n Is	ey C rd G G e n s <u>WSU</u> 6 (1 <sup>st</sup> 6:34) 24	Min 27:02 20:17 24:42 18:27 37:58 33:33 12:07 20:13 04:07 01:34 VAT (4 <sup>th</sup> 2:1	FG MAA 3.3 0.2 6-11 2.5 5-10 5-14 1-2 4-6 0.0 0.0 26-53 PT T	3P M-A 0-0 0-0 6-9 2-5 3-3 3-6 1-2 3-5 0-0 0-0 18-30 18-30	MA 5-6 6-6 0-0 2-2 1-2 0-0 0-0 0-0 0-0 0-0 0-0 14-16	0R 2 3 1 1 1 0 4 0 0 1 1 0 0 1 1 3 13	DR TO 10 12 1 4 1 2 5 5 6 11 0 0 3 4 1 1 2 29 4 5 5 5 5 5 5 5 5 5 5 5 5 5	T P 2 3 4 2 4 3 4 3 1 4 4	F FD 3 4 2 6 2 2 3 2 3 0 1 2 2 0 3 0 0 0 0 0 9 16	TP 11 6 18 6 15 14 3 11 0 0 0 0 84	1 0 1 2 10 4 0 2 0 0 20 Te	3 2 2 6 3 2 0 3 0 0 2 2 3 0 0 2 2 3 echn	1 0 2 1 0 0 1 2 0 0 1 2 0 0 0 7 ical	BS 2 2 0 0 2 0 0 0 0 0 0 0 0 5 6	00000000000000000000000000000000000000	+/- 24 0 17 1 21 27 -2 24 -4 -3 21	1 <sup>st</sup> 2 <sup>nd</sup> 3 <sup>rd</sup> 4 <sup>th</sup> GM	Shootlin FG% 3PT% FT% FG% 3PT% FG% 3PT% FG% 3PT% FG% 3PT% FG% 3PT% FT%	ng By Pe 6-11 4-7 2-2 8-18 4-7 2-2 5-10 3-5 9-10 7-14 7-11 1-2 26-53 18-30 14-16	eriod 54.5% 57.1% 100% 44.4% 57.1% 100% 50.0% 60.0% 50.0% 63.6% 50% 49.1% 60.0% 87.5%
NO. 21 33 2 4 5 00 22 35 15 3 Tear Tota Bigg	Name Lydia Rivers Elizabeth Kille Aisha Sheppa Dara Mabrey Taja Cole Trinity Baptis Cayla King Taylor Geima Makayla Emit Makayla Emit Makayla Emit Societa State Is Societa Band Scoring Run	ey C rrd G G e n s <b>WSU</b> <u>6 (1<sup>st</sup> 6:34)</u> 24 <u>6 (1<sup>st</sup> 6:34)</u> 24	Min 27:02 20:17 24:42 18:27 37:58 33:33 12:07 20:13 04:07 01:34	FG 3-3 0-2 6-11 2-5 5-10 5-14 1-2 4-6 0-0 0-0 26-53 8) P T P P	3P M-A 0-0 0-0 6-9 2-5 3-3 3-6 1-2 3-5 0-0 0-0 0-0 18-30 0-0 0-0 18-30 0-0 0-0	MA 5-6 6-6 0-0 2-2 1-2 0-0 0-0 0-0 0-0 0-0 14-16	0R 2 3 1 1 0 4 0 1 0 0 1 1 1 3 1 3	DR         TOT           10         11           1         4           1         2           5         5           6         11           0         0           3         4           1         2           29         4	T P 2 3 2 2 2 2 2 2 2 2 2 2 2 2 2 3 2 2 2 3 2 3	F FD 3 4 2 6 2 2 3 2 3 0 1 2 2 0 3 0 0 0 0 0 9 16	TP 111 6 18 6 15 14 3 11 0 0 0 0 84 od L 15 15 15 15 14 3 11 0 0 0 0 15 15 15 15 15 15 15 15 15 15	1 0 1 2 10 4 0 2 0 0 20 Te	3 2 2 6 3 2 0 3 0 0 2 2 3 0 0 2 2 3 echn	1 0 2 1 0 0 1 2 0 0 1 2 0 0 0 7 ical	BS 2 2 0 0 0 2 0 0 0 0 0 0 0 0 0 0 5 0 0 0 0	DCKS BA 0 0 0 0 0 0 0 0 0 0 0 0 0 0 0 0 0 0	+/- 24 0 17 1 21 27 -2 24 -4 -3 21	1 <sup>st</sup> 2 <sup>nd</sup> 3 <sup>rd</sup> 4 <sup>th</sup> GM	Shootlin FG% 3PT% FT% FG% 3PT% FG% 3PT% FG% 3PT% FG% 3PT% FG% 3PT% FT%	ng By Pe 6-11 4-7 2-2 8-18 4-7 2-2 5-10 3-5 9-10 7-14 7-11 1-2 26-53 18-30 14-16	eriod 54.5% 57.1% 100% 44.4% 57.1% 100% 50.0% 60.0% 63.6% 50% 49.1% 60.0% 87.5%
NO. 21 33 2 4 5 00 22 35 15 3 Tear Tota Bigg Best Lead	Name Lydia Rivers Elizabeth Kille Aisha Sheppa Dara Mabrey Taja Cole Trinity Baptist Cayla King Taylor Geima Makayla Emi Chloe Brooks n Is est lead Scoring Run I Changes	by         C           ard         G           G         G           G         G           G         G           S         G           6(1 <sup>st</sup> 6:34)         24           6(1 <sup>st</sup> 6:34)         11	Min 27:02 20:17 24:42 18:27 37:58 33:33 12:07 20:13 04:07 01:34 VAT (4 <sup>th</sup> 2:1	FG MA 3-3 0-2 6-11 2-5 5-10 5-14 1-2 4-6 0-0 0-0 26-53 88 P T P S	3P M-A 0-0 0-0 6-9 2-5 3-3 3-6 1-2 3-5 1-2 3-5 0-0 0-0 0-0 18-30 0-0 18-30 0-0 0-0 0-0 0-0 0-0 0-0 0-0 0-0 0-0	MA 5-6 6-6 0-0 0-0 2-2 1-2 0-0 0-0 0-0 0-0 0-0 0-0 0-0 0-0 14-16	0R 2 3 1 1 0 4 0 1 0 0 1 1 1 1 3 1 8 1 3 1 8 1 3 1 8 1 1 1 1 0 0 1 1 1 1 1 0 0 1 1 1 1 1	DR TC 10 1: 1 4 1 2 5 5 5 6 11 0 0 1 2 29 4: SU VA 4 10 8 16 1 2 29 4: 1 2 20 1 1 2 20 4: 1 2 20 20 20 20 20 20 20 20 20 2	T P 2 3 2 2 2 2 2 2 2 2 2 2 2 2 2 3 2 2 2 3 2 3	F FD 3 4 2 6 2 2 3 0 1 2 2 0 3 0 1 2 0 0 1 2 0 0 1 2 0 0 1 2 0 0 0 0 0 0 0 0 0 0 0 0 0 0 0	TP 111 6 18 6 15 14 3 11 0 0 0 0 84 od L 15 15 15 15 14 3 11 0 0 0 0 15 15 15 15 15 15 15 15 15 15	1 0 1 2 10 4 0 2 0 0 20 7 6 9 9 9 9 9 9 9 9 9 9 9 9 9 9 9 9 9 9	3 2 6 3 2 0 3 0 0 2 2 3 0 0 2 2 3 echn	1 0 2 1 0 0 1 2 0 0 1 2 0 0 1 2 0 0 0 7 7 ical Scc 4th	85 2 2 0 0 0 2 0 0 0 0 0 0 0 0 0 0 0 0 0	DCKS BA 0 0 0 0 0 0 0 0 0 0 0 0 0 0 0 0 0 0	+/- 24 0 17 1 21 27 -2 24 -4 -3 21	1 <sup>st</sup> 2 <sup>nd</sup> 3 <sup>rd</sup> 4 <sup>th</sup> GM	Shootlin FG% 3PT% FT% FG% 3PT% FG% 3PT% FG% 3PT% FG% 3PT% FG% 3PT% FT%	ng By Pe 6-11 4-7 2-2 8-18 4-7 2-2 5-10 3-5 9-10 7-14 7-11 1-2 26-53 18-30 14-16	eriod 54.5% 57.1% 100% 44.4% 57.1% 100% 50.0% 60.0% 50.0% 63.6% 50% 49.1% 60.0% 87.5%
NO. 21 33 2 4 5 00 22 35 15 3 Tear Tota Bigg Best Lead Time	Name Lydia Rivers Elizabeth Kille Aisha Sheppa Dara Mabrey Taja Cole Trinity Baptis Cayla King Taylor Geima Makayla Emit Makayla Emit Makayla Emit Societa State Is Societa Band Scoring Run	ey C rrd G G e n s <b>WSU</b> <u>6 (1<sup>st</sup> 6:34)</u> 24 <u>6 (1<sup>st</sup> 6:34)</u> 24	Min 27:02 20:17 24:42 18:27 37:58 33:33 12:07 20:13 04:07 01:34 VAT (4 <sup>th</sup> 2:1	FG MA 3-3 0-2 6-11 2-5 5-10 5-14 1-2 4-6 0-0 0-0 26-53 88) P S F	3P M-A 0-0 0-0 6-9 2-5 3-3 3-6 1-2 3-5 0-0 0-0 0-0 18-30 0-0 0-0 18-30 0-0 0-0	MA 5-6 6-6 0-0 0-0 2-2 1-2 0-0 0-0 0-0 0-0 0-0 0-0 0-0 0-0 14-16	0R 2 3 1 1 0 4 0 1 0 0 1 1 1 3 1 3	DR TC 10 1: 1 4 1 2 5 5 5 6 11 0 0 1 2 29 4: 5 5 5 5 5 6 11 0 0 0 1 2 29 4: 5 5 5 5 6 11 1 2 2 2 9 4 1 2 2 9 4 1 2 2 2 9 4 1 2 2 2 2 4 1 2 2 2 4 1 2 2 2 2 4 1 2 2 2 4 1 2 2 2 4 1 2 2 2 4 1 2 2 2 4 1 2 2 2 4 1 2 2 2 4 1 2 2 2 4 1 2 2 2 4 1 2 2 2 4 1 2 2 2 4 1 2 2 2 4 4 1 2 2 2 4 4 1 2 2 2 4 4 1 2 2 2 4 4 1 2 2 2 4 4 1 2 2 2 4 4 1 2 2 4 4 1 2 2 2 4 4 1 1 2 2 2 4 4 1 1 2 2 2 4 4 1 1 2 2 2 4 4 1 1 2 2 2 4 4 1 1 2 2 4 1 1 2 2 2 4 4 1 1 2 2 2 9 4 2 2 3 4 1 1 2 2 3 4 2 2 2 4 2 2 4 2 2 2 4 2 2 2 4 2 2 2 4 2 2 2 3 2 2 2 3 2 2 2 3 2 2 2 2 2 2 2 2 2 4 2 2 2 2 2 2 2 2 2 2 2 2 2	T P 2 3 4 2 2 4 2 4 2 4 2 4 2 4 2 5 3 5 1 4 2 7 1 4 1 4 1 4 1 4 1 4 1 4 1 4 1 4	F FD 3 4 2 6 2 2 3 0 1 2 2 0 3 0 1 2 0 0 1 2 0 0 1 2 0 0 1 2 0 0 0 0 0 0 0 0 0 0 0 0 0 0 0	TP 111 6 188 6 15 14 3 11 0 0 0 84 0 0 1 1 1 1 1 1 1 1 1 1 1 1 1	1 0 1 2 10 4 0 2 0 0 20 7 6 9 9 9 9 9 9 9 9 9 9 9 9 9 9 9 9 9 9	3 2 6 3 2 0 3 0 0 2 2 3 0 0 2 2 3 echn	1 0 2 1 0 0 1 2 0 0 1 2 0 0 1 2 0 0 0 7 7 ical Scc 4th	85 2 2 0 0 0 2 0 0 0 0 0 0 0 0 0 0 0 0 0	0000000 000000000000000000000000000000	+/- 24 0 17 1 21 27 -2 24 -4 -3 21	1 <sup>st</sup> 2 <sup>nd</sup> 3 <sup>rd</sup> 4 <sup>th</sup> GM	Shootlin FG% 3PT% FT% FG% 3PT% FG% 3PT% FG% 3PT% FG% 3PT% FG% 3PT% FT%	ng By Pe 6-11 4-7 2-2 8-18 4-7 2-2 5-10 3-5 9-10 7-14 7-11 1-2 26-53 18-30 14-16	54.5% 57.1% 100% 44.4% 57.1% 100% 50.0% 60.0% 60.0% 63.6% 50% 49.1% 60.0%



## VIRGINIA TECH 62 #8 FLORIDA STATE 86

**GAME 12** 

### TUCKER CENTER • TALLAHASSEE, FLA. • DEC. 29, 2019 • ATTENDANCE: 2,969

Fourteen points on 7 of 12 shooting from freshman Elizabeth Kitley was not enough Sunday as the Virginia Tech women's basketball team fell at No. 8 FSU 86-62. The loss is Tech's second of the season and moves the program's record to 10-2 (0-1).

Florida State improved to 13-0 (2-0) for the first time in program history.

Tech began the second quarter with a huge 10-2 run to take the lead and seize momentum with two Lydia Rivers field goals, a 3-pointer from Cayla King and Mabrey's triple. FSU took a timeout and would close the half on a 17-2 run to end the half and take a 10-point lead into the half.

The Hokies were led by Kitley's 14 as well as Mabrey who went 4 of 7 from downtown. Rivers scored 11 points and grabbed eight rebounds, while Baptiste led the Hokies with nine boards in the game.

The Seminoles had five players in double figures led by Nausia Woolfolk's 21. Nicki Ekhomu added 16 and Mo Jones had 11. As a team, the 'Noles shot 48% from the field and 35% from beyond the arc, making eight shots.

#### INSIDE THE BOX SCORE

-The Hokies had just 13 turnovers in the game after having 23 in consecutive games at the Coqui Classic.

-FSU held a 50-30 advantage in the paint.

-The 'Noles scored 16 points off of turnovers, while Tech scored two points.

-The Hokies' bench scored six points; Baptiste (2), Ennis (1) and King (3). -Dara Mabrey went 4 of 7 from the 3-point line, the fifth time this season that she has registered four or more triples in a single game.

#### GAME NOTES

-Tech used the same starting lineup for the fifth straight game - Cole, Mabrey, Sheppard, Rivers and Kitley.

-Aisha Sheppard was held under 10 points for the first time this season, scoring eight points on 3-15 shooting from the floor. She continues to lead the team in scoring at 16.5 points per game.

/irginia Tech - 62 NO. Name 21 Lydia Rivers																				
		He	FG	-2 (0-1) 3P	FT	Rel	boun	de	Fo	ıle					Blo	cke		Shooti	ng By P	ariod
21 Lydia Biyers		Min	M-A	M-A	M-A		DR 1		PF		TP	AS	то	ST	BS	BA	+/-	1 <sup>st</sup> FG%	6-17	35.3%
	F	28:22	5-8	1-1	0-0	1	7	8	2	2	11	3	3	0	1	0	-12	3PT%	2-9	22.2%
33 Elizabeth Kitley	С	28:54	7-12	0-0	0-0	1	4	5	2	0	14	0	0	0	3	3	-24	FT%	2-2	100%
2 Aisha Sheppard	G	25:44	3-15	2-12	0-0	0	0	0	4	0	8	0	2	0	1	1	-9	2 <sup>nd</sup> FG%	6-21	28.6%
4 Dara Mabrey	G	27:11	5-11	4-7	0-0	0	3	3	1	4	14	3	0	1	0	1	-23	3PT%	2-7	28.6%
5 Taja Cole	G	30:22	3-5	0-0	3-4	0	3	3	2	3	9	5	4	1	0	1	-10	FT%	0-0	0%
00 Trinity Baptiste		22:48	1-10	0-1	0-0	2	7	9	1		2	0	1	0	0	1	-17	3rd FG%	7-16	43.8%
35 Taylor Geiman		18:46	0-5	0-4	0-0	1	0	1	0		0	2	2	0	0	0	-18	3PT%	3-8	37.5%
22 Cayla King		13:39	1-3	1-2	0-0	0	1	1	3	0	3	1	1	0	0	0	-4	FT%	1-2	50%
15 Makayla Ennis		04:14	0-0	0-0	1-2	0	0	0	1	1	1	0	0	0	0	0	-3	ath EG%	6-15	40.0%
Feam						8	3	11			0		0					3PT%	1-3	33.3%
Fotals	-		25-69	8-27	4-6	13	28	41	16	11	62	14	13	2	5	7	-24	FT%	1-2	50%
												Te	echn	ical	Fou	Is: N	ONE	GM FG%	25-69	36.2%
																		3PT%	8-27	29.6%
																		FT%	4-6	66.7%
		-																_	Ball Reb	ounds: 2, 0
lorida State - 86		Re	cord: 13			D	hau	ndo	E	ule					DIa	eke		Dead		
			FG	3P	FT		bou		Fo	FD	тр	AS	то	ST	Blo	ocks BA	+/-	Dead Shooti	ng By P	eriod
NO. Name	E	Min	FG M-A	3P M-A	FT M-A	OR	DR	тот	PF	FD		-			BS	BA		Dead Shooti 1 <sup>st</sup> FG%	ng By P 10-17	eriod 58.8%
NO. Name 15 Kiah Gillespie	F	Min 30:04	FG M-A 5-13	3P M-A 0-4	FT M-A 0-0	оя 2	DR 1	тот 3	PF 1	FD 0	10	3	1	0	BS 0	ВА 1	10	Dead Shooti 1 <sup>st</sup> FG% 3PT%	ng By P 10-17 3-7	eriod 58.8% 42.9%
NO. Name	F	Min	FG M-A	3P M-A	FT M-A	OR	DR 1	тот	PF	FD		3			BS	BA	10 28	Dead Shooti 1 <sup>st</sup> FG% 3PT% FT%	ng By P 10-17 3-7 0-0	eriod 58.8% 42.9% 0%
NO. Name 15 Kiah Gillespie 32 Valencia Myers 12 Nicki Ekhomu	F	Min 30:04 23:04 32:56	FG M-A 5-13 0-3 6-12	3P M-A 0-4 0-0 2-4	FT M-A 0-0 1-2 2-2	0R 2 1 0	DR 1 5 2	тот 3 6 2	PF 1 3 0	FD 0 3 3	10 1 16	3 1 8	1 1 0	0 0 1	BS 0 0 1	ВА 1 0 0	10 28 12	Dead Shooti 1 <sup>st</sup> FG% 3PT% FT% 2 <sup>nd</sup> FG%	ng By P 10-17 3-7 0-0 8-19	eriod 58.8% 42.9% 0% 42.1%
NO. Name 15 Kiah Gillespie 32 Valencia Myers	F	Min 30:04 23:04 32:56	FG M-A 5-13 0-3	3P M-A 0-4 0-0	FT M-A 0-0 1-2	0R 2 1 0	DR 1 5	тот 3 6	РF 1 3	FD 0 3	10 1	3	1	0	вs 0 0	ва 1 0	10 28	Dead Shooti 1 <sup>st</sup> FG% 3PT% FT%	ng By P 10-17 3-7 0-0	eriod 58.8% 42.9% 0% 42.1% 16.7%
NO. Name 15 Kiah Gillespie 32 Valencia Myers 12 Nicki Ekhomu 13 Nausia Woolfolk	F G G	Min 30:04 23:04 32:56 30:00	FG M-A 5-13 0-3 6-12 8-12	3P M-A 0-4 0-0 2-4 3-5	FT M-A 0-0 1-2 2-2 2-2	0R 2 1 0 2	DR 1 5 2 1 7	тот 3 6 2 3	PF 1 3 0 0	FD 0 3 3 1	10 1 16 21	3 1 8 2 1	1 1 0 1	0 0 1 3	BS 0 0 1 0	BA 1 0 0 1	10 28 12 19 15	Dead Shooti 1 <sup>st</sup> FG% 3PT% FT% 2 <sup>nd</sup> FG% 3PT% FT%	ng By P 10-17 3-7 0-0 8-19 1-6 2-2	eriod 58.8% 42.9% 0% 42.1% 16.7% 100%
NO. Name 15 Kiah Gillespie 22 Valencia Myers 12 Nicki Ekhomu 13 Nausia Woolfolk 24 Mo. Jones	F G G	Min 30:04 23:04 32:56 30:00 16:45	FG M-A 5-13 0-3 6-12 8-12 8-12 5-7	3P M-A 0-4 0-0 2-4 3-5 0-0	FT M-A 0-0 1-2 2-2 2-2 1-1	0R 2 1 0 2 1	DR 1 5 2 1 7 7	TOT 3 6 2 3 8	PF 1 3 0 0 3	FD 0 3 3 1 4	10 1 16 21 11	3 1 8 2	1 1 0 1	0 0 1 3 1	BS 0 1 0 2	BA 1 0 0 1	10 28 12 19	Dead Shooti 1 <sup>st</sup> FG% 3PT% FT% 2 <sup>nd</sup> FG% 3 <sup>rd</sup> FG%	ng By P 10-17 3-7 0-0 8-19 1-6 2-2 9-18	eriod 58.8% 42.9% 0% 42.1% 16.7% 100% 50.0%
NO. Name 15 Kiah Gillespie 32 Valencia Myers 12 Nicki Ekhomu 13 Nausia Woolfolk 24 Mo. Jones 1 River Baldwin	F G G	Min 30:04 23:04 32:56 30:00 16:45 21:43	FG M-A 5-13 0-3 6-12 8-12 5-7 5-70	3P M-A 0-4 0-0 2-4 3-5 0-0 0-0	FT M-A 0-0 1-2 2-2 2-2 1-1 0-1	0R 2 1 0 2 1 2 1 2	DR 1 5 2 1 7 7 2	TOT 3 6 2 3 8 9	PF 1 3 0 0 3 1	FD 0 3 3 1 4 2	10 1 16 21 11 10	3 1 8 2 1 1	1 1 0 1 1 0	0 0 1 3 1	BS 0 1 0 2 3	BA 1 0 0 1 0 2	10 28 12 19 15 5	Dead Shooti 1 <sup>st</sup> FG% 3PT% FT% 2 <sup>nd</sup> FG% 3 <sup>rd</sup> FG% 3PT%	ng By P 10-17 3-7 0-0 8-19 1-6 2-2 9-18 3-5	eriod 58.8% 42.9% 0% 42.1% 16.7% 100% 50.0% 60.0%
NO. Name 15 Kiah Gillespie 32 Valencia Myers 12 Nicki Ekhomu 13 Nausia Woolfolk 24 Mo. Jones 1 River Baldwin 10 Kourtney Weber	F G G	Min 30:04 23:04 32:56 30:00 16:45 21:43 13:31 19:33	FG MA 5-13 0-3 6-12 8-12 8-12 5-7 5-10 1-6 3-7	3P M-A 0-4 0-0 2-4 3-5 0-0 0-0 0-0 0-3	FT M-A 0-0 1-2 2-2 2-2 1-1 0-1 0-1 0-0	0R 2 1 2 1 2 1 2 1 2 1 1 1	DR 1 5 2 1 7 7 2	TOT 3 6 2 3 8 9 3	PF 1 3 0 0 3 1 2	FD 0 3 1 4 2 1	10 1 16 21 11 10 2 9	3 1 8 2 1 1 0 0	1 1 1 1 1 0 1 1 1	0 0 1 3 1 1 0 0	BS 0 1 2 3 1 0	BA 1 0 1 1 0 2 0	10 28 12 19 15 5 5 15	Dead Shootii 1 <sup>st</sup> FG% 3PT% FT% 2 <sup>nd</sup> FG% 3PT% 3 <sup>rd</sup> FG% 3PT% FT%	ng By P 10-17 3-7 0-0 8-19 1-6 2-2 9-18 3-5 2-5	eriod 58.8% 42.9% 0% 42.1% 16.7% 100% 50.0% 60.0% 40%
NO. Name 15 Kiah Gillespie 32 Valencia Myers 12 Nicki Ekhomu 13 Nausia Woolfolk 24 Mo. Jones 1 River Bakwin 10 Kourtney Weber 2 Sammie Puisis 34 London Clarkson	F G G	Min 30:04 23:04 32:56 30:00 16:45 21:43 13:31 19:33 04:55	FG MA 5-13 0-3 6-12 8-12 5-7 5-7 5-7 5-10 1-6 3-7 2-2	3P M-A 0-4 0-0 2-4 3-5 0-0 0-0 0-0 0-3 3-7 0-0	FT M-A 0-0 1-2 2-2 2-2 1-1 0-1 0-1 0-0 2-2	0R 2 1 2 1 2 1 2 1 1 1 1	DR 1 5 2 1 7 7 2 0 0	TOT 3 6 2 3 8 9 3 1 1	PF 1 3 0 0 3 1 2 0 1 1 2 0 1 1 1 1 1 1 1 1 1 1 1 1 1	FD 0 3 1 4 2 1 0 2	10 1 16 21 11 10 2 9 6	3 1 8 2 1 1 0 0 0	1 1 0 1 1 0 1 1 1 0	0 0 1 3 1 1 0 0 2	BS 0 1 2 3 1 0 0 0	BA 1 0 1 0 1 0 2 0 0 0	10 28 12 19 15 5 5 15 7	Dead Shootii 1 <sup>st</sup> FG% 3PT% FT% 2 <sup>nd</sup> FG% 3 <sup>rd</sup> FG% 3 <sup>rd</sup> FG% 4 <sup>th</sup> FG%	ng By P 10-17 3-7 0-0 8-19 1-6 2-2 9-18 3-5 2-5 8-19	eriod 58.8% 42.9% 0% 42.1% 16.7% 100% 50.0% 60.0% 40% 42.1%
NO. Name 15 Kiah Gillespie 32 Valencia Myers 12 Nicki Ekhomu 13 Nausia Woollók 24 Mo. Jones 1 River Baldwin 10 Kourtney Weber 2 Sammie Puisis 34 London Clarkson 4 Amaya Brown	F G G	Min 30:04 23:04 32:56 30:00 16:45 21:43 13:31 19:33	FG MA 5-13 0-3 6-12 8-12 8-12 5-7 5-10 1-6 3-7	3P M-A 0-4 0-0 2-4 3-5 0-0 0-0 0-3 3-7	FT M-A 0-0 1-2 2-2 2-2 1-1 0-1 0-1 0-0	0R 2 1 2 1 2 1 2 1 2 1 1 1	DR 1 5 2 1 7 7 2 0	TOT 3 6 2 3 8 9 3 1	PF 1 3 0 0 3 1 2 0	FD 0 3 1 4 2 1 0	10 1 16 21 11 10 2 9	3 1 8 2 1 1 0 0	1 1 1 1 1 0 1 1 1	0 0 1 3 1 1 0 0	BS 0 1 2 3 1 0	BA 1 0 1 0 2 0 0 0 0 0	10 28 12 19 15 5 5 15	Dead Shooti 1 <sup>st</sup> FG% 3PT% FT% 2 <sup>nd</sup> FG% 3 <sup>rd</sup> FG% 3PT% 4 <sup>th</sup> FG% 3PT%	ng By P 10-17 3-7 0-0 8-19 1-6 2-2 9-18 3-5 2-5 8-19 1-5	eriod 58.8% 42.9% 0% 42.1% 16.7% 100% 50.0% 60.0% 40% 42.1% 20.0%
NO. Name 15 Kiah Gillespie 32 Valencia Myers 12 Nicki Ekhomu 13 Nausia Woollók 24 Mo. Jones 1 River Baldwin 10 Kourtney Weber 2 Sammie Puisis 34 London Clarkson 4 Amaya Brown	F G G	Min 30:04 23:04 32:56 30:00 16:45 21:43 13:31 19:33 04:55	FG MA 5-13 0-3 6-12 8-12 5-7 5-7 5-7 5-10 1-6 3-7 2-2	3P M-A 0-4 0-0 2-4 3-5 0-0 0-0 0-0 0-3 3-7 0-0	FT M-A 0-0 1-2 2-2 2-2 1-1 0-1 0-1 0-0 2-2	OR 2 1 0 2 1 2 1 1 1 1 1 1 1	DR 1 5 2 1 7 7 2 0 0 0 0 0 5	TOT 3 6 2 3 8 9 3 1 1 1 1	PF 1 3 0 0 3 1 2 0 1 1 2 0 1 1 1 1 1 1 1 1 1 1 1 1 1	FD 0 3 3 1 4 2 1 0 2 0	10 1 16 21 11 10 2 9 6 0	3 1 8 2 1 1 0 0 0	1 1 1 1 1 1 1 1 0 1 1 1 0 0	0 0 1 3 1 1 0 0 2	BS 0 1 2 3 1 0 0 0	BA 1 0 1 0 2 0 0 0 0 0	10 28 12 19 15 5 5 15 7	Dead Shooti 1 <sup>st</sup> FG% 3PT% FT% 2 <sup>nd</sup> FG% 3PT% FT% 3 <sup>rd</sup> FG% 3PT% FT%	ng By P 10-17 3-7 0-0 8-19 1-6 2-2 9-18 3-5 2-5 8-19 1-5 4-4	eriod 58.8% 42.9% 0% 42.1% 16.7% 100% 50.0% 60.0% 40% 42.1% 20.0% 100%
NO. Name 15 Kah Gillespie 32 Valencia Myers 32 Nausia Woolfolk 24 Mo. Jones 1 River Baldwin 10 Kourtney Weber 2 Sammie Puisis 34 London Clarkson 4 Amaya Brown Feam	F G G	Min 30:04 23:04 32:56 30:00 16:45 21:43 13:31 19:33 04:55	FG M-A 5-13 0-3 6-12 8-12 8-12 5-7 5-10 1-6 3-7 2-2 0-1	3P M-A 0-4 0-0 2-4 3-5 0-0 0-0 0-3 3-7 0-0 0-0 0-0	FT M-A 0-0 1-2 2-2 2-2 1-1 0-1 0-1 0-1 0-0 2-2 0-0	0R 2 1 2 1 2 1 1 1 1 1 1 0	DR 1 5 2 1 7 7 2 0 0 0 0 0 5	TOT 3 6 2 3 8 9 3 1 1 1 5	PF 1 3 0 0 3 1 2 0 1 0 0 0 0 0 0 0 0 0 0 0 0 0 0 0 0	FD 0 3 3 1 4 2 1 0 2 0	10 1 16 21 11 10 2 9 6 0	3 1 8 2 1 1 0 0 0 0 0 16	1 1 0 1 1 1 0 1 1 0 0 0 0 6	0 0 1 3 1 1 0 0 2 0 8	BS 0 1 2 3 1 0 0 0 0 7	BA 1 0 1 0 2 0 0 0 1 5	10 28 12 19 15 5 5 5 5 7 4 24	Dead Shooti 1 <sup>st</sup> FG% 3PT% FT% 2 <sup>nd</sup> FG% 3PT% FT% 4 <sup>th</sup> FG% 3PT% FT% GM FG%	ng By P 10-17 3-7 0-0 8-19 1-6 2-2 9-18 3-5 2-5 8-19 1-5 4-4 35-73	eriod 58.8% 42.9% 0% 42.1% 10.0% 50.0% 60.0% 40% 42.1% 20.0% 100% 47.9%
NO. Name 15 Kah Gillespie 32 Valencia Myers 32 Nausia Woolfolk 24 Mo. Jones 1 River Baldwin 10 Kourtney Weber 2 Sammie Puisis 34 London Clarkson 4 Amaya Brown Feam	F G G	Min 30:04 23:04 32:56 30:00 16:45 21:43 13:31 19:33 04:55	FG M-A 5-13 0-3 6-12 8-12 8-12 5-7 5-10 1-6 3-7 2-2 0-1	3P M-A 0-4 0-0 2-4 3-5 0-0 0-0 0-3 3-7 0-0 0-0 0-0	FT M-A 0-0 1-2 2-2 2-2 1-1 0-1 0-1 0-1 0-0 2-2 0-0	0R 2 1 2 1 2 1 1 1 1 1 1 0	DR 1 5 2 1 7 7 2 0 0 0 0 0 5	TOT 3 6 2 3 8 9 3 1 1 1 5	PF 1 3 0 0 3 1 2 0 1 0 0 0 0 0 0 0 0 0 0 0 0 0 0 0 0	FD 0 3 3 1 4 2 1 0 2 0	10 1 16 21 11 10 2 9 6 0	3 1 8 2 1 1 0 0 0 0 0 16	1 1 0 1 1 1 0 1 1 0 0 0 0 6	0 0 1 3 1 1 0 0 2 0 8	BS 0 1 2 3 1 0 0 0 0 7	BA 1 0 1 0 2 0 0 0 1 5	10 28 12 19 15 5 5 15 7 4	Dead Shooti 1 <sup>st</sup> FG% 3PT% FT% 2 <sup>nd</sup> FG% 3PT% 5T% 4 <sup>th</sup> FG% 3PT% GM FG% 3PT%	ng By P 10-17 3-7 0-0 8-19 1-6 2-2 9-18 3-5 2-5 8-19 1-5 4-4	eriod 58.8% 42.9% 0% 42.1% 100% 50.0% 60.0% 40% 42.1% 20.0% 100% 47.9% 34.8%
NO. Name 15 Kah Gillespie 32 Valencia Myers 32 Nausia Woolfolk 24 Mo. Jones 1 River Baldwin 10 Kourtney Weber 2 Sammie Puisis 34 London Clarkson 4 Amaya Brown Feam	F G G	Min 30:04 23:04 32:56 30:00 16:45 21:43 13:31 19:33 04:55	FG M-A 5-13 0-3 6-12 8-12 8-12 5-7 5-10 1-6 3-7 2-2 0-1	3P M-A 0-4 0-0 2-4 3-5 0-0 0-0 0-3 3-7 0-0 0-0 0-0	FT M-A 0-0 1-2 2-2 2-2 1-1 0-1 0-1 0-1 0-0 2-2 0-0	0R 2 1 2 1 2 1 1 1 1 1 1 0	DR 1 5 2 1 7 7 2 0 0 0 0 0 5	TOT 3 6 2 3 8 9 3 1 1 1 5	PF 1 3 0 0 3 1 2 0 1 0 0 0 0 0 0 0 0 0 0 0 0 0 0 0 0	FD 0 3 3 1 4 2 1 0 2 0	10 1 16 21 11 10 2 9 6 0	3 1 8 2 1 1 0 0 0 0 0 16	1 1 0 1 1 1 0 1 1 0 0 0 0 6	0 0 1 3 1 1 0 0 2 0 8	BS 0 1 2 3 1 0 0 0 0 7	BA 1 0 1 0 2 0 0 0 1 5	10 28 12 19 15 5 5 5 5 7 4 24	Dead Shooti 1 <sup>st</sup> FG% 3PT% FT% 2 <sup>nd</sup> FG% 3PT% 3 <sup>rd</sup> FG% 3PT% FT% GM FG% 3PT% FT%	ng By P 10-17 3-7 0-0 8-19 1-6 2-2 9-18 3-5 2-5 8-19 1-5 4-4 35-73 8-23 8-21	eriod 58.8% 42.9% 0% 42.1% 10.0% 50.0% 60.0% 40% 42.1% 20.0% 100% 47.9%
NO. Name 15 Kah Gillespie 32 Valencia Myers 32 Nausia Woolfolk 24 Mo. Jones 1 River Baldwin 10 Kourtney Weber 2 Sammie Puisis 34 London Clarkson 4 Amaya Brown Feam	F G G	Min 30:04 23:04 32:56 30:00 16:45 21:43 13:31 19:33 04:55	FG MA 5-13 0-3 6-12 8-12 5-7 5-10 1-6 3-7 2-2 0-1 35-73	3P M-A 0-4 0-0 2-4 3-5 0-0 0-0 0-3 3-7 0-0 0-0 8-23	FT M-A 0-0 1-2 2-2 2-2 1-1 0-1 0-1 0-0 2-2 0-0 8-11	0R 2 1 2 1 2 1 1 1 1 1 1 0	DR 1 5 2 1 7 7 2 0 0 0 0 0 0 5 30	TOT 3 6 2 3 8 9 3 1 1 1 5 42	PF 1 3 0 0 3 1 2 0 1 1 1 1 1 1 1 1 1 1 1 1 1 1 1 1 1	FD 0 3 3 1 4 2 1 0 2 0 0	10 1 16 21 11 10 2 9 6 0 0 86	3 1 8 2 1 1 0 0 0 0 0 0 16	1 1 1 0 1 1 1 0 0 0 0 6 echn	0 0 1 3 1 1 0 2 0 8 ical	85 0 1 0 2 3 1 0 0 0 0 7 Fou	BA 1 0 0 1 0 0 0 0 1 5 Is::N	10 28 12 19 15 5 5 5 5 7 4 24	Dead Shooti 1 <sup>st</sup> FG% 3PT% FT% 2 <sup>nd</sup> FG% 3PT% 3 <sup>rd</sup> FG% 3PT% FT% GM FG% 3PT% FT%	ng By P 10-17 3-7 0-0 8-19 1-6 2-2 9-18 3-5 2-5 8-19 1-5 4-4 35-73 8-23 8-21	eriod 58.8% 42.9% 0% 42.1% 100% 50.0% 60.0% 40% 42.1% 20.0% 100% 42.9% 20.0% 100% 43.8% 72.7%
NO. Name 15 Kish Gillesple 32 Valencia Myers 12 Nicki Ekhomu 13 Nausia Woolfok 24 Mo. Jones 13 Nausia Woolfok 24 Mo. Jones 13 Sammie Puisis 34 London Clarkson 24 Amaya Brown Feam Fotals VT.	F G G	Min 30:04 23:04 32:56 30:00 16:45 21:43 13:31 19:33 04:55 07:29	FG MA 5-13 0-3 6-12 8-12 8-12 5-7 5-7 5-7 1-6 3-7 2-2 0-1 35-73	3P M-A 0-4 0-0 2-4 3-5 0-0 0-0 0-0 0-0 0-0 0-0 8-23 8-23	FT M-A 0-0 1-2 2-2 2-2 1-1 0-1 0-1 0-0 2-2 0-0 8-11 from	0R 2 1 2 1 2 1 1 1 1 1 1 0	DR 1 5 2 1 7 7 2 0 0 0 0 5 30 VT.	TOT 3 6 2 3 8 9 3 1 1 1 5 42 FS	PF 1 3 0 0 1 2 0 1 0 1 1 0 U	FD 0 3 3 1 4 2 1 0 2 0 0	10 1 16 21 11 10 2 9 6 0 0 86	3 1 8 2 1 1 0 0 0 0 0 0 16 Te	1 1 1 1 0 1 1 1 0 0 0 0 6 echn	0 0 1 3 1 1 0 0 2 0 8 ical	BS 0 1 0 2 3 1 0 0 0 0 7 Fou	BA 1 0 0 1 0 0 0 0 1 5 Is::N	10 28 12 19 15 5 5 5 5 7 4 24	Dead Shooti 1 <sup>st</sup> FG% 3PT% FT% 2 <sup>nd</sup> FG% 3PT% 3 <sup>rd</sup> FG% 3PT% FT% GM FG% 3PT% FT%	ng By P 10-17 3-7 0-0 8-19 1-6 2-2 9-18 3-5 2-5 8-19 1-5 4-4 35-73 8-23 8-21	eriod 58.8% 42.9% 0% 42.1% 100% 50.0% 60.0% 40% 42.1% 20.0% 100% 42.9% 20.0% 100% 43.8% 72.7%
No. Name     No. Name     Science 2015     Science 2	F G G 6:15) 2:	Min 30:04 23:04 32:56 30:00 16:45 21:43 13:31 19:33 04:55 07:29	FG MA 5-13 0-3 6-12 8-12 8-12 5-7 5-7 5-7 5-7 5-7 5-7 3-7 2-2 0-1 35-73	3P M-A 0-4 0-0 2-4 3-5 0-0 0-0 0-3 3-7 0-0 0-0 8-23	FT M-A 0-0 1-2 2-2 2-2 1-1 0-1 0-1 0-0 2-2 0-0 8-11 from	0R 2 1 2 1 2 1 1 1 1 1 1 0	DR 1 5 2 1 7 7 2 0 0 0 0 0 0 5 30	TOT 3 6 2 3 8 9 3 1 1 1 5 42	PF 1 3 0 0 3 1 2 0 1 0 1 1 0 1 1 0 1 1 0 1 0 1 0 0 0 3 1 2 0 1 0 0 0 0 0 0 0 0 0 0 0 0 0	FD 0 3 3 1 4 2 1 0 2 0 0 16	10 1 16 21 11 10 2 9 6 0 0 86 1s	3 1 8 2 1 1 0 0 0 0 0 0 0 16 Te	1 1 1 1 1 1 1 0 1 1 1 0 0 6 echn erioc	0 0 1 3 1 1 0 0 2 0 8 ical Scc 4tt	85 0 0 1 2 3 1 0 0 0 0 0 7 Fou	BA 1 0 0 1 0 0 0 1 0 0 1 5 Is::N	10 28 12 19 15 5 5 5 5 7 4 24	Dead Shooti 1 <sup>st</sup> FG% 3PT% FT% 2 <sup>nd</sup> FG% 3PT% 3 <sup>rd</sup> FG% 3PT% FT% GM FG% 3PT% FT%	ng By P 10-17 3-7 0-0 8-19 1-6 2-2 9-18 3-5 2-5 8-19 1-5 4-4 35-73 8-23 8-21	eriod 58.8% 42.9% 0% 42.1% 100% 50.0% 60.0% 40% 42.1% 20.0% 100% 42.9% 20.0% 100% 43.8% 72.7%
NO. Name           15 Kiah Gillespie           32 Valencia Myers           13 Naki Ekontu           13 Nasia Woolok           14 McJ.oboru           13 Nasia Woolok           1 River Baldwin           3 Kannie Pusisi           34 London Clarkson           4 Amaya Brown           Totals           Siggest lead           3 (2 <sup>rd</sup> 6)           Best Scoring Run           7(1 <sup>+3</sup> )	F G G 6:15) 2:	Min 30:04 23:04 32:56 30:00 16:45 21:43 13:31 19:33 04:55 07:29 FSU FSU	FG M-A 5-13 0-3 6-12 8-12 5-7 5-10 1-6 3-7 2-2 0-1 35-73 35-73 9 9 9 11 45 9 9	3P M-A 0-4 0-0 2-4 3-5 0-0 0-0 0-3 3-7 0-0 0-0 0-0 8-23 0-0 0-0 0-0 0-0 0-0 0-0 0-0 0-	FT M-A 0-0 1-2 2-2 2-2 1-1 0-1 0-1 0-0 2-2 0-0 8-11 from ers	OR 2 1 0 2 1 1 2 1 1 1 1 1 1 0 12	DR 1 5 2 1 7 7 2 0 0 0 0 5 30 VT. 2	TOT 3 6 2 3 8 9 3 1 1 1 5 42 FS 10	PF 1 3 0 0 3 1 2 0 1 1 0 1 1 5 0 6 0 0	FD 0 3 3 1 4 2 1 0 2 0 0	10 1 16 21 11 10 2 9 6 0 0 86	3 1 8 2 1 1 0 0 0 0 0 0 0 16 Te	1 1 1 1 0 1 1 1 0 0 0 0 6 echn	0 0 1 3 1 1 0 0 2 0 8 ical	BS 0 1 0 2 3 1 0 0 0 0 7 Fou	BA 1 0 0 1 0 0 0 1 0 0 1 5 Is::N	10 28 12 19 15 5 5 5 5 7 4 24	Dead Shooti 1 <sup>st</sup> FG% 3PT% FT% 2 <sup>nd</sup> FG% 3PT% 3 <sup>rd</sup> FG% 3PT% FT% GM FG% 3PT% FT%	ng By P 10-17 3-7 0-0 8-19 1-6 2-2 9-18 3-5 2-5 8-19 1-5 4-4 35-73 8-23 8-21	eriod 58.8% 42.9% 0% 42.1% 100% 50.0% 60.0% 40% 42.1% 20.0% 100% 42.9% 20.0% 100% 43.8% 72.7%
32         Valencia Myers           32         Nicki Ekhomu           13         Nicki Ekhomu           13         Nausia Woollok           24         Mo.Jones           1         River Baldwin           10         Koutney Weber           2         Sammie Puisis           34         London Clarkson           Totals         VTr.           Biggest lead         3 (2 <sup>rd</sup> 6)	F G G G 6:15) 2: ::05) 1:	Min 30:04 23:04 32:56 30:00 16:45 21:43 13:31 19:33 04:55 07:29 FSU FSU	FG MA 5-13 0-3 6-12 8-12 8-12 8-12 8-7 5-7 5-7 5-7 5-7 5-7 5-7 5-7 35-73 35-73 35-73 859 7 11 14 59 59 59 59 59 50 50 50 50 50 50 50 50 50 50 50 50 50	3P M-A 0-4 0-0 2-4 3-5 0-0 0-0 0-3 3-7 0-0 0-0 0-0 8-23 0-0 8-23 0-0 0-0 0-0 0-0 0-0 0-0 0-0 0-	FT M-A 0-0 1-2 2-2 2-2 1-1 0-1 0-1 0-0 2-2 0-0 8-11 from ers	OR 2 1 0 2 1 1 2 1 1 1 1 1 1 0 12	DR 1 5 2 1 7 7 2 0 0 0 0 0 5 30 VT. 2 30	TOT 3 6 2 3 8 9 3 1 1 1 5 42 FS 10 5 5	PF 1 3 0 0 3 1 2 0 1 0 1 1 0 1 1 0 1 1 0 0 1 1 0 0 1 1 0 0 1 1 0 0 0 1 1 0 0 0 0 1 1 0 0 0 0 1 1 0 0 0 0 0 1 1 0 0 0 0 0 1 1 0 0 0 0 0 0 0 1 1 0 0 0 0 0 0 1 1 0 0 0 0 0 0 0 0 0 0 0 0 0	FD 0 3 3 1 4 2 1 0 2 0 0 16	10 1 16 21 11 10 2 9 6 0 0 86 1si 16 1si	3 1 8 2 1 1 0 0 0 0 0 0 0 0 0 0 0 0 0 0 0 0 0	1 1 1 1 1 1 1 0 1 1 1 0 0 6 echn erioc	0 0 1 3 1 1 0 2 0 8 ical Sc 4ttr 14	85 0 0 1 2 3 1 0 0 0 0 0 7 Fou	BA 1 0 0 1 0 0 0 1 0 0 1 5 Is::N	10 28 12 19 15 5 5 5 5 7 4 24	Dead Shooti 1 <sup>st</sup> FG% 3PT% FT% 2 <sup>nd</sup> FG% 3PT% 3 <sup>rd</sup> FG% 3PT% FT% GM FG% 3PT% FT%	ng By P 10-17 3-7 0-0 8-19 1-6 2-2 9-18 3-5 2-5 8-19 1-5 4-4 35-73 8-23 8-21	eriod 58.8% 42.9% 0% 42.1% 100% 50.0% 60.0% 40% 42.1% 20.0% 100% 42.9% 20.0% 100% 43.8% 72.7%



### REYNOLDS COLISEUM • RALEIGH, NC • JAN. 2, 2020 • ATTENDANCE: 4,153

Aisha Sheppard tied a school record with eight made 3-pointers Thursday night at No. 9 NC State, but it was not enough to overcome the Wolfpack, as Tech suffered its second consecutive loss to begin ACC play 76-69. The Hokies now stand at 10-3 (0-2) ahead of Sunday's contest vs North Carolina.

NC State improved to 13-0 (2-0).

Tech got off to a hot start with freshman center Elizabeth Kitley settling in and scoring the team's first two buckets, giving the Hokies some momentum that they would carry to a two-point lead at the first media timeout. In total, the Hokies went on an 11-0 run spanning two-and-a-half-minute span.

Midway through the second quarter, the Hokies owned a 14-point lead, their largest. NC State fought back going on a 16-5 run to close the gap before the halftime interval at which point the Hokies lead 33-28.

At the break, Tech was 5 of 10 from beyond the arc, keyed by junior Aisha Sheppard who was 3 for 3.

In the second half, NC State had a 10-5 run in the third to tie the game and from there the Wolfpack were able to take the lead with Kayla Jones triple with 4:41 in the third, a part of a 15-2 run.

State's largest lead in the contest was nine, but Tech stayed close, thanks in part to Sheppard who had a career night. Her eight made 3's set a Tech ACC record, surpassing the seven she made in her freshman season at Notre Dame. Those eight also tied a program record. Point guard Taja Cole had a solid performance as well scoring 13 points and registering seven rebounds, six assists and two steals.

Kitley was the other Hokie in double figures with 11 points.

NC State was led by 28 points and nine rebounds from center Elissa Cunane, while Jones recorded a double-double with 11 points and 11 rebounds and guard Aislinn Konig had 18 points in the game.

#### INSIDE THE BOX SCORE

-Tech won the battle of the boards 36-33

-State connected on 13 of 17 free throws, while Tech only attempted five. -The Hokies turned the ball over 19 times, the Wolfpack 11.

#### GAME NOTES

-Aisha Sheppard scored 10+ points, the 12th time in 13 games this season. She continues to lead the team at 17.4 points per game.

NCAA							inia	Tech ynolds	n at Colis	NC eum,	Stat Raleig	e								Game D	me: 12:00 A uration: 1:5 dance: 4,15
/irginia Tech - 69		Po	cord: 10	2 (0 2)												Offic	cials: C	lee Ka	antner, Kare	an Preato	Mark Berge
riginia recir - 05		ne	FG	3P	FT	Ret	boun	ds	Fou	ls .					Blog	ks			Shooti	ng By P	eriod
NO. Name		Min	M-A	M-A	M-A	OR	DR 1	тот	PF I	FD	TP A	IS T	0	ST	BS	BA	+/-	15	FG%	7-16	43.8%
21 Lydia Rivers	F	28:39	0-3	0-1	0-0	0	7	7	5	1	0	3 3	2	1	2	0	-12		3PT%	2-3	66.7%
33 Elizabeth Kitle			5-8	0-0	1-1	2	1	3	5	2	11			0	1	1	2		FT%	0-0	0%
2 Aisha Sheppa			10-18	8-15	0-0		3	3						0	0	1	-10	2 <sup>n</sup>	d FG%	7-14	50.0%
4 Dara Mabrey	G	33:22	3-9	1-3	0-0	0	2	2				2 :	2	2	0	1	5		3PT%	3-7	42.9%
5 Taja Cole	G		5-10	0-2	3-4	2								3	0	0	-6		FT%	0-0	0%
00 Trinity Baptist		23:25	3-5	1-2	0-0		7	7						0	0	0	-5	3rc	d FG%	6-9	66.7%
35 Taylor Geima	a	07:06	0-1	0-1	0-0		1							0	1	0	-2		3PT%	3-4	75.0%
22 Cayla King		09:03	1-2	1-2	0-0		1							0	0	0	-10		FT%	1-1	100%
15 Makayla Enni	3	03:17	0-2	0-1	0-0		0	0	1				•	0	0	0	3	4 <sup>th</sup>	h FG%	7-19	36.8%
Team							3	5			0		1						3PT%	3-13	23.1%
Totals			27-58	11-27	4-5	6 3	30	36	19 '	10 6	69 1	13 1	9	6	4	3	-7		FT%	3-4	75%
												<b>T</b>									46.6%
												rec	chni	cal I	Foul	s::N	ONE	GI	M FG%	27-58	40.076
												rec	hni	cal I	Foul	s::N	ONE	GI	3PT%	27-58 11-27	40.0%
												rec	chni	cal I	Foul	s::N	ONE	GI			
		_										Iec	hni	cal I	Foul	s::N	ONE	GI	3PT% FT%	11-27 4-5	40.7%
VC State - 76		Re	cord: 13		FT	Be	bou	nde	For	ule							1	GI	3PT% FT% Dead	11-27 4-5 Ball Reb	40.7% 80.0% ounds: 1, 0
		Re	cord: 13 FG M-A	3-0 (2-0) 3P	FT M-A		bou	nds TOT	Foi		TP			st	Blo		+/-		3PT% FT% Dead	11-27 4-5 Ball Reb	40.7% 80.0% ounds: 1, 0
NO. Name	F	Min	FG	3P M-A				тот				AS	то		Blo	CKS BA	+/-		3PT% FT% Dead	11-27 4-5 Ball Reb ng By P 4-15	40.7% 80.0% ounds: 1, 0 'eriod 26.7%
	F a C	Min 33:13	FG M-A	3P	M-A	OR	DR		PF 1	FD 1	TP .	<b>AS</b> 1		ST	Blo	cks	1		3PT% FT% Dead Shootii * FG%	11-27 4-5 Ball Reb	40.7% 80.0% ounds: 1, 0
NO. Name 25 Kayla Jones		Min 33:13 37:36	FG M-A 4-10	3P M-A 3-6	M-A 0-0	OR 1	<b>DR</b> 10	тот 11	PF 1	FD 1 10	11	<b>AS</b> 1 6 3	то 2	ST 0	Blo BS 0	cks BA 3	+/-	15	3PT% FT% Dead Shootin <sup>4</sup> FG% 3PT%	11-27 4-5 Ball Reb ng By P 4-15 1-6	40.7% 80.0% ounds: 1, 0 /eriod 26.7% 16.7%
NO. Name 25 Kayla Jones 33 Elissa Cunane	e C G	Min 33:13 37:36 40:00	FG M-A 4-10 9-15	3P M-A 3-6 1-2	M-A 0-0 9-11	0R 1 3	DR 10 6	тот 11 9	PF 1 2	FD 1 10	11 28	AS 1 6 3	<b>TO</b>	ST 0 1	Blo BS 0 1	cks BA 3 0	+/- 12 13	15	3PT% FT% Dead Shootii * FG% 3PT% FT%	11-27 4-5 Ball Reb 4-15 1-6 1-3 5-13	40.7% 80.0% ounds: 1, 0 26.7% 16.7% 33.3% 38.5%
NO. Name 25 Kayla Jones 33 Elissa Cunane 1 Aislinn Konig	9 C G J G	Min 33:13 37:36 40:00 36:24	FG M-A 4-10 9-15 7-12	3P M-A 3-6 1-2 4-7	M-A 0-0 9-11 0-0	0R 1 3 1	DR 10 6 3	тот 11 9 4	PF 1 2 1	FD 1 10 2	11 28 18	AS 1 6 3 2	<b>TO</b> 2 2 1	<b>ST</b> 0 1 3	Blo BS 0 1 0	скз ва 3 0 1	+/- 12 13 7	15	3PT% FT% Dead Shootin 4 FG% 3PT% FT% df FG%	11-27 4-5 Ball Reb <b>ng By P</b> 4-15 1-6 1-3	40.7% 80.0% ounds: 1, 0 'eriod 26.7% 16.7% 33.3%
NO. Name 25 Kayla Jones 33 Elissa Cunane 1 Aislinn Konig 3 Kai Crutchfield	9 C G J G	Min 33:13 37:36 40:00 36:24	FG M-A 4-10 9-15 7-12 4-14	3P M-A 3-6 1-2 4-7 1-5	M-A 0-0 9-11 0-0 3-4	0R 1 3 1 0	DR 10 6 3 3	тот 11 9 4 3	PF 1 2 1 2	FD 1 10 2 3	11 28 18 12	AS 6 3 3 2 2	<b>TO</b> 2 2 1 2	<b>ST</b> 0 1 3	Blo BS 0 1 0 1	cks BA 3 0 1 0	+/- 12 13 7 11	1 <sup>51</sup> 2 <sup>n</sup>	3PT% FT% Dead Shootif * FG% 3PT% * FG% 3PT%	11-27 4-5 Ball Reb 4-15 1-6 1-3 5-13 3-6	40.7% 80.0% ounds: 1, 0 26.7% 16.7% 33.3% 38.5% 50.0%
NO. Name 25 Kayla Jones 33 Elissa Cunane 1 Aislinn Konig 3 Kai Crutchfield 11 Jakia Brown-T	9 C G J G	Min 33:13 37:36 40:00 36:24 26:39	FG M-A 4-10 9-15 7-12 4-14 2-5	3P M-A 3-6 1-2 4-7 1-5 0-2	M-A 0-0 9-11 0-0 3-4 1-2	0R 1 3 1 0 0	DR 10 6 3 3 0	тот 11 9 4 3 0	PF 1 2 1 3	FD 1 10 2 3 3	11 28 18 12 5	AS 1 6 3 2 2 0	<b>TO</b> 2 1 2 1	<b>ST</b> 0 1 3 1 1	Blo BS 0 1 0 1 0	скз ва 3 0 1 0	+/- 12 13 7 11 9	1 <sup>51</sup> 2 <sup>n</sup>	3PT% FT% Dead Shootin 4 FG% 3PT% FT% d FG% 3PT% FT%	11-27 4-5 Ball Reb 4-15 1-6 1-3 5-13 3-6 5-5	40.7% 80.0% ounds: 1, 0 /eriod 26.7% 16.7% 33.3% 38.5% 50.0% 100%
NO. Name 25 Kayla Jones 33 Elissa Cunane 1 Aislinn Konig 3 Kai Crutchfield 11 Jakia Brown-1 5 Jada Boyd	9 C G J G	Min 33:13 37:36 40:00 36:24 26:39 07:21	FG M-A 4-10 9-15 7-12 4-14 2-5 1-4	3P M-A 3-6 1-2 4-7 1-5 0-2 0-1	M-A 0-0 9-11 0-0 3-4 1-2 0-0	0R 1 3 1 0 0 1	DR 10 6 3 3 0 2	тот 11 9 4 3 0 3	PF 1 2 1 2 3 1	FD 1 10 2 3 3 0	11 28 18 12 5 2	AS 1 6 3 2 2 0 0	<b>TO</b> 2 2 1 2 1 0	<b>ST</b> 0 1 3 1 1 0	Blo BS 0 1 0 1 0 1 0	cks BA 3 0 1 0 0 0	+/- 12 13 7 11 9 -7	1 <sup>51</sup> 2 <sup>n</sup>	3PT% FT% Dead Shootin 4 FG% 3PT% FT% df FG% 3PT% FT% df FG%	11-27 4-5 Ball Reb 4-15 1-6 1-3 5-13 3-6 5-5 9-17	40.7% 80.0% ounds: 1, 0 eriod 26.7% 16.7% 33.3% 38.5% 50.0% 100% 52.9%
NO. Name 25 Kayla Jones 33 Elissa Cunane 1 Aislinn Konig 3 Kai Crutchfield 11 Jakia Brown-1 5 Jada Boyd 23 Grace Hunter	9 C G J G	Min 33:13 37:36 40:00 36:24 26:39 07:21 03:36	FG M-A 9-15 7-12 4-14 2-5 1-4 0-1	3P M-A 3-6 1-2 4-7 1-5 0-2 0-1 0-0	M-A 0-0 9-11 0-0 3-4 1-2 0-0 0-0	0R 1 3 1 0 0 1 1	DR 10 6 3 3 0 2 0	TOT 11 9 4 3 0 3 1	PF 1 2 1 2 3 1 0	FD 1 2 3 3 0 0	11 28 18 12 5 2 0	AS 1 6 3 2 2 0 0	<b>TO</b> 2 2 1 2 1 0 0	ST 0 1 3 1 1 0 0	Blo BS 0 1 0 1 0 1 0 1 0	cks BA 3 0 1 0 0 0 0 0	+/- 12 13 7 11 9 -7 -4	1 <sup>s1</sup> 2 <sup>n</sup> 3 <sup>rc</sup>	3PT% FT% Dead Shootin 4 FG% 3PT% FT% d FG% 3PT% 4 FG% 3PT%	11-27 4-5 Ball Reb 4-15 1-6 1-3 5-13 3-6 5-5 9-17 3-5	40.7% 80.0% ounds: 1, 0 eriod 26.7% 16.7% 33.3% 50.0% 50.0% 50.0% 60.0%
NO. Name 25 Kayla Jones 33 Elissa Cunane 1 Aislinn Konig 3 Kai Crutchfiek 11 Jakia Brown- 5 Jada Boyd 23 Grace Hunter 24 Erika Cassell	9 C G J G	Min 33:13 37:36 40:00 36:24 26:39 07:21 03:36 07:21 03:36 01:50	FG MA 4-10 9-15 7-12 4-14 2-5 1-4 0-1 0-0	3P M-A 3-6 1-2 4-7 1-5 0-2 0-1 0-0 0-0 0-0	M-A 0-0 9-11 0-0 3-4 1-2 0-0 0-0 0-0 0-0	0R 1 3 1 0 0 1 1 1 0	DR 10 6 3 3 0 2 0 0 0	TOT 11 9 4 3 0 3 1 0	PF 1 2 1 2 3 1 0 0	FD 1 10 2 3 3 0 0 0 0	11 28 18 12 5 2 0 0	AS 6 3 2 2 0 0 0 3	<b>TO</b> 2 1 2 1 0 0	ST 0 1 3 1 1 0 0 0	Blo BS 0 1 0 1 0 1 0 1 0 0	cks BA 3 0 1 0 0 0 0 0 0	+/- 12 13 7 11 9 -7 -4 -4	1 <sup>s1</sup> 2 <sup>n</sup> 3 <sup>rc</sup>	3PT% FT% Dead Shootin 4 FG% 3PT% FT% 4 FG% 3PT% FT% 4 FG% 3PT% FT%	11-27 4-5 Ball Reb 4-15 1-6 1-3 5-13 3-6 5-5 9-17 3-5 1-1 9-17	40.7% 80.0% ounds: 1, 0 26.7% 16.7% 33.3% 38.5% 50.0% 50.0% 52.9% 60.0% 100% 52.9%
NO. Name 25 Kayla Jones 33 Elissa Cunane 1 Aislinn Konig 3 Kai Crutchfiek 11 Jakia Brown-1 5 Jada Boyd 23 Grace Hunter 24 Erika Cassell 2 Kaila Ealey	9 C G J G	Min 33:13 37:36 40:00 36:24 26:39 07:21 03:36 07:21 03:36 01:50	FG MA 4-10 9-15 7-12 4-14 2-5 1-4 0-1 0-0	3P M-A 3-6 1-2 4-7 1-5 0-2 0-1 0-0 0-0 0-0	M-A 0-0 9-11 0-0 3-4 1-2 0-0 0-0 0-0 0-0 0-0	OR 1 3 1 0 0 1 1 0 0 1 1 0 0 1 1 0 0 1 1 1 0 0 1 1 0 0 1 1 0 0 1 1 0 0 1 1 0 0 1 1 0 0 1 1 0 0 1 1 0 0 1 1 0 0 1 1 0 0 1 1 0 1 0 1 0 1 1 0 1 1 0 1 1 1 0 1 1 1 0 1 1 1 1 1 1 1 1 1 1 1 1 1	DR 10 6 3 3 0 2 0 0 0 1	TOT 11 9 4 3 0 3 1 0 1 0	PF 1 2 1 2 3 1 0 0	FD 1 2 3 3 0 0 0 0 0	11 28 18 12 5 2 0 0 0 0 0 0 0	AS 6 3 3 2 2 0 0 0 3	<b>TO</b> 2 2 1 2 1 0 0 0 1	ST 0 1 3 1 1 0 0 0	Blo BS 0 1 0 1 0 1 0 1 0 0	cks BA 3 0 1 0 0 0 0 0 0	+/- 12 13 7 11 9 -7 -4 -4	1 <sup>s1</sup> 2 <sup>n</sup> 3 <sup>rc</sup>	3PT% FT% Dead Shootin 4 FG% 3PT% FT% d FG% 3PT% FT% d FG% 3PT% FT%	11-27 4-5 Ball Reb 4-15 1-6 1-3 5-13 3-6 5-5 9-17 3-5 1-1	40.7% 80.0% ounds: 1, 0 26.7% 16.7% 33.3% 38.5% 50.0% 100% 52.9% 60.0% 100%
NO. Name           25         Kayla Jones           33         Elissa Cunane           1         Aislinn Konig           3         Kais Crutchfield           11         Jakia Brown-1           5         Jada Boyd           23         Grace Hunter           24         Erika Cassell           2         Kaila Ealey           Team         Team	9 C G J G	Min 33:13 37:36 40:00 36:24 26:39 07:21 03:36 07:21 03:36 01:50	FG M-A 4-10 9-15 7-12 4-14 2-5 1-4 0-1 0-0 0-1	<b>3P</b> <b>M-A</b> <b>3-6</b> 1-2 4-7 1-5 0-2 0-1 0-0 0-0 0-0 0-0	M-A 0-0 9-11 0-0 3-4 1-2 0-0 0-0 0-0 0-0 0-0	OR 1 3 1 0 0 1 1 0 0 1 1 0 0 1 1 0 0 1 1 1 0 0 1 1 0 0 1 1 0 0 1 1 0 0 1 1 0 0 1 1 0 0 1 1 0 0 1 1 0 0 1 1 0 0 1 1 0 0 1 1 0 1 0 1 0 1 1 0 1 1 0 1 1 1 0 1 1 1 0 1 1 1 1 1 1 1 1 1 1 1 1 1	DR 10 6 3 3 0 2 0 0 0 1 0	TOT 11 9 4 3 0 3 1 0 1 1	PF 1 2 1 2 3 1 0 0 0	FD 1 2 3 3 0 0 0 0 0	11 28 18 12 5 2 0 0 0 0 0 0 0	AS 6 3 2 2 0 0 0 0 3 19	<b>TO</b> 2 2 1 2 1 0 0 0 1 2 11	ST 0 1 3 1 1 0 0 2 8	Blo BS 0 1 0 1 0 1 0 0 0 0 3	cks BA 3 0 1 0 0 0 0 0 0 0 4	+/- 12 13 7 11 9 -7 -4 -4 -4 -2	1 <sup>s1</sup> 2 <sup>n</sup> 3 <sup>rc</sup> 4 <sup>t†</sup>	3PT% FT% Dead Shootlin 4 FG% 3PT% FT% d FG% 3PT% FT% h FG% 3PT%	11-27 4-5 Ball Reb 4-15 1-6 1-3 5-13 3-6 5-5 9-17 3-5 1-1 9-17 2-6	40.7% 80.0% ounds: 1, 0 26.7% 16.7% 33.3% 38.5% 50.0% 100% 52.9% 33.3%
NO. Name           25         Kayla Jones           33         Elissa Cunane           1         Aislinn Konig           3         Kais Crutchfield           11         Jakia Brown-1           5         Jada Boyd           23         Grace Hunter           24         Erika Cassell           2         Kaila Ealey           Team         Team	9 C G J G	Min 33:13 37:36 40:00 36:24 26:39 07:21 03:36 07:21 03:36 01:50	FG M-A 4-10 9-15 7-12 4-14 2-5 1-4 0-1 0-0 0-1	<b>3P</b> <b>M-A</b> <b>3-6</b> 1-2 4-7 1-5 0-2 0-1 0-0 0-0 0-0 0-0	M-A 0-0 9-11 0-0 3-4 1-2 0-0 0-0 0-0 0-0 0-0	OR 1 3 1 0 0 1 1 0 0 1 1 0 0 1 1 0 0 1 1 1 0 0 1 1 0 0 1 1 0 0 1 1 0 0 1 1 0 0 1 1 0 0 1 1 0 0 1 1 0 0 1 1 0 0 1 1 0 0 1 1 0 1 0 1 0 1 1 0 1 1 0 1 1 1 0 1 1 1 0 1 1 1 1 1 1 1 1 1 1 1 1 1	DR 10 6 3 3 0 2 0 0 0 1 0	TOT 11 9 4 3 0 3 1 0 1 1	PF 1 2 1 2 3 1 0 0 0	FD 1 2 3 3 0 0 0 0 0	11 28 18 12 5 2 0 0 0 0 0 0 0	AS 6 3 2 2 0 0 0 0 3 19	<b>TO</b> 2 2 1 2 1 0 0 0 1 2 11	ST 0 1 3 1 1 0 0 2 8	Blo BS 0 1 0 1 0 1 0 0 0 0 3	cks BA 3 0 1 0 0 0 0 0 0 0 4	+/- 12 13 7 11 9 -7 -4 -4 -2 7	1 <sup>s1</sup> 2 <sup>n</sup> 3 <sup>rc</sup> 4 <sup>t†</sup>	3PT% FT% Dead Shootii 4 FG% 3PT% FT% d FG% 3PT% FT% d FG% 3PT% FT%	11-27 4-5 Ball Reb 4-15 1-6 1-3 5-13 3-6 5-5 9-17 3-5 1-1 9-17 2-6 6-8	40.7% 80.0% ounds: 1, 0 eriod 26.7% 16.7% 33.3% 50.0% 50.0% 100% 52.9% 60.0% 100% 52.9% 33.3% 75%
NO. Name 25 Kayla Jones 33 Elissa Cunane 1 Aislinn Konig 3 Kai Crutchfilek 11 Jakia Brown-1 5 Jada Boyd 23 Grace Hunter 24 Erika Cassell 2 Kaila Ealey Team	9 C G J G	Min 33:13 37:36 40:00 36:24 26:39 07:21 03:36 07:21 03:36 01:50	FG M-A 4-10 9-15 7-12 4-14 2-5 1-4 0-1 0-0 0-1	<b>3P</b> <b>M-A</b> <b>3-6</b> 1-2 4-7 1-5 0-2 0-1 0-0 0-0 0-0 0-0	M-A 0-0 9-11 0-0 3-4 1-2 0-0 0-0 0-0 0-0 0-0	OR 1 3 1 0 0 1 1 0 0 1 1 0 0 1 1 0 0 1 1 1 0 0 1 1 0 0 1 1 0 0 1 1 0 0 1 1 0 0 1 1 0 0 1 1 0 0 1 1 0 0 1 1 0 0 1 1 0 0 1 1 0 1 0 1 0 1 1 0 1 1 0 1 1 1 0 1 1 1 0 1 1 1 1 1 1 1 1 1 1 1 1 1	DR 10 6 3 3 0 2 0 0 0 1 0	TOT 11 9 4 3 0 3 1 0 1 1	PF 1 2 1 2 3 1 0 0 0	FD 1 2 3 3 0 0 0 0 0	11 28 18 12 5 2 0 0 0 0 0 0 0	AS 6 3 2 2 0 0 0 0 3 19	<b>TO</b> 2 2 1 2 1 0 0 0 1 2 11	ST 0 1 3 1 1 0 0 2 8	Blo BS 0 1 0 1 0 1 0 0 0 0 3	cks BA 3 0 1 0 0 0 0 0 0 0 4	+/- 12 13 7 11 9 -7 -4 -4 -2 7	1 <sup>s1</sup> 2 <sup>n</sup> 3 <sup>rc</sup> 4 <sup>t†</sup>	3PT% FT% Dead Shootli 4 FG% 3PT% FT% d FG% 3PT% FT% h FG% 3PT% FT% M FG%	11-27 4-5 Ball Reb 4-15 1-6 1-3 5-13 3-6 5-5 9-17 3-5 1-1 9-17 2-6 6-8 27-62	40.7% 80.0% ounds: 1, 0 26.7% 16.7% 33.3% 50.0% 100% 52.9% 60.0% 100% 52.9% 33.9% 33.5% 43.5%
NO. Name 25 Kayla Jones 33 Elissa Cunane 1 Aislinn Konig 3 Kai Crutchfilek 11 Jakia Brown-1 5 Jada Boyd 23 Grace Hunter 24 Erika Cassell 2 Kaila Ealey Team	9 C G J G	Min 33:13 37:36 40:00 36:24 26:39 07:21 03:36 07:21 03:36 01:50	FG M-A 4-10 9-15 7-12 4-14 2-5 1-4 0-1 0-0 0-1	<b>3P</b> <b>M-A</b> <b>3-6</b> 1-2 4-7 1-5 0-2 0-1 0-0 0-0 0-0 0-0	M-A 0-0 9-11 0-0 3-4 1-2 0-0 0-0 0-0 0-0 0-0	OR 1 3 1 0 0 1 1 0 0 1 1 0 0 1 1 0 0 1 1 1 0 0 1 1 0 0 1 1 0 0 1 1 0 0 1 1 0 0 1 1 0 0 1 1 0 0 1 1 0 0 1 1 0 0 1 1 0 0 1 1 0 1 0 1 0 1 1 0 1 1 0 1 1 1 0 1 1 1 0 1 1 1 1 1 1 1 1 1 1 1 1 1	DR 10 6 3 3 0 2 0 0 0 1 0	TOT 11 9 4 3 0 3 1 0 1 1	PF 1 2 1 2 3 1 0 0 0	FD 1 2 3 3 0 0 0 0 0	11 28 18 12 5 2 0 0 0 0 0 0 0	AS 6 3 2 2 0 0 0 0 3 19	<b>TO</b> 2 2 1 2 1 0 0 0 1 2 11	ST 0 1 3 1 1 0 0 2 8	Blo BS 0 1 0 1 0 1 0 0 0 0 3	cks BA 3 0 1 0 0 0 0 0 0 0 4	+/- 12 13 7 11 9 -7 -4 -4 -2 7	1 <sup>s1</sup> 2 <sup>n</sup> 3 <sup>rc</sup> 4 <sup>t†</sup>	3PT% FT% Dead Shootlin FG% 3PT% FT% d FG% 3PT% FT% h FG% 3PT% FT% M FG% 3PT% FT%	11-27 4-5 Ball Reb 4-15 1-6 1-3 5-13 3-6 5-5 9-17 3-5 1-1 9-17 2-6 6-8 27-62 9-23 13-17	40.7% 80.0% ounds: 1, 0 26.7% 16.7% 33.3% 50.0% 100% 52.9% 30.0% 52.9% 33.3% 75% 43.5% 39.1%
NO. Name 25 Kayla Jones 33 Elissa Cunane 1 Aislinn Konig 3 Kai Crutchfilek 11 Jakia Brown-1 5 Jada Boyd 23 Grace Hunter 24 Erika Cassell 2 Kaila Ealey Team	9 C G J G	Min 33:13 37:36 40:00 36:24 26:39 07:21 03:36 07:21 03:36 01:50	FG M-A 4-10 9-15 7-12 4-14 2-5 1-4 0-1 0-0 0-1 27-62	3P M-A 3-6 1-2 4-7 1-5 0-2 0-1 0-0 0-0 0-0 9-23	M-A 0-0 9-11 0-0 3-4 1-2 0-0 0-0 0-0 0-0 0-0 0-0 13-17	08 1 3 1 0 0 1 1 0 0 1 1 8	DR 10 6 3 3 0 2 0 0 1 0 1 0 25	TOT 11 9 4 3 0 1 0 1 1 33	PF 1 2 1 2 3 1 0 0 0 10	FD 1 10 2 3 3 0 0 0 0 19	11 28 18 12 5 2 0 0 0 0 0 0 76	AS 1 6 3 2 2 0 0 0 3 19 Tec	TO 2 2 1 2 1 0 0 1 2 111 2 111	ST 0 1 3 1 1 0 0 2 8 call	Blo BS 0 1 0 1 0 1 0 0 0 3 Foul	cks BA 3 0 1 0 0 0 0 0 0 0 0 0 0 0 0 0 0 0 0 0	+/- 12 13 7 11 9 -7 -4 -4 -2 7	1 <sup>s1</sup> 2 <sup>n</sup> 3 <sup>rc</sup> 4 <sup>t†</sup>	3PT% FT% Dead Shootlin FG% 3PT% FT% d FG% 3PT% FT% h FG% 3PT% FT% M FG% 3PT% FT%	11-27 4-5 Ball Reb 4-15 1-6 1-3 5-13 3-6 5-5 9-17 3-5 1-1 9-17 2-6 6-8 27-62 9-23 13-17	40.7% 80.0% ounds: 1, 0 reriod 26.7% 16.7% 33.3% 38.5% 50.0% 100% 52.9% 60.0% 100% 52.9% 33.3% 75% 43.5% 39.1% 76.5%
NO. Name 25 Kayla Jones 33 Elissa Cunam 1 Aislinn Konig 3 Kai Crutchfiel 11 Jakia Brown-1 5 Jada Boyd 23 Grace Hunter 24 Erika Cassell 2 Kaila Ealey Team Totals	e C G d G Furmer G	Min 33:13 37:36 40:00 36:24 26:39 07:21 03:36 01:50 13:21	FG M-A 4-10 9-15 7-12 4-14 2-5 1-4 0-1 0-0 0-1 27-62	3P M-A 3-6 1-2 4-7 1-5 0-2 0-1 0-0 0-0 0-0 9-23 Points	MA 0-0 9-11 0-0 3-4 1-2 0-0 0-0 0-0 0-0 0-0 13-17	08 1 3 1 0 0 1 1 0 0 1 1 8	DR 10 6 3 0 2 0 0 1 0 25 VAT	TOT 11 9 4 3 0 1 0 1 1 33 NC	PF 1 2 1 2 3 1 0 0 0 10 S	FD 1 10 2 3 3 0 0 0 0 19	11 28 18 12 5 2 0 0 0 0 0 0 0 76	AS 1 6 3 3 2 2 0 0 0 3 1 19 Tec	TO 2 2 1 2 1 0 0 1 2 11 2 2 11 2 2 11 2 2 11 2 2 11 2 2 11 2 2 2 11 2 2 11 2 2 11 2 2 11 2 2 11 2 2 11 2 2 11 2 2 11 2 2 11 2 2 11 2 2 11 2 2 11 2 2 11 2 2 11 2 2 11 2 2 11 2 11 2 11 11	ST 0 1 3 1 1 0 0 2 8 cal	Blo BS 0 1 0 1 0 1 0 0 0 3 Foul	cks BA 3 0 1 0 0 0 0 0 0 0 0 4 s::N	+/- 12 13 7 11 9 -7 -4 -4 -2 7	1 <sup>s1</sup> 2 <sup>n</sup> 3 <sup>rc</sup> 4 <sup>t†</sup>	3PT% FT% Dead Shootlin FG% 3PT% FT% d FG% 3PT% FT% h FG% 3PT% FT% M FG% 3PT% FT%	11-27 4-5 Ball Reb 4-15 1-6 1-3 5-13 3-6 5-5 9-17 3-5 1-1 9-17 2-6 6-8 27-62 9-23 13-17	40.7% 80.0% ounds: 1, 0 reriod 26.7% 16.7% 33.3% 38.5% 50.0% 100% 52.9% 60.0% 100% 52.9% 33.3% 75% 43.5% 39.1% 76.5%
NO. Name 25 Kayla Jones 33 Elissa Cunam 1 Aislinn Konig 3 Kai Crutchfiel 3 Kaia Crutchfiel 3 Grace Hunter 24 Erika Cassell 2 Kaila Ealey Team Totals Biggest lead	C     G     G     G     G     G     G     G     Turner G     VAT     14 (2 <sup>nd</sup> 7:27)	Min 33:13 37:36 40:00 36:24 26:39 07:21 03:36 01:50 13:21 NCS 8 (3 <sup>rd</sup> 3	FG M-A 4-10 9-15 7-12 4-14 2-5 1-4 0-1 0-0 0-1 27-62 F 21)	3P M-A 3-6 1-2 4-7 1-5 0-2 0-1 0-0 0-0 0-0 0-0 9-23 9-23 Points Furnov	MA 0-0 9-11 0-0 3-4 1-2 0-0 0-0 0-0 0-0 0-0 13-17	08 1 3 1 0 0 1 1 0 0 1 1 8	DR 10 6 3 0 2 0 1 0 25 VAT 11	TOT 11 9 4 3 0 3 1 0 1 1 33 NC 21	PF 1 2 1 2 3 1 0 0 0 10	FD 1 10 2 3 3 0 0 0 0 19	11 28 18 12 5 2 0 0 0 0 0 0 0 76	AS 1 6 3 2 2 0 0 0 3 19 Tec	TO 2 2 1 2 1 0 0 1 2 11 2 2 11 2 2 11 2 2 11 2 2 11 2 2 11 2 2 2 11 2 2 11 2 2 11 2 2 11 2 2 11 2 2 11 2 2 11 2 2 11 2 2 11 2 2 11 2 2 11 2 2 11 2 2 11 2 2 11 2 2 11 2 2 11 2 11 2 11 11	ST 0 1 3 1 1 0 0 2 8 cal	Blo BS 0 1 0 1 0 1 0 0 0 3 Foul	cks BA 3 0 1 0 0 0 0 0 0 0 0 4 s::N	+/- 12 13 7 11 9 -7 -4 -4 -2 7	1 <sup>s1</sup> 2 <sup>n</sup> 3 <sup>rc</sup> 4 <sup>t†</sup>	3PT% FT% Dead Shootlin FG% 3PT% FT% d FG% 3PT% FT% h FG% 3PT% FT% M FG% 3PT% FT%	11-27 4-5 Ball Reb 4-15 1-6 1-3 5-13 3-6 5-5 9-17 3-5 1-1 9-17 2-6 6-8 27-62 9-23 13-17	40.7% 80.0% ounds: 1, 0 reriod 26.7% 16.7% 33.3% 38.5% 50.0% 100% 52.9% 60.0% 100% 52.9% 33.3% 75% 43.5% 39.1% 76.5%
NO. Name 25 Kayla Jones 33 Elissa Cunam 1 Aislinn Konig 3 Kai Crutchfiel 23 Grace Hunter 24 Erika Cassell 2 Kala Ealey Team Totals Biggest lead Best Scoring Run	C     G	Min 33:13 37:36 40:00 36:24 26:39 07:21 03:36 01:50 13:21	FG M-A 4-10 9-15 7-12 4-14 2-5 1-4 0-1 0-0 0-1 27-62 5 (21) F (21) F	3P M-A 3-6 1-2 4-7 1-5 0-2 0-1 0-0 0-0 0-0 9-23 9-23 Points Furnov Paint	MA 0-0 9-11 0-0 3-4 1-2 0-0 0-0 0-0 0-0 0-0 0-0 13-17 from	0R 1 3 1 0 0 1 1 0 0 1 1 8	DR 10 6 3 0 2 0 1 0 25 VAT 11 30	TOT 11 9 4 3 0 3 1 0 1 1 33 NC 21 36	PF 1 2 1 2 3 1 0 0 0 10	FD 1 10 2 3 3 0 0 0 0 19	11 28 18 12 5 2 0 0 0 0 0 0 76 1st	AS 1 6 3 3 2 2 0 0 0 3 1 19 Tec	TO 2 2 1 2 1 0 0 1 2 11 2 2 11 2 2 11 2 2 11 2 2 11 2 2 11 2 2 2 11 2 2 11 2 2 11 2 2 11 2 2 11 2 2 11 2 2 11 2 2 11 2 2 11 2 2 11 2 2 11 2 2 11 2 2 11 2 2 11 2 2 11 2 11 2 11 2 11 11	ST 0 1 3 1 1 0 0 2 8 cal	Blo BS 0 1 0 1 0 1 0 0 0 5 0 1 0 0 0 1 0 0 0 1 0 0 0 0 0 1 0 0 0 1 0 0 0 1 0 0 0 0 0 0 0 0 0 0 0 0 0	Cks BA 3 0 1 0 0 0 0 0 0 0 0 0 0 0 0 0 0 0 0 0	+/- 12 13 7 11 9 -7 -4 -4 -2 7	1 <sup>s1</sup> 2 <sup>n</sup> 3 <sup>rc</sup> 4 <sup>t†</sup>	3PT% FT% Dead Shootlin FG% 3PT% FT% d FG% 3PT% FT% h FG% 3PT% FT% M FG% 3PT% FT%	11-27 4-5 Ball Reb 4-15 1-6 1-3 5-13 3-6 5-5 9-17 3-5 1-1 9-17 2-6 6-8 27-62 9-23 13-17	40.7% 80.0% ounds: 1, 0 reriod 26.7% 16.7% 33.3% 38.5% 50.0% 100% 52.9% 60.0% 100% 52.9% 33.3% 75% 43.5% 39.1% 76.5%
NO. Name 25 Kayla Jones 33 Elissa Cunami 1 Aislinn Konig 3 Kai Crutchfiel 3 Kaia Crutchfiel 3 Grace Hunter 24 Erika Cassell 2 Kaila Ealey Team Totals Biggest lead Best Scoring Run Lead Changes	VAT 14 (2 <sup>nd</sup> 7:27) 11(1 <sup>st</sup> 6:02)	Min 33:13 37:36 40:00 36:24 26:39 07:21 03:36 01:50 13:21 NCS 8 (3 <sup>rd</sup> 3	FG MA 4-10 9-15 7-12 4-14 0-1 0-1 0-1 27-62 5 (F) (F) (F) (F) (F) (F) (F) (F)	3P M-A 3-6 1-2 4-7 1-5 0-2 0-1 0-0 0-0 0-0 0-0 0-0 0-0 0-0 0-0 0-0	MA 0-0 9-11 0-0 3-4 1-2 0-0 0-0 0-0 0-0 0-0 0-0 113-17 from rers	0R 1 3 1 0 0 1 1 0 0 1 1 8	DR 10 6 3 0 2 0 0 1 0 25 VAT 11 30 8	TOT 11 9 4 3 0 3 1 0 1 1 33 <b>NC</b> 9 9	PF 1 2 1 2 3 1 0 0 0 10 5 6	FD 1 10 2 3 0 0 0 0 0 19 Per	11 28 18 12 5 2 0 0 0 0 0 0 76 1st	AS 1 6 3 2 2 0 0 0 3 19 Tec	TO 2 2 1 2 1 0 0 0 1 2 11 2 11 2 11 2 11	ST 0 1 3 1 0 0 0 2 8 Call Sc 4tt	Blo BS 0 1 0 1 0 1 0 0 0 5 0 1 0 0 0 1 0 0 0 1 0 0 0 0 0 1 0 0 0 1 0 0 0 1 0 0 0 0 0 0 0 0 0 0 0 0 0	Cks BA 3 0 1 0 0 0 0 0 0 0 0 0 0 0 0 0 0 0 0 0	+/- 12 13 7 11 9 -7 -4 -4 -2 7	1 <sup>s1</sup> 2 <sup>n</sup> 3 <sup>rc</sup> 4 <sup>t†</sup>	3PT% FT% Dead Shootlin FG% 3PT% FT% d FG% 3PT% FT% h FG% 3PT% FT% M FG% 3PT% FT%	11-27 4-5 Ball Reb 4-15 1-6 1-3 5-13 3-6 5-5 9-17 3-5 1-1 9-17 2-6 6-8 27-62 9-23 13-17	40.7% 80.0% ounds: 1, 0 reriod 26.7% 16.7% 33.3% 38.5% 50.0% 100% 52.9% 60.0% 100% 52.9% 33.3% 75% 43.5% 39.1% 76.5%
25 Kayla Jones 33 Elissa Cunant Aislinn Konig 3 Kai Crutchfiel 3 Kaia Crutchfiel 3 Grace Hunter 24 Erika Cassell 2 Kaila Ealey Totals Biggest lead Best Scoring Run	C     G	Min 33:13 37:36 40:00 36:24 26:39 07:21 03:36 01:50 13:21 NCS 8 (3 <sup>rd</sup> 3	FG MA 4-10 9-15 7-12 4-14 2-5 1-4 0-1 0-1 0-1 27-62 5 F ( 5 F ( 5 5 7 1-2 1-4 1-4 1-4 1-4 1-4 1-4 1-4 1-4	3P M-A 3-6 1-2 4-7 1-5 0-2 0-1 0-0 0-0 0-0 9-23 9-23 Points Furnov Paint	MA 0-0 9-11 0-0 3-4 1-2 0-0 0-0 0-0 0-0 0-0 0-0 113-17 from rers	0R 1 3 1 0 0 1 1 0 0 1 1 8	DR 10 6 3 0 2 0 1 0 25 VAT 11 30	TOT 11 9 4 3 0 3 1 0 1 1 33 NC 21 36	PF 1 2 1 2 3 1 0 0 0 10	FD 1 10 2 3 0 0 0 0 0 19 Per	11 28 18 12 5 2 0 0 0 0 0 0 0 0 0 1 1 1 1 1 1 1 2 1 2 1 2 0 0 0 0 1 1 1 1 2 1 1 1 1 1 2 1 1 1 2 1 1 1 1 1 2 1 1 1 1 1 1 1 1 1 1 1 1 1	AS 1 6 3 2 2 0 0 0 3 19 Tec	TO 2 2 1 2 1 0 0 0 1 2 11 2 11 2 11 2 11	ST 0 1 3 1 0 0 2 8 call Sc 4ttr 20	Blo BS 0 1 0 1 0 0 0 3 Foul TO 69	cks BA 3 0 1 0 0 0 0 0 0 0 0 0 0 0 0 0 0 0 0 0	+/- 12 13 7 11 9 -7 -4 -4 -2 7	1 <sup>s1</sup> 2 <sup>n</sup> 3 <sup>rc</sup> 4 <sup>t†</sup>	3PT% FT% Dead Shootlin FG% 3PT% FT% d FG% 3PT% FT% h FG% 3PT% FT% M FG% 3PT% FT%	11-27 4-5 Ball Reb 4-15 1-6 1-3 5-13 3-6 5-5 9-17 3-5 1-1 9-17 2-6 6-8 27-62 9-23 13-17	40.7% 80.0% ounds: 1, 0 reriod 26.7% 16.7% 33.3% 38.5% 50.0% 100% 52.9% 60.0% 100% 52.9% 33.3% 75% 43.5% 39.1% 76.5%



## NORTH CAROLINA 70 VIRGINIA TECH 76

**GAME 14** 

#### CASSELL COLISEUM • BLACKSBURG, VA • JAN. 5, 2020 • ATTENDANCE: 1,939

Behind strong scoring runs in the second half, the Virginia Tech women's basketball team earned their first league victory of the season, defeating visiting North Carolina 76-70 Sunday afternoon at Carilion Clinic Court at Cassel Coliseum. The Hokies move to 11-3 on the season and 1-2 in conference play while the Heels fell to 11-3 and 2-1.

Trinity Baptiste came off the bench and was the catalyst in the first half scoring back-to-back buckets in the first quarter to tie the game and then adding 10 more points in the second quarter alone. The junior forward finished the game with 16 points and nine rebounds and helped the Hokies' front court to contain Carolina's Janelle Bailey who took just six shots and scored seven points in the game.

The Hokies held a four-point lead at the break, thanks in part to shooting 50% from the floor. In the third, the team picked up where it left off, making three triples from Aisha Sheppard and Dara Mabrey in the opening minutes to force a UNC timeout. Tech kept the momentum, owning 15-2 run that saw the lead balloon to as much as 18.

But Carolina would not go away and would battle back to within three points in the fourth quarter behind a 26-point performance from guard Shayla Bennett and 15 from Taylor Koenen. The Hokies used a quick 8-0 spurt to find some breathing room and would go on to close out the game at the free throw line where they made 14 of 19 in the game.

Taja Cole narrowly missed out on a double-double, with nine points and nine assists, while forward Lydia Rivers was efficient again going 5 for 8 from the floor and registering 11 points and seven rebounds.

#### INSIDE THE BOX SCORE

-The Hokies caused 11 turnovers and only committed 10 in the game.

-Tech scored 16 points off of the Heels' turnovers, while allowing just seven.

-Virginia Tech outscored the Tar Heels in the paint 36-30.

-The Hokies and Heels each took 19 free throws in the game. In Tech's first two ACC games, they had been outshot at the line 28 to 11.

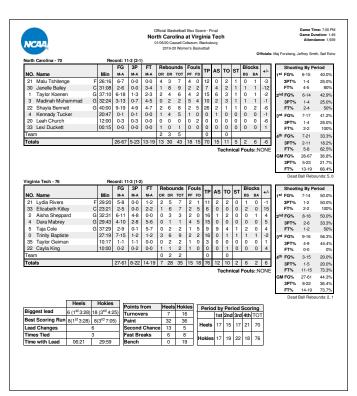
-The Tar Heels had zero points off the bench, while Tech had 19, 16 of which came from Baptiste.

#### GAME NOTES

-Aisha Sheppard scored in double figures for the 12th time in 13 games this season. She continues to lead the team at 17.3 points per game. She made four 3's versus the Tar Heels one game after hitting a program best eight at NC State. Her 12 in two games is the most in program history.

Trinity Baptiste scored 16 points, her eighth double digit game of the season and the first since scoring 14 vs. Wichita State at the Coqui Classic in San Juan.

-Tech used the same starting lineup for the seventh straight game - Cole, Mabrey, Sheppard,





## CASSELL COLISEUM • BLACKSBURG, VA • JAN. 9, 2020 • ATTENDANCE: 1,332

The 3-point shot wasn't on for Virginia Tech Thursday night, but a terrific performance from grad transfer Taja Cole led the Hokies to their second consecutive ACC victory as they defeated Pitt 68-56 at Cassell Coliseum.

Tech improved to 12-3 (2-2) and Pitt dropped to 3-12 (0-4) on the season.

After Pitt scored the game's first points, the Hokies went on an 8-0 run to seize control and never looked back. Cole was the spark initially in the first quarter and she continued that momentum all game long, scoring nine points in the opening frame and finishing with a Virginia Tech career-best and game-high 21.

The Hokies used a 9-0 spurt in the second quarter to take an 18-point lead, their largest before it was trimmed to 13 heading into the break.

Seven different Hokies scored points in the first half.

But Pitt would not go away, beginning the second half with 7-0 run to cut the lead into single digits and hanging around with timely shots made from the perimeter from Gabbie Green who made three triples and Aysia Bugg who added 10 points.

Tech was able to close it out down the stretch with 3-pointers from Aisha Sheppard in the fourth quarter as she continues to find the bottom of the net from distance. She finished the game with 16 points.

Lydia Rivers secured a game-high 13 rebounds and added eight points. Cole added six assists and six rebounds.

#### INSIDE THE BOX SCORE

-Tech took 37 3-pointers in the game, setting a new record for a single game at Cassell Coliseum.

-The Hokies earned more free throws than the Panthers and were 11-12 from the line. -Pitt had the edge on the glass 42-35.

-Tech forced 17 turnovers and committed just nine, six below the team's season average.

#### GAME NOTES

-Aisha Sheppard scored in double figures for the 13th time in 14 games this season. She continues to lead the team at 17.2 points per game. With her five made 3's vs. Pitt, she's now hit 17 in the last three games, the most in program history in any three-game stretch. -Lydia Rivers registered double figure rebounds for the fourth time this season with her 13. She leads the Hokies in boards at 8.5 per contest.

-Tech used the same starting lineup for the eighth straight game – Cole, Mabrey, Sheppard, Rivers and Kitley. Rivers and Kitley.

Pitt - 56 NO. Name 11 Cara Judkins 0 Jahsyni Knigh 2 Avsia Buog		1	Reco	ord: 3-1	2 (0-4)															
11 Cara Judkins 0 Jahsyni Knigh																				
11 Cara Judkins 0 Jahsyni Knigh				FG	3P	FT		ounc		Fouls	TP	AS	то	ST	Blo		+/-		ing By Pe	
0 Jahsyni Knigh		M		M-A	M-A	M-A	OR		-	PF FD		-	-		BS	BA		1 <sup>st</sup> FG%	5-17	29.4%
		20:		2-4	0-0	0-0	0			0 0	4	2	0	0	2	0	-2	3PT% FT%	0-2	0.0%
	nt (	6 16: 6 29:		0-2 4-10	0-0 2-4	0-0				0 1	0	1	2	0	0	1	5 -14		2-3	66.7%
2 Aysia Bugg 5 Amber Brown		3 29:		4-10	0-1	2-4				22	10	3	2	1	0	2	-14	2 <sup>nd</sup> FG% 3PT%	5-16	31.3%
12 Gabbie Green		3 28:		4-9 3-9	3-6	0-0				22	9	0	2	0	0	2	-2	3PT% FT%	3-6 0-2	50.0% 0%
1 Davshanette I		20.		4-10	0-0	1-1		1 1		4 2	9	1	7	2	0	2	-12		9-16	
4 Emy Hayford	nams	19:		3-6	1-3	1-2				2 1	8	1	0	0	1	0	-11	3rd FG%		56.3%
21 Marcella Lam	ark	08:		1-2	0-0	0-2				1 3	2	0	1	0	0	1	-3	3PT% FT%	2-5 0-2	40.0%
23 Rita Igbokwe		22		2-6	0-0	0-0				2 0	4	0	2	0	2	1	-20	4 <sup>th</sup> FG%	4-10	
10 Ismini Prapa		02:		0-1	0-1	0-0				0 0	0	õ	1	0	0	0	-2	4" FG% 3PT%	4-10	40.0%
Team							2		4	• •	0		0			-	-	3P1% FT%	2-2	100%
Totals			2	23-59	6-15	4-9			•	12 10	56	9	17	3	5	9	-12	GM EG%	23-59	39.0%
lotalo		_		20 00	0.10	40	10			12 10	00		echr					GM PG%	23-59	40.0%
													ecnn	lical	Fou	IS::N	ONE		4-9	40.0%
																		FT%		unde 2
irginia Tech - 68			Reco	ord: 12-	-3 (2-2)														Ball Rebo	ounds: 2,
irginia Tech - 68				FG	-3 (2-2) 3P	FT		eboui		Fou			TO	et		ocks	. 6	Dead Shooti		
NO. Name		Mi	in	FG M-A			R	DR	тот	Foul PF F		AS	то	ST	BIG	DCKS BA	+/-	Dead Shooti 1 <sup>st</sup> FG%	Ball Rebo	eriod
NO. Name 21 Lydia Rivers	I	Mi 29:	in 39	FG M-A 3-6	3P M-A 0-2	FT M-A 2-2	0F	DR 9	тот 13	PF F	5 TF	1	0	1	BS 2	ва 0	-3	Dead Shooti 1 <sup>st</sup> FG% 3PT%	Ball Rebo ing By Pe 8-19 3-11	42.1% 27.3%
NO. Name 21 Lydia Rivers 33 Elizabeth Kitle	ey (	Mi 29: 25:	in 39	FG M-A 3-6 1-3	3P M-A 0-2 0-0	FT M-A 2-2 3-4	0F	9 4	тот 13 6	рғ ғ 0 4	B 16 3 8 2 5	1	0	1	вs 2 4	ва 0 2	-3 15	Dead Shooti 1 <sup>st</sup> FG% 3PT% FT%	ing By Pe 8-19 3-11 3-3	42.1% 27.3%
NO. Name 21 Lydia Rivers 33 Elizabeth Kitle 2 Aisha Sheppa	ry (	Mi 29: 25: 37:	in 39 19 09 5	FG M-A 3-6 1-3 5-16	3P M-A 0-2 0-0 5-15	FT M-A 2-2 3-4 1-1	0F 4 2 0	9 4 1	тот 13 6 1	PF F 0 4	B 8 2 5 2 16	1 0 1	0 1 1	1 0 2	85 2 4 0	ва 0 2 2	-3 15 9	Dead Shooti 1 <sup>st</sup> FG% 3PT% FT% 2 <sup>nd</sup> FG%	Ball Rebo 8-19 3-11 3-3 6-20	42.1% 42.1% 27.3% 100% 30.0%
NO. Name 21 Lydia Rivers 33 Elizabeth Kitle 2 Aisha Sheppa 4 Dara Mabrey	rd C	Mi 29: 25: 37: 33:	in 39 19 09 5 46 2	FG M-A 3-6 1-3 5-16 2-12	3P M-A 0-2 0-0 5-15 2-11	FT M-A 2-2 3-4 1-1 0-0	0F 4 2 0 0	9 4 1 3	тот 13 6 1 3	PF F 0 4 0	B 8 2 5 2 16 1 6	1 0 1 0	0 1 1 0	1 0 2 0	BS 2 4 0 1	BA 0 2 2 0	-3 15 9 17	Dead Shooti 1 <sup>st</sup> FG% 3PT% FT% 2 <sup>nd</sup> FG% 3PT%	Ball Rebo 8-19 3-11 3-3 6-20 3-14	eriod 42.1% 27.3% 100% 30.0% 21.4%
NO. Name 21 Lydia Rivers 33 Elizabeth Kitle 2 Aisha Sheppa 4 Dara Mabrey 5 Taja Cole	ay () urd () ()	Mi 29: 25: 37: 33: 33: 37:	in 39 19 09 5 46 2 51 9	FG M-A 3-6 1-3 5-16 2-12 9-12	3P M-A 0-2 0-0 5-15 2-11 0-1	FT M-A 2-2 3-4 1-1 0-0 3-3	0F 4 2 0 0 1	9 4 1 3 5	тот 13 6 1 3 6	PF F 0 4 0 1 4	5 16 1 6 2 21	1 0 1 0 6	0 1 1 0 6	1 0 2 0 1	BS 2 4 0 1 0	BA 2 2 0 0	-3 15 9 17 10	Dead Shooti 1 <sup>st</sup> FG% 3PT% FT% 2 <sup>nd</sup> FG% 3PT% FT%	Ball Rebo 8-19 3-11 3-3 6-20 3-14 1-1	42.1% 27.3% 100% 30.0% 21.4% 100%
NO. Name 21 Lydia Rivers 33 Elizabeth Kitle 2 Aisha Sheppa 4 Dara Mabrey 5 Taja Cole 0 Trinity Baptist	ay () urd () ()	Mi 29: 25: 37: 33: 33: 37: 25:	in 39 19 09 5 46 2 51 9 02 3	FG M-A 3-6 1-3 5-16 2-12 9-12 3-13	3P M-A 0-2 0-0 5-15 2-11 0-1 1-4	FT M-A 2-2 3-4 1-1 0-0 3-3 2-2	0F 4 2 0 0 1 1	9 4 1 3 5 2	TOT 13 6 1 3 6 3	PF F 0 4 1 4 1	TF 3 8 2 5 2 16 1 6 3 21 1 9	1 0 1 0 6 1	0 1 1 0 6 1	1 0 2 0 1 3	BS 2 4 0 1 0 2	BA 0 2 2 0 0 0	-3 15 9 17 10 12	Dead Shooti 1 <sup>st</sup> FG% 3PT% FT% 2 <sup>nd</sup> FG% 3PT% FT% 3 <sup>rd</sup> FG%	Ball Rebo 8-19 3-11 3-3 6-20 3-14 1-1 4-14	eriod 42.1% 27.3% 100% 30.0% 21.4% 100% 28.6%
NO. Name 21 Lydia Rivers 33 Elizabeth Kitle 2 Aisha Sheppa 4 Dara Mabrey 5 Taja Cole 0 Trinity Baptist 22 Cayla King	ry () rd () () e	Mi 29: 25: 37: 33: 33: 33: 37: 25: 01:	in 39 19 09 5 46 2 51 9 02 3 45	FG M-A 3-6 1-3 5-16 2-12 9-12 3-13 0-2	3P M-A 0-2 0-0 5-15 2-11 0-1 1-4 0-2	FT M-A 2-2 3-4 1-1 0-0 3-3 2-2 0-0	0F 4 2 0 0 1 1 1 0	DR 9 4 1 3 5 2 0	TOT 13 6 1 3 6 3 0	PF F 0 4 1 4 1 0	TF 3 8 2 5 2 16 1 6 3 21 1 9 0 0	1 0 1 0 6 1 0	0 1 1 0 6 1 0	1 0 2 0 1 3 0	BS 2 4 0 1 0 2 0	BA 0 2 0 0 1 0	-3 15 9 17 10 12 -2	Dead Shooti 1 <sup>st</sup> FG% 3PT% FT% 2 <sup>nd</sup> FG% 3PT% 3 <sup>rd</sup> FG% 3PT%	Ball Rebo 8-19 3-11 3-3 6-20 3-14 1-1 4-14 0-4	eriod 42.1% 27.3% 100% 30.0% 21.4% 100% 28.6% 0.0%
NO. Name 21 Lydia Rivers 33 Elizabeth Kitle 2 Aisha Sheppa 4 Dara Mabrey 5 Taja Cole 0 Trinity Baptist 22 Cayla King 35 Taylor Geiman	ry () rd () () e	Mi 29: 25: 37: 33: 33: 37: 25:	in 39 19 09 5 46 2 51 9 02 3 45	FG M-A 3-6 1-3 5-16 2-12 9-12 3-13	3P M-A 0-2 0-0 5-15 2-11 0-1 1-4	FT M-A 2-2 3-4 1-1 0-0 3-3 2-2	0F 4 2 0 0 1 1 1 0 0 0	9 4 1 3 5 2 0 1	TOT 13 6 1 3 6 3 0 1	PF F 0 4 1 4 1	D TF 3 8 2 5 2 16 1 6 3 21 1 9 0 0 3 3	1 0 1 0 6 1	0 1 1 0 6 1 0 0 0	1 0 2 0 1 3	BS 2 4 0 1 0 2	BA 0 2 2 0 0 0	-3 15 9 17 10 12	Dead Shooti 1 <sup>st</sup> FG% 3PT% FT% 2 <sup>nd</sup> FG% 3PT% 3 <sup>rd</sup> FG% 3PT% FT%	Ball Rebo ing By Pr 8-19 3-11 3-3 6-20 3-14 1-1 4-14 0-4 7-8	eriod 42.1% 27.3% 100% 30.0% 21.4% 100% 28.6% 0.0% 87.5%
NO. Name 21 Lydia Rivers 33 Elizabeth Kitle 2 Aisha Sheppa 4 Dara Mabrey 5 Taja Cole 0 Trinity Baptist 22 Cayla King 35 Taylor Geiman Feam	ry () rd () () e	Mi 29: 25: 37: 33: 33: 33: 37: 25: 01:	in 39 19 09 5 46 2 51 9 02 3 45 29	FG M-A 3-6 1-3 5-16 2-12 9-12 3-13 0-2 1-2	3P M-A 0-2 0-0 5-15 2-11 0-1 1-4 0-2 1-2	FT M-A 2-2 3-4 1-1 0-0 3-3 2-2 0-0 0-0	0F 4 2 0 1 1 1 0 0 1 1	DR 9 4 1 3 5 2 0 1	TOT 13 6 1 3 6 3 0 1 2	PF F 0 4 0 1 4 1 0 0 0	TF 3 8 2 5 2 16 4 6 3 21 4 9 0 0 3 0 3 0	1 0 1 6 1 0 0 0	0 1 1 0 6 1 0 0 0 0	1 0 2 0 1 3 0 0	BS 2 4 0 1 2 0 2 0 0	BA 0 2 0 0 1 0 0	-3 15 9 17 10 12 -2 2	Dead Shooti 1 <sup>st</sup> FG% 3PT% FT% 2 <sup>nd</sup> FG% 3 <sup>rd</sup> FG% 3 <sup>rd</sup> FG% 3PT% FT% 4 <sup>th</sup> FG%	Ball Rebo 8-19 3-11 3-3 6-20 3-14 1-1 4-14 0-4 7-8 6-13	eriod 42.1% 27.3% 100% 30.0% 21.4% 100% 28.6% 0.0% 87.5% 46.2%
NO. Name 21 Lydia Rivers 33 Elizabeth Kitle 2 Aisha Sheppa 4 Dara Mabrey 5 Taja Cole 0 Trinity Baptist 22 Cayla King 35 Taylor Geiman Feam	ry () rd () () e	Mi 29: 25: 37: 33: 33: 33: 37: 25: 01:	in 39 19 09 5 46 2 51 9 02 3 45 29	FG M-A 3-6 1-3 5-16 2-12 9-12 3-13 0-2 1-2	3P M-A 0-2 0-0 5-15 2-11 0-1 1-4 0-2 1-2	FT M-A 2-2 3-4 1-1 0-0 3-3 2-2 0-0	0F 4 2 0 1 1 1 0 0 1 1	9 4 1 3 5 2 0 1	TOT 13 6 1 3 6 3 0 1	PF F 0 4 1 4 1 0	TF 3 8 2 5 2 16 4 6 3 21 4 9 0 0 3 0 0 0	1 0 1 0 6 1 0 0 0	0 1 1 0 6 1 0 0 0 0 9	1 0 2 0 1 3 0 0 0 7	BS 2 4 0 1 0 2 0 0 0 9	BA 0 2 2 0 0 1 0 0 1 0 0 5	-3 15 9 17 10 12 -2 2	Dead Shooti 1 <sup>st</sup> FG% 3PT% FT% 2 <sup>nd</sup> FG% 3PT% FT% 3 <sup>rd</sup> FG% 3PT% 4 <sup>th</sup> FG% 3PT%	Ball Rebo ing By Pe 8-19 3-11 3-3 6-20 3-14 1-1 4-14 0-4 7-8 6-13 3-8	eriod 42.1% 27.3% 100% 30.0% 21.4% 100% 28.6% 0.0% 87.5% 46.2% 37.5%
NO. Name 21 Lydia Rivers 33 Elizabeth Kitle 2 Aisha Sheppa 4 Dara Mabrey 5 Taja Cole 0 Trinity Baptist 22 Cayla King 35 Taylor Geiman Feam	ry () rd () () e	Mi 29: 25: 37: 33: 33: 33: 37: 25: 01:	in 39 19 09 5 46 2 51 9 02 3 45 29	FG M-A 3-6 1-3 5-16 2-12 9-12 3-13 0-2 1-2	3P M-A 0-2 0-0 5-15 2-11 0-1 1-4 0-2 1-2	FT M-A 2-2 3-4 1-1 0-0 3-3 2-2 0-0 0-0	0F 4 2 0 1 1 1 0 0 1 1	DR 9 4 1 3 5 2 0 1	TOT 13 6 1 3 6 3 0 1 2	PF F 0 4 0 1 4 1 0 0 0	TF 3 8 2 5 2 16 4 6 3 21 4 9 0 0 3 0 3 0	1 0 1 0 6 1 0 0 0	0 1 1 0 6 1 0 0 0 0	1 0 2 0 1 3 0 0 0 7	BS 2 4 0 1 0 2 0 0 0 9	BA 0 2 2 0 0 1 0 0 1 0 0 5	-3 15 9 17 10 12 -2 2	Dead Shooti 1st FG% 3PT% FT% 2 <sup>nd</sup> FG% 3rd FG% 3rd FG% 3PT% FT% 4 <sup>th</sup> FG% 3PT% FT%	Ball Rebo 8-19 3-11 3-3 6-20 3-14 1-1 4-14 0-4 7-8 6-13 3-8 0-0	eriod 42.1% 27.3% 100% 21.4% 100% 28.6% 0.0% 87.5% 46.2% 37.5% 0%
NO. Name 21 Lydia Rivers 33 Elizabeth Kitle 2 Aisha Sheppa 4 Dara Mabrey 5 Taja Cole 0 Trinity Baptist 22 Cayla King 35 Taylor Geiman Feam	ry () rd () () e	Mi 29: 25: 37: 33: 33: 33: 37: 25: 01:	in 39 19 09 5 46 2 51 9 02 3 45 29	FG M-A 3-6 1-3 5-16 2-12 9-12 3-13 0-2 1-2	3P M-A 0-2 0-0 5-15 2-11 0-1 1-4 0-2 1-2	FT M-A 2-2 3-4 1-1 0-0 3-3 2-2 0-0 0-0	0F 4 2 0 1 1 1 0 0 1 1	DR 9 4 1 3 5 2 0 1	TOT 13 6 1 3 6 3 0 1 2	PF F 0 4 0 1 4 1 0 0 0	TF 3 8 2 5 2 16 4 6 3 21 4 9 0 0 3 0 3 0	1 0 1 0 6 1 0 0 0	0 1 1 0 6 1 0 0 0 0 9	1 0 2 0 1 3 0 0 0 7	BS 2 4 0 1 0 2 0 0 0 9	BA 0 2 2 0 0 1 0 0 1 0 0 5	-3 15 9 17 10 12 -2 2	Dead Shooli 1 <sup>st</sup> FG% SPT% 2 <sup>nd</sup> FG% 3 <sup>rd</sup> FG% 3 <sup>rd</sup> FG% 3 <sup>rd</sup> FG% 3 <sup>pt%</sup> FT% 4 <sup>th</sup> FG% 3 <sup>pt%</sup> FT% GM FG%	Ball Rebo 8-19 3-11 3-3 6-20 3-14 1-1 4-14 0-4 7-8 6-13 3-8 0-0 24-66	eriod 42.1% 27.3% 100% 21.4% 100% 28.6% 0.0% 87.5% 46.2% 37.5% 0% 36.4%
NO. Name 21 Lydia Rivers 33 Elizabeth Kitle 2 Aisha Sheppa 4 Dara Mabrey 5 Taja Cole 0 Trinity Baptist 22 Cayla King 35 Taylor Geiman Feam	ry () rd () () e	Mi 29: 25: 37: 33: 33: 33: 37: 25: 01:	in 39 19 09 5 46 2 51 9 02 3 45 29	FG M-A 3-6 1-3 5-16 2-12 9-12 3-13 0-2 1-2	3P M-A 0-2 0-0 5-15 2-11 0-1 1-4 0-2 1-2	FT M-A 2-2 3-4 1-1 0-0 3-3 2-2 0-0 0-0	0F 4 2 0 1 1 1 0 0 1 1	DR 9 4 1 3 5 2 0 1	TOT 13 6 1 3 6 3 0 1 2	PF F 0 4 0 1 4 1 0 0 0	TF 3 8 2 5 2 16 4 6 3 21 4 9 0 0 3 0 3 0	1 0 1 0 6 1 0 0 0	0 1 1 0 6 1 0 0 0 0 9	1 0 2 0 1 3 0 0 0 7	BS 2 4 0 1 0 2 0 0 0 9	BA 0 2 2 0 0 1 0 0 1 0 0 5	-3 15 9 17 10 12 -2 2	Dead Shooti 1st FG% 3PT% FT% 2nd FG% 3PT% FT% 3rd FG% 3PT% FT% GM FG% 3PT%	Ball Rebo 8-19 3-11 3-3 6-20 3-14 1-1 4-14 0-4 7-8 6-13 3-8 0-0 24-66 9-37	eriod 42.1% 27.3% 100% 30.0% 21.4% 100% 28.6% 0.0% 87.5% 46.2% 37.5% 0% 36.4% 24.3%
NO. Name 21 Lydia Rivers 33 Elizabeth Kitle 2 Aisha Sheppa 4 Dara Mabrey 5 Taja Cole 0 Trinity Baptist 22 Cayla King 35 Taylor Geiman Feam	ry () rd () () e	Mi 29: 25: 37: 33: 33: 33: 37: 25: 01:	in 39 19 09 5 46 2 51 9 02 3 45 29	FG M-A 3-6 1-3 5-16 2-12 9-12 3-13 0-2 1-2	3P M-A 0-2 0-0 5-15 2-11 0-1 1-4 0-2 1-2	FT M-A 2-2 3-4 1-1 0-0 3-3 2-2 0-0 0-0	0F 4 2 0 1 1 1 0 0 1 1	DR 9 4 1 3 5 2 0 1	TOT 13 6 1 3 6 3 0 1 2	PF F 0 4 0 1 4 1 0 0 0	TF 3 8 2 5 2 16 4 6 3 21 4 9 0 0 3 0 3 0	1 0 1 0 6 1 0 0 0	0 1 1 0 6 1 0 0 0 0 9	1 0 2 0 1 3 0 0 0 7	BS 2 4 0 1 0 2 0 0 0 9	BA 0 2 2 0 0 1 0 0 1 0 0 5	-3 15 9 17 10 12 -2 2	Dead Shooti 1st FG% 3PT% FT% 2nd FG% 3rd FG% 3rd FG% 3PT% FT% GM FG% 3PT% FT%	Ball Rebo ing By Pr 8-19 3-11 3-3 6-20 3-14 1-1 4-14 0-4 7-8 6-13 3-8 6-13 3-8 0-0 24-66 9-37 11-12	eriod 42.1% 27.3% 100% 30.0% 21.4% 100% 28.6% 0.0% 87.5% 46.2% 37.5% 0% 36.4% 24.3% 91.7%
NO. Name 21 Lydia Rivers 33 Elizabeth Kitle 2 Aisha Sheppa 4 Dara Mabrey 5 Taja Cole 0 Trinity Baptist 22 Cayla King 35 Taylor Geiman Feam	ry () rd () () e	Mi 29:0 25: 37:0 33: 37:0 25:0 01: 09:0	in 39 19 09 5 46 2 51 9 02 3 45 29	FG MA 3-6 1-3 5-16 2-12 9-12 3-13 0-2 1-2 24-66	3P M-A 0-2 0-0 5-15 2-11 0-1 1-4 0-2 1-2 9-37	FT M-A 2-2 3-4 1-1 0-0 3-3 2-2 0-0 0-0 0-0	0F 0F 0 0 0 0 1 1 0 0 1 1 2 9	DR 9 4 1 3 5 2 0 1 1 26	TOT 13 6 1 3 6 3 0 1 2 35	PF F 0 4 0 1 4 1 0 1 0 1 0 1 0	TF           3         8           2         5           2         16           3         2           2         16           3         2           1         9           0         0           3         0           2         68	1 0 6 1 0 0 0 7	0 1 1 0 6 1 0 0 0 9 9	1 0 2 0 1 3 0 0 7	BS 2 4 0 1 2 0 0 0 9 Fou	BA 0 2 2 0 0 1 1 0 0 5 5	-3 15 9 17 10 12 -2 2 2 0NE	Dead Shooti 1st FG% 3PT% FT% 2nd FG% 3rd FG% 3rd FG% 3PT% FT% GM FG% 3PT% FT%	Ball Rebo 8-19 3-11 3-3 6-20 3-14 1-1 4-14 0-4 7-8 6-13 3-8 0-0 24-66 9-37	eriod 42.1% 27.3% 100% 30.0% 21.4% 100% 28.6% 0.0% 87.5% 46.2% 37.5% 0% 36.4% 24.3% 91.7%
NO. Name 21 Lydia Rivers 33 Elizabeth Kille 2 Aisha Sheppa 4 Dara Mabrey 5 Taja Cole 0 Trinity Baptist 22 Cayla King 35 Taylor Geimai Team Totals	ey () rd () e n Pitt	Mi 29:02 25: 3 37: 3 30: 25: 01: 09: 09: Ho	in 39 19 09 5 51 9 29 29 20 20 20 20 20 20 20 20 20 20 20 20 20	FG MA 3-6 1-3 5-16 2-12 9-12 3-13 0-2 1-2 24-66	3P M-A 0-2 0-0 5-15 2-11 0-1 1-4 0-2 1-2 9-37	FT M-A 2-2 3-4 1-1 0-0 3-3 2-2 0-0 0-0 0-0 111-12	0F 0F 0 0 0 0 1 1 0 0 1 1 2 9	DR 9 4 1 3 5 2 0 1 1 26 Pitt	тот 13 6 1 3 6 3 0 1 2 35 Ho	PF F 0 4 0 1 4 1 1 0 1 0 1 0 1 0 1 0 1 0 1 0	TF           3         8           2         5           2         16           3         2           2         16           3         2           1         9           0         0           3         0           2         68	1 0 6 1 0 6 1 0 0 0 0 7 T	0 1 1 0 6 1 0 0 0 9 9 echn	1 0 2 0 1 3 0 0 0 7 7	BS 2 4 0 1 0 2 0 0 0 Fou	BA 0 2 2 0 0 0 1 0 0 5 5 Is::N	-3 15 9 17 10 12 -2 2 12 ONE	Dead Shooti 1st FG% 3PT% FT% 2nd FG% 3rd FG% 3rd FG% 3PT% FT% GM FG% 3PT% FT%	Ball Rebo ing By Pr 8-19 3-11 3-3 6-20 3-14 1-1 4-14 0-4 7-8 6-13 3-8 6-13 3-8 0-0 24-66 9-37 11-12	eriod 42.1% 27.3% 100% 21.4% 100% 28.6% 0.0% 87.5% 46.2% 37.5% 0% 36.4% 24.3% 91.7%
NO. Name 21 Lydia Rivers 23 Elizabeth Kille 2 Aisha Sheppa 4 Dara Mabrey 5 Taja Cole 0 Trinity Baptish 22 Cayla King 35 Taylor Geimar Team Totals	ey () rd () e n Pitt 2 (1 <sup>st</sup> 8:37)	Mil           29::0         25::0         25::0         25::0         25::0         25::0         01::0         09::0	in 339 119 009 5 51 5 29 29 20 20 20 20 20 20 20 20 20 20 20 20 20	FG MA 3-6 1-3 5-16 2-12 9-12 3-13 0-2 1-2 24-66 FT T	3P M-A 0-2 0-0 5-15 2-11 0-1 1-4 0-2 1-2 9-37	FT M-A 2-2 3-4 1-1 0-0 3-3 2-2 0-0 0-0 0-0 111-12	0F 0F 0 0 0 0 1 1 0 0 1 1 2 9	9 9 4 1 3 5 2 0 1 1 26 <b>Pitt</b>	TOT 13 6 1 3 6 3 0 1 2 35 Ho	PF F 0 4 1 1 1 0 1 1 1 1 1 1 1 1 1 1 1 1 1	TF           3         8           2         5           2         16           3         2           2         16           3         2           1         9           0         0           3         0           2         68	1 0 6 1 0 6 1 0 0 0 0 7 T	0 1 1 0 6 1 0 0 0 9 9	1 0 2 0 1 3 0 0 0 7 7	BS 2 4 0 1 0 2 0 0 0 Fou	BA 0 2 2 0 0 0 1 0 0 5 5 Is::N	-3 15 9 17 10 12 -2 2 12 ONE	Dead Shooti 1st FG% 3PT% FT% 2nd FG% 3rd FG% 3rd FG% 3PT% FT% GM FG% 3PT% FT%	Ball Rebo ing By Pr 8-19 3-11 3-3 6-20 3-14 1-1 4-14 0-4 7-8 6-13 3-8 6-13 3-8 0-0 24-66 9-37 11-12	eriod 42.1% 27.3% 100% 21.4% 100% 28.6% 0.0% 87.5% 46.2% 37.5% 0% 36.4% 24.3% 91.7%
NO. Name 21 Lydia Rivers 33 Elizabeth Kille 2 Aisha Sheppa 4 Dara Mabrey 5 Taja Cole 0 Trinity Baptist 22 Cayla King 25 Taylor Geimar Team Totals Biggest lead Beest Scoring Run	2 (1 <sup>st</sup> 8:37) 12(3 <sup>rd</sup> 7:31)	Mil           29::         25::           33::         37::           25::         01::           09::         09::	in 39 19 09 5 51 9 29 29 20 20 20 20 20 20 20 20 20 20 20 20 20	FG MA 3-6 1-3 5-16 2-12 9-12 3-13 0-2 1-2 24-66 7 P 7 P 7 P	3P M-A 0-2 0-0 5-15 2-11 0-1 1-4 0-2 1-2 9-37 9-37	FT M-A 2-2 3-4 1-1 0-0 3-3 2-2 0-0 0-0 111-12 from /ers	0F 0F 4 2 0 0 1 1 0 0 1 1 2 9	9 9 4 1 3 5 2 0 1 1 26 <b>Pitt</b> 14 26	TOT 13 6 1 3 6 3 0 1 2 35 Ho	PF F 0 4 1 1 4 1 0 1 1 1 1 1 1 1 1 1 1 1 1 1	TF           3         8           2         5           2         16           3         2           2         16           3         2           1         9           0         0           3         0           2         68	1 0 6 1 0 0 0 7 7	0 1 1 0 6 1 0 0 0 9 9 echn	1 0 2 0 1 3 0 0 0 7 7 nical	BS 2 4 0 1 0 2 0 0 0 0 9 Fou	BA 0 2 2 0 0 1 0 0 1 0 0 5 1 5 .:N	-3 15 9 17 10 12 -2 2 2 12 ONE	Dead Shooti 1st FG% 3PT% FT% 2nd FG% 3rd FG% 3rd FG% 3PT% FT% GM FG% 3PT% FT%	Ball Rebo ing By Pr 8-19 3-11 3-3 6-20 3-14 1-1 4-14 0-4 7-8 6-13 3-8 6-13 3-8 0-0 24-66 9-37 11-12	eriod 42.1% 27.3% 100% 21.4% 100% 28.6% 0.0% 87.5% 46.2% 37.5% 0% 36.4% 24.3% 91.7%
<ul> <li>33 Elizabeth Kitle</li> <li>2 Aisha Sheppa</li> <li>4 Dara Mabrey</li> <li>5 Taja Cole</li> <li>0 Trinity Baptisti</li> <li>22 Cayla King</li> </ul>	ey () rd () e n Pitt 2 (1 <sup>st</sup> 8:37)	Mi           29:2         25:2           33:3         33:3           01:3         09:3           09:3         09:3	in 339 119 009 5 51 5 29 29 20 20 20 20 20 20 20 20 20 20 20 20 20	FG MA 3-6 1-3 5-16 2-12 9-12 3-13 0-2 1-2 1-2 24-66 5 5 5 S	3P M-A 0-2 0-0 5-15 2-11 0-1 1-4 0-2 1-2 9-37	FT M-A 2-2 3-4 1-1 0-0 3-3 2-2 0-0 0-0 111-12 from /ers	0F 0F 4 2 0 0 1 1 0 0 1 1 2 9 mnce	9 9 4 1 3 5 2 0 1 1 26 <b>Pitt</b>	TOT 13 6 1 3 6 3 0 1 2 35 Ho	PF F 0 4 1 1 1 0 1 1 1 1 1 1 1 1 1 1 1 1 1	D         TF           3         8           2         5           2         16           3         2           1         9           0         0           0         3           0         2           0         2           0         2           0         2           0         2	riod I 1 0 6 1 0 0 7 T	by Pe st 2n 2 1:	1 0 2 0 1 3 0 0 0 7 7 iical	BS 2 4 0 1 0 2 0 0 0 0 0 7 9 Fou	BA 0 2 2 0 0 1 0 0 5 5 1 5 1 5 5 1 5 1 5 1 5	-3 15 9 17 10 12 -2 2 12 0NE	Dead Shooti 1st FG% 3PT% FT% 2nd FG% 3rd FG% 3rd FG% 3PT% FT% GM FG% 3PT% FT%	Ball Rebo ing By Pr 8-19 3-11 3-3 6-20 3-14 1-1 4-14 0-4 7-8 6-13 3-8 6-13 3-8 0-0 24-66 9-37 11-12	eriod 42.1% 27.3% 100% 21.4% 100% 28.6% 0.0% 87.5% 46.2% 37.5% 0% 36.4% 24.3% 91.7%



#### CAMERON INDOOR STADIUM • DURHAM, N.C. • JAN. 12, 2020 • ATTENDANCE: 3,088

The Virginia Tech women's basketball team couldn't stop a late rally from Duke to force overtime and in the extra session the Blue Devils outscored the Hokie 7-2 to secure a 72-67 victory Sunday afternoon at Cameron Indoor Stadium. Tech drops to 12-4 (2-3) and Duke improved to 8-8 (2-3).

It was a back and forth affair in the opening minutes as Elizabeth Kitley scored Tech's first three points of the afternoon including a jump shot from the elbow and Dara Mabrey hit a triple to give the Hokies a 6-2 lead. But Duke, in a game of runs, went on one through a variety of scorers including All-ACC guard Haley Gorecki to take a 21-12 advantage into the second frame.

The Hokies would steady themselves and race to a 13-2 run of their own behind solid defense and layups from Kitley, Lydia Rivers and Aisha Sheppard. The best player on the floor was dressed in Virginia Tech black, Taja Cole who controlled the game with her pace, timely shot making and defense.

Cole registered a double-double with 15 points and 10 rebounds while also adding five assists and four steals. She found Sheppard for an open 3-point shot at the 5:15 mark in the second to tie the game and force Duke into a timeout.

Tech's largest lead was nine in the second half, but Duke kept battling back with sparks coming off the bench in Mikayla Boykin and Miela Goodchild, a 3-point specialist who hit three in the game.

Duke closed out regulation with a 13-4 run, that included forcing several bad shots late in the shot clock as the Hokies could not find their rhythm.

Tech did score 32 points in the paint, thanks in part to Kitley who scored a game-high 21 on eight of 11 shooting. The freshman center just missed out on a double-double with nine rebounds.

#### INSIDE THE BOX SCORE

-The Hokies had 18 turnovers, which Duke turned into 27 points on the other end. -Tech had the edge on the glass 39-33.

-Tech assisted on 14 of their 26 made field goals.

-Virginia Tech was only 6 of 25 from beyond the arc (24%).

-Duke's bench scored 39 points, including three double figure scorers (Goodchild 14, Boykin 14, Williams 11) and Tech got five points off of the bench.

#### GAME NOTES

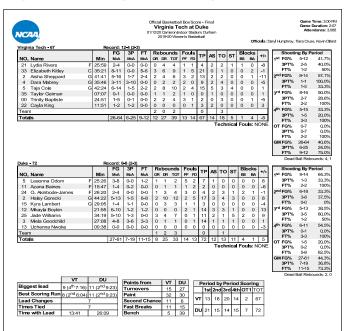
-Aisha Sheppard scored in double figures for the 15th time in 16 games this season with her 13 points against the Blue Devils. She continues to lead the team at 16.9 points per game. With her one made 3-pointer at Duke, she's now hit 18 in the last four games.

-Tech used the same starting lineup for the ninth straight game – Cole, Mabrey, Sheppard, Rivers and Kitley.

-Taja Cole score 10+ in consecutive games for the first time as a Hokie. First double-double at Tech

-Elizabeth Kitley scored in double figures for the first time since the NC State game (1/2). It was her Second 20-point game of the season, after registering 27 points on opening night vs. Saint Francis.

-The game was the first overtime game in the series (30th game).



**GAME 16** 



### JPJ ARENA • CHARLOTTESVILLE, VA • JAN. 19, 2020 • ATTENDANCE: 4,313

Virginia Tech took the lead with 5:45 on a transition three from Dara Mabrey and would not relinquish it as the squad earned the program's first win at John Paul Jones arena since 2016. The win propels the Hokies to 13-4 (3-3) on the season ahead of a two-game homestand next week.

#### Virginia fell to 7-11 (2-5).

Both teams struggled in the first 20 minutes, with Virginia holding a 29-18 advantage at the intermission. Tech shot just 7 of 25 and 2-12 from deep during that period and had turned it over 12 times.

But the mood changed quickly in the second half as the team went on a 9-1 run early in the third to come back into the game and force a Cavalier timeout. From there, the teams would battle as the 'Hoos were led by guard Jocelyn Willoughby's 17 points, though she was held to just two in the second half.

Tech had all five starters score in double figures, led by 15 from sophomore guard Mabrey who was an efficient 4 for 6 from the floor, with all four made field goals coming from beyond the arc.

In the post, Elizabeth Kitley recorded a double-double and Trinity Baptiste secured 10 rebounds, while Lydia Rivers corralled eight.

The Commonwealth Clash presented by Virginia529 stands in the favor of Virginia 4.5-2.5 Virginia529 is the official college savings plan of Virginia Tech Athletics and the University of Virginia Athletics. To learn more about Virginia529 and the competition, visit www. thecommonwealthclash.com.

Virginia will visit Cassell Coliseum on Sunday, February 23 for a 2 p.m. contest on ACC Network.

#### INSIDE THE BOX SCORE

-Tech forced 16 turnovers in the game and gave it away 17 times.

-The Hokies won the battle on the boards 41-30.

-Tech was 18-22 from the free throw line, while allowing just 11 attempts by the Cavaliers. -Both squads got just six points from their benches.

#### GAME NOTES

-The Hokies won at John Paul Jones Arena for the first time since February 7, 2016 snapping a three-game losing streak. The all-time series now stands at 12-50 in favor of the Cavaliers. -The win marks the first back-to-back victories in the series for the Hokies since sweeping the Cavaliers during the 2015-16 season.

-Aisha Sheppard scored in double figures for the 16th time in 17 games this season with her 13 points against the Cavaliers. She continues to lead the team at 16.7 points per game. -Tech used the same starting lineup for the tenth straight game – Cole, Mabrey, Sheppard, Rivers and Kitley.

-Elizabeth Kitley registered the second double-double of her career in the game. -Lydia Rivers scored 10+ points for the fifth time this season.

				FG	3P	FT	R	lebou	inds	Fo	ouls	TP		то	0.7	Blo	ocks	+/-		Shooti	ng By Pe	riod
NO.	Name		Min	M-A	M-A	M·A	0	R DR	тот	PF	FD		AS	10	51	BS	BA	+/-	1 <sup>st</sup>	FG%	4-13	30.8%
21	Lydia Rivers	F	34:00	4-5	0-0	5-6	2	6	8	3	4	13	0	1	0	2	0	7		3PT%	1-4	25.0%
33	Elizabeth Kitle	iy C	29:33	6-8	0-1	0-0	4	6	10	3	2	12	2	4	0	1	0	-2		FT%	2-2	100%
2	Aisha Sheppa	rd G	35:06	3-15	3-10	4-4	1	2	3	4	6	13	1	3	1	0	1	10	2 <sup>nc</sup>	FG%	3-12	25.0%
4	Dara Mabrey	G	27:50	4-6	4-5	3-4	0	2	2	2	2	15	0	4	1	0	0	8		3PT%	1-8	12.5%
5	Taja Cole	G	38:48	4-11	0-2	2-4	0	3	3	1	4	10	8	3	3	1	0	8		FT%	0-0	0%
	Trinity Baptiste	e	19:53	1-6	0-2	4-4	2	8	10	1	2	6	0	1	1	0	0	11	3rd	FG%	8-17	47.1%
22	Cayla King		14:50	0-3	0-2	0-0	2	1	3	3	1	0	0	1	1	0	1	-2	-	3PT%	3-6	50.0%
Tear	n						1	1	2			0		0						FT%	7-8	87.5%
Tota	ls			22-54	7-22	18-22	12	2 29	41	17	21	69	11	17	7	4	2	8	4th	FG%	7-12	58.3%
													Т	ochn	nical	Fou	le…N	ONE		3PT%	2-4	50.0%
															noui			0.42		FT%	9-12	75%
																			GN	IFG%	22-54	40.7%
																				3PT%	7-22	31.8%
																				FT%	18-22	81.8%
																				Dead	Ball Rebo	unds: 3, I
/irgiı	nia - 61		Re	cord: 7															_			
				FG	3P	FT		ebour		Fo		ΤР	AS	то	ST	Blo		+/-			ng By Pe	
	Name		Min	M-A	M-A	M-A		DR			FD		-	-	-	BS	BA		1 <sup>st</sup>	FG%	7-15	46.7%
1	Carole Miller	G		1-1	0-0	1-2	0	0	0	4	1	3	1	2	0	0	0	-6		3PT%	0-4	0.0%
4					1-6	2-2	1		3	5	2	15	1	4	2	1	1	-7		FT%	0-0	0%
	Jocelyn Willou			7-18	1-5	2-2	2	4	6	4	7	17	1	1	0	0	2	-9	2 <sup>nc</sup>	FG%	6-16	37.5%
	Lisa Jablonow				0-1	2-2	2		2	5	3	8	4	4	1	0	1	-6		3PT%	1-3	33.3%
	Amandine Toi			5-6	2-3	0-1	1		4	1	1	12	3	1	0	1	0	-5		FT%	2-2	100%
	Shemera Willi		30:29		0-4	0-2	1		8	2	3	2	4	3	1	0	0	-10	3rd	FG%	6-15	40.0%
	Tihana Stojsa		03:37	0-1	0-0	0-0	0	0	0	0	0	0	0	0	0	0	0	0		3PT%	2-4	50.0%
					0-1	0-0	1	3	4	0	0	4	1	1	0	0	0	0		FT%	1-3	33.3%
15	Kylie Kornega	iy-Lucas	16:47										0	0	0	0	0					
15 0	Dylan Horton	iy-Lucas	16:47 01:46		0-0	0-0	0	0	0	0	0	0	0		•	0	U	3	4 <sup>th</sup>	FG%	6-17	35.3%
15 0 Tear	Dylan Horton	y-Lucas					0	0	3			0	0	0	•	0	0	3	4 <sup>th</sup>	FG% 3PT%	6-17 1-9	
15 0 Tear	Dylan Horton	iy-Lucas							3	0 21			15		4	2	4	3	4 <sup>th</sup>			11.1%
15 0 Tear	Dylan Horton	iy-Lucas		0-1			1	2	3			0	15	0 16	4	2	4			3PT%	1-9	11.1% 66.7%
15 0 Tear	Dylan Horton	iy-Lucas		0-1			1	2	3			0	15	0 16	4	2	4	-8		3PT% FT%	1-9 4-6	11.1% 66.7% 39.7%
15 0 Tear	Dylan Horton	y-Lucas		0-1			1	2	3			0	15	0 16	4	2	4	-8		3PT% FT% IFG%	1-9 4-6 25-63	11.1% 66.7% 39.7% 20.0%
15 0 Tear	Dylan Horton		01:46	0-1			1	2	3			0	15	0 16	4	2	4	-8		3PT% FT% IFG% 3PT% FT%	1-9 4-6 25-63 4-20 7-11	11.1% 66.7% 39.7% 20.0% 63.6%
15 0 Tear	Dylan Horton	vy-Lucas VT		0-1	4-20	7-11	1	2	3 30	21	17	0	15 T	0 16 echn	4 nical	2 Fou	4 Is::N	-8		3PT% FT% IFG% 3PT% FT%	1-9 4-6 25-63 4-20 7-11	11.1% 66.7% 39.7% 20.0% 63.6%
15 0 Tear Tota	Dylan Horton	VT	01:46	0-1 25-63	4-20 Points	7-11	1	2 21	3 30	21	17	0 61	15 To	0 16 echn	4 nical	2 Fou	4 Is::N	-8		3PT% FT% IFG% 3PT% FT%	1-9 4-6 25-63 4-20 7-11	11.1% 66.7% 39.7% 20.0% 63.6%
15 0 Tear Tota	Dylan Horton n Is	<b>VT</b> 10 (4 <sup>th</sup> 0:07)	01:46	0-1 25-63 A 0:19)	4-20 Points Turno	7-11	1	2 21 <b>V1</b> 9	3 30 1	21 VA 9	17	0 61	15 T	0 16 echn	4 nical	2 Fou	4 Is::N	-8		3PT% FT% IFG% 3PT% FT%	1-9 4-6 25-63 4-20 7-11	11.1% 66.7% 39.7% 20.0% 63.6%
15 0 Tear Tota Bigg	Dylan Horton n Is est lead Scoring Run	<b>VT</b> 10 (4 <sup>th</sup> 0:07) 7(3 <sup>rd</sup> 6:58)	UV. 13 (2 <sup>nd</sup> 3	0-1 25-63 A 0:19)	4-20 Points Turno Paint	7-11 s from vers	9	2 21 <b>V1</b> 9 24	3 30 1 1 3	21 VA 9	17 P(	0 61 1	15 To	0 16 echn Perio	4 nical	2 Fou cori	4 Is::N	-8		3PT% FT% IFG% 3PT% FT%	1-9 4-6 25-63 4-20 7-11	11.1% 66.7% 39.7% 20.0% 63.6%
15 0 Tear Tota Bigg Best	Dylan Horton n IIS Jest lead I Scoring Run I Changes	VT 10 (4 <sup>th</sup> 0:07) 7(3 <sup>rd</sup> 6:58)	UV. 13 (2 <sup>nd</sup> 8(2 <sup>nd</sup> 3	0-1 25-63 A 0:19)	4-20 Points Turno Paint Secor	7-11 s from vers	1 9	2 21 9 24 9 7	3 30 1 31	21 //A 9 10 2	17 Pr	0 61 T	15 T st 2r	0 16 echn Perio 1d 30 7 2	4 nical od S rd 41	2 Fou th T( 5 6	4 Is::N DT i9	-8		3PT% FT% IFG% 3PT% FT%	1-9 4-6 25-63 4-20 7-11	35.3% 11.1% 66.7% 39.7% 20.0% 63.6% nunds: 4,1
15 0 Tear Tota Bigg Best Leac	Dylan Horton n Is est lead Scoring Run	<b>VT</b> 10 (4 <sup>th</sup> 0:07) 7(3 <sup>rd</sup> 6:58)	UV. 13 (2 <sup>nd</sup> 8(2 <sup>nd</sup> 3	0-1 25-63 0:19) 2:28)	4-20 Points Turno Paint	7-11 s from vers ad Cha	1 9	2 21 <b>V1</b> 9 24	3 30 1 30	21 VA 9	17 Pr	0 61 1 T	15 T st 2r	0 16 echn Perio 1d 30 7 2	4 nical od S rd 41	2 Fou h T( 5 6	4 Is::N	-8		3PT% FT% IFG% 3PT% FT%	1-9 4-6 25-63 4-20 7-11	11.1% 66.7% 39.7% 20.0% 63.6%



## BOSTON COLLEGE 49 VIRGINIA TECH 70

#### CASSELL COLISEUM • BLACKSBURG, VA • JAN. 23, 2020 • ATTENDANCE: 1,428

The Virginia Tech women's basketball team improved to 4-3 in league play with a convincing 21-point victory over Boston College Thursday night on Carilion Clinic Court behind a 20-point performance from forward Trinity Baptiste off the bench. The win, Tech's 14th, helps the Hokies tie the program's best start to an ACC season and set a new record, as this marks the first time that Tech has won each of its first three ACC games at home in a season. With the loss, Boston College's record moves to 10-9 (3-5).

The Eagles scored the game's first basket, but Tech would counter with an 11-1 run to take the lead and eventually control of the game and never look back. Lydia Rivers had back-to-back buckets in the post before Baptiste and Kitley added interior baskets to jumpstart the Hokies' offense.

In the second quarter junior guard Aisha Sheppard got loose, hitting three triples, including an acrobatic four-point play that she converted to give Tech a 14-point lead just before the half. Makayla Dickens led a charge by the Eagles out of the locker room by scoring seven straight points, part of her team-high 12, but ultimately Tech's defense would be too much for Boston College who shot just 28.8% from the floor. They made just two of 16 attempts beyond the arc.

Baptiste, registered her fourth career 20-point game and first since dropping 20 on Maryland Eastern Shore in November. She was efficient in the post, going 9 of 12 and pulling down six rebounds.

Rivers finished with 10 points on 5 for 5 shooting and corralled four boards. Freshman Elizabeth Kitley registered a second consecutive double-double with 14 points and 11 rebounds and she showed off her range, scoring the first 3-pointer of her career. **INSIDE THE BOX SCORE** 

#### -Tech held an advantage on the glass 41-35

-The Hokies assisted on half of their field goals, registering 13 helpers

-Boston College turned the ball over 15 times to the Hokies' 13. -Tech had 20 points off the bench, all from Baptiste. The Eagles had five bench points.

-In the paint, Tech outscored Boston College 34-36. GAME NOTES

#### GAME NOTE

-With the win, Tech moves to 4-3 in the league, matching the best start in league play set by the 2006-07 team.

The win was the Hokies' third at home in conference play. It marks the first time that -Tech has started the ACC season 3-0 at home.

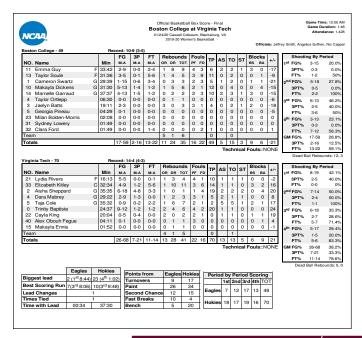
-Aisha Sheppard scored in double figures for the 17th time in 18 games this season with her 13 points against the Cavaliers. She continues to lead the team at 16.8 points per game.

-Sheppard took over sole possession of third place all-time with 192 made 3's. -Sophomore guard Dara Mabrey moved into ninth place all-time in 3's with her made triple vs. Boston College, now with 128.

-Tech used the same starting lineup for the tenth straight game – Cole, Mabrey, Sheppard, Rivers and Kitley.

-Center Alex Obouh-Fegue played for the first time in 12 games after sitting out with a wrist injury. She logged four minutes and had one rebound and one block in the contest.

-Freshman center Elizabeth Kitley registered her second consecutive double-double with 14 and 11. She now has three such games in her career.



17



## CASSELL COLISEUM • BLACKSBURG, VA • JAN. 26, 2020 • ATTENDANCE: 1,839

Virginia Tech assisted on 17 of their 29 field goals Sunday afternoon, but it was once again a stellar defensive effort that enabled the Hokies to earn the win – their third consecutive and move to 15-4 (5-3) with a 71-50 victory over the Clemson Tigers.

Clemson fell to 7-13 (3-6).

The Hokies, who are off to their best start since going 16-4 in 2016-17, took a nine-point advantage into the locker room before racing out to 20-point lead in the third quarter as five different players made baskets, indicative of the balanced effort.

Tech was led by Taja Cole, who narrowly missed out a double-double with 15 points and nine assists in the game and she was joined in double figures by Aisha Sheppard (12) and Lydia Rivers (10).

Rivers pulled down a game-high 15 rebounds, including eight on the offensive end, to register her first career ACC double-double and third overall on the season. She held Clemson's Kobi Thornton to just 2 of 8 shooting from the floor and helped the Hokies have an advantage in the paint (30-22) and on the glass (50-38).

Freshman Elizabeth Kitley had eight boards and a career-high five blocks on the defensive end.

Tech's leading scorer Aisha Sheppard got loose for two 3-pointers in the game as did freshman guard Cayla King as well as Dara Mabrey.

#### GAME NOTES

-With the win, Tech moves to 5-3 in the ACC marking the best 8-game start to the league campaign since joining the conference.

-The win was the Hokies' fourth at home in conference play. It marks the first time that Tech has started the ACC season 4-0 at Cassell Coliseum.

-Aisha Sheppard scored in double figures for the 18th time in 19 games this season with her 12 points against the Tigers. She continues to lead the team at 16.6 points per game. -Tech used the same starting lineup for the 11th straight game – Cole, Mabrey, Sheppard,

Rivers and Kitley. -Forward Lydia Rivers registered her third double-double of the season.

NCAA						Clem	Basketba son at Cassel Co 19-20 Wor	Virgi	nia T Backst	ech urg, VA	,		0116	ale: 0	rura M	orris. Thomas	Game D Atten	Ime: 6:00 F Juration: 1: Idance: 1,8
lemson - 50		Re	ord: 7-	13 (3-6									Office	ais: 0	ruce m	orns, montas	Dananer, r	Gable Lukani
10113011-00			FG	3P	FT	Ret	ounds	Fou	s				Blo	cks		Shoo	tina By F	Period
NO. Name		Min	M-A	M-A	M-A	OR	DR TOT	PF F	TF	AS	то	ST	BS	BA	+/-	1 <sup>st</sup> FG%	5-15	33.3%
5 Amari Robin	son F	29:15	1-5	0-1	4-4	5	6 11	2 .	1 6	3	1	1	1	2	-12	3PT9	0-3	0.0%
44 Kobi Thornto	n F	18:54	2-8	0-0	3-4	1	3 4	2	2 7	0	1	0	0	3	-17	FT%	4-4	100%
12 Hannah Hani	k C	21:10	3-14	0-1	0-0	0	0 0	2	6 (	0	1	1	1	0	-15	2 <sup>nd</sup> FG%	5-14	35.7%
1 Destiny Thor	nas G	29:40	1-5	0-1	0-0	1	0 1	3	2	2	3	0	1	1	-18	3PT9	1-3	33.3%
3 Kendall Spra	y G	27:05	1-5	1-4	3-3	0	2 2	1	16	2	3	0	0	0	-13	FT%	2-3	66.7%
24 Mikayla Hay	es	22:12	6-9	0-0	1-3	1	0 1	4 :	2 13	8 0	0	1	3	0	-8	3rd FG%	2-13	15.4%
31 Shania Meer	tens	11:22	0-3	0-0	0-0	0	1 1	1 0	0 0	0	2	1	0	1	-5	3PT9	5 1-1	100.0%
32 Chyna Cotto	n	00:35	0-0	0-0	0-0	0	0 0		0 0	0	0	0	0	0	0	FT%	1-4	25%
55 Tylar Bennet	t	00:35	0-0	0-0	0-0	0	0 0	0	0 0	0	0	0	0	0	0	4th FG%	6-19	31.6%
35 Nique Cherry		17:13	0-1	0-0	0-2		56		1 0	0	0	0	0	1	-2	3PT9	1-3	33.3%
22 Danae McNe	al	12:16	2-6	0-0	0-0		3 3		4	2	1	0	1	0	-6	FT%	4-7	57.1%
11 Isis Lopes		04:50	1-2	1-1	0-0	0	0 0	0		0	1	0	1	0	-8	GM FG%	18-61	29.5%
2 Kaylee Stick		04:34	1-3	1-2	0-2	0	0 0		1 3	0	0	1	0	0	-1	3PT9	3-10	30.0%
21 Skylar Black	stock	00:19	0-0	0-0	0-0	0	0 0	0	0 0	0	0	0	0	0	0	FT%	11-18	61.1%
Team						3	69		0		1					Dea	d Ball Ret	ounds: 4.
Totals			18-61	3-10	11-18	12 :	26 38	16 1	2 50	) 9	14	5	8	8	-21			
		_								т	echn	ical	Foul	s::N	ONE			
/irginia Tech - 71		Re	FG	-4 (5-3 3P	FT	Rebo	ounds	Fouls		-			Foul	-	-	Shoo	ting By F	eriod
		Re Min			FT		ounds R TOT	Fouls		-		ical ST		-	0NE +/-	Shoo 1 <sup>st</sup> FG%	ting By F 10-18	Period 55.6%
	F	Min	FG	3P	FT	OR D	в тот 15	PF FE	10	<b>AS</b>			Blo BS 3	cks BA 3	-	1 <sup>st</sup> FG% 3PT%	10-18 3-7	55.6% 42.9%
NO. Name 21 Lydia Rivers 33 Elizabeth Kit	ley C	Min 29:57 23:43	FG M-A 5-11 4-9	3P M-A 0-0 0-0	FT M-A 0-0 1-3	0R D	в тот 15 8	PF FE 1 1 3 6	10 9	<b>AS</b> 1 2	<b>TO</b>	<b>ST</b> 0	Blo BS 3 5	BA 3	+/- 17 14	1 <sup>st</sup> FG% 3PT% FT%	10-18	55.6%
NO. Name 21 Lydia Rivers 33 Elizabeth Kit 2 Aisha Shepp	ley C ard G	Min 29:57 23:43 34:03	FG M-A 5-11 4-9 5-15	3P M-A 0-0 0-0 2-6	FT M-A 0-0 1-3 0-0	0R D 8 7 0 8 2 3	R TOT 15 8 5	PF FE 1 1 3 6 1 2	10 9 12	AS 1 2 0	2 1 0	ST 0 0	Blo BS 3 5 0	Cks BA 3 2 1	+/- 17 14 10	1 <sup>st</sup> FG% 3PT%	10-18 3-7	55.6% 42.9%
NO. Name 21 Lydia Rivers 33 Elizabeth Kit 2 Aisha Shepp 4 Dara Mabrey	ley C ard G / G	Min 29:57 23:43 34:03 30:24	FG M-A 5-11 4-9 5-15 2-11	3P M-A 0-0 0-0 2-6 2-10	FT M-A 0-0 1-3 0-0 0-0	08 0 8 7 0 8 2 3 1 3	R TOT 15 8 5 4	PF FE 1 1 3 6 1 2 1 0	10 9 12 6	AS 1 2 0 4	<b>TO</b> 2 1 0 3	<b>ST</b> 0 0 1	Blo BS 3 5 0 0	cks BA 3 2 1 0	+/- 17 14 10 16	1 <sup>st</sup> FG% 3PT9 FT% 2 <sup>nd</sup> FG% 3PT9	10-18 3-7 0-0 4-21 5 1-4	55.6% 42.9% 0% 19.0% 25.0%
NO. Name 21 Lydia Rivers 33 Elizabeth Kit 2 Aisha Shepp 4 Dara Mabrey 5 Taja Cole	ley C ard G / G G	Min 29:57 23:43 34:03 30:24 36:45	FG M-A 5-11 4-9 5-15 2-11 7-14	3P M-A 0-0 2-6 2-10 1-3	FT M-A 0-0 1-3 0-0 0-0 0-0 0-0	0 8 7 0 8 2 3 1 3 0 5	R TOT 15 8 5 4 5 5	PF FE 1 1 3 6 1 2 1 0 2 4	10 9 12 6 15	AS 1 2 0 4 9	<b>TO</b> 2 1 0 3 5	ST 0 0 1 3	Blo BS 3 5 0 0 0	Cks BA 3 2 1 0	+/- 17 14 10 16 21	1 <sup>st</sup> FG% 3PT9 FT% 2 <sup>nd</sup> FG% 3PT9 FT%	10-18 3-7 0-0 4-21 5 1-4 4-4	55.6% 42.9% 0% 19.0%
NO. Name 21 Lydia Rivers 33 Elizabeth Kit 2 Aisha Shepp 4 Dara Mabrey 5 Taja Cole 0 Trinity Baptis	ley C ard G / G G	Min 29:57 23:43 34:03 30:24 36:45 19:36	FG M-A 5-11 4-9 5-15 2-11 7-14 2-6	3P M-A 0-0 2-6 2-10 1-3 1-3	FT M-A 0-0 1-3 0-0 0-0 0-0 4-4	08 0 8 7 0 8 2 3 1 3 0 5 2 3	R TOT 15 8 5 4 5 5 5 5	PF FU 1 1 3 6 1 2 1 0 2 4 2 2	10 9 12 6 15 9	AS 1 2 0 4 9 1	TO 2 1 0 3 5 2	ST 0 0 1 3 0	Blo BS 3 5 0 0 0 0 0	Cks BA 3 2 1 0 1 0	+/- 17 14 10 16 21 5	1 <sup>st</sup> FG% 3PT9 FT% 2 <sup>nd</sup> FG% 3PT9	10-18 3-7 0-0 4-21 5 1-4	55.6% 42.9% 0% 19.0% 25.0%
NO. Name 21 Lydia Rivers 33 Elizabeth Kit 2 Aisha Shepp 4 Dara Mabrey 5 Taja Cole 0 Trinity Baptis 22 Cayla King	ley C ard G / G ste	Min 29:57 23:43 34:03 30:24 36:45 19:36 18:34	FG M-A 5-11 4-9 5-15 2-11 7-14 2-6 2-4	3P M-A 0-0 2-6 2-10 1-3 1-3 2-3	FT M-A 0-0 1-3 0-0 0-0 0-0 4-4 0-0	08 0 8 7 0 8 2 3 1 3 0 5 2 3 1 2	R TOT 15 8 5 4 5 5 5 3	PF FC 1 1 3 6 1 2 1 0 2 4 2 2 1 1	10 9 12 6 15 9 6	AS 1 2 0 4 9 1 0	TO 2 1 0 3 5 2 0	ST 0 0 1 3 0 0	Blo BS 3 5 0 0 0 0 0 0	cks BA 3 2 1 0 1 0 1	+/- 17 14 10 16 21 5 14	1 <sup>st</sup> FG% 3PT9 FT% 2 <sup>nd</sup> FG% 3PT9 FT% 3 <sup>rd</sup> FG% 3PT9	10-18 3-7 0-0 4-21 1-4 4-4 8-17	55.6% 42.9% 0% 19.0% 25.0% 100% 47.1% 37.5%
NO. Name 21 Lydia Rivers 33 Elizabeth Kit 2 Aisha Shepp 4 Dara Mabrey 5 Taja Cole 0 Trinity Baptis 22 Cayla King 40 Alex Obouh	ley C ard G / G ste Fegue	Min 29:57 23:43 34:03 30:24 36:45 19:36 18:34 06:09	FG M-A 5-11 4-9 5-15 2-11 7-14 2-6 2-4 2-3	3P M-A 0-0 2-6 2-10 1-3 1-3 2-3 0-0	FT M-A 0-0 1-3 0-0 0-0 0-0 4-4 0-0 0-0	OR         Di           8         7           0         8           2         3           1         3           0         5           2         3           1         2           2         3           1         2           2         3           1         2           0         5           2         3           1         2           0         2	R TOT 15 8 5 4 5 5 5 3 2	PF         FL           1         1           3         6           1         2           1         0           2         4           2         2           1         1           1         0	10 9 12 6 15 9 6 4	AS 1 2 0 4 9 1 0 0 0	TO 2 1 0 3 5 2 0 0	ST 0 0 1 3 0 0 0	Blo BS 3 5 0 0 0 0 0 0 0 0 0	cks BA 3 2 1 0 1 0 1 0 1 0	+/- 17 14 10 16 21 5 14 6	1 <sup>st</sup> FG% 3PT? FT% 2 <sup>nd</sup> FG% 3PT? FT% 3 <sup>rd</sup> FG%	10-18 3-7 0-0 4-21 1-4 4-4 8-17	55.6% 42.9% 0% 19.0% 25.0% 100% 47.1%
NO. Name 21 Lydia Rivers 33 Elizabeth Kit 2 Aisha Shepp 4 Dara Mabrey 5 Taja Cole 0 Trinity Baptis 22 Cayla King 40 Alex Obouh 15 Makayla Enr	ley C ard G / G ste Fegue	Min 29:57 23:43 34:03 30:24 36:45 19:36 18:34	FG M-A 5-11 4-9 5-15 2-11 7-14 2-6 2-4	3P M-A 0-0 2-6 2-10 1-3 1-3 2-3	FT M-A 0-0 1-3 0-0 0-0 0-0 4-4 0-0	OR         Di           8         7           0         8           2         3           1         3           0         5           2         3           1         2           3         1           2         3           1         2           3         1           2         3           1         2           3         1           2         3           1         2           0         2           0         2	R TOT 15 8 5 4 5 3 2 1	PF FC 1 1 3 6 1 2 1 0 2 4 2 2 1 1	10 9 12 6 15 9 6 4 0	AS 1 2 0 4 9 1 0	TO 2 1 0 3 5 2 0 0 0 0	ST 0 0 1 3 0 0	Blo BS 3 5 0 0 0 0 0 0	cks BA 3 2 1 0 1 0 1	+/- 17 14 10 16 21 5 14	1 <sup>st</sup> FG% 3PT9 FT% 2 <sup>nd</sup> FG% 3PT9 FT% 3 <sup>rd</sup> FG% 3PT9	10-18 3-7 0-0 4-21 5 1-4 4-4 8-17 5 3-8	55.6% 42.9% 0% 19.0% 25.0% 100% 47.1% 37.5%
NO. Name 21 Lydia Rivers 33 Elizabeth Kit 2 Aisha Shepp 4 Dara Mabrey 5 Taja Cole 0 Trinity Baptis 22 Cayla King 40 Alex Obouh 15 Makayla Enr Team	ley C ard G / G ste Fegue	Min 29:57 23:43 34:03 30:24 36:45 19:36 18:34 06:09	FG M-A 5-11 4-9 5-15 2-11 7-14 2-6 2-4 2-3 0-0	3P M-A 0-0 2-6 2-10 1-3 1-3 2-3 0-0 0-0	FT M-A 0-0 1-3 0-0 0-0 0-0 4-4 0-0 0-0 0-0 0-0 0-0	OR         DI           8         7           0         8           2         3           1         3           0         5           2         3           1         2           0         5           2         3           1         2           0         2           0         1           2         0           1         2	R TOT 15 8 5 4 5 5 3 2 1 2	PF F0 1 1 3 6 1 2 1 0 2 4 2 2 1 1 1 0 0 0 0 0	10 9 12 6 15 9 6 4 0 0	AS 1 2 0 4 9 1 0 0 0 0	TO 2 1 0 3 5 2 0 0 0 0 1	ST 0 0 1 3 0 0 0 0 0	Blo BS 3 5 0 0 0 0 0 0 0 0 0	cks BA 3 2 1 0 1 0 1 0 0 0	+/- 17 14 10 16 21 5 14 6 2	1 <sup>st</sup> FG% 3PT9 FT% 2 <sup>nd</sup> FG% 3PT9 FT% 3 <sup>rd</sup> FG% 3PT9 FT%	10-18 3-7 0-0 4-21 5 1-4 4-4 8-17 5 3-8 0-0 7-17	55.6% 42.9% 0% 19.0% 25.0% 100% 47.1% 37.5% 0%
NO. Name 21 Lydia Rivers 33 Elizabeth Kit 2 Aisha Shepp 4 Dara Mabrey 5 Taja Cole 0 Trinity Baptis 22 Cayla King 40 Alex Obouh 15 Makayla Enr Team	ley C ard G / G ste Fegue	Min 29:57 23:43 34:03 30:24 36:45 19:36 18:34 06:09	FG M-A 5-11 4-9 5-15 2-11 7-14 2-6 2-4 2-3 0-0	3P M-A 0-0 2-6 2-10 1-3 1-3 2-3 0-0	FT M-A 0-0 1-3 0-0 0-0 0-0 4-4 0-0 0-0 0-0 0-0 0-0	OR         Di           8         7           0         8           2         3           1         3           0         5           2         3           1         2           3         1           2         3           1         2           3         1           2         3           1         2           3         1           2         3           1         2           0         2           0         2	R TOT 15 8 5 4 5 5 3 2 1 2	PF         FL           1         1           3         6           1         2           1         0           2         4           2         2           1         1           1         0	10 9 12 6 15 9 6 4 0 0	AS 1 2 0 4 9 1 0 0 0 0 17	TO 2 1 0 3 5 2 0 0 0 0 0 1 1 4	ST 0 0 1 3 0 0 0 0 0 0 0 4	Blo BS 3 5 0 0 0 0 0 0 0 0 8	Cks BA 3 2 1 0 1 0 1 0 0 0 8	+/- 17 14 10 16 21 5 14 6 2 2	1 <sup>st</sup> FG% 3PT9 FT% 2 <sup>nd</sup> FG% 3PT9 FT% 3 <sup>rd</sup> FG% 3PT9 FT% 4 <sup>th</sup> FG%	10-18 3-7 0-0 4-21 5 1-4 4-4 8-17 5 3-8 0-0 7-17	55.6% 42.9% 0% 19.0% 25.0% 100% 47.1% 37.5% 0% 41.2%
NO. Name 21 Lydia Rivers 33 Elizabeth Kit 2 Aisha Shepp 4 Dara Mabrey 5 Taja Cole 0 Trinity Baptis 22 Cayla King 40 Alex Obouh 15 Makayla Enr Team	ley C ard G / G ste Fegue	Min 29:57 23:43 34:03 30:24 36:45 19:36 18:34 06:09	FG M-A 5-11 4-9 5-15 2-11 7-14 2-6 2-4 2-3 0-0	3P M-A 0-0 2-6 2-10 1-3 1-3 2-3 0-0 0-0	FT M-A 0-0 1-3 0-0 0-0 0-0 4-4 0-0 0-0 0-0 0-0 0-0	OR         DI           8         7           0         8           2         3           1         3           0         5           2         3           1         2           0         5           2         3           1         2           0         2           0         1           2         0           1         2	R TOT 15 8 5 4 5 5 3 2 1 2	PF F0 1 1 3 6 1 2 1 0 2 4 2 2 1 1 1 0 0 0 0 0	10 9 12 6 15 9 6 4 0 0	AS 1 2 0 4 9 1 0 0 0 0 17	TO 2 1 0 3 5 2 0 0 0 0 0 1 1 4	ST 0 0 1 3 0 0 0 0 0 0 0 4	Blo BS 3 5 0 0 0 0 0 0 0 0 0	Cks BA 3 2 1 0 1 0 1 0 0 0 8	+/- 17 14 10 16 21 5 14 6 2 2	1 <sup>st</sup> FG% 3PT9 FT% 2 <sup>nd</sup> FG% 3PT9 FT% 3 <sup>rd</sup> FG% 3PT9 FT% 4 <sup>th</sup> FG% 3PT9 FT% GM FG%	10-18 3-7 0-0 4-21 4-21 1-4 4-4 8-17 3-8 0-0 7-17 1-6 1-3 29-73	55.6% 42.9% 19.0% 25.0% 47.1% 37.5% 0% 41.2% 16.7% 33.3%
NO. Name 21 Lydia Rivers 33 Elizabeth Kit 2 Aisha Shepp 4 Dara Mabrey 5 Taja Cole 0 Trinity Baptis 22 Cayla King 40 Alex Obouh 15 Makayla Enr Team	ley C ard G / G ste Fegue	Min 29:57 23:43 34:03 30:24 36:45 19:36 18:34 06:09	FG M-A 5-11 4-9 5-15 2-11 7-14 2-6 2-4 2-3 0-0	3P M-A 0-0 2-6 2-10 1-3 1-3 2-3 0-0 0-0	FT M-A 0-0 1-3 0-0 0-0 0-0 4-4 0-0 0-0 0-0 0-0 0-0	OR         DI           8         7           0         8           2         3           1         3           0         5           2         3           1         2           0         5           2         3           1         2           0         2           0         1           2         0           1         2	R TOT 15 8 5 4 5 5 3 2 1 2	PF F0 1 1 3 6 1 2 1 0 2 4 2 2 1 1 1 0 0 0 0 0	10 9 12 6 15 9 6 4 0 0	AS 1 2 0 4 9 1 0 0 0 0 17	TO 2 1 0 3 5 2 0 0 0 0 0 1 1 4	ST 0 0 1 3 0 0 0 0 0 0 0 4	Blo BS 3 5 0 0 0 0 0 0 0 0 8	Cks BA 3 2 1 0 1 0 1 0 0 0 8	+/- 17 14 10 16 21 5 14 6 2 2	1 <sup>st</sup> FG% 3PT9 FT% 2 <sup>nd</sup> FG% 3PT9 FT% 3 <sup>rd</sup> FG% 3PT9 FT% GM FG% 3PT9	10-18 3-7 0-0 4-21 1-4 4-4 8-17 3-8 0-0 7-17 1-6 1-3 29-73 8-25	55.6% 42.9% 0% 19.0% 25.0% 100% 47.1% 37.5% 0% 41.2% 16.7% 33.3% 39.7% 32.0%
NO. Name 21 Lydia Rivers 33 Elizabeth Kit 2 Aisha Shepp 4 Dara Mabrey 5 Taja Cole 0 Trinity Baptis 22 Cayla King 40 Alex Obouh 15 Makayla Enr Team	ley C ard G / G ste Fegue	Min 29:57 23:43 34:03 30:24 36:45 19:36 18:34 06:09	FG M-A 5-11 4-9 5-15 2-11 7-14 2-6 2-4 2-3 0-0	3P M-A 0-0 2-6 2-10 1-3 1-3 2-3 0-0 0-0	FT M-A 0-0 1-3 0-0 0-0 0-0 4-4 0-0 0-0 0-0 0-0 0-0	OR         DI           8         7           0         8           2         3           1         3           0         5           2         3           1         2           0         5           2         3           1         2           0         2           0         1           2         0           1         2	R TOT 15 8 5 4 5 5 3 2 1 2	PF F0 1 1 3 6 1 2 1 0 2 4 2 2 1 1 1 0 0 0 0 0	10 9 12 6 15 9 6 4 0 0	AS 1 2 0 4 9 1 0 0 0 0 17	TO 2 1 0 3 5 2 0 0 0 0 0 1 1 4	ST 0 0 1 3 0 0 0 0 0 0 0 4	Blo BS 3 5 0 0 0 0 0 0 0 0 8	Cks BA 3 2 1 0 1 0 1 0 0 0 8	+/- 17 14 10 16 21 5 14 6 2 2	1 <sup>s1</sup> FG% 3PT? FT% 2 <sup>nd</sup> FG% 3PT? FT% 3 <sup>rd</sup> FG% 3PT? FT% GM FG% 3PT? FT%	10-18 3-7 0-0 4-21 1-4 4-4 8-17 3-8 0-0 7-17 1-6 1-3 29-73 8-25 5-7	55.8% 42.9% 0% 19.0% 25.0% 100% 47.1% 37.5% 0% 41.2% 16.7% 33.3% 39.7% 32.0% 71.4%
NO. Name 21 Lydia Rivers 33 Elizabeth Kit 2 Aisha Shepp 4 Dara Mabrey 5 Taja Cole 0 Trinity Baptis 22 Cayla King 40 Alex Obouh 15 Makayla Enr Team	ley C ard G / G ste Fegue his	Min 29:57 23:43 34:03 30:24 36:45 19:36 18:34 06:09 00:49	FG M-A 5-11 4-9 5-15 2-11 7-14 2-6 2-4 2-3 0-0 29-73	3P M-A 0-0 2-6 2-10 1-3 1-3 2-3 0-0 0-0 8-25	FT MA 0-0 1-3 0-0 0-0 0-0 0-0 0-0 0-0 0-0 0-0 0-0 5-7	OR         DI           8         7           0         8           2         3           1         3           0         5           2         3           1         2           0         1           2         0           1         2           0         1           2         0           16         3	R TOT 15 8 5 4 5 3 2 1 2 4 50	PF F0 1 1 3 6 1 2 1 0 2 4 2 2 1 1 1 0 0 0 12 10 12 10	10 9 12 6 15 9 6 4 0 0	AS 1 2 0 4 9 1 0 0 0 0 17	TO 2 1 0 3 5 2 0 0 0 0 0 1 1 4	ST 0 0 1 3 0 0 0 0 0 0 0 4	Blo BS 3 5 0 0 0 0 0 0 0 0 8	Cks BA 3 2 1 0 1 0 1 0 0 0 8	+/- 17 14 10 16 21 5 14 6 2 2	1 <sup>s1</sup> FG% 3PT? FT% 2 <sup>nd</sup> FG% 3PT? FT% 3 <sup>rd</sup> FG% 3PT? FT% GM FG% 3PT? FT%	10-18 3-7 0-0 4-21 1-4 4-4 8-17 3-8 0-0 7-17 1-6 1-3 29-73 8-25 5-7	55.6% 42.9% 0% 19.0% 25.0% 100% 47.1% 37.5% 0% 41.2% 16.7% 33.3% 39.7% 32.0%
NO. Name 21 Lydia Rivers 33 Elizabeth Kit 2 Aisha Shepp 4 Dara Mabrey 5 Taja Cole 0 Trinity Baptis 22 Cayla King 40 Alex Obouh 15 Makayla Enr Team Totals	ley C ard G y G tte Fegue his	Min 29:57 23:43 34:03 30:24 36:45 19:36 18:34 06:09	FG M-A 5-11 4-9 5-15 2-11 7-14 2-6 2-4 2-3 0-0 29-73	3P M-A 0-0 2-6 2-10 1-3 1-3 2-3 0-0 0-0 8-25	FT M-A 0-0 1-3 0-0 0-0 0-0 0-0 0-0 0-0 0-0 0-0 0-0 0	08 0 0 8 7 0 8 2 3 1 3 0 5 2 3 1 2 0 2 0 1 2 0 1 2 0 1 1 2 0 1 1 6 3 0 1 1 1 6 3 0 1 1 1 1 1 1 1 1 1 1 1 1 1 1 1 1 1 1	R         TOT           15         8           5         4           5         3           2         1           2         1           4         50	PF F0 1 1 3 6 1 2 1 0 2 4 2 2 1 1 1 0 0 0 12 16 0 kies	10 9 12 6 15 9 6 4 0 0 0 71	AS 1 2 0 4 9 1 0 0 0 1 17 T	TO 2 1 0 3 5 2 0 0 0 1 14 Techn	ST 0 0 1 3 0 0 0 0 4 iical	Blo BS 3 5 0 0 0 0 0 0 0 0 0 0 0 0 8 Foul	cks BA 3 2 1 0 1 0 1 0 0 8 s::N	+/- 17 14 10 16 21 5 14 6 2 21 ONE	1 <sup>s1</sup> FG% 3PT? FT% 2 <sup>nd</sup> FG% 3PT? FT% 3 <sup>rd</sup> FG% 3PT? FT% GM FG% 3PT? FT%	10-18 3-7 0-0 4-21 1-4 4-4 8-17 3-8 0-0 7-17 1-6 1-3 29-73 8-25 5-7	55.8% 42.9% 0% 19.0% 25.0% 100% 47.1% 37.5% 0% 41.2% 16.7% 33.3% 39.7% 32.0% 71.4%
NO. Name 21 Lydia Rivers 33 Elizabeth Kit 2 Aisha Shepp 4 Dara Mabrey 5 Taja Cole 0 Trinity Baptis 22 Cayla King 40 Alex Obouh 15 Makayla Enr Totals	ley C ard G ( G c te Fegue his 2 (1 <sup>st</sup> 8:26) 24	Min 29:57 23:43 34:03 30:24 36:45 19:36 18:34 06:09 00:49 00:49	FG MA 5-11 4-9 5-15 2-11 7-14 2-6 2-4 2-3 0-0 29-73 <b>P</b> (1) <b>T</b> (1) <b>P</b> (1) <b>T</b> (1) <b>P</b> (1) <b>T</b> (1)	3P M-A 0-0 2-6 2-10 1-3 1-3 2-3 0-0 0-0 0-0 8-25	FT M-A 0-0 1-3 0-0 0-0 0-0 0-0 0-0 0-0 0-0 0-0 0-0 0	08 0 0 8 8 7 0 8 2 3 1 3 0 5 2 3 1 2 0 2 0 1 2 0 16 3 16 3 17 16 3 17 16 3 17 16 3 17 16 3 17 17 18 19 19 19 19 19 19 19 19 19 19	R         TOT           15         8           5         4           5         3           2         1           2         1           4         50	PF FU 1 1 3 6 1 2 1 0 2 4 2 2 1 1 1 0 0 0 0 0 0 0 0 0 0 0 0 0 0 0 0	10 9 12 6 15 9 6 4 0 0 0 71	AS 1 2 0 4 9 1 0 0 0 1 17 T	TO 2 1 0 3 5 2 0 0 0 1 14 Techn	ST 0 0 1 3 0 0 0 0 4 iical	Blo BS 3 5 0 0 0 0 0 0 0 0 0 8 Foul	cks BA 3 2 1 0 1 0 1 0 0 8 s::N	+/- 17 14 10 16 21 5 14 6 2 21 ONE	1 <sup>s1</sup> FG% 3PT? FT% 2 <sup>nd</sup> FG% 3PT? FT% 3 <sup>rd</sup> FG% 3PT? FT% GM FG% 3PT? FT%	10-18 3-7 0-0 4-21 1-4 4-4 8-17 3-8 0-0 7-17 1-6 1-3 29-73 8-25 5-7	55.8% 42.9% 0% 19.0% 25.0% 100% 47.1% 37.5% 0% 41.2% 16.7% 33.3% 39.7% 32.0% 71.4%
No. Name     21 Lydia Rivers     33 Elizabeth Kit     2 Aisha Shepp     4 Dara Mabrey     5 Taja Cole     0 Trinity Baptis     22 Cayla King     40 Alex Obouh     15 Makayla Err     Team     Totals     Biggest lead Best Scoring Run	ley C ard G / G Fegue is 2 (1 <sup>st</sup> 8:26) 24 9 (4 <sup>th</sup> 3:48) 15	Min 29:57 23:43 34:03 30:24 36:45 19:36 18:34 06:09 00:49 Hokies	FG MA 5-11 4-9 5-15 2-11 7-14 2-6 2-4 2-3 0-0 29-73 29-73 5) Tt 1 8) Pa	3P M-A 0-0 2-6 2-10 1-3 1-3 2-3 0-0 0-0 0-0 8-25 8-25	FT M-A 0-0 1-3 0-0 0-0 0-0 0-0 0-0 0-0 0-0 0-0 0-0 0	08 D 8 7 0 8 2 3 1 3 0 5 2 3 1 2 0 2 0 1 2 0 16 3 1 1 2 0 1 2 0 1 3 1 2 0 1 2 0 1 2 0 1 2 0 1 2 0 1 2 0 1 2 0 1 2 0 1 2 0 2 0 2 0 1 2 0 2 0 2 0 1 1 2 0 2 0 2 0 1 1 2 0 2 0 2 0 1 1 2 0 2 0 1 1 2 0 2 0 1 1 2 0 2 0 2 0 1 1 2 0 2 0 1 1 1 2 0 2 0 2 0 1 1 2 0 2 0 1 1 2 0 2 0 1 1 2 0 1 1 1 2 0 1 1 1 2 0 1 1 1 1 1 1 1 1 1 1 1 1 1	R         TOT           15         8           5         4           5         3           2         1           2         1           2         4           50         5	PF FL 1 1 3 6 1 2 1 0 2 4 2 2 1 1 1 0 0 0 0 12 10 12 10 12 10 12 10 12 10 12 10 12 10 13 10 14 10 10 0 10	10 9 12 6 15 9 6 4 0 0 0 71	AS 1 2 0 4 9 1 0 0 0 17 T T T	TO 2 1 0 3 5 2 0 0 0 1 14 echnology Pee st 2n	ST 0 0 1 3 0 0 0 0 0 0 0 0 0 0 0 0 0 0 0 0	Blo BS 3 5 0 0 0 0 0 0 0 0 0 0 0 0 0 0 0 0 5 5 7 0 0 0 0	cks BA 3 2 1 0 1 0 1 0 0 8 s::N	+/- 17 14 10 16 2 14 6 2 21 ONE	1 <sup>s1</sup> FG% 3PT? FT% 2 <sup>nd</sup> FG% 3PT? FT% 3 <sup>rd</sup> FG% 3PT? FT% GM FG% 3PT? FT%	10-18 3-7 0-0 4-21 1-4 4-4 8-17 3-8 0-0 7-17 1-6 1-3 29-73 8-25 5-7	55.8% 42.9% 0% 19.0% 25.0% 100% 47.1% 37.5% 0% 41.2% 16.7% 33.3% 39.7% 32.0% 71.4%
21 Lydia Rivers 33 Elizabeth Kin 2 Aisha Shepp 4 Dara Mabrey 5 Taja Cole 0 Trinity Baptis 22 Cayla King 40 Alex Obouh 15 Makayla Enr Team Totals Biggest lead Best Scoring Run Lead Changes	ley C ard G ( G Fegue his 2 (1 <sup>st</sup> 8:26) 24 16(4 <sup>th</sup> 3:48) 12 4	Min 29:57 23:43 34:03 30:24 36:45 19:36 18:34 06:09 00:49 00:49	FG MA 5-11 4-9 5-15 2-11 7-14 2-6 2-4 2-3 0-0 29-73 29-73 5) Tt 8) Pi	3P M-A 0-0 2-6 2-10 1-3 1-3 2-3 0-0 0-0 0-0 8-25	FT M-A 0-0 1-3 0-0 0-0 0-0 0-0 0-0 0-0 0-0 0-0 0-0 0	08 D 8 7 0 8 2 3 1 3 0 5 2 3 1 2 0 2 0 1 2 0 16 3 16 3 16 3 16 3 16 3 16 3 16 3 17 16 16 3 17 16 16 3 17 16 16 3 17 16 17 16	R TOT 15 8 5 4 5 3 2 1 2 1 2 4 5 4 5 3 2 1 1 2 2 4 5 3 2 1 1 2 2 4 5 3 2 1 1 5 5 3 2 2 1 1 5 5 5 5 5 5 5 5 5 5 5 5 5	PF FL 1 1 3 6 1 2 1 0 2 4 2 2 1 1 1 0 0 0 0 12 16 12 1 0 0 0 0 0 0 0 0 0 0 0 0 0 0 0 0	IP           10           9           12           6           15           9           6           4           0           0           0           0           71	AS 1 2 0 4 9 1 0 0 0 17 T T T	TO 2 1 0 3 5 2 0 0 0 1 14 echnology Pee st 2n	ST 0 0 1 3 0 0 0 0 0 0 0 0 0 0 0 0 0 0 0 0	Blo BS 3 5 0 0 0 0 0 0 0 0 0 0 0 0 0 0 0 0 5 5 7 0 0 0 0	ring	+/- 17 14 10 16 2 14 6 2 21 ONE	1 <sup>s1</sup> FG% 3PT? FT% 2 <sup>nd</sup> FG% 3PT? FT% 3 <sup>rd</sup> FG% 3PT? FT% GM FG% 3PT? FT%	10-18 3-7 0-0 4-21 1-4 4-4 8-17 3-8 0-0 7-17 1-6 1-3 29-73 8-25 5-7	55.8% 42.9% 0% 19.0% 25.0% 100% 47.1% 37.5% 0% 41.2% 16.7% 33.3% 39.7% 32.0% 71.4%
No. Name     21 Lydia Rivers     33 Elizabeth Kit     2 Aisha Shepp     4 Dara Mabrey     5 Taja Cole     0 Trinity Baptis     22 Cayla King     40 Alex Obouh     15 Makayla Err     Team     Totals     Biggest lead Best Scoring Run	ley C ard G / G Fegue is 2 (1 <sup>st</sup> 8:26) 24 9 (4 <sup>th</sup> 3:48) 15	Min 29:57 23:43 34:03 30:24 36:45 19:36 18:34 06:09 00:49 00:49	FG M-A 5-11 4-9 5-15 2-11 2-6 2-4 2-3 0-0 29-73 29-73 5) Tt 5) Tt 5 8) Pr 6 5 5 5 5 7 7	3P M-A 0-0 2-6 2-10 1-3 1-3 2-3 0-0 0-0 0-0 8-25 8-25	FT M-A 0-0 1-3 0-0 0-0 0-0 0-0 0-0 0-0 0-0 0-0 0-0 0	OR         DI           8         7           0         8           2         3           1         3           0         5           2         3           1         2           0         1           2         0           1         2           0         1           2         0           16         3	R         TOT           15         8           5         5           6         5           2         1           1         2           4         50	PF FL 1 1 3 6 1 2 1 0 2 4 2 2 1 1 1 0 0 0 0 12 10 12 10 12 10 12 10 12 10 12 10 12 10 13 10 14 10 10 0 10	IP           10           9           12           6           15           9           6           4           0           0           0           0           71	AS 1 2 0 4 9 1 0 0 0 17 T riod t 11 17 T	TO 2 1 0 3 5 2 0 0 0 1 14 rechr	ST 0 0 1 3 0 0 0 0 0 4 4 iical	Bloo BS 3 5 0 0 0 0 0 0 0 0 0 0 0 8 Foul 1 Sco d 4th 5 17	ring	+/- 17 14 10 16 21 5 14 6 2 21 ONE	1 <sup>s1</sup> FG% 3PT? FT% 2 <sup>nd</sup> FG% 3PT? FT% 3 <sup>rd</sup> FG% 3PT? FT% GM FG% 3PT? FT%	10-18 3-7 0-0 4-21 1-4 4-4 8-17 3-8 0-0 7-17 1-6 1-3 29-73 8-25 5-7	55.8% 42.9% 0% 19.0% 25.0% 100% 47.1% 37.5% 0% 41.2% 16.7% 33.3% 39.7% 32.0% 71.4%



**GAME 20** 

### CARRIER DOME - SYRACUSE, NY - JAN. 30, 2020 - ATTENDANCE: 1,096

Virginia Tech held a lead late, but was unable to hang on as Syracuse mounted a furious comeback to earn a 67-65 victory at the Carrier Dome Thursday evening.

Virginia Tech falls to 15-5 (5-4) on the season at the halfway point through the ACC slate and will head home to face Miami on Sunday afternoon.

Tech was balanced all night long, with freshman center Elizabeth Kitley leading the team with 10 points and a host of teammates following closely behind – Taja Cole, Dara Mabrey and Aisha Sheppard all had nine.

In the first half, Tech saw 21 points poured in off the bench, including eight points on 4-4 shooting from center Alex Obouh-Fegue, Trinity Baptiste had seven and freshman Cayla King knocked down a couple of 3-point field goals.

On the night, Cole was the catalyst, tallying a near triple-double and facilitating the offense.

Syracuse snapped a two-game skid and improved to 10-10 (4-5).

The Orange was led by guard Kiara Lewis, the team's leading scorer who turned in a gamehigh 19 points on 19 shots. She was backed up by Amaya Finklea-Guity who added 13.

#### INSIDE THE BOX SCORE

-Tech got 21 points off the bench, all in the first half of play.

-The Hokies owned the glass all night with a 50-36 advantage.

-The Orange took advantage of their free throw opportunities where they had 16 shots and the Hokies took just five.

-Syracuse had the advantage on the paint 40-32.

-Tech turned it over 17 times while the Orange did just seven times.

#### GAME NOTES

-Aisha Sheppard was held in single digits for just the second time in 20 games this season with her nine points against the Orange. She continues to lead the team at 16.2 points per game. Sheppard has hit a 3-pointer in 27 consecutive games, dating back to January 29, 2019, a school record.

-Tech used the same starting lineup for the 12th straight game – Cole, Mabrey, Sheppard, Rivers and Kitley.

-Point guard Taja Cole narrowly missed out on a triple double in the game, which would have been the program's first, and was even closer to her second double-double of the season with her final stat line – nine points, 10 rebounds and nine assists.

NC							0	1/31/20 2019-3								Offie	cials: I	Denise	Brooks	s. Angela L	ewis. Dar	yl Humphre
Virgini	ia Tech - 65		Re	cord: 15	-5 (5-4)	)										-						
				FG	3P	FT		bour		Foul		P 4	as 1	то	ST	Blo		+/-			ng By Po	
	Name		Min	M-A	M·A	M-A		DR		PF F						BS	BA		1 <sup>st</sup>	FG%	6-18	33.3%
	Lydia Rivers Elizabeth Kitler	v C	29:13 26:47	3-7	0-0	1-2 0-0	4	4	8				0	4	1	1	2	-9 -2		3PT% FT%	1-6 0-0	16.7% 0%
	Aisha Sheppar		26:47	5-8 4-16	1-9	0-0	3	4	9					6	1	0	3	-2		F 1%		
	Dara Mabrey	G	31:01	3-10	3-9	0-0	1	4	5						0	0	1	-13	2110	3PT%	10-16 3-5	62.5% 60.0%
	Taia Cole	G	40:00	4-10	0-0	1-2	2		10				9	4	0	1	1	-2		SP1% FT%	3-5 0-1	60.0%
	Trinity Baptiste		19:49	3-6	1-3	0-0	3	1	4					1	1	0	0	3		FG%	9-20	45.0%
	Cayla King		12:08	2-6	2-6	0-0	0	0	0					0	0	0	0	9	3.0	3PT%	9-20 2-8	45.0%
	Alex Obouh Fe	ane	04:05	4-4	0-0	0-1	0	1	1					0	0	0	Ő	4		3P1%	2-0	25.0%
Team		- 5					2	6	8	-		0		1	~	-	-		ath	FG%	3-13	23.1%
Total	e			28-67	7-27	2-5	16	34	50	19 1	11 6	35	17	18	4	5	8	-2	4	3PT%	1-8	12.5%
- Ottali	5			20 01	1 21	2.0	10	04	00	10 1		~			- <u>`</u>		Is::N	-		5P1%	2-4	50%
													le	CIIII	icai		15	ONE	GM			41.8%
													le	ciiii	icai		15	UNE	GM	IFG%	28-67	41.8%
													le	ciiii	icai		1511	UNE	GM			41.8% 25.9% 40.0%
													Ie	ciiii	icai		15:.14	UNE	GM	I FG% 3PT% FT%	28-67 7-27 2-5	25.9% 40.0%
Syracu	use - 67		Re	cord: 10						-			Ie	cim	icai		-		GM	IFG% 3PT% FT% Dead	28-67 7-27 2-5 Ball Reb:	25.9% 40.0% ounds: 0, 0
				FG	3P	FT		Rebo		Fo		ТР	AS	то	ST	Blo	ocks	+/-		IFG% 3PT% FT% Dead	28-67 7-27 2-5 Ball Reb:	25.9% 40.0% ounds: 0, 0
, NO. I	Name		Min	FG M-A	3P M-A	FT M-A	0	R DR	тот	PF	FD		AS	то	ST	Blo	DCKS BA	+/-		I FG% 3PT% FT% Dead Shootin FG%	28-67 7-27 2-5 Ball Rebo <b>ng By P</b> o 3-15	25.9% 40.0% bunds: 0, 0 eriod 20.0%
NO. 1	Name Digna Strautm		Min 35:10	FG M-A 2-9	3P M-A 2-6	FT M-A 0-0	0	R DR 2 5	тот 7	PF 0	FD 2	6	AS 3	<b>TO</b> 2	ST 0	BIC BS 0	DCKS BA	+/-		FG% 3PT% FT% Dead Shootin FG% 3PT%	28-67 7-27 2-5 Ball Reb: <b>ng By P</b> 3-15 1-4	25.9% 40.0% bunds: 0,0 eriod 20.0% 25.0%
NO. 1 45 1 22 4	Name Digna Strautm Amaya Finklea	a-Guity C	Min 35:10 21:48	FG M-A	3P M-A 2-6 0-0	FT M-A 0-0 1-2	0	R DR 2 5 0 1	тот 7 1	PF 0 1	FD	6 13	AS	<b>TO</b>	ST 0 0	Blo	DCKS BA	+/- 4 0	151	FG% 3PT% FT% Dead Shootin FG% 3PT% FT%	28-67 7-27 2-5 Ball Reb: 3-15 1-4 0-0	25.9% 40.0% bunds: 0, 0 eriod 20.0% 25.0% 0%
NO. 1 45 1 22 4	Name Digna Strautm Amaya Finklea Gabrielle Coop	a-Guity C er G	Min 35:10	FG M-A 2-9 6-9	3P M-A 2-6	FT M-A 0-0	0	R DR 2 5 0 1 0 3	тот 7	PF 0	FD 2	6	<b>AS</b> 3 0	<b>TO</b> 2	ST 0	Blc BS 0 3	DCKS BA 0 0	+/-	151	FG% 3PT% FT% Dead Shootin FG% 3PT% FT% FG%	28-67 7-27 2-5 Ball Reb 3-15 1-4 0-0 6-19	25.9% 40.0% bunds: 0, 0 20.0% 25.0% 0% 31.6%
NO. 1	Name Digna Strautm Amaya Finklea	a-Guity C er G	Min 35:10 21:48 33:54	FG M-A 2-9 6-9 1-5	3P M-A 2-6 0-0 1-2	FT M-A 0-0 1-2 5-6	0	R DR 2 5 0 1 0 3 1 8	тот 7 1 3	PF 0 1	FD 2 1 4	6 13 8	AS 3 0 4	<b>TO</b> 2 2 0	ST 0 2	Blc BS 0 3 1	BA 0 1	*/- 4 5	151	FG% 3PT% FT% Dead Shootin FG% 3PT% FT%	28-67 7-27 2-5 Ball Reb: 3-15 1-4 0-0	25.9% 40.0% bunds: 0, 0 eriod 20.0% 25.0% 0%
NO. 1 45 1 22 2 11 0 21 1 23 1	Name Digna Strautm Amaya Finklea Gabrielle Coop Emily Engstler	a-Guity C per G G G	Min 35:10 21:48 33:54 33:38	FG M-A 2-9 6-9 1-5 3-8	3P M-A 2-6 0-0 1-2 1-2	FT M-A 0-0 1-2 5-6 0-1	0	R DR 2 5 0 1 0 3 1 8 2 2	тот 7 1 3 9	PF 0 1 1 2	FD 2 1 4 2	6 13 8 7	AS 3 0 4 3	<b>TO</b> 2 2 0 1	ST 0 2 2	Blc BS 0 3 1 3	0 0 0 1 0	*/- 4 0 5 2	1 <sup>st</sup> 2 <sup>nd</sup>	FG% 3PT% FT% Dead Shootin FG% 3PT% FT% 3PT% FT%	28-67 7-27 2-5 Ball Reb 3-15 1-4 0-0 6-19 1-6 7-8	25.9% 40.0% bunds: 0, 0 20.0% 25.0% 0% 31.6% 16.7% 87.5%
NO. 1 45 1 22 1 11 0 21 1 23 1 3 1	Name Digna Strautm Amaya Finklea Gabrielle Coop Emily Engstler Kiara Lewis	a-Guity C eer G G Tabdi	Min 35:10 21:48 33:54 33:38 40:00	FG M-A 2-9 6-9 1-5 3-8 6-19	3P M-A 2-6 0-0 1-2 1-2 1-3	FT M-A 0-0 1-2 5-6 0-1 6-7	0	R DR 2 5 0 1 0 3 1 8 2 2 2 3	тот 7 1 3 9 4	PF 0 1 1 2 1	FD 2 1 4 2 6	6 13 8 7 19	AS 3 0 4 3 5	<b>TO</b> 2 2 0 1	ST 0 2 2 1	BIC BS 0 3 1 3 0	0 0 1 0 2	*/- 4 0 5 2 2	1 <sup>st</sup> 2 <sup>nd</sup>	FG% 3PT% FT% Dead Shootin FG% 3PT% 3PT%	28-67 7-27 2-5 Ball Reb: 3-15 1-4 0-0 6-19 1-6	25.9% 40.0% bunds: 0,0 eriod 20.0% 25.0% 0% 31.6% 16.7%
NO. 1 45 1 22 1 11 0 21 1 23 1 3 1	Name Digna Strautm Amaya Finklea Gabrielle Coop Emily Engstler Kiara Lewis Maeva Djaldi-1 Teisha Hyman	a-Guity C eer G G Tabdi	Min 35:10 21:48 33:54 33:38 40:00 16:16	FG M-A 2-9 6-9 1-5 3-8 6-19 6-12	3P M-A 2-6 0-0 1-2 1-2 1-3 0-1	FT M-A 0-0 1-2 5-6 0-1 6-7 0-0	0	R DR 2 5 0 1 0 3 1 8 2 2 2 3 0 1	тот 7 1 3 9 4 5	PF 0 1 1 2 1 3	FD 2 1 4 2 6 3	6 13 8 7 19 12	AS 3 0 4 3 5 0	TO 2 2 0 1 0 0	ST 0 2 2 1 1	Blc BS 0 3 1 3 0 1	0 0 0 1 0 2 1	*/- 4 0 5 2 2 2	1 <sup>st</sup> 2 <sup>nd</sup>	FG% 3PT% FT% Dead Shootin FG% 3PT% FT% 3PT% FT% FT% FT%	28-67 7-27 2-5 Ball Reb 3-15 1-4 0-0 6-19 1-6 7-8 7-17	25.9% 40.0% bunds: 0,1 20.0% 25.0% 0% 31.6% 87.5% 41.2%
NO. 1 45 1 22 7 11 0 21 1 23 1 3 1 5 7	Name Digna Strautm Amaya Finklea Gabrielle Coog Emily Engstler Kiara Lewis Maeva Djaldi-1 Teisha Hyman	a-Guity C eer G G Tabdi	Min 35:10 21:48 33:54 33:38 40:00 16:16	FG M-A 2-9 6-9 1-5 3-8 6-19 6-12	3P M-A 2-6 0-0 1-2 1-2 1-3 0-1	FT M-A 0-0 1-2 5-6 0-1 6-7 0-0		R DR 2 5 0 1 0 3 1 8 2 2 2 3 0 1	тот 7 1 3 9 4 5 1 6	PF 0 1 1 2 1 3	FD 2 1 4 2 6 3 1 1	6 13 8 7 19 12 2	AS 3 0 4 3 5 0	<b>TO</b> 2 2 0 1 0 0 2	ST 0 2 2 1 1	Blc BS 0 3 1 3 0 1	0 0 0 1 0 2 1	*/- 4 0 5 2 2 2	1 <sup>st</sup> 2 <sup>nd</sup> 3 <sup>rd</sup>	FG% 3PT% FT% Dead Shootin FG% 3PT% FT% FG% 3PT% FG% 3PT%	28-67 7-27 2-5 Ball Rebs 3-15 1-4 0-0 6-19 1-6 7-8 7-17 2-5	25.9% 40.0% bunds: 0,1 20.0% 25.0% 0% 31.6% 16.7% 87.5% 41.2% 40.0%
NO. 1 45 1 22 1 11 0 21 1 23 1 3 1 5 Team	Name Digna Strautm Amaya Finklea Gabrielle Coog Emily Engstler Kiara Lewis Maeva Djaldi-1 Teisha Hyman	a-Guity C eer G G Tabdi	Min 35:10 21:48 33:54 33:38 40:00 16:16	FG M-A 2-9 6-9 1-5 3-8 6-19 6-12 1-5	3P M-A 2-6 0-0 1-2 1-2 1-2 1-3 0-1 0-3	FT M-A 0-0 1-2 5-6 0-1 6-7 0-0 0-0 0-0		IR         DR           2         5           0         1           0         3           1         8           2         2           2         3           0         1           3         3	тот 7 1 3 9 4 5 1 6	PF 0 1 2 1 3 3	FD 2 1 4 2 6 3 1 1	6 13 8 7 19 12 2 0	AS 3 0 4 3 5 0 0 0	TO 2 2 0 1 0 2 0 2 0 7	ST 0 2 2 1 1 2 8	Blc BS 0 3 1 3 0 1 0 8	00000000000000000000000000000000000000	+/- 4 0 5 2 2 2 2 -5 2	1 <sup>st</sup> 2 <sup>nd</sup> 3 <sup>rd</sup>	FG% 3PT% FT% Dead FG% 3PT% FG% 3PT% FG% 3PT% FG% 3PT%	28-67 7-27 2-5 Ball Rebs 3-15 1-4 0-0 6-19 1-6 7-8 7-17 2-5 2-3 9-16 1-2	25.9% 40.0% bunds: 0, 0 20.0% 25.0% 0% 31.6% 87.5% 41.2% 40.0% 66.7% 56.3% 50.0%
NO. 1 45 1 22 1 11 0 21 1 23 1 3 1 5 Team	Name Digna Strautm Amaya Finklea Gabrielle Coog Emily Engstler Kiara Lewis Maeva Djaldi-1 Teisha Hyman	a-Guity C eer G G Tabdi	Min 35:10 21:48 33:54 33:38 40:00 16:16	FG M-A 2-9 6-9 1-5 3-8 6-19 6-12 1-5	3P M-A 2-6 0-0 1-2 1-2 1-2 1-3 0-1 0-3	FT M-A 0-0 1-2 5-6 0-1 6-7 0-0 0-0 0-0		IR         DR           2         5           0         1           0         3           1         8           2         2           2         3           0         1           3         3	тот 7 1 3 9 4 5 1 6	PF 0 1 2 1 3 3	FD 2 1 4 2 6 3 1 1	6 13 8 7 19 12 2 0	AS 3 0 4 3 5 0 0 0	TO 2 2 0 1 0 2 0 2 0 7	ST 0 2 2 1 1 2 8	Blc BS 0 3 1 3 0 1 0 8	00000000000000000000000000000000000000	+/- 4 0 5 2 2 2 2 -5 2	1 <sup>st</sup> 2 <sup>nd</sup> 3 <sup>rd</sup> 4 <sup>th</sup>	FG% 3PT% FT% Dead FG% 3PT% FT% FG% 3PT% FT% FG% 3PT% FT%	28-67 7-27 2-5 Ball Rebs 3-15 1-4 0-0 6-19 1-6 7-8 7-17 2-5 2-3 9-16 1-2 3-5	25.9% 40.0% bunds: 0, 0 20.0% 25.0% 0% 31.6% 87.5% 41.2% 66.7% 56.3% 50.0% 60%
NO. 1 45 1 22 1 11 0 21 1 23 1 3 1 5 Team	Name Digna Strautm Amaya Finklea Gabrielle Coog Emily Engstler Kiara Lewis Maeva Djaldi-1 Teisha Hyman	a-Guity C eer G G Tabdi	Min 35:10 21:48 33:54 33:38 40:00 16:16	FG M-A 2-9 6-9 1-5 3-8 6-19 6-12 1-5	3P M-A 2-6 0-0 1-2 1-2 1-2 1-3 0-1 0-3	FT M-A 0-0 1-2 5-6 0-1 6-7 0-0 0-0 0-0		IR         DR           2         5           0         1           0         3           1         8           2         2           2         3           0         1           3         3	тот 7 1 3 9 4 5 1 6	PF 0 1 2 1 3 3	FD 2 1 4 2 6 3 1 1	6 13 8 7 19 12 2 0	AS 3 0 4 3 5 0 0 0	TO 2 2 0 1 0 2 0 2 0 7	ST 0 2 2 1 1 2 8	Blc BS 0 3 1 3 0 1 0 8	00000000000000000000000000000000000000	+/- 4 0 5 2 2 2 2 -5 2	1 <sup>st</sup> 2 <sup>nd</sup> 3 <sup>rd</sup> 4 <sup>th</sup>	FG% 3PT% FG% FG% 3PT% FG% 3PT% FT% FG% 3PT% FT% FG% 3PT% FG%	28-67 7-27 2-5 Ball Rebs 3-15 1-4 0-0 6-19 1-6 7-8 7-17 2-5 2-3 9-16 1-2 3-5 25-67	25.9% 40.0% bunds: 0,1 20.0% 25.0% 0% 31.6% 16.7% 87.5% 41.2% 40.0% 66.7% 56.3% 50.0% 60% 37.3%
NO. 1 45 1 22 1 11 0 21 1 23 1 3 1 5 Team	Name Digna Strautm Amaya Finklea Gabrielle Coog Emily Engstler Kiara Lewis Maeva Djaldi-1 Teisha Hyman	a-Guity C eer G G Tabdi	Min 35:10 21:48 33:54 33:38 40:00 16:16	FG M-A 2-9 6-9 1-5 3-8 6-19 6-12 1-5	3P M-A 2-6 0-0 1-2 1-2 1-2 1-3 0-1 0-3	FT M-A 0-0 1-2 5-6 0-1 6-7 0-0 0-0 0-0		IR         DR           2         5           0         1           0         3           1         8           2         2           2         3           0         1           3         3	тот 7 1 3 9 4 5 1 6	PF 0 1 2 1 3 3	FD 2 1 4 2 6 3 1 1	6 13 8 7 19 12 2 0	AS 3 0 4 3 5 0 0 0	TO 2 2 0 1 0 2 0 2 0 7	ST 0 2 2 1 1 2 8	Blc BS 0 3 1 3 0 1 0 8	00000000000000000000000000000000000000	+/- 4 0 5 2 2 2 2 -5 2	1 <sup>st</sup> 2 <sup>nd</sup> 3 <sup>rd</sup> 4 <sup>th</sup>	FG% 3PT% FG% 3PT% FG% 3PT% FG% 3PT% FG% 3PT% FG% 3PT% FG% 3PT%	28-67 7-27 2-5 Ball Reb: <b>19</b> 3-15 1-4 0-0 6-19 1-6 7-8 7-17 2-5 2-3 9-16 1-2 3-5 25-67 5-17	25.9% 40.0% bunds: 0,1 20.0% 25.0% 31.6% 87.5% 41.2% 40.0% 66.7% 56.3% 50.0% 60% 37.3% 29.4%
NO. 1 45 1 22 1 11 0 21 1 23 1 3 1 5 Team	Name Digna Strautm Amaya Finklea Gabrielle Coog Emily Engstler Kiara Lewis Maeva Djaldi-1 Teisha Hyman	a-Guity C eer G G Tabdi	Min 35:10 21:48 33:54 33:38 40:00 16:16	FG M-A 2-9 6-9 1-5 3-8 6-19 6-12 1-5	3P M-A 2-6 0-0 1-2 1-2 1-2 1-3 0-1 0-3	FT M-A 0-0 1-2 5-6 0-1 6-7 0-0 0-0 0-0		IR         DR           2         5           0         1           0         3           1         8           2         2           2         3           0         1           3         3	тот 7 1 3 9 4 5 1 6	PF 0 1 2 1 3 3	FD 2 1 4 2 6 3 1 1	6 13 8 7 19 12 2 0	AS 3 0 4 3 5 0 0 0	TO 2 2 0 1 0 2 0 2 0 7	ST 0 2 2 1 1 2 8	Blc BS 0 3 1 3 0 1 0 8	00000000000000000000000000000000000000	+/- 4 0 5 2 2 2 2 -5 2	1 <sup>st</sup> 2 <sup>nd</sup> 3 <sup>rd</sup> 4 <sup>th</sup>	FG% 3PT% FT% Dead FG% 3PT% FT% FG% 3PT% FT% FG% 3PT% FT% FG% 3PT% FT% FG% 3PT% FT%	28-67 7-27 2-5 Ball Reb <b>9 By P</b> 3-15 1-4 0-0 6-19 1-6 7-8 7-17 2-5 2-3 9-16 1-2 3-5 25-67 5-17 12-16	25.9% 40.0% bunds: 0,1 20.0% 25.0% 0% 31.6% 16.7% 87.5% 41.2% 40.0% 66.7% 56.3% 50.0% 60% 37.3% 29.4% 75.0%
NO. 1 45 1 22 1 11 0 21 1 23 1 3 1 5 Team	Name Digna Strautm Amaya Finklea Gabrielle Coog Emily Engstler Kiara Lewis Maeva Djaldi-1 Teisha Hyman	a-Guity C eer G G G Tabdi	Min 35:10 21:48 33:54 33:38 40:00 16:16 19:14	FG M-A 2-9 6-9 1-5 3-8 6-19 6-12 1-5	3P M-A 2-6 0-0 1-2 1-2 1-2 1-3 0-1 0-3	FT M-A 0-0 1-2 5-6 0-1 6-7 0-0 0-0 0-0		IR         DR           2         5           0         1           0         3           1         8           2         2           2         3           0         1           3         3	тот 7 1 3 9 4 5 1 6	PF 0 1 2 1 3 3	FD 2 1 4 2 6 3 1 1	6 13 8 7 19 12 2 0	AS 3 0 4 3 5 0 0 0	TO 2 2 0 1 0 2 0 2 0 7	ST 0 2 2 1 1 2 8	Blc BS 0 3 1 3 0 1 0 8	00000000000000000000000000000000000000	+/- 4 0 5 2 2 2 2 -5 2	1 <sup>st</sup> 2 <sup>nd</sup> 3 <sup>rd</sup> 4 <sup>th</sup>	FG% 3PT% FT% Dead FG% 3PT% FT% FG% 3PT% FT% FG% 3PT% FT% FG% 3PT% FT% FG% 3PT% FT%	28-67 7-27 2-5 Ball Reb <b>9 By P</b> 3-15 1-4 0-0 6-19 1-6 7-8 7-17 2-5 2-3 9-16 1-2 3-5 25-67 5-17 12-16	25.9% 40.0% bunds: 0,1 20.0% 25.0% 0% 31.6% 16.7% 87.5% 41.2% 40.0% 66.7% 56.3% 50.0% 60% 37.3% 29.4% 75.0%
NO. 1 45 1 22 2 11 4 21 1 23 1 5 5 Team Totals	Name Digna Strautm Amaya Finklea Gabrielle Coop Emily Engstler Kiara Lewis Maeva Djaldi-T disha Hyman tisha Hyman tis	VT	Min 35:10 21:48 33:54 33:38 40:00 16:16 19:14 SYR	FG M-A 2-9 6-9 1-5 3-8 6-19 6-12 1-5 25-67	3P M-A 2-6 0-0 1-2 1-2 1-2 1-3 0-1 0-3	FT M-A 0-0 1-2 5-6 0-1 6-7 0-0 0-0 0-0		IR         DR           2         5           0         1           0         3           1         8           2         2           2         3           0         1           3         3	тот 7 1 3 9 4 5 1 6	PF 0 1 1 2 1 3 3 11	FD 2 1 4 2 6 3 1 1 9 1 9	6 13 8 7 19 12 2 0 67	AS 3 0 4 3 5 0 0 0	TO 2 2 0 1 0 0 2 0 7 7	ST 0 2 2 1 1 2 8 ical	Blc BS 0 3 1 3 0 1 0 8 <b>Fou</b>	0 0 0 1 0 2 1 1 5 <b>is</b> ::N	+/- 4 0 5 2 2 2 2 -5 2	1 <sup>st</sup> 2 <sup>nd</sup> 3 <sup>rd</sup> 4 <sup>th</sup>	FG% 3PT% FT% Dead FG% 3PT% FT% FG% 3PT% FT% FG% 3PT% FT% FG% 3PT% FT% FG% 3PT% FT%	28-67 7-27 2-5 Ball Reb <b>9 By P</b> 3-15 1-4 0-0 6-19 1-6 7-8 7-17 2-5 2-3 9-16 1-2 3-5 25-67 5-17 12-16	25.9% 40.0% bunds: 0,1 20.0% 25.0% 31.6% 87.5% 41.2% 40.0% 66.7% 56.3% 50.0% 60% 37.3% 29.4%
NO. 1 45 1 22 2 11 0 21 1 23 1 3 1 5 Team Totals	Name Digna Strautm Amaya Finklee Gabrielle Coop Emily Engstler Maeva Djaldi-1 Teisha Hyman Is S	-Guity C eer G G fabdi 	Min 35:10 21:48 33:54 33:38 40:00 16:16 19:14 SYR 2 (4 <sup>th</sup> 0:0	FG M-A 2-9 6-9 1-5 3-8 6-19 6-12 1-5 25-67	3P M-A 2-6 0-0 1-2 1-2 1-2 1-3 0-1 0-3 5-17 5-17	FT M-A 0-0 1-2 5-6 0-1 6-7 0-0 0-0 12-1		R         DR           2         5           0         1           1         8           2         2           3         3           0         26	тот 7 1 3 9 4 5 1 6 36 <b>SYI</b> 11	PF 0 1 1 2 1 3 3 1 1 1 1 1 1 1 1 1 1 1 1 1 2 1 1 1 2 1 1 1 2 1 1	FD 2 1 4 2 6 3 1 1 9 1 9	6 13 8 7 19 12 2 0 67	AS 3 0 4 3 5 0 0 15 Te	TO 2 2 0 1 0 2 0 7 7 chn	ST 0 2 2 1 1 2 8 ical	Blc BS 0 3 1 0 1 0 8 Fou	0 0 0 1 0 2 1 1 5 Is::N	+/- 4 0 5 2 2 2 2 -5 2	1 <sup>st</sup> 2 <sup>nd</sup> 3 <sup>rd</sup> 4 <sup>th</sup>	FG% 3PT% FT% Dead FG% 3PT% FT% FG% 3PT% FT% FG% 3PT% FT% FG% 3PT% FT% FG% 3PT% FT%	28-67 7-27 2-5 Ball Reb <b>9 By P</b> 3-15 1-4 0-0 6-19 1-6 7-8 7-17 2-5 2-3 9-16 1-2 3-5 25-67 5-17 12-16	25.9% 40.0% bunds: 0,1 20.0% 25.0% 0% 31.6% 16.7% 87.5% 41.2% 40.0% 66.7% 56.3% 50.0% 60% 37.3% 29.4% 75.0%
NO. 1 45 1 22 4 11 0 21 1 23 1 5 7 Team Totals Bigge Best 1	Name Digna Strautm Amaya Finkles Gabrielle Coop Emily Engstler Kara Lewis Maeva Djaki-Teisha Hyman I Is s est lead Scoring Run	L-Guity C G G fabdi 16 (3 <sup>rd</sup> 2:43) 2 8(2 <sup>rd</sup> 2:55) E	Min 35:10 21:48 33:54 33:38 40:00 16:16 19:14 SYR	FG M-A 2-9 6-9 1-5 3-8 6-19 6-12 1-5 25-67 25-67	3P M-A 2-6 0-0 1-2 1-2 1-2 1-3 0-1 0-3 5-17 5-17	FT M-A 0-0 1-2 5-6 0-1 6-7 0-0 0-0 12-1 12-1 //rom	0 2 2 2 2 2 2 2 2 2 2 2 2 2 2 2 2 2 2 2	R         DR           2         5           0         1           1         8           2         2           3         3           0         26	TOT 7 1 3 9 4 5 1 6 36 8 9 4 5 1 6 36	PF 0 1 1 2 1 3 3 1 1 1 1 1 1 1 1 1 1 1 1 1 2 1 1 1 2 1 1 1 2 1 1	FD 2 1 4 2 6 3 1 1 19 Perio	6 13 8 7 19 12 2 0 67 67	AS 3 0 4 3 5 0 0 15 Te 2nd	TO 2 2 0 1 0 2 0 7 7 chn	ST 0 2 2 1 1 2 8 ical Scot	Blc BS 0 3 1 3 0 1 0 8 Fou	0 0 0 1 0 2 1 1 5 Is::N	+/- 4 0 5 2 2 2 2 -5 2	1 <sup>st</sup> 2 <sup>nd</sup> 3 <sup>rd</sup> 4 <sup>th</sup>	FG% 3PT% FT% Dead FG% 3PT% FT% FG% 3PT% FT% FG% 3PT% FT% FG% 3PT% FT% FG% 3PT% FT%	28-67 7-27 2-5 Ball Reb <b>9 By P</b> 3-15 1-4 0-0 6-19 1-6 7-8 7-17 2-5 2-3 9-16 1-2 3-5 25-67 5-17 12-16	25.9% 40.0% bunds: 0,1 20.0% 25.0% 0% 31.6% 16.7% 87.5% 41.2% 40.0% 66.7% 56.3% 50.0% 60% 37.3% 29.4% 75.0%
NO. 1 45 1 22 4 11 0 21 1 23 1 5 7 Team Totals Bigge Best 1 Lead	Name Digna Strautm Amaya Finkles Gabrielle Coop Emily Engstler Kara Lewis Mareva Djakit- Mareva Djakit- Mareva Djakit- sis	L-Guity C G G G G G G G G G G G G G	Min 35:10 21:48 33:54 33:38 40:00 16:16 19:14 SYR 2 (4 <sup>th</sup> 0:0	FG MA 2-9 6-9 1-5 3-8 6-19 6-12 1-5 25-67 25-67 1 1-5 5 6 9 1-5 5 6 9 1-5 5 5 6 9 1-5 5 7 8 8 9 8 9 9 1-5 8 9 9 1-5 8 9 9 1-5 8 9 9 1-5 8 9 1-5 8 9 1-5 8 9 1-5 8 9 1-5 8 9 1-5 8 9 1-5 8 9 1-5 8 9 1-5 8 9 1-5 8 9 1-5 8 8 9 1-5 8 9 1-5 8 9 1-5 8 9 1-5 8 9 1-5 8 8 9 1-5 8 1-5 8 1-5 9 1-5 8 1-5 8 1-5 8 1-5 8 1-5 1-5 1-5 1-5 1-5 1-5 1-5 1-5 1-5 1-5	3P M-A 2-6 0-0 1-2 1-2 1-2 1-2 1-2 1-2 1-2 1-3 0-1 0-1 0-3 5-17 5-17	FT M-A 0-00 1-2 5-6 0-1 6-7 0-0 0-0 12-1 12-1 12-1 rom ers Cha	0 2 2 2 2 2 2 2 2 2 2 2 2 2 2 2 2 2 2 2	R         DR           2         5           0         1           1         8           2         2           3         3           0         26	TOT 7 1 3 9 9 4 5 1 6 36 36 <b>SYI</b> 111 111 400 111	PF 0 1 1 2 1 3 3 1 1 1 1 1 1 1 1 1 1 1 1 1 2 1 1 1 2 1 1 1 2 1 1	FD 2 1 4 2 6 3 1 1 9 1 9	6 13 8 7 19 12 2 0 67	AS 3 0 4 3 5 0 0 15 Te	TO 2 2 0 1 0 2 0 7 7 chn	ST 0 2 2 1 1 2 8 ical	Blc BS 0 3 1 0 1 0 8 Fou	0 0 0 1 0 2 1 1 5 Is::N	+/- 4 0 5 2 2 2 2 -5 2	1 <sup>st</sup> 2 <sup>nd</sup> 3 <sup>rd</sup> 4 <sup>th</sup>	FG% 3PT% FT% Dead FG% 3PT% FT% FG% 3PT% FT% FG% 3PT% FT% FG% 3PT% FT% FG% 3PT% FT%	28-67 7-27 2-5 Ball Reb <b>9 By P</b> 3-15 1-4 0-0 6-19 1-6 7-8 7-17 2-5 2-3 9-16 1-2 3-5 25-67 5-17 12-16	25.9% 40.0% bunds: 0,1 20.0% 25.0% 0% 31.6% 16.7% 87.5% 41.2% 40.0% 66.7% 56.3% 50.0% 60% 37.3% 29.4% 75.0%
NO. 1 45 1 22 1 11 4 21 1 23 1 3 1 5 7 Team Totals Bigge Best 1 Lead	Name Digna Strautm Amaya Finkles Gabrielle Coop Emily Engstler Kara Lewis Maeva Djaki-Teisha Hyman I Is s est lead Scoring Run	L-Guity C G G fabdi 16 (3 <sup>rd</sup> 2:43) 2 8(2 <sup>rd</sup> 2:55) E	Min 35:10 21:48 33:54 33:38 40:00 16:16 19:14 SYR 2 (4 <sup>th</sup> 0:0	FG MA 2-9 6-9 1-5 3-8 6-19 6-12 1-5 1-5 25-67 25-67 5) Tr R 40) 55 Fr	3P M-A 2-6 0-0 1-2 1-2 1-2 1-3 0-1 0-3 5-17 5-17	FT M-A 0-00 1-2 5-6 0-1 6-7 0-0 0-0 12-1 12-1 12-1 rom ers Cha	0 2 2 2 2 2 2 2 2 2 2 2 2 2 2 2 2 2 2 2	R         DR           2         5           0         1           1         8           2         2           3         3           0         26	TOT 7 1 3 9 4 5 1 6 36 8 9 4 5 1 6 36	PF 0 1 1 2 1 3 3 1 1 1 1 1 1 1 3 3 1 1	FD 2 1 4 2 6 3 1 1 19 Perio	6 13 8 7 19 12 2 0 67 67	AS 3 0 4 3 5 0 0 15 Te 2nd	TO 2 2 0 1 0 2 0 7 7 chn	ST 0 2 2 1 1 2 8 ical Scot	Blc BS 0 3 1 3 0 1 0 8 Fou	0 0 0 1 0 2 1 1 5 Is::N	+/- 4 0 5 2 2 2 2 -5 2	1 <sup>st</sup> 2 <sup>nd</sup> 3 <sup>rd</sup> 4 <sup>th</sup>	FG% 3PT% FT% Dead FG% 3PT% FT% FG% 3PT% FT% FG% 3PT% FT% FG% 3PT% FT% FG% 3PT% FT%	28-67 7-27 2-5 Ball Reb <b>9 By P</b> 3-15 1-4 0-0 6-19 1-6 7-8 7-17 2-5 2-3 9-16 1-2 3-5 25-67 5-17 12-16	25.9% 40.0% bunds: 0,1 20.0% 25.0% 0% 31.6% 16.7% 87.5% 41.2% 40.0% 66.7% 56.3% 50.0% 60% 37.3% 29.4% 75.0%



#### CASSELL COLISEUM • BLACKSBURG, VA • FEB. 2, 2020 • ATTENDANCE: 1,629

The Virginia Tech women's basketball team extended their home winning streak to 16 Sunday afternoon after defeating the Miami Hurricanes 69-45 on Carilion Clinic Court. The win moves the Hokies to 16-5 (6-4) on the season ahead of a clash with a top-10 NC State program on Thursday night.

Tech's six league wins tie the program record since joining the ACC.

Sunday's win was the third consecutive at home by 20 or more points and was predicated on the defensive end of the floor, where Miami shot just 21%. The Hurricanes became the fifth straight opponent to shoot below 40% and the third to be below 30%.

Miami is 13-9 (5-6).

After a slow opening frame and a half, the Hokies got things going offensively during a 10-0 run to close the second quarter to take a 24-16 lead into the locker room. On the other side of the intermission, Aisha Sheppard and Lydia Rivers opened the quarter with quick buckets to extend the lead further.

The key run came in the latter part of the third as Sheppard closed the quarter with a buzzerbeating triple in front of the Hokies' bench, part of a 14-1 run.

Off the bench, Trinity Baptiste scored 17 points, a game-high and pulled down eight rebounds.

Taja Cole had nine assists in the game, her third consecutive contest with nine.

Miami was led by 13 points from Destiny Harden and 11 from Sydnee Roby off the bench. **INSIDE THE BOX SCORE** 

Tech held Miami to just 23% shooting.

Both clubs had 23 attempts from the foul line, but the Hokies took advantage with 19 conversions to the 'Canes' 11.

Tech had a 22-18 edge in the painted area.

The Hokies got out in transition with 17 points on the break. Miami had three.

Both teams had 20-plus turnovers. The Hokies scored 23 points off of Miami's, while the 'Canes scored nine.

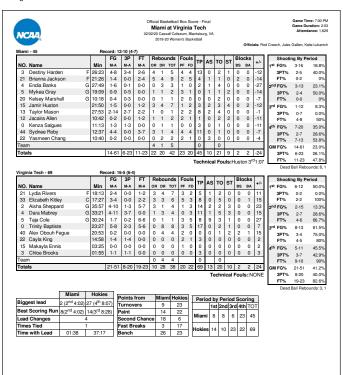
#### GAME NOTES

The win was the Hokies' fifth at home in conference play. It marks the first time that Tech has started the ACC season 5-0 at Cassell Coliseum.

Aisha Sheppard scored in double figures for the 19th time in 21 games this season with her 14 against Miami. She continues to lead the team at 16.1 points per game. Sheppard has hit a 3-pointer in 28 consecutive games, dating back to January 29, 2019, a school record. Dara Mabrey hit 3 or more 3's for the second straight game

Tech used the same starting lineup for the 13th straight game - Cole, Mabrey, Sheppard, Rivers and Kitley

Chloe Brooks made her second appearance for the Hokies and first at home, making a 3-point field goal.







**GAME 22** 

#### CASSELL COLISEUM • BLACKSBURG, VA • JAN. 5, 2020 • ATTENDANCE: 2,271

Despite 19 points from point guard Taja Cole, the Virginia Tech women's basketball team struggled shooting from the floor, and the Hokies fell 71-59 to No. 7 NC State in an ACC game Thursday night at Carilion Clinic Court.

With the loss, the Hokies dropped to 16-6 overall on the season, 6-5 in the ACC. The Wolfpack won their eighth straight game and moved to 22-1, 11-1 in the ACC.

Elissa Cunane scored 17 points and grabbed 16 rebounds to lead Wolfpack, who snapped the Hokies' 16-game home winning streak. Cunane registered her Atlantic Coast Conference-leading 12th double-double, and both Aislinn Konig and Jakia Brown-Turner added 11 points each for NC State.

Virginia Tech trailed the entire second half, falling behind by as many as 14, but the Hokies cut the lead to 40-39 on two free throws by Aisha Sheppard with 54.5 seconds remaining in the third period. NC State, though, answered with an 8-0 run - a run capped by three-point plays from Kai Crutchfield and Jada Boyd that pushed the Wolfpack lead to 48-39 with 9:44 left. Tech got no closer than six the rest of the game.

NC State, which leads the ACC in field-goal percentage defense, held the Hokies to a season-low 30.3% (20 of 66). The Wolfpack also finished 23 for 28 from the free throw line, including 17 for 22 in the final period. Cole made 6 of 17 from the floor and 6 of 7 from the free-throw line. Dara Mabrey added 15 points for the Hokies.

#### INSIDE THE BOX SCORE

The Hokies only turned the ball over eight times in the game, the fewest since committing seven against Belmont in the Daytona Beach Invitational in November. NC State had 10 turnovers. The Wolfpack held an advantage in the paint 32-20.

Tech knocked down 14 of their 19 free throws (74%) and the Wolfpack also took advantage of their opportunities going 23-28 (82%).

Both squads finished with 41 rebounds in the game.

#### GAME NOTES

Cole's 19 points were her second-most this season (21 vs. Pittsburgh).

Mabrey's 15 points were her most in a game since the Hokies' win over Virginia on Jan. 19 – a span of five games.

The Hokies' five 3-pointers were their fewest in an ACC game this season and the third-fewest in a game overall.

The Hokies' eight turnovers were their fewest in an ACC game this season and the second-fewest in a game overall.

Aisha Sheppard scored in double figures for the 20th time in 22 games this season with her 10 against NC State. She continues to lead the team at 15.8 points per game. Sheppard has hit a 3-pointer in 29 consecutive games, dating back to January 29, 2019, a school record.

Tech used the same starting lineup for the 14th straight game – Cole, Mabrey, Sheppard, Rivers and Kitley. Taja Cole scored in double figures for the ninth time this season.

The loss snapped the Hokies' 16-game home winning streak which was the third-longest in the nation. Tech went 361 days between home losses.

	244						07/20	Cass	e at <sup>1</sup> el Coli 9 Worr	seum	Blac	ksbu									dance: 2,27
VC SI	tale - 71		Re	cord: 2	2-1 (11-	1)									Off	icials	: Puak	ani Spu	rlock, Luis Go	nzalez, Brar	ndon Enterlin
				FG	3P	FT		bou			uls	тр	AS	то	ST		ocks	+/-	Shoo	ting By P	eriod
	Name		Min	M-A	M-A	M-A		DR			FD					BS	BA		1 <sup>st</sup> FG%	6-14	42.9%
25	Kayla Jones	F		2-8	1-4	2-2	1	3	4	0	2	7	1	1	0	1	0	7	3PT9		25.0%
	Elissa Cunan			4-15	1-2	8-10	3	13	16	4	8	17	0	0	0	1	3	6	FT%	2-2	100%
1	Aislinn Konig	G		2-8	2-6	5-7	0	4	4	1	4	11	2	3	0	0	0	10	2 <sup>nd</sup> FG%	5-17	29.4%
3	Kai Crutchfiele			3-6	0-0	3-3	0	1	1	3	2	9	0	2	0	0	0	9	3PT9		16.7%
	Jakia Brown-			4-6	0-2	3-4	1	6	7	2	4	11	1	1	0	2	0	11	FT%	2-2	100%
23	Grace Hunter Erika Cassell		12:11 05:53	1-2	0-0	0-0	2	1	3	3	0	2	2	1	0	0	0	8	3rd FG%		41.2%
24	Kaila Ealev		05:53	1-3	0-0	0-0	0	0	0	2	0	2	0	0	0	0	0	4	3PT9		33.3%
2	Jada Bovd		13:43	4-6	0-0	2-2	0	4	4	2	4	10	0	2	0	1	0	2	FT%	2-2	100%
Tear			13.43	4-0	0-1	2.2	2	4	2	2	4	0	0	2	0		0	3	4 <sup>th</sup> FG%	4-7	57.1%
Tota				22-55	4-15	23-28	2	32	41	17	24	71	6	10	0	5	3	12	3PT9		50.0%
1018	115			22-33	4-13	23-20	9	32	41	17	24	/1					-		FT%	17-22	77.3%
													16	echn	ical	Fou	IS::N	ONE	GM FG% 3PT%	22-55 4-15	40.0% 26.7%
																			SP19 FT%	5 4-15 23-28	26.7%
																				d Ball Reb	
/irair	nia Tech - 59		Re	cord: 1	6-6 (6-5	)													Dea	d Ball Red	ounds: 3, 1
-				FG	3P	FT	Re	bou	nds	Fo	uls				ST	Blo	cks		Shoo	ting By P	eriod
NO.	Name		Min	M-A	M-A	M·A	OR	DR	тот	PF	FD	TP	AS	то	SI	BS	BA	+/-	1 <sup>st</sup> FG%	3-15	20.0%
21	Lydia Rivers	F	23:26	0-4	0-0	1-4	4	6	10	5	2	1	0	0	1	0	1	-9	3PT9	1-5	20.0%
33	Elizabeth Kitle	ey C	16:26	1-9	0-1	0-0	1	4	5	2	2	2	1	3	0	2	2	-10	FT%	3-4	75%
2	Aisha Sheppa			3-10	2-7	2-2	2	1	з	1	3	10	з	1	0	0	1	-17	2 <sup>nd</sup> FG%	3-15	20.0%
4	Dara Mabrey	G		4-11	2-5	5-6	1	1	2	5	4	15	0	0	0	0	0	-3	3PT9	6 0-6	0.0%
	Taja Cole	G		6-17	1-2	6-7	1	4	5	2	6	19	2	2	0	0	1	-10	FT%	1-1	100%
5			27:28	4-7	0-1	0-0	1	4	5	3	0	8	1	1	0	0	0	-2	3rd FG%	7-17	41.2%
0	Trinity Baptist						2						0	1	2	1	0	2	3PT9	6 2-4	
0 40	Alex Obouh F		15:06	2-5	0-0	0-0		5	7	4	0	4									50.0%
0 40 22	Alex Obouh F Cayla King			2-5 0-3	0-0 0-3	0-0	0	1	1	4	0	0	0	0	0	0	0	-11	FT%	6-6	50.0% 100%
0 40 22 Tear	Alex Obouh F Cayla King n		15:06	0-3	0-3	0-0	0 3	1	1	2	0	0	0	0	0	0	0	-11			
0 40 22	Alex Obouh F Cayla King n		15:06		0-3		0	1	1		0	0		0					FT% 4 <sup>th</sup> FG% 3PT%	6-6 7-19 6 2-4	100% 36.8% 50.0%
0 40 22 Tear	Alex Obouh F Cayla King n		15:06	0-3	0-3	0-0	0 3	1	1	2	0	0	0	0 0 8	0	0	0	-11	FT% 4 <sup>th</sup> FG% 3PT% FT%	6-6 7-19 6 2-4 4-8	100% 36.8% 50.0% 50%
0 40 22 Tear	Alex Obouh F Cayla King n		15:06	0-3	0-3	0-0	0 3	1	1	2	0	0	0	0 0 8	0	0	0	-11 -12	FT% 4 <sup>th</sup> FG% 3PT% FT% GM FG%	6-6 7-19 6 2-4 4-8 20-66	100% 36.8% 50.0% 50% 30.3%
0 40 22 Tear	Alex Obouh F Cayla King n		15:06	0-3	0-3	0-0	0 3	1	1	2	0	0	0	0 0 8	0	0	0	-11 -12	FT% 4 <sup>th</sup> FG% 3PT% FT% GM FG% 3PT%	6-6 7-19 2-4 4-8 20-66 5-19	100% 36.8% 50.0% 50% 30.3% 26.3%
0 40 22 Tear	Alex Obouh F Cayla King n		15:06	0-3	0-3	0-0	0 3	1	1	2	0	0	0	0 0 8	0	0	0	-11 -12	FT% 4 <sup>th</sup> FG% 3PT% FT% GM FG% 3PT% FT%	6-6 7-19 2-4 4-8 20-66 5-19 14-19	100% 36.8% 50.0% 30.3% 26.3% 73.7%
0 40 22 Tear	Alex Obouh F Cayla King n	egue	15:06	0-3	0-3	0-0	0 3	1	1	2	0	0	0	0 0 8	0	0	0	-11 -12	FT% 4 <sup>th</sup> FG% 3PT% FT% GM FG% 3PT% FT%	6-6 7-19 2-4 4-8 20-66 5-19	100% 36.8% 50.0% 30.3% 26.3% 73.7%
0 40 22 Tear Tota	Alex Obouh F Cayla King m Is	egue Pack	15:06 09:26 Hokie	0-3 20-66	0-3	0-0	03	1 0 26	1	2	0	0 0 59	0 7 Te	0 0 8 echn	0 3 ical	0 3 Foul	0 5 Is::N	-11 -12	FT% 4 <sup>th</sup> FG% 3PT% FT% GM FG% 3PT% FT%	6-6 7-19 2-4 4-8 20-66 5-19 14-19	100% 36.8% 50.0% 30.3% 26.3% 73.7%
0 40 22 Tear Tota	Alex Obouh F Cayla King n	egue Pack	15:06	0-3 20-66	0-3	0-0 14-19	03	1 0 26	1 3 41	2 24	0	0 0 59	0 7 Te	0 0 8 echn	0 3 ical	3 Foul	0 5 Is::N	-11 -12 ONE	FT% 4 <sup>th</sup> FG% 3PT% FT% GM FG% 3PT% FT%	6-6 7-19 2-4 4-8 20-66 5-19 14-19	100% 36.8% 50.0% 30.3% 26.3% 73.7%
0 40 22 Tear Tota	Alex Obouh F Cayla King m Is	Pack 14 (3 <sup>rd</sup> 9:23) 2	15:06 09:26 Hokie	0-3 20-66 s P 31) T	0-3	0-0 14-19	0 3 15	1 0 26	1 3 41	2 24	0 17 P	0 0 59	0 7 Te d by	0 8 echn 2nd	0 3 ical 3rd	0 3 Foul Scor	0 5 Is::N	-11 -12 ONE	FT% 4 <sup>th</sup> FG% 3PT% FT% GM FG% 3PT% FT%	6-6 7-19 2-4 4-8 20-66 5-19 14-19	100% 36.8% 50.0% 30.3% 26.3% 73.7%
0 40 22 Tear Tota Bigg Best	Alex Obouh F Cayla King n n Is	Pack 14 (3 <sup>rd</sup> 9:23) 2	15:06 09:26 Hokie 2 (1 <sup>st</sup> 9:	0-3 20-66 <b>s</b> 31) T 54) <b>P</b>	0-3 5-19 oints l urnov	0-0 14-19	0 3 15	1 0 26	1 3 41 Hok	2 24	0 17 P	0 0 59	0 7 Te	0 0 8 echn	0 3 ical	3 Foul	0 5 Is::N	-11 -12 ONE	FT% 4 <sup>th</sup> FG% 3PT% FT% GM FG% 3PT% FT%	6-6 7-19 2-4 4-8 20-66 5-19 14-19	100% 36.8% 50.0% 30.3% 26.3% 73.7%
0 40 22 Tear Tota Bigg Best Leac	Alex Obouh F Cayla King n ils gest lead t Scoring Run	Pack 14 (3 <sup>rd</sup> 9:23) 2 8(4 <sup>th</sup> 9:44)	15:06 09:26 Hokie 2 (1 <sup>st</sup> 9:	0-3 20-66 31) 54) P S	0-3 5-19 oints l urnov	0-0 14-19 from ers Chane	0 3 15	1 0 26 ack 6 32	1 3 41 Hoki	2 24	0 17 P	0 0 59 Perio	0 7 Te d by 1st 15	0 8 echn 2nd 13	0 3 ical 3rd 17	0 3 Foul 5cor 4th 26	0 5 Is::N Ing TOT 71	-11 -12 ONE	FT% 4 <sup>th</sup> FG% 3PT% FT% GM FG% 3PT% FT%	6-6 7-19 2-4 4-8 20-66 5-19 14-19	100% 36.8% 50.0% 30.3% 26.3% 73.7%
0 40 22 Tear Tota Bigg Best Leac	Alex Obouh F Cayla King n IIS gest lead t Scoring Run d Changes	Pack 14 (3 <sup>rd</sup> 9:23) 2 8(4 <sup>th</sup> 9:44) 1 3	15:06 09:26 Hokie 2 (1 <sup>st</sup> 9:	0-3 20-66 31) T 54) F	0-3 5-19 oints I urnov aint econd	0-0 14-19 from ers Chane	0 3 15 P	1 0 26 4ack 6 32 11	1 3 41 Hoki 11 20	2 24 ies	0 17 P	0 0 59	0 7 Te d by 1st 15	0 8 echn 2nd	0 3 ical 3rd	0 3 Foul Scor	0 5 Is::N	-11 -12 ONE	FT% 4 <sup>th</sup> FG% 3PT% FT% GM FG% 3PT% FT%	6-6 7-19 2-4 4-8 20-66 5-19 14-19	100% 36.8% 50.0% 30.3% 26.3% 73.7%
0 40 22 Tear Tota Bigg Best Leac	Alex Obouh F Cayla King n IIS gest lead t Scoring Run d Changes as Tied	Pack 14 (3 <sup>rd</sup> 9:23) 2 8(4 <sup>th</sup> 9:44) 1 3 1	Hokie 2 (1 <sup>st</sup> 9: 3(3 <sup>rd</sup> 0:	0-3 20-66 31) T 54) F	0-3 5-19 oints I urnov aint econd ast Br	0-0 14-19 from ers Chane	0 3 15 P	1 0 26 4 ack 6 32 11 9	1 3 41 Hok 11 20 10 3	2 24 ies	0 17 P	0 0 59 Perio	0 7 Te d by 1st 15	0 8 echn 2nd 13	0 3 ical 3rd 17	0 3 Foul 5cor 4th 26	0 5 Is::N Ing TOT 71	-11 -12 ONE	FT% 4 <sup>th</sup> FG% 3PT% FT% GM FG% 3PT% FT%	6-6 7-19 2-4 4-8 20-66 5-19 14-19	100% 36.8% 50.0% 30.3% 26.3% 73.7%

72



## CARMICHAEL ARENA • CHAPEL HILL, N.C. • FEB. 9, 2020 • ATTENDANCE: 2,536

The Virginia Tech women's basketball team earned a milestone win with a 72-63 victory on the road at Carmichael Arena Sunday afternoon behind a stellar defensive effort and clutch free throws from Dara Mabrey down the stretch.

The Hokies improved to 17-6 (7-5) on the season with the sweep of Carolina, setting the program mark for most ACC wins in the process.

The Hokies, who led by three at the half, went on a run thanks to the play of freshman center Elizabeth Kitley who finished the game with 17 points on 10 shots and pulled down five rebounds.

Tech used a 10-2 run to start the third quarter and earn some breathing room thanks to Kitley and Aisha Sheppard who combined to score all of Tech's points in the run.

The Tar Heels would answer back with an 11-2 run of their own to cut the lead to just a single point, but that was as close as they would come.

Guard Dara Mabrey, finished with a team-best 18 points in the game and helped close it out by going 12-12 from the free throw line, the second most free throws in an ACC game by a Virginia Tech player. She and her backcourt mate Sheppard, both threats from the outside, continued their climb up the all-time charts by making two and three triples respectively on the day.

Trinity Baptiste and Taja Cole each had eight rebounds, in the game and forward Lydia Rivers collected seven.

Carolina fell to 16-8 (7-6).

The Heels were led by Taylor Koenen's double-double with 19 points and 10 rebounds and center Janelle Bailey added 13 before fouling out with about five minutes to go in the game. **INSIDE THE BOX SCORE** 

Tech held the Heels to their lowest point total (63) and fewest 3-point field goals (1) Tech had a slight edge on the glass 45-44.

The Hokies had seven blocks in the game with three coming from center Alex Obouh Fegue.

Tech had 15 second chance points.

In the paint, the Hokies battled and outscored the Tar Heels 28-26.

#### GAME NOTES

Aisha Sheppard scored in double figures for the 21st time in 23 games this season with her 15 against North Carolina. She continues to lead the team at 15.8 points per game. Sheppard has hit a 3-pointer in 30 consecutive games, dating back to January 29, 2019, a school record. This afternoon she moved into second place all-time at Tech with 201 3-point field goals.

Tech used the same starting lineup for the 15th straight game – Cole, Mabrey, Sheppard, Rivers and Kitley.

Sophomore guard Dara Mabrey also moved up the charts Sunday afternoon, taking sole possession of eighth place all-time with her 140 made 3-pointers.

Virginia Tech - 72 • 17-6 (7-	5)			inia Tech vs 2/09/20 Carmichael									G	me Duration: 3
## Player	,	Total FG-FGA	3-Ptr	FT-FTA	Rel	boun	ds Tot	PF	TP	А	то	Blk	Stl	Min
21 Lvdia Rivers	F	2-8	0-1	0-0	3	4	7	3	4	1	0	2	2	22:48
33 Elizabeth Kitley	С	7-10	0-0	3-6	2	3	5	4	17	0	0	2	0	25:23
2 Aisha Sheppard	G	6-17	3-11	0-0	2	2	4	4	15	2	3	0	2	30:08
4 Dara Mabrey	G	2-9	2-7	12-12	0	3	3	2	18	2	0	0	0	39:03
5 Taja Cole	G	2-9	0-1	4-8	1	7	8	4	8	3	6	0	1	37:02
00 Trinity Baptiste		2-7	0-0	3-4	4	4	8	4	7	2	2	0	1	21:34
22 Cayla King		1-1	1-1	0-0	0	0	0	1	3	0	2	0	0	12:59
40 Alex Obouh Fegue	9	0-2	0-0	0-0	0	3	3	2	0	2	0	3	0	11:03
Team					2	5	7				1			
Totals		22-63	6-21	22-30	14	31	45	24	72	12	14	7	6	200:00
		35.3% 3rd: 40.0% 3rd:					Game: Game:		34.9 28.6					DeadBal
		40.0% 3rd. 60.0% 3rd						22-30						Rebound 4.2
North Carolina - 63 • 16-8 (														4, 2
	-,	Total	3-Ptr		Pol	ooun	de	I.					1	
## Player		FGFGA	FG-FGA	FT-FTA	Off	Def	Tat	PF	TΡ	А	то	Blk	Stl	Min
21 Malu Tshitenge	F	2-6	0-0	4-9	3	5	8	2	8	1	1	0	0	34:35
30 Janelle Bailey	ċ	6-15	0-0	1-1	õ	õ	6	5	13	3	4	ĭ	ĭ	34:16
1 Taylor Koenen	Ğ	6-14	1-5	6-8	1	9	10	5	19	1	2	Ó	2	39:09
3 Madinah Muhamm	ad G	0-4	0-1	0-0	0	1	1	4	0	0	4	0	2	14:43
22 Shayla Bennett	G	5-20	0-4	4-5	1	4	5	2	14	6	2	0	1	40:00
20 Leah Church		1-2	0-1	6-7	0	0	0	3	8	0	0	0	0	15:41
32 Nia Daniel		0-0	0-0	0-0	0	1	1	1	0	0	1	0	0	04:31
4 Kennady Tucker		0-1	0-0	1-2	3	2	5	3	1	0	0	0	2	17:05
Team					5	3	8				0			
Totals		20-62	1-11	22-32	13	31	44	25	63	11	14	1	8	200:00
		37.5% 3rd: 33.3% 3rd:		.3% 4th: 3-1 0% 4th: 0-6			iame: iame:	20-62	32.3%					DeadBal
FT% 1st: 3-5 60.0%		55.5% 3rd. 60.0% 3rd:							68.89					Rebound 6.0
Officials: Edward Sidlasky, Katle Lu			00 75	.076 401. 10-	· / //	478 C	ane.	22-02	00.07	0				6,0
Technical fouls: Virginia Tech - NO Mendance: 2536	NE North Card	olina - K,Tucke	r.											
Score by periods 1	st 2nd	3rd 4th	Total	٦				In	0		2nd		ast	
Virginia Tech 1	7 17	16 22	72	1			ints				Chanc	e B		Bench
North Carolina 1	5 16	16 16	63			VT		28	1		15		6	10
				-		UN	С	26	g		8		10	9
ast FG - VT 4th-0:19. UNC 4th - 0:														7 times.
Largest lead - VT by 11 4th - 0:19, U VT led for 30:11, UNC led for 4:10.	JNC by 5 1st - Game was tie	8:33 d for 05:39										Lea	ad chan	ged - 3 times.
· · · · · · · · · · · · · · · · · · ·	Como (105 90	u ior 00.00												



**GAME 24** 

#### CASSELL COLISEUM • BLACKSBURG, VA • FEB. 12, 2020 • ATTENDANCE: 1,326

The Virginia Tech women's basketball team erased an eight-point Yellow Jacket lead in the second half and went on to claim a 64-61 victory in overtime Thursday night on Carilion Clinic Court at Cassell Coliseum. With the victory, the Hokies improve to 18-6 on the season and 8-5 in the ACC, tied for fourth in the league standings.

"Very good win for us," head coach Kenny Brooks stated in his postgame press conference. "I'm very excited for the kids. The big picture is that we are tied for fourth. I think we're one game behind Florida State. It's not about the NCAA Tournament. It's not about anything other than controlling our own destiny. We want to get the fourth spot. We're in position to do that if we just win. We don't need help from anyone else. Our thought process is we just take care of business one game at a time to try to get that fourth spot. Then everything else will take care of itself."

Georgia Tech fell to 16-9 (7-7).

After a slow opening quarter in terms of scoring, the Jackets took control of the game with a 10-0 run in the second behind consecutive buckets from Francesca Pan, Kierra Fletcher and Lorela Cubaj. The Hokies traded baskets until the halftime buzzer when Cayla King hit a shot from well beyond the arc that fell in to cut the Jackets' advantage to six points.

Coming out of the break, Virginia Tech went on an 11-2 run fueled by the long-range shooting of guards Aisha Sheppard and Dara Mabrey. Sheppard, the Hokies' leading scorer was held scoreless throughout the first half, but would respond with five triple and 17 points in the second to lead the team.

Georgia Tech held a five-point advantage after Lotta-Maj Lahtinen scored a layup with 1:31 on the clock, but that was all that the Jackets could muster as Elizabeth Kitley knocked down two big free throws and then the Hokies got the ball one more time to draw up a play. Out of the timeout, Sheppard was found on the wing by Kitley and the junior from Alexandria, Virginia drained it to tie the ballgame at 55, the score after regulation.

In the extra frame, Dara Mabrey scored the opening bucket, followed by five consecutive points from Sheppard and free throws would salt away the program's eighth ACC win. Forward Lydia Rivers nearly tallied a double-double with eight points and a team-best 13 rebounds and point guard Taja Cole came close to a triple-double again, finishing with eight points, eight rebounds and eight assists in the game.

The Yellow Jackets were led by 19 points from Pan and guard Fletcher registered a doubledouble with 17 points and 13 rebounds.

#### INSIDE THE BOX SCORE

Virginia Tech won the battle in the paint 30-22.

The Hokies had 14 second chance points, the product of 10 offensive rebounds. The Hokies forced 20 turnovers and turned those into 21 points on the other end of the floor. The Yellow Jackets were 3 of 10 from beyond the arc while the Hokies were 9 for 20.

NCAA						eorg	gia 1 20 Cas	Official Baskehall Box Score - Final Georgia Techa Virginia Tech 02/14/20 Cassel Colseum, Backsburg, VA 2019-20 Viomen's Baskehall												Game D Atten	me: 12:00 / uration: 1: dance: 1,3
Georgia Tech - 61		Rec	ord: 16	-9 (7-7)	)											Offi	ials: D	ee Kar	itner, Pual	ani Spurlo	ick, Salf Es
			FG	3P	FT		bou		Fo		тр	AS	то	ST		ocks	14		Shooti	ng By P	eriod
NO. Name		Min	M-A	M-A	M·A			TOT	PF	FD		-		-	BS	BA	w-	1 <sup>st</sup>	FG%	5-12	41.7%
4 Anne Francois		06:30	0-0	0-0	0-0	0	1	1	0	0	0	0	0	0	1	0	-6		3PT%	2-3	66.7%
13 Lorela Cubaj	F	35:31	3-9	0-0	0-0	1	9	10	3	2	6 9	1	4	2	1	0	-4		FT%	0-0	0%
31 Lotta-Maj Lah 33 Francesca Pa		45:00 41:56	4-9 7-18	1-3	0-0	0	4	4	3	2	9 19	2	3	2	0	0	-3 3	2 <sup>nd</sup>	FG%	6-13	46.2%
41 Kierra Eletche		43:23	8-16	0-0	1-3	5	2	13	1	4	17	3	3	0	1	2	1		3PT% FT%	0-1 2-3	0.0%
2 Jasmine Cars		43.23	3-5	2-2	0-0	0	5	5	1	0	8	0	6	0	0	0	3				
20 Nerea Hermo		22:13	1-2	0-0	0-0	2	2	4	3	0	2	0	1	1	2	0	-4	3ra	FG%	8-14	57.1%
12 Kondalia Mon		00:55	0-0	0-0	0-0	0	0	0	0	0	0	0	0	0	0	0	-3		3PT% FT%	0-1 2-3	0.0%
00 Daijah Jeffers		15:20	0-0	0-0	0-0	0	1	1	1	0	0	0	0	0	0	0	-2		FG%	4-13	
Team	011	13.20	0-0	0-0	0-0	0	0	0		0	0	0	0	0	0	0	-2	4 <sup>th</sup>	FG% 3PT%	4-13 1-4	30.8%
Totals			26-59	3-10	6-8	8	32	40	16	11	61	6	20	5	5	2	-3		SP1%	1-4 2-2	25.0% 100%
Iotais			20-33	3-10	0.0	0	52	40	10		01					_	ONE		FI%	3-7	42.9%
													ecili	lical	FUU	15	ONE	.01	3PT%	0-1	42.97
																			ET%	0-0	0.0%
																		GM	FG%	26-59	44.1%
																		· · ·	3PT%	3-10	30.0%
Virginia Tech - 64		Rec	ord: 18																FT% Dead	6-8 Ball Reb	75.0% ounds: 2,
			FG	3P	FT		ebou		Fo		ТР	AS	то	ST		cks	+/-	4.51	FT% Dead	6-8 Ball Reb	75.0% ounds: 2,
NO. Name	F	Min	FG M-A	3P M-A	FT M-A	OR	DR	тот	PF	FD					BS	BA		151	FT% Dead Shootin FG%	6-8 Ball Reb ng By P 5-14	75.0% ounds: 2, eriod 35.7%
NO. Name 21 Lydia Rivers	F W C		FG	3P	FT						<b>TP</b> 8	AS 0 2	<b>TO</b> 5	<b>ST</b>			+/- 12	1 <sup>st</sup>	FT% Dead	6-8 Ball Reb	75.0% ounds: 2,
NO. Name 21 Lydia Rivers	y C	Min 31:58	FG M-A 4-5	3P M-A 0-0	FT M-A 0-0	оя 5	DR 8	тот 13	PF 1	FD 3	8	0	5	2	BS 0	ва 0	12	Ĺ	FT% Dead Shootin FG% 3PT%	6-8 Ball Reb ng By P 5-14 1-3	75.0% ounds: 2, eriod 35.7% 33.3%
NO. Name 21 Lydia Rivers 33 Elizabeth Kitle	y C	Min 31:58 32:06	FG M-A 4-5 5-11	3P M-A 0-0 0-0	FT M-A 0-0 4-7	0R 5 0	DR 8 4	тот 13 4	PF 1 2	FD 3 5	8 14	0	5	2	вs 0 1	ва 0 3	12 1	Ĺ	FT% Dead Shootin FG% 3PT% FT%	6-8 Ball Reb 5-14 1-3 0-0 4-16	75.0% ounds: 2, eriod 35.7% 33.3% 0% 25.0%
NO. Name 21 Lydia Rivers 33 Elizabeth Kitle 2 Aisha Sheppa	rd G	Min 31:58 32:06 42:42	FG M-A 4-5 5-11 5-15	3P M-A 0-0 0-0 5-9	FT M-A 0-0 4-7 2-2	0R 5 0 0	DR 8 4 2	тот 13 4 2	PF 1 2 1	FD 3 5 1	8 14 17	0 2 2	5 1 2	2 1 0	вs 0 1 0	BA 0 3 2	12 1 0	Ĺ	FT% Dead Shootin FG% 3PT% FT% FG%	6-8 Ball Reb 5-14 1-3 0-0	75.0% ounds: 2, 35.7% 33.3% 0% 25.0% 20.0%
NO. Name 21 Lydia Rivers 33 Elizabeth Kitle 2 Aisha Sheppa 4 Dara Mabrey	rd G G G	Min 31:58 32:06 42:42 37:59	FG M-A 4-5 5-11 5-15 4-12	3P M-A 0-0 0-0 5-9 2-6	FT M-A 0-0 4-7 2-2 0-0	0R 5 0 0 1	DR 8 4 2 2	тот 13 4 2 3	PF 1 2 1 3	FD 3 5 1 2	8 14 17 10	0 2 2 0	5 1 2 3	2 1 0 1	BS 0 1 0 0	BA 0 3 2 0	12 1 0	2 <sup>nc</sup>	FT% Dead Shootin FG% 3PT% FT% FG% 3PT%	6-8 Ball Reb 5-14 1-3 0-0 4-16 1-5	75.0% ounds: 2, eriod 35.7% 33.3% 0%
NO. Name 21 Lydia Rivers 33 Elizabeth Kitle 2 Aisha Sheppa 4 Dara Mabrey 5 Taja Cole	rd G G G	Min 31:58 32:06 42:42 37:59 39:41 23:12 14:38	FG M-A 4-5 5-11 5-15 4-12 3-11	3P M-A 0-0 0-0 5-9 2-6 1-3	FT M-A 0-0 4-7 2-2 0-0 1-3	0R 5 0 1 1	DR 8 4 2 2 7	тот 13 4 2 3 8	PF 1 2 1 3 2 2 0	FD 3 5 1 2 4 0 1	8 14 17 10 8 4 3	0 2 2 0 8 0 0	5 1 2 3 4 2 0	2 1 0 1 3 0 0	BS 0 1 0 0 1 0 0	BA 0 3 2 0 0 0 0 0	12 1 0 4 -10 5	2 <sup>nc</sup>	FT% Dead Shootin FG% 3PT% FG% 3PT% FT%	6-8 Ball Reb 5-14 1-3 0-0 4-16 1-5 0-0	75.0% ounds: 2, 35.7% 33.3% 0% 25.0% 20.0% 0%
NO. Name 21 Lydia Rivers 33 Elizabeth Kitle 2 Aisha Sheppa 4 Dara Mabrey 5 Taja Cole 0 Trinity Baptiste	ry C rd G G G	Min 31:58 32:06 42:42 37:59 39:41 23:12	FG M-A 4-5 5-11 5-15 4-12 3-11 2-6	3P M-A 0-0 5-9 2-6 1-3 0-0	FT M-A 0-0 4-7 2-2 0-0 1-3 0-0	0R 5 0 1 1 1	DR 8 4 2 2 7 0 0 0 0	TOT 13 4 2 3 8 1	PF 1 2 1 3 2 2 2	FD 3 5 1 2 4 0	8 14 17 10 8 4	0 2 2 0 8 0	5 1 2 3 4 2	2 1 0 1 3 0	BS 0 1 0 0 1 0	BA 0 3 2 0 0 0	12 1 0 4 -10	2 <sup>nc</sup>	FT% Dead FG% 3PT% FT% FG% 3PT% FT% FG%	6-8 Ball Reb 5-14 1-3 0-0 4-16 1-5 0-0 11-18	75.0% ounds: 2, seriod 35.7% 33.3% 0% 25.0% 20.0% 0% 61.1%
NO. Name 21 Lydia Rivers 33 Elizabeth Kitle 2 Aisha Sheppa 4 Dara Mabrey 5 Taja Cole 0 Trinity Baptist 22 Cayla King 40 Alex Obouh F Team	ry C rd G G G	Min 31:58 32:06 42:42 37:59 39:41 23:12 14:38	FG M-A 4-5 5-11 5-15 4-12 3-11 2-6 1-2 0-1	3P M-A 0-0 5-9 2-6 1-3 0-0 1-2 0-0	FT M-A 0-0 4-7 2-2 0-0 1-3 0-0 0-0 0-0 0-0	0R 5 0 1 1 1 1 0 0 2	DR 8 4 2 7 0 0 0 0 2	TOT 13 4 2 3 8 1 0 0 0 4	PF 1 2 1 3 2 0 0	FD 3 5 1 2 4 0 1 0	8 14 17 10 8 4 3 0 0	0 2 2 0 8 0 0 0	5 1 2 3 4 2 0 0 0	2 1 0 1 3 0 0 0	BS 0 1 0 1 0 0 0 0	BA 0 3 2 0 0 0 0 0 0 0	12 1 0 4 -10 5 3	2 <sup>nd</sup>	FT% Dead FG% 3PT% FT% FG% 3PT% FG% 3PT%	6-8 Ball Reb 5-14 1-3 0-0 4-16 1-5 0-0 11-18 5-5	75.0% ounds: 2, seriod 35.7% 33.3% 0% 25.0% 20.0% 0% 61.1% 100.0%
NO. Name 21 Lydia Rivers 33 Elizabeth Kitle 2 Aisha Sheppa 4 Dara Mabrey 5 Taja Cole 0 Trinity Baptist 22 Cayla King 40 Alex Obouh F	ry C rd G G G	Min 31:58 32:06 42:42 37:59 39:41 23:12 14:38	FG M-A 4-5 5-11 5-15 4-12 3-11 2-6 1-2	3P M-A 0-0 5-9 2-6 1-3 0-0 1-2	FT M-A 0-0 4-7 2-2 0-0 1-3 0-0 0-0	0R 5 0 1 1 1 1 0 0 2	DR 8 4 2 7 0 0 0 0 2	TOT 13 4 2 3 8 1 0 0 0	PF 1 2 1 3 2 2 0	FD 3 5 1 2 4 0 1	8 14 17 10 8 4 3 0	0 2 2 0 8 0 0	5 1 2 3 4 2 0 0	2 1 0 1 3 0 0	BS 0 1 0 0 1 0 0	BA 0 3 2 0 0 0 0 0	12 1 0 4 -10 5	2 <sup>nd</sup>	FT% Dead FG% 3PT% FG% 3PT% FG% 3PT% FG% 3PT% FT%	6-8 Ball Reb 5-14 1-3 0-0 4-16 1-5 0-0 11-18 5-5 0-1	75.0% ounds: 2, eriod 35.7% 33.3% 0% 25.0% 20.0% 0% 61.1% 100.0% 0%
NO. Name 21 Lydia Rivers 33 Elizabeth Kitle 2 Aisha Sheppa 4 Dara Mabrey 5 Taja Cole 0 Trinity Baptist 22 Cayla King 40 Alex Obouh F Team	ry C rd G G G	Min 31:58 32:06 42:42 37:59 39:41 23:12 14:38	FG M-A 4-5 5-11 5-15 4-12 3-11 2-6 1-2 0-1	3P M-A 0-0 5-9 2-6 1-3 0-0 1-2 0-0	FT M-A 0-0 4-7 2-2 0-0 1-3 0-0 0-0 0-0 0-0	0R 5 0 1 1 1 1 0 0 2	DR 8 4 2 7 0 0 0 0 2	TOT 13 4 2 3 8 1 0 0 0 4	PF 1 2 1 3 2 0 0	FD 3 5 1 2 4 0 1 0	8 14 17 10 8 4 3 0 0	0 2 2 0 8 0 0 0 0 12	5 1 2 3 4 2 0 0 0 17	2 1 0 1 3 0 0 0 7	BS 0 1 0 1 0 0 0 0	BA 0 3 2 0 0 0 0 0 0 0 5	12 1 0 4 -10 5 3	2 <sup>nd</sup>	FT% Dead Shootii FG% 3PT% FT% 4 FG% 3PT% FT% 5G% FT% FG%	6-8 Ball Reb 5-14 1-3 0-0 4-16 1-5 0-0 11-18 5-5 0-1 2-10	75.0% ounds: 2, eriod 35.7% 33.3% 0% 25.0% 20.0% 61.1% 100.0% 0% 20.0%
NO. Name 21 Lydia Rivers 33 Elizabeth Kitle 2 Aisha Sheppa 4 Dara Mabrey 5 Taja Cole 0 Trinity Baptist 22 Cayla King 40 Alex Obouh F Team	ry C rd G G G	Min 31:58 32:06 42:42 37:59 39:41 23:12 14:38	FG M-A 4-5 5-11 5-15 4-12 3-11 2-6 1-2 0-1	3P M-A 0-0 5-9 2-6 1-3 0-0 1-2 0-0	FT M-A 0-0 4-7 2-2 0-0 1-3 0-0 0-0 0-0 0-0	0R 5 0 1 1 1 1 0 0 2	DR 8 4 2 7 0 0 0 0 2	TOT 13 4 2 3 8 1 0 0 0 4	PF 1 2 1 3 2 0 0	FD 3 5 1 2 4 0 1 0	8 14 17 10 8 4 3 0 0	0 2 2 0 8 0 0 0 0 12	5 1 2 3 4 2 0 0 0 17	2 1 0 1 3 0 0 0 7	BS 0 1 0 1 0 0 0 0	BA 0 3 2 0 0 0 0 0 0 0 5	12 1 0 4 -10 5 3	2 <sup>nc</sup> 3 <sup>rd</sup> 4 <sup>th</sup>	FT% Dead FG% 3PT% FT% FG% 3PT% FG% 3PT% FG% 3PT% FG% FT% FG%	6-8 Ball Reb 5-14 1-3 0-0 4-16 1-5 0-0 11-18 5-5 0-1 2-10 1-4 3-5 2-5	75.0% ounds: 2, eriod 35.7% 33.3% 0% 25.0% 20.0% 0% 61.1% 100.0% 0% 20.0% 20.0% 20.0% 20.0% 20.0% 20.0% 20.0% 0% 20.0% 2
NO. Name 21 Lydia Rivers 33 Elizabeth Kitle 2 Aisha Sheppa 4 Dara Mabrey 5 Taja Cole 0 Trinity Baptist 22 Cayla King 40 Alex Obouh F Team	ry C rd G G G	Min 31:58 32:06 42:42 37:59 39:41 23:12 14:38	FG M-A 4-5 5-11 5-15 4-12 3-11 2-6 1-2 0-1	3P M-A 0-0 5-9 2-6 1-3 0-0 1-2 0-0	FT M-A 0-0 4-7 2-2 0-0 1-3 0-0 0-0 0-0 0-0	0R 5 0 1 1 1 1 0 0 2	DR 8 4 2 7 0 0 0 0 2	TOT 13 4 2 3 8 1 0 0 0 4	PF 1 2 1 3 2 0 0	FD 3 5 1 2 4 0 1 0	8 14 17 10 8 4 3 0 0	0 2 2 0 8 0 0 0 0 12	5 1 2 3 4 2 0 0 0 17	2 1 0 1 3 0 0 0 7	BS 0 1 0 1 0 0 0 0	BA 0 3 2 0 0 0 0 0 0 0 5	12 1 0 4 -10 5 3	2 <sup>nc</sup> 3 <sup>rd</sup> 4 <sup>th</sup>	FT% Dead FG% 3PT% FT% FG% 3PT% FG% 3PT% FG% 3PT% FG% 3PT%	6-8 Ball Reb 5-14 1-3 0-0 4-16 1-5 0-0 11-18 5-5 0-1 2-10 1-4 3-5 2-5 1-3	75.09 ounds: 2, eriod 35.79 33.39 09 25.09 20.09 09 61.19 100.09 09 20.09 20.09 20.09 20.09 20.09 20.09 20.09 20.09 33.39
NO. Name 21 Lydia Rivers 33 Elizabeth Kitle 2 Aisha Sheppa 4 Dara Mabrey 5 Taja Cole 0 Trinity Baptist 22 Cayla King 40 Alex Obouh F Team	ry C rd G G G	Min 31:58 32:06 42:42 37:59 39:41 23:12 14:38	FG M-A 4-5 5-11 5-15 4-12 3-11 2-6 1-2 0-1	3P M-A 0-0 5-9 2-6 1-3 0-0 1-2 0-0	FT M-A 0-0 4-7 2-2 0-0 1-3 0-0 0-0 0-0 0-0	0R 5 0 1 1 1 1 0 0 2	DR 8 4 2 7 0 0 0 0 2	TOT 13 4 2 3 8 1 0 0 0 4	PF 1 2 1 3 2 0 0	FD 3 5 1 2 4 0 1 0	8 14 17 10 8 4 3 0 0	0 2 2 0 8 0 0 0 0 12	5 1 2 3 4 2 0 0 0 17	2 1 0 1 3 0 0 0 7	BS 0 1 0 1 0 0 0 0	BA 0 3 2 0 0 0 0 0 0 0 5	12 1 0 4 -10 5 3	2 <sup>nc</sup> 3 <sup>rd</sup> 4 <sup>th</sup>	FT% Dead FG% 3PT% FT% FT% FG% 3PT% FT% FG% 3PT% FT% FG% 3PT% FT% FG% 5PT% FT%	6-8 Ball Reb 5-14 1-3 0-0 4-16 1-5 0-0 11-18 5-5 0-1 2-10 1-4 3-5 2-5 1-3 4-6	75.09 ounds: 2, 35.79 33.39 09 25.09 20.09 61.19 100.09 09 20.09 2
NO. Name 21 Lydia Rivers 33 Elizabeth Kitle 2 Aisha Sheppa 4 Dara Mabrey 5 Taja Cole 0 Trinity Baptist 22 Cayla King 40 Alex Obouh F Team	ry C rd G G G	Min 31:58 32:06 42:42 37:59 39:41 23:12 14:38	FG M-A 4-5 5-11 5-15 4-12 3-11 2-6 1-2 0-1	3P M-A 0-0 5-9 2-6 1-3 0-0 1-2 0-0	FT M-A 0-0 4-7 2-2 0-0 1-3 0-0 0-0 0-0 0-0	0R 5 0 1 1 1 1 0 0 2	DR 8 4 2 7 0 0 0 0 2	TOT 13 4 2 3 8 1 0 0 0 4	PF 1 2 1 3 2 0 0	FD 3 5 1 2 4 0 1 0	8 14 17 10 8 4 3 0 0	0 2 2 0 8 0 0 0 0 12	5 1 2 3 4 2 0 0 0 17	2 1 0 1 3 0 0 0 7	BS 0 1 0 1 0 0 0 0	BA 0 3 2 0 0 0 0 0 0 0 5	12 1 0 4 -10 5 3	2 <sup>nc</sup> 3 <sup>rd</sup> 4 <sup>th</sup>	FT% Dead FG% 3PT% FT% FT% FG% 3PT% FG% 3PT% FG% 3PT% FT% FT% SPT% FT%	6-8 Ball Reb 5-14 1-3 0-0 4-16 1-5 0-0 11-18 5-5 0-1 2-10 1-4 3-5 2-5 1-3 4-6 24-63	75.0% ounds: 2, 35.7% 33.3% 0% 25.0% 20.0% 0% 61.1% 100.0% 0% 20.0% 20.0% 0% 20.0% 0% 20.0% 0% 20.0% 0% 20.0% 0% 20.0% 0% 20.0% 0% 20.0% 0% 20.0
NO. Name 21 Lydia Rivers 33 Elizabeth Kitle 2 Aisha Sheppa 4 Dara Mabrey 5 Taja Cole 0 Trinity Baptist 22 Cayla King 40 Alex Obouh F Team	ry C rd G G G	Min 31:58 32:06 42:42 37:59 39:41 23:12 14:38	FG M-A 4-5 5-11 5-15 4-12 3-11 2-6 1-2 0-1	3P M-A 0-0 5-9 2-6 1-3 0-0 1-2 0-0	FT M-A 0-0 4-7 2-2 0-0 1-3 0-0 0-0 0-0 0-0	0R 5 0 1 1 1 1 0 0 2	DR 8 4 2 7 0 0 0 0 2	TOT 13 4 2 3 8 1 0 0 0 4	PF 1 2 1 3 2 0 0	FD 3 5 1 2 4 0 1 0	8 14 17 10 8 4 3 0 0	0 2 2 0 8 0 0 0 0 12	5 1 2 3 4 2 0 0 0 17	2 1 0 1 3 0 0 0 7	BS 0 1 0 1 0 0 0 0	BA 0 3 2 0 0 0 0 0 0 0 5	12 1 0 4 -10 5 3	2 <sup>nc</sup> 3 <sup>rd</sup> 4 <sup>th</sup>	FT% Dead FG% 3PT% FT% FG% 3PT% FT% FG% 3PT% FT% FG% 3PT% FT% FG% 3PT% FT%	6-8 Ball Reb 5-14 1-3 0-0 4-16 0-0 11-18 5-5 0-1 1-18 5-5 0-1 1-18 5-5 0-1 1-4 3-5 2-5 1-3 4-6 24-63 9-20	75.09 ounds: 2, 33.39 25.09 20.09 61.19 100.09 09 20.09 25.09 609 40.09 33.39 66.79 38.19 38.19
NO. Name 21 Lydia Rivers 33 Elizabeth Kitle 2 Aisha Sheppa 4 Dara Mabrey 5 Taja Cole 0 Trinity Baptist 22 Cayla King 40 Alex Obouh F Team	ry C rd G G G	Min 31:58 32:06 42:42 37:59 39:41 23:12 14:38	FG M-A 4-5 5-11 5-15 4-12 3-11 2-6 1-2 0-1	3P M-A 0-0 5-9 2-6 1-3 0-0 1-2 0-0	FT M-A 0-0 4-7 2-2 0-0 1-3 0-0 0-0 0-0 0-0	0R 5 0 1 1 1 1 0 0 2	DR 8 4 2 7 0 0 0 0 2	TOT 13 4 2 3 8 1 0 0 0 4	PF 1 2 1 3 2 0 0	FD 3 5 1 2 4 0 1 0	8 14 17 10 8 4 3 0 0	0 2 2 0 8 0 0 0 0 12	5 1 2 3 4 2 0 0 0 17	2 1 0 1 3 0 0 0 7	BS 0 1 0 1 0 0 0 0	BA 0 3 2 0 0 0 0 0 0 0 5	12 1 0 4 -10 5 3	2 <sup>nc</sup> 3 <sup>rd</sup> 4 <sup>th</sup>	FT%           Dead           Shootii           FG%           3PT%           FT%	6-8 Ball Reb 5-14 1-3 0-0 4-16 1-5 0-0 11-18 5-5 0-1 1-4 3-5 2-10 1-4 3-5 2-5 1-3 4-6 24-63 9-20 7-12	75.0% ounds: 2, 35.7% 33.3% 0% 25.0% 25.0% 60.0% 25.0% 61.1% 100.0% 0% 20.0% 2
NO. Name 21 Lydia Rivers 33 Elizabeth Kitle 2 Aisha Sheppa 4 Dara Mabrey 5 Taja Cole 0 Trinity Baptist 22 Cayla King 40 Alex Obouh F Team	ry C rd G G G	Min 31:58 32:06 42:42 37:59 39:41 23:12 14:38	FG M-A 4-5 5-11 5-15 4-12 3-11 2-6 1-2 0-1 24-63	3P M-A 0-0 0-0 5-9 2-6 1-3 0-0 1-2 0-0 9-20	FT M-A 0-0 4-7 2-2 0-0 0-0 0-0 0-0 0-0 7-12	0R 5 0 1 1 1 1 0 0 2 10	DR 8 4 2 2 7 0 0 0 0 2 25	TOT 13 4 2 3 8 1 0 0 0 4 35	PF 1 2 1 3 2 0 0 1 11	FD 3 5 1 2 4 0 1 0 1 0	8 14 17 10 8 4 3 0 0	0 2 2 0 8 0 0 0 112 T	5 1 2 3 4 2 0 0 0 17 echr	2 1 0 1 3 0 0 0 7	BS 0 1 0 0 1 0 0 0 2 Fou	BA 0 3 2 0 0 0 0 0 0 5 5	12 1 0 4 -10 5 3 3 ONE	2 <sup>nc</sup> 3 <sup>rd</sup> 4 <sup>th</sup>	FT%           Dead           Shootii           FG%           3PT%           FT%	6-8 Ball Reb 5-14 1-3 0-0 4-16 1-5 0-0 11-18 5-5 0-1 1-4 3-5 2-10 1-4 3-5 2-5 1-3 4-6 24-63 9-20 7-12	75.0% ounds: 2, 33.3% 0% 25.0% 20.0% 20.0% 61.1% 100.0% 0% 20.0% 20.0% 60% 40.0% 33.3% 66.7% 33.3% 66.7% 38.1% 45.0%
No. Name     I Lydia Rivers     Ii Lydia Rivers     Iii Lizabeth Kitie     Z Aisha Sheppa     Dara Mabrey     Taja Cole     Trinity Baptish     Z Cayla King     40 Alex Obouh F Team     Totals	ry C rd G G e egue GT	Min 31:58 32:06 42:42 37:59 39:41 23:12 14:38 02:44 Hoki	FG MA 4-5 5-11 5-15 4-12 3-11 2-6 1-2 0-1 24-63	3P M-A 0-0 0-0 5-9 2-6 1-3 0-0 1-2 0-0 9-20 Poin	FT M-A 0-0 4-7 2-2 0-0 0-0 0-0 0-0 0-0 0-0 7-12	OR 5 0 1 1 1 0 0 2 10	DR 8 4 2 2 7 0 0 0 0 2 25	TOT 13 4 2 3 8 1 0 0 4 35 GT	PF 1 2 1 3 2 2 0 0 1 11	FD 3 5 1 2 4 0 1 0 1 0 16	8 14 17 10 8 4 3 0 0	0 2 2 0 8 0 0 0 112 T	5 1 2 3 4 2 0 0 0 17 echr	2 1 0 1 3 0 0 0 7 7 iical	85 0 1 0 0 1 0 0 0 2 Fou	BA 0 3 2 0 0 0 0 0 0 0 0 0 5 5 1s::N	12 1 0 4 -10 5 3 3 ONE	2 <sup>nd</sup> 3 <sup>rd</sup> 4 <sup>th</sup> GM	FT%           Dead           Shootii           FG%           3PT%           FT%	6-8 Ball Reb 5-14 1-3 0-0 4-16 1-5 0-0 11-18 5-5 0-1 1-4 3-5 2-10 1-4 3-5 2-5 1-3 4-6 24-63 9-20 7-12	75.0% ounds: 2, 35.7% 33.3% 0% 25.0% 25.0% 60.0% 25.0% 61.1% 100.0% 0% 20.0% 2
NO. Name     21 Lydia Rivers     33 Eitzabeth Killis     2 Aisha Sheppa     4 Dara Mabrey     5 Taja Cole     5 Taja Cole     5 Taja Cole     22 Cayla King     40 Alax Obouh F Team     Totals	y C G rd G G e egue ggue 9 (2 <sup>rd</sup> 2:37)	Min 31:58 32:06 42:42 33:41 23:12 14:38 02:44 02:44	FG MA 4-5 5-11 5-15 1-2 0-1 24-63 24-63 24-63 24-63	3P M-A 0-0 0-0 5-9 2-6 1-3 0-0 1-2 0-0 9-20 Poin Turn	FT M-A 0-0 4-7 2-2 0-0 1-3 0-0 0-0 0-0 0-0 7-12	OR 5 0 1 1 1 0 0 2 10	DR 8 4 2 2 7 0 0 0 0 2 25	TOT 13 4 2 3 8 1 0 0 4 35 GT 15	PF 1 1 2 1 1 3 2 2 0 0 1 1 1 Hok 2	FD 3 5 1 2 4 0 1 0 1 0 16	8 14 17 10 8 4 3 0 0	0 2 2 0 8 0 0 0 112 T	5 1 2 3 4 2 0 0 0 17 echr	2 1 0 1 3 0 0 0 7 7 iical	85 0 1 0 0 1 0 0 0 2 Fou	BA 0 3 2 0 0 0 0 0 0 5 5	12 1 0 4 -10 5 3 3 ONE	2 <sup>nc</sup> 3 <sup>rd</sup> 4 <sup>th</sup>	FT%           Dead           Shootii           FG%           3PT%           FT%	6-8 Ball Reb 5-14 1-3 0-0 4-16 1-5 0-0 11-18 5-5 0-1 1-4 3-5 2-10 1-4 3-5 2-5 1-3 4-6 24-63 9-20 7-12	75.0% ounds: 2, 35.7% 33.3% 0% 25.0% 25.0% 60.0% 25.0% 61.1% 100.0% 0% 20.0% 2
NO. Name 21 Lydia Rivers 33 Elizabeth Kille 2 Aisha Sheppa 4 Dara Mabrey 5 Taja Cole 0 Trinity Baptist 22 Cayla King 40 Alex Obout F Team Totals Biggest lead Best Scoring Run	y C G rd G G e egue 9 (2 <sup>rd</sup> 2:37) 10(2 <sup>rd</sup> 2:37)	Min 31:58 32:06 42:42 37:59 39:41 23:12 39:41 23:12 39:41 23:12 39:41 23:12 39:41 23:12 14:38 02:44 <b>Hoki</b> 7 (1 <sup>st</sup> 0T 2(1 <sup>st</sup> 0T	FG MA 4-5 5-11 5-15 1-2 0-1 24-63 24-63 24-63 24-63	3P M-A 0-0 0-0 5-9 2-6 1-3 0-0 1-2 0-0 9-20 9-20 Poin Turn Pain	FT M-A 0-0 4-7 2-2 0-0 1-3 0-0 0-0 0-0 0-0 7-12 7-12	0R 5 0 1 1 1 1 0 0 2 10 2 10	DR 8 4 2 7 0 0 0 2 25	TOT 13 4 2 3 8 1 0 0 4 35 GT 15 22	PF 1 1 2 1 1 3 2 2 0 0 1 1 1 1 Hok 2 3 0	FD 3 5 1 2 4 0 1 0 16 16 16	8 14 17 10 8 4 3 0 0 64	0 2 2 0 8 0 0 0 112 T	5 1 2 3 4 2 0 0 0 17 echr	2 1 0 1 3 0 0 0 7 7 iical	85 0 1 0 0 1 0 0 0 2 Fou	BA 0 3 2 0 0 0 0 0 0 0 0 0 5 5 Is::N	12 1 0 4 -10 5 3 3 ONE oring oring	2 <sup>nd</sup> 3 <sup>rd</sup> 4 <sup>th</sup> GM	FT%           Dead           Shootii           FG%           3PT%           FT%	6-8 Ball Reb 5-14 1-3 0-0 4-16 1-5 0-0 11-18 5-5 0-1 1-4 3-5 2-10 1-4 3-5 2-5 1-3 4-6 24-63 9-20 7-12	75.0% ounds: 2, 35.7% 33.3% 0% 25.0% 25.0% 60.0% 25.0% 61.1% 100.0% 0% 20.0% 2
NO. Name     21 Lydia Rivers     33 Eitzabeth Killis     2 Aisha Sheppa     4 Dara Mabrey     5 Taja Cole     5 Taja Cole     5 Taja Cole     22 Cayla King     40 Alax Obouh F Team     Totals	y C G rd G G e egue ggue 9 (2 <sup>rd</sup> 2:37)	Min 31:58 32:06 42:42 37:59 39:41 23:12 31:43 02:44 Hoki 7 (1 <sup>st OT</sup> 2(1 <sup>st OT</sup> 2	FG MA 4-5 5-11 5-15 1-2 0-1 24-63 24-63 24-63 24-63	3P M-A 0-0 0-0 5-9 2-6 1-3 0-0 1-2 0-0 9-20 Poin Turn	FT M-A 0-0 4-7 2-2 0-0 1-3 0-0 0-0 0-0 0-0 0-0 7-12 7-12 7-12	0R 5 0 1 1 1 1 1 0 0 2 10 10 5 5 0 0 1 1 1 1 1 0 0 2 10 5 5 5 0 0 0 1 1 1 1 0 0 0 1 1 1 0 0 0 1 1 1 0 0 0 1 1 1 0 0 0 1 1 0 0 0 1 1 0 0 0 1 0 0 0 0 1 0	DR 8 4 2 7 7 0 0 2 25	TOT 13 4 2 3 8 1 0 0 4 35 GT 15	PF 1 1 2 1 1 3 2 2 0 0 1 1 1 Hok 2	FD 3 5 1 2 4 0 1 0 16 16 16 16	8 14 17 10 8 4 3 0 64	0 2 2 0 8 0 0 0 12 12 T	5 1 2 3 4 2 0 0 0 0 17 echr	2 1 0 1 3 0 0 0 7 7 inical	BS 0 1 0 0 1 0 0 0 0 7 Fou	BA 0 3 2 0 0 0 0 0 0 0 0 0 0 0 0 0 0 0 0 0	12 1 0 4 -10 5 3 3 ONE oring OTTI 1 6	2 <sup>nc</sup> 3 <sup>rd</sup> 4 <sup>th</sup> :01 GW	FT%           Dead           Shootii           FG%           3PT%           FT%	6-8 Ball Reb 5-14 1-3 0-0 4-16 1-5 0-0 11-18 5-5 0-1 1-4 3-5 2-10 1-4 3-5 2-5 1-3 4-6 24-63 9-20 7-12	75.0% ounds: 2, 35.7% 33.3% 0% 25.0% 25.0% 60.0% 25.0% 61.1% 100.0% 0% 20.0% 2



## **Game Records**

Record	Overall	Home	Away	Neutral
ALL GAMES	18-6	12-1	3-4	3-1
CONFERENCE	8-5	6-1	2-4	0-0
NON-CONFERENCE	10-1	6-0	1-0	3-1

## **Team Box Score**

No	Player				Tota		3-Poi	nt	F-Thre	ow		Reb	ounds									
NO.	Player	GP-GS	MIN	AVG	FG-FGA	FG%	3FG-FGA	3FG%	FT-FTA	FT%	OFF	DEF	тот	AVG	PF	DQ	Α	то	BLK	STL	PTS	AVG
2	SHEPPARD, Aisha	24-24	790:40	32.9	130-328	.396	71-188	.378	49-62	.790	21	58	79	3.3	52	0	39	59	3	27	380	15.8
4	MABREY, Dara	24-24	778:55	32.5	100-248	.403	62-166	.373	42-50	.840	10	58	68	2.8	50	1	42	45	4	17	304	12.7
33	KITLEY, Elizabeth	24-24	618:43	25.8	109-200	.545	1-4	.250	49-70	.700	51	117	168	7.0	67	2	14	47	46	4	268	11.2
00	BAPTISTE, Trinity	24-7	581:55	24.2	86-200	.430	17-48	.354	47-57	.825	48	120	168	7.0	59	2	24	42	7	12	236	9.8
5	COLE, Taja	24-24	814:27	33.9	82-207	.396	9-34	.265	53-74	.716	15	107	122	5.1	54	1	154	87	10	29	226	9.4
21	RIVERS, Lydia	24-17	623:35	26.0	64-139	.460	3-10	.300	29-49	.592	68	135	203	8.5	65	4	44	43	32	18	160	6.7
40	OBOUH FEGUE, Alex	11-0	105:38	9.6	22-39	.564	0-0	.000	6-10	.600	7	26	33	3.0	22	0	3	6	8	5	50	4.5
22	KING, Cayla	24-0	327:06	13.6	23-75	.307	22-67	.328	0-0	.000	13	16	29	1.2	31	0	8	12	3	5	68	2.8
35	GEIMAN, Taylor	11-0	131:09	11.9	7-29	.241	6-23	.261	3-4	.750	5	12	17	1.5	12	0	6	10	2	6	23	2.1
3	BROOKS, Chloe	2-0	03:29	1.7	1-1	1.000	1-1	1.000	0-0	.000	0	0	0	0.0	0	0	0	0	0	0	3	1.5
15	ENNIS, Makayla	13-0	74:23	5.7	6-13	.462	1-6	.167	3-4	.750	7	10	17	1.3	11	0	3	2	3	4	16	1.2
Теа	im										45	52	97					15				
Tot	al	24	4850		630-1479	.426	193-547	.353	281-380	.739	290	711	1001	41.7	423	10	337	368	118	127	1734	72.3
Op	ponents	24	4850		532-1474	.361	110-413	.266	294-429	.685	267	580	847	35.3	408	10	267	327	93	150	1468	61.2

## **Score by Periods**

Team	1st	2nd	3rd	4th	ОТ	тот
Virginia Tech	432	408	477	406	11	1734
Opponents	336	386	332	401	13	1468



## **POSITION NOTES** THE BACK COURT

## **2 AISHA SHEPPARD**

• G | 5-9 | Jr. Alexandria, Va. (St. John's)

Has hit a 3-pointer in 31 straight games, a program record.

 Ranks second all-time in 3-pointers made at VT (206). •Set the program record with eight 3's in an ACC contest at NC State (1/2/20). That mark ties the program record for a single game. She scored 28 in the game, setting a new career best.

 Dropped a then career best 22 points in a homecoming game vs. George Mason (11/11).

Began her career by breaking teammate Kendyl Brooks' record with 76 3's made her freshman season.

 Started 11 games as a sophomore and 10 as a freshman. Scored a career best 21 points by knocking down seven triples at Notre Dame (2/22/18). Her seven threes in that game are tied for the most in an ACC contest by a VT player.

•The Gatorade Player of the Year out of Washington D.C. her senior year. Also recognized as a USA Today High School All-American and an ESPN HoopGurlz 5 star.

#### SCORING STATS

YEAR GP/GS FG/ATT PCT. 3/ATT PCT. FT/ATT PCT. PTS AVG. **17-18** 37/10 103/265 .3976/202.37 26/35 .74 308 8.3 18-19 34/11 80-211 .3859/156.38 33/40 .83 252 7.4 **19-20** 24/24 130/328 .4071/188.38 49/62 .79 380 15.8 TOTALS 95/45 313/804 .39206/547.38 108/137.79 940 9.9

#### **DEFENSIVE STATS**

	I	REBOUND	S		ASS	ISTS		
YEAR	OFF	DEF	TOTAL	AVG	TOT.	AVG	TO BLK	STL.
17-18	7	54	61	1.6	46	1.2	64 16	30
18-19	8	58	66	1.9	50	1.5	66 9	23
19-20	21	58	79	3.3	39	1.6	59 3	27
TOTALS	36	170	206	2.2	135	1.4	189 28	80

#### MINUTES PLAYED

YEAR	MIN	AVG	
17-18	743	20.08	
18-19	801	23.55	
19-20	792	33.0	
TOTALS	2336	24.59	

#### SEASON HIGHS

Points	28 at NC State, 1/2/20
Minutes	42, at Duke, 1/12/20
FG Made	10 at NC State, 1/2/20
FG Attempts	19 at George Mason, 11/10/19
3FG Made	8 at NC State, 1/2/20
3FG Attempts	15, last vs. Pitt, 1/9/20
FT Made	9 vs. Liberty, 11/10/19
FT Attempts	10 vs. Liberty, 11/10/19
Rebounds	7 2x last vs. Belmont, 11/29/19
Assists	5 vs. Saint Francis, 11/5/19
Blocks	2 vs. Davidson, 11/24/19
Steals	3 last vs Gardner-Webb, 12/8/19

#### **CAREER HIGHS** Po

Points	
Minutes	
FG Made	
FG Attempts	19
3FG Made	
3FG Attempts	
FT Made	
FT Attempts	
Rebounds	7 2
Assists	6
Blocks	
Steals	3 last

#### 28 at NC State, 1/2/20 42, at Duke, 1/12/20 10 at NC State, 1/2/20 at George Mason, 11/10/19 8 at NC State, 1/2/20 15, last vs. Pitt, 1/9/20 9 vs. Liberty, 11/10/19 10 vs. Liberty, 11/10/19 2x last vs. Belmont, 11/29/19 6 vs. Chattanooga, 11/19/18 3 at Monmouth, 12/12/17 vs Gardner-Webb, 12/8/19

**4 DARA MABREY** 

Belmar, N.J. (Manasquan)

Sheppard's mark of 76.

(.462) and tops in the conference.

WNBA for the Los Angeles Sparks.

TOTALS 58/58 226/533 .42 142/339

REBOUNDS

DEF

51

58

109

MIN

951

778

1729

Ranks in eighth place all-time in 3-point field goals

Set the program record with 80 3-pointers made

Earned ACC Ereshman of the Week honors on 2/4/19.

She was third in the nation in 3-point field goal percentage

Won two state titles in New Jersey with Manasquan and

was named the Gatorade Player of the Year in both 2017

Older sisters Marina and Michaela played at Notre Dame

where Michaela is an assistant coach. Marina plays in the

YEAR GP/GS FG/ATT PCT. 3/ATT PCT. FT/ATT PCT. PTS AVG.

**18-19** 34/34 126/285 .44 80/173.46 50/60 .83 382 11.2

**19-20** 24/24 100/248 .40 62/166.37 42/50 .84 304 12.7

57 1.7 92

68 2.8 42

AVG

27 97

32.42

29.81

ASSISTS

TOTAL AVG TOT. AVG TO BLK STL.

125 2.2 134 2.3 131 7 41

42 92/110 84 686

27 86 3 24

1.8 45 4 17

her freshman season, breaking teammate Aisha

Was also on the ACC All-Academic Team in 2019.

ACC All-Freshman Team member in 2019.

• G | 5-7 | So.

(142).

and 2018.

11.8

YEAR OFF

18-19

19-20

YEAR

18-19 19-20

TOTALS

Minutes

FG Made

TOTALS 16

SCORING STATS

**DEFENSIVE STATS** 

6

10

MINUTES PLAYED

SEASON HIGHS Points

## **3 CHLOE BROOKS**

G | 5-10 | r-Fr.

Harrisonburg, Va. (Spotswood)

 Made her first basket in the Hokies' win over Miami (2/2). Saw her first action as a Hokie at the Coqui Classic vs Wichita State recording two minutes.

Redshirted her freshman season due to injury. A Virginia state champion with Spotswood in 2016. Older sister Kendyl is a senior guard on the Hokies, and father Kenny is the head coach.

#### SCORING STATS

YEAR	GP/GS	FG/ATT	PCT.	3/ATT	PCT.	FT/ATT	PCT.	PTS	AVG.
18-19	0	0	0	0	0	0	0	0	0
19-20	2/0	1/1	1.00	1/1	1.00	0	0	3	1.5
TOTALS	2/0	1/1	1.00	1/1	1.00	0	0	3	1.5

#### DEFENSIVE STATS

	F	ASSISTS								
YEAR	OFF	DEF	TOTAL	AVG	TOT.	AVG	то	BLK	STL.	
18-19	0	0	0	0	0	0	0	0	0	
19-20	0	0	0	0	0	0	0	0	0	
TOTALS	0	0	0	0	0	0	0	0	0	

#### MINUTES PLAYED

YEAR	MIN	AVG
18-19	0	0
19-20	4	2
TOTALS	4	2

#### SEASON HIGHS

Points
Minutes
FG Made
FG Attempts
3FG Made
3FG Attempts
FT Made
FT Attempts
Rebounds
Assists
Blocks
Steals

3, vs. Miami, 2/2/20
2 vs. Wichita State, 12/21/19
1, vs. Miami, 2/2/20
-

#### FG Attempts 3FG Made **3FG Attempts** FT Made FT Attempts Rebounds Assists Blocks

Steals

### 24 vs. Georgia, 11/30/19 39 at George Mason, 11/11/19 9 vs. Georgia, 11/30/19 13 last vs. Rice, 12/21/19 6 vs. Georgia, 11/30/19 11 vs. Pitt, 1/9/20 12 at North Carolina, 2/9/20 12 at North Carolina, 2/9/20 6 vs Davidson, 11/24/19 5 last vs. UMES. 11/19/19 2 vs. UMES, 11/19/19 2, last vs. Miami, 2/2/20

#### CAREER HIGHS

Points Minutes FG Made FG Attempts 3FG Made **3FG Attempts** FT Made FT Attempts Rebounds Assists Blocks Steals

26 last at Boston College, 2/3/19 39 at George Mason, 11/11/19 9 3x last vs. Georgia, 11/30/19 14 last vs. Louisville, 2/10/19 6 3x last vs. Georgia, 11/30/19 11 vs. Pitt, 1/9/20 12 at North Carolina, 2/9/20 12 at North Carolina, 2/9/20 7 vs. Monmouth, 11/16/18 6 last at Clemson, 2/26/19 2 vs. UMES, 11/19/19 3 vs. Clemson, 3/7/19

## **5 TAJA COLE**

- G | 5-8 | Grad

Richmond, Va. (L.C. Bird/Louisville/Georgia)

#### Leads the ACC at 6.7 assists per game. Nancy Lieberman Award Watch List member.

Recorded six career double-doubles at Georgia, all last season. Five were points-assists and one was pointsrebounds.

Graduate transfer from Georgia.

Started all 28 games for the Bulldogs, averaging 11 points, 5.3 rebounds and a league best 7 assists. She was a Nancy Lieberman Award Watch List member for the nation's top point guard in 2018-19 where she led the SEC and was fifth nationally in assists per game. She was also fifth in the SEC in assist-turnover ratio (2.17). Ranked first in the SEC and eighth in NCAA with 202 assists in 18-19. That mark was the third-most in a single season in UGA program history.

#### SCORING STATS

YEAR GP/GS FG/ATT PCT. 3/ATT PCT. FT/ATT PCT. PTS AVG. **19-20** 24/24 82/207 .40 9/34 .27 53/74 .72 226 9.4

#### DEFENSIVE STATS

	REBOUNDS				ASS				
YEAR	OFF	DEF	TOTAL	AVG	TOT.	AVG	то	BLK	STL
19-20	15	107	122	5.1	154	6.4	87	10	29

#### MINUTES PLAYED

YEAR	MIN	AVG
19-20	815	34.0

#### SEASON HIGHS

Points	21 vs. Pitt, 1/9/20
Minutes	43 at Duke, 1/12/20
FG Made	9 vs. Pitt, 1/9/20
FG Attempts	15 vs. Georgia, 11/30/19
3FG Made	3 vs. Wichita State, 12/21/19
3FG Attempts	5 at Duke, 1/12/20
FT Made	5, vs. North Carolina, 1/5/20
FT Attempts	4, last at NC State, 1/2/20
Rebounds	10 at Duke, 1/12/20
Assists	10, last at Syracuse, 1/30/20
Blocks	2, last vs. Boston College, 1/23/20
Steals	3, last vs. Georgia Tech, 2/13/20

#### **CAREER HIGHS**

••••••	
Points	22 at UCLA, 11/14/18
Minutes	43 at Duke, 1/12/20
FG Made	9 at UCLA, 11/14/18
FG Attempts	20 vs Maryland, 11/24/18
3FG Made	3 last vs. Wichita State, 12/21/19
3FG Attempts	8 vs Tennessee, 1/13/19
FT Made	5 at Vanderbilt, 1/6/19
FT Attempts	10 at UCLA, 11/14/18
Rebounds	10, last at Syracuse, 1/30/20
Assists	12 vs Florida, 2/10/19
Blocks	2, last vs. Boston College, 1/23/20
Steals	5 vs Vanderbilt, 2/8/18

## **10 KENDYL BROOKS**

• G | 5-10 | Sr.

Harrisonburg, Va. (Spotswood)

#### Will miss the entire 2019-20 season as she recovers from hip surgery.

#### •Fifth all-time in 3's at Virginia Tech with 160.

Set the freshmen record for triples in a season with 62 before teammates Aisha Sheppard and Dara Mabrey broke it in subserguent seasons.

Her seven threes against Boston College in 2017 are tied for the most in an ACC contest by a VT player.

Younger sister Chloe is a redshirt freshmen guard for the Hokies and father Kenny is the head coach.

Won a state title her senior year of high school (2016). •Was rated the seventh best guard in the state of Virginia.

#### SCORING STATS

YEAR GP/GS FG/ATT PCT. 3/ATT PCT. FT/ATT PCT. PTS AVG. **15-17** 32/4 67/215 .3162/188.33 4/9 .44 200 6.3 17-18 37/24 57/202 .2856/197.28 8/12 .67 178 4.8 **18-19** 34/19 43/154 .2842/142.29 7/10 .70 135 4.0 0 0 0 0 0 0 0 **19-20** 0 TOTALS103/47167/571 .29160/527.30 19/31 .61 513 5.0

## DEFENSIVE STATS

	REBOUNDS				ASSISTS					
YEAR	OFF	DEF	TOTAL	AVG	TOT.	AVG	то	BLK	STL.	
16-17	14	47	61	1.9	18	.6	26	4	11	
17-18	12	53	65	1.8	32	.9	26	4	12	
18-19	3	68	71	2.1	29	.9	29	7	19	
19-20	0	0	0	0	0	0	0	0	0	
TOTALS	29	168	197	1.9	79	.8	81	15	42	

#### MINUTES PLAYED

1		
YEAR	MIN	AVG
16-17	721	22.53
17-18	869	23.48
18-19	779	22.91
19-20	0	0
TOTALS	2369	23.0

#### SEASON HIGHS

SEASON HIGHS	
Points	-
Minutes	-
FG Made	-
FG Attempts	-
3FG Made	-
3FG Attempts	-
FT Made	-
FT Attempts	-
Rebounds	-
Assists	-
Blocks	-
Steals	-
CAREER HIGHS	
Points	23 at Boston College, 2/26/17
Minutes	41 vs. Syracuse, 1/6/19
FG Made	7 at Boston College, 2/26/17
FG Attempts	14 vs. Garner-Webb, 12/5/18
3FG Made	7 at Boston College, 2/26/17
3FG Attempts	12 last at Boston College, 2/26/17
FT Made	3 last vs. Rutgers, 11/29/18
FT Attempts	5 at Boston College, 2/26/17
Rebounds	6 last vs. Wake Forest, 3/6/19
Assists	4 last vs. USC Upstate, 11/6/18
Blocks	2 last vs. Radford, 12/4/18
Steals	3 vs. Mount St. Mary's, 12/16/18

## **22 CAYLA KING**

• G | 5-11 | Fr. Greensboro, N.C. (Northwest Guildford)

.Won two state titles in high school with teammate Elizabeth Kitley

McDonald's All-American nominee and the North Carolina Basketball Coaches Association Player of the Year. Ranked 60th overall in her class by Prospect Nation.

#### SCORING STATS

			PCT. 3/ATT PCT. FT/ATT PCT. PTS AVG.
19-20	24/0	23/75	.31 22/67 .33 0/0 0 68 2.8

#### **DEFENSIVE STATS**

	F	REBOUND	os		ASS	ISTS			
YEAR	OFF	DEF	TOTAL	AVG	TOT.	AVG	то	BLK	STL.
19-20	13	16	29	1.2	8	0.3	12	3	5

#### MINUTES PLAYED

YEAR	MIN	AVG
19-20	326	13.58

SEASON HIGHS	
Points	9 vs. Rice, 12/20/19
Minutes	25 vs. Davidson, 11/24/19
FG Made	3, last vs. vs. Rice, 12/20/19
FG Attempts	11 vs. UMES, 11/19/19
3FG Made	3 vs. Rice, 12/20/19
3FG Attempts	9 vs. UMES, 11/19/19
FT Made	-
FT Attempts	-
Rebounds	4 2x last vs. Davidson, 11/24/19
Assists	2 at Duke, 1/12/20
Blocks	1, last vs. Boston College, 1/23/20
Steals	2 vs. Liberty, 11/15/19

## THE FRONT COURT

## **0 TRINITY BAPTISTE**

• F | 6-0 | Jr.

Tampa, Fla. (Hillsborough/Northwest Florida St.)

Came off the bench to score 20 points vs. Boston College (1/23)

•Pulled down a career best 17 rebounds in the Hokies' win over Gardner-Webb.

I ed the Hokies who were first in the nation in free throw percentage at a .856 clip in 2018-19. Tech shot .800 from the line.

Started 19 of 34 games in her first season with the Hokies

Recorded eight double-doubles including an 11-point, 16-rebound oerformance against No. 1 Notre Dame at Cassell Coliseum.

Shot the ball at a high percetnage from all around the court; .496 on field goals, .553 from beyond the arc and .856 from the free throw line.

Prior to Tech, played one season at Northwest Florida State College earning All-Conference honors.

#### SCORING STATS

YEAR GP/GS FG/ATT PCT. 3/ATT PCT. FT/ATT PCT. PTS AVG. **18-19** 34/19 125/252 .49 21/38 .55 83/97 .86 354 10.4 **19-20** 24/7 86/200 .43 17/48 .35 47/57 .83 236 9.8 TOTALS 58/26 211/452 .47 38/86 .44 130/154.84 590 10.2

#### **DEFENSIVE STATS**

		REBOUND	S		ASS	ISTS				
YEAR	OFF	DEF	TOTAL	AVG	TOT.	AVG	то	BLK	STL.	
18-19	88	169	257	7.6	50	1.5	72	8	28	
19-20	48	120	168	7.0	24	1.0	42	7	12	
TOTALS	136	289	425	7.3	74	1.3	114	15	40	

#### MINUTES PLAYED

YEAR	MIN	AVG
18-19	937	27.55
19-20	586	24.42
TOTALS	1523	26.26

#### SEASON HIGHS

Points	20, last vs. Boston College, 1/23/20
Minutes	34 vs. Wichita State, 12/20/19
FG Made	9, vs. Boston College, 1/23/20
FG Attempts	16 vs Gardner-Webb, 12/8/19
3FG Made	3, vs. Wichita State, 12/20/19
3FG Attempts	6, vs. Wichita State, 12/20/19
FT Made	6 vs. UMES, 11/19/19
FT Attempts	6, last vs. Miami, 2/2/20
Rebounds	17 vs. Gardner-Webb, 12/8/19
Assists	4, vs. Wichita State, 12/20/19
Blocks	2, last vs. Pitt, 1/9/20
Steals	3, vs. Pitt, 1/9/20

#### CAREER HIGHS Point

Points	24 vs. Richmond, 11/26/18
Minutes	41 at NC State, 1/20/19
FG Made	9, last vs. Boston College, 1/23/20
FG Attempts	15 last vs. Longwood, 12/29/18
3FG Made	3, last vs. Wichita State, 12/20/19
3FG Attempts	6 vs. Wichita State, 12/20/19
FT Made	10 at Miami, 2/21/19
FT Attempts	12 at Miami, 2/21/19
Rebounds	17 vs. Gardner-Webb, 12/8/19
Assists	5 vs. Furman, 3/21/19
Blocks	2 vs. Georgia Southern, 11/10/18
Steals	3, last vs. Pitt, 1/9/20

## **15 MAKAYLA ENNIS**

G/F | 6-0 | Fr.

Brampton, Ontario, Canada (Lincoln Prep)

Rated a 4-star recruit according to Prospect Nation. She was the OSBA League MVP and First Team All-Stars in 2017 and 2018.

Also named TRC Academy MVP in 2018 and is a two-time Biosteel All-Canadian selection.

Won a silver medal at the FIBA Americas U-16 and was also a member of the Canadian U-17 National Team in 2018

Earned OSBA Second Team All-Star accolades her senior season.

#### SCORING STATS

YEAR GP/GS FG/ATT PCT. 3/ATT PCT. FT/ATT PCT. PTS AVG. **19-20** 13/0 .46 1/6 .17 3/4 .75 16 1.2 6/13 1/6 .17 3/4 .75 16 1.2 TOTALS 13/0 6/13 .46

#### **DEFENSIVE STATS**

	F	EBOUND	)S		ASS	ISTS				
YEAR	OFF	DEF	TOTAL	AVG	TOT.	AVG	то	BLK	STL.	
19-20	7	10	17	1.3	3	0.2	2	3	4	
TOTALS	7	10	17	1.3	3	0.2	2	3	4	

#### MINUTES PLAYED

YEAR	MIN	AVG
19-20	73	5.75
TOTALS	73	5.75

#### SEASON HIGHS

Points	4 3x last vs. Davidson, 11/24/19
Minutes	15 vs. Davidson, 11/24/19
FG Made	2 2x last vs. UMES, 11/19/19
FG Attempts	4 vs. UMES, 11/19/19
3FG Made	1 vs. Gardner-Webb, 12/8/19
3FG Attempts	2 last vs. Gardner-Webb, 12/8/19
FT Made	2 vs. Davidson, 11/24/19
FT Attempts	2 at Florida State, 12/28/19
Rebounds	5 vs. UMES, 11/19/19
Assists	1 3x last vs. Davidson, 11/24/19
Blocks	3 vs. Davidson, 11/24/19
Steals	2 vs. UMES, 11/19/19

## 21 LYDIA RIVERS

F | 6-2 | Grad

Kinston, N.C. (Kinston/Radford)

Tallied 22 double-doubles in her career at Radford. Graduate transfer from nearby Radford Unviersity. Rivers appeared in 98 career games for the Highlanders, tallying 67 starts. She averaged 7.7 points and 8.6 rebounds for her career.

Her senior season in 2018-19, Rivers earned Big South First Team honors after averaging career bests in points (12.2) and rebounds (10.4).

•She totaled 15 double-doubles in 2018-19, leading the Highlanders to a Big South title and the NCAA tournament. Her father John Rivers played football and basketball for Virginia Tech in the 80's.

#### SCORING STATS

YEAR GP/GS FG/ATT PCT. 3/ATT PCT. FT/ATT PCT. PTS AVG. 19-20 24/17 64/139 .46 3/10 .30 29/49 .59 160 6.7

#### **DEFENSIVE STATS**

	F	REBOUND	S		ASS	ISTS			
YEAR	OFF	DEF	TOTAL	AVG	TOT.	AVG	то	BLK	STL.
19-20	68	135	203	8.5	44	1.8	43	32	18

#### MINUTES PLAYED

YEAR	MIN	AVG
19-20	626	26.08

#### SEASON HIGHS Points

Minutes
FG Made
FG Attempts
3FG Made
3FG Attempts
FT Made
FT Attempts
Rebounds
Assists
Blocks
Steals

16 at George Mason, 11/10/19 35 vs. Rice, 12/20/19 6 at George Mason, 11/10/19 11, vs. Clemson, 1/26/20 1, last at Florida State, 12/28/19 2, last vs. Pitt, 1/9/20 5, last at Virginia, 1/19/20 6, last at Virginia, 1/19/20 15, last vs. Clemson, 1/26/20 6 vs. Saint Francis. 11/5/19 4 vs. Saint Francis, 11/5/19 2, 4x last vs. Georgia Tech, 2/13/20

#### CAREER HIGHS

Points Minutes FG Made FG Attempts 3FG Made **3FG Attempts** FT Made **FT Attempts** Rebounds Assists Blocks Steals

25 vs. Presbyterian, 3/14/19 39 at High Point, 2/9/19 9 vs. Presbyterian, 1/20/18 16 vs. Campbell, 3/17/19 1 vs Saint Francis 11/5/19 1 vs. Winthrop, 1/9/16 15 vs. Presbyterian, 3/14/19 18 vs. Presbyterian, 3/14/19 16 last at High Point, 2/9/19 5 vs Winthrop, 1/9/16 6 vs Presbyterian, 3/14/19 5 at Western Carolina, 12/7/17

## **23 ASIAH JONES**

• F | 6-3 | r-Jr.

Sacramento, Calif. (Woodmont/USC)

#### Is sitting the 2019-20 season out due to NCAA transfer rules

Jones spent the last three season at USC, competing in two and sitting out one due to injury. In 2018-19, she averaged 4.7 points and 3.2 rebounds for

the Trojans.

•For her career in Los Angeles, she appeared in 55

contests, makign 11 starts. She averaged 3.6 points and 3.2 rebounds in 13.2 minutes per game.

#### SCORING STATS

YEAR	GP/GS	FG/ATT	PCT.	3/ATT	PCT.	FT/ATT	PCT.	PTS	AVG.
19-20	0	0	0	0	0	0	0	0	0
TOTALS	0	0	0	0	0	0	0	0	0
DEFE	SIVE	STATS							
	F	REBOUND	S		ASS	SISTS			
YEAR	OFF	DEF	TOTAL	AVG	TOT.	AVG	то	BLK	STL.
19-20	0	0	0	0	0	0	0	0	0

0

٥ 0 0 ٥

## ٥ MINUTES PLAYED

TOTALS

YEAR	MIN	AVG				
19-20	0	0				
TOTALS	0	0				

0 ٥ ٥

#### SEASON HIGHS

Points Minutes FG Made FG Attempts 3FG Made **3FG Attempts** FT Made FT Attempts Rebounds Assists Blocks Steals

#### **VIRGINIA TECH CAREER HIGHS**

Points			
Minutes			
FG Made			
<b>FG Attempts</b>			
3FG Made			
<b>3FG Attempt</b>	s		
FT Made			
FT Attempts			
Rebounds			
Assists			
Blocks			
Steals			

## **33 ELIZABETH KITLEY**

C | 6-5 | Fr.

Summerfield, N.C. (Northwest Guilford)

#### Registered consecutive double-doubles in the games at Virginia (1/19) and vs. Boston College (1/23).

Named the ACC Freshman of the Week (11/11/19) Kitley is a 5-star rated center, ranked 33rd overall in her class.

She is a two-time state champion along with teammate Cayla King. Named 4A State Tournament MVP and AP 4A All-State in

2017 and 2018.

Also named to USA Today's First Team NC in 2018 and was a McDonald's All-American nominee, scoring over 1,000 points in high school.

Participated in the Carolinas Classic where she recorded 13 points and 8 rebounds.

Member of the National Honor Society and was ranked 18th in her graduating class of 535 students.

#### SCORING STATS

YEAR GP/GS FG/ATT PCT. 3/ATT PCT. FT/ATT PCT. PTS AVG. **19-20** 24/24 109/200 .55 1/4 .25 49/70 .70 26811.2

#### DEFENSIVE STATS

	F	REBOUND	)S		ASS	ISTS				
YEAR	OFF	DEF	TOTAL	AVG	TOT.	AVG	то	BLK	STL.	
19-20	51	117	168	7.0	14	0.6	47	46	4	

#### MINUTES PLAYED

MIN YEAR AVG 25.58 19-20 614

#### SEASON HIGHS

\_

same same

same same same same same same same same same same

Points	27 vs. Saint Francis, 11/5/19
Minutes	35 at Duke, 1/12/20
FG Made	12 vs. Saint Francis, 11/5/19
FG Attempts	14 vs. Saint Francis, 11/5/19
3FG Made	1, vs. Boston College, 1/23/20
3FG Attempts	2, vs. Boston College, 1/23/20
FT Made	6, last vs. Wichita State, 12/21/19
FT Attempts	8 vs. Georgia, 11/30/19
Rebounds	14 vs. Rice, 12/20/19
Assists	2, last 1, at Virginia, 1/19/20
Blocks	5, vs. Clemson, 1/26/20
Steals	1, last at Syracuse, 1/30/20

aint Francis 11/5/19 35 at Duke, 1/12/20 aint Francis, 11/5/19 Saint Francis, 11/5/19 ston College, 1/23/20 ton College, 1/23/20 ita State, 12/21/19 s. Georgia, 11/30/19 4 vs. Rice, 12/20/19 , at Virginia, 1/19/20 s. Clemson, 1/26/20

## **35 TAYLOR GEIMAN**

G/F | 6-0 | Fr. Hanover, Pa. (South Western)

#### Will not compete for the remainder of the season after suffering an ACL tear at Duke (1/12).

Geiman was the YAIAA Player of the Year in addition to being First Team All-County and Second Team All-State and her team's captain her senior year. She eclipsed the 1,000-point threshold as well.

Rated a 3-star recruit by ESPN.

Also played soccer and track. On the soccer field she was a First Team All-County player and named a GameTime PA YAIAA First Team All-Star. In track, she was a silver medalist at the county meet and district qualifier for javelin. She graduated high school with 12 varsity letters. Was a member of the National Honor Society, Studetn Council and was president of the Varsity Club. She was also nominated for the Lewis Atwater Youth Award for outstanding contributions to human relations and was ranked second academically in her class out of 330 students.

#### SCORING STATS

YEAR	GP/GS	FG/ATT	PCT.	3/ATT	PCT.	FT/ATT	PCT.	PTS	AVG.
19-20	11/0	7/29	.24	6/23	.26	3/4	.75	23	2.1

#### DEFENSIVE STATS

	R	EBOUND	)S		ASS	ISTS				
YEAR	OFF	DEF	TOTAL	AVG	TOT.	AVG	то	BLK	STL.	
19-20	5	12	17	1.5	6	0.5	10	2	6	

#### MINUTES PLAYED

YEAR	MIN	AVG
19-20	131	11.9

#### SEASON HIGHS Points

Points	11 vs. Wichita State, 12/21/19
Minutes	20 vs. Wichita State, 12/21/19
FG Made	4 vs. Wichita State, 12/21/19
FG Attempts	6 vs. Wichita State, 12/21/19
3FG Made	3 vs. Wichita State, 12/21/19
3FG Attempts	5 vs. Wichita State, 12/21/19
FT Made	3 vs. Belmont, 11/29/19
FT Attempts	4 vs. Belmont, 11/29/19
Rebounds	4 vs. Wichita State, 12/21/19
Assists	2 vs. Wichita State, 12/21/19
Blocks	1 vs. Gardner-Webb, 12/8/19
Steals	2 vs. Wichita State, 12/21/19

## VT WOMEN'S BASKETBALL NOTES

## **40 ALEX OBOUH FEGUE**

• C | 6-4 | r-Jr.

Chatearoux, France (Pierre de Coubertain, Eastern Florida State)

Returned to the floor vs. Boston College (1/23) after missing 13 games with a wrist injury..
Had not played since the Maryland Eastern Shore game (Nov. 19).

•Played at Eastern Florida State where she earned First Team All-Suncoast Conference honors.

•She was also on the All-State Team, the 2018 All-Tournament Team and was honorable mention All-American.

•Obouh Fegue has represented France as well, helping the 3v3 U-18 team to a second place finish at the European Championships.

•With France, she also helped the U-16 team place fifth at the Euros and earn qualification to the World Championships.

#### SCORING STATS

YEAR	GP/GS	FG/ATT	PCT.	3/ATT	PCT.	FT/ATT	PCT.	PTS	AVG.
19-20	11/0	22/39	.56	0	0	6/10	.60	50	4.5
TOTALS	11/0	22/39	.56	0	0	6/10	.60	50	4.5

#### DEFENSIVE STATS

	REBOUNDS		ASSISTS							
YEAR	OFF	DEF	TOTAL	AVG	TOT.	AVG	то	BLK	STL.	
19-20	7	26	33	3.0	3	0.3	6	8	5	
TOTALS	7	26	33	3.0	3	0.3	6	8	5	

#### MINUTES PLAYED

YEAR	MIN	AVG
19-20	105	9.55
TOTALS	105	9.55

#### SEASON HIGHS

Points	14 vs. Saint Francis, 11/5/19
Minutes	21 vs. Miami, 2/2/20
FG Made	6 vs. Saint Francis, 11/5/19
FG Attempts	10 vs. Saint Francis, 11/5/19
3FG Made	-
3FG Attempts	-
FT Made	2 last vs. UMES, 11/19/19
FT Attempts	4 vs. Saint Francis, 11/5/19
Rebounds	7 last vs. NC State, 2/6/20
Assists	2 at North Carolina, 2/9/20
Blocks	3 at North Carolina, 2/9/20
Steals	2 last vs. NC State, 2/6/20