VIRGINIA TECH *Women's Basketball*

VIRGINIA TECH (17-6, 7-5) **vs GEORGIA TECH** (16-8, 7-6)

=	Kenny Brooks
2	Kenny Brooks Coach Nell Fortner James Madison (1992) Alma Mater Texas (1982)
ш	82-46 (4th Season)
≥	419-168 (18th Season) Overall Record305-187 (All-time as head coach)
G A	82-46 (4th Season)

THURSDAY, FEB. 9 ■ 7 PM ■ BLACKSBURG, VA ■ CASSELL COLISEUM ■ ACCNX

SEVEN WINS FOR THE FIRST TIME IN ACC HISTORY

•Virginia Tech has reached seven league wins for the first time in program history following the 72-63 vcictory at North Carolina this past Sunday. With six games still to play, this year's squad could extend that mark much further and be on their way to the first NCAA appearance since 2006.

COLE AMONG THE NATION'S BEST

- •Graduate transfer Taja Cole leads the ACC and is among the national leaders in assists per game at 6.5. She ranks sixth nationally in that category.
- •She is on the Nancy Lieberman Award Watch List given to the nation's best points guard for the second season in a row after she led the SEC in assists in 2018-19.

NEXT TIME ON THE HARDWOOD

- •Tech will head to Winston-Salem, North Carolina to take on the Wake Forest Demon Deacons at 2 p.m. on ACC Network Extra.
- •The Hokies lead the all-time series 15-13 and have won five of the last six.
- •The two clubs met twice last season, in back-to-back games as the Deacons traveled to Cassell Coliseum for the final game of the regular season, a 69-57 triumph for Tech. The next week, the two were matched up in the first round of the ACC Tournament at the Greensboro Coliseum, a game that Tech won handedly 85-63. Taylor Emery scored 26 points and forwards Regan Magarity (22 points, 14 rebounds) and Trinity Baptiste (12 points, 15 rebounds) both recorded double-doubles.

NEXT TIME ON CARILION CLINIC COURT

- •The Hokies are back at Cassell Coliseum on Sunday, February 23 to play host to the Virginia Cavaliers. Tipoff on ACC Network Extra is set for 7 p.m.
- •In the season's first meeting, Tech earned a 69-61 victory at John Paul Jones Arena behind a balanced offensive attack that saw all five starters record double figures. Dara Mabrey led the squad with 15 points, including a memorable 3-pointer from the logo as the shot clock wound down from an out of bounds play under the basket. The Hokies outrebounded the Cavaliers 41-30 and went 18-22 from the free throw line.

VIRGINIA TECH PROJECTED STARTERS











#5	#4	#2	#21	#33
Taja Cole	Dara Mabrey	Aisha Sheppard	Lydia Rivers	Elizabeth Kitley
5-8 • Grad • G	5-7 • So. • G	5-10 • Jr. • G	6-2 • Grad • F	6-5 • Fr. • C
PPG 9.5	PPG 12.8	PPG 15.8	PPG 6.6	PPG 11.0
RPG 5.0	RPG 2.8	RPG 3.3	RPG 8.3	RPG 7.1
AST 6.3	AST 1.8	AST 1.6	AST 1.9	AST 0.5
FG% .40	FG% .41	FG% .40	FG% .45	FG% .55

2019-20 SCHEDULE								
Nov. 5	SAINT FRANCIS	W, 105-41						
Nov. 10	at George Mason	W, 77-58						
Nov. 15	LIBERTY	W, 73-69						
Nov. 19	MD EAST SHORE	W, 86-43						
Nov. 24	DAVIDSON	W, 88-68						
DAYTONA	BEACH INVITATIONAL							
Nov. 29	^Belmont	W, 60-58						
Nov. 30	^Georgia	L, 72-77						
Dec. 5	#PURDUE	W, 67-54						
Dec. 8	GARDNER-WEBB	W, 87-65						
	ASSIC - San Juan, Pue							
	\$Rice							
Dec. 21	\$Wichita State	W, 84-63						
Dec. 29	at Florida State [8]	L, 62-86						
Jan. 2	at NC State [9]	L, 69-76						
Jan. 5	NORTH CAROLINA	W, 76-70						
Jan. 9	PITT	W, 68-56						
<u>Jan. 12</u>	at Duke	L, 67-72(OT)						
<u>Jan. 19</u>	at Virginia	W, 69-61						
<u>Jan. 23</u>	BOSTON COLLEGE							
<u>Jan. 26</u>	CLEMSON	W, 71-50						
<u>Jan. 30</u>	at Syracuse	L, 65-67						
Feb. 2	MIAMI	W, 69-45						
Feb. 6	NC STATE [7]	L, 59-71						
<u>Feb. 9</u>	at North Carolina	W, 72-63						
Feb. 13	GEORGIA TECH	7 PM						
Feb. 16	at Wake Forest	1 PM						
Feb. 20	at Notre Dame	8 PM						
Feb. 23	VIRGINIA	2 PM						
Feb. 27	DUKE	7 PM						
March 1	at Louisville	1 PM						

ACC TOURNAMENT - Greensboro, N.C.

March 4-8 Greensboro Coliseum

FOLLOW THE #HOKIES

TV: ACC NETWORK EXTRA

» Play-by-play: Jon Laaser

» Analyst: Mack McCarthy

» Sideline: Evan Hughes

RADIO: Virginia Tech Sports Properties

Flagship Station: 100.7 FM

Digital: TuneIn and Hokiesports App

» Play-by-play: Bryant Johnson

» Analyst: Morgan Jones

SOCIAL MEDIA

» Twitter: @HokiesWBB

» Instagram: @HokiesWBB

» Facebook: Virginia Tech Women's Basketball



LAST MEETING

GEORGIA TECH

76

MCCAMISH PAVILION - ATLANTA, GA - FEB. 17, 2019 - ATT: 1,445

Virginia Tech erased a large deficit in the second half, but couldn't get past Georgia Tech, falling 68-76 Sunday afternoon from McCamish Pavilion in Atlanta. For the Hokies, it was their sixth single digit loss of the conference season, where their record lies at 3-9. The Hokies are 16-9 overall.

Virginia Tech got off to a hot start, jumping out to a seven-point lead inside of three minutes thanks to two free throws from senior guard Taylor Emery. The remainder of the first period was fueled by runs as the Jackets scored 10 straight points to take a lead, a run which was answered by the Hokies who finished the quarter scoring nine of the final 12 points, taking a 3-point lead into the second quarter.

In the second, the Jackets separated themselves with an 11-0 spurt. They would finish the quarter on a 7-0 run to lead 41-31 at the half.

Georgia Tech shot 55 percent from the field in the second.

Virginia Tech got back into the game in the third after suffering its largest deficit pf 17 points, going on a run ignited by the play of redshirt senior Regan Magarity who scored 12 of the team's first 14 points in the frame. She would finish with her 17th double-double of the season, recording 19 points and 14 rebounds. She was 8 of 13 from the field and protected the rim with three blocks in the game.

Georgia Tech was led by 26 points from forward Francesca Pan who canned four 3-pointers in the game. Three other Jackets, Loreia Cubaj, Chanin Scott and Elizabeth Balogun each added 10 points for a balanced scoring attack. Georgia Tech moves to 16-9 on the season and 6-6 in the ACC.

The Hokies struggled with Georgia Tech's defense which utilized traps and disguises to speed up the offense. Both clubs committed 18 turnovers in the game.

Georgia Tech had an edge on the glass 41-37.

Emery led the Hokies in scoring once again with 27, the fifth time that she has eclipsed 20 points during the conference season.

Inside the box score:

- The Yellow Jackets held an advantage in the paint 28-18
- The Jacket's largest lead in the game was 17 early in the third quarter before the Hokies cut the deficit to just three points. Early in the game, the Hokies held a seven-point advantage.
- Georgia Tech was 8 of 18 from beyond the arc while Virginia Tech struggled from the outside going 8 of 30.

Other key notes:

• The Hokies, winners of three straight ACC road victories still have a shot at setting a new program record of four road wins in a season when they travel to Clemson next week. The squad had earned three road wins in ACC play for the first time since the 2011-12 season

Official Baskethall Box Score -- Game Totals -- Final Statistics Virginia Tech vs Georgia Tech 02/17/19 1:00 pm at

Virginia Tech 68 • 16-9

			Total	3-Ptr		Rel	ooun	ds							
##	Player		FG-FGA	FG-FGA	FT-FTA	Off	Def	Tot	PF	TP	Α	TO	Blk	StI	Min
00	Trinity Baptiste	f	1-7	0-0	4-4	3	3	6	4	6	2	3	0	2	26
11	Regan Magarity	f	8-13	3-4	0-1	4	10	14	4	19	2	2	3	2	40
01	Taylor Emery	g	8-20	3-6	8-9	2	2	4	3	27	2	5	0	3	37
02	Aisha Sheppard	g	1-6	0-5	2-2	0	1	1	4	4	2	2	0	0	25
04	Dara Mabrey	g	4-10	2-7	0-0	0	3	3	2	10	6	5	0	1	35
10	Kendyl Brooks		0-7	0-7	0-0	0	0	0	2	0	1	0	0	1	20
23	Rachel Camp		1-2	0-0	0-0	0	2	2	1	2	1	0	0	0	12
25	Alexis Jean		0-1	0-1	0-0	1	0	1	0	0	0	1	0	0	5
34	Erinn Brooks		0-0	0-0	0-0	0	0	0	0	0	0	0	0	0	0+
	Team					5	1	6							
	Totals		23-66	8-30	14-16	15	22	37	20	68	16	18	3	9	200
1st	:- FG %: 7-15 46.7% 3FG %: 2-7 28.6% FT %: 3-3 100.0%	2nd: 4-14 1-3 3-4	28.6% 33.3% 75.0%	3rd: 7-19 2-8 2-3	36.8% 25.0% 66.7%	4th:	5-13 3-1 6-6	2 2!	7.8% 5.0% 0.0%	Gam	e: 23- 8-: 14-	30	34.8% 26.7% 37.5%		Deadball ebounds 0,4

Georgia Tech 76 • 16-9

			lotai	3-Ptr		Ret	oun	as .							
##	Player		FG-FGA	FG-FGA	FT-FTA	Off	Def	Tot	PF	TP	Α	TO	Blk	Stl	Min
13	Lorela Cubaj	f	5-6	0-0	0-1	1	7	8	2	10	4	3	1	2	35
22	Elizabeth Dixon	f	6-12	0-0	1-2	2	1	3	2	13	0	2	0	0	20
05	Elizabeth Balogun	g	3-11	2-6	2-4	1	3	4	5	10	1	1	3	1	26
33	Francesca Pan	g	7-16	5-11	7-9	1	1	2	3	26	4	2	1	2	39
41	Kierra Fletcher	g	1-9	0-0	2-4	1	5	6	3	4	3	5	0	2	32
02	Jasmine Carson		1-1	1-1	0-0	0	0	0	1	3	0	0	0	0	3
24	Chanin Scott		4-6	0-0	2-3	3	6	9	1	10	4	2	1	0	30
31	Lotta-Maj Lahtinen		0-2	0-0	0-0	2	0	2	3	0	1	2	0	2	15
	Team					3	4	7				1			
	Totals		27-63	8-18	14-23	14	27	41	20	76	17	18	6	9	200
1st	- FG %: 6-18 33.3% 3FG %: 2-4 50.0%	2nd: 10-18 3-5	55.6% 60.0%	3rd: 8-19	42.1% 16.7%	4th:	3-8 2-3	6	7.5% 6.7%	Game	e: 27- 8-:	18	42.9% 44.4%		Deadball ebounds

Officials: Kevin Sparrock,Thomas Danaher,Maggie Tieman Technical fouls: Virginia Tech-None. Georgia Tech-None. Attendance: 1445 2018-19 Women's Basketball. Round: 0. Georgia Tech vs Virginia Tech. Played at

Score by periods	1st	2nd	3rd	4th	Total
Virginia Tech	19	12	18	19	68
Georgia Tech	16	25	17	18	76

QUICK FACTS

Location: Blacksburg, Va.
Founded:
Enrollment: 34,000+
President:
Director of Athletics: Whit Babcock
Nickname: Hokies
Colors: Chicago Maroon & Burnt Orange
Venue: Cassell Coliseum
Head Coach: Kenny Brooks – 4th season
2018-19 Record:22-12 (WNIT Sweet 16)

WBB HISTORY

All-Time Tech Record (1976-; 44 seasons)

Overall 704-592
Conference
Home 424-201
On the road
Neutral sites
Overtime games
When ranked
Opponent ranked
Both teams ranked2-12
VT ranked higher
Opponent ranked higher 27-132

	<u>Tech</u>	Opp.
Total points scored (Avg.)	86,065 (66)	83,442 (64)
Most Points Scored	117 (1986)	108 (1977)
Fewest Points Scored	26 (2012)	12 (2014)
Largest Margin of Victory	67 (2017)	60 (1977)
Smallest Margin of Victory	1 (2017)	1 (2018)

TECH IN OVERTIME (22-25)

Last 10 overtime games (3-7)

<u>Date</u>	Opp.	<u>Tech</u>	Opp	Result	<u>In</u>
1/12/19	at Duke	67	72	L	OT
1/20/19	at NC Stat	e 61	70	L	OT
1/6/19	Syracuse	73	75	L	OT
12/18/16	at Auburn	92	87	W	OT
2/21/16	at Miami	56	67	L	OT
2/9/14	NC State	71	72	L	OT
2/2/14	BC Eagles	70	63	W	OT
2/3/12	Clemson	51	55	L	OT
12/16/11	Charlotte	65	71	L	OT
12/18/10	at W&Mary	94	78	W	2OT

*underlined games represent the Kenny Brooks era (1-2 in overtime games)

Kenny Brooks



THE **BROOKS** FILE

Coaching Experience: 23rd season/4th at Virginia Tech 18th season, 4th at Virginia Tech **Head Coach:**

Record at Tech: 82-46 Record at JMU: 337-122 **Overall Record:** 419-168

Hometown: Waynesboro, Virginia **High School:** Waynesboro (1987) James Madison (1992) College: James Madison (1988-92) Playing Exp:

COACHING HISTORY

Year	School	Position
2016-pres	Virginia Tech	Head Coach
2003-16	James Madison	Head Coach
2002-03	James Madison	Interim Head Cach
1998-02	James Madison	Assistant Coach
1994-98	VMI	Men's Assistant Coach

POSTSEASON EXPERIENCE

2019	WNIT Rd. of 16	Virginia Tech	
2018	WNIT Finals	Virginia Tech	
2017	WNIT Rd. of 16	Virginia Tech	
2016	NCAA First Rd.	James Madison	
2015	NCAA First Rd.	James Madison	
2014	NCAA 2nd Rd.	James Madison	
2013	WNIT Qtrs	James Madison	
2012	WNIT Finals	James Madison	
2011	NCAA First Rd.	James Madison	
2010	NCAA First Rd.	James Madison	
2009	WNIT 2nd Rd.	James Madison	
2008	WNIT 3rd Rd.	James Madison	
2007	NCAA First Rd.	James Madison	
2006	WNIT First Rd	lames Madison	

Brooks has guided his squads to the postseason in each of the last 14 seasons and has amassed 20 or more wins

MOST COACHING WINS AT VT

THROUGH FIRST THREE SEASONS

Coach	Wins	Seasons
1. Bonnie Hendrickson	70	1997-00
2. Kenny Brooks	65	2016-19
3. Beth Dunkenberger	57	2004-07
4. Carol Alfano	39	1978-81
Dennis Wolff	31	2011-14

BROOKS' PLAYERS GOING PRO

- Throughout his career, Brooks has sent several players to play in the professional ranks. Among those are Meredith Alexis, Tamera Young, Dawn Evans, Lauren Jimenez, Jasmine Gill, Lauren Okafor, Kirby Burkholder, Toia Giggetts and Jazmon Gwathmey from JMU.
- Since moving to Blacksburg, Brooks has helped Vanessa Panousis, Sidney Cook, Sami Hill, Regan Magarity and Taylor Emery find professional basketball success.

MR. FEBRUARY

- Brooks' career record in the month of February is 101-38
- In the 17 seasons of head coaching that he has completed, his teams have gone unbeaten in the month of February once (2015-16 with James Madison.)

- Kenny Brooks was named the seventh head women's basketball coach at Virginia Tech on March 28, 2016. He enters his fourth season at the helm of the Hokies' program heading into the 2019-20 season.
- Since Brooks' arrival in Blacksburg, the Hokies have enjoyed three consecutive 20-plus win seasons, all culminating with tournament runs in March. The Hokies made a WNIT Championship game appearance in 2018 and made it to the WNIT's Sweet Sixteen in 2017 and
- To begin his tenure, Brooks and the Hokies reeled off 15 straight wins to open the 2016-17 season, Tech's strongest start to a season in 18 years. Behind that strong start, Tech climbed to as high as No. 15 in the AP
- Brooks has ushered in a new era of uptempo basketball at Virginia Tech, as his Hokies have reset the program scoring record twice and surpassed the mark for 3-pointers made in every season.
- During his time in Blacksburg, brooks has recruited and developed All-ACC performer Taylor Emery, who set the single season scoring record in 2017-18 at 667 points. She also scored the most field goals in a single campaign with 236. She became the fastest player to 1,000 points (55 games) and was the first Hokie to earn first team All-ACC honors when she did so in 2019.
- Three Hokies have reached 1,000 points since Brooks joined Tech including All-ACC performers Emery and Regan Magarity.
- Magarity graduated in 2019 with her name imprinted all throughout the record book, with over 1,600 points and an ACC record 1.299 rebounds.
- Brooks joined the Hokies after an impressive 14-seasons at his alma mater, James Madison. He compiled a record of 337-122 (.756) making him the winningest coach in JMU program history. He guided the Dukes to 11 consecutive postseason appearances that included six NCAA bids and five trips to the WNIT.
- Over an 11-year stretch (2005-16), Brooks' squads never won fewer than 24 games, averaging 26.3 wins per year. The Dukes won three consecutive CAA championships under Brooks' tutelage (2014-16) and captured a total of five conference titles.
- During those final three seasons in Harrisonburg, Brooks and the Dukes compiled an impressive 60-3 record in
- He was named CAA Coach of the Year for a fourth time in 2015-16, while his student-athletes also garnered CAA Player and Rookie of the Year honors.





- Under Brooks, JMU tallied six CAA Players of the Year, three Rookies of the Year and two Defensive Players of the Year. The Duke also recorded 31 All-CAA selection, 11 Defensive Team and 10 All-Rookie Team selections during his tenure.
- The Waynesboro, Virginia native has coached four WNBA Draft picks; Tamera Young, Lauren Okafor anf Jazmon Gwathmey from JMU and Regan Magarity from Tech (2019).
- BA 1992 graduate of JMU, Brooks played for three seasons under legendary coach Lefty Driessel and made two NIT appearances while earning a degree in business manbagement. He began his coaching career as a part-time assistant for the 1993-94 JMU men's squad that won the CAA Tournament and advanced to the NCAA Tournament.
- After four seasons as an assistant for the men's program at VMI (1994-98), he moved back to his alma mater as a men's assistant from 1998-2002. He was named interim women's head coach on Dec. 6, 2002 before taking over those duties on a full-time basis on March 21, 2003.



ALPHABETICAL

NUMERICAL

No.	Name	Pos.	No.	Name	vi	Pos.	Ht.	CI.	Hometown	High School/Last School
0	Baptiste, Trinity	F	0	Trinity Baptiste	1	F	6-0	Jr.	Tampa, Florida	Hillsborough/NW Florida St.
3	Brooks, Chloe	G	2	Aisha Sheppard	2	G	5-9	Jr.	Alexandria, Virginia	St. John's (High School)
10	Brooks, Kendyl	G	3	Chloe Brooks	-	G	5-10	r-Fr.	Harrisonburg, Virginia	Spotswood
5	Cole, Taja	G	4	Dara Mabrey	1	G	5-7	So.	Belmar, New Jersey	Manasquan
15	Ennis, Makayla	G/F	5	Taja Cole	-	G	5-8	Grad	Richmond, Virginia	L.C. Bird/Louisville/Georgia
35	Geiman, Taylor	G/F	10	Kendyl Brooks	3	G	5-10	r-Fr.	Harrisonburg, Virginia	Spotswood
23	Jones, Asiah	С	15	Makayla Ennis	-	G/F	6-0	Fr.	Brampton, Ontario, Canda	Lincoln Prep
22	King, Cayla	G	21	Lydia Rivers	-	F	6-2	Grad	Kinston, North Carolina	Kinston/Radford University
33	Kitley, Elizabeth	С	22	Cayla King	-	G	5-11	Fr.	Greensboro, North Carolina	Northwest Guilford
4	Mabrey, Dara	G	23	Asiah Jones	-	F	6-3	r-Jr.	Sacramento, California	Woodmont/USC
40	Obouh Fegue, Alex	С	33	Elizabeth Kitley	-	С	6-5	Fr.	Summerfield, North Carolina	Northwest Guilford
21	Rivers, Lydia	F	35	Taylor Geiman	-	G/F	6-0	Fr.	Hannover, Pennsylvania	South Western
2	Sheppard, Aisha	G	40	Alex Obouh Fegue	-	С	6-4	r-Jr.	Chateroux, France	Pierre de Coubertin (Calais)

PRONUNCIATIONS


Trinity BAPTISTE Bap-teast	TAJA Cole	ASIAH Jones Asia
AISHA Sheppard Asia	KENDYL Brooks	Taylor GEIMAN
Dara MABREY Dare-uh May-bree	MAKAYLA Ennis Muh-kayla	Alex OBOUH FEGUE Oboe Feh-gee

WHERE WE COME FROM

VIRGINIA4 (C.Brooks, K. Brooks, Cole,	NEW JERSEY1 (Mabrey)	CALIFORNIA 1 (Jones)
Sheppard)	FLORIDA1 (Baptiste)	CANADA 1 (Ennis)
NORTH CAROLINA 3 (Rivers, King, Kitley)	PENNSYLVANIA 1 (Geiman)	FRANCE

HOKIES BY CLASS

FRESHMEN (5)	SOPHOMORES (1)	JUNIORS (4)	SENIORS (3)
Brooks, C.	Mabrey	Baptiste	Brooks, K.
Ennis		Jones	Cole
Geiman		Obouh Fegue	Rivers
King		Sheppard	
Kitley			



TV/RADIO CHART



O TRINITY BAPTISTE
F | 6-0 | Jr.



2 AISHA SHEPPARD
G | 5-9 | Jr.
Alexandria, Va. (St. John's)



3 CHLOE BROOKS
• G | 5-10 | r-Fr.

Harrisonburg, Va. (Spotswood)



4 DARA MABREY
G | 5-7 | So.
Belmar, N.J. (Manasquan)



5 TAJA COLE
 G | 5-8 | Grad
 Richmond, Va. (L.C. Bird/Louisville/Georgia)



10 KENDYL BROOKS • G | 5-10 | Sr. Harrisonburg, Va. (Spotswood)



15 MAKAYLA ENNIS
G/F | 6-0 | Fr.
Brampton, Ontario, Canada (Lincoln Prep)



21 LYDIA RIVERS
F | 6-2 | Grad
Kinston, N.C. (Kinston/Radford)



22 CAYLA KING
G | 5-11 | Fr.
Greensboro, N.C. (Northwest Guildford)



23 ASIAH JONES

• F | 6-3 | r-Jr.

Sacramento, Calif. (Woodmont/USC)



33 ELIZABETH KITLEY

• C | 6-5 | Fr.

Summerfield, N.C. (Northewest Guilford)



35 TAYLOR GEIMAN
G/F | 6-0 | Fr.
Hannover, Pa. (South Western)



40 ALEX OBOUH FEGUE

■ C | 6-4 | r-Jr.

Chatearoux, France (Pierre de Coubertain/Eastern Florida)

OVERALL: 17-6

ACC: 7-5

HOME: 11-1

AWAY: 3-4

NEUTRAL: 3-1

HOKIES SELECTED 10TH IN PRESEASON BALLOT BY COACHES, MEDIA ALIKE

- •The ACC announced in October that Virginia Tech was picked in the preseason poll to finish 10th in the 15-team league as voted on by both the coaches and the Blue Ribbon Panel comprised of media members.
- •Tech finished the 2018-19 season in 10th position in the conference after going 6-10 in league play. The previous season, Tech was the nine seed and heading into the 2017 ACC Tournament, Tech was the 11-seed.
- •The Coaches votes were as follows; Louisville, NC State, Florida State, Miami, Notre Dame, Syracuse, Duke, Clemson, North Carolina, Virginia Tech, Georgia Tech, Virginia, Boston College, Pittsburgh, Wake Forest.
- •The Blue Ribbon panel voted as follows: Louisville, NC State, Florida State, Notre Dame, Miami, Syracuse, Duke, Clemson, North Carolina, Virginia Tech, Virginia, Georgia Tech, Boston College, Pittsburgh, Wake Forest.
- •Tech had no student-athletes placed on either preseason All-ACC Team, with Mabrey and Baptiste available on the ballot. No newcomer was included on the Newcomer Watch List either.

COACH BROOKS' PGs HAVE SUCCESS

- •Taja Cole is the fifth player to be coached by Kenny Brooks to appear on the Nancy Lieberman Award Watch List following Dawn Evans, Tariq Hislop and Angela Mickens at JMU and Chanette Hicks at Virginia Tech.
- *Brooks was a point guard at JMU under legendary Hall of Fame coach Lefty Driessel from 1987-91. During that span, the Dukes won 65 games as Brooks started 34 games and appeared in 107, averaging 5.7 points and 2 assists per game.

THE BROOKS' ARE A BASKETBALL FAMILY

- *Head Coach Kenny Brooks' two oldest daughters are both members of the Virginia Tech women's basketball team, senior guard Kendyl and redshirt freshman guard Chloe Brooks.
- •Brooks' wife Chrissy is a former basketball coach and coached her daughters at the youth level previously.

KENDYL BROOKS TO MISS 2019-20 AS SHE RECOVERS FROM HIP SURGERY

- •Kenny Brooks announced on October 22nd just two weeks before the season that senior guard Kendyl Brooks will miss the entire 2019-20 season as she recovers from hip surgery.
- •Kendyl is the team's lone four-year player and is currently fourth all-time at Virginia Tech in 3-point field goals with 160. She has 47 starts on 103 career games and has been a part of 65 Hokie victories. For her career, Brooks averages 5.0 points per game and has a career shooting percentage of .292.

INTERNATIONAL FLARE

- •Tech has two international players on the roster for 2019-20, freshman G/F Makayla Ennis and C Alex Obouh Fegue.
- •Ennis hails from Brampton, Ontario, Canada and has represented her country at the youth level, winning a silver medal at the FIBA Americas U-16 and she represented Canada at the U-17 level in 2018.
- •Obouh Fegue has played for the French U-16 team that placed fifth at the Euros and earned qualification to the World Championships. She has also played on the U-18 3v3 team that won second place at the European Championships.

GRAD TRANSFERS MAKE SOLID DEBUTS

- •Point guard Taja Cole who is featured on the Nancy Lieberman Award Watch List, leads the ACC in assists at 7.3 per game. She dished out nine against Saint Francis (11/5), then had seven helpers at George Mason (11/10). She also averages 9.0 points and 4.3 rebounds.
- •Forward Lydia Rivers' energy off the bench has been huge for Tech already during the young season. She averages 9.3 points and is second in the ACC at 10.3 rebounds per contest. Against George Mason, the Kinston, North Carolina native registered her first double-double for the Hokies with 16 points and 15 rebounds.

PROGRAM RECORDS SET UNDER COACH BROOKS

2016-17 Season

Team

- •Cracked the top 25 for the first time in a decade
- •Three players recorded double-doubles against North Carolina. It was the third time in program history and the first in an ACC contest that happened
- •Set the single game record for 3's at BC (15)
- Single season record for 3's with 247
- •Single season points record (2,405) Individual
- •Vanessa Panousis became the program's leader in 3-pointers
- Regan Magarity recorded seven double-doubles in a row, the longest streak in program history
- •Chanette Hicks sets record for most steals in a single season (123)
- Regan Magarity set the single season rebound record with 316
- •Kendyl Brooks sets freshman class record with 62 3-ponters

2017-18 Season

Team

- *Single season record for 3's (295), points (2,673), field goals record (946) and rebounds (1,471).
- *Largest margin of victory in program history (67) against Wagner

Individual

- •Taylor Emery sets single season scoring record (667 points), and field goals (236)
- Regan Magarity sets single season rebound record (357)
- •Taylor Emery's 28 points vs Syracuse in ACC tournament most in a single game in that competition
- Chanette Hicks becomes program's leader in steals
- Chanette Hicks and Regan Magairity become
 25th and 26th players to reach 1,000 points
- Aisha Sheppard makes 76 3's the most for a freshman and second most all-time
- Regan Magarity becomes the all-time leading rebounder in program history (864)

2018-19 Season

Team

- *Single season record for 3's (324)
- •Single game record for 3's (16 vs Longwood) Individual
- Regan Magarity sets single season rebound record (435) (also an ACC record)
- •Regan Magarity graduates with program record 1,299 rebounds (also an ACC record)
- Dara Mabrey most 3's in a single season (80)
- Taylor Emery becomes the first Hokie to make first team All-ACC
- •Taylor Emery becomes 27th player to score 1,000 points (was the fastest to do so in 55 games)

ACC Awards under Brooks

•All-Tournament Teams

Taylor Emery Second Team 2018 & 2019

-All-ACC

Taylor Emery First Team 2019, Second 2018 Regan Magarity Second Team 2019 Dara Mabrey All-Freshman 2019

ACTIVE STARTS CHART

	19-20	Streak	VT Career
Trinity Baptiste	7	0	26
Chloe Brooks	0	0	0
Kendyl Brooks	-	0	47
Taja Cole	23	23	23
Makayla Ennis	0	0	0
Taylor Geiman	0	0	0
Asiah Jones	-	-	-
Cayla King	0	0	0
Elizabeth Kitley	23	23	23
Dara Mabrey	23	57	57
Alex Obouh Fegue	0	0	0
Lydia Rivers	16	16	16
Aisha Sheppard	23	33	44

- Sophomore guard Dara Mabrey overtook senior Kendyl Brooks for the team lead with 48 starts in a Virginia Tech uniform following the UNC game.
- Mabrey started all 34 of the Hokies' contests in 2018-19, the only returning player to do so.
- *Streaks are calculated as such; games missed due to illness, injury or coaches decisions are counted as games that were not started by that student-athlete.

LONGEST ACTIVE STREAKS

- Mabrey 57
- Sheppard 33

CAREER 3-POINT FG MADE

Player	FG Made	Years
1. Vanessa Panousis	269	2013-17
2. Aisha Sheppard	201	2017-pres
3. Carrie Mason	200	2002-06
Lindsay Biggs	188	2006-10
5. Kendyl Brooks	160	2016-pres
Sarah Hicks	157	1997-02
7. Taylor Emery	146	2017-19
8. Dara Mabrey	140	2018-pres
9. Hannah Young	139	2012-16
10.Jeni Garber	127	1988-91

RECORD BY CONFERENCE

Conference	Record
American Athletic (Wichita State)	1-0
Atlantic Coast	7-5
Atlantic Sun (Liberty)	1-0
Atlantic 10 (George Mason)	1-0
Big South (Davidson, Gardner-We	bb)2-0
Big Ten (Purdue)	1-0
Conference USA (Rice)	1-0
MEAC (Maryland Eastern Shore)	1-0
Northeast (Saint Francis)	1-0
Ohio Valley (Belmont)	1-0
SEC (Georgia)	0-1

:0	Games Played
Z	Games Played 17 Series Virginia Tech trails 6-11 Series Began 3/22/2003
S	Home
SERIES I	Neutral 1-1 Under Kenny Brooks 1-2
S	Last Meeting Tech lost 68-76 (2/17/19)

WHAT A WAY TO GET NUMBER 700

•Tech's road victory over Virginia (1/19) was significant for a variety of reasons, including marking the 700th win in program history.

GEIMAN SIDELINED WITH KNEE INJURY FOR REMAINDER OF THE SEASON

- •Coach Brooks announced on his radio show on January 14 that freshman G/F Taylor Geiman has suffered a torn ACL and will not compete for the remainder of the 2019-20 season as she recovers.
- •Geiman averaged 2.1 points in 11 games this season in nearly 12 minutes of action per contest. She missed the first five games of the season with a foot injury.

A NEW FACE ON THE BENCH THIS SEMESTER

- Early enrollee Georgia Amoore has joined the Hokies for the spring semester.
- •She will not compete, but will be involved in practices and other team activities.
- •Amoore, a 5-foot-5 guard from Ballarat, Australia is one of the top prospects from her country. She has competed in youth international torunaments and has helped the Aussies win gold at the U-18 Fiba 3x3's and U-16 Asia Cup.

ACC NEWCOMERS

- •The Hokies had six players earn their first minutes against ACC opposition in the league opener at No. 8 Florida State (12/28) Taja Cole, Lydia Rivers, Elizabeth Kitley, Taylor Geiman, Cayla King and Makayla Ennis.
- •That group combined to score 38 of the Hokies' 62 points in the contest.
- •Tech's roster featured four players (Kendyl Brooks, Aisha Sheppard, Dara Mabrey and

Trinity Baptiste) who had ever played in an ACC game heading into the season.

58 STRAIGHT WINS AT CASSELL COLISEUM

- •The Hokies have won each of the last 58 home games against non-conference opposition including postseason competition.
- •Tech's last home loss in the non-conference came December 6, 2014 against Longwood.
- •The Hokies begin the season with six home games out of 11 in the non-conference portion of the season leading up to the first ACC game 12/29 at Florida State.

HOKIES DOMINATING NON-CONFERENCE PLAY

- •Since his arrival in Blacksburg in 2016, Coach Brooks has owned the non-conference portion of the season. In two of his three seasons, he has led the Hokies to perfect records heading into ACC play.
- •Including the postseason, the Hokies are 57-9 under Brooks in the non-conference.
- *Brooks is 11-4 against schools from the other Power 4 conferences during his tenure in Blacksburg. He is now 4-0 in the Big Ten/ACC Challenge.

CARRYING THE FLAG FOR THE CONFERENCE

- •The Hokies have been highly successful in the Big Ten/ACC Challenge winning five straight games in the competition. Over that span, Tech's average margin of victory has been 18 points, thanks in part to a dominant 47-point victory at Illinois in 2017.
- *Tech has beaten Penn State (2015), Nebraska (2016), Illinois (2017), Rutgers (2018) and Purdue (2019) in consecutive seasons.
- Overall, the Hokies are 7-6 in the competition.

The Hokies Under Brooks	2019-20	<u>Tech</u>
Home	11-1	53-16
Road		
NeutralIn non-conference games		
In ACC games		
Won opening tip		
Lost opening tip	7-4	45-36
After a win	11-5	57-24
After a loss		
Longest win streak		
Longest losing streak	2	11
Brooks' Record When Scores first	10-2	46-00
Opponent scores first		
Leading after the 1st quarter		
Trailing after the 1st quarter		
Tied after the 1st quarter		
Leading at halftime		
Trailing at halftime		
Tied at halftime		
Leading after 3rd quarter		
Trailing after 3rd quarter		
In games decided by <5 points		
In games decided by 6-10 points		
In games decided by 11-15 points	s 2-1	11-4
In games decided by 16-20 points	s 2-0	10-6
In games decided by 21+ points	7-1	30-8
In overtime games	0-1	1-3
Brooks' Team's High & Low W		
FG made		
FG att		
3FG att		
FT made		
FT att		
Rebounds		
Assists		
Steals		
Blocks		
Turnovers		
Largest halftime lead Largest halftime deficit		
Most points scored in a half		
Fewest points scored in a half	18	9
Most points scored		
Fewest points scored		
Opponent most points scored	86	107
Opponent fewest points scored	41	32
Highest scoring quarter	31	39
Lowest scoring quarter Opponent highest scoring quarter	7	2
Opponent lowest scoring quarter.		
Brooks' Teams For		4
vs. ranked opponents	0-3	2-20
vs. ranked ACC opponents	0-3	1-19
Day Games		
Night Games (5 p.m. tip-off or late	er) 7-3	41-20
Month of November		
Month of December		
Month of January		
Month of February Month of March		
On Monday		
On Tuesday		
On Wednesday		
On Thursday		
On Friday	3-0	11-2
On Saturday	1-1	6-4
On Sunday		
Wearing White		
Wearing Maroon		
Wearing OrangeWearing Black		
vvcarriy Diack	2-2	0-10

NEW FACES IN MAROON AND ORANGE

- •Tech has seven newcomers to the program this season, including two graduate transfers who are eligible immediately and four freshmen.
- •The Hokies' roster now features seven student-athletes who are 6-feet tall or above.

EUROPEAN TRIP PAYS DIVIDENDS FOR HOKIES

- •Tech had an exciting summer trip flying to Paris and visiting Rome, Florence and Venice.
- •The Hokies played three games during the course of the 12-day trip, winning each one comfortably.
- •While abroad, the group did plenty of sightseeing, taking tours of the Seine River, the Roman Senate and Colosseum, the Vatican and much more.

KITLEY MAKES IMPACTFUL DEBUT

- •Freshman center Elizabeth Kitley stepped onto a collegiate court for the first time last week in the season opener vs. Saint Francis (11/5) and didn't miss a beat scoring 27 points on 13-15 shooting from the field.
- •It was the most points scored by a Tech freshmen in their first game and the second most, by just a point for any Virginia Tech player in their debut.
- •Kitley would add eight points and eight rebounds at George Mason (11/10) and would be recognized by the conference as the ACC Freshman of the Week.

WELCOMING THE NEXT WAVE OF HOKIES

- Coach Brooks announced his 2020 signing class in November which includes four exceptional young women; Georgia Amoore, Nevaeh Dean, Shamarla King and Shelby Calhoun.
- Amoore has enrolled early and has joined the team in Blacksburg.
- In January it was announced that Dean, King and Calhoun are all nominees for the McDonald's All-American game.

GAME ONE



41 105

CASSELL COLISEUM - BLACKSBURG, VA - NOV. 5, 2019 - ATTENDANCE: 1,209

Freshman center Elizabeth Kitley scored a game high 27 points on 13 of 15 shooting and the rest of the Hokies' women's basketball squad as they rolled to a convincing 105-41 victory on Carilion Clinic Court at Cassell Coliseum Tuesday.

With the win, head coach Kenny Brooks moves to 4-0 in season openers at Tech. Saint Francis starts the season 0-1 under first year head coach Keila Whittington.

Tech won the opening tip which led to an Aisha Sheppard 3-pointer which would be an indicator of things to come. The Hokies, who never trailed in the game closed the opening quarter on a 16-0 run, extended the advantage with a 16-2 run to open up the second quarter.

By halftime, Tech had 17 assists on 21 field goals and led 51-15.

All nine Hokies who dressed saw time on the court and scored a basket, with Kitley's 27 points leading the way and four others; Sheppard, Dara Mabrey, Alex Obouh Fegue and Trinity Baptiste also in double figures.

Tech dominated the glass to the tune of 46 rebounds while holding Saint Francis to 18.

The Red Flash were led in scoring be Jenna Mastellone's eight points and Sam Sebino's seven.

The Hokies tied several Cassell Coliseum records recording 105 points, 44 field goals and 28 assists.

GAME NOTES

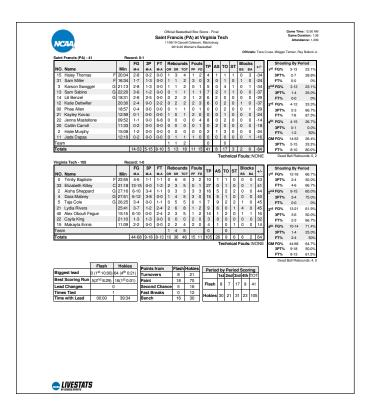
Tech topped 100 points for the first time since dropping 105 on visiting High Point in 2007. Six Hokies made their Virginia Tech debuts against the Red Flash, and all six scored buckets; Elizabeth Kitley (27 points, 5 rebounds), Taja Cole (7 points, 9 assists, 5 rebounds), Lydia Rivers (9 points, 8 rebounds, 6 assists), Cayla King (3 points), Alex Obouh Fegue (14 points, 5 rebounds), Makayla Ennis (4 points, 4 rebounds)

Five players were in double figures.

As a team, the Hokies shot 80% from the free throw line in 2018-19, tops in the nation. Tuesday Tech was 8 of 13 from the charity stripe.

Five different players connected on 3-pointers against the Red Flash.

Tech tied a school record with 28 assists at Cassell Coliseum. The Hokies' assist to turnover ratio was 3.11.



GAME TWO



VIRGINIA TECH GEORGE MASON

<u>77</u>

EAGLEBANK ARENA • FAIRFAX, VA • NOV. 10, 2019 • ATTENDANCE: 1,282

The Virginia Tech women's basketball team raced past George Mason 77-58 Sunday afternoon at EagleBank Arena, moving to 2-0 on the young season.

The game was a homecoming of sorts for junior guard Aisha Sheppard the Alexandria native who had over 70 family members and friends in the stands. She played inspired basketball, scoring a career best 22 points.

Mason fell to 1-1 with the loss. The Patriots were led by Jacy Bolton who scored 15 points and added five rebounds.

Dara Mabrey got the Hokies going on the offensive end early, starting 3 of 4 from beyond the arc in the first half. Behind her and Sheppard, the Hokies knocked down nine triples in the game.

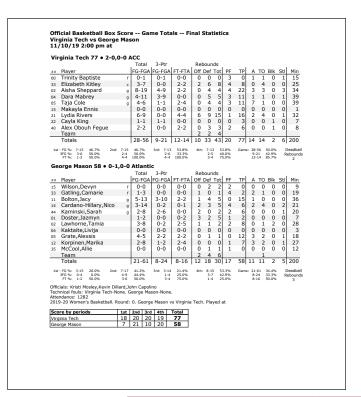
But the spark was Lydia Rivers, the grad transfer who registered her first double-double as a Hokie with 16 points and 15 rebounds. She was 6 of 9 from the field and converted all four of her opportunities from the free throw line. Perhaps her biggest impact however was on the glass, where she corralled 15, including six on the offensive end.

Mason threatened in the third quarter cutting the Hokies' advantage to single digits, but could get no closer than seven points.

Taja Cole scored in double figures with 11 points and dished out seven assists to go along with four rebounds. She played a game high 39 minutes.

GAME NOTES

- -Tech, who opened the season with a 58% shooting effort against Saint Francis on Tuesday shot 50% from the floor Sunday afternoon.
- -Four different Hokies were in double figures; Sheppard (22), Rivers (16), Mabrey (11) and Cole (11).
- -The Hokies had the advantage on the glass 43-30.
- -Both teams had an assist to turnover ratio of 1.0 (Virginia Tech 14-14 and George Mason 11-11).



#Hokies

GAME THREE



LIBERTY VIRGINIA TECH

69

CASSELL COLISEUM - BLACKSBURG, VA - NOV. 15, 2019 - ATTENDANCE: 1,422

The Virginia Tech women's program moved to 3-0 Friday evening with a 73-69 victory over in-state for Liberty.

Aisha Sheppard coming off a career best 22-point game last week at George Mason, continued her good form producing 20 points Friday to lead the team. The junior guard was 5 of 9 from the floor, but was clutch from the free throw line where she connected on 9 of 10 opportunities.

Tech's largest lead in the first half was just seven points as Liberty stayed within striking distance with timely buckets, especially from forward Keyene Green who scored 20 points before fouling out of the contest.

In the third quarter, a Cayla King 3-pointer capped an 8-0 Tech run to give the Hokies some breathing room in the form of an 11-point lead, and free throws from forward Trinity Baptiste extended the advantage to 14.

But Liberty wouldn't go away as the Flames strung together a 15-2 run to close the gap to just a single point at 3:28 in the fourth. From there, Sheppard and Dara Mabrey scored the Hokies' final 11 points to close the game and seal the victory.

Mabrey scored 19 in the game, including knocking down four 3-pointers and pulling down four rebounds. Taja Cole, the third member of the Hokies' starting backcourt added nine points, six assists and four boards.

Off the bench Lydia Rivers led the Hokies in rebounding with eight on the night.

Liberty fell to 1-3 with the result.

GAME NOTES

- -The Hokies were 22 of 33 from the free throw line the most attempts of the young season.
- -Liberty was 15 of 18 from the charity stripe.
- -The Flames outscored Tech in the paint 38-24
- -Tech got out in the open floor scoring 15 fast break points to Liberty's four.
- -The consecutive 20-points games for Sheppard was the first such two-game streak of her career.

NC44					1	1/16/	19 Ca	at V ssell C 0 Wom	olse	ım, B	Blacks									dance: 1,4
Liberty - 69		Re	cord: 1-	3											Off	ficials	Dee K	antner, Edward	Sidlasky, i	Angel Stanto
			FG	3P	FT		bou		Fo		ΤP	AS	то	ST		cks	+/-		ng By P	
NO. Name		Min	M-A	M-A	M-A	•		TOT	PF	FD		_			BS	BA		1st FG%	6-16	37.5%
21 Keyen Green	F		9-13	0-0	2-2	4	3	7	5	3	20	1	1	0	3	1	14	3PT%	1-4	25.0%
34 Bridgette Rett	statt F		1-8	0-2	0-0	1	5	6	5	0	2	4	2	0	0	1	-10	FT%	2-2	100%
2 Ria Gulley			2-4	0-0	0-0	1	0	3	1	0	9	2	2	1	0	0	-6	2 nd FG%	7-16	43.8%
12 Ashtyn Baker	G		4-8	0-2	1-2	1				4				1		0	3	3PT%	2-7	28.6%
23 Emily Lytle 20 Mva McMilliar		32:38	4-13 2-3	0-0	9-10	0	7	10	5	7	19 5	0	2	2	0	0	-11	FT%	1-2	50%
 Mya McMilliar Kennedi Willia 		13:37	2-3	1-1	1-2	0	1	10	3	1	7	0	1	0	0	0	-13	3rd FG%	4-13	30.8%
14 Asia Todd	ıms	09:43	0-3	0-1	0-0	0	0	0	0	1	0	0	1	0	0	2	-13	3PT%	0-3	0.0%
4 Nenna Lindstr		11:07	1-6	1-4	0-0	0	1	1	0		3		1			2		FT%	4-6	66.7%
15 Audrey Clark	om	00:01	0-0	0-0	0-0	0	0	0	1	0	0	1	0	0	0	0	6	4th FG%	8-17	47.1%
		00:01	0-0	0-0	0-0	4	1	5	1	U	0	U	2	U	U	U	U	3PT%	1-2	50.0%
Team							_	_					_	_		_		FT%	8-8	100%
Totals			25-62	4-16	15-18	14	22	36	26	21	69	13	16	5	4	6	-4	GM FG%	25-62	40.3%
												T	echn	ical	Fou	ls::N	ONE	3PT% FT%	4-16 15-18	25.0% 83.3%
riigiina recii - ro				•																
			FG	3P	FT		bou			uls	TP	AS	то	ST		ocks	+/-		ng By P	
NO. Name		Min	M-A	M-A	M-A	OR	DR	тот	PF	FD		_			BS	BA		1st FG%	7-13	53.8%
NO. Name 0 Trinity Baptist		30:12	M-A 0-6	M-A 0-3	M-A 4-6	OR O	DR 4	тот 4	PF 3	FD 5	4	1	1	1	BS 0	BA O	0			53.8% 20.0%
NO. Name 0 Trinity Baptist 33 Elizabeth Kitle	y C	30:12 21:36	M-A 0-6 4-8	M-A 0-3 0-0	M-A 4-6 2-3	0 4	DR 4 0	тот 4 4	9F 3	5 2	4	1	1 4	1 0	0 1	0 2	0	1 st FG% 3PT% FT%	7-13 1-5 2-2	53.8% 20.0% 100%
NO. Name O Trinity Baptist 33 Elizabeth Kitle 2 Aisha Sheppa	ry C	30:12 21:36 19:53	M-A 0-6 4-8 5-9	M-A 0-3 0-0 1-4	M-A 4-6 2-3 9-10	0 4 2	4 0 2	4 4 4	3 3 4	5 2 6	4 10 20	1 1 0	1 4 2	1 0 1	0 1 0	BA O	0 -5 0	1 st FG% 3PT% FT% 2 nd FG%	7-13 1-5 2-2 6-11	53.8% 20.0% 100% 54.5%
NO. Name 0 Trinity Baptist 33 Elizabeth Kitle 2 Aisha Sheppa 4 Dara Mabrey	y C	30:12 21:36 19:53 37:00	M-A 0-6 4-8	M-A 0-3 0-0	M-A 4-6 2-3	0 4 2 0	DR 4 0	тот 4 4	3 3 4 2	5 2	4 10 20 19	1 1 0	1 4	1 0	0 1	0 2 0	0	1 st FG% 3PT% FT%	7-13 1-5 2-2 6-11 3-6	53.8% 20.0% 100% 54.5% 50.0%
NO. Name O Trinity Baptist Blizabeth Kitle Aisha Sheppa Dara Mabrey Taja Cole	rd G	30:12 21:36 19:53 37:00	M-A 0-6 4-8 5-9 5-11	M-A 0-3 0-0 1-4 4-9 0-0	M-A 4-6 2-3 9-10 5-6 1-3	0 4 2 0	4 0 2 4	4 4 4 4	3 3 4 2	5 2 6 4 4	4 10 20 19 9	1 1 0 1 6	1 4 2 3 1	1 0 1 2 0	0 1 0 1 0	0 2 0 0	0 -5 0 12 4	1st FG% 3PT% FT% 2nd FG% 3PT% FT%	7-13 1-5 2-2 6-11 3-6 4-5	53.8% 20.0% 100% 54.5% 50.0%
NO. Name O Trinity Baptist 33 Elizabeth Kitle 2 Aisha Sheppa 4 Dara Mabrey 5 Taja Cole 21 Lydia Rivers	ey C Ird G G	30:12 21:36 19:53 37:00 40:00	M-A 0-6 4-8 5-9 5-11 4-5	M-A 0-3 0-0 1-4 4-9	M-A 4-6 2-3 9-10 5-6	0 4 2 0	DR 4 0 2 4 4	4 4 4 4 4 4	3 3 4 2	5 2 6 4	4 10 20 19	1 1 0	1 4 2 3	1 0 1 2	0 1 0	0 2 0 0	0 -5 0 12	1st FG% 3PT% FT% 2nd FG% 3PT% FT% 3rd FG%	7-13 1-5 2-2 6-11 3-6 4-5 5-13	53.8% 20.0% 100% 54.5% 50.0% 80% 38.5%
NO. Name O Trinity Baptist Blizabeth Kitle Aisha Sheppa Dara Mabrey Taja Cole	ey C Ird G G	30:12 21:36 19:53 37:00 40:00 29:26	M-A 0-6 4-8 5-9 5-11 4-5 1-6	M-A 0-3 0-0 1-4 4-9 0-0 0-1	M-A 4-6 2-3 9-10 5-6 1-3 1-5	0 4 2 0 0 4	DR 4 0 2 4 4 4	TOT 4 4 4 4 4 4 8	3 3 4 2 2 4	5 2 6 4 4 4	4 10 20 19 9 3	1 1 0 1 6	1 4 2 3 1 2	1 0 1 2 0	0 1 0 1 0 3	0 2 0 0 1	0 -5 0 12 4 6	1st FG% 3PT% FT% 2nd FG% 3PT% FT% 3rd FG% 3PT%	7-13 1-5 2-2 6-11 3-6 4-5 5-13 2-5	53.8% 20.0% 100% 54.5% 50.0% 80% 38.5% 40.0%
NO. Name 0 Trinity Baptish 33 Elizabeth Kitle 2 Aisha Sheppa 4 Dara Mabrey 5 Taja Cole 21 Lydia Rivers 40 Alex Obouh F	ey C Ird G G	30:12 21:36 19:53 37:00 40:00 29:26 02:13	M-A 0-6 4-8 5-9 5-11 4-5 1-6 1-1	M-A 0-3 0-0 1-4 4-9 0-0 0-1 0-0	M-A 4-6 2-3 9-10 5-6 1-3 1-5 0-0	0R 0 4 2 0 0 4 0	DR 4 0 2 4 4 4 0 0	4 4 4 4 4 4 8 0	3 3 4 2 2 4 3	5 2 6 4 4 4 0	4 10 20 19 9 3 2	1 1 0 1 6 1	1 4 2 3 1 2	1 0 1 2 0 0	0 1 0 1 0 3 0	0 2 0 0 1 1	0 -5 0 12 4 6 4	1st FG% 3PT% FT% 2nd FG% 3PT% FT% 3rd FG% 3PT% FT%	7-13 1-5 2-2 6-11 3-6 4-5 5-13 2-5 8-13	53.8% 20.0% 100% 54.5% 50.0% 80% 38.5% 40.0% 61.5%
NO. Name 0 Trinity Baptist 33 Elizabeth Kitle 2 Aisha Sheppa 4 Dara Mabrey 5 Taja Cole 21 Lydia Rivers 40 Alex Obouh F 22 Cayla King Team	ey C Ird G G	30:12 21:36 19:53 37:00 40:00 29:26 02:13	M-A 0-6 4-8 5-9 5-11 4-5 1-6 1-1	M-A 0-3 0-0 1-4 4-9 0-0 0-1 0-0	M-A 4-6 2-3 9-10 5-6 1-3 1-5 0-0	0R 0 4 2 0 0 4 0 0	DR 4 0 2 4 4 4 0 1	4 4 4 4 4 8 0	3 3 4 2 2 4 3 0	5 2 6 4 4 4 0	4 10 20 19 9 3 2 6	1 1 0 1 6 1 0	1 4 2 3 1 2 1	1 0 1 2 0 0	0 1 0 1 0 3 0	0 2 0 0 1 1	0 -5 0 12 4 6 4	1st FG% 3PT% FT% 2nd FG% 3PT% FT% 3rd FG% 3PT% FT% 4th FG%	7-13 1-5 2-2 6-11 3-6 4-5 5-13 2-5 8-13 4-12	53.8% 20.0% 100% 54.5% 50.0% 80% 38.5% 40.0% 61.5%
NO. Name 0 Trinity Baptist 3 Elizabeth Kitle 2 Aisha Sheppa 4 Dara Mabrey 5 Taja Cole 21 Lydia Rivers 40 Alex Obouh F 22 Cayla King	ey C Ird G G	30:12 21:36 19:53 37:00 40:00 29:26 02:13	M-A 0-6 4-8 5-9 5-11 4-5 1-6 1-1 2-3	M-A 0-3 0-0 1-4 4-9 0-0 0-1 0-0 2-3	M-A 4-6 2-3 9-10 5-6 1-3 1-5 0-0	0R 0 4 2 0 0 4 0 0	DR 4 0 2 4 4 4 0 1	4 4 4 4 4 4 8 0 1	3 3 4 2 2 4 3 0	5 2 6 4 4 4 0 1	4 10 20 19 9 3 2 6	1 1 0 1 6 1 0 1	1 4 2 3 1 2 1 1 0	1 0 1 2 0 0 0 2	0 1 0 1 0 3 0 1	BA 0 2 0 0 1 1 0 0	0 -5 0 12 4 6 4 -1	1st FG% 3PT% FT% 2nd FG% 3PT% FT% 3rd FG% 3PT% FT%	7-13 1-5 2-2 6-11 3-6 4-5 5-13 2-5 8-13	53.8% 20.0% 100% 54.5% 50.0% 80% 38.5% 40.0% 61.5%
NO. Name 0 Trinity Baptist 33 Elizabeth Kitle 2 Aisha Sheppa 4 Dara Mabrey 5 Taja Cole 21 Lydia Rivers 40 Alex Obouh F 22 Cayla King Team	ey C Ird G G	30:12 21:36 19:53 37:00 40:00 29:26 02:13	M-A 0-6 4-8 5-9 5-11 4-5 1-6 1-1 2-3	M-A 0-3 0-0 1-4 4-9 0-0 0-1 0-0 2-3	M-A 4-6 2-3 9-10 5-6 1-3 1-5 0-0	0R 0 4 2 0 0 4 0 0	DR 4 0 2 4 4 4 0 1	4 4 4 4 4 4 8 0 1	3 3 4 2 2 4 3 0	5 2 6 4 4 4 0 1	4 10 20 19 9 3 2 6	1 1 0 1 6 1 0 1	1 4 2 3 1 2 1 1 0	1 0 1 2 0 0 0 2	0 1 0 1 0 3 0 1	BA 0 2 0 0 1 1 0 0	0 -5 0 12 4 6 4 -1	1st FG% 3PT% FT% 2nd FG% 3PT% FT% 3rd FG% 3PT% FT% 4th FG% 3PT%	7-13 1-5 2-2 6-11 3-6 4-5 5-13 2-5 8-13 4-12 1-4	53.8% 20.0% 100% 54.5% 50.0% 80% 40.0% 61.5% 33.3% 25.0%
NO. Name 0 Trinity Baptist 33 Elizabeth Kitle 2 Aisha Sheppa 4 Dara Mabrey 5 Taja Cole 21 Lydia Rivers 40 Alex Obouh F 22 Cayla King Team	ey C Ird G G	30:12 21:36 19:53 37:00 40:00 29:26 02:13	M-A 0-6 4-8 5-9 5-11 4-5 1-6 1-1 2-3	M-A 0-3 0-0 1-4 4-9 0-0 0-1 0-0 2-3	M-A 4-6 2-3 9-10 5-6 1-3 1-5 0-0	0R 0 4 2 0 0 4 0 0	DR 4 0 2 4 4 4 0 1	4 4 4 4 4 4 8 0 1	3 3 4 2 2 4 3 0	5 2 6 4 4 4 0 1	4 10 20 19 9 3 2 6	1 1 0 1 6 1 0 1	1 4 2 3 1 2 1 1 0	1 0 1 2 0 0 0 2	0 1 0 1 0 3 0 1	BA 0 2 0 0 1 1 0 0	0 -5 0 12 4 6 4 -1	1st FG% 3PT% FT% 2nd FG% 3PT% FT% 3rd FG% 3PT% FT% 4th FG% 3PT% FT%	7-13 1-5 2-2 6-11 3-6 4-5 5-13 2-5 8-13 4-12 1-4 8-13	53.8% 20.0% 100% 54.5% 50.0% 80% 38.5% 40.0% 61.5% 25.0% 61.5%
NO. Name 0 Trinity Baptist 33 Elizabeth Kitle 2 Aisha Sheppa 4 Dara Mabrey 5 Taja Cole 21 Lydia Rivers 40 Alex Obouh F 22 Cayla King Team	ey C Ird G G	30:12 21:36 19:53 37:00 40:00 29:26 02:13	M-A 0-6 4-8 5-9 5-11 4-5 1-6 1-1 2-3	M-A 0-3 0-0 1-4 4-9 0-0 0-1 0-0 2-3	M-A 4-6 2-3 9-10 5-6 1-3 1-5 0-0	0R 0 4 2 0 0 4 0 0	DR 4 0 2 4 4 4 0 1	4 4 4 4 4 4 8 0 1	3 3 4 2 2 4 3 0	5 2 6 4 4 4 0 1	4 10 20 19 9 3 2 6	1 1 0 1 6 1 0 1	1 4 2 3 1 2 1 1 0	1 0 1 2 0 0 0 2	0 1 0 1 0 3 0 1	BA 0 2 0 0 1 1 0 0	0 -5 0 12 4 6 4 -1	1st FG% 3PT% FT% 2nd FG% 3PT% FT% 3rd FG% 3PT% FT% 4th FG% 3PT% FT% GM FG%	7-13 1-5 2-2 6-11 3-6 4-5 5-13 2-5 8-13 4-12 1-4 8-13 22-49	53.8% 20.0% 100% 54.5% 50.0% 38.5% 40.0% 61.5% 25.0% 61.5%
NO. Name 0 Trinity Baptist 33 Elizabeth Kitle 2 Aisha Sheppa 4 Dara Mabrey 5 Taja Cole 21 Lydia Rivers 40 Alex Obouh F 22 Cayla King Team	ey C Ird G G	30:12 21:36 19:53 37:00 40:00 29:26 02:13	M-A 0-6 4-8 5-9 5-11 4-5 1-6 1-1 2-3	M-A 0-3 0-0 1-4 4-9 0-0 0-1 0-0 2-3	M-A 4-6 2-3 9-10 5-6 1-3 1-5 0-0	0R 0 4 2 0 0 4 0 0	DR 4 0 2 4 4 4 0 1	4 4 4 4 4 4 8 0 1	3 3 4 2 2 4 3 0	5 2 6 4 4 4 0 1	4 10 20 19 9 3 2 6	1 1 0 1 6 1 0 1	1 4 2 3 1 2 1 1 0	1 0 1 2 0 0 0 2	0 1 0 1 0 3 0 1	BA 0 2 0 0 1 1 0 0	0 -5 0 12 4 6 4 -1	1st FG% 3PT% FT% 2nd FG% 3PT% FT% 3rd FG% 3PT% FT% 4st FG% 3PT% FT% GM FG% 3PT% FT% FM FG% 3PT% FT% FT%	7-13 1-5 2-2 6-11 3-6 4-5 5-13 2-5 8-13 4-12 1-4 8-13 22-49 7-20 22-33	53.8% 20.0% 100% 54.5% 50.0% 80% 38.5% 40.0% 61.5% 25.0% 61.5% 44.9% 35.0%
NO. Name 0 Trinity Baptist 33 Elizabeth Kile 21 Aisha Shepta 4 Dara Mabrey 5 Taja Cole 21 Lydia Rivers 40 Alex Obouh F 22 Cayla King Team Totals	ey C ard G G G egue	30:12 21:36 19:53 37:00 40:00 29:26 02:13 19:40	M-A 0-6 4-8 5-9 5-11 4-5 1-6 1-1 2-3	M-A 0-3 0-0 1-4 4-9 0-0 0-1 0-0 2-3	M-A 4-6 2-3 9-10 5-6 1-3 1-5 0-0 0-0	0R 0 4 2 0 0 4 0 0 1 1	DR 4 0 2 4 4 4 0 1 1 20	4 4 4 4 4 4 8 0 1	PF 3 3 4 2 2 4 3 0 0 21	5 2 6 4 4 4 0 1	4 10 20 19 9 3 2 6 0 73	1 1 0 1 6 1 0 1 1 To	1 4 2 3 1 2 1 1 0 15 echn	1 0 1 2 0 0 0 2 6 ical	8S 0 1 0 1 0 3 0 1 1 6 Foul	BA 0 2 0 0 1 1 0 0 0 4 Is::N	0 -5 0 12 4 6 4 -1	1st FG% 3PT% FT% 2nd FG% 3PT% FT% 3rd FG% 3PT% FT% 4st FG% 3PT% FT% GM FG% 3PT% FT% FM FG% 3PT% FT% FT%	7-13 1-5 2-2 6-11 3-6 4-5 5-13 2-5 8-13 4-12 1-4 8-13 22-49 7-20 22-33	53.8% 20.0% 100% 54.5% 50.0% 80% 40.0% 61.5% 25.0% 61.5% 44.9% 35.0% 66.7%
NO. Name 0 Trinity Baptist 33 Elizabeth Kitle 33 Elizabeth Kitle 2 Aisha Sheppa 4 Dara Mabrey 5 Taja Cob 21 Lyda Rivers 40 Alex Obouh F 22 Cayla King Team Totals	ey C G G G G G Flames 5 (1 st 8:33) 1	30:12 21:36 19:53 37:00 40:00 29:26 02:13 19:40 Hokie 4 (3 rd 0	M-A 0-6 4-8 5-9 5-11 4-5 1-6 1-1 2-3 22-49	M-A 0-3 0-0 1-4 4-9 0-0 0-1 0-0 2-3	M-A 4-6 2-3 9-10 5-6 1-3 1-5 0-0 0-0	0R 0 4 2 0 0 4 0 0 1 1	DR 4 0 2 4 4 4 0 1 1 20	10T 4 4 4 4 4 4 8 0 1 2 31	PF 3 3 4 2 2 4 3 0 0 21	5 2 6 4 4 4 0 1	4 10 20 19 9 3 2 6 0 73	1 1 0 1 6 1 0 1	1 4 2 3 1 2 1 1 0 15 echn	1 0 1 2 0 0 0 2 6 ical	8S 0 1 0 1 0 3 0 1 1 6 Foul	BA 0 2 0 0 1 1 0 0 0 4 Is::N	0 -5 0 12 4 6 4 -1	1st FG% 3PT% FT% 2nd FG% 3PT% FT% 3rd FG% 3PT% FT% 4st FG% 3PT% FT% GM FG% 3PT% FT% FM FG% 3PT% FT% FT%	7-13 1-5 2-2 6-11 3-6 4-5 5-13 2-5 8-13 4-12 1-4 8-13 22-49 7-20 22-33	53.8% 20.0% 100% 54.5% 50.0% 80% 40.0% 61.5% 25.0% 61.5% 44.9% 35.0% 66.7%
NO. Name 0 Trinity Baptists 33 Elizabeth Kitle 43 Elizabeth Kitle 2 Alsha Shape 4 Dara Mabrey 5 Taja Cole 21 Lyda Riwes 40 Alex Obouh F 22 Cayla King Team Totals Biggest lead Best Scoring Run	Flames 5 (1st 8:33) 1 10(4st 4:33) 8	30:12 21:36 19:53 37:00 40:00 29:26 02:13 19:40	MA 0-6 4-8 5-9 5-11 4-5 1-6 1-1 2-3 22-49	M-A 0-3 0-0 1-4 4-9 0-0 0-1 0-0 2-3 7-20 Points	M-A 4-6 2-3 9-10 5-6 1-3 1-5 0-0 0-0 22-33	0R 0 4 2 0 0 4 0 0 1 111	DR 4 0 2 4 4 4 4 0 1 1 20 Flam 17 38	TOT 4 4 4 4 4 4 8 0 1 2 31	3 3 4 2 2 4 3 0 21 21 24	5 2 6 4 4 4 0 1	4 10 20 19 9 3 2 6 0 73	1 1 0 1 6 1 0 1 1 To	1 4 2 3 1 2 1 1 1 0 15 echn	1 0 1 2 0 0 0 2 6 ical	85 0 1 0 1 0 3 0 1 1 6 Foul	BA 0 2 0 0 0 1 1 0 0 0 4 Is::N	0 -5 0 12 4 6 4 -1 4 ONE	1st FG% 3PT% FT% 2nd FG% 3PT% FT% 3rd FG% 3PT% FT% 4st FG% 3PT% FT% GM FG% 3PT% FT% FM FG% 3PT% FT% FT%	7-13 1-5 2-2 6-11 3-6 4-5 5-13 2-5 8-13 4-12 1-4 8-13 22-49 7-20 22-33	53.8% 20.0% 100% 54.5% 50.0% 80% 40.0% 61.5% 25.0% 61.5% 44.9% 35.0% 66.7%
NO. Name 0 Trinity Baptist 33 Elizabeth Kitle 33 Elizabeth Kitle 2 Aisha Sheppa 4 Dara Mabrey 5 Taja Cob 21 Lyda Rivers 22 Cayla King Team Totals Biggest lead Best Scoring Run Lead Changes	Flames 5 (158 8-33) 1 1 10(4 ⁵¹ 4:33) 8	30:12 21:36 19:53 37:00 40:00 29:26 02:13 19:40 Hokie 4 (3 rd 0	MA 0-6 4-8 5-9 5-11 4-5 1-6 1-1 2-3 22-49	M-A 0-3 0-0 1-4 4-9 0-0 0-1 0-0 2-3 7-20 Points Second	MA 4-6 2-3 9-10 5-6 1-3 1-5 0-0 0-0 22-33	0R 0 4 2 0 0 4 0 0 1 111	DR 4 0 2 4 4 4 0 1 1 20 Flam 17 38 12	TOT 4 4 4 4 4 4 8 0 1 2 31	9F 3 3 4 2 2 4 3 0 0 21 21 24 7	5 2 6 4 4 4 0 1	4 10 20 19 9 3 2 6 0 73	1 1 0 1 6 1 0 1 1 To	1 4 2 3 1 2 1 1 1 0 15 echn	1 0 1 2 0 0 0 2 6 ical	85 0 1 0 1 0 3 0 1 1 6 Foul	BA 0 2 0 0 0 1 1 0 0 0 4 Is::N	0 -5 0 12 4 6 4 -1	1st FG% 3PT% FT% 2nd FG% 3PT% FT% 3rd FG% 3PT% FT% 4st FG% 3PT% FT% GM FG% 3PT% FT% FM FG% 3PT% FT% FT%	7-13 1-5 2-2 6-11 3-6 4-5 5-13 2-5 8-13 4-12 1-4 8-13 22-49 7-20 22-33	53.8% 20.0% 100% 54.5% 50.0% 80% 40.0% 61.5% 25.0% 61.5% 44.9% 35.0% 66.7%
0 Trinity Baptish 33 Elizabeth Kitle 2 Aisha Sheppa 4 Dara Mabrey 5 Taja Cole 21 Lydia Rivers 40 Alex Obouh F 22 Cayla King	Flames 5 (1st 8:33) 1 10(4st 4:33) 8	30:12 21:36 19:53 37:00 40:00 29:26 02:13 19:40 Hokie 4 (3 rd 0	MA 0-6 4-8 5-9 5-11 4-5 1-6 1-1 2-3 22-49	M-A 0-3 0-0 1-4 4-9 0-0 0-1 0-0 2-3 7-20 Points	MA 4-6 2-3 9-10 5-6 1-3 1-5 0-0 0-0 22-33 from vers	0R 0 4 2 0 0 4 0 0 1 111	DR 4 0 2 4 4 4 4 0 1 1 20 Flam 17 38	TOT 4 4 4 4 4 4 8 8 0 1 2 31	3 3 4 2 2 4 3 0 21 21 24	5 2 6 4 4 4 0 1	4 10 20 19 9 3 2 6 0 73	1 1 0 1 6 1 0 1 To	1 4 2 3 1 2 1 1 1 0 15 echn	1 0 1 2 0 0 0 2 6 ical	85 0 1 0 1 0 3 0 1 1 Foul	BA 0 2 2 0 0 1 1 0 0 0 4 4 Is::N	0 -5 0 12 4 6 4 -1 4 ONE	1st FG% 3PT% FT% 2nd FG% 3PT% FT% 3rd FG% 3PT% FT% 4st FG% 3PT% FT% GM FG% 3PT% FT% FM FG% 3PT% FT% FT%	7-13 1-5 2-2 6-11 3-6 4-5 5-13 2-5 8-13 4-12 1-4 8-13 22-49 7-20 22-33	53.8% 20.0% 100% 54.5% 50.0% 80% 40.0% 61.5% 25.0% 61.5% 44.9% 35.0% 66.7%

GAME FOUR



THE SHORE VIRGINIA TEC

43

CASSELL COLISEUM • BLACKSBURG, VA • NOV. 19, 2019 • ATTENDANCE: 1,110

Balanced scoring from all positions and an unselfish effort with 22 assists helped the Virginia Tech women's basketball team to an 86-43 victory over Maryland Eastern Shore Tuesday night on Carilion Clinic Court at Cassell Coliseum.

The win moves Tech to 4-0, the fourth consecutive season that the Hokies have reached that mark. The Hawks move to 1-4 with the loss.

The Hokies used a 9-0 spurt in the first quarter to seize control of the game early and would extend the lead early in the second quarter where they scored the first nine points.

Maryland Eastern Shore was led by 13 points from Makayla Adams, but struggled to find a rhythm on the offensive end, shooting just 25% for the night. The Hawks also turned the ball over 16 times.

Trinity Baptiste broke out of what might be described as a slump with no field goals over the course of the last two games, scoring a season best 20 points and adding eight rebounds. She was 7 of 10 from the field and also capitalized on the free throw line making all six attempts

Four other Tech players reached double figures, representing a balanced offensive effort where the Hokies shot 46% from the field.

Aisha Sheppard continued her excellent start to the season, scoring 18 points, on another efficient night, 7 of 10 from the field. Like Baptiste, she was 6 of 6 from the free throw line as well and grabbed seven rebounds a new career best.

Elizabeth Kitley flirted with a double-double, scoring 10 points and securing nine boards while Alex Obouh Fegue contributed 12 points off of the bench in 16 minutes and had seven rebounds of her own.

In the backcourt, Dara Mabrey added 10 points and five assists and point guard Taja Cole, the ACC leader in helpers got everyone involved, dishing out eight assists on the night.

GAME NOTES

-The Hokies advanced to 4-0 for the fourth consecutive season and 11th time overall. Five players recorded double digit scoring nights for the second time this season; (Baptiste 20, Sheppard 18, Obouh Fegue 12, Mabrey 10, Kitley 10).

- -Off the bench, freshmen Cayla King added eight points and four rebounds and Makayla Ennis chipped in with four points and five boards.
- -Tech owned the glass 52-27.
- -The Hokies were 14 of 15 from the free throw line, their best percentage of the season.

NC44				Ma	ırylan	11/19	V19 C	ern S assell C 20 Won	olise	um, E	lacks		a Te	ch	Off	lolals	: Brvan I	Burnette, Ashley	Attend	iration: 1:3 lance: 1,11
Maryland-Eastern Sh	nore - 43	Re	cord: 1	-4													,	,		,
			FG	3P	FT		bou		Fo		TP	AS	то	ST	Blo		+/-		ng By Pe	
NO. Name		Min	M-A	M-A	M-A	•	DR			FD	-			•	BS	BA		1st FG%	3-13	23.1%
Chioma Nkpu			0-1	0-0	0-0	1	1	2	3	0	0	0	1	1	0	1	-16	3PT% FT%	2-6 2-2	33.3%
13 Ksenia Popov 3 Brooklyn Bail		28:09	1-1 4-12	0-0	0-0	1	2	1 2	1	1	9	0	1	1	0	0	-21 -28	and FG%	4-17	23.5%
11 Adrienne Jon		23:17	1-10		0-0	1	2	3	3	1	2	0	0	0	0	0	-23	2 ¹¹⁰ FG% 3PT%		
22 Porsha Synd		23:56	1-8	0-1	5-8	0	1	1	1	4	7	2	2	2	0	3	-24	3P1% FT%	1-9 3-3	11.1%
14 Makayla Ada		22:38	5-10		0-0	0	1	1	3	0	13	0	3	0	2	0	-29	3rd FG%		
33 Amanda Carr		21:09	2-7	2-6	3-3	1	2	3	0	1	9	1	3	0	0	0	-26		5-14	35.7%
12 Rose Smith	icy	13:05	0-1	0-0	0-0	1	2	3	3	0	0	0	2	0	0	1	-15	3PT% FT%	3-6 1-2	50.0% 50%
Davona Gody	erin.	06:16	0-1	0-1	0-0	1	0	1	1	0	0	0	0	1	0	0	-8			
15 Angelique Ta		08:31	0-1	0-0	0-0	1	0	1	1	0	0	0	2	0	0	0	-5	4th FG%	2-12	16.7%
10 Jamava Blan		12:48	0-1	0-0	0-0	0	2	2	0	0	0	0	2	0	0	0	-19	3PT%	0-6	0.0%
24 Kenetria Red		04:25	0-2	0-1	1-2	0	1	1	0	1	1	0	0	0	0	0	-1	FT% GM FG%	3-6 14-56	50%
Team		0				3	3	6		Ė	0	-	0	- 1	-	-	_	GM FG%	6-27	25.0%
Totals			14-56	6-27	9-13		-	27	19	9	43	8	16	6	2	7	-43	3P1% FT%	9-13	69.2%
Totals			14-0	0-27	9-13	10	17	21	10	9	40	٠			_	-	ONE			09.2% ounds: 3. 1
/irginia Tech - 86		Re	cord: 4	L.O									Cilli	licai	· ou	iov	ONL	Della	Den Heer	zunua. o,
riigiiila reen - co		- 110	FG	3P	FT	R	eho	unds	Fo	nuls					Blo	ncks		Shootin	na By Pe	eriod
NO. Name		Min	M-A	M-A	M-A	OF	R DE	тот	PF	FD	TP	AS	то	ST	BS	BA	+/-	1st FG%	6-15	40.0%
0 Trinity Baptis	te F	22:51	7-10	0-3	6-6	3	5	8	0	4	20	2	1	0	0	0	31	3PT%	2-6	33.3%
33 Elizabeth Kitle	ey C	23:52	5-8	0-0	0-0	3	6	9	1	3	10	0	2	0	4	0	32	FT%	4-4	100%
2 Aisha Sheppa	ard G	27:17	6-11	4-8	2-2	1	6	7	1	3	18	2	4	0	0	- 1	30	2 nd FG%	9-15	60.0%
4 Dara Mabrey	G	29:31	3-9	2-8	2-2	0	- 1	- 1	1	-1	10	5	1	1	2	0	31	3PT%	2-6	33.3%
5 Taja Cole	G	26:11	0-1	0-0	0-0	0	4	4	1	3	0	8	4	0	0	0	33	FT%	4-4	100%
21 Lydia Rivers		17:09	1-8	0-1	2-2	4	2	6	0	1	4	4	0	0	1	1	12	3rd FG%	11-20	55.0%
22 Cayla King		23:41	3-11	2-9	0-0	3	1	4	3	0	8	0	0	1	0	0	20	3PT%	3-8	37.5%
40 Alex Obouh F	egue	16:08	5-8	0-0	2-3	3		7	1	2	12	0	1	1	0	0	11	FT%	4-4	100%
15 Makayla Enn	is	13:20	2-4	0-1	0-0	3	2	5	1	2	4	1	0	2	0	0	15	4th FG%	6-20	30.0%
Team						0	1	1			0		1					3PT%	1-10	10.0%
Totals			32-70	8-30	14-15	20	32	52	9	19	86	22	14	5	7	2	43	FT%	2-3	66.7%
												T	echn	nical	Fou	ls::N	ONE	GM FG%	32-70	45.7%
																		3PT%	8-30	26.7%
																		FT%	14-15	93.3%
																		Dead I	Ball Rebo	ounds: 1, 1
	Hawks	Hokie	-	Points	from		Hav	vks H	loki	es	P	eriod	by F	Perio	d S	corir	na			
Biggest lead	- 4	3 (4 th 0		Turnov	/ers		9	9	20		Ė			nd 3			OT			
Best Scoring Run	5(1 st 2:53) 1	1(2 nd 7	:36)	Paint			- 6		38		ш	wks	10	12	14	7	43			
Lead Changes	0			Secon		nce	- 6		18	_	па	WKS	10	12	14	′	43			
Times Tied	0			Fast B	reaks				6	_	Hol	kies	18	24	29	15	86			
Time with Lead	00:00	39:20)	Bench			2	3	28	Ц							00			



DAVIDSON VIRGINIA TECH

68

A TECH

CASSELL COLISEUM • BLACKSBURG, VA • NOV. 24, 2019 • ATTENDANCE: 1,256

BLACKSBURG – Four Hokies were in double figures Sunday, led by sophomore Dara Mabrey's 18 and the Virginia Tech women's basketball team outpaced Davidson 88-68 Sunday afternoon on Carilion Clinic Court at Cassell Coliseum.

With the win, the Hokies move to 5-0 for the fourth consecutive season under Kenny Brooks and the ninth time in the program's history.

Davidson fell to 4-2.

In what felt like a track meet in the first half, the teams but up a combined 91 points, with the Hokies holding a 17-point advantage. Tech had hit 19 of its first 29 shots from the floor, which included connecting on all four shots from beyond the arc to lead them to the advantage.

Tech's backcourt had a stellar afternoon with Mabrey leading the club in points for the first time in 2019-20, but also seeing Aisha Sheppard score 17, and Taja Cole added nine. The Hokies have come to expect around 40 points per game from the starting trio, but saw a slight uptick thanks in part to Cole's aggressive moves towards the basket. The grad student had a season high eight field goal attempts.

The pace slowed in the second half, with neither team grasping momentum.

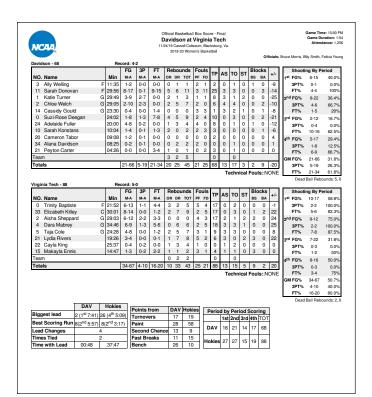
Elizabeth Kitley flirted with her first double-double, scoring 17 points and also corralling nine boards. Off the bench Lydia Rivers made her impact felt in a lot of areas, scoring just six points but recording eight rebounds, three assists, three blocks and two steals.

As a team, Tech had nine blocks, the most in a single contest this season.

Davidson's Sarah Donovan was the game's high scorer with 25. She also had 11 rebounds.

GAME NOTES

- -Dara Mabrey scored in double figures for the fifth time this season
- -Aisha Sheppard has scored 16 or more in every game this season. Her five-game streak in double digits is her career long and the most since beginning her career in 2016-17 with three straight.
- -Trinity Baptiste followed up her 20-point performance Tuesday night with another solid effort against the Wildcats with 17 points and five rebounds.





VIRGINIA TECH BEI MONT

<u>60</u>

OCEAN CENTER - DAYTONA BEACH, FLA. - NOV. 29, 2019 - ATTENDANCE: 173

Forward Trinity Baptiste recorded a double-double Friday afternoon as the Virginia Tech women's basketball team earned a 60-58 victory against Belmont.

With the win, the Hokies move to 6-0 for the third time under head coach Kenny Brooks. The Bruins fall to 3-3 with the loss.

Baptiste got the ball rolling for the Hokies with her four points and two rebounds in the opening minutes of play. Tech would use that start to leap out to 11-2 run for their largest lead of the first half. Belmont would hang tough and keep it close into the end of the half with the Hokies due in large part to Maura Muensterman, who would lead the Bruins with 16 points.

Tech would use the third quarter to extend their lead as two made free throws by Taja Cole caped off a 11-3 run, giving the Hokies a nine-point lead heading into the forth.

Belmont would once again battle back as they used a 9-2 run to cut Tech's lead to two with 6:49 remaining. A timely layup by Lydia Rivers, two made free throws by Aisha Sheppard and a made three by Taylor Geiman would give the Hokies seven-point lead that the Bruins could not overtake

Baptiste took her hot start and turned in an 11 point, 13 rebound performance for here first double-double of the season. Sheppard (18) and Mabrey (10) both finished the day in double figures, as Cole tallied a team high seven rebounds to go along with her four rebounds and two points.

- -Dara Mabrey scored in double figures for the fifth time this season.
- -Aisha Sheppard has scored 16 or more in every game this season. Her streak of scoring double digits in games moves to six and extends her career-long streak.
- -Trinity Baptiste has recorded double figures in scoring for the third straight game. Her 13 rebounds were also a season high and the third-highest total of her career.
- -Taylor Geiman tallied six points in the first game of her career
- -Lydia Rivers lead Tech off bench with 7 points on 3 of 4 shooting, adding five rebounds and three assists

11/29/	2019 at	Virg	inia Te	etball E ch vs. E tona Bea	Belmon'	t	Ocean	Cen	ter					
VISITORS: Virginia Tech (6-0)														
# Player Name		FGM-A	3PM-A	FTM-A	OREB	DREB	REB	PF	TP	AST	то	BLK	STL	MIN
00 Baptiste, Trinity	*	5-12	0-1	1-2	3	10	13	2	11	0	0	0	0	29
02 Sheppard, Aisha	*	6-16	1-6	5-6	0	7	7	4	18	1	1	0	0	37
04 Mabrey,Dara	*	4-8	0-2	2-2	0	2	2	0	10	2	2	0	0	29
05 Cole, Taja	*	0-10	0-3	2-2	1	3	4	2	2	7	1	0	1	35
33 Kitley,Elizabeth	*	3-7	0-0	0-0	0	2	2	4	6	0	1	0	0	18
15 Ennis,Makayla		0-0	0-0	0-0	1	0	1	0	0	0	1	0	0	5
21 Rivers,Lydia		3-4	1-1	0-0	1	4	5	1	7	3	1	3	2	27
22 King,Cayla		0-3	0-3	0-0	0	0	0	1	0	0	0	0	0	8
35 Geiman, Taylor		1-3	1-3	3-4	2	0	2	1	6	0	0	0	1	12
TM TEAM					0	1	1	0			0			
Totals		22-63	3-19	13-16	8	29	37	15	60	13	7	3	4	200
TOTAL FG% 1st Qtr : 35.3%	2nd Q	tr : 46	.7%	3rd Qti	r : 27	.8%	4th	Qti	r : :	30.8%		Game	: 34.	9%
3-Pt. FG% 1st Qtr : 14.3%	2nd Q	tr : 0%		3rd Qti	r : 50	.0%	4th	Qti	r : :	20.0%		Game	: 15.	8%
F Throw% 1st Qtr : 0%	2nd Q	tr : 10	0.0%	3rd Qti	r : 10	0.0%	4th	Qti	r : 1	70.0%		Game	: 81.	3%
HOME TEAM: Belmont (3-3)														
HOME TEAM: Belmont (3-3) # Player Name		FGM-A	3PM-A	FTM-A	OREB	DREB	REB	PF	TP	AST	то	BLK	STL	MIN
	*	FGM-A 0-1	3PM-A 0-0	FTM-A 1-2	OREB 3	6	9	2	1	AST 0	3	BLK 0	STL 0	MIN 28
# Player Name	*													
# Player Name 20 Chinn,Conley		0-1	0-0	1–2	3	6	9	2	1	0	3	0	0	28
# Player Name 20 Chinn,Conley 22 Cook,Maddie 30 Harmeyer,Ellie 31 Muensterman,Maura	*	0-1 4-10 3-15 4-9	0-0 0-0 2-8 3-7	1-2 0-0 2-2 5-7	3 0 0	6 3 10 1	9 3 10 1	2 4 2	1 8 10 16	0 2 1 3	3 3 4 1	0 0 0	0 0 1 1	28 31 34 34
# Player Name 20 Chinn,Conley 22 Cook,Maddie 30 Harmeyer,Ellie	*	0-1 4-10 3-15	0-0 0-0 2-8	1-2 0-0 2-2	3 0 0	6 3 10	9 3 10	2 4 2	1 8 10	0 2	3 3 4	0 0	0 0 1	28 31 34
# Player Name 20 Chinn,Conley 22 Cook,Maddie 30 Harmeyer,Ellie 31 Muensterman,Maura 55 Wright,Maddie 23 Baird,Nikki	*	0-1 4-10 3-15 4-9 3-8 0-0	0-0 0-0 2-8 3-7 1-3 0-0	1-2 0-0 2-2 5-7 0-0 0-0	3 0 0	6 3 10 1 3 2	9 3 10 1 5	2 4 2 1 2	1 8 10 16 7 0	0 2 1 3 1	3 3 4 1 2 0	0 0 0 0 0	0 0 1 1	28 31 34 34 25 9
# Player Name 20 Chinn, Conley 22 Cook, Maddie 30 Harmeyer, Ellie 31 Muensterman, Maura 55 Wright, Maddie 23 Baird, Nikki 24 Britzmann, Kiki	*	0-1 4-10 3-15 4-9 3-8 0-0 3-4	0-0 0-0 2-8 3-7 1-3 0-0 0-0	1-2 0-0 2-2 5-7 0-0 0-0 1-2	3 0 0 2 0	6 3 10 1 3 2 4	9 3 10 1 5 2 4	2 4 2 1 2 0 3	1 8 10 16 7 0 7	0 2 1 3 1 0	3 3 4 1 2 0	0 0 0 0 0 0 0 0	0 0 1 1 0 0	28 31 34 34 25 9 22
# Player Name 20 Chinn,Conley	*	0-1 4-10 3-15 4-9 3-8 0-0 3-4 0-2	0-0 0-0 2-8 3-7 1-3 0-0 0-0	1-2 0-0 2-2 5-7 0-0 0-0 1-2 0-0	3 0 0 2 0 0	6 3 10 1 3 2 4 0	9 3 10 1 5 2 4 0	2 4 2 1 2 0 3	1 8 10 16 7 0 7	0 2 1 3 1 0 1	3 3 4 1 2 0 0	0 0 0 0 0 0 0 0 0 0 0 0	0 0 1 1 0 0	28 31 34 34 25 9 22 4
# Player Name 20 Chinn,Conley. 22 Cook,Maddie. 30 Harmsyer,Ellie. 31 Muensternan,Maura. 55 Wright,Maddie. 22 Baird,Nikki. 24 Britzmann,Kiki. 25 Smith,Grace. 34 Browning,Cam.	*	0-1 4-10 3-15 4-9 3-8 0-0 3-4	0-0 0-0 2-8 3-7 1-3 0-0 0-0	1-2 0-0 2-2 5-7 0-0 0-0 1-2	3 0 0 0 2 0 0	6 3 10 1 3 2 4 0	9 3 10 1 5 2 4 0	2 4 2 1 2 0 3 1	1 8 10 16 7 0 7	0 2 1 3 1 0	3 3 4 1 2 0 0	0 0 0 0 0 0 0 0	0 0 1 1 0 0	28 31 34 34 25 9 22
# Player Name 28 Chinn,Conley. 22 Cook,Waddie. 30 Harmeyer,Ellie. 31 Muensternan,Maura. 55 Wright, Maddie. 22 Baird,Nikki. 23 Baird,Nikki. 24 Britzmann,Kiki. 35 Smith,Grace. 36 Bromning,Cam.	*	0-1 4-10 3-15 4-9 3-8 0-0 3-4 0-2 4-7	0-0 0-0 2-8 3-7 1-3 0-0 0-0 0-2 1-2	1-2 0-0 2-2 5-7 0-0 0-0 1-2 0-0 0-0	3 0 0 2 0 0 0 2	6 3 10 1 3 2 4 0 1 4	9 3 10 1 5 2 4 0 1 7	2 4 2 1 2 0 3 1 2	1 8 10 16 7 0 7 0 9	0 2 1 3 1 0 1 0	3 3 4 1 2 0 0 0 2	0 0 0 0 0 0	0 0 1 1 0 0 0	28 31 34 34 25 9 22 4
# Player Name 20 Chinn,Conley. 22 Cook,Maddie. 30 Harmsyer,Ellie. 31 Muensternan,Maura. 55 Wright,Maddie. 22 Baird,Nikki. 24 Britzmann,Kiki. 25 Smith,Grace. 34 Browning,Cam.	*	0-1 4-10 3-15 4-9 3-8 0-0 3-4 0-2	0-0 0-0 2-8 3-7 1-3 0-0 0-0	1-2 0-0 2-2 5-7 0-0 0-0 1-2 0-0	3 0 0 0 2 0 0	6 3 10 1 3 2 4 0	9 3 10 1 5 2 4 0	2 4 2 1 2 0 3 1	1 8 10 16 7 0 7 0 9	0 2 1 3 1 0 1	3 3 4 1 2 0 0	0 0 0 0 0 0 0 0 0 0 0 0	0 0 1 1 0 0	28 31 34 34 25 9 22 4
# Player Name 20 Chinn, Conley	* * * *	0-1 4-10 3-15 4-9 3-8 0-0 3-4 0-2 4-7 21-56	0-0 0-0 2-8 3-7 1-3 0-0 0-0 0-2 1-2 7-22	1-2 0-0 2-2 5-7 0-0 0-0 1-2 0-0 0-0	3 0 0 2 0 0 0 2 0 0	6 3 10 1 3 2 4 0 1 4 3 4	9 3 10 1 5 2 4 0 1 7	2 4 2 1 2 0 3 1 2 0 17	1 8 10 16 7 0 7 0 9	0 2 1 3 1 0 1 0	3 3 4 1 2 0 0 0 2	0 0 0 0 0 0 0 0	0 0 1 1 0 0 0	28 31 34 34 25 9 22 4 13
# Player Name 20 Chinn, Conley	* * * * 2nd 2nd	0-1 4-10 3-15 4-9 3-8 0-0 3-4 0-2 4-7 21-56 Qtr: 4	0-0 0-0 2-8 3-7 1-3 0-0 0-0 0-2 1-2 7-22	1-2 0-0 2-2 5-7 0-0 0-0 1-2 0-0 0-0 9-13 3rd Qt 3rd Qt	3 0 0 2 0 0 0 3 8	6 3 10 1 3 2 4 0 1 4 34	9 3 10 1 5 2 4 0 1 7 42 4th	2 4 2 1 2 0 3 1 2 0 17 Qtr	1 8 10 16 7 0 7 0 9 58 : : 5 5 : : 5 5 5 5 5 5 5 5 5 5 5 5	0 2 1 3 1 0 1 0 8 i7.1%	3 3 4 1 2 0 0 0 2	0 0 0 0 0 0 0 0 0	0 0 1 1 0 0 0 1 0 3	28 31 34 34 25 9 22 4 13 200
# Player Name 20 Chinn, Conley. 22 Cook, Maddie. 30 Harmeyer, Ellie. 31 Muensterman, Maura. 55 Wright, Maddie. 23 Baird, Nikki. 24 Britzmann, Kiki. 25 Smith, Grace. 34 Browning, Cam. Totals. TOTAL FG% 1st Otr : 33.3%	* * * * 2nd 2nd	0-1 4-10 3-15 4-9 3-8 0-0 3-4 0-2 4-7 21-56	0-0 0-0 2-8 3-7 1-3 0-0 0-0 0-2 1-2 7-22	1-2 0-0 2-2 5-7 0-0 0-0 1-2 0-0 0-0 9-13	3 0 0 2 0 0 0 3 8	6 3 10 1 3 2 4 0 1 4 34	9 3 10 1 5 2 4 0 1 7 42 4th	2 4 2 1 2 0 3 1 2 0 17 Qtr	1 8 10 16 7 0 7 0 9 58 : : 5 5 : : 5 5 5 5 5 5 5 5 5 5 5 5	0 2 1 3 1 0 1 0 8	3 3 4 1 2 0 0 0 2	0 0 0 0 0 0 0 0 0	0 0 1 1 0 0 0 1 0	28 31 34 34 25 9 22 4 13 200
20 Chinn, Conley	* * * * 2nd 2nd	0-1 4-10 3-15 4-9 3-8 0-0 3-4 0-2 4-7 21-56 Qtr: 4	0-0 0-0 2-8 3-7 1-3 0-0 0-0 0-2 1-2 7-22	1-2 0-0 2-2 5-7 0-0 0-0 1-2 0-0 0-0 9-13 3rd Qt 3rd Qt	3 0 0 2 0 0 0 3 8	6 3 10 1 3 2 4 0 1 4 34	9 3 10 1 5 2 4 0 1 7 42 4th	2 4 2 1 2 0 3 1 2 0 17 Qtr	1 8 10 16 7 0 7 0 9	0 2 1 3 1 0 1 0 8 i7.1%	3 3 4 1 2 0 0 0 2	0 0 0 0 0 0 0 0 0	0 0 1 1 0 0 0 1 0 3	28 31 34 34 25 9 22 4 13 200



GAME SEVEN



OCEAN CENTER - DAYTONA BEACH, FLA. - NOV. 30, 2019 - ATTENDANCE: 213

Dara Mabrey knocked down six 3-pointers and Tech made a late push, but ultimately were could not overcome Georgia, falling 77-72 in the second game of the Daytona Beach Invitational Saturday afternoon.

The loss was Tech's first of the season moving the Hokies' record to 6-1, while Georgia advanced to 6-2 with its second win in as many days.

The game got off to a sloppy start for the Hokies who racked up eight turnovers in the opening 10 minutes, a trend that would plague the squad all afternoon.

After trailing much of the game, Tech made a push in the second quarter to retake the lead and head into the locker room up a couple of buckets, 33-29. Mabrey scored the team's final 10 points of the half.

But Georgia would be the aggressor in the third quarter, opening up an 8-0 run and starting the quarter by making five of its first six shots.

All afternoon, the Bulldogs took advantage of their opportunities from the free throw line, going 20 of 26.

The Hokies ultimately turned the ball over 22 times, a season-high which allowed Georgia to have 20 points off turnovers, curiously one of the only categories where they had an advantage. Tech had more rebounds (44-26), shot a better percentage from the floor (46% to 44%) and had a huge advantage from beyond the arc with 10 triples to the Bulldogs' one. Georgia scored 44 points in the paint to Tech's 26.

Taja Cole (17) and Aisha Sheppard (12) were also in double figures for the Hokies, while forwards Trinity Baptiste and Elizabeth Kitley combined to add 17. Tech got just two points from its bench on 0-6 shooting.

Georgia was led by point guard Gabby Conally who scored an efficient 22 points, going 7 of 12 from the floor and a perfect 7 of 7 from the free throw line. Jenna Staiti and Que Morrison were also in double figures with 16 and 10 points respectively.

GAME NOTES

-Dara Mabrey's 24 points is her second highest single game and the six tripled tied her career best. The sophomore is averaging 14.6 points per game and now has 99 career 3's.

-Aisha Sheppard continued her streak of double digits games with her 12-point effort Saturday. Her seven-game streak in double digits is her career long and the most since beginning her career in 2016-17 with three straight.

	Offic	cial Bask	etball B		Game Virginia			· Fir	al St	atisti	cs				
	1	1/30/19	1:15 PM)cea	ın Ce	nter					
Ge	eorgia 77 • 6-2														
			Total	3-Ptr			ound	ds							
##	Player		FG-FGA	FG-FGA	FT-FTA	Off	Def	Tot	PF	TP	Α	ТО	Blk	StI	Min
02	Gabby Connally		7-12	1-2	7-7	0	2	2	3	22	3	2	0	3	40
03	Stephanie Paul		3-10	0-0	3-4	4	1	5	4	9	2	0	0	1	28
10	Caitlin Hose		0-1	0-1	1-2	0	1	1	0	1	1	1	0	2	12
11	Maya Caldwell		3-13	0-3	3-3	1	1	2	3	9	3	0	0	2	33
14	Jenna Staiti		7-12	0-1	2-4	0	1	1	2	16	0	3	1	1	26
12	Kaila Hubbard		3-5	0-0	0-0	0	1	1	0	6	0	- 1	0	0	12
22	Malury Bates		1-3	0-0	0-0	0	5	5	0	2	0	1	2	0	10
23	Que Morrison		3-6	0-0	4-5	0	3	3	2	10	4	1	0	2	35
35	Javyn Nicholson		1-2	0-0	0-1	2	0	2	1	2	0	1	0	1	4
	Team					2	2	4							
	Totals		28-64	1-7	20-26	9	17	26	15	77	13	10	3	12	200
															3.1
Vii	rginia Tech 72 • 6-1		T-4-1	2 Dt-		D-1									
	•		Total	3-Ptr			ound	1	DE	TO		то.	DIII	oul	
##	Player		FG-FGA	FG-FGA	FT-FTA	Off	Def	Tot		TP	A	TO	Blk	Stl	Min
##	Player Baptiste,Trinity	:	FG-FGA 4-8	FG-FGA 1-2	0-0	Off 3	Def 7	Tot 10	5	9	3	3	1	1	Min 23
## 00 02	Player Baptiste,Trinity Sheppard,Aisha	*	FG-FGA 4-8 4-7	FG-FGA 1-2 2-4	0-0 2-2	Off 3 0	Def 7 2	Tot 10 2	5	9	3	3	1	1	Min 23 33
## 00 02 04	Player Baptiste,Trinity Sheppard,Aisha Mabrey,Dara		FG-FGA 4-8 4-7 9-13	FG-FGA 1-2 2-4 6-9	0-0 2-2 0-0	Off 3 0 0	7 2 0	Tot 10 2 0	5 2 4	9 12 24	3 1 0	3 1	1 0 0	1 0 0	Min 23 33 33
## 00 02 04 05	Player Baptiste,Trinity Sheppard,Aisha Mabrey,Dara Cole,Taja	:	FG-FGA 4-8 4-7 9-13 7-15	FG-FGA 1-2 2-4 6-9 1-2	0-0 2-2 0-0 2-4	Off 3 0 0	7 2 0 4	Tot 10 2 0 4	5 2 4 3	9 12 24 17	3 1 0 6	3 1 5	1 0 0	1 0 0	Min 23 33 33 38
## 00 02 04 05 33	Player Baptiste,Trinity Sheppard,Aisha Mabrey,Dara Cole,Taja Kitley,Elizabeth	:	FG-FGA 4-8 4-7 9-13 7-15 2-7	1-2 2-4 6-9 1-2 0-0	0-0 2-2 0-0 2-4 4-8	Off 3 0 0 0 3	7 2 0 4 6	Tot 10 2 0 4 9	5 2 4 3 4	9 12 24 17 8	3 1 0 6 1	3 1 5 5	1 0 0 1 1	1 0 0 1	Min 23 33 33 38 27
## 00 02 04 05 33 21	Player Baptiste,Trinity Sheppard,Aisha Mabrey,Dara Cole,Taja Kitley,Elizabeth Rivers,Lydia	:	FG-FGA 4-8 4-7 9-13 7-15	FG-FGA 1-2 2-4 6-9 1-2	0-0 2-2 0-0 2-4	Off 3 0 0	7 2 0 4	Tot 10 2 0 4	5 2 4 3	9 12 24 17	3 1 0 6	3 1 5	1 0 0	1 0 0	Min 23 33 33 38
## 00 02 04 05 33	Player Baptiste,Trinity Sheppard,Aisha Mabrey,Dara Cole,Taja Kitley,Elizabeth	:	FG-FGA 4-8 4-7 9-13 7-15 2-7 0-4	FG-FGA 1-2 2-4 6-9 1-2 0-0 0-0	0-0 2-2 0-0 2-4 4-8 2-4	Off 3 0 0 0 3 3	Def 7 2 0 4 6 4	Tot 10 2 0 4 9 7	5 2 4 3 4 4	9 12 24 17 8 2	3 1 0 6 1 2	3 1 5 5 3	1 0 0 1 1 1	1 0 0 1 0	Min 23 33 33 38 27 29
## 00 02 04 05 33 21 22	Player Baptiste, Trinity Sheppard, Aisha Mabrey, Dara Cole, Taja Kitley, Elizabeth Rivers, Lydia King, Cayla	:	FG-FGA 4-8 4-7 9-13 7-15 2-7 0-4 0-0	FG-FGA 1-2 2-4 6-9 1-2 0-0 0-0	0-0 2-2 0-0 2-4 4-8 2-4 0-0	Off 3 0 0 0 3 3 2	7 2 0 4 6 4	Tot 10 2 0 4 9 7 3	5 2 4 3 4 4 0	9 12 24 17 8 2	3 1 0 6 1 2	3 3 1 5 5 3 0	1 0 0 1 1 0 0	1 0 0 1 0 0	Min 23 33 33 38 27 29 6
## 00 02 04 05 33 21 22	Player Baptiste, Trinity Sheppard, Aisha Mabrey, Dara Cole, Taja Kitley, Elizabeth Rivers, Lydia King, Cayla Geiman, Taylor	:	FG-FGA 4-8 4-7 9-13 7-15 2-7 0-4 0-0	FG-FGA 1-2 2-4 6-9 1-2 0-0 0-0	0-0 2-2 0-0 2-4 4-8 2-4 0-0	Off 3 0 0 0 3 3 2	7 2 0 4 6 4 1	Tot 10 2 0 4 9 7 3	5 2 4 3 4 4 0	9 12 24 17 8 2	3 1 0 6 1 2	3 3 1 5 5 3 0	1 0 0 1 1 0 0	1 0 0 1 0 0	Min 23 33 38 27 29 6 11
## 00 02 04 05 33 21 22 35	Player Baptiste, Trinity Sheppard, Aisha Mabrey, Dara Cole, Taja Kitley, Elizabeth Rivers, Lydia King, Cayla Geiman, Taylor Team	:	FG-FGA 4-8 4-7 9-13 7-15 2-7 0-4 0-0 0-2	FG-FGA 1-2 2-4 6-9 1-2 0-0 0-0 0-0 0-2	0-0 2-2 0-0 2-4 4-8 2-4 0-0 0-0	Off 3 0 0 0 3 3 2 0 4	Def 7 2 0 4 6 4 1 1	Tot 10 2 0 4 9 7 3 1 8	5 2 4 3 4 4 0 1	9 12 24 17 8 2 0	3 1 0 6 1 2 1 0	3 3 1 5 5 3 0 2	1 0 0 1 1 0 0	1 0 0 0 1 1 3	Min 23 33 33 38 27 29 6 11
## 00 02 04 05 33 21 22 35	Player Baptiste, Trinity Sheppard, Aisha Mabrey, Dara Cole, Taja Kitley, Elizabeth Riivers, Lydia King, Cayla Geiman, Taylor Team Totals	2nd: 9-17	FG-FGA 4-8 4-7 9-13 7-15 2-7 0-4 0-0 0-2 26-56	FG-FGA 1-2 2-4 6-9 1-2 0-0 0-0 0-0 0-2 10-19 3rd: 5-13	0-0 2-2 0-0 2-4 4-8 2-4 0-0 0-0	Off 3 0 0 0 3 3 2 0 4	Def 7 2 0 4 6 4 1 1 4 29	Tot 10 2 0 4 9 7 3 1 8 44	5 2 4 3 4 4 0 1	9 12 24 17 8 2 0 0	3 1 0 6 1 2 1 0	3 3 1 5 5 3 0 2	1 0 0 1 1 1 0 0 0	1 0 0 0 1 1 3	Min 23 33 33 38 27 29 6 11
## 00 02 04 05 33 21 22 35 Offii Tec Atte	Player Baptiste, Trinity Sheppard, Aisha Mabrey, Dara Cole, Taja Kitley, Elizabeth Rivers, Lydia King, Cayla Geiman, Taylor Team Totals 18-15 (6: 4-12 33.3% 180-5 (6: 4-11 100.0%	2nd: 9-17 3-8 1-2 stensen, Al	FG-FGA 4-8 4-7 9-13 7-15 2-7 0-4 0-0 0-2 26-56 52-9% 50.0% exis Perez	FG-FGA 1-2 2-4 6-9 1-2 0-0 0-0 0-2 10-19 3rd: 5-13 2-4 4-10	0-0 2-2 0-0 2-4 4-8 2-4 0-0 0-0	Off 3 0 0 0 3 3 2 0 4	Def 7 2 0 4 6 4 1 1 4 29	Tot 10 2 0 4 9 7 3 1 8 44	5 2 4 3 4 4 0 1	9 12 24 17 8 2 0 0	3 1 0 6 1 2 1 0	3 3 1 5 5 3 0 2	1 0 0 1 1 1 0 0 0 3	1 0 0 0 1 1 3	Min 23 33 33 38 27 29 6 11 200 Deadball lebounds
## 00 02 04 05 33 21 22 35 Offfii Tec Atte	Player Baptiste, Trinity Sheppard, Aisha Mabrey, Dara Cole, Taja Kitley, Elizabeth Rivers, Lydia King, Cayla Geiman, Taylor Team Totals Lst-F6 & 412 33.3% 56 %: 1-1 100.0% FT %: 2-2 100.0% Localiss Billy Smith, Meta Chris	2nd: 9-17 3-8 1-2 stensen, Al	FG-FGA 4-8 4-7 9-13 7-15 2-7 0-4 0-0 0-2 26-56 52-9% 50.0% exis Perez	FG-FGA 1-2 2-4 6-9 1-2 0-0 0-0 0-0 0-2 10-19 3rd: 5-13 2-4 4-10 a.	0-0 2-2 0-0 2-4 4-8 2-4 0-0 0-0	Off 3 0 0 0 3 3 2 0 4	Def 7 2 0 4 6 4 1 1 4 29	Tot 10 2 0 4 9 7 3 1 8 44	5 2 4 3 4 4 0 1	9 12 24 17 8 2 0 0	3 1 0 6 1 2 1 0	3 3 1 5 5 3 0 2	1 0 0 1 1 1 0 0 0 3	1 0 0 0 1 1 3	Min 23 33 33 38 27 29 6 11 200 Deadball lebounds
## 00 02 04 05 33 21 22 35 Offlic Tec Atte	Player Baptiste, Trinity Sheppard, Aisha Mabrey, Dara Cole, Taja Kitley, Elizabeth Rivers, Lydia Geiman, Taylor Team Totals Ls- EG & 6-12 33.3% 50 %: 6-1 100.0% FT %: 22 100.0% Louisc Billy Smith, Meta Chrishnical fouls: Georgia-None. Indiance: 213 9 Daylona Beach Invitationa	2nd: 9-17 3-8 3-8 stensen, Al	FG-FGA 4-8 4-7 9-13 7-15 2-7 0-4 0-0 0-2 26-56 52.9% 50.0% exis Perez ch-Cole, Taj	FG-FGA 1-2 2-4 6-9 1-2 0-0 0-0 0-0 0-2 10-19 3rd: 5-13 2-4 4-10 a.	0-0 2-2 0-0 2-4 4-8 2-4 0-0 0-0 10-18	Off 3 0 0 0 3 3 2 0 4	Def 7 2 0 4 6 4 1 1 4 29	Tot 10 2 0 4 9 7 3 1 8 44	5 2 4 3 4 4 0 1	9 12 24 17 8 2 0 0	3 1 0 6 1 2 1 0	3 3 1 5 5 3 0 2	1 0 0 1 1 1 0 0 0 3	1 0 0 0 1 1 3	Min 23 33 33 38 27 29 6 11 200 Deadball lebounds

GAME EIGHT - BIG TEN/ACC CHALLENGE



PURDUE VIRGINIA TECH

CASSELL COLISEUM • BLACKSBURG, VA • DEC. 5, 2019 • ATTENDANCE: 1,282

The Virginia Tech women's basketball team ran away from Purdue 67-54 Thursday night in the Big Ten/ACC Challenge against Purdue on Carilion Clinic Court at Cassell Coliseum.

The win brings the program's record to 7-6 in the competition all-time and advanced Kenny Brooks' squad to 7-1 on the season.

Purdue fell to 6-2.

Tech would never trail Thursday, as the Hokies got off to a quick start, scoring a basket on the first possession of the game through Elizabeth Kitley's jumper in the post and would go on to score nine of the game's first 13 points.

Sophomore Dara Mabrey connected on two first quarter 3's as she continues to climb the charts in that category.

At the half, the teams were seperated by just two points, after the Hokies were held to their lowest total after 20 minutes. In the third, the Hokies scored the first nine points behind buckets from Taja Cole, Mabrey, Lydia Rivers and Kitley. The Boilermakers would counter with a run of their own to keep the game close.

The game tilted firmly in the favor of the Hokies in the third quarter when Aisha Sheppard sparked a 10-2 run with seven points of her own. The junior, who leads the team in scoring finished with 17, with 15 coming after the break.

Tech sealed the victory with a 10-0 run in the fourth to take a 15-point lead, the largest of the night and Cole and Sheppard both scored late to salt it away.

Tamara Farquhar led all scorers in the game with 18 points and also added six rebounds. As a team, the Boilermakers shot 40% and committed 16 turnovers.

INSIDE THE BOX SCORE

Tech did not allow a 3-point field goal for the first time this season. Purdue went 0 for 3 from beyond the arc. The Hokies knocked down seven triples in the game.

The Boilermakers outscored Tech 34-36 in the paint.

The Hokies won the battle on the boards 39-31.

- -Lydia Rivers, a grad transfer from nearby Radford earned her first start as a Hokie in the contest. She had five points and six rebounds.
- -Freshman G/F Taylor Geiman made her Cassell Coliseum debut and registered an assist in nine minutes of game time.
- -With her 17 points, guard Dara Mabrey has now scored in double figures in all eight games this season. Mabrey climbed the charts to number nine all-time at Virginia Tech with 103 made 3-pointers in her career. She ascended to that position in just 42 games.
- -Trinity Baptiste recorded the second double-double of the season and her 10th overall with 13 points and a game-high 12 rebounds off of the bench.

NO.	ue - 54							urdu 19 Cas	e at	Virg	jinia m, Bla	Te acksb	urg, VA									iration: 1:4 dance: 1,28
NO. 32 1								2019-	20 Wo	men's	Basi	cetbal				Officia	als: De	enise B	rooks, Thor	nas D	anaher, L	uis Gonzale
32 1	M		Re	cord: 6	-2 3P	FT	Re	bour	nds	Fo	uls					Blo	cks		Sh	ootir	ng By P	eriod
1	Name		Min	M-A	M-A	M-A	OR	DR	тот	PF	FD	TP	AS	то	ST	BS	ВА	+/-	1 st FG	96	6-12	50.0%
	Ae'Rianna Ha		30:40		0-0	2-2	1	6	7	4	2	12	1	2	1	3	0	-5	3P		0-0	0.0%
11	Karissa McLa					2-2	0	1	1	0	1	6	7	2	0	0	0	-9	FT	-	1-2	50%
	Dominique O					0-1	2	3	5	4	1	6	0	2	2	0	2	-8	2 nd FG		6-18	33.3%
	Kayana Trayl			1-1	0-0	2-2	0	2	2	3	1	4	3	5	0	0	0	1	3P		0-3	0.0%
25	Tamara Farq					2-3	4	2	6	0	3	18	1	2	0	1	1	-6	FT		2-2	100%
12	Roxane Make		22:55		0-0	0-2	0	3	3	3	4	2	2	0	1	0	0	-4	3 rd FG		6-12	50.0%
45 5	Fatou Diagne Cassidy Hard		18:02		0-0	0-0	1	2	3	2	0	6	0	1	1	0	0	-11 -13	3P		0-1	0.0%
35	Rickie Woltm		01:27	0-1	0-0	0-0	0	0	0	2	0	0	0	1	0	0	0	-13	FT		5-8	62.5%
22	Jenelle Grant		05:51	0-0	0-0	0-0	0	1	1	0	0	0	0	0	0	0	0	-7	4 th FG	-	5-15	33.3%
	Nyagoa Gony		00:42		0-0	0-0	0	0	0	0	1	0	0	0	0	0	0	-/	3P		0-3	0.0%
Tean		<u> </u>	00.42	0-0	0-0	0-0	1	2	3	0	-	0	U	0	U	U	U	U	FT		0-0	0%
				23-57	7 0-7	8-12	9	22	31	19		54		16	5	6	3	40	GM FG		23-57	40.4%
Tota	lis			23-5	0-7	8-12	9	22	31	19	14	54	14			_	_	-13 ONE	3P		0-7 8-12	0.0%
	Name Lydia Rivers		Min 16:32	M-A 2-5	M-A	M-A		R DR	1 TO	T PI		TF 5	AS 1	TO 1	ST	BS O	BA 1	+/-	1 st FG		8-14 2-5	57.1% 40.0%
21										2		7							3P			40.0% 100%
	Elizabeth Kitle Aisha Sheppa			3-10	0-0	1-2		1 4	5				2	1	1	2	2					
								1 2	- 4				7 1	5			0	16			2-2	00.40/
				6-13	2-8			1 3	4	1	2	17		5	2	0	0	12	2 nd FG	%	3-13	23.1%
4	Dara Mabrey	0	36:29	6-12	4-8	1-2	1	0 1	- 1	1	4	17 17	7 3	1	2 0	0	2	12 13	2 nd FG 3P	% T %	3-13 1-6	16.7%
4 5	Dara Mabrey Taja Cole	0	36:29 33:00	6-12 3-9	4-8 0-1			0 1	1 4	1 1	4 3	17 17 8	7 3 5	1 3	2 0 3	0 0	0	12 13 8	2 nd FG 3P FT	% T% %	3-13 1-6 2-2	16.7% 100%
4 5 0	Dara Mabrey	0	36:29	6-12	4-8	1-2	1 1	0 1	- 1	1 1	4 3	17 17	7 3 5 3 1	1	2 0	0	2	12 13	2 nd FG 3P FT 3 rd FG	% T% % %	3-13 1-6 2-2 8-15	16.7% 100% 53.3%
4 5 0 22	Dara Mabrey Taja Cole Trinity Baptist Cayla King	e G	36:29 33:00 29:44 06:49	6-12 3-9 4-7	4-8 0-1 1-2	1-2 2-2 4-4		0 1 1 3 9	1 4 12	1 1 1 3	4 3	17 17 8	7 3 5 5 3 1 0	3	2 0 3 0	0 0 0	0	12 13 8 2	2 nd FG 3P FT 3 rd FG 3P	% T% % % T%	3-13 1-6 2-2 8-15 3-6	16.7% 100% 53.3% 50.0%
4 5 0 22 35	Dara Mabrey Taja Cole Trinity Baptist Cayla King Taylor Geima	e n	36:29 33:00 29:44	6-12 3-9 4-7 0-0	4-8 0-1 1-2 0-0	1-2 2-2 4-4 0-0	: :	0 1 1 3 3 9 0 0	1 4 12 0	1 1 1 2 3	2 4 3 4 0	17 17 8 13	7 3 5 3 1 0 1 1	1 3 3 0	2 0 3 0	0 0 0 1	2 0 1 0	12 13 8 2 -3	2 nd FG 3P' FT' 3 rd FG 3P FT'	% T% % % T%	3-13 1-6 2-2 8-15 3-6 3-6	16.7% 100% 53.3% 50.0% 50%
4 5 0 22 35	Dara Mabrey Taja Cole Trinity Baptist Cayla King Taylor Geima Makayla Enni	e n	36:29 33:00 29:44 06:49 09:03	6-12 3-9 4-7 0-0 0-3	4-8 0-1 1-2 0-0 0-1	1-2 2-2 4-4 0-0		0 1 1 3 3 9 0 0	1 4 12 0	1 1 1 2 3 1	2 4 3 4 0	17 17 8 13 0	7 3 5 3 1 0 1 0 0	1 3 3 0 0	2 0 3 0 0	0 0 0 1 0	2 0 1 0	12 13 8 2 -3 8	2 nd FG 3P FT 3 rd FG 3P FT 4 th FG	% T% % % T% %	3-13 1-6 2-2 8-15 3-6 3-6 5-17	16.7% 100% 53.3% 50.0% 50% 29.4%
4 5 0 22 35 15	Dara Mabrey Taja Cole Trinity Baptist Cayla King Taylor Geima Makayla Enni	e n	36:29 33:00 29:44 06:49 09:03	6-12 3-9 4-7 0-0 0-3	4-8 0-1 1-2 0-0 0-1 0-0	1-2 2-2 4-4 0-0 0-0	: :	0 1 1 3 3 9 0 0 0 0	1 4 12 0 0 0	1 1 1 2 3 1 1 0	2 4 3 4 0 1	17 17 8 13 0 0 0	7 3 5 3 1 0 1 0 0 0 0 0 0 0 0 0 0 0 0 0 0 0 0	1 3 3 0 0	2 0 3 0 0	0 0 0 1 0	2 0 1 0	12 13 8 2 -3 8	2 nd FG 3P' FT' 3 rd FG 3P FT'	% T% % % T% % T%	3-13 1-6 2-2 8-15 3-6 3-6	16.7% 100% 53.3% 50.0% 50%
4 5 0 22 35 15 Tean	Dara Mabrey Taja Cole Trinity Baptist Cayla King Taylor Geima Makayla Enni	e n	36:29 33:00 29:44 06:49 09:03	6-12 3-9 4-7 0-0 0-3 0-0	4-8 0-1 1-2 0-0 0-1 0-0	1-2 2-2 4-4 0-0 0-0	: :	0 1 1 3 3 9 0 0 0 0 0 0	1 4 12 0 0 0	1 1 1 2 3 1 1 0	2 4 3 4 0 1 0	17 17 8 13 0 0 0 0	7 3 5 5 3 1 0 1 0 0 7 14	1 3 3 0 0 0 1 15	2 0 3 0 0 0 0	0 0 0 1 0 0 0	2 0 1 0 0 0	12 13 8 2 -3 8 -2	2 nd FG 3P' FT' 3 rd FG 3P' FT' 4 th FG 3P' FT'	% T% % % T% T% % T%	3-13 1-6 2-2 8-15 3-6 3-6 5-17 1-3	16.7% 100% 53.3% 50.0% 50% 29.4% 33.3%
4 5 0 22 35 15 Tean	Dara Mabrey Taja Cole Trinity Baptist Cayla King Taylor Geima Makayla Enni	e n	36:29 33:00 29:44 06:49 09:03	6-12 3-9 4-7 0-0 0-3 0-0	4-8 0-1 1-2 0-0 0-1 0-0	1-2 2-2 4-4 0-0 0-0	: :	0 1 1 3 3 9 0 0 0 0 0 0	1 4 12 0 0 0	1 1 1 2 3 1 1 0	2 4 3 4 0 1 0	17 17 8 13 0 0 0 0	7 3 5 3 1 0 1 0 0 0 0 0 0 0 0 0 0 0 0 0 0 0 0	1 3 3 0 0 0 1 15	2 0 3 0 0 0 0	0 0 0 1 0 0 0	2 0 1 0 0 0	12 13 8 2 -3 8 -2	2 nd FG 3P' FT' 3 rd FG 3P' FT' 4 th FG 3P' FT'	% T% % % T% % T% T% %	3-13 1-6 2-2 8-15 3-6 3-6 5-17 1-3 5-6	16.7% 100% 53.3% 50.0% 50% 29.4% 33.3% 83.3%
4 5 0 22 35 15 Tean	Dara Mabrey Taja Cole Trinity Baptist Cayla King Taylor Geima Makayla Enni	e n	36:29 33:00 29:44 06:49 09:03	6-12 3-9 4-7 0-0 0-3 0-0	4-8 0-1 1-2 0-0 0-1 0-0	1-2 2-2 4-4 0-0 0-0	: :	0 1 1 3 3 9 0 0 0 0 0 0	1 4 12 0 0 0	1 1 1 2 3 1 1 0	2 4 3 4 0 1 0	17 17 8 13 0 0 0 0	7 3 5 5 3 1 0 1 0 0 7 14	1 3 3 0 0 0 1 15	2 0 3 0 0 0 0	0 0 0 1 0 0 0	2 0 1 0 0 0	12 13 8 2 -3 8 -2	2 nd FG 3P FT 3 rd FG 3P FT 4 th FG 3P FT GM FG	% T% % % T% % T% T% T%	3-13 1-6 2-2 8-15 3-6 3-6 5-17 1-3 5-6 24-59	16.7% 100% 53.3% 50.0% 50% 29.4% 33.3% 83.3% 40.7%
4 5 0 22 35 15 Tean	Dara Mabrey Taja Cole Trinity Baptist Cayla King Taylor Geima Makayla Enni	e n is	36:29 33:00 29:44 06:49 09:03	6-12 3-9 4-7 0-0 0-3 0-0	4-8 0-1 1-2 0-0 0-1 0-0	1-2 2-2 4-4 0-0 0-0	: :	0 1 1 3 3 9 0 0 0 0 0 0	1 4 12 0 0 0	1 1 1 2 3 1 1 0	2 4 3 4 0 1 0	17 17 8 13 0 0 0 0	7 3 5 5 3 1 0 1 0 1 0 7 14	1 3 3 0 0 0 1 15	2 0 3 0 0 0 0	0 0 0 1 0 0 0	2 0 1 0 0 0	12 13 8 2 -3 8 -2	2 nd FG 3P FT 3 rd FG 3P FT 4 th FG 3P FT GM FG 3P	% 17% 96 96 17% 96 96 17% 96 96 17%	3-13 1-6 2-2 8-15 3-6 3-6 5-17 1-3 5-6 24-59 7-20 12-16	16.7% 100% 53.3% 50.0% 50% 29.4% 33.3% 83.3% 40.7% 35.0%
4 5 0 22 35 15 Tean	Dara Mabrey Taja Cole Trinity Baptist Cayla King Taylor Geima Makayla Enni	e n	36:29 33:00 29:44 06:49 09:03	6-12 3-9 4-7 0-0 0-3 0-0	4-8 0-1 1-2 0-0 0-1 0-0 7-20	1-2 2-2 4-4 0-0 0-0 0-0	6 1	0 1 1 3 3 9 0 0 0 0 0 0 3 4 14 25	1 4 12 0 0 0 7 5 39	11 11 11 11 11 11 00	2 4 3 3 1 1 1 0 0 5 1 5	17 17 8 13 0 0 0 0 0 0 67	7 3 5 3 1 0 1 0 1 0 7 14 nical	1 3 0 0 0 1 15	2 0 3 0 0 0 0 0	0 0 0 1 0 0 0 0	2 0 1 0 0 0	12 13 8 2 -3 8 -2	2 nd FG 3P FT 3 rd FG 3P FT 4 th FG 3P FT GM FG 3P	% 17% 96 96 17% 96 96 17% 96 96 17%	3-13 1-6 2-2 8-15 3-6 3-6 5-17 1-3 5-6 24-59 7-20 12-16	16.7% 100% 53.3% 50.0% 50.0% 29.4% 33.3% 40.7% 35.0% 75.0%
4 5 0 22 35 15 Team	Dara Mabrey Taja Cole Trinity Baptist Cayla King Taylor Geima Makayla Enni	e n is	3 36:29 3 33:00 29:44 06:49 09:03 01:57	6-12 3-9 4-7 0-0 0-3 0-0 24-59	4-8 0-1 1-2 0-0 0-1 0-0 7-20	1-2 2-2 4-4 0-0 0-0 0-0	6 1	0 1 1 3 3 9 0 0 0 0 0 0 3 4 14 25	1 4 12 0 0 0 7 7 3 39	1 1 1 1 1 1 1 1 1 1 1 1 1 1 1 1 1 1 1	2 4 3 3 1 4 0 1 1 0 5 15 T	17 17 8 13 0 0 0 0 0 0 67	7 3 5 5 3 1 0 1 0 1 0 7 14	1 3 3 0 0 0 0 1 1 15 Fou	2 0 3 0 0 0 0 0	0 0 0 1 0 0 0 0 3 aptis	2 0 1 0 0 0 0	12 13 8 2 -3 8 -2	2 nd FG 3P FT 3 rd FG 3P FT 4 th FG 3P FT GM FG 3P	% 17% 96 96 17% 96 96 17% 96 96 17%	3-13 1-6 2-2 8-15 3-6 3-6 5-17 1-3 5-6 24-59 7-20 12-16	16.7% 100% 53.3% 50.0% 50.0% 29.4% 33.3% 40.7% 35.0% 75.0%
4 5 0 22 35 15 Team	Dara Mabrey Taja Cole Trinity Baptist Cayla King Taylor Geima Makayla Enni n Ils	Purdue 0 (1 st 10:00)	3 36:29 3 33:00 29:44 06:49 09:03 01:57	6-12 3-9 4-7 0-0 0-3 0-0 24-59	4-8 0-1 1-2 0-0 0-1 0-0 7-20	1-2 2-2 4-4 0-0 0-0 0-0	6 1	0 1 3 3 9 0 0 0 0 0 0 3 4 14 25	1 4 12 0 0 0 7 7 3 39	11 11 11 11 11 11 11 11 11 11	2 4 3 3 1 4 0 0 1 1 0 0 5 15 15 T	17 17 8 13 0 0 0 0 0 0 67	7 3 5 3 1 0 1 0 1 0 7 14 nical	1 3 3 0 0 0 0 1 1 15 Fou	2 0 3 0 0 0 0 0	0 0 0 1 0 0 0 0	2 0 1 0 0 0 0	12 13 8 2 -3 8 -2	2 nd FG 3P FT 3 rd FG 3P FT 4 th FG 3P FT GM FG 3P	% 17% 96 96 17% 96 96 17% 96 96 17%	3-13 1-6 2-2 8-15 3-6 3-6 5-17 1-3 5-6 24-59 7-20 12-16	16.7% 100% 53.3% 50.0% 50.0% 29.4% 33.3% 40.7% 35.0% 75.0%
4 5 0 22 35 15 Team Tota	Dara Mabrey Taja Cole Trinity Baptist Cayla King Taylor Geima Makayla Enni n Isls gest lead	Purdue 0 (1st 10:00) 8(3'd 4:52)	36:39 33:00 29:44 06:49 09:03 01:57 Hokie 15 (4 th 4	6-12 3-9 4-7 0-0 0-3 0-0 24-59	4-8 0-1 1-2 0-0 0-1 0-0 7-20 Points Turno	1-2 2-2 4-4 0-0 0-0 0-0	6 1	0 1 3 3 9 0 0 0 0 0 0 0 0 0 0 0 0 0 0 0 0 0	1 4 12 0 0 0 7 7 39	11 11 11 11 11 11 11 11 11 11 11 11 11	2 4 3 3 4 0 0 1 1 0 5 15 TT	177 177 8 133 0 0 0 0 0 0 67 Cech	7 3 5 3 1 0 1 0 1 0 7 14 nical	1 3 3 0 0 0 1 15 Fou	2 0 3 0 0 0 0 0	0 0 0 1 0 0 0 0 3 aptis	2 0 1 0 0 0 0	12 13 8 2 -3 8 -2	2 nd FG 3P FT 3 rd FG 3P FT 4 th FG 3P FT GM FG 3P	% 17% 96 96 17% 96 96 17% 96 96 17%	3-13 1-6 2-2 8-15 3-6 3-6 5-17 1-3 5-6 24-59 7-20 12-16	16.7% 100% 53.3% 50.0% 50.0% 29.4% 33.3% 40.7% 35.0% 75.0%
4 5 0 22 35 15 Team Tota Bigg	Dara Mabrey Taja Cole Trinity Baptist Cayla King Taylor Geima Makayla Ennin Best lead Scoring Run Changes	Purdue 0 (1st 10:00) 8(3rd 4:52)	3 36:29 3 33:00 29:44 06:49 09:03 01:57 Hokie 15 (4 th 4	6-12 3-9 4-7 0-0 0-3 0-0 24-59 8-28)	4-8 0-1 1-2 0-0 0-1 0-0 7-20	1-2 2-2 4-4 0-0 0-0 0-0 12-1	6 1	0 1 1 3 3 9 0 0 0 0 0 0 0 0 0 0 0 0 0 0 0 0 0	1 4 12 0 0 0 7 5 39	11 11 11 11 11 11 11 11 11 11 11 11 11	2 4 3 3 1 1 1 1 0 1 1 1 1 1 1 1 1 1 1 1 1 1	17 17 8 13 0 0 0 0 0 0 0 0 0 0 0 0 0 0 0 0 0 0	7 3 5 5 1 0 0 1 1 0 0 7 14 nnical	1 3 3 0 0 0 1 15 Fou	2 0 3 0 0 0 0 0 1 6 Is:B	0 0 0 1 0 0 0 0 3 aptis	2 0 1 0 0 0 0 6 tte 2 ⁿ	12 13 8 2 -3 8 -2 13 dd0:03	2 nd FG 3P FT 3 rd FG 3P FT 4 th FG 3P FT GM FG 3P	% 17% 96 96 17% 96 96 17% 96 96 17%	3-13 1-6 2-2 8-15 3-6 3-6 5-17 1-3 5-6 24-59 7-20 12-16	16.7% 100% 53.3% 50.0% 50.0% 29.4% 33.3% 40.7% 35.0% 75.0%
4 5 0 22 35 15 Tean	Dara Mabrey Taja Cole Trinity Baptist Cayla King Taylor Geima Makayla Enni	e n	36:29 33:00 29:44 06:49 09:03	6-12 3-9 4-7 0-0 0-3 0-0	4-8 0-1 1-2 0-0 0-1 0-0	1-2 2-2 4-4 0-0 0-0	: :	0 1 1 3 3 9 0 0 0 0 0 0	1 4 12 0 0 0	1 1 1 2 3 1 1 0	2 4 3 4 0 1 0	17 17 8 13 0 0 0 0	7 3 5 5 3 1 0 1 0 1 0 7 14	1 3 3 0 0 0 1 15	2 0 3 0 0 0 0	0 0 0 1 0 0 0	2 0 1 0 0 0	12 13 8 2 -3 8 -2	2 nd FG 3P FT 3 rd FG 3P FT 4 th FG 3P FT GM FG	% T% % % T% % T% T% %	3-13 1-6 2-2 8-15 3-6 3-6 5-17 1-3 5-6 24-59	16.7% 100% 53.3% 50.0% 50% 29.4% 33.3% 83.3% 40.7%
4 5 0 22 35 15 Tean Tota	Dara Mabrey Taja Cole Trinity Baptist Cayla King Taylor Geima Makayla Enni n Ils	Purdue 0 (1 st 10:00)	3 36:29 3 33:00 29:44 06:49 09:03 01:57	6-12 3-9 4-7 0-0 0-3 0-0 24-59	4-8 0-1 1-2 0-0 0-1 0-0 7-20	1-2 2-2 4-4 0-0 0-0 0-0	6 1	0 1 3 3 9 0 0 0 0 0 0 3 4 14 25	1 4 12 0 0 0 7 7 3 39	11 11 11 11 11 11 11 11 11 11	2 4 3 3 1 4 0 0 1 1 0 0 5 15 15 T	177 177 8 133 0 0 0 0 0 0 67 Cech	7 3 5 3 1 0 1 0 1 7 14 nical	1 3 3 0 0 0 1 15 Fou	2 0 3 0 0 0 0 0	0 0 0 1 0 0 0 0 3 aptis	2 0 1 0 0 0 6 tte 2 ⁿ	12 13 8 2 -3 8 -2 13 dd0:03	2 nd FG 3P FT 3 rd FG 3P FT 4 th FG 3P FT GM FG 3P	% 17% 96 96 17% 96 96 17% 96 96 17%	3-13 1-6 2-2 8-15 3-6 3-6 5-17 1-3 5-6 24-59 7-20 12-16	16.7% 100% 53.3% 50.0% 50.0% 29.4% 33.3% 40.7% 35.0% 75.0%
4 5 0 22 35 15 Team Tota	Dara Mabrey Taja Cole Trinity Baptist Cayla King Taylor Geima Makayla Enni n Isls gest lead	Purdue 0 (1st 10:00) 8(3'd 4:52)	36:39 33:00 29:44 06:49 09:03 01:57 Hokie 15 (4 th 4	6-12 3-9 4-7 0-0 0-3 0-0 24-59	4-8 0-1 1-2 0-0 0-1 0-0 7-20 Points Turno	1-2 2-2 4-4 0-0 0-0 0-0	6 1	0 1 3 3 9 0 0 0 0 0 0 0 0 0 0 0 0 0 0 0 0 0	1 4 12 0 0 0 7 7 39	11 11 11 11 11 11 11 11 11 11 11 11 11	2 4 3 3 4 0 0 1 1 0 5 15 TT	177 177 8 133 0 0 0 0 0 0 67	7 3 5 3 1 0 1 0 1 7 14 nical	1 3 3 0 0 0 1 15 Fou	2 0 3 0 0 0 0 6 8	0 0 0 1 0 0 0 0 3 aptis	2 0 1 0 0 0 6 tte 2 ⁿ	12 13 8 2 -3 8 -2 13 dd0:03	2 nd FG 3P FT 3 rd FG 3P FT 4 th FG 3P FT GM FG 3P	% 17% 96 96 17% 96 96 17% 96 96 17%	3-13 1-6 2-2 8-15 3-6 3-6 5-17 1-3 5-6 24-59 7-20 12-16	16.7% 100% 53.3% 50.0% 50.0% 29.4% 33.3% 40.7% 35.0% 75.0%
4 5 0 22 35 15 Tean Tota Bigg Best Lead	Dara Mabrey Taja Cole Trinity Baptist Cayla King Taylor Geima Makayla Enni n Isls gest lead	Purdue 0 (1st 10:00) 8(3'd 4:52)	3 36:29 3 33:00 29:44 06:49 09:03 01:57 Hokie 15 (4 th 4	6-12 3-9 4-7 0-0 0-3 0-0 24-59	4-8 0-1 1-2 0-0 0-1 0-0 7-20 Points Turno	1-2 2-2 4-4 0-0 0-0 0-0 12-1 12-1	6 1	0 1 1 3 3 9 0 0 0 0 0 0 0 0 0 0 1 1 3 3 4 4 25 Pur	1 4 12 0 0 0 7 7 39	11 11 11 11 11 11 11 11 11 11 11 11 11	2 4 3 3 1 1 1 1 1 1 1 1 1 1 1 1 1 1 1 1 1	17 17 8 13 0 0 0 0 0 0 0 0 0 0 0 0 0 0 0 0 0 0	7 3 5 3 1 0 1 0 1 7 14 nical	1 3 3 0 0 0 1 15 Fou	2 0 3 0 0 0 0 6 8	0 0 0 1 0 0 0 0 3 aptis	2 0 1 0 0 0 6 tte 2 ⁿ	12 13 8 2 -3 8 -2 13 dd0:03	2 nd FG 3P FT 3 rd FG 3P FT 4 th FG 3P FT GM FG 3P	% 17% 96 96 17% 96 96 17% 96 17%	3-13 1-6 2-2 8-15 3-6 3-6 5-17 1-3 5-6 24-59 7-20 12-16	16.7% 100% 53.3% 50.0% 50.0% 29.4% 33.3% 40.7% 35.0% 75.0%



GARDNER-WEBB VIRGINIA TECH

65 87

CASSELL COLISEUM • BLACKSBURG, VA • DEC. 8, 2019 • ATTENDANCE: 1,291

Four players registered double figures and Tech's defense ramped up in the second half as the Hokies defeated Gardner-Webb 87-65 at Cassell Coliseum Sunday afternoon. The win, Tech's eighth of the season, signaled the final home game of 2019, where the Hokies have now defeated 58 consecutive non-conference opponents.

The Runnin' Bulldogs fell to 3-3 on the season.

It wasn't always a blowout on Carilion Clinic Court as Gardner-Webb started the game making shots, to which the Hokies had to respond and did so, leading by three after the first quarter. Carley Plentovich, and her sister Savannah kept the Bulldogs within arm's reach as the pair combined for 34 points in the game.

Tech held a four-point lead at halftime a product of their high shooting percentage (48%) but they also turned the ball over 13 times, allowing Gardner-Webb to hang around.

The Hokies were back to their best after the break, scoring 13 of the first 15 points in the third quarter and would not look back, leading by as many as 24 in the game.

Tech saw four players (Dara Mabrey 22, Elizabeth Kitley 18, Trinity Baptiste 17 and Aisha Sheppard 14) score in double figures.

INSIDE THE BOX SCORE

The Hokies dominated on the glass, holding a 55-35 advantage.

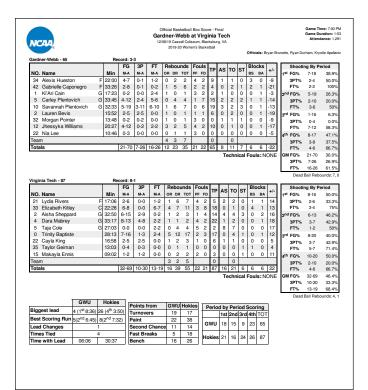
Tech finished with 21 turnovers in the game and also forced the Bulldogs into 21.

The Hokies hit 10 3-pointers in the game to Gardner-Webb's seven.

The mokies fill 10 3-pointers in the game to Gardner-Webb's seven

GAME NOTES

- -Tech used the same starting lineup as they did in the Big Ten/ACC Challenge game vs. Purdue with Lydia Rivers starting at forward.
- -Aisha Sheppard continued her streak of nine straight games with 10+ points
- -Tech had two players record double-doubles, Trinity Baptiste (17 points, 17 rebounds) and Elizabeth Kitley (18 points, 11 rebounds). It is the duo's first time accomplishing that feat and for Kitley, a freshman, it was her first career double-double.





VIRGINIA TECH

54

MARIO MORALES COLISEO - SAN JUAN - DEC. 20, 2019 - ATTENDANCE: 100

The Virginia Tech women's basketball team opened the Coqui with a 54-45 victory over the Rice Owls at Mario Morales Coliseo on Friday afternoon. It marked the ninth win of the season in 10 games for the Hokies, and dropped Rice's record to 5-5.

Dara Mabrey started the game with a trademark 3-pointer, but the Hokies would go on to struggle offensively for much of the first half. All told, both teams found points hard to come by, the byproduct of sloppy offense as well as good defensive efforts. Mabrey scored a layup at the buzzer to give the Hokies the lead back as the first half ended 24-23.

Off of the bench, true freshman Cayla King turned in a career-high with nine points on 3 of 4 shooting from beyond the arc. She and junior guard Aisha Sheppard, who finished the game with 18 points breathed life into the offense that struggled to get into a rhythm especially when Rice was trapping the ball to try and speed up the game.

Still, Tech shot 41% from the floor and help the opposition to sub-30 percent.

Rice was led by guard Erica Ogwumike who had a game-high 23 points on 22 shots.

INSIDE THE BOX SCORE

- -Tech turned it over 23 times, the Owls just 12. For the Hokies, that total is the most of the season.
- -The Hokies outrebounded Rice 42-32.
- -One of the national leaders in 3's, Tech buried nine in the game while Rice only connected on one shot from beyond the arc.
- -Rice won the battle in the paint, outscoring the Hokies 30-16 in that category.
- -The Owls were also better in transition scoring 17 points to the Hokies' six.

GAME NOTES

- -Tech used the same starting lineup for the third straight game all victories by an average of 14.67 points.
- -Aisha Sheppard continued her streak of 10 straight games with 10+ points, a career-long. She continues to lead the team in scoring at 17.2 points per game. With her three made 3-pointers this afternoon, Sheppard moved into fifth place all-time at Virginia Tech with 159. She trails teammate Kendyl Brooks by one.
- -Elizabeth Kitley, after recording a double-double last time out, registered a career-best 14 rebounds in the game. She also had four blocks for the fourth time this season.
- -Forward Lydia Rivers recorded double figure rebounds for the second time in her Tech career, hauling in 10.

NC	744					12/20/19	V Mar	irgir lo Quij	ketba nia T ote Mo 10 Won	ech	at I	Rice		rnabo						Game Du Atter	ne: 6:30 PM ration: 1:40 idance: 100
irgir	nia Tech - 54		Re	ord: 10	1-1											Offi	cials:	Bob Er	terline, Xiomara (Gruz, Jose	ilo Quinones
				FG	3P	FT		bou			ouls	TP	AS	то	ST		cks	+/-		ng By Pe	
	Name		Min	M-A	M-A	M-A			TOT		FD					BS	BA		1st FG%	6-14	42.9%
	Lydia Rivers	F	35:00	0-5	0-0	0-0	2	8	10	4	1	0	4	3	1	0	1	15	3PT%	3-5	60.0%
	Elizabeth Kitle		31:39	4-7	0-0	0-1	4	10	14	2	2	8	0	3	1	4	2	10	FT%	1-3	33.3%
4	Aisha Sheppa	rd G G	31:03	6-13 5-13	3-5 2-6	3-7 0-2	1	2	3	1	7	18	0	3	1	0	0	4	2 nd FG%	4-10	40.0%
	Dara Mabrey Taia Cole	G	13:55	0-13	0-0	0-2	0	2	2	1	0	0	1	4	0	1	0	-4	3PT% FT%	0-2	0.0%
	Trinity Baptist		20:41	1-2	1-1	4-4	1	3	4	2	2	7	2	3	0	0	0	1		0-0	0%
	Cavla King	В	16:23	3-4	3-4	0-0	0	1	1	3	0	9	0	1	0	0	0	5	3rd FG%	6-12	50.0%
	Taylor Geima	n	13:05	0-1	0-1	0-0	0	2	2	1	1	0	0	2	1	0	0	6	3PT% FT%	4-6 0-3	66.7%
Tear			13.03	0-1	0-1	0-0	1	2	3			0	٥	3	i.	0	0	U			
Tota				19-46	9-17	7-14	10	32	42	17	16	54	8	23	5	5	5	9	4th FG%	3-10	30.0%
IUla	115			19-40	9-17	/-14	10	32	42	17	10	34		_	-	_	_		3PT% FT%	2-4 6-8	50.0% 75%
													T	echr	ical	Foul	s::N	ONE	GM FG%	19-46	41.3%
																			GM FG%	9-17	41.3% 52.9%
																			3P1% FT%	7-14	50.0%
																					unds: 4. 0
lice -	45		Re	ord: 5-	6														Deau	sali Neoc	ulius. 4, 0
				FG	3P	FT	R	ebou	ınds	Fo	ouls	ΤP				Blo	cks		Shootin	ng By Pe	riod
NO.	Name		Min	M-A	M-A	M-A	OR	DR	TOT	PF	FD	IP	AS	то	ST	BS	BA	+/-	1st FG%	8-18	44.4%
15	Lauren Schwa	ırtz F	36:53	2-8	1-4	0-0	2	2	4	3	1	5	2	1	1	0	0	-7	3PT%	1-4	25.0%
32	Nancy Mulkey		24:12	3-10	0-0	0-0	1	2	3	4	1	6	2	2	0	3	1	2	FT%	1-1	100%
	Sydne Wiggin		35:53	1-4	0-2	3-4	0	0	0	1	2	5	1	2	5	0	0	-9	2 nd FG%	2-13	15.4%
	Jasmine Smit		01:31	0-1	0-0	0-0	0	0	0	0	1	0	0	0	0	0	0	-3	3PT%	0-1	0.0%
	Erica Ogwum		36:53	8-22	0-4	7-8	2	4	6	2	6	23	3	2	3	2	1	-7	FT%	1-2	50%
5	Destiny Jacks	ion	28:41	2-9	0-1	0-0	0	1	1	2	3	4	2	1	2	0	2	-4	3rd FG%	2-10	20.0%
	Kendall Ellig		18:07	1-2	0-0	0-0	3	1	4	1	1	2	3	1	0	0	1	-15	3PT%	0-5	0.0%
	Haylee Swayz	:0	11:39	0-2	0-1	0-0	1	0	1	2	2	0	0	0	0	0	0	0	FT%	5-5	100%
	India Bellamy		02:16	0-0	0-0	0-0	0	0	0	1	0	0	0	0	0	0	0	-2	4th FG%	5-18	27.8%
12	Ashlee Austin Alexah Chrisn		03:07	0-1	0-0	0-0	0	2	2	0	0	0	0	1	0	0	0	-2	3PT%	0-2	0.0%
12 22		nan	00:48	0-0	0-0	0-0	0	0	0	0	0	0	0	0	0	0	0	2	FT%	3-4	75%
12 22 23							3	8	11			0		2					GM FG%	17-59	28.8%
12 22 23 Tear	n					10-12	12	20	32	16	17	45	13	12	11	5	5	-9	3PT%	1-12	8.3%
12 22 23 Tear	n			17-59	1-12								T	echr	ical	Foul	s::N	ONE	FT%	10-12	83.3%
12 22 23 Tear	n			17-59	1-12														Dead I	Ball Rebo	unds: 0, 0
12 22 23 Fear	n	VAT 1	DIC.	17-59	1-12																
12 22 23 Tear Tota	n ils	VAT	RIC	Po	1-12	rom	,	VAT	RIC	1	Peri	od b	v Pe	riod	Scc	rina	Ī				
12 22 23 Tear Tota	n lis lest lead	12 (4 th 7:28) 4	(1 st 4:2	Pe 1) Tu			,	VAT	RIC 14	1	Peri		y Pe				I				
12 22 23 Tear Tota	n lis lest lead	12 (4 th 7:28) 4		Pe 1) Tu	oints f		,					1st	2nd	3rd	4th	тот	I				
12 22 23 Tear Tota Bigg	n lis lest lead	12 (4 th 7:28) 4	(1 st 4:2	Po (1) Tu (1) Po (Se	oints furnove	Chan		12	14		Peri VAT	1st					Ī				
12 22 23 Tear Tota Bigg	n Ils Iest lead Scoring Run	12 (4 th 7:28) 4 10(3 rd 5:03)	(1 st 4:2	Po (1) Tu (1) Po (Se	oints f urnove	Chan		12 16 7 6	14 30 4 17		VAT	1 st 16	2nd 8	3rd 16	4th 14	TOT 54					
12 22 23 Tear Tota Bigg Best Leac	n est lead Scoring Run I Changes	12 (4 th 7:28) 4 10(3 rd 5:03) 4	(1 st 4:2	Po 1) Tu 1) Pa Se Fa	oints furnove	Chan		12 16 7	14 30 4			1st	2nd	3rd	4th	тот					

@HokiesWBB

GAME 11 - COOUI CLASSIC



63

GAME 12

MARIO MORALES COLISEO • SAN JUAN • DEC. 21, 2019 • ATTENDANCE: 100

Hot shooting from up and down the roster keyed the Virginia Tech women's basketball program's 84-63 victory against Wichita State in their second game of the Coqui Classic Saturday afternoon. Tech notched its 10th victory of the season and in the process set a program record with 18 made 3-pointers breaking the mark of 16 set last season vs. Longwood.

Junior guard Aisha Sheppard made six herself, vaulting her past teammate Kendyl Brooks into fourth place all-time in Tech history, now standing at 165.

She wasn't the only Hokie connecting from downtown, as Trinity Baptiste, Taylor Geiman and Taja Cole each added three in the game and guards Dara Mabrey and Cayla King combined for the other three. As a team, the Hokies were 18 of 30 from beyond the arc.

Wichita fell to 7-5 on the season. Maya Brewer and Ashlei Kirven came off the bench to lead the Shockers in scoring with 14 and 12 points respectively, and the duo was joined in double figures by Mariah McCully who added 10.

INSIDE THE BOX SCORE

- -Tech shot 49% from the field and 60% from beyond the arc.
- -The Hokies knocked down 18 triples, while surrendering just three.
- -The Shockers had the advantage in the paint 38-16.
- -Both benches produced for both clubs, with the Hokies' bench scoring 28 points and the Shockers' supplying 30.

GAME NOTES

- -Tech used the same starting lineup for the fourth straight game all victories by an average of 16.2 points.
- -Aisha Sheppard continued her streak of 11 straight games with 10+ points, a career-long. She continues to lead the team in scoring at 17.2 points per game.
- -Taylor Geiman recorded a career-high with 11 points and three 3-pointers made in 20 minutes.
- -Lydia Rivers registered her second double-double of the season with 11 points and 12 rebounds
- -Chloe Brooks featured in the game for two minutes, the first collegiate action of her career.

VIRGINIA TECH #8 FLORIDA STATE

TUCKER CENTER • TALLAHASSEE, FLA. • DEC. 29, 2019 • ATTENDANCE: 2,969

Fourteen points on 7 of 12 shooting from freshman Elizabeth Kitley was not enough Sunday as the Virginia Tech women's basketball team fell at No. 8 FSU 86-62. The loss is Tech's second of the season and moves the program's record to 10-2 (0-1).

Florida State improved to 13-0 (2-0) for the first time in program history.

Tech began the second quarter with a huge 10-2 run to take the lead and seize momentum with two Lydia Rivers field goals, a 3-pointer from Cayla King and Mabrey's triple. FSU took a timeout and would close the half on a 17-2 run to end the half and take a 10-point lead into

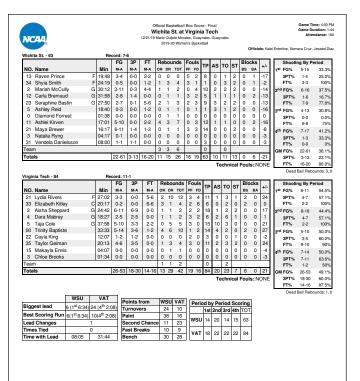
The Hokies were led by Kitley's 14 as well as Mabrey who went 4 of 7 from downtown. Rivers scored 11 points and grabbed eight rebounds, while Baptiste led the Hokies with nine boards in the game.

The Seminoles had five players in double figures led by Nausia Woolfolk's 21. Nicki Ekhomu added 16 and Mo Jones had 11. As a team, the 'Noles shot 48% from the field and 35% from beyond the arc, making eight shots.

INSIDE THE BOX SCORE

- -The Hokies had just 13 turnovers in the game after having 23 in consecutive games at the Coqui Classic.
- -FSU held a 50-30 advantage in the paint.
- -The 'Noles scored 16 points off of turnovers, while Tech scored two points.
- -The Hokies' bench scored six points; Baptiste (2), Ennis (1) and King (3).
- -Dara Mabrey went 4 of 7 from the 3-point line, the fifth time this season that she has registered four or more triples in a single game.

- -Tech used the same starting lineup for the fifth straight game Cole, Mabrey, Sheppard, Rivers and Kitley.
- -Aisha Sheppard was held under 10 points for the first time this season, scoring eight points on 3-15 shooting from the floor. She continues to lead the team in scoring at 16.5 points per



VC44						irgi	nia 1		at	Flor	ida ir, Tal	State							Game Di Atten	ime: 7:00 PM uration: 1:41 dance: 2,969
/irginia Tech - 62		Red	ord: 10	-2 (O-1)												Offi	icials: [Denise Brooks, B	tilly Smith,	Talsa Green
ngina recii - cz		1100	FG	3P	FT	Re	bou	nds	Fo	uls	TP	AS	то	ST	Blo	cks	,	Shootii	ng By P	eriod
NO. Name		Min	M-A	M-A	M-A	OR	DR	тот	PF	FD	IP	AS	10	51	BS	BA	+/-	1st FG%	6-17	35.3%
21 Lydia Rivers	Т	28:22	5-8	1-1	0-0	1	7	8	2	2	11	3	3	0	1	0	-12	3PT%	2-9	22.2%
33 Elizabeth Kitley	С	28:54	7-12	0-0	0-0	1	4	5	2	0	14	0	0	0	3	3	-24	FT%	2-2	100%
 Aisha Sheppard 	G	25:44	3-15	2-12	0-0	0	0	0	4	0	8	0	2	0	1	1	-9	2 nd FG%	6-21	28.6%
4 Dara Mabrey	G	27:11	5-11	4-7	0-0	0	3	3	1	4	14	3	0	1	0	1	-23	3PT%	2-7	28.6%
5 Taja Cole	G	30:22	3-5	0-0	3-4	0	3	3	2	3	9	5	4	1	0	1	-10	FT%	0-0	0%
00 Trinity Baptiste		22:48	1-10	0-1	0-0	2	7	9	1	1	2	0	1	0	0	1	-17	3rd FG%	7-16	43.8%
35 Taylor Geiman		18:46	0-5	0-4	0-0	1	0	1	0	0	0	2	2	0	0	0	-18	3PT%	3-8	37.5%
22 Cayla King		13:39	1-3	1-2	0-0	0	1	1	3	0	3	1	1	0	0	0	-4	FT%	1-2	50%
15 Makayla Ennis		04:14	0-0	0-0	1-2	0	0	0	1	1	1	0	0	0	0	0	-3	4th FG%	6-15	40.0%
leam						8	3	11			0		0					3PT%	1-3	33.3%
Totals			25-69	8-27	4-6	13	28	41	16	11	62	14	13	2	5	7	-24	FT%	1-2	50%
												T	echr	nical	Fou	ls::N	IONE	GM FG%	25-69	36.2%
																		3PT%	8-27	29.6%
																		FT%	4-6	66.7%
																		Dead	Ball Reb	ounds: 2, 0
lorida State - 86		Red	ord: 13	-0 (2-0)																
						-			-	_										
NO N			FG	3P	FT			unds		ouls	TP	AS	то	ST		ocks	+/-		ng By P	
	_	Min	FG M-A	3P M-A	FT M-A	OF	DR	тот	PF	FD				-	BS	ВА		1 st FG%	10-17	58.8%
15 Kiah Gillespie	F	Min 30:04	FG M-A 5-13	3P M-A 0-4	M-A 0-0	0F	DR 1	тот	PF	FD 0	10	3	1	0	BS 0	BA 1	10	1 st FG% 3PT%	10-17 3-7	58.8% 42.9%
15 Kiah Gillespie 32 Valencia Myers	F	Min 30:04 23:04	FG M-A 5-13 0-3	3P M-A 0-4 0-0	FT M-A 0-0 1-2	0F 2 1	1 5	3 6	1 3	0 3	10	3	1	0	0 0	1 0	10 28	1 st FG% 3PT% FT%	10-17 3-7 0-0	58.8% 42.9% 0%
15 Kiah Gillespie 32 Valencia Myers 12 Nicki Ekhomu	F	Min 30:04 23:04 32:56	FG M-A 5-13 0-3 6-12	3P M-A 0-4 0-0 2-4	FT M-A 0-0 1-2 2-2	2 1 0	1 5 2	3 6 2	1 3 0	0 3 3	10 1 16	3 1 8	1 1 0	0 0 1	0 0 1	1 0 0	10 28 12	1 st FG% 3PT% FT% 2 nd FG%	10-17 3-7 0-0 8-19	58.8% 42.9% 0% 42.1%
15 Kiah Gillespie 32 Valencia Myers 12 Nicki Ekhomu 13 Nausia Woolfolk	F G G	Min 30:04 23:04 32:56 30:00	FG M-A 5-13 0-3 6-12 8-12	3P M-A 0-4 0-0 2-4 3-5	0-0 1-2 2-2 2-2	2 1 0 2	1 5 2	3 6 2 3	1 3 0	0 3 3	10 1 16 21	3 1 8 2	1 1 0	0 0 1 3	0 0 1 0	1 0 0	10 28 12 19	1 st FG% 3PT% FT% 2 nd FG% 3PT%	10-17 3-7 0-0 8-19 1-6	58.8% 42.9% 0% 42.1% 16.7%
15 Kiah Gillespie 32 Valencia Myers 12 Nicki Ekhomu 13 Nausia Woolfolk 24 Mo. Jones	F	Min 30:04 23:04 32:56 30:00 16:45	FG M-A 5-13 0-3 6-12 8-12 5-7	3P M-A 0-4 0-0 2-4 3-5 0-0	0-0 1-2 2-2 2-2 1-1	0F 2 1 0 2	1 5 2 1 7	3 6 2 3 8	1 3 0 0 3	0 3 3 1 4	10 1 16 21 11	3 1 8 2 1	1 1 0 1	0 0 1 3	0 0 1 0 2	1 0 0 1 0	10 28 12 19 15	1 st FG% 3PT% FT% 2 nd FG% 3PT% FT%	10-17 3-7 0-0 8-19 1-6 2-2	58.8% 42.9% 0% 42.1% 16.7% 100%
15 Kiah Gillespie 32 Valencia Myers 12 Nicki Ekhomu 13 Nausia Woolfolk 24 Mo. Jones 1 River Baldwin	F G G	Min 30:04 23:04 32:56 30:00 16:45 21:43	FG M-A 5-13 0-3 6-12 8-12 5-7 5-10	3P M-A 0-4 0-0 2-4 3-5 0-0 0-0	0-0 1-2 2-2 2-2 1-1 0-1	0F 2 1 0 2 1 2	1 5 2 1 7 7	3 6 2 3 8 9	1 3 0 0 3 1	0 3 3 1 4 2	10 1 16 21 11 10	3 1 8 2 1	1 1 0 1 1 1	0 0 1 3 1	0 0 1 0 2 3	1 0 0 1 0 2	10 28 12 19 15 5	1st FG% 3PT% FT% 2nd FG% 3PT% FT% 3rd FG%	10-17 3-7 0-0 8-19 1-6 2-2 9-18	58.8% 42.9% 0% 42.1% 16.7% 100% 50.0%
15 Kiah Gillespie 32 Valencia Myers 12 Nicki Ekhomu 13 Nausia Woolfolk 24 Mo. Jones 1 River Baldwin 10 Kourtney Weber	F G G	Min 30:04 23:04 32:56 30:00 16:45 21:43 13:31	FG M-A 5-13 0-3 6-12 8-12 5-7 5-10 1-6	3P M-A 0-4 0-0 2-4 3-5 0-0 0-0 0-3	FT M-A 0-0 1-2 2-2 2-2 1-1 0-1	0F 1 0 2 1 2	1 5 2 1 7 7 2	3 6 2 3 8 9 3	1 3 0 0 3 1 2	0 3 3 1 4 2	10 1 16 21 11 10 2	3 1 8 2 1 1 0	1 1 0 1 1 0	0 0 1 3 1 1	0 0 1 0 2 3	1 0 0 1 0 2 0	10 28 12 19 15 5	1st FG% 3PT% FT% 2nd FG% 3PT% FT% 3rd FG% 3PT%	10-17 3-7 0-0 8-19 1-6 2-2 9-18 3-5	58.8% 42.9% 0% 42.1% 16.7% 100% 50.0%
15 Kiah Gillespie 32 Valencia Myers 12 Nicki Ekhomu 13 Nausia Woolfolk 24 Mo. Jones 1 River Baldwin 10 Kourtney Weber 2 Sammie Puisis	F G G	Min 30:04 23:04 32:56 30:00 16:45 21:43 13:31 19:33	FG M-A 5-13 0-3 6-12 8-12 5-7 5-10 1-6 3-7	3P M-A 0-4 0-0 2-4 3-5 0-0 0-0 0-3 3-7	FT M-A 0-0 1-2 2-2 2-2 1-1 0-1 0-0	0F 2 1 0 2 1 2 1	1 5 2 1 7 7 2 0	3 6 2 3 8 9 3	1 3 0 0 3 1 2	0 3 3 1 4 2 1	10 1 16 21 11 10 2 9	3 1 8 2 1 1 0 0	1 1 0 1 1 0 1	0 0 1 3 1 1 0	0 0 1 0 2 3 1	1 0 0 1 0 2 0	10 28 12 19 15 5 5	1st FG% 3PT% FT% 2nd FG% 3PT% FT% 3rd FG% 3PT% FT%	10-17 3-7 0-0 8-19 1-6 2-2 9-18 3-5 2-5	58.8% 42.9% 0% 42.1% 16.7% 100% 50.0% 60.0% 40%
15 Kiah Gillespie 32 Valencia Myers 12 Nicki Ekhomu 13 Nausia Woolfolk 24 Mo. Jones 1 River Baldwin 10 Kourtney Weber 2 Sammie Puisis 34 London Clarkson	F G G	Min 30:04 23:04 32:56 30:00 16:45 21:43 13:31 19:33 04:55	FG M-A 5-13 0-3 6-12 8-12 5-7 5-10 1-6 3-7 2-2	3P M-A 0-4 0-0 2-4 3-5 0-0 0-0 0-3 3-7 0-0	FT M-A 0-0 1-2 2-2 2-2 1-1 0-1 0-1 0-0 2-2	0F 2 1 0 2 1 2 1 1	1 5 2 1 7 7 2 0 0	3 6 2 3 8 9 3 1	1 3 0 0 3 1 2 0	0 3 3 1 4 2 1 0	10 1 16 21 11 10 2 9 6	3 1 8 2 1 1 0 0	1 1 0 1 1 0 1 1 0	0 0 1 3 1 1 0 0	0 0 1 0 2 3 1 0	1 0 0 1 0 2 0 0 0 0	10 28 12 19 15 5 5 15 7	1st FG% 3PT% FT% 2nd FG% 3PT% FT% 3rd FG% 3PT% FT% 4th FG%	10-17 3-7 0-0 8-19 1-6 2-2 9-18 3-5 2-5 8-19	58.8% 42.9% 0% 42.1% 16.7% 100% 50.0% 60.0% 40% 42.1%
15 Kiah Gillespie 32 Valencia Myers 12 Nicki Ekhomu 13 Nausia Woolfolk 24 Mo. Jones 1 River Baldwin 10 Kourtney Weber 2 Sammile Puisis 3 London Clarkson 4 Amaya Brown	F G G	Min 30:04 23:04 32:56 30:00 16:45 21:43 13:31 19:33	FG M-A 5-13 0-3 6-12 8-12 5-7 5-10 1-6 3-7	3P M-A 0-4 0-0 2-4 3-5 0-0 0-0 0-3 3-7	FT M-A 0-0 1-2 2-2 2-2 1-1 0-1 0-0	0F 2 1 0 2 1 2 1 1 1	1 5 2 1 7 7 2 0 0 0	3 6 2 3 8 9 3 1 1	1 3 0 0 3 1 2	0 3 3 1 4 2 1 0	10 1 16 21 11 10 2 9 6	3 1 8 2 1 1 0 0	1 1 0 1 1 0 1 1 0 0	0 0 1 3 1 1 0	0 0 1 0 2 3 1	1 0 0 1 0 2 0	10 28 12 19 15 5 5	1st FG% 3PT% FT% 2nd FG% 3PT% FT% 3rd FG% 3PT% FT% 4th FG% 3PT%	10-17 3-7 0-0 8-19 1-6 2-2 9-18 3-5 2-5 8-19 1-5	58.8% 42.9% 0% 42.1% 16.7% 100% 50.0% 60.0% 40% 42.1% 20.0%
15 Klah Gillespie 32 Valencia Myers 12 Nicki Ekhomu 13 Nausia Woolfolk 24 Mo. Jones 1 River Baldwin 10 Kourtney Weber 2 Sammie Puisis 34 London Clarkson 4 Amaya Brown	F G G	Min 30:04 23:04 32:56 30:00 16:45 21:43 13:31 19:33 04:55	FG M-A 5-13 0-3 6-12 8-12 5-7 5-10 1-6 3-7 2-2 0-1	3P M-A 0-4 0-0 2-4 3-5 0-0 0-0 0-3 3-7 0-0 0-0	0-0 1-2 2-2 2-2 1-1 0-1 0-0 2-2 0-0	0F 2 1 0 2 1 2 1 1 1 1 1 1	1 5 2 1 7 7 2 0 0 0 5	3 6 2 3 8 9 3 1 1 1	1 3 0 0 3 1 2 0 1 0	0 3 3 1 4 2 1 0 2	10 1 16 21 11 10 2 9 6 0	3 1 8 2 1 1 0 0 0	1 1 0 1 1 0 1 1 0 0 0	0 0 1 3 1 1 0 0 2	0 0 1 0 2 3 1 0 0	BA 1 0 0 1 0 2 0 0 0	10 28 12 19 15 5 5 15 7 4	1st FG% 3PT% FT% 2nd FG% 3PT% FT% 3rd FG% 3PT% FT% 4th FG% 3PT% FT%	10-17 3-7 0-0 8-19 1-6 2-2 9-18 3-5 2-5 8-19 1-5 4-4	58.8% 42.9% 0% 42.1% 16.7% 100% 50.0% 60.0% 40% 42.1% 20.0% 100%
15 Klah Gillespie 32 Valencia Myers 12 Nicki Ekhomu 13 Nausia Woolfolk 24 Mo. Jones 1 River Baldwin 10 Kourtney Weber 2 Sammie Puisis 34 London Clarkson 4 Amaya Brown	F G G	Min 30:04 23:04 32:56 30:00 16:45 21:43 13:31 19:33 04:55	FG M-A 5-13 0-3 6-12 8-12 5-7 5-10 1-6 3-7 2-2	3P M-A 0-4 0-0 2-4 3-5 0-0 0-0 0-3 3-7 0-0 0-0	FT M-A 0-0 1-2 2-2 2-2 1-1 0-1 0-1 0-0 2-2	0F 2 1 0 2 1 2 1 1 1 1 1 1	1 5 2 1 7 7 2 0 0 0 5	3 6 2 3 8 9 3 1 1 1	1 3 0 0 3 1 2 0 1 0	0 3 3 1 4 2 1 0	10 1 16 21 11 10 2 9 6	3 1 8 2 1 1 0 0 0	1 1 0 1 1 0 1 1 0 0 0 0	0 0 1 3 1 1 0 0 2 0	8S 0 0 1 0 2 3 1 0 0 0	BA 1 0 0 1 0 2 0 0 0 1	10 28 12 19 15 5 5 15 7 4	1st FG% 3PT% FT% 2nd FG% 3PT% FT% 3rd FG% 3PT% FT% 4th FG% 3PT% FT% GM FG%	10-17 3-7 0-0 8-19 1-6 2-2 9-18 3-5 2-5 8-19 1-5 4-4 35-73	58.8% 42.9% 0% 42.1% 16.7% 100% 50.0% 60.0% 40% 42.1% 20.0% 100% 47.9%
15 Klah Gillespie 32 Valencia Myers 12 Nicki Ekhomu 13 Nausia Woolfolk 24 Mo. Jones 1 River Baldwin 10 Kourtney Weber 2 Sammie Puisis 34 London Clarkson 4 Amaya Brown	F G G	Min 30:04 23:04 32:56 30:00 16:45 21:43 13:31 19:33 04:55	FG M-A 5-13 0-3 6-12 8-12 5-7 5-10 1-6 3-7 2-2 0-1	3P M-A 0-4 0-0 2-4 3-5 0-0 0-0 0-3 3-7 0-0 0-0	0-0 1-2 2-2 2-2 1-1 0-1 0-0 2-2 0-0	0F 2 1 0 2 1 2 1 1 1 1 1 1	1 5 2 1 7 7 2 0 0 0 5	3 6 2 3 8 9 3 1 1 1	1 3 0 0 3 1 2 0 1 0	0 3 3 1 4 2 1 0 2	10 1 16 21 11 10 2 9 6 0	3 1 8 2 1 1 0 0 0	1 1 0 1 1 0 1 1 0 0 0 0	0 0 1 3 1 1 0 0 2 0	8S 0 0 1 0 2 3 1 0 0 0	BA 1 0 0 1 0 2 0 0 0 1	10 28 12 19 15 5 5 15 7 4	1st FG% 3PT% FT% 2nd FG% 3PT% FT% 3rd FG% 3PT% FT% 4th FG% 3PT% FT% GM FG% 3PT%	10-17 3-7 0-0 8-19 1-6 2-2 9-18 3-5 2-5 8-19 1-5 4-4 35-73 8-23	58.8% 42.9% 0% 42.1% 16.7% 100% 50.0% 60.0% 42.1% 20.0% 47.9% 34.8%
15 Klah Gillespie 32 Valencia Myers 12 Nicki Ekhomu 13 Nausia Woolfolk 24 Mo. Jones 1 River Baldwin 10 Kourtney Weber 2 Sammie Puisis 34 London Clarkson 4 Amaya Brown	F G G	Min 30:04 23:04 32:56 30:00 16:45 21:43 13:31 19:33 04:55	FG M-A 5-13 0-3 6-12 8-12 5-7 5-10 1-6 3-7 2-2 0-1	3P M-A 0-4 0-0 2-4 3-5 0-0 0-0 0-3 3-7 0-0 0-0	0-0 1-2 2-2 2-2 1-1 0-1 0-0 2-2 0-0	0F 2 1 0 2 1 2 1 1 1 1 1 1	1 5 2 1 7 7 2 0 0 0 5	3 6 2 3 8 9 3 1 1 1	1 3 0 0 3 1 2 0 1 0	0 3 3 1 4 2 1 0 2	10 1 16 21 11 10 2 9 6 0	3 1 8 2 1 1 0 0 0	1 1 0 1 1 0 1 1 0 0 0 0	0 0 1 3 1 1 0 0 2 0	8S 0 0 1 0 2 3 1 0 0 0	BA 1 0 0 1 0 2 0 0 0 1	10 28 12 19 15 5 5 15 7 4	1st FG% 3PT% FT% 2nd FG% 3PT% FT% 3rd FG% 3PT% FT% 4th FG% 3PT% FT% GM FG% 3PT% FT%	10-17 3-7 0-0 8-19 1-6 2-2 9-18 3-5 2-5 8-19 1-5 4-4 35-73 8-23 8-11	58.8% 42.9% 0% 42.1% 16.7% 100% 50.0% 60.0% 42.1% 20.0% 47.9% 34.8% 72.7%
15 Kiah Gillespie 32 Valencia Myers 12 Nicki Ekhomu 13 Nausia Woolfolk 24 Mo. Jones 1 River Baldwin 10 Kourtney Weber 2 Sammie Puisis 34 London Clarkson 4 Amaya Brown eam	F G G	Min 30:04 23:04 32:56 30:00 16:45 21:43 13:31 19:33 04:55 07:29	FG M-A 5-13 0-3 6-12 8-12 5-7 5-10 1-6 3-7 2-2 0-1	3P M-A 0-4 0-0 2-4 3-5 0-0 0-0 0-3 3-7 0-0 0-0	0-0 1-2 2-2 2-2 1-1 0-1 0-0 2-2 0-0	0F 2 1 0 2 1 2 1 1 1 1 1 1	1 5 2 1 7 7 2 0 0 0 5	3 6 2 3 8 9 3 1 1 1	1 3 0 0 3 1 2 0 1 0	0 3 3 1 4 2 1 0 2	10 1 16 21 11 10 2 9 6 0	3 1 8 2 1 1 0 0 0	1 1 0 1 1 0 1 1 0 0 0 0	0 0 1 3 1 1 0 0 2 0	8S 0 0 1 0 2 3 1 0 0 0	BA 1 0 0 1 0 2 0 0 0 1	10 28 12 19 15 5 5 15 7 4	1st FG% 3PT% FT% 2nd FG% 3PT% FT% 3rd FG% 3PT% FT% 4th FG% 3PT% FT% GM FG% 3PT% FT%	10-17 3-7 0-0 8-19 1-6 2-2 9-18 3-5 2-5 8-19 1-5 4-4 35-73 8-23 8-11	58.8% 42.9% 0% 42.1% 16.7% 100% 50.0% 60.0% 42.1% 20.0% 47.9% 34.8%
15 Klah Gillespie 22 Valencia Myers 12 Nicki Ekhomu 13 Nausia Woolfolk 24 Mo. Jones 1 River Baldwin 1 River Baldwin 1 River Baldwin 2 Sammie Pulsis 34 London Clarkson 4 Amaya Brown eam Totals	G G G	Min 30:04 23:04 32:56 30:00 16:45 21:43 13:31 304:55 07:29	FG M-A 5-13 0-3 6-12 8-12 5-7 5-10 1-6 3-7 2-2 0-1 35-73	3P M-A 0-4 0-0 2-4 3-5 0-0 0-0 0-3 3-7 0-0 0-0	FT M-A 0-0 1-2 2-2 2-2 1-1 0-1 0-0 2-2 0-0 8-11	0F 2 1 0 2 1 1 1 1 1 0 0	1 5 2 1 7 7 2 0 0 0 5	3 6 2 3 8 9 3 1 1 1 5 42	1 3 0 0 3 1 2 0 1 0	0 3 3 3 1 4 2 1 0 2 0	10 1 16 21 11 10 2 9 6 0 0	3 1 8 2 1 1 0 0 0	1 1 0 1 1 0 0 0 6 echr	0 0 1 3 1 1 0 0 2 0	8S 0 0 1 0 2 3 1 0 0 0 7	1 0 0 1 0 2 0 0 0 1 1 5 1s::N	10 28 12 19 15 5 5 15 7 4	1st FG% 3PT% FT% 2nd FG% 3PT% FT% 3rd FG% 3PT% FT% 4th FG% 3PT% FT% GM FG% 3PT% FT%	10-17 3-7 0-0 8-19 1-6 2-2 9-18 3-5 2-5 8-19 1-5 4-4 35-73 8-23 8-11	58.8% 42.9% 0% 42.1% 16.7% 100% 50.0% 60.0% 42.1% 20.0% 47.9% 34.8% 72.7%
15 Kiah Gillespie 32 Valencia Myers 12 Nicki Ekhomu 13 Nausia Woololk 24 Mc Jones 1 River Baldwin 1 River Baldwin 1 River Baldwin 2 Sammie Puisis 34 London Clarkson 4 Amaya Brown Fotals	G G G	Min 30:04 23:04 32:56 30:00 16:45 21:43 13:31 19:33 04:55 07:29	FG M-A 5-13 0-3 6-12 8-12 5-7 5-10 1-6 3-7 2-2 0-1	3P M-A 0-4 0-0 2-4 3-5 0-0 0-3 3-7 0-0 0-0 8-23	FT M-A 0-0 1-2 2-2 2-2 1-1 0-1 0-0 2-2 0-0 8-11	0F 2 1 0 2 1 1 1 1 1 0 0	1 5 2 1 7 7 2 0 0 0 5 30	3 6 2 3 8 9 3 1 1 1 5 5 42	1 3 0 0 0 3 1 2 0 0 1 0 0 1 1 1 1 1 1 1 1 1 1 1 1 1	0 3 3 3 1 4 2 1 0 2 0	10 1 16 21 11 10 2 9 6 0 0 86	3 1 8 2 1 1 0 0 0 0	1 1 0 1 1 0 0 0 0 6 echr	0 0 1 3 1 1 0 0 2 0	8S 0 0 1 1 0 2 3 1 0 0 0 0 7	BA 1 0 0 1 0 2 0 0 0 1 1 5 Is::N	10 28 12 19 15 5 5 15 7 4	1st FG% 3PT% FT% 2nd FG% 3PT% FT% 3rd FG% 3PT% FT% 4th FG% 3PT% FT% GM FG% 3PT% FT%	10-17 3-7 0-0 8-19 1-6 2-2 9-18 3-5 2-5 8-19 1-5 4-4 35-73 8-23 8-11	58.8% 42.9% 0% 42.1% 16.7% 100% 50.0% 60.0% 42.1% 20.0% 47.9% 34.8% 72.7%
15 Kiah Gillespie 22 Valencia Myers 12 Nicki Ekhomu 13 Nausia Woollök 24 Mo, Jones 10 Routney Weber 25 Sammler Biddwin 10 Koutney Weber 25 Sammler Sadwin 44 Amaya Brown Fotals VT. Biggest lead 3 (2 rd 6	G G G	Min 30:04 23:04 32:56 30:00 16:45 21:43 13:31 304:55 07:29	FG M-A 5-13 0-3 6-12 8-12 5-7 5-10 1-6 3-7 2-2 0-1 35-73	3P M-A 0-4 0-0 2-4 3-5 0-0 0-0 3-7 0-0 0-0 8-23	FT M-A 0-0 1-2 2-2 2-2 1-1 0-1 0-0 2-2 0-0 8-11	0F 2 1 0 2 1 1 1 1 1 0 0	1 5 2 1 7 7 2 0 0 0 5 5 30 VT	3 6 2 3 8 9 3 1 1 1 5 5 42	1 3 0 0 0 3 1 2 0 0 1 1 0 0 0 0 0 0 0 0 0 0 0 0 0 0	0 3 3 3 1 4 4 2 1 0 0 2 0 Pe	10 1 16 21 11 10 2 9 6 0 0 86	3 1 8 2 1 1 0 0 0 0 0	1 1 1 0 1 1 1 0 0 0 6 echr	0 0 1 3 1 1 0 0 2 0	85 0 0 1 0 2 3 1 0 0 0 7	BA 1 0 0 1 0 2 0 0 0 1 1 5 Is::N	10 28 12 19 15 5 5 15 7 4	1st FG% 3PT% FT% 2nd FG% 3PT% FT% 3rd FG% 3PT% FT% 4th FG% 3PT% FT% GM FG% 3PT% FT%	10-17 3-7 0-0 8-19 1-6 2-2 9-18 3-5 2-5 8-19 1-5 4-4 35-73 8-23 8-11	58.8% 42.9% 0% 42.1% 16.7% 100% 50.0% 60.0% 42.1% 20.0% 47.9% 34.8% 72.7%
15 Kish Gillespie 32 Valencia Myers 12 Nicki Ethornu 12 Nicki Ethornu 13 Nausia Woollok 24 Mo. Jones 1 River Baldwin 10 Kourthey Weber 2 Sammile Puisis 34 London Clarkson 4 Amaya Brown 10 Cam 1	G G G	Min 30:04 23:04 32:56 30:00 16:45 21:43 13:31 13:33 04:55 07:29	FG MAA 5-13 0-3 6-12 8-12 5-7 5-10 1-6 3-7 2-2 0-1 35-73	3P M-A 0-4 0-0 2-4 3-5 0-0 0-3 3-7 0-0 0-0 8-23	FT M-A 0-0 1-2 2-2 2-2 1-1 0-1 0-0 2-2 0-0 8-11	OF 2 1 0 2 1 2 1 1 1 1 1 0 2 1 1 1 1 1 1 1	1 5 2 1 7 7 2 0 0 0 5 2 30 VTT 2 30	3 6 2 3 8 9 3 1 1 1 5 5 42 FS	1 3 0 0 0 3 1 1 2 0 0 1 1 0 0 0 1 1 1 1 1 1 1 1 1 1	0 3 3 3 1 4 2 1 0 2 0	10 1 16 21 11 10 2 9 6 0 0 86	3 1 8 2 1 1 0 0 0 0 0	1 1 1 0 1 1 1 0 0 0 6 echr	0 0 1 3 1 1 0 0 2 0	85 0 0 1 0 2 3 1 0 0 0 7	BA 1 0 0 1 0 2 0 0 0 1 1 5 Is::N	10 28 12 19 15 5 5 15 7 4	1st FG% 3PT% FT% 2nd FG% 3PT% FT% 3rd FG% 3PT% FT% 4th FG% 3PT% FT% GM FG% 3PT% FT%	10-17 3-7 0-0 8-19 1-6 2-2 9-18 3-5 2-5 8-19 1-5 4-4 35-73 8-23 8-11	58.8% 42.9% 0% 42.1% 16.7% 100% 50.0% 60.0% 42.1% 20.0% 47.9% 34.8% 72.7%
15 Kah Gillespie 32 Valencia Myers 12 Nicki Ekhomu 12 Nicki Ekhomu 13 Nausia Woolfok 24 Mo, Jones 14 River Baldwin 10 Kourtney Weber 2 Sammie Puisis 34 London Clarkson 4 Amaya Brown Totals 13 Court 14 Pair 15 Court 15 Cou	F G G G G G G G 5 15) 24	Min 30:04 23:04 32:56 30:00 16:45 21:43 13:31 13:33 04:55 07:29	FG MA 5-13 0-3 6-12 8-12 8-12 5-7 5-10 1-6 3-7 2-2 0-1 35-73 35-73	3P M-A 0-4 0-0 2-4 3-5 0-0 0-3 3-7 0-0 0-0 8-23	FT M-A 0-0 1-2 2-2 2-2 1-1 0-1 0-0 2-2 0-0 8-11	0F 2 1 0 2 1 1 1 1 1 1 1 1 1 1 1 1 1 1	1 5 2 1 7 7 2 0 0 0 5 30 VT 2 30 30	3 6 2 3 8 9 3 1 1 1 5 5 42	1 3 0 0 3 3 1 2 0 1 0 0 1 1 1 1 1 1 1 1 1 1 1 1 1 1	0 3 3 3 1 1 4 2 1 1 0 2 0 0 Pe	10 1 16 21 11 10 2 9 6 0 0 86	3 1 8 2 1 1 0 0 0 0 0 T	1 1 1 0 1 1 1 0 0 0 0 6 6 echr	0 0 1 3 1 1 0 0 2 0 0 8 mical	85 0 0 1 0 2 3 1 0 0 0 0 7 Fou	BA 1 0 0 1 0 0 0 0 1 1 5 Is::N	10 28 12 19 15 5 5 15 7 4	1st FG% 3PT% FT% 2nd FG% 3PT% FT% 3rd FG% 3PT% FT% 4th FG% 3PT% FT% GM FG% 3PT% FT%	10-17 3-7 0-0 8-19 1-6 2-2 9-18 3-5 2-5 8-19 1-5 4-4 35-73 8-23 8-11	58.8% 42.9% 0% 42.1% 16.7% 100% 50.0% 60.0% 42.1% 20.0% 47.9% 34.8% 72.7%
32 Valencia Myers 12 Nicki Ethoru 13 Nausia Woolfolk 24 Mo. Jones 16 River Baldwin 10 Kourtney Weber 2 Sammie Puisis 34 London Clarkson 4 Amaya Brown Totats VT. Biggest lead 3 (2 nd 6 3 (2 nd 6	F G G G G G G G G G G G G G G G G G G G	Min 30:04 23:04 32:56 30:00 16:45 21:43 13:31 13:33 04:55 07:29	FG MA 5-13 0-3 6-12 5-7 5-10 1-6 3-7 2-2 0-1 35-73 Pi Ti Wasses Fi Sept. Sept. S	3P M-A 0-4 0-0 2-4 3-5 0-0 0-0 0-3 3-7 0-0 0-0 8-23	FT M-A 0-0 1-2 2-2 2-2 1-1 0-1 0-0 2-2 0-0 8-11	0F 2 1 0 2 1 1 1 1 1 1 1 1 1 1 1 1 1 1	1 5 2 1 7 7 2 0 0 0 5 2 30 VT 2 30 5	3 6 2 3 8 9 3 1 1 1 5 5 42	9FF 1 3 0 0 0 3 1 1 2 2 0 0 1 1 1 1 1 1 1 1 1 1 1 1 1 1	0 3 3 3 1 4 4 2 1 0 0 2 0 Pe	10 1 16 21 11 10 2 9 6 0 0 86	3 1 8 2 1 1 0 0 0 0 0 T	1 1 1 0 1 1 1 0 0 0 0 6 6 echr	0 0 1 3 1 1 0 0 2 0 0 8 mical	85 0 0 1 0 2 3 1 0 0 0 0 7 Fou	BA 1 0 0 1 0 0 0 0 1 1 5 Is::N	10 28 12 19 15 5 5 15 7 4	1st FG% 3PT% FT% 2nd FG% 3PT% FT% 3rd FG% 3PT% FT% 4th FG% 3PT% FT% GM FG% 3PT% FT%	10-17 3-7 0-0 8-19 1-6 2-2 9-18 3-5 2-5 8-19 1-5 4-4 35-73 8-23 8-11	58.8% 42.9% 0% 42.1% 16.7% 100% 50.0% 60.0% 42.1% 20.0% 47.9% 34.8% 72.7%



VIRGINIA TECH #9 NC STATE

69 76

REYNOLDS COLISEUM • RALEIGH, NC • JAN. 2, 2020 • ATTENDANCE: 4,153

Aisha Sheppard tied a school record with eight made 3-pointers Thursday night at No. 9 NC State, but it was not enough to overcome the Wolfpack, as Tech suffered its second consecutive loss to begin ACC play 76-69. The Hokies now stand at 10-3 (0-2) ahead of Sunday's contest vs North Carolina.

NC State improved to 13-0 (2-0).

Tech got off to a hot start with freshman center Elizabeth Kitley settling in and scoring the team's first two buckets, giving the Hokies some momentum that they would carry to a two-point lead at the first media timeout. In total, the Hokies went on an 11-0 run spanning two-and-a-half-minute span.

Midway through the second quarter, the Hokies owned a 14-point lead, their largest. NC State fought back going on a 16-5 run to close the gap before the halftime interval at which point the Hokies lead 33-28.

At the break, Tech was 5 of 10 from beyond the arc, keyed by junior Aisha Sheppard who was 3 for 3

In the second half, NC State had a 10-5 run in the third to tie the game and from there the Wolfpack were able to take the lead with Kayla Jones triple with 4:41 in the third, a part of a 15-2 run.

State's largest lead in the contest was nine, but Tech stayed close, thanks in part to Sheppard who had a career night. Her eight made 3's set a Tech ACC record, surpassing the seven she made in her freshman season at Notre Dame. Those eight also tied a program record.

Point guard Taja Cole had a solid performance as well scoring 13 points and registering seven rebounds, six assists and two steals.

Kitley was the other Hokie in double figures with 11 points.

NC State was led by 28 points and nine rebounds from center Elissa Cunane, while Jones recorded a double-double with 11 points and 11 rebounds and guard Aislinn Konig had 18 points in the game.

INSIDE THE BOX SCORE

- -Tech won the battle of the boards 36-33
- -State connected on 13 of 17 free throws, while Tech only attempted five.
- -The Hokies turned the ball over 19 times, the Wolfpack 11.

GAME NOTES

-Aisha Sheppard scored 10+ points, the 12th time in 13 games this season. She continues to lead the team at 17.4 points per game.

NC44						Virgi 01/03/2	Baskett nia Te 20 Reyno 19-20 W	ch a	t NC	Sta , Raleig	te								Game D	me: 12:00 / uration: 1: dance: 4,1
Virginia Tech - 69		Re	cord: 10	r3 (U-3)											Offi	cials: D	ee Kar	ntner, Kare	en Preato,	, Mark Berg
Virginia recir - 65			FG	3P	FT	Reb	ounds	Fo		TP	AS .	то	ST	Blo	cks	+/-		Shooti	ng By P	eriod
NO. Name		Min	M-A	M-A	M-A		R TOT		FD		-	-	31	BS	BA		1 st	FG%	7-16	43.8%
21 Lydia Rivers	F	28:39	0-3	0-1	0-0		7 7	5	1	0	3	2	1	2	0	-12		3PT%	2-3	66.7%
33 Elizabeth Kitle		29:57	5-8	0-0	1-1		1 3	5	2	11	1	2	0	1	1	2		FT%	0-0	0%
Aisha Sheppa		35:46	10-18	8-15	0-0		3 3	1	1	28	1	3	0	0	1	-10	2 nd	FG%	7-14	50.0%
4 Dara Mabrey	G	33:22	3-9	1-3	0-0		2 2	1	2	7	2	2	2	0	1	5		3PT%	3-7	42.9%
5 Taja Cole	G	29:25	5-10	0-2	3-4		5 7 7 7	2	4	13	6	4	3	0	0	-6		FT%	0-0	0%
00 Trinity Baptist 35 Taylor Geima		23:25 07:06	3-5 0-1	1-2 0-1	0-0		7 7	1 3	0	7	0	3	0	0	0	-5 -2	3rd	FG%	6-9	66.7%
22 Cayla King	n	07:06	1-2	1-2	0-0		1 1	0	0	3	0	1	0	0	0	-10		3PT%	3-4	75.0%
15 Makayla Enni		03:17	0-2	0-1	0-0	-	0 0	1	0	0	0	0	0	0	0	3		FT%	1-1	100%
Team	5	03.17	0-2	0-1	0-0		3 5	۰	U	0	U	1	U	U	U	3	4 th	FG%	7-19	36.8%
Totals			27.50	11-27	4-5		3 3	10	10		13	19	6	4	3	-7		3PT%	3-13 3-4	23.1%
			27-58	11-27	4-5															75%
lotais									10	69		_	_		_	_		FT%		
Iotals								1.0	10	69		_	_		_	ONE	GM	IFG%	27-58	
Totals								100	10	69		_	_		_	_	GM	FG% 3PT%	27-58 11-27	40.7%
Totals									10	69		_	_		_	_	GM	FG% 3PT% FT%	27-58 11-27 4-5	40.7% 80.0%
		Re	cord: 13	3-0 (2-0)					10	69		_	_		_	_	GM	FG% 3PT% FT%	27-58 11-27 4-5	40.7% 80.0%
NC State - 76			FG	3P	FT		bound	s F	ouls		Те	chn	ical	Fou	ls::N	ONE		FG% 3PT% FT% Dead	27-58 11-27 4-5 Ball Reb	40.7% 80.0% ounds: 1,
NC State - 76		Min	FG M-A	3P M-A	M-A	OR	bound DR TO	s F	ouls FD	TP	Te	TO	st	Blo BS	ls::N	ONE		FG% 3PT% FT% Dead Shootii FG%	27-58 11-27 4-5 Ball Reb	40.7% 80.0% ounds: 1, 'eriod 26.7%
NC State - 76 NO. Name 25 Kayla Jones	F	Min 33:13	FG M-A 4-10	3P M-A 3-6	M-A 0-0	OR 1	DR TO	S F	ouls FD	TP	AS 6	TO 2	ST 0	Blo BS 0	ls::N	+/- 12		PG% 3PT% FT% Dead Shootli FG% 3PT%	27-58 11-27 4-5 Ball Reb ng By P 4-15 1-6	40.7% 80.0% ounds: 1, 'eriod 26.7% 16.7%
NC State - 76 NO. Name 25 Kayla Jones 33 Elissa Cunane	e C	Min 33:13 37:36	FG M-A 4-10 9-15	3P M-A 3-6 1-2	M-A 0-0 9-11	OR 1 3	bound DR TO 10 1:	s For	ouls FD 1	TP 11 28	AS 6 3	TO 2	ST 0 1	Blo BS 0	ocks BA 3	+/- 12 13	1 st	PG% 3PT% FT% Dead Shootli FG% 3PT% FT%	27-58 11-27 4-5 Ball Reb ng By P 4-15 1-6 1-3	40.7% 80.0% ounds: 1, 'eriod 26.7% 16.7% 33.3%
NC State - 76 NO. Name 25 Kayla Jones 33 Elissa Cunane 1 Aislinn Konig	e C G	Min 33:13 37:36 40:00	FG M-A 4-10 9-15 7-12	3P M-A 3-6 1-2 4-7	M-A 0-0 9-11 0-0	OR 1 3 1	bound DR TO 10 1: 6 9 3 4	5 Fr 7 PF 1 2	1 10 2	TP 11 28 18	AS 6 3 3	TO 2 2 1	ST 0 1 3	Blo BS 0 1	Is::N	+/- 12 13 7	1 st	PG% 3PT% Dead Shootin FG% 3PT% FT% FT% FG%	27-58 11-27 4-5 Ball Reb ng By P 4-15 1-6 1-3 5-13	40.7% 80.0% ounds: 1, 'eriod 26.7% 16.7% 33.3% 38.5%
NC State - 76 NO. Name 25 Kayla Jones 3 Elissa Cunane 1 Aislinn Konig 3 Kai Crutchfield	G G	Min 33:13 37:36 40:00 36:24	FG M-A 4-10 9-15 7-12 4-14	3P M-A 3-6 1-2 4-7 1-5	M-A 0-0 9-11 0-0 3-4	OR 1 3 1 0	bound DR TO 10 1: 6 9 3 4 3 3	5 Fr T PF 1 2	1 10 2 3	TP 11 28 18 12	AS 6 3 3 2	TO 2 2 1 2	ST 0 1 3 1	BIC BS 0 1 0	DCKS BA 3 0 1	+/- 12 13 7	1 st	FG% Dead Shootlin FG% 3PT% FT% 3PT% FT% 3PT% 3PT% 3PT%	27-58 11-27 4-5 Ball Reb ng By P 4-15 1-6 1-3 5-13 3-6	40.7% 80.0% ounds: 1, 'eriod 26.7% 16.7% 33.3% 38.5% 50.0%
NC State - 76 NO. Name 25 Kayla Jones 33 Elissa Cunane 1 Alslinn Konig 3 Kai Crutchfiele 11 Jakia Brown-1	G G	Min 33:13 37:36 40:00 36:24 26:39	FG M-A 4-10 9-15 7-12 4-14 2-5	3P M-A 3-6 1-2 4-7 1-5 0-2	M-A 0-0 9-11 0-0 3-4 1-2	OR 1 3 1 0 0	00 00 00 00 00 00 00 00 00 00 00 00 00	5 Fr 1 PF 1 2 1 2	1 10 2 3	TP 11 28 18 12 5	AS 6 3 3 2 2	TO 2 2 1 2 1	ST 0 1 3 1 1	Blo BS 0 1 0 1 0	3 0 1 0	+/- 12 13 7 11 9	1 st	PERSONAL SHOOTH SHOTH SHOOTH SHOTH SHOTH SHOOTH SHOTH SHOTH SHOOTH SHOOTH SHOOTH SHOOTH SHOOTH SHOOTH SHOOTH SHOOTH SHOOT	27-58 11-27 4-5 Ball Reb 4-15 1-6 1-3 5-13 3-6 5-5	40.7% 80.0% ounds: 1, 'eriod 26.7% 16.7% 33.3% 50.0% 100%
NC State - 76 NO. Name 25 Kayla Jones 33 Elissa Cunane 1 Aislinn Konig 3 Kai Crutchfield 11 Jakia Brown-1 5 Jada Boyd	G G	Min 33:13 37:36 40:00 36:24 26:39 07:21	FG M-A 4-10 9-15 7-12 4-14 2-5 1-4	3P M-A 3-6 1-2 4-7 1-5 0-2 0-1	M-A 0-0 9-11 0-0 3-4 1-2 0-0	OR 1 3 1 0 0 1 1	50und DR TO 10 1: 6 9 3 4 3 3 0 0 2 3	5 Fr PF 1 2 1 2 3 3 1 1	1 10 2 3 3 0	TP 11 28 18 12 5	AS 6 3 3 2 2 0	TO 2 2 1 2 1 0	ST 0 1 3 1 1 0	Bic BS 0 1 0 1 0	3 0 1 0 0	+/- 12 13 7 11 9 -7	1 st	FG% 3PT% FT% Dead Shootlif FG% 3PT% FT% 3PT% FF% 1 FG% 3PT% FF%	27-58 11-27 4-5 Ball Reb 4-15 1-6 1-3 5-13 3-6 5-5 9-17	40.7% 80.0% ounds: 1, 'eriod 26.7% 16.7% 33.3% 50.0% 100% 52.9%
NC State - 76 NO. Name 25 Kayla Jones 33 Elissa Cunam 1 Alsinn Konig 3 Kai Crutchflek 11 Jakia Brown-1 5 Jada Boyd 23 Grace Hunter	G G	Min 33:13 37:36 40:00 36:24 26:39 07:21 03:36	FG M-A 4-10 9-15 7-12 4-14 2-5 1-4 0-1	3P M-A 3-6 1-2 4-7 1-5 0-2 0-1 0-0	0-0 9-11 0-0 3-4 1-2 0-0 0-0	OR 1 3 1 0 0 1 1 1	50 und 58 TO 10 1: 6 9 3 4 3 3 0 0 2 3 0 1	1 1 2 1 1 2 2 3 1 1 0	1 10 2 3 3 0 0	TP 11 28 18 12 5 2	AS 6 3 3 2 2 0 0	TO 2 2 1 2 1 0 0	ST 0 1 3 1 1 0 0	Bic BS 0 1 0 1 0 1 0	0 0 0 0	+/- 12 13 7 11 9 -7	1 st	FG% 3PT% FG% 3PT% FG% 3PT% FG% 3PT% FG% 3PT% FG% 3PT%	27-58 11-27 4-5 Ball Reb ng By P 4-15 1-6 1-3 5-13 3-6 5-5 9-17 3-5	40.7% 80.0% ounds: 1, 'eriod 26.7% 16.7% 33.3% 50.0% 100% 52.9% 60.0%
NC State - 76 NO. Name 25 Kayla Jones 33 Elissa Cunant 1 Aislinn Konig 3 Kai Crustnliele 11 Jakia Brown-1 5 Jada Boyd 23 Grace Hunter 24 Erika Cassell	G G	Min 33:13 37:36 40:00 36:24 26:39 07:21 03:36 01:50	FG M-A 4-10 9-15 7-12 4-14 2-5 1-4 0-1 0-0	3P M-A 3-6 1-2 4-7 1-5 0-2 0-1 0-0 0-0	M-A 0-0 9-11 0-0 3-4 1-2 0-0 0-0 0-0	OR 1 3 1 0 0 1 1 1 0 0	00 00 00 00 00 00 00 00 00 00 00 00 00	S F1 PP 1 1 2 1 1 2 3 3 1 0 0 0	0 0 0 0 0 0 0 0 0 0 0 0 0 0 0 0 0 0 0	TP 11 28 18 12 5 2 0	AS 6 3 2 2 0 0 0 0	TO 2 2 1 2 1 0 0 0 0	ST 0 1 3 1 1 0 0 0 0	Blc BS 0 1 0 1 0 0 0 0	3 0 1 0 0 0	+/- 12 13 7 11 9 -7 -4	1 st 2 nd 3 rd	FG% 3PT% FT% 3PT% FT% 3PT% FT% FG% 3PT% FT% FF% 3PT% FF% 3PT% FF% 3PT% FF% 3PT% FF% 3PT% FF% FF% FF% FF% FF% FF% FF% FF% FF% F	27-58 11-27 4-5 Ball Reb ng By P 4-15 1-6 1-3 5-13 3-6 5-5 9-17 3-5 1-1	40.7% 80.0% ounds: 1, 'eriod 26.7% 16.7% 33.3% 38.5% 50.0% 100% 60.0% 100%
NC State - 76 NO. Name 25 Kayla Jones 33 Elissa Cunana 1 Aislinn Konig 3 Kai Crutchfliek 11 Jakia Brown 23 Grace Hunter 24 Erika Cassell 2 Kaila Ealey	G G	Min 33:13 37:36 40:00 36:24 26:39 07:21 03:36	FG M-A 4-10 9-15 7-12 4-14 2-5 1-4 0-1	3P M-A 3-6 1-2 4-7 1-5 0-2 0-1 0-0	0-0 9-11 0-0 3-4 1-2 0-0 0-0	OR 1 3 1 0 0 1 1 1 0 0 0	00 00 00 00 00 00 00 00 00 00 00 00 00	1 1 2 1 1 2 2 3 1 1 0	0 0 0 0 0 0 0 0 0 0 0 0 0 0 0 0 0 0 0	TP 11 28 18 12 5 2 0 0 0	AS 6 3 3 2 2 0 0	TO 2 2 1 2 1 0 0 0 1	ST 0 1 3 1 1 0 0	Bic BS 0 1 0 1 0 1 0	0 0 0 0	+/- 12 13 7 11 9 -7	1 st 2 nd 3 rd	FG% 3PT% FG% 3PT% FG% 3PT% FG% 3PT% FF% FG% 3PT% FG% 3PT% FG% 3PT% FG% 3PT% FG% 3PT% FG% 3PT% FG%	27-58 11-27 4-5 Ball Reb ng By P 4-15 1-6 1-3 5-13 3-6 5-5 9-17 3-5 1-1 9-17	26.7% 16.7% 33.3% 38.5% 50.0% 100% 52.9% 60.0% 100%
NC State - 76 NO. Name 25 Kayla Jones 33 Elissa Cunam 1 Aislan Konig 3 Kai Crutchfale 11 Jakia Erfown- 15 Jada Boyd 23 Grace Hunter 24 Erika Cassell 24 Erika Cassell 25 Erika Cassell 26 Erika Cassell 27 Erika Cassell	G G	Min 33:13 37:36 40:00 36:24 26:39 07:21 03:36 01:50	FG M-A 4-10 9-15 7-12 4-14 2-5 1-4 0-1 0-0 0-1	3P M-A 3-6 1-2 4-7 1-5 0-2 0-1 0-0 0-0	M-A 0-0 9-11 0-0 3-4 1-2 0-0 0-0 0-0	OR 1 3 1 0 0 1 1 1 0 0 0 1 1	00 00 00 00 00 00 00 00 00 00 00 00 00	1 1 2 1 1 2 2 3 1 1 0 0 0 0	0 0 0 0	TP 11 28 18 12 5 2 0 0 0	AS 6 3 2 2 0 0 0 3	TO 2 2 1 2 1 0 0 0 1 2	ST 0 1 3 1 1 0 0 0 2	Bic BS 0 1 0 1 0 0 1	3 0 0 0 0 0	+/- 12 13 7 11 9 -7 -4 -4	1 st 2 nd 3 rd	FG% 3PT% FG% 3PT% FT% FG% 3PT% FG% 3PT% FG% 3PT%	27-58 11-27 4-5 Ball Reb 1-8 1-6 1-3 5-13 3-6 5-5 9-17 3-5 1-1 9-17 2-6	40.7% 80.0% ounds: 1, 'eriod 26.7% 16.7% 33.3% 50.0% 100% 52.9% 60.0% 100% 52.9% 33.3%
NC State - 76 NO. Name 25 Kayla Jones 33 Elissa Cunana 1 Aislinn Konig 3 Kai Crutchfliek 11 Jakia Brown 23 Grace Hunter 24 Erika Cassell 2 Kaila Ealey	G G	Min 33:13 37:36 40:00 36:24 26:39 07:21 03:36 01:50	FG M-A 4-10 9-15 7-12 4-14 2-5 1-4 0-1 0-0	3P M-A 3-6 1-2 4-7 1-5 0-2 0-1 0-0 0-0	M-A 0-0 9-11 0-0 3-4 1-2 0-0 0-0 0-0	OR 1 3 1 0 0 1 1 1 0 0 0 1 1	00 00 00 00 00 00 00 00 00 00 00 00 00	1 1 2 1 1 2 2 3 1 1 0 0 0 0	0 0 0 0 0 0 0 0 0 0 0 0 0 0 0 0 0 0 0	TP 11 28 18 12 5 2 0 0 0	AS 6 3 3 2 2 0 0 0 0 3 19	TO 2 2 1 0 0 0 1 2 11	ST 0 1 3 1 1 0 0 0 2 8	Bic BS 0 1 0 1 0 0 0 0	3 0 0 0 0 0 0	+/- 12 13 7 11 9 -7 -4 -4 -2	1st 2nd 3rd 4th	FG% 3PT% FG% 3PT% FT% FG% 3PT% FT% FG% 3PT% FT% FFG% 3PT% FT% FFG% 3PT% FT% FG% 3PT% FT% FG% 3PT% FT% FG% 3PT% FT%	27-58 11-27 4-5 Ball Reb 4-15 1-6 1-3 3-6 5-13 3-6 5-5 9-17 3-5 1-1 9-17 2-6 6-8	40.7% 80.0% ounds: 1, 16.7% 33.3% 38.5% 50.0% 100% 52.9% 60.0% 100% 52.9% 33.3% 75%
NC State - 76 NO. Name 25 Kayla Jones 33 Elissa Cunam 1 Aislan Konig 3 Kai Crutchfale 11 Jakia Erfown- 15 Jada Boyd 23 Grace Hunter 24 Erika Cassell 24 Erika Cassell 25 Erika Cassell 26 Erika Cassell 27 Erika Cassell	G G	Min 33:13 37:36 40:00 36:24 26:39 07:21 03:36 01:50	FG M-A 4-10 9-15 7-12 4-14 2-5 1-4 0-1 0-0 0-1	3P M-A 3-6 1-2 4-7 1-5 0-2 0-1 0-0 0-0	M-A 0-0 9-11 0-0 3-4 1-2 0-0 0-0 0-0	OR 1 3 1 0 0 1 1 1 0 0 0 1 1	00 00 00 00 00 00 00 00 00 00 00 00 00	1 1 2 1 1 2 2 3 1 1 0 0 0 0	0 0 0 0	TP 11 28 18 12 5 2 0 0 0	AS 6 3 3 2 2 0 0 0 0 3 19	TO 2 2 1 0 0 0 1 2 11	ST 0 1 3 1 1 0 0 0 2 8	Bic BS 0 1 0 1 0 0 0 0	3 0 0 0 0 0 0	+/- 12 13 7 11 9 -7 -4 -4	1st 2nd 3rd 4th	FG% 3PT% FT% 3PT% FG% 3PT% FG% 3PT% FT% FG% 3PT% FT% FG% 3PT% FT% FG% 3PT% FT% FG% 3PT% FG% APT% FG% 3PT% FG% 3PT% FG% 3PT% FG% 3PT% FG% 3PT% FG% 3PT% FG% APT% FG% A	27-58 11-27 4-5 Ball Reb 1-8 1-6 1-3 5-13 3-6 5-5 9-17 3-5 1-1 9-17 2-6 6-8 27-62	40.7% 80.0% ounds: 1, 26.7% 16.7% 33.3% 50.0% 100% 52.9% 60.0% 100% 52.9% 33.3% 43.5%
NC State - 76 NO. Name 25 Kayla Jones 33 Elissa Cunam 1 Aislan Konig 3 Kai Crutchfale 11 Jakia Erfown- 15 Jada Boyd 23 Grace Hunter 24 Erika Cassell 24 Erika Cassell 25 Erika Cassell 26 Erika Cassell 27 Erika Cassell	G G	Min 33:13 37:36 40:00 36:24 26:39 07:21 03:36 01:50	FG M-A 4-10 9-15 7-12 4-14 2-5 1-4 0-1 0-0 0-1	3P M-A 3-6 1-2 4-7 1-5 0-2 0-1 0-0 0-0	M-A 0-0 9-11 0-0 3-4 1-2 0-0 0-0 0-0	OR 1 3 1 0 0 1 1 1 0 0 0 1 1	00 00 00 00 00 00 00 00 00 00 00 00 00	1 1 2 1 1 2 2 3 1 1 0 0 0 0	0 0 0 0	TP 11 28 18 12 5 2 0 0 0	AS 6 3 3 2 2 0 0 0 0 3 19	TO 2 2 1 0 0 0 1 2 11	ST 0 1 3 1 1 0 0 0 2 8	Bic BS 0 1 0 1 0 0 0 0	3 0 0 0 0 0 0	+/- 12 13 7 11 9 -7 -4 -4 -2	1st 2nd 3rd 4th	FG% 3PT% FT% 3PT% FG% 3PT% FT% FG% 3PT% FT% FG% 3PT% FT% FG% 3PT% FT% FG% 3PT% FG% 3PT% FG% 3PT% FG% 3PT% FG% 3PT%	27-58 11-27 4-5 Ball Reb ng By P 4-15 1-6 1-3 5-13 3-6 5-5 9-17 3-5 1-1 9-17 2-6 6-8 27-62 9-23	40.7% 80.0% ounds: 1, 26.7% 16.7% 33.3% 38.5% 50.0% 100% 52.9% 60.0% 100% 52.9% 43.5% 43.5%
NC State - 76 NO. Name 25 Kayla Jones 33 Elissa Cunam 1 Aislan Konig 3 Kai Crutchfale 11 Jakia Erfown- 15 Jada Boyd 23 Grace Hunter 24 Erika Cassell 24 Erika Cassell 25 Erika Cassell 26 Erika Cassell 27 Erika Cassell	G G	Min 33:13 37:36 40:00 36:24 26:39 07:21 03:36 01:50	FG M-A 4-10 9-15 7-12 4-14 2-5 1-4 0-1 0-0 0-1	3P M-A 3-6 1-2 4-7 1-5 0-2 0-1 0-0 0-0	M-A 0-0 9-11 0-0 3-4 1-2 0-0 0-0 0-0	OR 1 3 1 0 0 1 1 1 0 0 0 1 1	00 00 00 00 00 00 00 00 00 00 00 00 00	1 1 2 1 1 2 2 3 1 1 0 0 0 0	0 0 0 0	TP 11 28 18 12 5 2 0 0 0	AS 6 3 3 2 2 0 0 0 0 3 19	TO 2 2 1 0 0 0 1 2 11	ST 0 1 3 1 1 0 0 0 2 8	Bic BS 0 1 0 1 0 0 0 0	3 0 0 0 0 0 0	+/- 12 13 7 11 9 -7 -4 -4 -2	1st 2nd 3rd 4th	FG% 3PT% FT% FG% 3PT% FT% FT% FFG% 3PT% FT% FT% FFG% 3PT% FT% FT%	27-58 11-27 4-5 Ball Reb ng By P 4-15 1-6 1-3 5-13 3-6 5-5 9-17 3-5 1-1 9-17 2-6 6-8 27-62 9-23 13-17	40.79% 80.09% ounds: 1, reriod 26.79% 16.79% 33.39% 50.09% 1009% 52.99% 33.39% 759% 43.59% 39.19% 76.59%
NC State - 76 NO. Name 25 Kayla Jones 33 Elissa Cunami 1 AsisInn Konig 3 Kai Crutchiski 1 Jakia Erown- 5 Jada Boyd 23 Grace Hunter 24 Erika Cassell 24 Erika Cassell 25 Erika Cassell 26 Erika Cassell 27 Erika Cassell	G G	Min 33:13 37:36 40:00 36:24 26:39 07:21 03:36 01:50	FG M-A 4-10 9-15 7-12 4-14 2-5 1-4 0-1 0-0 0-1	3P M-A 3-6 1-2 4-7 1-5 0-2 0-1 0-0 0-0 0-0	M-A 0-0 9-11 0-0 3-4 1-2 0-0 0-0 0-0 0-0	OR 1 3 1 0 0 0 1 1 0 0 0 1 1 8	bound bb to 110 11 6 9 3 4 3 3 0 0 2 3 0 1 0 1 1 1 0 1 25 3	5 F PP 1 1 2 1 1 2 3 3 1 1 0 0 0 0 0 1 1 1 1 1 1 1 1 1 1 1	1 10 2 3 3 0 0 0 0	TP 11 28 18 12 5 2 0 0 76	AS 6 3 3 2 2 0 0 0 3 3 19 Te	TO 2 2 1 2 1 0 0 0 1 2 11 chn	ST 0 1 3 1 1 0 0 0 2 8 ical	Bic BS 0 1 0 1 0 0 0	3 0 0 0 0 0 0 0	+/- 12 13 7 11 9 -7 -4 -4 -2	1st 2nd 3rd 4th	FG% 3PT% FT% FG% 3PT% FT% FT% FFG% 3PT% FT% FT% FFG% 3PT% FT% FT%	27-58 11-27 4-5 Ball Reb ng By P 4-15 1-6 1-3 5-13 3-6 5-5 9-17 3-5 1-1 9-17 2-6 6-8 27-62 9-23 13-17	40.7% 80.0% ounds: 1, reriod 26.7% 16.7% 33.3% 50.0% 100% 52.9% 60.0% 100% 52.9% 33.3% 75% 43.5% 39.1% 76.5%
NC State - 76 NO. Name 25 Ksyla Jones 33 Elissa Cunan 1 Alsian Konig 3 Kai Crutchieu 1 Jakis Protein 1 Jakis Protein 2 Grace Hust 2 Grace Hust 24 Erika Cassell 24 Erika Cassell 25 Grace Hust 26 From Totals	e C G G d G Turner G	Min 33:13 37:36 40:00 36:24 26:39 07:21 03:36 01:50 13:21	FG M-A 4-10 9-15 7-12 4-14 2-5 1-4 0-1 0-0 0-1	3P M-A 3-6 1-2 4-7 1-5 0-2 0-1 0-0 0-0 0-0 9-23	M-A 0-0 9-11 0-0 3-4 1-2 0-0 0-0 0-0 0-0 13-17	OR 1 3 1 0 0 0 1 1 0 0 0 1 1 8	bound DR TO 10 1: 6 9 3 4 3 3 3 0 0 0 2 3 0 1 1 1 1 0 1 25 3:	S F PP PP 1 1 2 1 1 2 2 3 3 1 1 0 0 0 0 0 0 0 0 0 0 0 0 0 0 0 0	1 10 2 3 3 0 0 0 0	TP 11 28 18 12 5 2 0 0 76	AS 6 3 3 2 2 0 0 0 3 3 19 Te	TO 2 2 1 2 1 0 0 0 1 2 11 chn	ST 0 1 3 1 1 0 0 0 2 8 iical	Bic BS 0 1 0 1 0 0 0 0 7	3 0 0 0 0 0 0 0 0 0 0 0 0 0 0 0 0 0 0 0	+/- 12 13 7 11 9 -7 -4 -4 -2	1st 2nd 3rd 4th	FG% 3PT% FT% FG% 3PT% FT% FT% FFG% 3PT% FT% FT% FFG% 3PT% FT% FT%	27-58 11-27 4-5 Ball Reb ng By P 4-15 1-6 1-3 5-13 3-6 5-5 9-17 3-5 1-1 9-17 2-6 6-8 27-62 9-23 13-17	40.7% 80.0% ounds: 1, 16.7% 33.3% 38.5% 50.0% 100% 52.9% 60.0% 100% 52.9% 33.3% 75%
NC State - 76 NO. Name 25 Kayla Jones 33 Elissa Cunan 3 Elissa Cunan 3 Kissa Crutchfield 3 Kai Crutchfield 3 Kai Crutchfield 2 Agrae Hunter 24 Erika Cassell 2 Kalla Ealey Team Totals	e C G G d G Turner G	Min 33:13 37:36 40:00 36:24 26:39 07:21 03:36 01:50 13:21	FG M-A 4-10 9-15 7-12 4-14 2-5 1-4 0-1 0-0 0-1 27-62	3P M-A 3-6 1-2 4-7 1-5 0-2 0-1 0-0 0-0 0-0 9-23	M-A 0-0 9-11 0-0 3-4 1-2 0-0 0-0 0-0 0-0 13-17	OR 1 3 1 0 0 0 1 1 0 0 0 1 1 8	OOUNDE TO 1:0 1:0 1:0 1:0 1:0 1:0 1:0 1:0 1:0 1:0	S F PP PP 1 1 2 1 1 2 2 3 3 1 1 0 0 0 0 0 0 0 0 0 0 0 0 0 0 0 0	1 10 2 3 3 0 0 0 0	TP 11 28 18 12 5 2 0 0 76	AS 6 3 3 2 2 0 0 0 3 3 19 Te	TO 2 2 1 2 1 0 0 0 1 2 11 chn	ST 0 1 3 1 1 0 0 0 2 8 ical	Bic BS 0 1 0 1 0 0 0 0 7	3 0 0 0 0 0 0 0 0 0 0 0 0 0 0 0 0 0 0 0	+/- 12 13 7 11 9 -7 -4 -4 -2	1st 2nd 3rd 4th	FG% 3PT% FT% FG% 3PT% FT% FT% FFG% 3PT% FT% FT% FFG% 3PT% FT% FT%	27-58 11-27 4-5 Ball Reb ng By P 4-15 1-6 1-3 5-13 3-6 5-5 9-17 3-5 1-1 9-17 2-6 6-8 27-62 9-23 13-17	40.7% 80.0% ounds: 1, reriod 26.7% 16.7% 33.3% 50.0% 100% 52.9% 60.0% 100% 52.9% 33.3% 75% 43.5% 39.1% 76.5%
NC State - 76 NC S Kayle Jones 33 Elissa Cursansa 33 Elissa Cursansa 31 Elissa Cursansa 31 Islas Cursansa 31 Islas Cursansa 31 Islas Cursansa 32 Erika Cassell 23 Erika Cassell 24 Erika Cassell 25 Erika Cassell 26 Elissa	P C G G G G G G G G G G G G G G G G G G	Min 33:13 37:36 40:00 36:24 26:39 07:21 03:36 01:50 13:21	FG M-A 4-10 9-15 7-12 4-14 2-5 1-4 0-1 0-0 0-1 27-62	3P M-A 3-6 1-2 4-7 1-5 0-2 0-1 0-0 0-0 0-0 9-23	M-A 0-0 9-11 0-0 3-4 1-2 0-0 0-0 0-0 13-17 from	OR 1 3 1 0 0 0 1 1 0 0 0 1 1 8	Dound DR TO 1: 10 1: 6 9 3 4 4 3 3 3 0 1 1 0 0 0 1 1 1 0 1 1 25 3: 5 3: 5 4 4 7 1 1 1 1 3 0	5 F1 PF	1 10 2 3 3 0 0 0 0	111 28 18 12 5 2 0 0 0 76 riod 1s	AS 6 3 3 2 2 0 0 0 3 19 Te	TO 2 2 1 2 1 0 0 0 1 2 11 chn	ST 0 1 3 1 0 0 2 8 ical	Bic BS 0 1 0 0 1 0 0 0 0 0 0 0 0 0 0 0 0 0 0	0 0 0 0 0 0 0 0 0 0 0 0 0 0 0 0 0 0 0	+/- 12 13 7 11 9 -7 -4 -4 -2	1st 2nd 3rd 4th	FG% 3PT% FT% FG% 3PT% FT% FT% FFG% 3PT% FT% FT% FFG% 3PT% FT% FT%	27-58 11-27 4-5 Ball Reb ng By P 4-15 1-6 1-3 5-13 3-6 5-5 9-17 3-5 1-1 9-17 2-6 6-8 27-62 9-23 13-17	40.7% 80.0% ounds: 1, reriod 26.7% 16.7% 33.3% 50.0% 100% 52.9% 60.0% 100% 52.9% 33.3% 75% 43.5% 39.1% 76.5%
NC State - 76 NO. Name 25 Kayla Jones 33 Elissa Cunani 3 Kilissa Cunani 3 Kilissa Cunani 3 Kaia Crutchilida 3 Kaia Crutchilida 1 Jakia Frown- 5 Jada Boyd 24 Erika Cassall 2 Kalla Ealey Tearn Totals Biggest lead Best Scoring Run Lead Changes	VAT 14 (2 nd 7-27) 11(1 st 6:02) 6	Min 33:13 37:36 40:00 36:24 26:39 07:21 03:36 01:50 13:21	FG MAA 4-10 9-15 7-12 4-14 2-5 1-4 0-1 0-0 0-1 27-62 3-21)	3P M-A 3-6 1-2 4-7 1-5 0-2 0-1 0-0 0-0 0-0 0-0 0-0 9-23	M-A 0-0 9-11 0-0 0-0 1-2 0-0 0-0 0-0 0-0 13-17 from	OR 1 3 1 0 0 0 1 1 1 0 0 0 1 1 8	bound bo	1 1 2 1 1 2 2 3 3 1 1 0 0 0 0 0 0 0 0 0 0 0 0 0 0 0 0	Duls: FD 1 10 2 3 3 0 0 0 0 0 19	111 28 18 12 5 2 0 0 0 76 riod 1s	AS 6 3 3 2 2 0 0 0 3 19 Te	TO 2 2 1 2 1 0 0 0 1 2 11 chn	ST 0 1 3 1 0 0 2 8 ical	Bic BS 0 1 0 0 1 0 0 0 0 0 0 0 0 0 0 0 0 0 0	0 0 0 0 0 0 0 0 0 0 0 0 0 0 0 0 0 0 0	+/- 12 13 7 11 9 -7 -4 -4 -2	1st 2nd 3rd 4th	FG% 3PT% FT% FG% 3PT% FT% FT% FFG% 3PT% FT% FT% FFG% 3PT% FT% FT%	27-58 11-27 4-5 Ball Reb ng By P 4-15 1-6 1-3 5-13 3-6 5-5 9-17 3-5 1-1 9-17 2-6 6-8 27-62 9-23 13-17	40.7% 80.0% ounds: 1, reriod 26.7% 16.7% 33.3% 50.0% 100% 52.9% 60.0% 100% 52.9% 33.3% 75% 43.5% 39.1% 76.5%
NC State - 76 NO. Nme Stayla Jones 33 Elissa Cunant 1 Alsinn Konig 3 Kai Crutchfowl 1 Jakin Konig 3 Kai Crutchfowl 1 Jakin Ender Vital 4 Erika Cassell 24 Erika Cassell 25 Erika Cassell 26 Erika Cassell Best Scoring Run Best Scoring Run	P C G G G G G G G G G G G G G G G G G G	Min 33:13 37:36 40:00 36:24 26:39 07:21 03:36 01:50 13:21	FG MA 4-10 9-15 7-12 4-14 2-5 1-4 0-1 0-0 0-1 27-62	3P M-A 3-6 1-2 4-7 1-5 0-2 0-1 0-0 0-0 0-0 9-23	M-A 0-0 9-11 0-0 0-0 1-2 0-0 0-0 0-0 0-0 13-17 from	OR 1 3 1 0 0 0 1 1 1 0 0 0 1 1 8	bound bound bound control	5 F1 PF	Duls: FD 1 10 2 3 3 0 0 0 0 0 19	TP 11 28 18 12 5 2 0 0 0 76	AS 6 3 2 2 0 0 0 3 3 19 Te	TO 2 2 1 2 1 0 0 0 1 2 11 chn	ST 0 1 3 1 1 0 0 0 0 2 8 iical 8 iical 8 20	Bic BS 0 1 0 1 0 0 0 0 0 0 0 0 0 0 0 0 0 0 0	3 0 1 0 0 0 0 0 0 0 1 1 1 1 1 1 1 1 1 1	+/- 12 13 7 11 9 -7 -4 -4 -2	1st 2nd 3rd 4th	FG% 3PT% FT% FG% 3PT% FT% FT% FFG% 3PT% FT% FT% FFG% 3PT% FT% FT%	27-58 11-27 4-5 Ball Reb ng By P 4-15 1-6 1-3 5-13 3-6 5-5 9-17 3-5 1-1 9-17 2-6 6-8 27-62 9-23 13-17	40.7% 80.0% ounds: 1, reriod 26.7% 16.7% 33.3% 50.0% 100% 52.9% 60.0% 100% 52.9% 33.3% 75% 43.5% 39.1% 76.5%



NORTH CAROLINA VIRGINIA TECH

CASSELL COLISEUM • BLACKSBURG, VA • JAN. 5, 2020 • ATTENDANCE: 1,939

Behind strong scoring runs in the second half, the Virginia Tech women's basketball team earned their first league victory of the season, defeating visiting North Carolina 76-70 Sunday afternoon at Carilion Clinic Court at Cassel Coliseum. The Hokies move to 11-3 on the season and 1-2 in conference play while the Heels fell to 11-3 and 2-1.

Trinity Baptiste came off the bench and was the catalyst in the first half scoring back-to-back buckets in the first quarter to tie the game and then adding 10 more points in the second quarter alone. The junior forward finished the game with 16 points and nine rebounds and helped the Hokies' front court to contain Carolina's Janelle Bailey who took just six shots and scored seven points in the game.

The Hokies held a four-point lead at the break, thanks in part to shooting 50% from the floor. In the third, the team picked up where it left off, making three triples from Aisha Sheppard and Dara Mabrey in the opening minutes to force a UNC timeout. Tech kept the momentum, owning 15-2 run that saw the lead balloon to as much as 18.

But Carolina would not go away and would battle back to within three points in the fourth quarter behind a 26-point performance from guard Shayla Bennett and 15 from Taylor Koenen. The Hokies used a quick 8-0 spurt to find some breathing room and would go on to close out the game at the free throw line where they made 14 of 19 in the game.

Taja Cole narrowly missed out on a double-double, with nine points and nine assists, while forward Lydia Rivers was efficient again going 5 for 8 from the floor and registering 11 points and seven rebounds.

INSIDE THE BOX SCORE

- -The Hokies caused 11 turnovers and only committed 10 in the game.
- -Tech scored 16 points off of the Heels' turnovers, while allowing just seven.
- -Virginia Tech outscored the Tar Heels in the paint 36-30.
- -The Hokies and Heels each took 19 free throws in the game. In Tech's first two ACC games, they had been outshot at the line 28 to 11.
- -The Tar Heels had zero points off the bench, while Tech had 19, 16 of which came from Baptiste.

GAME NOTES

-Aisha Sheppard scored in double figures for the 12th time in 13 games this season. She continues to lead the team at 17.3 points per game. She made four 3's versus the Tar Heels one game after hitting a program best eight at NC State. Her 12 in two games is the most in program history.

-Trinity Baptiste scored 16 points, her eighth double digit game of the season and the first since scoring 14 vs. Wichita State at the Coqui Classic in San Juan.

-Tech used the same starting lineup for the seventh straight game - Cole, Mabrey, Sheppard,

Mi F 26:	Reco	ml: 11.						en's l	um, Bi Baske	lackst atball	urg				01	ficials:	Maj Forsberg, J	effrey Smi	th, Saif Esho
Mi F 26:			3 (2-1)																
F 26:		FG	3P	FT	Re	bou	nds	Fo	uls	TP	AS	то	ST	Blo	cks	+/-	Shootii	ng By Pe	riod
	lin I	M-A	M-A	M-A	OR	DR	тот	PF	FD	IP	AS	10	51	BS	ВА	+/-	1st FG%	6-15	40.0%
			0-0	0-0	4	3	7	4	0	12	0	2	1	0	1	-3	3PT%	1-4	25.0%
C 31:			0-0	3-4	1	8	9	2	2	7	4	2	1	1	1	-12	FT%	4-5	80%
G 37:			1-3	2-3	2	4	6	4	2	15	6	3	1	0	1	-2	2 nd FG%	6-14	42.9%
			0-7	4-5	0	2	2	5	4	10	2	3	1	1	1	-1	3PT%	1-4	25.0%
																			50%
																			41.2%
																			25.0%
00:	:15 (0-0	0-0	0-0				U	U		U		U	U	U	-			100%
	1-											-	- 1	_		_			33.3%
	2	6-67	5-23	13-19	13	30	43	18	15	70	-		-		_				18.2%
											Te	chn	ical	Foul	s::N	ONE			62.5%
																			38.8%
																			21.7%
																	F1%	13-19	68.4%
	_																		
	Recor	rd: 11-	3 (1-2)														Dead	Ball Rebo	unds: 5, 0
		rd: 11-	3 (1-2) 3P	FT	Re	bou	nds	Fo	uls	TO	46	то	ет	Blo	cks	.,		Ball Rebo	
						bou DR			uls FD	TP	AS	то	ST	Blo	cks BA	+/-			
Mi F 29:	lin I	FG	3P	FT						TP	AS	TO	ST 0			+/-	Shootii	ng By Pe	riod
Mi F 29: C 23:	lin :	FG M-A 5-8	3P M-A	FT M-A	OR	DR	тот	PF 2 2	FD	11		2	0	BS	ВА		Shootii 1 st FG%	ng By Pe 7-14	eriod 50.0%
F 29: C 23: G 32:	lin 1 9:20 9 9:21 2 9:31 6	FG M-A 5-8 2-5 6-11	3P M-A 0-0 0-0 4-8	FT M-A 1-2 2-2 0-0	0R 2 1 0	5 6 3	7 7 3	2 2 2	1 5 0	11 6 16	2 0 1	2 0 2	0 0	1 2 0	0 0 1	-1 15 4	Shootii 1 st FG% 3PT%	ng By Pe 7-14 1-2	50.0% 50.0%
F 29: C 23: G 32: G 29:	lin 1 0:20 3 0:21 2 0:43 4	FG M-A 5-8 2-5 6-11 4-10	3P M-A 0-0 0-0 4-8 2-8	FT M-A 1-2 2-2 0-0 5-6	OR 2 1 0 0	5 6 3	7 7 3 1	2 2 2 2 4	1 5 0 5	11 6 16 15	2 0 1 0	2 0 2 0	0 0 0	1 2 0 0	0 0 1	-1 15 4 5	Shootii 1st FG% 3PT% FT% 2nd FG% 3PT%	7-14 1-2 2-2 8-16 2-6	50.0% 50.0% 100% 50.0% 33.3%
F 29: C 23: G 32: G 29: G 37:	lin 1 0:20 5 0:21 2 0:31 6 0:43 4	FG M-A 5-8 2-5 6-11 4-10 2-9	3P M-A 0-0 0-0 4-8 2-8 0-1	FT M-A 1-2 2-2 0-0 5-6 5-7	OR 2 1 0 0 0	5 6 3 1 2	7 7 3 1 2	2 2 2 4 1	1 5 0 5 5	11 6 16 15 9	2 0 1 0 9	2 0 2 0 4	0 0 0 0	1 2 0 0 2	0 0 1 0 0	-1 15 4 5	Shootin 1st FG% 3PT% FT% 2nd FG%	7-14 1-2 2-2 8-16	50.0% 50.0% 100% 50.0%
F 29: C 23: G 32: G 29: G 37: 27:	lin 1 0:20	FG M-A 5-8 2-5 6-11 4-10 2-9 7-15	3P M-A 0-0 0-0 4-8 2-8 0-1 1-2	FT M-A 1-2 2-2 0-0 5-6 5-7 1-2	0R 2 1 0 0 0 3	5 6 3 1 2 6	7 7 3 1 2 9	2 2 2 4 1 2	1 5 0 5 5 2	11 6 16 15 9 16	2 0 1 0 9	2 0 2 0 4	0 0 0 0 1	1 2 0 0 2 1	0 0 1 0 0	-1 15 4 5 4 -2	Shootii 1st FG% 3PT% FT% 2nd FG% 3PT%	7-14 1-2 2-2 8-16 2-6	50.0% 50.0% 100% 50.0% 33.3%
Mi F 29: C 23: G 32: G 29: G 37: 27: 10:	1in 1 0:20 5 3:21 2 2:31 6 0:43 4 7:29 2 7:19 7	FG M-A 5-8 2-5 6-11 4-10 2-9 7-15	3P M-A 0-0 0-0 4-8 2-8 0-1 1-2 1-1	FT M-A 1-2 2-2 0-0 5-6 5-7 1-2 0-0	0R 2 1 0 0 0 3 0	5 6 3 1 2 6	7 7 7 3 1 2 9	PF 2 2 2 4 1 2 1	5 0 5 5 2 0	11 6 16 15 9 16 3	2 0 1 0 9 0	2 0 2 0 4 1	0 0 0 0 1 1	1 2 0 0 2 1 0 0	0 0 1 0 0 1 0	-1 15 4 5 4 -2	Shootii 1st FG% 3PT% FT% 2nd FG% 3PT% FT% 3rd FG% 3PT%	7-14 1-2 2-2 8-16 2-6 1-2 9-16 4-9	50.0% 50.0% 100% 50.0% 33.3% 50% 56.3% 44.4%
Mi F 29: C 23: G 32: G 29: G 37: 27: 10:	1in 1 0:20 5 3:21 2 2:31 6 0:43 4 7:29 2 7:19 7	FG M-A 5-8 2-5 6-11 4-10 2-9 7-15	3P M-A 0-0 0-0 4-8 2-8 0-1 1-2	FT M-A 1-2 2-2 0-0 5-6 5-7 1-2	OR 2 1 0 0 0 3 0 1	5 6 3 1 2 6 2	7 7 3 1 2 9 2	2 2 2 4 1 2	1 5 0 5 5 2	11 6 16 15 9 16 3 0	2 0 1 0 9	2 0 2 0 4 1 0	0 0 0 0 1	1 2 0 0 2 1	0 0 1 0 0	-1 15 4 5 4 -2	Shootii 1st FG% 3PT% FT% 2nd FG% 3PT% FT% 3rd FG%	7-14 1-2 2-2 8-16 2-6 1-2 9-16	50.0% 50.0% 100% 50.0% 33.3% 50% 56.3%
Mi F 29: C 23: G 32: G 29: G 37: 27: 10:	11in 1 9:20 5 3:21 2 2:31 6 9:43 4 7:29 7 1:19 7	FG M-A 5-8 2-5 6-11 4-10 2-9 7-15 1-1 0-2	3P M-A 0-0 0-0 4-8 2-8 0-1 1-2 1-1 0-2	FT M-A 1-2 2-2 0-0 5-6 5-7 1-2 0-0 0-0	0R 2 1 0 0 0 3 0 1	5 6 3 1 2 6 2 1	7 7 3 1 2 9 2 2 2 2	PF 2 2 2 4 1 2 1 1	5 0 5 5 2 0	11 6 16 15 9 16 3 0	2 0 1 0 9 0 0	2 0 2 0 4 1 0 1	0 0 0 0 1 1 0	1 2 0 0 2 1 0 0 0	0 0 1 0 0 1 0 0	-1 15 4 5 4 -2 1 4	Shootii 1st FG% 3PT% FT% 2nd FG% 3PT% FT% 3rd FG% 3PT% FT% 4th FG%	7-14 1-2 2-2 8-16 2-6 1-2 9-16 4-9 0-0 3-15	50.0% 50.0% 100% 50.0% 33.3% 50% 56.3% 44.4% 0% 20.0%
Mi F 29: C 23: G 32: G 29: G 37: 27: 10:	11in 1 9:20 5 3:21 2 2:31 6 9:43 4 7:29 7 1:19 7	FG M-A 5-8 2-5 6-11 4-10 2-9 7-15 1-1 0-2	3P M-A 0-0 0-0 4-8 2-8 0-1 1-2 1-1 0-2	FT M-A 1-2 2-2 0-0 5-6 5-7 1-2 0-0	OR 2 1 0 0 0 3 0 1	5 6 3 1 2 6 2	7 7 3 1 2 9 2	PF 2 2 2 4 1 2 1 1	5 0 5 5 2 0	11 6 16 15 9 16 3 0	2 0 1 0 9 0 0 0	2 0 2 0 4 1 0 1	0 0 0 0 1 1 0 0	1 2 0 0 2 1 0 0	BA 0 0 1 0 0 1 0 0 0	-1 15 4 5 4 -2 1 4	Shootii 1st FG% 3PT% FT% 2nd FG% 3PT% FT% 3rd FG% 3PT% FT% 4th FG% 3PT%	7-14 1-2 2-2 8-16 2-6 1-2 9-16 4-9 0-0 3-15 1-5	50.0% 50.0% 100% 50.0% 33.3% 50% 56.3% 44.4% 0% 20.0%
Mi F 29: C 23: G 32: G 29: G 37: 27: 10:	11in 1 9:20 5 3:21 2 2:31 6 9:43 4 7:29 7 1:19 7	FG M-A 5-8 2-5 6-11 4-10 2-9 7-15 1-1 0-2	3P M-A 0-0 0-0 4-8 2-8 0-1 1-2 1-1 0-2	FT M-A 1-2 2-2 0-0 5-6 5-7 1-2 0-0 0-0	0R 2 1 0 0 0 3 0 1	5 6 3 1 2 6 2 1	7 7 3 1 2 9 2 2 2 2	PF 2 2 2 4 1 2 1 1	5 0 5 5 2 0	11 6 16 15 9 16 3 0	2 0 1 0 9 0 0 0	2 0 2 0 4 1 0 1	0 0 0 0 1 1 0 0	1 2 0 0 2 1 0 0	BA 0 0 1 0 0 1 0 0 0	-1 15 4 5 4 -2 1 4	Shootii 1st FG% 3PT% FT% 2nd FG% 3PT% FT% 3rd FG% 3PT% FT% 4th FG% 3PT% FT% FT%	7-14 1-2 2-2 8-16 2-6 1-2 9-16 4-9 0-0 3-15 1-5 11-15	50.0% 50.0% 100% 50.0% 33.3% 50% 56.3% 44.4% 0% 20.0% 73.3%
Mi F 29: C 23: G 32: G 29: G 37: 27: 10:	11in 1 9:20 5 3:21 2 2:31 6 9:43 4 7:29 7 1:19 7	FG M-A 5-8 2-5 6-11 4-10 2-9 7-15 1-1 0-2	3P M-A 0-0 0-0 4-8 2-8 0-1 1-2 1-1 0-2	FT M-A 1-2 2-2 0-0 5-6 5-7 1-2 0-0 0-0	0R 2 1 0 0 0 3 0 1	5 6 3 1 2 6 2 1	7 7 3 1 2 9 2 2 2 2	PF 2 2 2 4 1 2 1 1	5 0 5 5 2 0	11 6 16 15 9 16 3 0	2 0 1 0 9 0 0 0	2 0 2 0 4 1 0 1	0 0 0 0 1 1 0 0	1 2 0 0 2 1 0 0	BA 0 0 1 0 0 1 0 0 0	-1 15 4 5 4 -2 1 4	Shootis 1st FG% 3PT% FT% 2nd FG% 3PT% FT% 3rd FG% 3PT% FT% 4th FG% 3PT% FT% GM FG%	7-14 1-2 2-2 8-16 2-6 1-2 9-16 4-9 0-0 3-15 1-5 11-15 27-61	50.0% 50.0% 100% 50.0% 33.3% 50% 56.3% 44.4% 20.0% 20.0% 73.3% 44.3%
Mi F 29: C 23: G 32: G 29: G 37: 27: 10:	11in 1 9:20 5 3:21 2 2:31 6 9:43 4 7:29 7 1:19 7	FG M-A 5-8 2-5 6-11 4-10 2-9 7-15 1-1 0-2	3P M-A 0-0 0-0 4-8 2-8 0-1 1-2 1-1 0-2	FT M-A 1-2 2-2 0-0 5-6 5-7 1-2 0-0 0-0	0R 2 1 0 0 0 3 0 1	5 6 3 1 2 6 2 1	7 7 3 1 2 9 2 2 2 2	PF 2 2 2 4 1 2 1 1	5 0 5 5 2 0	11 6 16 15 9 16 3 0	2 0 1 0 9 0 0 0	2 0 2 0 4 1 0 1	0 0 0 0 1 1 0 0	1 2 0 0 2 1 0 0	BA 0 0 1 0 0 1 0 0 0	-1 15 4 5 4 -2 1 4	Shootii 1st FG% 3PT% FT% 2nd FG% 3PT% FT% 3rd FG% FF% 4th FG% 3PT% FT% GM FG% 3PT%	7-14 1-2 2-2 8-16 2-6 1-2 9-16 4-9 0-0 3-15 1-5 11-15 27-61 8-22	50.0% 50.0% 100% 50.0% 33.3% 50% 56.3% 44.4% 0% 20.0% 73.3% 44.3% 36.4%
Mi F 29: C 23: G 32: G 29: G 37: 27: 10:	11in 1 9:20 5 3:21 2 2:31 6 9:43 4 7:29 7 1:19 7	FG M-A 5-8 2-5 6-11 4-10 2-9 7-15 1-1 0-2	3P M-A 0-0 0-0 4-8 2-8 0-1 1-2 1-1 0-2	FT M-A 1-2 2-2 0-0 5-6 5-7 1-2 0-0 0-0	0R 2 1 0 0 0 3 0 1	5 6 3 1 2 6 2 1	7 7 3 1 2 9 2 2 2 2	PF 2 2 2 4 1 2 1 1	5 0 5 5 2 0	11 6 16 15 9 16 3 0	2 0 1 0 9 0 0 0	2 0 2 0 4 1 0 1	0 0 0 0 1 1 0	1 2 0 0 2 1 0 0	BA 0 0 1 0 0 1 0 0 0	-1 15 4 5 4 -2 1 4	Shootii 1st FG% 3P7% FT% 2nd FG% 3P7% FT% 3rd FG% 3P7% 4th FG% 3P7% FT% GM FG% 3P7% FT% 5F7% 5F7%	7-14 1-2 2-2 8-16 2-6 1-2 9-16 4-9 0-0 3-15 1-5 11-15 27-61 8-22 14-19	50.0% 50.0% 100% 50.0% 50.0% 56.3% 44.4% 0% 20.0% 20.0% 44.3% 36.4% 73.7%
F 29: C 23: G 32: G 29: G 37: 27: 10:	11in 1 9:20 5 3:21 2 2:31 6 9:43 4 7:29 7 1:19 7	FG M-A 5-8 2-5 6-11 4-10 2-9 7-15 1-1 0-2	3P M-A 0-0 0-0 4-8 2-8 0-1 1-2 1-1 0-2 8-22	FT M-A 1-2 2-2 0-0 5-6 5-7 1-2 0-0 0-0	OR 2 1 0 0 0 3 0 1 0 7	DR 5 6 3 1 2 6 2 1 2 28	7 7 3 1 2 9 2 2 2 35	PF 2 2 2 4 1 2 1 1 1 15	FD 1 5 0 5 5 2 0 0 0 18	11 6 16 15 9 16 3 0 0 76	2 0 1 0 9 0 0 0	2 0 2 0 4 1 0 1 0	0 0 0 0 1 1 0 0	8S 1 2 0 0 2 1 0 0 0 Foul	BA 0 0 1 0 0 1 0 0 0 2 s::N	-1 15 4 5 4 -2 1 4	Shootii 1st FG% 3P7% FT% 2nd FG% 3P7% FT% 3rd FG% 3P7% 4th FG% 3P7% FT% GM FG% 3P7% FT% 5F7% 5F7%	7-14 1-2 2-2 8-16 2-6 1-2 9-16 4-9 0-0 3-15 1-5 11-15 27-61 8-22 14-19	50.0% 50.0% 100% 50.0% 33.3% 50% 56.3% 44.4% 0% 20.0% 73.3% 44.3% 36.4%
Mi F 29: C 23: G 32: G 29: C 37: 27: 10: 10:	lin 1 2 2 3 2 3 4 4 4 4 4 4 4 4 4	FG M-A 5-8 2-5 5-11 4-10 2-9 7-15 1-1 0-2 Po -2	3P M-A 0-0 0-0 0-0 4-8 2-8 0-1 1-2 1-1 0-2 8-22	FT M-A 1-2 2-2 0-0 5-6 5-7 1-2 0-0 0-0 14-19	OR 2 1 0 0 0 3 0 1 0 7	5 6 3 1 2 6 2 1 2 28	7 7 3 1 2 9 2 2 2 35	PF 2 2 2 4 1 2 1 1 1 15	FD 1 5 0 5 5 2 0 0 0 18	11 6 16 15 9 16 3 0 0 76	2 0 1 0 9 0 0 0	2 0 2 0 4 1 0 1 0 10 echn	0 0 0 0 1 1 0 0	8S 1 2 0 0 2 1 0 0 0 Foul	BA 0 0 0 1 0 0 0 1 0 0 0 2 s::N	-1 15 4 5 4 -2 1 4	Shootii 1st FG% 3P7% FT% 2nd FG% 3P7% FT% 3rd FG% 3P7% 4th FG% 3P7% FT% GM FG% 3P7% FT% 5F7% 5F7%	7-14 1-2 2-2 8-16 2-6 1-2 9-16 4-9 0-0 3-15 1-5 11-15 27-61 8-22 14-19	50.0% 50.0% 100% 50.0% 50.0% 56.3% 44.4% 0% 20.0% 20.0% 44.3% 36.4% 73.7%
Mi F 29: C 23: G 32: G 29: 10: 10:	0:20 : 3:21 : 3:21 : 3:21 : 3:21 : 3:21 : 3:21 : 3:21 : 3:21 : 3:21 : 3:21 : 3:21 : 3:21 : 3:21 : 3:21 : 3:21 : 3:21 : 3:21 : 3:21 : 3:21 : 3:21 : 3:21 : 3:21 : 3:21 : 3:21 : 3:21 : 3:21 : 3:21 : 3:21 : 3:21 : 3:21 : 3:21 : 3:21 : 3:21 : 3:21 : 3:21 : 3:21 : 3:21 : 3:21 : 3:21 : 3:21 : 3:21 : 3:21 : 3:21 : 3:21 : 3:21 : 3:21 : 3:21 : 3:21 : 3:21 : 3:21 : 3:21 : 3:21 : 3:21 : 3:21 : 3:21 : 3:21 : 3:21 : 3:21 : 3:21 : 3:21 : 3:21 : 3:21 : 3:21 : 3:21 : 3:21 : 3:21 : 3:21 : 3:21 : 3:21 : 3:21 : 3:21 : 3:21 : 3:21 : 3:21 : 3:21 : 3:21 : 3:21 : 3:21 : 3:21 : 3:21 : 3:21 : 3:21 : 3:21 : 3:21 : 3:21 : 3:21 : 3:21 : 3:21 : 3:21 : 3:21 : 3:21 : 3:21 : 3:21 : 3:21 : 3:21 : 3:21 : 3:21 : 3:21 : 3:21 : 3:21 : 3:21 : 3:21 : 3:21 : 3:21 : 3:21 : 3:21 : 3:21 : 3:21 : 3:21 : 3:21 : 3:21 : 3:21 : 3:21 : 3:21 : 3:21 : 3:21 : 3:21 : 3:21 : 3:21 : 3:21 : 3:21 : 3:21 : 3:21 : 3:21 : 3:21 : 3:21 : 3:21 : 3:21 : 3:21 : 3:21 : 3:21 : 3:21 : 3:21 : 3:21 : 3:21 : 3:21 : 3:21 : 3:21 : 3:21 : 3:21 : 3:21 : 3:21 : 3:21 : 3:21 : 3:21 : 3:21 : 3:21 : 3:21 : 3:21 : 3:21 : 3:21 : 3:21 : 3:21 : 3:21 : 3:21 : 3:21 : 3:21 : 3:21 : 3:21 : 3:21 : 3:21 : 3:21 : 3:21 : 3:21 : 3:21 : 3:21 : 3:21 : 3:21 : 3:21 : 3:21 : 3:21 : 3:21 : 3:21 : 3:21 : 3:21 : 3:21 : 3:21 : 3:21 : 3:21 : 3:21 : 3:21 : 3:21 : 3:21 : 3:21 : 3:21 : 3:21 : 3:21 : 3:21 : 3:21 : 3:21 : 3:21 : 3:21 : 3:21 : 3:21 : 3:21 : 3:21 : 3:21 : 3:21 : 3:21 : 3:21 : 3:21 : 3:21 : 3:21 : 3:21 : 3:21 : 3:21 : 3:21 : 3:21 : 3:21 : 3:21 : 3:21 : 3:21 : 3:21 : 3:21 : 3:21 : 3:21 : 3:21 : 3:21 : 3:21 : 3:21 : 3:21 : 3:21 : 3:21 : 3:21 : 3:21 : 3:21 : 3:21 : 3:21 : 3:21 : 3:21 : 3:21 : 3:21 : 3:21 : 3:21 : 3:21 : 3:21 : 3:21 : 3:21 : 3:21 : 3:21 : 3:21 : 3:21 : 3:21 : 3:21 : 3:21 : 3:21 : 3:21 : 3:21 : 3:21 : 3:21 : 3:21 : 3:21 : 3:21 : 3:21 : 3:21 : 3:21 : 3:21 : 3:21 : 3:21 : 3:21 : 3:21 : 3:21 : 3:21 : 3:21 : 3:21 : 3:21 : 3:21 : 3:21 : 3:21 : 3:21 : 3:21 : 3:21 : 3:21 : 3:21 : 3:21 : 3:21 : 3:21 : 3:21 : 3:21 : 3:21 : 3:21 : 3:21 : 3:21 : 3:21 : 3:21 : 3:21 : 3:21 : 3:21 : 3:21 : 3:21 : 3:21 : 3:	FG M-A 5-8 2-5 6-11 4-10 2-9 7-15 1-1 0-2 77-61	3P M-A 0-0 0-0 0-0 4-8 2-8 0-1 1-2 1-1 0-2 8-22	FT M-A 1-2 2-2 0-0 5-6 5-7 1-2 0-0 0-0 14-19	OR 2 1 0 0 0 3 0 1 0 7	5 6 3 1 2 6 2 1 2 28 eels 7	7 7 7 3 1 2 9 2 2 2 2 35 Hoke	2 2 2 4 1 2 1 1 1 15 ies	FD 1 5 0 5 5 2 0 0 0 18	11 6 16 15 9 16 3 0 0 76	2 0 1 0 9 0 0 0	2 0 2 0 4 1 0 1 0	0 0 0 0 1 1 0 0	8S 1 2 0 0 2 1 0 0 0 Foul	BA 0 0 0 1 0 0 0 1 0 0 0 2 s::N	-1 15 4 5 4 -2 1 4	Shootii 1st FG% 3P7% FT% 2nd FG% 3P7% FT% 3rd FG% 3P7% 4th FG% 3P7% FT% GM FG% 3P7% FT% 5F7% 5F7%	7-14 1-2 2-2 8-16 2-6 1-2 9-16 4-9 0-0 3-15 1-5 11-15 27-61 8-22 14-19	50.0% 50.0% 100% 50.0% 50.0% 56.3% 44.4% 0% 20.0% 20.0% 44.3% 36.4% 73.7%
Mi F 29: C 23: G 32: G 29: 10: 10: 10:	0:20 : 3:21 : 3:21 : 3:21 : 3:21 : 3:21 : 3:21 : 3:21 : 3:21 : 3:21 : 3:21 : 3:21 : 3:21 : 3:21 : 3:21 : 3:21 : 3:21 : 3:21 : 3:21 : 3:21 : 3:21 : 3:21 : 3:21 : 3:21 : 3:21 : 3:21 : 3:21 : 3:21 : 3:21 : 3:21 : 3:21 : 3:21 : 3:21 : 3:21 : 3:21 : 3:21 : 3:21 : 3:21 : 3:21 : 3:21 : 3:21 : 3:21 : 3:21 : 3:21 : 3:21 : 3:21 : 3:21 : 3:21 : 3:21 : 3:21 : 3:21 : 3:21 : 3:21 : 3:21 : 3:21 : 3:21 : 3:21 : 3:21 : 3:21 : 3:21 : 3:21 : 3:21 : 3:21 : 3:21 : 3:21 : 3:21 : 3:21 : 3:21 : 3:21 : 3:21 : 3:21 : 3:21 : 3:21 : 3:21 : 3:21 : 3:21 : 3:21 : 3:21 : 3:21 : 3:21 : 3:21 : 3:21 : 3:21 : 3:21 : 3:21 : 3:21 : 3:21 : 3:21 : 3:21 : 3:21 : 3:21 : 3:21 : 3:21 : 3:21 : 3:21 : 3:21 : 3:21 : 3:21 : 3:21 : 3:21 : 3:21 : 3:21 : 3:21 : 3:21 : 3:21 : 3:21 : 3:21 : 3:21 : 3:21 : 3:21 : 3:21 : 3:21 : 3:21 : 3:21 : 3:21 : 3:21 : 3:21 : 3:21 : 3:21 : 3:21 : 3:21 : 3:21 : 3:21 : 3:21 : 3:21 : 3:21 : 3:21 : 3:21 : 3:21 : 3:21 : 3:21 : 3:21 : 3:21 : 3:21 : 3:21 : 3:21 : 3:21 : 3:21 : 3:21 : 3:21 : 3:21 : 3:21 : 3:21 : 3:21 : 3:21 : 3:21 : 3:21 : 3:21 : 3:21 : 3:21 : 3:21 : 3:21 : 3:21 : 3:21 : 3:21 : 3:21 : 3:21 : 3:21 : 3:21 : 3:21 : 3:21 : 3:21 : 3:21 : 3:21 : 3:21 : 3:21 : 3:21 : 3:21 : 3:21 : 3:21 : 3:21 : 3:21 : 3:21 : 3:21 : 3:21 : 3:21 : 3:21 : 3:21 : 3:21 : 3:21 : 3:21 : 3:21 : 3:21 : 3:21 : 3:21 : 3:21 : 3:21 : 3:21 : 3:21 : 3:21 : 3:21 : 3:21 : 3:21 : 3:21 : 3:21 : 3:21 : 3:21 : 3:21 : 3:21 : 3:21 : 3:21 : 3:21 : 3:21 : 3:21 : 3:21 : 3:21 : 3:21 : 3:21 : 3:21 : 3:21 : 3:21 : 3:21 : 3:21 : 3:21 : 3:21 : 3:21 : 3:21 : 3:21 : 3:21 : 3:21 : 3:21 : 3:21 : 3:21 : 3:21 : 3:21 : 3:21 : 3:21 : 3:21 : 3:21 : 3:21 : 3:21 : 3:21 : 3:21 : 3:21 : 3:21 : 3:21 : 3:21 : 3:21 : 3:21 : 3:21 : 3:21 : 3:21 : 3:21 : 3:21 : 3:21 : 3:21 : 3:21 : 3:21 : 3:21 : 3:21 : 3:21 : 3:21 : 3:21 : 3:21 : 3:21 : 3:21 : 3:21 : 3:21 : 3:21 : 3:21 : 3:21 : 3:21 : 3:21 : 3:21 : 3:21 : 3:21 : 3:21 : 3:21 : 3:21 : 3:21 : 3:21 : 3:21 : 3:21 : 3:21 : 3:21 : 3:21 : 3:21 : 3:21 : 3:21 : 3:21 : 3:21 : 3:21 : 3:21 : 3:21 : 3:21 : 3:21 : 3:21 : 3:21 : 3:21 : 3:21 : 3:21 : 3:21 : 3:	FG M-A 5-8 2-5 6-11 4-10 2-9 7-15 1-1 0-2 77-61	3P M-A 0-0 0-0 0-0 4-8 2-8 0-1 1-2 1-1 0-2 8-22 sints firmove int	FT M-A 1-2 2-2 0-0 5-6 5-7 1-2 0-0 0-0 14-19	OR 2 1 0 0 0 3 0 1 0 7	5 6 3 1 2 6 2 1 2 28 eels 7 32	7 7 7 3 1 2 9 2 2 2 35 Hook	2 2 4 1 2 1 1 1 15 ies 6 6	FD 1 5 0 5 5 2 0 0 0 18	11 6 16 15 9 16 3 0 0 76	2 0 1 0 9 0 0 0 12 Te	2 0 2 0 4 1 0 1 0 10 echn	0 0 0 0 1 1 0 0	8S 1 2 0 0 2 1 0 0 0 Foul	BA 0 0 0 1 0 0 0 1 0 0 0 2 s::N	-1 15 4 5 4 -2 1 4	Shootii 1st FG% 3P7% FT% 2nd FG% 3P7% FT% 3rd FG% 3P7% 4th FG% 3P7% FT% GM FG% 3P7% FT% 5F7% 5F7%	7-14 1-2 2-2 8-16 2-6 1-2 9-16 4-9 0-0 3-15 1-5 11-15 27-61 8-22 14-19	50.0% 50.0% 100% 50.0% 50.0% 56.3% 44.4% 0% 20.0% 20.0% 44.3% 36.4% 73.7%
Mi F 29: C 23: G 32: G 29: 10: 10:	0:20 : 3:21 : 3:21 : 3:21 : 3:21 : 3:21 : 3:21 : 3:21 : 3:21 : 3:21 : 3:21 : 3:21 : 3:21 : 3:21 : 3:21 : 3:21 : 3:21 : 3:21 : 3:21 : 3:21 : 3:21 : 3:21 : 3:21 : 3:21 : 3:21 : 3:21 : 3:21 : 3:21 : 3:21 : 3:21 : 3:21 : 3:21 : 3:21 : 3:21 : 3:21 : 3:21 : 3:21 : 3:21 : 3:21 : 3:21 : 3:21 : 3:21 : 3:21 : 3:21 : 3:21 : 3:21 : 3:21 : 3:21 : 3:21 : 3:21 : 3:21 : 3:21 : 3:21 : 3:21 : 3:21 : 3:21 : 3:21 : 3:21 : 3:21 : 3:21 : 3:21 : 3:21 : 3:21 : 3:21 : 3:21 : 3:21 : 3:21 : 3:21 : 3:21 : 3:21 : 3:21 : 3:21 : 3:21 : 3:21 : 3:21 : 3:21 : 3:21 : 3:21 : 3:21 : 3:21 : 3:21 : 3:21 : 3:21 : 3:21 : 3:21 : 3:21 : 3:21 : 3:21 : 3:21 : 3:21 : 3:21 : 3:21 : 3:21 : 3:21 : 3:21 : 3:21 : 3:21 : 3:21 : 3:21 : 3:21 : 3:21 : 3:21 : 3:21 : 3:21 : 3:21 : 3:21 : 3:21 : 3:21 : 3:21 : 3:21 : 3:21 : 3:21 : 3:21 : 3:21 : 3:21 : 3:21 : 3:21 : 3:21 : 3:21 : 3:21 : 3:21 : 3:21 : 3:21 : 3:21 : 3:21 : 3:21 : 3:21 : 3:21 : 3:21 : 3:21 : 3:21 : 3:21 : 3:21 : 3:21 : 3:21 : 3:21 : 3:21 : 3:21 : 3:21 : 3:21 : 3:21 : 3:21 : 3:21 : 3:21 : 3:21 : 3:21 : 3:21 : 3:21 : 3:21 : 3:21 : 3:21 : 3:21 : 3:21 : 3:21 : 3:21 : 3:21 : 3:21 : 3:21 : 3:21 : 3:21 : 3:21 : 3:21 : 3:21 : 3:21 : 3:21 : 3:21 : 3:21 : 3:21 : 3:21 : 3:21 : 3:21 : 3:21 : 3:21 : 3:21 : 3:21 : 3:21 : 3:21 : 3:21 : 3:21 : 3:21 : 3:21 : 3:21 : 3:21 : 3:21 : 3:21 : 3:21 : 3:21 : 3:21 : 3:21 : 3:21 : 3:21 : 3:21 : 3:21 : 3:21 : 3:21 : 3:21 : 3:21 : 3:21 : 3:21 : 3:21 : 3:21 : 3:21 : 3:21 : 3:21 : 3:21 : 3:21 : 3:21 : 3:21 : 3:21 : 3:21 : 3:21 : 3:21 : 3:21 : 3:21 : 3:21 : 3:21 : 3:21 : 3:21 : 3:21 : 3:21 : 3:21 : 3:21 : 3:21 : 3:21 : 3:21 : 3:21 : 3:21 : 3:21 : 3:21 : 3:21 : 3:21 : 3:21 : 3:21 : 3:21 : 3:21 : 3:21 : 3:21 : 3:21 : 3:21 : 3:21 : 3:21 : 3:21 : 3:21 : 3:21 : 3:21 : 3:21 : 3:21 : 3:21 : 3:21 : 3:21 : 3:21 : 3:21 : 3:21 : 3:21 : 3:21 : 3:21 : 3:21 : 3:21 : 3:21 : 3:21 : 3:21 : 3:21 : 3:21 : 3:21 : 3:21 : 3:21 : 3:21 : 3:21 : 3:21 : 3:21 : 3:21 : 3:21 : 3:21 : 3:21 : 3:21 : 3:21 : 3:21 : 3:21 : 3:21 : 3:21 : 3:21 : 3:21 : 3:21 : 3:21 : 3:21 : 3:21 : 3:21 : 3:21 : 3:21 : 3:21 : 3:21 : 3:21 : 3:	FG M-A 5-8 2-5 6-11 4-10 2-9 7-15 10-2 27-61	3P M-A 0-0 0-0 0-0 4-8 2-8 0-1 1-2 1-1 0-2 8-22 sints firmove int	FT M-A 1-2 2-2 0-0 5-6 5-7 1-2 0-0 0-0 14-19	OR 2 1 0 0 0 3 0 1 0 7	5 6 3 1 2 6 2 1 2 28 eels 7	7 7 7 3 1 2 9 2 2 2 2 35 Hoke	2 2 4 1 2 1 1 1 15 ies 6 6	1 5 0 5 5 2 0 0 0 18	11 6 16 15 9 16 3 0 0 76	2 0 1 0 9 0 0 0 12 Te	2 0 2 0 4 1 0 1 0 10 echn	0 0 0 0 1 1 0 0 2	8S 1 2 0 0 2 1 0 0 0 Foul	BA 0 0 1 0 0 1 0 0 0 2 s::N	-1 15 4 5 4 -2 1 4	Shootii 1st FG% 3P7% FT% 2nd FG% 3P7% FT% 3rd FG% 3P7% 4th FG% 3P7% FT% GM FG% 3P7% FT% 5F7% 5F7%	7-14 1-2 2-2 8-16 2-6 1-2 9-16 4-9 0-0 3-15 1-5 11-15 27-61 8-22 14-19	50.0% 50.0% 100% 50.0% 50.0% 56.3% 44.4% 0% 20.0% 20.0% 44.3% 36.4% 73.7%
	G 40 20 12	G 40:00 9 20:47 12:00 00:15	G 40:00 9-19 20:47 0-1 12:00 0-3 00:15 0-0	G 40:00 9-19 4-9 20:47 0-1 0-1 12:00 0-3 0-3 00:15 0-0 0-0	G 40:00 9:19 4:9 4:7 20:47 0:1 0:1 0:0 12:00 0:3 0:3 0:0 00:15 0:0 0:0 0:0	G 40:00 9-19 4-9 4-7 2 20:47 0-1 0-1 0-0 1 12:00 0-3 0-3 0-0 0 00:15 0-0 0-0 1 2	G 40:00 9-19 4-9 4-7 2 6 20:47 0-1 0-1 0-0 1 4 12:00 0-3 0-3 0-0 0 0 00:15 0-0 0-0 1 0 2 3	G 40:00 9:19 4:9 4:7 2 6 8 20:47 0:1 0:1 0:0 1 4 5 12:00 0:3 0:0 0:0 0 0 0 0:15 0:0 0:0 0:0 1 0 1	G 40:00 9:19 4:9 4:7 2 6 8 2 2 0:47 0:1 0:1 0:00 1 4 5 1 1 1 0:00 1 0:00 0:00 0:00 0:00 0:00	G 40.00 9.19 4.9 4.7 2 6 8 2 5 20.47 0.1 0.0 1 4 5 1 0 0 1 2.00 1 0.0 1 4 5 1 0 0 1 2.00 1 0.0 1 0.0 1 0.0 1 0.0 1 0.0 1 0.0 1 0 0 0 0	G 40:00 9:19 4:9 4:7 2: 6 8: 2 5 26 20:47 0:1 0:1 0:0 1: 4: 5 1: 0: 0: 0: 0: 0: 0: 0: 0: 0: 0: 0: 0: 0:	G 4000 9-19 4-9 4-7 2 6 8 2 5 26 2 2047 0-1 0-1 0-1 0-1 0-1 0-1 0-1 0-1 0-1 0-1	G 4000 9-19 4-9 4-7 2 6 8 8 2 5 26 27 1 1 2047 0-1 0-1 0-1 0-1 0-1 0-1 0-1 0-1 0-1 0-1	G 4000 9-19 4-9 4-7 2 6 8 8 12 5 28 2 1 1 1 2 2 2 2 2 2 2 2 2 2 2 2 2 2	G 40.00 9.19 4.9 4.7 2 6 8 2 5 26 2 1 1 1 0 0 2 0 0 0 0 0 0 0 0 0 0 0 0 0	G 4000 9.19 4.9 4.7 2 6 8 2 5 26 2 1 1 0 2 2047 0-1 0-1 0-1 0-1 0-1 0-1 0-1 0-1 0-1 0-1 0-1 0-1 0-1 0-1 0-1 0-1 0-1 0-1 0-1 0-1 0-1 0-1 0-1 0-1 0-1 0-1 0-1 0-1 0-1 0-1 0-1 0-1 0-1 0-1 0-1 0-1 0-1 0-1 0-1 0-1 0-1 0-1 0-1 0-1 0-1 0-1 0-1 0-1 0-1 0-1 0-1 0-1 0-1 0-1 0-1 0-1 0-1 0-1 0-1 0-1 0-1 0-1 0-1 0-1 0-1 0-1 0-1 0-1 0-1 0-1 0-1 0-1 0-1 0-1 0-1 0-1 0-1 0-1 0-1 0-1	$ \begin{array}{cccccccccccccccccccccccccccccccccccc$	C 4000 9-19 4-9 4-7 2 6 8 2 5 26 2 1 1 0 2 6 3 4 6 6 6 7 6 7 6 7 6 7 6 7 6 7 6 7 6 7 6	G 400 0 0 10 40 47 2 6 8 2 5 28 2 1 1 0 0 0 0 1 1 0 0 0 1 1 0 0 0 1 1 0 0 0 1 1 0 0 0 1 1 0 0 0 1 1 0 0 0 1 1 0 0 0 1 1 0 0 0 1 0 0 0 0 0 0 0 0 0 0 0 0 0 0 0 0 0 0 0 0

@HokiesWBB

VIRGINIA TECH

56

CASSELL COLISEUM • BLACKSBURG, VA • JAN. 9, 2020 • ATTENDANCE: 1,332

The 3-point shot wasn't on for Virginia Tech Thursday night, but a terrific performance from grad transfer Taja Cole led the Hokies to their second consecutive ACC victory as they defeated Pitt 68-56 at Cassell Coliseum.

Tech improved to 12-3 (2-2) and Pitt dropped to 3-12 (0-4) on the season.

After Pitt scored the game's first points, the Hokies went on an 8-0 run to seize control and never looked back. Cole was the spark initially in the first quarter and she continued that momentum all game long, scoring nine points in the opening frame and finishing with a Virginia Tech career-best and game-high 21.

The Hokies used a 9-0 spurt in the second quarter to take an 18-point lead, their largest before it was trimmed to 13 heading into the break.

Seven different Hokies scored points in the first half.

But Pitt would not go away, beginning the second half with 7-0 run to cut the lead into single digits and hanging around with timely shots made from the perimeter from Gabbie Green who made three triples and Aysia Bugg who added 10 points.

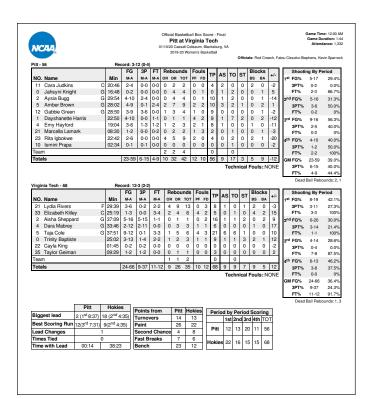
Tech was able to close it out down the stretch with 3-pointers from Aisha Sheppard in the fourth quarter as she continues to find the bottom of the net from distance. She finished the game with 16 points.

Lydia Rivers secured a game-high 13 rebounds and added eight points. Cole added six assists and six rebounds.

INSIDE THE BOX SCORE

- -Tech took 37 3-pointers in the game, setting a new record for a single game at Cassell Coliseum
- -The Hokies earned more free throws than the Panthers and were 11-12 from the line.
- -Pitt had the edge on the glass 42-35.
- -Tech forced 17 turnovers and committed just nine, six below the team's season average.

- -Aisha Sheppard scored in double figures for the 13th time in 14 games this season. She continues to lead the team at 17.2 points per game. With her five made 3's vs. Pitt, she's now hit 17 in the last three games, the most in program history in any three-game stretch.
- -Lydia Rivers registered double figure rebounds for the fourth time this season with her 13. She leads the Hokies in boards at 8.5 per contest.
- -Tech used the same starting lineup for the eighth straight game Cole, Mabrey, Sheppard, Rivers and Kitley. Rivers and Kitley.





CAMERON INDOOR STADIUM - DURHAM, N.C. - JAN. 12, 2020 - ATTENDANCE: 3,088

The Virginia Tech women's basketball team couldn't stop a late rally from Duke to force overtime and in the extra session the Blue Devils outscored the Hokie 7-2 to secure a 72-67 victory Sunday afternoon at Cameron Indoor Stadium. Tech drops to 12-4 (2-3) and Duke improved to 8-8 (2-3).

It was a back and forth affair in the opening minutes as Elizabeth Kitley scored Tech's first three points of the afternoon including a jump shot from the elbow and Dara Mabrey hit a triple to give the Hokies a 6-2 lead. But Duke, in a game of runs, went on one through a variety of scorers including All-ACC guard Haley Gorecki to take a 21-12 advantage into the second

The Hokies would steady themselves and race to a 13-2 run of their own behind solid defense and layups from Kitley, Lydia Rivers and Aisha Sheppard. The best player on the floor was dressed in Virginia Tech black, Taja Cole who controlled the game with her pace, timely shot making and defense.

Cole registered a double-double with 15 points and 10 rebounds while also adding five assists and four steals. She found Sheppard for an open 3-point shot at the 5:15 mark in the second to tie the game and force Duke into a timeout.

Tech's largest lead was nine in the second half, but Duke kept battling back with sparks coming off the bench in Mikayla Boykin and Miela Goodchild, a 3-point specialist who hit three

Duke closed out regulation with a 13-4 run, that included forcing several bad shots late in the shot clock as the Hokies could not find their rhythm.

Tech did score 32 points in the paint, thanks in part to Kitley who scored a game-high 21 on eight of 11 shooting. The freshman center just missed out on a double-double with nine rebounds.

INSIDE THE BOX SCORE

- -The Hokies had 18 turnovers, which Duke turned into 27 points on the other end.
- -Tech had the edge on the glass 39-33.
- -Tech assisted on 14 of their 26 made field goals.
- -Virginia Tech was only 6 of 25 from beyond the arc (24%).
- -Duke's bench scored 39 points, including three double figure scorers (Goodchild 14, Boykin 14, Williams 11) and Tech got five points off of the bench.

- -Aisha Sheppard scored in double figures for the 15th time in 16 games this season with her 13 points against the Blue Devils. She continues to lead the team at 16.9 points per game. With her one made 3-pointer at Duke, she's now hit 18 in the last four games.
- -Tech used the same starting lineup for the ninth straight game Cole, Mabrey, Sheppard, Rivers and Kitley
- -Taja Cole score 10+ in consecutive games for the first time as a Hokie. First double-double at Tech
- -Elizabeth Kitley scored in double figures for the first time since the NC State game (1/2). It was her Second 20-point game of the season, after registering 27 points on opening night vs.
- was the first evertime game in the series (20th game)

VC	aa						Vir /12/20	l Basker r ginia Camero 019-20 V	Tech	at E	Duke um D.									Game Atte	Time: 3:00 Duration: 2 ndance: 3)
Virgin	nia Tech - 67		Re	ecord: 1	24(2:	3)										Offi	cials: I	Daryl Hu	mphrey,	Tiara Crus	ie, Kevin Dil
				FG	3P	FT	Rel	bound	s Fo	ouls	TP	AS	то	ST	Blo	cks	+/-		Shooti	ng By P	eriod
NO.	Name		Min	M-A	M-A	M-A	OR	DR TO	T PF	FD	-			31	BS	BA			FG%	5-12	41.7%
	Lydia Rivers	F		2-4	0-0	0-0	0	4 4		- 1	4	2	2	1	1	0	-8		зрт%	2-5	40.0%
	Elizabeth Kitley	C		8-11	0-0	5-6	3	6 9		5	21	0	1	0	0	2	-1		FT%	1-2	50%
	Aisha Sheppard			5-16	1-7	2-4	2	4 €		2	13	2	2	0	0	1	-11		FG%	8-14	57.1%
	Dara Mabrey	G		3-11	3-10	0-0	0	2 2		0	9	2	4	0	0	0	-5		3PT%	1-1	100.0%
	Taja Cole	G		6-14	1-5	2-2	2	8 1		4	15	5	3	4	0	0	1		FT%	1-3	33.3%
	Taylor Geiman		07:07	0-1	0-0	0-0	1	1 2		0	0	1	0	0	0	0	1		FG%	8-16	50.0%
	Trinity Baptiste		24:51	1-5	0-1	0-0	2	2 4		-1	2	0	3	0	0	1	-5		3PT% FT%	2-7 2-2	28.6%
22	Cayla King		11:51	1-2	1-2	0-0	0	0 0		1	3	2	0	0	0	0	3		FG%	5-15	
Tean	n						2	0 2			0		3						3PT%		33.3%
Tota	is			26-64	6-25	9-12	12	27 3	13	14	67	14	18	5	1	4	-5		3PT% FT%	1-5 3-3	20.0%
												7	echi	nical	Fou	ıls: N	ONE		FG%	0-7	0.0%
																			3PT%	0-7	
																			3PT% FT%	0-7 2-2	0.0%
																		GM	FT%	2-2	100%
Duke				ecord: 8	3P	FT		boun		ouls	ТР	AS	то	ST		ocks	+/-	GM	FT% FG% 3PT% FT% Dead I	2-2 26-64 6-25 9-12 Ball Reb	100% 40.6% 24.0% 75.0% ounds: 4,
	-72 Name		Min	FG M-A	3P M-A			DR T	OT P	FD		AS		ST	BS	ВА	.,	GM	FT% FG% 3PT% FT% Dead	2-2 26-64 6-25 9-12 Ball Reb ng By P 9-14	100% 40.6% 24.0% 75.0% ounds: 4, eriod 64.3%
NO.	Name Leaonna Odom	F	Min 25:26	FG M-A 3-8	3P M-A 0-0	FT M-A 1-2	OR 1	DR T	OT P	FD 2	7	1	0	0	BS 0	0	8	GM 1 st	FT% FG% 3PT% FT% Dead I Shootin FG% 3PT%	2-2 26-64 6-25 9-12 Ball Reb ng By P 9-14 1-3	100% 40.6% 24.0% 75.0% ounds: 4, Period 64.3% 33.3%
NO. 5 11	Name Leaonna Odom Azana Baines	F	Min 25:26 15:47	FG M-A 3-8 1-4	3P M-A 0-0 0-2	FT M-A 1-2 0-0	OR 1 0	DR T	от Р 2 5 1 1	2 2	7 2	1 0	0	0	0	0 0	8	GM	FT% FG% 3PT% FT% Dead I Shootii FG% 3PT% FT%	2-2 26-64 6-25 9-12 Ball Reb ng By P 9-14 1-3 2-2	100% 40.6% 24.0% 75.0% ounds: 4, 'eriod 64.3% 33.3% 100%
NO. 5 11 24	Name Leaonna Odom Azana Baines O. Akinbode-Jar	nes F	Min 25:26 15:47 26:20	FG M-A 3-8 1-4 2-4	3P M-A 0-0 0-2 0-0	FT M-A 1-2 0-0 0-0	0R 1 0 1	DR T	OT P	2 2 0	7 2 4	1 0 2	0 0 3	0 0 1	0 0 2	0 0 1	8 -6 -1	GM 1st	FT% FG% 3PT% FT% Dead1 Shootin FG% 3PT% FT% FG%	2-2 26-64 6-25 9-12 Ball Reb ng By P 9-14 1-3 2-2 6-18	100% 40.6% 24.0% 75.0% ounds: 4, eriod 64.3% 33.3% 100% 33.3%
NO. 5 11 24 2	Name Leaonna Odom Azana Baines O. Akinbode-Jar Haley Gorecki	mes F G	Min 25:26 15:47 26:20 44:22	FG M-A 3-8 1-4 2-4 5-13	3P M-A 0-0 0-2 0-0 1-5	FT M-A 1-2 0-0 0-0 6-8	0R 1 0 1 2	1 1 1 3 1 1 1 1 1 1 1 1 1 1 1 1 1 1 1 1	OT P	2 2 0 5	7 2 4 17	1 0 2 3	0 0 3 4	0 0 1 3	0 0 2 0	0 0 1 0	8 -6 -1 8	GM 1st 2nd	FT% FG% 3PT% Dead1 Shootin FG% 3PT% FT% FG% 3PT%	2-2 26-64 6-25 9-12 Ball Reb ng By P 9-14 1-3 2-2 6-18 3-8	100% 40.6% 24.0% 75.0% ounds: 4, eriod 64.3% 33.3% 100% 33.3% 37.5%
NO. 5 11 24 2 15	Name Lesonna Odom Azana Baines O. Akinbode-Jar Haley Gorecki Kyra Lambert	nes F	Min 25:26 15:47 26:20 44:22 29:05	FG M-A 3-8 1-4 2-4 5-13 1-4	3P M-A 0-0 0-2 0-0 1-5 1-1	FT M-A 1-2 0-0 0-0 6-8 0-0	0R 1 0 1 2 0	1 : 1 : 3 : 10 : 1 : 3 : 1 : 3 : 1	or P	2 2 0 5	7 2 4 17 3	1 0 2 3 0	0 0 3 4 0	0 0 1 3 0	0 0 2 0 0	0 0 1 0 0	8 -6 -1 8 -4	GM 1st 2nd	FT% FG% 3PT% Dead1 Shootin FG% 3PT% FT% FG% 3PT% FF% FF%	2-2 26-64 6-25 9-12 Ball Reb 1-3 2-2 6-18 3-8 0-0	100% 40.6% 24.0% 75.0% ounds: 4, 'eriod 64.3% 33.3% 100% 33.3% 37.5% 0%
NO. 5 11 24 2 15 12	Name Leaonna Odom Azana Baines O. Akinbode-Jar Haley Gorecki Kyra Lambert Mikayla Boykin	mes F G	Min 25:26 15:47 26:20 44:22 29:05 21:55	FG M-A 3-8 1-4 2-4 5-13 1-4 6-10	3P M-A 0-0 0-2 0-0 1-5 1-1 1-2	FT M-A 1-2 0-0 0-0 6-8 0-0 1-2	0R 1 0 1 2 0 0	DR T	OT P	2 2 0 5 1	7 2 4 17 3	1 0 2 3 0 3	0 0 3 4 0 3	0 0 1 3 0	0 0 2 0 0 0	0 0 1 0 0	8 -6 -1 8 -4 13	GM 1st 2nd 3rd	FT% FG% 3PT% FT% Dead Shootis FG% 3PT% FT% FG% 3PT% FF% FF% FF% FG%	2-2 26-64 6-25 9-12 Ball Reb 9-14 1-3 2-2 6-18 3-8 0-0 5-13	100% 40.6% 24.0% 75.0% ounds: 4, eriod 64.3% 33.3% 100% 33.3% 37.5% 0%
NO. 5 11 24 2 15 12 25	Name Leaonna Odom Azana Baines O. Akinbode-Jar Haley Gorecki Kyra Lambert Mikayla Boykin Jade Williams	mes F G	Min 25:26 15:47 26:20 44:22 29:05 21:55 34:19	FG M-A 3-8 1-4 2-4 5-13 1-4 6-10 5-10	3P M-A 0-0 0-2 0-0 1-5 1-1 1-2 1-3	FT M-A 1-2 0-0 0-0 6-8 0-0 1-2 0-0	0R 1 0 1 2 0 0 3	DR T	or P 2 5 1 1 3 3 2 2 3 1 3 1 7 0	2 2 0 5 1	7 2 4 17 3 14	1 0 2 3 0 3 2	0 0 3 4 0 3 1	0 0 1 3 0 1 5	0 0 2 0 0 0 0	0 0 1 0 0 0	8 -6 -1 8 -4 13	GM 1st 2nd 3rd	FT% FG% 3PT% FT% Dead Shootin FG% 3PT% FT% FG% 3PT% FT% FG% 3PT% FF%	2-2 26-64 6-25 9-12 Ball Reb ng By P 9-14 1-3 2-2 6-18 3-8 0-0 5-13 3-5	100% 40.6% 24.0% 75.0% ounds: 4, leriod 64.3% 33.3% 100% 33.5% 60.0%
NO. 5 11 24 2 15 12 25 3	Name Leaonna Odom Azana Baines O. Akinbode-Jar Haley Gorecki Kyra Lambert Mikayla Boykin Jade Williams Miela Goodchild	mes F G	Min 25:26 15:47 26:20 44:22 29:05 21:55 34:19 27:08	FG M-A 3-8 1-4 2-4 5-13 1-4 6-10 5-10 4-8	3P M-A 0-0 0-2 0-0 1-5 1-1 1-2 1-3 3-6	FT M-A 1-2 0-0 0-0 6-8 0-0 1-2 0-0 3-3	0R 1 0 1 2 0 0 3 0	DR T	OT P 2 5 1 1 4 3 2 2 3 1 5 1 7 0 1 0	2 2 0 5 1 1	7 2 4 17 3 14 11	1 0 2 3 0 3 2 1	0 0 3 4 0 3 1	0 0 1 3 0 1 5	0 0 2 0 0 0 0 2	0 0 1 0 0 0 0	8 -6 -1 8 -4 13 9	GM 1st 2nd 3rd	FT% FG% 3PT% Dead Shootin FG% 3PT% FG% 3PT% FG% 3PT% FG% 3PT% FG% 3PT% FF%	2-2 26-64 6-25 9-12 Ball Reb 9-14 1-3 2-2 6-18 3-8 0-0 5-13 3-5 1-2	100% 40.6% 24.0% 75.0% ounds: 4, leriod 64.3% 33.3% 100% 33.5% 60.0% 50%
NO. 5 11 24 2 15 12 25 3 13	Name Leaonna Odom Azana Baines O. Akinbode-Jar Haley Gorecki Kyra Lambert Mikayla Boykin Jade Williams Miela Goodchild Uchenna Nwoke	mes F G	Min 25:26 15:47 26:20 44:22 29:05 21:55 34:19	FG M-A 3-8 1-4 2-4 5-13 1-4 6-10 5-10	3P M-A 0-0 0-2 0-0 1-5 1-1 1-2 1-3	FT M-A 1-2 0-0 0-0 6-8 0-0 1-2 0-0	0R 1 0 1 2 0 0 3 0 0	DR T	OT P 2 5 1 1 1 3 2 2 2 3 1 7 0 1 0 0 0	2 2 0 5 1 1	7 2 4 17 3 14 11 14 0	1 0 2 3 0 3 2	0 0 3 4 0 3 1 1	0 0 1 3 0 1 5	0 0 2 0 0 0 0	0 0 1 0 0 0	8 -6 -1 8 -4 13	GM 1st 2nd 3rd 4th	FT% FG% 3PT% Dead Shootin FG% 3PT% FG% 3PT% FF% FG% 3PT% FG% 3PT% FG% 3PT% FG% FF% FG%	2-2 26-64 6-25 9-12 Ball Reb 9-14 1-3 2-2 6-18 3-8 0-0 5-13 3-5 1-2 6-11	100% 40.6% 24.0% 75.0% ounds: 4, 'eriod 64.3% 33.3% 100% 33.3% 37.5% 0% 38.5% 60.0% 50.0%
NO. 5 11 24 2 15 12 25 3 13 Tean	Name Leaonna Odom Azana Baines O. Akinbode-Jar Haley Gorecki Kyra Lambert Mikayla Boykin Jade Williams Miela Goodchild Uchenna Nwoke	mes F G	Min 25:26 15:47 26:20 44:22 29:05 21:55 34:19 27:08	FG M-A 3-8 1-4 2-4 5-13 1-4 6-10 5-10 4-8 0-0	3P M-A 0-0 0-2 0-0 1-5 1-1 1-2 1-3 3-6 0-0	FT M-A 1-2 0-0 0-0 6-8 0-0 1-2 0-0 3-3 0-0	0R 1 0 1 2 0 0 3 0 0 1	DR T	OT P 2 5 1 1 3 2 2 3 1 0 2 7 0 1 0 0 3	2 2 0 5 1 1 1	7 2 4 17 3 14 11 14 0	1 0 2 3 0 3 2 1 0	0 0 3 4 0 3 1 1 0	0 0 1 3 0 1 5 1	0 0 2 0 0 0 0 2 0 0	0 0 1 0 0 0 0 0	8 -6 -1 8 -4 13 9 1 -3	GM 1st 2nd 3rd 4th	FT% FG% 3PT% FDead1 Shootin FG% 3PT% FT% FG% 3PT% FF% FG% 3PT% FG% 3PT% FG% 3PT%	2-2 26-64 6-25 9-12 Ball Reb 9-14 1-3 2-2 6-18 3-8 0-0 5-13 3-5 1-2 6-11 0-1	100% 40.6% 24.0% 75.0% ounds: 4, reriod 64.3% 33.3% 100% 33.5% 60.0% 54.5% 0.0%
NO. 5 11 24 2 15 12 25 3 13	Name Leaonna Odom Azana Baines O. Akinbode-Jar Haley Gorecki Kyra Lambert Mikayla Boykin Jade Williams Miela Goodchild Uchenna Nwoke	mes F G	Min 25:26 15:47 26:20 44:22 29:05 21:55 34:19 27:08	FG M-A 3-8 1-4 2-4 5-13 1-4 6-10 5-10 4-8	3P M-A 0-0 0-2 0-0 1-5 1-1 1-2 1-3 3-6 0-0	FT M-A 1-2 0-0 0-0 6-8 0-0 1-2 0-0 3-3	0R 1 0 1 2 0 0 3 0 0 1	DR T	OT P 2 5 1 1 3 2 2 3 1 0 2 7 0 1 0 0 3	2 2 0 5 1 1	7 2 4 17 3 14 11 14 0	1 0 2 3 0 3 2 1 0	0 0 3 4 0 3 1 1 0 1	0 0 1 3 0 1 5 1 0	0 0 2 0 0 0 2 0 0 0	0 0 1 0 0 0 0 0	8 -6 -1 8 -4 13 9 1 -3	GM 1st 2nd 3rd 4th	FT% FG% 3PT% FG% 3PT% FG% 3PT% FG% 3PT% FFG% 3PT% FFG% 3PT% FFG% 3PT% FFF% FFF%	2-2 26-64 6-25 9-12 Ball Reb 1-3 2-2 6-18 3-8 0-0 5-13 3-6 1-2 6-11 0-1 3-3	100% 40.6% 24.0% 75.0% ounds: 4, eriod 64.3% 33.3% 100% 33.3% 37.5% 60.0% 50.0% 50.0% 50.0% 100%
NO. 5 11 24 2 15 12 25 3 13 Tean	Name Leaonna Odom Azana Baines O. Akinbode-Jar Haley Gorecki Kyra Lambert Mikayla Boykin Jade Williams Miela Goodchild Uchenna Nwoke	mes F G	Min 25:26 15:47 26:20 44:22 29:05 21:55 34:19 27:08	FG M-A 3-8 1-4 2-4 5-13 1-4 6-10 5-10 4-8 0-0	3P M-A 0-0 0-2 0-0 1-5 1-1 1-2 1-3 3-6 0-0	FT M-A 1-2 0-0 0-0 6-8 0-0 1-2 0-0 3-3 0-0	0R 1 0 1 2 0 0 3 0 0 1	DR T	OT P 2 5 1 1 3 2 2 3 1 0 2 7 0 1 0 0 3	2 2 0 5 1 1 1	7 2 4 17 3 14 11 14 0	1 0 2 3 0 3 2 1 0	0 0 3 4 0 3 1 1 0 1	0 0 1 3 0 1 5 1 0	0 0 2 0 0 0 2 0 0 0	0 0 1 0 0 0 0 0	8 -6 -1 8 -4 13 9 1 -3	GM 1st 2nd 3rd 4th OT	FT% FG% 3PT% FDead1 Shootin FG% 3PT% FT% FG% 3PT% FF% FG% 3PT% FG% 3PT% FG% 3PT%	2-2 26-64 6-25 9-12 Ball Reb 9-14 1-3 2-2 6-18 3-8 0-0 5-13 3-5 1-2 6-11 0-1	100% 40.6% 24.0% 75.0% ounds: 4, reriod 64.3% 33.3% 100% 33.5% 60.0% 54.5% 0.0%
NO. 5 11 24 2 15 12 25 3 13 Tean	Name Leaonna Odom Azana Baines O. Akinbode-Jar Haley Gorecki Kyra Lambert Mikayla Boykin Jade Williams Miela Goodchild Uchenna Nwoke	mes F G	Min 25:26 15:47 26:20 44:22 29:05 21:55 34:19 27:08	FG M-A 3-8 1-4 2-4 5-13 1-4 6-10 5-10 4-8 0-0	3P M-A 0-0 0-2 0-0 1-5 1-1 1-2 1-3 3-6 0-0	FT M-A 1-2 0-0 0-0 6-8 0-0 1-2 0-0 3-3 0-0	0R 1 0 1 2 0 0 3 0 0 1	DR T	OT P 2 5 1 1 3 2 2 3 1 0 2 7 0 1 0 0 3	2 2 0 5 1 1 1	7 2 4 17 3 14 11 14 0	1 0 2 3 0 3 2 1 0	0 0 3 4 0 3 1 1 0 1	0 0 1 3 0 1 5 1 0	0 0 2 0 0 0 2 0 0 0	0 0 1 0 0 0 0 0	8 -6 -1 8 -4 13 9 1 -3	GM 1st 2nd 3rd 4th OT	FT% FG% 3PT% FT% Dead I Shootin FG% 3PT% FG% 3PT% FG% 3PT% FG% 3PT% FF% FF% FF% FF% FG% FF% FG% FF% FG%	2-2 26-64 6-25 9-12 Ball Reb 9-14 1-3 2-2 6-18 3-8 0-0 5-13 3-5 1-2 6-11 0-1 3-3 1-5	100% 40.6% 24.0% 75.0% counds: 4, 'eriod 64.3% 33.3% 100% 33.75% 0% 38.5% 60.0% 50.0% 54.5% 0.0% 20.0%
NO. 5 11 24 2 15 12 25 3 13 Tean	Name Leaonna Odom Azana Baines O. Akinbode-Jar Haley Gorecki Kyra Lambert Mikayla Boykin Jade Williams Miela Goodchild Uchenna Nwoke	mes F G	Min 25:26 15:47 26:20 44:22 29:05 21:55 34:19 27:08	FG M-A 3-8 1-4 2-4 5-13 1-4 6-10 5-10 4-8 0-0	3P M-A 0-0 0-2 0-0 1-5 1-1 1-2 1-3 3-6 0-0	FT M-A 1-2 0-0 0-0 6-8 0-0 1-2 0-0 3-3 0-0	0R 1 0 1 2 0 0 3 0 0 1	DR T	OT P 2 5 1 1 3 2 2 3 1 0 2 7 0 1 0 0 3	2 2 0 5 1 1 1	7 2 4 17 3 14 11 14 0	1 0 2 3 0 3 2 1 0	0 0 3 4 0 3 1 1 0 1	0 0 1 3 0 1 5 1 0	0 0 2 0 0 0 2 0 0 0	0 0 1 0 0 0 0 0	8 -6 -1 8 -4 13 9 1 -3	GM 1st 2nd 3rd 4th OT	FT% FG% 3PT% FG% 3PT% FG% 3PT% FT% FG% 3PT% FT% FF% FF% FF% FF% FF% FF% FF% FF% F	2-2 26-64 6-25 9-12 Ball Reb 9-14 1-3 2-2 6-18 3-8 0-0 5-13 3-5 1-2 6-11 0-1 3-3 1-5 0-2 5-8 27-61	100% 40.6% 24.0% 75.0% ounds: 4, 'eriod 64.3% 33.3% 37.5% 60.0% 54.5% 60.0% 54.5% 60.0% 62.5% 44.43%
NO. 5 11 24 2 15 12 25 3 13 Tean	Name Leaonna Odom Azana Baines O. Akinbode-Jar Haley Gorecki Kyra Lambert Mikayla Boykin Jade Williams Miela Goodchild Uchenna Nwoke	mes F G	Min 25:26 15:47 26:20 44:22 29:05 21:55 34:19 27:08	FG M-A 3-8 1-4 2-4 5-13 1-4 6-10 5-10 4-8 0-0	3P M-A 0-0 0-2 0-0 1-5 1-1 1-2 1-3 3-6 0-0	FT M-A 1-2 0-0 0-0 6-8 0-0 1-2 0-0 3-3 0-0	0R 1 0 1 2 0 0 3 0 0 1	DR T	OT P 2 5 1 1 3 2 2 3 1 0 2 7 0 1 0 0 3	2 2 0 5 1 1 1	7 2 4 17 3 14 11 14 0	1 0 2 3 0 3 2 1 0	0 0 3 4 0 3 1 1 0 1	0 0 1 3 0 1 5 1 0	0 0 2 0 0 0 2 0 0 0	0 0 1 0 0 0 0 0	8 -6 -1 8 -4 13 9 1 -3	1st 2nd 3rd 4th OT GM	FT% FG% Dead I Dead I Dead I Shootin FG% 3PT%	2-2 26-64 6-25 9-12 Ball Reb mg By P 9-14 1-3 2-2 6-18 3-8 0-0 5-13 3-5 1-2 6-11 0-1 3-3 1-5 0-2 5-8 27-61 7-19	100% 40.6% 24.0% 75.0% ounds: 4, 'eriod 64.3% 33.3% 100% 33.5% 60.0% 50.0% 50.0% 20.0% 20.0% 40.3% 44.3% 38.8%
NO. 5 11 24 2 15 12 25 3 13 Tean	Name Leaonna Odom Azana Baines O. Akinbode-Jar Haley Gorecki Kyra Lambert Mikayla Boykin Jade Williams Miela Goodchild Uchenna Nwoke	mes F G	Min 25:26 15:47 26:20 44:22 29:05 21:55 34:19 27:08	FG M-A 3-8 1-4 2-4 5-13 1-4 6-10 5-10 4-8 0-0	3P M-A 0-0 0-2 0-0 1-5 1-1 1-2 1-3 3-6 0-0	FT M-A 1-2 0-0 0-0 6-8 0-0 1-2 0-0 3-3 0-0	0R 1 0 1 2 0 0 3 0 0 1	DR T	OT P 2 5 1 1 3 2 2 3 1 0 2 7 0 1 0 0 3	2 2 0 5 1 1 1	7 2 4 17 3 14 11 14 0	1 0 2 3 0 3 2 1 0	0 0 3 4 0 3 1 1 0 1	0 0 1 3 0 1 5 1 0	0 0 2 0 0 0 2 0 0 0	0 0 1 0 0 0 0 0	8 -6 -1 8 -4 13 9 1 -3	1st 2nd 3rd 4th OT GM	FT% FG% Shootin FG% 3PT% FT% FG% 3PT% FF% 3PT% FF% FG% 3PT% FF% FG% 3PT% FF% FG% 3PT% FF% FF% FF% FF% FF% FF% FF% FF% FF% F	2-2 26-64 6-25 9-12 Ball Reb 9-14 1-3 2-2 6-18 3-8 0-0 5-13 3-5 1-2 6-11 3-3 1-5 5-8 27-61 7-19 11-15	100% 40.6% 24.0% 75.0% ounds: 4, 'eriod 64.3% 100% 33.3% 100% 33.5% 60.0% 50.0% 54.5% 0.0% 100% 20.0% 44.3% 36.8% 36.3%
NO. 5 11 24 2 15 12 25 3 13 Tean	Name Leaonna Odom Azana Baines O. Akinbode-Jar Haley Gorecki Kyra Lambert Mikayla Boykin Jade Williams Miela Goodchild Uchenna Nwoke	Fmes F G G	Min 25:26 15:47 26:20 44:22 29:05 21:55 34:19 27:08 00:38	FG M-A 3-8 1-4 2-4 5-13 1-4 6-10 5-10 4-8 0-0	3P M-A 0-0 0-2 0-0 1-5 1-1 1-2 1-3 3-6 0-0	FT M-A 1-2 0-0 0-0 6-8 0-0 1-2 0-0 3-3 0-0	0R 1 0 1 2 0 0 3 0 0 1	DR T	OT P 2 5 1 1 3 2 2 3 1 0 2 7 0 1 0 0 3	2 2 0 5 1 1 1	7 2 4 17 3 14 11 14 0	1 0 2 3 0 3 2 1 0	0 0 3 4 0 3 1 1 0 1	0 0 1 3 0 1 5 1 0	0 0 2 0 0 0 2 0 0 0	0 0 1 0 0 0 0 0	8 -6 -1 8 -4 13 9 1 -3	1st 2nd 3rd 4th OT GM	FT% FG% Shootin FG% 3PT% FT% FG% 3PT% FF% 3PT% FF% FG% 3PT% FF% FG% 3PT% FF% FG% 3PT% FF% FF% FF% FF% FF% FF% FF% FF% FF% F	2-2 26-64 6-25 9-12 Ball Reb 9-14 1-3 2-2 6-18 3-8 0-0 5-13 3-5 1-2 6-11 3-3 1-5 5-8 27-61 7-19 11-15	100% 40.6% 24.0% 75.0% ounds: 4, " eriod 64.3% 33.3% 100% 33.3% 50% 60.0% 50% 54.5% 100% 20.0% 44.3% 36.8% 36.8%
NO. 5 11 24 2 15 12 25 3 13 Team	Name Leaonna Odom Azana Baines O, Akinbode-Jar Haley Gorecki Kyra Lambert Mikayla Boykin Jade Williams Miela Goodchild Uchenna Nwoke n Is	mes F G G	Min 25:26 15:47 26:20 44:22 29:05 21:55 34:19 27:08 00:38	FG M-A 3-8 1-4 2-4 5-13 1-4 6-10 5-10 4-8 0-0	3P M-A 0-0 0-2 0-0 1-5 1-1 1-2 1-3 3-6 0-0	FT M-A 1-2 0-0 0-0 6-8 0-0 1-2 0-0 3-3 0-0	0R 1 0 1 2 0 0 3 0 0 0 1 1 8	DR T	OT P 2 5 1 1 3 2 2 3 1 0 2 7 0 1 0 0 3	2 2 0 5 1 1 1	7 2 4 17 3 14 11 14 0 0	1 0 2 3 0 3 2 1 0	0 0 3 4 0 3 1 1 0 1 13	0 0 1 3 0 1 5 1 0	88 0 0 0 2 0 0 0 0 2 0 0 0 0 Four	BA 0 0 0 1 1 0 0 0 0 0 0 0 0 0 0 0 0 0 0	8 -6 -1 8 -4 13 9 1 -3	1st 2nd 3rd 4th OT GM	FT% FG% Shootin FG% 3PT% FT% FG% 3PT% FF% 3PT% FF% FG% 3PT% FF% FG% 3PT% FF% FG% 3PT% FF% FF% FF% FF% FF% FF% FF% FF% FF% F	2-2 26-64 6-25 9-12 Ball Reb 9-14 1-3 2-2 6-18 3-8 0-0 5-13 3-5 1-2 6-11 3-3 1-5 5-8 27-61 7-19 11-15	100% 40.6% 24.0% 75.0% ounds: 4, '' eriod 64.3% 33.3% 100% 33.5% 60.0% 50.0% 50.0% 20.0% 20.0% 62.5% 44.3% 38.8%
NO. 5 11 24 2 15 12 25 3 13 Tean Tota	Name Lesonna Odom Azana Baines O, Akinbode-Jar Haley Gorecki Kyra Lamber Mikayla Boykin Jade Williams Miela Goodchild Lochenna Nwoke m Iss	VI (4 th 7:16) 1	Min 25:26 15:47 26:20 44:22 29:05 21:55 21:56 34:19 27:08 00:38	FG M-A 3-8 1-4 5-13 1-4 6-10 5-10 4-8 0-0	3P M-A 0-0 0-2 0-0 1-5 1-1 1-2 1-3 3-6 0-0	FT M-A 1-2 0-0 0-0 6-8 0-0 1-2 0-0 3-3 0-0	0R 1 0 1 2 0 0 3 0 0 0 1 1 8	DR T	2 5 1 1 1 3 2 2 2 3 3 1 1 0 0 0 0 0 0 0 0 0 0 0 0 0 0 0 0	2 2 0 5 1 1 1	7 2 4 177 3 144 111 144 0 0 722 Per	1 0 2 3 0 3 2 1 0 0 12 T	0 0 3 4 0 3 1 1 1 0 1 13	0 0 1 3 0 1 5 1 0	88 0 0 0 2 2 0 0 0 0 2 2 0 0 0 0 4 Fou	BA 0 0 0 1 1 0 0 0 0 0 0 0 0 0 0 0 0 0 0	8 -6 -1 8 -4 13 9 1 -3	1st 2nd 3rd 4th OT GM	FT% FG% Shootin FG% 3PT% FT% FG% 3PT% FF% 3PT% FF% FG% 3PT% FF% FG% 3PT% FF% FG% 3PT% FF% FF% FF% FF% FF% FF% FF% FF% FF% F	2-2 26-64 6-25 9-12 Ball Reb 9-14 1-3 2-2 6-18 3-8 0-0 5-13 3-5 1-2 6-11 3-3 1-5 5-8 27-61 7-19 11-15	100% 40.6% 24.0% 75.0% ounds: 4, " eriod 64.3% 33.3% 100% 33.3% 50% 60.0% 50% 54.5% 100% 20.0% 44.3% 36.8% 36.8%
NO. 5 11 24 2 15 12 25 3 13 Tean Tota	Name Lesonna Odom Azana Baines O, Akinbode-Jar Haley Gorecki Kyra Lamber Mikayla Boykin Jade Williams Miela Goodchild Lochenna Nwoke m Iss	mes F G G	Min 25:26 15:47 26:20 44:22 29:05 21:55 21:56 34:19 27:08 00:38	FG M-A 3-8 1-4 5-13 1-4 6-10 5-10 4-8 0-0	3P M-A 0-0 0-2 0-0 1-5 1-1 1-2 1-3 3-6 0-0 7-19	FT M-A 1-2 0-0 0-0 6-8 0-0 1-2 0-0 3-3 0-0 11-15	0R 1 0 1 2 0 0 3 0 0 0 1 1 8	DR T	DU	2 2 2 2 0 1 1 1 1 1 1 1 1 1 1 1 1 1 1 1	7 2 4 17 3 144 11 14 0 0 72 Per	1 0 2 3 0 3 2 1 0 12 Triod st 2r	0 0 3 4 0 3 1 1 0 1 1 3 7 echi	0 0 1 3 0 1 5 1 0	88 0 0 0 2 2 0 0 0 0 2 2 0 0 0 0 0 0 0 0	0 0 0 1 0 0 0 0 0 0 0 0 1 1 1 1 1 1 1 1	8 -6 -1 8 -4 13 9 1 -3 5 ONE	1st 2nd 3rd 4th OT GM	FT% FG% Shootin FG% 3PT% FT% FG% 3PT% FF% 3PT% FF% FG% 3PT% FF% FG% 3PT% FF% FG% 3PT% FF% FF% FF% FF% FF% FF% FF% FF% FF% F	2-2 26-64 6-25 9-12 Ball Reb 9-14 1-3 2-2 6-18 3-8 0-0 5-13 3-5 1-2 6-11 3-3 1-5 5-8 27-61 7-19 11-15	100% 40.6% 24.0% 75.0% ounds: 4, 'eriod 64.3% 100% 33.3% 100% 33.5% 60.0% 50.0% 54.5% 0.0% 100% 20.0% 44.3% 36.8% 36.3%
NO. 5 11 24 2 15 12 25 3 13 Tean Tota	Name Lesonna Odom Azana Baines O, Akinbode-Jar Haley Gorecki Kyra Lamber Mikayla Boykin Jade Williams Miela Goodchild Lochenna Nwoke m Iss	VI (4 th 7:16) 1	Min 25:26 15:47 26:20 44:22 29:05 21:55 21:56 34:19 27:08 00:38	FG M-A 3-8 1-4 5-13 1-4 6-10 5-10 4-8 0-0 27-61	7-19 Points Turno Paint	FT M-A 1-2 0-0 0-0 6-8 0-0 1-2 0-0 3-3 0-0 11-15	0R 1 0 1 2 0 0 0 3 0 0 0 1 1 8	DR T	DU 27	2 2 2 2 0 1 1 1 1 1 1 1 1 1 1 1 1 1 1 1	7 2 4 177 3 144 111 144 0 0 722 Per	1 0 2 3 0 3 2 1 0 12 Triod st 2r	0 0 3 4 0 3 1 1 1 0 1 13	0 0 1 3 0 1 5 1 0	88 0 0 0 2 2 0 0 0 0 2 7 0 0 0 0 0 0 0 0 0	0 0 0 1 0 0 0 0 0 0 0 0 1 1 1 1 1 1 1 1	8 -6 -1 8 -4 13 9 1 -3	1st 2nd 3rd 4th OT GM	FT% FG% Shootin FG% 3PT% FT% FG% 3PT% FF% 3PT% FF% FG% 3PT% FF% FG% 3PT% FF% FG% 3PT% FF% FF% FF% FF% FF% FF% FF% FF% FF% F	2-2 26-64 6-25 9-12 Ball Reb 9-14 1-3 2-2 6-18 3-8 0-0 5-13 3-5 1-2 6-11 3-3 1-5 5-8 27-61 7-19 11-15	100% 40.6% 24.0% 75.0% ounds: 4, " eriod 64.3% 33.3% 100% 33.3% 50% 60.0% 50% 54.5% 100% 20.0% 44.3% 36.8% 36.8%
NO. 5 11 24 2 15 12 25 3 13 Tean Tota	Name Leacnna Odom Azana Baines O, Akinbode-Jar Haley Gorecki Kyra Lambert Mikayla Boykin Jade Williams Mela Goodchild Uchenna Nwoke T Is Jest lead g Scoring Run	VT (2 nd 6.04) 1 (2 nd 6.04) 1	Min 25:26 15:47 26:20 44:22 29:05 21:55 21:56 34:19 27:08 00:38	FG M-A 3-8 1-4 2-4 5-13 1-4 6-10 5-10 4-8 0-0 27-61	7-19 Points Paint Secon	FT M-A 1-2 0-0 0-0 0-0 6-8 0-0 1-2 0-0 3-3 0-0 11-15	OR 1 0 1 2 0 0 3 0 0 0 1 1 8	DR T	DU DU 52	2 2 2 2 0 0 1 1 1 1 1 1 1 1 1 1 1 1 1 1	7 2 4 17 3 144 11 14 0 0 72 Per	1 0 2 3 0 3 2 1 1 0 0 12 T	0 0 3 4 0 3 1 1 0 1 1 3 7 echi	0 0 1 3 0 1 1 5 1 1 0 1 1 1 1 1 1 1 1 1 1 1 1 1	88 0 0 0 2 0 0 0 0 0 0 0 0 0 0 0 0 0 0 0	0 0 0 0 0 0 0 0 0 0 0 0 0 0 0 0 0 0 0	8 -6 -1 8 -4 13 9 1 -3 5 ONE	1st 2nd 3rd 4th OT GM	FT% FG% Shootin FG% 3PT% FT% FG% 3PT% FF% 3PT% FF% FG% 3PT% FF% FG% 3PT% FF% FG% 3PT% FF% FF% FF% FF% FF% FF% FF% FF% FF% F	2-2 26-64 6-25 9-12 Ball Reb 9-14 1-3 2-2 6-18 3-8 0-0 5-13 3-5 1-2 6-11 3-3 1-5 5-8 27-61 7-19 11-15	100% 40.6% 24.0% 75.0% ounds: 4, " eriod 64.3% 33.3% 100% 33.3% 50% 60.0% 50% 54.5% 100% 20.0% 44.3% 36.8% 36.8%



<u>69</u>

JPJ ARENA • CHARLOTTESVILLE, VA • JAN. 19, 2020 • ATTENDANCE: 4,313

Virginia Tech took the lead with 5:45 on a transition three from Dara Mabrey and would not relinquish it as the squad earned the program's first win at John Paul Jones arena since 2016. The win propels the Hokies to 13-4 (3-3) on the season ahead of a two-game homestand next

Virginia fell to 7-11 (2-5).

Both teams struggled in the first 20 minutes, with Virginia holding a 29-18 advantage at the intermission. Tech shot just 7 of 25 and 2-12 from deep during that period and had turned it over 12 times.

But the mood changed quickly in the second half as the team went on a 9-1 run early in the third to come back into the game and force a Cavalier timeout. From there, the teams would battle as the 'Hoos were led by guard Jocelyn Willoughby's 17 points, though she was held to just two in the second half.

Tech had all five starters score in double figures, led by 15 from sophomore guard Mabrey who was an efficient 4 for 6 from the floor, with all four made field goals coming from beyond the arc.

In the post, Elizabeth Kitley recorded a double-double and Trinity Baptiste secured 10 rebounds, while Lydia Rivers corralled eight.

The Commonwealth Clash presented by Virginia529 stands in the favor of Virginia 4.5-2.5 Virginia529 is the official college savings plan of Virginia Tech Athletics and the University of Virginia Athletics. To learn more about Virginia529 and the competition, visit www. thecommonwealthclash.com.

Virginia will visit Cassell Coliseum on Sunday, February 23 for a 2 p.m. contest on ACC Network.

INSIDE THE BOX SCORE

- -Tech forced 16 turnovers in the game and gave it away 17 times.
- -The Hokies won the battle on the boards 41-30.
- -Tech was 18-22 from the free throw line, while allowing just 11 attempts by the Cavaliers. -Both squads got just six points from their benches.

GAME NOTES

- -The Hokies won at John Paul Jones Arena for the first time since February 7, 2016 snapping a three-game losing streak. The all-time series now stands at 12-50 in favor of the Cavaliers.
- -The win marks the first back-to-back victories in the series for the Hokies since sweeping the Cavaliers during the 2015-16 season.
- -Aisha Sheppard scored in double figures for the 16th time in 17 games this season with her 13 points against the Cavaliers. She continues to lead the team at 16.7 points per game.
- -Tech used the same starting lineup for the tenth straight game Cole, Mabrey, Sheppard, Rivers and Kitley.
- -Elizabeth Kitley registered the second double-double of her career in the game.
- -Lydia Rivers scored 10+ points for the fifth time this season.

4-13 30.89
1-4 25.09
2-2 1009
3-12 25.09
1-8 12.59
0-0 09
8-17 47.19
3-6 50.09
7-8 87.5
7-12 58.39
2-4 50.09
9-12 75
22-54 40.79
7-22 31.89
18-22 81.89
Ball Rebounds: 3
ing By Period
7-15 46.79
0-4 0.09
0-0 0
6-16 37.59
1-3 33.39
2-2 1009
6-15 40.09
2-4 50.09
1-3 33.39
6-17 35.39
1-9 11.19
4-6 66.79
25-63 39.79
4-20 20.09
7-11 63.6
Ball Rebounds: 4



BOSTON COLLEGE VIRGINIA TECH

CASSELL COLISEUM • BLACKSBURG, VA • JAN. 23, 2020 • ATTENDANCE: 1,428

The Virginia Tech women's basketball team improved to 4-3 in league play with a convincing 21-point victory over Boston College Thursday night on Carilion Clinic Court behind a 20-point performance from forward Trinity Baptiste off the bench. The win, Tech's 14th, helps the Hokies tie the program's best start to an ACC season and set a new record, as this marks the first time that Tech has won each of its first three ACC games at home in a season. With the loss, Boston College's record moves to 10-9 (3-5).

The Eagles scored the game's first basket, but Tech would counter with an 11-1 run to take the lead and eventually control of the game and never look back. Lydia Rivers had back-to-back buckets in the post before Baptiste and Kitley added interior baskets to jumpstart the Hokies' offense.

In the second quarter junior guard Aisha Sheppard got loose, hitting three triples, including an acrobatic four-point play that she converted to give Tech a 14-point lead just before the half. Makayla Dickens led a charge by the Eagles out of the locker room by scoring seven straight points, part of her team-high 12, but ultimately Tech's defense would be too much for Boston College who shot just 28.8% from the floor. They made just two of 16 attempts beyond the arc.

Baptiste, registered her fourth career 20-point game and first since dropping 20 on Maryland Eastern Shore in November. She was efficient in the post, going 9 of 12 and pulling down six rebounds.

Rivers finished with 10 points on 5 for 5 shooting and corralled four boards. Freshman Elizabeth Kitley registered a second consecutive double-double with 14 points and 11 rebounds and she showed off her range, scoring the first 3-pointer of her career.

INSIDE THE BOX SCORE

- -Tech held an advantage on the glass 41-35
- -The Hokies assisted on half of their field goals, registering 13 helpers
- -Boston College turned the ball over 15 times to the Hokies' 13.
- -Tech had 20 points off the bench, all from Baptiste. The Eagles had five bench points.
- -In the paint, Tech outscored Boston College 34-36.

- -With the win, Tech moves to 4-3 in the league, matching the best start in league play set by the 2006-07 team.
- -The win was the Hokies' third at home in conference play. It marks the first time that -Tech has started the ACC season 3-0 at home.
- -Aisha Sheppard scored in double figures for the 17th time in 18 games this season with her 13 points against the Cavaliers. She continues to lead the team at 16.8 points per game.
- -Sheppard took over sole possession of third place all-time with 192 made 3's.
- -Sophomore guard Dara Mabrey moved into ninth place all-time in 3's with her made triple vs. Boston College, now with 128.
- -Tech used the same starting lineup for the tenth straight game Cole, Mabrey, Sheppard, Rivers and Kitley.
- -Center Alex Obouh-Fegue played for the first time in 12 games after sitting out with a wrist injury. She logged four minutes and had one rebound and one block in the contest.
- -Freshman center Elizabeth Kitley registered her second consecutive double-double with 14 and 11. She now has three such games in her career.

NC	AA.					Bos	ton 24/20	Coll	ege Il Coli	at '	Virg	ore - Fi ginia acksbur setball	Tec	h			Officia	als: Jef	frey Sn		Game Du Attend	ne: 12:00 A pration: 1: dance: 1,4:
Bosto	n College - 49		Re	cord: 10															_			
				FG	3P	FT		bour		Fo		TP	AS	то	ST	Blo		+/-			ng By Pe	
	Name		Min	M-A	M-A	M-A			тот		FD		- 1			BS	ВА		1 st	FG%	3-15	20.0%
	Emma Guy	F	33:42	2-9	0-0	2-4	1	8	9	4	3	6	2	2	1	3	0	-17		3PT%	0-3 1-2	0.0%
	Taylor Soule Cameron Swar	tz G	31:36	3-5 1-15	0-1	5-6	1	4	5	3	9	11	0	2	0	0	1	-9 -21		FT%	5-18	27.8%
	Makavla Dicke		31:30	5-13	1-4	1-2	1	5	6	2	1	12	0	4	0	0	4	-15	2110			
	Marayla Dicke		37:30	4-13	1-4	1-2	0	2	2	2	3	10	2	3	1	3	0	-15		3PT% FT%	0-5	0.0%
	Taylor Ortlepp	uu G	06:30	0-0	0-0	0-0	0	1	1	0	0	0	0	0	0	0	0	-6				
	Jaelyn Batts		19:11	2-3	0-0	0-0	3	0	3	3	1	4	0	2	1	2	0	-18	310	FG% 3PT%	6-13 2-5	46.2%
	Georgia Pineau		04:29	0-1	0-0	0-0	0	0	0	0	0	0	0	0	0	0	0	-5		3PT%	2-5	40.0%
	Milan Bolden-M		02:08	0-0	0-0	0-0	0	0	0	0	0	0	0	0	0	0	0	0				
	Sydney Lowery		01:49	0-0	0-0	0-0	0	0	0	0	0	0	0	0	0	0	0	0	4 th	FG% 3PT%	3-13	23.1%
	Clara Ford		01:49	0-0	0-0	1-4	0	0	0	0	2	1	0	0	0	0	0	1		SPT%	0-3 7-12	0.0%
Tean							5	1	6	Ť	-	0		0		÷	_	-		F1%	17-59	28.8%
Tota				17-59	2-16	13-22	11	24	35	16	22		5	15	3	9	6	-21	GM	3PT%	2-16	12.5%
ota	15			17-58	2-10	13-22		24	JJ	10	22	40				-		ONE		3P1%	13-22	59.1%
'irgin	nia Tech - 70		Re	cord: 14	I-4 (4-3 I 3P) FT	Re	boui	nds	Fo	uls	I I					cks		_	Dead B	all Rebou	unds: 12,
NO.	Name		Min	FG M-A	3P M-A	FT M-A	OR	DR	тот	PF	FD	TP	AS	то	ST	Blo	cks BA	+/-	1 st	Dead B Shootii FG%	ng By Po	unds: 12, eriod 42.1%
NO. 21	Name Lydia Rivers	F	Min 16:13	FG M-A 5-5	3P M-A 0-0	FT M-A 0-1	OR 1	DR 3	тот 4	PF 4	FD 1	10	AS 1	TO	ST 1	BIO BS	BA 0	+/-	1 st	Shootin FG% 3PT%	ng By Pe 8-19 2-5	unds: 12, eriod 42.1% 40.0%
NO. 21 33	Name Lydia Rivers Elizabeth Kitley	C	Min 16:13 32:34	FG M-A 5-5 4-9	3P M-A 0-0 1-2	FT M-A 0-1 5-6	0R 1	3 10	тот 4 11	PF 4 3	1 6	10 14	AS 1 1	TO 1 1	ST 1 0	BIG BS 0 3	BA 0 2	+/- -2 16	ľ	Shootin FG% 3PT% FT%	8-19 2-5 0-0	eriod 42.1% 40.0%
NO. 21 33 2	Name Lydia Rivers Elizabeth Kitley Aisha Sheppare	C d G	Min 16:13 32:34 35:35	FG M-A 5-5 4-9 6-18	3P M-A 0-0 1-2 4-8	FT M-A 0-1 5-6 3-3	1 1 1	3 10 0	4 11 1	9F 4 3 1	1 6 4	10 14 19	AS 1 1 2	TO 1 1 2	ST 1 0 2	BIG BS 0 3	BA 0 2 4	+/- -2 16 20	ľ	Shootii FG% 3PT% FT%	8-19 2-5 0-0 7-14	unds: 12, eriod 42.1% 40.0% 0% 50.0%
NO. 21 33 2 4	Name Lydia Rivers Elizabeth Kitley Aisha Sheppard Dara Mabrey	G G	Min 16:13 32:34 35:35 29:22	FG M-A 5-5 4-9 6-18 2-9	3P M-A 0-0 1-2 4-8 1-3	FT M-A 0-1 5-6 3-3 0-0	1 1 1 1	3 10 0 2	4 11 1 3	4 3 1 3	1 6 4	10 14 19 5	1 1 2 2	TO 1 1 2 1	ST 1 0 2 1	BIO BS 0 3 0	0 2 4 0	+/- -2 16 20 8	ľ	Shootii FG% 3PT% FT% FG% 3PT%	8-19 2-5 0-0 7-14 2-4	42.1% 40.0% 50.0%
NO. 21 33 2 4 5	Name Lydia Rivers Elizabeth Kitley Aisha Sheppare Dara Mabrey Taja Cole	C d G	Min 16:13 32:34 35:35 29:22 35:32	FG M-A 5-5 4-9 6-18 2-9 0-9	3P M-A 0-0 1-2 4-8 1-3 0-2	FT M-A 0-1 5-6 3-3 0-0 2-2	OR 1 1 1 1 1 1 1	3 10 0 2 6	4 11 1 3 7	9F 4 3 1 3 2	1 6 4 1	10 14 19 5 2	1 1 2 2 5	TO 1 1 2 1 5	ST 1 0 2 1 1 1	BIC BS 0 3 0 0	0 2 4 0	+/- -2 16 20 8 17	2 nd	Shootii FG% 3PT% FT% FG% 3PT% FT%	8-19 2-5 0-0 7-14 2-4 1-1	42.1% 40.0% 50.0% 100%
NO. 21 33 2 4 5	Name Lydia Rivers Elizabeth Kitley Aisha Sheppard Dara Mabrey Taja Cole Trinity Baptiste	G G	Min 16:13 32:34 35:35 29:22 35:32 24:37	FG M-A 5-5 4-9 6-18 2-9 0-9 9-12	3P M-A 0-0 1-2 4-8 1-3 0-2 1-2	FT M-A 0-1 5-6 3-3 0-0 2-2 1-2	OR 1 1 1 1 1 1 2	3 10 0 2 6 4	4 11 1 3 7 6	9F 4 3 1 3 2 4	1 6 4 1 1 2	10 14 19 5 2	1 1 2 2 5 1	TO 1 1 2 1 5 1	ST 1 0 2 1 1 0 0	Bio BS 0 3 0 0 2	0 2 4 0 1	+/- -2 16 20 8 17 24	2 nd	Shootin FG% 3PT% FT% FG% 3PT% FT% FT%	8-19 2-5 0-0 7-14 2-4 1-1 6-18	42.1% 40.0% 50.0% 100% 33.3%
NO. 21 33 2 4 5 0 22	Name Lydia Rivers Elizabeth Kitley Aisha Sheppart Dara Mabrey Taja Cole Trinity Baptiste Cayla King	d G G	Min 16:13 32:34 35:35 29:22 35:32	FG M-A 5-5 4-9 6-18 2-9 0-9	3P M-A 0-0 1-2 4-8 1-3 0-2	FT M-A 0-1 5-6 3-3 0-0 2-2	OR 1 1 1 1 1 2 2	3 10 0 2 6	4 11 1 3 7	PF 4 3 1 3 2 4 2	1 6 4 1	10 14 19 5 2 20 0	1 1 2 2 5 1	TO 1 1 2 1 5 1	ST 1 0 2 1 1 0 0	BIO BS 0 3 0 0 2 0	0 2 4 0	+/- -2 16 20 8 17	2 nd	Dead B Shootin FG% 3PT% FT% FG% 3PT% FT% FG% 3PT%	8-19 2-5 0-0 7-14 2-4 1-1 6-18 2-7	eriod 42.1% 40.0% 50.0% 50.0% 100% 33.3% 28.6%
NO. 21 33 2 4 5 0 22 40	Name Lydia Rivers Elizabeth Kitley Aisha Sheppare Dara Mabrey Taja Cole Trinity Baptiste Cayla King Alex Obouh Fe	d G G	Min 16:13 32:34 35:35 29:22 35:32 24:37 20:04	FG M-A 5-5 4-9 6-18 2-9 0-9 9-12 0-5 0-1	3P M-A 0-0 1-2 4-8 1-3 0-2 1-2 0-4	FT M-A 0-1 5-6 3-3 0-0 2-2 1-2 0-0	OR 1 1 1 1 1 1 2	3 10 0 2 6 4 0	4 11 1 3 7 6	9F 4 3 1 3 2 4	1 6 4 1 1 2	10 14 19 5 2	1 1 2 2 5 1	TO 1 1 2 1 5 1	ST 1 0 2 1 1 0 0	Bio BS 0 3 0 0 2	0 2 4 0 1 0	+/- -2 16 20 8 17 24 19	2 nd	Shootii FG% 3PT% FT% FG% 3PT% FF% FG% 3PT% FG% 3PT%	8-19 2-5 0-0 7-14 2-4 1-1 6-18 2-7 5-7	42.1% 40.0% 50.0% 50.0% 100% 33.3% 28.6% 71.4%
NO. 21 33 2 4 5 0 22 40	Name Lydia Rivers Elizabeth Kitley Aisha Sheppard Dara Mabrey Taja Cole Trinity Baptiste Cayla King Alex Obouh Fe Makayla Ennis	d G G	Min 16:13 32:34 35:35 29:22 35:32 24:37 20:04 04:11	FG M-A 5-5 4-9 6-18 2-9 0-9 9-12 0-5	3P M-A 0-0 1-2 4-8 1-3 0-2 1-2 0-4 0-0	FT M-A 0-1 5-6 3-3 0-0 2-2 1-2 0-0 0-0	OR 1 1 1 1 1 2 2	3 10 0 2 6 4 0	4 11 1 3 7 6 2	PF 4 3 1 3 2 4 2 3	1 6 4 1 1 2 1 0	10 14 19 5 2 20 0	1 1 2 2 5 1 1 0	TO 1 1 2 1 5 1 1 0	ST 1 0 2 1 1 0 0 0 0	Blo BS 0 3 0 0 2 0 1	0 2 4 0 1 0 1	+/- -2 16 20 8 17 24 19 4	2 nd	Shootii FG% 3PT% FG% 3PT% FG% 3PT% FG% 3PT% FF% FG%	ng By Pe 8-19 2-5 0-0 7-14 2-4 1-1 6-18 2-7 5-7	eriod 42.1% 40.0% 60.0% 50.0% 50.0% 100% 33.3% 28.6% 71.4% 29.4%
NO. 21 33 2 4 5 0 22 40 15 Tean	Name Lydia Rivers Elizabeth Kitley Aisha Sheppard Dara Mabrey Taja Cole Trinity Baptiste Cayla King Alex Obouh Ferenda Makayla Ennis	d G G	Min 16:13 32:34 35:35 29:22 35:32 24:37 20:04 04:11	FG M-A 5-5 4-9 6-18 2-9 0-9 9-12 0-5 0-1	3P M-A 0-0 1-2 4-8 1-3 0-2 1-2 0-4 0-0	FT M-A 0-1 5-6 3-3 0-0 2-2 1-2 0-0 0-0	OR 1 1 1 1 1 2 2 0 0	3 10 0 2 6 4 0 1	4 11 1 3 7 6 2 1	PF 4 3 1 3 2 4 2 3 0	1 6 4 1 1 2 1 0	10 14 19 5 2 20 0 0 0	1 1 2 2 5 1 1 0	TO 1 1 2 1 5 1 1 0 0	ST 1 0 2 1 1 0 0 0 0	Blo BS 0 3 0 0 2 0 1	0 2 4 0 1 0 1	+/- -2 16 20 8 17 24 19 4	2 nd	Dead B Shootin FG% 3PT% FT% FG% 3PT% FG% 3PT% FG% 3PT% FG% 3PT%	8-19 2-5 0-0 7-14 2-4 1-1 6-18 2-7 5-7 1-5	42.1% 40.0% 50.0% 50.0% 50.0% 100% 33.3% 28.6% 71.4% 29.4%
NO. 21 33 2 4 5 0 22 40 15 Tean	Name Lydia Rivers Elizabeth Kitley Aisha Sheppard Dara Mabrey Taja Cole Trinity Baptiste Cayla King Alex Obouh Ferenda Makayla Ennis	d G G	Min 16:13 32:34 35:35 29:22 35:32 24:37 20:04 04:11	FG M-A 5-5 4-9 6-18 2-9 0-9 9-12 0-5 0-1 0-0	3P M-A 0-0 1-2 4-8 1-3 0-2 1-2 0-4 0-0 0-0	FT M-A 0-1 5-6 3-3 0-0 2-2 1-2 0-0 0-0 0-0	OR 1 1 1 1 1 2 2 0 0	DR 3 10 0 2 6 4 0 1 1	11 1 3 7 6 2 1 1	PF 4 3 1 3 2 4 2 3 0	1 6 4 1 1 2 1 0	10 14 19 5 2 20 0 0 0	AS 1 1 2 2 5 1 1 0 0 13	TO 1 1 2 1 5 1 1 0 0 1 13	ST 1 0 2 1 1 0 0 0 0 0 5	BIO BS 0 3 0 0 2 0 1 0 0	0 2 4 0 1 0 1 1 0	+/2 16 20 8 17 24 19 4 -1	2 nd 3 rd 4 th	Shootii FG% 3PT% FG% 3PT% FG% 3PT% FG% 3PT% FF% FG%	ng By Pe 8-19 2-5 0-0 7-14 2-4 1-1 6-18 2-7 5-7	seriod 42.1% 40.0% 50.0% 50.0% 33.3% 28.6% 71.4% 29.4% 20.0% 83.3%
NO. 21 33 2 4 5 0 22 40 15 Tean	Name Lydia Rivers Elizabeth Kitley Aisha Sheppard Dara Mabrey Taja Cole Trinity Baptiste Cayla King Alex Obouh Ferenda Makayla Ennis	d G G	Min 16:13 32:34 35:35 29:22 35:32 24:37 20:04 04:11	FG M-A 5-5 4-9 6-18 2-9 0-9 9-12 0-5 0-1 0-0	3P M-A 0-0 1-2 4-8 1-3 0-2 1-2 0-4 0-0 0-0	FT M-A 0-1 5-6 3-3 0-0 2-2 1-2 0-0 0-0 0-0	OR 1 1 1 1 1 2 2 0 0	DR 3 10 0 2 6 4 0 1 1	11 1 3 7 6 2 1 1	PF 4 3 1 3 2 4 2 3 0	1 6 4 1 1 2 1 0	10 14 19 5 2 20 0 0 0	AS 1 1 2 2 5 1 1 0 0 13	TO 1 1 2 1 5 1 1 0 0 1 13	ST 1 0 2 1 1 0 0 0 0 0 5	BIO BS 0 3 0 0 2 0 1 0 0	0 2 4 0 1 0 1 1 0	+/2 16 20 8 17 24 19 4 -1	2 nd 3 rd 4 th	Shootin FG% 3PT% FT% FG% 3PT% FT% FG% 3PT% FT% FG% 3PT% FT%	8-19 2-5 0-0 7-14 2-4 1-1 6-18 2-7 5-7 5-17 1-5 5-6	seriod 42.1% 40.0% 50.0% 50.0% 100% 33.3% 28.6% 71.4% 29.4% 20.0% 83.3% 38.2%
NO. 21 33 2 4 5 0 22 40 15 Tean	Name Lydia Rivers Elizabeth Kitley Aisha Sheppard Dara Mabrey Taja Cole Trinity Baptiste Cayla King Alex Obouh Ferenda Makayla Ennis	d G G	Min 16:13 32:34 35:35 29:22 35:32 24:37 20:04 04:11	FG M-A 5-5 4-9 6-18 2-9 0-9 9-12 0-5 0-1 0-0	3P M-A 0-0 1-2 4-8 1-3 0-2 1-2 0-4 0-0 0-0	FT M-A 0-1 5-6 3-3 0-0 2-2 1-2 0-0 0-0	OR 1 1 1 1 1 2 2 0 0	DR 3 10 0 2 6 4 0 1 1	11 1 3 7 6 2 1 1	PF 4 3 1 3 2 4 2 3 0	1 6 4 1 1 2 1 0	10 14 19 5 2 20 0 0 0	AS 1 1 2 2 5 1 1 0 0 13	TO 1 1 2 1 5 1 1 0 0 1 13	ST 1 0 2 1 1 0 0 0 0 0 5	BIO BS 0 3 0 0 2 0 1 0 0	0 2 4 0 1 0 1 1 0	+/2 16 20 8 17 24 19 4 -1	2 nd 3 rd 4 th	Dead B Shootin FG% 3PT% FT% FG% 3PT% FG% 3PT% FG% 3PT% FG% 1PT% FG% 1PT% FG%	8-19 2-5 0-0 7-14 2-4 1-1 6-18 2-7 5-7 5-17 1-5 5-6 26-68	unds: 12, eriod 42, 1% 40, 0% 50, 0% 50, 0% 100% 33, 3% 28, 6% 71, 4% 20, 0% 83, 3% 38, 2% 33, 3%
NO. 21 33 2 4 5 0 22 40 15 Tean	Name Lydia Rivers Elizabeth Kitley Aisha Sheppard Dara Mabrey Taja Cole Trinity Baptiste Cayla King Alex Obouh Ferenda Makayla Ennis	d G G G	Min 16:13 32:34 35:35 29:22 35:32 24:37 20:04 04:11 01:52	FG M-A 5-5 4-9 6-18 2-9 0-9 9-12 0-5 0-1 0-0	3P M-A 0-0 1-2 4-8 1-3 0-2 1-2 0-4 0-0 0-0	FT M-A 0-1 5-6 3-3 0-0 2-2 1-2 0-0 0-0	OR 1 1 1 1 1 2 2 0 0	DR 3 10 0 2 6 4 0 1 1	11 1 3 7 6 2 1 1	PF 4 3 1 3 2 4 2 3 0	1 6 4 1 1 2 1 0	10 14 19 5 2 20 0 0 0	AS 1 1 2 2 5 1 1 0 0 13	TO 1 1 2 1 5 1 1 0 0 1 13	ST 1 0 2 1 1 0 0 0 0 0 5	BIO BS 0 3 0 0 2 0 1 0 0	0 2 4 0 1 0 1 1 0	+/2 16 20 8 17 24 19 4 -1	2 nd 3 rd 4 th	Dead B Shootii FG% 3PT% FT% FG% 3PT% FF% FG% 3PT% FF% FF% 3PT% FF% FF% FF% FF% FF% FF% FF%	all Rebot 8-19 2-5 0-0 7-14 2-4 1-1 6-18 2-7 5-7 5-7 1-5 5-6 26-68 7-21	unds: 12, eriod 42, 1% 40, 0% 0% 50, 0% 100% 33, 3% 28, 6% 71, 4% 20, 0% 83, 3% 38, 2% 33, 3% 78, 6%
NO. 21 33 2 4 5 0 22 40 15 Tean	Name Lydia Rivers Elizabeth Kitley Alisha Sheppar Dara Mabrey Taja Cole Trinity Baptiste Cayla King Alex Obouh Fe Makayla Ennis n	d G G G gue	Min 16:13 32:34 35:35 29:22 35:32 24:37 20:04 04:11 01:52 Hokles	FG M-A 5-5 4-9 6-18 2-9 0-9 9-12 0-5 0-1 0-0	3P M-A 0-0 1-2 4-8 1-3 0-2 1-2 0-4 0-0 0-0	FT M-A 0-1 5-6 3-3 0-0 2-2 1-2 0-0 0-0 0-0	0R 1 1 1 1 1 2 2 0 0 4	DR 3 10 0 2 6 4 0 1 1	11 1 1 3 7 6 2 1 1 5 4 4	PF 4 3 1 3 2 4 2 3 0 0 22	1 6 4 1 1 2 1 0 0	10 14 19 5 2 20 0 0 0	AS 1 1 2 2 5 1 1 0 0 13 Te	1 1 2 1 5 1 1 0 0 1 1 1 3 echn	ST 1 0 2 1 1 0 0 0 0 0 5 ical	BIO BS 0 3 0 0 2 0 1 0 0 0 Foul	0 BA 0 2 4 0 1 1 0 1 1 0 0 1 1 1 0 0 1 1 1 0 1 1 1 0 1 1 1 1 0 1 1 1 1 1 1 1 1 1 1 1 1 1 1 1 1 1 1 1 1	+/2 16 20 8 17 24 19 4 -1	2 nd 3 rd 4 th	Dead B Shootii FG% 3PT% FT% FG% 3PT% FF% FG% 3PT% FF% FF% 3PT% FF% FF% FF% FF% FF% FF% FF%	all Rebot 8-19 2-5 0-0 7-14 2-4 1-1 6-18 2-7 5-7 1-5 5-6 26-68 7-21 11-14	seriod 42.1% 40.0% 0% 50.0% 100% 33.3% 28.6% 71.4% 20.0% 83.3% 38.2% 33.3% 78.6%
NO. 21 33 2 4 5 0 22 40 15 Team	Name Lydia Rivers Elizabeth Kitley Alisha Sheppard Dara Mabrey Taja Cole Trinity Baptiste Cayla King Alex Obouh Fer Makayla Ennis n Is	G G G G G G G G G G G G G G G G G G G	Min 16:13 32:34 35:35 29:22 35:32 24:37 20:04 04:11 01:52 Hokies (4 th 1:0	FG M-A 5-5 4-9 6-18 2-9 0-9 9-12 0-5 0-1 0-0 26-68	3P M-A 0-0 1-2 4-8 1-3 0-2 1-2 1-2 0-4 0-0 0-0	FT M-A 0-1 5-6 3-3 0-0 2-2 1-2 0-0 0-0 0-0	0R 1 1 1 1 1 2 2 0 0 4	DR 3 10 0 2 6 4 0 1 1 1 28 agles 9	11 1 3 7 6 2 1 1 5 41	PF 4 3 1 3 2 4 2 3 0 22 kiles	1 6 4 1 1 2 1 0 0	10 14 19 5 2 20 0 0 0 0 0	AS 1 1 2 2 5 1 1 0 0 0 13 Te	TO 1 1 2 1 5 1 1 0 0 1 13 schn	ST 1 0 2 1 1 0 0 0 0 0 5 ical	BIO BS 0 3 0 0 2 0 1 1 0 0 Foul	0 BA 0 2 4 0 0 1 1 1 0 0 9 Is::N	+/2 16 20 8 17 24 19 4 -1	2 nd 3 rd 4 th	Dead B Shootii FG% 3PT% FT% FG% 3PT% FF% FG% 3PT% FF% FF% 3PT% FF% FF% FF% FF% FF% FF% FF%	all Rebot 8-19 2-5 0-0 7-14 2-4 1-1 6-18 2-7 5-7 1-5 5-6 26-68 7-21 11-14	seriod 42.1% 40.0% 0% 50.0% 100% 33.3% 28.6% 71.4% 20.0% 83.3% 38.2% 33.3% 78.6%
NO. 21 33 2 4 5 0 22 40 15 Team Total	Name Lydia Rivers Elizabeth Kitley Alisha Sheppar Dara Mabrey Taja Cole Trinity Baptiste Cayla King Alex Obouh Fer Makayla Ennis n Is est lead 2 Scoring Run	G G G G G G G G G G G G G G G G G G G	Min 16:13 32:34 35:35 29:22 35:32 24:37 20:04 04:11 01:52 Hokles	FG M-A 5-5 4-9 6-18 2-9 0-9 9-12 0-5 0-1 0-0 26-68	3P M-A 0-0 1-2 4-8 1-3 0-2 1-2 1-2 0-4 0-0 0-0	FT M-A 0-1 5-6 3-3 0-0 2-2 1-2 0-0 0-0 0-0 11-14	OR 1 1 1 1 1 1 2 2 0 0 4 13	3 10 0 2 6 4 0 1 1 1 28	70T 4 11 1 3 7 6 2 1 1 5 41	PF 4 3 1 3 2 4 2 3 0 0 22 kies 17 34	1 6 4 1 1 2 1 0 0 0 16	10 14 19 5 2 20 0 0 0 0 0	AS 1 1 2 2 5 1 1 0 0 0 13 Te	TO 1 1 2 1 5 1 1 0 0 1 13 chn	ST 1 0 2 1 1 0 0 0 0 5 ical	Blo BS 0 3 0 0 2 0 1 0 0 6 Foul	9 s::N	+/2 16 20 8 17 24 19 4 -1 21 ONE	2 nd 3 rd 4 th	Dead B Shootii FG% 3PT% FT% FG% 3PT% FF% FG% 3PT% FF% FF% 3PT% FF% FF% FF% FF% FF% FF% FF%	all Rebot 8-19 2-5 0-0 7-14 2-4 1-1 6-18 2-7 5-7 1-5 5-6 26-68 7-21 11-14	seriod 42.1% 40.0% 0% 50.0% 100% 33.3% 28.6% 71.4% 20.0% 83.3% 38.2% 33.3% 78.6%
NO. 21 33 2 4 5 0 22 40 15 Team Total Bigg Best Lead	Name Lydia Rivers Elizabeth Kittley Alisha Sheppar Dara Mabrey Taja Cole Trinity Baptiste Cayla King Alex Obouh Fe Makayla Ennis n est lead 2 Scoring Run 7 Changes	Eagles 2 (1 ²¹ 8.44) 23 7(3 ²⁴ 8.06) 10	Min 16:13 32:34 35:35 29:22 35:32 24:37 20:04 04:11 01:52 Hokies (4 th 1:0	FG M-A 5-5 4-9 6-18 2-9 0-9 9-12 0-5 0-1 0-0 26-68	3P M-A 0-0 1-2 4-8 1-3 0-2 1-2 0-4 0-0 0-0 7-21	FT M-A 0-1 5-6 3-3 0-0 2-2 1-2 0-0 0-0 0-0 11-14	OR 1 1 1 1 1 1 2 2 0 0 4 13	3 10 0 2 6 4 0 1 1 1 28 agles 9 26 12	70T 4 11 1 3 7 6 2 1 1 5 41	PF 4 3 1 3 2 4 2 3 0 22 22 kiles	1 6 4 1 1 2 1 0 0 0 16	10 14 19 5 2 20 0 0 0 0 0	AS 1 1 2 2 5 1 1 0 0 0 13 Te	TO 1 1 2 1 5 1 1 0 0 1 13 schn	ST 1 0 2 1 1 0 0 0 0 5 ical	Blo BS 0 3 0 0 2 0 1 0 0 6 Foul	9 s::N	+/2 16 20 8 17 24 19 4 -1 21 ONE	2 nd 3 rd 4 th	Dead B Shootii FG% 3PT% FT% FG% 3PT% FF% FG% 3PT% FF% FF% 3PT% FF% FF% FF% FF% FF% FF% FF%	all Rebot 8-19 2-5 0-0 7-14 2-4 1-1 6-18 2-7 5-7 1-5 5-6 26-68 7-21 11-14	seriod 42.1% 40.0% 0% 50.0% 100% 33.3% 28.6% 71.4% 20.0% 83.3% 38.2% 33.3% 78.6%
NO. 21 33 2 4 5 0 22 40 15 Team Total Bigg Best Lead Time	Name Lydia Rivers Elizabeth Kitley Alisha Sheppar Dara Mabrey Taja Cole Trinity Baptiste Cayla King Alex Obouh Fer Makayla Ennis n Is est lead 2 Scoring Run	Eagles 2 (1st 8:44) 23 (7(3rd 8:06) 10	Min 16:13 32:34 35:35 29:22 35:32 24:37 20:04 04:11 01:52 Hokies (4 th 1:0	FG M-A 5-5 4-9 6-18 2-9 9-12 0-5 0-1 0-0 26-68	3P M-A 0-0 1-2 4-8 1-3 0-2 1-2 1-2 0-4 0-0 0-0	FT M-A 0-1 5-6 3-3 0-0 2-2 1-2 0-0 0-0 0-0 11-14	OR 1 1 1 1 1 1 2 2 0 0 4 13	3 10 0 2 6 4 0 1 1 1 28	70T 4 11 1 3 7 6 2 1 1 5 41	PF 4 3 1 3 2 4 2 3 0 0 22 kies 17 34	1 6 4 1 1 2 1 0 0 0 16	10 14 19 5 2 20 0 0 0 0 0	AS 1 1 2 2 5 1 1 0 0 13 Te	1 1 2 1 5 1 1 0 0 1 1 3 echn	ST 1 0 2 1 1 0 0 0 0 0 5 ical	Blo BS 0 3 0 0 1 0 0 0 Foul	9 Is::N	+/2 16 20 8 17 24 19 4 -1 21 ONE	2 nd 3 rd 4 th	Dead B Shootii FG% 3PT% FT% FG% 3PT% FF% FG% 3PT% FF% FF% 3PT% FF% FF% FF% FF% FF% FF% FF%	all Rebot 8-19 2-5 0-0 7-14 2-4 1-1 6-18 2-7 5-7 1-5 5-6 26-68 7-21 11-14	seriod 42.1% 40.0% 0% 50.0% 100% 33.3% 28.6% 71.4% 20.0% 83.3% 38.2% 33.3% 78.6%

GAME 19



50

CASSELL COLISEUM - BLACKSBURG, VA - JAN. 26, 2020 - ATTENDANCE: 1,839

Virginia Tech assisted on 17 of their 29 field goals Sunday afternoon, but it was once again a stellar defensive effort that enabled the Hokies to earn the win – their third consecutive and move to 15-4 (5-3) with a 71-50 victory over the Clemson Tigers.

Clemson fell to 7-13 (3-6).

The Hokies, who are off to their best start since going 16-4 in 2016-17, took a nine-point advantage into the locker room before racing out to 20-point lead in the third quarter as five different players made baskets, indicative of the balanced effort.

Tech was led by Taja Cole, who narrowly missed out a double-double with 15 points and nine assists in the game and she was joined in double figures by Aisha Sheppard (12) and Lydia Rivers (10).

Rivers pulled down a game-high 15 rebounds, including eight on the offensive end, to register her first career ACC double-double and third overall on the season. She held Clemson's Kobi Thornton to just 2 of 8 shooting from the floor and helped the Hokies have an advantage in the paint (30-22) and on the glass (50-38).

Freshman Elizabeth Kitley had eight boards and a career-high five blocks on the defensive end.

Tech's leading scorer Aisha Sheppard got loose for two 3-pointers in the game as did freshman guard Cayla King as well as Dara Mabrey.

GAME NOTES

- -With the win, Tech moves to 5-3 in the ACC marking the best 8-game start to the league campaign since joining the conference.
- -The win was the Hokies' fourth at home in conference play. It marks the first time that Tech has started the ACC season 4-0 at Cassell Coliseum.
- -Aisha Sheppard scored in double figures for the 18th time in 19 games this season with her 12 points against the Tigers. She continues to lead the team at 16.6 points per game.
- -Tech used the same starting lineup for the 11th straight game Cole, Mabrey, Sheppard, Rivers and Kitlev.
- -Forward Lydia Rivers registered her third double-double of the season.

NC	744					O	Cle	mso 0 Cas	sketba in at sell Co 20 Won	Virg	gini n, Bla	a Te	ch			Offic	ials: E	Bruce N	forris. T	'homas D	Game Ti Game Di Attend	uration: dance: 1
Clem	son - 50		Rec	cord: 7-	13 (3-6)	,																
				FG	3P	FT			ınds		uls	ТР	AS	то	ST		cks	+/-			ng By P	
	Name		Min	M-A	M-A	M-A	_	DR	_	PF		Ι	-	_		BS	BA			FG%	5-15	33.3
5	Amari Robins			1-5	0-1	4-4	5	6	11	2	4	6	3	1	1	1	2	-12		3PT%	0-3	0.0
	Kobi Thornton		18:54	2-8	0-0	3-4	1		4	2	2	7	0	1	0	0	3	-17		FT%	4-4	100
	Hannah Hank			3-14	0-1	0-0			0	2	0	6	0	1	1	1	0	-15	-	FG%	5-14	35.7
1	Destiny Thom			1-5	0-1	0-0			1	3	0	2	2	3	0	1	1	-18		3PT%	1-3	33.3
3	Kendall Spray			1-5	1-4	3-3			2	1	1	6	2	3	0	0	0	-13		FT%	2-3	66.7
24	Mikayla Haye		22:12	6-9	0-0	1-3			1	4	2	13	0	0	1	3	0	-8	3rd	FG%	2-13	15.4
31	Shania Meerte		11:22	0-3	0-0	0-0			1	1	0	0	0	2	1	0	1	-5		3PT%	1-1	100.0
	Chyna Cotton		00:35	0-0	0-0	0-0	-	-	0	0	0	0	0	0	0	0	0	0		FT%	1-4	25
	Tylar Bennett		00:35	0-0	0-0	0-0			0	0	0	0	0	0	0	0	0	0	4 th	FG%	6-19	31.6
	Nique Cherry		17:13	0-1	0-0	0-2			6	0	1	0	0	0	0	0	1	-2		3PT%	1-3	33.3
22	Danae McNea	al	12:16	2-6	0-0	0-0			3	1	0	4	2	1	0	1	0	-6		FT%	4-7	57.1
11	Isis Lopes		04:50	1-2	1-1	0-0			0	0	1	3	0	1	0	1	0	-8	GM	FG%	18-61	29.5
2	Kaylee Sticke		04:34	1-3	1-2	0-2			0	0	1	3	0	0	1	0	0	-1		3PT%	3-10	30.0
21	Skylar Blacks	stock	00:19	0-0	0-0	0-0		_	0	0	0	0	0	0	0	0	0	0		FT%	11-18	61.1
							3	6	9			0		1								ounds: 4
Tear																				Dead	Ball Reb	
Tota			Rec	cord: 15	-4 (5-3)	_			38	16		50	9 To	14 echn	5 ical			-21 ONE				
Tota	nia Tech - 71			cord: 15	3P		Re	bour	38 nds	Fou	ıls	50 TP				Fou	ls::N			Shootii	ng By P	eriod
Virgir NO.	nia Tech - 71	F	Min	FG M-A	5-4 (5-3) 3P M-A	FT M-A	Re	bour	38 nds TOT	Fou	ıls FD	TP	AS	TO	st	Fou Blo BS	ls::N	ONE	1 st	Shootli FG%	ng By P	eriod 55.6
Virgir NO.	nia Tech - 71 Name Lydia Rivers	F C	Min 29:57	cord: 15	3P M-A 0-0	FT M-A 0-0	Re or 8	bour DR 7	38 nds тот 15	Fou PF	uls FD	TP	AS 1	TO 2	ST 0	Blo BS	ls::N cks BA	+/- 17	1 st	Shootii	ng By P	eriod 55.6 42.9
Virgir NO. 21 33	nia Tech - 71 Name Lydia Rivers Elizabeth Kitle	эу С	Min 29:57 23:43	FG M-A 5-11 4-9	3P M-A 0-0 0-0	FT M-A 0-0 1-3	Re or 8	bour DR 7	38 nds тот 15 8	Fou PF	IIS FD 1	TP 10 9	AS 1 2	TO 2	ST 0 0	Blo BS 3 5	ls::N	+/- 17 14	1 st	Shootli FG% 3PT% FT%	ng By Pi 10-18 3-7 0-0	eriod 55.6 42.9
Virgir NO. 21 33 2	nia Tech - 71 Name Lydia Rivers Elizabeth Kitle Aisha Sheppa	ey C	Min 29:57 23:43 34:03	FG M-A 5-11 4-9 5-15	3P M-A 0-0 0-0 2-6	FT M-A 0-0 1-3 0-0	Re or 8 0 2	bour pr 7 8 3	38 105 107 15 8 5	Fou PF	Ils FD 1 6 2	TP 10 9 12	AS 1 2 0	TO 2 1 0	ST 0 0	Blo BS 3 5 0	ls::N	+/- 17 14 10	1 st 2 nd	Shootii FG% 3PT% FT% FG%	ng By P 10-18 3-7 0-0 4-21	eriod 55.6 42.9 0
NO. 21 33 2 4	nia Tech - 71 Name Lydia Rivers Elizabeth Kitle Aisha Sheppa Dara Mabrey	ey C ard G	Min 29:57 23:43 34:03 30:24	FG M-A 5-11 4-9 5-15 2-11	3P M-A 0-0 0-0 2-6 2-10	FT M-A 0-0 1-3 0-0 0-0	Re or 8 0 2 1	bour pr 7 8 3	38 TOT 15 8 5 4	FOL PF 1 3 1 1 1	1 6 2 0	TP 10 9 12 6	1 2 0 4	TO 2 1 0 3	ST 0 0 0	Blo BS 3 5 0	Is::N BA 3 2 1	+/- 17 14 10 16	1 st 2 nd	Shootii FG% 3PT% FT% FG% 3PT%	ng By P 10-18 3-7 0-0 4-21 1-4	eriod 55.6 42.9 0 19.0 25.0
NO. 21 33 2 4 5	nia Tech - 71 Name Lydia Rivers Elizabeth Kitle Aisha Sheppa Dara Mabrey Taja Cole	ey C ard G G	Min 29:57 23:43 34:03 30:24 36:45	FG M-A 5-11 4-9 5-15	3P M-A 0-0 0-0 2-6 2-10 1-3	FT M-A 0-0 1-3 0-0 0-0 0-0	Re on 8 0 2 1 0	5 bour 7 8 3 3 5	38 nds TOT 15 8 5 4 5	FOL PF 1 3 1 1 2	1 6 2 0 4	TP 10 9 12 6 15	1 2 0 4 9	TO 2 1 0 3 5	ST 0 0 0 1 3	Blo BS 3 5 0 0	3 2 1 0	+/- 17 14 10 16 21	1 st 2 nd	Shootin FG% 3PT% FT% FG% 3PT% FT%	ng By P 10-18 3-7 0-0 4-21 1-4 4-4	eriod 55.6 42.9 0 19.0 25.0
NO. 21 33 2 4 5 0	nia Tech - 71 Name Lydia Rivers Elizabeth Kitle Aisha Sheppa Dara Mabrey Taja Cole Trinity Baptist	ey C ard G G	Min 29:57 23:43 34:03 30:24	FG M-A 5-11 4-9 5-15 2-11 7-14	3P M-A 0-0 0-0 2-6 2-10	FT M-A 0-0 1-3 0-0 0-0	Re or 8 0 2 1	bour pr 7 8 3	38 TOT 15 8 5 4	FOL PF 1 3 1 1 1	1 6 2 0	TP 10 9 12 6 15 9	1 2 0 4	TO 2 1 0 3	ST 0 0 0	Blo BS 3 5 0	Is::N BA 3 2 1	+/- 17 14 10 16	1 st 2 nd 3 rd	Shootli FG% 3PT% FT% FG% 3PT% FT% FT%	ng By P 10-18 3-7 0-0 4-21 1-4 4-4 8-17	eriod 55.6 42.9 0 19.0 25.0 100 47.1
NO. 21 33 2 4 5 0 22	nia Tech - 71 Name Lydia Rivers Elizabeth Kitle Aisha Sheppa Dara Mabrey Taja Cole Trinity Baptist Cayla King	ey C Gard G G G	Min 29:57 23:43 34:03 30:24 36:45 19:36 18:34	FG M-A 5-11 4-9 5-15 2-11 7-14 2-6 2-4	3P M-A 0-0 0-0 2-6 2-10 1-3 1-3 2-3	FT M-A 0-0 1-3 0-0 0-0 0-0 4-4 0-0	Re OR 8 0 2 1 0 2 1	5 3 3 2	38 TOT 15 8 5 4 5 5 3	For 1 3 1 1 2 2 1	1 6 2 0 4 2 1	TP 10 9 12 6 15 9 6	1 2 0 4 9 1 0	TO 2 1 0 3 5 2 0	ST 0 0 1 3 0 0	Blo BS 3 5 0 0 0	3 2 1 0 1	+/- 17 14 10 16 21 5	1 st 2 nd 3 rd	Shootin FG% 3PT% FT% FG% 3PT% FT% FG% 3PT%	10-18 3-7 0-0 4-21 1-4 4-4 8-17 3-8	95.6 42.9 0 19.0 25.0 100 47.1 37.5
NO. 21 33 2 4 5 0 22 40	nia Tech - 71 Name Lydia Rivers Elizabeth Kitle Aisha Sheppa Dara Mabrey Taja Cole Trinity Baptist Cayla King Alex Obouh F	ey C Gard G G G	Min 29:57 23:43 34:03 30:24 36:45 19:36 18:34 06:09	5-11 4-9 5-15 2-11 7-14 2-6 2-4 2-3	5-4 (5-3) 3P M-A 0-0 0-0 2-6 2-10 1-3 1-3 2-3 0-0	FT M-A 0-0 1-3 0-0 0-0 0-0 4-4 0-0 0-0	Re OR 8 0 2 1 0 2 1 0	5 3 3 5 3 2 2	38 TOT 15 8 5 4 5 5 3 2	FoL PF 1 3 1 1 2 2 1	1 6 2 0 4 2 1 0	TP 10 9 12 6 15 9 6 4	1 2 0 4 9 1 0 0	TO 2 1 0 3 5 2 0 0	ST 0 0 0 1 3 0 0 0 0	Blo BS 3 5 0 0 0 0	3 2 1 0 1 0	+/- 17 14 10 16 21 5 14 6	1 st 2 nd 3 rd	Shootli FG% 3PT% FG% 3PT% FG% 3PT% FG% 3PT%	10-18 3-7 0-0 4-21 1-4 4-4 8-17 3-8 0-0	eriod 55.6° 42.9° 0° 19.0° 25.0° 100° 47.1° 37.5°
NO. 21 33 2 4 5 0 22 40 15	nia Tech - 71 Name Lydia Rivers Elizabeth Kitle Aisha Sheppa Dara Mabrey Taja Cole Trinity Baptist Cayla King Alex Obouh F Makayla Enni	ey C Gard G G G	Min 29:57 23:43 34:03 30:24 36:45 19:36 18:34	FG M-A 5-11 4-9 5-15 2-11 7-14 2-6 2-4	3P M-A 0-0 0-0 2-6 2-10 1-3 1-3 2-3	FT M-A 0-0 1-3 0-0 0-0 0-0 4-4 0-0	Re or 8 0 2 1 0 2 1 0 0 0	7 8 3 3 5 3 2 2	38 nds tot 15 8 5 4 5 5 3 2 1	For 1 3 1 1 2 2 1	1 6 2 0 4 2 1	TP 10 9 12 6 15 9 6 4 0	1 2 0 4 9 1 0	TO 2 1 0 3 5 2 0	ST 0 0 1 3 0 0	Blo BS 3 5 0 0 0	3 2 1 0 1	+/- 17 14 10 16 21 5	1 st 2 nd 3 rd	Shootli FG% 3PT% FG% 3PT% FT% FG% 3PT% FT% FG%	ng By Pi 10-18 3-7 0-0 4-21 1-4 4-4 8-17 3-8 0-0 7-17	eriod 55.6 42.9 0 19.0 25.0 100 47.1 37.5 0 41.2
NO. 21 33 2 4 5 0 22 40 15 Tear	Name Lydia Rivers Elizabeth Kille Aisha Sheppa Dara Mabrey Taja Cole Trinity Baptist Cayla King Alex Obouh F Makayla Enni	ey C Gard G G G	Min 29:57 23:43 34:03 30:24 36:45 19:36 18:34 06:09	5-11 4-9 5-15 2-11 7-14 2-6 2-4 2-3 0-0	5-4 (5-3) 3P M-A 0-0 0-0 2-6 2-10 1-3 1-3 2-3 0-0 0-0	FT M-A 0-0 1-3 0-0 0-0 0-0 4-4 0-0 0-0	Re OR 8 0 2 1 0 2 1 0 0 2 2	7 8 3 3 5 3 2 2 1	38 nds TOT 15 8 5 4 5 5 3 2 1 2	For PF 1 3 1 1 2 2 1 1 0	1 6 2 0 4 2 1 0 0	TP 10 9 12 6 15 9 6 4 0 0	AS 1 2 0 4 9 1 0 0 0	TO 2 1 0 3 5 2 0 0 0 1 1	ST 0 0 0 1 3 0 0 0 0	Bic BS 3 5 0 0 0 0 0 0 0 0 0	3 2 1 0 1 0 1 0 0	+/- 17 14 10 16 21 5 14 6 2	1 st 2 nd 3 rd 4 th	Shootli FG% 3PT% FT% FG% 3PT% FG% 3PT% FG% 3PT%	ng By Pi 10-18 3-7 0-0 4-21 1-4 4-4 8-17 3-8 0-0 7-17 1-6	eriod 55.6 42.9 0 19.0 25.0 100 47.1 37.5 0 41.2
NO. 21 33 2 4 5 0 22 40 15	Name Lydia Rivers Elizabeth Kille Aisha Sheppa Dara Mabrey Taja Cole Trinity Baptist Cayla King Alex Obouh F Makayla Enni	ey C Gard G G G	Min 29:57 23:43 34:03 30:24 36:45 19:36 18:34 06:09	5-11 4-9 5-15 2-11 7-14 2-6 2-4 2-3	5-4 (5-3) 3P M-A 0-0 0-0 2-6 2-10 1-3 1-3 2-3 0-0	FT M-A 0-0 1-3 0-0 0-0 0-0 4-4 0-0 0-0	Re or 8 0 2 1 0 2 1 0 0 0	7 8 3 3 5 3 2 2	38 nds tot 15 8 5 4 5 5 3 2 1	FoL PF 1 3 1 1 2 2 1	1 6 2 0 4 2 1 0 0	TP 10 9 12 6 15 9 6 4 0	AS 1 2 0 4 9 1 0 0 0 0 17	TO 2 1 0 3 5 2 0 0 0 1 14	ST 0 0 0 1 3 0 0 0 0 0	Blo BS 3 5 0 0 0 0 0 0 0 0 0 0 0 0 0 0 0 0 0 0	3 2 1 0 1 0 1 0 0 8	+/- 17 14 10 16 21 5 14 6 2	1 st 2 nd 3 rd 4 th	Shootli FG% 3PT% FT% FG% 3PT% FG% 3PT% FT% FG% 3PT% FG%	ng By P 10-18 3-7 0-0 4-21 1-4 4-4 8-17 3-8 0-0 7-17 1-6 1-3	eriod 55.6 42.9 0 19.0 25.0 100 47.1 37.5 0 41.2 16.7 33.3
NO. 21 33 2 4 5 0 22 40 15 Tear	Name Lydia Rivers Elizabeth Kille Aisha Sheppa Dara Mabrey Taja Cole Trinity Baptist Cayla King Alex Obouh F Makayla Enni	ey C Gard G G G	Min 29:57 23:43 34:03 30:24 36:45 19:36 18:34 06:09	5-11 4-9 5-15 2-11 7-14 2-6 2-4 2-3 0-0	5-4 (5-3) 3P M-A 0-0 0-0 2-6 2-10 1-3 1-3 2-3 0-0 0-0	FT M-A 0-0 1-3 0-0 0-0 0-0 4-4 0-0 0-0	Re OR 8 0 2 1 0 2 1 0 0 2 2	7 8 3 3 5 3 2 2 1	38 nds TOT 15 8 5 4 5 5 3 2 1 2	For PF 1 3 1 1 2 2 1 1 0	1 6 2 0 4 2 1 0 0	TP 10 9 12 6 15 9 6 4 0 0	AS 1 2 0 4 9 1 0 0 0 0 17	TO 2 1 0 3 5 2 0 0 0 1 14	ST 0 0 0 1 3 0 0 0 0 0	Blo BS 3 5 0 0 0 0 0 0 0 0 0 0 0 0 0 0 0 0 0 0	3 2 1 0 1 0 1 0 0 8	+/- 17 14 10 16 21 5 14 6 2	2 nd 3 rd 4 th	Shootli FG% 3PT% FG% 3PT% FF% FG% 3PT% FF% FG% 3PT% FF% FG%	ng By P 10-18 3-7 0-0 4-21 1-4 4-4 8-17 3-8 0-0 7-17 1-6 1-3 29-73	eriod 55.6' 42.9' 0' 19.0' 25.0' 100' 47.1' 37.5' 0' 41.2' 16.7' 33.3' 39.7'
NO. 21 33 2 4 5 0 22 40 15 Tear	Name Lydia Rivers Elizabeth Kille Aisha Sheppa Dara Mabrey Taja Cole Trinity Baptist Cayla King Alex Obouh F Makayla Enni	ey C Gard G G G	Min 29:57 23:43 34:03 30:24 36:45 19:36 18:34 06:09	5-11 4-9 5-15 2-11 7-14 2-6 2-4 2-3 0-0	5-4 (5-3) 3P M-A 0-0 0-0 2-6 2-10 1-3 1-3 2-3 0-0 0-0	FT M-A 0-0 1-3 0-0 0-0 0-0 4-4 0-0 0-0	Re OR 8 0 2 1 0 2 1 0 0 2 2	7 8 3 3 5 3 2 2 1	38 nds TOT 15 8 5 4 5 5 3 2 1 2	For PF 1 3 1 1 2 2 1 1 0	1 6 2 0 4 2 1 0 0	TP 10 9 12 6 15 9 6 4 0 0	AS 1 2 0 4 9 1 0 0 0 0 17	TO 2 1 0 3 5 2 0 0 0 1 14	ST 0 0 0 1 3 0 0 0 0 0	Blo BS 3 5 0 0 0 0 0 0 0 0 0 0 0 0 0 0 0 0 0 0	3 2 1 0 1 0 1 0 0 8	+/- 17 14 10 16 21 5 14 6 2	2 nd 3 rd 4 th	Shootii FG% 3PT% FG% 3PT% FG% 3PT% FG% 3PT% FG% 3PT% FG% 3PT%	ng By P 10-18 3-7 0-0 4-21 1-4 4-4 8-17 3-8 0-0 7-17 1-6 1-3 29-73 8-25	eriod 55.6 42.9 0 19.0 25.0 100 47.1 37.5 0 41.2 16.7 33.3 39.7 32.0
NO. 21 33 2 4 5 0 22 40 15 Tear	Name Lydia Rivers Elizabeth Kille Aisha Sheppa Dara Mabrey Taja Cole Trinity Baptist Cayla King Alex Obouh F Makayla Enni	ey C Gard G G G	Min 29:57 23:43 34:03 30:24 36:45 19:36 18:34 06:09	5-11 4-9 5-15 2-11 7-14 2-6 2-4 2-3 0-0	5-4 (5-3) 3P M-A 0-0 0-0 2-6 2-10 1-3 1-3 2-3 0-0 0-0	FT M-A 0-0 1-3 0-0 0-0 0-0 4-4 0-0 0-0	Re OR 8 0 2 1 0 2 1 0 0 2 2	7 8 3 3 5 3 2 2 1	38 nds TOT 15 8 5 4 5 5 3 2 1 2	For PF 1 3 1 1 2 2 1 1 0	1 6 2 0 4 2 1 0 0	TP 10 9 12 6 15 9 6 4 0 0	AS 1 2 0 4 9 1 0 0 0 0 17	TO 2 1 0 3 5 2 0 0 0 1 14	ST 0 0 0 1 3 0 0 0 0 0	Blo BS 3 5 0 0 0 0 0 0 0 0 0 0 0 0 0 0 0 0 0 0	3 2 1 0 1 0 1 0 0 8	+/- 17 14 10 16 21 5 14 6 2	2 nd 3 rd 4 th	Shootling FG% 3PT% FF%	ng By P 10-18 3-7 0-0 4-21 1-4 4-4 8-17 3-8 0-0 7-17 1-6 1-3 29-73 8-25 5-7	55.6. 42.9. 0 19.0. 25.0. 100 47.1. 37.5. 0 41.2. 16.7. 33.3. 39.7. 32.0. 71.4.
NO. 21 33 2 4 5 0 22 40 15 Tear	Name Lydia Rivers Elizabeth Kille Aisha Sheppa Dara Mabrey Taja Cole Trinity Baptist Cayla King Alex Obouh F Makayla Enni	ey C ard G G G te	Min 29:57 23:43 34:03 30:24 36:45 19:36 18:34 06:09 00:49	5-11 4-9 5-15 2-11 7-14 2-6 2-4 2-3 0-0	5-4 (5-3) 3P M-A 0-0 0-0 2-6 2-10 1-3 1-3 2-3 0-0 0-0	FT M-A 0-0 1-3 0-0 0-0 0-0 4-4 0-0 0-0	Re OR 8 0 2 1 0 2 1 0 0 2 2	7 8 3 3 5 3 2 2 1	38 nds TOT 15 8 5 4 5 5 3 2 1 2	For PF 1 3 1 1 2 2 1 1 0	1 6 2 0 4 2 1 0 0	TP 10 9 12 6 15 9 6 4 0 0	AS 1 2 0 4 9 1 0 0 0 0 17	TO 2 1 0 3 5 2 0 0 0 1 14	ST 0 0 0 1 3 0 0 0 0 0	Blo BS 3 5 0 0 0 0 0 0 0 0 0 0 0 0 0 0 0 0 0 0	3 2 1 0 1 0 1 0 0 8	+/- 17 14 10 16 21 5 14 6 2	2 nd 3 rd 4 th	Shootling FG% 3PT% FF%	ng By P 10-18 3-7 0-0 4-21 1-4 4-4 8-17 3-8 0-0 7-17 1-6 1-3 29-73 8-25	55.6. 42.9. 0 19.0. 25.0. 100 47.1. 37.5. 0 41.2. 16.7. 33.3. 39.7. 32.0. 71.4.
NO. 21 33 2 4 5 0 22 40 15 Tear Tota	nla Tech - 71 Name Lydia Rivers Elizabeth Kille Akiha Sheppa Dara Mabrey Taja Cole Trinity Baptist Cayla King Alex Obouh F Makayla Enni T	ey C ard G G G G Tigers	Min 29:57 23:43 34:03 30:24 36:45 19:36 18:34 06:09 00:49	5-11 4-9 5-15 2-11 7-14 2-6 2-4 2-3 0-0	5-4 (5-3) 3P M-A 0-0 0-0 0-0 2-6 2-10 1-3 1-3 2-3 0-0 0-0 8-25	FT M-A 0-0 1-3 0-0 0-0 0-0 4-4 0-0 0-0 0-0 5-7	Re on 8 0 2 1 0 2 1 0 0 2 1 16	7 8 3 3 5 3 2 2 1 0 34	38 nds tot 15 8 5 4 5 3 2 1 2	For PF 1 3 1 1 2 2 1 1 1 0 0 12	1 6 2 0 4 2 1 0 0 0 16	TP 10 9 12 6 15 9 6 4 0 71	AS 1 2 0 4 9 1 0 0 0 0 17 To	TO 2 1 0 3 5 2 0 0 0 1 14	ST 0 0 0 1 3 0 0 0 0 0 0 4 iical	Bio BS 3 5 0 0 0 0 0 0 0 0 0 0 0 Four B Four	SECKS BA 3 2 1 0 0 1 1 0 0 0 8 8 Is::N	+/- 17 14 10 16 21 5 14 6 2	2 nd 3 rd 4 th	Shootling FG% 3PT% FF%	ng By P 10-18 3-7 0-0 4-21 1-4 4-4 8-17 3-8 0-0 7-17 1-6 1-3 29-73 8-25 5-7	55.6. 42.9. 0 19.0. 25.0. 100 47.1. 37.5. 0 41.2. 16.7. 33.3. 39.7. 32.0. 71.4.
Virgir NO. 21 33 2 4 5 0 22 40 15 Tear Tota	Is I	rigers 2 (1st 8:26) 24	Min 29:57 23:43 34:03 30:24 36:45 19:36 18:34 06:09 00:49	5-11 4-9 5-15 2-11 7-14 2-6 2-4 2-3 0-0	5-4 (5-3) 3 P M-A 0-0 0-0 2-6 2-10 1-3 1-3 2-3 0-0 0-0	FT M-A 0-0 1-3 0-0 0-0 0-0 4-4 0-0 0-0 0-0 5-7	Re on 8 0 2 1 0 2 1 0 0 2 1 16	7 8 3 5 3 2 2 1 0 34	38 nds tot 15 8 5 4 5 3 2 1 2	FOL PF 1 3 1 1 2 2 1 1 0 0	1 6 2 0 4 2 1 0 0 0 16	TP 10 9 12 6 15 9 6 4 0 71	AS 1 2 0 4 9 1 0 0 0 0 17 To	TO 2 1 0 3 5 2 0 0 0 1 14 eechn	ST 0 0 0 1 3 0 0 0 0 0 4 iical	Blo BS 3 5 0 0 0 0 0 0 0 0 0 0 0 0 0 0 0 0 0 0	SECKS BA 3 2 1 0 0 1 1 0 0 0 8 8 Is::N	+/- 17 14 10 16 21 5 14 6 2	2 nd 3 rd 4 th	Shootling FG% 3PT% FF%	ng By P 10-18 3-7 0-0 4-21 1-4 4-4 8-17 3-8 0-0 7-17 1-6 1-3 29-73 8-25 5-7	55.6. 42.9. 0 19.0. 25.0. 100 47.1. 37.5. 0 41.2. 16.7. 33.3. 39.7. 32.0. 71.4.
Virgir NO. 21 33 2 4 5 0 22 40 15 Tear Tota	nla Tech - 71 Name Lydia Rivers Elizabeth Kille Akiha Sheppa Dara Mabrey Taja Cole Trinity Baptist Cayla King Alex Obouh F Makayla Enni T	rigers 2 (1st 8:26) 24	Min 29:57 23:43 34:03 30:24 36:45 19:36 18:34 06:09 00:49	5-11 4-9 5-15 2-11 7-14 2-6 2-4 2-3 0-0	5-4 (5-3) 3P M-A 0-0 0-0 0-0 2-6 2-10 1-3 1-3 2-3 0-0 0-0 8-25	FT M-A 0-0 1-3 0-0 0-0 0-0 4-4 0-0 0-0 0-0 5-7	Re on 8 0 2 1 0 2 1 0 0 2 1 16	7 8 3 3 5 3 2 2 1 0 34	38 nds rot 15 8 5 4 5 5 3 2 1 2 50	For PF 1 3 1 1 2 2 1 1 1 0 0 12	1 6 2 0 4 2 1 0 0 16	TP 10 9 12 6 15 9 6 4 0 71	AS 1 2 0 4 9 1 0 0 0 17 To	TO 2 1 0 3 5 2 0 0 1 14 eechn	ST 0 0 0 1 3 0 0 0 0 0 0 0 0 0 0 0 0 0 0 0	Bio BS 3 5 0 0 0 0 0 0 0 0 0 0 0 0 0 0 0 0 0 0	S::N Cks BA 3 2 1 0 1 0 0 1 0 0 0 1 0 0 0 0 0 0 0 0 0 0	+/- 17 14 10 16 21 5 14 6 2 21 ONE	2 nd 3 rd 4 th	Shootling FG% 3PT% FF%	ng By P 10-18 3-7 0-0 4-21 1-4 4-4 8-17 3-8 0-0 7-17 1-6 1-3 29-73 8-25 5-7	55.6. 42.9. 0 19.0. 25.0. 100 47.1. 37.5. 0 41.2. 16.7. 33.3. 39.7. 32.0. 71.4.
NO. 21 33 2 4 5 0 22 40 15 Team Tota	Is I	rigers 2 (1st 8:26) 24	Min 29:57 23:43 34:03 30:24 36:45 19:36 18:34 06:09 00:49	5-11 4-9 5-15 2-11 2-6 2-4 2-3 0-0 29-73	6-4 (5-3) M-A 0-0 0-0 2-6 2-10 1-3 1-3 2-3 0-0 0-0 8-25	FT M-A 0-0 1-3 0-0 0-0 0-0 4-4 0-0 0-0 0-0 5-7	Re or 8 0 2 1 0 0 2 1 1 0 0 2 1 1 6	7 8 3 5 3 2 2 1 0 34	38 nds rot 15 8 5 4 5 5 3 2 1 2 50 50	For PF 1 3 1 1 2 2 1 1 0 0 12	1 6 2 0 4 2 1 0 0 16	TP 10 9 12 6 15 9 6 4 0 71	AS 1 2 0 4 9 1 0 0 0 17 To	TO 2 1 0 3 5 2 0 0 0 1 14 eechn	ST 0 0 0 1 3 0 0 0 0 0 0 0 0 0 0 0 0 0 0 0	Bio BS 3 5 0 0 0 0 0 0 0 0 0 0 0 0 0 0 0 0 0 0	S::N Cks BA 3 2 1 0 1 0 0 1 0 0 0 1 0 0 0 0 0 0 0 0 0 0	+/- 17 14 10 16 21 5 14 6 2 21 ONE	2 nd 3 rd 4 th	Shootling FG% 3PT% FF%	ng By P 10-18 3-7 0-0 4-21 1-4 4-4 8-17 3-8 0-0 7-17 1-6 1-3 29-73 8-25 5-7	55.6. 42.9. 0 19.0. 25.0. 100 47.1. 37.5. 0 41.2. 16.7. 33.3. 39.7. 32.0. 71.4.
Virgir NO. 21 33 2 4 5 0 22 40 15 Tear Tota Bigg Best Lead	nia Tech - 71 Name Lydia Rivers Elizabeth Kille Alsha Sheppo Dara Mabrey Taja Cole Trinity Baptist Cayla Kinj Alex Obouh F Makayla Ernin als gest lead	Pay C G G G G G G G G G G G G G G G G G G	Min 29:57 23:43 34:03 30:24 36:45 19:36 18:34 06:09 00:49	FG M-A 5-11 1 4-9 5-15 2-11 7-14 2-6 2-4 2-3 0-0 29-73	6-4 (5-3) M-A 0-0 0-0 0-0 2-6 2-10 1-3 1-3 2-3 0-0 0-0 8-25	FT M-A 0-0 1-3 0-0 0-0 0-0 4-4 0-0 0-0 0-0 5-7	Re or 8 0 2 1 0 0 2 1 1 0 0 2 1 1 6	7 8 3 3 5 3 2 2 1 0 34	38 nds trot 15 8 5 4 5 3 2 1 2 5 50	For PF 1 3 1 1 2 2 1 1 0 0 12 12 16 30	1 6 2 0 4 2 1 0 0 16	TP 10 9 12 6 15 9 6 4 0 71	AS 1 2 0 4 9 1 0 0 0 17 To 15 16 16 16 17 To 15 16 16 17 To 15 16 16 17 To 15 17 To 15 16 17 To 15 17	TO 2 1 0 3 5 2 0 0 0 1 14 echn	ST 0 0 0 1 3 0 0 0 0 0 4 4 4 4 4 3 4 5 6 6 6 6 6 6 6 6 6 6 6 6 6 6 6 6 6 6	Bid BS 3 5 0 0 0 0 0 0 0 8 Fou	3 2 1 0 1 1 0 0 0 1 1 1 0 0 0 0 1 1 1 0 0 0 0 1 1 1 0 0 0 0 1 1 1 0 0 0 0 1 1 1 0 0 0 0 1 1 1 0 0 0 0 1 1 1 0 0 0 0 1 1 1 0 0 0 0 1 1 1 0 0 0 0 1 1 1 0 0 0 0 0 0 0 0 0 0 0 0 0 0 0 0 0 0 0 0	+/- 17 14 10 16 21 5 14 6 2 21 ONE	2 nd 3 rd 4 th	Shootling FG% 3PT% FF%	ng By P 10-18 3-7 0-0 4-21 1-4 4-4 8-17 3-8 0-0 7-17 1-6 1-3 29-73 8-25 5-7	55.6. 42.9. 0 19.0. 25.0. 100 47.1. 37.5. 0 41.2. 16.7. 33.3. 39.7. 32.0. 71.4.

GAME 20



VIRGINIA TECH SYRACUSE

00

CARRIER DOME - SYRACUSE, NY - JAN. 30, 2020 - ATTENDANCE: 1,096

Virginia Tech held a lead late, but was unable to hang on as Syracuse mounted a furious comeback to earn a 67-65 victory at the Carrier Dome Thursday evening.

Virginia Tech falls to 15-5 (5-4) on the season at the halfway point through the ACC slate and will head home to face Miami on Sunday afternoon.

Tech was balanced all night long, with freshman center Elizabeth Kitley leading the team with 10 points and a host of teammates following closely behind – Taja Cole, Dara Mabrey and Aisha Sheppard all had nine.

In the first half, Tech saw 21 points poured in off the bench, including eight points on 4-4 shooting from center Alex Obouh-Fegue, Trinity Baptiste had seven and freshman Cayla King knocked down a couple of 3-point field goals.

On the night, Cole was the catalyst, tallying a near triple-double and facilitating the offense.

Syracuse snapped a two-game skid and improved to 10-10 (4-5).

The Orange was led by guard Kiara Lewis, the team's leading scorer who turned in a gamehigh 19 points on 19 shots. She was backed up by Amaya Finklea-Guity who added 13.

INSIDE THE BOX SCORE

- -Tech got 21 points off the bench, all in the first half of play.
- -The Hokies owned the glass all night with a 50-36 advantage.
- -The Orange took advantage of their free throw opportunities where they had 16 shots and the Hokies took just five.
- -Syracuse had the advantage on the paint 40-32.
- -Tech turned it over 17 times while the Orange did just seven times.

- -Aisha Sheppard was held in single digits for just the second time in 20 games this season with her nine points against the Orange. She continues to lead the team at 16.2 points per game. Sheppard has hit a 3-pointer in 27 consecutive games, dating back to January 29, 2019, a school record.
- -Tech used the same starting lineup for the 12th straight game Cole, Mabrey, Sheppard, Rivers and Kitley.
- -Point guard Taja Cole narrowly missed out on a triple double in the game, which would have been the program's first, and was even closer to her second double-double of the season with her final stat line nine points, 10 rebounds and nine assists.

		Rec	ord: 15	-5 (5-4))																
			FG	3P	FT		bour		Foul		ΤP	AS	то	ST	Blo		+/-			ng By Pe	
NO. Name 21 Lvdia Rivers	F	Min 29:13	M-A 3-7	M-A 0-0	M-A 1-2	OR 4	DR 4	тот 8	PF F	3 3	7	0	4	1	BS 1	BA 2		1 st FC	1% T%	6-18 1-6	33.3%
33 Elizabeth Kitley	C	26:47	5-8	0-0	0-0	3	6	9			10	1	1	1	3	1	-9 -2	SP FT		0-0	16.7%
2 Aisha Sheppard	G	36:57	4-16	1-9	0-0	1	4	5		1	9	2	6	1	0	3	0	2nd FC		10-16	62.5%
4 Dara Mabrey	G	31:01	3-10	3-9	0-0	1	4	5		1	9	2	1	0	0	1	-13		#76 PT%	3-5	60.0%
5 Taia Cole	G	40:00	4-10	0-0	1-2	2		10		3	9	9	4	0	1	1	-2		96	0-1	00.0%
00 Trinity Baptiste	Ť	19:49	3-6	1-3	0-0	3	1	4		0	7	3	1	1	0	0	3	3rd FC		9-20	45.0%
22 Cayla King		12:08	2-6	2-6	0-0	0	0	0	2	1	6	0	0	0	0	0	9		T%	2-8	25.0%
40 Alex Obouh Fegue		04:05	4-4	0-0	0-1	0	1	1	3	1	8	0	0	0	0	0	4	FI	96	0-0	0%
Team						2	6	8		ᅼ	0		1					4th FC	3%	3-13	23.1%
Totals			28-67	7-27	2-5	16	34	50	19 1	1	65	17	18	4	5	8	-2		T%	1-8	12.5%
												Te	echn	ical	Fou	ls::N	ONE	FI	96	2-4	50%
																		GM FC	3%	28-67	41.8%
																			T%	7-27	25.9%
																		FT		2-5	40.0%
vracuse - 67		Rei	ord: 10	-10 (4-	5)														Dead E	Ball Rebo	unds: 0, 0
,			FG	3P	FT	R	ebo	unds	Fo	uls	ТP	AS	то	ST	Blo	cks	,	Sh	nootin	ng By Pe	riod
NO. Name		Min	M-A	M-A	M-A		R DR			FD					BS	BA	+/-	1 st FC	3%	3-15	20.0%
45 Digna Strautmane	П	35:10	2-9	2-6	0-0	2	5	7	0	2	6	3	2	0	0	0				1-4	25.0%
																	4		T%		
22 Amaya Finklea-Guity	С	21:48	6-9	0-0	1-2	0		- 1	1	1	13	0	2	0	3	0	0	FT	%	0-0	0%
11 Gabrielle Cooper	G	33:54	1-5	1-2	5-6	0	3	1	1	4	8	4	0	0	3	0	0 5	FT 2 nd FC	%	0-0 6-19	31.6%
11 Gabrielle Cooper 21 Emily Engstler	G	33:54 33:38	1-5 3-8	1-2 1-2	5-6 0-1	0	3 8	1 3 9	1 2	4	8 7	4	0	0 2 2	3 1 3	0 1 0	0 5 2	PT 2 nd FC 3F	% 3% T%	0-0 6-19 1-6	31.6% 16.7%
11 Gabrielle Cooper 21 Emily Engstler 23 Kiara Lewis	G	33:54 33:38 40:00	1-5 3-8 6-19	1-2 1-2 1-3	5-6 0-1 6-7	1 2	3 8 2	1 3 9 4	1 2 1	4 2 6	8 7 19	4 3 5	0 1 0	0 2 2 1	3 1 3 0	0 1 0 2	0 5 2	FT 2 nd F(3F F1	% 3% T% 1%	0-0 6-19 1-6 7-8	31.6% 16.7% 87.5%
11 Gabrielle Cooper 21 Emily Engstler 23 Kiara Lewis 3 Maeva Djaldi-Tabdi	G	33:54 33:38 40:00 16:16	1-5 3-8 6-19 6-12	1-2 1-2 1-3 0-1	5-6 0-1 6-7 0-0	0 1 2 2	3 8 2 3	1 3 9 4 5	1 2 1 3	4 2 6 3	8 7 19 12	4 3 5 0	0 1 0	0 2 2 1	3 1 3 0	0 1 0 2	0 5 2 2	2 nd FC 3F F1 3 rd FC	% 3% *T% 1%	0-0 6-19 1-6 7-8 7-17	31.6% 16.7% 87.5% 41.2%
11 Gabrielle Cooper 21 Emily Engstler 23 Kiara Lewis 3 Maeva Djaldi-Tabdi 5 Teisha Hyman	G	33:54 33:38 40:00	1-5 3-8 6-19	1-2 1-2 1-3	5-6 0-1 6-7	0 1 2 2	3 8 2 3	1 3 9 4 5	1 2 1	4 2 6	8 7 19 12 2	4 3 5	0 1 0 0 2	0 2 2 1	3 1 3 0	0 1 0 2	0 5 2	2 nd FC 3Fd 3rd FC 3rd FC	% 3% 'T% '% 3% T%	0-0 6-19 1-6 7-8 7-17 2-5	31.6% 16.7% 87.5% 41.2% 40.0%
11 Gabrielle Cooper 21 Emily Engstler 23 Kiara Lewis 3 Maeva Djaldi-Tabdi 5 Teisha Hyman	G	33:54 33:38 40:00 16:16	1-5 3-8 6-19 6-12 1-5	1-2 1-2 1-3 0-1 0-3	5-6 0-1 6-7 0-0 0-0	0 1 2 2 0	3 8 2 3 1	1 3 9 4 5 1	1 2 1 3 3	4 2 6 3 1	8 7 19 12 2	4 3 5 0 0	0 1 0 0 2	0 2 2 1 1 2	3 1 3 0 1 0	0 1 0 2 1 1	0 5 2 2 2 -5	2 nd FC 3F F1 3 rd FC 3F F1	% 3% 17% 1% 3% 17%	0-0 6-19 1-6 7-8 7-17 2-5 2-3	31.6% 16.7% 87.5% 41.2% 40.0% 66.7%
11 Gabrielle Cooper 21 Emily Engstler 23 Kiara Lewis 3 Maeva Djaldi-Tabdi 5 Teisha Hyman	G	33:54 33:38 40:00 16:16	1-5 3-8 6-19 6-12	1-2 1-2 1-3 0-1	5-6 0-1 6-7 0-0	0 1 2 2 0	3 8 2 3 1	1 3 9 4 5 1	1 2 1 3 3	4 2 6 3	8 7 19 12 2	4 3 5 0 0	0 1 0 0 2 0 7	0 2 2 1 1 2	3 1 3 0 1 0	0 1 0 2 1 1	0 5 2 2 2 -5	2 nd F(3F F1 3 rd F(3F F1 4 th F(% 3% 77% 9% 3% 77% 9%	0-0 6-19 1-6 7-8 7-17 2-5 2-3 9-16	31.6% 16.7% 87.5% 41.2% 40.0% 66.7% 56.3%
11 Gabrielle Cooper 21 Emily Engstler 23 Kiara Lewis 3 Maeva Djaldi-Tabdi 5 Teisha Hyman	G	33:54 33:38 40:00 16:16	1-5 3-8 6-19 6-12 1-5	1-2 1-2 1-3 0-1 0-3	5-6 0-1 6-7 0-0 0-0	0 1 2 2 0	3 8 2 3 1	1 3 9 4 5 1	1 2 1 3 3	4 2 6 3 1	8 7 19 12 2	4 3 5 0 0	0 1 0 0 2 0 7	0 2 2 1 1 2	3 1 3 0 1 0	0 1 0 2 1 1	0 5 2 2 2 -5	2 nd F(3F F1 3 rd F(3F F1 4 th F(3F	% 3% 17% 3% 3% 17% 1% 3%	0-0 6-19 1-6 7-8 7-17 2-5 2-3 9-16 1-2	31.6% 16.7% 87.5% 41.2% 40.0% 66.7% 56.3% 50.0%
11 Gabrielle Cooper 21 Emily Engstler 23 Kiara Lewis 3 Maeva Djaldi-Tabdi 5 Teisha Hyman	G	33:54 33:38 40:00 16:16	1-5 3-8 6-19 6-12 1-5	1-2 1-2 1-3 0-1 0-3	5-6 0-1 6-7 0-0 0-0	0 1 2 2 0	3 8 2 3 1	1 3 9 4 5 1	1 2 1 3 3	4 2 6 3 1	8 7 19 12 2	4 3 5 0 0	0 1 0 0 2 0 7	0 2 2 1 1 2	3 1 3 0 1 0	0 1 0 2 1 1	0 5 2 2 2 -5	2 nd F(3F F1 3 rd F(3F F1 4 th F(3F	% 3% 17% 3% 3% 17% 17% 17% 17%	0-0 6-19 1-6 7-8 7-17 2-5 2-3 9-16 1-2 3-5	31.6% 16.7% 87.5% 41.2% 40.0% 66.7% 56.3% 50.0%
11 Gabrielle Cooper 21 Emily Engstler 23 Kiara Lewis 3 Maeva Djaldi-Tabdi 5 Teisha Hyman	G	33:54 33:38 40:00 16:16	1-5 3-8 6-19 6-12 1-5	1-2 1-2 1-3 0-1 0-3	5-6 0-1 6-7 0-0 0-0	0 1 2 2 0	3 8 2 3 1	1 3 9 4 5 1	1 2 1 3 3	4 2 6 3 1	8 7 19 12 2	4 3 5 0 0	0 1 0 0 2 0 7	0 2 2 1 1 2	3 1 3 0 1 0	0 1 0 2 1 1	0 5 2 2 2 -5	2 nd FC 3F F1 3 rd FC 3F F1 4 th FC 3F F1 GM FC	% 3% 17% 3% 3% 17% 17% 17% 17%	0-0 6-19 1-6 7-8 7-17 2-5 2-3 9-16 1-2	31.6% 16.7% 87.5% 41.2% 40.0% 66.7% 56.3% 50.0%
11 Gabrielle Cooper 21 Emily Engstler 23 Kiara Lewis 3 Maeva Djaldi-Tabdi 5 Teisha Hyman	G	33:54 33:38 40:00 16:16	1-5 3-8 6-19 6-12 1-5	1-2 1-2 1-3 0-1 0-3	5-6 0-1 6-7 0-0 0-0	0 1 2 2 0	3 8 2 3 1	1 3 9 4 5 1	1 2 1 3 3	4 2 6 3 1	8 7 19 12 2	4 3 5 0 0	0 1 0 0 2 0 7	0 2 2 1 1 2	3 1 3 0 1 0	0 1 0 2 1 1	0 5 2 2 2 -5	2 nd FC 3F F1 3 rd FC 3F F1 4 th FC 3F F1 GM FC	% 3% 17% 1% 3% 17% 1% 3% 17% 1% 1%	0-0 6-19 1-6 7-8 7-17 2-5 2-3 9-16 1-2 3-5 25-67	31.6% 16.7% 87.5% 41.2% 40.0% 66.7% 56.3% 50.0% 60% 37.3%
11 Gabrielle Cooper 21 Emily Engstler 23 Kiara Lewis 3 Maeva Djaldi-Tabdi 5 Teisha Hyman Team	G	33:54 33:38 40:00 16:16 19:14	1-5 3-8 6-19 6-12 1-5	1-2 1-2 1-3 0-1 0-3	5-6 0-1 6-7 0-0 0-0	0 1 2 2 0	3 8 2 3 1	1 3 9 4 5 1	1 2 1 3 3	4 2 6 3 1	8 7 19 12 2	4 3 5 0 0	0 1 0 0 2 0 7	0 2 2 1 1 2	3 1 3 0 1 0	0 1 0 2 1 1	0 5 2 2 2 -5	2nd FC 3F 3rd FC 3rd FC 3F F1 4th FC 3F F1 GM FC	96 396 9796 396 396 9796 396 9796 396 9796 97	0-0 6-19 1-6 7-8 7-17 2-5 2-3 9-16 1-2 3-5 25-67 5-17 12-16	31.6% 16.7% 87.5% 41.2% 40.0% 66.7% 56.3% 50.0% 37.3% 29.4%
11 Gabrielle Cooper 21 Emily Engster 23 Kara Lewis 3 Maeva Djaldi-Tabdi 5 Teisha Hyman Team Totals	G G G	33:54 33:38 40:00 16:16 19:14	1-5 3-8 6-19 6-12 1-5 25-67	1-2 1-2 1-3 0-1 0-3	5-6 0-1 6-7 0-0 0-0	0 1 2 2 0	3 8 2 3 1	1 3 9 4 5 1 6 36	1 2 1 3 3 3	4 2 6 3 1	8 7 19 12 2 0 67	4 3 5 0 0	0 1 0 0 2 0 7	0 2 2 1 1 1 2 8	3 1 3 0 1 0 8 Fou	0 1 0 2 1 1 1	0 5 2 2 2 -5	2nd FC 3F 3rd FC 3rd FC 3F F1 4th FC 3F F1 GM FC	96 396 9796 396 396 9796 396 9796 396 9796 97	0-0 6-19 1-6 7-8 7-17 2-5 2-3 9-16 1-2 3-5 25-67 5-17 12-16	31.6% 16.7% 87.5% 41.2% 40.0% 66.7% 56.3% 50.0% 37.3% 29.4% 75.0%
11 Gabrielle Cooper 21 Emily Engster 22 Kara Lewis 23 Kara Lewis 3 Mavav Djaldi-Tabdi 5 Telsha Hyman Totals	G G G	33:54 33:38 40:00 16:16 19:14	1-5 3-8 6-19 6-12 1-5 25-67	1-2 1-2 1-3 0-1 0-3	5-6 0-1 6-7 0-0 0-0	0 1 2 2 0	3 8 2 3 1 3 3 0 26	1 3 9 4 5 1 6 36	1 2 1 3 3 3	4 2 6 3 1	8 7 19 12 2 0 67	4 3 5 0 0 15 Te	0 1 0 0 2 0 7	0 2 2 1 1 2 8	3 1 3 0 1 0 8 Fou	0 1 0 2 1 1 1	0 5 2 2 2 -5	2nd FC 3F 3rd FC 3rd FC 3F F1 4th FC 3F F1 GM FC	96 396 9796 396 396 9796 396 9796 396 9796 97	0-0 6-19 1-6 7-8 7-17 2-5 2-3 9-16 1-2 3-5 25-67 5-17 12-16	31.6% 16.7% 87.5% 41.2% 40.0% 66.7% 56.3% 50.0% 37.3% 29.4% 75.0%
11 Gabrielle Cooper 21 Emily Engoller 23 Kiara Lewis 23 Kiara Lewis 3 Maeva Djalst-Tabdi 5 Teisha Hyman Totals Totals	G G G	33:54 33:38 40:00 16:16 19:14	1-5 3-8 6-19 6-12 1-5 25-67	1-2 1-2 1-3 0-1 0-3 5-17	5-6 0-1 6-7 0-0 0-0 12-1	0 1 2 2 0 3 3 6 10	3 8 2 3 1 1 3 0 26	1 3 9 4 5 1 6 6 36 36 11 40	1 2 1 3 3 3 H 11	4 2 6 3 1 19	8 7 19 12 2 0 67	4 3 5 0 0 15 Te	0 1 0 0 2 0 7 rechn	0 2 2 1 1 2 8 sical	3 1 3 0 1 0 1 0	0 1 0 2 1 1 1	0 5 2 2 2 -5	2nd FC 3F 3rd FC 3rd FC 3F F1 4th FC 3F F1 GM FC	96 396 9796 396 396 9796 396 9796 396 9796 97	0-0 6-19 1-6 7-8 7-17 2-5 2-3 9-16 1-2 3-5 25-67 5-17 12-16	31.6% 16.7% 87.5% 41.2% 40.0% 66.7% 56.3% 50.0% 37.3% 29.4% 75.0%
11 Gabrielle Cooper 21 Emily Engaler 23 Kara Lewis 23 Kara Lewis 23 Kara Lewis 25 Teisha Hyman Tetals 27 Teisha Hyman Totals 27 Teisha Hyman 28 Teisha H	G G G (3) 2 7	33:54 33:38 40:00 16:16 19:14 SYR (4 th 0:0	1-5 3-8 6-19 6-12 1-5 25-67 25-67	1-2 1-2 1-3 0-1 0-3 5-17	5-6 0-1 6-7 0-0 0-0 12-1 12-1 Chair	0 1 2 2 0 3 3 6 10	3 8 2 3 1 1 3 3 0 26	1 3 9 4 5 1 6 6 i 36 11 11 40 11 11	1 2 1 3 3 3 H 11	4 2 6 3 1	8 7 19 12 2 0 67	4 3 5 0 0 15 Te	0 1 0 0 2 0 7	0 2 2 1 1 2 8	3 1 3 0 1 0 8 Fou	0 1 0 2 1 1 1	0 5 2 2 2 -5	2nd FC 3F 3rd FC 3rd FC 3F F1 4th FC 3F F1 GM FC	96 396 9796 396 396 9796 396 9796 396 9796 97	0-0 6-19 1-6 7-8 7-17 2-5 2-3 9-16 1-2 3-5 25-67 5-17 12-16	31.6% 16.7% 87.5% 41.2% 40.0% 66.7% 56.3% 50.0% 37.3% 29.4% 75.0%
11 Gabrielle Cooper 21 Emily Engoller 23 Kiara Lewis 23 Kiara Lewis 3 Maeva Djalst-Tabdi 5 Teisha Hyman Totals Totals	G G G 3) 2	33:54 33:38 40:00 16:16 19:14 SYR (4 th 0:0	1-5 3-8 6-19 6-12 1-5 25-67 25-67	1-2 1-2 1-3 0-1 0-3 5-17	5-6 0-1 6-7 0-0 0-0 12-1 12-1 Chair	0 1 2 2 0 3 3 6 10	3 8 2 3 1 1 3 0 26	1 3 9 4 5 1 6 6 36 36 11 40	1 2 1 3 3 3 11 11 1	4 2 6 3 1 19	8 7 19 12 2 0 67 67 1si	4 3 5 0 0 15 Te	0 1 0 0 2 0 7 rechn	0 2 2 1 1 2 8 8 siical	3 1 3 0 1 0 1 0	0 1 0 2 1 1 1	0 5 2 2 2 -5	2nd FC 3F 3rd FC 3rd FC 3F F1 4th FC 3F F1 GM FC	96 396 9796 396 396 9796 396 9796 396 9796 97	0-0 6-19 1-6 7-8 7-17 2-5 2-3 9-16 1-2 3-5 25-67 5-17 12-16	31.6% 16.7% 87.5% 41.2% 40.0% 66.7% 56.3% 50.0% 37.3% 29.4% 75.0%



MIAMI VIRGINIA TECH

45

CASSELL COLISEUM • BLACKSBURG, VA • FEB. 2, 2020 • ATTENDANCE: 1,629

The Virginia Tech women's basketball team extended their home winning streak to 16 Sunday afternoon after defeating the Miami Hurricanes 69-45 on Carilion Clinic Court. The win moves the Hokies to 16-5 (6-4) on the season ahead of a clash with a top-10 NC State program on Thursday night.

Tech's six league wins tie the program record since joining the ACC.

Sunday's win was the third consecutive at home by 20 or more points and was predicated on the defensive end of the floor, where Miami shot just 21%. The Hurricanes became the fifth straight opponent to shoot below 40% and the third to be below 30%.

Miami is 13-9 (5-6).

After a slow opening frame and a half, the Hokies got things going offensively during a 10-0 run to close the second quarter to take a 24-16 lead into the locker room. On the other side of the intermission, Aisha Sheppard and Lydia Rivers opened the quarter with quick buckets to

The key run came in the latter part of the third as Sheppard closed the guarter with a buzzerbeating triple in front of the Hokies' bench, part of a 14-1 run.

Off the bench, Trinity Baptiste scored 17 points, a game-high and pulled down eight rebounds

Taja Cole had nine assists in the game, her third consecutive contest with nine.

Miami was led by 13 points from Destiny Harden and 11 from Sydnee Roby off the bench.

INSIDE THE BOX SCORE

Tech held Miami to just 23% shooting.

Both clubs had 23 attempts from the foul line, but the Hokies took advantage with 19 conversions to the 'Canes' 11.

Tech had a 22-18 edge in the painted area.

The Hokies got out in transition with 17 points on the break. Miami had three.

Both teams had 20-plus turnovers. The Hokies scored 23 points off of Miami's, while the 'Canes scored nine.

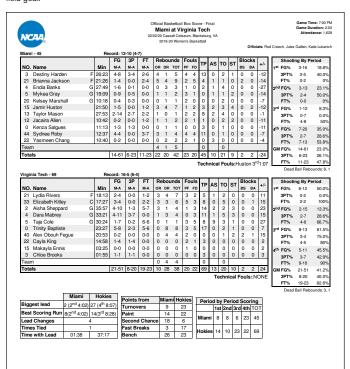
GAME NOTES

The win was the Hokies' fifth at home in conference play. It marks the first time that Tech has started the ACC season 5-0 at Cassell Coliseum.

Aisha Sheppard scored in double figures for the 19th time in 21 games this season with her 14 against Miami. She continues to lead the team at 16.1 points per game. Sheppard has hit a 3-pointer in 28 consecutive games, dating back to January 29, 2019, a school record. Dara Mabrey hit 3 or more 3's for the second straight game

Tech used the same starting lineup for the 13th straight game - Cole, Mabrey, Sheppard, Rivers and Kitley

Chloe Brooks made her second appearance for the Hokies and first at home, making a 3-point field goal.





NC STATE VIRGINIA TECH

CASSELL COLISEUM • BLACKSBURG, VA • JAN. 5, 2020 • ATTENDANCE: 2,271

Despite 19 points from point guard Taja Cole, the Virginia Tech women's basketball team struggled shooting from the floor, and the Hokies fell 71-59 to No. 7 NC State in an ACC game Thursday night at Carilion Clinic

With the loss, the Hokies dropped to 16-6 overall on the season, 6-5 in the ACC. The Wolfpack won their eighth straight game and moved to 22-1, 11-1 in the ACC.

Elissa Cunane scored 17 points and grabbed 16 rebounds to lead Wolfpack, who snapped the Hokies 16-game home winning streak. Cunane registered her Atlantic Coast Conference-leading 12th double-double, and both Aislinn Konig and Jakia Brown-Turner added 11 points each for NC State.

Virginia Tech trailed the entire second half, falling behind by as many as 14, but the Hokies cut the lead to 40-39 on two free throws by Aisha Sheppard with 54.5 seconds remaining in the third period. NC State, though, answered with an 8-0 run – a run capped by three-point plays from Kai Crutchfield and Jada Boyd that pushed the Wolfpack lead to 48-39 with 9:44 left. Tech got no closer than six the rest of the game.

NC State, which leads the ACC in field-goal percentage defense, held the Hokies to a season-low 30.3% (20 of 66). The Wolfpack also finished 23 for 28 from the free throw line, including 17 for 22 in the final period. Cole made 6 of 17 from the floor and 6 of 7 from the free-throw line. Dara Mabrey added 15 points for the Hokies

INSIDE THE BOX SCORE

The Hokies only turned the ball over eight times in the game, the fewest since committing seven against Belmont in the Daytona Beach Invitational in November. NC State had 10 turnovers.

The Wolfpack held an advantage in the paint 32-20.

Tech knocked down 14 of their 19 free throws (74%) and the Wolfpack also took advantage of their opportunities going 23-28 (82%).

Both squads finished with 41 rebounds in the game.

GAME NOTES

Cole's 19 points were her second-most this season (21 vs. Pittsburgh).

Mabrey's 15 points were her most in a game since the Hokies' win over Virginia on Jan. 19 – a span of five

The Hokies' five 3-pointers were their fewest in an ACC game this season and the third-fewest in a game overall.

The Hokies' eight turnovers were their fewest in an ACC game this season and the second-fewest in a game

Aisha Sheppard scored in double figures for the 20th time in 22 games this season with her 10 against NC State. She continues to lead the team at 15.8 points per game. Sheppard has hit a 3-pointer in 29 consecutive games, dating back to January 29, 2019, a school record.

Tech used the same starting lineup for the 14th straight game - Cole, Mabrey, Sheppard, Rivers and Kitley. Taja Cole scored in double figures for the ninth time this season.

The loss snapped the Hokies' 16-game home winning streak which was the third-longest in the nation. Tech went 361 days between home losses.

MCAA						07/20	tate Cassel	at Vir Colseu	ginia m, Blac	ksbur	ch							Atte	Duration: 1:5i ndance: 2,27
						20	19-20 V	Nomen's	Baske	rtball									
IC State - 71		Re	cord: 22	.1 /11.	.1)								Off	icials	Puale	ıni Spur	fock, Luis Go	nzalez, Br	andon Enterline
40 Glate - 71			FG	3P	FT	Re	boun	ds F	ouls					Blo	cks		Sho	ting By	Period
NO. Name		Min	M-A	M-A	M-A	OR	DR T	от р	F FD	TP	AS	то	ST	BS	ВА	+/-	1st FG%		42.9%
25 Kayla Jones	F	30:59	2-8	1-4	2-2	1	3	4 0	2	7	1	1	0	1	0	7	3PT	6 1-4	25.0%
33 Elissa Cunan	e C	32:32	4-15	1-2	8-10	3	13	16 4	8	17	0	0	0	1	3	6	FT%	2-2	100%
1 Aislinn Konig	G	38:09	2-8	2-6	5-7	0	4	4 1	4	11	2	3	0	0	0	10	2 nd FG%	5-17	29.4%
3 Kai Crutchfiel		28:23	3-6	0-0	3-3	0		1 3		9	0	2	0	0	0	9	3PT	6 1-6	16.7%
11 Jakia Brown-			4-6	0-2	3-4	1		7 2		11	1	1	0	2	0	11	FT%	2-2	100%
23 Grace Hunter		12:11	1-2	0-0	0-0	2		3 3		2	2	1	0	0	0	8	3rd FG%	7-17	41.2%
24 Erika Cassell		05:53	1-3	0-0	0-0	0		0 0		2	0	0	0	0	0	4	3PT	6 1-3	33.3%
2 Kaila Ealey		05:41	1-1	0-0	0-0	0	-	0 2		2	0	0	0	0	0	2	FT%	2-2	100%
5 Jada Boyd		13:43	4-6	0-1	2-2	0		4 2	4	10	0	2	0	1	0	3	4th FG%	4-7	57.1%
Team						2		2		0		0					3PT	6 1-2	50.0%
Totals			22-55	4-15	23-28	9	32 4	41 1	7 24	71	6	10	0	5	3	12	FT%	17-22	
											Te	chn	ical	Foul	s::N	ONE	GM FG%		
											Te	chn	ical	Foul	s::N	ONE	3РТ	6 4-15	26.7%
											Te	chn	ical	Foul	s::N	ONE	3PT°	6 4-15 23-28	26.7% 82.1%
Virginia Tech - 59		Re	cord: 16	i-6 (6-5	6)						Te	echni	ical	Foul	s::N	ONE	3PT°	6 4-15 23-28	26.7%
irginia Tech - 59		Re	cord: 16	i-6 (6-5 3P) FT	Rel	ooung	ds F	ouls	**				Foul			3PT% FT%	6 4-15 23-28	26.7% 8 82.1% bounds: 3, 1
		Re				Reli			ouls FD	TP			ST			+/-	3PT% FT%	6 4-15 23-28 ad Ball Re	26.7% 8 82.1% bounds: 3, 1
•	F	Min 23:26	FG	3P	FT		DR T		FD	TP 1				Blo	cks		3PT* FT% De	6 4-15 23-28 ad Ball Re bting By 3-15	26.7% 82.1% bounds: 3, 1
/Irginia Tech - 59 NO. Name 21 Lydia Rivers 33 Elizabeth Kith	ey C	Min 23:26	FG M-A	3P M-A	FT M-A	OR	DR T	OT PF	FD 2		AS 0 1	то	ST	Blo	cks BA	+/-	3PT* FT% De: Sho 1st FG%	6 4-15 23-28 ad Ball Re bting By 3-15	26.7% 8 82.1% bounds: 3, 1 Period 20.0%
NO. Name 21 Lydia Rivers 33 Elizabeth Kitle 2 Aisha Sheppa	ey C ard G	Min 23:26 16:26 35:30	FG M-A 0-4 1-9 3-10	3P M-A 0-0 0-1 2-7	FT M-A 1-4 0-0 2-2	OR 4 1 2	6 1 4 :	OT PF 10 5 5 2 3 1	2 2 3	1 2 10	0 1 3	TO 0 3 1	ST 1 0 0	Blo BS 0 2 0	cks BA 1 2	+/- -9 -10	Short 1st FG%	6 4-15 23-28 ad Ball Re bting By 3-15 6 1-5 3-4	26.7% 8 82.1% bounds: 3, 1 Period 20.0% 20.0%
NO. Name 21 Lydia Rivers 33 Elizabeth Kitle	ey C	Min 23:26 16:26	FG M-A 0-4 1-9	3P M-A 0-0 0-1	FT M-A 1-4 0-0	OR 4	6 1 4 :	OT PF	2 2 3	1 2	0 1 3 0	TO 0 3 1 0	ST 1 0	Blooms 0 2	cks BA 1 2	+/- -9 -10	3PT* FT% De: Short 1st FG% 3PT* FT%	6 4-15 23-28 ad Ball Re bting By 3-15 6 1-5 3-4 3-15	26.7% 8 82.1% bounds: 3, 1 Period 20.0% 20.0% 75%
NO. Name 21 Lydia Rivers 33 Elizabeth Kitle 2 Aisha Sheppa 4 Dara Mabrey 5 Taja Cole	ey C ard G G	Min 23:26 16:26 35:30 34:29 38:09	FG M-A 0-4 1-9 3-10 4-11 6-17	3P M-A 0-0 0-1 2-7 2-5 1-2	FT M-A 1-4 0-0 2-2 5-6 6-7	OR 4 1 2 1 1	6 1 4 : 1 : 4 :	OT PF 10 5 5 2 3 1 2 5 5 2	2 2 3 4 6	1 2 10 15 19	0 1 3 0 2	0 3 1 0 2	ST 1 0 0 0	Blo BS 0 2 0 0	1 2 1 0 1	+/- -9 -10 -17 -3 -10	3PT* FT% De. Short 1st FG% 3PT* FT% 2nd FG%	6 4-15 23-28 ad Ball Re bting By 3-15 6 1-5 3-4 3-15	26.7% 8 82.1% bounds: 3, 1 Period 20.0% 20.0% 75% 20.0%
NO. Name 21 Lydia Rivers 33 Elizabeth Kitle 2 Aisha Sheppa 4 Dara Mabrey 5 Taja Cole 0 Trinity Baptisi	ey C ard G G G	Min 23:26 16:26 35:30 34:29 38:09 27:28	FG M-A 0-4 1-9 3-10 4-11 6-17 4-7	3P M-A 0-0 0-1 2-7 2-5 1-2 0-1	FT M-A 1-4 0-0 2-2 5-6 6-7 0-0	OR 4 1 2 1 1 1 1	DR T	OT PF 10 5 5 2 3 1 2 5 5 2 5 3	2 2 3 4 6	1 2 10 15 19 8	0 1 3 0 2	0 3 1 0 2	1 0 0 0	Blo BS 0 2 0 0 0	1 2 1 0 1 0	+/- -9 -10 -17 -3 -10 -2	3PT* FT% De: Short 1st FG% 3PT* FT% 2nd FG% 3PT*	6 4-15 23-28 d Ball Re biting By 3-15 6 1-5 3-4 3-15 6 0-6 1-1	26.7% 8 82.1% bounds: 3, 1 Period 20.0% 75% 20.0% 0.0%
NO. Name 21 Lydia Rivers 33 Elizabeth Kitl 2 Aisha Sheppa 4 Dara Mabros 5 Taja Cole 0 Trinity Baptis 40 Alex Obouh F	ey C ard G G G	Min 23:26 16:26 35:30 34:29 38:09 27:28 15:06	FG M-A 0-4 1-9 3-10 4-11 6-17 4-7 2-5	3P M-A 0-0 0-1 2-7 2-5 1-2 0-1 0-0	FT M-A 1-4 0-0 2-2 5-6 6-7 0-0 0-0	OR 4 1 2 1 1 1 2	DR T	OT PF 10 5 5 2 3 1 2 5 5 2 5 2 7 4	2 2 3 4 6 0	1 2 10 15 19 8 4	0 1 3 0 2 1 0	TO 0 3 1 0 2 1	1 0 0 0 0 0	Blo BS 0 2 0 0 0 0	1 2 1 0 1 0 0	+/- -9 -10 -17 -3 -10 -2	Shoot street str	6 4-15 23-26 dd Ball Re sting By 3-15 6 1-5 3-4 3-15 6 0-6 1-1 7-17	26.7% 82.1% bounds: 3, 1 Period 20.0% 20.0% 75% 20.0% 100% 41.2% 50.0%
NO. Name 21 Lydia Rivers 33 Elizabeth Kitl 2 Aisha Sheppa 4 Dara Mabrey 5 Taja Cole 0 Trinity Baptis! 40 Alex Obouh F 22 Cayla King	ey C ard G G G	Min 23:26 16:26 35:30 34:29 38:09 27:28	FG M-A 0-4 1-9 3-10 4-11 6-17 4-7	3P M-A 0-0 0-1 2-7 2-5 1-2 0-1	FT M-A 1-4 0-0 2-2 5-6 6-7 0-0	OR 4 1 2 1 1 1 2 0	DR TO 6 1 4 1 1 1 4 1 4 1 5 1	OT PF 10 5 5 2 3 1 2 5 5 2 5 2 5 3 7 4 1 2	2 2 3 4 6 0	1 2 10 15 19 8 4 0	0 1 3 0 2	TO 0 3 1 0 2 1 1 0 0	1 0 0 0	Blo BS 0 2 0 0 0	1 2 1 0 1 0	+/- -9 -10 -17 -3 -10 -2	3PT* FT% Shoot 1st FG% 3PT* FT% 2nd FG% 3PT* FT% 3rd FG%	6 4-15 23-26 dd Ball Re sting By 3-15 6 1-5 3-4 3-15 6 0-6 1-1 7-17	26.7% 82.1% bounds: 3, 1 Period 20.0% 20.0% 75% 20.0% 100% 41.2%
NO. Name 21 Lydia Rivers 33 Elizabeth Kitlt 22 Aisha Sheppa 4 Dara Mabrey 5 Taja Cole 0 Trinity Baptis! 40 Alex Obouh F 22 Cayla King	ey C ard G G G	Min 23:26 16:26 35:30 34:29 38:09 27:28 15:06	FG M-A 0-4 1-9 3-10 4-11 6-17 4-7 2-5 0-3	3P M-A 0-0 0-1 2-7 2-5 1-2 0-1 0-0 0-3	FT M-A 1-4 0-0 2-2 5-6 6-7 0-0 0-0	OR 4 1 2 1 1 1 2 0 3	DR TO 6 1 4 1 1 1 4 1 4 1 5 1	OT PF 10 5 5 2 3 1 2 5 5 2 5 3 7 4 1 2	2 2 3 4 6 0 0	1 2 10 15 19 8 4 0	0 1 3 0 2 1 0 0	TO 0 3 1 0 2 1 1 0 0 0	ST 1 0 0 0 0 0 0 2 0	Bloc 888 0 2 0 0 0 0 0 1 0	1 2 1 0 1 0 0 0	+/9 -10 -17 -3 -10 -2 2 -11	Shoot street str	6 4-15 23-28 ad Ball Re biting By 3-15 6 1-5 3-4 3-15 6 0-6 1-1 7-17 6 2-4 6-6	26.7% 82.1% bounds: 3, 1 Period 20.0% 20.0% 75% 20.0% 100% 41.2% 50.0%
NO. Name 21 Lydia Rivers 33 Elizabeth Kitl 2 Aisha Sheppa 4 Dara Mabros 5 Taja Cole 0 Trinity Baptis 40 Alex Obouh F	ey C ard G G G	Min 23:26 16:26 35:30 34:29 38:09 27:28 15:06	FG M-A 0-4 1-9 3-10 4-11 6-17 4-7 2-5 0-3	3P M-A 0-0 0-1 2-7 2-5 1-2 0-1 0-0	FT M-A 1-4 0-0 2-2 5-6 6-7 0-0 0-0	OR 4 1 2 1 1 1 2 0	DR TO 6 1 4 1 1 1 4 1 4 1 5 1	OT PF 10 5 5 2 3 1 2 5 5 2 5 3 7 4 1 2	2 2 3 4 6 0	1 2 10 15 19 8 4 0	0 1 3 0 2 1 0	TO 0 3 1 0 2 1 1 0 0	1 0 0 0 0 0	Blo BS 0 2 0 0 0 0	1 2 1 0 1 0 0	+/- -9 -10 -17 -3 -10 -2	3PT* De. Shoot 1st FG% 3PT* FT% 2nd FG% 3PT* FT% 3rd FG% 3PT* FT% 4th FG% 3PT*	6 4-15 23-28 d Ball Re sting By 3-15 6 1-5 3-4 3-15-6 0-6 1-1 7-17 6 2-4 6-6 7-19	26.7% 8 82.1% bounds: 3, 1 Period 20.0% 20.0% 75% 20.0% 100% 41.2% 50.0% 36.8% 50.0%
NO. Name 21 Lydia Rivers 33 Elizabeth Kitlt 2 Aisha Sheppa 4 Dara Mabrey 5 Taja Cole 0 Trinity Baptis! 40 Alex Obouh F 22 Cayla King Team	ey C ard G G G	Min 23:26 16:26 35:30 34:29 38:09 27:28 15:06	FG M-A 0-4 1-9 3-10 4-11 6-17 4-7 2-5 0-3	3P M-A 0-0 0-1 2-7 2-5 1-2 0-1 0-0 0-3	FT M-A 1-4 0-0 2-2 5-6 6-7 0-0 0-0	OR 4 1 2 1 1 1 2 0 3	DR TO 6 1 4 1 1 1 4 1 4 1 5 1	OT PF 10 5 5 2 3 1 2 5 5 2 5 3 7 4 1 2	2 2 3 4 6 0 0	1 2 10 15 19 8 4 0	0 1 3 0 2 1 0 0 0 7	TO 0 3 1 0 2 1 1 0 0 0 8	ST 1 0 0 0 0 0 0 2 0	Bloc BS 0 2 0 0 0 0 1 0 0 3	1 2 1 0 1 0 0 0 0 5	+/9 -10 -17 -3 -10 -2 2 -11	3PT* De. Shoot 1st FG% 3PT* FT% 2nd FG% 3PT* FT% 3rd FG% 3PT* FT% 4th FG% 3PT*	6 4-15 23-28 ad Ball Re sting By 3-15 6 1-5 3-4 3-15 6 0-6 1-1 7-17 6 2-4 6-6 7-19 6 2-4 4-8	26.7% 82.1% bounds: 3, 1 Period 20.0% 75% 20.0% 0.0% 100% 41.2% 50.0% 100% 36.8%
NO. Name 21 Lydia Rivers 33 Elizabeth Kitlt 2 Aisha Sheppa 4 Dara Mabrey 5 Taja Cole 0 Trinity Baptis! 40 Alex Obouh F 22 Cayla King Team	ey C ard G G G	Min 23:26 16:26 35:30 34:29 38:09 27:28 15:06	FG M-A 0-4 1-9 3-10 4-11 6-17 4-7 2-5 0-3	3P M-A 0-0 0-1 2-7 2-5 1-2 0-1 0-0 0-3	FT M-A 1-4 0-0 2-2 5-6 6-7 0-0 0-0	OR 4 1 2 1 1 1 2 0 3	DR TO 6 1 4 1 1 1 4 1 4 1 5 1	OT PF 10 5 5 2 3 1 2 5 5 2 5 3 7 4 1 2	2 2 3 4 6 0 0	1 2 10 15 19 8 4 0	0 1 3 0 2 1 0 0 0 7	TO 0 3 1 0 2 1 1 0 0 0 8	ST 1 0 0 0 0 0 0 2 0	Bloc BS 0 2 0 0 0 0 1 0 0 3	1 2 1 0 1 0 0 0 0 5	+/9 -10 -17 -3 -10 -2 2 -11	Shoot start of the	6 4-15 23-26 d Ball Re sting By 3-15 6 1-5 3-4 3-15 6 0-6 1-1 7-17 6 2-4 6-6 7-19 6 2-4 4-8 20-66	26.7% 82.1% bounds: 3, 1 Period 20.0% 20.0% 75% 20.0% 100% 41.2% 50.0% 100% 36.8% 50.0% 50.0% 50.0% 50.0% 50.0% 50.0% 50.0% 50.0% 50.0% 50.0% 50.0% 50.0% 50.0% 50.0% 50.0% 50.0% 50.0% 50.0% 50.0% 50.0% 50.0% 50.0% 50.0% 50.0% 50.0% 50.0% 50.0% 50.0% 50.0% 50.0% 50.0% 50.0% 50.0% 50.0% 50.0% 50.0% 50.0% 50.0% 50.0% 50.0% 50.0% 50.0% 50.0% 50.0% 50.0% 50.0% 50.0% 50.0% 50.0% 50.0% 50.0% 50.0% 50.0% 50.0% 50.0% 50.0% 50.0% 50.0% 50.0% 50.0% 50.0% 50.0% 50.0% 50.0% 50.0% 50.0% 50.0% 50.0% 50.0% 50.0% 50.0% 50.0% 50.0% 50.0% 50.0% 50.0% 50.0% 50.0% 50.0% 50.0% 50.0% 50.0% 50.0% 50.0% 50.0% 50.0% 50.0% 50.0% 50.0% 50.0% 50.0% 50.0% 50.0% 50.0% 50.0% 50.0% 50.0% 50.0% 50.0% 50.0% 50.0% 50.0% 50.0% 50.0% 50.0% 50.0% 50.0% 50.0% 50.0% 50.0% 50.0% 50.0% 50.0% 50.0% 50.0% 50.0% 50.0% 50.0% 50.0% 50.0% 50.0% 50.0% 50.0% 50.0% 50.0% 50.0% 50.0% 50.0% 50.0% 50.0% 50.0% 50.0% 50.0% 50.0% 50.0% 50.0% 50.0% 50.0% 50.0% 50.0% 50.0% 50.0% 50.0% 50.0% 50.0% 50.0% 50.0% 50.0% 50.0% 50.0% 50.0% 50.0% 50.0% 50.0% 50.0% 50.0% 50.0% 50.0% 50.0% 50.0% 50.0% 50.0% 50.0% 50.0% 50.0% 50.0% 50.0% 50.0% 50.0% 50.0% 50.0% 50.0% 50.0% 50.0% 50.0% 50.0% 50.0% 50.0% 50.0% 50.0% 50.0% 50.0% 50.0% 50.0% 50.0% 50.0% 50.0% 50.0% 50.0% 50.0% 50.0% 50.0% 50.0% 50.0% 50.0% 50.0% 50.0% 50.0% 50.0% 50.0% 50.0% 50.0% 50.0% 50.0% 50.0% 50.0% 50.0% 50.0% 50.0% 50.0% 50.0% 50.0% 50.0% 50.0% 50.0% 50.0% 50.0% 50.0% 50.0% 50.0% 50.0% 50.0% 50.0% 50.0% 50.0% 50.0% 50.0% 50.0% 50.0% 50.0% 50.0% 50.0% 50.0% 50.0% 50.0% 50.0% 50.0% 50.0% 50.0% 50.0% 50.0% 50.0% 50.0% 50.0% 50.0% 50.0% 50.0% 50.0% 50.0% 50.0% 50.0% 50.0% 50.0% 50.0% 50.0% 50.0% 50.0% 50.0% 50.0% 50.0% 50.0% 50.0% 50.0% 50.0% 50.0% 50.0% 50.0% 50.0% 50.0% 50.0% 50.0% 50.0% 50.0% 50.0% 50.0% 50.0% 50.0% 50.0% 50.0% 50.0% 50.0% 50.0% 50.0% 50.0% 50.0% 50.0% 50.0% 50.0% 50.0% 50.0% 50.0% 50.0% 50.0% 50.0% 50.0% 50.0% 50.0% 50.0% 50.0% 50.0% 50.0% 50.0% 50.0% 50.0% 50.0% 50.0% 50.0% 50.0% 50.0% 50.0% 50.0% 50.0% 50.0% 50.0% 50.0% 50.0% 50.0% 50.0% 50.0% 50.0% 50.0% 50.0% 50.0% 50.0% 50.0% 50.0% 50.0% 50
NO. Name 21 Lydia Rivers 33 Elizabeth Kitlt 22 Aisha Sheppa 4 Dara Mabrey 5 Taja Cole 0 Trinity Baptis! 40 Alex Obouh F 22 Cayla King	ey C ard G G G	Min 23:26 16:26 35:30 34:29 38:09 27:28 15:06	FG M-A 0-4 1-9 3-10 4-11 6-17 4-7 2-5 0-3	3P M-A 0-0 0-1 2-7 2-5 1-2 0-1 0-0 0-3	FT M-A 1-4 0-0 2-2 5-6 6-7 0-0 0-0	OR 4 1 2 1 1 1 2 0 3	DR TO 6 1 4 1 1 1 4 1 4 1 5 1	OT PF 10 5 5 2 3 1 2 5 5 2 5 3 7 4 1 2	2 2 3 4 6 0 0	1 2 10 15 19 8 4 0	0 1 3 0 2 1 0 0 0 7	TO 0 3 1 0 2 1 1 0 0 0 8	ST 1 0 0 0 0 0 0 2 0	Bloc BS 0 2 0 0 0 0 1 0 0 3	1 2 1 0 1 0 0 0 0 5	+/9 -10 -17 -3 -10 -2 2 -11	Shoot street str	6 4-15 23-28 ad Ball Re 3-15 6 1-5 3-4 3-15 6 0-6 1-1 7-17 6 2-4 6-6 7-19 4-8 20-66 6 5-19	26.7% 82.1% bounds: 3, 1 Period 20.0% 20.0% 75% 20.0% 100% 100% 41.2% 50.0% 50.0% 50.0% 50.0% 50.0% 50.0% 50.0% 50.0% 50.0% 50.0% 50.0% 50.0% 50.0% 50.0% 50.0% 50.0% 50.0% 50.0% 50.0% 50.0% 50.0% 50.0% 50.0% 50.0% 50.0% 50.0% 50.0% 50.0% 50.0% 50.0% 50.0% 50.0% 50.0% 50.0% 50.0% 50.0% 50.0% 50.0% 50.0% 50.0% 50.0% 50.0% 50.0% 50.0% 50.0% 50.0% 50.0% 50.0% 50.0% 50.0% 50.0% 50.0% 50.0% 50.0% 50.0% 50.0% 50.0% 50.0% 50.0% 50.0% 50.0% 50.0% 50.0% 50.0% 50.0% 50.0% 50.0% 50.0% 50.0% 50.0% 50.0% 50.0% 50.0% 50.0% 50.0% 50.0% 50.0% 50.0% 50.0% 50.0% 50.0% 50.0% 50.0% 50.0% 50.0% 50.0% 50.0% 50.0% 50.0% 50.0% 50.0% 50.0% 50.0% 50.0% 50.0% 50.0% 50.0% 50.0% 50.0% 50.0% 50.0% 50.0% 50.0% 50.0% 50.0% 50.0% 50.0% 50.0% 50.0% 50.0% 50.0% 50.0% 50.0% 50.0% 50.0% 50.0% 50.0% 50.0% 50.0% 50.0% 50.0% 50.0% 50.0% 50.0% 50.0% 50.0% 50.0% 50.0% 50.0% 50.0% 50.0% 50.0% 50.0% 50.0% 50.0% 50.0% 50.0% 50.0% 50.0% 50.0% 50.0% 50.0% 50.0% 50.0% 50.0% 50.0% 50.0% 50.0% 50.0% 50.0% 50.0% 50.0% 50.0% 50.0% 50.0% 50.0% 50.0% 50.0% 50.0% 50.0% 50.0% 50.0% 50.0% 50.0% 50.0% 50.0% 50.0% 50.0% 50.0% 50.0% 50.0% 50.0% 50.0% 50.0% 50.0% 50.0% 50.0% 50.0% 50.0% 50.0% 50.0% 50.0% 50.0% 50.0% 50.0% 50.0% 50.0% 50.0% 50.0% 50.0% 50.0% 50.0% 50.0% 50.0% 50.0% 50.0% 50.0% 50.0% 50.0% 50.0% 50.0% 50.0% 50.0% 50.0% 50.0% 50.0% 50.0% 50.0% 50.0% 50.0% 50.0% 50.0% 50.0% 50.0% 50.0% 50.0% 50.0% 50.0% 50.0% 50.0% 50.0% 50.0% 50.0% 50.0% 50.0% 50.0% 50.0% 50.0% 50.0% 50.0% 50.0% 50.0% 50.0% 50.0% 50.0% 50.0% 50.0% 50.0% 50.0% 50.0% 50.0% 50.0% 50.0% 50.0% 50.0% 50.0% 50.0% 50.0% 50.0% 50.0% 50.0% 50.0% 50.0% 50.0% 50.0% 50.0% 50.0% 50.0% 50.0% 50.0% 50.0% 50.0% 50.0% 50.0% 50.0% 50.0% 50.0% 50.0% 50.0% 50.0% 50.0% 50.0% 50.0% 50.0% 50.0% 50.0% 50.0% 50.0% 50.0% 50.0% 50.0% 50.0% 50.0% 50.0% 50.0% 50.0% 50.0% 50.0% 50.0% 50.0% 50.0% 50.0% 50.0% 50.0% 50.0% 50.0% 50.0% 50.0% 50.0% 50.0% 50.0% 50.0% 50.0% 50.0% 50.0% 50.0% 50.0% 50.0% 50.0% 50.0% 50.0% 50.0% 50.0% 50.0% 50.0% 50.0% 50.0% 50.0% 50.0% 50.0% 50.0% 50.0% 50.0% 50.0% 50.0% 50.0% 50.0% 50.0% 50.0% 5
NO. Name 21 Lydia Rivers 33 Elizabeth Kitlt 22 Aisha Sheppa 4 Dara Mabrey 5 Taja Cole 0 Trinity Baptis! 40 Alex Obouh F 22 Cayla King	ey C ard G G G	Min 23:26 16:26 35:30 34:29 38:09 27:28 15:06	FG M-A 0-4 1-9 3-10 4-11 6-17 4-7 2-5 0-3	3P M-A 0-0 0-1 2-7 2-5 1-2 0-1 0-0 0-3	FT M-A 1-4 0-0 2-2 5-6 6-7 0-0 0-0	OR 4 1 2 1 1 1 2 0 3	DR TO 6 1 4 1 1 1 4 1 4 1 5 1	OT PF 10 5 5 2 3 1 2 5 5 2 5 3 7 4 1 2	2 2 3 4 6 0 0	1 2 10 15 19 8 4 0	0 1 3 0 2 1 0 0 0 7	TO 0 3 1 0 2 1 1 0 0 0 8	ST 1 0 0 0 0 0 0 2 0	Bloc BS 0 2 0 0 0 0 1 0 0 3	1 2 1 0 1 0 0 0 0 5	+/9 -10 -17 -3 -10 -2 2 -11	Shoot	6 4-15 23-28 ad Ball Re sting By 3-15 6 1-5 3-4 3-15 6 0-6 1-1 7-17 6 2-4 6-6 7-19 6 2-4 2-4 4 20-66 6 5-19 14-18	26.7% 8 2.1% bounds: 3, 1 Period 20.0% 20.0% 20.0% 100% 41.2% 50.0% 50.0% 50.0% 50.0% 50.0% 50.0% 73.7% 73.7%
NO. Name 21 Lydia Rivers 33 Elizabeth Kitlt 22 Aisha Sheppa 4 Dara Mabrey 5 Taja Cole 0 Trinity Baptis! 40 Alex Obouh F 22 Cayla King	ey C ard G G G	Min 23:26 16:26 35:30 34:29 38:09 27:28 15:06 09:26	FG M-A 0-4 1-9 3-10 4-11 6-17 4-7 2-5 0-3 20-66	3P M-A 0-0 0-1 2-7 2-5 1-2 0-1 0-0 0-3 5-19	FT M-A 1-4 0-0 2-2 5-6 6-7 0-0 0-0 0-0	OR 4 1 2 1 1 1 2 0 3 15	DR TO 6 1 4 1 1 1 4 1 5 1 0 1 26 4	OT PF 10 5 5 2 3 1 2 5 5 2 5 2 5 3 7 4 1 2 3	2 2 3 4 6 0 0 0	1 2 10 15 19 8 4 0	0 1 3 0 2 1 0 0 0 7	TO 0 3 1 0 2 1 1 0 0 0 8	ST 1 0 0 0 0 0 0 2 0	Bloc BS 0 2 0 0 0 0 1 0 0 3	1 2 1 0 1 0 0 0 0 5	+/9 -10 -17 -3 -10 -2 2 -11	Shoot	6 4-15 23-28 ad Ball Re sting By 3-15 6 1-5 3-4 3-15 6 0-6 1-1 7-17 6 2-4 6-6 7-19 6 2-4 2-4 4 20-66 6 5-19 14-18	26.7% 82.1% bounds: 3, 1 Period 20.0% 20.0% 75% 20.0% 100% 100% 41.2% 50.0% 50.0% 50.0% 50.0% 50.0% 50.0% 50.0% 50.0% 50.0% 50.0% 50.0% 50.0% 50.0% 50.0% 50.0% 50.0% 50.0% 50.0% 50.0% 50.0% 50.0% 50.0% 50.0% 50.0% 50.0% 50.0% 50.0% 50.0% 50.0% 50.0% 50.0% 50.0% 50.0% 50.0% 50.0% 50.0% 50.0% 50.0% 50.0% 50.0% 50.0% 50.0% 50.0% 50.0% 50.0% 50.0% 50.0% 50.0% 50.0% 50.0% 50.0% 50.0% 50.0% 50.0% 50.0% 50.0% 50.0% 50.0% 50.0% 50.0% 50.0% 50.0% 50.0% 50.0% 50.0% 50.0% 50.0% 50.0% 50.0% 50.0% 50.0% 50.0% 50.0% 50.0% 50.0% 50.0% 50.0% 50.0% 50.0% 50.0% 50.0% 50.0% 50.0% 50.0% 50.0% 50.0% 50.0% 50.0% 50.0% 50.0% 50.0% 50.0% 50.0% 50.0% 50.0% 50.0% 50.0% 50.0% 50.0% 50.0% 50.0% 50.0% 50.0% 50.0% 50.0% 50.0% 50.0% 50.0% 50.0% 50.0% 50.0% 50.0% 50.0% 50.0% 50.0% 50.0% 50.0% 50.0% 50.0% 50.0% 50.0% 50.0% 50.0% 50.0% 50.0% 50.0% 50.0% 50.0% 50.0% 50.0% 50.0% 50.0% 50.0% 50.0% 50.0% 50.0% 50.0% 50.0% 50.0% 50.0% 50.0% 50.0% 50.0% 50.0% 50.0% 50.0% 50.0% 50.0% 50.0% 50.0% 50.0% 50.0% 50.0% 50.0% 50.0% 50.0% 50.0% 50.0% 50.0% 50.0% 50.0% 50.0% 50.0% 50.0% 50.0% 50.0% 50.0% 50.0% 50.0% 50.0% 50.0% 50.0% 50.0% 50.0% 50.0% 50.0% 50.0% 50.0% 50.0% 50.0% 50.0% 50.0% 50.0% 50.0% 50.0% 50.0% 50.0% 50.0% 50.0% 50.0% 50.0% 50.0% 50.0% 50.0% 50.0% 50.0% 50.0% 50.0% 50.0% 50.0% 50.0% 50.0% 50.0% 50.0% 50.0% 50.0% 50.0% 50.0% 50.0% 50.0% 50.0% 50.0% 50.0% 50.0% 50.0% 50.0% 50.0% 50.0% 50.0% 50.0% 50.0% 50.0% 50.0% 50.0% 50.0% 50.0% 50.0% 50.0% 50.0% 50.0% 50.0% 50.0% 50.0% 50.0% 50.0% 50.0% 50.0% 50.0% 50.0% 50.0% 50.0% 50.0% 50.0% 50.0% 50.0% 50.0% 50.0% 50.0% 50.0% 50.0% 50.0% 50.0% 50.0% 50.0% 50.0% 50.0% 50.0% 50.0% 50.0% 50.0% 50.0% 50.0% 50.0% 50.0% 50.0% 50.0% 50.0% 50.0% 50.0% 50.0% 50.0% 50.0% 50.0% 50.0% 50.0% 50.0% 50.0% 50.0% 50.0% 50.0% 50.0% 50.0% 50.0% 50.0% 50.0% 50.0% 50.0% 50.0% 50.0% 50.0% 50.0% 50.0% 50.0% 50.0% 50.0% 50.0% 50.0% 50.0% 50.0% 50.0% 50.0% 50.0% 50.0% 50.0% 50.0% 50.0% 50.0% 50.0% 50.0% 50.0% 50.0% 50.0% 50.0% 50.0% 50.0% 50.0% 50.0% 50.0% 50.0% 50.0% 50.0% 50.0% 50.0% 50.0% 50.0% 50.0% 50.0% 50.0% 50.0% 5
NO. Name 21 Lydia Rivers 33 Elizabeth Kitlt 2 Aisha Sheppa 4 Dara Mabrey 5 Taja Cole 0 Trinity Baptis! 40 Alex Obouh F 22 Cayla King Team	ey C rrd G G G e egue	Min 23:26 16:26 35:30 34:29 38:09 27:28 15:06	FG M-A 0-4 1-9 3-10 4-11 6-17 4-7 2-5 0-3 20-66	3P M-A 0-0 0-1 2-7 2-5 1-2 0-1 0-0 0-3 5-19	FT M-A 1-4 0-0 2-2 5-6 6-7 0-0 0-0 14-19	OR 4 1 2 1 1 1 2 0 3 15	DR TO 6 1 4 1 1 1 1 4 4 5 1 0 226 4	or PF 10 55 2 33 1 1 22 55 2 55 3 3 77 4 4 1 2 3 3 3	2 2 2 3 4 6 0 0 0	1 2 10 15 19 8 4 0 0 59	0 1 3 0 2 1 0 0 7 Te	TO 0 3 1 0 2 1 1 0 0 8 echn	ST 1 0 0 0 0 0 0 2 0 0 ical	Blo BS 0 2 0 0 0 0 1 0 0 3 Foul	cks BA 1 2 1 0 0 0 0 0 5 s::No	+/9 -10 -17 -3 -10 -2 2 -11	Shoot	6 4-15 23-28 ad Ball Re sting By 3-15 6 1-5 3-4 3-15 6 0-6 1-1 7-17 6 2-4 6-6 7-19 6 2-4 2-4 4 20-66 6 5-19 14-18	26.7% 8 2.1% bounds: 3, 1 Period 20.0% 20.0% 20.0% 100% 41.2% 50.0% 50.0% 50.0% 50.0% 50.0% 50.0% 73.7% 73.7%
NO. Name 21 Lydia Rivers 33 Elizabeth Kill 22 Aisha Shepp 4 Dara Mabrey 5 Taja Cole 0 Trinity Baptis: 40 Alex Obouh F 22 Cayla King Team	Pack 14 (3 rd 9:23)	Min 23:26 16:26 35:30 34:29 38:09 27:28 15:06 09:26	FG M-A 0-4 1-9 3-10 4-11 6-17 4-7 2-5 0-3 20-66	3P M-A 0-0 0-1 2-7 2-5 1-2 0-1 0-0 0-3 5-19	FT M-A 1-4 0-0 2-2 5-6 6-7 0-0 0-0 14-19	OR 4 1 2 1 1 1 2 0 3 15	DR TO 6 1 4 1 1 1 1 1 1 1 1 1 1 1 1 1 1 1 1 1	or PF PF	2 2 2 3 4 6 0 0 0	1 2 10 15 19 8 4 0 0 59	0 1 3 0 2 1 0 0 7 Te	0 3 1 0 2 1 1 0 0 8	ST 1 0 0 0 0 0 0 2 0 0 ical	Blo BS 0 2 0 0 0 0 1 0 Scor 4th	cks BA 1 2 1 0 0 0 0 0 5 s::No	+/9 -10 -17 -3 -10 -2 2 -11	Shoot	6 4-15 23-28 ad Ball Re sting By 3-15 6 1-5 3-4 3-15 6 0-6 1-1 7-17 6 2-4 6-6 7-19 6 2-4 2-4 4 20-66 6 5-19 14-18	26.7% 8 2.1% bounds: 3, 1 Period 20.0% 20.0% 20.0% 100% 41.2% 50.0% 50.0% 50.0% 50.0% 50.0% 50.0% 73.7% 73.7%
NO. Name 21 Lydia Rivers 33 Elizabeth Kithi 22 Aisha Sheppa 4 Dara Mabrey 5 Taja Cole 0 Trinity Baptis 10 Alex Obouh F 22 Cayla King Team Totals	Pack 14 (3 rd 9:23)	Min 23:26 16:26 35:30 34:29 38:09 27:28 15:06 09:26	FG M-A 0-4 1-9 3-10 4-11 6-17 4-7 2-5 0-3 20-66	3P M-A 0-0 0-1 2-7 2-5 1-2 0-1 0-0 0-3 5-19	FT M-A 1-4 0-0 2-2 5-6 6-7 0-0 0-0 14-19	OR 4 1 2 1 1 1 2 0 3 15	DR TO 6 1 4 1 1 1 1 4 4 5 1 0 226 4	or PF 10 55 2 33 1 1 22 55 2 55 3 3 77 4 4 1 2 3 3 3	2 2 2 3 4 6 0 0 0	1 2 10 15 19 8 4 0 0 59	0 1 3 0 2 1 0 0 7 Te	TO 0 3 1 0 2 1 1 0 0 8 echn	ST 1 0 0 0 0 0 0 2 0 0 ical	Blo BS 0 2 0 0 0 0 1 0 0 3 Foul	cks BA 1 2 1 0 0 0 0 0 5 s::No	+/9 -10 -17 -3 -10 -2 2 -11	Shoot	6 4-15 23-28 ad Ball Re sting By 3-15 6 1-5 3-4 3-15 6 0-6 1-1 7-17 6 2-4 6-6 7-19 6 2-4 2-4 4 20-66 6 5-19 14-18	26.7% 8 2.1% bounds: 3, 1 Period 20.0% 20.0% 20.0% 100% 41.2% 50.0% 50.0% 50.0% 50.0% 50.0% 50.0% 73.7% 73.7%
NO. Name 21 Lydia Rivers 33 Elizabeth Kitli 2 Aisha Shepp 4 Dara Mabrey 5 Taja Cole 0 Trinity Baptis 40 Alex Obout F 22 Cayla King Team Totals Biggest lead Best Scoring Run	Pack 14 (3 rd 9:23) 8(4 th 9:44)	Min 23:26 16:26 35:30 34:29 38:09 27:28 15:06 09:26	FG M-A 0-4 1-9 3-10 4-11 4-7 2-5 0-3 20-66 FG	3P M-A 0-0 0-1 2-7 2-5 1-2 0-1 0-0 0-3 5-19	FT M-A 1-4 0-0 2-2 5-6 6-7 0-0 0-0 14-19 from ers	OR 4 1 2 1 1 1 2 0 3 15	DR TO 6 1 4 1 1 1 1 1 4 1 5 1 0 1 226 4	or PF PF	2 2 2 3 4 6 0 0 0	1 2 10 15 19 8 4 0 0 59	0 1 3 0 2 1 0 0 0 Te	0 3 1 0 2 1 1 0 0 8 echn	ST 1 0 0 0 0 0 0 2 0 ical	Blo BS 0 2 0 0 0 0 1 0 Scor 4th	1 2 1 0 0 0 0 5 s::No	+/9 -10 -17 -3 -10 -2 2 -11	Shoot	6 4-15 23-28 ad Ball Re sting By 3-15 6 1-5 3-4 3-15 6 0-6 1-1 7-17 6 2-4 6-6 7-19 6 2-4 2-4 4 20-66 6 5-19 14-18	26.7% 8 2.1% bounds: 3, 1 Period 20.0% 20.0% 20.0% 100% 41.2% 50.0% 50.0% 50.0% 50.0% 50.0% 50.0% 73.7% 73.7%

GAME 23



VIRGINIA TECH NORTH CAROLINA

<u>72</u>

CARMICHAEL ARENA - CHAPEL HILL, N.C. - FEB. 9, 2020 - ATTENDANCE: 2,536

The Virginia Tech women's basketball team earned a milestone win with a 72-63 victory on the road at Carmichael Arena Sunday afternoon behind a stellar defensive effort and clutch free throws from Dara Mabrey down the stretch.

The Hokies improved to 17-6 (7-5) on the season with the sweep of Carolina, setting the program mark for most ACC wins in the process.

The Hokies, who led by three at the half, went on a run thanks to the play of freshman center Elizabeth Kitley who finished the game with 17 points on 10 shots and pulled down five rehounds

Tech used a 10-2 run to start the third quarter and earn some breathing room thanks to Kitley and Aisha Sheppard who combined to score all of Tech's points in the run.

The Tar Heels would answer back with an 11-2 run of their own to cut the lead to just a single point, but that was as close as they would come.

Guard Dara Mabrey, finished with a team-best 18 points in the game and helped close it out by going 12-12 from the free throw line, the second most free throws in an ACC game by a Virginia Tech player. She and her backcourt mate Sheppard, both threats from the outside, continued their climb up the all-time charts by making two and three triples respectively on the

Trinity Baptiste and Taja Cole each had eight rebounds, in the game and forward Lydia Rivers collected seven.

Carolina fell to 16-8 (7-6).

The Heels were led by Taylor Koenen's double-double with 19 points and 10 rebounds and center Janelle Bailey added 13 before fouling out with about five minutes to go in the game.

INSIDE THE BOX SCORE

Tech held the Heels to their lowest point total (63) and fewest 3-point field goals (1) Tech had a slight edge on the glass 45-44.

The Hokies had seven blocks in the game with three coming from center Alex Obouh Feque.

Tech had 15 second chance points.

In the paint, the Hokies battled and outscored the Tar Heels 28-26.

GAME NOTES

Aisha Sheppard scored in double figures for the 21st time in 23 games this season with her 15 against North Carolina. She continues to lead the team at 15.8 points per game. Sheppard has hit a 3-pointer in 30 consecutive games, dating back to January 29, 2019, a school record. This afternoon she moved into second place all-time at Tech with 201 3-point field goals.

Tech used the same starting lineup for the 15th straight game – Cole, Mabrey, Sheppard, Rivers and Kitley.

Sophomore guard Dara Mabrey also moved up the charts Sunday afternoon, taking sole possession of eighth place all-time with her 140 made 3-pointers.

			Virg	Micial Basketball inia Tech vs 12/09/20 Carmichael	North	Carc	olina							me Time: 20 me Duration:
Virginia Tech - 72 • 17-6 (7-5)														
## Player		Total FGFGA	3-Ptr FG-FGA	FT-FTA	Re	boun Der	ds Tat	PF	TP	Α	то	Blk	Stl	Min
21 Lydia Rivers 33 Elizabeth Kitley 2 Aisha Sheppard 4 Dara Mabrey 5 Taja Cole 00 Trinity Baptiste 22 Cayla King 40 Alex Obouh Fegue Team Totals	FOGGG	2-8 7-10 6-17 2-9 2-9 2-7 1-1 0-2	0-1 0-0 3-11 2-7 0-1 0-0 1-1 0-0	0-0 3-6 0-0 12-12 4-8 3-4 0-0 0-0	3 2 2 0 1 4 0 0 2	4 3 2 3 7 4 0 3 5	7 5 4 3 8 8 0 3 7	3 4 4 2 4 4 1 2	4 17 15 18 8 7 3 0	1 0 2 2 3 2 0 2	0 0 3 0 6 2 2 0 1	2 0 0 0 0 0 3	2 0 2 0 1 1 0 0	22:48 25:23 30:08 39:03 37:02 21:34 12:59 11:03
FG % 1st: 6-19 31.6% 2n 3PT % 1st: 2-6 33.3% 2n FT % 1st: 3-4 75.0% 2n	d 2-5	35.3% 3rd: 40.0% 3rd: 50.0% 3rd:	1-4 2	5.0% 4th: 1		5.7%	Game: Game: Game:		34.9 28.6 73.3	%				DeadBa Rebound 4, 2
North Carolina - 63 • 16-8 (7-	6)													
## Plaver		Total	3-Ptr	FT-FTA	Re	boun	ds Tat	PF	TP	Α	то	Blk	Stl	Min
21 Malu Tshitenge 30 Janelle Bailey 1 Taylor Koenen 3 Madinah Muhammad 22 Shayla Bennett 20 Leah Church 32 Nia Daniel 4 Kennady Tucker Team	F C G G G	2-6 6-15 6-14 0-4 5-20 1-2 0-0 0-1	0-0 0-0 1-5 0-1 0-4 0-1 0-0 0-0	4-9 1-1 6-8 0-0 4-5 6-7 0-0 1-2	3 0 1 0 1 0 0 3 5	5 6 9 1 4 0 1 2 3	8 6 10 1 5 0 1 5 8	2 5 5 4 2 3 1 3	8 13 19 0 14 8 0 1	1 3 1 0 6 0 0	1 4 2 4 2 0 1 0 0	0 1 0 0 0 0 0	0 1 2 2 1 0 0 2	34:35 34:16 39:09 14:43 40:00 15:41 04:31 17:05
	d 1-3	20-62 37.5% 3rd: 33.3% 3rd: 60.0% 3rd:	5-15 33	1.3% 4th: 3-1 .0% 4th: 0-6	5 20. 6 0.0	0% G	ame:	20-62 1-11 22-32	32.3% 9.1%		14	'	٥١	DeadBa Rebount 6,0
Officials: Edward Sidlasky, Katle Luka Technical fouls: Virginia Tech - NONE Attendance: 2536	nich, Timot North Card	hy Bryant olina - K,Tucke	r.											
Score by periods 1s	t 2nd	3rd 4th	Total	ī				In	Ot		2nd		ast	
Virginia Tech 17 North Carolina 15	17 16	16 22 16 16	72 63			VT UN		Pain 28 26	t T/0 11 9	1	Chanc 15 8		6	Bench 10 9
Last FG - VT 4th-0:19, UNC 4th - 0:11 Largest lead - VT by 11 4th - 0:19, UN VT led for 30:11, UNC led for 4:10, Ge	Cby51st-	8:33 d for 05:39				UN	C	20	9		0	Sco		9 - 7 times. ged - 3 times



2019-20 Virginia Tech Women's Basketball Season Box Score All games

Page 1/1 as of Feb 12, 2020

Game Records

Record	Overall	Home	Away	Neutral
ALL GAMES	17-6	11-1	3-4	3-1
CONFERENCE	7-5	5-1	2-4	0-0
NON-CONFERENCE	10-1	6-0	1-0	3-1

Team Box Score

NI -	Diaman				Tota	I	3-Poi	nt	F-Thre	w		Rebo	unds									
NO.	Player	GP-GS	MIN	AVG	FG-FGA	FG%	3FG-FGA	3FG%	FT-FTA	FT%	OFF	DEF	тот	AVG	PF	DQ	Α	то	BLK	STL	PTS	AVG
2	SHEPPARD, Aisha	23-23	747:58	32.5	125-313	.399	66-179	.369	47-60	.783	21	56	77	3.3	51	0	37	57	3	27	363	15.8
4	MABREY, Dara	23-23	740:56	32.2	96-236	.407	60-160	.375	42-50	.840	9	56	65	2.8	47	1	42	42	4	16	294	12.8
33	KITLEY, Elizabeth	23-23	586:37	25.5	104-189	.550	1-4	.250	45-63	.714	51	113	164	7.1	65	2	12	46	45	3	254	11.0
00	BAPTISTE, Trinity	23-7	558:44	24.3	84-194	.433	17-48	.354	47-57	.825	47	120	167	7.3	57	2	24	40	7	12	232	10.1
5	COLE, Taja	23-23	774:46	33.7	79-196	.403	8-31	.258	52-71	.732	14	100	114	5.0	52	1	146	83	9	26	218	9.5
21	RIVERS, Lydia	23-16	591:37	25.7	60-134	.448	3-10	.300	29-49	.592	63	127	190	8.3	64	4	44	38	32	16	152	6.6
40	OBOUH FEGUE, Alex	10-0	102:54	10.3	22-38	.579	0-0	.000	6-10	.600	7	26	33	3.3	22	0	3	6	8	5	50	5.0
22	KING, Cayla	23-0	312:28	13.6	22-73	.301	21-65	.323	0-0	.000	13	16	29	1.3	31	0	8	12	3	5	65	2.8
35	GEIMAN, Taylor	11-0	131:09	11.9	7-29	.241	6-23	.261	3-4	.750	5	12	17	1.5	12	0	6	10	2	6	23	2.1
3	BROOKS, Chloe	2-0	03:29	1.7	1-1	1.000	1-1	1.000	0-0	.000	0	0	0	0.0	0	0	0	0	0	0	3	1.5
15	ENNIS, Makayla	13-0	74:23	5.7	6-13	.462	1-6	.167	3-4	.750	7	10	17	1.3	11	0	3	2	3	4	16	1.2
Tea	m										43	50	93					15				
Tot	al	23	4625		606-1416	.428	184-527	.349	274-368	.745	280	686	966	42.0	412	10	325	351	116	120	1670	72.6
Op	ponents	23	4625		506-1415	.358	107-403	.266	288-421	.684	259	548	807	35.1	392	10	261	307	88	145	1407	61.2

Score by Periods

,	-					
Team	1st	2nd	3rd	4th	ОТ	тот
Virginia Tech	421	399	450	398	2	1670
Opponents	324	372	314	390	7	1407





2019-20 Virginia Tech Women's Basketball Team Overall Conference All games

Page 1/1 **as of Feb 12, 2020**

Summary

				Over	all Sta	tistics	5						(Confere	nce S	tatisti	cs			
Player	GP-GS	MIN/G	FG%	3FG%	FT%	R/G	A/G	STL	BLK	PTS/G	GP-GS	MIN/G	FG%	3FG%	FT%	R/G	A/G	STL	BLK	PTS/G
SHEPPARD, Aisha	23-23	32.5	.399	.369	.783	3.3	1.6	27	3	15.8	12-12	34.7	.339	.324	.810	3.2	1.4	11	1	14.4
MABREY, Dara	23-23	32.2	.407	.375	.840	2.8	1.8	16	4	12.8	12-12	32.1	.317	.341	.893	2.8	1.5	9	1	10.8
KITLEY, Elizabeth	23-23	25.5	.550	.250	.714	7.1	0.5	3	45	11.0	12-12	26.2	.552	.250	.733	7.0	0.7	1	26	10.8
BAPTISTE, Trinity	23-7	24.3	.433	.354	.825	7.3	1.0	12	7	10.1	12-0	23.3	.410	.333	.833	6.5	0.8	8	3	9.2
COLE, Taja	23-23	33.7	.403	.258	.732	5.0	6.3	26	9	9.5	12-12	36.2	.386	.143	.755	5.6	6.3	19	6	11.5
RIVERS, Lydia	23-16	25.7	.448	.300	.592	8.3	1.9	16	32	6.6	12-12	26.3	.493	.200	.579	8.2	1.3	8	15	7.0
OBOUH FEGUE, Alex	10-0	10.3	.579	.000	.600	3.3	0.3	5	8	5.0	6-0	10.2	.471	.000	.000	3.0	0.3	4	6	2.7
KING, Cayla	23-0	13.6	.301	.323	.000	1.3	0.3	5	3	2.8	12-0	12.4	.243	.273	.000	1.1	0.3	1	1	2.3
GEIMAN, Taylor	11-0	11.9	.241	.261	.750	1.5	0.5	6	2	2.1	5-0	10.6	.200	.250	.000	1.4	0.6	0	1	1.2
BROOKS, Chloe	2-0	1.7	1.000	1.000	.000	0.0	0.0	0	0	1.5	1-0	1.9	1.000	1.000	.000	0.0	0.0	0	0	3.0
ENNIS, Makayla	13-0	5.7	.462	.167	.750	1.3	0.2	4	3	1.2	5-0	2.7	.000	.000	.500	0.4	0.0	0	0	0.2
Totals	23		.428	.349	.745	42.0	14.1	120	116	72.6	12		.391	.307	.764	41.0	12.7	61	60	68.1
Opponent	23		.358	.266	.684	35.1	11.3	145	88	61.2	12		.372	.279	.670	38.3	11.8	72	56	63.8

Scoring

			Overa	all Stat	istics						Confere	ence St	atistics			
Player	FG-FGA	FG%	3FG-3FGA	3FG%	FT-FTA	FT%	PTS	PTS/G	FG-FGA	FG%	3FG-3FGA	3FG%	FT-FTA	FT%	PTS	PTS/G
SHEPPARD, Aisha	125-313	.399	66-179	.369	47-60	.783	363	15.8	60-177	.339	36-111	.324	17-21	.810	173	14.4
MABREY, Dara	96-236	.407	60-160	.375	42-50	.840	294	12.8	38-120	.317	29-85	.341	25-28	.893	130	10.8
KITLEY, Elizabeth	104-189	.550	1-4	.250	45-63	.714	254	11.0	53-96	.552	1-4	.250	22-30	.733	129	10.8
BAPTISTE, Trinity	84-194	.433	17-48	.354	47-57	.825	232	10.1	41-100	.410	8-24	.333	20-24	.833	110	9.2
COLE, Taja	79-196	.403	8-31	.258	52-71	.732	218	9.5	49-127	.386	3-21	.143	37-49	.755	138	11.5
RIVERS, Lydia	60-134	.448	3-10	.300	29-49	.592	152	6.6	36-73	.493	1-5	.200	11-19	.579	84	7.0
OBOUH FEGUE, Alex	22-38	.579	0-0	.000	6-10	.600	50	5.0	8-17	.471	0-0	.000	0-1	.000	16	2.7
KING, Cayla	22-73	.301	21-65	.323	0-0	.000	65	2.8	9-37	.243	9-33	.273	0-0	.000	27	2.3
GEIMAN, Taylor	7-29	.241	6-23	.261	3-4	.750	23	2.1	2-10	.200	2-8	.250	0-0	.000	6	1.2
BROOKS, Chloe	1-1	1.000	1-1	1.000	0-0	.000	3	1.5	1-1	1.000	1-1	1.000	0-0	.000	3	3.0
ENNIS, Makayla	6-13	.462	1-6	.167	3-4	.750	16	1.2	0-2	.000	0-1	.000	1-2	.500	1	0.2
Totals	606-1416	.428	184-527	.349	274-368	.745	1670	72.6	297-760	.391	90-293	.307	133-174	.764	817	68.1
Opponent	506-1415	.358	107-403	.266	288-421	.684	1407	61.2	279-750	.372	60-215	.279	148-221	.670	766	63.8

Totals

iotais																		
			0	verall	Stat	istics						Conf	ferenc	e St	atisti	cs		
Player	O-REB	D-REB	TOTAL	PF	FO	Α	то	A/TO	HI PTS	O-REB	D-REB	TOTAL	PF	FΟ	Α	то	A/TO	HI PTS
SHEPPARD, Aisha	21	56	77	51	0	37	57	0.6	28	14	24	38	22	0	17	27	0.6	28
MABREY, Dara	9	56	65	47	1	42	42	1.0	24	5	29	34	23	1	18	20	0.9	18
KITLEY, Elizabeth	51	113	164	65	2	12	46	0.3	27	23	61	84	38	2	8	19	0.4	21
BAPTISTE, Trinity	47	120	167	57	2	24	40	0.6	20	22	56	78	28	0	9	19	0.5	20
COLE, Taja	14	100	114	52	1	146	83	1.8	21	10	57	67	28	0	76	49	1.6	21
RIVERS, Lydia	63	127	190	64	4	44	38	1.2	16	32	66	98	32	2	15	19	0.8	13
OBOUH FEGUE, Alex	7	26	33	22	0	3	6	0.5	14	2	16	18	15	0	2	2	1.0	8
KING, Cayla	13	16	29	31	0	8	12	0.7	9	6	7	13	17	0	4	7	0.6	6
GEIMAN, Taylor	5	12	17	12	0	6	10	0.6	11	2	5	7	5	0	3	3	1.0	3
BROOKS, Chloe	0	0	0	0	0	0	0	0.0	3	0	0	0	0	0	0	0	0.0	3
ENNIS, Makayla	7	10	17	11	0	3	2	1.5	4	0	2	2	3	0	0	0	0.0	1
Totals	280	686	966	412	10	325	351	0.9	105	143	349	492	211	5	152	173	0.9	76
Opponent	259	548	807	392	10	261	307	0.9	86	137	322	459	194	6	142	155	0.9	86



V7

POSITION NOTES THE BACK COURT

2 AISHA SHEPPARD

• G | 5-9 | Jr.

Alexandria, Va. (St. John's)

 Has hit a 3-pointer in 30 straight games, a program record.

•Ranks second all-time in 3-pointers made at VT (201).
•Set the program record with eight 3's in an ACC contest at NC State (1/2/20). That mark ties the program record for a single game. She scored 28 in the game, setting a new career best.

•Dropped a then career best 22 points in a homecoming game vs. George Mason (11/11).

Began her career by breaking teammate Kendyl Brooks' record with 76 3's made her freshman season.

Started 11 games as a sophomore and 10 as a freshman.
Scored a career best 21 points by knocking down seven triples at Notre Dame (2/22/18). Her seven threes in that game are tied for the most in an ACC contest by a VT player.

•The Gatorade Player of the Year out of Washington D.C. her senior year. Also recognized as a USA Today High School All-American and an ESPN HoopGurlz 5 star.

SCORING STATS

YEAR	GP/GS	FG/ATT	PCT.	3/ATT	PCT.	FT/ATT	PCT.	PTS	AVG.
17-18	37/10	103/265	.39	76/202	2.37	26/35	.74	308	8.3
18-19	34/11	80-211	.385	59/156	3.38	33/40	.83	252	7.4
19-20	23/23	125/313	.406	66/179	9.37	47/60	.78	363	15.8
TOTALS	94/44	308/789	.392	01/53	8.37	106/13	5.79	923	9.8

DEFENSIVE STATS

	-	REBOUND	S		ASS	ISTS			
YEAR	OFF	DEF	TOTAL	AVG	TOT.	AVG	TO	BLK	STL.
17-18	7	54	61	1.6	46	1.2	64	16	30
18-19	8	58	66	1.9	50	1.5	66	9	23
19-20	21	56	77	3.3	37	1.6	57	3	27
TOTALS	36	168	204	2.2	133	1.4	187	28	80

MINUTES PLAYED

YEAR	MIN	AVG
17-18	743	20.08
18-19	801	23.55
19-20	750	32.6
TOTALS	2294	24.4

SEASON HIGHS

Points	28 at NC State, 1/2/20
Minutes	42, at Duke, 1/12/20
FG Made	10 at NC State, 1/2/20
FG Attempts	19 at George Mason, 11/10/19
3FG Made	8 at NC State, 1/2/20
3FG Attempts	15, last vs. Pitt, 1/9/20
FT Made	9 vs. Liberty, 11/10/19
FT Attempts	10 vs. Liberty, 11/10/19
Rebounds	7 2x last vs. Belmont, 11/29/19
Assists	5 vs. Saint Francis, 11/5/19
Blocks	2 vs. Davidson, 11/24/19
Steals	3 last vs Gardner-Webb, 12/8/19

CAREER HIGHS

Points 28 at NC State, 1/2/20 Minutes 42, at Duke, 1/12/20 FG Made 10 at NC State, 1/2/20 **FG** Attempts 19 at George Mason, 11/10/19 3FG Made 8 at NC State, 1/2/20 15, last vs. Pitt, 1/9/20 **3FG Attempts** FT Made 9 vs. Liberty, 11/10/19 FT Attempts 10 vs. Liberty, 11/10/19 Rebounds 7 2x last vs. Belmont, 11/29/19 **Assists** 6 vs. Chattanooga, 11/19/18 Blocks 3 at Monmouth, 12/12/17 Steals 3 last vs Gardner-Webb, 12/8/19

3 CHLOE BROOKS

■ G | 5-10 | r-Fr.

Harrisonburg, Va. (Spotswood)

Made her first basket in the Hokies' win over Miami (2/2).
 Saw her first action as a Hokie at the Coqui Classic vs.
 Wichita State recording two minutes.

Redshirted her freshman season due to injury.
A Virginia state champion with Spotswood in 2016.
Older sister Kendyl is a senior guard on the Hokies, and father Kenny is the head coach.

SCORING STATS

YEAR	GP/GS	FG/ATT	PCT.	3/ATT	PCT.	FT/ATT	PCT.	PTS	AVG.
18-19	0	0	0	0	0	0	0	0	0
19-20	2/0	1/1	1.00	1/1	1.00	0	0	3	1.5
TOTALS	2/0	1/1	1.00	1/1	1.00	0	0	3	1.5

DEFENSIVE STATS

	F	ASSISTS							
YEAR	OFF	DEF	TOTAL	AVG	TOT.	AVG	TO	BLK	STL.
18-19	0	0	0	0	0	0	0	0	0
19-20	0	0	0	0	0	0	0	0	0
TOTALS	0	0	0	0	0	0	0	0	0

MINUTES PLAYED

YEAR	MIN	AVG
18-19	0	0
19-20	4	2
TOTALS	4	2

SEASON HIGHS

Points	3, vs. Miami, 2/2/20
Minutes	2 vs. Wichita State, 12/21/19
FG Made	1, vs. Miami, 2/2/20
FG Attempts	1, vs. Miami, 2/2/20
3FG Made	1, vs. Miami, 2/2/20
3FG Attempts	1, vs. Miami, 2/2/20
FT Made	-
FT Attempts	-
Rebounds	-
Assists	-
Blocks	-
Steals	-

4 DARA MABREY

• G | 5-7 | So.

Belmar, N.J. (Manasquan)

*Ranks in eighth place all-time in 3-point field goals (140).

 ACC All-Freshman Team member in 2019.
 Set the program record with 80 3-pointers made her freshman season, breaking teammate Aisha Sheppard's mark of 76.

*Earned ACC Freshman of the Week honors on 2/4/19.

•Was also on the ACC All-Academic Team in 2019.

*She was third in the nation in 3-point field goal percentage (.462) and tops in the conference.

•Won two state titles in New Jersey with Manasquan and was named the Gatorade Player of the Year in both 2017 and 2018.

Older sisters Marina and Michaela played at Notre Dame where Michaela is an assistant coach. Marina plays in the WNBA for the Los Angeles Sparks.

SCORING STATS

YEAR	GP/GS	FG/ATT	PCT. 3/ATT PCT.	FT/ATT PCT. PTS AVG.
18-19	34/34	126/285	.4480/173.46	50/60 .83 382 11.2
19-20	23/23	96/236	.41 60/160 .38	42/50 .84 294 12.8
TOTALS	57/57	222/521	.43 140/333	.42 92/110.84 676
11.9				

DEFENSIVE STATS

	- 1	REBOUND							
YEAR	OFF	DEF	TOTAL	AVG	TOT.	AVG	TO	BLK	STL.
18-19	6	51	57	1.7	92	2.7	86	3	24
19-20	9	56	65	2.8	42	1.8	42	4	16
TOTALS	15	107	122	2.1	134	2.4	128	7	40

MINUTES PLAYED

YEAR	MIN	AVG
18-19	951	27.97
19-20	740	32.17
TOTALS	1691	29.67

SEASON HIGHS

Points	24 vs. Georgia, 11/30/19
Minutes	39 at George Mason, 11/11/19
FG Made	9 vs. Georgia, 11/30/19
FG Attempts	13 last vs. Rice, 12/21/19
3FG Made	6 vs. Georgia, 11/30/19
3FG Attempts	11 vs. Pitt, 1/9/20
FT Made	12 at North Carolina, 2/9/20
FT Attempts	12 at North Carolina, 2/9/20
Rebounds	6 vs Davidson, 11/24/19
Assists	5 last vs. UMES, 11/19/19
Blocks	2 vs. UMES, 11/19/19
Steals	2 , last vs. Miami, 2/2/20

CAREER HIGHS

Points	26 last at Boston College, 2/3/19
Minutes	39 at George Mason, 11/11/19
FG Made	9 3x last vs. Georgia, 11/30/19
FG Attempts	14 last vs. Louisville, 2/10/19
3FG Made	6 3x last vs. Georgia, 11/30/19
3FG Attempts	11 vs. Pitt, 1/9/20
FT Made	12 at North Carolina, 2/9/20
FT Attempts	12 at North Carolina, 2/9/20
Rebounds	7 vs. Monmouth, 11/16/18
Assists	6 last at Clemson, 2/26/19
Blocks	2 vs. UMES, 11/19/19
Steals	3 vs. Clemson, 3/7/19

5 TAJA COLE

G | 5-8 | Grad

Richmond, Va. (L.C. Bird/Louisville/Georgia)

Leads the ACC at 6.3 assists per game.

•Nancy Lieberman Award Watch List member.

 Recorded six career double-doubles at Georgia, all last season. Five were points-assists and one was pointsrebounds.

•Graduate transfer from Georgia.

*Started all 28 games for the Bulldogs, averaging 11 points, 5.3 rebounds and a league best 7 assists.

She was a Nancy Lieberman Award Watch List member for the nation's top point guard in 2018-19 where she led the SEC and was fifth nationally in assists per game. She was also fifth in the SEC in assist-turnover ratio (2.17).

*Ranked first in the SEC and eighth in NCAA with 202 assists in 18-19. That mark was the third-most in a single season in UGA program history.

SCORING STATS

YEAR GP/GS FG/ATT PCT. 3/ATT PCT. FT/ATT PCT. PTS AVG. 19-20 23/23 79/196 .40 8/31 .26 52/71 .73 218 9.5

DEFENSIVE STATS

	REBOUNDS				ASS				
YEAR	OFF	DEF	TOTAL	AVG	TOT.	AVG	TO	BLK	STL.
19-20	14	100	114	5.0	146	6.3	83	9	26

MINUTES PLAYED

YEAR MIN AVG 19-20 775 33.7

SEASON HIGHS

Points	21 vs. Pitt, 1/9/20
Minutes	43 at Duke, 1/12/20
FG Made	9 vs. Pitt, 1/9/20
FG Attempts	15 vs. Georgia, 11/30/19
3FG Made	3 vs. Wichita State, 12/21/19
3FG Attempts	5 at Duke, 1/12/20
FT Made	5, vs. North Carolina, 1/5/20
FT Attempts	4, last at NC State, 1/2/20
Rebounds	10 at Duke, 1/12/20
Assists	10, last at Syracuse, 1/30/20
Blocks	2, last vs. Boston College, 1/23/20
Steals	3 at NC State, 1/2/20

CAREER HIGHS

22 at UCLA, 11/14/18 **Points** Minutes 43 at Duke, 1/12/20 **FG Made** 9 at UCLA, 11/14/18 **FG Attempts** 20 vs Maryland, 11/24/18 3FG Made 3 last vs. Wichita State, 12/21/19 **3FG Attempts** 8 vs Tennessee, 1/13/19 FT Made 5 at Vanderbilt, 1/6/19 **FT Attempts** 10 at UCLA, 11/14/18 Rebounds 10, last at Syracuse, 1/30/20 **Assists** 12 vs Florida, 2/10/19 **Blocks** 2, last vs. Boston College, 1/23/20 Steals 5 vs Vanderbilt, 2/8/18

10 KENDYL BROOKS

G | 5-10 | Sr.

Harrisonburg, Va. (Spotswood)

•Will miss the entire 2019-20 season as she recovers from hip surgery.

•Fifth all-time in 3's at Virginia Tech with 160.

Set the freshmen record for triples in a season with 62 before teammates Aisha Sheppard and Dara Mabrey broke it in subserguent seasons.

•Her seven threes against Boston College in 2017 are tied for the most in an ACC contest by a VT player.

•Younger sister Chloe is a redshirt freshmen guard for the Hokies and father Kenny is the head coach.

Won a state title her senior year of high school (2016).
 Was rated the seventh best guard in the state of Virginia.

SCORING STATS

YEAR	GP/GS	FG/ATT	PCT.	3/ATT	PCT.	FT/ATT	PCT.	PTS	AVG
15-17	32/4	67/215	.316	62/188	3.33	4/9	.44	200	6.3
17-18	37/24	57/202	.285	56/197	.28	8/12	.67	178	4.8
18-19	34/19	43/154	.28	42/142	2.29	7/10	.70	135	4.0
19-20	0	0	0	0	0	0	0	0	0
TOTALS	103/47	167/571	.291	60/52	7.30	19/31	.61	513	5.0

DEFENSIVE STATS

REBOUNDS				ASSISTS					
YEAR	OFF	DEF	TOTAL	AVG	TOT.	AVG	TO	BLK	STL.
16-17	14	47	61	1.9	18	.6	26	4	11
17-18	12	53	65	1.8	32	.9	26	4	12
18-19	3	68	71	2.1	29	.9	29	7	19
19-20	0	0	0	0	0	0	0	0	0
TOTALS	29	168	197	1.9	79	.8	81	15	42

MINUTES PLAYED

YEAR	MIN	AVG
16-17	721	22.53
17-18	869	23.48
18-19	779	22.91
19-20	0	0
TOTALS	2369	23.0

SEASON HIGHS

Points	-
Minutes	-
FG Made	-
FG Attempts	-
3FG Made	-
3FG Attempts	-
FT Made	-
FT Attempts	-
Rebounds	-
Assists	-
Blocks	-
Steals	-

CAREER HIGHS

Points	23 at Boston College, 2/26/17
Minutes	41 vs. Syracuse, 1/6/19
FG Made	7 at Boston College, 2/26/17
FG Attempts	14 vs. Garner-Webb, 12/5/18
3FG Made	7 at Boston College, 2/26/17
3FG Attempts	12 last at Boston College, 2/26/17
FT Made	3 last vs. Rutgers, 11/29/18
FT Attempts	5 at Boston College, 2/26/17
Rebounds	6 last vs. Wake Forest, 3/6/19
Assists	4 last vs. USC Upstate, 11/6/18
Blocks	2 last vs. Radford, 12/4/18
Steals	3 vs. Mount St. Mary's, 12/16/18

22 CAYLA KING

G | 5-11 | Fr

Greensboro, N.C. (Northwest Guildford)

•Won two state titles in high school with teammate Elizabeth Kitley.

•McDonald's All-American nominee and the North Carolina Basketball Coaches Association Player of the Year.

Ranked 60th overall in her class by Prospect Nation.

SCORING STATS

YEAR GP/GS FG/ATT PCT. 3/ATT PCT. FT/ATT PCT. PTS AVG. 19-20 23/0 22/73 .30 21/65 .32 0/0 0 65 2.8

DEFENSIVE STATS

	F	REBOUNDS			ASSISTS				
YEAR	OFF	DEF	TOTAL	AVG	TOT.	AVG	TO	BLK	STL.
19-20	13	16	29	1.3	8	0.3	12	3	5

MINUTES PLAYED

YEAR	MIN	AVG
19-20	311	13.5

SEASON HIGHS

Steals

Points	9 vs. Rice, 12/20/19
Minutes	25 vs. Davidson, 11/24/19
FG Made	3, last vs. vs. Rice, 12/20/19
FG Attempts	11 vs. UMES, 11/19/19
3FG Made	3 vs. Rice, 12/20/19
3FG Attempts	9 vs. UMES, 11/19/19
FT Made	-
FT Attempts	-
Rebounds	4 2x last vs. Davidson, 11/24/19
Assists	2 at Duke, 1/12/20
Blocks	1, last vs. Boston College, 1/23/20

2 vs. Liberty, 11/15/19

23

THE FRONT COURT

0 TRINITY BAPTISTE

■ F | 6-0 | Jr.

Tampa, Fla. (Hillsborough/Northwest Florida St.)

•Came off the bench to score 20 points vs. Boston College (1/23).

•Pulled down a career best 17 rebounds in the Hokies' win over Gardner-Webb.

*Led the Hokies who were first in the nation in free throw percentage at a .856 clip in 2018-19. Tech shot .800 from the line

•Started 19 of 34 games in her first season with the Hokies.

 Recorded eight double-doubles including an 11-point, 16-rebound oerformance against No. 1 Notre Dame at Cassell Coliseum.

•Shot the ball at a high percetnage from all around the court; .496 on field goals, .553 from beyond the arc and .856 from the free throw line.

•Prior to Tech, played one season at Northwest Florida State College earning All-Conference honors.

SCORING STATS

 YEAR
 GP/GS
 FG/ATT
 PCT.
 3/ATT
 PCT.
 FT/ATT
 PCT. PTS
 AVG.

 18-19
 3/4/19
 125/252
 .49
 21/38
 .55
 83/97
 .86
 354
 10.4

 19-20
 23/7
 84/194
 .43
 17/48
 .35
 47/57
 .83
 232
 10.1

 TOTALS
 57/26
 209/446
 .47
 38/86
 .44
 130/154.84
 586
 10.3

DEFENSIVE STATS

	REBOUNDS				ASS				
YEAR	OFF	DEF	TOTAL	AVG	TOT.	AVG	TO	BLK	STL.
18-19	88	169	257	7.6	50	1.5	72	8	28
19-20	47	120	167	7.3	24	1.0	40	7	12
TOTALS	135	289	424	7.4	74	1.3	112	15	40

MINUTES PLAYED

YEAR	MIN	AVG
18-19	937	27.55
19-20	563	24.47
TOTALS	1500	26.32

SEASON HIGHS

Points	20, last vs. Boston College, 1/23/20
Minutes	34 vs. Wichita State, 12/20/19
FG Made	9, vs. Boston College, 1/23/20
FG Attempts	16 vs Gardner-Webb, 12/8/19
3FG Made	3, vs. Wichita State, 12/20/19
3FG Attempts	6, vs. Wichita State, 12/20/19
FT Made	6 vs. UMES, 11/19/19
FT Attempts	6, last vs. Miami, 2/2/20
Rebounds	17 vs. Gardner-Webb, 12/8/19
Assists	4, vs. Wichita State, 12/20/19
Blocks	2, last vs. Pitt, 1/9/20
Steals	3. vs. Pitt. 1/9/20

CAREER HIGHS

CARLER HIGHS	
Points	24 vs. Richmond, 11/26/18
Minutes	41 at NC State, 1/20/19
FG Made	9, last vs. Boston College, 1/23/20
FG Attempts	15 last vs. Longwood, 12/29/18
3FG Made	3, last vs. Wichita State, 12/20/19
3FG Attempts	6 vs. Wichita State, 12/20/19
FT Made	10 at Miami, 2/21/19
FT Attempts	12 at Miami, 2/21/19
Rebounds	17 vs. Gardner-Webb, 12/8/19
Assists	5 vs. Furman, 3/21/19
Blocks	2 vs. Georgia Southern, 11/10/18
Steals	3, last vs. Pitt, 1/9/20

15 MAKAYLA ENNIS

G/F | 6-0 | Fr.

Brampton, Ontario, Canada (Lincoln Prep)

•Rated a 4-star recruit according to Prospect Nation. She was the OSBA League MVP and First Team All-Stars in 2017 and 2018.

 Also named TRC Academy MVP in 2018 and is a two-time Biosteel All-Canadian selection.

•Won a silver medal at the FIBA Americas U-16 and was also a member of the Canadian U-17 National Team in 2018

 Earned OSBA Second Team All-Star accolades her senior season.

SCORING STATS

YEAR	GP/GS	FG/ATT	PCT.	3/ATT	PCT.	FT/ATT	PCT.	PTS	AVG.
19-20	13/0	6/13	.46	1/6	.17	3/4	.75	16	1.2
TOTALS	13/0	6/13	.46	1/6	.17	3/4	.75	16	1.2

DEFENSIVE STATS

REBOUNDS			ASSISTS						
YEAR	OFF	DEF	TOTAL	AVG	TOT.	AVG	TO	BLK	STL.
19-20 TOTALS	7	10	17	1.3	3	0.2	2	3	4
TOTALS	7	10	17	1.3	3	0.2	2	3	4

MINUTES PLAYED

YEAR	MIN	AVG
19-20	73	5.75
TOTALS	73	5.75

SEASON HIGHS

4 3x last vs. Davidson, 11/24/19
15 vs. Davidson, 11/24/19
2 2x last vs. UMES, 11/19/19
4 vs. UMES, 11/19/19
1 vs. Gardner-Webb, 12/8/19
2 last vs. Gardner-Webb, 12/8/19
2 vs. Davidson, 11/24/19
2 at Florida State, 12/28/19
5 vs. UMES, 11/19/19
1 3x last vs. Davidson, 11/24/19
3 vs. Davidson, 11/24/19
2 vs. UMES, 11/19/19

21 LYDIA RIVERS

■ F | 6-2 | Grad

Kinston, N.C. (Kinston/Radford)

*Tallied 22 double-doubles in her career at Radford.

•Graduate transfer from nearby Radford Unviersity.
•Rivers appeared in 98 career games for the Highlanders, tallying 67 starts. She averaged 7.7 points and 8.6 rebounds for her career.

•Her senior season in 2018-19, Rivers earned Big South First Team honors after averaging career bests in points (12.2) and rebounds (10.4).

 She totaled 15 double-doubles in 2018-19, leading the Highlanders to a Big South title and the NCAA tournament.
 Her father John Rivers played football and basketball for Virginia Tech in the 80's.

SCORING STATS

YEAR GP/GS FG/ATT PCT. 3/ATT PCT. FT/ATT PCT. PTS AVG. 19-20 23/16 60/134 .45 3/10 .30 29/49 .59 152 6.6

DEFENSIVE STATS

	F	REBOUND	os		ASS	ISTS				
YEAR	OFF	DEF	TOTAL	AVG	TOT.	AVG	TO	BLK	STL.	
19-20	63	127	190	8.3	44	1.9	38	32	16	

MINUTES PLAYED

YEAR	MIN	AVG
19-20	504	25.8

SEASON HIGHS

Points	16 at George Mason, 11/10/19
Minutes	35 vs. Rice, 12/20/19
FG Made	6 at George Mason, 11/10/19
FG Attempts	11, vs. Clemson, 1/26/20
3FG Made	1, last at Florida State, 12/28/19
3FG Attempts	2, last vs. Pitt, 1/9/20
FT Made	5, last at Virginia, 1/19/20
FT Attempts	6, last at Virginia, 1/19/20
Rebounds	15, last vs. Clemson, 1/26/20
Assists	6 vs. Saint Francis, 11/5/19
Blocks	4 vs. Saint Francis, 11/5/19
Steals	2 3x last at North Carolina, 2/9/20

CAREER HIGHS

CARLLER IIIGIIS	
Points	25 vs. Presbyterian, 3/14/19
Minutes	39 at High Point, 2/9/19
FG Made	9 vs. Presbyterian, 1/20/18
FG Attempts	16 vs. Campbell, 3/17/19
3FG Made	1 vs. Saint Francis, 11/5/19
3FG Attempts	1 vs. Winthrop, 1/9/16
FT Made	15 vs. Presbyterian, 3/14/19
FT Attempts	18 vs. Presbyterian, 3/14/19
Rebounds	16 last at High Point, 2/9/19
Assists	5 vs Winthrop, 1/9/16
Blocks	6 vs Presbyterian, 3/14/19
Steals	5 at Western Carolina, 12/7/17

23 ASIAH JONES

F | 6-3 | r-Jr.

Sacramento, Calif. (Woodmont/USC)

•Is sitting the 2019-20 season out due to NCAA transfer rules.

•Jones spent the last three season at USC, competing in two and sitting out one due to injury.

•In 2018-19, she averaged 4.7 points and 3.2 rebounds for the Troians.

•For her career in Los Angeles, she appeared in 55 contests, makign 11 starts. She averaged 3.6 points and 3.2 rebounds in 13.2 minutes per game.

SCORING STATS

YEAR	GP/GS	FG/ATT	PCT.	3/ATT	PCT.	FT/ATT	PCT.	PTS	AVG.
19-20	0	0	0	0	0	0	0	0	0
TOTALS	0	0	0	0	0	0	0	0	0

DEFENSIVE STATS

REBOUNDS				ASS					
YEAR	OFF	DEF	TOTAL	AVG	TOT.	AVG	TO	BLK	STL.
19-20	0	0	0	0	0	0	0	0	0
TOTALS	0	0	0	0	0	0	0	0	0

MINUTES PLAYED

YEAR	MIN	AVG
19-20	0	0
TOTALS	0	0

SEASON HIGHS

Points	-
Minutes	-
FG Made	-
FG Attempts	-
3FG Made	-
3FG Attempts	-
FT Made	-
FT Attempts	-
Rebounds	-
Assists	-
Blocks	-
Steals	-

VIRGINIA TECH CAREER HIGHS

Points	same
Minutes	same
FG Made	same
FG Attempts	same
3FG Made	same
3FG Attempts	same
FT Made	same
FT Attempts	same
Rebounds	same
Assists	same
Blocks	same
Steals	same

33 ELIZABETH KITLEY

C | 6-5 | Fi

Summerfield, N.C. (Northwest Guilford)

•Registered consecutive double-doubles in the games at Virginia (1/19) and vs. Boston College (1/23).

at Virginia (1/19) and vs. Boston College (1/23).

Named the ACC Freshman of the Week (11/11/19)

•Kitley is a 5-star rated center, ranked 33rd overall in her class.

•She is a two-time state champion along with teammate Cayla King.

Named 4A State Tournament MVP and AP 4A All-State in 2017 and 2018.

•Also named to USA Today's First Team NC in 2018 and was a McDonald's All-American nominee, scoring over 1,000 points in high school.

•Participated in the Carolinas Classic where she recorded 13 points and 8 rebounds.

•Member of the National Honor Society and was ranked 18th in her graduating class of 535 students.

SCORING STATS

YEAR GP/GS FG/ATT PCT. 3/ATT PCT. FT/ATT PCT. PTS AVG. 19-20 23/23 104/189 .55 1/4 .25 45/63 .71 25411.0

DEFENSIVE STATS

	-	REBOUND	S		ASS	ISTS			
YEAR	OFF	DEF	TOTAL	AVG	TOT.	AVG	TO	BLK	STL.
19-20	51	113	164	7.1	12	0.5	46	45	3

MINUTES PLAYED

YEAR	MIN	AVG
19-20	582	25.3

SEASON HIGHS

Points	27 vs. Saint Francis, 11/5/19
Minutes	35 at Duke, 1/12/20
FG Made	12 vs. Saint Francis, 11/5/19
FG Attempts	14 vs. Saint Francis, 11/5/19
3FG Made	1, vs. Boston College, 1/23/20
3FG Attempts	2, vs. Boston College, 1/23/20
FT Made	6, last vs. Wichita State, 12/21/19
FT Attempts	8 vs. Georgia, 11/30/19
Rebounds	14 vs. Rice, 12/20/19
Assists	2, last 1, at Virginia, 1/19/20
Blocks	5, vs. Clemson, 1/26/20
Steals	1, last at Syracuse, 1/30/20

35 TAYLOR GEIMAN

■ G/F | 6-0 | Fr.

Hanover, Pa. (South Western)

•Will not compete for the remainder of the season after suffering an ACL tear at Duke (1/12).

•Geiman was the YAIAA Player of the Year in addition to being First Team All-County and Second Team All-State and her team's captain her senior year. She eclipsed the 1,000-point threshold as well.

Rated a 3-star recruit by ESPN.

*Also played soccer and track. On the soccer field she was a First Team All-County player and named a GameTime PA YAIAA First Team All-Star. In track, she was a silver medalist at the county meet and district qualifier for javelin. She graduated high school with 12 varsity letters.

•Was a member of the National Honor Society, Studeth Council and was president of the Varsity Club. She was also nominated for the Lewis Atwater Youth Award for outstanding contributions to human relations and was ranked second academically in her class out of 330 students.

SCORING STATS

YEAR	GP/GS	FG/ATT	PCT.	3/ATT	PCT.	FT/ATT	PCT.	PTS	AVG.
19-20	11/0	7/29	.24	6/23	.26	3/4	.75	23	2.1

DEFENSIVE STATS

		KEDOUNL	,5		ASS	1313			
YEAR	OFF	DEF	TOTAL	AVG	TOT.	AVG	TO	BLK	STL
19-20	5	12	17	1.5	6	0.5	10	2	6

ACCICTO

MINUTES PLAYED

YEAR	MIN	AVG
19-20	131	119

DEDOLINDO

SEASON HIGHS

Points	11 vs. Wichita State, 12/21/19
Minutes	20 vs. Wichita State, 12/21/19
FG Made	4 vs. Wichita State, 12/21/19
FG Attempts	6 vs. Wichita State, 12/21/19
3FG Made	3 vs. Wichita State, 12/21/19
3FG Attempts	5 vs. Wichita State, 12/21/19
FT Made	3 vs. Belmont, 11/29/19
FT Attempts	4 vs. Belmont, 11/29/19
Rebounds	4 vs. Wichita State, 12/21/19
Assists	2 vs. Wichita State, 12/21/19
Blocks	1 vs. Gardner-Webb, 12/8/19
Steals	2 vs. Wichita State, 12/21/19

40 ALEX OBOUH FEGUE

■ C | 6-4 | r-Jr.

Chatearoux, France (Pierre de Coubertain, Eastern Florida State)

- •Returned to the floor vs. Boston College (1/23) after missing 13 games with a wrist injury..
- •Had not played since the Maryland Eastern Shore game (Nov. 19).
- •Played at Eastern Florida State where she earned First Team All-Suncoast Conference honors.
- •She was also on the All-State Team, the 2018
- All-Tournament Team and was honorable mention All-American.
- •Obouh Fegue has represented France as well, helping the 3v3 U-18 team to a second place finish at the European Championships.
- •With France, she also helped the U-16 team place fifth at the Euros and earn qualification to the World Championships.

SCORING STATS

 YEAR
 GP/GS
 FG/ATT
 PCT.
 3/ATT
 PCT.
 FT/ATT
 PCT.
 PTS.
 AVG.

 19-20
 10/0
 22/38
 .58
 0
 0
 6/10
 .60
 50
 5.0

 TOTALS
 10/0
 22/38
 .58
 0
 0
 6/10
 .60
 50
 5.0

DEFENSIVE STATS

	F	REBOUND	os		ASS	ISTS			
YEAR	OFF	DEF	TOTAL	AVG	TOT.	AVG	TO	BLK	STL
19-20	7	26	33	3.3	3	0.3	6	8	5
TOTALS	7	26	33	3.3	3	0.3	6	8	5

MINUTES PLAYED

YEAR	MIN	AVG		
19-20	102	10.2		
TOTALS	102	10.2		

SEASON HIGHS

Points

Minutes	21 vs. Miami, 2/2/20
FG Made	6 vs. Saint Francis, 11/5/19
FG Attempts	10 vs. Saint Francis, 11/5/19
3FG Made	-
3FG Attempts	-
FT Made	2 last vs. UMES, 11/19/19
FT Attempts	4 vs. Saint Francis, 11/5/19
Rebounds	7 last vs. NC State, 2/6/20
Assists	2 at North Carolina, 2/9/20
Blocks	3 at North Carolina, 2/9/20
Steals	2 last vs. NC State, 2/6/20

14 vs. Saint Francis, 11/5/19