VIRGINIA TECH WOMEN'S BASKETBALL

VIRGINIA TECH (5-0,0-0) Dec. 10 · 6 PM · ACCNX· Cassell Coliseum · Blacksburg, VA PITT (2-1,0-0)

GAME FIVE

KENNY BROOKS

Alma Mater: James Madison (1999) Record at VT: 91-49 (5th Season) Career Record: 428-171 (19th Season)

Record vs. Pitt at VT: 3-1



LANCE WHITE

Alma Mater: Texas Tech (1996) Record at Pitt: 18-47 (Third Season) Career Record: 18-47 (Third Season)

Record vs. VT at Pitt: 0-2

STAT COMPARISON			
<u>VT</u>	<u>PITT</u>		
83.0	74.0		
26.0	7.3		
.502	.438		
.410	.367		
.648	.704		
47.2	47.3		
13.8	8.3		
17.6	15.3		
17.6	21.7		
-5.2	-6.7		
1.0	0.7		
4.0	6.0		
6.4	4.0		
	VT 83.0 26.0 .502 .410 .648 47.2 13.8 17.6 17.6 -5.2 1.0		

KEY SCORING STATS ON THE HOKIES

- Under Kenny Brooks the Hokies are averaging 72.02 points per game in his five seasons in Blacksburg.
- In 2019-20 Tech scored 70 or more 15 times and went 13-2 in those contests.

The Hokies' record by scoring total under Brooks:

Scores 49 or less	0-2	
Scores 50-59	4-16	
Scores 60-69	21-18	
Scores 70-79	29-12	
Scores 80-89	24-1	
Scores 90-99	11-0	
Scores 100+	1-0	

COACH BROOKS QUICK OFF THE MARK

- Brooks' career record in the month of December is 83-30 (.734)
- In the 18 seasons of head coaching that he has completed, Brooks' teams have been unbeaten in December three times, including twice with the Hokies, in 2016 and 2018.
- Brooks entered the season 142-50 (.740) before the New Year.

KITLEY ONE OF TOP CENTERS IN AMERICA

Sophomore Elizabeth Kitley, the reigning ACC
 Freshman of the Year was tabbed as a candidate for the Lisa Leslie award honoring the nation's top center.

CONFERENCE SLATE INCLUDES 20 GAMES

- The ACC added two games to the slate to bring the total of confrence matchups to 20.
- Tech begins with Pitt, then has an open date before competing each Thursday and Sunday throughout February.

VIRGINIA TECH & PITTSBURGH

- Virginia Tech and Pitt have met 16 times previously with the Hokies winning 10 times, including each of the last three occasions.
- In the last matchup, the Hokies beat Pitt 68-56 at Cassell Coliseum on Jan. 9, 2020.
- Since reuniting in the ACC, the former
 Big East foes have met eight times, with the
 Hokies winning five of those contests.

KITLEY HAS TREMENDOUS START

- The national leader in double-doubles, Kitley has averaged 18.8 points and 13.4 rebounds through five contests, where she has registered double figures in both each time.
- She has also been efficient, shooting 70% from the field. Against Appalachian State she scored a career-high 30 points and tied a Cassell Coliseum record with 14 FGs.

BEST MARKSWOMEN IN AMERICA

- No program enterred the week with more 3-pointers than the Hokies (55). The next closest P5 program was Arkansas with 48 in six games played.
- •G Aisha Sheppard is the national leader for an individual with 22. Teammates Georgia Amoore and Cayla King each have 12 which also ranks inside the top 20.
- The team's 41% mark from beyond the arc leads the conference.

THE TWO TOWERS

- Tech boasts the only front court in the ACC with two players, F Asiah Jones (2.6) and Kitley (2.2) inside the top six in blocks per game.
- One of the most formidable post duos in the nation, Tech's starting front court combines to average 31 points, 20.2 rebounds and shoots 64% from the field.

UNDEFEATED IN THE NON-CON

- Tech rolled through the abbreviated non-conference portion of the schedule averaging 83.0 points while averaging just 57.0.
- The Hokies also extended their winning streak at Cassell against non-con oppoistion to 60 games, which dates all the way back to 2014.

SERIES HISTORY
Games Played
SeriesTech leads 10-5
Series Began
Home
Away3-3
Neutral
Current StreakVT - three wins
Under Brooks
Last Meeting VT 68-56 in Blacksburg, Va.
(1/9/2020)
BROADCAST INFORMATION
Television ACC Network Extra
Play-by-Play Evan Hughes
Analyst Mack McCarthy
Local Radio . Virginia Tech Sports Properties
Play-by-PlayBryant Johnson
Flagship
Digital
(VT feed; free on downloaded apps)
SOCIAL MEDIA: #HOKIES
Twitter/Instagram@HokiesWBB
STRATEGIC COMMUNICATIONS
Media ContactCarter Brown (cart315@vt.edu)

2020-21 VIRGINIA TECH SINGLE GAME SUPERLATIVES

Points	Elizabeth Kitley	30 vs. App State (12/4/20)
Rebounds	Elizabeth Kitley	17 (twice)
Assists	Aisha Sheppard	6 (twice)
	Da'Ja Green	6 vs. Liberty (11/28/20)
Blocks	Asiah Jones	5 vs. App State (12/4/20)
	Elizabeth Kitley	5 vs. App State (12/4/20)
Steals	Aisha Sheppard	3 vs. Richmond (11/25/20)
FG Attempts	Aisha Sheppard	20 vs. Liberty (11/28/20)
FGs	Elizabeth Kitley	14, vs. App State (12/4/20)
3FG Attempts	Aisha Sheppard	16 vs. Liberty (11/28/20)
3FGs	Aisha Sheppard	5, 2x last vs. GW (12/1/20)
FT Attempts	Elizabeth Kitley	10 vs. Gardner-Webb (12/6/20)
FTs	Elizabeth Kitley	7 (twice)
Minutes	Aisha Sheppard	35 vs. Liberty (11/28/20)
	Cayla King	35 vs. Liberty (11/28/20)

PICKED IN THE TOP HALF OF THE CONFERENCE

- Both the league's head coaches and the Blue Ribbon Panel of media members chose the Hokies to finish seventh in the 15-team conference. This comes after an 11-6 mark in the league a season ago that saw Tech pick up the five seed at the conference tournament in March.
- The Hokies have made a habit of finishing higher than expected, after being chosen 10th before the T-4 finish in 2019-20.
- Under Coach Brooks, the Hokies are 1-3 in ACC openers, with the lone victory coming in his initial season 2016-17.

HEAD COACH KENNY BROOKS SUPERLATIVES

SITUATION 2	020-21	At Tech
Scores 49 or less	0-0	0-2
Scores 50-59	0-0	4-16
Scores 60-69	0-0	21-18
Scores 70-79	1-0	30-12
Scores 80-89	3-0	24-1
Scores 90-99	1-0	11-0
Scores 100+	0-0	1-0
At home	5-0	60-17
On the road	0-0	21-25
Leading at halftime	4-0	69-12
In games decided by <5 points	0-0	11-14
In games decided by 6-10 points	0-0	22-16
In games decided by 11-15 pts	1-0	14-4
In games decided by 16-20 pts	0-0	10-7
In games decided by 21+ points	4-0	34-8
In day games	4-0	45-29
In night games (tip after 5 p.m.)	1-0	45-20

INSIDE THE SERIES: VIRGINIA TECH VS. PITT

- Virginia Tech and Pitt have met 16 times previously with the Hokies 10 times and each of the last three occasions.
- In the last matchup, the Hokies beat Pitt 68-56 at Cassell Coliseum on Jan. 9, 2020.

Games Played - in the series: 15 First Meeting: Feb. 19, 1980

Overall Record: 10-5 Home: 6-1 Away: 3-3 Neutral: 1-1

LAST 5 MEETINGS (TECH IS 3-2

Date	Ranked VT/Opp	Location	Score
Thurs., Jan. 9, 2020	NR/NR	Blacksburg, Va.	W, 68-56
Thurs., Jan. 31, 2019	9 NR/NR	Pittsburgh, Pa.	W, 74-58
Thurs., Jan. 11, 2018	B NR/NR	Blacksburg, Va.	W, 89-66
Thurs., Feb. 16, 201	7 NR/NR	Pittsburgh, Pa.	L, 64-72
Sun., Feb. 14, 2016	NR/NR	Blacksburg, Va.	L, 48-59

ALL MEETINGS

	<u>Tech</u>	<u>Pitt</u>
Total Points (Average)	997 (66)	898 (60)
Most Points Scored	89 (2017)	76 (1979)
Fewest Points Scored	35 (2014)	45 (2014)
Largest Margin of Victory	36 (2000)	22 (1979)
Smallest Margin of Victory	6 (2014)	8 (2016)

CONNECTIONS: VIRGINIA TECH - PITT

- One Hokie is from Pennsylvania, G/F Taylor Geiman (Hanover).
- One Panthers hail from Virginia, F Tracey Hueston (Roanoke). Tech just played her sister Alexis a F on Gardner-Webb.

WHAT'S INSIDE

- Page 3 Last time vs. Opp & Quick Facts
- Page 4 Active Starts Chart
- Page 5 ACC standings & AP Poll
- Page 6 Head Coach Kenny Brooks
- Page 8 Virginia Tech roster & TV/Radio Chart
- Page 10 2019-20 Season Statistics
- Page 12 Player pages

2020-2	21 SCHEDULE		
NOVEM	BER (2-0)		
Nov. 25	RICHMOND	W, 85-64	ACCNX
Nov. 28	LIBERTY	W, 81-66	ACCNX
DECEME	BER (3-0)		
Dec. 1	GEORGE WASHINGTO	N W, 92-57	ACCNX
Dec. 4	APPALACHIAN STATE	W, 84-59	ACCN
Dec. 6	GARDNER-WEBB	W, 73-39	ACCNX
Dec. 10	PITT*	6 PM	ACCNX
Dec. 17	at Notre Dame*	6 PM	ACCN
Dec. 20	VIRGINIA*	12 PM	ACCN
JANUAR	Y (0-0)		
Jan. 3	at Duke*	2 PM	ACCNX
Jan. 7	NC STATE*	8:30 PM	RSN
Jan. 10	at Georgia Tech*	2 PM	ACCNX
Jan. 14	at North Carolina*	6 PM	ACCNX
Jan. 17	WAKE FOREST*	4 PM	ACCN
Jan. 21	NOTRE DAME*	7 PM	RSN
Jan. 24	at NC State*	4 PM	ACCN
Jan. 28	LOUISVILLE*	6 PM	ACCN
Jan. 31	NORTH CAROLINA*	2 PM	ACCNX
FEBRUA	ARY (0-0)		
Feb. 4	at Pitt*	7 PM	RSN
Feb. 7	FLORIDA STATE*	TBA	ESPNU
Feb. 11	at Miami*	6 PM	ACCN
Feb. 14	at Boston College*	2 PM	ACCNX
Feb. 18	DUKE*	6 PM	ACCNX
Feb. 21	SYRACUSE*	12 PM	RSN
Feb. 25	at Clemson*	6 PM	ACCN
Feb. 28	at Virginia*	1 PM	ACCNX

HOME GAMES IN BOLD CAPS

ACC contests designated with*

QUICK FACTS

Location:Blacksburg, Va.
Founded:
Enrollment: 34,000+
President: Dr. Tim Sands
Director of Athletics: Whit Babcock
Nickname: Hokies
Colors: Chicago Maroon & Burnt Orange
Venue: Cassell Coliseum
Head Coach: Kenny Brooks – 5th season
2019-20 Record: 21-9

WBB HISTORY

All-Time Tech Record (1976-; 44 seasons)

Overall 713-595
Conference
Home 431-201
On the road
Neutral sites
Overtime games
When ranked 58-34
Opponent ranked
Both teams ranked2-12
VT ranked higher
Opponent ranked higher 27-132

	<u>Tech</u>	<u>Орр.</u>
Total points scored (Avg.)	89, 959 (66)	84,182 (64)
Most Points Scored	117 (1986)	108 (1977)
Fewest Points Scored	26 (2012)	12 (2014)
Largest Margin of Victory	67 (2017)	60 (1977)
Smallest Margin of Victory	1 (2017)	1 (2018)

TECH IN OVERTIME (23-25)

Last 10 overtime games (3-7)

<u>Date</u>	Орр.	<u>Tech</u>	Орр	Result	<u>In</u>
2/13/19	Ga. Tech	64	61	W	OT
1/12/19	at Duke	67	72	L	OT
1/20/19	at NC Stat	e 61	70	L	OT
1/6/19	Syracuse	73	75	L	OT
12/18/16	at Auburn	92	87	W	OT
2/21/16	at Miami	56	67	L	OT
2/9/14	NC State	71	72	L	OT
2/2/14	BC Eagles	70	63	W	OT
2/3/12	Clemson	51	55	L	OT
12/16/11	Charlotte	65	71	L	OT

*underlined games represent the Kenny Brooks era (2-3 in overtime games)

LAST MEETING (2020)



CASSELL COLISEUM • BLACKSBURG, VA • JAN. 9, 2020 • ATT: 1,332

The 3-point shot wasn't on for Virginia Tech Thursday night, but a terrific performance from grad transfer Taja Cole led the Hokies to their second consecutive ACC victory as they defeated Pitt 68-56 at Cassell Coliseum.

Tech improved to 12-3 (2-2) and Pitt dropped to 3-12 (0-4) on the season.

After Pitt scored the game's first points, the Hokies went on an 8-0 run to seize control and never looked back. Cole was the spark initially in the first quarter and she continued that momentum all game long, scoring nine points in the opening frame and finishing with a Virginia Tech career-best and game-high 21.

The Hokies used a 9-0 spurt in the second quarter to take an 18-point lead, their largest before it was trimmed to 13 heading into the break.

Seven different Hokies scored points in the first half.

But Pitt would not go away, beginning the second half with 7-0 run to cut the lead into single digits and hanging around with timely shots made from the perimeter from Gabbie Green who made three triples and Aysia Bugg who added 10 points.

Tech was able to close it out down the stretch with 3-pointers from Aisha Sheppard in the fourth quarter as she continues to find the bottom of the net from distance. She finished the game with 16 points.

Lydia Rivers secured a game-high 13 rebounds and added eight points. Cole added six assists and six rebounds.

INSIDE THE BOX SCORE

Tech took 37 3-pointers in the game, setting a new record for a single game at Cassell Coliseum.

The Hokies earned more free throws than the Panthers and were 11-12 from the line.

Pitt had the edge on the glass 42-35.

Tech forced 17 turnovers and committed just nine, six below the team's season average.

GAME NOTES

Aisha Sheppard scored in double figures for the 13th time in 14 games this season. She continues to lead the team at 17.2 points per game. With her five made 3's vs. Pitt, she's now hit 17 in the last three games, the most in program history in any three-game stretch.

Lydia Rivers registered double figure rebounds for the fourth time this season with her 13. She leads the Hokies in boards at 8.5 per contest.

Tech used the same starting lineup for the eighth straight game - Cole, Mabrey, Sheppard, Rivers and Kitley.

Pittsburgh (3-12,0-4 ACC) -vs- Virginia Tech (12-3,2-2 ACC) 01/09/20 at Cassell Collseum, Blacksburg, VA

Πm	a: 7:00 pm					Pittsbur	By Period		т.	12	13	20	_	11	<u>Fota</u> 5
	ndance: 1332					Virginia				22	16	15		15	- 6
	: Cassell Coliseum, Blacksbi rees: Kevin Sparrock, Fator		, Rod	Creech	1	virginia	recii			22	10	- 13		13	
itts	sburgh 56														
•	Player		GS	MIN	FG	ЗРТ	FT	ORB-DRB	REB	PF	A		BLK	STL	P
)2	Bugg,Aysia		*	30	4-10	2-4	0-0	0-4	4	0	1	2	0	0	
)5	Brown,Amber		*	28	4-9	0-1	2-4	2-7	9	2	3	2	0	1	
12	Green,Gabbie		*	29	3-9	3-6	0-0	1-3	4	1	0	0	0	0	
11	Judkins,Cara		*	22	2-4	0-0	0-0	0-2	2	0	2	0	2	0	
00	Knight,Jahsyni		*	16	0-2	0-0	0-0	0-4	4	0	1	2	0	0	
)1	Harris,Dayshanette			23	4-10	0-0	1-1	0-1	1	4	1	7	0	2	
)4	Hayford,Emy			19	3-6	1-3	1-2	1-2	3	2	1	0	1	0	
23	Igbokwe,Rita			21	2-6	0-0	0-0	4-5	9	2	0	2	2	0	
21	Lamark, Marcella			9	1-2	0-0	0-2	0-2	2	1	0	1	0	0	
10	Prapa,Ismini			3	0-1	0-1	0-0	0-0	0	0	0	1	0	0	
TM	TEAM			0	0-0	0-0	0-0	2-2	4_	0	0	0	0	0	_
	Totals		-	200	23-59	6-15	4-9	10-32	42	12	9	17	5	3	
ear	m Summary		FG				3P	г				FT			
cti	Ouarter	5-17	29.4	1 %			0-2 0.	00 %			2-3	66.	67 %		
							3-6 50	.00 %			0-	2 0	10 %		
	Quarter	5-16	31.2	5 %			3-0 30	.00 %			0-				
nd	Quarter Quarter	5-16 9-16	31.2 56.2					.00 %					00 %		
nd rd th ota	Quarter Quarter II Inlical Fouls: none See		56.2 40.0 39.	5 % 0 % 0 % Scores	s Tied: 0	times(s)	2-5 40 1-2 50 6-15 4	.00 %		-	0- 2-2 4 -	2 0.0	00 % .00 %		
nd th ota eci	Quarter Quarter II Inlical Fouls: none See	9-16 4-10 23-59 cond Chance Points	56.2 40.0 39.	5 % 0 % 0 % Scores			2-5 40 1-2 50 6-15 4	.00 % .00 % 0.0 % ts in the Pal			0- 2-2 4 -	2 0.0 100 9 44	00 % .00 %		
ind ind ith ota ecci eac	Quarter Quarter II Innical Fouls: none See Id Changed: 1 times(s)	9-16 4-10 23-59 cond Chance Points	56.2 40.0 39. 4	5 % 0 % 0 % Scores Bench	Points:		2-5 40 1-2 50 6-15 4 Poin Larg	.00 % .00 % 0.0 % ts in the Pal est Lead: 0		PF	0- 2-2 4 -	2 0.0 100 9 44 Ireak I	00 % .00 %	: 7	
each	Quarter Quarter II Innical Fouls: none d Changed: 1 times(s) Inla Tech 68 Player Cole, Taja	9-16 4-10 23-59 cond Chance Points	56.2 40.0 39. 4	5 % 0 % 0 % Scores Bench	FG 9-12	23 3PT 0-1	2-5 40 1-2 50 6-15 4 Poin Larg	.00 % .00 % 0.0 % ts in the Pal est Lead: 0	0 REB 6	PF 4	0- 2-2 4- Fast E	2 0.0 100 9 44 ireak i	00 % .00 9 .4 % Points	#: 7 STL 1	
end ith Tota Tech eac Ting	Quarter Quarter II Innical Fouls: none Set d Changed: 1 times(s) Pol Inla Tech 68 Player Cole, Taja Sheppard, Alsha	9-16 4-10 23-59 cond Chance Points	56.2 40.0 39. 4 4 4	5 % 0 % 0 % Scores Bench MIN 38 37	FG 9-12 5-16	3PT 0-1 5-15	2-5 40 1-2 50 6-15 4 Poin Larg	.00 % .00 % 0.0 % ts in the Pal est Lead: 0	0 REB 6 1	PF 4 0	0- 2-2 4- Fast E	2 0.0 100 9 44 break I	00 % .00 9 .4 % Points	STL 1 2	
Pnd Brd Ith Fota Fech Leak Virg 15 15 12 21	Quarter Quarter II Indical Fouls: none d Changed: 1 times(s) Pol Intia Tech 68 Player Cole, Taja Sheppard, Aisha Rivers, Lydia	9-16 4-10 23-59 cond Chance Points	56.2 40.0 39. 4 4 4 4	5 % 10 % 0 % Scores Bench MIN 38 37 30	FG 9-12 5-16 3-6	3PT 0-1 5-15 0-2	2-5 40 1-2 50 6-15 4 Poin Larg	.00 % .00 % 0.0 % ts in the Pal est Lead: 0 ORB-DRB 1-5 0-1 4-9	0 REB 6 1 13	PF 4 0 0	0- 2-2 4- Fast E	2 0.0 100 9 44 Freak I	00 % .00 9 .4 % Points	STL 1 2 1	
Pnd Brd Ith Fota Fech Leac Virg 15 12 12 14	Quarter Quarter II Innical Fouls: none G Changed: 1 times(s) Inla Tech 68 Player Cole, Taja Sheppard, Alsha Rivers, Lydla Mabrey, Dara	9-16 4-10 23-59 cond Chance Points	56.2 40.0 39. 4 4 4 4 * * * *	5 % 10 % 0 % Scores Bench MIN 38 37 30 33	FG 9-12 5-16 3-6 2-12	3PT 0-1 5-15 0-2 2-11	2-5 40 1-2 50 6-15 4 Point Large FT 3-3 1-1 2-2 0-0	.00 % .00 % 0.0 % ts in the Pal est Lead: 0 ORB-DRB 1-5 0-1 4-9 0-3	0 REB 6 1 13 3	PF 4 0 0 1	0- 2-2 4- Fast E	2 0.0 1000 9 44 break I	00 % .00 9 .4 % Points	STL 1 2 1 0	
Pnd Brd Ith Fota Fech 105 102 21 104 33	Quarter Quarter United Foulist none d Changed: 1 times(s) Pol lina Tech 68 Player Cole; Taja Sheppari, Alsha Rivers, Lydia Mabrey, Dara Kittey, Elizabeth	9-16 4-10 23-59 cond Chance Points	56.2 40.0 39. 4 4 4 4	55 % 10 % 00 % Scores Bench MIN 38 37 30 33 25	FG 9-12 5-16 3-6 2-12 1-3	3PT 0-1 5-15 0-2 2-11 0-0	2-5 40 1-2 50 6-15 4 Poin Large FT 3-3 1-1 2-2 0-0 3-4	.00 % .00 % 0.0 % ts in the Pal est Lead: 0 ORB-DRB 1-5 0-1 4-9 0-3 2-4	0 REB 6 1 13 3 6	PF 4 0 0 1 4	0- 2-2 4- Fast E	2 0.0 1000 9 44 break I	BLK 0 0 2 1 4	STL 1 2 1 0 0	
Pnd Brd Sth Fota Fech Leak Virg 12 12 13 13 13 13 13 13 13 13 13 13 13 13 13	Quarter Quarter Quarter II II Quarter II II Quarter II II II III II II II II II II II II I	9-16 4-10 23-59 cond Chance Points	56.2 40.0 39. 4 4 4 4 * * * *	55 % 10 % 10 % Scores Bench MIN 38 37 30 33 25 25	FG 9-12 5-16 3-6 2-12 1-3 3-13	3PT 0-1 5-15 0-2 2-11 0-0 1-4	2-5 40 1-2 50 6-15 4 Poin Large FT 3-3 1-1 2-2 0-0 3-4 2-2	.00 % .00 % 0.0 % ts in the Pai est Lead: 0 ORB-DRB 1-5 0-1 4-9 0-3 2-4 1-2	0 REB 6 1 13 3 6 3	PF 4 0 0 1 4 1	0- 2-2 4- Fast E	2 0.0 100 9 44 kreak I	BLK 0 0 2 1 4 2	STL 1 2 1 0 0 3	
2nd 3rd 4th Fota Fech Leac /Irg # 05 02 21 04 33 00 35	Quarter Quarter II Initial Foulis: none II Changodi: 1 times(s) Pot Initial Tech 68 Player Cote; Taja Sheppard,Aisha Rilvers,Lydia Mabrey,Dara Kitley,Elizabeth Baptiste,Trinity Geliman,Taylor	9-16 4-10 23-59 cond Chance Points	56.2 40.0 39. 4 4 4 4 * * * *	55 % 10 % 10 % Scores Bench MIN 38 37 30 33 25 25 10	FG 9-12 5-16 3-6 2-12 1-3 3-13 1-2	3PT 0-1 5-15 0-2 2-11 0-0 1-4 1-2	2-5 40 1-2 50 6-15 4 Point Larger FT 3-3 1-1 2-2 0-0 3-4 2-2 0-0	00 % 00 % 0.00 % ts in the Pal est Lead: 0 ORB-DRB 1-5 0-1 4-9 0-3 2-4 1-2 0-1	REB 6 1 13 3 6 3 1	PF 4 0 0 1 4 1 0	0- 2-2 4- Fast E	2 0.0 100 9 44 kreak I	BLK 0 0 2 1 4 2 0	STL 1 2 1 0 0 3 0	
Pind Brd Ith Fota Fech Ping Ping Ping Ping Ping Ping Ping Ping	Quarter Quarter Quarter II II Quarter II II Quarter II II II III III III III III III III	9-16 4-10 23-59 cond Chance Points	56.2 40.0 39. 4 4 4 4 * * * *	55 % 10 % 10 % Scores Bench MIN 38 37 30 33 25 25 10 2	FG 9-12 5-16 3-6 2-12 1-3 3-13 1-2 0-2	3PT 0-1 5-15 0-2 2-11 0-0 1-4 1-2 0-2	2-5 40 1-2 50 6-15 4 Poin Large FT 3-3 1-1 2-2 0-0 3-4 2-2 0-0 0-0	0.00 % 0.00 % 0.00 % ts in the Palest Lead: 0 0RB-DRB 1-5 0-1 4-9 0-3 2-4 1-2 0-1 0-0	REB 6 1 13 3 6 3 1 0	PF 4 0 0 1 4 1 0 0 0	0-2-2 4- Fast E	2 0.0 100 9 44 Freak I	BLK 0 0 2 1 4 2 0 0	STL 1 2 1 0 0 3 0 0	
Pind Brd Ith Fota Fech Ping Ping Ping Ping Ping Ping Ping Ping	Quarter Quarter Quarter II Initial Foulist none II Changodi: 1 times(s) Pol IInia Tech 68 IIInia IInia	9-16 4-10 23-59 cond Chance Points	56.2 40.0 39. 44.4 GS * * *	55 % 0 % 0 % Scores Bench MIN 38 37 30 33 25 10 2	FG 9-12 5-16 3-6 2-12 1-3 3-13 1-2 0-2 0-0	3PT 0-1 5-15 0-2 2-11 0-0 1-4 1-2 0-2 0-0	2-5 40 1-2 50 6-15 4 Pointarg FT 3-3 1-1 2-2 0-0 3-4 2-2 0-0 0-0 0-0	0.00 % 0.00 % 0.00 % ts in the Pal eest Lead: 0 ORB-DRB 1-5 0-1 4-9 0-3 2-4 1-2 0-1 0-0 1-1	REB 6 1 13 3 6 3 1 0 2	PF 4 0 0 1 4 1 0 0 0 0	0- 2-2 4- Fast E	2 0.0 100 9 44 Freak I	BLK 0 0 2 1 4 2 0 0 0	STL 1 2 1 0 0 3 0 0 0 0	
Pind Brd Ith Fota Fech Ping Ping Ping Ping Ping Ping Ping Ping	Quarter Quarter Quarter II II Quarter II II Quarter II II II III III III III III III III	9-16 4-10 23-59 cond Chance Points	56.2 40.0 39. 4 4 4 4 * * * *	55 % 10 % 10 % Scores Bench MIN 38 37 30 33 25 25 10 2	FG 9-12 5-16 3-6 2-12 1-3 3-13 1-2 0-2	3PT 0-1 5-15 0-2 2-11 0-0 1-4 1-2 0-2	2-5 40 1-2 50 6-15 4 Poin Large FT 3-3 1-1 2-2 0-0 3-4 2-2 0-0 0-0	0.00 % 0.00 % 0.00 % ts in the Palest Lead: 0 0RB-DRB 1-5 0-1 4-9 0-3 2-4 1-2 0-1 0-0	REB 6 1 13 3 6 3 1 0	PF 4 0 0 1 4 1 0 0 0	0-2-2 4- Fast E	2 0.0 100 9 44 Freak I	BLK 0 0 2 1 4 2 0 0	STL 1 2 1 0 0 3 0 0	P
Pind Brd Sth Fota Fech 199 199 199 199 199 199 199 199 199 19	Quarter Quarter Quarter II Initial Foulist none II Changodi: 1 times(s) Pol IInia Tech 68 IIInia IInia	9-16 4-10 23-59 cond Chance Points	56.2 40.0 39. 44.4 GS * * *	55 % 0 % 0 % Scores Bench MIN 38 37 30 33 25 10 2	FG 9-12 5-16 3-6 2-12 1-3 3-13 1-2 0-2 0-0	3PT 0-1 5-15 0-2 2-11 0-0 1-4 1-2 0-2 0-0	2-5 40 1-2 50 6-15 4 Pointarg FT 3-3 1-1 2-2 0-0 3-4 2-2 0-0 0-0 0-0	00 % 00 % 00 % 00 % 00 % ts in the Paleest Lead: 0 ORB-DRB 1-5 0-1 4-9 0-3 2-4 1-2 0-1 0-0 1-1 9-26	REB 6 1 13 3 6 3 1 0 2	PF 4 0 0 1 4 1 0 0 0 0	0- 2-2 4- Fast E	2 0.0 100 9 44 Freak I	BLK 0 0 2 1 4 2 0 0 0	STL 1 2 1 0 0 3 0 0 0 0	
Pind Brd Ith Fota Fech 195 192 21 194 33 190 195 197 197 197 197 197 197 197 197 197 197	Quarter Quarter Quarter II Initial Foulist none If Changed: 1 times(s) Pol Inita Tech 68 Player Cole, Taja Sheppard, Alsha Rivers, Lydla Mayer, Elizabeth Baptiste, Trinity Geiman, Taylor King, Cayla TEAM Totals	9-16 4-10 23-59 cond Chance Points	56.2 40.0 39. 44.4 GS * * *	55 % 0 % 0 % Scores Bench 38 37 30 33 25 10 2 0	FG 9-12 5-16 3-6 2-12 1-3 3-13 1-2 0-2 0-0	3PT 0-1 5-15 0-2 2-11 0-0 1-4 1-2 0-2 0-0	2-5 40 1-2 50 6-15 4 Point Larg FT 3-3 1-1 2-2 0-0 3-4 2-2 0-0 0-0 11-12 39	00 % 00 % 00 % 00 % 00 % ts in the Paleest Lead: 0 ORB-DRB 1-5 0-1 4-9 0-3 2-4 1-2 0-1 0-0 1-1 9-26	REB 6 1 13 3 6 3 1 0 2	PF 4 0 0 1 4 1 0 0 0 0	0- 2-2 4- Fast E	2 0.0 100 9 44 100 9 44 100 100 100 100 100 100 100 100 100	BLK 0 0 2 1 4 2 0 0 0	STL 1 2 1 0 0 3 0 0 0 7	
2nd 3rd 4th Fota Fech Lead /Irg # 505 502 221 333 500 335 522 FM	Quarter Quarter Quarter II II Quarter II II Quarter II II II III III III III III III III	9-16 4-10 23-59 23-59 Count Chance Points off Turnovers:	56.2 40.0 39. 39. 44.4 GS * * *	5 % 0 % 0 % Scores Bench MIN 38 37 30 33 25 10 2 2 0 200	FG 9-12 5-16 3-6 2-12 1-3 3-13 1-2 0-2 0-0	3PT 0-1 5-15 0-2 2-11 0-0 1-4 1-2 0-2 0-0	2-5 40 1-2 50 6-15 4 Point Larg FT 3-3 1-1 2-2 0-0 3-4 2-2 0-0 0-0 11-12 39	00 % 00 % 00 % 00 % ts in the Palest Lead: 0 ORB-DRB 1-5 0-1 4-9 0-3 2-4 1-2 0-1 9-26 [REB 6 1 13 3 6 3 1 0 2	PF 4 0 0 1 4 1 0 0 0 0	0- 2-2 4- Fast E	TO 6 1 0 0 0 9 FT 1000	BLK 0 0 0 0 0 0 0 2 1 4 2 0 0 0 9	STL 1 2 1 0 0 0 3 0 0 0 7	
2nd 3rd 4th Fota Fech Lead /Irg 505 02 21 04 33 300 335 22 FM	Quarter Quarter Quarter II Initial Foulist none If Changed: 1 times(s) Pol Inita Tech 68 Player Cole, Taja Sheppard, Alsha Rivers, Lydla Malberg, Losa Geiman, Taylor King, Cayla TeAM Totals B Summary Quarter	9-16 4-10 23-56 cond Chance Points nts off Turnovers:	56.2 40.0 39. 44.4 GS * * * * * *	5 % 0 % 0 % Scoret Bench MIN 38 37 30 25 25 10 2 2 0 200 11 % 10 % 10 % 10 % 10 % 1	FG 9-12 5-16 3-6 2-12 1-3 3-13 1-2 0-2 0-0	3PT 0-1 5-15 0-2 2-11 0-0 1-4 1-2 0-2 0-0	2-5 40 1-2 50 6-15 4 Point Larg FT 3-3 1-1 2-2 0-0 3-4 2-2 0-0 0-0 11-12 3# 3-11 2:	.00 % .00 % .00 % bs in the Palest Lead: 0 ORB-DRB 1-5 0-1 4-9 0-3 2-4 1-2 0-1 0-0 1-1 9-26 1-227 % .43 %	REB 6 1 13 3 6 3 1 0 2	PF 4 0 0 1 4 1 0 0 0 0	0-2-2-4- Fast E A 6 1 0 0 9	TO 6 1 0 0 0 0 9 FT 100 100 100 100 100 100 100 100 100 10	00 % .00 % .4 % Points BLK 0 0 2 1 4 2 0 0 9	STL 1 2 1 0 0 0 3 0 0 0 7	
2nd 3rd 4th Fota Fech 105 005 002 104 333 000 335 222 FM	Quarter Quarter Quarter II II Quarter II II Quarter II III III III III III III III III II	9-16 4-10 23-56 coond Chance Points off Turnovers: 8-19 6-20	56.2 40.0 39. 44.4 GS * * * * * * * * * * * * * * * * * * *	5 % 0 % 0 % Scores Bench MIN 38 8 37 30 33 32 5 25 10 2 2 0 200 1 1 % 0 % 6 77 %	FG 9-12 5-16 3-6 2-12 1-3 3-13 1-2 0-2 0-0	3PT 0-1 5-15 0-2 2-11 0-0 1-4 1-2 0-2 0-0	2-5 40 1-2 50 6-15 4 Point Larg FT 3-3 1-1 2-2 0-0 0-0 11-12 3P 3-11 2: 3-14 2: 3-14 2: 3-14 2: 3-14 2: 3-14 2:	00 % 00 % 00 % 00 % ts in the Pal est Lead: 0 ORB-DRB 1-5 0-1 4-9 0-3 2-4 1-2 0-1 1-1 9-26 F 2.27 % 4.43 % 00 00 %	REB 6 1 13 3 6 3 1 0 2	PF 4 0 0 1 4 1 0 0 0 0	0- 2-2 4- Fast E	2 0.1 1000 9 44 TO 6 1 0 0 1 1 0 0 9 FT 1000 1000 8 87	00 % .00 % .4 % Points BLK 0 0 2 1 4 2 0 0 0 9	STL 1 2 1 0 0 0 3 0 0 0 7	



INTERNATIONAL FLAVOR IN A SMALL TOWN

- Tech's roster features a few well-traveled student-athletes, with three international athletes.
- Sophomore G/F Makayla Ennis comes from Canada, r-Sr. C Alex Obouh-Fegue is a native of Chatearoux, France near Paris and Fr. G Georgia Amoore is from down under, in Ballarat, Australia.

60 STRAIGHT WINS AT CASSELL COLISEUM

- The Hokies have won 60 straight home game against non-conference opposition which includes the Big Ten/ACC Challenge and postseason contests. Kenny Brooks owns a 44-game streak since taking over the program in 2016-17.
- Tech's last home loss to a non-conference foe came on December 4, 2014 against Northwestern.
- The 2020-21 season will begin with four home games against non-conference oppposition before the Hokies begin ACC play on December 10 vs. Pitt.

HOKIES DOMINATING NON-CONFERENCE SLATES

- Since his arrival in 2016, Kenny Brooks has owned the non-conference portion of the season. In two of his four seasons he has led the Hokies to perfect records heading into ACC play.
- Including the postseason, the Hokies are 62-10 under Brooks in the non-conference.
- Brooks is 11-4 against schools from the other Power Five conferences during his tenure in Blacksburg and is 4-0 in the Big Ten/ACC Challenge.

BIG TEN/ACC CHALLENGE CANCELLED

- The Big Ten/ACC Challenge has been cancelled for women's basketball in 2020.
- The Hokies have been highly successful in the competition, winning five straight with an average margin of victory of 18 points thanks in part to a 47-point destruction of Illinois in 2017.
- Tech has defeated Penn State (2015), Nebraska (2016), Illinois (2017), Rutgers (2018) and Purdue (2019) in consecutive seasons.
- Overall, the Hokies are 7-6 in the competition.

THE ULTIMATE GOAL: RETURN TO 'THE BIG DANCE'

Tech has not heard its name called in 14 years to the top tournament in college basketball, despite
a stellar season a year ago, where the Hokies were in position to compete during March Madness.

VIRGINIA TECH'S NCAA HISTORY

YEAR	SEED
1994	8 seed
1995	8 seed
1998	11 seed
1999	4 seed (reach Sweet 16)
2001	7 seed
2003	7 seed
2004	8 seed
2005	12 seed
2006	7 seed

• All-time, the Hokies are 8-9 in the NCAA tournament and have advanced to the second round of the competition seven times.

ONE OF THE BEST IN THE BUSINESS

- Kenny Brooks has been a head coach for 18 seasons and in 15 of those, each of the last 15, he has won 20 or more contests. That stretch makes him the only head coach in the ACC with such an active streak.
- In Blacksburg, his win totals have been 20, 23, 22 and 21 last season which did not feature a postseason competition due to COVID-19.

ACTIVE STARTS CHART

	20-21	Streak	VT Career
Georgia Amoore	5	5	5
Azana Baines	0	0	0
Chloe Brooks	0	0	0
Shelby Calhoun	0	0	0
Nevaeh Dean	0	0	0
Makayla Ennis	0	0	0
Taylor Geiman	0	0	0
Da'Ja Green	0	0	0
D'asia Gregg	0	0	0
Asiah Jones	5	5	5
Cayla King	5	5	5
Shamarla King	0	0	0
Elizabeth Kitley	5	35	35
Alex Obouh Fegue	0	0	0
Aisha Sheppard	5	45	56

LONGEST ACTIVE STREAKS

- Sheppard 45
- Kitley 35

CAREER 3-POINT FG MADE

ayer	FG Made	Years
Vanessa Panousis	269	2013-17
Aisha Sheppard	240	2017-pres
Carrie Mason	200	2002-06
Lindsay Biggs	188	2006-10
Kendyl Brooks	160	2016-20
	Vanessa Panousis Aisha Sheppard Carrie Mason Lindsay Biggs	Vanessa Panousis 269 Aisha Sheppard 240 Carrie Mason 200 Lindsay Biggs 188

ALL-TIME LEADING SCORERS

Player	Points	Years
24. Aisha Sheppard	1,093	2017-pres

RECORD BY CONFERENCE

Conference	Record
Atlantic Coast	0-0
Atlantic 10 (Richmond, GW)	2-0
Atlantic Sun (Liberty)	1-0
Sun Belt (Appalachian State)	1-0
Big South (Gardner-Webb)	1-0

SHEPPARD'S SHOOTING STREAK

- Senior guard Aisha Sheppard holds the program record with 35 consecutive games with a 3-point FG. The streak began on Feb. 28, 2019 and went through Feb. 27, 2020 a stretch of 364 days.
- The Hokies owned a record of 26-9 during that span.

ACC STANDINGS *12.7.20

	Conf.	Overall
Clemson	0-0	5-0
North Carolina	0-0	5-0
Virginia Tech	0-0	5-0
Boston College	0-0	4-0
Louisville	0-0	4-0
NC State	0-0	4-0
Duke	0-0	3-0
Miami	0-0	3-0
Syracuse	0-0	3-0
Florida State	0-0	1-0
Wake Forest	0-0	3-1
Georgia Tech	0-0	2-1
Pitt	0-0	2-1
Notre Dame	0-0	2-2
Virginia	0-0	0-3

AP POLL *12.7.20

	Record	Trend
1. Stanford (24)	3-0	+1
2. Louisville (2)	4-0	+3
3. Connecticut (2)	0-0	-
4. NC State (2)	4-0	+4
5. South Carolina	4-1	5
6. Arizona	3-0	6
7. Baylor	2-1	7
8. Oregon	4-0	8
9. Kentucky	4-0	9
10. Texas A&M	4-0	10
11. UCLA	2-1	11
12. Mississippi State	2-1	13
13. Arkansas	5-1	16
14. Maryland	3-1	12
15. Oregon State	3-0	17
Indiana	2-1	14
17. Northwestern	0-0	18
18. Ohio State	3-0	21
19. Michigan	4-0	20
20. Syracuse	3-0	19
21. Missouri State	2-1	24
22. South Dakota State	3-0	23
23. Texas	3-1	15
24. DePaul	1-2	25
25. Gonzaga	1-2	NR
Receiving Votes: South Fl	orida, Iowa State	e, North Caroli

Arizona State, Notre Dame, West Virginia, Wake Forest, Ohio, Boston College, Georgia, Virginia Tech

REPREAT 20-WIN CLUB MEMBERS

- The Hokies have won 20 or more games in each of head coach Kenny Brooks' four seasons at the helm in Blacksburg.
- A fifth consecutive 20-win campaign would mark the first such streak since the program enjoyed seven straight under Bonnioe Hendrickson between 1998-2004.

KITLEY IN A CLASS OF HER OWN IN THE ACC

- The 2020 ACC Freshman of the Year had a monster debut season, scoring 27 points in her first game and earning Freshman of the Week honors on three separate occasions.
- Kitley tallied six double-doubles, all in Hokie victories.
- The center averaged 12.5 points and 7.5 rebounds per contest, one of just three freshman in the nation to do so while recording 63 blocks.

FRESHMAN AVG. 12 POINTS, 7.5 REB & RECORDING 63 BLOCKS IN 2019-20

Player	PTS	REB	BLK	
1. Ayoka Lee, Kansas State	15.7	11.4	91	
2. Aliyah Boston, South Carolina	12.5	9.4	86	
3. Liz Kitlev. Virginia Tech	12.5	7.5	63	

SPECIALTY STATS FOR LIZ KITLEY AND THE HOKIES

W-L
4-1
13-0
12-0
10-5
8-4

AISHA SHEPPARD'S SENIOR SEASON AWAITS

- A First Team All-ACC selection in 2020, senior guard Aisha Sheppard returns to the floor after leading the Hokies at 14.8 points per game and she became the 28th woman in program history to eclipse 1,000 career points.
- The sharpshooter ranks second all-time in 3-point field goals and enters the season 50 behind the career mark of Vanessa Panousis' 269 triples.

SPECIALTY STATS ON AISHA SHEPPARD AND THE HOKIES

Situation	W-L
Scores 20+	3-3
Scores 5+ 3-pt FG	7-3
Shoots 15+ FGs	12-6
Shoots 5+ FT	8-0

DYNAMIC DUO: SHEPPARD AND KITLEY

- Tech's two leading scorers from a season ago, Aisha Sheppard (14.8) and Elizabeth Kitley (12.5) represent the second-best scoring duo (27.3 ppg.)to return to the ACC in 2020-21. Only Notre Dame's combo of Walker and Brunelle (28.4 ppg.) eclipses the Hokies' mark.
- The Hokies are one of only three ACC schools to return their two highest scorers from a season ago, with the others being Syracuse (Lewis and Engstler 26.6 ppg) and the Fighting Irish.
- Through the first two weeks of the season, Sheppard and Kitley are averaging 36.8 points per game, the second-best duo in the league behind Wake Forest's Gina Conti and Ivana Raca (38.0).

HOKIES ADD HEIGHT TO THE ROSTER

- This season's squad has nine players listed at 6 feet tall or above up led by the 6-foot-5 Elizabeth Kitley. That total is up from seven a season ago.
- Only Virginia has more 6-footers listed amongst ACC schools with 11. NC State also lists nine players at 6 feet tall or above.

NEW FACES IN THE LOCKER ROOM

- The Hokies' coaching staff has two new additions this season in Christal Caldwell and Lindsey Hicks. Caldwell made the move to Blacksburg from her alma mater West Virginia while Caldwell spent last season as the associate head coach of the Lousiana Tech Lady Techsters.
- In addition, the Hokies' roster features a plethora of newcomers, seven.
- The Hokies once again took adavantage of the graduate transfer rule as well as the transfer portal welcoming Da'Ja Green from Wofford, D'asia Gregg from Gulf Coast State and Azana Baines from Duke.
- Tech has four true freshmen; G Shelby Calhoun, G, Shemarla King, F Nevaeh Dean and G Georgia Amoore. Amoore, an Australia native enrolled in January of 2020 and practiced with the team, but did not play in any games to preserve her eligibility. A 5-foot-5 guard from Ballarat, she is one of the top prospects in her country and has competed in youth international tournaments and has helped the Aussies win gold at the U-18 FIBA 3x3's and U-16 Asia Cup.

BEGINNING A NEW JOURNEY

• Following a sensational 2019-20 season that saw the Hokies go 21-9 and in position for their first NCAA invite in 14 seasons, before the COVID-19 pandemic forced the premature close of the season, Virginia Tech is ready to hit the floor again in a competitive setting.

Kenny Brooks

HEAD COACH ■ 5TH SEASON ● @CoachBrooksVT



THE **BROOKS** FILE

Coaching Experience: 24rd season/5th at Virginia Tech 19th season, 5th at Virginia Tech Head Coach:

Record at Tech: 91-49 Record at JMU: 337-122 **Overall Record:** 428-171

Hometown: Waynesboro, Virginia High School: Waynesboro (1987) College: James Madison (1992) James Madison (1988-92) Playing Exp:

COACHING HISTORY

Year	School	Position
2016-pres	Virginia Tech	Head Coach
2003-16	James Madison	Head Coach
2002-03	James Madison	Interim Head Cach
1998-02	James Madison	Assistant Coach
1994-98	VMI	Men's Assistant Coach

POSTSEASON EXPERIENCE

WNIT Rd. of 16	Virginia Tech
WNIT Finals	Virginia Tech
WNIT Rd. of 16	Virginia Tech
NCAA First Rd.	James Madison
NCAA First Rd.	James Madison
NCAA 2nd Rd.	James Madison
WNIT Qtrs	James Madison
WNIT Finals	James Madison
NCAA First Rd.	James Madison
NCAA First Rd.	James Madison
WNIT 2nd Rd.	James Madison
WNIT 3rd Rd.	James Madison
NCAA First Rd.	James Madison
WNIT First Rd.	James Madison
	WNIT Finals WNIT Rd. of 16 NCAA First Rd. NCAA First Rd. NCAA 2nd Rd. WNIT Otrs WNIT Finals NCAA First Rd. NCAA First Rd. NCAA First Rd. WNIT 2nd Rd. WNIT 3rd Rd. NCAA First Rd.

Brooks has guided his squads to the postseason in each of the last 14 seasons and has amassed 20 or more wins

MOST COACHING WINS AT VT

THROUGH FIRST FOUR SEASONS

Co	oach	Wins	Seasons
1.	Bonnie Hendrickson	92	1997-01
2.	Kenny Brooks	87	2016-20
3.	Beth Dunkenberger	67	2004-08
4.	Carol Alfano	55	1978-82
5.	Dennis Wolff	43	2011-15

BROOKS' PUPILS GOING PRO

- Throughout his career, Brooks has sent several players to play in the professional ranks. Among those are Meredith Alexis, Tamera Young, Dawn Evans, Lauren Jimenez, Jasmine Gill, Lauren Okafor, Kirby Burkholder, Toia Giggetts and Jazmon Gwathmey from JMU.
- Since moving to Blacksburg, Brooks has helped Vanessa Panousis, Sidney Cook, Sami Hill, Regan Magarity, Taylor Emery, Taja Cole and Lydia Rivers find professional basketball success.

MR. DECEMBER

- Brooks' career record in the month of December is 83-30 (.734)
- In the 17 seasons of head coaching that he has completed, Brooks' teams have been unbeaten in December three times, including twice with the Hokies, in 2016 and 2018.
- Brooks entered the season 142-50 (.740) before the New

- Kenny Brooks was named the seventh head women's basketball coach at Virginia Tech on March 28, 2016. He enters his fifth season at the helm of the Hokies' program heading into the 2020-21 season.
- Since Brooks' arrival in Blacksburg, the Hokies have enjoyed four consecutive 20-plus win seasons, all culminating with tournament runs in March. He had the Hokies in position to make the program's first NCAA Tournament appearance since 2006 in 2020, before COVI-19 led to the cancellation of the event. The Hokies made a WNIT Championship game appearance in 2018 and made it to the WNIT's Sweet Sixteen in 2017 and
- The Hokies set numerous program records in 2019-20, most notably winning 11 ACC games for the first time and earning the five seed at the conference's tournament.
- To begin his tenure, Brooks and the Hokies reeled off 15 straight wins to open the 2016-17 season, Tech's strongest start to a season in 18 years. Behind that strong start, Tech climbed to as high as No. 15 in the AP
- Brooks has ushered in a new era of uptempo basketball at Virginia Tech, as his Hokies have reset the program scoring record twice and surpassed the mark for 3-pointers made.
- During his time in Blacksburg, brooks has recruited and developed All-ACC performer Taylor Emery, who set the single season scoring record in 2017-18 at 667 points. She also scored the most field goals in a single campaign with 236. She became the fastest player to 1,000 points (55 games) and was the first Hokie to earn first team All-ACC honors when she did so in 2019.
- Four Hokies have reached 1,000 points since Brooks joined Tech including All-ACC performers Emery, Regan Magarity and senior guard Aisha Sheppard.
- Magarity graduated in 2019 with her name imprinted all throughout the record book, with over 1,600 points and an ACC record 1,299 rebounds.
- Brooks joined the Hokies after an impressive 14-seasons at his alma mater, James Madison. He compiled a record of 337-122 (.756) making him the winningest coach in JMU program history. He guided the Dukes to 11 consecutive postseason appearances that included six NCAA bids and five trips to the WNIT.
- Over an 11-year stretch (2005-16), Brooks' squads never won fewer than 24 games, averaging 26.3 wins per year. The Dukes won three consecutive CAA championships under Brooks' tutelage (2014-16) and captured a total of five conference titles.
- During those final three seasons in Harrisonburg, Brooks and the Dukes compiled an impressive 60-3 record in conference play.





- He was named CAA Coach of the Year for a fourth time in 2015-16, while his student-athletes also garnered CAA Player and Rookie of the Year honors.
- Under Brooks, JMU tallied six CAA Players of the Year, three Rookies of the Year and two Defensive Players of the Year. The Duke also recorded 31 All-CAA selection, 11 Defensive Team and 10 All-Rookie Team selections during his tenure
- The Waynesboro, Virginia native has coached four WNBA Draft picks; Tamera Young, Lauren Okafor anf Jazmon Gwathmey from JMU and Regan Magarity from Tech (2019).
- BA 1992 graduate of JMU, Brooks played for three seasons under legendary coach Lefty Driessel and made two NIT appearances while earning a degree in business manbagement. He began his coaching career as a part-time assistant for the 1993-94 JMU men's squad that won the CAA Tournament and advanced to the NCAA Tournament.
- After four seasons as an assistant for the men's program at VMI (1994-98) he moved back to his alma mater as a men's assistant from 1998-2002. He was named interim women's head coach on Dec. 6, 2002 before taking over those duties on a full-time basis on March 21, 2003.



COMMONWEALTH COMPETITION

- Since taking over in 2016, Kenny Brooks has faced eight different programs from Virginia and owns a 11-7 record against those teams.
- In total games played in Virginia, he has led the Hokies to a 60-21 (.740) mark.

CONDENSED NON-CON IN 2020

- The Hokies have just four non-conference contests on their schedule in 2020-21, in part due to the expanded 20-game ACC schedule and in part because the start of the season was pushed back three weeks later than usual to November 25.
- After competing against Richmond (11/25), the Hokies are slated to play vs. Liberty (11/28), George Washington (12/1), Appalachian State (12/4) and the Runnin' Bulldogs of Gardner-Webb (12/6) all at Cassell Coliseum.

PUTTING THE PIECES TOGETHER

- Tech's roster only features seven players who had seen minutes in a Hokies uniform priot to the season opener (Sheppard, Kitley, C. King, Geiman, Brooks, Obouh Fegue and Ennis) and just two who had starting experience Sheppard and Kitley.
- •The Hokies' bench has averaged 13.6 points per game through the opening week of contests.

GREEN AMONGST D1'S BEST

- G Da'Ja Green ranks 4th amongst active D1 players in career assists wth 451.
- She recorded 435 at Wofford in her threee seasons there, where she graduated with the third-most in program history.

FAMILY ATMOSPHERE IN BLACKSBURG

• Coach Brooks' second daughter Chloe is a r-So. G on the team. The Hokies are one of at least two programs in D1 in which the head coach has their daughter on the roster in 2020-21 (Southern Utah).

ACTIVE CAREER LEADERS IN 3-POINTERS

	Player	TEAM	3FGS
1.	Kendall Spray	Clemson	315
2.	Katie Benzan	Maryland	306
3.	Kendrea Williams	Saint Peter's	261
4.	Stephanie Williams	North Carolina	250
5.	Savannah Jones	South Alabama	248
6.	Aisha Sheppard	Virginia Tech	241
	Taylor Robertson	Oklahoma	241
	Erin Boley	Oregon	241
9.	Kiana Williams	Stanford	234
10	. Jayla Thornton	Howard	233

THE HOKIES UNDER BROOKS

THE HOKIES UNDER		
Home	<u>2020-21</u>	at Tech
Road		
Neutral		
In non-conference games		
In ACC games		
Won opening tip		
Lost opening tip		
After a win		
After a loss		
Longest win streak	4	15
Longest losing streak	N/A	11
Brooks' Record When		
Scores first	5-0	55-24
Opponent scores first		
Leading after the 1st quarter		
Trailing after the 1st quarter		
Tied after the 1st quarter		
Leading at halftime	5-0	70-12
Trailing at halftime		
Tied at halftime		
Leading after 3rd quarter		
Trailing after 3rd quarter		
Tied after 3rd quarter	0-0	1-2
In games decided by <5 points	0-0	11-14
In games decided by 6-10 points.	0-0	22-16
In games decided by 11-15 points	s 1-0	14-4
In games decided by 16-20 points	s 0-0	10-7
In games decided by 21+ points		
In overtime games	0-0	2-3
Brooks' Team's High & Low Wa		
FG made	35	44
FG att	67	76
3FG made	16	18
3FG att	34	37
FT made	13	31
FT att	22	40
Rebounds	58	56
Assists	21	28
Steals	6	14
Blocks		
Turnovers	24	28
Largest halftime lead		
Largest halftime deficit		27
Most points scored in a half	51	60
Fewest points scored in a half	33	9
Most points scored	92	105
Fewest points scored		
Opponent most points scored	66	107
Opponent fewest points scored	39	32
Highest scoring quarter		
Lowest scoring quarter		
Opponent highest scoring quarter		
Opponent lowest scoring quarter.		
Brooks' Teams For		
vs. ranked opponents	0-0	2-21
vs. ranked ACC opponents	0-0	1-20
Day Games		
Night Games (5 p.m. tip-off or late	er) 1-0	45-20
Month of November	2-0	28-3
Month of December		
Month of January		
Month of February		
Month of March		
On Monday		
On Tuesday		
On Wednesday		
On Thursday		
On Friday		
On Saturday		
On Sunday		
Wearing White		
Wearing Maroon		
Wearing Orange		
Wearing Black		
vvearing Diack	0-0	/ * 1 1

2020 VIRGINIA TECH ROSTERS

No.	Name	Pos.	No.	Name	vl	Pos.	Ht.	CI.	Hometown	High School/Last School		
5	Amoore, Georgia	G	0	Makayla Ennis	1	G/F 6-0 So.		1 G/F		6-0 So. Brampton, Ontario, Canda		Lincoln Prep
15	Baines, Azana	G	2	Aisha Sheppard	3	G	5-9	Sr.	Alexandria, Va.	St. John's (High School)		
3	Brooks, Chloe	G	3	Chloe Brooks	1	G	5-10	r-So.	Harrisonburg, Va.	Spotswood		
12	Calhoun, Shelby	G	5	Georgia Amoore	-	G	5-5	So.	Ballarat, Victoria, Australia	Loretto College Ballarat		
31	Dean, Nevaeh	G	10	Da'Ja Green	reen - G 5-6 r-Sr. Ellenwood, Ga.		Ellenwood, Ga.	Morrow (Wofford)				
0	Ennis, Makayla	G/F	11	D'asia Gregg	-	F	6-2	Jr.	Florence, S.C.	Wilson (GT/Gulf Coast State)		
35	Geiman, Taylor	G/F	12	Shelby Calhoun	-	G	5-11	Fr.	Louisville, Ky.	Christian Academy of Louisville		
10	Green. Da'Ja	G	15	Azana Baines	-	G	6-1	So.	Blackwood, N.J.	Gloucester Catholic (Duke)		
11	Gregg, D'asia	F	21	Shamarla King	-	G	6-0	Fr.	Hartford, Ct.	The Watkinson School		
23	Jones, Asiah	F	22	Cayla King	1	G	5-11	So.	Greensboro, North Carolina	Northwest Guilford		
22	King, Cayla	G	23	Asiah Jones	-	F	6-3	r-Sr.	Sacramento, California	Woodmont/USC		
21	King, Shamarla	G	31	Nevaeh Dean	-	F	6-2	Fr.	Hamilton, Ohio	Lakota West		
33	Kitley, Elizabeth	С	33	Elizabeth Kitley	1	С	6-5	So.	Summerfield, North Carolina	Northwest Guilford		
40	Obouh Fegue, Alex	c Č	35	Taylor Geiman	1	G/F	6-0	So.	Hannover, Pennsylvania	South Western		
2	Sheppard, Aisha	Ğ	40	Alex Obouh Fegue	1	С	6-4	r-Sr.	Chateroux, France	Pierre de Coubertin (Calais)		

PRONUNCIATIONS

MAKAYLA Ennis Muh-kayla	DA'JA Green	ASIAH Jones Asia
AISHA Sheppard Asia	D'ASIA GreggDee-Asia	NEVEAH Dean Nuh-vey-uh
Georgia AMOOREAye-more	AZANA Baines	Taylor GEIMAN Guy-man

WHERE WE COME FROM

VIRGINIA 2 (Brooks, , Sheppard)	CONNECTICUT	OHIO
NORTH CAROLINA2 (C. King, Kitley)	FRANCE	PENNSYLVANIA 1 (Geiman)
AUSTRALIA 1 (Amoore)	GEORGIA	SOUTH CAROLINA 1 (Gregg)
CALIFORNIA 1 (Jones)	KENTUCKY 1 (Calhoun)	

HOKIES BY CLASS

FRESHMEN (4)	SOPHOMORES (6)	JUNIORS (1)	SENIORS (4)
Shelby Calhoun	Chloe Brooks	D'asia Gregg	Asiah Jones
Shamarla King	Elizabeth Kitley		Da'Ja Green
Nevaeh Dean	Taylor Geiman		Alex Obouh Fegue
Georgia Amoore	Cayla King		Aisha Sheppard
	Makayla Ennis		
	Azana Baines		



KENNY BROOKS

Head Coach
(5th season)



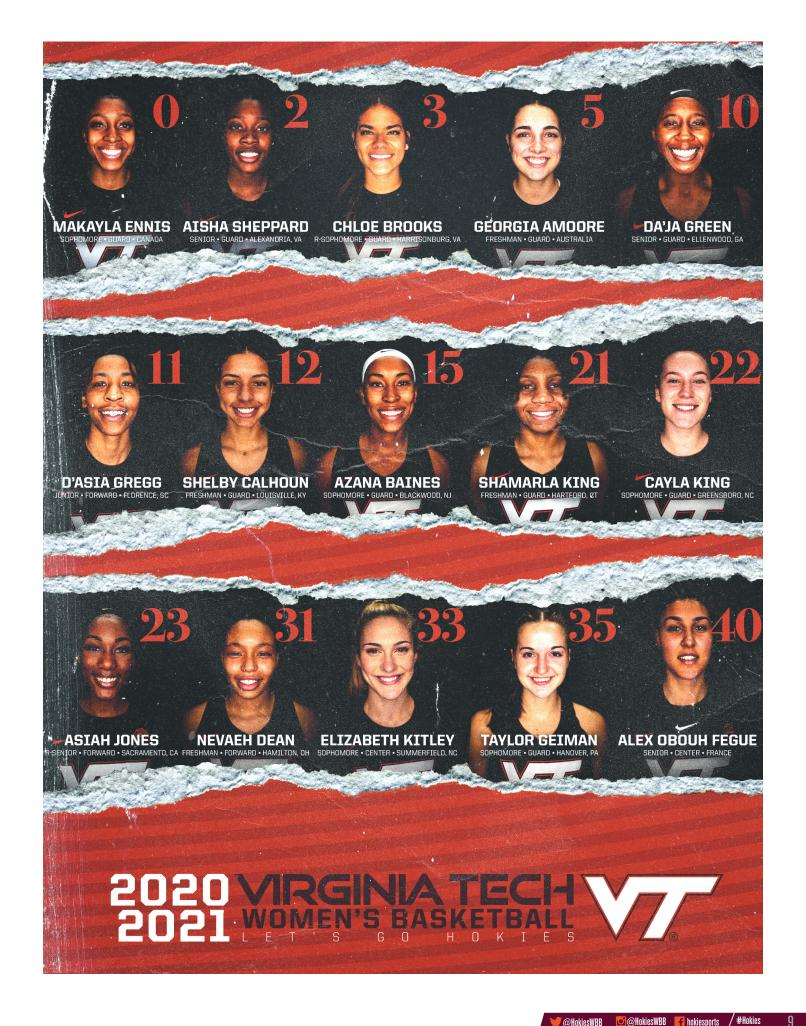
SHAWN POPPIE Associate Head Coach (5th season)



CHRISTALL CALDWELL
Assistant Coach
(1st season)



LINDSEY HICKS
Assistant Coach
(1st season)



2020-2021 Virginia Tech Women's Basketball Overall Statistics (as of Dec 6, 2020)

Overall Record: 5-0 Conf: 0-0 Home: 5-0 Away: 0-0 Neutral: 0-0

					FG		3P1	г	FT			Rebo	ounds									
#	Player	GP-GS	MIN	AVG	FG-FGA	FG%	3FG-FGA	3FG%	FT-FTA	FT%	OFF	DEF	тот	AVG	PF	DQ	Α	то	BLK	STL	PTS	AVG
33	Kitley, Elizabeth	5-5	140	28.0	35-50	.700	1-2	.500	23-31	.742	8	59	67	13.4	9	0	11	16	11	1	94	18.8
02	Sheppard, Aisha	5-5	153	30.6	29-66	.439	22-49	.449	10-12	.833	0	13	13	2.6	10	0	18	10	1	5	90	18.0
05	Amoore, Georgia	5-5	112	22.4	24-43	.558	12-21	.571	3-7	.429	0	10	10	2.0	15	1	16	15	2	0	63	12.6
23	Jones, Asiah	5-5	111	22.2	27-47	.574	0-3	.000	7-11	.636	8	26	34	6.8	11	1	6	14	13	1	61	12.2
22	King, Cayla	5-5	119	23.8	13-27	.481	12-26	.462	1-2	.500	3	14	17	3.4	13	0	10	4	1	2	39	7.8
10	Green, Da'Ja	5-0	117	23.4	11-19	.579	5-7	.714	0-0	.000	2	11	13	2.6	5	0	16	10	0	3	27	5.4
40	Obouh Fegue, Alex	5-0	44	8.8	9-19	.474	0-0	.000	1-2	.500	9	15	24	4.8	6	0	0	7	1	3	19	3.8
00	Ennis, Makayla	5-0	45	9.0	5-11	.455	3-5	.600	0-0	.000	4	8	12	2.4	3	0	0	1	0	2	13	2.6
12	Calhoun, Shelby	4-0	21	5.3	1-5	.200	0-0	.000	1-4	.250	2	2	4	1.0	4	0	0	1	0	2	3	0.8
35	Geiman, Taylor	5-0	83	16.6	2-13	.154	0-11	.000	0-2	.000	3	8	11	2.2	8	0	7	5	1	1	4	0.8
11	Gregg, D'asia	4-0	22	5.5	1-9	.111	0-6	.000	0-0	.000	4	3	7	1.8	1	0	0	1	0	0	2	0.5
03	Brooks, Chloe	5-0	33	6.6	0-4	.000	0-4	.000	0-0	.000	1	3	4	0.8	4	0	4	2	2	0	0	0.0
Tot	al	5	1000	200.0	157-313	.502	55-134	.410	46-71	.648	54	182	236	47.2	89	2	88	88	32	20	415	83.00
Opi	onents		1000	200.0	108-331	.326	24-104	.231	45-85	.529	57	110	167	33.4	81	2	45	62	13	43	285	57.00

Team Statistics	Hokies	OPP
SCORING	415	285
Points Per Game	83.0	57.0
Scoring Margin	26.0	-
FIELD GOALS-ATT	157-313	108-331
Field Goal Pct	.502	.326
3 POINT FG-ATT	55-134	24-104
3PT FG Pct	.410	.231
3PT Made Per Game	11.0	4.8
FREE THROWS-ATT	46-71	45-85
FT Pct	.648	.529
FT Made Per Game	9.2	9.0
REBOUNDS	236	167
Rebounds Per Game	47.2	33.4
Rebounds Margin	13.8	-
ASSISTS	88	45
Assists Per Game	17.6	9.0
TURNOVERS	88	62
Turnovers Per Game	17.6	12.4
Turnovers Margin	-5.2	_
Assist/Turnover Ratio	1.0	0.7
STEALS	20	43
Steals Per Game	4.0	8.6
BLOCKS	32	13
Blocks Per Game	6.4	2.6
ATTENDANCE	1,250	0
Dates/Avg Per Date	5-250	0-0
Neutral Site #/Avg	-	0-0

Score by Periods	1st	2nd	3rd	4th	Total
Virginia Tech	122	105	107	81	415
Opponents	66	68	63	88	285

Conf	Date	Opponent	W/L	Score	Att.
	11/25/20	RICHMOND	W	85-64	250
	11/28/20	LIBERTY	W	81-66	250
	12/01/20	GEORGE WASHINGTON	W	92-57	250
	12/04/20	APPALACHIAN ST.	W	84-59	250
	12/06/20	GARDNER-WEBB	W	73-39	250

^{* =} Conference game

0 MAKAYLA ENNIS

• G/F | 6-0 | Fr. Brampton, Ontario, Canada (Lincoln Prep)



SEASON HIGHS (2020-21)

 Points
 6, vs. George Washington, 12/1/20

 Minutes
 15, vs. Gardner-Webb, 12/6/20

 FG Made
 2, vs. George Washington, 12/1/20

 FG Attempts
 4, vs. Gardner-Webb, 12/6/20

 3-pt FG Made
 2, vs. George Washington, 12/1/20

 3-pt FG Attempts
 3, vs. George Washington, 12/1/20

FT Made -FT Attempts -

Rebounds 6, vs. Gardner-Webb, 12/6/20

Assists Blocks Steals -

CAREER HIGHS

Blocks

Points 6, vs. George Washington, 12/1/20 Minutes 15, 2x last vs. Gardner-Webb, 12/6/20 FG Made 2, 4x, vs. George Washington, 12/1/20 **FG** Attempts 4, 2x, vs. Gardner-Webb, 12/6/20 3-pt FG Made 2, vs. George Washington, 12/1/20 3-pt FG Attempts 3, vs. George Washington, 12/1/20 FT Made 2, vs. Davidson, 11/24/19 FT Attempts 2, 2x last at Florida State, 12/29/19 Rebounds 6, vs. Gardner-Webb, 12/6/20 **Assists** 1, 4x last vs. Virginia, 2/23/19

Steals 2, vs. Maryland Eastern Shore, 11/19/19

3, vs. Davidson, 11/24/19

					Total			3-Poin	t	F	-Thro	w	Re	bour	ıds									
Year	GP	GS	Min	Avg	FG	FGA	Pct	FG	FGA	Pct	FT	FTA	Pct	Off	Def	Tot	Avg	Ast	Avg.	TO	Stl	Blk	Pts	Avg
2019-20	15	0	87	5.8	6	14	.429	1	7	.143	3	4	.750	7	10	17	1.1	4	.3	2	4	3	16	1.1
2020-21	5	0	45	9.0	5	11	.455	3	5	.600	0	0	.000	4	8	12	2.4	0	0	1	2	0	13	2.6
TOTAL	20	0	132	6.6	11	25	.440	4	12	.333	3	4	.750	11	18	29	1.5	4	0.2	3	6	3	29	1.5

NOTES ON MAKAYLA ENNIS

2020-21 (SOPHOMORE)

•Scored a career-high six points vs. George Washington, hitting two 3-pointers.

2019-20 (FRESHMAN)

- •Played in 15 contests, coming off of the bench each time.
- Averaged 1.1 points and 1.1 rebounds, scoring a carre-best four points on three separate occasions.
- •Played for a season-high 15 minutes in the Hokies' victory over Davidson.

HIGH SCHOOL

- •Rated a 4-star recruit according to Prospect Nation. She was the OSBA League MVP and First Team All-Stars in 2017 and 2018.
- •Also named TRC Academy MVP in 2018 and is a two-time Biosteel All-Canadian selection.
- •Won a silver medal at the FIBA Americas U-16 and was also a member of the Canadian U-17 National Team in 2018.
- Earned OSBA Second Team All-Star accolades her senior season.

MAJOR OF STUDY

Creative writing

2 AISHA SHEPPARD

• G | 5-9 | Sr. Alexandria, Virginia (St. John's)



SEASON HIGHS (2019-20)

Points	22, vs. George Washington, 12/1/20
Minutes	36, vs. Liberty, 11/28/20
FG Made	7, vs. George Washington, 12/1/20
FG Attempts	21, vs. Liberty, 11/28/20
3-pt FG Made	5, 3x vs. Gardner-Webb, 12/6/20
3-pt FG Attempts	16, vs. Liberty, 11/28/20
FT Made	3, vs. George Washington, 12/1/20
FT Attempts	4, vs. George Washington, 12/1/20
Rebounds	3, vs. George Washington, 12/1/20
Assists	6, vs. Liberty, 11/28/20
Blocks	1, vs. Richmond, 11/25/20
Steals	3, vs. Richmond, 11/25/20

CAREER HIGHS

Points	32 vs. Virginia, 2/23/20
Minutes	42, 2x last vs. Georgia Tech, 2/13/20
FG Made	10, 2x last vs. Virginia, 2/23/20
FG Attempts	22, vs. Virginia, 2/23/20
3-pt FG Made	8, 2x last vs. Virginia, 2/23/20
3-pt FG Attempts	16, vs. Liberty, 11/28/20
FT Made	9, vs. Liberty, 11/15/19
FT Attempts	10, vs. Liberty, 11/15/19
Rebounds	7, 2x last vs. Belmont, 11/30/19
Assists	6, 2x last vs. Liberty, 11/28/20
Blocks	3, at Monmouth, 12/12/17
Steals	3, 8x last vs. Richmond, 11/25/20

					Total			3-Poin	ıt	F	-Thro	w	Re	boun	ıds									
Year	GP	GS	Min	Avg	FG	FGA	Pct	FG	FGA	Pct	FT	FTA	Pct	Off	Def	Tot	Avg	Ast	Avg.	TO	Stl	Blk	Pts	Avg
2017-18	37	10	743	20.1	103	265	.389	76	203	.374	26	35	.743	7	54	61	1.6	46	1.2	64	30	16	308	8.3
2018-19	34	11	801	23.5	80	211	.379	59	156	.378	33	40	.825	8	58	66	1.9	50	1.5	66	23	9	252	7.4
2019-20	30	30	995	33.1	149	385	.387	84	227	.370	61	79	.772	25	69	94	3.1	47	1.6	72	36	4	443	14.8
2020-21	5	5	153	30.6	29	66	.439	22	49	.449	10	12	.833	0	13	13	2.6	18	3.6	10	5	1	90	18.0
TOTAL	106	56	2692	25.3	361	927	.389	241	635	.380	130	166	.783	40	194	234	2.2	161	1.5	212	94	30	1093	10.3

NOTES ON AISHA SHEPPARD

CAREER HONORS

- First Team All-ACC 2020
- ACC All-Academic
- Ranks second all-time in 3-point FG in school history (219)
- •Set the program record with 84 3-point FGs in a singl season in 2019-20

2020-21 (SENIOR)

Named to the Preseason All-ACC Team.

2019-20 (JUNIOR)

- Started all 30 contests and led the Hokies at 14.8 ppg while adding 3.1 rebounds
- •Shot 39% from the field and 37% from beyond the arc
- •Knocked down eight triples twice, first in a 28-point effort at NC State, then again in a 32-point effort vs. Virginia

2018-19 (SOPHOMORE

- •Started 11 games during the season and appeared off the bench in every other contest
- •Scored a season-high 17 points twice, including in the Hokies' upset of No. 13 Miami on Feb. 21
- •Knocked down 59 triples to climb to eighth place all-time in program history

2017-18 (FRESHMAN)

- •Appeared in all 37 games, making 10 start. She led the team with 76 3's, at the time a freshman record at Virginia Tech
- •Tied the program record at the time for most 3's in an ACC contest with seven at eventual national champion Notre Dame. She scored a season-high 21 points in the contest.
- •Had 10 points in her first game and scored in double figures 15 times, averaging 8.2 ppg

HIGH SCHOOL

- Rated a 4-star recruit according to Prospect Nation. She was the OSBA League MVP and First Team All-Stars in 2017 and 2018.
- •Also named TRC Academy MVP in 2018 and is a two-time Biosteel All-Canadian selection.
- •Won a silver medal at the FIBA Americas U-16 and was also a member of the Canadian U-17 National Team in 2018.
- Earned OSBA Second Team All-Star accolades her senior season.

MAJOR OF STUDY

•Owns a degree in broadcast journalism and is enrolled in graduate school studying agricultural and life sciences.

3 CHLOE BROOKS

• G | 5-10 | r-So. Harrisonburg, Virginia (Spotswood)



SEASON HIGHS (2020-21)

 Points

 Minutes
 10, vs. Gardner-Webb, 12/6/20

 FG Made

FG Attempts 2, vs. Richmond, 11/25/20

3-pt FG Made -

3-pt FG Attempts 2, vs. Richmond, 11/25/20

FT Made -FT Attempts -

 Rebounds
 3, vs. Gardner-Webb, 12/6/20

 Assists
 3, vs. Richmond, 11/25/20

 Blocks
 1, 2x, vs. Gardner-Webb, 12/6/20

Steals -

CAREER HIGHS

Minutes

Points 3, vs. Miami, 2/2/20

 FG Made
 1, vs. Miami, 2/2/20

 FG Attempts
 2, vs. Richmond, 11/25/20

 3-pt FG Made
 1, vs. Miami, 2/2/20

 3-pt FG Attempts
 2, vs. Richmond, 11/25/20

10, vs. Gardner-Webb, 12/6/20

FT Made -FT Attempts -

 Rebounds
 3, vs. Gardner-Webb, 12/6/20

 Assists
 3, vs. Richmond, 11/25/20

 Blocks
 1, 2x, vs. Gardner-Webb, 12/6/20

Steals -

					Total		;	3-Poin	ıt	F	-Thro	w	Re	bour	ıds										
Year	GP	GS	Min	Avg	FG	FGA	Pct	FG	FGA	Pct	FT	FTA	Pct	Off	Def	Tot	Avg	Ast	Avg.	TO	Stl	Blk	Pts	Avg	
2018-19	0	0	0	0	0	0	0	0	0	0	0	0	0	0	0	0	0	0	0	0	0	0	0	0.0	
2019-20	4	0	12	3.0	1	1	1.000	1	1	1.000	0	0	.000	0	1	1	0.3	1	.3	1	0	0	3	8.0	
2020-21	5	0	33	6.6	0	4	.000	0	4	.000	0	0	.000	1	3	4	8.0	4	8.0	2	0	2	0	0.0	
TOTAL	8	0	45	5.6	1	5	.200	1	5	.200	0	0	.000	1	4	5	0.6	5	0.6	3	0	2	3	0.3	

NOTES ON CHLOE BROOKS

2019-20 (R-FRESHMAN)

- •Averaged 3.0 minutes in four games played.
- •Made her first basket in the Hokies' win over Miami (2/2/20) hitting a 3-pointer in transition.
- •Saw her first action as a Hokie at the Coqui Classic vs. Wichita State recording two minutes.

2018-19 (FRESHMAN)

•Redshirted her freshman season due to injury.

HIGH SCHOOL

- A Virginia state champion with Spotswood in 2016.
- •Older sister Kendyl played for the Hokies from 2016-20 and ranks fifth all-time in 3-pointers made with 160.
- •Father Kenny is the head coach.

MAJOR OF STUDY

•Human development

5 GEORGIA AMOORE

■ G | 5-5 | Fr. Ballarat, Victoria, Australia



SEASON HIGHS (2020-21)

Points 19, vs. Richmond, 11/25/20 Minutes 28, vs. Gardner-Webb, 12/6/20 FG Made 7, 2x vs. George Washington, 12/1/20 **FG Attempts** 13, vs. George Washington, 12/1/20 3-pt FG Made 4, vs. Richmond, 11/25/20 3-pt FG Attempts 7, vs. Richmond, 11/25/20 FT Made 2, vs. Liberty, 11/28/20 FT Attempts 3, vs. Gardner-Webb, 12/6/20 Rebounds 3, vs. Liberty, 11/28/20 **Assists** 5, vs. Gardner-Webb, 12/6/20 **Blocks** 1, 2x, vs. Gardner-Webb, 12/6/20 Steals

CAREER HIGHS

Points 19, vs. Richmond, 11/25/20 Minutes 28, vs. Gardner-Webb, 12/6/20 FG Made 7, 2x vs. George Washington, 12/1/20 **FG Attempts** 13, vs. George Washington, 12/1/20 3-pt FG Made 4, vs. Richmond, 11/25/20 3-pt FG Attempts 7, vs. Richmond, 11/25/20 FT Made 2, vs. Liberty, 11/28/20 FT Attempts 3, vs. Gardner-Webb, 12/6/20 Rebounds 3, vs. Liberty, 11/28/20 Assists 5, vs. Gardner-Webb, 12/6/20 **Blocks** 1, 2x, vs. Gardner-Webb, 12/6/20 Steals

					Total			3-Poin	ıt	F	-Thro	w	Re	bour	ıds									
Year	GP	GS	Min	Avg	FG	FGA	Pct	FG	FGA	Pct	FT	FTA	Pct	Off	Def	Tot	Avg	Ast	Avg.	TO	Stl	Blk	Pts	Avg
2020-21	5	5	112	22.4	24	43	.558	12	21	.571	3	7	.429	0	10	10	2.0	16	3.2	15	0	2	63	12.6
TOTAL	5	5	112	22.4	24	43	.558	12	21	.571	3	7	.429	0	10	10	2.0	16	3.2	15	0	2	63	12.6

NOTES ON GEORGIA AMOORE

2019-20 (FRESHMAN)

•Enrolled at Virginia Tech in January and trained with the team. Did not compete and retained eligibility.

PRIOR TO TECH

Competed for the Australian National Team at different youth levels, winning a gold medal at the U-16 Asian Cup and a bronze at the U-18 World Cup.
 She played for the Ballarat Rush and earned the Rising Star Award in 2019.

MAJOR OF STUDY

Communication science and social inquiry.

10 DA'JA GREEN

• G | 5-6 | Sr. Ellenwood, Georgia (Wofford)



SEASON HIGHS (2020-21)

 Points
 10, vs. Liberty, 11/28/20

 Minutes
 28, vs. Liberty, 11/28/20

 FG Made
 4, vs. Liberty, 11/28/20

 FG Attempts
 7, vs. Liberty, 11/28/20

3-pt FG Made 2, 2x vs. George Washington, 12/1/20

3-pt FG Attempts 3, vs. Liberty, 11/28/20

FT Made -FT Attempts -

Rebounds 3, 3x, vs. George Washington, 12/1/20

Assists 6, vs. Liberty, 11/28/20

Blocks -

Steals 1, vs. Liberty, 11/28/20

CAREER HIGHS

 Points
 35, at Samford, 2/1/18

 Minutes
 45, vs. UNCG, 2/9/18

 FG Made
 14, at Samford, 2/1/18

 FG Attempts
 22, vs. UNC Greensboro, 1/25/20

 3-pt FG Made
 5, last at Furman, 2/29/20

 3-pt FG Attempts
 10, vs. UNC Greensboro, 1/25/20

 FT Made
 12, vs. N.C. Central, 11/21/17

 FT Attempts
 12, vs. N.C. Central, 11/21/17

 Rebounds
 12, vs. Samford, 2/2/19

Assists 12, last vs. Southern Wesleyan, 1/3/19
Blocks 1, last vs. UNC Greensboro, 1/25/20

Steals 4, vs. ETSU, 3/7/19

					Total			3-Poir	nt	F	-Thro	w	Re	bour	ıds									
Year	GP	GS	Min	Avg	FG	FGA	Pct	FG	FGA	Pct	FT	FTA	Pct	Off	Def	Tot	Avg	Ast	Avg.	TO	Stl	Blk	Pts	Avg
2020-21	5	0	117	23.4	11	19	.579	5	7	.714	0	0	.000	2	11	13	2.6	16	3.2	10	3	0	27	5.4
TOTAL	5	0	117	23.4	11	19	.579	5	7	.714	0	0	.000	2	11	13	2.6	16	3.2	10	3	0	27	5.4

NOTES ON DA'JA GREEN

CAREER HONORS

- SoCon All-Tournament Second Team 2019
- Second Team All-SoCon 2019 & 2018
- SoCon Player of the Week (2/26/19)
- SoCon All-Freshman Team 2018
- Ranks third all-time at Wofford in assists with 435

2019-20 (JUNIOR AT WOFFORD)

Averaged 12.7 points, 4.1 rebounds ans 4.7 assists.

2018-19 (SOPHOMORE AT WOFFORD)

- Averaged 8.9 points, 4.5 rebounds and 5.4 assists.
- •Started all 31 contests, scoring in double figures 15 times and recording four double-doubles.

2017-18 (FRESHMAN AT WOFFORD)

- Averaged 12.7 points, 5.7 rebounds ans 5.6 assists.
- -Set a school record for minutes played in a season (1,087) and led the team in points and assists.
- •Scored in double figures 17 times, including two games of 30+.

HIGH SCHOOL

- •Played for four years at Morrow, reaching the playoffs once.
- •Was named First Team All-Region, All-County and Southern Crescent.
- •Named to honor roll all four years and ranked 13 out of 357 in her class.


MAJOR OF STUDY

•Earned an undergraduate degree in psychology from Wofford and is studying agriculture and life sciences at Tech.

11 D'ASIA GREGG

■ F | 6-2 | Jr.

Florence, South Carolina (Georgia Tech/Gulf Coast State)



SEASON HIGHS (2020-21)	CAREER HIGHS A	T VIRGINIA TECH
Points	-	Points	-
Minutes	5, 2x, vs. George Washington, 12/1/20	Minutes	5, 2x, vs. George Washington, 12/1/20
FG Made	-	FG Made	-
FG Attempts	2, vs. Richmond, 11/25/20	FG Attempts	2, vs. Richmond, 11/25/20
3-pt FG Made	-	3-pt FG Made	-
3-pt FG Attempts	2, vs. Richmond, 11/25/20	3-pt FG Attempts	2, vs. Richmond, 11/25/20
FT Made	-	FT Made	-
FT Attempts	-	FT Attempts	-
Rebounds	3, vs. George Washington, 12/1/20	Rebounds	3, vs. George Washington, 12/1/20
Assists	-	Assists	-
Blocks	-	Blocks	-
Steals	-	Steals	-

					Total			3-Poir	ıt	F	-Thro	w	Re	bour	ıds									
Year	GP	GS	Min	Avg	FG	FGA	Pct	FG	FGA	Pct	FT	FTA	Pct	Off	Def	Tot	Avg	Ast	Avg.	TO	Stl	Blk	Pts	Avg
2020-21	4	0	22	5.5	1	9	.111	0	6	.000	0	0	.000	4	3	7	1.8	0	0.0	1	0	0	2	0.5
TOTAL	4	0	22	5.5	1	9	.111	0	6	.000	0	0	.000	4	3	7	1.8	0	0.0	1	0	0	2	0.5

NOTES ON D'ASIA GREGG

2019-20 (SOPHOMORE AT GULF COAST STATE)

•Averaged 15.3 points and 6.1 rebounds per game. Shot 47% from the field.

2018-19 (FRESHMAN AT GEORGIA TECH)

- •Averaged 2.45 points in 22 appearances for the Yellow Jackets.
- Scored a season-high 15 points against GSU.

HIGH SCHOOL

- •Attended Wilson High and helped lead them to a S.C. State Finalist Class 4A and Final Four.
- •Tabbed First Team All-Conference as a junior and was named All-Area by Florence Morning News in 2016.
- *As a lower state finalist in 215-16, she picked up All-Conference honors.
- •Was ranked No. 88 by All Star Girls Report, 89 by Prospect Nation and 99 by Collegiate Girls Basketball Report.

MAJOR OF STUDY

■Public health

12 SHELBY CALHOUN

• G | 5-11 | Fr. Louisville, Kentucky (Christian Academy of Louisville)



SEASON HIGHS (2020-21)

Points2, vs. George Washington, 12/1/20Minutes4, vs. Richmond, 11/25/20FG Made1, vs. George Washington, 12/1/20FG Attempts4, vs. George Washington, 12/1/203-pt FG Made-3-pt FG Attempts-

 FT Made
 1, vs. Gardner-Webb, 12/6/20

 FT Attempts
 2, vs. Richmond, 11/25/20

 Rebounds
 3, vs. Richmond, 11/25/20

Assists -Blocks -

Steals 1, 2x, 1, vs. Gardner-Webb, 12/6/20

CAREER HIGHS

Points2, vs. George Washington, 12/1/20Minutes4, vs. Richmond, 11/25/20FG Made1, vs. George Washington, 12/1/20FG Attempts4, vs. George Washington, 12/1/20

3-pt FG Made -3-pt FG Attempts -

 FT Made
 1, vs. Gardner-Webb, 12/6/20

 FT Attempts
 2, vs. Richmond, 11/25/20

 Rebounds
 3, vs. Richmond, 11/25/20

Assists -Blocks -

Steals 1, 2x, 1, vs. Gardner-Webb, 12/6/20

					Total			3-Poin	ıt	F	-Thro	w	Re	bour	ıds									
Year	GP	GS	Min	Avg	FG	FGA	Pct	FG	FGA	Pct	FT	FTA	Pct	Off	Def	Tot	Avg	Ast	Avg.	TO	Stl	Blk	Pts	Avg
2020-21	4	0	21	5.2	1	5	.200	0	0	.000	1	4	.250	2	2	4	1.0	0	0.0	1	2	0	3	8.0
TOTAL	4	0	21	5.2	1	5	.200	0	0	.000	1	4	.250	2	2	4	1.0	0	0.0	1	2	0	3	0.8

NOTES ON SHELBY CALHOUN

HIGH SCHOOL

- Calhoun is a guard hailing from Louisville, Kentucky where she is a 2A State Champion (2019), and earned State Tournament MVP honors along the way.
 She was also named the NAAPS Region 4 Kentucky Player of the Year & Defensive Player of the Year in 2018. She has guided her AAU team, Indy Gym Rats, to the 2018 EYBL Final Four and earned a spot on the 2018 EYBL All-Tourney team.
- •The versatile guard was an AP second team All-State honoree in 2018.
- •Calhoun has earned All-District, All-Region and All-Metro each season in high school at Christian Academy of Louisville. In addition, Calhoun has been an Academic All-State selection three times.
- •She posted over 1,800 points and 1,200 rebounds for her career and has also been recognized as honorable mention All-State in 2017 and AP second team All-State in 2018.

MAJOR OF STUDY

•Currently enrolled in university studies.

15 AZANA BAINES

G | 6-0 | So. Blackwood, New Jersey (Duke)



SEASON HIGHS (2020-21) Points Minutes FG Made 3-pt FG Made 3-pt FG Attempts FT Made FT Attempts Rebounds Assists Blocks Steals

15, at Louisville, 1/5/20
35, at Louisville, 1/5/20
7, at Louisville, 1/5/20
14, at Louisville, 1/5/20
1, at Miami, 2/9/20
4, at Louisville, 1/5/20
6, at South Carolina, 12/19/19
6, at South Carolina, 12/19/19
8, vs. High Point, 11/5/19
3, at Nebraska, 12/4/19
2 vs. North Carolina, 2/6/20

2, vs. Georgia Tech, 1/26/20

CADEED HIGHE

Steals

					Total			3-Poin	nt	F	-Thro	w	Re	bour	nds									
Year	GP	GS	Min	Avg	FG	FGA	Pct	FG	FGA	Pct	FT	FTA	Pct	Off	Def	Tot	Avg	Ast	Avg.	TO	Stl	Blk	Pts	Avg
2020-21	0	0	0	0.0	0	0	.000	0	0	.000	0	0	.000	0	0	0	0.0	0	0.0	0	0	0	0	0.0
TOTAL	0	0	0	0.0	0	0	.000	0	0	.000	0	0	.000	0	0	0	0.0	0	0.0	0	0	0	0	0.0

NOTES ON AZANA BAINES

2019-20 (FRESHMAN AT DUKE)

- •Started four of 29 contests, averaging 4.8 points and 3.2 rebounds per game.
- •She posted five double-digit scoring performances including a career-high
- 15 points twice and a 12-point effort at sixth-ranked Texas A&M.
- Baines played a season-high 35 minutes at seventh-ranked Louisville.

HIGH SCHOOL

- •Had a decorated career with numerous accolades that included; The 2019 Courier Post, Gloucester County Times and Al Carino Basketball Club Player of the Year. She was one of five finalists for the New Jersey State Player of the Year and closed her high school career with 1,751 points averaging 20 points, 9.8 rebounds, 1.4 steals and 3.7 assists as a senior.
- •In 2017-18 she was the South Jersey Times Girls Basketball and Courier Post Player of the Year as well as South Jersey MVP in 2017-18.
- •Baines earned Second Team All-State in 2018 and led her squad to the Books & Basketball Association Run 4 Roses Platinum Division Championship in 2018, in addition to being selected to the Run 4 Roses U-16 Attitude Division 2018 All-Tournament Team and Most Valuable Player.

MAJOR OF STUDY

Sociology

21 SHAMARLA KING

• G | 6-0 | Fr. Hartford, Connecticut (The Watkinson School)



SEASON HIGHS (2020-21) Points Minutes FG Made 3-pt FG Made 3-pt FG Attempts FT Made FT Attempts Rebounds Assists Blocks Steals

CAREER HIGHS	
Points	-
Minutes	-
FG Made	-
FG Attempts	-
3-pt FG Made	-
3-pt FG Attempts	-
FT Made	-
FT Attempts	-
Rebounds	-
Assists	-
Blocks	-
Steals	-

					Total			3-Poin	ıt	F	-Thro	W	Re	node	ıds									
Year	GP	GS	Min	Avg	FG	FGA	Pct	FG	FGA	Pct	FT	FTA	Pct	Off	Def	Tot	Avg	Ast	Avg.	TO	Stl	Blk	Pts	Avg
2020-21	0	0	0	0.0	0	0	.000	0	0	.000	0	0	.000	0	0	0	0.0	0	0.0	0	0	0	0	0.0
TOTAL	0	0	0	0.0	0	0	.000	0	0	.000	0	0	.000	0	0	0	0.0	0	0.0	0	0	0	0	0.0

NOTES ON SHAMARLA KING

HIGH SCHOOL

- •Played club ball for CT Heights.
- •Won four varsity letters at The Watkinson School and won MVP awards in 2016 & 2017.
- •Collected the Coaches Award.

MAJOR OF STUDY

•Enrolled in liberal arts and has not selected a single major of study.

22 CAYLA KING

■ G | 5-11 | So. Greensboro, North Carolina (Northwest Guilford)



SEASON HIGHS (2020-21)

 Points
 15, vs. Liberty, 11/28/20

 Minutes
 35, vs. Liberty, 11/28/20

 FG Made
 5, vs. Liberty, 11/28/20

 FG Attempts
 8, 2x last vs. Liberty, 11/28/20

 3-pt FG Made
 5, vs. Liberty, 11/28/20

 3-pt FG Attempts
 8, vs. Liberty, 11/28/20

FT Made -FT Attempts -

Rebounds 6, vs. Liberty, 11/28/20

 Assists
 4, vs. George Washington, 12/1/20

 Blocks
 1, vs. George Washington, 12/1/20

 Steals
 1, 2x last vs. Liberty, 11/28/20

CAREER HIGHS

 Points
 15, vs. Liberty, 11/28/20

 Minutes
 35, vs. Liberty, 11/28/20

 FG Made
 5, vs. Liberty, 11/28/20

 FG Attempts
 11, vs. MD Eastern Shore, 11/19/19

 3-pt FG Made
 3, 2x last vs. Richmond, 11/25/20

 3-pt FG Attempts
 9, vs. MD Eastern Shore, 11/19/19

 FT Made
 3, vs. Virginia, 2/23/20

 FT Attempts
 5, vs. Virginia, 2/23/20

 Rebounds
 6, vs. Liberty, 11/28/20

 Assists
 4, vs. George Washington, 12/1/20

 Blocks
 1, 4x vs. George Washington, 12/1/20

 Steals
 2, 2x last at Wake Forest, 2/16/20

					Total			3-Poin	ıt	F	-Thro	w	Re	bour	ıds									
Year	GP	GS	Min	Avg	FG	FGA	Pct	FG	FGA	Pct	FT	FTA	Pct	Off	Def	Tot	Avg	Ast	Avg.	TO	Stl	Blk	Pts	Avg
2019-20	30	0	413	13.7	28	90	.311	26	80	.325	5	7	.714	21	19	40	1.3	13	0.4	17	9	3	87	2.9
2020-21	5	5	119	23.8	13	27	.481	12	26	.462	1	2	.500	3	14	17	3.4	10	2.0	4	2	1	39	7.8
TOTAL	35	5	532	15.2	41	117	.350	38	106	.358	6	9	.667	24	33	57	1.6	23	0.7	21	11	4	126	3.6

NOTES ON CAYLA KING

2019-20 (FRESHMAN)

- •Played in all 30 games averaging 2.9 points and 1.3 rebounds.
- •Scored a season-high nine points on 3-for-4 shooting beyond the arc in the win against Rice in the Coqui Classic in puerto Rico.

HIGH SCHOOL

- •Won two state titles in high school with teammate Elizabeth Kitley.
- •McDonald's All-American nominee and the North Carolina Basketball

Coaches Association Player of the Year.

Ranked 60th overall in her class by Prospect Nation.

MAJOR OF STUDY

•Human nutrition, foods and exercise

23 ASIAH JONES

■ F | 6-3 | r-Sr. Sacramento, California (USC)



SEASON HIGHS (2020-21)

Points 17, vs. Richmond, 11/25/20 Minutes 27. vs. Richmond, 11/25/20 FG Made 8. vs. Richmond, 11/25/20 **FG** Attempts 14, vs. Richmond, 11/25/20

3-pt FG Made

3-pt FG Attempts 1, 3x, vs. Gardner-Webb, 12/6/20 3, vs. Gardner-Webb. 12/6/20 FT Made FT Attempts 2, 2x vs. George Washington, 12/1/20 Rebounds 8, vs. George Washington, 12/1/20 Assists 3, vs. Appalachian State, 12/4/20 Blocks 5, vs. Appalachian State, 12/4/20 Steals 1, vs. Appalachian State, 12/4/20

CAREER HIGHS

Points 17, vs. Richmond, 11/25/20 Minutes 36, vs. Mississippi State, 12/18/16 FG Made 8. vs. Richmond, 11/25/20 **FG Attempts** 14, vs. Richmond, 11/25/20

3-pt FG Made

3-pt FG Attempts 1, 3x, vs. Gardner-Webb, 12/6/20 FT Made 3. 2x. vs. Gardner-Webb. 12/6/20 FT Attempts 10, vs. Fresno State, 11/28/18

Rebounds 7, at UCLA, 1/22/17

Assists 3, vs. Appalachian State, 12/4/20 **Blocks** 8, vs. Mississippi State, 12/18/16 Steals 4. vs. California, 3/2/17

					Total			3-Poin	ıt	F	-Thro	w	Re	bour	ıds										
Year	GP	GS	Min	Avg	FG	FGA	Pct	FG	FGA	Pct	FT	FTA	Pct	Off	Def	Tot	Avg	Ast	Avg.	TO	Stl	Blk	Pts	Avg	
2019-20	0	0	0	0.0	0	0	.000	0	0	.000	0	0	.000	0	0	0	0.0	0	0.0	0	0	0	0	0.0	
2020-21	5	5	111	22.2	27	47	.574	0	3	.000	7	11	.636	8	26	34	6.8	6	1.2	14	1	13	61	12.2	
TOTAL	5	5	111	22.2	27	47	.574	0	3	.000	7	11	.636	8	26	34	6.8	6	1.2	14	1	13	61	12.2	

NOTES ON ASIAH JONES

2019-20 (R-JUNIOR AT USC)

•Sat out due to NCAA transfer rules.

2018-19 (R-SOPHOMORE AT USC)

- •Played in 26 games with four starts.
- Averaged 4.7 points and 3.2 rebounds.

2017-18 (SOPHOMORE AT USC)

Reshirted due to injury.

2016-17 (FRESHMAN AT USC)

- •Appeared in 29 games, starting seven as a true freshman.
- •Had eight blocks in a contest vs. Mississippi State, the most since Lisa Leslie had eight in 1993 and the third most blocks ever by a Trojan in a single

contest.

HIGH SCHOOL

- •Three-time All-Region and two-time All-State honoree in Woodmont High in Piedmont, South Carolina.
- Played in the North Carolina vs. South Carolina All Star Game in 2016.
- Named the MVP of the County All-Star Game in 2016.
- •Played for the SC 76ers in club ball.

MAJOR OF STUDY

•Human nutrition, foods and exercise

31 NAVAEH DEAN

■ F | 6-2 | Fr. Hamilton, Ohio (Lakota West)



SEASON HIGHS (2020-21) Points Minutes FG Made **FG Attempts** 3-pt FG Made 3-pt FG Attempts FT Made FT Attempts Rebounds **Assists** Blocks Steals

CAREER HIGHS	
Points	-
Minutes	-
FG Made	-
FG Attempts	-
3-pt FG Made	-
3-pt FG Attempts	-
FT Made	-
FT Attempts	-
Rebounds	-
Assists	-
Blocks	-
Steals	-

					Total			3-Poin	ıt	F	-Thro	W	Re	node	ıds									
Year	GP	GS	Min	Avg	FG	FGA	Pct	FG	FGA	Pct	FT	FTA	Pct	Off	Def	Tot	Avg	Ast	Avg.	TO	Stl	Blk	Pts	Avg
2020-21	0	0	0	0.0	0	0	.000	0	0	.000	0	0	.000	0	0	0	0.0	0	0.0	0	0	0	0	0.0
TOTAL	0	0	0	0.0	0	0	.000	0	0	.000	0	0	.000	0	0	0	0.0	0	0.0	0	0	0	0	0.0

NOTES ON NAVAEH DEAN

HIGH SCHOOL


- Dean is a 6-foot-2 forward from Hamilton, Ohio.
- •She has earned four varsity letters at Lakota West High where she has been named first team GMC, honorable mention All-State and first team All-District.
- •She competed for Sports City U, which is annually one of the top club teams on the AAU circuit.

MAJOR OF STUDY

•Human nutrition, foods and exercise

33 ELIZABETH KITLEY

■ C | 6-5 | So. Summerfield, North Carolina (Northwest Guilford)



SEASON HIGHS (2020-21)

Steals

Points 30, vs. Appalachian State, 12/4/20 Minutes 31, vs. Richmond, 11/25/20 14, vs. Appalachian State, 12/4/20 **FG Made FG Attempts** 20, vs. Appalachian State, 12/4/20 3-pt FG Made 1, vs. Liberty, 11/28/20 3-pt FG Attempts 1, 2x, vs. Appalachian State, 12/4/20 FT Made 7, vs. Liberty, 11/28/20 FT Attempts 8, vs. Liberty, 11/28/20 Rebounds 17, 2x, vs. Gardner-Webb, 12/6/20 Assists 3, vs. Liberty, 11/28/20 **Blocks** 5, vs. Appalachian State, 12/4/20

30, vs. Appalachian State, 12/4/20 Minutes 35. at Duke, 1/12/20 FG Made 14. vs. Appalachian State, 12/4/20 **FG Attempts** 20, vs. Appalachian State, 12/4/20 3-pt FG Made 1, 2x last vs. Liberty, 11/28/20 3-pt FG Attempts 2, vs. Boston College, 1/23/20 FT Made 6. 2x last vs. Witchita State, 12/21/19 FT Attempts 9, vs. Virginia, 2/23/20 Rebounds 17, vs. Richmond, 11/25/20 Assists 4, at Notre Dame, 2/20/20

8, at Notre Dame, 2/20/20

1. 7x last vs. Richmond, 11/25/20

					Total			3-Poir	ıt	F	-Thro	w	Re	node	nds									
Year	GP	GS	Min	Avg	FG	FGA	Pct	FG	FGA	Pct	FT	FTA	Pct	Off	Def	Tot	Avg	Ast	Avg.	TO	Stl	Blk	Pts	Avg
2019-20	30	30	802	26.7	154	274	.562	1	5	.250	66	99	.667	64	162	226	7.5	22	0.7	65	6	63	375	12.5
2020-21	5	5	140	28.0	35	50	.700	1	2	.500	23	31	.742	8	59	67	13.4	11	2.2	16	1	11	94	18.8
TOTAL	35	35	942	26.9	189	324	.583	2	7	.286	89	130	.685	72	221	293	8.4	33	0.9	81	7	74	469	13.4

1, vs. Richmond, 11/25/20

NOTES ON ELIZABETH KITLEY

CAREER HONORS

- ■2020 ACC Freshman of the Year
- ACC All-Academic Team 2020
- •Three-time ACC Freshman of the Week (11/11/19, 2/17/20, 2/24/20)
- •Set the program record with a .573 FG% for an ACC season and 41 blocks

2020-21 (SENIOR)

- Named to the Preseason All-ACC Team.
- A candidate for the Lisa Leslie Award.

2019-20 (FRESHMAN)

- •Started all 30 contests and averaged 12.5 points and 7.5 rebounds, shooting 56% from the field.
- •She recorded six double-doubles on the season, all Hokie victories.
- Scored a season-high 27 points in her collegiate debut in Tech's blowout victory over Saint Francis.

HIGH SCHOOL

•Kitley is a 5-star rated center, ranked 33rd overall in her class.

CAREER HIGHS

Points

Blocks

Steals

- •She is a two-time state champion along with teammate Cayla King.
- Named 4A State Tournament MVP and AP 4A All-State in 2017 and 2018.
- Also named to USA Today's First Team NC in 2018 and was a McDonald's All-American nominee, scoring over 1,000 points in high school.
- Participated in the Carolinas Classic where she recorded 13 points and 8 rebounds.
- •Member of the National Honor Society and was ranked 18th in her graduating class of 535 students.

35 TAYLOR GEIMAN

■ G/F | 6-0 | So. Hanover, Pennsylvania (South Western)



SEASON HIGHS (2020-21)

Points 4, vs. Appalachian State, 12/4/20
Minutes 22, vs. Appalachian State, 12/4/20
FG Made 2, vs. Appalachian State, 12/4/20
FG Attempts 4, vs. Appalachian State, 12/4/20
3-pt FG Made 3-pt FG Attempts 3, 2x, vs. Gardner-Webb, 12/6/20
FT Made FT Attempts -

 Rebounds
 4, vs. Appalachian State, 12/4/20

 Assists
 3, vs. George Washington, 12/1/20

 Blocks
 1, vs. Appalchian State, 12/4/20

 Steals
 1, vs. Gardner-Webb, 12/6/20

CAREER HIGHS

Points 11, vs. Witchita State, 12/21/19 Minutes 20. vs. Witchita State, 12/21/19 FG Made 4. vs. Witchita State, 12/21/19 **FG Attempts** 6, vs. Witchita State, 12/21/19 3-pt FG Made 3, vs. Witchita State, 12/21/19 3-pt FG Attempts 5, vs. Witchita State, 12/21/19 FT Made 3 vs Belmont 11/30/19 FT Attempts 3. vs. Belmont, 11/30/19

 Rebounds
 4, 2x, vs. Appalachian State, 12/4/20

 Assists
 3, vs. George Washington, 12/1/20

 Blocks
 1, 3x, vs. Appalchian State, 12/4/20

 Steals
 2, vs. Witchita State, 12/21/19

					Total			3-Poin	ıt	F	-Thro	w	Re	bour	ıds									
Year	GP	GS	Min	Avg	FG	FGA	Pct	FG	FGA	Pct	FT	FTA	Pct	Off	Def	Tot	Avg	Ast	Avg.	TO	Stl	Blk	Pts	Avg
2019-20	11	0	131	11.9	7	29	.241	6	23	.261	3	4	.750	5	12	17	1.5	6	0.5	10	6	2	23	2.1
2020-21	5	0	83	16.6	2	13	.154	0	11	.000	0	2	.000	3	8	11	2.2	7	1.4	5	1	1	4	8.0
TOTAL	16	0	214	13.3	9	42	.214	6	34	.176	3	6	.500	8	20	28	1.8	13	0.8	15	7	3	27	1.7

NOTES ON TAYLOR GEIMAN

2019-20 (FRESHMAN)

- •Played in 11 games before her season was cut short due to injury. Geiman tore her ACL at Duke (1/12/20).
- Averaged 2.1 points and 1.5 rebounds in just under 12 minutes per contest.
- •At the Coqui Classic in Puertoi Rico, registered season highs in points (11), minutes (20) and FGs (4).

HIGH SCHOOL

- •Geiman was the YAIAA Player of the Year in addition to being First Team All-County and Second Team All-State and her team's captain her senior year. She eclipsed the 1,000-point threshold as well.
- •Rated a 3-star recruit by ESPN.
- •Also played soccer and track. On the soccer field she was a First Team All-County player and named a GameTime PA YAIAA First Team All-Star. In track, she was a silver medalist at the county meet and district qualifier for javelin. She graduated high school with 12 varsity letters.
- •Was a member of the National Honor Society, Studetn Council and was president of the Varsity Club. She was also nominated for the Lewis Atwater Youth Award for outstanding contributions to human relations and was ranked second academically in her class out of 330 students.

MAJOR OF STUDY

Biomedical engineering

40 ALEX OBOUH FEGUE

■ C | 6-4 | r-Jr. Chateroux, France (Eastern Florida State)



SEASON HIGHS (2020-21)

Points 6, vs. Richmond, 11/25/20 Minutes 13, vs. George Washinton, 12/1/20 FG Made 3. vs. Richmond, 11/25/20 **FG Attempts** 5, 2x, vs. Gardner-Webb, 12/6/20

3-pt FG Made 3-pt FG Attempts

1, vs. Liberty, 11/28/20 FT Made FT Attempts 2, vs. Liberty, 11/28/20 8, vs. Gardner-Webb, 12/6/20 Rebounds

Assists **Blocks**

1, vs. Liberty, 11/28/20 Steals 1, 3x,vs. Gardner-Webb, 12/6/20

CAREER HIGHS AT VIRGINIA TECH

Points 14, vs. Saint Francis, 11/5/19 Minutes 21, vs. Miami, 2/2/20 FG Made 6. vs. Saint Francis, 11/5/19 **FG Attempts** 10, vs. Saint Francis, 11/5/19

3-pt FG Made 3-pt FG Attempts

2, 3x last vs. MD East. Shore, 11/19/19 FT Made

FT Attempts 4. vs. Saint Francis, 11/5/19 8, vs. Gardner-Webb, 12/6/20 Rebounds Assists 2, at North Carolina, 2/9/20 **Blocks** 3, at North Carolina, 2/9/20 2, 2x last vs. NC State, 2/6/20 Steals

					Total			3-Poin	ıt	F	-Thro	w	Re	bour	ıds										
Year	GP	GS	Min	Avg	FG	FGA	Pct	FG	FGA	Pct	FT	FTA	Pct	Off	Def	Tot	Avg	Ast	Avg.	TO	Stl	Blk	Pts	Avg	
2018-19	0	0	0	0.0	0	0	.000	0	0	.000	0	0	.000	0	0	0	0.0	0	0.0	0	0	0	0	0.0	
2019-20	17	0	142	8.3	27	48	.563	0	0	.000	7	12	.583	10	32	42	2.5	3	0.2	8	5	9	61	3.6	
2020-21	5	0	44	8.8	9	19	.474	0	0	.000	1	2	.500	9	15	24	4.8	0	0.0	7	3	1	19	3.8	
TOTAL	22	0	186	8.4	36	67	.537	0	0	.000	8	14	.571	19	47	66	3.0	3	0.1	15	8	10	80	36	

NOTES ON ALEX OBOUH FEGUE

2019-20 (R-JUNIOR)

- •Played in 17 games coming off of the bench
- -Averaged 3.6 points and 2.5 rebounds on the season
- Recorded 16 points on 6-of-10 shooting in her first game for Tech in the season-opening victory over Saint Francis.

PRIOR TO TECH

- Played at Eastern Florida State where she earned First Team All-Suncoast Conference honors.
- She was also on the All-State Team, the 2018 All-Tournament Team and was honorable mention All-American.
- •Obouh Fegue has represented France as well, helping the 3v3 U-18 team to a second place finish at the European Championships.
- •With France, she also helped the U-16 team place fifth at the Euros and earn qualification to the World Championships.

MAJOR OF STUDY

Sociology

GAME ONE



CASSELL COLISEUM • BLACKSBURG, VA • NOV. 25, 2020 • ATTENDANCE: 250

The Virginia Tech women's basketball team started its 2020-21 campaign with a convincing 85-64 victory over Richmond Wednesday at Cassell Coliseum behind five players in double figures led by Georgia Amoore's 19.

Tech begins the season 1-0 for the fifth straight season, while Richmond opens 0-1.

Senior guard Aisha Sheppard scored the game's first basket, a 3-pointer and from there the Hokies began the game up 7-3 before a 12-point run extended the cushion. Sheppard had herself one of her better halves of basketball scoring-wise making five triples including one at the buzzer heading into the half to lead all scorers with 15 points at the time.

But it was her teammates who kept the momentum after the intermission with, with reigning ACC Freshman of the Year Elizabeth Kitley tallying a double-double and securing 17 rebounds a career-best. Her frontcourt partner Asiah Jones, who started at power forward, had 17 points in her debut and added five boards and a block.

The Hokies pulled away from the Spiders with timely shots, particularly from the perimeter. In addition to Sheppard's five triples, Cayla King added three and Amoore, in her first collegiate contest, scored four.

Richmond closed to as many as 15 in the second half behind 14 points from Kate Klimkiewicz and a dozen apiece from Addie Budnik and Claire Holt.

INSIDE THE BOX SCORE

- *Tech shot better than 49% from the floor
- •The Hokies made 12 triples, while Richmond hit just 5 of 25 from beyond the arc
- *Tech owned a 40-31 rebound margin
- •Richmond turned it over 16 times and the Hokies capitalized with 18 points.
- •The Hokies had a 1.21 assist to turnover ratio while Richmond's was just 0.69
- •The points in the paint battle was also won by Tech 36-32

2020-21 GAME RECAPS

GAME TWO



CASSELL COLISEUM - BLACKSBURG, VA - NOV. 28, 2020 - ATTENDANCE: 250

Cayla King hit three 3's in the first quarter and after the Hokies opened up a double-digit lead, they would not look back as Tech moved to 2-0 on the young season with an 81-66 victory over Liberty Saturday on Carilion Clinic Court.

The loss moved Liberty to 0-2.

King, in her second career start scored the nine points in a three-minute span, part of a 15-2 spurt by Tech in the opening frame to take a commanding 13-point lead. By the half, she had 12 points on four triples, both career-bests.

Tech shared the ball exceptionally well, assisting on 13 of 16 first half field goals, including a rare three-pointer from center Elizabeth Kitley who connected on her second career triple.

In the second half, guard Aisha Sheppard got going, finishing with a team-high 17 points and also contributing six assists.

Off the bench, Da'Ja Green, on her birthday scored 10 points and dished out six helpers.

Liberty went on a 13-2 run in the fourth to bring it back to a 12-point game, but that was as close as the Flames would get. They were led by Emily Lytle's 14 points in the game.

INSIDE THE BOX SCORE

- •Tech shot nearly 46% from the floor and 41% from beyond the arc
- •The Hokies had an advantage on the glass 41-39
- •Tech's defense registered eight blocks
- *Liberty owned the paint with a 36-22 advantage

	ACC						25/20	Cass	ell Coli 1 Worr	seum	Black	ksburg				Offi	cials:	Bryani	Brunette, Je	nnifer F		ndance: 2
Richn	nond - 64		Re	cord:																		
				FG	3P	FT		bou		Fo		ΤP	AS	то	ST	Blo		+/-			By Pe	
	Name		Min	M-A	M-A	M-A		DR	TOT		FD		-			BS	BA	- 1	1st FG		-15	33.3%
	Elaina Chapm		27:45	3-10	1-5	1-1	2	3	5	3	З	8	3	2	3	0	3	-20	3P1		3-7	42.9%
	Claire Holt	G	31:13	4-10	2-4	2-4	3	1	4	0	2	12	3	4	0	0	1	-20	ond FGS		1-1	100%
	Alex Parson	G	17:54	2-3	0-1	0-0	0	1	1	1	0	4	0	2	0	0	0	-17	2 nd FG ³		!-13 N-6	15.4%
	Kate Klimkiew		30:24	5-16	0-6	4-5	0	4	4	2	4	14	0	2	4	1	0	-19	SP1		0-6 2-2	100%
	Siobhan Ryan	ı G	30:14	4-7	1-3	0-0	0	2	2	0	0	9	3	0	0	1	0	-13	ard FG		2-2 7-19	36.8%
	Addie Budnik		26:02	4-10	1-5	3-3	1	2	3	3	4	12	1	2	0	2	0	-17	3FT		-19	10.0%
1	Grace Towns		16:11	0-1	0-0	3-4	1	5	6	2	3	3	0	2	0	0	0	-3	FT9		1-10 6-9	66.7%
2		nter	07:46	0-0	0-0	0-0	0	2	2	0	1	0	0	1	0	0	0	-3	₄th FG	•	1-13	69.2%
41	Angel Burgos		07:06	1-1	0-0	0-0	1	0	1	2	2	2	1	1	0	0	0	-1	4 1 G		1-2	50.0%
	Kylee Lewano	lowski	04:14	0-2	0-1	0-0	0	0	0	0	0	0	0	0	0	0	0	3	FT9		4-5	80%
	Maya Ettle		01:11	0-0	0-0	0-0	0	0	0	0	0	0	0	0	0	0	0	5	GM FG		3-60	38.3%
Tear							0	3	3			0		0					3P1		-25	20.0%
Tota	ıls			23-60	5-25	13-17	8	23	31	13	19	64	11	16	7	4	4	-21	FT9	6 1	3-17	76.5%
													Т	echr	nical	Fou	ls: N	ONE	De	ad Bal	I Rebo	unds: 4, 0
Virgir	nia Tech - 85		R	cord:			-		-	-		_				-		_	- 01		n n	
	Name		Min	FG M-A	3P M-A	FT M-A		bou		Fo	uis FD	TP	AS	то	ST	BIG	CKS RA	+/-	1st FG		By Pe 0-19	52.6%
							_			_		-	_		_				3P1		บ-เย 3-6	50.0%
	Asiah Jones	F C	27:46	8-14	0-0	1-2	2	3	5	0	1	17	2	1	0	1	1	21	FT9		3-6 1-2	50.0%
	Elizabeth Kitle		30:13	5-9	0-0	5-6	2	15	17	2	7	15	2	4	1	2	2	26 15	and FG		-14	50.0%
5	Aisha Sheppa		33:50 23:55	5-12 7-11	5-8 4-7	0-0 1-2	0	2	0	3	1	15	4	1	3	1	0	15	2 . O		4-9	44.4%
	Georgia Amod Cavla King	ore G	24:06	4-8	3-7	0-0	1	0	1	3	0	11	2	1	1	0	0	23	FT9		0-0	0%
10	Da'Ja Green	G	14:12	1-1	0-0	0-0	0	3	3	2	0	2	1	2	0	0	0	8	3rd FG	V. 7	-13	53.8%
35	Taylor Geima		16:03	0-3	0-0	0-0	0	2	2	2	0	0	1	1	0	0	0	12	3P1		2-5	40.0%
40	Alex Obouh F		06:51	3-5	0-3	0-0	1	2	3	2	0	6	0	0	0	0	0	-5	FT°		3-4	75%
3	Chice Brooks	egue	08:54	0-2	0-0	0-0	0	0	0	1	0	0	3	0	0	0	0	-3	₄th FG	% 9	1-21	42.9%
0			05:07	0-2	0-2	0-0	1	0	1	1	0	0	0	0	0	0	0	2	3P1	1%	3-9	33.3%
	Makayla Ennis		04:04	0-0	0-0	0-0	2	1	3	0	1	0	0	0	0	0	0	-4	FT9	6	3-6	50%
	Shelby Calho D'asia Gregg	ın	04:04	0-0	0-0	0-2	1	0	1	0	0	0	0	0	0	0	0	-5	GM FG	% 3	3-67	49.3%
Tear			04.59	0-2	0-2	0-0	1	1	2	U	U	0	U	0	U	U	U	-0	3P1	% 1	2-29	41.4%
				33-67	12-29	7-12	_	29	40	19	40	85	47	14	5	4	4	21	FT9		-12	58.3%
	lis			33-07	12-23	7-12	11	29	40	19	13	85	17	echr			_		De	ad Bal	I Rebo	unds: 5, 0
Tota				_									٠	ecnr	ııcaı	rou	IS: N	UNE				
		Spider	Hokie	_	Point:	s from		Spi	ider	Hok	ies	F	Perio	od bo	/ Pei	riod	Scor	ina	1			
Tota		0 (1 st 10:00) 2			Turno	vers		•	4	18	3	Т		1s1	2nc	1 3rd	4th	TOT				
Tota		6 (3 rd 7:36) 1	11 (1 st 2	2:05)	Paint				32	36		_	nide	r 14	6	21	23	64	i			
Tota Bigg Best	Scoring Run			7	Seco	nd Cha			7	16		S	pide	14	16	21	23	64				
Bigg Best Lead	t Scoring Run d Changes	0																	1			
Bigg Best Lead	Scoring Run	0			Fast E	3reaks	•	:	7	0		ш.	ماياه	24	10		24	05				
Bigg Best Lead Time	t Scoring Run d Changes		38:3	D	Fast E Benc				7	8		He	okie	s 24	18	19	24	85				

7	ACC						Official Ba Libert 28/20 Cas 2020	y at V	irgin seum E	ia 1 lack	Tec sburg	h							Game I	Time: 200 l Ouration: 1: endance: 2
Liber	tv - 66		R	ecord:	0-2											Officia	als: Ca	rla Fountain, Dan	/I Humphre	y, Dan Outla
				FG	3P	FT	Rebo		Foul		TΡ	AS	то	ST	Blo		+/-		ng By P	
	Name		Min	M-A	M-A	M-A	OR DR		PF F	D	•	,			BS	BA		1st FG% 3PT%	9-19 1-6	47.4% 16.7%
20	Mya Berkman			3-6	0-0	0-1	2 2	4	2		6	0	4	0	0	0	-8	3P1% FT%	1-6 0-1	16.7%
11	Makaela Kest			3-7 4-7	1-2	0-0		5	2 (8	0	0	0	1	-	-3 -15	2nd FG%	6-15	40.0%
12	Ashtyn Baker Emily Lytle	G		6-15		1-1	0 1 2 5	7	0 4		14	2	1	2	0	1	-15 -21	3PT%	0-13	0.0%
24	Alvssa Iverso			1-5	0-0	0-2	0 3	3	0 -		2	1	1	1	0	0	-23	FT%	2-3	66.7%
34	Bridgette Ret		17:52	3-7	0-3	1-2	0 2	2	4		7	1	1	0	0	1	-6	3rd FG%	4-16	25.0%
13	Dee Brown	Juli	15:00	1-4	0-0	2-3	1 1	2	3 ;		4	1	2	0	0	2	-6	3PT%	1-2	50.0%
31	Bella Smuda		17:35	5-8	0-0	2-2	3 3	6	1		12	0	0	1	1	0	5	FT%	2-5	40%
1	Kennedi Willia	ams	19:24	1-7	0-2	0-0	0 0	0	0 (2	1	0	1	0	1	1	4 th FG%	9-19	47.4%
4	Nenna Lindstr	om	08:35	1-2	0-1	0-0	0 0	0	0 ()	2	0	1	0	0	0	-4	3PT%	2-6	33.3%
15	Audrey Clark		02:58	0-0	0-0	0-0	0 1	1	0 ()	0	0	1	0	0	0	-4	FT%	2-3	66.7%
2	Nyah Stallings	3	09:50	0-1	0-1	0-0	1 0	1	0 ()	0	1	0	0	0	0	9	GM FG% 3PT%	28-69 4-17	40.6% 23.5%
Tear	n		•				4 3	7		T	0		0					3P1% FT%	6-12	50.0%
Tota	als			28-69	4-17	6-12	14 25	39	13 1	6	66	7	11	6	2	8	-15			ounds: 3.0
NO.	Name		Min	FG M-A	3P M-A	FT M-A		ounds R TOT			TP	AS	то	ST	BS	ocks BA	+/-	1st FG%	ng By P 8-15	53.3%
23	Asiah Jones	F	13:12	5-6	0-0	0-0	1 :	3 4	5	0	10	0	4	0	4	0	-6	3PT%	4-8	50.0%
	Elizabeth Kitle		29:38	4-8	1-1	7-8		9 10		7	16		3	0	2	0	17	FT%	4-4	100%
2	Aisha Sheppa		35:46	6-20	4-16	1-2	0		1	2	17	6	2	0	0	0	19	2 nd FG%	8-17	47.1%
5	Georgia Amod			2-5	1-2	2-2	0 :		4	1	7	3	2	0	1	0	7	3PT% FT%	5-12 3-4	41.7% 75%
22	Cayla King	G	35:37	5-8	5-8	0-0	0 (2	0	15		0	1	0	1	18	ard FG%	7-17	41.2%
	Taylor Geima Da'Ja Green	n	19:56 28:30	0-2 4-7	0-2 2-3	0-0		2 3	0	1	10	1	1	0	0	0	9	3PT%	3-7	42.9%
35	Alex Obouh F		08:41	1-3	0-0	1-2		2 3	0	1	3	0	1	1	1	1	-3	FT%	0-0	0%
10			07:35	1-3	1-2	0-0		1 1	0	0	3	0	0	0	0	0	6	4th FG%	5-12	41.7%
10 40	Makaula Ennis			0-0	0-0	0-0	0 (0	0	0	0	0	0	0	0	-3	3PT%	2-7	28.6%
10	Makayla Ennis Chloe Brooks		02:20			, , ,		_	Ť		0	Ť	0	Ť			Ü	FT%	4-6	66.7%
10 40 0 3	Chloe Brooks	,	02:20	0-0	•		4 :	2 6				-	_	3	8	2		GM FG%	28-61	45.9%
10 40 0 3 Tear	Chloe Brooks		02:20		14-34	11-1		_	16	13	81	21						3PT%	14-34	41.2%
10 40 0 3	Chloe Brooks		02:20	28-61	14-34	11-14		_	16	13	81	21 T	14 echr				15 ONE	ETW.	11 14	
10 40 0 3 Tear	Chloe Brooks		02:20		14-34	11-1		_	16	13	81						15 ONE	FT% Dead	11-14 Ball Rebo	78.6% unds: 0, 0
10 40 0 3 Tear	Chloe Brooks m	Flames	Hokie	28-61 s	14-34 Points		11 3	_					echr	nical	Fou	ıls: N	ONE			
10 40 0 3 Tear Tota	Chloe Brooks m als	Flames 1 (1 st 7:30) 2:	Hokie	28-61 s		from	1 11 3	0 41				T	echr d by	Per	Fou	lls: N	ONE			
10 40 0 3 Tear Tota	Chloe Brooks m	Flames 1 (1 st 7:30) 2	Hokie	28-61 s	Points	from	1 11 3	0 41	Hokie		P	Terio	d by	Per 2nd	Fou iod	Scor	ing TOT			
10 40 0 3 Tear Tota	Chloe Brooks m als	Flames 1 (1 st 7:30) 2	Hokie:	28-61 s :06)	Points Turnov Paint Second	from rers	11 3	0 41 mes l	Hokie		P	T	d by	Per	Fou	lls: N	ONE			
10 40 0 3 Tear Tota Bigg Best	Chloe Brooks m als gest lead t Scoring Run	Flames 1 (1 st 7:30) 2: 8 (1 st 0:45) 1	Hokie:	28-61 s :06)	Points Turnov Paint	from rers	Fla	0 41 imes l	12 22		Fla	Terio	d by 1st	Per 2nd 14	iod 3rd	Scor 4th	ing TOT 66			
10 40 0 3 Tear Tota Bigg Best Lead	Chloe Brooks m als gest lead t Scoring Run d Changes	Flames 1 (1 st 7:30) 2: 8 (1 st 0:45) 1: 2	Hokie:	28-61 s :06)	Points Turnov Paint Second	from rers	Fla	mes I 10 36 3	12 22 13		Fla	Terio	d by 1st	Per 2nd	Fou iod	Scor	ing TOT			

GAME FOUR



GEORGE WASHINGTON 64 VIRGINIA TECH 85

GAME THREE

CASSELL COLISEUM - BLACKSBURG, VA - DEC. 1, 2020 - ATTENDANCE: 250

Georgia Amoore scored the game's first two baskets on layups and Tech sprinted out to a 13-0 lead that would be indicative of the evening as the Hokie defeated George Washington 92-57 Tuesday night on Carilion Clinic Court at Cassell Coliseum to move to 3-0 on the young season.

The Colonials dropped to 2-1.

Senior guard Aisha Sheppard continued her tear to open the season by knocking down four 3-pointers in the opening 20 minutes, helping the Hokies take a 49-27 advantage into the locker room. She had 18 points on 6 of 9 shooting and keyed a 12-4 run to end the half.

Tech also received a big night from its other All-ACC performer as center Elizabeth Kitley registered a double-double with 16 points and 12 rebounds. She made all seven of her field goal attempts.

In the third quarter the Hokies used a 15-0 run to grab a 39-point lead with timely contributions from Alex Obouh Fegue and Makayla Ennis off the bench, who hit two triples in the contest.

Tech's 92 points were 17 more than the Colonials had given up in its first two contests combined.

INSIDE THE BOX SCORE

- •Tech owned the glass with a 48-19 margin
- •The Hokies made a season-high 16 triples while the Colonials made just two
- •GW was 50% from the free throw line (11-22)
- •Tech's assist to turnover ratio was 1.0 (18-18)

GAME NOTES

- •Virginia Tech is now 12-10 against the Colonials.
- •Kenny Brooks' record moves to 89-49 at Virginia Tech and 426-171 in his career.
- •Tech is 11-2 all-time on December 1.
- •The win was the Hokies' 58th straight against non-conference opposition inside Cassell.
- *Tech's starting lineup of Amoore, Sheppard, Cayla King, Jones and Kitley, accounted for 72 points
- *Kitley registered a double-double (16 points, 12 rebounds), her third consecutive to open the season and the first time in her career that she has had three in a row.
- •The 22-point output was Sheppard's first 20-point game since scoring 32 vs. Virginia (Feb. 23, 2020)

						-			sell Coli 21 Won							Of	ficials	: Nykes	ha Thompson, Ti	mothy Brys	ant, Nic Cap
Seorg	ge Washington	- 57	Re	cord: 2			_			_					_						
	Name		Min	FG M-A	3P M-A	FT M-A		bou		Fo		TP	AS	то	ST	Blo	ocks RA	+/-	Shooti	ng By Pe	eriod 35.3%
23	Faith Blethen	-	26:11	2-6	1-3	0-0	0R	2	2	0	0	5	3	0	1	0	1	-19	3PT%	0-17	0.0%
30	Neila Luma	F	15:19	1-5	0-1	0-0	0	0	0	5	3	2	0	0	1	0	1	-19	FT%	1-4	25%
31	Mayowa Taiw		22:54	3-10	0-0	2-8	1	3	4	3	4	8	0	1	2	0	1	-20	and FG%	7-17	41.2%
0	Jasmine Whit		27:10	5-10	1-3	2-0	0	1	1	2	2	13	3	0	1	1	0	-34	3PT%	0-1	0.0%
22	Maddie Loder	G G	22:48	2-6	0-2	4-4	0	3	3	1	3	8	4	1	2	0	0	-15	FT%	0-2	0%
1	Ali Brigham	Ŭ	24:02	6-10	0-0	1-2	0	3	3	0	2	13	0	3	2	1	0	-20	3rd FG%	2-11	18.2%
32	Essence Brow	vn	22:51	1-2	0-0	1-2	0	0	0	1	1	3	1	1	0	0	0	-23	3PT%	0-3	0.0%
3	Aurea Gingras		22:11	1-1	0-0	1-4	0	1	1	0	2	3	1	0	2	0	0	-13	FT%	5-6	83.3%
24	Caranda Pere	а	14:59	1-3	0-0	0-0	0	0	0	1	0	2	1	2	0	0	0	-21	4th FG%	7-11	63.6%
4	Piper Macke		01:35	0-1	0-0	0-0	1	0	1	0	0	0	0	0	0	0	1	-3	3PT%	2-4	50.0%
Tear	n						2	2	4			0		0					FT%	5-10	50%
Tota	ls			22-56	2-9	11-22	4	15	19	13	17	57	13	8	11	2	4	-35	GM FG% 3PT%	22-56 2-9	39.3% 22.2%
							_						Т	ech	nical	For	ıls: N	IONE	3P1% FT%	11-22	50.0%
																			, .		ounds: 6. 0
/irgir	nia Tech - 92		R	cord:	3-0														Deau	Dali Nebu	Julius. 0, c
				FG	3P	FT	Re	bou	ınds	Fo	uls	ΤP	AS	то	ST	Ble	ocks	+/-		ng By Pe	
NO.	Name		Min	M-A	M-/			DR		PF	FD		2			BS	BA	.,-	1st FG%	10-16	62.5%
23	Asiah Jones	F	22:33	2-7	0-1		2	6	8	3	2	5	1	6	0	1	0	11	3PT%	2-6	33.3%
33	Elizabeth Kitle		26:25	7-7	0-0		2	10	12	1	6	16	2	2	0	1	0	28	FT%	3-4	75%
2	Aisha Sheppa		26:16	7-12	5-1		0	3	3	3	3	22	4	2	1	0	1	24	2 nd FG% 3PT%	9-14 6-8	64.3% 75.0%
5	Georgia Amod		25:38	7-13	3-6		0	2	2	1	0	17	2	1	0	0	0	17	3P1% FT%	0-0	75.0%
	Cayla King	G	24:18	4-7	4-7		1	2	3	1	1	12	4	2	0	1	0	26	ard FG%	10-17	58.8%
22														1	0	0	0				
10	Da'Ja Green		17:21	3-4	2-2		1	2	3	0	0	8	2					23	2DT%		
10 40	Da'Ja Green Alex Obouh Fo	egue	12:00	2-3	0-0	0-0	1	3	4	2	1	4	0	1	1	0	0	4	3PT% FT%	5-9 2-3	55.6% 66.7%
10 40 35	Da'Ja Green Alex Obouh Fo Taylor Geiman	egue n	12:00 17:42	2-3 0-1	0-0	0-0	1	3	4	2	1	4	0	1 2	1	0	0	4		5-9	55.6%
10 40 35 0	Da'Ja Green Alex Obouh Fo Taylor Geiman Makayla Ennis	egue n	12:00 17:42 08:07	2-3 0-1 2-3	0-0 0-1 2-2	0-0 1 0-0 2 0-0	1 1 1	3 1 1	2 2	2 2 1	1 0 0	4 0 6	0 3 0	1 2 0	1 0 0	0	0	4 13 17	FT%	5-9 2-3	55.6% 66.7%
10 40 35 0 3	Da'Ja Green Alex Obouh Fo Taylor Geimar Makayla Ennis Chloe Brooks	egue 1	12:00 17:42 08:07 07:58	2-3 0-1 2-3 0-1	0-0 0-1 2-2 0-1	0-0 1 0-0 2 0-0 1 0-0	1 1 1 0	3 1 1 0	4 2 2 0	2 1 2	1 0 0 0	4 0 6 0	0 3 0	1 2 0	1 0 0	0 0 1	0	4 13 17 10	FT% 4 th FG%	5-9 2-3 6-16	55.6% 66.7% 37.5%
10 40 35 0 3 12	Da'Ja Green Alex Obouh Fo Taylor Geiman Makayla Ennis Chloe Brooks Shelby Calhou	egue 1	12:00 17:42 08:07 07:58 06:49	2-3 0-1 2-3 0-1 1-4	0-0 0-1 2-2 0-1 0-0	0 0-0 1 0-0 2 0-0 1 0-0 0 0-0	1 1 1 0 0	3 1 1 0	4 2 2 0 1	2 1 2 1	1 0 0 0 0	4 0 6 0 2	0 3 0 0	1 2 0 0	1 0 0 0	0 0 1 0	0 0 0 1	4 13 17 10 2	FT% 4 th FG% 3PT%	5-9 2-3 6-16 3-8	55.6% 66.7% 37.5% 37.5%
10 40 35 0 3 12 11	Da'Ja Green Alex Obouh Fi Taylor Geimai Makayla Ennis Chloe Brooks Shelby Calhou D'asia Gregg	egue 1	12:00 17:42 08:07 07:58	2-3 0-1 2-3 0-1	0-0 0-1 2-2 0-1	0 0-0 1 0-0 2 0-0 1 0-0 0 0-0	1 1 1 0 0	3 1 1 0 1 2	4 2 2 0 1 3	2 1 2	1 0 0 0	4 0 6 0 2	0 3 0	1 2 0 0 0 1	1 0 0	0 0 1	0	4 13 17 10	FT% 4 th FG% 3PT% FT% GM FG% 3PT%	5-9 2-3 6-16 3-8 1-2 35-63 16-31	55.6% 66.7% 37.5% 37.5% 50% 55.6% 51.6%
10 40 35 0 3 12 11 Tear	Da'Ja Green Alex Obouh Fi Taylor Geiman Makayla Ennis Chloe Brooks Shelby Calhou D'asia Gregg	egue 1	12:00 17:42 08:07 07:58 06:49	2-3 0-1 2-3 0-1 1-4 0-1	0-0 0-1 2-2 0-1 0-0 0-1	0 0-0 1 0-0 2 0-0 1 0-0 0 0-0 1 0-0	1 1 1 0 0 1	3 1 1 0 1 2	4 2 2 0 1 3	2 1 2 1 0	1 0 0 0 0 0	4 0 6 0 2 0	0 3 0 0 0	1 2 0 0 0 1	1 0 0 0 1	0 0 1 0 0	0 0 0 1	4 13 17 10 2 0	FT% 4th FG% 3PT% FT% GM FG% 3PT% FT%	5-9 2-3 6-16 3-8 1-2 35-63 16-31 6-9	55.6% 66.7% 37.5% 37.5% 50% 55.6% 51.6% 66.7%
10 40 35 0 3 12 11	Da'Ja Green Alex Obouh Fi Taylor Geiman Makayla Ennis Chloe Brooks Shelby Calhou D'asia Gregg	egue 1	12:00 17:42 08:07 07:58 06:49	2-3 0-1 2-3 0-1 1-4	0-0 0-1 2-2 0-1 0-0 0-1	0 0-0 1 0-0 2 0-0 1 0-0 0 0-0 1 0-0	1 1 1 0 0 1	3 1 1 0 1 2	4 2 2 0 1 3	2 1 2 1 0	1 0 0 0 0	4 0 6 0 2	0 3 0 0 0 0	1 2 0 0 0 1 1 0	1 0 0 0 1 0	0 0 1 0 0	0 0 0 1 0	4 13 17 10 2 0	FT% 4th FG% 3PT% FT% GM FG% 3PT% FT%	5-9 2-3 6-16 3-8 1-2 35-63 16-31 6-9	55.6% 66.7% 37.5% 37.5% 50% 55.6% 51.6%
10 40 35 0 3 12 11 Tear	Da'Ja Green Alex Obouh Fi Taylor Geiman Makayla Ennis Chloe Brooks Shelby Calhou D'asia Gregg	egue n	12:00 17:42 08:07 07:58 06:49 04:53	2-3 0-1 2-3 0-1 1-4 0-1	0-0 0-1 2-2 0-1 0-0 0-1	0 0-0 1 0-0 2 0-0 1 0-0 0 0-0 1 0-0	1 1 1 0 0 1	3 1 1 0 1 2	4 2 2 0 1 3	2 1 2 1 0	1 0 0 0 0 0	4 0 6 0 2 0	0 3 0 0 0 0	1 2 0 0 0 1 1 0	1 0 0 0 1 0	0 0 1 0 0	0 0 0 1 0	4 13 17 10 2 0	FT% 4th FG% 3PT% FT% GM FG% 3PT% FT%	5-9 2-3 6-16 3-8 1-2 35-63 16-31 6-9	55.6% 66.7% 37.5% 37.5% 50% 55.6% 51.6% 66.7%
10 40 35 0 3 12 11 Tear	Da'Ja Green Alex Obouh Fi Taylor Geiman Makayla Ennis Chloe Brooks Shelby Calhot D'asia Gregg n	egue n : un GW	12:00 17:42 08:07 07:58 06:49 04:53	2-3 0-1 2-3 0-1 1-4 0-1 35-63	0-0 0-1 2-2 0-1 0-0 0-1	0 0-0 1 0-0 2 0-0 1 0-0 0 0-0 1 0-0	1 1 1 0 0 1 3	3 1 1 0 1 2 2 35	4 2 2 0 1 3 5	2 1 2 1 0	1 0 0 0 0 0 0	4 0 6 0 2 0 0 92	0 3 0 0 0 0	1 2 0 0 1 0 1 8	1 0 0 0 1 0	0 0 1 0 0	0 0 0 1 0	4 13 17 10 2 0	FT% 4th FG% 3PT% FT% GM FG% 3PT% FT%	5-9 2-3 6-16 3-8 1-2 35-63 16-31 6-9	55.6% 66.7% 37.5% 37.5% 50% 55.6% 51.6% 66.7%
10 40 35 0 3 12 11 Tear Tota	Da'Ja Green Alex Obouh Fi Taylor Geimai Makayla Ennis Chloe Brooks Shelby Calhot D'asia Gregg n	egue n i i un GW 0 (1 st 10:00)	12:00 17:42 08:07 07:58 06:49 04:53	2-3 0-1 2-3 0-1 1-4 0-1 35-63	0-0 0-1 2-2 0-1 0-0 0-1	0-0 0-0 1 0-0 2 0-0 1 0-0 0 0-0 1 0-0	1 1 1 0 0 1 3	3 1 1 0 1 2 2 35	4 2 2 0 1 3 5	2 1 2 1 0	1 0 0 0 0 0 0	4 0 6 0 2 0 0 92	0 3 0 0 0 0	1 2 0 0 1 0 1 18 ech	1 0 0 1 0 3 nical	0 0 1 0 0	0 0 0 1 0	4 13 17 10 2 0 35 IONE	FT% 4th FG% 3PT% FT% GM FG% 3PT% FT%	5-9 2-3 6-16 3-8 1-2 35-63 16-31 6-9	55.6% 66.7% 37.5% 37.5% 50% 55.6% 51.6% 66.7%
10 40 35 0 3 12 11 Tear Tota	Da'Ja Green Alex Obouh Fi Taylor Geiman Makayla Ennis Chloe Brooks Shelby Calhot D'asia Gregg n	egue n : un GW 0 (1 st 10:00)	12:00 17:42 08:07 07:58 06:49 04:53	2-3 0-1 2-3 0-1 1-4 0-1 35-63	0-0 0-1 2-2 0-1 0-0 0-1 16-3 Poin Turn	0 0-0 1 0-0 2 0-0 1 0-0 0 0-0 1 0-0 1 0-0 ts from	1 1 1 0 0 1 3 13	3 1 1 0 1 2 2 35	4 2 2 0 1 3 5 48	2 1 2 1 0	1 0 0 0 0 0 0	4 0 6 0 2 0 0 92	0 3 0 0 0 0 18	1 2 0 0 0 1 1 0 18 ech	1 0 0 0 1 0 3 nical	0 0 1 0 0 Fou	0 0 0 1 0 2 uls: N	4 13 17 10 2 0 35 IONE	FT% 4th FG% 3PT% FT% GM FG% 3PT% FT%	5-9 2-3 6-16 3-8 1-2 35-63 16-31 6-9	55.6% 66.7% 37.5% 37.5% 50% 55.6% 51.6% 66.7%
10 40 35 0 3 12 11 Tear Tota	Da'Ja Green Alex Obouh Fi Taylor Geimai Makayla Ennis Chloe Brooks Shelby Calhot D'asia Gregg n	egue n i i un GW 0 (1 st 10:00)	12:00 17:42 08:07 07:58 06:49 04:53	2-3 0-1 2-3 0-1 1-4 0-1 35-63	0-0 0-1 2-2 0-1 0-0 0-1 16-3 Poin Turn	0 0-0 1 0-0 2 0-0 1 0-0 0 0-0 1 0-0 31 6-9	1 1 1 0 0 1 3 13	3 1 1 0 1 2 2 35	4 2 2 0 1 3 5 48	2 1 2 1 0 17	1 0 0 0 0 0 0	4 0 6 0 2 0 0 92	0 3 0 0 0 0	1 2 0 0 1 0 1 18 ech	1 0 0 1 0 3 nical	0 0 1 0 0	0 0 0 1 0 2 uls: N	4 13 17 10 2 0 35 IONE	FT% 4th FG% 3PT% FT% GM FG% 3PT% FT%	5-9 2-3 6-16 3-8 1-2 35-63 16-31 6-9	55.6% 66.7% 37.5% 37.5% 50% 55.6% 51.6% 66.7%
10 40 35 0 3 12 11 Tear Tota	Da'Ja Green Alex Obouh Fi Taylor Geimai Makayla Ennis Chloe Brooks Shelby Calhou D'asia Gregg n Is	GW 0 (1 ^{8t} 10:00) 9 (4 th 7:34)	12:00 17:42 08:07 07:58 06:49 04:53	2-3 0-1 2-3 0-1 1-4 0-1 35-63	0-0 0-1 2-2 0-1 0-0 0-1 16-3 Poin Turn Pain Seco	0 0-0 1 0-0 2 0-0 1 0-0 0 0-0 1 0-0 1 0-0 ts from	1 1 1 0 0 1 3 13	3 1 1 0 1 2 2 35	4 2 2 0 1 3 5 48	2 1 2 1 0 17 0 0 15 34	1 0 0 0 0 0 0	4 0 6 0 2 0 0 92	0 3 0 0 0 0 18	1 2 0 0 0 1 1 0 18 ech d by 1st	1 0 0 0 1 0 3 nical	0 0 1 0 0 Fou	0 0 0 1 0 2 uls: N	4 13 17 10 2 0 35 IONE	FT% 4th FG% 3PT% FT% GM FG% 3PT% FT%	5-9 2-3 6-16 3-8 1-2 35-63 16-31 6-9	55.6% 66.7% 37.5% 37.5% 50% 55.6% 51.6% 66.7%
10 40 35 0 3 12 11 Tear Tota	Da'Ja Green Alex Obouh Fi Taylor Geimau Makayla Ennis Chloe Brooks Shelby Calhou D'asia Gregg n Ils	GW 0 (1 st 10:00) 9 (4 th 7:34) 0	12:00 17:42 08:07 07:58 06:49 04:53	2-3 0-1 2-3 0-1 1-4 0-1 35-63	0-0 0-1 2-2 0-1 0-0 0-1 16-3 Poin Turn Pain Seco	0 0-0 1 0-0 2 0-0 1 0-0 0 0-0 1 0-0 1 0-0 1 0-0 1 0-0	1 1 1 0 0 1 3 13	3 1 1 0 1 2 2 35	4 2 2 0 1 3 5 48	2 1 2 1 0 17 0 0 15 34	1 0 0 0 0 0 0	4 0 6 0 2 0 0 92	0 3 0 0 0 0 18	1 2 0 0 0 1 1 0 18 ech	1 0 0 0 1 0 3 nical	0 0 1 0 0 Fou	0 0 0 1 0 2 uls: N	4 13 17 10 2 0 35 IONE	FT% 4th FG% 3PT% FT% GM FG% 3PT% FT%	5-9 2-3 6-16 3-8 1-2 35-63 16-31 6-9	55.6 66.7 37.5 37.5 50 55.6 51.6 66.7



APPALACHIAN STATE 59 VIRGINIA TECH 84

CASSELL COLISEUM • BLACKSBURG, VA • DEC. 4, 2020 • ATTENDANCE: 250

BLACKSBURG – The Virginia Tech women's basketball team jumped out to a 9-0 lead in the opening minutes and would go on to score 50 first half points in a 84-59 rout of Appalachian State Friday afternoon to move to 4-0 on the season.

All-ACC performers Aisha Sheppard (19 points) and Elizabeth Kitley (30 points) led the way for the program's 59th consecutive victory over non-conference opposition on Carillon Clinic Court at Cassell Coliseum.

GAME NOTES

- •Virginia Tech is now 13-2 against the Mountaineers.
- *Kenny Brooks' record moves to 90-49 at Virginia Tech and 427-171 in his career.
- •Tech is 10-5 all-time on December 4.
- •The win was the Hokies' 59th straight against non-conference opposition inside Cassell.
- •Tech's starting lineup of Amoore, Sheppard, Cayla King, Jones and Kitley, accounted for 69 points.
- Kitley registered a double-double (30 points, 11 rebounds), her fourth consecutive to open the season and the first time in her career that she has had four in a row.
- •The bench accounted for 15 points against the Mountaineers, the best output of the young season for that group.
- •The 50 first half points represent the most Tech has scored in a half this season.

		_				•	.020	1 Won			- Contract					0	fficials	: Nora Jones, Jel	frey Smith	n, Jules Gallie
ppalachian St 59		Re	FG FG	-1 3P	FT	R	ebou	unds	Fo	ouls					Blo	cks		Shootin	ng By Pe	eriod
NO. Name		Min	M-A	M-A	M-A	OR	DR	TOT	PF	FD	TF	AS	то	ST	BS	ВА	+/-	1st FG%	4-18	22.2%
30 Lainey Gosnell	F	26:01	3-11	1-8	0-3	1	4	5	2	3	7	1	1	0	1	2	-18	3PT%	1-7	14.3%
3 Tierra Wilson	G	21:43	2-6	2-3	0-0	0	3	3	0	1	6	0	1	0	0	1	-19	FT%	1-4	25%
5 Pre Stanley	G	30:00	6-16	1-1	4-6	3	3	6	2	5	17		2	0	0	2	-17	2 nd FG%	8-21	38.1%
10 Michaela Porter	G	26:20	1-11	1-5	1-2	2	2	4	5	1	4	0	0	2	0	3	-20	3PT%	4-8	50.0%
20 Brooke Bigott	G	32:27	6-12	4-7	1-2	1	3	4	0	3	17		5	0	0	2	-14	FT%	1-2	50%
24 Janay Sanders		10:56	0-1	0-0	1-6	0	0	0	1	5	1	2	2	1	0	0	-16	3 rd FG%	5-15	33.3%
4 Dane Bertolina		06:19	0-3	0-1	0-0	0	0	0	0	0	0	0	0	0	0	0	-9	3PT% FT%	4-8 4-6	50.0% 66.7%
50 Jackie Christ		10:32	0-1	0-0	0-0	0	2	2	3	0	0	0	1	1	0	1	-9	4th FG%	3-17	17.6%
1 Maya Calder		13:38	1-2	0-0	2-2	2	1	3	3	1	4	0	0	1	0	0	-4	3PT%	3-1/ 1-4	25.0%
11 Faith Alston		18:35	1-6	1-2	0-0	1	-1	2	1	2	3	7	2	2	0	0	0	3P1% FT%	3-9	33.3%
44 Haile McDonald		03:29	0-2	0-0	0-0	0	0	0	0	0	0	0	0	0	0	0	1	GM FG%	20-71	28.2%
eam						6	3	9			0		0					3PT%	10-27	37.0%
Totals			20-71	10-27	9-21	16	22	38	17	21	59	11	14	7	1	11	-25	FT%	9-21	42.9%
												Т	echi	nical	Fou	ls: N	ONE	Dood F	Ball Rebo	unds: 7, 0
		R	cord: 4	I-O														DeauL		
irginia recn - 04			F0	2D	1	ъ.	h	d.	г.						DI-	-1			- D. D.	and and
			FG M-A	3P M-A	FT M-A		bou		Fo PF		TP	AS	то	ST		cks RA	+/-	Shootin	ng By Pe	
NO. Name		Min	M-A	M-A	M-A	OR	DR	TOT	PF	FD	•				BS	BA		Shootin 1 st FG%	12-18	66.7%
NO. Name 23 Asiah Jones	F	Min 25:40	M-A 6-12	M-A 0-1	M-A 2-4	OR 3	DR 7	TOT	PF 1	FD 2	14	3	1	1	BS 5	BA 0	15	Shootin		
NO. Name 23 Asiah Jones 33 Elizabeth Kitley	С	Min 25:40 29:02	M-A 6-12 14-20	M-A 0-1 0-1	M-A 2-4 2-4	OR 3	DR 7 8	10 11	PF 1 1	FD 2 6	14	3	1 2	1	5 5	BA 0 0	15 13	Shootin 1 st FG% 3PT%	12-18 2-4	66.7% 50.0%
NO. Name 23 Asiah Jones 33 Elizabeth Kitley 2 Aisha Sheppard	C	Min 25:40 29:02 30:15	M-A 6-12 14-20 6-11	M-A 0-1 0-1 3-6	M-A 2-4 2-4 4-4	OR 3 0	7 8 5	10 11 5	PF 1 1 3	PD 2 6 4	14 30 19	3 1 6	1 2 1	1 0 1	5 5 0	0 0 0	15 13 22	Shootin 1 st FG% 3PT% FT%	12-18 2-4 3-3	66.7% 50.0% 100%
NO. Name 23 Asiah Jones 33 Elizabeth Kitley 2 Aisha Sheppard 5 Georgia Amoore	C G	Min 25:40 29:02 30:15 15:30	M-A 6-12 14-20 6-11 2-5	M-A 0-1 0-1 3-6 1-1	M-A 2-4 2-4 4-4 0-0	OR 3 0 0	7 8 5	10 11 5 1	PF 1 1 3 5	2 6 4 0	14 30 19 5	3 1 6 2	1 2 1 4	1 0 1 0	5 5 0	0 0 0 0	15 13 22 3	Shootin 1st FG% 3PT% FT% 2nd FG%	12-18 2-4 3-3 9-14	66.7% 50.0% 100% 64.3%
NO. Name 23 Asiah Jones 33 Elizabeth Kitley 2 Aisha Sheppard 5 Georgia Amoore 22 Cayla King	C	Min 25:40 29:02 30:15	M-A 6-12 14-20 6-11	M-A 0-1 0-1 3-6	M-A 2-4 2-4 4-4	OR 3 0	7 8 5	10 11 5	PF 1 1 3	PD 2 6 4	14 30 19	3 1 6	1 2 1	1 0 1 0 0	5 5 0	0 0 0	15 13 22 3 21	Shootin 1st FG% 3PT% FT% 2 nd FG% 3PT%	12-18 2-4 3-3 9-14 1-4	66.7% 50.0% 100% 64.3% 25.0%
NO. Name 23 Asiah Jones 33 Elizabeth Kitley 2 Aisha Sheppard 5 Georgia Amoore	C G	Min 25:40 29:02 30:15 15:30 19:47	M-A 6-12 14-20 6-11 2-5 0-3	M-A 0-1 0-1 3-6 1-1 0-3	M-A 2-4 2-4 4-4 0-0 1-2	OR 3 3 0 0 0 0	7 8 5 1 6	10 11 5 1 6	PF 1 1 3 5 4	2 6 4 0	14 30 19 5	3 1 6 2	1 2 1 4 0	1 0 1 0	5 5 0 0	0 0 0 0 0	15 13 22 3	Shootin 1st FG% 3PT% FT% 2nd FG% 3PT% FT% 3rd FG% 3PT%	12-18 2-4 3-3 9-14 1-4 3-6 7-16 1-4	66.7% 50.0% 100% 64.3% 25.0% 50% 43.8% 25.0%
NO. Name 23 Asiah Jones 23 Asiah Jones 23 Elizabeth Kitley 2 Aisha Sheppard 5 Georgia Amoore 22 Cayla King 10 Da'Ja Green 0 Makayla Ennis	C G	Min 25:40 29:02 30:15 15:30 19:47 28:27	M-A 6-12 14-20 6-11 2-5 0-3 1-2	M-A 0-1 0-1 3-6 1-1 0-3 1-1	M-A 2-4 2-4 4-4 0-0 1-2 0-0	OR 3 3 0 0 0 0 0	7 8 5 1 6	10 11 5 1 6	PF 1 1 3 5 4 1	FD 2 6 4 0 1 2	14 30 19 5 1	3 1 6 2 1 2	1 2 1 4 0 2	1 0 1 0 0 2	5 5 0 0 0	BA 0 0 0 0 0 0 0 0 0	15 13 22 3 21 21	Shootin 1st FG% 3PT% FT% 2nd FG% 3PT% FT% 3rd FG% 3PT% FT%	12-18 2-4 3-3 9-14 1-4 3-6 7-16 1-4 2-4	66.7% 50.0% 100% 64.3% 25.0% 50% 43.8% 25.0% 50%
NO. Name 23 Asiah Jones 23 Asiah Jones 23 Elizabeth Kitley 2 Aisha Sheppard 5 Georgia Amoore 22 Cayla King 10 Da'Ja Green 0 Makayla Ennis	C G	Min 25:40 29:02 30:15 15:30 19:47 28:27 08:03	M-A 6-12 14-20 6-11 2-5 0-3 1-2 1-2	M-A 0-1 0-1 3-6 1-1 0-3 1-1 0-0	M-A 2-4 2-4 4-4 0-0 1-2 0-0 0-0	OR 3 3 0 0 0 0 1	7 8 5 1 6 1	10 11 5 1 6 1 2	PF 1 1 3 5 4 1 0	FD 2 6 4 0 1 2 0	14 30 19 5 1 3 2	3 1 6 2 1 2	1 2 1 4 0 2	1 0 1 0 0 2 2	5 5 0 0 0	BA 0 0 0 0 0 0 0 0 1	15 13 22 3 21 21 8	Shootin 1st FG% 3PT% FT% 2nd FG% 3PT% FT% 3rd FG% 3PT% FT% 4th FG%	12-18 2-4 3-3 9-14 1-4 3-6 7-16 1-4 2-4 7-17	66.7% 50.0% 100% 64.3% 25.0% 50% 43.8% 25.0% 50% 41.2%
NO. Name 23 Asiah Jones 33 Elizabeth Kitley 2 Aisha Sheppard 5 Georgia Amoore 22 Cayla King 10 Da'Ja Green 0 Makayla Ennis 35 Taylor Gelman	C G	Min 25:40 29:02 30:15 15:30 19:47 28:27 08:03 21:20	M-A 6-12 14-20 6-11 2-5 0-3 1-2 1-2 2-4	M-A 0-1 0-1 3-6 1-1 0-3 1-1 0-0 0-2	M-A 2-4 2-4 4-4 0-0 1-2 0-0 0-0 0-0	OR 3 3 0 0 0 0 1 0 0	7 8 5 1 6 1 4	10 11 5 1 6 1 2 4	PF 1 1 3 5 4 1 0 2	FD 2 6 4 0 1 2 0 2	14 30 19 5 1 3 2 4	3 1 6 2 1 2 0 2	1 2 1 4 0 2 1	1 0 1 0 0 2 2	5 5 0 0 0 0 1	BA 0 0 0 0 0 0 0 1 0 0	15 13 22 3 21 21 8 8	Shootin 1st FG% 3PT% FT% 2nd FG% 3PT% FT% 3rd FG% 3PT% 4th FG% 3PT%	12-18 2-4 3-3 9-14 1-4 3-6 7-16 1-4 2-4 7-17	66.7% 50.0% 100% 64.3% 25.0% 50% 43.8% 25.0% 50% 41.2% 25.0%
NO. Name 23 Asiah Jones 33 Elizabeth Kitley 2 Aisha Sheppard 5 Georgia Amoore 22 Cayla King 10 Da'Ja Green 0 Makayla Ennis 35 Taylor Geiman 40 Alex Oboth Fegue	C G	Min 25:40 29:02 30:15 15:30 19:47 28:27 08:03 21:20 09:18	M-A 6-12 14-20 6-11 2-5 0-3 1-2 1-2 2-4 2-3	M-A 0-1 0-1 3-6 1-1 0-3 1-1 0-0 0-2 0-0	M-A 2-4 2-4 4-4 0-0 1-2 0-0 0-0 0-0 0-0	OR 3 3 0 0 0 0 1 0 1	7 8 5 1 6 1 4 3	TOT 10 11 5 1 6 1 2 4	PF 1 1 3 5 4 1 0 2 1	FD 2 6 4 0 1 2 0 2 0	14 30 19 5 1 3 2 4	3 1 6 2 1 2 0 2	1 2 1 4 0 2 1 1 1	1 0 1 0 0 2 2 0	5 5 0 0 0 0 0 1 0 0	BA 0 0 0 0 0 0 0 1 0 0 0 0 0 0 0 0 0 0 0	15 13 22 3 21 21 8 8	Shootin 1st FG% 3PT% FT% 2nd FG% 3PT% FT% 3rd FG% 3PT% FT% 4th FG% 3PT% FT% FF%	12-18 2-4 3-3 9-14 1-4 3-6 7-16 1-4 2-4 7-17 1-4 1-1	66.7% 50.0% 100% 64.3% 25.0% 50% 43.8% 25.0% 50% 41.2% 25.0% 100%
NO. Name 23 Asiah Jones 33 Elizabeth Kitley 2 Aisha Sheppard 5 Georgia Amoore 22 Cayla King 10 Dal Ja Green 0 Makayla Ennis 35 Taylor Geiman 40 Alex Obouh Fegue 3 Chioe Brooks	C G	Min 25:40 29:02 30:15 15:30 19:47 28:27 08:03 21:20 09:18 04:51	M-A 6-12 14-20 6-11 2-5 0-3 1-2 1-2 2-4 2-3 0-0	M-A 0-1 0-1 3-6 1-1 0-3 1-1 0-0 0-2 0-0	M-A 2-4 2-4 4-4 0-0 1-2 0-0 0-0 0-0 0-0	OR 3 3 0 0 0 0 1 0 1 0 0	7 8 5 1 6 1 1 4 3	TOT 10 11 5 1 6 1 2 4 4 1 1	PF 1 1 3 5 4 1 0 2 1 1	FD 2 6 4 0 1 2 0 2 0 0	14 30 19 5 1 3 2 4 4 0	3 1 6 2 1 2 0 2 0	1 2 1 4 0 2 1 1 4	1 0 1 0 0 2 2 0 0	5 5 0 0 0 0 1 0	BA 0 0 0 0 0 0 0 1 0 0 0 0 0 0 0 0 0 0 0	15 13 22 3 21 21 8 8 12 2	Shootin 1st FG% 3PT% FT% 2nd FG% 3PT% FT% 3rd FG% 3PT% FT% 4th FG% 3PT% FT% GM FG%	12-18 2-4 3-3 9-14 1-4 3-6 7-16 1-4 2-4 7-17 1-4 1-1 35-65	66.7% 50.0% 100% 64.3% 25.0% 50% 43.8% 25.0% 50% 41.2% 25.0% 100% 53.8%
NO. Name 23 Asiah Jones 33 Elizabeth Killey 2 Aisha Sheppard 5 Georgia Amoore 22 Cayla King 10 Da'la Green 0 Makayla Ennis 35 Taylor Geiman 40 Alex Obouh Fegue 3 Chloe Brooks 12 Shelby Calhoun 11 D'asia Gregg	C G	Min 25:40 29:02 30:15 15:30 19:47 28:27 08:03 21:20 09:18 04:51 04:18	M-A 6-12 14-20 6-11 2-5 0-3 1-2 1-2 2-4 2-3 0-0 0-1	M-A 0-1 0-1 3-6 1-1 0-3 1-1 0-0 0-2 0-0 0-0 0-0	M-A 2-4 2-4 4-4 0-0 1-2 0-0 0-0 0-0 0-0 0-0	OR 3 3 0 0 0 0 1 0 1 0 0 0 0 0 0 0 0 0 0 0	7 8 5 1 6 1 1 4 3 1	10 11 5 1 6 1 2 4 4 1 0	PF 1 1 3 5 4 1 0 2 1 1 2	FD 2 6 4 0 1 2 0 2 0 0 0 0	14 30 19 5 1 3 2 4 4 0	3 1 6 2 1 2 0 2 0 0	1 2 1 4 0 2 1 1 4 1	1 0 1 0 0 2 2 0 0	BS 5 5 0 0 0 0 0 1 0 0 0 0 0	BA 0 0 0 0 0 0 1 0 0 0 0 0 0 0 0 0 0 0 0	15 13 22 3 21 21 8 8 12 2	Shootin 1st FG% 3PT% FT% 2nd FG% 3PT% FT% 3rd FG% 3PT% FT% 4th FG% 3PT% FT% GM FG% 3PT%	12-18 2-4 3-3 9-14 1-4 3-6 7-16 1-4 2-4 7-17 1-4 1-1 35-65 5-16	66.7% 50.0% 100% 64.3% 25.0% 50% 43.8% 25.0% 50% 41.2% 25.0% 50.0% 50.0% 31.3%
NO. Name 23 Asiah Jones 33 Elizabeth Killey 2 Alsha Sheppard 5 Georgia Amoore 2 Cayla King 10 Dal Ja Green 0 Makayla Ennis 3 Taylor Geiman 40 Alex Obouh Fegue 12 Shelby Calhoun 11 Shelby Calhoun 11 Dasia Gregg	C G	Min 25:40 29:02 30:15 15:30 19:47 28:27 08:03 21:20 09:18 04:51 04:18	M-A 6-12 14-20 6-11 2-5 0-3 1-2 1-2 2-4 2-3 0-0 0-1	M-A 0-1 0-1 3-6 1-1 0-3 1-1 0-0 0-2 0-0 0-0 0-0 0-1	M-A 2-4 2-4 4-4 0-0 1-2 0-0 0-0 0-0 0-0 0-0 0-0	OR 3 3 0 0 0 0 1 0 0 0 0 0 0 0 0 0 0 0 0 0	7 8 5 1 6 1 1 4 3 1 0	10 11 5 1 6 1 2 4 4 1 0	PF 1 1 3 5 4 1 0 2 1 1 2 0	FD 2 6 4 0 1 2 0 2 0 0 0 0	14 30 19 5 1 3 2 4 4 0 0	3 1 6 2 1 2 0 2 0 0	1 2 1 4 0 2 1 1 4 1 1 1	1 0 1 0 0 2 2 0 0	BS 5 5 0 0 0 0 0 1 0 0 0 0 0	BA 0 0 0 0 0 0 1 0 0 0 0 0 0 0 0 0 0 0 0	15 13 22 3 21 21 8 8 12 2	Shootin 1st FG% 3PT% FT% 2nd FG% 3PT% FT% 3rd FG% 3PT% FT% 4th FG% 3PT% FT% GM FG% 3PT% FT% FT%	12-18 2-4 3-3 9-14 1-4 3-6 7-16 1-4 2-4 7-17 1-4 1-1 35-65 5-16 9-14	66.7% 50.0% 100% 64.3% 25.0% 50% 43.8% 25.0% 50% 41.2% 25.0% 100% 53.8%
NO. Name 23 Asiah Jones 23 Asiah Jones 33 Elizabeth Kitley 2 Asha Sheppard 5 Georgia Amoroe 2 Cayla King 10 Da'la Green 10 Makayla Ennis 35 Taylor Geiman 40 Alex Obouh Fegue 12 Shebby Calhoun 11 Drasia Gregg eam	C G G G	Min 25:40 29:02 30:15 15:30 19:47 28:27 08:03 21:20 09:18 04:51 04:18 03:29	M-A 6-12 14-20 6-11 2-5 0-3 1-2 1-2 2-4 2-3 0-0 0-1 1-2 35-65	M-A 0-1 0-1 3-6 1-1 0-3 1-1 0-0 0-2 0-0 0-0 0-0 0-1	M-A 2-4 2-4 4-4 0-0 1-2 0-0 0-0 0-0 0-0 0-0 0-0	OR 3 3 0 0 0 0 1 0 0 0 0 0 2	7 8 5 1 6 1 1 4 3 1 0 0	TOT 10 11 5 1 6 1 2 4 4 1 0 0 4	PF 1 1 3 5 4 1 0 2 1 1 2 0	FD 2 6 4 0 1 2 0 2 0 0 0 0 0	14 30 19 5 1 3 2 4 4 0 0 2	3 1 6 2 1 2 0 2 0 0 0 0 0	1 2 1 4 0 2 1 1 4 1 1 0 0	1 0 1 0 0 2 2 0 0 0 0 0 0 0 0 0	BS 5 5 0 0 0 0 0 1 1 0 0 0 0 0 1 1 1 1 1 1	BA 0 0 0 0 0 0 0 0 0 0 0 0 0 0 0 0 0 0 0	15 13 22 3 21 21 8 8 12 2 1 -1	Shootin 1st FG% 3PT% FT% 2nd FG% 3PT% FT% 3rd FG% 3PT% FT% 4th FG% 3PT% FT% GM FG% 3PT% FT% FT%	12-18 2-4 3-3 9-14 1-4 3-6 7-16 1-4 2-4 7-17 1-4 1-1 35-65 5-16 9-14	66.7% 50.0% 100% 64.3% 25.0% 50% 43.8% 25.0% 41.2% 25.0% 100% 53.8% 31.3% 64.3%
NO. Name 23 Asiah Jones 23 Asiah Jones 23 Elizabeth Kittley 24 Asiah Sheppard 5 Georgia Amoore 10 Da'ula Green 10 Ba'ula Green 10 Makaye Ennis 35 Taylor Geiman 35 Taylor Geiman 30 Tiloe Brooks 25 Taylor Geiman 11 D'asia Gregg 12 Shelby Calhoun 11 D'asia Gregg 13 Crotals	C G G G	Min 25:40 29:02 30:15 15:30 19:47 28:27 08:03 21:20 09:18 04:51 04:18 03:29	M-A 6-12 14-20 6-11 2-5 0-3 1-2 1-2 2-4 2-3 0-0 0-1 1-2 35-65	M-A 0-1 0-1 3-6 1-1 0-3 1-1 0-0 0-2 0-0 0-0 0-0 0-1	M-A 2-4 2-4 4-4 0-0 1-2 0-0 0-0 0-0 0-0 0-0 0-0 0-0 0-0	OR 3 3 0 0 0 0 1 0 0 0 0 0 0 2 10	7 8 5 1 6 1 1 4 3 1 0 0 2 39	TOT 10 11 5 1 6 1 2 4 4 1 0 0 4	PF 1 1 3 5 4 1 0 2 1 1 2 0 21	FD 2 6 4 0 1 2 0 0 0 0 0 0 17	14 30 19 5 1 3 2 4 4 0 0 2 0 84	3 1 6 2 1 2 0 0 0 0 0	1 2 1 4 0 2 1 1 1 0 0 18 echi	1 0 1 0 0 2 2 0 0 0 0 0 0 0 0 0 0 0 0 0	BS 5 5 0 0 0 0 0 1 0 0 0 0 T11 Fou	BA 0 0 0 0 0 0 0 0 0 0 0 0 0 0 0 0 0 0 0	15 13 22 3 21 21 8 8 12 2 1 -1	Shootin 1st FG% 3PT% FT% 2nd FG% 3PT% FT% 3rd FG% 3PT% FT% 4th FG% 3PT% FT% GM FG% 3PT% FT% FT%	12-18 2-4 3-3 9-14 1-4 3-6 7-16 1-4 2-4 7-17 1-4 1-1 35-65 5-16 9-14	66.7% 50.0% 100% 64.3% 25.0% 50% 43.8% 25.0% 41.2% 25.0% 100% 53.8% 31.3% 64.3%
NO. Name 23 Asiah Jones 23 Asiah Jones 23 Asiah Jones 23 Asiah Jones 24 Saha Sheppard 25 Georgia Amoore 22 Cayla King 10 Da'la Green 0 Makayla Ennis 5 Taylor Geiman 40 Alex Obouh Fegue 3 Chioe Brook 12 Shebby Calhoun 11 D'asia Gregg Geam Totals	C G G G G G S	Min 25:40 29:02 30:15 15:30 19:47 28:27 08:03 21:20 09:18 04:51 04:18 03:29 Hokie	M-A 6-12 14-20 6-11 2-5 0-3 1-2 1-2 2-4 2-3 0-0 0-1 1-2 35-65	M-A 0-1 0-1 3-6 1-1 0-3 1-1 0-0 0-2 0-0 0-0 0-1 5-16	M-A 2-4 2-4 4-4 0-0 1-2 0-0 0-0 0-0 0-0 0-0 0-0 0-0 0-0	OR 3 3 0 0 0 0 1 0 0 0 0 0 0 0 0 0 0 0 0 0	7 8 5 1 6 1 1 4 3 1 0 0 2 39	TOT 10 11 5 1 6 1 2 4 4 1 0 0 0 4 49	PF 1 1 3 5 4 1 0 2 1 1 2 0 21	FD 2 6 4 0 1 2 0 0 0 0 0 17	14 30 19 5 1 3 2 4 4 0 0 2 0 84	3 1 6 2 1 2 0 0 0 0 0	1 2 1 4 0 2 1 1 1 1 0 0 18 rechir	1 0 1 0 0 2 2 0 0 0 0 0 0 0 0 0 0 0 0 0	BS 5 5 0 0 0 0 0 1 0 0 0 0 T11 Fou	BA 0 0 0 0 0 0 0 0 0 0 0 0 0 0 0 0 0 0 0	15 13 22 3 21 21 8 8 12 2 1 -1	Shootin 1st FG% 3PT% FT% 2nd FG% 3PT% FT% 3rd FG% 3PT% FT% 4th FG% 3PT% FT% GM FG% 3PT% FT% FT%	12-18 2-4 3-3 9-14 1-4 3-6 7-16 1-4 2-4 7-17 1-4 1-1 35-65 5-16 9-14	66.7% 50.0% 100% 64.3% 25.0% 50% 43.8% 25.0% 41.2% 25.0% 100% 53.8% 31.3% 64.3%
NO. Name 23. Asiah Jones 23. Asiah Jones 23. Asiah Jones 23. Elizabeh Killey 2. Asiah Sheppard 5. Georgia Amoore 22. Cayla King 10. Da'ia Green 20. Makayak Ernain 35. Taylor Gelman 35. Taylor Gelman 31. Chilo Brooks 21. Shelty Calhoun 11. D'asia Greeg eam Arti Siggest lead O(11 Seet Scoring Run 9 (3)	C G G G G G S	Min 25:40 29:02 30:15 15:30 19:47 28:27 08:03 21:20 09:18 04:51 04:18 03:29	M-A 6-12 14-20 6-11 2-5 0-3 1-2 1-2 2-4 2-3 0-0 0-1 1-2 35-65	M-A 0-1 0-1 3-6 1-1 0-3 1-1 0-0 0-2 0-0 0-0 0-0 0-1 5-16 Points Turno Paint	M-A 2-4 2-4 4-4 0-0 0-0 0-0 0-0 0-0 0-0 0-0 0-0 9-14	OR 3 3 0 0 0 0 1 0 0 0 0 0 2 10	7 8 5 1 6 1 1 4 3 1 0 0 2 39	100 111 5 1 6 1 2 4 4 4 1 0 0 4 49 15 15 16	1 1 3 5 4 1 0 2 1 1 2 0 Hole 2 4	PD 2 6 4 0 1 2 0 0 0 0 0 17 ides 4 B	14 30 19 5 1 3 2 4 4 0 0 2 0 84	3 1 6 2 1 2 0 0 0 0 0	1 2 1 4 0 2 1 1 1 4 1 1 0 0 18 echr	1 0 1 0 0 2 2 0 0 0 0 0 0 0 0 0 0 0 0 0	5 5 0 0 0 0 0 1 1 0 0 0 0 1 1 1 Four riod :	BA 0 0 0 0 0 0 0 0 0 0 0 0 0 0 0 0 0 0 0	15 13 22 3 21 21 8 8 12 2 1 -1	Shootin 1st FG% 3PT% FT% 2nd FG% 3PT% FT% 3rd FG% 3PT% FT% 4th FG% 3PT% FT% GM FG% 3PT% FT% FT%	12-18 2-4 3-3 9-14 1-4 3-6 7-16 1-4 2-4 7-17 1-4 1-1 35-65 5-16 9-14	66.7% 50.0% 100% 64.3% 25.0% 50% 43.8% 25.0% 41.2% 25.0% 100% 53.8% 31.3% 64.3%
NO. Name 23 Asiah Jones 23 Asiah Jones 23 Asiah Jones 23 Asiah Jones 24 Saha Sheppard 25 Georgia Amoore 22 Cayla King 10 Da'la Green 0 Makayla Ennis 75 Taylor Geiman 40 Alex Obouh Fegus 2 Chioe Broods 11 D'asia Gregg earm ortals Agiggest lead 0 (1 th Best Scoring Run] (3)	C G G G G G G G G G G G G G G G G G G G	Min 25:40 29:02 30:15 15:30 19:47 28:27 08:03 21:20 09:18 04:51 04:18 03:29 Hokie	MA 6-12 14-20 6-11 2-5 0-3 1-2 1-2 2-4 2-3 0-0 0-1 1-2 35-65	M-A 0-1 0-1 3-6 1-1 0-3 1-1 0-0 0-2 0-0 0-0 0-1 5-16 Points Turno Paint Secon	M-A 2-4 2-4 4-4 0-0 0-0 0-0 0-0 0-0 0-0 0-0 0-0 0	OR 3 3 0 0 0 0 1 0 0 1 0 0 0 2 10	7 8 5 1 6 1 1 4 3 1 0 0 2 39 App	100 10 11 1 5 1 6 6 1 2 4 4 4 1 1 0 0 4 4 4 9 15 16 16 9	PF 1 1 3 5 4 1 0 2 1 1 2 0 1 1 1 2 1 1 1 1 1 1 1 1 1	2 6 4 0 1 2 0 0 0 0 0 0 0 17	14 30 19 5 1 3 2 4 4 0 0 2 0 84	3 1 6 2 1 2 0 0 0 0 0	1 2 1 4 0 2 1 1 1 4 1 1 0 0 18 echr	1 0 1 0 0 2 2 0 0 0 0 0 0 0 0 0 0 0 0 0	5 5 0 0 0 0 0 1 1 0 0 0 0 Triod:	BA 0 0 0 0 0 0 0 0 0 0 0 0 0 0 0 0 0 0 0	15 13 22 3 21 21 8 8 12 2 1 -1	Shootin 1st FG% 3PT% FT% 2nd FG% 3PT% FT% 3rd FG% 3PT% FT% 4th FG% 3PT% FT% GM FG% 3PT% FT% FT%	12-18 2-4 3-3 9-14 1-4 3-6 7-16 1-4 2-4 7-17 1-4 1-1 35-65 5-16 9-14	66.7% 50.0% 100% 64.3% 25.0% 50% 43.8% 25.0% 41.2% 25.0% 100% 53.8% 31.3% 64.3%
33 Elizabeth Kidey 2 Asiha Sheppard 5 Georgia Amoore 5 Georgia Amoore 70 Davia Groen 10 Davia Groen 10 Davia Groen 10 Makaya Ennis 55 Taylor Gelman 55 Taylor Gelman 12 Shebty Calhoun 11 D'asia Groeg 11 D'asia Groeg 11 D'asia Groeg 11 D'asia Groeg 12 Shebty Calhoun 11 D'asia Groeg 16 Davia Groeg 16 Davia Groeg 16 Davia Groeg 16 Davia Groeg 17 Davia Groeg 18 Davia Groeg 18 Davia Groeg 19 Davia Groeg 19 Davia Groeg 19 Davia Groeg 10 Davia Groeg 11 Davia Groeg 11 Davia Groeg 12 Davia Groeg 12 Davia Groeg 12 Davia Groeg 12 Davia Groeg 13 Davia Groeg 14 Davia Groeg 14 Davia Groeg 15 Davia Groeg 16 Davia Groeg 16 Davia Groeg 16 Davia Groeg 17 Davia Groeg 17 Davia Groeg 18 Davia G	C G G G G G G G G G G G G G G G G G G G	Min 25:40 29:02 30:15 15:30 19:47 28:27 08:03 21:20 09:18 04:51 04:18 03:29 Hokie	MA 6-12 14-20 6-11 2-5 0-3 1-2 1-2 2-4 2-3 0-0 0-1 1-2 35-65 88 (224)	M-A 0-1 0-1 3-6 1-1 0-3 1-1 0-0 0-2 0-0 0-0 0-0 0-1 5-16 Points Turno Paint	M-A 2-4 2-4 4-4 0-0 1-2 0-0 0-0 0-0 0-0 0-0 0-0 9-14 s from vers	OR 3 3 0 0 0 0 1 0 0 1 0 0 0 2 10	7 8 5 1 6 1 1 4 3 1 0 0 2 39 App	100 111 5 1 6 1 2 4 4 4 1 0 0 4 49 15 15 16	1 1 3 5 4 1 0 2 1 1 2 0 Hole 2 4	PD 2 6 4 0 1 2 0 0 0 0 0 17 17 ides 4 8 4 3	14 30 19 5 1 3 2 4 4 0 0 2 0 84	3 1 6 2 1 2 0 0 0 0 0	1 2 1 4 0 2 1 1 1 1 0 0 18 Fechi	1 0 1 0 0 2 2 0 0 0 0 0 0 0 0 0 0 0 0 0	5 5 0 0 0 0 0 1 1 0 0 0 0 1 1 1 Four riod :	BA 0 0 0 0 0 0 0 0 0 0 0 0 0 0 0 0 0 0 0	15 13 22 3 21 21 8 8 12 2 1 -1	Shootin 1st FG% 3PT% FT% 2nd FG% 3PT% FT% 3rd FG% 3PT% FT% 4th FG% 3PT% FT% GM FG% 3PT% FT% FT%	12-18 2-4 3-3 9-14 1-4 3-6 7-16 1-4 2-4 7-17 1-4 1-1 35-65 5-16 9-14	66.7% 50.0% 100% 64.3% 25.0% 50% 43.8% 25.0% 41.2% 25.0% 100% 53.8% 31.3% 64.3%

@HokiesWBB



GAME FIVE



GARDNER-WEBB VIRGINIA TECH

73

CASSELL COLISEUM - BLACKSBURG, VA - DEC. 6, 2020 - ATTENDANCE: 250

BLACKSBURG – The Virginia Tech women's basketball team moved to 5-0 with a 73-39 victory over the visiting Gardner-Webb Runnin' Bulldogs on Carilion Clinic Court at Cassell Coliseum Sunday afternoon behind another double-double from center Elizabeth Kitley and three other starters who scored in double figures.

Tech got out to an 11-2 lead early and had an efficient 46% day shooting from the field that included eight 3-pointers, five coming from senior guard Aisha Sheppard.

Gardner-Webb fell to 0-4 on the season.

The Hokies are 5-0 for the fifth straight season under head coach Kenny Brooks.

GAME NOTES

- •Virginia Tech is now 5-0 against the Runnin' Bulldogs.
- *Kenny Brooks' record moves to 91-49 at Virginia Tech and 428-171 in his career.
- •Tech is 8-6 all-time on December 6.
- •The win was the Hokies' 60th straight against non-conference opposition inside Cassell.
- *Tech's starting lineup of Amoore, Sheppard, Cayla King, Jones and Kitley, accounted for 64 points.
- *Kitley registered a double-double (17 points, 17 rebounds), her fifth consecutive to open the season

ne na Capps		Re					2020-2	ell Coli 1 Wom	seum	Blac						OEE.	Jalos Do	son Do so	otto Voc	vin Sparro	endance:
ma Capps			cord: 0	-4												Onne		,u.u.	uno, reci	порыто	un, Landau II
ma Capps			FG	3P	FT		bour		Fo		TP	AS	то	ST	Blo		+/-			ng By Pe	
		Min	M-A	M-A	M-A	œ	DR		PF	FD				٠.	BS	BA		1 st F		4-22	18.2%
			3-18	1-8	1-2	1	3	4	1	1	8	0	1	1	1	2	-25		PT%	1-6	16.7%
ri Cain	(27:13	2-7	1-3	0-3	0	2	2	1	4	5	0	1	1	0	0	-38		Т%	1-4	25%
ssyka Williar	ms (0-5	0-1	2-2	2	1	3	2	2	2	0	2	1	1	0	-23	2 nd F		4-18	22.2%
Lee	(0-0	0-0	0-0	0	0	0	4	0	0	0	0	0	0	0	-12		PT%	1-7	14.3%
ia Smith	(1-6	0-1	3-6	4	10	14	3	4	5	1	2	3	0	1	-37		Т%	4-6	66.7%
													1	1							10.5%
ren Bevis		28:16	1-11	0-6	0-0	0	0	0	1	2	2	0	1	1	0	0	-13				0.0%
ra Bell		15:35	4-10	0-0	0-0	2	2	4	4	1	8	1	4	4	0	0	0				0%
rielle Capon	negro	14:52	1-3	0-1	0-0	1	0	1	2	0	2	0	0	0	0	0	-4				31.3%
ssa Deans		07:56	0-0	0-0	0-0	0	1	1	1	1	0	0	1	0	1	0	0				14.3%
ra Kozo		07:28	1-4	0-0	0-0	0	3	3	1	0	2	0	0	0	1	1	1				50%
ahla Fundert	burk	08:11	1-4	1-4	0-0	0	3	3	2	0	3	0	0	0	0	1	3				20.0%
ly Gillis		02:23	0-1	0-1	0-0	0	0	0	1	0	0	0	0	0	0	0	-1				11.5% 46.2%
						4	0	4			0		0						.,.		
			15-75	3-26	6-13	15	25	40	25	16	39	3	13	12	4	5	-34		Dead	sall Rebo	unas: 2,
			FG	3P	FT	R	ebou	ınds	Fo	ouls	тр	۸0	то	ет	Blo	ocks				ng By Pe	riod
ne		Min	FG M-A	3P M-A	M-A	OF	DR	TOT	PF	FD	TP				BS	cks BA	+/-	1st F	G%	8-13	61.5%
h Jones		18:53	FG M-A 6-8	3P M-A 0-1	M-A 3-3	OF	DR 7	тот 7	2	FD 2	15	0	2	0	BS 2	BA 1	23	1 st F	G% PT%	8-13 2-6	61.5% 33.3%
h Jones abeth Kitley		18:53 23:42	FG M-A 6-8 5-6	3P M-A 0-1 0-0	M-A 3-3 7-10	0F	7 17	7 17	2 2	PD 2 9	15 17	0	2 5	0	2 1	BA 1 0	23 29	1 st F	G% PT% T%	8-13 2-6 2-2	61.5% 33.3% 100%
nh Jones abeth Kitley na Sheppard	1 (18:53 23:42 27:41	FG M-A 6-8 5-6 5-11	3P M-A 0-1 0-0 5-9	M-A 3-3 7-10 2-2	0 0 0	7 17 4	7 17 4	2 2 0	9 3	15 17 17	0 3 0	2 5 4	0 0	2 1 0	BA 1 0 2	23 29 38	1 st F 2 nd F	G% PT% T% G%	8-13 2-6 2-2 5-10	61.5% 33.3% 100% 50.0%
nh Jones abeth Kitley na Sheppard orgia Amoore) I (18:53 23:42 27:41 27:23	FG M-A 6-8 5-6 5-11 6-9	3P M-A 0-1 0-0 5-9 3-5	M-A 3-3 7-10 2-2 0-3	0 0 0 0	7 17 4 2	7 17 4 2	2 2 0 2	9 3 4	15 17 17 15	0 3 0 5	2 5 4 4	0 0 0	2 1 0 1	1 0 2 0	23 29 38 31	1 st F 2 nd F	FG% PT% FT% FG% PT%	8-13 2-6 2-2 5-10 2-5	61.5% 33.3% 100% 50.0% 40.0%
nh Jones abeth Kitley na Sheppard orgia Amoore da King	1 (18:53 23:42 27:41 27:23 3 14:57	FG M-A 6-8 5-6 5-11 6-9 0-1	3P M-A 0-1 0-0 5-9 3-5 0-1	M-A 3-3 7-10 2-2 0-3 0-0	0F 0 0 0 0	7 17 4 2 0	7 17 4 2 1	2 2 0 2 3	9 3 4 0	15 17 17 15 0	0 3 0 5	2 5 4 4	0 0 0 0	2 1 0 1 0	1 0 2 0	23 29 38 31 18	1 st F 2 nd F	FG% PT% FT% FG% PT% FT%	8-13 2-6 2-2 5-10 2-5 5-13	61.5% 33.3% 100% 50.0% 40.0% 38.5%
ah Jones abeth Kitley a Sheppard argia Amoore la King Ja Green) I (18:53 23:42 27:41 27:23 14:57 24:34	FG M-A 6-8 5-6 5-11 6-9 0-1 2-5	3P M-A 0-1 0-0 5-9 3-5 0-1 0-1	M-A 3-3 7-10 2-2 0-3 0-0 0-0	0 0 0 0 1	7 17 4 2 0 3	7 17 4 2 1 3	2 2 0 2 3 1	9 3 4 0	15 17 17 15 0 4	0 3 0 5 1 5	2 5 4 4 1 4	0 0 0 0 0	2 1 0 1 0 0	1 0 2 0 0	23 29 38 31 18 16	1st F 3 2nd F 3 F 3rd F	G% PT% T% G% PT% T%	8-13 2-6 2-2 5-10 2-5 5-13 9-13	61.5% 33.3% 100% 50.0% 40.0% 38.5% 69.2%
ah Jones abeth Kitley a Sheppard argia Amoore la King Ja Green lor Geiman) I (18:53 23:42 27:41 27:23 14:57 24:34 12:00	FG M-A 6-8 5-6 5-11 6-9 0-1 2-5 0-3	3P M-A 0-1 0-0 5-9 3-5 0-1 0-1 0-3	3-3 7-10 2-2 0-3 0-0 0-0 0-2	0 0 0 0 1 0	7 17 4 2 0 3	7 17 4 2 1 3	2 2 0 2 3 1 2	9 3 4 0 1	15 17 17 15 0 4	0 3 0 5 1 5	2 5 4 4 1 4 0	0 0 0 0 0 0	2 1 0 1 0 0 0	0 2 0 0 1 0	23 29 38 31 18 16 -4	1st F 2nd F 2nd F 3rd F	FG% PT% FT% FG% PT% FT%	8-13 2-6 2-2 5-10 2-5 5-13	61.5% 33.3% 100% 50.0% 40.0% 38.5%
sh Jones abeth Kitley as Sheppard argia Amoore la King Ja Green lor Geiman ayla Ennis) () ()	18:53 23:42 27:41 27:23 14:57 24:34 12:00 13:59	FG M-A 6-8 5-6 5-11 6-9 0-1 2-5 0-3 1-4	3P M-A 0-1 0-0 5-9 3-5 0-1 0-1 0-3 0-1	M-A 3-3 7-10 2-2 0-3 0-0 0-0 0-2 0-0	0 0 0 0 0 1 0 0	7 17 4 2 0 3 1 5	7 17 4 2 1 3 1 6	2 2 0 2 3 1 2	9 3 4 0 1 1	15 17 17 15 0 4 0 2	0 3 0 5 1 5 0	2 5 4 4 1 4 0 0	0 0 0 0 0 0	2 1 0 1 0 0 0 0	1 0 2 0 0 1 0	23 29 38 31 18 16 -4	1st F F 2nd F 3rd F	G% PT% FT% FG% PT% FT% FG%	8-13 2-6 2-2 5-10 2-5 5-13 9-13 4-6	61.5% 33.3% 100% 50.0% 40.0% 38.5% 69.2% 66.7%
hi Jones abeth Kitley as Sheppard orgia Amoore ta King Ja Green lor Geiman ayla Ennis) () ()	18:53 23:42 27:41 3 27:23 14:57 24:34 12:00 13:59 14:59	FG M-A 6-8 5-6 5-11 6-9 0-1 2-5 0-3 1-4 1-5	3P M-A 0-1 0-0 5-9 3-5 0-1 0-1 0-3 0-1 0-0	M-A 3-3 7-10 2-2 0-3 0-0 0-0 0-2 0-0 0-0	0F 0 0 0 1 0 0 1 4	7 17 4 2 0 3 1 5	7 17 4 2 1 3 1 6	2 2 0 2 3 1 2 1	9 3 4 0 1 1 0 0	15 17 17 15 0 4 0 2	0 3 0 5 1 5 0 0	2 5 4 4 1 4 0 0	0 0 0 0 0 0 1	2 1 0 1 0 0 0 0	1 0 2 0 0 1 0 0	23 29 38 31 18 16 -4 14 6	1st F 2nd F 2nd F 3rd F 3rd F	FG% PT% FT% FG% PT% FT% FT% PT%	8-13 2-6 2-2 5-10 2-5 5-13 9-13 4-6 5-5	61.5% 33.3% 100% 50.0% 40.0% 38.5% 69.2% 66.7% 100%
sh Jones abeth Kitley as Sheppard orgia Amoore ta King Ja Green for Geiman ayla Ennis to Obouh Feg be Brooks) () ()	18:53 23:42 27:41 3 27:23 14:57 24:34 12:00 13:59 14:59 09:18	FG M-A 6-8 5-6 5-11 6-9 0-1 2-5 0-3 1-4 1-5 0-1	3P M-A 0-1 0-0 5-9 3-5 0-1 0-1 0-3 0-1 0-0 0-1	M-A 3-3 7-10 2-2 0-3 0-0 0-0 0-2 0-0 0-0 0-0	0 0 0 0 0 1 0 0 1 4	7 17 4 2 0 3 1 5 4 2	7 17 4 2 1 3 1 6 8 3	2 2 0 2 3 1 2 1 1 0	9 3 4 0 1 1 0 0	15 17 17 15 0 4 0 2 2	0 3 0 5 1 5 0 0 0	2 5 4 4 1 4 0 0	0 0 0 0 0 0 1 0	2 1 0 1 0 0 0 0 0	0 0 0 0 1 0 0 0 0 0	23 29 38 31 18 16 -4 14 6 4	1st F 2nd F 3rd F 3rd F	FG% PT% FT% FG% PT% FT% FG% PT% FT%	8-13 2-6 2-2 5-10 2-5 5-13 9-13 4-6 5-5 4-21	61.5% 33.3% 100% 50.0% 40.0% 38.5% 69.2% 66.7% 100%
sh Jones abeth Kitley ia Sheppard irgia Amoore ta King Ja Green for Geiman iayla Ennis to Obouh Feg be Brooks sia Gregg	i (18:53 23:42 327:41 327:23 314:57 24:34 12:00 13:59 14:59 09:18 07:37	FG M-A 6-8 5-6 5-11 6-9 0-1 2-5 0-3 1-4 1-5 0-1 0-4	3P M-A 0-1 0-0 5-9 3-5 0-1 0-3 0-1 0-0 0-1 0-2	M-A 3-3 7-10 2-2 0-3 0-0 0-0 0-2 0-0 0-0 0-0 0-0	0F 0 0 0 0 0 0 1 0 0 1 4 1 2	7 17 4 2 0 3 1 5 4 2	7 17 4 2 1 3 1 6 8 3 3	2 2 0 2 3 1 2 1 1 0 1	2 9 3 4 0 1 1 0 0 1 2	15 17 17 15 0 4 0 2 2 0	0 3 0 5 1 5 0 0 0	2 5 4 4 1 4 0 0 1 1 1	0 0 0 0 0 0 1 0 1 0	2 1 0 1 0 0 0 0 0 1 0	BA 1 0 2 0 0 1 1 0 0 0 0 0 0 0	23 29 38 31 18 16 -4 14 6 4 -4	1st F 2nd F 3rd F 3rd F	FG% IPT% FT% FG% IPT% FG% IPT% FG% IPT% FT%	8-13 2-6 2-2 5-10 2-5 5-13 9-13 4-6 5-5 4-21 0-7	61.5% 33.3% 100% 50.0% 40.0% 38.5% 69.2% 66.7% 100% 19.0% 0.0%
sh Jones abeth Kitley as Sheppard orgia Amoore ta King Ja Green for Geiman ayla Ennis to Obouh Feg be Brooks	i (18:53 23:42 27:41 3 27:23 14:57 24:34 12:00 13:59 14:59 09:18	FG M-A 6-8 5-6 5-11 6-9 0-1 2-5 0-3 1-4 1-5 0-1	3P M-A 0-1 0-0 5-9 3-5 0-1 0-1 0-3 0-1 0-0 0-1	M-A 3-3 7-10 2-2 0-3 0-0 0-0 0-2 0-0 0-0 0-0	0F 0 0 0 0 1 0 0 1 4 1 2 0	7 17 4 2 0 3 1 5 4 2	7 17 4 2 1 3 1 6 8 3 3 0	2 2 0 2 3 1 2 1 1 0	9 3 4 0 1 1 0 0	15 17 17 15 0 4 0 2 2 0 0	0 3 0 5 1 5 0 0 0	2 5 4 4 1 4 0 0 1 1 1 0	0 0 0 0 0 0 1 0	2 1 0 1 0 0 0 0 0	0 0 0 0 1 0 0 0 0 0	23 29 38 31 18 16 -4 14 6 4	1st F 2nd F 3rd F 3rd F 4th F GM F	FG% PT% FT% FG% PT% FT% FT% FT% FT% FT% FT% FT	8-13 2-6 2-2 5-10 2-5 5-13 9-13 4-6 5-5 4-21 0-7 1-2 26-57 8-24	61.5% 33.3% 100% 50.0% 40.0% 38.5% 69.2% 66.7% 100% 19.0% 50% 45.6% 33.3%
sh Jones abeth Kitley ia Sheppard irgia Amoore ta King Ja Green for Geiman iayla Ennis to Obouh Feg be Brooks sia Gregg	i (18:53 23:42 327:41 327:23 314:57 24:34 12:00 13:59 14:59 09:18 07:37	FG M-A 6-8 5-6 5-11 6-9 0-1 2-5 0-3 1-4 1-5 0-1 0-4 0-0	3P M-A 0-1 0-0 5-9 3-5 0-1 0-3 0-1 0-0 0-1 0-2 0-0	M-A 3-3 7-10 2-2 0-3 0-0 0-0 0-2 0-0 0-0 0-0 1-2	0 0 0 0 0 1 1 4 1 2 0 0 0	7 17 4 2 0 3 1 5 4 2 1 0	TOT 7 17 4 2 1 3 1 6 8 3 3 0 3 3 0 3	2 2 0 2 3 1 2 1 1 0 1	9 3 4 0 1 1 0 0 1 2 2	15 17 17 15 0 4 0 2 2 0 0	0 3 0 5 1 5 0 0 0 1	2 5 4 4 1 4 0 0 1 1 1 0 0	0 0 0 0 0 0 1 0 1 0 0	8S 2 1 0 1 0 0 0 0 0 1 0 0 0 0 0 0 0 0 0 0	1 0 2 0 0 1 0 0 0 0 0	23 29 38 31 18 16 -4 14 6 4 -4 -4	1st F 2nd F 3rd F 3rd F 4th F GM F	FG% PT% FT% FG% PT% FT% FT% FT% FT% FT% FT% FT	8-13 2-6 2-2 5-10 2-5 5-13 9-13 4-6 5-5 4-21 0-7 1-2 26-57 8-24 13-22	61.5% 33.3% 100% 50.0% 40.0% 38.5% 66.7% 100% 19.0% 50% 45.6% 33.3% 59.1%
sh Jones abeth Kitley ia Sheppard irgia Amoore ta King Ja Green for Geiman iayla Ennis to Obouh Feg be Brooks sia Gregg	i (18:53 23:42 327:41 327:23 314:57 24:34 12:00 13:59 14:59 09:18 07:37	FG M-A 6-8 5-6 5-11 6-9 0-1 2-5 0-3 1-4 1-5 0-1 0-4 0-0	3P M-A 0-1 0-0 5-9 3-5 0-1 0-3 0-1 0-0 0-1 0-2	M-A 3-3 7-10 2-2 0-3 0-0 0-0 0-2 0-0 0-0 0-0 0-0	0F 0 0 0 0 1 0 0 1 4 1 2 0	7 17 4 2 0 3 1 5 4 2 1 0	7 17 4 2 1 3 1 6 8 3 3 0	2 2 0 2 3 1 2 1 1 0 1	2 9 3 4 0 1 1 0 0 1 2	15 17 17 15 0 4 0 2 2 0 0	0 3 0 5 1 5 0 0 0 1 0 0	2 5 4 4 1 4 0 0 1 1 1 0 0 2 2 24	0 0 0 0 0 0 1 0 1 0 0 1	BS 2 1 0 1 0 0 0 0 0 1 0 0 0 0 0 0 0 0 0 0	1 0 2 0 0 1 0 0 0 0 0 0 0	23 29 38 31 18 16 -4 14 6 4 -4 -1	1st F 2nd F 3rd F 3rd F 4th F GM F	FG% PT% FT% FG% PT% FT% FT% FT% FT% FT% FT% FT	8-13 2-6 2-2 5-10 2-5 5-13 9-13 4-6 5-5 4-21 0-7 1-2 26-57 8-24 13-22	61.5% 33.3% 100% 50.0% 40.0% 38.5% 69.2% 66.7% 100% 19.0% 50% 45.6% 33.3%
sh Jones abeth Kitley ia Sheppard irgia Amoore ta King Ja Green for Geiman iayla Ennis to Obouh Feg be Brooks sia Gregg	i (18:53 23:42 327:41 327:23 314:57 24:34 12:00 13:59 14:59 09:18 07:37	FG M-A 6-8 5-6 5-11 6-9 0-1 2-5 0-3 1-4 1-5 0-1 0-4 0-0	3P M-A 0-1 0-0 5-9 3-5 0-1 0-1 0-3 0-1 0-0 0-1 0-2 0-0	M-A 3-3 7-10 2-2 0-3 0-0 0-0 0-2 0-0 0-0 0-0 1-2 13-22	0F 0 0 0 0 0 1 0 0 0 1 4 1 2 0 0 0 9	7 17 4 2 0 3 1 5 4 2 1 0 3 4 9	7 17 4 2 1 3 1 6 8 3 3 0 3 58	PF 2 2 0 2 3 1 1 2 1 1 1 1 1 1 1 1 1 1 1 1 1 1 1	FD 2 9 3 4 0 1 1 0 0 1 2 2	15 17 17 15 0 4 0 2 2 0 0 1 0 73	0 3 0 5 1 5 0 0 0 1 0 0	2 5 4 4 1 4 0 0 1 1 1 0 0 2 24	0 0 0 0 0 0 1 0 1 0 0 1	8S 2 1 0 0 0 0 0 0 0 0 0 0 0 5 Four	0 0 0 0 0 0 0 0 0 0 0 0 0 0 0 0 0 0 0	23 29 38 31 18 16 -4 14 6 4 -4 -1 34	1st F 2nd F 3rd F 3rd F 4th F GM F	FG% PT% FT% FG% PT% FT% FT% FT% FT% FT% FT% FT	8-13 2-6 2-2 5-10 2-5 5-13 9-13 4-6 5-5 4-21 0-7 1-2 26-57 8-24 13-22	61.5% 33.3% 100% 50.0% 40.0% 38.5% 66.7% 100% 19.0% 50% 45.6% 33.3% 59.1%
ih Jones abeth Kitley as Sheppard rrgia Amoore la King Ja Green for Geiman ayla Ennis Obouh Feg be Brooks sia Gregg liby Calhoun	i (c)	18:53 23:42 327:41 327:23 314:57 24:34 12:00 13:59 14:59 09:18 07:37 04:57	FG M-A 6-8 5-6 5-11 6-9 0-1 2-5 0-3 1-4 1-5 0-1 0-4 0-0	3P M-A 0-1 0-0 5-9 3-5 0-1 0-1 0-0 0-1 0-2 0-0 8-24	M-A 3-3 7-10 2-2 0-3 0-0 0-0 0-2 0-0 0-0 0-0 1-2 13-22	0F 0 0 0 0 0 1 0 0 0 1 4 1 2 0 0 0 9	7 17 4 2 0 3 1 5 4 2 1 0 3 49	7 17 4 2 1 3 1 6 8 3 3 0 3 58	2 2 0 2 3 1 2 1 1 0 1 1 1	FD 2 9 3 4 0 1 1 0 0 1 2 2	15 17 17 15 0 4 0 2 2 0 0 1 0 73	0 3 0 5 1 5 0 0 0 1 0 0	2 5 4 4 1 4 0 0 1 1 1 0 0 2 24	0 0 0 0 0 0 1 0 0 1 1 0 0 1 1 Peri	8S 2 1 0 0 0 0 0 0 0 0 0 0 0 0 0 0 0 0 0 0	0 0 0 0 0 0 0 0 0 0 0 0 0 0 0 0 0 0 0	23 29 38 31 18 16 -4 14 6 4 -4 -1 34 NONE	1st F 2nd F 3rd F 3rd F 4th F GM F	FG% PT% FT% FG% PT% FT% FT% FT% FT% FT% FT% FT	8-13 2-6 2-2 5-10 2-5 5-13 9-13 4-6 5-5 4-21 0-7 1-2 26-57 8-24 13-22	61.5% 33.3% 100% 50.0% 40.0% 38.5% 66.7% 100% 19.0% 50% 45.6% 33.3% 59.1%
ih Jones abeth Kitley as Sheppard rgja Amoore ta King a Green tor Geiman ayla Ennis Obouh Feg be Brooks sia Gregg thy Calhoun	GWU ((1 ⁸¹ 10:00)	18:53 23:42 327:41 327:23 314:57 24:34 12:00 13:59 14:59 09:18 07:37 04:57	FG M-A 6-8 5-6 5-11 6-9 0-1 2-5 0-3 1-4 1-5 0-1 0-4 0-0 26-57	3P M-A 0-1 0-0 5-9 3-5 0-1 0-1 0-3 0-1 0-0 0-1 0-2 0-0	M-A 3-3 7-10 2-2 0-3 0-0 0-0 0-2 0-0 0-0 0-0 1-2 13-22	0F 0 0 0 0 0 1 0 0 0 1 4 1 2 0 0 0 9	7 17 4 2 0 3 1 5 4 2 1 0 3 4 9	7 17 4 2 1 3 1 6 8 3 3 0 3 58	PF 2 2 0 2 3 1 1 2 1 1 1 1 1 1 1 1 1 1 1 1 1 1 1	FD 2 9 3 4 0 1 1 0 0 1 2 2	15 17 17 17 15 0 4 0 2 2 0 0 1 0 73	0 3 0 5 1 5 0 0 0 1 1 0 0 0 1 15 T	2 5 4 4 1 4 0 0 1 1 1 0 0 2 24 Cechi	0 0 0 0 0 1 0 0 1 1 0 0 1 1 2 mical	88 2 1 0 0 0 0 0 0 0 0 0 5 Fou	0 0 0 0 0 0 0 0 0 0 0 0 0 0 0 0 0 0 0	23 29 38 31 18 16 -4 14 6 4 -4 -1 34 NONE	1st F 2nd F 3rd F 3rd F 4th F GM F	FG% PT% FT% FG% PT% FT% FT% FT% FT% FT% FT% FT	8-13 2-6 2-2 5-10 2-5 5-13 9-13 4-6 5-5 4-21 0-7 1-2 26-57 8-24 13-22	61.5% 33.3% 100% 50.0% 40.0% 38.5% 66.7% 100% 19.0% 50% 45.6% 33.3% 59.1%
ih Jones abeth Kitley as Sheppard rgja Amoore ta King a Green tor Geiman ayla Ennis Obouh Feg be Brooks sia Gregg thy Calhoun	GWU ((18110:00)	18:53 23:42 32:42 327:41 327:23 314:57 24:34 12:00 13:59 14:59 09:18 07:37 04:57 Hokie 38 (4 th 6 17 (3 rd 6	FG M-A 6-8 5-6 5-11 6-9 0-1 2-5 0-3 1-4 1-5 0-1 0-4 0-0	3P M-A 0-1 0-0 5-9 3-5 0-1 0-1 0-0 0-1 0-2 0-0 8-24 Point	M-A 3-3 3-3 7-10 2-2 0-3 0-0 0-0 0-0 0-0 0-0 1-2 13-22 s from	0F 0 0 0 0 0 1 1 0 0 0 1 1 4 1 2 0 0 9 9	7 17 4 2 0 3 1 5 4 2 1 0 3 3 49 GGV	7 17 4 2 1 3 1 6 8 3 3 0 3 58	PF 2 2 0 2 3 1 2 1 1 0 1 1 1 1 1 1 1 1 1 1 1 1 1 1 1	FD 2 9 3 4 0 1 1 0 0 1 2 2	15 17 17 17 15 0 4 0 2 2 0 0 1 0 73	0 3 0 5 1 5 0 0 0 1 0 0	2 5 4 4 1 4 0 0 1 1 1 0 0 2 24	0 0 0 0 0 0 1 0 0 1 1 0 0 1 1 Peri	8S 2 1 0 0 0 0 0 0 0 0 0 0 0 0 0 0 0 0 0 0	0 0 0 0 0 0 0 0 0 0 0 0 0 0 0 0 0 0 0	23 29 38 31 18 16 -4 14 6 4 -4 -1 34 NONE	1st F 2nd F 3rd F 3rd F 4th F GM F	FG% PT% FT% FG% PT% FT% FT% FT% FT% FT% FT% FT	8-13 2-6 2-2 5-10 2-5 5-13 9-13 4-6 5-5 4-21 0-7 1-2 26-57 8-24 13-22	61.5% 33.3% 100% 50.0% 40.0% 38.5% 66.7% 100% 19.0% 50% 45.6% 33.3% 59.1%
ih Jones abeth Kitley aa Sheppard rgia Amoore fa King Ja Green for Geiman ayla Ennis Obouh Feg be Brooks sie Gregg Jiby Calhoun	GWU (18t 10:00)	18:53 23:42 627:41 627:23 14:57 24:34 12:00 13:59 14:59 09:18 07:37 04:57	FG M-A 6-8 5-6 5-11 6-9 0-1 2-5 0-3 1-4 1-5 0-1 0-4 0-0	3P M-A 0-1 0-0 5-9 3-5 0-1 0-3 0-1 0-0 0-1 0-2 0-0 8-24 Point Turnor Paint Second	M-A 3-3 3-3 7-10 2-2 0-3 0-0 0-0 0-0 0-0 0-0 1-2 13-22 s from	0 0 0 0 0 1 1 0 0 0 1 4 1 2 0 0 0 9	7 17 4 2 0 3 1 5 4 2 1 0 3 3 49 GW	77 17 4 2 1 3 1 6 8 3 3 0 3 58	2 2 0 2 3 1 1 2 1 1 0 1 1 1 1 0 1 1 1 2 8	FD 2 9 3 4 0 1 1 0 0 1 2 2	15 17 17 15 0 4 0 2 2 0 0 1 0 73	0 3 0 5 1 5 0 0 0 1 1 0 0 0 1 15 T	2 5 4 1 1 4 0 0 1 1 1 0 2 24 24 1 1 1 1 1 1 1 1 1 1 1 1 1 1 1 1	0 0 0 0 0 1 0 0 1 1 0 0 1 1 2 mical	88 2 1 0 0 0 0 0 0 0 0 0 5 Fou	0 0 0 0 0 0 0 0 0 0 0 0 0 0 0 0 0 0 0	23 29 38 31 18 16 -4 14 6 4 -4 -1 34 NONE	1st F 2nd F 3rd F 3rd F 4th F GM F	FG% PT% FT% FG% PT% FT% FT% FT% FT% FT% FT% FT	8-13 2-6 2-2 5-10 2-5 5-13 9-13 4-6 5-5 4-21 0-7 1-2 26-57 8-24 13-22	61.5% 33.3% 100% 50.0% 40.0% 38.5% 66.7% 100% 19.0% 50% 45.6% 33.3% 59.1%
re rain ly	s Hueston en Bevis a Bell ielle Capor sa Deans a Kozo hla Funderl	s Hueston an Bevis a Bell lielle Caponegro sa Deans a kozo nla Funderburk y Gillis	s Hueston 14:23 an Bevis 28:16 a Bell 15:55 ielle Caponegro 14:52 sa Deans 07:56 a Kozo 07:28 hala Funderburk 08:11 (7 Gillis 02:23	s Hueston 14.23 1.6 an Bruvis 22:16 1.1 a Bell 15.35 4.10 isile Caponegro 14.52 1.3 sa Deans 07:56 0.0 k Ha Ground 14.52 1.4 a Bell 14.4 a Gillis 02:23 0-1 15.75	s Hueston 1422 1-6 0-1 on Bevis 28-16 1-10 0-1 on Bevis 28-16 1-11 0-1 on Bevis 15-55 4-10 0-1 on Bevis 29-16 1-1 on Bevis	s Hueston 1422 1 - 6 0-1 0-0 on Berks 28:16 1-11 0-6 0-0 a Bell 1535 4-10 0-0 0-0 on Bell 1535 4-10 0-0 0-0 on Bell 1535 4-10 0-0 0-0 on Bell 1545 21-3 0-1 0-0 0-0 on Bell 154 0-0 0-0 0-0 on Bell 154 0-0 0-0 0-0 on Bell 154 0-0 0-0 0-0 0-0 0-0 0-0 0-0 0-0 0-0 0-	Selection 1423 1-8 0-1 0-0 1 0-0 1 0-0 1 0-0 1 0-0 1 0-0 1 0-0 1 0-0 1 0-0 1 0-0 1 0-0 1 0-0 1 0-0 1 0-0 1 0-0 1 0-0	s Hueston 1422 1.6 0-1 0-0 1 0 0 n Bevis 25:16 0-1 0-0 1 0 0 n Bevis 25:16 1-1 0-6 0-0 0 0 n Bevis 15:35 4-10 0-0 0 0-0 0 0 n Bevis 15:35 4-10 0-0 0-0 0-0 0 0 0 0 0 0 0 0 0 0 0 0	Selection 1423 1-6 0-1 0-0 1 0	s Hueston 14221 1-8 0-1 0-7 1 0 1 0 1 2 melvis an Berkis 28-16 1-1 0-8 0-7 0 0 0 0 1 a Bell 15:35 4-10 0-7 0-7 0-7 0-7 0-7 0-7 0-7 0-7 0-7 0-	s Hueston 1422 146 0-1 0-0 1 0 1 2 1 1 et el	Selection 4422 1-6 0-1 0-0 1 0 1 2 1 2 2 2 2 2 3 3 3 3 3	B-Hueston 1422 1-6 0-1 0-0 1 0 1 2 1 2 1 1 2 1 1 1 1 1 1 1 1 1 1	B-Hueston 1422 1-86 0-1 0-0 1 0 1 1 2 1 2 1 2 1 1 1 1 ne Devis 2816 1-11 0-6 0-0 0 0 0 0 0 0 1 2 2 1 8 1 1 4 1 1 1 1 1 1 1 1 1 1 1 1 1 1 1	B-Hueston 1423 1-6 0-1 0-0 1 0 1 2 1 2 1 1 1 1 1 no Pelvis 2216 1-11 0-6 0-0 0 0 0 0 0 1 2 1 2 1 0 1 1 1 1 1 no Pelvis 2216 1-11 0-6 0 0 0 0 0 0 0 0 0 0 0 0 0 0 0 0 0 0	S Hueston 14.23 1.66 0-1 0.0 1 0 1 2 1 2 1 1 1 1 0 0 1 n Devis 28:16 1-11 0.6 0 0 0 0 0 0 0 0 0 0 0 0 0 0 0 0 0 0	S Hueston 1422 1-6 0-1 0-0 1 0 1 0 1 2 1 2 1 1 1 1 0 0 0 1 n Devis 28:16 1-11 0-8 0-0 1 0 0 1 2 1 1 2 1 1 1 1 0 0 0 0 1 n Devis 28:16 1-11 0-8 0-0 0 0 0 2 2 4 4 1 8 1 8 1 4 4 0 0 0 10 0 0 0 0 0 2 2 4 4 1 1 8 1 1 4 4 0 0 0 10 0 0 0 0 0 0 0 0 0 1 1 1 1	B-Hueston 1423 1-6 0-1 0-0 1 0 1 0 1 2 1 2 1 1 1 1 0 0 0 2-1 1 n 1 2 1 1 2 1 1 1 1 0 0 0 2-1 1 n 1 1 1 0 0 0 2-1 1 1 1 1 1 0 0 0 2-1 1 1 1 1 1 1 1 1 1 1 1 1 1 1 1 1 1 1	S Hueston 1422 1-86 0-1 0-0 1 0 1 0 1 2 1 2 1 1 1 1 0 0 0 21 1 2 1 3 3 4 1 1 1 1 0 0 0 2 21 1 2 1 1 1 1 0 0 0 2 21 1 2 1 1 1 1	Situation 1422 1-8 0-1 0-0 1 0 1 0 1 2 1 2 1 1 1 1 0 0 0 24 1 0 0 1 0 0 1 0 0 1 1 0 1 0 1 0 1 1 1 0 0 0 24 1 0 0 1 0 1 0 1 0 1 0 1 0 1 0 1 0 1 0	S Hueston 1423 1-6 0-1 0-0 1 0 0 1 0 1 2 1 2 1 1 1 1 0 0 2 1 3 3 4 6 7 5 2 6 6 1 1 1 0 6 0 0 1 0 0 1 0 1 2 1 1 2 1 1 1 1 0 0 0 2 1 3 3 4 7 6 7 6 5 1 6 8 2 6 2 6 1 1 1 1 0 1 0 1 1 1 1 1 0 1 0 1 1 1 1