2020-21 Virginia Tech Men's Basketball Game Notes

Game Info

Thursday, Dec. 3 | 8 p.m. ET | Game 4 Cassell Coliseum | Blacksburg, Va.

On the Call

Jay Alter (PxP) Malcolm Huckbay (Analyst)



Schedule

INFORMATION

No. 16 Virginia Tech

Hokies



Record at School (Years).....19-16 (2nd)

VMI Keydets

Record......2-1, 0-0 SoCon Starters R/L......3/2 Head CoachDan Earl Record at School (Years) 46-112 (6th)

NUMBERS TO KNOW

 It's been two years since the Hokies were ranked, with it last being in the 2018-19 final AP Top 25 poll. Ironically, Tech was tabbed No. 16 in the land, which is its ranking now.

Tech has had its fair showing of a player going off, with three Hokies having a 20-point game so far this season, including Nahiem Alleyne, Keve Aluma and Tyrece Radford.

 The Hokies have won 33 straight home nonconference games inside Cassell Coliseum. The streak is tied for the third-longest in Division I and is second in the ACC (Florida State).

PROJECTED STARTERS (Based off last game)

#	Name	Ρ	R	Α	В	S	
3	Wabissa Bede (G)	5.7	2.3	2.7	0.7	1.0	
4	Nahiem Alleyne (G)	13.7	1.3	1.3	0.0	0.3	
22	Keve Aluma (F)	18.0	5.0	1.0	1.3	0.3	
23	Tyrece Radford (G)	12.7	6.3	3.3	0.3	0.3	
25	Justyn Mutts (F)	5.7	6.3	2.3	0.0	0.7	

AT THE RIM

- · Heading back home with a 3-0 record, the Virginia Tech men's basketball team seeks to defend Cassell Coliseum on Thursday at 8 p.m. ET against VMI on ACC Network.
- The Hokies will go up against the Keydets for the third straight season, following Tech's nine-point W last year, 64-55, thanks to 14 points from Hunter Cattoor. (More on page 5)
- · Tech, which is 93-43 in the all-time series with VMI, has won eight games in a row over VMI, dating back to 2009.
- Tech coach Mike Young has seen VMI plenty of times during his Wofford days and is a perfect 13-0 versus the Keydets, including a 1-0 mark at Tech.
- · Young is 10-0 versus VMI's Dan Earl.

WHO TO WATCH



- did so in 26 minutes and chipped in three rebounds and a block as well. · Starting to figure out his role off the bench, Cordell Pemsl had his best outing yet as a
- rebounds (6). • His 10 points marked his most in 30 games, dating back to Nov. 24, 2019 versus Cal Poly when he was at lowa.

Hokie, posting season



· Putting together his

fourth career 20-point

game, Tyrece Radford

tallied his first one of

points vs. USF Sunday.

• Doing it on 9-of-12

shooting, the guard

the season with 21

LAST TIME OUT

• Not coming out flat following its upset ranked win the night before, Tech got out to a seven-point lead at the 11-minute mark in the first half and never looked back on its way to an 18-point win, 76-58, over USF to wrap up its time in Bubbleville.

29

NOVEMEBER

W, 77-62 25 RADFORD (ACCNX) 28 VS. TEMPLE (ESPNEWS)1 CANCELED vs. No. 3/3 VILLANOVA (ESPNU)1 W, 81-73 (OT) 29 vs. USF (ESPN2)1 W, 76-58

DECEMBER ...

DLC	LIVIDEN	
3	VMI (ACCN)	8 p.m.
8	PENN STATE (ESPNU) ²	9 P.M.
15	[RV/] CLEMSON* (ACCN)	6:30 P.M.
19	COPPIN STATE (TBA)	TBA
21	LONGWOOD (ACCN)	8 P.M.
29	MIAMI (FLA.)* (ACCN)	6 P.M.
	3 8 15 19 21	8 PENN STATE (ESPNU) ² 15 [RV/] CLEMSON* (ACCN) 19 COPPIN STATE (TBA) 21 LONGWOOD (ACCN)

IANIIADV

JANO		
2	AT No. 15/4 VIRGINIA* (TBA)	TBA
6	AT [RV/RV] LOUISVILLE* (ACCN)	TBA
10	Notre Dame* (TBA)	TBA
12	No. 6/8 Duke* (тва)	TBA
17	AT WAKE FOREST* (TBA)	TBA
20	Boston College* (TBA)	TBA
23	at [/rv] Syracuse* (tba)	TBA
27	AT NOTRE DAME* (TBA)	TBA
30	No. 15/4 Virginia* (tba)	TBA

FERK	JARY	
3	ат Рітт* (тва)	TBA
6	ат М іамі (Fla.)* (тва)	TBA
9	No. 22/18 FLORIDA STATE* (TBA)	TBA
13	[RV/RV] LOUISVILLE* (TBA)	TBA
16	AT No. 14/16 NORTH CAROLINA* (TBA)	TBA
20	AT No. 22/18 FLORIDA STATE* (TBA)	TBA
23	[/rv] Georgia Tech* (tba)	TBA
27	Wake Forest* (TBA)	TBA

MARCH

6	AT NC STATE* (TBA)	TBA
9-13	VS. TBA (TBA) ³	TBA

- * ACC GAME | AP POLL RANKING/COACHES POLL RANKING
- 1 AIR FORCE RESERVE BASKETBALL HALL OF FAME SHOOTOUT TIP-OFF TOURNAMENT (UNCASVILLE, CONN.)
- 2 ACC/B1G CHALLENGE (BLACKSBURG, Va.)
- 3 ACC TOURNAMENT (GREENSBORO, N.C.)

VIRGINIA TECH CONTACT INFO

Lance Dozier | Phone: (507) 993-1898 | Email: lance17@vt.edu Assistant Director, Strategic Communications Matt Johnson | Phone: (336) 692-2690 | Email: mattj3@vt.edu Student Assistant, Strategic Communications

Social









@HokiesMBB





Key Information Game 4 - USF

AP Top 25 Poll - Week 2

Nov. 30 | Opponents in italics

#	Team (1st place)	Record	Points
1	Gonzaga (57)	2-0	1569
2	Baylor (6)	2-0	1513
3	lowa	2-0	1410
4	Wisconsin	2-0	1287
5	Illinois	3-0	1281
6	Duke	1-0	1185
7	Kansas	1-1	1169
8	Michigan State	2-0	1028
9	Creighton	1-0	981
10	Houston	3-0	949
11	West Virginia	3-0	943
12	Villanova	2-1	939
13	Tennessee	0-0	878
14	North Carolina	1-0	591
15		1-1	581
16	3	3-0	570
T-17	Texas Tech	2-1	478
T-17	Texas	1-0	478
19	Richmond	2-0	382
20	Kentucky	1-1	363
21	Oregon	0-0	338
22	Florida State	0-0	304
23	Ohio State	2-0	282
24	Rutgers	3-0	252
25	Arizona State	2-1	233

Receiving Votes: Michigan 90, San Diego State 86, Saint Louis 69, *Louisville 55*, Alabama 52, Florida 45, Indiana 38, UCLA 14, Maryland 9, Providence 7, Stanford 7, UConn 6, Clemson 4, LSU 3, Arkansas 2, TCU 1, Loyola Chicago 1, BYU 1, Colorado 1

Coaches' Top 25 Poll - Preseason

Nov. 12 | Opponents in italics

#	Team (1st place)	Record	Points
1	Baylor (12)	0-0	764
2	Gonzaga (10)	0-0	762
3	Villanova (8)	0-0	755
4	Virginia (1)	0-0	666
5	Kansas	0-0	612
6	lowa (1)	0-0	587
7	Wisconsin	0-0	579
8	Duke (1)	0-0	555
9	Kentucky	0-0	541
10	Illinois	0-0	523
11	Creighton	0-0	458
12	Michigan State	0-0	437
13	Texas Tech	0-0	420
14	Tennessee	0-0	383
15	West Virginia	0-0	347
16	North Carolina	0-0	266
17	Arizona State	0-0	240
T-18	Houston	0-0	203
T-18	Florida State	0-0	203
20	Oregon	0-0	193
21	UCLA	0-0	145
22	Texas	0-0	137
23	Rutgers	0-0	104
24	Ohio State	0-0	102
25	Alabama	0-0	62

Receiving Votes: Louisville 55, Florida 52, Michigan 38, LSU 27, Dayton 23, San Diego St 23, Richmond 21, Maryland 15, Indiana 14, Seton Hall 12, Memphis 12, UConn 11, Stanford 10, Oklahoma St 9, UNI 8, BYU 8, Providence 4, Syracuse 4, Purdue 3

OUR NAME

When referring to our name, we ask that you use Virginia Tech, Hokies or Tech - and not 'Vah Tech'. Thank you!

GENERAL INFORMATION						Virginia Tagh
,						Virginia Tech
						Blacksburg, Va.
						36,000
						Dr. Timothy Sands
						Whit Babcock
						Will babcock
						Hokie Bird
						hicago Maroon and Burnt Orange
						NCAA Division I
						Atlantic Coast
						Cassell Coliseum
						8,925
	••••••	•••••	•••••	••••••		
NFORMATION						16 16
						7 13 (T 10th in ACC)
						7-13 (T-10th in ACC)
3						
						6/4 rs, 2 sit-out transfers now eligible)
_	••••••		•••••	.9 (4 11	reshinen, 3 grad transie	rs, 2 sit-out transfers now eligible)
STAFF						
						Mike Young (Emery & Henry, 1986)
3						19-16 / Second season
						318-260 / Entering 19th
						Chester Frazier (Illinois, 2009)
						Christian Webster (Harvard, 2013)
						Kevin Giltner (Wofford, 2012)
						Ballein (Virginia Tech, 1990, 1995)
•		_				
•					•	an Nadeau (Michigan State, 2016)
•						Ace Custis (Virginia Tech, 1997)
						Hisham Ziyout (Salisbury, 2015)
						ackson (Virginia Tech, 1997, 1999)
						Garnes (Virginia Tech, 1994, 1996)
						Eric Wagenlander (Wofford, 2017)
Administrative Assistant.	••••••	•••••	•••••	•••••	Isabelle So	chneiderman (Virginia Tech, 2019)
Roster						
	Pos.	Ht.	Wt.	CI.	Hometown	High School/Last School
No. Name 0 Hunter Cattoor	G	6-3	200	So.	Orlando, Fla.	
No. Name 0 Hunter Cattoor 1 Joseph "Joe" Bamisile	G	6-3				Bishop Moore
No. Name 0 Hunter Cattoor	G	6-3 6-4	200	So.	Orlando, Fla.	Bishop Moore Monacan
No. Name 0 Hunter Cattoor 1 Joseph "Joe" Bamisile	G G	6-3 6-4 6-4	200 195	So. Fr.	Orlando, Fla. Chesterfield, Va.	Bishop Moore Monacan West Florence/Kansas State
No. Name 0 Hunter Cattoor 1 Joseph "Joe" Bamisile 2 Cartier Diarra	G G G	6-3 6-4 6-4 6-1 6-4	200 195 185 195 195	So. Fr. Gr.	Orlando, Fla. Chesterfield, Va. Florence, S.C.	Bishop Moore Monacan West Florence/Kansas State Cushing Academy
No. Name O Hunter Cattoor 1 Joseph "Joe" Bamisile 2 Cartier Diarra 3 Wabissa Bede	G G G G F	6-3 6-4 6-4 6-1 6-4 6-9	200 195 185 195 195 205	So. Fr. Gr. Gr. So. Fr.	Orlando, Fla. Chesterfield, Va. Florence, S.C. North Andover, Mass. Buford, Ga. De Lier, Netherlands	Bishop Moore Monacan West Florence/Kansas State Cushing Academy Mountain View Mt. Zion Prep
No. Name O Hunter Cattoor I Joseph "Joe" Bamisile Cartier Diarra Wabissa Bede Nahiem Alleyne David N'Guessan Grant Yates	G G G G F	6-3 6-4 6-4 6-1 6-4 6-9 6-8	200 195 185 195 195 205 205	So. Fr. Gr. Gr. So. Fr. r-So.	Orlando, Fla. Chesterfield, Va. Florence, S.C. North Andover, Mass. Buford, Ga. De Lier, Netherlands Gainesville, Va.	Bishop Moore Monacan West Florence/Kansas State Cushing Academy Mountain View Mt. Zion Prep Battlefield/Christopher Newport
No. Name O Hunter Cattoor I Joseph "Joe" Bamisile Cartier Diarra Wabissa Bede Nahiem Alleyne David N'Guessan Grant Yates Gill Williamson	G G G G F	6-3 6-4 6-4 6-1 6-4 6-9 6-8	200 195 185 195 195 205	So. Fr. Gr. Gr. So. Fr.	Orlando, Fla. Chesterfield, Va. Florence, S.C. North Andover, Mass. Buford, Ga. De Lier, Netherlands Gainesville, Va. Richmond, Va.	Bishop Moore Monacan West Florence/Kansas State Cushing Academy Mountain View Mt. Zion Prep Battlefield/Christopher Newport St. Christopher's
No. Name O Hunter Cattoor I Joseph "Joe" Bamisile Cartier Diarra Wabissa Bede Nahiem Alleyne David N'Guessan O Grant Yates Il Gill Williamson Darius Maddox	G G G G F	6-3 6-4 6-4 6-1 6-4 6-9 6-8 6-8	200 195 185 195 195 205 205	So. Fr. Gr. Gr. So. Fr. r-So.	Orlando, Fla. Chesterfield, Va. Florence, S.C. North Andover, Mass. Buford, Ga. De Lier, Netherlands Gainesville, Va. Richmond, Va. Bowie, Md.	Bishop Moore Monacan West Florence/Kansas State Cushing Academy Mountain View Mt. Zion Prep Battlefield/Christopher Newport St. Christopher's Oak Hill Academy
No. Name O Hunter Cattoor I Joseph "Joe" Bamisile Cartier Diarra Wabissa Bede Nahiem Alleyne David N'Guessan Grant Yates Gill Williamson Jarius Maddox Jalen Cone	G G G G F F	6-3 6-4 6-4 6-1 6-4 6-9 6-8 6-8	200 195 185 195 195 205 205 195 185	So. Fr. Gr. So. Fr. r-So. Fr.	Orlando, Fla. Chesterfield, Va. Florence, S.C. North Andover, Mass. Buford, Ga. De Lier, Netherlands Gainesville, Va. Richmond, Va.	Bishop Moore Monacan West Florence/Kansas State Cushing Academy Mountain View Mt. Zion Prep Battlefield/Christopher Newport St. Christopher's Oak Hill Academy
No. Name O Hunter Cattoor I Joseph "Joe" Bamisile Cartier Diarra Wabissa Bede Nahiem Alleyne David N'Guessan O Grant Yates Il Gill Williamson Darius Maddox	G G G F F G	6-3 6-4 6-4 6-1 6-4 6-9 6-8 6-8 6-5	200 195 185 195 195 205 205 195 185 165	So. Fr. Gr. So. Fr. r-So. Fr. So.	Orlando, Fla. Chesterfield, Va. Florence, S.C. North Andover, Mass. Buford, Ga. De Lier, Netherlands Gainesville, Va. Richmond, Va. Bowie, Md. Walkertown, N.C. Lagos, Nigeria	Bishop Moore Monacan West Florence/Kansas State Cushing Academy Mountain View Mt. Zion Prep Battlefield/Christopher Newport St. Christopher's Oak Hill Academy Walkertown
No. Name O Hunter Cattoor I Joseph "Joe" Bamisile Cartier Diarra Wabissa Bede Nahiem Alleyne David N'Guessan Grant Yates Gill Williamson Jarius Maddox Jalen Cone	G G G F F G G	6-3 6-4 6-4 6-1 6-9 6-8 6-8 6-5 5-10	200 195 185 195 195 205 205 195 185 165	So. Fr. Gr. So. Fr. r-So. Fr. Fr. So.	Orlando, Fla. Chesterfield, Va. Florence, S.C. North Andover, Mass. Buford, Ga. De Lier, Netherlands Gainesville, Va. Richmond, Va. Bowie, Md. Walkertown, N.C.	High School/Last School Bishop Moore Monacan West Florence/Kansas State Cushing Academy Mountain View Mt. Zion Prep Battlefield/Christopher Newport St. Christopher's Oak Hill Academy Walkertown Admiral Farragut Stephen Decatur/Wofford
No. Name O Hunter Cattoor I Joseph "Joe" Bamisile Cartier Diarra Wabissa Bede Nahiem Alleyne David N'Guessan Grant Yates Gill Williamson Jarius Maddox Jalen Cone John Ojiako	G G G F F G G F	6-3 6-4 6-4 6-1 6-9 6-8 6-5 5-10 6-10	200 195 185 195 205 205 195 185 165 245 235	So. Fr. Gr. So. Fr. r-So. Fr. Fr. So.	Orlando, Fla. Chesterfield, Va. Florence, S.C. North Andover, Mass. Buford, Ga. De Lier, Netherlands Gainesville, Va. Richmond, Va. Bowie, Md. Walkertown, N.C. Lagos, Nigeria	Bishop Moore Monacan West Florence/Kansas State Cushing Academy Mountain View Mt. Zion Prep Battlefield/Christopher Newport St. Christopher's Oak Hill Academy Walkertown Admiral Farragut Stephen Decatur/Wofford
No. Name O Hunter Cattoor I Joseph "Joe" Bamisile Cartier Diarra Wabissa Bede Nahiem Alleyne David N'Guessan Grant Yates Gill Williamson Darius Maddox Jalen Cone John Ojiako Keve Aluma	G G G F F G G F F	6-3 6-4 6-4 6-1 6-9 6-8 6-5 5-10 6-10 6-9 6-2	200 195 185 195 205 205 195 185 165 245 235	So. Fr. Gr. So. Fr. r-So. Fr. So. So. r-Jr. r-So.	Orlando, Fla. Chesterfield, Va. Florence, S.C. North Andover, Mass. Buford, Ga. De Lier, Netherlands Gainesville, Va. Richmond, Va. Bowie, Md. Walkertown, N.C. Lagos, Nigeria Berlin, Md.	Bishop Moore Monacan West Florence/Kansas State Cushing Academy Mountain View Mt. Zion Prep Battlefield/Christopher Newport St. Christopher's Oak Hill Academy Walkertown Admiral Farragut

Nahiem Alleyne.....na-HEEM ah-LEAN

Pronunciations

Cartier Diarra	Car-tee-YAIRE JOTT-ah
David N'Guessan	Guh-SAHN
John Ojiako	OH-gee-ah-co
Tyrece Radford	TIE-reese
Cassell Coliseum	Castle



Game 4 - USF General Notes



ACC Standings

# Team	Overall	ACC	Pct.
[RV/RV] Louisville	4-0	0-0	1.000
No. 14/16 North Carolin	ia 3-0	0-0	1.000
No. 16/UR Virginia Tec	h 3-0	0-0	1.000
[RV/] Clemson	2-0	0-0	1.000
NC State	2-0	0-0	1.000
Wake Forest	2-0	0-0	1.000
[/RV] Syracuse	1-0	0-0	1.000
Miami (Fla.)	1-0	0-0	1.000
No. 15/4 Virginia	2-1	0-0	.667
No. 6/8 Duke	1-1	0-0	.500
Pitt	1-1	0-0	.500
Boston College	1-2	0-0	.333
No. 22/19 Florida State	0-0	0-0	.000
Notre Dame	0-1	0-0	.000
[/RV] Georgia Tech	0-2	0-0	.000

ACC Predicted Order of Finish

#	Team (First-place votes)	Points
" 1.	Virginia (97)	2214
2.	Duke (34)	2146
3.	Florida State (15)	1973
4.	North Carolina (7)	1933
5.	Louisville (2)	1693
	Syracuse	1234
7.	Miami (Fla.)	1223
8.	NC State	1149
9.	Georgia Tech	1147
10.	Clemson	1057
11.	Virginia Tech	794
12.	Notre Dame	769
13.	Pitt	635
14.	Boston College	404
15.	Wake Forest	229

Preseason All-ACC Team

First Team
Garrison Brooks, North Carolina
Sam Hauser, Virginia
Scottie Barnes, Florida State
Jalen Johnson, Duke
Aamir Simms, Clemson
Chris Lykes, Miami (Fla.)

Second Team
David Johnson, Louisville
Jose Alvarado, Georgia Tech
M.J. Walker, Florida State
Kihei Clark, Virginia
Wendell Moore Jr., Duke

Preseason ACC Player of the YearGarrison Brooks, North Carolina

Preseason ACC Freshman of the Year Scottie Barnes, Florida State

A WIN WOULD

- Keep Tech's undefeated season intact and improve Young's perfect record versus VMI coach Dan Earl to 11-0.
- Extend Tech's nonconference home winning streak.
- Be the ninth straight win over the Keydets for the Hokies

GETTIN' TO THE CHARITY STRIPE

- Coach Young was not happy with how little the Hokies got to the free-throw line last year, with an average of 13.4 per game, which ranked second-tolast in the ACC and was in the bottom 25 nationally.
- So now, with not being as dependent on the 3-ball and having more players that can get to the rim, Tech has increased that average to 18.3 this season, including back to back 20-plus FTs its last two games.
- Last year, the Hokies only had eight games (out of 32) of having 20 or more free throw attempts. When doing so, they were 7-1, with the lone loss being against Miami (Fla.) in triple overtime.
- Tech accomplished consecutive contests with 20plus free throws only twice (Jan. 7-14) last year.

STARTIN' OUT HOT

- The Hokies have started the season out on a strong note, with defeating their opponent by 10 or more points twice through three games for an average margin of victory of 13.7.
- In Young's final season at Wofford (2018-19), that was a norm, with his Terriers having ? games of winning by double digits.
- Last season, though, Tech only won by 10 or more 10 times, including just four times against a highmajor conference opponent.
- The Hokies already have one double-digit win against a high-major team (USF) this year.

MORE ON THE DECK

- Sophomore Hunter Cattoor was a more balanced player in high school he shared recently, with doing a little bit of everything (3s, mid-range, floaters) at all three levels.
- Since his arrival to Blacksburg, he's been more of a catch-and-shoot player and is looking to buck that trend.
- So, on Sunday against USF, the guard set a careerhigh eight free throw attempts and cashed in six of those. Cattoor last year, out of 31 games, only got to the line in eight games for a total of 22 free throw attempts. So expect more times than not he will put it on the deck and attack the rim.

LEVELIN' UP

- The grad transfer from lowa, Cordell Pemsl, stepped up in a big way Sunday against USF, subbing in for Keve Aluma when he picked up his second foul early in the first half.
- Pemsl came in and made some big plays, playing 12 minutes and recording eight points and four rebounds alone in the first half.
- He would go on to finish with 10 points and six rebounds not bad for a role player who had 13 minutes, one point and two rebounds combined the first two games.

BENCH MOB HEATIN' UP

- In the USF win Sunday, the Hokies had five players score in double figures, which was a first this year and only the third time in the Mike Young era (UMES, Michigan St.; both with five players).
- Of those five players Sunday, two did so coming off the bench, respectively, in Cartier Diarra and Cordell Pemsl. Last season, that happened just eight times, with half of those in ACC play.

THAT'S A FIRST

- Tech basketball under the direction of Coach Young is known for being a quality 3-point shooting team, with the Hokies finishing with the most 3s made last year in the ACC with 315.
- So when they are having an off shooting night from downtown, it's tough to overcome it and get a win.
- Last year, Tech had three instances when it made five or less 3s and went 0-3 in those games.
- This year, with not being as reliant on the deep ball, Tech made only five triples versus USF Sunday, but still earned a blowout win, a first in the Mike Young era.

DOWNTOWN, A STAPLE

- As you know, 3-point shooting is a staple of the Coach Young offense.
- And to back up his prowess, Young is one of only two coaches whose teams have ranked in the top 80 nationally in 3P% each of the last six years (since 2014-15).
- The only others are Saint Mary's Randy Bennet, Duke's Coach K, Michigan State's Tom Izzo and Gonzaga's Mark Few each with five a piece.

'ROUND THE BLOCK

- With more of an intentionality of scoring inside this season with the added presence down low compared to last year, Tech showcased that on Sunday with 42 points in the paint, which was most in the Mike Young era, spanning over 35 games.
- The previous high was 40 points against then-No. 10/8 Duke on Dec. 6 in Cassell, a 77-63 lost.

TOP-THREE WINS

• There are only two teams since '10 that have won a game against a top-3 team in their first six games of the season in consecutive years, with it being Tech and Duke ('17, '18).

THE FEW, THE PROUD

• Only three players this season have racked up 13 rebounds and dished out five assists in a game, with Tyrece Radford accomplishing the feat last night against No. 3 Villanova.

WITH THE BEST OF THEM

 Over the last five seasons, only Tech, Duke, UNC and Kansas have the most wins against AP top-five teams, with all four squads owning six games apiece since 2016.



General Notes Game 4 - USF

LAST TIME TEAM...

Tech scored 100 points and won: 103-79, vs. Washington, 11-17-17

Tech scored 100 points and lost: 100-104 2OT vs. Maryland, 2-27-10

Tech played in overtime: 81-73, OT, vs. No. 3/3 Villanova, 11-28-20 Tech played in consecutive overtime games: 82-77 vs. UAB, 11-28-15 & 79-81 vs. Northwestern, 12-1-15

Tech played 2 OT: 79-77, 2OT, vs. North Carolina, 1-22-20

Tech played 3 OT: 95-102, 3OT, vs. Miami (Fla.), 1-19-20 Tech scored 100+ points: 100-64 vs. Delaware State, 11-20-19

Tech scored 90-99 points: 95-102, 3OT, vs. Miami (Fla.), 1-19-20

Tech scored 80-89 points: 81-73, 1OT, vs. No. 3/3 Villanova, 11-28-20 Tech scored 70-79 points: 76-58 vs. USF, 11-29-20

Tech scored 60-69 points: 64-88 at No. 6/6 Duke, 2-22-20

Tech scored 50-59 points: 56-78 vs. North Carolina, 3-10-20 Tech scored 40-49 points: 47-24 at NC State, 2-2-19

Tech scored 30-39 points: 39-65 at No. 19/19 Virginia, 1-4-20

Tech scored 20-29 points: 27-40 at McGuire Hospital, 2-2-46 Tech scored 10-19 points: 16-45 at Virginia, 1-30-39

Tech scored less than 10 points: 9-29 vs. North Carolina, 1-12-35

Tech allowed 100+ points: 95-102, 30T, vs. Miami (Fla.), 1-19-20 Tech allowed 90-99 points: 77-90 vs. BYU, 11-27-19

Tech allowed 80-89 points: 64-88 at No. 6/6 Duke, 2-22-20

Tech allowed 70-79 points: 81-73, 10T, vs. No. 3/3 Villanova, 11-28-20 Tech allowed 60-69 points: 56-64 at Notre Dame, 3-7-20

Tech allowed 50-59 points: 76-58 vs. USF, 11-29-20

Tech allowed 40-49 points: 73-46 vs. Gardner-Webb, 12-15-19 Tech allowed 30-39 points: 92-37 vs. Maryland Eastern Shore, 12-29-19

Tech allowed 20-29 points: 47-24 at NC State, 2-2-19 Tech allowed 10-19 points: 60-19 vs. Lynchburg College, 1-9-46 Tech allowed less than 10 points: 28-9 vs. Hampden-Sydney, 1-17-23

Tech scored at least 60 points in a half: 66, 2nd half, vs. The Citadel, 11-12-17

Largest margin of victory: 83 points vs. Randolph Macon Academy, 87-4, 1-10-1911 Largest margin of victory in an ACC game: 29 points vs. Wake Forest, 94-65, 1-15-11

Tech defeated a ranked opponent on the road: 47-24 at No. 23/22 NC State, 2-2-19 Tech defeated a ranked opponent at home: 77-72 vs. No. 3/2 Duke, 2-26-19

Tech defeated a ranked opponent on a neutral court: 81-73, OT, vs. No. 3/3 Villanova, 11-28-20

Tech defeated a defending national champion: 80-69 vs. North Carolina, 1-22-18 Tech held opponent without a double-figure scorer: 65-47 vs. Miami, ACC Tournament, 3-12-09

No Tech player scored in double figures: 41-57 vs. Temple, 2-25-96

Tech had six players score in double figures: at Boston College, 2-25-17 Tech had seven players score in double figures: vs. The Citadel, 12-17-16 Tech did not make a 3-point field goal: at Providence, 2-1-03

Tech's opponent did not make a 3-point field goal: at NC State, 2-10-10 Tech did not shoot a free throw in the first half: vs. No. 3/3 Villanova, 11-28-20

Tech did not shoot a free throw in the second half: vs. Virginia, 12-5-10

Tech's opponent did not shoot a free throw: vs. VMI, 12-21-19 Tech held an opponent under 10 points in a half: 9 points, vs. Eastern Michigan, 12-22-11

Tech held an opponent under 20 points in a half: 12 points, vs. Coppin State , 11-8-19

Tech had double figures in blocked shots: 13, 87-82, vs. West Virginia, 11-12-13

Tech came back from a double-figure deficit to win: 12 points vs. No. 3/3 Villanova, 11-28-20

Lost a double-digit lead: 12 points vs. Boston College, 2-8-20
Tech led by 20 or more points at halftime of a game: 21 points vs. USF, 11-29-20
Tech had 20-29 assists in a game: 21 vs. Pitt, 2-15-20

Tech had 30 or more assists: 36 vs. The Citadel, 11-12-17

Tech held a team under 20 percent from the field: 16.7% at NC State, 2-2-19

Tech won an NCAA Tournament game: 67-58 vs. Liberty (NCAA Tournament), 3-24-19

A Tech player recorded a triple-double: Chris Clarke (13 pts./12 rebs./10 ast.) vs. The Citadel, 12-17-16 Two Tech players recorded double-doubles in a game: Landers Nolley II (18 pts./12 rebs.) & Tyrece Radford (26 pts./10 rebs.) vs. Miami (Fla.), 2-19-20

Two Tech players recorded double-doubles in consecutive games: vs. UNC, ACC Tournament, 3-13-09 and vs. Duquesne, NIT, 3-18-09

Tech player had five or more steals: Nickeil Alexander-Walker (6) vs. Miami (Fla.), 1-30-19

Tech player had 10 or more assists in a game: Wabissa Bede (10) vs. Delaware State, 11-20-19 Tech player had 20 or more rebounds in a game: Jeff Allen (21) vs. Longwood, 12-14-08

Two Tech players had double figures in rebounds: Landers Nolley II (12 rebs.) & Tyrece Radford (10

rebs.) vs. Miami (Fla.), 2-19-20 Two Tech players had five or more assists: Wabissa Bede (6) & Tyrece Radford (5) vs. UMES 12-29-19 Three Tech players had five or more assists: Chris Clarke (10) Justin Robinson (6), Seth Allen (6) vs. The

Citadel, 12-17-16 Four Tech players had five or more assists: Kerry Blackshear (8), Devin Wilson (7), Justin Robinson (7), Chris

Clarke (5) vs. The Citadel, 11-12-17
Three Tech players had five or more 3-pointers: Nahiem Alleyne (5), Jalen Cone (5), Isaiah Wilkins (5) vs. Delawaré State, 11-20-19

Two Tech players scored 20 or more points: Keve Aluma (23 points) & Nahiem Alleyne (20 points) vs. No. 3/3 Villanova, 11-28-20

Three Tech players scored 20 or more points: Nickeil Alexander-Walker (25 points), Ahmed Hill (23 points) and Justin Robinson (23 points) vs. Purdue, 11-18-18 Same two Tech players scored 20 or more points in consecutive games: Nickeil Alexander-Walker &

Tech freshman scored 20 or more points in a game: Tyrece Radford (26 points) & Jalen Cone (20) vs. Miami (Fla.), 2-19-20

Two Tech freshmen scored in double figures in a game: Hunter Cattoor (14 points), Jalen Cone (11) Landers Nolley (10) vs. North Carolina, 3-10-20

Three Tech freshmen scored in double figures in a game: Hunter Cattoor (14 points), Jalen Cone (11) Landers Nolley (10) vs. North Carolina, 3-10-20

Four Tech freshmen scored in double figures in a game: Landers Nolley II (21 points), Tyrece Radford (21) Jalen Cone (15) and Nahiem Alleyne (10) at Wake Forest, 1-14-20

Tech player scored 30-39 points in a game: 30, Landers Nolley at Clemson, 11-5-19

Tech player scored 40-49 points in a game: 41, Dorenzo Hudson vs. Seton Hall, 1-2-10 Tech player scored 50+ points in a game: 51, Bimbo Coles vs. Southern Miss., 2-6-88

Tech player had consecutive double-doubles: Kerry Blackshear Jr., 2-18-19, 2-23-19 & 2-26-19 Tech player had three consecutive double-doubles: Kerry Blackshear Jr., 2-18-19, 2-23-19 & 2-26-19 Tech freshman had consecutive double-doubles: Kerry Blackshear Jr., 12-13-15 & 12-19-15

Tech allowed a triple-double: Dennis Smith Jr. (27 pts., 11 rebs., 11 assists), at NC State, 1-4-17 Tech had a walk-on score in double figures: Christian Beyer, 13 pts., vs. Alabama A&M, 12-14-14

What's a Hokie?



The answer leads all the way back to 1896 when Virginia Agricultural and Mechanical College changed its name to Virginia Polytechnic Institute. With the change came the necessity for writing a new cheer and a contest for such a purpose was held by the student body.

Senior O.M. Stull won first prize for his "Hokie" yell which is still used today. Later, when asked if "Hokie" had any special meaning, Stull explained the word was solely the product of his imagination and was used only as an attention-getter for his yell. It soon became a nickname for all Tech teams and for those people loyal to Tech athletics.

The official university school colors - Chicago Maroon and Burnt Orange - also were introduced in 1896. The colors were chosen by a committee because they made a 'unique combination' not worn elsewhere at the time. The official definition of "hokie" is "a loyal Virginia Tech Fan".

WHERE THEY AT

- Tech has 15 players on the squad who represent 10 states and two international countries (Netherlands, Nigeria), making it tied for eighth in the country for most states and countries represented on a roster this season.
- · Virginia leads the way with three players Joseph "Joe" Bamisile, Gill Williamson, Grant Yates – while Maryland has two players – Keve Aluma and Darius Maddox.
- New Mexico, Penn and UT Martin are No. 1 nationally with 15 players from different states and countries, while in the ACC, Boston College (13) is first and Florida State is tied with the Hokies for the second most in the league with 12.
- Of the 23 schools that have 12 or more players from different spots, nine are from high-major conferences, including BC, Kentucky, Butler, FSU, Iowa State, Nebraska, Tennessee, Tulane and the Hokies.

'19 CLASS OF HIGH-MAJOR COACHES

- Out of the seven high-major conferences (ACC, American, BIG EAST, B1G, Big 12, Pac-12 and SEC), there were 14 head coaches hired for the 2019-20 season.
- Virginia Tech coach Mike Young was just one of six coaches that were a mid-major coach to jump up to the big leagues, joining Alabama's Nate Oats (Buffalo), Arkansas' Eric Musselman (Nevada), Tulane's Ron Hunter (Georgia State) and Washington State's Kyle Smith (San Francisco).
- · Of the 14 new coaches, Young was the longest-tenured coach to leave, following his 17-year stint as the head guy at Wofford.
- The NBA saw three of its coaches jump into the college ranks, with Michigan's Juwon Howard (Miami Heat), Nebraska's Fred Hoiberg (Chicago Bulls) and Vanderbilt's Jerry Stackhouse (Memphis Grizzlies).
- In this cycle, only one assistant coach was promoted from within and that was Temple's Aaron McKie, who served as an assistant under Fran Dunphy for five seasons in Philadelphia.
- Former Hokie coach Buzz Williams, who is at Texas A&M, was one of just two coaches to jump ship and go high-major for high-major, with UCLA's Mick Cronin (Cincinnati) being the other.
- A full breakdown of the 14 coaches in the cycle is below, with the SEC welcoming the most among the seven leagues with four. The Big 12 was the lone conference not make coaching change heading into the 2019-20 season.

School	Name	Previous Team	2019-20 Record
Cincinnati	John Brannen	Northern Kentucky (HC)	20-10
Arkansas	Eric Musselman	Nevada (HC)	20-12
Michigan	Juwon Howard	Miami Heat (NBA Assistant)	19-12
UCLA	Mick Cronin	Cincinnati (HC)	18-12
St. John's	Mike Anderson	Arkansas (HC)	17-15
Texas A&M	Buzz Williams	Virginia Tech (HC)	16-14
Alabama	Nate Oats	Buffalo (HC)	16-15
Virginia Tech	Mike Young	Wofford (HC)	16-16
Washington St.	Kyle Smith	San Francisco (HC)	16-16
Temple	Aaron McKie	Temple (Assistant)	14-17
Cal	Mark Fox	*Georgia (HC)	14-18
Tulane	Ron Hunter	Georgia State (HC)	12-18
Vanderbilt	Jerry Stackhouse	Memphis Grizzlies (NBA Ass	sistant) 11-21
Nebraska	Fred Hoiberg	Chicago Bulls (NBA HC)	7-25

^{*} Coach Mark Fox last coached Georgia in 2017-18.



Game 4 - USF General Notes

2020-21 RECORD WHEN...

Leading at the half:	2-0
Trailing at the half:	0-0
Tied at the half:	1-0
Playing Overtime:	0-0
Shooting 50% or better:	1-0
Shooting between 40-49.9%:	2-0
Shooting less than 40%:	0-0
Opponents shoot 50% or better:	0-0
Opponents shoot less than 50%:	3-0
VT outrebounds its opponent:	1-0
Opponent outrebounds VT:	1-0
Teams are tied in rebounds:	1-1
VT shoots 70% FT or better:	3-0
VT shoots less than 70% FT:	0-0
Scoring less than 50 points:	0-0
Scoring 50-59 points:	0-0
Scoring 60-69 points:	0-0
Scoring 70-79 points:	2-0 1-0
Scoring 80-89 points: Scoring 90 or more points:	0-0
Allowing less than 30 points:	0-0
Allowing 30-39 points:	0-0
Allowing 40-49 points:	0-0
Allowing 50-59 points:	1-0
Allowing 60-69 points:	1-0
Allowing 70-79 points:	1-0
Allowing 80-89 points:	0-0
Allowing 90 or more points:	0-0
Game decided by 1-4 points or OT:	0-0
Game decided by 5-10 points:	1-0
Game decided by 11+ points:	2-0
Playing in the morning:	0-0
Playing at night:	2-0
Playing in the afternoon:	1-0
Playing on Monday:	0-0
Playing on Tuesday:	0-0
Playing on Wednesday:	1-0
Playing on Thursday:	0-0
Playing on Friday:	0-0
Playing on Saturday:	1-0
Playing on Sunday:	1-0
Playing in November:	3-0
Playing in December	0-0
Playing in January	0-0
Playing in February	0-0
Playing in March	0-0

TEAM AVERAGES

- Of the 14 categories below, Tech owns seven categories to its name, including a good size separation 3-point percentage (+9.0) and points allowed per game (-9.0).
- · The Keydets on the other hand own a substantial steal margin over Tech (+6.7).

	XX	V /
KenPom Ranking	268	23
Points per game	79.7	78.0
Field-goal percentage	47.3	49.7
3-point percentage	32.9	41.9
Free-throw percentage	76.5	76.4
Rebounds per game	41.3	32.7
Assists per game	15.0	14.3
Blocks per game	1.7	2.7
Steals per game	9.7	3.0
Points allowed per game	73.3	64.3
Defensive field-goal perentage	40.8	40.1
Defensive 3-point percentage	33.3	34.6
Rebound margin	+5.0	+2.0
Assist/turnover ratio	0.8	1.2

LAST TIME OUT



Virginia Tech - 64

Totals

Official Basketball Box Score - Final VMI at Virginia Tech 12/21/19 Cassell Coliseum, Blacksburg 2019-20 Men's Basketball

Game Time: 9:00 PM Game Duration: 1:57

Officials: Bill Covington, Jr., Tony Henderson, Trey Styons

VMI -	33	Re	cora: 5-	•																
			FG	3P	FT	Re	bou	nds	Fo	uls	тв	۸.	то	СŢ	Blo	cks	+/-	Shooti	ng By Pe	eriod
NO.	Name	Min	M-A	M-A	M-A	OR	DR	TOT	PF	FD	IP	AS	10	31	BS	ВА	+/-	1st FG%	7-26	26.9%
25	Tyler Creammer C	23:09	1-3	0-0	0-0	3	5	8	5	3	2	3	3	0	0	0	2	3PT%	4-15	26.7%
2	Garrett Gilkeson G	33:48	3-8	2-5	0-0	0	6	6	4	0	8	3	1	1	0	1	-1	FT%	0-0	0%
3	Travis Evee G	36:51	7-14	6-12	0-0	0	3	3	4	2	20	3	7	2	0	0	-6	2 nd FG%	14-25	56.0%
10	Kamdyn Curfman G	32:38	5-10	5-6	0-0	0	2	2	1	0	15	1	1	0	0	1	-6	3PT%	9-15	60.0%
15	Myles Lewis G	21:32	3-6	0-0	0-0	2	5	7	2	1	6	0	5	1	2	1	-5	FT%	0-0	0%
34	Jake Stephens	14:30	0-3	0-3	0-0	0	4	4	1	0	0	0	1	0	1	0	-6	GM FG%	21-51	41.2%
0	Louis Tang	13:04	0-1	0-1	0-0	1	3	4	1	1	0	1	1	0	0	0	-6	3PT%	13-30	43.3%
5	Greg Parham	04:20	0-1	0-1	0-0	0	0	0	0	0	0	0	1	0	0	0	-5	FT%	0-0	0.0%
30	Sean Conway	18:32	2-5	0-2	0-0	1	3	4	0	0	4	1	2	0	1	0	-8	Dead	Ball Rebo	ounds: 0, 1
24	Will Miller	01:36	0-0	0-0	0-0	0	0	0	1	1	0	1	0	0	0	0	-4			
Tear	n					1	0	1			0		1							
Tota	ls		21-51	13-30	0-0	8	31	39	20	8	55	13	23	4	4	3	-9			

000		ou
1st FG%	7-26	26.9%
3PT%	4-15	26.7%
FT%	0-0	0%
2 nd FG%	14-25	56.0%
3PT%	9-15	60.0%
FT%	0-0	0%
GM FG%	21-51	41.2%
3PT%	13-30	43.3%
FT%	0-0	0.0%
Dead	Ball Rebo	unds: 0, 1

Technical Fouls: Coach 2nd7:29

	100014100																
			FG	3P	FT	Re	bou	ınds	Fo	uls	ΤP	AS	Τ.	ст	Blo	cks	.,
NO.	Name	Min	M-A	M-A	M-A	OR	DR	TOT	PF	FD	IIP	AS	10	31	BS	ВА	+/-
2	Landers Nolley II F	18:26	1-11	1-5	1-2	1	1	2	1	2	4	2	3	1	0	0	-1
14	P.J. Horne F	26:43	3-8	0-4	0-0	1	3	4	1	1	6	0	1	2	0	1	-3
3	Wabissa Bede G	29:36	1-3	0-1	2-2	0	3	3	0	3	4	2	1	0	0	0	-2
4	Nahiem Alleyne G	27:43	2-7	0-2	1-3	0	2	2	0	2	5	2	1	0	0	2	2
23	Tyrece Radford G	26:21	3-9	0-1	1-2	7	3	10	0	2	7	4	0	1	1	0	2
0	Hunter Cattoor	24:37	4-8	2-6	4-7	1	4	5	1	5	14	1	0	2	0	1	16
1	Isaiah Wilkins	21:34	4-7	2-4	3-4	1	3	4	1	2	13	2	0	2	0	0	10
15	Jalen Cone	12:38	2-6	2-3	3-3	0	1	1	1	1	9	0	0	0	0	0	11
24	Branden Johnson	01:38	0-0	0-0	0-0	0	0	0	0	0	0	0	0	0	0	0	4
21	John Ojiako	10:44	1-2	0-0	0-1	0	0	0	3	1	2	1	0	1	2	0	6

Record: 9-3

	SHOULI	ily by Pe	riou
1 st	FG%	10-31	32.3%
	3PT%	3-13	23.1%
	FT%	3-6	50%
2 ^{no}	FG%	11-30	36.7%
	3PT%	4-13	30.8%
	FT%	12-18	66.7%
GN	IFG%	21-61	34.4%
	3PT%	7-26	26.9%
	FT%	15-24	62.5%
	Dead	Ball Rebo	unds: 4. 0

	VMI	Hokies
Biggest lead	5 (1 st 12:40)	12 (2 nd 3:27)
Best Scoring Run	7(2 nd 18:17)	9(1 st 7:59)
Lead Changes	;	3
Times Tied		0
Time with Lead	06:56	29:38

VMI	Hokies
8	26
12	22
6	14
3	11
4	38
	8 12 6

21-61 7-26 15-24 13 22 35 8 19 64

Period by	/ Per	iod S	coring
	1st	2nd	TOT
VMI	18	37	55
Hokies	26	38	64

14 7 9 3 4 9 Technical Fouls::NONE

LAST TIME vs. VMI

- Tech didn't shoot it well, with only hitting 34.4 percent of its shots, but found a way to get it done last year against VMI at home by a score of 64-55. VMI actually shot 6.8 percent better than the Hokies, including hitting 13 triples on a 43.3 clip.
- · However, the biggest difference in the game was turnovers, and quite frankly, that's how Tech won with forcing 23 of them and scoring 26 points off of turnovers, while only committing seven miscures themselves.
- · Another big factor was the bench for the Hokies, as their top two scorers on Dec. 21 were off the bench, with Hunter Cattoor having 14 points and Isaiah Wilkins, who is now at Wake Forest, scoring 13 points.
- · Boots, otherwise known as Tyrece Radford, had a solid game, pulling down 10 rebounds, dishing out four assists and chipping in seven points.
- · Off the bench, Jalen Cone came in and drilled two 3-pointers and hit three free throws to add nine points.

- VMI is coming off a 13-point win at home over Longwood (0-2) on Tuesday night, defeating the Lancers 84-71 behind 22 points from Greg Parham and 19 points from Sean Conway. The Keydets were also lights out from the charity stripe, making 20 of 23 (87%).
- Dan Earl enters his sixth season as the head coach in Lexington, following his stint at Navy as an associate head coach. A former player at Penn State, Earl coached in State College from 2006-11 with the Nittany Lions. Since his arrival to VMI, Earl has led the Keydets to 46 victories so far in his tenure.
- · VMI is paced by Greg Parham, who is averaging 18.7 points, 4.3 rebounds and 3.7 assists per game, and Kamdyn Curfman, who is averaging 13 points, 2.3 rebounds and 1.3 steals per game.
- Similar to the Hokies last year, the Keydets rely heavily on the 3, ranking 27th nationally and second in the SoCon in 3-point field-goal attempts with 85 so far.



General Notes Game 4 - USF

UPSET TIDBITS

- Coach Young earned his second ranked win at Tech, following his upset of then-No. 3 Michigan State last November in Maui, and makes him 2-0 at Tech versus the AP's third-ranked team.
- For the third time in Coach Young's last four seasons he's earned a top-five win (No. 5 North Carolina, 2017, when he was at Wofford).
- Tech now has three straight seasons of winning a nonconference tournament game against a ranked opponent (No. 23/22 Purdue, 2018, Charleston Classic).

THE GLASS

- Tech didn't control the glass too much last year in games against ACC teams, with only out-rebounding its ACC opponent three times out of 21 games.
- But what was a weakness, with a good amount of that coming down to size, last year is arguably now a strength, as the Hokies out-rebounding thirdranked Villanova by nine last night.
- Tyrece Radford tied his career high with 13 boards to lead the charge on the glass for Tech.
- Keve Aluma (8) and Justyn Mutts (6) combined for 14 boards, including three of those being offensive

BEEN A MINUTE

- Tech scored 81 last night against No. 3/3
 Villanova, marking the first time the Hokies have scored 80 or more points since Feb. 19, 2020
 against Miami (Fla.) in a triple overtime thriller.
- A total of seven games came in between the Miami and 'Nova games.
- The Hokies are 5-1 when they score 80-plus points under Coach Young. The lone loss was the Miami (Fla.) triple OT contest, a 102-95 setback.

EFFICIENT AS THEY COME

- Forward Keve Aluma had quite the debut on Wednesday, netting seven of his 10 shots for a career-high 19 points.
- The redshirt junior likely won't keep a 70 percent field-goal percentage going all season, but it is something to keep an eye on the rest of the way.
- In his final season at Wofford (2018-19), Aluma shot 67 percent from the floor, which ranked 17th among all Division I players (minimum 140 FGA).
- So, expect a high clip from the Maryland native this season.

COMEBACK KIDS

- Tech put together a 12-point comeback against the 'Cats Saturday in the win.
- The last time the Hokies were down double digits and came back to win was vs. UNC on Jan. 22, 2020, which was also a game that went into overtime.

SOMETHING ABOUT 4

- Tech, which didn't necessarily have a handful of high-end scorers in Mike Young's first season, looks like it does now, as six players made at least four shots on Wednesday against Radford.
- So there must be something about the No. 4, as Tech also had four steals, with four players getting one swipe apiece.
- Last year, Tech didn't have a single game of six players making four or more field goals (closest was five players twice), marking Wednesday a first in the Mike Young era – a promising sign for the Hokies of a more well-balanced attack offensively.

SHARING IS CARING

- Tech dished out 18 assists versus the Highlanders on Wednesday, which was the third-most by an ACC team in season openers.
- The Hokies had 18 or more assists in seven games last year and went 6-1 on those contests, losing to Syracuse 71-69 at home in the lone setback.

Team	Assists	Score
Wake Forest (vs. Delaware St.)	21	W, 111-51
Louisville (vs. Evansville)	19	W, 79-44
Virginia Tech (vs. Radford)	18	W, 77-62

BOOTS EXPANDING HIS VERSATILITY

- Guard Tyrece Radford, otherwise known as "Boots", tied his career high in assists against Radford, racking up five assists.
- Radford has done so three times now, with the other two coming last year against Syracuse (Jan. 18) and Maryland Eastern Shore (Dec. 29).
- Last year, the Louisiana native had seven games of four or more assists. So, after working on his passing ability this offseason, expect Boots to share the rock on an uptick this season instead of having his head down traditionally on his way to the rim.

BETTER LATE THAN NEVER

- Tech has three (!) players that just started playing basketball recently, with Keve Aluma, Cartier Diarra and John Ojiako all first playing basketball in high school.
- Each began that late for various reasons. Aluma was in love with soccer up until then, Diarra was a dancer and Ojiako had someone run into him on the street and told him he should give it a try.

TEAM GAME-BY-GAME

		Total 3-Pointers Free throw							rows		Rebo	ound	s							
Opponent	Date	Score		FG-FGA	PCT	3FG-FGA	PCT	FT-FTA	PCT	OFF	DEF	тот	AVG	PF	Α	то	BLK	STL	PTS	AVG
Radford	11/25/2020	77-62	W	29-60	.483	11-26	.423	8-11	.727	8	22	30	30.0	18	18	10	4	4	77	77.0
vs Villanova	11/28/2020	81-73	Wot	27-57	.474	10-20	.500	17-23	.739	10	30	40	35.0	19	14	14	2	2	81	79.0
vs South Fla.	11/29/2020	76-58	W	27-50	.540	5-16	.313	17-21	.810	6	22	28	32.7	19	11	11	2	3	76	78.0
Total		234		83-167	.497	26-62	.419	42-55	.764	24	74	98	32.7	56	43	35	8	9	234	78.0
Opponents		193		67-167	.401	18-52	.346	41-58	.707	27	65	92	30.7	57	26	36	5	13	193	64.3

OPPONENT GAME-BY-GAME

				Tota	al	3-Point	3-Pointers		Free throws			Rebounds								
Opponent	Date	Score		FG-FGA	PCT	3FG-FGA	PCT	FT-FTA	PCT	OFF	DEF	тот	AVG	PF	Α	то	BLK	STL	PTS	AVG
Radford	11/25/2020	77-62	W	21-53	.396	6-17	.353	14-21	.667	10	23	33	33.0	11	10	15	1	6	62	62.0
vs Villanova	11/28/2020	81-73	Wot	26-61	.426	9-25	.360	12-17	.706	7	24	31	32.0	23	11	8	4	2	73	67.5
vs South Fla.	11/29/2020	76-58	W	20-53	.377	3-10	.300	15-20	.750	10	18	28	30.7	23	5	13	0	5	58	64.3
Total		193		67-167	.401	18-52	.346	41-58	.707	27	65	92	30.7	57	26	36	5	13	193	64.3
Virginia Tech		234		83-167	.497	26-62	.419	42-55	.764	24	74	98	32.7	56	43	35	8	9	234	78.0



6

Game 4 - USF General Notes

MY TURN

- Coach Young this fall created a non-profit called MY TURN, which is an anti-bullying organization.
- Through this organization, Coach Young hopes to bring attention and awareness to bullying in schools, as well as prevention tactics to the community at Tech and the surrounding areas.
- Growing up in Southwest Virginia, Coach Young spent a lot of time in Cassell Coliseum with his late father, Bob Young, whose service and dedication as an educator and coach impacted many young lives in the new river valley community.
- Following in his father's footsteps, Coach Young's passion for coaching and teaching makes him a great advocate for promoting change and equality.

THAT NEW, NEW

- Tech is tied for the 12th-most newcomers in the nation, bringing in nine players this past offseason.
- Two of those guys were already on campus in Keve Aluma and Grant Yates, but had to sit out last year due to NCAA transfer rules.
- Speaking of transfers, Tech welcomed three this past summer in Cartier Diarra (Kansas State), Justyn Mutts (Delaware) and Cordell Pemsl (Iowa). Mutts has two years of eligibility, while Diarra and Pemsl each have one season left. However, the NCAA waived the players' eligibility that compete in winter sports, therefore all three could return an additional year.
- Then the other four players are freshmen, with three being on scholarship and one is a walk-on.
- The Hokies have the most newcomers of any team in the ACC.
- Here is how Tech ranks among high-major conferences with bringing in new players:

School	Newcomers
Arkansas (SEC)	12
Arizona (Pac-12)	11
Kentucky (SEC)	10
Kansas State (Big 12)	9
Mississippi State (SEC)	9
Virginia Tech (ACC)	9

NOT TOO SHABBY

• Tech ranked highly in a few categories nationally last season and hopes to do the same this season, with those including being fifth in turnovers per game (9.9), fifth in assist-turnover ratio (1.48), 13th in 3-point field goals per game (9.8) and 17th in personal fouls per game (14.8).

OLDER AND WISER

- Last season, Tech was one of the youngest teams in the country (second among high-majors, trailing Utah), playing seven underclassmen in its nineplayer rotation.
- This season, it got a little older and wiser with the addition of three grad transfers, as well as its core of now-sophomores having a year of experience, which should equate to a more poised Hokie bunch.
- The three grad transfers combined for 252 games under their belts coming into this season, giving the Hokies some much-needed experience.

WHAT'S NOT TO LIKE?

- KenPom has the Hokies at No. 35 out of 351 teams in its preseason rankings, which are based off of adjusted efficiency margin.
- Out of the ACC, it has Tech tabbed as the eighth best team in the league.

SMALL BUT MIGHTY

- Among high-major conference teams, there are only 35 players that are less than six feet tall, including Tech's Jalen Cone, standing at 5-foot-10.
- Of those 35, 19 of them are walk-ons, while the other 16 are on scholarship.
- In the ACC, Cone is one of eight players shorter than six feet, and is just one of five scholarship players in the league.
- Where does Cone rank among the group in points per game? He ranks sixth, averaging 8.0 last year.
- The other two in the league above him you likely have heard of Miami (Fla.)'s Chris Lykes (15.4 ppg in '19-20, 5'7") and UVA's Kihei Clark (10.8 ppg in '19-20, 5'9").

FIRST-YEAR WINS

- Tech coach Mike Young tallied 16 wins his first year in Blacksburg, making him tied for the fifthmost wins by a first-year Tech coach in school history
- The 16 wins were the most by a first-year Tech coach since 1999-00 when Ricky Stokes had 16 as well.

HOME SWEET HOME

- The Hokies extended their home nonconference winning streak to 33 games against Radford last Wednesday, which is a school record.
- Tech is in elite company among high-major schools, sitting with tied for the fourth-best win streak.

Team	Conference	Streak
Butler	BIG EAST	59
Florida State	ACC	37
Virginia Tech	ACC	33
Gonzaga	WCC	33
Auburn	SEC	28

LET'S KEEP IT GOING

- Tech hasn't lost a home nonconference game since Dec. 30, 2015 against West Virginia (88-63), owning a 33-game streak.
- The previous best was 23, which was set twice from 1980-84 and 2005-09. The current streak began on Nov. 11, 2016, against Maine.

BOOTS ON THE BOARDS

- For just the third time in school history since joining the ACC in 2004, Tech had a freshman lead the team in rebounding last season when Tyrece Radford brought down 199 boards.
- The other two instances were done by household names as well, with Dorian Finney-Smith (232) in 2011-12 and Jeff Allen (251) in 2007-08 doing so.

GAME-BY-GAME HIGHS

Opponent	Date	Points	Rebounds	Assists	Steals	Blocks
Radford (W, 77-62)	Nov. 25	19 - Keve Aluma	7 - Joe Bamisile	5 - Tyrece Radford	1 - (4 players)	2 - (2 players)
No. 3/3 Villanova (W, 81-73) OT	Nov. 28	23 - Keve Aluma	13 - Tyrece Radford	5 - Tyrece Radford	2 - Justyn Mutts	2 - Keve Aluma
USF (W, 78-58)	Nov. 29	21 - Tyrece Radford	9 - Justyn Mutts	3 - (2 players)	2 - Wabissa Bede	1 - (2 players)

POINTS, REBOUNDS & ASSISTS GAME-BY-GAME

Opponent	Date	Score		0	1	2	3	4	5	13	22	23	25	35
Орронени	Date	Jeore		CATTOOR,HU	BAMISILE,J	DIARRA,CAR	BEDE,WABIS	ALLEYNE,NA	N'GUESSAN,	MADDOX,DAR	ALUMA,KEVE	RADFORD,TY	MUTTS,JUST	PEMSL,CORD
Rad	11/25/2020	77-62	W	12-2-0	3-7-0	8-2-3	9-3-2	14-1-2	0-1-0	0-0-0	19-3-2	9-3-5	2-4-4	1-1-0
vs VU	11/28/2020	81-73	Wot	5-1-0	0-0-0	5-3-3	8-3-3	20-1-1	DNP	DNP	23-8-1	8-13-5	12-6-1	0-1-0
vs USF	11/29/2020	76-58	W	13-1-2	0-0-0	10-2-3	0-1-3	7-2-1	0-0-0	DNP	12-4-0	21-3-0	3-9-2	10-6-0



General Notes Game 4 - USF

GET 'EM FROM DEEP

- Hunter Cattoor started to get into a rhythm from the perimeter closing the season last year.
- The guard, who was averaging 1.4 3-point makes per game before Feb. 15, finished another level since that game versus Pitt Feb. 15 with a 2.9 mark on a 47.4 percent clip over his last eight outings.
- So, though his attempts were about the same with one more a pop, he made more at a higher rate, making him a reliable threat off the bench, and is someone to watch heading into this year for another jump in shooting percentages coming most likely.
- In his last game, with maybe a glimpse of what's to come, he hit four 3s against North Carolina.

Player	PPG	3FG%	3FGA
Hunter Cattoor (First 23 Gs)	6.0	37.1	3.9
Hunter Cattoor (Last 8 Gs)	8.1	47.4	4.8

TEAM ON THEIR BACK

- The ACC has had its fair share of teams that are carried by freshmen, especially in recent memory.
- Tech, similar to Duke the last couple of years, had its freshmen score more than 50 points per game last year, which ranked it fourth all-time on the ACC freshman season team superlatives record book.
- Of the 51.7 points from last season, the Hokies return 36.2 points from that (70.0 percent) bunch.

Team	W-L	PPG
Duke (2018-19)	32-6	64.0
Duke (2017-18)	29-8	61.2
Duke (1982-83)	11-17	52.9
Virginia Tech (2019-20)	16-16	51.7
Georgia Tech (1982-83)	13-15	46.9

THE LONE SWEEP

- Last season, Tech swept Clemson with defeating the Tigers once on the road (Nov. 5) and once at home (March 4) for its lone sweep of a team on the year.
- It marked just the second-ever over the Tigers (2017).
- The Hokies had six players hit a 3-pointer, including four players hitting at least two.

MAKE IT RAIN

- Tech let it rip with six guys hitting a 3-pointer against Clemson in its final home game of the 2019-20 season, which is a trend it accomplished a few times that season.
- In their 32 games last season, the Hokies had nine games with six or more guys hitting a triple and went 6-3 in those games.
- Tech had six guys hit a 3 against Coppin State (11/8) and USC Upstate (11/13), marking the first time that has happened in consecutive games since December 2018 vs. Central Connecticut State (1st) and VMI (5th).
- Since 2010, the Hokies have had 31 games in which they have had at least six players make a 3. In those games, they are 26-5 (.839).
- The most they've had hit a 3 is eight players in a game, which has happened just once since 2010 (Houston Baptist on Nov. 21, 2017).

A SELECT CREW

- There were only two players in the ACC that averaged more than 10 points, six rebounds and shot over 60 percent last year.
- The two players were NC State's DJ Funderburk and the Hokies' Tyrece Radford.
- The funny thing is, one is a guard and the other is a forward, with an eight-inch differential in height, as Radford stands 6'2" and Funderburk 6'10".
- Both players are back this year.

Player	PTS	REB	FG%
DJ Funderburk (NC State)	12.8	6.1	60.9
Tyrece Radford (Virginia Tech)	10.2	6.2	60.4

LEADIN' OFF THE BENCH

- Last season, Tech had two players come off the bench and score in double figures seven times in the Mike Young era.
- Interestingly enough, it did not happen at all in 2018-19 and just once the year before in 2017-18 (vs. lowa in ACC/B1G Challenge).
- So, expect more of the same with a deeper bench in Young's second season in Blacksburg.

STEPPING UP DOWN THE STRETCH

- Guard Tyrece Radford put together his best stretch towards the end of the season, leading the Hokies in scoring five of their last 12 games since Jan. 28, 2019 at Miami (Fla.).
- Radford played well above his averages over the last 12 games, especially in scoring, with being more aggressive (hence the uptick in attempts).

Player	PPG	FG%	FGA
Tyrece Radford (First 20 Gs)	8.4	64.1	6.1
Tyrece Radford (Last 12 Gs)	13.0	56.8	9.8

A NEW RECORD

- Though it's not one to bang your chest about, the Hokies did set the most 3-point attempts taken in school history last year with 896. The previous high was set in 2018-19 of 831.
- However, it did not accumulate to the most made 3s in school history, though, with it being the second most ever made with 315, which led the ACC.

BENCH MOB

- The Hokies' bench scored 30 points in three straight ACC games (Miami, Duke, UVA), which is something that had happened only twice in the ACC era ('04). They had an ACC-high 36 points vs. UVA on Feb. 26, 2019.
- The other occasion took place in 2015 during a four-game stretch (UVA, Pitt, WF, 'Cuse).
- Some of that bench will be expected to take on a larger this season, with potentially starting.

GOOD THINGS COME TO AN END

- After guard Nahiem Alleyne did not knock down one from 3-point land versus Virginia
 Feb. 26, 2019, it snapped his 13-game streak of making at least one.
- Before the matchup with the Cavaliers, that was the longest active streak in the ACC. It would go on to finish tied for the fifth-longest in the league.
- Of those streaky shooters last year, only two return in Alleyne and Syracuse's Boeheim.

Player	Consecutive Gs w/ a 3
Dejan Vasilijevic (Miami)	20
Elijah Hughes (Syracuse)	19
Buddy Boeheim ('Cuse)	18
Jordan Nwora (Louisville)	17
Ryan McMahon (UofL)	13
Nahiem Alleyne (VT)	13

STARTERS GAME-BY-GAME First off the Bench Opponent Date Guard Guard Guard Guard **Forward** Radford (W, 77-62) Nov. 25 Wabissa Bede Hunter Cattoor Nahiem Alleyne Tyrece Radford Keve Aluma 2 players No. 3/3 Villanova (W, 81-73) OT Nov. 28 Wabissa Bede **Hunter Cattoor** Justyn Mutts Tyrece Radford Keve Aluma 2 players USF (W, 76-58) Nov. 29 Wabissa Bede Nahiem Alleyne Justyn Mutts Tyrece Radford Keve Aluma 4 players

SPECIALITY STATS							
Opponent	Date	2nd Chance Points	Points in the Paint	Fastbreak Points	Points off TOs	Bench Points	
Radford (W, 77-62)	Nov. 25	<u>7</u>	<u>20</u>	<u>6</u>	16	<u>14</u>	
No. 3/3 Villanova (W, 81-73) OT	Nov. 28	9	32	16	<u>5</u>	25	
USF (W, 76-58)	Nov. 29	8	42	7	19	33	

Game 4 - USF General Notes

LET IT GO

- Tech went 14-2 last year when holding a lead with five minutes to go. The two losses came at Boston College on Jan. 25 and Feb. 19 vs. Miami.
- The Hokies are 1-0 this season when owning one.

DISHIN' THE ROCK

- The Hokies went 4-1 last year when racking up more than 20 assists as a team in a game.
- Of the five, two of those came against Syracuse, which, likely, was due to the Orange's 2-3 zone.
- The Highlanders are expected to play a little bit of 2-3 zone on Wednesday, so look for Tech to potentially hit its stride when Radford does so.

OVERTIME HISTORY LESSON

- When the Hokies played in their first overtime game in 2019-20, it had been a while since they last played some 'free basketball.'
- The extra session vs. UNC on Jan. 22 marked the first time Tech played OT since the 2019 ACC Tournament against Florida State, a 65-63 heartbreaking loss.
- When the Tar Heels and Hokies went into double overtime, it marked the first time since 2017 versus Virginia, an 80-78 win, that it went into two OTs
- Tech two weeks later played in overtime with Boston College and fell at home.
- Then against Miami (Fla.), the Hokies went into triple overtime for the first time since 1983, a four-point loss at West Virginia, 90-86.
- It was Tech's fourth triple overtime (it has never been to four or more), tying its longest game ever. In real time, the game went 2 hours & 41 minutes.
- The contest was the longest game in Cassell, as the other three 3OT games were not at home.

ON THE GLASS

- The Hokies went a solid 8-1 when outrebounding their opponents on the glass last season.
- With more added depth down low, expect those nine instances last year to increase, with the addition of Keve Aluma (6-9, Wofford), Justyn Mutts (6-7, Delaware) and Cordell Pemsl (6-9, lowa) making their presence felt on the boards.

PRETTY RARE

- Tech, which averaged 68.8 points per game last year, went 11-3 when it scored 70 or more.
- The Hokies scored 70-plus versus Boston College and lost on Feb. 8, marking their first time doing so since Nov. 27 when they took on BYU at the Maui Jim Maui Invitational in a 90-77 setback.
- Then when they scored 95 against Miami (Fla.) in a triple-overtime thriller, it marked their third loss in that fashion.

CHECKING IN ON NET LAST YEAR

- The NET rankings came out on Monday, Dec. 16, 2019, and the Hokies were at No. 62. Tech went 3-7 against quadrant I teams last year and went 4-9 the year before that.
- Tech's best win of the season came against then-No. 3/3 Michigan State, which finished seventh in NET.
- · Tech finished the season ranked No. 92.
- In 2018-19, the Hokies, after making a run to the Sweet 16, finished in the final NET rankings at 17th
- Ironically, Wofford, which was coached by Mike Young at the time, came in two spots below (14).

WELL DONE, NAW

- Former Hokie and New Orleans Pelican Nickeil Alexander-Walker was named to TeamWorld in the 2020 NBA Rising Stars Game last year, which he played on Valentine's Day in Chicago.
- Alexander-Walker tallied six points, two rebounds, four assists one block and a steal in 20 minutes off the bench.
- Team USA won 151-131 in front of over 20,000.

GET IT GOING FROM DOWNTOWN

- Tech was one of the better shooting teams from beyond the arc in the country last season and a big reason why is because it had multiple guys that can stroke it.
- Tech ranked 13th nationally in 3-point field goals made per game with 9.8 and was one of only four schools in a high-major conference to average 9.8 or more makes a game.

Team	3FG	3PG	G
Alabama	334	10.8	31
Marquette	301	10.0	30
Villanova	307	9.9	31
Virginia Tech	315	9.8	32

BENCH MADE STRIDES

- After Tech's bench was essentially non-existent vs. Chattanooga on Dec. 11 (season-low 5 points), it woke up and ripped off three straight games of scoring 30 or more points on Dec. 15, 21 & 29.
- During that stretch, the Hokies' reserves averaged 40.3 points per game after scoring a combined 121 points, including tying a seasonhigh 49 vs. UMES.
- Tech's bench was made up of four players, with three of the four being freshmen.
- In ACC play, the Hokies' bench averaged 21.7 points per game during the 20-game stretch, with an ACC-high of 36 points at versus [RV/RV] Virginia on Feb. 26.
- With much added depth and potentially rotating 10 players a game, watch out for Tech's bench to be a strong suit once again in 2020-21.

NBA & G-LEAGUE

NAW'S FIRST SEASON

- Nickeil Alexander-Walker has left his mark on Virginia Tech and is working on making a name for himself at the next level with the New Orleans Pelicans.
- A first-round draft pick last summer, the Toronto native played in 47 games for the Pels in the 2019-20 NBA season. On Feb. 26, he was moved down to the Erie Bayhawks, then came back up when the bubble in Orlando started.
- He scored a career-high 27 points against the Miami Heat on Saturday, Nov. 16. He followed it up the next game on Sunday, Nov. 17 with 19 points, five rebounds and four assists versus the Warriors.
- The guard had a big summer with the team, starring on its NBA Summer League squad with having numerous 20-point performances in Las Vegas.



 Season
 G
 P
 R
 A
 B
 S
 FG%
 M

 2019-20
 47
 5.7
 1.8
 1.9
 0.2
 0.4
 36.8
 12.6

HANGIN' IN

- It was a little bit of a whirlwind for Tech alums Nickeil Alexander-Walker, Justin Robinson and Ahmed Hill last year, with all three going up and down and all around on their quest to solidifying a roster spot in the NBA.
- Robinson, who signed as an undrafted free agent after the NBA Draft concluded with the Washington Wizards, was waived on Jan. 4.
- Hill signed with the Hornets this summer on a two-way deal, but was released in early November. However, he landed nicely on his feet, with now playing on the NAZ Suns, the G-League affiliate of the Phoenix Suns.
- Justin Bibbs, who plays for the Boston Celtics' affiliate (Maine Red Claws), hit a game-winner on Jan. 19, 2019, finishing with 15 points and six assists.



General Notes Game 4 - USF

2020-21 SUPERLATIVES DOUBLE FIGURES SCORING 2 Nahiem Alleyne Keve Aluma 3 Tyrece Radford 2 Justyn Mutts **Hunter Cattoor** Cartier Diarra Cordell Pemsl **20-POINT GAMES** Nahiem Allevne Keve Aluma Tyrece Radford **SCORING LEADER** Keve Aluma 2 Tyrece Radford **REBOUNDING LEADER** Joe Bamisile Tyrece Radford Justyn Mutts **ASSIST LEADER** Tyrece Radford 2 Wabissa Bede 1 Cartier Diarra **BLOCK LEADER** Keve Aluma 2 Wabissa Bede 1 Tyrece Radford David N'Guessan **STEAL LEADER** Wabissa Bede 2 Tyrece Radford **Hunter Cattoor** Nahiem Alleyne Justyn Mutts **30-PLUS MINUTES** Nahiem Alleyne Keve Aluma Justyn Mutts

DISHIN' IT OUT

- Tech's Wabissa Bede showed his flashes of being one of the better point guards in the land last year, racking up seven games of owning eight or more assists.
- The mark made him one of only 14 high-major players to do so, and was one of only two in the ACC. He tied for 23rd nationally among all players.

Player	8+ AST G
Zavier Simpson (Michigan)	15
Charlie Moore (DePaul)	10
Kendric Davis (SMU)	10
Markell Johnson (NC State)	10
Ashton Hagans (Kentucky)	9
Cam Mack (Nebraska)	9
Wabissa Bede (Virginia Tech)	7
Marcus Carr (Minnesota)	7
Nico Mannion (Arizona)	7
Cassius Winston (Michigan St.)	7
Tyrese Haliburton (Iowa State)	7
Tre Jones (Duke)	7
TJ Haws (BYU)	7
Andrew Nembhard (Florida)	7

'19-20 COMEBACK KIDS

- Though it was tough on the fans, with all the ups and downs that come with digging yourself out of a hole, the Hokies found a way to do so, facing double-digit deficits in three ACC games and completing the comeback last season.
- The Hokies came back from a 12-point deficit vs. North Carolina. And then previously doubledigit deficits two games in a row (at 'Cuse, vs. NC State), marking the first time doing so since 2017.
 Tech trailed 10-0 to start NC State, then ripped
- off a 13-0 run to take a lead it would not relent.

 Earlier in the week at Syracuse, the 11-point deficit was Tech's largest comeback of the season and marked its biggest comeback since Nov. 18, 2018 versus then-No. 23 Purdue (12 points).
- The last time Tech had consecutive games of trailing by 10 or more and coming back to win was on Feb. 12, 2017 versus Virginia (14 points) and Feb. 14, 2017 against Pitt (13).

FLOOR GENERALS

- Tech's Wabissa Bede was one of the best point guards in the nation in sharing the rock and limiting his miscues last year, boasting the sixth-best assist-turnover ratio nationally with a 3.31
- All six players return this year.

Player	Α	TO	G	A/T R
Connor McCaffrey (Iowa)	124	27	31	4.59
Grayson Murphy (Belmont)	203	55	33	3.69
Alex Hunter (Furman)	117	33	32	3.55
Pierre Crockrell II (Pacific)	109	32	33	3.41
Mitch Ballock (Creighton)	95	28	31	3.39
Wabissa Bede (Virginia Tech)	177	53	32	3.34

EFFICIENT AS THEY GET

• If you throw minimums out the window (at least 20% of possessions used, eg.), Tyrece Radford ranked No. 17 in the country in offensive efficiency rating last year with a 126.1 clip, according to KenPom. He finished shooting a team-high 60.4 percent on the year.

YOUNG AT TECH RECORD WHEN	
Leading at the half:	15-4
Trailing at the half:	3-11
Tied at the half:	1-1
Playing Overtime:	1-1
Shooting 50% or better:	4-1
Shooting between 40-49.9%:	9-7
Shooting less than 40%:	5-8
Opponents shoot 50% or better:	0-3
Opponents shoot less than 50%:	19-13
VT outrebounds its opponent:	9-1
Opponent outrebounds VT:	9-15
Teams are tied in rebounds:	1-1
VT shoots 70% FT or better:	13-6
VT shoots less than 70% FT:	6-10
Scoring less than 50 points:	0-1
Scoring 50-59 points:	0-6
Scoring 60-69 points:	5-6
Scoring 70-79 points:	9-2
Scoring 80-89 points:	3-0
Scoring 90 or more points: Allowing less than 30 points:	2-1 0-0
Allowing 30-39 points:	1-0
Allowing 40-49 points:	2-0
Allowing 50-59 points:	8-1
Allowing 60-69 points:	5-4
Allowing 70-79 points:	4-6
Allowing 80-89 points:	0-2
Allowing 90 or more points:	0-2
Game decided by 1-4 points or OT:	2-4
Game decided by 5-10 points:	7-3
Game decided by 11+ points:	10-9
Playing in the morning:	0-0
Playing at night:	13-9
Playing in the afternoon:	6-7
Playing on Monday:	1-0
Playing on Tuesday:	3-4
Playing on Wednesday:	6-3
Playing on Thursday:	0-0
Playing on Friday:	1-1
Playing on Saturday:	5-7
Playing on Sunday: Playing in November:	3-1 9-2
Playing in November: Playing in December	9-2 4-1
Playing in January	4-1
Playing in February	1-6
Playing in March	1-3

SOMETHING CLICKED

- When Jalen Cone subbed in at the Dome Jan.
 7, 2020, he caught fire and hasn't slowed down since.
- Cone went on to score a career-high 19 points on 5-of-7 shooting, with two four-point plays.
- Before he went scoreless at Miami (Fla.), he averaged 13.7 points and shot 50.0 percent over those six games, way up from his season total of 8.1 points a game and 46.4 % from the field. He scored in double figures in five of the six games.
- So what clicked? Cone said in his postgame interview on ACC Network at Syracuse that he stayed patient and his confidence grew with each shot after preparing for moments like that.



10

Tyrece Radford

Game 4 - USF General Notes

STREAKS...

Overall	Won 3
Unranked teams anywhere	Won 2
Ranked teams anywhere	Won 1
Home	Won 2
Home ACC	Won 1
Home nonconference	Won 33
Home ranked teams	Lost 2
Home unranked teams	Won 2
Road	Lost 6
Road ACC	Lost 6
Road ranked teams	Lost 4
Road unranked teams	Lost 4
Neutral	Won 2
Neural ranked teams	Won 2
Neutral unranked teams	Won 1

CONSECUTIVE STARTS...

Wabissa Bede	41 games
Tyrece Radford	16 games
Keve Aluma	11 games
Justyn Mutts	2 games
Nahiem Alleyne	1 game

CONSECUTIVE GAMES WITH A 3...

Hunter Cattoor	7 games
Keve Aluma	3 games
Nahiem Alleyne	3 games
Jalen Cone	2 games
Tyrece Radford	1 game

ACTIVE PROS... (according to Euro Basket)

Nickeil Alexande	r-Walker	New Orleans Pelicans
Seth Allen		JuveCaserta
Jeff Allen	San Car	los in Dominican Rep. TBS
C.J. Barksdale		Salou in Spanish EBA
Justin Bibbs		Maine Red Claws
Malcolm Delaney	,	FC Barcelona Lassa
Zabian Dowdell		Pistoia
Jarell Eddie	Universi	dad Catolica de Murcia CB
Erick Green		Real Betis
Shane Henry	Reales	LV in Dominican Rep. LNB
Ahmed Hill		Northern Arizona Suns
Will Johnston		Sydney City Comets
Robert Krabbend	am Rott	terdam in Dutch Eredivisie
Zach LeDay		Žalgiris Kaunas - Lithuania
Malik Mueller		Hamburg in German BBL
Ty Outlaw		Lavrio in Greek A1
Cadarian Raines		Beroe in Bulgarian NBL
Justin Robinson		Delaware Blue Coats
Joey van Zegerer	ı	Castello
A.D. Vassallo		Astros in Mexican LNBP
Deron Washingto	n	Trieste

ON THIS DATE... (Dec. 3)

Overall	10-6 (.625)
Conference Recor	d 1-1 (.500)
Home	7-0 (1.000)
Televised Games	1-2 (.333)
Overtime Games	0-0 (.000)
Streak	Lost 1
Last	L, 61-58 at Penn State, 2014
Last Five	3-2

TEAM HIGHS & LOWS

Virginia Tech - Game Hig	ghs		
POINTS	81		vs Villanova (N) (11/28/2020)
	77		Radford (11/25/2020)
	76		vs South Fla. (N) (11/29/2020
FIELD GOALS MADE	29		Radford (11/25/2020)
	27		vs South Fla. (N) (11/29/2020
	27		vs Villanova (N) (11/28/2020)
FIELD GOAL ATTEMPTS	60		Radford (11/25/2020)
	57		vs Villanova (N) (11/28/2020)
FIELD GOAL PERCENTAGE	.540	(27-50)	vs South Fla. (N) (11/29/2020
	.483	(29-60)	Radford (11/25/2020)
3 PT FG MADE	11		Radford (11/25/2020)
	10		vs Villanova (N) (11/28/2020)
3 PT FG ATTEMPTS	26		Radford (11/25/2020)
	20		vs Villanova (N) (11/28/2020)
3 PT FG PERCENTAGE	.500	(10-20)	vs Villanova (N) (11/28/2020)
	.423	(11-26)	Radford (11/25/2020)
FREE THROWS MADE	17		vs South Fla. (N) (11/29/2020
	17		vs Villanova (N) (11/28/2020)
FREE THROW ATTEMPTS	23		vs Villanova (N) (11/28/2020)
	21		vs South Fla. (N) (11/29/2020
FREE THROW PERCENTAGE	.810	(17-21)	vs South Fla. (N) (11/29/2020
	.739	(17-23)	vs Villanova (N) (11/28/2020)
REBOUNDS	40		vs Villanova (N) (11/28/2020)
	30		Radford (11/25/2020)
ASSISTS	18		Radford (11/25/2020)
	14		vs Villanova (N) (11/28/2020)
STEALS	4		Radford (11/25/2020)
	3		vs South Fla. (N) (11/29/2020
BLOCKED SHOTS	4		Radford (11/25/2020)
	2		vs South Fla. (N) (11/29/2020
	2		vs Villanova (N) (11/28/2020)
TURNOVERS	14		vs Villanova (N) (11/28/2020)
	11		vs South Fla. (N) (11/29/2020
FOULS	19		vs South Fla. (N) (11/29/2020
	19		vs Villanova (N) (11/28/2020)

Opponent - Game Highs			
POINTS	73		vs Villanova (N) (11/28/2020
FOINTS	62		Radford (11/25/2020)
	58		vs South Fla. (N) (11/29/2020
FIELD GOALS MADE	26		vs Villanova (N) (11/28/2020
FIELD GOALS MADE	20		Radford (11/25/2020)
FIELD GOAL ATTEMPTS	61		vs Villanova (N) (11/28/2020)
FIELD GOAL ATTEMPTS	53		vs South Fla. (N) (11/29/2020
	53		Radford (11/25/2020)
FIELD GOAL PERCENTAGE	.426	(26.61)	
FIELD GOAL PERCENTAGE	1	(26-61)	
3 PT FG MADE	.396	(21-53)	Radford (11/25/2020)
3 PI FG MADE	_		vs Villanova (N) (11/28/2020
	6		Radford (11/25/2020)
3 PT FG ATTEMPTS	25		vs Villanova (N) (11/28/2020
	17		Radford (11/25/2020)
3 PT FG PERCENTAGE	.360	(9-25)	vs Villanova (N) (11/28/2020
	.353	(6-17)	Radford (11/25/2020)
FREE THROWS MADE	15		vs South Fla. (N) (11/29/2020
	14		Radford (11/25/2020)
FREE THROW ATTEMPTS	21		Radford (11/25/2020)
	20		vs South Fla. (N) (11/29/2020
FREE THROW PERCENTAGE	.750	(15-20)	
	.706	(12-17)	vs Villanova (N) (11/28/2020
REBOUNDS	33		Radford (11/25/2020)
	31		vs Villanova (N) (11/28/2020
ASSISTS	11		vs Villanova (N) (11/28/2020
	10		Radford (11/25/2020)
STEALS	6		Radford (11/25/2020)
	5		vs South Fla. (N) (11/29/2020
BLOCKED SHOTS	4		vs Villanova (N) (11/28/2020
	1		Radford (11/25/2020)
TURNOVERS	15		Radford (11/25/2020)
	13		vs South Fla. (N) (11/29/2020
FOULS	23		vs South Fla. (N) (11/29/2020
	23		vs Villanova (N) (11/28/2020

Virginia Tech - Game Lows

POINTS	76		vs South Fla. (N) (11/29/2020
	77		Radford (11/25/2020)
	81		vs Villanova (N) (11/28/2020)
FIELD GOALS MADE	27		vs South Fla. (N) (11/29/2020
	27		vs Villanova (N) (11/28/2020)
FIELD GOAL ATTEMPTS	50		vs South Fla. (N) (11/29/2020
	57		vs Villanova (N) (11/28/2020
FIELD GOAL PERCENTAGE	.474	(27-57)	vs Villanova (N) (11/28/2020
	.483	(29-60)	Radford (11/25/2020)
3 PT FG MADE	5		vs South Fla. (N) (11/29/2020
	10		vs Villanova (N) (11/28/2020
3 PT FG ATTEMPTS	16		vs South Fla. (N) (11/29/2020
	20		vs Villanova (N) (11/28/2020
3 PT FG PERCENTAGE	.313	(5-16)	vs South Fla. (N) (11/29/2020
	.423	(11-26)	Radford (11/25/2020)
FREE THROWS MADE	8		Radford (11/25/2020)
	17		vs South Fla. (N) (11/29/2020
	17		vs Villanova (N) (11/28/2020
FREE THROW ATTEMPTS	11		Radford (11/25/2020)
	21		vs South Fla. (N) (11/29/2020
FREE THROW PERCENTAGE	.727	(8-11)	Radford (11/25/2020)
	.739	(17-23)	vs Villanova (N) (11/28/2020
REBOUNDS	28		vs South Fla. (N) (11/29/2020
	30		Radford (11/25/2020)
ASSISTS	11		vs South Fla. (N) (11/29/2020
	14		vs Villanova (N) (11/28/2020
STEALS	2		vs Villanova (N) (11/28/2020
	3		vs South Fla. (N) (11/29/2020
BLOCKED SHOTS	2		vs South Fla. (N) (11/29/2020
	2		vs Villanova (N) (11/28/2020
TURNOVERS	10		Radford (11/25/2020)
	11		vs South Fla. (N) (11/29/2020
FOULS	18		Radford (11/25/2020)
	19		vs South Fla. (N) (11/29/2020
	19		vs Villanova (N) (11/28/2020

Opponent - Game Lows			
POINTS	76		vs South Fla. (N) (11/29/2020
	77		Radford (11/25/2020)
	81		vs Villanova (N) (11/28/2020
FIELD GOALS MADE	27		vs South Fla. (N) (11/29/2020
	27		vs Villanova (N) (11/28/2020
FIELD GOAL ATTEMPTS	50		vs South Fla. (N) (11/29/2020
	57		vs Villanova (N) (11/28/2020
FIELD GOAL PERCENTAGE	.474	(27-57)	vs Villanova (N) (11/28/2020
	.483	(29-60)	Radford (11/25/2020)
3 PT FG MADE	5		vs South Fla. (N) (11/29/2020
	10		vs Villanova (N) (11/28/2020
3 PT FG ATTEMPTS	16		vs South Fla. (N) (11/29/2020
	20		vs Villanova (N) (11/28/2020
3 PT FG PERCENTAGE	.313	(5-16)	vs South Fla. (N) (11/29/2020
	.423	(11-26)	Radford (11/25/2020)
FREE THROWS MADE	8		Radford (11/25/2020)
	17		vs South Fla. (N) (11/29/2020
	17		vs Villanova (N) (11/28/2020
FREE THROW ATTEMPTS	11		Radford (11/25/2020)
	21		vs South Fla. (N) (11/29/2020
FREE THROW PERCENTAGE	.727	(8-11)	Radford (11/25/2020)
	.739	(17-23)	vs Villanova (N) (11/28/2020
REBOUNDS	28		vs South Fla. (N) (11/29/2020
	30		Radford (11/25/2020)
ASSISTS	11		vs South Fla. (N) (11/29/2020
	14		vs Villanova (N) (11/28/2020
STEALS	2		vs Villanova (N) (11/28/2020
	3		vs South Fla. (N) (11/29/2020
BLOCKED SHOTS	2		vs South Fla. (N) (11/29/2020
	2		vs Villanova (N) (11/28/2020
TURNOVERS	10		Radford (11/25/2020)
	11		vs South Fla. (N) (11/29/2020
FOULS	18		Radford (11/25/2020)
	19		vs South Fla. (N) (11/29/2020
	10		us Villanous (NV /11/20/2020



General Notes Game 4 - USF

PROGRAM HISTORY First Year

1908 All-Time Record 1,485-1,234 (.546) Conference Record 459-639 (.418) Televised Games 248-232 (.517) Overtime Games 70-53 (.569) VT Ranked 86-42 (.672) NCAA Tournaments 9 (most recent 2018-19) 13 (most recent 2015-16) NIT Appearances 26 (2018-19) Most wins


Highest AP Ranking **CASSELL COLISEUM**

8,925 Capacity Seasons in Use 60th season Tech Record 615-202 (.753) ACC Record 76-61 (.555) vs. Nonconference 422-71 (.856) vs. Ranked Teams 24-54 (.308)

2020-21 RECRUITING CLASS

- · Coach Mike Young signed his second recruiting class in Blacksburg in November, bringing in three-star Sean Pedulla, who reigns from Edmond, Oklahoma.
- With assistant coach Kevin Giltner being the lead recruiter, Tech brings in a 6-foot-1 guard who rated as a top-165 prospect, according to 247Sports.
- For more info on Sean, look below:

A four-year letterwinner ... Has guided Edmond Memorial to three state tournaments ... Two-time all-state selection ... COAC Offensive Player of the Year ... Averaged 17.6 points a game last season ... Scored 30 points and hit a game-winner in the McGuinness Classic tournament championship game \dots Four-time all-tournament team selection \dots Coached by Shane Cowherd at Edmond Memorial ... Rated the 165th-best prospect in the 2021 class on 247Sports ... Tabbed the second-best player in the state of Oklahoma and the 25th-best point guard nationally, according to 247Sports ... Chose the Hokies over Minnesota and Oklahoma State ... Born in Oklahoma City, Oklahoma ... Son of Dominic and Bernadette Pedulla ... Planning on majoring in general engineering ... Career objective is to play in the NBA.



PLAYER HIGHS & LOWS

Virginia Tech - Individual Game Hi	ghs		
POINTS	23		Keve Aluma vs Villanova (N) (11/28/2020)
	21		Tyrece Radford vs South Fla. (N) (11/29/2020)
	20		Nahiem Alleyne vs Villanova (N) (11/28/2020)
	19		Keve Aluma vs Radford (11/25/2020)
	14		Nahiem Alleyne vs Radford (11/25/2020)
FIELD GOALS MADE	9		Tyrece Radford vs South Fla. (N) (11/29/2020)
	9		Keve Aluma vs Villanova (N) (11/28/2020)
FIELD GOAL ATTEMPTS	14		Keve Aluma vs Villanova (N) (11/28/2020)
	12		Tyrece Radford vs South Fla. (N) (11/29/2020)
	12		Nahiem Alleyne vs Villanova (N) (11/28/2020)
FIELD GOAL PERCENTAGE (min 5 made)	.750	(9-12)	Tyrece Radford vs South Fla. (N) (11/29/2020)
	.700	(7-10)	Keve Aluma vs Radford (11/25/2020)
3 PT FG MADE	4		Nahiem Alleyne vs Villanova (N) (11/28/2020)
	4		Hunter Cattoor vs Radford (11/25/2020)
3 PT FG ATTEMPTS	6		Nahiem Alleyne vs Villanova (N) (11/28/2020)
	6		Hunter Cattoor vs Radford (11/25/2020)
3 PT FG PERCENTAGE (min 2 made)	1.000	(2-2)	Justyn Mutts vs Villanova (N) (11/28/2020)
	.667	(4-6)	Nahiem Alleyne vs Villanova (N) (11/28/2020)
	.667	(4-6)	Hunter Cattoor vs Radford (11/25/2020)
	.667	(2-3)	Keve Aluma vs South Fla. (N) (11/29/2020)
FREE THROWS MADE	6		Hunter Cattoor vs South Fla. (N) (11/29/2020)
	4		Cartier Diarra vs South Fla. (N) (11/29/2020)
	4		Keve Aluma vs Villanova (N) (11/28/2020)
	4		Justyn Mutts vs Villanova (N) (11/28/2020)
	4		Nahiem Alleyne vs Radford (11/25/2020)
FREE THROW ATTEMPTS	8		Hunter Cattoor vs South Fla. (N) (11/29/2020)
	7		Keve Aluma vs Villanova (N) (11/28/2020)
FREE THROW PERCENTAGE (min 3 made)	1.000	(4-4)	Nahiem Alleyne vs Radford (11/25/2020)
	.800	(4-5)	Cartier Diarra vs South Fla. (N) (11/29/2020)
REBOUNDS	13		Tyrece Radford vs Villanova (N) (11/28/2020)
	9		Justyn Mutts vs South Fla. (N) (11/29/2020)
ASSISTS	5		Tyrece Radford vs Villanova (N) (11/28/2020)
	5		Tyrece Radford vs Radford (11/25/2020)
STEALS	2		Wabissa Bede vs South Fla. (N) (11/29/2020)
	2		Justyn Mutts vs Villanova (N) (11/28/2020)
BLOCKED SHOTS	2		Keve Aluma vs Villanova (N) (11/28/2020)
	2		Wabissa Bede vs Radford (11/25/2020)
	2		Keve Aluma vs Radford (11/25/2020)
TURNOVERS	4		Keve Aluma vs South Fla. (N) (11/29/2020)
	4		Justyn Mutts vs Villanova (N) (11/28/2020)
FOULS	5		Justyn Mutts vs South Fla. (N) (11/29/2020)
	5		Wabissa Bede vs Villanova (N) (11/28/2020)
	5		Cartier Diarra vs Villanova (N) (11/28/2020)

No. 8 (1995)

Opponent - Individual Game High:	5		
POINTS	25		Collin Gillespie vs Villanova (N) (11/28/2020)
	17		Caleb Daniels vs Villanova (N) (11/28/2020)
	14		Jeremiah Robinson-Earl vs Villanova (N) (11/28/20
	12		Dravon Mangum vs Radford (11/25/2020)
	12		Josiah Jeffers vs Radford (11/25/2020)
FIELD GOALS MADE	8		Collin Gillespie vs Villanova (N) (11/28/2020)
	7		Caleb Daniels vs Villanova (N) (11/28/2020)
FIELD GOAL ATTEMPTS	15		Jeremiah Robinson-Earl vs Villanova (N) (11/28/20
	14		Collin Gillespie vs Villanova (N) (11/28/2020)
	14		Caleb Daniels vs Villanova (N) (11/28/2020)
FIELD GOAL PERCENTAGE (min 5 made)	.571	(8-14)	Collin Gillespie vs Villanova (N) (11/28/2020)
	.500	(7-14)	Caleb Daniels vs Villanova (N) (11/28/2020)
	.500	(5-10)	Michael Durr vs South Fla. (N) (11/29/2020)
3 PT FG MADE	4		Collin Gillespie vs Villanova (N) (11/28/2020)
	2		Caleb Daniels vs Villanova (N) (11/28/2020)
	2		Cole Swider vs Villanova (N) (11/28/2020)
	2		Josiah Jeffers vs Radford (11/25/2020)
3 PT FG ATTEMPTS	7		Collin Gillespie vs Villanova (N) (11/28/2020)
	5		Caleb Daniels vs Villanova (N) (11/28/2020)
	5		Justin Moore vs Villanova (N) (11/28/2020)
	5		Dravon Mangum vs Radford (11/25/2020)
	5		Josiah Jeffers vs Radford (11/25/2020)
3 PT FG PERCENTAGE (min 2 made)	1.000	(2-2)	Cole Swider vs Villanova (N) (11/28/2020)
	.571	(4-7)	Collin Gillespie vs Villanova (N) (11/28/2020)
FREE THROWS MADE	5		Collin Gillespie vs Villanova (N) (11/28/2020)
	5		Fah'Mir Ali vs Radford (11/25/2020)
FREE THROW ATTEMPTS	8		Collin Gillespie vs Villanova (N) (11/28/2020)
	6		David Collins vs South Fla. (N) (11/29/2020)
	6		Fah'Mir Ali vs Radford (11/25/2020)
	6		Lewis Djonkam vs Radford (11/25/2020)
FREE THROW PERCENTAGE (min 3 made)	1.000	(4-4)	Jeremiah Robinson-Earl vs Villanova (N) (11/28/20
	1.000	(3-3)	Caleb Murphy vs South Fla. (N) (11/29/2020)
REBOUNDS	9		Jeremiah Robinson-Earl vs Villanova (N) (11/28/20
	7		Michael Durr vs South Fla. (N) (11/29/2020)
	7		Alexis Yetna vs South Fla. (N) (11/29/2020)
	7		Chryee Walker vs Radford (11/25/2020)
ASSISTS	5 4		Fah'Mir Ali vs Radford (11/25/2020)
			Collin Gillespie vs Villanova (N) (11/28/2020)
STEALS	3		Josiah Jeffers vs Radford (11/25/2020)
	2 2		Michael Durr vs South Fla. (N) (11/29/2020)
	2		Collin Gillespie vs Villanova (N) (11/28/2020) Xavier Lipscomb vs Radford (11/25/2020)
BLOCKED SHOTS	1		Eric Dixon vs Villanova (N) (11/28/2020)
DLOCKLD SHUTS	1		Brandon Slater vs Villanova (N) (11/28/2020)
	1		Jeremiah Robinson-Earl vs Villanova (N) (11/28/20
	1		Cole Swider vs Villanova (N) (11/28/2020)
	1		Dravon Mangum vs Radford (11/25/2020)
TURNOVERS	5		Caleb Murphy vs South Fla. (N) (11/29/2020)
	5		David Collins vs South Fla. (N) (11/29/2020)
FOULS	5		Michael Durr vs South Fla. (N) (11/29/2020)
	5		Justin Moore vs Villanova (N) (11/28/2020)
			:,

12

CATEGORY LEADERS

##	Player	G	Pts	Pts/G
22	Aluma, Keve	3	54	18.0
4	Alleyne, Nahiem	3	41	13.7
23	Radford, Tyrece	3	38	12.7
0	Cattoor, Hunter	3	30	10.0
2	Diarra, Cartier	3	23	7.7
3	Bede, Wabissa	3	17	5.7
25	Mutts, Justyn	3	17	5.7
35	Pemsl, Cordell	3	11	3.7
1	Bamisile, Joe	3	3	1.0

	d Goal Percentage			
##	Player	FG	Att	Po
35	Pemsl, Cordell	4	6	.66
22	Aluma, Keve	21	32	.656
23	Radford, Tyrece	16	27	.593
0	Cattoor, Hunter	8	14	.57
4	Alleyne, Nahiem	13	27	.483
25	Mutts, Justyn	5	11	.455
2	Diarra, Cartier	8	19	.42
3	Bede, Wabissa	7	17	.412
1	Bamisile, loe	1	12	.083

3-Pc	oint FG Percentage			
##	Player	3FG	Att	Pct
22	Aluma, Keve	6	9	.667
3	Bede, Wabissa	3	5	.600
0	Cattoor, Hunter	6	11	.545
4	Alleyne, Nahiem	7	13	.538
23	Radford, Tyrece	2	6	.333
25	Mutts, Justyn	2	6	.333

##	Player	G	PF	PF/G
25	Mutts, Justyn	3	13	4.3
22	Aluma, Keve	3	9	3.0
3	Bede, Wabissa	3	8	2.7
2	Diarra, Cartier	3	7	2.3
4	Alleyne, Nahiem	3	6	2.0

##	Player	G	FO
2	Diarra, Cartier	3	1
3	Bede, Wabissa	3	1
25	Mutts, Justyn	3	1

Sco	Scoring Average				
##	Player	G	Pts	Pts/G	
22	Aluma, Keve	3	54	18.0	
4	Alleyne, Nahiem	3	41	13.7	
23	Radford, Tyrece	3	38	12.7	
0	Cattoor, Hunter	3	30	10.0	
2	Diarra, Cartier	3	23	7.7	
3	Bede, Wabissa	3	17	5.7	
25	Mutts, Justyn	3	17	5.7	
35	Pemsl, Cordell	3	11	3.7	
1	Bamisile, Joe	3	3	1.0	

##	Player	G	Att	Att/G
22	Aluma, Keve	3	32	10.7
4	Alleyne, Nahiem	3	27	9.0
23	Radford, Tyrece	3	27	9.0
2	Diarra, Cartier	3	19	6.3
3	Bede, Wabissa	3	17	5.7

##	Player	G	Made	Made/G
22	Aluma, Keve	3	21	7.0
23	Radford, Tyrece	3	16	5.3
4	Alleyne, Nahiem	3	13	4.3
0	Cattoor, Hunter	3	8	2.7
2	Diarra, Cartier	3	8	2.7

##	Player	G	Att	Att/G
4	Alleyne, Nahiem	3	13	4.3
0	Cattoor, Hunter	3	11	3.7
22	Aluma, Keve	3	9	3.0
23	Radford, Tyrece	3	6	2.0
2	Diarra, Cartier	3	6	2.0

	DI		Man de	NA1 - 10
##	Player	G	Made	Made/G
4	Alleyne, Nahiem	3	7	2.3
22	Aluma, Keve	3	6	2.0
0	Cattoor, Hunter	3	6	2.0
3	Bede, Wabissa	3	3	1.0
23	Radford, Tyrece	3	2	0.7

Free	Throw Percentage			
##	Player	Made	Att	Pct
4	Alleyne, Nahiem	8	8	1.000
23	Radford, Tyrece	4	4	1.000
1	Bamisile, Joe	1	1	1.000
0	Cattoor, Hunter	8	10	.800
2	Diarra, Cartier	7	9	.778
22	Aluma, Keve	6	9	.667
25	Mutts, Justyn	5	8	.625
35	Pemsl, Cordell	3	6	.500

##	Player	G	Reb	Reb/G
25	Mutts, Justyn	3	19	6.3
23	Radford, Tyrece	3	19	6.3
22	Aluma, Keve	3	15	5.0
35	Pemsl, Cordell	3	8	2.7
2	Diarra, Cartier	3	7	2.3

##	Player	G	Reb	Reb/G
25	Mutts, Justyn	3	19	6.3
23	Radford, Tyrece	3	19	6.3
22	Aluma, Keve	3	15	5.0
35	Pemsl, Cordell	3	8	2.7
2	Diarra, Cartier	3	7	2.3

Offensive Rebounds					
##	Player	G	OReb	OReb/G	
22	Aluma, Keve	3	3	1.0	
23	Radford, Tyrece	3	3	1.0	
2	Diarra, Cartier	3	3	1.0	
35	Pemsl, Cordell	3	3	1.0	
1	Bamisile, Joe	3	3	1.0	

Defensive Rebounds					
##	Player	G	DReb	DReb/G	
25	Mutts, Justyn	3	17	5.7	
23	Radford, Tyrece	3	16	5.3	
22	Aluma, Keve	3	12	4.0	
3	Bede, Wabissa	3	6	2.0	
35	Pomel Cordoll	3	5	1 7	

##	Player	G	Att	Att/G
0	Cattoor, Hunter	3	10	3.3
22	Aluma, Keve	3	9	3.0
2	Diarra, Cartier	3	9	3.0
4	Alleyne, Nahiem	3	8	2.7
25	Mutts, Justyn	3	8	2.7

##	Player	G	Made	Made/G
4	Alleyne, Nahiem	3	8	2.7
0	Cattoor, Hunter	3	8	2.7
2	Diarra, Cartier	3	7	2.3
22	Aluma, Keve	3	6	2.0
25	Mutts, Justyn	3	5	1.7

##	Player	G	Ast	Ast/G
23	Radford, Tyrece	3	10	3.3
2	Diarra, Cartier	3	9	3.0
3	Bede, Wabissa	3	8	2.7
25	Mutts, Justyn	3	7	2.3
4	Alleyne, Nahiem	3	4	1.3

Steals					
##	Player	G	Stl	StI/G	
3	Bede, Wabissa	3	3	1.0	
25	Mutts, Justyn	3	2	0.7	
22	Aluma, Keve	3	1	0.3	
4	Alleyne, Nahiem	3	1	0.3	
23	Radford, Tyrece	3	1	0.3	

##	Player	G	Blk	Blk/G
22	Aluma, Keve	3	4	1.3
3	Bede, Wabissa	3	2	0.7
23	Radford, Tyrece	3	1	0.3
5	N'Guessan, David	2	1	0.5

Minutes					
##	Player	G	Min	Min/G	
23	Radford, Tyrece	3	101	33:34	
22	Aluma, Keve	3	87	28:60	
25	Mutts, Justyn	3	85	28:18	
4	Alleyne, Nahiem	3	85	28:18	
3	Bede, Wabissa	3	70	23:15	

Turi	Turnovers				
##	Player	G	то	TO/G	
22	Aluma, Keve	3	9	3.0	
2	Diarra, Cartier	3	5	1.7	
25	Mutts, Justyn	3	5	1.7	
23	Radford, Tyrece	3	4	1.3	
3	Bede, Wabissa	3	4	1.3	

וחח	JBLE-D	MIID		CVED
		YAYAD	1 1	/4/4/4/

Opponent Date Player Points Rebounds Assists Blocks Steals



Head Coach Mike Young Game 4 - USF



Mike YOUNG

- Second season at Virginia Tech
- 19th as a head coach in Division I
- Produced three AP All-America selections at Wofford
- Took Wofford to five NCAA Tournament appearances

The Young File

PERSONAL

BORN: May 1, 1963 HOMETOWN: Radford, Virginia FAMILY: Wife (Margaret), Children (Cooper & Davis) COACHING RECORD AT VIRGINIA TECH: 19-16 (2nd year) CAREER HEAD COACHING RECORD: 318-260 (.550)

EDUCATION

Emory & Henry (1986)
JOINED TECH STAFF: April 7, 2019
YEARS OF COLLEGIATE HEAD COACHING: 19
YEARS OF COLLEGIATE COACHING: 34

COACHING CAREER

Year	School
1986-88	Assistant Coach, Emory & Henry
1988-89	Assistant Coach, Radford
1989-02	Assistant Coach, Wofford
2002-19	Head Coach, Wofford
2019-present	Head Coach, Virginia Tech

ACCOMPLISHMENTS

Five NCAA Tournaments

2019, 2015, 2014, 2011, 2010

Five SoCon Tournament Championships 2019, 2015, 2014, 2011, 2010

Four SoCon Regular-Season Titles 2019, 2015, 2011, 2010

Two-time National Coach of the Year 2019 (Sporting News), 2010 (Hugh Durham)

Fletcher Magee (2018-19) Karl Cochran (2014-15) Noah Dahlman (2009-10)

Four SoCon Player of the Years

Three AP All-America Selections

Fletcher Magee (2017-18, 2018-19) Karl Cochran (2014-15) & Noah Dahlman (2009-10)

All-SoCon

24 selections (Coaches) 34 selections (media)

Having just three players returning who saw minutes the previous year in 2018-19 on the team, Young had to act quickly when hired on April 7, 2019 and build a roster to compete in the best conference in the nation. Adding a staff and six scholarship players in a hurry, Young's first season in Blacksburg started off with a bang, as the Hokies went down to South Carolina and defeated Clemson in style to give Young his first Hokie and ACC win, as well as his 300th career victory.

Another big-time W came at the prestigious Maui Jim Maui Invitational against then-No. 3 Michigan State. On ESPN2 with Dan Shulman and Jay Bilas on the call, the young Hokies (7 of the 9 rotation players were underclassmen) pulled off one of the bigger upsets of the season with a 71-66 win. With the upset of Sparty, it marked the first time since 1964 that Tech beat a top-five team in nonconference play.

Despite being the shortest and second-youngest squad among high-major conference teams, Young and Co. tallied 16 wins to make it the most victories by a first-year head coach at Tech since 1999-00 and tied for the fifth-most wins ever by a first-year Hokie coach. He also became the first coach to win two of his first three road ACC games in school history.

Leaning on a mix of young and old in his first season, Young developed junior Wabissa Bede into one of the finer point guards in the country, as Bede would go on to finish with the sixth-best assist-to-turnover ratio nationally (3.34) and first in the ACC. And under Young's tutelage, redshirt freshman Tyrece Radford blossomed into one of the better all-around players in the league, with being one of only two players in the ACC to average 10 points, six rebounds and shoot over 60 percent from the field.

Under the direction of Young, the Hokies put together some new records during the 2019-20 season. On Nov. 20 versus Delaware State, Tech racked up 21 3-pointers, marking the most in school history and the most ever by an ACC team. Speaking of 3s, the 315 hit last season were the second-most in school history.

Four freshmen hit 49 or more 3-pointers, which was the most by any program in over the last 25 years. Behind the young bucks, Tech finished 13th nationally in 3-pointers made per game with 9.9 triples a contest, which was the most in school history.

Utilizing its freshmen on the offensive end last year, Tech finished with its freshmen averaging 50.7 points per game, which is the fourth-most in ACC history behind Duke's 2018-19, 2017-18, 1982-83 teams.

Making sure his team played the game the right way by limiting miscues, Young's prowess showed on Dec. 29 when Tech committed only two turnovers against Maryland Eastern Shore to tie a school record. The Hokies would go on to finish fourth in the nation in fewest turnovers committed per game (9.9).

The Radford, Virginia native joined the Hokies after a record-setting 17-year tenure as the head coach at Wofford. The Terriers posted a 30-5 overall record in 2018-19, including a perfect 18-0 mark in Southern Conference play, and registered a convincing 84-68 win over Seton Hall in the first round of the 2019 NCAA Tournament.

The 2019 Sporting News Coach of the Year, Young built the Terriers into one of the Southern Conference's preeminent programs and a perennial NCAA Tournament participant. He guided Wofford to five NCAA Tournament berths over the past 10 seasons and five Southern Conference championships.

YEAR BY YEAR

Year	School	Rec.	Conf.	Postseason
2020-21	Virginia Tech	3-0	0-0	
2019-20	Virginia Tech	16-16	7-13	
2018-19	Wofford	30-5	18-0	NCAA Round of 32
2017-18	Wofford	21-13	11-7	CIT
2016-17	Wofford	16-17	10-8	
2015-16	Wofford	15-17	11-7	
2014-15	Wofford	28-7	16-2	NCAA First Round
2013-14	Wofford	20-13	11-5	NCAA First Round
2012-13	Wofford	13-19	7-11	
2011-12	Wofford	19-14	12-6	CBI
2010-11	Wofford	21-13	14-4	NCAA First Round
2009-10	Wofford	26-9	15-3	NCAA First Round
2008-09	Wofford	16-14	12-8	
2007-08	Wofford	16-16	8-12	
2006-07	Wofford	10-20	5-13	
2005-06	Wofford	11-18	6-9	
2004-05	Wofford	14-14	7-9	
2003-04	Wofford	9-20	4-12	
2002-03	Wofford	14-15	8-8	






Game 4 - USF Head Coach Mike Young

BOUNCE BACK TIME

• When Mike Young loses a basketball game, it rarely spills into the next game, with his teams bouncing back with a W, especially over the last five years with him being .587 by going 37-26.

Season	G	w	L	Pct.
2002-03	14	7	7	.500
2003-04	19	7	12	.368
2004-05	13	5	8	.385
2005-06	17	8	9	.471
2006-07	19	6	13	.316
2007-08	15	7	8	.467
2008-09	13	8	5	.615
2009-10	8	5	3	.625
2010-11	12	9	3	.750
2011-12	13	8	5	.615
2012-13	18	9	9	.500
2013-14	12	7	5	.583
2014-15	6	5	1	.833
2015-16	16	9	7	.563
2016-17	16	10	6	.625
2017-18	12	9	3	.750
2018-19	4	4	0	1.000
2019-20	15	5	10	.333
2020-21	0	0	0	
Total	242	128	114	.529



WHEN IT COUNTS

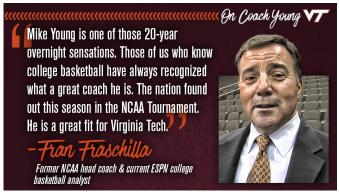
- Mike Young brings a polished resume from his time at Wofford and you can see that in the numbers he carries regarding finishing a lead when his teams have had one over his years of coaching.
- Over the last seven years when Young has had a lead with five minutes to go, he usually holds on to it to preserve the win, boasting a .912 winning percentage to his name.
- Since his arrival to Tech, the Hokies have carried the trend also, owning a 16-2 record.

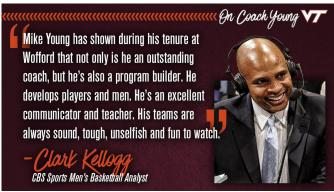
Year	G	w	L	Pct.
2014-15	25	23	2	.920
2015-16	17	14	3	.824
2016-17	17	15	2	.882
2017-18	21	19	2	.905
2018-19	27	27	0	1.000
2019-20	16	14	2	.875
2020-21	2	2	0	1.000
Total	125	114	11	.912
Total Opponent	125 G	114 W	11 L	.912 Pct.
Opponent	G	w	L	Pct.
Opponent High-Major	G	W 11	L	Pct. .786
Opponent High-Major Mid-Major	G 14 111	W 11 103	L 3	Pct. .786

WHAT THEY'RE SAYING



So much for our No. 1 this week! That was quick. What a win for @HokiesMBB and first-year Virginia Tech coach Mike Young.





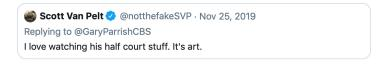


Today we saw why many NBA folks felt that Mike Young could be an offensive coordinator at the professional level. Guy is a genius offensively.



The best compliment I could give Mike Young is that when you talk to any coach from the Southern Conference, where he spent the previous 17 seasons, they all say the same thing: He's a GREAT basketball coach.

Ask @ForbesETSUhoops.





Mike Young can coach, people.



Player Pages Game 4 - USF



HUNTER CATTOOR (cuh-TOUR)

Sophomore | 6-3 | 200 G | Orlando, Fla.

High School Bishop Moore

Major: Human Development



JOSEPH "JOE" BAMISILE

Freshman | 6-4 | 195 G | Chesterfield, Va.

High School Monacan

Major: Public Relations

1

AT THE RIM

- Has played in three games, earning two starts.
- Played more aggressive offensively against USF (11/29), driving more to the rim and got the charity stripe a career-high eight times and made six free throws on his way to a season-high 13 points.
- Tallied five points and one rebound versus No. 3/3 Villlanova (11/25).
- Missed his first shot, but then rattled in his next four all from downtown to finish with 12 points vs. Radford (11/25).
- Played in 31 games, drawing three starts.
- Led the team in scoring against North Carolina (3/10) in the first round of the ACC Tournament, collecting 14 points.
- Made a career-high five 3-pointers on his way to a career-best
 17 point against Maryland Eastern Shore (12/29).
- Originally committed to Wofford, but signed with the Hokies after Virginia Tech's hiring of Mike Young.
- · Four-year letterwinner at Bishop Moore High School.
- FHSAA 6A first-team All-State and District Player of the Year.
- Scored 1,420 points in high school and a 3-star (247 Sports).
- Also played quarterback on Bishop Moore's football team for one season.

CAREER HIGHS

Statistic	Value	
Points	17	vs UMES 12/29/19
Rebounds	8	vs Coppin St. 11/08/19
Assists	4	vs Delaware St. 11/20/19
Steals	3	at Notre Dame 03/07/20, vs Gardner-Webb 12/15/19
Blocks	1	4 times
FG Made	6	vs UMES 12/29/19
FG Attempts	11	vs North Carolina 03/10/20
3FG Made	5	vs UMES 12/29/19
3FG Attempts	10	vs North Carolina 03/10/20
FT Made	6	vs South Fla. 11/29/20
FT Attempts	8	vs South Fla. 11/29/20

GAME-BY-GAME STATS

				100	aı	3-FUIIIU					•									
Opponent	Date	GS	MIN	FG-FGA	PCT	3FG-3FGA	PCT	FT-FTA	PCT	OFF	DEF	TOT	AVG	PF	Α	T/O	BLK	STL	PTS	AVG
Radford	11/25/2020		19:28	4-6	.667	0-2	.000	0-0	.000	0	2	2	2.0	2	3	2	0	0	8	8.0
vs Villanova	11/28/2020		24:18	1-8	.125	0-3	.000	3-4	.750	2	1	3	2.5	5	3	3	0	0	5	6.5
vs South Fla.	11/29/2020		16:00	3-5	.600	0-1	.000	4-5	.800	1	1	2	2.3	0	3	0	0	0	10	7.7
Totals		0	59:46	8-19	.421	0-6	.000	7-9	.778	3	4	7	2.3	7	9	5	0	0	23	7.7

Player A	verages										
Games Played	Minutes/ game	Points/ game	FG Pct	3FG Pct	FT Pct	Rebounds/ game	Assists/ game	Turnovers/ game	Assist/Turnover ratio	Steals/ game	Blocks/ game
3	19.9	7.7	42.1	0.0	77.8	2.3	3.0	1.7	1.8	0.0	0.0

CAREER STATS

				Field G	oals						Rebo	unds	5						Sco	ring
SEASON	TEAM	GP-GS	MIN/AVG	FG-FGA	FG%	3FG-FGA	3FG%	FT-FTA	FT%	OFF	DEF	тот	AVG	PF-FO	AST	то	BLK	STL	PTS	AVG
2019-20	Hokies	31-3	628/20.3	69-165	.418	51-127	.402	14-22	.636	4	73	77	2.5	44-0	35	16	4	31	203	6.5
2020-21	Hokies	3-2	60/20.0	8-14	.571	6-11	.545	8-10	.800	0	4	4	1.3	2-0	2	2	0	1	30	10.0
тот	AL	34-5	688/20.2	77-179	.430	57-138	.413	22-32	.688	4	77	81	2.4	46-0	37	18	4	32	233	6.9

AT THE RIM

- Has played in three games.
- Came in and tied his most minutes off the bench with 11 against USF (11/29).
- Played six minutes versus No. 3/3 Villanova (11/28).
- Played in 11 minutes off the bench, pulling down a teamhigh seven rebounds and scoring three points.
- Averaged 28 points, seven rebounds and two assists as a junior at Monacan High School in 2018-19.
- Richmond Times-Dispatch's first-team all-metro.
- VHSL AAAA first-team all-state.
- · Region 4B co-player of the year.
- NBPA Top 100 all-camp team (Virginia).
- Rated 61st overall and the 15th-best shooting guard on Rivals.
- Tabbed 64th overall and 13th-best shooting guard on ESPN.
- Ranks 66th overall and the 12th-best shooting guard on 247
 Sports.
- Chose the Hokies over Northwestern and West Virginia.
- Coach Young and his high school coach, R.J. Spelsberg, played together in college at Emory & Henry on the basketball team
- Born in Richmond, Virginia.
- · Son of John and Grace Bamisile.
- · Brother of Michael and Daniel.
- · Majoring in public relations.

CAREER HIGHS

Statistic	Value	
Points	3	vs Radford 11/25/20
Rebounds	7	vs Radford 11/25/20
FG Made	1	vs Radford 11/25/20
FG Attempts	8	vs Radford 11/25/20
3FG Attempts	2	vs Radford 11/25/20, vs Villanova 11/28/20
FT Made	1	vs Radford 11/25/20
FT Attempts	1	vs Radford 11/25/20

GAME-BY-GAME STATS

				100	41	3-Pointe	ars	rree t	nrows		Keboi	una	5							
Opponent	Date	GS	MIN	FG-FGA	PCT	3FG-3FGA	PCT	FT-FTA	PCT	OFF	DEF	гот	AVG	PF	Α	T/O	BLK	STL	PTS	AVG
Radford	11/25/2020		11:35	1-8	.125	0-2	.000	1-1	1.000	3	4	7	7.0	0	0	1	0	0	3	3.0
vs Villanova	11/28/2020		06:01	0-2	.000	0-2	.000	0-0	.000	0	0	0	3.5	0	0	0	0	0	0	1.5
vs South Fla.	11/29/2020		11:06	0-2	.000	0-1	.000	0-0	.000	0	0	0	2.3	0	0	1	0	0	0	1.0
Totals		0	28:42	1-12	.083	0-5	.000	1-1	1.000	3	4	7	2.3	0	0	2	0	0	3	1.0

Player A	iverages										
Games Played	Minutes/ game	Points/ game	FG Pct	3FG Pct	FT Pct	Rebounds/ game	Assists/ game	Turnovers/ game	Assist/Turnover ratio	Steals/ game	Blocks/ game
3	9.6	1.0	8.3	0.0	100.0	2.3	0.0	0.7	0.0	0.0	0.0

				Field G	ioals	3-Poi	nt	F-Th	rows	Rebounds						Scoring				
SEASON	TEAM	GP-GS	MIN/AVG	FG-FGA	FG%	3FG-FGA	3FG%	FT-FTA	FT%	OFF	DEF	тот	AVG	PF-FO	AST	то	BLK	STL	PTS	AVG
2020-21	Hokies	3-0	29/9.6	1-12	.083	0-5	.000	1-1	1.000	3	4	7	2.3	0-0	0	2	0	0	3	1.0
тот	AL	3-0	29/9.6	1-12	.083	0-5	.000	1-1	1.000	3	4	7	2.3	0-0	0	2	0	0	3	1.0

Game 4 - USF Player Pages



CARTIER **DIARRA** (Car-tee-YAIRE JOTT-ah)

Graduate student | 6-4 | 185 G | Florence, S.C.

High School/Last School West Florence/Kansas State

Masters: Consumer studies

WABISSA **BEDE** (wa-BEE-sah BEE-dee)

Graduate student | 6-1 | 195 G | North Andover, Mass.

High School
Cushing Academy

Masters: Agricultural & life sciences with a concentration in leadership

3

2020 First-Team Academic All-Big 12

AT THE RIM

- Has played in three games.
- Cracked the double-digit plateau for the first time at Tech, posting 10 points and finished with three assists and two rebounds against USF (11/29).
- Owned five points, three rebounds and three assists versus No. 3/3 Villanova (11/28).
- Logged 19 minutes of action and made his first four shots, finishing with eight points, three rebounds and two assists against Radford (11/25).
- Played in 95 games, drawing 58 starts at Kansas State.
- Averaged 13.3 points, 3.8 rebounds, 4.2 assists and 1.8 steals per game in 2019-20 and was one of only seven players nationally to average that stat line or better.
- One of only two Big 12 players to rank in the league's top five in assists and steals and top 15 for scoring this past season.
- Led the Wildcats in 20-point games, boasting five in 2019-20.
- Earned Big 12 Player of the Week after scoring a career-high 25 points against Tulsa thanks to a career-best six 3-pointers
- Earned his undergraduate degree at Kansas State in human development and family sciences.

CAREER HIGHS

Statistic	Value	
Points	25	vs Tulsa 12/29/19, vs West Virginia 01/18/20
Rebounds	8	vs Marquette 12/07/19
Assists	10	vs Alabama St. 12/11/19
Steals	5	vs Florida A&M 12/02/19, vs Bradley 11/27/19
Blocks	3	at Iowa St. 02/08/20
FG Made	8	vs North Dakota St. 11/05/19, vs Tulsa 12/29/19, vs West Virginia 01/18/20
FG Attempts	21	vs North Dakota St. 11/05/19
3FG Made	6	vs Tulsa 12/29/19
3FG Attempts	11	at Iowa St. 02/08/20, vs Tulsa 12/29/19
FT Made	8	at Oklahoma St. 03/04/20, vs Mississippi St. 12/14/19
FT Attempts	12	vs Mississippi St. 12/14/19

GAME-BY-GAME STATS

				Tota	al	3-Point	ers	Free th	rows		Rebo	unds	5							
Opponent	Date	GS	MIN	FG-FGA	PCT	3FG-3FGA	PCT	FT-FTA	PCT	OFF	DEF	тот	AVG	PF	A	T/O	BLK	STL	PTS	AVG
Radford	11/25/2020		19:28	4-6	.667	0-2	.000	0-0	.000	0	2	2	2.0	2	3	2	0	0	8	8.0
vs Villanova	11/28/2020		24:18	1-8	.125	0-3	.000	3-4	.750	2	1	3	2.5	5	3	3	0	0	5	6.5
vs South Fla.	11/29/2020		16:00	3-5	.600	0-1	.000	4-5	.800	1	1	2	2.3	0	3	0	0	0	10	7.7
Totals		0	59:46	8-19	.421	0-6	.000	7-9	.778	3	4	7	2.3	7	9	5	0	0	23	7.7

Player I	Averages										
Games Played	Minutes/ game	Points/ game	FG Pct	3FG Pct	FT Pct	Rebounds/ game	Assists/ game	Turnovers/ game	Assist/Turnover ratio	Steals/ game	Blocks/ game
3	19.9	7.7	42.1	0.0	77.8	2.3	3.0	1.7	1.8	0.0	0.0

CAREER STATS

				Field G	oals	3-Poi	nt	F-Thro	ws		Rebo	unds							Sco	ring
SEASON	TEAM	GP-GS	MIN/AVG	FG-FGA	FG%	3FG-FGA	3FG%	FT-FTA	FT%	OFF	DEF	TOT	AVG	PF-FO	AST	TO	BLK	STL	PTS	AVG
2017-18	KState	37-22	879/23.8	90-192	.469	34-84	.405	47-65	.723	22	71	93	2.5	89-3	73	69	3	28	261	7.1
2018-19	KState	26-9	662/25.5	55-136	.404	27-74	.365	40-57	.702	19	66	85	3.3	53-1	44	44	8	24	177	6.8
2019-20	KState	32-27	997/31.2	148-359	.412	51-167	.305	79-118	.669	21	101	122	3.8	77-4	134	103	10	58	426	13.3
2020-21	Hokies	3-0	60/19.9	8-19	.421	0-6	.000	7-9	.778	3	4	7	2.3	7-1	9	5	0	0	23	7.7
TOTAL FO	R Hokies	3-0	60/19.9	8-19	.421	0-6	.000	7-9	.778	3	4	7	2.3	7-1	9	5	0	0	23	7.7
тот	AL	98-58	2598/26.5	301-706	.426	112-331	.338	173-249	.695	65	242	307	3.1	226-9	260	221	21	110	887	9.1

2018-19 ACC Academic Honor Roll

AT THE RIM

- Has played in three games, drawing three starts.
- Had his first scoreless games of the season, but chipped in three assists, two steals and a rebound against USF (11/29).
- Was steady versus No. 3/3 Villanova (11/28) with eight points, three rebounds and three assists.
- Rattled off nine points, three rebounds, two assists, a teamhigh two blocks and a steal against Radford (11/25).
- Played in all 32 games, starting each contest.
- Fourth in the ACC in assists per game (5.55) and first in assist-turnover ratio (3.31) last year. Then was fourth in ACC-only games with 5.00 assists p/g and second with a 2.70 A/TO ratio.
- Filled up the stat sheet against North Carolina (3/10) in the first round of the ACC Tournament, collecting five points, five rebounds, five assists, two blocks and a steal.
- Posted two points, five rebounds and four assists at No. 11/10 Louisville (3/1).
- Played in 35 games, starting 28 of those in 2018-19.

CAREER HIGHS

Statistic	Value	
Points	14	vs UMES 12/28/18
Rebounds	9	vs Coppin St. 11/08/19
Assists	10	vs Coppin St. 11/08/19, vs Delaware St. 11/20/19
Steals	4	4 times
Blocks	2	5 times
FG Made	6	vs Duke 12/06/19
FG Attempts	13	vs BYU 11/27/19
3FG Made	4	vs UMES 12/28/18
3FG Attempts	5	vs Duke 02/26/19, vs BYU 11/27/19
FT Made	6	vs Houston Baptist 11/21/17
FT Attempts	9	vs Michigan St. 11/25/19

GAME-BY-GAME STATS

				Tota	al	3-Point	ers	Free th	rows		Rebo	und	5							
Opponent	Date	GS	MIN	FG-FGA	PCT	3FG-3FGA	PCT	FT-FTA	PCT	OFF	DEF	тот	AVG	PF	Α	T/O	BLK	STL	PTS	AVG
Radford	11/25/2020	*	21:40	4-8	.500	1-1	1.000	0-0	.000	0	3	3	3.0	2	2	2	2	1	9	9.0
vs Villanova	11/28/2020	*	22:42	3-8	.375	2-4	.500	0-0	.000	1	2	3	3.0	5	3	1	0	0	8	8.5
vs South Fla.	11/29/2020	*	25:23	0-1	.000	0-0	.000	0-0	.000	0	1	1	2.3	1	3	1	0	2	0	5.7
Totals		3	69:44	7-17	.412	3-5	.600	0-0	.000	1	6	7	2.3	8	8	4	2	3	17	5.7

Player <i>F</i>	Averages										
Games Played	Minutes/ game	Points/ game	FG Pct	3FG Pct	FT Pct	Rebounds/ game	Assists/ game	Turnovers/ game	Assist/Turnover ratio	Steals/ game	Blocks/ game
3	23.2	5.7	41.2	60.0	0.0	2.3	2.7	1.3	2.0	1.0	0.7

				Field G	oals	3-Poi	nt	F-Thr	ows		Rebo	unds							Sco	ring
SEASON	TEAM	GP-GS	MIN/AVG	FG-FGA	FG%	3FG-FGA	3FG%	FT-FTA	FT%	OFF	DEF	TOT	AVG	PF-FO	AST	TO	BLK	STL	PTS	AVG
2017-18	Hokies	28-0	233/8.3	25-51	.490	9-17	.529	11-18	.611	4	20	24	0.9	27-1	23	9	3	7	70	2.5
2018-19	Hokies	35-26	886/25.3	51-127	.402	23-65	.354	7-13	.538	8	78	86	2.5	58-0	82	37	3	38	132	3.8
2019-20	Hokies	32-32	949/29.6	64-173	.370	14-63	.222	23-46	.500	10	108	118	3.7	60-1	177	53	15	33	165	5.2
2020-21	Hokies	3-3	70/23.2	7-17	.412	3-5	.600	0-0	.000	1	6	7	2.3	8-1	8	4	2	3	17	5.7
TOT	AL	98-61	2138/21.8	147-368	.399	49-150	.327	41-77	.532	23	212	235	2.4	153-3	290	103	23	81	384	3.9

Player Pages Game 4 - USF



NAHIEM ALLEYNE (na-HEEM ah-LEAN)

Sophomore | 6-4 | 195 G | Buford, Ga.

High School Mountain View

Major: Human Development

DAVID N'GUESSAN (Guh-SAHN)

Freshman | 6-9 | 205 F | De Lier, Netherlands

High School Mt. Zion Prep

Major: Sociology



2019-20 ACC Men's Basketball All-Academic Team

AT THE RIM

- Has played in three games, drawing two starts.
- Registered seven points, two rebounds and an assist against USF (11/29).
- Off the bench, dropped 20 points versus No. 3/3 Villanova (11/28) behind four triples and had a rebound and an assist.
- Earned the most minutes (31) of any Tech player against Radford (11/25) on his way to the second-most points (14), along with tallying a perfect 4-for-4 clip from the free-throw line and two assists.
- Played in all 32 games, drawing 27 starts.
- Arguably his best game last season came against Chattanooga (12/11), racking up a career-high 22 points thanks to three 3-pointers and a perfect clip (5-for-5) from the line.
- Two-year letterwinner at Mountain View High School.
- GHSA All-State and All-Region.
- Averaged 17.2 points per game and made 63 three-pointers in the 2018-19 season.
- · A three-star on 247 Sports.
- Ranked as the 21st-best player in the state of Georgia.

CAREER HIGHS

Statistic	Value	
Points	22	vs Chattanooga 12/11/19
Rebounds	5	vs Boston College 02/08/20, vs Chattanooga 12/11/19
Assists	4	4 times
Steals	2	vs Michigan St. 11/25/19
Blocks	2	vs Delaware St. 11/20/19
FG Made	7	vs Delaware St. 11/20/19, vs Chattanooga 12/11/19, vs Villanova 11/28/20
FG Attempts	16	vs Boston College 02/08/20
3FG Made	5	vs Delaware St. 11/20/19, vs Syracuse 01/18/20
3FG Attempts	10	vs Boston College 02/08/20
FT Made	5	at Clemson 11/05/19, vs Chattanooga 12/11/19, at Wake Forest 01/14/20
FT Attempts	6	at Clemson 11/05/19, at Wake Forest 01/14/20

GAME-BY-GAME STATS

				Tota	al	3-Point	ers	Free t	hrows		Rebo	unds	5	П						
Opponent	Date	GS	MIN	FG-FGA	PCT	3FG-3FGA	PCT	FT-FTA	PCT	OFF	DEF	тот	AVG	PF	Α	T/O	BLK	STL	PTS	AVG
Radford	11/25/2020	*	31:46	4-8	.500	2-4	.500	4-4	1.000	0	1	1	1.0	2	2	2	0	1	14	14.0
vs Villanova	11/28/2020		29:13	7-12	.583	4-6	.667	2-2	1.000	0	1	1	1.0	2	1	0	0	0	20	17.0
vs South Fla.	11/29/2020	*	23:55	2-7	.286	1-3	.333	2-2	1.000	0	2	2	1.3	2	1	0	0	0	7	13.7
Totals		2	84:54	13-27	.481	7-13	.538	8-8	1.000	0	4	4	1.3	6	4	2	0	1	41	13.7

Player A	Averages										
Games Played	Minutes/ game	Points/ game	FG Pct	3FG Pct	FT Pct	Rebounds/ game	Assists/ game	Turnovers/ game	Assist/Turnover ratio	Steals/ game	Blocks/ game
3	28.3	13.7	48.1	53.8	100.0	1.3	1.3	0.7	2.0	0.3	0.0

CAREER STATS

				Field G	oals	3-Poi	int	F-Th	ows	1	Rebo	und	s						Sco	ring
SEASON	TEAM	GP-GS	MIN/AVG	FG-FGA	FG%	3FG-FGA	3FG%	FT-FTA	FT%	OFF	DEF	тот	AVG	PF-FO	AST	то	BLK	STL	PTS	AVG
2019-20	Hokies	32-27	832/26.0	92-237	.388	49-126	.389	48-63	.762	6	69	75	2.3	51-1	46	27	6	12	281	8.8
2020-21	Hokies	3-2	85/28.3	13-27	.481	7-13	.538	8-8	1.000	0	4	4	1.3	6-0	4	2	0	1	41	13.7
тот	AL	35-29	917/26.2	105-264	.398	56-139	.403	56-71	.789	6	73	79	2.3	57-1	50	29	6	13	322	9.2

AT THE RIM

- Has played in two games.
- Had his most minutes to date, playing seven against USF (11/29) and tallied a block.
- Played in six minutes off the bench, grabbing a rebound against Radford (11/25).
- A consensus three-star by Rivals and 247 Sports.
- Averaged 15 points, seven rebounds and three assists per game at Mt. Zion Prep during the 2019-20 season.
- Coached by head coach Roderick Harrison and associate head coach Brian Scott.
- Was a team captain.
- Led the Warriors to two elite eight appearances in the National Prep School Championship.
- Rated 39th-best power forward and sixth-best player in the state of Maryland on 247 Sports.
- Tabbed the 36th-best forward by Rivals.
- Chose the Hokies over St. Joseph's, VCU and Washington St.
- · Born in De Lier, The Netherlands.
- Son of Pierre and Ester N'Guessan.
- Brother of Rick, Sander and Lucas.
- His brother Lucas played basketball at East Tennessee State.
- · Majoring in sociology.

CAREER HIGHS

Statistic	Value	
Rebounds	1	vs Radford 11/25/20
Blocks	1	vs South Fla. 11/29/20
FG Attempts	2	vs Radford 11/25/20
3FG Attempts	1	vs Radford 11/25/20

GAME-BY-GAME STATS

				Tota	al	3-Point	ers	Free th	rows	- 1	Rebo	und	5							
Opponent	Date	GS	MIN	FG-FGA	PCT	3FG-3FGA	PCT	FT-FTA	PCT	OFF	DEF	TOT	AVG	PF	A	T/O	BLK	STL	PTS	AVG
Radford	11/25/2020		06:36	0-2	.000	0-1	.000	0-0	.000	1	0	1	1.0	1	0	0	0	0	0	0.0
vs South Fla.	11/29/2020		07:42	0-0	.000	0-0	.000	0-0	.000	0	0	0	0.5	2	0	0	1	0	0	0.0
Totals		0	14:18	0-2	.000	0-1	.000	0-0	.000	1	0	1	0.5	3	0	0	1	0	0	0.0

Player A	verages										
Games	Minutes/	Points/	FG	3FG		Rebounds/	Assists/	Turnovers/	Assist/Turnover	Steals/	Blocks/
Played	game	game	Pct	Pct	Pct	game	game	game	ratio	game	game
2	7.2	0.0	0.0	0.0	0.0	0.5	0.0	0.0	0.0	0.0	0.5

				Field G	ioals	3-Poi	int	F-Thr	ows		Rebo	und	3						Sco	ring
SEASON	TEAM	GP-GS	MIN/AVG	FG-FGA	FG%	3FG-FGA	3FG%	FT-FTA	FT%	OFF	DEF	тот	AVG	PF-FO	AST	то	BLK	STL	PTS	AVG
2020-21	Hokies	2-0	14/7.2	0-2	.000	0-1	.000	0-0	.000	1	0	1	0.5	3-0	0	0	1	0	0	0.0
тот	AL	2-0	14/7.2	0-2	.000	0-1	.000	0-0	.000	1	0	1	0.5	3-0	0	0	1	0	0	0.0

Game 4 - USF Player Pages



GRANT YATES

r-Sophomore | 6-8 | 205 F | Gainesville, Va.

High School/Last School
Battlefield/Christopher Newport

Major: Finance - investment management

GILL WILLIAMSON

Freshman | 6-8 | 195 F | Richmond, Va.

High School
St. Christopher's

Major: Business management

11

AT THE RIM

- · Has not seen any game action this season so far.
- · Sat out 2019-20 due to NCAA transfer rules.
- Walk-on after transferring from Christopher Newport University.
- At Christopher Newport, he appeared in 19 games as a freshman in the 2018-19 season.
- Scored 17 points and grabbed 11 rebounds on the season. High School: Played all four years for head coach Randall Bills at Battlefield High School.
- Helped lead team to Northern District championship.
- Born in Fairfax, Virginia.
- · Son of Brad and Signe Yates.

AT THE RIM

- · Has not seen any game action this season so far.
- A three-sport athlete in high school at St. Christopher's, playing basketball, football and lacrosse.
- All-conference basketball player for head coach Hamil Jones, while being an all-state quarterback under head coach Lance Clelland in football and a three-year letterwinner for head coach John Burke in lacrosse.
- · Honor roll student and three-time merit list member.
- Chose the Hokies over JMU and Virginia.
- Born in Richmond, Virginia.
- · Son of Randy and Karen Williamson.
- · Has two sisters, Elise and Madison.

Player Pages Game 4 - USF



DARIUS MADDOX

Freshman | 6-5 | 185 G | Bowie, Md.

High School Oak Hill Academy

Major: Sports media & analytics

3

JALEN CONE

Sophomore | 5-10 | 165 G | Walkertown, N.C.

High School Walkertown

Major: Human Development

15

AT THE RIM

- · Has played in one game this season.
- Played two minutes off the bench against Radford (11/25).
- Scored over 350 points last year at St. John's High School.
- Led the Cadets to a 27-12 record and finishing with a top-10 ranking in the state via MaxPreps.
- Rated 92nd overall and the 20th-best shooting guard on Rivals
- Tabbed 93rd overall and 22nd-best shooting guard on ESPN.
- Ranks 84th overall and the 14th-best shooting guard on 247 Sports.
- Chose the Hokies over Cincinnati, Creighton, Georgetown and Seton Hall.
- Born in Rochester, New York.
- Son of Shawn and Stephanie Maddox.
- Brother of Lauryn, Destiny and Justice.
- · Majoring in sports media and analytics.

GAME-BY-GAME STATS

				Tota	al	3-Point	ers	Free th	rows		Rebo	und	5							
Opponent	Date	GS	MIN	FG-FGA	PCT	3FG-3FGA	PCT	FT-FTA	PCT	OFF	DEF	тот	AVG	PF	A	T/O	BLK	STL	PTS	AVG
Radford	11/25/2020		06:36	0-2	.000	0-1	.000	0-0	.000	1	0	1	1.0	1	0	0	0	0	0	0.0
vs South Fla.	11/29/2020		07:42	0-0	.000	0-0	.000	0-0	.000	0	0	0	0.5	2	0	0	1	0	0	0.0
Totals		0	14:18	0-2	.000	0-1	.000	0-0	.000	1	0	1	0.5	3	0	0	1	0	0	0.0

ŀ	layer A	lverages										
	Games Played	Minutes/ game	Points/ game	FG Pct	3FG Pct	FT Pct	Rebounds/ game	Assists/ game	Turnovers/ game	Assist/Turnover ratio	Steals/ game	Blocks/ game
	2	7.2	0.0	0.0	0.0	0.0	0.5	0.0	0.0	0.0	0.0	0.5

CAREER STATS

			Field G	ouais	3-Poi	III C	F-Thr	UWS		venc	ounds	,						Sco	ring
SEASON TEAM	GP-GS	MIN/AVG	FG-FGA	FG%	3FG-FGA	3FG%	FT-FTA	FT%	OFF	DEF	тот	AVG	PF-FO	AST	то	BLK	STL	PTS	AVG
2020-21 Hokies	1-0	2/2.2	0-0	.000	0-0	.000	0-0	.000	0	0	0	0.0	0-0	0	0	0	0	0	0.0
TOTAL	1-0	2/2.2	0-0	.000	0-0	.000	0-0	.000	0	0	0	0.0	0-0	0	0	0	0	0	0.0

AT THE RIM

- Has not seen any game action this season.
- Played in all 32 games, drawing three starts.
- Made 2.20 triples per game in ACC play, which is sixth.
- Had a double-figure scoring outing against North Carolina (3/10) in the first round of the ACC Tournament, collecting 11 points, one rebound, an assist and a steal.
- Posted a team-high 15 points off of five 3-pointers, one rebound and an assist at No. 11/10 Louisville (3/1).
- Recorded eight points, including two 3-pointers, and one rebound against [RV/RV] Virginia (2/26).
- Had a career-high 20 points versus Miami (Fla.) (2/19).
- Reclassified from the 2020 class and graduated from high school this past summer a year early.
- Ranked 53rd in the ESPN 100 rankings for the Class of 2020.
- Has a daughter named Ivy Faithe Cone.

CAREER HIGHS

Statistic	Value	
Points	20	vs Miami (FL) 02/19/20
Rebounds	7	vs North Carolina 01/22/20
Assists	4	vs Lehigh 11/16/19
Steals	2	at Notre Dame 03/07/20
Blocks	1	vs North Carolina 01/22/20
FG Made	6	vs North Carolina 01/22/20
FG Attempts	14	vs Miami (FL) 02/19/20
3FG Made	6	vs North Carolina 01/22/20
3FG Attempts	11	vs North Carolina 01/22/20
FT Made	7	at Georgia Tech 02/04/20
FT Attempts	7	vs Miami (FL) 02/19/20, at Georgia Tech 02/04/20

					Field G	oals	3-Poi	int	F-Thr	ows	- 1	Rebo	und	5						Sco	ring
SE	ASON	TEAM	GP-GS	MIN/AVG	FG-FGA	FG%	3FG-FGA	3FG%	FT-FTA	FT%	OFF	DEF	тот	AVG	PF-FO	AST	то	BLK	STL	PTS	AVG
20	19-20	Hokies	32-3	589/18.4	80-196	.408	64-140	.457	31-35	.886	4	32	36	1.1	47-0	22	30	1	6	255	8.0
	TOT	AL	32-3	589/18.4	80-196	.408	64-140	.457	31-35	.886	4	32	36	1.1	47-0	22	30	1	6	255	8.0

Game 4 - USF Player Pages



JOHN **OJIAKO** (OH-gee-ah-co)

Sophomore | 6-10 | 235 F | Lagos, Nigeria

High School Admiral Farragut

Major: Human nutrition, foods and exercise

KEVE **ALUMA** (Kev-aye)

r-Junior | 6-9 | 235 F | Berlin, Md.

High School/Last School
Stephen Decatur/Wofford

Major: Human Development

22

AT THE RIM

- Did not see action in Tech's opening game against Radford (11/25).
- Played in 31 games, drawing two starts.
- Tallied four points, seven rebounds and two blocks vs. North Carolina (3/10) in the first round of the ACC Tournament.
- In his second straight start, recorded two points, three rebounds and an assist at No. 11/0 Louisville (3/1).
- Earned the first start of his career against [RV/RV] Virginia (2/26), logging two points, three rebounds and a block.
- Played a career-high 23 minutes and swatted a career-best five blocks and had six rebounds & six points vs. Miami (2/19).
- Originally from Nigeria, played his high school basketball first in Kentucky and last year in St. Petersburg, Florida.
- Rated as No. 25 center in the nation and No. 10 player in Florida by ESPN.
- Three-star prospect on 247 Sports and Rivals.com.
- Hopes to become a medical doctor.

CAREER HIGHS

Statistic	Value	
Points	15	vs UMES 12/29/19
Rebounds	9	vs Pittsburgh 02/15/20, vs Gardner-Webb 12/15/19
Assists	1	at Louisville 03/01/20, vs VMI 12/21/19
Steals	2	vs USC Upstate 11/13/19
Blocks	5	vs Miami (FL) 02/19/20
FG Made	5	vs UMES 12/29/19
FG Attempts	10	vs UMES 12/29/19
FT Made	5	vs UMES 12/29/19
FT Attempts	6	vs UMES 12/29/19

CAREER STATS

				Field G	ioals	3-Poi	nt	F-Thr	ows	1	Rebo	und	5						Sco	ring
SEASON	TEAM	GP-GS	MIN/AVG	FG-FGA	FG%	3FG-FGA	3FG%	FT-FTA	FT%	OFF	DEF	тот	AVG	PF-FO	AST	то	BLK	STL	PTS	AVG
2019-20	Hokies	31-2	325/10.5	33-61	.541	0-0	.000	19-28	.679	35	50	85	2.7	47-2	2	17	23	6	85	2.7
TOT	AL	31-2	325/10.5	33-61	.541	0-0	.000	19-28	.679	35	50	85	2.7	47-2	2	17	23	6	85	2.7

ACC Player of the Week (11/30)

AT THE RIM

- Has played in three games, drawing three starts.
- Scored in double figures for the third straight game, owning 10 points against USF (11/29), while getting four rebounds and a steal.
- Balled out once again, reupping his career high with 23 points and eight rebounds versus No. 3/3 Villanova (11/28).
- Began his debut for Tech with a bang, cramming down three dunks on his way to a career-high 19 points (topping his previous high of 14 at Wofford) and three rebounds against Radford (11/25).
- Played in 68 games, including starting 34 contests, his sophomore season at Wofford.
- Averaged seven points and seven rebounds per game in 2018-19.
- Racked up the second-most rebounds on the team with 239.
- Scored in double figures eight times and recorded two double-doubles
- Had a knack on the offensive glass, ranking fifth in the SoCon with 2.8 offensive rebounds per game in league action.
- In his free time, he enjoys playing soccer.

CAREER HIGHS

Statistic	Value	
Points	23	vs Villanova 11/28/20
Rebounds	12	vs Samford 01/24/19
Assists	4	at Oklahoma 11/18/18
Steals	3	vs Samford 01/24/19
Blocks	3	at Furman 02/23/19, at ETSU 02/07/19, vs VMI 03/09/19
FG Made	9	vs Villanova 11/28/20
FG Attempts	14	vs Villanova 11/28/20
3FG Made	3	vs Radford 11/25/20
3FG Attempts	5	vs Radford 11/25/20
FT Made	6	vs Mars Hill 11/23/18, at Mercer 01/31/19, vs Seton Hall 03/21/19
FT Attempts	9	at Mercer 01/31/19

GAME-BY-GAME STATS

						ers		irows			unas								
Date	GS	MIN	FG-FGA	PCT	3FG-3FGA	PCT	FT-FTA	PCT	OFF	DEF	тот	AVG	PF	A	T/O	BLK	STL	PTS	AVG
11/25/2020	*	24:01	7-10	.700	3-5	.600	2-2	1.000	0	3	3	3.0	3	2	2	2	0	19	19.0
11/28/2020	*	38:55	9-14	.643	1-1	1.000	4-7	.571	2	6	8	5.5	2	1	3	2	0	23	21.0
11/29/2020	*	24:04	5-8	.625	2-3	.667	0-0	.000	1	3	4	5.0	4	0	4	0	1	12	18.0
	3	86:60	21-32	.656	6-9	.667	6-9	.667	3	12	15	5.0	9	3	9	4	1	54	18.0
	11/25/2020 11/28/2020	11/25/2020 * 11/28/2020 * 11/29/2020 *	11/25/2020 * 24:01 11/28/2020 * 38:55 11/29/2020 * 24:04	11/25/2020 * 24:01 7-10 11/28/2020 * 38:55 9-14 11/29/2020 * 24:04 5-8	11/25/2020 * 24:01 7-10 .700 11/28/2020 * 38:55 9-14 .643 11/29/2020 * 24:04 5-8 .625	11/25/2020 * 24:01 7-10 .700 3-5 11/28/2020 * 38:55 9-14 .643 1-1 11/29/2020 * 24:04 5-8 .625 2-3	11/25/2020 * 24:01 7-10 .700 3-5 .600 11/28/2020 * 38:55 9-14 .643 1-1 1.000 11/29/2020 * 24:04 5-8 .625 2-3 .667	11/25/2020 * 24:01 7-10 .700 3-5 .600 2-2 11/28/2020 * 38:55 9-14 .643 1-1 1.000 4-7 11/29/2020 * 24:04 5-8 .625 2-3 .667 0-0	11/25/2020 * 24:01 7-10 .700 3-5 .600 2-2 1.000 11/28/2020 * 38:55 9-14 .643 1-1 1.000 4-7 .571 11/29/2020 * 24:04 5-8 .625 2-3 .667 0-0 .000	11/25/2020 * 24:01 7-10 .700 3-5 .600 2-2 1.000 0 11/28/2020 * 38:55 9-14 .643 1-1 1.000 4-7 .571 2 11/29/2020 * 24:04 5-8 .625 2-3 .667 0-0 .000 1	11/25/2020 * 24:01 7-10 .700 3.5 .600 2-2 1.000 0 3 11/28/2020 * 38:55 9-14 .643 1-1 1.000 4-7 .571 2 6 11/29/2020 * 24:04 5-8 .625 2-3 .667 0-0 .000 1 3	11/25/2020 * 24:01 7-10 .700 3.5 6.00 2-2 1.000 0 3 3 3 11/28/2020 * 38:55 9-14 6.643 1-1 1.000 4-7 .571 2 6 8 11/29/2020 * 24:04 5-8 6.25 2-3 6.67 0-0 .000 1 3 4	11/25/2020 * 24:01 7-10 7.00 3-5 .600 2-2 1.000 0 3 3 3 3.01 11/28/2020 * 38:55 9-14 643 1-1 1.000 4-7 .571 2 6 8 5.5 11/29/2020 * 24:04 5-8 .625 2-3 .667 0-0 .000 1 3 4 5.0	11/25/2020 * 24:01 7-10 .700 3.5 600 2-2 1.000 0 3 3 3.0 3 11/28/2020 * 38:55 9-14 6.43 1-1 1.000 4-7 .711 2 6 8 5.5 2 11/29/2020 * 24:04 5-8 6.25 2-3 .667 0-0 .000 1 3 4 5.0 4	11/25/2020 * 24:01 7:10 .700 3.5 .600 2.2 1.000 0 3 3 3.0 3 2 11/28/2020 * 38:55 9.14 .643 1.1 1.000 4.7 .571 2 6 8 5.5 2 1 11/29/2020 * 24:04 5.8 .625 2.3 .667 0.0 .000 1 3 4 5.0 4 0	$ \begin{array}{cccccccccccccccccccccccccccccccccccc$	11/25/2020 * 24:01 7:10 .700 3.5 .600 2.2 1.000 0 3 3 3.0 3 2 2 2 2 1/28/2020 * 38:55 9:14 .643 1:1 1.000 4:7 .571 2 6 8 5:5 2 1 3 1.1 1/29/2020 * 24:04 5-8 .625 2.3 .667 0.0 .000 1 3 4 5.0 4 0 4 0	11/25/2020 * 24:01 7.10 .700 3.5 .600 2.2 1.000 0 3 3 3.0 3 2 2 2 0 0 1/28/2020 * 38:55 9.14 .643 1.1 1.000 4.7 .571 2 6 8 5.5 2 1 3 2 0 1 1/29/2020 * 24:04 5.8 .625 2.3 .667 0.0 .000 1 3 4 5.0 4 0 4 0 1	11/25/2020 * 24:01 7.10 .700 3.5 .600 2.2 1.000 0 3 3 3.0 3 2 2 2 2 0 19 11/28/2020 * 38:55 9.14 .643 1.1 1.000 4.7 .571 2 6 8 5.5 2 1 3 2 0 23 11/28/2020 * 24:04 5.8 .625 2.3 .667 0.0 0.00 1 3 4 5.0 4 0 4 0 1 12

riayei <i>F</i>	werayes										
Games Played	Minutes/ game	Points/ game	FG Pct	3FG Pct	FT Pct	Rebounds/ game	Assists/ game	Turnovers/ game	Assist/Turnover ratio	Steals/ game	Blocks/ game
3	29.0	18.0	65.6	66.7	66.7	5.0	1.0	3.0	0.3	0.3	1.3

				Field G	oals	3-Poi	int	F-Thr	ows		Rebo	unds							Sco	ring
SEASON	TEAM	GP-GS	MIN/AVG	FG-FGA	FG%	3FG-FGA	3FG%	FT-FTA	FT%	OFF	DEF	TOT	AVG	PF-FO	AST	TO	BLK	STL	PTS	AVG
2017-18	WOF	33-2	439/13.3	30-53	.566	0-0	.000	24-42	.571	45	68	113	3.4	63-2	18	20	13	6	84	2.5
2018-19	WOF	35-34	930/26.6	94-141	.667	0-1	.000	54-94	.574	92	147	239	6.8	81-3	34	36	31	23	242	6.9
2020-21	Hokies	3-3	87/29.0	21-32	.656	6-9	.667	6-9	.667	3	12	15	5.0	9-0	3	9	4	1	54	18.0
TOTAL FO	R Hokies	3-3	87/29.0	21-32	.656	6-9	.667	6-9	.667	3	12	15	5.0	9-0	3	9	4	1	54	18.0
тот	AL	71-39	1456/20.5	145-226	.642	6-10	.600	84-145	.579	140	227	367	5.2	153-5	55	65	48	30	380	5.4

Player Pages Game 4 - USF



TYRECE RADFORD (TIE-reese)

r-Sophomore | 6-2 | 200 G | Baton Rouge, La.

High School Cushing Academy

Major: Human development

JUSTYN MUTTS

r-Junior | 6-7 | 230 F | Millville, N.J.

High School/Last School
St. Augustine Prep/Delaware

Major: Agricultural & life sciences with a concentration in education

25

AT THE RIM

- Has played in three games, drawing three starts.
- Posted his first 20-point game of the season and the fourth of his career, racking up 21 points against USF (11/29) and also had three rebounds.
- Tied his career-high 13 rebounds versus No. 3/3 Villanova (11/28), while owning eight points & five assists in 44 minutes.
- Playing the second-most minutes of anyone Wednesday (29), posted nine points, three rebounds and tied a career-high five assists versus Radford (12/25).
- Played in all 32 games, drawing 29 starts.
- One of two ACC players to average more than 10 points, six rebounds and shoot over 60 percent (NCSU's DJ Funderburk).
- Finished ranked 14th in the ACC in offensive rebounds per game with a 2.23 average. He had 70 on the year.
- Tallied four points, two rebounds and two assists against North Carolina (3/10) in the first round of the ACC Tournament.
- Redshirted last year after being a four-year starter in the state of Louisana during prep days.
- All-State at McKinley as a senior, averaging 22 points and six rebounds as a senior, leading Panthers to state semifinals.

CAREER HIGHS

Statistic	Value	
Points	26	vs Miami (FL) 02/19/20
Rebounds	13	at Wake Forest 01/14/20, vs Villanova 11/28/20
Assists	5	4 times
Steals	4	at Wake Forest 01/14/20
Blocks	2	vs Coppin St. 11/08/19, vs NC State 01/11/20
FG Made	10	vs Miami (FL) 02/19/20, at Miami (FL) 01/28/20
FG Attempts	21	vs Miami (FL) 02/19/20
3FG Made	1	vs Gardner-Webb 12/15/19, vs Radford 11/25/20, vs South Fla. 11/29/20
3FG Attempts	3	vs Radford 11/25/20, vs South Fla. 11/29/20
FT Made	7	at Wake Forest 01/14/20
FT Attempts	12	at Wake Forest 01/14/20

GAME-BY-GAME STATS

				Tota	al	3-Point	ers	Free t	hrows	1	Rebo	und	s							
Opponent	Date	GS	MIN	FG-FGA	PCT	3FG-3FGA	PCT	FT-FTA	PCT	OFF	DEF	тот	AVG	PF	Α	T/O	BLK	STL	PTS	AVG
Radford	11/25/2020	*	29:44	4-9	.444	1-3	.333	0-0	.000	1	2	3	3.0	1	5	1	0	1	9	9.0
vs Villanova	11/28/2020	*	44:23	3-6	.500	0-0	.000	2-2	1.000	2	11	13	8.0	1	5	2	0	0	8	8.5
vs South Fla.	11/29/2020	*	26:35	9-12	.750	1-3	.333	2-2	1.000	0	3	3	6.3	1	0	1	1	0	21	12.7
Totals		3	100:42	16-27	.593	2-6	.333	4-4	1.000	3	16	19	6.3	3	10	4	1	1	38	12.7
						•		•												

Player A	Averages										
Games Played	Minutes/ game	Points/ game	FG Pct	3FG Pct	FT Pct	Rebounds/ game	Assists/ game	Turnovers/ game	Assist/Turnover ratio	Steals/ game	Blocks/ game
3	33.6	12.7	59.3	33.3	100.0	6.3	3.3	1.3	2.5	0.3	0.3

CAREER STATS

				Field G	oals	3-Poi	nt	F-Thr	ows		Rebo	unds							Sco	ring
SEASON	TEAM	GP-GS	MIN/AVG	FG-FGA	FG%	3FG-FGA	3FG%	FT-FTA	FT%	OFF	DEF	TOT	AVG	PF-FO	AST	то	BLK	STL	PTS	AVG
2019-20	Hokies	32-29	847/26.5	134-222	.604	1-12	.083	56-81	.691	70	129	199	6.2	47-0	55	25	10	31	325	10.2
2020-21	Hokies	3-3	101/33.6	16-27	.593	2-6	.333	4-4	1.000	3	16	19	6.3	3-0	10	4	1	1	38	12.7
TOT	AL	35-32	947/27.1	150-249	.602	3-18	.167	60-85	.706	73	145	218	6.2	50-0	65	29	11	32	363	10.4

AT THE RIM

- Has played in three games, drawing two starts.
- Grabbed a season-high and team-high nine rebounds against USF (11/29) and had three points and two assists.
- Tallied 12 points, six rebounds, two steals and an assist versus No. 3/3 Villanova (11/28). Had the first five points of OT.
- In 20 minutes off the bench, tallied two points, four rebounds and four assists against Radford (11/25).
- Played in all 33 games at Delaware, starting 32.
- Averaged 12.2 points, 8.4 rebounds and 2.2 assists last year.
- Led Delaware in rebounding and was fifth in the conference in rebounds per game with 8.4.
- Second on the team in points per game (12.2).
- Turned in 11 double-doubles, the third most in the league.
- Had 19 double-digit scoring outings.
- Best game came against Hofstra (career-high 30 points).
- Became the first Delaware player since 1996 (Greg Smith) to post consecutive 20-point, 15-rebound games.
- Sat out the 2018-19 season after transferring from High Point.
- Appeared in 28 games at High Point, making 18 starts his freshman season in 2017-18.
- Big South All-Freshman Team.
- Chose the Hokies over Mississippi State and Houston.
- Graduated with a psychology degree from Delaware.

CAREER HIGHS

Statistic	Value	
Points	30	at Hofstra 01/23/20
Rebounds	16	vs UMES 11/29/19
Assists	5	vs Stony Brook 11/27/19, vs Col. of Charleston 03/08/20
Steals	4	vs Villanova 12/14/19, at James Madison 01/09/20
Blocks	4	vs Hofstra 03/09/20
FG Made	14	at Hofstra 01/23/20
FG Attempts	17	at Hofstra 01/23/20
3FG Made	2	vs Villanova 11/28/20
3FG Attempts	3	vs Oakland 11/08/19, vs Stony Brook 11/27/19
FT Made	8	vs UMES 11/29/19
FT Attempts	8	vs UMES 11/29/19, vs Columbia 12/02/19

GAME-BY-GAME STATS

				100	aı	3-Point	ers	Free tn	rows		Kebo	una	5							
Opponent	Date	GS	MIN	FG-FGA	PCT	3FG-3FGA	PCT	FT-FTA	PCT	OFF	DEF	тот	AVG	PF	A	T/O	BLK	STL	PTS	AVG
Radford	11/25/2020		20:46	1-3	.333	0-2	.000	0-0	.000	0	4	4	4.0	4	4	0	0	0	2	2.0
vs Villanova	11/28/2020	*	38:19	3-3	1.000	2-2	1.000	4-6	.667	1	5	6	5.0	4	1	4	0	2	12	7.0
vs South Fla.	11/29/2020	*	25:49	1-5	.200	0-2	.000	1-2	.500	1	8	9	6.3	5	2	1	0	0	3	5.7
Totals		2	84:54	5-11	.455	2-6	.333	5-8	.625	2	17	19	6.3	13	7	5	0	2	17	5.7

Pla	ayer A	Averages										
	ames layed	Minutes/ game	Points/ game	FG Pct	3FG Pct	FT Pct	Rebounds/ game	Assists/ game	Turnovers/ game	Assist/Turnover ratio	Steals/ game	Blocks/ game
	3	28.3	5.7	45.5	33.3	62.5	6.3	2.3	1.7	1.4	0.7	0.0

				Field G	oals	3-Poi	nt	F-Thre	ows		Rebo	unds							Sco	ring
SEASON	TEAM	GP-GS	MIN/AVG	FG-FGA	FG%	3FG-FGA	3FG%	FT-FTA	FT%	OFF	DEF	TOT	AVG	PF-FO	AST	то	BLK	STL	PTS	AVG
2019-20	UD	33-32	1047/31.7	162-301	.538	2-18	.111	75-102	.735	66	210	276	8.4	110-7	72	82	34	44	401	12.2
2020-21	Hokies	3-2	85/28.3	5-11	.455	2-6	.333	5-8	.625	2	17	19	6.3	13-1	7	5	0	2	17	5.7
TOTAL FO	R Hokies	3-2	85/28.3	5-11	.455	2-6	.333	5-8	.625	2	17	19	6.3	13-1	7	5	0	2	17	5.7
тот	AL	36-34	1131/31.4	167-312	.535	4-24	.167	80-110	.727	68	227	295	8.2	123-8	79	87	34	46	418	11.6

Game 4 - USF Player Pages



CORDELL PEMSL

Graduate Student | 6-9 | 250 F | Dubuque, Iowa

High School/Last School Wahlert/Iowa

Masters: Consumer studies

35

AT THE RIM

- Has played in three games.
- Put together his best game yet as a Hokie, recording 10 points, which were his most since Nov. 24, 2019 against Cal Poly when he was at Iowa, and six rebounds in 18 minutes of action against USF (11/29), as all three were season highs.
- Pulled down a board versus No. 3/3 Villanova (11/28).
- Played in seven minutes off the bench against Radford (11/25), making a free throw and pulling down a board.
- Played in 96 games at lowa, starting 14 of those contests.
- Averaged 2.8 points, 3.2 rebounds and 1.2 assists last year.
- Recorded three eight-rebound games all against ranked foes – in 2019-20.
- Turned in a 61.7 field-goal percentage in 2016-17, which ranks second all-time in lowa's record book.
- Has pulled down over 400 rebounds and scored 550 points in his career.
- Posted a career-high 21 points versus Stetson on Dec. 5.
- Played arguably the best game of his college career at Cassell Coliseum, registering six points, a career-high 14 rebounds, including seven offensive, and a block versus Tech in the ACC/B1G Challenge on Nov. 28, 2017.
- Earned his undergraduate degree in communications studies at lowa.

CAREER HIGHS

Statistic	Value	
Points	21	vs Stetson 12/05/16
Rebounds	14	at Virginia Tech 11/28/17
Assists	6	at Virginia Tech 11/28/17
Steals	4	vs South Dakota 03/15/17
Blocks	3	vs Rutgers 01/08/17
FG Made	9	vs Stetson 12/05/16
FG Attempts	12	vs Indiana 03/09/17
3FG Made	1	vs Maryland 01/10/20
3FG Attempts	1	5 times
FT Made	7	vs Wisconsin 01/23/18
FT Attempts	8	vs Alabama St. 11/12/17, vs Wisconsin 01/23/18, vs North Dakota 12/20/16

GAME-BY-GAME STATS

				Tota	al	3-Pointe	ers	Free ti	nrows		Rebo	ounds	;							
Opponent	Date	GS	MIN	FG-FGA	PCT	3FG-3FGA	PCT	FT-FTA	PCT	OFF	DEF	TOT	AVG	PF	A	T/O	BLK	STL	PTS	AVG
Radford	11/25/2020		07:05	0-0	.000	0-0	.000	1-4	.250	0	1	1	1.0	2	0	0	0	0	1	1.0
vs Villanova	11/28/2020		06:57	0-1	.000	0-0	.000	0-0	.000	0	1	1	1.0	0	0	0	0	0	0	0.5
vs South Fla.	11/29/2020		18:48	4-5	.800	0-0	.000	2-2	1.000	3	3	6	2.7	3	0	1	0	0	10	3.7
Totals		0	32:50	4-6	.667	0-0	.000	3-6	.500	3	5	8	2.7	5	0	1	0	0	11	3.7

Player A	Averages										
Games Played	Minutes/ game	Points/ game	FG Pct	3FG Pct	FT Pct	Rebounds/ game	Assists/ game	Turnovers/ game	Assist/Turnover ratio	Steals/ game	Blocks/ game
3	10.9	3.7	66.7	0.0	50.0	2.7	0.0	0.3	0.0	0.0	0.0

				Field G	oals	3-Poi	int	F-Thre	ows		Rebo	unds							Sco	ring
SEASON	TEAM	GP-GS	MIN/AVG	FG-FGA	FG%	3FG-FGA	3FG%	FT-FTA	FT%	OFF	DEF	TOT	AVG	PF-FO	AST	TO	BLK	STL	PTS	AVG
2016-17	lowa	34-14	655/19.3	116-188	.617	0-1	.000	69-120	.575	61	108	169	5.0	84-0	37	53	24	25	301	8.9
2017-18	lowa	32-0	525/16.4	65-115	.565	0-0	.000	51-76	.671	37	107	144	4.5	53-0	47	45	10	7	181	5.7
2018-19	lowa	2-0	29/14.7	2-3	.667	0-0	.000	4-4	1.000	3	5	8	4.0	5-0	2	5	1	0	8	4.0
2019-20	lowa	28-0	355/12.7	26-53	.491	1-4	.250	26-42	.619	22	67	89	3.2	30-0	34	26	9	8	79	2.8
2020-21	Hokies	3-0	33/10.9	4-6	.667	0-0	.000	3-6	.500	3	5	8	2.7	5-0	0	1	0	0	11	3.7
TOTAL FO	R Hokies	3-0	33/10.9	4-6	.667	0-0	.000	3-6	.500	3	5	8	2.7	5-0	0	1	0	0	11	3.7
TOT	ΔΙ	99.14	1597/16 1	213-365	584	1-5	200	153,248	617	126	292	418	42	177-0	120	130	44	40	580	5.9

NCAA Rankings Game 4 - USF

NCAA STATS

Statistic	National	Conference	Value	National Leader	Value	Conference	Value
otatistio	Rank	Rank	Value	Trational Ecadei	Value	Leader	value
3-pt Field Goal Attempts (260 ranked)	60	2	62	San Francisco	127	Boston College	76
Assist Turnover Ratio (260 ranked)	76	6	1.23	Creighton	4.50	NC State	1.84
Assists Per Game (260 ranked)	109	9	14.3	Murray St.	45.0	Syracuse	23.0
Blocked Shots Per Game (251 ranked)	151	9	2.7	Marshall	10.0	North Carolina	7.0
						Duke	7.0
Defensive Rebounds per Game (260 ranked)	166			Murray St.		Miami (FL)	37.00
Fewest Fouls (260 ranked)	217	12	56	UC Santa Barbara	9	Miami (FL) Notre Dame	11
Fewest Turnovers (259 ranked)	170	11	0.5	Creighton		Notre Dame	11
Field-Goal Percentage (260 ranked)	58	5		Murray St.		NC State	53.9
	101	8		· ·		Miami (FL)	31.3
Field-Goal Percentage Defense (260 ranked) Free Throw Attempts (260 ranked)	68	5		Marquette Rhode Island		Louisville	72
Free Throws Made (260 ranked)	47	4		Rhode Island		Louisville	54
Free-Throw Percentage (260 ranked)	47	5		Penn St.		Virginia	86.4
Offensive Rebounds Per Game (260 ranked)	196	10		Georgetown		Georgia Tech	20.50
Offensive Rebounds Per Game (260 ranked)	190	10	8.00	Southern Miss.	21.00		20.50
Personal Fouls Per Game (260 ranked)	150	9	18.7	UC Santa Barbara		Miami (FL)	11.0
(======================================		1				Notre Dame	11.0
Rebound Margin (260 ranked)	118	9	2.0	Murray St.	48.0	Duke	19.0
Scoring Defense (260 ranked)	80	8	64.3	Kennesaw St.	42.0	North Carolina	55.5
						Wake Forest	55.5
Scoring Margin (260 ranked)	74	7	13.7	Murray St.	78.0	Wake Forest	35.5
Scoring Offense (260 ranked)	99	8	78.0	Murray St.	173.0	Georgia Tech	96.5
Steals Per Game (260 ranked)	242	13	3.0	Penn St.		Wake Forest	15.0
Three Pt FG Defense (260 ranked)	172	9	34.6	Purdue Fort Wayne	3.6	North Carolina	26.7
Three-Point Field Goals Per Game (256 ranked)	77	6	8.7	The Citadel	18.0	Wake Forest	10.0
						Syracuse	10.0
Three-Point Field-Goal Percentage (260 ranked)	34	3		Coastal Carolina		NC State	46.3
Total 3-point FGM (258 ranked)	28	1	26	Liberty	47	Boston College	
Table Assistant (OCC assistant)	0.4			K 0'h		Virginia Tech	26
Total Assists (260 ranked)	34 78	2		Kansas City	-	Louisville	17
Total Blocks (242 ranked)	75			Xavier		Boston College	
Total Rebounds (260 ranked)		4		Xavier		Louisville	121
Total Rebounds Per Game (260 ranked)	196	11		Murray St.		Georgia Tech Wake Forest	52.50
Total Steals (260 ranked)	187	11		Kansas City		NC State	30
Turnover Margin (250 ranked)	137	9		NC State			16.0
Turnovers Forced (260 ranked)	190	10		Texas A&M		NC State	25.50
Turnovers Per Game (260 ranked)	63	5		Creighton		Virginia	7.0
Won-Lost Percentage (191 ranked)	1	1	100.0	98 teams tied	100.0	9 teams tied	100.0

Statistic	Player	National Rank	Conference Rank	Value	National Leader	Value Conference Leader	Value
3-pt Field Goal Attempts (222 ranked)	Nahiem Alleyne	179	6	13	Darius McGhee, Liberty	43 Michael Devoe, Georgia Tech	16
Assist Turnover Ratio (246 ranked)	Tyrece Radford Cartier Diarra	141 214	9 15	2.50 1.80	Cam Hayes, NC State	10.00 Cam Hayes, NC State	10.00
Assists Per Game (246 ranked)					Sahvir Wheeler, Georgia	12.0 Marek Dolezaj, Syracuse	10.0
Blocked Shots Per Game (167 ranked)	Keve Aluma	146	14	1.33	Hayden Koval, UNC Greensboro	7.00 Jalen Johnson, Duke	4.00
Defensive Rebounds per Game (240 ranked)	Justyn Mutts Tyrece Radford	192 227	17 19	5.67 5.33	Jalen Johnson, Duke	15.00 Jalen Johnson, Duke	15.00
Double Doubles (15 ranked)					Kofi Cockburn, Illinois Terry Taylor, Austin Peay	3 13 players tied 3	1
Field-Goal Percentage (224 ranked)	Keve Aluma Tyrece Radford	76 133	3 6	65.6 59.3	8 players tied	100.0 Jalen Johnson, Duke	100.0
Free Throw Attempts (233 ranked)	Hunter Cattoor	233	13	10	Jalen Moore, Oakland	36 Moses Wright, Georgia Tech	23
Free Throws Made (184 ranked)	Nahiem Alleyne Hunter Cattoor	184 184	10 10	8	Jalen Moore, Oakland	26 Wynston Tabbs, Boston College Moses Wright, Georgia Tech	14 14
Free-Throw Percentage (242 ranked)	Nahiem Alleyne Hunter Cattoor	1 242	1 23	100.0	92 players tied	100.0 9 players tied	100.0
Minutes Per Game (248 ranked)	Tyrece Radford	172	21	33:34	Moses Wright, Georgia Tech	46:12 Moses Wright, Georgia Tech	46:12
Offensive Rebounds Per Game (229 ranked)	ľ				Adrian Nelson, Northern Ky.	10.00 Moses Wright, Georgia Tech	6.00
Points Per Game (248 ranked)	Keve Aluma	121	11	18.0	Luka Garza, Iowa	33.5 Moses Wright, Georgia Tech	25.5
Rebounds Per Game (211 ranked)					Jalen Johnson, Duke Adrian Nelson, Northern Ky.	19.0 Jalen Johnson, Duke 19.0	19.0
Steals Per Game (131 ranked)					Hassan Diarra, Texas A&M	6.00 Marek Dolezaj, Syracuse	4.00
Three-Point Field Goals Per Game (199 ranked	Keve Aluma	179 199	13	2.00		9.00 5 players tied	4.00
Three-Point Field-Goal Percentage (178 ranked	Hunter Cattoor	199	13	2.00	Tyrik Dixon, Coastal Carolina Adam Hess, UTEP Tyler Patterson, Montana St.	100.0 Braxton Beverly, NC State 100.0 100.0	71.4
Total 3-point FGM (232 ranked)	Nahiem Alleyne Keve Aluma Hunter Cattoor	71 107 107	2 3 3	6	Matt Halvorsen, Western Caro. Darius McGhee, Liberty Dzmitry Ryuny, San Francisco	15 Jonah Antonio, Wake Forest 15 15	8
Total Assists (243 ranked)	Tyrece Radford Cartier Diarra Wabissa Bede Justyn Mutts	103 128 185 243	5 8 10 14		Paul Scruggs, Xavier	28 Xavier Johnson, Pittsburgh	18
Total Blocks (191 ranked)	Keve Aluma Wabissa Bede	57 191	5 14		Charles Bassey, Western Ky.	11 Manny Bates, NC State CJ Felder, Boston College	7
Total Field Goal Attempts (241 ranked)	Keve Aluma Nahiem Alleyne Tyrece Radford	127 210 210	5 7 7	32 27 27	Khalil Shabazz, San Francisco	63 Wynston Tabbs, Boston College	39
Total Field Goals Made (234 ranked)	Keve Aluma Tyrece Radford Nahiem Alleyne	35 87 186	1 4 8	21 16 13		33 Keve Aluma, Virginia Tech	21
Total Minutes (250 ranked)	Tyrece Radford Keve Aluma Justyn Mutts Nahiem Alleyne	71 195 219 220	3 8 10 11	100:42 87:00 84:54 84:54	Nate Johnson, Xavier	146:14 Carlik Jones, Louisville	105:56
Total Points (242 ranked)	Keve Aluma Nahiem Alleyne Tyrece Radford	43 138 172	1 5 8	54 41 38	Marcus Carr, Minnesota	89 Keve Aluma, Virginia Tech	54
Total Rebounds (206 ranked)	Justyn Mutts Tyrece Radford	114 114	5 5	19 19	Jason Carter, Xavier	41 Steffon Mitchell, Boston College	28
Total Steals (163 ranked)					Teddy Allen, Nebraska	13 Jose Alvarado, Georgia Tech	7
Triple Doubles (0 ranked)							



Game 4 - USF **Box Scores**

LAST FOUR BOX SCORES

Official Basketball Box Score - Final South Fla. at Virginia Tech

South	Fla 58		Re	cord: 1-	2													
				FG	3P	FT	Re	bou	ınds	Fo	uls		••	то	^	Blo	cks	+/-
NO.	Name		Min	M-A	M-A	M-A	OR	DR	TOT	PF	FD	IP	AS	10	51	BS	BA	+/-
10	Alexis Yetna	F	27:44	3-6	1-2	2-2	3	4	7	3	3	9	0	1	1	0	0	-10
4	Michael Durr	С	25:42	5-10	0-1	0-0	1	6	7	5	1	10	0	0	2	0	0	6
0	David Collins	G	27:35	3-7	1-1	3-6	0	1	1	4	5	10	1	5	0	0	1	-9
13	Justin Brown	G	29:08	2-6	0-3	1-1	1	1	2	4	2	5	0	0	0	0	0	-14
23	Caleb Murphy	G	31:47	4-13	0-1	3-3	0	1	1	1	2	11	2	5	1	0	1	-13
54	Russel Tchewa		09:40	0-2	0-0	1-2	0	0	0	0	1	1	1	0	0	0	0	-18
5	Rashun Williams		07:57	1-1	0-0	2-2	1	0	1	1	2	4	0	0	0	0	0	-13
24	Jamir Chaplin		13:55	0-1	0-0	0-0	1	1	2	0	1	0	0	0	0	0	0	-8
3	Prince Oduro		03:01	0-2	0-0	0-0	0	0	0	1	0	0	0	0	0	0	0	-1
1	Xavier Castaneda		15:31	1-3	0-0	2-2	0	1	1	1	1	4	1	1	0	0	0	-8
44	Luke Anderson		05:56	1-2	1-2	1-2	0	0	0	1	1	4	0	0	1	0	0	0
11	Mark Calleja		02:04	0-0	0-0	0-0	0	0	0	2	0	0	0	0	0	0	0	-2
Tean	am						3	3	6			0		1				
Tota	ls			20-53	3-10	15-20	10	18	28	23	19	58	5	13	5	0	2	-18

Shooting By Pe
st FG% 9-24
3PT% 2-5
FT% 3-4
nd FG% 11-29
3PT% 1-5
FT% 12-16
M FG% 20-53
3PT% 3-10
FT% 15-20
Dead Ball Rebo 75% 37.9% 20.0% 75% 37.7% 30.0% 75.0%

lotais			3	3-10	13-20	10	10	20	23	10	30	,	13	,	0	~	-10
												Te	chn	ical	Foul	s::N	ONE
Virginia Tech - 76		Re	cord: 3-	0													
			FG	3P	FT	Re	bou	inds	Fo	uls	TD	46	то	ет	Blo	cks	
NO. Name		Min	M-A	M-A	M-A	OR	DR	TOT	PF	FD	110	AS	10	31	BS	BA	+/-
22 Keura Aluma	_	04.04	E 0	2.2	0.0	4	0	-		0	2	۰	•	-	۰	-	0

NO.	Name	Min	M-A	M-A	M-A	OR	DR	TOT	PF	FD					BS	BA	
22	Keve Aluma F	24:04	5-8	2-3	0-0	1	3	4	4	2	12	0	4	1	0	0	6
25	Justyn Mutts F	25:49	1-5	0-2	1-2	1	8	9	5	1	3	2	1	0	0	0	12
3	Wabissa Bede G	25:23	0-1	0-0	0-0	0	1	1	1	2	0	3	1	2	0	0	6
4	Nahiem Alleyne G	23:55	2-7	1-3	2-2	0	2	2	2	2	7	1	0	0	0	0	18
23	Tyrece Radford G	26:35	9-12	1-3	2-2	0	3	3	1	3	21	0	1	0	1	0	28
0	Hunter Cattoor	20:38	3-5	1-3	6-8	0	1	1	1	6	13	2	2	0	0	0	6
1	Joe Bamisile	11:06	0-2	0-1	0-0	0	0	0	0	0	0	0	1	0	0	0	-2
2	Cartier Diarra	16:00	3-5	0-1	4-5	1	1	2	0	2	10	3	0	0	0	0	6
35	Cordell Pemsl	18:48	4-5	0-0	2-2	3	3	6	3	3	10	0	1	0	0	0	10
5	David N'Guessan	07:42	0-0	0-0	0-0	0	0	0	2	2	0	0	0	0	1	0	0
Tear	n					0	0	0			0		0				
Tota	le		27-50	5-16	17-21	6	22	28	19	23	76	11	11	3	2	Λ	18

Shooti	ng By Pe	riod
1st FG%	15-29	51.7%
3PT%	4-10	40.0%
FT%	2-2	100%
2 nd FG%	12-21	57.1%
3PT%	1-6	16.7%
FT%	15-19	78.9%
GM FG%	27-50	54.0%
	5-16	31.3%
FT%	17-21	81.0%
Dead	Ball Rebo	unds: 2, 4

	USF	VT
Biggest lead	4 (1 st 16:56)	21 (2 nd 8:01)
Best Scoring Run	8(2 nd 4:33)	8(2 nd 18:16)
Lead Changes		2
Times Tied		3
Time with Lead	02:27	35:14

nts from	USF	٧٢	Period	by Pe	eriod S	Scorin
novers	10	19		1st	2nd	TOT
nt	24	42	USF	23	٥.	
ond Chance	11	8	USF	23	35	58
t Breaks	9	7	VT	36	40	76
ich	13	33	٧.	36	40	76

NC44

Official Basketball Box Score - Final Virginia Tech at Villanova

Game Time: 8:00 PM Game Duration: 2:19

Virginia Tech F 38:55 9-14 F 38:55 9-14 F 38:19 3-3 G 14:12 1-3 G 22:42 3-8 G 44:23 3-6 24:18 1-8 29:13 7-12 06:01 0-2 06:57 0-1 NO. Name
22 Keve Aluma
25 Justyn Mutts
0 Hunter Cattoor
3 Wabissa Bede
23 Tyrece Radford
2 Cartier Diarra
4 Nahiem Alleyne
1 Joe Bamisile
35 Cordell Pemsl
Team Shooti

FG%
3PT%
FT%

FG%
3PT%
FT%

STFG%
3PT%
FT%

M FG%
3PT%
FT% M-A 1-1 2-2 1-2 2-4 0-0 0-3 4-6 0-2 0-0 13-25 3-8 0-0 11-27 6-9 7-10 3-5 1-3 10-13 27-57 10-20 17-23 52.0% 37.5% 0% 40.7% 66.7% 70% 60.0% 33.3% 76.9% 47.4% 50.0% 73.9%

Villar	nova - 73		Re	cord: 2-	1														
				FG	3P	FT	Re	bοι	ınds	Fo	uls	ΤP	AS		~=	Blo	cks		Г
NO.	Name		Min	M-A	M-A	M-A	OR	DR	TOT	PF	FD	IP	AS	10	31	BS	BA	+/-	15
23	Jermaine Samuels	F	37:23	1-6	0-3	0-1	0	6	6	4	3	2	2	0	0	0	0	-5	i I
24	Jeremiah Robinson-Earl	F	41:02	5-15	0-3	4-4	4	5	9	3	3	14	2	2	0	1	1	-4	
2	Collin Gillespie	G	43:13	8-14	4-7	5-8	0	3	3	4	6	25	4	2	2	0	0	-8	2 ⁿ
5	Justin Moore	G	37:46	2-8	1-5	2-3	0	4	4	5	5	7	1	1	0	0	0	-11	
14	Caleb Daniels	G	40:33	7-14	2-5	1-1	0	2	2	4	2	17	1	3	0	0	1	-9	
3	Brandon Slater		04:15	0-0	0-0	0-0	0	0	0	2	0	0	0	0	0	1	0	-6	:0
10	Cole Swider		19:00	3-4	2-2	0-0	2	3	5	1	0	8	1	0	0	1	0	1	
43	Eric Dixon		01:48	0-0	0-0	0-0	0	0	0	0	0	0	0	0	0	1	0	2	
Tear	n						1	1	2			0		0		•			GI
Tota	ils			26-61	9-25	12-17	7	24	31	23	19	73	11	8	2	4	2	-8	
	Technical Fouls::NONE																		

Shooting By Per | 18 FG% | 10-26 | 39T% | 6-14 | FT% | 3-3 | 2nd FG% | 13-24 | 39T% | 2-1 | 20T FG% | 3-11 | 39T% | 1-7 | 1-7 | 2-2 | (3M FG% | 28-61 | 39T% | 9-25 | FT% | 12-17 | Dead Ball Rebo 38.5% 42.9% 100% 54.2% 50.0% 58.3% 27.3% 14.3% 100% 42.6% 36.0% 70.6%

VT	Vil								
		Points from	VT	Vil	Per	iod b	v Per	iod So	orina
9 (1 ^{st O1} 0:09)	12 (2 nd 8:48)	Turnovers	5	20	-				
8(2 nd 6:44)	11(2 nd 10:38)	Paint	32	22					
1			9	12	VT	29	35	17	81
	7	Fast Breaks	16	5	1/31	200	or.	_	73
20:07	18:39			8	VII	29	35	9	/3
	8(2 nd 6:44)	9 (1 ^{st OT} 0:09) 12 (2 nd 8:48) 8(2 nd 6:44) 11(2 nd 10:38) 12 7	9 (1st 0T0:09) 12 (2 nd 8:48) 8(2 nd 6:44) 11(2 nd 10:38) 12 Points from Turnovers Paint Second Chance Fast Breaks	9 (1 ^{st OT} 0:09) 12 (2 nd 8:48) 8(2 nd 6:44) 11(2 nd 10:38) 12 7 Faint 32 Second Chance 9 Fast Breaks 16	9 (1 ^{st OT} 0.09) 12 (2 nd 8.48) 8(2 nd 6.44) 11(2 nd 10.38) Paint 32 22 5econd Chance 9 12 Fast Breaks 16 5	9 (1 ^{8TOT} 0.09) 12 (2 ^{7d} 8.48) 8(2 ^{7d} 6.44) 11(2 ^{7d} 10:38) 12 Second Chance 9 12 7 Fast Breaks 16 5 val	9 (1st OT) (0.09) 12 (2st 8.48) Ploints Trom	9 (1 ⁴⁸ OT)0.09) 12 (2 ⁷⁶ 8.48) Ploints from VT VI VI Period by Period VI	9 (1 ^{st OT} 0,09) 12 (2 rd 8.48) 12(2 rd 6.44) 11(2 rd 10.38) 2 2 2 3 2 2 3 3 3 3



Official Basketball Box Score - Final Radford at Virginia Tech 11/25/20 Cassell Coliseum, Blacksburg, V 2020-21 Men's Basketball

Game Time: 12:00 PM Game Duration: 2:00 Attendance: 250

				FG	3P	FT	Re	bou	nds	Fo	uls	Ŧ	AS	т0	ОТ.	Blo	cks	+/-	Shoot	ing By Pe	eriod
NO.	Name		Min	M-A	M-A	M-A	OR	DR	TOT	PF	FD	IP	AS	10	51	BS	BA	+/-	1 st FG%	10-25	40.09
14	Chryee Walker	F	24:17	2-3	0-0	2-2	2	5	7	2	1	6	0	1	0	0	0	-6	3PT%	2-8	25.09
20	Dravon Mangum	F	33:41	4-10	1-5	3-4	1	3	4	2	3	12	1	1	0	1	0	-16	FT%	9-11	81.89
22	Lewis Djonkam	С	19:31	1-4	0-0	2-6	2	1	3	2	4	4	1	1	0	0	1	-4	2 nd FG%	11-28	39.39
0	Fah'Mir Ali	G	31:53	2-12	1-3	5-6	1	3	4	0	4	10	5	3	1	0	2	-7	3PT%	4-9	44.49
4	Josiah Jeffers	G	29:07	5-11	2-5	0-0	0	2	2	1	1	12	1	1	3	0	1	-10	FT%	5-10	509
45	Xavier Lipscomb		20:35	2-3	1-1	0-0	0	1	1	0	0	5	1	4	2	0	0	-11	GM FG%	21-53	39.69
1	Keishon Porter		18:57	2-5	0-2	1-1	0	4	4	0	3	5	1	2	0	0	0	-13	3PT%	6-17	35.39
11	Miles Jones		07:15	1-1	1-1	0-0	0	1	1	1	0	3	0	0	0	0	0	-3	FT%	14-21	66.79
13	Shaquan Jules		14:44	2-4	0-0	1-2	0	2	2	3	2	5	0	2	0	0	0	-5	Dead	Ball Rebo	ounds: 6,
Tea	eam					-	4	1	5			0		0		•					
Tota	als		21-53	6-17	14-21	10	23	33	11	18	62	10	15	6	1	4	-15				
													_	_		-		ONE			

												Te	echn	ical	Foul	s::N	ONE	
Virgir	nia Tech - 77	- 1	Record: 1-	0														
			FG	3P	FT	Re	bou	ınds	Fo	uls	тп	40	то	от	Blo	cks	+/-	
NO.	Name	Mir	M-A	M-A	M-A	OR	DR	TOT	PF	FD	115	AS	10	31	BS	BA	+/-	1 st
22	Keve Aluma	F 24:0	1 7-10	3-5	2-2	0	3	3	3	3	19	2	2	0	2	0	10	
0	Hunter Cattoor	G 25:1	0 4-6	4-6	0-0	0	2	2	1	0	12	0	0	1	0	0	20	
3	Wabissa Bede	G 21:4	0 4-8	1-1	0-0	0	3	3	2	0	9	2	2	1	2	0	16	2 nd
4	Nahiem Alleyne	G 31:4	6 4-8	2-4	4-4	0	1	1	2	2	14	2	2	1	0	0	13	
23	Tyrece Radford	G 29:4	4 4-9	1-3	0-0	1	2	3	1	1	9	5	1	1	0	1	17	
2	Cartier Diarra	19:2	8 4-6	0-2	0-0	0	2	2	2	0	8	3	2	0	0	0	2	GM
25	Justyn Mutts	20:4	6 1-3	0-2	0-0	0	4	4	4	2	2	4	0	0	0	0	5	
1	Joe Bamisile	11:3	5 1-8	0-2	1-1	3	4	7	0	1	3	0	1	0	0	0	-3	
5	David N'Guessan	06:3	6 0-2	0-1	0-0	1	0	1	1	0	0	0	0	0	0	0	-2	_
35	Cordell Pemsl	07:0	5 0-0	0-0	1-4	0	1	1	2	2	1	0	0	0	0	0	-1	
13	Darius Maddox	02:0	9 0-0	0-0	0-0	0	0	0	0	0	0	0	0	0	0	0	-2	
Tear	n		•			3	0	3			0		0		•			
Tota	ls		29-60	11-26	8-11	8	22	30	18	11	77	18	10	4	4	1	15	
			•									_			_			

Shooting By Perst FG% 14-34
3PT% 4-14
FT% 5-5
3PT% 7-12
FT% 3-6
3M FG% 29-60
3PT% 11-26
FT% 8-11 41.2% 28.6% 100% 57.7% 58.3% 50% 48.3% 42.3% 72.7%

	RU	Hokies	Poi
Biggest lead	5 (1 st 17:52)	17 (2 nd 6:22)	Tur
Best Scoring Run	5(1 st 17:52)	9(1 st 0:48)	Pair
Lead Changes	1	1	Sec
Times Tied		6	Fas

							eciiii	icai r	ouisv
	RU	Hokies	Points from	RU	Hokies		_		
Biggest lead	E (4St 47:E0)	17 (2 nd 6:22)				Period by			
	- , - ,	, ,	Turnovers	9	16		1st	2nd	TOT
Best Scoring Run	5(1 st 17:52)	9(1 st 0:48)	Paint	18	20				
Lead Changes	1	1	Second Chance	6	7	RU	31	31	62
Times Tied		6	Fast Breaks	5	6	Hokies	37	40	77
Time with Lead	12:03	24:19	Bench	18	14	nokles	3/	40	11

Official Basketball Box Score - Final North Carolina at Virginia Tech 03/10/20 Greensbore ColleaumComplex, Greensbor 2020 New York Life ACC Tournament

Game Time: 7:00 FM Game Duration: 1:52 Attendance: 13,310

w.																Offic	cials:
North	Carolina - 78	R	ecord: 1	4-18													
			FG	3P	FT	Re	ροι	ınds	Fo	uls	TP	46	то	СТ	Blo	cks	+/-
NO.	Name	Min	M-A	M-A	M-A	OR	DR	TOT	PF	FD	IP	AS	10	31	BS	BA	*/-
5	Armando Bacot I	29:01	5-9	0-0	2-2	4	7	11	1	1	12	0	1	0	0	1	13
15	Garrison Brooks I	33:41	6-11	0-0	8-10	1	3	4	0	7	20	2	1	0	1	1	25
1	Leaky Black (25:51	2-4	0-1	1-2	1	5	6	3	1	5	4	0	0	0	0	10
2	Colle Anthony (34:24	3-10	1-3	3-5	1	7	8	2	5	10	4	4	1	0	1	27
4	Brandon Robinson 0	30:38	5-8	5-6	2-2	2	4	6	2	1	17	2	0	1	2	0	31
55	Christian Keeling	17:46	1-5	0-1	2-2	0	3	3	2	1	4	1	0	1	0	2	9
32	Justin Pierce	15:13	2-3	0-0	0-0	2	3	5	0	0	4	1	0	0	0	0	5
3	Andrew Platek	07:03	2-5	1-2	1-2	0	0	0	0	1	6	0	1	0	0	0	-5
13	Jeremiah Francis	02:29	0-1	0-0	0-0	0	0	0	0	0	0	0	0	0	0	0	0
22	Walker Miller	02:09	0-0	0-0	0-0	1	0	1	1	0	0	0	0	0	0	0	0
11	Shea Rush	00:21	0-0	0-0	0-0	0	0	0	0	0	0	0	0	0	0	0	-1
25	Calleb Ellis	00:21	0-0	0-0	0-0	0	0	0	0	0	0	0	0	0	0	0	-1
30	K.J. Smith	00:21	0-0	0-0	0-0	0	0	0	0	0	0	0	0	0	0	0	-1
34	Robbie O'Han	00:21	0-0	0-0	0-0	0	0	0	0	0	0	0	0	0	0	0	-1
35	Ryan McAdoo	00:21	0-0	0-0	0-0	0	0	0	0	0	0	0	0	0	0	0	-1
Tear	eam eam						0	1			0		1				
Tota	ils		26-56	7-13	19-25	13	32	45	11	17	78	14	8	3	3	5	22

Shootii	ng By Pe	eriod
1st FG%	9-25	36.0%
3PT%	3-7	42.9%
FT%	11-14	78.6%
2 nd FG%	17-31	54.8%
3PT%	4-6	66,7%
FT%	8-11	72,7%
GM FG%	26-56	46.4%
3PT%	7-13	53.8%
FT%	19-25	76.0%
Dead I	Ball Rebo	ounds: 4, 1
	1st FG% 3PT% FT% 2nd FG% 3PT% FT% GM FG% 3PT% FT%	3PT% 3-7 FT% 11-14 2nd FG% 17-31 3PT% 4-6 FT% 8-11 GM FG% 26-56 3PT% 7-13

													Т	echi	nical	Fou	s: N	IONE			
/irgii	nia Tech - 56		R	ecord: 1	16-16																
	-			FG	3P	FT	Re	bou	nds	Fo	uls	TD	40	то	СТ	Blo	cks	+/-	Shooti	ng By Pe	riod
NO.	Name		Min	M-A	M-A	M-A	OR	DR	TOT	PF	FD	IP	AS	10	31	BS	BA	+/-	1st FG%	9-31	29.09
2	Landers Nolley II	F	28:16	4-11	2-6	0-0	1	2	3	1	0	10	1	1	1	0	0	-26	3PT%	6-18	33,39
14	P.J. Horne	F	25:34	2-8	2-6	0-0	3	1	4	4	1	6	0	1	0	1	0	-10	FT%	2-2	1009
3	Wabissa Bede	G	33:02	2-6	0-3	1-2	0	5	5	2	4	5	5	1	1	2	1	-20	2 nd FG%	9-31	29.0
4	Nahiem Alleyne	G	14:54	0-6	0-2	2-2	0	1	1	0	1	2	0	1	1	0	0	-17	3PT%	4-18	22.2
23	Tyrece Radford	G	20:17	2-6	0-0	0-0	1	1	2	1	0	4	2	0	0	0	0	-10	FT%	8-9	88.9
21	John Ojiako		14:26	0-1	0-0	4-4	5	2	7	2	2	4	0	1	0	2	0	-12	GM FG%	18-62	29.0
0	Hunter Cattoor		25:56	5-11	4-10	0-0	0	3	3	2	1	14	0	0	1	0	0	-12	3PT%	10-36	27.8
15	Jalen Cone		25:30	3-11	2-8	3-3	0	1	1	4	2	11	1	0	1	0	2	-8	FT%	10-11	90.9
1	Isaiah Wilkins		11:23	0-2	0-1	0-0	0	3	3	1	0	0	2	0	1	0	0	3	Dead	Ball Rebo	unds: 1
11	Brendan Palmer		00:21	0-0	0-0	0-0	0	0	0	0	0	0	0	0	0	0	0	1			
24	Branden Johnson		00:21	0-0	0-0	0-0	0	0	0	0	0	0	0	0	0	0	0	1			
Tear	n						1	0	1			0		2							
Tota	ils			18-62	10-36	10-11	11	19	30	17	11	56	11	7	6	5	3	-22			
														anh	aiaa	East	lo: N	ONE			

									oui	ouio.
	UNC	VT	Points from	UNC	VT	Dan		L D.	C	corina
Biggest lead	25 (2 nd 5:47)	4 (1 st 18:42)	Turnovers	5	7	Per	ioa	1st	2nd	TOT
Best Scoring Run	13 (2 nd 5:47)	6 (2 nd 3:59)	Paint	32	12	\vdash			ZIIU	
Lead Changes	1		Second Chance	15	14	IU I	1C	32	46	78
Times Tied)	Fast Breaks	5	0	Ι.,	_			
Time with Lead	36:24	03:03	Bench	14	29	V	'	26	30	56



29.0% 33.3% 100% 29.0% 22.2% 88.9% 29.0% 27.8% 90.9%

Season Stats Game 4 - USF

COMBINED SEASON STATS

Game Records

Record	Overall	Home	Away	Neutral
ALL GAMES	3-0	1-0	0-0	2-0
CONFERENCE	0-0	0-0	0-0	0-0
NON-CONFERENCE	3-0	1-0	0-0	2-0

Score by Periods

,				
Team	1st	2nd	ОТ	тот
Virginia Tech	102	115	17	234
Opponents	83	101	9	193

Team Box Score

	III DOX SCOIC																					
No	Player				Tota	al	3-Poi	nt	F-Th	row		Rebo	ound	S								
NO.	Player	GP-GS	MIN	AVG	FG-FGA	FG%	3FG-FGA	3FG%	FT-FTA	FT%	OFF	DEF	тот	AVG	PF	DQ	Α	то	BLK	STL	PTS	AVG
22	ALUMA, Keve	3-3	86:60	29.0	21-32	.656	6-9	.667	6-9	.667	3	12	15	5.0	9	0	3	9	4	1	54	18.0
4	ALLEYNE, Nahiem	3-2	84:54	28.3	13-27	.481	7-13	.538	8-8	1.000	0	4	4	1.3	6	0	4	2	0	1	41	13.7
23	RADFORD, Tyrece	3-3	100:42	33.6	16-27	.593	2-6	.333	4-4	1.000	3	16	19	6.3	3	0	10	4	1	1	38	12.7
0	CATTOOR, Hunter	3-2	60:01	20.0	8-14	.571	6-11	.545	8-10	.800	0	4	4	1.3	2	0	2	2	0	1	30	10.0
2	DIARRA, Cartier	3-0	59:46	19.9	8-19	.421	0-6	.000	7-9	.778	3	4	7	2.3	7	1	9	5	0	0	23	7.7
3	BEDE, Wabissa	3-3	69:44	23.2	7-17	.412	3-5	.600	0-0	.000	1	6	7	2.3	8	1	8	4	2	3	17	5.7
25	MUTTS, Justyn	3-2	84:54	28.3	5-11	.455	2-6	.333	5-8	.625	2	17	19	6.3	13	1	7	5	0	2	17	5.7
35	PEMSL, Cordell	3-0	32:50	10.9	4-6	.667	0-0	.000	3-6	.500	3	5	8	2.7	5	0	0	1	0	0	11	3.7
1	BAMISILE, Joe	3-0	28:42	9.6	1-12	.083	0-5	.000	1-1	1.000	3	4	7	2.3	0	0	0	2	0	0	3	1.0
13	MADDOX, Darius	1-0	02:09	2.2	0-0	.000	0-0	.000	0-0	.000	0	0	0	0.0	0	0	0	0	0	0	0	0.0
5	N'GUESSAN, David	2-0	14:18	7.2	0-2	.000	0-1	.000	0-0	.000	1	0	1	0.5	3	0	0	0	1	0	0	0.0
Tea	ım										5	2	7					1				
Tot	:al	3	625		83-167	.497	26-62	.419	42-55	.764	24	74	98	32.7	56	3	43	35	8	9	234	78.0
Ор	ponents	3	625		67-167	.401	18-52	.346	41-58	.707	27	65	92	30.7	57	2	26	36	5	13	193	64.3

Team Statistics

	HOKIES	OPF
Scoring	234	193
Points per game	78.0	64.3
Scoring margin	+13.7	-
Field goals-att	83-167	67-167
Field goal pct	.497	.401
3 point fg-att	26-62	18-52
3-point FG pct	.419	.346
3-pt FG made per game	8.7	6.0
Free throws-att	42-55	41-58
Free throw pct	.764	.707
F-Throws made per game	14.0	13.7
Rebounds	98	92
Rebounds per game	32.7	30.7
Rebounding margin	+2.0	-
Assists	43	26
Assists per game	14.3	8.7
Turnovers	35	36
Turnovers per game	11.7	12.0
Turnover margin	+0.3	-
Assist/turnover ratio	1.2	0.7
Steals	9	13
Steals per game	3.0	4.3
Blocks	8	5
Blocks per game	2.7	1.7
Winning streak	3	-
Home win streak	1	-
Attendance	250	0
Home games-Avg/Game	1-250	0-0
Neutral site-Avg/Game	-	2-0

Team Results

Date	Opponent		Score	Att.
11/25/2020	Radford	W	77-62	250
11/28/2020	vs Villanova	Wot	81-73	0
11/29/2020	vs South Fla.	w	76-58	0



Game 4 - USF Conference Season Stats

CONFERENCE SEASON STATS

Game Records

Record	Overall	Home	Away	Neutral
ALL GAMES	0-0	0-0	0-0	0-0
CONFERENCE	0-0	0-0	0-0	0-0
NON-CONFERENCE	0-0	0-0	0-0	0-0

Score by Periods

Team	1st	2nd	ОТ	тот
Virginia Tech	0	0	0	0
Opponents	0	0	0	0

Team Box Score

No	Player	Total 3-Point F-Throw Rebounds																				
NO.	Player	GP-GS	MIN	AVG	FG-FGA	FG%	3FG-FGA	3FG%	FT-FTA	FT%	OFF	DEF	тот	AVG	PF	DQ	Α	то	BLK	STL	PTS	AVG
Tea	m																					
Tota	al	0	0		0-0	.000	0-0	.000	0-0	.000	0	0	0	0.0	0	0	0	0	0	0	0	0.0
Opp	onents	0	0		0-0	.000	0-0	.000	0-0	.000	0	0	0	0.0	0	0	0	0	0	0	0	0.0

Team Statistics

	HOKIES	OPI
Scoring	0	0
Points per game	0.0	0.0
Scoring margin	0.0	-
Field goals-att	0-0	0-0
Field goal pct	.000	.000
3 point fg-att	0-0	0-0
3-point FG pct	.000	.000
3-pt FG made per game	0.0	0.0
Free throws-att	0-0	0-0
Free throw pct	.000	.000
F-Throws made per game	0.0	0.0
Rebounds	0	0
Rebounds per game	0.0	0.0
Rebounding margin	0.0	
Assists	0	0
Assists per game	0.0	0.0
Turnovers	0	C
Turnovers per game	0.0	0.0
Turnover margin	0.0	
Assist/turnover ratio	0.0	0.0
Steals	0	0
Steals per game	0.0	0.0
Blocks	0	C
Blocks per game	0.0	0.0
Winning streak	0	
Home win streak	0	
Attendance	0	C
Home games-Avg/Game	0-0	0-0
Neutral site-Avg/Game	-	0-0

Team Results

ı	Date	Opponent	Score	Att.

TV/Broadcast Roster Game 4 - USF



G | 6-3 | 200 | So. Orlando, Fla. (cuh-TOUR)



Hunter CATTOOR Joseph "Joe" BAMISILE G | 6-4 | 195 | Fr. Chesterfield, Va. (BAM-uh-seal)



Cartier DIARRA G | 6-4 | 185 | Gr. Florence, S.C. (Car-tee-YAIRE JOTT-ah)



Wabissa BEDE G | 6-0 | 195 | Gr. North Andover, Mass. (wa-BEE-sah BEE-dee)



Nahiem ALLEYNE G | 6-4 | 195 | So. Buford, Ga. (na-HEEM ah-LEAN)



David N'GUESSAN F | 6-9 | 205 | Fr. De Lier, Netherlands (Guh-SAHN)



Grant YATES F | 6-8 | 1205 | r-So. Gainesville, Va.



Gill WILLIAMSON F | 6-8 | 195 | Fr. Richmond, Va.



Darius MADDOX G | 6-5 | 185 | Fr. Bowie, Md.



Jalen CONE G | 5-10 | 165 | So. Walkertown, N.C.



John OJIAKO F | 6-10 | 245 | So. Lagos, Nigera (OH-gee-ah-co)



Keve ALUMA F | 6-9 | 235 | r-Jr. Berlin, Md. (Kev-aye)



Tyrece RADFORD G | 6-2 | 200 | r-So. Baton Rouge, La. (TIE-reese)



Justyn MUTTS F | 6-7 | 230 | r-Jr. Millville, N.J.



Cordell PEMSL F | 6-9 | 250 | Gr. Dubuque, Iowa



Mike YOUNG Emory & Henry, 1986 Second season



Chester FRAZIER Head Coach Associate Head Coach Illinois, 2009 Second season



Christian WEBSTER Assistant Coach Harvard, 2013 Fifth season



Kevin GILTNER **Assistant Coach** Wofford, 2012 Second season