MILONIES

2020-21 Virginia Tech Men's Basketball Game Notes

Game Info

Sunday, Nov. 29 | 8 p.m. ET | Game 3 Mohegan Sun Arena | Uncasville, Conn.

On the Call

Jon Sciambi (PxP)
Jon Crispin (Analyst)



Schedule

NOVEMEBER

RADFORD (ACCNX)

Record	1-1, 0-0 American
Starters R/L	4/1
Head Coach	Brian Gregory
Record at School (Years)	

NUMBERS TO KNOW

Bulls

• There are only two teams since '10 that have won a game against a top-3 team in their first six games of the season in consecutive years, with it being Tech and Duke ('17, '18).

• Only three players this season have racked up 13 rebounds and dished out five assists in a game, with Tyrece Radford accomplishing the feat last night against No. 3 Villanova.

Over the last five seasons, only Tech, Duke, UNC and Kansas have the most wins against AP top-five teams, with all four squads owning six games apiece since 2016.

PROJECTED STARTERS (Based off last game)

#	Name	Р	R	Α	В	S	
3	Wabissa Bede (G)	8.5	3.0	2.5	1.0	0.5	
4	Nahiem Alleyne (G)	17.0	1.0	1.5	0.0	0.5	
22	Keve Aluma (F)	21.0	5.5	1.5	2.0	0.0	
23	Tyrece Radford (G)	8.5	8.0	5.0	0.0	0.5	
25	Justyn Mutts (F)	7.0	5.0	2.5	0.0	1.0	

AT THE RIM

- Wrapping up its stay in Bubbleville Sunday, the Virginia Tech men's basketball team will take on USF at 8 p.m. ET on ESPN2.
- The Hokies will go up against the Bulls for the first time in 25 years, which was back when the two schools regularly competed against one another as Metro Conference members.
- Tech, which is 4-4 in the all-time series with USF, has won three of the last four contests. In the last meeting, the Hokies won 74-64 in 1995 in Blacksburg.
- Tech coach Mike Young is 0-3 against USF's Brian Gregory, facing him when the two were at Wofford and Dayton twice (2003, '08) and when Gregory was at Georgia Tech (2015), while never having faced USF his career.

WHO TO WATCH



- Coming in off the bench, Nahiem Alleyne poured in 20 points thanks to hitting four 3-pointers.
- Alleyne, who had two 20-point game last year, earned his first one against the 'Cats, as well as tallying one rebound and one assist.



Keve Aluma, coming

points versus Radford

Wednesday, followed

career night against

No. 3 Villanova with a

career-best 23 points.

• He also pulled down

eight rebounds and

had two blocks and

an assist.

suit with another

off a career-high 19

LAST TIME OUT

- Trailing by as many as 12 points in the second half, the Hokies went on a 14-4 run to get the game back in order and would go on to defeat third-ranked Villanova in OT, 71-63.
- Tech got it done on the glass, outrebounding the 'Cats by nine, 40-31.

28 29 29	vs. Temple (espnews) ¹ vs. No. 3/3 Villanova (espnu) ¹ vs. USF (espn2) ¹	CANCELED W, 81-73 (OT) 8 p.m.
DECE	MBER	
3	VMI (ACCN)	8 p.m.
8	PENN STATE (TBA) ²	TBA
15	CLEMSON* (TBA)	TBA
19	COPPIN STATE (TBA)	TBA
21	LONGWOOD (ACCN)	TBA
29	Міамі (Fla.)* (тва)	TBA
JANU	ARY	
2	AT No. 4/4 VIRGINIA* (TBA)	TBA
6	AT [DV/DV] OURS/ULE* (ACCA)	TDA

JAN	UARY	
2	AT No. 4/4 VIRGINIA* (TBA)	TBA
6	AT [RV/RV] LOUISVILLE* (ACCN)	TBA
10	Notre Dame* (tba)	TBA
12	No. 9/8 Duke* (TBA)	TBA
17	at Wake Forest* (tba)	TBA
20	Boston College* (TBA)	TBA
23	AT [/RV] SYRACUSE* (TBA)	TBA
27	at Notre Dame* (tba)	TBA
30	No. 4/4 Virginia* (tba)	ТВА

FEBR	UARY	
3	ат Рітт* (тва)	TBA
6	ат Міамі (Fla.)* (тва)	TBA
9	No. 21/18 FLORIDA STATE* (TBA)	TBA
13	[RV/RV] LOUISVILLE* (TBA)	TBA
16	AT No. 16/16 NORTH CAROLINA* (TBA)	TBA
20	AT No. 21/18 FLORIDA STATE* (TBA)	TBA
23	[/rv] Georgia Tech* (tba)	TBA
27	WAKE FOREST* (TBA)	TBA
MAR	СН	

MARC	:H	
6	AT NC STATE* (TBA)	TB/
9-13	vs. TBA (TBA) ³	TBA

- * ACC GAME | AP POLL RANKING/COACHES POLL RANKING
- 1 AIR FORCE RESERVE BASKETBALL HALL OF FAME SHOOTOUT TIP-OFF TOURNAMENT (UNCASVILLE, CONN.)
- 2 ACC/B1G CHALLENGE (BLACKSBURG, VA.)
- 3 ACC TOURNAMENT (GREENSBORO, N.C.)

VIRGINIA TECH CONTACT INFO

<u>Lance Dozier</u> | Phone: (507) 993-1898 | Email: lance17@vt.edu Assistant Director, Strategic Communications <u>Matt Johnson</u> | Phone: (336) 692-2690 | Email: mattj3@vt.edu Student Assistant, Strategic Communications

Social







@HokiesMBB

/HokieSports



Key Information Game 2 - No. 3/3 Villanova

AP Top 25 Poll - Preseason

Nov. 9 Opponents in italics

	' ''		
#	Team (1st place)	Record	Points
1	Gonzaga (28)	0-0	1541
2	Baylor (24)	0-0	1540
3	Villanova (11)	0-0	1501
4	Virginia (1)	0-0	1364
5	Iowa	0-0	1273
6	Kansas	0-0	1221
7	Wisconsin	0-0	1150
8	Illinois	0-0	1105
9	Duke	0-0	1073
10	Kentucky	0-0	1038
11	Creighton	0-0	922
12	Tennessee	0-0	919
13	Michigan State	0-0	820
14	Texas Tech	0-0	790
15	West Virginia	0-0	651
16	North Carolina	0-0	465
17	Houston	0-0	438
18	Arizona State	0-0	402
19	Texas	0-0	380
20	Oregon	0-0	375
21	Florida State	0-0	351
22	UCLA	0-0	336
23	Ohio State	0-0	270
24	Rutgers	0-0	190
25	Michigan	0-0	160

Receiving Votes: LSU 146, Memphis 69, Florida 69, Alabama 50, Indiana 48, *Louisville 41*, Richmond 40, Stanford 14, Providence 9, Saint Louis 8, Auburn 8, UConn 6, San Diego St. 6, BYU 4, Loyola Chicago 3, Seton Hall 2, UNI 1, UNC Greensboro 1

Coaches' Top 25 Poll - Preseason

Nov. 12 | Opponents in italics

#	Team (1st place)	Record	Points
1	Baylor (12)	0-0	764
2	Gonzaga (10)	0-0	762
3	Villanova (8)	0-0	755
4	Virginia (1)	0-0	666
5	Kansas	0-0	612
6	Iowa (1)	0-0	587
7	Wisconsin	0-0	579
8	Duke (1)	0-0	555
9	Kentucky	0-0	541
10	Illinois	0-0	523
11	Creighton	0-0	458
12	Michigan State	0-0	437
13	Texas Tech	0-0	420
14	Tennessee	0-0	383
15	West Virginia	0-0	347
16	North Carolina	0-0	266
17	Arizona State	0-0	240
T-18	Houston	0-0	203
T-18	Florida State	0-0	203
20	Oregon	0-0	193
21	UCLA	0-0	145
22	Texas	0-0	137
23	Rutgers	0-0	104
24	Ohio State	0-0	102
25	Alabama	0-0	62

Receiving Votes: Louisville 55, Florida 52, Michigan 38, LSU 27, Dayton 23, San Diego St 23, Richmond 21, Maryland 15, Indiana 14, Seton Hall 12, Memphis 12, UConn 11, Stanford 10, Oklahoma St 9, UNI 8, BYU 8, Providence 4, Syracuse 4, Purdue 3

OUR NAME

When referring to our name, we ask that you use Virginia Tech, Hokies or Tech - and not 'Vah Tech'. Thank you!

GENERAL INFORMATION	
University Name	Virginia Tech
Location	Blacksburg, Va.
Founded	1872
Enrollment	36,000
President	Dr. Timothy Sands
Director of Athletics	Whit Babcock
Nickname	Hokies
Mascot	Hokie Bird
Colors	Chicago Maroon and Burnt Orange
Affilliation	_
Conference	Atlantic Coast
Home Court	
Capacity	
Information	·
2019-120 Record	16-16
Conference Record/Finish	7-13 (T-10th in ACC)
Starters Returning/Lost	3/2
Letterwinners Returning/Lost	6/4
Newcomers9 (4 freshmen, 3 grad trans	sfers, 2 sit-out transfers now eligible)
Staff	
Head Coach	Mike Young (Emery & Henry, 1986)
Virginia Tech Record/Years	
Overall Record/Years	
Associate Head Coach	3
Assistant Coach	
Assistant Coach	, , ,
Chief of StaffStepha	
Special Assistant for Recruiting	_
Director of Player Personnel	
Special Assistant to the Head Coach	
Director, Sports Medicine	_
·	· · · · · · · · · · · · · · · · · · ·
Senior Director, Strength & Conditioning	
Assistant Director, Equipment ServicesBru	
Graduate Assistant	3
Graduate Assistant	• • • • • • • • • • • • • • • • • • • •
Administrative Assistant Isabell	e Schneiderman (Virginia Tech, 2019)
Roster	
No. Name Pos. Ht. Wt. Cl. Hometown	High School/Last School
0 Hunter Cattoor G 6-3 200 So. Orlando, Fla.	Bishop Moore
1 Joseph "Joe" Bamisile G 6-4 195 Fr. Chesterfield, Va.	Monacan
2 Cartier Diarra G 6-4 185 Gr. Florence, S.C.	West Florence/Kansas State
3 Wabissa Bede G 6-1 195 Gr. North Andover, Ma	ss. Cushing Academy
4 Nahiem Alleyne G 6-4 195 So. Buford, Ga.	Mountain View
5 David N'Guessan F 6-9 205 Fr. De Lier, Netherland	ls Mt. Zion Prep
10 Grant Yates F 6-8 205 r-So. Gainesville, Va.	Battlefield/Christopher Newport
11 Gill Williamson F 6-8 195 Fr. Richmond, Va.	St. Christopher's
13 Darius Maddox G 6-5 185 Fr. Bowie, Md.	Oak Hill Academy
15 Jalen Cone G 5-10 165 So. Walkertown, N.C.	Walkertown
21 John Ojiako F 6-10 245 So. Lagos, Nigeria	Admiral Farragut
,	Stephen Decatur/Wofford
•	
23 Tyrece Radford G 6-2 200 r-So. Baton Rouge, La.	McKinley
25 Justyn Mutts F 6-7 230 r-Jr. Millville, N.J.	St. Augustine Prep/Delaware
35 Cordell Pemsl F 6-9 250 Gr. Dubuque, Iowa	Wahlert/Iowa
·	

Cartier Diarra.....Car-tee-YAIRE JOTT-ah

David N'Guessan.....Guh-SAHN John Ojiako......OH-gee-ah-co

Tyrece Radford......TIE-reese

Cassell Coliseum Castle

Nahiem Alleyne.....na-HEEM ah-LEAN

Keve Aluma.....Kev-aye

Joseph "Joe" Bamisile......BAM-uh-seal

Wabissa Bede.....wa-BEE-sah BEE-dee

Hunter Cattoorcuh-TOUR

Game 2 - No. 3/3 Villanova General Notes



ACC Standings

#		Overall	ACC	Pct.
	Clemson	2-0	0-0	1.000
	[RV/RV] Louisville	2-0	0-0	1.000
	NC State	2-0	0-0	1.000
	Virginia Tech	2-0	0-0	1.000
	Wake Forest	2-0	0-0	1.000
	No. 9/8 Duke	1-0	0-0	1.000
	No. 16/16 North Carolin	a 1-0	0-0	1.000
	[/RV] Syracuse	1-0	0-0	1.000
	No. 4/4 Virginia	1-1	0-0	.500
	Boston College	1-1	0-0	.500
	Pitt	1-1	0-0	.500
	No. 21/19 Florida State	0-0	0-0	.000
	Miami (Fla.)	0-0	0-0	.000
	Notre Dame	0-1	0-0	.000
	[/RV] Georgia Tech	0-2	0-0	.000

ACC Predicted Order of Finish

# 1. 2.	Team (First-place votes) Virginia (97) Duke (34)	Points 2214 2146
3.	Florida State (15)	1973
4.	North Carolina (7)	1933
5.	Louisville (2)	1693
	Syracuse	1234
	Miami (Fla.)	1223
	NC State	1149
	Georgia Tech	1147
10.	Clemson	1057
	Virginia Tech	794
12.	Notre Dame	769
13.	Pitt	635
	Boston College	404
15.	Wake Forest	229

Preseason All-ACC Team

First Team
Garrison Brooks, North Carolina
Sam Hauser, Virginia
Scottie Barnes, Florida State
Jalen Johnson, Duke
Aamir Simms, Clemson
Chris Lykes, Miami (Fla.)

Second Team
David Johnson, Louisville
Jose Alvarado, Georgia Tech
M.J. Walker, Florida State
Kihei Clark, Virginia
Wendell Moore Jr., Duke

Preseason ACC Player of the YearGarrison Brooks, North Carolina

Preseason ACC Freshman of the Year Scottie Barnes, Florida State

A WIN WOULD

- Give the Hokies their fifth straight season with a 3-0 start, dating back to 2016. Tech lost to Alabama State in its 2015 season opener.
- Even Coach Young's record on a neutral court at Tech to 3-3.
- Be Coach Young's first-ever win over USF coach Brian Gregory, in four tries, and against the Bulls.
- Make the Hokies take the lead in the all-time series with the Bulls, 5-4.

UPSET TIDBITS

- Coach Young earned his second ranked win at Tech, following his upset of then-No. 3 Michigan State last November in Maui, and makes him 2-0 at Tech versus the AP's third-ranked team.
- For the the third time in Coach Young's last four seasons he's earned a top-five win (No. 5 North Carolina, 2017, when he was at Wofford).
- Tech now has three straight seasons of winning a nonconference tournament game against a ranked opponent (No. 23/22 Purdue, 2018, Charleston Classic).

THE GLASS

- Tech didn't control the glass too much last year in games against ACC teams, with only outrebounding its ACC opponent three times out of 21 games.
- But what was a weakness, with a good amount of that coming down to size, last year is arguably now a strength, as the Hokies out-rebounding thirdranked Villanova by nine last night.
- Tyrece Radford tied his career high with 13 boards to lead the charge on the glass for Tech.
- Keve Aluma (8) and Justyn Mutts (6) combined for 14 boards, including three of those being offensive.

BEEN A MINUTE

- Tech scored 81 last night against No. 3/3
 Villanova, marking the first time the Hokies have scored 80 or more points since Feb. 19, 2020
 against Miami (Fla.) in a triple overtime thriller.
- A total of seven games came in between the Miami and 'Nova games.
- The Hokies are 5-1 when they score 80-plus points under Coach Young. The lone loss was the Miami (Fla.) triple OT contest, a 102-95 setback.

EFFICIENT AS THEY COME

- Forward Keve Aluma had quite the debut on Wednesday, netting seven of his 10 shots for a career-high 19 points.
- The redshirt junior likely won't keep a 70 percent field-goal percentage going all season, but it is something to keep an eye on the rest of the way.
- In his final season at Wofford (2018-19), Aluma shot 67 percent from the floor, which ranked 17th among all Division I players (minimum 140 FGA).
- So, expect a high clip from the Maryland native this season.

COMEBACK KIDS

- Tech put together a 12-point comeback against the 'Cats Saturday in the win.
- The last time the Hokies were down double digits and came back to win was vs. UNC on Jan. 22, 2020, which was also a game that went into overtime.

SOMETHING ABOUT 4

- Tech, which didn't necessarily have a handful of high-end scorers in Mike Young's first season, looks like it does now, as six players made at least four shots on Wednesday against Radford.
- So there must be something about the No. 4, as Tech also had four steals, with four players getting one swipe apiece.
- Last year, Tech didn't have a single game of six players making four or more field goals (closest was five players twice), marking Wednesday a first in the Mike Young era – a promising sign for the Hokies of a more well-balanced attack offensively.

SHARING IS CARING

- Tech dished out 18 assists versus the Highlanders on Wednesday, which was the third-most by an ACC team in season openers.
- The Hokies had 18 or more assists in seven games last year and went 6-1 on those contests, losing to Syracuse 71-69 at home in the lone setback.

Team	Assists	Score
Wake Forest (vs. Delaware St.)	21	W, 111-51
Louisville (vs. Evansville)	19	W, 79-44
Virginia Tech (vs. Radford)	18	W, 77-62

BOOTS EXPANDING HIS VERSATILITY

- Guard Tyrece Radford, otherwise known as "Boots", tied his career high in assists against Radford, racking up five assists.
- Radford has done so three times now, with the other two coming last year against Syracuse (Jan. 18) and Maryland Eastern Shore (Dec. 29).
- Last year, the Louisiana native had seven games of four or more assists. So, after working on his passing ability this offseason, expect Boots to share the rock on an uptick this season instead of having his head down traditionally on his way to the rim.

BETTER LATE THAN NEVER

- Tech has three (!) players that just started playing basketball recently, with Keve Aluma, Cartier Diarra and John Ojiako all first playing basketball in high school.
- Each began that late for various reasons. Aluma was in love with soccer up until then, Diarra was a dancer and Ojiako had someone run into him on the street and told him he should give it a try.

MY TURN

- Coach Young this fall created a non-profit called MY TURN, which is an anti-bullying organization.
- Through this organization, Coach Young hopes to bring attention and awareness to bullying in schools, as well as prevention tactics to the community at Tech and the surrounding areas.
- Growing up in Southwest Virginia, Coach Young spent a lot of time in Cassell Coliseum with his late father, Bob Young, whose service and dedication as an educator and coach impacted many young lives in the new river valley community.
- Following in his father's footsteps, Coach Young's passion for coaching and teaching makes him a great advocate for promoting change and equality.



General Notes Game 2 - No. 3/3 Villanova

LAST TIME TEAM...

Tech scored 100 points and won: 103-79, vs. Washington, 11-17-17 Tech scored 100 points and lost: 100-104 2OT vs. Maryland, 2-27-10

Tech played in overtime: 81-73, 10T, vs. No. 3/3 Villanova, 11-28-20 Tech played in consecutive overtime games: 82-77 vs. UAB, 11-28-15 & 79-81 vs. Northwestern, 12-1-15

Tech played 2 OT: 79-77, 2OT, vs. North Carolina, 1-22-20

Tech played 3 OT: 95-102, 3OT, vs. Miami (Fla.), 1-19-20 Tech scored 100+ points: 100-64 vs. Delaware State, 11-20-19

Tech scored 90-99 points: 95-102, 3OT, vs. Miami (Fla.), 1-19-20 Tech scored 80-89 points: 81-73, 10T, vs. No. 3/3 Villanova, 11-28-20 Tech scored 70-79 points: 70-58 vs. Clemson, 3-4-20

Tech scored 60-69 points: 64-88 at No. 6/6 Duke, 2-22-20

Tech scored 50-59 points: 56-78 vs. North Carolina, 3-10-20 Tech scored 40-49 points: 47-24 at NC State, 2-2-19

Tech scored 30-39 points: 39-65 at No. 19/19 Virginia, 1-4-20

Tech scored 20-29 points: 27-40 at McGuire Hospital, 2-2-46

Tech scored 10-19 points: 16-45 at Virginia, 1-30-39

Tech scored less than 10 points: 9-29 vs. North Carolina, 1-12-35

Tech allowed 100+ points: 95-102, 30T, vs. Miami (Fla.), 1-19-20 Tech allowed 90-99 points: 77-90 vs. BYU, 11-27-19

Tech allowed 80-89 points: 64-88 at No. 6/6 Duke, 2-22-20

Tech allowed 70-79 points: 81-73, 10T, vs. No. 3/3 Villanova, 11-28-20 Tech allowed 60-69 points: 56-64 at Notre Dame, 3-7-20

Tech allowed 50-59 points: 70-58 vs. Clemson, 3-4-20 Tech allowed 40-49 points: 73-46 vs. Gardner-Webb, 12-15-19 Tech allowed 30-39 points: 92-37 vs. Maryland Eastern Shore, 12-29-19

Tech allowed 20-29 points: 47-24 at NC State, 2-2-19 Tech allowed 10-19 points: 60-19 vs. Lynchburg College, 1-9-46 Tech allowed less than 10 points: 28-9 vs. Hampden-Sydney, 1-17-23

Tech scored at least 60 points in a half: 66, 2nd half, vs. The Citadel, 11-12-17

Largest margin of victory: 83 points vs. Randolph Macon Academy, 87-4, 1-10-1911 Largest margin of victory in an ACC game: 29 points vs. Wake Forest, 94-65, 1-15-11

Tech defeated a ranked opponent on the road: 47-24 at No. 23/22 NC State, 2-2-19 Tech defeated a ranked opponent at home: 77-72 vs. No. 3/2 Duke, 2-26-19

Tech defeated a ranked opponent on a neutral court: 81-73, 10T, vs. No. 3/3 Villanova, 11-28-20

Tech defeated a defending national champion: 80-69 vs. North Carolina, 1-22-18 Tech held opponent without a double-figure scorer: 65-47 vs. Miami, ACC Tournament, 3-12-09

No Tech player scored in double figures: 41-57 vs. Temple, 2-25-96

Tech had six players score in double figures: at Boston College, 2-25-17 Tech had seven players score in double figures: vs. The Citadel, 12-17-16 Tech did not make a 3-point field goal: at Providence, 2-1-03

Tech's opponent did not make a 3-point field goal: at NC State, 2-10-10 Tech did not shoot a free throw in the first half: vs. No. 3/3 Villanova, 11-28-20

Tech did not shoot a free throw in the second half: vs. Virginia, 12-5-10

Tech's opponent did not shoot a free throw: vs. VMI, 12-21-19 Tech held an opponent under 10 points in a half: 9 points, vs. Eastern Michigan, 12-22-11

Tech held an opponent under 20 points in a half: 12 points, vs. Coppin State , 11-8-19

Tech had double figures in blocked shots: 13, 87-82, vs. West Virginia, 11-12-13

Tech came back from a double-figure deficit to win: 12 points vs. No. 3/3 Villanova, 11-28-20

Lost a double-digit lead: 12 points vs. Boston College, 2-8-20
Tech led by 20 or more points at halftime of a game: 23 points vs. Maryland Eastern Shore, 12-29-19
Tech had 20-29 assists in a game: 21 vs. Pitt, 2-15-20

Tech had 30 or more assists: 36 vs. The Citadel, 11-12-17 Tech held a team under 20 percent from the field: 16.7% at NC State, 2-2-19

Tech won an NCAA Tournament game: 67-58 vs. Liberty (NCAA Tournament), 3-24-19

A Tech player recorded a triple-double: Chris Clarke (13 pts./12 rebs./10 ast.) vs. The Citadel, 12-17-16 Two Tech players recorded double-doubles in a game: Landers Nolley II (18 pts./12 rebs.) & Tyrece Radford (26 pts./10 rebs.) vs. Miami (Fla.), 2-19-20

Two Tech players recorded double-doubles in consecutive games: vs. UNC, ACC Tournament, 3-13-09 and vs. Duquesne, NIT, 3-18-09

Tech player had five or more steals: Nickeil Alexander-Walker (6) vs. Miami (Fla.), 1-30-19

Tech player had 10 or more assists in a game: Wabissa Bede (10) vs. Delaware State, 11-20-19

Tech player had 20 or more rebounds in a game: Jeff Allen (21) vs. Longwood, 12-14-08 Two Tech players had double figures in rebounds: Landers Nolley II (12 rebs.) & Tyrece Radford (10 rebs.) vs. Miami (Fla.), 2-19-20

Two Tech players had five or more assists: Wabissa Bede (6) & Tyrece Radford (5) vs. UMES 12-29-19 Three Tech players had five or more assists: Chris Clarke (10) Justin Robinson (6), Seth Allen (6) vs. The Citadel, 12-17-16

Four Tech players had five or more assists: Kerry Blackshear (8), Devin Wilson (7), Justin Robinson (7), Chris

Clarke (5) vs. The Citadel, 11-12-17
Three Tech players had five or more 3-pointers: Nahiem Alleyne (5), Jalen Cone (5), Isaiah Wilkins (5) vs. Delawaré State, 11-20-19

Two Tech players scored 20 or more points: Keve Aluma (23 points) & Nahiem Alleyne (20 points) vs. No. 3/3 Villanova, 11-28-20

Three Tech players scored 20 or more points: Nickeil Alexander-Walker (25 points), Ahmed Hill (23 points) and Justin Robinson (23 points) vs. Purdue, 11-18-18 Same two Tech players scored 20 or more points in consecutive games: Nickeil Alexander-Walker &

Tech freshman scored 20 or more points in a game: Tyrece Radford (26 points) & Jalen Cone (20) vs. Miami (Fla.), 2-19-20

Two Tech freshmen scored in double figures in a game: Hunter Cattoor (14 points), Jalen Cone (11) Landers Nolley (10) vs. North Carolina, 3-10-20

Three Tech freshmen scored in double figures in a game: Hunter Cattoor (14 points), Jalen Cone (11) Landers Nolley (10) vs. North Carolina, 3-10-20

Four Tech freshmen scored in double figures in a game: Landers Nolley II (21 points), Tyrece Radford (21) Jalen Cone (15) and Nahiem Alleyne (10) at Wake Forest, 1-14-20

Tech player scored 30-39 points in a game: 30, Landers Nolley at Clemson, 11-5-19

Tech player scored 40-49 points in a game: 41, Dorenzo Hudson vs. Seton Hall, 1-2-10 Tech player scored 50+ points in a game: 51, Bimbo Coles vs. Southern Miss., 2-6-88

Tech player had consecutive double-doubles: Kerry Blackshear Jr., 2-18-19, 2-23-19 & 2-26-19 Tech player had three consecutive double-doubles: Kerry Blackshear Jr., 2-18-19, 2-23-19 & 2-26-19 Tech freshman had consecutive double-doubles: Kerry Blackshear Jr., 12-13-15 & 12-19-15

Tech allowed a triple-double: Dennis Smith Jr. (27 pts., 11 rebs., 11 assists), at NC State, 1-4-17 Tech had a walk-on score in double figures: Christian Beyer, 13 pts., vs. Alabama A&M, 12-14-14

What's a Hokie?



The answer leads all the way back to 1896 when Virginia Agricultural and Mechanical College changed its name to Virginia Polytechnic Institute. With the change came the necessity for writing a new cheer and a contest for such a purpose was held by the student body.

Senior O.M. Stull won first prize for his "Hokie" yell which is still used today. Later, when asked if "Hokie" had any special meaning, Stull explained the word was solely the product of his imagination and was used only as an attention-getter for his yell. It soon became a nickname for all Tech teams and for those people loyal to Tech athletics.

The official university school colors - Chicago Maroon and Burnt Orange - also were introduced in 1896. The colors were chosen by a committee because they made a 'unique combination' not worn elsewhere at the time. The official definition of "hokie" is "a loyal Virginia Tech Fan".

WHERE THEY AT

- · Tech has 15 players on the squad who represent 10 states and two international countries (Netherlands, Nigeria), making it tied for eighth in the country for most states and countries represented on a roster this season.
- · Virginia leads the way with three players Joseph "Joe" Bamisile, Gill Williamson, Grant Yates – while Maryland has two players – Keve Aluma and Darius Maddox.
- New Mexico, Penn and UT Martin are No. 1 nationally with 15 players from different states and countries, while in the ACC, Boston College (13) is first and Florida State is tied with the Hokies for the second most in the league with 12.
- Of the 23 schools that have 12 or more players from different spots, nine are from high-major conferences, including BC, Kentucky, Butler, FSU, Iowa State, Nebraska, Tennessee, Tulane and the Hokies.

'19 CLASS OF HIGH-MAJOR COACHES

- Out of the seven high-major conferences (ACC, American, BIG EAST, B1G, Big 12, Pac-12 and SEC), there were 14 head coaches hired for the 2019-20 season.
- · Virginia Tech coach Mike Young was just one of six coaches that were a mid-major coach to jump up to the big leagues, joining Alabama's Nate Oats (Buffalo), Arkansas' Eric Musselman (Nevada), Tulane's Ron Hunter (Georgia State) and Washington State's Kyle Smith (San Francisco).
- · Of the 14 new coaches, Young was the longest-tenured coach to leave, following his 17-year stint as the head guy at Wofford.
- The NBA saw three of its coaches jump into the college ranks, with Michigan's Juwon Howard (Miami Heat), Nebraska's Fred Hoiberg (Chicago Bulls) and Vanderbilt's Jerry Stackhouse (Memphis Grizzlies).
- In this cycle, only one assistant coach was promoted from within and that was Temple's Aaron McKie, who served as an assistant under Fran Dunphy for five seasons in Philadelphia.
- Former Hokie coach Buzz Williams, who is at Texas A&M, was one of just two coaches to jump ship and go high-major for high-major, with UCLA's Mick Cronin (Cincinnati) being the other.
- A full breakdown of the 14 coaches in the cycle is below, with the SEC welcoming the most among the seven leagues with four. The Big 12 was the lone conference not make coaching change heading into the 2019-20 season.

School	Name	Previous Team	2019-20 Record
Cincinnati	John Brannen	Northern Kentucky (HC)	20-10
Arkansas	Eric Musselman	Nevada (HC)	20-12
Michigan	Juwon Howard	Miami Heat (NBA Assistant)	19-12
UCLA	Mick Cronin	Cincinnati (HC)	18-12
St. John's	Mike Anderson	Arkansas (HC)	17-15
Texas A&M	Buzz Williams	Virginia Tech (HC)	16-14
Alabama	Nate Oats	Buffalo (HC)	16-15
Virginia Tech	Mike Young	Wofford (HC)	16-16
Washington St.	Kyle Smith	San Francisco (HC)	16-16
Temple	Aaron McKie	Temple (Assistant)	14-17
Cal	Mark Fox	*Georgia (HC)	14-18
Tulane	Ron Hunter	Georgia State (HC)	12-18
Vanderbilt	Jerry Stackhouse	Memphis Grizzlies (NBA Ass	sistant) 11-21
Nebraska	Fred Hoiberg	Chicago Bulls (NBA HC)	7-25

^{*} Coach Mark Fox last coached Georgia in 2017-18.

4

Game 2 - No. 3/3 Villanova General Notes

2020-21 RECORD WHEN...

2020 21 1120010 111211111	
Leading at the half:	1-0
Trailing at the half:	0-0
Tied at the half:	1-0
Playing Overtime:	0-0
Shooting 50% or better:	0-0
Shooting between 40-49.9%:	2-0
Shooting less than 40%:	0-0
Opponents shoot 50% or better:	0-0
Opponents shoot less than 50%:	2-0
VT outrebounds its opponent:	1-0
Opponent outrebounds VT:	1-0
Teams are tied in rebounds:	0-0
VT shoots 70% FT or better:	1-0
VT shoots less than 70% FT:	0-0
Scoring less than 50 points:	0-0
Scoring 50-59 points:	0-0
Scoring 60-69 points:	0-0
Scoring 70-79 points:	1-0
Scoring 80-89 points:	1-0
Scoring 90 or more points:	0-0
Allowing less than 30 points:	0-0
Allowing 30-39 points:	0-0
Allowing 40-49 points:	0-0
Allowing 50-59 points:	0-0
Allowing 60-69 points:	1-0
Allowing 70-79 points:	1-0 0-0
Allowing 80-89 points: Allowing 90 or more points:	0-0
Game decided by 1-4 points or OT:	0-0
Game decided by 5-10 points:	1-0
Game decided by 11+ points:	1-0
Playing in the morning:	0-0
Playing at night:	1-0
Playing in the afternoon:	1-0
Playing on Monday:	0-0
Playing on Tuesday:	0-0
Playing on Wednesday:	1-0
Playing on Thursday:	0-0
Playing on Friday:	0-0
Playing on Saturday:	1-0
Playing on Sunday:	0-0
Playing in November:	2-0
Playing in December	0-0
Playing in January	0-0
Playing in February	0-0
Playing in March	0-0
, g iii marcii	3 0

TEAM AVERAGES

- Of the 14 categories below, Tech owns nine categories to its name, including a good size separation 3-point percentage (+10.6) and points allowed per game (-16.5).
- · The Wildcats on the other hand own a substantial rebounding margin over Tech (+5.0).

	40	V /
KenPom Ranking	101	25
Points per game	81.0	79.0
Field-goal percentage	46.0	47.9
3-point percentage	35.1	45.7
Free-throw percentage	66.0	73.5
Rebounds per game	40.0	35.0
Assists per game	11.5	16.0
Blocks per game	2.0	3.0
Steals per game	5.0	3.0
Points allowed per game	84.0	67.5
Defensive field-goal perentage	49.1	41.2
Defensive 3-point percentage	30.0	35.7
Rebound margin	+4.5	+3.0
Assist/turnover ratio	0.9	1.3

LAST TIME OUT



Official Basketball Box Score - Final Virginia Tech at Villanova 11/28/20 Mohegan Sun, Montville, Conn Air Force Reserve Hall of Fame Tip-Off: Villanova vs Virginia Tech Game Time: 8:00 PM Game Duration: 2:19

Officials: DJ Carstenson, Lee Cassell, Todd Austin

Virgi	nia Tech - 81	Re	cord: 2-	0																
			FG	3P	FT	Re	bou	nds	Fo	uls	TD	AS	-	СŦ	Blo	cks		Shooti	ng By Pe	eriod
NO.	Name	Min	M-A	M-A	M-A	OR	DR	тот	PF	FD	IP	AS	10	51	BS	ВА	+/-	1st FG%	13-25	52.0%
22	Keve Aluma	38:55	9-14	1-1	4-7	2	6	8	2	5	23	1	3	0	2	3	6	3PT%	3-8	37.5%
25	Justyn Mutts	38:19	3-3	2-2	4-6	1	5	6	4	6	12	1	4	2	0	0	8	FT%	0-0	0%
0	Hunter Cattoor C	14:12	1-3	1-2	2-2	0	1	1	0	2	5	0	0	0	0	0	-7	2 nd FG%	11-27	40.7%
3	Wabissa Bede C	22:42	3-8	2-4	0-0	1	2	3	5	0	8	3	1	0	0	0	7	3PT%	6-9	66.7%
23	Tyrece Radford C	44:23	3-6	0-0	2-2	2	11	13	1	3	8	5	2	0	0	0	8	FT%	7-10	70%
2	Cartier Diarra	24:18	1-8	0-3	3-4	2	1	3	5	2	5	3	3	0	0	1	-1	:OT FG%	3-5	60.0%
4	Nahiem Alleyne	29:13	7-12	4-6	2-2	0	1	1	2	4	20	1	0	0	0	0	15	3PT%	1-3	33.3%
1	Joe Bamisile	06:01	0-2	0-2	0-0	0	0	0	0	0	0	0	0	0	0	0	0	FT%	10-13	76.9%
35	Cordell Pemsl	06:57	0-1	0-0	0-0	0	1	1	0	1	0	0	0	0	0	0	4	GM FG%	27-57	47.4%
Tear	n					2	2	4			0		1					3PT%	10-20	50.0%
Tota	ıls		27-57	10-20	17-23	10	30	40	19	23	81	14	14	2	2	4	8	FT%	17-23	73.9%
			•	•	•							Te	chni	ical	Foul	s:·N(ONE	Dead	Ball Rebo	ounds: 2, 1

Villar	10va - 73		ecord: 2	-1													
			FG	3P	FT	Re	bou	nds	Fo	Fouls _		۸.	то	ст	Blo	cks	+/-
NO.	Name	Mir	M-A	M-A	M-A	OR	DR	TOT	PF	FD	TP	AS	10	31	BS	ВА	+/-
23	Jermaine Samuels	F 37:2	3 1-6	0-3	0-1	0	6	6	4	3	2	2	0	0	0	0	-5
24	Jeremiah Robinson-Earl	F 41:0	2 5-15	0-3	4-4	4	5	9	3	3	14	2	2	0	1	1	-4
2	Collin Gillespie	G 43:1	8-14	4-7	5-8	0	3	3	4	6	25	4	2	2	0	0	-8
5	Justin Moore	37:4	3 2-8	1-5	2-3	0	4	4	5	5	7	1	1	0	0	0	-11
14	Caleb Daniels	G 40:3	3 7-14	2-5	1-1	0	2	2	4	2	17	1	3	0	0	1	-9
3	Brandon Slater	04:1	5 0-0	0-0	0-0	0	0	0	2	0	0	0	0	0	1	0	-6
10	Cole Swider	19:0	3-4	2-2	0-0	2	3	5	1	0	8	1	0	0	1	0	1
43	Eric Dixon	01:4	3 0-0	0-0	0-0	0	0	0	0	0	0	0	0	0	1	0	2
Tear	n					1	1	2			0		0				
Tota	ils		26-61	9-25	12-17	7	24	31	23	19	73	11	8	2	4	2	-8
												Te	echn	ical	Foul	ls::N	ONE

26-61 9-25 FT% 12-17 70.6% Dead Ball Rebounds: 2, 0

Shooting By Period FG%

3PT%

FT% 3-3

3PT% 2-4

FT%

3PT% 1-7

FT% 2-2

3PT%

GM FG%

:OT FG%

nd FG%

10-26 38.5

13-24

7-12

3-11

42.99

1009

54.29

50.09

58.39

27.39

14.3%

100%

42.69

36.0%

	VT	Vil	Points from	VT	Vil	_		_		
Biggest lead	o (48t OTo.oo)	12 (2 nd 8:48)		٧ı		Pe	riod b	y Per	iod So	coring
Diggest lead	9 (15.5.0:09)	12 (2 8:48)	Turnovers	5	20		1st	2nd	OT1	TOT
Best Scoring Run	8(2 nd 6:44)	11(2 nd 10:38)	Paint	32	22					
Lead Changes	1	2	Second Chance	9	12	V٦	29	35	1/	81
Times Tied		7	Fast Breaks	16	5	Vi	29	35	0	73
Time with I ead	20:07	18:39	Bench	25	8	vi	29	33	9	73

AP RECAP

 $\textbf{UNCASVILLE, Conn.} \ - \ \text{Virginia Tech overcame some late-game adversity to dominate overtime and upset}$ No. 3 Villanova just a day after learning they would be playing the Wildcats.

Keve Aluma scored 22 points, Nahiem Alleyne had 20 and Tyrece Radford added eight points and 13 rebounds for Tech (2-0), which won 81-73 Saturday night, outscoring the Wildcats 17-9 in the extra frame.

Collin Gillespie scored 18 of his 25 points in the first half for Villanova (2-1). Caleb Daniels added 17 points and Jeremiah Robinson-Earl finished with 14 for the Wildcats.

The teams were tied at 29 after 20 minutes and deadlocked at 38 five minutes into the second half. The Wildcats appeared to take control of the game from there, going on an 11-0 run and holding the Hokies scoreless for five minutes.

Virginia Tech chipped away and led 64-62 lead with 1.3 seconds remaining on an odd three-point play by Aluma, who scored on a beautiful assist from Cartier Diarra in the lane, and then unintentionally banked in a free throw he was trying to miss.

Villanova's Justin Moore then drew a charge on Justyn Mutts on the inbounds play and Moore's two foul shots sent the game into overtime tied at 64.

Mutts made up for that mistake by scoring the first five points in extra time and the Hokies never relinquished the lead.

SCOUTING USF

- · USF is coming off a 16-point loss to Rhode Island Saturday, falling by a score of 84-68. The Bulls first game of the season came last Wednesday, with them winning 94-84 versus Florida College in Tampa.
- · Brian Gregory enters his fourth year in Tampa, following a five-year stint at Georgia Tech and an eight years at Dayton, his first head coaching job. With the Bulls, Gregory turned in a school-record 24 wins in his second season and eight league wins, the most since they've joined the American (2013).
- · USF is led by David Collins, who is averaging 16.5 points and 4.5 assists per game, and Caleb Brown, whose stat line is 10.0 points and 4.5 rebounds a game.
- One of the Bulls' strengths is controlling the glass on the offensive end, ranking third in the American and 39th nationally with 14.5 offensive rebounds a game.



General Notes Game 2 - No. 3/3 Villanova

THAT NEW, NEW

- Tech is tied for the 12th-most newcomers in the nation, bringing in nine players this past offseason.
- Two of those guys were already on campus in Keve Aluma and Grant Yates, but had to sit out last year due to NCAA transfer rules.
- Speaking of transfers, Tech welcomed three this past summer in Cartier Diarra (Kansas State), Justyn Mutts (Delaware) and Cordell Pemsl (Iowa). Mutts has two years of eligibility, while Diarra and Pemsl each have one season left. However, the NCAA waived the players' eligibility that compete in winter sports, therefore all three could return an additional year.
- Then the other four players are freshmen, with three being on scholarship and one is a walk-on.
- The Hokies have the most newcomers of any team in the ACC.
- Here is how Tech ranks among high-major conferences with bringing in new players:

School	Newcomers
Arkansas (SEC)	12
Arizona (Pac-12)	11
Kentucky (SEC)	10
Kansas State (Big 12)	9
Mississippi State (SEC)	9
Virginia Tech (ACC)	9

NOT TOO SHABBY

• Tech ranked highly in a few categories nationally last season and hopes to do the same this season, with those including being fifth in turnovers per game (9.9), fifth in assist-turnover ratio (1.48), 13th in 3-point field goals per game (9.8) and 17th in personal fouls per game (14.8).

OLDER AND WISER

- Last season, Tech was one of the youngest teams in the country (second among high-majors, trailing Utah), playing seven underclassmen in its nine-player rotation.
- This season, it got a little older and wiser with the addition of three grad transfers, as well as its core of now-sophomores having a year of experience, which should equate to a more poised Hokie bunch.
- The three grad transfers combined for 252 games under their belts coming into this season, giving the Hokies some much-needed experience.

WHAT'S NOT TO LIKE?

- KenPom has the Hokies at No. 35 out of 351 teams in its preseason rankings, which are based off of adjusted efficiency margin.
- Out of the ACC, it has Tech tabbed as the eighth best team in the league.

SMALL BUT MIGHTY

- Among high-major conference teams, there are only 35 players that are less than six feet tall, including Tech's Jalen Cone, standing at 5-foot-10.
- Of those 35, 19 of them are walk-ons, while the other 16 are on scholarship.
- In the ACC, Cone is one of eight players shorter than six feet, and is just one of five scholarship players in the league.
- Where does Cone rank among the group in points per game? He ranks sixth, averaging 8.0 last year.
- The other two in the league above him you likely have heard of Miami (Fla.)'s Chris Lykes (15.4 ppg in '19-20, 5'7") and UVA's Kihei Clark (10.8 ppg in '19-20, 5'9").

FIRST-YEAR WINS

- Tech coach Mike Young tallied 16 wins his first year in Blacksburg, making him tied for the fifthmost wins by a first-year Tech coach in school history.
- The 16 wins were the most by a first-year Tech coach since 1999-00 when Ricky Stokes had 16 as well.

HOME SWEET HOME

- The Hokies extended their home nonconference winning streak to 33 games against Radford on Wednesday, which is a school record.
- Tech is in elite company among high-major schools, sitting with tied for the fourth-best win streak.

Team	Conference	Streak
Butler	BIG EAST	59
Florida State	ACC	37
Virginia Tech	ACC	33
Gonzaga	WCC	33
Auburn	SEC	28

LET'S KEEP IT GOING

- Tech hasn't lost a home nonconference game since Dec. 30, 2015 against West Virginia (88-63), owning a 32-game streak.
- The previous best was 23, which was set twice from 1980-84 and 2005-09. The current streak began on Nov. 11, 2016, against Maine.

BOOTS ON THE BOARDS

- For just the third time in school history since joining the ACC in 2004, Tech had a freshman lead the team in rebounding last season when Tyrece Radford brought down 199 boards.
- The other two instances were done by household names as well, with Dorian Finney-Smith (232) in 2011-12 and Jeff Allen (251) in 2007-08 doing so.

TEAM GAME-BY-GAME

				Tota	al	3-Point	ers	Free th	rows	s Rebounds										
Opponent	Date	Score		FG-FGA	PCT	3FG-FGA	PCT	FT-FTA	PCT	OFF	DEF	тот	AVG	PF	Α	то	BLK	STL	PTS	AVG
Radford	11/25/2020	77-62	W	29-60	.483	11-26	.423	8-11	.727	8	22	30	30.0	18	18	10	4	4	77	77.0
vs Villanova	11/28/2020	81-73	Wot	27-57	.474	10-20	.500	17-23	.739	10	30	40	35.0	19	14	14	2	2	81	79.0
Total		158		56-117	.479	21-46	.457	25-34	.735	18	52	70	35.0	37	32	24	6	6	158	79.0
Opponents		135		47-114	.412	15-42	.357	26-38	.684	17	47	64	32.0	34	21	23	5	8	135	67.5

OPPONENT GAME-BY-GAME

				Tota	ıl	3-Point	ers	Free th	rows	Rebounds			5							
Opponent	Date	Score		FG-FGA	PCT	3FG-FGA	PCT	FT-FTA	PCT	OFF	DEF	TOT	AVG	PF	Α	то	BLK	STL	PTS	AVG
Radford	11/25/2020	77-62	W	21-53	.396	6-17	.353	14-21	.667	10	23	33	33.0	11	10	15	1	6	62	62.0
vs Villanova	11/28/2020	81-73	Wot	26-61	.426	9-25	.360	12-17	.706	7	24	31	32.0	23	11	8	4	2	73	67.5
Total		135		47-114	.412	15-42	.357	26-38	.684	17	47	64	32.0	34	21	23	5	8	135	67.5
Virginia Tech		158		56-117	.479	21-46	.457	25-34	.735	18	52	70	35.0	37	32	24	6	6	158	79.0



6

Game 2 - No. 3/3 Villanova General Notes

GET 'EM FROM DEEP

- Hunter Cattoor started to get into a rhythm from the perimeter closing the season last year.
- The guard, who was averaging 1.4 3-point makes per game before Feb. 15, finished another level since that game versus Pitt Feb. 15 with a 2.9 mark on a 47.4 percent clip over his last eight outings.
- So, though his attempts were about the same with one more a pop, he made more at a higher rate, making him a reliable threat off the bench, and is someone to watch heading into this year for another jump in shooting percentages coming most likely.
- In his last game, with maybe a glimpse of what's to come, he hit four 3s against North Carolina.

Player	PPG	3FG%	3FGA
Hunter Cattoor (First 23 Gs)	6.0	37.1	3.9
Hunter Cattoor (Last 8 Gs)	8.1	47.4	4.8

TEAM ON THEIR BACK

- The ACC has had its fair share of teams that are carried by freshmen, especially in recent memory.
- Tech, similar to Duke the last couple of years, had its freshmen score more than 50 points per game last year, which ranked it fourth all-time on the ACC freshman season team superlatives record book.
- Of the 51.7 points from last season, the Hokies return 36.2 points from that (70.0 percent) bunch.

Team	W-L	PPG
Duke (2018-19)	32-6	64.0
Duke (2017-18)	29-8	61.2
Duke (1982-83)	11-17	52.9
Virginia Tech (2019-20)	16-16	51.7
Georgia Tech (1982-83)	13-15	46.9

THE LONE SWEEP

- Last season, Tech swept Clemson with defeating the Tigers once on the road (Nov. 5) and once at home (March 4) for its lone sweep of a team on the year.
- It marked just the second-ever over the Tigers (2017).
- The Hokies had six players hit a 3-pointer, including four players hitting at least two.

MAKE IT RAIN

- Tech let it rip with six guys hitting a 3-pointer against Clemson in its final home game of the 2019-20 season, which is a trend it accomplished a few times that season.
- In their 32 games last season, the Hokies had nine games with six or more guys hitting a triple and went 6-3 in those games.
- Tech had six guys hit a 3 against Coppin State (11/8) and USC Upstate (11/13), marking the first time that has happened in consecutive games since December 2018 vs. Central Connecticut State (1st) and VMI (5th).
- Since 2010, the Hokies have had 31 games in which they have had at least six players make a 3. In those games, they are 26-5 (.839).
- The most they've had hit a 3 is eight players in a game, which has happened just once since 2010 (Houston Baptist on Nov. 21, 2017).

A SELECT CREW

- There were only two players in the ACC that averaged more than 10 points, six rebounds and shot over 60 percent last year.
- The two players were NC State's DJ Funderburk and the Hokies' Tyrece Radford.
- The funny thing is, one is a guard and the other is a forward, with an eight-inch differential in height, as Radford stands 6'2" and Funderburk 6'10".
- · Both players are back this year.

Player	PTS	REB	FG%
DJ Funderburk (NC State)	12.8	6.1	60.9
Tyrece Radford (Virginia Tech)	10.2	6.2	60.4

LEADIN' OFF THE BENCH

- Last season, Tech had two players come off the bench and score in double figures seven times in the Mike Young era.
- Interestingly enough, it did not happen at all in 2018-19 and just once the year before in 2017-18 (vs. lowa in ACC/B1G Challenge).
- So, expect more of the same with a deeper bench in Young's second season in Blacksburg.

STEPPING UP DOWN THE STRETCH

- Guard Tyrece Radford put together his best stretch towards the end of the season, leading the Hokies in scoring five of their last 12 games since Jan. 28, 2019 at Miami (Fla.).
- Radford played well above his averages over the last 12 games, especially in scoring, with being more aggressive (hence the uptick in attempts).

Player	PPG	FG%	FGA
Tyrece Radford (First 20 Gs)	8.4	64.1	6.1
Tyrece Radford (Last 12 Gs)	13.0	56.8	9.8

A NEW RECORD

- Though it's not one to bang your chest about, the Hokies did set the most 3-point attempts taken in school history last year with 896. The previous high was set in 2018-19 of 831.
- However, it did not accumulate to the most made 3s in school history, though, with it being the second most ever made with 315, which led the ACC.

BENCH MOB

- The Hokies' bench scored 30 points in three straight ACC games (Miami, Duke, UVA), which is something that had happened only twice in the ACC era ('04). They had an ACC-high 36 points vs. UVA on Feb. 26, 2019.
- The other occasion took place in 2015 during a four-game stretch (UVA, Pitt, WF, 'Cuse).
- Some of that bench will be expected to take on a larger this season, with potentially starting.

GOOD THINGS COME TO AN END

- After guard Nahiem Alleyne did not knock down one from 3-point land versus Virginia Feb. 26, 2019, it snapped his 13-game streak of making at least one.
- Before the matchup with the Cavaliers, that was the longest active streak in the ACC. It would go on to finish tied for the fifth-longest in the league.
- Of those streaky shooters last year, only two return in Alleyne and Syracuse's Boeheim.

Player	Consecutive Gs w/ a 3
Dejan Vasilijevic (Miami)	20
Elijah Hughes (Syracuse)	19
Buddy Boeheim ('Cuse)	18
Jordan Nwora (Louisville)	17
Ryan McMahon (UofL)	13
Nahiem Alleyne (VT)	13

GAME-BY-GAME HIGHS

Opponent	Date	Points	Rebounds	Assists	Steals	Blocks
Radford (W, 77-62)	Nov. 25	19 - Keve Aluma	7 - Joe Bamisile	5 - Tyrece Radford	1 - (4 players)	2 - (Aluma, Bede)
No. 3/3 Villanova (W, 81-73) OT	Nov. 28	23 - Keve Aluma	13 - Tyrece Radford	5 - Tyrece Radford	2 - Justyn Mutts	2 - Keve Aluma

POINTS, REBOUNDS & ASSISTS GAME-BY-GAME

Opponent	Date	Score		0	1	2	3	4	5	13	22	23	25	35
Орропенс	Date	JUITE		CATTOOR,HU	BAMISILE,J	DIARRA,CAR	BEDE,WABIS	ALLEYNE,NA	N'GUESSAN,	MADDOX,DAR	ALUMA, KEVE	RADFORD,TY	MUTTS,JUST	PEMSL,CORD
Rad	11/25/2020	77-62	W	12-2-0	3-7-0	8-2-3	9-3-2	14-1-2	0-1-0	0-0-0	19-3-2	9-3-5	2-4-4	1-1-0
vs VU	11/28/2020	81-73	Wot	5-1-0	0-0-0	5-3-3	8-3-3	20-1-1	DNP	DNP	23-8-1	8-13-5	12-6-1	0-1-0

General Notes Game 2 - No. 3/3 Villanova

LET IT GO

- Tech went 14-2 last year when holding a lead with five minutes to go. The two losses came at Boston College on Jan. 25 and Feb. 19 vs. Miami.
- The Hokies are 1-0 this season when owning one.

DISHIN' THE ROCK

- The Hokies went 4-1 last year when racking up more than 20 assists as a team in a game.
- Of the five, two of those came against Syracuse, which, likely, was due to the Orange's 2-3 zone.
- The Highlanders are expected to play a little bit of 2-3 zone on Wednesday, so look for Tech to potentially hit its stride when Radford does so.

OVERTIME HISTORY LESSON

- When the Hokies played in their first overtime game in 2019-20, it had been a while since they last played some 'free basketball.'
- The extra session vs. UNC on Jan. 22 marked the first time Tech played OT since the 2019 ACC Tournament against Florida State, a 65-63 heartbreaking loss.
- When the Tar Heels and Hokies went into double overtime, it marked the first time since 2017 versus Virginia, an 80-78 win, that it went into two OTs.
- Tech two weeks later played in overtime with Boston College and fell at home.
- Then against Miami (Fla.), the Hokies went into triple overtime for the first time since 1983, a four-point loss at West Virginia, 90-86.
- It was Tech's fourth triple overtime (it has never been to four or more), tying its longest game ever. In real time, the game went 2 hours & 41 minutes.
- The contest was the longest game in Cassell, as the other three 3OT games were not at home.

ON THE GLASS

8

- The Hokies went a solid 8-1 when outrebounding their opponents on the glass last season.
- With more added depth down low, expect those nine instances last year to increase, with the addition of Keve Aluma (6-9, Wofford), Justyn Mutts (6-7, Delaware) and Cordell Pemsl (6-9, Iowa) making their presence felt on the boards.

PRETTY RARE

- Tech, which averaged 68.8 points per game last year, went 11-3 when it scored 70 or more.
- The Hokies scored 70-plus versus Boston College and lost on Feb. 8, marking their first time doing so since Nov. 27 when they took on BYU at the Maui Jim Maui Invitational in a 90-77 setback.
- Then when they scored 95 against Miami (Fla.) in a triple-overtime thriller, it marked their third loss in that fashion.

CHECKING IN ON NET LAST YEAR

- The NET rankings came out on Monday, Dec. 16, 2019, and the Hokies were at No. 62. Tech went 3-7 against quadrant I teams last year and went 4-9 the year before that.
- Tech's best win of the season came against then-No. 3/3 Michigan State, which finished seventh in NET.
- · Tech finished the season ranked No. 92.
- In 2018-19, the Hokies, after making a run to the Sweet 16, finished in the final NET rankings at 12th.
- Ironically, Wofford, which was coached by Mike Young at the time, came in two spots below (14).

WELL DONE, NAW

- Former Hokie and New Orleans Pelican Nickeil Alexander-Walker was named to TeamWorld in the 2020 NBA Rising Stars Game last year, which he played on Valentine's Day in Chicago.
- Alexander-Walker tallied six points, two rebounds, four assists one block and a steal in 20 minutes off the bench.
- Team USA won 151-131 in front of over 20,000.

GET IT GOING FROM DOWNTOWN

- Tech was one of the better shooting teams from beyond the arc in the country last season and a big reason why is because it had multiple guys that can stroke it.
- Tech ranked 13th nationally in 3-point field goals made per game with 9.8 and was one of only four schools in a high-major conference to average 9.8 or more makes a game.

Team	3FG	3PG	G
Alabama	334	10.8	31
Marquette	301	10.0	30
Villanova	307	9.9	31
Virginia Tech	315	9.8	32

BENCH MADE STRIDES

- After Tech's bench was essentially non-existent vs. Chattanooga on Dec. 11 (season-low 5 points), it woke up and ripped off three straight games of scoring 30 or more points on Dec. 15, 21 & 29.
- During that stretch, the Hokies' reserves averaged 40.3 points per game after scoring a combined 121 points, including tying a seasonhigh 49 vs. UMES.
- Tech's bench was made up of four players, with three of the four being freshmen.
- In ACC play, the Hokies' bench averaged 21.7 points per game during the 20-game stretch, with an ACC-high of 36 points at versus [RV/RV] Virginia on Feb. 26.
- With much added depth and potentially rotating 10 players a game, watch out for Tech's bench to be a strong suit once again in 2020-21.

DISHIN' IT OUT

- Tech's Wabissa Bede showed his flashes of being one of the better point guards in the land last year, racking up seven games of owning eight or more assists.
- The mark made him one of only 14 high-major players to do so, and was one of only two in the ACC. He tied for 23rd nationally among all players.

8+ AST G
15
10
10
10
9
9
7
7
7
7
7
7
7
7

STARTERS GAME-BY-GAME Opponent **Date** Guard Guard Guard Guard **Forward** First off the Bench Radford (W, 77-62) Nov. 25 Wabissa Bede **Hunter Cattoor** Nahiem Alleyne Tyrece Radford Keve Aluma 3 players No. 3/3 Villanova (W, 81-73) OT Nov. 28 Wabissa Bede **Hunter Cattoor** Justyn Mutts Tyrece Radford Keve Aluma 2 players

SPECIALITY STATS						
Opponent	Date	2nd Chance Points	Points in the Paint	Fastbreak Points	Points off TOs	Bench Points
Radford (W, 77-62)	Nov. 25	<u>7</u>	<u>20</u>	<u>6</u>	16	<u>14</u>
No. 3/3 Villanova (W, 81-73) OT	Nov. 28	9	32	16	<u>5</u>	25



Game 2 - No. 3/3 Villanova General Notes

'19-20 COMEBACK KIDS

- Though it was tough on the fans, with all the ups and downs that come with digging yourself out of a hole, the Hokies found a way to do so, facing double-digit deficits in three ACC games and completing the comeback last season.
- The Hokies came back from a 12-point deficit vs. North Carolina. And then previously double-digit deficits two games in a row (at 'Cuse, vs. NC State), marking the first time doing so since 2017.
- Tech trailed 10-0 to start NC State, then ripped off a 13-0 run to take a lead it would not relent.
- Earlier in the week at Syracuse, the 11-point deficit was Tech's largest comeback of the season and marked its biggest comeback since Nov. 18, 2018 versus then-No. 23 Purdue (12 points).
- The last time Tech had consecutive games of trailing by 10 or more and coming back to win was on Feb. 12, 2017 versus Virginia (14 points) and Feb. 14, 2017 against Pitt (13).

FLOOR GENERALS

- Tech's Wabissa Bede was one of the best point guards in the nation in sharing the rock and limiting his miscues last year, boasting the sixthbest assist-turnover ratio nationally with a 3.31 mark.
- · All six players return this year.

Player	Α	TO	G	A/T R
Connor McCaffrey (Iowa)	124	27	31	4.59
Grayson Murphy (Belmont)	203	55	33	3.69
Alex Hunter (Furman)	117	33	32	3.55
Pierre Crockrell II (Pacific)	109	32	33	3.41
Mitch Ballock (Creighton)	95	28	31	3.39
Wabissa Bede (Virginia Tech)	177	53	32	3.34

EFFICIENT AS THEY GET

• If you throw minimums out the window (at least 20% of possessions used, eg.), Tyrece Radford ranked No. 17 in the country in offensive efficiency rating last year with a 126.1 clip, according to KenPom. He finished shooting a team-high 60.4 percent on the year.

SOMETHING CLICKED

- When Jalen Cone subbed in at the Dome Jan. 7, 2020, he caught fire and hasn't slowed down since.
- Cone went on to score a career-high 19 points on 5-of-7 shooting, with two four-point plays.
- Before he went scoreless at Miami (Fla.), he averaged 13.7 points and shot 50.0 percent over those six games, way up from his season total of 8.1 points a game and 46.4 % from the field. He scored in double figures in five of the six games.
- So what clicked? Cone said in his postgame interview on ACC Network at Syracuse that he stayed patient and his confidence grew with each shot after preparing for moments like that.

THE FIRST

- Since the Hokies joined in the ACC in 2004, Mike Young became the first Tech coach to win two of his first three road games last year.
- Young earned wins on the road at Clemson on Nov. 5 in the season opener and at Syracuse Jan.

Coach	W	L
Mike Young (2019-20)	at CLEM, at 'Cuse	at UVA
Buzz Williams (2014-15)		at FSU, at UofL, at UNC
James Johnson (2012-13)	at Miami (Fla.)	at ND, at UVA
Seth Greenberg (2004-05)	at GT	at Duke, at FSU

FRESHMEN LEADING THE CHARGE

- Tech has had its freshmen carry the load last year, with the Hokies finishing ranked fourth nationally in highest percentage of minutes played by freshmen (63.9%) and second among high-majors (Memphis).
- The Hokies also ranked second nationally in percentage of points scored by freshmen (74.8%), which was first among high-majors.
- With majority of those freshmen back, now as sophomores, expect big things from the sophomore class this season.

ONE OF THE BEST IN 2019

- Tech coach Mike Young fielded one of the better records in the 2019 calendar year, sitting tied for second in Division I versus Division I games.
- Young racked up 20 wins at Wofford, getting 16 in conference play, three in the SoCon tourney and one in the NCAA Tournament, while 10 Ws at Tech.

Coach	Team(s)	R	WP
Mark Few	Gonzaga	33-3	.917
Mike Young	VT/Wofford	30-4	.882
Ritchie McKay	Liberty	30-4	.882
Tony Bennett	Virginia	33-5	.868
Mike Krzyzewski	Duke	32-6	.842

VERY FEW MISCUES

- Over the last 11 seasons in Division I, there have been 85 games when a team commits two or less turnovers, including Tech's game against Maryland Eastern Shore last year. It only happened nine times that season.
- Tech played 35 minutes of turnover-free basketball before it coughed up its first miscue, as it was on pace to be just the second team in the last decade to complete a game with zero TOs (Wisconsin, 2015 vs. lowa).
- A staple of Mike Young's system, Tech finished second in the ACC last year in turnovers per game with 9.9, trailing Notre Dame (9.8).

NBA & G-LEAGUE

NAW'S FIRST SEASON

- Nickeil Alexander-Walker has left his mark on Virginia Tech and is working on making a name for himself at the next level with the New Orleans Pelicans
- A first-round draft pick last summer, the Toronto native played in 47 games for the Pels in the 2019-20 NBA season. On Feb. 26, he was moved down to the Erie Bayhawks, then came back up when the bubble in Orlando started.
- He scored a career-high 27 points against the Miami Heat on Saturday, Nov. 16. He followed it up the next game on Sunday, Nov. 17 with 19 points, five rebounds and four assists versus the Warriors.
- The guard had a big summer with the team, starring on its NBA Summer League squad with having numerous 20-point performances in Las Vegas.



Season G P R A B S FG% M 2019-20 47 5.7 1.8 1.9 0.2 0.4 36.8 12.6

HANGIN' IN

- It was a little bit of a whirlwind for Tech alums Nickeil Alexander-Walker, Justin Robinson and Ahmed Hill last year, with all three going up and down and all around on their quest to solidifying a roster spot in the NBA.
- Robinson, who signed as an undrafted free agent after the NBA Draft concluded with the Washington Wizards, was waived on Jan. 4.
- Hill signed with the Hornets this summer on a two-way deal, but was released in early November. However, he landed nicely on his feet, with now playing on the NAZ Suns, the G-League affiliate of the Phoenix Suns.
- Justin Bibbs, who plays for the Boston Celtics' affiliate (Maine Red Claws), hit a game-winner on Jan. 19, 2019, finishing with 15 points and six



General Notes Game 2 - No. 3/3 Villanova

2020-21 SUPERLATIVES DOUBLE FIGURES SCORING 2 Nahiem Alleyne Keve Aluma 2 Tyrece Radford 1 Justyn Mutts **20-POINT GAMES** Nahiem Alleyne Keve Aluma **SCORING LEADER** Keve Aluma 2 REBOUNDING LEADER Joe Bamisile Tyrece Radford **ASSIST LEADER** Tyrece Radford 2 **BLOCK LEADER** 2 Keve Aluma Wabissa Bede STEAL LEADER Wabissa Bede Tyrece Radford **Hunter Cattoor** Nahiem Alleyne Justyn Mutts **30-PLUS MINUTES** Nahiem Alleyne Keve Aluma **Justyn Mutts** Tyrece Radford

AVERAGES IN WINS & LOSSES

- When comparing the two averages in wins and losses for the Hokies last season, the biggest things that are glaring are points allowed per game (+17.8) and rebound margin (+10.3).
- So if Tech is losing badly in those categories, or when it's not raining from 3 (31.2% in Ls), it could be a long day for the Hokies.

Categories	Ws	Ls
Points per game	74.9	62.3
Field-goal percentage	44.2	39.6
3-point percentage	38.7	31.2
Free-throw percentage	71.5	70.4
Rebounds per game	38.0	29.9
Assists per game	17.0	12.3
Blocks per game	3.1	2.9
Steals per game	6.6	5.4
Points allowed per game	57.6	75.4
Defensive field-goal perentage	35.9	47.5
Defensive 3-point percentage	38.7	37.6
Rebound margin	+1.9	-8.4
Assist/turnover ratio	1.8	1.2

FRESHIES BEYOND THE ARC

- Since 1992, according to Sports-Reference, Tech became the only team to have four freshmen make at least 49 triples in a single season last year.
- Of the mighty four, three return with Landers Nolley II transferred to Memphis this past offseason.
- As said on page one, those three, now sophomores, are in the top 12 of the ACC coming back this year of made 3s.

Player	Team	Year	3s
Landers Nolley	Virginia Tech	r-Fr.	68
Jalen Cone	Virginia Tech	Fr.	64
Hunter Cattoor	Virginia Tech	Fr.	51
Nahiem Alleyne	Virginia Tech	Fr.	49

RECAPPIN' THE MSU WIN

- The win over then-No. 3/3 Michigan State in Maui last year marked coach Mike Young's first ranked win at Tech, his first win over coach Tom Izzo and the Hokies' first-ever victory over Michigan State.
- It was Tech's second straight win over a ranked Big Ten team, ironically, following its win over then-No. 23/22 Purdue last season at the Charleston Classic in the title game.
- Marked Tech's second straight game of coming up with a win against the AP's No. 3 team, which it hadn't done since 1962 (Kentucky) and '64 (Vandy).
- First win over a top-10 team during a nonconference game since Dec. 3, 1983 vs. No. 7 NC State and its first over a top-five team since Dec. 12, 1964 vs. No. 3 Vanderbilt.

ACC REPPIN' WELL

- When the Hokies took down then-No. 3/3 Michigan State in Maui in 2019, they joined two other ACC teams that have taken down a top-10 foe, joining then-No. 4/4 Duke over then-No. 3/3 Kansas and then-[RV/RV] Florida State over then-No. 6/6 Florida.
- However, Tech was the only team of the three to not be in either (AP, Coaches) Top 25 poll or receiving votes, thus the biggest upset.

Team	Opponent	Score	Location
Virginia Tech	#3/3 MSU	71-66	Maui
#4/4 Duke	#3/3 Kansas	68-66	New York
[RV/RV] FSU	#6/6 Florida	63-51	Gainesville

ON COVER OF LETHAL WEAPON

- The Hokies started 5-0 in back-to-back seasons in 2018-19 and 2019-20, marking the first time Tech has done that since the falls of 1981 and 1982.
- The starts for those teams were 9-0 ('81) and 7-0 ('82), while Tech began 2018-19 5-0 before falling at Penn State in the ACC/B1G Challenge.
- Tech started last season 6-0 before losing to Dayton in the semifinals of the Maui invite.

566 AND COUNTING

- Tech has hit a 3-pointer in 566 straight games.
- Since the 3-point arc was added for the 1986-87 season, the Hokies have hit at least one 3 in all but three games.
- The last time Tech didn't record a 3-pointer in a game was at Providence on Feb. 1, 2003.

YOUNG AT TECH RECORD WHEN	
Leading at the half:	14-4
Trailing at the half:	3-11
Tied at the half:	1-1
Playing Overtime:	1-1
Shooting 50% or better:	3-1
Shooting between 40-49.9%:	9-7
Shooting less than 40%:	5-8
Opponents shoot 50% or better:	0-3
Opponents shoot less than 50%:	18-13
VT outrebounds its opponent:	9-1
Opponent outrebounds VT:	9-15
Teams are tied in rebounds:	0-0
VT shoots 70% FT or better:	12-6
VT shoots less than 70% FT:	6-10
Scoring less than 50 points:	0-1
Scoring 50-59 points:	0-6
Scoring 60-69 points:	5-6
Scoring 70-79 points:	8-2
Scoring 80-89 points:	3-0
Scoring 90 or more points:	2-1 0-0
Allowing less than 30 points:	1-0
Allowing 30-39 points: Allowing 40-49 points:	1-0 2-0
Allowing 50-59 points:	7-1
Allowing 60-69 points:	5-4
Allowing 70-79 points:	4-6
Allowing 80-89 points:	0-2
Allowing 90 or more points:	0-2
Game decided by 1-4 points or OT:	2-4
Game decided by 5-10 points:	7-3
Game decided by 11+ points:	9-9
Playing in the morning:	0-0
Playing at night:	12-9
Playing in the afternoon:	6-7
Playing on Monday:	1-0
Playing on Tuesday:	3-4
Playing on Wednesday:	6-3
Playing on Thursday:	0-0
Playing on Friday:	1-1
Playing on Saturday:	5-7
Playing on Sunday:	2-1
Playing in November:	8-2
Playing in December	4-1
Playing in January	4-4
Playing in February	1-6
Playing in March	1-3

SHARING THE ROCK

- According to KenPom, a Virginia Tech alum by the way, Wabissa Bede was one of the best in the nation in assist rate (assists divided by FGs made by player's teammates while he is on the court.)
- He ranked 29th nationally and eighth among high-majors with a 34.9 assist rate.

10

Game 2 - No. 3/3 Villanova General Notes

STREAKS...

Overall	Won 2
Unranked teams anywhere	Won 1
Ranked teams anywhere	Won 1
Home	Won 2
Home ACC	Won 1
Home nonconference	Won 33
Home ranked teams	Lost 2
Home unranked teams	Won 2
Road	Lost 6
Road ACC	Lost 6
Road ranked teams	Lost 4
Road unranked teams	Lost 4
Neutral	Won 1
Neural ranked teams	Won 2
Neutral unranked teams	Lost 4

CONSECUTIVE STARTS...

Wabissa Bede	40 games
Tyrece Radford	15 games
Keve Aluma	10 games
Hunter Cattoor	2 games
Justyn Mutts	1 game

CONSECUTIVE GAMES WITH A 3...

Hunter Cattoor	6 games
Jalen Cone	2 games
Keve Aluma	2 game
Wabissa Bede	2 game
Nahiem Allevne	2 game

ACTIVE PROS... (according to Euro Basket)

Nickeil Alexander-	Walker	New Orleans Pelicans
Seth Allen		JuveCaserta
Jeff Allen	San Carl	os in Dominican Rep. TBS
C.J. Barksdale		Salou in Spanish EBA
Justin Bibbs		Maine Red Claws
Malcolm Delaney		FC Barcelona Lassa
Zabian Dowdell		Pistoia
Jarell Eddie	Universid	ad Catolica de Murcia CB
Erick Green		Real Betis
Shane Henry	Reales L	V in Dominican Rep. LNB
Ahmed Hill		Northern Arizona Suns
Will Johnston		Sydney City Comets
Robert Krabbenda	ım Rotte	erdam in Dutch Eredivisie
Zach LeDay	Ž	algiris Kaunas - Lithuania
Malik Mueller		Hamburg in German BBL
Ty Outlaw		Lavrio in Greek A1
Cadarian Raines		Beroe in Bulgarian NBL
Justin Robinson		Delaware Blue Coats
Joey van Zegeren		Castello
A.D. Vassallo		Astros in Mexican LNBP
Deron Washington	1	Trieste

ON THIS DATE... (Nov. 28)

o "	40.2 (022)
Overall	10-2 (.833)
Conference Record	0-0 (.000)
Neutral	5-2 (.714)
Televised Games	4-2 (.667)
Overtime Games	0-0 (.000)
Streak	Won 2
Last W, 71-65 vs. No	o. 3 Michigan St., 2019
Last Five	3-2

TEAM HIGHS & LOWS

POINTS	81		vs Villanova (N) (11/28/2020)
	77		Radford (11/25/2020)
FIELD GOALS MADE	29		Radford (11/25/2020)
TIELD GOALS MADE	27		vs Villanova (N) (11/28/2020)
FIELD GOAL ATTEMPTS	60		Radford (11/25/2020)
	57		vs Villanova (N) (11/28/2020)
FIELD GOAL PERCENTAGE	.483	(29-60)	
	.474	(27-57)	vs Villanova (N) (11/28/2020)
3 PT FG MADE	11	(2, 3,)	Radford (11/25/2020)
	10		vs Villanova (N) (11/28/2020)
3 PT FG ATTEMPTS	26		Radford (11/25/2020)
	20		vs Villanova (N) (11/28/2020)
3 PT FG PERCENTAGE	.500	(10-20)	vs Villanova (N) (11/28/2020)
	.423	(11-26)	Radford (11/25/2020)
FREE THROWS MADE	17		vs Villanova (N) (11/28/2020)
	8		Radford (11/25/2020)
FREE THROW ATTEMPTS	23		vs Villanova (N) (11/28/2020)
	11		Radford (11/25/2020)
FREE THROW PERCENTAGE	.739	(17-23)	vs Villanova (N) (11/28/2020)
	.727	(8-11)	Radford (11/25/2020)
REBOUNDS	40		vs Villanova (N) (11/28/2020)
	30		Radford (11/25/2020)
ASSISTS	18		Radford (11/25/2020)
	14		vs Villanova (N) (11/28/2020)
STEALS	4		Radford (11/25/2020)
	2		vs Villanova (N) (11/28/2020)
BLOCKED SHOTS	4		Radford (11/25/2020)
	2		vs Villanova (N) (11/28/2020)
TURNOVERS	14		vs Villanova (N) (11/28/2020)
	10		Radford (11/25/2020)
FOULS	19		vs Villanova (N) (11/28/2020)
	18		Radford (11/25/2020)

Opponent - Game Highs			
POINTS	73		vs Villanova (N) (11/28/2020
	62		Radford (11/25/2020)
FIELD GOALS MADE	26		vs Villanova (N) (11/28/2020
	21		Radford (11/25/2020)
FIELD GOAL ATTEMPTS	61		vs Villanova (N) (11/28/2020
	53		Radford (11/25/2020)
FIELD GOAL PERCENTAGE	.426	(26-61)	vs Villanova (N) (11/28/2020
	.396	(21-53)	Radford (11/25/2020)
3 PT FG MADE	9		vs Villanova (N) (11/28/2020
	6		Radford (11/25/2020)
3 PT FG ATTEMPTS	25		vs Villanova (N) (11/28/2020
	17		Radford (11/25/2020)
3 PT FG PERCENTAGE	.360	(9-25)	vs Villanova (N) (11/28/2020
	.353	(6-17)	Radford (11/25/2020)
FREE THROWS MADE	14		Radford (11/25/2020)
	12		vs Villanova (N) (11/28/2020
FREE THROW ATTEMPTS	21		Radford (11/25/2020)
	17		vs Villanova (N) (11/28/2020
FREE THROW PERCENTAGE	.706	(12-17)	vs Villanova (N) (11/28/2020
	.667	(14-21)	Radford (11/25/2020)
REBOUNDS	33		Radford (11/25/2020)
	31		vs Villanova (N) (11/28/2020
ASSISTS	11		vs Villanova (N) (11/28/2020
	10		Radford (11/25/2020)
STEALS	6		Radford (11/25/2020)
	2		vs Villanova (N) (11/28/2020
BLOCKED SHOTS	4		vs Villanova (N) (11/28/2020
	1		Radford (11/25/2020)
TURNOVERS	15		Radford (11/25/2020)
	8		vs Villanova (N) (11/28/2020
FOULS	23		vs Villanova (N) (11/28/2020
	11		Radford (11/25/2020)

Virginia Tech - Game Lows

riigiilia recii - Gaille Loi			
POINTS	77		Radford (11/25/2020)
	81		vs Villanova (N) (11/28/2020)
FIELD GOALS MADE	27		vs Villanova (N) (11/28/2020)
	29		Radford (11/25/2020)
FIELD GOAL ATTEMPTS	57		vs Villanova (N) (11/28/2020)
	60		Radford (11/25/2020)
FIELD GOAL PERCENTAGE	.474	(27-57)	vs Villanova (N) (11/28/2020)
	.483	(29-60)	Radford (11/25/2020)
3 PT FG MADE	10		vs Villanova (N) (11/28/2020)
	11		Radford (11/25/2020)
3 PT FG ATTEMPTS	20		vs Villanova (N) (11/28/2020)
	26		Radford (11/25/2020)
3 PT FG PERCENTAGE	.423	(11-26)	Radford (11/25/2020)
	.500	(10-20)	vs Villanova (N) (11/28/2020)
FREE THROWS MADE	8		Radford (11/25/2020)
	17		vs Villanova (N) (11/28/2020)
FREE THROW ATTEMPTS	11		Radford (11/25/2020)
	23		vs Villanova (N) (11/28/2020)
FREE THROW PERCENTAGE	.727	(8-11)	Radford (11/25/2020)
	.739	(17-23)	vs Villanova (N) (11/28/2020)
REBOUNDS	30		Radford (11/25/2020)
	40		vs Villanova (N) (11/28/2020)
ASSISTS	14		vs Villanova (N) (11/28/2020)
	18		Radford (11/25/2020)
STEALS	2		vs Villanova (N) (11/28/2020)
	4		Radford (11/25/2020)
BLOCKED SHOTS	2		vs Villanova (N) (11/28/2020)
	4		Radford (11/25/2020)
TURNOVERS	10		Radford (11/25/2020)
	14		vs Villanova (N) (11/28/2020)
FOULS	18		Radford (11/25/2020)
	19		vs Villanova (N) (11/28/2020)

POINTS	77		Radford (11/25/2020)
	81		vs Villanova (N) (11/28/2020
FIELD GOALS MADE	27		vs Villanova (N) (11/28/2020
	29		Radford (11/25/2020)
FIELD GOAL ATTEMPTS	57		vs Villanova (N) (11/28/2020
	60		Radford (11/25/2020)
FIELD GOAL PERCENTAGE	.474	(27-57)	vs Villanova (N) (11/28/202
	.483	(29-60)	Radford (11/25/2020)
3 PT FG MADE	10		vs Villanova (N) (11/28/202
	11		Radford (11/25/2020)
3 PT FG ATTEMPTS	20		vs Villanova (N) (11/28/202
	26		Radford (11/25/2020)
3 PT FG PERCENTAGE	.423	(11-26)	Radford (11/25/2020)
	.500	(10-20)	vs Villanova (N) (11/28/202
FREE THROWS MADE	8		Radford (11/25/2020)
	17		vs Villanova (N) (11/28/202
FREE THROW ATTEMPTS	11		Radford (11/25/2020)
	23		vs Villanova (N) (11/28/202
FREE THROW PERCENTAGE	.727	(8-11)	Radford (11/25/2020)
	.739	(17-23)	vs Villanova (N) (11/28/202
REBOUNDS	30		Radford (11/25/2020)
	40		vs Villanova (N) (11/28/202
ASSISTS	14		vs Villanova (N) (11/28/202
	18		Radford (11/25/2020)
STEALS	2		vs Villanova (N) (11/28/202
	4		Radford (11/25/2020)
BLOCKED SHOTS	2		vs Villanova (N) (11/28/202
	4		Radford (11/25/2020)
TURNOVERS	10		Radford (11/25/2020)
	14		vs Villanova (N) (11/28/202
FOULS	18		Radford (11/25/2020)
	19		vs Villanova (N) (11/28/202

General Notes Game 2 - No. 3/3 Villanova

PROGRAM HISTORY First Year

1908 All-Time Record 1,484-1,234 (.547) Conference Record 459-639 (.418) Televised Games 247-232 (.516) Overtime Games 70-53 (.567) VT Ranked 86-42 (.672) NCAA Tournaments 9 (most recent 2018-19) 13 (most recent 2015-16) NIT Appearances 26 (2018-19) Most wins

Highest AP Ranking **CASSELL COLISEUM**

12

8,925 Capacity Seasons in Use 60th season Tech Record 615-202 (.753) ACC Record 76-61 (.555) vs. Nonconference 422-71 (.856) vs. Ranked Teams 24-54 (.308)

2020-21 RECRUITING CLASS

- · Coach Mike Young signed his second recruiting class in Blacksburg in November, bringing in three-star Sean Pedulla, who reigns from Edmond, Oklahoma.
- With assistant coach Kevin Giltner being the lead recruiter, Tech brings in a 6-foot-1 guard who rated as a top-165 prospect, according to 247Sports.
- For more info on Sean, look below:

A four-year letterwinner ... Has guided Edmond Memorial to three state tournaments ... Two-time all-state selection ... COAC Offensive Player of the Year ... Averaged 17.6 points a game last season ... Scored 30 points and hit a game-winner in the McGuinness Classic tournament championship game \dots Four-time all-tournament team selection \dots Coached by Shane Cowherd at Edmond Memorial ... Rated the 165th-best prospect in the 2021 class on 247Sports ... Tabbed the second-best player in the state of Oklahoma and the 25th-best point guard nationally, according to 247Sports ... Chose the Hokies over Minnesota and Oklahoma State ... Born in Oklahoma City, Oklahoma ... Son of Dominic and Bernadette Pedulla ... Planning on majoring in general engineering ... Career objective is to play in the NBA.



PLAYER HIGHS & LOWS

Virginia Tech - Individual Game Hi	ighs		
POINTS	23		Keve Aluma vs Villanova (N) (11/28/2020)
	20		Nahiem Alleyne vs Villanova (N) (11/28/2020)
	19		Keve Aluma vs Radford (11/25/2020)
	14		Nahiem Alleyne vs Radford (11/25/2020)
	12		Justyn Mutts vs Villanova (N) (11/28/2020)
	12		Hunter Cattoor vs Radford (11/25/2020)
FIELD GOALS MADE	9		Keve Aluma vs Villanova (N) (11/28/2020)
	7		Nahiem Alleyne vs Villanova (N) (11/28/2020)
	7		Keve Aluma vs Radford (11/25/2020)
FIELD GOAL ATTEMPTS	14		Keve Aluma vs Villanova (N) (11/28/2020)
	12		Nahiem Alleyne vs Villanova (N) (11/28/2020)
FIELD GOAL PERCENTAGE (min 5 made)	.700	(7-10)	Keve Aluma vs Radford (11/25/2020)
	.643	(9-14)	Keve Aluma vs Villanova (N) (11/28/2020)
3 PT FG MADE	4		Nahiem Alleyne vs Villanova (N) (11/28/2020)
	4		Hunter Cattoor vs Radford (11/25/2020)
3 PT FG ATTEMPTS	6		Nahiem Alleyne vs Villanova (N) (11/28/2020)
	6		Hunter Cattoor vs Radford (11/25/2020)
3 PT FG PERCENTAGE (min 2 made)	1.000	(2-2)	Justyn Mutts vs Villanova (N) (11/28/2020)
	.667	(4-6)	Nahiem Alleyne vs Villanova (N) (11/28/2020)
	.667	(4-6)	Hunter Cattoor vs Radford (11/25/2020)
FREE THROWS MADE	4		Keve Aluma vs Villanova (N) (11/28/2020)
	4		Justyn Mutts vs Villanova (N) (11/28/2020)
	4		Nahiem Alleyne vs Radford (11/25/2020)
FREE THROW ATTEMPTS	7		Keve Aluma vs Villanova (N) (11/28/2020)
	6		Justyn Mutts vs Villanova (N) (11/28/2020)
FREE THROW PERCENTAGE (min 3 made)	1.000	(4-4)	Nahiem Alleyne vs Radford (11/25/2020)
	.750	(3-4)	Cartier Diarra vs Villanova (N) (11/28/2020)
REBOUNDS	13		Tyrece Radford vs Villanova (N) (11/28/2020)
	8		Keve Aluma vs Villanova (N) (11/28/2020)
ASSISTS	5		Tyrece Radford vs Villanova (N) (11/28/2020)
	5		Tyrece Radford vs Radford (11/25/2020)
STEALS	2		Justyn Mutts vs Villanova (N) (11/28/2020)
	1		Nahiem Alleyne vs Radford (11/25/2020)
	1		Wabissa Bede vs Radford (11/25/2020)
	1		Hunter Cattoor vs Radford (11/25/2020)
	1		Tyrece Radford vs Radford (11/25/2020)
BLOCKED SHOTS	2		Keve Aluma vs Villanova (N) (11/28/2020)
	2		Wabissa Bede vs Radford (11/25/2020)
TURNOVERS	2		Keve Aluma vs Radford (11/25/2020)
TURNOVERS	4		Justyn Mutts vs Villanova (N) (11/28/2020)
	3		Keve Aluma vs Villanova (N) (11/28/2020)
FOULS	3		Cartier Diarra vs Villanova (N) (11/28/2020)
FOULS	5 5		Wabissa Bede vs Villanova (N) (11/28/2020)
	5		Cartier Diarra vs Villanova (N) (11/28/2020)

No. 8 (1995)

Opponent - Individual Game Highs	5		
POINTS	25		Collin Gillespie vs Villanova (N) (11/28/2020)
	17		Caleb Daniels vs Villanova (N) (11/28/2020)
	14		Jeremiah Robinson-Earl vs Villanova (N) (11/28/20
	12		Dravon Mangum vs Radford (11/25/2020)
	12		Josiah Jeffers vs Radford (11/25/2020)
FIELD GOALS MADE	8		Collin Gillespie vs Villanova (N) (11/28/2020)
	7		Caleb Daniels vs Villanova (N) (11/28/2020)
FIELD GOAL ATTEMPTS	15		Jeremiah Robinson-Earl vs Villanova (N) (11/28/20
	14		Collin Gillespie vs Villanova (N) (11/28/2020)
	14		Caleb Daniels vs Villanova (N) (11/28/2020)
FIELD GOAL PERCENTAGE (min 5 made)	.571	(8-14)	Collin Gillespie vs Villanova (N) (11/28/2020)
	.500	(7-14)	Caleb Daniels vs Villanova (N) (11/28/2020)
3 PT FG MADE	4		Collin Gillespie vs Villanova (N) (11/28/2020)
	2		Cole Swider vs Villanova (N) (11/28/2020)
	2		Caleb Daniels vs Villanova (N) (11/28/2020)
	2		Josiah Jeffers vs Radford (11/25/2020)
3 PT FG ATTEMPTS	7		Collin Gillespie vs Villanova (N) (11/28/2020)
	5		Justin Moore vs Villanova (N) (11/28/2020)
	5		Caleb Daniels vs Villanova (N) (11/28/2020)
	5		Dravon Mangum vs Radford (11/25/2020)
	5		Josiah Jeffers vs Radford (11/25/2020)
3 PT FG PERCENTAGE (min 2 made)	1.000	(2-2)	Cole Swider vs Villanova (N) (11/28/2020)
	.571	(4-7)	Collin Gillespie vs Villanova (N) (11/28/2020)
FREE THROWS MADE	5		Collin Gillespie vs Villanova (N) (11/28/2020)
	5		Fah'Mir Ali vs Radford (11/25/2020)
FREE THROW ATTEMPTS	8		Collin Gillespie vs Villanova (N) (11/28/2020)
	6		Fah'Mir Ali vs Radford (11/25/2020)
	6		Lewis Djonkam vs Radford (11/25/2020)
FREE THROW PERCENTAGE (min 3 made)	1.000	(4-4)	Jeremiah Robinson-Earl vs Villanova (N) (11/28/20
	.833	(5-6)	Fah'Mir Ali vs Radford (11/25/2020)
REBOUNDS	9		Jeremiah Robinson-Earl vs Villanova (N) (11/28/20
	7		Chryee Walker vs Radford (11/25/2020)
ASSISTS	5		Fah'Mir Ali vs Radford (11/25/2020)
	4		Collin Gillespie vs Villanova (N) (11/28/2020)
STEALS	3		Josiah Jeffers vs Radford (11/25/2020)
	2		Collin Gillespie vs Villanova (N) (11/28/2020)
	2		Xavier Lipscomb vs Radford (11/25/2020)
BLOCKED SHOTS	1		Cole Swider vs Villanova (N) (11/28/2020)
	1		Eric Dixon vs Villanova (N) (11/28/2020)
	1		Brandon Slater vs Villanova (N) (11/28/2020)
	1		Jeremiah Robinson-Earl vs Villanova (N) (11/28/20
TURNOVERS	4		Dravon Mangum vs Radford (11/25/2020) Xavier Lipscomb vs Radford (11/25/2020)
IUNNOVEKS	3		Caleb Daniels vs Villanova (N) (11/28/2020)
	3		
FOULS	5		Fah'Mir Ali vs Radford (11/25/2020) Justin Moore vs Villanova (N) (11/28/2020)
FUULS	4		Justin Moore vs Villanova (N) (11/28/2020) Jermaine Samuels vs Villanova (N) (11/28/2020)
	4		Collin Gillespie vs Villanova (N) (11/28/2020)
	4		Caleb Daniels vs Villanova (N) (11/28/2020)
	4		Caleb Daillels VS VIIIdilova (N) (11/26/2020)

CATEGORY LEADERS

##	Player	G	Pts	Pts/G
22	Aluma, Keve	2	42	21.0
4	Alleyne, Nahiem	2	34	17.0
23	Radford, Tyrece	2	17	8.5
0	Cattoor, Hunter	2	17	8.5
3	Bede, Wabissa	2	17	8.5
25	Mutts, Justyn	2	14	7.0
2	Diarra, Cartier	2	13	6.5
1	Bamisile, Joe	2	3	1.5
35	Pemsl, Cordell	2	1	0.5

Fiel	Field Goal Percentage				
##	Player	FG	Att	Pc	
22	Aluma, Keve	16	24	.667	
25	Mutts, Justyn	4	6	.667	
0	Cattoor, Hunter	5	9	.556	
4	Alleyne, Nahiem	11	20	.550	
23	Radford, Tyrece	7	15	.467	
3	Bede, Wabissa	7	16	.438	
2	Diarra, Cartier	5	14	.357	
1	Bamisile, loe	1	10	.100	

	2	14	7.0
	2	13	6.5
	2	3	1.5
	2	1	0.5
e			
	FG	Att	Pct
	FG 16	Att 24	.667
	16 4		
	16	24	.667
	16 4	24 6	.667 .667

##	Player	3FG	Att	Pct
22	Aluma, Keve	4	6	.667
0	Cattoor, Hunter	5	8	.625
4	Alleyne, Nahiem	6	10	.600
3	Bede, Wabissa	3	5	.600
25	Mutts, Justyn	2	4	.500
23	Radford, Tyrece	1	3	.333

##	Player	G	PF	PF/G
25	Mutts, Justyn	2	8	4.0
3	Bede, Wabissa	2	7	3.5
2	Diarra, Cartier	2	7	3.5
22	Aluma, Keve	2	5	2.5
4	Alleyne, Nahiem	2	4	2.0

Foul Outs				
Player	G	FO		
Bede, Wabissa	2	1		
Diarra, Cartier	2	1		
	Player Bede, Wabissa Diarra, Cartier	Player G Bede, Wabissa 2		

Opponent

Date

Scoring Average					
##	Player	G	Pts	Pts/G	
22	Aluma, Keve	2	42	21.0	
4	Alleyne, Nahiem	2	34	17.0	
23	Radford, Tyrece	2	17	8.5	
0	Cattoor, Hunter	2	17	8.5	
3	Bede, Wabissa	2	17	8.5	
25	Mutts, Justyn	2	14	7.0	
2	Diarra, Cartier	2	13	6.5	
1	Bamisile, Joe	2	3	1.5	
35	Pemsl, Cordell	2	1	0.5	

##	Player	G	Att	Att/G
22	Aluma, Keve	2	24	12.0
4	Alleyne, Nahiem	2	20	10.0
3	Bede, Wabissa	2	16	8.0
23	Radford, Tyrece	2	15	7.5
2	Diarra, Cartier	2	14	7.0

##	Player	G	Made	Made/0
22	Aluma, Keve	2	16	8.0
4	Alleyne, Nahiem	2	11	5.5
23	Radford, Tyrece	2	7	3.5
3	Bede, Wabissa	2	7	3.5
0	Cattoor, Hunter	2	5	2.5

##	Player	G	Att	Att/G
4	Alleyne, Nahiem	2	10	5.0
0	Cattoor, Hunter	2	8	4.0
22	Aluma, Keve	2	6	3.0
3	Bede, Wabissa	2	5	2.5
2	Diarra, Cartier	2	5	2.5

##	Player	G	Made	Made/G
4	Alleyne, Nahiem	2	6	3.0
0	Cattoor, Hunter	2	5	2.5
22	Aluma, Keve	2	4	2.0
3	Bede, Wabissa	2	3	1.5
25	Mutts, Justyn	2	2	1.0

Free	e Throw Percentage			
##	Player	Made	Att	Pc
4	Alleyne, Nahiem	6	6	1.000
23	Radford, Tyrece	2	2	1.000
0	Cattoor, Hunter	2	2	1.000
1	Bamisile, Joe	1	1	1.000
2	Diarra, Cartier	3	4	.750
22	Aluma, Keve	6	9	.667
25	Mutts, Justyn	4	6	.667
35	Pemsl, Cordell	1	4	.250

##	Player	G	Reb	Reb/G
23	Radford, Tyrece	2	16	8.0
22	Aluma, Keve	2	11	5.5
25	Mutts, Justyn	2	10	5.0
1	Bamisile, Joe	2	7	3.5
3	Bede, Wabissa	2	6	3.0

##	Player	G	Reb	Reb/G
23	Radford, Tyrece	2	16	8.0
22	Aluma, Keve	2	11	5.5
25	Mutts, Justyn	2	10	5.0
1	Bamisile, Joe	2	7	3.5
3	Bede, Wabissa	2	6	3.0

Offensive Rebounds				
##	Player	G	OReb	OReb/G
23	Radford, Tyrece	2	3	1.5
1	Bamisile, Joe	2	3	1.5
22	Aluma, Keve	2	2	1.0
2	Diarra, Cartier	2	2	1.0
3	Bede, Wabissa	2	1	0.5

Defensive Rebounds				
##	Player	G	DReb	DReb/G
23	Radford, Tyrece	2	13	6.5
22	Aluma, Keve	2	9	4.5
25	Mutts, Justyn	2	9	4.5
3	Bede, Wabissa	2	5	2.5
1	Bamisile Ine	2	4	2.0

##	Player	G	Att	Att/G
22	Aluma, Keve	2	9	4.5
4	Alleyne, Nahiem	2	6	3.0
25	Mutts, Justyn	2	6	3.0
2	Diarra, Cartier	2	4	2.0
35	Pemsl, Cordell	2	4	2.0

##	Player	G	Made	Made/G
22	Aluma, Keve	2	6	3.0
4	Alleyne, Nahiem	2	6	3.0
25	Mutts, Justyn	2	4	2.0
2	Diarra, Cartier	2	3	1.5
23	Radford, Tyrece	2	2	1.0

##	Player	G	Ast	Ast/G
			Mar	ASI/G
23	Radford, Tyrece	2	10	5.0
2	Diarra, Cartier	2	6	3.0
3	Bede, Wabissa	2	5	2.5
25	Mutts, Justyn	2	5	2.5
22	Aluma, Keve	2	3	1.5

Steals				
##	Player	G	Stl	StI/G
25	Mutts, Justyn	2	2	1.0
4	Alleyne, Nahiem	2	1	0.5
23	Radford, Tyrece	2	1	0.5
0	Cattoor, Hunter	2	1	0.5
3	Bede, Wabissa	2	1	0.5

Bloc	ocked Shots			
##	Player	G	Blk	Blk/G
22	Aluma, Keve	2	4	2.0
3	Bede, Wabissa	2	2	1.0

Minutes					
##	Player	G	Min	Min/G	
23	Radford, Tyrece	2	74	37:03	
22	Aluma, Keve	2	63	31:28	
4	Alleyne, Nahiem	2	61	30:30	
25	Mutts, Justyn	2	59	29:33	
3	Bede, Wabissa	2	44	22:11	

Turnovers												
##	Player	G	то	TO/G								
22	Aluma, Keve	2	5	2.5								
2	Diarra, Cartier	2	5	2.5								
25	Mutts, Justyn	2	4	2.0								
23	Radford, Tyrece	2	3	1.5								
3	Bede, Wabissa	2	3	1.5								

	DOUBLE-DOUB	LE TRACKE	₹		
Player	Points	Rebounds	Assists	Blocks	Steals



Head Coach Mike Young Game 2 - No. 3/3 Villanova



Mike YOUNG

- Second season at Virginia Tech
- 19th as a head coach in Division I
- Produced three AP All-America selections at Wofford
- Took Wofford to five NCAA Tournament appearances

The Young File

PERSONAL

BORN: May 1, 1963 HOMETOWN: Radford, Virginia FAMILY: Wife (Margaret), Children (Cooper & Davis) COACHING RECORD AT VIRGINIA TECH: 18-16 (2nd year) CAREER HEAD COACHING RECORD: 317-260 (.550)

EDUCATION

Emory & Henry (1986)
JOINED TECH STAFF: April 7, 2019
YEARS OF COLLEGIATE HEAD COACHING: 19
YEARS OF COLLEGIATE COACHING: 34

COACHING CAREER

Year	School
1986-88	Assistant Coach, Emory & Henry
1988-89	Assistant Coach, Radford
1989-02	Assistant Coach, Wofford
2002-19	Head Coach, Wofford
2019-present	Head Coach, Virginia Tech

ACCOMPLISHMENTS

Five NCAA Tournaments

2019, 2015, 2014, 2011, 2010

Five SoCon Tournament Championships 2019, 2015, 2014, 2011, 2010

Four SoCon Regular-Season Titles 2019, 2015, 2011, 2010

Two-time National Coach of the Year 2019 (Sporting News), 2010 (Hugh Durham)

Three AP All-America Selections

Fletcher Magee (2018-19) Karl Cochran (2014-15) Noah Dahlman (2009-10)

Four SoCon Player of the Years

Fletcher Magee (2017-18, 2018-19) Karl Cochran (2014-15) & Noah Dahlman (2009-10)

All-SoCon

24 selections (Coaches) 34 selections (media)

Having just three players returning who saw minutes the previous year in 2018-19 on the team, Young had to act quickly when hired on April 7, 2019 and build a roster to compete in the best conference in the nation. Adding a staff and six scholarship players in a hurry, Young's first season in Blacksburg started off with a bang, as the Hokies went down to South Carolina and defeated Clemson in style to give Young his first Hokie and ACC win, as well as his 300th career victory.

Another big-time W came at the prestigious Maui Jim Maui Invitational against then-No. 3 Michigan State. On ESPN2 with Dan Shulman and Jay Bilas on the call, the young Hokies (7 of the 9 rotation players were underclassmen) pulled off one of the bigger upsets of the season with a 71-66 win. With the upset of Sparty, it marked the first time since 1964 that Tech beat a top-five team in nonconference play.

Despite being the shortest and second-youngest squad among high-major conference teams, Young and Co. tallied 16 wins to make it the most victories by a first-year head coach at Tech since 1999-00 and tied for the fifth-most wins ever by a first-year Hokie coach. He also became the first coach to win two of his first three road ACC games in school history.

Leaning on a mix of young and old in his first season, Young developed junior Wabissa Bede into one of the finer point guards in the country, as Bede would go on to finish with the sixth-best assist-to-turnover ratio nationally (3.34) and first in the ACC. And under Young's tutelage, redshirt freshman Tyrece Radford blossomed into one of the better all-around players in the league, with being one of only two players in the ACC to average 10 points, six rebounds and shoot over 60 percent from the field.

Under the direction of Young, the Hokies put together some new records during the 2019-20 season. On Nov. 20 versus Delaware State, Tech racked up 21 3-pointers, marking the most in school history and the most ever by an ACC team. Speaking of 3s, the 315 hit last season were the second-most in school history.

Four freshmen hit 49 or more 3-pointers, which was the most by any program in over the last 25 years. Behind the young bucks, Tech finished 13th nationally in 3-pointers made per game with 9.9 triples a contest, which was the most in school history.

Utilizing its freshmen on the offensive end last year, Tech finished with its freshmen averaging 50.7 points per game, which is the fourth-most in ACC history behind Duke's 2018-19, 2017-18, 1982-83 teams.

Making sure his team played the game the right way by limiting miscues, Young's prowess showed on Dec. 29 when Tech committed only two turnovers against Maryland Eastern Shore to tie a school record. The Hokies would go on to finish fourth in the nation in fewest turnovers committed per game (9.9).

The Radford, Virginia native joined the Hokies after a record-setting 17-year tenure as the head coach at Wofford. The Terriers posted a 30-5 overall record in 2018-19, including a perfect 18-0 mark in Southern Conference play, and registered a convincing 84-68 win over Seton Hall in the first round of the 2019 NCAA Tournament.

The 2019 Sporting News Coach of the Year, Young built the Terriers into one of the Southern Conference's preeminent programs and a perennial NCAA Tournament participant. He guided Wofford to five NCAA Tournament berths over the past 10 seasons and five Southern Conference championships.

YEAR BY YEAR

Year	School	Rec.	Conf.	Postseason
2020-21	Virginia Tech	2-0	0-0	
2019-20	Virginia Tech	16-16	7-13	
2018-19	Wofford	30-5	18-0	NCAA Round of 32
2017-18	Wofford	21-13	11-7	CIT
2016-17	Wofford	16-17	10-8	
2015-16	Wofford	15-17	11-7	
2014-15	Wofford	28-7	16-2	NCAA First Round
2013-14	Wofford	20-13	11-5	NCAA First Round
2012-13	Wofford	13-19	7-11	
2011-12	Wofford	19-14	12-6	CBI
2010-11	Wofford	21-13	14-4	NCAA First Round
2009-10	Wofford	26-9	15-3	NCAA First Round
2008-09	Wofford	16-14	12-8	
2007-08	Wofford	16-16	8-12	
2006-07	Wofford	10-20	5-13	
2005-06	Wofford	11-18	6-9	
2004-05	Wofford	14-14	7-9	
2003-04	Wofford	9-20	4-12	
2002-03	Wofford	14-15	8-8	





14

Game 2 - No. 3/3 Villanova Head Coach Mike Young

BOUNCE BACK TIME

• When Mike Young loses a basketball game, it rarely spills into the next game, with his teams bouncing back with a W, especially over the last five years with him being .587 by going 37-26.

• Young went 4-0 last year after a loss and 9-3 the year prior with the Terriers. He is 5-10 at Tech.

Season	G	W	L	Pct.
2002-03	14	7	7	.500
2003-04	19	7	12	.368
2004-05	13	5	8	.385
2005-06	17	8	9	.471
2006-07	19	6	13	.316
2007-08	15	7	8	.467
2008-09	13	8	5	.615
2009-10	8	5	3	.625
2010-11	12	9	3	.750
2011-12	13	8	5	.615
2012-13	18	9	9	.500
2013-14	12	7	5	.583
2014-15	6	5	1	.833
2015-16	16	9	7	.563
2016-17	16	10	6	.625
2017-18	12	9	3	.750
2018-19	4	4	0	1.000
2019-20	15	5	10	.333
Total	242	128	114	.529



WHEN IT COUNTS

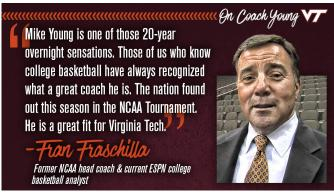
- Mike Young brings a polished resume from his time at Wofford and you can see that in the numbers he carries regarding finishing a lead when his teams have had one over his years of coaching.
- Over the last seven years when Young has had a lead with five minutes to go, he usually holds on to it to preserve the win, boasting a .911 winning percentage to his name.
- Since his arrival to Tech, the Hokies have carried the trend also, owning a 14-2 record.

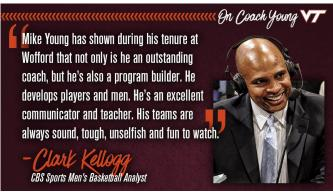
Year	G	W	L	Pct.
2014-15	25	23	2	.920
2015-16	17	14	3	.824
2016-17	17	15	2	.882
2017-18	21	19	2	.905
2018-19	27	27	0	1.000
2019-20	16	14	2	.875
2020-21	1	1	0	1.000
Total	124	113	11	.911
Total Opponent	124 G	113 W	11 L	.911 Pct.
Opponent	G	w	L	Pct.
Opponent High-Major	G	W 10	L	Pct. .769
Opponent High-Major Mid-Major	G 13 110	W 10 102	L 3	Pct. .769

WHAT THEY'RE SAYING



So much for our No. 1 this week! That was quick. What a win for @HokiesMBB and first-year Virginia Tech coach Mike Young.





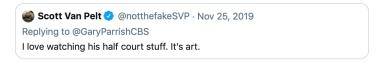


Today we saw why many NBA folks felt that Mike Young could be an offensive coordinator at the professional level. Guy is a genius offensively.



The best compliment I could give Mike Young is that when you talk to any coach from the Southern Conference, where he spent the previous 17 seasons, they all say the same thing: He's a GREAT basketball coach.

Ask @ForbesETSUhoops.





Mike Young can coach, people.





HUNTER CATTOOR (cuh-TOUR)

Sophomore | 6-3 | 200 G | Orlando, Fla.

High School Bishop Moore

Major: Human Development



AT THE RIM

- Tallied five points and one rebound versus No. 3/3 Villlanova (11/25).
- Missed his first shot, but then rattled in his next four all from downtown – to finish with 12 points.
- Played in 31 games, drawing three starts.
- Led the team in scoring against North Carolina (3/10) in the first round of the ACC Tournament, collecting 14 points.
- Made a career-high five 3-pointers on his way to a career-best
 17 point against Maryland Eastern Shore (12/29).
- Originally committed to Wofford, but signed with the Hokies after Virginia Tech's hiring of Mike Young.
- Four-year letterwinner at Bishop Moore High School.
- FHSAA 6A first-team All-State and District Player of the Year.
- Scored 1,420 points in high school and a 3-star (247 Sports).
- Also played quarterback on Bishop Moore's football team for one season.

CAREER HIGHS

Statistic	Value	
Points	17	vs UMES 12/29/19
Rebounds	8	vs Coppin St. 11/08/19
Assists	4	vs Delaware St. 11/20/19
Steals	3	at Notre Dame 03/07/20, vs Gardner-Webb 12/15/19
Blocks	1	4 times
FG Made	6	vs UMES 12/29/19
FG Attempts	11	vs North Carolina 03/10/20
3FG Made	5	vs UMES 12/29/19
3FG Attempts	10	vs North Carolina 03/10/20
FT Made	4	vs VMI 12/21/19, at Virginia 01/04/20
FT Attempts	7	vs VMI 12/21/19

GAME-BY-GAME STATS

				Tota	al	3-Pointers F		Free throws		Rebounds										
Opponent	Date	GS	MIN	FG-FGA	PCT	3FG-3FGA	PCT	FT-FTA	PCT	OFF	DEF	тот	AVG	PF	A	T/O	BLK	STL	PTS	AVG
Radford	11/25/2020		19:28	4-6	.667	0-2	.000	0-0	.000	0	2	2	2.0	2	3	2	0	0	8	8.0
vs Villanova	11/28/2020		24:18	1-8	.125	0-3	.000	3-4	.750	2	1	3	2.5	5	3	3	0	0	5	6.5
Totals		0	43:46	5-14	.357	0-5	.000	3-4	.750	2	3	5	2.5	7	6	5	0	0	13	6.5

Player A	verages										
Games Played	Minutes/ game	Points/ game	FG Pct	3FG Pct	FT Pct	Rebounds/ game	Assists/ game	Turnovers/ game	Assist/Turnover ratio	Steals/ game	Blocks/ game
2	21.9	6.5	35.7	0.0	75.0	2.5	3.0	2.5	1.2	0.0	0.0

CAREER STATS

				Field G	ioals	3-Poi	nt	F-Thr	ows		Rebo	und	5							Scoring	
SEASON	TEAM	GP-GS	MIN/AVG	FG-FGA	FG%	3FG-FGA	3FG%	FT-FTA	FT%	OFF	DEF	TOT	AVG	PF-FO	AST	TO	BLK	STL	PTS	AVG	
2019-20	Hokies	31-3	628/20.3	69-165	.418	51-127	.402	14-22	.636	4	73	77	2.5	44-0	35	16	4	31	203	6.5	
2020-21	Hokies	2-2	39/19.7	5-9	.556	5-8	.625	2-2	1.000	0	3	3	1.5	1-0	0	0	0	1	17	8.5	
T01	AL	33-5	667/20.2	74-174	.425	56-135	.415	16-24	.667	4	76	80	2.4	45-0	35	16	4	32	220	6.7	



JOSEPH "JOE" BAMISILE

Freshman | 6-4 | 195 G | Chesterfield, Va.

High School Monacan

Major: Public Relations

1

AT THE RIM

- Played six minutes versus No. 3/3 Villanova (11/28).
- Played in 11 minutes off the bench, pulling down a teamhigh seven rebounds and scoring three points.
- Averaged 28 points, seven rebounds and two assists as a junior at Monacan High School in 2018-19.
- Richmond Times-Dispatch's first-team all-metro.
- VHSL AAAA first-team all-state.
- Region 4B co-player of the year.
- NBPA Top 100 all-camp team (Virginia).
- Rated 61st overall and the 15th-best shooting guard on Rivals.
- Tabbed 64th overall and 13th-best shooting guard on ESPN.
- Ranks 66th overall and the 12th-best shooting guard on 247
 Sports.
- Chose the Hokies over Northwestern and West Virginia.
- Coach Young and his high school coach, R.J. Spelsberg, played together in college at Emory & Henry on the basketball team.
- Born in Richmond, Virginia.
- Son of John and Grace Bamisile.
- Brother of Michael and Daniel.
- · Majoring in public relations.

Statistic	Value	
Points	3	vs Radford 11/25/20
Rebounds	7	vs Radford 11/25/20
FG Made	1	vs Radford 11/25/20
FG Attempts	8	vs Radford 11/25/20
3FG Attempts	2	vs Radford 11/25/20, vs Villanova 11/28/20
FT Made	1	vs Radford 11/25/20
FT Attempts	1	vs Radford 11/25/20

				Tota	al	3-Point	ers	Free throws Rebounds												
Opponent	Date	GS	MIN	FG-FGA	PCT	3FG-3FGA	PCT	FT-FTA	PCT	OFF	DEF	TOT	AVG	PF	Α	T/O	BLK	STL	PTS	AVG
Radford	11/25/2020		11:35	1-8	.125	0-2	.000	1-1	1.000	3	4	7	7.0	0	0	1	0	0	3	3.0
vs Villanova	11/28/2020		06:01	0-2	.000	0-2	.000	0-0	.000	0	0	0	3.5	0	0	0	0	0	0	1.5
Totals		0	17:36	1-10	.100	0-4	.000	1-1	1.000	3	4	7	3.5	0	0	1	0	0	3	1.5

Pla	ıyer A	lverages										
	ames ayed	Minutes/ game	Points/ game	FG Pct	3FG Pct	FT Pct	Rebounds/ game	Assists/ game	Turnovers/ game	Assist/Turnover ratio	Steals/ game	Blocks/ game
	2	8.8	1.5	10.0	0.0	100.0	3.5	0.0	0.5	0.0	0.0	0.0

				Field G	ioals	3-Poi	nt	F-Th	rows		Rebo	unds	;						Sco	ring
SEASON	TEAM	GP-GS	MIN/AVG	FG-FGA	FG%	3FG-FGA	3FG%	FT-FTA	FT%	OFF	DEF	тот	AVG	PF-FO	AST	то	BLK	STL	PTS	AVG
2020-21	Hokies	2-0	18/8.8	1-10	.100	0-4	.000	1-1	1.000	3	4	7	3.5	0-0	0	1	0	0	3	1.5
TOT	AL	2-0	18/8.8	1-10	.100	0-4	.000	1-1	1.000	3	4	7	3.5	0-0	0	1	0	0	3	1.5

Game 2 - No. 3/3 Villanova Plaver Pages



CARTIER DIARRA (Car-tee-YAIRE JOTT-ah)

Graduate student | 6-4 | 185 G | Florence, S.C.

High School/Last School West Florence/Kansas State

Masters: Consumer studies

WABISSA **BEDE** (wa-BEE-sah BEE-dee)

Graduate student | 6-1 | 195 G | North Andover, Mass.

High School **Cushing Academy**

Masters: Agricultural & life sciences with a concentration in leadership

2020 First-Team Academic All-Big 12

AT THE RIM

- Owned five points, three rebounds and three assists versus No. 3/3 Villanova (11/28).
- Logged 19 minutes of action and made his first four shots. finishing with eight points, three rebounds and two assists against Radford (11/25).
- Played in 95 games, drawing 58 starts at Kansas State.
- Averaged 13.3 points, 3.8 rebounds, 4.2 assists and 1.8 steals per game in 2019-20 and was one of only seven players nationally to average that stat line or better.
- One of only two Big 12 players to rank in the league's top five in assists and steals and top 15 for scoring this past season.
- Led the Wildcats in 20-point games, boasting five in 2019-20.
- Earned Big 12 Player of the Week after scoring a career-high 25 points against Tulsa thanks to a career-best six 3-pointers
- Had 15 games of owning two or more steals this past year.
- Posted the first 10-assist outing by a Kansas State player since 2014 and led the Wildcats in assists in 21 games last year.
- · Son of Sirima Diarra and Danyelle Lee.
- Earned his undergraduate degree at Kansas State in human development and family sciences.

CARFFR HIGHS

Statistic	Value	
Points	25	vs Tulsa 12/29/19, vs West Virginia 01/18/20
Rebounds	8	vs Marquette 12/07/19
Assists	10	vs Alabama St. 12/11/19
Steals	5	vs Florida A&M 12/02/19, vs Bradley 11/27/19
Blocks	3	at Iowa St. 02/08/20
FG Made	8	vs North Dakota St. 11/05/19, vs Tulsa 12/29/19, vs West Virginia 01/18/20
FG Attempts	21	vs North Dakota St. 11/05/19
3FG Made	6	vs Tulsa 12/29/19
3FG Attempts	11	at Iowa St. 02/08/20, vs Tulsa 12/29/19
FT Made	8	at Oklahoma St. 03/04/20, vs Mississippi St. 12/14/19
FT Attempts	12	vs Mississippi St. 12/14/19

GAME-BY-GAME STATS

				Tota	al	3-Point	ers	Free th	rows	F	Rebo	unds	5							
Opponent	Date	GS	MIN	FG-FGA	PCT	3FG-3FGA	PCT	FT-FTA	PCT	OFF	DEF	тот	AVG	PF	Α	T/O	BLK	STL	PTS	AVG
Radford	11/25/2020		19:28	4-6	.667	0-2	.000	0-0	.000	0	2	2	2.0	2	3	2	0	0	8	8.0
vs Villanova	11/28/2020		24:18	1-8	.125	0-3	.000	3-4	.750	2	1	3	2.5	5	3	3	0	0	5	6.5
Totals		0	43:46	5-14	.357	0-5	.000	3-4	.750	2	3	5	2.5	7	6	5	0	0	13	6.5

Play	er A	lverages										
Gar		Minutes/ game	Points/ game	FG Pct	3FG Pct	FT Pct	Rebounds/ game	Assists/ game	Turnovers/ game	Assist/Turnover ratio	Steals/ game	Blocks/ game
	2	21.9	6.5	35.7	0.0	75.0	2.5	3.0	2.5	1.2	0.0	0.0

CAREER STATS

				Field G	oals	3-Poi	nt	F-Thro	ws		Rebo	unds							Sco	ring
SEASON	TEAM	GP-GS	MIN/AVG	FG-FGA	FG%	3FG-FGA	3FG%	FT-FTA	FT%	OFF	DEF	TOT	AVG	PF-FO	AST	TO	BLK	STL	PTS	AVC
2017-18	KState	37-22	879/23.8	90-192	.469	34-84	.405	47-65	.723	22	71	93	2.5	89-3	73	69	3	28	261	7.1
2018-19	KState	26-9	662/25.5	55-136	.404	27-74	.365	40-57	.702	19	66	85	3.3	53-1	44	44	8	24	177	6.8
2019-20	KState	32-27	997/31.2	148-359	.412	51-167	.305	79-118	.669	21	101	122	3.8	77-4	134	103	10	58	426	13.3
2020-21	Hokies	2-0	44/21.9	5-14	.357	0-5	.000	3-4	.750	2	3	5	2.5	7-1	6	5	0	0	13	6.5
TOTAL FO	R Hokies	2-0	44/21.9	5-14	.357	0-5	.000	3-4	.750	2	3	5	2.5	7-1	6	5	0	0	13	6.5
TOT	Δ1	97.58	2582/26 6	298-701	425	112,330	339	169-244	693	64	241	305	3.1	226-9	257	221	21	110	877	9.0

2018-19 ACC Academic Honor Roll

AT THE RIM

- Was steady versus No. 3/3 Villanova (11/28) with eight points, three rebounds and three assists.
- Rattled off nine points, three rebounds, two assists, a teamhigh two blocks and a steal against Radford (11/25).
- Played in all 32 games, starting each contest.
- Fourth in the ACC in assists per game (5.55) and first in assist-turnover ratio (3.31) last year. Then was fourth in ACC-only games with 5.00 assists p/g and second with a 2.70 A/TO ratio.
- Filled up the stat sheet against North Carolina (3/10) in the first round of the ACC Tournament, collecting five points, five rebounds, five assists, two blocks and a steal.
- Posted two points, five rebounds and four assists at No. 11/10 Louisville (3/1).
- Played in 35 games, starting 28 of those in 2018-19.

CAREER HIGHS

Statistic	Value	
Points	14	vs UMES 12/28/18
Rebounds	9	vs Coppin St. 11/08/19
Assists	10	vs Coppin St. 11/08/19, vs Delaware St. 11/20/19
Steals	4	4 times
Blocks	2	5 times
FG Made	6	vs Duke 12/06/19
FG Attempts	13	vs BYU 11/27/19
3FG Made	4	vs UMES 12/28/18
3FG Attempts	5	vs Duke 02/26/19, vs BYU 11/27/19
FT Made	6	vs Houston Baptist 11/21/17
FT Attempts	9	vs Michigan St. 11/25/19

GAME-BY-GAME STATS

				Tota	ıl	3-Point	ers	Free th	rows		Rebo	und	5							
Opponent	Date	GS	MIN	FG-FGA	PCT	3FG-3FGA	PCT	FT-FTA	PCT	OFF	DEF	тот	AVG	PF	A	T/O	BLK	STL	PTS	AVG
Radford	11/25/2020	*	21:40	4-8	.500	1-1	1.000	0-0	.000	0	3	3	3.0	2	2	2	2	1	9	9.0
vs Villanova	11/28/2020	*	22:42	3-8	.375	2-4	.500	0-0	.000	1	2	3	3.0	5	3	1	0	0	8	8.5
Totals		2	44:22	7-16	.438	3-5	.600	0-0	.000	1	5	6	3.0	7	5	3	2	1	17	8.5

	Player <i>F</i>	lverages										
	Games Played	Minutes/ game	Points/ game	FG Pct	3FG Pct	FT Pct	Rebounds/ game	Assists/ game	Turnovers/ game	Assist/Turnover ratio	Steals/ game	Blocks/ game
ı	2	22.2	8.5	43.8	60.0	0.0	3.0	2.5	1.5	1.7	0.5	1.0

				Field G	oals	3-Poi	nt	F-Thr	ows		Rebo	ounds							Scor	ring
SEASON	TEAM	GP-GS	MIN/AVG	FG-FGA	FG%	3FG-FGA	3FG%	FT-FTA	FT%	OFF	DEF	TOT	AVG	PF-FO	AST	то	BLK	STL	PTS	AVG
2017-18	Hokies	28-0	233/8.3	25-51	.490	9-17	.529	11-18	.611	4	20	24	0.9	27-1	23	9	3	7	70	2.5
2018-19	Hokies	35-26	886/25.3	51-127	.402	23-65	.354	7-13	.538	8	78	86	2.5	58-0	82	37	3	38	132	3.8
2019-20	Hokies	32-32	949/29.6	64-173	.370	14-63	.222	23-46	.500	10	108	118	3.7	60-1	177	53	15	33	165	5.2
2020-21	Hokies	2-2	44/22.2	7-16	.438	3-5	.600	0-0	.000	1	5	6	3.0	7-1	5	3	2	1	17	8.5
TOT	AL	97-60	2112/21.8	147-367	.401	49-150	.327	41-77	.532	23	211	234	2.4	152-3	287	102	23	79	384	4.0



NAHIEM ALLEYNE (na-HEEM ah-LEAN)

Sophomore | 6-4 | 195 G | Buford, Ga.

High School Mountain View

Major: Human Development

DAVID **N'GUESSAN** (Guh-SAHN)

Freshman | 6-9 | 205 F | De Lier, Netherlands

High School Mt. Zion Prep

Major: Sociology



2019-20 ACC Men's Basketball All-Academic Team

AT THE RIM

- Off the bench, dropped 20 points versus No. 3/3 Villanova (11/28) behind four triples and had a rebound and an assist.
- Earned the most minutes (31) of any Tech player against Radford (11/25) on his way to the second-most points (14), along with tallying a perfect 4-for-4 clip from the free-throw line and two assists.
- Played in all 32 games, drawing 27 starts.
- Arguably his best game last season came against Chattanooga (12/11), racking up a career-high 22 points thanks to three 3-pointers and a perfect clip (5-for-5) from the line.
- Two-year letterwinner at Mountain View High School.
- GHSA All-State and All-Region.
- Averaged 17.2 points per game and made 63 three-pointers in the 2018-19 season.
- · A three-star on 247 Sports.
- Ranked as the 21st-best player in the state of Georgia.

CAREER HIGHS

Statistic	Value	
Points	22	vs Chattanooga 12/11/19
Rebounds	5	vs Boston College 02/08/20, vs Chattanooga 12/11/19
Assists	4	4 times
Steals	2	vs Michigan St. 11/25/19
Blocks	2	vs Delaware St. 11/20/19
FG Made	7	vs Delaware St. 11/20/19, vs Chattanooga 12/11/19, vs Villanova 11/28/20
FG Attempts	16	vs Boston College 02/08/20
3FG Made	5	vs Delaware St. 11/20/19, vs Syracuse 01/18/20
3FG Attempts	10	vs Boston College 02/08/20
FT Made	5	at Clemson 11/05/19, vs Chattanooga 12/11/19, at Wake Forest 01/14/20
FT Attempts	6	at Clemson 11/05/19, at Wake Forest 01/14/20

GAME-BY-GAME STATS

				Tota	al	3-Pointe	ers	Free t	hrows		Rebo	und	5							
Opponent	Date	GS	MIN	FG-FGA	PCT	3FG-3FGA	PCT	FT-FTA	PCT	OFF	DEF	тот	AVG	PF	A	T/O	BLK	STL	PTS	AVG
Radford	11/25/2020	*	31:46	4-8	.500	2-4	.500	4-4	1.000	0	1	1	1.0	2	2	2	0	1	14	14.0
vs Villanova	11/28/2020		29:13	7-12	.583	4-6	.667	2-2	1.000	0	1	1	1.0	2	1	0	0	0	20	17.0
Totals		1	60:59	11-20	.550	6-10	.600	6-6	1.000	0	2	2	1.0	4	3	2	0	1	34	17.0

ı	Player <i>l</i>	Averages										
	Games Played	Minutes/ game	Points/ game	FG Pct	3FG Pct	FT Pct	Rebounds/ game	Assists/ game	Turnovers/ game	Assist/Turnover ratio	Steals/ game	Blocks/ game
	2	30.5	17.0	55.0	60.0	100.0	1.0	1.5	1.0	1.5	0.5	0.0

CAREER STATS

				Field G	oals	3-Poi	int	F-Thr	ows		Rebo	ound	5						Sco	ring
SEASON	TEAM	GP-GS	MIN/AVG	FG-FGA	FG%	3FG-FGA	3FG%	FT-FTA	FT%	OFF	DEF	TOT	AVG	PF-FO	AST	то	BLK	STL	PTS	AVG
2019-20	Hokies	32-27	832/26.0	92-237	.388	49-126	.389	48-63	.762	6	69	75	2.3	51-1	46	27	6	12	281	8.8
2020-21	Hokies	2-1	61/30.5	11-20	.550	6-10	.600	6-6	1.000	0	2	2	1.0	4-0	3	2	0	1	34	17.0
TOT	AL	34-28	893/26.3	103-257	.401	55-136	.404	54-69	.783	6	71	77	2.3	55-1	49	29	6	13	315	9.3

AT THE RIM

- Played in six minutes off the bench, grabbing a rebound against Radford (11/25).
- A consensus three-star by Rivals and 247 Sports.
- Averaged 15 points, seven rebounds and three assists per game at Mt. Zion Prep during the 2019-20 season.
- Coached by head coach Roderick Harrison and associate head coach Brian Scott.
- · Was a team captain.
- Led the Warriors to two elite eight appearances in the National Prep School Championship.
- Rated 39th-best power forward and sixth-best player in the state of Maryland on 247 Sports.
- Tabbed the 36th-best forward by Rivals.
- Chose the Hokies over St. Joseph's, VCU and Washington St.
- · Born in De Lier, The Netherlands.
- Son of Pierre and Ester N'Guessan.
- Brother of Rick, Sander and Lucas.
- His brother Lucas played basketball at East Tennessee State.
- Majoring in sociology.

CAREER HIGHS

Statistic	Value	
Rebounds	1	vs Radford 11/25/20
FG Attempts	2	vs Radford 11/25/20
3FG Attempts	1	vs Radford 11/25/20

GAME-BY-GAME STATS

				Tota	al	3-Pointe	ers	Free th	rows		Rebo	und	5							
Opponent	Date	GS	MIN	FG-FGA	PCT	3FG-3FGA	PCT	FT-FTA	PCT	OFF	DEF	тот	AVG	PF	Α	T/O	BLK	STL	PTS	AVG
Radford	11/25/2020		06:36	0-2	.000	0-1	.000	0-0	.000	1	0	1	1.0	1	0	0	0	0	0	0.0
Totals		0	06:36	0-2	.000	0-1	.000	0-0	.000	1	0	1	1.0	1	0	0	0	0	0	0.0

Player A	Averages										
Games Played	Minutes/ game	Points/ game	FG Pct	3FG Pct	FT Pct	Rebounds/ game	Assists/ game	Turnovers/ game	Assist/Turnover ratio	Steals/ game	Blocks/ game
1	6.6	0.0	0.0	0.0	0.0	1.0	0.0	0.0	0.0	0.0	0.0

				Field G	ioals	3-Poi	nt	F-Thr	ows	- 1	Rebo	und	5						Sco	ring
SEASON	TEAM	GP-GS	MIN/AVG	FG-FGA	FG%	3FG-FGA	3FG%	FT-FTA	FT%	OFF	DEF	тот	AVG	PF-FO	AST	то	BLK	STL	PTS	AVG
2020-21	Hokies	1-0	7/6.6	0-2	.000	0-1	.000	0-0	.000	1	0	1	1.0	1-0	0	0	0	0	0	0.0
тот	AL	1-0	7/6.6	0-2	.000	0-1	.000	0-0	.000	1	0	1	1.0	1-0	0	0	0	0	0	0.0





Game 2 - No. 3/3 Villanova Player Pages



GRANT YATES

r-Sophomore | 6-8 | 205 F | Gainesville, Va.

High School/Last School
Battlefield/Christopher Newport

Major: Finance - investment management

GILL WILLIAMSON

Freshman | 6-8 | 195 F | Richmond, Va.

High School
St. Christopher's

Major: Business management

11

AT THE RIM

- Did not see action in Tech's opening game against Radford (11/25).
- Sat out 2019-20 due to NCAA transfer rules.
- Walk-on after transferring from Christopher Newport University.
- At Christopher Newport, he appeared in 19 games as a freshman in the 2018-19 season.
- Scored 17 points and grabbed 11 rebounds on the season. High School: Played all four years for head coach Randall Bills at Battlefield High School.
- Helped lead team to Northern District championship.
- Born in Fairfax, Virginia.

AT THE RIM

- Did not see action in Tech's opening game against Radford (11/25).
- A three-sport athlete in high school at St. Christopher's, playing basketball, football and lacrosse.
- All-conference basketball player for head coach Hamil Jones, while being an all-state quarterback under head coach Lance Clelland in football and a three-year letterwinner for head coach John Burke in lacrosse.
- · Honor roll student and three-time merit list member.
- · Chose the Hokies over JMU and Virginia.
- Born in Richmond, Virginia.
- · Son of Randy and Karen Williamson.



DARIUS MADDOX

Freshman | 6-5 | 185 G | Bowie, Md.

High School Oak Hill Academy

Major: Sports media & analytics

13

JALEN CONE

Sophomore | 5-10 | 165 G | Walkertown, N.C.

High School Walkertown

Major: Human Development

15

AT THE RIM

- Played two minutes off the bench against Radford (11/25).
- Scored over 350 points last year at St. John's High School.
- Led the Cadets to a 27-12 record and finishing with a top-10 ranking in the state via MaxPreps.
- Rated 92nd overall and the 20th-best shooting guard on Rivals.
- Tabbed 93rd overall and 22nd-best shooting guard on ESPN.
- Ranks 84th overall and the 14th-best shooting guard on 247 Sports.
- Chose the Hokies over Cincinnati, Creighton, Georgetown and Seton Hall.
- Born in Rochester, New York.
- Son of Shawn and Stephanie Maddox.
- Brother of Lauryn, Destiny and Justice.
- · Majoring in sports media and analytics.

GAME-BY-GAME STATS

				100	11	3-Point	ers	rree tr	rows		Repo	unas	•							
Opponent	Date	GS	MIN	FG-FGA	PCT	3FG-3FGA	PCT	FT-FTA	PCT	OFF	DEF	TOT	AVG	PF	Α	T/O	BLK	STL	PTS	AVG
Radford	11/25/2020		06:36	0-2	.000	0-1	.000	0-0	.000	1	0	1	1.0	1	0	0	0	0	0	0.0
Totals		0	06:36	0-2	.000	0-1	.000	0-0	.000	1	0	1	1.0	1	0	0	0	0	0	0.0
														_						
Player A	erages/																			
Games	Minutes/	Poir	nts/ F	G 3FG	FT	Rebound	ls/	Assists/	Tur	nover	s/	Ass	ist/T	urne	ove	r	Stea	is/	Blo	cks/
Played	game	gar	ne P	ct Pct	Pct	game		game	a	ame			rat	io			gam	9	ga	me

CAREER STATS

				Field G	ioals	3-Poi	nt	F-Thr	ows		Rebo	und	5						Sco	ring
SEASON	TEAM	GP-GS	MIN/AVG	FG-FGA	FG%	3FG-FGA	3FG%	FT-FTA	FT%	OFF	DEF	TOT	AVG	PF-FO	AST	то	BLK	STL	PTS	AVG
2020-21	Hokies	1-0	2/2.2	0-0	.000	0-0	.000	0-0	.000	0	0	0	0.0	0-0	0	0	0	0	0	0.0
тот	AL	1-0	2/2.2	0-0	.000	0-0	.000	0-0	.000	0	0	0	0.0	0-0	0	0	0	0	0	0.0

AT THE RIM

- Did not see action in Tech's opening game against Radford (11/25).
- Played in all 32 games, drawing three starts.
- Made 2.20 triples per game in ACC play, which is sixth.
- Had a double-figure scoring outing against North Carolina (3/10) in the first round of the ACC Tournament, collecting 11 points, one rebound, an assist and a steal.
- Posted a team-high 15 points off of five 3-pointers, one rebound and an assist at No. 11/10 Louisville (3/1).
- Recorded eight points, including two 3-pointers, and one rebound against [RV/RV] Virginia (2/26).
- Had a career-high 20 points versus Miami (Fla.) (2/19).
- Reclassified from the 2020 class and graduated from high school this past summer a year early.
- Ranked 53rd in the ESPN 100 rankings for the Class of 2020.
- Has a daughter named Ivy Faithe Cone.

CAREER HIGHS

Statistic	Value	
Points	20	vs Miami (FL) 02/19/20
Rebounds	7	vs North Carolina 01/22/20
Assists	4	vs Lehigh 11/16/19
Steals	2	at Notre Dame 03/07/20
Blocks	1	vs North Carolina 01/22/20
FG Made	6	vs North Carolina 01/22/20
FG Attempts	14	vs Miami (FL) 02/19/20
3FG Made	6	vs North Carolina 01/22/20
3FG Attempts	11	vs North Carolina 01/22/20
FT Made	7	at Georgia Tech 02/04/20
FT Attempts	7	vs Miami (FL) 02/19/20, at Georgia Tech 02/04/20

				Field G	ioals	3-Poi	int	F-Thr	ows	1	Rebo	unds	5						Scor	ring
SEASON	TEAM	GP-GS	MIN/AVG	FG-FGA	FG%	3FG-FGA	3FG%	FT-FTA	FT%	OFF	DEF	TOT	AVG	PF-FO	AST	то	BLK	STL	PTS	AVG
2019-20	Hokies	32-3	589/18.4	80-196	.408	64-140	.457	31-35	.886	4	32	36	1.1	47-0	22	30	1	6	255	8.0
тот	AL	32-3	589/18.4	80-196	.408	64-140	.457	31-35	.886	4	32	36	1.1	47-0	22	30	1	6	255	8.0

Game 2 - No. 3/3 Villanova Player Pages



JOHN **OJIAKO** (OH-gee-ah-co)

Sophomore | 6-10 | 235 F | Lagos, Nigeria

High School Admiral Farragut

Major: Human nutrition, foods and exercise

KEVE **ALUMA** (Kev-aye)

r-Junior | 6-9 | 235 F | Berlin, Md.

High School/Last School
Stephen Decatur/Wofford

Major: Human Development

22

AT THE RIM

- Did not see action in Tech's opening game against Radford (11/25).
- Played in 31 games, drawing two starts.
- Tallied four points, seven rebounds and two blocks vs. North Carolina (3/10) in the first round of the ACC Tournament.
- In his second straight start, recorded two points, three rebounds and an assist at No. 11/0 Louisville (3/1).
- Earned the first start of his career against [RV/RV] Virginia (2/26), logging two points, three rebounds and a block.
- Played a career-high 23 minutes and swatted a career-best five blocks and had six rebounds & six points vs. Miami (2/19).
- Originally from Nigeria, played his high school basketball first in Kentucky and last year in St. Petersburg, Florida.
- Rated as No. 25 center in the nation and No. 10 player in Florida by ESPN.
- Three-star prospect on 247 Sports and Rivals.com.
- Hopes to become a medical doctor.

CAREER HIGHS

Statistic	Value	
Points	15	vs UMES 12/29/19
Rebounds	9	vs Pittsburgh 02/15/20, vs Gardner-Webb 12/15/19
Assists	1	at Louisville 03/01/20, vs VMI 12/21/19
Steals	2	vs USC Upstate 11/13/19
Blocks	5	vs Miami (FL) 02/19/20
FG Made	5	vs UMES 12/29/19
FG Attempts	10	vs UMES 12/29/19
FT Made	5	vs UMES 12/29/19
FT Attempts	6	vs UMES 12/29/19

CAREER STATS

				Field G	ioals	3-Poi	nt	F-Thr	ows	1	Rebo	und	5						Sco	ring
SEASON	TEAM	GP-GS	MIN/AVG	FG-FGA	FG%	3FG-FGA	3FG%	FT-FTA	FT%	OFF	DEF	тот	AVG	PF-FO	AST	то	BLK	STL	PTS	AVG
2019-20	Hokies	31-2	325/10.5	33-61	.541	0-0	.000	19-28	.679	35	50	85	2.7	47-2	2	17	23	6	85	2.7
тот	AL	31-2	325/10.5	33-61	.541	0-0	.000	19-28	.679	35	50	85	2.7	47-2	2	17	23	6	85	2.7

AT THE RIM

- Balled out once again, reupping his career high with 23 points and eight rebounds versus No. 3/3 Villanova (11/28).
- Began his debut for Tech with a bang, cramming down three dunks on his way to a career-high 19 points (topping his previous high of 14 at Wofford) and three rebounds against Radford (11/25).
- Played in 68 games, including starting 34 contests, his sophomore season at Wofford.
- Averaged seven points and seven rebounds per game in 2018-19.
- Racked up the second-most rebounds on the team with 239.
- Scored in double figures eight times and recorded two double-doubles
- Had a knack on the offensive glass, ranking fifth in the SoCon with 2.8 offensive rebounds per game in league action.
- In his free time, he enjoys playing soccer.

CAREER HIGHS

Statistic	Value	
Points	23	vs Villanova 11/28/20
Rebounds	12	vs Samford 01/24/19
Assists	4	at Oklahoma 11/18/18
Steals	3	vs Samford 01/24/19
Blocks	3	at Furman 02/23/19, at ETSU 02/07/19, vs VMI 03/09/19
FG Made	9	vs Villanova 11/28/20
FG Attempts	14	vs Villanova 11/28/20
3FG Made	3	vs Radford 11/25/20
3FG Attempts	5	vs Radford 11/25/20
FT Made	6	vs Mars Hill 11/23/18, at Mercer 01/31/19, vs Seton Hall 03/21/19
FT Attempts	9	at Mercer 01/31/19

GAME-BY-GAME STATS

				Tota	al	3-Point	ers	Free ti	irows	1	Rebo	unds	5							
Opponent	Date	GS	MIN	FG-FGA	PCT	3FG-3FGA	PCT	FT-FTA	PCT	OFF	DEF	тот	AVG	PF	Α	T/O	BLK	STL	PTS	AVG
Radford	11/25/2020	*	24:01	7-10	.700	3-5	.600	2-2	1.000	0	3	3	3.0	3	2	2	2	0	19	19.0
vs Villanova	11/28/2020	*	38:55	9-14	.643	1-1	1.000	4-7	.571	2	6	8	5.5	2	1	3	2	0	23	21.0
Totals		2	62:56	16-24	.667	4-6	.667	6-9	.667	2	9	11	5.5	5	3	5	4	0	42	21.0

Player A	Averages										
Games Played	Minutes/ game	Points/ game	FG Pct	3FG Pct	FT Pct	Rebounds/ game	Assists/ game	Turnovers/ game	Assist/Turnover ratio	Steals/ game	Blocks/ game
2	31.5	21.0	66.7	66.7	66.7	5.5	1.5	2.5	0.6	0.0	2.0

				Field G	oals	3-Poi	nt	F-Thre	ows		Rebo	unds							Sco	ring
SEASON	TEAM	GP-GS	MIN/AVG	FG-FGA	FG%	3FG-FGA	3FG%	FT-FTA	FT%	OFF	DEF	TOT	AVG	PF-FO	AST	то	BLK	STL	PTS	AVG
2017-18	WOF	33-2	439/13.3	30-53	.566	0-0	.000	24-42	.571	45	68	113	3.4	63-2	18	20	13	6	84	2.5
2018-19	WOF	35-34	930/26.6	94-141	.667	0-1	.000	54-94	.574	92	147	239	6.8	81-3	34	36	31	23	242	6.9
2020-21	Hokies	2-2	63/31.5	16-24	.667	4-6	.667	6-9	.667	2	9	11	5.5	5-0	3	5	4	0	42	21.0
TOTAL FO	R Hokies	2-2	63/31.5	16-24	.667	4-6	.667	6-9	.667	2	9	11	5.5	5-0	3	5	4	0	42	21.0
TOT	AL	70-38	1432/20.5	140-218	.642	4-7	.571	84-145	.579	139	224	363	5.2	149-5	55	61	48	29	368	5.3

Player Pages Game 2 - No. 3/3 Villanova



TYRECE RADFORD (TIE-reese)

r-Sophomore | 6-2 | 200 G | Baton Rouge, La.

High School Cushing Academy

Major: Human development

23

AT THE RIM

- Tied his career-high 13 rebounds versus No. 3/3 Villanova (11/28), while owning eight points & five assists in 44 minutes.
- Playing the second-most minutes of anyone Wednesday (29), posted nine points, three rebounds and tied a career-high five assists versus Radford (12/25).
- Played in all 32 games, drawing 29 starts.
- One of two ACC players to average more than 10 points, six rebounds and shoot over 60 percent (NCSU's DJ Funderburk).
- Finished ranked 14th in the ACC in offensive rebounds per game with a 2.23 average. He had 70 on the year.
- Tallied four points, two rebounds and two assists against North Carolina (3/10) in the first round of the ACC Tournament.
- Redshirted last year after being a four-year starter in the state of Louisana during prep days.
- All-State at McKinley as a senior, averaging 22 points and six rebounds as a senior, leading Panthers to state semifinals.

CAREER HIGHS

Statistic	Value	
Points	26	vs Miami (FL) 02/19/20
Rebounds	13	at Wake Forest 01/14/20, vs Villanova 11/28/20
Assists	5	4 times
Steals	4	at Wake Forest 01/14/20
Blocks	2	vs Coppin St. 11/08/19, vs NC State 01/11/20
FG Made	10	vs Miami (FL) 02/19/20, at Miami (FL) 01/28/20
FG Attempts	21	vs Miami (FL) 02/19/20
3FG Made	1	vs Gardner-Webb 12/15/19, vs Radford 11/25/20
3FG Attempts	3	vs Radford 11/25/20
FT Made	7	at Wake Forest 01/14/20
FT Attempts	12	at Wake Forest 01/14/20

GAME-BY-GAME STATS

				Tota	al	3-Pointe	ers	Free t	hrows		Rebo	und	5							
Opponent	Date	GS	MIN	FG-FGA	PCT	3FG-3FGA	PCT	FT-FTA	PCT	OFF	DEF	TOT	AVG	PF	Α	T/O	BLK	STL	PTS	AVG
Radford	11/25/2020	*	29:44	4-9	.444	1-3	.333	0-0	.000	1	2	3	3.0	1	5	1	0	1	9	9.0
vs Villanova	11/28/2020	*	44:23	3-6	.500	0-0	.000	2-2	1.000	2	11	13	8.0	1	5	2	0	0	8	8.5
Totals		2	74:07	7-15	.467	1-3	.333	2-2	1.000	3	13	16	8.0	2	10	3	0	1	17	8.5

į	Player A	Averages										
	Games Played	Minutes/ game	Points/ game	FG Pct	3FG Pct	FT Pct	Rebounds/ game	Assists/ game	Turnovers/ game	Assist/Turnover ratio	Steals/ game	Blocks/ game
	2	37.1	8.5	46.7	33.3	100.0	8.0	5.0	1.5	3.3	0.5	0.0

CAREER STATS

				Field G	oals	3-Poi	nt	F-Thr	ows		Rebo	ounds							Sco	ring
SEASON	TEAM	GP-GS	MIN/AVG	FG-FGA	FG%	3FG-FGA	3FG%	FT-FTA	FT%	OFF	DEF	TOT	AVG	PF-FO	AST	то	BLK	STL	PTS	AVG
2019-20	Hokies	32-29	847/26.5	134-222	.604	1-12	.083	56-81	.691	70	129	199	6.2	47-0	55	25	10	31	325	10.2
2020-21	Hokies	2-2	74/37.1	7-15	.467	1-3	.333	2-2	1.000	3	13	16	8.0	2-0	10	3	0	1	17	8.5
TOT	AL	34-31	921/27.1	141-237	.595	2-15	.133	58-83	.699	73	142	215	6.3	49-0	65	28	10	32	342	10.1



JUSTYN MUTTS

r-Junior | 6-7 | 230 F | Millville, N.J.

High School/Last School
St. Augustine Prep/Delaware

Major: Agricultural & life sciences with a concentration in education

25

AT THE RIM

- Tallied 12 points, six rebounds, two steals and an assist versus No. 3/3 Villanova (11/28). Had the first five points of OT.
- In 20 minutes off the bench, tallied two points, four rebounds and four assists against Radford (11/25).
- Played in all 33 games at Delaware, starting 32.
- Averaged 12.2 points, 8.4 rebounds and 2.2 assists last year.
- Led Delaware in rebounding and was fifth in the conference in rebounds per game with 8.4.
- Second on the team in points per game (12.2).
- Turned in 11 double-doubles, the third most in the league.
- Had 19 double-digit scoring outings and 13 double-figure rebounding efforts.
- Best game came against Hofstra (career-high 30 points).
- Became the first Delaware player since 1996 (Greg Smith) to post consecutive 20-point, 15-rebound games.
- Sat out the 2018-19 season after transferring from High Point.
- Appeared in 28 games at High Point, making 18 starts his freshman season in 2017-18.
- Big South All-Freshman Team.
- Led the team in blocks with 32 and ranked second in steals with 30.
- Father, Jarett, played basketball for Rutgers-Camden.
- Chose the Hokies over Mississippi State and Houston.
- Graduated with a psychology degree from Delaware.

CAREER HIGHS

Statistic	Value	
Points	30	at Hofstra 01/23/20
Rebounds	16	vs UMES 11/29/19
Assists	5	vs Stony Brook 11/27/19, vs Col. of Charleston 03/08/20
Steals	4	vs Villanova 12/14/19, at James Madison 01/09/20
Blocks	4	vs Hofstra 03/09/20
FG Made	14	at Hofstra 01/23/20
FG Attempts	17	at Hofstra 01/23/20
3FG Made	2	vs Villanova 11/28/20
3FG Attempts	3	vs Oakland 11/08/19, vs Stony Brook 11/27/19
FT Made	8	vs UMES 11/29/19
FT Attempts	8	vs UMES 11/29/19, vs Columbia 12/02/19

GAME-BY-GAME STATS

				Tot	al .	3-Point	ers	Free th	rows		Rebo	und	5							
Opponent	Date	GS	MIN	FG-FGA	PCT	3FG-3FGA	PCT	FT-FTA	PCT	OFF	DEF	тот	AVG	PF	Α	T/O	BLK	STL	PTS	AVG
Radford	11/25/2020		20:46	1-3	.333	0-2	.000	0-0	.000	0	4	4	4.0	4	4	0	0	0	2	2.0
vs Villanova	11/28/2020	*	38:19	3-3	1.000	2-2	1.000	4-6	.667	1	5	6	5.0	4	1	4	0	2	12	7.0
Totals		1	59:05	4-6	.667	2-4	.500	4-6	.667	1	9	10	5.0	8	5	4	0	2	14	7.0

Player <i>l</i>	Averages										
Games Played	Minutes/ game	Points/ game	FG Pct	3FG Pct	FT Pct	Rebounds/ game	Assists/ game	Turnovers/ game	Assist/Turnover ratio	Steals/ game	Blocks/ game
2	29.5	7.0	66.7	50.0	66.7	5.0	2.5	2.0	1.3	1.0	0.0

				Field G	oals	3-Po	nt	F-Thre	ows		Rebo	unds							Sco	ring
SEASON	TEAM	GP-GS	MIN/AVG	FG-FGA	FG%	3FG-FGA	3FG%	FT-FTA	FT%	OFF	DEF	TOT	AVG	PF-FO	AST	то	BLK	STL	PTS	AVG
2019-20	UD	33-32	1047/31.7	162-301	.538	2-18	.111	75-102	.735	66	210	276	8.4	110-7	72	82	34	44	401	12.2
2020-21	Hokies	2-1	59/29.5	4-6	.667	2-4	.500	4-6	.667	1	9	10	5.0	8-0	5	4	0	2	14	7.0
TOTAL FO	R Hokies	2-1	59/29.5	4-6	.667	2-4	.500	4-6	.667	1	9	10	5.0	8-0	5	4	0	2	14	7.0
TOT	AL	35-33	1106/31.6	166-307	.541	4-22	.182	79-108	.731	67	219	286	8.2	118-7	77	86	34	46	415	11.9

Game 2 - No. 3/3 Villanova Player Pages



CORDELL PEMSL

Graduate Student | 6-9 | 250 F | Dubuque, Iowa

High School/Last School Wahlert/Iowa

Masters: Consumer studies



AT THE RIM

- Pulled down a board versus No. 3/3 Villanova (11/28).
- Played in seven minutes off the bench against Radford (11/25), making a free throw and pulling down a board.
- Played in 96 games at lowa, starting 14 of those contests.
- Averaged 2.8 points, 3.2 rebounds and 1.2 assists last year.
- Recorded three eight-rebound games all against ranked foes – in 2019-20.
- Dished our four assists in three games this past season.
- Turned in a 61.7 field-goal percentage in 2016-17, which ranks second all-time in Iowa's record book.
- Has pulled down over 400 rebounds and scored 550 points in his career.
- · A career 58.2 percent shooter.
- Posted a career-high 21 points versus Stetson on Dec. 5.
- Played arguably the best game of his college career at Cassell Coliseum, registering six points, a career-high 14 rebounds, including seven offensive, and a block versus Tech in the ACC/B1G Challenge on Nov. 28, 2017.
- · Born on Aug. 15.
- · Son of Katy Pemsl.
- Earned his undergraduate degree in communications studies at lowa.

CAREER HIGHS

Statistic	Value	
Points	21	vs Stetson 12/05/16
Rebounds	14	at Virginia Tech 11/28/17
Assists	6	at Virginia Tech 11/28/17
Steals	4	vs South Dakota 03/15/17
Blocks	3	vs Rutgers 01/08/17
FG Made	9	vs Stetson 12/05/16
FG Attempts	12	vs Indiana 03/09/17
3FG Made	1	vs Maryland 01/10/20
3FG Attempts	1	5 times
FT Made	7	vs Wisconsin 01/23/18
FT Attempts	8	vs Alabama St. 11/12/17, vs Wisconsin 01/23/18, vs North Dakota 12/20/16

GAME-BY-GAME STATS

				Tota	al	3-Pointe	ers	Free th	rows	F	Rebo	unds	5							
Opponent	Date	GS	MIN	FG-FGA	PCT	3FG-3FGA	PCT	FT-FTA	PCT	OFF	DEF	тот	AVG	PF	A	T/O	BLK	STL	PTS	AVG
Radford	11/25/2020		07:05	0-0	.000	0-0	.000	1-4	.250	0	1	1	1.0	2	0	0	0	0	1	1.0
vs Villanova	11/28/2020		06:57	0-1	.000	0-0	.000	0-0	.000	0	1	1	1.0	0	0	0	0	0	0	0.5
Totals		0	14:02	0-1	.000	0-0	.000	1-4	.250	0	2	2	1.0	2	0	0	0	0	1	0.5

Player F	iverages										
Games Played	Minutes/ game	Points/ game	FG Pct	3FG Pct	FT Pct	Rebounds/ game	Assists/ game	Turnovers/ game	Assist/Turnover ratio	Steals/ game	Blocks/ game
2	7.0	0.5	0.0	0.0	25.0	1.0	0.0	0.0	0.0	0.0	0.0

				Field G	oals	3-Poi	nt	F-Thro	ws		Rebo	unds							Scor	ring
SEASON	TEAM	GP-GS	MIN/AVG	FG-FGA	FG%	3FG-FGA	3FG%	FT-FTA	FT%	OFF	DEF	TOT	AVG	PF-FO	AST	TO	BLK	STL	PTS	AVG
2016-17	lowa	34-14	655/19.3	116-188	.617	0-1	.000	69-120	.575	61	108	169	5.0	84-0	37	53	24	25	301	8.9
2017-18	lowa	32-0	525/16.4	65-115	.565	0-0	.000	51-76	.671	37	107	144	4.5	53-0	47	45	10	7	181	5.7
2018-19	lowa	2-0	29/14.7	2-3	.667	0-0	.000	4-4	1.000	3	5	8	4.0	5-0	2	5	1	0	8	4.0
2019-20	lowa	28-0	355/12.7	26-53	.491	1-4	.250	26-42	.619	22	67	89	3.2	30-0	34	26	9	8	79	2.8
2020-21	Hokies	2-0	14/7.0	0-1	.000	0-0	.000	1-4	.250	0	2	2	1.0	2-0	0	0	0	0	1	0.5
TOTAL FO	R Hokies	2-0	14/7.0	0-1	.000	0-0	.000	1-4	.250	0	2	2	1.0	2-0	0	0	0	0	1	0.5
тот	AL	98-14	1578/16.1	209-360	.581	1-5	.200	151-246	.614	123	289	412	4.2	174-0	120	129	44	40	570	5.8

NCAA Rankings Game 2 - No. 3/3 Villanova

NCAA STATS

Statistic	National Rank	Conference Rank	Value	National Leader	Value Conference Leader	Value
3-pt Field Goal Attempts (242 ranked)	81	5	46	Mississippi Val.	101 Georgia Tech	57
Assist Turnover Ratio (242 ranked)	60	4	1.33	Coastal Carolina	3.62 NC State	1.84
Assists Per Game (242 ranked)	69	5	16.0	Cal Poly	31.0 Syracuse	23.0
Blocked Shots Per Game (233 ranked)	103	8	3.0	Marshall	10.0 North Carolina	9.0
Defensive Rebounds per Game (242 ranked)	126	8	26.00	Texas	44.00 Duke	36.00
Fewest Fouls (242 ranked)	139	8	37	Houston Baptist	9 Notre Dame	11
Fewest Turnovers (242 ranked)	106	8	24	Butler	6 North Carolina	9
Field-Goal Percentage (242 ranked)	81	7	47.9	Coastal Carolina	67.7 NC State	53.9
Field-Goal Percentage Defense (242 ranked)	113	7	41.2	App State	25.4 Louisville	31.9
Free Throw Attempts (242 ranked)	116	6	34	Nebraska	79 Georgia Tech	70
Free Throws Made (242 ranked)	101	6	25	VCU	57 Georgia Tech	50
Free-Throw Percentage (242 ranked)	83	7	73.5	Prairie View	100.0 Virginia	86.4
Offensive Rebounds Per Game (242 ranked)	150	8	9.00	Georgetown Southern Miss.	21.00 Georgia Tech 21.00	20.50
Personal Fouls Per Game (242 ranked)	126	7	18.5	Houston Baptist	9.0 Notre Dame	11.0
Rebound Margin (242 ranked)	102	7	3.0	Illinois	36.3 Duke	19.0
Scoring Defense (242 ranked)	102	7	67.5	App State Kennesaw St.	42.0 Wake Forest 42.0	55.5
Scoring Margin (242 ranked)	80	6	11.5	Wofford	56.5 Wake Forest	35.5
Scoring Offense (242 ranked)	89	6	79.0	Coastal Carolina	117.0 Georgia Tech	96.5
Steals Per Game (242 ranked)	219	12	3.0	Penn St.	18.0 Wake Forest	15.0
Three Pt FG Defense (241 ranked)	162	8	35.7	Purdue Fort Wayne	3.6 Louisville	24.5
Three-Point Field Goals Per Game (242 ranked)	33	1	10.5	The Citadel	18.0 Virginia Tech	10.5
Three-Point Field-Goal Percentage (242 ranked)	21	2	45.7	New Orleans	71.4 NC State	46.3
Total 3-point FGM (242 ranked)	35	1	21	Liberty UNI	41 Virginia Tech 41	21
Total Assists (242 ranked)	66	3	32	Kansas City	86 NC State	35
Total Blocks (223 ranked)	87	7	6	SIUE	21 Boston College	13
Total Rebounds (242 ranked)	118	4	70	Illinois	162 Georgia Tech	105
Total Rebounds Per Game (242 ranked)	151	8	35.00	App State	60.00 Georgia Tech	52.50
Total Steals (242 ranked)	193	10	6	Kansas City	40 Wake Forest	30
Turnover Margin (231 ranked)	130	8	-0.5	NC State	16.0 NC State	16.0
Turnovers Forced (241 ranked)	189	9	11.50	NC State	25.50 NC State	25.50
Turnovers Per Game (242 ranked)	59	6	12.0	Butler	6.0 Virginia	7.0
Won-Lost Percentage (170 ranked)	1	1	100.0	101 teams tied	100.0 8 teams tied	100.0

Statistic	Player	National Rank	Conference Rank	Value	National Leader	Value Conference Leader	Value
3-pt Field Goal Attempts (215 ranked)	Nahiem Alleyne	215	9	10	Darius McGhee, Liberty	33 Michael Devoe, Georgia Tech	17
Assist Turnover Ratio (226 ranked)	Tyrece Radford	74	7	3.33	Darius Brown II, CSUN	11.00 Cam Hayes, NC State	10.00
Assists Per Game (220 ranked)	Tyrece Radford	69	5	5.0	Marek Dolezaj, Syracuse Luke Loewe, William & Mary	10.0 Marek Dolezaj, Syracuse 10.0	10.0
Blocked Shots Per Game (151 ranked)	Keve Aluma Wabissa Bede	48 151	6 15	2.00 1.00	Hayden Koval, UNC Greensboro	7.00 Jalen Johnson, Duke	4.00
Defensive Rebounds per Game (236 ranked)	Tyrece Radford	105	9	6.50	Jalen Johnson, Duke	15.00 Jalen Johnson, Duke	15.00
Double Doubles (9 ranked)					Kofi Cockburn, Illinois Terry Taylor, Austin Peay	3 11 players tied 3	1
Field-Goal Percentage (227 ranked)	Keve Aluma Nahiem Alleyne	62 173	3 9		8 players tied	100.0 Jalen Johnson, Duke	100.0
Free Throw Attempts (205 ranked)	Keve Aluma	205	8	9	Jaylen Sims, UNCW	32 Moses Wright, Georgia Tech	23
Free Throws Made (237 ranked)	Nahiem Alleyne Keve Aluma	237 237	12 12	6	Jaylen Sims, UNCW	24 Moses Wright, Georgia Tech	14
Free-Throw Percentage (231 ranked)	Nahiem Alleyne	1	1	100.0	105 players tied	100.0 9 players tied	100.0
Minutes Per Game (250 ranked)	Tyrece Radford	40	7	37:03	Jaime Jaquez Jr., UCLA	45:38 Moses Wright, Georgia Tech	45:38
Offensive Rebounds Per Game (236 ranked)					Adrian Nelson, Northern Ky.	10.00 Moses Wright, Georgia Tech	6.50
Points Per Game (243 ranked)	Keve Aluma Nahiem Alleyne	62 162	4 14	21.0	Luka Garza, Iowa	33.5 Moses Wright, Georgia Tech	25.5
Rebounds Per Game (190 ranked)	Tyrece Radford	115	13	8.0	Jalen Johnson, Duke Adrian Nelson, Northern Ky.	19.0 Jalen Johnson, Duke 19.0	19.0
Steals Per Game (127 ranked)					6 players tied	5.00 Marek Dolezaj, Syracuse Andrew Platek, North Carolina	4.00 4.00
Three-Point Field Goals Per Game (190 ranked)	Nahiem Alleyne Hunter Cattoor Keve Aluma	66 149 190	6 10 14	3.00 2.50 2.00		9.00 5 players tied	4.00
Three-Point Field-Goal Percentage (176 ranked		37 41	3 4		7 players tied	100.0 Braxton Beverly, NC State	71.4
Total 3-point FGM (162 ranked)	Nahiem Alleyne Hunter Cattoor Keve Aluma	67 118 162	2 5 9	5	Darius McGhee, Liberty	13 Jonah Antonio, Wake Forest	8
Total Assists (227 ranked)	Tyrece Radford Cartier Diarra	61 227	4	10	Paul Scruggs, Xavier	24 Xavier Johnson, Pittsburgh	18
Total Blocks (138 ranked)	Keve Aluma Wabissa Bede	39 138	3 13	4 2	Charles Bassey, Western Ky.	11 Manny Bates, NC State	7
Total Field Goal Attempts (240 ranked)	Keve Aluma	182	6	24	AJ Green, UNI	56 Michael Devoe, Georgia Tech Moses Wright, Georgia Tech	34 34
Total Field Goals Made (240 ranked)	Keve Aluma Nahiem Alleyne	48 183	2 9		Terry Taylor, Austin Peay	30 Moses Wright, Georgia Tech	17
Total Minutes (249 ranked)	Tyrece Radford	143	5	74:07	Collin Gillespie, Villanova	117:28 Moses Wright, Georgia Tech	91:16
Total Points (234 ranked)	Keve Aluma Nahiem Alleyne	71 153	2 9	42 34	Jaylen Sims, UNCW	80 Moses Wright, Georgia Tech	51
Total Rebounds (208 ranked)	Tyrece Radford	118	7	16	Terry Taylor, Austin Peay	38 Moses Wright, Georgia Tech	25
Total Steals (214 ranked)					Teddy Allen, Nebraska	13 Jose Alvarado, Georgia Tech	7
Triple Doubles (0 ranked)							



LAST FOUR BOX SCORES

Official Basketball Box Score - Final Virginia Tech at Villanova 11/28/20 Mohegan Sun, Montvile, Conn. eserve Hall of Fame Tip-Off: Villanova vs Vi

Virgi	nia Tech - 81	R	ecord: 2	-0																
			FG	3P	FT	Re	ebou	ınds	Fo	uls	TP	AS	τ0	от	Blo	cks	+/-	Shoo	ting By Pe	eriod
NO.	Name	Min	M-A	M-A	M-A	OR	DR	тот	PF	FD	IP	AS	10	51	BS	BA	+/-	1 st FG%	13-25	52.0%
22	Keve Aluma	F 38:55	9-14	1-1	4-7	2	6	8	2	5	23	1	3	0	2	3	6	3PT%	3-8	37.5%
25	Justyn Mutts	F 38:19	3-3	2-2	4-6	1	5	6	4	6	12	1	4	2	0	0	8	FT%	0-0	09
0	Hunter Cattoor	3 14:12	1-3	1-2	2-2	0	1	1	0	2	5	0	0	0	0	0	-7	2 nd FG%	11-27	40.7%
3	Wabissa Bede	22:42	3-8	2-4	0-0	1	2	3	5	0	8	3	1	0	0	0	7	3PT%	6-9	66.7%
23	Tyrece Radford	3 44:23	3-6	0-0	2-2	2	11	13	1	3	8	5	2	0	0	0	8	FT%	7-10	70%
2	Cartier Diarra	24:18	1-8	0-3	3-4	2	1	3	5	2	5	3	3	0	0	1	-1	:OT FG%	3-5	60.0%
4	Nahiem Alleyne	29:13	7-12	4-6	2-2	0	1	1	2	4	20	1	0	0	0	0	15	3PT%	1-3	33.3%
1	Joe Bamisile	06:01	0-2	0-2	0-0	0	0	0	0	0	0	0	0	0	0	0	0	FT%	10-13	76.99
35	Cordell Pemsl	06:57	0-1	0-0	0-0	0	1	1	0	1	0	0	0	0	0	0	4	GM FG%	27-57	47.49
Tea	m		•			2	2	4			0		1		•			3PT%	10-20	50.0%
Tota	als		27-57	10-20	17-23	10	30	40	19	23	81	14	14	2	2	4	8	FT%	17-23	73.9%
												Te	chn	ical	Foul	s::N	ONE	Dea	d Ball Rebo	ounds: 2,

														BCIII	licai	rou	1514	OIVE				
Villa	iova - 73		Re	cord: 2-	1																	
				FG	3P	FT	Re	bou	nds	Fo	uls	TP	AS	то	ет	Blo	cks	+/-		Shooti	ng By Pe	eriod
NO.	Name		Min	M-A	M-A	M-A	OR	DR	TOT	PF	FD	110	АЗ	10	31	BS	BA	+/-	151	FG%	10-26	38.59
23	Jermaine Samuels	F	37:23	1-6	0-3	0-1	0	6	6	4	3	2	2	0	0	0	0	-5		3PT%	6-14	42.9
24	Jeremiah Robinson-Earl	F	41:02	5-15	0-3	4-4	4	5	9	3	3	14	2	2	0	1	1	-4		FT%	3-3	100
2	Collin Gillespie	G	43:13	8-14	4-7	5-8	0	3	3	4	6	25	4	2	2	0	0	-8	2 ⁿ	FG%	13-24	54.29
5	Justin Moore	G	37:46	2-8	1-5	2-3	0	4	4	5	5	7	1	1	0	0	0	-11		3PT%	2-4	50.09
14	Caleb Daniels	G	40:33	7-14	2-5	1-1	0	2	2	4	2	17	1	3	0	0	1	-9		FT%	7-12	58.39
3	Brandon Slater		04:15	0-0	0-0	0-0	0	0	0	2	0	0	0	0	0	1	0	-6	:0	TFG%	3-11	27.39
10	Cole Swider		19:00	3-4	2-2	0-0	2	3	5	1	0	8	1	0	0	1	0	1		3PT%	1-7	14.39
43	Eric Dixon		01:48	0-0	0-0	0-0	0	0	0	0	0	0	0	0	0	1	0	2		FT%	2-2	1009
Tea	n		-		•		1	1	2			0		0		•			GM	IFG%	26-61	42.6
Tota	ls			26-61	9-25	12-17	7	24	31	23	19	73	11	8	2	4	2	-8		3PT%	9-25	36.0
													-			F		ONE		FT%	12-17	70.69

	VT	Vil
Biggest lead	9 (1 ^{st OT} 0:09)	12 (2 nd 8:48)
Best Scoring Run	8(2 nd 6:44)	11(2 nd 10:38)
Lead Changes	1	2
Times Tied		7
Time with Lead	20:07	18:39

Points from	۲	Vil	Peri	iod t	y Per	iod S	coring
Turnovers	5	20		1st	2nd	OT1	TOT
Paint	32	22	VT	2	35	- 7	81
Second Chance	9	12	VI	29	35	17	81
Fast Breaks	16	5	1/:1	20	35	9	73
Bench	25	8	VII	29	35	9	/3



Official Basketball Box Score - Final **Radford at Virginia Tech** 11/25/20 Cassell Collseum Blacksburg, VA 2020-21 Men's Basketball

Radfo	ord - 62	Re	cord: 0	-1																
			FG	3P	FT	Re	bou	ınds	Fo	uls	ΤP	40	то	ст	Blo	cks	+/-	Shooti	ng By Pe	riod
NO.	Name	Min	M-A	M-A	M-A	OR	DR	TOT	PF	FD	IP	AS	10	31	BS	BA	+/-	1st FG%	10-25	40.0%
14	Chryee Walker F	24:17	2-3	0-0	2-2	2	5	7	2	1	6	0	1	0	0	0	-6	3PT%	2-8	25.0%
20	Dravon Mangum F	33:41	4-10	1-5	3-4	1	3	4	2	3	12	1	1	0	1	0	-16	FT%	9-11	81.8%
22	Lewis Djonkam C	19:31	1-4	0-0	2-6	2	1	3	2	4	4	1	1	0	0	1	-4	2 nd FG%	11-28	39.3%
0	Fah'Mir Ali G	31:53	2-12	1-3	5-6	1	3	4	0	4	10	5	3	1	0	2	-7	3PT%	4-9	44.4%
4	Josiah Jeffers G	29:07	5-11	2-5	0-0	0	2	2	1	1	12	1	1	3	0	1	-10	FT%	5-10	50%
45	Xavier Lipscomb	20:35	2-3	1-1	0-0	0	1	1	0	0	5	1	4	2	0	0	-11	GM FG%	21-53	39.6%
1	Keishon Porter	18:57	2-5	0-2	1-1	0	4	4	0	3	5	1	2	0	0	0	-13	3PT%	6-17	35.3%
11	Miles Jones	07:15	1-1	1-1	0-0	0	1	1	1	0	3	0	0	0	0	0	-3	FT%	14-21	66.7%
13	Shaquan Jules	14:44	2-4	0-0	1-2	0	2	2	3	2	5	0	2	0	0	0	-5	Dead	Ball Rebo	ounds: 6, 0
Tear	n					4	1	5			0		0							
Tota	ls		21-53	6-17	14-21	10	23	33	11	18	62	10	15	6	1	4	-15			
												Т	echi	nical	Fοι	ıls: N	ONE			

														eciii	IICai	rou	15. 14	OINE			
Virgi	nia Tech - 77		Re	cord: 1	-0																
				FG	3P	FT	Re	bou	nds	Fo	uls	TD	20	то	CT.	Blo	cks	+/-	Shooti	ng By Pe	eriod
NO.	Name		Min	M-A	M-A	M-A	OR	DR	TOT	PF	FD	IP	AS	10	31	BS	BA	+/-	1st FG%	14-34	41.2%
22	Keve Aluma	F	24:01	7-10	3-5	2-2	0	3	3	3	3	19	2	2	0	2	0	10	3PT%	4-14	28.6%
0	Hunter Cattoor	G	25:10	4-6	4-6	0-0	0	2	2	1	0	12	0	0	1	0	0	20	FT%	5-5	100%
3	Wabissa Bede	G	21:40	4-8	1-1	0-0	0	3	3	2	0	9	2	2	1	2	0	16	2 nd FG%	15-26	57.7%
4	Nahiem Alleyne	G	31:46	4-8	2-4	4-4	0	1	1	2	2	14	2	2	1	0	0	13	3PT%	7-12	58.3%
23	Tyrece Radford	G	29:44	4-9	1-3	0-0	1	2	3	1	1	9	5	1	1	0	1	17	FT%	3-6	50%
2	Cartier Diarra		19:28	4-6	0-2	0-0	0	2	2	2	0	8	3	2	0	0	0	2	GM FG%	29-60	48.3%
25	Justyn Mutts		20:46	1-3	0-2	0-0	0	4	4	4	2	2	4	0	0	0	0	5	3PT%	11-26	42.3%
1	Joe Bamisile		11:35	1-8	0-2	1-1	3	4	7	0	1	3	0	1	0	0	0	-3	FT%	8-11	72.7%
5	David N'Guessan		06:36	0-2	0-1	0-0	1	0	1	1	0	0	0	0	0	0	0	-2	Dead	Ball Rebo	ounds: 3, 1
35	Cordell Pemsl		07:05	0-0	0-0	1-4	0	1	1	2	2	1	0	0	0	0	0	-1			
13	Darius Maddox		02:09	0-0	0-0	0-0	0	0	0	0	0	0	0	0	0	0	0	-2			
Tear	n		-				3	0	3			0		0							
Tota	ıls			29-60	11-26	8-11	8	22	30	18	11	77	18	10	4	4	1	15			
													Т	echr	nical	Fou	ls: N	ONE			

RU Hokies 5 (1st 17:52) 17 (2nd 6:22)

Best Scoring Run 5 (1st 17:52) 9 (1st 0:48)

Time with Lead 12:03 24:19

Lead Changes Times Tied

			Te	chnic	al Fo	uls: NC
oints from	RU	Hokies	Period b	y Per	iod S	coring
urnovers	9	16		1st	2nd	TOT
aint	18	20				
econd Chance	6	7	RU	31	31	62
ast Breaks	5	6		37		77
ench	18	14	Hokies	3/	40	//
				•	•	



Official Basketball Box Score - Final North Carolina at Virginia Tech 03/10/20 Greensboro Collseum Complex, Greensbor 2020 New York Life ACC Tournament

36.0% 42.9% 78.6% 54.8% 66.7% 72.7% 46.4% 53.8% 76.0%

29.0% 33.3% 100% 29.0% 22.2% 88.9% 29.0% 27.8% 90.9%

Officials: Burt Smith, Raymond Styons, Mark Schnur

| Shooting By F | 1st FG% | 9-31 | 3PT% | 6-18 | FT% | 2-2 | 2nd FG% | 9-31 | 3PT% | 4-18 | FT% | 8-9 | GM FG% | 18-62 | 3PT% | 10-36 | FT% | 10-11 | Dead Ball Rebo

	Caronia 70		coru. i														
			FG	3P	FT	Re	bou	nds	Fo	uls	TP	۸6	то	ет	Blo	cks	+/-
NO.	Name	Min	M-A	M-A	M-A	OR	DR	TOT	PF	FD	_	?	١٠	5	BS	BA	Ę
5	Armando Bacot F	29:01	5-9	0-0	2-2	4	7	11	1	1	12	0	1	0	0	1	13
15	Garrison Brooks F	33:41	6-11	0-0	8-10	1	3	4	0	7	20	2	1	0	1	1	25
1	Leaky Black G	25:51	2-4	0-1	1-2	1	5	6	3	1	5	4	0	0	0	0	10
2	Cole Anthony G	34:24	3-10	1-3	3-5	1	7	8	2	5	10	4	4	1	0	1	27
4	Brandon Robinson G	30:38	5-8	5-6	2-2	2	4	6	2	1	17	2	0	1	2	0	31
55	Christian Keeling	17:46	1-5	0-1	2-2	0	3	3	2	1	4	1	0	1	0	2	9
32	Justin Pierce	15:13	2-3	0-0	0-0	2	3	5	0	0	4	1	0	0	0	0	5
3	Andrew Platek	07:03	2-5	1-2	1-2	0	0	0	0	1	6	0	1	0	0	0	-5
13	Jeremiah Francis	02:29	0-1	0-0	0-0	0	0	0	0	0	0	0	0	0	0	0	0
22	Walker Miller	02:09	0-0	0-0	0-0	1	0	1	1	0	0	0	0	0	0	0	0
11	Shea Rush	00:21	0-0	0-0	0-0	0	0	0	0	0	0	0	0	0	0	0	-1
25	Caleb Ellis	00:21	0-0	0-0	0-0	0	0	0	0	0	0	0	0	0	0	0	-1
30	K.J. Smith	00:21	0-0	0-0	0-0	0	0	0	0	0	0	0	0	0	0	0	-1
34	Robbie O'Han	00:21	0-0	0-0	0-0	0	0	0	0	0	0	0	0	0	0	0	-1
35	Ryan McAdoo	00:21	0-0	0-0	0-0	0	0	0	0	0	0	0	0	0	0	0	-1
Tean	n					1	0	1			0		1				
Tota	ls		26-56	7-13	19-25	13	32	45	11	17	78	14	8	3	3	5	22

						-	
ST	Blo	cks	+/-		Shooti	ng By Pe	eriod
31	BS	BA	T/-	18	t FG%	9-25	36.09
0	0	1	13		3PT%	3-7	42.99
0	1	1	25			11-14	78,69
0	0	0	10	2 ⁿ	d FG%	17-31	54.89
1	0	1	27		3PT%		66,79
1	2	0	31		FT%	8-11	72.79
1	0	2	9	G	M FG%	26-56	46.49
0	0	0	5		3PT%		53.89
0	0	0	-5	╵╙	FT%	19-25	76.09
0	0	0	0		Dead	Ball Rebo	ounds: 4,
0	0	0	0				
0	0	0	-1				
0	0	0	-1				
0	0	0	-1				
0	0	0	-1				
0	0	0	-1				

												- 1	ecni	nica	Fou	IS: N	ON
Virgir	nia Tech - 56	R	ecord: 1	16-16													
			FG	3P	FT	Re	bou	ınds	Fo	uls	тв	۸e	то	ет	Blo	cks	+/-
NO.	Name	Min	M-A	M-A	M-A	OR	DR	TOT	PF	FD		~	١.٠	٥,	BS	BA	-,-
2	Landers Nolley II	28:16	4-11	2-6	0-0	1	2	3	1	0	10	1	1	1	0	0	-26
14	P.J. Home	25:34	2-8	2-6	0-0	3	1	4	4	1	6	0	1	0	1	0	-10
3	Wabissa Bede 0	33:02	2-6	0-3	1-2	0	5	5	2	4	5	5	1	1	2	1	-20
4	Nahiem Alleyne (14:54	0-6	0-2	2-2	0	1	1	0	1	2	0	1	1	0	0	-17
23	Tyrece Radford (20:17	2-6	0-0	0-0	1	1	2	1	0	4	2	0	0	0	0	-10
21	John Ojiako	14:26	0-1	0-0	4-4	5	2	7	2	2	4	0	1	0	2	0	-12
0	Hunter Cattoor	25:56	5-11	4-10	0-0	0	3	3	2	1	14	0	0	1	0	0	-12
15	Jalen Cone	25:30	3-11	2-8	3-3	0	1	1	4	2	11	1	0	1	0	2	-8
1	Isaiah Wilkins	11:23	0-2	0-1	0-0	0	3	3	1	0	0	2	0	1	0	0	3
11	Brendan Palmer	00:21	0-0	0-0	0-0	0	0	0	0	0	0	0	0	0	0	0	1
24	Branden Johnson	00:21	0-0	0-0	0-0	0	0	0	0	0	0	0	0	0	0	0	1
Tear	n					1	0	1			0		2				
Tota	ls		18-62	10-36	10-11	11	19	30	17	11	56	11	7	6	5	3	-22

1 Isaiah Wilkins		11:23	0-2	0-1	0-0	0	3	3	1	0	0	2	0	1	0	0	3
11 Brendan Palm	er	00:21	0-0	0-0	0-0	0	0	0	0	0	0	0	0	0	0	0	1
24 Branden John	son	00:21	0-0	0-0	0-0	0	0	0	0	0	0	0	0	0	0	0	1
Team						1	0	1			0		2				
Totals			18-62	10-36	10-11	11	19	30	17	11	56	11	7	6	5	3	-22
	UNC	VI	_	Point	s from		UN	cl v	л	F	erio			nical			
Biggest lead	25 (2 nd 5:47)	4 (1 st 1	8:42)	Point			UN 5	١	/T	F	erio	d by	/Pe	riod	Scor	ring	
Biggest lead Best Scoring Run	25 (2 nd 5:47)	4 (1 st 1	8:42)						/T 7 12	Į		d by	/Pe	riod :	Scor	ring OT	
	25 (2 nd 5:47)	4 (1 st 1	8:42)	Turno Paint			5 32		7	Į	erio UNC	d by	/Pe	riod	Scor	ring	
Best Scoring Run	25 (2 nd 5:47)	4 (1 st 1 6 (2 nd :	8:42)	Turno Paint Seco	overs	nce	5 32		7	Į		d by	/Pe	riod :	Scor TO	ring OT	

NC44

Official Basketball Box Score - Final Virginia Tech at Notre Dame

Virgir	nia Tech - 56	Re	cord: 16	-15 (7-13	3)												
			FG	3P	FT	Re	bou	nds	Fo	uls	TP	AS	то	ст	Blo	cks	+/-
NO.	Name	Min	M-A	M-A	M-A	OR	DR	TOT	PF	FD	11-	АЗ	10	31	BS	BA	+/-
2	Landers Nolley II F	26:21	3-12	1-5	0-2	1	3	4	4	1	7	3	1	0	0	0	-7
14	P.J. Horne F	31:38	5-9	4-8	0-0	1	6	7	3	0	14	0	1	0	0	0	5
3	Wabissa Bede G	26:11	1-2	0-0	0-0	0	1	1	1	0	2	5	2	0	1	0	3
4	Nahiem Alleyne G	21:29	2-5	1-2	4-4	0	1	1	3	2	9	1	2	1	0	0	-2
23	Tyrece Radford G	30:26	4-8	0-0	0-0	1	6	7	0	2	8	0	1	2	0	1	0
1	Isaiah Wilkins	17:16	2-7	0-3	0-0	0	2	2	1	0	4	0	1	1	1	0	-5
15	Jalen Cone	21:06	0-8	0-7	0-0	0	1	1	1	0	0	2	1	2	0	0	-23
0	Hunter Cattoor	24:25	4-7	4-7	0-0	0	4	4	1	1	12	1	0	3	0	0	-5
21	John Ojiako	01:08	0-0	0-0	0-0	0	0	0	0	0	0	0	0	0	0	0	-6
Tear	n	•				0	0	0			0		0				
Tota	ls		21-58	10-32	4-6	3	24	27	14	6	56	12	9	9	2	1	-8

Dame - 64		Re	cord: 19	-12 (10-	10)												
			FG	3P	FT	Re	bou	nds	Fo	uls	тв	۸Q	то	ςт	Blo	cks	+/-
Name		Min	M-A	M-A	M-A	OR	DR	TOT	PF	FD		73		٥.	BS	BA	T/-
Juwan Durham	Т	12:17	1-5	0-0	0-0	2	2	4	0	1	2	0	0	0	0	1	1
John Mooney	F	30:44	2-8	1-3	2-2	3	10	13	0	3	7	0	2	3	1	0	1
Rex Pflueger	G	28:07	2-6	1-4	2-2	2	6	8	3	2	7	0	3	1	0	0	10
Prentiss Hubb	G	37:48	2-6	1-4	1-3	0	1	1	0	2	6	6	5	2	0	1	2
T.J. Gibbs	G	36:07	7-12	5-8	3-3	0	1	1	1	2	22	2	2	0	0	0	19
Nate Laszewski		21:50	3-4	1-2	0-1	0	3	3	1	2	7	0	2	0	0	0	-2
Dane Goodwin		28:50	6-12	1-4	0-0	1	8	9	1	2	13	4	2	0	0	0	9
Nikola Djogo		04:17	0-1	0-1	0-0	0	3	3	0	0	0	2	0	0	0	0	0
n						1	1	2			0		0				
ls			23-54	10-26	8-11	9	35	44	6	14	64	14	16	6	1	2	8
	Name Juwan Durham John Mooney Rex Pflueger Prentiss Hubb T.J. Gibbs Nate Laszewski Dane Goodwin Nikola Djogo	Name Juwan Durham F John Mooney F Rex Pflueger G Prentiss Hubb G T.J. Gibbs G Nate Laszewski Dane Goodwin Nikola Djogo	Name Min Juwan Durham F 12:17 John Mooney F 30:44 Rex Pflueger G 28:07 Prentiss Hubb G 37:48 T.J. Gibbs G 36:07 Nate Laszewski 21:50 Dane Goodwin 28:50 Nikola Djogo 04:17 Nikola Djogo Nikola Djogo	Name Min FG Juwan Durham F 12:17 1-5 John Mooney F 30:44 2-8 Rex Pflueger G 28:07 2-6 Prentiss Hubb G 37:48 2-6 T.J. Gibbs G 36:07 7-12 Nate Laszewski 21:50 3-4 Dane Goodwin 28:50 6-12 Nikola Djogo 04:17 0-1	Name Min M- M-A M-A M-A Juwan Durham F1 12-17 1-5 0-0 0-0 0-0 0-0 0-0 0-0 0-0 0-0 0-0 0	Name Min FG 3P FT Juwan Durham F1 2:17 1.5 0.0 0.0 John Mooney F3 0:44 2.8 1.3 2.2 Rex Pllueger G 28:07 2.6 1.4 1.3 T-J. Gibbs G 37:48 2.6 1.4 1.3 T-J. Gibbs G 36:07 7:12 5.8 3.3 Nate Laszewski 21:50 3.4 1.2 1.0 Dane Goodwin 28:50 6-12 1.4 0.0 Nikola Djogo 04:17 0.1 0.1 0.0	Name	Name Min FG FG FG FG FG FG FG FG	Name Min FG 3P FT Rebounds Juwan Durham F12:17 1.5 0-0 0 2 4 John Mooney F3 03:4 2.8 1.3 2.2 3 10 13 Rex Pflueger G 28:07 2.6 1.4 1.3 0 1 1 Ryentise Hubb G 37:49 2.6 1.4 1.3 0 1 1 T.J. Gibbs G 36:07 7:12 5-8 3.3 0 1 1 Nale Laszewski 21:50 3.4 1.2 1 0 1 1 8 Dane Goodwin 28:50 6-12 1.4 0.0 1 8 9 Nikola Djogo 04:17 0-1 0-1 0-0 3 3 1	Name Min FG 3P FT Rebounds FD Juwan Durham F12:17 1-5 0-0 0 2 2 4 0 John Mooney F3 0:44 2-8 1-3 2-2 3 10 13 0 Rex Pflueger G 28:07 2-6 1-4 2-2 2 6 8 3 Prentiss Hubb G 37:48 2-6 1-4 1-3 0 1 1 0 T.J. Gibbs G 36:07 7-12 5-8 3-3 0 1 1 0 Nate Laszewski 21:50 3-4 1-2 1-0 1 3 3 1 1 Dane Goodwin 28:50 6-12 1-4 0-0 1 8 9 1 Nikola Djogo 04:17 0.1 0.1 0 0 0 0 3 3 0 1 1 2	Name Min FG 3P FI Rebounds Fouls Juwan Durham F 12:17 1-5 0-0 0-2 2 4 0 1 2-1 4 0 1 3 4 0 1 2 4 0 1 3 2 3 10 13 0 3 3 2 2 1 0 1 2 2 4 0 1 2 2 3 10 13 0 3 3 2 2 1 1 1 0 2 2 4 1 3 0 1 1 1 0 2 7 2 1 4 1 3 0 1 1 0 2 3 3 3 2 2 1 1 1 0 2 3 3 1 1 1 2 2 1 1 1 1 <t< td=""><td> Min Fig. A Min Min</td><td>Name Min FG 3P FT Rebounds Foundation The AS Juwan Durham F121/7 1.5 0.0 2 2 4 0 1 1 2 0 John Mooney F30.44 2.8 1.3 2.2 3 10 13 0 3 7 0 Rex Pflueger G 28.07 2.6 1.4 1.3 0 1 0 2 2 6 8 3 2 7 0 Premise Hubb G 3748 2.6 1.4 1.3 0 1 1 2 2 2 6 8 3 2 7 0 T.J. Gibbs G 36.07 7/12 5 8 3.3 0 1 1 1 2 2 2 Nate Laszewski 2150 3.4 1.2 1 0 1 8 9 1 2 1 4 Dane Goodwin</td><td> Name</td><td>Name Min FG 3P FT Rebumb IDUIS TP AS TO ST ST</td><td>Name Min FG 3P FG Result of the properties of t</td><td> Mane Min Mi</td></t<>	Min Fig. A Min Min	Name Min FG 3P FT Rebounds Foundation The AS Juwan Durham F121/7 1.5 0.0 2 2 4 0 1 1 2 0 John Mooney F30.44 2.8 1.3 2.2 3 10 13 0 3 7 0 Rex Pflueger G 28.07 2.6 1.4 1.3 0 1 0 2 2 6 8 3 2 7 0 Premise Hubb G 3748 2.6 1.4 1.3 0 1 1 2 2 2 6 8 3 2 7 0 T.J. Gibbs G 36.07 7/12 5 8 3.3 0 1 1 1 2 2 2 Nate Laszewski 2150 3.4 1.2 1 0 1 8 9 1 2 1 4 Dane Goodwin	Name	Name Min FG 3P FT Rebumb IDUIS TP AS TO ST ST	Name Min FG 3P FG Result of the properties of t	Mane Min Mi

1	Shooti	ng By Pe	eriod
1	1 st FG%	9-27	33.3%
1	3PT%	6-15	40.0%
ı	FT%	4-5	80%
ı	2 nd FG%	14-27	51.9%
	3PT%	4-11	36.4%
ı	FT%	4-6	66.7%
ı	GM FG%	23-54	42.6%
ı	3PT%	10-26	38.5%
ı	FT%	8-11	72.7%
1	Dead	Ball Rebo	unds: 1, 0
1			

•	2))	
₹.			F	N 1/	ZVIE	
ıe	cnn	icai	roui	s::N(DIME	

	VT	ND							
			Points from	VT	ND	Perio	d by F	Period 9	Scorina
		15 (2 nd 10:02)	Turnovers	14	7		1st	2nd	TOT
Best Scoring Run	6(1st 4:23)	13(1st 6:42)	Paint	18	26				
Lead Changes		4	Second Chance	6	11	VT	17	39	56
Times Tied		2	Fast Breaks	4	4	ND	28	36	64
Time with Lead	01:23	35:58	Bench	16	20	ND	20	36	04



Season Stats Game 2 - No. 3/3 Villanova

COMBINED SEASON STATS

Game Records

Record	Overall	Home	Away	Neutral
ALL GAMES	2-0	1-0	0-0	1-0
CONFERENCE	0-0	0-0	0-0	0-0
NON-CONFERENCE	2-0	1-0	0-0	1-0

Score by Periods

Team	1st	2nd	ОТ	тот
Virginia Tech	66	75	17	158
Opponents	60	66	9	135

Team Box Score

No	Player				Tota	al	3-Po	int	F-Th	row		Rebo	ound	s								
IVO.	riayei	GP-GS	MIN	AVG	FG-FGA	FG%	3FG-FGA	3FG%	FT-FTA	FT%	OFF	DEF	тот	AVG	PF	DQ	Α	то	BLK	STL	PTS	AVG
22	ALUMA, Keve	2-2	62:56	31.5	16-24	.667	4-6	.667	6-9	.667	2	9	11	5.5	5	0	3	5	4	0	42	21.0
4	ALLEYNE, Nahiem	2-1	60:59	30.5	11-20	.550	6-10	.600	6-6	1.000	0	2	2	1.0	4	0	3	2	0	1	34	17.0
23	RADFORD, Tyrece	2-2	74:07	37.1	7-15	.467	1-3	.333	2-2	1.000	3	13	16	8.0	2	0	10	3	0	1	17	8.5
0	CATTOOR, Hunter	2-2	39:22	19.7	5-9	.556	5-8	.625	2-2	1.000	0	3	3	1.5	1	0	0	0	0	1	17	8.5
3	BEDE, Wabissa	2-2	44:22	22.2	7-16	.438	3-5	.600	0-0	.000	1	5	6	3.0	7	1	5	3	2	1	17	8.5
25	MUTTS, Justyn	2-1	59:05	29.5	4-6	.667	2-4	.500	4-6	.667	1	9	10	5.0	8	0	5	4	0	2	14	7.0
2	DIARRA, Cartier	2-0	43:46	21.9	5-14	.357	0-5	.000	3-4	.750	2	3	5	2.5	7	1	6	5	0	0	13	6.5
1	BAMISILE, Joe	2-0	17:36	8.8	1-10	.100	0-4	.000	1-1	1.000	3	4	7	3.5	0	0	0	1	0	0	3	1.5
35	PEMSL, Cordell	2-0	14:02	7.0	0-1	.000	0-0	.000	1-4	.250	0	2	2	1.0	2	0	0	0	0	0	1	0.5
13	MADDOX, Darius	1-0	02:09	2.2	0-0	.000	0-0	.000	0-0	.000	0	0	0	0.0	0	0	0	0	0	0	0	0.0
5	N'GUESSAN, David	1-0	06:36	6.6	0-2	.000	0-1	.000	0-0	.000	1	0	1	1.0	1	0	0	0	0	0	0	0.0
Tea	m										5	2	7					1				
Tot	al	2	425		56-117	.479	21-46	.457	25-34	.735	18	52	70	35.0	37	2	32	24	6	6	158	79.0
Op	ponents	2	425		47-114	.412	15-42	.357	26-38	.684	17	47	64	32.0	34	1	21	23	5	8	135	67.5

Team Statistics

	HOKIES	OPF
Scoring	158	135
Points per game	79.0	67.5
Scoring margin	+11.5	-
Field goals-att	56-117	47-114
Field goal pct	.479	.412
3 point fg-att	21-46	15-42
3-point FG pct	.457	.357
3-pt FG made per game	10.5	7.5
Free throws-att	25-34	26-38
Free throw pct	.735	.684
F-Throws made per game	12.5	13.0
Rebounds	70	64
Rebounds per game	35.0	32.0
Rebounding margin	+3.0	-
Assists	32	21
Assists per game	16.0	10.5
Turnovers	24	23
Turnovers per game	12.0	11.5
Turnover margin	-0.5	-
Assist/turnover ratio	1.3	0.9
Steals	6	8
Steals per game	3.0	4.0
Blocks	6	5
Blocks per game	3.0	2.5
Winning streak	2	-
Home win streak	1	-
Attendance	250	0
Home games-Avg/Game	1-250	0-0
Neutral site-Avg/Game	-	1-0

Team Results

Date	Opponent		Score	Att.
11/25/2020	Radford	w	77-62	250
11/28/2020	vs Villanova	Wot	81-73	0



Game 2 - No. 3/3 Villanova Conference Season Stats

CONFERENCE SEASON STATS

Game Records

Record	Overall	Home	Away	Neutral
ALL GAMES	0-0	0-0	0-0	0-0
CONFERENCE	0-0	0-0	0-0	0-0
NON-CONFERENCE	0-0	0-0	0-0	0-0

Score by Periods

Team	1st	2nd	ОТ	ТОТ
Virginia Tech	0	0	0	0
Opponents	0	0	0	0

Team Box Score

No. Player					Tot	al	3-Poi	int	F-Th	row	F	Rebo	unds	5								
NO.	Piayei	GP-GS	MIN	AVG	FG-FGA	FG%	3FG-FGA	3FG%	FT-FTA	FT%	OFF	DEF	TOT	AVG	PF	DQ	Α	то	BLK	STL	PTS	AVG
Tear	m																					
Tota	al	0	0		0-0	.000	0-0	.000	0-0	.000	0	0	0	0.0	0	0	0	0	0	0	0	0.0
Орр	onents	0	0		0-0	.000	0-0	.000	0-0	.000	0	0	0	0.0	0	0	0	0	0	0	0	0.0

Team Statistics

	HOKIES	OPF
Scoring	0	0
Points per game	0.0	0.0
Scoring margin	0.0	-
Field goals-att	0-0	0-0
Field goal pct	.000	.000
3 point fg-att	0-0	0-0
3-point FG pct	.000	.000
3-pt FG made per game	0.0	0.0
Free throws-att	0-0	0-0
Free throw pct	.000	.000
F-Throws made per game	0.0	0.0
Rebounds	0	0
Rebounds per game	0.0	0.0
Rebounding margin	0.0	-
Assists	0	0
Assists per game	0.0	0.0
Turnovers	0	0
Turnovers per game	0.0	0.0
Turnover margin	0.0	-
Assist/turnover ratio	0.0	0.0
Steals	0	0
Steals per game	0.0	0.0
Blocks	0	0
Blocks per game	0.0	0.0
Winning streak	0	-
Home win streak	0	-
Attendance	0	0
Home games-Avg/Game	0-0	0-0
Neutral site-Avg/Game	-	0-0

Team Results

ı	Date	Opponent	Score	Att.

TV/Broadcast Roster Game 2 - No. 3/3 Villanova



G | 6-3 | 200 | So. Orlando, Fla. (cuh-TOUR)



Hunter CATTOOR Joseph "Joe" BAMISILE G | 6-4 | 195 | Fr. Chesterfield, Va. (BAM-uh-seal)



Cartier DIARRA G | 6-4 | 185 | Gr. Florence, S.C. (Car-tee-YAIRE JOTT-ah)



Wabissa BEDE G | 6-0 | 195 | Gr. North Andover, Mass. (wa-BEE-sah BEE-dee)



Nahiem ALLEYNE G | 6-4 | 195 | So. Buford, Ga. (na-HEEM ah-LEAN)



David N'GUESSAN F | 6-9 | 205 | Fr. De Lier, Netherlands (Guh-SAHN)



Grant YATES F | 6-8 | 1205 | r-So. Gainesville, Va.



Gill WILLIAMSON F | 6-8 | 195 | Fr. Richmond, Va.



Darius MADDOX G | 6-5 | 185 | Fr. Bowie, Md.



Jalen CONE G | 5-10 | 165 | So. Walkertown, N.C.



John OJIAKO F | 6-10 | 245 | So. Lagos, Nigera (OH-gee-ah-co)



Keve ALUMA F | 6-9 | 235 | r-Jr. Berlin, Md. (Kev-aye)



Tyrece RADFORD G | 6-2 | 200 | r-So. Baton Rouge, La. (TIE-reese)



Justyn MUTTS F | 6-7 | 230 | r-Jr. Millville, N.J.



Cordell PEMSL F | 6-9 | 250 | Gr. Dubuque, Iowa



Mike YOUNG Emory & Henry, 1986 Second season



Chester FRAZIER Head Coach Associate Head Coach Illinois, 2009 Second season



Christian WEBSTER Assistant Coach Harvard, 2013 Fifth season



Kevin GILTNER **Assistant Coach** Wofford, 2012 Second season