## VIRGINIA TECH *Women's Basketball*

## **VIRGINIA TECH** (14-4, 4-3) vs. **CLEMSON** (7-12, 3-5)

	Kenny Brooks
=======================================	James Madison (1992) Alma Mater Florida (1997)
ш	79-44 (4th Season)
$\geq$	416-166 (18th Season) Overall Record 257-184 (13th Season)
A	Kenny Brooks       Coach       Amanda Butler         James Madison (1992)       Alma Mater       Florida (1997)         79-44 (4th Season)       Record at School       27-25 (Second Season)         416-166 (18th Season)       Overall Record       257-184 (13th Season)         0-2       Record vs. coach with current team       2-0

#### SUNDAY, JAN. 26 ■ 1 PM ■ BLACKSBURG, VA. ■ CASSELL COLISEUM ■ RSN

#### CHASING THE BEST START IN PROGRAM HISTORY

- A win would move the Hokies' record to 5-3 in the ACC which would be the program's best start to league play since moving to this conference.
- •The Hokies had never started the ACC season 3-0 at home before defeating Boston College 70-49 the last time out. A win over the Tigers would push that mark to 4-0.

#### COLE AMONG THE NATION'S BEST

- •Graduate transfer Taja Cole leads the ACC and is among the national leaders in assists per game at 6.4. She ranks in the top 10 nationally in that category.
- She is on the Nancy Lieberman Award Watch List given to the nation's best points guard. A season ago she was on the list as well and led the SEC in assists.

#### CASSELL COLISEUM HAS BEEN A FORTRESS FOR THE HOKIES

- •Tech has posted an impressive record at home of late, as they are currently on a 14-game winning streak at home which includes six straight ACC contests.
- •The Hokies have also won the last 58 non-conference contests at home, dating back to 2014.

#### NEXT TIME ON CARILION CLINIC COURT

- •The Hokies are back at Cassell Coliseum on Sunday, February 2 for a 2 p.m. tip against Miami
- \*Last season, the Hokies and 'Canes split the series with each program winning on their home floor. Tech's 73-65 win over No. 14 Miami on February 11, 2019 snapped a 15-game losing streak to the Hurricanes and was also the first ranked victory for the program in 17 tries.
- •Miami leads the all-time series, which dates back to 2001, 21-7.

## NEXT TIME ON THE HARDWOOD

- \*The Hokies will head to Syracuse, New York to take on the Orange at 8 p.m. on ACC Network on Thursday, January 30.
- Last season's contest was an overtime thriller, with the Orange earning a narrow 75-73 victory despite a 27-point afternoon from Taylor Emery and a double-double from Regan Magarity. Tiana Mangakahia led the Orange with 27 points, 9 assists and 6 rebounds.
- •All-time in the series, Tech trails 6-7 dating back to the first meeting in 1988.

#### VIRGINIA TECH PROJECTED STARTERS



Taja Cole

5-8 • Grad • G

PPG 8.8

RPG 4.7

AST 6.3

FG% .42







FG% .44



#2								
Aisha Sheppard								
5-10 • Jr. • G								
PPG	16.8							
RPG	3.1							
AST	1.6							

FG% .42



#21 Lydia Rivers 6-2 • Grad • F	#33 Elizabeth Kitle 6-5 • Fr. • C
PPG 6.9	PPG 11.6
RPG 7.9	RPG 7.3
AST 2.3 FG% .48	AST 0.4 FG% .57

	2019-20 SCHEDULE	
Nov. 5	SAINT FRANCIS	W, 105-41
Nov. 10	at George Mason	W, 77-58
Nov. 15	LIBERTY	W, 73-69
Nov. 19	MD EAST SHORE	W, 86-43
Nov. 24	DAVIDSON	W, 88-68
DAYTONA	A BEACH INVITATIONAL	
Nov. 29	^Belmont	="
Nov. 30	^Georgia	L, 72-77
<u>Dec. 5</u>	#PURDUE	W, 67-54
Dec. 8	GARDNER-WEBB	W, 87-65
	LASSIC - San Juan, Puer \$Rice \$Wichita State	to Rico W, 54-45 W, 84-63
Dec. 21	Transfer de la constante	VV, 04-03
Dec. 29		
Jan. 2	at NC State [9]	
Jan. 5	NORTH CAROLINA	W, 76-70
Jan. 9	PITT	W, 68-56
<u>Jan. 12</u>	at Duke	L, 67-72(OT)
<u>Jan. 19</u>	at Virginia	W, 69-61
Jan. 23	BOSTON COLLEGE	W, 70-49
Jan. 26	CLEMSON	1 PM
Jan. 30	at Syracuse	8 PM
Feb. 2	MIAMI	2 PM
Feb. 6	NC STATE	7 PM
Feb. 9	at North Carolina	2 PM
Feb. 13	GEORGIA TECH	7 PM
Feb. 16	at Wake Forest	1 PM
Feb. 20	at Notre Dame	8 PM
Feb. 23	VIRGINIA	2 PM
Feb. 27	DUKE	7 PM
March 1	at Louisville	1 PM

ACC TOURNAMENT - Greensboro, N.C. March 4-8 Greensboro Coliseum

#### **FOLLOW THE #HOKIES**

#### TV: REGIONAL SPORTS NETWORKS

- » Play-by-play: Evan Lepler
- » Analyst: Kelley Deyo

## RADIO: Virginia Tech Sports Properties Flagship Station: 100.7 FM

## Digital: TuneIn and Hokiesports App

- » Play-by-play: Bryant Johnson » Analyst: Morgna Jones
- SOCIAL MEDIA
- » Twitter: @HokiesWBB » Instagram: @HokiesWBB
- » Facebook: Virginia Tech Women's Basketball



## LAST MEETING

# VIRGINIA TECH

## **CLEMSON**

(OT) 80

#### GREENSBORO COLISEUM • GREENSBORO, NC • MARCH 7, 2019 • ATT: -

GREENSBORO -Virginia Tech grinded all night and put the ball in the hands of their biggest playmaker down the stretch, but that wasn't enough as they fell 80-79 in overtime Thursday night.

The Hokies got 35 points from All-ACC performer Taylor Emery, who electrified the crowd while she scored 17 straight Hokies points in the second half. For Emery, her 3-pointer at the buzzer set a new career best, the fourth highest tally in the history of the ACC Tournament.

The result leaves the Hokies at 20-11 on the season and wondering where their postseason destination may be.

"It will be extremely important for our program (playing in the postseason)," head coach Kenny Brooks said in his postgame press conference. "Just as important I think it will be extremely important for these kids. They deserve it. They played extremely hard. They've done tremendous things for our program, for our university.' Sharing the stage were team captains, Emery and redshirt senior Regan Magarity.

"Two of the hardest-working kids I've ever been around," Brooks said. "For them to come up short, it's really a travesty because I thought they had opportunities. And like today, it's heartbreaking because I thought they deserved it.

But I think that obviously the postseason is important to our program as we continue on what they've done for this program since I've gotten here has been unbelievable. Couldn't ask for a better crew, what they've done and how they progressed."

Emery who had the hot hand all night, particularly in the second half hit a three pointer to give the Hokies the lead with less than 30 seconds left, but Clemson was able to counter with a bucket of their own to force the extra session.

Clemson had five players score in double figures led by 28 points and 10 rebounds from Aliyah Collier. Kobi Thornton scored 15, Danielle Edwards scored 13, Destiny Thomas chipped in with 12 and Simone Westbrook contributed 10.

The Tigers (19-11) move on to the ACC Quarterfinals against Louisville at 6 p.m. Friday evening. "I'm a senior and we needed this game," Emery said of her performance. "I told them I'm going to carry us, so get me the ball and I'll make it happen and they trusted me.'

Magarity added six points and pulled down 10 rebounds. Sophomore Aisha Sheppard tallied 11 points and forward Trinity Baptiste recorded 13 points and seven rebounds.

#### INSIDE THE BOX SCORE:

• Tech, who faced two All-Defensive team players on the Tigers, turned the ball over 18 times on the offensive end, but forced Clemson into 22 errors of their own.

• Emery's 35 points is the fourth highest total in ACC Tournament history. The performance tops her own 28-point output in last season's ACC Championships when she dropped 28 in the win over Syracuse.



Official Baskethall Box Score -- Game Totals -- Final Statistics Virginia Tech vs Clemson
03/07/19 6:00 pm at the Greensboro Coliseum - Greensboro, NC



#### Virginia Tech 79 • 20-11 (6-10 ACC)

			Total	3-Ptr		Reb	oun	ds							
##	Player		FG-FGA	FG-FGA	FT-FTA	Off	Def	Tot	PF	TP	Α	TO	Blk	Stl	Min
00	Baptiste, Trinity	f	5-6	1-2	2-2	2	5	7	5	13	0	2	0	1	27
11	Magarity, Regan	f	3-13	0-1	0-0	5	5	10	3	6	3	3	1	0	44
01	Emery, Taylor	g	13-28	4-11	5-5	1	3	4	2	35	2	7	1	2	45
02	Sheppard, Aisha	g	3-10	3-6	2-2	0	4	4	4	11	1	3	0	3	35
04	Mabrey, Dara	g	1-6	0-3	4-6	0	1	1	2	6	0	1	0	3	37
10	Brooks, Kendyl		1-1	1-1	0-0	0	1	1	1	3	0	0	0	1	15
23	Camp, Rachel		2-4	1-2	0-0	0	1	1	2	5	0	1	0	0	14
25	Jean, Alexis		0-1	0-1	0-0	0	2	2	1	0	1	1	0	0	8
	Team					2	4	6							
	Totals		28-69	10-27	13-15	10	26	36	20	79	7	18	2	10	225
1st	- FG %: 8-16 50.0% 3FG %: 3-5 60.0% FT %: 2-2 100.0%	2nd: 4-14 1-5 5-6	28.6% 20.0% 83.3%	3rd: 7-17 1-4 1-2	41.2% 25.0% 50.0%	4th:	7-16 3-9 3-3	3	3.8% 3.3% 0.0%	Game:	28- 10- 13-	27	40.6% 37.0% 86.7%	R	Deadball Rebounds 2

#### Clemson 80 • 19-11 (9-7 ACC)

			Total	3-Ptr		Ret	oun	ds							
##	Player		FG-FGA	FG-FGA	FT-FTA	Off	Def	Tot	PF	TP	Α	TO	Blk	Stl	Min
44	Thornton, Kobi	f	7-13	0-0	1-2	1	0	1	5	15	0	4	0	1	32
55	Bennett, Tyler	С	1-2	0-0	0-0	0	5	5	3	2	2	1	4	0	32
01	Thomas, Destiny	g	4-6	3-4	1-1	0	4	4	1	12	0	0	0	1	24
05	Edwards, Danielle	g	5-11	1-4	2-3	1	2	3	4	13	8	5	0	0	40-
20	Westbrook, Simone	g	3-10	0-2	4-4	2	5	7	4	10	4	4	1	4	37
10	Clegg, Camree		0-0	0-0	0-0	0	1	1	0	0	0	0	0	0	1
11	Hosendove, Taylor		0-0	0-0	0-0	0	1	1	0	0	0	0	0	0	2
12	Collier, Aliyah		10-22	4-9	4-6	3	7	10	3	28	0	4	2	3	33
22	Purvis, Keniece		0-0	0-0	0-0	0	0	0	0	0	0	0	0	1	8
32	Cotton, Chyna		0-1	0-0	0-0	0	2	2	2	0	0	4	0	0	16
	Team					3	3	6							
	Totals		30-65	8-19	12-16	10	30	40	22	80	14	22	7	10	225
1st	- FG %: 9-16 56.3% 2nd: 3FG %: 1-4 25.0% FT %: 0-0 0.0%	4-10 1-3 5-6	40.0% 33.3% 83.3%	3rd: 9-15 4-6 1-1	60.0% 66.7% 100.0%	4th:	5-15 0-2 5-7		3.3% 0.0% 1.4%	Game	8- 12-	19	16.2% 12.1% 75.0%		Deadball ebounds 3,1

Officials: Luis Gonzalez, Karen Preato, Talisa Green Technical fouls: Virginia Tech-Emery, Taylor. Clemson-Thornton, Kobi. Attendance: 2019 ACC Women's Tournament - Second Round #7-seed Clemson advances to face #2-seed Louisville, Friday at 6:00 pm ET

Score by periods	1st	2nd	3rd	4th	ОТ	Total	]	In	Off	2nd	Fast	
Virginia Tech	21	14	16	20	8	79	Points	Paint	T/O	Chance	Break	Be
Clemson	19	14	23	15	9	80	CU	20 30	9	11	6	2

Last FG - VT OT-00:02, CU OT-01:48. Largest lead - VT by 4 1st-00:46, CU by 6 1st-09:08. VT led for 06:55. CU led for 33:00. Game was tied for 04:55.

Score tied - 12 times. Lead changed - 14 times.

## **QUICK FACTS**

Location:Blacksburg, Va.
Founded:
Enrollment: 34,000+
President:
Director of Athletics: Whit Babcock
Nickname: Hokies
Colors: Chicago Maroon & Burnt Orange
Venue: Cassell Coliseum
Head Coach: Kenny Brooks - 4th season
2018-19 Record:22-12 (WNIT Sweet 16)

## WBB HISTORY

All-Time Tech Record (1976- ; 44 seasons)
<b>Overall</b> 701-590
<b>Conference</b>
<b>Home</b> 422-200
<b>On the road</b>
<b>Neutral sites</b>
<b>Overtime games</b>
When ranked 58-34
<b>Opponent ranked</b>
Both teams ranked2-12
<b>VT</b> ranked higher
Opponent ranked higher 27-132

	Tech	<u>Орр.</u>
Total points scored (Avg.)	85,729 (66)	83,146 (64)
Most Points Scored	117 (1986)	108 (1977)
Fewest Points Scored	26 (2012)	12 (2014)
Largest Margin of Victory	67 (2017)	60 (1977)
Smallest Margin of Victory	1 (2017)	1 (2018)

## **TECH IN OVERTIME (22-25)**

#### Last 10 overtime games (3-7)

<u>Date</u>	Opp.	<u>Tech</u>	<u>Opp</u>	Result	<u>In</u>
1/12/19	at Duke	67	72	L	OT
1/20/19	at NC Stat	e 61	70	L	OT
1/6/19	Syracuse	73	75	L	OT
12/18/16	at Auburn	92	87	W	OT
2/21/16	at Miami	56	67	L	OT
2/9/14	NC State	71	72	L	OT
2/2/14	BC Eagles	70	63	W	OT
2/3/12	Clemson	51	55	L	OT
12/16/11	Charlotte	65	71	L	OT
12/18/10	at W&Mary	94	78	W	2OT

\*underlined games represent the Kenny Brooks era (1-2 in overtime games)

# Kenny Brooks

## **HEAD COACH - 4TH SEASON ▶** @CoachBrooksVT



## THE **BROOKS** FILE

Coaching Experience: 23rd season/4th at Virginia Tech 18th season, 4th at Virginia Tech **Head Coach:** 

Record at Tech: 79-44 Record at JMU: 337-122 **Overall Record:** 416-166

Hometown: Waynesboro, Virginia **High School:** Waynesboro (1987) James Madison (1992) College: James Madison (1988-92) Playing Exp:

## COACHING HISTORY

Year	School	Position
2016-pres	Virginia Tech	Head Coach
2003-16	James Madison	Head Coach
2002-03	James Madison	Interim Head Cach
1998-02	James Madison	Assistant Coach
1994-98	VMI	Men's Assistant Coach

## POSTSEASON EXPERIENCE

2019	WNIT Rd. of 16	Virginia Tech
2018	WNIT Finals	Virginia Tech
2017	WNIT Rd. of 16	Virginia Tech
2016	NCAA First Rd.	James Madison
2015	NCAA First Rd.	James Madison
2014	NCAA 2nd Rd.	James Madison
2013	WNIT Qtrs	James Madison
2012	WNIT Finals	James Madison
2011	NCAA First Rd.	James Madison
2010	NCAA First Rd.	James Madison
2009	WNIT 2nd Rd.	James Madison
2008	WNIT 3rd Rd.	James Madison
2007	NCAA First Rd.	James Madison
2006	WNIT First Rd	James Madison

Brooks has guided his squads to the postseason in each of the last 14 seasons and has amassed 20 or more wins

## MOST COACHING WINS AT VT

#### THROUGH FIRST THREE SEASONS

Coach	Wins	Seasons
1. Bonnie Hendrickson	70	1997-00
2. Kenny Brooks	65	2016-19
3. Beth Dunkenberger	57	2004-07
4. Carol Alfano	39	1978-81
<ol><li>Dennis Wolff</li></ol>	31	2011-14

## BROOKS' PLAYERS GOING PRO

- Throughout his career, Brooks has sent several players to play in the professional ranks. Among those are Meredith Alexis, Tamera Young, Dawn Evans, Lauren Jimenez, Jasmine Gill, Lauren Okafor, Kirby Burkholder, Toia Giggetts and Jazmon Gwathmey from JMU.
- Since moving to Blacksburg, Brooks has helped Vanessa Panousis, Sidney Cook, Sami Hill, Regan Magarity and Taylor Emery find professional basketball success.

## MR. JANUARY

- Brooks' career record in the month of January is 97-50
- In the 17 seasons of head coaching that he has completed, his teams have gone unbeaten in the month of January twice (2006-07 and again in 2014-15 with James Madison.)

- Kenny Brooks was named the seventh head women's basketball coach at Virginia Tech on March 28, 2016. He enters his fourth season at the helm of the Hokies' program heading into the 2019-20 season.
- Since Brooks' arrival in Blacksburg, the Hokies have enjoyed three consecutive 20-plus win seasons, all culminating with tournament runs in March. The Hokies made a WNIT Championship game appearance in 2018 and made it to the WNIT's Sweet Sixteen in 2017 and
- To begin his tenure, Brooks and the Hokies reeled off 15 straight wins to open the 2016-17 season, Tech's strongest start to a season in 18 years. Behind that strong start, Tech climbed to as high as No. 15 in the AP
- Brooks has ushered in a new era of uptempo basketball at Virginia Tech, as his Hokies have reset the program scoring record twice and surpassed the mark for 3-pointers made in every season.
- During his time in Blacksburg, brooks has recruited and developed All-ACC performer Taylor Emery, who set the single season scoring record in 2017-18 at 667 points. She also scored the most field goals in a single campaign with 236. She became the fastest player to 1,000 points (55 games) and was the first Hokie to earn first team All-ACC honors when she did so in 2019.
- Three Hokies have reached 1,000 points since Brooks joined Tech including All-ACC performers Emery and Regan Magarity.
- Magarity graduated in 2019 with her name imprinted all throughout the record book, with over 1,600 points and an ACC record 1.299 rebounds.
- Brooks joined the Hokies after an impressive 14-seasons at his alma mater, James Madison. He compiled a record of 337-122 (.756) making him the winningest coach in JMU program history. He guided the Dukes to 11 consecutive postseason appearances that included six NCAA bids and five trips to the WNIT.
- Over an 11-year stretch (2005-16), Brooks' squads never won fewer than 24 games, averaging 26.3 wins per year. The Dukes won three consecutive CAA championships under Brooks' tutelage (2014-16) and captured a total of five conference titles.
- During those final three seasons in Harrisonburg, Brooks and the Dukes compiled an impressive 60-3 record in
- He was named CAA Coach of the Year for a fourth time in 2015-16, while his student-athletes also garnered CAA Player and Rookie of the Year honors.





- Under Brooks, JMU tallied six CAA Players of the Year, three Rookies of the Year and two Defensive Players of the Year. The Duke also recorded 31 All-CAA selection, 11 Defensive Team and 10 All-Rookie Team selections during his tenure.
- The Waynesboro, Virginia native has coached four WNBA Draft picks; Tamera Young, Lauren Okafor anf Jazmon Gwathmey from JMU and Regan Magarity from Tech (2019).
- BA 1992 graduate of JMU, Brooks played for three seasons under legendary coach Lefty Driessel and made two NIT appearances while earning a degree in business manbagement. He began his coaching career as a part-time assistant for the 1993-94 JMU men's squad that won the CAA Tournament and advanced to the NCAA Tournament.
- After four seasons as an assistant for the men's program at VMI (1994-98), he moved back to his alma mater as a men's assistant from 1998-2002. He was named interim women's head coach on Dec. 6, 2002 before taking over those duties on a full-time basis on March 21, 2003.



# ALPHABETICAL

## **NUMERICAL**

No.	Name	Pos.	No.	Name	vi	Pos.	Ht.	CI.	Hometown	High School/Last School
0	Baptiste, Trinity	F	0	Trinity Baptiste	1	F	6-0	Jr.	Tampa, Florida	Hillsborough/NW Florida St.
3	Brooks, Chloe	G	2	Aisha Sheppard	2	G	5-9	Jr.	Alexandria, Virginia	St. John's (High School)
10	Brooks, Kendyl	G	3	Chloe Brooks	-	G	5-10	r-Fr.	Harrisonburg, Virginia	Spotswood
5	Cole, Taja	G	4	Dara Mabrey	1	G	5-7	So.	Belmar, New Jersey	Manasquan
15	Ennis, Makayla	G/F	5	Taja Cole	-	G	5-8	Grad	Richmond, Virginia	L.C. Bird/Louisville/Georgia
35	Geiman, Taylor	G/F	10	Kendyl Brooks	3	G	5-10	r-Fr.	Harrisonburg, Virginia	Spotswood
23	Jones, Asiah	С	15	Makayla Ennis	-	G/F	6-0	Fr.	Brampton, Ontario, Canda	Lincoln Prep
22	King, Cayla	G	21	Lydia Rivers	-	F	6-2	Grad	Kinston, North Carolina	Kinston/Radford University
33	Kitley, Elizabeth	С	22	Cayla King	-	G	5-11	Fr.	Greensboro, North Carolina	Northwest Guilford
4	Mabrey, Dara	G	23	Asiah Jones	-	F	6-3	r-Jr.	Sacramento, California	Woodmont/USC
40	Obouh Fegue, Alex	C	33	Elizabeth Kitley	-	С	6-5	Fr.	Summerfield, North Carolina	Northwest Guilford
21	Rivers, Lydia	F	35	Taylor Geiman	-	G/F	6-0	Fr.	Hannover, Pennsylvania	South Western
2	Sheppard, Aisha	G	40	Alex Obouh Fegue	-	С	6-4	r-Jr.	Chateroux, France	Pierre de Coubertin (Calais)

## **PRONUNCIATIONS**


Trinity <b>BAPTISTE</b> Bap-teast	TAJA Cole	ASIAH Jones Asia
AISHA Sheppard Asia	KENDYL Brooks	Taylor <b>GEIMAN</b>
Dara MABREY Dare-uh May-bree	MAKAYLA Ennis Muh-kayla	Alex <b>OBOUH FEGUE</b> Oboe Feh-gee

## WHERE WE COME FROM

VIRGINIA4 (C.Brooks, K. Brooks, Cole,	NEW JERSEY1 (Mabrey)	CALIFORNIA 1 (Jones)
Sheppard)	FLORIDA1 (Baptiste)	<b>CANADA</b>
NORTH CAROLINA 3 (Rivers, King, Kitley)	PENNSYLVANIA 1 (Geiman)	FRANCE

## **HOKIES BY CLASS**

FRESHMEN (5)	SOPHOMORES (1)	JUNIORS (4)	SENIORS (3)
Brooks, C.	Mabrey	Baptiste	Brooks, K.
Ennis		Jones	Cole
Geiman		Obouh Fegue	Rivers
King		Sheppard	
Kitley			



## TV/RADIO CHART



O TRINITY BAPTISTE
F | 6-0 | Jr.



2 AISHA SHEPPARD
G | 5-9 | Jr.
Alexandria, Va. (St. John's)



3 CHLOE BROOKS

• G | 5-10 | r-Fr.

Harrisonburg, Va. (Spotswood)



4 DARA MABREY
G | 5-7 | So.
Belmar, N.J. (Manasquan)



5 TAJA COLE
 G | 5-8 | Grad
 Richmond, Va. (L.C. Bird/Louisville/Georgia)



10 KENDYL BROOKS • G | 5-10 | Sr. Harrisonburg, Va. (Spotswood)



15 MAKAYLA ENNIS
G/F | 6-0 | Fr.
Brampton, Ontario, Canada (Lincoln Prep)



21 LYDIA RIVERS
F | 6-2 | Grad
Kinston, N.C. (Kinston/Radford)



22 CAYLA KING
G | 5-11 | Fr.
Greensboro, N.C. (Northwest Guildford)



23 ASIAH JONES

• F | 6-3 | r-Jr.

Sacramento, Calif. (Woodmont/USC)



33 ELIZABETH KITLEY

• C | 6-5 | Fr.

Summerfield, N.C. (Northewest Guilford)



35 TAYLOR GEIMAN
G/F | 6-0 | Fr.
Hannover, Pa. (South Western)



40 ALEX OBOUH FEGUE

■ C | 6-4 | r-Jr.

Chatearoux, France (Pierre de Coubertain/Eastern Florida)

**OVERALL: 14-4** 

**ACC**: 4-3

HOME: 9-0

AWAY: 2-3

NEUTRAL: 3-1

## HOKIES SELECTED 10TH IN PRESEASON BALLOT BY COACHES, MEDIA ALIKE

- •The ACC announced in October that Virginia Tech was picked in the preseason poll to finish 10th in the 15-team league as voted on by both the coaches and the Blue Ribbon Panel comprised of media members.
- •Tech finished the 2018-19 season in 10th position in the conference after going 6-10 in league play. The previous season, Tech was the nine seed and heading into the 2017 ACC Tournament, Tech was the 11-seed.
- •The Coaches votes were as follows; Louisville, NC State, Florida State, Miami, Notre Dame, Syracuse, Duke, Clemson, North Carolina, Virginia Tech, Georgia Tech, Virginia, Boston College, Pittsburgh, Wake Forest.
- •The Blue Ribbon panel voted as follows: Louisville, NC State, Florida State, Notre Dame, Miami, Syracuse, Duke, Clemson, North Carolina, Virginia Tech, Virginia, Georgia Tech, Boston College, Pittsburgh, Wake Forest.
- •Tech had no student-athletes placed on either preseason All-ACC Team, with Mabrey and Baptiste available on the ballot. No newcomer was included on the Newcomer Watch List either.

#### COACH BROOKS' PGs HAVE SUCCESS

- •Taja Cole is the fifth player to be coached by Kenny Brooks to appear on the Nancy Lieberman Award Watch List following Dawn Evans, Tariq Hislop and Angela Mickens at JMU and Chanette Hicks at Virginia Tech.
- \*Brooks was a point guard at JMU under legendary Hall of Fame coach Lefty Driessel from 1987-91. During that span, the Dukes won 65 games as Brooks started 34 games and appeared in 107, averaging 5.7 points and 2 assists per game.

#### THE BROOKS' ARE A BASKETBALL FAMILY

- Head Coach Kenny Brooks' two oldest daughters are both members of the Virginia
   Tech women's basketball team, senior guard Kendyl and redshirt freshman guard Chloe
   Brooks
- •Brooks' wife Chrissy is a former basketball coach and coached her daughters at the youth level previously.

#### KENDYL BROOKS TO MISS 2019-20 AS SHE RECOVERS FROM HIP SURGERY

- •Kenny Brooks announced on October 22nd just two weeks before the season that senior guard Kendyl Brooks will miss the entire 2019-20 season as she recovers from hip surgery.
- •Kendyl is the team's lone four-year player and is currently fourth all-time at Virginia Tech in 3-point field goals with 160. She has 47 starts on 103 career games and has been a part of 65 Hokie victories. For her career, Brooks averages 5.0 points per game and has a career shooting percentage of .292.

#### INTERNATIONAL FLARE

- •Tech has two international players on the roster for 2019-20, freshman G/F Makayla Ennis and C Alex Obouh Fegue.
- •Ennis hails from Brampton, Ontario, Canada and has represented her country at the youth level, winning a silver medal at the FIBA Americas U-16 and she represented Canada at the U-17 level in 2018.
- •Obouh Fegue has played for the French U-16 team that placed fifth at the Euros and earned qualification to the World Championships. She has also played on the U-18 3v3 team that won second place at the European Championships.

#### **GRAD TRANSFERS MAKE SOLID DEBUTS**

- •Point guard Taja Cole who is featured on the Nancy Lieberman Award Watch List, leads the ACC in assists at 7.3 per game. She dished out nine against Saint Francis (11/5), then had seven helpers at George Mason (11/10). She also averages 9.0 points and 4.3 rebounds.
- •Forward Lydia Rivers' energy off the bench has been huge for Tech already during the young season. She averages 9.3 points and is second in the ACC at 10.3 rebounds per contest. Against George Mason, the Kinston, North Carolina native registered her first double-double for the Hokies with 16 points and 15 rebounds.

## PROGRAM RECORDS SET UNDER COACH BROOKS

#### 2016-17 Season

Team

- •Cracked the top 25 for the first time in a decade
- •Three players recorded double-doubles against North Carolina. It was the third time in program history and the first in an ACC contest that happened
- •Set the single game record for 3's at BC (15)
- Single season record for 3's with 247
- Single season points record (2,405) Individual
- •Vanessa Panousis became the program's leader in 3-pointers
- •Regan Magarity recorded seven double-doubles in a row, the longest streak in program history
- •Chanette Hicks sets record for most steals in a single season (123)
- Regan Magarity set the single season rebound record with 316
- •Kendyl Brooks sets freshman class record with 62 3-ponters

#### 2017-18 Season

Team

- •Single season record for 3's (295), points (2,673), field goals record (946) and rebounds (1,471).
- \*Largest margin of victory in program history (67) against Wagner

Individua

- •Taylor Emery sets single season scoring record (667 points), and field goals (236)
- Regan Magarity sets single season rebound record (357)
- •Taylor Emery's 28 points vs Syracuse in ACC tournament most in a single game in that competition
- Chanette Hicks becomes program's leader in steals
- •Chanette Hicks and Regan Magairity become 25th and 26th players to reach 1,000 points
- •Aisha Sheppard makes 76 3's the most for a freshman and second most all-time
- Regan Magarity becomes the all-time leading rebounder in program history (864)

## 2018-19 Season

Team

- \*Single season record for 3's (324)
- •Single game record for 3's (16 vs Longwood) Individual
- Regan Magarity sets single season rebound record (435) (also an ACC record)
- Regan Magarity graduates with program record
   1,299 rebounds (also an ACC record)
- Dara Mabrey most 3's in a single season (80)
- Taylor Emery becomes the first Hokie to make first team All-ACC
- •Taylor Emery becomes 27th player to score 1,000 points (was the fastest to do so in 55 games)

#### **ACC** Awards under Brooks

•All-Tournament Teams

Taylor Emery Second Team 2018 & 2019

-All-ACC

Taylor Emery First Team 2019, Second 2018 Regan Magarity Second Team 2019 Dara Mabrey All-Freshman 2019

## **ACTIVE STARTS CHART**

	19-20	Streak	VT Career
Trinity Baptiste	7	-	26
Chloe Brooks	-	-	-
Kendyl Brooks	-	0	47
Taja Cole	18	18	18
Makayla Ennis	0	0	0
Taylor Geiman	0	-	0
Asiah Jones	-	-	-
Cayla King	0	0	0
Elizabeth Kitley	18	18	18
Dara Mabrey	18	52	52
Alex Obouh Fegue	0	0	0
Lydia Rivers	11	11	11
Aisha Sheppard	18	28	39

- Sophomore guard Dara Mabrey overtook senior Kendyl Brooks for the team lead with 48 starts in a Virginia Tech uniform following the UNC game.
- Mabrey started all 34 of the Hokies' contests in 2018-19, the only returning player to do so.
- \*Streaks are calculated as such; games missed due to illness, injury or coaches decisions are counted as games that were not started by that student-athlete.

#### **LONGEST ACTIVE STREAKS**

- Mabrey 52
- Sheppard 28

## **CAREER 3-POINT FG MADE**

Player	FG Made	Years
1. Vanessa Panousis	269	2013-17
2. Carrie Mason	200	2002-06
3. Aisha Sheppard	192	2017-pres
<ol><li>Lindsay Biggs</li></ol>	188	2006-10
5. Kendyl Brooks	160	2016-pres
<ol><li>Sarah Hicks</li></ol>	157	1997-02
7. Taylor Emery	146	2017-19
8. Hannah Young	139	2012-16
9. Dara Mabrey	128	2018-pres
10.Jeni Garber	127	1988-91

## RECORD BY CONFERENCE

Conference	Record
American Athletic (Wichita State)	1-0
Atlantic Coast	4-3
Atlantic Sun (Liberty)	1-0
Atlantic 10 (George Mason)	1-0
Big South (Davidson, Gardner-We	bb)2-0
Big Ten (Purdue)	1-0
Conference USA (Rice)	1-0
MEAC (Maryland Eastern Shore)	1-0
Northeast (Saint Francis)	1-0
Ohio Valley (Belmont)	1-0
SEC (Georgia)	0-1

Б	Games Played         24           Series         Virginia Tech trails 11-13           Series Began         12/29/84
2	Series Began12/29/84
SERIES I	Home6-4
ш	<b>Away</b> 5-6
	<b>Neutral</b>
	<b>Under Kenny Brooks</b>
S	<b>Last Meeting</b> Tech lost 79-80 (OT) (3/7/19)

#### WHAT A WAY TO GET NUMBER 700

•Sunday's victory over Virginia was significant for a variety of reasons, including marking the 700th win in program history.

## GEIMAN SIDELINED WITH KNEE INJURY FOR REMAINDER OF THE SEASON

- •Coach Brooks announced on his radio show on January 14 that freshman G/F Taylor Geiman has suffered a torn ACL and will not compete for the remainder of the 2019-20 season as she recovers.
- •Geiman averaged 2.1 points in 11 games this season in nearly 12 minutes of action per contest. She missed the first five games of the season with a foot injury.

#### A NEW FACE ON THE BENCH THIS SEMESTER

- Early enrollee Georgia Amoore has joined the Hokies for the spring semester.
- •She will not compete, but will be involved in practices and other team activities.
- •Amoore, a 5-foot-5 guard from Ballarat, Australia is one of the top prospects from her country. She has competed in youth international torunaments and has helped the Aussies win gold at the U-18 Fiba 3x3's and U-16 Asia Cup.

## **ACC NEWCOMERS**

- •The Hokies had six players earn their first minutes against ACC opposition in the league opener at No. 8 Florida State (12/28) Taja Cole, Lydia Rivers, Elizabeth Kitley, Taylor Geiman, Cayla King and Makayla Ennis.
- •That group combined to score 38 of the Hokies' 62 points in the contest.

#### 58 STRAIGHT WINS AT CASSELL COLISEUM

- •The Hokies have won each of the last 58 home games against non-conference opposition including postseason competition.
- •Tech's last home loss in the non-conference came December 6, 2014 against Longwood.
- •The Hokies begin the season with six home games out of 11 in the non-conference portion of the season leading up to the first ACC game 12/29 at Florida State.

#### HOKIES DOMINATING NON-CONFERENCE PLAY

- •Since his arrival in Blacksburg in 2016, Coach Brooks has owned the non-conference portion of the season. In two of his three seasons, he has led the Hokies to perfect records heading into ACC play.
- •Including the postseason, the Hokies are 57-9 under Brooks in the non-conference.
- •Brooks is 11-4 against schools from the other Power 4 conferences during his tenure in Blacksburg. He is now 4-0 in the Big Ten/ACC Challenge.

## CARRYING THE FLAG FOR THE CONFERENCE

- •The Hokies have been highly successful in the Big Ten/ACC Challenge winning five straight games in the competition. Over that span, Tech's average margin of victory has been 18 points, thanks in part to a dominant 47-point victory at Illinois in 2017.
- \*Tech has beaten Penn State (2015), Nebraska (2016), Illinois (2017), Rutgers (2018) and Purdue (2019) in consecutive seasons.
- •Overall, the Hokies are 7-6 in the competition.

The Hokies Under Brooks	2019-20	<u>Tech</u>
Home	9-0	51-15
Road		
NeutralIn non-conference games		
In ACC games		
Won opening tip		
Lost opening tip	6-4	44-36
After a win	10-3	56-22
After a loss	3-1	19-22
Longest win streak		
Longest losing streak	2	11
Brooks' Record When Scores first	0.1	44.00
Opponent scores first		
Leading after the 1st quarter		
Trailing after the 1st quarter		
Tied after the 1st quarter		
Leading at halftime		
Trailing at halftime	1-2	19-29
Tied at halftime		
Leading after 3rd quarter	13-2	69-6
Trailing after 3rd quarter		
Tied after 3rd quarter	1-0	1-2
In games decided by <5 points In games decided by 6-10 points.		
In games decided by 0-10 points.	3-1 • 2-0	11-3
In games decided by 16-20 points	s 2-0	10-6
In games decided by 21+ points	5-1	28-8
In overtime games	0-1	1-3
Brooks' Team's High & Low W	ater Marks	
FG made		
FG att		
3FG made		
3FG attFT made		
FT att		
Rebounds		
Assists		
Steals	7	14
Blocks		
Turnovers		
Largest halftime lead		
Largest halftime deficit  Most points scored in a half		
Fewest points scored in a half	18	60 a
Most points scored		
Fewest points scored		
Opponent most points scored	86	107
Opponent fewest points scored	41	32
Highest scoring quarter	31	39
Lowest scoring quarter	7	2
Opponent highest scoring quarter		
Opponent lowest scoring quarter.  Brooks' Teams For	/	4
vs. ranked opponents	0-2	2-19
vs. ranked ACC opponents	0-2	1-18
Day Games	7-3	37-26
Night Games (5 p.m. tip-off or late	er) 7-1	41-18
Month of November		
Month of December		
Month of January		
Month of February		
Month of March Monday's		
Tuesday's	0-0 2-∩	7-0
Wednesday's	0-0	8-3
Thursday's	3-1	18-16
Friday's	3-0	11-2
Saturday's	1-1	6-4
Sunday's		
Wearing White		
Wearing Maroon		
Wearing Orange		
Wearing Black	2-2	6-10

#### NEW FACES IN MAROON AND ORANGE

- •Tech has seven newcomers to the program this season, including two graduate transfers who are eligible immediately and four freshmen.
- •The Hokies' roster now features seven student-athletes who are 6-feet tall or above.

## **EUROPEAN TRIP PAYS DIVIDENDS FOR HOKIES**

- •Tech had an exciting summer trip flying to Paris and visiting Rome, Florence and Venice.
- •The Hokies played three games during the course of the 12-day trip, winning each one comfortably.
- •While abroad, the group did plenty of sightseeing, taking tours of the Seine River, the Roman Senate and Colosseum, the Vatican and much more.

## KITLEY MAKES IMPACTFUL DEBUT

- •Freshman center Elizabeth Kitley stepped onto a collegiate court for the first time last week in the season opener vs. Saint Francis (11/5) and didn't miss a beat scoring 27 points on 13-15 shooting from the field.
- •It was the most points scored by a Tech freshmen in their first game and the second most, by just a point for any Virginia Tech player in their debut.
- •Kitley would add eight points and eight rebounds at George Mason (11/10) and would be recognized by the conference as the ACC Freshman of the Week.

## **WELCOMING THE NEXT WAVE OF HOKIES**

- Coach Brooks announced his 2020 signing class in November which includes four exceptional young women; Georgia Amoore, Nevaeh Dean, Shamarla King and Shelby Calhoun.
- Amoore has enrolled early and has joined the team in Blacksburg.
- In January it was announced that Dean, King and Calhoun are all nominees for the McDonald's All-American game.

**GAME ONE** 



41 105

#### CASSELL COLISEUM - BLACKSBURG, VA - NOV. 5, 2019 - ATTENDANCE: 1,209

Freshman center Elizabeth Kitley scored a game high 27 points on 13 of 15 shooting and the rest of the Hokies' women's basketball squad as they rolled to a convincing 105-41 victory on Carilion Clinic Court at Cassell Coliseum Tuesday.

With the win, head coach Kenny Brooks moves to 4-0 in season openers at Tech. Saint Francis starts the season 0-1 under first year head coach Keila Whittington.

Tech won the opening tip which led to an Aisha Sheppard 3-pointer which would be an indicator of things to come. The Hokies, who never trailed in the game closed the opening quarter on a 16-0 run, extended the advantage with a 16-2 run to open up the second quarter.

By halftime, Tech had 17 assists on 21 field goals and led 51-15.

All nine Hokies who dressed saw time on the court and scored a basket, with Kitley's 27 points leading the way and four others; Sheppard, Dara Mabrey, Alex Obouh Fegue and Trinity Baptiste also in double figures.

Tech dominated the glass to the tune of 46 rebounds while holding Saint Francis to 18.

The Red Flash were led in scoring be Jenna Mastellone's eight points and Sam Sebino's seven.

The Hokies tied several Cassell Coliseum records recording 105 points, 44 field goals and 28 assists.

#### **GAME NOTES**

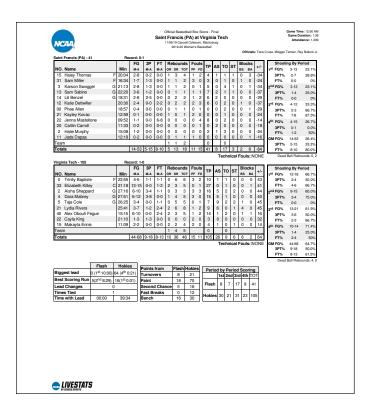
Tech topped 100 points for the first time since dropping 105 on visiting High Point in 2007. Six Hokies made their Virginia Tech debuts against the Red Flash, and all six scored buckets; Elizabeth Kitley (27 points, 5 rebounds), Taja Cole (7 points, 9 assists, 5 rebounds), Lydia Rivers (9 points, 8 rebounds, 6 assists), Cayla King (3 points), Alex Obouh Fegue (14 points, 5 rebounds), Makayla Ennis (4 points, 4 rebounds)

Five players were in double figures.

As a team, the Hokies shot 80% from the free throw line in 2018-19, tops in the nation. Tuesday Tech was 8 of 13 from the charity stripe.

Five different players connected on 3-pointers against the Red Flash.

Tech tied a school record with 28 assists at Cassell Coliseum. The Hokies' assist to turnover ratio was 3.11.



GAME TWO



# VIRGINIA TECH GEORGE MASON

<u>77</u>

#### EAGLEBANK ARENA • FAIRFAX, VA • NOV. 10, 2019 • ATTENDANCE: 1,282

The Virginia Tech women's basketball team raced past George Mason 77-58 Sunday afternoon at EagleBank Arena, moving to 2-0 on the young season.

The game was a homecoming of sorts for junior guard Aisha Sheppard the Alexandria native who had over 70 family members and friends in the stands. She played inspired basketball, scoring a career best 22 points.

Mason fell to 1-1 with the loss. The Patriots were led by Jacy Bolton who scored 15 points and added five rebounds.

Dara Mabrey got the Hokies going on the offensive end early, starting 3 of 4 from beyond the arc in the first half. Behind her and Sheppard, the Hokies knocked down nine triples in the game.

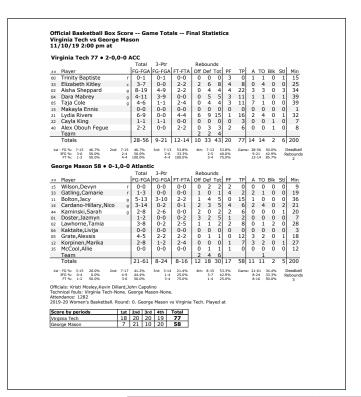
But the spark was Lydia Rivers, the grad transfer who registered her first double-double as a Hokie with 16 points and 15 rebounds. She was 6 of 9 from the field and converted all four of her opportunities from the free throw line. Perhaps her biggest impact however was on the glass, where she corralled 15, including six on the offensive end.

Mason threatened in the third quarter cutting the Hokies' advantage to single digits, but could get no closer than seven points.

Taja Cole scored in double figures with 11 points and dished out seven assists to go along with four rebounds. She played a game high 39 minutes.

#### **GAME NOTES**

- -Tech, who opened the season with a 58% shooting effort against Saint Francis on Tuesday shot 50% from the floor Sunday afternoon.
- -Four different Hokies were in double figures; Sheppard (22), Rivers (16), Mabrey (11) and Cole (11).
- -The Hokies had the advantage on the glass 43-30.
- -Both teams had an assist to turnover ratio of 1.0 (Virginia Tech 14-14 and George Mason 11-11).



#Hokies

**GAME THREE** 



## LIBERTY VIRGINIA TECH

69

CASSELL COLISEUM - BLACKSBURG, VA - NOV. 15, 2019 - ATTENDANCE: 1,422

The Virginia Tech women's program moved to 3-0 Friday evening with a 73-69 victory over in-state for Liberty.

Aisha Sheppard coming off a career best 22-point game last week at George Mason, continued her good form producing 20 points Friday to lead the team. The junior guard was 5 of 9 from the floor, but was clutch from the free throw line where she connected on 9 of 10 opportunities.

Tech's largest lead in the first half was just seven points as Liberty stayed within striking distance with timely buckets, especially from forward Keyene Green who scored 20 points before fouling out of the contest.

In the third quarter, a Cayla King 3-pointer capped an 8-0 Tech run to give the Hokies some breathing room in the form of an 11-point lead, and free throws from forward Trinity Baptiste extended the advantage to 14.

But Liberty wouldn't go away as the Flames strung together a 15-2 run to close the gap to just a single point at 3:28 in the fourth. From there, Sheppard and Dara Mabrey scored the Hokies' final 11 points to close the game and seal the victory.

Mabrey scored 19 in the game, including knocking down four 3-pointers and pulling down four rebounds. Taja Cole, the third member of the Hokies' starting backcourt added nine points, six assists and four boards.

Off the bench Lydia Rivers led the Hokies in rebounding with eight on the night.

Liberty fell to 1-3 with the result.

#### **GAME NOTES**

- -The Hokies were 22 of 33 from the free throw line the most attempts of the young season.
- -Liberty was 15 of 18 from the charity stripe.
- -The Flames outscored Tech in the paint 38-24
- -Tech got out in the open floor scoring 15 fast break points to Liberty's four.
- -The consecutive 20-points games for Sheppard was the first such two-game streak of her career.

NC44					1	1/16/	19 Ca	at V ssell C 0 Wom	olse	ım, B	Blacks									dance: 1,4
iberty - 69		Re	cord: 1-	3											Off	ficials	Dee K	antner, Edward	Sidlasky, i	Angel Stanto
			FG	3P	FT		bou		Fo		ΤP	AS	то	ST		cks	+/-		ng By P	
NO. Name		Min	M-A	M-A	M-A	•		TOT	PF	FD		_			BS	BA		1st FG%	6-16	37.5%
21 Keyen Green	F		9-13	0-0	2-2	4	3	7	5	3	20	1	1	0	3	1	14	3PT%	1-4	25.0%
34 Bridgette Rett	statt F		1-8	0-2	0-0	1	5	6	5	0	2	4	2	0	0	1	-10	FT%	2-2	100%
2 Ria Gulley			2-4	0-0	0-0	1	0	3	1	0	9	2	2	1	0	0	-6	2 <sup>nd</sup> FG%	7-16	43.8%
12 Ashtyn Baker	G		4-8	0-2	1-2	1				4				1		0	3	3PT%	2-7	28.6%
23 Emily Lytle 20 Mva McMilliar		32:38	4-13 2-3	0-0	9-10	0	7	10	5	7	19 5	0	2	2	0	0	-11	FT%	1-2	50%
<ol> <li>Mya McMilliar</li> <li>Kennedi Willia</li> </ol>		13:37	2-3	1-1	1-2	0	1	10	3	1	7	0	1	0	0	0	-13	3rd FG%	4-13	30.8%
14 Asia Todd	ıms	09:43	0-3	0-1	0-0	0	0	0	0	1	0	0	1	0	0	2	-13	3PT%	0-3	0.0%
4 Nenna Lindstr		11:07	1-6	1-4	0-0	0	1	1	0		3		1			2		FT%	4-6	66.7%
15 Audrey Clark	om	00:01	0-0	0-0	0-0	0	0	0	1	0	0	1	0	0	0	0	6	4th FG%	8-17	47.1%
		00:01	0-0	0-0	0-0	4	1	5	1	U	0	U	2	U	U	U	U	3PT%	1-2	50.0%
Team							_	_					_	_		_		FT%	8-8	100%
Totals			25-62	4-16	15-18	14	22	36	26	21	69	13	16	5	4	6	-4	GM FG%	25-62	40.3%
												T	echn	ical	Fou	ls::N	ONE	3PT% FT%	4-16 15-18	25.0% 83.3%
riigiina recii - ro				•																
			FG	3P	FT		bou			uls	TP	AS	то	ST		ocks	+/-		ng By P	
NO. Name		Min	M-A	M-A	M-A	OR	DR	тот	PF	FD		_			BS	BA		1st FG%	7-13	53.8%
NO. Name  0 Trinity Baptist		30:12	M-A 0-6	M-A 0-3	M-A 4-6	OR O	DR 4	тот	PF 3	FD 5	4	1	1	1	BS 0	BA O	0			53.8% 20.0%
NO. Name  0 Trinity Baptist 33 Elizabeth Kitle	y C	30:12 21:36	M-A 0-6 4-8	M-A 0-3 0-0	M-A 4-6 2-3	0 4	DR 4 0	тот 4 4	9F 3	5 2	4	1	1 4	1 0	0 1	0 2	0	1 <sup>st</sup> FG% 3PT% FT%	7-13 1-5 2-2	53.8% 20.0% 100%
NO. Name  O Trinity Baptist  33 Elizabeth Kitle  2 Aisha Sheppa	ry C	30:12 21:36 19:53	M-A 0-6 4-8 5-9	M-A 0-3 0-0 1-4	M-A 4-6 2-3 9-10	0 4 2	4 0 2	4 4 4	3 3 4	5 2 6	4 10 20	1 1 0	1 4 2	1 0 1	0 1 0	BA O	0 -5 0	1 <sup>st</sup> FG% 3PT% FT% 2 <sup>nd</sup> FG%	7-13 1-5 2-2 6-11	53.8% 20.0% 100% 54.5%
NO. Name  0 Trinity Baptist 33 Elizabeth Kitle 2 Aisha Sheppa 4 Dara Mabrey	y C	30:12 21:36 19:53 37:00	M-A 0-6 4-8	M-A 0-3 0-0	M-A 4-6 2-3	0 4 2 0	DR 4 0	тот 4 4	3 3 4 2	5 2	4 10 20 19	1 1 0	1 4	1 0	0 1	0 2 0	0	1 <sup>st</sup> FG% 3PT% FT%	7-13 1-5 2-2 6-11 3-6	53.8% 20.0% 100% 54.5% 50.0%
NO. Name  O Trinity Baptist  Blizabeth Kitle  Aisha Sheppa  Dara Mabrey  Taja Cole	rd G	30:12 21:36 19:53 37:00	M-A 0-6 4-8 5-9 5-11	M-A 0-3 0-0 1-4 4-9 0-0	M-A 4-6 2-3 9-10 5-6 1-3	0 4 2 0	4 0 2 4	4 4 4 4	3 3 4 2	5 2 6 4 4	4 10 20 19 9	1 1 0 1 6	1 4 2 3 1	1 0 1 2 0	0 1 0 1 0	0 2 0 0	0 -5 0 12 4	1st FG% 3PT% FT% 2nd FG% 3PT% FT%	7-13 1-5 2-2 6-11 3-6 4-5	53.8% 20.0% 100% 54.5% 50.0%
NO. Name  O Trinity Baptist 33 Elizabeth Kitle 2 Aisha Sheppa 4 Dara Mabrey 5 Taja Cole 21 Lydia Rivers	ey C Ird G G	30:12 21:36 19:53 37:00 40:00	M-A 0-6 4-8 5-9 5-11 4-5	M-A 0-3 0-0 1-4 4-9	M-A 4-6 2-3 9-10 5-6	0 4 2 0	DR 4 0 2 4 4	4 4 4 4 4 4	3 3 4 2	5 2 6 4	4 10 20 19	1 1 0	1 4 2 3	1 0 1 2	0 1 0	0 2 0 0	0 -5 0 12	1st FG% 3PT% FT% 2nd FG% 3PT% FT% 3rd FG%	7-13 1-5 2-2 6-11 3-6 4-5 5-13	53.8% 20.0% 100% 54.5% 50.0% 80% 38.5%
NO. Name  O Trinity Baptist  Blizabeth Kitle  Aisha Sheppa  Dara Mabrey  Taja Cole	ey C Ird G G	30:12 21:36 19:53 37:00 40:00 29:26	M-A 0-6 4-8 5-9 5-11 4-5 1-6	M-A 0-3 0-0 1-4 4-9 0-0 0-1	M-A 4-6 2-3 9-10 5-6 1-3 1-5	0 4 2 0 0 4	DR 4 0 2 4 4 4	TOT 4 4 4 4 4 4 8	3 3 4 2 2 4	5 2 6 4 4 4	4 10 20 19 9 3	1 1 0 1 6	1 4 2 3 1 2	1 0 1 2 0	0 1 0 1 0 3	0 2 0 0 1	0 -5 0 12 4 6	1st FG% 3PT% FT% 2nd FG% 3PT% FT% 3rd FG% 3PT%	7-13 1-5 2-2 6-11 3-6 4-5 5-13 2-5	53.8% 20.0% 100% 54.5% 50.0% 80% 38.5% 40.0%
NO. Name  0 Trinity Baptish 33 Elizabeth Kitle 2 Aisha Sheppa 4 Dara Mabrey 5 Taja Cole 21 Lydia Rivers 40 Alex Obouh F	ey C Ird G G	30:12 21:36 19:53 37:00 40:00 29:26 02:13	M-A 0-6 4-8 5-9 5-11 4-5 1-6 1-1	M-A 0-3 0-0 1-4 4-9 0-0 0-1 0-0	M-A 4-6 2-3 9-10 5-6 1-3 1-5 0-0	0R 0 4 2 0 0 4 0	DR 4 0 2 4 4 4 0	4 4 4 4 4 4 8 0	3 3 4 2 2 4 3	5 2 6 4 4 4 0	4 10 20 19 9 3 2	1 1 0 1 6 1	1 4 2 3 1 2	1 0 1 2 0 0	0 1 0 1 0 3 0	0 2 0 0 1 1	0 -5 0 12 4 6 4	1st FG% 3PT% FT% 2nd FG% 3PT% FT% 3rd FG% 3PT% FT%	7-13 1-5 2-2 6-11 3-6 4-5 5-13 2-5 8-13	53.8% 20.0% 100% 54.5% 50.0% 80% 38.5% 40.0% 61.5%
NO. Name 0 Trinity Baptist 33 Elizabeth Kitle 2 Aisha Sheppa 4 Dara Mabrey 5 Taja Cole 21 Lydia Rivers 40 Alex Obouh F 22 Cayla King Team	ey C Ird G G	30:12 21:36 19:53 37:00 40:00 29:26 02:13	M-A 0-6 4-8 5-9 5-11 4-5 1-6 1-1	M-A 0-3 0-0 1-4 4-9 0-0 0-1 0-0	M-A 4-6 2-3 9-10 5-6 1-3 1-5 0-0	0R 0 4 2 0 0 4 0 0	DR 4 0 2 4 4 4 0 1	4 4 4 4 4 8 0	3 3 4 2 2 4 3 0	5 2 6 4 4 4 0	4 10 20 19 9 3 2 6	1 1 0 1 6 1 0	1 4 2 3 1 2 1	1 0 1 2 0 0	0 1 0 1 0 3 0	0 2 0 0 1 1	0 -5 0 12 4 6 4	1st FG% 3PT% FT% 2nd FG% 3PT% FT% 3rd FG% 3PT% FT% 4th FG%	7-13 1-5 2-2 6-11 3-6 4-5 5-13 2-5 8-13 4-12	53.8% 20.0% 100% 54.5% 50.0% 80% 38.5% 40.0% 61.5%
NO. Name 0 Trinity Baptist 3 Elizabeth Kitle 2 Aisha Sheppa 4 Dara Mabrey 5 Taja Cole 21 Lydia Rivers 40 Alex Obouh F 22 Cayla King	ey C Ird G G	30:12 21:36 19:53 37:00 40:00 29:26 02:13	M-A 0-6 4-8 5-9 5-11 4-5 1-6 1-1 2-3	M-A 0-3 0-0 1-4 4-9 0-0 0-1 0-0 2-3	M-A 4-6 2-3 9-10 5-6 1-3 1-5 0-0	0R 0 4 2 0 0 4 0 0	DR 4 0 2 4 4 4 0 1	4 4 4 4 4 4 8 0 1	3 3 4 2 2 4 3 0	5 2 6 4 4 4 0 1	4 10 20 19 9 3 2 6	1 1 0 1 6 1 0 1	1 4 2 3 1 2 1 1 0	1 0 1 2 0 0 0 2	0 1 0 1 0 3 0 1	BA 0 2 0 0 1 1 0 0	0 -5 0 12 4 6 4 -1	1st FG% 3PT% FT% 2nd FG% 3PT% FT% 3rd FG% 3PT% FT%	7-13 1-5 2-2 6-11 3-6 4-5 5-13 2-5 8-13	53.8% 20.0% 100% 54.5% 50.0% 80% 38.5% 40.0% 61.5%
NO. Name 0 Trinity Baptist 33 Elizabeth Kitle 2 Aisha Sheppa 4 Dara Mabrey 5 Taja Cole 21 Lydia Rivers 40 Alex Obouh F 22 Cayla King Team	ey C Ird G G	30:12 21:36 19:53 37:00 40:00 29:26 02:13	M-A 0-6 4-8 5-9 5-11 4-5 1-6 1-1 2-3	M-A 0-3 0-0 1-4 4-9 0-0 0-1 0-0 2-3	M-A 4-6 2-3 9-10 5-6 1-3 1-5 0-0	0R 0 4 2 0 0 4 0 0	DR 4 0 2 4 4 4 0 1	4 4 4 4 4 4 8 0 1	3 3 4 2 2 4 3 0	5 2 6 4 4 4 0 1	4 10 20 19 9 3 2 6	1 1 0 1 6 1 0 1	1 4 2 3 1 2 1 1 0	1 0 1 2 0 0 0 2	0 1 0 1 0 3 0 1	BA 0 2 0 0 1 1 0 0	0 -5 0 12 4 6 4 -1	1st FG% 3PT% FT% 2nd FG% 3PT% FT% 3rd FG% 3PT% FT% 4th FG% 3PT%	7-13 1-5 2-2 6-11 3-6 4-5 5-13 2-5 8-13 4-12 1-4	53.8% 20.0% 100% 54.5% 50.0% 80% 40.0% 61.5% 33.3% 25.0%
NO. Name 0 Trinity Baptist 33 Elizabeth Kitle 2 Aisha Sheppa 4 Dara Mabrey 5 Taja Cole 21 Lydia Rivers 40 Alex Obouh F 22 Cayla King Team	ey C Ird G G	30:12 21:36 19:53 37:00 40:00 29:26 02:13	M-A 0-6 4-8 5-9 5-11 4-5 1-6 1-1 2-3	M-A 0-3 0-0 1-4 4-9 0-0 0-1 0-0 2-3	M-A 4-6 2-3 9-10 5-6 1-3 1-5 0-0	0R 0 4 2 0 0 4 0 0	DR 4 0 2 4 4 4 0 1	4 4 4 4 4 4 8 0 1	3 3 4 2 2 4 3 0	5 2 6 4 4 4 0 1	4 10 20 19 9 3 2 6	1 1 0 1 6 1 0 1	1 4 2 3 1 2 1 1 0	1 0 1 2 0 0 0 2	0 1 0 1 0 3 0 1	BA 0 2 0 0 1 1 0 0	0 -5 0 12 4 6 4 -1	1st FG% 3PT% FT% 2nd FG% 3PT% FT% 3rd FG% 3PT% FT% 4th FG% 3PT% FT%	7-13 1-5 2-2 6-11 3-6 4-5 5-13 2-5 8-13 4-12 1-4 8-13	53.8% 20.0% 100% 54.5% 50.0% 80% 38.5% 40.0% 61.5% 25.0% 61.5%
NO. Name 0 Trinity Baptist 33 Elizabeth Kitle 2 Aisha Sheppa 4 Dara Mabrey 5 Taja Cole 21 Lydia Rivers 40 Alex Obouh F 22 Cayla King Team	ey C Ird G G	30:12 21:36 19:53 37:00 40:00 29:26 02:13	M-A 0-6 4-8 5-9 5-11 4-5 1-6 1-1 2-3	M-A 0-3 0-0 1-4 4-9 0-0 0-1 0-0 2-3	M-A 4-6 2-3 9-10 5-6 1-3 1-5 0-0	0R 0 4 2 0 0 4 0 0	DR 4 0 2 4 4 4 0 1	4 4 4 4 4 4 8 0 1	3 3 4 2 2 4 3 0	5 2 6 4 4 4 0 1	4 10 20 19 9 3 2 6	1 1 0 1 6 1 0 1	1 4 2 3 1 2 1 1 0	1 0 1 2 0 0 0 2	0 1 0 1 0 3 0 1	BA 0 2 0 0 1 1 0 0	0 -5 0 12 4 6 4 -1	1st FG% 3PT% FT% 2nd FG% 3PT% FT% 3rd FG% 3PT% FT% 4th FG% 3PT% FT% GM FG%	7-13 1-5 2-2 6-11 3-6 4-5 5-13 2-5 8-13 4-12 1-4 8-13 22-49	53.8% 20.0% 100% 54.5% 50.0% 80% 38.5% 40.0% 61.5% 25.0% 61.5%
NO. Name 0 Trinity Baptist 33 Elizabeth Kitle 2 Aisha Sheppa 4 Dara Mabrey 5 Taja Cole 21 Lydia Rivers 40 Alex Obouh F 22 Cayla King Team	ey C Ird G G	30:12 21:36 19:53 37:00 40:00 29:26 02:13	M-A 0-6 4-8 5-9 5-11 4-5 1-6 1-1 2-3	M-A 0-3 0-0 1-4 4-9 0-0 0-1 0-0 2-3	M-A 4-6 2-3 9-10 5-6 1-3 1-5 0-0	0R 0 4 2 0 0 4 0 0	DR 4 0 2 4 4 4 0 1	4 4 4 4 4 4 8 0 1	3 3 4 2 2 4 3 0	5 2 6 4 4 4 0 1	4 10 20 19 9 3 2 6	1 1 0 1 6 1 0 1	1 4 2 3 1 2 1 1 0	1 0 1 2 0 0 0 2	0 1 0 1 0 3 0 1	BA 0 2 0 0 1 1 0 0	0 -5 0 12 4 6 4 -1	1st FG% 3PT% FT% 2nd FG% 3PT% FT% 3rd FG% 3PT% FT% 4st FG% 3PT% FT% GM FG% 3PT% FT% FM FG% 3PT% FT%	7-13 1-5 2-2 6-11 3-6 4-5 5-13 2-5 8-13 4-12 1-4 8-13 22-49 7-20 22-33	53.8% 20.0% 100% 54.5% 50.0% 80% 38.5% 40.0% 61.5% 25.0% 61.5% 44.9% 35.0%
NO. Name  0 Trinity Baptist 33 Elizabeth Kile 21 Aisha Sheppa 4 Dara Mabrey 5 Taja Cole 21 Lydia Rivers 40 Alex Obouh F 22 Cayla King Team Totals	ey C ard G G G egue	30:12 21:36 19:53 37:00 40:00 29:26 02:13 19:40	M-A 0-6 4-8 5-9 5-11 4-5 1-6 1-1 2-3	M-A 0-3 0-0 1-4 4-9 0-0 0-1 0-0 2-3	M-A 4-6 2-3 9-10 5-6 1-3 1-5 0-0 0-0	0R 0 4 2 0 0 4 0 0 1 1	DR 4 0 2 4 4 4 0 1 1 20	4 4 4 4 4 4 8 0 1	PF 3 3 4 2 2 4 3 0 0 21	5 2 6 4 4 4 0 1	4 10 20 19 9 3 2 6 0 73	1 1 0 1 6 1 0 1 1 To	1 4 2 3 1 2 1 1 0 15 echn	1 0 1 2 0 0 0 2 6 ical	8S 0 1 0 1 0 3 0 1 1 6 Foul	BA 0 2 0 0 1 1 0 0 0 4 Is::N	0 -5 0 12 4 6 4 -1	1st FG% 3PT% FT% 2nd FG% 3PT% FT% 3rd FG% 3PT% FT% 4st FG% 3PT% FT% GM FG% 3PT% FT% FM FG% 3PT% FT%	7-13 1-5 2-2 6-11 3-6 4-5 5-13 2-5 8-13 4-12 1-4 8-13 22-49 7-20 22-33	53.8% 20.0% 100% 54.5% 50.0% 80% 40.0% 61.5% 25.0% 61.5% 44.9% 35.0% 66.7%
NO. Name  0 Trinity Baptist 33 Elizabeth Kitle 33 Elizabeth Kitle 2 Aisha Sheppa 4 Dara Mabrey 5 Taja Cob 21 Lyda Rivers 40 Alex Obouh F 22 Cayla King Team Totals	ey C G G G G G Flames 5 (1 <sup>st</sup> 8:33) 1	30:12 21:36 19:53 37:00 40:00 29:26 02:13 19:40 Hokie 4 (3 <sup>rd</sup> 0	M-A 0-6 4-8 5-9 5-11 4-5 1-6 1-1 2-3 22-49	M-A 0-3 0-0 1-4 4-9 0-0 0-1 0-0 2-3	M-A 4-6 2-3 9-10 5-6 1-3 1-5 0-0 0-0	0R 0 4 2 0 0 4 0 0 1 1	DR 4 0 2 4 4 4 0 1 1 20	10T 4 4 4 4 4 4 8 0 1 2 31	PF 3 3 4 2 2 4 3 0 0 21	5 2 6 4 4 4 0 1	4 10 20 19 9 3 2 6 0	1 1 0 1 6 1 0 1	1 4 2 3 1 2 1 1 1 0 15 echn	1 0 1 2 0 0 0 2 6 ical	8S 0 1 0 1 0 3 0 1 1 6 Foul	BA 0 2 0 0 1 1 0 0 0 4 Is::N	0 -5 0 12 4 6 4 -1 4 ONE	1st FG% 3PT% FT% 2nd FG% 3PT% FT% 3rd FG% 3PT% FT% 4st FG% 3PT% FT% GM FG% 3PT% FT% FM FG% 3PT% FT%	7-13 1-5 2-2 6-11 3-6 4-5 5-13 2-5 8-13 4-12 1-4 8-13 22-49 7-20 22-33	53.8% 20.0% 100% 54.5% 50.0% 80% 40.0% 61.5% 25.0% 61.5% 44.9% 35.0% 66.7%
NO. Name  0 Trinity Baptists 33 Elizabeth Kitle 43 Elizabeth Kitle 2 Alsha Shape 4 Dara Mabrey 5 Taja Cole 21 Lyda Riwes 40 Alex Obouh F 22 Cayla King Team Totals  Biggest lead Best Scoring Run	Flames 5 (1st 8:33) 1 10(4st 4:33) 8	30:12 21:36 19:53 37:00 40:00 29:26 02:13 19:40	MA 0-6 4-8 5-9 5-11 4-5 1-6 1-1 2-3 22-49	M-A 0-3 0-0 1-4 4-9 0-0 0-1 0-0 2-3 7-20 Points	M-A 4-6 2-3 9-10 5-6 1-3 1-5 0-0 0-0 22-33	0R 0 4 2 0 0 4 0 0 1 111	DR 4 0 2 4 4 4 4 0 1 1 20 Flam 17 38	TOT 4 4 4 4 4 4 8 0 1 2 31	3 3 4 2 2 4 3 0 21 21 24	5 2 6 4 4 4 0 1	4 10 20 19 9 3 2 6 0 73	1 1 0 1 6 1 0 1 1 To	1 4 2 3 1 2 1 1 1 0 15 echn	1 0 1 2 0 0 0 2 6 ical	85 0 1 0 1 0 3 0 1 1 6 Foul	BA 0 2 0 0 0 1 1 0 0 0 4 Is::N	0 -5 0 12 4 6 4 -1 4 ONE	1st FG% 3PT% FT% 2nd FG% 3PT% FT% 3rd FG% 3PT% FT% 4st FG% 3PT% FT% GM FG% 3PT% FT% FM FG% 3PT% FT%	7-13 1-5 2-2 6-11 3-6 4-5 5-13 2-5 8-13 4-12 1-4 8-13 22-49 7-20 22-33	53.8% 20.0% 100% 54.5% 50.0% 80% 40.0% 61.5% 25.0% 61.5% 44.9% 35.0% 66.7%
NO. Name  0 Trinity Baptist 33 Elizabeth Kitle 33 Elizabeth Kitle 2 Aisha Sheppa 4 Dara Mabrey 5 Taja Cob 21 Lyda Rivers 22 Cayla King Team Totals  Biggest lead Best Scoring Run Lead Changes	Flames 5 (158 8-33) 1 1 10(4 <sup>51</sup> 4:33) 8	30:12 21:36 19:53 37:00 40:00 29:26 02:13 19:40 Hokie 4 (3 <sup>rd</sup> 0	MA 0-6 4-8 5-9 5-11 4-5 1-6 1-1 2-3 22-49	M-A 0-3 0-0 1-4 4-9 0-0 0-1 0-0 2-3 7-20 Points Second	MA 4-6 2-3 9-10 5-6 1-3 1-5 0-0 0-0 22-33	0R 0 4 2 0 0 4 0 0 1 111	DR 4 0 2 4 4 4 0 1 1 20 Flam 17 38 12	TOT 4 4 4 4 4 4 8 0 1 2 31	9F 3 3 4 2 2 4 3 0 0 21 21 24 7	5 2 6 4 4 4 0 1	4 10 20 19 9 3 2 6 0 73	1 1 0 1 6 1 0 1 1 To	1 4 2 3 1 2 1 1 1 0 15 echn	1 0 1 2 0 0 0 2 6 ical	85 0 1 0 1 0 3 0 1 1 6 Foul	BA 0 2 0 0 0 1 1 0 0 0 4 Is::N	0 -5 0 12 4 6 4 -1 4 ONE	1st FG% 3PT% FT% 2nd FG% 3PT% FT% 3rd FG% 3PT% FT% 4st FG% 3PT% FT% GM FG% 3PT% FT% FM FG% 3PT% FT%	7-13 1-5 2-2 6-11 3-6 4-5 5-13 2-5 8-13 4-12 1-4 8-13 22-49 7-20 22-33	53.8% 20.0% 100% 54.5% 50.0% 80% 40.0% 61.5% 25.0% 61.5% 44.9% 35.0% 66.7%
0 Trinity Baptish 33 Elizabeth Kitle 2 Aisha Sheppa 4 Dara Mabrey 5 Taja Cole 21 Lydia Rivers 40 Alex Obouh F 22 Cayla King	Flames 5 (1st 8:33) 1 10(4st 4:33) 8	30:12 21:36 19:53 37:00 40:00 29:26 02:13 19:40 Hokie 4 (3 <sup>rd</sup> 0	MA 0-6 4-8 5-9 5-11 4-5 1-6 1-1 2-3 22-49	M-A 0-3 0-0 1-4 4-9 0-0 0-1 0-0 2-3 7-20 Points	MA 4-6 2-3 9-10 5-6 1-3 1-5 0-0 0-0 22-33 from vers	0R 0 4 2 0 0 4 0 0 1 111	DR 4 0 2 4 4 4 4 0 1 1 20 Flam 17 38	TOT 4 4 4 4 4 4 8 8 0 1 2 31	3 3 4 2 2 4 3 0 21 21 24	5 2 6 4 4 4 0 1	4 10 20 19 9 3 2 6 0 73	1 1 0 1 6 1 0 1 To	1 4 2 3 1 2 1 1 1 0 15 echn	1 0 1 2 0 0 0 2 6 ical	85 0 1 0 1 0 3 0 1 1 Foul	BA 0 2 2 0 0 1 1 0 0 0 4 4 Is::N	0 -5 0 12 4 6 4 -1 4 ONE	1st FG% 3PT% FT% 2nd FG% 3PT% FT% 3rd FG% 3PT% FT% 4st FG% 3PT% FT% GM FG% 3PT% FT% FM FG% 3PT% FT%	7-13 1-5 2-2 6-11 3-6 4-5 5-13 2-5 8-13 4-12 1-4 8-13 22-49 7-20 22-33	53.8% 20.0% 100% 54.5% 50.0% 80% 40.0% 61.5% 25.0% 61.5% 44.9% 35.0% 66.7%

GAME FOUR



# THE SHORE VIRGINIA TEC

43

#### CASSELL COLISEUM • BLACKSBURG, VA • NOV. 19, 2019 • ATTENDANCE: 1,110

Balanced scoring from all positions and an unselfish effort with 22 assists helped the Virginia Tech women's basketball team to an 86-43 victory over Maryland Eastern Shore Tuesday night on Carilion Clinic Court at Cassell Coliseum.

The win moves Tech to 4-0, the fourth consecutive season that the Hokies have reached that mark. The Hawks move to 1-4 with the loss.

The Hokies used a 9-0 spurt in the first quarter to seize control of the game early and would extend the lead early in the second quarter where they scored the first nine points.

Maryland Eastern Shore was led by 13 points from Makayla Adams, but struggled to find a rhythm on the offensive end, shooting just 25% for the night. The Hawks also turned the ball over 16 times.

Trinity Baptiste broke out of what might be described as a slump with no field goals over the course of the last two games, scoring a season best 20 points and adding eight rebounds. She was 7 of 10 from the field and also capitalized on the free throw line making all six attempts

Four other Tech players reached double figures, representing a balanced offensive effort where the Hokies shot 46% from the field.

Aisha Sheppard continued her excellent start to the season, scoring 18 points, on another efficient night, 7 of 10 from the field. Like Baptiste, she was 6 of 6 from the free throw line as well and grabbed seven rebounds a new career best.

Elizabeth Kitley flirted with a double-double, scoring 10 points and securing nine boards while Alex Obouh Fegue contributed 12 points off of the bench in 16 minutes and had seven rebounds of her own.

In the backcourt, Dara Mabrey added 10 points and five assists and point guard Taja Cole, the ACC leader in helpers got everyone involved, dishing out eight assists on the night.

#### GAME NOTES

-The Hokies advanced to 4-0 for the fourth consecutive season and 11th time overall. Five players recorded double digit scoring nights for the second time this season; (Baptiste 20, Sheppard 18, Obouh Fegue 12, Mabrey 10, Kitley 10).

- -Off the bench, freshmen Cayla King added eight points and four rebounds and Makayla Ennis chipped in with four points and five boards.
- -Tech owned the glass 52-27.
- -The Hokies were 14 of 15 from the free throw line, their best percentage of the season.

NC44				Ma	ırylan	11/19	V19 C	ern S assell C 20 Won	olise	um, E	lacks		a Te	ch	Off	lolate	Bryan	Burnette, Ashley	Attend	iration: 1:3 lance: 1,11
Maryland-Eastern Sho	ore - 43	Re	cord: 1	-4													,			,
			FG	3P	FT		bou		Fo		TP	AS	то	ST	Blo		+/-	Shootii	ng By P	eriod
NO. Name		Min	M-A	M-A	M-A	•	DR			FD		-			BS	BA		1st FG%	3-13	23.1%
Chioma Nkpur			0-1	0-0	0-0	1	1	2	3	0	0	0	1	1	0	1	-16	3PT%	2-6	33.3%
13 Ksenia Popovi			1-1	0-0	0-0	1	0	1	3	1	2	0	1	1	0	0	-21	FT%	2-2	100%
<ol> <li>Brooklyn Baile</li> <li>Adrienne Jone</li> </ol>		28:09	4-12		0-0	0	2	2	1	1	9	5	0	1	0	0	-28 -23	2 <sup>nd</sup> FG%	4-17	23.5%
			1-10	0-7			1	1	1	4	7	2			0	3		3PT% FT%	1-9	11.1%
22 Porsha Syndo 14 Makavla Adan		23:56	5-10		5-8	0	1	1	3	0	13	0	2	0	2	0	-24 -29		3-3	100%
14 Makayla Adan 33 Amanda Carne		21:09	2-7	2-6	3-3	1	2	3	0	1	9	1	3	0	0	0	-29	3rd FG%	5-14	35.7%
12 Rose Smith	ЭУ	13:05	0-1	0-0	0-0	1	2	3	3	0	0	0	2	0	0	1	-15	3PT%	3-6	50.0%
	da.	06:16	0-1	0-0	0-0	1	0	1	1	0	0	0	0	1	0	0	-13	FT%	1-2	50%
<ol> <li>Dayona Godw</li> <li>Angelique Tay</li> </ol>		08:31	0-1	0-0	0-0	1	0	1	1	0	0	0	2	0	0	0	-8	4th FG%	2-12	16.7%
10 Jamava Blank		12:48	0-1	0-0	0-0	0	2	2	0	0	0	0	2	0	0	0	-19	3PT%	0-6	0.0%
24 Kenetria Redfe		04:25	0-2	0-0	1-2	0	1	1	0	1	1	0	0	0	0	0	-13	FT%	3-6	50%
Team	2111	04.25	0-2	0-1	1-2	3	3	6	0		0	U	0	U	U	0	-1	GM FG%	14-56	25.0%
Totals			14-56	6-27	9-13		-	27	19	9	43	8	16		2	7	-43	3PT%	6-27	22.2%
lotais			14-5	6-27	9-13	10	17	2/	19	9	43			6	_	-	ONF	FT%	9-13	69.2% ounds: 3. 1
NO. Name  0 Trinity Baptiste		Min 22:51	M-A 7-10	M-A 0-3	M-A 6-6	3		8	PF 0	FD 4	TF 20	2	<b>TO</b>	<b>ST</b>	BS 0	BA O	+/- 31	1 <sup>st</sup> FG% 3PT%	6-15 2-6	40.0% 33.3%
33 Elizabeth Kitle		23:52	5-8	0-0	0-0	3		9	1	3	10		2	0	4	0	32	FT%	4-4	100%
<ol><li>Aisha Sheppa</li></ol>		27:17	6-11	4-8	2-2	1		7	1	3	18		4	0	0	1	30	2 <sup>nd</sup> FG%	9-15	60.0%
4 Dara Mabrey	G	29:31	3-9	2-8	2-2	0		1	1	1	10		1	1	2	0	31	3PT%	2-6	33.3%
5 Taja Cole 21 Lvdia Rivers	G	26:11 17:09	0-1	0-0	0-0 2-2	0		4	1	3	0	8	4	0	0	0	33 12	FT%	4-4	100%
						4		6		1		4		0	1	0		3 <sup>rd</sup> FG%	11-20	55.0%
22 Cayla King		23:41	3-11 5-8	2-9	0-0 2-3	3	1	7	3	0	12	0	0	٠.	0	0	20	3PT%	3-8	37.5%
40 Alex Obouh Fe		16:08	2-4	0-0	0-0	3		5	1	2	12	1	0	1 2	0	0	15	FT%	4-4	100%
15 Makayla Ennis	5	13:20	2-4	0-1	0-0	0	1	_	۲	2	0	+	1	2	U	U	15	4th FG%	6-20	30.0%
Team						_		1	+					-	-	_		3PT%	1-10	10.0%
Totals			32-70	8-30	14-15	20	32	52	9	19	86	22	14	5	7	2	43	FT%	2-3	66.7%
												т	echn	ical	Fou	ls::N	ONE	GM FG%	32-70	45.7%
																		3PT% FT%	8-30	26.7% 93.3%
																				93.3% ounds: 1. 1
Ī	Hawks	Hokie																Dead	Ball Rebi	ounds: 1, 1
Biggest lead			-	<b>Points</b>				vks H		es	Р	eriod	by F	eric	d S	corir	ng			
	/	3 (4 <sup>th</sup> 0		Turnov	/ers		9	9	20		Г		1st 2	nd 3	3rd 4	lth T	OT			
Best Scoring Run	5(1 <sup>st</sup> 2:53) 1	1(2 <sup>nd</sup> 7	:36)	Paint			- 6		38		ш	wks	10	12	14	7	43			
Lead Changes	0			Secon		nce	- 6		18	Ш	La	WKS	10	14	140	1	+2			
Times Tied	0			Fast B	reaks				6	_	ш.	kies	18	24	29	15	86			
Time with Lead	00:00	39:20	)	Bench			2	3	28	Ш	110	ries	10	2.49	20	10	00			



# DAVIDSON VIRGINIA TECH

68

## A TECH

#### CASSELL COLISEUM • BLACKSBURG, VA • NOV. 24, 2019 • ATTENDANCE: 1,256

BLACKSBURG – Four Hokies were in double figures Sunday, led by sophomore Dara Mabrey's 18 and the Virginia Tech women's basketball team outpaced Davidson 88-68 Sunday afternoon on Carilion Clinic Court at Cassell Coliseum.

With the win, the Hokies move to 5-0 for the fourth consecutive season under Kenny Brooks and the ninth time in the program's history.

#### Davidson fell to 4-2.

In what felt like a track meet in the first half, the teams but up a combined 91 points, with the Hokies holding a 17-point advantage. Tech had hit 19 of its first 29 shots from the floor, which included connecting on all four shots from beyond the arc to lead them to the advantage.

Tech's backcourt had a stellar afternoon with Mabrey leading the club in points for the first time in 2019-20, but also seeing Aisha Sheppard score 17, and Taja Cole added nine. The Hokies have come to expect around 40 points per game from the starting trio, but saw a slight uptick thanks in part to Cole's aggressive moves towards the basket. The grad student had a season high eight field goal attempts.

The pace slowed in the second half, with neither team grasping momentum.

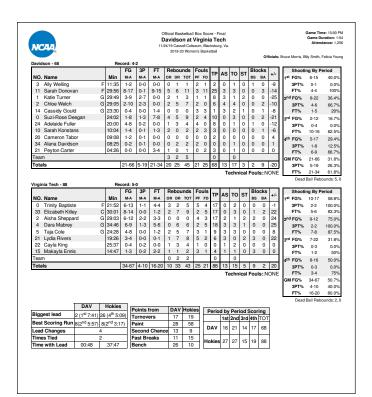
Elizabeth Kitley flirted with her first double-double, scoring 17 points and also corralling nine boards. Off the bench Lydia Rivers made her impact felt in a lot of areas, scoring just six points but recording eight rebounds, three assists, three blocks and two steals.

As a team, Tech had nine blocks, the most in a single contest this season.

Davidson's Sarah Donovan was the game's high scorer with 25. She also had 11 rebounds.

#### **GAME NOTES**

- -Dara Mabrey scored in double figures for the fifth time this season
- -Aisha Sheppard has scored 16 or more in every game this season. Her five-game streak in double digits is her career long and the most since beginning her career in 2016-17 with three straight.
- -Trinity Baptiste followed up her 20-point performance Tuesday night with another solid effort against the Wildcats with 17 points and five rebounds.





# VIRGINIA TECH BEI MONT

<u>60</u>

#### OCEAN CENTER - DAYTONA BEACH, FLA. - NOV. 29, 2019 - ATTENDANCE: 173

Forward Trinity Baptiste recorded a double-double Friday afternoon as the Virginia Tech women's basketball team earned a 60-58 victory against Belmont.

With the win, the Hokies move to 6-0 for the third time under head coach Kenny Brooks. The Bruins fall to 3-3 with the loss.

Baptiste got the ball rolling for the Hokies with her four points and two rebounds in the opening minutes of play. Tech would use that start to leap out to 11-2 run for their largest lead of the first half. Belmont would hang tough and keep it close into the end of the half with the Hokies due in large part to Maura Muensterman, who would lead the Bruins with 16 points.

Tech would use the third quarter to extend their lead as two made free throws by Taja Cole caped off a 11-3 run, giving the Hokies a nine-point lead heading into the forth.

Belmont would once again battle back as they used a 9-2 run to cut Tech's lead to two with 6:49 remaining. A timely layup by Lydia Rivers, two made free throws by Aisha Sheppard and a made three by Taylor Geiman would give the Hokies seven-point lead that the Bruins could not overtake

Baptiste took her hot start and turned in an 11 point, 13 rebound performance for here first double-double of the season. Sheppard (18) and Mabrey (10) both finished the day in double figures, as Cole tallied a team high seven rebounds to go along with her four rebounds and two points.

#### **GAME NOTES**

- -Dara Mabrey scored in double figures for the fifth time this season.
- -Aisha Sheppard has scored 16 or more in every game this season. Her streak of scoring double digits in games moves to six and extends her career-long streak.
- -Trinity Baptiste has recorded double figures in scoring for the third straight game. Her 13 rebounds were also a season high and the third-highest total of her career.
- -Taylor Geiman tallied six points in the first game of her career
- -Lydia Rivers lead Tech off bench with 7 points on 3 of 4 shooting, adding five rebounds and three assists

11/29/	2019 at	Virg	inia Te	etball E ch vs. E tona Bea	Belmon'	t	Ocean	Cen	ter					
VISITORS: Virginia Tech (6-0)														
# Player Name		FGM-A	3PM-A	FTM-A	OREB	DREB	REB	PF	TP	AST	то	BLK	STL	MIN
00 Baptiste, Trinity	*	5-12	0-1	1-2	3	10	13	2	11	0	0	0	0	29
02 Sheppard, Aisha	*	6-16	1-6	5-6	0	7	7	4	18	1	1	0	0	37
04 Mabrey,Dara	*	4-8	0-2	2-2	0	2	2	0	10	2	2	0	0	29
05 Cole, Taja	*	0-10	0-3	2-2	1	3	4	2	2	7	1	0	1	35
33 Kitley,Elizabeth	*	3-7	0-0	0-0	0	2	2	4	6	0	1	0	0	18
15 Ennis,Makayla		0-0	0-0	0-0	1	0	1	0	0	0	1	0	0	5
21 Rivers,Lydia		3-4	1-1	0-0	1	4	5	1	7	3	1	3	2	27
22 King,Cayla		0-3	0-3	0-0	0	0	0	1	0	0	0	0	0	8
35 Geiman, Taylor		1-3	1-3	3-4	2	0	2	1	6	0	0	0	1	12
TM TEAM					0	1	1	0			0			
Totals		22-63	3-19	13-16	8	29	37	15	60	13	7	3	4	200
TOTAL FG% 1st Qtr : 35.3%	2nd Q	tr : 46	.7%	3rd Qti	r : 27	.8%	4th	Qti	r : :	30.8%		Game	: 34.	9%
3-Pt. FG% 1st Qtr : 14.3%	2nd Q	tr : 0%		3rd Qti	r : 50	.0%	4th	Qti	r : :	20.0%		Game	: 15.	8%
F Throw% 1st Qtr : 0%	2nd Q	tr : 10	0.0%	3rd Qti	r : 10	0.0%	4th	Qti	r : 1	70.0%		Game	: 81.	3%
HOME TEAM: Belmont (3-3)														
HOME TEAM: Belmont (3-3) # Player Name		FGM-A	3PM-A	FTM-A	OREB	DREB	REB	PF	TP	AST	то	BLK	STL	MIN
	*	FGM-A 0-1	3PM-A 0-0	FTM-A 1-2	OREB 3	6	9	2	1	AST 0	3	BLK 0	STL 0	MIN 28
# Player Name	*													
# Player Name 20 Chinn,Conley		0-1	0-0	1-2	3	6	9	2	1	0	3	0	0	28
# Player Name  20 Chinn,Conley 22 Cook,Maddie 30 Harmeyer,Ellie 31 Muensterman,Maura	*	0-1 4-10 3-15 4-9	0-0 0-0 2-8 3-7	1-2 0-0 2-2 5-7	3 0 0	6 3 10 1	9 3 10 1	2 4 2	1 8 10 16	0 2 1 3	3 3 4 1	0 0 0	0 0 1 1	28 31 34 34
# Player Name  20 Chinn,Conley 22 Cook,Maddie 30 Harmeyer,Ellie	*	0-1 4-10 3-15	0-0 0-0 2-8	1-2 0-0 2-2	3 0 0	6 3 10	9 3 10	2 4 2	1 8 10	0 2	3 3 4	0 0	0 0 1	28 31 34
# Player Name 20 Chinn,Conley 22 Cook,Maddie 30 Harmeyer,Ellie 31 Muensterman,Maura 55 Wright,Maddie 23 Baird,Nikki	*	0-1 4-10 3-15 4-9 3-8 0-0	0-0 0-0 2-8 3-7 1-3 0-0	1-2 0-0 2-2 5-7 0-0 0-0	3 0 0	6 3 10 1 3 2	9 3 10 1 5	2 4 2 1 2	1 8 10 16 7 0	0 2 1 3 1	3 3 4 1 2 0	0 0 0 0 0	0 0 1 1	28 31 34 34 25 9
# Player Name  20 Chinn, Conley 22 Cook, Maddie 30 Harmeyer, Ellie 31 Muensterman, Maura 55 Wright, Maddie 23 Baird, Nikki 24 Britzmann, Kiki	*	0-1 4-10 3-15 4-9 3-8 0-0 3-4	0-0 0-0 2-8 3-7 1-3 0-0 0-0	1-2 0-0 2-2 5-7 0-0 0-0 1-2	3 0 0 2 0	6 3 10 1 3 2 4	9 3 10 1 5 2 4	2 4 2 1 2 0 3	1 8 10 16 7 0 7	0 2 1 3 1 0	3 3 4 1 2 0	0 0 0 0 0 0 0 0 0	0 0 1 1 0 0	28 31 34 34 25 9 22
# Player Name  20 Chinn,Conley	*	0-1 4-10 3-15 4-9 3-8 0-0 3-4 0-2	0-0 0-0 2-8 3-7 1-3 0-0 0-0	1-2 0-0 2-2 5-7 0-0 0-0 1-2 0-0	3 0 0 2 0 0	6 3 10 1 3 2 4 0	9 3 10 1 5 2 4 0	2 4 2 1 2 0 3	1 8 10 16 7 0 7	0 2 1 3 1 0 1	3 3 4 1 2 0 0	0 0 0 0 0 0 0 0 0 0 0 0	0 0 1 1 0 0 0	28 31 34 34 25 9 22 4
# Player Name  20 Chinn,Conley. 22 Cook,Maddie. 30 Harmsyer,Ellie. 31 Muensternan,Maura. 55 Wright,Maddie. 22 Baird,Nikki. 24 Britzmann,Kiki. 25 Smith,Grace. 34 Browning,Cam.	*	0-1 4-10 3-15 4-9 3-8 0-0 3-4	0-0 0-0 2-8 3-7 1-3 0-0 0-0	1-2 0-0 2-2 5-7 0-0 0-0 1-2	3 0 0 0 2 0 0	6 3 10 1 3 2 4 0	9 3 10 1 5 2 4 0	2 4 2 1 2 0 3 1	1 8 10 16 7 0 7	0 2 1 3 1 0	3 3 4 1 2 0 0	0 0 0 0 0 0 0 0	0 0 1 1 0 0	28 31 34 34 25 9 22
# Player Name  28 Chinn,Conley. 22 Cook,Waddie. 30 Harmeyer,Ellie. 31 Muensternan,Maura. 55 Wright, Maddie. 22 Baird,Nikki. 23 Baird,Nikki. 24 Britzmann,Kiki. 35 Smith,Grace. 36 Bromning,Cam.	*	0-1 4-10 3-15 4-9 3-8 0-0 3-4 0-2 4-7	0-0 0-0 2-8 3-7 1-3 0-0 0-0 0-2 1-2	1-2 0-0 2-2 5-7 0-0 0-0 1-2 0-0 0-0	3 0 0 2 0 0 0 2	6 3 10 1 3 2 4 0 1 4	9 3 10 1 5 2 4 0 1 7	2 4 2 1 2 0 3 1 2	1 8 10 16 7 0 7 0 9	0 2 1 3 1 0 1 0	3 3 4 1 2 0 0 0 2	0 0 0 0 0 0	0 0 1 1 0 0 0	28 31 34 34 25 9 22 4
# Player Name  20 Chinn,Conley. 22 Cook,Maddie. 30 Harmsyer,Ellie. 31 Muensternan,Maura. 55 Wright,Maddie. 22 Baird,Nikki. 24 Britzmann,Kiki. 25 Smith,Grace. 34 Browning,Cam.	*	0-1 4-10 3-15 4-9 3-8 0-0 3-4 0-2	0-0 0-0 2-8 3-7 1-3 0-0 0-0	1-2 0-0 2-2 5-7 0-0 0-0 1-2 0-0	3 0 0 0 2 0 0	6 3 10 1 3 2 4 0	9 3 10 1 5 2 4 0	2 4 2 1 2 0 3 1	1 8 10 16 7 0 7 0 9	0 2 1 3 1 0 1	3 3 4 1 2 0 0	0 0 0 0 0 0 0 0 0 0 0 0	0 0 1 1 0 0 0	28 31 34 34 25 9 22 4
# Player Name  20 Chinn, Conley	* * * *	0-1 4-10 3-15 4-9 3-8 0-0 3-4 0-2 4-7 21-56	0-0 0-0 2-8 3-7 1-3 0-0 0-0 0-2 1-2 7-22	1-2 0-0 2-2 5-7 0-0 0-0 1-2 0-0 0-0	3 0 0 2 0 0 0 3 8	6 3 10 1 3 2 4 0 1 4 3 4	9 3 10 1 5 2 4 0 1 7	2 4 2 1 2 0 3 1 2 0 17	1 8 10 16 7 0 7 0 9	0 2 1 3 1 0 1 0	3 3 4 1 2 0 0 0 2	0 0 0 0 0 0 0 0	0 0 1 1 0 0 0	28 31 34 34 25 9 22 4 13
# Player Name  20 Chinn, Conley	* * * * 2nd 2nd	0-1 4-10 3-15 4-9 3-8 0-0 3-4 0-2 4-7 21-56 Qtr: 4	0-0 0-0 2-8 3-7 1-3 0-0 0-0 0-2 1-2 7-22	1-2 0-0 2-2 5-7 0-0 0-0 1-2 0-0 0-0 9-13 3rd Qt 3rd Qt	3 0 0 2 0 0 0 3 8	6 3 10 1 3 2 4 0 1 4 34	9 3 10 1 5 2 4 0 1 7 42 4th	2 4 2 1 2 0 3 1 2 0 17 Qtr	1 8 10 16 7 0 7 0 9	0 2 1 3 1 0 1 0 8 i7.1%	3 3 4 1 2 0 0 0 2	0 0 0 0 0 0 0 0 0	0 0 1 1 0 0 0 1 0 3	28 31 34 34 25 9 22 4 13 200
# Player Name  20 Chinn, Conley. 22 Cook, Maddie. 30 Harmeyer, Ellie. 31 Muensterman, Maura. 55 Wright, Maddie. 23 Baird, Nikki. 24 Britzmann, Kiki. 25 Smith, Grace. 34 Browning, Cam. Totals.  TOTAL FG% 1st Otr : 33.3%	* * * * 2nd 2nd	0-1 4-10 3-15 4-9 3-8 0-0 3-4 0-2 4-7 21-56	0-0 0-0 2-8 3-7 1-3 0-0 0-0 0-2 1-2 7-22	1-2 0-0 2-2 5-7 0-0 0-0 1-2 0-0 0-0 9-13	3 0 0 2 0 0 0 3 8	6 3 10 1 3 2 4 0 1 4 34	9 3 10 1 5 2 4 0 1 7 42 4th	2 4 2 1 2 0 3 1 2 0 17 Qtr	1 8 10 16 7 0 7 0 9	0 2 1 3 1 0 1 0 8	3 3 4 1 2 0 0 0 2	0 0 0 0 0 0 0 0 0	0 0 1 1 0 0 0 1 0	28 31 34 34 25 9 22 4 13 200
20 Chinn, Conley	* * * * 2nd 2nd	0-1 4-10 3-15 4-9 3-8 0-0 3-4 0-2 4-7 21-56 Qtr: 4	0-0 0-0 2-8 3-7 1-3 0-0 0-0 0-2 1-2 7-22	1-2 0-0 2-2 5-7 0-0 0-0 1-2 0-0 0-0 9-13 3rd Qt 3rd Qt	3 0 0 2 0 0 0 3 8	6 3 10 1 3 2 4 0 1 4 34	9 3 10 1 5 2 4 0 1 7 42 4th	2 4 2 1 2 0 3 1 2 0 17 Qtr	1 8 10 16 7 0 7 0 9	0 2 1 3 1 0 1 0 8 i7.1%	3 3 4 1 2 0 0 0 2	0 0 0 0 0 0 0 0 0	0 0 1 1 0 0 0 1 0 3	28 31 34 34 25 9 22 4 13 200



**GAME SEVEN** 



#### OCEAN CENTER - DAYTONA BEACH, FLA. - NOV. 30, 2019 - ATTENDANCE: 213

Dara Mabrey knocked down six 3-pointers and Tech made a late push, but ultimately were could not overcome Georgia, falling 77-72 in the second game of the Daytona Beach Invitational Saturday afternoon.

The loss was Tech's first of the season moving the Hokies' record to 6-1, while Georgia advanced to 6-2 with its second win in as many days.

The game got off to a sloppy start for the Hokies who racked up eight turnovers in the opening 10 minutes, a trend that would plague the squad all afternoon.

After trailing much of the game, Tech made a push in the second quarter to retake the lead and head into the locker room up a couple of buckets, 33-29. Mabrey scored the team's final 10 points of the half.

But Georgia would be the aggressor in the third quarter, opening up an 8-0 run and starting the quarter by making five of its first six shots.

All afternoon, the Bulldogs took advantage of their opportunities from the free throw line, going 20 of 26.

The Hokies ultimately turned the ball over 22 times, a season-high which allowed Georgia to have 20 points off turnovers, curiously one of the only categories where they had an advantage. Tech had more rebounds (44-26), shot a better percentage from the floor (46% to 44%) and had a huge advantage from beyond the arc with 10 triples to the Bulldogs' one. Georgia scored 44 points in the paint to Tech's 26.

Taja Cole (17) and Aisha Sheppard (12) were also in double figures for the Hokies, while forwards Trinity Baptiste and Elizabeth Kitley combined to add 17. Tech got just two points from its bench on 0-6 shooting.

Georgia was led by point guard Gabby Conally who scored an efficient 22 points, going 7 of 12 from the floor and a perfect 7 of 7 from the free throw line. Jenna Staiti and Que Morrison were also in double figures with 16 and 10 points respectively.

#### **GAME NOTES**

-Dara Mabrey's 24 points is her second highest single game and the six tripled tied her career best. The sophomore is averaging 14.6 points per game and now has 99 career 3's.

-Aisha Sheppard continued her streak of double digits games with her 12-point effort Saturday. Her seven-game streak in double digits is her career long and the most since beginning her career in 2016-17 with three straight.

	Offic	cial Bask	etball B		Game			· Fir	al St	atisti	cs				
	1	1/30/19	1:15 PM					)cea	ın Ce	nter					
Ge	eorgia 77 • 6-2														
			Total	3-Ptr			ound	ds							
##	Player		FG-FGA	FG-FGA	FT-FTA	Off	Def	Tot	PF	TP	Α	ТО	Blk	StI	Min
02	Gabby Connally		7-12	1-2	7-7	0	2	2	3	22	3	2	0	3	40
03	Stephanie Paul		3-10	0-0	3-4	4	1	5	4	9	2	0	0	1	28
10	Caitlin Hose		0-1	0-1	1-2	0	1	1	0	1	1	1	0	2	12
11	Maya Caldwell		3-13	0-3	3-3	1	1	2	3	9	3	0	0	2	33
14	Jenna Staiti		7-12	0-1	2-4	0	1	1	2	16	0	3	1	1	26
12	Kaila Hubbard		3-5	0-0	0-0	0	1	1	0	6	0	1	0	0	12
22	Malury Bates		1-3	0-0	0-0	0	5	5	0	2	0	1	2	0	10
23	Que Morrison		3-6	0-0	4-5	0	3	3	2	10	4	1	0	2	35
35	Javyn Nicholson		1-2	0-0	0-1	2	0	2	1	2	0	1	0	1	4
	Team					2	2	4							
	Totals		28-64	1-7	20-26	9	17	26	15	77	13	10	3	12	200
	FT %: 5-8 62.5%	0-0	0.0%	4-5	80.0%		11-13		4.6%		20-		76.9%		3.1
Vir	rginia Tech 72 • 6-1														0,1
	•		Total	3-Ptr			ound	1						ایند	
##	Player		FG-FGA	FG-FGA		Off	Def	Tot		TP	A	то	Blk	Stl	Min
##	Player Baptiste,Trinity		FG-FGA 4-8	FG-FGA 1-2	0-0	Off 3	Def 7	Tot 10	5	9	3	3	1	1	Min 23
## 00 02	Player Baptiste,Trinity Sheppard,Aisha	*	FG-FGA 4-8 4-7	FG-FGA 1-2 2-4	0-0 2-2	Off 3 0	Def 7 2	Tot 10 2	5	9	3	3	1	1	Min 23 33
## 00 02 04	Player Baptiste,Trinity Sheppard,Aisha Mabrey,Dara	:	FG-FGA 4-8 4-7 9-13	FG-FGA 1-2 2-4 6-9	0-0 2-2 0-0	Off 3 0 0	7 2 0	Tot 10 2 0	5 2 4	9 12 24	3 1 0	3 1	1 0 0	1 0 0	Min 23 33 33
## 00 02 04 05	Player Baptiste,Trinity Sheppard,Aisha Mabrey,Dara Cole,Taja	*	FG-FGA 4-8 4-7 9-13 7-15	FG-FGA 1-2 2-4 6-9 1-2	0-0 2-2 0-0 2-4	Off 3 0 0	7 2 0 4	Tot 10 2 0 4	5 2 4 3	9 12 24 17	3 1 0 6	3 1 5	1 0 0	1 0 0	Min 23 33 33 38
## 00 02 04 05 33	Player Baptiste,Trinity Sheppard,Aisha Mabrey,Dara Cole,Taja Kitley,Elizabeth	:	FG-FGA 4-8 4-7 9-13 7-15 2-7	1-2 2-4 6-9 1-2 0-0	0-0 2-2 0-0 2-4 4-8	Off 3 0 0 0 3	7 2 0 4 6	Tot 10 2 0 4 9	5 2 4 3 4	9 12 24 17 8	3 1 0 6 1	3 1 5 5	1 0 0 1 1	1 0 0 1	Min 23 33 33 38 27
## 00 02 04 05 33 21	Player Baptiste,Trinity Sheppard,Aisha Mabrey,Dara Cole,Taja Kitley,Elizabeth Rivers,Lydia	:	FG-FGA 4-8 4-7 9-13 7-15 2-7 0-4	FG-FGA 1-2 2-4 6-9 1-2 0-0 0-0	0-0 2-2 0-0 2-4 4-8 2-4	Off 3 0 0 0 3 3	Def 7 2 0 4 6 4	Tot 10 2 0 4 9 7	5 2 4 3 4 4	9 12 24 17 8 2	3 1 0 6 1 2	3 1 5 5 3	1 0 0 1 1 1	1 0 0 1 0	Min 23 33 33 38 27 29
## 00 02 04 05 33 21 22	Player Baptiste, Trinity Sheppard, Aisha Mabrey, Dara Cole, Taja Kitley, Elizabeth Rivers, Lydia King, Cayla	:	FG-FGA 4-8 4-7 9-13 7-15 2-7	1-2 2-4 6-9 1-2 0-0	0-0 2-2 0-0 2-4 4-8	Off 3 0 0 0 3	7 2 0 4 6	Tot 10 2 0 4 9	5 2 4 3 4	9 12 24 17 8	3 1 0 6 1	3 1 5 5	1 0 0 1 1	1 0 0 1	Min 23 33 33 38 27
## 00 02 04 05 33 21	Player Baptiste,Trinity Sheppard,Aisha Mabrey,Dara Cole,Taja Kitley,Elizabeth Rivers,Lydia	:	FG-FGA 4-8 4-7 9-13 7-15 2-7 0-4 0-0	FG-FGA 1-2 2-4 6-9 1-2 0-0 0-0	0-0 2-2 0-0 2-4 4-8 2-4 0-0	Off 3 0 0 0 3 3 2	7 2 0 4 6 4	Tot 10 2 0 4 9 7 3	5 2 4 3 4 4 0	9 12 24 17 8 2	3 1 0 6 1 2	3 3 1 5 5 3 0	1 0 0 1 1 0 0	1 0 0 1 0 0	Min 23 33 33 38 27 29 6
## 00 02 04 05 33 21 22	Player Baptiste, Trinity Sheppard, Alisha Mabrey, Dara Cole, Taja Kitley, Elizabeth Rivers, Lydia King, Cayla Geiman, Taylor	:	FG-FGA 4-8 4-7 9-13 7-15 2-7 0-4 0-0	FG-FGA 1-2 2-4 6-9 1-2 0-0 0-0	0-0 2-2 0-0 2-4 4-8 2-4 0-0	Off 3 0 0 0 3 3 2	7 2 0 4 6 4 1	Tot 10 2 0 4 9 7 3	5 2 4 3 4 4 0	9 12 24 17 8 2	3 1 0 6 1 2	3 3 1 5 5 3 0	1 0 0 1 1 0 0	1 0 0 1 0 0	Min 23 33 38 27 29 6 11
## 00 02 04 05 33 21 22 35	Player Baptiste, Trinity Sheppard, Aisha Mabrey, Dara Cole, Taja Kitley, Elizabeth Kitley, Elizabeth Kiwers, Lydia King, Cayla Geiman, Taylor Team Totals	:	FG-FGA 4-8 4-7 9-13 7-15 2-7 0-4 0-0 0-2	FG-FGA 1-2 2-4 6-9 1-2 0-0 0-0 0-0	0-0 2-2 0-0 2-4 4-8 2-4 0-0 0-0	Off 3 0 0 0 3 3 2 0 4	Def 7 2 0 4 6 4 1 1	Tot 10 2 0 4 9 7 3 1 8 44	5 2 4 3 4 4 0 1	9 12 24 17 8 2 0	3 1 0 6 1 2 1 0	3 3 1 5 5 3 0 2	1 0 0 1 1 0 0	1 0 0 0 1 1 3	Min 23 33 38 27 29 6 11
## 00 02 04 05 33 21 22 35 Office Atte	Player Baptiste, Trinity Sheppard, Aisha Mabrey, Darra Cole, Taja Kitley, Elizabeth Rivers, Lydia King, Cayla Geiman, Taylor Team Totals 181-5 G & 1-12 33.3% 181-5 G & 1-12 00.0%	2nd: 9-17 3-8 1-2 stensen, Al	FG-FGA  4-8  4-7  9-13  7-15  2-7  0-4  0-0  0-2  26-56  52.9% 37.5% 50.0% exis Perez	FG-FGA 1-2 2-4 6-9 1-2 0-0 0-0 0-2 10-19 3rd: 5-13 2-4 4-10	0-0 2-2 0-0 2-4 4-8 2-4 0-0 0-0	Off 3 0 0 0 3 3 2 0 4	Def 7 2 0 4 6 4 1 1 4 29	Tot 10 2 0 4 9 7 3 1 8 44	5 2 4 3 4 4 0 1	9 12 24 17 8 2 0 0	3 1 0 6 1 2 1 0	3 3 1 5 5 3 0 2	1 0 0 1 1 1 0 0 0	1 0 0 0 1 1 3	Min 23 33 33 38 27 29 6 11 200 Deadball lebounds
## 00 02 04 05 33 21 22 35 Office Atte	Player Baptiste, Trinity Sheppard, Aisha Mabrey, Dara Cole, Taja Kitley, Elizabeth Rivers, Lydia King, Cayla Geiman, Taylor Team Totals Lst-F6 & 412 33 3% 56 %: 1-1 000 % FT %: 22 100 0% Lossics Billy Smith, Metta Chris hinkal folds: Georgia-None. Vindance: 213	2nd: 9-17 3-8 1-2 stensen, Ala Virginia Ter	FG-FGA 4-8 4-7 9-13 7-15 2-7 0-4 0-0 0-2 26-56 52.9% 37.9% 50.9% exis Perez ch-Cole, Taj	FG-FGA 1-2 2-4 6-9 1-2 0-0 0-0 0-0 0-2 10-19 3rd: 5-13 2-4 4-10 a.	0-0 2-2 0-0 2-4 4-8 2-4 0-0 0-0 10-18 38.5% 50.0% 40.0%	Off 3 0 0 0 3 3 2 0 4	Def 7 2 0 4 6 4 1 1 4 29	Tot 10 2 0 4 9 7 3 1 8 44	5 2 4 3 4 4 0 1	9 12 24 17 8 2 0 0	3 1 0 6 1 2 1 0	3 3 1 5 5 3 0 2	1 0 0 1 1 1 0 0 0	1 0 0 0 1 1 3	Min 23 33 33 38 27 29 6 11 200 Deadball lebounds
## 00 02 04 05 33 21 22 35 Office Attee 201:	Player Baptiste, Trinity Sheppard, Aisha Mabrey, Dara Cole, Taja Kitley, Elizabeth Rivers, Lydia Geiman, Taylor Team Totals 1st- FG & 4.12 33.3% 56 % 1-1 100.0% FT %: 22 100.0% Lossics Billy Smith, Metta Chris Inhical fouls: Georgia-None. V ndanae: 213 9 Daytona Beach Invitational	2nd: 9-17 3-8 3-8 stensen, Al	FG-FGA 4-8 4-7 9-13 7-15 2-7 0-4 0-0 0-2 26-56 52.9% 50.0% exis Perez ch-Cole, Taj	FG-FGA 1-2 2-4 6-9 1-2 0-0 0-0 0-0 0-2 10-19 3rd: 5-13 2-4 4-10 a.	0-0 2-2 0-0 2-4 4-8 2-4 0-0 0-0 10-18 38.5% 50.0%	Off 3 0 0 0 3 3 2 0 4	Def 7 2 0 4 6 4 1 1 4 29	Tot 10 2 0 4 9 7 3 1 8 44	5 2 4 3 4 4 0 1	9 12 24 17 8 2 0 0	3 1 0 6 1 2 1 0	3 3 1 5 5 3 0 2	1 0 0 1 1 1 0 0 0	1 0 0 0 1 1 3	Min 23 33 33 38 27 29 6 11 200 Deadball lebounds

#### **GAME EIGHT - BIG TEN/ACC CHALLENGE**



# PURDUE VIRGINIA TECH

#### CASSELL COLISEUM • BLACKSBURG, VA • DEC. 5, 2019 • ATTENDANCE: 1,282

The Virginia Tech women's basketball team ran away from Purdue 67-54 Thursday night in the Big Ten/ACC Challenge against Purdue on Carilion Clinic Court at Cassell Coliseum.

The win brings the program's record to 7-6 in the competition all-time and advanced Kenny Brooks' squad to 7-1 on the season.

Purdue fell to 6-2.

Tech would never trail Thursday, as the Hokies got off to a quick start, scoring a basket on the first possession of the game through Elizabeth Kitley's jumper in the post and would go on to score nine of the game's first 13 points.

Sophomore Dara Mabrey connected on two first quarter 3's as she continues to climb the charts in that category.

At the half, the teams were seperated by just two points, after the Hokies were held to their lowest total after 20 minutes. In the third, the Hokies scored the first nine points behind buckets from Taja Cole, Mabrey, Lydia Rivers and Kitley. The Boilermakers would counter with a run of their own to keep the game close.

The game tilted firmly in the favor of the Hokies in the third quarter when Aisha Sheppard sparked a 10-2 run with seven points of her own. The junior, who leads the team in scoring finished with 17, with 15 coming after the break.

Tech sealed the victory with a 10-0 run in the fourth to take a 15-point lead, the largest of the night and Cole and Sheppard both scored late to salt it away.

Tamara Farquhar led all scorers in the game with 18 points and also added six rebounds. As a team, the Boilermakers shot 40% and committed 16 turnovers.

#### INSIDE THE BOX SCORE

Tech did not allow a 3-point field goal for the first time this season. Purdue went 0 for 3 from beyond the arc. The Hokies knocked down seven triples in the game.

The Boilermakers outscored Tech 34-36 in the paint.

The Hokies won the battle on the boards 39-31.

#### **GAME NOTES**

- -Lydia Rivers, a grad transfer from nearby Radford earned her first start as a Hokie in the contest. She had five points and six rebounds.
- -Freshman G/F Taylor Geiman made her Cassell Coliseum debut and registered an assist in nine minutes of game time.
- -With her 17 points, guard Dara Mabrey has now scored in double figures in all eight games this season. Mabrey climbed the charts to number nine all-time at Virginia Tech with 103 made 3-pointers in her career. She ascended to that position in just 42 games.
- -Trinity Baptiste recorded the second double-double of the season and her 10th overall with 13 points and a game-high 12 rebounds off of the bench.

No.   Name	No. Name	No. Name	No. Name	No. Name	No. Name	NO. 32 1 11	Name Ae'Rianna Ha Karissa McLa	arris		Rec	ord: 6-	,			2019-2	20 Won	nen's E	Baske	etball				Officia	is: Do	nise B	ooks, Thomas	Danaher,	Luis Gonzale
No.   Name	No. Name	No. Name	No. Name	No. Name	No. Name	NO. 32 1 11	Name Ae'Rianna Ha Karissa McLa	arris		Rec																		
NO. Name	NO. Name	NO. Name    Min   MA   MA   MA   OR DR 107   FF to   FP   AS   TO   ST   Bs DR   AF-	NO. Name    Min   Ma   Ma   Ma   Ma   Ma   Ma   Ma   M	NO. Name	NO. Name	32 1 11	Ae'Rianna Ha Karissa McLa	arris					FT	Re	bour	nds	Foul	s					Blo	cks		Shor	tina By I	Period
1. Karissa McLaughlin G 35:50 2:10 04 2:2 0 1 1 0 1 6 7 2 0 0 0 0 9 green Frs. 2 595.  1. Dominique Odoro G 36:22 3:12 0-1 0 1 0 2:3 5 4 1 6 0 1 2 0 2 0 2 8 8 2 1 2 2 1 1 0 1 0 2 2 0 2 8 8 1 1 4 3 1 5 0 0 0 0 1 1 6 7 5 1 2 0 1 1 1 6 1 1 2 2 1 5 1 4 1 1 5 1 1 1 1 1 1 1 1 1 1 1 1 1	Raman Melanghim   G   3550   2+10   04   2+2   0   1   0   1   6   7   2   0   0   0   9	I. Karissa McLaughlin   G   3550   2-10   04   2-2   0   1   0   1   6   0   2   0   0   0   9	1. Karless McLaughlin         G         35:50         24:10         04         22.2         0         1         0         1         6         0         0         9.9         66*Fox         61.8         25*Fox	Raman Melanghim   G   3550   2+10   04   2+2   0   1   0   1   6   0   2   0   0   0   9	Raman Melanghim   G   3550   2+10   04   2+2   0   1   0   1   6   0   2   0   0   0   9	1	Karissa McLa	arris		Min	M-A			OR	DR				TP .	AS	то	ST			+/-			
11 Dominique Oden	11 Dominique Oden G 3822 3-12 0-1 0-1 2 3 5 4 1 1 6 0 2 2 0 2 6 0 8 1 333% 25 4 2 2 0 2 2 3 1 4 3 5 6 0 0 0 1 1 2 5 7 4 5 7 5 7 5 7 5 7 5 7 5 7 5 7 5 7 5	11 Dominique Oden	11 Dominique Oden   G   36.22   3-1 g   0-1 g   0-1 g   1 g   2 g   0 g   2 g   0 g   2 g   0 g	11 Dominique Oden G 3822 3-12 0-1 0-1 2 3 5 4 1 1 6 0 2 2 0 2 6 0 8 1 8328/3 25 4 2 2 0 2 2 3 1 4 3 5 4 3 5 8 1 1 2 0 1 0 1 1 6 1 8 2 2 5 4 1 1 6 0 2 2 0 2 1 8 1 8 1 8 2 8 2 8 2 8 2 8 2 3 1 1 8 1 2 0 1 1 1 6 1 6 1 8 2 8 2 8 2 8 2 8 2 1 1 8 1 2 0 1 1 1 6 1 6 1 8 2 8 2 8 2 8 2 8 2 1 1 8 1 2 0 1 1 1 6 1 6 1 8 2 8 2 8 2 8 2 8 2 8 2 8 2 8 2 8 2 8	11 Dominique Oden G 3822 3-12 0-1 0-1 2 3 5 4 1 1 6 0 2 2 0 2 6 0 8 1 8328/3 25 4 2 2 0 2 2 3 1 4 3 5 4 3 5 8 1 1 2 0 1 0 1 1 6 1 8 2 2 5 4 1 1 6 0 2 2 0 2 1 8 1 8 1 8 2 8 2 8 2 8 2 8 2 3 1 1 8 1 2 0 1 1 1 6 1 6 1 8 2 8 2 8 2 8 2 8 2 1 1 8 1 2 0 1 1 1 6 1 6 1 8 2 8 2 8 2 8 2 8 2 1 1 8 1 2 0 1 1 1 6 1 6 1 8 2 8 2 8 2 8 2 8 2 8 2 8 2 8 2 8 2 8	11			F	30:40	5-9	0-0	2-2	1	6	7	4	2	12	1	2	1	3	0	-5	3PT%	0-0	0.0%
22 Kayana Traylor G	22 Kayana Traylor G 1647 1-1   00   22   0   2   2   3   1   4   3   5   0   0   0   1    25 Tamara Fanyahar G   25   51   8-13   00   22   0   2   3   1   4   3   5   0   0   0   1    25 Tamara Fanyahar G   25   51   4   00   02   0   3   3   3   4   2   0   1   0   0   0   4    25 Tamara Fanyahar G   25   51   4   00   02   0   3   3   3   4   2   0   1   0   0   4    25 Tamara Fanyahar G   25   51   4   00   02   0   0   0   0   0   0   0	22 Kayana Traylor G 1547 1-1 00 2-2 0 2 2 3 1 4 3 5 0 0 0 0 1 1 6 75% 22 3 0.00 5 1 1 6 1 1 6 1 1 1 1 1 1 1 1 1 1 1 1 1	22 Kayana Trayfor G 1647 1-1   0.0   2.2   0   2   2   3   1   4   3   5   0   0   0   1   25 Tamara Fanyah G   25:95   3-4   0.0   0.2   0   2   3   3   4   2   0   0   1   1   25 Tamara Fanyah G   25:95   3-4   0.0   0.2   0   3   3   3   4   2   0   0   1   1   25 Tamara Fanyah G   25:95   3-4   0.0   0.2   0   3   3   3   4   2   2   0   1   0   0   4   25:95   3-4   0.0   0.2   0   0.0   0   0   0   0   0   0   0	22 Kayana Traylor G 1647 1-1   00   22   0   2   2   3   1   4   3   5   0   0   0   1    25 Tamara Fanyahar G   25   51   8-13   00   22   0   2   3   1   4   3   5   0   0   0   1    25 Tamara Fanyahar G   25   51   4   00   02   0   3   3   3   4   2   0   1   0   0   0   4    25 Tamara Fanyahar G   25   51   4   00   02   0   3   3   3   4   2   0   1   0   0   4    25 Tamara Fanyahar G   25   51   4   00   02   0   0   0   0   0   0   0	22 Kayana Traylor G 1647 1-1   00   22   0   2   2   3   1   4   3   5   0   0   0   1    25 Tamara Fanyahar G   25   51   8-13   00   22   0   2   3   1   4   3   5   0   0   0   1    25 Tamara Fanyahar G   25   51   4   00   02   0   3   3   3   4   2   0   1   0   0   0   4    25 Tamara Fanyahar G   25   51   4   00   02   0   3   3   3   4   2   0   1   0   0   4    25 Tamara Fanyahar G   25   51   4   00   02   0   0   0   0   0   0   0																					FT%	1-2	50%
25 Tamara Farquhar ( 2 25:19 8-13 00 2:3 4 2 6 0 3 18 1 2 0 0 1 1 6 0 4 6 6 0 4 6 6 0 4 6 0 6 0 6 0 0 0 0	25 Tamara Farquhar ( G 2519 8-13 00 2-3 4 2 6 0 3 18 1 2 0 1 1 6 9 1 2 1 2 0 1 1 1 6 9 1 2 1 2 2 1 2 1 2 1 2 1 2 1 2 1 2 1 2	29 Tamara Farquhar ( G 25:19 8-13 (0 2-3 4 2 6 0 3 18 1 2 0 1 1 0 6 4 4 2 6 0 0 0 1 1 0 0 4 4 4 5 fatou Diagne ( G 25:19 8-13 (0 0 2-3 4 2 0 3 3 3 3 1 4 2 2 0 0 1 1 1 0 0 4 4 4 5 fatou Diagne ( G 25:19 8-13 (0 0 0 0 1 1 0 0 0 1 1 0 0 0 1 1 0 0 0 1 1 0 0 0 1 1 0 0 0 1 1 0 0 0 1 1 0 0 0 1 1 0 0 0 1 1 0 0 0 1 1 0 0 0 1 1 0 0 0 0 1 0	25 Tamara Farquhar (	25 Tamara Farquhar ( G 25:19 8-13 (0 0 2-3 4 2 5 6 0 3 18 1 2 0 1 1 1 6 6 1 6 7 1 1 1 2 0 1 1 1 6 1 1 1 1 1 1 1 1 1 1 1 1 1 1 1	25 Tamara Farquhar ( G 25:19 8-13 (0 0 2-3 4 2 5 6 0 3 18 1 2 0 1 1 1 6 6 1 6 7 1 1 1 2 0 1 1 1 6 1 1 1 1 1 1 1 1 1 1 1 1 1 1 1																					2 <sup>nd</sup> FG%	6-18	33.3%
12   Rozara Makolo	12   Rozara Makolo	12   Rozara Makolo	12   Roxame Makolo	12   Rozara Makolo	12   Rozara Makolo																							
45 Fatou Diagne   16.02   3-6   0-0   0-0   1   2   3   2   1   6   0   1   1   2   0   11   2   0   11   2   0   11   2   0   0   0   0   0   0   0   0   0	45 Fatou Diagne	45 Fatuo Diagne   1802   3-6   00   00   1   2   3   2   1   6   0   1   1   2   0   11   5 Cassidy Hardin   0605   0-1   0-1   00   0   0   0   0   0   0   0   0	45 Fatou Diagne   18.02   3.6   0.0   0.0   1.2   3.   2.1   6   0.0   1.1   2.0   2.0   2.0   1.1   2.0   2	45 Fatuo Diagne	45 Fatuo Diagne				G																			100%
5 Cassky Hardin  5 Cassky Hardin  10505 0-1 0-1 0-0 0 0 0 0 1 0 0 0 1 0 0 0 1 0 0 0 0	5 Cassily Hardrin  6 Cassily Ha	5 Casaly Hardin   0-605   0-1   0-1   0-0   0   0   0   0   0   0   0   0	5. Gaskly Hardin  6. Gaskly Ha	5 Cassily Hardrin  6 Cassily Ha	5 Cassily Hardrin  6 Cassily Ha																							50.0%
38 Ricke Wolfman  0127   0-0	35 Rickie Wolfman  10127 0-0 0-0 0-0 0-0 0-0 0-0 0-0 0-0 0-0 0-	38 Rickie Wolfman    0127   0-0   0	\$8 Ricke Wolfman	35 Rickie Wolfman  37 Rickie Wolfman  38 Rickie Wolfman  38 Rickie Wolfman  38 Rickie Wolfman  39 Ayagea Geny  30 Ayagea Geny	35 Rickie Wolfman  37 Rickie Wolfman  38 Rickie Wolfman  38 Rickie Wolfman  38 Rickie Wolfman  39 Ayagea Geny  30 Ayagea Geny																							
22 Janele Grant   0.551   0.1   0.1   0.0   0   0   0   0   0   0   0   0	22 Jenele Grant   0.551   0.1   0.1   0.0   0.1   0.1   0.0   0.0   0.0   0.0   0.0   0.7   30 Nyagan Gory   0.42   0.0   0.0   0.0   0.0   0.0   0.0   0.0   0.0   0.0   0.0    Feam	22 Jenela Grant   0.551   0.1   0.1   0.0   0.1   0.1   0.0   0.0   0.0   0.0   0.0   7.7   0.7   0.0	22   Jenele Grant	22 Jenele Grant   0.551   0.1   0.1   0.0   0.1   0.1   0.0   0.0   0.0   0.0   0.0   0.7   30 Nyagan Gory   0.42   0.0   0.0   0.0   0.0   0.0   0.0   0.0   0.0   0.0   0.0   Feam   0.42   0.0   0.0   0.0   0.0   0.0   0.0   0.0   0.0   0.0   Flash   0.42   0.0   0.0   0.0   0.0   0.0   0.0   0.0   Flash   0.42   0.0   0.0   0.0   0.0   0.0   0.0   Flash   0.42   0.0   0.0   0.0   0.0   0.0   Flash   0.42   0.0   0.0   0.0   0.0   0.0   Flash   0.42   0.0   0.0   0.0   Flash   0.42   0.0   0.0   0.0   Flash   0.42   0.0   0.0   Flash   0.42   0.0   0.0   0.0   Flash   0.42   0.0   0.0   Flash   0.42   0.0   0.0   Flash   0.42   0.0   0.0   Flash   0.42   0.0   0.0   Flash   0.0   0.0	22 Jenele Grant   0.551   0.1   0.1   0.0   0.1   0.1   0.0   0.0   0.0   0.0   0.0   0.7   30 Nyagan Gory   0.42   0.0   0.0   0.0   0.0   0.0   0.0   0.0   0.0   0.0   0.0   Feam   0.42   0.0   0.0   0.0   0.0   0.0   0.0   0.0   0.0   0.0   Flash   0.42   0.0   0.0   0.0   0.0   0.0   0.0   0.0   Flash   0.42   0.0   0.0   0.0   0.0   0.0   0.0   Flash   0.42   0.0   0.0   0.0   0.0   0.0   Flash   0.42   0.0   0.0   0.0   0.0   0.0   Flash   0.42   0.0   0.0   0.0   Flash   0.42   0.0   0.0   0.0   Flash   0.42   0.0   0.0   Flash   0.42   0.0   0.0   0.0   Flash   0.42   0.0   0.0   Flash   0.42   0.0   0.0   Flash   0.42   0.0   0.0   Flash   0.42   0.0   0.0   Flash   0.0   0.0																							
30 NyapaGory   0.042   0.0   0.0   0.0   0.0   0.1   0   0   0   0   0   0   0   0   0	30 Nyagan Gany   0.042   0.0   0.0   0.0   0.1   0.0	30 Nyagan Gany   0.042   0.0   0.0   0.0   0.0   0.1   0.0	30 Nyagan Garoy   0.042   0.0   0.0   0.0   0.1   0   0   0   0   0   0   0   0   0	30 Nyapaga Gany   0.042   0.0	30 Nyapaga Gany   0.042   0.0																							
Cotals	Totale	Technical Fourish	Totals	Totale	Totale																							
	Totale   23-57   0-7   0-12   2   22   31   19   14   54   16   16   6   3   13   13   13   14   15   15   15   14   16   16   16   15   15   15   15   15			Totale   23-67   0-7   0-12   0-12   0-12   0-14   0-14   0-14   0-15	Totale   23-67   0-7   0-12   0-12   0-12   0-14   0-14   0-14   0-15			у		00.42	0-0	0-0	0-0				U			U		U	U	U	U			
Technical Fouls: NONE   Technical Fouls: NONE   Fix   S-12   66.7%   Ocad Ball Rebounds   Fouls   Fix   Fix   S-12   66.7%   Ocad Ball Rebounds   Fix   Fi	Technical Fouls: NORS    Technical Fouls: NO	Technical Fouls: NONE   Property   Technical Fouls   Technical F	Technical Fouls: NONE   Price   Pric	Technical Fouls: NORS    Technical Fouls: NO	Technical Fouls: NORS    Technical Fouls: NO						00.57	lo 7	0.40				40.4					- 1		_	40			
	Dead Ball Rebounds: 3.1   Dead Ball Rebounds: 7.1   Dead Ball Reboun	Technical February   Technic	Technical Februse   Tech	Dead Ball Rebounds: 3.1   Dead Ball Rebounds: 7.1   Dead Ball Reboun	Dead Ball Rebounds: 3.1   Dead Ball Rebounds: 7.1   Dead Ball Reboun	Iota	Is				23-57	0-7	8-12	9	22	31	19 1	4 :	54	_	-	-	_	_				
33 Elizabeth Kidley C 30:08 3-10 0-0 1-2 1 4 5 2 2 7 7 2 1 1 1 2 2 16 2 4 Alaha Sheppard G 36:17 6-13 2-8 3 4 1 3 4 1 7 1 7 1 5 2 0 0 1 12 4 4 5 2 2 7 7 8 4 5 4 5 4 5 4 5 4 5 4 5 4 5 4 5 4 5 4	33 Efizabeth Kitley C 30.09 3-10 0-0 1-2 1 4 5 2 2 7 1 2 1 1 1 2 2 16 FFW 22 1005.  2 Asihah Sheppad C 3 8:17 6-13 2 8 3 1 3 4 1 3 4 1 7 1 1 1 1 1 7 1 7 1 5 2 1 0 1 1 2 2 1 1 1 1 2 2 1 1 1 1 1 1 1	33 Elizabeth Kitley  C 30.09 3-10 0-0 1-2 1 4 5 2 2 7 2 1 1 1 2 2 16  22 Akisha Shepay  C 30.07 6-13 2-8 3 1 3 4 1 3 4 1 1 2 17 1 5 2 0 0 1 12  A bara Mahrey  C 30.09 3-10 0-0 1-2 1 4 3 2 1 1 1 1 2 2 0 0 1 12  A Dara Mahrey  C 30.09 6-12 4-8 1-2 0 1 1 1 1 1 4 17 3 1 1 0 0 2 1 3  5 Taja Cole  C 30.00 3-9 0-1 2 1 3 4 1 1 1 4 17 3 8 5 1 3 0 0 2 1 3  5 Taja Cole  C 30.00 3-9 0-1 2 1 3 4 1 1 1 4 17 3 8 5 1 3 0 0 0 2 1 3  5 Taja Cole  C 30.00 3-9 0-1 2 1 3 4 1 1 1 4 17 3 8 5 1 3 0 0 0 2 1 3  5 Taja Cole  C 30.00 3-9 0-1 2 1 3 4 1 3 8 5 1 3 0 0 0 0 0 0 0 0 0 0 0 0 0 0 0 0 0 0	33 Elizabeth Kitley C 30.09 3-10 0-0 1-2 1 4 5 2 2 7 2 1 1 1 2 2 16 2 4 Asha Shepard G 38.17 6-13 2 8 3 4 1 3 4 1 1 2 17 1 5 2 0 0 1 12 4 4 1 4 4 1 3 4 1 3 4 1 1 4 1 7 3 1 1 0 0 2 1 3 4 1 4 1 4 1 4 1 4 1 4 1 4 1 4 1 4 1	33 Efizabeth Kitley C 30.09 3-10 0 0 1-2 1 4 5 2 2 7 2 7 2 1 1 1 2 2 16 2 7 2 7 2 1 1 1 2 2 16 2 7 2 8 2 8 2 8 2 8 2 8 2 8 2 8 2 8 2 8	33 Efizabeth Kitley C 30.09 3-10 0 0 1-2 1 4 5 2 2 7 2 7 2 1 1 1 2 2 16 2 7 2 7 2 1 1 1 2 2 16 2 7 2 8 2 8 2 8 2 8 2 8 2 8 2 8 2 8 2 8					Red			FT	F	Reboi	unds	Fo	uls		40		0.7	Blo	cks	,	Shoo		Period
2 Alsha Sheppard G   36.17   6-13   2-8   3-4   1   3   4   1   2   17   1   5   2   0   0   12   get FCN   3-13   23.1%   4 Dara Mabroy G   36.26   6-12   4-8   1   2   0   1   1   1   1   7   3   1   0   0   2   13   5 Taja Cole G   33.00   3-9   0-1   2-2   1   3   4   1   3   8   5   3   3   0   0   2   13   5 Taja Cole G   33.00   3-9   0-1   2-2   1   3   4   1   3   8   5   3   3   0   0   8   1   2   10   7 Tinnjk Baptale   29.44   4-7   12   4-4   3   9   12   3   4   1   3   1   3   8   5   3   3   0   0   0   1   2   22 Cayla King   06.49   0-0   0-0   0-0   0   0   0   1   0   0   0   0   0	2 Alaha Shepand G 38:17 6-13 2-8 3-4 1 3 3 4 1 2 17 1 5 2 0 0 1 12 21% 4 Dara Mahry G 38:29 6-12 4.8 1 20 1 1 1 4 17 3 3 1 0 0 2 13 3 4 1 5 2 3 4 1 3 3 3 0 0 0 2 1 2 1 3 4 1 3 1 3 8 1 3 1 3 1 3 1 3 1 3 1 3 1 3 1	2 Alsha Sheppard G   36:17   6-13   2-8   3-4   1   3   4   1   2   17   1   5   2   0   0   12   2   2   2   2   2   2   2   2	2 Alsha Sheppard G   36:17   6-13   2-8   3-4   1   3   4   1   2   17   1   5   2   0   0   12   get F(p)   3-13   2.114   4 Dara Mabroy G   36:29   6-12   4-8   1   0   1   1   1   1   1   1   7   3   1   0   0   2   13   5 Taja Cole G   3:00   3-9   0-1   2-2   1   3   4   1   3   8   5   3   3   0   0   2   13   1   5 Taja Cole G   3:00   3-9   0-1   2-2   1   3   4   1   3   8   1   3   1   3   1   3   1   1   2 E Cayla King   06:49   0-0   0-0   0-0   0   0   0   0   1   0   0   0   0	2 Alaha Shepand G 38:17 6-13 2-8 3-4 1 3 3 4 1 2 17 1 5 2 0 0 1 2 2 2 5 6 5 6 12 4.8 1 2 17 4 5 7 3 1 5 2 0 0 12 2 2 5 6 5 6 12 4.8 1 2 0 1 1 1 4 7 3 3 1 0 0 2 1 1 3 5 5 1 3 6 1 3 5 5 1 3 6 1 3 5 5 1 3 6 1 3 5 1 3 6 1 3 5 1 3 6 1 3 5 1 3 6 1 3 6 1 3 5 1 3 6	2 Alaha Shepand G 38:17 6-13 2-8 3-4 1 3 3 4 1 2 17 1 5 2 0 0 1 2 2 2 5 6 5 6 12 4.8 1 2 17 4 5 7 3 1 5 2 0 0 12 2 2 5 6 5 6 12 4.8 1 2 0 1 1 1 4 7 3 3 1 0 0 2 1 1 3 5 5 1 3 6 1 3 5 5 1 3 6 1 3 5 5 1 3 6 1 3 5 1 3 6 1 3 5 1 3 6 1 3 5 1 3 6 1 3 6 1 3 5 1 3 6	NO.	Name			Min	FG M-A	3P M-A	M-A	0	R DR	тот	PF	FD			_	-	BS	ВА		1 <sup>st</sup> FG%	ting By I 8-14	57.1%
4. Dara Matrievy G   36,29   612   48   1.2   0   1   1   1   4   17   3   1   0   0   2   13   5. Taja Cole G   33,00   39   0 + 1   2   1   3   4   17   3   1   3   0   0   2   13   6. Taja Cole G   33,00   39   0 + 1   2   1   3   4   1   3   8   5   3   3   0   0   8   7. Taja Cole G   32,00   39   0 + 1   2   44   3   9   12   3   4   13   1   3   0   1   1   2   7. Taja Cole G   32,00   34   17   34   34   34   34   34   34   34   3	4. Dara Marbery G   3629   6-12   4-8   1-2   0   1   1   1   4   17   3   1   0   0   2   13   2   15   5   5   5   5   5   6   6   G   6   3   5   6   1   2   1   3   4   1   3   8   5   3   3   0   0   8   5   5   5   6   6   6   6   6   6   6	4. Dara Marbery G 3829 6-12 4-8 1-2 0 1 1 1 1 4 17 3 1 1 0 0 2 13 5 75 76 76 C0 G 3830 3-9 0-1 2 1 3 4 13 8 5 3 3 0 0 8 75 8 76 76 76 76 76 76 76 76 76 76 76 76 76	4 Dara Marbery G   3629   612   48   1.2   0   1   1   1   4   17   3   1   0   0   2   13   2   3   5   12   13   4   13   3   5   5   3   2   10   10   2   13   4   13   8   5   3   3   0   0   8   15   2   2   2   2   2   2   3   4   13   8   5   3   3   0   0   8   1   2   2   2   2   2   2   2   2   2	4. Dara Marbrey G 3629 6-12 4-8 1-2 0 1 1 1 4 17 3 1 0 0 2 13 5 75 75 75 75 75 75 75 75 75 75 75 75 7	4. Dara Marbrey G 3629 6-12 4-8 1-2 0 1 1 1 4 17 3 1 0 0 2 13 5 75 75 75 75 75 75 75 75 75 75 75 75 7	<b>NO</b> .	Name Lydia Rivers			Min 16:32	FG M-A 2-5	3P M-A 0-0	M-A	0	R DR	6 1	PF 5	FD 3	5	1	1	0	BS 0	BA 1	11	1 <sup>st</sup> FG% 3PT%	8-14 2-5	57.1% 40.0%
5 Taja Cole	5 Taja Cole G 3300 3-9 0-1 2-2 1 3-4 1 3-8 15 3 3 0 0 8 8 7 Fox 2 100% 0 7 inniy Baptiste 2944 4-7 1:2 4 4-3 9 12 3 4 13 1 3 0 1 0 1 1 2 2 2 2 Caya King 96-44 4-7 1:2 4 4-4 3 9 12 3 4 13 1 1 3 0 1 1 1 2 2 2 2 Caya King 96-44 4-7 1:2 4 4-4 3 9 12 3 4 13 1 1 3 0 1 0 0 0 0 1 0 1 0 0 3 3 8 8 8 9 7 Fox 3 6 50 % 15 1 3 7 8 9 7 9 9 7 9 7	5 Taja Cole   G   33.00   3.9   0.1   2.2   1   3.   4   1   3.   8   5   3   3   0   0   8   2   100%   Trinity Barplate   29.44   4.7   1.2   4.4   3   9   12   3   4   1   3   8   1   3   1   3   0   1   1   2   9   476%   22 Cayla King   06.49   0.0   0.0   0.0   0.0   0.0   0.0   0.0   0.0   0.0   0.0   0.0   35 Taylor Geiman   09.03   0.3   0.1   0.0   0.0   0.0   0.1   0.0   0.0   0.0   0.0   0.0   15 Makayla Emis   01.57   0.0   0.0   0.0   0.0   0.0   0.0   0.0   0.0   0.0   0.0   0.0   15 Makayla Emis   01.57   0.0   0.0   0.0   0.0   0.0   0.0   0.0   0.0   0.0   0.0   0.0   15 Makayla Emis   01.57   0.0   0.0   0.0   0.0   0.0   0.0   0.0   0.0   0.0   0.0   0.0   16 Makayla Emis   01.57   0.0   0.0   0.0   0.0   0.0   0.0   0.0   0.0   0.0   0.0   0.0   16 Makayla Emis   01.57   0.0   0	5 Taja Cole G 3300 39 0-1 22 1 3 4 1 3 8 15 2 3 0 0 8 8 0 1 1 1 2 9 4 1 3 8 1 3 8 1 3 1 3 8 1 3 1 3 1 1 2 9 4 1 3 8 1 3 1 3 1 3 1 3 1 3 1 3 1 2 9 4 1 3 1 3 1 3 1 3 1 3 1 3 1 3 1 3 1 3 1	5 Taja Cole G 3300 3-9 0-1 2-2 1 3-4 1 3-8 15 3 3 0 0 8 8 7 Fox 3 1 0 0 7 Tonly Baptiste 2944 4-7 1:2 4 44 3 9 12 3 4 13 1 3 0 1 1 1 2 2 2 2 Caya King 96 44 7-7 1:2 4 44 3 9 12 3 4 13 1 1 3 0 1 1 1 2 2 2 2 Caya King 96 44 7-7 1:2 4 4 3 9 12 3 4 13 1 1 3 0 1 1 1 2 3 7 Fox 3 1 5 3 3 8 5 3 7 Kayfor Geiman 98-03 0-3 0-1 0 0 0 0 0 1 0 0 0 0 0 0 0 0 0 0 0 0	5 Taja Cole G 3300 3-9 0-1 2-2 1 3-4 1 3-8 15 3 3 0 0 8 8 7 Fox 3 1 0 0 7 Tonly Baptiste 2944 4-7 1:2 4 44 3 9 12 3 4 13 1 3 0 1 1 1 2 2 2 2 Caya King 96 44 7-7 1:2 4 44 3 9 12 3 4 13 1 1 3 0 1 1 1 2 2 2 2 Caya King 96 44 7-7 1:2 4 4 3 9 12 3 4 13 1 1 3 0 1 1 1 2 3 7 Fox 3 1 5 3 3 8 5 3 7 Kayfor Geiman 98-03 0-3 0-1 0 0 0 0 0 1 0 0 0 0 0 0 0 0 0 0 0 0	NO. 21 33	Name Lydia Rivers Elizabeth Kitle		С	Min 16:32 30:09	FG M-A 2-5 3-10	3P M-A 0-0 0-0	M-A 1-2 1-2		R DR	6 5	PF 5 2	3 2	5	1 2	1	0	0 2	1 2	11 16	1 <sup>st</sup> FG% 3PT% FT%	8-14 2-5 2-2	57.1% 40.0% 100%
0 Triinly Bapitate 29:44 4.7 1-2 4.4 3 9 12 3 4 13 1 3 0 1 1 1 2 2 9'd FOX 6-15 \$3.3''.  22 Cayla King 06:49 0-0 0-0 0-0 0-0 0 1 0 0 0 0 0 0 0 0 0 0	0 Trinity Baptiste 29-44 4-7 1-2 4-4 3 9 12 3 4 13 1 3 0 1 1 1 2 2 2 Cayla King 06-49 0-0 0-0 0 0 0 0 1 0 0 1 0 0 0 0 0 0 0 0	0 Trining Repristie 29.44   4.7   1.2   4.4   3   9   12   3.4   13   1   3   0   1   1   2   2   9   670   6.15   53.3%   2 Cayla King	0 Trinky Baptists 2844 4.7   1.2 4.4 3 9 12 3.4 13 1 3 0 1 1 1 2 2 974 Fox 6.15 53.9% 25 Cayla King 06.46 0.0 0.0 0.0 0.0 0.0 0.0 1 0.0 0.0 0.0 0	0 Trining Reprisele 29.44   4.7   1.2   4.4   3   9   12   3.4   13   1   3   0   1   1   2   2   9	0 Trining Reprisele 29.44   4.7   1.2   4.4   3   9   12   3.4   13   1   3   0   1   1   2   2   9	NO. 21 33 2	Name Lydia Rivers Elizabeth Kitle Aisha Sheppa	ard	C	Min 16:32 30:09 36:17	FG M-A 2-5 3-10 6-13	3P M-A 0-0 0-0 2-8	M-A 1-2 1-2 3-4		R DR 5 1 1 4 1 3	6 5 4	5 2 1	3 2 2	5 7 17	1 2 1	1 1 5	0 1 2	0 2 0	1 2 0	11 16 12	1 <sup>st</sup> FG% 3PT% FT% 2 <sup>nd</sup> FG%	8-14 2-5 2-2 3-13	57.1% 40.0% 100% 23.1%
22 Cayla King 06.49 0-0 0-0 0-0 0 0 0 1 0 0 0 0 0 0 0 0 0 0	22 Cayla King 05.49   O.0   O.	22 Cayla King 06.49 Q-0	22 Cayla King 06.49 (-0 0 0-0 0 0 0 0 1 0 0 0 0 0 0 0 0 0 0 0	22 Cayla King 05.49 Q-0	22 Cayla King 05.49 Q-0	NO. 21 33 2 4	Name Lydia Rivers Elizabeth Kitle Aisha Sheppa Dara Mabrey	ard	CGG	Min 16:32 30:09 36:17 36:29	FG M-A 2-5 3-10 6-13 6-12	3P M-A 0-0 0-0 2-8 4-8	M-A 1-2 1-2 3-4 1-2		R DR 5 1 1 4 1 3 0 1	6 5 4	5 2 1	3 2 2 4	5 7 17 17	1 2 1 3	1 1 5 1	0 1 2 0	0 2 0 0	1 2 0 2	11 16 12 13	1 <sup>st</sup> FG% 3PT% FT% 2 <sup>nd</sup> FG% 3PT9	8-14 2-5 2-2 3-13 5 1-6	57.1% 40.0% 100% 23.1% 16.7%
\$5 Taykor Geiman   09:03   0.3   0.1   0.0   0   0   0   1   0   0   0   0   8   FFK   3-6   50%	35 Taykor Geiman   09:03   0-3   0-1   0-0   0   0   0   1   0   0   0   0   8	35 Taykor Geiman   09:03   O.3   O.1   O.0   0.0   0.1   1.0   0.0   0.0   8   FFK   36   50%   Totals   24:59   7:20   12:16   14:25   39   15:19   57   14   15   6   3   6   13   Technical Fouris-Rapiste 2***    M Fox   54   58   58   58   58   58   58   58	35 Taylor Geiman   09:03   O3   O4   O4   O6   O   O   O1   O   O   O   O   O   O	35 Taylor Geiman   09:03   O3   O4   O4   O6   O 0   O 1   1   O 1   O 0   O 0   8   FFK   56   59/5   Formal   O1:57   O4   O4   O4   O 0   O 0   O 0   O 0   O 0   O 0   O 0   O 0   Formal   O2:58   O2:58   O2:58   O2:58   O2:58   O2:58   FFK   O2:58   O2:58   O2:58   O2:58   O2:58   FFK   O2:58   O2:58   O2:58   O2:58   FFK   O2:58   O2:58   O2:58   FFK   O2:58	35 Taylor Geiman   09:03   O3   O4   O4   O6   O 0   O 1   1   O 1   O 0   O 0   8   FFK   56   59/5   Formal   O1:57   O4   O4   O4   O 0   O 0   O 0   O 0   O 0   O 0   O 0   O 0   Formal   O2:58   O2:58   O2:58   O2:58   O2:58   O2:58   FFK   O2:58   O2:58   O2:58   O2:58   O2:58   FFK   O2:58   O2:58   O2:58   O2:58   FFK   O2:58   O2:58   O2:58   FFK   O2:58	NO. 21 33 2 4 5	Name Lydia Rivers Elizabeth Kitle Aisha Sheppa Dara Mabrey Taja Cole	ard	CGGG	Min 16:32 30:09 36:17 36:29 33:00	FG M-A 2-5 3-10 6-13 6-12 3-9	3P M-A 0-0 0-0 2-8 4-8 0-1	M-A 1-2 1-2 3-4 1-2 2-2	0	R DR 5 1 1 4 1 3 0 1 1 3	6 5 4 1 4	5 2 1 1	3 2 2 4 3	5 7 17 17	1 2 1 3 5	1 1 5 1 3	0 1 2 0 3	0 2 0 0 0	1 2 0 2 0	11 16 12 13 8	1 <sup>st</sup> FG% 3PT% FT% 2 <sup>nd</sup> FG% 3PT% FT%	8-14 2-5 2-2 3-13 1-6 2-2	57.1% 40.0% 100% 23.1% 16.7% 100%
15 Makayla Emis 01:57 0-0 0-0 0-0 0 0 0 0 0 0 0 0 0 0 0 0 0	15 Makaya Ennis   01:57   0-0   0-0   0-0   0-0   0   0   0   0	15 Makayla Ennis   01:57   0-0	15 Makayla Ennis   01:57   0-0	15 Makaya Ennis   01:57   0-0   0-0   0-0   0-0   0   0   0   0	15 Makaya Ennis   01:57   0-0   0-0   0-0   0-0   0   0   0   0	NO. 21 33 2 4 5	Name Lydia Rivers Elizabeth Kitle Aisha Sheppa Dara Mabrey Taja Cole Trinity Baptisti	ard	CGGG	Min 16:32 30:09 36:17 36:29 33:00 29:44	FG M-A 2-5 3-10 6-13 6-12 3-9 4-7	3P M-A 0-0 0-0 2-8 4-8 0-1 1-2	M-A 1-2 1-2 3-4 1-2 2-2 4-4	0 S	R DR DR 1 4 1 3 1 3 1 3 3 9	6 5 4 1 4 12	5 2 1 1 1 3	3 2 2 4 3 4	5 7 17 17 8 13	1 2 1 3 5	1 1 5 1 3 3	0 1 2 0 3	0 2 0 0 0	1 2 0 2 0 1	11 16 12 13 8 2	1st FG% 3PT% FT% 2nd FG% 3PT% FT%	8-14 2-5 2-2 3-13 1-6 2-2 8-15	57.1% 40.0% 100% 23.1% 16.7% 100% 53.3%
Gaam	Technical Fouls:   3 4 7   0 0   1     3 3 3 3 3 3 3 3 3 3 3 3 3 3 3 3	Totals	First	Totals 24-59 7-20 12-16 14 25 39 15 19 67 14 15 6 1 3 6 13 6 175 FPK 5-6 8 197 14 19 15 6 1 3 6 13 6 175 FPK 5-6 8 197 14 19 15 6 1 3 6 13 6 175 FPK 5-6 8 197 15 19 19 19 19 19 19 19 19 19 19 19 19 19	Totals 24-59 7-20 12-16 14 25 39 15 19 67 14 15 6 1 3 6 13 6 175 FPK 5-6 8 197 14 19 15 6 1 3 6 13 6 175 FPK 5-6 8 197 14 19 15 6 1 3 6 13 6 175 FPK 5-6 8 197 15 19 19 19 19 19 19 19 19 19 19 19 19 19	NO. 21 33 2 4 5 0 22	Name Lydia Rivers Elizabeth Kitle Aisha Sheppa Dara Mabrey Taja Cole Trinity Baptisti Cayla King	ard	CGGG	Min 16:32 30:09 36:17 36:29 33:00 29:44 06:49	FG M-A 2-5 3-10 6-13 6-12 3-9 4-7 0-0	3P M-A 0-0 0-0 2-8 4-8 0-1 1-2 0-0	M-A 1-2 1-2 3-4 1-2 2-2 4-4 0-0	0	R DR 5 1 1 4 1 3 0 1 1 3 9 0	6 5 4 1 4 12 0	5 2 1 1 1 3 1	3 2 2 4 3 4 0	5 7 17 17 8 13	1 2 1 3 5 1 0	1 1 5 1 3 3	0 1 2 0 3 0	0 2 0 0 0 1 1 0	1 2 0 2 0 1 1 0	11 16 12 13 8 2 -3	1st FG% 3PT% FT% 2nd FG% 3PT% FT% 3rd FG% 3PT9	8-14 2-5 2-2 3-13 1-6 2-2 8-15 3-6	57.1% 40.0% 100% 23.1% 16.7% 100% 53.3% 50.0%
Totals   24-59   7-20   12-16   14   25   39   15   19   67   14   15   6   3   6   13   FT%   5-6   83.3%   Technical Fouls: Baptiste 2 <sup>nd</sup> 0.03   GM FG%   24-59   40.7%	Totals   24-59   7-20   12-16   14   25   39   15   19   67   14   15   6   3   6   13     17%   5-6   83.3%   18   19   19   19   19   19   19   19	Totals   24-59   7-20   12-16   14-25   39   15   19   67   14   15   6   3   6   13   6   75   6   83.9%   7-20   12-16   14-25   75   75   75   75   75   75   75	Totals   24-59   7-20   12-16   14-25   39   15   19   67   14   15   6   3   6   13   6   13   6   15   15	Technical	Technical	NO. 21 33 2 4 5 0 22 35	Name Lydia Rivers Elizabeth Kitle Aisha Sheppa Dara Mabrey Taja Cole Trinity Baptiste Cayla King Taylor Geiman	ard te	CGGG	Min 16:32 30:09 36:17 36:29 33:00 29:44 06:49 09:03	FG M-A 2-5 3-10 6-13 6-12 3-9 4-7 0-0 0-3	3P M-A 0-0 2-8 4-8 0-1 1-2 0-0 0-1	M-A 1-2 1-2 3-4 1-2 2-2 4-4 0-0	. O	R DR 5 1 1 4 1 3 0 1 1 3 3 9 0 0	6 5 4 1 4 12 0	5 2 1 1 1 3 1 1 1	3 2 2 4 3 4 0 1	5 7 17 17 8 13 0	1 2 1 3 5 1 0	1 1 5 1 3 3 0	0 1 2 0 3 0 0	0 2 0 0 0 1 0 0 0	1 2 0 2 0 1 0 0	11 16 12 13 8 2 -3 8	1st FG% 3PT% FT% 2nd FG% 3PT9 FT% 3rd FG% 3PT9 FT%	8-14 2-5 2-2 3-13 1-6 2-2 8-15 3-6 3-6	57.1% 40.0% 100% 23.1% 16.7% 100% 53.3% 50.0%
	3PT% 7-20 35.0%	3PT% 7-20 35.0% FT% 12-16 75.0%	3PT% 7-20 35.0% FT% 12-16 75.0%	3P% 7-20 35.0% F*% 12-16 75.0% Dead Bill Rebounds 3.	3P% 7-20 35.0% F*% 12-16 75.0% Dead Bill Rebounds 3.	NO. 21 33 2 4 5 0 22 35 15	Name Lydia Rivers Elizabeth Kitle Aisha Sheppa Dara Mabrey Taja Cole Trinity Baptist Cayla King Taylor Geiman Makayla Ennin	ard te	CGGG	Min 16:32 30:09 36:17 36:29 33:00 29:44 06:49 09:03	FG M-A 2-5 3-10 6-13 6-12 3-9 4-7 0-0 0-3	3P M-A 0-0 2-8 4-8 0-1 1-2 0-0 0-1	M-A 1-2 1-2 3-4 1-2 2-2 4-4 0-0	0 0 0	R DR 5 1 1 4 1 3 0 1 1 3 9 0 0 0 0	6 5 4 1 4 12 0 0	5 2 1 1 1 3 1 1 1	3 2 2 4 3 4 0 1	5 7 17 17 8 13 0 0	1 2 1 3 5 1 0	1 1 5 1 3 3 0 0	0 1 2 0 3 0 0	0 2 0 0 0 1 0 0 0	1 2 0 2 0 1 0 0	11 16 12 13 8 2 -3 8	1st FG% 3PT% FT% 2nd FG% 3PT9 FT% 3rd FG% 3PT9 FT% 4th FG%	8-14 2-5 2-2 3-13 1-6 2-2 8-15 3-6 3-6 5-17	57.1% 40.0% 100% 23.1% 16.7% 100% 53.3% 50.0% 50%
	3PT% 7-20 35.0%	3PT% 7-20 35.0% FT% 12-16 75.0%	3PT% 7-20 35.0% FT% 12-16 75.0%	3PT% 7-20 35,0% FT% 12-16 75,0% Dead Ball Rebounds 3.	3PT% 7-20 35,0% FT% 12-16 75,0% Dead Ball Rebounds 3.	NO. 21 33 2 4 5 0 22 35 15 Tean	Name Lydia Rivers Elizabeth Kitle Aisha Sheppa Dara Mabrey Taja Cole Trinity Baptist Cayla King Taylor Geiman Makayla Ennis	ard te	CGGG	Min 16:32 30:09 36:17 36:29 33:00 29:44 06:49 09:03 01:57	FG M-A 2-5 3-10 6-13 6-12 3-9 4-7 0-0 0-3 0-0	3P M-A 0-0 0-0 2-8 4-8 0-1 1-2 0-0 0-1 0-0	M-A 1-2 1-2 3-4 1-2 2-2 4-4 0-0 0-0	0 (c)	8 DR 5 1 1 4 1 3 0 1 1 3 8 9 0 0 0 0 0 0	6 5 4 1 4 12 0 0 0	5 2 1 1 1 3 1 1 0	3 2 2 4 3 4 0 1	5 7 17 17 8 13 0 0 0	1 2 1 3 5 1 0 1	1 1 5 1 3 3 0 0 0	0 1 2 0 3 0 0 0	0 2 0 0 0 1 0 0 0 0	BA 1 2 0 2 0 1 0 0 0	11 16 12 13 8 2 -3 8 -2	1st FG% 3PT% FT% 2nd FG% 3PT9 FT% 3rd FG% 3PT9 FT% 4th FG% 3PT9	8-14 2-5 2-2 3-13 1-6 2-2 8-15 3-6 3-6 5-17 1-3	57.1% 40.0% 100% 23.1% 16.7% 100% 53.3% 50.0% 50% 29.4% 33.3%
	FT% 12-16 75.0%			Dead Ball Rebounds: 3,	Dead Ball Rebounds: 3,	NO. 21 33 2 4 5 0 22 35 15 Tean	Name Lydia Rivers Elizabeth Kitle Aisha Sheppa Dara Mabrey Taja Cole Trinity Baptist Cayla King Taylor Geiman Makayla Ennis	ard te	CGGG	Min 16:32 30:09 36:17 36:29 33:00 29:44 06:49 09:03 01:57	FG M-A 2-5 3-10 6-13 6-12 3-9 4-7 0-0 0-3 0-0	3P M-A 0-0 0-0 2-8 4-8 0-1 1-2 0-0 0-1 0-0	M-A 1-2 1-2 3-4 1-2 2-2 4-4 0-0 0-0	0 (c)	8 DR 5 1 1 4 1 3 0 1 1 3 8 9 0 0 0 0 0 0	6 5 4 1 4 12 0 0 0	5 2 1 1 1 3 1 1 0	3 2 2 4 3 4 0 1 0	5 7 17 17 8 13 0 0 0	1 2 1 3 5 1 0 1 0	1 1 5 1 3 3 0 0 0 1 15	0 1 2 0 3 0 0 0	0 2 0 0 0 1 0 0 0 0 3	BA 1 2 0 2 0 1 0 0 0	11 16 12 13 8 2 -3 8 -2	1st FG% 3PT% FT% 2nd FG% 3PT% FT% 3rd FG% 3PT% FT% 4th FG% 3PT% FT%	8-14 2-5 2-2 3-13 1-6 2-2 8-15 3-6 3-6 5-17 1-3 5-6	57.1% 40.0% 100% 23.1% 16.7% 100% 53.3% 50.0% 50.% 29.4% 33.3% 83.3%
FT% 12.16 75.0%		Dood Ball Bahayada 2	Dead Ball Rebounds: 3.			NO. 21 33 2 4 5 0 22 35 15 Tean	Name Lydia Rivers Elizabeth Kitle Aisha Sheppa Dara Mabrey Taja Cole Trinity Baptist Cayla King Taylor Geiman Makayla Ennis	ard te	CGGG	Min 16:32 30:09 36:17 36:29 33:00 29:44 06:49 09:03 01:57	FG M-A 2-5 3-10 6-13 6-12 3-9 4-7 0-0 0-3 0-0	3P M-A 0-0 0-0 2-8 4-8 0-1 1-2 0-0 0-1 0-0	M-A 1-2 1-2 3-4 1-2 2-2 4-4 0-0 0-0	0 (c)	8 DR 5 1 1 4 1 3 0 1 1 3 8 9 0 0 0 0 0 0	6 5 4 1 4 12 0 0 0	5 2 1 1 1 3 1 1 0	3 2 2 4 3 4 0 1 0	5 7 17 17 8 13 0 0 0	1 2 1 3 5 1 0 1 0	1 1 5 1 3 3 0 0 0 1 15	0 1 2 0 3 0 0 0	0 2 0 0 0 1 0 0 0 0 3	BA 1 2 0 2 0 1 0 0 0	11 16 12 13 8 2 -3 8 -2	1st FG% 3PT% FT% 2nd FG% 3PT9 FT% 3rd FG% 3PT9 FT% 4th FG% 5PT9 FT% GM FG%	8-14 2-5 2-2 3-13 1-6 2-2 8-15 3-6 3-6 5-17 1-3 5-6 24-59	57.1% 40.0% 100% 23.1% 16.7% 100% 53.3% 50.0% 59.4% 33.3% 40.7%
	Dead Ball Rehounds: 3:					NO. 21 33 2 4 5 0 22 35 15 Tean	Name Lydia Rivers Elizabeth Kitle Aisha Sheppa Dara Mabrey Taja Cole Trinity Baptist Cayla King Taylor Geiman Makayla Ennis	ard te	CGGG	Min 16:32 30:09 36:17 36:29 33:00 29:44 06:49 09:03 01:57	FG M-A 2-5 3-10 6-13 6-12 3-9 4-7 0-0 0-3 0-0	3P M-A 0-0 0-0 2-8 4-8 0-1 1-2 0-0 0-1 0-0	M-A 1-2 1-2 3-4 1-2 2-2 4-4 0-0 0-0	0 (c)	8 DR 5 1 1 4 1 3 0 1 1 3 8 9 0 0 0 0 0 0	6 5 4 1 4 12 0 0 0	5 2 1 1 1 3 1 1 0	3 2 2 4 3 4 0 1 0	5 7 17 17 8 13 0 0 0	1 2 1 3 5 1 0 1 0	1 1 5 1 3 3 0 0 0 1 15	0 1 2 0 3 0 0 0	0 2 0 0 0 1 0 0 0 0 3	BA 1 2 0 2 0 1 0 0 0	11 16 12 13 8 2 -3 8 -2	1st FG% 3PT% FT% 2nd FG% 3PT9 FT% 3rd FG% 3PT9 FT% 4th FG% 3PT9 FT% GM FG% 3PT9	ting By I  8-14 2-5 2-2 3-13 1-6 2-2 8-15 3-6 3-6 5-17 1-3 5-6 24-59	57.1% 40.0% 100% 23.1% 16.7% 100% 53.3% 50.0% 29.4% 33.3% 83.3% 40.7% 35.0%
Dead Ball Rebounds: 3, 1				Purdue Hokies	Purdue Hokies Deinte from Durdue Helrice	NO. 21 33 2 4 5 0 22 35 15 Tean	Name Lydia Rivers Elizabeth Kitle Aisha Sheppa Dara Mabrey Taja Cole Trinity Baptist Cayla King Taylor Geiman Makayla Ennis	te an is	CGGG	Min 16:32 30:09 36:17 36:29 33:00 29:44 06:49 09:03 01:57	FG M-A 2-5 3-10 6-13 6-12 3-9 4-7 0-0 0-3 0-0	3P M-A 0-0 0-0 2-8 4-8 0-1 1-2 0-0 0-1 0-0	M-A 1-2 1-2 3-4 1-2 2-2 4-4 0-0 0-0	0 (c)	8 DR 5 1 1 4 1 3 0 1 1 3 8 9 0 0 0 0 0 0	6 5 4 1 4 12 0 0 0	5 2 1 1 1 3 1 1 0	3 2 2 4 3 4 0 1 0	5 7 17 17 8 13 0 0 0	1 2 1 3 5 1 0 1 0	1 1 5 1 3 3 0 0 0 1 15	0 1 2 0 3 0 0 0	0 2 0 0 0 1 0 0 0 0 3	BA 1 2 0 2 0 1 0 0 0	11 16 12 13 8 2 -3 8 -2	1st FG% 3PT% FT% 2nd FG% 3PT9 FT% 3rd FG% 3PT9 FT% 4th FG% 3PT9 FT% GM FG% 3PT9 FT%	ting By I 8-14 2-5 2-2 3-13 1-6 2-2 8-15 3-6 3-6 5-17 1-3 5-6 24-59 7-20 12-16	57.1% 40.0% 100% 23.1% 16.7% 100% 53.3% 50.0% 29.4% 33.3% 40.7% 35.0% 75.0%
Purdue Hokies Points from Purdue Hokies Points from Purdue Hokies Points from Purdue Hokies	Purdue Hokies Points from Purdue Hokies Devied by Period Serving	Points from Purdue Hokies   Devied by Devied Conving	Points from Purdue Hokies   Devied by Devied Cooring	Points from Purdue Hokies   Devied by Devied Conving		NO. 21 33 2 4 5 0 22 35 15 Team	Name Lydia Rivers Elizabeth Kitle Aisha Sheppa Dara Mabrey Taja Cole Trinity Baptist Cayla King Taylor Geiman Makayla Ennin	te an is	CGGG	Min 16:32 30:09 36:17 36:29 33:00 29:44 06:49 09:03 01:57	FG M-A 2-5 3-10 6-13 6-12 3-9 4-7 0-0 0-3 0-0	3P M-A 0-0 0-0 2-8 4-8 0-1 1-2 0-0 0-1 0-0 7-20	M-A 1-2 1-2 3-4 1-2 2-2 4-4 0-0 0-0	0 0 0 0 0 0 0 0 0 0 0 0 0 0 0 0 0 0 0 0	R DR 5 1 4 4 1 3 1 3 3 9 0 0 0 0 0 0 0 0 0 0 0 0 0 0 0 0 0	6 5 4 1 4 12 0 0 0 7	PF 5 2 1 1 1 3 1 1 0 15	3 2 2 4 3 4 0 1 0 Te	5 7 17 17 8 13 0 0 0 0	1 2 1 3 5 1 0 1 0 1 14 iical	1 1 5 1 3 3 0 0 0 1 15 Foul	0 1 2 0 3 0 0 0 0	8S 0 2 0 0 0 0 1 1 0 0 0 0 3 aptist	BA 1 2 0 2 0 1 0 0 0 0 6 e 2 <sup>n</sup>	11 16 12 13 8 2 -3 8 -2	1st FG% 3PT% FT% 2nd FG% 3PT9 FT% 3rd FG% 3PT9 FT% 4th FG% 3PT9 FT% GM FG% 3PT9 FT%	ting By I 8-14 2-5 2-2 3-13 1-6 2-2 8-15 3-6 3-6 5-17 1-3 5-6 24-59 7-20 12-16	57.1% 40.0% 100% 23.1% 16.7% 100% 53.3% 50.0% 29.4% 33.3% 40.7% 35.0% 75.0%
Purdue Hokies Points from Purdue Hokies Period by Period Scoring	Purdue Hokies Points from Purdue Hokies Period by Period Scoring	Points from Purdue Hokies Period by Period Scoring	Points from Purdue Hokies Period by Period Scoring	Points from Purdue Hokies Period by Period Scoring	Riggest lead 0 (15) 10:000 15 (4th 4:00)	NO. 21 33 2 4 5 0 22 35 15 Team	Name Lydia Rivers Elizabeth Kitle Aisha Sheppa Dara Mabrey Taja Cole Trinity Baptist Cayla King Taylor Geiman Makayla Ennin	te an is Purdue	C G G G	Min 16:32 30:09 36:17 36:29 33:00 29:44 06:49 09:03 01:57	FG M-A 2-5 3-10 6-13 6-12 3-9 4-7 0-0 0-3 0-0 24-59	3P M-A 0-0 0-0 2-8 4-8 0-1 1-2 0-0 0-1 0-0 7-20	M-A 1-2 1-2 3-4 1-2 2-2 4-4 0-0 0-0 12-1	0 0 0 0 0 0 0 0 0 0 0 0 0 0 0 0 0 0 0 0	R DR 5 1 4 4 1 3 3 1 1 3 3 9 0 0 0 0 0 0 0 0 0 0 0 0 0 0 0 0 0	6 5 4 1 4 12 0 0 0 7 6 5 3 9	PF 5 2 1 1 1 3 1 1 0 15 15 15	3 2 2 4 3 4 0 1 0 Te	5 7 17 17 8 13 0 0 0 0	1 2 1 3 5 1 0 1 0 1 14 iical	1 1 5 1 3 3 0 0 0 1 15 Foul	0 1 2 0 3 0 0 0 0 0	8S 0 2 0 0 0 1 1 0 0 0 3 apptist	BA 1 2 0 2 0 1 0 0 0 0 6 ee 2 n	11 16 12 13 8 2 -3 8 -2 13	1st FG% 3PT% FT% 2nd FG% 3PT9 FT% 3rd FG% 3PT9 FT% 4th FG% 3PT9 FT% GM FG% 3PT9 FT%	ting By I 8-14 2-5 2-2 3-13 1-6 2-2 8-15 3-6 3-6 5-17 1-3 5-6 24-59 7-20 12-16	57.1% 40.0% 100% 23.1% 16.7% 100% 53.3% 50.0% 29.4% 33.3% 40.7% 35.0% 75.0%
Purdue   Hokies   Points from   Purdue   Hokies     Points from   Purdue   Hokies     Period by Period Scoring     Turnovers   18   16	Purdus   Hokies   Purdus   Hokies   Purdus   Hokies   Purdus   Hokies   Purdus   Hokies   Purdus   P	Biggest lead   0 (1st 10:00)   15 (4th 4:28)   Points from   Purdue Hokies   Period by Period Scoring	Siggest lead   0 (1st 10:00)   15 (4th 42s)   Pints from   Purdue Hokkies   Period by Period Scoring	Biggest lead   0 (1st 10:00)   15 (4th 4:28)   Points from   Purdue Hokies   Period by Period Scoring	Biggest lead 0 (1st 10:00) 15 (4th 4:28) Turnovers 18 16 1st 2nd 3rd 4th TOT  Best Scoring Run 8/3rd 4:52) 10 (4th 4:28) Paint 34 26	NO. 21 33 2 4 5 0 22 35 15 Tean	Name Lydia Rivers Elizabeth Kitle Aisha Sheppa Dara Mabrey Taja Cole Trinity Baptish Cayla King Taylor Geiman Makayla Ennin Is	te an is Purdue 0 (1st 10:00	C G G G G	Min 16:32 30:09 36:17 36:29 33:00 29:44 06:49 09:03 01:57 Hokie 5 (4 <sup>th</sup> 4:	FG M-A 2-5 3-10 6-13 6-12 3-9 4-7 0-0 0-3 0-0 24-59	3P M-A 0-0 0-0 2-8 4-8 0-1 1-2 0-0 0-1 0-0 7-20	M-A 1-2 1-2 3-4 1-2 2-2 4-4 0-0 0-0 12-1	0 0 0 0 0 0 0 0 0 0 0 0 0 0 0 0 0 0 0 0	R DR DR 5 1 4 4 1 3 3 9 1 1 3 3 9 1 0 0 0 0 0 0 0 0 0 0 0 0 0 0 0 0 0 0	6 5 4 1 4 12 0 0 0 7 7 is 39	PF 5 2 1 1 1 3 1 1 0 15 15 16 16 16 16 16 16 16 16 16 16 16 16 16	3 2 2 4 3 4 0 1 0 Te	5 7 17 17 8 13 0 0 0 67	1 2 1 3 5 1 0 1 0 1 14 nical	1 1 5 1 3 3 0 0 0 1 1 15 Foul	0 1 2 0 3 0 0 0 0 0 6 s:Bi	85 0 2 0 0 0 0 1 0 0 0 0 0 0 0 0 0 0 0 0 0	BA 1 2 0 2 0 1 0 0 0 0 6 6 e 2 n 6 cori	11 16 12 13 8 2 -3 8 -2	1st FG% 3PT% FT% 2nd FG% 3PT9 FT% 3rd FG% 3PT9 FT% 4th FG% 3PT9 FT% GM FG% 3PT9 FT%	ting By I 8-14 2-5 2-2 3-13 1-6 2-2 8-15 3-6 3-6 5-17 1-3 5-6 24-59 7-20 12-16	57.1% 40.0% 100% 23.1% 16.7% 100% 53.3% 50.0% 29.4% 33.3% 40.7% 35.0% 75.0%
Purdue   Hokies   Points from   Purdue   Hokies     Points from   Purdue   Hokies     Points from   Purdue   Hokies     Points from   Purdue   Hokies     Points from   Purdue   Hokies   Points from   Purdue   Hokies     Points from   Purdue   Hokies     Points from   Purdue   Hokies   Points from   Purdue	Purdus   Hokies   Purdus   P	Biggest lead   0 (1st 10:00)   15 (4st 42:8)   Points from Purdue  Hokies   Period by Period Scoring	Biggest lead   0 (1st 10:00)   15 (4st 42s)   Purdue  Hokkes   Purdue  H	Biggest lead   0 (1st 10:00)   15 (4st 42:8)   Points from Purdue  Hokies   Period by Period Scoring	Biggest lead 0 (1 <sup>st</sup> 10:00) 15 (4 <sup>th</sup> 4:28) Turnovers 18 16 Best Scoring Run 8(3 <sup>rd</sup> 4:52) 10(4 <sup>th</sup> 4:28) Paint 34 26  Paint 3 4 26  Pundus 31 44 17 30 54	NO. 21 33 2 4 5 0 22 35 15 Tean Total Bigg	Name Lydia Rivers Elizabeth Killel Alsha Sheppa Dara Matbrey Taja Cole Trinirly Baptist Cayla King Taylor Geiman Makayla Ennis Is est lead Scoring Run	te an is  Purdue 0 (1st 10:00	C G G G G )) 15	Min 16:32 30:09 36:17 36:29 33:00 29:44 06:49 09:03 01:57 Hokie 5 (4 <sup>th</sup> 4:	FG M-A 2-5 3-10 6-13 6-12 3-9 4-7 0-0 0-3 0-0 24-59	3P M-A 0-0 0-0 0-2-8 4-8 0-1 1-2 0-0 0-1 0-0 7-20	M-A 1-2 1-2 3-4 1-2 2-2 4-4 0-0 0-0 12-1	0 0 0 0 0 0 0 0 0 0 0 0 0 0 0 0 0 0 0 0	R DR	6 5 4 1 4 12 0 0 0 7 7 6 39 8 8 14	PF 5 2 1 1 1 1 3 1 1 1 0 15 15 16 16 26	3 2 2 4 3 4 0 1 0 Te	5 7 17 17 8 13 0 0 0 67	1 2 1 3 5 1 0 1 0 1 14 nical	1 1 5 1 3 3 0 0 0 1 1 15 Foul	0 1 2 0 3 0 0 0 0 0 6 s:Bi	85 0 2 0 0 0 0 1 0 0 0 0 0 0 0 0 0 0 0 0 0	BA 1 2 0 2 0 1 0 0 0 0 6 6 e 2 n 6 cori	11 16 12 13 8 2 -3 8 -2	1st FG% 3PT% FT% 2nd FG% 3PT9 FT% 3rd FG% 3PT9 FT% 4th FG% 3PT9 FT% GM FG% 3PT9 FT%	ting By I 8-14 2-5 2-2 3-13 1-6 2-2 8-15 3-6 3-6 5-17 1-3 5-6 24-59 7-20 12-16	57.1% 40.0% 100% 23.1% 16.7% 100% 53.3% 50.0% 29.4% 33.3% 40.7% 35.0% 75.0%
Purdue   Hokies   Points from   Purdue   Hokies   Turnovers   Turnovers   Turnovers   Paint   Turnovers   Paint   Turnovers   Paint   Turnovers   Paint   Turnovers   Turnovers   Paint   Turnovers   Paint   Turnovers   Turnovers   Paint   Turnovers   Turnov	Purdue   Hokies   Purdue   P	Biggest lead	Signest lead	Biggest lead	Signest lead   0 (1 th 100.0)   15 (4 th 428)   Turnovers   18   16	NO. 21 33 2 4 5 0 22 35 15 Tean Total Bigg	Name Lydia Rivers Elizabeth Kitlet Aisha Sheppa Dara Mabrey Taja Cole Trinitly Baptish Cayla King Taylor Geiman Makayla Ennin Is est lead Scoring Run Changes	te an is  Purdue 0 (1st 10:00	G G G G G G G G G G G G G G G G G G G	Min 16:32 30:09 36:17 36:29 33:00 29:44 06:49 09:03 01:57 Hokie 5 (4 <sup>th</sup> 4:	FG M-A 2-5 3-10 6-13 6-12 3-9 4-7 0-0 0-3 0-0 24-59	3P M-A 0-0 0-0 0-2-8 4-8 0-1 1-2 0-0 0-1 0-0 7-20	1-2 1-2 3-4 1-2 2-2 4-4 0-0 0-0 12-1	0 0 0 0 0 0 0 0 0 0 0 0 0 0 0 0 0 0 0	R DR	1 TOT 6 5 4 1 1 2 0 0 0 7 7 6 39 4 4 4 4 4 4	PF 5 2 1 1 1 3 1 1 1 0 15 15 16 16 16 16 15 15	3 2 2 4 3 4 0 1 0 Te	5 7 17 17 8 13 0 0 0 0 67	1 2 1 3 5 1 0 1 0 1 14 nical	1 1 5 1 3 3 0 0 0 1 1 15 Foul	0 1 2 0 3 0 0 0 0 0 s:Bi	85 0 2 0 0 0 0 1 0 0 0 0 0 0 0 0 0 0 0 0 0	BA 1 2 0 2 0 1 0 0 6 ee 2 <sup>n</sup> 4th	111 16 12 13 8 2 -3 8 -2 13 do:03	1st FG% 3PT% FT% 2nd FG% 3PT9 FT% 3rd FG% 3PT9 FT% 4th FG% 3PT9 FT% GM FG% 3PT9 FT%	ting By I 8-14 2-5 2-2 3-13 1-6 2-2 8-15 3-6 3-6 5-17 1-3 5-6 24-59 7-20 12-16	57.1% 40.0% 100% 23.1% 16.7% 100% 53.3% 50.0% 29.4% 33.3% 40.7% 35.0% 75.0%
Technical Fouls: Baptiste 2 <sup>nd</sup> 0.03 GM FG% 24-59 (7-20) 12-16 (14 25 39 (15 19 67 14 (15 6 (3 6 (13 75 18 6 (83 18 75 18 6 (14 75 18 6 (14 75 18	Totals   24-59   7-20   12-16   14   25   39   15   19   67   14   15   6   3   6   13   FPh.   56   36   17   FPh.   56   36   37   FPh.   56   37   57   57   57   57   57   57   57	Totals   24-59   7-20   12-16   14   25   39   15   19   67   14   15   6   3   6   13   67   7-20   32-16   7-	Totals 24-59   7-20   12-16   14   25   39   15   19   67   14   15   6   3   6   13   67   7-10   7	Totals   24-59   7-20   12-16   14   25   39   15   19   67   14   15   6   3   6   13   FPs, 56   56   58   58   58   58   58   58	Totals   24-59   7-20   12-16   14   25   39   15   19   67   14   15   6   3   6   13   FPs, 56   56   58   58   58   58   58   58	NO. 21 33	Name Lydia Rivers Elizabeth Kitle		C	Min 16:32 30:09 36:17	FG M-A 2-5 3-10	3P M-A 0-0 0-0	M-A 1-2 1-2		R DR	6 5	5 2 1	3 2	5 7 17	1 2 1	1 1 5	0 1 2	0 2 0	1 2 0	11 16	1 <sup>st</sup> FG% 3PT% FT%	8-14 2-5 2-2	57.1 40.0 100
Bearn 3 4 7 0 1 1 1 S 6 3 6 13 1 1 1 1 1 1 1 1 1 1 1 1 1 1 1	eam 3 4 7 0 1 1 September 2 1 3 4 7 0 1 1 1 1 1 1 1 1 1 1 1 1 1 1 1 1 1 1	eam 3 4 7 0 1 1 1 97% 3 3 4 7 0 0 1 1 97% 3 3 6 7 6 1 1 1 1 1 1 1 1 1 1 1 1 1 1 1 1 1	eam 3 4 7 0 1 1 1 97% 3 3 4 7 0 0 1 1 97% 3 3 6 7 6 1 1 1 1 1 1 1 1 1 1 1 1 1 1 1 1 1	earm 3 4 7 0 1 1 1 5 6 3 6 13 ordals 24-59 7-20 12-16 14 25 39 15 19 67 14 15 6 3 6 13 Fig. 6. 83% Fig. 5-6 83.% Fig. 6-8 83.% F	earm 3 4 7 0 1 1 1 5 6 3 6 13 ordals 24-59 7-20 12-16 14 25 39 15 19 67 14 15 6 3 6 13 Fig. 6. 83% Fig. 5-6 83.% Fig. 6-8 83.% F	21 33 2 4 5 0	Name Lydia Rivers Elizabeth Kitle Aisha Sheppa Dara Mabrey Taja Cole Trinity Baptisti Cayla King	ard	CGGG	Min 16:32 30:09 36:17 36:29 33:00 29:44 06:49	FG M-A 2-5 3-10 6-13 6-12 3-9 4-7 0-0	3P M-A 0-0 0-0 2-8 4-8 0-1 1-2 0-0	M-A 1-2 1-2 3-4 1-2 2-2 4-4 0-0	0	R DR 5 1 1 4 1 3 0 1 1 3 9 0	6 5 4 1 4 12 0	5 2 1 1 1 3 1	3 2 2 4 3 4 0	5 7 17 17 8 13	1 2 1 3 5 1 0	1 1 5 1 3 3	0 1 2 0 3 0	0 2 0 0 0 1 1 0	1 2 0 2 0 1 1 0	11 16 12 13 8 2 -3	1st FG% 3PT% FT% 2nd FG% 3PT% FT% 3rd FG% 3PT9	8-14 2-5 2-2 3-13 1-6 2-2 8-15 3-6	57.1% 40.0% 100% 23.1% 16.7% 100% 53.3% 50.0%
Geam	Team	Totals   24-59   7-20   12-16   14-25-39   15-19   57   14   15   6   3 6   13   5   5   5   5   5   5   5   5   5	Technical Fours: Bapiste 2 <sup>nd</sup> 0.03   1   1   1   1   1   1   1   1   1	Team	Team	NO. 21 33 2 4 5 0 22	Name Lydia Rivers Elizabeth Kitle Aisha Sheppa Dara Mabrey Taja Cole Trinity Baptisti Cayla King	ard	CGGG	Min 16:32 30:09 36:17 36:29 33:00 29:44 06:49	FG M-A 2-5 3-10 6-13 6-12 3-9 4-7 0-0	3P M-A 0-0 0-0 2-8 4-8 0-1 1-2 0-0	M-A 1-2 1-2 3-4 1-2 2-2 4-4 0-0	0	R DR 5 1 1 4 1 3 0 1 1 3 9 0	6 5 4 1 4 12 0	5 2 1 1 1 3 1	3 2 2 4 3 4 0	5 7 17 17 8 13	1 2 1 3 5 1 0	1 1 5 1 3 3	0 1 2 0 3 0	0 2 0 0 0 1 1 0	1 2 0 2 0 1 1 0	11 16 12 13 8 2 -3	1st FG% 3PT% FT% 2nd FG% 3PT% FT% 3rd FG% 3PT9	8-14 2-5 2-2 3-13 1-6 2-2 8-15 3-6	57.1% 40.0% 100% 23.1% 16.7% 100% 53.3% 50.0%
Totals 24-59 7-20 12-16 14 25 39 15 19 67 14 15 6 3 6 13 6 13 6 13 6 13 6 13 6 13 6	Totals 24-59   7-20   12-16   14-25   39   15   19   57   14   15   6   3   6   13    Technical Fouls-Bapiste 2**0.03   6M FG% 24-59   40.7%	Totals 24-59   7-20   12-16   14-25   39   15-19   57   14   15   6   3   6   13   175   175   18   19   19   19   19   19   19   19	Technical	Totals 24-59 7-20 12-16 14-25 39 15 19 67 14 15 6 3 6 13  Technical Fouls:Bapiste 2 <sup>nd</sup> 0.03  FFS 56 83.98  FFS 67 84 75 84.78  FFS 12-16 75.0%	Totals 24-59 7-20 12-16 14-25 39 15 19 67 14 15 6 3 6 13  Technical Fouls:Bapiste 2 <sup>nd</sup> 0.03  FFS 56 83.98  FFS 67 84 75 84.78  FFS 12-16 75.0%	NO. 21 33 2 4 5 0 22 35	Name Lydia Rivers Elizabeth Kitle Aisha Sheppa Dara Mabrey Taja Cole Trinity Baptiste Cayla King Taylor Geiman	ard te	CGGG	Min 16:32 30:09 36:17 36:29 33:00 29:44 06:49 09:03	FG M-A 2-5 3-10 6-13 6-12 3-9 4-7 0-0 0-3	3P M-A 0-0 2-8 4-8 0-1 1-2 0-0 0-1	M-A 1-2 1-2 3-4 1-2 2-2 4-4 0-0	. O	R DR 5 1 1 4 1 3 0 1 1 3 3 9 0 0	6 5 4 1 4 12 0	5 2 1 1 1 3 1 1 1	3 2 2 4 3 4 0 1	5 7 17 17 8 13 0	1 2 1 3 5 1 0	1 1 5 1 3 3 0	0 1 2 0 3 0 0	0 2 0 0 0 1 0 0 0	1 2 0 2 0 1 0 0	11 16 12 13 8 2 -3 8	1st FG% 3PT% FT% 2nd FG% 3PT9 FT% 3rd FG% 3PT9 FT%	8-14 2-5 2-2 3-13 1-6 2-2 8-15 3-6 3-6	57.1% 40.0% 100% 23.1% 16.7% 100% 53.3% 50.0%
Technical Fouls:Baptiste 2 <sup>nd</sup> 0:03 GM FG% 24-59 40.7%	Technical Fouls:Baptiste 2 <sup>nd</sup> 0:03         GM FG%         24-59         40.7%           3PT%         7-20         35.0%	Technical Fouls:Baptiste 2 <sup>rd</sup> 0.03 GM F6% 24.59 40.7% 9F1% 7-20 550% FF5 12.19 57	Technical Fouls:Bapiliste 2 <sup>nd</sup> 0.03 GM F6% 24.59 40.7% 97% 7-20 550% 15 5 5 5 5 5 5 5 5 5 5 5 5 5 5 5 5 5 5	Technical Fouls:Baptiste 2 <sup>nd</sup> 0.03 GM F6% 24-59 40.7% 97%, 7-20 35.9% FT% 12-16 75.0% Dead Stall Redounds 3.	Technical Fouls:Baptiste 2 <sup>nd</sup> 0.03 GM F6% 24-59 40.7% 97%, 7-20 35.9% FT% 12-16 75.0% Dead Stall Redounds 3.	NO. 21 33 2 4 5 0 22 35 15	Name Lydia Rivers Elizabeth Kitle Aisha Sheppa Dara Mabrey Taja Cole Trinity Baptist Cayla King Taylor Geiman Makayla Ennin	ard te	CGGG	Min 16:32 30:09 36:17 36:29 33:00 29:44 06:49 09:03	FG M-A 2-5 3-10 6-13 6-12 3-9 4-7 0-0 0-3	3P M-A 0-0 2-8 4-8 0-1 1-2 0-0 0-1	M-A 1-2 1-2 3-4 1-2 2-2 4-4 0-0	0 0 0	R DR 5 1 1 4 1 3 0 1 1 3 9 0 0 0 0	6 5 4 1 4 12 0 0	5 2 1 1 1 3 1 1 1	3 2 2 4 3 4 0 1	5 7 17 17 8 13 0 0	1 2 1 3 5 1 0	1 1 5 1 3 3 0 0	0 1 2 0 3 0 0	0 2 0 0 0 1 0 0 0	1 2 0 2 0 1 0 0	11 16 12 13 8 2 -3 8	1st FG% 3PT% FT% 2nd FG% 3PT9 FT% 3rd FG% 3PT9 FT%	8-14 2-5 2-2 3-13 1-6 2-2 8-15 3-6 3-6	57.1% 40.0% 100% 23.1% 16.7% 100% 53.3% 50.0%
	3PT% 7-20 35.0%	3PT% 7-20 35.0% FT% 12-16 75.0%	3PT% 7-20 35.0% FT% 12-16 75.0%	3P% 7-20 35.0% F*% 12-16 75.0% Dead Bill Rebounds 3.	3P% 7-20 35.0% F*% 12-16 75.0% Dead Bill Rebounds 3.	NO. 21 33 2 4 5 0 22 35 15	Name Lydia Rivers Elizabeth Kitle Aisha Sheppa Dara Mabrey Taja Cole Trinity Baptist Cayla King Taylor Geiman Makayla Ennin	ard te	CGGG	Min 16:32 30:09 36:17 36:29 33:00 29:44 06:49 09:03	FG M-A 2-5 3-10 6-13 6-12 3-9 4-7 0-0 0-3	3P M-A 0-0 2-8 4-8 0-1 1-2 0-0 0-1	M-A 1-2 1-2 3-4 1-2 2-2 4-4 0-0	0 0 0	R DR 5 1 1 4 1 3 0 1 1 3 9 0 0 0 0	6 5 4 1 4 12 0 0	5 2 1 1 1 3 1 1 1	3 2 2 4 3 4 0 1	5 7 17 17 8 13 0 0	1 2 1 3 5 1 0	1 1 5 1 3 3 0 0	0 1 2 0 3 0 0	0 2 0 0 0 1 0 0 0	1 2 0 2 0 1 0 0	11 16 12 13 8 2 -3 8	1st FG% 3PT% FT% 2nd FG% 3PT9 FT% 3rd FG% 3PT9 FT% 4th FG%	8-14 2-5 2-2 3-13 1-6 2-2 8-15 3-6 3-6 5-17	57.1% 40.0% 100% 23.1% 16.7% 100% 53.3% 50.0% 50%
	3PT% 7-20 35.0%	3PT% 7-20 35.0% FT% 12-16 75.0%	3PT% 7-20 35.0% FT% 12-16 75.0%	3P% 7-20 35.0% F*% 12-16 75.0% Dead Bill Rebounds 3.	3P% 7-20 35.0% F*% 12-16 75.0% Dead Bill Rebounds 3.	NO. 21 33 2 4 5 0 22 35 15 Tean	Name Lydia Rivers Elizabeth Kitle Aisha Sheppa Dara Mabrey Taja Cole Trinity Baptist Cayla King Taylor Geiman Makayla Ennis	ard te	CGGG	Min 16:32 30:09 36:17 36:29 33:00 29:44 06:49 09:03 01:57	FG M-A 2-5 3-10 6-13 6-12 3-9 4-7 0-0 0-3 0-0	3P M-A 0-0 0-0 2-8 4-8 0-1 1-2 0-0 0-1 0-0	M-A 1-2 1-2 3-4 1-2 2-2 4-4 0-0 0-0	0 (c)	8 DR 5 1 1 4 1 3 0 1 1 3 8 9 0 0 0 0 0 0	6 5 4 1 4 12 0 0 0	5 2 1 1 1 3 1 1 0	3 2 2 4 3 4 0 1	5 7 17 17 8 13 0 0 0	1 2 1 3 5 1 0 1	1 1 5 1 3 3 0 0 0	0 1 2 0 3 0 0 0	0 2 0 0 0 1 0 0 0 0	BA 1 2 0 2 0 1 0 0 0	11 16 12 13 8 2 -3 8 -2	1st FG% 3PT% FT% 2nd FG% 3PT9 FT% 3rd FG% 3PT9 FT% 4th FG% 3PT9	8-14 2-5 2-2 3-13 1-6 2-2 8-15 3-6 3-6 5-17 1-3	57.1% 40.0% 100% 23.1% 16.7% 100% 53.3% 50.0% 50% 29.4% 33.3%
		FT% 12-16 75.0%	FT% 12-16 75.0%	FT% 12-16 75.0%  Dead Ball Rebounds: 3,	FT% 12-16 75.0%  Dead Ball Rebounds: 3,	NO. 21 33 2 4 5 0 22 35 15 Tean	Name Lydia Rivers Elizabeth Kitle Aisha Sheppa Dara Mabrey Taja Cole Trinity Baptist Cayla King Taylor Geiman Makayla Ennis	ard te	CGGG	Min 16:32 30:09 36:17 36:29 33:00 29:44 06:49 09:03 01:57	FG M-A 2-5 3-10 6-13 6-12 3-9 4-7 0-0 0-3 0-0	3P M-A 0-0 0-0 2-8 4-8 0-1 1-2 0-0 0-1 0-0	M-A 1-2 1-2 3-4 1-2 2-2 4-4 0-0 0-0	0 (c)	8 DR 5 1 1 4 1 3 0 1 1 3 8 9 0 0 0 0 0 0	6 5 4 1 4 12 0 0 0	5 2 1 1 1 3 1 1 0	3 2 2 4 3 4 0 1 0	5 7 17 17 8 13 0 0 0	1 2 1 3 5 1 0 1 0	1 1 5 1 3 3 0 0 0 1 15	0 1 2 0 3 0 0 0	0 2 0 0 0 1 0 0 0 0 3	BA 1 2 0 2 0 1 0 0 0	11 16 12 13 8 2 -3 8 -2	1st FG% 3PT% FT% 2nd FG% 3PT% FT% 3rd FG% 3PT% FT% 4th FG% 3PT% FT%	8-14 - 2-5 2-2 3-13 - 1-6 2-2 8-15 - 3-6 3-6 5-17 - 1-3 5-6	57.1% 40.0% 100% 23.1% 16.7% 100% 53.3% 50.0% 50.% 29.4% 33.3% 83.3%
	FT% 12-16 75.0%			Dead Ball Rebounds: 3,	Dead Ball Rebounds: 3,	NO. 21 33 2 4 5 0 22 35 15 Tean	Name Lydia Rivers Elizabeth Kitle Aisha Sheppa Dara Mabrey Taja Cole Trinity Baptist Cayla King Taylor Geiman Makayla Ennis	ard te	CGGG	Min 16:32 30:09 36:17 36:29 33:00 29:44 06:49 09:03 01:57	FG M-A 2-5 3-10 6-13 6-12 3-9 4-7 0-0 0-3 0-0	3P M-A 0-0 0-0 2-8 4-8 0-1 1-2 0-0 0-1 0-0	M-A 1-2 1-2 3-4 1-2 2-2 4-4 0-0 0-0	0 (c)	8 DR 5 1 1 4 1 3 0 1 1 3 8 9 0 0 0 0 0 0	6 5 4 1 4 12 0 0 0	5 2 1 1 1 3 1 1 0	3 2 2 4 3 4 0 1 0	5 7 17 17 8 13 0 0 0	1 2 1 3 5 1 0 1 0	1 1 5 1 3 3 0 0 0 1 15	0 1 2 0 3 0 0 0	0 2 0 0 0 1 0 0 0 0 3	BA 1 2 0 2 0 1 0 0 0	11 16 12 13 8 2 -3 8 -2	1st FG% 3PT% FT% 2nd FG% 3PT9 FT% 3rd FG% 3PT9 FT% 4th FG% 5PT9 FT% GM FG%	8-14 2-5 2-2 3-13 1-6 2-2 8-15 3-6 3-6 5-17 1-3 5-6 24-59	57.1% 40.0% 100% 23.1% 16.7% 100% 53.3% 50.0% 59.4% 33.3% 40.7%
			Dead Ball Rebounds: 3.			NO. 21 33 2 4 5 0 22 35 15 Tean	Name Lydia Rivers Elizabeth Kitle Aisha Sheppa Dara Mabrey Taja Cole Trinity Baptist Cayla King Taylor Geiman Makayla Ennis	ard te	CGGG	Min 16:32 30:09 36:17 36:29 33:00 29:44 06:49 09:03 01:57	FG M-A 2-5 3-10 6-13 6-12 3-9 4-7 0-0 0-3 0-0	3P M-A 0-0 0-0 2-8 4-8 0-1 1-2 0-0 0-1 0-0	M-A 1-2 1-2 3-4 1-2 2-2 4-4 0-0 0-0	0 (c)	8 DR 5 1 1 4 1 3 0 1 1 3 8 9 0 0 0 0 0 0	6 5 4 1 4 12 0 0 0	5 2 1 1 1 3 1 1 0	3 2 2 4 3 4 0 1 0	5 7 17 17 8 13 0 0 0	1 2 1 3 5 1 0 1 0	1 1 5 1 3 3 0 0 0 1 15	0 1 2 0 3 0 0 0	0 2 0 0 0 1 0 0 0 0 3	BA 1 2 0 2 0 1 0 0 0	11 16 12 13 8 2 -3 8 -2	1st FG% 3PT% FT% 2nd FG% 3PT9 FT% 3rd FG% 3PT9 FT% 4th FG% 3PT9 FT% GM FG% 3PT9	ting By I  8-14 2-5 2-2 3-13 1-6 2-2 8-15 3-6 3-6 5-17 1-3 5-6 24-59	57.1% 40.0% 100% 23.1% 16.7% 100% 53.3% 50.0% 29.4% 33.3% 83.3% 40.7% 35.0%
Dead Ball Rebounds: 3,	Purdue Hokies	Purdue Hokies				NO. 21 33 2 4 5 0 22 35 15 Tean	Name Lydia Rivers Elizabeth Kitle Aisha Sheppa Dara Mabrey Taja Cole Trinity Baptist Cayla King Taylor Geiman Makayla Ennis	te an is	CGGG	Min 16:32 30:09 36:17 36:29 33:00 29:44 06:49 09:03 01:57	FG M-A 2-5 3-10 6-13 6-12 3-9 4-7 0-0 0-3 0-0	3P M-A 0-0 0-0 2-8 4-8 0-1 1-2 0-0 0-1 0-0 7-20	M-A 1-2 1-2 3-4 1-2 2-2 4-4 0-0 0-0	0 0 0 0 0 0 0 0 0 0 0 0 0 0 0 0 0 0 0 0	R DR 5 1 4 4 1 3 1 3 3 9 0 0 0 0 0 0 0 0 0 0 0 0 0 0 0 0 0	6 5 4 1 4 12 0 0 0 7	PF 5 2 1 1 1 3 1 1 0 15	3 2 2 4 3 4 0 1 0 Te	5 7 17 17 8 13 0 0 0	1 2 1 3 5 1 0 1 0	1 1 5 1 3 3 0 0 0 1 15	0 1 2 0 3 0 0 0	0 2 0 0 0 1 0 0 0 0 3	BA 1 2 0 2 0 1 0 0 0	11 16 12 13 8 2 -3 8 -2	1st FG% 3PT% FT% 2nd FG% 3PT9 FT% 3rd FG% 3PT9 FT% 4th FG% 3PT9 FT% GM FG% 3PT9 FT%	ting By I 8-14 2-5 2-2 3-13 1-6 2-2 8-15 3-6 3-6 5-17 1-3 5-6 24-59 7-20 12-16	57.1% 40.0% 100% 23.1% 16.7% 100% 53.3% 50.0% 29.4% 33.3% 40.7% 35.0% 75.0%
Purdue Hokies	Purdue Hokies	Purdue Hokies Points from Purdue Hokies	Purdue Hokies Pointe from Purdue Hokies			NO. 21 33 2 4 5 0 22 35 15 Tean	Name Lydia Rivers Elizabeth Kitle Aisha Sheppa Dara Mabrey Taja Cole Trinity Baptist Cayla King Taylor Geiman Makayla Ennis	te an is	CGGG	Min 16:32 30:09 36:17 36:29 33:00 29:44 06:49 09:03 01:57	FG M-A 2-5 3-10 6-13 6-12 3-9 4-7 0-0 0-3 0-0	3P M-A 0-0 0-0 2-8 4-8 0-1 1-2 0-0 0-1 0-0 7-20	M-A 1-2 1-2 3-4 1-2 2-2 4-4 0-0 0-0	0 0 0 0 0 0 0 0 0 0 0 0 0 0 0 0 0 0 0 0	R DR 5 1 4 4 1 3 1 3 3 9 0 0 0 0 0 0 0 0 0 0 0 0 0 0 0 0 0	6 5 4 1 4 12 0 0 0 7	PF 5 2 1 1 1 3 1 1 0 15	3 2 2 4 3 4 0 1 0 Te	5 7 17 17 8 13 0 0 0 0	1 2 1 3 5 1 0 1 0 1 14 iical	1 1 5 1 3 3 0 0 0 1 15 Foul	0 1 2 0 3 0 0 0 0	8S 0 2 0 0 0 0 1 1 0 0 0 0 3 aptist	BA 1 2 0 2 0 1 0 0 0 0 6 e 2 <sup>n</sup>	11 16 12 13 8 2 -3 8 -2	1st FG% 3PT% FT% 2nd FG% 3PT9 FT% 3rd FG% 3PT9 FT% 4th FG% 3PT9 FT% GM FG% 3PT9 FT%	ting By I 8-14 2-5 2-2 3-13 1-6 2-2 8-15 3-6 3-6 5-17 1-3 5-6 24-59 7-20 12-16	57.1% 40.0% 100% 23.1% 16.7% 100% 53.3% 50.0% 29.4% 33.3% 40.7% 35.0% 75.0%
Purdue Hokies Points from Purdue Hokies Period by Period Scoring	Purdue Hokies Points from Purdue Hokies Period by Period Scoring	Points from Purdue Hokies Period by Period Scoring	Points from Purdue Hokies Period by Period Scoring	Points from Purdue Hokies Period by Period Scoring		NO. 21 33 2 4 5 0 22 35 15 Team	Name Lydia Rivers Elizabeth Kitle Aisha Sheppa Dara Mabrey Taja Cole Trinity Baptist Cayla King Taylor Geiman Makayla Ennin	te an is Purdue	C G G G	Min 16:32 30:09 36:17 36:29 33:00 29:44 06:49 09:03 01:57	FG M-A 2-5 3-10 6-13 6-12 3-9 4-7 0-0 0-3 0-0 24-59	3P M-A 0-0 0-0 2-8 4-8 0-1 1-2 0-0 0-1 0-0 7-20	M-A 1-2 1-2 3-4 1-2 2-2 4-4 0-0 0-0 12-1	0 0 0 0 0 0 0 0 0 0 0 0 0 0 0 0 0 0 0 0	R DR 5 1 4 4 1 3 3 1 1 3 3 9 0 0 0 0 0 0 0 0 0 0 0 0 0 0 0 0 0	6 5 4 1 4 12 0 0 0 7 6 5 3 9	PF 5 2 1 1 1 3 1 1 0 15 15 15	3 2 2 4 3 4 0 1 0 Te	5 7 17 17 8 13 0 0 0 0	1 2 1 3 5 1 0 1 0 1 14 iical	1 1 5 1 3 3 0 0 0 1 15 Foul	0 1 2 0 3 0 0 0 0	8S 0 2 0 0 0 0 1 1 0 0 0 0 3 aptist	BA 1 2 0 2 0 1 0 0 0 0 6 e 2 <sup>n</sup>	11 16 12 13 8 2 -3 8 -2	1st FG% 3PT% FT% 2nd FG% 3PT9 FT% 3rd FG% 3PT9 FT% 4th FG% 3PT9 FT% GM FG% 3PT9 FT%	ting By I 8-14 2-5 2-2 3-13 1-6 2-2 8-15 3-6 3-6 5-17 1-3 5-6 24-59 7-20 12-16	57.1% 40.0% 100% 23.1% 16.7% 100% 53.3% 50.0% 29.4% 33.3% 40.7% 35.0% 75.0%
Purdue Hokies Points from Purdue Hokies Points from Purdue Hokies Period by Period Scoring	Purdue Hokies Points from Purdue Hokies Period by Period Scoring	Points from Purdue Hokies Period by Period Scoring	Points from Purdue Hokies Period by Period Scoring	Points from Purdue Hokies Period by Period Scoring	Riggest lead 0 (15) 10:000 15 (4th 4:00)	NO. 21 33 2 4 5 0 22 35 15 Team	Name Lydia Rivers Elizabeth Kitle Aisha Sheppa Dara Mabrey Taja Cole Trinity Baptist Cayla King Taylor Geiman Makayla Ennin	te an is Purdue	C G G G	Min 16:32 30:09 36:17 36:29 33:00 29:44 06:49 09:03 01:57	FG M-A 2-5 3-10 6-13 6-12 3-9 4-7 0-0 0-3 0-0 24-59	3P M-A 0-0 0-0 2-8 4-8 0-1 1-2 0-0 0-1 0-0 7-20	M-A 1-2 1-2 3-4 1-2 2-2 4-4 0-0 0-0 12-1	0 0 0 0 0 0 0 0 0 0 0 0 0 0 0 0 0 0 0 0	R DR 5 1 4 4 1 3 3 1 1 3 3 9 0 0 0 0 0 0 0 0 0 0 0 0 0 0 0 0 0	6 5 4 1 4 12 0 0 0 7 6 5 3 9	PF 5 2 1 1 1 3 1 1 0 15 15 15	3 2 2 4 3 4 0 1 0 Te	5 7 17 17 8 13 0 0 0 0	1 2 1 3 5 1 0 1 0 1 14 iical	1 1 5 1 3 3 0 0 0 1 15 Foul	0 1 2 0 3 0 0 0 0 0	8S 0 2 0 0 0 1 1 0 0 0 3 apptist	BA 1 2 0 2 0 1 0 0 0 0 6 ee 2 n	11 16 12 13 8 2 -3 8 -2 13	1st FG% 3PT% FT% 2nd FG% 3PT9 FT% 3rd FG% 3PT9 FT% 4th FG% 3PT9 FT% GM FG% 3PT9 FT%	ting By I 8-14 2-5 2-2 3-13 1-6 2-2 8-15 3-6 3-6 5-17 1-3 5-6 24-59 7-20 12-16	57.1% 40.0% 100% 23.1% 16.7% 100% 53.3% 50.0% 29.4% 33.3% 40.7% 35.0% 75.0%
Purdue   Mokies   Points from   Purdue  Hokies   Purdue  Hokies   Purdue  Hokies   Purdue  Purdue  Hokies   Purdue  Hokies   Purdue  Hokies   Purdue  Hok	Purdue	Points from   Purdue   Hokies   Period by Period Scoring     Turnovers   18   16	Points from   Purdue   Hokies   Period by Period Scoring   Turnovers   18   16     1st   2nd   3rd   4th   TOT	Points from   Purdue   Hokies   Period by Period Scoring     Turnovers   18   16	Biggest lead 0 (1st 10:00) 15 (4th 4:28) Turnovers 18 16 Ist 2nd 3rd 4th TOT	NO. 21 33 2 4 5 0 22 35 15 Team	Name Lydia Rivers Elizabeth Kitle Aisha Sheppa Dara Mabrey Taja Cole Trinity Baptish Cayla King Taylor Geiman Makayla Ennin Is	te an is  Purdue 0 (1st 10:00	C G G G G	Min 16:32 30:09 36:17 36:29 33:00 29:44 06:49 09:03 01:57 Hokie 5 (4 <sup>th</sup> 4:	FG M-A 2-5 3-10 6-13 6-12 3-9 4-7 0-0 0-3 0-0 24-59	3P M-A 0-0 0-0 2-8 4-8 0-1 1-2 0-0 0-1 0-0 7-20	M-A 1-2 1-2 3-4 1-2 2-2 4-4 0-0 0-0 12-1	0 0 0 0 0 0 0 0 0 0 0 0 0 0 0 0 0 0 0 0	R DR 5 1 4 4 1 3 3 1 1 3 3 9 0 0 0 0 0 0 0 0 0 0 0 0 0 0 0 0 0	6 5 4 1 4 12 0 0 0 7 6 5 3 9	PF 5 2 1 1 1 3 1 1 0 15 15 15	3 2 2 4 3 4 0 1 0 Te	5 7 17 17 8 13 0 0 0 0	1 2 1 3 5 1 0 1 0 1 14 iical	1 1 5 1 3 3 0 0 0 1 15 Foul	0 1 2 0 3 0 0 0 0 0	8S 0 2 0 0 0 1 1 0 0 0 3 apptist	BA 1 2 0 2 0 1 0 0 0 0 6 ee 2 n	11 16 12 13 8 2 -3 8 -2 13	1st FG% 3PT% FT% 2nd FG% 3PT9 FT% 3rd FG% 3PT9 FT% 4th FG% 3PT9 FT% GM FG% 3PT9 FT%	ting By I 8-14 2-5 2-2 3-13 1-6 2-2 8-15 3-6 3-6 5-17 1-3 5-6 24-59 7-20 12-16	57.1% 40.0% 100% 23.1% 16.7% 100% 53.3% 50.0% 29.4% 33.3% 40.7% 35.0% 75.0%
Purdue   Mokies   Points from   Purdue  Mokies   Purdue  Mokies   Purdue  Mokies   Purdue	Purdue	Points from   Purdue   Hokies   Period by Period Scoring     Turnovers   18   16	Points from   Purdue   Hokies   Period by Period Scoring   Turnovers   18   16     1st   2nd   3rd   4th   TOT	Points from   Purdue   Hokies   Period by Period Scoring     Turnovers   18   16	Biggest lead 0 (1st 10:00) 15 (4th 4:28) Turnovers 18 16 Ist 2nd 3rd 4th TOT	NO. 21 33 2 4 5 0 22 35 15 Team	Name Lydia Rivers Elizabeth Kitle Aisha Sheppa Dara Mabrey Taja Cole Trinity Baptish Cayla King Taylor Geiman Makayla Ennin Is	te an is  Purdue 0 (1st 10:00	C G G G G	Min 16:32 30:09 36:17 36:29 33:00 29:44 06:49 09:03 01:57 Hokie 5 (4 <sup>th</sup> 4:	FG M-A 2-5 3-10 6-13 6-12 3-9 4-7 0-0 0-3 0-0 24-59	3P M-A 0-0 0-0 2-8 4-8 0-1 1-2 0-0 0-1 0-0 7-20	M-A 1-2 1-2 3-4 1-2 2-2 4-4 0-0 0-0 12-1	0 0 0 0 0 0 0 0 0 0 0 0 0 0 0 0 0 0 0 0	R DR DR 5 1 4 4 1 3 3 9 1 1 3 3 9 1 0 0 0 0 0 0 0 0 0 0 0 0 0 0 0 0 0 0	6 5 4 1 4 12 0 0 0 7 7 is 39	PF 5 2 1 1 1 3 1 1 0 15 15 16 16 16 16 16 16 16 16 16 16 16 16 16	3 2 2 4 3 4 0 1 0 Te	5 7 17 17 8 13 0 0 0 0	1 2 1 3 5 1 0 1 0 1 14 iical	1 1 5 1 3 3 0 0 0 1 15 Foul	0 1 2 0 3 0 0 0 0 0	8S 0 2 0 0 0 1 1 0 0 0 3 apptist	BA 1 2 0 2 0 1 0 0 0 0 6 ee 2 n	11 16 12 13 8 2 -3 8 -2 13	1st FG% 3PT% FT% 2nd FG% 3PT9 FT% 3rd FG% 3PT9 FT% 4th FG% 3PT9 FT% GM FG% 3PT9 FT%	ting By I 8-14 2-5 2-2 3-13 1-6 2-2 8-15 3-6 3-6 5-17 1-3 5-6 24-59 7-20 12-16	57.1% 40.0% 100% 23.1% 16.7% 100% 53.3% 50.0% 29.4% 33.3% 40.7% 35.0% 75.0%
Purdue   Hokies   Points from   Purdue   Hokies     Points from   Purdue   Hokies     Period by Period Scoring     Turnovers   18   16	Purdus   Hokies   Purdus   Hokies   Purdus   Hokies   Purdus   Hokies   Purdus   Hokies   Purdus   P	Biggest lead   0 (1st 10:00)   15 (4th 4:28)   Points from   Purdue Hokies   Period by Period Scoring	Siggest lead   0 (1st 10:00)   15 (4th 42s)   Pints from   Purdue Hokkies   Period by Period Scoring	Biggest lead   0 (1st 10:00)   15 (4th 4:28)   Points from   Purdue Hokies   Period by Period Scoring	Biggest lead 0 (1st 10:00) 15 (4th 4:28) Turnovers 18 16 1st 2nd 3rd 4th TOT  Best Scoring Run 8/3rd 4:52) 10 (4th 4:28) Paint 34 26	NO. 21 33 2 4 5 0 22 35 15 Team	Name Lydia Rivers Elizabeth Kitle Aisha Sheppa Dara Mabrey Taja Cole Trinity Baptish Cayla King Taylor Geiman Makayla Ennin Is	te an is  Purdue 0 (1st 10:00	C G G G G	Min 16:32 30:09 36:17 36:29 33:00 29:44 06:49 09:03 01:57 Hokie 5 (4 <sup>th</sup> 4:	FG M-A 2-5 3-10 6-13 6-12 3-9 4-7 0-0 0-3 0-0 24-59	3P M-A 0-0 0-0 2-8 4-8 0-1 1-2 0-0 0-1 0-0 7-20	M-A 1-2 1-2 3-4 1-2 2-2 4-4 0-0 0-0 12-1	0 0 0 0 0 0 0 0 0 0 0 0 0 0 0 0 0 0 0 0	R DR DR 5 1 4 4 1 3 3 9 1 1 3 3 9 1 0 0 0 0 0 0 0 0 0 0 0 0 0 0 0 0 0 0	6 5 4 1 4 12 0 0 0 7 7 is 39	PF 5 2 1 1 1 3 1 1 0 15 15 16 16 16 16 16 16 16 16 16 16 16 16 16	3 2 2 4 3 4 0 1 0 Te	5 7 17 17 8 13 0 0 0 67	1 2 1 3 5 1 0 1 0 1 14 nical	1 1 5 1 3 3 0 0 0 1 1 15 Foul	0 1 2 0 3 0 0 0 0 0	8S 0 2 0 0 0 1 1 0 0 0 3 apptist	BA 1 2 0 2 0 1 0 0 0 0 6 ee 2 n	11 16 12 13 8 2 -3 8 -2	1st FG% 3PT% FT% 2nd FG% 3PT9 FT% 3rd FG% 3PT9 FT% 4th FG% 3PT9 FT% GM FG% 3PT9 FT%	ting By I 8-14 2-5 2-2 3-13 1-6 2-2 8-15 3-6 3-6 5-17 1-3 5-6 24-59 7-20 12-16	57.1% 40.0% 100% 23.1% 16.7% 100% 53.3% 50.0% 29.4% 33.3% 40.7% 35.0% 75.0%
Purdue   Hokies   Points from   Purdue   Hokies     Points from   Purdue   Hokies     Points from   Purdue   Hokies     Points from   Purdue   Hokies     Points from   Purdue   Hokies   Points from   Purdue   Hokies     Points from   Purdue   Hokies     Points from   Purdue   Hokies   Points from   Purdue	Purdus   Hokies   Purdus   P	Biggest lead   0 (1st 10:00)   15 (4st 42:8)   Points from Purdue  Hokies   Period by Period Scoring	Biggest lead   0 (1st 10:00)   15 (4st 42s)   Purdue  Hokkes   Purdue  H	Biggest lead   0 (1st 10:00)   15 (4st 42:8)   Points from   Purdue Hokies   Period Sporing	Biggest lead 0 (1 <sup>st</sup> 10:00) 15 (4 <sup>th</sup> 4:28) Turnovers 18 16 Best Scoring Run 8(3 <sup>rd</sup> 4:52) 10(4 <sup>th</sup> 4:28) Paint 34 26  Paint 3 4 26  Pundus 31 44 17 30 54	NO. 21 33 2 4 5 0 22 35 15 Team Total	Name Lydia Rivers Elizabeth Killel Alsha Sheppa Dara Matbrey Taja Cole Trinirly Baptist Cayla King Taylor Geiman Makayla Ennis Is est lead Scoring Run	te an is  Purdue 0 (1st 10:00	C G G G G )) 15	Min 16:32 30:09 36:17 36:29 33:00 29:44 06:49 09:03 01:57 Hokie 5 (4 <sup>th</sup> 4:	FG M-A 2-5 3-10 6-13 6-12 3-9 4-7 0-0 0-3 0-0 24-59	3P M-A 0-0 0-0 0-2-8 4-8 0-1 1-2 0-0 0-1 0-0 7-20	M-A 1-2 1-2 3-4 1-2 2-2 4-4 0-0 0-0 12-1	0 0 0 0 0 0 0 0 0 0 0 0 0 0 0 0 0 0 0 0	R DR	6 5 4 1 4 12 0 0 0 7 7 6 39 8 8 14	PF 5 2 1 1 1 1 3 1 1 1 0 15 15 16 16 26	3 2 2 4 3 4 0 1 0 Te	5 7 17 17 8 13 0 0 0 67	1 2 1 3 5 1 0 1 0 1 14 nical	1 1 5 1 3 3 0 0 0 1 1 15 Foul	0 1 2 0 3 0 0 0 0 0 6 s:Bi	85 0 2 0 0 0 0 1 0 0 0 0 0 0 0 0 0 0 0 0 0	BA 1 2 0 2 0 1 0 0 0 0 6 6 e 2 n 6 cori	11 16 12 13 8 2 -3 8 -2	1st FG% 3PT% FT% 2nd FG% 3PT9 FT% 3rd FG% 3PT9 FT% 4th FG% 3PT9 FT% GM FG% 3PT9 FT%	ting By I 8-14 2-5 2-2 3-13 1-6 2-2 8-15 3-6 3-6 5-17 1-3 5-6 24-59 7-20 12-16	57.1% 40.0% 100% 23.1% 16.7% 100% 53.3% 50.0% 29.4% 33.3% 40.7% 35.0% 75.0%
Purdue   Hokkes   Purdue   P	Purdue   Hokies   Purdue   P	Biggest lead   0   1 <sup>st</sup> 10.00   15   4 <sup>th</sup> 4.29    Points from   Purdue Hokkey   Points from	Signest lead   0   1st   10.00   15   4th   4.25    Turnovers   18   16   15   15   15   15   15   15   15	Biggest lead   0   1 <sup>st</sup> 10.00   15   4 <sup>th</sup> 4.29    Points from   Purdue Hokkes   Purdue Hokkes   Points from   Purdue Hokkes   Purdue Hokke		NO. 21 33 2 4 5 0 22 35 15 Tean Total Bigg	Name Lydia Rivers Elizabeth Kitlet Aisha Sheppa Dara Mabrey Taja Cole Trinitly Baptish Cayla King Taylor Geiman Makayla Ennin Is est lead Scoring Run Changes	te an is  Purdue 0 (1st 10:00	G G G G G G G G G G G G G G G G G G G	Min 16:32 30:09 36:17 36:29 33:00 29:44 06:49 09:03 01:57 Hokie 5 (4 <sup>th</sup> 4:	FG M-A 2-5 3-10 6-13 6-12 3-9 4-7 0-0 0-3 0-0 24-59	3P M-A 0-0 0-0 0-2-8 4-8 0-1 1-2 0-0 0-1 0-0 7-20	1-2 1-2 3-4 1-2 2-2 4-4 0-0 0-0 12-1	0 0 0 0 0 0 0 0 0 0 0 0 0 0 0 0 0 0 0	R DR	1 TOT 6 5 4 1 1 2 0 0 0 7 7 6 39 4 4 4 4 4 4	PF 5 2 1 1 1 3 1 1 1 0 15 15 16 16 16 16 15 15	3 2 2 4 3 4 0 1 0 Te	5 7 17 17 8 13 0 0 0 67	1 2 1 3 5 1 0 1 0 1 14 nical	1 1 5 1 3 3 0 0 0 1 1 15 Foul	0 1 2 0 3 0 0 0 0 0 6 s:Bi	85 0 2 0 0 0 0 1 0 0 0 0 0 0 0 0 0 0 0 0 0	BA 1 2 0 2 0 1 0 0 0 0 6 6 e 2 n 6 cori	11 16 12 13 8 2 -3 8 -2	1st FG% 3PT% FT% 2nd FG% 3PT9 FT% 3rd FG% 3PT9 FT% 4th FG% 3PT9 FT% GM FG% 3PT9 FT%	ting By I 8-14 2-5 2-2 3-13 1-6 2-2 8-15 3-6 3-6 5-17 1-3 5-6 24-59 7-20 12-16	57.1% 40.0% 100% 23.1% 16.7% 100% 53.3% 50.0% 29.4% 33.3% 40.7% 35.0% 75.0%
Purdue   Hokies   Purdue   Purdue   Hokies   Purdue   P	Purdux	Biggest lead	Siggest lead	Biggest lead	Turnovers   18   16     Turnovers   18   Turnovers	NO. 21 33 2 4 5 0 22 35 15 Team Total Bigg	Name Lydia Rivers Lydia Rivers Elizabeth Killet Aisha Sheppa Dara Mabrey Taja Cole Trajir Cole Tajvir Geima Makayla Ennin Is est lead Scoring Run [Changes I Tied	Purdue 0 (1 <sup>st</sup> 10:00) 8(3 <sup>rd</sup> 4:52)	G G G G G G G G G G G G G G G G G G G	Min 16:32 30:09 36:17 33:00 29:44 06:49 09:03 01:57 Hokie 5 (4 <sup>th</sup> 4:	FG M-A 2-5 3-10 6-13 6-12 4-7 0-0 0-3 0-0 24-59 F F F F F F F F F F F F F F F F F F F	3P M-A 0-0 0-0 2-8 4-8 0-1 1-2 0-0 0-1 0-0 7-20	M-A-1-2 1-2 3-4 1-2-2 2-2-4 4-4 0-0 0-0 0-0 12-1 12-1	0 0 0 0 0 0 0 0 0 0 0 0 0 0 0 0 0 0 0	R DR	6 5 4 1 12 0 0 0 7 7 6 39 8 8 14 4 8 8	PF 5 2 1 1 1 3 1 1 1 0 15 15 16 16 16 15 10	3 2 2 4 3 4 0 1 0 Te	5 7 17 17 8 13 0 0 0 0 67	1 2 1 3 5 1 0 1 0 1 14 nical	1 1 5 1 3 3 0 0 0 1 1 15 Foul	0 1 2 0 3 0 0 0 0 0 s:Bi	85 0 2 0 0 0 0 1 0 0 0 0 0 0 0 0 0 0 0 0 0	BA 1 2 0 2 0 1 0 0 6 ee 2 <sup>n</sup> 4th	111 16 12 13 8 2 -3 8 -2 13 do:03	1st FG% 3PT% FT% 2nd FG% 3PT9 FT% 3rd FG% 3PT9 FT% 4th FG% 3PT9 FT% GM FG% 3PT9 FT%	ting By I 8-14 2-5 2-2 3-13 1-6 2-2 8-15 3-6 3-6 5-17 1-3 5-6 24-59 7-20 12-16	57.1% 40.0% 100% 23.1% 16.7% 100% 53.3% 50.0% 29.4% 33.3% 40.7% 35.0% 75.0%



# GARDNER-WEBB VIRGINIA TECH

65 87

## CASSELL COLISEUM • BLACKSBURG, VA • DEC. 8, 2019 • ATTENDANCE: 1,291

Four players registered double figures and Tech's defense ramped up in the second half as the Hokies defeated Gardner-Webb 87-65 at Cassell Coliseum Sunday afternoon. The win, Tech's eighth of the season, signaled the final home game of 2019, where the Hokies have now defeated 58 consecutive non-conference opponents.

The Runnin' Bulldogs fell to 3-3 on the season.

It wasn't always a blowout on Carilion Clinic Court as Gardner-Webb started the game making shots, to which the Hokies had to respond and did so, leading by three after the first quarter. Carley Plentovich, and her sister Savannah kept the Bulldogs within arm's reach as the pair combined for 34 points in the game.

Tech held a four-point lead at halftime a product of their high shooting percentage (48%) but they also turned the ball over 13 times, allowing Gardner-Webb to hang around.

The Hokies were back to their best after the break, scoring 13 of the first 15 points in the third quarter and would not look back, leading by as many as 24 in the game.

Tech saw four players (Dara Mabrey 22, Elizabeth Kitley 18, Trinity Baptiste 17 and Aisha Sheppard 14) score in double figures.

#### INSIDE THE BOX SCORE

The Hokies dominated on the glass, holding a 55-35 advantage.

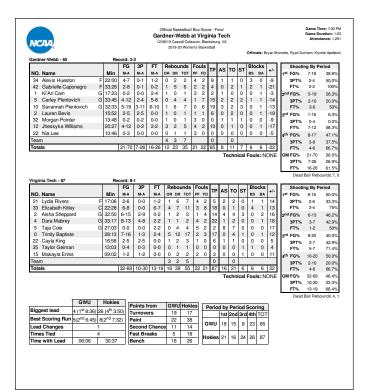
Tech finished with 21 turnovers in the game and also forced the Bulldogs into 21.

The Hokies hit 10 3-pointers in the game to Gardner-Webb's seven.

#### The mokies fill 10 3-pointers in the game to Gardner-Webb's seven

#### **GAME NOTES**

- -Tech used the same starting lineup as they did in the Big Ten/ACC Challenge game vs. Purdue with Lydia Rivers starting at forward.
- -Aisha Sheppard continued her streak of nine straight games with 10+ points
- -Tech had two players record double-doubles, Trinity Baptiste (17 points, 17 rebounds) and Elizabeth Kitley (18 points, 11 rebounds). It is the duo's first time accomplishing that feat and for Kitley, a freshman, it was her first career double-double.





# VIRGINIA TECH

54

#### MARIO MORALES COLISEO - SAN JUAN - DEC. 20, 2019 - ATTENDANCE: 100

The Virginia Tech women's basketball team opened the Coqui with a 54-45 victory over the Rice Owls at Mario Morales Coliseo on Friday afternoon. It marked the ninth win of the season in 10 games for the Hokies, and dropped Rice's record to 5-5.

Dara Mabrey started the game with a trademark 3-pointer, but the Hokies would go on to struggle offensively for much of the first half. All told, both teams found points hard to come by, the byproduct of sloppy offense as well as good defensive efforts. Mabrey scored a layup at the buzzer to give the Hokies the lead back as the first half ended 24-23.

Off of the bench, true freshman Cayla King turned in a career-high with nine points on 3 of 4 shooting from beyond the arc. She and junior guard Aisha Sheppard, who finished the game with 18 points breathed life into the offense that struggled to get into a rhythm especially when Rice was trapping the ball to try and speed up the game.

Still, Tech shot 41% from the floor and help the opposition to sub-30 percent.

Rice was led by guard Erica Ogwumike who had a game-high 23 points on 22 shots.

#### INSIDE THE BOX SCORE

- -Tech turned it over 23 times, the Owls just 12. For the Hokies, that total is the most of the season.
- -The Hokies outrebounded Rice 42-32.
- -One of the national leaders in 3's, Tech buried nine in the game while Rice only connected on one shot from beyond the arc.
- -Rice won the battle in the paint, outscoring the Hokies 30-16 in that category.
- -The Owls were also better in transition scoring 17 points to the Hokies' six.

#### **GAME NOTES**

- -Tech used the same starting lineup for the third straight game all victories by an average of 14.67 points.
- -Aisha Sheppard continued her streak of 10 straight games with 10+ points, a career-long. She continues to lead the team in scoring at 17.2 points per game. With her three made 3-pointers this afternoon, Sheppard moved into fifth place all-time at Virginia Tech with 159. She trails teammate Kendyl Brooks by one.
- -Elizabeth Kitley, after recording a double-double last time out, registered a career-best 14 rebounds in the game. She also had four blocks for the fourth time this season.
- -Forward Lydia Rivers recorded double figure rebounds for the second time in her Tech career, hauling in 10.

NC	'да					12/20/19	V Mar	irgir lo Quij	ketbai ia To ote Mo 0 Worr	ech	at I	Rice		rnabo						Game Du Atter	ne: 6:30 PM ration: 1:40 idance: 100
irgir	nia Tech - 54		Re	cord: 10	1-1											Offi	icials:	Bob Er	nterline, Xiomara (	Gruz, Jose	ilo Quinones
				FG	3P	FT		bou			ouls	TP	AS	то	ST		cks	+/-		ng By Pe	
	Name		Min	M-A	M-A	M-A			тот		FD					BS	BA		1st FG%	6-14	42.9%
	Lydia Rivers	F	35:00	0-5	0-0	0-0	2	8	10	4	1	0	4	3	1	0	1	15	3PT%	3-5	60.0%
	Elizabeth Kitle		31:39	4-7	0-0	0-1	4	10	14	2	2	8	0	3	1	4	2	10	FT%	1-3	33.3%
4	Aisha Sheppa	rd G	31:03	6-13 5-13	3-5 2-6	3-7 0-2	1	2	3	1	7	18	0	3	1	0	0	4	2 <sup>nd</sup> FG%	4-10	40.0%
	Dara Mabrey Taia Cole	G	13:55	0-13	0-0	0-2	0	2	2	1	0	0	1	4	0	1	0	-4	3PT% FT%	0-2	0.0%
	Trinity Baptist		20:41	1-2	1-1	4-4	1	3	4	2	2	7	2	3	0	0	0	1		0-0	0%
	Cavla King	в	16:23	3-4	3-4	0-0	0	1	1	3	0	9	0	1	0	0	0	5	3rd FG%	6-12	50.0%
	Taylor Geima	n	13:05	0-1	0-1	0-0	0	2	2	1	1	0	0	2	1	0	0	6	3PT% FT%	4-6 0-3	66.7%
Tean			13.03	0-1	0-1	0-0	1	2	3			0	٥	3	i.	U	0	U			
Tota				19-46	9-17	7-14	10	32	42	17	16	54	8	23	5	5	5	9	4 <sup>th</sup> FG%	3-10	30.0%
I Ula	115			19-40	9-17	/-14	10	32	42	17	10	34		_	-	_	_		3PT% FT%	2-4 6-8	50.0% 75%
													16	echr	nical	Fou	Is::N	ONE	GM FG%	19-46	41.3%
																			GM FG%	9-17	41.3% 52.9%
																			3P1% FT%	7-14	50.0%
																					unds: 4. 0
lice -	45		Re	cord: 5-	6														Dead	sali neuc	ulius. 4, 0
				FG	3P	FT	R	ebou	nds	Fo	ouls	ΤP				Blo	cks		Shootin	ng By Pe	riod
NO.	Name		Min	M-A	M-A	M-A	OR	DR	TOT	PF	FD	IP	AS	то	ST	BS	BA	+/-	1st FG%	8-18	44.4%
15	Lauren Schwa	ırtz F	36:53	2-8	1-4	0-0	2	2	4	3	1	5	2	1	1	0	0	-7	3PT%	1-4	25.0%
32	Nancy Mulkey		24:12	3-10	0-0	0-0	1	2	3	4	1	6	2	2	0	3	1	2	FT%	1-1	100%
	Sydne Wiggin		35:53	1-4	0-2	3-4	0	0	0	1	2	5	1	2	5	0	0	-9	2 <sup>nd</sup> FG%	2-13	15.4%
	Jasmine Smit		01:31	0-1	0-0	0-0	0	0	0	0	1	0	0	0	0	0	0	-3	3PT%	0-1	0.0%
	Erica Ogwum		36:53	8-22	0-4	7-8	2	4	6	2	6	23	3	2	3	2	1	-7	FT%	1-2	50%
	Destiny Jacks	ion	28:41	2-9	0-1	0-0	0	1	1	2	3	4	2	1	2	0	2	-4	3rd FG%	2-10	20.0%
	Kendall Ellig		18:07	1-2	0-0	0-0	3	1	4	1	1	2	3	1	0	0	1	-15	3PT%	0-5	0.0%
	Haylee Swayz	:0	11:39	0-2	0-1	0-0	1	0	1	2	2	0	0	0	0	0	0	0	FT%	5-5	100%
	India Bellamy		02:16	0-0	0-0	0-0	0	0	0	1	0	0	0	0	0	0	0	-2	4th FG%	5-18	27.8%
12	Ashlee Austin		03:07	0-1	0-0	0-0	0	2	2	0	0	0	0	1	0	0	0	-2	3PT%	0-2	0.0%
12 22				0-0	0-0	0-0	0	0	0	0	0	0	0	0	0	0	0	2	FT%	3-4	75%
12 22 23	Alexah Chrisn	nan	00:48				3	8	11			0		2				-	GM FG%	17-59	28.8%
12 22 23 Tean	Alexah Chrisn	nan	00:48				÷	-				45	13	12	11	5	5	-9	3PT%	1-12	8.3%
12 22 23 Tean	Alexah Chrisn	nan	00:48	17-59	1-12	10-12	12	-	32	16	17	45							FT%	10-12	83.3%
12 22 23 Tean	Alexah Chrisn	nan	00:48	17-59	1-12	10-12	12	-	32	16	17	45		echr	ical	Fou	ls::N	ONE			
12 22 23 Fean	Alexah Chrisn			17-59	1-12	10-12	12	-	32	16	17	45		echr	ical	Fou	ls::N	ONE			unds: 0, 0
12 22 23 Tean	Alexah Chrisn n ils	VAT	RIC	Po	1-12 pints f			-	32 RIC	_			Te					ONE			unds: 0, 0
12 22 23 Team Tota	Alexah Chrisn n ils	<b>VAT</b> 12 (4 <sup>th</sup> 7:28) 4	RIC (1 <sup>st</sup> 4:2	Po 21) Tu		rom		20		_		od b		riod	Scc	ring	I	ONE			unds: 0, 0
12 22 23 Team Tota	Alexah Chrisn n ils	<b>VAT</b> 12 (4 <sup>th</sup> 7:28) 4	RIC	Po 21) Tu	oints f	rom		20 VAT	RIC	_	Peri	od b	y Pe 2nd	riod 3rd	Scc 4th	ring	I	ONE			unds: 0, 0
12 22 23 Team Tota Bigg	Alexah Chrisn n ils	<b>VAT</b> 12 (4 <sup>th</sup> 7:28) 4	RIC (1 <sup>st</sup> 4:2	Po 21) Tu 11) Po Se	oints furnove	rom ers	,	20 VAT 12	RIC 14	_		od b	Te y Pe	riod	Scc	ring	I	ONE			unds: 0, 0
12 22 23 Team Tota Bigg Best Lead	Alexah Chrisn n lis lest lead Scoring Run	VAT 12 (4 <sup>th</sup> 7:28) 4 10(3 <sup>rd</sup> 5:03)	RIC (1 <sup>st</sup> 4:2	Po 21) Tu 11) Po Se	oints f urnove	rom ers	,	20 VAT 12 16 7	14 30 4	_	Peri VAT	od b	y Pe 2nd 8	riod 3rd 16	Scc 4th	TOT 54	I	ONE			unds: 0, 0
12 22 23 Tean Tota Bigg Best Lead	Alexah Chrisn n ils lest lead Scoring Run I Changes	VAT 12 (4 <sup>th</sup> 7:28) 4 10(3 <sup>rd</sup> 5:03)	RIC (1 <sup>st</sup> 4:2	Po 21) Tu 21) Pa 56	oints furnove	rom ers	,	20 VAT 12 16 7	RIC 14 30 4	_	Peri	od b	y Pe 2nd	riod 3rd	Scc 4th	ring	I	ONE			unds: 0, 0

@HokiesWBB

**GAME 11 - COOUI CLASSIC** 



63

**GAME 12** 

## MARIO MORALES COLISEO • SAN JUAN • DEC. 21, 2019 • ATTENDANCE: 100

Hot shooting from up and down the roster keyed the Virginia Tech women's basketball program's 84-63 victory against Wichita State in their second game of the Coqui Classic Saturday afternoon. Tech notched its 10th victory of the season and in the process set a program record with 18 made 3-pointers breaking the mark of 16 set last season vs. Longwood.

Junior guard Aisha Sheppard made six herself, vaulting her past teammate Kendyl Brooks into fourth place all-time in Tech history, now standing at 165.

She wasn't the only Hokie connecting from downtown, as Trinity Baptiste, Taylor Geiman and Taja Cole each added three in the game and guards Dara Mabrey and Cayla King combined for the other three. As a team, the Hokies were 18 of 30 from beyond the arc.

Wichita fell to 7-5 on the season. Maya Brewer and Ashlei Kirven came off the bench to lead the Shockers in scoring with 14 and 12 points respectively, and the duo was joined in double figures by Mariah McCully who added 10.

#### INSIDE THE BOX SCORE

- -Tech shot 49% from the field and 60% from beyond the arc.
- -The Hokies knocked down 18 triples, while surrendering just three.
- -The Shockers had the advantage in the paint 38-16.
- -Both benches produced for both clubs, with the Hokies' bench scoring 28 points and the Shockers' supplying 30.

#### **GAME NOTES**

- -Tech used the same starting lineup for the fourth straight game all victories by an average of 16.2 points.
- -Aisha Sheppard continued her streak of 11 straight games with 10+ points, a career-long. She continues to lead the team in scoring at 17.2 points per game.
- -Taylor Geiman recorded a career-high with 11 points and three 3-pointers made in 20 minutes.
- -Lydia Rivers registered her second double-double of the season with 11 points and 12 rebounds
- -Chloe Brooks featured in the game for two minutes, the first collegiate action of her career.

# **VIRGINIA TECH #8 FLORIDA STATE**

#### TUCKER CENTER • TALLAHASSEE, FLA. • DEC. 29, 2019 • ATTENDANCE: 2,969

Fourteen points on 7 of 12 shooting from freshman Elizabeth Kitley was not enough Sunday as the Virginia Tech women's basketball team fell at No. 8 FSU 86-62. The loss is Tech's second of the season and moves the program's record to 10-2 (0-1).

Florida State improved to 13-0 (2-0) for the first time in program history.

Tech began the second quarter with a huge 10-2 run to take the lead and seize momentum with two Lydia Rivers field goals, a 3-pointer from Cayla King and Mabrey's triple. FSU took a timeout and would close the half on a 17-2 run to end the half and take a 10-point lead into

The Hokies were led by Kitley's 14 as well as Mabrey who went 4 of 7 from downtown. Rivers scored 11 points and grabbed eight rebounds, while Baptiste led the Hokies with nine boards in the game.

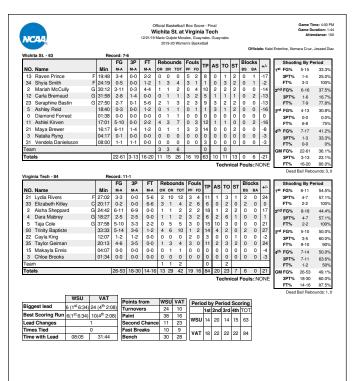
The Seminoles had five players in double figures led by Nausia Woolfolk's 21. Nicki Ekhomu added 16 and Mo Jones had 11. As a team, the 'Noles shot 48% from the field and 35% from beyond the arc, making eight shots.

#### INSIDE THE BOX SCORE

- -The Hokies had just 13 turnovers in the game after having 23 in consecutive games at the Coqui Classic.
- -FSU held a 50-30 advantage in the paint.
- -The 'Noles scored 16 points off of turnovers, while Tech scored two points.
- -The Hokies' bench scored six points; Baptiste (2), Ennis (1) and King (3).
- -Dara Mabrey went 4 of 7 from the 3-point line, the fifth time this season that she has registered four or more triples in a single game.

#### **GAME NOTES**

- -Tech used the same starting lineup for the fifth straight game Cole, Mabrey, Sheppard, Rivers and Kitley.
- -Aisha Sheppard was held under 10 points for the first time this season, scoring eight points on 3-15 shooting from the floor. She continues to lead the team in scoring at 16.5 points per



VC44						irgi	nia '		at	Flor	ida ir, Tal	State							Game Di Atten	me: 7:00 PM uration: 1:41 dance: 2,969
/irginia Tech - 62		Red	ord: 10	-2 (O-1)												Offi	cials: C	Penise Brooks, B	illy Smith,	Talsa Green
ngina recir - oz		1100	FG	3P	FT	Re	bou	nds	Fo	uls	TP	AS	то	ST	Blo	cks	,	Shootii	ng By P	eriod
NO. Name		Min	M-A	M-A	M-A	OR	DR	тот	PF	FD	IP	AS	10	51	BS	ВА	+/-	1st FG%	6-17	35.3%
21 Lydia Rivers	Т	28:22	5-8	1-1	0-0	1	7	8	2	2	11	3	3	0	1	0	-12	3PT%	2-9	22.2%
33 Elizabeth Kitley	С	28:54	7-12	0-0	0-0	1	4	5	2	0	14	0	0	0	3	3	-24	FT%	2-2	100%
2 Aisha Sheppard	G	25:44	3-15	2-12	0-0	0	0	0	4	0	8	0	2	0	1	1	-9	2 <sup>nd</sup> FG%	6-21	28.6%
4 Dara Mabrey	G	27:11	5-11	4-7	0-0	0	3	3	1	4	14	3	0	1	0	1	-23	3PT%	2-7	28.6%
5 Taja Cole	G	30:22	3-5	0-0	3-4	0	3	3	2	3	9	5	4	1	0	1	-10	FT%	0-0	0%
00 Trinity Baptiste		22:48	1-10	0-1	0-0	2	7	9	1	1	2	0	1	0	0	1	-17	3rd FG%	7-16	43.8%
35 Taylor Geiman		18:46	0-5	0-4	0-0	1	0	1	0	0	0	2	2	0	0	0	-18	3PT%	3-8	37.5%
22 Cayla King		13:39	1-3	1-2	0-0	0	1	1	3	0	3	1	1	0	0	0	-4	FT%	1-2	50%
15 Makayla Ennis		04:14	0-0	0-0	1-2	0	0	0	1	1	1	0	0	0	0	0	-3	4th FG%	6-15	40.0%
leam .						8	3	11			0		0					3PT%	1-3	33.3%
Totals			25-69	8-27	4-6	13	28	41	16	11	62	14	13	2	5	7	-24	FT%	1-2	50%
												T	echr	nical	Fou	ls::N	ONE	GM FG%	25-69	36.2%
																		3PT%	8-27	29.6%
																		FT%	4-6	66.7%
																		Dead	Ball Reb	ounds: 2, 0
orida State - 86		Red	ord: 13	-0 (2-0)																
						-		-	1=	-		_				_	_			
NO N			FG	3P	FT			unds		ouls	TP	AS	то	ST		cks	+/-		ng By P	
	_	Min	FG M-A	3P M-A	M-A	OF	DR	тот	PF	FD				-	BS	ВА		1 <sup>st</sup> FG%	10-17	58.8%
15 Kiah Gillespie	F	Min 30:04	FG M-A 5-13	3P M-A 0-4	M-A	0F	DR 1	тот	PF	FD 0	10	3	1	0	BS 0	BA 1	10	1 <sup>st</sup> FG% 3PT%	10-17 3-7	58.8% 42.9%
15 Kiah Gillespie 32 Valencia Myers	F	Min 30:04 23:04	FG M-A 5-13 0-3	3P M-A 0-4 0-0	M-A 0-0 1-2	0F 2 1	1 5	3 6	1 3	0 3	10	3	1	0	0 0	1 0	10 28	1 <sup>st</sup> FG% 3PT% FT%	10-17 3-7 0-0	58.8% 42.9% 0%
15 Kiah Gillespie 32 Valencia Myers 12 Nicki Ekhomu	F	Min 30:04 23:04 32:56	FG M-A 5-13 0-3 6-12	3P M-A 0-4 0-0 2-4	M-A 0-0 1-2 2-2	2 1 0	1 5 2	3 6 2	1 3 0	0 3 3	10 1 16	3 1 8	1 1 0	0 0 1	0 0 1	1 0 0	10 28 12	1 <sup>st</sup> FG% 3PT% FT% 2 <sup>nd</sup> FG%	10-17 3-7 0-0 8-19	58.8% 42.9% 0% 42.1%
15 Kiah Gillespie 32 Valencia Myers 12 Nicki Ekhomu 13 Nausia Woolfolk	F G G	Min 30:04 23:04 32:56 30:00	FG M-A 5-13 0-3 6-12 8-12	3P M-A 0-4 0-0 2-4 3-5	M-A 0-0 1-2 2-2 2-2	2 1 0 2	1 5 2	3 6 2 3	1 3 0	0 3 3	10 1 16 21	3 1 8 2	1 1 0	0 0 1 3	0 0 1 0	1 0 0	10 28 12 19	1 <sup>st</sup> FG% 3PT% FT% 2 <sup>nd</sup> FG% 3PT%	10-17 3-7 0-0 8-19 1-6	58.8% 42.9% 0% 42.1% 16.7%
15 Kiah Gillespie 32 Valencia Myers 12 Nicki Ekhomu 13 Nausia Woolfolk 24 Mo. Jones	F	Min 30:04 23:04 32:56 30:00 16:45	FG M-A 5-13 0-3 6-12 8-12 5-7	3P M-A 0-4 0-0 2-4 3-5 0-0	M-A 0-0 1-2 2-2 2-2 1-1	0F 2 1 0 2	1 5 2 1 7	3 6 2 3 8	1 3 0 0 3	0 3 3 1 4	10 1 16 21 11	3 1 8 2 1	1 1 0 1	0 0 1 3	0 0 1 0 2	1 0 0 1 0	10 28 12 19 15	1st FG% 3PT% FT% 2 <sup>nd</sup> FG% 3PT% FT%	10-17 3-7 0-0 8-19 1-6 2-2	58.8% 42.9% 0% 42.1% 16.7% 100%
15 Kiah Gillespie 32 Valencia Myers 12 Nicki Ekhomu 13 Nausia Woolfolk 24 Mo. Jones 1 River Baldwin	F G G	Min 30:04 23:04 32:56 30:00 16:45 21:43	FG M-A 5-13 0-3 6-12 8-12 5-7 5-10	3P M-A 0-4 0-0 2-4 3-5 0-0 0-0	M-A 0-0 1-2 2-2 2-2 1-1 0-1	0F 2 1 0 2 1 2	1 5 2 1 7 7	3 6 2 3 8 9	1 3 0 0 3 1	0 3 3 1 4 2	10 1 16 21 11 10	3 1 8 2 1	1 1 0 1 1 1	0 0 1 3 1	0 0 1 0 2 3	1 0 0 1 0 2	10 28 12 19 15 5	1st FG% 3PT% FT% 2nd FG% 3PT% FT% 3rd FG%	10-17 3-7 0-0 8-19 1-6 2-2 9-18	58.8% 42.9% 0% 42.1% 16.7% 100% 50.0%
15 Kiah Gillespie 32 Valencia Myers 12 Nicki Ekhomu 13 Nausia Woolfolk 24 Mo. Jones 1 River Baldwin 10 Kourtney Weber	F G G	Min 30:04 23:04 32:56 30:00 16:45 21:43 13:31	FG M-A 5-13 0-3 6-12 8-12 5-7 5-10 1-6	3P M-A 0-4 0-0 2-4 3-5 0-0 0-0 0-3	M-A 0-0 1-2 2-2 2-2 1-1 0-1	0F 1 0 2 1 2	1 5 2 1 7 7 2	3 6 2 3 8 9 3	1 3 0 0 3 1 2	0 3 3 1 4 2	10 1 16 21 11 10 2	3 1 8 2 1 1 0	1 1 0 1 1 0	0 0 1 3 1 1	0 0 1 0 2 3	1 0 0 1 0 2	10 28 12 19 15 5	1st FG% 3PT% FT% 2nd FG% 3PT% FT% 3rd FG% 3PT%	10-17 3-7 0-0 8-19 1-6 2-2 9-18 3-5	58.8% 42.9% 0% 42.1% 16.7% 100% 50.0% 60.0%
15 Kiah Gillespie 32 Valencia Myers 12 Nicki Ekhomu 13 Nausia Woolfolk 24 Mo. Jones 1 River Baldwin 10 Kourtney Weber 2 Sammie Puisis	F G G	Min 30:04 23:04 32:56 30:00 16:45 21:43 13:31 19:33	FG M-A 5-13 0-3 6-12 8-12 5-7 5-10 1-6 3-7	3P M-A 0-4 0-0 2-4 3-5 0-0 0-0 0-3 3-7	M-A 0-0 1-2 2-2 2-2 1-1 0-1 0-1 0-0	0F 2 1 0 2 1 2 1	1 5 2 1 7 7 2 0	3 6 2 3 8 9 3	1 3 0 0 3 1 2	0 3 3 1 4 2 1	10 1 16 21 11 10 2 9	3 1 8 2 1 1 0 0	1 1 0 1 1 0 1	0 0 1 3 1 1 0	0 0 1 0 2 3 1	1 0 0 1 0 2 0	10 28 12 19 15 5 5	1st FG% 3PT% FT% 2nd FG% 3PT% FT% 3rd FG% 3PT% FT%	10-17 3-7 0-0 8-19 1-6 2-2 9-18 3-5 2-5	58.8% 42.9% 0% 42.1% 16.7% 100% 50.0% 60.0% 40%
15 Kiah Gillespie 32 Valencia Myers 12 Nicki Ekhomu 13 Nausia Woolfolk 24 Mo. Jones 1 River Baldwin 10 Kourtney Weber 2 Sammie Puisis 34 London Clarkson	F G G	Min 30:04 23:04 32:56 30:00 16:45 21:43 13:31 19:33 04:55	FG M-A 5-13 0-3 6-12 8-12 5-7 5-10 1-6 3-7 2-2	3P M-A 0-4 0-0 2-4 3-5 0-0 0-0 0-3 3-7 0-0	M-A 0-0 1-2 2-2 2-2 1-1 0-1 0-1 0-0 2-2	0F 2 1 0 2 1 2 1 1	1 5 2 1 7 7 2 0 0	3 6 2 3 8 9 3 1	1 3 0 0 3 1 2 0	0 3 3 1 4 2 1 0	10 1 16 21 11 10 2 9 6	3 1 8 2 1 1 0 0	1 1 0 1 1 0 1 1 0	0 0 1 3 1 1 0 0	0 0 1 0 2 3 1 0	1 0 0 1 0 2 0 0	10 28 12 19 15 5 5 15 7	1st FG% 3PT% FT% 2nd FG% 3PT% FT% 3rd FG% 3PT% FT% 4th FG%	10-17 3-7 0-0 8-19 1-6 2-2 9-18 3-5 2-5 8-19	58.8% 42.9% 0% 42.1% 16.7% 100% 50.0% 60.0% 40% 42.1%
15 Kiah Gillespie 32 Valencia Myers 12 Nicki Ekhomu 13 Nausia Woolfolk 24 Mo. Jones 1 River Baldwin 10 Kourtney Weber 2 Sammile Puisis 3 London Clarkson 4 Amaya Brown	F G G	Min 30:04 23:04 32:56 30:00 16:45 21:43 13:31 19:33	FG M-A 5-13 0-3 6-12 8-12 5-7 5-10 1-6 3-7	3P M-A 0-4 0-0 2-4 3-5 0-0 0-0 0-3 3-7	M-A 0-0 1-2 2-2 2-2 1-1 0-1 0-1 0-0	0F 2 1 0 2 1 2 1 1 1	1 5 2 1 7 7 2 0 0 0	3 6 2 3 8 9 3 1 1	1 3 0 0 3 1 2	0 3 3 1 4 2 1 0	10 1 16 21 11 10 2 9 6	3 1 8 2 1 1 0 0	1 1 0 1 1 0 1 1 0 0	0 0 1 3 1 1 0	0 0 1 0 2 3 1	1 0 0 1 0 2 0	10 28 12 19 15 5 5	1st FG% 3PT% FT% 2nd FG% 3PT% FT% 3rd FG% 3PT% FT% 4th FG% 3PT%	10-17 3-7 0-0 8-19 1-6 2-2 9-18 3-5 2-5 8-19 1-5	58.8% 42.9% 0% 42.1% 16.7% 100% 50.0% 60.0% 40% 42.1% 20.0%
15 Kiah Gillespie 32 Valencia Myers 12 Nicki Ekhomu 13 Nausia Woolfolk 24 Mo. Jones 1 River Baldwin 10 Kourtney Weber 2 Sammie Puisis 34 London Clarkson 4 Amaya Brown	F G G	Min 30:04 23:04 32:56 30:00 16:45 21:43 13:31 19:33 04:55	FG M-A 5-13 0-3 6-12 8-12 5-7 5-10 1-6 3-7 2-2 0-1	3P M-A 0-4 0-0 2-4 3-5 0-0 0-0 0-3 3-7 0-0 0-0	M-A 0-0 1-2 2-2 2-2 1-1 0-1 0-0 2-2 0-0	0F 2 1 0 2 1 2 1 1 1 1 1 1	1 5 2 1 7 7 2 0 0 0 5	3 6 2 3 8 9 3 1 1 1	1 3 0 0 3 1 2 0 1 0	0 3 3 1 4 2 1 0 2	10 1 16 21 11 10 2 9 6 0	3 1 8 2 1 1 0 0 0	1 1 0 1 1 0 1 1 0 0 0	0 0 1 3 1 1 0 0 2	8S 0 0 1 0 2 3 1 0 0	BA 1 0 0 1 0 2 0 0 0 1	10 28 12 19 15 5 5 15 7 4	1st FG% 3PT% FT% 2nd FG% 3PT% FT% 3rd FG% 3PT% FT% 4th FG% 3PT% FT%	10-17 3-7 0-0 8-19 1-6 2-2 9-18 3-5 2-5 8-19 1-5 4-4	58.8% 42.9% 0% 42.1% 16.7% 100% 50.0% 60.0% 40% 42.1% 20.0% 100%
15 Kiah Gillespie 32 Valencia Myers 12 Nicki Ekhomu 13 Nausia Woolfolk 24 Mo. Jones 1 River Baldwin 10 Kourtney Weber 2 Sammie Puisis 34 London Clarkson 4 Amaya Brown	F G G	Min 30:04 23:04 32:56 30:00 16:45 21:43 13:31 19:33 04:55	FG M-A 5-13 0-3 6-12 8-12 5-7 5-10 1-6 3-7 2-2	3P M-A 0-4 0-0 2-4 3-5 0-0 0-0 0-3 3-7 0-0 0-0	M-A 0-0 1-2 2-2 2-2 1-1 0-1 0-1 0-0 2-2	0F 2 1 0 2 1 2 1 1 1 1 1 1	1 5 2 1 7 7 2 0 0 0 5	3 6 2 3 8 9 3 1 1 1	1 3 0 0 3 1 2 0 1 0	0 3 3 1 4 2 1 0	10 1 16 21 11 10 2 9 6	3 1 8 2 1 1 0 0 0	1 1 0 1 1 0 1 1 0 0 0 0	0 0 1 3 1 1 0 0 2 0	8S 0 0 1 0 2 3 1 0 0 0	BA 1 0 0 1 1 0 2 0 0 0 1 1 5	10 28 12 19 15 5 5 15 7 4	1st FG% 3PT% FT% 2nd FG% 3PT% FT% 3rd FG% 3PT% FT% 4th FG% 3PT% FT% GM FG%	10-17 3-7 0-0 8-19 1-6 2-2 9-18 3-5 2-5 8-19 1-5 4-4 35-73	58.8% 42.9% 0% 42.1% 16.7% 100% 50.0% 60.0% 40% 42.1% 20.0% 100% 47.9%
15 Kiah Gillespie 32 Valencia Myers 12 Nicki Ekhomu 13 Nausia Woolfolk 24 Mo. Jones 1 River Baldwin 10 Kourtney Weber 2 Sammie Puisis 34 London Clarkson 4 Amaya Brown	F G G	Min 30:04 23:04 32:56 30:00 16:45 21:43 13:31 19:33 04:55	FG M-A 5-13 0-3 6-12 8-12 5-7 5-10 1-6 3-7 2-2 0-1	3P M-A 0-4 0-0 2-4 3-5 0-0 0-0 0-3 3-7 0-0 0-0	M-A 0-0 1-2 2-2 2-2 1-1 0-1 0-0 2-2 0-0	0F 2 1 0 2 1 2 1 1 1 1 1 1	1 5 2 1 7 7 2 0 0 0 5	3 6 2 3 8 9 3 1 1 1	1 3 0 0 3 1 2 0 1 0	0 3 3 1 4 2 1 0 2	10 1 16 21 11 10 2 9 6 0	3 1 8 2 1 1 0 0 0	1 1 0 1 1 0 1 1 0 0 0 0	0 0 1 3 1 1 0 0 2 0	8S 0 0 1 0 2 3 1 0 0 0	BA 1 0 0 1 1 0 2 0 0 0 1 1 5	10 28 12 19 15 5 5 15 7 4	1st FG% 3PT% FT% 2nd FG% 3PT% FT% 3rd FG% 3PT% FT% 4th FG% 3PT% FT% GM FG% 3PT%	10-17 3-7 0-0 8-19 1-6 2-2 9-18 3-5 2-5 8-19 1-5 4-4 35-73 8-23	58.8% 42.9% 0% 42.1% 16.7% 100% 50.0% 60.0% 42.1% 20.0% 47.9% 34.8%
15 Kiah Gillespie 32 Valencia Myers 12 Nicki Ekhomu 13 Nausia Woolfolk 24 Mo. Jones 1 River Baldwin 10 Kourtney Weber 2 Sammie Puisis 34 London Clarkson 4 Amaya Brown	F G G	Min 30:04 23:04 32:56 30:00 16:45 21:43 13:31 19:33 04:55	FG M-A 5-13 0-3 6-12 8-12 5-7 5-10 1-6 3-7 2-2 0-1	3P M-A 0-4 0-0 2-4 3-5 0-0 0-0 0-3 3-7 0-0 0-0	M-A 0-0 1-2 2-2 2-2 1-1 0-1 0-0 2-2 0-0	0F 2 1 0 2 1 2 1 1 1 1 1 1	1 5 2 1 7 7 2 0 0 0 5	3 6 2 3 8 9 3 1 1 1	1 3 0 0 3 1 2 0 1 0	0 3 3 1 4 2 1 0 2	10 1 16 21 11 10 2 9 6 0	3 1 8 2 1 1 0 0 0	1 1 0 1 1 0 1 1 0 0 0 0	0 0 1 3 1 1 0 0 2 0	8S 0 0 1 0 2 3 1 0 0 0	BA 1 0 0 1 1 0 2 0 0 0 1 1 5	10 28 12 19 15 5 5 15 7 4	1st FG% 3PT% FT% 2nd FG% 3PT% FT% 3rd FG% 3PT% FT% 4th FG% 3PT% FT% GM FG% 3PT% FT% FT%	10-17 3-7 0-0 8-19 1-6 2-2 9-18 3-5 2-5 8-19 1-5 4-4 35-73 8-23 8-11	58.8% 42.9% 0% 42.1% 16.7% 100% 50.0% 60.0% 42.1% 20.0% 47.9% 34.8% 72.7%
15 Klah Gillespie 22 Valencia Myers 12 Nicki Ekhomu 13 Nausia Woolfek 24 Mo. Jones 16 River Baldwin 10 Kourtney Weber 2 Sammie Pulsis 34 London Clarkson 4 Amaya Brown sam	F G G	Min 30:04 23:04 32:56 30:00 16:45 21:43 13:31 19:33 04:55 07:29	FG M-A 5-13 0-3 6-12 8-12 5-7 5-10 1-6 3-7 2-2 0-1	3P M-A 0-4 0-0 2-4 3-5 0-0 0-0 0-3 3-7 0-0 0-0	M-A 0-0 1-2 2-2 2-2 1-1 0-1 0-0 2-2 0-0	0F 2 1 0 2 1 2 1 1 1 1 1 1	1 5 2 1 7 7 2 0 0 0 5	3 6 2 3 8 9 3 1 1 1	1 3 0 0 3 1 2 0 1 0	0 3 3 1 4 2 1 0 2	10 1 16 21 11 10 2 9 6 0	3 1 8 2 1 1 0 0 0	1 1 0 1 1 0 1 1 0 0 0 0	0 0 1 3 1 1 0 0 2 0	8S 0 0 1 0 2 3 1 0 0 0	BA 1 0 0 1 1 0 2 0 0 0 1 1 5	10 28 12 19 15 5 5 15 7 4	1st FG% 3PT% FT% 2nd FG% 3PT% FT% 3rd FG% 3PT% FT% 4th FG% 3PT% FT% GM FG% 3PT% FT% FT%	10-17 3-7 0-0 8-19 1-6 2-2 9-18 3-5 2-5 8-19 1-5 4-4 35-73 8-23 8-11	58.8% 42.9% 0% 42.1% 16.7% 100% 50.0% 60.0% 42.1% 20.0% 47.9% 34.8%
15 Klah Gillespie 22 Valencia Myers 12 Nicki Ekhomu 13 Nausia Woolfolk 24 Mo. Jones 1 River Baldwin 1 River Baldwin 1 River Baldwin 2 Sammie Puisis 34 London Clarkson 4 Amaya Brown eam  Totals	G G G	Min 30:04 23:04 32:56 30:00 16:45 21:43 13:31 304:55 07:29	FG M-A 5-13 0-3 6-12 8-12 5-7 5-10 1-6 3-7 2-2 0-1 35-73	3P M-A 0-4 0-0 2-4 3-5 0-0 0-0 0-3 3-7 0-0 0-0	M-A 0-0 1-2 2-2 2-2 1-1 0-1 0-0 2-2 0-0	0F 2 1 0 2 1 1 1 1 1 0 0	1 5 2 1 7 7 2 0 0 0 5	3 6 2 3 8 9 3 1 1 1 5 42	1 3 0 0 3 1 2 0 1 0	0 3 3 3 1 4 2 1 0 2 0	10 1 16 21 11 10 2 9 6 0 0	3 1 8 2 1 1 0 0 0	1 1 0 1 1 0 0 0 6 echr	0 0 1 3 1 1 0 0 2 0	8S 0 0 1 0 2 3 1 0 0 0 7 Fou	BA 1 0 0 1 1 0 2 0 0 0 1 1 5 Is::N	10 28 12 19 15 5 5 15 7 4	1st FG% 3PT% FT% 2nd FG% 3PT% FT% 3rd FG% 3PT% FT% 4th FG% 3PT% FT% GM FG% 3PT% FT% FT%	10-17 3-7 0-0 8-19 1-6 2-2 9-18 3-5 2-5 8-19 1-5 4-4 35-73 8-23 8-11	58.8% 42.9% 0% 42.1% 16.7% 100% 50.0% 60.0% 42.1% 20.0% 47.9% 34.8% 72.7%
15 Kiah Gillespie 32 Valencia Myers 12 Nicki Ekhomu 13 Nausia Woolfolk 24 Mc Jones 1 River Baldwin 1 River Baldwin 1 River Baldwin 2 Sammie Puisis 34 London Clarkson 4 Amaya Brown Feam Totals	G G G	Min 30:04 23:04 32:56 30:00 16:45 21:43 13:31 19:33 04:55 07:29	FG M-A 5-13 0-3 6-12 8-12 5-7 5-10 1-6 3-7 2-2 0-1	3P M-A 0-4 0-0 2-4 3-5 0-0 0-3 3-7 0-0 0-0 8-23	M-A 0-0 1-2 2-2 2-2 1-1 0-1 0-0 2-2 0-0	0F 2 1 0 2 1 1 1 1 1 0 0	1 5 2 1 7 7 2 0 0 0 5 30	3 6 2 3 8 9 3 1 1 1 5 5 42	1 3 0 0 0 3 1 2 0 0 1 0 0 1 1 1 1 1 1 1 1 1 1 1 1 1	0 3 3 3 1 4 2 1 0 2 0	10 1 16 21 11 10 2 9 6 0 0	3 1 8 2 1 1 0 0 0 0 0	1 1 0 1 1 0 0 0 0 6 echr	0 0 1 3 1 1 0 0 2 0	8S 0 0 1 0 2 3 1 0 0 0 0 Fou	BA 1 0 0 1 1 0 2 0 0 0 1 1 5 1s::N	10 28 12 19 15 5 5 15 7 4	1st FG% 3PT% FT% 2nd FG% 3PT% FT% 3rd FG% 3PT% FT% 4th FG% 3PT% FT% GM FG% 3PT% FT% FT%	10-17 3-7 0-0 8-19 1-6 2-2 9-18 3-5 2-5 8-19 1-5 4-4 35-73 8-23 8-11	58.8% 42.9% 0% 42.1% 16.7% 100% 50.0% 60.0% 42.1% 20.0% 47.9% 34.8% 72.7%
15 Kiah Gillisspie 32 Valencia Myers 12 Nicki Ekhomu 13 Nausia Woollök 24 Mo, Jones 16 River Baldwin 10 Koutney Weber 2 Sammle Puisis 34 London Clarkson 4 Amaya Brown Feath  Totals  7 VT.  8iggest lead 3 2 2 1 5 1 5 1	G G G	Min 30:04 23:04 32:56 30:00 16:45 21:43 13:31 304:55 07:29	FG M-A 5-13 0-3 6-12 8-12 5-7 5-10 1-6 3-7 2-2 0-1 35-73	3P M-A 0-4 0-0 2-4 3-5 0-0 0-0 3-7 0-0 0-0 8-23	M-A 0-0 1-2 2-2 2-2 1-1 0-1 0-0 2-2 0-0	0F 2 1 0 2 1 1 1 1 1 0 0	1 5 2 1 7 7 2 0 0 0 5 5 2 30	3 6 2 3 8 9 3 1 1 1 5 5 42	1 3 0 0 0 3 1 2 0 0 1 1 0 0 0 0 1 1 1 1 1 1 1 1 1 1	0 3 3 3 1 4 4 2 1 0 0 2 0 Pe	10 1 16 21 11 10 2 9 6 0 0 86	3 1 8 2 1 1 0 0 0 0 0 T	1 1 1 0 1 1 1 0 0 0 6 echr	0 0 1 3 1 1 0 0 2 0	8S 0 0 1 1 0 2 3 1 0 0 0 7 Fou	BA 1 0 0 1 0 2 0 0 0 1 1 5 Is::N	10 28 12 19 15 5 5 15 7 4	1st FG% 3PT% FT% 2nd FG% 3PT% FT% 3rd FG% 3PT% FT% 4th FG% 3PT% FT% GM FG% 3PT% FT% FT%	10-17 3-7 0-0 8-19 1-6 2-2 9-18 3-5 2-5 8-19 1-5 4-4 35-73 8-23 8-11	58.8% 42.9% 0% 42.1% 16.7% 100% 50.0% 60.0% 42.1% 20.0% 47.9% 34.8% 72.7%
15 Kish Gillespie   32 Valencia Myers   12 Nicki Ethomu   13 Nausia Woollok   24 Mo. Jones   16 Nicer Baldwin   16 Kourthey Weber   2 Sammie Pulsis   34 London Clarkson   4 Amaya Brown   16am   17 Totals   18	G G G	Min 30:04 23:04 32:56 30:00 16:45 21:43 13:31 13:33 04:55 07:29	FG MAA 5-13 0-3 6-12 8-12 5-7 5-10 1-6 3-7 2-2 0-1 35-73	3P M-A 0-4 0-0 2-4 3-5 0-0 0-3 3-7 0-0 0-0 8-23	M-A 0-0 1-2 2-2 2-2 1-1 0-1 0-0 2-2 0-0 8-11	OF 2 1 0 2 1 2 1 1 1 1 1 0 2 1 1 1 1 1 1 1	1 5 2 1 7 7 2 0 0 0 5 2 30 VTT 2 30	3 6 2 3 8 9 3 1 1 1 5 5 42 FS	1 3 0 0 0 3 1 1 2 0 0 1 1 0 0 0 1 1 1 1 1 1 1 1 1 1	0 3 3 3 1 4 2 1 0 2 0	10 1 16 21 11 10 2 9 6 0 0 86	3 1 8 2 1 1 0 0 0 0 0 T	1 1 1 0 1 1 1 0 0 0 6 echr	0 0 1 3 1 1 0 0 2 0	8S 0 0 1 0 2 3 1 0 0 0 0 Fou	BA 1 0 0 1 0 2 0 0 0 1 1 5 Is::N	10 28 12 19 15 5 5 15 7 4	1st FG% 3PT% FT% 2nd FG% 3PT% FT% 3rd FG% 3PT% FT% 4th FG% 3PT% FT% GM FG% 3PT% FT% FT%	10-17 3-7 0-0 8-19 1-6 2-2 9-18 3-5 2-5 8-19 1-5 4-4 35-73 8-23 8-11	58.8% 42.9% 0% 42.1% 16.7% 100% 50.0% 60.0% 42.1% 20.0% 47.9% 34.8% 72.7%
15 Kish Gillespie   32 Valencia Myers   12 Nicki Ekhomu   12 Nicki Ekhomu   13 Nausia Woollok   24 Mo, Jones   14 River Baldwin   10 Kourtney Weber   2 Sammie Puisis   34 London Clarkson   4 Amaya Brown   Totals   13 Common   15 River   15	F G G G G G G G 5 15) 24	Min 30:04 23:04 32:56 30:00 16:45 21:43 13:31 13:33 04:55 07:29	FG MA 5-13 0-3 6-12 8-12 8-12 5-7 5-10 1-6 3-7 2-2 0-1 35-73 35-73	3P M-A 0-4 0-0 2-4 3-5 0-0 0-3 3-7 0-0 0-0 8-23	M-A 0-0 1-2 2-2 2-2 1-1 0-1 0-0 2-2 0-0 8-11	0F 2 1 0 2 1 1 1 1 1 1 1 1 1 1 1 1 1	1 5 2 1 7 7 2 0 0 0 5 5 30 VTT 2 30 30	3 6 2 3 8 9 3 1 1 1 5 5 42	1 3 0 0 3 3 1 2 0 1 0 0 1 1 1 1 1 1 1 1 1 1 1 1 1 1	0 3 3 3 1 1 4 2 1 1 0 2 0 0 Pe	10 1 16 21 11 10 2 9 6 0 0 86	3 1 8 2 1 1 0 0 0 0 0 T	1 1 1 0 1 1 1 0 0 0 0 6 6 echr	0 0 1 3 1 1 0 0 2 0 8 mical	85 0 0 1 0 2 3 1 0 0 0 0 7 Fou	BA 1 0 0 0 1 0 0 0 0 1 1 5 Is::N	10 28 12 19 15 5 5 15 7 4	1st FG% 3PT% FT% 2nd FG% 3PT% FT% 3rd FG% 3PT% FT% 4th FG% 3PT% FT% GM FG% 3PT% FT% FT%	10-17 3-7 0-0 8-19 1-6 2-2 9-18 3-5 2-5 8-19 1-5 4-4 35-73 8-23 8-11	58.8% 42.9% 0% 42.1% 16.7% 100% 50.0% 60.0% 42.1% 20.0% 47.9% 34.8% 72.7%
32 Valencia Myers 12 Nicki Ethoriu 13 Nausia Wootlolk 24 Mo. Jones 14 River Batkwin 16 Kourthey Weber 2 Sammie Puisis 34 London Clarkson 4 Amaya Brown Totals  VI.  Biggest lead 3 (2 <sup>nd</sup> 6, 3 (2 <sup>nd</sup> 6,	F G G G G G G G G G G G G G G G G G G G	Min 30:04 23:04 32:56 30:00 16:45 21:43 13:31 13:33 04:55 07:29	FG MA 5-13 0-3 6-12 5-7 5-10 1-6 3-7 2-2 0-1 35-73 Pi Ti Wasses Fi Sept. Sept. S	3P M-A 0-4 0-0 2-4 3-5 0-0 0-0 0-3 3-7 0-0 0-0 8-23	M-A 0-0 1-2 2-2 2-2 1-1 0-1 0-0 2-2 0-0 8-11	0F 2 1 0 2 1 1 1 1 1 1 1 1 1 1 1 1 1	1 5 2 1 7 7 2 0 0 0 5 2 30 VTT 2 30 5	3 6 2 3 8 9 3 1 1 1 5 5 42	9FF 1 3 0 0 0 3 1 1 2 2 0 0 1 1 1 1 1 1 1 1 1 1 1 1 1 1	0 3 3 3 1 4 4 2 1 0 0 2 0 Pe	10 1 16 21 11 10 2 9 6 0 0 86	3 1 8 2 1 1 0 0 0 0 0 T	1 1 1 0 1 1 1 0 0 0 0 6 6 echr	0 0 1 3 1 1 0 0 2 0 8 mical	8S 0 0 1 1 0 2 3 1 0 0 0 7 Fou	BA 1 0 0 0 1 0 0 0 0 1 1 5 Is::N	10 28 12 19 15 5 5 15 7 4	1st FG% 3PT% FT% 2nd FG% 3PT% FT% 3rd FG% 3PT% FT% 4th FG% 3PT% FT% GM FG% 3PT% FT% FT%	10-17 3-7 0-0 8-19 1-6 2-2 9-18 3-5 2-5 8-19 1-5 4-4 35-73 8-23 8-11	58.8% 42.9% 0% 42.1% 16.7% 100% 50.0% 60.0% 42.1% 20.0% 47.9% 34.8% 72.7%



# VIRGINIA TECH #9 NC STATE

69 76

#### REYNOLDS COLISEUM • RALEIGH, NC • JAN. 2, 2020 • ATTENDANCE: 4,153

Aisha Sheppard tied a school record with eight made 3-pointers Thursday night at No. 9 NC State, but it was not enough to overcome the Wolfpack, as Tech suffered its second consecutive loss to begin ACC play 76-69. The Hokies now stand at 10-3 (0-2) ahead of Sunday's contest vs North Carolina.

NC State improved to 13-0 (2-0).

Tech got off to a hot start with freshman center Elizabeth Kitley settling in and scoring the team's first two buckets, giving the Hokies some momentum that they would carry to a two-point lead at the first media timeout. In total, the Hokies went on an 11-0 run spanning two-and-a-half-minute span.

Midway through the second quarter, the Hokies owned a 14-point lead, their largest. NC State fought back going on a 16-5 run to close the gap before the halftime interval at which point the Hokies lead 33-28.

At the break, Tech was 5 of 10 from beyond the arc, keyed by junior Aisha Sheppard who was 3 for 3

In the second half, NC State had a 10-5 run in the third to tie the game and from there the Wolfpack were able to take the lead with Kayla Jones triple with 4:41 in the third, a part of a 15-2 run.

State's largest lead in the contest was nine, but Tech stayed close, thanks in part to Sheppard who had a career night. Her eight made 3's set a Tech ACC record, surpassing the seven she made in her freshman season at Notre Dame. Those eight also tied a program record.

Point guard Taja Cole had a solid performance as well scoring 13 points and registering seven rebounds, six assists and two steals.

Kitley was the other Hokie in double figures with 11 points.

NC State was led by 28 points and nine rebounds from center Elissa Cunane, while Jones recorded a double-double with 11 points and 11 rebounds and guard Aislinn Konig had 18 points in the game.

#### INSIDE THE BOX SCORE

- -Tech won the battle of the boards 36-33
- -State connected on 13 of 17 free throws, while Tech only attempted five.
- -The Hokies turned the ball over 19 times, the Wolfpack 11.

#### GAME NOTES

-Aisha Sheppard scored 10+ points, the 12th time in 13 games this season. She continues to lead the team at 17.4 points per game.

NC44						Virgi 01/03/2	Baskett nia Te 20 Reyno 19-20 W	ch a	t NC	Sta , Raleig	te								Game D Atten	me: 12:00 / uration: 1: dance: 4,1
Virginia Tech - 69		Re	cord: 10	r3 (U-3)											Offic	cials: D	ee Kar	ntner, Kare	en Preato,	, Mark Berg
Virginia reen - es			FG	3P	FT	Reb	ounds	Fo		TP	AS .	то	ST	Blo	cks	+/-		Shooti	ng By P	eriod
NO. Name		Min	M-A	M-A	M-A		R TOT		FD		-	-	31	BS	BA		1 <sup>st</sup>	FG%	7-16	43.8%
21 Lydia Rivers	F	28:39	0-3	0-1	0-0		7 7	5	1	0	3	2	1	2	0	-12		3PT%	2-3	66.7%
33 Elizabeth Kitle		29:57	5-8	0-0	1-1		1 3	5	2	11	1	2	0	1	1	2		FT%	0-0	0%
2 Aisha Sheppa		35:46	10-18	8-15	0-0		3 3	1	1	28	1	3	0	0	1	-10	2 <sup>nc</sup>	FG%	7-14	50.0%
4 Dara Mabrey	G	33:22	3-9	1-3	0-0		2 2	1	2	7	2	2	2	0	1	5		3PT%	3-7	42.9%
5 Taja Cole	G	29:25	5-10	0-2	3-4		5 7 7 7	2	4	13	6	4	3	0	0	-6		FT%	0-0	0%
00 Trinity Baptis 35 Taylor Geima		23:25 07:06	3-5 0-1	1-2 0-1	0-0		7 7	1 3	0	7	0	3	0	0	0	-5 -2	3rd	FG%	6-9	66.7%
22 Cayla King	in .	07:06	1-2	1-2	0-0		1 1	0	0	3	0	1	0	0	0	-10		3PT%	3-4	75.0%
15 Makayla Enn	i.a	03:17	0-2	0-1	0-0	-	0 0	1	0	0	0	0	0	0	0	3		FT%	1-1	100%
Team	IS .	03.17	0-2	0-1	0-0		3 5	۰	U	0	U	1	U	U	U	3	4 <sup>th</sup>	FG%	7-19	36.8%
Totals			27.50	11-27	4-5		3 3	10	10		13	19	6	4	3	-7		3PT%	3-13	23.1%
			27-58	11-27	4-5	٥	5U 36	19					ь	4	3	-/		FT%	3-4	75%
iotais										00	_	-								
Iotais								•		00	Te	chn	ical	Foul	ls::N	ONE	GN	FG%	27-58	
Totals										00	Te	chn	ical	Foul	ls::N	ONE	GN	3PT%	11-27	40.7%
Totals										00	Te	chn	ical	Foul	ls::N	ONE	GN	3PT% FT%	11-27 4-5	40.7% 80.0%
		Re	cord: 13	3-0 (2-0)						00 1	Те	chn	ical	Foul	ls::N	ONE	GN	3PT% FT%	11-27 4-5	40.7% 80.0%
NC State - 76			FG	3P	FT		bound		ouls					Blo	ocks			3PT% FT% Dead	11-27 4-5 Ball Reb	40.7% 80.0% ounds: 1,
NC State - 76		Min	FG M-A	3P M-A	M-A	OR	DR TO	T Pf	ouls FD	TP	AS	то	ST	Blo	ocks BA	+/-		3PT% FT% Dead Shootli FG%	11-27 4-5 Ball Reb	40.7% 80.0% ounds: 1, 'eriod 26.7%
NC State - 76  NO. Name  25 Kayla Jones	F	Min 33:13	FG M-A 4-10	3P M-A 3-6	M-A 0-0	OR 1	DR TO	T PF	ouls FD	<b>TP</b>	AS 6	<b>TO</b>	ST 0	Blo BS	ocks BA	+/-		3PT% FT% Dead Shootin FG% 3PT%	11-27 4-5 Ball Reb ng By P 4-15 1-6	40.7% 80.0% ounds: 1, 'eriod 26.7% 16.7%
NC State - 76  NO. Name 25 Kayla Jones 33 Elissa Cunan	e C	Min 33:13 37:36	FG M-A 4-10 9-15	3P M-A 3-6 1-2	M-A 0-0 9-11	OR 1 3	DR TO	T PF	ouls FD 1	TP 11 28	<b>AS</b> 6 3	TO 2 2 2	ST 0 1	Blo BS 0	BA 3	+/- 12 13	1 <sup>st</sup>	3PT% FT% Dead Shootin FG% 3PT% FT%	11-27 4-5 Ball Reb ng By P 4-15 1-6 1-3	40.7% 80.0% ounds: 1, 'eriod 26.7% 16.7% 33.3%
NC State - 76  NO. Name  25 Kayla Jones 33 Elissa Cunan 1 Aislinn Konig	e C G	Min 33:13 37:36 40:00	FG M-A 4-10 9-15 7-12	3P M-A 3-6 1-2 4-7	M-A 0-0 9-11 0-0	OR 1 3 1	DR TO	1 PF	1 10 2	TP 11 28 18	<b>AS</b> 6 3 3	TO 2 2 1	ST 0 1 3	Blo BS 0 1	BA 3 0	+/- 12 13 7	1 <sup>st</sup>	3PT% FT% Dead Shootli FG% 3PT% FT%	11-27 4-5 Ball Reb ng By P 4-15 1-6 1-3 5-13	40.7% 80.0% ounds: 1, 'eriod 26.7% 16.7% 33.3% 38.5%
NC State - 76  NO. Name 25 Kayla Jones 33 Elissa Cunan 1 Aislinn Konig 3 Kai Crutchfiel	e C G d G	Min 33:13 37:36 40:00 36:24	FG M-A 4-10 9-15 7-12 4-14	3P M-A 3-6 1-2 4-7 1-5	M-A 0-0 9-11 0-0 3-4	OR 1 3 1 0	DR TO 10 1 6 9 3 4 3 3	1 PF	1 10 2 3	TP 11 28 18 12	AS 6 3 3	TO 2 2 1 2	ST 0 1 3 1	Blo BS 0 1 0	3 0 1	+/- 12 13 7	1 <sup>st</sup>	3PT% FT% Dead Shootli FG% 3PT% FT% 3PT% 3PT%	11-27 4-5 Ball Reb ng By P 4-15 1-6 1-3 5-13 3-6	40.7% 80.0% ounds: 1, 'eriod 26.7% 16.7% 33.3% 38.5% 50.0%
NC State - 76  NO. Name 25 Kayla Jones 33 Elissa Cunan 1 Aislinn Konig 3 Kai Crutchfiel 11 Jakia Brown-	e C G d G	Min 33:13 37:36 40:00 36:24 26:39	FG M-A 4-10 9-15 7-12 4-14 2-5	3P M-A 3-6 1-2 4-7 1-5 0-2	M-A 0-0 9-11 0-0 3-4 1-2	OR 1 3 1 0 0	DR TO 10 1 6 9 3 4 3 3 0 0	1 PF 1 2 1 2 3	1 10 2 3	TP 11 28 18 12 5	AS 6 3 2 2	TO 2 2 1 2	ST 0 1 3 1 1	Blo BS 0 1 0 1	3 0 1 0	+/- 12 13 7 11 9	1 <sup>st</sup>	3PT% FT% Dead Shootli FG% 3PT% FT% 3PT% 3PT% FT%	11-27 4-5 Ball Reb ng By P 4-15 1-6 1-3 5-13 3-6 5-5	40.7% 80.0% ounds: 1, 'eriod 26.7% 16.7% 33.3% 50.0% 100%
NC State - 76  NO. Name 25 Kayla Jones 33 Elissa Cunan 1 Aislinn Konig 3 Kai Crutchfiel 11 Jakia Brown- 5 Jada Boyd	e C G d G Turner G	Min 33:13 37:36 40:00 36:24 26:39 07:21	FG M-A 4-10 9-15 7-12 4-14 2-5 1-4	3P M-A 3-6 1-2 4-7 1-5 0-2 0-1	M-A 0-0 9-11 0-0 3-4 1-2 0-0	OR 1 3 1 0 0 1 1	DR TO 10 1 6 9 3 4 3 3 0 0 2 3	1 PF 1 2 1 2 3 1 1	1 10 2 3 3 0	TP 11 28 18 12 5	6 3 2 2	TO 2 2 1 2 1 0	ST 0 1 3 1 1 0	BIO BS 0 1 0 1 0	3 0 1 0 0	+/- 12 13 7 11 9 -7	1 <sup>st</sup>	3PT% FT% Dead Shootli FG% 3PT% FT% 3PT% FT% FT%	11-27 4-5 Ball Reb 1-6 1-3 5-13 3-6 5-5 9-17	40.7% 80.0% ounds: 1, 'eriod 26.7% 16.7% 33.3% 50.0% 100% 52.9%
NC State - 76  NO. Name  25 Kayla Jones 33 Elissa Cunan 1 Aislinn Konig 3 Kai Crutchflel 11 Jakia Brown- 5 Jada Boyd 23 Grace Hunter	e C G d G Tumer G	Min 33:13 37:36 40:00 36:24 26:39 07:21 03:36	FG M-A 4-10 9-15 7-12 4-14 2-5 1-4 0-1	3P M-A 3-6 1-2 4-7 1-5 0-2 0-1 0-0	0-0 9-11 0-0 3-4 1-2 0-0 0-0	OR 1 3 1 0 0 1 1 1	DR TO 10 1: 6 9 3 4 3 3 0 0 2 3 0 1	1 PF 1 2 1 2 3 1 0	1 10 2 3 3 0 0	TP 11 28 18 12 5 2	AS 6 3 2 2 0 0	TO 2 2 1 2 1 0 0	ST 0 1 3 1 1 0 0	BIO BS 0 1 0 1 0 1	3 0 1 0 0 0	+/- 12 13 7 11 9 -7	1 <sup>st</sup>	3PT% FT% Dead Shootli FG% 3PT% FT% 3PT% FT% FG% 3PT% FT% FG% 3PT% FG% 3PT% FG% 3PT%	11-27 4-5 Ball Reb 1-6 1-3 5-13 3-6 5-5 9-17 3-5	40.7% 80.0% ounds: 1, 'eriod 26.7% 16.7% 33.3% 50.0% 100% 52.9% 60.0%
NC State - 76  NO. Name 25 Kayla Jones 33 Elissa Cunan 1 Aislinn Konig 11 Jakia Brown 5 Jada Boyd 23 Grace Hunte 24 Erika Cassell	e C G d G Tumer G	Min 33:13 37:36 40:00 36:24 26:39 07:21 03:36 01:50	FG M-A 4-10 9-15 7-12 4-14 2-5 1-4 0-1 0-0	3P M-A 3-6 1-2 4-7 1-5 0-2 0-1 0-0 0-0	M-A 0-0 9-11 0-0 3-4 1-2 0-0 0-0 0-0	OR 1 3 1 0 0 1 1 1 0 0	DR TO 10 1: 6 9 3 4 3 3 0 0 2 3 0 1 0 0	1 2 1 2 3 1 0 0 0	0 0 0 0 0 0 0 0 0 0 0 0 0 0 0 0 0 0 0	TP 11 28 18 12 5 2 0	6 3 3 2 2 0 0	TO 2 2 1 2 1 0 0 0 0	ST 0 1 3 1 1 0 0 0 0	Bio BS 0 1 0 1 0 1 0 0	3 0 1 0 0 0	+/- 12 13 7 11 9 -7 -4 -4	1 <sup>st</sup> 2 <sup>nc</sup>	3PT% FT% Dead Shootii FG% 3PT% FT% 3PT% FT% FG% 3PT% FG% 3PT% FF%	11-27 4-5 Ball Reb ng By P 4-15 1-6 1-3 5-13 3-6 5-5 9-17 3-5 1-1	40.7% 80.0% ounds: 1, 'eriod 26.7% 16.7% 33.3% 38.5% 50.0% 100% 60.0% 100%
NC State - 76  NO. Name 25 Kayla Jones 33 Elissa Cunan 1 Aislinn Konig 3 Kai Crutchfiel 11 Jakia Brown- 5 Jada Boyd 23 Grace Huntel 24 Erika Cassell 24 Kaila Ealey	e C G d G Tumer G	Min 33:13 37:36 40:00 36:24 26:39 07:21 03:36	FG M-A 4-10 9-15 7-12 4-14 2-5 1-4 0-1	3P M-A 3-6 1-2 4-7 1-5 0-2 0-1 0-0	0-0 9-11 0-0 3-4 1-2 0-0 0-0	OR 1 3 1 0 0 1 1 1 0 0 0	DR TO 10 1: 6 9 3 4 3 3 0 0 2 3 0 1 0 0 1 1	1 PF 1 2 1 2 3 1 0	0 0 0 0 0 0 0 0 0 0 0 0 0 0 0 0 0 0 0	TP 11 28 18 12 5 2 0 0 0	AS 6 3 2 2 0 0	TO 2 2 1 2 1 0 0 0 1	ST 0 1 3 1 1 0 0	BIO BS 0 1 0 1 0 1	3 0 1 0 0 0	+/- 12 13 7 11 9 -7	1 <sup>st</sup> 2 <sup>nc</sup>	3PT% FT% Dead Shootli FG% 3PT% FT% FG% 3PT% FT% FFG% 3PT% FFG% 3PT% FFG% FF% FG% FF% FG%	11-27 4-5 Ball Reb ng By P 4-15 1-6 1-3 5-13 3-6 5-5 9-17 3-5 1-1 9-17	26.7% 16.7% 33.3% 38.5% 50.0% 100% 52.9% 60.0% 100%
NC State - 76  NO. Name 25 Kayla Jones 33 Elissa Cunan 1 Aislinn Konig 31 Kai Crutchfiel 11 Jakia Brown- 5 Jada Boyd 5 Jada Boyd 24 Erika Cassell 2 Kaila Ealey Team	e C G d G Tumer G	Min 33:13 37:36 40:00 36:24 26:39 07:21 03:36 01:50	FG M-A 4-10 9-15 7-12 4-14 2-5 1-4 0-1 0-0 0-1	3P M-A 3-6 1-2 4-7 1-5 0-2 0-1 0-0 0-0	M-A 0-0 9-11 0-0 3-4 1-2 0-0 0-0 0-0	OR 1 3 1 0 0 1 1 1 0 0 0 1 1	DR TO 10 1: 6 9 3 4 3 3 0 0 2 3 0 1 0 0 1 1 1 1	1 PF 1 2 1 2 3 1 0 0 0 0	0 0 0 0	TP 11 28 18 12 5 2 0 0 0	AS 6 3 2 2 0 0 0 3	TO 2 2 1 2 1 0 0 0 1 2	ST 0 1 3 1 1 0 0 0 0 2	Blo BS 0 1 0 1 0 1 0 0	3 0 1 0 0 0 0	+/- 12 13 7 11 9 -7 -4 -4	1 <sup>st</sup> 2 <sup>nc</sup>	3PT% FT% Dead Shootlin FG% 3PT% FT% 3PT% FG% 3PT% FG% 3PT% FG% 3PT% FG% 3PT%	11-27 4-5 Ball Reb ng By P 4-15 1-6 1-3 5-13 3-6 5-5 9-17 3-5 1-1 9-17 2-6	40.7% 80.0% ounds: 1, 'eriod 26.7% 16.7% 33.3% 50.0% 100% 52.9% 60.0% 100% 52.9% 33.3%
NC State - 76  NO. Name 25 Kayla Jones 33 Elissa Cunan 1 Aislinn Konig 3 Kai Crutchfiel 11 Jakia Brown- 5 Jada Boyd 23 Grace Huntel 24 Erika Cassell 24 Kaila Ealey	e C G d G Tumer G	Min 33:13 37:36 40:00 36:24 26:39 07:21 03:36 01:50	FG M-A 4-10 9-15 7-12 4-14 2-5 1-4 0-1 0-0	3P M-A 3-6 1-2 4-7 1-5 0-2 0-1 0-0 0-0	M-A 0-0 9-11 0-0 3-4 1-2 0-0 0-0 0-0	OR 1 3 1 0 0 1 1 1 0 0 0 1 1	DR TO 10 1: 6 9 3 4 3 3 0 0 2 3 0 1 0 0 1 1	1 PF 1 2 1 2 3 1 0 0 0 0	0 0 0 0 0 0 0 0 0 0 0 0 0 0 0 0 0 0 0	TP 11 28 18 12 5 2 0 0 0	AS 6 3 3 2 2 0 0 0 3 3 19	TO 2 2 1 2 1 0 0 0 1 2 11	ST 0 1 3 1 1 0 0 0 2 8	Blo BS 0 1 0 1 0 0 0 0 0	3 0 1 0 0 0 0 0	+/- 12 13 7 11 9 -7 -4 -4 -2	1st 2nc 3rd 4th	3PT% FT% Dead Shootlif FG% 3PT% FT% 3PT% FT% FG% 3PT% FT% FG% 3PT% FT%	11-27 4-5 Ball Reb 1-8 4-15 1-6 1-3 5-13 3-6 5-5 9-17 3-5 1-1 9-17 2-6 6-8	40.7% 80.0% ounds: 1, 16.7% 33.3% 38.5% 50.0% 100% 52.9% 60.0% 100% 52.9% 33.3% 75%
NC State - 76  NO. Name 25 Kayla Jones 33 Elissa Cunan 1 Aislinn Konig 31 Kai Crutchfiel 11 Jakia Brown- 5 Jada Boyd 5 Jada Boyd 24 Erika Cassell 2 Kaila Ealey Team	e C G d G Tumer G	Min 33:13 37:36 40:00 36:24 26:39 07:21 03:36 01:50	FG M-A 4-10 9-15 7-12 4-14 2-5 1-4 0-1 0-0 0-1	3P M-A 3-6 1-2 4-7 1-5 0-2 0-1 0-0 0-0	M-A 0-0 9-11 0-0 3-4 1-2 0-0 0-0 0-0	OR 1 3 1 0 0 1 1 1 0 0 0 1 1	DR TO 10 1: 6 9 3 4 3 3 0 0 2 3 0 1 0 0 1 1 1 1	1 PF 1 2 1 2 3 1 0 0 0 0	0 0 0 0	TP 11 28 18 12 5 2 0 0 0	AS 6 3 3 2 2 0 0 0 3 3 19	TO 2 2 1 2 1 0 0 0 1 2 11	ST 0 1 3 1 1 0 0 0 2 8	Blo BS 0 1 0 1 0 0 0 0 0	3 0 1 0 0 0 0 0	+/- 12 13 7 11 9 -7 -4 -4	1st 2nc 3rd 4th	3PT% FT% Dead Shootii FG% 3PT% FT% FG% 3PT% FT% FG% 3PT% FT%	11-27 4-5 Ball Reb ng By P 4-15 1-6 1-3 5-13 3-6 5-5 9-17 3-5 1-1 9-17 2-6 6-8 27-62	40.7% 80.0% ounds: 1, 26.7% 16.7% 33.3% 50.0% 100% 52.9% 60.0% 100% 52.9% 33.3%
NC State - 76  NO. Name 25 Kayla Jones 33 Elissa Cunan 1 Aislinn Konig 31 Kai Crutchfiel 11 Jakia Brown- 5 Jada Boyd 5 Jada Boyd 24 Erika Cassell 2 Kaila Ealey Team	e C G d G Tumer G	Min 33:13 37:36 40:00 36:24 26:39 07:21 03:36 01:50	FG M-A 4-10 9-15 7-12 4-14 2-5 1-4 0-1 0-0 0-1	3P M-A 3-6 1-2 4-7 1-5 0-2 0-1 0-0 0-0	M-A 0-0 9-11 0-0 3-4 1-2 0-0 0-0 0-0	OR 1 3 1 0 0 1 1 1 0 0 0 1 1	DR TO 10 1: 6 9 3 4 3 3 0 0 2 3 0 1 0 0 1 1 1 1	1 PF 1 2 1 2 3 1 0 0 0 0	0 0 0 0	TP 11 28 18 12 5 2 0 0 0	AS 6 3 3 2 2 0 0 0 3 3 19	TO 2 2 1 2 1 0 0 0 1 2 11	ST 0 1 3 1 1 0 0 0 2 8	Blo BS 0 1 0 1 0 0 0 0 0	3 0 1 0 0 0 0 0	+/- 12 13 7 11 9 -7 -4 -4 -2	1st 2nc 3rd 4th	3PT% FT% Dead Shootli FG% 3PT% FT% FG% 3PT% FG% 3PT% FG% 3PT% FG% 3PT%	11-27 4-5 Ball Reb ng By P 4-15 1-6 1-3 5-13 3-6 5-5 9-17 3-5 1-1 9-17 2-6 6-8 27-62 9-23	40.7% 80.0% ounds: 1, 26.7% 16.7% 33.3% 38.5% 50.0% 100% 52.9% 60.0% 100% 52.9% 43.5% 43.5% 39.1%
NC State - 76  NO. Name 25 Kayla Jones 33 Elissa Cunan 1 Aislinn Konig 31 Kai Crutchfiel 11 Jakia Brown- 5 Jada Boyd 5 Jada Boyd 24 Erika Cassell 2 Kaila Ealey Team	e C G d G Tumer G	Min 33:13 37:36 40:00 36:24 26:39 07:21 03:36 01:50	FG M-A 4-10 9-15 7-12 4-14 2-5 1-4 0-1 0-0 0-1	3P M-A 3-6 1-2 4-7 1-5 0-2 0-1 0-0 0-0	M-A 0-0 9-11 0-0 3-4 1-2 0-0 0-0 0-0	OR 1 3 1 0 0 1 1 1 0 0 0 1 1	DR TO 10 1: 6 9 3 4 3 3 0 0 2 3 0 1 0 0 1 1 1 1	1 PF 1 2 1 2 3 1 0 0 0 0	0 0 0 0	TP 11 28 18 12 5 2 0 0 0	AS 6 3 3 2 2 0 0 0 3 3 19	TO 2 2 1 2 1 0 0 0 1 2 11	ST 0 1 3 1 1 0 0 0 2 8	Blo BS 0 1 0 1 0 0 0 0 0	3 0 1 0 0 0 0 0	+/- 12 13 7 11 9 -7 -4 -4 -2	1st 2nc 3rd 4th	3PT% FT% Dead Shootli FG% 3PT% FT% 3PT% FG% 3PT% FG% 3PT% FG% 3PT% FG% 3PT% FG% 3PT% FT%	11-27 4-5 Ball Reb 4-15 1-6 1-3 5-13 3-6 5-5 9-17 3-5 1-1 9-17 2-6 6-8 27-62 9-23 13-17	40.79% 80.09% ounds: 1, reriod 26.79% 16.79% 33.39% 50.09% 1009% 52.99% 33.39% 759% 43.59% 39.19% 76.59%
NC State - 76  NO. Name 25 Kayla Jones 33 Elissa Cunan 1 Aislinn Konig 11 Jakia Brown- 15 Jada Boyd 23 Grace Huntet 24 Erika Cassell 24 Kaila Ealey Team	e C G d G Tumer G	Min 33:13 37:36 40:00 36:24 26:39 07:21 03:36 01:50	FG M-A 4-10 9-15 7-12 4-14 2-5 1-4 0-1 0-0 0-1	3P M-A 3-6 1-2 4-7 1-5 0-2 0-1 0-0 0-0 0-0	M-A 0-0 9-11 0-0 3-4 1-2 0-0 0-0 0-0 0-0	OR 1 3 1 0 0 0 1 1 0 0 0 1 1 8	DR TO 10 1: 6 9 3 4 3 3 0 0 2 3 0 1 0 0 1 1 0 1 25 3:	1 PF 1 2 3 3 1 0 0 0 0 0 0 0 0 0 0 0 0 0 0 0 0 0	1 10 2 3 3 0 0 0 0	TP 11 28 18 12 5 2 0 0 76	AS 6 3 3 2 2 0 0 0 3 3 19 Te	TO 2 2 1 2 1 0 0 0 1 2 11 chn	ST 0 1 3 1 1 0 0 0 2 8 ical	Blo BS 0 1 0 1 0 0 0 0	3 0 1 0 0 0 0 0 0	+/- 12 13 7 11 9 -7 -4 -4 -2	1st 2nc 3rd 4th	3PT% FT% Dead Shootli FG% 3PT% FT% 3PT% FG% 3PT% FG% 3PT% FG% 3PT% FG% 3PT% FG% 3PT% FT%	11-27 4-5 Ball Reb 4-15 1-6 1-3 5-13 3-6 5-5 9-17 3-5 1-1 9-17 2-6 6-8 27-62 9-23 13-17	40.7% 80.0% ounds: 1, reriod 26.7% 16.7% 33.3% 50.0% 100% 52.9% 60.0% 100% 52.9% 33.3% 75% 43.5% 39.1% 76.5%
NC State - 76  NO. Name 25 Kayla Jones 33 Elissa Cunan 11 Alsian Kodin 13 Kai Crutchtile 13 Kai Crutchtile 13 Kai Crutchtile 12 Grace Punte 24 Erika Cassell 24 Erika Cassell 25 Cassell 26 Cassell 27 Cassell 26 Cassell 27 Cassell 28 Cassell 29 Cassell 20 Cassell 20 Cassell 21 Cassell 22 Grace Punte 24 Erika Cassell 25 Cassell 26 Cassell 26 Cassell 27 Cassell 28 Cassell 29 Cassell 20 Cassell 20 Cassell 20 Cassell 20 Cassell 20 Cassell 21 Cassell 22 Cassell 23 Cassell 24 Cassell 25 Cassell 26 Cassell 26 Cassell 26 Cassell 26 Cassell 26 Cassell 27 Cassell 28	e C G G G G Turner G G	Min 33:13 37:36 40:00 36:24 26:39 07:21 03:36 01:50 13:21	FG M-A 4-10 9-15 7-12 4-14 2-5 1-4 0-1 0-0 0-1	3P M-A 3-6 1-2 4-7 1-5 0-2 0-1 0-0 0-0 0-0 9-23	M-A 0-0 9-11 0-0 3-4 1-2 0-0 0-0 0-0 0-0 13-17	OR 1 3 1 0 0 0 1 1 0 0 0 1 1 8	DR TO 10 1: 6 9 3 4 3 3 0 0 2 3 0 1 1 1 0 1 25 3:	1 PF PF 1 2 2 3 3 1 1 0 0 0 0 0 1 1 1 CS	1 10 2 3 3 0 0 0 0	TP 11 28 18 12 5 2 0 0 76	AS 6 3 3 2 2 0 0 0 3 19 Te	TO 2 2 1 2 1 0 0 0 1 2 11 chn	ST 0 1 3 1 1 0 0 0 2 2 8 ical	810 88 0 1 0 1 0 0 1 0 0 0 7	3 0 1 0 0 0 0 0 4	+/- 12 13 7 11 9 -7 -4 -4 -2	1st 2nc 3rd 4th	3PT% FT% Dead Shootli FG% 3PT% FT% 3PT% FG% 3PT% FG% 3PT% FG% 3PT% FG% 3PT% FG% 3PT% FT%	11-27 4-5 Ball Reb 4-15 1-6 1-3 5-13 3-6 5-5 9-17 3-5 1-1 9-17 2-6 6-8 27-62 9-23 13-17	40.7% 80.0% ounds: 1, 16.7% 33.3% 38.5% 50.0% 100% 52.9% 60.0% 100% 52.9% 33.3% 75%
NC State - 76  NO. Name 25 Kayla Jones 35 Elissa Curant 1 Alsinn Konig 11 Jaka Brown- 5 Jada Boyd 22 Grace Hunter 22 Kraka Cassa 2 Kraka Leley Team Totals	e C G G d G Turner G   VAT  14 (2 <sup>nd</sup> 7:27)	Min 33:13 37:36 40:00 36:24 26:39 07:21 03:36 01:50 13:21	FG M-A 4-10 9-15 7-12 4-14 2-5 1-4 0-1 0-0 0-1 27-62	3P M-A 3-6 1-2 4-7 1-5 0-2 0-1 0-0 0-0 0-0 9-23	M-A 0-0 9-11 0-0 3-4 1-2 0-0 0-0 0-0 0-0 13-17	OR 1 3 1 0 0 0 1 1 0 0 0 1 1 8	DR TO 110 111 11 111 111 111 111 111 111 111	1 PF PF 1 1 2 2 3 3 1 1 0 0 0 0 0 0 0 0 0 0 0 0 0 0 0 0	1 10 2 3 3 0 0 0 0	TP 11 28 18 12 5 2 0 0 76	AS 6 3 3 2 2 0 0 0 3 19 Te	TO 2 2 1 2 1 0 0 0 1 2 11 chn	ST 0 1 3 1 1 0 0 0 2 8 ical	810 88 0 1 0 1 0 0 1 0 0 0 7	3 0 1 0 0 0 0 0 4	+/- 12 13 7 11 9 -7 -4 -4 -2	1st 2nc 3rd 4th	3PT% FT% Dead Shootli FG% 3PT% FT% 3PT% FG% 3PT% FG% 3PT% FG% 3PT% FG% 3PT% FG% 3PT% FT%	11-27 4-5 Ball Reb 4-15 1-6 1-3 5-13 3-6 5-5 9-17 3-5 1-1 9-17 2-6 6-8 27-62 9-23 13-17	40.7% 80.0% ounds: 1, reriod 26.7% 16.7% 33.3% 50.0% 100% 52.9% 60.0% 100% 52.9% 33.3% 75% 43.5% 39.1% 76.5%
NC State - 76  ND. Name Stayla Jones Stayla	e C G G G G G Turner G VAT 14 (2 <sup>nd</sup> 7·27) 11(1 <sup>st</sup> 6·02)	Min 33:13 37:36 40:00 36:24 26:39 07:21 03:36 01:50 13:21	FG M-A 4-10 9-15 7-12 4-14 2-5 1-4 0-1 0-0 0-1 27-62	3P M-A 3-6 1-2 4-7 1-5 0-2 0-1 0-0 0-0 0-0 9-23	M-A 0-0 9-11 0-0 3-4 1-2 0-0 0-0 0-0 13-17 from	OR 1 3 1 0 0 0 1 1 0 0 0 1 1 8	DR TO DE TO	1 PP 1 1 2 1 1 2 2 3 3 1 1 0 0 0 0 0 0 0 0 0 0 0 0 0 0 0 0	1 10 2 3 3 0 0 0 0	111 28 18 12 5 2 0 0 0 76 riod   1s	AS 6 3 3 2 2 0 0 0 3 19 Te	TO 2 2 1 2 1 0 0 0 1 2 11 chn	ST 0 1 3 1 1 0 0 0 2 8 ical d Scd 4th	8 o 1 0 0 1 0 0 0 0 0 0 0 0 0 0 0 0 0 0 0	BA 3 0 1 0 0 0 0 0 0 0 0 0 0 0 0 0 0 0 0 0	+/- 12 13 7 11 9 -7 -4 -4 -2	1st 2nc 3rd 4th	3PT% FT% Dead Shootli FG% 3PT% FT% 3PT% FG% 3PT% FG% 3PT% FG% 3PT% FG% 3PT% FG% 3PT% FT%	11-27 4-5 Ball Reb 4-15 1-6 1-3 5-13 3-6 5-5 9-17 3-5 1-1 9-17 2-6 6-8 27-62 9-23 13-17	40.7% 80.0% ounds: 1, reriod 26.7% 16.7% 33.3% 50.0% 100% 52.9% 60.0% 100% 52.9% 33.3% 75% 43.5% 39.1% 76.5%
NC State - 76  NO. Name 25 Kayla Jones 35 Elissa Gunan 36 Kaisa Gunan 3 Kaisa Gunan 5 Jada Boyd 22 Grace Huton 5 Jada Boyd 22 Grace Juda 24 Erika Classell 24 Erika Classell 75 Totals  Biggest lead  Best Scoring Bur Lead Changes	e C G G G Turner G  VAT 14 (2 <sup>nd</sup> 7:27) 11(1 <sup>st</sup> 6:02)	Min 33:13 37:36 40:00 36:24 26:39 07:21 03:36 01:50 13:21	FG MAA 4-10 9-15 7-12 4-14 2-5 1-4 0-1 0-0 0-1 27-62 3-21	3P M-A 3-6 1-2 4-7 1-5 0-2 0-1 0-0 0-0 0-0 0-0 0-0 9-23	M-A 0-0 9-11 0-0 0-0 1-2 0-0 0-0 0-0 0-0 13-17 from	OR 1 3 1 0 0 0 1 1 0 0 0 1 1 8	DR TO DE TO	1 2 1 2 3 3 1 0 0 0 0 0 0 0 0 0 0 0 0 0 0 0 0 0	Duls: FD 1 10 2 3 3 0 0 0 0 0 19	111 28 18 12 5 2 0 0 0 76 riod   1s	AS 6 3 3 2 2 0 0 0 3 19 Te	TO 2 2 1 2 1 0 0 0 1 2 11 chn	ST 0 1 3 1 1 0 0 0 2 8 ical d Scd 4th	8 o 1 0 0 1 0 0 0 0 0 0 0 0 0 0 0 0 0 0 0	BA 3 0 1 0 0 0 0 0 0 0 0 0 0 0 0 0 0 0 0 0	+/- 12 13 7 11 9 -7 -4 -4 -2	1st 2nc 3rd 4th	3PT% FT% Dead Shootli FG% 3PT% FT% 3PT% FG% 3PT% FG% 3PT% FG% 3PT% FG% 3PT% FG% 3PT% FT%	11-27 4-5 Ball Reb 4-15 1-6 1-3 5-13 3-6 5-5 9-17 3-5 1-1 9-17 2-6 6-8 27-62 9-23 13-17	40.7% 80.0% ounds: 1, reriod 26.7% 16.7% 33.3% 50.0% 100% 52.9% 60.0% 100% 52.9% 33.3% 75% 43.5% 39.1% 76.5%
NC State - 76  ND. Name Stayla Jones Stayla	e C G G G G G Turner G VAT 14 (2 <sup>nd</sup> 7·27) 11(1 <sup>st</sup> 6·02)	Min 33:13 37:36 40:00 36:24 26:39 07:21 03:36 01:50 13:21	FG MA 4-10 9-15 7-12 4-14 2-5 1-4 0-1 0-0 0-1 27-62	3P M-A 3-6 1-2 4-7 1-5 0-2 0-1 0-0 0-0 0-0 9-23	M-A 0-0 9-11 0-0 0-0 1-2 0-0 0-0 0-0 0-0 13-17 from	OR 1 3 1 0 0 0 1 1 0 0 0 1 1 8	DR TO 10 1: 6 9 3 4 3 3 0 0 2 3 0 1 0 0 1 1 1 25 3:  VAT N 11 30 8	1 PP 1 1 2 1 1 2 2 3 3 1 1 0 0 0 0 0 0 0 0 0 0 0 0 0 0 0 0	Duls: FD 1 10 2 3 3 0 0 0 0 0 19	TP 11 28 18 12 5 2 0 0 0 76	AS 6 3 3 2 2 0 0 0 3 19 Te	TO 2 2 1 1 2 1 0 0 0 1 2 11 chn	ST 0 1 3 1 1 0 0 0 2 8 ical d Sc d 4th 6 20	Blo BS 0 1 0 1 0 0 0 0 0 0 0 0 0 0 0 0 0 0 0	0 0 0 0 0 0 0 0 0 0 0 0 0 0 0 0 0 0 0	+/- 12 13 7 11 9 -7 -4 -4 -2	1st 2nc 3rd 4th	3PT% FT% Dead Shootli FG% 3PT% FT% 3PT% FG% 3PT% FG% 3PT% FG% 3PT% FG% 3PT% FG% 3PT% FT%	11-27 4-5 Ball Reb 4-15 1-6 1-3 5-13 3-6 5-5 9-17 3-5 1-1 9-17 2-6 6-8 27-62 9-23 13-17	40.7% 80.0% ounds: 1, reriod 26.7% 16.7% 33.3% 50.0% 100% 52.9% 60.0% 100% 52.9% 33.3% 75% 43.5% 39.1% 76.5%



# NORTH CAROLINA VIRGINIA TECH

#### CASSELL COLISEUM • BLACKSBURG, VA • JAN. 5, 2020 • ATTENDANCE: 1,939

Behind strong scoring runs in the second half, the Virginia Tech women's basketball team earned their first league victory of the season, defeating visiting North Carolina 76-70 Sunday afternoon at Carilion Clinic Court at Cassel Coliseum. The Hokies move to 11-3 on the season and 1-2 in conference play while the Heels fell to 11-3 and 2-1.

Trinity Baptiste came off the bench and was the catalyst in the first half scoring back-to-back buckets in the first quarter to tie the game and then adding 10 more points in the second quarter alone. The junior forward finished the game with 16 points and nine rebounds and helped the Hokies' front court to contain Carolina's Janelle Bailey who took just six shots and scored seven points in the game.

The Hokies held a four-point lead at the break, thanks in part to shooting 50% from the floor. In the third, the team picked up where it left off, making three triples from Aisha Sheppard and Dara Mabrey in the opening minutes to force a UNC timeout. Tech kept the momentum, owning 15-2 run that saw the lead balloon to as much as 18.

But Carolina would not go away and would battle back to within three points in the fourth quarter behind a 26-point performance from guard Shayla Bennett and 15 from Taylor Koenen. The Hokies used a quick 8-0 spurt to find some breathing room and would go on to close out the game at the free throw line where they made 14 of 19 in the game.

Taja Cole narrowly missed out on a double-double, with nine points and nine assists, while forward Lydia Rivers was efficient again going 5 for 8 from the floor and registering 11 points and seven rebounds.

#### INSIDE THE BOX SCORE

- -The Hokies caused 11 turnovers and only committed 10 in the game.
- -Tech scored 16 points off of the Heels' turnovers, while allowing just seven.
- -Virginia Tech outscored the Tar Heels in the paint 36-30.
- -The Hokies and Heels each took 19 free throws in the game. In Tech's first two ACC games, they had been outshot at the line 28 to 11.
- -The Tar Heels had zero points off the bench, while Tech had 19, 16 of which came from Baptiste.

#### GAME NOTES

-Aisha Sheppard scored in double figures for the 12th time in 13 games this season. She continues to lead the team at 17.3 points per game. She made four 3's versus the Tar Heels one game after hitting a program best eight at NC State. Her 12 in two games is the most in program history.

-Trinity Baptiste scored 16 points, her eighth double digit game of the season and the first since scoring 14 vs. Wichita State at the Coqui Classic in San Juan.

-Tech used the same starting lineup for the seventh straight game - Cole, Mabrey, Sheppard,

M F 26:	Reco								um, B Baske	lacksb atball	Tecl					ficials:	Maj Forsberg, J	effrey Smi	th, Saif Esho
			3 (2-1)												Oi				
		FG	3P	FT	Re	bou	nds	Fo	uls	ΤP	AS	то	ST	Blo	cks	+/-	Shootii	ng By Pe	riod
E ac.	lin	M-A	M-A	M-A	OR	DR	тот	PF	FD	IP	AS	10	51	BS	ВА	+/-	1st FG%	6-15	40.0%
		6-7	0-0	0-0	4	3	7	4	0	12	0	2	1	0	1	-3	3PT%	1-4	25.0%
C 31:		2-6	0-0	3-4	1	8	9	2	2	7	4	2	1	1	1	-12	FT%	4-5	80%
G 37:		6-18	1-3	2-3	2	4	6	4	2	15	6	3	1	0	1	-2	2 <sup>nd</sup> FG%	6-14	42.9%
																		1-4	25.0%
																			50%
																			41.2%
																			25.0%
00:	:15	0-0	0-0	0-0				U	٥		U		υ	U	U	-			100%
	-1-		1									•	_	_		_			33.3%
	2	26-67	5-23	13-19	13	30	43	18	15	70	-		-		_				18.2%
											Te	echn	ical	Foul	s::N	ONE			62.5%
																			38.8%
																			21.7%
																	F1%	13-19	68.4%
	Reco																		
		ord: 11-	3 (1-2)														Dead	Ball Rebo	unas: 5, 0
		FG 11-	3 (1-2) 3P	FT	Re	bou	nds	Fo	uls	TO	40	то	СТ	Blo	cks	.,		Ball Rebo	
м						bou DR			uls FD	TP	AS	то	ST	Blo	cks BA	+/-			
F 29:	lin	FG	3P	FT						<b>TP</b>	<b>AS</b>	<b>TO</b>	ST 0			+/-	Shootii	ng By Pe	riod
F 29: C 23:	lin 9:20	FG M-A	3P M-A	FT M-A	OR	DR	тот	PF 2 2	FD	11		2	0	BS	ВА		Shootii 1 <sup>st</sup> FG%	ng By Pe 7-14	eriod 50.0%
F 29: C 23: G 32:	lin 9:20 9:21 9:31 6	FG M-A 5-8 2-5 6-11	3P M-A 0-0 0-0 4-8	FT M-A 1-2 2-2 0-0	0R 2 1 0	5 6 3	7 7 3	2 2 2	1 5 0	11 6 16	2 0 1	2 0 2	0 0	1 2 0	0 0 1	-1 15 4	Shootii 1 <sup>st</sup> FG% 3PT%	ng By Pe 7-14 1-2	50.0% 50.0%
F 29: C 23: G 32: G 29:	tin 0:20 3:21 2:31 6 0:43 4	FG M-A 5-8 2-5 6-11 4-10	3P M-A 0-0 0-0 4-8 2-8	FT M-A 1-2 2-2 0-0 5-6	OR 2 1 0 0	5 6 3	7 7 3 1	2 2 2 2 4	1 5 0 5	11 6 16 15	2 0 1 0	2 0 2 0	0 0 0	1 2 0 0	0 0 1	-1 15 4 5	Shootii 1st FG% 3PT% FT% 2nd FG% 3PT%	7-14 1-2 2-2 8-16 2-6	50.0% 50.0% 100% 50.0% 33.3%
F 29: C 23: G 32: G 29: G 37:	1in 0:20 3:21 2:31 6 0:43 4	FG M-A 5-8 2-5 6-11 4-10 2-9	3P M-A 0-0 0-0 4-8 2-8 0-1	FT M-A 1-2 2-2 0-0 5-6 5-7	OR 2 1 0 0 0	5 6 3 1 2	7 7 3 1 2	2 2 2 4 1	1 5 0 5 5	11 6 16 15	2 0 1 0 9	2 0 2 0 4	0 0 0 0	1 2 0 0 2	0 0 1 0 0	-1 15 4 5 4	Shootin 1st FG% 3PT% FT% 2nd FG%	7-14 1-2 2-2 8-16	50.0% 50.0% 100% 50.0%
F 29: C 23: G 32: G 29: G 37: 27:	1in 0:20 3:21 2:31 6 0:43 4 7:29 :	FG M-A 5-8 2-5 6-11 4-10 2-9 7-15	3P M-A 0-0 0-0 4-8 2-8 0-1 1-2	FT M-A 1-2 2-2 0-0 5-6 5-7 1-2	0R 2 1 0 0 0 3	5 6 3 1 2 6	7 7 3 1 2 9	2 2 2 4 1 2	1 5 0 5 5 2	11 6 16 15 9	2 0 1 0 9	2 0 2 0 4	0 0 0 0 1 1	8S 1 2 0 0 2 1	0 0 1 0 0	-1 15 4 5 4 -2	Shootii 1st FG% 3PT% FT% 2nd FG% 3PT%	7-14 1-2 2-2 8-16 2-6	50.0% 50.0% 100% 50.0% 33.3%
F 29: C 23: G 32: G 29: G 37: 27: 10:	1in 2:20 3:21 3:231 6:331 6:3343 4:29 3:117	FG M-A 5-8 2-5 6-11 4-10 2-9 7-15 1-1	3P M-A 0-0 0-0 4-8 2-8 0-1 1-2 1-1	FT M-A 1-2 2-2 0-0 5-6 5-7 1-2 0-0	0R 2 1 0 0 0 3 0	5 6 3 1 2 6	7 7 7 3 1 2 9	PF 2 2 2 4 1 2 1	1 5 0 5 5 2 0	11 6 16 15 9 16 3	2 0 1 0 9 0	2 0 2 0 4 1	0 0 0 0 1 1	8S 1 2 0 0 2 1	0 0 1 0 0 1 0	-1 15 4 5 4 -2	Shootii 1st FG% 3PT% FT% 2nd FG% 3PT% FT% 3rd FG% 3PT%	7-14 1-2 2-2 8-16 2-6 1-2 9-16 4-9	50.0% 50.0% 100% 50.0% 33.3% 50% 56.3% 44.4%
F 29: C 23: G 32: G 29: G 37: 27: 10:	1in 2:20 3:21 3:231 6:331 6:3343 4:29 3:117	FG M-A 5-8 2-5 6-11 4-10 2-9 7-15	3P M-A 0-0 0-0 4-8 2-8 0-1 1-2	FT M-A 1-2 2-2 0-0 5-6 5-7 1-2	OR 2 1 0 0 0 3 0 1	5 6 3 1 2 6 2	7 7 3 1 2 9 2	2 2 2 4 1 2	1 5 0 5 5 2	11 6 16 15 9 16 3	2 0 1 0 9	2 0 2 0 4 1 0	0 0 0 0 1 1	8S 1 2 0 0 2 1	0 0 1 0 0	-1 15 4 5 4 -2	Shootii 1st FG% 3PT% FT% 2nd FG% 3PT% FT% 3rd FG%	7-14 1-2 2-2 8-16 2-6 1-2 9-16	50.0% 50.0% 100% 50.0% 33.3% 50% 56.3%
F 29: C 23: G 32: G 29: G 37: 27: 10:	1in 9:20 3:21 2:31 6:43 4:29 7:19 7:19 7:10	FG M-A 5-8 2-5 6-11 4-10 2-9 7-15 1-1 0-2	3P M-A 0-0 0-0 4-8 2-8 0-1 1-2 1-1 0-2	FT M-A 1-2 2-2 0-0 5-6 5-7 1-2 0-0 0-0	0R 2 1 0 0 0 3 0 1	5 6 3 1 2 6 2 1	7 7 3 1 2 9 2 2 2 2	PF 2 2 2 4 1 2 1 1	5 0 5 5 2 0	11 6 16 15 9 16 3 0	2 0 1 0 9 0 0	2 0 2 0 4 1 0 1	0 0 0 0 1 1 0	8S 1 2 0 0 2 2 1 0 0 0	0 0 1 0 0 1 0 0	-1 15 4 5 4 -2 1 4	Shootii 1st FG% 3PT% FT% 2nd FG% 3PT% FT% 3rd FG% 3PT% FT% 4th FG%	7-14 1-2 2-2 8-16 2-6 1-2 9-16 4-9 0-0 3-15	50.0% 50.0% 100% 50.0% 33.3% 50% 56.3% 44.4% 0% 20.0%
F 29: C 23: G 32: G 29: G 37: 27: 10:	1in 9:20 3:21 2:31 6:43 4:29 7:19 7:19 7:10	FG M-A 5-8 2-5 6-11 4-10 2-9 7-15 1-1 0-2	3P M-A 0-0 0-0 4-8 2-8 0-1 1-2 1-1 0-2	FT M-A 1-2 2-2 0-0 5-6 5-7 1-2 0-0	OR 2 1 0 0 0 3 0 1	5 6 3 1 2 6 2	7 7 3 1 2 9 2	PF 2 2 2 4 1 2 1 1	1 5 0 5 5 2 0	11 6 16 15 9 16 3	2 0 1 0 9 0 0 0	2 0 2 0 4 1 0 1 0	0 0 0 0 1 1 0 0	8S 1 2 0 0 2 1 0 0 0	BA 0 0 1 0 0 1 0 0 0	-1 15 4 5 4 -2 1 4	Shootii 1st FG% 3PT% FT% 2nd FG% 3PT% FT% 3rd FG% 3PT% FT% 4th FG% 3PT%	7-14 1-2 2-2 8-16 2-6 1-2 9-16 4-9 0-0 3-15 1-5	50.0% 50.0% 100% 50.0% 33.3% 50% 56.3% 44.4% 0% 20.0%
F 29: C 23: G 32: G 29: G 37: 27: 10:	1in 9:20 3:21 2:31 6:43 4:29 7:19 7:19 7:10	FG M-A 5-8 2-5 6-11 4-10 2-9 7-15 1-1 0-2	3P M-A 0-0 0-0 4-8 2-8 0-1 1-2 1-1 0-2	FT M-A 1-2 2-2 0-0 5-6 5-7 1-2 0-0 0-0	0R 2 1 0 0 0 3 0 1	5 6 3 1 2 6 2 1	7 7 3 1 2 9 2 2 2 2	PF 2 2 2 4 1 2 1 1	5 0 5 5 2 0	11 6 16 15 9 16 3 0	2 0 1 0 9 0 0 0	2 0 2 0 4 1 0 1 0	0 0 0 0 1 1 0 0	8S 1 2 0 0 2 1 0 0 0	BA 0 0 1 0 0 1 0 0 0	-1 15 4 5 4 -2 1 4	Shootii 1st FG% 3PT% FT% 2nd FG% 3PT% FT% 3rd FG% 3PT% FT% FT% 4th FG% 3PT% FT% FT%	7-14 1-2 2-2 8-16 2-6 1-2 9-16 4-9 0-0 3-15 1-5 11-15	50.0% 50.0% 100% 50.0% 33.3% 50% 56.3% 44.4% 0% 20.0% 73.3%
F 29: C 23: G 32: G 29: G 37: 27: 10:	1in 9:20 3:21 2:31 6:43 4:29 7:19 7:19 7:10	FG M-A 5-8 2-5 6-11 4-10 2-9 7-15 1-1 0-2	3P M-A 0-0 0-0 4-8 2-8 0-1 1-2 1-1 0-2	FT M-A 1-2 2-2 0-0 5-6 5-7 1-2 0-0 0-0	0R 2 1 0 0 0 3 0 1	5 6 3 1 2 6 2 1	7 7 3 1 2 9 2 2 2 2	PF 2 2 2 4 1 2 1 1	5 0 5 5 2 0	11 6 16 15 9 16 3 0	2 0 1 0 9 0 0 0	2 0 2 0 4 1 0 1 0	0 0 0 0 1 1 0 0	8S 1 2 0 0 2 1 0 0 0	BA 0 0 1 0 0 1 0 0 1	-1 15 4 5 4 -2 1 4	Shootis 1st FG% 3PT% FT% 2nd FG% 3PT% FT% 3rd FG% 3PT% FT% 4th FG% 3PT% FT% GM FG%	7-14 1-2 2-2 8-16 2-6 1-2 9-16 4-9 0-0 3-15 1-5 11-15 27-61	50.0% 50.0% 100% 50.0% 33.3% 50% 56.3% 44.4% 20.0% 20.0% 73.3% 44.3%
F 29: C 23: G 32: G 29: G 37: 27: 10:	1in 9:20 3:21 2:31 6:43 4:29 7:19 7:19 7:10	FG M-A 5-8 2-5 6-11 4-10 2-9 7-15 1-1 0-2	3P M-A 0-0 0-0 4-8 2-8 0-1 1-2 1-1 0-2	FT M-A 1-2 2-2 0-0 5-6 5-7 1-2 0-0 0-0	0R 2 1 0 0 0 3 0 1	5 6 3 1 2 6 2 1	7 7 3 1 2 9 2 2 2 2	PF 2 2 2 4 1 2 1 1	5 0 5 5 2 0	11 6 16 15 9 16 3 0	2 0 1 0 9 0 0 0	2 0 2 0 4 1 0 1 0	0 0 0 0 1 1 0 0	8S 1 2 0 0 2 1 0 0 0	BA 0 0 1 0 0 1 0 0 1	-1 15 4 5 4 -2 1 4	Shootii 1st FG% 3PT% FT% 2nd FG% 3PT% FT% 3rd FG% FF% 4th FG% 3PT% FT% GM FG% 3PT%	7-14 1-2 2-2 8-16 2-6 1-2 9-16 4-9 0-0 3-15 1-5 11-15 27-61 8-22	50.0% 50.0% 100% 50.0% 33.3% 50% 56.3% 44.4% 0% 20.0% 73.3% 44.3% 36.4%
F 29: C 23: G 32: G 29: G 37: 27: 10:	1in 9:20 3:21 2:31 6:43 4:29 7:19 7:19 7:10	FG M-A 5-8 2-5 6-11 4-10 2-9 7-15 1-1 0-2	3P M-A 0-0 0-0 4-8 2-8 0-1 1-2 1-1 0-2	FT M-A 1-2 2-2 0-0 5-6 5-7 1-2 0-0 0-0	0R 2 1 0 0 0 3 0 1	5 6 3 1 2 6 2 1	7 7 3 1 2 9 2 2 2 2	PF 2 2 2 4 1 2 1 1	5 0 5 5 2 0	11 6 16 15 9 16 3 0	2 0 1 0 9 0 0 0	2 0 2 0 4 1 0 1 0	0 0 0 0 1 1 0 0	8S 1 2 0 0 2 1 0 0 0	BA 0 0 1 0 0 1 0 0 1	-1 15 4 5 4 -2 1 4	Shootii 1st FG% 3P7% FT% 2nd FG% 3P7% FT% 3rd FG% 3P7% 4th FG% 3P7% FT% GM FG% 3P7% FT% 5T% 5T% 5T% 5T% 5T% 5T% 5T% 5T%	7-14 1-2 2-2 8-16 2-6 1-2 9-16 4-9 0-0 3-15 1-5 11-15 27-61 8-22 14-19	50.0% 50.0% 100% 50.0% 50.0% 56.3% 44.4% 0% 20.0% 20.0% 44.3% 36.4% 73.7%
F 29: C 23: G 32: G 29: G 37: 27: 10:	1in 9:20 3:21 2:31 6:43 4:29 7:19 7:19 7:10	FG M-A 5-8 2-5 6-11 4-10 2-9 7-15 1-1 0-2	3P M-A 0-0 0-0 4-8 2-8 0-1 1-2 1-1 0-2 8-22	FT M-A 1-2 2-2 0-0 5-6 5-7 1-2 0-0 0-0	OR 2 1 0 0 0 3 0 1 0 7	DR 5 6 3 1 2 6 2 1 2 28	7 7 3 1 2 9 2 2 2 35	PF 2 2 2 4 1 2 1 1 1 15	FD 1 5 0 5 5 2 0 0 0 18	111 6 16 15 9 16 3 0 0	2 0 1 0 9 0 0 0	2 0 2 0 4 1 0 1 0	0 0 0 0 1 1 0 0	8S 1 2 0 0 2 1 0 0 0 Foul	BA 0 0 1 0 0 1 0 0 0 2 s::N	-1 15 4 5 4 -2 1 4	Shootii 1st FG% 3P7% FT% 2nd FG% 3P7% FT% 3rd FG% 3P7% 4th FG% 3P7% FT% GM FG% 3P7% FT% 5T% 5T% 5T% 5T% 5T% 5T% 5T% 5T%	7-14 1-2 2-2 8-16 2-6 1-2 9-16 4-9 0-0 3-15 1-5 11-15 27-61 8-22 14-19	50.0% 50.0% 100% 50.0% 33.3% 50% 56.3% 44.4% 0% 20.0% 73.3% 44.3% 36.4%
F 299 C 233 G 325 G 375 275 105 105	1in 9:20 3:21 2:31 6:33 4 4:29 7:19 7:17 1:00 2	FG MAA 5-8 2-5 6-11 4-10 2-9 7-15 1-1 0-2 Po-2	3P M-A 0-0 0-0 0-0 4-8 2-8 0-1 1-2 1-1 0-2 8-22	FT M-A 1-2 2-2 0-0 5-6 5-7 1-2 0-0 0-0 14-19	OR 2 1 0 0 0 3 0 1 0 7	5 6 3 1 2 6 2 1 2 28	7 7 3 1 2 9 2 2 2 35	PF 2 2 2 4 1 2 1 1 1 15	FD 1 5 0 5 5 2 0 0 0 18	111 6 16 15 9 16 3 0 0	2 0 1 0 9 0 0 0	2 0 2 0 4 1 0 1 0 10	0 0 0 0 1 1 0 0	8S 1 2 0 0 2 1 0 0 0 Foul	BA 0 0 0 1 0 0 0 1 0 0 0 2 s::N	-1 15 4 5 4 -2 1 4	Shootii 1st FG% 3P7% FT% 2nd FG% 3P7% FT% 3rd FG% 3P7% 4th FG% 3P7% FT% GM FG% 3P7% FT% 5T% 5T% 5T% 5T% 5T% 5T% 5T% 5T%	7-14 1-2 2-2 8-16 2-6 1-2 9-16 4-9 0-0 3-15 1-5 11-15 27-61 8-22 14-19	50.0% 50.0% 100% 50.0% 50.0% 56.3% 44.4% 0% 20.0% 20.0% 44.3% 36.4% 73.7%
F 299 C 233 G 325 G 295 G 375 105 105 105 105 105 105 105 105 105 10	0:20 : 3:21 : 3:21 : 4:43 4 4:43 4 4:25 : 29 : 2	FG MAA 5-8 2-5 6-11 4-10 2-9 7-15 1-1 0-2 2-7-61 Po Tu	3P M-A 0-0 0-0 4-8 2-8 0-1 1-2 1-1 0-2 8-22	FT M-A 1-2 2-2 0-0 5-6 5-7 1-2 0-0 0-0 14-19	OR 2 1 0 0 0 3 0 1 0 7	5 6 3 1 2 6 2 1 2 28 eels 7	7 7 7 3 1 2 9 2 2 2 2 35 Hoke	2 2 2 4 1 2 1 1 1 15 ies	FD 1 5 0 5 5 2 0 0 0 18	111 6 16 15 9 16 3 0 0	2 0 1 0 9 0 0 0	2 0 2 0 4 1 0 1 0	0 0 0 0 1 1 0 0	8S 1 2 0 0 2 1 0 0 0 Foul	BA 0 0 0 1 0 0 0 1 0 0 0 2 s::N	-1 15 4 5 4 -2 1 4	Shootii 1st FG% 3P7% FT% 2nd FG% 3P7% FT% 3rd FG% 3P7% 4th FG% 3P7% FT% GM FG% 3P7% FT% 5T% 5T% 5T% 5T% 5T% 5T% 5T% 5T%	7-14 1-2 2-2 8-16 2-6 1-2 9-16 4-9 0-0 3-15 1-5 11-15 27-61 8-22 14-19	50.0% 50.0% 100% 50.0% 50.0% 56.3% 44.4% 0% 20.0% 20.0% 44.3% 36.4% 73.7%
F 29: C 23: G 32: G 29: 10: 10: Hol	0:20 : 3:21 : 3:21 : 4:43 4 4:25 : 1:10   2:20 : 3:21 : 3:	FG MA 5-8 2-5 6-11 4-10 2-9 7-15 1-1 0-2 PO Tu Pa	3P M-A 0-0 0-0 4-8 2-8 0-1 1-2 1-1 0-2 8-22 8-22	FT M-A 1-2 2-2 0-0 5-6 5-7 1-2 0-0 0-0 14-19	OR 2 1 0 0 0 3 0 1 0 7	5 6 3 1 2 6 2 1 2 28 eels 7 32	7 7 7 3 1 2 9 2 2 2 35 Hook	2 2 4 1 2 1 1 1 15 ies 6 6	FD 1 5 0 5 5 2 0 0 0 18	111 6 16 15 9 16 3 0 0	2 0 1 0 9 0 0 0 12 Te	2 0 2 0 4 1 0 1 0 10	0 0 0 0 1 1 0 0	8S 1 2 0 0 2 1 0 0 0 Foul	BA 0 0 0 1 0 0 0 1 0 0 0 2 s::N	-1 15 4 5 4 -2 1 4	Shootii 1st FG% 3P7% FT% 2nd FG% 3P7% FT% 3rd FG% 3P7% 4th FG% 3P7% FT% GM FG% 3P7% FT% 5T% 5T% 5T% 5T% 5T% 5T% 5T% 5T%	7-14 1-2 2-2 8-16 2-6 1-2 9-16 4-9 0-0 3-15 1-5 11-15 27-61 8-22 14-19	50.0% 50.0% 100% 50.0% 50.0% 56.3% 44.4% 0% 20.0% 20.0% 44.3% 36.4% 73.7%
F 299 C 233 G 325 G 295 G 375 105 105 105 105 105 105 105 105 105 10	0:20 : 3:21 : 3:21 : 4:43 4 4:25 : 1:10   2:20 : 3:21 : 3:	FG M4A 5-8 2-5 6-11 4-10 2-9 7-15 1-1 0-2 27-61 Po Tu Pa Se	3P M-A 0-0 0-0 4-8 2-8 0-1 1-2 1-1 0-2 8-22 8-22	FT M-A 1-2 2-2 0-0 5-6 5-7 1-2 0-0 0-0 14-19	OR 2 1 0 0 0 3 0 1 0 7	5 6 3 1 2 6 2 1 2 28 eels 7	7 7 7 3 1 2 9 2 2 2 2 35 Hoke	2 2 4 1 2 1 1 1 15 ies 6 6	FD 1 5 0 5 5 2 0 0 0 18	11 6 16 15 9 16 3 0 0 76	2 0 1 0 9 0 0 0 12 Te	2 0 2 0 4 1 0 1 0 10 echn	0 0 0 0 1 1 0 0 2 ical	8S 1 2 0 0 2 1 0 0 0 Foul 4th 21	BA 0 0 1 0 0 1 0 0 0 2 s::N	-1 15 4 5 4 -2 1 4 6 ONE	Shootii 1st FG% 3P7% FT% 2nd FG% 3P7% FT% 3rd FG% 3P7% 4th FG% 3P7% FT% GM FG% 3P7% FT% 5T% 5T% 5T% 5T% 5T% 5T% 5T% 5T%	7-14 1-2 2-2 8-16 2-6 1-2 9-16 4-9 0-0 3-15 1-5 11-15 27-61 8-22 14-19	50.0% 50.0% 100% 50.0% 50.0% 56.3% 44.4% 0% 20.0% 20.0% 44.3% 36.4% 73.7%
	G 40 20 12	G 40:00 20:47 12:00 00:15	G 40:00 9-19 20:47 0-1 12:00 0-3 00:15 0-0	G 40:00 9-19 4-9 20:47 0-1 0-1 12:00 0-3 0-3 00:15 0-0 0-0	G 40:00 9-19 4-9 4-7 20:47 0-1 0-1 0-0 12:00 0-3 0-3 0-0 00:15 0-0 0-0 0-0	G 40:00 9-19 4-9 4-7 2 20:47 0-1 0-1 0-0 1 12:00 0-3 0-3 0-0 0 00:15 0-0 0-0 1 2	G 40:00 9-19 4-9 4-7 2 6 20:47 0-1 0-1 0-0 1 4 12:00 0-3 0-3 0-0 0 0 00:15 0-0 0-0 1 0 2 3	G 40:00 9:19 4:9 4:7 2 6 8 20:47 0:1 0:1 0:0 1 4 5 12:00 0:3 0:3 0:0 0 0 0 0:15 0:0 0:0 0:0 1 0 1	G 40:00 9-19 4-9 4-7 2 6 8 2 20:47 0-1 0-1 0-0 1 4 5 1 12:00 0-3 0-3 0-0 1 1 0 1 0 1 0 1 0 1 0 1 0 1 0 1 0 1	G 40:00 9:19 4:9 4:7 2 6 8 2 5 2 5 20:47 0:1 0:1 0:0 1 4: 5 1 0 0 1 1 2::00 0:15 0:0 0:0 0:0 0:0 0:0 0:0 0:0 0:0 0:0 0:	G 4000 0-10 49 47 2 6 8 2 5 28 2047 0-10 10 0-10 1 45 5 1 0 0 1200 0-2 4 5 1 0 10 1200 0-2 4 10 10 10 10 10 10 10 10 10 10 10 10 10	G 4000 0-19 4-9 4-7 2 6 8 2 5 20 2 2 2047 0-1 10-1 0-0 1 4-5 1 0 0 1 1-1 10-1 10-1 10-1 10-1 10-1	G 4000 9-19 4-9 4-7 2 6 8 5 2 5 26 2 1 1 2047 0-1 0-1 0-1 0-0 0 1 4 5 5 5 5 6 1 2 1 1 2047 0-1 0-1 0-1 0-1 0-1 0-1 0-1 0-1 0-1 0-1	G 4004 9-19 4-9 4-7 2 6 8 8 2 5 26 2 1 1 1 2044 9-1 1 1 1 1 1 1 1 1 1 1 1 1 1 1 1 1 1 1	G 4000 9.19 4.9 4.7 2 6.8 8 2 5 60 2 1 1 1 0 0 0 0 0 0 0 0 0 0 0 0 0 0 0	G 4000 9.19 4.9 4.7 2 6 8 8 2 5 26 2 1 1 1 0 2 2 2 2 3 2 3 3 3 3 3 3 3 3 3 3 3 3 3	$ \begin{array}{cccccccccccccccccccccccccccccccccccc$	C 4000 9-19 49 4-7 2 6 8 2 5 26 2 1 1 1 0 2 6 3 4 6 6 6 6 6 6 6 6 6 6 6 6 6 6 6 6 6	G 400 0 0-19 4-9 4-7 2 6 8 2 5 26 2 1 1 0 0 2 6-8 71% 24 24 25 2 2 1 1 0 0 2 6-8 71% 24 24 25 2 2 2 1 1 0 0 2 6-8 71 2 2 2 2 2 2 2 2 2 2 2 2 2 2 2 2 2 2

@HokiesWBB

# VIRGINIA TECH

56

## CASSELL COLISEUM • BLACKSBURG, VA • JAN. 9, 2020 • ATTENDANCE: 1,332

The 3-point shot wasn't on for Virginia Tech Thursday night, but a terrific performance from grad transfer Taja Cole led the Hokies to their second consecutive ACC victory as they defeated Pitt 68-56 at Cassell Coliseum.

Tech improved to 12-3 (2-2) and Pitt dropped to 3-12 (0-4) on the season.

After Pitt scored the game's first points, the Hokies went on an 8-0 run to seize control and never looked back. Cole was the spark initially in the first quarter and she continued that momentum all game long, scoring nine points in the opening frame and finishing with a Virginia Tech career-best and game-high 21.

The Hokies used a 9-0 spurt in the second quarter to take an 18-point lead, their largest before it was trimmed to 13 heading into the break.

Seven different Hokies scored points in the first half.

But Pitt would not go away, beginning the second half with 7-0 run to cut the lead into single digits and hanging around with timely shots made from the perimeter from Gabbie Green who made three triples and Aysia Bugg who added 10 points.

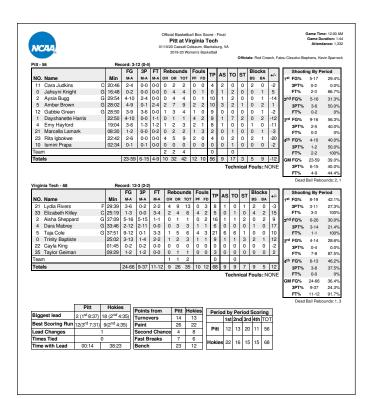
Tech was able to close it out down the stretch with 3-pointers from Aisha Sheppard in the fourth quarter as she continues to find the bottom of the net from distance. She finished the game with 16 points.

Lydia Rivers secured a game-high 13 rebounds and added eight points. Cole added six assists and six rebounds.

#### INSIDE THE BOX SCORE

- -Tech took 37 3-pointers in the game, setting a new record for a single game at Cassell Coliseum
- -The Hokies earned more free throws than the Panthers and were 11-12 from the line.
- -Pitt had the edge on the glass 42-35.
- -Tech forced 17 turnovers and committed just nine, six below the team's season average.

- -Aisha Sheppard scored in double figures for the 13th time in 14 games this season. She continues to lead the team at 17.2 points per game. With her five made 3's vs. Pitt, she's now hit 17 in the last three games, the most in program history in any three-game stretch.
- -Lydia Rivers registered double figure rebounds for the fourth time this season with her 13. She leads the Hokies in boards at 8.5 per contest.
- -Tech used the same starting lineup for the eighth straight game Cole, Mabrey, Sheppard, Rivers and Kitley. Rivers and Kitley.





#### CAMERON INDOOR STADIUM - DURHAM, N.C. - JAN. 12, 2020 - ATTENDANCE: 3,088

The Virginia Tech women's basketball team couldn't stop a late rally from Duke to force overtime and in the extra session the Blue Devils outscored the Hokie 7-2 to secure a 72-67 victory Sunday afternoon at Cameron Indoor Stadium. Tech drops to 12-4 (2-3) and Duke improved to 8-8 (2-3).

It was a back and forth affair in the opening minutes as Elizabeth Kitley scored Tech's first three points of the afternoon including a jump shot from the elbow and Dara Mabrey hit a triple to give the Hokies a 6-2 lead. But Duke, in a game of runs, went on one through a variety of scorers including All-ACC guard Haley Gorecki to take a 21-12 advantage into the second

The Hokies would steady themselves and race to a 13-2 run of their own behind solid defense and layups from Kitley, Lydia Rivers and Aisha Sheppard. The best player on the floor was dressed in Virginia Tech black, Taja Cole who controlled the game with her pace, timely shot making and defense.

Cole registered a double-double with 15 points and 10 rebounds while also adding five assists and four steals. She found Sheppard for an open 3-point shot at the 5:15 mark in the second to tie the game and force Duke into a timeout.

Tech's largest lead was nine in the second half, but Duke kept battling back with sparks coming off the bench in Mikayla Boykin and Miela Goodchild, a 3-point specialist who hit three

Duke closed out regulation with a 13-4 run, that included forcing several bad shots late in the shot clock as the Hokies could not find their rhythm.

Tech did score 32 points in the paint, thanks in part to Kitley who scored a game-high 21 on eight of 11 shooting. The freshman center just missed out on a double-double with nine rebounds.

#### **INSIDE THE BOX SCORE**

- -The Hokies had 18 turnovers, which Duke turned into 27 points on the other end.
- -Tech had the edge on the glass 39-33.
- -Tech assisted on 14 of their 26 made field goals.
- -Virginia Tech was only 6 of 25 from beyond the arc (24%).
- -Duke's bench scored 39 points, including three double figure scorers (Goodchild 14, Boykin 14, Williams 11) and Tech got five points off of the bench.

#### **GAME NOTES**

-Aisha Sheppard scored in double figures for the 15th time in 16 games this season with her 13 points against the Blue Devils. She continues to lead the team at 16.9 points per game. With her one made 3-pointer at Duke, she's now hit 18 in the last four games.

- -Tech used the same starting lineup for the ninth straight game Cole, Mabrey, Sheppard, Rivers and Kitley
- -Taja Cole score 10+ in consecutive games for the first time as a Hokie. First double-double at Tech
- -Elizabeth Kitley scored in double figures for the first time since the NC State game (1/2). It was her Second 20-point game of the season, after registering 27 points on opening night vs.
- was the first evertime game in the series (20th game)

VC	aa						Vir	l Baske rginia Camero 1019-20 V	Tech	at I	Duke	•								Game Atte	Time: 3:00 Duration: 2 ndance: 3)
Virgin	nia Tech • 67		Re	ecord: 1	24(2:	3)										Offi	cials: I	Daryl Hu	mphrey, '	Tiara Crus	ie, Kevin Dil
				FG	3P	FT	Rel	bound	s Fe	ouls	ΤP	AS	то	ST	Blo	cks	+/-		Shooti	ng By P	eriod
NO.	Name		Min	M-A	M-A	M-A	OR	DR TO	FT PF	FD	Ŀ			31	BS	BA			FG%	5-12	41.7%
	Lydia Rivers	F	25:59	2-4	0-0	0-0	0	4 4		1	4	2	2	1	1	0	-8		зрт%	2-5	40.0%
	Elizabeth Kitley	C	35:21	8-11	0-0	5-6	3	6 9		5	21	0	1	0	0	2	-1		FT%	1-2	50%
	Aisha Sheppard		41:41	5-16	1-7	2-4	2	4 6		2	13	2	2	0	0	1	-11		FG%	8-14	57.1%
	Dara Mabrey	G	35:46	3-11	3-10	0-0	0	2 2		0	9	2	4	0	0	0	-5		3PT% FT%	1-1	100.0%
	Taja Cole	G	42:24	6-14	1-5	2-2	2	8 1		4	15	5	3	4	0	0	1			8-16	33.3%
	Taylor Geiman		07:07	0-1	0-0	0-0	1	1 2		0	0	1	0	0	0	0	1		FG% 3PT%	2-7	50.0% 28.6%
	Trinity Baptiste		24:51	1-5	0-1	0-0	2	2 4		1	2	0	3	0	0	1	-5		SP1% FT%	2-7	100%
	Cayla King		11:51	1-2	1-2	0-0	0	0 (		1	3	2	0	0	0	0	3		FG%	5-15	33.3%
Tean							2	0 2			0		3						3PT%	1-5	20.0%
Tota	is			26-64	6-25	9-12	12	27 3	9 13	14	67	14	18	5	1	4	-5		SPT%	3-3	100%
												Т	echi	nical	Fou	is: N	ONE		FG%	0-7	0.0%
																					0.0%
																			3PT%	0-7	
																			3PT% FT%	2-2	100%
																				2-2 26-64	
																		GM	FT% FG% 3PT%	2-2 26-64 6-25	100% 40.6% 24.0%
Duke				ecord: 8	3P	FT		eboun		ouls	ТР	ΔS	то	ST		ocks	+/•	GM	FT% FG% 3PT% FT% Dead I	2-2 26-64 6-25 9-12 Ball Reb	100% 40.6% 24.0% 75.0% ounds: 4,
NO.	Name		Min	FG M-A	3P M-A	FT M-A	OR	DR T	от Р	F FD		AS		ST	BS	ВА	.,	GM	FT% FG% 3PT% FT% Dead	2-2 26-64 6-25 9-12 Ball Reb ng By P 9-14	100% 40.6% 24.0% 75.0% ounds: 4, eriod 64.3%
NO.	Name Leaonna Odom	F	Min 25:26	FG M-A 3-8	3P M-A 0-0	FT M-A 1-2	OR 1	DR T	от P	F FD	7	1	0	0	BS 0	BA 0	8	GM 1 <sup>st</sup>	FT% FG% 3PT% FT% Dead I Shootin FG% 3PT%	2-2 26-64 6-25 9-12 Ball Reb ng By P 9-14 1-3	100% 40.6% 24.0% 75.0% ounds: 4, Period 64.3% 33.3%
NO. 5 11	Name Leaonna Odom Azana Baines	F	Min 25:26 15:47	FG M-A 3-8 1-4	3P M-A 0-0 0-2	FT M-A 1-2 0-0	OR 1 0	DR T	OT P	F FD 2	7 2	1 0	0	0	0	0 0	8	GM	FT% FG% 3PT% FT% Dead I Shootii FG% 3PT% FT%	2-2 26-64 6-25 9-12 Ball Reb ng By P 9-14 1-3 2-2	100% 40.6% 24.0% 75.0% ounds: 4, 'eriod 64.3% 33.3% 100%
NO. 5 11 24	Name Leaonna Odom Azana Baines O. Akinbode-Jai	nes F	Min 25:26 15:47 26:20	FG M-A 3-8 1-4 2-4	3P M-A 0-0 0-2 0-0	FT M-A 1-2 0-0 0-0	0R 1 0 1	DR T	OT P	2 2 0	7 2 4	1 0 2	0 0 3	0 0 1	0 0 2	0 0 1	8 -6 -1	GM 1st	FT% FG% 3PT% FT% Dead I Shootin FG% 3PT%	2-2 26-64 6-25 9-12 Ball Reb ng By P 9-14 1-3	100% 40.6% 24.0% 75.0% ounds: 4, Period 64.3% 33.3%
NO. 5 11 24 2	Name Leaonna Odom Azana Baines O. Akinbode-Jai Haley Gorecki	mes F G	Min 25:26 15:47 26:20 44:22	FG M-A 3-8 1-4 2-4 5-13	3P M-A 0-0 0-2 0-0 1-5	FT M-A 1-2 0-0 0-0 6-8	0R 1 0 1 2	1 1 3 10 ·	OT P	2 2 0	7 2 4 17	1 0 2 3	0 0 3 4	0 0 1 3	0 0 2 0	0 0 1 0	8 -6 -1 8	GM 1st 2nd	FT% FG% 3PT% FT% Dead1 Shootin FG% 3PT% FT% FG%	2-2 26-64 6-25 9-12 Ball Reb ng By P 9-14 1-3 2-2 6-18	100% 40.6% 24.0% 75.0% ounds: 4, eriod 64.3% 33.3% 100% 33.3%
NO. 5 11 24 2 15	Name Lesonna Odom Azana Baines O. Akinbode-Jai Haley Gorecki Kyra Lambert	nes F	Min 25:26 15:47 26:20 44:22 29:05	FG M-A 3-8 1-4 2-4 5-13 1-4	3P M-A 0-0 0-2 0-0 1-5 1-1	FT M-A 1-2 0-0 0-0 6-8 0-0	0R 1 0 1 2 0	1 1 3 10 13 3	OT P	2 2 0 5 1	7 2 4 17 3	1 0 2 3 0	0 0 3 4 0	0 0 1 3 0	0 0 2 0 0	0 0 1 0 0	8 -6 -1 8 -4	GM 1st 2nd	FT% FG% 3PT% Dead1 Shootin FG% 3PT% FT% FG% 3PT%	2-2 26-64 6-25 9-12 Ball Reb ng By P 9-14 1-3 2-2 6-18 3-8	100% 40.6% 24.0% 75.0% ounds: 4, eriod 64.3% 33.3% 100% 33.3% 37.5%
NO. 5 11 24 2 15 12	Name Leaonna Odom Azana Baines O. Akinbode-Jai Haley Gorecki Kyra Lambert Mikayla Boykin	mes F G	Min 25:26 15:47 26:20 44:22 29:05 21:55	FG M-A 3-8 1-4 2-4 5-13 1-4 6-10	3P M-A 0-0 0-2 0-0 1-5 1-1 1-2	FT M-A 1-2 0-0 0-0 6-8 0-0 1-2	0R 1 0 1 2 0 0	1 1 3 10 1 3 0	OT P	F FD 2 2 0 1 5 1 1	7 2 4 17 3 14	1 0 2 3 0 3	0 0 3 4 0 3	0 0 1 3 0	0 0 2 0 0 0	0 0 1 0 0 0	8 -6 -1 8 -4 13	GM 1st 2nd 3rd	FT% FG% 3PT% Dead1 Shootin FG% 3PT% FT% FG% 3PT% FF% FF%	2-2 26-64 6-25 9-12 Ball Reb 1-3 2-2 6-18 3-8 0-0	100% 40.6% 24.0% 75.0% ounds: 4, 'eriod 64.3% 33.3% 100% 33.3% 37.5% 0%
NO. 5 11 24 2 15 12 25	Name Leaonna Odom Azana Baines O. Akinbode-Jai Haley Gorecki Kyra Lambert Mikayla Boykin Jade Williams	mes F G	Min 25:26 15:47 26:20 44:22 29:05 21:55 34:19	FG M-A 3-8 1-4 2-4 5-13 1-4 6-10 5-10	3P M-A 0-0 0-2 0-0 1-5 1-1 1-2 1-3	FT M-A 1-2 0-0 0-0 6-8 0-0 1-2 0-0	0R 1 0 1 2 0 0 3	DR T 1 1 3 10 3 0 4	OT P 2 5 1 7 4 3 2 2 3 7 0 2 7	2 2 3 0 5 1 1	7 2 4 17 3 14	1 0 2 3 0 3 2	0 0 3 4 0 3 1	0 0 1 3 0 1 5	0 0 2 0 0 0 0	0 0 1 0 0 0	8 -6 -1 8 -4 13 9	GM 1st 2nd 3rd	FT% FG% 3PT% FT% Dead Shootis FG% 3PT% FT% FG% 3PT% FF% FF% FF% FG%	2-2 26-64 6-25 9-12 Ball Reb 9-14 1-3 2-2 6-18 3-8 0-0 5-13	100% 40.6% 24.0% 75.0% ounds: 4, eriod 64.3% 33.3% 100% 33.3% 37.5% 0% 38.5%
NO. 5 11 24 2 15 12 25 3	Name Leaonna Odom Azana Baines O. Akinbode-Jai Haley Gorecki Kyra Lambert Mikayla Boykin Jade Williams Miela Goodchild	mes F G	Min 25:26 15:47 26:20 44:22 29:05 21:55 34:19 27:08	FG M-A 3-8 1-4 2-4 5-13 1-4 6-10 5-10 4-8	3P M-A 0-0 0-2 0-0 1-5 1-1 1-2 1-3 3-6	FT M-A 1-2 0-0 0-0 6-8 0-0 1-2 0-0 3-3	0R 1 0 1 2 0 0 3 0	DR T 1 1 3 10 3 0 4 1	OT P 2 5 1 5 4 3 2 2 3 6 7 (0 1 (0	F FD 2 2 0 1 1 1 1 1 1 1	7 2 4 17 3 14 11 14	1 0 2 3 0 3 2 1	0 0 3 4 0 3 1	0 0 1 3 0 1 5	0 0 2 0 0 0 0 2	0 0 1 0 0 0 0	8 -6 -1 8 -4 13 9	GM 1st 2nd 3rd	FT% FG% 3PT% FT% Dead Shootin FG% 3PT% FT% FG% 3PT% FT% FG% 3PT% FF%	2-2 26-64 6-25 9-12 Ball Reb ng By P 9-14 1-3 2-2 6-18 3-8 0-0 5-13 3-5	100% 40.6% 24.0% 75.0% ounds: 4, leriod 64.3% 33.3% 100% 33.5% 60.0%
NO. 5 11 24 2 15 12 25 3 13	Name Leaonna Odom Azana Baines O. Akinbode-Jai Haley Gorecki Kyra Lambert Mikayla Boykin Jade Williams Miela Goodchild Uchenna Nwoke	mes F G	Min 25:26 15:47 26:20 44:22 29:05 21:55 34:19	FG M-A 3-8 1-4 2-4 5-13 1-4 6-10 5-10	3P M-A 0-0 0-2 0-0 1-5 1-1 1-2 1-3	FT M-A 1-2 0-0 0-0 6-8 0-0 1-2 0-0	0R 1 0 1 2 0 0 3 0 0	DR T  1  1  3  10  3  0  4  1  0	OT P 2 5 1 1 4 3 2 2 3 1 7 0 1 0 0 0	F FD 2 2 0 1 1 1 1 1 1 1	7 2 4 17 3 14 11 14 0	1 0 2 3 0 3 2	0 0 3 4 0 3 1 1	0 0 1 3 0 1 5	0 0 2 0 0 0 0	0 0 1 0 0 0	8 -6 -1 8 -4 13 9	GM 1st 2nd 3rd 4th	FT% FG% 3PT% Dead   Shootin FG% 3PT% FG% 3PT% FG% 3PT% FG% 3PT% FG% 3PT% FF%	2-2 26-64 6-25 9-12 Ball Reb 9-14 1-3 2-2 6-18 3-8 0-0 5-13 3-5 1-2 6-11 0-1	100% 40.6% 24.0% 75.0% ounds: 4, leriod 64.3% 33.3% 100% 33.5% 60.0% 50%
NO. 5 11 24 2 15 12 25 3 13 Tean	Name Leaonna Odom Azana Baines O. Akinbode-Jai Haley Gorecki Kyra Lambert Mikayla Boykin Jade Williams Miela Goodchild Uchenna Nwoke	mes F G	Min 25:26 15:47 26:20 44:22 29:05 21:55 34:19 27:08	FG M-A 3-8 1-4 2-4 5-13 1-4 6-10 5-10 4-8 0-0	3P M-A 0-0 0-2 0-0 1-5 1-1 1-2 1-3 3-6 0-0	FT M-A 1-2 0-0 0-0 6-8 0-0 1-2 0-0 3-3 0-0	0R 1 0 1 2 0 0 3 0 0 1	DR T  1  1  3  10  3  0  4  1  0  2	OT P 2 5 1 5 4 3 2 2 3 6 7 0 1 0 0 0 3	F FD 2 2 3 0 1 5 1 1 1 1 1 0 0	7 2 4 17 3 14 11 14 0	1 0 2 3 0 3 2 1 0	0 0 3 4 0 3 1 1 0	0 0 1 3 0 1 5 1	0 0 2 0 0 0 0 2 0 0	0 0 1 0 0 0 0 0	8 -6 -1 8 -4 13 9 1 -3	GM 1st 2nd 3rd 4th	FT% FG% 3PT% FG% 3PT% FG% 3PT% FG% 3PT% FFG% 3PT% FFG% 3PT% FFG% 3PT% FFF% FFF% FFF%	2-2 26-64 6-25 9-12 Ball Reb 1-3 2-2 6-18 3-8 0-0 5-13 3-6 1-2 6-11 0-1 3-3	100% 40.6% 24.0% 75.0% 50.0% 64.3% 33.3% 100% 33.3% 37.5% 60.0% 50.5% 4.0% 100%
NO. 5 11 24 2 15 12 25 3 13	Name Leaonna Odom Azana Baines O. Akinbode-Jai Haley Gorecki Kyra Lambert Mikayla Boykin Jade Williams Miela Goodchild Uchenna Nwoke	mes F G	Min 25:26 15:47 26:20 44:22 29:05 21:55 34:19 27:08	FG M-A 3-8 1-4 2-4 5-13 1-4 6-10 5-10 4-8	3P M-A 0-0 0-2 0-0 1-5 1-1 1-2 1-3 3-6 0-0	FT M-A 1-2 0-0 0-0 6-8 0-0 1-2 0-0 3-3	0R 1 0 1 2 0 0 3 0 0 1	DR T  1  1  3  10  3  0  4  1  0  2	OT P 2 5 1 5 4 3 2 2 3 6 7 0 1 0 0 0 3	F FD 2 2 0 1 1 1 1 1 1 1	7 2 4 17 3 14 11 14 0	1 0 2 3 0 3 2 1 0	0 0 3 4 0 3 1 1 0 1	0 0 1 3 0 1 5 1 0	0 0 2 0 0 0 0 2 0 0	0 0 1 0 0 0 0 0	8 -6 -1 8 -4 13 9 1 -3	GM 1st 2nd 3rd 4th	FT% FG% 3PT% FT% Dead I Shootin FG% 3PT% FG% 3PT% FG% 3PT% FG% 3PT% FF% FF% FF% FF% FG% FF% FG% FF% FG%	2-2 26-64 6-25 9-12 Ball Reb 1-3 2-2 6-18 3-8 0-0 5-13 3-5 1-2 6-11 0-1 3-3 1-5	100% 40.6% 24.0% 75.0% ounds: 4, eriod 64.3% 33.3% 100% 33.3% 60.0% 50.0% 50.0% 50.0% 10.0%
NO. 5 11 24 2 15 12 25 3 13 Tean	Name Leaonna Odom Azana Baines O. Akinbode-Jai Haley Gorecki Kyra Lambert Mikayla Boykin Jade Williams Miela Goodchild Uchenna Nwoke	mes F G	Min 25:26 15:47 26:20 44:22 29:05 21:55 34:19 27:08	FG M-A 3-8 1-4 2-4 5-13 1-4 6-10 5-10 4-8 0-0	3P M-A 0-0 0-2 0-0 1-5 1-1 1-2 1-3 3-6 0-0	FT M-A 1-2 0-0 0-0 6-8 0-0 1-2 0-0 3-3 0-0	0R 1 0 1 2 0 0 3 0 0 1	DR T  1  1  3  10  3  0  4  1  0  2	OT P 2 5 1 5 4 3 2 2 3 6 7 0 1 0 0 0 3	F FD 2 2 3 0 1 5 1 1 1 1 1 0 0	7 2 4 17 3 14 11 14 0	1 0 2 3 0 3 2 1 0	0 0 3 4 0 3 1 1 0	0 0 1 3 0 1 5 1 0	0 0 2 0 0 0 0 2 0 0	0 0 1 0 0 0 0 0	8 -6 -1 8 -4 13 9 1 -3	GM  1st  2nd  3rd  4th  OT	FT% FG% 3PT% FT% Dead1 Shootin FG% 3PT% FT% FG% 3PT% FF% FF% FF% FF% FF% FF% FF% FF% FF% F	2-2 26-64 6-25 9-12 Ball Reb ng By P 9-14 1-3 2-2 6-18 3-8 0-0 5-13 3-5 1-2 6-11 0-1 3-3 1-5 0-2	100% 40.6% 24.0% 75.0% ounds: 4, feriod 64.3% 33.3% 37.5% 60.0% 54.5% 0.0% 100% 20.0%
NO. 5 11 24 2 15 12 25 3 13 Tean	Name Leaonna Odom Azana Baines O. Akinbode-Jai Haley Gorecki Kyra Lambert Mikayla Boykin Jade Williams Miela Goodchild Uchenna Nwoke	mes F G	Min 25:26 15:47 26:20 44:22 29:05 21:55 34:19 27:08	FG M-A 3-8 1-4 2-4 5-13 1-4 6-10 5-10 4-8 0-0	3P M-A 0-0 0-2 0-0 1-5 1-1 1-2 1-3 3-6 0-0	FT M-A 1-2 0-0 0-0 6-8 0-0 1-2 0-0 3-3 0-0	0R 1 0 1 2 0 0 3 0 0 1	DR T  1  1  3  10  3  0  4  1  0  2	OT P 2 5 1 5 4 3 2 2 3 6 7 0 1 0 0 0 3	F FD 2 2 3 0 1 5 1 1 1 1 1 0 0	7 2 4 17 3 14 11 14 0	1 0 2 3 0 3 2 1 0	0 0 3 4 0 3 1 1 0 1	0 0 1 3 0 1 5 1 0	0 0 2 0 0 0 0 2 0 0	0 0 1 0 0 0 0 0	8 -6 -1 8 -4 13 9 1 -3	GM  1st 2nd 3rd 4th OT	FT% FG% 3PT% Dead I  Shootin FG% 3PT% FT% FG% 3PT% FT% FG% 3PT% FF% FF% FF% FF% FF% FF% FF% FF% FF% F	2-2 26-64 6-25 9-12 Ball Reb 1-3 2-2 6-18 3-8 0-0 5-13 3-5 1-2 6-11 0-1 3-3 1-5 0-2 5-8	100% 40.6% 24.0% 75.0% ounds: 4, feriod 64.3% 33.3% 37.5% 60.0% 50% 50% 100% 20.0% 20.0% 62.5%
NO. 5 11 24 2 15 12 25 3 13 Tean	Name Leaonna Odom Azana Baines O. Akinbode-Jai Haley Gorecki Kyra Lambert Mikayla Boykin Jade Williams Miela Goodchild Uchenna Nwoke	mes F G	Min 25:26 15:47 26:20 44:22 29:05 21:55 34:19 27:08	FG M-A 3-8 1-4 2-4 5-13 1-4 6-10 5-10 4-8 0-0	3P M-A 0-0 0-2 0-0 1-5 1-1 1-2 1-3 3-6 0-0	FT M-A 1-2 0-0 0-0 6-8 0-0 1-2 0-0 3-3 0-0	0R 1 0 1 2 0 0 3 0 0 1	DR T  1  1  3  10  3  0  4  1  0  2	OT P 2 5 1 5 4 3 2 2 3 6 7 0 1 0 0 0 3	F FD 2 2 3 0 1 5 1 1 1 1 1 0 0	7 2 4 17 3 14 11 14 0	1 0 2 3 0 3 2 1 0	0 0 3 4 0 3 1 1 0 1	0 0 1 3 0 1 5 1 0	0 0 2 0 0 0 0 2 0 0	0 0 1 0 0 0 0 0	8 -6 -1 8 -4 13 9 1 -3	GM  1st 2nd 3rd 4th OT	FT% FG% 3PT% FG% 3PT% FG% 3PT% FT% FG% 3PT% FT% FF% FF% FF% FF% FF% FF% FF% FF% F	2-2 26-64 6-25 9-12 Ball Reb 9-14 1-3 2-2 6-18 3-8 0-0 5-13 3-5 1-2 6-11 0-1 3-3 1-5 0-2 5-8 27-61	100% 40.6% 24.0% 75.0% ounds: 4, 'eriod 64.3% 33.3% 37.5% 60.0% 54.5% 60.0% 54.5% 60.0% 62.5% 44.43%
NO. 5 11 24 2 15 12 25 3 13 Tean	Name Leaonna Odom Azana Baines O. Akinbode-Jai Haley Gorecki Kyra Lambert Mikayla Boykin Jade Williams Miela Goodchild Uchenna Nwoke	mes F G	Min 25:26 15:47 26:20 44:22 29:05 21:55 34:19 27:08	FG M-A 3-8 1-4 2-4 5-13 1-4 6-10 5-10 4-8 0-0	3P M-A 0-0 0-2 0-0 1-5 1-1 1-2 1-3 3-6 0-0	FT M-A 1-2 0-0 0-0 6-8 0-0 1-2 0-0 3-3 0-0	0R 1 0 1 2 0 0 3 0 0 1	DR T  1  1  3  10  3  0  4  1  0  2	OT P 2 5 1 5 4 3 2 2 3 6 7 0 1 0 0 0 3	F FD 2 2 3 0 1 5 1 1 1 1 1 0 0	7 2 4 17 3 14 11 14 0	1 0 2 3 0 3 2 1 0	0 0 3 4 0 3 1 1 0 1	0 0 1 3 0 1 5 1 0	0 0 2 0 0 0 0 2 0 0	0 0 1 0 0 0 0 0	8 -6 -1 8 -4 13 9 1 -3	1st 2nd 3rd 4th OT GM	FT% FG% Dead I  Dead I  Dead I  Shootin FG% 3PT%	2-2 26-64 6-25 9-12 Ball Reb mg By P 9-14 1-3 2-2 6-18 3-8 0-0 5-13 3-5 1-2 6-11 0-1 3-3 1-5 0-2 5-8 27-61 7-19	100% 40.6% 24.0% 75.0% ounds: 4, 'eriod 64.3% 33.3% 100% 33.5% 60.0% 50% 50% 100% 20.0% 20.0% 40.0% 43.6% 62.5% 44.3%
NO. 5 11 24 2 15 12 25 3 13 Tean	Name Leaonna Odom Azana Baines O. Akinbode-Jai Haley Gorecki Kyra Lambert Mikayla Boykin Jade Williams Miela Goodchild Uchenna Nwoke	mes F G	Min 25:26 15:47 26:20 44:22 29:05 21:55 34:19 27:08	FG M-A 3-8 1-4 2-4 5-13 1-4 6-10 5-10 4-8 0-0	3P M-A 0-0 0-2 0-0 1-5 1-1 1-2 1-3 3-6 0-0	FT M-A 1-2 0-0 0-0 6-8 0-0 1-2 0-0 3-3 0-0	0R 1 0 1 2 0 0 3 0 0 1	DR T  1  1  3  10  3  0  4  1  0  2	OT P 2 5 1 5 4 3 2 2 3 6 7 0 1 0 0 0 3	F FD 2 2 3 0 1 5 1 1 1 1 1 0 0	7 2 4 17 3 14 11 14 0	1 0 2 3 0 3 2 1 0	0 0 3 4 0 3 1 1 0 1	0 0 1 3 0 1 5 1 0	0 0 2 0 0 0 0 2 0 0	0 0 1 0 0 0 0 0	8 -6 -1 8 -4 13 9 1 -3	1st 2nd 3rd 4th OT GM	FT% FG% Shootin FG% 3PT% FT%  FG% 3PT% FF% 3PT% FF% FG% 3PT% FF% FG% 3PT% FF% FG% 3PT% FF% FF% FF% FF% FF% FF% FF% FF% FF% F	2-2 26-64 6-25 9-12 Ball Reb 9-14 1-3 2-2 6-18 3-8 0-0 5-13 3-5 1-2 6-11 3-3 1-5 5-8 27-61 7-19 11-15	100% 40.6% 24.0% 75.0% ounds: 4, " eriod 64.3% 33.3% 100% 33.3% 50% 60.0% 50% 54.5% 100% 20.0% 44.3% 36.8% 36.8%
NO. 5 11 24 2 15 12 25 3 13 Tean	Name Leaonna Odom Azana Baines O. Akinbode-Jai Haley Gorecki Kyra Lambert Mikayla Boykin Jade Williams Miela Goodchild Uchenna Nwoke	mes F G	Min 25:26 15:47 26:20 44:22 29:05 21:55 34:19 27:08	FG M-A 3-8 1-4 5-13 1-4 6-10 5-10 4-8 0-0	3P M-A 0-0 0-2 0-0 1-5 1-1 1-2 1-3 3-6 0-0 7-19	FT M-A 1-2 0-0 0-0 6-8 0-0 1-2 0-0 3-3 0-0	0R 1 0 1 2 0 0 3 0 0 0 1 1 8	DR T  1  1  3  10  3  0  4  1  0  2  25  3	22 2 2 2 2 2 2 2 2 2 2 2 2 2 2 2 2 2 2	F FD 2 2 3 0 1 5 1 1 1 1 1 0 0	7 2 4 17 3 14 11 14 0	1 0 2 3 0 3 2 1 0 T	0 0 3 4 0 3 1 1 0 1 13	0 0 1 3 0 1 5 1 0	88 0 0 0 2 0 0 0 0 2 0 0 0 0 0 0 0 0 0 0	BA 0 0 0 1 1 0 0 0 0 0 0 0 0 0 1 1 Ills: N	8 -6 -1 8 -4 13 9 1 -3	1st 2nd 3rd 4th OT GM	FT% FG% Shootin FG% 3PT% FT%  FG% 3PT% FF% 3PT% FF% FG% 3PT% FF% FG% 3PT% FF% FG% 3PT% FF% FF% FF% FF% FF% FF% FF% FF% FF% F	2-2 26-64 6-25 9-12 Ball Reb 9-14 1-3 2-2 6-18 3-8 0-0 5-13 3-5 1-2 6-11 3-3 1-5 5-8 27-61 7-19 11-15	100% 40.6% 24.0% 75.0% ounds: 4, ''eriod 64.3% 33.3% 100% 33.5% 60.0% 50.0% 50.0% 20.0% 20.0% 62.5% 44.3% 38.8%
NO. 5 11 24 2 15 12 25 3 13 Team	Name Leaonna Odom Azana Baines O, Akinbode-Jan Haley Gorecki Kyra Lamber Mikayla Boykin Jade Williams Miela Goodchild Uchenna Nwoki	Fmes F G G	Min 25:26 15:47 26:20 44:22 29:05 21:55 34:19 27:08 00:38	FG M-A 3-8 1-4 5-13 1-4 6-10 5-10 4-8 0-0	3P M-A 0-0 0-2 0-0 1-5 1-1 1-2 1-3 3-6 0-0 7-19	FT M-A 1-2 0-0 0-0 6-8 0-0 1-2 0-0 3-3 0-0 11-15	0R 1 0 1 2 0 0 3 0 0 0 1 1 8	DR T 1 1 3 10 3 0 4 1 0 2 25 5	DU	F FD 2 2 3 0 1 5 1 1 1 1 1 0 0	7 2 4 17 3 14 11 14 0 0 72 Per	1 0 2 3 0 3 2 1 0 T	0 0 3 4 0 3 1 1 1 0 1 13	0 0 1 3 0 1 5 1 0	88 0 0 0 2 0 0 0 0 2 0 0 0 0 0 0 0 0 0 0	8A 0 0 1 0 0 0 0 0 0 0 0 0 0 0 0 0 0 0 0	8 -6 -1 8 -4 13 9 1 -3	1st 2nd 3rd 4th OT GM	FT% FG% Shootin FG% 3PT% FT%  FG% 3PT% FF% 3PT% FF% FG% 3PT% FF% FG% 3PT% FF% FG% 3PT% FF% FF% FF% FF% FF% FF% FF% FF% FF% F	2-2 26-64 6-25 9-12 Ball Reb 9-14 1-3 2-2 6-18 3-8 0-0 5-13 3-5 1-2 6-11 3-3 1-5 5-8 27-61 7-19 11-15	100% 40.6% 24.0% 75.0% ounds: 4, " eriod 64.3% 33.3% 100% 33.3% 50% 60.0% 50% 54.5% 100% 20.0% 44.3% 36.8% 36.8%
NO. 5 11 24 2 15 12 25 3 13 Tean Tota	Name Leaonna Odom Azana Baines O. Akinbode-Jai Haley Gorecki Kyra Lamber Mikayla Boykin Jade Williams Miela Goodchiki Luchenna Nwoke m Iss	VI (4 <sup>th</sup> 7:16) 1	Min 25:26 15:47 26:20 44:22 29:05 21:55 34:19 27:08 00:38	FG M-A 3-8 1-4 5-13 1-4 6-10 5-10 4-8 0-0	3P M-A 0-0 0-2 0-0 1-5 1-1 1-2 1-3 3-6 0-0	FT M-A 1-2 0-0 0-0 6-8 0-0 1-2 0-0 3-3 0-0 11-15	0R 1 0 1 2 0 0 3 0 0 0 1 1 8	DR T  1 1 3 10 3 0 4 1 0 2 25 5	DU 27	2 2 2 3 0 0 1 1 1 1 1 1 1 1 1 1 1 1 1 1 1 1 1	7 2 4 17 3 14 11 14 0 0 72 Per	1 0 2 3 0 3 2 1 0 12 T	0 0 3 4 0 3 1 1 0 1 1 3 7 echi	0 0 1 3 0 1 5 1 0	88 0 0 0 2 0 0 0 0 0 0 0 0 0 0 0 0 0 0 0	0 0 1 0 0 0 0 0 0 0 0 0 0	8 -6 -1 8 -4 13 9 1 -3 ONE	1st 2nd 3rd 4th OT GM	FT% FG% Shootin FG% 3PT% FT%  FG% 3PT% FF% 3PT% FF% FG% 3PT% FF% FG% 3PT% FF% FG% 3PT% FF% FF% FF% FF% FF% FF% FF% FF% FF% F	2-2 26-64 6-25 9-12 Ball Reb 9-14 1-3 2-2 6-18 3-8 0-0 5-13 3-5 1-2 6-11 3-3 1-5 5-8 27-61 7-19 11-15	100% 40.6% 24.0% 75.0% ounds: 4, 'eriod 64.3% 100% 33.3% 100% 33.5% 60.0% 50.0% 60.0% 64.5% 0.0% 44.3% 36.8% 36.3%
NO. 5 11 24 2 15 12 25 3 13 Tean Tota	Name Leaonna Odom Azana Baines O. Akinbode-Jai Haley Gorecki Kyra Lamber Mikayla Boykin Jade Williams Miela Goodchiki Luchenna Nwoke m Iss	mes F G G	Min 25:26 15:47 26:20 44:22 29:05 21:55 34:19 27:08 00:38	FG M-A 3-8 1-4 5-13 1-4 6-10 5-10 4-8 0-0 27-61	7-19 Points Turno Paint	FT M-A 1-2 0-0 0-0 6-8 0-0 1-2 0-0 3-3 0-0 11-15	0R 1 0 1 2 0 0 0 3 0 0 0 1 1 8	DR T  1 1 3 10 3 0 4 1 0 2 25 3	DU	2 2 2 3 0 0 1 1 1 1 1 1 1 1 1 1 1 1 1 1 1 1 1	7 2 4 17 3 14 11 14 0 0 72 Per	1 0 2 3 0 3 2 1 0 12 T	0 0 3 4 0 3 1 1 1 0 1 13	0 0 1 3 0 1 5 1 0	88 0 0 0 2 0 0 0 0 0 0 0 0 0 0 0 0 0 0 0	0 0 1 0 0 0 0 0 0 0 0 0 0	8 -6 -1 8 -4 13 9 1 -3	1st 2nd 3rd 4th OT GM	FT% FG% Shootin FG% 3PT% FT%  FG% 3PT% FF% 3PT% FF% FG% 3PT% FF% FG% 3PT% FF% FG% 3PT% FF% FF% FF% FF% FF% FF% FF% FF% FF% F	2-2 26-64 6-25 9-12 Ball Reb 9-14 1-3 2-2 6-18 3-8 0-0 5-13 3-5 1-2 6-11 3-3 1-5 5-8 27-61 7-19 11-15	100% 40.6% 24.0% 75.0% ounds: 4, " eriod 64.3% 33.3% 100% 33.3% 50% 60.0% 50% 54.5% 100% 20.0% 44.3% 36.8% 36.8%
NO. 5 11 24 2 15 12 25 3 13 Tean Tota	Name Leacnna Odom Azana Baines O, Akinbode-Jar Haley Gorecki Kyra Lambert Mikayla Boykin Jade Williams Mela Goodchild Uchenna Nwoken Is Is Scoring Run ja	Fines F G G G G VT (2 <sup>th</sup> 7:16) 1 (2 <sup>rd</sup> 6:04) 1	Min 25:26 15:47 26:20 44:22 29:05 21:55 34:19 27:08 00:38	FG M-A 3-8 1-4 2-4 5-13 1-4 6-10 5-10 4-8 0-0 27-61	7-19 Points Paint Secon	FT M-A 1-2 0-0 0-0 0-0 6-8 0-0 1-2 0-0 3-3 0-0 11-15	OR 1 0 1 2 0 0 3 0 0 0 1 1 8	DR T  1 1 3 10 3 0 4 1 0 2 25 3	DU DU DU DU DU T1 DU DU	2 2 3 0 0 1 1 1 1 1 1 1 1 1 1 1 1 1 1 1 1 1	7 2 4 17 3 14 11 14 0 0 72 Per	1 0 2 3 0 3 2 1 0 1 1 2 T	0 0 3 4 0 3 1 1 0 1 1 3 7 echi	0 0 1 3 0 1 5 1 0 1 1 0 1 1 0 1 1 0 1 1 1 0 1 1 1 1	88 0 0 0 2 0 0 0 0 2 0 0 0 0 0 0 0 0 0 0	0 0 0 0 0 0 0 0 0 0 0 0 0 0 0 0 0 0 0	8 -6 -1 8 -4 13 9 1 -3 ONE	1st 2nd 3rd 4th OT GM	FT% FG% Shootin FG% 3PT% FT%  FG% 3PT% FF% 3PT% FF% FG% 3PT% FF% FG% 3PT% FF% FG% 3PT% FF% FF% FF% FF% FF% FF% FF% FF% FF% F	2-2 26-64 6-25 9-12 Ball Reb 9-14 1-3 2-2 6-18 3-8 0-0 5-13 3-5 1-2 6-11 3-3 1-5 5-8 27-61 7-19 11-15	100% 40.6% 24.0% 75.0% ounds: 4, " eriod 64.3% 33.3% 100% 33.3% 50% 60.0% 50% 54.5% 100% 20.0% 44.3% 36.8% 36.8%



<u>69</u>

#### JPJ ARENA • CHARLOTTESVILLE, VA • JAN. 19, 2020 • ATTENDANCE: 4,313

Virginia Tech took the lead with 5:45 on a transition three from Dara Mabrey and would not relinquish it as the squad earned the program's first win at John Paul Jones arena since 2016. The win propels the Hokies to 13-4 (3-3) on the season ahead of a two-game homestand next

Virginia fell to 7-11 (2-5).

Both teams struggled in the first 20 minutes, with Virginia holding a 29-18 advantage at the intermission. Tech shot just 7 of 25 and 2-12 from deep during that period and had turned it over 12 times.

But the mood changed quickly in the second half as the team went on a 9-1 run early in the third to come back into the game and force a Cavalier timeout. From there, the teams would battle as the 'Hoos were led by guard Jocelyn Willoughby's 17 points, though she was held to just two in the second half.

Tech had all five starters score in double figures, led by 15 from sophomore guard Mabrey who was an efficient 4 for 6 from the floor, with all four made field goals coming from beyond the arc.

In the post, Elizabeth Kitley recorded a double-double and Trinity Baptiste secured 10 rebounds, while Lydia Rivers corralled eight.

The Commonwealth Clash presented by Virginia529 stands in the favor of Virginia 4.5-2.5 Virginia529 is the official college savings plan of Virginia Tech Athletics and the University of Virginia Athletics. To learn more about Virginia529 and the competition, visit www. thecommonwealthclash.com.

Virginia will visit Cassell Coliseum on Sunday, February 23 for a 2 p.m. contest on ACC Network.

#### INSIDE THE BOX SCORE

- -Tech forced 16 turnovers in the game and gave it away 17 times.
- -The Hokies won the battle on the boards 41-30.
- -Tech was 18-22 from the free throw line, while allowing just 11 attempts by the Cavaliers. -Both squads got just six points from their benches.

#### GAME NOTES

- -The Hokies won at John Paul Jones Arena for the first time since February 7, 2016 snapping a three-game losing streak. The all-time series now stands at 12-50 in favor of the Cavaliers.
- -The win marks the first back-to-back victories in the series for the Hokies since sweeping the Cavaliers during the 2015-16 season.
- -Aisha Sheppard scored in double figures for the 16th time in 17 games this season with her 13 points against the Cavaliers. She continues to lead the team at 16.7 points per game.
- -Tech used the same starting lineup for the tenth straight game Cole, Mabrey, Sheppard, Rivers and Kitley.
- -Elizabeth Kitley registered the second double-double of her career in the game.
- -Lydia Rivers scored 10+ points for the fifth time this season.

21 I	Name Lydia Rivers	F	Min 34:00	M-A	M-A	M-A	OF	DR	тот	PF	FD	TP	AS	TO	ST	BS	BA	+/-	1st FG%	4-13	30.8%
33 I		F	24-00													БЭ	DA		1 PG76	4-13	30.6%
				4-5	0-0	5-6	2	6	8	3	4	13	0	1	0	2	0	7	3PT%	1-4	25.0%
2	Elizabeth Kitley	y C	29:33	6-8	0-1	0-0	4	6	10	3	2	12	2	4	0	1	0	-2	FT%	2-2	100%
	Aisha Sheppar	rd G	35:06	3-15	3-10	4-4	1	2	3	4	6	13	1	3	1	0	1	10	2 <sup>nd</sup> FG%	3-12	25.0%
4 1	Dara Mabrey	G	27:50	4-6	4-5	3-4	0	2	2	2	2	15	0	4	1	0	0	8	3PT%	1-8	12.5%
5 '	Taja Cole	G	38:48	4-11	0-2	2-4	0	3	3	1	4	10	8	3	3	1	0	8	FT%	0-0	0%
0 "	Trinity Baptiste	•	19:53	1-6	0-2	4-4	2	8	10	1	2	6	0	1	1	0	0	11	3rd FG%	8-17	47.1%
22 (	Cayla King		14:50	0-3	0-2	0-0	2	1	3	3	1	0	0	1	1	0	1	-2	3PT%	3-6	50.0%
Team	1						1	- 1	2			0		0					FT%	7-8	87.5%
Totals	s			22-54	7-22	18-22	12	29	41	17	21	69	11	17	7	4	2	8	4th FG%	7-12	58.3%
_							_			_			Te	chn	ical	Foul	ls::N	ONE	3PT%	2-4	50.0%
																			FT%	9-12	75%
																			GM FG%	22-54	40.7%
																			3PT%	7-22	31.8%
																			FT%	18-22	81.8%
																			Dead	Ball Rebo	ounds: 3, 0
/irgini	ia - 61		Re	cord: 7																	
				FG	3P	FT		bour		Fo		TP	AS	то	ST	Blo		+/-		ng By Pe	
	Name		Min	M-A	M-A	M-A	-	DR		PF		•••		- 1		BS	BA		1st FG%	7-15	46.7%
	Carole Miller	G		1-1	0-0	1-2	0	0	0	4	1	3	1	2	0	0	0	-6	3PT%	0-4	0.0%
	Dominique Tou			6-14	1-6	2-2	1	2	3	5	2	15	1	4	2	1	1	-7	FT%	0-0	0%
	Jocelyn Willou			7-18	1-5	2-2	2	4	6	4	7	17	1	1	0	0	2	-9	2 <sup>nd</sup> FG%	6-16	37.5%
	Lisa Jablonow:			3-7	0-1	2-2	2		2	5	3	8	4	4	1	0	1	-6	3PT%	1-3	33.3%
	Amandine Toi	G		5-6	2-3	0-1	1	3	4	1	1	12	3	1	0	1	0	-5	FT%	2-2	100%
	Shemera Willia		30:29	1-9	0-4	0-2	1		8	2	3	2	4	3	1	0	0	-10	3rd FG%	6-15	40.0%
	Tihana Stojsav		03:37	0-1	0-0	0-0	0	0	0	0	0	0	0	0	0	0	0	0	3PT%	2-4	50.0%
	Kylie Kornegay	/-Lucas	16:47	2-6	0-1	0-0	1	3	4	0	0	4	1	1	0	0	0	0	FT%	1-3	33.3%
	Dylan Horton		01:46	0-1	0-0	0-0	0	0	0	0	0	0	0	0	0	0	0	3	4th FG%	6-17	35.3%
Team							1	2	3			0		0					3PT%	1-9	11.1%
Totals	s			25-63	4-20	7-11	9	21	30	21	17	61	15	16	4	2	4	-8	FT%	4-6	66.7%
													Te	echn	ical	Fou	ls::N	ONE	GM FG%	25-63	39.7%
																			3PT%	4-20	20.0%
																			FT%	7-11	63.6%
	_																		Dead	Ball Rebo	ounds: 4, 0
		VT	UVA	-	Points	s from	1	VI	U۱	/A	De	riod	hv I	Perio	40	corin	20				
Bigge	est lead	10 (4 <sup>th</sup> 0:07)	13 (2 <sup>nd</sup> )		Turno			9	1		re			nd 3r							
Best S	Scoring Run	7(3 <sup>rd</sup> 6:58)	8(2 <sup>nd</sup> 3		Paint			24			+	_		-		_	_				
	Changes	7(0 0.00)		/	Secor	nd Cha	ance			2	٧	T 1	1 7	7 2	6 2	5 6	9				
	s Tied	8		_	Fast F			2	1 2		+	+	+	+	+	+	$\dashv$				
	with Lead	05:04	27:3	1	Bench		_	6	- 6		U٧	/A 1	4 1	5 1	5 1	7 6	1				
·······	II Leau	00.04	21.3		Seria	•		1 0	Ι,		_						_				



# BOSTON COLLEGE VIRGINIA TECH

#### CASSELL COLISEUM • BLACKSBURG, VA • JAN. 23, 2020 • ATTENDANCE: 1,428

The Virginia Tech women's basketball team improved to 4-3 in league play with a convincing 21-point victory over Boston College Thursday night on Carilion Clinic Court behind a 20-point performance from forward Trinity Baptiste off the bench. The win, Tech's 14th, helps the Hokies tie the program's best start to an ACC season and set a new record, as this marks the first time that Tech has won each of its first three ACC games at home in a season. With the loss, Boston College's record moves to 10-9 (3-5).

The Eagles scored the game's first basket, but Tech would counter with an 11-1 run to take the lead and eventually control of the game and never look back. Lydia Rivers had back-to-back buckets in the post before Baptiste and Kitley added interior baskets to jumpstart the Hokias' offense.

In the second quarter junior guard Aisha Sheppard got loose, hitting three triples, including an acrobatic four-point play that she converted to give Tech a 14-point lead just before the half. Makayla Dickens led a charge by the Eagles out of the locker room by scoring seven straight points, part of her team-high 12, but ultimately Tech's defense would be too much for Boston College who shot just 28.8% from the floor. They made just two of 16 attempts beyond the

Baptiste, registered her fourth career 20-point game and first since dropping 20 on Maryland Eastern Shore in November. She was efficient in the post, going 9 of 12 and pulling down six rebounds.

Rivers finished with 10 points on 5 for 5 shooting and corralled four boards. Freshman Elizabeth Kitley registered a second consecutive double-double with 14 points and 11 rebounds and she showed off her range, scoring the first 3-pointer of her career.

#### INSIDE THE BOX SCORE

- -Tech held an advantage on the glass 41-35
- -The Hokies assisted on half of their field goals, registering 13 helpers
- -Boston College turned the ball over 15 times to the Hokies' 13.
- -Tech had 20 points off the bench, all from Baptiste. The Eagles had five bench points.
- -In the paint, Tech outscored Boston College 34-36.

#### **GAME NOTES**

- -With the win, Tech moves to 4-3 in the league, matching the best start in league play set by the 2006-07 team.
- -The win was the Hokies' third at home in conference play. It marks the first time that -Tech has started the ACC season 3-0 at home.
- -Aisha Sheppard scored in double figures for the 17th time in 18 games this season with her 13 points against the Cavaliers. She continues to lead the team at 16.8 points per game.
- -Sheppard took over sole possession of third place all-time with 192 made 3's.
- -Sophomore guard Dara Mabrey moved into ninth place all-time in 3's with her made triple vs. Boston College, now with 128.
- -Tech used the same starting lineup for the tenth straight game Cole, Mabrey, Sheppard, Rivers and Kitley.
- -Center Alex Obouh-Fegue played for the first time in 12 games after sitting out with a wrist injury. She logged four minutes and had one rebound and one block in the contest.
- -Freshman center Elizabeth Kitley registered her second consecutive double-double with 14 and 11. She now has three such games in her career.

NC	AA.					Bos	ton 24/20	Coll	ege Il Coli	at '	Virg	ore - Fi ginia acksbur setball	Tec	h			Officia	als: Jef	frey Sn		Game Du Attend	ne: 12:00 A pration: 1: dance: 1,4:
Bosto	n College - 49		Re	cord: 10															_			
				FG	3P	FT		bour		Fo		TP	AS	то	ST	Blo		+/-			ng By Pe	
	Name		Min	M-A	M-A	M-A			тот		FD		- 1			BS	ВА		1 <sup>st</sup>	FG%	3-15	20.0%
	Emma Guy	F	33:42	2-9	0-0	2-4	1	8	9	4	3	6	2	2	1	3	0	-17		3PT%	0-3 1-2	0.0%
	Taylor Soule Cameron Swar	tz G	31:36	3-5 1-15	0-1	5-6	1	4	5	3	9	11	0	2	0	0	1	-9 -21		FT%	5-18	27.8%
	Makavla Dicke		31:30	5-13	1-4	1-2	1	5	6	2	1	12	0	4	0	0	4	-15	2110			
	Marayla Dicke		37:30	4-13	1-4	1-2	0	2	2	2	3	10	2	3	1	3	0	-15		3PT% FT%	0-5	0.0%
	Taylor Ortlepp	uu G	06:30	0-0	0-0	0-0	0	1	1	0	0	0	0	0	0	0	0	-6				
	Jaelyn Batts		19:11	2-3	0-0	0-0	3	0	3	3	1	4	0	2	1	2	0	-18	310	FG% 3PT%	6-13 2-5	46.2%
	Georgia Pineau		04:29	0-1	0-0	0-0	0	0	0	0	0	0	0	0	0	0	0	-5		3PT%	2-5	40.0%
	Milan Bolden-M		02:08	0-0	0-0	0-0	0	0	0	0	0	0	0	0	0	0	0	0				
	Sydney Lowery		01:49	0-0	0-0	0-0	0	0	0	0	0	0	0	0	0	0	0	0	4 <sup>th</sup>	FG% 3PT%	3-13	23.1%
	Clara Ford		01:49	0-0	0-0	1-4	0	0	0	0	2	1	0	0	0	0	0	1		SPT%	0-3 7-12	0.0%
Tean							5	1	6	Ť	-	0		0		÷	_	-		F1%	17-59	28.8%
Tota				17-59	2-16	13-22	11	24	35	16	22		5	15	3	9	6	-21	GM	3PT%	2-16	12.5%
ota	15			17-58	2-10	13-22		24	JJ	10	22	40				-		ONE		3P1%	13-22	59.1%
'irgin	nia Tech - 70		Re	cord: 14	I-4 (4-3 I 3P	) FT	Re	boui	nds	Fo	uls	I I					ocks		_	Dead B	all Rebou	unds: 12,
NO.	Name		Min	FG M-A	3P M-A	FT M-A	OR	DR	тот	PF	FD	TP	AS	то	ST	Blo	cks BA	+/-	1 <sup>st</sup>	Dead B Shootii FG%	ng By Po	unds: 12, eriod 42.1%
NO. 21	Name Lydia Rivers	F	Min 16:13	FG M-A 5-5	3P M-A 0-0	FT M-A 0-1	OR 1	DR 3	тот 4	PF 4	FD 1	10	AS 1	<b>TO</b>	ST 1	BIO BS	BA 0	+/-	1 <sup>st</sup>	Shootin FG% 3PT%	ng By Pe 8-19 2-5	unds: 12, eriod 42.1% 40.0%
NO. 21 33	Name Lydia Rivers Elizabeth Kitley	C	Min 16:13 32:34	FG M-A 5-5 4-9	3P M-A 0-0 1-2	FT M-A 0-1 5-6	0R 1	3 10	тот 4 11	PF 4 3	1 6	10 14	AS 1 1	TO 1 1	ST 1 0	BIG BS 0 3	BA 0 2	+/- -2 16	ľ	Shootin FG% 3PT% FT%	8-19 2-5 0-0	eriod 42.1% 40.0%
NO. 21 33 2	Name Lydia Rivers Elizabeth Kitley Aisha Sheppare	C d G	Min 16:13 32:34 35:35	FG M-A 5-5 4-9 6-18	3P M-A 0-0 1-2 4-8	FT M-A 0-1 5-6 3-3	1 1 1	3 10 0	4 11 1	9F 4 3 1	1 6 4	10 14 19	AS 1 1 2	TO 1 1 2	ST 1 0 2	BIG BS 0 3	BA 0 2 4	+/- -2 16 20	ľ	Shootii FG% 3PT% FT%	8-19 2-5 0-0 7-14	unds: 12, eriod 42.1% 40.0% 0% 50.0%
NO. 21 33 2 4	Name Lydia Rivers Elizabeth Kitley Aisha Sheppard Dara Mabrey	G G	Min 16:13 32:34 35:35 29:22	FG M-A 5-5 4-9 6-18 2-9	3P M-A 0-0 1-2 4-8 1-3	FT M-A 0-1 5-6 3-3 0-0	1 1 1 1	3 10 0 2	4 11 1 3	4 3 1 3	1 6 4	10 14 19 5	1 1 2 2	TO 1 1 2 1	ST 1 0 2 1	BIO BS 0 3 0	0 2 4 0	+/- -2 16 20 8	ľ	Shootii FG% 3PT% FT% FG% 3PT%	8-19 2-5 0-0 7-14 2-4	42.1% 40.0% 50.0%
NO. 21 33 2 4 5	Name Lydia Rivers Elizabeth Kitley Aisha Sheppard Dara Mabrey Taja Cole	C d G	Min 16:13 32:34 35:35 29:22 35:32	FG M-A 5-5 4-9 6-18 2-9 0-9	3P M-A 0-0 1-2 4-8 1-3 0-2	FT M-A 0-1 5-6 3-3 0-0 2-2	OR 1 1 1 1 1 1 1	3 10 0 2 6	4 11 1 3 7	9F 4 3 1 3 2	1 6 4 1	10 14 19 5 2	1 1 2 2 5	TO 1 1 2 1 5	ST 1 0 2 1 1 1	BIC BS 0 3 0 0	0 2 4 0	+/- -2 16 20 8 17	2 <sup>nd</sup>	Shootii FG% 3PT% FT% FG% 3PT% FT%	8-19 2-5 0-0 7-14 2-4 1-1	42.1% 40.0% 50.0% 100%
NO. 21 33 2 4 5	Name Lydia Rivers Elizabeth Kitley Aisha Sheppard Dara Mabrey Taja Cole Trinity Baptiste	G G	Min 16:13 32:34 35:35 29:22 35:32 24:37	FG M-A 5-5 4-9 6-18 2-9 0-9 9-12	3P M-A 0-0 1-2 4-8 1-3 0-2 1-2	FT M-A 0-1 5-6 3-3 0-0 2-2 1-2	OR 1 1 1 1 1 2	3 10 0 2 6 4	4 11 1 3 7 6	9F 4 3 1 3 2 4	1 6 4 1 1 2	10 14 19 5 2	1 1 2 2 5 1	TO  1 1 2 1 5 1	ST 1 0 2 1 1 0 0	Bio BS 0 3 0 0 2	0 2 4 0 1	+/- -2 16 20 8 17 24	2 <sup>nd</sup>	Shootin FG% 3PT% FT% FG% 3PT% FT% FT%	8-19 2-5 0-0 7-14 2-4 1-1 6-18	unds: 12, eriod 42.1% 40.0% 50.0% 50.0% 100% 33.3%
NO. 21 33 2 4 5 0 22	Name Lydia Rivers Elizabeth Kitley Aisha Sheppart Dara Mabrey Taja Cole Trinity Baptiste Cayla King	d G G	Min 16:13 32:34 35:35 29:22 35:32	FG M-A 5-5 4-9 6-18 2-9 0-9	3P M-A 0-0 1-2 4-8 1-3 0-2	FT M-A 0-1 5-6 3-3 0-0 2-2	OR 1 1 1 1 1 2 2	3 10 0 2 6	4 11 1 3 7	PF 4 3 1 3 2 4 2	1 6 4 1	10 14 19 5 2 20 0	1 1 2 2 5 1	TO 1 1 2 1 5 1	ST 1 0 2 1 1 0 0	BIO BS 0 3 0 0 2 0	0 2 4 0	+/- -2 16 20 8 17	2 <sup>nd</sup>	Dead B Shootin FG% 3PT% FT% FG% 3PT% FT% FG% 3PT%	8-19 2-5 0-0 7-14 2-4 1-1 6-18 2-7	eriod 42.1% 40.0% 50.0% 50.0% 100% 33.3% 28.6%
NO. 21 33 2 4 5 0 22 40	Name Lydia Rivers Elizabeth Kitley Aisha Sheppare Dara Mabrey Taja Cole Trinity Baptiste Cayla King Alex Obouh Fe	d G G	Min 16:13 32:34 35:35 29:22 35:32 24:37 20:04	FG M-A 5-5 4-9 6-18 2-9 0-9 9-12 0-5 0-1	3P M-A 0-0 1-2 4-8 1-3 0-2 1-2 0-4	FT M-A 0-1 5-6 3-3 0-0 2-2 1-2 0-0	OR 1 1 1 1 1 1 2	3 10 0 2 6 4 0	4 11 1 3 7 6	9F 4 3 1 3 2 4	1 6 4 1 1 2	10 14 19 5 2	1 1 2 2 5 1	TO  1 1 2 1 5 1	ST 1 0 2 1 1 0 0	Bio BS 0 3 0 0 2	0 2 4 0 1 0	+/- -2 16 20 8 17 24 19	2 <sup>nd</sup>	Shootii FG% 3PT% FT% FG% 3PT% FF% FG% 3PT% FG% 3PT%	8-19 2-5 0-0 7-14 2-4 1-1 6-18 2-7 5-7	42.1% 40.0% 50.0% 50.0% 100% 33.3% 28.6% 71.4%
NO. 21 33 2 4 5 0 22 40	Name Lydia Rivers Elizabeth Kitley Aisha Sheppard Dara Mabrey Taja Cole Trinity Baptiste Cayla King Alex Obouh Fe Makayla Ennis	d G G	Min 16:13 32:34 35:35 29:22 35:32 24:37 20:04 04:11	FG M-A 5-5 4-9 6-18 2-9 0-9 9-12 0-5	3P M-A 0-0 1-2 4-8 1-3 0-2 1-2 0-4 0-0	FT M-A 0-1 5-6 3-3 0-0 2-2 1-2 0-0 0-0	OR 1 1 1 1 1 2 2	3 10 0 2 6 4 0	4 11 1 3 7 6 2	PF 4 3 1 3 2 4 2 3	1 6 4 1 1 2 1 0	10 14 19 5 2 20 0	1 1 2 2 5 1 1 0	TO 1 1 2 1 5 1 1 0	ST 1 0 2 1 1 0 0 0 0	Blo BS 0 3 0 0 2 0 1	0 2 4 0 1 0 1	+/- -2 16 20 8 17 24 19 4	2 <sup>nd</sup>	Dead B Shootii FG% 3PT% FG% 3PT% FF% FG% 3PT% FF% FG% 5PF% FF% FG%	ng By Pe 8-19 2-5 0-0 7-14 2-4 1-1 6-18 2-7 5-7	eriod 42.1% 40.0% 60.0% 50.0% 50.0% 100% 33.3% 28.6% 71.4% 29.4%
NO. 21 33 2 4 5 0 22 40 15 Tean	Name Lydia Rivers Elizabeth Kitley Aisha Sheppard Dara Mabrey Taja Cole Trinity Baptiste Cayla King Alex Obouh Ferenda Makayla Ennis	d G G	Min 16:13 32:34 35:35 29:22 35:32 24:37 20:04 04:11	FG M-A 5-5 4-9 6-18 2-9 0-9 9-12 0-5 0-1	3P M-A 0-0 1-2 4-8 1-3 0-2 1-2 0-4 0-0	FT M-A 0-1 5-6 3-3 0-0 2-2 1-2 0-0 0-0	OR 1 1 1 1 1 2 2 0 0	3 10 0 2 6 4 0 1	4 11 1 3 7 6 2 1	PF 4 3 1 3 2 4 2 3 0	1 6 4 1 1 2 1 0	10 14 19 5 2 20 0 0 0	1 1 2 2 5 1 1 0	TO  1 1 2 1 5 1 1 0 0	ST 1 0 2 1 1 0 0 0 0	Blo BS 0 3 0 0 2 0 1	0 2 4 0 1 0 1	+/- -2 16 20 8 17 24 19 4	2 <sup>nd</sup>	Dead B Shootin FG% 3PT% FT% FG% 3PT% FG% 3PT% FG% 3PT% FG% 3PT%	8-19 2-5 0-0 7-14 2-4 1-1 6-18 2-7 5-7 1-5	42.1% 40.0% 50.0% 50.0% 50.0% 100% 33.3% 28.6% 71.4% 29.4%
NO. 21 33 2 4 5 0 22 40 15 Tean	Name Lydia Rivers Elizabeth Kitley Aisha Sheppard Dara Mabrey Taja Cole Trinity Baptiste Cayla King Alex Obouh Ferenda Makayla Ennis	d G G	Min 16:13 32:34 35:35 29:22 35:32 24:37 20:04 04:11	FG M-A 5-5 4-9 6-18 2-9 0-9 9-12 0-5 0-1 0-0	3P M-A 0-0 1-2 4-8 1-3 0-2 1-2 0-4 0-0 0-0	FT M-A 0-1 5-6 3-3 0-0 2-2 1-2 0-0 0-0	OR 1 1 1 1 1 2 2 0 0	DR 3 10 0 2 6 4 0 1 1	11 1 3 7 6 2 1 1	PF 4 3 1 3 2 4 2 3 0	1 6 4 1 1 2 1 0	10 14 19 5 2 20 0 0 0	AS 1 1 2 2 5 1 1 0 0 13	TO  1 1 2 1 5 1 1 0 0 1 13	ST 1 0 2 1 1 0 0 0 0 0 5	BIO BS 0 3 0 0 2 0 1 0 0	0 2 4 0 1 0 1 1 0	+/2 16 20 8 17 24 19 4 -1	2 <sup>nd</sup> 3 <sup>rd</sup> 4 <sup>th</sup>	Dead B Shootii FG% 3PT% FG% 3PT% FF% FG% 3PT% FF% FG% 5PF% FF% FG%	ng By Pe 8-19 2-5 0-0 7-14 2-4 1-1 6-18 2-7 5-7	seriod 42.1% 40.0% 50.0% 50.0% 33.3% 28.6% 71.4% 29.4% 20.0% 83.3%
NO. 21 33 2 4 5 0 22 40 15 Tean	Name Lydia Rivers Elizabeth Kitley Aisha Sheppard Dara Mabrey Taja Cole Trinity Baptiste Cayla King Alex Obouh Ferenda Makayla Ennis	d G G	Min 16:13 32:34 35:35 29:22 35:32 24:37 20:04 04:11	FG M-A 5-5 4-9 6-18 2-9 0-9 9-12 0-5 0-1 0-0	3P M-A 0-0 1-2 4-8 1-3 0-2 1-2 0-4 0-0 0-0	FT M-A 0-1 5-6 3-3 0-0 2-2 1-2 0-0 0-0	OR 1 1 1 1 1 2 2 0 0	DR 3 10 0 2 6 4 0 1 1	11 1 3 7 6 2 1 1	PF 4 3 1 3 2 4 2 3 0	1 6 4 1 1 2 1 0	10 14 19 5 2 20 0 0 0	AS 1 1 2 2 5 1 1 0 0 13	TO  1 1 2 1 5 1 1 0 0 1 13	ST 1 0 2 1 1 0 0 0 0 0 5	BIO BS 0 3 0 0 2 0 1 0 0	0 2 4 0 1 0 1 1 0	+/2 16 20 8 17 24 19 4 -1	2 <sup>nd</sup> 3 <sup>rd</sup> 4 <sup>th</sup>	Shootin FG% 3PT% FT% FG% 3PT% FT% FG% 3PT% FT% FG% 3PT% FT%	8-19 2-5 0-0 7-14 2-4 1-1 6-18 2-7 5-7 5-17 1-5 5-6	seriod 42.1% 40.0% 50.0% 50.0% 100% 33.3% 28.6% 71.4% 29.4% 20.0% 83.3% 38.2%
NO. 21 33 2 4 5 0 22 40 15 Tean	Name Lydia Rivers Elizabeth Kitley Aisha Sheppard Dara Mabrey Taja Cole Trinity Baptiste Cayla King Alex Obouh Ferenda Makayla Ennis	d G G	Min 16:13 32:34 35:35 29:22 35:32 24:37 20:04 04:11	FG M-A 5-5 4-9 6-18 2-9 0-9 9-12 0-5 0-1 0-0	3P M-A 0-0 1-2 4-8 1-3 0-2 1-2 0-4 0-0 0-0	FT M-A 0-1 5-6 3-3 0-0 2-2 1-2 0-0 0-0	OR 1 1 1 1 1 2 2 0 0	DR 3 10 0 2 6 4 0 1 1	11 1 3 7 6 2 1 1	PF 4 3 1 3 2 4 2 3 0	1 6 4 1 1 2 1 0	10 14 19 5 2 20 0 0 0	AS 1 1 2 2 5 1 1 0 0 13	TO  1 1 2 1 5 1 1 0 0 1 13	ST 1 0 2 1 1 0 0 0 0 0 5	BIO BS 0 3 0 0 2 0 1 0 0	0 2 4 0 1 0 1 1 0	+/2 16 20 8 17 24 19 4 -1	2 <sup>nd</sup> 3 <sup>rd</sup> 4 <sup>th</sup>	Dead B Shootin FG% 3PT% FT% FG% 3PT% FG% 3PT% FG% 3PT% FG% 5PT% FG%	8-19 2-5 0-0 7-14 2-4 1-1 6-18 2-7 5-7 5-17 1-5 5-6 26-68	unds: 12, eriod 42, 1% 40, 0% 50, 0% 50, 0% 100% 33, 3% 28, 6% 71, 4% 20, 0% 83, 3% 38, 2% 33, 3%
NO. 21 33 2 4 5 0 22 40 15 Tean	Name Lydia Rivers Elizabeth Kitley Aisha Sheppard Dara Mabrey Taja Cole Trinity Baptiste Cayla King Alex Obouh Ferenda Makayla Ennis	d G G G	Min 16:13 32:34 35:35 29:22 35:32 24:37 20:04 04:11 01:52	FG M-A 5-5 4-9 6-18 2-9 0-9 9-12 0-5 0-1 0-0	3P M-A 0-0 1-2 4-8 1-3 0-2 1-2 0-4 0-0 0-0	FT M-A 0-1 5-6 3-3 0-0 2-2 1-2 0-0 0-0	OR 1 1 1 1 1 2 2 0 0	DR 3 10 0 2 6 4 0 1 1	11 1 3 7 6 2 1 1	PF 4 3 1 3 2 4 2 3 0	1 6 4 1 1 2 1 0	10 14 19 5 2 20 0 0 0	AS 1 1 2 2 5 1 1 0 0 13	TO  1 1 2 1 5 1 1 0 0 1 13	ST 1 0 2 1 1 0 0 0 0 0 5	BIO BS 0 3 0 0 2 0 1 0 0	0 2 4 0 1 0 1 1 0	+/2 16 20 8 17 24 19 4 -1	2 <sup>nd</sup> 3 <sup>rd</sup> 4 <sup>th</sup>	Dead B Shootii FG% 3PT% FT% FG% 3PT% FF% FG% 3PT% FF% FF% 3PT% FF% FF% FF% FF% FF% FF% FF%	all Rebot 8-19 2-5 0-0 7-14 2-4 1-1 6-18 2-7 5-7 5-7 1-5 5-6 26-68 7-21	unds: 12, eriod 42, 1% 40, 0% 0% 50, 0% 100% 33, 3% 28, 6% 71, 4% 20, 0% 83, 3% 38, 2% 33, 3% 78, 6%
NO. 21 33 2 4 5 0 22 40 15 Tean	Name Lydia Rivers Elizabeth Kitley Alisha Sheppar Dara Mabrey Taja Cole Trinity Baptiste Cayla King Alex Obouh Fe Makayla Ennis n	d G G G gue	Min 16:13 32:34 35:35 29:22 35:32 24:37 20:04 04:11 01:52	FG M-A 5-5 4-9 6-18 2-9 0-9 9-12 0-5 0-1 0-0	3P M-A 0-0 1-2 4-8 1-3 0-2 1-2 0-4 0-0 0-0	FT M-A 0-1 5-6 3-3 0-0 2-2 1-2 0-0 0-0 0-0	0R 1 1 1 1 1 2 2 0 0 4	DR 3 10 0 2 6 4 0 1 1	4 11 1 3 7 6 2 1 1 5 41	PF 4 3 1 3 2 4 2 3 0 0 22	1 6 4 1 1 2 1 0 0	10 14 19 5 2 20 0 0 0	AS 1 1 2 2 5 1 1 0 0 13 Te	1 1 2 1 5 1 1 0 0 0 1 13 echn	ST 1 0 2 1 1 0 0 0 0 0 5 ical	BIO BS 0 3 0 0 2 0 1 0 0 0 Foul	0 BA 0 2 4 0 1 1 0 1 1 0 0 1 1 1 0 0 1 1 1 0 1 1 1 0 1 1 1 1 0 1	+/2 16 20 8 17 24 19 4 -1	2 <sup>nd</sup> 3 <sup>rd</sup> 4 <sup>th</sup>	Dead B Shootii FG% 3PT% FT% FG% 3PT% FF% FG% 3PT% FF% FF% 3PT% FF% FF% FF% FF% FF% FF% FF%	all Rebot 8-19 2-5 0-0 7-14 2-4 1-1 6-18 2-7 5-7 1-5 5-6 26-68 7-21 11-14	seriod 42.1% 40.0% 0% 50.0% 100% 33.3% 28.6% 71.4% 20.0% 83.3% 38.2% 33.3% 78.6%
NO. 21 33 2 4 5 0 22 40 15 Team	Name Lydia Rivers Elizabeth Kitley Alisha Sheppard Dara Mabrey Taja Cole Trinity Baptiste Cayla King Alex Obouh Fer Makayla Ennis n Is	G G G G G G G G G G G G G G G G G G G	Min 16:13 32:34 35:35 29:22 35:32 24:37 20:04 04:11 01:52 Hokies (4 <sup>th</sup> 1:0	FG M-A 5-5 4-9 6-18 2-9 0-9 9-12 0-5 0-1 0-0 26-68	3P M-A 0-0 1-2 4-8 1-3 0-2 1-2 1-2 0-4 0-0 0-0	FT M-A 0-1 5-6 3-3 0-0 2-2 1-2 0-0 0-0 0-0	0R 1 1 1 1 1 2 2 0 0 4	DR 3 10 0 2 6 4 0 1 1 1 28 agles 9	11 1 3 7 6 2 1 1 5 41	PF 4 3 1 3 2 4 2 3 0 22 kiles	1 6 4 1 1 2 1 0 0	10 14 19 5 2 20 0 0 0 0 0	AS 1 1 2 2 5 1 1 0 0 0 13 Te	TO  1 1 2 1 5 1 1 0 0 1 13 schn	ST 1 0 2 1 1 0 0 0 0 0 5 ical	BIO BS 0 3 0 0 2 0 1 1 0 0 Foul	0 BA 0 2 4 0 0 1 1 1 0 0 9 Is::N	+/2 16 20 8 17 24 19 4 -1	2 <sup>nd</sup> 3 <sup>rd</sup> 4 <sup>th</sup>	Dead B Shootii FG% 3PT% FT% FG% 3PT% FF% FG% 3PT% FF% FF% 3PT% FF% FF% FF% FF% FF% FF% FF%	all Rebot 8-19 2-5 0-0 7-14 2-4 1-1 6-18 2-7 5-7 1-5 5-6 26-68 7-21 11-14	seriod 42.1% 40.0% 0% 50.0% 100% 33.3% 28.6% 71.4% 20.0% 83.3% 38.2% 33.3% 78.6%
NO. 21 33 2 4 5 0 22 40 15 Team Total	Name Lydia Rivers Elizabeth Kitley Alisha Sheppar Dara Mabrey Taja Cole Trinity Baptiste Cayla King Alex Obouh Fer Makayla Ennis n Is  est lead 2 Scoring Run	G G G G G G G G G G G G G G G G G G G	Min 16:13 32:34 35:35 29:22 35:32 24:37 20:04 04:11 01:52	FG M-A 5-5 4-9 6-18 2-9 0-9 9-12 0-5 0-1 0-0 26-68	3P M-A 0-0 1-2 4-8 1-3 0-2 1-2 1-2 0-4 0-0 0-0	FT M-A 0-1 5-6 3-3 0-0 2-2 1-2 0-0 0-0 0-0 11-14	OR 1 1 1 1 1 1 2 2 0 0 4 13	3 10 0 2 6 4 0 1 1 1 28	70T 4 11 1 1 3 7 6 2 1 1 5 41	PF 4 3 1 3 2 4 2 3 0 0 22 kies 17 34	1 6 4 1 1 2 1 0 0 0 16	10 14 19 5 2 20 0 0 0 0 0	AS 1 1 2 2 5 1 1 0 0 0 13 Te	TO  1 1 2 1 5 1 1 0 0 1 13 chn	ST 1 0 2 1 1 0 0 0 0 5 ical	Blo BS 0 3 0 0 2 0 1 0 0 6 Foul	9 s::N	+/2 16 20 8 17 24 19 4 -1 21 ONE	2 <sup>nd</sup> 3 <sup>rd</sup> 4 <sup>th</sup>	Dead B Shootii FG% 3PT% FT% FG% 3PT% FF% FG% 3PT% FF% FF% 3PT% FF% FF% FF% FF% FF% FF% FF%	all Rebot 8-19 2-5 0-0 7-14 2-4 1-1 6-18 2-7 5-7 1-5 5-6 26-68 7-21 11-14	seriod 42.1% 40.0% 0% 50.0% 100% 33.3% 28.6% 71.4% 20.0% 83.3% 38.2% 33.3% 78.6%
NO. 21 33 2 4 5 0 22 40 15 Team Total Bigg Best Lead	Name Lydia Rivers Elizabeth Kittley Alisha Sheppar Dara Mabrey Taja Cole Trinity Baptiste Cayla King Alex Obouh Fe Makayla Ennis n est lead 2 Scoring Run ; Changes	Eagles 2 (1 <sup>21</sup> 8.44) 23 7(3 <sup>24</sup> 8.06) 10	Min 16:13 32:34 35:35 29:22 35:32 24:37 20:04 04:11 01:52 Hokies (4 <sup>th</sup> 1:0	FG M-A 5-5 4-9 6-18 2-9 0-9 9-12 0-5 0-1 0-0 26-68	3P M-A 0-0 1-2 4-8 1-3 0-2 1-2 0-4 0-0 0-0 7-21	FT M-A 0-1 5-6 3-3 0-0 2-2 1-2 0-0 0-0 0-0 11-14	OR 1 1 1 1 1 1 2 2 0 0 4 13	3 10 0 2 6 4 0 1 1 1 28 agles 9 26 12	70T 4 11 1 3 7 6 2 1 1 5 41	PF 4 3 1 3 2 4 2 3 0 22 22 kiles	1 6 4 1 1 2 1 0 0 0 16	10 14 19 5 2 20 0 0 0 0 0	AS 1 1 2 2 5 1 1 0 0 0 13 Te	TO  1 1 2 1 5 1 1 0 0 1 13 schn	ST 1 0 2 1 1 0 0 0 0 5 ical	Blo BS 0 3 0 0 2 0 1 0 0 6 Foul	9 s::N	+/2 16 20 8 17 24 19 4 -1 21 ONE	2 <sup>nd</sup> 3 <sup>rd</sup> 4 <sup>th</sup>	Dead B Shootii FG% 3PT% FT% FG% 3PT% FF% FG% 3PT% FF% FF% 3PT% FF% FF% FF% FF% FF% FF% FF%	all Rebot 8-19 2-5 0-0 7-14 2-4 1-1 6-18 2-7 5-7 1-5 5-6 26-68 7-21 11-14	seriod 42.1% 40.0% 0% 50.0% 100% 33.3% 28.6% 71.4% 20.0% 83.3% 38.2% 33.3% 78.6%
NO. 21 33 2 4 5 0 22 40 15 Team Total Bigg Best Lead Time	Name Lydia Rivers Elizabeth Kitley Alisha Sheppar Dara Mabrey Taja Cole Trinity Baptiste Cayla King Alex Obouh Fer Makayla Ennis n Is  est lead 2 Scoring Run	Eagles 2 (1st 8:44) 23 (7(3rd 8:06) 10	Min 16:13 32:34 35:35 29:22 35:32 24:37 20:04 04:11 01:52 Hokies (4 <sup>th</sup> 1:0	FG M-A 5-5 4-9 6-18 2-9 9-12 0-5 0-1 0-0 26-68	3P M-A 0-0 1-2 4-8 1-3 0-2 1-2 1-2 0-4 0-0 0-0	FT M-A 0-1 5-6 3-3 0-0 2-2 1-2 0-0 0-0 0-0 11-14	OR 1 1 1 1 1 1 2 2 0 0 4 13	3 10 0 2 6 4 0 1 1 1 28	70T 4 11 1 3 7 6 2 1 1 5 41	PF 4 3 1 3 2 4 2 3 0 0 22 kies 17 34	1 6 4 1 1 2 1 0 0 0 16	10 14 19 5 2 20 0 0 0 0 0	AS  1 1 2 2 5 1 1 0 0 13 Te	1 1 2 1 5 1 1 0 0 1 1 1 3 echn	ST 1 0 2 1 1 0 0 0 0 0 5 ical	Blo BS 0 3 0 0 1 0 0 0 Foul	9 Is::N	+/2 16 20 8 17 24 19 4 -1 21 ONE	2 <sup>nd</sup> 3 <sup>rd</sup> 4 <sup>th</sup>	Dead B Shootii FG% 3PT% FT% FG% 3PT% FF% FG% 3PT% FF% FF% 3PT% FF% FF% FF% FF% FF% FF% FF%	all Rebot 8-19 2-5 0-0 7-14 2-4 1-1 6-18 2-7 5-7 1-5 5-6 26-68 7-21 11-14	seriod 42.1% 40.0% 0% 50.0% 100% 33.3% 28.6% 71.4% 20.0% 83.3% 38.2% 33.3% 78.6%



## 2019-20 Virginia Tech Women's Basketball Season Box Score All games

Page 1/1 as of Jan 24, 2020

## **Game Records**

Record	Overall	Home	Away	Neutral
ALL GAMES	14-4	9-0	2-3	3-1
CONFERENCE	4-3	3-0	1-3	0-0
NON-CONFERENCE	10-1	6-0	1-0	3-1

## **Team Box Score**

NI.	Diaman				Total		3-Poi	nt	F-Thro	w		Rebo	unds									
NO.	Player	GP-GS	MIN	AVG	FG-FGA	FG%	3FG-FGA	3FG%	FT-FTA	FT%	OFF	DEF	TOT	AVG	PF	DQ	Α	то	BLK	STL	PTS	AVG
2	SHEPPARD, Aisha	18-18	575:23	32.0	103-245	.420	57-143	.399	40-51	.784	11	45	56	3.1	44	0	28	45	3	21	303	16.8
4	MABREY, Dara	18-18	572:38	31.8	81-184	.440	48-122	.393	25-32	.781	5	42	47	2.6	38	0	33	33	4	12	235	13.1
33	KITLEY, Elizabeth	18-18	476:51	26.5	84-149	.564	1-3	.333	39-52	.750	42	89	131	7.3	47	1	8	36	33	2	208	11.6
00	BAPTISTE, Trinity	18-7	446:49	24.8	68-160	.425	13-38	.342	35-43	.814	37	100	137	7.6	42	2	17	32	7	9	184	10.2
5	COLE, Taja	18-18	592:26	32.9	59-139	.424	6-23	.261	35-48	.729	10	75	85	4.7	38	1	114	63	8	21	159	8.8
21	RIVERS, Lydia	18-11	468:00	26.0	48-100	.480	3-9	.333	26-41	.634	41	102	143	7.9	49	3	41	30	26	12	125	6.9
40	OBOUH FEGUE, Alex	5-0	45:38	9.1	14-22	.636	0-0	.000	6-9	.667	5	11	16	3.2	10	0	1	4	2	1	34	6.8
22	KING, Cayla	18-0	244:23	13.6	16-55	.291	15-48	.313	0-0	.000	12	13	25	1.4	23	0	8	10	3	5	47	2.6
35	GEIMAN, Taylor	11-0	131:09	11.9	7-29	.241	6-23	.261	3-4	.750	5	12	17	1.5	12	0	6	10	2	6	23	2.1
15	ENNIS, Makayla	11-0	70:09	6.4	6-13	.462	1-6	.167	3-4	.750	7	9	16	1.5	10	0	3	2	3	4	16	1.5
3	BROOKS, Chloe	1-0	01:34	1.6	0-0	.000	0-0	.000	0-0	.000	0	0	0	0.0	0	0	0	0	0	0	0	0.0
Tea	m										34	35	69					12				
Tot	al	18	3625		486-1096	.443	150-415	.361	212-284	.746	209	533	742	41.2	313	7	259	277	91	93	1334	74.1
Op	ponents	18	3625		407-1109	.367	88-327	.269	209-304	.688	193	413	606	33.7	300	8	210	241	64	115	1111	61.7

## **Score by Periods**

Team	1st	2nd	3rd	4th	ОТ	тот
Virginia Tech	344	329	350	309	2	1334
Opponents	265	302	251	286	7	1111



# POSITION NOTES THE BACK COURT

## **2 AISHA SHEPPARD**

■ G | 5-9 | Jr.

Alexandria, Va. (St. John's)

•Ranks third all-time in 3-pointers made at VT (192).
•Set the program record with eight 3's in an ACC contest at NC State (1/2/20). That mark ties the program record for a single game. She scored 28 in the game, setting a new career best.

•Dropped a then career best 22 points in a homecoming game vs. George Mason (11/11).

•Began her career by breaking teammate Kendyl Brooks' record with 76 3's made her freshman season.

•Started 11 games as a sophomore and 10 as a freshman.
•Scored a career best 21 points by knocking down seven triples at Notre Dame (2/22/18). Her seven threes in that game are tied for the most in an ACC contest by a VT player.

•The Gatorade Player of the Year out of Washington D.C. her senior year. Also recognized as a USA Today High School All-American and an ESPN HoopGurlz 5 star.

#### **SCORING STATS**

YEAR	GP/GS	FG/ATT	PCT.	3/ATT	PCT.	FT/ATT	PCT.	PTS	AVG.
17-18	37/10	103/265	.39	76/202	2.37	26/35	.74	308	8.3
18-19	34/11	80-211	.385	59/156	3.38	33/40	.83	252	7.4
19-20	18/18	103/245	.425	57/143	3.39	40/51	.78	303	16.8
<b>TOTALS</b>	89/39	286/721	.401	92/50	2.38	99/126	.79	863	9.7

#### **DEFENSIVE STATS**

		REBOUND	S		ASSISTS				
YEAR	OFF	DEF	TOTAL	AVG	TOT.	AVG	TO	BLK	STL.
17-18	7	54	61	1.6	46	1.2	64	16	30
18-19	8	58	66	1.9	50	1.5	66	9	23
19-20	11	45	56	3.1	28	1.6	45	3	21
TOTALS	26	157	183	2.1	124	1.4	175	28	74

#### **MINUTES PLAYED**

YEAR	MIN	AVG
17-18	743	20.08
18-19	801	23.55
19-20	576	32
TOTALS	2120	23.82

#### **SEASON HIGHS**

Points	28 at NC State, 1/2/20
Minutes	42, at Duke, 1/12/20
FG Made	10 at NC State, 1/2/20
FG Attempts	19 at George Mason, 11/10/19
3FG Made	8 at NC State, 1/2/20
3FG Attempts	15, last vs. Pitt, 1/9/20
FT Made	9 vs. Liberty, 11/10/19
FT Attempts	10 vs. Liberty, 11/10/19
Rebounds	7 2x last vs. Belmont, 11/29/19
Assists	5 vs. Saint Francis, 11/5/19
Blocks	2 vs. Davidson, 11/24/19
Steals	3 last vs Gardner-Webb, 12/8/19

#### **CAREER HIGHS**

Points	28 at NC State, 1/2/20
Minutes	42, at Duke, 1/12/20
FG Made	10 at NC State, 1/2/20
FG Attempts	19 at George Mason, 11/10/19
3FG Made	8 at NC State, 1/2/20
3FG Attempts	15, last vs. Pitt, 1/9/20
FT Made	9 vs. Liberty, 11/10/19
FT Attempts	10 vs. Liberty, 11/10/19
Rebounds	7 2x last vs. Belmont, 11/29/19
Assists	6 vs. Chattanooga, 11/19/18
Blocks	3 at Monmouth, 12/12/17
Steals	3 last vs Gardner-Webb, 12/8/19

## **3 CHLOE BROOKS**

■ G | 5-10 | r-Fr.

Harrisonburg, Va. (Spotswood)

-Saw her first action as a Hokie at the Coqui Classic vs. Wichita State recording two minutes.

Redshirted her freshman season due to injury.
A Virginia state champion with Spotswood in 2016.
Older sister Kendyl is a senior guard on the Hokies, and

#### **SCORING STATS**

father Kenny is the head coach.

YEAR	GP/GS	FG/ATT	PCT.	3/ATT	PCT.	FT/ATT	PCT.	PTS	AVG.
18-19	0	0	0	0	0	0	0	0	0
19-20	1/0	0	0	0	0	0	0	0	0
TOTALS	1/0	0	0	0	0	0	0	0	0

#### **DEFENSIVE STATS**

	-	REBOUND	os	ASSISTS					
YEAR	OFF	DEF	TOTAL	AVG	TOT.	AVG	TO	BLK	STL.
18-19	0	0	0	0	0	0	0	0	0
19-20	0	0	0	0	0	0	0	0	0
TOTALS	0	0	0	0	0	0	0	0	0

#### **MINUTES PLAYED**

YEAR	MIN	AVG
18-19	0	0
19-20	2	2
TOTALS	2	2

## **SEASON HIGHS**

Points	-
Minutes	2 vs. Wichita State, 12/21/19
FG Made	
FG Attempts	
3FG Made	
3FG Attempts	
FT Made	
FT Attempts	
Rebounds	
Assists	
Blocks	
Steals	

### **4 DARA MABREY**

■ G | 5-7 | So.

Belmar, N.J. (Manasquan)

•Ranks in ninth place all-time in 3-point field goals (128).

 ACC All-Freshman Team member in 2019.
 Set the program record with 80 3-pointers made her freshman season, breaking teammate Aisha Sheppard's mark of 76.

Earned ACC Freshman of the Week honors on 2/4/19.

•Was also on the ACC All-Academic Team in 2019.

•She was third in the nation in 3-point field goal percentage (.462) and tops in the conference.

•Won two state titles in New Jersey with Manasquan and was named the Gatorade Player of the Year in both 2017 and 2018.

•Older sisters Marina and Michaela played at Notre Dame where Michaela is an assistant coach. Marina plays in the WNBA for the Los Angeles Sparks.

#### **SCORING STATS**

YEAR	GP/GS	FG/ATT	PCT.	3/ATT	PCT.	FT/ATT	PCT.	PTS	AVG.
18-19	34/34	126/285	.448	30/173	3.46	50/60	.83	382	11.2
19-20	18/18	81/184	.44	18/122	2.39	25/32	.78	235	13.1
TOTALS	52/52	207/469	.441	28/29	5 .43	75/92	.82	617	11.9

#### **DEFENSIVE STATS**

	REBOUNDS								
YEAR	OFF	DEF	TOTAL	AVG	TOT.	AVG	TO	BLK	STL.
18-19	6	51	57	1.7	92	2.7	86	3	24
19-20	5	42	47	2.6	33	1.8	33	4	12
TOTALS	11	93	104	2.0	125	2.4	119	7	36

#### **MINUTES PLAYED**

YEAR	MIN	AVG
18-19	951	27.97
19-20	573	31.8
TOTALS	1524	29.31

#### **SEASON HIGHS**

Points	24 vs. Georgia, 11/30/19
Minutes	39 at George Mason, 11/11/19
FG Made	9 vs. Georgia, 11/30/19
FG Attempts	13 last vs. Rice, 12/21/19
3FG Made	6 vs. Georgia, 11/30/19
3FG Attempts	11 vs. Pitt, 1/9/20
FT Made	5 2x last vs. Davidson, 11/24/19
FT Attempts	6, last vs. North Carolina, 1/5/19
Rebounds	6 vs Davidson, 11/24/19
Assists	5 last vs. UMES, 11/19/19
Blocks	2 vs. UMES, 11/19/19
Steals	2 last at NC State, 1/2/20

## CAREER HIGHS

Points	26 last at Boston College, 2/3/19
Minutes	39 at George Mason, 11/11/19
FG Made	9 3x last vs. Georgia, 11/30/19
FG Attempts	14 last vs. Louisville, 2/10/19
3FG Made	6 3x last vs. Georgia, 11/30/19
3FG Attempts	11 vs. Pitt, 1/9/20
FT Made	8 at Boston College, 2/3/19
FT Attempts	8 at Boston College, 2/3/19
Rebounds	7 vs. Monmouth, 11/16/18
Assists	6 last at Clemson, 2/26/19
Blocks	2 vs. UMES, 11/19/19
Steals	3 vs. Clemson, 3/7/19

## **5 TAJA COLE**

■ G | 5-8 | Grad

Richmond, Va. (L.C. Bird/Louisville/Georgia)

- Leads the ACC at 6.4 assists per game.
- •Nancy Lieberman Award Watch List member.
- •Recorded six career double-doubles at Georgia, all last season. Five were points-assists and one was pointsrebounds.
- •Graduate transfer from Georgia.
- Started all 28 games for the Bulldogs, averaging 11 points, 5.3 rebounds and a league best 7 assists.
- She was a Nancy Lieberman Award Watch List member for the nation's top point guard in 2018-19 where she led the SEC and was fifth nationally in assists per game. She was also fifth in the SEC in assist-turnover ratio (2.17). •Ranked first in the SEC and eighth in NCAA with 202 assists in 18-19. That mark was the third-most in a single season in UGA program history.

#### **SCORING STATS**

YEAR GP/GS FG/ATT PCT. 3/ATT PCT. FT/ATT PCT. PTS AVG. **19-20** 18/18 59/139 .42 6/23 .26 35/48 .73 159 8.8

#### **DEFENSIVE STATS**

	REBOUNDS				ASS				
YEAR	OFF	DEF	TOTAL	AVG	TOT.	AVG	TO	BLK	STL.
19-20	10	75	85	4.7	114	6.3	63	8	21

#### **MINUTES PLAYED**

YEΔR MIN ΔVG 19-20 594 33

#### **SEASON HIGHS**

Points	21 vs. Pitt, 1/9/20
Minutes	43 at Duke, 1/12/20
FG Made	9 vs. Pitt, 1/9/20
FG Attempts	15 vs. Georgia, 11/30/19
3FG Made	3 vs. Wichita State, 12/21/19
3FG Attempts	5 at Duke, 1/12/20
FT Made	5, vs. North Carolina, 1/5/20
FT Attempts	4, last at NC State, 1/2/20
Rebounds	10 at Duke, 1/12/20
Assists	10 vs. Wichita State, 12/21/19
Blocks	2, vs. North Carolina, 1/5/20
Steals	3 at NC State, 1/2/20

#### **CAREER HIGHS**

**Points** 

22 at UCLA, 11/14/18 Minutes 43 at Duke, 1/12/20 **FG Made** 9 at UCLA, 11/14/18 **FG Attempts** 20 vs Maryland, 11/24/18 3FG Made 3 last vs. Wichita State, 12/21/19 **3FG Attempts** 8 vs Tennessee, 1/13/19 FT Made 5 at Vanderbilt, 1/6/19 **FT Attempts** 10 at UCLA, 11/14/18 Rebounds 10, last at Duke, 1/12/20 **Assists** 12 vs Florida, 2/10/19 Blocks 1 2x last vs. Georgia, 11/5/19 Steals 5 vs Vanderbilt, 2/8/18

## **10 KENDYL BROOKS**

G | 5-10 | Sr.

Harrisonburg, Va. (Spotswood)

Will miss the entire 2019-20 season as she recovers from hip surgery.

•Fifth all-time in 3's at Virginia Tech with 160.

Set the freshmen record for triples in a season with 62 before teammates Aisha Sheppard and Dara Mabrey broke it in subserquent seasons.

•Her seven threes against Boston College in 2017 are tied for the most in an ACC contest by a VT player.

Younger sister Chloe is a redshirt freshmen guard for the Hokies and father Kenny is the head coach.

•Won a state title her senior year of high school (2016). •Was rated the seventh best guard in the state of Virginia.

#### **SCORING STATS**

YEAR	GP/GS	FG/ATT	PCT.	3/ATT	PCT.	FT/ATT	PCT.	PTS	AVG
15-17	32/4	67/215	.316	62/188	3.33	4/9	.44	200	6.3
17-18	37/24	57/202	.285	56/197	.28	8/12	.67	178	4.8
18-19	34/19	43/154	.28	42/142	2.29	7/10	.70	135	4.0
19-20	0	0	0	0	0	0	0	0	0
TOTALS	103/47	167/571	.291	60/52	7.30	19/31	.61	513	5.0

#### **DEFENSIVE STATS**

	REBOUNDS			ASSISTS					
YEAR	OFF	DEF	TOTAL	AVG	TOT.	AVG	TO	BLK	STL.
16-17	14	47	61	1.9	18	.6	26	4	11
17-18	12	53	65	1.8	32	.9	26	4	12
18-19	3	68	71	2.1	29	.9	29	7	19
19-20	0	0	0	0	0	0	0	0	0
TOTALS	29	168	197	1.9	79	.8	81	15	42

#### MINUTES PLAYED

YEAR	MIN	AVG
16-17	721	22.53
17-18	869	23.48
18-19	779	22.91
19-20	0	0
TOTALS	2369	23.0

#### **SEASON HIGHS** Points

Points	-
Minutes	-
FG Made	-
FG Attempts	-
3FG Made	-
3FG Attempts	-
FT Made	-
FT Attempts	-
Rebounds	-
Assists	-
Blocks	-
Steals	-

#### **CAREER HIGHS**

Points	23 at Boston College, 2/26/17
Minutes	41 vs. Syracuse, 1/6/19
FG Made	7 at Boston College, 2/26/17
FG Attempts	14 vs. Garner-Webb, 12/5/18
3FG Made	7 at Boston College, 2/26/17
3FG Attempts	12 last at Boston College, 2/26/17
FT Made	3 last vs. Rutgers, 11/29/18
FT Attempts	5 at Boston College, 2/26/17
Rebounds	6 last vs. Wake Forest, 3/6/19
Assists	4 last vs. USC Upstate, 11/6/18
Blocks	2 last vs. Radford, 12/4/18
Steals	3 vs. Mount St. Mary's, 12/16/18

## **22 CAYLA KING**

Greensboro, N.C. (Northwest Guildford)

•Won two state titles in high school with teammate

•McDonald's All-American nominee and the North Carolina Basketball Coaches Association Player of the Year.

Ranked 60th overall in her class by Prospect Nation.

#### **SCORING STATS**

YEAR GP/GS FG/ATT PCT. 3/ATT PCT. FT/ATT PCT. PTS AVG. **19-20** 18/0 16/55 .29 15/48 .31 0 0 47 2.6

#### **DEFENSIVE STATS**

	REBOUNDS				ASS				
YEAR	OFF	DEF	TOTAL	AVG	TOT.	AVG	TO	BLK	STL.
19-20	12	13	25	1.4	8	0.4	10	3	5

#### MINUTES PLAYED

YEAR	MIN	AVG
19-20	242	13.44

#### **SEASON HIGHS**

Steals

Points	9 vs. Rice. 12/20/19
i onits	3 vs. 1100, 12/20/13
Minutes	25 vs. Davidson, 11/24/19
FG Made	3, last vs. vs. Rice, 12/20/19
FG Attempts	11 vs. UMES, 11/19/19
3FG Made	3 vs. Rice, 12/20/19
3FG Attempts	9 vs. UMES, 11/19/19
FT Made	-
FT Attempts	-
Rebounds	4 2x last vs. Davidson, 11/24/19
Assists	2 at Duke, 1/12/20
Blocks	1, last vs. Boston College, 1/23/20

2 vs. Liberty, 11/15/19

## THE FRONT COURT

## **0 TRINITY BAPTISTE**

■ F | 6-0 | Jr.

Tampa, Fla. (Hillsborough/Northwest Florida St.)

•Pulled down a career best 17 rebounds in the Hokies' win over Gardner-Webb.

•Led the Hokies who were first in the nation in free throw percentage at a .856 clip in 2018-19. Tech shot .800 from the line.

•Started 19 of 34 games in her first season with the Hokies.

 Recorded eight double-doubles including an 11-point, 16-rebound oerformance against No. 1 Notre Dame at Cassell Coliseum.

•Shot the ball at a high percetnage from all around the court; .496 on field goals, .553 from beyond the arc and .856 from the free throw line.

•Prior to Tech, played one season at Northwest Florida State College earning All-Conference honors.

#### **SCORING STATS**

 YEAR
 GP/GS
 FG/ATT
 PCT.
 3/ATT
 PCT.
 FT/ATT
 PCT. PTS. AVG.

 18-19
 34/19
 125/252
 .49
 21/38
 .55
 83/97
 .86 354 10.4

 19-20
 18/7
 68/160
 .43
 13/38
 .34
 35/43
 .81 184 10.2

 TOTALS
 52/26
 193/412
 .47
 34/76
 .45
 118/140.84 538 10.3

#### **DEFENSIVE STATS**

		REBOUND	S		ASS	SISTS			
YEAR	OFF	DEF	TOTAL	AVG	TOT.	AVG	TO	BLK	STL.
18-19	88	169	257	7.6	50	1.5	72	8	28
19-20	37	100	137	7.6	17	0.9	32	7	9
TOTALS	125	269	394	7.6	67	1.3	104	15	37

#### **MINUTES PLAYED**

YEAR	MIN	AVG
18-19	937	27.55
19-20	450	25
TOTALS	1387	26.67

#### **SEASON HIGHS**

Points	20, last vs. Boston College, 1/23/20
Minutes	34 vs. Wichita State, 12/20/19
FG Made	9, vs. Boston College, 1/23/20
FG Attempts	16 vs Gardner-Webb, 12/8/19
3FG Made	3, vs. Wichita State, 12/20/19
3FG Attempts	6, vs. Wichita State, 12/20/19
FT Made	6 vs. UMES, 11/19/19
FT Attempts	6 last vs. UMES, 11/19/19
Rebounds	17 vs. Gardner-Webb, 12/8/19
Assists	4, vs. Wichita State, 12/20/19
Blocks	2, last vs. Pitt, 1/9/20
Steals	1 vs. North Carolina, 1/5/20

#### **CAREER HIGHS**

Points	24 vs. Richmond, 11/26/18
Minutes	41 at NC State, 1/20/19
FG Made	9, last vs. Boston College, 1/23/20
FG Attempts	15 last vs. Longwood, 12/29/18
3FG Made	3, last vs. Wichita State, 12/20/19
3FG Attempts	6 vs. Wichita State, 12/20/19
FT Made	10 at Miami, 2/21/19
FT Attempts	12 at Miami, 2/21/19
Rebounds	17 vs. Gardner-Webb, 12/8/19
Assists	5 vs. Furman, 3/21/19
Blocks	2 vs. Georgia Southern, 11/10/18
Steals	3. 11 vs. Pitt. 1/9/20

#### 15 MAKAYLA ENNIS

■ G/F | 6-0 | Fr.

Brampton, Ontario, Canada (Lincoln Prep)

•Rated a 4-star recruit according to Prospect Nation. She was the OSBA League MVP and First Team All-Stars in 2017 and 2018.

•Also named TRC Academy MVP in 2018 and is a two-time Biosteel All-Canadian selection.

•Won a silver medal at the FIBA Americas U-16 and was also a member of the Canadian U-17 National Team in 2018

\*Earned OSBA Second Team All-Star accolades her senior

#### SCORING STATS

YEAR	GP/GS	FG/ATT	PCT.	3/ATT	PCT.	FT/ATT	PCT.	PTS	AVG.
19-20	11/0	6/13	.46	1/6	.17	3/4	.75	16	1.5
TOTALS	11/0	6/13	.46	1/6	.17	3/4	.75	16	1.5

#### **DEFENSIVE STATS**

	F	REBOUND	os		ASS	ISTS			
YEAR	OFF	DEF	TOTAL	AVG	TOT.	AVG	TO	BLK	STL.
19-20	7	9	16	1.5	3	0.3	2	3	4
TOTALS	7	9	16	1.5	3	0.3	2	3	4

#### **MINUTES PLAYED**

YEAR	MIN	AVG
19-20	68	6.18
TOTALS	68	6.18

#### SEASON HIGHS

Points	4 3x last vs. Davidson, 11/24/19
Minutes	15 vs. Davidson, 11/24/19
FG Made	2 2x last vs. UMES, 11/19/19
FG Attempts	4 vs. UMES, 11/19/19
3FG Made	1 vs. Gardner-Webb, 12/8/19
3FG Attempts	2 last vs. Gardner-Webb, 12/8/19
FT Made	2 vs. Davidson, 11/24/19
FT Attempts	2 at Florida State, 12/28/19
Rebounds	5 vs. UMES, 11/19/19
Assists	1 3x last vs. Davidson, 11/24/19
Blocks	3 vs. Davidson, 11/24/19
Steals	2 vs. UMES, 11/19/19

### 21 LYDIA RIVERS

F | 6-2 | Grad

Kinston, N.C. (Kinston/Radford)

#### \*Tallied 22 double-doubles in her career at Radford.

Graduate transfer from nearby Radford Unviersity.
 Rivers appeared in 98 career games for the Highlanders, tallying 67 starts. She averaged 7.7 points and 8.6 rebounds for her career.

•Her senior season in 2018-19, Rivers earned Big South First Team honors after averaging career bests in points (12.2) and rebounds (10.4).

 She totaled 15 double-doubles in 2018-19, leading the Highlanders to a Big South title and the NCAA tournament.
 Her father John Rivers played football and basketball for Virginia Tech in the 80's.

#### **SCORING STATS**

YEAR GP/GS FG/ATT PCT. 3/ATT PCT. FT/ATT PCT. PTS AVG. 19-20 18/11 48/100 .48 3/9 .33 26/41 .63 125 6.9

#### **DEFENSIVE STATS**

REBOUNDS			ASSISTS						
YEAR	OFF	DEF	TOTAL	AVG	TOT.	AVG	TO	BLK	STL
19-20	41	102	143	7.9	41	2.3	30	26	12

#### MINUTES PLAYED

YEAR	MIN	AVG		
19-20	471	26 16		

#### **SEASON HIGHS**

Points	16 at George Mason, 11/10/19
Minutes	35 vs. Rice, 12/20/19
FG Made	6 at George Mason, 11/10/19
FG Attempts	9 at George Mason, 11/10/19
3FG Made	1, last at Florida State, 12/28/19
3FG Attempts	2, last vs. Pitt, 1/9/20
FT Made	5, last at Virginia, 1/19/20
FT Attempts	6, last at Virginia, 1/19/20
Rebounds	15 at George Mason, 11/10/19
Assists	6 vs. Saint Francis, 11/5/19
Blocks	4 vs. Saint Francis, 11/5/19
Steals	2 2x last vs Belmont, 11/29/19

#### CAREER HIGHS

CAREER HIGHS	
Points	25 vs. Presbyterian, 3/14/19
Minutes	39 at High Point, 2/9/19
FG Made	9 vs. Presbyterian, 1/20/18
FG Attempts	16 vs. Campbell, 3/17/19
3FG Made	1 vs. Saint Francis, 11/5/19
3FG Attempts	1 vs. Winthrop, 1/9/16
FT Made	15 vs. Presbyterian, 3/14/19
FT Attempts	18 vs. Presbyterian, 3/14/19
Rebounds	16 last at High Point, 2/9/19
Assists	5 vs Winthrop, 1/9/16
Blocks	6 vs Presbyterian, 3/14/19
Steals	5 at Western Carolina, 12/7/17

## 23 ASIAH JONES

■ F | 6-3 | r-Jr.

Sacramento, Calif. (Woodmont/USC)

## •Is sitting the 2019-20 season out due to NCAA transfer rules

•Jones spent the last three season at USC, competing in two and sitting out one due to injury.

•In 2018-19, she averaged 4.7 points and 3.2 rebounds for the Trojans.

•For her career in Los Angeles, she appeared in 55 contests, makign 11 starts. She averaged 3.6 points and 3.2 rebounds in 13.2 minutes per game.

#### SCORING STATS

YEAR	GP/GS	FG/ATT	PCT.	3/ATT	PCT.	FT/ATT	PCT.	PTS	AVG.
19-20	0	0	0	0	0	0	0	0	0
TOTALS	0	0	0	0	0	0	0	0	0

#### **DEFENSIVE STATS**

	REBOUNDS			ASSISTS					
YEAR	OFF	DEF	TOTAL	AVG	TOT.	AVG	TO	BLK	STL.
19-20	0	0	0	0	0	0	0	0	0
TOTALS	0	0	0	0	0	0	0	0	0

#### **MINUTES PLAYED**

YEAR	MIN	AVG		
19-20	0	0		
TOTALS	0	0		

#### **SEASON HIGHS**

Points	-
Minutes	-
FG Made	-
FG Attempts	-
3FG Made	-
3FG Attempts	-
FT Made	-
FT Attempts	-
Rebounds	-
Assists	-
Blocks	-
Steals	-

#### **VIRGINIA TECH CAREER HIGHS**

Points	same
Minutes	same
FG Made	same
FG Attempts	same
3FG Made	same
3FG Attempts	same
FT Made	same
FT Attempts	same
Rebounds	same
Assists	same
Blocks	same
Steals	same

## **33 ELIZABETH KITLEY**

C | 6-5 | Fr.

Summerfield, N.C. (Northwest Guilford)

•Has registered consecutive double-doubles in the games at Virginia (1/19) and vs. Boston College (1/23).
•Named the ACC Freshman of the Week (11/11/19)

•Kitley is a 5-star rated center, ranked 33rd overall in her

•She is a two-time state champion along with teammate Cayla King.

Named 4A State Tournament MVP and AP 4A All-State in 2017 and 2018.

•Also named to USA Today's First Team NC in 2018 and was a McDonald's All-American nominee, scoring over 1,000 points in high school.

•Participated in the Carolinas Classic where she recorded 13 points and 8 rebounds.

•Member of the National Honor Society and was ranked 18th in her graduating class of 535 students.

#### SCORING STATS

YEAR GP/GS FG/ATT PCT. 3/ATT PCT. FT/ATT PCT. PTS AVG. 19-20 18/18 84/149 .56 1/3 .33 39/52 .75 20811.6

#### DEFENSIVE STATS

	REBOUNDS				ASSISTS				
YEAR	OFF	DEF	TOTAL	AVG	TOT.	AVG	TO	BLK	STL.
19-20	42	89	131	7.3	8	0.4	36	33	2

#### MINUTES PLAYED

YEAR	MIN	AVG		
19-20	472	23 72		

#### **SEASON HIGHS**

Points	27 vs. Saint Francis, 11/5/19
Minutes	35 at Duke, 1/12/20
FG Made	12 vs. Saint Francis, 11/5/19
FG Attempts	14 vs. Saint Francis, 11/5/19
3FG Made	1, vs. Boston College, 1/23/20
3FG Attempts	2, vs. Boston College, 1/23/20
FT Made	6, last vs. Wichita State, 12/21/19
FT Attempts	8 vs. Georgia, 11/30/19
Rebounds	14 vs. Rice, 12/20/19
Assists	2, last 1, at Virginia, 1/19/20
Blocks	4, last vs. Pitt, 1/9/20
Steals	1, last vs. Rice, 12/20/19

## **35 TAYLOR GEIMAN**

■ G/F | 6-0 | Fr.

Hanover, Pa. (South Western)

•Will not compete for the remainder of the season after suffering an ACL tear at Duke (1/12).

•Geiman was the YAIAA Player of the Year in addition to being First Team All-County and Second Team All-State and her team's captain her senior year. She eclipsed the 1,000-point threshold as well.

Rated a 3-star recruit by ESPN.

\*Also played soccer and track. On the soccer field she was a First Team All-County player and named a GameTime PA YAIAA First Team All-Star. In track, she was a silver medalist at the county meet and district qualifier for javelin. She graduated high school with 12 varsity letters.

•Was a member of the National Honor Society, Studetn Council and was president of the Varsity Club. She was also nominated for the Lewis Atwater Youth Award for outstanding contributions to human relations and was ranked second academically in her class out of 330 students.

#### SCORING STATS

YEAR GP/GS FG/ATT PCT. 3/ATT PCT. FT/ATT PCT. PTS AVG. 19-20 11/0 7/29 .24 6/23 .26 3/4 .75 23 2.1

#### **DEFENSIVE STATS**

		KEROONE	)5		ASS	1515			
YEAR	OFF	DEF	TOTAL	AVG	TOT.	AVG	TO	BLK	STL
19-20	5	12	17	1.5	6	0.5	10	2	6

#### MINUTES PLAYED

YEAR	MIN	AVG		
19-20	131	11.9		

#### **SEASON HIGHS**

Points	11 vs. Wichita State, 12/21/19
Minutes	20 vs. Wichita State, 12/21/19
FG Made	4 vs. Wichita State, 12/21/19
FG Attempts	6 vs. Wichita State, 12/21/19
3FG Made	3 vs. Wichita State, 12/21/19
3FG Attempts	5 vs. Wichita State, 12/21/19
FT Made	3 vs. Belmont, 11/29/19
FT Attempts	4 vs. Belmont, 11/29/19
Rebounds	4 vs. Wichita State, 12/21/19
Assists	2 vs. Wichita State, 12/21/19
Blocks	1 vs. Gardner-Webb, 12/8/19
Steals	2 vs. Wichita State, 12/21/19

## **40 ALEX OBOUH FEGUE**

■ C | 6-4 | r-Jr.

Chatearoux, France (Pierre de Coubertain, Eastern Florida State)

- •Returned to the floor vs. Boston College (1/23) after missing 13 games with a wrist injury..
- •Had not played since the Maryland Eastern Shore game (Nov. 19).
- •Played at Eastern Florida State where she earned First Team All-Suncoast Conference honors.
- •She was also on the All-State Team, the 2018
- All-Tournament Team and was honorable mention All-American.
- •Obouh Fegue has represented France as well, helping the 3v3 U-18 team to a second place finish at the European Championships.
- •With France, she also helped the U-16 team place fifth at the Euros and earn qualification to the World Championships.

#### **SCORING STATS**

 YEAR
 GP/GS
 FG/ATT
 PCT.
 3/ATT
 PCT.
 FT/ATT
 PCT.
 PTS.
 AVG.

 19-20
 5/0
 14/22
 .64
 0
 0
 6/9
 .67
 34
 6.8

 TOTALS
 5/0
 14/21
 .67
 0
 0
 6/9
 .67
 34
 6.8

#### **DEFENSIVE STATS**

	REBOUNDS			ASSISTS					
YEAR	OFF	DEF	TOTAL	AVG	TOT.	AVG	TO	BLK	STL.
19-20	5	11	16	3.2	1	0.3	4	2	1
TOTALS	5	11	16	3.2	1	0.3	4	2	1

#### **MINUTES PLAYED**

YEAR	MIN	AVG
19-20	46	9.2
TOTALS	46	9.2

#### **SEASON HIGHS**

**Points** 

Minutes	16 last vs. UMES, 11/19/19
FG Made	6 vs. Saint Francis, 11/5/19
FG Attempts	10 vs. Saint Francis, 11/5/19
3FG Made	-
3FG Attempts	-
FT Made	2 last vs. UMES, 11/19/19
FT Attempts	4 vs. Saint Francis, 11/5/19
Rebounds	7 vs. UMES, 11/19/19
Assists	1 vs. Saint Francis, 11/5/19
Blocks	1 last vs. UMES, 11/19/19
Steals	1 vs. UMES, 11/19/19

14 vs. Saint Francis, 11/5/19