R

2019 Virginia Tech Softball Game Notes

#ThisIsHome

May 9 | Game 54 JoAnne Graf Field | Tallahassee, Fla.

INFORMATION

No. 22/20 Virginia Tecl	
Hokies	
Record	45-8, 20-4 ACC
All-Time Series	State leads 20-18
Head Coach	Pete D'Amour
Record at School (Years)	45-8 (1st)
NC Chata	

NC State

Wolfpack

Series Under Riley.....Tech leads 3-0 Head CoachJennifer Patrick-Swift

NUMBERS TO KNOW



Tech had three ACC award winners - Coach (D'Amour), Pitcher (Eberle) and Freshman of the Year (Bennett) - a first in school history.



 The Hokies ended No. 5/5 Florida State's streak of winning the ACC regular-season title, snapping the Seminoles' impressive six-year streak.



Tech finished its 24game ACC slate with 20 wins and four losses, topping the previous school record of 19 ACC wins set in 2014.

PROJECTED LINEUP

#	Name	BA	н	R	RBI	HR
2	Jayme Bailey (1B)	.406	52	44	16	6
4	Darby Trull (CF)	.407	61	44	36	7
13 Caitlyn Nolan (SS)		.305	46	39	53	18
14	Emma Strouth (LF)	.413	69	49	66	12
8	Kelsey Bennett (3B)	.397	58	32	44	13
9	Al Velazquez (DP)	.327	50	47	26	3
18	Mackenzie Lawter (C)	.284	29	24	29	10
11	Cana Davis (RF)	.239	11	7	4	1
29	Maddi Banks (2B)	.260	27	23	11	3
		ERA	IP	Κ	BB	WL
25	Carrie Eberle (P)	1.66	185.2	146	52 2	25-5

BASE TO BASE

• The No. 24/23 Virgina Tech softball team will take on a team it swept earlier this year on the road in NC State, playing the Wolfpack in the guarterfinals of the ACC Championship. · During the three-game series in Raleigh, Tech won in a variety of ways. A typical game, 4-2, a run-rule, 12-1, and a pitchers' duel, 1-0. • For a breakdown of the series, go to page 12. • The Hokies, who are coming into the 10team tournament as the No. 1 seed, look to win their first ACC title since 2008. They also got an ACC ring in 2007, which happened to be in Tallahassee. (more on page 3) • As a No. 1 seed in the ACC tourney, Tech is a perfect 4-0. WHO TO WATCH



 The ACC Pitcher of the Year, Carrie Eberle, is coming off a shutout versus Longwood last week. The junior finished

with a three-hitter, going the distance and striking out one with just two walks.

 The ACC Freshman of the Year, Kelsey Bennett, came up with three hits in the Longwood doubleheader. The third baseman racked up an RBI and four putouts and five assists at the hot corner Tuesday.



LAST TIME OUT

 After wrapping up ACC action this past weekend, Tech stayed hot, getting a doubleheader sweep over Longwood last at Tech Softball Park by winning Game 1, 6-0, and Game 2, 8-5.

 Shortstop Caitlyn Nolan stole the show, hitting a home run in each contest to set the school record with 18 homers in a season. The senior passed Kelsey Mericka's mark of 17 blasts set in 2015.

2019 Schedule

	V.		
FEBRUAR		<i>c c c</i>	W/ 44 2 [5]
8	VS. [RV/RV] WICHITA STATE ¹	CHARLESTON, S.C.	W, 11-3 [5]
8	VS. CENTRAL MICHIGAN ¹	CHARLESTON, S.C.	W, 6-0
9	VS. PURDUE ¹	CHARLESTON, S.C.	W, 7-4
9	AT COLLEGE OF CHARLESTON ¹	CHARLESTON, S.C.	W, 13-0 [5]
10	VS. PURDUE ¹	CHARLESTON, S.C.	W, 5-0
16	VS. DETROIT MERCY ²	CHARLESTON, S.C.	W, 13-0 [5]
16	AT CHARLESTON SOUTHERN ²	CHARLESTON, S.C.	W, 4-0
17	vs. ETSU ²	CHARLESTON, S.C.	W, 8-3
17	AT CHARLESTON SOUTHERN ²	CHARLESTON, S.C.	W, 10-0
22	VS/[RV] TEXAS STATE ³	TAMPA, FLA.	L, 17-5 [5]
22	AT USF ³	TAMPA, FLA.	L, 7-2
23	VS. GEORGIA STATE ³	TAMPA, FLA.	W, 6-0
23	VS/[RV] TEXAS STATE ³	TAMPA, FLA.	W, 10-0 [5]
24	VS. GEORGIA STATE ³	TAMPA, FLA.	W, 5-1
27	AT RADFORD	RADFORD, VA.	W, 10-0 [5]
MARCH			
1	AT NO. 8/8 GEORGIA ⁴	Athens, Ga.	W, 7-6 [8]
2	vs. UAB ⁴	ATHENS, GA.	W, 8-6
2	AT NO. 8/8 GEORGIA ⁴	ATHENS, GA.	L, 8-0 [5]
3	vs. UAB ⁴	ATHENS, GA.	W, 4-1
9	GEORGIA TECH*	BLACKSBURG, VA.	W, 5-1
10	GEORGIA TECH* (DH)	BLACKSBURG, VA.	L, 10-7 W, 5-4
15	AT NC STATE*	RALEIGH, N.C.	W, 4-2
16	AT NC STATE*	RALEIGH, N.C.	W, 12 -1
17	AT NC STATE*	RALEIGH, N.C.	W, 12-1 W, 1-0
19	BINGHAMTON (DH)	BLACKSBURG, VA.	
20	LIPSCOMB		W, 12-0 [5] W, 9-1 [5]
20 22		BLACKSBURG, VA.	W, 9-7
	AT PITT*	PITTSBURGH, PA.	W, 18-0 [5]
23	AT PITT*	PITTSBURGH, PA.	W, 9-1
24	AT PITT*	PITTSBURGH, PA.	W, 10-2
27	RADFORD	BLACKSBURG, VA.	W, 8-0 [5]
29	LOUISVILLE*	BLACKSBURG, VA.	L, 7-5
30	LOUISVILLE*	BLACKSBURG, VA.	W, 10-1 [5]
31	LOUISVILLE*	Blacksburg, Va.	W, 13-5 [6]
6	AT DUKE* (DH)	DURHAM, N.C.	W, 3-0 W, 6-0
7	AT DUKE*	DURHAM, N.C.	W, 2-1
10	No. 20/17 JMU (DH)	Blacksburg, Va.	L, 3-1 W, 12-0 [5]
12	VIRGINIA*	Blacksburg, Va.	W, 8-0 [5]
13	VIRGINIA* (DH)	BLACKSBURG, VA.	W, 1-0 W, 7-0
17	AT CHARLOTTE (DH)	CHARLOTTE, N.C.	W 9-1 W 8-0 [5]
20	NORTH CAROLINA*	BLACKSBURG, VA.	L, 3-0
21	NORTH CAROLINA* (DH)	BLACKSBURG, VA.	W, 5-0 L, 8-4
26	AT BOSTON COLLEGE*	BRIGHTON, MASS.	W, 10-2 [6]
27	AT BOSTON COLLEGE*	BRIGHTON, MASS.	W, 11-1 [5]
28	AT BOSTON COLLEGE*	BRIGHTON, MASS.	W, 8-1
30	LONGWOOD (DH)	BLACKSBURG, VA.	W, 6-0 W, 8-5
MAY			
4	Scrimmage	BLACKSBURG, VA.	T, 4-4
8-11	ACC CHAMPIONSHIP	TALLAHASSEE, FLA.	TBA
Caps = home	AT = ROAD VS. = NEUTRAL SITE * =	ACC CONFERENCE GAN	ie DH = doubleheader

ALL TIMES EASTERN

1 COUGAR CLASSIC | 2 WINGATE BY WYNDHAM INVITE | 3 USF-RAWLINGS INVITATIONAL | 4 BULLDOG CLASSIC

RANKINGS = USA TODAY/NFCA COACHES' POLL / ESPN.COM/USA SOFTBALL TOP 25

VIRGINIA TECH CONTACT

Lance Dozier Assistant Director, Strategic Communications Phone: (507) 993-1898 Email: lance17@vt.edu



NFCA Week 14 Top 25 Poll

May 7 | Opponents in italics

Теа	m (1st place)	Record	Points	Last
1	Oklahoma (32)	48-2	800	1
2	Washington	42-7	745	3
3	UCLA	45-3	741	2
4	Alabama	50-6	712	4
5	Florida State	48-8	666	5
6	Arizona	41-10	61	6
7	Louisiana	47-4	584	8
8	Texas	41-12	558	10
9	Florida	40-15	506	7
10	LSU	40-15	496	9
11	Tennessee	39-13	483	11
12	Minnesota	39-11	444	13
13	Georgia	39-16	408	14
14	Oklahoma State	37-14	401	12
15	Texas Tech	38-13	339	17
16	JMU	44-7	311	18
17	Ole Miss	36-16	292	15
18	Northwestern	42-9	227	19
19	Arkansas	38-17	220	20
20	South Carolina	36-16	218	16
21	Michigan	37-11	201	22
22	Virginia Tech	45-8	135	24
23	Kentucky	32-21	122	21
24	Auburn	35-18	55	23
25	Drake	40-14	42	RV

Receiving Votes: Boise State (17), Colorado State (17), Wisconsin (16), Ohio State (12), Stanford (5), North Carolina (4), UNLV (4), Mississippi State (3), Tulsa (3), Missouri (2), USC Upstate (1)

USA Softball Week 14 Top 25 Poll

May 7 | Opponents in italics

Tear	n (1st place)	Record	Points	Last
1	Oklahoma (17)	48-2	497	1
2	UCLA	45-3	474	2
3	Washington	42-7	463	3
4	Alabama	50-6	440	5
5	Florida State	48-8	410	6
6	Arizona	41-10	397	4
7	Minnesota	39-11	368	8
8	Louisiana	47-4	340	10
9	Texas	41-12	331	11
10	LSU	40-15	327	7
11	Florida	40-15	278	9
12	Tennessee	39-13	265	12
13	Michigan	40-11	246	16
14	Oklahoma State	37-14	232	13
15	JMU	44-7	228	17
16	Northwestern	42-9	213	14
17	Georgia	39-16	186	19
18	Texas Tech	38-13	160	20
19	Ole Miss	36-16	142	15
20	Virginia Tech	45-8	110	T22
T21	Arkansas	38-17	98	24
T21	Kentucky	32-21	98	18
23	South Carolina	36-16	52	21
24	Auburn	35-18	26	T22
25	Drake	40-14	25	RV

Receiving Votes: South Florida (17), Stanford (16), Ohio State (15), Tulsa (14), Mississippi State (13), Wisconsin (10), Missouri (6), Arizona State (3), North Carolina (3), UNLV (3), Boise State (2)

QUICK FACTS		2018 INFORMATION, 2019 PREVIEW	
University Name	Virginia Tech	Overall Record	23-30
Location	Blacksburg, Va.	ACC Record	7-14 (10th)
Founded		Starters Returning	6
		Letterwinners Returning/Lost	
President	Dr. Timothy Sands	Newcomers	9
Director of Athletics	Whit Babcock	Home Field	Tech Softball Park
Nickname	Hokies	Capacity	

rd 7-14 (10th) eturning......6 ners Returning/Lost......13/10 ers......9 ld.....Tech Softball Park Mascot Hokie Bird ACC Championship Titles 2 (2007, '08) Colors...... Chicago Maroon and Burnt Orange Regionals.......8 (2005, '06, '07, '08, '12, '13, '14, '15) Affilliation NCAA Division I Super Regionals 1 (2008) Conference.....Atlantic Coast WCWS Apperances 1 (2008)

		_			
	Name	Pos.		Yr.	Hometown/High School/Last School
00	Jada Crittendon	OF	5-1	R-Fr.	Norfolk, Va. / Granby
2	Jayme Bailey	U	5-5	Fr.	Scott Depot, W.Va. / Hurricane
3	Keely Rochard	Р	5-8	So.	Williamsburg, Va. / Warhill
4	Darby Trull	OF	5-3	So.	Fort Mill, S.C. / Nation Ford
5	Dani Hugney	IF	5-4	Jr.	Fairfax Station, Va. / Robinson Secondary School
6	Lauren Duff	С	5-8	Sr.	Chesapeake, Va. / Hickory
7	Keara Napoli	Р	5-6	So.	Alpharetta, Ga. / Cambridge / Georgia
8	Kelsey Bennett	IF	5-5	Fr.	Jefferson, Ga. / Buford
9	Al Velazquez	OF	5-5	So.	Aurora, Colo. / Chanhassen / Minnesota
10	Olivia Lattin	IF	5-6	Sr.	Kingston, N.Y. / Kingston
11	Cana Davis	OF	5-9	So.	Harrisonburg, Va. / Turner Ashby
13	Caitlyn Nolan	IF	5-7	Sr.	Bennettsville, S.C. / Marlboro County
14	Emma Strouth	OF	5-7	Sr.	Julian, N.C. / Southeast Guilford
16	Meredith Slaw	IF	5-11	Fr.	Warsaw, Va. / Rappahannock
18	Mackenzie Lawter	С	5-5	So.	South Boston, Va. / Halifax County
19	Kinsey Johnson	OF	5-9	Sr.	Highland, Md. / River Hill
20	Sierra Walton	C/IF	5-7	Sr.	Des Moines, Iowa / Dowling Catholic/Indian Hills CC
21	Stacy Kalt	U	5-6	Fr.	Fallon, Nev. / Churchill
22	Mara Strum	Р	6-1	Fr.	Vinton, Va. / William Byrd
25	Carrie Eberle	Р	6-0	Jr.	Charlotte, N.C. / Charlotte Catholic
28	Grace Chavez	С	5-9	Fr.	Las Vegas, Nev. / West Career and Technical Academy
29	Maddi Banks	U	5-6	Fr.	Bettendorf, Iowa / Bettendorf
31	Kayleigh Addington	С	5-7	So.	Lexington, Va. / Rockbridge

Softball Staff:

Head Coach: Pete D'Amour (First season)

Assistant Coach: Kirin Kumar (First season)

Assistant Coach: Doug Gillis (First season)

Volunteer Assistant Coach: Matt Guemmer (First season)

Coordinator of Player Development: Sami Fagan (First season)

Director of Operations: Whitney Davis Showalter (Fifth season)

Recruiting Assistant: Lexi Denny (Second season)

Pronunciations:

Jada Crittendon: Jay-duh Jayme Bailey: JAY-me Keely Rochard: KEY-lee row-SHARD Dani Hugney: HUGH-gknee Keara Napoli: KEER-uh Cana Davis: KAY-nuh Emma Strouth: StrOWth Sierra Walton: See-AIR-uh Mara Strum: Mare-uh Carrie Eberle: Eb-er-lee Grace Chavez: SHAW-vez Al Velazquez: Vuh-LAZ-kez Pete D'Amour: Duh-More Kirin Kumar: Kier-in Matt Guemmer: Gim-mer



ACC Standings

Overall ACC Pct.
48-8 19-5 .857
35-15 18-6 .700
33-19 12-12 .635
29-26 9-15 .527
20-31 8-16 .392
16-35 4-20 .314
45-8 20-4 .849
33-17 17-7 .660
25-30 11-13 .455
30-26 11-13 .536
22-30 8-16 .423
13-40 7-17 .245

Preseason ACC Coaches' Poll

Florida State (121 points, 11 first-place votes)
 Notre Dame (102 points)
 North Carolina (95 points)
 Pitt (88 points)
 Louisville (75 points)
 Duke (69 points)
 Georgia Tech (55 points)
 Syracuse (51 points)
 Soston College (47 points)
 Virginia Tech (41 points, 1 first-place vote)
 NC State (29 points)
 Virginia (19 points)

ACC Preseason All-Conference

Raine Wilson, JR, IF, Duke Carsyn Gordon, SR, IF, Florida State Sydney Sherrill, SO, IF, Florida State Sidney Melton, SR, IF, Louisville Olivia Gray, SR, IF, Pitt Zoe Casas, SR, OF Florida State Kiani Ramsey, SR, OF, North Carolina Bryce Holmgren, SR, OF, Syracuse Abby Sweet, SO, OF, Notre Dame Meghan King, SR, P, Florida State Brittany Pickett, JR, P, North Carolina Alexa Romero, JR, P, Syracuse **Carrie Eberle, JR, P, Virginia Tech** Anna Shelnutt, JR, C, Florida State Megan Hensley, SR, DP, Louisville

GREENSBORO, N.C. – Reigning national champion Florida State led all ACC teams with five selections to the inaugural Preseason All-ACC Softball Team and was chosen as the favorite in a vote of the league's 12 head coaches.

The Seminoles have won five straight ACC Softball Championships, and received all 11 possible first-place votes, as coaches were not allowed to vote for their own teams.

Louisville, North Carolina and Syracuse have two representatives each on the preseason team, with Duke, Notre Dame, Pitt and Virginia Tech earning one selection each.

The preseason squad includes nine members named 2018 First Team All-ACC, and five named Second Team All-ACC last year.

SOMETHING ABOUT TALLY

In 2007, the Hokies won their first-ever ACC title under then-head coach Scot Thomas.
Staying in the same hotel as that season, a Courtyard by Marriott, Tech is looking to win its

D'Amour won the Atlantic Sun (A-SUN) confer-

ence tournament last season.

IF YOU'RE NOT FIRST, YOU'RE LAST

Though the Hokies weren't picked to finish dead last in the preseason ACC poll by the league's coaches, they were picked to finish 10th.
Moving up nine spots and winning the regulast sector title the price are triume in the biggest.

lar-season title, the nine-spot jump is the biggest in ACC history.

SEE YA

Senior Caitlyn Nolan broke the school record for home runs in a season (18), hitting a HR in Game 1 vs. Longwood to tie the record and hit another in Game 2 to etch her name in the record books.
The shortstop has been feeling it as of late, hitting a home run in three straight games.

Name Caitlyn Nolan (2019)	HR 18	BA .305	SLG .728	GP 53
Kelsey Mericka (2015)	17	.274	.613	55
Megan Evans (2005)	16	.328	.631	69

ALMOST THERE

• Outfielder Emma Strouth is tied for the school record for runs scored in a season with 49. She already owns the RBI school record with 66.

• Fellow outfielder Al Velazquez is two away from tying it as well in the top three all-time lists.

Name	R	OB%	тв	GP
Carmen Farmer (2002)	49	.400	96	57
Emma Strouth (2019)	49	.468	120	53
Al Velazquez (2019)	47	.426	71	53

THE MOUNTAINTOP

• After winning all three of its games this past weekend at Boston College, the Hokies find themselves with the most ACC wins in school history, boasting 20.

• Of those 20, 12 came on the road with Tech owning a perfect 12-0 record in ACC road games.

Year	ACC wins	Overall Record	Postseason
2019	20	45-8 (20-4 ACC)	
2014	19	36-23 (19-9 ACC)	Regionals (Knoxville)
2008	16	49-19 (16-5 ACC)	WCWS (Oklahoma City)
2007	15	49-16 (15-5 ACC)	Regionals (Columbus)

I'M A MAN, I'M 40

With getting a W vs. the Tar Heels, Tech eclipsed the 40-win plateau for the first time since 2012.
It has only happened eight times in program history out of 24 years of being a program (1996). Below are the most wins in school history.

Year	Wins	Overall Record	Postseason
1999	54	54-16 (14-2 A-10)	L, A-10 title game
2008	49	49-19 (16-5 ACC)	WCWS (Oklahoma City)
2007	49	49-16 (15-5 ACC)	Regionals (Columbus)
2019	45	43-8 (20-4 ACC)	
2005	44	44-25 (4-13 ACC)	Regionals (Knoxville)
2012	42	42-21 (12-8 ACC)	Regionals (Knoxville)
2002	42	42-18 (12-8 BIG EAST)	L, BIG EAST title games
2000	41	41-22 (12-4 A-10)	L, A-10 title game

SHUT 'EM DOWN

• Pitcher Keely Rochard has had a knack this year for not allowing an opponent to sniff the plate.

• She is one of only 12 players to have 10 or more

shutouts and is tied for fifth in the country with 11.

Name	SHO	ERA	W/L
Christina Biggerstaff (USC Upstate)	13	1.13	25-4
Alyssa Irons (Monmouth)	12	1.41	27-10
Nicole Newman (Drake)	12	0.91	26-6
Danielle Williams (Northwestern)	12	1.46	27-5
Keely Rochard (VT)	11	1.73	20-3

THEY DIG THE LONG BALL

• Tech has already set a school record for the most home runs hit in a season, boasting 90 for the third in the nation.

• What puts it in perspective is that they only hit 35 last season, including the team high for a player being just eight. This year, the Hokies have four players with eight or more homers.

School	G	HR	HR p/g
Oklahoma (Big 12)	50	97	1.94
Arizona (Pac-12)	51	92	1.80
Virginia Tech (ACC)	53	90	1.70

A SENSE OF URGENCY

• The Hokies are batting a sizzling .605 (78 of 129) with a runner on third base and there are less than two outs. Having a sense of urgency, Tech typically knocks that runner in - and then some.

• Tech is averaging 7.17 runs per game, the most in the ACC and seventh-most in the land.

DIAPER DANDIES

• Kelsey Bennett and Jayme Bailey were named to the Schutt Sports/NFCA National Freshman of the Year Top 25 list on April 18, becoming the first-ever Hokies to make the list.

• With them making the list, they are one of only two schools to boast two players (No. 3/2 UCLA).

Tech is also the only school out of the ACC.

·

REJECTED ON PROM NIGHT

Tech blanked in-state rival Virginia in all three games of the series last month, clinching a point in the Commonwealth Clash, as well as holding the Wahoos to never reaching third base or home plate.
It marked the second straight year that the Hokies swept the Cavaliers and the first time ever holding an opponent scoreless in a three-game series.

A WIN WOULD

• Be the Hokies' second straight season with getting a win at the ACC Championship (2018, first round of the 7-10 game vs. Duke).

• Advance Tech to the semifinals, where they haven't been to since the 2014 season, a 9-6 loss to Notre Dame in College Park, Maryland.

A HISTORY LESSON

• Tech hasn't won two ACC Championship games since 2012 and has only been a one seed once (2007), which it went on to win.

• Tech was the three seed in 2014 and two seed in 2008 and a three seed in 2006, making this year just the fifth time its been a top-three seed.

• The Hokies are 19-13 all-time in the ACC tourney.


MISCELLANEOU	JS				
Multiple Hit Games	2	3	4	5+	Total
14 Emma Strouth	16	5	-	-	21
8 Kelsey Bennett	15	2	-	2	17
4 Darby Trull	11	4	2	-	17
2 Jayme Bailey	15	1	-	-	16
9 Al Velazquez 13 Caitlyn Nolan	12 10	1 3	-	-	13 13
29 Maddi Banks	5	1			6
18 Mackenzie Lawter	3	2	-	-	5
6 Lauren Duff	4	-	-	-	4
28 Grace Chavez	3	-	-	-	3
10 Olivia Lattin	1	1	-	-	2
11 Cana Davis	2	-	-	-	2
16 Meredith Slaw	1	-	-	-	1
20 Sierra Walton	1	-	-	-	121
TEAM	99	20	2	0	121
Hitting Streaks	Longe	est	Curre	ent	
28 Grace Chavez	11		1		
14 Emma Strouth	10		5		
9 Al Velazquez	10		-		
4 Darby Trull	9		-		
8 Kelsey Bennett	8 7		4		
2 Jayme Bailey 13 Caitlyn Nolan	7		- 3		
6 Lauren Duff	6		-		
18 Mackenzie Lawter	5		-		
16 Meredith Slaw	4		-		
11 Cana Davis	4		-		
10 Olivia Lattin	3		3		
20 Sierra Walton	3		-		
29 Maddi Banks	3		-		
25 Carrie Eberle	2		-		
12 Hannah Jones	1		- 1		
19 Kinsey Johnson	1		1		
E Dani Hugnov	1				
5 Dani Hugney 21 Stacy Kalt	1		-		
21 Stacy Kalt	1 1 1		-		
21 Stacy Kalt 0 Jada Crittendon	1 1	_	-		
21 Stacy Kalt 0 Jada Crittendon Multiple RBI Games	1 1 2	3	- - - 4	5+	Total
21 Stacy Kalt 0 Jada Crittendon Multiple RBI Games 14 Emma Strouth	1 1 2 15	3 2	5	5+	22
21 Stacy Kalt 0 Jada Crittendon Multiple RBI Games 14 Emma Strouth 13 Caitlyn Nolan	1 1 2 15 7	5	5 2	<u>5+</u> -	22 14
21 Stacy Kalt 0 Jada Crittendon Multiple RBI Games 14 Emma Strouth 13 Caitlyn Nolan	1 1 2 15 7 7	5 4	5	<u>5+</u> - - -	22 14 13
21 Stacy Kalt 0 Jada Crittendon Multiple RBI Games 14 Emma Strouth 13 Caitlyn Nolan 8 Kelsey Bennett 4 Darby Trull	1 1 15 7 7 5	5 4 5	5 2	<u>5+</u> - - 1	22 14
21 Stacy Kalt 0 Jada Crittendon Multiple RBI Games 14 Emma Strouth 13 Caitlyn Nolan 8 Kelsey Bennett 4 Darby Trull 18 Mackenzie Lawter	1 1 2 15 7 7	5 4	5 2 2 - 1	-	22 14 13 10
21 Stacy Kalt 0 Jada Crittendon Multiple RBI Games 14 Emma Strouth 13 Caitlyn Nolan 8 Kelsey Bennett 4 Darby Trull	1 1 15 7 7 5 3	5 4 5 2	5 2 2 -	-	22 14 13 10 7
21 Stacy Kalt 0 Jada Crittendon Multiple RBI Games 14 Emma Strouth 13 Caitlyn Nolan 8 Kelsey Bennett 4 Darby Trull 18 Mackenzie Lawter 16 Meredith Slaw 28 Grace Chavez 9 Al Velazquez	1 1 15 7 7 5 3 5 5 5 2	5 4 5 2 1	5 2 2 - 1	-	22 14 13 10 7 6 6 6
21 Stacy Kalt 0 Jada Crittendon Multiple RBI Games 14 Emma Strouth 13 Caitlyn Nolan 8 Kelsey Bennett 4 Darby Trull 18 Mackenzie Lawter 16 Meredith Slaw 28 Grace Chavez 9 Al Velazquez 2 Jayme Bailey	1 1 15 7 7 5 3 5 5 2 4	5 4 5 1 1 3	5 2 - 1 -	-	22 14 13 10 7 6 6 6 6 4
21 Stacy Kalt 0 Jada Crittendon 14 Emma Strouth 13 Caitlyn Nolan 8 Kelsey Bennett 4 Darby Trull 18 Mackenzie Lawter 16 Meredith Slaw 28 Grace Chavez 9 Al Velazquez 2 Jayme Bailey 20 Sierra Walton	1 1 15 7 7 5 3 5 5 2 4 3	5 4 5 2 1 3 -	5 2 - 1 -	-	22 14 13 10 7 6 6 6 4 3
21 Stacy Kalt 0 Jada Crittendon Multiple RBI Games 14 Emma Strouth 13 Caitlyn Nolan 8 Kelsey Bennett 4 Darby Trull 18 Mackenzie Lawter 16 Meredith Slaw 28 Grace Chavez 9 Al Velazquez 2 Jayme Bailey 20 Sierra Walton 29 Maddi Banks	1 1 15 7 5 3 5 5 2 4 3 1	5 4 5 1 1 3 - 1	5 2 - 1 -	-	22 14 13 10 7 6 6 6 4 3 2
21 Stacy Kalt 0 Jada Crittendon Multiple RBI Games 14 Emma Strouth 13 Caitlyn Nolan 8 Kelsey Bennett 4 Darby Trull 18 Mackenzie Lawter 16 Meredith Slaw 28 Grace Chavez 9 Al Velcaquez 2 Jayme Bailey 20 Sierra Walton 29 Maddi Banks 6 Lauren Duff	1 1 15 7 7 5 3 5 5 2 4 3	5 4 5 2 1 3 - 1 1 1	5 2 - 1 -	-	22 14 13 10 7 6 6 6 4 3 2 2 2
21 Stacy Kalt 0 Jada Crittendon Multiple RBI Games 14 Emma Strouth 13 Caitlyn Nolan 8 Kelsey Bennett 4 Darby Trull 18 Mackenzie Lawter 16 Meredith Slaw 28 Grace Chavez 9 Al Velazquez 2 Jayme Bailey 20 Sierra Walton 29 Maddi Banks 6 Lauren Duff 12 Hannah Jones	1 1 15 7 5 3 5 5 2 4 3 1	5 4 5 1 1 3 - 1	5 2 - 1 -	-	22 14 13 10 7 6 6 6 4 3 2 2 2 1
21 Stacy Kalt 0 Jada Crittendon Multiple RBI Games 14 Emma Strouth 13 Caitlyn Nolan 8 Kelsey Bennett 4 Darby Trull 18 Mackenzie Lawter 16 Meredith Slaw 28 Grace Chavez 9 Al Velcavez 2 Jayme Bailey 20 Sierra Walton 29 Maddi Banks 6 Lauren Duff	1 1 15 7 5 3 5 5 2 4 3 1	5 4 5 2 1 3 - 1 1 1	5 2 - 1 -	-	22 14 13 10 7 6 6 6 4 3 2 2 2
21 Stacy Kalt 0 Jada Crittendon 14 Emma Strouth 13 Caitlyn Nolan 8 Kelsey Bennett 4 Darby Trull 18 Mackenzie Lawter 16 Meredith Slaw 28 Grace Chavez 9 Al Velazquez 2 Jayme Bailey 20 Sierra Walton 29 Maddi Banks 6 Lauren Duff 12 Hannah Jones 11 Cana Davis TEAM	1 1 15 7 7 5 3 5 5 2 4 3 1 1 1 1 5 8	5 4 5 2 1 1 3 - - 1 1 1 1 1 27	5 2 - 1 - - - - - - - - - - 1 1 -		22 14 13 10 7 6 6 6 6 4 3 2 2 2 1 1
21 Stacy Kalt 0 Jada Crittendon Multiple RBI Games 14 Emma Strouth 13 Caitlyn Nolan 8 Kelsey Bennett 4 Darby Trull 18 Mackenzie Lawter 16 Meredith Slaw 28 Grace Chavez 9 Al Velazquez 2 Jayme Bailey 20 Sierra Walton 29 Maddi Banks 6 Lauren Duff 12 Hannah Jones 11 Cana Davis TEAM Reached Base Streaks	1 1 15 7 7 5 3 5 5 2 4 3 1 1 - - 5 8 Longe	5 4 5 2 1 1 3 - - 1 1 1 1 1 27	5 2 - 1 - - - - - - - 11 Curre		22 14 13 10 7 6 6 6 6 4 3 2 2 2 1 1
21 Stacy Kalt 0 Jada Crittendon Multiple RBI Games 14 Emma Strouth 13 Caitlyn Nolan 8 Kelsey Bennett 4 Darby Trull 18 Mackenzie Lawter 16 Meredith Slaw 28 Grace Chavez 9 Al Velazquez 2 Jayme Bailey 20 Sierra Walton 29 Maddi Banks 6 Lauren Duff 12 Hannah Jones 11 Cana Davis TEAM Reached Base Streaks 9 Al Velazquez	1 1 15 7 7 5 3 5 5 2 4 3 1 1 1 1 5 8	5 4 5 2 1 1 3 - - 1 1 1 1 1 27	5 2 2 - 1 - - - - - - - - - - 1 1 1 - - - -		22 14 13 10 7 6 6 6 6 4 3 2 2 2 1 1
21 Stacy Kalt 0 Jada Crittendon Multiple RBI Games 14 Emma Strouth 13 Caitlyn Nolan 8 Kelsey Bennett 4 Darby Trull 18 Mackenzie Lawter 16 Meredith Slaw 28 Grace Chavez 9 Al Velazquez 2 Jayme Bailey 20 Sierra Walton 29 Maddi Banks 6 Lauren Duff 12 Hannah Jones 11 Cana Davis TEAM Reached Base Streaks	1 1 7 7 5 3 5 5 2 4 3 1 1 1 - - 5 8 Longe 23	5 4 5 2 1 1 3 - - 1 1 1 1 1 27	5 2 - 1 - - - - - - - 11 Curre	- - - - - - - - - - - - - - - - - - -	22 14 13 10 7 6 6 6 6 4 3 2 2 2 1 1
21 Stacy Kalt 0 Jada Crittendon Multiple RBI Games 14 Emma Strouth 13 Caitlyn Nolan 8 Kelsey Bennett 4 Darby Trull 18 Mackenzie Lawter 16 Meredith Slaw 28 Grace Chavez 9 Al Velazquez 2 Jayme Bailey 20 Sierra Walton 29 Maddi Banks 6 Lauren Duff 12 Hannah Jones 11 Cana Davis TEAM Reached Base Streaks 9 Al Velazquez 14 Emma Strouth 4 Darby Trull 2 Jayme Bailey	1 1 1 5 7 7 5 5 5 2 4 3 5 5 5 2 4 3 1 1 1 - - 5 8 Longe 23 18 14 4 4	5 4 5 2 1 1 3 - - 1 1 1 1 1 27	5 2 2 - - - - - - - - - - - - - - - - -	- - - - - - - - - - - - - - - - - - -	22 14 13 10 7 6 6 6 6 4 3 2 2 2 1 1
21 Stacy Kalt 0 Jada Crittendon Multiple RBI Games 14 Emma Strouth 13 Caitlyn Nolan 8 Kelsey Bennett 4 Darby Trull 18 Mackenzie Lawter 16 Meredith Slaw 28 Grace Chavez 9 Al Velazquez 2 Jayme Bailey 20 Sierra Walton 29 Maddi Banks 6 Lauren Duff 12 Hannah Jones 11 Cana Davis TEAM Reached Base Streaks 9 Al Velazquez 14 Emma Strouth 4 Darby Trull 2 Jayme Bailey 28 Grace Chavez	1 1 5 7 5 5 5 5 2 4 3 1 1 1 7 5 8 5 5 5 2 4 3 1 1 1 5 8 5 8 1 5 5 5 2 4 3 1 1 1 5 5 5 2 4 3 1 1 5 7 5 5 5 5 2 4 4 3 1 1 5 7 7 5 5 5 5 5 5 5 5 5 5 5 5 5 5 5	5 4 5 2 1 1 3 - - 1 1 1 1 1 27	5 2 2 - 1 - - - - - - - - 1 1 1 Curre 1 7 0 - 1 1 7 1 1 7 1 1 7 1 1 7 1 1 7 1 1 1 1	- - - - - - - - - - - - - - - - - - -	22 14 13 10 7 6 6 6 6 4 3 2 2 2 1 1
21 Stacy Kalt 0 Jada Crittendon Multiple RBI Games 14 Emma Strouth 13 Caitlyn Nolan 8 Kelsey Bennett 4 Darby Trull 18 Mackenzie Lawter 16 Meredith Slaw 28 Grace Chavez 9 Al Velazquez 2 Jayme Bailey 20 Sierra Walton 29 Maddi Banks 6 Lauren Duff 12 Hannah Jones 11 Cana Davis TEAM Reached Base Streaks 9 Al Velazquez 14 Emma Strouth 4 Darby Trull 2 Jayme Bailey 28 Grace Chavez 8 Kelsey Bennett	1 1 1 5 7 7 7 5 5 5 5 2 4 4 3 1 1 1 7 5 8 Longe 23 14 14 14 13	5 4 5 2 1 1 3 - - 1 1 1 1 1 27	5 2 2 - 1 - - - - - - - - - - - 11 11 Curro 10 - 10 - 15	- - - - - - - - - - - - - - - - - - -	22 14 13 10 7 6 6 6 6 4 3 2 2 2 1 1
21 Stacy Kalt 0 Jada Crittendon Multiple RBI Games 14 Emma Strouth 13 Caitlyn Nolan 8 Kelsey Bennett 4 Darby Trull 18 Mackenzie Lawter 16 Meredith Slaw 28 Grace Chavez 9 Al Velazquez 2 Jayme Bailey 20 Sierra Walton 29 Maddi Banks 6 Lauren Duff 12 Hannah Jones 11 Cana Davis TEAM Reached Base Streaks 9 Al Velazquez 14 Emma Strouth 4 Darby Trull 2 Jayme Bailey 28 Grace Chavez 8 Kelsey Bennett 13 Caitlyn Nolan	1 1 1 5 7 7 5 5 5 5 2 4 3 1 1 1 1 - - 5 8 Longg 2 3 18 14 14 13 11 10	5 4 5 2 1 1 3 - - 1 1 1 1 1 27	5 2 2 - 1 - - - - - - - - 1 1 1 Curre 1 7 0 - 1 1 7 1 1 7 1 1 7 1 1 7 1 1 7 1 1 1 1	- - - - - - - - - - - - - - - - - - -	22 14 13 10 7 6 6 6 6 4 3 2 2 2 1 1
21 Stacy Kalt 0 Jada Crittendon Multiple RBI Games 14 Emma Strouth 13 Caitlyn Nolan 8 Kelsey Bennett 4 Darby Trull 18 Mackenzie Lawter 16 Meredith Slaw 28 Grace Chavez 9 Al Velazquez 2 Jayme Bailey 20 Sierra Walton 29 Maddi Banks 6 Lauren Duff 12 Hannah Jones 11 Cana Davis TEAM Reached Base Streaks 9 Al Velazquez 14 Emma Strouth 4 Darby Trull 2 Jayme Bailey 28 Grace Chavez 8 Kelsey Bennett 13 Caitlyn Nolan 6 Lauren Duff	1 1 1 1 7 7 5 5 5 5 5 5 5 5 5 2 4 3 1 1 1 - - - - - - - - - - - - -	5 4 5 2 1 1 3 - - 1 1 1 1 1 27	5 2 2 1 - - - - - - - - - - - - - - - - -	- - - - - - - - - - - - - - - - - - -	22 14 13 10 7 6 6 6 6 4 3 2 2 2 1 1
21 Stacy Kalt 0 Jada Crittendon Multiple RBI Games 14 Emma Strouth 13 Caitlyn Nolan 8 Kelsey Bennett 4 Darby Trull 18 Mackenzie Lawter 16 Meredith Slaw 28 Grace Chavez 9 Al Velazquez 2 Jayme Bailey 20 Sierra Walton 29 Maddi Banks 6 Lauren Duff 12 Hannah Jones 11 Cana Davis TEAM Reached Base Streaks 9 Al Velazquez 14 Emma Strouth 4 Darby Trull 2 Jayme Bailey 28 Grace Chavez 8 Kelsey Bennett 13 Caitlyn Nolan 6 Lauren Duff 18 Mackenzie Lawter	1 1 1 5 7 7 7 5 5 5 5 5 5 5 5 5 2 4 4 1 1 1 - - - - - - - - - - - - - - -	5 4 5 2 1 1 3 - - 1 1 1 1 1 27	5 2 2 1 - - - - - - - - - - - - - - - - -	- - - - - - - - - - - - - - - - - - -	22 14 13 10 7 6 6 6 6 4 3 2 2 2 1 1
21 Stacy Kalt 0 Jada Crittendon Multiple RBI Games 14 Emma Strouth 13 Caitlyn Nolan 8 Kelsey Bennett 4 Darby Trull 18 Mackenzie Lawter 16 Meredith Slaw 28 Grace Chavez 9 Al Velazquez 2 Jayme Bailey 20 Sierra Walton 29 Maddi Banks 6 Lauren Duff 12 Hannah Jones 11 Cana Davis TEAM Reached Base Streaks 9 Al Velazquez 14 Emma Strouth 4 Darby Trull 2 Jayme Bailey 28 Grace Chavez 8 Kelsey Bennett 13 Caitlyn Nolan 6 Lauren Duff 18 Mackenzie Lawter 20 Sierra Walton	1 1 1 7 7 5 5 5 2 4 3 1 1 1 5 5 5 5 5 5 2 4 4 3 1 1 1 5 5 5 5 5 5 5 5 5 5 5 5 5	5 4 5 2 1 1 3 - - 1 1 1 1 1 27	5 2 2 1 - - - - - - - - - - - - - - - - -	- - - - - - - - - - - - - - - - - - -	22 14 13 10 7 6 6 6 6 4 3 2 2 2 1 1
21 Stacy Kalt 0 Jada Crittendon Multiple RBI Games 14 Emma Strouth 13 Caitlyn Nolan 8 Kelsey Bennett 4 Darby Trull 18 Mackenzie Lawter 16 Meredith Slaw 28 Grace Chavez 9 Al Velazquez 2 Jayme Bailey 20 Sierra Walton 29 Maddi Banks 6 Lauren Duff 12 Hannah Jones 11 Cana Davis TEAM Reached Base Streaks 9 Al Velazquez 14 Emma Strouth 4 Darby Trull 2 Jayme Bailey 28 Grace Chavez 8 Kelsey Bennett 13 Caitlyn Nolan 6 Lauren Duff 18 Mackenzie Lawter 20 Sierra Walton 11 Cana Davis	1 1 1 1 7 7 5 5 5 5 5 5 5 5 5 5 5 5 5	5 4 5 2 1 1 3 - - 1 1 1 1 1 27	5 2 2 1 - - - - - - - - - - - - - - - - -	- - - - - - - - - - - - - - - - - - -	22 14 13 10 7 6 6 6 6 4 3 2 2 2 1 1
21 Stacy Kalt 0 Jada Crittendon Multiple RBI Games 14 Emma Strouth 13 Caitlyn Nolan 8 Kelsey Bennett 4 Darby Trull 18 Mackenzie Lawter 16 Meredith Slaw 28 Grace Chavez 9 Al Velazquez 2 Jayme Bailey 20 Sierra Walton 29 Maddi Banks 6 Lauren Duff 12 Hannah Jones 11 Cana Davis TEAM Reached Base Streaks 9 Al Velazquez 14 Emma Strouth 4 Darby Trull 2 Jayme Bailey 28 Grace Chavez 8 Kelsey Bennett 13 Caitlyn Nolan 6 Lauren Duff 18 Mackenzie Lawter 20 Sierra Walton	1 1 1 7 7 5 5 5 2 4 3 1 1 1 5 5 5 5 5 5 2 4 4 3 1 1 1 5 5 5 5 5 5 5 5 5 5 5 5 5	5 4 5 2 1 1 3 - - 1 1 1 1 1 27	5 2 2 1 - - - - - - - - - - - - - - - - -	- - - - - - - - - - - - - - - - - - -	22 14 13 10 7 6 6 6 6 4 3 2 2 2 1 1

10 Olivia Lattin 25 Carrie Eberle 2 2 19 Kinsey Johnson 1 21 Stacy Kalt 12 Hannah Jones 2 0 Jada Crittendon 5 Dani Hugney



HOKIES IN THE POLLS

Δ



ROCHARD SPINS PERFECT GAME

After taking a loss to then-No. 8/8 Georgia in March, pitcher Keely Rochard got another chance in the circle versus a ranked team and did not disappoint. Rochard, who was guoted after the game saying she wanted another shot versus a top opponent, put together her best game yet against No. 20/17 JMU in Blacksburg, throwing a perfect game. The righty finished with 60 pitches in five innings

of work, getting her 15 outs by nine pop ups, two grounders and four Ks.

 It marked the seventh perfect game in program history and first since Jasmine Harrell's on May 1, 2012, in a 9-0 win over Liberty in five innings.

JOINING ELITE COMPANY

 Pitcher Keely Rochard became just the fifth Hokie to pitch a perfect game, joining Angela Tincher (2), Ashlee Dobbe (2), Katie Maynard (1) and Jasmine Harrell (1).

• It also marked Rochard's third no-hit game of the season, as she threw two no-nos in February.

 Her three no-nos make her one of only five players in school history to have three or more no-hitters, joining Angela Tincher (14), Ashlee Dobbe (8), Clarisa Crowell (4) and Kelly Heinz (3).

NOT IN OUR HOUSE

 The win over nationally-ranked JMU on April 10 marked the first time Tech has won at home versus a top-25 team since April 6, 2016, which was ironically versus JMU.

• The last time Tech played in a game when both teams were ranked and won at home was on April 26, 2008, against No. 14 North Carolina. It also marked Coach D'Amour's first ranked win at TSP.

 It was Tech's 18th win at home against a ranked team.

RUN-RULIN' THE BEST

 Before Tech's 12-0 [5] victory over No. 20/17 JMU, the last time Tech run-ruled a ranked team takes you all the way back to April 1, 2007, when it defeated No. 24 NC State 8-0 [5].

· But that was the only time previously in history that's happened, making the JMU accomplishment just the second time in school history.

ON THE COVER OF LETHAL WEAPON

 Third baseman Kelsey Bennett hit back-to-back home runs against [RV] Texas State on Feb. 23, accomplishing the feat in the third and fifth frames.

 The Georgia native became the first Hokie to do so since March 10, 2017, when Breanna Davenport did it versus No. 1 Florida State.

 Bennett also was the first freshman to hit two homers in the same game since April 30, 2016, when Lauren Duff did it against rival Virginia. It marked the ninth time a freshman had ever hit two out of the park in the same contest.

• To top Bennett, Mackenzie Lawter hit back-to-back in the same inning, knocking two out in the second frame versus Bimghamton on March 19.

 And three weeks later, catcher Lauren Duff hit consecutive homers in the first and third innings against No. 20/17 JMU. It actually marked her third time hitting two dingers in a game and her first since Feb. 26, 2017, versus Seton Hall.

AFTER SIX A LOCK

 After losing to No. 20/17 JMU on April 10 in the first game of a doubleheader 3-1, it marked the first time Tech had blown a lead late in a game all year.

 Coming into the contest, the Hokies were a perfect 20-0 when leading after six innings of action.

• Even more impressive is Pete D'Amour's head coaching record when leading after six. He's 83-3, making that only his third game to slip away like that, losing two in that fashion at Kennesaw State.

COUNT IT

 Outfielder Emma Strouth broke the school record for RBIs in a season on April 12 against in-state rival at Tech Softball Park.

• The senior is joined recently by Caitlyn Nolan, who cracked the old record of 50 on April 28 at BC.

Name Emma Strouth Caitlyn Nolan	RBI 66 53	BA .413 .305	HR 12 18	SLG .719 .728	YR 2019 2019
Megan Evans	50	.328	16	.631	2005
Katey Smith	49	.317	9	.569	2014
Kristen Froehlich	49	.280	7	.503	2011
Ali Verbage	48	.372	8	.596	1998

IN THE CLUTCH

 Senior Emma Strouth is the second-best among the Power Five of delivering with runners on base, knocking in a school-record 66 RBIs.

· She ranks fifth nationally and is one of only nine players to own over 60 RBIs.

Name Bailey Hemphill (Alabama)	G 56	RBI 69	RBI p/g 1 23	Pos.
Emma Strouth (Virginia Tech)	53	66	1.25 1.25	OF
Mia Davidson (Mississippi State)	48	61	1.27	C
Jessie Harper (Arizona State)	51	61	1.20	IF

GOOD THINGS COME TO AN END

 Outfielder Al Velazguez put guite a streak together, 23 games in a row reaching base, but it was snapped on April 7 at Duke.

 The streak, which dated all the way back to Feb. 27 against Radford, was the longest by a Hokie this year and set a career high for the sophomore.

· Her hitting streak during that time span got up to 10 games.

SAY IT AIN'T SO

• The school record at Tech for consecutive games played without an error was six, which was set Feb. 28-March 8, 2007.

 After their series at Duke, the record fell with the Hokies playing nine straight errorless games before making one in the series finale. Tech went 8-1 during that stretch.

TECH IN THE POLLS

• Tech finds itself No. 22 in the USA Today/NFCA Top 25, moving up two spots from last week, while moving up two as well to No. 20 in the ESPN.com/ USA Softball Top 25.

• The Hokies remained at No. 20 in Softball America, stayed the same at No. 24 in Fastpitch News and moved up three spots at No. 20 College Sports Madness. (More in the bottom left corner)

• No. 19 is the highest Tech has been this year in USA Softball's poll. The last time Tech was as high as No. 19 in the poll was on March 20, 2013.

Preseason

Carrie Eberle, Preseason All-ACC Team Carrie Eberle, Preseason JWOS All-American Carrie Eberle, Softball America Top-100 Player

ACC Weekly Honors

Caitlyn Nolan, Player of the Week (Feb. 12) Keely Rochard, Co-Pitcher of the Week (Feb. 12) Keely Rochard, Co-Pitcher of the Week (Feb. 19) Kelsey Bennett, Co-Player of the Week (March 5) Carrie Eberle, Co-Pitcher of the Week (March 5) Emma Strouth, Co-Player of the Week (April 16) Keely Rochard, Pitcher of the Week (April 16)

NFCA Honors

Caitlyn Nolan, Player of the Week (Feb. 12) Keely Rochard, Pitcher of the Week (Feb. 19) Keely Rochard, Pitcher of the Week

USA Softball Honors

Keely Rochard, Pitcher of the Week (April 16)

Fastpitch News Honors

Keely Rochard, Pitcher of the Week (Feb. 19) Keely Rochard, Pitcher of the Week (April 16)

College Sports Madness Honors

Keely Rochard, Pitcher of the Week (Feb. 18) Darby Trull, Player of the Week (Feb. 18)

ACC Awards

Pete D'Amour, Coach of the Year Carrie Eberle, Pitcher of the Year Kelsey Bennett, Freshman of the Year

All-ACC First Team

Carrie Eberle Keely Rochard Emma Strouth Kelsey Bennett Jayme Bailey

ACC All-Freshmen Team

Kelsey Bennett Jayme Bailey

FRESHMEN PHENOMS

• Not too many freshmen across the nation can hit over .300 their first season at the college level, let alone .400. But Jayme Bailey is one of the few who are hitting north of .400.

• The first baseman one of only 10 freshmen in Division I with a batting clip of .400 or better, including one of just four rookies in the Power Five.

Name	Pos.	Game	s AB	Hit	s BA
Kelli Godin (UCLA)	OF	45	102	45	.441
Lexi Blair (Michigan)	OF	51	167	72	.431
Jayme Bailey (VT)	U	50	128	52	.406
Grace Green (Oklahoma)	IF	50	134	54	.403

CLOSE ONES

 Coach Pete D'Amour has a knack for winning close games and has put that on display since his arrival to Blacksburg.

 D'Amour owns a 26-14 record in one-run games and is 5-0 this year, In his last one-run game, D'Amour tallied a 1-0 victory over Virginia in the second game of the series.

ONE-TWO PUNCH

• Pitchers Carrie Eberle (25-5) and Keely Rochard (20-3) have put some work in the circle, as the two are the only pitchers to have 20 or more wins on the same team in the nation.

WHEN THE BIG DOGS SHOW UP

Tech has had its fair share of ranked opponents
come through Tech Softball Park (49 games).

- The Hokies are 18-33 (.353) in those games and are
- 5-7 (.417) when Tech is ranked, too.

• Before April 10, the last time Tech was ranked and beat a ranked team at home was on April 26, 2008, when it took down No. 14 North Carolina 5-2 [10] when the Hokies were ranked No. 18.

• Tech's last six wins at home versus ranked opponents are below in chronological order.

Date	Opp.	Score Te	ch Ranked
April 10, 2019	No. 20/17 JMU	W, 12-0 [5]	No. 22/20
April 6, 2016	No. 6 JMU	W, 2-1	NR
March 15, 2014	No. 22 Notre Dame	W, 5-4	NR
March 15, 2014	No. 22 Notre Dame	W, 3-2	NR
April 6, 2012	No. 21 Florida State	W, 11-5 [6]	NR
April 9, 2011	No. 25 Georgia Tech	W, 4-2	NR

ON THE OFFENSIVE

• Outfielder Emma Strouth has the third-best batting average in the ACC with a .413 clip.

She is joined by outfielder Darby Trull (.407, 6th), first baseman Jayme Bailey (.406, 7th) and third baseman Kelsey Bennett (.397, 8th) in the top 10 of the league.
Strouth leads the ACC in RBIs on the year, racking up a school-record 66. Shortstop Caitlyn Nolan isn't far behind, owning the third most in the league with 53.

SHUFFLE AND FOLD

• The Hokies dealt a pretty good hand to the Cards in late March, winning the series over Louisville, 2-1, and outscoring the Cards 28-13 in Blacksburg.

• The two wins for Tech were run-rules, marking only the second time in school history the Hokies have runruled an ACC team in back-to-back games.

• The last time that happened was against Boston College on April 11, 2009, in a doubleheader. Tech won the first game 14-6 in six innings and the second game 9-1 in six innings.

A LOOK AT THE RPI

- The Hokies sit at No. 24 in the latest RPI ranking,
- moving up four spots from last week.
- The move marks Tech's highest ranking of the season and it now is the second-best in the ACC.

HOT CORNER

• A select few have started at third base in every game as freshmen in the Power Five.

• The few are three players, including Baylor's Kassidy Krupit, Oregon's Rachel Cid and Virginia Tech's Kelsey Bennett.

Name	Assists	Hits	RBI	HR	BA
Kelsey Bennett (VT)	97	58	44	13	.397
Kassidy Krupit (Baylor)	66	35	29	10	.236
Rachel Cid (Oregon)	51	37	31	9	.268

OUT AHEAD

• The Hokies typically get off to a fast start, outscoring their opponents 232-26 in the first three innings of games.

They have outscored their opponents 89-9 in the

- first inning, 61-10 in the second and 82-7 in the third.
- Tech is 43-3 when it scores first this year.

ACC WEEKLY HONORS

• Three times this season, the Hokies swept the weekly awards honored by the league office.

• After opening weekend, Caitlyn Nolan earned Player of the Week while Keely Rochard was tabbed Co-Pitcher of the Week on Feb. 12.

• The ACC selected two Hokies on March 12 - Kelsey Bennett (Player) and Carrie Eberle (Pitcher).

• On April 2, Bennett earned her second ACC Co-Player of the Week.

• Tech swept the ACC weekly awards again, this time doing it on April 16 when Keely Rochard won Pitcher of the Week and Emma Strouth was Co-Player of the Week.

THE MAGIC FIVE

• Mackenzie Lawter put together quite the game at Pitt on March 23, hitting a grand slam and then getting an RBI single later.

• Her two timely hits got her a career-high five RBIs, marking the most by a Hokie this season and the most since Feb. 9, 2018, when Carrie Eberle did it versus Florida A&M.

A 10-SPOT

• The Hokies can score in bunches, as they have put that on display all year long. Their biggest bunch of the season came on March 19 versus Binghamton, with them scoring 10 runs in an inning.

• Three homers in the second did the trick, thanks to Grace Chavez and Mackenzie Lawter, who did it twice.

• Tech followed it up with a nine-run inning vs. Pitt later that weekend on March 22.

LIKE I'M JORDAN, '96, '97

• Opening weekend, the Hokies had two players hit back-to-back home runs in Emma Strouth and Caitlyn Nolan against Central Michigan on Feb. 9.

• Seven days later, two different players did the same thing, as Hannah Jones and Maddi Banks cranked out two in a row versus Detroit Mercy on Feb. 16.

• At Georgia on March 1, Meredith Slaw and Caitlyn Nolan had back-to-back HRs against UAB on Sunday.

• For the fourth time this season, consecutive homers happened at Pitt on March 23, when Emma Strouth hit a three-run blast in the fifth inning and then Kelsey Bennett followed suit with a solo shot to center field as well.

• Against Louisville on March 31, Tech did it for the fifth time this year, as Mackenzie Lawter hit a threerun shot and Al Velazquez went deep for a solo HR.

IT'S BEEN A MINUTE

• When the Hokies beat the then-eighth-ranked Georgia Bulldogs on March 1, it marked their first win over a top 10-opponent since 2016 vs. No. 6 JMU.

• It also marked Tech's first road win over a ranked opponent since May 19, 2013, when Tech beat No. 17 Kentucky in an NCAA Regional.

• Darby Trull hit the would be game-winning RBI in the top of the eighth to win it versus the Bulldogs, knocking in Maddi Banks.

ROCHARD MAKES HISTORY

• Sophomore Keely Rochard was on her A-game in the circle the week of Feb. 15-17 facing 38 batters and not surrendering a hit and only allowing three walks to Detroit Mercy and Charleston Southern.

Her two no-hitters made her the third player in school history to have consecutive no-nos, joining Clarisa Crowell (1999) and Ashlee Dobbe (2000).
She also became the first player since 2000 to accomplish the feat and only the sixth Hokie to post two or more no-hitters, as well as the first

no-hitter since Feb. 24, 2017, when Aysha Richardson did it against Seton Hall in five innings.
Rochard later threw a perfect game on April

10 against No. 20/17 JMU, bringing her no-hitter total to three games.

Name	No-nos	Ex. Inn.	7 IP	5/6 IP vs. F	25
Anglea Tincher (05-08)	14	2	9	3	5
Ashlee Dobbe (99-02)	8	0	5	2	2
Clarissa Crowell (99-02)	4	0	4	0	1
Keely Rochard (18-19)	3	0	1	2	0
Kelly Heinz (13-15)	3	0	0	3	0
Katie Maynard (03-06)	2	1	1	0	0

STROUTH RISING IN TRIPLES

• Senior Emma Strouth, a speedster in the outfield, also gets it done out of the box as she is now No. 2 all-time in the record books, following her triple against Purdue on Feb. 10.

• She is three away from tying the Hokies' all-time leader in Bronwyn Blair, who set the record at 12 her senior year in 2001.

Name	Game	Triples
Bronwyn Blair	1998-01	12
Emma Strouth	2016-19	9
Ashton Ward	2010-11	8
Charisse Mariconda	2006-09	8
Carmen Farmer	2000-03	8
Michelle Meadows	1997-00	8
Melissa Sanderson	1996	8

BEST STARTS IN SCHOOL HISTORY

• With the Hokies starting the season 9-0 after winning two tourneys in Charleston, they tied the second-best start in school history.

 Below is the best starts in school history before each teams' first loss and how those teams ended up.

Year 2006	Start 10-0	Overall Record 39-22 (12-8 ACC)	Postseason Regionals (Knoxville)
2019	9-0	13-2 (0-0 ACC)	
2015	9-0	34-23 (9-14 ACC)	Regionals (Knoxville)
2012	7-0	43-21 (12-8 ACC)	Regionals (Knoxville)

DOUBLE DOWN

• Outfielder Emma Strouth was on a tear in March, getting a double in three straight games for the first time of her career (March 19-20).

• Ironically, it had been a while since she last had a two-bagger, getting it before her hot streak on Feb. 10 opening weekend versus Purdue.

A WEEKEND FOR FIRSTS

• The long ball was a common theme for the Hokies in Charleston the second week of the season, seeing six players hit a home run. Of the six, five did it for the first time at the college level.

• For the first-timers, freshman Maddi Banks homered to center versus Detroit Mercy to start it off.

• Sophomore Mackenzie Lawter drilled one down the left-field line against ETSU for a solo HR.

Fellow sophomore Darby Trull answered two

innings later with a solo shot to right center.

• Against Charleston Southern, freshman Kelsey Bennett belted a solo one to left center.

• And in the top of the seventh versus Charleston Southern, freshman Meredith Slaw pinch-hit and sent a rocket to right center, a three-run shot.

STARTERS SUMMARY

						Ро	sitio	n								Batti	ng O	rder			
Player	GS	р	С	1b	2b	3b	SS	lf	cf	rf	of	dh	1st	2nd	3rd	4th	5th	6th	7th	8th	9th
14 Emma Strouth	53							53						1	4	31	13	4			
13 Caitlyn Nolan	53						53								24	22		4	3		
8 Kelsey Bennett	53					53									1		35	13	3	1	
9 Al Velazquez	51									50		1	35	8				6	2		
4 Darby Trull	49								49					43					1	4	1
29 Maddi Banks	48				46				2											1	46
2 Jayme Bailey	48			44	4								15	1	6			9	14	3	
18 Mackenzie Law	40		39									1						2	6	24	6
25 Carrie Eberle	29	29																	1	2	
3 Keely Rochard	24	24																			
6 Lauren Duff	23		14									9			5		1	1	9	7	
28 Grace Chavez	17											17			1		1	8	7		
16 Meredith Slaw	16			3								13			2		2	1	5	6	
11 Cana Davis	13								2	3		8			7			1	2	3	
20 Sierra Walton	10			6								4			3		1	4		2	
10 Olivia Lattin	3				3								3								

YOUTH MOVEMENT

• With three-year starter Olivia Lattin going down to injury opening weekend, second base came open and freshman Maddi Banks has filled that role.

• Fellow freshmen Kelsey Bennett and Jayme Bailey have enjoyed early playing time, as the two play in the infield at third and first base.

• The outfield has two underclassmen start as well, with sophomores Darby Trull (CF) and Al Velazquez (RF) holding it down, while Mackenzie Lawter is behind the dish.

• That means the five of the eight positions, excluding pitcher, are underclassmen. But the two seniors are key in LF Emma Strouth (.422, 48 RBIs) and SS Caitlyn Nolan (.302, 43 RBIs).

AGAINST THE POWER FIVE

• While at Kennesaw State, Coach D'Amour had a knack for winning against teams from a Power Five conference.

• D'Amour took down four Power Five schools, including two in extra innings.

Date	School	Site	Score
Feb. 25, 2018	Illinois	Kennesaw, Ga.	5-4 (8)
March 10, 2018	Michigan State	Kennesaw, Ga.	W, 9-8
March 11, 2018	Michigan State	Kennesaw, Ga.	W, 7-3
March 25, 2018	NC State	Raleigh, N.C.	W, 8-2
April 11, 2018	Georgia Tech	Kennesaw, Ga.	W, 1-0 (10)

MARGIN OF VICTORY

• In Tech's 13-0 victory over College of Charleston on Feb. 9, the 13-run differential tied the seventh-best scoring margin in a win in school history.

• The Hokies followed it up a week later, beating Detroit Mercy by the same score, 13-0, on Feb. 16.

• Versus Pitt on March 23 in the first game of a doubleheader, Tech won 18-0 in five innings, tying the second-biggest margin of victory in school history and set the biggest margin of victory in a conference game in program history.

Opponent	Date	Score	Location
Morgan State	March 20, 2014	22-2 (20)	Blacksburg, Va.
Pitt	March 23, 2019	18-0 (18)	Pittsburgh, Pa.
Florida A&M	Feb. 9, 2018	19-1 (18)	Gulf Shores, Ala.
Seton Hall	Feb. 21, 2015	18-0 (18)	Greenville, N.C.
St. Louis	Feb. 28, 1998	19-3 (16)	Atlanta, Ga.
Virginia	April 30, 2016	15-0 (15)	Blacksburg, Va.
Radford	March 30, 2002	15-0 (15)	Blacksburg, Va.
Detroit Mercy	Feb. 16, 2019	13-0 (13)	Charleston, S.C.
Col. of Charleston	Feb. 9, 2019	13-0 (13)	Charleston, S.C.
Seton Hall	Feb. 24, 2017	13-0 (13)	Greenville, N.C.
George Mason	March 7, 2004	15-2 (13)	Kissimme, Fla.
NC A&T	April 25, 1998	15-2 (13)	Blacksburg, Va.
St. Bonaventure	April 12, 1998	13-0 (13)	Blacksburg, Va.

NEW POWER FIVE HEAD COACHES

• The offseason was an eventful one for the coaching carousel, especially in the Power Five. There were 58 coaching changes in Division I, including 11 in the Power Five.

• D'Amour was one of the 11 and he is one of seven that came from a mid-major as a head coach. Two were sitting Power Five head coaches (Texas' Mike White and Louisville's Holly Aprile) and two were Power Five assistant coaches (Oregon's Melyssa Lombardi and Kansas' Jennifer McFalls).

• Interestingly enough, of the 11 Power Five head coaching moves, the ACC was the conference with the most change (5 moves), making up 45 percent.

Name	Old School	Title	New School
Larissa Anderson	Hofstra	HC	Missouri
Holly Aprile	Pitt	HC	Louisville
Kristen Butler	Toledo	HC	Rutgers
Pete D'Amour	Kennesaw State	HC	Virginia Tech
Shannon Doepking	Dartmouth	HC	Syracuse
Renee Gillipsie	UCF	HC	lowa
Jodi Hermanek	Ohio	HC	Pitt
Melyssa Lombardi	Oklahoma	Ass.	Oregon
Jennifer McFalls	Texas	Ass.	Kansas
Jennifer Patrick-Swift	St. Francis	HC	NC State
Mike White	Oregon	HC	Texas

TECH SOFTBALL PARK



Grass outfield, dirt infield

841-578 (59%) Games: 1,419

295-159 (65%) Games: 454

253-229 (52%) Games: 479

45-112 (29%) Games: 157

March 25, 1998, W, 8-6 (8 Inn.) vs. Charlotte

200-220-200

22nd Season

QUICK FACTS

Surface Dimensions (LF-CF-RF) First Game Seasons in Use Overall Record At Home Conference Record vs. Ranked Teams

UNDER D'AMOUR

At TSP	15-5
ACC Record at home	8-4
vs. Nonconference at home	7-1
vs. Ranked Teams at home	1-1

The Virginia Tech softball team has the luxury of playing and practicing in some of the finest facilities on the East Coast. Using the Tech Softball Park, Softball Indoor Facility and a state-of-the-art weight room, the Hokies train in terrific facilities designed to help them win championships. Combined with a new locker room and one of the best scoreboard and video boards in the country, the Hokies have it all when it comes to what they need to win.

Tech Softball Park, which was completed in the fall of 1997, has dimensions of 200 feet down the lines and 220 feet to center field. In January of 2008, an additional 746 permanent seats were installed, bringing the capacity up from 336 to 1,024. The new bleachers match the ones that were already in place and now extend down to the end of both dugouts.

Thanks to an anonymous donation, TSP now has seatbacks in the section behind home plate, which was completed in fall 2017.

NFCA TIDBITS

• When Caitlyn Nolan was named NFCA DI National Player of the Week on Feb. 12 and teammate Keely Rochard followed up with NFCA DI National Pitcher of the Week the next week on Feb. 19, it made history.

• Since 2015, it had only happened three times that a school repeated national player of the week. However, it was the same person in each instance, making Tech's situation the first in the last four years.

Name Ally Carda	School UCLA	Position Pitcher	Year 2015
Shelby Turnier	UCF	Pitcher	2015
Rachel Garcia	UCLA	Pitcher	2018
Caitlyn Nolan/Keely Rochard	VT	SS/P	2019

A TOP-100 PLAYER

• Pitcher Carrie Eberle was named to Softball America's inaugural top-100 players lists, as announced by the newly formed organization on Feb. 7.

• The junior was one of 10 players from the ACC and one of 35 pitchers.

EBERLE NAMED AN ALL-AMERICAN

After a breakout season in the circle in 2018, Carrie Eberle was named a preseason All-American by Justin's World of Softball (JWOS).
Eberle boasts the second-best returning ERA and opponent batting average in the ACC.

FIRST TIME FOR EVERYTHING

For the first time in ACC history, the league office asked the conference's coaches to submit a preseason ballot naming an all-conference team.
Tech's Carrie Eberle found her name on the preseason all-conference team, being one of four pitchers named to the prestigious list. The Hokies were picked 10th in the preseason poll, including a first-place vote.

NEW YEAR, NEW FACES

- Tech's Pete D'Amour became only the second coach in school history this past summer and he brought in a new staff with him.
- His first hire came on June 27, 2018, when he tabbed Kirin Kumar as an assistant coach. Kumar, who has ties to the ACC, comes most recently from NC State and played at Georgia Tech.

• Coming with him from the Peach State, Doug Gillis was hired on August 10, 2018, after being the pitching coach at Kennesaw State. He holds the same role in Blacksburg.

• On Aug. 30, 2018, D'Amour added his volunteer assistant in Matt Guemmer. Guemmer, who graduated from Missouri, worked with D'Amour in Columbia as a student manager from 2012-13. He most recently comes from DeSoto High School, where he was the head softball coach and won a state title in 2014.

• Former All-American at Missouri Sami Fagan joined the staff in the winter after playing professionally in Japan and the United States. She holds the title of coordinator of player development.

2008 WOMEN'S COLLEGE WORLD SERIES TEAM



QUICK FACTS

Record	49-19 (.721)
ACC Record	16-5 (.752)
Home	15-5 (.750)
Away	18-5 (.782)
Neutral	16-9 (.640)
vs. Ranked Teams	8-9
Highest Ranking	No. 8 in final NFCA Poll
Lowest Ranking	No. 24 in Week 3 NFCA Poll

THE RUN

ACC ChampionshipW, 7-4 Maryland | W, 2-0 Florida State | W 2-0 NC StateNCAA RegionalsW, 1-0 [10] Louisville | W, 4-0 Tennessee | L, 7-1 UT | W 4-2 UTNCAA Super RegionalsL, 1-0 Michigan | W, 1-0 Michigan | W, 6-1 MichiganWCWSL, 1-0 Texas A&M | L, 2-0 [9] Florida

In 2008, the Hokies reached new levels, culminating with a trip to Oklahoma City for the Women's College World Series. After finishing second in the regular season, the Hokies rolled through the ACC Tournament for the second time in a row, guaranteeing them their fourth straight NCAA Regional appearance.

Pitcher Angela Tincher led the way in the circle, winning All-America honors and National Player of the Year. She became only the third person at the time in NCAA softball history to rack up over 2,000 career strikeouts.

The Hokies made their first trip ever to the WCWS and finished the season with a school-record 50 wins, program-best 16 ACC wins and highest-ever finish in the NFCA poll with a No. 8 ranking in the final poll.

Tech also had a historic upset of the U.S. National Team, breaking the Red, White & Blue's 185-game, pre-Olympic exhibition tour winning streak with a 1-0 win on March 26.

THE LAST TIME VIRGINIA TECH..

Recorded 10+ hits in a game	14, at Boston College (4/27/19)	
Recorded 15+ hits in a game	15, vs. ETSU (2/17/19)	
Scored 10+ runs in a game	11, at Boston College (4/27/19)	
Scored 15+ runs in a game	18, at Pitt [1] (3/23/19)	
Drew eight walks or more in a game	9, at Boston College (4/26/19)	
Stole five or more bases in a game	7, vs. Purdue (2/10/19)	
Hit 3 home runs in a game	3, at Boston College (4/28/19)	
Hit 4 home runs in a game	4, vs. No. 20/17 JMU (4/10/19)	
Hit 4+ home runs in a game	5, at Pitt [1] (3/23/19)	
Had 3+ players with 3+ hits in a game	Lauren Duff, 3-Emma Strouth & 3-Carolina Schoenewald, WCU [1] (4/25/17)	
Turned a triple play	No. 1 Florida State, L, 12-5 [5] [1] (3/10/17)	
Highest ranked opponent defeated	No. 4 Michigan, 6-2, at Gainseville, Fla. (2/20/99)	
Defeated ranked opponent at home	No. 20/17, 12-0 [5] (4/10/19)	
Highest ranked opponent defeated at h	ne No. 6 JMU, 2-1 (4/6/16)	
Defeated ranked opponent on the road	No. 8 Georgia, 7-6 [8] (3/1/19)	
Highest ranked opponent defeated on t	e road No. 6 Michigan, 6-1 (5/25/08)	
Defeated ranked opponent at neutral sit	vs. No. 20 Michigan, 1-0 [8], in Austin, Texas (2/24/18)	
Highest ranked opponent defeated at n	Itral site No. 4 Michigan, 6-2, at Gainesville, Fla. (2/20/99)	
Defeated a top-10 team	No. 8 Georgia, 7-6 [8] (3/1/19)	
Won a run-rule game	at Boston College, 11-1 [5] (4/27/19)	
Lost a run-rule game	No. 8 Georgia, 8-0 [5] (3/2/19)	
Won an extra-inning game	No. 8 Georgia, 7-6 [8] (3/1/19)	
Lost an extra-inning game	at North Carolina, 4-3 [8] (4/8/18)	
Was no-hit by	Alexa Romero, vs. Syracuse, L, 2-0 (3/9/18)	

THE LAST TIME A TECH PLAYER..

Recorded five hits in a game	Caroline Schoenewald, vs. Lamar (2/8/18)
Recorded four hits in a game	Darby Trull, at No. 8 Georgia (3/1/19)
Drove in 5+ runs in a game	5, Mackenzie Lawter at Pitt [1] (3/23/19)
Scored 4+ runs in a game	Caroline Schoenewald, vs. Lamar (2/8/18)
Hit a grand slam	Mackenzie Lawter at Pitt [1] (3/23/19)
Hit 2+ home runs in a game	2, Lauren Duff vs. No. 20/17 JMU [2] (4/10/19)
Player hit back-to-back home runs	1 inn. & 3 inn., Lauren Duff vs. No. 20/17 JMU [2] (4/10/19)
Players hit back-to-back home runs	Mackenzie Lawter & Al Velazquez vs. Louisville (3/31/19)
Players hit back-to-back-to-back home runs	2nd inn. K. McGoldrick, K. Smith and K. Mericka vs. Seton Hall (2/21/15)
Hit for the cycle	Never
Had 2+ doubles in a game	2, Emma Strouth vs. No. 20/17 JMU (4/10/19)
Had 2+ triples in a game	2, Courtney Brinkman at ETSU (4/25/02)
Drew 4+ walks in a game	4, Courtney Liddle vs. Miami (3/10/12)
Stole 3+ bases in a game	3, Kat Banks vs. Boston College (3/27/11)
Had a walk-off home run	Mackenzie Lawter vs. Virginia, 8-0 [5] (4/12/19)
Had a walk-off grand slam	Betty Rose vs. Cornell, 8-4 (3/20/12)
Had a walk-off hit	Caroline Schoenewald vs. Liberty 1-0 [8] (4/10/18)

THE LAST TIME A TECH PLAYER..

 Struck out 15+ batters
 15, Maggie Tyler at USC-Upstate (2/27/16)

 Struck out 10+ batters
 10, Carrie Eberle at Duke (4/6/19)

 Threw a no-hitter
 Keely Rochard vs. Charleston Southern (2/17/19)

 Threw a 7-inning no-hitter
 Keely Rochard vs. Charleston Southern (2/17/19)

 Threw a 7-plus-inning no hitter
 Angela Tincher vs. Florida State (5/10/08)

 Threw a 7-plus-inning perfect game
 Keely Rochard vs. No. 20/17 JMU [5 Inn.] (4/10/19)

THE LONGEST TECH GAMES..

 14 Innings
 Virginia Tech 3, Florida State 2; First Round of 2005 ACC Championship (College Park, Md.)

 13 Innings
 Virginia Tech 3, Marshall 2; 2013 NCAA Tournament (Lexington, Ky.)

 12 Innings
 BC 2,VT 1; 2003 (Chestnut Hill), VT 1, Louisville 0; 2005 NCAAs (Knoxville), Arizona 4,VT 3; 2008 (Cruscon)

 11 Innings
 VT 2, Liberty 1; 2000 (Chattanooga); VT 6, Nevada 5; 2005 (Las Vegas)

 10 Innings
 10 times; last. Virginia Tech 6, Pitt 3; 2015 (Pittsburgh, Pa.)

 9 Innings
 25 times; last. Lamar 10, Virginia Tech 9 (Gulf Shores, Ala .)

	1	V7
Batting average	.233	.341
Slugging percentage	.417	.606
On-base percentage	.343	.425
Fielding percentage	.958	.970
ERA	3.46	1.86
Opponent BA	.239	.207

TEAM AVERAGES

• Heading into their quarterfinal with NC State, the Hokies find themselves with advantages statistically at the plate. Tech boasts all three categories to its name, owning more than a .108 better batting average and a .189 slugging clip.

• In the circle, Tech has the better ERA by quite a bit, 1.60, and opponent batting average by .032.

What's a Hokie?



The answer leads all the way back to 1896 when Virginia Agricultural and Mechanical College changed its name to Virginia Polytechnic Institute. With the change came the necessity for writing a new cheer and a contest for such a purpose was held by the student body.

Senior O.M. Stull won first prize for his "Hokie" yell which is still used today. Later, when asked if "Hokie" had any special meaning, Stull explained the word was solely the product of his imagination and was used only as an attention-getter for his yell. It soon became a nickname for all Tech teams and for those people loyal to Tech athletics.

The official university school colors - Chicago Maroon and Burnt Orange - also were introduced in 1896. The colors were chosen by a committee because they made a 'unique combination' not worn elsewhere at the time. The official definition of "Hokie" is "a loyal Virginia Tech Fan".

'19 CLASS OF ACC COACHES

• The Atlantic Coast Conference enters 2019 with five new head coaches from its 12 member institutions, including Louisville's Holly Aprile, NC State's Jennifer Patrick-Swift, Pitt's Jodi Hermanek, Syracuse's Shannon Doepking and Virginia Tech's Pete D'Amour.

• Previously, Aprile was the head coach at Pitt, Patrick-Swift was the head coach at St. Francis, Hermanek was the head coach at Ohio, Doepking was the head coach at Dartmouth and D'Amour was the head coach at Kennesaw State.

Name	Team	Overall	ACC	Home	Away	Neutral
Pete D'Amour	Virginia Tech	45-8	20-4	15-5	19-2	11-1
Holly Aprile	Louisville	33-20	12-12	16-5	7-10	10-5
Jennifer Patrick-Swift	NC State	30-26	9-15	15-14	9-9	6-3
Shannon Doepking	Syracuse	20-31	8-16	6-8	7-16	7-7
Jodi Hermanek	Pitt	13-40	7-17	4-11	5-17	3-12

SOFTBALL INDOOR FACILITY

• The facility, which is attached to Rector Field House (track & field) and immediately adjacent to Tech Softball Park, opened this fall and provides the Hokies with an indoor infield for practice during inclement weather, along with four cages for hitting and pitching practice.

• The one-story building also features two coaches rooms, an equipment room, a team room, a film room, a mudroom and team facilities. The facility will be available to the program year-round and will have uses for practice, team events and gameday necessities. The new facility will encompass more than 16,000 square feet.

• The facility was designed by Cannon Designs and was built by Branch Associates of Salem, Virginia. This project was a part of a larger plan that vastly improved Rector Field House (track & field) and all of the adjacent athletics facilities. Total cost was roughly \$18 million.



Week 14. Ace champions	mp												Genera
D'AMOUR'S RECORD WHEN		GAMES SUMMARY											
Total:	124-45				JAIVI	LJ	301						
Conference:	45-13		-				_	-	_				
Nonconference:	79-32	Score by inni	ngs : 89	1 2 9 61	3 82	4 54	5 62	6 16	7 15	8 1	Total 380		
Home:	60-21	Virginia Tech Opponents		9 10	02 7	54 44	62 24	10	20	0	124		
Away:	38-15	opponents		5 10	,		27	10	20	0	127		
Neutral:	26-9	R	ecord when										
Day:	92-30		Ove		45-8						4 leadi		43-2
Night:	32-15		Confere		20-4						traili		0-6
1-Run games:	26-14		Non-Confere Home gan		25-4 15-5					Aftor	5 leadi		2-0 30-1
2-Run games:	14-5		Away gan		19-2						traili		1-4
5+Run games:	59-14		Neutral		11-1						ti		0-1
Extra innings:	7-5		Day gan		37-7						6 leadi	ng	27-1
Shutouts:	42-11		Night gan		8-1						traili		0-5
Scoring 0-2 runs:	11-23		vs Left star		6-1						ti	ed	1-0
Scoring 3-5 runs:	38-18		vs Right star 1-Run gan		39-7 5-0				ŀ	4it 0 F	nome ru	nc	8-2
Scoring 6-9 runs:	53-3		2-Run gan		4-2				ſ		home r		10-5
Scoring 10+ runs:	23-0		5+Run gan		30-3						nome ru		27-1
Opponent 0-2 runs:	90-6		Extra innii		1-0								
Opponent 3-5 runs:	28-15		Shuto	uts	22-2	2		Ор			nome ru		38-5
Opponent 6-9 runs:	6-20	c	Scoring 0-2 ru	inc	3-4	1					home r 2+ H		5-1 2-2
Opponent 10+ runs:	0-5	-	3-5 ri		9-3						2т п	RS	2-2
Scored in 1st inning:	61-8		6-9 ri		18-1					Mad	e 0 erro	ors	28-1
Scores first:	101-15		10+ ri		15-0)					1 err		10-4
Opp. scores first:	23-30	-				_					2+ erro	ors	7-3
After 4 leading:	93-5	Ор	ponent 0-2 ri		36-0 6-2				0	mad	0 0 orm		17-7
After 4 trailing:	9-29		3-5 ri 6-9 ri		6-2 3-4				Opp		e 0 erro		17-7
After 4 tied:	16-11		10+ ru		0-2				_		2 + errc		12-0
After 5 leading:	90-5				• -	-					2. 0		
After 5 trailing:	6-31		red in 1st inn		29-2						oppone		40-0
After 5 tied:	13-7	Op	p. scored in		3-2				Out-		oppone		4-6
After 6 leading:	83-3		Scores f		43-3 2-5					HI	ts are ti	ea	1-2
After 6 trailing:	4-30	,	Opp. scores f	irst	2-3	2							
After 6 tied:	10-6	Record when	team score	s:									
Hit 0 home runs:	37-32	Runs 0	1 2	3	4	ŀ	5	6	5	7	8	9	10+
Hit 1 home run:	37-10	W-L 0-2	2-1 1-1	1-0	3-	1	5-2	4-	-0	3 ⁻ 1	7-0	4-0	15-0
Hit 2+ home runs:	50-3	Descendent set											
Opponent 0 home runs:	88-20	Record when Runs 0	1 2	cores: 3	4		5	e		7	8	9	10+
Opponent 1 home run:	27-17	W-L 22-0	11-0 3-0	2-2	4		3-0	2-	-0	/ 1-2	0-2	0-0	0-2
Opponent 2+ HRs:	8-8		11 0 5 0		-	0	5 0	-	0		0 2	00	0 2
Made 0 errors:	57-19	Record when	leading afte	er:				W	HEF	RE TH	EY AT		
Made 1 error:	42-13	Inn. 1	2 3	. 4	5		6	L . 1				n the sa	uad who
Made 2+ errors:	23-13	W-L 28-1	34-2 40-3	43-2	30-	-1	27-1			•			out West
Opp. made 0 errors:	40-17	Record when	trailing afte	r						'	Midwest	,	
Opp. made 1 error:	40-17	Inn. 1	2 3	4	5	;	6						ayers (9) a
Opp. made 2+ errors:	42-14	W-L 2-2	2-3 0-2	0-6	1-		0-5				naking up	•	
Out-hit opponent:	103-6	_										•	from five
Out-hit by opponent:	13-32	Record when		4	-		~						da, North
Hits are tied:	7-7	Inn. 1 W-L 15-5	2 3 9-3 5-3	4 2-0	5 0-		6 1-0			ith Car	5,	.,	
nits are tieu:	/-/	W-L 15-5	9-3 5-3	2-0	0-	т	T-0	"					



WHEN THE LONG BALL... • If a player under Coach D'Amour hits a home run, the outcome is likely over. D'Amour is 36-9 when there is a homer and 46-3 if two or more.

STATES ninia (9) Vir

#

rgini	a (9)		
00	Jada Crittendon	#3	Keely Rochard
5	Dani Hugney	#6	Lauren Duff
11	Cana Davis	#16	Meredith Slaw
18	Mackenzie Lawter	#22	Mara Strum
31	Kayleigh Addington		



uad who repreout West and two rtheast.

yers (9) are from cent.

from five states, la, North Carolina

STATES

a (2)		
Keara Napoli	#8	Kelsey Bennett
2)		
Sierra Walton	#29	Maddi Banks
a (2)		
Stacy Kalt	#28	Grace Chavez
Carolina (2)		
Emma Strouth	#25	Carrie Eberle
Carolina (2)		
Darby Trull	#13	Caitlyn Nolan
do (1)	Marylar	nd (1)
Al Velazquez	#19	Kinsey Johnson
ork (1)	West Vi	rginia (1)
Olivia Lattin	#2	Jayme Bailey
	a (2) Keara Napoli Sierra Walton a (2) Stacy Kalt Carolina (2) Emma Strouth Carolina (2) Darby Trull do (1) Al Velazquez ork (1)	a (2) Keara Napoli #8 2) Sierra Walton #29 a (2) Stacy Kalt #28 Carolina (2) Emma Strouth #25 Carolina (2) Darby Trull #13 do (1) Marylar Al Velazquez #19 ork (1) West Vii

HOME RUN TRACKER

Who	What	Count	When
Caitlyn Nolan	3-run HR to CF	1-0 (2 inn.)	vs. [RV] Wichita State (2/8/19)
Emma Strouth Caitlyn Nolan	Solo HR to LF Solo HR to LF	2-0 (4 inn.) 2-2 (4 inn.)	vs. Central Michigan (2/8/19) vs. Central Michigan (2/8/19)
Olivia Lattin	Solo HR to LC	2-2 (4 inn.) 2-1 (2 inn.)	vs. Certifal Michigan (2/8/19) vs. Purdue (2/9/19)
Hannah Jones	3-run HR to CF	1-2 (5 inn.)	vs. Detroit Mercy (2/16/19)
Maddi Banks	Solo HR to CF	2-2 (5 inn.)	vs. Detroit Mercy (2/16/19)
Mackenzie Lawter	Solo HR to LFL	3-1 (2 inn.)	
Darby Trull	Solo HR to RC	2-1 (4 inn.)	vs. ETSU (2/17/19)
Kelsey Bennett	Solo HR to LC		vs. Charleston Southern (2/17/19)
Meredith Slaw	3-run HR to RC		vs. Charleston Southern (2/17/19)
Grace Chavez Darby Trull	2-run HR to CF 2-run ITP HR	1-0 (5 inn.) 3-2 (3 inn.)	vs. [RV] Texas State (2/22/19) vs. USF (2/22/19)
Grace Chavez	Solo HR to LFL	3-2 (3 iiii.) 3-2 (1 inn.)	vs. Georgia State (2/23/19)
Emma Strouth	Solo HR to LC	1-0 (7 inn.)	vs. Georgia State (2/23/19)
Kelsey Bennett	2-run HR to LC	0-0 (3 inn.)	vs. [RV] Texas State (2/23/19)
Kelsey Bennett	2-run HR to CF	1-0 (5 inn.)	vs. [RV] Texas State (2/23/19)
Meredith Slaw	2-run HR to RF	0-0 (6 inn.)	vs. [RV] Texas State (2/23/19)
Mackenzie Lawter		1-2 (2 inn.)	vs. Georgia State (2/24/19)
Caitlyn Nolan	Solo HR to LC	0-0 (3 inn.)	at Radford (2/27/19)
Kelsey Bennett	Solo HR to RF 2-run HR to LFL	2-1 (3 inn.)	at Radford (2/27/19)
Caitlyn Nolan Kelsey Bennett		1-2 (4 inn.) 1-1 (2 inn.)	at Radford (2/27/19) at No. 8 Georgia (3/1/19)
Caitlyn Nolan	2-run HR to LF	2-2 (1 inn.)	vs. UAB (3/2/19)
Meredith Slaw	2-run HR to LC	3-1 (5 inn.)	vs. UAB (3/2/19)
Caitlyn Nolan	Solo HR to RC	0-0 (5 inn.)	vs. UAB (3/2/19)
Emma Strouth	2-run HR to CF	0-1 (4 inn.)	vs. UAB (3/3/19)
Kelsey Bennett	Solo HR to LC	3-1 (5 inn.)	vs. UAB (3/3/19)
Darby Trull	3-run HR to CF	2-2 (3 inn.)	vs. Georgia Tech (3/9/10)
Al Velazquez	2-run HR to LF	0-0 (4 inn.)	vs. Georgia Tech (3/10/19)
Caitlyn Nolan	Solo HR to LC	0-0 (5 inn.)	vs. Georgia Tech (3/10/19)
Jayme Bailey Jayme Bailey	2-run HR to CF Solo HR to CF	2-1 (5 inn.) 1-1 (2 inn.)	3
Emma Strouth	2-run HR to LC	3-2 (6 inn.)	vs. Georgia Tech (3/10/19)
Emma Strouth	Grand slam - CF		vs. NC State (3/15/19)
Maddi Banks	Solo HR to CF	1-1 (2 inn.)	vs. NC State (3/15/19)
Darby Trull	2-run HR to CF	1-0 (2 inn.)	vs. NC State (3/15/19)
Jayme Bailey	2-run HR to RF	3-1 (2 inn.)	vs. NC State (3/15/19)
Grace Chavez Mackenzie Lawter	2-run HR to LF	0-0 (5 inn.)	vs. NC State (3/15/19)
Grace Chavez	2-run HR to RC	1-1 (2 inn.) 1-1 (2 inn.)	vs. Binghamton (3/19/19) vs. Binghamton (3/19/19)
Mackenzie Lawter		1-0 (2 inn.)	
Lauren Duff	Solo HR to LF	1-2 (5 inn.)	vs. Binghamton (3/19/19)
Caitlyn Nolan	2-run HR to LF	0-0 (1 inn.)	vs. Lipscomb (3/20/19)
Grace Chavez	Solo HR to LF	3-1 (2 inn.)	vs. Lipscomb (3/20/19)
Emma Strouth	Solo HR to LF	0-1 (3 inn.)	vs. Lipscomb (3/20/19)
Jayme Bailey	Solo HR to RC	2-2 (3 inn.)	vs. Lipscomb (3/20/19)
Caitlyn Nolan	3-run HR to RF	1-2 (3 inn.)	
Mackenzie Lawter Stacy Kalt	Solo HR to LC	2-2 (3 inn.) 1-1 (5 inn.)	at Pitt [1] (3/23/19)
Emma Strouth	3-run HR to CF	0-0 (5 inn.)	
Kelsey Bennett	Solo HR to CF	3-1 (5 inn.)	
Kelsey Bennett	3-run HR to CF	1-1 (3 inn.)	
Al Velazquez	Solo HR to CF	1-1 (1 inn.)	at Pitt (3/24/19)
Kelsey Bennett	2-run HR to RC	3-2 (1 inn.)	at Pitt (3/24/19)
Caitlyn Nolan	Grand Slam - CF		vs. Radford (3/27/19)
Jayme Bailey	2-run HR to CF	3-2 (4 inn.)	vs. Radford (3/27/19)
Kelsey Bennett	3-run HR to LF	1-0 (4 inn.)	
Jayme Bailey Kelsey Bennett	Solo HR to LF 3-run HR to LF	2-1 (2 inn.) 1-0 (4 inn.)	vs. Louisville (3/30/19) vs. Louisville (3/30/19)
Caitlyn Nolan	3-run HR to LC	1-0 (4 inn.)	vs. Louisville (3/31/19)
Mackenzie Lawter		0-0 (3 inn.)	
Al Velazquez	Solo HR to LF	2-2 (3 inn.)	vs. Louisville (3/31/19)
Emma Strouth	2-run HR to CF	0-0 (6 inn.)	
Caitlyn Nolan	Solo HR to CF	1-0 (2 inn.)	at Duke (4/6/19)
Caitlyn Nolan	Solo HR to LC	1-0 (2 inn.)	
Emma Strouth	Solo HR to RFL	1-0 (2 inn.)	vs. No. 20/17 JMUB (4/10/19)

HOME RUN TRACKER STATS

Who	What	Count	When
Caitlyn Nolan	2-run HR to CF	0-2 (1 inn.)	vs. No. 20/17 JMU (4/10/19)
Lauren Duff	Solo HR to LF	0-1 (1 inn.)	vs. No. 20/17 JMU (4/10/19)
Lauren Duff	Solo HR to CF	0-1 (3 inn.)	vs. No. 20/17 JMU (4/10/19)
Darby Trull	2-run HR to RF	1-0 (4 inn.)	vs. No. 20/17 JMU (4/10/19)
Emma Strouth	2-run HR to LF	0-0 (1 inn.)	vs. Virginia (4/12/19)
Mackenzie Lawter	Solo HR to LF	1-0 (2 inn.)	vs. Virginia (4/12/19)
Mackenzie Lawter	Solo HR to RC	1-0 (2 inn.)	vs. Virginia (4/12/19)
Meredith Slaw	2-run HR to LF	1-0 (5 inn.)	vs. Virginia (4/12/19)
Caitlyn Nolan	Solo HR to RC	1-0 (3 inn.)	at Charlotte (4/17/19)
Darby Trull	3-run HR to LC	0-0 (3 inn.)	at Charlotte (4/17/19)
Kelsey Bennett	Solo HR to RC	1-0 (7 inn.)	at Charlotte (4/17/19)
Grace Chavez	2-run HR to LC	1-0 (1 inn.)	at Charlotte (4/17/19)
Kelsey Bennett	3-run HR to CF	0-1 (5 inn.)	at Charlotte (4/17/19)
Emma Strouth	2-run HR to LF	2-2 (1 inn.)	vs North Carolina (4/21/19)
Darby Trull	Solo HR to RF	0-0 (5 inn.)	vs. North Carolina (4/21/19)
Mackenzie Lawter	2-run HR to RF	2-2 (4 inn.)	vs. North Carolina (4/21/19)
Maddi Banks	3-run HR to CF	0-1 (1 inn.)	at Boston College (4/27/19)
Caitlyn Nolan	2-run HR to LC	1-2 (3 inn.)	at Boston College (4/28/19)
Cana Davis	3-run HR to CF	1-1 (3 inn.)	at Boston College (4/28/19)
Mackenzie Lawter	2-run HR to CF	1-0 (6 inn.)	at Boston College (4/28/19)
Emma Strouth	3-run HR to LFL	2-2 (1 inn.)	vs. Longwood (4/30/19)
Caitlyn Nolan	Solo HR to LC	0-0 (5 inn.)	vs. Longwood (4/30/19)
Caitlyn Nolan	2-run HR to CF	1-2 (4 inn.)	vs. Longwood (4/30/19)
Grace Chavez	Solo HR to LC	0-0 (5 inn.)	vs. Longwood (4/30/19)

Home Run Totals


Nolan (18) | Bennett (13) | Strouth (12) | Lawter (10) | Chavez (7) | Bailey | Trull (7) | Slaw (4) | Velazquez (3) | Duff (3) | Banks (3) | Lattin (1) | Jones (1) | Davis (1)

HR Tidbits

Total team HRs: 90 | First-pitch HRs: 16 | Full-count HRs: 5 | Leadoff HRs: 14

HR Notes

Strouth/Nolan's HRs vs. Central Michigan were back-to-back Jones/Banks' HRs vs. Detroit Mercy were back-to-back Trull's HR vs. USF was inside the park Bennett's two HRs vs. [RV] Texas State were back-to-back Slaw/Nolan's HRs vs. UAB were back-to-back Nolan's HR vs. Georgia Tech was a leadoff, first-pitch shot Strouth's HR at NC State was Tech's first swing of the inning, following three straight walks to Velazguez, Trull and Nolan Lawter's HRs vs. Binghamton were in the same inning after batting around Strouth/Bennett's HRs at Pitt were back-to-back Velazquez's HR at Pitt was a leadoff shot in the first inning Lawter/Velazquez's HRs vs. Louisville were back-to-back Strouth's HR vs. Louisville was a two-run walk-off run-rule Both of Nolan's HRs versus Duke were in the second inning in a 1-0 count Duff's HRs against No. 20/17 JMU were back-to-back Tech hit a home run on a 1-0 count in four straight HRs, with three against Virginia and one at Charlotte Bennett's first HR at Charlotte broke the freshman single-season HR record Both of Strouth and Lawter's HRs vs. UNC were in 2-2 counts Davis' HR at Boston College was her first ever Nolan's HR vs. Longwood broke the school record for most in a season (18) Chavez's HR vs. Longwood went into the street and hit the ground and bounced underneath a car on Beamer Way, roughly 300 feet from home plate



Hokies sweep NC State in Raleigh

The Hokies earned their first of many sweeps in the ACC this spring, beginning with their three-game series to their name in Raleigh. It was Pete D'Amour's first ACC sweep as the Hokies finished with five on the year.

As stated on Page 1, Tech won its three games by not the same formula. In Game 1, it had a three-run third inning and held on to the lead. In Game 2, the bats were rolling as the Hokies hit five home runs. And Game 3 was the definition of a pitchers' duel, with Tech getting its run off a sac fly.

On the weekend, pitcher Carrie Eberle stole the show. The junior boasted a 0.74 ERA in 19 innings pitched. Only surrendering two earned runs in the three games, Eberle racked up 11 strikeouts and held batters to a .194 batting average.

Outfielder Emma Strouth hit a grand slam, Tech's first of the season, and finished with a team-high five RBIs during the three games. Four Hokies got multi-hits over the weekend, including third baseman Kelsey Bennett (4), outfielder Darby Trull (3), Strouth (3) and first baseman Jayme Bailey (2).

The Hokies outscored the Wolfpack 17-3 in the three games combined.

V7		Over				s fo	r١	/irg	gini	аT	ftbal ech (d by l	as					19)	_	4		1	
			Re	cord	: 3-0	н	om	e: C	0-0	Awa	y: 3-0	Co	nfe	rence	: 3-	0							
Player	avg	gp-gs	ab	r	h	2b	3b	hr	rbi	tb	slg%	bb	hp	so g	dp	ob%	sf	sh	sb-att	ро	а	e f	1d%
28 Grace Chavez	1.000	2-0	1	1	1	0	0	1	2	4	4.000	1	0	0	0	1.000	0	0	0-0	0	0	0	.000
8 Kelsey Bennett	.500	3-3	8	2	4	0	1	0	0	6	.750	1	0	1	0	.556	0	0	0-0	0	11	0	1.000
4 Darby Trull	.333	3-3	9	2	3	0	1	1	4	8	.889	2	0	2	0	.417	1	0	1-1	1	0	0	1.000
14 Emma Strouth	.333	3-3	9	1	3	0	0	1	5	6	.667	1	0	1	0	.400	0	0	0-0	1	0	0	1.000
20 Sierra Walton	.333	1-1	3	0	1	0	0	0	0	1	.333	0	0	1	0	.333	0	0	0-0	0	0	0	.000
2 Jayme Bailey	.286	3-3	7	1	2	0	0	1	3	5	.714	1	0	0	0	.333	1	0	0-1	34	0	0	1.000
18 Mackenzie Lawter	.200	3-3	5	0	1	0	0	0	0	1	.200	0	0	2	0	.200	0	0	0-0	11	1	0	1.000
29 Maddi Banks	.167	3-3	6	3	1	0	0	1	1	4	.667	0	0	4	0	.167	0	1	0-0	5	10	0	1.000
6 Lauren Duff	.167	2-2	6	0	1	0	0	0	0	1	.167	0	0	1	0	.167	0	0	0-0	0	0	0	.000
9 Al Velazquez	.125	3-3	8	3	1	0	0	0	0	1	.125	3	1	2	0	.417	0	0	0-0	1	0	1	.500
13 Caitlyn Nolan	.111	3-3	9	2	1	1	0	0	1	2	.222	2	1	3	0	.333	0	0	0-0	4	7	0	1.000
25 Carrie Eberle	.000	3-2	3	0	0	0	0	0	0	0	.000	0	0	1	0	.000	0	0	0-0	0	5	0	1.000
16 Meredith Slaw	.000	1-0	1	0	0	0	0	0	0	0	.000	0	0	0	0	.000	0	0	0-0	0	0	0	.000
3 Keely Rochard	.000	1-1	0	0	0	0	0	0	0	0	.000	0	0	0	0	.000	0	0	0-0	0	0	0	.000
21 Stacy Kalt	.000	2-0	0	0	0	0	0	0	0	0	.000	0	0	0	0	.000	0	0	0-1	0	0	0	.000
11 Cana Davis	.000	1-0	0	0	0	0	0	0	0	0	.000	0	0	0	0	.000	0	0	0-0	0	0	0	.000
19 Kinsey Johnson	.000	3-0	0	2	0	0	0	0	0	0	.000	0	0	0	0	.000	0	0	0-0	0	0	0	.000
Totals	.253	3	75	17	19	1	2	5	16	39	.520	11	2	18	0	.356	2	1	1-3	57	34	1	.989
Opponents	.194	3	67	3	13	3	1	1	3	21	.313	5	1	11	1	.260	0	0	0-0	57	13	3	.959

LOB - Team (17), Opp (13). DPs turned - Team (2), Opp (1).

(NC State Series Sorted by Earned run avg)

Player	era	w-l	арр	gs	cg	sho	sv	ip	h	r	er	bb	so	2b	3b	hr	b/avg	wp	hp	bk sf	a sha
3 Keely Rochard	0.00	0-0	1	1	0	0/0	0	0.0	0	0	0	2	0	0	0	0		0	0	0	0 0
25 Carrie Eberle	0.74	3-0	3	2	2	1/0	0	19.0	13	3	2	3	11	3	1	1	.194	0	1	0	0 נ
Totals	0.74	3-0	3	3	2	1/0	0	19.0	13	3	2	5	11	3	1	1	.194	0	1	0	0 0
Opponents	4.79	0-3	3	3	2	0/0	0	19.0	19	17	13	11	18	1	2	5	.253	3	2	0	2 1

LAST NORTH CAROLINA SERIES BOX SCORES

VT 4, NCSU 2 (March 15, 2019)

- Pitcher Carrie Eberle sprinkled out seven hits and
- a walk, allowing two runs ti pick up her 11th W.
- Outfielder Emma Strouth tallied two hits and an RBI, while shortstop Caitlyn Nolan had an RBI double.

• NC State's pitcher Sydney Nester held the Hokies in check relatively, striking out six and surrendering just one earned run.

Virginia Tech 4	(19-4	4,3	-1	AC	:C)						NC State 2 (16-	9,0-1 A	cc)						
Player		82				ьь				ab.	Player	ab				bb	10	202		lob
Al Velazquez rf			0	0	0	2		0	0	0	Russ If	4	0	2	0	0	1	1	0	0
Stacy Kalt pr		0	0		0	0		0		0	Nordberg rf	3	0	0	0		1	1		2
Darby Trull cf			0	0	1	0		0		0	Johnston 1b	3	0	1	0		1	6		0
Caitlyn Nolan ss			1		1	0		2		1	Garner pr	0	0	0	0		0	0		0
Emma Strouth If			0			1		0		0	Morris 3b		1		1	0		0		0
Kelsey Bennett 3b		3	0	1	0	0	0	0	2	1	Jones, N. 2b	3	0	0	0	0	2	5	1	-4
Jayme Bailey 1b		3	0	1	0	0	0	11	0	0	Farricker dp	3	1	1	0	0	0	0	0	0
Carrie Eberle p		3	0	0	0	0	1	0	2	1	Wagner c	2	0	0	0	0	1	5	3	0
Sierra Walton dp		3	0	1	0	0	1	0	0	2	Moore ph	1	0	1	0	0	0	0	0	0
Kinsey Johnson pr		0	1	0	0	0	0	0	0	0	Rizzi cf	3	0	0	0	0	0	1	0	0
Maddi Banks 2b		2	2	0	0	0	1	1	4	0	Visser ss	3	0	0	1	0	1	2	1	0
Mackenzie Lawter c		0	0	0	0	0	0	7	1	0	Nester p	0	0	0	0	0	0	0	0	0
Score by Innings	1		3			5 6		7	R	н	E 0									
Virginia Tech		0								6										
NC State	0	0	0		1	0 0		1	2	7	2									
Morris(7). SH - M. Ba Virginia Tech Carrie Eberle	nks(1) Ip	. SF	- 0	. T	ull(bb		5 - 5 2 b	5. К 	alt(1		Nolan(6); Farricker(3). Iailey(3). <u>NC State</u> Nester	10 - Kossi 10 7.0	h		er_)					
Win - C. Eberle (11-1) WP - Nester(6). Inher	ited n	inne	irs/s	ico	ed:	None	. Pi	tche			C. Eberle 105/69; Nesl	ter 118/69.								

VT 12, NCSU 1 (March 16, 2019)

• The Hokies tied a school record by hitting five home runs in a game on their way to winning the series.

• Rather than one player hitting two or what not, Tech had five players go deep, including a grand slam by outfielder Emma Strouth.

The run-rule win was Tech's first in an ACC game.
NC State's Devin Wallace, who couldn't get an out, was pulled in the first inning.

Virginia Tech 12	20-4	,4-	11	ACC)					NC State 1 (16	-10,0-2	AC	C)						
Player				rbi						Player	ab						50		
Al Velazquez rf	3				1		1		0	Russ If	2		1		1		1	0	1
Cana Davis rf	c				0		0		0	Nordberg rf	1	0	0		1	0	0	0	0
Darby Trull cf	3		3			0	1		0	Marris 3b	2	0	0		0			3	1
Caitlyn Nolan ss	2					0	0		0	Johnston 1b	2	0	0		0	0	3	0	1
Emma Strouth If	4			4		0	0		1	Farricker cf	2	1	1	0	0		0	0	0
Kelsey Bennett 3b						0				Moore dp									
Jayme Bailey 1b	3			2		0	11		2	Jones, N. 2b	2	0	0		0		4	0	0
Lauren Duff dp	3			0	0	0	0		0	Wagner c Visser ss	2	0	0	0	0	0	5	0	0
Kinsey Johnson pr									1								0		
Mackenzie Lawter c	1			2	0	1	1		1	Wallace p	0	0	0		0	0	0	0	0
Grace Chavez ph Maddi Banks 2b	1			1	0			4	0	Nester p	0	0	0		0		1	0	0
Maddi Banks 2b Meredith Slaw nh	- 1					1	1		0	Woodall p Totals	17			1	2		15	5	3
Meredith Slaw ph Keely Rochard p	2					0	0		0	Totals	17	1	3	1	- 2	1	15	5	3
Carrie Eberle p					0				0										
Totals		12			4			11	- 0										
NC State		0		-	•	1	3			8 - Russ(3): Farricker	(4) 38 - 0		æ						
										nks(2). SB - D. Trull(4									
Virginia Tech	ip t							19.		NC State	ip						ab t		IP.
Keely Rochard	0.0 0	0	0	2	0	0	2	8		Wallace	0.0	0	3	3	3	0	0	3 :	16
Carrie Eberle	5.0 3	1	0	0	1	17 :	17	52		Nester			4			0			20
										Woodall	4.0	6	5	4	1	3	19 2	0 :	71
Win - C. Eberle (12-1)	Wagner	(10)	. In	herit	ed 1	unr	wrs/	score	ed: C.	Eberle 2/0; Nester 3/3 5.	. Pitches/s	trika	16:	K. R	achi	ird			
	Wallace																		
WP - Wallace(8). PB - 8/0; C. Eberle 52/32;		18-	Tirr	Kas		38	- 41	ev Le											
WP - Wallace(8). PB - 8/0; C. Eberle 52/32; Umpires - HP: Anthon	iy Small						: AL	ex Li	ыр										
WP - Wallace(8). PB -	iy Small i: 1:36						: AL	ex Li	ыар										

VT 1, NCSU 0 (March 17, 2019)

• The Pack's Devin Wallace, who didn't have her A-game the day before, had it on Sunday and held Tech to just two hits and one run.

• The Hokies scored thanks to third baseman Kelsey Bennett ripping a triple to right center and then scored (sac fly to right) by Jayme Bailey.

• The Pack put the pressure on in the bottom of the 7th, getting a single but Eberle closed the door with a strikeout looking for the third out.

Player								00			Player					60				
Al Velazouez rf		3	0	0	0	0	0	0	0	3	Russ If	1	0	0	0	2	0	1	0	~
Stacy Kalt pr		ō	ō	ñ	ō	ő	ō	ő	õ	ō	Nordberg rf	3	ñ	ĩ	ō	0	ñ	ĩ	ñ	
Darby Trull of		ā	ō	ñ	ō	ĩ	ĩ	ő	õ	ő	Morris 3h	3	ñ	ō	ō	ő	ñ	ō	ñ	
Caitlyn Nolan ss		ā	ō	ñ	ō	ō	5	5	3	5	Johnston do	3	ñ	ō	ō	ő	ñ	ñ	ñ	
Emma Strouth If		ā	ō	ō	ō	ő	ĩ	ī	ō	ĩ	Farricker 1h	3	ñ	ĩ	ō	ő	ñ	5	ñ	
Kelsey Bennett 3b		ź	ī	ĩ		1	ī	ō	4	ō	Jones, N. 2b	1	ō	ō	ó	ō	ī	1	ō	
Kinsey Johnson pr		0	0	0	o	0	0	0	0	o	Garner ph	1	0	o	0	0	1	0	0	
Jayme Bailey 1b		1	0	0	1	1	0	12	0	o	Moore ph	1	0	o	0	0	0	0	0	
Lauren Duff dp		3	0	0	0	0	1	0	0	1	Rizzi cf	2	0	1	0	0	1	3	0	
Mackenzie Lawter c		3	0	1	0	0	1	3	0	0	Wagner c	2	0	0	0	0	0	10	0	
Maddi Banks 2b		2	0	0	0	0	2	3	2	1	Visser ss	2	0	0	0	0	0	3	2	
Grace Chavez ph		0	0	0	0	1	0	0	0	0	Wallace p	0	0	0	0	0	0	0	0	
Carrie Eberle p		0	0	0	0	0	0	0	3	0	Totals	22	Û	3	0	2	3	21	2	
Totals		23	1	2	1	4	9	21	12	8										
Score by Innings		2				5 (7	R		E									
Virginia Tech	0	0	0			0 0		0	1	2	0									
NC State	0	0	0		0	0 0		0	0	3	0									
DP - VT 1. LOB - VT 8; Virginia Tech Carrie Eberle			,	er	50		ല	-		/elazc	NC State	- J. Bailey	h							
Win - C. Eberle (13-1)	Los		Nall	ace	(7·	7).	Sav	e - N	lone											
WP - Wallace(9), HBP	by W	/alli	ece.	(C.	Nol	an):	by I	с. ен	serle	(Rizz	i): by Wallace (A. Velazo	unz), PB -	w	agn	er(1	1).				
										22144	: Wallace 128/76.									

TEAM/INDIVIDUAL HIGHS

	TEAM GAME HIGHS			INDIVIDUAL GAME HIGHS
	Batting			Batting
Hits: 17 - vs RBIs: 18 - at Doubles: 5 - vs Triples: 1 - (8 Home runs: 5 - at Total bases: 29 - at Valks: 9 - at Strikeouts: 9 - at Sac files: 2 - at Stolen bases: 7 - vs Hit by pitch: 5 - at Caught stealing: 2 - at Runners LOB: 12 - vs Hit into DP: 2 - vs	I times) Pitt (Mar 23, 2019) Detroit Mercy (Feb 16, 2019 at Charleston, S.C.) Pitt (Mar 23, 2019) Purdue (Feb 10, 2019 at Mt. Pleasant, S.C.) Georgia (Mar 01, 2019) Itimes) NC State (Mar 10, 2019) Pitt (Mar 23, 2019) Pitt (Mar 23, 2019) Pitt (Mar 23, 2019) Eoston College (Apr 26, 2019) I Conses) Pitt (Mar 24, 2019) Boston College (Apr 26, 2019) Boston College (Apr 26, 2019) NC State (Mar 15, 2019) NC State (Mar 15, 2019) Surdue (Feb 10, 2019 at Mt. Pleasant, S.C.) Eoston College (Apr 28, 2019) Structue (Feb 10, 2019 at Mt. Pleasant, S.C.) ETSU (Feb 17, 2019 at Charleston, S.C.) C Contral Michigan (Feb 08, 2019 at Mt. Pleasant, S.C.) Pitt (Mar 23, 2019)	At bats: Runs scored: Hits: Doubles: Triples: Home runs: Total bases: Walks: Strikeouts: Strikeouts: Sac hits: Sac hits: Stolen bases: Hit by pitch: Caught stealing: Runners LOB:	$\begin{array}{cccccccccccccccccccccccccccccccccccc$	[5 times) [14 times) Jarby Trull vs ETSU (Feb 17, 2019 at Charleston, S.C.) Jarby Trull vs ETSU (Feb 17, 2019) Mackenzie Lawter at Pitt (Mar 23, 2019) [5 times) [5 times] [5 t
2 - vs	s Virginia (Apr 13, 2019)			Fielding
Assists: 17 - vs Errors: 4 - vs Passed balls: 1 - (5	Fielding : Georgia (Mar 01, 2019) 5 ETSU (Feb 17, 2019 at Charleston, S.C.) 9 Purdue (Feb 09, 2019 at Mt. Pleasant, S.C.) times) 15 times)	Putouts: Assists: Errors: Passed balls:	6 - 0 6 - 0 2 - 1 2 - 0 2 - 1	(4 times) Carrie Eberle vs ETSU (Feb 17, 2019 at Charleston, S.C.) Zaityn Nolan vs Georgia Tech (Mar 09, 2019) Jayme Bailey vs Purdue (Feb 09, 2019 at Mt. Pleasant, S.C.) Caitlyn Nolan vs Texas State (Feb 23, 2019 at Tampa, Fla.) (elsey Bennett vs UAB (Mar 02, 2019 at Athens, Ga.) (5 times)
	Pitching			Pitching
Runs allowed: 17 - vs Earned runs: 10 - vs Walks allowed: 12 - vs Strikeouts: 13 - vs Haits allowed: 13 - at Hits allowed: 14 - vs Doubles allowed: 1 - 6 Homers allowed: 5 - vs Wild pitches: 2 - vs	: Georgia (Mar 01, 2019) : Texas State (Feb 22, 2019 at Tampa, Fla.) : Seorgia Tech (Mar 10, 2019) : Texas State (Feb 22, 2019 at Tampa, Fla.) : Cantral Michigan (Feb 08, 2019 at Mt. Pleasant, S.C.) : Charleston So. (Feb 17, 2019) : Pitt (Mar 24, 2019) : Pitt (Mar 24, 2019) : Georgia Tech (Mar 10, 2019) : times) : Georgia Tech (Mar 10, 2019) : Wichita State (Feb 08, 2019 at Mt. Pleasant, S.C.) : Longwood (Apr 30, 2019) : Stexas State (Feb 22, 2019 at Tampa, Fla.)	Innings pitched: Runs allowed: Earned runs: Walks allowed: Strikeouts: Hits allowed: Doubles allowed: Triples allowed: Homers allowed: Wild pitches:	9 - 1 9 - 1 9 - 1 13 -	(28 times) Mara Strum vs Texas State (Feb 22, 2019 at Tampa, Fla.) (eely Rochard vs Georgia Tech (Mar 10, 2019) Mara Strum vs Texas State (Feb 22, 2019 at Tampa, Fla.) (eely Rochard vs Central Michigan (Feb 08, 2019 at Mt. Pleasant, S.C.) (eely Rochard at Charleston So. (Feb 17, 2019) (eely Rochard at Charleston So. (Feb 17, 2019) (eely Rochard at Charleston Fech (Mar 10, 2019) (eely Rochard vs Georgia Tech (Mar 10, 2019) (eely Rochard vs Georgia Tech (Mar 10, 2019) (eely Rochard vs Georgia Tech (Mar 10, 2019) 6 times) Cely Rochard vs Georgia Tech (Mar 10, 2019) Carrie Eberle vs Wichita State (Feb 08, 2019 at Mt. Pleasant, S.C.)

OPPONENT TEAM/INDIVIDUAL HIGHS

OPPONENT INDIVIDUAL GAME HIGHS

OPPONENT TEAM GAME HIGHS

	Batting	Batting
At bats: Runs scored: Hits: Doubles: Triples: Total bases: Valks: Strikeouts: Strikeouts: Stolen bases: Hit by pitch: Caught stealing: Runners LOB: Hit into DP:	35 - at Georgia (Mar 01, 2019) 17 - vs Georgia Tech (Mar 10, 2019) 18 - vs Georgia Tech (Mar 10, 2019) 19 - vs Georgia Tech (Mar 10, 2019) 12 - vs Texas State (Feb 22, 2019) at Tampa, Fla.) 13 - vs Ceorgia Tech (Mar 10, 2019) 13 - vs Ceorgia Tech (Mar 10, 2019) 13 - vs Charleston So. (Feb 17, 2019) 13 - at Pitt (Mar 24, 2019) 1 - (4 times) 1 - (4 times) 4 - vs Louisville (Mar 29, 2019) 4 - vs Georgia Tech (Mar 09, 2019) 1 - (7 times) 10 - vs Georgia Tech (Mar 09, 2019) 1 - (15 times)	At bats: 5 - Sikes at Georgia (Mar 01, 2019) 5 - K. Krzus vs Georgia Tech (Mar 10, 2019) 7 - K. Krzus vs Georgia Tech (Mar 02, 2019) 1 - T. Awald vs Georgia Tech (Mar 02, 2019) 4 - T. Awald vs Georgia Tech (Mar 02, 2019) 4 - K. Krzus vs Georgia Tech (Mar 10, 2019) 8 - K. Krzus vs Georgia Tech (Mar 10, 2019) 8 - McDowell, C. vs Texas State (Feb 22, 2019 at Tampa, Fla.) 4 - O'Neal at Georgia (Mar 02, 2019) 0 - O'Neal at Georgia Tech (Mar 10, 2019) 1 - O'Neal at Georgia Tech (Mar 10, 2019) 1 - (6 times) 1 - (17 times) 1 - (17 times) 2 - S. Webb vs Georgia Tech (Mar 10, 2019) 3 - S. Webb vs Georgia Tech (Mar 10, 2019) 3 - S. Webb vs Georgia Tech (Mar 10, 2019) 3 - S. Webb vs Georgia Tech (Mar 02, 2019) 3 - S. Webb vs Georgia Tech (Mar 10, 2019) 3 - S. Webb vs Georgia Tech (Mar 10, 2019) 3 - C. McGaffic at Pitt (Mar 24, 2019) 3 - C. McGaffic at Pitt (Mar 24, 2019) 3 - G times) <t< td=""></t<>
	Fielding	Fielding
Putouts: Assists: Errors: Passed balls: DPs turned:	24 - at Georgia (Mar 01, 2019) 14 - at Charleston So. (Feb 16, 2019) 4 - vs JMU (Apr 10, 2019) 4 - vs Longwood (Apr 30, 2019) 2 - vs ETSU (Feb 17, 2019 at Charleston, S.C.) 2 - vs Central Michigan (Feb 08, 2019 at Mt. Pleasant, S.C.) 2 - at Pitt (Mar 23, 2019) 2 - vs Virginia (Apr 13, 2019)	Putouts: 12 - T. Awald vs Georgia Tech (Mar 10, 2019) Assists: 5 - EWING, D. at Charleston So. (Feb 16, 2019) 5 - GRAY at Charleston Argentiation (Apr 17, 2019) Errors: 2 - (4 times) Passed balls: 2 - Toler vs ETSU (Feb 17, 2019 at Charleston, S.C.) Pitching - - Innings pitched: 7.0 - (8 times) - -
Innings pitched: Runs allowed: Earned runs: Walks allowed: Strikeouts: Hits allowed: Doubles allowed: Triples allowed: Homers allowed: Wild pitches: Hit batters:	Pitching 8.0 - at Georgia (Mar 01, 2019) 18 - at Pitt (Mar 23, 2019) 18 - at Pitt (Mar 23, 2019) 9 - at Boston College (Apr 26, 2019) 9 - at Boston College (Apr 26, 2019) 9 - at Soston College (Apr 26, 2019) 7 - vs Detroit Mercy (Feb 16, 2019 at Charleston, S.C.) 5 - sv Durdue (Feb 10, 2019 at ML Neasant, S.C.) 5 - at Georgia (Mar 01, 2019) 1 - (8 times) 5 - at NC State (Mar 16, 2019) 5 - at NC State (Mar 16, 2019) 5 - at Pitt (Mar 23, 2013) 5 - at Boston College (Apr 26, 2019) 5 - at Boston College (Apr 26, 2019)	Runs allowed: 13 - Watson vs Louisville (Mar 31, 2019) Earned runs: 11 - Watson vs Louisville (Mar 31, 2019) Walks allowed: 6 - Anderson at Boston College (Apr 26, 2019) Strikeouts: 9 - Wallace at NC State (Mar 17, 2019) Hits allowed: 12 - B. Knight at Pitt (Mar 23, 2019) Doubles allowed: 4 - B. Knight at Pitt (Mar 24, 2019) Triples allowed: 4 - (8 times) Homers allowed: 3 - Dolby at Boston College (Apr 26, 2019) Wild pitches: 3 - Dolby at Boston College (Apr 28, 2019) 3 - Dolby at Boston College (Apr 28, 2019)

TEAM GAME-BY-GAME SITUATIONS (BATTING) With Total With Bases Bases With Reach as 3rd and vs vs Right 6-17 Date Opponent h/ab Left Runners Empty Loaded 2-outs RBI-op Leadoff LT 2out LOB Feb 08 vs Wichita State 13-28 7-11 9-19 4-5 4-9 1-1 1-6 5-13 4 3-6 5-14 Feb 08 vs Central Michigan 10-27 0-0 10-27 5-13 0-4 2-7 2-9 3-6 3-5 7 2-3 Feb 09 11-31 0-0 4-17 7-14 0-0 3-10 3-11 3-7 8 vs Purdue 11-31 Feb 09 at Col. of Charleston 13-27 0-0 13-27 10-21 3-6 1-1 3-7 8-12 3-5 5-5 4 12-27 0-0 12-27 6-20 6-7 0-2 1-4 12 Feb 10 vs Purdue 3-9 5-17 5-6 0-0 vs Detroit Mercy 17-30 7-11 0-0 3-7 7-15 3-5 4-5 Feb 16 17-30 10-19 4 10-31 0-0 6-23 0-0 9 Feb 16 at Charleston So. 10-31 4-8 1-8 3-15 5-7 2-4 15-34 0-0 15-34 9-21 6-13 1-3 2-3 12 Feb 17 vs ETSU 5-12 6-14 4-8 Feb 17 at Charleston So. 14-34 0-0 14-34 8-23 6-11 0-0 7-14 7-16 5-7 1-1 9 6-20 0-0 6-20 5-10 Feb 22 vs Texas State 1-10 1-3 1-6 3-7 2-5 2-3 5 0-2 Feb 22 at South Florida 5-24 0-0 5-24 2-10 3-14 3-8 1-3 1-7 0-1 5 10-31 Feb 23 10-31 0-0 5-16 5-15 0-0 3-9 1-1 vs Georgia State 7-14 3-7 8 Feb 23 vs Texas State 10-28 0-0 10-28 7-12 3-16 0-1 4-11 3-6 2-6 2-2 4 10-29 0-0 5-22 0-3 2-5 Feb 24 vs Georgia State 10-29 5-7 1-8 3-10 5-6 9 Feb 27 8-23 0-0 8-23 5-12 2-8 2-5 at Radford 3-11 1-1 3-9 1-1 5 Mar 01 at Georgia 11-34 5-18 6-16 8-21 3-13 0-0 3-11 5-13 3-8 0-1 10 vs UAB 11-32 4-7 1-2 Mar 02 0-0 11-32 5-20 6-12 0-2 2-91-12 7 Mar 02 at Georgia 1-16 0-0 1-16 1-2 0-14 0-1 1-6 0-1 0-5 0-0 3 Mar 03 vs UAB 7-25 4-14 3-11 1-12 6-13 0-0 1-7 0-6 4-6 0-0 6 6-23 *Mar 09 **GEORGIA TECH** 2-10 4-13 2-8 4-15 0-0 1-7 1-3 2-6 1-1 3 **GEORGIA TECH** 8-29 7-20 4-16 7 *Mar 10 1-9 4-13 0-1 1-8 2-9 3-7 1-2 7-26 *Mar 10 **GEORGIA TECH** 3-10 4-16 3-8 4-18 0-0 3-9 1-3 2-7 1-1 3 6-25 2-11 2-10 *Mar 15 at NC State 0-0 6-25 4-14 0-0 3-10 5-7 1-1 5 11-27 0-0 11-27 2-7 1-6 *Mar 16 at NC State 5-13 6-14 1-1 4-5 1-2 4 0-8 1-2 *Mar 17 at NC State 2-23 0-0 2-23 2-15 0-1 1-8 0-3 2-7 8 Mar 19 BINGHAMTON 10-22 10-22 0-0 6-14 1-2 4-8 3-7 4-8 4-4 3-5 5 Mar 19 BINGHAMTON 9-25 0-0 9-25 6-19 3-6 0-2 0-5 5-17 4-5 3-5 6 1-2 Mar 20 LIPSCOMB 11-31 0-0 11-31 5-13 6-18 6-12 4-9 0-61-1 7 2 *Mar 23 at Pitt 14-26 0-0 14-26 11-15 3-11 4-4 2-6 7-8 3-5 5-5 *Mar 23 at Pitt 12-34 12-34 7-22 5-12 0-0 4-7 0-2 0-0 3-11 5-14 7 at Pitt 4-15 3-4 *Mar 24 11-30 0-0 11-30 7-15 1-1 5-12 5-13 3-7 7 Mar 27 RADFORD 12-23 0-0 12-23 7-13 5-10 1-1 8-11 5-8 2-4 0-0 4 *Mar 29 LOUISVILLE 9-31 0-0 4-19 1-2 0-7 0-0 9-31 5-12 5-13 3-8 6 *Mar 30 LOUISVILLE 9-24 0-0 9-24 6-18 3-6 2-5 0-4 6-12 3-4 4-6 6 11-27 7-16 1-2 0-2 6-12 4-8 *Mar 31 LOUISVILLE 0-0 11-27 4-11 3-6 2-4 3 0-0 1-2 *Apr 06 at Duke 6-26 6-26 3-12 3-14 1-8 2-6 3-7 7 12-31 0-0 12-31 6-17 0-0 3-7 1-1 *Apr 06 at Duke 6-14 3-9 4-8 5 5-26 3-17 *Apr 07 5-26 0-0 2-9 0-0 3-10 1-4 1-7 at Duke 0-0 5 Apr 10 JMU 2-23 0-0 2-23 0-7 2-16 0-1 0-7 0-2 1-7 0-0 5 0-0 0-2 Apr 10 11-24 11-24 6-12 0-1 3 JMU 6-15 5-9 2-7 3-4 *Apr 12 VIRGINIA 8-21 0-0 8-21 3-13 5-8 1-1 3-7 3-12 4-5 3-4 3 3-7 1-6 0-3 *Apr 13 VIRGINIA 6-22 0-0 6-22 4-9 2-13 0 - 02-65 *Apr 13 VIRGINIA 9-28 0-0 9-28 4-15 5-13 0-0 3-9 4-11 4-6 1-3 6 3-4 2-2 Apr 17 at Charlotte 10-33 6-18 4-15 3-20 7-13 0-0 4-12 3-10 5-7 7 Apr 17 at Charlotte 10-26 0-0 10-26 6-12 4-14 0-0 2-7 5-10 2-5 4 3-23 8-24 NORTH CAROLINA *Apr 20 3-23 0-0 0-8 3-15 0-0 1-7 0-1 2-7 0-0 3 8-18 0-0 *Apr 21 NORTH CAROLINA 0-6 0-0 4-13 4-11 4-8 2-5 3-6 5 *Apr 21 NORTH CAROLINA 4-24 0-0 4-24 3-7 1-17 0-0 3-9 2-5 1-7 0-0 2 *Apr 26 0-0 8-23 9 8-23 7-17 0-2 at Boston College 7-12 6-13 3-6 3-6 1-6 *Apr 27 at Boston College 14-26 0-0 14-26 9-19 5-7 3-6 6-11 8-15 4-5 2-3 10 *Apr 28 at Boston College 9-28 0-0 9-28 5-15 4-13 0-4 3-10 3-7 1-3 2-8 11 0-0 9-24 0-0 Apr 30 LONGWOOD 9-24 4-12 5-12 1-6 2-6 3-6 0-1 3 6-26 443-1284 Apr 30 LONGWOOD 6-26 0-0 4-12 2-14 0-0 0-52-9 3-6 2-3 3 176-480 155-323 78-129 310 482-1415 39-131 267-765 215-650 22-66 151-461 Totals .341 .345 .349 .331 .333 .298 .328 .367 .480 .605

14

TEAM GAME-BY-GAME SITUATIONS (PITCHING)

							•					
		Score	Total	vs	vs	With	Bases	With	Reach as	Gnd	Fly	
Date	Opponent	Score	h/ab	Left	Right	Runners	Empty	2-outs	Leadoff	Out	Out	ERA
Feb 08	vs Wichita State	11-3	6-21	2-10	4-11	2-14	4-7	1-6	3-5	4	3	4.20
Feb 08	vs Central Michigan	6-0	2-23	1-9	1-14	0-6	2-17	1-8	0-7	0	8	1.75
Feb 09	vs Purdue	7-5	5-28	2-6	3-22	3-17	2-11	1-7	3-7	10	7	2.21
Feb 09	at Col. of Charleston	13-0	1-16	0-8	1-8	1-6	0-10	0-5	1-5	1	7	1.75
Feb 10	vs Purdue	5-0	3-24	0-4	3-20	2-6	1-18	2-9	0-7	1	10	1.35
Feb 16	vs Detroit Mercy	13-0	0-14	0-4	0-10	0-1	0-13	0-4	0-5	2	3	1.17
Feb 16	at Charleston So.	4-0	2-23	2-11	0-12	0-3	2-20	1-8	0-7	15	1	0.98
Feb 17	vs ETSU	8-3	6-27	1-11	5-16	4-11	2-16	2-9	1-7	16	1	0.98
Feb 17	at Charleston So.	10-0	0-21	0-7	0-14	0-4	0-17	0-7	0-7	2	6	0.86
Feb 22	vs Texas State	5-17	6-21	2-9	4-12	5-12	1-9	4-10	1-5	6	7	1.69
Feb 22	at South Florida	2-7	11-27	7-18	4-9	6-14	5-13	1-6	3-6	9	4	2.06
Feb 23	vs Georgia State	6-0	4-25	2-6	2-19	1-6	3-19	2-9	1-7	2	10	1.87
Feb 23	vs Texas State	10-0	6-24	2-9	4-15	2-15	4-9	3-9	4-6	8	4	1.73
Feb 24	vs Georgia State	5-1	2-26	1-10	1-16	1-11	1-15	0-8	2-7	10	6	1.67
Feb 27	at Radford	10-0	3-18	3-7	0-11	0-4	3-14	2-7	0-5	3	6	1.58
Mar 01	at Georgia	7-6	12-35	7-15	5-20	5-17	7-18	7-14	2-8	11	4	1.66
Mar 02	vs UAB	8-6	10-31	5-8	5-23	6-18	4-13	5-12	3-7	10	7	1.81
Mar 02	at Georgia	0-8	8-19	3-8	5-11	4-10	4-9	1-5	3-5	4	6	2.19
Mar 03	vs UAB	4-1	3-24	0-7	3-17	1-5	2-19	1-8	0-7	4	15	2.12
*Mar 09	GEORGIA TECH	5-1	10-31	5-12	5-19	4-19	6-12	3-10	4-7	10	1	2.06
*Mar 10	GEORGIA TECH	7-10	14-32	4-8	10-24	5-16	9-16	1-7	4-7	5	6	2.47
*Mar 10	GEORGIA TECH	5-4	7-27	3-9	4-18	2-11	5-16	2-9	3-7	13	3	2.55
*Mar 15	at NC State	4-2	7-28	2-4	5-24	3-10	4-18	3-10	2-7	11	3	2.52
*Mar 16	at NC State	12-1	3-17	1-2	2-15	0-6	3-11	1-6	2-5	11	2	2.44
*Mar 17	at NC State	1-0	3-22	0-1	3-21	1-8	2-14	1-8	1-7	13	3	2.33
Mar 19	BINGHAMTON	12-0	3-19	0-0	3-19	1-11	2-8	0-6	3-5	5	4	2.26
Mar 19	BINGHAMTON	9-1	2-18	0-0	2-18	0-13	2-5	0-5	3-5	1	3	2.20
Mar 20	LIPSCOMB	9-7	9-32	6-16	3-16	5-17	4-15	3-11	2-7	9	5	2.23
*Mar 23	at Pitt	18-0	2-17	0-2	2-15	1-7	1-10	1-6	1-5	1	5	2.17
*Mar 23	at Pitt	9-1	6-25	0-2	6-23	2-10	4-15	3-9	1-7	10	4	2.12
*Mar 24	at Pitt	10-2	3-23	1-2	2-21	1-11	2-12	0-6	3-7	3	4	2.12
Mar 27	RADFORD	8-0	5-21	3-9	2-12	1-10	4-11	1-6	1-5	5	4	2.07
*Mar 29	LOUISVILLE	5-7	9-31	6-13	3-18	5-20	4-11	1-8	4-8	13	2	2.23
*Mar 30	LOUISVILLE	10-1	5-19	4-9	1-10	1-12	4-7	0-5	2-5	2	6	2.21
*Mar 31	LOUISVILLE	13-5	5-23	1-9	4-14	3-8	2-15	2-8	2-6	5	5	2.31
*Apr 06	at Duke	3-0	5-24	1-9	4-15	0-13	5-11	0-5	3-7	õ	3 3	2.24
*Apr 06	at Duke	6-0	4-25	3-10	1-15	1-10	3-15	3-10	2-7	4	10	2.17
*Apr 07	at Duke	2-1	3-24	2-14	1-10	0-9	3-15	0-7	1-7	12	3	2.11
Apr 10	JMU	1-3	6-26	0-6	6-20	3-9	3-17	0-6	1-7	9	3	2.13
Apr 10	JMU	12-0	0-15	0-3	0-12	0-0	0-15	0-5	0-5	Ž	9	2.09
*Apr 12	VIRGINIA	8-0	2-16	0-0	2-16	0-3	2-13	0-4	0-7	5	4	2.05
*Apr 13	VIRGINIA	1-0	1-22	0-0	1-22	0-3	1-19	0-7	1-7	3	10	2.00
*Apr 13	VIRGINIA	7-0	4-24	1-2	3-22	1-4	3-20	4-11	0-7	8	7	1.94
Apr 17	at Charlotte	9-1	7-27	5-14	2-13	3-15	4-12	2-9	2-7	6	9	1.92
Apr 17	at Charlotte	8-0	4-17	3-9	1-8	2-12	2-5	1-6	4-5	5	4	1.89
*Apr 20	NORTH CAROLINA	0-3	5-27	2-18	3-9	3-9	2-18	4-12	0-7	10	6	1.87
*Apr 21	NORTH CAROLINA	5-0	2-24	2-16	0-8	0-9	2-15	2-9	1-7	7	10	1.82
*Apr 21	NORTH CAROLINA	4-8	10-30	6-17	4-13	6-17	4-13	1-8	3-7	7	7	1.92
*Apr 26	at Boston College	10-2	5-24	3-7	2-17	2-11	3-13	3-10	1-6	6	6	1.93
*Apr 27	at Boston College	11-1	5-19	3-9	2-10	2-9	3-10	1-5	2-5	7	2	1.92
*Apr 28	at Boston College	8-1	5-25	1-9	4-16	1-9	4-16	2-9	2-3	10	4	1.88
Apr 30	LONGWOOD	6-0	3-23	1-2	2-21	0-6	3-17	0-7	2-7	13	6	1.84
Apr 30	LONGWOOD	8-5	5-26	0-2	5-24	1-14	4-12	2-9	4-7	1	13	1.86
Totals	LONGHOOD	380-124	259-1250	109-412	150-838	103-531	156-719	81-410	94-339	356	291	1.86
101010		000 124	.207	.265	.179	.194	.217	.198	.277	000	201	1.00
			07	.200								

+

-

TEAM GAME-BY-GAME HITTING

Date	Opponent	ab	r	h	rbi	2b	3b	hr	tb	bb	ibb	sb	cs	hbp	sac	sf	gdp	k	ро	а	е	lob	avg
Feb 08	vs Wichita State	28	11	13	10	4	0	1	20	1	0	1	0	1	0	0	0	3	15	5	1	4	.464
Feb 08	vs Central Michigan	27	6	10	6	0	0	2	16	2	0	0	0	1	0	1	1	1	21	0	0	7	.418
Feb 09	vs Purdue	31	7	11	6	4	0	1	18	4	0	3	0	0	0	1	0	0	21	11	4	8	.395
Feb 09	at Col. of Charleston	27	13	13	11	1	0	0	14	5	0	3	0	0	0	0	0	0	15	2	0	4	.416
Feb 10	vs Purdue	27	5	12	5	5	1	0	19	7	0	7	0	0	0	1	1	1	21	2	0	12	.421
Feb 16	vs Detroit Mercy	30	13	17	12	2	0	2	25	2	0	2	1	0	0	0	0	2	15	2	0	4	.447
Feb 16	at Charleston So.	31	4	10	4	1	Ó	0	11	2	0	1	0	0	1	Ó	Ó	2	21	14	0	9	.428
Feb 17	vs ETSU	34	8	15	8	2	Õ	2	23	5	Õ	2	Õ	2	0	Ō	Õ	3	21	17	1	12	.430
Feb 17	at Charleston So.	34	10	14	10	4	Ŏ	2	24	6	Õ	2	Õ	Ō	Õ	Ŏ	Õ	ĭ	21	3	Ó	9	.428
Feb 22	vs Texas State	20	5	6	5	Ó	Ő	1	9	3	Õ	1	Õ	1	1	Õ	Õ	4	15	5	1	5	.419
Feb 22	at South Florida	24	2	5	2	ŏ	ŏ	1	8	3	ŏ	ò	1	1	ò	ŏ	ŏ	3	18	8	1	5	.403
Feb 23	vs Georgia State	31	6	10	5	ŏ	ŏ	2	16	3	ŏ	2	Ö	1	ŏ	Ő	Õ	2	21	2	Ó	8	.395
Feb 23	vs Texas State	28	10	10	10	2	Ő	3	21	2	ŏ	2	1	2	ŏ	Ő	Ő	2	18	10	3	4	.392
Feb 24	vs Georgia State	29	5	10	5	0	0	1	13	3	0	4	0	0	Ő	0	0	2	21	9	3	9	.389
Feb 24 Feb 27	at Radford	29	10	8	8	1	0	3	18	4	0	4	1	2	1	0	0	2	15	2	0	9 5	.387
Mar 01		34	7	11	7	5	1	1	21	5	0	0	0	1	1	0	0	8	24	11	1	10	.382
Mar 01 Mar 02	at Georgia vs UAB	34		11	7	5 1	0	3	21	3	0	0	0	2	0	0	0		24	9	2	8	
			8			1					-	-	-			-	-	6					.380
Mar 02	at Georgia	16	0	1	0	I	0	0	2	2	0	0	0	0	0	0	0	2	12	4	1	3	.370
Mar 03	vs UAB	25	4	7	4	0	0	2	13	2	0	0	0	0	0	1	0	5	21	4	0	6	.365
*Mar 09	GEORGIA TECH	23	5	6	4	1	0	1	10	1	0	1	1	1	1	0	0	4	21	10	1	3	.361
*Mar 10	GEORGIA TECH	29	7	8	7	1	0	3	18	6	0	1	0	0	0	0	0	3	21	4	1	7	.357
*Mar 10	GEORGIA TECH	26	5	7	4	1	0	2	14	1	0	1	0	0	0	1	0	7	21	13	0	3	.353
*Mar 15	at NC State	25	4	6	3	1	0	0	7	3	0	0	2	0	1	1	0	6	21	11	0	5	.349
*Mar 16	at NC State	27	12	11	12	0	1	5	28	4	0	1	0	0	0	0	0	3	15	11	1	4	.351
*Mar 17	at NC State	23	1	2	1	0	1	0	4	4	0	0	0	2	0	1	0	9	21	12	0	8	.342
Mar 19	BINGHAMTON	22	12	10	11	2	1	3	23	5	0	1	0	1	0	1	1	3	15	4	1	5	.346
Mar 19	BINGHAMTON	25	9	9	8	3	0	1	15	5	0	3	0	0	0	0	0	7	15	1	1	7	.346
Mar 20	LIPSCOMB	31	9	11	9	3	0	4	26	3	0	0	0	0	0	0	0	2	21	7	3	7	.346
*Mar 23	at Pitt	26	18	14	18	0	0	5	29	7	0	0	0	0	1	1	2	2	15	2	0	2	.353
*Mar 23	at Pitt	34	9	12	8	3	0	1	18	3	0	1	0	0	0	0	0	8	21	13	0	7	.353
*Mar 24	at Pitt	30	10	11	10	4	0	2	21	5	0	4	0	1	0	2	0	3	21	4	0	7	.353
Mar 27	RADFORD	23	8	12	8	4	0	2	22	1	0	1	0	1	0	0	0	0	15	5	0	5	.358
*Mar 29	LOUISVILLE	31	5	9	5	2	Ó	1	14	1	0	0	0	0	0	Ó	Ó	8	21	13	0	6	.355
*Mar 30	LOUISVILLE	24	10	9	9	2	0	2	17	3	0	1	0	1	0	0	0	2	15	2	0	6	.356
*Mar 31	LOUISVILLE	27	13	11	11	1	Õ	4	24	4	Õ	1	Õ	Ó	Õ	Ŏ	Õ	5	18	5	Õ	3	.357
*Apr 06	at Duke	26	3	6	3	1	Ő	Ó	7	3	Õ	Ó	Õ	1	Ő	1	Õ	8	21	8	Õ	7	.354
*Apr 06	at Duke	31	6	12	6	1	ŏ	ĭ	16	1	Õ	ŏ	õ	Ö	Õ	1	ŏ	4	21	4	ŏ	6	.355
*Apr 07	at Duke	26	2	5	2	1	1	1	11	2	Õ	Õ	Õ	Õ	Õ	0	Õ	5	21	11	1	5	.351
Apr 10	JMU	23	1	2	1	Ö	Ó	1	5	3	ŏ	1	Ő	1	ŏ	ŏ	Ő	7	21	10	2	5	.345
Apr 10	JMU	24	12	11	10	3	Ő	4	26	3	ŏ	Ó	Ő	Ó	ŏ	Ő	Ő	2	15	2	Ō	3	.348
*Apr 12	VIRGINIA	21	8	8	8	4	0	2	18	5	Ő	3	Ő	Ő	ŏ	0	0	2	15	5	Ő	5	.348
*Apr 13	VIRGINIA	22	1	6	1	2	0	0	8	1	0	0	0	0	1	0	0	1	21	3	0	5	.347
*Apr 13	VIRGINIA	28	7	9	7	4	1	2	21	3	0	3	0	0	Ö	0	0	ż	21	10	0	6	.346
	at Charlotte	33	9	10		0	0	3	19	4	0	3	1	0	0	0	0	1	21	6	0	7	.345
Apr 17		26	8	10	9 7	2	0	2	19	4	0	3 1	0	0	0	0	0	2	15	6	0	4	.345
Apr 17	at Charlotte				-	2			4	1			0	0			-			-			
*Apr 20	NORTH CAROLINA	23	0	3	0	I	0	0		1	0	0		•	0	0	0	6	21	10	2	3	.342
*Apr 21	NORTH CAROLINA	24	5	8	5	0	0	2	14	4	0	0	1	1	0	0	0	4	21	5	1	6	.342
*Apr 21	NORTH CAROLINA	24	4	4	4	2	0	1	9	3	0	0	0	0	0	0	1	2	21	10	3	2	.339
*Apr 26	at Boston College	23	10	8	8	0	0	0	8	9	0	1	0	4	0	2	0	3	18	5	3	10	.339
*Apr 27	at Boston College	26	11	14	10	2	0	1	19	6	0	0	0	2	1	1	1	4	15	6	0	10	.343
*Apr 28	at Boston College	28	8	9	8	2	0	3	20	7	0	1	1	5	0	0	1	2	21	10	3	11	.342
Apr 30	LONGWOOD	24	6	9	6	2	1	2	19	3	0	0	1	1	0	0	1	2	21	14	0	4	.343
Apr 30	LONGWOOD	26	8	6	7	2	0	2	14	3	0	0	1	0	1	0	0	2	21	1	1	4	.341
Totals		1415	380	482	355	90	8	90	858	182	0	60	13	36	10	16	9	186	1005	363	42	320	.341

TEAM GAME-BY-GAME PITCHING

Date	Opponent	ір	h	r	er	bb	SO	2b	3b	hr	wp	bk	hbp	dp	ibb	score	w-l	sv	era
Feb 08	vs Wichita State	5.0	6	3	3	5	7	2	0	0	2	0	0	0	0	11-3	1-0	0	4.20
Feb 08	vs Central Michigan	7.0	2	0	0	1	13	0	0	0	0	0	1	0	0	6-0	2-0	0	1.75
Feb 09	vs Purdue	7.0	5	5	3	4	3	1	0	0	1	0	0	1	0	7-5	3-0	0	2.21
Feb 09	at Col. of Charleston	5.0	1	0	0	1	7	0	0	0	0	0	1	0	0	13-0	4-0	0	1.75
Feb 10	vs Purdue	7.0	3	0	0	1	10	0	0	0	0	0	0	0	0	5-0	5-0	0	1.35
Feb 16	vs Detroit Mercy	5.0	0	0	0	1	9	0	0	0	0	0	0	0	0	13-0	6-0	0	1.17
Feb 16	at Charleston So.	7.0	2	0	0	0	5	0	0	0	1	0	0	0	0	4-0	7-0	0	0.98
Feb 17	vs ETSU	7.0	6	3	1	1	4	1	0	0	1	0	1	0	0	8-3	8-0	0	0.98
Feb 17	at Charleston So.	7.0	0	0	0	2	13	0	0	0	1	0	0	0	0	10-0	9-0	0	0.86
Feb 22	vs Texas State	5.0	6	17	8	12	2	2	0	0	1	0	4	0	0	5-17	9-1	0	1.69
Feb 22	at South Florida	6.0	11	7	5	0	3	0	1	0	1	0	2	1	0	2-7	9-2	0	2.06
Feb 23	vs Georgia State	7.0	4	0	0	0	9	0	0	0	0	0	1	0	0	6-0	10-2	0	1.87
Feb 23	vs Texas State	6.0	6	0	0	1	5	0	0	0	0	0	0	1	0	10-0	11-2	0	1.73
Feb 24	vs Georgia State	7.0	2	1	1	3	6	0	0	0	0	0	0	0	0	5-1	12-2	1	1.67
Feb 27	at Radford	5.0	3	0	0	1	6	1	0	0	0	0	0	0	0	10-0	13-2	1	1.58
Mar 01	at Georgia	8.0	12	6	3	1	7	4	1	1	0	0	1	1	0	7-6	14-2	2	1.66
Mar 02	vs UAB	7.0	10	6	4	2	2	3	0	0	1	0	0	1	0	8-6	15-2	2	1.81
Mar 02	at Georgia	4.0	8	8	7	2	2		1	2	0	0	0	0	0	0-8	15-3	2	2.19
Mar 03	VS UAB	7.0	3	1	1	0	2	2	0	0	0	0	0	0	0	4-1	16-3 17-3	2	2.12
*Mar 09	GEORGIA TECH	7.0	10			0 6	10	6	-	-	1	0	1	-	0	5-1 7-10		2	2.06
*Mar 10	GEORGIA TECH GEORGIA TECH	7.0 7.0	14	10 4	10 4	2	9 4		0 0	5 2	0	0	0	0	1	5-4	17-4 18-4	2 2	2.47 2.55
*Mar 10		7.0	7 7			2	4	0	1	2	0	0	0	0	0	5-4 4-2	10-4	2	
*Mar 15 *Mar 16	at NC State at NC State	7.0 5.0		2	2 0	2	1	2	0	0	0	0	0	1	0	4-2	20-4	2	2.52 2.44
	at NC State	5.0 7.0	3 3	0	0	2	3	2	0	0	0	0	1	1	0	12-1	20-4	2	2.44
*Mar 17 Mar 19	BINGHAMTON	7.0 5.0	3	0	0	2	6	0	0	0	0	0	1	0	0	12-0	21-4	2	2.33
Mar 19 Mar 19	BINGHAMTON	5.0	2	1	0	2	11	1	0	0	0	0	2	0	0	9-1	22-4	2	2.20
Mar 20	LIPSCOMB	7.0	9	7	3	2	6	2	0	0	0	0	0	0	0	9-7	23-4	2	2.20
*Mar 23	at Pitt	5.0	2	Ó	0	2	9	0	0	0	0	0	1	0	0	18-0	24-4	2	2.23
*Mar 23	at Pitt	7.0	6	1	1	2	5	0	0	0	0	0	0	1	0	9-1	26-4	2	2.17
*Mar 24	at Pitt	7.0	3	2	2	4	13	0	Ő	1	1	0	0	1	0	10-2	20-4	2	2.12
Mar 27	RADFORD	5.0	5	0	0	2	6	0	Ő	0	0	0	0	0	Ő	8-0	28-4	2	2.07
*Mar 29	LOUISVILLE	7.0	9	7	7	2	6	3	1	Õ	1	Ő	1	Ő	õ	5-7	28-5	2	2.23
*Mar 30	LOUISVILLE	5.0	5	1	1	2	7	1	Ó	1	Ó	Ő	1	Ő	ŏ	10-1	29-5	2	2.21
*Mar 31	LOUISVILLE	6.0	5	5	5	0	8	2	Õ	1	õ	Ő	2	Ő	õ	13-5	30-5	2	2.31
*Apr 06	at Duke	7.0	5	ŏ	Ő	2	10	1	ŏ	Ó	ŏ	Ő	1	1	ŏ	3-0	31-5	2	2.24
*Apr 06	at Duke	7.0	4	Õ	Õ	Ō	7	0	Õ	Õ	Õ	Õ	2	0	Õ	6-0	32-5	2	2.17
*Apr 07	at Duke	7.0	3	1 1	Õ	4	5	2	Õ	Õ	ĭ	Õ	2	Ŏ	Ŏ	2-1	33-5	2	2.11
Apr 10	JMU	7.0	6	3	3	1	8	0	Õ	Õ	1	Õ	ō	1	Õ	1-3	33-6	2	2.13
Apr 10	JMU	5.0	Ŏ	Õ	Õ	Ó	4	Õ	Õ	Õ	Ó	Õ	ŏ	Ó	ŏ	12-0	34-6	2	2.09
*Apr 12	VIRGINIA	5.0	2	Õ	Õ	Õ	5	Õ	Õ	Õ	Õ	Õ	Õ	1	Õ	8-0	35-6	2	2.05
*Apr 13	VIRGINIA	7.0	1	Õ	Õ	Õ	8	1	Õ	Õ	Õ	Õ	Õ	Ó	Õ	1-0	36-6	2	2.00
*Apr 13	VIRGINIA	7.0	4	ŏ	Õ	Õ	5	Ó	Õ	Õ	ŏ	Õ	1	Õ	Õ	7-0	37-6	2	1.94
Apr 17	at Charlotte	7.0	7	1	1	2	5	2	Õ	Õ	Õ	Õ	Ó	1	Õ	9-1	38-6	2	1.92
Apr 17	at Charlotte	5.0	4	Ö	Ö	4	5	Ō	Õ	Õ	Õ	Õ	ŏ	Ö	ŏ	8-0	39-6	2	1.89
*Apr 20	NORTH CAROLINA	7.0	5	3	1	2	5	Õ	Õ	Õ	Õ	Õ	1	Õ	Õ	0-3	39-7	2	1.87
*Apr 21	NORTH CAROLINA	7.0	2	Õ	Ö	2	4	Õ	Õ	Õ	Õ	Õ	1	Õ	Õ	5-0	40-7	2	1.82
*Apr 21	NORTH CAROLINA	7.0	10	8	6	2	5	2	1	1	Õ	Õ	2	Õ	Õ	4-8	40-8	2	1.92
*Apr 26	at Boston College	6.0	5	2	2	2	6	1	Ö	Ö	Õ	Õ	Ō	Õ	Õ	10-2	41-8	2	1.93
*Apr 27	at Boston College	5.0	5	1	1	5	5	0	Ō	Ō	Ō	Ō	Õ	1	Ő	11-1	42-8	2	1.92
*Apr 28	at Boston College	7.0	5	1	Ó	1	7	1	Ō	Ō	Ō	Ō	Õ	0	Ō	8-1	43-8	2	1.88
Apr 30	LONGWOOD	7.0	3	Ó	Õ	2	1	1	Ō	Õ	Õ	Õ	Ő	1	Ő	6-0	44-8	2	1.84
Apr 30	LONGWOOD	7.0	5	5	3	2	7	0	0	2	2	0	2	0	0	8-5	45-8	2	1.86
Totals		335.0	259	124	89	103	328	47	6	17	17	0	33	15	1	380-124	45-8	2	1.86

OPPONENT GAME-BY-GAME BATTING

Date Opponent ab r h rbi 2b 3b br bb bbb bb bb	lob avg 8 .286
Feb 08 vs Central Michigan 23 0 2 0 0 0 2 1 0 0 0 1 0 0 0 1 0 0 0 1 0 0 0 1 0 0 0 1 0 0 0 0 0 0 0 1 0 0 0 0 1 0 0 0 0 0 0 0 0 0 0 0 0 0 0 0 0 0 0 0 0 0 0 0 0 0 0 0 0 0 0 0 0 0 0 0 0 0 0 0 0 0 0 0 0 0 0 0 0 0 0 0 0 0 0 0 0 0 0 0 0 0 0 0 0 0 0 0 0 0 0 0 0 0 0 0<	
Feb 09 vs Purdue 28 5 5 4 1 0 0 6 4 0 0 0 0 0 0 0 0 0 0 0 0 0 0 0 0 0 0 0 0 0 0 0 0 0 0 0 0 0 0 0 0 0 0 0 0 0 0 0 0 0 0 0 0 0 0 0 0 0 0 0 0 0 0 0 0 0 0 0 0 0 0 0 0 0 0 0 0 0 0 0 0 0 0 0 0 0 0 0 0 0 0 0 0 0 0 0 0 0 0 0 0 0 0 0 0 0 0 0 0 0 0 0 0 0 0 0	4 .182
Feb 10 vs Purdue 24 0 3 0 0 0 3 1 0 0 0 0 0 0 0 0 0 0 0 0 0 0 0 0 0 0 0 0 0 0 0 0 0 0 0 0 0 0 0 0 0 0 0 0 0 0 0 0 0 0 0 0 0 0 0 0 0 0 0 0 0 0 0 0 0 0 0 0 0 0 0 0 0 0 0 0 0 0 0 0 0 0 0 0 0 0 0 0 0 0 0 0 0 0 0 0 0 0 0 0 0 0 0 0 0 0 0 0 0 0 0 0 0 0 0 0	6.181
Feb 10 vs Purdue 24 0 3 0 0 0 3 1 0 0 0 0 0 0 0 0 0 0 0 0 0 0 0 0 0 0 0 0 0 0 0 0 0 0 0 0 0 0 0 0 0 0 0 0 0 0 0 0 0 0 0 0 0 0 0 0 0 0 0 0 0 0 0 0 0 0 0 0 0 0 0 0 0 0 0 0 0 0 0 0 0 0 0 0 0 0 0 0 0 0 0 0 0 0 0 0 0 0 0 0 0 0 0 0 0 0 0 0 0 0 0 0 0 0 0 0	3.159
Feb 16 vs Detroit Mercy 14 0 0 0 0 0 1 0 0 0 0 0 0 0 0 0 0 0 0 0 0 0 0 0 0 0 0 0 0 0 0 0 0 0 0 0 0 0 0 0 0 0 0 0 0 0 0 0 0 0 0 0 0 0 0 0 0 0 0 0 0 0 0 0 0 0 0 0 0 0 0 0 0 0 0 0 0 0 0 0 0 0 0 0 0 0 0 0 0 0 0 0 0 0 0 0 0 0 0 0 0 0 0 0 0 0 0 0 0 0 0 0 0 0 0 0 <td>4 .152</td>	4 .152
Feb 16 at Charleston So. 23 0 2 0 0 0 0 0 0 0 0 0 0 0 0 0 0 0 0 0 0 0 0 0 0 0 0 0 0 0 0 0 0 0 0 0 0 0 0 0 0 0 0 0 0 0 0 0 0 0 0 0 0 0 0 0 0 0 0 0 0 0 0 0 0 0 0 0 0 0 0 0 0 0 0 0 0 0 0 0 0 0 0 0 0 0 0 0 0 0 0 0 0 0 0 0 0 0 0 0 0 0 0 0 0 0 0 0 0 0 0 0 0 0 0 0 <td>0 .135</td>	0 .135
Feb 17 vs ETSU 27 3 6 2 1 0 0 7 1 0 0 1 0 0 0 4 21 5 0 Feb 17 at Charleston So. 21 0 0 0 0 0 0 0 0 0 0 0 0 0 0 0 0 0 0 0 0 0 0 0 0 0 0 0 0 0 0 0 0 0 0 0 0 0 0 0 0 0 0 0 0 0 0 0 0 0 0 0 0 0 0 0 0 0 0 0 0 0 0 0 0 0 0 0 0 0 0 0 0 0 0 0 0 0 0 0 0 0 0 0 0 0 0 0 0 0 0 0 0	2 .128
Feb 17 at Charleston So. 21 0 0 0 0 0 0 0 0 0 0 0 0 0 0 0 0 0 0 0 0 0 0 0 0 0 0 0 0 0 0 0 0 0 0 0 0 0 0 0 0 1 0 13 21 8 1 Feb 22 vs Texas State 21 17 6 17 2 0 0 0 0 1 0 3 21 3 0 Feb 23 vs Georgia State 25 0 4 0 0 0 0 0 0 0 0 0 0 0 0 0 0 0 0 0 0 0 0 0 0 0 0 0 0 0 0 0 0 0 0 0 0 0 0 0 0 0 0 0 0 <td>5 .142</td>	5 .142
Feb 22 vs Texas State 21 17 6 17 2 0 0 8 12 0 1 0 4 0 1 0 2 15 3 0 Feb 22 at South Florida 27 7 11 7 0 1 0 13 0 0 0 1 2 0 1 0 3 21 3 0 Feb 23 vs Georgia State 25 0 4 0 0 0 0 0 0 0 0 0 0 0 0 0 0 0 0 0 0 0 0 0 0 0 0 0 0 0 0 0 0 0 0 0 0 0 0 0 0 0 0 0 0 0 0 0 0 0 0 0 0 0 0 0 0 0 0 0 0 0 0 0 0 0 0 <td>2 .127</td>	2 .127
Feb 22 at South Florida 27 7 11 7 0 1 0 13 0 0 1 2 0 1 0 3 21 3 0 Feb 23 vs Georgia State 25 0 4 0 0 0 4 0 0 0 1 0 0 0 9 21 7 0 Feb 23 vs Georgia State 24 0 6 0 0 0 6 1 0 1 0 0 0 0 0 0 0 0 0 0 0 0 0 0 0 0 0 0 0 0 0 0 0 0 0 0 0 0 0 0 0 0 0 0 0 0 0 0 0 0 0 0 0 0 0 0 0 0 0 0 0 0 0 0 0 0 0 0 0 0	6 .142
Feb 23 vs Georgia State 25 0 4 0 0 0 0 0 0 1 0 0 0 9 21 7 0 Feb 23 vs Texas State 24 0 6 0 0 0 6 1 0 1 0 0 0 5 18 8 1 Feb 24 vs Georgia State 26 1 2 1 0 0 0 0 0 0 0 0 0 0 0 0 0 0 0 0 0 0 0 0 0 0 0 0 0 0 0 0 0 0 0 0 0 0 0 0 0 0 0 0 0 0 0 0 0 0 0 0 0 0 0 0 0 0 0 0 0 0 0 0 0 0 0 0 0 0 0 0 0	5 .171
Feb 23 vs Texas State 24 0 6 0 0 0 6 1 0 1 0 0 0 5 18 8 1 Feb 24 vs Georgia State 26 1 2 1 0 0 0 2 3 0 2 0 0 0 0 6 18 7 1 Feb 27 at Radford 18 0 3 0 1 0 0 0 0 0 0 0 0 0 0 0 0 0 0 0 0 0 0 0 0 0 0 0 0 0 0 0 0 0 0 0 0 0 0 0 0 0 0 0 0 0 0 0 0 0 0 0 0 0 0 0 0 0 0 0 0 0 0 0 0 0 0 0 0 0 0 <th< td=""><td>5 .170</td></th<>	5 .170
Feb 24 vs Georgia State 26 1 2 1 0 0 0 2 3 0 2 0 0 0 0 0 0 0 0 0 0 0 0 0 0 0 0 0 0 0 0 0 0 0 0 0 0 0 0 0 0 0 0 0 0 0 0 0 0 0 0 0 0 0 0 0 0 0 0 0 0 0 0 0 0 0 0 0 0 0 0 0 0 0 0 0 0 0 0 0 0 0 0 0 0 0 0 0 0 0 0 0 0 0 0 0 0 0 0 0 0 0 0 0 0 0 0 0 0 0 0 0 0 0 0 0 <td>7 .177</td>	7 .177
Feb 27 at Radford 18 0 3 0 1 0 0 4 1 0 0 0 0 0 0 0 0 0 0 0 0 0 0 0 0 0 0 0 0 0 0 0 0 0 0 0 0 0 0 0 0 0 0 0 1 1 2 1 0 0 0 1 1 1 1 1 1 1 0 0 0 1 1 2 1 0 0 0 1 1 0 1 1 0 1 0 0 1 1 0 1 1 0 1 1 0 1 1 0 1 1 0 1 1 0 1 1 0 1 1 0 0 1 1 0 0 1 1 0 0 1 1 0 0 1 1	7 .169
Mar 01 at Georgia 35 6 12 6 4 1 1 21 1 0 0 1 0 1 7 24 5 0 Mar 02 vs UAB 31 6 10 6 3 0 0 13 2 0 1 0 0 0 1 2 21 8 1 Mar 02 at Georgia 19 8 8 8 1 1 2 17 2 0 1 0 0 0 1 1 2 17 2 0 1 0 0 1 1 0 2 15 8 0 Mar 03 vs UAB 24 1 3 1 2 0 5 0 0 0 0 0 0 0 0 2 15 8 0 Mar 03 vs UAB 24 1 3 1 2 0 0 0 0 0 0 0 0 0	4 .169
Mar 02 vs UAB 31 6 10 6 3 0 0 13 2 0 1 0 0 1 2 21 8 1 Mar 02 at Georgia 19 8 8 8 1 1 2 1 0 0 1 1 0 2 15 8 0 Mar 03 vs UAB 24 1 3 1 2 0 5 0 0 0 1 1 0 2 15 8 0 Mar 03 vs UAB 24 1 3 1 2 0 5 0 0 0 0 0 2 18 7 1 *Mar 09 GEORGIA TECH 31 1 10 1 1 0 11 0 0 1 0 0 0 0 0 0 0 10 1 10 0 11 0 0 11 10 11 10 0 11 10 0 </td <td>7 .185</td>	7 .185
Mar 02 at Georgia 19 8 8 8 1 1 2 17 2 0 1 0 0 1 1 0 2 15 8 0 Mar 03 vs UAB 24 1 3 1 2 0 0 5 0 0 0 0 0 0 2 18 7 1 *Mar 09 GEORGIA TECH 31 1 10 1 1 0 1 0 1 0 0 0 0 0 0 0 0 0 10 18 6 1 *Mar 10 GEORGIA TECH 32 10 14 10 6 0 5 35 6 1 1 1 0 9 21 13 0 *Mar 10 GEORGIA TECH 27 4 7 4 0 2 13 2 0 1 0 0 0 0 0 0 0 0 0 0 0 0	6 .196
Mar 03 vs UAB 24 1 3 1 2 0 0 5 0 0 0 0 0 0 0 0 0 0 0 0 0 0 0 0 0 0 0 0 0 0 0 0 0 0 0 0 0 0 0 0 0 0 0 0 0 0 0 0 0 0 0 0 0 0 1 1 0 0 1 1 0 0 1 0 0 1 0 0 1 1 0 0 1 1 0 0 1 1 0 0 1 1 0 0 1 1 0 0 1 1 0 0 1 1 0 0 0 0 0 0 0 0 1 1 0 0 1 1 1 0 0 1 1 1 1 <th1< th=""> <th< td=""><td>3 .206</td></th<></th1<>	3 .206
*Mar 09 GEORGIA TECH 31 1 10 1 1 0 0 11 0 0 1 0 0 1 0 0 1 0 0 1 0 0 1 0 0 1 0 0 1 0 0 1 0 0 1 0 0 1 0 0 1 0 0 1 0 0 1 0 0 1 1 0 1 1 0 1 1 0 1 1 0 1 1 0 1 1 0 1 1 0 1 1 0 1 1 0 1 1 0 1 1 0 1 1 0 1 1 0 1 1 0 1 1 0 1 1 0 1 1 0 1 1 0 1 1 0 1 1 0 1 1 0 1 1 <th1< th=""> 1</th1<>	2 .200
*Mar 10 GEORGIA TECH 32 10 14 10 6 0 5 35 6 1 1 1 0 1 1 0 9 21 13 0 *Mar 10 GEORGIA TECH 27 4 7 4 0 0 2 13 2 0 1 0 0 0 4 20 5 1 *Mar 15 at NC State 28 2 7 2 1 1 13 1 0 0 0 0 0 0 0 0 0 0 0 0 0 0 0 0 0 0 0 0 0 0 0 0 0 0 0 0 0 0 0 0 0 0 0 0 0 0 0 0 0 0 0 0 0 0 1 1 1 1 1 1 1 1 1 0 0 0 0 0 1	10 .209
*Mar 10 GEORGIA TECH 27 4 7 4 0 0 2 13 2 0 1 0 0 0 0 4 20 5 1 *Mar 15 at NC State 28 2 7 2 1 1 13 1 0 0 0 0 0 7 21 6 2 *Mar 16 at NC State 17 1 3 1 2 0 5 2 0 0 0 0 0 1 15 5 1 *Mar 17 at NC State 22 0 3 0 0 0 3 2 0 0 0 0 0 1 15 5 1 *Mar 17 at NC State 22 0 3 0 0 0 3 2 0 0 1 0 0 1 3 21 2 0	9 .224
*Mar 15 at NC State 28 2 7 2 1 1 13 1 0 0 0 0 0 0 7 21 6 2 *Mar 16 at NC State 17 1 3 1 2 0 5 2 0 0 0 0 0 1 15 5 1 *Mar 17 at NC State 22 0 3 0 0 0 3 2 0 0 0 0 0 1 3 21 2 0	4 .225
*Mar 16 at NC State 17 1 3 1 2 0 5 2 0 0 0 0 1 15 5 1 *Mar 17 at NC State 22 0 3 0 0 0 3 2 0 0 0 1 3 21 2 0	6 .225
*Mar 17 at NC State 22 0 3 0 0 0 0 3 2 0 0 0 1 0 0 1 3 21 2 0	3 .225
	3 .225 4 .222
	4 .222
	7 .220
	6 .220
*Mar 23 at Pitt 17 0 2 0 0 0 2 2 0 0 0 1 0 0 9 15 6 1	5 .217
*Mar 23 at Pitt 25 1 6 1 0 0 6 2 0 0 0 0 0 1 5 21 5 1	5 .218
*Mar 24 at Pitt 23 2 3 2 0 0 1 6 4 0 1 0 0 1 0 1 13 21 4 0	5 .215
Mar 27 RADFORD 21 0 5 0 0 0 5 2 0 0 0 0 0 6 12 5 0	8 .216
*Mar 29 LOUISVILLE 31 7 9 7 3 1 0 14 2 0 4 0 1 0 0 0 6 21 7 1	6 .219
*Mar 30 LOUISVILLE 19 1 5 1 1 0 1 9 2 0 0 0 1 1 0 0 7 12 4 3	7 .220
*Mar 31 LOUISVILLE 23 5 5 5 2 0 1 10 0 0 1 0 2 0 0 0 8 15 4 1 *Apr 06 at Duke 24 0 5 0 1 0 0 6 2 0 2 1 1 0 0 0 10 21 2 0	2 .220
	6 .220
*Apr 06 at Duke 25 0 4 0 0 0 4 0 0 0 2 0 0 7 21 6 0	6 .218
*Apr 07 at Duke 24 1 3 0 2 0 0 5 4 0 0 1 2 0 0 0 5 21 6 0	8 .215
Apr 10 JMU 26 3 6 3 0 0 0 6 1 0 0 0 0 0 1 8 21 3 0	3 .216
Apr 10 JMU 15 0 0 0 0 0 0 0 0 0 0 0 0 0 4 12 7 4	0 .212
*Apr 12 VIRGINIA 16 0 2 0 0 0 0 2 0 0 0 0 0 0 1 5 13 8 0	1 .211
*Apr 13 VIRGINIA 22 0 1 0 1 0 0 2 0 0 0 0 0 0 0 8 18 4 1	1 .207
*Apr 13 VIRGINIA 24 0 4 0 0 0 0 4 0 0 0 1 1 0 0 0 5 18 6 2	4 .206
Apr 17 at Charlotte 27 1 7 1 2 0 9 2 0 0 0 1 5 21 10 2	7 .208
Apr 17 at Charlotte 17 0 4 0 0 4 4 0 1 0 5 15 2 2	7 .208
*Apr 20 NORTH CAROLINA 27 3 5 2 0 0 0 5 2 0 1 0 1 0 0 0 5 21 9 0	6 .208
*Apr 21 NORTH CAROLINA 24 0 2 0 0 0 0 2 2 0 2 0 1 0 0 0 4 18 10 0	6 .205
*Apr 21 NORTH CAROLINA 30 8 10 7 2 1 1 17 2 0 0 1 2 0 0 0 5 21 6 0	5 .208
*Apr 26 at Boston College 24 2 5 2 1 0 0 6 2 0 1 0 0 0 0 6 18 6 0	6 .208
*Apr 27 at Boston College 19 1 5 1 0 0 0 5 5 0 0 0 0 0 0 1 5 15 6 1	8 .209
*Apr 28 at Boston College 25 1 5 1 1 0 0 6 1 0 0 0 1 0 0 7 21 11 0	5 .209
Apr 30 LONGWOOD 23 0 3 0 1 0 0 4 2 0 1 0 0 0 0 1 18 13 0	4 .208
Apr 30 LONGWOOD 26 5 5 3 0 0 2 11 2 0 0 0 2 0 0 0 7 18 11 4	4 .207
Totals 1250 124 259 115 47 6 17 369 103 1 28 7 33 6 4 9 328 959 334 47	.207

OPPONENT GAME-BY-GAME PITCHING ip 5.0 6.0 Date Opponent h er bb so 2b 3b hr wp bk hbp dp ibb score w-l s٧ era Feb 08 vs Wichita State 15.40 3-11 0-1 Feb 08 vs Central Michigan 0-6 0-2 10.18 vs Purdue Feb 09 7.0 5-7 0-3 8.94 12 5 Feb 09 at Col. of Charleston 5.0 0-13 0-4 10.35 Feb 10 vs Purdue 6.0 0-5 0-5 9.41 Feb 16 vs Detroit Mercy 5.0 0-13 0-6 10.50 Feb 16 at Charleston So. 7.0 0-4 0-79.22 14 3-8 Feb 17 vs ETSU 7.0 0-8 9.04 ğ ŏ ñ 0-9 9.04 at Charleston So. 7.0 0-10 Feb 17 17-5 7-2 Feb 22 vs Texas State 5.0 1-9 8.87 at South Florida 2-9 Feb 22 7.0 8.15 Feb 23 vs Georgia State 0-6 2-10 7.95 7.0 2 Feb 23 vs Texas State 6.0 0-10 8.23 2-11 Feb 24 Ō Ō Ō Ō 2-12 vs Georgia State 6.0 1-5 8.06 at Radford 0-10 Feb 27 5.0 Δ 2-13 8.15 Mar 01 at Georgia 8.0 6-7 2-14 7.99 Mar 02 vs UAB 6-8 7.92 2-15 Ō Ō 8-0 Mar 02 at Georgia 5.0 3-15 7.57 Mar 03 6.0 1-4 7.42 vs UAB 3-16 *Mar 09 Georgia Tech 6.0 1-5 3-17 7.23 10-7 *Mar 10 Georgia Tech 7.0 4-17 7.22 *Mar 10 Georgia Tech 4-5 6.2 4-18 7.07 *Mar 15 2-4 at NC State 7.0 4-19 6.77 1-12 at NC State *Mar 16 5.0 4-20 7.06 *Mar 17 at NC State 7.0 4-21 6.79 0-1 Mar 19 Binghamton 4.0 0-12 4-22 6.88 4-23 Mar 19 Binghamton 4.2 1-9 6.99 0 Mar 20 Lipscomb 6.0 7 7-9 4-24 7.11 *Mar 23 at Pitt 0-18 4-25 5.0 7.63 at Pitt *Mar 23 7.0 1-9 4-26 7.64 at Pitt 2-10 4-27 *Mar 24 7.0 7.73 0-8 Radford Õ Mar 27 4.0 Ō Ō Ō Ō 4-28 Ō 7.86 *Mar 29 Louisville 7.0 2 7-5 5-28 7.72 Δ *Mar 30 1-10 5-29 Louisville 4.0 7.74 *Mar 31 Louisville 5-30 7.93 5.0 Δ 5-13 *Apr 06 at Duke 7.0 0-3 5-31 7.77 *Apr 06 7.0 0-6 at Duke 5-32 7.71 1-2 *Apr 07 at Duke 7.0 5-33 7.54 Apr 10 JMU 7.0 3-1 6-33 7.34 0 Apr 10 JMU 0-12 6-34 7.51 6-35 *Apr 12 Virginia 4.1 0-8 7.61 *Apr 13 Virginia 6.0 0-1 6-36 7.43 Virginia at Charlotte *Apr 13 6.0 0-7 6-37 7.44 Apr 17 1-9 7.0 6-38 7.43 Apr 17 at Charlotte 5.0 0-8 6-39 7.50 *Apr 20 North Carolina 3-0 7-39 7.31 7.0 0-5 7-40 *Apr 21 North Carolina 6.0 Δ 7.28 *Apr 21 North Carolina 7.0 8-4 8-40 7.20 2 at Boston College 2-10 8-41 7.29 *Apr 26 6.0 8-42 *Apr 27 at Boston College 5.0 1-11 7.43 *Apr 28 at Boston College 7.0 1-8 8-43 7.44 Apr 30 0-6 8-44 7.43 Longwood 6.0 Apr 30 Longwood n 5-8 8-45 7.40 6.0 Totals 319.2 24-380 8-45 7.40

GAME-BY-GAME LEADERS

Opponent	Date	Hits	Runs	BB	RBI	HR	SB	Ks	IF
[RV/RV] Wichita State	2/8/19	3 - Lattin	3 - Nolan	1 - Nolan	3 - Nolan	1 - Nolan	1 - Nolan	7 - Eberle	5.0 - Eberle
Central Michigan	2/8/19	2 - (3 players)	2 - Nolan	1 - (2 players)	2 - (2 players)	1 - (2 players)	None	13 - Rochard	7.0 - Rochar
Purdue	2/9/19	3 - Bennett	2 - (2 players)	2 - Velazquez	2 - (2 players)	1 - Lattin	1 - (3 players)		7.0 - Rochard
College of Charleston	2/9/19	3 - (2 players)	2 - (2 players)	2 - Trull	3 - Velazquez	None	1 - (3 players)		5.0 - Rochar
Purdue	2/10/19	3 - Strouth	3 - Velazquez		3 - Strouth	None	2 - Banks	10 - Rochard	7.0 - Rochar
Detroit Mercy	2/16/19	3 - (2 players)		1 - (2 players)	3 - (2 players)	1 - (2 players)	1 - (2 players)		5.0 - Rochar
Charleston Southern	2/16/19	3 - Strouth	2 - Trull	1 - (2 players)	2 - Strouth	None	1 - Nolan	5 - Eberle	7.0 - Eberl
ETSU	2/17/19	4 - Trull	3 - Lawter	1 - 5 players	3 - Trull	1 - (2 players)	1 - (2 players)		7.0 - Eberl
Charleston Southern	2/17/19	2 - (3 players)	2 - Bailey	2 - Duff	3 - Slaw	1 - (2 players)		13 - Rochard	7.0 - Rochar
/[RV] Texas State	2/22/19	2 - Bennett		1 - (3 players)	2 - (2 players)	1 - Chavez	1 - Kalt	1 - (2 players)	3.2 - Rochard
USF	2/22/19	2 - Trull		1 - (3 players)	2 - Trull	1 - Trull	None	3 - Eberle	6.0 - Eberl
Georgia State	2/23/19	3 - Strouth	2 - Strouth	1 - (3 players)	2 - Strouth	1 - (2 players)	1 - (2 players)		7.0 - Rochar
/[RV] Texas State	2/23/19	3 - Bennett		1 - (2 players)	4 - Bennett	2 - Bennett	1 - (2 players)		6.0 - Eberl
Georgia State	2/24/19	3 - Trull		1 - (3 players)	2 - Lawter	1 - Lawter	1 - (4 players)		4.0 - Eberl
Radford	2/27/19	3 - Nolan	3 - Nolan	1 - (4 players)	3 - Nolan	2 - Nolan	1 - Lawter	5 - Rochard	3.0 - Rochard
No. 8/8 Georgia	3/1/19	4 - Trull	2 - (2 players)		3 - Trull	1 - Bennett	None	6 - Eberle	7.0 - Eberl
UAB	3/2/19	2 - (4 players)	3 - Trull	1 - (3 players)	3 - Nolan	2 - Nolan	None	2 - Eberle	6.1 - Eberle
No. 8/8 Georgia	3/2/19	1 - Velazquez	None	1 - (2 players)	None	None	None	2 - Rochard	4.0 - Rochard
UAB	3/3/19	2 - Bennett	1 - (4 players)	1 - (2 players)	2 - Strouth	1 - (2 players)	None	2 - Rochard	7.0 - Rochard
Georgia Tech	3/9/19	2 - (2 players)	1 - (5 players)		3 - Trull	None	None	10 - Eberle	7.0 - Eberl
Georgia Tech	3/10/19	2 - (2 players)	2 - Bailey	1 - (6 players)	4 - Velazquez	1 - (3 players)	1 - Velazquez		5.0 - Rochard
Georgia Tech	3/10/19	2 - Bailey	1 - (5 players)		2 - Strouth	1 - (2 players)	1 - Kalt	4 - Eberle	7.0 - Eberl
NC State	3/15/19	2 - Strouth	2 - Banks	2 - Velazquez	1 - 3 (players)	None	None	7 - Eberle	7.0 - Eberl
NC State	3/16/19	3 - Trull	3 - Velazquez	2 - Nolan	4 - Strouth	1 - (5 players)	None	1 - Eberle	5.0 - Eberl
NC State	3/17/19	1 - (2 players)		1 - (4 players)	1 - Bailey	None	None	3 - Eberle	7.0 - Eberl
Binghamton	3/19/19	3 - Lawter	2 - (4 players)	2 - Bailey	4 - Lawter	2 - Lawter	1 - Banks	5 - Eberle	4.0 - Eberle
Binghamton	3/19/19	2 - (2 players)	2 - (2 players)	1 - (5 players)	4 - Strouth	1 - Duff	1 - (3 players)		5.0 - Rochard
Lipscomb	3/20/19	3 - (2 players)	2 - (3 players)	1 - (3 players)	4 - Strouth	1 - (4 players)	None	6 - Eberle	7.0 - Eberle
Pitt	3/23/19	2 - (4 players)	3 - Bennett	3 - Bennett	4 - Strouth	1 - (5 players)	None	0 - Rochard	5.0 - Rochard
Pitt	3/23/19	3 - Trull	2 - Bailey	1 - (3 players)	3 - Bennett	1 - Bennett	1 - Trull	5 - Eberle	7.0 - Eberl
Pitt	3/24/19	2 - (4 players)		2 - (2 players)	3 - (2 players)	1 - (2 players)		13 - Rochard	7.0 - Rochard
Radford	3/27/19	2 - (2 players)	1 - (8 players)	1 - Chavez	4 - Nolan	1 - (2 players)	1 - Velaquez	6 - Eberle	5.0 - Eberle
Louisville	3/29/19	2 - (2 players)	1 - (5 players)	1 - Velazquez	2 - Bennett	1 - Bennett	None	6 - Eberle	7.0 - Eberle
Louisville	3/30/19	2 - (3 players)	2 - (2 players)	1 - (3 players)	4 - Bennett	1 - (2 players)	1 - Kalt	7 - Rochard	5.0 - Rochard
Louisville	3/31/19	2 - (3 players)	3 - Bailey	1 - (4 players)	4 - Nolan	1 - (4 players)	1 - Johnson	8 - Rochard	6.0 - Rochard
Duke	4/6/19	2 - (2 players)	1 - (3 players)	2 - Bailey	1 - (3 players)	None	None	10 - Eberle	7.0 - Eberle
Duke	4/6/19	3 - Strouth	2 - Velazquez	1 - Lawter	2 - (2 players)	1 - Nolan	None	7 - Rochard	7.0 - Rochard
Duke	4/7/19	2 - (2 players)	2 - Nolan	1 - (2 players)	1 - (2 players)	1 - Nolan	None	5 - Eberle	7.0 - Eberle
No. 20/17 JMU	4/10/19	1 - (2 players)	1 - Strouth	1 - (3 players)	1 - Strouth	1 - Strouth	1 - Bailey	8 - Eberle	7.0 - Eberle
No. 20/17 JMU	4/10/19	2 - (4 players)	3 - Bailey	1 - (3 players)	3 - Duff	2 - Duff	None	4 - Rochard	5.0 - Rochard
Virginia	4/12/19	2 - Strouth	3 - Bailey	2 - Bailey	4 - Strouth	1 - (2 players)	1 - (3 players)	5 - Eberle	5.0 - Eberl
Virginia	4/13/19	1 - (6 players)	1 - Bennett	1 - Bennett	1 - Duff	None	None	8 - Rochard	7.0 - Rochard
Virginia	4/13/19	2 - (2 players)	2 - Velazquez	2 - Nolan	3 - Bennett	1 - (2 players)	1 - (3 players)	5 - Eberle	7.0 - Eberl
Charlotte	4/17/19	2 - (3 players)		1 - (4 players)	3 - Trull	1 - (3 players)	1 - (3 players)		7.0 - Rochard
Charlotte	4/17/19	2 - (2 players)	2 - (2 players)	1 - Velazquez	3 - Bennett	1 - (2 players)	1 - Strouth	5 - Eberle	5.0 - Eberl
North Carolina	4/20/19	1 - (3 players)		1 - Bailey	None	None	None	5 - Eberle	7.0 - Eberl
North Carolina	4/21/19	2 - (2 players)	2 - Trull	1 - (4 players)	2 - Strouth	1 - (2 players)	None	4 - Rochard	7.0 - Rochard
North Carolina	4/21/19	1 - (4 players)	1 - (4 players)	1 - (3 players)	2 - (2 players)	1 - Lawter	None	3 - Rochard	3.2 - Rochard
Boston College	4/26/19	2 - (2 players)	2 - (3 players)	3 - Velazquez	3 - Velazquez	None	1 - Banks	6 - Rochard	6.0 - Rochar
Boston College	4/27/19	2 - (5 players)	2 - (3 players)	2 - Trull	3 - Banks	1 - Banks	None	5 - Eberle	5.0 - Eberl
Boston College	4/28/19	2 - (2 players)	2 - Lawter	3 - Banks	3 - (2 players)	1 - (3 players)	1 - Banks	4 - Eberle	4.0 - Eberl
Longwood	4/30/19	2 - (4 players)	2 - Nolan	2 - Banks	3 - Strouth	1 - (2 players)	None	1 - Eberle	7.0 - Eberl
Longwood	4/30/19	3 - Nolan	3 - Nolan	1 - (3 players)	2 - (3 players)	1 - (2 players)	None	7 - Rochard	7.0 - Rochard

+

GAME-BY-GAME STARTERS Ρ С SS LF CF RF DP Opponent Date **1B** 2B 3B [RV/RV] Wichita State 2/8/19 Eberle Duff Walton Lattin Bennett Nolan Strouth Banks Davis Velazquez Central Michigan 2/8/19 Rochard Bailey Nolan Strouth Velazquez Lawter Lattin Bennett Davis Slaw Purdue 2/9/19 Eberle Lawter Walton Lattin Bennett Nolan Strouth Banks Velazquez Slaw College of Charleston 2/9/19 Rochard Duff Walton Bailey Bennett Nolan Strouth Trull Velazquez Slaw Purdue 2/10/19 Rochard Duff Walton Banks Bennett Nolan Strouth Trull Velazquez Slaw Detroit Mercy 2/16/19 Rochard Duff Walton Banks Bennett Nolan Strouth Trull Velazquez Slaw **Charleston Southern** 2/16/19 Strouth Duff Fberle I awter Bailev Banks Bennett Nolan Trull Velazquez ETSU 2/17/19 Eberle Lawter Bailey Banks Bennett Nolan Strouth Trull Velazguez Duff **Charleston Southern** 2/17/19 Rochard Duff Bailey Banks Bennett Nolan Strouth Trull Velazquez Walton --/[RV] Texas State 2/22/19 Rochard Duff Walton Banks Bennett Nolan Strouth Trull Velazquez Slaw Bennett Velazquez USF 2/22/19 Fberle Lawter Bailey Banks Nolan Strouth Trull Davis 2/23/19 Georgia State Rochard Duff Bailey Banks Bennett Nolan Strouth Trill Velazquez Chavez 2/23/19 --/[RV] Texas State Eberle Lawter Bailey Banks Nolan Strouth Trull Velazquez Davis Bennett 2/24/19 Banks Nolan Strouth Georgia State Eberle Lawter Bailey Bennett Trull Velazquez Davis Radford 2/27/19 Rochard Lawter Bailey Banks Bennett Nolan Strouth Trull Velazquez Davis Bailey No. 8/8 Georgia 3/1/19 Eberle Lawter Banks Bennett Nolan Strouth Trull Velazquez Duff UAB 3/2/19 Eberle Duff Bailey Banks Bennett Nolan Strouth Trull Velazquez Davis No. 8/8 Georgia Rochard 3/2/19 Lawter Banks Nolan Strouth Trull Bailey Bennett Velazguez Slaw UAB 3/3/19 Rochard Lawter Bailey Banks Bennett Nolan Strouth Trull Velazguez Slaw Georgia Tech 3/9/19 Eberle Lawter Bailey Banks Bennett Nolan Strouth Trull Velazquez Davis 3/10/19 Duff Bailey Trull Georgia Tech Rochard Banks Nolan Strouth Velazquez Davis Bennett Georgia Tech 3/10/19 Eberle Lawter Bailey Banks Bennett Nolan Strouth Trull Velazquez Walton NC State 3/15/19 Eberle Lawter Bailey Banks Bennett Nolan Strouth Trull Velazquez Walton NC State 3/16/19 Trull Rochard Lawter Bailey Banks Bennett Nolan Strouth Velazquez Duff Strouth Duff NC State 3/17/19 Eberle Lawter Bailey Banks Bennett Nolan Trull Velazquez Binghamton 3/19/19 Eberle Lawter Bailey Banks Bennett Nolan Strouth Trull Davis Chavez 3/19/19 Bailey Velazquez Chavez Binghamton Rochard Duff Banks Bennett Nolan Strouth Davis 3/20/19 Rochard Bailey Banks Bennett Nolan Strouth Trull Velazquez Chavez Lipscomb Lawter 3/23/19 Strouth Pitt Rochard Lawter Bailey Banks Bennett Nolan Trull Velazguez Chavez Pitt 3/23/19 Eberle Lawter Bailey Banks Bennett Nolan Strouth Trull Velazquez Chavez Pitt 3/24/19 Rochard Lawter Bailey Banks Bennett Nolan Strouth Trull Velazquez Chavez Radford Trull Velazquez Chavez 3/27/19 Eberle Bailey Banks Nolan Strouth Lawter Bennett Louisville 3/29/19 Eberle Lawter Slaw Bailey Bennett Nolan Strouth Trull Velazquez Chavez Louisville 3/30/19 Rochard Lawter Slaw Bailey Bennett Nolan Strouth Trull Velazquez Chavez Louisville 3/31/19 Rochard Lawter Slaw Bailev Nolan Strouth Trull Velazquez Walton Bennett Duke 4/6/19 Banks Nolan Strouth Velazquez Chavez Eberle Lawter Bailey Bennett Trull Duke 4/6/19 Rochard Lawter Bailey Banks Bennett Nolan Strouth Trull Velazquez Duff Duke 4/7/19 Banks Bennett Nolan Strouth Trull Velazquez Slaw Eberle Lawter Bailey No. 20/17 JMU 4/7/19 Strouth Velazquez Chavez Eberle Lawter Bailey Banks Bennett Nolan Trull No. 20/17 JMU Bailey 4/7/19 Rochard Duff Banks Bennett Nolan Strouth Trull Velazquez Slaw Virginia 4/12/19 Eberle Lawter Bailey Banks Bennett Nolan Strouth Trull Velazquez Duff Bailey Virginia 4/13/19 Rochard Duff Banks Bennett Nolan Strouth Trull Velazquez Lawter Bailey Trull Velazquez Virginia 4/13/19 Eberle Lawter Banks Bennett Nolan Strouth Chavez Charlotte 4/17/19 Rochard Duff Bailey Banks Bennett Nolan Strouth Trull Velazquez Chavez Charlotte 4/17/19 Eberle Lawter Bailey Banks Bennett Nolan Strouth Trull Velazquez Chavez North Carolina 4/20/19 **F**berle lawter Bailey Banks Bennett Nolan Strouth Trull Velazquez Chavez North Carolina 4/21/19 Rochard Lawter Bailey Banks Bennett Nolan Strouth Trull Velazquez Slaw North Carolina 4/21/19 Eberle Lawter Bailey Banks Bennett Nolan Strouth Trull Velazquez Duff **Boston College** 4/26/19 Strouth Trull Rochard Lawter Bailey Banks Bennett Nolan Velazquez Slaw **Boston College** 4/27/19 Eberle Lawter Bailey Banks Bennett Nolan Strouth Trull Velazquez Slaw 4/28/19 Strouth Trull Duff Boston College Eberle Lawter Bailev Banks Bennett Nolan Davis Longwood 4/30/19 Eberle Lawter Bailey Banks Bennett Nolan Strouth Trull Velazquez Davis Longwood 4/30/19 Rochard Duff Bailey Banks Bennett Nolan Strouth Trull Velazquez Chavez



Pete D'AMOUR (Duh-more) • First season at Virginia Tech

2019 ACC Coach of the Year

- 3rd as a head coach in Division I
 Led Kennesaw State to its first
- NCAA Regional apperance
- Went to five super regionals and three Women's CWS at Missouri

The D'Amour File

PERSONAL

BORN: Jan. 7, 1980 HOMETOWN: Monrovia, Maryland FAMILY: Wife, Anna COACHING RECORD AT VIRGINIA TECH: 45-8 (1st year) CAREER HEAD COACHING RECORD: 124-45 (.734)

EDUCATION

Missouri - Bachelor's Degree in General Studies Missouri - Master's Degree in Sports Psychology JOINED TECH STAFF: May 31, 2018 YEARS OF COLLEGIATE HEAD COACHING: 2 YEARS OF COLLEGIATE COACHING: 12

COACHING HISTORY

2019- Virginia Tech (Head Coach)
2017-18 Kennesaw State (Head Coach)
2015-16 Missouri (Associate Head Coach)
2009-14 Missouri (Assistant Coach)
2007-08 Missouri (Volunteer Assistant Coach)

PLAYING HISTORY

Played SS and P in men's fastpitch for seven seasons MVP of the 2007 NSA World Series Played baseball at Texas A&M-Corpus Christi & Frostburg State

POSTSEASON EXPERIENCE

KSU 2018 (Regional - Tallahassee, Fla.) 2017 (NISC Semifinals - Lynchburg, Tenn.)

Missouri 2016 (Supers - Ann Arbor, Mich.) 2015 (Supers - Los Angleles, Calif.) 2014 (Regional - Columbia, Mo.) 2013 (Supers - Columbia, Mo.) 2012 (Supers - Columbia, Mo.) 2011 (WCWS - Oklahoma City, Okla.) 2010 (WCWS - Oklahoma City, Okla.) 2009 (WCWS - Oklahoma City, Okla.) Virginia Tech Director of Athletics Whit Babcock announced on May 31, 2018, the hiring of head softball coach Pete D'Amour.

D'Amour joins the Hokies after two seasons as the head coach at Kennesaw State, where he led the Owls to a 79-37 record and two postseason appearances. Before taking over the Kennesaw State program in 2017, he earned a reputation as one of the nation's premier recruiters during his 10-year tenure as assistant coach at the University of Missouri, a perennial NCAA tournament participant.

D'Amour coached Kennesaw State to the 2018 Atlantic Sun Conference regular season and tournament championships en route to the program's first NCAA Regional appearance since transitioning to the Division I level in 2006, as the Owls finished the year with a 39-17 record. In his inaugural year as head coach at Kennesaw State in 2017, he guided the Owls to a 40-20 overall record and a berth in the National Invitational Softball Championship.

Prior to accepting the head coaching job at Kennesaw State, D'Amour spent a decade at Missouri as an assistant coach, serving as associate head coach for his final two seasons in 2015-16. During his tenure in Columbia, the Tigers qualified for the NCAA tournament in each of his 10 seasons on the staff, reaching five NCAA super regionals and earning three consecutive trips to the Women's College World Series from 2009-11.

Kennesaw State went 39-17 and 14-3 in the ASUN this past season and earned a No. 3 seed in the Tallahassee Regional. D'Amour was named ASUN Coach of the Year and seven Owls earned ASUN all-conference accolades, including ASUN Pitcher of the Year Alley Cutting and ASUN Freshman of the Year Patricia Awald. Awald was one of 25 finalists up for NFCA National Freshman of the Year. Kennesaw State entered this year's NCAA tournament ranked No. 34 in the RPI, a program-best, while competing in arguably the best mid-major conference in the country.

In D'Amour's first season at Kennesaw State, the Owls went 40-20, the program's first ever 40-win season, and reached the quarterfinals of the National Invitational Softball Championship. The Owls peaked at No. 47 in the RPI and led the ASUN in all major offensive categories, including batting average (.303), runs scored (302), hits (505), doubles (83), triples (19), home runs (45) and slugging percentage (.456). D'Amour also helped Courtney Sutter and seven other student-athletes earn ASUN postseason accolades.

The Monrovia, Maryland native made a name for himself nationally as a staunch recruiter and a developer of pitchers and catchers in his decade on the coaching staff at Missouri. D'Amour, who called pitches for 11 no-hitters with the Tigers, mentored 11 NCAA Division I All-Americans, two SEC Freshmen of the Year, three conference pitchers of the year, a national earned run average leader and a defensive player of the year. The Tigers won two Big 12 championships in 2009 and 2012 and finished in the top three of the SEC twice thanks in large part to D'Amour's connections in the fertile recruiting grounds of California. In two seasons as associate head coach and recruiting coordinator, D'Amour put together FloSoftball's third-ranked recruiting class in 2017, and the Tigers went to back-to-back super regionals. D'Amour was a part of three coaching staffs that earned NFCA Midwest Staff of the Year honors.

D'Amour earned a bachelor's degree in general studies with an emphasis in business, English and history, and a master's degree in sports psychology from the University of Missouri. He started throwing underhand at the age of four while serving as batboy for his father's fast-pitch team. He played shortstop and pitched men's fast pitch for seven seasons, including three in the ISC Travel League and was the MVP of the NSA World Series in 2007. During his last ASA National Tournament, D'Amour hit .500 (7-for-14) with three home runs. He also played one year of college baseball at Texas A&M-Corpus Christi, where he was an infielder, in addition to a one-year stint at Frostburg State.

RECORD vs. OPPONENTS	
Akron	1-0
Auburn	0-3
Austin Peay	0-1
Belmont	3-0
Bethune-Cookman Binghamton	1-0 2-0
Boston College	2 0 3-0
Bucknell	2-0
Central Michigan	1-0
Charleston Southern	2-0
Charlotte	2-0
College of Charleston Dartmouth	1-0 2-0
DePaul	0-2
Detroit Mercy	3-0
Duke	3-0
East Tennessee State	2-0
Eastern Illinois	1-1
Florida Gulf Coast	4-3
Florida A&M Fort Wayne	1-0 2-0
Georgia	2-0 1-2
Georgia State	7-1
Georgia Tech	3-3
Hofstra	0-1
Illinois	1-1
IUPUI	1-0
Jacksonville Jacksonville State	5-2 1-2
JMU	1-2
Lamar	0-1
Liberty	1-2
Lipscomb	6-0
LIU Brooklyn	1-0
Longwood	2-0
Louisville Marist	2-1 2-0
Michigan State	2-0
Morehead State	2-1
NC State	4-1
North Carolina	1-2
Omaha-Nebraska	1-0
Niagara	1-0
North Florida Northern Iowa	5-2 0-1
Pitt	3-0
Purdue	2-0
Quinnipiac	0-1
Radford	4-1
Rutgers	0-2
Samford	1-0 1-0
South Carolina State Southeast Missouri State	1-0 1-0
St. Louis	1-0
Stetson	5-1
Tennessee Tech	1-0
Texas State	1-1
UAB	5-0
UConn UNC Greensboro	2-0 0-1
UNC Greensboro USC Upstate	0-1 5-3
USF	0-1
Virginia	3-0
Weber State	1-0
Wichita State	1-0
WKU	1-0



JADA CRITTENDON (Jay-duh)

r-Freshman | 5-1 OF | R/R

Granby HS Norfolk, Va.

Major: Architecture

2017-18 ACC Academic Honor Roll

AT THE PLATE

- Has played in 10 games this year.
- Scored a run as a pinch runner at Charlotte (4/17).
- Scored the first run of her career vs. No. 20/17 JMU (4/10).
- Got her first career stolen base against Binghamton (3/19) in game two of the doubleheader.
- In her first at-bat as a Hokie, turned in a hit with a slap through the left side in the first game versus Binghamton (3/19).
- Redshirted last season.
- Two-time all-conference and one-time all-region at Granby.
- Played travel ball for coach Chris Smith and the Orion Hunter 18U.

• Her uncle, Kevin, ran track at North Carolina and was a threetime ACC outdoor champion in the triple jump.

SEASON/CAREER HIGHS

Hits	1 vs. Binghamton [1] (3/19/19)
Runs	1, 2x, last at Charlotte [1] (4/17/19)
RBIs	
HRs	
Walks	
Stolen Bases	1 vs. Binghamton [2] (3/19/19)
Hitting Streak	

2019 GAME-BY-GAME STATS

Date	Opponent	Pos	AB	R	н	RBI	2B	3B	HR	BB	SB	CS	HBP	SAC	SF	GDP	κ	PO	Α	Е	Avg
Mar 19	BINGHAMTON-1	ph	1	Q	1	Q	0	0	0	0	0	0	0	Q	0	0	0	Q	0	Q	1.000
Mar 19	BINGHAMTON-2	pr/dh	1	0	0	0	0	0	0	0	1	0	0	0	0	0	0	0	0	0	.500
Mar 20	LIPSCOMB	pr	0	0	0	0	0	0	0	0	0	0	0	0	0	0	0	0	0	0	.500
Mar 27	RADFORD	pr	0	0	0	0	0	0	0	0	0	0	0	0	0	0	0	0	0	0	.500 .500
Mar 30	LOUISVILLE	pr	0	0	0	0	0	0	0	0	0	0	0	0	0	0	0	0	0	0	.500
Apr 10	JMU-2	pr	0	1	0	0	0	0	0	0	0	0	0	0	0	0	0	0	0	0	.500
Apr 12	VIRGINIA	pr	0	0	0	0	0	0	0	0	0	0	0	0	0	0	0	0	0	0	.500
Apr 13	VIRGINIA-1	pr	0	0	0	0	0	0	0	0	0	0	0	0	0	0	0	0	0	0	.500
Apr 17	at Charlotte-1	pr	0	1	0	0	0	0	0	0	0	0	0	0	0	0	0	0	0	0	.500
Apr 21	NORTH CAROLINA-1	pr	0	0	0	0	0	0	0	0	0	0	0	0	0	0	0	0	0	0	.500
Tatala		0	0	0	4	0	0	0	0	0	4	0	0	0	0	0	0	0	0	0	500



JAYME BAILEY (JAY-me)

Freshman | 5-5 U | R/R Hurricane HS Scott Depot, W.Va. Major: University Studies

Schutt Sports/NFCA National Freshman of the Year Top 25 First-Team All-ACC & ACC All-Freshmen Team

AT THE PLATE

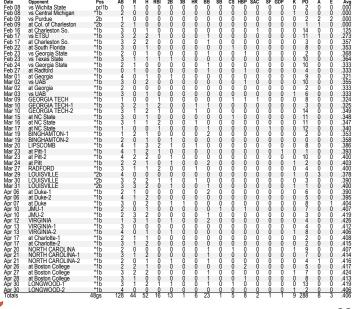
• Has played in 50 games and has started at first base in 44 of those games and four at second base.

- Tallied five runs and three hits in the series at BC (4/26-28).
- Had two hits, including a double, versus Longwood (4/30).
- Scored a run in all three games versus Virginia (4/12-13).
- Went 2 for 2 with three runs scored vs. No. 20/17 JMU (4/10).
- Tallied a double and her first career triple at Duke (4/7).
- Brought in the game-winning run (sac fly) at NC State (3/17).
- Four-time WVSSAC AAA state champion.
- Triple crown 16U national champion in Austin, Texas in 2017 with Beverly Bandits.

• PGF 16U Premier national champion in Huntington Beach, California in 2017 with the Beverly Bandits.

SEASON/CAREER HIGHS

3 vs. Lipscomb (3/20/19)
3, 3x, last vs. Virginia [1] (4/12/19)
2, 4x, last vs. Radford (3/27/19)
1, 6x, last vs. Louisville (3/30/19)
2, 4x, last vs. Virginia [1] (4/12/19)
1 vs. No. 20/17 JMU [2] (4/10/19)
11 games (3/10/19 - 3/27/19)





KEELY ROCHARD (KEY-lee row-SHARD)

Sophomore | 5-8 P | R/R

Warhill HS Williamsburg, Va.



Major: Management

2x NFCA DI National Pitcher of the Week (2/19/19) & (4/16/19) 2x Fastpitch News DI Pitcher of the Week (2/19/19) & (4/16/19) USA Softball Collegiate Player of the Week (4/16/19) ACC Pitcher of the Week (4/16/19), (2/12/19) & (2/19/19) First-Team All-ACC

IN THE CIRCLE

- Has played in 28 games, starting 24 of those in the circle.
- Struck out six and held BC (4/26) to two runs for her 19th win.
- Pitched 24 scoreless innings until at Charlotte (4/17).
- Perfect game against No. 20/17 JMU (4/10), striking out four to become the first Hokie to do it versus a ranked opponent.
- Lasted 44 innings to start the year without giving up an ex-
- tra-base hit, allowing a double to Radford (2/27).

• Threw two no-hitters in consecutive days on Feb. 16-17, becoming only the third player in school history to do it.

SEASON HIGHS

 Innings (High)
 7.0, 11x, last vs. Longwood [2] (4/30/19)

 Strikeouts (High)
 13, 3x, last at Pitt (3/24/19)

 Hits (Low) (Min. 5 IP)
 0, 3x, last vs. No. 20/17 JMU (4/10/19)

 Runs (Low) (Min. 5 IP) 0, 11x, last vs. North Carolina [1] (4/21/19)

 Earned Runs (Low) (Min. 5 IP)
 0, 12x, last vs. UNC. [1] (4/21/19)

 Walks (Low) (Min. 5 IP)
 0, 6x, last vs. Virginia (4/13/19)

 Number of Pitches (High)
 119 vs. Longwood [2] (4/30/19)

CAREER HIGHS

 Innings
 7.0, 11x, last vs. Longwood [2] (4/30/19)

 Strikeouts
 13, 4x, last at Pitt (3/24/19)

 Hits (Low) (Min. 5 IP)
 0, 4x, last vs. No. 20/17 JMU (4/10/19)

 Runs (Low) (Min. 5 IP) 0, 12x, last vs. North Carolina [1] (4/21/19)

 Earned Runs (Low) (Min. 5 IP)
 0, 13x, last vs. UNC. [1] (4/21/19)

 Walks (Low) (Min. 5 IP)
 0, 8x, last vs. Virginia [3] (4/13/19)

 Most Number of Pitches
 129 vs. Ball State (3/6/18)

2019 GAME-BY-GAME STATS

Date	Opponent	GS	IP	н	R	ER	BB	SO	2B	3B	HR	WP	BK	HBP	IBB	Score	W-L	Sv		NP
Feb 08	vs Central Michigan	*	7.0	2	0	0	1	13	0	0	0	0	0	1	0	6-0	1-0	0	0.00 10	00
Feb 09	at Col. of Charleston	*	5.0	1	0	0	1	7	0	0	0	0	0	1	0	13-0	2-0	0		72
Feb 10	vs Purdue	*	7.0	3	0	0	1	10	0	0	0	0	0	0	0	5-0	3-0	0	0.00 10	02
Feb 16	vs Detroit Mercy	*	5.0	0	0	0	1	9	0	0	0	0	0	0	0	13-0	4-0	0	0.00	67
Feb 17	at Charleston So.	*	7.0	0	0	0	2	13	0	0	0	1	0	0	0	10-0	5-0	0	0.00 9	91
Feb 22	vs Texas State	*	3.2	2	8	5	5	1	Õ	Ō	Õ	1	Õ	4	Õ	5-17	5-1	Õ	1.01 10	07
Feb 23	vs Georgia State	*	7.0	4	õ	õ	õ	ģ	õ	Õ	õ	Ó	Õ	1	Õ	6-0	6-1	õ	0.84 10	
Feb 24	vs Georgia State		3.0	Ó	ŏ	ŏ	Ĭ	4	ŏ	ŏ	ŏ	ŏ	ŏ	Ó	ŏ	5-1	6-1	Ĭ	0.78	41
Feb 27	at Radford	*	3.0	2	Õ	Õ	1	5	1	Õ	õ	Õ	Õ	õ	Õ	10-0	7-1	1		58
Mar 01	at Georgia		1.0	ĩ	ŏ	ŏ	Ó	Ĭ	1	ŏ	ŏ	ŏ	ŏ	ĭ	ŏ	7-6	7-1	ż	0.72	21
Mar 02	at Georgia	*	4.0	8	8	7	2	ż	1	1	2	Õ	Õ	Ó	Õ	0-8	7-2	2		74
Mar 03	vs UAB	*	7.0	3	ĭ	1	õ	2	2	Ó	õ	ŏ	ŏ	ŏ	ŏ	4-1	8-2	2	1.53	76
Mar 10	GEORGIA TECH-1	*	5.0	12	9	ġ	3	9	5	ŏ	š	ŏ	ŏ	ŏ	ŏ	7-10	8-3	2		12
Mar 16	at NC State	*	0.0	ō	ŏ	ŏ	ž	ŏ	ŏ	ŏ	ŏ	ŏ	ŏ	ŏ	ŏ	12-1	8-3	2	2.38	8
Mar 19	BINGHAMTON-2	*	5.0	ž	ĭ	ŏ	3	11	ĭ	ŏ	ŏ	ŏ	ŏ	ž	ŏ	9-1	9-3	2		03
Mar 23	at Pitt-1	*	5.0	2	Ó	ŏ	ž	9	Ó	ŏ	ŏ	ŏ	ŏ	ĩ	ŏ	18-0	10-3	2	2.06	72
Mar 24	at Pitt	*	7.0	3	ž	ž	Ā	13	ŏ	ň	1	1	ŏ	ó	ň	10-2	11-3	2		04
Mar 30	LOUISVILLE	*	5.0	š	ĩ	1	ż	7	ĭ	ŏ	1	Ó	ŏ	ĭ	ŏ	10-1	12-3	2	2.02	B8
Mar 31	LOUISVILLE	*	6.0	š	5	5	õ	8	ż	ň	- i	ŏ	ŏ	ż	ň	13-5	13-3	2		82
Apr 06	at Duke-2	*	7.0	ă	ŏ	ŏ	ŏ	7	ő	ŏ	ó	ŏ	ŏ	2	ŏ	6-0	14-3	2	2.11 1	15
Apr 10	JMU-2		5.0	õ	ň	ň	ň	Å	ŏ	ň	ň	ŏ	ň	ñ	ň	12-0	15-3	2		60
Apr 13	VIRGINIA-1	*	7.0	ĭ	ň	ň	ŏ	8	1	ň	ň	ň	ň	ŏ	ň	1-0	16-3	2	1.88	73
Apr 17	at Charlotte-1		7.0	ż	1	1	2	5	2	ň	ň	ŏ	ň	ň	ň	9-1	17-3	2		94
Apr 21	NORTH CAROLINA-1	*	7.0	2	Ó	ó	2	Ă	ő	ň	ň	ň	ň	ĭ	ň	5-0	18-3	2	1.73 1	10
Apr 21	NORTH CAROLINA-2		3.2	4	1	ň	1	3	1	ň	ŏ	ŏ	ň	2	ň	4-8	18-3	2		58
Apr 26	at Boston College	*	6.0	- 2	2	2	2	6	1	ň	ň	ŏ	ň	6	ŏ	10-2	19-3	5	1.71 10	03
Apr 28	at Boston College		3.0	1	6	6	6	3	- 1	0	0	0	0	0	0	8-1	19-3	2		36
Apr 30	LONGWOOD-2	*	7.0	5	5	3	2	7	6	ň	2	2	Ň	2	ő	8-5	20-3	5	1.73 1	19
Totals	20110110000-2	24	145.1	84	44	36	40	180	20	1	12	5	0	21		226-70	20-3	2	1.73	<u></u>
roidis		24	140.1	04	44	30	ΨU	100	20		12	5	U	21	U	220-10	20-3	2	1.73	



DARBY TRULL

Sophomore | 5-3 OF | L/L Nation Ford HS Fort Mill, S.C. Major: Consumer Studies



2

College Sports Madness ACC Player of the Week (2/18/19)

AT THE PLATE

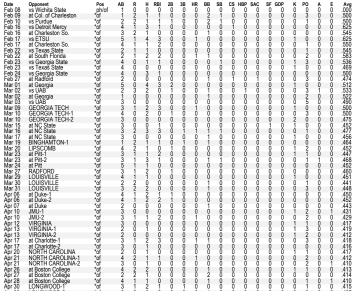
- Has played in 50 games, drawing 49 starts in center field.
- Posted five runs and four hits in the series at BC (4/26-28).
- Tied a career high in hits (4) and RBIs (3) at No. 8 Georgia (3/1).
- Tallied an inside the park-home-run versus USF (2/22).
- Racked up nine hits and six RBIs during Week 2 of the season.

SEASON HIGHS

Hits	4, 2x, last vs. No. 8 Georgia (3/1/19)
Runs	3 vs. UAB (3/2/19)
RBIs	3, 5x, last at Charlotte (4/17/19)
HRs	1, 7x, last vs. North Carolina [1] (4/21/19)
Walks	2, 3x, last at Boston College (4/27/19)
Stolen Bases	1, 5x, last at Pitt (3/23/19)
Hitting Streak	9 games (2/9/10 - 2/23/19)

CAREER HIGHS

Hits	4, 2x, last at No. 8 Georgia (3/1/19)
Runs	3 vs. UAB (3/2/19)
RBIs	3, 5x, last at Charlotte (4/17/19)
HRs	1, 7x, last vs. North Carolina (4/21/19)
Walks	3 vs. Lamar (2/8/18)
Stolen Bases	1, 6x, last at Pitt (3/23/19)
Hitting Streak	9 games (2/9/10 - 2/23/19)





DANI HUGNEY (HUGH-gknee)

Junior | 5-4 IF | R/R

Fairfax Station, Va. **Robinson Secondary School**

Major: Biology

2017-18 ACC Academic Honor Roll

AT THE PLATE

- Has played in nine games.
- Pinch ran at Boston College (4/27) in Game 2 of the series.
- Came in as a pinch hitter at Charlotte (4/17).
- Had an at-bat at Radford (2/27) as a pinch hitter.
- Appeared in one at-bat versus [RV] Texas State (2/22).
- Pinch-hit at Charleston Southern (2/17).
- · Singled to right field and scored a run, as well as swiping a base versus Detroit Mercy (2/16).
- Notched one run and one stolen base on the road at College of Charleston (2/9).
- Appeared in four games in 2018.
- Drew two walks and scored two runs against Florida A&M (2/9).
- Came in as a pinch runner at No. 15 Florida State (3/18).
- Went 2 for 2 with doubles and a run scored against Hampton (5/2).

SEASON HIGHS

Hits 1 vs. Detroit Mercy (2/16/19) Runs 1, 2x, last vs. Detroit Mercy (2/16/19) RBIs HRs Walks Stolen Bases 1, 2x, last vs. Detroit Mercy (2/16/19) **Hitting Streak**

CAREER HIGHS

2, 2x, last vs. Hampton (5/2/18) Hits 2 vs. Hampton (5/2/18) Runs RBIs HRs Walks 2 vs. Florida A&M (2/9/18) Stolen Bases 1, 2x, last vs. Detroit Mercy (2/16/19) Hitting Streak

2019 GAME-BY-GAME STATS

Date Feb 09	Opponent at Col. of Charleston	Pos	AB 0	R 1	H	RBI 0	2B 0	3B 0	HR 0	BB 0	SB 1	cs 0	HBP 0	SAC	SF 0	GDP 0	ĸ	РО 0	A 0	Ē	Avg .000
Feb 16	vs Detroit Mercy	ph	1	1	1	0	0	0	0	0	1	0	0	0	0	0	0	0	0	0	1.000
Feb 17	at Charleston So.	ph	1	0	0	0	0	0	0	0	0	0	0	0	0	0	0	0	0	0	.500
Feb 22	vs Texas State	ph	1	0	0	0	0	0	0	0	0	0	0	0	0	0	1	0	0	0	.333
Feb 24	vs Georgia State	pr	0	0	0	0	0	0	0	0	0	0	0	0	0	0	0	0	0	0	.333
Feb 27	at Radford	ph	1	0	0	0	0	0	0	0	0	0	0	0	0	0	0	0	0	0	.250
Apr 17	at Charlotte-2	ph	1	0	0	0	0	0	0	0	0	0	0	0	0	0	0	0	0	0	.200
Apr 27	at Boston College	pr	0	0	0	0	0	0	0	0	0	0	0	0	0	0	0	0	0	0	.200
Apr 30	LONGWOOD-2	pr	0	0	0	0	0	0	0	0	0	1	0	0	0	0	0	0	0	0	.200
Totals		0as	5	2	1	0	0	0	0	0	2	1	0	0	0	0	1	0	0	0	.200



LAUREN DUFF

Senior | 5-8 C | R/R

Chesapeake, Va.

Hickory HS

Major: Criminolgy/Sociology

2016 ACC Freshman of the Year 2016 NFCA Mid-Atlantic Region third team

AT THE PLATE

 Has played in 29 games, drawing 13 starts at catcher and 10 as the designated player.

- Tallied an RBI double at Boston College (4/27).
- Hit back-to-back home runs against No. 20/17 JMU (4/10),
- marking the third time of her career hitting two HRs in a game.
- Was not on the team last season.

 In 2017, started all 53 games and set career highs with 48 hits, seven home runs and 21 RBIs.

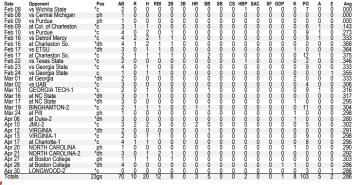
- In 2016, had a remarkable freshman season, becoming Tech's first-ever ACC Freshman of the Year.
- Owned a team-high .347 batting average, slugging percentage of .605 and five homers.

SEASON HIGHS

Hits	2, 4x, last vs. No. 20/17 JMU (4/10/19)
Runs	2, 2x, last vs. No. 20/17 JMU (4/10/19)
RBIs	3 vs. No. 20/17 JMU (4/10/19)
HRs	2 vs. No. 20/17 JMU (4/10/19)
Walks	2 at Charleston Southern (2/17/19)
Stolen Bases	
Hitting Streak	6 games (2/10/19 – 2/17/19)

CAREER HIGHS

3, 4x, last at Western Carolina (4/25/17)
3, 2x, last vs. Virginia (4/30/16)
6 vs. Virginia (4/30/16)
2, 3x, last vs. No. 20/17 JMU (4/10/19)
3 vs. Pitt (3/13/16)
1, 3x, last vs. Georgia Tech (3/31/17)
20 games (3/9/16 - 4/10/16)





KEARA NAPOLI (KEER-UH)

Sophomore | 5-6 P | R/R

Cambridge HS/Georgia

Alpharetta, Ga. Masters: Marketing

2018 SEC Academic Honor Roll

IN THE CIRCLE

Has pitched in four games.

 Came in the final inning versus Binghamton (3/19), allowing two hits and earning her first strikeout of the season to preserve the shutout win.

Pitched in one inning against UAB (3/2).

• Came in the final inning at Radford (2/27), getting three outs and allowing only one hit to preserve the shutout.

Debut as a Hokie came in the seventh inning vs. Purdue (2/9).

 Pitched in 8.1 innings in Athens, fanning three batters and only allowing two earned runs.

Led Cambridge High School to a 102-19 record with a career

1.04 ERA and 908 strikeouts.

 Guided the Bears to a GHSA state championship in 2016. Georgia's Gatorade Player of the Year.

• Won the Atlanta Journal Constitution (AJC) Player of the Year.

Played on the 2016 USA Elite Select All-America Team.

Played travel ball with the Ohana Tigers and Atlanta Vipers.

Father, Joseph, was a body builder.

Mother, Kerrie, competes in CrossFit Games and is currently ranked No. 43 in the world.

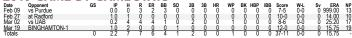
SEASON HIGHS

Innings (High) 1.0, 2x, last vs. Binghamton [1] (3/19/19) Strikeouts (High) 1 vs. Binghamton [1] (3/19/19) Hits (Low) (Min. 1 IP) 1 at Radford (2/27/19) Runs (Low) (Min. 1 IP) 0, 2x, last vs. Binghamton [1] (3/19/19) Earned Runs (Low) (Min. 1 IP) 0, 2x, last vs. BING [1] (3/19/19) Walks (Low) (Min. 1 IP) 0, 2x, last vs. Binghamton [1] (3/19/19) Number of Pitches (High) 19 vs. Binghamton [1] (3/19/19)

CAREER HIGHS

Innings (High) 2.0 at Kentucky (4/21/18) Strikeouts (High) 2 vs. Alabama (4/29/18) Hits (Low) (Min. 1 IP) 0 at USC Upstate (4/18/18) Runs (Low) (Min. 1 IP) 0, 6x, last vs. Binghamton [1] (3/19/19) Earned Runs (Low) (Min. 1 IP) 0, 6x, last vs. BING [1] (3/19/19) Walks (Low) (Min. 1 IP) 0, 6x, last vs. Binghamton [1] (3/19/19) Number of Pitches (High): 27 at Northwestern (5/19/18)

2019 GAME-BY-GAME STATS





KELSEY BENNETT

Freshman | 5-5 IF | R/R **Buford HS** Jefferson, Ga.

Major: University Studies

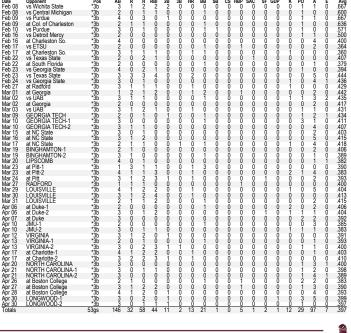
Schutt Sports/NFCA National Freshman of the Year Top 25 2x ACC Co-Player of the Week (3/5/19) & (4/2/19) **ACC Freshman of the Year First-Team All-ACC & All-Freshmen Team**

AT THE PLATE

- · Has started all 53 games at third base.
- Had two two-hit games at Boston College (4/26-27).
- Totaled two home runs during the Charlotte doubleheader
- (4/17), breaking the freshman home run record for a season.
- Tied a career-high three hits had a career-hest four RBIs against [RV] Texas State (2/23), hitting back-to-back home runs. In her college debut, started it off with a bang, recording two doubles, two RBIs and one run against [RV] Wichita State (2/8).
- Three-time GHSA state champion at Buford High School.
- Brother, Connor, plays in the Cincinnati Reds organization.

SEASON/CAREER HIGHS

Hits	3, 2x, last vs. [RV] Texas State (2/23/19)
Runs	3, 2x, last at Pitt [1] (3/23/19)
RBIs	4, 2x, last vs. Louisville (3/30/19)
HRs	2 vs. [RV] Texas State (2/23/19)
Walks	3 at Pitt (3/23/19)
Stolen Bases	1 vs. Purdue (2/10/19)
Hitting Streak	8 games (3/20/19 - 3/31/19)





AL VELAZQUEZ (Vuh-LAZ-kez)

Sophomore | 5-5 OF | L/L

Chanhassen/Minnesota



Major: Criminology

Aurora, Colo.

AT THE PLATE

 Has started 51 games on the season, drawing 50 in right field and one as the designated player.

- Racked up three RBIs in Game 1 of the series at BC (4/26).
- Tallied a career-high four RBIs vs. Georgia Tech (3/10).
- Had a triple and two RBIs at No. 8 Georgia (3/1).
- Appeared in 22 games (8 starts) at Minnesota last year.
- A part of the 2018 Big Ten Tournament champions.

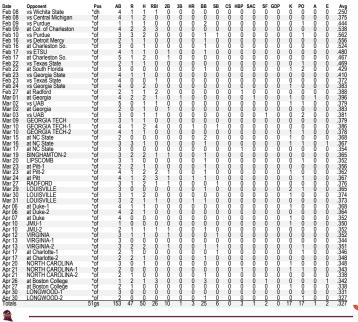
SEASON HIGHS

Hits 3 at College of Charleston (2/9/19) 3, 2x, last at NC State (3/16/19) Runs RBIs 4 vs. Georgia Tech (3/10/19) HRs 1, 3x, last vs. Louisville (3/31/19) Walks 3 at Boston College (4/26/19) Stolen Bases 1, 6x, last at Charlotte (4/17/19) Hitting Streak 9 games (2/24/19 – 3/10/19)

CAREER HIGHS

Hits	3 at College of Charleston (2/9/19)
Runs	3, 2x, last at NC State (3/16/19)
RBIs	4 at Georgia Tech (3/10/19)
HRs	1, 3x, last vs. Louisville (3/31/19)
Walks	3 at Boston College (4/26/19)
Stolen Bases	1, 6x, last at Charlotte (4/17/19)
Hitting Streak	9 games (2/24/19 – 3/10/19)

2019 GAME-BY-GAME STATS





OLIVIA LATTIN

Senior | 5-6 IF | R/R **Kingston HS**

Major: Finance

AT THE PLATE

· Registered two runs, two hits and one RBI along with a home run versus Purdue (2/9) before being injured in a collision at first base.

- Finished with a hit and a run versus Central Michigan (2/8).
- · Scored two runs, three hits and finished with one RBI in the victory over [RV] Wichita State (2/8).
- Started and played in every game at second base in 2018.
- Posted 11 doubles and six home runs for the second consec-
- utive season. Ranked second on the team with 114 assists.
- Led the team with 69 total bases, 19 RBI and tied for the team lead with 11 doubles.

SEASON HIGHS

Hits	3 vs. [RV] Wichita State (2/8/19)
Runs	2, 2x, last vs. Purdue (2/9/19)
RBIs	1, 2x, last vs. Purdue (2/9/19)
HRs	1 vs. Purdue (2/9/19)
Walks	
Stolen Bases	
Hitting Streak	3 games (2/8/19 – 2/9/19)

CAREER HIGHS

3, 6x, last vs. [RV] Wichita State (2/8/19)
3 vs. Pitt (3/12/16)
5 vs. Hampton (4/3/16)
2 vs. Western Carolina (4/19/16)
3, 2x, last vs. Louisville 4/14/17)
2 vs. Coppin State (2/25/17)
7 games (2/26/17 - 3/10/17)

Date	Opponent	Pos	AB	R	н	RBI	2B	3B	HR	BB	SB	CS	HBP	SAC	SF	GDP	к	PO	Α	Е	Avg
Feb 08	vs Wichita State	*2b	4	2	3	1	0	0	0	0	0	0	0	0	0	0	0	0	2	0	.750
Feb 08	vs Central Michigan	*2b	4	1	1	0	0	0	0	0	0	0	0	0	0	0	0	0	0	0	.500
Feb 09	vs Purdue	*2b	3	2	2	1	0	0	1	0	0	0	0	0	0	0	0	0	3	0	.545
Totals		3gs	11	5	6	2	0	0	1	0	0	0	0	0	0	0	0	0	5	0	.545



CANA DAVIS (KAY-nuh)

Sophomore | 5-9 OF | R/R

Turner Ashby HS

Harrisonburg, Va.

Maior: Multimedia Journalism

AT THE PLATE

 Has played in 25 games, starting 13 of them with five in the outfield and eight as the designated player.

Hit the first home run of her career at Boston College (4/28), a three-run shot to center, following her double to right center.

- Pinch hit and ripped a double versus Radford (3/27).
- Tallied one hit and scored one run at Pitt (3/23).
- Was hit by a pitch and scored a run versus Binghamton (3/19).
- Earned a walk in the second matchup with UAB (3/3).
- Recorded an RBI double at No. 8 Georgia (3/1).
- Owned one hit at USF (2/22) and vs. [RV] Texas State (2/23).
- Posted one run and one hit vs. [RV] Wichita State (2/8).
- Registered 25 starts in 34 games played in 2018.

• Ranked second on the team with a .250 batting average in ACC play.

 Had three doubles and a triple against conference opponents.

SEASON HIGHS

Hits

Runs

RBIs

HRs

Walks

2, 2x, last at Boston College (4/28/19) 1, 7x, last at Boston College (4/28/19) 3 at Boston College (4/28/19) 1 at Boston College (4/28/19) 1, 4x, last at Charlotte (4/17) Stolen Bases 4 games (2/8/19 - 2/23/19) Hitting Streak

CAREER HIGHS

Hits 2, 6x, last at Boston College (4/28/19) 1, 13x, last at Boston College (4/28/19) Runs 3 at Boston College (4/28/19) RBIs HRs 1 at Boston College (4/28/19) Walks 2 vs. Florida A&M (2/9/18) Stolen Bases **Hitting Streak** 4 games, 2x, last (2/8/19 - 2/23/19)

2019 GAME-BY-GAME STATS



CAITLYN NOLAN

Senior | 5-7 IF | R/R

Marlboro County HS Bennettsville, S.C.

Major: Human Development & Sociology

Louisville Slugger/NFCA DI National POTW (2/12/19) ACC Player of the Week (2/12/19)

AT THE PLATE

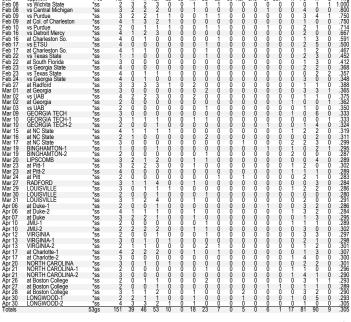
- Has started all 53 games at shortstop.
- Hit a home run in three straight games (BC, Longwood 2x).
- Had a .714 batting average with nine RBIs opening weekend.

SEASON HIGHS

Hits	3, 3x, last vs. Longwood [2] (4/30/19)
Runs	3, 3x, last vs. Longwood [2] (4/30/19)
RBIs	4, 2x, last vs. Louisville (3/31/19)
HRs	2, 2x, last vs. UAB (3/2/19)
Walks	2, 4x, last at Boston College (4/26/19)
Stolen Bases	1, 7x, last vs. Charlotte (4/17/19)
Hitting Streak	8 games (2/8/19 - 2/17/19)

CAREER HIGHS

Hits	3, 5x, last vs. Longwood [2] (4/30/19)
Runs	3, 3x, last vs. Longwood [2] (4/30/19)
RBIs	4, 4x, last vs. Louisville (3/31/19)
HRs	2, 2x, last vs. UAB (3/2/19)
Walks	3 vs. Michigan (2/20/16)
Stolen Bases	1, 11x, last vs. Virginia {3} (4/13/19)
Hitting Streak	12 games (4/29/18 - 2/17/19)





EMMA STROUTH (StrOWth)

Senior | 5-7 OF | R/R

Southeast Guilford Julian, N.C.

Major: Animal & Poultry Sciences

2019 First-Team All-ACC

AT THE PLATE

- Has started all 53 games in left field.
- Had three RBIs with a homer and single vs. Longwood (4/30).
- Tied a season-high four RBIs against Virginia (4/12) along with two hits and a run, breaking the RBI school record in a season.

SEASON HIGHS

Hits

Runs RBIs

HRs

Walks

3, 5x, last at Duke (4/6/19) 3 vs. [RV] Texas State (2/23/19) 4, 5x, last vs. Virginia [1] (4/12/19) 1, 12x, last vs. Longwood (4/30/19) [1] 2 at Pitt (3/24/19) 1, 6x, last at Charlotte (4/17/19) Stolen Bases 9 games (2/8/19 - 2/17/19) Hitting Streaks

CAREER HIGHS

Hits	3, 12x, last at Duke (4/6/19)
Runs	3, 2x, last vs. [RV] Texas State (2/23/19)
RBIs	5 vs. Western Carolina (4/19/16)
HRs	1, 25x, last vs. Longwood [1] (4/30/19)
Walks	2, 4x, last at Pitt (3/24/19)
Stolen Bases	1, 10x, last at Charlotte [2] (4/17/19)
Hitting Streak	10 games (5/10/18 - 2/17/19)

2019 GAME-BY-GAME STATS

Date	Opponent	Pos	AB	R	н	RBI	2B	3B	HR	BB	SB	CS HE	BP SAC	SF	GDP	к	PO	Α	Е	Ava
Feb 08	vs Wichita State	*of	4	2	2	1	1	0	0	0	0		0 0	0	0	0	0	0	0	Avg .500
Feb 08	vs Central Michigan	*of	4	1	2	2	Q	Q	1	0	0	Q	0 0	0	1	0	2	0	0	.500
Feb 09	vs Purdue	*of	3	1	1		1	0	0	0	1	0	0 0	1	0	0	ō	0	0	.455
Feb 09	at Col. of Charleston	*of	3	2	23	2	0	0	0	0	0	0	0 0	0	0	0	1	0	0	.500
Feb 10	vs Purdue	*of *of	2	1	1	1	0		ő	0	ő		0 0	0	ő	1		0	0	.550
Feb 16 Feb 16	vs Detroit Mercy at Charleston So.	*of	4	-	3	2	ő	0	ö	ŭ	ŏ	ő	δö	ö	ŏ	ő	0	ö	ŏ	.583
Feb 17	vs ETSU	*of	4	1	2	ó	ŏ	ŏ	ŏ	ő	1	ŏ	1 0	ŏ	ŏ	ŏ	6	ő	ŏ	.571
Feb 17	at Charleston So.	*of	3	1	1	1	ŏ	ŏ	ŏ	1	ó	ŏ	όŏ	ŏ	ŏ	ŏ	0	ŏ	ŏ	.548
Feb 22	vs Texas State	*of	ž	ó	1		ŏ	ŏ	ŏ	Ó	ŏ		ŏŏ	ŏ	ŏ	ŏ	3	ŏ	ŏ	.545
Feb 22	at South Florida	*of	3	ŏ	Ó	2	ŏ	ŏ	ŏ	ŏ	ŏ	ŏ	ŏŏ	ŏ	ŏ	ŏ	ŏ	ŏ	ŏ	.500
Feb 23	vs Georgia State	*of	4	2		2	Õ	0	1	Ō	Õ	Ő	õ õ	Õ	Õ	Õ	1	Õ	Õ	525
Feb 23	vs Texas State	*of	3	3	3	0	0	0	0	1	0	0	0 0	0	0	0	Ź	0	0	.535
Feb 24	vs Georgia State	*of	4	1	1	0	0	0	0	0	1	0	0 0	0	0	0	2	0	0	.511
Feb 27	at Radford	*of	3	1	- 1	0	0	Õ	0	0	0	0	0 0	0	0	0	- 1	0	0	.500
Mar 01	at Georgia	*of	4	1	Q	0	0	Q	0	- 1	Q		0 0	0	Q	1	2	Q	0	.463
Mar 02	vs UAB	*of	4	1	1	0	0	0	0	0	0	0	0 0	0	0	0	0	0	0	.448
Mar 02	at Georgia	*of	23	0	0	2	0	0	0	0	0		0 0	0	0	0	3	0	Q	.433
Mar 03	VS UAB GEORGIA TECH	*of *of	3	1	0	Ő	0	0	Ó	0	0	0	0 0	0	0	1	0	0	0	.429
Mar 09 Mar 10	GEORGIA TECH-1	*of	3	-	1	ő	ŏ	ő	ö	1	ŏ	ő	δö	ő	ŏ	ó	ö	ö	ŏ	.409
Mar 10	GEORGIA TECH-2	*of	2	1	1	2	ŏ	ő	1	1	ő		ŏŏ	ŏ	ő	ŏ	ŏ	ő	ŏ	.408
Mar 15	at NC State	*of	ź	ó	2	1	ŏ	ŏ	ó	1	ŏ	ŏ	ŏŏ	ŏ	ŏ	ŏ	ŏ	ŏ	ŏ	.400
Mar 16	at NC State	*of	4	1	1	4	ŏ	ŏ	1	ó	ŏ		ŏŏ	ŏ	ŏ	ŏ	ŏ	ŏ	ŏ	.416
Mar 17	at NC State	*of	3	Ó	ó	ó	ŏ	ŏ	ó	ŏ	ŏ	ŏ	ŏŏ	ŏ	ŏ	ĭ	ĭ	ŏ	ŏ	400
Mar 19	BINGHAMTON-1	*of	3	1	1	2	1	Õ	Õ	Ō	Õ	Õ	õÕ	Õ	Õ	Ó	1	Õ	Õ	.398
Mar 19	BINGHAMTON-2	*of	3	1	ź	4	1	0	Õ	Ō	1	0	0 0	0	0	Õ	1	Õ	Õ	.407
Mar 20	LIPSCOMB	*of	4	2	3	4	1	0	1	0	0		0 0	0	0	0	0	0	1	.422
Mar 23	at Pitt-1	*of	4			4	0	Õ	- 1	0	0	0	0 0	Õ	0	Õ		0	0	.426
Mar 23	at Pitt-2	*of	4	1	1	0	0	Q	0	0	0	Q	0 0	Q	0	1	Q	0	0	.418
Mar 24	at Pitt	*of	2	2	0	0		0	0	2	1	0	0 0	0	0	0	0	0	0	.410
Mar 27	RADFORD	*of	3	1	1	1	1	Q	0	0	0		0 0	0	Q	0	20	0	0	.408
Mar 29 Mar 30	LOUISVILLE	*of *of	2	1	1	0	0	0	0	0	0	0	0 0	0	0	0	2	0	0	.411
Mar 30 Mar 31	LOUISVILLE	*of	4	-1	- 1	2	ŏ	ő	1	ő	ŏ			ö	ŏ	1	ő	ö	ŏ	.413
Apr 06	at Duke-1	*of	4	Ó	2	ő	Ő	Ő	ó	0	ő		0 0	ő	ŏ	-1	1	ő	ő	.407
Apr 06	at Duke-2	*of	4	ŏ	23	1	ŏ	ŏ	ŏ	ň	ŏ	ŏ	ŏŏ	ŏ	ŏ	ó	3	ŏ	ŏ	.421
Apr 07	at Duke	*of		ŏ	ŏ	ó	ŏ	ŏ	ŏ	1	ŏ		ŏŏ	ŏ	ŏ	ŏ	1	ŏ	ŏ	.415
Apr 10	JMU-1	*of	22	ĭ	ĭ	ĭ	ŏ	ŏ	ĭ	- i	ŏ	ŏ	ŏŏ	ŏ	ŏ	ŏ	Ó	ŏ	ĭ	.416
Apr 10	JMU-2	*of	3	2	2	1	2	Õ	Ó	Ó	Õ		õ õ	Õ	Õ	Õ	Ō	Õ	Ó	.422
Apr 12	VIRGINIA	*of	3	1	2	4	0	0	- 1	0	0	0	0 0	0	0	0	0	0	0	.427
Apr 13	VIRGINIA-1	*of	3	0	1	0	0	0	0	0	0	0	0 0	0	0	0	3	0	0	.425
Apr 13	VIRGINIA-2	*of	4	- 1	- 1	1	- 1	0	0	0	0	0	0 0	0	0	- 1	- 1	0	0	.420
Apr 17	at Charlotte-1	*of	4	0	0	0	Q	0	0	0	Q		0 0	0	0	0	2	0	0	.408
Apr 17	at Charlotte-2	*of	3	2	2	2	1	Õ	0	0	1	0	0 0	Õ	0	Õ	1	0	0	.414
Apr 20	NORTH CAROLINA	*of	32	0	0	2	0	0	0	0	0	0	0 0	0	0	0	1	0	0	.405
Apr 21	NORTH CAROLINA-1	*of		1									0 0		1			0		.407
Apr 21 Apr 26	NORTH CAROLINA-2 at Boston College	*of *of	2	-1	0	2	0	0	0	ő	0	0	δö	0	ó	0	2	ö	0	.401
Apr 20 Apr 27	at Boston College	*of	2	Ó	2	2	1	Ő	ő	1	ő		0 0	ő	ő	Ő	1	ő	ő	.404
Apr 28	at Boston College	*of	3	ŏ	1	ó	ó	ŏ	ŏ	1	ŏ	ŏ	1 ŭ	ŏ	ŏ	ŏ	ó	ŏ	ŏ	410
Apr 30	LONGWOOD-1	*of	3	1	2	3	ŏ	ŏ	1	ó	ŏ	ŏ	όŏ	ŏ	ŏ	ŏ	1	1	ŏ	.415
Apr 30	LONGWOOD-2	*of	ă	1	ĩ	ž	ŏ	ŏ	ó	ŏ	ŏ	ŏ	ŏŏ	ŏ	ŏ	ŏ	6	ò	ŏ	.413
Totals		53gs	167	49	69	66	13	1	12	15	6	0	3 0	1	2	8	62	1	2	.413



MEREDITH SLAW

Freshman | 5-11 IF | L/R Rappahannock HS Warsaw, Va.

Major: Business

AT THE PLATE

 Has played in 32 games, drawing 13 starts as the designated player and three at first base.

Roped an RBI single to center and followed it up with a sac fly in Game 1 of the series at Boston College (4/26) for two RBIs.

Posted a two-run home run versus Virginia (4/13).

 Collected her first multi-hit game of her career versus UAB (3/2), owning a single and a home run.

- Hit her first home run at the college level at Charleston
- Southern (2/17), a three-run shot to right center.

 Posted her first-ever double versus Detroit Mercy (2/16), driving in a run.

• First hit was in the season opener vs. [RV] Wichita State (2/8).

 Three-sport athlete in high school, playing softball, basketball and volleyball.

- Four-year letterwinner in softball and basketball.
- Two-time all-state selection.
- Three-time conference Player of the Year.
- VHSL Player of the Year.

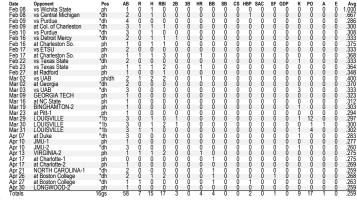
· Comes from an athletic family - uncle played for the Los Angeles Dodgers' AAA team.

Has a cousin currently playing catcher for Wake Forest.

• Had two cousins run track for Virginia and William & Mary.

SEASON/CAREER HIGHS

Hits	2 v. UAB (3/2/19)
Runs	1, 7x, last at Boston College (4/27/19)
RBIs	3 at Charleston Southern (2/17/19)
HRs	1, 4x, last vs. Virginia [2] (4/13/19)
Walks	1, 4x, last at Boston College (4/27/19)
Stolen Bases	
Hitting Streak:	5 games (2/9/19 - 2/17/19)





MACKENZIE LAWTER

Sophomore | 5-5 C | R/R

Halifax County HS South Boston, Va.

Major: Multimedia Journalism & Political Science

2017-18 ACC Academic Honor Roll

AT THE PLATE

• Has played in 41 games, drawing 39 starts at catcher and one as the designated player.

• In Game 2 of the series at Boston College (4/27), racked up two hits and in Game 3, belted a two-run blast to center.

- Hit a grand slam and had a carrer-high five RBIs at Pitt (3/23).
- Graduated high school a semester early and joined Jan. '18.

• Father played baseball at Longwood University and was recognized as Virginia Player of the Year in 1985.

SEASON HIGHS

Hits	3, 2x, last vs. Binghamton [1] (3/19/19)
Runs	3 vs. ETSU (2/17/19)
RBIs	5 at Pitt (3/23/19)
HRs	2 vs. Binghamton [1] (3/19/19)
Walks	1, 6x, last vs. Longwood (4/30/19) [2]
Stolen Bases	1, 3x, last vs. Virginia [2] (4/13/19)
Hitting Streak	5 games (3/23/19 - 3/29/19)

CAREER HIGHS

 Hits
 3, 2x, last vs. Binghamton [1] (3/19/19)

 Runs
 3 vs. ETSU (2/17/19)

 RBIs
 5 at Pitt (3/23/19)

 HRs
 2 vs. Binghamton [1] (3/19/19)

 Walks
 1, 7x, last vs. Longwood [2] (4/30/19)

 Stolen Bases
 1, 3x, last vs. Virginia [2] (4/13/19)

 Hitting Streak
 5 games (3/23/19 - 3/29/19)

2019 GAME-BY-GAME STATS

Date	Opponent	Pos	AB	R	н	RBI	2B	3B	HR	BB	SB		IBP SA			к	PO	Α	Е	Avg
Feb 08	vs Central Michigan	*c	2	0	0	0	0	0	0	0	0	0		D 0		0	14	0	ō	.000
Feb 09	vs Purdue	*c	3	0	0	0	0	0	0	0	0	0	0) (0	0	3	0	0	.000
Feb 16	at Charleston So.	*c/pr		0	0	0	0	0	0	0	0	0) (0		0	0	.000
Feb 17	vs ETSU	*c `	3	3	3	1	0	0	1	1	1	0	0	0 0	0 0	0	4	1	1	.300
Feb 22	at South Florida	*c	ž	1	Õ	0	0	0	0	0	0	0	1	ŌŌ		- 1	4	0	0	.250
Feb 23	vs Texas State	*c	1	0	0	0	0	0	0	0	0	0	1	0 0	0	8	4	1	1	.231
Feb 24	vs Georgia State	*c	ź	1	1	2	0	0	- 1	0	0	0	0	0 0	0	0	5	0	0	.231
Feb 27	at Radford	*c	3	1	1	1	0	0	0	0	1	0	0	D 0	0	1	6	0	0	.278
Mar 01	at Georgia	*č	3	1	Ó	Ó	0	Õ	Õ	Õ	Ó	Õ	Ō	ō ō		Ź	6	Õ	0	238
Mar 02	at Georgia	*c		Ó	Õ	Ő	Õ	Õ	Õ	Ő	Ō	Õ	Õ I	ō č		ō		Õ	Ō	.217
Mar 03	vs UAB	*č	23	1	1	Õ	Õ	Õ	Õ	Õ	Õ	Õ	Ō	ō ō	Ō	Õ	3	Õ	Õ	.231
Mar 09	GEORGIA TECH	*c		Ó	Ó	Õ	Õ	Õ	Õ	Ő	Ō	Õ	Õ	ō Č	Ō	Õ	10	Õ	Ō	.214
Mar 10	GEORGIA TECH-2	*č	2	ŏ	ŏ	ŏ	ŏ	ŏ	ŏ	ŏ	ŏ	ŏ	ŏ	ŏč	ŏ	ŏ	4	ŏ	ŏ	.214
Mar 15	at NC State	*c	ŏ	ŏ	ŏ	ŏ	ŏ	ŏ	ŏ	ŏ	ŏ	ŏ		ŏč		ŏ	ż	ĭ	ŏ	.214
Mar 16	at NC State	*č	ž	ŏ	ŏ	ŏ	ŏ	ŏ	ŏ	ŏ	ŏ	ŏ	ŏ	ñ č		1	- 1	ó	ŏ	200
Mar 17	at NC State	*c	3	ŏ	ĭ	ŏ	ŏ	ŏ	ŏ	ŏ	ŏ	ŏ		ŏč		1	3	ŏ	ŏ	.212
Mar 19	BINGHAMTON-1	*č	3	2	3	4	ŏ	ŏ	2	ŏ	ŏ	ŏ		ñ č		ó	6	ŏ	ŏ	.278
Mar 20	LIPSCOMB	*č	2	Ó	ŏ	õ	ŏ	ŏ	Ó	1	ŏ	ŏ		ñ č		ĭ	7	ŏ	ŏ	.263
Mar 23	at Pitt-1	*č	3	2	2	5	ŏ	ŏ	1	ó	ŏ	ŏ		о́ 1	ŏ	ó	8	1	ŏ	.293
Mar 23	at Pitt-2	*č	3	1	- 1	1	ŏ	ŏ	ó	1	ŏ	ŏ		ő d		ŏ	5	ó	ŏ	.295
Mar 24	at Pitt	*č	3	ó	- 4		ő	ŏ	ő	6	ŏ	ŏ		j 1		ŏ	14	ő	ŏ	.298
Mar 24 Mar 27	RADFORD	*0	2	1	- 1	ó	ő	ŏ	ŏ	ő	ő	ŏ		i d		ŏ	7	ő	ő	.290
Mar 29	LOUISVILLE	*č	3	ó	- 4	1	ŏ	ŏ	0	ŏ	ŏ	ŏ		ñ č		ŏ	6	ő	ŏ	.308
Mar 30	LOUISVILLE	*0	3	1	ó	ó	ő	ŏ	ŏ	ő	ő	ŏ		i č		ŏ	7	ő	ő	.308
Mar 31	LOUISVILLE	*č	3	1	4	2	ő	0	0	Ő	0	ő				ő	8	ŏ	0	.291
Mar 31	at Duke-1	*0	2	Ó	ó	6	ŏ	ő	ó	ŏ	ő	ŏ				1	ĝ	2	ő	.293
Apr 06			2	0	0	0	0	0		0	0					0	9	2	0	.283
Apr 06	at Duke-2 at Duke	*c *c	3	Ő	1	1	ŏ	ő	0	ó	ő	0				ŏ	5	3	ő	.290
Apr 07		*0	3	0	ó	Ó	ő	0	0	Ő	0	ő				0	8	1	0	.292
Apr 10	JMU-1 VIRGINIA	*0	3	1	2	3	ų	ő	U	ŏ	ő	ŏ				d	5	ó	ő	.279
Apr 12		*dh	3	1	4	0					0					0	0	0	0	.296
Apr 13	VIRGINIA-1 VIRGINIA-2	*c	3	1	-	1	ó	0	0	0	1	0				ŏ	5	1	ő	.297
Apr 13		*c	3	0	-	0	0	0	0	0	0	0				0	5	2	0	.299
Apr 17	at Charlotte-2 NORTH CAROLINA	*0	2	Ŭ	Ó	ő	ő	ő	ő	ŏ	ŏ	ő		jč		ŏ	5	1	1	.300
Apr 20	NORTH CAROLINA	*c	2	1	0	0	0	0	0	0	0					2	2	1	0	.293
Apr 21	NURTH CAROLINA-1	C	3		1		ŏ	ő	U			0				6			ő	.294
Apr 21	NORTH CAROLINA-2	*c		1		2				0	0	0				U	6	1	U	.295
Apr 26	at Boston College	°C	4	0	0	0	0	0	Q	0	Q	0		2 0		1	6	0	1	.283
Apr 27	at Boston College	*c	3	1	2	1	0	0	0	0	0	0		0 0		1	5	0	0	.295
Apr 28	at Boston College	*c	2	2		3	0	0	1	1	0	0		2 0		0		0	0	.299
Apr 30	LONGWOOD-1	*c	3	0	0	0	0	0	0	0	0	0	0	0 0		0	- 1	0	0	.290
Apr 30	LONGWOOD-2	ph/c	2	0	0	0	0	0	0	1	0	0	U U	<u>) (</u>		0	4	0	0	.284
Totals		40gs	102	24	29	29	2	0	10	6	3	0	4) 2	. 0	13	233	16	4	.284



KINSEY JOHNSON

Senior | 5-9 OF | R/R

River Hill HS Highland, Md. 19

Major: Marketing Management

2017-18 ACC Academic Honor Roll

AT THE PLATE

- Has played in 33 games.
- Got her first hit since opening weekend at Boston College (4/27), roping an RBI single to left.
- Scored a run versus North Carolina (4/21), her third game in a row of crossing the plate.
- Scored a run in all three games versus Louisville (3/29-31).
- Made her first putout of the season, catching a fly ball in the outfield against Binghamton (3/19).
- Registered a hit and scored a run versus Purdue (2/9).
- Appeared in 31 games in 2018.
- Virginia Tech's top option off the bench as a pinch runner.

SEASON HIGHS

Hits	1, 2x, last at Boston College (4/27/19)
Runs	1, 17x, last vs. Longwood (4/30/19) [2]
RBIs	1, 2x, last at Boston College (4/27/19)
HRs	
Walks	1 vs. Detroit Mercy (2/16/19)
Stolen Bases	1, 4x, last at Charlotte (4/17/19)
Hitting Streak	

CAREER HIGHS

Hits	3 at NC State (3/5/16)
Runs	1, 33x, last vs. Longwood (4/30/19) [2]
RBIs	2 at Western Carolina (4/25/17)
HRs	1 at Western Carolina (4/25/17)
Walks	2 vs. Mercer (4/2/16)
Stolen Bases	1, 12x, last at Charlotte (4/17/19)
Hitting Streak	2 games (4/18/17 - 4/19/17)

Date Feb 08 Feb 08 Feb 16 Feb 172 Feb 18 Feb 1223 Feb 1223 Feb 122 Feb 1223 Feb 1223 Feb 1223 Mar 09 Mar 10 Mar 23 Mar 24 Mar 30 Mar 30 Mar 30 Apr 06 Apr 06 Apr 07 Apr 27 Apr 27 Apr 27 Apr 27	Operant vs Central Michigan vs Detroit Mercy at Charleston 500 vs Detroit Mercy at Charleston 500 vs Georgia State vs Georgia State at Ceorgia vs Georgia State at Ceorgia vs Georgia State at Ceorgia vs Georgia State at Ceorgia vs Georgia State at Costate at NC State at NC State at NC State at Pit-1 at Pit-1 at Pit-1 at Pit-1 at Pit-1 at Duke-1 at State at State at State at State at Duke-2 JMU-1 NCRTH CARDUINA-2 at Boston College	Pas priof priof pridh pr pr pr pr pr pr pr pr pr pr pr pr pr	AB 0 1 0 0 0 0 0 0 0 0 0 0 0 0 0	R0110001110110010111100000111000	H0100000000000000000000000000000000000	RBI 0 0 0 0 0 0 0 0 0 0 0 0 0 0 0 0 0 0 0	2B 0 0 0 0 0 0 0 0 0 0 0 0 0 0 0 0 0 0 0	3B 0 0 0 0 0 0 0 0 0 0 0 0 0 0 0 0 0 0 0	R 000000000000000000000000000000000000	BB000100000000000000000000000000000000	SB0000100000000000000000000000000000000	C 0 0 0 0 0 0 0 0 0 0 0 0 0 0 0 0 0 0 0		SAC 0 00 00 00 00 00 00 00 00 00 00 00 00	\$F000000000000000000000000000000000000	GDP 0 0 0 0 0 0 0 0 0 0 0 0 0 0 0 0 0 0 0	K0000100000000000100000000000000000000	PO 000000000000000000000000000000000000			Avg 0.000 1.000 1.000 500 500 500 500 500 500 500 500 500
Apr 26	at Boston College	pr	0	1 0 1 17	00102	0 0 1 0 2	Õ	00000	00000	0	0	00000	Ō	00000	000000	00000	00002	0 0 0 1	00000	Õ	.250



SIERRA WALTON (See-AIR-uh)

Dowling Catholic HS/Indian Hills CC

Senior | 5-7 C/1B | R/R

Des Moines, Iowa

20

Major: Public Relations

AT THE PLATE

• Has played in 19 games, drawing six starts at first base and four as the designated player.

• Drew a walk at Boston College (4/27).

• Scored a run and earned a walk as the designated hitter at Pitt (3/23).

• Posted an RBI single and a walk in the Binghamton (3/19) doubleheader.

• Turned in a season-high two doubles and two RBIs at Charleston Southern (2/17).

• Finished with one hit and one RBI versus College of Charleston (2/9).

• Had a double and two RBIs in the season opener versus [RV] Wichita State (2/8) and the first contest against Purdue (2/9/19).

• Played in 46 games with 44 starts in 2018.

- Started the final 29 games of the season behind the plate.
- Ranked second on the team with a .266 batting average.

SEASON HIGHS

Hits	2 at Charleston Southern (2/17/19)
Runs	1, 2x, last at Pitt (3/23/19)
RBIs	2, 3x, last at Charleston Southern (2/17/19)
HRs	
Walks	1, 5x, last at Boston College (4/27/19)
Stolen Bases	
Hitting Streak	3 games (3/10/19 - 3/19/19)

CAREER HIGHS

Hits	2, 10x, last at Charleston Southern (2/17/19)
Runs	2 vs. Hampton (5/2/18)
RBIs	2, 3x, last at Charleston Southern (2/17/19)
HRs	1 vs. Hampton (5/2/18)
Walks	2, 2x, last vs. Duke (4/20/18)
Stolen Bases	
Hitting Streak	7 games (4/29/18 - 2/9/19)

2019 GAME-BY-GAME STATS

Date	Opponent	Pos	AB	R	H	RBI	2B	3B	HR	BB	SB	cs	нвр	SAC	SF	GDP	Ķ	PO	A	E	Avg .500
Feb 08	vs Wichita State	*1b	4	U		4		U.	U	U	U	U	U	U	U.	U		3	U	Ų	
Feb 09	vs Purdue	*1b	4	Q	1	2	1	Q	Q	Q	Q	Q	Q	Q	Q	Q	Q	9	Q	1	.333
Feb 09	at Col. of Charleston	*1b	4	0	1	1	0	0	0	0	0	0	0	0	0	0	0	2	0	0	.300
Feb 10	vs Purdue	*1b	3	0	0	0	0	0	0	1	0	0	0	0	0	0	1	2	0	0	.231
Feb 16	vs Detroit Mercv	*1b	2	0	0	0	0	0	0	0	0	0	0	0	0	0	0	3	0	0	.200
Feb 17	at Charleston So.	*dh	4	Õ	2	2	2	Õ	Ō	Õ	Õ	Õ	Ō	Õ	Õ	Ō	Õ	Ō	Ō	Õ	.263
Feb 22	vs Texas State	*1b	ż	Õ	ō	0	ō	Õ	õ	õ	õ	õ	Õ	Õ	Õ	õ	Õ	6	Õ	1	.238
Mar 02	vs UAB	ph	õ	ŏ	ŏ	ĭ	ŏ	ŏ	ŏ	ĭ	ŏ	ŏ	ŏ	ŏ	ŏ	ŏ	ŏ	ŏ	ŏ	Ó	.238
Mar 10	GEORGIA TECH-1		1	Õ	õ	Ó	õ	Õ	õ	Ó	õ	õ	Õ	Õ	Õ	õ	Õ	õ	Õ	õ	.227
Mar 10	GEORGIA TECH-2	ph *dh	3	ŏ	ĭ	ŏ	ĭ	ŏ	ŏ	ŏ	ŏ	ŏ	ŏ	ŏ	ŏ	ŏ	Ĭ	ŏ	ŏ	ŏ	.240
Mar 15	at NC State	*dh	ž	ň	1	ň	ó	ň	ň	ň	ň	ň	ň	ň	ň	ň	- i	ň	ň	ŏ	.250
Mar 19	BINGHAMTON-1	1b	ň	ň	ó	ň	ň	ň	ň	1	ŏ	ŏ	ň	ň	ň	ň	ó	ň	ň	ň	.250
Mar 19	BINGHAMTON-2	1b	2	1	1	1	Ň	Ň	Ň		Ň	Ň	ň	Ň	Ň	Ň	Ň	1	ň	1	.267
Mar 23	at Pitt-1		6				0	Ň	0	4	Ň	0	0	0	Ň	0	0		0		.267
Mar 23	I OUISVILLE	ph *dh	U U		v v	U U	v v	Ň	U U		v v	v v	U U	v v	v v	v v	v v	v v	U U	v v	.207
Mar 31			3	U	U.	U	U	U.	U	U	U.	U	U	U	U.	U	4	U	U	U	.242
Apr 10	JMU-2	ph	1	0	0	0	0	0	0	0	0	0	0	0	0	0	0	0	0	0	.235
Apr 17	at Charlotte-1	1b	3	0	0	0	0	0	0	0	0	0	0	0	0	0	0	3	0	0	.216
Apr 21	NORTH CAROLINA-2	ph	1	0	0	0	0	0	0	0	0	0	0	0	0	0	1	0	0	0	.211
Apr 27	at Boston College	bh	0	0	0	0	0	0	0	1	0	0	0	0	0	0	0	0	0	0	<u>.211</u> 211
Totals		10gs	38	2	8	9	5	0	0	5	0	0	0	0	0	0	7	29	0	3	211



STACY KALT

Freshman | 5-6 U | R/R

Fallon, Nev.

R/R

Churchhill HS

Major: Human Nutrition, Foods and Exercise

AT THE PLATE

- Has played in 29 games.
- Scored in 2 of 3 games at BC (4/26, 4/28) as pinch runner.
- Recorded a stolen base versus Virginia (4/12).
- Hit her first career home run at Pitt (3/23).
- Played third base for the first time this season, getting two putouts while scoring a run versus Binghamton (3/19).
- Recorded a stolen base on her way to scoring the game-winning walk-off run versus Georgia Tech (3/10).
- Tallied her first career hit versus Detroit Mercy (2/16) and her first-ever run while swiping a steal.
- Saw her first action against Purdue (2/9) and stole a base.
- A three-sport athlete during her prep career, playing softball, volleyball and basketball.

• For softball, she had four region and state appearances, won two state championships and two region titles.

- Earned Team Offensive MVP, All-Conference and All-State Honors while being a captain.
- Was a setter for volleyball and a guard on the basketball team, earning a letter for basketball and making it to the region and state tournaments.

• 2015 USSA Offensive Player, 2016 All-Star Tournament Team and 2018 Elite Eight team Colorado Sparkler.

SEASON/CAREER HIGHS

Hits	1, 2x, last at Pitt (3/23/19)
Runs	1, 13x, last at Boston College (4/28/19)
RBIs	1 at Pitt (3/23/19)
HRs	1 at Pitt (3/23/19)
Walks	1 vs. [RV] Texas State (2/22/19)
Stolen Bases	1, 11x, last vs. Virginia (4/12/19)
Hitting Streak	

Date Feb 08	Opponent vs Central Michigan	Pos	AB 0	R 0	H	RBI 0	2B	3B	HR	BB	SB	cs 0	HBP 0	SAC	SF	GDP	ĸ	PO	A	E	Avg .000
Feb 09	vs Purdue	pr	ň	ň	ň	ň	ň	ň	ň	ŏ	1	ň	ŏ	ň	ŏ	ň	ň	ň	ň	ň	.000
Feb 09	at Col. of Charleston	pr	Ň	1	Ň	Ň	Ň	Ň	Ň	Ň	- 1	Ň	Ň	ň	Ň	Ň	Ň	Ň	ň	Ň	.000
Feb 10	vs Purdue		0		0	0	0	0	0	0	- 1	0	0	0	ő	0	0	0	0	0	.000
Feb 10	vs Detroit Mercy	pr ph	3	1	1	Ň	Ň	Ň	Ň	Ň	- 1	Ň	Ň	Ň	Ň	Ň	1	Ň	Ň	Ň	.500
Feb 16	at Charleston So.		6			0	0	0	0	0		0	0	0	ő	0		0	0	0	.500
Feb 10	at Charleston So.	pr	Ň	N N	Ň	Ň	Ň	Ň	N N	Ň	Ň	Ň	Ň	Ň	Ň	Ň	Ň	Ň	Ň	Ň	.500
Feb 22	vs Texas State	pi	0	1	0	0	0	0	0	1	1	0	0	0	0	0	0	0	0	0	.500
Feb 22		ph	Ň		Ň	Ň	Ň	Ň	N N	4	4	Ň	Ň	Ň	Ň	Ň	Ň	Ň	Ň	Ň	.500
Feb 23	vs Georgia State vs Texas State		0	0	0	0	0	0	0	0	0	0	0	0	0	0	0	0	0	0	
Feb 23 Feb 24		pr	N N		N.	N N	U U	Ň	U U	N.	1	N N	N N	U N	N N	U U	N.	N N	Ň	Ň	.500
	vs Georgia State	pr	0		0	0	0	0	0	0		0	0	0	0	0	0	0	0	0	
Mar 02 Mar 10	vs UAB GEORGIA TECH-1	pr	v v	U U	v.	v v	v v	Ň	U U	v v	Ň	U N	v v	U U	v v	v v	V.	v v	V.	Ŭ,	.500
		pr	0	0	0	0	0	0	0	0	0	0	0	0	0	0	0	0	0	0	
Mar 10	GEORGIA TECH-2	pr	v v		v.	v v	v v	Ň	U U	v v		ų	v v	U U	v v	v v	V.	v v	V.	Ŭ,	.500
Mar 15	at NC State	pr	U U	U	U.	U U	U U	U U	U	U U	U U	1	U U	Ŭ	U U	U U	U	U U	U U	U U	.500
Mar 17	at NC State	pr	U U	U U	U.	U U	Ŭ	Ŭ,	Ŭ	Ŭ,	Ŭ,	U U	Ŭ,	U U	Ŭ,	Ŭ	Ŭ,	Ŋ,	Ŭ,	Ŭ,	.500
Mar 19	BINGHAMTON-1	ph/3b	1	U	U.	U U	U U	U U	U	U U	U U	U U	U U	Ŭ	0	U U	U	4	U U	U U	.333
Mar 19	BINGHAMTON-2	pr	Ŭ,	1	U.	U U	Ŭ	Ŭ,	Ŭ	U U	Ŭ,	U U	U U	Ŭ	Ŭ,	Ŭ	U U	Ū,	Ŭ,	ų	.333
Mar 20	LIPSCOMB	pr/3b	U,	U	U,	U,	Ű	0	U	0	0	0	0	Ŭ	0	Ű	0	1	0	1	.333
Mar 23	at Pitt-1	ph	1	1	1	1	Ŭ	Ŭ,	1	U U	Ŭ,	U U	U U	Ŭ	Ŭ,	Ŭ	U U	Ŭ,	Ŭ,	Ŭ,	.500
Mar 23	at Pitt-2	pr	0	1	0	0	0	Ū.	0	U	Ū.	0	0	U	0	0	0	0	0	U.	.500
Mar 24	at Pitt	pr	0	1	0	0	Q	Q	Q	Q	1	0	0	Q	Q	Q	Q	0	Q	Q	.500
Mar 30	LOUISVILLE	pr	0	1	0	0	0	Ū.	0	U	1	0	0	U	0	0	0	0	0	U.	.500
Apr 12	VIRGINIA	pr	0	0	0	0	0	0	0	0	1	0	0	0	0	0	0	0	0	0	.500
Apr 13	VIRGINIA-2	pr	Q	Q	Q	Q	0	Q	Q	Q	Q	0	0	Q	Q	Q	Q	Q	Q	Q	.500
Apr 17	at Charlotte-1	pr	0	0	0	0	0	0	0	0	0	- 1	0	0	0	0	0	0	0	0	.500
Apr 26	at Boston College	pr	0	1	Q	0	Q	Q	Q	Q	Q	0	0	Q	0	Q	Q	0	Q	Q	.500
Apr 27	at Boston College	ph	1	0	0	0	0	0	0	0	0	0	0	0	0	0	1	0	0	0	.400
Apr 28	at Boston College	pr	<u> 0 </u>	_1	0	<u> </u>	0	0	0	<u> </u>	0	<u> </u>	0	_0_	<u> </u>	_0_	0	0	0	<u> </u>	.400
Totals		0as	- 5	13	2	1	0	0	1	1	11	2	0	0	0	0	2	- 3	0	1	.400



MARA STRUM (Mare-uh)

Freshman | 6-1 P | R/R

William Byrd HS

Vinton, Va.

Major: Human Nutrition, Foods and Exercise

IN THE CIRCLE

- Has played in one game.
- Made her collegiate debut against [RV] Texas State (2/22).
- Pitched 1.1 innings, yielding three earned runs while striking out a batter.
- Has yet to see action.
- Four-year letterwinner for coach Greg Barton.
- · Guided William Byrd to a district and regional championship, while finishing third at the VHSL state tournament.
- Earned first-team VHSL all-state.
- First-team All-Timesland.
- First-team Region 4D.
- Region 4D Pitcher of the Year.
- Four-time first-team All-Blue Ridge District.

Two-time Blue Ridge District Pitcher of the Year.

• Blue Ridge District Player of the Year.

SEASON/CAREER HIGHS

Innings	1.1 vs. [RV] Texas State (2/22/19)
Strikeouts	1 vs. [RV] Texas State (2/22/19)
Hits (Low)	4 vs. [RV] Texas State (2/22/19)
Runs (Low)	9 vs. [RV] Texas State (2/22/19)
Earned Runs (Low)	3 vs. [RV] Texas State (2/22/19)
Walks (Low)	7 vs. [RV] Texas State (2/22/19)
Most Number of Pitches	70 vs. [RV] Texas State (2/22/19)

2019 GAME-BY-GAME STATS

 Date
 Opponent
 GS
 IP
 H
 R
 ER
 BB
 SO
 2B
 3B
 HR
 WP
 BK
 HBP
 FBP
 22
 vs
 Texas
 State
 1.1
 4
 9
 3
 7
 1
 2
 0
 0
 0
 0
 0
 0
 0
 0
 0
 0
 0
 0
 0
 0
 0
 0
 0
 0
 0
 0
 0
 0
 0
 0
 0
 0
 0
 0
 0
 0
 0
 0
 0
 0
 0
 0
 0
 0
 0
 0
 0
 0
 0
 0
 0
 0
 0
 0
 0
 0
 0
 0
 0
 0
 0
 0
 0
 0
 0
 0
 0
 0
 0
 0
 0
 0
 0
 0
 0
 0
 0
 0
 0
 0
 0
 0
 0
 0



CARRIE EBERLE (Eb-er-lee)

Junior | 6-0 P | R/R

Charlotte Catholic HS Charlotte, N.C.

Major: Biology

2019 ACC Pitcher of the Year & First-Team All-ACC 2019 ACC Co-Pitcher of the Week (3/5/19) 2019 Softball American Top-100 Player 2019 JWOS Preseason All-American Third Team 2019 Preseason All-ACC 2018 ACC Academic Honor Roll 2018 VaSID All-State Second Team 2018 NFCA Second-Team All-Mid-Atlantic Region 2018 Second-Team All-ACC 2018 CoSIDA Academic All-District

2017 ACC All-Freshmen Team

IN THE CIRCLE

- Has pitched in 31 games, starting 28 of those in the circle.
- Had her ninth shutout of the season versus Longwood (4/30).
- Ranks first in complete games (21) in the ACC and second in wins
- (25), innings pitched (185.2), ERA (1.66) & shutouts (nine).

SEASON HIGHS

Innings (High) 7.0, 17x, last vs. Longwood (4/30/19) [1] Strikeouts 10, 2x, last at Duke (4/6/19) Hits (Low) (Min. 5 IP) 2, 2x, last vs. Virginia (4/12/19) Runs (Low) (Min. 5 IP) 0, 8x, last vs. Longwood (4/30/19) [1] Earned Runs (Low) (Min. 5 IP) 0, 11x, last vs. Longwood (4/30/19) [1] Walks (Low) (Min. 5 IP) 0, 7x, last vs. Virginia [3] (4/13/19) Number of Pitches (High) 138 vs. Lipscomb (3/23/19)

CAREER HIGHS

Innings (High) 8.0, 4x, last vs. Liberty (4/10/18) Strikeouts 10, 2x, last at Duke [1] (4/6/19) Hits (Low) (Min. 5 IP) 1, 3x, last vs. Liberty (4/10/18) Runs (Low) (Min. 5 IP) 0, 16x, last vs. Longwood (4/30/19) [1] Earned Runs (Low) (Min. 5 IP) 0, 21x, last vs. Longwood (4/30/19) [1] Walks (Low) (Min. 5 IP) 0, 8x, last vs. Virginia (4/13/19) Number of Pitches (High) 138 vs. Lipscomb (3/23/19)

Mar 19 Mar 20 Mar 23	BINGHAMTON-1 LIPSCOMB at Pitt-2	:	4.0 7.0 7.0	9	7	3	2222	6 5	0 2 0	0	0	Ö	0	0	0	12-0 9-7 9-1	14-1 15-1 16-1	0	1.62 1.71 1.66	67 138 83	
Mar 23 Mar 27 Mar 29	ADFORD	÷	7.0 5.0 7.0	5	0	0	22	5 6	0	0	0	0	0	0	0	9-1 8-0 5-7	10-1 17-1 17-2	0	1.66	83 82 125	
Apr 06	at Duke-1	÷	7.0	5	0	0	2	102	ĭ	0	ŏ	0	ŏ	1	0	3-0	18-2	ŏ	1.80	111	
Apr 07 Apr 10	at Duke JMU-1	:	7.0 7.0	3	1 3	0 3	4	5	20	Õ	Ö	1	Ö	20	Õ	2-1 1-3	19-2 19-3	Ö	1.71	128 107	
Apr 12	VIRGINIA		5.0	2	0	ő	ò	5	Õ	Ő	Õ	Ó	Õ	0	Õ	8-0	20-3	Õ	1.71	59	
Apr 13 Apr 17	VIRGINIA-2 at Charlotte-2	:	7.0 5.0	4	0	0	0	5	0	0	0	0	0	1	0	7-0 8-0	21-3 22-3	0	1.63 1.58	99 79	
Apr 20	NORTH CAROLINA		7.0	5	3	1	Ź	5	Õ	Õ	Õ	Õ	Õ	1	Ō	0-3	22-4	Õ	1.56	100	
Apr 21	NORTH CAROLINA-2	:	3.1	é	7	6	1	2	1	1	1	0	0	0	0	4-8 11-1	22-5	0	1.77	61 95	
Apr 27	at Boston College	÷		5	1	1	5	5		0		0			0						
Apr 28	at Boston College		4.0	4	1	0	1	4	0	0		0			0		24-5		1.72		
Apr 27 Apr 28 Apr 30	at Boston College at Boston College LONGWOOD-1	÷	5.0 4.0 7.0	5 4 3	1	0	5 1 2	5 4 1	0	0	0	0	0	0	0	11-1 8-1 6-0	23-5 24-5 25-5	0	1.76 1.72 1.66		95 66 97



GRACE CHAVEZ (SHAW-vez)

Freshman | 5-9 C | R/R West Career & Techincal Academy

Major: Biology

Las Vegas, Nev.

AT THE PLATE

 Has played in 30 games, drawing 17 starts as the designated player.

- Ripped a two-run homer about 300 feet vs. Longwood (4/30).
- Recorded three RBIs and one home run during the double-
- header at Charlotte (4/17).
- Recorded one hit and one walk versus Louisville (3/30).

Racked up three hits and four RBIs in the Binghamton (3/19) doubleheader, including a three-run home run to right center as well as an RBI single for her first multi-hit game.

- Notched a two-run homer in at NC State (3/16).
- Belted a two-run homer versus [RV] Texas State (2/22).

 Pinch-hit versus Detroit Mercy (2/16) and got the first hit of her career.

 Recorded one RBI in her debut versus College of Charleston (2/9) as a pinch-hitter.

- Registered a base on balls in the victory over Purdue (2/10) as a pinch-hitter.
- Four-year letterwinner for coach Kelly Glass at Palo Verde.
- Three-time All-Northwest League selection.
- Led team to VHSL state title in 2017.
- Earned second-team all-state in 2018.
- All-state honorable mention in 2016.

SEASON/CAREER HIGHS

Hits	2, 3x, last at Pitt (3/24/19)
Runs	2 vs. Binghamton [1] (3/19/19)
RBIs	3 vs. Binghamton [1] (3/19/19)
HRs	1, 7x, last vs. Longwood [2] (4/30/19)
Walks	2 at Pitt (3/23/19)
Stolen Bases	
Hitting Streak	11 games (3/16/19 - 4/6/19)

2019 GAME-BY-GAME STATS

Date Feb 09	Opponent at Col. of Charleston	Pos	AB 1	R	H	RBI 1	2B	3B 0	HR 0	BB	SB	cs	HBP	SAC	SF	GDP 0	ĸ	PO	A 0	E 0	Avg .000
Feb 10	vs Purdue	ph	ó	ň	ň	ó	ň	ň	ŏ	ĭ	ň	ň	ŏ	ŏ	ň	ŏ	ň	ŏ	ň	ŏ	.000
Feb 16	vs Detroit Mercy	ph	ĭ	ŏ	ĭ	ŏ	ŏ	ŏ	ŏ	ó	ŏ	ŏ	ŏ	ŏ	ŏ	ŏ	ŏ	ŏ	ŏ	ŏ	.500
Feb 17	at Charleston So.	ph	1	ň	1	ŏ	ň	ŏ	ŏ	ň	ň	ň	ŏ	ŏ	ň	ŏ	ň	ŏ	ň	ň	.667
Feb 22	vs Texas State	ph	- i	ĭ	1	ž	ŏ	ŏ	ĭ	ŏ	ŏ	ŏ	ŏ	ŏ	ŏ	ŏ	ŏ	ŏ	ŏ	ŏ	.750
Feb 23	vs Georgia State	*dh	3	1	1	ĩ	ň	ŏ	1	ĭ	ň	ň	ŏ	ŏ	ň	ŏ	1	ŏ	ň	ŏ	.571
Feb 24	vs Georgia State	ph	1	ó	ó	1	ň	ň	ó	ó	ň	ň	ŏ	ŏ	ň	ŏ	ó	ň	ň	ň	.500
Mar 01	at Georgia	ph/dh	3	ň	ň	ó	ň	ŏ	ŏ	ň	ň	ň	ŏ	ŏ	ň	ŏ	ň	ŏ	ň	ŏ	.364
Mar 10	GEORGIA TECH-1	ph/dh	1	ň	ň	ň	ň	ŏ	ő	1	ň	ň	ŏ	ŏ	ň	ŏ	ň	ň	ň	ŏ	.333
Mar 16	at NC State	ph/dil	1	1	1	ž	ň	ň	ĭ	ó	ň	ň	ŏ	ŏ	ň	ň	ň	ŏ	ň	ŏ	.385
Mar 17	at NC State	ph	ó	6	ó	6	ň	ŏ	ó	1	ň	ň	ň	ŏ	ň	ŏ	ň	ŏ	ŏ	ŏ	.385
Mar 19	BINGHAMTON-1	*dh	2	2	2	ž	1	ŏ	1	1	ň	ň	ň	Ň	ň	ň	ň	ň	ň	ŏ	.467
Mar 19	BINGHAMTON-2	*dh	1	ñ	- 1	1	ò	ň	ó	ò	ň	ň	ň	ŏ	ň	ŏ	ň	ŏ	ŏ	ň	.500
Mar 20	LIPSCOMB	*dh	4	1	2	1	ň	ŏ	1	ň	ň	ň	ň	Ň	ň	ň	ň	ň	ň	ŏ	.500
Mar 23	at Pitt-1	*dh	2	1	- 1	- 1	ň	ň	ó	ž	ň	ň	ň	ŏ	ň	1	ň	ŏ	ŏ	ň	.500
Mar 23	at Pitt-2	*dh	4	0	1	6	ň	ň	ň	6	ň	ň	ň	Ň	ň	ó	2	ň	ň	ň	.462
Mar 24	at Pitt	*dh	7	1	2	ž	1	ň	ŏ	ŏ	ň	ň	ň	ŏ	ň	ŏ	1	ŏ	ŏ	ŏ	.467
Mar 27	RADFORD	*dh	2	1	- 1	6	ó	ŏ	Ň	1	Ň	ň	Ň	Ň	Ň	ŏ	6	Ň	Ň	ŏ	.469
Mar 29	LOUISVILLE	*dh	2	6	- 1	1	0	0	0	0	ň	0	0	ŏ	0	ő	1	ŏ	0	0	.403
Mar 30	LOUISVILLE	*dh	2	ň	- 1	6	Ň	ŏ	Ň	1	Ň	ň	Ň	Ň	Ň	ŏ	- 1	Ň	Ň	ŏ	.459
Apr 06	at Duke-1	*dh	2	Ň	- 1	1	0	0	0	0	ň	0	0	ŏ	0	ő		ŏ	0	ŏ	.450
Apr 07	at Duke-1	ph	1	Ň	6	6	Ň	Ň	Ň	Ň	Ň	Ň	Ň	Ň	Ň	Ň	1	Ň	Ň	ŏ	.430
Apr 10	JMU-1	*dh	2	Ň	0	0	0	0	0	0	ň	0	0	ŏ	0	ő	2	ŏ	0	ŏ	.409
Apr 13	VIRGINIA-2	*dh	3	Ň	Ň	Ň	Ň	ŏ	Ň	Ň	Ň	Ň	Ň	Ň	Ň	ŏ	- 1	Ň	Ň	ŏ	.409
Apr 17	at Charlotte-1	*dh	2	Ň	1	1	0	0	Ň	1	Ň	0	0	0	0	0		0	0	0	.388
Apr 17	at Charlotte-2	*dh	3	1		4	Ň	ŏ	4		Ň	Ň	Ň	Ň	Ň	Ň	Ň	Ň	Ň	ŏ	.300
Apr 17	NORTH CAROLINA	*dh	- 2	4		2	0	0		0	Ň	0	0	N N	0	N N	1	N N	0	0	.392
Apr 20 Apr 26	at Boston College		3	Ň	Ň	Ň	Ň	ŏ	Ň	Ň	Ň	Ň	4	Ň	Ň	Ň	4	Ň	Ň	ŏ	.370
Apr 20 Apr 27	at Boston College	ph	0	v v	0	0	0	ő	v v	0	v v	v v		U U	0	U U	U U	v v	0	0	.364
Apr 27 Apr 30	LONGWOOD-2	ph *dh	2	1	4	ų,	U N	ő	1	U U	N.	U N	U N	N N	N N	N N	U N	0	U U	ő	.362
Totals	LUNGWUUD-2	17as	58	11	21	22	2	0		10	0	- 0		0	0		44	- 0	-	0	.362
rotais		1/gs	20		21	22	2	U		10	U	U		U	U			U	U	U	.302



MADDI BANKS

Freshman | 5-6 U|L/R

Bettendorf HS Bettendorf, Iowa

Major: Communication Studies

AT THE PLATE

- Has played in 48 games, drawing two starts in center field and 46 at second base.
- Hit a home run for the first time since March 16, cranking a three-run shot to right at Boston College (4/27).
- Turned in two hits and had one RBI versus UNC (4/21).
- Went 2 for 4 with a double and run at No. 8 Georgia (3/1).
- Tallied two hits, a career-high two RBIs and the first double of her career versus ETSU (2/17).
- Went a perfect 3 for 3 with her first-ever home run and scored a career-high three runs against Detroit Mercy (2/16).
- A three-sport athlete during her prep career (SB/T&F/WBB).
- Won two championships with the Bandits IDT Boulder and PGF Nationals.

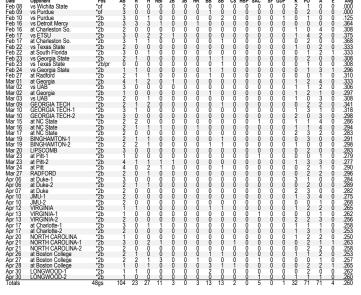
 Ran in the sprints on the track team, earning a state title, four letters, all-conference and team MVP.

Earned Best Female Athlete award at Bettendorf.

SEASON/CAREER HIGHS

F

Hits	3 vs. Detroit Mercy (2/16/19)
Runs	3 vs. Detroit Mercy (2/16/19)
RBIs	3 at Boston College (4/27/19)
HRs	1, 3x, last at Boston College (4/27/19)
Walks	3 at Boston College (4/28/19)
Stolen Bases	2 vs. Purdue (2/10/19)
Hitting Streak	3 games (3/23/19 - 3/27/19)





KAYLEIGH ADDINGTON

Sophomore | 5-7 C | R/R

Rockbridge HS Lexington, Va.

3	1

Major: Meteorology

2017-18 ACC Academic Honor Roll

AT THE PLATE

- Has played in three games this year.
- Had a plate apperance versus Virginia (4/13).
- Came in as a pinch hitter versus Binghamton (3/19).
- Pinched hit against Radford (2/27), blooping one behind third base but the shortstop dove and made the catch.
- Appeared in two games in 2018.
- Drew a walk vs. Florida A&M (2/9).
- Registered an at-bat vs. Hampton (5/2).

SEASON HIGHS

Hits Runs RBIs HRs Walks Stolen Bases Hitting Streak

CAREER HIGHS

Hits	
Runs	
RBIs	
HRs	
Walks	1 vs. Florida A&M (2/9/18)
Stolen Bases	
Hitting Streak	

Date Feb 27	Opponent at Radford	Pos ph	АВ 1	R 0	H	RBI 0	2B 0	3B 0	HR 0	BB	SB 0	cs 0	HBP 0	SAC	SF 0	GDP 0	ĸ	РО 0	A 0	E 0	Avg .000
Mar 19	BINGHAMTON-1	ph	1	0	0	0	0	0	0	0	0	0	0	0	0	1	0	0	0	0	.000
Apr 13	VIRGINIA-2	ph	1	0	0	0	0	0	0	0	0	0	0	0	0	0	0	0	0	0	.000
Totals		0gs	3	0	0	0	0	0	0	0	0	0	0	0	0	1	0	0	0	0	.000

Week 14: ACC Championship

			NCAA	STA	TS		
Statistic			National Co Rank	r Value Conference Leader	Value		
Batting Average (150 ranked)	Emma Strouth Darby Trull Jayme Bailey Kelsey Bennett	42 60 63 89	6 7	0.407	5	0.520 Cait Brooks, Notre Dame	0.433
Doubles (23 ranked)					Carly Thomas, Illinois	23 Patricia Awald, Georgia Tech Hayley Busby, Virginia Breanna Roper, Georgia Tech	17 17 17
Doubles Per Game (150 ranked)					Carly Thomas, Illinois	0.43 Hayley Busby, Virginia	0.33
Earned Run Average (150 ranked)	Carrie Eberle Keely Rochard	41 50			Shealyn O'Leary, Texas	0.48 Meghan King, Florida St.	1.49
Hit Batters (24 ranked)					8 players tied	1 Amelia Wiercioch, Duke	1
Hit by Pitch per Game (150 ranked)					Sierra Huerta, Marshall	0.46 Abby Sweet, Notre Dame	0.36
Hits (134 ranked)	Emma Strouth Darby Trull Kelsey Bennett	23 87 134	9	61	Sierra Lange, George Washington Lindsay Rood, California	78 Ali Wester, Notre Dame	73
Hits Allowed Per Seven Innings (150 ranked)	Keely Rochard	18			Nicole Newman, Drake	2.66 Keely Rochard, Virginia Tech	4.05
Home Runs Per Game (150 ranked)	Caitlyn Nolan Kelsey Bennett Mackenzie Lawter Emma Strouth	20 99 106 129	6 8	0.25	L .	0.49 Cait Brooks, Notre Dame	0.40
Home runs (43 ranked)	Caitlyn Nolan	14	2	18	Mia Davidson, Mississippi St.	25 Cait Brooks, Notre Dame	20
On Base Percentage (149 ranked)	Jayme Bailey Kelsey Bennett Darby Trull	24 78 78 133	6	0.483	3	0.631 Cait Brooks, Notre Dame	0.525
RBIs (25 ranked)	Emma Strouth Emma Strouth Caitlyn Nolan	5	1	66	Alyssa Oakes, USC Upstate	73 Emma Strouth, Virginia Tech	66
Runs Batted In Per Game (150 ranked)	Emma Strouth Caitlyn Nolan	5 44		1	Alyssa Oakes, USC Upstate	1.38 Emma Strouth, Virginia Tech	1.25
Runs per Game (150 ranked)	Emma Strouth Al Velazquez Jayme Bailey Darby Trull	59 63 90 90	7	0.92	3	1.31 Katie Marino, Notre Dame	1.20
Sacrifice Flies (103 ranked)	Caitlyn Nolan	3			Libby Morris, Central Ark.	8 Caitlyn Nolan, Virginia Tech Abby Sweet, Notre Dame	6
Sacrifice Hits per game (145 ranked)					Stephanie Mangiameli, Sacred Hear	0.36 Jazmine Moreno, Duke	0.20
Saves (26 ranked)					Alyssa Rothwell, Ball St.	14 Brittany Pickett, North Carolina	4
Shutouts (22 ranked)	Keely Rochard Carrie Eberle	5 13			Christina Biggerstaff, USC Upstate	13 Keely Rochard, Virginia Tech	11
Slugging Percentage (300 ranked)	Kelsey Bennett Caitlyn Nolan Emma Strouth Jayme Bailey Darby Trull Mackenzie Lawter	44 69 75 130 149 250	5 6 13 15	0.728 0.719 0.664 0.647) 	0.985 Cait Brooks, Notre Dame	0.915
Stolen Bases (149 ranked)					Jaquelyn Ramon, Southeastern La.	1.14 Cali Harrod, Florida St.	0.68
Strikeout-to-Walk Ratio (150 ranked)	Keely Rochard Carrie Eberle	42 129	5	2.81		8.87 Meghan King, Florida St.	5.39
Strikeouts (146 ranked)	Keely Rochard Carrie Eberle	42 79	8	146		362 Meghan King, Florida St.	194
Strikeouts Per Seven Innings (150 ranked)	Keely Rochard	28			Nicole Newman, Drake	13.2 Keely Rochard, Virginia Tech	8.7
Total Bases (147 ranked)	Emma Strouth Kelsey Bennett Caitlyn Nolan Darby Trull	30 51 59 133	6 7	112 110		155 Cait Brooks, Notre Dame	129
Toughest to Strike Out (148 ranked)	Emma Strouth	54		20.9	Zadaisha Waddell, N.C. A&T	85.0 Ali Wester, Notre Dame	22.4
Triples (24 ranked)					Celene Funke, Louisville	12 Celene Funke, Louisville	12
Triples Per Game (148 ranked)					Celene Funke, Louisville	0.23 Celene Funke, Louisville	0.23
Victories (46 ranked)	Carrie Eberle Keely Rochard	8 29				34 Meghan King, Florida St.	26
Walks (150 ranked)					Lauren Pitney, Manhattan	1.23 Cali Harrod, Florida St.	0.88
Walks Allowed Per Seven Innings (150 ranked	1)				Hannah Shields, Penn St.	0.71 Kathryn Sandercock, Florida St	. 1.24

Week 14: ACC Championship

NCAA STATS

Statistic	National	Conference	Value	National Leader	Value				
Statistic	Rank	Rank	value		Leader	value			
Batting Average (295 ranked)	6	1	0.341	Oklahoma	0.366 Virginia Tech	0.341			
Double Plays per Game (295 ranked)	147	10	0.28	CSU Bakersfield	0.73 Pittsburgh	0.46			
Doubles per Game (295 ranked)	9	2	1.70	Colorado St.	2.17 Georgia Tech	1.79			
Earned Run Average (295 ranked)	13	1	1.86	Oklahoma	1.17 Virginia Tech	1.86			
Fielding Percentage (295 ranked)	35	4	0.970	Oklahoma	0.987 Duke	0.974			
Hit Batters (295 ranked)	215	8	33	UMass Lowell	8 Notre Dame	18			
Home Runs per game (295 ranked)	3	1	1.70	Oklahoma	1.94 Virginia Tech	1.70			
On Base Percentage (295 ranked)	5	2	0.424	Oklahoma	0.456 Florida St.	0.430			
Scoring (295 ranked)	7	2	7.17	James Madison	8.10 Florida St.	7.20			
Shutouts (258 ranked)	1	1		Virginia Tech	22 Virginia Tech	22			
				Oklahoma	22				
Slugging Percentage (295 ranked)	4	2	0.606	Oklahoma	0.679 Florida St.	0.608			
Stolen Bases per Game (295 ranked)	94	6	1.13	Southeastern La.	4.06 North Carolina	2.14			
Strikeout-to-Walk Ratio (295 ranked)	26	2	3.18	Oklahoma	6.88 Florida St.	3.66			
Triples per Game (292 ranked)	151	8	0.15	Louisville	0.57 Louisville	0.57			
WL Percentage (295 ranked)	8	2	0.849	Oklahoma	0.960 Florida St.	0.857			

¥.

ACC

ро

a lob

Ő Ő

1 7 21 11

0 0 0

5

ACC

LAST FOUR BOX SCORES

VZ.	2019 V Virginia Tech a Apr 27, 2019 at Brighton			VZ.		/T Softball at Boston Coll n, Mass. (Harringtor					
Virginia Tech 11	(42-8,19-4 ACC)	Boston College	1 (16-31,4-16 ACC)	Virginia Tech 8	(43-8,20-4 ACC)	Boston College 1 (16-32,4-17 ACC)					
Player	ab r hrbi bb so po a lob	Player	ab rhrbibbsopoalob	Player	ab r hrbi bb so po a lob	Player	ab r hrbi bb so				
Jayme Bailey 1b	3 2 2 0 1 1 7 0 0	DiEmmanuele cf	3 0 0 0 0 2 0 0 4	Jayme Bailey 1b	3 1 0 0 1 0 8 0 3	DiEmmanuele cf	301000				
Darby Trull cf	2 2 1 0 2 0 0 0 2	Mataya If	301000200	Darby Trull cf	4 1 1 0 1 0 1 0 0	Moore 1b	300001				
Caitlyn Nolan ss	200100110	Martinez 3b	301000010	Caitlyn Nolan ss	3 1 1 2 0 0 3 2 0	Ergle 2b	3 1 1 0 0 1				
Stacy Kalt ph	100001000	Trevino pr	0 0 0 0 0 0 0 0	Emma Strouth If	301010003	Martinez 3b	3 0 2 1 0 0				
mma Strouth If	202210100	Moore 1b	3 1 2 0 0 0 4 0 0	Kelsey Bennett 3b	4 1 2 0 0 0 0 4 2	Trevino pr	0 0 0 0 0 0				
Lauren Duff ph	1 1 1 0 0 0 0 0 0	Randazza rf	101020000	Stacy Kalt pr	0 1 0 0 0 0 0 0 0	Mataya If	300000				
Kelsev Bennett 3b	3 1 2 2 0 0 1 3 0	Erale dp	200002002	Mackenzie Lawter c	2 2 1 3 1 0 7 0 0	Randazza rf	301001				
Dani Hugney pr	0 0 0 0 0 0 0 0 0	Severini ph	100000002	Lauren Duff dp	4 0 0 0 0 1 0 0 3	Boccagno c	100010				
Meredith Slaw dp	1 1 0 0 1 0 0 0 2	Boccagno c	100010500	Cana Davis rf	4 1 2 3 0 1 0 0 0	Severini dp	300002				
Sierra Walton ph	0 0 0 0 1 0 0 0 0	Sanders 2b	100111240	Maddi Banks 2b	101030220	Labshere ss	1 0 0 0 0 1				
Al Velazquez rf	2 1 0 0 0 1 0 0 3	Labshere ss	10000200	Carrie Eberle p	0 0 0 0 0 0 0 1 0	Giery ph	100000				
Cana Davis rf	202000000	Giery ph	0 0 0 0 1 0 0 0 0	Keely Rochard p	0 0 0 0 0 0 0 1 0	Sanders ph	100001				
Mackenzie Lawter c	3 1 2 1 0 1 5 0 0	Friedt p	0 0 0 0 0 0 0 0 0	Totals	28 8 9 8 7 2 21 10 11	Cook p	0 0 0 0 0 0				
Kinsey Johnson ph	101100000	Anderson p	0 0 0 0 0 0 0 0 0			Dolby p	0 0 0 0 0 0				
Maddi Banks 2b	2 2 1 3 0 0 0 1 0	Cook p	0 0 0 0 0 0 0 1 0			Friedt p	0 0 0 0 0 0				
Grace Chavez ph	100000003	Totals	19 1 5 1 5 5 15 6 8			Anderson p	0 0 0 0 0 0				
Carrie Eberle p	0 0 0 0 0 0 0 1 0					Totals	25 1 5 1 1 7				
Totals	26 11 14 10 6 4 15 6 10										
				Score by Innings	1234567 R H						
Score by Innings	12345 RHE			Virginia Tech	0 0 5 1 0 2 0 8 9						
Virginia Tech	70301 11140			Boston College	100000015	0					
Boston College	0 1 0 0 0 1 5 1										
					vis(1); M. Banks(4). DP - BC 1. LOB - VT 1						
	VT 1; BC 1. LOB - VT 10; BC 8. 2B - E. Str	outh(13); L. Duff(6). H	R - M. Banks(3). HBP -		- C. Nolan(16); M. Lawter(10); C. Davis(1		olan 2; E. Strouth; M.				
K. Bennett; M. Slaw. S	SH - M. Banks(4). SF - C. Nolan(6).			Lawter. SH - Boccagn	10(3). SB - M. Banks(13). CS - M. Banks(2)						
Virginia Tech	iph rerbb so ab bf np	Boston College	iph rerbb so ab bf np	Virginia Tech	iph rerbb so ab bf np	Boston College	iphrerbbso;				
Carrie Eberle	5.0 5 1 1 5 5 19 24 95	Friedt	0.2 5 7 7 1 0 7 9 20	Carrie Eberle	4.0 4 1 0 1 4 15 17 66	Cook	2.2 5 5 5 3 1 1				
		Anderson	2.0 5 3 3 3 2 9 14 65	Keely Rochard	3.0 1 0 0 0 3 10 10 36	Dolby	2.0 2 1 1 3 0				
		Cook	2.1 4 1 1 2 2 10 13 57			Friedt	0.1 2 2 2 0 0				
						Anderson	2.0 0 0 0 1 1				
). Loss - Friedt (2-2). Save - None.										
HBP - by Friedt (M. SI	aw); by Anderson (K. Bennett). PB - Bocca	gno(4). Inherited runne	ers/scored: Cook 2/0.		 Loss - Cook (0-3). Save - None. 						
	erle 95/54; Friedt 20/12; Anderson 65/34;				by Cook (E. Strouth); by Cook (M. Lawter)						

Umpires - HP: Bob Thomas 1B: John Kerwin 3B: Brad Tittrington Start: 1:01 pm Time: 1:55 Attendance: 156 Weather: Overcast and Sprinkles

(C. Nolan). PB - Boccagno(5). Inherited runners/scored: Fr 36/22; Cook 66/37; Dolby 39/16; Friedt 10/7; Anderson 2
Umpires - HP: John Kerwin 1B: Brad Tittrington 3B: Bob Start: Time: 2:05 Attendance: 116 Weather: 49F, Cloudy Friedt faced 2 batters in the 6th.



2019 VT Softball Longwood at #24 Virginia Tech (Game 1) Apr 30, 2019 at Blacksburg, Va. (Tech Softball Park)



ip h r er bb so ab bf np 7.0 3 0 0 2 1 23 25 97

Longwood 0 (34-17)

Virginia Tech 6 (44-8)

Player	ab	r	h	rbi	bb	so	ро	а	lob	Player	ab	r	h	rbi	bb	so	ро	а	lob
WAYLAND, A. 3b	3	0	1	0	0	0	1	3	0	Jayme Bailey 1b	3	1	2	1	1	0	13	0	0
CLARK, J. If	3	0	1	0	0	0	0	1	0	Darby Trull cf	3	1	2	1	0	0	1	0	0
BATTEN, K. c	3	0	0	0	0	0	3	1	0	Caitlyn Nolan ss	2	2	1	1	0	1	0	5	0
DONOVAN, K. 1b	2	0	1	0	1	0	7	0	0	Emma Strouth If	3	1	2	3	0	0	1	1	1
BASDIKIS, M. pr	0	0	0	0	0	0	0	0	0	Kelsey Bennett 3b	3	0	2	0	0	0	3	5	0
JACOBSEN, S. dp	2	0	0	0	1	1	0	0	0	Al Velazquez rf	3	0	0	0	0	0	0	0	0
CARR, K. ss	3	0	0	0	0	0	1	3	3	Mackenzie Lawter c	3	0	0	0	0	0	1	0	1
SMITH, J. rf	3	0	0	0	0	0	0	0	1	Cana Davis dp	3	0	0	0	0	1	0	0	1
POWELL, L. 2b	2	0	0	0	0	0	6	3	0	Maddi Banks 2b	1	1	0	0	2	0	2	0	0
WHITCOMB, C. cf	1	0	0	0	0	0	0	0	0	Carrie Eberle p	0	0	0	0	0	0	0	3	0
BLAIR, M. ph	1	0	0	0	0	0	0	0	0	Totals	24	6	9	6	3	2	21	14	4
GAY, S. p	0	0	0	0	0	0	0	2	0										
Totals	23	0	3	0	2	1	18	13	4										
Score by Innings	12	3		4	56	5	7	R	٤н	E									

Virginia Tech Carrie Eberle

Longwood	0	0	0	0	0	0	0	0	3	0	
Virginia Tech	3	2	0	0	1	0	х	6	9	0	

DP - LWU 1; Hokies 1. LOB - LWU 4; Hokies 4. 2B - WAYLAND, A.(11); J. Bailey(13); K. Bennett(10). 3B - D. Trull(3). HR - C. Nolan(17); E. Strouth(12). HBP - C. Nolan. SB - CLARK, J.(17). CS - J. Bailey(5).

Longwood	ip	h	r	er	bb	so	ab	bf	np
GAY, S.	6.0	9	6	6	3	2	24	28	96

Win - C. Eberle (25-5). Loss - GAY, S. (11-9). Save - None. HBP - by GAY, S. (C. Nolan). Inherited runners/scored: None. Pitches/strikes: GAY, S. 96/54; C. Eberle 97/57.

Umpires - HP: Bonnnie Daye 1B: Eddie Hall 3B: Cory Watson Start: 4:01 PM Time: 1:42 Attendance: Weather: 82* clear, 2 MPH LF

3.0	1	0	0	0	3	10	10	36	Dolby	2.0	2	1	1	3	0	7
									Friedt	0.1	2	2	2	0	0	3
									Anderson	2.0	0	0	0	1	1	6
no(5 Iby 3	k (E). Ir :9/1 1B: ance	Bra : 1	riteo riteo rieo ad T	th); 1 ru dt 1	by nne 0/7	/ Co ers/ 7; A	ook (scori nder	M. La ed: Fi son 2	vter); by Dolby (J. Bailey); by D ledt 3/0. Pitches/strikes: C. Ebe J/12.					·		,

2019 VT Softball Longwood at #24 Virginia Tech (Game 2) Apr 30, 2019 at Blacksburg, Va. (Tech Softball Park)

Longwood 5 (34-18) Virginia Tech 8 (45-8) bb so po a 0 1 1 3 0 0 0 0 0 1 2 1 1 1 9 1 ab r h rbi 4 0 0 0 3 2 0 0 4 3 3 2 3 1 1 2 Player WAYLAND, A. 3b r h rbi 0 2 0 1 1 2 0 0 0 1 0 0 1 0 0 Player Jayme Bailey 1b Darby Trull cf Caitlyn Nolan ss bb so 0 1 1 0 0 0 0 0 0 0 lob 0 0 2 0 0 po a 2 0 0 0 1 0 6 0 1 0 0 0 0 0 1 0 0 0 1 0 3 0 4 0 WAYLAND, A. 3b CLARK, J. If/cf BATTEN, K. c DONOVAN, K. 1b 4 4 1 0 Emma Strouth If JACOBSEN, S. rf 3 0 Kelsev Bennett 3b 3 0 1 1 $\begin{array}{ccc} 0 & 0 \\ 0 & 0 \\ 0 & 0 \\ 1 & 0 \\ 0 & 0 \\ 1 & 0 \\ 0 & 1 \\ 0 & 0 \\ \end{array}$ 0 1 0 0 0 0 JACOBSEN, S. rf DUNN, J. dp CARR, K. ss POWELL, L. 2b BASDIKIS, M. ph WHITCOMB, C. cf Kinsey Johnson pr Grace Chavez dp Dani Hugney pr 3 0 Al Velazquez rf 1 0 0 Lauren Duff c 1 BLAIR, M. ph 1 1 Mackenzie Lawter ph/c MARTINEZ, D. If BACKSTROM, S p Maddi Banks 2b Meredith Slaw ph Keely Rochard p 0 0 $1 \ 1 \ 0 \ 0$ 0 0 WOOD, A. p 0 0 0 0 0 1 0 0 0 0 0 0 2 0 Totals 26 5 5 3 2 7 18 11 4 Totals 26 8 6 7 3 2 21 1 4

Longwood 0 2 0 1 0 0 2 5 5 4
Virginia Tech 2 0 3 2 1 0 X 8 6 1

E - CARR, K.(10); POWELL, L.(7); BACKSTROM, S 2(5); L. Duff(2). LOB - Lancers 4; Hokies 4. 2B - C. Nolan(10); K, Bennett(11), HR - CLARK, J.(7); CARR, K.(3); C, Nolan(18); G, Chavez(7), HBP - DONOVAN, K.; POWELL, L., SH -M. Banks(5). CS - D. Hugney(1).

Longwood	ip	h	r	er	bb	50	ab	bf	np	Virginia Tech	ip	h	r	er	bb	so	ab	bf	np
BACKSTROM, S	5.0	6	8	5	3	2	23	27	89	Keely Rochard	7.0	5	5	3	2	7	26	30	119
WOOD, A.	1.0	0	0	0	0	0	3	3	4										

Win - K. Rochard (20-3). Loss - BACKSTROM, S (17-9). Save - None.
WP - BACKSTROM, S(21); K. Rochard 2(5). HBP - by K. Rochard (DONOVAN, K.); by K. Rochard (POWELL, L.). Inherited runners/scored: None. Pitches/strikes: BACKSTROM, S 89/48; WOOD, A. 4/3; K. Rochard 119/80.

Umpires - HP: Eddie Hall 1B: Cory Watson 3B: Bonnie Daye Start: 6:14 PM Time: 1:54 Attendance: 628 Weather: 82 F, Clear, W: 2mph CF to LF

SEASON STATS



2019 VT Softball
Overall Statistics for Virginia Tech (as of Apr 30, 2019)
(All games Sorted by Batting avg)



Record: 45-8 Home: 15-5 Away: 19-2 Neutral: 11-1 Conference: 20-4

Player	avg	gp-gs	ab	r	h	2b	3b	hr	rbi	tb	slg%	bb	hp	so (qdp	ob%	sf	sh	sb-att	ро	а	е	fld%
14 Emma Strouth		53-53	167	49	69	13	1 1	2	66		.719	15	3	8	2	.468	1	0	6-6	62	1		.969
4 Darby Trull	.407	50-49	150	44	61	9	3	7	36	97	.647	22	1	18	0	.483	1	1	5-7	57	2	3	.952
2 Jayme Bailey	.406	50-48	128	44	52	13	1	6	16	85	.664	23	8	9	1	.519	1	2	1-6	288	8	3	.990
8 Kelsey Bennett	.397	53-53	146	32	58	11	21	.3	44	112	.767	21	5	12	1	.483	2	1	1-1	29	97	7	.947
28 Grace Chavez	.362	30-17	58	11	21	2	0	7	23	44	.759	10	1	11	1	.464	0	0	0-0	0	0	0	.000
9 Al Velazquez	.327	51-51	153	47	50	10	1	3	26	71	.464	25	3	17	0	.426	2	1	6-6	17	1	2	.900
13 Caitlyn Nolan	.305	53-53	151	39	46	10	0 1	8	53	110	.728	23	5	17	1	.400	6	0	7-7	81	90	9	.950
6 Lauren Duff	.286	29-23	70	10	20	6	0	3	12	35	.500	5	2	8	1	.351	0	0	0-0	103	5	2	.982
18 Mackenzie Lawter	.284	41-40	102	24	29	2	0 1	0	29	61	.598	6	4	13	0	.342	2	0	3-3	233	16	4	.984
29 Maddi Banks	.260	48-48	104	23	27	3	0	3	11	39	.375	13	0	32	1	.342	0	5	13-15	71	71	4	.973
16 Meredith Slaw	.259	32-16	58	7	15	3	0	4	17	30	.517	4	2	9	0	.323	1	0	0-0	17	1	0	1.000
11 Cana Davis	.239	25-13	46	7	11	3	0	1	4	17	.370	4	2	16	0	.327	0	0	0-1	1	0	1	.500
20 Sierra Walton	.211	19-10	38	2	8	5	0	0	9	13	.342	5	0	7	0	.302	0	0	0-0	29	0	3	.906
10 Olivia Lattin	.545	3-3	11	5	6	0	0	1	2	9	.818	0	0	0	0	.545	0	0	0-0	0	5	0	1.000
0 Jada Crittendon	.500	10-0	2	2	1	0	0	0	0	1	.500	0	0	0	0	.500	0	0	1-1	0	0	0	.000
21 Stacy Kalt	.400	29-0	5	13	2	0	0	1	1	5	1.000	1	0	2	0	.500	0	0	11-13	3	0	1	.750
19 Kinsey Johnson	.400	33-0	5	17	2	0	0	0	2	2	.400	1	0	2	0	.500	0	0	4-4	1	0	0	1.000
25 Carrie Eberle	.250	32-29	8	1	2	0	0	0	1	2	.250	1	0	2	0	.333	0	0	0-0	5	55	1	.984
12 Hannah Jones	.200	8-0	5	1	1	0	0	1	4	4	.800	3	0	2	0	.500	0	0	0-0	0	0	0	.000
5 Dani Hugney	.200	9-0	5	2	1	0	0	0	0	1	.200	0	0	1	0	.200	0	0	2-3	0	0	0	.000
31 Kayleigh Addington	.000	3-0	3	0	0	0	0	0	0	0	.000	0	0	0	1	.000	0	0	0-0	0	0	0	.000
22 Mara Strum	.000	1-0	0	0	0	0	0	0	0	0	.000	0	0	0	0	.000	0	0	0-0	0	0	0	.000
3 Keely Rochard	.000	28-24	0	0	0	0	0	0	0	0	.000	0	0	0	0	.000	0	0	0-0	8	11	0	1.000
7 Keara Napoli	.000	4-0	0	0	0	0	0	0	0	0	.000	0	0	0	0	.000	0	0	0-0	0	0	0	.000
Totals	.341	53	1415	380	482	90	8	90	356	858	.606	182	36	186	9	.425	16	10	60-73	1005	363	42	.970
Opponents	.207	53	1250	124	259	47	6	17	115	369	.295	103	33	328	9	.284	4	6	28-35	959	334	47	.965

LOB - Team (320), Opp (267). DPs turned - Team (15), Opp (17). IBB - Team (0), Opp (1). Picked off - D. Hugney 1.

(All games Sorted by Earned run avg)

Player	era	w-I	app gs	cg	sho	sv	ip	h	r	er	bb	so	2b	Зb	hr	b/avg	wp	hp	bk :	fa	sha
25 Carrie Eberle	1.66	25-5	32 29	22	9/2	0	185.2	164	64	44	52	146	23	5	5	.230	11	12	0	1	2
3 Keely Rochard	1.73	20-3	28 24	20	11/1	2	145.1	84	44	36	40	180	20	1	12	.163	5	21	0	3	4
7 Keara Napoli	15.75	0-0	4 0	0	0/2	0	2.2	7	7	6	4	1	2	0	0	.500	1	0	0	0	0
22 Mara Strum	15.75	0-0	1 0	0	0/0	0	1.1	4	9	3	7	1	2	0	0	.444	0	0	0	0	0
Totals	1.86	45-8	53 53	42	22/2	2	335.0	259	124	89	103	328	47	6	17	.207	17	33	0	4	6
Opponents	7.40	8-45	53 53	11	2/0	0	319.2	482	380	338	182	186	90	8	90	.341	35	36	0	16	10

PB - Team (5), M. Lawter 4, L. Duff 1, Opp (10). Pickoffs - Team (0), Opp (1). SBA/ATT - M. Lawter (24-29), C. Eberle (19-25), K. Rochard (9-10), L. Duff (4-5).

Player	c	ро	а	е	fld%	dp	sba	csb	sba%	pb	ci
3 Keely Rochard	19	8	11	0	1.000	0	9	1	.900	0	0
16 Meredith Slaw	18	17	1	0	1.000	0	0	0		0	0
10 Olivia Lattin	5	0	5	0	1.000	0	0	0		0	0
19 Kinsey Johnson	1	1	0	0	1.000	0	0	0		0	0
2 Jayme Bailey	299	288	8	3	.990	12	0	0		0	0
18 Mackenzie Lawter	253	233	16	4	.984	0	24	5	.828	4	0
25 Carrie Eberle	61	5	55	1	.984	3	19	6	.760	0	0
6 Lauren Duff	110	103	5	2	.982	0	4	1	.800	1	0
29 Maddi Banks	146	71	71	4	.973	8	0	0		0	0
14 Emma Strouth	65	62	1	2	.969	1	0	0		0	0
4 Darby Trull	62	57	2	3	.952	0	0	0		0	0
13 Caitlyn Nolan	180	81	90	9	.950	6	0	0		0	0
8 Kelsey Bennett	133	29	97	7	.947	6	0	0		0	0
20 Sierra Walton	32	29	0	3	.906	1	0	0		0	0
9 Al Velazquez	20	17	1	2	.900	0	0	0		0	0
21 Stacy Kalt	4	3	0	1	.750	0	0	0		0	0
11 Cana Davis	2	1	0	1	.500	0	0	0		0	0
0 Jada Crittendon	0	0	0	0	.000	0	0	0		0	0
31 Kayleigh Addington	0	0	0	0	.000	0	0	0		0	0
28 Grace Chavez	0	0	0	0	.000	0	0	0		0	0
7 Keara Napoli	0	0	0	0	.000	0	0	0		0	0
12 Hannah Jones	0	0	0	0	.000	0	0	0		0	0
5 Dani Hugney	0	0	0	0	.000	0	0	0		0	0
22 Mara Strum	0	0	0	0	.000	0	0	0		0	0
Totals	1410	1005	363	42	.970	15	28	7	.800	5	0
Opponents	1340	959	334	47	.965	17	60	13	.822	10	0

CONFERENCE STATS

2019 VT Softball Conference statistics for Virginia Tech (as of Apr 28, 2019) (Conference games only Sorted by Batting avg)



Record: 20-4 Home: 8-4 Away: 12-0 Conference: 20-4

Player	avg	gp-gs	ab	r	h	2b	3b	hr	rbi	tb	slg%	bb	hp	so g	jdp	ob%	sf	sh	sb-att	ро	а	е	fld%
2 Jayme Bailey	.394	24-24	66	25	26	8	1	4	9	48	.727	14	4	6	1	.518	1	1	0-3	151	4	1	.994
8 Kelsey Bennett	.388	24-24	67	15	26	5	2	5	23	50	.746	10	2	7	0	.469	2	0	0-0	15	56	3	.959
14 Emma Strouth	.370	24-24	73	17	27	2	0	6	26	47	.644	10	2	6	1	.459	0	0	1-1	21	0	0	1.000
4 Darby Trull	.360	24-24	75	20	27	3	1	3	14	41	.547	10	0	12	0	.430	1	0	2-2	23	1	2	.923
11 Cana Davis	.333	10-3	15	3	5	1	0	1	3	9	.600	0	0	6	0	.333	0	0	0-0	0	0	1	.000
18 Mackenzie Lawter	.310	23-23	58	13	18	2	0	6	21	38	.655	3	2	7	0	.354	2	0	1-1	137	11	2	.987
28 Grace Chavez	.296	14-8	27	3	8	1	0	1	7	12	.444	5	1	8	1	.424	0	0	0-0	0	0	0	.000
9 Al Velazquez	.290	23-23	69	23	20	4	0	3	13	33	.478	13	2	12	0	.412	1	0	3-3	6	0	2	.750
29 Maddi Banks	.244	21-21	45	11	11	1	0	2	7	18	.400	5	0	18	0	.320	0	4	5-7	34	37	2	.973
16 Meredith Slaw	.238	11-7	21	3	5	2	0	1	6	10	.476	3	1	3	0	.346	1	0	0-0	17	1	0	1.000
13 Caitlyn Nolan	.231	24-24	65	11	15	4	0	6	20	37	.569	10	4	10	1	.354	3	0	2-2	41	41	2	.976
6 Lauren Duff	.200	11-8	25	1	5	2	0	0	3	7	.280	2	0	5	1	.259	0	0	0-0	18	1	0	1.000
20 Sierra Walton	.182	7-3	11	1	2	1	0	0	0	3	.273	2	0	5	0	.308	0	0	0-0	0	0	0	.000
19 Kinsey Johnson	1.000	19-0	1	11	1	0	0	0	1	1	1.000	0	0	0	0	1.000	0	0	1-1	0	0	0	.000
21 Stacy Kalt	.500	13-0	2	7	1	0	0	1	1	4	2.000	0	0	1	0	.500	0	0	4-5	0	0	0	.000
25 Carrie Eberle	.167	16-14	6	0	1	0	0	0	0	1	.167	0	0	2	0	.167	0	0	0-0	3	26	1	.967
31 Kayleigh Addington	.000	1-0	1	0	0	0	0	0	0	0	.000	0	0	0	0	.000	0	0	0-0	0	0	0	.000
0 Jada Crittendon	.000	4-0	0	0	0	0	0	0	0	0	.000	0	0	0	0	.000	0	0	0-0	0	0	0	.000
5 Dani Hugney	.000	1-0	0	0	0	0	0	0	0	0	.000	0	0	0	0	.000	0	0	0-0	0	0	0	.000
3 Keely Rochard	.000	12-10	0	0	0	0	0	0	0	0	.000	0	0	0	0	.000	0	0	0-0	2	9	0	1.000
Totals	.316	24	627	164	198	36	4	39	154	359	.573	87	18	108	5	.408	11	5	19-25	468	187	16	.976
Opponents	.216	24	579	50	125	24	3	12	47	191	.330	45	17	154	5	.291	1	4	15-20	447	147	16	.974

LOB - Team (137), Opp (128). DPs turned - Team (7), Opp (8). IBB - Team (0), Opp (1).

(Conference games only Sorted by Earned run avg)

Player	era	w-I	app	gs	cg	sho	sv	ip	h	r	er	bb	so	2b	Зb	hr l	b/avg	wp	hp	bk s	fa s	sha
25 Carrie Eberle	1.78	12-3	16	14	12	4/0	0	94.1	81	30	24	27	77	12	3	4	.229	4	8	0	0	1
3 Keely Rochard	2.16	8-1	12	10	8	4/0	0	61.2	44	20	19	18	77	12	0	8	.196	1	9	0	1	3
Totals	1.93	20-4	24	24	20	8/0	0	156.0	125	50	43	45	154	24	3	12	.216	5	17	0	1	4
Opponents	6.91	4-20	24	24	8	1/0	0	149.0	198	164	147	87	108	36	4	39	.316	22	18	0	11	5
	Player				с	ро		а	е	fld%	dp	sba	csb	sba	a%	pb	ci					
	14 Emm	a Stro	uth		21	21		0	0	1.000	0	0	0			0	0					
	6 Laure	n Duff			19	18		1	0	1.000	0	1	1	.5	00	0	0					
	16 Mereo	dith Sl	aw		18	17		1	0	1.000	0	0	0			0	0					
	3 Keely	Rocha	ard		11	2		9	0	1.000	0	6	1	.8	57	0	0					
	2 Jayme	e Baile	у	1	56	151		4	1	.994	7	0	0			0	0					
	18 Mackenz	zie Lawte	er	1	.50	137		11	2	.987	0	14	4	.7	78	3	0					
	13 Caitly	n Nola	an		84	41		41	2	.976	3	0	0			0	0					
	29 Madd	i Bank	s		73	34		37	2	.973	3	0	0			0	0					
	25 Carrie	e Eber	le		30	3		26	1	.967	2	9	4	.6	92	0	0					
	8 Kelsey	/ Benn	lett		74	15		56	3	.959	3	0	0			0	0					
	4 Darby	Trull			26	23		1	2	.923	0	0	0			0	0					
	9 Al Vel	azque:	z		8	6		0	2	.750	0	0	0			0	0					
	11 Cana	Davis			1	0		0	1	.000	0	0	0			0	0					
	28 Grace	e Chav	ez		0	0		0	0	.000	0	0	0			0	0					
	20 Sierra	a Walt	on		0	0		0	0	.000	0	0	0			0	0					
	31 Kayleigh	Addingt	on		0	0		0	0	.000	0	0	0			0	0					
	0 Jada (Critten	don		0	0		0	0	.000	0	0	0			0	0					
	21 Stacy	Kalt			0	0		0	0	.000	0	0	0			0	0					
	5 Dani H	lugne	у		0	0		0	0	.000	0	0	0			0	0					
	19 Kinse	y Johr	nson		0	0		0	0	.000	0	0	0			0	0					
	Totals			6	571	468		187	16	.976	7	15	5	.7	750	3	0					



Jada CRITTENDON OF | 5-1 | r-Fr. Norfolk, Va. Jay-duh



Keara NAPOLI P | 5-6 | So. Alpharetta, Ga. KEER-uh



Emma STROUTH OF | 5-7 | Sr. Julian, N.C. StrOWth



Mara STRUM P | 6-1 | Fr. Vinton, Va. Mare-uh



Pete D'AMOUR Head Coach 1st Season Duh-More



Jayme BAILEY U | 5-5 | Fr. Scott Depot, W.Va. JAY-me



Kelsey BENNETT U | 5-5 | Fr. Jefferson, Ga.



Meredith SLAW 1B | 5-11 | Fr. Warsaw, Va.



Carrie EBERLE P | 6-0 | Jr. Charlotte, N.C.



Kirin KUMAR Assistant Coach 1st Season Kier-in



Keely ROCHARD P | 5-8 | So. Williamsburg, Va. KEY-lee row-SHARD



AI VELAZQUEZ OF | 5-5 | So. Aurora, Colo. Vuh-LAZ-kez



Mackenzie LAWTER C | 5-5 | So. South Boston, Va.



Grace CHAVEZ C/1B | 5-9 | Fr. Las Vegas, Nev. SHAW-vez



Doug GILLIS Assistant Coach 1st Season



OF | 5-3 | So. Fort Mill, S.C.



Olivia LATTIN 2B | 5-6 | Sr. Kingston, N.Y.



Kinsey JOHNSON OF | 5-9 | Sr. Highland, Md.



Maddi BANKS IF | 5-6 | Fr. Bettendorf, Iowa



Matt GUEMMER Volunteer Assistant Coach 1st Season Gim-mer



Dani HUGNEY IF | 5-4 | Jr. Fairfax Station, Va. HUGH-gknee



Cana DAVIS OF | 5-9 | So. Harrisonburg, Va. KAY-nuh



Sierra WALTON C | 5-7 | Sr. Des Moines, Iowa See-AIR-uh



Kayleigh ADDINGTON U | 5-7 | So. Lexington, Va.



Coordinator, Player Development 1st Season



Lauren DUFF C | 5-8 | Sr. Chesapeake, Va.



Caitlyn NOLAN SS | 5-7 | Sr. Bennettsville, S.C.



Stacy KALT U | 5-6 | Fr. Fallon, Nev.









Whitney DAVIS SHOWALTER Director of Operations 5th Season

40