# RGINATECE

WOMEN'S BASKETBALL

## HOKIES' SCHEDULE

| DATE     | OPP. TIME/F           | RESULT     | TV      |
|----------|-----------------------|------------|---------|
| Nov. 6   | USC Upstate           | W, 96-45   |         |
| Nov. 10  | Georgia Southern      | W, 78-49   | ACCNE   |
| Nov. 13  | at Liberty            | W, 72-61   | ESPN+   |
| Nov. 16  | Monmouth              | W, 82-49   | ACCNE   |
| Nov. 19  | Chattanooga           | W, 74-59   | ACCNE   |
| Nov. 24  | vs Villanova ^        | W, 61-59   | -       |
| Nov. 25  | vs Richmond ^         | W, 85-57   | -       |
| Nov. 28  | Rutgers &             | W, 67-51   | ACCNE   |
| Dec. 4   | Radford               | W, 55-44   | ACCNE   |
| Dec. 16  | Mount St. Mary's      | W, 83-51   | ACCNE   |
| Dec. 20  | vs Dayton \$          | W, 69-57   | -       |
| Dec. 21  | vs Ohio State \$      | W, 81-73   | -       |
| Dec. 29  | Longwood              | W, 93-39   | ACCNE   |
| Jan. 3   | at Miami*             | L, 61-68   | ACCNE   |
| Jan. 6   | No. 14 Syracuse*      | L, 73-75ot | ACCNE   |
| Jan. 10  | at Virginia*          | L, 58-62   | ACCNE   |
| Jan. 16  | No. 1 Notre Dame*     | L, 51-80   | ACCNE   |
| Jan. 20  | at No. 8 NC State*    | L, 61-70ot | RSN     |
| Jan. 24  | North Carolina*       | L, 69-81   | ACCNE   |
| Jan. 27  | No. 22 Florida State* | L, 54-56   | ACCNE   |
| Jan. 31  | at Pitt*              | W, 74-56   | RSN     |
| Feb. 3   | at Boston College*    | W, 95-86   | ACCNE   |
| Feb. 10  | No. 2 Louisville*     | L, 63-72   | RSN     |
| Feb. 14  | at Duke*              | W, 64-57   | RSN     |
| Feb. 17  | at Georgia Tech*      | L, 68-76   | RSN     |
| Feb. 21  | No. 14 Miami*         | W, 73-65   | ACCNE   |
| Feb. 24  | at Clemson*           | L, 66-73   | RSN     |
| Feb. 28  | Virginia*             | W, 63-45   | ACCNE   |
| March 3  |                       | W, 69-57   | ACCNE   |
| March 6- | 10 ACC Tournament     | Greensbor  | o, N.C. |

- ^ UCF Thanksgiving Tournament
- & ACC/Big Ten Challenge
- \$ West Palm Invitational
- \* ACC Games

#### TONIGHT'S SERIES HISTORY

| Series recordTech leads 14-13 |
|-------------------------------|
| <b>Last game</b>              |
| In Blacksburg10-3             |
| On Road                       |
| <b>Neutral sites</b>          |
| Overtime games                |
| Under Kenny Brooks2-1         |

### THIS DATE IN TECH WBB HISTORY

Tech is 1-6 all-time on March 6 The Hokies are 0-1 in ACC Tournament games on this date (2015 vs. FSU)

## VIRGINIA TECH 19-10, 6-10





#### TWO GAMES IN FOUR DAYS, WE MEET AGAIN

- The matchup against the Demon Deacons will be the second in four days for the teams, who also met this past Sunday at Cassell Coliseum on the final day of the regular season.
- Virginia Tech pulled away late to earn a 69-57 victory and securing the 10 seed in this year's ACC Tournament with a 6-10 league record.

#### MABREY ONE OF THE NATION'S BEST

- Freshman Dara Mabrey leads the conference and is second nationally in 3-point field goal percentage at .477 this season.
- The Belmar, New Jersey native has knocked down 72 triples during her first season in Blacksburg, a tally that is already eighth all-time in Virginia Tech history for a single season. She is chasing down Aisha Sheppard's record for most in a season by a freshman which she set last year with 77.

#### **MAGARITY CONTINUES FANTASTIC PLAY IN POST**

- Forward Regan Magarity, already the program's all-time leading rebounder and only member of the 1,000-1,000 club continues to lead the conference in rebounds at 12.7
- Her 52 career double-doubles are the most in program history, she ranks fourth on the all-time scoring list and is also third in total blocks.
- She broke her own single season rebounding record from a seaso ago and now has 375 boards on the season. She owns the programs top three seasons in that category.

#### SENIOR CLASS CELEBRATES FINAL HOME GAME WITH WIN

- Tech's five seniors; Erinn Brooks, Alexis Jean, Rachel Camp, Taylor Emery and Regan Magarity walked off of Carilion Clinic Court at Cassell Coliseum for the last time as winners, after the victory over Wake Forest.
- All five played a role led by Emery's 20 points and Magarity's double-double.

#### ECH'S POTENTIAL STARTING



Trinity Baptiste 6-0 • So. • F PPG 9.8

RPG 7.1

FG% .469

FT% .857



Taylor Emery 5-10 • Sr. • G PPG 17.9 RPG 5.5 FG% .424

FT% .849



Aisha Sheppard 5-10•So. • G PPG 7.1 **RPG 1.8** 

3FG% .359

FT% .794



#4 Dara Mabrey 5-7 • Fr. • G PPG 11.8 RPG 1.8

3FG% .477

FT% .860



Regan Magarity 6-3 • r-Sr. • F PPG 14.4 RPG 12.9 FG% .494 FT% .734

| The Hokies Under Brooks                                | 2018-19         | <u>Tech</u>  |
|--|-----------------|--------------|
| Home<br>Road   |                 |              |
| Neutral  |                 |              |
| In non-conference games                                |                 |              |
| In ACC games   |                 |              |
| Won opening tip  | 9-3             | 28-7         |
| Lost opening tip                                       | 10-7            | 35-30        |
| After a win  |                 |              |
| After a loss   |                 |              |
| Longest win streak                                     | 13              | 15           |
| Longest losing streak  Brooks' Record When             | 7               | 1 1          |
| Leading after the 1st quarter                          | 12-5            | 39-15        |
| Trailing after the 1st quarter                         |                 |              |
| Tied after the 1st quarter                             |                 |              |
| Leading at halftime                                    | 11-3            | 42-7         |
| Trailing at halftime                                   | 7-5             | 18-27        |
| Tied at halftime                                       | 1-1             | 2-3          |
| Leading after 3rd quarter                              | 15-1            | 53-3         |
| Trailing after 3rd quarter                             | 4-5             | 10-29        |
| Tied after 3rd quarter                                 |                 |              |
| Scores first Opponent scores first                     |                 |              |
| In games decided by <5 points                          | 1-3             | 20-19<br>8-8 |
| In games decided by 6-10 points.                       |                 |              |
| In games decided by 11-15 points                       | s 5-1           | 9-3          |
| In games decided by 16-20 point                        | s 3-0           | 8-6          |
| In games decided by 21+ points                         | 6-1             | 21-7         |
| In overtime games                                      | 0-2             | 1-2          |
| Brooks' Team's High & Low W                            | ater Marks      |              |
| FG made  |                 |              |
| FG att   |                 |              |
| 3FG made<br>3FG att                                    |                 |              |
| FT made  |                 |              |
| FT att   |                 |              |
| Rebounds   |                 |              |
| Assists  |                 |              |
| Steals   |                 |              |
| Blocks   |                 |              |
| Turnovers  |                 |              |
| Largest halftime lead                                  | 25              | 37           |
| Largest halftime deficit  Most points scored in a half | 15              | 27           |
| Fewest points scored in a half                         |                 |              |
| Most points scored in a nam                            |                 |              |
| Fewest points scored                                   |                 |              |
| Opponent most points scored                            | 84              | 107          |
| Opponent fewest points scored                          |                 |              |
| Highest scoring quarter                                |                 |              |
| Lowest scoring quarter                                 |                 |              |
| Opponent highest scoring quarter                       | r 29            | 32           |
| Opponent lowest scoring quarter                        | 5               | 4            |
| Brooks' Teams For  Day Games                           | 0.7             | 00.00        |
| Night Games (5 p.m. tip-off or late                    | 9-7<br>or) 10-2 | 24-15        |
| Month of November                                      |                 |              |
| Month of December                                      |                 |              |
| Month of January                                       |                 |              |
| Month of February                                      |                 |              |
| Month of March   |                 |              |
| Monday's   | 1-0             | 5-0          |
| Tuesday's  |                 |              |
| Wednesday's  |                 |              |
| Thursday's   | 5-3             | 14-13        |
| Friday's   |                 |              |
| Saturday's   |                 |              |
| Sunday's   |                 |              |
| Wearing WhiteWearing Maroon                            |                 |              |
| Wearing Orange   |                 |              |
| Wearing Black  |                 |              |
| <u> </u>   |                 | -            |

| Opponent          | Result        | Leading Scorer    | Scored 10+ | 3-pt FG |
|-------------------|---------------|-------------------|------------|---------|
| USC Upstate       | W, 96-45      | Emery/Mabrey (18) | 5          | 13      |
| Georgia Southern  | W, 78-49      | Magarity (18)     | 4          | 8       |
| at Liberty        | W, 72-61      | Emery/Mabrey (13) | 4          | 10      |
| Monmouth          | W, 82-49      | Mabrey (26)       | 3          | 12      |
| Chattanooga       | W, 74-59      | Emery (20)        | 3          | 10      |
| vs Villanova      | W, 61-59      | Emery (22)        | 2          | 6       |
| vs Richmond       | W, 85-57      | Baptiste (24)     | 4          | 8       |
| Rutgers           | W, 67-51      | Emery (22)        | 2          | 7       |
| Radford           | W, 55-44      | Emery (21)        | 3          | 6       |
| Mount St. Mary's  | W, 83-51      | Emery (24)        | 4          | 4       |
| vs Dayton         | W, 69-57      | Magarity (20)     | 3          | 6       |
| vs Ohio State     | W, 81-73      | Emery (27)        | 4          | 15      |
| Longwood          | W, 93-39      | Baptiste (22)     | 5          | 16      |
| at Miami          | L, 61-68      | Emery (20)        | 3          | 7       |
| Syracuse          | L, 73-75 (OT) | Emery (27)        | 3          | 12      |
| at Virginia       | L, 58-62      | Emery (26)        | 2          | 12      |
| Notre Dame        | L, 51-80      | Emery (15)        | 3          | 4       |
| at NC State       | L, 61-70 (OT) | Baptiste (13)     | 2          | 11      |
| North Carolina    | L, 69-81      | Mabrey (19)       | 2          | 11      |
| Florida State     | L, 54-56      | Baptiste (16)     | 3          | 7       |
| at Pitt           | W, 74-58      | Emery (24)        | 3          | 13      |
| at Boston College | W, 95-86      | Magarity (30)     | 4          | 11      |
| Louisville        | L, 63-72      | Mabrey (17)       | 2          | 7       |
| at Duke           | W, 64-57      | Magarity (22)     | 2          | 8       |
| at Georgia Tech   | L, 68-76      | Emery (27)        | 3          | 8       |
| Miami             | W, 73-65      | Emery (24)        | 3          | 14      |
| at Clemson        | L, 66-73      | Magarity (17)     | 3          | 6       |
| Virginia          | W, 63-45      | Emery (19)        | 3          | 11      |
| Wake Forest       | W, 69-57      | Emery (20)        | 4          | 10      |

| Player           | 10+ games | Career 10+ | 20+ games | Career 20+ |
|------------------|-----------|------------|-----------|------------|
| Trinity Baptiste | 14        | 14         | 2         | 2          |
| Michelle Berry   | -         | 4          | 0         | 0          |
| Chloe Brooks     | -         | -          | -         | -          |
| Erinn Brooks     | 0         | 0          | 0         | 0          |
| Kendyl Brooks    | 1         | 13         | 0         | 1          |
| Rachel Camp      | 1         | 34         | 0         | 10         |
| Taylor Emery     | 27        | 57         | 13        | 32         |
| Alexis Jean      | 0         | 13         | 0         | 0          |
| Kaela Kinder     | -         | 1          | 0         | 0          |
| Dara Mabrey      | 18        | 18         | 4         | 4          |
| Regan Magarity   | 23        | 85         | 3         | 15         |
| Aisha Sheppard   | 7         | 22         | 0         | 1          |

| Games leading Tech in scoring |    |  |  |  |  |
|-------------------------------|----|--|--|--|--|
| Trinity Baptiste              | 3  |  |  |  |  |
| Michelle Berry                | 0  |  |  |  |  |
| Chloe Brooks                  | -  |  |  |  |  |
| Erinn Brooks                  | 0  |  |  |  |  |
| Kendyl Brooks                 | 0  |  |  |  |  |
| Rachel Camp                   | 0  |  |  |  |  |
| Taylor Emery                  | 16 |  |  |  |  |
| Alexis Jean                   | 0  |  |  |  |  |
| Kaela Kinder                  | -  |  |  |  |  |
| Dara Mabrey                   | 5  |  |  |  |  |
| Regan Magarity                | 4  |  |  |  |  |
| Aisha Sheppard                | 0  |  |  |  |  |

## **2018-19 VIRGINIA TECH ROSTERS**

| #  | NAME             | VL | POS | HT     | YR    | HOMETOWN             | HS/LAST SCHOOL                       | #  | NAME             | POS |
|----|------------------|----|-----|--------|-------|----------------------|--------------------------------------|----|------------------|-----|
| 0  | Trinity Baptiste | -  | F   | 6' 0"  | So.   | Tampa, Fla.          | Hillsborough/Northwest Florida State | 0  | Trinity Baptiste | F   |
| 1  | Taylor Emery     | 1  | G   | 5' 10" | Sr.   | Tampa, Fla.          | Freedom/Gulf Coast State             | 3  | Chloe Brooks     | G   |
| 2  | Aisha Sheppard   | -  | G   | 5' 9"  | So.   | Alexandria, Va.      | St. John's HS                        | 34 | Erinn Brooks     | F   |
| 3  | Chloe Brooks     | -  | G   | 5' 10" | Fr.   | Harrisonbvurg, Va.   | Spotswood                            | 10 | Kendyl Brooks    | G   |
| 4  | Dara Mabrey      | -  | G   | 5' 7"  | Fr.   | Belmar, N.J.         | Manasquan                            | 23 | Rachel Camp      | G   |
| 10 | Kendyl Brooks    | 2  | G   | 5' 10" | Jr.   | Harrisonburg, Va.    | Spotswood                            | 1  | Taylor Emery     | G   |
| 11 | Regan Magarity   | 3  | F   | 6' 3"  | r-Sr. | Norrkopping, Sweden  | Igelstavikens Gymnasium              | 25 | Alexis Jean      | F   |
| 14 | Kaela Kinder     | 2  | G   | 5' 10" | Jr.   | Inwood, N.Y.         | Christ the King                      | 14 | Kaela Kinder     | G   |
| 23 | Rachel Camp      | 3  | G   | 5' 10" | r-Sr. | Forest City, N.C.    | East Rutherford                      | 4  | Dara Mabrey      | G   |
| 25 | Alexis Jean      | 1  | F   | 6' 1"  | Sr.   | Port St. Lucie, Fla. | Treasure Coast/Palm Beach State      | 11 | Regan Magarity   | F   |
| 34 | Erinn Brooks     | 3  | F   | 5' 10" | Sr.   | Union Hall, Va.      | Franklin County                      | 40 | Alex Obouh Fegue | e C |
| 40 | Alex Obouh Fegue | -  | С   | 6' 4"  | r-So. | Chatearoux, France   | Pierre de Coubertin (Calais)         | 2  | Aisha Sheppard   | G   |

| STAFF   |
|---|
| Kenny Brooks Head Coach Britney Anderson Assistant Coach Jennifer Brown Assistant Coach Shawn Poppie Assistant Coach Greg Werner Strength and Conditioning Coach Erin Cash Athletic Trainer                         |
| PRONUNCIATION GUIDE   |
| Trinity BAPTISTE Bap-teast AISHA Sheppard Asia DARA MABREY Dare-uh May-bree KENDYL Brooks Kendall REGAN MAGARITY Ray-gan Muh-gare-it-tee KAELA KINDER Kayla Kin-der Alexis JEAN Gene Alex OBOUH FEGUE Oh-boo Fe-gee |



# **KENNY BROOKS**

**HEAD COACH - 3RD SEASON (17TH OVERALL)** 



@COACHBROOKSVT

### THE BROOKS FILE

| Coaching Exp.: 2     | 5th season, 3rd at Tech |
|----------------------|-------------------------|
| Head Coach:1         | 7th season, 3rd at Tech |
| Record at Tech:      | 62-37                   |
| Record at JMU:       | 338-122                 |
| Overall Record:      | 399-159                 |
| Hometown:            | Waynesboro, Va.         |
| High School:         | Waynesboro (1987)       |
| College:             | JMU (1992)              |
| Playing Exp:         | JMU (1988-91)           |
| Family:              | Wife - Chrissy          |
| Children - Kendyl, ( | Chloe, Gabby, Nicholas  |

#### COACHING HISTORY

| Year    | School        | Position          |
|---------|---------------|-------------------|
| 2016-   | Virginia Tech | Head Coach        |
| 2003-16 | JMU           | Head Coach        |
| 2002-03 | JMU           | Inter. Head Coach |
| 1998-02 | JMU           | Assistant Coach   |
| 1994-98 | VMI           | Men's Ast. Coach  |

### **POSTSEASON SUCCESS**

| Year | Tourn. & Round | School        |
|------|----------------|---------------|
| 2018 | WNIT Finals    | Virginia Tech |
| 2017 | WNIT Qtrs      | Virginia Tech |
| 2016 | NCAA 1st Rd.   | JMU           |
| 2015 | NCAA 1st Rd.   | JMU           |
| 2014 | NCAA 2nd Rd.   | JMU           |
| 2013 | WNIT Qtrs      | JMU           |
| 2012 | WNIT Runner Up | JMU           |
| 2011 | NCAA 1st Rd.   | JMU           |
| 2010 | NCAA 1st Rd.   | JMU           |
| 2009 | WNIT 2nd Rd.   | JMU           |
| 2008 | NCAA 3rd Rd.   | JMU           |
| 2007 | NCAA 1st Rd.   | JMU           |
| 2006 | WNIT 1st Rd.   | JMU           |

#### MOST COACHING WINS

• OVER FIRST THREE SEASONS AT TECH

| Coach                  | Wins    | Seasons      |
|------------------------|---------|--------------|
| 1. Bonnie Hendrickson  | 70      | 1997-00      |
| 2. Kenny Brooks        | 62      | 2016-pres    |
| 3. Beth Dunkenberger   | 57      | 2004-07      |
| 4. Carol Alfano        | 39      | 1978-81      |
| 5. Dennis Wolff        | 31      | 2011-14      |
| 6. Carolyn Owen        | 8*      | 1977-78      |
| 7. John Wetzel         | 7*      | 1976-77      |
| *Only completed one se | ason as | s head coach |



Since Brooks' arrival in Blacksburg, the Hokies have enjoyed back-to-back seasons of 20-plus wins and late runs in the month of March, making a WNIT championship game appearance in 2018 after finishing in the quarterfinals of that competition a season earlier.

To begin his tenure, Brooks and the Hokies reeled off 15 straight wins to open the 2016-17 season, Tech's strongest start to a season in 18 years. Behind that strong start, Tech climbed to as high as No. 15 in the AP Poll.

Brooks has ushered in a new era of up-tempo basketball at Virginia Tech, as his Hokies have reset the team scoring record in each of his first two seasons as well as reset the mark for most 3-pointers made.

During his time in Blacksburg, Brooks has recruited and developed second team All-ACC performer Taylor Emery, who set the single season scoring record in 2017-18 at 667 points. She also scored the most field goals in a single campaign with 236.

Brooks' tenure has also seen two players reach the 1,000-point plateau including forward Regan Magarity who became the program's all-time leading rebounder during the WNIT run in 2018.

Brooks joined the Hokies after an impressive 14-season stint as head coach at James Madison University where he compiled a record of 337-122 (.756), making him the winningest coach in that school's history. Brooks guided the Dukes to 11 consecutive postseason appearances, including six NCAA bids and five trips to the WNIT.

Over an 11-year stretch (2005-2016), Brooks' squads never won fewer than 24 games, averaging 26.3 wins per year. The Dukes won three consecutive CAA championships (2014-2016) under Brooks' tutelage and captured a total of five conference titles over a seven season span.

During those final three seasons in Harrisonburg, Brooks and the Dukes compiled an impressive 60-3 record in conference play.

He was named CAA Coach of the Year for a fourth time in 2015-16, while his student-athletes also garnered CAA Player and Rookie of the Year honors.

Brooks registered winning campaigns in 13 of his 14 seasons in Harrisonburg, ascending to No. 23 in the AP Poll and No. 21 in the USA Today Coaches Poll in 2014-15 as his squad tied a school record with 29 victories. In 2013-14, he led the Dukes to their first NCAA Tournament victory since 1991 when his 11th-seeded Dukes knocked off sixth-seeded Gonzaga 72-63 in the first round. In 2007, the Dukes earned an at-large bid to the NCAA Tournament, marking only the second time a CAA team had received an at-large berth.

Under Brooks, JMU tallied six CAA Players of the Year, three Rookies of the Year and two Defensive Players of the Year. The Dukes also recorded 31 All-CAA selections, 11 Defensive team and 10 All-Rookie team selections during his tenure.

The Waynesboro, Virginia, native has coached three WNBA Draft picks; first-rounder Tamera Young, as well as Lauren Okafor and Jazmon Gwathmey, in addition to several other players who have signed professional contracts.

A 1992 graduate of James Madison, Brooks played for three seasons under legendary coach Lefty Driesell and made two NIT appearances while earning a degree in business management. He began his coaching career as a part-time assistant for the 1993-94 JMU men's squad that won the CAA Tournament and advanced to the NCAA Tournament.

After four seasons as an assistant for the men's program at VMI (1994-98), he moved back to his alma mater as a men's assistant from 1998-2002. He was named interim women's head coach on Dec. 6, 2002 before taking over those duties on a full-time basis on March 21, 2003.

Brooks and his wife, the former Chrissy Stewart have four children; Kendyl, Chloe, Gabby and Nicholas.

## CASSELL COLISEUM

## **Home of the Hokies**

For more than half a century, Cassell Coliseum has provided Virginia Tech with one of the greatest home venues in all of college sports. Winning has been the norm in the facility since its opening in 1961, and Cassell is perhaps even more exciting today than ever in its history.

Cassell serves as the home to Virginia Tech mens and women's basketball, volleyball and wrestling programs, and in 2010-11, the Virginia Tech athletics department celebrated Cassell's 50th anniversary by bringing back many of the former great players and coaches in various sports who have played in the arena. Also, the first men's basketball team ever to play in Cassell was recognized.

Construction for the main portion of Cassell began in 1961, and though not completed, the Tech men's basketball team opened the arena on Jan. 3, 1962, with a 91-67 victory over Alabama. The team played in the building for two years before workers from T.C. Brittain and Company of Decatur, Ga., finished the building in December of 1964 at a cost of \$2.7 million.

For years, the arena was called the Virginia Tech Coliseum. But on September 17, 1977, Virginia Tech officials and friends dedicated the coliseum in honor of the late Stuart K. Cassell, who spearheaded the project. In the late 1950s, Cassell, who was the chief business officer at the time and later became the vice president of the school, saw the need for a new basketball arena to replace the outdated War Memorial Gymnasium, and he eventually managed to get the state legislature to approve the building of the 8,000-seat arena. Cassell, though, found a seat manufac-



turer that made seats a little smaller than normal seats and squeezed an extra 2,000 seats into the building, bringing the capacity to 10,000.

Since that time, Cassell Coliseum has undergone many renovations and additions to make it the building it is today. The latest addition came in the fall of 2013 when Tech officials hired Panasonic to install two new video scoreboards with high-definition LED displays on each end of the arena. The scoreboards are 18 feet high and 29 feet wide – more than double the size of the previous video scoreboards – and enhance the fan experience. Combined with a new video scoreboard for Lane Stadium, the Hokies' football home, and a new control room, the project cost nearly \$7 million.

Other improvements have been made. Prior to the 2003-04 season, the concourse area was renovated and now features more accessible concession areas, new flooring, video monitors that allow fans to watch the action when not in the arena and the addition of Hokie stone to many of the entrances to the seating area. In 2001-02, the seats were stripped of their original paint and refinished to retain their natural wood look. In 1996-97, workers replaced the roof of the facility and installed structural access to the heating and lighting systems. They also restored and resealed the exterior concrete walls and buttresses.

Through new projects, renovations and maintenance reserve projects, Cassell Coliseum has undergone approximately \$10 million in improvements over the past decade.

# THE HOKIES IN CASSELL FAST FACTS

| IASITACIS                     |         |
|-------------------------------|---------|
| Capacity                      | 9,275   |
| Seasons of Women's Basketball | 42nd    |
| Virginia Tech record          | 410-200 |
| ACC record                    | 33-81   |
| Record under Kenny Brooks     | 40-15   |
| •                             |         |

The athletics department has taken out some seats to make room for more seating for the handicapped, and also renovations in certain areas forced the need to eliminate some seating. The capacity of the building now sits at nearly 9,275.

Cassell Coliseum today ranks as one of the most difficult places for opposing teams to play and is considered one of the best home environments in all of college sports.

### CARILION CLINIC COURT

The court at Cassell Coliseum received a makeover during the summer months in 2017. Three iconic campus landmarks, Torgersen Bridge, Burruss Hall and the Pylons are depicted on the court, in addition to a Hokie Stone design surrounding the playing surface. Featured prominently near midcourt is the logo of Carilion Clinic, a proud supporter of Virginia Tech Athletics. The court was named Carilion Clinic Court at Cassell Coliseum as part of the partnership between Carilion Clinic and Virginia Tech Athletics.



## **ACTIVE STARTS**

|                  | 2018-19 | Streak | Career |
|------------------|---------|--------|--------|
| Trinity Baptiste | 14      | 14     | 14     |
| Taylor Emery     | 29      | 39     | 65     |
| Aisha Sheppard   | 6       | 5      | 16     |
| Chloe Brooks     | -       | -      | -      |
| Dara Mabrey      | 29      | 29     | 29     |
| Kendyl Brooks    | 19      | -      | 46     |
| Regan Magarity   | 29      | 76     | 123    |
| Kaela Kinder     | -       | -      | -      |
| Michelle Berry   | -       | -      | 8      |
| Rachel Camp      | 16      | 1      | 74     |
| Alexis Jean      | 3       | 1      | 30     |
| Erinn Brooks     | -       | -      | 1      |

- •Forward Regan Magarity passed former teammate Vanessa Panousis, Virginia Tech's all-time leading 3-point shooter for most career starts with her 123rd in the win over Wake Forest.
- Streaks are calculated as such; games missed due to illness, injury or coaches decisions are counted as games that were not started by that studentathlete.

## ALL-TIME BLOCKS AT VT

| /· · · · · · · ·      |           | <i>,</i> ,,,,,,,,,,,,,,,,,,,,,,,,,,,,,,,,,,, |
|-----------------------|-----------|--|
| PLAYER                | Years     | Blocks                                       |
| leva Kublina          | 2000-04   | 256  |
| Susan Walvius         | 1982-86   | 204  |
| <b>Regan Magarity</b> | 2014-pres | 178  |
| Kim Seaver            | 1996-00   | 136  |
| Taijah Campbell       | 2012-16   | 135  |
| Jenny Root            | 1991-95   | 133  |
| Erin Gibson           | 2001-05   | 122  |
| Michelle Bain         | 1984-88   | 109  |
| Amber Hall            | 2005-09   | 105  |
| Kerri Gardin          | 2002-06   | 91   |
|                       |           |  |

## RECORD BY CONFERENCE

| Conference                          | Record |
|-------------------------------------|--------|
| Atlantic Sun (USC Upstate, Liberty) | 2-0    |
| Atlantic 10 (Dayton)                | 1-0    |
| Big East (Villanova)                | 0-0    |
| Big South (Radford, Longwood)       | 2-0    |
| Big Ten (Rutgers, Ohio State)       | 2-0    |
| Metro Atlantic (Monmouth)           | 1-0    |
| Northeast Conference (Mt. St. Mary' | s) 1-0 |
| Southern Conference (Chattanooga    | 1-0    |
| Sun Belt (Georgia Southern)         | 1-0    |

#### **EMERY THE QUICKEST TO 1,000 POINTS IN HOKIES HISTORY**

- Senior guard Taylor Emery etched her name into the record books once again this past Thursday when she recorded her 1,000th career point joining 26 other women who have done so in Blacksburg.
- Emery took just 55 games to accomplish the feat, smashing Tere Williams' record of 71 as the fastest to reach the milestone. The Tampa, Florida native has the highest career scoring average of any woman in Virginia Tech history at 17.9 points per game.

#### THE NEW RIVER VALLEY BELONGS TO THE HOKIES

- Tech has dominated the matchup with nearby Radford, particularly in recent years, winning nine straight meetings by an average margin of 21.1 points.
- After the Dec. 4, 2018 victory, Tech now leads the series 28-9.
- Taylor Emery's 21 points lifted the Hokies to a gritty 55-44 win on Carilion Clinic Court.
   Regan Magarity also secured 16 rebounds for the Hokies who improved to 9-0 on the season with the win.

#### HOKIES CONTINUE TO FIND SUCCESS IN ACC/BIG TEN CHALLENGE

- The Hokies, who defeated Rutgers 67-51 on Nov. 28 have now won four straight in the competition by an average margin of 19.2 points per game.
- The matchup with Rutgers was the first for the programs in the competition, and the first in the series since 2004 when both schools were members of the Big East conference.
- Tech is 7-6 all-time in the Challenge and have a remarkably close margin in points scored (VT 803, opponents 777).
- The Hokies have now defeated Rutgers, Illinois, Nebraska and Penn State in consecutive seasons in the competition.

#### **COACH BROOKS REACHES MILESTONE IN BLACKSBURG**

- Hokies' Head Coach Kenny Brooks earned his 50th win since moving to Blacksburg in 2016 with the squad's 85-57 victory over Richmond at the UCF Thanksgiving Tournament.
- Brooks needed just 78 games to reach the feat.
- He now stands at 395 career victories, earning the first 337 at his alma mater, James Madison.

#### FLORIDIANS SHINE IN HOME STATE AT UCF THANKSGIVING TOURNAMENT

- The Virginia Tech roster features four student-athletes from the Sunshine State and two, Taylor Emery and Trinity Baptiste showed out in Orlando.
- Emery scored 22 points and grabbed 7 rebounds in the Hokies' win over Villanova on Saturday. Then on Sunday the Tampa native went a perfect 10 for 10 from the free throw line for the second time in her career, scoring 13 points as Tech easily defeated Richmond.
- Baptiste scored two field goals Saturday, including the game-winning and-one with 2.8 seconds on the clock. Sunday against Richmond, the forward had a game-high 24 points, including three triples as she recorded a double-double.

#### **DOMINANT AT HOME**

• The Hokies have recorded 50 consecutive non-conference victories at home dating back to a 74-42 victory over Longwood on 12/06/14.

#### **RECORD WATCH - SOME MILESTONES THAT COULD BE MET IN 2018-19**

- Rachel Camp is chasing down 1,000 career points: She stands at 879.
- Taylor Emery seeks to become just the second player to ever reach the 1,000-point plateau in two seasons. The senior has 886 points since joining the Hokies in 2017.
- Coach Brooks is quickly approaching his 400th career victory beginning the season with 380. Earlier this season he recorded his 50th victory at Virginia Tech, a 85-57 victory over Richmond at the UCF Thanksgiving Tournament.

### CAREER 3-PT FG MADE

| 3FG | YEARS  |
|-----|--|
| 269 | 2013-17  |
| 200 | 2002-06  |
| 188 | 2006-10  |
| 157 | 1997-02  |
| 155 | 2016-pres  |
| 139 | 2012-16  |
| 132 | 2017-pres  |
| 127 | 1988-91  |
| 123 | 2017-pres  |
| 101 | 2010-14  |
|     | 269<br>200<br>188<br>157<br><b>155</b><br>139<br><b>132</b><br>127<br><b>123</b> |

## CAREER DBL-DBLS

| PLAYER         | TOTAL | YEARS     |
|----------------|-------|-----------|
| Regan Magarity | 52    | 2014-pres |
| Kerri Gardin   | 26    | 2002-06   |
| Tere Williams  | 26    | 1997-01   |
| Renee Dennis   | 25    | 1983-87   |
| Jenny Root     | 24    | 1991-95   |
| Uju Ugoka      | 20    | 2012-14   |
| Susan Walvius  | 19    | 1982-86   |
| leva Kublina   | 19    | 2000-04   |
| Missy Sallade  | 18    | 1986-90   |
| Sidney Cook    | 17    | 2014-17   |

#### DOUBLE-DOUBLES IN THE SAME GAME

| Player                            | <u>Total</u> |
|-----------------------------------|--------------|
| 1. Regan Magarity & Sidney Cook   | 6            |
| 2. Missy Sallade & Amy Byrne      | 4            |
| Regan Magarity & Trinity Baptiste | e 4          |
| 4. Christi Osbourne & Jenny Root  | 3            |
| Joyce Waddy & Susan Walvius       | 3            |
| Karen Garbis & Peg Bunger         | 3            |

## **CURRENT DBL-DBLS**

| PLAYER           | 2018-19 | CAREER |
|------------------|---------|--------|
| Trinity Baptiste | 6       | 6      |
| Taylor Emery     | 1       | 2      |
| Aisha Sheppard   | 0       | 0      |
| Chloe Brooks     | -       | -      |
| Dara Mabrey      | 0       | 0      |
| Kendyl Brooks    | 0       | 0      |
| Regan Magarity   | 20      | 52     |
| Kaela Kinder     | 0       | 0      |
| Michelle Berry   | -       | 1      |
| Rachel Camp      | -       | 5      |
| Alexis Jean      | -       | 3      |
| Erinn Brooks     | 0       | 0      |

#### JEAN BACK IN ACTION

- Senior forward Alexis Jean returned to the floor in the Hokies; 67-51 victory over Rutgers in the ACC/Big Ten Challenge, scoring her only field goal attemmpt in seven minutes of work.
- It was her first appearance of the season following a shoulder injury which occured in practice before the season tipped off.
- Jean averaged 8.8 points and 6.1 rebounds per game last season, her first with the Hokies.

#### **HOT OUT OF THE GATE**

- The Hokies dropped 96 points in the season opening win over USC Upstate. It was the most since Tech poured in 99 against Wagner in last season's opener.
- The 60 second half points were the most since at least 2016 when Kenny Brooks took the helm of the program.
- Tech has 10 wins in its history by a 50-point margin, with two of those coming under Coach Brooks.
- The Hokies made 13 triples against the Spartans, the most of any contest of the season so far.

## Active NCAA rebound leaders (beginning of the week)

| Player (school)                    | Reb.  |
|------------------------------------|-------|
| Reyna Frost (Central Michigan)     | 1,465 |
| Teaira McCowan (Mississippi State) | 1,404 |
| Channon Fluker (CSUN)              | 1,385 |
| Megan Gustafson (Iowa)             | 1,364 |
| Kristine Anigwe (California)       | 1,347 |
| Anriel Howard (Mississippi State)  | 1,247 |
| Regan Magarity (Virginia Tech)     | 1,239 |
| Jessica Shepard (Notre Dame)       | 1,144 |
| Tori Schnickel (Butler)            | 1,115 |
| Napheesa Collier (UConn)           | 1,110 |

### Most active NCAA double-doubles

| Player (school)                    | No. |
|------------------------------------|-----|
| Megan Gustafson (Iowa)             | 83  |
| Channon Faulkner (CSUN)            | 73  |
| Kristine Anigwe (California)       | 70  |
| Teaira McCowan (Mississippi State) | 63  |
| Reyna Frost (Central Michigan)     | 58  |
| Madison Hovren (Army)              | 55  |
| Jessica Shepard (Notre Dame)       | 52  |
| R. Magarity (Virginia Tech)        | 52  |
| Najai Pollard (Delaware State)     | 49  |
| Tori Schickel (Butler)             | 45  |

#### THAT'S THE WAY TO START A **CAREER**

- Sophomore forward Trinity Baptiste came off of the bench to record a double-double in her first career game with the Hokies, tallying 10 points an 10 rebounds. It was the first time since 1981 that a player recorded a double-double to open the season as a newcomer.
- She then repeated the feat in the Hokies' second game against Georgia Southern, going for 13 points and 12 rebounds.

### **ALREADY MAKING HISTORY TOGETHER**

 Forwards Regan Magarity and Trinity Baptiste have already carved out some history, recording concurrent double-doubles three times in 2018-19. That tally is already tied for third in the annals of Virginia Tech women's basketball history.

#### THREE DOUBLE-DOUBLES IN ONE NIGHT

- Tech's trio of Regan Magarity (18 points, 11 rebounds), Trinity Baptiste (13 points, 12 rebounds) and Taylor Emery (14 points, 10 rebounds) each recorded double-doubles in the Hokies' 78-49 victory over Georgia Southern.
- It was the fourth time in program history that the feat had been accomplished, and the first since 1986.

#### **ALEXIS JEAN BACK IN THE STARTING LINEUP**

- Senior Alexis Jean, who had been limited all season with a shoulder injury, returned to the starting lineup in the Hokies' last contest against Florida State.
- She played 30 minutes, scoring 8 points and grabbing 5 rebounds.

#### LINING IT UP FROM DEEP

- This season's Hokies roster is perhaps the most prolific in school history when it come to shooting the long ball. Three players (Kendyl Brooks, Taylor Emery and Aisha Sheppard) are in the top 10 all-time when it comes to 3-point shooting. Forward Regan Magarity is also on the cusp of cracking the top 10, a feat she should accomplish by the end of the season.
- In each of Kenny Brooks' previous seasons in Blacksburg, his teams have reset the program record for triples in a season.

#### IN A CATEGORY OF HER OWN

- Forward Regan Magarity has quietly put together one of the best careers for a women's basketball player in Virginia Tech program history. Already the all-time leader in rebounds, Magarity reached 1,000 career rebounds in the Hokies' win over Mount St. Mary's, joining six other women as active players with 1,000 boards.
- Magarity also owns the most double-doubles of any Hokie (45) a mark which places her sixth amongst active players.
- In 2018-19, she is averaging 12.2 rebounds per game

#### **3-POINT QUEENS**

- In the comeback victory over Ohio State, the Hokies knocked down 15 3-pointers, tying the program mark which was first achieved Feb. 26, 2017 when the Hokies defeated Boston College on the road 82-79.
- Against Longwood, Tech broke the school record with 16 made triples.
- As a team, the Hokies are shooting .381 from deep, the best mark in the conference.

#### THE QUEEN HERSELF

- Freshman Dara Mabrey leads the ACC in 3-point field goal percentage, shooting the long ball at a clip of .481.
- She made her debut in the league with five triple at Miami and in her last game at Pitt, the Belmar, New Jersey native knocked down a career best six.

#### FIRST TIME ON THE ROAD, A LITTLE NERVY FOR THE HOKIES

- Tech opened the season 2-0 at home before travelling outside the confines of Cassell Coliseum, up I-81 to take on Liberty in Lynchburg, Virginia.
- The Hokies bested a quality Flames squad that featured in the 2018 NCAA Tournament 72-61.
- Four players were in double figures that night as Tech moved to 3-0 on the season; Taylor Emery (13), Dara Mabrey (13), Trinity Baptiste (12) and Rachel Camp (10).

#### MABREY, A TRUE FRESHMAN AND A TRUE TALENT

- Dara Mabrey has started each of the Hokies' contests so far and has acquitted herself well, averaging 13.7 points and shooting .500 from the floor in 26 minutes of work each night.
- Mabrey, the youngest of three in a basketball family, has an older sister Marina who plays for ACC foe Notre Dame and an older sister Michaela who also played hoops for the Fighting Irish.
- The Belmar, New Jersey native went off for 26 points against Monmouth, a school just minutes from her hometown. She knocked down 4 of 6 shots from beyond the arc in that contest and also grabbed 7 rebounds.

#### **FREQUENT FLYERS**

- The trip to Miami is already the Hokies' third venture to Florida this season following the two-game UCF Thanksgiving Tournament that the Hokies won and the West Palm Invitational that saw Tech knock off Dayton and Ohio State.
- Last season the Hokies competed in the Paradise Jam which was relocated to Melbourne, Florida due to hurricanes affecting the Virgin Islands. Additionally in 2017-18, the Hokies had road contests at Miami and Florida State.

#### HOKIES MAKE DEBUT IN FINAL COACHES POLL OF THE YEAR

- The Hokies are garnering votes in the AP Poll as they have all season, receiving 59 votes, leading the 'receiving votes' category.
- Tech made its debut on Monday, Dec. 31 in the USA Today Coaches Poll, coming in at he 25 spot.

## **0 TRINITY BAPTISTE**

Forward | 6-0 | So.
 Tampla, Fla. (Hillsborough/Northwest Florida State College)



| SEASON HIGHS     |                                    |
|------------------|------------------------------------|
| Points           | 24 vs. Richmond, 11/26/18          |
| Minutes          | 41, at NC State, 1/20/19           |
| FG Made          | 9 2x, last vs. Longwood, 12/29/18  |
| FG Attempts      | 15 2x, last vs. Longwood, 12/29/18 |
| 3-pt FG Made     | 3 2x, last at NC State, 1/20/19    |
| 3-pt FG Attempts | 4, at NC State, 1/20/19            |
| FT Made          | 10, vs Miami, 2/21/19              |
| FT Attempts      | 12, vs Miami, 2/21/19              |
| Rebounds         | 16 vs. Notre Dame, 1/16/19         |
| Assists          | 4, 2x last vs Virginia, 2/28/19    |
| Blocks           | 2 vs. Georgia Southern, 11/12/18   |
| Steals           | 3. at Boston College, 2/3/19       |

| CAREER HIGHS (A  | AT VIRGINIA TECH)                  |
|------------------|------------------------------------|
| Points           | 24 vs. Richmond, 11/26/18          |
| Minutes          | 41, at NC State, 1/20/19           |
| FG Made          | 9 2x, last vs. Longwood, 12/29/18  |
| FG Attempts      | 15 2x, last vs. Longwood, 12/29/18 |
| 3-pt FG Made     | 3 2x, last at NC State, 1/20/19    |
| 3-pt FG Attempts | 4, at NC State, 1/20/19            |
| FT Made          | 10, vs Miami, 2/21/19              |
| FT Attempts      | 12, vs Miami, 2/21/19              |
| Rebounds         | 16 vs. Notre Dame, 1/16/19         |
| Assists          | 4, 2x last vs Virginia, 2/28/19    |
| Blocks           | 2 vs. Georgia Southern, 11/12/18   |
| Steals           | 3, at Boston College, 2/3/19       |
|                  |                                    |

| TRINITY | BAPTS | ITE'S ( | CAREER | STATI | STICS |      |      |     |      |      |      |    |     |     |     |      |     |
|---------|-------|---------|--------|-------|-------|------|------|-----|------|------|------|----|-----|-----|-----|------|-----|
| Year    | GP    | GS      | FGM    | FG%   | 3FGM  | 3FG% | FT%  | Reb | Avg. | Ast. | Avg. | то | Blk | Stl | Pts | Avg. | Min |
| 18-19   | 29    | 14      | 100    | .469  | 18    | .600 | .857 | 206 | 7.1  | 37   | 1.3  | 59 | 8   | 23  | 284 | 9.8  | 787 |
| Career  | 29    | 14      | 100    | .469  | 18    | .600 | .857 | 206 | 7.1  | 37   | 1.3  | 59 | 8   | 23  | 284 | 9.8  | 787 |

## THE STAT CREW SYSTEM Virginia Tech Individual Game-by-Game (as of Mar 04, 2019) All games

#### #00 Trinity Baptiste

| Opponent USC UPSTATE GA. SOUTHERN at Liberty MONMOUTH CHATTANOOGA vs Villanova vs Richmond RUTGERS | Date<br>11/06/18<br>11/10/18<br>11/13/18<br>11/16/18<br>11/19/18<br>11/24/18<br>11/25/18<br>11/28/18<br>12/04/18 | gs | min<br>25<br>24<br>28<br>19<br>19<br>22<br>28 | fg-fga<br>4-8<br>4-8<br>5-10<br>3-5<br>2-2<br>2-7 | .500<br>.500<br>.500<br>.600 | 3fg-fga<br>0-0<br>0-0<br>0-0<br>0-2 | .000<br>.000<br>.000 | 2-2<br>5-6 | 1.000<br>.833 | off<br>5<br>5 | def<br>5<br>7 | 10<br>12 | 10.0<br>11.0 | 9f<br>3<br>2 | 0<br>0 | 3<br>3 | 0<br>2 | 0<br>0 | pts<br>10<br>13 | avg<br>10.0 |
|--|--|----|---|---|------------------------------|-------------------------------------|----------------------|------------|---------------|---------------|---------------|----------|--------------|--------------|--------|--------|--------|--------|-----------------|-------------|
| GA. SOUTHERN at Liberty MONMOUTH CHATTANOOGA vs Villanova vs Richmond                              | 11/10/18<br>11/13/18<br>11/16/18<br>11/19/18<br>11/24/18<br>11/25/18<br>11/28/18                                 |    | 24<br>28<br>19<br>19                          | 4-8<br>5-10<br>3-5<br>2-2                         | .500<br>.500<br>.600         | 0-0                                 | .000                 | 5-6        |               |               |               |          |              |              | -      | -      |        | -      |                 |             |
| at Liberty MONMOUTH CHATTANOOGA vs Villanova vs Richmond   | 11/13/18<br>11/16/18<br>11/19/18<br>11/24/18<br>11/25/18<br>11/28/18   |    | 28<br>19<br>19<br>22                          | 5-10<br>3-5<br>2-2                                | .500                         | 0-0                                 |                      |            | .833          | 5             | 7             | 12       | 11.0         | 2            | 0      | 3      | 2      | Π      |                 |             |
| MONMOUTH<br>CHATTANOOGA<br>vs Villanova<br>vs Richmond   | 11/16/18<br>11/19/18<br>11/24/18<br>11/25/18<br>11/28/18   |    | 19<br>19<br>22                                | 3-5<br>2-2  | .600                         |                                     | .000                 |            |               |               |               |          |              |              |        |        |        |        | 13              | 11.5        |
| CHATTANOOGA<br>vs Villanova<br>vs Richmond   | 11/19/18<br>11/24/18<br>11/25/18<br>11/28/18   |    | 19  | 2-2   |                              | 0-2                                 |                      | 2-2        | 1.000         | - 1           | 5             | 6        | 9.3          | 1            | 2      | 0      | 0      | 1      | 12              | 11.7        |
| vs Villanova<br>vs Richmond  | 11/24/18<br>11/25/18<br>11/28/18   |    | 22  |   | 1 000                        |                                     | .000                 | 7-7        | 1.000         | 2             | 6             | 8        | 9.0          | 3            | 2      | 1      | -1     | 0      | 13              | 12.0        |
| vs Richmond  | 11/25/18<br>11/28/18   |    |   | 2.7   | 1.000                        | 0-0                                 | .000                 | 2-2        | 1.000         | 0             | 5             | 5        | 8.2          | 5            | 2      | 3      | 0      | 0      | 6               | 10.8        |
|  | 11/28/18   |    | 20  | 2-1   | .286                         | 0-0                                 | .000                 | 1-1        | 1.000         | 4             | 1             | 5        | 7.7          | 3            | 1      | 0      | 0      | 1      | 5               | 9.8         |
| RUTGERS  |  |    | 40  | 9-15  | .600                         | 3-3                                 | 1.000                | 3-5        | .600          | 3             | 8             | 11       | 8.1          | 2            | 2      | 3      | 1      | 1      | 24              | 11.9        |
|  | 12/04/18   |    | 25  | 2-7   | .286                         | 0-0                                 | .000                 | 0-0        | .000          | 2             | 3             | 5        | 7.8          | 2            | 0      | 2      | 0      | 1      | 4               | 10.9        |
| RADFORD  |  |    | 17  | 0-4   | .000                         | 0-0                                 | .000                 | 0-0        | .000          | 1             | 2             | 3        | 7.2          | 4            | 0      | 1      | 0      | 0      | 0               | 9.7         |
| MT. ST. MARY'S   | 12/16/18   |    | 21  | 7-10  | .700                         | 0-1                                 | .000                 | 2-2        | 1.000         | 0             | 2             | 2        | 6.7          | 4            | 0      | 2      | 1      | 0      | 16              | 10.3        |
| vs DAYTON  | 12/20/18   |    | 26  | 4-10  | .400                         | 1-1                                 | 1.000                | 5-7        | .714          | 2             | 6             | 8        | 6.8          | 3            | 0      | 3      | 0      | 0      | 14              | 10.6        |
| vs Ohio State  | 12/21/18   |    | 28  | 5-12  | .417                         | 0-1                                 | .000                 | 2-2        | 1.000         | 3             | 7             | 10       | 7.1          | 3            | 0      | 0      | 0      | 2      | 12              | 10.8        |
| LONGWOOD   | 12/29/18   |    | 28  | 9-15  | .600                         | 2-2                                 | 1.000                | 2-2        | 1.000         | 7             | 4             | 11       | 7.4          | 1            | 4      | 0      | 0      | 0      | 22              | 11.6        |
| at Miami   | 01/03/19   |    | 25  | 2-6   | .333                         | 1-2                                 | .500                 | 0-0        | .000          | - 1           | 5             | 6        | 7.3          | 4            | 0      | 1      | 1      | 1      | 5               | 11.1        |
| SYRACUSE   | 01/06/19   |    | 28  | 2-6   | .333                         | 0-0                                 | .000                 | 0-0        | .000          | 3             | 6             | 9        | 7.4          | 4            | 1      | 4      | 0      | 1      | 4               | 10.7        |
| at Virginia  | 01/10/19   | ٠  | 32  | 1-4   | .250                         | 1-2                                 | .500                 | 4-4        | 1.000         | 2             | 5             | 7        | 7.4          | 5            | 0      | 3      | 0      | 1      | 7               | 10.4        |
| NOTRE DAME   | 01/16/19   | ٠  | 31  | 3-9   | .333                         | 1-1                                 | 1.000                | 4-4        | 1.000         | 7             | 9             | 16       | 7.9          | 2            | 0      | 1      | 0      | 1      | 11              | 10.5        |
| at #8 NC State   | 01/20/19   | ٠  | 41  | 5-8   | .625                         | 3-4                                 | .750                 | 0-0        | .000          | 0             | 5             | 5        | 7.7          | 2            | 1      | 4      | 0      | 2      | 13              | 10.6        |
| NORTH CAROLINA   | 01/24/19   | ٠  | 28  | 3-8   | .375                         | 0-3                                 | .000                 | 2-3        | .667          | 5             | 2             | 7        | 7.7          | 4            | 0      | 1      | 1      | 0      | 8               | 10.5        |
| FLORIDA ST.  | 01/27/19   | ٠  | 37  | 7-10  | .700                         | 2-2                                 | 1.000                | 0-0        | .000          | 2             | 3             | 5        | 7.6          | 4            | 2      | 4      | 0      | 0      | 16              | 10.8        |
| at Pitt  | 1/31/19  | ٠  | 22  | 3-7   | .429                         | 1-1                                 | 1.000                | 0-0        | .000          | 5             | 4             | 9        | 7.6          | 5            | 3      | 3      | 0      | 0      | 7               | 10.6        |
| at Boston College  | 02/03/19   | ٠  | 33  | 2-4   | .500                         | 0-0                                 | .000                 | 3-6        | .500          | 0             | 2             | 2        | 7.4          | 3            | 1      | 2      | 0      | 3      | 7               | 10.4        |
| LOUISVILLE   | 02/10/19   | ٠  | 31  | 2-4   | .500                         | 0-0                                 | .000                 | 0-0        | .000          | 3             | 4             | 7        | 7.3          | 2            | 1      | 0      | 0      | 1      | 4               | 10.1        |
| at Duke  | 02-14-19   | ٠  | 28  | 2-6   | .333                         | 0-0                                 | .000                 | 2-2        | 1.000         | - 1           | 7             | 8        | 7.4          | 1            | 2      | 1      | 0      | 2      | 6               | 10.0        |
| at Georgia Tech  | 02/17/19   | ٠  | 26  | 1-7   | .143                         | 0-0                                 | .000                 | 4-4        | 1.000         | 3             | 3             | 6        | 7.3          | 4            | 2      | 3      | 0      | 2      | 6               | 9.8         |
| MIAMI  | 02/21/19   | ٠  | 26  | 2-5   | .400                         | 2-3                                 | .667                 | 10-12      | .833          | 3             | 3             | 6        | 7.3          | 3            | 3      | 0      | 1      | 1      | 16              | 10.0        |
| at County University   | 02/24/19   | ٠  | 23  | 5-5   | 1.000                        | 1-1                                 | 1.000                | 0-0        | .000          | 2             | 4             | 6        | 7.2          | 4            | 1      | 5      | 0      | 1      | 11              | 10.1        |
| VIRGINIA   | 02/28/19   | ٠  | 38  | 2-4   | .500                         | 0-0                                 | .000                 | 4-4        | 1.000         | 2             | 3             | 5        | 7.1          | 0            | 4      | 5      | 0      | 1      | 8               | 10.0        |
| WAKE FOREST  | 03/03/19   | ٠  | 28  | 2-7   | .286                         | 0-1                                 | .000                 | 0-0        | .000          | 1             | 5             | 6        | 7.1          | 2            | 3      | 1      | 0      | 0      | 4               | 9.8         |
| Totals   |  | 14 | 787   | 100-213   | .469                         | 18-30                               | .600                 | 66-77      | .857          | 75            | 131           | 206      | 7.1          | 85           | 37     | 59     | 8      | 23     | 284             | 9.8         |

Games played: 29 Minutes/game: 27.1 Points/game: 9.8 FG Pct: 46.9 3FG Pct: 60.0 FT Pct: 85.7 Rebounds/game: 7.1 Assists/game: 1.3 Turnovers/game: 2.0 Assist/turnover ratio: 0.6 Steals/game: 0.8 Blocks/game: 0.3

#### TRINITY BAPTISTE'S CAREER HIGHLIGHTS

- Recorded a double-double in her first appearance for the Hokies with 10 points and 10 rebounds against USC Upstate. It was the first season opening double-double for a newcomer since 1981.
- She then tallied anyother double-double in the second game of the season with 13 points and 12 rebounds against Georgia Southern
- Scored the game-winner in the comeback win against Villanova in the UCF Thanksgiving Tournament, a 3-point play with 2.8 ticks left on the clock.
- Scored a career best 24 points in the Hokies' win over Richmond in Orlando, also grabbing 11 rebounds.
- Entered the starting lineup on Jan. 6 against Virginia and has started each of the last six games

- Baptiste came to the Hokies from Northwest Florida State College where she played one season, earning first team All-Conference honors ands was picked to the National Tournament's first team.
- She was a 1,000-point scorer in two seasons at Hillsborough High

## 1 TAYLOR EMERY

Guard | 5-10 | Sr.
 Tampla, Fla. (Freedom/Tulane/Gulf Coast State College)



| SEASON HIGHS     |                                      |
|------------------|--------------------------------------|
| Points           | 27, 3x last at Georgia Tech, 2/17/19 |
| Minutes          | 43, vs. Syracuse, 1/6/19             |
| FG Made          | 11, vs. Syracuse, 1/6/19             |
| FG Attempts      | 22, vs. Syracuse, 1/6/19             |
| 3-pt FG Made     | 5, 2x, last at Virginia, 1/10/19s    |
| 3-pt FG Attempts | 9, 5x last at Clemson, 2/26/19       |
| FT Made          | 10, 2x last vs. Richmond, 11/24/18   |
| FT Attempts      | 10, vs. Miami, 2/21/19               |
| Rebounds         | 10, 2x last at. Miami, 1/4/19        |
| Assists          | 6, vs. Virginia, 2/28/19             |
| Blocks           | 2, vs Louisville, 2/10/19            |
| Steals           | 3, 3x last vs Virginia, 2/28/19      |

| CAREER HIGHS (   | AT VIRGINIA TECH)              |
|------------------|--------------------------------|
| Points           | 32, vs. vs. Virginia, 2/11/18  |
| Minutes          | 43, vs. Syracuse, 1/6/19       |
| FG Made          | 13, vs. Virginia, 2/11/18      |
| FG Attempts      | 24, at Virginia, 1/21/18       |
| 3-pt FG Made     | 6, vs. Duke, 1/11/18           |
| 3-pt FG Attempts | 11, vs. Duke, 1/11/18          |
| FT Made          | 10, 3x last vs. Miami, 2/21/19 |
| FT Attempts      | 10, 4x last vs. Miami, 2/21/19 |
| Rebounds         | 10, 3x last at Miami, 1/3/19   |
| Assists          | 6, at North Carolina, 2/08/18  |
| Blocks           | 2, 3x vs Louisville, 2/10/19   |
| Steals           | 5, vs. West Virginia, 3/30/18  |

| TAYLOR | EMERY | "S CAF | REER S | TATIST | ICS  |      |      |     |      |      |      |     |     |     |      |      |      |
|--------|-------|--------|--------|--------|------|------|------|-----|------|------|------|-----|-----|-----|------|------|------|
| Year   | GP    | GS     | FGM    | FG%    | 3FGM | 3FG% | FT%  | Reb | Avg. | Ast. | Avg. | то  | Blk | Stl | Pts  | Avg. | Min  |
| 17-18  | 36    | 36     | 234    | .491   | 69   | .388 | .857 | 164 | 4.6  | 58   | 1.6  | 52  | 17  | 41  | 667  | 18.5 | 1198 |
| 18-19  | 29    | 29     | 178    | .424   | 63   | .384 | .849 | 160 | 5.5  | 61   | 2.1  | 54  | 8   | 25  | 520  | 17.9 | 994  |
| Career | 65    | 65     | 414    | .459   | 132  | .386 | .853 | 324 | 5.0  | 119  | 1.8  | 106 | 25  | 66  | 1187 | 18.3 | 2192 |
|        |       |        |        |        |      |      |      |     |      |      |      |     |     |     |      |      |      |

#### THE STAT CREW SYSTEM Virginia Tech Individual Game-by-Game (as of Mar 04, 2019) All games

#### #01 Taylor Emery

| Deponent   Deponent |               |         |    |     | Total   |      | 3-Poin  | ers   | Free thr | ows   |     | Rebou | nds |     |    |    |     |     |     |     |      |
|---|---------------|---------|----|-----|---------|------|---------|-------|----------|-------|-----|-------|-----|-----|----|----|-----|-----|-----|-----|------|
| GAS-DUPHENN 111/10/18 * 29 5-11 455 3-6 5.00 1-2 5.00 0 10 10 8.5 1 3 1 0 0 0 1 1   | . Da          | ate     | gs | min | fg-fga  | pct  | 3fg-fga | pct   | ft-fta   | pct   | off | def   | tot | avg | pf | а  | t/o | blk | stl | pts | avg  |
| at Liberty  | STATE 11      | 1/06/18 | ٠  | 24  | 7-14    | .500 | 4-9     | .444  | 0-0      | .000  | 3   | 4     | 7   | 7.0 | 0  | 1  | 2   | 1   | 1   | 18  | 18.0 |
| MOMMOUTH  | THERN 11      | 1/10/18 | ٠  | 29  | 5-11    | .455 | 3-6     | .500  | 1-2      | .500  | 0   | 10    | 10  | 8.5 | 1  | 3  | 1   | 0   | 0   | 14  | 16.0 |
| CHATTANOGA 1119/18 * 35   | 11            | 1/13/18 | ٠  | 26  | 5-8     | .625 | 1-2     | .500  | 2-3      | .667  | 1   | 2     | 3   | 6.7 | 4  | 4  | 3   | 0   | 0   | 13  | 15.0 |
| vis Vilanonova         11/24/18 * 38         7.20         350         4.7         5.71         4.5         800         4         3.7         6.5         0 <td>JTH 11</td> <td>1/16/18</td> <td>٠</td> <td>31</td> <td>3-13</td> <td>.231</td> <td>2-4</td> <td>.500</td> <td>1-2</td> <td>.500</td> <td>3</td> <td>2</td> <td>5</td> <td>6.3</td> <td>1</td> <td>4</td> <td>0</td> <td>0</td> <td>1</td> <td>9</td> <td>13.5</td>  | JTH 11        | 1/16/18 | ٠  | 31  | 3-13    | .231 | 2-4     | .500  | 1-2      | .500  | 3   | 2     | 5   | 6.3 | 1  | 4  | 0   | 0   | 1   | 9   | 13.5 |
| vs Richmond         11/25/18 * .         2         14         250         14         250         14         250         10         10         00         0         2         2         5         9         2         3         0         0         0         0         2         2         5         9         2         3         0  | NOOGA 11      | 1/19/18 | ٠  | 35  | 8-16    | .500 | 1-5     | .200  | 3-5      | .600  | 2   | 5     | 7   | 6.4 | 1  | 3  | 2   | 0   | 0   | 20  | 14.8 |
| RUTGERS 11/28/18 * 31 6.9 687 3.4 7.50 7.9 7.78 2 2 4 5.6 2 1 0 0 0 0 RADORDRIA REPORTED 12/24/18 * 37 6.17 3.8 3 2.6 3.3 7.7 1.00 1 1 2 5.2 5.2 0 1 2 0 0 1 2 MT. ST. MARYS 12/16/18 * 35 10.17 5.88 0.3 .00 0 4.5 8.00 3 3 6.5 3 2 2 2 0 0 1 1 3 0 0 RADORDRIA REPORTED 12/24/18 * 38 7.13 5.88 0.3 .00 0 4.5 8.00 3 3 6.5 5.2 3 1 1 3 3 0 0 0 0 0 0 0 0 0 0 0 0 0 0 0  | wa 11         | 1/24/18 | •  | 38  | 7-20    | .350 | 4-7     | .571  | 4-5      | .800  | 4   | 3     | 7   | 6.5 | 0  | 0  | 0   | 0   | 1   | 22  | 16.0 |
| RADFORD  1204/18 * 37   | ond 11        | 1/25/18 | ٠  | 29  | 1-4     | .250 | 1-4     | .250  | 10-10    | 1.000 | 0   | 2     | 2   | 5.9 | 2  | 2  | 3   | 0   | 0   | 13  | 15.6 |
| MT. ST. MARY'S  12/16/18 * 35   10-17   588   0.3   0.00   4.5   800   3   3   6   5.3   2   2   0   0   1    12/16/18 * 38   7.15   5.87   5.89   5.56   8.8   1.000   0   8   8   5.5   2   3   1   1    12/16/18 * 38   7.15   5.87   5.89   5.56   8.8   1.000   0   8   8   5.5   2   3   1   1    12/16/18 * 38   7.15   5.87   5.9   5.56   8.8   1.000   0   1   4   5   5.4   2   2   0   1    12/16/18 * 38   7.15   5.87   5.9   5.56   8.8   1.000   0   1   4   5   5.4   2   2   0   1    12/16/18 * 38   7.15   5.87   5.9   5.56   8.8   1.000   0   0   1   4   5   5.4   2   2   0   1    12/16/18 * 38   7.15   5.87   5.9   5.56   8.8   1.000   0   0   1   4   5   5.4   2   2   0   1    12/16/18 * 38   7.15   5.9   5.50   5.8   5.6   3   67   3   4   7   5.8   3   5   2   0   0    12/16/18 * 38   7.15   5.05   5.9   5.56   5.9   5.6   1   1.000   0   5   5   5.8   2   0   5   0    10/16/19 * 39   1.19   5.26   5.9   5.56   1   1.000   0   5   5   5.8   2   0   5   0   0    10/16/19 * 38   3.15   2.0   0   5.5   5.3   2   1   0   0    10/16/19 * 38   3.15   2.0   0   5   5.9   5.6   1   1.000   0   2   2   5   2   1   0   0    10/16/19 * 38   3.15   3.8   4   4   2   2   2   2   2   2   2   2  | S 11          | 1/28/18 | •  | 31  | 6-9     | .667 | 3-4     | .750  | 7-9      | .778  | 2   | 2     | 4   | 5.6 | 2  | 1  | 0   | 0   | 0   | 22  | 16.4 |
| vs DAYTON         1220/18 *         38         7-13         538         0.2         0.00         2         1,00         0         8         5.5         2         3         1         3         3         1.1         3         3         1.1         3         3         1.1         3         3         1.1         3         3         1.1         3         3         1.1         3         2         0         1         4         5.5         2         1         4         0         1         4         5.4         2         2         0         1         1         3         1         1         3         1         1         3         1         1         3         1         1         1         3         1 <th< td=""><td>D 12</td><td>2/04/18</td><td>٠</td><td>37</td><td>6-17</td><td>.353</td><td>2-6</td><td>.333</td><td>7-7</td><td>1.000</td><td>1</td><td>1</td><td>2</td><td>5.2</td><td>0</td><td>1</td><td>2</td><td>0</td><td>2</td><td>21</td><td>16.9</td></th<>  | D 12          | 2/04/18 | ٠  | 37  | 6-17    | .353 | 2-6     | .333  | 7-7      | 1.000 | 1   | 1     | 2   | 5.2 | 0  | 1  | 2   | 0   | 2   | 21  | 16.9 |
| vis Dino State         122/118 * .38         7.15         A67         5.9         5.56         8.8         1,000         0         4         4         8.4         1         2         0         1           LONGWOOD         1229118 * .25         4.15         267         3.9         3.33         0.0         0.00         1         4         4.8         4.2         2         1         1         1           HIMISHIM         10160199 * 43         11-22         500         3.8         3.75         3.667         3         4.7         5.8         2         0         0         0         4         1.00         5.7         3         1 <td< td=""><td>MARY'S 12</td><td>2/16/18</td><td>٠</td><td>35</td><td>10-17</td><td>.588</td><td>0-3</td><td>.000</td><td>4-5</td><td>.800</td><td>3</td><td>3</td><td>6</td><td>5.3</td><td>2</td><td>2</td><td>2</td><td>0</td><td>1</td><td>24</td><td>17.6</td></td<>   | MARY'S 12     | 2/16/18 | ٠  | 35  | 10-17   | .588 | 0-3     | .000  | 4-5      | .800  | 3   | 3     | 6   | 5.3 | 2  | 2  | 2   | 0   | 1   | 24  | 17.6 |
| LONGWOOD 1229/18 * 25 4-15 267 3-9 333 0-0 0.00 1 4 5 5.4 2 2 1 1 1 1 1 1 1 1 1 1 1 1 1 1 1 1 1   | ON 12         | 2/20/18 | ٠  | 38  | 7-13    | .538 | 0-2     | .000  | 2-2      | 1.000 | 0   | 8     | 8   | 5.5 | 2  | 3  | 1   | 1   | 3   | 16  | 17.5 |
| at Mamin  | State 12      | 2/21/18 | ٠  | 38  | 7-15    | .467 | 5-9     | .556  | 8-8      | 1.000 | 0   | 4     | 4   | 5.4 | 1  | 4  | 2   | 0   | 1   | 27  | 18.3 |
| SYRACUSE 0108/19 * 43 11.22 500 3.8 .3.75 2.3 .667 3 4 7 5.8 3 5 2 0 0 0 1 4 Virginia 4 Virginia 4 Virginia 5 5 5 5 5 5 5 2 0 0 0 1 4 Virginia 5 5 5 5 5 5 5 5 5 2 0 1 0 0 1 0 1 0 1 0 1 0 1 0 1 0 1 0 1  | OOD 12        | 2/29/18 | ٠  | 25  | 4-15    | .267 | 3-9     | .333  | 0-0      | .000  | 1   | 4     | 5   | 5.4 | 2  | 2  | 1   | 1   | 1   | 11  | 17.7 |
| at Myginia   011/019 * 39   10.19   526   59   556   1.1   1.000   0   5   5   5.8   2   0   5   0   0   0   0   0   0   0   0  | 01            | 1/03/19 | •  | 35  | 8-19    | .421 | 0-7     | .000  | 4-4      | 1.000 | 4   | 6     | 10  | 5.7 | 3  | 1  | 1   | 1   | 1   | 20  | 17.9 |
| NOTREDAME 011/61/9 * 35 6-12 500 1.2 500 2.3 667 1 4 5 5.7 3 2 1 0 0 0 1 1  | SE 01         | 1/06/19 | ٠  | 43  | 11-22   | .500 | 3-8     | .375  | 2-3      | .667  | 3   | 4     | 7   | 5.8 | 3  | 5  | 2   | 0   | 0   | 27  | 18.5 |
| ##8NC State 0120/19 * 38 3.15 200 1.5 200 4.5 800 0 2 2 2 5.5 2 1 2 0 0 NORTH CAROLINA 01/24/19 * 37 7.19 368 2.7 266 1.1 1.000 2 3 5 5.5 3 2 1 0 1 1 CHORDAST. 0127/19 35 411 364 1.4 250 2.4 500 2 4 6 5.5 2 0 3 0 1 1 1 1 1 1 1 1 1 1 1 1 1 1 1 1 1  | a 01          | 1/10/19 | •  | 39  | 10-19   | .526 | 5-9     | .556  | 1-1      | 1.000 | 0   | 5     | 5   | 5.8 | 2  | 0  | 5   | 0   | 0   | 26  | 18.9 |
| NORTH CAROLINA 0102419 * 37 7-19 388 2-7 286 1-1 1000 2 3 3 5 5.5 3 2 1 0 0 1 EIRORIOAST. 0102719 * 35 4-11 384 1-4 29 2 4 500 2 4 5 5 5 5 2 0 3 3 6 1 0 1 PM at Pit at Bleston College 0203919 * 28 4-7 5.71 2-2 1000 2-2 1000 3 5 8 5.6 2 1 1 4 1 1 1 1 1 1 1 1 1 1 1 1 1 1 1 1   | DAME 01       | 1/16/19 | ٠  | 35  | 6-12    | .500 | 1-2     | .500  | 2-3      | .667  | 1   | 4     | 5   | 5.7 | 3  | 2  | 1   | 0   | 0   | 15  | 18.7 |
| FLORIDA ST. 1012719 * 35  | State 01      | 1/20/19 | ٠  | 38  | 3-15    | .200 | 1-5     | .200  | 4-5      | .800  | 0   | 2     | 2   | 5.5 | 2  | 1  | 2   | 0   | 0   | 11  | 18.3 |
| at Pite 1811/19 * 35 9-16 583 3-6 500 3-3 1.000 3 5 8 5.6 2 1 4 1 1 1 1 1 1 1 1 1 1 1 1 1 1 1 1 1   | CAROLINA 01   | 1/24/19 | ٠  | 37  | 7-19    | .368 | 2-7     | .286  | 1-1      | 1.000 | 2   | 3     | 5   | 5.5 | 3  | 2  | 1   | 0   | 1   | 17  | 18.2 |
| at Boston College   020319 ° 26   | NST. 01       | 1/27/19 | •  | 35  | 4-11    | .364 | 1-4     | .250  | 2-4      | .500  | 2   | 4     | 6   | 5.5 | 2  | 0  | 3   | 0   | 0   | 11  | 17.9 |
| LOUISVILLE  | 1/3           | 31/19   | ٠  | 35  | 9-16    | .563 | 3-6     | .500  | 3-3      | 1.000 | 3   | 5     | 8   | 5.6 | 2  | 1  | 4   | 1   | 1   | 24  | 18.1 |
| at Duke 02-14-19 * 38 3-14 214 1-5 200 6-6 1.000 2 5 7 6 7 2 2 1 1 0 0 1 d Georgia Tech 02/17/19 * 37 8-20 400 3-6 500 9 889 2 2 4 5 6 3 2 5 0 3 MMAM 02/21/19 * 37 5-14 8 5 7 4-6 667 10-10 1.000 2 6 8 5 7 1 1 1 1 0 2 1 4 GOUND (Inversity) 02/24/19 * 38 7-20 350 2-9 222 0-0 .000 1 5 6 5 7 3 2 2 0 0 1 WARSHA 02/21/19 * 38 7-20 350 2-9 222 0-0 .000 1 5 6 5 7 3 2 2 0 0 1 WARSHA 03/20 21/20 21 2 2 0 0 1 WARSHA 03/20 21/20 21 2 0 0 1 2 2 3 5 6 0 1 0 3 1 WARSHE FOREST 03/03/19 * 31 7-16 438 3-7 429 3-4 750 1 2 3 5 5 4 2 3 0 5  | College 02    | 2/03/19 | •  | 26  | 4-7     | .571 | 2-2     | 1.000 | 2-2      | 1.000 | 1   | 2     | 3   | 5.5 | 4  | 1  | 1   | 0   | 0   | 12  | 17.9 |
| at Georgia Tech 02/17/19 * 37 8-20 4/00 3-6 5/00 8-9 889 2 2 4 5-6 3 2 5 0 3 MiMAMI 02/21/19 * 37 5-14 3.57 4-6 .667 10-10 10.000 2 6 8 5.7 1 1 1 0 2 at at County University 02/24/19 * 38 7-20 350 2-9 222 0-0 5/00 1 5 6 5.7 3 2 2 0 0 2 MiMAMI 02/24/19 * 38 7-742 5/83 3-7 4/29 2-4 5/00 1 2 3 5-6 0 6 1 0 3 MIMAME FOREST 03/03/19 * 31 7-16 8/38 3-7 4/29 2-4 5/00 1 2 3 5-6 0 6 1 0 3   | LLE 02        | 2/10/19 | ٠  | 35  | 3-12    | .250 | 0-4     | .000  | 2-2      | 1.000 | 2   | 6     | 8   | 5.6 | 2  | 3  | 2   | 2   | 0   | 8   | 17.4 |
| MIAMIN         02/21/19 * 37         5.14         .357         .46         .667         10.10         1,000         2         6         8         5.7         1         1         1         0         2           at County University         02/24/19 * 38         .7-20         .350         2.9         .222         .00         .00         1         5         6         5.7         3         2         2         0         1           VINGRINA         .0228/19 * 39         .7-12         .83         3.7         .429         .24         .500         1         2         3         5.6         0         6         1         0         3           WAKE FOREST         .303019 * 31         .716         .438         3-7         .429         34         .750         1         2         3         .55         4         2         3         .60<  | 02            | 2-14-19 | •  | 38  | 3-14    | .214 | 1-5     | .200  | 6-6      | 1.000 | 2   | 5     | 7   | 5.7 | 2  | 2  | 1   | 1   | 0   | 13  | 17.3 |
| at County University 02/24/19 * 38 7.20 350 2.9 222 0.0 .000 1 5 6 5.7 3 2 2 0 1 1 VIRGINIAL WAKE FOREST 030319 * 31 7.12 583 3.7 4.29 2.4 500 1 2 3 5.6 0 6 1 0 3  | a Tech 02     | 2/17/19 | ٠  | 37  | 8-20    | .400 | 3-6     | .500  | 8-9      | .889  | 2   | 2     | 4   | 5.6 | 3  | 2  | 5   | 0   | 3   | 27  | 17.6 |
| VIRGINIA         02/28/19         3 9         7-12         .583         3-7         .429         2-4         .500         1         2         3         5.6         0         6         1         0         3           WAKE FOREST         03/03/19         31         7-16         .438         3-7         .429         3-4         .750         1         2         3         5.5         4         2         3         0   | 02            | 2/21/19 | •  | 37  | 5-14    | .357 | 4-6     | .667  | 10-10    | 1.000 | 2   | 6     | 8   | 5.7 | 1  | 1  | 1   | 0   | 2   | 24  | 17.9 |
| WAKE FOREST 03/03/19 * 31 7-16 .438 3-7 .429 3-4 .750 1 2 3 5.5 4 2 3 0 2   | University 02 | 2/24/19 | ٠  | 38  | 7-20    | .350 | 2-9     | .222  | 0-0      | .000  | 1   | 5     | 6   | 5.7 | 3  | 2  | 2   | 0   | 1   | 16  | 17.8 |
|   | . 02          | 2/28/19 | •  | 39  | 7-12    | .583 | 3-7     | .429  | 2-4      | .500  | 1   | 2     | 3   | 5.6 | 0  | 6  | 1   | 0   | 3   | 19  | 17.9 |
|   | DREST 03      | 3/03/19 | •  | 31  | 7-16    | .438 | 3-7     | .429  | 3-4      | .750  | 1   | 2     | 3   | 5.5 | 4  | 2  | 3   | 0   | 2   | 20  | 17.9 |
| Totals 29 994 178-420 .424 63-164 .384 101-119 .849 47 113 160 5.5 57 61 54 8 25  |               |         | 29 | 994 | 178-420 | .424 | 63-164  | .384  | 101-119  | .849  | 47  | 113   | 160 | 5.5 | 57 | 61 | 54  | 8   | 25  | 520 | 17.9 |

Games played: 29 Minutes/game: 34.3 Points/game: 17.9 FG Pct: 42.4 3FG Pct: 38.4 FT Pct: 84.9 Rebounds/game: 5.5 Assists/game: 2.1 Turnovers/game: 1.9 Assist/turnover ratio: 1.1 Steals/game: 0.9

#### **TAYLOR EMERY'S CAREER HIGHLIGHTS**

- Named All-ACC second team in 2017-18 after averaging 18.5 points
- Scored 667 points, the highest single season tally ever for a Hokie. Her 234 field goals were also a program record. Emery will bid to become just the second Hokie to amass 1,000 points over a two season span, the first being Renee Dennis, Tech's all-time leading scorer (1,791)
- WNIT All-Tournament Team member 2018
- Scored a career best 32 points at Cassell Coliseum versus Virginia
- Recorded her 1,000th point against UNC. She reached that mark in just 55 games, setting the school record, breaking Tere Williams' previous mark of 71.
- Ranks in the top 10 in Virginia Tech history in 3-pointers made, in just two seasons of action
- All-ACC Academic Team member

#### **2018-19 HIGHLIGHTS**

- Fourth in the ACC at 17.6 ppg
- Recorded her 1,000th point becoming the 27th player in program history to accomplish the feat.
- Has two double-doubles on the season, in the win over Georgia Southern and in the Hokies' trip to Miami.
- Emery has scored in double figures in 23 of Tech's 25 games and eclipsed the 20-point mark 11 times. The senior guard has dropped a season best 27 points on three occasions.

- Began her career at Tulane where she played for one season, recording eight double figure scoring performances, was the American Athletic Conference's Freshman of the Week twice anf earned AAC All-Freshman team honors.
- Emery also played at Gulf Coast State College for one season prior to her arrival in Blacksburg. She averaged 19 points en route to earning Region 8 Co-Player of the Year. In addition, Emery was named the Region Tournament MVP, National Tournament MVP, WBCA Player of the Year, Spalding NJCAA

## 2 AISHA SHEPPARD

 Guard | 5-9 | So. Alexandria, Va. (St. John's HS)



| SEASON HIGHS     |                                     |
|------------------|-------------------------------------|
| Points           | 17, 2x last vs. Miami, 2/21/19      |
| Minutes          | 31, vs. Miami, 2/21/19              |
| FG Made          | 7, vs. USC Upstate, 11/06/18        |
| FG Attempts      | 11, 2x last vs. Miami, 2/21/19      |
| 3-pt FG Made     | 5, vs. Miami, 2/21/19               |
| 3-pt FG Attempts | 9, vs. Miami, 2/21/19               |
| FT Made          | 6, vs Radford, 12/4/18              |
| FT Attempts      | 4, at Liberty, 11/13/18             |
| Rebounds         | 5, 2x last vs Chattanooga, 11/19/18 |
| Assists          | 6, vs. Chattanooga, 11/19/18        |
| Blocks           | 2, 2x last vs Louisville, 2/10/19   |

| CARLLE HIGHS     |                                     |
|------------------|-------------------------------------|
| Points           | 21, at Notre Dame, 2/22/18          |
| Minutes          | 37, vs. Syracuse, 3/02/18           |
| FG Made          | 7, 2x last at Notre Dame, 2/22/18   |
| FG Attempts      | 16, vs. Syracuse, 3/02/18           |
| 3-pt FG Made     | 7, at Notre Dame, 2/22/18           |
| 3-pt FG Attempts | 15, at Notre Dame, 2/22/18          |
| FT Made          | 6, vs Radford, 12/4/18              |
| FT Attempts      | 6, vs. Alabama, 3/25/18             |
| Rebounds         | 5, 2x last vs Chattanooga, 11/19/18 |
| Assists          | 6, vs. Chattanooga, 11/19/18        |
| Blocks           | 3, at Monmouth, 12/12/17            |
| Steals           | 3, 2x last vs George Mason, 3/18/18 |
|                  |                                     |

| AISHA S | HEPPA | RD'S C | AREER | STATI | STICS |      |      |     |      |      |      |     |     |     |     |      |      |
|---------|-------|--------|-------|-------|-------|------|------|-----|------|------|------|-----|-----|-----|-----|------|------|
| Year    | GP    | GS     | FGM   | FG%   | 3FGM  | 3FG% | FT%  | Reb | Avg. | Ast. | Avg. | то  | Blk | Stl | Pts | Avg. | Min  |
| 17-18   | 37    | 10     | 103   | .389  | 76    | .374 | .743 | 61  | 1.6  | 46   | 1.2  | 64  | 16  | 30  | 308 | 8.3  | 743  |
| 18-19   | 29    | 6      | 66    | .384  | 47    | .359 | .794 | 51  | 1.8  | 42   | 1.4  | 55  | 7   | 18  | 206 | 7.1  | 653  |
| Career  | 66    | 16     | 169   | .387  | 123   | .368 | .768 | 112 | 1.7  | 88   | 1.3  | 119 | 23  | 48  | 514 | 7.8  | 1396 |
|         |       |        |       |       |       |      |      |     |      |      |      |     |     |     |     |      |      |

2, 2x last vs. Syracuse, 1/6/19

#### THE STAT CREW SYSTEM Virginia Tech Individual Game-by-Game (as of Mar 04, 2019) All games

#### #02 Aisha Sheppard

|                      |          |    |     | Tota   |       | 3-Poin  |       | Free th | rows  |     | Rebou |     |     |    |     |    |     |     |     |      |
|----------------------|----------|----|-----|--------|-------|---------|-------|---------|-------|-----|-------|-----|-----|----|-----|----|-----|-----|-----|------|
| Opponent             | Date     | gs | min | fg-fga | pct   | 3fg-fga | pct   | ft-fta  | pct   | off | def   | tot | avg | pf | а   |    | blk | sti | pts | avg  |
| USC UPSTATE          | 11/06/18 |    | 23  | 7-11   | .636  | 3-7     | .429  | 0-0     | .000  | - 1 | 3     | 4   | 4.0 | 1  | 2   | 5  | 0   | 2   | 17  | 17.0 |
| GA. SOUTHERN         | 11/10/18 |    | 23  | 2-9    | .222  | 1-8     | .125  | 0-0     | .000  | 1   | 4     | 5   | 4.5 | 2  | 3   | 1  | 2   | 1   | 5   | 11.0 |
| at Liberty           | 11/13/18 |    | 12  | 1-3    | .333  | 1-3     | .333  | 3-4     | .750  | 0   | 0     | 0   | 3.0 | 3  | 0   | 3  | 0   | 0   | 6   | 9.3  |
| MONMOUTH             | 11/16/18 |    | 23  | 1-3    | .333  | 1-2     | .500  | 0-0     | .000  | - 1 | - 1   | 2   | 2.8 | 0  | 2   | 1  | 0   | 1   | 3   | 7.8  |
| CHATTANOOGA          | 11/19/18 |    | 28  | 3-6    | .500  | 2-4     | .500  | 1-1     | 1.000 | 0   | 5     | 5   | 3.2 | 3  | 6   | 1  | 1   | 1   | 9   | 8.0  |
| vs Villanova         | 11/24/18 |    | 15  | 0-5    | .000  | 0-3     | .000  | 0-0     | .000  | 0   | 1     | 1   | 2.8 | 0  | 2   | 1  | 0   | 0   | 0   | 6.7  |
| vs Richmond          | 11/25/18 |    | 24  | 1-4    | .250  | 1-4     | .250  | 1-2     | .500  | 0   | 1     | 1   | 2.6 | 1  | - 1 | 2  | 0   | 0   | 4   | 6.3  |
| RUTGERS              | 11/28/18 |    | 17  | 1-3    | .333  | 1-2     | .500  | 0-0     | .000  | 0   | - 1   | - 1 | 2.4 | 3  | 1   | 1  | 0   | 1   | 3   | 5.9  |
| RADFORD              | 12/04/18 |    | 21  | 3-5    | .600  | 1-3     | .333  | 6-8     | .750  | - 1 | 1     | 2   | 2.3 | 3  | - 1 | 0  | 1   | 0   | 13  | 6.7  |
| MT. ST. MARY'S       | 12/16/18 |    | 27  | 1-3    | .333  | 1-2     | .500  | 1-2     | .500  | 0   | 3     | 3   | 2.4 | 1  | 1   | 4  | 0   | 1   | 4   | 6.4  |
| vs DAYTON            | 12/20/18 |    | 16  | 2-6    | .333  | 0-4     | .000  | 0-0     | .000  | 0   | 1     | 1   | 2.3 | 4  | 1   | 1  | 0   | 0   | 4   | 6.2  |
| vs Ohio State        | 12/21/18 |    | 13  | 2-5    | .400  | 2-3     | .667  | 0-0     | .000  | 0   | 0     | 0   | 2.1 | 2  | 1   | 0  | 0   | 1   | 6   | 6.2  |
| LONGWOOD             | 12/29/18 |    | 25  | 4-9    | .444  | 3-8     | .375  | 2-2     | 1.000 | 2   | 2     | 4   | 2.2 | 0  | 2   | 2  | 0   | 0   | 13  | 6.7  |
| at Miami             | 01/03/19 |    | 21  | 2-8    | .250  | 1-5     | .200  | 2-2     | 1.000 | 0   | 2     | 2   | 2.2 | 5  | 0   | 0  | 0   | 1   | 7   | 6.7  |
| SYRACUSE             | 01/06/19 |    | 29  | 4-7    | .571  | 4-6     | .667  | 1-2     | .500  | 0   | 3     | 3   | 2.3 | 5  | 2   | 4  | 0   | 2   | 13  | 7.1  |
| at Virginia          | 01/10/19 |    | 30  | 2-10   | .200  | 2-8     | .250  | 0-0     | .000  | 0   | - 1   | - 1 | 2.2 | 1  | 1   | 3  | 0   | 1   | 6   | 7.1  |
| NOTRE DAME           | 01/16/19 |    | 23  | 1-5    | .200  | 0-3     | .000  | 2-2     | 1.000 | 0   | 0     | 0   | 2.1 | 0  | 0   | 3  | 0   | 0   | 4   | 6.9  |
| at #8 NC State       | 01/20/19 |    | 17  | 2-3    | .667  | 2-2     | 1.000 | 0-0     | .000  | 0   | 2     | 2   | 2.1 | 3  | 1   | 4  | 0   | 1   | 6   | 6.8  |
| NORTH CAROLINA       | 01/24/19 |    | 21  | 2-8    | .250  | 2-6     | .333  | 0-0     | .000  | 0   | - 1   | - 1 | 2.0 | 1  | 0   | 3  | 0   | 1   | 6   | 6.8  |
| FLORIDA ST.          | 01/27/19 |    | 16  | 1-2    | .500  | 1-1     | 1.000 | 1-2     | .500  | 0   | - 1   | 1   | 2.0 | 3  | 1   | 2  | 0   | 0   | 4   | 6.7  |
| at Pitt              | 1/31/19  |    | 17  | 1-4    | .250  | 1-4     | .250  | 0-0     | .000  | 0   | 0     | 0   | 1.9 | 1  | 2   | 1  | 0   | 1   | 3   | 6.5  |
| at Boston College    | 02/03/19 |    | 17  | 5-8    | .625  | 4-6     | .667  | 0-0     | .000  | 0   | - 1   | 1   | 1.8 | 1  | 0   | 0  | 0   | 0   | 14  | 6.8  |
| LOUISVILLE           | 02/10/19 | ٠  | 23  | 2-2    | 1.000 | 1-1     | 1.000 | 0-0     | .000  | 0   | 0     | 0   | 1.7 | 2  | 2   | 0  | 2   | 0   | 5   | 6.7  |
| at Duke              | 02-14-19 |    | 29  | 2-6    | .333  | 2-6     | .333  | 0-0     | .000  | 0   | 0     | 0   | 1.7 | 0  | 0   | 0  | 1   | 1   | 6   | 6.7  |
| at Georgia Tech      | 02/17/19 | ٠  | 25  | 1-6    | .167  | 0-5     | .000  | 2-2     | 1.000 | 0   | 1     | 1   | 1.6 | 4  | 2   | 2  | 0   | 0   | 4   | 6.6  |
| MIAMI                | 02/21/19 | ٠  | 31  | 6-11   | .545  | 5-9     | .556  | 0-0     | .000  | - 1 | 1     | 2   | 1.7 | 4  | 1   | 3  | 0   | 0   | 17  | 7.0  |
| at County University | 02/24/19 | ٠  | 30  | 1-5    | .200  | 0-4     | .000  | 4-4     | 1.000 | - 1 | 3     | 4   | 1.7 | 1  | 1   | 2  | 0   | 1   | 6   | 7.0  |
| VIRGINIA             | 02/28/19 | ٠  | 28  | 2-6    | .333  | 2-5     | .400  | 0-0     | .000  | 0   | 3     | 3   | 1.8 | 0  | 3   | 2  | 0   | 1   | 6   | 6.9  |
| WAKE FOREST          | 03/03/19 | ٠  | 29  | 4-9    | .444  | 3-7     | .429  | 1-1     | 1.000 | 0   | 1     | 1   | 1.8 | 0  | 3   | 4  | 0   | 0   | 12  | 7.1  |
| Totals               |          | 6  | 653 | 66-172 | .384  | 47-131  | .359  | 27-34   | .794  | 8   | 43    | 51  | 1.8 | 54 | 42  | 55 | 7   | 18  | 206 | 7 1  |

Games played: 29 Minutes/game: 22.5 Points/game: 7.1 FG Pct: 38.4 3FG Pct: 35.9 FT Pct: 79.4

Assists/game: 1.4 Turnovers/game: 1.9 Assist/turnover ratio: 0.8 Blocks/game: 0.2

#### AISHA SHEPPARD'S CAREER HIGHLIGHTS

 Sheppard earned the first start of her career at rival Virginia a season ago, scoring three points in 18 minutes of action

CADEED HIGHS

- The guard had a breakout game on the road at No. 5 Notre Dame where she hit seven 3-pointers, nearly tying the program record for a single game. Those 21 points stand as her career high.
- Hit the most 3-pointers for a fresgman in Tech history during the 2017-18 season with 76, breaking teammate Kendyl Brooks' record of 62 that was set the previous season.

#### **2018-19 HIGHLIGHTS**

- Started the season off with a 17 point game against USC
- Was included in the starting lineup for the first time Sunday against No. 2 Louisville.

- Was the Gatorade Player of the Year for Washington DC
- Sheppard was also an ESPN HoodGurlz 5-star recruit, USA Today High School All-American, All-Metro Player of the Year.

## **3 CHLOE BROOKS**

Guard | 5-10 | Fr. Harrisonburg, Va. (Spotswood)



| SEASON HIGHS (has not appeare | d yet) CAREER | HIGHS (has not appeared yet) |
|-------------------------------|---------------|------------------------------|
| Points -                      | Points        | -                            |
| Minutes -                     | Minutes       | -                            |
| FG Made -                     | FG Made       | -                            |
| FG Attempts -                 | FG Atten      | npts -                       |
| 3-pt FG Made -                | 3-pt FG N     | Made -                       |
| 3-pt FG Attempts -            | 3-pt FG A     | Attempts -                   |
| FT Made -                     | FT Made       | -                            |
| FT Attempts -                 | FT Attem      | pts -                        |
| Rebounds -                    | Rebound       | s -                          |
| Assists -                     | Assists       | -                            |
| Blocks -                      | Blocks        | -                            |
| Steals -                      | Steals        | -                            |
|                               |               |                              |

| CHLOE E | CHLOE BROOKS' CAREER STATISTICS |    |     |     |      |      |     |     |      |      |      |    |     |     |     |      |     |
|---------|---------------------------------|----|-----|-----|------|------|-----|-----|------|------|------|----|-----|-----|-----|------|-----|
| Year    | GP                              | GS | FGM | FG% | 3FGM | 3FG% | FT% | Reb | Avg. | Ast. | Avg. | то | Blk | Stl | Pts | Avg. | Min |
| 18-19   | -                               | -  | -   | -   | -    | -    | -   | -   | -    | -    | -    | -  | -   | -   | -   | -    | -   |
| Career  | -                               | -  | -   | -   | -    | -    | -   | -   | -    | -    | -    | -  | -   | -   | -   | -    | -   |
| Carcer  |                                 |    |     |     |      |      |     |     |      |      |      |    |     |     |     |      |     |
|         |                                 |    |     |     |      |      |     |     |      |      |      |    |     |     |     |      |     |

#### **CHLOE BROOKS' CAREER HIGHLIGHTS**

#### **2018-19 HIGHLIGHTS**

Has not appeared this season.

#### **PRIOR TO VIRGINIA TECH**

- A 2016 Virginia state champion with Spotswood High
- Named All-District and All-Conference for her performances in both the 2016 and 2017 seasons
   At the Girls Got Game event in 2017, Brooks turned in an MVP performance

#### **OF NOTE**

- Brooks is the second daughter of Hokies' Head Coach Kenny Brooks. Chloe's older sister Kendyl is a junior guard with the Hok-
- Her uncle Cory Alexander played basketball at the University of Virginia before playing the NBA.

## **4 DARA MABREY**

Guard | 5-7 | So. Belmar, N.J. (Manasquan)



| SEASON HIGHS     |                                       |
|------------------|---------------------------------------|
| Points           | 26, 2x last at Boston College, 2/3/19 |
| Minutes          | 37, at Pitt, 1/31/19                  |
| FG Made          | 9, vs. Monmouth, 11/16/18             |
| FG Attempts      | 14, 2x last vs Louisville. 2/10/19    |
| 3-pt FG Made     | 6, at Pitt, 1/31/19                   |
| 3-pt FG Attempts | 9, vs. North Carolina, 1/24/19        |
| FT Made          | 8, at Boston College, 2/3/19          |
| FT Attempts      | 8, at Boston College, 2/3/19          |
| Rebounds         | 7, vs. Monmouth, 11/16/18             |
| Assists          | 6, 5x last vs Clemson, 2/26/19        |

| CAREER HIGHS     |                                       |
|------------------|---------------------------------------|
| Points           | 26, 2x last at Boston College, 2/3/19 |
| Minutes          | 37, at Pitt, 1/31/19                  |
| FG Made          | 9, vs. Monmouth, 11/16/18             |
| FG Attempts      | 14, 2x last vs Louisville. 2/10/19    |
| 3-pt FG Made     | 6, at Pitt, 1/31/19                   |
| 3-pt FG Attempts | 9, vs. North Carolina, 1/24/19        |
| FT Made          | 8, at Boston College, 2/3/19          |
| FT Attempts      | 8, at Boston College, 2/3/19          |
| Rebounds         | 7, vs. Monmouth, 11/16/18             |
| Assists          | 6, 5x last vs Clemson, 2/26/19        |
| Blocks           | 1, 3x last vs Louisville, 2/10/19     |
| Steals           | 2 4x, last at Pitt, 1/31/19           |
|                  |                                       |

| DARA M | DARA MABREY'S CAREER STATISTICS |    |     |      |      |      |      |     |      |      |      |    |     |     |     |      |     |
|--------|---------------------------------|----|-----|------|------|------|------|-----|------|------|------|----|-----|-----|-----|------|-----|
| Year   | GP                              | GS | FGM | FG%  | 3FGM | 3FG% | FT%  | Reb | Avg. | Ast. | Avg. | то | Blk | Stl | Pts | Avg. | Min |
| 18-19  | 29                              | 29 | 114 | .460 | 72   | .477 | .860 | 52  | 1.8  | 82   | 2.8  | 74 | 3   | 19  | 343 | 11.8 | 812 |
| Career | 29                              | 29 | 114 | .460 | 72   | .477 | .860 | 52  | 1.8  | 82   | 2.8  | 74 | 3   | 19  | 343 | 11.8 | 812 |
|        |                                 |    |     |      |      |      |      |     |      |      |      |    |     |     |     |      |     |

1, 3x last vs Louisville, 2/10/19

2 4x. last at Pitt. 1/31/19

#### THE STAT CREW SYSTEM Virginia Tech Individual Game-by-Game (as of Mar 04, 2019) All games

#### #04 Dara Mabrey

|                      |          |    |     | Total   |      | 3-Poin  | ters  | Free th | rows  |     | Rebou | nds |     |    |    |     |     |     |     |      |
|----------------------|----------|----|-----|---------|------|---------|-------|---------|-------|-----|-------|-----|-----|----|----|-----|-----|-----|-----|------|
| Opponent             | Date     | gs | min | fg-fga  | pct  | 3fg-fga | pct   | ft-fta  | pct   | off | def   | tot | avg | pf | а  | t/o | blk | sti | pts | avg  |
| USC UPSTATE          | 11/06/18 | •  | 23  | 7-11    | .636 | 4-8     | .500  | 0-0     | .000  | 0   | 3     | 3   | 3.0 | 0  | 5  | 1   | 1   | 2   | 18  | 18.0 |
| GA. SOUTHERN         | 11/10/18 | ٠  | 27  | 4-5     | .800 | 2-3     | .667  | 2-2     | 1.000 | 0   | 1     | - 1 | 2.0 | 0  | 6  | 3   | 0   | -1  | 12  | 15.0 |
| at Liberty           | 11/13/18 | ٠  | 28  | 3-8     | .375 | 2-4     | .500  | 5-6     | .833  | 0   | 3     | 3   | 2.3 | 1  | 3  | 1   | 0   | 0   | 13  | 14.3 |
| MONMOUTH             | 11/16/18 | ٠  | 30  | 9-13    | .692 | 4-6     | .667  | 4-5     | .800  | 1   | 6     | 7   | 3.5 | 1  | 2  | 4   | 0   | 1   | 26  | 17.3 |
| CHATTANOOGA          | 11/19/18 | ٠  | 32  | 5-10    | .500 | 4-6     | .667  | 0-0     | .000  | 0   | 2     | 2   | 3.2 | 4  | 2  | 2   | 0   | 0   | 14  | 16.6 |
| vs Villanova         | 11/24/18 | ٠  | 21  | 2-6     | .333 | 1-2     | .500  | 2-2     | 1.000 | 0   | 1     | - 1 | 2.8 | 0  | 0  | 2   | 0   | 1   | 7   | 15.0 |
| vs Richmond          | 11/25/18 | ٠  | 26  | 5-9     | .556 | 2-6     | .333  | 2-2     | 1.000 | 0   | 2     | 2   | 2.7 | 2  | 3  | 0   | 0   | 1   | 14  | 14.9 |
| RUTGERS              | 11/28/18 | ٠  | 22  | 3-12    | .250 | 0-4     | .000  | 3-4     | .750  | 0   | 1     | - 1 | 2.5 | -1 | 3  | 0   | 0   | 0   | 9   | 14.1 |
| RADFORD              | 12/04/18 | ٠  | 26  | 4-10    | .400 | 2-4     | .500  | 0-0     | .000  | 1   | 1     | 2   | 2.4 | 2  | 1  | 1   | 0   | 0   | 10  | 13.7 |
| MT. ST. MARY'S       | 12/16/18 | ٠  | 26  | 3-5     | .600 | 1-1     | 1.000 | 6-6     | 1.000 | 1   | 2     | 3   | 2.5 | 3  | 4  | 3   | 0   | 1   | 13  | 13.6 |
| vs DAYTON            | 12/20/18 | ٠  | 26  | 1-6     | .167 | 0-5     | .000  | 3-4     | .750  | 0   | 0     | 0   | 2.3 | 3  | 2  | 5   | 0   | 0   | 5   | 12.8 |
| vs Ohio State        | 12/21/18 | ٠  | 29  | 3-4     | .750 | 2-2     | 1.000 | 2-2     | 1.000 | 0   | 3     | 3   | 2.3 | 2  | 3  | 4   | 0   | 0   | 10  | 12.6 |
| LONGWOOD             | 12/29/18 | ٠  | 30  | 5-8     | .625 | 5-8     | .625  | 2-2     | 1.000 | 0   | 1     | - 1 | 2.2 | 3  | 1  | 2   | 0   | 2   | 17  | 12.9 |
| at Miami             | 01/03/19 | ٠  | 33  | 5-9     | .556 | 5-6     | .833  | 0-0     | .000  | 0   | 2     | 2   | 2.2 | 1  | 1  | 5   | 1   | 0   | 15  | 13.1 |
| SYRACUSE             | 01/06/19 | ٠  | 18  | 1-10    | .100 | 1-7     | .143  | 0-0     | .000  | 0   | 1     | - 1 | 2.1 | 1  | 3  | 2   | 0   | 0   | 3   | 12.4 |
| at Virginia          | 01/10/19 | ٠  | 25  | 2-6     | .333 | 2-5     | .400  | 0-0     | .000  | 0   | 1     | - 1 | 2.1 | 2  | 6  | 2   | 0   | 0   | 6   | 12.0 |
| NOTRE DAME           | 01/16/19 | ٠  | 25  | 2-14    | .143 | 1-6     | .167  | 0-0     | .000  | 0   | 0     | 0   | 1.9 | 3  | 1  | 2   | 0   | 2   | 5   | 11.6 |
| at #8 NC State       | 01/20/19 | ٠  | 18  | 2-6     | .333 | 1-4     | .250  | 0-0     | .000  | 0   | 0     | 0   | 1.8 | 0  | 0  | 1   | 0   | 0   | 5   | 11.2 |
| NORTH CAROLINA       | 01/24/19 | ٠  | 32  | 7-13    | .538 | 5-9     | .556  | 0-0     | .000  | 0   | 1     | - 1 | 1.8 | 3  | 0  | 4   | 0   | 1   | 19  | 11.6 |
| FLORIDA ST.          | 01/27/19 | ٠  | 22  | 1-5     | .200 | 1-3     | .333  | 0-0     | .000  | 0   | 2     | 2   | 1.8 | 1  | 2  | 5   | 0   | 0   | 3   | 11.2 |
| at Pitt              | 1/31/19  | ٠  | 37  | 7-9     | .778 | 6-7     | .857  | 2-2     | 1.000 | 0   | 1     | - 1 | 1.8 | 2  | 4  | 4   | 0   | 2   | 22  | 11.7 |
| at Boston College    | 02/03/19 | ٠  | 36  | 7-12    | .583 | 4-7     | .571  | 8-8     | 1.000 | 1   | 2     | 3   | 1.8 | 2  | 6  | 1   | 0   | 1   | 26  | 12.4 |
| LOUISVILLE           | 02/10/19 | ٠  | 33  | 7-14    | .500 | 3-6     | .500  | 0-2     | .000  | 0   | 1     | 1   | 1.8 | 2  | 0  | 4   | 1   | 1   | 17  | 12.6 |
| at Duke              | 02-14-19 | ٠  | 25  | 2-7     | .286 | 2-6     | .333  | 0-0     | .000  | 0   | 0     | 0   | 1.7 | 2  | 3  | 0   | 0   | 0   | 6   | 12.3 |
| at Georgia Tech      | 02/17/19 | ٠  | 35  | 4-10    | .400 | 2-7     | .286  | 0-0     | .000  | 0   | 3     | 3   | 1.8 | 2  | 6  | 5   | 0   | 1   | 10  | 12.2 |
| MIAMI                | 02/21/19 | ٠  | 33  | 3-10    | .300 | 3-7     | .429  | 0-0     | .000  | 0   | 1     | 1   | 1.7 | 3  | 5  | 3   | 0   | 0   | 9   | 12.1 |
| at County University | 02/24/19 | ٠  | 32  | 2-5     | .400 | 1-3     | .333  | 1-2     | .500  | 0   | 3     | 3   | 1.8 | 2  | 6  | 6   | 0   | 1   | 6   | 11.9 |
| VIRGINIA             | 02/28/19 | ٠  | 32  | 4-6     | .667 | 4-6     | .667  | 0-0     | .000  | 0   | 1     | 1   | 1.8 | 1  | 1  | 1   | 0   | 0   | 12  | 11.9 |
| WAKE FOREST          | 03/03/19 | ٠  | 30  | 4-5     | .800 | 2-3     | .667  | 1-1     | 1.000 | 0   | 3     | 3   | 1.8 | 1  | 3  | 1   | 0   | -1  | 11  | 11.8 |
| Totals               |          | 29 | 812 | 114-248 | .460 | 72-151  | .477  | 43-50   | .860  | 4   | 48    | 52  | 1.8 | 50 | 82 | 74  | 3   | 19  | 343 | 11.8 |

Games played: 29 Minutes/game: 28.0 Points/game: 11.8 FG Pct: 46.0 3FG Pct: 47.7 FT Pct: 86.0 Rebounds/game: 1.8 Assists/game: 2.8 Turnovers/game: 2.6 Assist/turnover ratio: 1.1 Steals/game: 0.7

#### DARA MABREY'S CAREER HIGHLIGHTS

- Fourth in the country in 3-point field goal percentage (.470) and is on pace for a record setting season at Virginia Tech with 62 made triples on the season already.
- The highly touted freshman started her first career game in the Hokies' season opening victory over USC Upstate, helping Tech a 96-45 victory. She had 18 points, 5 assists, 3 rebounds, 2 steals and a block in the game.
- Led the team with a 26 point effort against Monmouth. She also had a career best 7 rebounds in that game.
- Was named the ACC's Rookie of the Week February 4 after averaging 24 points in two Virginia Tech road wins. She was 10 of 14 from beyond the arc.

#### **PRIOR TO VIRGINIA TECH**

- Two-time Gatorade Player of the Year from the state of New Jersey
- Won two state titles at Manasquan High

#### **OF NOTE**

- Mabrey's older sister Marina is a guard at Notre Dame and the two have another sister Michaela who played basketball at Notre Dame as well.
- The two faced each other at Cassell Coliseum on Jan. 16. Notre Dame won the game 80-51. Dara scored 5 points in 25 minutes on the court. Marina recorded 15 points in her club's victory.

**f** hokiesports

## 10 KENDYL BROOKS

 Guard | 5-10 | Jr. Harrisonburg, Va. (Spotswood)



| SEASON HIGHS     |                                   |
|------------------|-----------------------------------|
| Points           | 11 vs. Rutgers, 11/29/18          |
| Minutes          | 41, vs. Syracuse, 1/6/19          |
| FG Made          | 3, 6x last at NC State, 1/20/19   |
| FG Attempts      | 11 vs. Georgia Southern, 11/10/18 |
| 3-pt FG Made     | 3, 6x last at NC State, 1/20/19   |
| 3-pt FG Attempts | 11 vs. Georgia Southern, 11/10/18 |
| FT Made          | 3, 2x last vs. Rutgers, 11/29/18  |
| FT Attempts      | 3, 2x last vs. Rutgers, 11/29/18  |
| Rebounds         | 6, vs. USC Upstate, 11/06/18      |
| Assists          | 4, vs. USC Upstate, 11/06/18      |
| Blocks           | 2, vs. Radford, 12/04/18          |
| Steals           | 2, vs. USC Upstate, 11/06/18      |

| CAREER HIGHS     |  |
|------------------|--|
| Points           | 23, at Boston College, 2/26/17         |
| Minutes          | 41, vs. Syracuse, 1/6/19               |
| FG Made          | 7, at Boston College, 2/26/17          |
| FG Attempts      | 14, vs. Gardner-Webb, 12/05/18         |
| 3-pt FG Made     | 3 vs. Richmond, 11/26/18               |
| 3-pt FG Attempts | 7, at Boston College, 2/26/17          |
| FT Made          | 12, 2x last at Boston College, 2/26/18 |
| FT Attempts      | 5, at Boston College, 2/26/17          |
| Rebounds         | 6, 2x last vs. USC Upstate, 12/06/18   |
| Assists          | 4, 3x last vs. USC Upstate, 12/06/18   |
| Blocks           | 2, 3x vs. Radford, 12/04/18            |
| Steals           | 2, 4x last vs. USC Upstate, 12/06/18   |
|                  |  |

| KENDYL | BROOI | KS' CA | REER S | TATIST | ICS  |      |      |     |      |      |      |    |     |     |     |      |      |
|--------|-------|--------|--------|--------|------|------|------|-----|------|------|------|----|-----|-----|-----|------|------|
| Year   | GP    | GS     | FGM    | FG%    | 3FGM | 3FG% | FT%  | Reb | Avg. | Ast. | Avg. | то | Blk | Stl | Pts | Avg. | Min  |
| 16-17  | 32    | 4      | 67     | .312   | 62   | .330 | .444 | 61  | 1.9  | 18   | 0.6  | 26 | 4   | 11  | 200 | 6.3  | 721  |
| 17-18  | 37    | 24     | 57     | .282   | 56   | .284 | .667 | 65  | 1.8  | 32   | 0.9  | 26 | 4   | 12  | 178 | 4.8  | 869  |
| 18-19  | 29    | 19     | 38     | .270   | 37   | .285 | .700 | 60  | 2.1  | 25   | 0.9  | 26 | 7   | 16  | 120 | 4.1  | 691  |
| Career | 98    | 47     | 162    | .290   | 155  | .301 | .613 | 186 | 1.9  | 75   | 8.0  | 78 | 15  | 39  | 498 | 5.1  | 2281 |
|        |       |        |        |        |      |      |      |     |      |      |      |    |     |     |     |      |      |

 Holds the Virginia Tech record for consecutive games with a made 3-pointer with 21 in span that began her freshman season and continued well into her sophomore season.

**KENDYL BROOKS' CAREER HIGHLIGHTS** 

Brooks 62 triples her freshman season was a record for rookies until teammate Aisha Sheppard broke that mark a season ago with 76.

#### **2018-19 HIGHLIGHTS**

- Recorded her 150th 3-pointer in the Hokies' victory over Pitt
- Scored 11 points in the Hokies' ACC/Big Ten Challenge win over Rutgers.

- **PRIOR TO VIRGINIA TECH** Rated the 12th best guard in Virginia by MaxPreps
- Brooks played four years at Spotswood High where she wasa four-time All-District selection. She also earned All-Conference honors during her junior and senior season. Brooks and the Blazers won the Virginia state title in 2016.

- Brooks is the oldest daughter of Tech's Head Coach Kenny Brooks. Kendyl's sister Chloe is a freshman guard for the Hok-
- Her uncle Cory Alexander played basketball at the University of Virginia before playing the NBA.

## THE STAT CREW SYSTEM Virginia Tech Individual Game-by-Game (as of Mar 04, 2019) All games #10 Kendyl Brooks

# Total 3-Pointers Free throws Rebounds

|                      |          |    |     | lota   | 1     | 3-Poin  | ters  | Free th | rows  |     | Rebou | nds |     |     |    |     |     |     |     |     |
|----------------------|----------|----|-----|--------|-------|---------|-------|---------|-------|-----|-------|-----|-----|-----|----|-----|-----|-----|-----|-----|
| Opponent             | Date     | gs | min | fg-fga | pct   | 3fg-fga | pct   | ft-fta  | pct   | off | def   | tot | avg | pf  | а  | t/o | blk | sti | pts | avg |
| USC UPSTATE          | 11/06/18 | ٠  | 25  | 2-8    | .250  | 2-8     | .250  | 0-0     | .000  | 1   | 5     | 6   | 6.0 | 0   | 4  | 2   | 0   | 2   | 6   | 6.0 |
| GA. SOUTHERN         | 11/10/18 | ٠  | 26  | 2-11   | .182  | 2-11    | .182  | 0-0     | .000  | 0   | - 1   | 1   | 3.5 | 1   | 0  | 2   | 0   | 0   | 6   | 6.0 |
| at Liberty           | 11/13/18 | ٠  | 30  | 3-5    | .600  | 3-5     | .600  | 0-0     | .000  | 0   | 0     | 0   | 2.3 | 2   | 1  | 0   | 1   | 0   | 9   | 7.0 |
| MONMOUTH             | 11/16/18 | ٠  | 29  | 2-7    | .286  | 2-7     | .286  | 0-0     | .000  | 1   | 3     | 4   | 2.8 | 0   | 1  | 1   | 1   | 1   | 6   | 6.8 |
| CHATTANOOGA          | 11/19/18 | ٠  | 30  | 2-6    | .333  | 2-5     | .400  | 0-0     | .000  | 0   | 0     | 0   | 2.2 | 5   | 0  | 4   | 1   | 1   | 6   | 6.6 |
| vs Villanova         | 11/24/18 | ٠  | 27  | 0-1    | .000  | 0-1     | .000  | 1-2     | .500  | 1   | 2     | 3   | 2.3 | 4   | 1  | 0   | 0   | 0   | - 1 | 5.7 |
| vs Richmond          | 11/25/18 | ٠  | 27  | 1-5    | .200  | 1-4     | .250  | 3-3     | 1.000 | 0   | 3     | 3   | 2.4 | 3   | 0  | 1   | 0   | 1   | 6   | 5.7 |
| RUTGERS              | 11/28/18 | ٠  | 30  | 3-6    | .500  | 2-5     | .400  | 3-3     | 1.000 | 0   | 0     | 0   | 2.1 | 1   | 0  | 3   | 0   | 0   | 11  | 6.4 |
| RADFORD              | 12/04/18 | ٠  | 26  | 0-3    | .000  | 0-2     | .000  | 0-0     | .000  | 0   | 3     | 3   | 2.2 | - 1 | 1  | 0   | 2   | 0   | 0   | 5.7 |
| MT. ST. MARY'S       | 12/16/18 | ٠  | 32  | 1-7    | .143  | 1-5     | .200  | 0-0     | .000  | 0   | 6     | 6   | 2.6 | 1   | 1  | 0   | 0   | 3   | 3   | 5.4 |
| vs DAYTON            | 12/20/18 | ٠  | 29  | 3-9    | .333  | 3-8     | .375  | 0-0     | .000  | 0   | 4     | 4   | 2.7 | 4   | 1  | 0   | 0   | 1   | 9   | 5.7 |
| vs Ohio State        | 12/21/18 | ٠  | 28  | 3-5    | .600  | 3-5     | .600  | 0-2     | .000  | 0   | 0     | 0   | 2.5 | 3   | 1  | 1   | 0   | - 1 | 9   | 6.0 |
| LONGWOOD             | 12/29/18 | ٠  | 27  | 3-7    | .429  | 3-7     | .429  | 0-0     | .000  | 0   | 2     | 2   | 2.5 | 2   | 1  | 0   | 0   | 0   | 9   | 6.2 |
| at Miami             | 01/03/19 | ٠  | 22  | 0-4    | .000  | 0-4     | .000  | 0-0     | .000  | 0   | 2     | 2   | 2.4 | 2   | 1  | 1   | 0   | 2   | 0   | 5.8 |
| SYRACUSE             | 01/06/19 | ٠  | 41  | 2-8    | .250  | 2-7     | .286  | 0-0     | .000  | 0   | 5     | 5   | 2.6 | 3   | 0  | 0   | 0   | 0   | 6   | 5.8 |
| at Virginia          | 01/10/19 | ٠  | 27  | 1-4    | .250  | 1-3     | .333  | 0-0     | .000  | 0   | 5     | 5   | 2.8 | 3   | 1  | 0   | 0   | 1   | 3   | 5.6 |
| NOTRE DAME           | 01/16/19 | ٠  | 22  | 1-7    | .143  | 1-7     | .143  | 0-0     | .000  | 0   | 1     | 1   | 2.6 | 2   | 1  | 4   | 0   | 0   | 3   | 5.5 |
| at #8 NC State       | 01/20/19 | ٠  | 34  | 3-5    | .600  | 3-5     | .600  | 0-0     | .000  | 0   | 3     | 3   | 2.7 | 2   | 2  | 1   | 0   | 0   | 9   | 5.7 |
| NORTH CAROLINA       | 01/24/19 | ٠  | 16  | 0-4    | .000  | 0-4     | .000  | 0-0     | .000  | 0   | 2     | 2   | 2.6 | 0   | 1  | 0   | 0   | 0   | 0   | 5.4 |
| FLORIDA ST.          | 01/27/19 |    | 18  | 0-0    | .000  | 0-0     | .000  | 0-0     | .000  | 0   | 4     | 4   | 2.7 | 2   | 3  | 2   | 0   | 0   | 0   | 5.1 |
| at Pitt              | 1/31/19  |    | 28  | 1-4    | .250  | 1-4     | .250  | 0-0     | .000  | 0   | 3     | 3   | 2.7 | 0   | 0  | 1   | 0   | - 1 | 3   | 5.0 |
| at Boston College    | 02/03/19 |    | 12  | 0-1    | .000  | 0-1     | .000  | 0-0     | .000  | 0   | 0     | 0   | 2.6 | 0   | 0  | 0   | 0   | 0   | 0   | 4.8 |
| LOUISVILLE           | 02/10/19 |    | 16  | 2-3    | .667  | 2-2     | 1.000 | 0-0     | .000  | 0   | 1     | 1   | 2.5 | 4   | 1  | 0   | 0   | 0   | 6   | 4.8 |
| at Duke              | 02-14-19 |    | 5   | 1-1    | 1.000 | 1-1     | 1.000 | 0-0     | .000  | 0   | 0     | 0   | 2.4 | 3   | 0  | 1   | 0   | 0   | 3   | 4.8 |
| at Georgia Tech      | 02/17/19 |    | 20  | 0-7    | .000  | 0-7     | .000  | 0-0     | .000  | 0   | 0     | 0   | 2.3 | 2   | 1  | 0   | 0   | 1   | 0   | 4.6 |
| MIAMI                | 02/21/19 |    | 12  | 0-3    | .000  | 0-2     | .000  | 0-0     | .000  | 0   | 0     | 0   | 2.2 | 0   | 1  | 0   | 0   | 1   | 0   | 4.4 |
| at County University | 02/24/19 |    | 19  | 2-5    | .400  | 2-5     | .400  | 0-0     | .000  | 0   | - 1   | 1   | 2.2 | 2   | 0  | 2   | 1   | 0   | 6   | 4.4 |
| VIRGINIA             | 02/28/19 |    | 17  | 0-2    | .000  | 0-2     | .000  | 0-0     | .000  | 0   | - 1   | 1   | 2.1 | 1   | 1  | 0   | 0   | 0   | 0   | 4.3 |
| WAKE FOREST          | 03/03/19 |    | 16  | 0-3    | .000  | 0-3     | .000  | 0-0     | .000  | 0   | 0     | 0   | 2.1 | 1   | 0  | 0   | 1   | 0   | 0   | 4.1 |
| Totals               |          | 19 | 691 | 38-141 | .270  | 37-130  | .285  | 7-10    | .700  | 3   | 57    | 60  | 2.1 | 54  | 25 | 26  | 7   | 16  | 120 | 4.1 |

Minutes/game: 23.8 Points/game: 4.1 FG Pct: 27.0 3FG Pct: 28.5

sists/game: 0.9 rnovers/game: 0.9 Assist/turnover ratio: 1.0

## 11 REGAN MAGARITY

Forward | 6-3 | r-Sr.
 Norkkoping, Sweden (Igelstavikens Gymnasium)



| SEASON HIGHS     |                                      |
|------------------|--------------------------------------|
| Points           | 30, at Boston College, 2/3/19        |
| Minutes          | 44, vs. Syracuse, 1/6/19             |
| G Made           | 11, at Boston College, 2/3/19        |
| G Attempts       | 17, vs. Mount St. Mary's, 12/16/18   |
| 3-pt FG Made     | 3, 2x last at Georgia Tech, 2/17/19  |
| 3-pt FG Attempts | 5, vs. Dayton, 12/20/18              |
| T Made           | 7, 2x last at Boston College, 2/3/19 |
| T Attempts       | 10, 2x last vs. VIIIanova, 11/24/18  |
| Rebounds         | 19, vs Miami, 2/21/19                |
|                  |                                      |

7, at Pitt, 1/31/19

4. vs. Davton, 12/20/18

6, 2x last vs. Radford, 12/04/18

| Points           | 30, at Boston College, 2/3/19       |
|------------------|-------------------------------------|
| Minutes          | 44, vs. Syracuse, 1/6/19            |
| FG Made          | 12, at George Mason, 11/14/14       |
| FG Attempts      | 22, vs. Radford, 12/03/17           |
| 3-pt FG Made     | 4, 2x last vs. Miami, 1/28/2018     |
| 3-pt FG Attempts | 6, 4x last vs. Miami, 1/28/18       |
| FT Made          | 7, 2x last vs. Villanova, 11/24/18  |
| FT Attempts      | 10, 2x last vs. Villanova, 11/24/18 |
| Rebounds         | 19, vs Miami, 2/21`/19              |
| Assists          | 5, 3x last vs. Syracuse, 1/6/19     |
| Blocks           | 6, 3x last vs. Radford, 12/04/18    |
| Steals           | 5, vs. Boston College, 1/03/16      |
|                  |                                     |

| REGAN I | MAGAR | ITY'S ( | CAREER | STATI | STICS |      |      |      |      |      |      |     |     |     |      |      |      |
|---------|-------|---------|--------|-------|-------|------|------|------|------|------|------|-----|-----|-----|------|------|------|
| Year    | GP    | GS      | FGM    | FG%   | 3FGM  | 3FG% | FT%  | Reb  | Avg. | Ast. | Avg. | то  | Blk | Stl | Pts  | Avg. | Min  |
| 14-15   | 5     | 5       | 29     | .569  | 0     | .000 | .600 | 53   | 10.6 | 9    | 1.8  | 15  | 8   | 3   | 70   | 14.0 | 153  |
| 15-16   | 24    | 19      | 61     | .404  | 8     | .235 | .719 | 138  | 5.8  | 20   | 8.0  | 61  | 15  | 24  | 176  | 7.3  | 557  |
| 16-17   | 33    | 33      | 174    | .510  | 33    | .347 | .684 | 316  | 9.6  | 32   | 1.0  | 82  | 51  | 25  | 446  | 13.5 | 1101 |
| 17-18   | 37    | 37      | 188    | .439  | 37    | .316 | .691 | 357  | 9.6  | 53   | 1.4  | 113 | 52  | 42  | 489  | 13.2 | 1271 |
| 18-19   | 29    | 29      | 164    | .494  | 21    | .304 | .734 | 375  | 12.9 | 66   | 2.3  | 60  | 52  | 31  | 418  | 14.4 | 1028 |
| Career  | 128   | 123     | 616    | .473  | 99    | .311 | .700 | 1239 | 9.7  | 180  | 1.4  | 331 | 178 | 125 | 1599 | 12.5 | 4110 |

#### THE STAT CREW SYSTEM Virginia Tech Individual Game-by-Game (as of Mar 04, 2019) All games

#### #11 Regan Magarity

|                      |          |    |      | Total   |      | 3-Poin  |       | Free th | rows  |     | Rebou |     |      |    |    |     |     |     |     |      |
|----------------------|----------|----|------|---------|------|---------|-------|---------|-------|-----|-------|-----|------|----|----|-----|-----|-----|-----|------|
| Opponent             | Date     | gs | min  | fg-fga  | pct  | 3fg-fga | pct   | ft-fta  | pct   | off | def   | tot | avg  | pf |    | t/o | blk | stl | pts | avg  |
| USC UPSTATE          | 11/06/18 | ٠  | 31   | 3-7     | .429 | 0-1     | .000  | 6-10    | .600  | 5   | 10    | 15  | 15.0 | 1  | 4  | 1   | 1   | 0   | 12  | 12.0 |
| GA. SOUTHERN         | 11/10/18 | ٠  | 21   | 9-13    | .692 | 0-2     | .000  | 0-0     | .000  | 2   | 9     | 11  | 13.0 | 2  | 1  | 1   | 0   | 0   | 18  |      |
| at Liberty           | 11/13/18 | ٠  | 39   | 4-10    | .400 | 1-3     | .333  | 0-2     | .000  | 2   | 13    | 15  | 13.7 | 1  | 0  | 1   | 1   | 2   | 9   | 13.0 |
| MONMOUTH             | 11/16/18 | ٠  | 31   | 6-14    | .429 | 1-2     | .500  | 0-0     | .000  | 3   | 11    | 14  | 13.8 | -1 | 2  | 3   | 6   | 2   | 13  |      |
| CHATTANOOGA          | 11/19/18 | ٠  | 28   | 5-10    | .500 | 1-1     | 1.000 | 4-4     | 1.000 | 3   | 11    | 14  | 13.8 | 3  | 1  | 4   | 2   | 0   | 15  | 13.4 |
| vs Villanova         | 11/24/18 | ٠  | 39   | 5-12    | .417 | 1-3     | .333  | 7-10    | .700  | 3   | 13    | 16  | 14.2 | 1  | 2  | 0   | 0   | 1   | 18  | 14.2 |
| vs Richmond          | 11/25/18 | ٠  | 32   | 7-9     | .778 | 0-1     | .000  | 4-5     | .800  | 2   | 13    | 15  | 14.3 | 4  | 4  | 3   | 0   | 0   | 18  | 14.7 |
| RUTGERS              | 11/28/18 | ٠  | 37   | 2-6     | .333 | 0-2     | .000  | 5-6     | .833  | 2   | 12    | 14  | 14.3 | 2  | 2  | 2   | 1   | 0   | 9   | 14.0 |
| RADFORD              | 12/04/18 | ٠  | 38   | 2-10    | .200 | 0-1     | .000  | 0-0     | .000  | 1   | 15    | 16  | 14.4 | 2  | 2  | 2   | 6   | 2   | 4   | 12.9 |
| MT. ST. MARY'S       | 12/16/18 | ٠  | 32   | 8-17    | .471 | 1-3     | .333  | 1-1     | 1.000 | 2   | 8     | 10  | 14.0 | 3  | 1  | 2   | 2   | 1   | 18  | 13.4 |
| vs DAYTON            | 12/20/18 | ٠  | 38   | 7-14    | .500 | 2-5     | .400  | 4-6     | .667  | 0   | 10    | 10  | 13.6 | 3  | 5  | 1   | 1   | 4   | 20  | 14.0 |
| vs Ohio State        | 12/21/18 | ٠  | 40   | 6-13    | .462 | 3-4     | .750  | 0-0     | .000  | - 1 | 14    | 15  | 13.8 | 1  | 3  | 0   | 2   | 0   | 15  | 14.1 |
| LONGWOOD             | 12/29/18 | ٠  | 26   | 6-11    | .545 | 0-1     | .000  | 1-2     | .500  | 5   | 13    | 18  | 14.1 | 2  | 4  | 1   | 3   | 1   | 13  | 14.0 |
| at Miami             | 01/03/19 | ٠  | 34   | 5-12    | .417 | 0-3     | .000  | 0-0     | .000  | 2   | 5     | 7   | 13.6 | 4  | 3  | 2   | 1   | 0   | 10  | 13.7 |
| SYRACUSE             | 01/06/19 | ٠  | 44   | 8-11    | .727 | 2-3     | .667  | 0-0     | .000  | 2   | 8     | 10  | 13.3 | 2  | 5  | 7   | 1   | 1   | 18  | 14.0 |
| at Virginia          | 01/10/19 | ٠  | 40   | 4-10    | .400 | 1-2     | .500  | 1-1     | 1.000 | 3   | 8     | 11  | 13.2 | 3  | 1  | 3   | 2   | 0   | 10  | 13.8 |
| NOTRE DAME           | 01/16/19 | ٠  | 37   | 5-9     | .556 | 0-0     | .000  | 1-2     | .500  | 3   | 5     | 8   | 12.9 | 4  | 1  | 3   | 3   | 0   | 11  | 13.6 |
| at #8 NC State       | 01/20/19 | ٠  | 41   | 4-11    | .364 | 0-3     | .000  | 0-0     | .000  | 0   | 3     | 3   | 12.3 | 5  | 2  | 1   | 1   | 2   | 8   | 13.3 |
| NORTH CAROLINA       | 01/24/19 | ٠  | 33   | 2-8     | .250 | 0-1     | .000  | 5-6     | .833  | 4   | 7     | 11  | 12.3 | 4  | 3  | 0   | 0   | 1   | 9   | 13.1 |
| FLORIDA ST.          | 01/27/19 | ٠  | 36   | 5-12    | .417 | 0-3     | .000  | 2-3     | .667  | 3   | 7     | 10  | 12.2 | 3  | 1  | 2   | 4   | 1   | 12  | 13.0 |
| at Pitt              | 1/31/19  | ٠  | 34   | 6-11    | .545 | 1-3     | .333  | 1-3     | .333  | 5   | 12    | 17  | 12.4 | 2  | 7  | 4   | 3   | 2   | 14  | 13.0 |
| at Boston College    | 02/03/19 | ٠  | 37   | 11-16   | .688 | 1-3     | .333  | 7-7     | 1.000 | 2   | 12    | 14  | 12.5 | 4  | 0  | 2   | 1   | 3   | 30  | 13.8 |
| LOUISVILLE           | 02/10/19 | ٠  | 34   | 4-12    | .333 | 0-3     | .000  | 6-6     | 1.000 | 3   | 5     | 8   | 12.3 | 2  | 0  | 2   | 0   | 0   | 14  | 13.8 |
| at Duke              | 02-14-19 | ٠  | 39   | 9-15    | .600 | 0-3     | .000  | 4-5     | .800  | 5   | 13    | 18  | 12.5 | 1  | 3  | 4   | 1   | 1   | 22  | 14.2 |
| at Georgia Tech      | 02/17/19 | ٠  | 40   | 8-13    | .615 | 3-4     | .750  | 0-1     | .000  | 4   | 10    | 14  | 12.6 | 4  | 2  | 2   | 3   | 2   | 19  | 14.4 |
| MIAMI                | 02/21/19 | ٠  | 40   | 3-15    | .200 | 0-3     | .000  | 1-2     | .500  | 9   | 10    | 19  | 12.8 | 3  | 3  | 0   | 3   | 1   | 7   | 14.1 |
| at County University | 02/24/19 | ٠  | 29   | 8-12    | .667 | 0-1     | .000  | 1-1     | 1.000 | 2   | 8     | 10  | 12.7 | 5  | 1  | 1   | 0   | 1   | 17  | 14.2 |
| VIRGINIA             | 02/28/19 | ٠  | 40   | 6-12    | .500 | 2-4     | .500  | 4-4     | 1.000 | 3   | 14    | 17  | 12.9 | 2  | 0  | 3   | 2   | 1   | 18  | 14.3 |
| WAKE FOREST          | 03/03/19 | ٠  | 38   | 6-7     | .857 | 1-1     | 1.000 | 4-7     | .571  | 2   | 13    | 15  | 12.9 | 2  | 3  | 3   | 2   | 2   | 17  | 14.4 |
| Totals               |          | 29 | 1028 | 164-332 | .494 | 21-69   | .304  | 69-94   | .734  | 83  | 292   | 375 | 12.9 | 76 | 66 | 60  | 52  | 31  | 418 | 14.4 |

Games played: 29 Minutes/game: 35.4 Points/game: 14.4 FG Pct: 49.4 3FG Pct: 30.4 FT Pct: 73.4 Rebounds/game: 12.9 Assists/game: 2.3 Turnovers/game: 2.1 Assist/turnover ratio: 1.1 Steals/game: 1.1

#### **REGAN MAGARITY'S CAREER HIGHLIGHTS**

- Already holds the school record for rebounds, became the first player in program history to record 1,000
- The only woman in Virginia Tech history to record 1,000 points and 1,000 blocks

**CAREER HIGHS** 

- Is first all-time in double-doubles and is ranked third in blocks
- WNIT All-Tournament Team 2018
- All-ACC Academic two times (2017 & 2018)

#### **2018-19 HIGHLIGHTS**

- Season rebound tally is already third most in a single season at Virginia Tech
- Leading the conference in rebounds at 12.6 per contest.
- Is sixth nationally in total rebounds with 314 to her credit.
- One of 10 active players nationwide to have 1,000 points and 1,000 rebounds
- Was named the ACC's Player of the Week on February 4 after dropping a career best 30 points in a win at Boston College and tallying two double-doubles in road victories that week.
- Currently fifth all-time in scoring in Virginia Tech history

#### **PRIOR TO VIRGINIA TECH**

- Played club baskletball with SBBK and earned Swedish All-Stars honors in 2010 and 2011.
- Named Swedish MVP competing in the U-16 and U-20 national championships

#### **OF NOTE**

 Magarity comes from a basketball family. Her father Bill played hoops at University of Georgia and oplayed for the New York Nets in the ABA. Her mother played for the Swedish national team and her brother Will played at Davidson.

@HokiesWBB

## **14 KAELA KINDER**

Guard | 5-10 | Jr. Inwood, N.Y. (Christ the King)



| SEASON HIGHS (has not appeared yet) | CAREER HIGHS     |  |
|-------------------------------------|------------------|--|
| Points -                            | Points           | 10, vs. Delaware State, 12/30/16       |
| Minutes -                           | Minutes          | 26, vs. UMES, 12/06/17                 |
| FG Made -                           | FG Made          | 5, vs. Delaware State, 12/30/16        |
| FG Attempts -                       | FG Attempts      | 8, vs. Delaware State, 12/30/16        |
| 3-pt FG Made -                      | 3-pt FG Made     | 1, 3x last vs Notre Dame, 2/02/17      |
| 3-pt FG Attempts -                  | 3-pt FG Attempts | 2, 4x last vs. UMES, 12/06/17          |
| FT Made -                           | FT Made          | 2, 5x last vs. High Point. 12/16/17    |
| FT Attempts -                       | FT Attempts      | 4, 2x last vs Bowling Green, 12/11/16  |
| Rebounds -                          | Rebounds         | 12, vs. Gardner-Webb, 12/05/16         |
| Assists -                           | Assists          | 3, vs. UMES, 12/06/17                  |
| Blocks -                            | Blocks           | 2, 2x last vs. UMES, 12/06/17          |
| Steals -                            | Steals           | 4, vs. College of Charleston, 11/22/16 |
|                                     |                  |  |

| KAELA K | INDER' | S CAR | EER ST | ATISTI | cs   |      |      |     |      |      |      |    |     |     |     |      |     |
|---------|--------|-------|--------|--------|------|------|------|-----|------|------|------|----|-----|-----|-----|------|-----|
| Year    | GP     | GS    | FGM    | FG%    | 3FGM | 3FG% | FT%  | Reb | Avg. | Ast. | Avg. | то | Blk | Stl | Pts | Avg. | Min |
| 16-17   | 34     | 0     | 28     | .394   | 3    | .429 | .353 | 101 | 3.0  | 13   | 0.4  | 20 | 9   | 7   | 65  | 1.9  | 354 |
| 17-18   | 15     | 0     | 7      | .350   | 0    | .000 | .733 | 30  | 2.0  | 9    | 0.6  | 14 | 5   | 5   | 25  | 1.7  | 155 |
| 18-19   | -      | -     | -      | -      | -    | -    | -    | -   | -    | -    | -    | -  | -   | -   | -   | -    | -   |
| Career  | 49     | 0     | 35     | .385   | 3    | .273 | .531 | 131 | 2.7  | 22   | 0.4  | 34 | 14  | 12  | 90  | 1.8  | 509 |

#### KAELA KINDER'S CAREER HIGHLIGHTS

• Has scored in double figures once in her career, a 88-48 win over Delaware State where she scored 10 points.

#### **2018-19 HIGHLIGHTS**

• Has not appeared this season.

- Kinder was rated a 3-star recruit by ESPN HoopGurlz and was 25th amongst guards.
  As a senior, she was named a NYSSWA Fifth Team All-State member in addition to being an All-Queens first team selection. Her team won the CHSAA Brooklyn/Queens Division I crown and they were the varsity Diocesan Champions.

## **23 RACHEL CAMP**

Guard | 5-10 | r-Sr.
 Forest City, N.C. (East Rutherford)



| SEASON HIGHS     |                                   |
|------------------|-----------------------------------|
| Points           | 10, at Liberty, 11/13/18          |
| Minutes          | 37, at Liberty, 11/13/18          |
| FG Made          | 3, 4x last vs. Radford, 12/04/18  |
| FG Attempts      | 8, 3x last vs. Radford, 12/04/18  |
| 3-pt FG Made     | 2, at Liberty, 11/13/18           |
| 3-pt FG Attempts | 3, vs. Radford, 12/04/18          |
| FT Made          | 4 2x, last vs. Longwood, 12/29/18 |
| FT Attempts      | 7, 2x last vs. Monmouth, 11/16/18 |
| Rebounds         | 4, vs. Monmouth, 11/16/18         |
| Assists          | 6, at Liberty, 11/13/18           |
| Blocks           | 2, vs. Georgia Southern, 11/12/18 |
| Steals           | 2. 2x last vs. Rutgers, 11/28/18  |

| CAREER HIGHS     |  |
|------------------|--|
| Points           | 33, vs. Western Carolina, 12/14/14     |
| Minutes          | 40, at Indiana, 3/31/18                |
| FG Made          | 13, vs. Western Carolina, 12/14/14     |
| FG Attempts      | 21, vs. Western Carolina, 12/14/14     |
| 3-pt FG Made     | 4, vs. Western Carolina, 12/14/14      |
| 3-pt FG Attempts | 7, 2x last vs. Virginia, 1/04/18       |
| FT Made          | 13, 2x last vs. Alabama, 3/25/18       |
| FT Attempts      | 15, vs. East Tennessee State, 11/29/14 |
| Rebounds         | 13, vs. Longwood, 12/06/18             |
| Assists          | 6, 3x last at Liberty, 11/13/18        |
| Blocks           | 2, 2x last vs. GA Southern, 11/10/18   |
| Steals           | 4, vs. Pitt, 1/11/18                   |
|                  |  |

| RACHEL | CAMP' | S CAR | EER ST | ATISTIC | cs   |      |      |     |      |      |      |     |     |     |     |      |      |
|--------|-------|-------|--------|---------|------|------|------|-----|------|------|------|-----|-----|-----|-----|------|------|
| Year   | GP    | GS    | FGM    | FG%     | 3FGM | 3FG% | FT%  | Reb | Avg. | Ast. | Avg. | то  | Blk | Stl | Pts | Avg. | Min  |
| 14-15  | 32    | 28    | 127    | .394    | 22   | .278 | .693 | 178 | 5.6  | 58   | 1.8  | 92  | 8   | 21  | 364 | 10.0 | 886  |
| 15-16  | 27    | 3     | 41     | .406    | 7    | .250 | .807 | 74  | 2.7  | 17   | 0.6  | 41  | 1   | 13  | 135 | 10.0 | 383  |
| 16-17  | 0     | 0     | 0      | 0       | 0    | 0    | 0    | 0   | 0    | 0    | 0    | 0   | 0   | 0   | 0   | 0    | 0    |
| 17-18  | 37    | 27    | 101    | .383    | 19   | .268 | .733 | 193 | 5.2  | 71   | 1.9  | 98  | 10  | 27  | 317 | 8.6  | 999  |
| 18-19  | 28    | 16    | 38     | .358    | 5    | .227 | .686 | 80  | 2.9  | 46   | 1.6  | 66  | 7   | 11  | 105 | 3.8  | 545  |
| Career | 124   | 74    | 307    | .387    | 53   | .265 | .726 | 525 | 4.2  | 192  | 1.5  | 297 | 26  | 72  | 921 | 7.4  | 2813 |

#### **RACHEL CAMP'S CAREER HIGHLIGHTS**

Scored 33 points in a win over Western Carolina in her freshman season

#### **2018-19 HIGHLIGHTS**

Reached double figures with 10 points at Liberty.

#### **PRIOR TO VIRGINIA TECH**

- Scored over 3,000 points during her four years at East Rutherford, earning MVP honors each season.
- Was tabbed an AP All-State and first team NCBCA All-State performer after averaging 28.4 points per game her senior season.

#### THE STAT CREW SYSTEM Virginia Tech Individual Game-by-Game (as of Mar 04, 2019) All games

#### #23 Rachel Camp

|                      |          |    |     | Tota   | ı     | 3-Poin  | ters  | Free th | rows  |     | Rebou | nds |     |    |    |     |     |     |     |     |
|----------------------|----------|----|-----|--------|-------|---------|-------|---------|-------|-----|-------|-----|-----|----|----|-----|-----|-----|-----|-----|
| Opponent             | Date     | gs | min | fg-fga | pct   | 3fg-fga | pct   | ft-fta  | pct   | off | def   | tot | avg | pf | а  | t/o | blk | sti | pts | avg |
| USC UPSTATE          | 11/06/18 | ٠  | 28  | 3-8    | .375  | 0-1     | .000  | 1-1     | 1.000 | - 1 | 1     | 2   | 2.0 | 1  | 3  | 3   | 0   | 1   | 7   | 7.0 |
| GA. SOUTHERN         | 11/10/18 | ٠  | 26  | 2-5    | .400  | 0-0     | .000  | 0-0     | .000  | 2   | 4     | 6   | 4.0 | 1  | 1  | 3   | 2   | 2   | 4   | 5.5 |
| at Liberty           | 11/13/18 | ٠  | 37  | 3-8    | .375  | 2-2     | 1.000 | 2-4     | .500  | 0   | 3     | 3   | 3.7 | 3  | 6  | 3   | 0   | 1   | 10  | 7.0 |
| MONMOUTH             | 11/16/18 | ٠  | 23  | 1-4    | .250  | 1-2     | .500  | 4-4     | 1.000 | 3   | 4     | 7   | 4.5 | 2  | 5  | 4   | 1   | 0   | 7   | 7.0 |
| CHATTANOOGA          | 11/19/18 | ٠  | 16  | 0-4    | .000  | 0-1     | .000  | 0-0     | .000  | 0   | 1     | 1   | 3.8 | 3  | 2  | 1   | 0   | 2   | 0   | 5.6 |
| vs Villanova         | 11/24/18 | ٠  | 31  | 3-7    | .429  | 0-0     | .000  | 2-2     | 1.000 | 2   | 4     | 6   | 4.2 | 3  | 2  | 5   | 0   | 1   | 8   | 6.0 |
| vs Richmond          | 11/25/18 | ٠  | 21  | 2-2    | 1.000 | 0-0     | .000  | 2-2     | 1.000 | 3   | 2     | 5   | 4.3 | 1  | 2  | 6   | 0   | 1   | 6   | 6.0 |
| RUTGERS              | 11/28/18 | ٠  | 31  | 2-3    | .667  | 0-0     | .000  | 2-2     | 1.000 | 1   | 3     | 4   | 4.3 | 0  | 0  | 2   | 1   | 2   | 6   | 6.0 |
| RADFORD              | 12/04/18 | ٠  | 33  | 3-8    | .375  | 1-3     | .333  | 0-0     | .000  | 0   | 3     | 3   | 4.1 | 0  | 0  | 4   | 0   | 1   | 7   | 6.1 |
| MT. ST. MARY'S       | 12/16/18 | ٠  | 17  | 2-5    | .400  | 0-1     | .000  | 1-1     | 1.000 | 4   | 5     | 9   | 4.6 | 0  | 0  | 2   | 0   | 0   | 5   | 6.0 |
| vs DAYTON            | 12/20/18 | ٠  | 26  | 0-1    | .000  | 0-0     | .000  | 1-4     | .250  | - 1 | 3     | 4   | 4.5 | 4  | 3  | 0   | 1   | 0   | - 1 | 5.5 |
| vs Ohio State        | 12/21/18 | ٠  | 24  | 0-2    | .000  | 0-1     | .000  | 2-2     | 1.000 | 0   | - 1   | - 1 | 4.3 | 1  | 2  | 2   | 0   | 0   | 2   | 5.3 |
| LONGWOOD             | 12/29/18 | ٠  | 23  | 2-5    | .400  | 0-2     | .000  | 4-4     | 1.000 | 3   | 2     | 5   | 4.3 | 1  | 6  | 2   | 2   | 0   | 8   | 5.5 |
| at Miami             | 01/03/19 | ٠  | 28  | 2-4    | .500  | 0-1     | .000  | 0-0     | .000  | 0   | 1     | - 1 | 4.1 | 1  | 3  | 2   | 0   | 0   | 4   | 5.4 |
| SYRACUSE             | 01/06/19 | ٠  | 20  | 1-2    | .500  | 0-0     | .000  | 0-0     | .000  | - 1 | - 1   | 2   | 3.9 | 2  | 0  | 4   | 0   | 0   | 2   | 5.1 |
| NOTRE DAME           | 01/16/19 |    | 19  | 1-6    | .167  | 0-1     | .000  | 0-0     | .000  | 2   | 0     | 2   | 3.8 | 2  | 1  | 4   | 0   | 0   | 2   | 4.9 |
| at #8 NC State       | 01/20/19 |    | 14  | 2-3    | .667  | 0-0     | .000  | 0-1     | .000  | 0   | 1     | - 1 | 3.6 | 1  | 2  | 1   | 0   | 0   | 4   | 4.9 |
| NORTH CAROLINA       | 01/24/19 |    | 17  | 1-3    | .333  | 0-1     | .000  | 0-0     | .000  | 1   | 0     | - 1 | 3.5 | 0  | 3  | 0   | 0   | 0   | 2   | 4.7 |
| FLORIDA ST.          | 01/27/19 |    | 6   | 0-1    | .000  | 0-0     | .000  | 0-0     | .000  | 0   | 0     | 0   | 3.3 | 2  | 1  | 3   | 0   | 0   | 0   | 4.5 |
| at Pitt              | 1/31/19  |    | 9   | 0-1    | .000  | 0-1     | .000  | 1-2     | .500  | 0   | 2     | 2   | 3.3 | 0  | 0  | 2   | 0   | 0   | - 1 | 4.3 |
| at Boston College    | 02/03/19 | ٠  | 26  | 3-7    | .429  | 0-1     | .000  | 0-2     | .000  | 0   | 1     | - 1 | 3.1 | 2  | 1  | 4   | 0   | 0   | 6   | 4.4 |
| LOUISVILLE           | 02/10/19 |    | 13  | 1-6    | .167  | 0-0     | .000  | 2-3     | .667  | - 1 | 4     | 5   | 3.2 | 1  | 1  | 3   | 0   | 0   | 4   | 4.4 |
| at Duke              | 02-14-19 |    | 13  | 1-2    | .500  | 0-0     | .000  | 0-0     | .000  | 2   | 1     | 3   | 3.2 | 1  | 1  | 1   | 0   | 0   | 2   | 4.3 |
| at Georgia Tech      | 02/17/19 |    | 12  | 1-2    | .500  | 0-0     | .000  | 0-0     | .000  | 0   | 2     | 2   | 3.2 | 1  | 1  | 0   | 0   | 0   | 2   | 4.2 |
| MIAMI                | 02/21/19 |    | 7   | 0-1    | .000  | 0-0     | .000  | 0-0     | .000  | - 1 | - 1   | 2   | 3.1 | 1  | 0  | 4   | 0   | 0   | 0   | 4.0 |
| at County University | 02/24/19 |    | 7   | 1-2    | .500  | 0-1     | .000  | 0-1     | .000  | 0   | 0     | 0   | 3.0 | 0  | 0  | 0   | 0   | 0   | 2   | 3.9 |
| VIRGINIA             | 02/28/19 |    | 4   | 0-1    | .000  | 0-1     | .000  | 0-0     | .000  | 0   | 0     | 0   | 2.9 | 0  | 0  | 0   | 0   | 0   | 0   | 3.8 |
| WAKE FOREST          | 03/03/19 |    | 14  | 1-3    | .333  | 1-2     | .500  | 0-0     | .000  | 1   | 1     | 2   | 2.9 | 1  | 0  | 1   | 0   | 0   | 3   | 3.8 |
| Totals               |          | 16 | 545 | 38-106 | .358  | 5-22    | .227  | 24-35   | .686  | 29  | 51    | 80  | 2.9 | 35 | 46 | 66  | 7   | 11  | 105 | 3.8 |

Games played: 28 Minutes/game: 19.5 Points/game: 3.8 FG Pct: 35.8 3FG Pct: 22.7 FT Pct: 68.6 Rebounds/game: 2.9 Assists/game: 1.6 Turnovers/game: 2.4 Assist/turnover ratio: 0.7 Steals/game: 0.4 Blocks/game: 0.3

## **25 ALEXIS JEAN**

■ Forward | 6-1 | Sr. Port St. Lucie, Fla. (Treasure Coast/Kennsesaw State/Palm Beach State)



| SEASON HIGHS     |  |
|------------------|--|
| Points           | 8 2x, last vs. Florida State, 1/27/19  |
| Minutes          | 30, vs. Florida State, 1/27/19         |
| FG Made          | 3, vs. North Carolina, 1/24/19         |
| FG Attempts      | 7, at Duke, 2/14/19                    |
| 3-pt FG Made     | 2, 3x, last at Duke, 2/14/19           |
| 3-pt FG Attempts | 5, 2x, last vs. Florida State, 1/27/19 |
| FT Made          | 2, vs. Florida State, 1/27/19          |
| FT Attempts      | 2, at NC State, 1/20/19                |
| Rebounds         | 5, 2x, last vs. Florida State, 1/27/19 |
| Assists          | 1, 2x last at Pitt, 1/31/19            |
| Blocks           | 1, at Clemson, 2/26/19                 |
| Steals           | 3, at NC State, 1/20/19                |

| CAREER HIGHS (A  | AT VIRGINIA TECH)                    |
|------------------|--------------------------------------|
| Points           | 19, vs. USC Upstate, 11/17/18        |
| Minutes          | 38, at Notre Dame, 2/22/18           |
| FG Made          | 8, vs. USC Upstate, 11/17/18         |
| FG Attempts      | 14, 2x last vs. Navy, 3/16/18        |
| 3-pt FG Made     | 3, 3x last vs. Fordham, 3/22/18      |
| 3-pt FG Attempts | 8, vs. George Mason, 3/18/18         |
| FT Made          | 4, 3x last at Notre Dame, 2/22/18    |
| FT Attempts      | 6, 2x last vs. George Mason, 3/18/18 |
| Rebounds         | 14, 2x last vs. Navy, 3/16/18        |
| Assists          | 3, 2x last at Miami, 2/27/18         |
| Blocks           | 4, vs. Georgia Tech, 1/25/18         |
| Steals           | 3 2x, last at NC State, 1/20/19      |
|                  |                                      |

04DEED 1110110 /47 1/1D01114 7F011

| ALEXIS J | IEAN'S | CARE | ER STAT | ISTICS | 3    |      |      |     |      |      |      |    |     |     |     |      |     |
|----------|--------|------|---------|--------|------|------|------|-----|------|------|------|----|-----|-----|-----|------|-----|
| Year     | GP     | GS   | FGM     | FG%    | 3FGM | 3FG% | FT%  | Reb | Avg. | Ast. | Avg. | то | Blk | Stl | Pts | Avg. | Min |
| 17-18    | 30     | 27   | 96      | .390   | 34   | .318 | .649 | 182 | 6.1  | 30   | 1.0  | 49 | 18  | 18  | 263 | 8.8  | 778 |
| 18-19    | 16     | 3    | 13      | .310   | 9    | .310 | .500 | 30  | 1.9  | 2    | 0.1  | 9  | 1   | 3   | 37  | 2.3  | 200 |
| Career   | 46     | 30   | 109     | .378   | 43   | .316 | .639 | 212 | 4.6  | 32   | 0.7  | 58 | 19  | 21  | 300 | 6.5  | 978 |

#### **ALEXIS JEAN'S CAREER HIGHLIGHTS**

 Recorded three double-doubles in her first season in Blacksburg

#### **2018-19 HIGHLIGHTS**

- Got her first minutes of the season against Rutgers logging 7 minutes. She made one 3-pointer.
- Returned to the starting lineup on Jan. 27 against Florida State

#### PRIOR TO VIRGINIA TECH

- Played at Palm Beach State in 2016-17 starting 26 games. averaging 19.6 points and 9.8 rebounds. She was named the Southern Conference Player of the Year as well as a first team All-American and All-Tournament.
- Prior to State, Jean played for one year at Kennesaw State playing 20 games averaging 3.3 points and 2.7 rebounds.

#### THE STAT CREW SYSTEM Virginia Tech Individual Game-by-Game (as of Mar 04, 2019) All games #25 Alexis Jean

#### Opponent RUTGERS SYRACUSE 1.000 0-0 .000 .000 0-0 .000 11/28/18 01/06/19 0 0 0 0.0 3 0 1 0 0 1 1 2 1.0 0 0 0 0 0 at Virginia NOTRE DAME 01/10/19 01/16/19 .000 0-0 1.000 1-1 .500 2-5 .333 2-5 .000 0-4 .000 0-0 .500 1-1 .286 2-5 .000 0-1 .250 0-2 .000 0-1 at #8 NC State 01/20/19 NORTH CAROLINA 01/24/19 FLORIDA ST. at Pitt at Boston College LOUISVILLE at Duke at Georgia Tech MIAMI 02/21/19 at County University 02/24/19 WAKE FOREST Totals 03/03/19

Games played: 16 Minutes/game: 12.5 Points/game: 2.3 FG Pct: 31.0 3FG Pct: 31.0 FT Pct: 50.0

Rebounds/game: 1.9 Assists/game: 0.1 Turnovers/game: 0.6 Assist/turnover ratio: 0. Steals/game: 0.2 Blocks/game: 0.1

## **34 ERINN BROOKS**

Forward | 5-10 | Sr.
 Union Hall, Va. (Franklin County)



| SEASON HIGHS     |                                      | CAREER HIGHS     |  |
|------------------|--------------------------------------|------------------|--|
| Points           | 4, vs. Georgia Southern, 11/10/18    | Points           | 5, vs. Delaware State, 12/30/18          |
| Minutes          | 8, 2x last vs. Chattanooga, 11/19/18 | Minutes          | 11, vs. Clemson, 3/01/17                 |
| FG Made          | 2, vs. Georgia Southern, 11/10/18    | FG Made          | 2, 2x last vs. SA Georgia, 11/10/18      |
| FG Attempts      | 2, 2x last vs. Chattanooga, 11/19/18 | FG Attempts      | 5, vs. Delaware State, 12/30/18          |
| 3-pt FG Made     | -                                    | 3-pt FG Made     | -  |
| 3-pt FG Attempts | -                                    | 3-pt FG Attempts | -  |
| FT Made          | -                                    | FT Made          | 2, vs. Central Connecticut St., 12/07/16 |
| FT Attempts      | -                                    | FT Attempts      | 2, 2x last vs UMES, 12/06/17             |
| Rebounds         | 2, vs. Chattanooga, 11/19/18         | Rebounds         | 3, vs. Bowling Green, 12/11/16           |
| Assists          | 2, vs. Mount St. Mary's 12/16/18     | Assists          | 2, vs. Mount St. Mary's 12/16/18         |
| Blocks           | -                                    | Blocks           | -  |
| Steals           | 2, vs. Monmouth, 11/16/18            | Steals           | 2, vs. Monmouth, 11/16/18                |

| ERINN B | ROOKS | 'CARE | EER STA | ATISTIC | S    |      |      |     |      |      |      |    |     |     |     |      |     |
|---------|-------|-------|---------|---------|------|------|------|-----|------|------|------|----|-----|-----|-----|------|-----|
| Year    | GP    | GS    | FGM     | FG%     | 3FGM | 3FG% | FT%  | Reb | Avg. | Ast. | Avg. | то | Blk | Stl | Pts | Avg. | Min |
| 15-16   | 5     | 0     | 1       | .500    | -    | -    | .000 | 1   | 0.2  | 0    | 0.0  | 3  | 0   | 0   | 2   | 0.4  | 7   |
| 16-17   | 18    | 1     | 6       | .333    | -    | -    | .750 | 16  | 0.9  | 0    | 0.0  | 7  | 0   | 0   | 15  | 0.8  | 81  |
| 17-18   | 14    | 0     | 0       | .000    | -    | -    | .500 | 3   | 0.2  | 0    | 0.0  | 3  | 0   | 0   | 1   | 0.1  | 51  |
| 18-19   | 20    | 0     | 6       | .750    | -    | -    | .000 | 10  | 0.5  | 4    | 0.2  | 2  | 0   | 2   | 12  | 0.6  | 88  |
| Career  | 57    | 1     | 13      | .433    | -    | -    | .667 | 30  | 0.5  | 4    | 0.1  | 12 | 0   | 2   | 30  | 0.5  | 227 |

#### **ERINN BROOKS' CAREER HIGHLIGHTS**

 Scored a career best five points in a 88-48 win over Delaware State in 2016-17.

#### **2018-19 HIGHLIGHTS**

- Has seen time in every game so far.
- Registered two buckets in the game versus Georgia Southern.

#### **PRIOR TO VIRGINIA TECH**

- Was a two-time captain at Franklin County where she was All-District and All-Conference during her senior year. She averaged 13.4 points, 4.5 rebounds ans 2.6 steals per game.
- Brooks also competed in track and was the team's MVP.

#### THE STAT CREW SYSTEM Virginia Tech Individual Game-by-Game (as of Mar 04, 2019) All games

|                      |          | - 1 | Tot    | al    |         |      | Free th | rows |     | Rebou | nds | 1   |    |   |     |     |     |     |     |
|----------------------|----------|-----|--------|-------|---------|------|---------|------|-----|-------|-----|-----|----|---|-----|-----|-----|-----|-----|
| Opponent             | Date gs  | min | fg-fga | pct   | 3fg-fga | pct  | ft-fta  | pct  | off | def   | tot | avg | pf | а | t/o | blk | sti | pts | avg |
| USC UPSTATE          | 11/06/18 | 5   | 1-1    | 1.000 | 0-0     | .000 | 0-0     | .000 | 0   | 1     | 1   | 1.0 | 0  | 0 | 1   | 0   | 0   | 2   | 2.0 |
| GA. SOUTHERN         | 11/10/18 | 8   | 2-2    | 1.000 | 0-0     | .000 | 0-0     | .000 | - 1 | 0     | - 1 | 1.0 | 0  | 1 | 0   | 0   | 0   | 4   | 3.0 |
| at Liberty           | 11/13/18 | 0   | 0-0    | .000  | 0-0     | .000 | 0-0     | .000 | 0   | 0     | 0   | 0.7 | 0  | 0 | 0   | 0   | 0   | 0   | 2.0 |
| MONMOUTH             | 11/16/18 | 5   | 1-1    | 1.000 | 0-0     | .000 | 0-0     | .000 | - 1 | 0     | - 1 | 0.8 | 1  | 0 | 0   | 0   | 2   | 2   | 2.0 |
| CHATTANOOGA          | 11/19/18 | 8   | 1-2    | .500  | 0-0     | .000 | 0-0     | .000 | 0   | 2     | 2   | 1.0 | 0  | 0 | 0   | 0   | 0   | 2   | 2.0 |
| vs Villanova         | 11/24/18 | 7   | 0-0    | .000  | 0-0     | .000 | 0-0     | .000 | - 1 | 0     | - 1 | 1.0 | 0  | 0 | 0   | 0   | 0   | 0   | 1.7 |
| vs Richmond          | 11/25/18 | 6   | 0-1    | .000  | 0-0     | .000 | 0-0     | .000 | 1   | 0     | 1   | 1.0 | 0  | 1 | 0   | 0   | 0   | 0   | 1.4 |
| RUTGERS              | 11/28/18 | 0   | 0-0    | .000  | 0-0     | .000 | 0-0     | .000 | 0   | 0     | 0   | 0.9 | 0  | 0 | 0   | 0   | 0   | 0   | 1.3 |
| RADFORD              | 12/04/18 | 2   | 0-0    | .000  | 0-0     | .000 | 0-0     | .000 | 0   | 0     | 0   | 0.8 | 0  | 0 | 0   | 0   | 0   | 0   | 1.1 |
| MT. ST. MARY'S       | 12/16/18 | 10  | 0-0    | .000  | 0-0     | .000 | 0-0     | .000 | 0   | 1     | - 1 | 0.8 | 0  | 2 | 0   | 0   | 0   | 0   | 1.0 |
| vs DAYTON            | 12/20/18 | 1   | 0-0    | .000  | 0-0     | .000 | 0-0     | .000 | 0   | 0     | 0   | 0.7 | 0  | 0 | 0   | 0   | 0   | 0   | 0.9 |
| vs Ohio State        | 12/21/18 | dnp |        | -     | -       | -    | -       |      | -   | -     | -   | -   |    |   |     |     | -   | -   | -   |
| LONGWOOD             | 12/29/18 | 16  | 0-0    | .000  | 0-0     | .000 | 0-0     | .000 | 0   | 0     | 0   | 0.7 | 0  | 0 | 0   | 0   | 0   | 0   | 0.8 |
| at Miami             | 01/03/19 | 2   | 0-0    | .000  | 0-0     | .000 | 0-0     | .000 | 0   | 0     | 0   | 0.6 | 1  | 0 | 0   | 0   | 0   | 0   | 0.8 |
| NOTRE DAME           | 01/16/19 | 1   | 0-0    | .000  | 0-0     | .000 | 0-0     | .000 | 0   | 0     | 0   | 0.6 | 0  | 0 | 0   | 0   | 0   | 0   | 0.7 |
| at #8 NC State       | 01/20/19 | dnp | -      | -     |         |      | -       |      | -   | -     | -   |     |    |   | -   |     |     | -   |     |
| at Pitt              | 1/31/19  | 2   | 0-0    | .000  | 0-0     | .000 | 0-0     | .000 | 0   | 1     | 1   | 0.6 | 1  | 0 | 0   | 0   | 0   | 0   | 0.7 |
| at Boston College    | 02/03/19 | 3   | 0-0    | .000  | 0-0     | .000 | 0-0     | .000 | 0   | 0     | 0   | 0.6 | 1  | 0 | 0   | 0   | 0   | 0   | 0.6 |
| at Duke              | 02-14-19 | 0   | 0-0    | .000  | 0-0     | .000 | 0-0     | .000 | 0   | 0     | 0   | 0.5 | 0  | 0 | 0   | 0   | 0   | 0   | 0.6 |
| at Georgia Tech      | 02/17/19 | 0   | 0-0    | .000  | 0-0     | .000 | 0-0     | .000 | 0   | 0     | 0   | 0.5 | 0  | 0 | 0   | 0   | 0   | 0   | 0.6 |
| MIAMI                | 02/21/19 | 9   | 0-0    | .000  | 0-0     | .000 | 0-0     | .000 | 0   | 0     | 0   | 0.5 | 0  | 0 | 0   | 0   | 0   | 0   | 0.5 |
| at County University | 02/24/19 | dnp |        | -     |         |      |         |      | -   |       |     |     |    |   |     |     |     | -   |     |
| WAKE FOREST          | 03/03/19 | 3   | 1-1    | 1.000 | 0-0     | .000 | 0-0     | .000 | - 1 | 0     | 1   | 0.5 | 0  | 0 | 1   | 0   | 0   | 2   | 0.6 |
| Totals               | 0        | 88  | 6-8    | .750  | 0-0     | .000 | 0-0     | .000 | 5   | 5     | 10  | 0.5 | 4  | 4 | 2   | 0   | 2   | 12  | 0.6 |

Games played: 20 Minutes/game: 4.4 Points/game: 0.6 Rebounds/game: 0.5 Assists/game: 0.2 Turnovers/game: 0.1 Assist/turnover ratio: 2.0 Steals/game: 0.1

## **40 ALEX OBOUH FEGUE**

Center | 6-4 | r-So.
 Chatearoux, France (Pierre de Coubertin (Calais)



| SEASON HIGHS (has not appeared yet) | CAREER HIGHS (has not appeared yet) |
|-------------------------------------|-------------------------------------|
| Points -                            | Points -                            |
| Minutes -                           | Minutes -                           |
| FG Made -                           | FG Made -                           |
| FG Attempts -                       | FG Attempts -                       |
| 3-pt FG Made -                      | 3-pt FG Made                        |
| 3-pt FG Attempts -                  | 3-pt FG Attempts -                  |
| FT Made -                           | FT Made -                           |
| FT Attempts -                       | FT Attempts -                       |
| Rebounds -                          | Rebounds -                          |
| Assists -                           | Assists -                           |
| Blocks -                            | Blocks -                            |
| Steals -                            | Steals -                            |
| 1                                   |                                     |

| ALEX OF | ALEX OBOUH FEGUE'S CAREER STATISTICS |    |     |     |      |      |     |     |      |      |      |    |     |     |     |      |     |
|---------|--------------------------------------|----|-----|-----|------|------|-----|-----|------|------|------|----|-----|-----|-----|------|-----|
| Year    | GP                                   | GS | FGM | FG% | 3FGM | 3FG% | FT% | Reb | Avg. | Ast. | Avg. | то | Blk | Stl | Pts | Avg. | Min |
| 18-19   | -                                    | -  | -   | -   | -    | -    | -   | -   | -    | -    | -    | -  | -   | -   | -   | -    | -   |
| Career  | -                                    | -  | -   | -   | -    | -    | -   | -   | -    | -    | -    | -  | -   | -   | -   | -    | -   |

#### **OBOUH FEGUE'S CAREER HIGHLIGHTS**

#### **2018-19 HIGHLIGHTS**

• Joined the Hokies at the end of the first semester from Eastern Florida, a junior college.

- Played at Eastern Florida where she earned first team All-Suncoast Conference honors.
  She also was on the All-State team, the 2018 All-Tournament team and was an honorable mention All-American.
  Obouh Fegue has represented France as well, helping the 3v3 U18 team to a second place finish at the European Champion-
- With France she also helped the U16 team place 5th at the Euros anf earn qualification to the World Championships.

#### HOKIES' STARTING LINEUPS **Date** Guard G/F Game Opp. Result Guard **Forward Forward** Record This 5 W. 96-45 Emery 1 Nov. 6 **USC** Upstate Mabrev K. Brooks Camp Magarity 1-0 1-0 2 Nov. 10 Georgia Southern W, 78-49 Mabrey K. Brooks 2-0 2-0 **Emery** Camp Magarity 3 Nov. 13 at Liberty W. 72-61 Mabrey K. Brooks Emery Camp Magarity 3-0 3-0 4 Nov. 16 Monmouth W, 82-49 Mabrey K. Brooks Emery Camp Magarity 4-0 4-0 5 W. 74-59 Nov. 19 Chattanooga Mabrey K. Brooks Emery Camp Magarity 5-0 5-0 W, 61-59 6 Nov. 24 Mabrey Camp 6-0 6-0 Villanova K. Brooks Emery Magarity 7 W, 85-57 7-0 Nov. 25 Richmond Mabrey K. Brooks Emery Camp Magarity 7-0 8 Nov. 28 Rutgers W. 67-51 Mabrey K. Brooks Emery Camp Magarity 8-0 8-0 9 Dec. 4 Radford W, 55-44 Mabrey K. Brooks Emery Camp Magarity 9-0 9-0 10 Dec. 16 Mount St. Mary's W, 83-51 Camp Magarity 10-0 10-0 Mabrey K. Brooks **Emery** 11 Dec. 20 Dayton W, 69-57 Mabrey K. Brooks **Emery** Camp Magarity 11-0 11-0 12 W, 81-73 Dec. 21 Ohio State Mabrey K. Brooks Emery Camp Magarity 12-0 12-0 13 Dec. 29 Longwood W, 93-39 Mabrey K. Brooks Emery Camp Magarity 13-0 13-0 14 Camp Jan. 3 at Miami L, 61-68 Mabrey K. Brooks Emery Magarity 13-1 13-1 15 Jan. 6 L, 73-75 OT Mabrey Camp Magarity 13-2 13-2 No. 14 Syracuse K. Brooks Emery 16 **Baptiste** 0-1 Jan. 10 at Virginia L, 58-62 Mabrey K. Brooks Emery Magarity 13-3 17 Jan. 16 No. 1 Notre Dame L, 51-80 Emery **Baptiste** Magarity 0-2 Mabrey K. Brooks 13-4 18 Jan. 20 at No. 8 NC State L, 61-70 OT Mabrey K. Brooks Emery **Baptiste** Magarity 13-5 0-3 19 Jan. 24 North Carolina L, 69-81 Mabrey K. Brooks **Emery Baptiste** Magarity 13-6 0-4 20 Jan. 27 No. 22 Florida State L, 54-56 Mabrey **Emery Baptsite** Jean Magarity 13-7 0-1 21 Jan. 31 at Pitt W, 74-58 **Baptiste** Jean 14-7 1-1 Mabrey **Emery** Magarity 22 Feb. 3 15-7 1-0 at Boston College W, 95-86 Mabrey **Emery** Camp **Baptiste** Magarity 23 Feb. 10 No. 2 Louisville L. 63-72 Mabrey **Emery** Sheppard **Baptiste** Magarity 15-8 0-1 24 Feb. 14 **Baptiste** 16-8 2-1 at Duke W, 64-57 Mabrey **Emery** Jean Magarity 25 Feb. 17 at Georgia Tech L, 68-76 Mabrey Sheppard **Baptiste** Magarity 16-9 0-2 **Emery** 26 Feb. 21 No. 14 Miami W, 73-65 Mabrey **Emery** Sheppard **Baptiste** Magarity 17-9 1-2 27 Feb. 24 at Clemson L, 66-73 Mabrey **Emery** Sheppard **Baptiste** Magarity 17-10 1-3 28 Feb. 28 Virginia W, 63-45 Mabrey **Emery** Sheppard **Baptsite** Magarity 18-10 2-3 29 March 3 Wake Forest W, 69-57 Mabrey **Emery** Sheppard **Batpiste** Magarity 19-10 3-3

#### MORE NOTES ON THE HOKIES

#### TECH SWEEPS WEEKLY AWARDS FOR FIRST TIME IN PROGRAM HISTORY

- On February 4, the league announced its weekly awards, with both going to Hokies. ACC Player of the Week was forward Regan Magarity and the Rookie of the Week was Dara Mabrey, the first sweep for the Hokies in program history. It was the first sweep in the league for women's basketball since December of 2016.
- On the men's side, Virginia Tech guard Nickeil Alexander-Walker claimed Player of the Week honors, marking the second time in history that the Hokies earned POW in the same week. The other was Dec. 9, 2013 when Uju Ugoka and Jarell Eddie each won.

#### HOKIES PICK UP FIRST LEAGUE VICTORIES IN QUICK SUCCESSION

- Tech ended its drought with a convincing 74-58 victory at Pittsburgh Thursday night.
- The Hokies jumped out to a lead after Dara mabrey knocked down four 3-pointers in the first quarter, part of career best six long balls made in a game. The freshman recorded 22 points, the most of her young ACC career.
- Taylor Emery, the league's third leading scorer recorded 24 points on an efficient night shooting 9 of 16 from the floor. Emery also pulled down 8 rebounds in the win.
- Regan Magarity, the league's top rebounder, had another fine showing, recording her 14th double-double of the season with 14 points and 17 rebounds. She also had 7 assists, 3 blocks and 2 steals in the game.

#### HOKIES SNAP STREAKS, DEFEAT FOURTEENTH-RANKED MIAMI AT HOME

- After seven ACC lossed by single digits, Virginia Tech was on the other side of a close contest this past Thursday, knocking off No. 14 Miami 73-65.
- For Tech, it was the program's first victory over a ranked opponent since November of 2016, when they took down No. 17 Tennessee.
- The win also snapped a long drought against the Hurricanes who had won 15 straight games in the series.

#### **MAGARITY PULLS DOWN A CAREER BEST 19 BOARDS IN UPSET**

- Redshirt senior forward Regan Magarity is on a record setting pace for rebounds in 2018-19, averaging 12.8 per game the most in the league. Her 333 boards in already the second most in a single season, trailing only her own tally from a season ago (357).
- Her 19 rebounds in the win over Miami sets her new career high.
- In the last three games, Magarity has averaged 17 rebounds a game and helped the Hokies go 2-1.

#### **CAPITALIZING AT THE LINE**

- Virginia Tech continues to lead the nation in free throw percentage at 80.4 percent
- In the win over Miami, the Hokies were 21 of 24 from the line with Trinity Baptiste and Taylor Emery each converting 10 attempts.

# THE STAT CREW SYSTEM Virginia Tech Combined Team Statistics (as of Mar 03, 2019) All games

| RECORD:        | OVERALL | HOME | AWAY | NEUTRAL |
|----------------|---------|------|------|---------|
| ALL GAMES      | 19-10   | 11-5 | 4-5  | 4-0     |
| CONFERENCE     | 6-10    | 3-5  | 3-5  | 0-0     |
| NON-CONFERENCE | 13-0    | 8-0  | 1-0  | 4-0     |

| NON-CONFERENCE |                                    |       | 13-0  |            |               | 8-0  |         |      | 1-0                  |      |                 | 4     | -0   |      |     |    |     |     |              |     |      |            |
|----------------|------------------------------------|-------|-------|------------|---------------|------|---------|------|----------------------|------|-----------------|-------|------|------|-----|----|-----|-----|--------------|-----|------|------------|
|                |                                    |       |       |            | Total         |      | 3-Poi   | nt   | F-Thro               | w    |                 | Rebou | ınds |      |     |    |     |     |              |     |      |            |
| ##             | Player                             | gp-gs | min   | avg        | fg-fga        | fg%  | 3fg-fga | 3fg% | ft-fta               | ft%  | off             | def   | tot  | avg  | pf  | dq | а   | to  | blk          | stl | pts  | avg        |
| 00             | Trinity Baptiste                   | 29-14 | 787   | 27.1       | 100-213       | .469 | 18-30   | .600 | 66-77                | .857 | 75              | 131   | 206  | 7.1  | 85  | 3  | 37  | 59  | 8            | 23  | 284  | 9.8        |
| 01             | Taylor Emery                       | 29-29 | 994   | 34.3       | 178-420       | .424 | 63-164  | .384 | 101-119              | .849 | 47              | 113   | 160  | 5.5  | 57  | 0  | 61  | 54  | 8            | 25  | 520  | 17.9       |
| 02             | Aisha Sheppard                     | 29-6  | 653   | 22.5       | 66-172        | .384 | 47-131  | .359 | 27-34                | .794 | 8               | 43    | 51   | 1.8  | 54  | 2  | 42  | 55  | 7            | 18  | 206  | 7.1        |
| 04             | Dara Mabrey                        | 29-29 | 812   | 28.0       | 114-248       | .460 | 72-151  | .477 | 43-50                | .860 | 4               | 48    | 52   | 1.8  | 50  | 0  | 82  | 74  | 3            | 19  | 343  | 11.8       |
| 05             | Shaniya Jones                      | 5-0   | 51    | 10.2       | 5-14          | .357 | 1-2     | .500 | 2-3                  | .667 | 2               | 3     | 5    | 1.0  | 8   | 0  | 7   | 3   | 1            | 3   | 13   | 2.6        |
| 10             | Kendyl Brooks                      | 29-19 | 691   | 23.8       | 38-141        | .270 | 37-130  | .285 | 7-10                 | .700 | 3               | 57    | 60   | 2.1  | 54  | 1  | 25  | 26  | 7            | 16  | 120  | 4.1        |
| 11             | Regan Magarity                     | 29-29 | 1028  | 35.4       | 164-332       | .494 | 21-69   | .304 | 69-94                | .734 | 83              | 292   | 375  | 12.9 | 76  | 2  | 66  | 60  | 52           | 31  | 418  | 14.4       |
| 23             | Rachel Camp                        | 28-16 | 545   | 19.5       | 38-106        | .358 | 5-22    | .227 | 24-35                | .686 | 29              | 51    | 80   | 2.9  | 35  | 0  | 46  | 66  | 7            | 11  | 105  | 3.8        |
| 25             | Alexis Jean                        | 16-3  | 200   | 12.5       | 13-42         | .310 | 9-29    | .310 | 2-4                  | .500 | 4               | 26    | 30   | 1.9  | 11  | 0  | 2   | 9   | 1            | 3   | 37   | 2.3        |
| 34             | Erinn Brooks                       | 20-0  | 88    | 4.4        | 6-8           | .750 | 0-0     | .000 | 0-0                  | .000 | 5               | 5     | 10   | 0.5  | 4   | 0  | 4   | 2   | 0            | 2   | 12   | 0.6        |
|                | Team                               |       |       |            |               |      |         |      |                      |      | 43              | 67    | 110  |      |     |    |     | 9   |              |     |      |            |
|                | Total                              | 29    | 5849  |            | 722-1696      | .426 | 273-728 | .375 | 341-426              | .800 | 303             | 836   | 1139 | 39.3 | 434 | 8  | 372 | 417 | 94           | 151 | 2058 | 71.0       |
|                | Opponents                          | 29    | 5853  |            | 676-1801      | .375 | 154-529 | .291 | 269-401              | .671 | 318             | 678   | 996  | 34.3 | 472 | -  | 314 | 346 | 112          | 182 | 1775 | 61.2       |
|                |                                    |       |       |            |               |      |         |      |                      |      |                 |       |      |      |     |    |     |     |              |     |      |            |
| TE             | AM STATISTICS                      |       |       | VT         | OF            |      |         |      | Date                 | 0    | ppone           | ent   |      |      |     |    |     |     | Scor         | re  |      | Att.       |
|                | CORING                             |       |       | 058        | 17            | -    |         |      | 11/06/18             | U:   | SC UF           | PSTAT | Έ    |      |     |    | W   |     | 96-4         | 5   | 1    | 591        |
|                | oints per game                     |       |       | 71.0       | 61            | .2   |         |      | 11/10/18             |      | A. SO           |       | RN   |      |     |    | W   |     | 78-4         | -   |      | 252        |
|                | Scoring margin                     |       |       | 9.8        | 070 400       | -    |         |      | 11/13/18             |      | Liber           | -,    |      |      |     |    | W   |     | 72-6         | -   |      | 573        |
|                | ELD GOALS-ATT                      |       | 722-1 | 696<br>426 | 676-180       |      |         |      | 11/16/18             |      | ONMO            |       |      |      |     |    | W   |     | 82-4         | -   |      | 233        |
|                | ield goal pct<br>POINT FG-ATT      |       | 273-  |            | .37<br>154-52 |      |         |      | 11/19/18             |      | HATT            |       | )GA  |      |     |    | W   |     | 74-5         |     | 1    | 167        |
|                | -point FG pct                      |       |       | 720<br>375 | .29           |      |         |      | 11/24/18             |      | Villar          |       |      |      |     |    | W   |     | 61-5         |     |      | 0          |
|                | -point FG pct<br>-pt FG made per q | amo   |       | 9.4        |               | .3   |         |      | 11/25/18             |      | Rich            |       |      |      |     |    | W   |     | 85-5         |     |      | 0          |
|                | REE THROWS-AT                      |       | 341-  |            | 269-40        |      |         |      | 11/28/18             |      | UTGE            |       |      |      |     |    | W   |     | 67-5         | -   |      | 181        |
|                | ree throw pct                      | '     |       | 800        | .67           |      |         |      | 12/04/18<br>12/16/18 |      | ADFO<br>T. ST.  |       | ViC  |      |     |    | W   |     | 55-4<br>83-5 |     |      | 763<br>621 |
|                | -Throws made per                   | game  |       | 11.8       |               | .3   |         |      | 12/10/10             |      | 1. 51.<br>3 DAY |       | 13   |      |     |    | W   |     | ია-ა<br>69-5 |     |      | 200        |
|                |                                    | -     |       |            |               |      |         |      | 120110               | V    | , 5, (1         |       |      |      |     |    | v v |     | JJ J         |     |      |            |

| SCORING                | 2058       | 1775     |   | 11/06/18 | USC UPSTATE          | W   | 96-45 | 1591 |
|------------------------|------------|----------|---|----------|----------------------|-----|-------|------|
| Points per game        | 71.0       | 61.2     |   | 11/10/18 | GA. SOUTHERN         | W   | 78-49 | 1252 |
| Scoring margin         | +9.8       | -        |   | 11/13/18 | at Liberty           | W   | 72-61 | 1573 |
| FIELD GOALS-ATT        | 722-1696   | 676-1801 |   | 11/16/18 | MONMOUTH             | W   | 82-49 | 1233 |
| Field goal pct         | .426       | .375     |   | 11/19/18 | CHATTANOOGA          | W   | 74-59 | 1167 |
| 3 POINT FG-ATT         | 273-728    | 154-529  |   | 11/24/18 | vs Villanova         | W   | 61-59 | 0    |
| 3-point FG pct         | .375       | .291     |   | 11/25/18 | vs Richmond          | W   | 85-57 | 0    |
| 3-pt FG made per game  | 9.4        | 5.3      |   | 11/28/18 | RUTGERS              | W   | 67-51 | 1181 |
| FREE THROWS-ATT        | 341-426    | 269-401  |   | 12/04/18 | RADFORD              | W   | 55-44 | 1763 |
| Free throw pct         | .800       | .671     |   | 12/16/18 | MT. ST. MARY'S       | W   | 83-51 | 1621 |
| F-Throws made per game | 11.8       | 9.3      |   | 12/20/18 | vs DAYTON            | W   | 69-57 | 200  |
| REBOUNDS               | 1139       | 996      |   | 12/21/18 | vs Ohio State        | W   | 81-73 | 127  |
| Rebounds per game      | 39.3       | 34.3     |   | 12/29/18 | LONGWOOD             | W   | 93-39 | 1389 |
| Rebounding margin      | +4.9       | -        | * | 01/03/19 | at Miami             | L   | 61-68 | 961  |
| ASSISTS                | 372        | 314      | * | 01/06/19 | SYRACUSE             | Lot | 73-75 | 2287 |
| Assists per game       | 12.8       | 10.8     | * | 01/10/19 | at Virginia          | L   | 58-62 | 2703 |
| TURNOVERS              | 417        | 346      | * | 01/16/19 | NOTRE DAME           | L   | 51-80 | 2131 |
| Turnovers per game     | 14.4       | 11.9     | * | 01/20/19 | at #8 NC State       | Lot | 61-70 | 3925 |
| Turnover margin        | -2.4       | -        | * | 01/24/19 | NORTH CAROLINA       | L   | 69-81 | 1450 |
| Assist/turnover ratio  | 0.9        | 0.9      | * | 01/27/19 | FLORIDA ST.          | L   | 54-56 | 1915 |
| STEALS                 | 151        | 182      | * | 1/31/19  | at Pitt              | W   | 74-58 | 588  |
| Steals per game        | 5.2        | 6.3      | * | 02/03/19 | at Boston College    | W   | 95-86 | 1590 |
| BLOCKS                 | 94         | 112      | * | 02/10/19 | LOUISVILLE           | L   | 63-72 | 2006 |
| Blocks per game        | 3.2        | 3.9      | * | 02-14-19 | at Duke              | W   | 64-57 | 3117 |
| ATTENDANCE             | 27904      | 16229    | * | 02/17/19 | at Georgia Tech      | L   | 68-76 | 1445 |
| Home games-Avg/Game    | 16-1744    | 9-1767   | * | 02/21/19 | MIAMI                | W   | 73-65 | 2213 |
| Neutral site-Avg/Game  | -          | 4-82     | * | 02/24/19 | at County University | L   | 66-73 | 0    |
|                        |            |          | * | 02/28/19 | VIRGINIA             | W   | 63-45 | 2287 |
| Score by Periods 1st   |            |          | * | 03/03/19 | WAKE FOREST          | W   | 69-57 | 2418 |
| Virginia Tooh 507      | 190 527 53 | 6 8 2058 |   |          |                      |     |       |      |

 Score by Periods
 1st
 2nd
 3rd
 4th
 OT
 Totals

 Virginia Tech
 507
 480
 527
 536
 8
 2058

 Opponents
 429
 442
 439
 446
 19
 1775

# THE STAT CREW SYSTEM Virginia Tech Combined Team Statistics (as of Mar 03, 2019) Conference games only

| RECORD:        | OVERALL | HOME | AWAY | NEUTRAL |
|----------------|---------|------|------|---------|
| ALL GAMES      | 6-10    | 3-5  | 3-5  | 0-0     |
| CONFERENCE     | 6-10    | 3-5  | 3-5  | 0-0     |
| NON-CONFERENCE | 0-0     | 0-0  | 0-0  | 0-0     |

|    |                  |       |      |      | Total    |       | 3-Point F-Throw |      |         | Rebou | ınds |     |     |      |     |    |     |     |     |     |      |      |
|----|------------------|-------|------|------|----------|-------|-----------------|------|---------|-------|------|-----|-----|------|-----|----|-----|-----|-----|-----|------|------|
| ## | Player           | gp-gs | min  | avg  | fg-fga   | fg%   | 3fg-fga         | 3fg% | ft-fta  | ft%   | off  | def | tot | avg  | pf  | dq | а   | to  | blk | stl | pts  | avg  |
| 00 | Trinity Baptiste | 16-14 | 477  | 29.8 | 44-100   | .440  | 12-20           | .600 | 33-39   | .846  | 40   | 70  | 110 | 6.9  | 49  | 2  | 24  | 38  | 3   | 17  | 133  | 8.3  |
| 01 | Taylor Emery     | 16-16 | 578  | 36.1 | 102-248  | .411  | 34-94           | .362 | 52-61   | .852  | 27   | 63  | 90  | 5.6  | 39  | 0  | 31  | 35  | 5   | 14  | 290  | 18.1 |
| 02 | Aisha Sheppard   | 16-6  | 386  | 24.1 | 38-100   | .380  | 30-78           | .385 | 13-15   | .867  | 2    | 20  | 22  | 1.4  | 31  | 2  | 19  | 33  | 3   | 10  | 119  | 7.4  |
| 04 | Dara Mabrey      | 16-16 | 466  | 29.1 | 60-141   | .426  | 43-92           | .467 | 12-15   | .800  | 1    | 22  | 23  | 1.4  | 28  | 0  | 47  | 46  | 2   | 10  | 175  | 10.9 |
| 10 | Kendyl Brooks    | 16-6  | 325  | 20.3 | 13-61    | .213  | 13-57           | .228 | 0-0     | .000  | 0    | 28  | 28  | 1.8  | 27  | 0  | 13  | 12  | 2   | 6   | 39   | 2.4  |
| 11 | Regan Magarity   | 16-16 | 596  | 37.2 | 94-186   | .505  | 11-40           | .275 | 37-48   | .771  | 52   | 140 | 192 | 12.0 | 50  | 2  | 35  | 39  | 27  | 18  | 236  | 14.8 |
| 23 | Rachel Camp      | 15-3  | 209  | 13.9 | 15-44    | .341  | 1-9             | .111 | 3-9     | .333  | 9    | 15  | 24  | 1.6  | 15  | 0  | 14  | 29  | 0   | 0   | 34   | 2.3  |
| 25 | Alexis Jean      | 15-3  | 193  | 12.9 | 12-41    | .293  | 8-28            | .286 | 2-4     | .500  | 4    | 26  | 30  | 2.0  | 8   | 0  | 2   | 8   | 1   | 3   | 34   | 2.3  |
| 34 | Erinn Brooks     | 8-0   | 20   | 2.5  | 1-1      | 1.000 | 0-0             | .000 | 0-0     | .000  | 1    | 1   | 2   | 0.3  | 3   | 0  | 0   | 1   | 0   | 0   | 2    | 0.3  |
|    | Team             |       |      |      |          |       |                 |      |         |       | 27   | 39  | 66  |      |     |    |     | 6   |     |     |      |      |
|    | Total            | 16    | 3250 |      | 379-922  | .411  | 152-418         | .364 | 152-191 | .796  | 163  | 424 | 587 | 36.7 | 250 | 6  | 185 | 247 | 43  | 78  | 1062 | 66.4 |
|    | Opponents        | 16    | 3250 |      | 408-1004 | .406  | 94-290          | .324 | 171-249 | .687  | 187  | 391 | 578 | 36.1 | 236 | -  | 197 | 178 | 68  | 110 | 1081 | 67.6 |

| TEAM STATISTICS        | VT      | OPP      |
|------------------------|---------|----------|
| SCORING                | 1062    | 1081     |
| Points per game        | 66.4    | 67.6     |
| Scoring margin         | -1.2    | -        |
| FIELD GOALS-ATT        | 379-922 | 408-1004 |
| Field goal pct         | .411    | .406     |
| 3 POINT FG-ATT         | 152-418 | 94-290   |
| 3-point FG pct         | .364    | .324     |
| 3-pt FG made per game  | 9.5     | 5.9      |
| FREE THROWS-ATT        | 152-191 | 171-249  |
| Free throw pct         | .796    | .687     |
| F-Throws made per game | 9.5     | 10.7     |
| REBOUNDS               | 587     | 578      |
| Rebounds per game      | 36.7    | 36.1     |
| Rebounding margin      | +0.6    | -        |
| ASSISTS                | 185     | 197      |
| Assists per game       | 11.6    | 12.3     |
| TURNOVERS              | 247     | 178      |
| Turnovers per game     | 15.4    | 11.1     |
| Turnover margin        | -4.3    | -        |
| Assist/turnover ratio  | 0.7     | 1.1      |
| STEALS                 | 78      | 110      |
| Steals per game        | 4.9     | 6.9      |
| BLOCKS                 | 43      | 68       |
| Blocks per game        | 2.7     | 4.3      |
| ATTENDANCE             | 16707   | 14329    |
| Home games-Avg/Game    | 8-2088  | 8-1791   |
| Neutral site-Avg/Game  | -       | 0-0      |

| Score by Periods | 1st | 2nd | 3rd | 4th | OT | Totals |
|------------------|-----|-----|-----|-----|----|--------|
| Virginia Tech    | 268 | 265 | 256 | 265 | 8  | 1062   |
| Opponents        | 265 | 255 | 258 | 284 | 19 | 1081   |

|   | Date     | Opponent             |     | Score | Att. |
|---|----------|----------------------|-----|-------|------|
| * | 01/03/19 | at Miami             | L   | 61-68 | 961  |
| * | 01/06/19 | SYRACUSE             | Lot | 73-75 | 2287 |
| * | 01/10/19 | at Virginia          | L   | 58-62 | 2703 |
| * | 01/16/19 | NOTRE DAME           | L   | 51-80 | 2131 |
| * | 01/20/19 | at #8 NC State       | Lot | 61-70 | 3925 |
| * | 01/24/19 | NORTH CAROLINA       | L   | 69-81 | 1450 |
| * | 01/27/19 | FLORIDA ST.          | L   | 54-56 | 1915 |
| * | 1/31/19  | at Pitt              | W   | 74-58 | 588  |
| * | 02/03/19 | at Boston College    | W   | 95-86 | 1590 |
| * | 02/10/19 | LOUISVILLE           | L   | 63-72 | 2006 |
| * | 02-14-19 | at Duke              | W   | 64-57 | 3117 |
| * | 02/17/19 | at Georgia Tech      | L   | 68-76 | 1445 |
| * | 02/21/19 | MIAMI                | W   | 73-65 | 2213 |
| * | 02/24/19 | at County University | L   | 66-73 | 0    |
| * | 02/28/19 | VIRGINIA             | W   | 63-45 | 2287 |
| * | 03/03/19 | WAKE FOREST          | W   | 69-57 | 2418 |

# THE STAT CREW SYSTEM Virginia Tech Team Game-by-Game (as of Feb 26, 2019) All games

#### TEAM STATISTICS

|                      |          |       |     | Total    |      | 3-Point | ers  | Free th | rows  |     | Rebou | ınds |      |     |     |     |     |     |      |      |
|----------------------|----------|-------|-----|----------|------|---------|------|---------|-------|-----|-------|------|------|-----|-----|-----|-----|-----|------|------|
| Opponent             | Date     | Score |     | fg-fga   | pct  | 3fg-fga | pct  | ft-fta  | pct   | off | def   | tot  | avg  | pf  | а   | t/o | blk | stl | pts  | avg  |
| USC UPSTATE          | 11/06/18 | 96-45 | W   | 36-73    | .493 | 13-35   | .371 | 11-16   | .688  | 18  | 35    | 53   | 53.0 | 8   | 22  | 18  | 3   | 11  | 96   | 96.0 |
| GA. SOUTHERN         | 11/10/18 | 78-49 | W   | 31-66    | .470 | 8-30    | .267 | 8-10    | .800  | 13  | 38    | 51   | 52.0 | 11  | 19  | 16  | 7   | 4   | 78   | 87.0 |
| at Liberty           | 11/13/18 | 72-61 | W   | 24-52    | .462 | 10-19   | .526 | 14-21   | .667  | 6   | 28    | 34   | 46.0 | 15  | 16  | 11  | 2   | 4   | 72   | 82.0 |
| MONMOUTH             | 11/16/18 | 82-49 | W   | 27-64    | .422 | 12-26   | .462 | 16-18   | .889  | 15  | 34    | 49   | 46.8 | 10  | 18  | 14  | 9   | 8   | 82   | 82.0 |
| CHATTANOOGA          | 11/19/18 | 74-59 | W   | 27-59    | .458 | 10-22   | .455 | 10-12   | .833  | 6   | 31    | 37   | 44.8 | 27  | 16  | 18  | 4   | 4   | 74   | 80.4 |
| vs Villanova         | 11/24/18 | 61-59 | W   | 19-58    | .328 | 6-16    | .375 | 17-22   | .773  | 17  | 26    | 43   | 44.5 | 11  | 8   | 9   | 0   | 5   | 61   | 77.2 |
| vs Richmond          | 11/25/18 | 85-57 | W   | 26-49    | .531 | 8-22    | .364 | 25-29   | .862  | 9   | 36    | 45   | 44.6 | 15  | 15  | 19  | 1   | 4   | 85   | 78.3 |
| RUTGERS              | 11/28/18 | 67-51 | W   | 20-47    | .426 | 7-18    | .389 | 20-24   | .833  | 8   | 24    | 32   | 43.0 | 14  | 7   | 11  | 2   | 4   | 67   | 76.9 |
| RADFORD              | 12/04/18 | 55-44 | W   | 18-57    | .316 | 6-19    | .316 | 13-15   | .867  | 6   | 34    | 40   | 42.7 | 12  | 6   | 10  | 9   | 5   | 55   | 74.4 |
| MT. ST. MARY'S       | 12/16/18 | 83-51 | W   | 32-64    | .500 | 4-16    | .250 | 15-17   | .882  | 14  | 31    | 45   | 42.9 | 14  | 11  | 16  | 3   | 7   | 83   | 75.3 |
| vs DAYTON            | 12/20/18 | 69-57 | W   | 24-59    | .407 | 6-25    | .240 | 15-23   | .652  | 5   | 34    | 39   | 42.5 | 23  | 15  | 11  | 3   | 8   | 69   | 74.7 |
| vs Ohio State        | 12/21/18 | 81-73 | W   | 26-56    | .464 | 15-25   | .600 | 14-16   | .875  | 4   | 29    | 33   | 41.8 | 13  | 14  | 9   | 2   | 5   | 81   | 75.2 |
| LONGWOOD             | 12/29/18 | 93-39 | W   | 33-70    | .471 | 16-37   | .432 | 11-12   | .917  | 19  | 32    | 51   | 42.5 | 11  | 20  | 8   | 6   | 4   | 93   | 76.6 |
| at Miami             | 01/03/19 | 61-68 | L   | 24-62    | .387 | 7-28    | .250 | 6-6     | 1.000 | 8   | 25    | 33   | 41.8 | 21  | 9   | 12  | 4   | 5   | 61   | 75.5 |
| SYRACUSE             | 01/06/19 | 73-75 | Lot | 29-67    | .433 | 12-31   | .387 | 3-5     | .600  | 11  | 30    | 41   | 41.7 | 20  | 16  | 24  | 1   | 4   | 73   | 75.3 |
| at Virginia          | 01/10/19 | 58-62 | L   | 20-54    | .370 | 12-30   | .400 | 6-6     | 1.000 | 5   | 29    | 34   | 41.2 | 17  | 9   | 17  | 2   | 3   | 58   | 74.2 |
| NOTRE DAME           | 01/16/19 | 51-80 | L   | 19-62    | .306 | 4-20    | .200 | 9-11    | .818  | 17  | 23    | 40   | 41.2 | 16  | 6   | 18  | 3   | 3   | 51   | 72.9 |
| at #8 NC State       | 01/20/19 | 61-70 | Lot | 23-53    | .434 | 11-24   | .458 | 4-8     | .500  | 3   | 22    | 25   | 40.3 | 15  | 9   | 14  | 1   | 8   | 61   | 72.2 |
| NORTH CAROLINA       | 01/24/19 | 69-81 | L   | 25-69    | .362 | 11-36   | .306 | 8-10    | .800  | 15  | 23    | 38   | 40.2 | 17  | 9   | 9   | 1   | 4   | 69   | 72.1 |
| FLORIDA ST.          | 01/27/19 | 54-56 | L   | 20-47    | .426 | 7-18    | .389 | 7-11    | .636  | 8   | 30    | 38   | 40.0 | 18  | 11  | 23  | 4   | 1   | 54   | 71.2 |
| at Pitt              | 1/31/19  | 74-58 | W   | 27-57    | .474 | 13-30   | .433 | 7-10    | .700  | 15  | 31    | 46   | 40.3 | 13  | 18  | 21  | 4   | 7   | 74   | 71.3 |
| at Boston College    | 02/03/19 | 95-86 | W   | 32-55    | .582 | 11-20   | .550 | 20-25   | .800  | 5   | 25    | 30   | 39.9 | 18  | 9   | 11  | 1   | 7   | 95   | 72.4 |
| LOUISVILLE           | 02/10/19 | 63-72 | L   | 23-57    | .404 | 7-17    | .412 | 10-13   | .769  | 11  | 25    | 36   | 39.7 | 15  | 8   | 12  | 5   | 2   | 63   | 72.0 |
| at Duke              | 02-14-19 | 64-57 | W   | 22-58    | .379 | 8-26    | .308 | 12-13   | .923  | 12  | 29    | 41   | 39.8 | 10  | 11  | 11  | 3   | 4   | 64   | 71.6 |
| at Georgia Tech      | 02/17/19 | 68-76 | L   | 23-66    | .348 | 8-30    | .267 | 14-16   | .875  | 15  | 22    | 37   | 39.6 | 20  | 16  | 18  | 3   | 9   | 68   | 71.5 |
| MIAMI                | 02/21/19 | 73-65 | W   | 19-60    | .317 | 14-31   | .452 | 21-24   | .875  | 18  | 24    | 42   | 39.7 | 15  | 14  | 11  | 4   | 5   | 73   | 71.5 |
| at County University | 02/24/19 | 66-73 | L   | 27-58    | .466 | 6-26    | .231 | 6-8     | .750  | 8   | 32    | 40   | 39.7 | 19  | 11  | 19  | 2   | 5   | 66   | 71.3 |
| Virginia Tech        |          | 1926  |     | 676-1599 | .423 | 252-677 | .372 | 322-401 | .803  | 291 | 782   | 1073 | 39.7 | 418 | 343 | 390 | 89  | 140 | 1926 | 71.3 |
| Opponents            |          | 1673  |     | 633-1682 | .376 | 146-495 | .295 | 261-387 | .674  | 293 | 637   | 930  | 34.4 | 441 | 297 | 322 | 104 | 173 | 1673 | 62.0 |

Games played: 27 Points/game: 71.3 FG Pct: 42.3 3FG Pct: 37.2 FT Pct: 80.3 Rebounds/game: 39.7 Assists/game: 12.7 Turnovers/game: 14.4 Assist/turnover ratio: 0.9 Steals/game: 5.2 Blocks/game: 3.3

# THE STAT CREW SYSTEM Virginia Tech Season Schedule/Results & Leaders (as of Mar 04, 2019) All games

| RECORD:        | OVERALL | HOME | AWAY | NEUTRAL |
|----------------|---------|------|------|---------|
| ALL GAMES      | 19-10   | 11-5 | 4-5  | 4-0     |
| CONFERENCE     | 6-10    | 3-5  | 3-5  | 0-0     |
| NON-CONFERENCE | 13-0    | 8-0  | 1-0  | 4-0     |

| Date     | Opponent              |   | Score |     | Att. | High Points          | High Rebounds        |
|----------|-----------------------|---|-------|-----|------|----------------------|----------------------|
| 11/06/18 | USC UPSTATE           | W | 96-45 |     | 1591 | (18)Dara Mabrey      | (15)Regan Magarity   |
|          |                       |   |       |     |      | (18)Taylor Emery     |                      |
| 11/10/18 | GA. SOUTHERN          | W | 78-49 |     | 1252 | (18)Regan Magarity   | (12)Trinity Baptiste |
| 11/13/18 | at Liberty            | W | 72-61 |     | 1573 | (13)Taylor Emery     | (15)Regan Magarity   |
|          |                       |   |       |     |      | (13)Dara Mabrey      |                      |
| 11/16/18 | MONMOUTH              | W | 82-49 |     | 1233 | (26)Dara Mabrey      | (14)Regan Magarity   |
| 11/19/18 | CHATTANOOGA           | W | 74-59 |     | 1167 | (20)Taylor Emery     | (14)Regan Magarity   |
| 11/24/18 | vs Villanova          | W | 61-59 |     |      | (22)Taylor Emery     | (16)Regan Magarity   |
| 11/25/18 | vs Richmond           | W | 85-57 |     |      | (24)Trinity Baptiste | (15)Regan Magarity   |
| 11/28/18 | RUTGERS               | W | 67-51 |     | 1181 | (22)Taylor Emery     | (14)Regan Magarity   |
| 12/04/18 | RADFORD               | W | 55-44 |     | 1763 | (21)Taylor Emery     | (16)Regan Magarity   |
| 12/16/18 | MT. ST. MARY'S        | W | 83-51 |     | 1621 | (24)Taylor Emery     | (10)Regan Magarity   |
| 12/20/18 | vs DAYTON             | W | 69-57 |     | 200  | (20)Regan Magarity   | (10)Regan Magarity   |
| 12/21/18 | vs Ohio State         | W | 81-73 |     | 127  | (27)Taylor Emery     | (15)Regan Magarity   |
| 12/29/18 | LONGWOOD              | W | 93-39 |     | 1389 | (22)Trinity Baptiste | (18)Regan Magarity   |
| 01/03/19 | *at Miami             |   | 61-68 | L   | 961  | (20)Taylor Emery     | (10)Taylor Emery     |
| 01/06/19 | *SYRACUSE             |   | 73-75 | Lot | 2287 | (27)Taylor Emery     | (10)Regan Magarity   |
| 01/10/19 | *at Virginia          |   | 58-62 | L   | 2703 | (26)Taylor Emery     | (11)Regan Magarity   |
| 01/16/19 | *NOTRE DAME           |   | 51-80 | L   | 2131 | (15)Taylor Emery     | (16)Trinity Baptiste |
| 01/20/19 | *at #8 NC State       |   | 61-70 | Lot | 3925 | (13)Trinity Baptiste | (5)Trinity Baptiste  |
| 01/24/19 | *NORTH CAROLINA       |   | 69-81 | L   | 1450 | (19)Dara Mabrey      | (11)Regan Magarity   |
| 01/27/19 | *FLORIDA ST.          |   | 54-56 | L   | 1915 | (16)Trinity Baptiste | (10)Regan Magarity   |
| 1/31/19  | *at Pitt              | W | 74-58 |     | 588  | (24)Taylor Emery     | (17)Regan Magarity   |
| 02/03/19 | *at Boston College    | W | 95-86 |     | 1590 | (30)Regan Magarity   | (14)Regan Magarity   |
| 02/10/19 | *LOUISVILLE           |   | 63-72 | L   | 2006 | (17)Dara Mabrey      | (8)Taylor Emery      |
|          |                       |   |       |     |      |                      | (8)Regan Magarity    |
| 02-14-19 | *at Duke              | W | 64-57 |     | 3117 | (22)Regan Magarity   | (18)Regan Magarity   |
| 02/17/19 | *at Georgia Tech      |   | 68-76 | L   | 1445 | (27)Taylor Emery     | (14)Regan Magarity   |
| 02/21/19 | *MIAMI                | W | 73-65 |     | 2213 | (24)Taylor Emery     | (19)Regan Magarity   |
| 02/24/19 | *at County University |   | 66-73 | L   |      | (17)Regan Magarity   | (10)Regan Magarity   |
| 02/28/19 | *VIRGINIA             | W | 63-45 |     | 2287 | (19)Taylor Emery     | (17)Regan Magarity   |
| 03/03/19 | *WAKE FOREST          | W | 69-57 |     | 2418 | (20)Taylor Emery     | (15)Regan Magarity   |
|          |                       |   |       |     |      |                      |                      |

| Attendance Summary | Games | Attend | Avg/Game |
|--------------------|-------|--------|----------|
| Home               | 16    | 27904  | 1744     |
| Away               | 9     | 15902  | 1767     |
| Neutral            | 4     | 327    | 82       |
| Total              | 29    | 44133  | 1522     |

# THE STAT CREW SYSTEM Virginia Tech Player High/Low Analysis (as of Mar 04, 2019) All games

## Virginia Tech - INDIVIDUAL GAME HIGHS

| Taylor Emery at Georgia Tech (02/17/19)  | Points                       | 30 |         | Regan Magarity at Boston College (02/03/19) |
|--|------------------------------|----|---------|---|
| Taylor Emery vs Syracuse (01/06/19)  | Foilits                      |    |         |   |
| Taylor Emery vs Ohio State (12/21/18)  |                              |    |         | ,     |
| Dara Mabrey at Boston College (02/03/19)   |                              |    |         |   |
| Page   |                              |    |         |   |
| Pield Goals Made   |                              |    |         |   |
| Field Goals Made 11 Regan Magarity at Boston College (02/03/19)  Field Goal Att. 22 Taylor Emery vs Syracuse (01/06/19)  Field Goal Att. 22 Taylor Emery vs Syracuse (01/06/19)  20 Taylor Emery at County University (02/24/19)  20 Taylor Emery at Gounty University (02/24/19)  20 Taylor Emery at Gounty University (02/24/19)  7 Taylor Emery vs Villanova (11/24/18)  FG Pct (min 5 made) 1.000 (5-5) Trinity Baptiste at County University (02/24/19)  8.857 (6-7) Regan Magarity vs Wake Forest (03/03/19)  3-Point FG Made 6 Dara Mabrey at Pitt (1/31/19)  5 Dara Mabrey at Pitt (1/31/19)  5 Dara Mabrey at Nimin (02/21/19)  5 Dara Mabrey vs North Carolina (01/24/19)  5 Dara Mabrey vs North Carolina (01/24/19)  5 Dara Mabrey vs Longwood (12/29/18)  5 Taylor Emery vs Ohio State (12/21/18)  3-Point FG Att. 11 Kendyl Brooks vs Ga. Southern (11/10/18)  9 Taylor Emery at County University (02/24/19)  Alsha Sheppard vs Miami (02/21/19)  9 Dara Mabrey vs North Carolina (01/24/19)  1 Taylor Emery at Virginia (01/10/19)  9 Taylor Emery at Virginia (01/10/19)  9 Taylor Emery vs University (02/24/19)  Alsha Sheppard vs Miami (02/21/19)  9 Taylor Emery vs University (02/24/19)  Alsha Sheppard vs Miami (02/21/19)  9 Taylor Emery vs University (02/24/19)  1 Taylor Emery vs University (02/21/19)  1 Taylor Emery vs Richmond (11/25/18)  1 Taylor Emery vs Richmond (11/25/18)  1 Taylor Emery vs Richmond (11/25/18)  1 Taylor Emery vs Richmond  |                              |    |         | , , , , , , ,                               |
| Field Goal Att.  | Field Goals Made             |    |         |   |
| Field Goal Att. 22 Taylor Emery vs Syracuse (01/06/19) 20 Taylor Emery at Country University (02/24/19) 20 Taylor Emery at Georgia Tech (02/17/19) 21 Taylor Emery at Georgia Tech (02/17/19) 22 Taylor Emery vs Villanova (11/24/18) 23 Taylor Emery vs Villanova (11/24/18) 24 Taylor Emery vs Villanova (11/24/18) 25 Taylor Emery vs Villanova (11/24/18) 25 Alsha Sheppard vs Mami (02/21/19) 26 Dara Mabrey at Pitt (1/31/19) 27 Taylor Emery vs Mami (02/21/19) 28 Dara Mabrey vs North Carolina (01/24/19) 29 Dara Mabrey vs North Carolina (01/24/19) 20 Dara Mabrey vs Villanova (11/24/18) 30 Dara Mabrey vs Longwood (12/29/18) 31 Dara Mabrey vs Longwood (12/29/18) 32 Dara Mabrey vs Longwood (12/29/18) 33 Point FG Att. 31 Kendyl Brooks vs Ga. Southern (11/10/18) 34 Point FG Att. 41 Kendyl Brooks vs Ga. Southern (11/10/18) 42 Paylor Emery at County University (02/24/19) 43 Alsha Sheppard vs Miami (02/21/19) 43 Paylor Emery vs University (02/24/19) 43 Paylor Emery vs University (02/24/19) 44 Paylor Emery vs University (02/24/19) 45 Paylor Emery vs University (02/24/19) 46 Paylor Emery vs University (02/24/19) 47 Paylor Emery vs University (02/24/19) 48 Paylor Emery vs University (02/24/19) 49 Taylor Emery vs University (02/24/19) 40 Taylor Emery vs USC Upstate (11/06/18) 40 Paylor Emery vs USC Upstate (11/06/18) 41 Paylor Emery vs Boston College (02/03/19) 41 Paylor Emery vs Richmond (11/25/18) 41 Paylor Emery vs Richmond (11/25/18) 41 Paylor Emery vs Richmond (11/25/18) 42 Paylor Emery vs Richmond (11/25/18) 43 Paylor Emery vs Richmond (11/25/18) 44 Paylor Emery vs Richmond (11/25/18) 45 Paylor Emery vs Richmond (11/25/18) 46 Paylor Emery vs Richmond (11/25/18) 47 Paylor Emery vs Richmond (11/25/18) 48 Paylor Emery vs Richmond (11/25/18) 49 Paylor Emery vs Richmond (11/25/18) 40 Paylor Emery vs Richmond (11/25/18) 40 Paylor Emery vs Richmond (11/25/18) 41 Paylor Emery vs Richmond (11/25/18) 42 Paylor Emery vs Richmond (11/25/18) 43 Paylor Emery vs Richmond (11/25/18) 44 Paylor Emery vs Richmond (11/25/18) 45 Paylor Emery vs Ric | Field Godis Fidde            |    |         |   |
| Taylor Emery at County University (02/24/19)   | Field Goal Att               |    |         |   |
| Taylor Emery at Georgía Tech (02/17/19)  | ricia dodi Att.              |    |         |   |
| Taylor Emery vs Villanova (11/24/18)   |                              |    |         |   |
| FG Pct (min 5 made)  |                              |    |         |   |
| 3-Point FG Made  | FG Pct (min 5 made)          |    | (5-5)   |   |
| 3-Point FG Made 6 Dara Mabrey at Pitt (1/31/19)  | r o r ee (mm s made)         |    | ` '     |   |
| S  | 3-Point FG Made              |    | (0 / )  |   |
| S  | 3 Former of Flade            |    |         |   |
| Taylor Emery at Virginia (01/10/19)  |                              |    |         |   |
| S  |                              |    |         |   |
| S  |                              |    |         |   |
| S  |                              |    |         | , , , ,                                     |
| 3-Point FG Att.  11 Kendyl Brooks vs Ga. Southern (11/10/18) 9 Taylor Emery at County University (02/24/19) 9 Aisha Sheppard vs Miami (02/21/19) 9 Dara Mabrey vs North Carolina (01/24/19) 9 Taylor Emery at Virginia (01/10/19) 9 Taylor Emery vs Longwood (12/29/18) 1000 Emery vs University (12/21/18) 3-Pt FG Pct (min 2 made) 1.000 (3-3) Trinity Baptiste vs Richmond (11/25/18) 1.000 (2-2) Taylor Emery vs Usous (02/10/19) 1.000 (2-2) Taylor Emery vs Usous (02/10/19) 1.000 (2-2) Taylor Emery at Boston College (02/03/19) 1.000 (2-2) Trinity Baptiste vs Florida St. (01/27/19) 1.000 (2-2) Trinity Baptiste vs Florida St. (01/27/19) 1.000 (2-2) Trinity Baptiste vs Longwood (12/29/18) 1.000 (2-2) Trinity Baptiste vs Longwood (12/29/18) 1.000 (2-2) Trinity Baptiste vs Longwood (12/29/18) 1.000 (2-2) Rachel Camp at Liberty (11/13/18) Free Throws Made 10 Trinity Baptiste vs Miami (02/21/19) 10 Taylor Emery vs Miami (02/21/19) 10 Taylor Emery vs Richmond (11/25/18) Free Throw Att. 12 Trinity Baptiste vs Miami (02/21/19) 10 Taylor Emery vs Richmond (11/25/18) 10 Regan Magarity vs Uillanova (11/24/18) 10 Regan Magarity vs USC Upstate (11/06/18) FT Pct (min 3 made) 1.000 (10-10) Taylor Emery vs Richmond (11/25/18) 1.000 (8-8) Dara Mabrey at Boston College (02/03/19) 1.000 (8-8) Dara Mabrey at Boston College (02/03/19)  |                              |    |         |   |
| 9 Taylor Emery at County University (02/24/19) 9 Alsha Sheppard vs Miami (02/21/19) 9 Dara Mabrey vs North Carolina (01/24/19) 9 Taylor Emery at Virginia (01/10/19) 9 Taylor Emery vs Longwood (12/29/18) 9 Taylor Emery vs Longwood (12/29/18) 9 Taylor Emery vs USC Upstate (11/06/18) 3-Pt FG Pct (min 2 made) 1.000 (3-3) Trinity Baptiste vs Richmond (11/25/18) 1.000 (2-2) Kendyl Brooks vs Louisville (02/10/19) 1.000 (2-2) Taylor Emery at Boston College (02/03/19) 1.000 (2-2) Trinity Baptiste vs Florida St. (01/27/19) 1.000 (2-2) Trinity Baptiste vs Longwood (12/29/18) 1.000 (2-2) Trinity Baptiste vs Longwood (12/29/18) 1.000 (2-2) Dara Mabrey vs Ohio State (12/21/18) 1.000 (2-2) Rachel Camp at Liberty (11/13/18) Free Throws Made 10 Trinity Baptiste vs Miami (02/21/19) 10 Taylor Emery vs Miami (02/21/19) 10 Taylor Emery vs Richmond (11/25/18) Free Throw Att. 12 Trinity Baptiste vs Miami (02/21/19) 10 Taylor Emery vs Richmond (11/25/18) Free Throw Att. 12 Trinity Baptiste vs Miami (02/21/19) 10 Taylor Emery vs Richmond (11/25/18) Free Throw Att. 12 Trinity Baptiste vs Miami (02/21/19) 10 Regan Magarity vs Villanova (11/24/18) 10 Regan Magarity vs USC Upstate (11/06/18) FT Pct (min 3 made) 1.000 (10-10) Taylor Emery vs Richmond (11/25/18) FT Pct (min 3 made) 1.000 (8-8) Dara Mabrey vs Ohio State (12/21/18) 1.000 (8-8) Dara Mabrey vs Ohio State (12/21/18)  | 3-Point FG Att               | _  |         |   |
| Aisha Sheppard vs Miami (02/21/19)   9   | 5 Tome To Acci               |    |         |   |
| 9 Dara Mabrey vs North Carolina (01/24/19) 9 Taylor Emery at Virginia (01/10/19) 9 Taylor Emery vs Longwood (12/29/18) 7 Taylor Emery vs Longwood (12/29/18) 9 Taylor Emery vs USC Upstate (11/06/18) 3-Pt FG Pct (min 2 made) 1.000 (3-3) Trinity Baptiste vs Richmond (11/25/18) 1.000 (2-2) Kendyl Brooks vs Louisville (02/10/19) 1.000 (2-2) Taylor Emery at Boston College (02/03/19) 1.000 (2-2) Trinity Baptiste vs Florida St. (01/27/19) 1.000 (2-2) Aisha Sheppard at #8 NC State (01/20/19) 1.000 (2-2) Trinity Baptiste vs Longwood (12/29/18) 1.000 (2-2) Dara Mabrey vs Ohio State (12/21/18) 1.000 (2-2) Rachel Camp at Liberty (11/13/18) Free Throws Made 10 Trinity Baptiste vs Miami (02/21/19) 10 Taylor Emery vs Miami (02/21/19) 10 Taylor Emery vs Richmond (11/25/18) Free Throw Att. 12 Trinity Baptiste vs Miami (02/21/19) 10 Taylor Emery vs Richmond (11/25/18) Regan Magarity vs USC Upstate (11/06/18) FT Pct (min 3 made) 1.000 (10-10) Taylor Emery vs Richmond (11/25/18) FT Pct (min 3 made) 1.000 (8-8) Dara Mabrey at Boston College (02/03/19)  |                              | _  |         |   |
| 9  |                              |    |         |   |
| 9 Taylor Emery vs Longwood (12/29/18) 9 Taylor Emery vs Ohio State (12/21/18) 3-Pt FG Pct (min 2 made) 1.000 (3-3) Trinity Baptiste vs Richmond (11/25/18) 1.000 (2-2) Kendyl Brooks vs Louisville (02/10/19) 1.000 (2-2) Taylor Emery at Boston College (02/03/19) 1.000 (2-2) Trinity Baptiste vs Florida St. (01/27/19) 1.000 (2-2) Aisha Sheppard at #8 NC State (01/20/19) 1.000 (2-2) Trinity Baptiste vs Longwood (12/29/18) 1.000 (2-2) Dara Mabrey vs Ohio State (12/21/18) 1.000 (2-2) Dara Mabrey vs Ohio State (12/21/18) 1.000 (2-2) Rachel Camp at Liberty (11/13/18) Free Throws Made 10 Trinity Baptiste vs Miami (02/21/19) 10 Taylor Emery vs Miami (02/21/19) 10 Taylor Emery vs Richmond (11/25/18) Free Throw Att. 12 Trinity Baptiste vs Miami (02/21/19) 10 Taylor Emery vs Miami (02/21/19) 10 Regan Magarity vs Villanova (11/25/18) FT Pct (min 3 made) 1.000 (10-10) Taylor Emery vs Richmond (11/25/18) FT Pct (min 3 made) 1.000 (10-10) Taylor Emery vs Richmond (11/25/18) 1.000 (8-8) Dara Mabrey at Boston College (02/03/19) 1.000 (8-8) Taylor Emery vs Ohio State (12/21/18)   |                              | _  |         |   |
| Paylor Emery vs Ohio State (12/21/18)  |                              |    |         |   |
| 3-Pt FG Pct (min 2 made) 1.000 (3-3) Trinity Baptiste vs Richmond (11/25/18) 1.000 (2-2) Kendyl Brooks vs Louisville (02/10/19) 1.000 (2-2) Taylor Emery at Boston College (02/03/19) 1.000 (2-2) Trinity Baptiste vs Florida St. (01/27/19) 1.000 (2-2) Aisha Sheppard at #8 NC State (01/20/19) 1.000 (2-2) Trinity Baptiste vs Longwood (12/29/18) 1.000 (2-2) Dara Mabrey vs Ohio State (12/21/18) 1.000 (2-2) Dara Mabrey vs Ohio State (12/21/18) 1.000 (2-2) Rachel Camp at Liberty (11/13/18) Free Throws Made 10 Trinity Baptiste vs Miami (02/21/19) 10 Taylor Emery vs Miami (02/21/19) 10 Taylor Emery vs Richmond (11/25/18) Free Throw Att. 12 Trinity Baptiste vs Miami (02/21/19) 10 Taylor Emery vs Richmond (11/25/18) 10 Taylor Emery vs Richmond (11/25/18) 10 Regan Magarity vs Villanova (11/24/18) 10 Regan Magarity vs Villanova (11/24/18) 10 Regan Magarity vs USC Upstate (11/06/18) FT Pct (min 3 made) 1.000 (10-10) Taylor Emery vs Richmond (11/25/18) 1.000 (8-8) Dara Mabrey at Boston College (02/03/19) 1.000 (8-8) Taylor Emery vs Ohio State (12/21/18) 1.000 (7-7) Regan Magarity at Boston College (02/03/19)   |                              |    |         |   |
| 3-Pt FG Pct (min 2 made) 1.000 (3-3) Trinity Baptiste vs Richmond (11/25/18) 1.000 (2-2) Kendyl Brooks vs Louisville (02/10/19) 1.000 (2-2) Taylor Emery at Boston College (02/03/19) 1.000 (2-2) Trinity Baptiste vs Florida St. (01/27/19) 1.000 (2-2) Aisha Sheppard at #8 NC State (01/20/19) 1.000 (2-2) Trinity Baptiste vs Longwood (12/29/18) 1.000 (2-2) Dara Mabrey vs Ohio State (12/21/18) 1.000 (2-2) Dara Mabrey vs Ohio State (12/21/18) 1.000 (2-2) Rachel Camp at Liberty (11/13/18)  Free Throws Made 10 Trinity Baptiste vs Miami (02/21/19) 10 Taylor Emery vs Miami (02/21/19) 10 Taylor Emery vs Richmond (11/25/18)  Free Throw Att. 12 Trinity Baptiste vs Miami (02/21/19) 10 Taylor Emery vs Miami (02/21/19) 10 Taylor Emery vs Richmond (11/25/18) 10 Regan Magarity vs Villanova (11/24/18) 10 Regan Magarity vs USC Upstate (11/06/18)  FT Pct (min 3 made) 1.000 (10-10) Taylor Emery vs Miami (02/21/19) 1.000 (8-8) Dara Mabrey at Boston College (02/03/19) 1.000 (8-8) Taylor Emery vs Ohio State (12/21/18) 1.000 (7-7) Regan Magarity at Boston College (02/03/19)  |                              |    |         |   |
| 1.000 (2-2) Kendyl Brooks vs Louisville (02/10/19)   1.000 (2-2) Taylor Emery at Boston College (02/03/19)   1.000 (2-2) Trinity Baptiste vs Florida St. (01/27/19)   1.000 (2-2) Aisha Sheppard at #8 NC State (01/20/19)   1.000 (2-2) Trinity Baptiste vs Longwood (12/29/18)   1.000 (2-2) Dara Mabrey vs Ohio State (12/21/18)   1.000 (2-2) Dara Mabrey vs Ohio State (12/21/18)   1.000 (2-2) Rachel Camp at Liberty (11/13/18)   Free Throws Made  | 3-Pt FG Pct (min 2 made)     | -  | (3-3)   |   |
| 1.000 (2-2) Taylor Emery at Boston College (02/03/19)     1.000 (2-2) Trinity Baptiste vs Florida St. (01/27/19)     1.000 (2-2) Aisha Sheppard at #8 NC State (01/20/19)     1.000 (2-2) Trinity Baptiste vs Longwood (12/29/18)     1.000 (2-2) Dara Mabrey vs Ohio State (12/21/18)     1.000 (2-2) Rachel Camp at Liberty (11/13/18)     Free Throws Made  | 3 Ter 3 Tee (IIIII 2 IIIaae) |    |         |   |
| 1.000   (2-2)   Trinity Baptiste vs Florida St. (01/27/19)     1.000   (2-2)   Aisha Sheppard at #8 NC State (01/20/19)     1.000   (2-2)   Trinity Baptiste vs Longwood (12/29/18)     1.000   (2-2)   Dara Mabrey vs Ohio State (12/21/18)     1.000   (2-2)   Rachel Camp at Liberty (11/13/18)     Free Throws Made   10   Trinity Baptiste vs Miami (02/21/19)     10   Taylor Emery vs Miami (02/21/19)     10   Taylor Emery vs Richmond (11/25/18)     Free Throw Att.   12   Trinity Baptiste vs Miami (02/21/19)     10   Taylor Emery vs Miami (02/21/19)     10   Taylor Emery vs Richmond (11/25/18)     10   Regan Magarity vs Villanova (11/24/18)     10   Regan Magarity vs USC Upstate (11/06/18)     FT Pct (min 3 made)   1.000 (10-10)   Taylor Emery vs Richmond (11/25/18)     1.000 (8-8)   Dara Mabrey at Boston College (02/03/19)     1.000 (7-7)   Regan Magarity at Boston College (02/03/19)   |                              |    |         |   |
| 1.000       (2-2)       Aisha Sheppard at #8 NC State (01/20/19)         1.000       (2-2)       Trinity Baptiste vs Longwood (12/29/18)         1.000       (2-2)       Dara Mabrey vs Ohio State (12/21/18)         1.000       (2-2)       Rachel Camp at Liberty (11/13/18)         Free Throws Made       10       Trinity Baptiste vs Miami (02/21/19)         10       Taylor Emery vs Miami (02/21/19)         10       Taylor Emery vs Richmond (11/25/18)         Free Throw Att.       12       Trinity Baptiste vs Miami (02/21/19)         10       Taylor Emery vs Miami (02/21/19)         10       Taylor Emery vs Richmond (11/25/18)         10       Regan Magarity vs Villanova (11/24/18)         10       Regan Magarity vs USC Upstate (11/06/18)         FT Pct (min 3 made)       1.000 (10-10)       Taylor Emery vs Miami (02/21/19)         1.000 (8-8)       Dara Mabrey at Boston College (02/03/19)         1.000 (8-8)       Taylor Emery vs Ohio State (12/21/18)         1.000 (7-7)       Regan Magarity at Boston College (02/03/19)   |                              |    |         |   |
| 1.000       (2-2)       Trinity Baptiste vs Longwood (12/29/18)         1.000       (2-2)       Dara Mabrey vs Ohio State (12/21/18)         1.000       (2-2)       Rachel Camp at Liberty (11/13/18)         Free Throws Made       10       Trinity Baptiste vs Miami (02/21/19)         10       Taylor Emery vs Miami (02/21/19)         10       Taylor Emery vs Richmond (11/25/18)         Free Throw Att.       12       Trinity Baptiste vs Miami (02/21/19)         10       Taylor Emery vs Miami (02/21/19)         10       Taylor Emery vs Richmond (11/25/18)         10       Regan Magarity vs Villanova (11/24/18)         10       Regan Magarity vs USC Upstate (11/06/18)         FT Pct (min 3 made)       1.000 (10-10)       Taylor Emery vs Miami (02/21/19)         1.000 (10-10)       Taylor Emery vs Richmond (11/25/18)         1.000 (8-8)       Dara Mabrey at Boston College (02/03/19)         1.000 (8-8)       Taylor Emery vs Ohio State (12/21/18)         1.000 (7-7)       Regan Magarity at Boston College (02/03/19)  |                              |    |         |   |
| 1.000 (2-2)   Dara Mabrey vs Ohio State (12/21/18)   |                              |    |         |   |
| 1.000 (2-2) Rachel Camp at Liberty (11/13/18)  Free Throws Made  10 Trinity Baptiste vs Miami (02/21/19)  10 Taylor Emery vs Miami (02/21/19)  10 Taylor Emery vs Richmond (11/25/18)  Free Throw Att.  12 Trinity Baptiste vs Miami (02/21/19)  10 Taylor Emery vs Miami (02/21/19)  10 Taylor Emery vs Miami (02/21/19)  10 Taylor Emery vs Richmond (11/25/18)  10 Regan Magarity vs Villanova (11/24/18)  10 Regan Magarity vs USC Upstate (11/06/18)  FT Pct (min 3 made)  1.000 (10-10) Taylor Emery vs Richmond (11/25/18)  1.000 (8-8) Dara Mabrey at Boston College (02/03/19)  1.000 (8-8) Taylor Emery vs Ohio State (12/21/18)  1.000 (7-7) Regan Magarity at Boston College (02/03/19)  |                              |    |         |   |
| Free Throws Made  10 Trinity Baptiste vs Miami (02/21/19)  10 Taylor Emery vs Miami (02/21/19)  10 Taylor Emery vs Richmond (11/25/18)  Free Throw Att.  12 Trinity Baptiste vs Miami (02/21/19)  10 Taylor Emery vs Miami (02/21/19)  10 Taylor Emery vs Richmond (11/25/18)  10 Regan Magarity vs Villanova (11/24/18)  10 Regan Magarity vs USC Upstate (11/06/18)  FT Pct (min 3 made)  1.000 (10-10) Taylor Emery vs Miami (02/21/19)  1.000 (8-8) Dara Mabrey at Boston College (02/03/19)  1.000 (7-7) Regan Magarity at Boston College (02/03/19)  |                              |    |         | · · · · · · ·                               |
| 10 Taylor Emery vs Miami (02/21/19) 10 Taylor Emery vs Richmond (11/25/18)  Free Throw Att. 12 Trinity Baptiste vs Miami (02/21/19) 10 Taylor Emery vs Miami (02/21/19) 10 Taylor Emery vs Richmond (11/25/18) 10 Regan Magarity vs Villanova (11/24/18) 10 Regan Magarity vs USC Upstate (11/06/18)  FT Pct (min 3 made) 1.000 (10-10) Taylor Emery vs Miami (02/21/19) 1.000 (10-10) Taylor Emery vs Richmond (11/25/18) 1.000 (8-8) Dara Mabrey at Boston College (02/03/19) 1.000 (8-8) Taylor Emery vs Ohio State (12/21/18) 1.000 (7-7) Regan Magarity at Boston College (02/03/19)  | Free Throws Made             |    | ()      |   |
| Taylor Emery vs Richmond (11/25/18)  Free Throw Att.  12 Trinity Baptiste vs Miami (02/21/19)  10 Taylor Emery vs Miami (02/21/19)  10 Taylor Emery vs Richmond (11/25/18)  10 Regan Magarity vs Villanova (11/24/18)  10 Regan Magarity vs USC Upstate (11/06/18)  FT Pct (min 3 made)  1.000 (10-10) Taylor Emery vs Miami (02/21/19)  1.000 (10-10) Taylor Emery vs Richmond (11/25/18)  1.000 (8-8) Dara Mabrey at Boston College (02/03/19)  1.000 (8-8) Taylor Emery vs Ohio State (12/21/18)  1.000 (7-7) Regan Magarity at Boston College (02/03/19)   | Tree Till ovid Flade         |    |         |   |
| Free Throw Att. 12 Trinity Baptiste vs Miami (02/21/19)  10 Taylor Emery vs Miami (02/21/19)  10 Taylor Emery vs Richmond (11/25/18)  10 Regan Magarity vs Villanova (11/24/18)  10 Regan Magarity vs USC Upstate (11/06/18)  FT Pct (min 3 made) 1.000 (10-10) Taylor Emery vs Miami (02/21/19)  1.000 (10-10) Taylor Emery vs Richmond (11/25/18)  1.000 (8-8) Dara Mabrey at Boston College (02/03/19)  1.000 (8-8) Taylor Emery vs Ohio State (12/21/18)  1.000 (7-7) Regan Magarity at Boston College (02/03/19)  |                              |    |         |   |
| 10 Taylor Emery vs Miami (02/21/19) 10 Taylor Emery vs Richmond (11/25/18) 10 Regan Magarity vs Villanova (11/24/18) 10 Regan Magarity vs USC Upstate (11/06/18)  FT Pct (min 3 made) 1.000 (10-10) Taylor Emery vs Miami (02/21/19) 1.000 (10-10) Taylor Emery vs Richmond (11/25/18) 1.000 (8-8) Dara Mabrey at Boston College (02/03/19) 1.000 (8-8) Taylor Emery vs Ohio State (12/21/18) 1.000 (7-7) Regan Magarity at Boston College (02/03/19)  | Free Throw Att               |    |         |   |
| 10 Taylor Emery vs Richmond (11/25/18) 10 Regan Magarity vs Villanova (11/24/18) 10 Regan Magarity vs USC Upstate (11/06/18)  FT Pct (min 3 made) 1.000 (10-10) Taylor Emery vs Miami (02/21/19) 1.000 (10-10) Taylor Emery vs Richmond (11/25/18) 1.000 (8-8) Dara Mabrey at Boston College (02/03/19) 1.000 (8-8) Taylor Emery vs Ohio State (12/21/18) 1.000 (7-7) Regan Magarity at Boston College (02/03/19)  | rice illiow rec.             |    |         |   |
| 10 Regan Magarity vs Villanova (11/24/18) 10 Regan Magarity vs USC Upstate (11/06/18)  FT Pct (min 3 made) 1.000 (10-10) Taylor Emery vs Miami (02/21/19) 1.000 (10-10) Taylor Emery vs Richmond (11/25/18) 1.000 (8-8) Dara Mabrey at Boston College (02/03/19) 1.000 (8-8) Taylor Emery vs Ohio State (12/21/18) 1.000 (7-7) Regan Magarity at Boston College (02/03/19)   |                              |    |         |   |
| 10 Regan Magarity vs USC Upstate (11/06/18)  FT Pct (min 3 made) 1.000 (10-10) Taylor Emery vs Miami (02/21/19) 1.000 (10-10) Taylor Emery vs Richmond (11/25/18) 1.000 (8-8) Dara Mabrey at Boston College (02/03/19) 1.000 (8-8) Taylor Emery vs Ohio State (12/21/18) 1.000 (7-7) Regan Magarity at Boston College (02/03/19)   |                              |    |         | ,     |
| FT Pct (min 3 made)  1.000 (10-10) Taylor Emery vs Miami (02/21/19)  1.000 (10-10) Taylor Emery vs Richmond (11/25/18)  1.000 (8-8) Dara Mabrey at Boston College (02/03/19)  1.000 (8-8) Taylor Emery vs Ohio State (12/21/18)  1.000 (7-7) Regan Magarity at Boston College (02/03/19)   |                              |    |         |   |
| 1.000 (10-10) Taylor Emery vs Richmond (11/25/18) 1.000 (8-8) Dara Mabrey at Boston College (02/03/19) 1.000 (8-8) Taylor Emery vs Ohio State (12/21/18) 1.000 (7-7) Regan Magarity at Boston College (02/03/19)   | FT Pct (min 3 made)          |    | (10-10) |   |
| 1.000 (8-8) Dara Mabrey at Boston College (02/03/19) 1.000 (8-8) Taylor Emery vs Ohio State (12/21/18) 1.000 (7-7) Regan Magarity at Boston College (02/03/19)   | ec (IIIII 5 IIIdde)          |    |         |   |
| 1.000 (8-8) Taylor Emery vs Ohio State (12/21/18)<br>1.000 (7-7) Regan Magarity at Boston College (02/03/19)   |                              |    |         |   |
| 1.000 (7-7) Regan Magarity at Boston College (02/03/19)  |                              |    |         |   |
|  |                              |    |         |   |
|  |                              |    |         |   |
| 1.000 (7-7) Trinity Baptiste vs Monmouth (11/16/18)  |                              |    |         |   |



## GAME ONE - NOV. 6 **USC UPSTATE**

## 45

## **RV VIRGINIA TECH**

96

| 1150   | C Upstate 45 • 0-1   | 1   |   |   |   |   |  |   |  |  |   |  |                                |   |  |
|--|--|---|---|---|---|---|--|---|--|--|---|--|--------------------------------|---|--|
| 65.  | . Opstate 45 v o-  |   | Total   | 3-Ptr   |   | Rebo  | ounds  |   |  |  |   |  |                                |   |  |
| **   | Player   |   |   | IFG-FGA   | FT-FTA  |   |  | PF  | TP   | Δ  | то в  | RII.   | Stil                           | Min   |  |
| 21   | Riley Popplewell   | f   | 1-3   | 0-1   | 0-2   | 2   | 3 5  | 2   | 2  | 0  | 1   | 2  | 0                              | 29  |  |
| 32   | Natalia Panufnik   | f   | 2-10  | 1-7   | 0-0   | 1   | 3 4  | 2   | 5  | 1  | 3   | 0  | 0                              | 32  |  |
| 33   | Michaela Gibbons   | f   | 2-10  | 2-8   | 0-0   | 0   | 3 3  | 4   | 6  | 0  | 4   | 0  | 0                              | 34  |  |
| 01   | Brianna Lewis  | 9   | 5-18  | 0-5   | 7-10  | 0   | 6 6  | 1   | 17   | 5  | 7   | 0  | 1                              | 34  |  |
| 23   | Denisha Swain  | 9   | 1-4   | 1-3   | 0-0   | 0   | 3 3  | 4   | 3  | 2  | í   | 0  | 4                              | 23  |  |
| 05   | Molly McCutcheon   | ,   | 0-0   | 0-0   | 0-0   | 0   | 0 0  | 0   | 0  | 0  | 1   | 0  | 0                              | 5   |  |
| 10   | Rylie Parkhurst  |   | 0-2   | 0-2   | 0-0   | 0   | 0 0  | 0   | 0  | 1  | 0   | 0  | 0                              | 7   |  |
| 11   | Camilla Kilinc   |   | 0-2   | 0-2   | 0-0   | 0   | 0 0  | 0   | Ö  | 0  | 2   | 0  | 0                              | 7   |  |
| 15   | Anda Kuzmina   |   | 0-3   | 0-1   | 0-0   | 0   | 0 0  | 1   | ő  | 0  | 0   | 0  | 0                              | 8   |  |
| 20   | Bailey Wensler   |   | 2-4   | 2-3   | 0-0   | 2   | 0 2  | 0   | 6  | 0  | 1   | 0  | 0                              | 11  |  |
|  | Barrett Herring  |   | 0-0   | 0-0   | 0-0   | 0   | 0 0  | 1   | ő  | 0  | 1   | 0  | 1                              | 5   |  |
|  | Kathryn Kirkwood   |   | 2-4   | 2-3   | 0-0   | 1   | 0 1  | 0   | 6  | 0  | 0   | 1  | ō                              | 6   |  |
| 34   | Team   |   | 2 .   | 2.5   | 0.0   | 4   | 1 5  |   | ٦  | C  | C   | -  |                                |   |  |
|  | Totals   |   | 15-60   | 8-35  | 7-12  |   |  | 15  | 45   | 9  | 21  | 3  | -                              | 201   |  |
|  |  | 2nd: 2-15<br>1-10<br>2-2                                  | 13.3%<br>10.0%<br>100.0%  | 3rd: 6-14<br>3-8<br>2-4   | 37.5%   | 4th:  | 3-14 2<br>0-2  | 8.8%<br>1.4%<br>0.0%  | - 1  | : 15-6<br>8-3<br>7-1                           | 0 25  | i.0%<br>1.9%<br>1.3%   | De                             | eadball<br>bounds<br>3,1  |  |
| Vir  | FG %: 4-15 26.7% 3FG %: 1-3 33.3% FT %: 3-4 75.0% ginia Tech 96 • 1-   | 1-10<br>2-2   | 10.0%<br>100.0%   | 3-8<br>2-4<br>3-Ptr   | 37.5%<br>50.0%  | Rebo  | 3-14 2<br>0-2<br>ounds   | 1.4%  | Game   | 15-6<br>8-3<br>7-1                             | 0 25<br>5 22<br>2 58                              | i.0%<br>!.9%<br>I.3%   | De<br>Re                       | eadball<br>bounds<br>3,1  |  |
| Vir  | FG %: 4-15 26.7% : 33G %: 1-3 33.3% FT %: 3-4 75.0% ginia Tech 96 • 1-Player   | 1-10<br>2-2<br>- <b>0</b>                                 | Total   | 3-8<br>2-4<br>3-Ptr<br>FG-FGA   | 37.5%<br>50.0%  | Rebo  | 3-14 2<br>0-2<br>ounds<br>Def Tot  | 1.4%<br>0.0%<br>PF  | Game   | : 15-6<br>8-3<br>7-1                           | 0 25<br>5 22<br>2 58                              | i.0%<br>i.9%<br>i.3%   | De<br>Re                       | eadball<br>bounds<br>3,1  |  |
| ##<br>11   | FG %: 4-15 26.7%<br>3FG %: 1-3 33.3%<br>FT %: 3-4 75.0%<br>ginia Tech 96 • 1-<br>Player<br>Regan Magarity  | 1-10<br>2-2<br>- <b>0</b>                                 | 10.0%<br>100.0%   | 3-8<br>2-4<br>3-Ptr   | 37.5%<br>50.0%  | Rebo  | 3-14 2<br>0-2<br>ounds<br>Def Tot  | 1.4%<br>0.0%<br>PF<br>1   | TP 12  | :: 15-€<br>8-3<br>7-1<br>A                     | 0 25<br>5 22<br>2 58                              | 3lk<br>1   | De Re                          | eadball<br>bounds<br>3,1  |  |
| Vir  | FG %: 4-15 26.7%<br>3FG %: 1-3 33.3%<br>FT %: 3-4 75.0%<br>ginia Tech 96 ● 1-<br>Player<br>Regan Magarity<br>Taylor Emery  | 1-10<br>2-2<br>- <b>0</b>                                 | 10.0%<br>100.0%<br>Total<br>FG-FGA<br>3-7   | 3-8<br>2-4<br>3-Ptr<br>FG-FGA<br>0-1  | 37.5%<br>50.0%<br>FT-FTA<br>6-10  | Rebo  | 3-14 2<br>0-2<br>ounds<br>Def Tot<br>10 15   | 1.4%<br>0.0%<br>PF  | TP 12 18   | : 15-6<br>8-3<br>7-1                           | 0 25<br>5 22<br>2 58                              | i.0%<br>i.9%<br>i.3%   | Sti 0                          | eadball<br>bounds<br>3,1<br>Min<br>31                               |  |
| ## 11 01   | PG %: 4-15 26.7%<br>3PG %: 1-3 33.3%<br>FT %: 3-4 75.0%<br>ginia Tech 96 ● 1-<br>Player<br>Regan Magarity<br>Taylor Emery<br>Dara Mabrey   | 1-10<br>2-2<br>- <b>0</b><br>f<br>g                       | Total<br>FG-FGA<br>3-7<br>7-14  | 3-8<br>2-4<br>3-Ptr<br>FG-FGA<br>0-1<br>4-9   | 37.5%<br>50.0%<br>FT-FTA<br>6-10<br>0-0   | Rebo  | ounds<br>0-2 2<br>0-2 2<br>0-2 2<br>0-2 2<br>0-2 2<br>0-2 2<br>0-2 2<br>0-2 2<br>0-2 2<br>0-2 2                      | PF<br>1<br>0  | TP 12  | E: 15-6<br>8-3<br>7-1<br>A<br>4                | 0 25<br>5 22<br>2 58<br>TO E<br>1 2               | 3.0%<br>1.9%<br>1.3%<br>3lk<br>1   | De Re                          | eadball<br>bounds<br>3,1<br>Min<br>31<br>24                         |  |
| ## 11 01 04                                      | FG %: 4-15 26.7% 37G %: 1-3 33.3% FT %: 3-4 75.0% ginia Tech 96 ● 1- Player Regan Magarity Taylor Emery Dara Mabrey Kendyl Brooks  | 1-10<br>2-2<br>- <b>0</b><br>f<br>g                       | Total<br>FG-FGA<br>3-7<br>7-14<br>7-11  | 3-Ptr<br>3-Ptr<br>4-9<br>4-8  | 37.5%<br>50.0%<br>FT-FTA<br>6-10<br>0-0<br>0-0  | Rebo<br>Off D<br>5 1<br>3 0<br>1                                | ounds<br>Def Tot<br>10 15<br>4 7<br>3 3<br>5 6   | PF 1 0 0 0  | TP 12 18 18  | A<br>4<br>1<br>5<br>4                          | TO E  | 3lk<br>1<br>1  | Stl 0 1 2 2 2                  | eadball<br>bounds<br>3,1<br>Min<br>31<br>24<br>23                   |  |
| ## 11 01 04 10 23                                | F6 %: 4-15 26.7%<br>376 %: 1-3 33.3%<br>Ff %: 3-4 75.6%<br>ginia Tech 96 ◆ 1-<br>Player<br>Regan Magarity<br>Taylor Emery<br>Dara Mabrey<br>Kendyl Brooks<br>Rachel Camp   | 1-10<br>2-2<br>- <b>0</b><br>f<br>g                       | Total<br>FG-FGA<br>3-7<br>7-14<br>7-11<br>2-8   | 3-Ptr<br>3-Ptr<br>4-9<br>4-8<br>2-8   | 37.5%<br>50.0%<br>FT-FTA<br>6-10<br>0-0<br>0-0<br>0-0   | Rebo  | ounds<br>Def Tot<br>10 15<br>4 7<br>3 3  | PF 1 0 0 0 1  | TP 12 18 18 6  | A<br>4<br>1<br>5                               | 0 25<br>5 22<br>2 58<br>TO E<br>1 2               | 3.0%<br>1.9%<br>1.3%<br>3lk<br>1<br>1<br>0                               | Stl 0 1 2                      | Min<br>31<br>24<br>23<br>25   |  |
| ## 11 01 04 10 23 00                             | F6 %: 4-15 26.7%<br>3F6 %: 1-3 33.3%<br>ginia Tech 96 ● 1-<br>Player<br>Regan Magarity<br>Taylor Emery<br>Dara Mabrey<br>Kendyl Brooks<br>Rachel Camp<br>Trinity Baptiste  | 1-10<br>2-2<br>- <b>0</b><br>f<br>g                       | Total<br>FG-FGA<br>3-7<br>7-14<br>7-11<br>2-8<br>3-8  | 3-Ptr<br>3-Ptr<br>4-9<br>4-8<br>2-8<br>0-1  | 37.5%<br>50.0%<br>FT-FTA<br>6-10<br>0-0<br>0-0<br>0-0<br>1-1  | Rebo<br>Off D<br>5 1<br>3 0<br>1 1                              | ounds<br>ounds<br>ounds<br>ounds<br>10 15<br>4 7<br>3 3<br>5 6<br>1 2  | PF 1 0 0 0  | TP 12 18 18 6 7                                      | A 4 1 5 4 3                                    | TO E 1 2 1 2 3                                    | 3lk<br>1<br>1<br>0<br>0  | Sti 0 1 2 2 1                  | eadball<br>bounds<br>3,1<br>Min<br>31<br>24<br>23<br>25<br>28       |  |
| ## 11 01 04 10 23 00                             | F6 %: 4-15 26.7%<br>376 %: 1-3 33.3%<br>Ff %: 3-4 75.6%<br>ginia Tech 96 ◆ 1-<br>Player<br>Regan Magarity<br>Taylor Emery<br>Dara Mabrey<br>Kendyl Brooks<br>Rachel Camp   | 1-10<br>2-2<br>- <b>0</b><br>f<br>g                       | Total<br>FG-FGA<br>3-7<br>7-14<br>7-11<br>2-8<br>3-8<br>4-8   | 3-8<br>2-4<br>3-Ptr<br>FG-FGA<br>0-1<br>4-9<br>4-8<br>2-8<br>0-1<br>0-0   | 37.5%<br>50.0%<br>FT-FTA<br>6-10<br>0-0<br>0-0<br>0-0<br>1-1<br>2-2   | Rebo<br>Off D<br>5 1<br>3 0<br>1 1<br>5                         | ounds<br>Def Tot<br>10 15<br>4 7<br>3 3<br>5 6<br>1 2<br>5 10  | PF 1 0 0 0 1 3  | TP<br>12<br>18<br>18<br>6<br>7                       | A<br>A<br>4<br>1<br>5<br>4<br>3<br>0           | TO E 1 2 1 2 3 3                                  | 3lk<br>1<br>1<br>1<br>0<br>0   | Stl 0 1 2 2 1 0                | eadball<br>bounds<br>3,1<br>Min<br>31<br>24<br>23<br>25<br>28<br>25 |  |
| ## 11 01 04 10 23 00 02 05                       | FG %: 4-15 26.7% 3FG %: 1-3 33.3% ginia Tech 96 • 1- Player Regan Magarity Taylor Emery Dara Mabrey Kendyl Brooks Rachel Camp Trinity Baptiste Alsha Sheppard  | 1-10<br>2-2<br>- <b>0</b><br>f<br>g                       | Total<br>FG-FGA<br>3-7<br>7-14<br>7-11<br>2-8<br>3-8<br>4-8<br>7-11                                   | 3-8 2-4 3-Ptr FG-FGA 0-1 4-9 4-8 2-8 0-1 0-0 3-7  | 37.5%<br>50.0%<br>FT-FTA<br>6-10<br>0-0<br>0-0<br>1-1<br>2-2<br>0-0   | Rebo<br>Off D<br>5 1<br>3 0<br>1 1<br>5 1                       | ounds<br>Def Tot<br>10 15<br>4 7<br>3 3<br>5 6<br>1 2<br>5 10<br>3 4   | PF 1 0 0 0 1 3 1  | TP<br>12<br>18<br>18<br>6<br>7<br>10                 | A<br>4<br>1<br>5<br>4<br>3<br>0<br>2           | TO E 1 2 1 2 3 3 5                                | 31k<br>1<br>1<br>1<br>0<br>0<br>0  | Stl 0 1 2 2 1 0 2              | Min 31 24 23 25 28 25 23  |  |
| ## 11 01 04 10 23 00 02 05                       | F6 %: 4-15 26.7%<br>3F6 %: 1-3 33.3%<br>ginia Tech 96 ● 1-<br>Player<br>Regan Magarity<br>Taylor Emery<br>Dara Mabrey<br>Kendyl Brooks<br>Rachel Camp<br>Trinity Baptiste<br>Alsha Sheppard<br>Shaniya Jones   | 1-10<br>2-2<br>- <b>0</b><br>f<br>g                       | Total<br>FG-FGA<br>3-7<br>7-14<br>7-11<br>2-8<br>3-8<br>4-8<br>7-11<br>2-5                            | 3-Ptr<br>3-Ptr<br>4-FG-FGA<br>0-1<br>4-9<br>4-8<br>2-8<br>0-1<br>0-0<br>3-7<br>0-1  | 37.5%<br>50.0%<br>FT-FTA<br>6-10<br>0-0<br>0-0<br>1-1<br>2-2<br>0-0<br>2-3  | Rebo<br>Off D<br>5 1<br>3 0<br>1 1<br>5 1<br>2                  | ounds<br>Def Tot<br>10 15<br>4 7<br>3 3<br>5 6<br>1 2<br>5 10<br>3 4<br>2 4  | PF 1 0 0 0 1 3 1 2  | TP<br>12<br>18<br>18<br>6<br>7<br>10<br>17<br>6      | A<br>4<br>1<br>5<br>4<br>3<br>0<br>2<br>3      | TO E 1 2 1 2 3 3 5 0                              | 3.0%<br>1.9%<br>1.3%<br>38<br>38<br>1<br>1<br>1<br>0<br>0<br>0<br>0<br>0 | Stl 0 1 2 2 1 0 2 3            | Min 31 24 23 25 28 25 23 14   |  |
| ## 11 01 04 10 23 00 02 05                       | FG %: 4-15 26.7%  JG W: 1-3 33.7%  ginia Tech 96 • 1-  Player  Regan Magarity  Taylor Emery  Dara Mabrey  Kendyl Brooks  Rachel Camp  Trinity Baptiste  Alsha Sheppard  Shaniya Jones  Erinn Brooks  | 1-10<br>2-2<br>- <b>0</b><br>f<br>g                       | Total<br>FG-FGA<br>3-7<br>7-14<br>7-11<br>2-8<br>3-8<br>4-8<br>7-11<br>2-5                            | 3-8<br>2-4<br>3-Ptr<br>FG-FGA<br>0-1<br>4-9<br>4-8<br>2-8<br>0-1<br>0-0<br>3-7<br>0-1<br>0-0                                      | 37.5%<br>50.0%<br>FT-FTA<br>6-10<br>0-0<br>0-0<br>1-1<br>2-2<br>0-0<br>2-3  | Rebo<br>Off D<br>5 1<br>3 0<br>1 1<br>5 1<br>2 0                | ounds<br>bef Tot<br>10 15<br>4 7<br>3 3<br>5 6<br>1 2<br>5 10<br>3 4<br>2 4<br>1 1                                   | PF<br>1<br>0<br>0<br>0<br>1<br>3<br>1<br>2                        | TP<br>12<br>18<br>18<br>6<br>7<br>10<br>17<br>6<br>2 | A<br>4<br>1<br>5<br>4<br>3<br>0<br>2<br>3<br>0 | TO E<br>1<br>2<br>1<br>2<br>3<br>3<br>5<br>0      | 1.0%<br>1.9%<br>1.3%<br>1.3%<br>1.1<br>0.0<br>0.0<br>0.0                 | Stl 0 1 2 2 1 0 2 3            | Min<br>31<br>24<br>23<br>25<br>28<br>25<br>23<br>14<br>5            |  |
| ## 11 01 04 10 23 00 02 05 34                    | Fig. 4-15 26.7%  JE 20 25.7%  J | 1-10<br>2-2<br>- <b>0</b><br>f                            | Total FG-FGA 3-7 7-14 7-11 2-8 3-8 4-8 7-11 2-5 1-1 36-73   | 3-8<br>2-4<br>3-Ptr<br>FG-FGA<br>0-1<br>4-9<br>4-8<br>2-8<br>0-1<br>0-0<br>3-7<br>0-1<br>0-0                                      | 77.5%<br>50.0%<br>FT-FTA<br>6-10<br>0-0<br>0-0<br>1-1<br>2-2<br>0-0<br>2-3<br>0-0   | Rebo<br>Off D<br>5 1<br>3 0<br>1 1<br>5 1<br>2 0<br>0 1<br>18 3 | ounds<br>bef Tot<br>10 15<br>4 7<br>3 3 6<br>1 2<br>5 10<br>3 4<br>2 4<br>1 1<br>1 1<br>35 53                        | PF 1 0 0 0 1 3 1 2 0 8  | TP<br>12<br>18<br>18<br>6<br>7<br>10<br>17<br>6<br>2 | A<br>4<br>1<br>5<br>4<br>3<br>0<br>2<br>3<br>0 | TO E<br>1<br>2<br>1<br>2<br>3<br>3<br>5<br>0<br>1 | BIK<br>1<br>1<br>1<br>0<br>0<br>0<br>0<br>0                              | Stil 0 1 2 2 1 0 2 3 0 0 111   | Min<br>31<br>24<br>23<br>25<br>28<br>25<br>23<br>14<br>5            |  |
| ## 11 01 04 10 23 00 02 05 34                    | 16 % 4-15 26.7% 17 %: 24 75.0% 18 19 19 19 19 19 19 19 19 19 19 19 19 19   | 1-10<br>2-2<br>- <b>0</b>                                 | Total FG-FGA 3-7 7-14 7-11 2-8 3-8 4-8 7-11 2-5 1-1 36-73 30.0%                                       | 3-8 2-4  3-Ptr FG-FGA  0-1  4-9  4-8  0-1  0-0  3-7  0-1  0-0  13-35  3rd: 12-1   | 77.5% 50.0% | Rebo<br>Off D<br>5 1<br>3 0<br>1 1<br>5 1<br>2 0                | ounds<br>bef Tot<br>10 15<br>4 7<br>3 3 6<br>1 2<br>5 10<br>3 4<br>2 4<br>1 1<br>1 1<br>1 1<br>35 53                 | PF<br>1<br>0<br>0<br>0<br>1<br>3<br>1<br>2<br>0                   | TP<br>12<br>18<br>18<br>6<br>7<br>10<br>17<br>6<br>2 | A 4 1 5 4 3 0 2 3 0 22 3 3 0                   | TO E 1 2 1 2 3 5 5 0 1 18                         | 3.3% Blk 1 1 1 0 0 0 0 0 0 0 3 3 1.3%                                    | Stil 0 1 2 2 1 0 0 2 3 0 0 111 | Min 31 24 23 25 28 25 23 14 5 198 eadball                           |  |
| ## 11 01 04 10 02 05 34 1st                      | Fig. 4-15 26.7%  JOS 20 20 20 20 20 20 20 20 20 20 20 20 20  | 1-10<br>2-2<br>- <b>0</b>                                 | 10.0%<br>100.0%<br>Total<br>FG-FGA<br>3-7<br>7-14<br>7-11<br>2-8<br>3-8<br>4-8<br>7-11<br>2-15<br>1-1 | 3-8<br>2-4<br>3-Ptr<br>FG-FGA<br>0-1<br>4-9<br>4-8<br>2-8<br>0-1<br>0-0<br>3-7<br>0-1<br>0-0<br>13-35                             | 77.5% 50.0% | Rebo<br>Off D<br>5 1<br>3 0<br>1 1<br>5 1<br>2 0<br>0 1<br>18 3 | ounds<br>bef Tot<br>10 15<br>4 7<br>3 3 6<br>1 2<br>5 10<br>3 4<br>2 4<br>1 1<br>1 1<br>1 1<br>35 53                 | PF 1 0 0 0 1 3 1 2 0 8 8 7.9%                                     | TP<br>12<br>18<br>18<br>6<br>7<br>10<br>17<br>6<br>2 | A 4 1 5 4 3 0 2 3 0 22 3 3 0                   | TO E 1 2 3 3 5 0 1 18 3 49                        | 3.3% Blk 1 1 1 0 0 0 0 0 0 0 0 3 3 1.3%                                  | Stil 0 1 2 2 1 0 0 2 3 0 0 111 | Min<br>31<br>24<br>23<br>25<br>28<br>25<br>23<br>14<br>5            |  |
| ## 11 01 04 10 23 00 02 05 34                    | ifo % 4-12 26.7% if %  | 1-10<br>2-2<br>-0<br>f<br>f<br>g<br>g<br>g<br>g<br>g      | Total FG-FGA 3-7 7-14 7-11 2-8 3-8 4-8 7-11 2-5 1-1 36-73 30.0% 20.0%                                 | 3-8<br>2-4<br>3-Ptr<br>FG-FGA<br>0-1<br>4-9<br>4-8<br>2-8<br>0-1<br>0-0<br>3-7<br>0-1<br>0-0<br>13-35<br>3rd: 12-1:<br>5-8<br>2-4 | 77.5% 50.0% | Rebo<br>Off D<br>5 1<br>3 0<br>1 1<br>5 1<br>2 0<br>0 1<br>18 3 | ounds<br>bef Tot<br>10 15<br>4 7<br>3 3 6<br>1 2<br>5 10<br>3 4<br>2 4<br>1 1<br>1 1<br>1 1<br>35 53                 | PF<br>1<br>0<br>0<br>0<br>1<br>3<br>1<br>2<br>0                   | TP<br>12<br>18<br>18<br>6<br>7<br>10<br>17<br>6<br>2 | A 4 1 5 4 3 0 2 3 0 22 3 3 0                   | TO E 1 2 1 2 3 5 5 0 1 18                         | 3.3% Blk 1 1 1 0 0 0 0 0 0 0 0 3 3 1.3%                                  | Stil 0 1 2 2 1 0 0 2 3 0 0 111 | Min 31 24 23 25 28 25 23 14 5 198 eadball                           |  |
| ## 11 01 04 10 23 00 02 05 34 1st                | Fig. 4-15 26.7%  JOS W. 124 33.5%  JOS W. 125 46.7%  | 1-10<br>2-2<br>-0<br>f<br>f<br>g<br>g<br>g<br>g<br>g      | Total FG-FGA 3-7 7-14 7-11 2-8 3-8 4-8 7-11 2-5 1-1 36-73 30.0% 20.0%                                 | 3-8<br>2-4<br>3-Ptr<br>FG-FGA<br>0-1<br>4-9<br>4-8<br>2-8<br>0-1<br>0-0<br>3-7<br>0-1<br>0-0<br>13-35<br>3rd: 12-1:<br>5-8<br>2-4 | 77.5% 50.0% | Rebo<br>Off D<br>5 1<br>3 0<br>1 1<br>5 1<br>2 0<br>0 1<br>18 3 | ounds<br>bef Tot<br>10 15<br>4 7<br>3 3 6<br>1 2<br>5 10<br>3 4<br>2 4<br>1 1<br>1 1<br>1 1<br>35 53                 | PF<br>1<br>0<br>0<br>0<br>1<br>3<br>1<br>2<br>0                   | TP<br>12<br>18<br>18<br>6<br>7<br>10<br>17<br>6<br>2 | A 4 1 5 4 3 0 2 3 0 22 3 3 0                   | TO E 1 2 1 2 3 5 5 0 1 18                         | 3.3% Blk 1 1 1 0 0 0 0 0 0 0 0 3 3 1.3%                                  | Stil 0 1 2 2 1 0 0 2 3 0 0 111 | Min 31 24 23 25 28 25 23 14 5 198 eadball                           |  |
| ## 11 01 04 10 23 00 02 05 34  1st               | Fig. 4-15 26.7%  Fig. 12 26.7%  | 1-10<br>2-2<br>-0<br>f<br>f<br>g<br>g<br>g<br>g<br>g      | Total FG-FGA 3-7 7-14 7-11 2-8 3-8 4-8 7-11 2-5 1-1 36-73 30.0% 20.0% irginia Te                      | 3-8 2-4  3-Ptr FG-FGA 0-1 4-9 4-8 2-8 0-1 0-0 3-7 0-1 0-0 13-35 3rd: 12-1: 5-8 2-4 sch-None.                                      | 50.0%<br>50.0%<br>FT-FTA<br>6-10<br>0-0<br>0-0<br>0-0<br>1-1<br>2-2<br>0-0<br>2-3<br>0-0<br>11-16<br>9 63.2%<br>62.5%<br>50.0%  | Rebo<br>Off D<br>5 1<br>3 0<br>1 1<br>5 1<br>2 0<br>0 1<br>18 3 | ounds<br>per Tot<br>10 15<br>4 7<br>3 3<br>5 6<br>1 2<br>5 10<br>3 4<br>1 1<br>1 1<br>35 53<br>11-19<br>5 3<br>4-7 5 | PF<br>1<br>0<br>0<br>0<br>1<br>3<br>1<br>2<br>0<br>8<br>8<br>7.9% | TP<br>12<br>18<br>18<br>6<br>7<br>10<br>17<br>6<br>2 | A 4 1 5 4 3 0 2 3 0 22 3 3 0                   | TO E 1 2 1 2 3 5 5 0 1 18                         | 3.3% Blk 1 1 1 0 0 0 0 0 0 0 0 3 3 1.3%                                  | Stil 0 1 2 2 1 0 0 2 3 0 0 111 | Min 31 24 23 25 28 25 23 14 5 198 eadball                           |  |
| ## 11 01 04 10 02 05 34  Offici Tech Atter 2018  | Fig. 4-15 26.7%  Fig. 12-15 26.7%  Fig. 12-16 25.0%  Fig. 12-16 25 | 1-10<br>2-2<br>-0<br>f<br>f<br>g<br>g<br>g<br>g<br>g<br>g | Total FG-FGA 3-7 7-14 7-11 2-8 3-8 7-11 2-5 1-1 36-73 30.0% irginia Te 0. USC U                       | 3-8 2-4  3-Ptr FG-FGA 0-1 4-9 4-8 2-8 0-1 0-0 3-7 0-1 0-0 13-35 3rd: 12-11 5-8 2-4 sch-None.                                      | 37.5%<br>50.0%<br>FT-FTA<br>6-10<br>0-0<br>0-0<br>1-1<br>2-2<br>0-0<br>1-1<br>2-3<br>0-0<br>11-16<br>9 63.2%<br>50.0%   | Rebo<br>Off D<br>5 1<br>3 0<br>1 1<br>5 1<br>2 0<br>0 1<br>18 3 | ounds<br>per Tot<br>10 15<br>4 7<br>3 3<br>5 6<br>1 2<br>5 10<br>3 4<br>1 1<br>1 1<br>35 53<br>11-19<br>5 3<br>4-7 5 | PF<br>1<br>0<br>0<br>0<br>1<br>3<br>1<br>2<br>0<br>8<br>8<br>7.9% | TP<br>12<br>18<br>18<br>6<br>7<br>10<br>17<br>6<br>2 | A 4 1 5 4 3 0 2 3 0 22 3 3 0                   | TO E 1 2 1 2 3 5 5 0 1 18                         | 3.3% Blk 1 1 1 0 0 0 0 0 0 0 0 3 3 1.3%                                  | Stil 0 1 2 2 1 0 0 2 3 0 0 111 | Min 31 24 23 25 28 25 23 14 5 198 eadball                           |  |
| ## 11 04 10 23 00 02 05 34 1st - Cech Atter 2018 | Fig. 4-15 26.7%  Fig. 12 26.7%  | 1-10<br>2-2<br>-0<br>f<br>f<br>g<br>g<br>g<br>g<br>g<br>g | Total FG-FGA 3-7 7-14 7-11 2-8 3-8 4-8 7-11 2-5 1-1 36-73 30.0% 20.0% irginia Te                      | 3-8 2-4  3-Ptr FG-FGA 0-1 4-9 4-8 2-8 0-1 0-0 3-7 0-1 0-0 13-35 3rd: 12-1: 5-8 2-4 sch-None.  Upstate vs                          | 50.0%<br>50.0%<br>FT-FTA<br>6-10<br>0-0<br>0-0<br>0-0<br>1-1<br>2-2<br>0-0<br>2-3<br>0-0<br>11-16<br>9 63.2%<br>62.5%<br>50.0%  | Rebo<br>Off D<br>5 1<br>3 0<br>1 1<br>5 1<br>2 0<br>0 1<br>18 3 | ounds<br>per Tot<br>10 15<br>4 7<br>3 3<br>5 6<br>1 2<br>5 10<br>3 4<br>1 1<br>1 1<br>35 53<br>11-19<br>5 3<br>4-7 5 | PF<br>1<br>0<br>0<br>0<br>1<br>3<br>1<br>2<br>0<br>8<br>8<br>7.9% | TP<br>12<br>18<br>18<br>6<br>7<br>10<br>17<br>6<br>2 | A 4 1 5 4 3 0 2 3 0 22 3 3 0                   | TO E 1 2 1 2 3 5 0 1 18                           | 3.3% Blk 1 1 1 0 0 0 0 0 0 0 0 3 3 1.3%                                  | Stil 0 1 2 2 1 0 0 2 3 0 0 111 | Min 31 24 23 25 28 25 23 14 5 198 eadball                           |  |



#### GAME TWO - NOV. 10 **GA SOUTHERN** 49 RV VIRGINIA TECH **78**

| Ga   | . Southern 49   | 0-2   |   |  |   |  |                                  |   |  |  |                                      |  |  |                                 |  |
|--|---|-------|---|--|---|--|----------------------------------|---|--|--|--------------------------------------|--|--|---------------------------------|--|
|  |   |       |   | Total  | 3-Ptr   |  | Rebo                             | ounds   |  |  |                                      |  |  |                                 |  |
| **   | Player  |       |   | FG-FGA   | FG-FGA  | FT-FTA   | Off D                            | ef Tot  | PF   | TP   | Α                                    | то   | Blk  | StI                             | Min  |
| 32   | Hailey Dias-Alle  | n     | f   | 2-11   | 0-0   | 0-0  | 0                                | 2 2   |  | 4  | 0                                    | 3  | 0  | 0                               | 24   |
| 42   | Sarah Moore   |       | С   | 4-13   | 0-1   | 0-2  | 2                                | 6 8   |  | 8  | 0                                    | 1  | 1  | 0                               | 21   |
| 04   | Alexis Brown  |       | g   | 7-13   | 1-4   | 6-6  | 0                                | 3 3   |  | 21   | 2                                    | 0  | 0  | 2                               | 26   |
| 13   | Nakol Franks  |       | g   | 3-12   | 2-8   | 0-0  | 2                                | 1 3   |  | 8  | 2                                    | 1  | 0  | 1                               | 36   |
| 15   | Amira Atwater   |       | g   | 1-4  | 0-1   | 0-0  | 0                                | 1 1   | 1  | 2  | 4                                    | 1  | 0  | 4                               | 32   |
| 01   | Jordan Strange  |       |   | 0-1  | 0-1   | 0-0  | 0                                | 1 1   |  | 0  | 0                                    | 1  | 0  | 0                               | 18   |
| 10   | Ella Felkins  |       |   | 1-1  | 0-0   | 0-0  | 1                                | 0 1   | 2  | 2  | 0                                    | 1  | 0  | 0                               | 5  |
| 14   | Lola Lovitt   |       |   | 0-2  | 0-0   | 0-0  | 0                                | 0 0   |  | 0  | 0                                    | 1  | 0  | 0                               | 2  |
| 23   | Tatum Barber  | ماريم |   | 2-9<br>0-1   | 0-1   | 0-0  | 0                                | 1 1   | 0  | 4  | 0                                    | 2  | 0  | 0                               | 25   |
| 33<br>45   | Victoria Stavrop<br>Alisha Owens  | oulo  |   | 0-1  | 0-0   | 0-0  | 2                                | 0 2   |  | 0  | 0                                    | 0  | 0  | 0                               | 5<br>6   |
| 45   | Team  |       |   | 0-0  | 0-0   | 0-0  | 3                                | 4 7   | 1  | ۷  | U                                    | U  | U  | ۷                               | 0  |
|  | Totals  |       |   | 20-67  | 3-16  | 6-8  |                                  |   | 11   | 49   | 9                                    | 12   | 1  | 7                               | 200  |
|  |   |       |   |  |   |  |                                  |   |  |  |                                      |  |  |                                 |  |
|  |   |       | 7-17  | 41.2%  | 3rd: 8-18   | 44.4%  | 4th:                             |   | 8 8%   |  | : 20-6                               |  | 9 9%   |                                 |  |
| 1st  | t - FG %: 2-16 12.5%<br>3FG %: 0-4 0.0%   | zna:  | 1-2   | 50.0%  | 2-7   | 28.6%  |                                  | 0-3   | 0.0%   |  | 3-1                                  | 6 1  | 8.8%   |                                 | eadball<br>ebounds                                       |
|  | t-F6 %: 2-16 12.5%<br>3F6 %: 0-4 0.0%<br>FT %: 2-4 50.0%<br>rginia Tech 78  |       |   | 50.0%<br>0.0%<br>Total   | 2-7<br>2-2<br>3-Ptr   | 28.6%<br>100.0%  | Rebo                             | 0-3   | 0.0%   |  | 3-1<br>6-1                           | 6 1  |  |                                 |  |
| Vii  | 3FG %: 0-4 0.0%<br>FT %: 2-4 50.0%<br>rginia Tech 78 •  |       | 1-2<br>0-0                                    | Total<br>FG-FGA  | 3-Ptr<br>FG-FGA   | FT-FTA   | Off D                            | 0-3<br>2-2 10<br>ounds<br>0ef Tot   | 00.0%  | ТР   | 6-1<br>A                             | 6 1:<br>3 7:                               | 8.8%<br>5.0%<br>BIk  | Sti                             | ebounds<br>1,1<br>Min                                    |
| <b>Vii</b>   | 3FG %: 0-4 0.0%<br>FT %: 2-4 50.0%<br>rginia Tech 78 •<br>Player<br>Regan Magarity  |       | 1-2<br>0-0                                    | Total<br>FG-FGA<br>9-13  | 3-Ptr<br>FG-FGA<br>0-2  | FT-FTA<br>0-0  | Off D                            | 0-3<br>2-2 10<br>ounds<br>0ef Tot<br>9 11   | PF 2   | TP 18  | A 1                                  | TO 1                                       | 8.8%<br>5.0%<br>BIK  | Sti 0                           | Min 21   |
| Vii  | 3FG %: 0-4 0.0%<br>FT %: 2-4 50.0%<br>rginia Tech 78 •<br>Player<br>Regan Magarity<br>Taylor Emery  |       | 1-2<br>0-0                                    | Total<br>FG-FGA  | 3-Ptr<br>FG-FGA   | FT-FTA   | Off D                            | 0-3<br>2-2 10<br>ounds<br>0ef Tot   | PF 2   | ТР   | 6-1<br>A                             | 6 1:<br>3 7:                               | 8.8%<br>5.0%<br>BIk  | Sti                             | ebounds<br>1,1<br>Min                                    |
| ##<br>11<br>01   | 3FG %: 0-4 0.0%<br>FT %: 2-4 50.0%<br>rginia Tech 78 •<br>Player<br>Regan Magarity  |       | 1-2<br>0-0<br>f<br>g                          | Total<br>FG-FGA<br>9-13<br>5-11  | 3-Ptr<br>FG-FGA<br>0-2<br>3-6   | FT-FTA<br>0-0<br>1-2   | Off D                            | 0-3<br>2-2 10<br>ounds<br>0ef Tot<br>9 11<br>10 10  | PF 2 1   | TP<br>18<br>14                                 | A 1 3                                | TO 1                                       | 8.8%<br>5.0%<br>Blk<br>0<br>0                                    | Sti 0 0                         | Min 21 29  |
| ##<br>11<br>01<br>04                                     | 9FG %: 0-4 0.0%<br>FT %: 2-4 50.0%<br>rginia Tech 78 •<br>Player<br>Regan Magarity<br>Taylor Emery<br>Dara Mabrey   |       | 1-2<br>0-0                                    | 7otal<br>FG-FGA<br>9-13<br>5-11<br>4-5   | 3-Ptr<br>FG-FGA<br>0-2<br>3-6<br>2-3  | FT-FTA<br>0-0<br>1-2<br>2-2  | Off D 2 0 1 0 0 2                | ounds<br>bef Tot<br>9 11<br>10 10<br>1 1 1<br>4 6   | PF 2 1 0 1 1 1                                   | TP<br>18<br>14<br>12<br>6<br>4                 | A 1 3 6                              | TO 1 1 3 2 3                               | 8.8%<br>5.0%<br>Blk<br>0<br>0<br>0<br>0                          | Stil 0 0 1 0 2                  | Min<br>21<br>29<br>27                                    |
| ##<br>11<br>01<br>04<br>10                               | 3FG %: 0-4 0.0%<br>FF %: 2-4 50.0%<br>Player  Regan Magarity Taylor Emery Dara Mabrey Kendyl Brooks Rachel Camp Trinity Baptiste  |       | 1-2<br>0-0<br>f<br>g                          | 70tal<br>FG-FGA<br>9-13<br>5-11<br>4-5<br>2-11<br>2-5<br>4-8   | 3-Ptr<br>FG-FGA<br>0-2<br>3-6<br>2-3<br>2-11<br>0-0<br>0-0  | FT-FTA<br>0-0<br>1-2<br>2-2<br>0-0<br>0-0<br>5-6                       | Off D 2 0 1 0 0 2 5              | ounds<br>bef Tot<br>9 11<br>10 10<br>1 1<br>1 1<br>4 6<br>7 12                              | PF 2 1 0 1 1 2                                   | TP<br>18<br>14<br>12<br>6<br>4<br>13           | A 1 3 6 0 1 0                        | TO 1 1 3 2 3 3 3                           | 8.8%<br>5.0%<br>Blk<br>0<br>0<br>0<br>0<br>2<br>2                | Stl 0 0 1 0 2 0                 | Min<br>21<br>29<br>27<br>26<br>26<br>24                  |
| ## 11 01 04 10 23  | 3FG %: 0-4 0.0%<br>FF %: 2-4 50.0%<br>rginia Tech 78 •  Player  Regan Magarity Taylor Emery Dara Mabrey Kendyl Brooks Rachel Camp Trinity Baptiste Aisha Sheppard   |       | 1-2<br>0-0<br>f<br>g                          | 70tal<br>FG-FGA<br>9-13<br>5-11<br>4-5<br>2-11<br>2-5<br>4-8<br>2-9  | 3-Ptr<br>FG-FGA<br>0-2<br>3-6<br>2-3<br>2-11<br>0-0<br>0-0<br>1-8   | FT-FTA<br>0-0<br>1-2<br>2-2<br>0-0<br>0-0<br>5-6<br>0-0                | Off D 2 0 1 0 0 2 5 1            | ounds<br>bunds<br>0ef Tot<br>9 11<br>10 10<br>1 1<br>1 1<br>4 6<br>7 12<br>4 5              | PF 2 1 0 1 1 2 2 2                               | TP<br>18<br>14<br>12<br>6<br>4<br>13<br>5      | A 1 3 6 0 1 0 3                      | TO 1 1 3 2 3 3 1                           | 8.8%<br>5.0%<br>Blk<br>0<br>0<br>0<br>0<br>2<br>2<br>2           | Stl 0 0 1 0 2 0 1               | Min<br>21<br>29<br>27<br>26<br>26<br>24<br>23            |
| ##<br>11<br>01<br>04<br>10<br>23<br>00<br>02<br>05       | arg we only only only only only only only only  |       | 1-2<br>0-0<br>f<br>g                          | 70tal<br>FG-FGA<br>9-13<br>5-11<br>4-5<br>2-11<br>2-5<br>4-8<br>2-9<br>1-2                                   | 3-Ptr<br>FG-FGA<br>0-2<br>3-6<br>2-3<br>2-11<br>0-0<br>0-0<br>1-8<br>0-0  | FT-FTA<br>0-0<br>1-2<br>2-2<br>0-0<br>0-0<br>5-6<br>0-0<br>0-0         | Off D 2 0 1 0 2 5 1              | ounds<br>per Tot<br>9 11<br>10 10<br>1 1 1<br>4 6<br>7 12<br>4 5<br>0 0                     | PF 2 1 0 1 1 2 2 2 2 2                           | TP<br>18<br>14<br>12<br>6<br>4<br>13<br>5      | A 1 3 6 0 1 0 3 4                    | TO 1 1 3 2 3 3 1 2                         | 8.8%<br>5.0%<br>Blk<br>0<br>0<br>0<br>0<br>2<br>2<br>2           | Stl 0 0 1 0 2 0 1 0 0           | Min<br>21<br>29<br>27<br>26<br>26<br>24<br>23<br>15      |
| ##<br>11<br>01<br>04<br>10<br>23<br>00<br>02             | arg we only only only only only only only only  |       | 1-2<br>0-0<br>f<br>g                          | 70tal<br>FG-FGA<br>9-13<br>5-11<br>4-5<br>2-11<br>2-5<br>4-8<br>2-9  | 3-Ptr<br>FG-FGA<br>0-2<br>3-6<br>2-3<br>2-11<br>0-0<br>0-0<br>1-8   | FT-FTA<br>0-0<br>1-2<br>2-2<br>0-0<br>0-0<br>5-6<br>0-0                | Off D 2 0 1 0 2 5 1 0 1          | ounds<br>per Tot<br>9 11<br>10 10<br>1 1 1<br>4 6<br>7 12<br>4 5<br>0 0                     | PF 2 1 0 1 1 2 2 2 0 0                           | TP<br>18<br>14<br>12<br>6<br>4<br>13<br>5      | A 1 3 6 0 1 0 3                      | TO 1 1 3 2 3 3 1                           | 8.8%<br>5.0%<br>Blk<br>0<br>0<br>0<br>0<br>2<br>2<br>2           | Stl 0 0 1 0 2 0 1               | Min<br>21<br>29<br>27<br>26<br>26<br>24<br>23            |
| ##<br>11<br>01<br>04<br>10<br>23<br>00<br>02<br>05       | arginia Tech 78 e<br>Player<br>Regan Magarity<br>Taylor Emery<br>Dara Mabrey<br>Kendyl Brooks<br>Rachel Camp<br>Trinity Baptiste<br>Aisha Sheppard<br>Shaniya Jones<br>Erinn Brooks<br>Team   |       | 1-2<br>0-0<br>f<br>g                          | Total<br>FG-FGA<br>9-13<br>5-11<br>4-5<br>2-11<br>2-5<br>4-8<br>2-9<br>1-2<br>2-2                            | 3-Ptr<br>FG-FGA<br>0-2<br>3-6<br>2-3<br>2-11<br>0-0<br>0-0<br>1-8<br>0-0<br>0-0   | FT-FTA<br>0-0<br>1-2<br>2-2<br>0-0<br>0-0<br>5-6<br>0-0<br>0-0         | Off D 2 0 1 0 2 5 1 0 1 2        | ounds<br>ef Tot<br>9 11<br>10 10<br>1 1 1<br>4 6<br>7 12<br>4 5<br>0 0 1<br>2 4             | PF 2 1 0 1 1 2 2 2 2 0                           | TP<br>18<br>14<br>12<br>6<br>4<br>13<br>5<br>2 | A 1 3 6 0 1 0 3 4 1                  | TO 1 1 3 2 3 3 1 2 0                       | 8.8%<br>5.0%<br>Blk<br>0<br>0<br>0<br>0<br>2<br>2<br>2<br>1<br>0 | Sti 0 0 0 1 0 2 0 1 0 0 0 0     | Min<br>21<br>29<br>27<br>26<br>26<br>24<br>23<br>15<br>8 |
| ##<br>11<br>01<br>04<br>10<br>23<br>00<br>02<br>05       | arg we only only only only only only only only  |       | 1-2<br>0-0<br>f<br>g                          | 70tal<br>FG-FGA<br>9-13<br>5-11<br>4-5<br>2-11<br>2-5<br>4-8<br>2-9<br>1-2                                   | 3-Ptr<br>FG-FGA<br>0-2<br>3-6<br>2-3<br>2-11<br>0-0<br>0-0<br>1-8<br>0-0  | FT-FTA<br>0-0<br>1-2<br>2-2<br>0-0<br>0-0<br>5-6<br>0-0<br>0-0         | Off D 2 0 1 0 2 5 1 0 1 2        | ounds<br>ef Tot<br>9 11<br>10 10<br>1 1 1<br>4 6<br>7 12<br>4 5<br>0 0 1<br>2 4             | PF 2 1 0 1 1 2 2 2 0 0                           | TP<br>18<br>14<br>12<br>6<br>4<br>13<br>5<br>2 | A 1 3 6 0 1 0 3 4 1                  | TO 1 1 3 2 3 3 1 2                         | 8.8%<br>5.0%<br>Blk<br>0<br>0<br>0<br>0<br>2<br>2<br>2           | Sti 0 0 0 1 0 2 0 1 0 0 0 0     | Min<br>21<br>29<br>27<br>26<br>26<br>24<br>23<br>15      |
| ##<br>11<br>01<br>04<br>10<br>23<br>00<br>02<br>05<br>34 | arginia Tech 78 e<br>Player<br>Regan Magarity<br>Taylor Emery<br>Dara Mabrey<br>Kendyl Brooks<br>Rachel Camp<br>Trinity Baptiste<br>Aisha Sheppard<br>Shaniya Jones<br>Erinn Brooks<br>Team   | 1-0   | 1-2<br>0-0<br>f<br>g                          | Total<br>FG-FGA<br>9-13<br>5-11<br>4-5<br>2-11<br>2-5<br>4-8<br>2-9<br>1-2<br>2-2                            | 3-Ptr<br>FG-FGA<br>0-2<br>3-6<br>2-3<br>2-11<br>0-0<br>0-0<br>1-8<br>0-0<br>0-0   | FT-FTA<br>0-0<br>1-2<br>2-2<br>0-0<br>0-0<br>5-6<br>0-0<br>0-0         | Off D 2 0 1 0 0 2 5 1 0 1 2 13 3 | ounds<br>per Tot<br>9 11<br>10 10<br>1 1 1<br>4 6<br>7 12<br>4 5<br>0 0 1<br>2 4 3<br>38 51 | PF 2 1 0 1 1 2 2 2 2 0                           | TP 18 14 12 6 4 13 5 2 4                       | A 1 3 6 0 1 0 3 4 1                  | TO 1 1 3 2 3 3 1 2 0 0 16 66 6 4 2 0 0 2 2 | 8.8%<br>5.0%<br>Blk<br>0<br>0<br>0<br>0<br>2<br>2<br>2<br>1<br>0 | Stl 0 0 0 1 0 2 0 1 0 0 0 0 4 D | Min<br>21<br>29<br>27<br>26<br>26<br>24<br>23<br>15<br>8 |
| ## 11 01 04 10 23 00 02 05 34                            | Jaro No. 24 0.0%  Player Regan Magarity Taylor Emery Dara Mabrey Kendyl Brooks Rachel Camp Trinity Baptiste Aisha Sheppard Shaniya Jones Erinn Brooks Team Totals  1-65 % 6-15 40.0% FF % 7-8 87.5% cdals:  | 2nd:  | 1-2<br>0-0<br>f<br>g<br>g<br>g<br>g           | 70tal<br>FG-FGA<br>9-13<br>5-11<br>4-5<br>2-11<br>2-5<br>4-8<br>2-9<br>1-2<br>2-2<br>31-66<br>58.8%<br>50.0% | 3-Ptr<br>FG-FGA<br>0-2<br>3-6<br>2-3<br>2-11<br>0-0<br>0-0<br>1-8<br>0-0<br>0-0<br>3rd: 8-14<br>1-3<br>1-2              | FT-FTA<br>0-0<br>1-2<br>2-2<br>0-0<br>0-0<br>5-6<br>0-0<br>0-0<br>8-10 | Off D 2 0 1 0 0 2 5 1 0 1 2 13 3 | ounds<br>per Tot<br>9 11<br>10 10<br>1 1 1<br>4 6<br>7 12<br>4 5<br>0 0 1<br>2 4 3<br>38 51 | PF 2 1 0 1 1 2 2 2 0 1 11 85.0% 0.0%             | TP 18 14 12 6 4 13 5 2 4                       | A 1 3 6 0 1 0 3 4 1 1 19 :: 31-4 8-3 | TO 1 1 3 2 3 3 1 2 0 0 16 66 6 4 2 0 0 2 2 | 8.8% 5.0% BIk 0 0 0 2 2 2 1 0 7 7.0% 6.7% 6.7%                   | Stl 0 0 0 1 0 2 0 1 0 0 0 0 4 D | Min 21 29 27 26 26 24 23 15 8 199                        |
| ## 11 01 04 10 23 00 02 05 34 1st                        | 376 % 04 0.0% grignia Tech 78 4 Player Regan Magarity Taylor Emery Dara Mabrey Kendyl Brooks Rachel Camp Trinity Baptiste Alsha Sheppard Shaniya Jones Erinn Brooks Team Totals 1-76 % 6-15 40.0% 376 % 377 42.5% Fri % 7-8 8-37 42.5% clals:   | 2nd:  | 1-2<br>0-0<br>f<br>g<br>g<br>g<br>g           | 70tal<br>FG-FGA<br>9-13<br>5-11<br>4-5<br>2-11<br>2-5<br>4-8<br>2-9<br>1-2<br>2-2<br>31-66<br>58.8%<br>50.0% | 3-Ptr<br>FG-FGA<br>0-2<br>3-6<br>2-3<br>2-11<br>0-0<br>0-0<br>1-8<br>0-0<br>0-0<br>3rd: 8-14<br>1-3<br>1-2              | FT-FTA<br>0-0<br>1-2<br>2-2<br>0-0<br>0-0<br>5-6<br>0-0<br>0-0<br>8-10 | Off D 2 0 1 0 0 2 5 1 0 1 2 13 3 | ounds<br>per Tot<br>9 11<br>10 10<br>1 1 1<br>4 6<br>7 12<br>4 5<br>0 0 1<br>2 4 3<br>38 51 | PF 2 1 0 1 1 2 2 2 0 1 11 85.0% 0.0%             | TP 18 14 12 6 4 13 5 2 4                       | A 1 3 6 0 1 0 3 4 1 1 19 :: 31-4 8-3 | TO 1 1 3 2 3 3 1 2 0 0 16 66 6 4 2 0 0 2 2 | 8.8% 5.0% BIk 0 0 0 2 2 2 1 0 7 7.0% 6.7% 6.7%                   | Stl 0 0 0 1 0 2 0 1 0 0 0 0 4 D | Min 21 29 27 26 26 24 23 15 8 199                        |
| ## 11 01 04 10 23 00 02 05 34 1st                        | Jaro No. 24 0.0%  Player Regan Magarity Taylor Emery Dara Mabrey Kendyl Brooks Rachel Camp Trinity Baptiste Aisha Sheppard Shaniya Jones Erinn Brooks Team Totals  1-65 % 6-15 40.0% FF % 7-8 87.5% cdals:  | 2nd:  | 1-2<br>0-0<br>f<br>f<br>g<br>g<br>g<br>g<br>g | 70tal FG-FGA 9-13 5-11 4-5 2-11 2-5 4-8 2-9 1-2 2-2 31-66 58.8% 50.0% 0.0%                                   | 3-Ptr<br>FG-FGA<br>0-2<br>3-6<br>2-3<br>2-11<br>0-0<br>0-0<br>1-8<br>0-0<br>0-0<br>3rd: 8-14<br>1-3<br>1-2<br>sch-None. | FT-FTA 0-0 1-2 2-2 0-0 5-6 0-0 0-0 0-0 8-10 57.1% 33.3% 50.0%          | Off D 2 0 1 0 0 2 5 1 0 1 2 13 3 | ounds per Tot 9 11 10 10 1 1 1 4 6 7 12 4 5 0 0 0 0 1 2 4 38 51                             | PF 2 1 0 1 1 1 2 2 2 2 0 0 11 11 15.0% 0.0% 0.0% | TP 18 14 12 6 4 13 5 2 4                       | A 1 3 6 0 1 0 3 4 1 1 19 :: 31-4 8-3 | TO 1 1 3 2 3 3 1 2 0 0 16 66 6 4 2 0 0 2 2 | 8.8% 5.0% BIk 0 0 0 2 2 2 1 0 7 7.0% 6.7% 6.7%                   | Stl 0 0 0 1 0 2 0 1 0 0 0 0 4 D | Min 21 29 27 26 26 24 23 15 8 199                        |
| ## 11 01 04 10 23 00 02 05 34  1st Offici Tecl Attee     | 376 %: 04 0.0% Fin %: 24 5.0% Fin %: 24 5.0% Fin %: 25 5.0% Fin %: 25 5.0% Fin %: 25 5.0% Fin %: 25 5.0% Fin %: 26 5.0% Fin %: 27 8 5.0% Fin %: 28 5.0% Fin | 2nd:  | 1-2<br>0-0<br>f<br>f<br>g<br>g<br>g<br>g<br>g | 70tal FG-FGA 9-13 5-11 4-5 2-11 2-5 4-8 2-9 1-2 2-2 31-66 58.8% 50.0% 0.0%                                   | 3-Ptr<br>FG-FGA<br>0-2<br>3-6<br>2-3<br>2-11<br>0-0<br>0-0<br>1-8<br>0-0<br>0-0<br>3rd: 8-14<br>1-3<br>1-2<br>ech-None. | FT-FTA 0-0 1-2 2-2 0-0 5-6 0-0 0-0 0-0 8-10 57.1% 33.3% 50.0%          | Off D 2 0 1 0 0 2 5 1 0 1 2 13 3 | ounds per Tot 9 11 10 10 1 1 1 4 6 7 12 4 5 0 0 0 0 1 2 4 38 51                             | PF 2 1 0 1 1 1 2 2 2 2 0 0 11 11 15.0% 0.0% 0.0% | TP 18 14 12 6 4 13 5 2 4                       | A 1 3 6 0 1 0 3 4 1 1 19 :: 31-4 8-3 | TO 1 1 3 2 3 3 1 2 0 0 16 66 6 4 2 0 0 2 2 | 8.8% 5.0% BIk 0 0 0 2 2 2 1 0 7 7.0% 6.7% 6.7%                   | Stl 0 0 0 1 0 2 0 1 0 0 0 0 4 D | Min 21 29 27 26 26 24 23 15 8 199                        |
| ## 11 01 04 10 23 00 02 05 34 1st Office Attee 201       | 376 % 04 0.0%  Player Regan Magarity Taylor Emery Dara Mabrey Kendyl Brooks Rachel Camp Trinity Baptiste Alsha Sheppard Totals  1-6 % 6-15 40.0% 376 % 37 429% Totals  1-7 8-7 8-25 8-25 8-25 8-25 8-25 8-25 8-25 8-25  | 2nd:  | 1-2<br>0-0<br>f<br>f<br>g<br>g<br>g<br>g<br>g | Total FG-FGA 9-13 5-11 4-5 2-11 2-5 4-8 2-9 1-2 2-2 31-66 58.8% 50.0% 0.0%                                   | 3-Ptr FG-FGA 0-2 3-6 2-3 2-11 0-0 1-8 0-0 0-0 8-30 3rd: 8-14 1-3 1-2 ech-None.  | 100.0%  FT-FTA 0-0 1-2 2-2 0-0 5-6 0-0 0-0 0-0 8-10 57.1% 33.3% 50.0%  | Off D 2 0 1 0 0 2 5 1 0 1 2 13 3 | ounds per Tot 9 11 10 10 1 1 1 4 6 7 12 4 5 0 0 0 0 1 2 4 38 51                             | PF 2 1 0 1 1 1 2 2 2 2 0 0 11 11 15.0% 0.0% 0.0% | TP 18 14 12 6 4 13 5 2 4                       | A 1 3 6 0 1 0 3 4 1 1 19 :: 31-4 8-3 | TO 1 1 3 2 3 3 1 2 0 0 16 66 6 4 2 0 0 2 2 | 8.8% 5.0% BIk 0 0 0 2 2 2 1 0 7 7.0% 6.7% 6.7%                   | Stl 0 0 0 1 0 2 0 1 0 0 0 0 4 D | Min 21 29 27 26 26 24 23 15 8 199                        |



## GAME THREE - NOV. 13

RV VIRGINIA TECH **72** 

**LIBERTY** 

61

| Virginia T                       | ech 72 • 3-0    | 0          |                |            |                |        |            |      |       |      |            |      |        |     |         |
|----------------------------------|-----------------|------------|----------------|------------|----------------|--------|------------|------|-------|------|------------|------|--------|-----|---------|
| 3                                |                 |            | Total          | 3-Ptr      |                | Reb    | ound       | ds   |       |      |            |      |        |     |         |
| ## Player                        |                 |            | FG-FGA         | FG-FGA     | FT-FTA         | Off    | Def '      | Tot  | PF    | TP   | Α          | то   | Blk    | StI | Min     |
| 11 Regan                         | Magarity        | f          | 4-10           | 1-3        | 0-2            | 2      | 13         | 15   | 1     | 9    | 0          | 1    | 1      | 2   | 39      |
| 01 Taylor                        |                 | q          | 5-8            | 1-2        | 2-3            | 1      | 2          | 3    | 4     | 13   | 4          | 3    | 0      | 0   | 26      |
| 04 Dara M                        | abrey           | q          | 3-8            | 2-4        | 5-6            | 0      | 3          | 3    | 1     | 13   | 3          | 1    | 0      | 0   | 28      |
| 10 Kendyl                        | Brooks          | q          | 3-5            | 3-5        | 0-0            | 0      | 0          | 0    | 2     | 9    | 1          | 0    | 1      | 0   | 30      |
| 23 Rachel                        | Camp            | 9          | 3-8            | 2-2        | 2-4            | 0      | 3          | 3    | 3     | 10   | 6          | 3    | 0      | 1   | 37      |
| oo Trinity                       | Baptiste        |            | 5-10           | 0-0        | 2-2            | 1      | 5          | 6    | 1     | 12   | 2          | 0    | 0      | 1   | 28      |
|                                  | heppard         |            | 1-3            | 1-3        | 3-4            | 0      | 0          | 0    | 3     | 6    | 0          | 3    | 0      | 0   | 12      |
| 34 Erinn B                       | rooks           |            | 0-0            | 0-0        | 0-0            | 0      | 0          | 0    | 0     | 0    | 0          | 0    | 0      | 0   | 0+      |
| Team                             |                 |            |                |            |                | 2      | 2          | 4    |       |      |            |      |        |     |         |
| Totals                           |                 |            | 24-52          | 10-19      | 14-21          | 6      | 28         | 34   | 15    | 72   | 16         | 11   | 2      | 4   | 200     |
| 1st - FG %: 5-                   |                 | nd: 5-12   | 41.7%          | 3rd: 9-15  | 60.0%          | 4th:   | 5-12       |      | .7%   | Game | : 24-      |      | 6.2%   | De  | eadball |
| 3FG %: 0-<br>FT %: 1-            |                 | 2-5<br>3-4 | 40.0%<br>75.0% | 5-7<br>5-9 | 71.4%<br>55.6% |        | 3-4<br>5-6 |      | i.0%  |      | 10-1       |      | 6.7%   | Re  | bounds  |
| Liberty 61                       | - 0 2           |            |                |            |                |        |            |      |       |      |            |      |        |     |         |
| Liberty 61                       | ● 0-2           |            | Total          | 3-Ptr      |                | Dob    | ound       | de   |       |      |            |      |        |     |         |
| DI                               |                 |            |                | FG-FGA     |                |        |            |      | PF    | TP   |            | то.  | Blk    | cul | Min     |
| ## Player<br>20 Mva Mc           | Million         | f          | 2-5            | 0-0        | 0-0            | 4      | 3          | 7    | 2     | 4    | 0          | 1    | 1      | 0   | 23      |
|                                  | te Rettstatt    | f          | 3-5            | 0-0        | 1-2            | 2      | 5          | 7    | 3     | 7    | 0          | 1    | 0      | 1   | 28      |
|                                  | Crowder         | q          | 3-10           | 0-0        | 1-2            | 1      | 4          | 5    | 2     | 7    | 4          | 0    | 0      | 1   | 27      |
| 12 Ashtvn                        |                 | q          | 4-11           | 0-3        | 0-0            | 2      | 3          | 5    | 4     | 8    | 2          | 4    | 0      | 3   | 29      |
| 23 Emily L                       |                 | 9          | 4-10           | 3-7        | 2-2            | 2      | 0          | 2    | 3     | 13   | 0          | 3    | 0      | ő   | 24      |
| 02 Ria Gul                       |                 | 9          | 1-6            | 1-2        | 4-4            | 0      | 3          | 3    | 3     | 7    | 1          | 0    | 0      | 1   | 29      |
|                                  | ohnson-Gral     | ha         | 4-6            | 0-0        | 0-0            | 0      | 4          | 4    | 0     | 8    | 1          | 1    | 1      | ô   | 15      |
| 13 Melis U                       |                 |            | 2-3            | 0-0        | 0-0            | 0      | 0          | o    | 1     | 4    | 1          | 1    | 0      | 2   | 10      |
| 30 KK Bar                        | oour            |            | 1-8            | 0-2        | 1-1            | 1      | 2          | 3    | 2     | 3    | 0          | 1    | 1      | 0   | 18      |
| Team                             |                 |            |                |            |                | 1      | 1          | 2    |       |      |            |      |        |     |         |
| Totals                           |                 |            | 24-64          | 4-15       | 9-11           | 13     | 25         | 38   | 20    | 61   | 9          | 12   | 3      | 8   | 203     |
| 1st - FG %: 5-                   | 14 35.7% 2      | nd: 3-16   | 18.8%          | 3rd: 6-16  | 37.5%          | 4th:   | 10-18      | 8 55 | .6%   | Game | : 24-      | 54 3 | 7.5%   | De  | eadball |
| 3FG %: 1-                        | 5 20.0%         | 1-3<br>1-2 | 33.3%          | 2-4<br>4-5 | 50.0%          |        | 0-3        |      | 0.0%  |      | 4-1<br>9-1 | 5 2  | 6.7%   |     | bounds  |
|                                  | 2 100.0%        | 1-2        | 30.0%          | 4-3        | 80.076         |        | 2-2        | 100  | 1.076 |      | 9-1        | 1 0  | 11.070 |     | 1       |
| Officials:                       | : Virginia Tech | None I     | hamber Na      |            |                |        |            |      |       |      |            |      |        |     |         |
| Tecnnicai roui:<br>Attendance: 1 |                 | -ivone. Li | nerry-Wo       | iie.       |                |        |            |      |       |      |            |      |        |     |         |
|                                  | en's Basketball | . Round:   | 0. Liberty     | vs Virgin  | ia Tech.       | Played | at .       |      |       |      |            |      |        |     |         |
| Score by per                     | inde            | 1st        | 2nd 3rd        | 4th        | Total          |        |            |      |       |      |            |      |        |     |         |
| Virginia Tech                    |                 | 11         | 15 28          |            | 72             |        |            |      |       |      |            |      |        |     |         |
| Liberty                          |                 | 13         | 8 18           |            | 61             |        |            |      |       |      |            |      |        |     |         |
|                                  |                 |            |                |            |                |        |            |      |       |      |            |      |        |     |         |



## GAME FOUR - NOV. 16

MONMOUTH

49

**RV VIRGINIA TECH** 

82

Official Basketball Box Score -- Game Totals -- Final Statistics Monmouth vs Virginia Tech 11/16/18 7:00 pm at

|    |                 |   | Total  | 3-Ptr  |        | Reb | oun | ds . |    |    |    |    |     |     |    |
|----|-----------------|---|--------|--------|--------|-----|-----|------|----|----|----|----|-----|-----|----|
| ** | Player          |   | FG-FGA | FG-FGA | FT-FTA | Off | Def | Tot  | PF | TP | Α  | TO | Blk | Stl | М  |
| 25 | Lucy Thomas     | f | 4-13   | 0-4    | 3-4    | 1   | 5   | 6    | 2  | 11 | 1  | 2  | 0   | 0   | 2  |
| 24 | Erica Balman    | c | 0-2    | 0-0    | 2-2    | 3   | 6   | 9    | 2  | 2  | 1  | 2  | 4   | 0   | 2  |
| 03 | Rosa Graham     | g | 2-4    | 1-2    | 0-0    | 0   | 0   | 0    | 3  | 5  | 5  | 2  | 0   | 3   | 2  |
| 04 | Sierra Green    | g | 5-19   | 4-12   | 0-0    | 1   | 2   | 3    | 1  | 14 | 0  | 2  | 0   | 0   | 2  |
| 20 | Mckinzee Barker | g | 1-6    | 0-2    | 0-0    | 2   | 0   | 2    | 3  | 2  | 1  | 0  | 1   | 1   | 1  |
| 01 | Adriana Zelaya  |   | 0-0    | 0-0    | 0-0    | 0   | 2   | 2    | 2  | 0  | 0  | 1  | 0   | 0   |    |
| 02 | Alexa Wallace   |   | 1-2    | 0-0    | 1-2    | 1   | 0   | 1    | 0  | 3  | 0  | 2  | 0   | 0   | 1  |
| 15 | Emani Clough    |   | 4-12   | 0-4    | 0-0    | 0   | 3   | 3    | 4  | 8  | 1  | 2  | 0   | 0   | 1  |
| 22 | Alexa Middleton |   | 2-8    | 0-0    | 0-0    | 5   | 3   | 8    | 3  | 4  | 1  | 1  | 0   | 1   | 1  |
| 23 | Allure Simmons  |   | 0-0    | 0-0    | 0-0    | 0   | 0   | 0    | 0  | 0  | 0  | 0  | 0   | 1   |    |
| 32 | Taylor Nason    |   | 0-0    | 0-0    | 0-0    | 0   | 0   | 0    | 1  | 0  | 0  | 1  | 0   | 1   | 1  |
|    | Team            |   |        |        |        | 1   | 1   | 2    |    |    |    |    |     |     |    |
|    | Totals          |   | 19-66  | 5-24   | 6-8    | 14  | 22  | 36   | 21 | 49 | 10 | 15 | 5   | 7   | 19 |

| Vir | ginia Tech 82 • 3  | -0                      |                         |                         |                         |     |            |     |                      |      |                   |       |                         |     |                            |
|-----|--|-------------------------|-------------------------|-------------------------|-------------------------|-----|------------|-----|----------------------|------|-------------------|-------|-------------------------|-----|----------------------------|
|     |  |                         | Total                   | 3-Ptr                   |                         | Rel | boun       | ıds |                      |      |                   |       |                         |     |                            |
| **  | Player   |                         | FG-FGA                  | FG-FGA                  | FT-FTA                  | Off | Def        | Tot | PF                   | TP   | Α                 | TO    | Blk                     | Stl | Min                        |
| 11  | Regan Magarity   | f                       | 6-14                    | 1-2                     | 0-0                     | 3   | 11         | 14  | 1                    | 13   | 2                 | 3     | 6                       | 2   | 31                         |
| 01  | Taylor Emery   | g                       | 3-13                    | 2-4                     | 1-2                     | 3   | 2          | 5   | 1                    | 9    | 4                 | 0     | 0                       | 1   | 31                         |
| 04  | Dara Mabrey  | g                       | 9-13                    | 4-6                     | 4-5                     | 1   | 6          | 7   | 1                    | 26   | 2                 | 4     | 0                       | 1   | 30                         |
| 10  | Kendyl Brooks  | g                       | 2-7                     | 2-7                     | 0-0                     | 1   | 3          | 4   | 0                    | 6    | 1                 | 1     | 1                       | 1   | 29                         |
| 23  | Rachel Camp  | g                       | 1-4                     | 1-2                     | 4-4                     | 3   | 4          | 7   | 2                    | 7    | 5                 | 4     | 1                       | 0   | 23                         |
| 00  | Trinity Baptiste   |                         | 3-5                     | 0-2                     | 7-7                     | 2   | 6          | 8   | 3                    | 13   | 2                 | 1     | 1                       | 0   | 19                         |
| 02  | Aisha Sheppard   |                         | 1-3                     | 1-2                     | 0-0                     | 1   | 1          | 2   | 0                    | 3    | 2                 | 1     | 0                       | 1   | 23                         |
| 05  | Shaniya Jones  |                         | 1-4                     | 1-1                     | 0-0                     | 0   | 1          | 1   | 1                    | 3    | 0                 | 0     | 0                       | 0   | 10                         |
| 34  | Erinn Brooks   |                         | 1-1                     | 0-0                     | 0-0                     | 1   | 0          | 1   | 1                    | 2    | 0                 | 0     | 0                       | 2   | 5                          |
|     | Team   |                         |                         |                         |                         | 0   | 0          | 0   |                      |      |                   |       |                         |     |                            |
|     | Totals   |                         | 27-64                   | 12-26                   | 16-18                   | 15  | 34         | 49  | 10                   | 82   | 18                | 14    | 9                       | 8   | 201                        |
| 1st | - FG %: 6-14 42.9%<br>3FG %: 3-8 37.5%<br>FT %: 2-2 100.0% | 2nd: 9-19<br>2-6<br>2-3 | 47.4%<br>33.3%<br>66.7% | 3rd: 6-18<br>5-6<br>3-4 | 33.3%<br>83.3%<br>75.0% | 4th | 2-6<br>9-9 | 3   | 6.2%<br>3.3%<br>0.0% | Game | 27-<br>12-<br>16- | -26 4 | 12.2%<br>16.2%<br>38.9% |     | Deadball<br>ebounds<br>1,1 |

Officials: Jenna Schroeder, Joseph Vaszily, Denise Brooks Technical fouls: Monmouth-None. Virginia Tech-None. Attendance: 1233 2018-19 Women's Basketball. Round: 0. Monmouth vs Virginia Tech. Played at .

| Score by periods | 1st | 2nd | 3rd | 4th | Total |
|------------------|-----|-----|-----|-----|-------|
| Monmouth         | 19  | 14  | 8   | 8   | 49    |
| Virginia Tech    | 17  | 22  | 20  | 23  | 82    |

Virginia Tech - 2018-19 Women's Basketball Ranking Summary thru games 03/03/2019

| Statistic                                      |      | Conference | Value National Leader  | Value Conference               | Value      |
|--|------|------------|------------------------|--------------------------------|------------|
|  | Rank | Rank       |                        | Leader                         |            |
| Assist Turnover Ratio (349 ranked)             | 132  | 9          | 0.89 Oregon            | 1.93 Notre Dame                | 1.42       |
| Assists (349 ranked)                           | 161  | 11         | 372 Baylor             | 644 Notre Dame                 | 624        |
| Assists Per Game (349 ranked)                  | 186  | 11         | 12.8 Baylor            | 23.0 Notre Dame                | 20.8       |
| Blocked Shots (349 ranked)                     | 153  | 14         | 94 Baylor              | 201 Notre Dame                 | 159        |
| Blocked Shots Per Game (349 ranked)            | 165  | 14         | 3.2 Baylor             | 7.2 Notre Dame                 | 5.3        |
| Defensive Rebounds per Game (30 ranked)        | 23   | 3          | 29 Baylor              | 33 NC State                    | 31         |
| Fewest Fouls (345 ranked)                      | 63   | 5          | 434 Penn               | 329 NC State                   | 365        |
| Fewest Turnovers (349 ranked)                  | 115  | 5          | 418 Wyoming            | 293 Louisville                 | 365        |
| Field-Goal Percentage (349 ranked)             | 78   | 8          | 42.6 lowa              | 52.2 Notre Dame                | 51.9       |
| Field-Goal Percentage Defense (349 ranked)     | 73   | 5          | 37.5 Baylor            | 30.8 NC State                  | 35.8       |
| Free Throw Attempts (349 ranked)               | 269  | 14         | 426 Howard             | 696 Notre Dame                 | 667        |
| Free Throws Made (349 ranked)                  | 147  | 8          | 341 Notre Dame         | 488 Notre Dame                 | 488        |
| Free-Throw Percentage (349 ranked)             | 1    | 1          | 80.0 Virginia Tech     | 80.0 Virginia Tech             | 80.0       |
| Offensive Rebounds per Game (30 ranked)        |      |            | Troy                   | 22 Georgia Tech                | 17         |
| Personal Fouls Per Game (349 ranked)           | 41   | 4          | 15.0 UConn             | 11.4 NC State                  | 12.6       |
| Rebound Margin (349 ranked)                    | 56   | 4          | 4.9 Baylor             | 16.7 Notre Dame                | 9.5        |
| Rebounds (349 ranked)                          | 58   | 7          | 1,139 Wright St.       | 1,373 Miami (FL)               | 1,317      |
| Rebounds Per Game (349 ranked)                 | 95   | 7          | 39.28 Troy             | 50.70 Notre Dame               | 43.67      |
| Scoring Defense (349 ranked)                   | 99   | 4          | 61.2 Drexel            | 48.6 Louisville                | 58.6       |
| Scoring Margin (349 ranked)                    | 50   | 6          | 9.8 Mississippi St.    | 29.2 Notre Dame                | 25.4       |
| Scoring Offense (349 ranked)                   | 79   | 8          | 71.0 Notre Dame        | 88.4 Notre Dame                | 88.4       |
| Steals (349 ranked)                            | 324  | 14         | 151 Lamar University   | 446 Clemson                    | 345        |
| Steals Per Game (349 ranked)                   | 329  | 14         | 5.2 Lamar University   | 15.9 Clemson                   | 11.9       |
| Three Pt FG Defense (349 ranked)               | 58   | 2          | 29.1 Drexel            | 23.2 Notre Dame                | 27.6       |
| Three-Point Field Goals Attempted (150 ranked) | 24   | 3          | 728 DePaul             | 992 Syracuse                   | 817        |
| Three-Point Field Goals Made (349 ranked)      | 10   | 1          | 273 DePaul             | 334 Syracuse<br>Virginia Tech  | 273<br>273 |
| Three-Point Field Goals Per Game (349 ranked)  | 11   | 1          | 9.4 Idaho              | 11.7 Virginia Tech<br>Syracuse | 9.4<br>9.4 |
| Three-Point Field-Goal Percentage (349 ranked) | 13   | 1          | 37.5 Oregon            | 42.7 Virginia Tech             | 37.5       |
| Turnover Margin (349 ranked)                   | 287  | 13         | -2.41 Lamar University | 10.96 Louisville               | 5.66       |
| Turnovers Forced (349 ranked)                  | 338  | 14         | 12.00 Lamar University | 25.75 Clemson                  | 21.41      |
| Turnovers Per Game (349 ranked)                | 87   | 5          | 14.4 Oregon            | 10.0 Louisville                | 12.6       |
| Won-Lost Percentage (349 ranked)               | 91   | 7          | 65.5 Baylor            | 96.4 Louisville                | 93.1       |

| Statistic                                      | Player                             | National (<br>Rank | Conference<br>Rank | Value             | National Leader                   | Value   | Conference<br>Leader            | Value   |
|--|------------------------------------|--------------------|--------------------|-------------------|-----------------------------------|---------|---------------------------------|---------|
| Assist Turnover Ratio (250 ranked)             |                                    |                    |                    |                   | Jazzmun Holmes, Mississippi St.   | 4.28    | Jackie Young, Notre Dame        | 2.68    |
| Assists (148 ranked)                           |                                    |                    |                    |                   | Tiana Mangakahia, Syracuse        | 243     | Tiana Mangakahia, Syracuse      | 243     |
| Assists Per Game (250 ranked)                  |                                    |                    |                    |                   | Amy O'Neill, St. Francis Brooklyn | 8.5     | Tiana Mangakahia, Syracuse      | 8.4     |
| Blocked Shots (141 ranked)                     | Regan Magarity                     | 45                 | 4                  | 52                | Channon Fluker, CSUN              | 104     | Brianna Turner, Notre Dame      | 82      |
| Blocked Shots Per Game (249 ranked)            | Regan Magarity                     | 53                 | 4                  | 1.79              | Channon Fluker, CSUN              | 3.71    | Brianna Turner, Notre Dame      | 2.73    |
| Defensive Rebounds per Game (30 ranked)        | Regan Magarity                     | 3                  | 1                  | 10                | Kristine Anigwe, California       | 11      | Regan Magarity, Virginia Tech   | 10      |
| Double Doubles (45 ranked)                     | Regan Magarity                     | 7                  | 2                  | 20                | Kristine Anigwe, California       | 29      | Beatrice Mompremier, Miami (FL) | 23      |
| Field Goal Attempts (150 ranked)               | Taylor Emery                       | 67                 | 5                  | 420               | Aari McDonald, Arizona            | 547     | Arike Ogunbowale, Notre Dame    | 498     |
| Field Goals Made (146 ranked)                  | Taylor Emery<br>Regan Magarity     | 83<br>128          | 9<br>13            | 178<br>164        | Megan Gustafson, Iowa             | 332     | Arike Ogunbowale, Notre Dame    | 228     |
| Field-Goal Percentage (250 ranked)             | Regan Magarity<br>Taylor Emery     | 72<br>208          | 10<br>18           | 49.4<br>42.4      | Megan Gustafson, Iowa             | 70.8    | Brianna Turner, Notre Dame      | 63.3    |
| Final Points (199 ranked)                      | Taylor Emery<br>Regan Magarity     | 47<br>192          | 3<br>16            | 520<br>418        | Megan Gustafson, Iowa             | 802     | Arike Ogunbowale, Notre Dame    | 642     |
| Free Throw Attempts (148 ranked)               |                                    |                    |                    |                   | Kristine Anigwe, California       | 242     | Arike Ogunbowale, Notre Dame    | 170     |
| Free Throws Made (149 ranked)                  | Taylor Emery                       | 99                 | 8                  | 101               | Cierra Dillard, Buffalo           | 186     | Arike Ogunbowale, Notre Dame    | 134     |
| Free-Throw Percentage (250 ranked)             | Taylor Emery                       | 43                 | 2                  | 84.9              | Rebekah Hand, Marist              | 94.0    | Tiana Mangakahia, Syracuse      | 87.6    |
| Minutes Played (150 ranked)                    | Regan Magarity<br>Taylor Emery     | 38<br>85           | 4<br>7             | 1026:48<br>997:15 | Lauren Holden, Fordham            | 1164:15 | Taylor Koenen, North Carolina   | 1052:18 |
| Minutes Played Per Game (150 ranked)           | Regan Magarity<br>Taylor Emery     | 83<br>139          | 4<br>9             | 35.41<br>34.39    | Lauren Holden, Fordham            | 38.81   | Gina Conti, Wake Forest         | 36.23   |
| Offensive Rebounds per Game (30 ranked)        |                                    |                    |                    |                   | Teaira McCowan, Mississippi St.   | 6       | Beatrice Mompremier, Miami (FL) | 4       |
| Points Per Game (250 ranked)                   | Taylor Emery<br>Regan Magarity     | 64<br>233          | 3<br>16            | 17.9<br>14.4      | Megan Gustafson, Iowa             | 27.7    | Asia Durr, Louisville           | 21.4    |
| Rebounds (145 ranked)                          | Regan Magarity                     | 5                  | 1                  | 375               | Kristine Anigwe, California       | 476     | Regan Magarity, Virginia Tech   | 375     |
| Rebounds Per Game (250 ranked)                 | Regan Magarity<br>Trinity Baptiste | 5<br>232           | 1<br>15            | 12.9<br>7.1       | Kristine Anigwe, California       | 16.4    | Regan Magarity, Virginia Tech   | 12.9    |
| Steals (143 ranked)                            |                                    |                    |                    |                   | Chastadie Barrs, Lamar University | 177     | Danielle Edwards, Clemson       | 81      |
| Steals Per Game (249 ranked)                   |                                    |                    |                    |                   | Chastadie Barrs, Lamar University | 6.32    | Simone Westbrook, Clemson       | 2.86    |
| Three-Point Field Goals Attempted (146 ranked) | )                                  |                    |                    |                   | Taylor Pierce, Idaho              | 301     | Asia Durr, Louisville           | 226     |
| Three-Point Field Goals Made (149 ranked)      | Dara Mabrey<br>Taylor Emery        | 58<br>109          | 5<br>10            | 72<br>63          | Taylor Pierce, Idaho              | 125     | Aislinn Konig, NC State         | 84      |
| Three-Point Field Goals Per Game (248 ranked)  | Dara Mabrey<br>Taylor Emery        | 67<br>135          | 5<br>10            | 2.48<br>2.17      | Taylor Pierce, Idaho              | 4.63    | Stephanie Watts, North Carolina | 3.04    |
| Three-Point Field-Goal Percentage (183 ranked) | Dara Mabrey<br>Taylor Emery        | 2<br>69            | 1<br>8             | 47.7<br>38.4      | Marta Gomez, Wyoming              | 48.8    | Dara Mabrey, Virginia Tech      | 47.7    |
| Triple Doubles (8 ranked)                      |                                    |                    |                    |                   | Sabrina Ionescu, Oregon           | 7       | Jackie Young, Notre Dame        | 2       |



### GAME FIVE - NOV. 19

## **CHATTANOOGA**

59

## RV VIRGINIA TECH

74

## Official Basketball Box Score -- Game Totals -- Final Statistics Chattanooga vs Virginia Tech 11/19/18 7:00 pm at

#### Chattanooga 59 • 2-1 3-Ptr Total ## Player 32 Rochelle Lee 14 Molly Melton 22 Shelbie Davenport 23 Brooke Burns 2 0 12 2 21 2 6 0 Lakelyn Bouldin Mya Long

|    |                   |   | Total  | 3-Ptr  |        | Rel | oour | ıds |    |    |   |    |     |     |     |
|----|-------------------|---|--------|--------|--------|-----|------|-----|----|----|---|----|-----|-----|-----|
| ** | Player            |   | FG-FGA | FG-FGA | FT-FTA | Off | Def  | Tot | PF | TP | Α | TO | Blk | Stl | Min |
| 32 | Rochelle Lee      | f | 1-6    | 0-1    | 0-0    | 1   | 1    | 2   | 1  | 2  | 0 | 2  | 1   | 0   | 8   |
| 14 | Molly Melton      | g | 0-1    | 0-1    | 0-0    | 1   | 0    | 1   | 0  | 0  | 2 | 3  | 0   | 0   | 18  |
| 22 | Shelbie Davenport | g | 4-7    | 1-2    | 3-3    | 0   | 3    | 3   | 2  | 12 | 0 | 0  | 0   | 0   | 33  |
| 23 | Brooke Burns      | g | 1-3    | 0-0    | 0-0    | 0   | 1    | 1   | 5  | 2  | 0 | 1  | 0   | 0   | 10  |
| 33 | Lakelyn Bouldin   | g | 10-22  | 1-5    | 0-2    | 1   | 5    | 6   | 0  | 21 | 3 | 3  | 0   | 1   | 38  |
| 03 | Mya Long          |   | 0-6    | 0-2    | 2-2    | 0   | 1    | 1   | 1  | 2  | 1 | 1  | 0   | 0   | 10  |
| 05 | Eboni Williams    |   | 2-6    | 0-1    | 2-2    | 3   | 3    | 6   | 4  | 6  | 0 | 1  | 1   | 0   | 20  |
| 12 | Bria Dial         |   | 0-1    | 0-1    | 0-0    | 0   | 1    | 1   | 1  | 0  | 1 | 0  | 0   | 1   | 15  |
| 13 | Morgan Hill       |   | 1-4    | 1-1    | 7-14   | 1   | 0    | 1   | 1  | 10 | 1 | 1  | 0   | 0   | 29  |
| 24 | Nakeia Burks      |   | 0-1    | 0-0    | 0-0    | 0   | 2    | 2   | 1  | 0  | 0 | 0  | 0   | 0   | 5   |
| 25 | Abbey Cornelius   |   | 2-2    | 0-0    | 0-0    | 2   | 6    | 8   | 4  | 4  | 0 | 1  | 2   | 0   | 16  |
|    | Team              |   |        |        |        | 2   | 1    | 3   |    |    |   |    |     |     |     |
|    | Totals            |   | 21-59  | 3-14   | 14-23  | 11  | 24   | 35  | 20 | 59 | 8 | 13 | 4   | 2   | 202 |
|    |                   |   |        |        |        |     |      |     |    |    |   |    |     |     |     |

## 1st - FG %: 4:18 22.2% 2nd: 6:14 42.9% 3rd: 6:14 42.9% 4th: 51.3 38.5% Game: 21-59 35.6% Deadball FT %: 0-0 0.0% 0-3 0.0% 2-4 50.0% 1-1 100.0% 3-14 21.4% 8ebounds FT %: 0-0 0.0% 6-6 100.0% 3-6 50.0% 5-11 45.5% 14-23 6.9% 5.2

|     |                        |         | Total  | J-10      |        |     | boui  | ius |      |     |        |    |       |     |        |
|-----|------------------------|---------|--------|-----------|--------|-----|-------|-----|------|-----|--------|----|-------|-----|--------|
| **  | Player                 |         | FG-FGA | FG-FGA    | FT-FTA | Off | Def   | Tot | PF   | TP  | Α      | TO | Blk   | Stl | Min    |
| 11  | Regan Magarity         | f       | 5-10   | 1-1       | 4-4    | 3   | 11    | 14  | 3    | 15  | 1      | 4  | 2     | 0   | 28     |
| 01  | Taylor Emery           | g       | 8-16   | 1-5       | 3-5    | 2   | 5     | 7   | 1    | 20  | 3      | 2  | 0     | 0   | 35     |
| 04  | Dara Mabrey            | g       | 5-10   | 4-6       | 0-0    | 0   | 2     | 2   | 4    | 14  | 2      | 2  | 0     | 0   | 32     |
| 10  | Kendyl Brooks          | g       | 2-6    | 2-5       | 0-0    | 0   | 0     | 0   | 5    | 6   | 0      | 4  | 1     | 1   | 30     |
| 23  | Rachel Camp            | g       | 0-4    | 0-1       | 0-0    | 0   | 1     | 1   | 3    | 0   | 2      | 1  | 0     | 2   | 16     |
| 00  | Trinity Baptiste       |         | 2-2    | 0-0       | 2-2    | 0   | 5     | 5   | 5    | 6   | 2      | 3  | 0     | 0   | 19     |
| 02  | Aisha Sheppard         |         | 3-6    | 2-4       | 1-1    | 0   | 5     | 5   | 3    | 9   | 6      | 1  | 1     | 1   | 28     |
| 05  | Shaniya Jones          |         | 1-3    | 0-0       | 0-0    | 0   | 0     | 0   | 3    | 2   | 0      | 1  | 0     | 0   | 5      |
| 34  | Erinn Brooks           |         | 1-2    | 0-0       | 0-0    | 0   | 2     | 2   | 0    | 2   | 0      | 0  | 0     | 0   | 8      |
|     | Team                   |         |        |           |        | 1   | 0     | 1   |      |     |        |    |       |     |        |
|     | Totals                 |         | 27-59  | 10-22     | 10-12  | 6   | 31    | 37  | 27   | 74  | 16     | 18 | 4     | 4   | 201    |
| 1st | - FG %: 6-15 40.0% 2nd | : 11-15 | 73.3%  | 3rd: 7-16 | 43.8%  | 4th | : 3-1 | 3 2 | 3.1% | Gam | e: 27- | 59 | 45.8% |     | eadbal |

10-22 45.5% Rebounds 10-12 83.3% 2 3FG %: 3-7 42.9% FT %: 6-6 100.0% 2-3 66.7% 3-6 50.0% 1-2 50.0% 0-0 0.0% 2-6 33.3% 3-4 75.0%

Officials: Tommi Paris,Pualani Spurlock,Jennifer Rezac Technical fouls: Chattanooga-None. Virginia Tech-None. Attendance: 952 2018-19 Women's Basketball. Round: 0. Chattanooga vs Virginia Tech. Played at

| Score by periods | 1st | 2nd | 3rd | 4th | Total |
|------------------|-----|-----|-----|-----|-------|
| Chattanooga      | 8   | 18  | 17  | 16  | 59    |
| Virginia Tech    | 21  | 25  | 17  | 11  | 74    |



## VILLANOVA

59

## RV VIRGINIA TECH

GAME SIX - NOV. 24

61

## Official Basketball Box Score -- Game Totals -- Final Statistics Virginia Tech vs Villanova 11/24/18 12:00 pm at

#### Virginia Tech 61 • 6-0

|    |                  | lotai  | 3-Ptr  |        | . Kei | oour | ıas į |    |    |   |    |     |     |     |
|----|------------------|--------|--------|--------|-------|------|-------|----|----|---|----|-----|-----|-----|
| ** | Player           | FG-FGA | FG-FGA | FT-FTA | Off   | Def  | Tot   | PF | TP | A | TO | Blk | Stl | Min |
| 11 | Regan Magarity 1 | 5-12   | 1-3    | 7-10   | 3     | 13   | 16    | 1  | 18 | 2 | 0  | 0   | 1   | 39  |
| 01 | Taylor Emery     | 7-20   | 4-7    | 4-5    | 4     | 3    | 7     | 0  | 22 | 0 | 0  | 0   | 1   | 38  |
| 04 | Dara Mabrey      | 2-6    | 1-2    | 2-2    | 0     | 1    | 1     | 0  | 7  | 0 | 2  | 0   | 1   | 21  |
| 10 | Kendyl Brooks    | 0-1    | 0-1    | 1-2    | 1     | 2    | 3     | 4  | 1  | 1 | 0  | 0   | 0   | 27  |
| 23 | Rachel Camp      | 3-7    | 0-0    | 2-2    | 2     | 4    | 6     | 3  | 8  | 2 | 5  | 0   | 1   | 31  |
| 00 | Trinity Baptiste | 2-7    | 0-0    | 1-1    | 4     | 1    | 5     | 3  | 5  | 1 | 0  | 0   | 1   | 22  |
| 02 | Aisha Sheppard   | 0-5    | 0-3    | 0-0    | 0     | 1    | 1     | 0  | 0  | 2 | 1  | 0   | 0   | 15  |
| 34 | Erinn Brooks     | 0-0    | 0-0    | 0-0    | 1     | 0    | 1     | 0  | 0  | 0 | 0  | 0   | 0   | 7   |
|    | Team             |        |        |        | 2     | 1    | 3     |    |    |   | 1  |     |     |     |
|    | Totals           | 19-58  | 6-16   | 17-22  | 17    | 26   | 43    | 11 | 61 | 8 | q  | 0   | 5   | 200 |

1st - FG %: 4-18 22.2% 2nd: 4-10 40.0% 3rd: 4-14 28.6% 4th: 7-16 43.8% Game: 19-58 32.8% Deadball 3FG %: 1-5 20.0% 2-3 66.7% 2-5 40.0% 1-3 33.3% 6-16 37.5% Rebounds FT %: 0-0 0.0% 4-6 66.7% 4-6 66.7% 9-10 90.0% 17-22 77.3% 2

#### Villanova 59 • 3-1

|     |                    |           | Total  | 3-Ptr     |        | Reb  | oun | ds  |      |     |        |    |       |     |          |
|-----|--------------------|-----------|--------|-----------|--------|------|-----|-----|------|-----|--------|----|-------|-----|----------|
| **  | Player             |           | FG-FGA | FG-FGA    | FT-FTA | Off  | Def | Tot | PF   | TP  | Α      | TO | Blk   | StI | Min      |
| 01  | Bridget Herlihy    | f         | 1-4    | 0-1       | 0-0    | 0    | 1   | 1   | 4    | 2   | 2      | 1  | 2     | 0   | 22       |
| 21  | Jannah Tucker      | q         | 3-8    | 2-6       | 0-0    | 0    | 3   | 3   | 4    | 8   | 1      | 1  | 0     | 3   | 24       |
| 25  | Kelly Jekot        | 9         | 9-13   | 3-5       | 1-2    | 0    | 2   | 2   | 3    | 22  | 1      | 3  | 0     | 0   | 38       |
| 30  | Mary Gedaka        | q         | 4-6    | 0-0       | 3-3    | 0    | 9   | 9   | 1    | 11  | 1      | 1  | 2     | 0   | 33       |
| 31  | Adrianna Hahn      | q         | 4-11   | 2-6       | 0-0    | 0    | 0   | 0   | 2    | 10  | 5      | 1  | 0     | 0   | 33       |
| 00  | Cameron Onken      |           | 0-2    | 0-0       | 0-0    | 0    | 1   | 1   | 0    | 0   | 0      | 0  | 0     | 0   | 4        |
| 10  | Raven James        |           | 0-2    | 0-1       | 0-0    | 0    | 0   | 0   | 1    | 0   | 1      | 1  | 0     | 0   | 7        |
| 14  | Brianna Herlihy    |           | 1-2    | 1-2       | 0-0    | 0    | 1   | 1   | 2    | 3   | 0      | 0  | 0     | 0   | 9        |
| 23  | Emily Esposito     |           | 1-1    | 1-1       | 0-0    | 0    | 2   | 2   | 2    | 3   | 0      | 0  | 0     | 0   | 17       |
| 45  | Grace Stant        |           | 0-1    | 0-1       | 0-0    | 1    | 1   | 2   | 0    | 0   | 2      | 0  | 1     | 0   | 13       |
|     | Team               |           |        |           |        | 0    | 2   | 2   |      |     |        |    |       |     | 1        |
|     | Totals             |           | 23-50  | 9-23      | 4-5    | 1    | 22  | 23  | 19   | 59  | 13     | 8  | 5     | 3   | 200      |
| 1st | - FG %: 4-12 33.3% | 2nd: 7-13 | 53.8%  | 3rd: 7-13 | 53.8%  | 4th: | 5-1 |     | 1.7% | Gam | e: 23- |    | 16.0% |     | Deadball |
|     | 3FG %: 2-6 33.3%   | 3-6       | 50.0%  | 2-5       | 40.0%  |      | 2-6 |     | 3.3% |     | 9-2    |    | 39.1% | R   | ebounds  |

3FG %: 2-6 33.3% FT %: 2-2 100.0% 3-6 50.0% 1-1 100.0% Officials: Marleach Vidal, John Fletcher, Bryan Brunette Technical fouls: Virginia Tech-None. Villanova-None.

| Score by periods | 4.4 | 2nd | 24  | 444 | Total | 1 |
|------------------|-----|-----|-----|-----|-------|---|
|                  | 150 | Zna | 3FG |     |       |   |
| Virginia Tech    |     |     |     | 24  | 61    |   |



### GAME SEVEN - NOV. 25

## RICHMOND

## RV VIRGINIA TECH

85

## Official Basketball Box Score -- Game Totals -- Final Statistics Virginia Tech vs Richmond 11/25/18 11:00 am at

#### Virginia Tech 85 • 6-0

| • • • • | giilla recii 65 • 0-0 |   |        |        |        |     |      |       |    |    |    |    |     |     |     |
|---------|-----------------------|---|--------|--------|--------|-----|------|-------|----|----|----|----|-----|-----|-----|
|         |                       |   | Total  | 3-Ptr  |        | Rel | bour | ıds į |    |    |    |    |     |     |     |
| **      | Player                |   | FG-FGA | FG-FGA | FT-FTA | Off | Def  | Tot   | PF | TP | Α  | TO | Blk | Stl | Mir |
| 11      | Regan Magarity        | f | 7-9    | 0-1    | 4-5    | 2   | 13   | 15    | 4  | 18 | 4  | 3  | 0   | 0   | 32  |
| 01      | Taylor Emery          | g | 1-4    | 1-4    | 10-10  | 0   | 2    | 2     | 2  | 13 | 2  | 3  | 0   | 0   | 29  |
| 04      | Dara Mabrey           | g | 5-9    | 2-6    | 2-2    | 0   | 2    | 2     | 2  | 14 | 3  | 0  | 0   | 1   | 26  |
| 10      | Kendyl Brooks         | g | 1-5    | 1-4    | 3-3    | 0   | 3    | 3     | 3  | 6  | 0  | 1  | 0   | 1   | 27  |
| 23      | Rachel Camp           | g | 2-2    | 0-0    | 2-2    | 3   | 2    | 5     | 1  | 6  | 2  | 6  | 0   | 1   | 21  |
| 00      | Trinity Baptiste      |   | 9-15   | 3-3    | 3-5    | 3   | 8    | 11    | 2  | 24 | 2  | 3  | 1   | 1   | 28  |
| 02      | Aisha Sheppard        |   | 1-4    | 1-4    | 1-2    | 0   | 1    | 1     | 1  | 4  | 1  | 2  | 0   | 0   | 24  |
| 05      | Shaniya Jones         |   | 0-0    | 0-0    | 0-0    | 0   | 0    | 0     | 0  | 0  | 0  | 0  | 0   | 0   | 7   |
| 34      | Erinn Brooks          |   | 0-1    | 0-0    | 0-0    | 1   | 0    | 1     | 0  | 0  | 1  | 0  | 0   | 0   | 6   |
|         | Team                  |   |        |        |        | 0   | 5    | 5     |    |    |    | 1  |     |     |     |
|         | Totals                |   | 26-49  | 8-22   | 25-29  | 9   | 36   | 45    | 15 | 85 | 15 | 19 | 1   | 4   | 200 |

 1st - FG %:
 8-13
 61.5%
 2nd:
 5-12
 41.7%
 3rd:
 7-12
 58.3%
 4th:
 6-12
 50.0%
 Game:
 26-49
 53.1%
 Deadball

 376 %:
 1-6
 16.7%
 3-5
 60.0%
 1-5
 20.0%
 3-6
 50.0%
 8-22
 36.4%
 Rebounds

 FT %:
 5-6
 83.3%
 4-5
 80.0%
 5-5
 100.0%
 1-113
 84.6%
 25.29
 86.2%
 5

Rebounds

Total 3-Ptr

| ** | Player               | FG-FGA | FG-FGA | FT-FTA | Off | Def | Tot | PF | TP | Α  | то | Blk | Stl | Min |
|----|----------------------|--------|--------|--------|-----|-----|-----|----|----|----|----|-----|-----|-----|
| 01 | Jaide Hinds-Clarke f | 4-11   | 0-0    | 0-0    | 2   | 2   | 4   | 2  | 8  | 1  | 0  | 0   | 1   | 24  |
| 02 | Aniyah Carpenter q   | 1-1    | 0-0    | 0-0    | 0   | 1   | 1   | 1  | 2  | 1  | 1  | 0   | 2   | 27  |
| 03 | Daijia Ruffin g      | 3-7    | 0-1    | 4-8    | 1   | 1   | 2   | 4  | 10 | 4  | 2  | 0   | 1   | 29  |
| 13 | Alex Parson q        | 2-8    | 2-6    | 0-0    | 0   | 0   | 0   | 4  | 6  | 0  | 2  | 0   | 0   | 20  |
| 22 | Molly Mraz g         | 0-0    | 0-0    | 0-0    | 0   | 0   | 0   | 1  | 0  | 0  | 1  | 0   | 0   | 6   |
| 05 | Ragan Wiseman        | 1-3    | 0-0    | 1-2    | 1   | 1   | 2   | 0  | 3  | 0  | 0  | 0   | 1   | 10  |
| 10 | Madelyn Neff         | 2-7    | 0-0    | 0-0    | 0   | 0   | 0   | 1  | 4  | 0  | 0  | 0   | 0   | 18  |
| 12 | Claire Holt          | 5-12   | 2-5    | 1-2    | 0   | 1   | 1   | 3  | 13 | 2  | 2  | 0   | 3   | 24  |
| 21 | Imani Mustaf         | 2-3    | 0-0    | 0-0    | 2   | 1   | 3   | 4  | 4  | 1  | 0  | 1   | 0   | 13  |
| 23 | Autumn Truesdale     | 0-0    | 0-0    | 0-0    | 0   | 0   | 0   | 0  | 0  | 0  | 0  | 0   | 0   | 4   |
| 25 | Jayana Ervin         | 2-8    | 0-0    | 0-0    | 0   | 2   | 2   | 2  | 4  | 1  | 1  | 0   | 0   | 20  |
| 30 | Kailyn Fee           | 1-4    | 1-4    | 0-0    | 0   | 1   | 1   | 0  | 3  | 1  | 0  | 0   | 0   | 5   |
|    | Team                 |        |        |        | 3   | 1   | 4   |    |    |    |    |     |     |     |
|    | Totals               | 23-64  | 5-16   | 6-12   | 9   | 11  | 20  | 22 | 57 | 11 | 9  | 1   | 8   | 200 |

1st -FG %: 4-16 25.0% 2nd: 7-12 58.3% 3nd: 7-18 38.9% 4th: 5-18 27.8% Game: 23-64 35.9% Deadball 3FG %: 0-4 0.0% 2-3 66.7% 1-1 100.0% 2-8 25.0% 5-16 31.3% Rebound FT %: 0-0 0.0% 5-10 50.0% 0-0 0.0% 1-2 50.0% 6-12 50.0% 2.2

Officials: Marleah Vidal, John Fletcher, Ron Ledington Technical fouls: Virginia Tech-None. Richmond-Daijia Ruffin.

nce: Women's Basketball. Round: 0. Richmond vs Virginia Tech. Played at .

| 2010-19 Women's basketbar | i. Rouliu | . U. Ki | CHIHO | iu vs | viigiilla re |
|---------------------------|-----------|---------|-------|-------|--------------|
| Score by periods          | 1st       | 2nd     | 3rd   | 4th   | Total        |
| Virginia Tech             | 22        | 17      | 20    | 26    | 85           |
| Richmond                  | - 8       | 21      | 15    | 13    | 57           |



#### GAME EIGHT - NOV. 28

## RUTGERS

51

## RV VIRGINIA TECH

67

## Official Basketball Box Score -- Game Totals -- Final Statistics Rutgers vs Virginia Tech 11/28/18 7:00 pm at

#### Rutgers 51 • 5-3

|     |                              | Total  | 3-Ptr     |        | Reb  | oun | ıds . |      |      |       |     |       |     |          |
|-----|------------------------------|--------|-----------|--------|------|-----|-------|------|------|-------|-----|-------|-----|----------|
| **  | Player                       | FG-FGA | FG-FGA    | FT-FTA | Off  | Def | Tot   | PF   | TP   | Α     | TO  | Blk   | Stl | Min      |
| 13  | Mael Gilles f                | 0-2    | 0-0       | 0-0    | 0    | 1   | 1     | 1    | 0    | 0     | 0   | 0     | 0   | 11       |
| 35  | Stasha Carey f               | 3-6    | 0-0       | 2-2    | 2    | 8   | 10    | 1    | 8    | 0     | 3   | 3     | 1   | 24       |
| 40  | Victoria Harris c            | 1-4    | 0-0       | 2-2    | 2    | 0   | 2     | 5    | 4    | 0     | 3   | 0     | 1   | 20       |
| 02  | Noga Peleg Pelc g            | 0-2    | 0-1       | 0-0    | 0    | 0   | 0     | 2    | 0    | 0     | 1   | 0     | 0   | 10       |
| 03  | Charise Wilson g             | 4-9    | 1-5       | 2-6    | 0    | 1   | 1     | 2    | 11   | 1     | 1   | 0     | 2   | 29       |
| 01  | Zipporah Broughton           | 2-6    | 0-1       | 0-0    | 0    | 0   | 0     | 0    | 4    | 2     | 1   | 0     | 0   | 16       |
| 04  | Sierra Calhoun               | 4-9    | 0-2       | 5-6    | 0    | 1   | 1     | 0    | 13   | 0     | 2   | 0     | 0   | 23       |
| 15  | Caitlin Jenkins              | 3-6    | 0-0       | 1-3    | 3    | 4   | 7     | 3    | 7    | 1     | 2   | 1     | 1   | 26       |
| 24  | Arella Guirantes             | 2-7    | 0-0       | 0-0    | 1    | 2   | 3     | 1    | 4    | 0     | 1   | 0     | 1   | 28       |
| 31  | Tekia Mack                   | 0-0    | 0-0       | 0-0    | 1    | 0   | 1     | 3    | 0    | 0     | 1   | 0     | 1   | 13       |
|     | Team                         |        |           |        | 2    | 2   | 4     |      |      |       |     |       |     |          |
|     | Totals                       | 19-51  | 1-9       | 12-19  | 11   | 19  | 30    | 18   | 51   | 4     | 15  | 4     | 7   | 200      |
| 1st | - FG %: 6-14 42.9% 2nd: 7-14 | 50.0%  | 3rd: 4-14 | 28.6%  | 4th: | 2-9 | 2     | 2.2% | Game | e: 19 | -51 | 37.3% |     | Deadball |

3FG %: 0-1 0.0% 1-3 33.3% 0-2 0.0% 0-3 0.0% FT %: 4-8 50.0% 2-2 100.0% 2-3 66.7% 4-6 66.7% 1-9 11.1% Rebounds 12-19 63.2% 4.1

#### Virginia Tech 67 • 8-0

|    |                  | lotai  | . 3-PLF |        | Rei | Dour | us . |    |    |   |    |     |     |     |
|----|------------------|--------|---------|--------|-----|------|------|----|----|---|----|-----|-----|-----|
| ** | Player           | FG-FGA | FG-FGA  | FT-FTA | Off | Def  | Tot  | PF | TP | Α | TO | Blk | Stl | Min |
| 11 | Regan Magarity f | 2-6    | 0-2     | 5-6    | 2   | 12   | 14   | 2  | 9  | 2 | 2  | 1   | 0   | 37  |
| 01 | Taylor Emery g   | 6-9    | 3-4     | 7-9    | 2   | 2    | 4    | 2  | 22 | 1 | 0  | 0   | 0   | 31  |
| 04 | Dara Mabrey g    | 3-12   | 0-4     | 3-4    | 0   | 1    | 1    | 1  | 9  | 3 | 0  | 0   | 0   | 22  |
| 10 | Kendyl Brooks g  | 3-6    | 2-5     | 3-3    | 0   | 0    | 0    | 1  | 11 | 0 | 3  | 0   | 0   | 30  |
| 23 | Rachel Camp g    | 2-3    | 0-0     | 2-2    | 1   | 3    | 4    | 0  | 6  | 0 | 2  | 1   | 2   | 31  |
| 00 | Trinity Baptiste | 2-7    | 0-0     | 0-0    | 2   | 3    | 5    | 2  | 4  | 0 | 2  | 0   | 1   | 25  |
| 02 | Aisha Sheppard   | 1-3    | 1-2     | 0-0    | 0   | 1    | 1    | 3  | 3  | 1 | 1  | 0   | 1   | 17  |
| 25 | Alexis Jean      | 1-1    | 1-1     | 0-0    | 0   | 0    | 0    | 3  | 3  | 0 | 1  | 0   | 0   | 7   |
| 34 | Erinn Brooks     | 0-0    | 0-0     | 0-0    | 0   | 0    | 0    | 0  | 0  | 0 | 0  | 0   | 0   | 0+  |
|    | Team             |        |         |        | 1   | 2    | 3    |    |    |   |    |     |     |     |
|    | Totals           | 20-47  | 7-18    | 20-24  | 8   | 24   | 32   | 14 | 67 | 7 | 11 | 2   | 4   | 200 |

1st - FG %: 7-12 \$8.3% 2nd: 4-13 30.8% 3nd: 5-13 38.5% 4th: 4-9 44.4% Game: 20-47 42.6% Deadball FF %: 2-2 100.0% 4-5 80.0% 3-4 75.0% 1-3 33.3% 1-3 33.3% 7-18 38.9% Rebounds FF %: 2-2 100.0% 4-5 80.0% 3-4 75.0% 11-13 84.6% 20-24 88.3% 83.8%

Officials: Mark Resch,Bryan Burnette,Maj Forsberg Technical fouls: Rutgers-None. Virginia Tech-None. Attendance: 966 2018-19 Women's Basketball. Round: 0. Rutgers vs Virginia Tech. Played at .

| Score by periods | 1st | 2nd | 3rd | 4th | Total |
|------------------|-----|-----|-----|-----|-------|
| Rutgers          | 16  | 17  | 10  | 8   | 51    |
| Virginia Tech    | 21  | 12  | 14  | 20  | 67    |

#Hokies

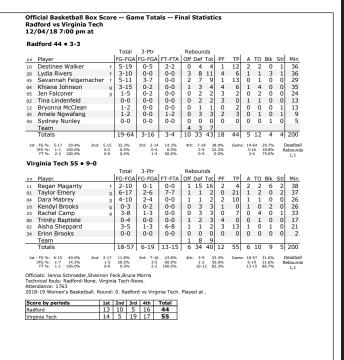


## RADFORD

44

#### **RV VIRGINIA TECH** 55

GAME NINE - DEC. 4





## **G**AME 10 - DEC. 16 **MOUNT ST. MARY'S**

RV VIRGINIA TECH

Official Basketball Box Score -- Game Totals -- Final Statistics Mt. St. Mary's vs Virginia Tech 12/16/18 2:00 pm at

| Mt. | St. | Mary's | 51 | ٠ | 5-4 |  |
|-----|-----|--------|----|---|-----|--|

|    |                    |                   | Total                   | 3-Ptr                   |                         | Reb  | oun                | ds  |                      |      |                 |    |                         |     |                            |
|----|--------------------|-------------------|-------------------------|-------------------------|-------------------------|------|--------------------|-----|----------------------|------|-----------------|----|-------------------------|-----|----------------------------|
| ** | Player             |                   | FG-FGA                  | FG-FGA                  | FT-FTA                  | Off  | Def                | Tot | PF                   | TP   | Α               | TO | Blk                     | Stl | Min                        |
| 34 | Rebecca Lee        | с                 | 1-2                     | 0-0                     | 0-2                     | 2    | 3                  | 5   | 4                    | 2    | 0               | 2  | 3                       | 0   | 23                         |
| 01 | Daly Sullivan      | q                 | 0-8                     | 0-8                     | 0-0                     | 1    | 0                  | 1   | 0                    | 0    | 3               | 1  | 0                       | 0   | 30                         |
| 04 | Jatarrikah Settle  | 9                 | 5-16                    | 0-2                     | 2-4                     | 1    | 6                  | 7   | 3                    | 12   | 0               | 3  | 0                       | 2   | 38                         |
| 10 | Michaela Harrison  | g                 | 0-3                     | 0-3                     | 0-0                     | 0    | 0                  | 0   | 1                    | 0    | 0               | 0  | 0                       | 1   | 18                         |
| 24 | Juliette Lawless   | g                 | 10-20                   | 0-2                     | 4-7                     | 2    | 2                  | 4   | 3                    | 24   | 2               | 6  | 1                       | 0   | 32                         |
| 00 | Alexis Wooden      |                   | 0-0                     | 0-0                     | 0-0                     | 0    | 1                  | 1   | 2                    | 0    | 0               | 2  | 0                       | 0   | 14                         |
| 11 | Bridget Birkhead   |                   | 4-10                    | 3-8                     | 0-0                     | 0    | 1                  | 1   | 4                    | 11   | 0               | 0  | 0                       | 0   | 34                         |
| 22 | Delaney Connors    |                   | 0-0                     | 0-0                     | 0-0                     | 0    | 0                  | 0   | 0                    | 0    | 0               | 1  | 0                       | 1   | 3                          |
| 25 | Taylor Addison     |                   | 1-3                     | 0-0                     | 0-0                     | 0    | 0                  | 0   | 1                    | 2    | 0               | 0  | 0                       | 3   | 6                          |
| 33 | Katrina Scheuvront |                   | 0-0                     | 0-0                     | 0-0                     | 0    | 1                  | 1   | 0                    | 0    | 0               | 0  | 0                       | 0   | 2                          |
|    | Team               |                   |                         |                         |                         | 5    | 3                  | 8   |                      |      |                 |    |                         |     |                            |
|    | Totals             |                   | 21-62                   | 3-23                    | 6-13                    | 11   | 17                 | 28  | 18                   | 51   | 5               | 15 | 4                       | 7   | 200                        |
| 1s | 3FG %: 0-7 0.0%    | -17<br>2-8<br>1-3 | 41.2%<br>25.0%<br>33.3% | 3rd: 7-14<br>1-5<br>2-3 | 50.0%<br>20.0%<br>66.7% | 4th: | 3-15<br>0-3<br>3-4 |     | 0.0%<br>0.0%<br>5.0% | Game | 21-<br>3-<br>6- | 23 | 33.9%<br>13.0%<br>46.2% | R   | Deadball<br>ebounds<br>4.1 |

#### Virginia Tech 83 • 10-0

|     |   |                         | Total                    | 3-Ptr                   |                         | Reb  | oun                | ıds . |                      |      |                     |    |                         |     |                     |
|-----|---|-------------------------|--------------------------|-------------------------|-------------------------|------|--------------------|-------|----------------------|------|---------------------|----|-------------------------|-----|---------------------|
| **  | Player  |                         | FG-FGA                   | FG-FGA                  | FT-FTA                  | Off  | Def                | Tot   | PF                   | TP   | Α                   | TO | Blk                     | Stl | Min                 |
| 11  | Regan Magarity  | f                       | 8-17                     | 1-3                     | 1-1                     | 2    | 8                  | 10    | 3                    | 18   | 1                   | 2  | 2                       | 1   | 32                  |
| 01  | Taylor Emery  | g                       | 10-17                    | 0-3                     | 4-5                     | 3    | 3                  | 6     | 2                    | 24   | 2                   | 2  | 0                       | 1   | 35                  |
| 04  | Dara Mabrey   | g                       | 3-5                      | 1-1                     | 6-6                     | 1    | 2                  | 3     | 3                    | 13   | 4                   | 3  | 0                       | 1   | 26                  |
| 10  | Kendyl Brooks   | g                       | 1-7                      | 1-5                     | 0-0                     | 0    | 6                  | 6     | 1                    | 3    | 1                   | 0  | 0                       | 3   | 32                  |
| 23  | Rachel Camp   | g                       | 2-5                      | 0-1                     | 1-1                     | 4    | 5                  | 9     | 0                    | 5    | 0                   | 2  | 0                       | 0   | 17                  |
| 00  | Trinity Baptiste  |                         | 7-10                     | 0-1                     | 2-2                     | 0    | 2                  | 2     | 4                    | 16   | 0                   | 2  | 1                       | 0   | 21                  |
| 02  | Aisha Sheppard  |                         | 1-3                      | 1-2                     | 1-2                     | 0    | 3                  | 3     | 1                    | 4    | 1                   | 4  | 0                       | 1   | 27                  |
| 34  | Erinn Brooks  |                         | 0-0                      | 0-0                     | 0-0                     | 0    | 1                  | 1     | 0                    | 0    | 2                   | 0  | 0                       | 0   | 10                  |
|     | Team  |                         |                          |                         |                         | 4    | 1                  | 5     |                      |      |                     | 1  |                         |     | 1                   |
|     | Totals  |                         | 32-64                    | 4-16                    | 15-17                   | 14   | 31                 | 45    | 14                   | 83   | 11                  | 16 | 3                       | 7   | 200                 |
| 1st | - FG %: 6-20 30.0%<br>3FG %: 1-7 14.3%<br>FT %: 4-5 80.0% | 2nd: 8-15<br>1-2<br>3-3 | 53.3%<br>50.0%<br>100.0% | 3rd: 8-14<br>0-2<br>6-6 | 57.1%<br>0.0%<br>100.0% | 4th: | 10-1<br>2-5<br>2-3 | 40    | 6.7%<br>0.0%<br>6.7% | Game | a: 32-<br>4-<br>15- | 16 | 50.0%<br>25.0%<br>88.2% |     | Deadball<br>ebounds |

Officials: Brandon Enterline,Tiara Cruse,Carla Fountain Technical fouls: Mt. St. Mary's-None. Virginia Tech-None. Attendance: 1621 2018-19 Women's Basketball. Round: 0. Mt. St. Mary's vs Virginia Tech. Played

| Score by periods | 1st | 2nd | 3rd | 4th | Total |
|------------------|-----|-----|-----|-----|-------|
| Mt. St. Mary's   | 8   | 17  | 17  | 9   | 51    |
| Virginia Tech    | 17  | 20  | 22  | 24  | 83    |



#### GAME 11 - DEC. 20

DAYTON

57

#### RV VIRGINIA TECH 69

Rehounds

Official Basketball Box Score -- Game Totals -- Final Statistics DAYTON vs Virginia Tech 12/20/18 2:30 PM at Keiser University, West Palm Beach, Fla

Total 3-Ptr

#### DAYTON 57 • 7-2

|     |                     |            | Total          | . 5-10     |                | . IVE | Douil      | ius . |              |     |    |    |                |     |        |
|-----|---------------------|------------|----------------|------------|----------------|-------|------------|-------|--------------|-----|----|----|----------------|-----|--------|
|     | Player              |            | FG-FGA         | FG-FGA     | FT-FTA         | Off   | Def        | Tot   | PF           | TP  | Α  | то | Blk            | Stl | Min    |
| 05  | WHITEHEAD, Kyla     | f          | 0-2            | 0-0        | 1-2            | 1     | 2          | 3     | 0            | 1   | 0  | 0  | 0              | 1   | 15     |
| 13  | CHANDLER, Julia     | f          | 3-9            | 0-1        | 0-0            | 1     | 2          | 3     | 2            | 6   | 0  | 1  | 0              | 0   | 18     |
| 01  | BRADSHAW, Araion    | g          | 2-6            | 1-1        | 0-0            | 0     | 8          | 8     | 4            | 5   | 5  | 4  | 0              | 2   | 36     |
| 24  | CANNATELLI, Lauren  | g          | 5-19           | 2-10       | 12-12          | 0     | 4          | 4     | 3            | 24  | 2  | 2  | 0              | 1   | 35     |
| 42  | SCAIFE, Jayla       | g          | 7-19           | 1-7        | 4-6            | 1     | 3          | 4     | 3            | 19  | 1  | 3  | 1              | 0   | 38     |
| 02  | WILMOTH, Jordan     |            | 0-3            | 0-2        | 0-0            | 0     | 2          | 2     | 4            | 0   | 1  | 0  | 1              | 1   | 9      |
| 03  | WARD, Brittany      |            | 0-1            | 0-0        | 0-0            | 2     | 2          | 4     | 1            | 0   | 1  | 0  | 0              | 0   | 7      |
| 12  | GIACONE, Jenna      |            | 1-2            | 0-1        | 0-0            | 0     | 2          | 2     | 0            | 2   | 0  | 0  | 1              | 0   | 9      |
| 15  | PHILLIPS, Tiaera    |            | 0-0            | 0-0        | 0-2            | 2     | 3          | 5     | 3            | 0   | 1  | 1  | 0              | 0   | 23     |
| 23  | DENNIS, Maddy       |            | 0-1            | 0-0        | 0-0            | 1     | 1          | 2     | 4            | 0   | 0  | 0  | 1              | 0   | 9      |
| 30  | PARKINSON, Ashleigh |            | 0-0            | 0-0        | 0-0            | 0     | 0          | 0     | 0            | 0   | 0  | 0  | 0              | 0   | 1      |
|     | Team                |            |                |            |                | 2     | 3          | 5     |              |     |    |    |                |     |        |
|     | Totals              |            | 18-62          | 4-22       | 17-22          | 10    | 32         | 42    | 24           | 57  | 11 | 11 | 4              | 5   | 200    |
| 1st |                     | 4-15       | 26.7%          | 3rd: 4-14  | 28.6%          | 4th   |            |       | 9.4%         | Gam |    |    | 29.0%          |     | Deadba |
|     |                     | 1-5<br>5-6 | 20.0%<br>83.3% | 1-7<br>3-6 | 14.3%<br>50.0% |       | 1-6<br>5-6 |       | 5.7%<br>3.3% |     | 17 |    | 18.2%<br>77.3% |     | teboun |
|     |                     |            |                |            |                |       |            |       |              |     |    |    |                |     |        |

#### Virginia Tech 69 • 11-0

| ** | Player           | FG-FGA | FG-FGA | FT-FTA | Off | Def | Tot | PF | TP | Α  | TO | Blk | Stl | Min |
|----|------------------|--------|--------|--------|-----|-----|-----|----|----|----|----|-----|-----|-----|
| 11 | Regan Magarity f | 7-14   | 2-5    | 4-6    | 0   | 10  | 10  | 3  | 20 | 5  | 1  | 1   | 4   | 38  |
| 01 | Taylor Emery g   | 7-13   | 0-2    | 2-2    | 0   | 8   | 8   | 2  | 16 | 3  | 1  | 1   | 3   | 38  |
| 04 | Dara Mabrey g    | 1-6    | 0-5    | 3-4    | 0   | 0   | 0   | 3  | 5  | 2  | 5  | 0   | 0   | 26  |
| 10 | Kendyl Brooks    | 3-9    | 3-8    | 0-0    | 0   | 4   | 4   | 4  | 9  | 1  | 0  | 0   | 1   | 29  |
| 23 | Rachel Camp g    | 0-1    | 0-0    | 1-4    | 1   | 3   | 4   | 4  | 1  | 3  | 0  | 1   | 0   | 26  |
| 00 | Trinity Baptiste | 4-10   | 1-1    | 5-7    | 2   | 6   | 8   | 3  | 14 | 0  | 3  | 0   | 0   | 26  |
| 02 | Aisha Sheppard   | 2-6    | 0-4    | 0-0    | 0   | 1   | 1   | 4  | 4  | 1  | 1  | 0   | 0   | 16  |
| 34 | Erinn Brooks     | 0-0    | 0-0    | 0-0    | 0   | 0   | 0   | 0  | 0  | 0  | 0  | 0   | 0   | 1   |
|    | Team             |        |        |        | 2   | 2   | 4   |    |    |    |    |     |     |     |
|    | Totals           | 24-59  | 6-25   | 15-23  | 5   | 34  | 39  | 23 | 69 | 15 | 11 | 3   | 8   | 200 |

1st - FG %: 7-16 43.8% 2nd: 6-14 42.9% 3rd: 7-15 46.7% 4th: 4-14 28.6% Game: 24-59 40.7% Deadball 3FG %: 1-7 1-4.3% 2-8 25.0% 2-6 33.3% 1-4 25.0% 6-25 24.0% Rebounds FT %: 2-4 50.0% 1-2 50.0% 4-4 100.0% 8-13 61.5% 15-23 65.2% 6

Total 3-Ptr Rebounds

Officials: Angela Lewis, Fatou Cissoko-Stephens, Mark Berger Technical fouls: DAYTON-None. Virginia Tech-None.

| Score by periods | 1st | 2nd | 3rd | 4th | Total |
|------------------|-----|-----|-----|-----|-------|
| DAYTON           | 15  | 14  | 12  | 16  | 57    |
| Virginia Tech    | 17  | 15  | 20  | 17  | 69    |



## GAME 12 - DEC. 21

**OHIO STATE** 

73

51

83

## RV VIRGINIA TECH

81

# Official Basketball Box Score -- Game Totals -- Final Statistics Ohio State vs Virginia Tech 12/21/18 12:15 PM at Keiser University, West Palm Beach, Fla

#### Ohio State 73 • 4-5

|     |   |                        | Total                   | 3-Ptr                   |                         | Reb  | oun                | ds  |                      |      |                    |      |                         |     |                          |
|-----|---|------------------------|-------------------------|-------------------------|-------------------------|------|--------------------|-----|----------------------|------|--------------------|------|-------------------------|-----|--------------------------|
| **  | Player  |                        | FG-FGA                  | FG-FGA                  | FT-FTA                  | Off  | Def                | Tot | PF                   | TP   | Α                  | TO   | Blk                     | Stl | Min                      |
| 14  | Dorka Juhasz  | f                      | 10-14                   | 3-3                     | 4-4                     | 4    | 4                  | 8   | 1                    | 27   | 2                  | 0    | 0                       | 0   | 30                       |
| 24  | Makayla Waterman  | f                      | 1-3                     | 0-0                     | 0-0                     | 1    | 2                  | 3   | 4                    | 2    | 1                  | 2    | 2                       | 0   | 29                       |
| 01  | Carmen Grande   | g                      | 3-13                    | 1-2                     | 2-2                     | 1    | 4                  | 5   | 4                    | 9    | 9                  | 3    | 0                       | 2   | 37                       |
| 10  | Carly Santoro   | g                      | 3-9                     | 2-4                     | 0-0                     | 2    | 4                  | 6   | 4                    | 8    | 3                  | 1    | 0                       | 2   | 36                       |
| 23  | Najah Queenland   | g                      | 0-3                     | 0-0                     | 0-0                     | 1    | 2                  | 3   | 1                    | 0    | 0                  | 1    | 0                       | 1   | 13                       |
| 03  | Janai Crooms  |                        | 2-4                     | 0-1                     | 0-1                     | 0    | 2                  | 2   | 2                    | 4    | 1                  | 1    | 0                       | 0   | 7                        |
| 15  | Adreana Miller  |                        | 3-9                     | 2-4                     | 0-2                     | 0    | 2                  | 2   | 0                    | 8    | 0                  | 0    | 0                       | 0   | 19                       |
| 32  | Aaliyah Patty   |                        | 2-5                     | 0-1                     | 0-0                     | 0    | 3                  | 3   | 0                    | 4    | 0                  | 0    | 1                       | 0   | 16                       |
| 33  | Jensen Caretti  |                        | 5-7                     | 1-1                     | 0-0                     | 0    | 1                  | 1   | 0                    | 11   | 1                  | 2    | 0                       | 0   | 13                       |
|     | Team  |                        |                         |                         |                         | 1    | 3                  | 4   |                      |      |                    |      |                         |     |                          |
|     | Totals  |                        | 29-67                   | 9-16                    | 6-9                     | 10   | 27                 | 37  | 16                   | 73   | 17                 | 10   | 3                       | 5   | 200                      |
| 1st | - FG %: 11-20 55.0% 2<br>3FG %: 4-6 66.7%<br>FT %: 0-0 0.0% | nd: 7-18<br>2-3<br>2-3 | 38.9%<br>66.7%<br>66.7% | 3rd: 6-15<br>1-4<br>4-6 | 40.0%<br>25.0%<br>66.7% | 4th: | 5-1-<br>2-3<br>0-0 | 6   | 5.7%<br>6.7%<br>0.0% | Game | e: 29-<br>9-<br>6- | 16 ! | 13.3%<br>56.3%<br>56.7% | R   | Deadball<br>ebounds<br>2 |

#### Virginia Tech 81 • 12-0

| **  | Player                                 |                  | FG-FGA         | FG-FGA           | FT-FTA         | Off  | Def        | Tot | PF   | TP   | Α          | TO   | Blk            | Stl | Min                 |
|-----|--|------------------|----------------|------------------|----------------|------|------------|-----|------|------|------------|------|----------------|-----|---------------------|
| 11  | Regan Magarity                         | f                | 6-13           | 3-4              | 0-0            | 1    | 14         | 15  | 1    | 15   | 3          | 0    | 2              | 0   | 40                  |
| 01  | Taylor Emery                           | g                | 7-15           | 5-9              | 8-8            | 0    | 4          | 4   | 1    | 27   | 4          | 2    | 0              | 1   | 38                  |
| 04  | Dara Mabrey                            | 9                | 3-4            | 2-2              | 2-2            | 0    | 3          | 3   | 2    | 10   | 3          | 4    | 0              | 0   | 29                  |
| 10  | Kendyl Brooks                          | 9                | 3-5            | 3-5              | 0-2            | 0    | 0          | 0   | 3    | 9    | 1          | 1    | 0              | 1   | 28                  |
| 23  | Rachel Camp                            | g                | 0-2            | 0-1              | 2-2            | 0    | 1          | 1   | 1    | 2    | 2          | 2    | 0              | 0   | 24                  |
| 00  | Trinity Baptiste                       |                  | 5-12           | 0-1              | 2-2            | 3    | 7          | 10  | 3    | 12   | 0          | 0    | 0              | 2   | 28                  |
| 02  | Aisha Sheppard                         |                  | 2-5            | 2-3              | 0-0            | 0    | 0          | 0   | 2    | 6    | 1          | 0    | 0              | 1   | 13                  |
|     | Team                                   |                  |                |                  |                | 0    | 0          | 0   |      |      |            |      |                |     |                     |
|     | Totals                                 |                  | 26-56          | 15-25            | 14-16          | 4    | 29         | 33  | 13   | 81   | 14         | 9    | 2              | 5   | 200                 |
| 1st | - FG %: 7-15 46.7%<br>3FG %: 6-8 75.0% | 2nd: 5-13<br>2-6 | 38.5%<br>33.3% | 3rd: 8-15<br>4-8 | 53.3%<br>50.0% | 4th: | 6-1<br>3-3 | 10  | 5.2% | Game | 26-<br>15- | 25 ( | 16.4%<br>50.0% |     | Deadball<br>ebounds |

Rehounds

Total 3-Ptr

| Score by periods | 1st | 2nd | 3rd | 4th | Total |
|------------------|-----|-----|-----|-----|-------|
| Ohio State       | 26  | 18  | 17  | 12  | 73    |
| Virginia Toch    | 20  | 16  | 22  | 23  | 81    |



## GAME 13 - DEC. 29 LONGWOOD

39

93

## RV VIRGINIA TECH



|              | ngwood vs Virgini  |                          |                         |                           | als Fi |        |                    |         |                      |      |                      |      |                      |     |                            |  |
|--------------|--|--------------------------|-------------------------|---------------------------|--------|--------|--------------------|---------|----------------------|------|----------------------|------|----------------------|-----|----------------------------|--|
| 12/          | /29/18 2:00 pm a   | at                       |                         |                           |        |        |                    |         |                      |      |                      |      |                      |     |                            |  |
| Lor          | ngwood 39 • 1-9  |                          |                         |                           |        |        |                    |         |                      |      |                      |      |                      |     |                            |  |
|              |  |                          | Total                   | 3-Ptr                     | 1      |        | oun                |         |                      |      |                      |      |                      |     |                            |  |
| 22           | Player   |                          |                         | FG-FGA                    |        |        |                    |         |                      | TP   |                      | TO   |                      |     | Min                        |  |
| 24           | Kristina Antonenk  |                          | 2-9                     | 0-0                       | 0-0    | 4      | 1                  | 5       | 5                    | 4    | 0                    | 2    | 0                    | 0   | 29                         |  |
| 25           | Mallory Odell  | f                        | 0-7                     | 0-0                       | 0-0    | 1      | 5                  | 6       | 1                    | 0    | 0                    | 2    | 1                    | 0   | 25                         |  |
| 03           | Stephanie Guihon   | 9                        | 5-14                    | 0-1                       | 2-5    | 2      | 1                  | 3       | 4                    | 12   | 2                    | 2    | 1                    | 0   | 37                         |  |
| 05           | Ciarah Bennett   | g                        | 0-1                     | 0-0                       | 0-0    | 0      | 0                  | 0       | 0                    | 0    | 0                    | 2    | 0                    | 0   | 4                          |  |
| 21           | Dayna Rouse  | 9                        | 4-7                     | 0-0                       | 0-0    | 2      | 0                  | 2       | 3                    | 8    | 0                    | 3    | 0                    | 2   | 20                         |  |
| 04           | Jada Russell   |                          | 0-1                     | 0-0                       | 0-0    | 0      | 1                  | 1       | 0                    | 0    | 0                    | 0    | 0                    | 0   | 3                          |  |
| 11           | Khaila Hall  |                          | 6-11                    | 3-5                       | 0-1    | 0      | 1                  | 1       | 0                    | 15   | 1                    | 1    | 0                    | 0   | 27                         |  |
|              | Akila Smith  |                          | 0-1                     | 0-0                       | 0-0    | 1      | 1                  | 2       | 0                    | 0    | 2                    | 1    | 1                    | 0   | 13                         |  |
|              | Ashlee Jones   |                          | 0-4                     | 0-0                       | 0-0    | 0      | 0                  | 0       | 1                    | 0    | 0                    | 0    | 0                    | 0   | 8                          |  |
| 30           | Kate Spradlin  |                          | 0-6                     | 0-4                       | 0-0    | 0      | 2                  | 2       | 0                    | 0    | 1                    | 1    | 0                    | 1   | 34                         |  |
|              | Team   |                          | 17-61                   | 2.10                      | 2.6    | 1 1 1  | 4                  | 5<br>27 | 1.4                  | 39   | -                    | 15   | 3                    | 3   | 200                        |  |
|              | Totals   |                          | 17-61                   | 3-10                      | 2-6    | 11     | 16                 | 2/      | 14                   | 39   | 6                    | 15   | 3                    | 3   | 200                        |  |
|              | - FG %: 3-13 23.1%<br>3FG %: 0-1 0.0%<br>FT %: 2-3 66.7%                                   | 2nd: 4-14<br>2-3<br>0-0  | 28.6%<br>66.7%<br>0.0%  | 3rd: 4-17<br>1-3<br>0-3   | 33.3%  | 4tn:   | 6-17<br>0-3<br>0-0 | - (     | 5.3%<br>0.0%<br>0.0% | Game | 3-1<br>2-6           | .0 3 | 7.9%<br>0.0%<br>3.3% | R   | Deadball<br>ebounds<br>4,1 |  |
| VII          | ginia Tech 93 • 1  | 3-0                      | Total                   | 3-Ptr                     |        | Reh    | oun                | de      |                      |      |                      |      |                      |     |                            |  |
|              | Plaver   |                          |                         | IFG-FGA                   | FT-FTA |        |                    |         | PF                   | TP   | Α                    | то   | Blk                  | StI | Min                        |  |
| 11           | Regan Magarity   | f                        | 6-11                    | 0-1                       | 1-2    | 5      | 13                 | 18      | 2                    | 13   | 4                    | 1    | 3                    | 1   | 26                         |  |
| 01           | Taylor Emery   | q                        | 4-15                    | 3-9                       | 0-0    | 1      | 4                  | 5       | 2                    | 11   | 2                    | 1    | 1                    | 1   | 25                         |  |
| 04           | Dara Mabrey  | q                        | 5-8                     | 5-8                       | 2-2    | 0      | 1                  | 1       | 3                    | 17   | 1                    | 2    | 0                    | 2   | 30                         |  |
| 10           | Kendyl Brooks  | 9                        | 3-7                     | 3-7                       | 0-0    | 0      | 2                  | 2       | 2                    | 9    | 1                    | 0    | 0                    | 0   | 27                         |  |
| 23           | Rachel Camp  | g                        | 2-5                     | 0-2                       | 4-4    | 3      | 2                  | 5       | 1                    | 8    | 6                    | 2    | 2                    | 0   | 23                         |  |
| 00           | Trinity Baptiste   |                          | 9-15                    | 2-2                       | 2-2    | 7      | 4                  | 11      | 1                    | 22   | 4                    | 0    | 0                    | 0   | 28                         |  |
| 02           | Aisha Sheppard   |                          | 4-9                     | 3-8                       | 2-2    | 2      | 2                  | 4       | 0                    | 13   | 2                    | 2    | 0                    | 0   | 25                         |  |
| 34           | Erinn Brooks   |                          | 0-0                     | 0-0                       | 0-0    | 0      | 0                  | 0       | 0                    | 0    | 0                    | 0    | 0                    | 0   | 16                         |  |
|              | Team   |                          | ļ                       |                           |        | 1      | 4                  | -5      |                      |      |                      |      |                      |     |                            |  |
|              | Totals   |                          | 33-70                   | 16-37                     | 11-12  | 19     | 32                 | 51      | 11                   | 93   | 20                   | 8    | 6                    | 4   | 200                        |  |
|              | - FG %: 10-21 47.6%<br>3FG %: 6-10 60.0%<br>FT %: 2-2 100.0%                               | 2nd: 5-18<br>1-10<br>3-4 | 27.8%<br>10.0%<br>75.0% | 3rd: 10-10<br>6-10<br>0-0 | 0.0%   | 4th:   | 8-13<br>3-7<br>6-6 |         | 1.5%<br>2.9%<br>0.0% | Game | 33-1<br>16-1<br>11-1 |      | 7.1%<br>3.2%<br>1.7% | R   | Deadball<br>ebounds<br>2,1 |  |
| Tech<br>Atte | cials: Deanna Jackson,<br>nnical fouls: Longwood-<br>ndance: 1389<br>8-19 Women's Basketba | None. Virg               | inia Tech-              | None.                     |        | h. Pla | yed a              | at .    |                      |      |                      |      |                      |     |                            |  |
| Sco          | re by periods  | 1st                      | 2nd 3rd                 | 1 4th                     | Total  |        |                    |         |                      |      |                      |      |                      |     |                            |  |
|              | gwood  | 8                        | 10 9                    | 12                        | 39     |        |                    |         |                      |      |                      |      |                      |     |                            |  |
|              | inia Tech  | 28                       | 14 26                   | 25                        | 93     |        |                    |         |                      |      |                      |      |                      |     |                            |  |

| Vii  | ginia Tech 61 • 1   |  |   |  |  |  | Fla.   |  |   |  |   |   |   |   |
|--|---|--|---|--|--|--|--|--|---|--|---|---|---|---|
|  |   | 3-1, 0-  | 1 ACC   |  |  |  |  |  |   |  |   |   |   |   |
|  |   |  | Total   | 3-Ptr  |  |  | ounds  |  |   |  |   |   |   |   |
| ž ž  | Player  |  |   |  | FT-FTA   |  | ef Tot   | PF   | TP  |  | TO I  |   |   | lin   |
| 11   | Regan Magarity  | f  | 5-12  | 0-3  | 0-0  | 2  | 5 7  | 4  | 10  | 3  | 2   | 1   |   | 34  |
| 01   | Taylor Emery  | 9  |   | 0-7  | 4-4  | 4  | 6 10   | 3  | 20  | 1  | 1   | 1   |   | 35  |
| 04   | Dara Mabrey   | 9  |   | 5-6  | 0-0  | 0  | 2 2  | 1  | 15  | 1  | 5   | 1   |   | 33  |
| 10   | Kendyl Brooks   | 9  |   | 0-4  | 0-0  | 0  | 2 2  | 2  | 0   | 1  | 1   | 0   |   | 22  |
| 23   | Rachel Camp   | 9  |   | 0-1  | 0-0  | 0  | 1 1  | 1  | 4   | 3  | 2   | 0   |   | 28  |
| 00   | Trinity Baptiste  |  | 2-6   | 1-2  | 0-0  | 1  | 5 6  | 4  | 5   | 0  | 1   | 1   |   | 25  |
| 02   | Aisha Sheppard  |  | 2-8   | 1-5  | 2-2  | 0  | 2 2  | 5  | 7   | 0  | 0   | 0   | 0 2   | 21  |
| 34   | Erinn Brooks  |  | 0-0   | 0-0  | 0-0  | 0  | 0 0  | 1  | U   | 0  | 0   | U   | U   | 2   |
| _  | Team<br>Totals  |  | 24-62   | 7-28   | 6-6  | 8  | 25 33  | 21   | 61  | 9  | 12  | 4   | 5 20  | 20  |
|  | TOLDIS  |  | 24-62   | /-28   | 0-6  | 8  | 25 33  | 21   | 01  | 9  | 12  | 4   |   |   |
| 1st  | - FG %: 5-14 35.7%<br>3FG %: 3-9 33.3%  | 2nd: 8-18<br>3-9   | 44.4%<br>33.3%  | 3rd: 6-17<br>1-6   | 35.3%<br>16.7%   | 4th:   |  | 8.5%<br>0.0%   | Game  | : 24-i   | 52 38   | 8.7%<br>5.0%  | Dead  |   |
|  | 3FG %: 3-9 33.3%<br>FT %: 2-2 100.0%  | 3-9<br>0-0   | 0.0%  | 1-6<br>0-0   |  |  |  | 0.0%   |   |  | 8 25  |   | Rebo  |   |
| ##   | Player<br>Emese Hof   | O ACC  |   |  | FT-FTA   | Off [  |  | PF<br>2  | TP<br>23  |  | TO 1  |   |   | lin<br>31   |
| 21<br>32   | Emese Hof<br>Beatrice Mompren   | f<br>nier f  | FG-FGA<br>9-14<br>9-21  | FG-FGA<br>0-0<br>0-0   | 5-8<br>0-2   | Off 0  | ef Tot<br>3 7<br>6 13  | 2  | 23<br>18  | 2  | 1 2   | 4   | 1 3   | 31<br>32  |
| 21<br>32<br>01   | Emese Hof<br>Beatrice Mompren<br>Laura Cornelius  | f<br>mier f  | FG-FGA<br>9-14<br>9-21<br>2-6   | FG-FGA<br>0-0<br>0-0<br>0-2  | 5-8<br>0-2<br>1-2  | Off 0<br>4<br>7<br>0   | 0ef Tot<br>3 7<br>6 13<br>5 5  | 2<br>3<br>3  | 23<br>18<br>5                                     | 2<br>1<br>2  | 1<br>2<br>0   | 4<br>1<br>0   | 1 3<br>1 3<br>1 2                                 | 31<br>32<br>27  |
| 21<br>32<br>01<br>05   | Emese Hof<br>Beatrice Mompren<br>Laura Cornelius<br>Mykea Gray  | f<br>mier f  | 9-14<br>9-21<br>2-6<br>2-10   | 0-0<br>0-0<br>0-2<br>2-6   | 5-8<br>0-2<br>1-2<br>7-9   | 0ff [<br>4<br>7<br>0<br>0                                    | 3 7<br>6 13<br>5 5<br>4 4  | 2<br>3<br>3<br>0                                     | 23<br>18<br>5<br>13                               | 2<br>1<br>2<br>4                                     | 1<br>2<br>0<br>2  | 4<br>1<br>0<br>0                                    | 1 3<br>1 3<br>1 2<br>1 3                          | 31<br>32<br>27<br>32                                    |
| 21<br>32<br>01<br>05<br>20   | Emese Hof<br>Beatrice Mompren<br>Laura Cornelius<br>Mykea Gray<br>Kelsey Marshall   | f<br>mier f  | 9-14<br>9-21<br>2-6<br>2-10<br>2-5  | FG-FGA<br>0-0<br>0-0<br>0-2<br>2-6<br>2-4  | 5-8<br>0-2<br>1-2<br>7-9<br>1-2  | Off E<br>4<br>7<br>0<br>0                                    | 3 7<br>6 13<br>5 5<br>4 4<br>2 3   | 2<br>3<br>3<br>0<br>1                                | 23<br>18<br>5<br>13<br>7                          | 2<br>1<br>2  | 1<br>2<br>0<br>2<br>2                                     | 4<br>1<br>0<br>0<br>2                               | 1 3<br>1 3<br>1 2<br>1 3<br>1 3                   | 31<br>32<br>27<br>32<br>34                              |
| 21<br>32<br>01<br>05   | Emese Hof<br>Beatrice Mompren<br>Laura Cornelius<br>Mykea Gray  | f<br>mier f  | 9-14<br>9-21<br>2-6<br>2-10   | 0-0<br>0-0<br>0-2<br>2-6   | 5-8<br>0-2<br>1-2<br>7-9   | 0ff [<br>4<br>7<br>0<br>0                                    | 3 7<br>6 13<br>5 5<br>4 4  | 2<br>3<br>3<br>0                                     | 23<br>18<br>5<br>13                               | 2<br>1<br>2<br>4<br>3                                | 1<br>2<br>0<br>2  | 4<br>1<br>0<br>0                                    | 1 3<br>1 3<br>1 2<br>1 3<br>1 3                   | 31<br>32<br>27<br>32                                    |
| 21<br>32<br>01<br>05<br>20<br>03   | Emese Hof<br>Beatrice Mompren<br>Laura Cornelius<br>Mykea Gray<br>Kelsey Marshall<br>Endia Banks  | f<br>mier f  | FG-FGA<br>9-14<br>9-21<br>2-6<br>2-10<br>2-5<br>0-3   | FG-FGA<br>0-0<br>0-0<br>0-2<br>2-6<br>2-4<br>0-1                                 | 5-8<br>0-2<br>1-2<br>7-9<br>1-2<br>0-0   | Off 0<br>7<br>0<br>0<br>1                                    | 3 7<br>6 13<br>5 5<br>4 4<br>2 3<br>1 2  | 2<br>3<br>3<br>0<br>1<br>2                           | 23<br>18<br>5<br>13<br>7<br>0                     | 2<br>1<br>2<br>4<br>3<br>0                           | 1<br>2<br>0<br>2<br>2<br>1                                | 4<br>1<br>0<br>0<br>2<br>0                          | 1 3<br>1 3<br>1 3<br>1 3<br>0 1                   | 31<br>32<br>27<br>32<br>34<br>17                        |
| 21<br>32<br>01<br>05<br>20<br>03   | Emese Hof<br>Beatrice Mompren<br>Laura Cornelius<br>Mykea Gray<br>Kelsey Marshall<br>Endia Banks<br>Sarah Mortensen   | f<br>mier f  | FG-FGA<br>9-14<br>9-21<br>2-6<br>2-10<br>2-5<br>0-3<br>0-0  | FG-FGA<br>0-0<br>0-0<br>0-2<br>2-6<br>2-4<br>0-1<br>0-0                          | 5-8<br>0-2<br>1-2<br>7-9<br>1-2<br>0-0<br>0-0  | Off 0<br>7<br>0<br>0<br>1<br>1                               | 0ef Tot<br>3 7<br>6 13<br>5 5<br>4 4<br>2 3<br>1 2<br>0 0                                      | 2<br>3<br>3<br>0<br>1<br>2                           | 23<br>18<br>5<br>13<br>7<br>0<br>0<br>0           | 2<br>1<br>2<br>4<br>3<br>0                           | 1<br>2<br>0<br>2<br>2<br>1<br>0                           | 4<br>1<br>0<br>0<br>2<br>0<br>0                     | 1 3<br>1 3<br>1 3<br>1 3<br>0 1                   | 31<br>32<br>27<br>32<br>34<br>17                        |
| 21<br>32<br>01<br>05<br>20<br>03<br>12<br>13                               | Emese Hof<br>Beatrice Mompren<br>Laura Cornelius<br>Mykea Gray<br>Kelsey Marshall<br>Endia Banks<br>Sarah Mortensen<br>Taylor Mason   | f<br>mier f  | 9-14<br>9-21<br>2-6<br>2-10<br>2-5<br>0-3<br>0-0<br>0-1   | FG-FGA<br>0-0<br>0-0<br>0-2<br>2-6<br>2-4<br>0-1<br>0-0<br>0-1                   | 5-8<br>0-2<br>1-2<br>7-9<br>1-2<br>0-0<br>0-0  | Off I<br>4<br>7<br>0<br>0<br>1<br>1<br>0                     | 3 7 6 13 5 5 4 4 2 3 1 2 0 0 0 1 2 1 1 0 0   | 2<br>3<br>3<br>0<br>1<br>2<br>0                      | 23<br>18<br>5<br>13<br>7<br>0<br>0                | 2<br>1<br>2<br>4<br>3<br>0<br>0                      | 1<br>2<br>0<br>2<br>2<br>1<br>0<br>2                      | 4<br>1<br>0<br>0<br>2<br>0<br>0<br>0                | 1 3<br>1 3<br>1 3<br>1 3<br>1 3<br>0 1<br>0 0     | 31<br>32<br>27<br>32<br>34<br>17<br>5                   |
| 21<br>32<br>01<br>05<br>20<br>03<br>12<br>13                               | Emese Hof<br>Beatrice Mompren<br>Laura Cornelius<br>Mykea Gray<br>Kelsey Marshall<br>Endia Banks<br>Sarah Mortensen<br>Taylor Mason<br>Jamir Huston<br>Khaila Prather<br>Team   | f<br>mier f  | FG-FGA<br>9-14<br>9-21<br>2-6<br>2-10<br>2-5<br>0-3<br>0-0<br>0-1<br>0-0<br>1-3                                   | FG-FGA<br>0-0<br>0-2<br>2-6<br>2-4<br>0-1<br>0-0<br>0-1<br>0-0                   | 5-8<br>0-2<br>1-2<br>7-9<br>1-2<br>0-0<br>0-0<br>0-0<br>0-0                            | Off C<br>4<br>7<br>0<br>0<br>1<br>1<br>0<br>1<br>0<br>0      | Def Tot<br>3 7<br>6 13<br>5 5<br>4 4<br>2 3<br>1 2<br>0 0<br>1 2<br>1 1<br>0 0<br>7 8          | 2<br>3<br>3<br>0<br>1<br>2<br>0<br>0<br>0            | 23<br>18<br>5<br>13<br>7<br>0<br>0<br>0<br>0      | 2<br>1<br>2<br>4<br>3<br>0<br>0<br>2<br>0            | 1<br>2<br>0<br>2<br>2<br>1<br>0<br>2<br>0<br>0<br>1       | 4<br>1<br>0<br>0<br>2<br>0<br>0<br>0<br>0<br>0      | 1 3 1 1 3 1 1 3 1 1 3 1 1 3 1 0 0 1 1 0 0 0 0     | 31<br>32<br>27<br>32<br>34<br>17<br>5<br>10<br>3        |
| 21<br>32<br>01<br>05<br>20<br>03<br>12<br>13                               | Emese Hof<br>Beatrice Mompren<br>Laura Cornelius<br>Mykea Gray<br>Kelsey Marshall<br>Endia Banks<br>Sarah Mortensen<br>Taylor Mason<br>Jamir Huston<br>Khaila Prather   | f<br>mier f  | 9-14<br>9-21<br>2-6<br>2-10<br>2-5<br>0-3<br>0-0<br>0-1<br>0-0  | FG-FGA<br>0-0<br>0-0<br>0-2<br>2-6<br>2-4<br>0-1<br>0-0<br>0-1<br>0-0            | 5-8<br>0-2<br>1-2<br>7-9<br>1-2<br>0-0<br>0-0<br>0-0                                   | Off C<br>4<br>7<br>0<br>0<br>1<br>1<br>0<br>1<br>0<br>0      | Def Tot<br>3 7<br>6 13<br>5 5<br>4 4<br>2 3<br>1 2<br>0 0<br>1 2<br>1 1<br>0 0<br>7 8          | 2<br>3<br>3<br>0<br>1<br>2<br>0<br>0                 | 23<br>18<br>5<br>13<br>7<br>0<br>0<br>0           | 2<br>1<br>2<br>4<br>3<br>0<br>0<br>2<br>0            | 1<br>2<br>0<br>2<br>2<br>1<br>0<br>2<br>0<br>0            | 4<br>1<br>0<br>0<br>2<br>0<br>0<br>0<br>0           | 1 3<br>1 3<br>1 3<br>1 3<br>0 1<br>0 0            | 31<br>32<br>27<br>32<br>34<br>17<br>5<br>10<br>3        |
| 21<br>32<br>01<br>05<br>20<br>03<br>12<br>13<br>15<br>25                   | Emese Hof<br>Beatrice Mompren<br>Laura Cornellius<br>Mykea Gray<br>Kelsey Marshall<br>Endia Banks<br>Sarah Mortensen<br>Taylor Mason<br>Jamir Huston<br>Khaila Prather<br>Team<br>Totals  | finier f 9 9 9 9 2nd: 5-13 1-4   | FG-FGA<br>9-14<br>9-21<br>2-6<br>2-10<br>2-5<br>0-3<br>0-0<br>0-1<br>0-0<br>1-3<br>25-63                          | FG-FGA  0-0 0-0 0-2 2-6 2-4 0-1 0-0 0-1 0-0 0-1 4-14  3rd: 6-14 0-2              | 5-8<br>0-2<br>1-2<br>7-9<br>1-2<br>0-0<br>0-0<br>0-0<br>0-0<br>14-23                   | Off 0<br>4<br>7<br>0<br>0<br>1<br>1<br>0<br>1<br>0<br>0<br>1 | Def Tot<br>3 7<br>6 13<br>5 5<br>4 4<br>2 3<br>1 2<br>0 0<br>1 2<br>1 1<br>0 0<br>7 8<br>30 45 | 2<br>3<br>3<br>0<br>1<br>2<br>0<br>0<br>0<br>2<br>13 | 23<br>18<br>5<br>13<br>7<br>0<br>0<br>0<br>0<br>2 | 2<br>1<br>2<br>4<br>3<br>0<br>0<br>2<br>0<br>0<br>14 | 1<br>2<br>0<br>2<br>2<br>1<br>0<br>2<br>0<br>0<br>1<br>11 | 4<br>1<br>0<br>0<br>2<br>0<br>0<br>0<br>0<br>0<br>7 | 1 3 1 1 1 1 1 1 1 1 1 1 1 1 1 1 1 1 1 1           | 31<br>32<br>227<br>332<br>34<br>17<br>5<br>10<br>3<br>9 |
| 21<br>32<br>01<br>05<br>20<br>03<br>12<br>13<br>15<br>25                   | Emese Hof<br>Beatrice Mompren<br>Laura Cornellius<br>Mykee Gray<br>Kelsey Marshall<br>Endia Banks<br>Sarah Mortensen<br>Taylor Mason<br>Jamir Huston<br>Khaila Prather<br>Team<br>Totals  | 9 9 9 2nd: 5-13 1-4 4-6  | 9-14<br>9-21<br>2-6<br>2-10<br>2-5<br>0-3<br>0-0<br>0-1<br>0-0<br>1-3<br>25-63                                    | FG-FGA  0-0 0-0 0-2 2-6 2-4 0-1 0-0 0-1 0-0 0-1 4-14  3rd: 6-14 0-2 6-9          | 5-8<br>0-2<br>1-2<br>7-9<br>1-2<br>0-0<br>0-0<br>0-0<br>0-0<br>14-23                   | Off 0<br>4<br>7<br>0<br>0<br>1<br>1<br>0<br>1<br>0<br>0<br>1 | Def Tot<br>3 7<br>6 13<br>5 5<br>4 4<br>2 3<br>1 2<br>0 0<br>1 2<br>1 1<br>0 0<br>7 8<br>30 45 | 2<br>3<br>3<br>0<br>1<br>2<br>0<br>0<br>0<br>2       | 23<br>18<br>5<br>13<br>7<br>0<br>0<br>0<br>0<br>2 | 2<br>1<br>2<br>4<br>3<br>0<br>0<br>2<br>0<br>0<br>14 | 1<br>2<br>0<br>2<br>2<br>1<br>0<br>2<br>0<br>0<br>1       | 4<br>1<br>0<br>0<br>2<br>0<br>0<br>0<br>0<br>0<br>7 | 1 3 1 1 2 1 1 3 1 1 3 1 0 0 1 0 0 0 0 0 0 0 0 0 0 | 31<br>32<br>227<br>332<br>34<br>17<br>5<br>10<br>3<br>9 |
| 21<br>32<br>01<br>05<br>20<br>03<br>12<br>13<br>15<br>25                   | Emese Hof Beatrice Mompren Laura Cornelius Mykea Gray Kelsey Marshall Endia Banks Sarah Mortensen Taylor Mason Jamir Huston Khaila Prather Team Totals  - FG %6: 8-19 42.1% - FG %6: 8-2 50.0% - FT %6: 1-2 50.0%   | 9 9 9 2nd: 5-13 1-4 4-6 6ini Spurloc   | FG-FGA<br>9-14<br>9-21<br>2-6<br>2-10<br>0-3<br>0-0<br>0-1<br>0-0<br>1-3<br>25-63<br>38.5%<br>25.0%<br>k,Luis Gon | FG-FGA  0-0 0-0 0-2 2-6 2-4 0-1 0-0 0-1 0-0 0-0 4-14  3rd: 6-14 0-2 6-9 zalez    | 5-8<br>0-2<br>1-2<br>7-9<br>1-2<br>0-0<br>0-0<br>0-0<br>0-0<br>14-23                   | Off 0<br>4<br>7<br>0<br>0<br>1<br>1<br>0<br>1<br>0<br>0<br>1 | Def Tot<br>3 7<br>6 13<br>5 5<br>4 4<br>2 3<br>1 2<br>0 0<br>1 2<br>1 1<br>0 0<br>7 8<br>30 45 | 2<br>3<br>3<br>0<br>1<br>2<br>0<br>0<br>0<br>2<br>13 | 23<br>18<br>5<br>13<br>7<br>0<br>0<br>0<br>0<br>2 | 2<br>1<br>2<br>4<br>3<br>0<br>0<br>2<br>0<br>0<br>14 | 1<br>2<br>0<br>2<br>2<br>1<br>0<br>2<br>0<br>0<br>1<br>11 | 4<br>1<br>0<br>0<br>2<br>0<br>0<br>0<br>0<br>0<br>7 | 1 3 1 1 1 1 1 1 1 1 1 1 1 1 1 1 1 1 1 1           | 31<br>32<br>227<br>332<br>34<br>17<br>5<br>10<br>3<br>9 |
| 21<br>32<br>01<br>05<br>20<br>03<br>12<br>13<br>15<br>25                   | Emese Hof Beatrice Mompren Laura Cornelius Mykea Gray Kelsey Marshall Endia Banks Sarah Mortensen Taylor Mason Jamir Huston Khaila Prather Team Totals - 7.6 %: 8-10 42.1% 376 %: 2-4 50.0% 1365 Mark Resch, Puala Inical fouis: Virginia Tes   | 9 9 9 2nd: 5-13 1-4 4-6 6ini Spurloc   | FG-FGA<br>9-14<br>9-21<br>2-6<br>2-10<br>0-3<br>0-0<br>0-1<br>0-0<br>1-3<br>25-63<br>38.5%<br>25.0%<br>k,Luis Gon | FG-FGA  0-0 0-0 0-2 2-6 2-4 0-1 0-0 0-1 0-0 0-0 4-14  3rd: 6-14 0-2 6-9 zalez    | 5-8<br>0-2<br>1-2<br>7-9<br>1-2<br>0-0<br>0-0<br>0-0<br>0-0<br>14-23                   | Off 0<br>4<br>7<br>0<br>0<br>1<br>1<br>0<br>1<br>0<br>0<br>1 | Def Tot<br>3 7<br>6 13<br>5 5<br>4 4<br>2 3<br>1 2<br>0 0<br>1 2<br>1 1<br>0 0<br>7 8<br>30 45 | 2<br>3<br>3<br>0<br>1<br>2<br>0<br>0<br>0<br>2<br>13 | 23<br>18<br>5<br>13<br>7<br>0<br>0<br>0<br>0<br>2 | 2<br>1<br>2<br>4<br>3<br>0<br>0<br>2<br>0<br>0<br>14 | 1<br>2<br>0<br>2<br>2<br>1<br>0<br>2<br>0<br>0<br>1<br>11 | 4<br>1<br>0<br>0<br>2<br>0<br>0<br>0<br>0<br>0<br>7 | 1 3 1 1 1 1 1 1 1 1 1 1 1 1 1 1 1 1 1 1           | 31<br>32<br>227<br>332<br>34<br>17<br>5<br>10<br>3<br>9 |
| 21<br>32<br>01<br>05<br>20<br>03<br>12<br>13<br>15<br>25<br>Office<br>Atte | Emese Hof<br>Beatrice Mompren<br>Laura Cornellus<br>Mykea Gray<br>Kelsey Marshall<br>Endla Banks<br>Sarah Mortensen<br>Taylor Mason<br>Jamir Huston<br>Khalla Prather<br>Team<br>Totals<br>10 % 6.96 % 6.94 % 24.96<br>10 % 6.96 % 6.9 | nier f<br>9<br>9<br>9<br>2nd: 5-13<br>1-4<br>4-6<br>ani Spurloc<br>cch-None. l | FG-FGA 9-14 9-21 2-6 2-10 2-5 0-3 0-0 1-3 25-63 38.5% 25.0% 6k,Luis Gon   | FG-FGA 0-0 0-0 0-2 2-6 2-4 0-1 0-0 0-1 0-0 0-1 4-14 3rd: 6-14 0-2 6-9 zalez e.   | 5-8<br>0-2<br>1-2<br>7-9<br>1-2<br>0-0<br>0-0<br>0-0<br>0-0<br>0-0<br>14-23            | Off 0<br>4<br>7<br>0<br>0<br>1<br>1<br>0<br>1<br>0<br>0<br>1 | Def Tot<br>3 7<br>6 13<br>5 5<br>4 4<br>2 3<br>1 2<br>0 0<br>1 2<br>1 1<br>0 0<br>7 8<br>30 45 | 2<br>3<br>3<br>0<br>1<br>2<br>0<br>0<br>0<br>2<br>13 | 23<br>18<br>5<br>13<br>7<br>0<br>0<br>0<br>0<br>2 | 2<br>1<br>2<br>4<br>3<br>0<br>0<br>2<br>0<br>0<br>14 | 1<br>2<br>0<br>2<br>2<br>1<br>0<br>2<br>0<br>0<br>1<br>11 | 4<br>1<br>0<br>0<br>2<br>0<br>0<br>0<br>0<br>0<br>7 | 1 3 1 1 1 1 1 1 1 1 1 1 1 1 1 1 1 1 1 1           | 31<br>32<br>227<br>332<br>34<br>17<br>5<br>10<br>3<br>9 |
| 21<br>32<br>01<br>05<br>20<br>03<br>12<br>13<br>15<br>25                   | Emese Hof Beatrice Mompren Laura Cornelius Mykea Gray Kelsey Marshall Endia Banks Sarah Mortensen Taylor Mason Jamir Huston Khalia Prather Team Totals  | f f f g g g g g g g g g g g g g g g g g  | FG-FGA 9-14 9-21 2-6 2-10 2-5 0-3 0-0 0-1 0-0 1-3 25-63 38.5% 25.0% 66.7% k,Luis Gon Miami-Non                    | FG-FGA 0-0 0-0 0-2 2-6 2-4 0-1 0-0 0-1 0-0 0-0 4-14 3rd: 6-14 0-2 6-9 zalez e.   | 5-8<br>0-2<br>1-2<br>7-9<br>1-2<br>0-0<br>0-0<br>0-0<br>0-0<br>14-23<br>42.9%<br>66.7% | Off 0<br>4<br>7<br>0<br>0<br>1<br>1<br>0<br>1<br>0<br>0<br>1 | Def Tot<br>3 7<br>6 13<br>5 5<br>4 4<br>2 3<br>1 2<br>0 0<br>1 2<br>1 1<br>0 0<br>7 8<br>30 45 | 2<br>3<br>3<br>0<br>1<br>2<br>0<br>0<br>0<br>2<br>13 | 23<br>18<br>5<br>13<br>7<br>0<br>0<br>0<br>0<br>2 | 2<br>1<br>2<br>4<br>3<br>0<br>0<br>2<br>0<br>0<br>14 | 1<br>2<br>0<br>2<br>2<br>1<br>0<br>2<br>0<br>0<br>1<br>11 | 4<br>1<br>0<br>0<br>2<br>0<br>0<br>0<br>0<br>0<br>7 | 1 3 1 1 1 1 1 1 1 1 1 1 1 1 1 1 1 1 1 1           | 31<br>32<br>227<br>332<br>34<br>17<br>5<br>10<br>3<br>9 |
| 21<br>32<br>01<br>05<br>20<br>03<br>12<br>13<br>15<br>25                   | Emese Hof Beatrice Mompren Laura Cornellus Mykea Gray Kelsey Marshall Endia Banks Sarah Mortensen Taylor Mason Jamir Huston Khalla Prather Team Totals 10.50 ±  | nier f<br>9<br>9<br>9<br>2nd: 5-13<br>1-4<br>4-6<br>ani Spurloc<br>cch-None. l | FG-FGA 9-14 9-21 2-6 2-10 2-5 0-3 0-0 1-3 25-63 38.5% 25.0% 64, Luis Gon  | FG-FGA  0-0 0-0 0-2 2-6 2-4 0-1 0-0 0-1 0-0 0-1 4-14  3rd: 6-14 0-2 6-9 zalez e. | 5-8<br>0-2<br>1-2<br>7-9<br>1-2<br>0-0<br>0-0<br>0-0<br>0-0<br>0-0<br>14-23            | Off 0<br>4<br>7<br>0<br>0<br>1<br>1<br>0<br>1<br>0<br>0<br>1 | Def Tot<br>3 7<br>6 13<br>5 5<br>4 4<br>2 3<br>1 2<br>0 0<br>1 2<br>1 1<br>0 0<br>7 8<br>30 45 | 2<br>3<br>3<br>0<br>1<br>2<br>0<br>0<br>0<br>2<br>13 | 23<br>18<br>5<br>13<br>7<br>0<br>0<br>0<br>0<br>2 | 2<br>1<br>2<br>4<br>3<br>0<br>0<br>2<br>0<br>0<br>14 | 1<br>2<br>0<br>2<br>2<br>1<br>0<br>2<br>0<br>0<br>1<br>11 | 4<br>1<br>0<br>0<br>2<br>0<br>0<br>0<br>0<br>0<br>7 | 1 3 1 1 1 1 1 1 1 1 1 1 1 1 1 1 1 1 1 1           | 31<br>32<br>227<br>332<br>34<br>17<br>5<br>10<br>3<br>9 |



### GAME 15 - JAN. 6

NO. 14 SYRACUSE

**75** 

#### RV VIRGINIA TECH **73**



## GAME 16 - JAN. 10

RV VIRGINIA TECH

58

61

VIRGINIA

62

| UI,          | /06/19 2:00 pm at  |                  |                |                        |             |         |             |                |          |               |      |       |               |
|--------------|--|------------------|----------------|------------------------|-------------|---------|-------------|----------------|----------|---------------|------|-------|---------------|
| Sy           | racuse 75 • 13-2   |                  |                |                        |             |         |             |                |          |               |      |       |               |
|              |  |                  | Tota           |                        |             |         | oound       |                |          |               |      |       |               |
| **           | Player   |                  |                | A FG-FGA               |             |         | Def 1       |                | TP       |               |      | Blk   |               |
| 32           | Miranda Drummond   | f                | 0-8            | 0-8                    | 2-2         | 2       | 7           | 9 1            | 2        | 0             | 1    | 0     | 2 4           |
| 45           |  | f                | 4-12           |                        | 1-1         | 4       | 6           |                | 10       | 4             | 3    | 2     | 0 3           |
|              | Amaya Finklea-Guity  | С                | 4-5            | 0-0                    | 1-2         | 0       | 1           | 1 1            | 9        | 0             | 2    | 0     | 0 2           |
|              | Tiana Mangakahia   | g                | 7-18           |                        | 10-12       | 2       | 4           | 6 2            | 27       | 9             | 2    | 0     | 3 3           |
|              | Gabrielle Cooper   | 9                | 1-9            |                        | 0-2         | 1       | 5           | 6 2            | 3        | 1             | 0    | 0     | 1 3           |
| 03           |  |                  | 8-10           |                        | 2-4         | 3       | 4           |                | 18       | 0             |      |       | 1 2           |
| 12           | Kiara Lewis<br>Emily Engstler  |                  | 2-6            | 0-0                    | 0-0         | 0       | 0           | 0 0            | 6        | 1             | 2    | 0     | 2 2           |
|              | Isis Young   |                  | 0-0            | 0-0                    | 0-0         | 0       | 1           | 1 1            | 0        | 0             | 1    | 0     | 0             |
| 23           | Team   |                  | 0-1            | 0-1                    | 0-0         | 0       | 0           | 0 1            | U        | "             | 1    | U     | ۰             |
| _            | Totals   |                  | 26-6           | 9 6-28                 | 17-25       | 13      |             | 11 12          | 75       | 15            | 15   | 4     | 9 22          |
| **           |  |                  |                | 2-3                    |             |         | Def 1       |                | TP       | A             | TO 7 | Blk   |               |
| 33<br>01     | Regan Magarity<br>Taylor Emery   | f                | 8-11           |                        | 2-3         | 2       | 4           | 7 3            | 18<br>27 | 5             | 2    | 0     | 1 4           |
| 04           | Dara Mabrev  | q                | 1-10           |                        | 0-0         | 0       | 1           | 1 1            | 3        | 3             | 2    | 0     | 0 1           |
|              | Kendyl Brooks  | q                | 2-8            |                        | 0-0         | 0       | 5           | 5 3            | 6        | 0             | 0    | 0     | 0 4           |
|              | Rachel Camp  | 9                | 1-2            | 0-0                    | 0-0         | 1       | 1           | 2 2            | 2        | ō             | 4    | 0     | 0 2           |
| 00           | Trinity Baptiste   |                  | 2-6            | 0-0                    | 0-0         | 3       | 6           | 9 4            | 4        | 1             | 4    | 0     | 1 2           |
|              | Aisha Sheppard   |                  | 4-7            | 4-6                    | 1-2         | 0       | 3           | 3 5            | 13       | 2             | 4    | 0     | 2 2           |
| 25           | Alexis Jean  |                  | 0-1            | 0-0                    | 0-0         | 1       | 1           | 2 0            | 0        | 0             | 0    | 0     | 0             |
| _            | Team   |                  |                |                        | 0.5         | 1       | 1           | 2              |          |               | 1    |       |               |
|              | Totals   |                  | 29-6           |                        |             | 11      |             | 11 20          |          | 16            | 24   | 1     | 4 22          |
| 1st          | 3FG %: 2-9 22.2%   | 7-14<br>3-5      | 50.0%<br>60.0% | 3rd: 8-1<br>3-6        | 5 50.0%     | 4th:    | 7-14<br>3-5 | 50.0%<br>60.0% | Gam      | e: 29-<br>12- | 31 3 | 38.7% | Dead<br>Rebox |
|              | FT %: 0-0 0.0%   | 0-0              | 0.0%           | 1-1                    | 100.0%      |         | 1-2         | 50.0%          |          | 3-            | 5 6  | 50.0% | 1,            |
|              | cials: Talisa Green, Jeffrey S   |                  |                |                        |             |         |             |                |          |               |      |       |               |
| Atte         | ndance: 2287   | -                |                |                        |             |         |             |                |          |               |      |       |               |
| 201          | 8-19 Women's Basketball. I   | Round            | 0. Syra        | cuse vs Vi             | rginia Tech | ı. Play | red at      |                |          |               |      |       |               |
|              | re by periods  | 1st              |                | rd 4th                 | 0T Tot      |         |             |                |          |               |      |       |               |
|              | acuse  | 24               | 8              | 17 18                  |             |         |             |                |          |               |      |       |               |
| Tech<br>Atte | nnical fouls: Syracuse-None<br>Indance: 2287<br>8-19 Women's Basketball. I | . Virgi<br>Round | nia Tech       | i-None.<br>icuse vs Vi |             |         | red at      |                |          |               |      |       |               |

| Vir | ginia Tech 58 • 13-3   |                        |      |                         |                         |      |                     |                    |                      |     |     |    |                         |     |                        |
|-----|--|------------------------|------|-------------------------|-------------------------|------|---------------------|--------------------|----------------------|-----|-----|----|-------------------------|-----|------------------------|
|     |  | Tota                   |      | 3-Ptr                   |                         |      | ooun                |                    |                      |     |     |    |                         |     |                        |
| z z |  | FG-F                   | GΑ   |                         | FT-FTA                  |      |                     |                    |                      | TP  |     |    | Blk                     |     | Min                    |
| 00  | Trinity Baptiste   | 1-4                    | 1    | 1-2                     | 4-4                     | 2    | 5                   | 7                  | 5                    | 7   | 0   | 3  | 0                       | 1   | 32                     |
| 11  | Regan Magarity   |                        |      | 1-2                     | 1-1                     | 3    | 8                   | 11                 | 3                    | 10  | 1   | 3  | 2                       | 0   | 40                     |
| 01  | Taylor Emery   |                        |      | 5-9                     | 1-1                     | 0    | 5                   | 5                  | 2                    | 26  | 0   | 5  | 0                       | 0   | 39                     |
| 04  | Dara Mabrey  |                        |      | 2-5                     | 0-0                     | 0    | 1                   | 1                  | 2                    | 6   | 6   | 2  | 0                       | 0   | 25                     |
| 10  | Kendyl Brooks  |                        |      | 1-3                     | 0-0                     | 0    | 5                   | 5                  | 3                    | 3   | 1   | 0  | 0                       | 1   | 27                     |
|     | Aisha Sheppard   | 2-1                    |      | 2-8                     | 0-0                     | 0    | 1                   | 1                  | 1                    | 6   | 1   | 3  | 0                       | 1   | 30                     |
| 25  | Alexis Jean  | 0-1                    | L    | 0-1                     | 0-0                     | 0    | 1                   | 1                  | 1                    | 0   | 0   | 1  | 0                       | 0   | 7                      |
|     | Team   | 1                      |      |                         |                         | 0    | 3                   | 3                  |                      |     |     |    |                         |     |                        |
|     | Totals   | 20-5                   | 54   | 12-30                   | 6-6                     | 5    | 29                  | 34                 | 17                   | 58  | 9   | 17 | 2                       | 3   | 200                    |
| Vir | ginia 62 • 7-9   | Tota                   |      | 3-Ptr                   |                         |      | ooun                |                    |                      |     |     |    |                         |     |                        |
| **  | Player   | FG-F                   | GA   | FG-FGA                  | FT-FTA                  | Off  | Def                 | Tot                | PF                   | TP  | Α   | TO | Blk                     | Stl | Min                    |
| 32  | Moné Jones   | 1-7                    | 7    | 0-3                     | 5-6                     | 4    | 5                   | 9                  | 4                    | 7   | 1   | 1  | 1                       | 0   | 37                     |
| 01  | Brianna Tinsley  | 4-1                    | 2    | 0-5                     | 7-7                     | 0    | 4                   | 4                  | 0                    | 15  | 1   | 2  | 0                       | 1   | 32                     |
| 04  | Dominique Toussaint  |                        |      | 2-6                     | 3-3                     | 1    | 4                   | 5                  | 1                    | 19  | 2   | 1  | 0                       | 4   | 38                     |
| 13  | Jocelyn Willoughby   |                        |      | 2-4                     | 2-2                     | 2    | 3                   | 5                  | 1                    | 10  | 0   | 1  | 0                       | 1   | 36                     |
| 14  | Lisa Jablonowski   |                        |      | 0-0                     | 2-2                     | 1    | 5                   | 6                  | 4                    | 6   | 0   | 2  | 1                       | 2   | 29                     |
| 05  | Khyasia Caldwell   | 1-2                    |      | 0-1                     | 1-2                     | 2    | 0                   | 2                  | 1                    | 3   | 0   | 0  | 0                       | 1   | 11                     |
| 20  | Erica Martinsen  | 0-2                    |      | 0-2                     | 0-0                     | 0    | 1                   | 1                  | 0                    | 0   | 1   | 0  | 0                       | 1   | 4                      |
|     | Felicia Aiyeotan<br>Shakyna Payne  | 0-1                    |      | 0-0                     | 0-2                     | 0    | 0                   | 0                  | 0                    | 2   | 0   | 1  | 0                       | 0   | 9                      |
| 35  | Team   | 0-1                    | ١    | 0-0                     | 0-0                     | 1    | 3                   | 4                  | U                    | U   | U   | 1  | U                       | U   | 4                      |
|     | Totals   | 19-5                   | -0   | 4-21                    | 20-24                   |      | 26                  | 38                 | 11                   | 62  | 5   | 9  | 2                       | 10  | 200                    |
|     | iotais   | 1 19-5                 | ן כי | 4-21                    | 20-24                   | 12   | 20                  | 201                | 11                   | 02  | 5   | 9  | 2                       | 10  | 200                    |
| 1st | - FG %: 4-15 26.7% 2nd: 4-12<br>3FG %: 1-4 25.0% 1-6<br>FT %: 2-2 100.0% 0-0 | 33.3%<br>16.7%<br>0.0% | 6    | 3rd: 4-15<br>1-5<br>5-8 | 26.7%<br>20.0%<br>62.5% | 4th: | 7-17<br>1-6<br>13-1 | 7 41<br>16<br>4 92 | 1.2%<br>5.7%<br>2.9% | Gam | 20- | 21 | 32.2%<br>19.0%<br>83.3% | R   | Deadba<br>eboun<br>3,2 |
|     | ials: Norma Jones, Bruce Morris,   | dai Fam                |      | _                       |                         |      |                     |                    |                      |     |     |    |                         |     |                        |



### GAME 17 - JAN. 16

## NO. 1 NOTRE DAME

80

## **VIRGINIA TECH**

51

| 01/16/19 7:00 pm at   |  |  |  |  |   |  |  |  |   |                                      |  |                                      |  |
|---|--|--|--|--|---|--|--|--|---|--------------------------------------|--|--------------------------------------|--|
| Notre Dame 80 • 17-1  |  |  |  |  |   |  |  |  |   |                                      |  |                                      |  |
|   |  | Total  | 3-Ptr  |  |   | ounds  |  |  |   |                                      |  |                                      |  |
| ## Player   |  |  | FG-FGA   | FT-FTA   |   | Def Tot  |  | TP                                     |   | TO                                   |  | Stl                                  | Min  |
| 11 Brianna Turner   | f  | 3-5  | 0-0  | 1-4  | 2   | 4 6  | 2  | 7                                      | 2   | 0                                    | 5  | 0                                    | 22   |
| 32 Jessica Shepard  | f  | 8-11   | 0-0  | 4-5  | 4   | 7 11   | 1  | 20                                     | 3   | 1                                    | 1  | 1                                    | 26   |
| 03 Marina Mabrey  | g  | 6-14   | 3-5  | 0-0  | 2   | 3 5  | 2  | 15                                     | 4   | 2                                    | 1  | 1                                    | 32   |
| 05 Jackie Young   | g  | 4-7  | 0-0  | 1-2  | 0   | 2 2  |  | 9                                      | 1   | 0                                    | 0  | 1                                    | 32   |
| 24 Arike Ogunbowale   | g  | 5-15   | 2-5  | 7-9  | 1   | 3 4  |  | 19                                     | 1   | 2                                    | 0  | 1                                    | 29   |
| 00 Jordan Nixon   |  | 1-4  | 0-0  | 0-0  | 0   | 0 0  |  | 2                                      | 0   | 2                                    | 0  | 2                                    | 10   |
| 12 Abby Prohaska  |  | 0-0  | 0-0  | 0-0  | 0   | 1 1  | 2  | 0                                      | 0   | 1                                    | 0  | 4                                    | 16   |
| 20 Nicole Benz  |  | 0-0  | 0-0  | 0-0  | 0   | 1 1  | 0  | 0                                      | 0   | 0                                    | 0  | 0                                    | 2  |
| 22 Danielle Cosgrove  |  | 0-1  | 0-1  | 0-0  | 0   | 0 0  |  | 0                                      | 0   | 0                                    | 1  | 0                                    | 2  |
| 30 Mikayla Vaughn   |  | 0-0  | 0-0  | 0-0  | 0   | 2 2  |  | 0                                      | 1   | 0                                    | 0  | 0                                    | 9  |
| 33 Danielle Patterson   |  | 4-7  | 0-0  | 0-0  | 4   | 3 7  | 0  | 8                                      | 0   | 0                                    | 0  | 0                                    | 18   |
| 40 Maureen Butler   |  | 0-0  | 0-0  | 0-0  | 0   | 0 0  | 0  | 0                                      | 1   | 1                                    | 0  | 0                                    | 2  |
| Team<br>Totals  |  | 31-64  | 5-11   | 13-20  |   |  | 10   | 90                                     | 13  | 9                                    | 8  | 10                                   | 200  |
| Virginia Tech 51 ● 13-  ## Player  Trinity Baptiste   | f  | 3-9  | 1-1  | FT-FTA   |   | ounds<br>Def Tot<br>9 16   | PF 2   | TP                                     |   | то                                   | Blk  | Stl                                  | Min  |
| 11 Regan Magarity   | f  | 5-9  |  |  |   |  |  | 11                                     | 0   | 1                                    | 0  | 1                                    | 31   |
|   |  |  | 0-0  | 1-2  | 3   | 5 8  | 4  | 11                                     | 1   | 3                                    | 3  | 1                                    | 31<br>37   |
| 01 Taylor Emery   | 9  | 6-12   | 1-2  | 2-3  | 3   | 5 8  | 4  | 11<br>15                               | 1 2                                       | 3                                    | 3  | 1<br>0<br>0                          | 31<br>37<br>35                                   |
| 01 Taylor Emery<br>04 Dara Mabrey   | 9  | 6-12<br>2-14   | 1-2<br>1-6   | 2-3<br>0-0   | 3<br>1<br>0                                     | 5 8<br>4 5<br>0 0  | 4<br>3<br>3  | 11<br>15<br>5                          | 1 2 1                                     | 3<br>1<br>2                          | 0  | 1<br>0<br>0<br>2                     | 31<br>37<br>35<br>25                             |
| 01 Taylor Emery<br>04 Dara Mabrey<br>10 Kendyl Brooks   | 9  | 6-12<br>2-14<br>1-7  | 1-2<br>1-6<br>1-7  | 2-3<br>0-0<br>0-0  | 3<br>1<br>0<br>0                                | 5 8<br>4 5<br>0 0<br>1 1   | 4<br>3<br>3<br>2   | 11<br>15<br>5<br>3                     | 1 2 1                                     | 3<br>1<br>2<br>4                     | 3<br>0<br>0<br>0                               | 1<br>0<br>0<br>2                     | 31<br>37<br>35<br>25<br>22                       |
| 01 Taylor Emery<br>04 Dara Mabrey<br>10 Kendyl Brooks<br>02 Aisha Sheppard  | 9  | 6-12<br>2-14<br>1-7<br>1-5   | 1-2<br>1-6<br>1-7<br>0-3   | 2-3<br>0-0<br>0-0<br>2-2   | 3<br>1<br>0<br>0                                | 5 8<br>4 5<br>0 0<br>1 1<br>0 0                                      | 4<br>3<br>3<br>2<br>0  | 11<br>15<br>5<br>3<br>4                | 1<br>2<br>1<br>1                          | 3<br>1<br>2<br>4<br>3                | 3<br>0<br>0<br>0                               | 1<br>0<br>0<br>2<br>0                | 31<br>37<br>35<br>25<br>22<br>22                 |
| 01 Taylor Emery<br>04 Dara Mabrey<br>10 Kendyl Brooks<br>02 Aisha Sheppard<br>23 Rachel Camp  | 9  | 6-12<br>2-14<br>1-7<br>1-5<br>1-6  | 1-2<br>1-6<br>1-7<br>0-3<br>0-1  | 2-3<br>0-0<br>0-0<br>2-2<br>0-0  | 3<br>1<br>0<br>0<br>0<br>2                      | 5 8<br>4 5<br>0 0<br>1 1<br>0 0<br>0 2                               | 4<br>3<br>3<br>2<br>0<br>2   | 11<br>15<br>5<br>3<br>4<br>2           | 1<br>2<br>1<br>1<br>0                     | 3<br>1<br>2<br>4<br>3<br>4           | 3<br>0<br>0<br>0<br>0                          | 1<br>0<br>0<br>2<br>0<br>0           | 31<br>37<br>35<br>25<br>22<br>23<br>19           |
| 01 Taylor Emery<br>04 Dara Mabrey<br>10 Kendyl Brooks<br>02 Aisha Sheppard<br>23 Rachel Camp<br>25 Alexis Jean  | 9  | 6-12<br>2-14<br>1-7<br>1-5<br>1-6<br>0-0   | 1-2<br>1-6<br>1-7<br>0-3<br>0-1<br>0-0   | 2-3<br>0-0<br>0-0<br>2-2<br>0-0<br>0-0   | 3<br>1<br>0<br>0<br>0<br>2                      | 5 8<br>4 5<br>0 0<br>1 1<br>0 0<br>0 2<br>1 1                        | 4<br>3<br>3<br>2<br>0<br>2<br>0                                      | 11<br>15<br>5<br>3<br>4<br>2<br>0      | 1<br>2<br>1<br>1<br>0<br>1                | 3<br>1<br>2<br>4<br>3<br>4<br>0      | 3<br>0<br>0<br>0<br>0<br>0                     | 1<br>0<br>0<br>2<br>0<br>0<br>0      | 31<br>37<br>35<br>25<br>22<br>23<br>19<br>7      |
| 01 Taylor Emery<br>04 Dara Mabrey<br>10 Kendyl Brooks<br>02 Aisha Sheppard<br>23 Rachel Camp  | 9  | 6-12<br>2-14<br>1-7<br>1-5<br>1-6  | 1-2<br>1-6<br>1-7<br>0-3<br>0-1  | 2-3<br>0-0<br>0-0<br>2-2<br>0-0  | 3<br>1<br>0<br>0<br>0<br>2                      | 5 8<br>4 5<br>0 0<br>1 1<br>0 0<br>0 2                               | 4<br>3<br>3<br>2<br>0<br>2   | 11<br>15<br>5<br>3<br>4<br>2           | 1<br>2<br>1<br>1<br>0                     | 3<br>1<br>2<br>4<br>3<br>4           | 3<br>0<br>0<br>0<br>0                          | 1<br>0<br>0<br>2<br>0<br>0           | 31<br>37<br>35<br>25<br>22<br>23<br>19           |
| 01 Taylor Emery 04 Dara Mabrey 05 Kendyl Brooks 02 Aisha Sheppard 03 Rachel Camp 04 Alexis Jean 05 Alexis Jean 06 Trinn Brooks  | 9  | 6-12<br>2-14<br>1-7<br>1-5<br>1-6<br>0-0   | 1-2<br>1-6<br>1-7<br>0-3<br>0-1<br>0-0   | 2-3<br>0-0<br>0-0<br>2-2<br>0-0<br>0-0   | 3<br>1<br>0<br>0<br>0<br>2<br>0                 | 5 8<br>4 5<br>0 0<br>1 1<br>0 0<br>0 2<br>1 1<br>0 0                 | 4<br>3<br>3<br>2<br>0<br>2<br>0<br>0                                 | 11<br>15<br>5<br>3<br>4<br>2<br>0      | 1<br>2<br>1<br>1<br>0<br>1                | 3<br>1<br>2<br>4<br>3<br>4<br>0      | 3<br>0<br>0<br>0<br>0<br>0                     | 1<br>0<br>0<br>2<br>0<br>0<br>0      | 31<br>37<br>35<br>25<br>22<br>23<br>19<br>7      |
| 01 Taylor Emery 0 04 Dara Mabrey 1 10 Kendyl Brooks 02 Aisha Sheppard 25 Rachel Camp 25 Alexis Jean 34 Erinn Brooks Team Totals 121 F6 %: 9-21 42.9% 271 F7 %: 9-0 0.0% 271   | 9<br>9<br>9<br>9   | 6-12<br>2-14<br>1-7<br>1-5<br>1-6<br>0-0<br>0-0<br>19-62<br>26.7%<br>20.0%<br>83.3%                            | 1-2<br>1-6<br>1-7<br>0-3<br>0-1<br>0-0<br>0-0<br>4-20  | 2-3<br>0-0<br>0-0<br>2-2<br>0-0<br>0-0<br>0-0<br>9-11  | 3<br>1<br>0<br>0<br>0<br>2<br>0<br>0<br>4       | 5 8<br>4 5<br>0 0<br>1 1<br>0 0<br>0 2<br>1 1<br>0 0<br>3 7<br>23 40 | 4<br>3<br>3<br>2<br>0<br>2<br>0<br>0                                 | 11<br>15<br>5<br>3<br>4<br>2<br>0<br>0 | 1<br>2<br>1<br>1<br>0<br>1<br>0<br>0      | 3<br>1<br>2<br>4<br>3<br>4<br>0<br>0 | 3<br>0<br>0<br>0<br>0<br>0<br>0                | 1<br>0<br>0<br>2<br>0<br>0<br>0<br>0 | 31<br>37<br>35<br>25<br>22<br>23<br>19<br>7      |
| 01 Taylor Emery 04 Dara Mabrey 10 Kendyl Brooks 02 Aisha Sheppard 23 Rachel Camp 25 Alexis Jean 34 Erinn Brooks Team Totals 1st - FG Ki: 9-21 42-9% 2m 376 Ki: 2-5 46.0% 2m   | g<br>g<br>g<br>g<br>g<br>d: 4-15<br>1-5<br>5-6<br>.ewis,Bi | 6-12<br>2-14<br>1-7<br>1-5<br>1-6<br>0-0<br>0-0<br>19-62<br>26.7%<br>83.3%<br>ryan Burn<br>rginia Tec          | 1-2<br>1-6<br>1-7<br>0-3<br>0-1<br>0-0<br>0-0<br>3rd: 3-1<br>0-4<br>4-3<br>ette<br>h-None.         | 2-3<br>0-0<br>0-0<br>2-2<br>0-0<br>0-0<br>0-0<br>9-11<br>9-11<br>3 23.1%<br>4 0.0%<br>5 80.0%        | 3<br>1<br>0<br>0<br>0<br>2<br>0<br>0<br>4<br>17 | 5 8 4 5 0 0 0 1 1 1 0 0 0 2 1 1 1 0 0 0 3 7 23 40 3-13 1-6 0-0       | 4<br>3<br>3<br>2<br>0<br>2<br>0<br>0<br>16<br>23.1%<br>66.7%<br>0.0% | 11<br>15<br>5<br>3<br>4<br>2<br>0<br>0 | 1<br>2<br>1<br>1<br>0<br>1<br>0<br>0<br>0 | 3<br>1<br>2<br>4<br>3<br>4<br>0<br>0 | 3<br>0<br>0<br>0<br>0<br>0<br>0<br>0<br>0<br>0 | 1<br>0<br>0<br>2<br>0<br>0<br>0<br>0 | 31<br>37<br>35<br>25<br>22<br>23<br>19<br>7<br>1 |
| 01 Taylor Emery 04 Dara Mabrey 10 Kendyl Brooks 02 Aisha Sheppard 23 Rachel Camp 25 Alexis Jean 34 Erinn Brooks Team Totals 13 FG %: 2-9 40,0% 2m Ff %: 0-0 .0,0% 0fficials: Mark Berger, Angela I Technical flouis. Notre Dame-M | g<br>g<br>g<br>g<br>g<br>d: 4-15<br>1-5<br>5-6<br>.ewis,Bi | 6-12<br>2-14<br>1-7<br>1-5<br>1-6<br>0-0<br>0-0<br>19-62<br>26.7%<br>83.3%<br>ryan Burn<br>rginia Tec          | 1-2<br>1-6<br>1-7<br>0-3<br>0-1<br>0-0<br>0-0<br>3rd: 3-1<br>0-4<br>4-5<br>ette<br>h-None.         | 2-3<br>0-0<br>0-0<br>2-2<br>0-0<br>0-0<br>0-0<br>9-11<br>9-11<br>3 23.1%<br>4 0.0%<br>5 80.0%        | 3<br>1<br>0<br>0<br>0<br>2<br>0<br>0<br>4<br>17 | 5 8 4 5 0 0 0 1 1 1 0 0 0 2 1 1 1 0 0 0 3 7 23 40 3-13 1-6 0-0       | 4<br>3<br>3<br>2<br>0<br>2<br>0<br>0<br>16<br>23.1%<br>66.7%<br>0.0% | 11<br>15<br>5<br>3<br>4<br>2<br>0<br>0 | 1<br>2<br>1<br>1<br>0<br>1<br>0<br>0<br>0 | 3<br>1<br>2<br>4<br>3<br>4<br>0<br>0 | 3<br>0<br>0<br>0<br>0<br>0<br>0<br>0<br>0<br>0 | 1<br>0<br>0<br>2<br>0<br>0<br>0<br>0 | 31<br>37<br>35<br>25<br>22<br>23<br>19<br>7<br>1 |
| 0.1 Taylor Emery 0.4 Dara Mabrey 10 Kendyl Brooks 0.2 Aisha Sheppard 23 Rachel Camp 25 Alexis Jean 36 Erinn Brooks 16 Team Totals 125 Fig. 60 - 0.0 0.0 0.0 0.0 0.0 0.0 0.0 0.0 0.0   | g g g g g g g g g g g g g g g g g g g                      | 6-12<br>2-14<br>1-7<br>1-5<br>1-6<br>0-0<br>0-0<br>19-62<br>26.7%<br>20.0%<br>83.3%<br>ryan Burm<br>rginia Tec | 1-2<br>1-6<br>1-7<br>0-3<br>0-1<br>0-0<br>0-0<br>4-20<br>3rd: 3-1<br>0-4<br>4-9<br>ette<br>h-None. | 2-3<br>0-0<br>0-0<br>2-2<br>0-0<br>0-0<br>0-0<br>0-0<br>9-11<br>9-11<br>3 23.1%<br>4 0.0%<br>8 80.0% | 3<br>1<br>0<br>0<br>0<br>2<br>0<br>0<br>4<br>17 | 5 8 4 5 0 0 0 1 1 1 0 0 0 2 1 1 1 0 0 0 3 7 23 40 3-13 1-6 0-0       | 4<br>3<br>3<br>2<br>0<br>2<br>0<br>0<br>16<br>23.1%<br>66.7%<br>0.0% | 11<br>15<br>5<br>3<br>4<br>2<br>0<br>0 | 1<br>2<br>1<br>1<br>0<br>1<br>0<br>0<br>0 | 3<br>1<br>2<br>4<br>3<br>4<br>0<br>0 | 3<br>0<br>0<br>0<br>0<br>0<br>0<br>0<br>0<br>0 | 1<br>0<br>0<br>2<br>0<br>0<br>0<br>0 | 31<br>37<br>35<br>25<br>22<br>23<br>19<br>7<br>1 |



## GAME 18 - JAN. 20 VIRGINIA TECH

NO 8 NC STATE

**7** N

61

| Vir  | ginia Tech 61 •  | 13-5 (0-                |                        |                         |                         |      |                    |        |                      |      |                  |      |                        |   |                           |
|--|--|-------------------------|------------------------|-------------------------|-------------------------|------|--------------------|--------|----------------------|------|------------------|------|------------------------|---|---------------------------|
|  |  |                         | Total                  | 3-Ptr                   |                         |      | ooun               |        |                      |      |                  |      |                        |   |                           |
| 22   | Player   |                         |                        |                         | FT-FTA                  |      | Def                |        |                      | TP   |                  |      | Blk                    |   | Min                       |
| 00   | Trinity Baptiste   | *                       | 5-8                    | 3-4                     | 0-0                     | 0    | 5                  | 5      | 2                    | 13   | 1                | 4    | 0                      | 2 | 41                        |
| 01   | Taylor Emery   | *                       | 3-15                   | 1-5                     | 4-5                     | 0    | 2                  | 2      | 2                    | 11   | 1                | 2    | 0                      | 0 | 38                        |
| 04   | Dara Mabrey  | *                       | 2-6                    | 1-4                     | 0-0                     | 0    | 0                  | 0      | 0                    | 5    | 0                | 1    | 0                      | 0 | 18                        |
| 10   | Kendyl Brooks  | *                       | 3-5                    | 3-5                     | 0-0                     | 0    | 3                  | 3      | 2                    | 9    | 2                | 1    | 0                      | 0 | 34                        |
| 11   | Regan Magarity   | *                       | 4-11                   | 0-3                     | 0-0                     | 0    | 3                  | 3      | 5                    | 8    | 2                | 1    | 1                      | 2 | 41                        |
| 02   | Aisha Sheppard   |                         | 2-3                    | 2-2                     | 0-0                     | 0    | 2                  | 2      | 3                    | 6    | 1                | 4    | 0                      | 1 | 17                        |
| 23   | Rachel Camp  |                         | 2-3                    | 0-0                     | 0-1                     | 0    | 1                  | 1      | 1                    | 4    | 2                | 1    | 0                      | 0 | 14                        |
| 25   | Jean, Alexis   |                         | 2-2                    | 1-1                     | 0-2                     | 0    | 2                  | 2      | 0                    | 5    | 0                | 0    | 0                      | 3 | 22                        |
|  | Team   |                         | 00.5                   |                         |                         | 3    | 4                  | 7      |                      |      | _                |      |                        | _ |                           |
|  | Totals   |                         | 23-53                  | 11-24                   | 4-8                     | 3    | 22                 | 25     | 15                   | 61   | 9                | 14   | 1                      | 8 | 225                       |
|  | - FG %: 7-13 53.8%<br>3FG %: 2-3 66.7%<br>FT %: 0-0 0.0%                                   | 2nd: 5-12<br>2-7<br>0-1 | 41.7%<br>28.6%<br>0.0% | 3rd: 5-10<br>3-6<br>3-3 | 50.0%                   | 4th: | 5-13<br>4-6<br>1-2 | 66     | 8.5%<br>5.7%<br>0.0% | Game | 23-<br>11-<br>4- | 24 4 | 3.4%<br>5.8%<br>0.0%   |   | eadball<br>ebounds        |
| 22   | Player   |                         |                        |                         | FT-FTA                  | Off  | Def                | Tot    | PF                   | TP   |                  |      | Blk                    |   | Min                       |
| 01   | Konig, Aislinn   | *                       | 7-18                   | 5-12                    | 1-2                     | 0    | 3                  | 3      | 1                    | 20   | 3                | 4    | 0                      | 0 | 45                        |
| 03   | Crutchfield,Kai<br>Leslie,Kiara  | *                       | 1-6<br>9-18            | 1-1<br>2-8              | 0-0<br>5-6              | 3    | 6<br>7             | 9<br>7 | 2                    | 25   | 1 2              | 0    | 0                      | 0 | 42<br>44                  |
| 11<br>21                                       | Rogers,DD  |                         | 3-4                    | 1-2                     | 1-1                     | 3    | 4                  | 7      | 1                    | 8    | 3                | 1    | 1                      | 2 | 39                        |
| 24   | Cassell, Erika   |                         | 4-10                   | 0-2                     | 0-0                     | 1    | 4                  | 5      | 2                    | 8    | 0                | 4    | 1                      | 2 | 27                        |
| 25   | Jones, Kayla   |                         | 0-1                    | 0-2                     | 0-0                     | 0    | 1                  | 1      | 1                    | 0    | 3                | 1    | 0                      | 0 | 11                        |
|  | Cunane, Elissa   |                         | 2-5                    | 0-0                     | 2-2                     | 2    | 3                  | 5      | 0                    | 6    | 1                | 1    | 1                      | 0 | 17                        |
| 33   | Team   |                         |                        |                         |                         | 4    | 1                  | 5      |                      | ŭ    | -                | -    | -                      | ŭ |                           |
|  | Totals   |                         | 26-62                  | 9-26                    | 9-11                    | 13   | 29                 | 42     | 8                    | 70   | 13               | 14   | 4                      | 5 | 225                       |
|  | - FG %: 6-15 40.0%<br>3FG %: 0-3 0.0%<br>FT %: 1-1 100.0%                                  | 2nd: 8-13<br>4-7<br>0-0 | 61.5%<br>57.1%<br>0.0% | 3rd: 4-13<br>2-6<br>2-4 | 30.8%<br>33.3%<br>50.0% | 4th: | 6-15<br>2-8<br>0-0 | 25     | 0.0%<br>5.0%<br>0.0% | Game | 26-<br>9-<br>9-  |      | 1.9%<br>14.6%<br>11.8% |   | eadball<br>ebounds<br>3.1 |
|  |  | vin Dillard,            |                        |                         |                         |      |                    |        |                      |      |                  |      |                        |   |                           |
| Offic<br>Tech<br>Atte                          | ials: Dee Kantner, Ke<br>nical fouls: Virginia Te<br>ndance: 3925<br>ed Out: #11 Magarity, |                         |                        |                         |                         |      |                    |        |                      |      |                  |      |                        |   |                           |
| Offic<br>Tech<br>Atter                         | nical fouls: Virginia Te<br>ndance: 3925<br>ed Out: #11 Magarity,                          | , R. @ 0:34             | in OT                  |                         | OT Tot                  | al I |                    |        |                      |      |                  |      |                        |   |                           |
| Offic<br>Tech<br>Atte<br>Foul                  | nical fouls: Virginia Te<br>ndance: 3925<br>ed Out: #11 Magarity,<br>re by periods         | , R. @ 0:34             | in OT                  | 4th                     | 0T Tot                  |      |                    |        |                      |      |                  |      |                        |   |                           |
| Offic<br>Tech<br>Atter<br>Fould<br>Sco<br>Virg | nical fouls: Virginia Te<br>ndance: 3925<br>ed Out: #11 Magarity,                          | , R. @ 0:34             | in OT                  | 4th                     | от Тоt<br>2 <b>6</b> 1  |      |                    |        |                      |      |                  |      |                        |   |                           |



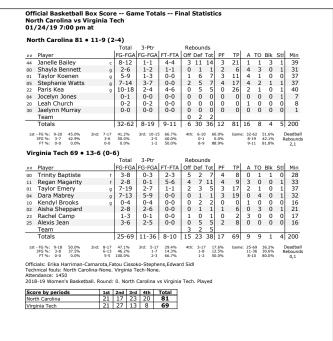
### GAME 19 - JAN. 24

NORTH CAROLINA

81

## **VIRGINIA TECH**

69





## **GAME 20 - JAN. 27** NO. 22 FLORIDA STATE 56

VIDCINIA TECH

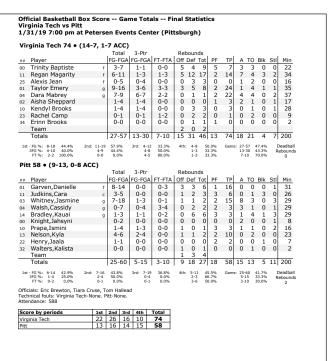
| Florida St. 56 • 17-3  |  |   |  |  |   |  |  |  |  |   |  |   |   |
|--|--|---|--|--|---|--|--|--|--|---|--|---|---|
|  |  | Total   | 3-Ptr  |  |   | ound   |  |  |  |   |  |   |   |
| ## Player  |  |   | FG-FGA   |  |   |  | Γot P  |  |  | TO  |  |   | Min   |
| 15 Kiah Gillespie  | f  | 2-16  | 0-2  | 0-0  | 1   | 4  |  |  | 4 2  |   | 1  | 1   | 32  |
| 32 Valencia Myers  | f  | 2-4   | 0-1  | 1-1  | 1   | 2  |  |  | 5 0  |   | 1  |   | 15  |
| 10 Kourtney Weber  | 9  | 0-3   | 0-3  | 0-0  | 0   | 0  |  |  | 0 0  |   | 0  |   | 10  |
| 12 Nicki Ekhomu  | 9  | 6-21  | 1-8  | 3-4  | 3   | 0  |  |  | 6 2  |   | 0  |   | 38  |
| 13 Nausia Woolfolk   | 9  | 10-19   | 1-6  | 6-8  | 1 2   | 2  |  | 2 2  |  |   | 0  | 6   | 35  |
| 04 Amaya Brown<br>24 Mo. Jones   |  | 0-1<br>1-2  | 0-0  | 2-2<br>0-1   | 0   | 4  |  | 3  | 2 0  |   | 1  | 0   | 24<br>17                                    |
| 31 Savannah Wilkinson  |  | 0-2   | 0-0  | 0-0  | 5   | 4  | 9  |  | 0 2  |   | 1  |   | 29  |
| Team   |  | 21-68   | 2-21   | 12.16  | 15  | 18   | 3<br>33 2                                      | ^ -  | 6 6  | 8   | 4  | 12 2                                      | 100   |
| Totals   |  | 21-68   | 2-21   | 12-16  | 15  | 18   | 33  2  | 0 5  | 6  6   | 8   | 4  | 12 2                                      | 200   |
| 3FG %: 1-6 16.7%<br>FT %: 0-1 0.0%<br>Virginia Tech 54 ● 13  | 0-4<br>2-2<br><b>-7</b>                          | 0.0%<br>100.0%  | 0-5<br>4-6   | 0.0%<br>66.7%  |   | 1-6<br>6-7   | 16.7°<br>85.7°                                 |  |  |   | 9.5%<br>5.0%                                   |   | ounds<br>4,1                                |
|  |  |   |  |  |   |  |  |  |  |   |  |   |   |
| -  |  | Total   | 3-Ptr  | l  |   | ound   |  |  | اء.  |   |  | ا این                                     |   |
| ## Player  |  | FG-FGA  | FG-FGA   |  | Off   | Def 1  | Tot P  |  |  | то  |  |   | Min 27                                      |
| ## Player 00 Trinity Baptiste  | f  | FG-FGA<br>7-10  | FG-FGA<br>2-2  | 0-0  | Off<br>2  | Def 1  | Tot P  | 4 1  | 6 2  | 4   | 0  | 0   | 37  |
| ## Player 00 Trinity Baptiste 11 Regan Magarity  | f  | FG-FGA<br>7-10<br>5-12  | FG-FGA<br>2-2<br>0-3   | 0-0<br>2-3   | Off<br>2<br>3   | Def 1<br>3<br>7  | Tot P<br>5<br>10                               | 4 1<br>3 1   | 6 2  | 4   | 0  | 0   | 37<br>36                                    |
| ## Player  Trinity Baptiste Regan Magarity Alexis Jean   | f<br>f   | FG-FGA<br>7-10<br>5-12<br>2-6   | FG-FGA<br>2-2<br>0-3<br>2-5  | 0-0<br>2-3<br>2-2  | Off<br>2<br>3<br>0                                    | Def 1<br>3<br>7<br>5                                     | Tot P<br>5<br>10<br>5                          | 4 1<br>3 1<br>1                                      | 6 2<br>2 1<br>8 1  | 2 2                                       | 0<br>4<br>0                                    | 0<br>1<br>0                               | 37<br>36<br>30                              |
| ## Player ## Pla | f<br>f<br>g                                      | FG-FGA<br>7-10<br>5-12  | FG-FGA<br>2-2<br>0-3<br>2-5<br>1-4   | 0-0<br>2-3   | Off<br>2<br>3   | Def 1<br>3<br>7  | Tot P<br>5<br>10<br>5<br>6                     | 4 1<br>3 1<br>1<br>2 1                               | 6 2<br>2 1<br>8 1<br>1 0                                     | 4<br>2<br>2<br>3                          | 0  | 0<br>1<br>0<br>0                          | 37<br>36                                    |
| ## Player  Trinity Baptiste Regan Magarity Alexis Jean Taylor Emery A Dara Mabrey  | f<br>f   | 7-10<br>5-12<br>2-6<br>4-11   | FG-FGA<br>2-2<br>0-3<br>2-5  | 0-0<br>2-3<br>2-2<br>2-4<br>0-0  | Off<br>2<br>3<br>0<br>2                               | Def 1<br>3<br>7<br>5<br>4                                | Tot P<br>5<br>10<br>5<br>6<br>2                | 4 1<br>3 1<br>1<br>2 1                               | 6 2<br>2 1<br>8 1<br>1 0<br>3 2                              | 4<br>2<br>2<br>3<br>5                     | 0<br>4<br>0<br>0                               | 0<br>1<br>0<br>0                          | 37<br>36<br>30<br>35                        |
| ## Player  On Trinity Baptiste  In Regan Magarity  Alexis Jean  Taylor Emery  Jora Mabrey  Jora Mabrey  Alexis Jean  Alexis Jean  Alexis Jean  Taylor Emery  Alexis Jean   | f<br>f<br>g                                      | 7-10<br>5-12<br>2-6<br>4-11<br>1-5  | 2-2<br>0-3<br>2-5<br>1-4<br>1-3  | 0-0<br>2-3<br>2-2<br>2-4   | Off<br>2<br>3<br>0<br>2<br>0                          | Def 1<br>3<br>7<br>5<br>4<br>2                           | 5<br>10<br>5<br>6<br>2                         | 4 1<br>3 1<br>1<br>2 1<br>1<br>3                     | 6 2<br>2 1<br>8 1<br>1 0<br>3 2                              | 4<br>2<br>2<br>3<br>5                     | 0<br>4<br>0<br>0                               | 0<br>1<br>0<br>0                          | 37<br>36<br>30<br>35<br>22                  |
| ## Player  On Trinity Baptiste  In Regan Magarity  Alexis Jean  Taylor Emery  Dara Mabrey  Alexis Jean  Dara Mabrey  Alexis Jean   | f<br>f<br>g                                      | FG-FGA<br>7-10<br>5-12<br>2-6<br>4-11<br>1-5<br>1-2   | FG-FGA<br>2-2<br>0-3<br>2-5<br>1-4<br>1-3<br>1-1                                     | 0-0<br>2-3<br>2-2<br>2-4<br>0-0<br>1-2   | Off<br>2<br>3<br>0<br>2<br>0                          | Def 1<br>3<br>7<br>5<br>4<br>2                           | Fot P 5 10 5 6 2 1 4                           | 4 1<br>3 1<br>1<br>2 1<br>1<br>3                     | 6 2<br>2 1<br>8 1<br>1 0<br>3 2<br>4 1                       | 4<br>2<br>2<br>3<br>5<br>2                | 0<br>4<br>0<br>0<br>0                          | 0<br>1<br>0<br>0<br>0                     | 37<br>36<br>30<br>35<br>22<br>16            |
| ## Player  10 Trinity Baptiste  11 Regan Magarity  25 Alexis Jean  1 Taylor Emery  04 Dara Mabrey  22 Aisha Sheppard  05 Kendyl Brooks   | f<br>f<br>g                                      | FG-FGA<br>7-10<br>5-12<br>2-6<br>4-11<br>1-5<br>1-2<br>0-0<br>0-1                                       | FG-FGA<br>2-2<br>0-3<br>2-5<br>1-4<br>1-3<br>1-1<br>0-0<br>0-0                       | 0-0<br>2-3<br>2-2<br>2-4<br>0-0<br>1-2<br>0-0<br>0-0                           | Off 2 3 0 2 0 0 0 0 1                                 | Def 1<br>3<br>7<br>5<br>4<br>2<br>1<br>4<br>0<br>4       | 5 10 5 6 2 1 4 0 5 5                           | 4 1<br>3 1<br>1 1<br>2 1<br>1 3<br>2 2               | 6 2<br>2 1<br>8 1<br>1 0<br>3 2<br>4 1<br>0 3<br>0 1         | 4<br>2<br>2<br>3<br>5<br>2<br>2<br>2      | 0<br>4<br>0<br>0<br>0<br>0                     | 0<br>1<br>0<br>0<br>0<br>0<br>0           | 37<br>36<br>30<br>35<br>22<br>16<br>18<br>6 |
| player  70 Trinity Baptiste Regan Magarity Alexis Jean Taylor Emery Dara Mabrey Alexis Jean Abrey Kendyl Brooks Rendyl Brooks Rachel Camp  | f<br>f<br>g                                      | FG-FGA<br>7-10<br>5-12<br>2-6<br>4-11<br>1-5<br>1-2<br>0-0  | FG-FGA<br>2-2<br>0-3<br>2-5<br>1-4<br>1-3<br>1-1<br>0-0                              | 0-0<br>2-3<br>2-2<br>2-4<br>0-0<br>1-2<br>0-0                                  | 2<br>3<br>0<br>2<br>0<br>0<br>0                       | Def 1<br>3<br>7<br>5<br>4<br>2<br>1<br>4<br>0<br>4       | Fot P<br>5<br>10<br>5<br>6<br>2<br>1<br>4<br>0 | 4 1<br>3 1<br>1 1<br>2 1<br>1 3<br>2 2               | 6 2<br>2 1<br>8 1<br>1 0<br>3 2<br>4 1<br>0 3                | 4<br>2<br>2<br>3<br>5<br>2<br>2<br>2      | 0<br>4<br>0<br>0<br>0<br>0                     | 0<br>1<br>0<br>0<br>0<br>0                | 37<br>36<br>30<br>35<br>22<br>16<br>18<br>6 |
| gs Player  00 Trinity Baptiste 11 Regan Magarity 25 Alexis Jean 01 Taylor Emery 04 Dara Mabrey 05 Alsha Sheppard 10 Kendyl Brooks 10 Kendyl Brooks 11 Rachel Camp 12 Team 13 Totals  | f<br>f<br>g                                      | FG-FGA 7-10 5-12 2-6 4-11 1-5 1-2 0-0 0-1 20-47   | FG-FGA<br>2-2<br>0-3<br>2-5<br>1-4<br>1-3<br>1-1<br>0-0<br>0-0                       | 0-0<br>2-3<br>2-2<br>2-4<br>0-0<br>1-2<br>0-0<br>0-0                           | Off<br>2<br>3<br>0<br>2<br>0<br>0<br>0<br>0<br>1<br>8 | Def 1<br>3<br>7<br>5<br>4<br>2<br>1<br>4<br>0<br>4       | 5 10 5 6 2 1 4 0 5 5                           | 4 1<br>3 1<br>1 1<br>2 1<br>1 1<br>3 2<br>2 2<br>8 5 | 6 2<br>2 1<br>8 1<br>1 0<br>3 2<br>4 1<br>0 3<br>0 1<br>4 11 | 4<br>2<br>2<br>3<br>5<br>2<br>2<br>2<br>3 | 0<br>4<br>0<br>0<br>0<br>0<br>0                | 0<br>1<br>0<br>0<br>0<br>0<br>0<br>0<br>0 | 37<br>36<br>30<br>35<br>22<br>16<br>18<br>6 |
| ## Player    Frinity Baptiste  | f f g g g g g g g g g g g g g g g g g g          | FG-FGA 7-10 5-12 2-6 4-11 1-5 1-2 0-0 0-1 20-47 36.4% 100.0% 100.0% ,Maj Forsl                          | FG-FGA 2-2 0-3 2-5 1-4 1-3 1-1 0-0 0-0 7-18 3rd: 6-10 2-4 3-5 perg None.             | 0-0<br>2-3<br>2-2<br>2-4<br>0-0<br>1-2<br>0-0<br>0-0<br>7-11<br>60.0%<br>60.0% | Off 2 3 0 2 0 0 0 0 1 8 4th:                          | Def 1<br>3<br>7<br>5<br>4<br>2<br>1<br>4<br>0<br>4<br>30 | Fot P 5 10 5 6 2 1 4 0 5 5 38 1                | 4 1<br>3 1<br>1 1<br>2 1<br>1 1<br>3 2<br>2 2<br>8 5 | 6 2<br>2 1<br>8 1<br>1 0<br>3 2<br>4 1<br>0 3<br>0 1<br>4 11 | 4<br>2<br>2<br>3<br>5<br>2<br>2<br>2<br>3 | 0<br>4<br>0<br>0<br>0<br>0<br>0<br>0<br>0<br>4 | 0<br>1<br>0<br>0<br>0<br>0<br>0<br>0<br>0 | 37<br>36<br>30<br>35<br>22<br>16<br>18<br>6 |
| gs Player  00 Trinity Baptiste 11 Regan Magarity 25 Alexis Jean 01 Taylor Emery 04 Dara Mabrey 02 Aisha Sheppard 10 Kendyl Brooks 23 Rachel Camp Team Totals  1st - RG %: 6-14 42.9%, 22 15T %: 30 0.0% 00fficials: Kevin Sparrock Tails 7 Technical fouls: Florids StNc Attendance: 1915 2018-19 Women's Basketball.  | f f g g g g and: 4-11 1-1 4-4 aa Green one. Virg | FG-FGA 7-10 5-12 2-6 4-11 1-5 1-2 0-0 0-1 20-47 36.4% 100.0% ,Maj Forsl jinia Tech- 0. Florida 2nd 3rcd | FG-FGA 2-2 0-3 2-5 1-4 1-3 1-1 0-0 0-0 7-18 3rd: 6-10 2-4 3-5 perg None. a St. vs Vi | 0-0<br>2-3<br>2-2<br>2-4<br>0-0<br>1-2<br>0-0<br>0-0<br>7-11<br>60.0%<br>60.0% | Off 2 3 0 2 0 0 0 0 1 8 4th:                          | Def 1<br>3<br>7<br>5<br>4<br>2<br>1<br>4<br>0<br>4<br>30 | Fot P 5 10 5 6 2 1 4 0 5 5 38 1                | 4 1<br>3 1<br>1 1<br>2 1<br>1 1<br>3 2<br>2 2<br>8 5 | 6 2<br>2 1<br>8 1<br>1 0<br>3 2<br>4 1<br>0 3<br>0 1<br>4 11 | 4<br>2<br>2<br>3<br>5<br>2<br>2<br>2<br>3 | 0<br>4<br>0<br>0<br>0<br>0<br>0<br>0<br>0<br>4 | 0<br>1<br>0<br>0<br>0<br>0<br>0<br>0<br>0 | 37<br>36<br>30<br>35<br>22<br>16<br>18<br>6 |
| ### Player    Trinity Baptiste   | f f g g g g dd: 4-11 1-1 4-4 aa Green            | FG-FGA 7-10 5-12 2-6 4-11 1-5 1-2 0-0 0-1 20-47 36.4% 100.0% ,Maj Forslinia Tech- 0. Florida            | FG-FGA 2-2 0-3 2-5 1-4 1-3 1-1 0-0 0-0 7-18 3rd: 6-10 2-4 3-5 perg None.             | 0-0<br>2-3<br>2-2<br>2-4<br>0-0<br>1-2<br>0-0<br>0-0<br>7-11<br>60.0%          | Off 2 3 0 2 0 0 0 0 1 8 4th:                          | Def 1<br>3<br>7<br>5<br>4<br>2<br>1<br>4<br>0<br>4<br>30 | Fot P 5 10 5 6 2 1 4 0 5 5 38 1                | 4 1<br>3 1<br>1 1<br>2 1<br>1 1<br>3 2<br>2 2<br>8 5 | 6 2<br>2 1<br>8 1<br>1 0<br>3 2<br>4 1<br>0 3<br>0 1<br>4 11 | 4<br>2<br>2<br>3<br>5<br>2<br>2<br>2<br>3 | 0<br>4<br>0<br>0<br>0<br>0<br>0<br>0<br>0<br>4 | 0<br>1<br>0<br>0<br>0<br>0<br>0<br>0<br>0 | 37<br>36<br>30<br>35<br>22<br>16<br>18<br>6 |

## GAME 21 - JAN. 31

## **VIRGINIA TECH**

58

## **PITTSBURGH**





## GAME 22 - FEB. 3

VIRGINIA TECH

95

86

## **BOSTON COLLEGE**

Official Basketball Box Score -- Game Totals -- Final Statistics Virginia Tech vs Boston College 02/03/19 1:00 pm at

|    |                  |   | Total  | 3-Ptr  |        | Re  | boun | ds  |    |    |   |    |     |     |     |
|----|------------------|---|--------|--------|--------|-----|------|-----|----|----|---|----|-----|-----|-----|
| ź  | Player           |   | FG-FGA | FG-FGA | FT-FTA | Off | Def  | Tot | PF | TP | Α | TO | Blk | Stl | Mir |
| 0  | Trinity Baptiste | f | 2-4    | 0-0    | 3-6    | 0   | 2    | 2   | 3  | 7  | 1 | 2  | 0   | 3   | 33  |
| 1  | Regan Magarity   | f | 11-16  | 1-3    | 7-7    | 2   | 12   | 14  | 4  | 30 | 0 | 2  | 1   | 3   | 37  |
| 1  | Taylor Emery     | 9 | 4-7    | 2-2    | 2-2    | 1   | 2    | 3   | 4  | 12 | 1 | 1  | 0   | 0   | 26  |
| )4 | Dara Mabrey      | g | 7-12   | 4-7    | 8-8    | 1   | 2    | 3   | 2  | 26 | 6 | 1  | 0   | 1   | 36  |
| 23 | Rachel Camp      | 9 | 3-7    | 0-1    | 0-2    | 0   | 1    | 1   | 2  | 6  | 1 | 4  | 0   | 0   | 26  |
| )2 | Aisha Sheppard   |   | 5-8    | 4-6    | 0-0    | 0   | 1    | 1   | 1  | 14 | 0 | 0  | 0   | 0   | 17  |
| LO | Kendyl Brooks    |   | 0-1    | 0-1    | 0-0    | 0   | 0    | 0   | 0  | 0  | 0 | 0  | 0   | 0   | 12  |
| 25 | Alexis Jean      |   | 0-0    | 0-0    | 0-0    | 0   | 2    | 2   | 1  | 0  | 0 | 1  | 0   | 0   | 10  |
| 34 | Erinn Brooks     |   | 0-0    | 0-0    | 0-0    | 0   | 0    | 0   | 1  | 0  | 0 | 0  | 0   | 0   | 3   |
|    | Team             |   |        |        |        | 1   | 3    | 4   |    |    |   |    |     |     |     |
|    | Totals           |   | 32-55  | 11-20  | 20-25  | 5   | 25   | 30  | 18 | 95 | 9 | 11 | 1   | 7   | 200 |

 
 1st - FG %: 11-13
 84.6%
 2nd: 6-16
 37.5%
 3rd: 7-13
 53.8%
 4th: 8-13
 61.5%
 Game: 32-55
 58.2%
 Deadball

 3FG %: 3-3
 100.0%
 2-5
 40.0%
 2-6
 33.3%
 4-6
 66.7%
 11-20
 55.0%
 Rebounds

 FF %: 2-2
 120.0%
 0-2
 0.0%
 5-5
 100.0%
 13-16
 81.3%
 20-25
 80.0%
 3
 Boston College 86 • 14-8

|     |                          |      | Total  | 3-Ptr     |        | Rel | ooun | ds  |      |      |       |    |      |     |          |
|-----|--------------------------|------|--------|-----------|--------|-----|------|-----|------|------|-------|----|------|-----|----------|
| **  | Player                   |      | FG-FGA | FG-FGA    | FT-FTA | Off | Def  | Tot | PF   | TP   | Α     | TO | Blk  | Stl | Min      |
| 05  | Georgia Pineau           | f    | 1-3    | 0-0       | 0-0    | 0   | 6    | 6   | 2    | 2    | 1     | 2  | 1    | 1   | 27       |
| 11  | Emma Guy                 | f    | 6-10   | 0-0       | 2-3    | 3   | 0    | 3   | 4    | 14   | 0     | 1  | 0    | 0   | 25       |
| 04  | Taylor Ortlepp           | g    | 8-14   | 7-13      | 0-1    | 0   | 5    | 5   | 2    | 23   | 3     | 2  | 0    | 1   | 33       |
| 10  | Makayla Dickens          | 9    | 6-12   | 4-8       | 4-4    | 0   | 0    | 0   | 4    | 20   | 8     | 3  | 0    | 1   | 35       |
| 31  | Sydney Lowery            | 9    | 3-5    | 0-1       | 2-4    | 1   | 0    | 1   | 4    | 8    | 1     | 2  | 0    | 2   | 21       |
| 13  | Taylor Soule             |      | 4-7    | 0-0       | 0-0    | 1   | 5    | 6   | 1    | 8    | 0     | 3  | 1    | 0   | 27       |
| 14  | Marnelle Garraud         |      | 2-4    | 1-3       | 0-0    | 1   | 1    | 2   | 5    | 5    | 2     | 0  | 0    | 0   | 15       |
| 23  | Milan Bolden-Morris      |      | 2-6    | 0-3       | 0-0    | 0   | 3    | 3   | 2    | 4    | 1     | 0  | 0    | 0   | 15       |
| 32  | Clara Ford               |      | 1-1    | 0-0       | 0-0    | 0   | 0    | 0   | 0    | 2    | 0     | 0  | 0    | 0   | 2        |
|     | Team                     |      |        |           |        | 0   | 0    | 0   |      |      |       |    |      |     |          |
|     | Totals                   |      | 33-62  | 12-28     | 8-12   | 6   | 20   | 26  | 24   | 86   | 16    | 13 | 2    | 5   | 200      |
| 1st | - FG %: 12-20 60.0% 2nd: | 8-15 | 53.3%  | 3rd: 9-18 | 50.0%  | 4th | 4-9  |     | 4.4% | Gami | : 33- |    | 3.2% |     | Deadball |

3FG %: 4-8 50.0% FT %: 0-1 0.0% 3-7 42.9% 5-10 50.0% 0-0 0.0% 1-2 50.0% 0-3 0.0% 7-9 77.8% 12-28 42.9% Rebounds 8-12 66.7% 2

Officials: Nic Cappel,Angel Stanton,Joseph Vaszily
Technical fouls: Virginia Tech-None. Boston College-None.
Attendance: 1302
2018-19 Women's Basketball. Round: 0. Boston College vs Virginia Tech. Played

| Score by periods | 1st | 2nd | 3rd | 4th | Total |
|------------------|-----|-----|-----|-----|-------|
| Virginia Tech    | 27  | 14  | 21  | 33  | 95    |
| Boston College   | 28  | 19  | 24  | 15  | 86    |



## GAME 23 - FEB. 10

NO. 2 LOUISVILLE

## **VIRGINIA TECH**

| Lou | icial Basketball Box<br>uisville vs Virginia To<br>/10/19 12:00 pm at | ech | a Gai  | ne rota | 115 FI | пан | Sta  | usti | cs |    |    |    |     |     |   |
|-----|---|-----|--------|---------|--------|-----|------|------|----|----|----|----|-----|-----|---|
| Lo  | uisville 72 • 22-1  |     |        |         |        |     |      |      |    |    |    |    |     |     |   |
|     |   |     | Total  | 3-Ptr   |        | Rel | boun | ids  |    |    |    |    |     |     |   |
| **  | Player  |     | FG-FGA | FG-FGA  | FT-FTA | Off | Def  | Tot  | PF | TP | Α  | то | Blk | Stl | l |
| 03  | Sam Fuehring  | f   | 8-12   | 0-0     | 5-5    | 2   | 11   | 13   | 3  | 21 | 0  | 0  | 1   | 0   | ľ |
| 33  | Bionca Dunham   | f   | 2-4    | 0-0     | 1-2    | 3   | 3    | 6    | 2  | 5  | 1  | 0  | 1   | 1   | ı |
| 11  | Arica Carter  | 9   | 3-9    | 0-2     | 0-0    | 1   | 2    | 3    | 3  | 6  | 4  | 0  | 0   | 1   | ı |
| 23  | Jazmine Jones   | 9   | 1-6    | 0-0     | 0-0    | 0   | 1    | 1    | 1  | 2  | 2  | 0  | 1   | 0   |   |
| 25  | Asia Durr   | 9   | 11-21  | 5-7     | 7-7    | 0   | 6    | 6    | 2  | 34 | 2  | 4  | 2   | 1   |   |
| 01  | Dana Evans  |     | 2-8    | 0-1     | 0-0    | 1   | 0    | 1    | 1  | 4  | 6  | 2  | 0   | 0   |   |
| 05  | Mykasa Robinson   |     | 0-0    | 0-0     | 0-0    | 0   | 0    | 0    | 0  | 0  | 0  | 0  | 0   | 0   |   |
| 21  | Kylee Shook   |     | 0-1    | 0-1     | 0-0    | 1   | 0    | 1    | 0  | 0  | 0  | 1  | 1   | 0   |   |
|     | Team  |     |        |         |        | 1   | 1    | 2    |    |    |    |    |     |     | ı |
|     | Totals  |     | 27-61  | 5-11    | 13-14  | 9   | 24   | 33   | 12 | 72 | 15 | 7  | 6   | 3   | Ī |

1st - FG %: 6-17 35.3% 2nd: 10-15 66.7% 3rd: 4-15 26.7% 4th: 7-14 50.0% Game: 27-61 44.3% Deadball 876 %: 1-2 50.0% 3-5 60.0% 1-3 33.3% 0-1 0.0% 5-11 45.5% Rebounds Ff %: 1-1 100.0% 3-4 75.0% 2-2 100.0% 7-7 100.0% 13-14 92.9% Virginia Tech 63 • 15-7

|     | -  |                         | Total                     | 3-Ptr                   |                          | Rebo  | ounds |                         |      |                  |      |                         |     |                            |
|-----|--|-------------------------|---------------------------|-------------------------|--------------------------|-------|-------|-------------------------|------|------------------|------|-------------------------|-----|----------------------------|
| **  | Player   |                         | FG-FGA                    | FG-FGA                  | FT-FTA                   | Off D | ef To | t PF                    | TP   | Α                | TO   | Blk                     | Stl | Min                        |
| 00  | Trinity Baptiste   | f                       | 2-4                       | 0-0                     | 0-0                      | 3     | 4     | 7 2                     | 4    | 1                | 0    | 0                       | 1   | 31                         |
| 11  | Regan Magarity   | f                       | 4-12                      | 0-3                     | 6-6                      | 3     | 5 8   | 8 2                     | 14   | 0                | 2    | 0                       | 0   | 34                         |
| 01  | Taylor Emery   | g                       | 3-12                      | 0-4                     | 2-2                      | 2     | 6 8   | 8 2                     | 8    | 3                | 2    | 2                       | 0   | 35                         |
| 02  | Aisha Sheppard   | g                       | 2-2                       | 1-1                     | 0-0                      | 0     | 0 (   | 0 2                     | 5    | 2                | 0    | 2                       | 0   | 23                         |
| 04  | Dara Mabrey  | g                       | 7-14                      | 3-6                     | 0-2                      | 0     | 1 :   | 1 2                     | 17   | 0                | 4    | 1                       | 1   | 33                         |
| 10  | Kendyl Brooks  |                         | 2-3                       | 2-2                     | 0-0                      | 0     | 1 :   | 1 4                     | 6    | 1                | 0    | 0                       | 0   | 16                         |
| 23  | Rachel Camp  |                         | 1-6                       | 0-0                     | 2-3                      | 1     | 4 !   | 5 1                     | 4    | 1                | 3    | 0                       | 0   | 13                         |
| 25  | Alexis Jean  |                         | 2-4                       | 1-1                     | 0-0                      | 0     | 1 :   | 1 0                     | 5    | 0                | 0    | 0                       | 0   | 15                         |
|     | Team   |                         |                           |                         |                          | 2     | 3 !   | 5                       |      |                  | 1    |                         |     |                            |
|     | Totals   |                         | 23-57                     | 7-17                    | 10-13                    | 11    | 25 36 | 6 15                    | 63   | 8                | 12   | 5                       | 2   | 200                        |
| 1st | - FG %: 6-17 35.3%<br>3FG %: 1-5 20.0%<br>FT %: 0-1 0.0% | 2nd: 4-13<br>2-2<br>2-2 | 30.8%<br>100.0%<br>100.0% | 3rd: 6-14<br>3-8<br>2-2 | 42.9%<br>37.5%<br>100.0% | 4th:  |       | 53.8%<br>50.0%<br>75.0% | Game | 23-<br>7-<br>10- | 17 4 | 10.4%<br>11.2%<br>76.9% |     | Deadball<br>ebounds<br>1,1 |

Officials: Daryl Humphrey,Angelica Suffren,Luis Gonzalez Technical fouls: Louisville-None. Virginia Tech-None. Attendance: 2006 2018-19 Women's Basketball. Round: 0. Louisville vs Virginia Tech. Played at .

| Score by periods | 1st | 2nd | 3rd | 4th | Total |
|------------------|-----|-----|-----|-----|-------|
| Louisville       | 14  | 26  | 11  | 21  | 72    |
| Virginia Tech    | 13  | 12  | 17  | 21  | 63    |



## GAME 24 - FEB.14

VIRGINIA TECH

64

DUKE

57

Official Basketball Box Score -- Game Totals -- Final Statistics Virginia Tech vs Duke 02-14-19 7:00 PM at Durham, N.C. (Cameron Indoor Stadium)

#### Virginia Tech 64 • 16-8 (3-8 ACC)

|     |  |                         | Total                  | 3-Ptr                   |                         | Rel  | ooun               | ds  |                      |      |                     |      |                         |     |                          |
|-----|--|-------------------------|------------------------|-------------------------|-------------------------|------|--------------------|-----|----------------------|------|---------------------|------|-------------------------|-----|--------------------------|
| 22  | Player   |                         | FG-FGA                 | FG-FGA                  | FT-FTA                  | Off  | Def                | Tot | PF                   | TP   | Α                   | TO   | Blk                     | Stl | Min                      |
| 00  | Trinity Baptiste   | f                       | 2-6                    | 0-0                     | 2-2                     | 1    | 7                  | 8   | 1                    | 6    | 2                   | 1    | 0                       | 2   | 28                       |
| 11  | Regan Magarity   | f                       | 9-15                   | 0-3                     | 4-5                     | 5    | 13                 | 18  | 1                    | 22   | 3                   | 4    | 1                       | 1   | 39                       |
| 25  | Alexis Jean  | f                       | 2-7                    | 2-5                     | 0-0                     | 1    | 0                  | 1   | 0                    | 6    | 0                   | 0    | 0                       | 0   | 23                       |
| 01  | Taylor Emery   | q                       | 3-14                   | 1-5                     | 6-6                     | 2    | 5                  | 7   | 2                    | 13   | 2                   | 1    | 1                       | 0   | 38                       |
| 04  | Dara Mabrey  | 9                       | 2-7                    | 2-6                     | 0-0                     | 0    | 0                  | 0   | 2                    | 6    | 3                   | 0    | 0                       | 0   | 25                       |
| 02  | Aisha Sheppard   |                         | 2-6                    | 2-6                     | 0-0                     | 0    | 0                  | 0   | 0                    | 6    | 0                   | 0    | 1                       | 1   | 29                       |
| 10  | Kendyl Brooks  |                         | 1-1                    | 1-1                     | 0-0                     | 0    | 0                  | 0   | 3                    | 3    | 0                   | 1    | 0                       | 0   | 5                        |
| 23  | Rachel Camp  |                         | 1-2                    | 0-0                     | 0-0                     | 2    | 1                  | 3   | 1                    | 2    | 1                   | 1    | 0                       | 0   | 13                       |
| 34  | Erinn Brooks   |                         | 0-0                    | 0-0                     | 0-0                     | 0    | 0                  | 0   | 0                    | 0    | 0                   | 0    | 0                       | 0   | 0+                       |
|     | Team   |                         |                        |                         |                         | 1    | 3                  | 4   |                      |      |                     | 3    |                         |     |                          |
|     | Totals   |                         | 22-58                  | 8-26                    | 12-13                   | 12   | 29                 | 41  | 10                   | 64   | 11                  | 11   | 3                       | 4   | 200                      |
| 1st | - FG %: 6-15 40.0%<br>3FG %: 2-8 25.0%<br>FT %: 0-0 0.0% | 2nd: 6-15<br>3-6<br>0-0 | 40.0%<br>50.0%<br>0.0% | 3rd: 5-16<br>2-5<br>1-2 | 31.3%<br>40.0%<br>50.0% | 4th: | 5-1<br>1-7<br>11-1 | 1   | 1.7%<br>4.3%<br>0.0% | Gami | 8: 22-<br>8-<br>12- | 26 3 | 37.9%<br>30.8%<br>92.3% |     | Deadball<br>ebounds<br>1 |

## Duke 57 ● 11-13 (3-9 ACC)

|    |  |                       | lotai                    | 3-Ptr                   |                        | . Ket | oun                | ıas . |                      |      |                   |    |                         |     |                          |
|----|--|-----------------------|--------------------------|-------------------------|------------------------|-------|--------------------|-------|----------------------|------|-------------------|----|-------------------------|-----|--------------------------|
| ** | Player   |                       | FG-FGA                   | FG-FGA                  | FT-FTA                 | Off I | Def                | Tot   | PF                   | TP   | Α                 | TO | Blk                     | Stl | Min                      |
| 05 | Leaonna Odom   | f                     | 3-10                     | 0-0                     | 2-2                    | 0     | 3                  | 3     | 1                    | 8    | 5                 | 1  | 0                       | 3   | 36                       |
| 24 | O. Akinbode-James  | f                     | 0-3                      | 0-0                     | 0-0                    | 1     | 5                  | 6     | 0                    | 0    | 1                 | 0  | 1                       | 1   | 27                       |
| 25 | Jade Williams  | f                     | 1-7                      | 0-0                     | 0-0                    | 1     | 6                  | 7     | 3                    | 2    | 0                 | 1  | 1                       | 0   | 28                       |
| 02 | Haley Gorecki  | 9                     | 10-17                    | 3-5                     | 3-3                    | 1     | 7                  | 8     | 2                    | 26   | 1                 | 6  | 0                       | 1   | 37                       |
| 03 | Miela Goodchild  | g                     | 5-13                     | 2-5                     | 1-2                    | 0     | 3                  | 3     | 1                    | 13   | 0                 | 0  | 0                       | 0   | 38                       |
| 11 | Sofia Roma   |                       | 0-0                      | 0-0                     | 0-0                    | 0     | 0                  | 0     | 0                    | 0    | 0                 | 0  | 0                       | 0   | 2                        |
| 14 | Faith Suggs  |                       | 1-1                      | 0-0                     | 0-0                    | 0     | 0                  | 0     | 0                    | 2    | 0                 | 0  | 0                       | 0   | 15                       |
| 32 | Jayda Adams  |                       | 2-7                      | 1-2                     | 1-2                    | 0     | 0                  | 0     | 3                    | 6    | 0                 | 0  | 0                       | 0   | 17                       |
|    | Team   |                       |                          |                         |                        | 4     | 0                  | 4     |                      |      |                   | 1  |                         |     |                          |
|    | Totals   |                       | 22-58                    | 6-12                    | 7-9                    | 7     | 24                 | 31    | 10                   | 57   | 7                 | 9  | 2                       | 5   | 200                      |
| 1s | t - FG %: 6-15 40.0% 2nd<br>3FG %: 2-3 66.7%<br>FT %: 0-0 0.0% | d: 4-14<br>2-4<br>2-2 | 28.6%<br>50.0%<br>100.0% | 3rd: 4-12<br>0-0<br>2-3 | 33.3%<br>0.0%<br>66.7% | 4th:  | 8-11<br>2-5<br>3-4 | 4     | 7.1%<br>0.0%<br>5.0% | Game | : 22<br>6-:<br>7- | 12 | 37.9%<br>50.0%<br>77.8% |     | Deadball<br>ebounds<br>2 |

| Score by periods | 1st | 2nd | 3rd | 4th | Total |
|------------------|-----|-----|-----|-----|-------|
| Virginia Tech    | 14  | 15  | 13  | 22  | 64    |
| Duke             | 14  | 12  | 10  | 21  | 57    |

#Hokies



## GAME 25 - FEB. 17

## **VIRGINIA TECH**

68

#### **GEORGIA TECH** 76

Official Basketball Box Score -- Game Totals -- Final Statistics Virginia Tech vs Georgia Tech 02/17/19 1:00 pm at

#### Virginia Tech 68 • 16-9

|    |                    | Total  | 3-Ptr  |        | Re  | bour | ıds |    |    |    |    |     |     |     |
|----|--------------------|--------|--------|--------|-----|------|-----|----|----|----|----|-----|-----|-----|
| 22 | Player             | FG-FGA | FG-FGA | FT-FTA | Off | Def  | Tot | PF | TP | Α  | TO | Blk | Stl | Min |
| 00 | Trinity Baptiste f | 1-7    | 0-0    | 4-4    | 3   | 3    | 6   | 4  | 6  | 2  | 3  | 0   | 2   | 26  |
| 11 | Regan Magarity f   | 8-13   | 3-4    | 0-1    | 4   | 10   | 14  | 4  | 19 | 2  | 2  | 3   | 2   | 40  |
| 01 | Taylor Emery g     | 8-20   | 3-6    | 8-9    | 2   | 2    | 4   | 3  | 27 | 2  | 5  | 0   | 3   | 37  |
| 02 | Aisha Sheppard g   | 1-6    | 0-5    | 2-2    | 0   | 1    | 1   | 4  | 4  | 2  | 2  | 0   | 0   | 25  |
| 04 | Dara Mabrey g      | 4-10   | 2-7    | 0-0    | 0   | 3    | 3   | 2  | 10 | 6  | 5  | 0   | 1   | 35  |
| 10 | Kendyl Brooks      | 0-7    | 0-7    | 0-0    | 0   | 0    | 0   | 2  | 0  | 1  | 0  | 0   | 1   | 20  |
| 23 | Rachel Camp        | 1-2    | 0-0    | 0-0    | 0   | 2    | 2   | 1  | 2  | 1  | 0  | 0   | 0   | 12  |
| 25 | Alexis Jean        | 0-1    | 0-1    | 0-0    | 1   | 0    | 1   | 0  | 0  | 0  | 1  | 0   | 0   | 5   |
| 34 | Erinn Brooks       | 0-0    | 0-0    | 0-0    | 0   | 0    | 0   | 0  | 0  | 0  | 0  | 0   | 0   | 0+  |
|    | Team               |        |        |        | 5   | 1    | 6   |    |    |    |    |     |     |     |
|    | Totals             | 23-66  | 8-30   | 14-16  | 15  | 22   | 37  | 20 | 68 | 16 | 18 | 3   | 9   | 200 |
|    |                    |        |        |        |     |      |     |    |    |    |    |     |     |     |

## 

|     | F1 76: 313 100.076                  | 3**        | 75.0%          | 2*3        | 00.770        |       | 0.0          | 100.076        |      | 14-        | 10 0 | 37.370         |     | 0,4            |
|-----|-------------------------------------|------------|----------------|------------|---------------|-------|--------------|----------------|------|------------|------|----------------|-----|----------------|
| Ge  | orgia Tech 76 • 16-9                |            |                |            |               |       |              |                |      |            |      |                |     |                |
|     |                                     |            | Total          | 3-Ptr      |               | Rebo  | ounds        | 5              |      |            |      |                |     |                |
| 22  | Player                              |            | FG-FGA         | FG-FGA     | FT-FTA        | Off D | ef To        | ot PF          | TP   | Α          | TO   | Blk            | Stl | Min            |
| 13  | Lorela Cubaj                        | f          | 5-6            | 0-0        | 0-1           | 1     |              | 8 2            | 10   | 4          | 3    | 1              | 2   | 35             |
| 22  | Elizabeth Dixon                     | f          | 6-12           | 0-0        | 1-2           | 2     | 1            | 3 2            | 13   | 0          | 2    | 0              | 0   | 20             |
| 05  | Elizabeth Balogun                   | g          | 3-11           | 2-6        | 2-4           | 1     | 3            | 4 5            | 10   | 1          | 1    | 3              | 1   | 26             |
| 33  | Francesca Pan                       | g          | 7-16           | 5-11       | 7-9           | 1     | 1            | 2 3            | 26   | 4          | 2    | 1              | 2   | 39             |
| 41  | Kierra Fletcher                     | g          | 1-9            | 0-0        | 2-4           | 1     |              | 6 3            | 4    | 3          | 5    | 0              | 2   | 32             |
| 02  | Jasmine Carson                      |            | 1-1            | 1-1        | 0-0           | 0     | 0            | 0 1            | 3    | 0          | 0    | 0              | 0   | 3              |
| 24  | Chanin Scott                        |            | 4-6            | 0-0        | 2-3           | 3     | 6            | 9 1            | 10   | 4          | 2    | 1              | 0   | 30             |
| 31  | Lotta-Maj Lahtinen                  |            | 0-2            | 0-0        | 0-0           | 2     | 0            | 2 3            | 0    | 1          | 2    | 0              | 2   | 15             |
|     | Team                                |            |                |            |               | 3     | 4            | 7              |      |            | 1    |                |     |                |
|     | Totals                              |            | 27-63          | 8-18       | 14-23         | 14 2  | 27 4         | 1 20           | 76   | 17         | 18   | 6              | 9   | 200            |
| 1st | - FG %: 6-18 33.3% 2nd:             |            | 55.6%          | 3rd: 8-19  |               | 4th:  | 3-8          | 37.5%          | Game | : 27-      |      | 2.9%           |     | Deadball       |
|     | 3FG %: 2-4 50.0%<br>FT %: 2-3 66.7% | 3+5<br>2+5 | 60.0%<br>40.0% | 1-6<br>0-0 | 16.7%<br>0.0% |       | 2-3<br>10-15 | 66.7%<br>66.7% |      | 8-1<br>14- |      | 14.4%<br>50.9% | R   | ebounds<br>5.3 |

Officials: Kevin Sparrock,Thomas Danaher,Maggie Tierman Technical fouls: Virginia Tech-None. Georgia Tech-None. Attendance: 1445 2018-19 Women's Basketball. Round: 0. Georgia Tech vs Virginia Tech. Played at

| Score by periods | 1st | 2nd | 3rd | 4th | Total |
|------------------|-----|-----|-----|-----|-------|
| Virginia Tech    | 19  | 12  | 18  | 19  | 68    |
| Coordin Toch     | 16  | 25  | 17  | 18  | 76    |



## #14 MIAMI

65

## **VIRGINIA TECH**

GAME 26 - FEB. 21

73

Official Basketball Box Score -- Game Totals -- Final Statistics Miami vs Virginia Tech 02/21/19 7:00 pm at

#### Miami 65 • 22-6

| 22 | Player              | FG-FGA | FG-FGA | FT-FTA | Off | Def | Tot | PF | TP | Α  | TO | Blk | Stl | Min |
|----|---------------------|--------|--------|--------|-----|-----|-----|----|----|----|----|-----|-----|-----|
| 21 | Emese Hof           | 3-8    | 0-0    | 5-6    | 0   | 3   | 3   | 1  | 11 | 4  | 3  | 2   | 0   | 28  |
| 32 | Beatrice Mompremier | 8-15   | 0-0    | 2-5    | 7   | 8   | 15  | 4  | 18 | 0  | 1  | 2   | 0   | 30  |
| 01 | Laura Cornelius     | 4-9    | 1-4    | 2-3    | 1   | 5   | 6   | 4  | 11 | 3  | 3  | 0   | 2   | 31  |
| 03 | Endia Banks         | 0-4    | 0-1    | 0-0    | 0   | 4   | 4   | 1  | 0  | 1  | 2  | 0   | 0   | 26  |
| 05 | Mykea Gray          | 7-15   | 6-10   | 0-1    | 0   | 1   | 1   | 3  | 20 | 1  | 1  | 0   | 0   | 30  |
| 12 | Sarah Mortensen     | 0-1    | 0-1    | 0-0    | 0   | 0   | 0   | 1  | 0  | 1  | 0  | 0   | 0   | 6   |
| 13 | Taylor Mason        | 1-3    | 0-0    | 0-0    | 0   | 1   | 1   | 1  | 2  | 3  | 0  | 0   | 0   | 17  |
| 20 | Kelsey Marshall     | 1-5    | 1-4    | 0-0    | 0   | 0   | 0   | 4  | 3  | 0  | 0  | 0   | 0   | 19  |
| 25 | Khaila Prather      | 0-0    | 0-0    | 0-0    | 0   | 0   | 0   | 3  | 0  | 0  | 1  | 0   | 0   | 13  |
|    | Team                |        |        |        | 4   | 2   | 6   |    |    |    |    |     |     |     |
|    | Totals              | 24-60  | 8-20   | 9-15   | 12  | 24  | 36  | 22 | 65 | 13 | 11 | 4   | 2   | 200 |

|   |                  |   | Total  | 3-Ptr  |        | Rel | bour | ıds |    |    |    |    |     |     |     |
|---|------------------|---|--------|--------|--------|-----|------|-----|----|----|----|----|-----|-----|-----|
|   | Player           |   | FG-FGA | FG-FGA | FT-FTA | Off | Def  | Tot | PF | TP | Α  | то | Blk | Stl | Min |
| 0 | Trinity Baptiste | f | 2-5    | 2-3    | 10-12  | 3   | 3    | 6   | 3  | 16 | 3  | 0  | 1   | 1   | 26  |
| 1 | Regan Magarity   | f | 3-15   | 0-3    | 1-2    | 9   | 10   | 19  | 3  | 7  | 3  | 0  | 3   | 1   | 40  |
| ı | Taylor Emery     | g | 5-14   | 4-6    | 10-10  | 2   | 6    | 8   | 1  | 24 | 1  | 1  | 0   | 2   | 37  |
| 2 | Aisha Sheppard   | 9 | 6-11   | 5-9    | 0-0    | 1   | 1    | 2   | 4  | 17 | 1  | 3  | 0   | 0   | 31  |
| 4 | Dara Mabrey      | g | 3-10   | 3-7    | 0-0    | 0   | 1    | 1   | 3  | 9  | 5  | 3  | 0   | 0   | 33  |
| ) | Kendyl Brooks    |   | 0-3    | 0-2    | 0-0    | 0   | 0    | 0   | 0  | 0  | 1  | 0  | 0   | 1   | 12  |
| 3 | Rachel Camp      |   | 0-1    | 0-0    | 0-0    | 1   | 1    | 2   | 1  | 0  | 0  | 4  | 0   | 0   | 7   |
| 5 | Alexis Jean      |   | 0-1    | 0-1    | 0-0    | 0   | 1    | 1   | 0  | 0  | 0  | 0  | 0   | 0   | 5   |
| 4 | Erinn Brooks     |   | 0-0    | 0-0    | 0-0    | 0   | 0    | 0   | 0  | 0  | 0  | 0  | 0   | 0   | 9   |
|   | Team             |   |        |        |        | 2   | 1    | 3   |    |    |    |    |     |     |     |
| _ | Totals           |   | 19-60  | 14-31  | 21-24  | 18  | 24   | 42  | 15 | 73 | 14 | 11 | 4   | 5   | 200 |

1st - FG %: 6-19 31.6% 2nd: 5-15 33.3% 3rd: 3-12 25.0% 4th: 5-14 35.7% Game: 19-60 31.7% Deadball 3FG %: 2-7 28.6% 5-9 55.6% 2-6 33.3% 5-9 55.6% 14-31 45.2% Rebounds FT %: 1-2 50.0% 1-2 50.0% 7-8 87.5% 12-12 100.0% 21-24 87.5% 2.2

Officials: Shannon Feck, Jeffrey Smith, Eric Brewton Technical fouls: Miami-None. Virginia Tech-None.

Attendance: 2213
2018-19 Women's Basketball. Round: 0. Miami (FL) vs Virginia Tech. Played at .

| Score by periods |    |    |    | 4th | Total |
|------------------|----|----|----|-----|-------|
| Miami            | 22 | 13 | 14 | 16  | 65    |
| Virginia Tech    | 15 | 16 | 15 | 27  | 73    |



#### GAME 27 - FEB. 24

## **VIRGINIA TECH**

66

## **CLEMSON**

73

Official Basketball Box Score -- Game Totals -- Final Statistics Virginia Tech vs County University 02/24/19 1 p.m. at Littlejohn Coliseum (Clemson, S.C.)

## 02/24/17 - F... Virginia Tech 66 • 17-9, 4-9 Total 3-Ptr

| 22  | Player                                |                   | FG-FGA         | FG-FGA           | FT-FTA         | Off  | Def          | Tot | PF           | TP  | Α           | TO | Blk            | Stl | Min                 |
|-----|---------------------------------------|-------------------|----------------|------------------|----------------|------|--------------|-----|--------------|-----|-------------|----|----------------|-----|---------------------|
| 00  | Trinity Baptiste                      |                   | 5-5            | 1-1              | 0-0            | 2    | 4            | 6   | 4            | 11  | 1           | 5  | 0              | 1   | 23                  |
| 01  | Taylor Emery                          |                   | 7-20           | 2-9              | 0-0            | 1    | 5            | 6   | 3            | 16  | 2           | 2  | 0              | 1   | 38                  |
| 02  | Aisha Sheppard                        |                   | 1-5            | 0-4              | 4-4            | 1    | 3            | 4   | 1            | 6   | 1           | 2  | 0              | 1   | 30                  |
| 04  | Dara Mabrey                           |                   | 2-5            | 1-3              | 1-2            | 0    | 3            | 3   | 2            | 6   | 6           | 6  | 0              | 1   | 32                  |
| 11  | Regan Magarity                        |                   | 8-12           | 0-1              | 1-1            | 2    | 8            | 10  | 5            | 17  | 1           | 1  | 0              | 1   | 29                  |
| 10  | Kendyl Brooks                         |                   | 2-5            | 2-5              | 0-0            | 0    | 1            | 1   | 2            | 6   | 0           | 2  | 1              | 0   | 19                  |
| 23  | Rachel Camp                           |                   | 1-2            | 0-1              | 0-1            | 0    | 0            | 0   | 0            | 2   | 0           | 0  | 0              | 0   | 7                   |
| 25  | Alexis Jean                           |                   | 1-4            | 0-2              | 0-0            | 1    | 3            | 4   | 2            | 2   | 0           | 0  | 1              | 0   | 22                  |
|     | Team                                  |                   |                |                  |                | 1    | 5            | 6   |              |     |             | 1  |                |     |                     |
|     | Totals                                |                   | 27-58          | 6-26             | 6-8            | 8    | 32           | 40  | 19           | 66  | 11          | 19 | 2              | 5   | 200                 |
| 1st | - FG %: 4-12 33.3%<br>3FG %: 0-4 0.0% | 2nd: 10-16<br>4-8 | 62.5%<br>50.0% | 3rd: 6-11<br>2-4 | 54.5%<br>50.0% | 4th: | 7-19<br>0-10 |     | 6.8%<br>0.0% | Gam | e: 27<br>6- |    | 46.6%<br>23.1% |     | Deadball<br>ebounds |

## County University 73 • 17-10, 8-6 Total 3-Ptr Rebounds

| 22  | Player   |                    | FG-FGA                  | FG-FGA                   | FT-FTA                  | Off | Def                 | Tot | PF                   | TP  | Α                 | TO   | Blk                     | Stl | Min                      |
|-----|--|--------------------|-------------------------|--------------------------|-------------------------|-----|---------------------|-----|----------------------|-----|-------------------|------|-------------------------|-----|--------------------------|
| 44  | Kobi Thornton  | f                  | 11-22                   | 0-0                      | 1-1                     | 5   | 5                   | 10  | 4                    | 23  | 0                 | 1    | 1                       | 0   | 33                       |
| 55  | Tylar Bennett  | с                  | 0-4                     | 0-0                      | 1-2                     | 4   | 3                   | 7   | 1                    | 1   | 0                 | 0    | 0                       | 1   | 26                       |
| 01  | Harold,Jeff  | g                  | 2-6                     | 1-4                      | 0-0                     | 2   | 0                   | 2   | 1                    | 5   | 0                 | 0    | 0                       | 1   | 14                       |
| 05  | Danielle Edwards   | g                  | 3-10                    | 1-3                      | 7-7                     | 0   | 3                   | 3   | 1                    | 14  | 9                 | 1    | 0                       | 6   | 37                       |
| 20  | Simone Westbrook   | 9                  | 4-10                    | 2-3                      | 1-2                     | 1   | 4                   | 5   | 1                    | 11  | 3                 | 2    | 0                       | 0   | 34                       |
| 10  | Camree Clegg   |                    | 0-1                     | 0-1                      | 0-0                     | 0   | 0                   | 0   | 0                    | 0   | 0                 | 0    | 0                       | 0   | 1<br>5                   |
| 11  | Taylor Hosendove   |                    | 0-1                     | 0-0                      | 0-2                     | 0   | 0                   | 0   | 0                    | 0   | 0                 | 0    | 0                       | 0   | 5                        |
| 12  | Aliyah Collier   |                    | 4-10                    | 0-1                      | 3-5                     | 1   | 6                   | 7   | 2                    | 11  | 2                 | 3    | 0                       | 1   | 22                       |
| 22  | Keniece Purvis   |                    | 1-4                     | 0-0                      | 1-2                     | 0   | 1                   | 1   | 3                    | 3   | 0                 | 1    | 0                       | 1   | 11                       |
| 32  | Chyna Cotton   |                    | 2-6                     | 0-0                      | 1-1                     | 1   | 0                   | 1   | 0                    | 5   | 1                 | 1    | 1                       | 0   | 17                       |
|     | Team   |                    |                         |                          |                         | 4   | 3                   | 7   |                      |     |                   |      |                         |     |                          |
|     | Totals   |                    | 27-74                   | 4-12                     | 15-22                   | 18  | 25                  | 43  | 13                   | 73  | 15                | 9    | 2                       | 10  | 200                      |
| 1st | - FG %: 5-24 20.8% 2nd:<br>3FG %: 0-4 0.0%<br>FT %: 0-0 0.0% | 5-14<br>1-2<br>3-5 | 35.7%<br>50.0%<br>60.0% | 3rd: 10-22<br>2-5<br>3-4 | 45.5%<br>40.0%<br>75.0% | 4th | 7-1-1<br>1-1<br>9-1 | 10  | 0.0%<br>0.0%<br>9.2% | Gam | 27-<br>4-:<br>15- | 12 : | 36.5%<br>33.3%<br>58.2% |     | Deadball<br>ebounds<br>4 |

Officials: Bruce Morris, Dawn Marsh, Dan Outlaw Technical fouls: Virginia Tech-None. County University-None.

| Score by periods  | 1st | 2nd | 3rd | 4th | Total |
|-------------------|-----|-----|-----|-----|-------|
| Virginia Tech     | 8   | 25  | 18  | 15  | 66    |
| County University | 10  | 14  | 25  | 24  | 73    |



**VIRGINIA** 

45

**VIRGINIA TECH** 

GAME 28 - FEB. 28

63

Official Basketball Box Score -- Game Totals -- Final Statistics Virginia vs Virginia Tech 02/28/19 7:00 pm at

#### Virginia 45 • 11-17

|     |  |                   | Total                   | 3-Ptr                   |                       | Ret  | our               | ıds |                      |      |                     |    |                         |     |                          |
|-----|--|-------------------|-------------------------|-------------------------|-----------------------|------|-------------------|-----|----------------------|------|---------------------|----|-------------------------|-----|--------------------------|
| 22  | Player   |                   | FG-FGA                  | FG-FGA                  | FT-FTA                | Off  | Def               | Tot | PF                   | TP   | Α                   | TO | Blk                     | Stl | Min                      |
| 32  | Moné Jones   | f                 | 3-11                    | 0-0                     | 0-0                   | 2    | 2                 | 4   | 3                    | 6    | 1                   | 1  | 1                       | 0   | 40                       |
| 01  | Brianna Tinsley  | g                 | 1-5                     | 0-2                     | 0-0                   | 1    | 1                 | 2   | 1                    | 2    | 1                   | 1  | 0                       | 0   | 16                       |
| 04  | Dominique Toussaint  | g                 | 3-12                    | 1-8                     | 0-0                   | 2    | 3                 | 5   | 1                    | 7    | 5                   | 5  | 1                       | 1   | 40                       |
| 13  | Jocelyn Willoughby   | g                 | 5-13                    | 3-6                     | 2-2                   | 3    | 5                 | 8   | 1                    | 15   | 0                   | 3  | 1                       | 0   | 38                       |
| 14  | Lisa Jablonowski   | g                 | 2-3                     | 0-0                     | 0-2                   | 2    | 2                 | 4   | 3                    | 4    | 1                   | 0  | 1                       | 0   | 32                       |
| 05  | Khyasia Caldwell   |                   | 4-7                     | 0-0                     | 1-2                   | 1    | 3                 | 4   | 5                    | 9    | 0                   | 3  | 0                       | 0   | 25                       |
| 20  | Erica Martinsen  |                   | 0-3                     | 0-3                     | 0-0                   | 0    | 0                 | 0   | 0                    | 0    | 1                   | 0  | 0                       | 0   | 7                        |
| 35  | Shakyna Payne  |                   | 1-1                     | 0-0                     | 0-0                   | 0    | 0                 | 0   | 2                    | 2    | 0                   | 0  | 0                       | 0   | 2                        |
|     | Team   |                   |                         |                         |                       | 3    | 2                 | 5   |                      |      |                     |    |                         |     |                          |
|     | Totals   |                   | 19-55                   | 4-19                    | 3-6                   | 14   | 18                | 32  | 16                   | 45   | 9                   | 13 | 4                       | 1   | 200                      |
| ist | - FG %: 8-19 42.1% 2nd:<br>3FG %: 0-2 0.0%<br>FT %: 0-0 0.0% | 3-9<br>1-4<br>1-2 | 33.3%<br>25.0%<br>50.0% | 3rd: 3-16<br>0-7<br>0-0 | 18.8%<br>0.0%<br>0.0% | 4th: | 5-1<br>3-6<br>2-4 | 5   | 5.5%<br>0.0%<br>0.0% | Gami | 2: 19-<br>4-:<br>3- | 19 | 34.5%<br>21.1%<br>50.0% |     | Deadball<br>ebounds<br>1 |

| VII | giilla recii os • 1                                      | 0-TO                    |                         |                        |                          |      |                    |      |                      |     |                      |      |                         |     |                    |
|-----|--|-------------------------|-------------------------|------------------------|--------------------------|------|--------------------|------|----------------------|-----|----------------------|------|-------------------------|-----|--------------------|
|     |  |                         | Total                   | 3-Ptr                  |                          | Reb  | oun                | ds . |                      |     |                      |      |                         |     |                    |
| 22  | Player   |                         | FG-FGA                  | FG-FGA                 | FT-FTA                   | Off  | Def                | Tot  | PF                   | TP  | Α                    | TO   | Blk                     | Stl | Min                |
| 00  | Trinity Baptiste   | f                       | 2-4                     | 0-0                    | 4-4                      | 2    | 3                  | 5    | 0                    | 8   | 4                    | 5    | 0                       | 1   | 38                 |
| 11  | Regan Magarity   | f                       | 6-12                    | 2-4                    | 4-4                      | 3    | 14                 | 17   | 2                    | 18  | 0                    | 3    | 2                       | 1   | 40                 |
| 01  | Taylor Emery   | g                       | 7-12                    | 3-7                    | 2-4                      | 1    | 2                  | 3    | 0                    | 19  | 6                    | 1    | 0                       | 3   | 39                 |
| 02  | Aisha Sheppard   | q                       | 2-6                     | 2-5                    | 0-0                      | 0    | 3                  | 3    | 0                    | 6   | 3                    | 2    | 0                       | 1   | 28                 |
| 04  | Dara Mabrey  | g                       | 4-6                     | 4-6                    | 0-0                      | 0    | 1                  | 1    | 1                    | 12  | 1                    | 1    | 0                       | 0   | 32                 |
| 10  | Kendyl Brooks  |                         | 0-2                     | 0-2                    | 0-0                      | 0    | 1                  | 1    | 1                    | 0   | 1                    | 0    | 0                       | 0   | 17                 |
| 23  | Rachel Camp  |                         | 0-1                     | 0-1                    | 0-0                      | 0    | 0                  | 0    | 0                    | 0   | 0                    | 0    | 0                       | 0   | 4                  |
| 25  | Alexis Jean  |                         | 0-1                     | 0-1                    | 0-0                      | 0    | 0                  | 0    | 1                    | 0   | 0                    | 0    | 0                       | 0   | 2                  |
|     | Team   |                         |                         |                        |                          | 0    | 0                  | 0    |                      |     |                      |      |                         |     |                    |
|     | Totals   |                         | 21-44                   | 11-26                  | 10-12                    | 6    | 24                 | 30   | 5                    | 63  | 15                   | 12   | 2                       | 6   | 200                |
| 1st | FG %: 6-14 42.9%<br>3FG %: 4-9 44.4%<br>FT %: 2-2 100.0% | 2nd: 6-13<br>1-4<br>2-4 | 46.2%<br>25.0%<br>50.0% | 3rd: 3-6<br>2-5<br>6-6 | 50.0%<br>40.0%<br>100.0% | 4th: | 6-11<br>4-8<br>0-0 | 50   | 4.5%<br>0.0%<br>0.0% | Gam | e: 21-<br>11-<br>10- | 26 4 | 17.7%<br>12.3%<br>13.3% |     | eadball<br>ebounds |

Officials: Jules Gallien,Billy Smith,Dee Kantner Technical fouls: Virginia-None. Virginia Tech-None. Attendance: 2287 2018-19 Women's Basketball. Round: 0. Virginia vs Virginia Tech. Played at .

| Score by periods | 1st | 2nd | 3rd | 4th | Total |
|------------------|-----|-----|-----|-----|-------|
| Virginia         | 16  | 8   | 6   | 15  | 45    |
| Virginia Tech    | 18  | 15  | 14  | 16  | 63    |



| Wake Forest 57 • 10-18   |                          |                         |                         |         |                            |                      |          |       |                         |                             |
|--|--------------------------|-------------------------|-------------------------|---------|----------------------------|----------------------|----------|-------|-------------------------|-----------------------------|
|  | Total                    | 3-Ptr                   |                         |         | ounds                      |                      | 1        |       |                         |                             |
| ## Player<br>00 Mava Banks f   | FG-FGA                   | 0-0                     | 2-3                     | 2       | Def Tot<br>1 3             | PF<br>2              | TP<br>12 | A TO  | BIK                     | Stl Min<br>0 16             |
| 00 Maya Banks f<br>11 Ivana Raca f   | 1-10                     | 1-4                     | 0-0                     | 2       | 2 4                        | 2                    | 3        | 0 1   | 0                       | 1 19                        |
| 05 Gina Conti g  | 5-14                     | 1-4                     | 1-2                     | 0       | 6 6                        | 1                    | 12       | 3 2   | 0                       | 1 39                        |
| 10 Ellen Hahne g   | 2-4                      | 0-0                     | 0-1                     | 3       | 5 8                        | 3                    | 4        | 1 1   | 0                       | 3 29                        |
| 14 Alex Sharp g  | 9-17                     | 0-2                     | 0-0                     | 4       | 6 10                       | 1                    | 18       | 2 1   | 3                       | 0 40                        |
| 12 Kaylen Dickson  | 1-5                      | 1-3                     | 2-2                     | 0       | 1 1                        | 4                    | 5        | 0 1   | 1                       | 3 22                        |
| 21 Raegyn Branch   | 1-2                      | 1-2                     | 0-0                     | 0       | 0 0                        | 2                    | 3        | 1 2   | 0                       | 0 17                        |
| 44 Ona Udoh  | 0-0                      | 0-0                     | 0-0                     | 0       | 1 1                        | 0                    | 0        | 0 2   | 0                       | 0 4                         |
| 50 Lindsey Jarosinski  | 0-4                      | 0-0                     | 0-0                     | 0       | 0 0                        | 0                    | 0        | 0 0   | 0                       | 0 14                        |
| Team<br>Totals   | 24-64                    | 4-15                    | 5-8                     | 11      | 1 1<br>23 34               | 15                   | 57       | 8 11  | 4                       | 8 200                       |
| 1st - FG %: 7-16 43.8% 2nd: 7-12<br>3FG %: 1-4 25.0% 2-5<br>FT %: 0-0 0.0% 1-2   | 58.3%<br>40.0%<br>50.0%  | 3rd: 3-16<br>1-2<br>1-3 | 18.8%<br>50.0%<br>33.3% | 4th:    |                            | 5.0%<br>0.0%<br>0.0% | Game     | 4-15  | 37.5%<br>26.7%<br>52.5% | Deadball<br>Rebounds<br>2.1 |
| Virginia Tech 69 • 18-10   |                          |                         |                         |         |                            |                      |          |       |                         |                             |
|  | Total                    | 3-Ptr                   |                         | Reb     | ounds                      |                      |          |       |                         |                             |
| ## Player  | FG-FGA                   |                         |                         |         | Def Tot                    |                      | TP       | A TO  |                         |                             |
| 00 Trinity Baptiste f  | 2-7                      | 0-1                     | 0-0                     | 1       | 5 6                        | 2                    | 4        | 3 1   | 0                       | 0 28                        |
| 11 Regan Magarity f  | 6-7                      | 1-1                     | 4-7                     |         | 13 15                      | 2                    | 17       | 3 3   | 2                       | 2 38                        |
| 01 Taylor Emery g  | 7-16<br>4-9              | 3-7<br>3-7              | 3-4<br>1-1              | 0       | 2 3                        | 4                    | 20<br>12 | 2 3 3 | 0                       | 2 31 0 29                   |
| 02 Aisha Sheppard g<br>04 Dara Mabrev g  | 4-9                      | 2-3                     | 1-1                     | 0       | 3 3                        | 1                    | 11       | 3 1   | 0                       | 1 30                        |
| 04 Dara Mabrey g<br>10 Kendyl Brooks   | 0-3                      | 0-3                     | 0-0                     | 0       | 0 0                        | 1                    | 0        | 0 0   | 1                       | 0 16                        |
| 23 Rachel Camp   | 1-3                      | 1-2                     | 0-0                     | 1       | 1 2                        | 1                    | 3        | 0 1   | Ô                       | 0 14                        |
| 25 Alexis Jean   | 0-2                      | 0-1                     | 0-0                     | 0       | 1 1                        | 0                    | 0        | 0 1   | ō                       | 0 11                        |
| 34 Erinn Brooks  | 1-1                      | 0-0                     | 0-0                     | 1       | 0 1                        | 0                    | 2        | 0 1   | 0                       | 0 3                         |
| Team   |                          |                         |                         | 0       | 4 4                        |                      |          |       |                         |                             |
| Totals   | 25-53                    | 10-25                   | 9-13                    | 6       | 30 36                      | 11                   | 69       | 14 15 | 3                       | 5 200                       |
| 1st - FG %: 7-15   | 29.4%<br>10.0%<br>100.0% | 3rd: 6-11<br>1-4<br>3-4 | 54.5%<br>25.0%<br>75.0% | 4th:    | 7-10 7<br>6-6 10<br>2-2 10 | 0.0%<br>0.0%<br>0.0% | Game     | 10-25 | 47.2%<br>40.0%<br>59.2% | Deadball<br>Rebounds<br>2   |
| Officials: Kevin Sparrock, Angela Lewis<br>Technical fouls: Wake Forest-None. Vi<br>Attendance: 2418<br>2018-19 Women's Basketball. Round: | rginia Tech              | n-None.                 | Wake Fo                 | rest. P | laved at                   |                      |          |       |                         |                             |
| Score by periods 1st   | -                        |                         | Total                   |         | . , ac                     |                      |          |       |                         |                             |
|  | 17 8                     | 17                      | 57                      |         |                            |                      |          |       |                         |                             |
|  | 12 16                    | 22                      | 69                      |         |                            |                      |          |       |                         |                             |

## TV/RADIO CHART



**0 - TRINITY BAPTISTE** 

 SO. | Tampla, Fla. (Hillsborough/Northwest Florida State)

1 · TAYLOR EMERY

SR. | Tampla, Fla. (Freedom/Tulane/Gulf Coast State)

2 · AISHA SHEPPARD

SR. | Alexandria, Va. (St. John's HS)

3 - CHLOE BROOKS

FR. | Harrisonburg, Va. (Spotswood)

4 - DARA MABREY

FR. | Belmar, N.J. (Manasquan)

10 - KENDYL BROOKS

JR. | Harrisonburg, Va. (Spotswood)

11 - REGAN MAGARITY

r-SR. | Norrkoping, Sweden (Igelstavikens Gymnasium)

14 - KAELA KINDER

JR. | Inwood, N.Y. (Christ the King)

23 - RACHEL CAMP

r-SR. | Forest City, N.C. (East Rutherford)

25 · ALEXIS JEAN

 SR. | Port St. Lucie, Fla. (Treasure Coast/Kennesaw State/Palm Beach State)

34 - ERINN BROOKS

SR. | Union Hall, Va. (Franklin)

**40** - ALEX OBOUH FEGUE

• r-So. | Chatearoux, France (Pierre de Cubertin)