### JATECH C WOMEN'S BAS<u>ketball</u>

# **HOKIES' SCHEDULE**

DATE	OPP. TIME/F	RESULT TV
Nov. 6	USC Upstate	W, 96-45 ACCNE
Nov. 10	Georgia Southern	W, 78-49 ACCNE
Nov. 13	at Liberty	W, 72-61 ESPN+
Nov. 16	Monmouth	W, 82-49 ACCNE
Nov. 19	Chattanooga	W, 74-59 ACCNE
Nov. 24	vs Villanova ^	W, 61-59 -
Nov. 25	vs Richmond ^	W, 85-57 -
Nov. 28	Rutgers &	W, 67-51 ACCNE
Dec. 4	Radford	W, 55-44 ACCNE
Dec. 16	Mount St. Mary's	W, 83-51 ACCNE
Dec. 20	vs Dayton \$	W, 69-57 -
Dec. 21	vs Ohio State \$	W, 81-73 -
Dec. 29	Longwood	W, 93-39 ACCNE
Jan. 3	at Miami*	L, 61-68 ACCNE
Jan. 6	No. 14 Syracuse*	L, 73-75or ACCNE
Jan. 10	at Virginia*	L, 58-62 ACCNE
Jan. 16	No. 1 Notre Dame*	L, 51-80 ACCNE
Jan. 20	at No. 8 NC State*	L, 61-70or RSN
Jan. 24	North Carolina*	L, 69-81 ACCNE
Jan. 27	No. 22 Florida State*	L, 54-56 ACCNE
Jan. 31	at Pitt*	W, 74-56 RSN
Feb. 3	at Boston College*	W, 95-86 ACCNE
Feb. 10	No. 2 Louisville*	L, 63-72 RSN
Feb. 14	at Duke*	W, 64-57 RSN
Feb. 17	at Georgia Tech*	L, 68-76 RSN
Feb. 21	No. 14 Miami*	W, 73-65 ACCNE
Feb. 24	at Clemson*	L, 66-73 RSN
Feb. 28	Virginia*	W, 63-45 ACCNE
March 3	Wake Forest*	W, 69-57 ACCNE
		W, 85-63 RSN
	Clemson \$	L, 79-80ot RSN
	I Furman #	W, 92-65 ACCNE
March 24		W, 82-72 WESPN
March 28		7 p.m. MadiZONE
	Thanksgiving Tournal	ment
	/Big Ten Challenge t Palm Invitational	
* - ACC		







#### ANOTHER IN-STATE MATCHUP AWAITS HOKIES IN HARRISONBURG

- For the second round in a row, Virginia Tech will face another program from Virginia after defeating VCU 82-72 on Sunday, March 24.

• The Hokies have six victories over school from the Commonwealth in 2018-19 beating; Liberty, Richmond, Radford, Longwood, splitting the season series with Virginia and VCU.

VS

#### A HOMECOMING FOR COACH BROOKS

- Head coach Kenny Brooks makes his first return appearance to the Convovation Center on the campus of JMU after a 14-year stint as the Dukes' head coach. Brooks owns the most wins in porgram history (337) and he took the Dukes to six NCAA appearances and five WNIT trips.

- The Hokies have not played at JMU since 2009, the last time that the two schools matched up on the hardwood.

#### HISTORY MADE IN THE WNIT'S FIRST ROUND

- For the third consecutive season under head coach Kenny Brooks, Virginia Tech set a new program record for made 3-pointers, connecting on 308 for the season. The previous record was 295.

- Freshman Dara Mabrey who sunk six shots from deep in the opening round victory over Furman, set the program's single season mark, with 78 made triples. She passed Vanessa Panousis' previous record of 77 set in 2014-15. Earlier in the game Mabrey passed teammate Aisha Sheppard's record for 3's by a freshman, which was 76.

#### SECOND ROUND MATCHUP FEATURES IN-STATE RIVAL VCU

- Tech has not matched up with Virginia Commonwealth since 2010, an overtime win for the Hokies.

- VCU went 13-3 in the Atlantic 10 season, earning the one seed in the conference tournament. The squad lost to Fordham in the championship game, landing them in the WNIT.





- ACC Games
- \$ ACC Tournament games
- # WNIT game

### TONIGHT'S SERIES HISTORY

Series recordTech leads 22-13	
Last game11/22/2009, L, 59-66	
In Blacksburg13-4	
<b>On Road</b>	
Neutral sites0-1	
Overtime games	
Under Kenny Brooks0-0	

@HokiesWBB

@HokiesWBB 🔒 HokiesWBB f hokiesports #Hokies

**ACC**: 6-10

HOME: 13-5

NEUTRAL: 5-1

AWAY: 4-5

The Hokies Under Brooks Home	<b>2018-19</b> 13-5	<b><u>Tech</u></b> 42-15
Road	4-5	16-19
Neutral		
In non-conference games	16-1	47-7
In ACC games	6-10	16-32
Won opening tip Lost opening tip	9-3 100	28-7
After a win		
After a loss		
Longest win streak		
Longest losing streak		
Brooks' Record When		
Leading after the 1st quarter	14-6	41-16
Trailing after the 1st quarter	6-3	18-21
Tied after the 1st quarter	2-1	6-1
Leading at halftime	14-4	45-8
Trailing at halftime	7-5	18-27
Tied at halftime	1-1	2-3
Leading after 3rd quarter	18-2	56-4
Trailing after 3rd quarter	4-5	10-29
Tied after 3rd quarter Scores first	0-2	0-2
Opponent scores first		
In games decided by <5 points		
In games decided by <0 points In games decided by 6-10 points	1-4 5-5	17-14
In games decided by 11-15 points		
In games decided by 16-20 points	3-0	8-6
In games decided by 16-20 points In games decided by 21+ points	8-1	23-7
In overtime games	0-3	1-2
Brooks' Team's High & Low Wa	ter Marks	
FG made		
FG att		
3FG made		
3FG att		
FT made		
FT att		
Rebounds Assists		
Steals		
Blocks		
Turnovers		
Largest halftime lead		
Largest halftime deficit	15	27
Most points scored in a half	60	60
Fewest points scored in a half	19	9
Most points scored		
Fewest points scored	55	27
Opponent most points scored		107
Opponent fewest points scored	44	32
Highest scoring quarter		
Opponent highest scoring quarter.		
Opponent lowest scoring quarter		
Brooks' Teams For		
Day Games	11-7	30-23
Night Games (5 p.m. tip-off or later	·) 11-4	35-16
Month of November	8-0	20-2
Month of December		
Month of January		
Month of February		
Month of March		
Monday's		
Tuesday's		
Wednesday's Thursday's	2-1 6_1	15-14
Friday's		
Saturday's		
Sunday's	5.0 5-6	19-17
Wearing White		
Wearing Maroon		
Wearing Orange		
Wearing Black		

				-		
Opponent	Result	Leading Scor		Score	d 10+	3-pt FG
USC Upstate Georgia Southern	W, 96-45 W, 78-49	Emery/Mabrey Magarity (18)	(18)	5 4		13 8
at Liberty	W, 72-61	Emery/Mabrey	(13)	4		10
Monmouth	W, 82-49	Mabrey (26)	(10)	3		12
Chattanooga	W, 74-59	Emery (20)		3		10
vs Villanova	W, 61-59	Emery (22)		2		6
vs Richmond	W, 85-57	Baptiste (24)		4		8
Rutgers	W, 67-51	Emery (22)		2		7
Radford	W, 55-44	Emery (21)		3		6
Mount St. Mary's	W, 83-51	Emery (24)		4		4
vs Dayton	W, 69-57	Magarity (20)		3		6
vs Ohio State Longwood	W, 81-73 W, 93-39	Emery (27) Baptiste (22)		4 5		15 16
at Miami	L, 61-68	Emery (20)		3		7
Syracuse	L, 73-75 (OT)			3		12
at Virginia	L, 58-62	Emery (26)		2		12
Notre Dame	L, 51-80	Emery (15)		3		4
at NC State	L, 61-70 (OT)			2		11
North Carolina	L, 69-81	Mabrey (19)		2		11
Florida State	L, 54-56	Baptiste (16)		3		7
at Pitt	W, 74-58	Emery (24)		3		13
at Boston College	W, 95-86	Magarity (30)		4 2		11 7
Louisville at Duke	L, 63-72 W, 64-57	Mabrey (17) Magarity (22)		2		7 8
at Georgia Tech	L, 68-76	Emery (27)		3		8
Miami	W, 73-65	Emery (24)		3		14
at Clemson	L, 66-73	Magarity (17)		3		6
Virginia	Ŵ, 63-45	Emery (19)		3		11
Wake Forest	W, 69-57	Emery (20)		4		10
Wake Forest*	W, 85-63	Emery (26)		3		11
Clemson*	L, 79-80 (OT)			3		10
				4		
Furman VCU	W, 92-65 W 82-72	Emery (24) Emery (21)		4 5		14 8
Furman VCU	W, 92-65 W, 82-72	Emery (24) Emery (21)		4 5		14 8
			20+ ga	5	Career	8
VCU Player Trinity Baptiste	W, 82-72	Emery (21)	<b>20+ g</b> a	5	Career 2	8
VCU Player Trinity Baptiste Chloe Brooks	W, 82-72 <b>10+ games</b> 18 -	Emery (21) Career 10+ 18 -	2 -	5	2 -	8
VCU Player Trinity Baptiste Chloe Brooks Erinn Brooks	W, 82-72 <b>10+ games</b> 18 - 0	Emery (21) Career 10+ 18 - 0	2 - 0	5	2 - 0	8
VCU Player Trinity Baptiste Chloe Brooks Erinn Brooks Kendyl Brooks	W, 82-72 <b>10+ games</b> 18 - 0 1	Emery (21) Career 10+ 18 - 0 13	2 - 0 0	5	2 - 0 1	8
VCU Player Trinity Baptiste Chloe Brooks Erinn Brooks Kendyl Brooks Rachel Camp	W, 82-72 <b>10+ games</b> 18 - 0 1 1 1	Emery (21) Career 10+ 18 - 0 13 34	2 - 0 0 0	5	2 - 0 1 10	8
VCU Player Trinity Baptiste Chloe Brooks Erinn Brooks Kendyl Brooks Rachel Camp Taylor Emery	W, 82-72 <b>10+ games</b> 18 - 0 1 1 31	Emery (21) Career 10+ 18 - 0 13 34 61	2 - 0 0 0 16	5	2 - 0 1 10 35	8
VCU Player Trinity Baptiste Chloe Brooks Erinn Brooks Kendyl Brooks Rachel Camp Taylor Emery Alexis Jean	W, 82-72 <b>10+ games</b> 18 - 0 1 1 1	Emery (21) Career 10+ 18 - 0 13 34	2 - 0 0 0 16 0	5	2 - 0 1 10 35 0	8
VCU Player Trinity Baptiste Chloe Brooks Erinn Brooks Kendyl Brooks Rachel Camp Taylor Emery Alexis Jean Kaela Kinder	W, 82-72 <b>10+ games</b> 18 - 0 1 1 31 0	Emery (21) Career 10+ 18 - 0 13 34 61 13	2 - 0 0 0 16	5	2 - 0 1 10 35	8
VCU Player Trinity Baptiste Chloe Brooks Erinn Brooks Kendyl Brooks Rachel Camp Taylor Emery Alexis Jean	W, 82-72 <b>10+ games</b> 18 - 0 1 1 31 0 -	Emery (21) Career 10+ 18 - 0 13 34 61 13 1 1	2 - 0 0 0 16 0 0	5	2 - 0 1 10 35 0 0	8
VCU Player Trinity Baptiste Chloe Brooks Erinn Brooks Kendyl Brooks Rachel Camp Taylor Emery Alexis Jean Kaela Kinder Dara Mabrey	W, 82-72 <b>10+ games</b> 18 - 0 1 1 31 0 - 19	Emery (21) Career 10+ 18 - 0 13 34 61 13 1 19	2 - 0 0 16 0 0 4	5	2 - 0 1 10 35 0 0 4	8
VCU Player Trinity Baptiste Chloe Brooks Erinn Brooks Kendyl Brooks Rachel Camp Taylor Emery Alexis Jean Kaela Kinder Dara Mabrey Regan Magarity	W, 82-72 <b>10+ games</b> 18 - 0 1 1 31 0 - 19 26	Emery (21) Career 10+ 18 - 0 13 34 61 13 1 19 88	2 - 0 0 0 16 0 0 4 4	5	2 - 0 1 10 35 0 0 4 16	8
VCU Player Trinity Baptiste Chloe Brooks Erinn Brooks Kendyl Brooks Rachel Camp Taylor Emery Alexis Jean Kaela Kinder Dara Mabrey Regan Magarity Aisha Sheppard	W, 82-72 <b>10+ games</b> 18 - 0 1 1 31 0 - 19 26 10	Emery (21) <b>Career 10+</b> 18 - 0 13 34 61 13 1 19 88 25	2 - 0 0 0 16 0 0 4 4	5	2 - 0 1 10 35 0 0 4 16	8
VCU Player Trinity Baptiste Chloe Brooks Erinn Brooks Kendyl Brooks Rachel Camp Taylor Emery Alexis Jean Kaela Kinder Dara Mabrey Regan Magarity Aisha Sheppard	W, 82-72 <b>10+ games</b> 18 - 0 1 1 31 0 - 19 26	Emery (21) <b>Career 10+</b> 18 - 0 13 34 61 13 1 19 88 25	2 - 0 0 0 16 0 0 4 4	5	2 - 0 1 10 35 0 0 4 16	8
VCU Player Trinity Baptiste Chloe Brooks Erinn Brooks Kendyl Brooks Rachel Camp Taylor Emery Alexis Jean Kaela Kinder Dara Mabrey Regan Magarity Aisha Sheppard Games leadin Trinity Baptiste	W, 82-72 <b>10+ games</b> 18 - 0 1 1 31 0 - 19 26 10 <b>rg Tech in scorin</b>	Emery (21) <b>Career 10+</b> 18 - 0 13 34 61 13 1 19 88 25	2 - 0 0 0 16 0 0 4 4	5	2 - 0 1 10 35 0 0 4 16	8
VCU Player Trinity Baptiste Chloe Brooks Erinn Brooks Kendyl Brooks Rachel Camp Taylor Emery Alexis Jean Kaela Kinder Dara Mabrey Regan Magarity Aisha Sheppard	W, 82-72 <b>10+ games</b> 18 - 0 1 1 31 0 - 19 26 10 <b>19</b> 26 10 <b>19</b> 26 10	Emery (21) <b>Career 10+</b> 18 - 0 13 34 61 13 1 19 88 25	2 - 0 0 0 16 0 0 4 4	5	2 - 0 1 10 35 0 0 4 16	8
VCU Player Trinity Baptiste Chloe Brooks Erinn Brooks Kendyl Brooks Rachel Camp Taylor Emery Alexis Jean Kaela Kinder Dara Mabrey Regan Magarity Aisha Sheppard Cames leadin Trinity Baptiste Michelle Berry Chloe Brooks	W, 82-72 <b>10+ games</b> 18 - 0 1 1 31 0 - 19 26 10 <b>19</b> 26 10 <b>19</b> 26 10	Emery (21) <b>Career 10+</b> 18 - 0 13 34 61 13 1 19 88 25	2 - 0 0 0 16 0 0 4 4	5	2 - 0 1 10 35 0 0 4 16	8
VCU Player Trinity Baptiste Chloe Brooks Erinn Brooks Kendyl Brooks Rachel Camp Taylor Emery Alexis Jean Kaela Kinder Dara Mabrey Regan Magarity Aisha Sheppard Chloe Brooks Erinn Brooks	W, 82-72 <b>10+ games</b> 18 - 0 1 1 31 0 - 19 26 10 <b>rg Tech in scorir</b> 3 0 - 0 - 0	Emery (21) <b>Career 10+</b> 18 - 0 13 34 61 13 1 19 88 25	2 - 0 0 0 16 0 0 4 4	5	2 - 0 1 10 35 0 0 4 16	8
VCU Player Trinity Baptiste Chloe Brooks Erinn Brooks Kendyl Brooks Rachel Camp Taylor Emery Alexis Jean Kaela Kinder Dara Mabrey Regan Magarity Aisha Sheppard Games leadin Trinity Baptiste Michelle Berry Chloe Brooks Erinn Brooks Kendyl Brooks	W, 82-72  10+ games 18 - 0 1 1 31 0 - 19 26 10  g Tech in scorin 3 0 - 0 0 0	Emery (21) <b>Career 10+</b> 18 - 0 13 34 61 13 1 19 88 25	2 - 0 0 0 16 0 0 4 4	5	2 - 0 1 10 35 0 0 4 16	8
VCU Player Trinity Baptiste Chloe Brooks Erinn Brooks Kendyl Brooks Rachel Camp Taylor Emery Alexis Jean Kaela Kinder Dara Mabrey Regan Magarity Aisha Sheppard Chloe Brooks Erinn Brooks Kendyl Brooks Rachel Camp	W, 82-72  10+ games 18 - 0 1 1 31 0 - 19 26 10  g Tech in scorin 3 0 - 0 0 0 0 0 0 0 0 0 0 0 0 0 0 0 0 0	Emery (21) <b>Career 10+</b> 18 - 0 13 34 61 13 1 19 88 25	2 - 0 0 0 16 0 0 4 4	5	2 - 0 1 10 35 0 0 4 16	8
VCU Player Trinity Baptiste Chloe Brooks Erinn Brooks Kendyl Brooks Rachel Camp Taylor Emery Alexis Jean Kaela Kinder Dara Mabrey Regan Magarity Aisha Sheppard Chloe Brooks Erinn Brooks Kendyl Brooks Rachel Camp Taylor Emery	W, 82-72  10+ games 18 - 0 1 1 1 31 0 - 19 26 10  g Tech in scorin 3 0 - 0 0 0 0 19	Emery (21) <b>Career 10+</b> 18 - 0 13 34 61 13 1 19 88 25	2 - 0 0 0 16 0 0 4 4	5	2 - 0 1 10 35 0 0 4 16	8
VCU  Player  Trinity Baptiste Chloe Brooks Erinn Brooks Kendyl Brooks Rachel Camp Taylor Emery Alexis Jean Kaela Kinder Dara Mabrey Regan Magarity Aisha Sheppard  Chloe Brooks Erinn Brooks Kendyl Brooks Rachel Camp Taylor Emery Alexis Jean	W, 82-72  10+ games 18 - 0 1 1 31 0 - 19 26 10  g Tech in scorin 3 0 - 0 0 0 0 0 0 0 0 0 0 0 0 0 0 0 0 0	Emery (21) <b>Career 10+</b> 18 - 0 13 34 61 13 1 19 88 25	2 - 0 0 0 16 0 0 4 4	5	2 - 0 1 10 35 0 0 4 16	8
VCU Player Trinity Baptiste Chloe Brooks Erinn Brooks Kendyl Brooks Rachel Camp Taylor Emery Alexis Jean Kaela Kinder Dara Mabrey Regan Magarity Aisha Sheppard Games leadin Trinity Baptiste Michelle Berry Chloe Brooks Erinn Brooks Erinn Brooks Rachel Camp Taylor Emery Alexis Jean Kaela Kinder	W, 82-72  10+ games 18 - 0 1 1 31 0 - 19 26 10  g Tech in scorin 3 0 - 0 0 0 19 0 19 0 19 0 - 19 0 - 0 0 0 19 0 - 19 0 - 0 0 0 0 0 19 0 - 0 0 0 0 0 0 0 0 0 0 0 0 0 0 0 0 0	Emery (21) <b>Career 10+</b> 18 - 0 13 34 61 13 1 19 88 25	2 - 0 0 0 16 0 0 4 4	5	2 - 0 1 10 35 0 0 4 16	8
VCU Player Trinity Baptiste Chloe Brooks Erinn Brooks Kendyl Brooks Rachel Camp Taylor Emery Alexis Jean Kaela Kinder Dara Mabrey Regan Magarity Aisha Sheppard Games leadin Trinity Baptiste Michelle Berry Chloe Brooks Erinn Brooks Erinn Brooks Rachel Camp Taylor Emery Alexis Jean Kaela Kinder Dara Mabrey	W, 82-72  10+ games 18 - 0 1 1 31 0 - 19 26 10  g Tech in scorin 3 0 - 0 0 0 19 0 19 0 - 5	Emery (21) <b>Career 10+</b> 18 - 0 13 34 61 13 1 19 88 25	2 - 0 0 0 16 0 0 4 4	5	2 - 0 1 10 35 0 0 4 16	8
VCU Player Trinity Baptiste Chloe Brooks Erinn Brooks Kendyl Brooks Rachel Camp Taylor Emery Alexis Jean Kaela Kinder Dara Mabrey Regan Magarity Aisha Sheppard Games leadin Trinity Baptiste Michelle Berry Chloe Brooks Erinn Brooks Erinn Brooks Rachel Camp Taylor Emery Alexis Jean Kaela Kinder	W, 82-72  10+ games 18 - 0 1 1 31 0 - 19 26 10  g Tech in scorin 3 0 - 0 0 0 19 0 19 0 19 0 - 19 0 - 0 0 0 19 0 - 19 0 - 0 0 0 0 0 19 0 - 0 0 0 0 0 0 0 0 0 0 0 0 0 0 0 0 0	Emery (21) <b>Career 10+</b> 18 - 0 13 34 61 13 1 19 88 25	2 - 0 0 0 16 0 0 4 4	5	2 - 0 1 10 35 0 0 4 16	8

## **2018-19 VIRGINIA TECH ROSTERS**

#	NAME	VL	POS	HT	YR	HOMETOWN	HS/LAST SCHOOL
0	Trinity Baptiste	-	F	6' 0"	So.	Tampa, Fla.	Hillsborough/Northwest
1	Taylor Emery	1	G	5' 10"	Sr.	Tampa, Fla.	Freedom/Gulf Coast St
2	Aisha Sheppard	-	G	5' 9"	So.	Alexandria, Va.	St. John's HS
3	Chloe Brooks	-	G	5' 10"	Fr.	Harrisonbvurg, Va.	Spotswood
4	Dara Mabrey	-	G	5' 7"	Fr.	Belmar, N.J.	Manasquan
10	Kendyl Brooks	2	G	5' 10"	Jr.	Harrisonburg, Va.	Spotswood
11	Regan Magarity	3	F	6' 3"	r-Sr.	Norrkopping, Sweden	Igelstavikens Gymnasiu
14	Kaela Kinder	2	G	5' 10"	Jr.	Inwood, N.Y.	Christ the King
23	Rachel Camp	3	G	5' 10"	r-Sr.	Forest City, N.C.	East Rutherford
25	Alexis Jean	1	F	6' 1"	Sr.	Port St. Lucie, Fla.	Treasure Coast/Palm Be
34	Erinn Brooks	3	F	5' 10"	Sr.	Union Hall, Va.	Franklin County
40	Alex Obouh Fegue	-	С	6' 4"	r-So.	Chatearoux, France	Pierre de Coubertin (Ca

### **STAFF**

ooks Head Coa	ach
ndersonAssistant Coa	ach
rown Assistant Coa	ach
oppie	ach
ner Strength and Conditioning Coa	ach
Athletic Trai	ner
۲ Nr Nr Nr	rooks Head Coa anderson Assistant Coa Brown Assistant Coa Poppie Assistant Coa erner Strength and Conditioning Coa h

### **PRONUNCIATION GUIDE**

AISHA Sheppard DARA MABREY KENDYL Brooks REGAN MAGARITY KAELA KINDER Alexis JEAN	Bap-teast Asia Dare-uh May-bree Kendall Ray-gan Muh-gare-it-tee Kayla Kin-der Gene
Alex OBOUH FEGUE	Oh-boo Fe-gee

Hillsborough/Northwest Florida State	0
Freedom/Gulf Coast State	3
St. John's HS	3
Spotswood	1
Manasquan	2
Spotswood	1
Igelstavikens Gymnasium	2
Christ the King	1
East Rutherford	4
Treasure Coast/Palm Beach State	1
Franklin County	4
Pierre de Coubertin (Calais)	2

#	NAME	POS
0	Trinity Baptiste	F
3	Chloe Brooks	G
34	Erinn Brooks	F
10	Kendyl Brooks	G
23	Rachel Camp	G
1	Taylor Emery	G
25	Alexis Jean	F
14	Kaela Kinder	G
4	Dara Mabrey	G
11	Regan Magarity	F
40	Alex Obouh Fegue	
2	Aisha Sheppard	G

### WHERE THE HOKIES HAIL FROM

írginia
lorida
Iorth Carolina 1
Sweden 1
lew York
lew Jersey 1
rance1

### **HOKIES BY CLASS**

reshman	
Sophomore	3
unior	2
Senior	5



# **KENNY BROOKS**

HEAD COACH - 3RD SEASON (17TH OVERALL)



### 

### THE BROOKS FILE

Coaching Exp.: 25th season, 3rd at Tech		
Head Coach:17th	n season, 3rd at Tech	
Record at Tech:		
Record at JMU:		
Overall Record:		
Hometown:	Waynesboro, Va.	
High School:	Waynesboro (1987)	
College:	JMU (1992)	
Playing Exp:	JMU (1988-91)	
Family:	Wife – Chrissy	
Children – Kendyl, Ch	loe, Gabby, Nicholas	

### COACHING HISTORY

Year	School	Position
2016-	Virginia Tech	Head Coach
2003-16	JMU	Head Coach
2002-03	JMU	Inter. Head Coach
1998-02	JMU	Assistant Coach
1994-98	VMI	Men's Ast. Coach

### POSTSEASON SUCCESS

Year	Tourn. & Round	School
2018	WNIT Finals	Virginia Tech
2017	WNIT Qtrs	Virginia Tech
2016	NCAA 1st Rd.	JMU
2015	NCAA 1st Rd.	JMU
2014	NCAA 2nd Rd.	JMU
2013	WNIT Qtrs	JMU
2012	WNIT Runner Up	JMU
2011	NCAA 1st Rd.	JMU
2010	NCAA 1st Rd.	JMU
2009	WNIT 2nd Rd.	JMU
2008	NCAA 3rd Rd.	JMU
2007	NCAA 1st Rd.	JMU
2006	WNIT 1st Rd.	JMU

#### MOST COACHING WINS

• OVER FIRST THREE SEASONS AT TECH		
Coach	Wins	Seasons
1. Bonnie Hendrickson	70	1997-00
2. Kenny Brooks	65	2016-pres
3. Beth Dunkenberger	57	2004-07
4. Carol Alfano	39	1978-81
5. Dennis Wolff	31	2011-14
6. Carolyn Owen	8*	1977-78
7. John Wetzel	7*	1976-77
*Only completed one se	ason as	s head coach

Unly completed one season as head coach

Kenny Brooks was named the seventh head women's basketball coach at Virginia Tech on March 28, 2016. He enters his third season at the helm of the Hokies' program heading into the 2018-19 season.

Since Brooks' arrival in Blacksburg, the Hokies have enjoyed back-to-back seasons of 20-plus wins and late runs in the month of March, making a WNIT championship game appearance in 2018 after finishing in the guarterfinals of that competition a season earlier.

To begin his tenure, Brooks and the Hokies reeled off 15 straight wins to open the 2016-17 season, Tech's strongest start to a season in 18 years. Behind that strong start, Tech climbed to as high as No. 15 in the AP Poll.

Brooks has ushered in a new era of up-tempo basketball at Virginia Tech, as his Hokies have reset the team scoring record in each of his first two seasons as well as reset the mark for most 3-pointers made.

During his time in Blacksburg, Brooks has recruited and developed second team All-ACC performer Taylor Emery, who set the single season scoring record in 2017-18 at 667 points. She also scored the most field goals in a single campaign with 236.

Brooks' tenure has also seen two players reach the 1,000-point plateau including forward Regan Magarity who became the program's all-time leading rebounder during the WNIT run in 2018.

Brooks joined the Hokies after an impressive 14-season stint as head coach at James Madison University where he compiled a record of 337-122 (.756), making him the winningest coach in that school's history. Brooks guided the Dukes to 11 consecutive postseason appearances, including six NCAA bids and five trips to the WNIT.

Over an 11-year stretch (2005-2016), Brooks' squads never won fewer than 24 games, averaging 26.3 wins per year. The Dukes won three consecutive CAA championships (2014-2016) under Brooks' tutelage and captured a total of five conference titles over a seven season span.

During those final three seasons in Harrisonburg, Brooks and the Dukes compiled an impressive 60-3 record in conference play.

He was named CAA Coach of the Year for a fourth time in 2015-16, while his student-athletes also garnered CAA Player and Rookie of the Year honors.

Brooks registered winning campaigns in 13 of his 14 seasons in Harrisonburg, ascending to No. 23 in the AP Poll and No. 21 in the USA Today Coaches Poll in 2014-15 as his squad tied a school record with 29 victories. In 2013-14, he led the Dukes to their first NCAA Tournament victory since 1991 when his 11th-seeded Dukes knocked off sixth-seeded Gonzaga 72-63 in the first round. In 2007, the Dukes earned an at-large bid to the NCAA Tournament, marking only the second time a CAA team had received an at-large berth.

Under Brooks, JMU tallied six CAA Players of the Year, three Rookies of the Year and two Defensive Players of the Year. The Dukes also recorded 31 All-CAA selections, 11 Defensive team and 10 All-Rookie team selections during his tenure.

The Waynesboro, Virginia, native has coached three WNBA Draft picks; first-rounder Tamera Young, as well as Lauren Okafor and Jazmon Gwathmey, in addition to several other players who have signed professional contracts.

A 1992 graduate of James Madison, Brooks played for three seasons under legendary coach Lefty Driesell and made two NIT appearances while earning a degree in business management. He began his coaching career as a part-time assistant for the 1993-94 JMU men's squad that won the CAA Tournament and advanced to the NCAA Tournament.

After four seasons as an assistant for the men's program at VMI (1994-98), he moved back to his alma mater as a men's assistant from 1998-2002. He was named interim women's head coach on Dec. 6, 2002 before taking over those duties on a full-time basis on March 21, 2003.

Brooks and his wife, the former Chrissy Stewart have four children; Kendyl, Chloe, Gabby and Nicholas.

# CASSELL COLISEUM Home of the Hokies

For more than half a century, Cassell Coliseum has provided Virginia Tech with one of the greatest home venues in all of college sports. Winning has been the norm in the facility since its opening in 1961, and Cassell is perhaps even more exciting today than ever in its history.

Cassell serves as the home to Virginia Tech mens and women's basketball, volleyball and wrestling programs, and in 2010-11, the Virginia Tech athletics department celebrated Cassell's 50th anniversary by bringing back many of the former great players and coaches in various sports who have played in the arena. Also, the first men's basketball team ever to play in Cassell was recognized.

Construction for the main portion of Cassell began in 1961, and though not completed, the Tech men's basketball team opened the arena on Jan. 3, 1962, with a 91-67 victory over Alabama. The team played in the building for two years before workers from T.C. Brittain and Company of Decatur, Ga., finished the building in December of 1964 at a cost of \$2.7 million.

For years, the arena was called the Virginia Tech Coliseum. But on September 17, 1977, Virginia Tech officials and friends dedicated the coliseum in honor of the late Stuart K. Cassell, who spearheaded the project. In the late 1950s, Cassell, who was the chief business officer at the time and later became the vice president of the school, saw the need for a new basketball arena to replace the outdated War Memorial Gymnasium, and he eventually managed to get the state legislature to approve the building of the 8,000-seat arena. Cassell, though, found a seat manufac-



turer that made seats a little smaller than normal seats and squeezed an extra 2,000 seats into the building, bringing the capacity to 10,000.

Since that time, Cassell Coliseum has undergone many renovations and additions to make it the building it is today. The latest addition came in the fall of 2013 when Tech officials hired Panasonic to install two new video scoreboards with high-definition LED displays on each end of the arena. The scoreboards are 18 feet high and 29 feet wide – more than double the size of the previous video scoreboards – and enhance the fan experience. Combined with a new video scoreboard for Lane Stadium, the Hokies' football home, and a new control room, the project cost nearly \$7 million.

Other improvements have been made. Prior to the 2003-04 season, the concourse area was renovated and now features more accessible concession areas, new flooring, video monitors that allow fans to watch the action when not in the arena and the addition of Hokie stone to many of the entrances to the seating area. In 2001-02, the seats were stripped of their original paint and refinished to retain their natural wood look. In 1996-97, workers replaced the roof of the facility and installed structural access to the heating and lighting systems. They also restored and resealed the exterior concrete walls and buttresses.

Through new projects, renovations and maintenance reserve projects, Cassell Coliseum has undergone approximately \$10 million in improvements over the past decade.

### THE HOKIES IN CASSELL


FAST FACTS	
Capacity	9,275
Seasons of Women's Basketball	42nd
Virginia Tech record	412-200
ACC record	33-81
Record under Kenny Brooks	42-15

The athletics department has taken out some seats to make room for more seating for the handicapped, and also renovations in certain areas forced the need to eliminate some seating. The capacity of the building now sits at nearly 9,275.

Cassell Coliseum today ranks as one of the most difficult places for opposing teams to play and is considered one of the best home environments in all of college sports.

### **CARILION CLINIC COURT**

The court at Cassell Coliseum received a makeover during the summer months in 2017. Three iconic campus landmarks, Torgersen Bridge, Burruss Hall and the Pylons are depicted on the court, in addition to a Hokie Stone design surrounding the playing surface. Featured prominently near midcourt is the logo of Carilion Clinic, a proud supporter of Virginia Tech Athletics. The court was named Carilion Clinic Court at Cassell Coliseum as part of the partnership between Carilion Clinic and Virginia Tech Athletics.



# **ACTIVE STARTS**

	<u>2018-19</u>	Streak	<b>Career</b>
Trinity Baptiste	18	18	18
Taylor Emery	33	43	69
Aisha Sheppard	10	10	20
Chloe Brooks	-	-	-
Dara Mabrey	33	33	33
Kendyl Brooks	19	-	46
Regan Magarity	33	80	127
Kaela Kinder	-	-	-
Michelle Berry	-	-	8
Rachel Camp	16	1	74
Alexis Jean	3	1	30
Erinn Brooks	-	-	1

•Forward Regan Magarity passed former teammate Vanessa Panousis, Virginia Tech's all-time leading 3-point shooter for most career starts with her 123rd in the win over Wake Forest.

• Streaks are calculated as such; games missed due to illness, injury or coaches decisions are counted as games that were not started by that student-athlete.

# ALL-TIME BLOCKS AT VT

PLAYER	Years	Blocks
leva Kublina	2000-04	256
Susan Walvius	1982-86	204
<b>Regan Magarity</b>	2014-pres	182
Kim Seaver	1996-00	136
Taijah Campbell	2012-16	135
Jenny Root	1991-95	133
Erin Gibson	2001-05	122
Michelle Bain	1984-88	109
Amber Hall	2005-09	105
Kerri Gardin	2002-06	91

# **RECORD BY CONFERENCE**

Conference	Record
Atlantic Sun (USC Upstate, Liberty)	2-0
Atlantic 10 (Dayton)	1-0
Big East (Villanova)	0-0
Big South (Radford, Longwood)	2-0
Big Ten (Rutgers, Ohio State)	2-0
Metro Atlantic (Monmouth)	1-0
Northeast Conference (Mt. St. Mary's	s) 1-0
Southern Conference (Chattanooga)	) 1-0
Sun Belt (Georgia Southern)	1-0

#### **EMERY THE QUICKEST TO 1,000 POINTS IN HOKIES HISTORY**

• Senior guard Taylor Emery etched her name into the record books once again this past Thursday when she recorded her 1,000th career point joining 26 other women who have done so in Blacksburg.

• Emery took just 55 games to accomplish the feat, smashing Tere Williams' record of 71 as the fastest to reach the milestone. The Tampa, Florida native has the highest career scoring average of any woman in Virginia Tech history at 17.9 points per game.

#### THE NEW RIVER VALLEY BELONGS TO THE HOKIES

• Tech has dominated the matchup with nearby Radford, particularly in recent years, winning nine straight meetings by an average margin of 21.1 points.

- After the Dec. 4, 2018 victory, Tech now leads the series 28-9.

Taylor Emery's 21 points lifted the Hokies to a gritty 55-44 win on Carilion Clinic Court.
 Regan Magarity also secured 16 rebounds for the Hokies who improved to 9-0 on the season with the win.

#### HOKIES CONTINUE TO FIND SUCCESS IN ACC/BIG TEN CHALLENGE

• The Hokies, who defeated Rutgers 67-51 on Nov. 28 have now won four straight in the competition by an average margin of 19.2 points per game.

• The matchup with Rutgers was the first for the programs in the competition, and the first in the series since 2004 when both schools were members of the Big East conference.

• Tech is 7-6 all-time in the Challenge and have a remarkably close margin in points scored (VT 803, opponents 777).

• The Hokies have now defeated Rutgers, Illinois, Nebraska and Penn State in consecutive seasons in the competition.

#### COACH BROOKS REACHES MILESTONE IN BLACKSBURG

Hokies' Head Coach Kenny Brooks earned his 50th win since moving to Blacksburg in 2016 with the squad's 85-57 victory over Richmond at the UCF Thanksgiving Tournament.

- Brooks needed just 78 games to reach the feat.

- He now stands at 395 career victories, earning the first 337 at his alma mater, James Madison.

#### FLORIDIANS SHINE IN HOME STATE AT UCF THANKSGIVING TOURNAMENT

• The Virginia Tech roster features four student-athletes from the Sunshine State and two, Taylor Emery and Trinity Baptiste showed out in Orlando.

• Emery scored 22 points and grabbed 7 rebounds in the Hokies' win over Villanova on Saturday. Then on Sunday the Tampa native went a perfect 10 for 10 from the free throw line for the second time in her career, scoring 13 points as Tech easily defeated Richmond.

- Baptiste scored two field goals Saturday, including the game-winning and-one with 2.8 seconds on the clock. Sunday against Richmond, the forward had a game-high 24 points, including three triples as she recorded a double-double.

#### DOMINANT AT HOME

• The Hokies have recorded 50 consecutive non-conference victories at home dating back to a 74-42 victory over Longwood on 12/06/14.

#### **RECORD WATCH - SOME MILESTONES THAT COULD BE MET IN 2018-19**

- Rachel Camp is chasing down 1,000 career points: She stands at 879.

• Taylor Emery seeks to become just the second player to ever reach the 1,000-point plateau in two seasons. The senior has 886 points since joining the Hokies in 2017.

 Coach Brooks is quickly approaching his 400th career victory beginning the season with 380. Earlier this season he recorded his 50th victory at Virginia Tech, a 85-57 victory over Richmond at the UCF Thanksgiving Tournament.

# CAREER 3-PT FG MADE

PLAYER	3FG	YEARS
Vanessa Panousis	269	2013-17
Carrie Mason	200	2002-06
Lindsay Biggs	188	2006-10
Kendyl Brooks	160	2016-pres
Sarah Hicks	157	1997-02
Taylor Emery	144	2017-pres
Hannah Young	139	2012-16
Aisha Sheppard	132	2017-pres
Jeni Garber	127	1988-91
Monet Tellier	101	2010-14
Regan Magarity	101	2014-pres

# **CAREER DBL-DBLS**

PLAYER	TOTAL	YEARS
<b>Regan Magarity</b>	54	2014-pres
Kerri Gardin	26	2002-06
Tere Williams	26	1997-01
Renee Dennis	25	1983-87
Jenny Root	24	1991-95
Uju Ugoka	20	2012-14
Susan Walvius	19	1982-86
leva Kublina	19	2000-04
Missy Sallade	18	1986-90
Sidney Cook	17	2014-17

#### DOUBLE-DOUBLES IN THE SAME GAME

Player	<u>Total</u>
1. Regan Magarity & Sidney Cook	6
2. Regan Magarity & Trinity Baptiste	e 5
3. Missy Sallade & Amy Byrne	4
Regan Magarity & Trinity Baptiste	5
5. Christi Osbourne & Jenny Root	3
Joyce Waddy & Susan Walvius	3
Karen Garbis & Peg Bunger	3

### **CURRENT DBL-DBLS**

PLAYER	2018-19	CAREER
Trinity Baptiste	7	7
Taylor Emery	1	2
Aisha Sheppard	0	0
Chloe Brooks	-	-
Dara Mabrey	0	0
Kendyl Brooks	0	0
Regan Magarity	22	54
Kaela Kinder	0	0
Rachel Camp	0	5
Alexis Jean	0	3
Erinn Brooks	0	0

#### JEAN BACK IN ACTION

 Senior forward Alexis Jean returned to the floor in the Hokies; 67-51 victory over Rutgers in the ACC/Big Ten Challenge, scoring her only field goal attemmpt in seven minutes of work.

- It was her first appearance of the season following a shoulder injury which occured in practice before the season tipped off.

- Jean averaged 8.8 points and 6.1 rebounds per game last season, her first with the Hokies.

#### HOT OUT OF THE GATE

• The Hokies dropped 96 points in the season opening win over USC Upstate. It was the most since Tech poured in 99 against Wagner in last season's opener.

- The 60 second half points were the most since at least 2016 when Kenny Brooks took the helm of the program.

• Tech has 10 wins in its history by a 50-point margin, with two of those coming under Coach Brooks.

• The Hokies made 13 triples against the Spartans, the most of any contest of the season so far.

#### THAT'S THE WAY TO START A CAREER

Sophomore forward Trinity Baptiste came off of the bench to record a double-double in her first career game with the Hokies, tallying 10 points an 10 rebounds. It was the first time since 1981 that a player recorded a double-double to open the season as a newcomer.
She then repeated the feat in the Hokies' second game against Georgia Southern, going for 13 points and 12 rebounds.

#### **ALREADY MAKING HISTORY TOGETHER**

• Forwards Regan Magarity and Trinity Baptiste have already carved out some history, recording concurrent double-doubles three times in 2018-19. That tally is already tied for third in the annals of Virginia Tech women's basketball history.

#### THREE DOUBLE-DOUBLES IN ONE NIGHT

• Tech's trio of Regan Magarity (18 points, 11 rebounds), Trinity Baptiste (13 points, 12 rebounds) and Taylor Emery (14 points, 10 rebounds) each recorded double-doubles in the Hokies' 78-49 victory over Georgia Southern.

• It was the fourth time in program history that the feat had been accomplished, and the first since 1986.

#### ALEXIS JEAN BACK IN THE STARTING LINEUP

• Senior Alexis Jean, who had been limited all season with a shoulder injury, returned to the starting lineup in the Hokies' last contest against Florida State.

- She played 30 minutes, scoring 8 points and grabbing 5 rebounds.

#### LINING IT UP FROM DEEP

• This season's Hokies roster is perhaps the most prolific in school history when it come to shooting the long ball. Three players (Kendyl Brooks, Taylor Emery and Aisha Sheppard) are in the top 10 all-time when it comes to 3-point shooting. Forward Regan Magarity is also on the cusp of cracking the top 10, a feat she should accomplish by the end of the season.

• In each of Kenny Brooks' previous seasons in Blacksburg, his teams have reset the program record for triples in a season.

#### IN A CATEGORY OF HER OWN

• Forward Regan Magarity has quietly put together one of the best careers for a women's basketball player in Virginia Tech program history. Already the all-time leader in rebounds, Magarity reached 1,000 career rebounds in the Hokies' win over Mount St. Mary's, joining six other women as active players with 1,000 boards.

• Magarity also owns the most double-doubles of any Hokie (45) a mark which places her sixth amongst active players.

- In 2018-19, she is averaging 12.2 rebounds per game

#### **3-POINT QUEENS**

• In the comeback victory over Ohio State, the Hokies knocked down 15 3-pointers, tying the program mark which was first achieved Feb. 26, 2017 when the Hokies defeated Boston College on the road 82-79.

- Against Longwood, Tech broke the school record with 16 made triples.

• As a team, the Hokies are shooting .381 from deep, the best mark in the conference.

#### THE QUEEN HERSELF

• Freshman Dara Mabrey leads the ACC in 3-point field goal percentage, shooting the long ball at a clip of .481.

- She made her debut in the league with five triple at Miami and in her last game at Pitt, the Belmar, New Jersey native knocked down a career best six.

#### FIRST TIME ON THE ROAD, A LITTLE NERVY FOR THE HOKIES

• Tech opened the season 2-0 at home before travelling outside the confines of Cassell Coliseum, up I-81 to take on Liberty in Lynchburg, Virginia.

• The Hokies bested a quality Flames squad that featured in the 2018 NCAA Tournament 72-61.

• Four players were in double figures that night as Tech moved to 3-0 on the season; Taylor Emery (13), Dara Mabrey (13), Trinity Baptiste (12) and Rachel Camp (10).

#### MABREY, A TRUE FRESHMAN AND A TRUE TALENT

• Dara Mabrey has started each of the Hokies' contests so far and has acquitted herself well, averaging 13.7 points and shooting .500 from the floor in 26 minutes of work each night.

• Mabrey, the youngest of three in a basketball family, has an older sister Marina who plays for ACC foe Notre Dame and an older sister Michaela who also played hoops for the Fighting Irish.

• The Belmar, New Jersey native went off for 26 points against Monmouth, a school just minutes from her hometown. She knocked down 4 of 6 shots from beyond the arc in that contest and also grabbed 7 rebounds.

#### FREQUENT FLYERS

 The trip to Miami is already the Hokies' third venture to Florida this season following the two-game UCF Thanksgiving Tournament that the Hokies won and the West Palm Invitational that saw Tech knock off Dayton and Ohio State.

• Last season the Hokies competed in the Paradise Jam which was relocated to Melbourne, Florida due to hurricanes affecting the Virgin Islands. Additionally in 2017-18, the Hokies had road contests at Miami and Florida State.

#### HOKIES MAKE DEBUT IN FINAL COACHES POLL OF THE YEAR

• The Hokies are garnering votes in the AP Poll as they have all season, receiving 59 votes, leading the 'receiving votes' category.

• Tech made its debut on Monday, Dec. 31 in the USA Today Coaches Poll, coming in at he 25 spot.

# **0 TRINITY BAPTISTE**

TRINITY BAPTSITE'S CAREER STATISTICS

Forward | 6-0 | So.

Tampla, Fla. (Hillsborough/Northwest Florida State College)

Points24 vs. Richmond, 11/26/18PointsMinutes41, at NC State, 1/20/19MinutesFG Made9 2x, last vs. Longwood, 12/29/18FG MadeFG Attempts15 2x, last vs. Longwood, 12/29/18FG Attempts3-pt FG Made3 2x, last at NC State, 1/20/193-pt FG Made3-pt FG Attempts4, at NC State, 1/20/193-pt FG Attempts3-pt FG Attempts10, vs Miami, 2/21/19FT MadeFT Attempts12, vs Miami, 2/21/19FT AttemptsRebounds16 vs. Notre Dame, 1/16/19ReboundsAssists4, 2x last vs Virginia, 2/28/19AssistsBlocks2 vs. Georgia Southern, 11/12/18Blocks	AT VIRGINIA TECH)	CAREER HIGHS (AT \		SEASON HIGHS
FG Made9 2x, last vs. Longwood, 12/29/18FG MadeFG Attempts15 2x, last vs. Longwood, 12/29/18FG Attempts3-pt FG Made3 2x, last at NC State, 1/20/193-pt FG Made3-pt FG Attempts4, at NC State, 1/20/193-pt FG Attempts3-pt FG Attempts10, vs Miami, 2/21/19FT MadeFT Attempts12, vs Miami, 2/21/19FT AttemptsRebounds16 vs. Notre Dame, 1/16/19ReboundsAssists4, 2x last vs Virginia, 2/28/19Assists	24 vs. Richmond, 11/26/18	Points 24	24 vs. Richmond, 11/26/18	Points
FG Attempts15 2x, last vs. Longwood, 12/29/18FG Attempts3-pt FG Made3 2x, last at NC State, 1/20/193-pt FG Made3-pt FG Attempts4, at NC State, 1/20/193-pt FG AttemptsFT Made10, vs Miami, 2/21/19FT MadeFT Attempts12, vs Miami, 2/21/19FT AttemptsRebounds16 vs. Notre Dame, 1/16/19ReboundsAssists4, 2x last vs Virginia, 2/28/19Assists	41, at NC State, 1/20/19	Minutes 4	41, at NC State, 1/20/19	Minutes
3-pt FG Made3 2x, last at NC State, 1/20/193-pt FG Made3-pt FG Attempts4, at NC State, 1/20/193-pt FG Attempts3-pt FG Attempts10, vs Miami, 2/21/19FT MadeFT Attempts12, vs Miami, 2/21/19FT AttemptsRebounds16 vs. Notre Dame, 1/16/19ReboundsAssists4, 2x last vs Virginia, 2/28/19Assists	9 2x, last vs. Longwood, 12/29/18	FG Made 9	9 2x, last vs. Longwood, 12/29/18	FG Made
3-pt FG Attempts4, at NC State, 1/20/193-pt FG AttemptsFT Made10, vs Miami, 2/21/19FT MadeFT Attempts12, vs Miami, 2/21/19FT AttemptsRebounds16 vs. Notre Dame, 1/16/19ReboundsAssists4, 2x last vs Virginia, 2/28/19Assists	15 2x, last vs. Longwood, 12/29/18	FG Attempts 15	15 2x, last vs. Longwood, 12/29/18	FG Attempts
FT Made10, vs Miami, 2/21/19FT MadeFT Attempts12, vs Miami, 2/21/19FT AttemptsFT Attempts16 vs. Notre Dame, 1/16/19ReboundsAssists4, 2x last vs Virginia, 2/28/19Assists	3 2x, last at NC State, 1/20/19	3-pt FG Made 3	3 2x, last at NC State, 1/20/19	3-pt FG Made
FT Attempts12, vs Miami, 2/21/19FT AttemptsRebounds16 vs. Notre Dame, 1/16/19ReboundsAssists4, 2x last vs Virginia, 2/28/19Assists	4, at NC State, 1/20/19	3-pt FG Attempts 4,	4, at NC State, 1/20/19	3-pt FG Attempts
Rebounds     16 vs. Notre Dame, 1/16/19     Rebounds       Assists     4, 2x last vs Virginia, 2/28/19     Assists	10, vs Miami, 2/21/19	FT Made 10	10, vs Miami, 2/21/19	FT Made
Assists         4, 2x last vs Virginia, 2/28/19         Assists	12, vs Miami, 2/21/19	FT Attempts 11	12, vs Miami, 2/21/19	FT Attempts
	16 vs. Notre Dame, 1/16/19	Rebounds 10	16 vs. Notre Dame, 1/16/19	Rebounds
Blocks 2 vs. Georgia Southern, 11/12/18 Blocks	4, 2x last vs Virginia, 2/28/19	Assists 4,	4, 2x last vs Virginia, 2/28/19	Assists
	2 vs. Georgia Southern, 11/12/18	Blocks 2	2 vs. Georgia Southern, 11/12/18	Blocks
Steals 3, at Boston College, 2/3/19 Steals	3, at Boston College, 2/3/19	Steals 3,	3, at Boston College, 2/3/19	Steals

Year	GP	GS	FGM	FG%	3FGM	3FG%	FT%	Reb	Avg.	Ast.	Avg.	то	Blk	Stl	Pts	Avg.	Min
18-19	33	18	119	.492	20	.571	.857	245	7.4	49	1.5	67	8	27	336	10.2	899
Career	33	18	119	.492	20	.571	.857	245	7.4	49	1.5	67	8	27	336	10.2	899

14 10.2 336 10.2

7 9 7.4 4 3 5 160 245 7.4 98 49 67

#### **TRINITY BAPTISTE'S CAREER HIGHLIGHTS**

 Recorded a double-double in her first appearance for the Hokies with 10 points and 10 rebounds against USC Upstate. It was the first season opening double-double for a newcomer since 1981.

She then tallied another double-double in the second game of the season with 13 points and 12 rebounds against Georgia Southern.

 Scored the game-winner in the comeback win against Villanova in the UCF Thanksgiving Tournament, a three-point play with 2.8 ticks left on the clock.

 Scored a career-best 24 points in the Hokies' win over Richmond in Orlando, also grabbing 11 rebounds.

 Entered the starting lineup on Jan. 6 against Virginia and has started each of the past six games

#### PRIOR TO VIRGINIA TECH

Baptiste came to the Hokies from Northwest Florida State College where she played one season, earning first-team all-conference honors, and she was picked to the national tournament's first team.

She was a 1,000-point scorer in two seasons at Hillsborough High

							,													
				Tota	u	3-Poir	iters	Free th	rows		Rebou	nds	1							
Opponent	Date	gs	min	fg-fga	pct	3fg-fga	pct	ft-fta	pct	off	def	tot	avg	pf	а	t/o	blk	sti	pts	avg
USC UPSTATE	11/06/18		25	4-8	.500	0-0	.000	2-2	1.000	5	5	10	10.0	3	0	3	0	0	10	10.0
GA. SOUTHERN	11/10/18		24	4-8	.500	0-0	.000	5-6	.833	5	7	12	11.0	2	0	3	2	0	13	11.5
at Liberty	11/13/18		28	5-10	.500	0-0	.000	2-2	1.000	1	5	6	9.3	1	2	0	0	1	12	11.7
MONMOUTH	11/16/18		19	3-5	.600	0-2	.000	7-7	1.000	2	6	8	9.0	3	2	1	1	0	13	12.0
CHATTANOOGA	11/19/18		19	2-2	1.000	0-0	.000	2-2	1.000	0	5	5	8.2	5	2	3	0	0	6	10.8
vs Villanova	11/24/18		22	2-7	.286	0-0	.000	1-1	1.000	4	1	5	7.7	3	1	0	0	1	5	9.8
vs Richmond	11/25/18		28	9-15	.600	3-3	1.000	3-5	.600	3	8	11	8.1	2	2	3	1	1	24	11.9
RUTGERS	11/28/18		25	2-7	.286	0-0	.000	0-0	.000	2	3	5	7.8	2	0	2	0	1	4	10.9
RADFORD	12/04/18		17	0-4	.000	0-0	.000	0-0	.000	1	2	3	7.2	4	0	1	0	0	0	9.7
MT. ST. MARY'S	12/16/18		21	7-10	.700	0-1	.000	2-2	1.000	0	2	2	6.7	4	0	2	1	0	16	10.3
vs DAYTON	12/20/18		26	4-10	.400	1-1	1.000	5-7	.714	2	6	8	6.8	3	0	3	0	0	14	10.6
vs Ohio State	12/21/18		28	5-12	.417	0-1	.000	2-2	1.000	3	7	10	7.1	3	0	0	0	2	12	10.8
LONGWOOD	12/29/18		28	9-15	.600	2-2	1.000	2-2	1.000	7	4	11	7.4	1	4	0	0	0	22	11.6
at Miami	01/03/19		25	2-6	.333	1-2	.500	0-0	.000	1	5	6	7.3	4	0	1	1	1	5	11.1
SYRACUSE	01/06/19		28	2-6	.333	0-0	.000	0-0	.000	3	6	9	7.4	4	1	4	0	1	4	10.7
at Virginia	01/10/19	٠	32	1-4	.250	1-2	.500	4-4	1.000	2	5	7	7.4	5	0	3	0	1	7	10.4
NOTRE DAME	01/16/19	٠	31	3-9	.333	1-1	1.000	4-4	1.000	7	9	16	7.9	2	0	1	0	1	11	10.5
at #8 NC State	01/20/19	٠	41	5-8	.625	3-4	.750	0-0	.000	0	5	5	7.7	2	1	4	0	2	13	10.6
NORTH CAROLINA	01/24/19	٠	28	3-8	.375	0-3	.000	2-3	.667	5	2	7	7.7	4	0	1	1	0	8	10.5
FLORIDA ST.	01/27/19	٠	37	7-10	.700	2-2	1.000	0-0	.000	2	3	5	7.6	4	2	4	0	0	16	10.8
at Pitt	1/31/19	٠	22	3-7	.429	1-1	1.000	0-0	.000	5	4	9	7.6	5	3	3	0	0	7	10.6
at Boston College	02/03/19	٠	33	2-4	.500	0-0	.000	3-6	.500	0	2	2	7.4	3	1	2	0	3	7	10.4
LOUISVILLE	02/10/19	٠	31	2-4	.500	0-0	.000	0-0	.000	3	4	7	7.3	2	1	0	0	1	4	10.1
at Duke	02-14-19	٠	28	2-6	.333	0-0	.000	2-2	1.000	1	7	8	7.4	1	2	1	0	2	6	10.0
at Georgia Tech	02/17/19	٠	26	1-7	.143	0-0	.000	4-4	1.000	3	3	6	7.3	4	2	3	0	2	6	9.8
MIAMI	02/21/19	٠	26	2-5	.400	2-3	.667	10-12	.833	3	3	6	7.3	3	3	0	1	1	16	10.0
at County University	02/24/19	٠	23	5-5	1.000	1-1	1.000	0-0	.000	2	4	6	7.2	4	1	5	0	1	11	10.1
VIRGINIA	02/28/19	٠	38	2-4	.500	0-0	.000	4-4	1.000	2	3	5	7.1	0	4	5	0	1	8	10.0
WAKE FOREST	03/03/19	٠	28	2-7	.286	0-1	.000	0-0	.000	1	5	6	7.1	2	3	1	0	0	4	9.8
vs Wake Forest	03/06/19	٠	24	5-11	.455	1-1	1.000	1-1	1.000	5	10	15	7.4	3	4	1	0	1	12	9.9
vs County University	03/07/19	٠	27	5-6	.833	1-2	.500	2-2	1.000	2	5	7	7.4	5	0	2	0	1	13	10.0
FURMAN	03/21/19	٠	30	6-8	.750	0-2	.000	1-1	1.000	1	7	8	7.4	1	5	0	0	1	13	10.1
VCU	03/24/19		31	3-4	.750	0-0	.000	8-10	.800	2	7	9	7.4	4	3	5	0	1	14	10.2

THE STAT CREW SYSTEM

#00 Trinity Baptiste

me (as of Mar 27, 2019)

Virginia Tech Individual Game-by-G All games

Games played: 33 Minutes/game: 27.2 Points/game: 10.2 FG Pct: 49.2 3FG Pct: 57.1 FT Pct: 85.7

VCU Totals

03/24/19 31 899 3-4 119-242 .750 0-0 .000 8-10 78-91 .800

18

Rebounds/game: 7.4 Assists/game: 1.5 Turnovers/game: 2.0 Assist/turnover ratio: 0.7 Steals/game: 0.8 Blocks/game: 0.2

2 85

g

# **1 TAYLOR EMERY**

• Guard | 5-10 | Sr.

Tampla, Fla. (Freedom/Tulane/Gulf Coast State College)

SEASON HIGHS		CAREER HIGHS (A	AT VIRGINIA TECH)
Points	35, vs. Clemson, 3/7/19	Points	35, vs. Clemson, 3/7/19
Minutes	45, vs. Clemson, 3/7/19	Minutes	45, vs. Clemson, 3/7/19
FG Made	13, vs. Clemson, 3/7/19	FG Made	13, vs. Clemson, 3/7/19
FG Attempts	28, vs. Clemson, 3/7/19	FG Attempts	28, vs. Clemson, 3/7/19
3-pt FG Made	5, 2x, last at Virginia, 1/10/19s	3-pt FG Made	6, vs. Duke, 1/11/18
3-pt FG Attempts	11, vs. Clemson, 3/7/19	3-pt FG Attempts	11, 2x last vs. Clemson, 3/7/19
FT Made	10, 2x last vs. Richmond, 11/24/18	FT Made	10, 3x last vs. Miami, 2/21/19
FT Attempts	10, vs. Miami, 2/21/19	FT Attempts	10, 4x last vs. Miami, 2/21/19
Rebounds	10, 2x last at. Miami, 1/4/19	Rebounds	10, 3x last at Miami, 1/3/19
Assists	6, vs. Virginia, 2/28/19	Assists	6, at North Carolina, 2/08/18
Blocks	2, vs Louisville, 2/10/19	Blocks	2, 3x vs Louisville, 2/10/19
Steals	3, 3x last vs Virginia, 2/28/19	Steals	5, vs. West Virginia, 3/30/18

#### TAYLOR EMERY'S CAREER STATISTICS

Year	GP	GS	FGM	FG%	3FGM	3FG%	FT%	Reb	Avg.	Ast.	Avg.	то	Blk	Stl	Pts	Avg.	Min
17-18	36	36	234	.491	69	.388	.857	164	4.6	58	1.6	52	17	41	667	18.5	1198
18-19	33	33	216	.434	75	.389	.849	175	5.3	67	2.0	62	9	28	625	18.9	1127
Career	69	69	452	.462	144	.388	.853	339	4.9	125	1.8	114	26	69	1292	18.7	2325

#### TAYLOR EMERY'S CAREER HIGHLIGHTS

 Named All-ACC second team in 2017-18 after averaging 18.5 points

• Scored 667 points, the highest single season tally ever for a Hokie. Her 234 field goals were also a program record. Emery will bid to become just the second Hokie to amass 1,000 points over a two season span, the first being Renee Dennis, Tech's all-time leading scorer (1,791)

WNIT All-Tournament Team member 2018

 Scored a career best 32 points at Cassell Coliseum versus Virginia

 Recorded her 1,000th point against UNC. She reached that mark in just 55 games, setting the school record, breaking Tere Williams' previous mark of 71.

• Ranks in the top 10 in Virginia Tech history in 3-pointers made, in just two seasons of action

All-ACC Academic Team member

#### 2018-19 HIGHLIGHTS

Fourth in the ACC at 17.6 ppg

 Recorded her 1,000th point becoming the 27th player in program history to accomplish the feat.

 Has two double-doubles on the season, in the win over Georgia Southern and in the Hokies' trip to Miami.

• Emery has scored in double figures in 23 of Tech's 25 games and eclipsed the 20-point mark 11 times. The senior guard has dropped a season best 27 points on three occasions.

#### **PRIOR TO VIRGINIA TECH**

• Began her career at Tulane where she played for one season, recording eight double figure scoring performances, was the American Athletic Conference's Freshman of the Week twice anf earned AAC All-Freshman team honors.

 Emery also played at Gulf Coast State College for one season prior to her arrival in Blacksburg. She averaged 19 points en route to earning Region 8 Co-Player of the Year. In addition, Emery was named the Region Tournament MVP, National Tournament MVP, WBCA Player of the Year, Spalding NJCAA

THE STAT CREW SYSTEM
Virginia Tech Individual Game-by-Game (as of Mar 27, 2019)
All games

#### #01 Taylor Emery

				Total		3-Poin	ters	Free th	rows		Rebou	nds								
Opponent	Date	gs	min	fg-fga	pct	3fg-fga	pct	ft-fta	pct	off	def	tot	avg	pf	а	t/o	blk	stl	pts	avg
USC UPSTATE	11/06/18	٠	24	7-14	.500	4-9	.444	0-0	.000	3	4	7	7.0	0	1	2	1	1	18	18.0
GA. SOUTHERN	11/10/18	•	29	5-11	.455	3-6	.500	1-2	.500	0	10	10	8.5	1	3	1	0	0	14	16.0
at Liberty	11/13/18	•	26	5-8	.625	1-2	.500	2-3	.667	1	2	3	6.7	4	4	3	0	0	13	15.0
MONMOUTH	11/16/18	٠	31	3-13	.231	2-4	.500	1-2	.500	3	2	5	6.3	1	4	0	0	1	9	13.5
CHATTANOOGA	11/19/18	٠	35	8-16	.500	1-5	.200	3-5	.600	2	5	7	6.4	1	3	2	0	0	20	14.8
vs Villanova	11/24/18	٠	38	7-20	.350	4-7	.571	4-5	.800	4	3	7	6.5	0	0	0	0	1	22	16.0
vs Richmond	11/25/18	٠	29	1-4	.250	1-4	.250	10-10	1.000	0	2	2	5.9	2	2	3	0	0	13	15.6
RUTGERS	11/28/18	•	31	6-9	.667	3-4	.750	7-9	.778	2	2	4	5.6	2	1	0	0	0	22	16.4
RADFORD	12/04/18	٠	37	6-17	.353	2-6	.333	7-7	1.000	1	1	2	5.2	0	1	2	0	2	21	16.9
MT. ST. MARY'S	12/16/18	٠	35	10-17	.588	0-3	.000	4-5	.800	3	3	6	5.3	2	2	2	0	1	24	17.6
vs DAYTON	12/20/18	٠	38	7-13	.538	0-2	.000	2-2	1.000	0	8	8	5.5	2	3	1	1	3	16	17.5
vs Ohio State	12/21/18	٠	38	7-15	.467	5-9	.556	8-8	1.000	0	4	4	5.4	1	4	2	0	1	27	18.3
LONGWOOD	12/29/18	٠	25	4-15	.267	3-9	.333	0-0	.000	1	4	5	5.4	2	2	1	1	1	11	17.7
at Miami	01/03/19	٠	35	8-19	.421	0-7	.000	4-4	1.000	4	6	10	5.7	3	1	1	1	1	20	17.9
SYRACUSE	01/06/19	٠	43	11-22	.500	3-8	.375	2-3	.667	3	4	7	5.8	3	5	2	0	0	27	18.5
at Virginia	01/10/19	٠	39	10-19	.526	5-9	.556	1-1	1.000	0	5	5	5.8	2	0	5	0	0	26	18.9
NOTRE DAME	01/16/19	٠	35	6-12	.500	1-2	.500	2-3	.667	1	4	5	5.7	3	2	1	0	0	15	18.7
at #8 NC State	01/20/19	٠	38	3-15	.200	1-5	.200	4-5	.800	0	2	2	5.5	2	1	2	0	0	11	18.3
NORTH CAROLINA	01/24/19	٠	37	7-19	.368	2-7	.286	1-1	1.000	2	3	5	5.5	3	2	1	0	1	17	18.2
FLORIDA ST.	01/27/19	٠	35	4-11	.364	1-4	.250	2-4	.500	2	4	6	5.5	2	0	3	0	0	11	17.9
at Pitt	1/31/19	٠	35	9-16	.563	3-6	.500	3-3	1.000	3	5	8	5.6	2	1	4	1	1	24	18.1
at Boston College	02/03/19	٠	26	4-7	.571	2-2	1.000	2-2	1.000	1	2	3	5.5	4	1	1	0	0	12	17.9
LOUISVILLE	02/10/19	٠	35	3-12	.250	0-4	.000	2-2	1.000	2	6	8	5.6	2	3	2	2	0	8	17.4
at Duke	02-14-19	٠	38	3-14	.214	1-5	.200	6-6	1.000	2	5	7	5.7	2	2	1	1	0	13	17.3
at Georgia Tech	02/17/19	٠	37	8-20	.400	3-6	.500	8-9	.889	2	2	4	5.6	3	2	5	0	3	27	17.6
MIAMI	02/21/19	٠	37	5-14	.357	4-6	.667	10-10	1.000	2	6	8	5.7	1	1	1	0	2	24	17.9
at County University	02/24/19	٠	38	7-20	.350	2-9	.222	0-0	.000	1	5	6	5.7	3	2	2	0	1	16	17.8
VIRGINIA	02/28/19	٠	39	7-12	.583	3-7	.429	2-4	.500	1	2	3	5.6	0	6	1	0	3	19	17.9
WAKE FOREST	03/03/19	٠	31	7-16	.438	3-7	.429	3-4	.750	1	2	3	5.5	4	2	3	0	2	20	17.9
vs Wake Forest	03/06/19	٠	24	8-14	.571	3-6	.500	7-8	.875	0	1	1	5.4	1	1	1	0	0	26	18.2
vs County University	03/07/19	٠	45	13-28	.464	4-11	.364	5-5	1.000	1	3	4	5.3	2	2	7	1	2	35	18.7
FURMAN	03/21/19	٠	31	10-19	.526	3-7	.429	0-0	.000	2	2	4	5.3	0	1	0	0	1	23	18.9
VCU	03/24/19	٠	33	7-17	.412	2-5	.400	5-7	.714	1	5	6	5.3	3	2	0	0	0	21	18.9
Totals		33	1127	216-498	.434	75-193	.389	118-139	.849	51	124	175	5.3	63	67	62	9	28	625	18.9

Games played: 33 Minutes/game: 34.2 Points/game: 18.9 FG Pct: 43.4 3FG Pct: 38.9 FT Pct: 84.9

# 2 AISHA SHEPPARD

 Guard | 5-9 | So. Alexandria, Va. (St. John's HS)



#### AISHA SHEPPARD'S CAREER STATISTICS

Year	GP	GS	FGM	FG%	3FGM	3FG%	FT%	Reb	Avg.	Ast.	Avg.	то	Blk	Stl	Pts	Avg.	Min
17-18	37	10	103	.389	76	.374	.743	61	1.6	46	1.2	64	16	30	308	8.3	743
18-19	33	10	77	.377	56	.368	.825	63	1.9	49	1.5	64	9	22	243	7.4	768
Career	70	20	180	.384	132	.372	.787	124	1.8	95	1.4	128	25	52	551	7.9	1511

#### AISHA SHEPPARD'S CAREER HIGHLIGHTS

 Sheppard earned the first start of her career at rival Virginia a season ago, scoring three points in 18 minutes of action

 The guard had a breakout game on the road at No. 5 Notre Dame where she hit seven 3-pointers, nearly tying the program record for a single game. Those 21 points stand as her career high.

• Hit the most 3-pointers for a fresgman in Tech history during the 2017-18 season with 76, breaking teammate Kendyl Brooks' record of 62 that was set the previous season.

#### 2018-19 HIGHLIGHTS

Started the season off with a 17 point game against USC Upstate.

 Was included in the starting lineup for the first time Sunday against No. 2 Louisville.

#### **PRIOR TO VIRGINIA TECH**

 Was the Gatorade Player of the Year for Washington DC
 Sheppard was also an ESPN HoodGurlz 5-star recruit, USA Today High School All-American, All-Metro Player of the Year.

THE STAT CREW SYSTEM
Virginia Tech Individual Game-by-Game (as of Mar 27, 2019)
All games

#### #02 Aisha Sheppard

				Tota	a	3-Poir	iters	Free th	rows		Rebou	inds								
Opponent	Date	gs	min	fg-fga	pct	3fg-fga	pct	ft-fta	pct	off	def	tot	avg	pf	а	t/o	blk	sti	pts	avg
USC UPSTATE	11/06/18		23	7-11	.636	3-7	.429	0-0	.000	1	3	4	4.0	1	2	5	0	2	17	17.0
GA. SOUTHERN	11/10/18		23	2-9	.222	1-8	.125	0-0	.000	1	4	5	4.5	2	3	1	2	1	5	11.0
at Liberty	11/13/18		12	1-3	.333	1-3	.333	3-4	.750	0	0	0	3.0	3	0	3	0	0	6	9.3
MONMOUTH	11/16/18		23	1-3	.333	1-2	.500	0-0	.000	1	1	2	2.8	0	2	1	0	1	3	7.8
CHATTANOOGA	11/19/18		28	3-6	.500	2-4	.500	1-1	1.000	0	5	5	3.2	3	6	1	1	1	9	8.0
vs Villanova	11/24/18		15	0-5	.000	0-3	.000	0-0	.000	0	1	1	2.8	0	2	1	0	0	0	6.7
vs Richmond	11/25/18		24	1-4	.250	1-4	.250	1-2	.500	0	1	1	2.6	1	1	2	0	0	4	6.3
RUTGERS	11/28/18		17	1-3	.333	1-2	.500	0-0	.000	0	1	1	2.4	3	1	1	0	1	3	5.9
RADFORD	12/04/18		21	3-5	.600	1-3	.333	6-8	.750	1	1	2	2.3	3	1	0	1	0	13	6.7
MT. ST. MARY'S	12/16/18		27	1-3	.333	1-2	.500	1-2	.500	0	3	3	2.4	1	1	4	0	1	4	6.4
vs DAYTON	12/20/18		16	2-6	.333	0-4	.000	0-0	.000	0	1	1	2.3	4	1	1	0	0	4	6.2
vs Ohio State	12/21/18		13	2-5	.400	2-3	.667	0-0	.000	0	0	0	2.1	2	1	0	0	1	6	6.2
LONGWOOD	12/29/18		25	4-9	.444	3-8	.375	2-2	1.000	2	2	4	2.2	0	2	2	0	0	13	6.7
at Miami	01/03/19		21	2-8	.250	1-5	.200	2-2	1.000	0	2	2	2.2	5	0	0	0	1	7	6.7
SYRACUSE	01/06/19		29	4-7	.571	4-6	.667	1-2	.500	0	3	3	2.3	5	2	4	0	2	13	7.1
at Virginia	01/10/19		30	2-10	.200	2-8	.250	0-0	.000	0	1	1	2.2	1	1	3	0	1	6	7.1
NOTRE DAME	01/16/19		23	1-5	.200	0-3	.000	2-2	1.000	0	0	0	2.1	0	0	3	0	0	4	6.9
at #8 NC State	01/20/19		17	2-3	.667	2-2	1.000	0-0	.000	0	2	2	2.1	3	1	4	0	1	6	6.8
NORTH CAROLINA	01/24/19		21	2-8	.250	2-6	.333	0-0	.000	0	1	1	2.0	1	0	3	0	1	6	6.8
FLORIDA ST.	01/27/19		16	1-2	.500	1-1	1.000	1-2	.500	0	1	1	2.0	3	1	2	0	0	4	6.7
at Pitt	1/31/19		17	1-4	250	1-4	250	0-0	000	0	0	0	19	1	2	1	0	1	3	6.5
at Boston College	02/03/19		17	5-8	.625	4-6	.667	0-0	.000	0	1	1	1.8	1	0	0	0	0	14	6.8
LOUISVILLE	02/10/19	٠	23	2-2	1 000	1-1	1.000	0-0	000	0	0	0	17	2	2	0	2	0	5	6.7
at Duke	02-14-19		29	2-6	333	2-6	333	0-0	000	0	0	0	17	0	0	0	1	1	6	67
at Georgia Tech	02/17/19	٠	25	1-6	.167	0-5	.000	2-2	1.000	0	1	1	1.6	4	2	2	0	0	4	6.6
MIAMI	02/21/19	٠	31	6-11	545	5-9	556	0-0	000	1	1	2	17	4	1	3	0	0	17	7.0
at County University	02/24/19		30	1-5	200	0-4	000	4-4	1 000	1	3	4	17	1	1	2	0	1	6	7.0
VIRGINIA	02/28/19		28	2-6	333	2-5	400	0-0	000	0	3	3	1.8	0	3	2	0	1	6	6.9
WAKE FOREST	03/03/19		29	4-9	444	3-7	429	1-1	1 000	Ő	1	1	1.8	ő	3	4	0	0	12	7.1
vs Wake Forest	03/06/19		30	2-10	200	1-5	200	0-0	000	0	4	4	1.8	2	4	4	0	1	5	7.0
vs County University	03/07/19		35	3-10	300	3-6	.500	2-2	1 000	0	4	4	1.9	4	1	3	0	3	11	7.2
FURMAN	03/21/19		20	3-8	.375	3-7	.429	0-0	000	0	3	3	1.9	3	1	1	1	0	9	7.2
VCU	03/24/19	•	30	3-4	750	2-3	667	4-4	1 000	0	1	1	1.9	2	1	1	1	0	12	7.4
Totals	00/24/10	10	768	77-204	377	56-152	368	33-40	825	8	55	63	1.9	65	49	64	9	22	243	7.4
		.0	. 50	11-204		001102	.000	00.40	.020	0	55	55	1.0	55		~	9	~~	2.10	1.5

Games played: 33 Minutes/game: 23.3 Points/game: 7.4 FG Pct: 37.7 3FG Pct: 36.8 FT Pct: 82.5 Rebounds/game: 1.9 Assists/game: 1.5 Turnovers/game: 1.9 Assist/turnover ratio: 0.8 Steals/game: 0.7 Blocks/game: 0.3

11

# **3 CHLOE BROOKS**

Guard | 5-10 | Fr. Harrisonburg, Va. (Spotswood)

	SEASON HIGHS (I	has not appeared yet)	CAREER HIGHS (	has not appeared yet)
	Points	-	Points	-
	Minutes	-	Minutes	-
66	FG Made	-	FG Made	-
	FG Attempts	-	FG Attempts	-
Notifinger 2	3-pt FG Made	-	3-pt FG Made	-
	3-pt FG Attempts	-	3-pt FG Attempts	-
	FT Made	-	FT Made	-
	FT Attempts	-	FT Attempts	-
	Rebounds	-	Rebounds	-
	Assists	-	Assists	-
	Blocks	-	Blocks	-
	Steals	-	Steals	-

#### CHLOE BROOKS' CAREER STATISTICS

Year	GP	GS	FGM	FG%	3FGM	3FG%	FT%	Reb	Avg.	Ast.	Avg.	то	Blk	Stl	Pts	Avg.	Min
18-19	-	-	-	-	-	-	-	-	-	-	-	-	-	-	-	-	-
Career	-	-	-	-	-	-	-	-	-	-	-	-	-	-	-	-	-

#### **CHLOE BROOKS' CAREER HIGHLIGHTS**

#### 2018-19 HIGHLIGHTS

Has not appeared this season.

#### **PRIOR TO VIRGINIA TECH**

- A 2016 Virginia state champion with Spotswood High
- Named All-District and All-Conference for her performances in both the 2016 and 2017 seasons
  At the Girls Got Game event in 2017, Brooks turned in an MVP performance

#### **OF NOTE**

Brooks is the second daughter of Hokies' Head Coach Kenny Brooks. Chloe's older sister Kendyl is a junior guard with the Hokies.

- Her uncle Cory Alexander played basketball at the University of Virginia before playing the NBA.

# **4 DARA MABREY**

 Guard | 5-7 | So. Belmar, N.J. (Manasquan)

	SEASON HIGHS		CAREER HIGHS	
	Points	26, 2x last at Boston College, 2/3/19	Points	26, 2x last at Boston College, 2/3/19
	Minutes	37, at Pitt, 1/31/19	Minutes	37, at Pitt, 1/31/19
( ) ( ) ( ) ( ) ( ) ( ) ( ) ( ) ( ) ( )	FG Made	9, vs. Monmouth, 11/16/18	FG Made	9, vs. Monmouth, 11/16/18
	FG Attempts	14, 2x last vs Louisville, 2/10/19	FG Attempts	14, 2x last vs Louisville. 2/10/19
	3-pt FG Made	6, 2x last vs Furman, 3/21/19	3-pt FG Made	6, 2x last vs Furman, 3/21/19
	3-pt FG Attempts	9, vs. North Carolina, 1/24/19	3-pt FG Attempts	9, vs. North Carolina, 1/24/19
	FT Made	8, at Boston College, 2/3/19	FT Made	8, at Boston College, 2/3/19
	FT Attempts	8, at Boston College, 2/3/19	FT Attempts	8, at Boston College, 2/3/19
	Rebounds	7, vs. Monmouth, 11/16/18	Rebounds	7, vs. Monmouth, 11/16/18
	Assists	6, 5x last vs Clemson, 2/26/19	Assists	6, 5x last vs Clemson, 2/26/19
	Blocks	1, 3x last vs Louisville, 2/10/19	Blocks	1, 3x last vs Louisville, 2/10/19
	Steals	2 4x, last at Pitt, 1/31/19	Steals	2 4x, last at Pitt, 1/31/19

Year	GP	GS	FGM	FG%	3FGM	3FG%	FT%	Reb	Avg.	Ast.	Avg.	то	Blk	Stl	Pts	Avg.	Min
18-19	33	33	124	.449	78	.467	.828	55	1.7	91	2.8	84	3	24	374	11.3	925
Career	33	33	124	.449	78	.467	.828	55	1.7	91	2.8	84	3	24	374	11.3	925

#### DARA MABREY'S CAREER HIGHLIGHTS

 Fourth in the country in 3-point field goal percentage (.470) and is on pace for a record setting season at Virginia Tech with 62 made triples on the season already.

The highly touted freshman started her first career game in the Hokies' season opening victory over USC Upstate, helping Tech a 96-45 victory. She had 18 points, 5 assists, 3 rebounds, 2 steals and a block in the game.

Led the team with a 26 point effort against Monmouth. She also had a career best 7 rebounds in that game.

• Was named the ACC's Rookie of the Week February 4 after averaging 24 points in two Virginia Tech road wins. She was 10 of 14 from beyond the arc.

ACC All-Freshman Team member

Set the single season record for 3's

#### PRIOR TO VIRGINIA TECH

 Two-time Gatorade Player of the Year from the state of New Jersev

Won two state titles at Manasquan High

#### **OF NOTE**

 Mabrey's older sister Marina is a guard at Notre Dame and the two have another sister Michaela who played basketball at Notre Dame as well.

The two faced each other at Cassell Coliseum on Jan. 16. Notre Dame won the game 80-51. Dara scored 5 points in 25 minutes on the court. Marina recorded 15 points in her club's victory.

vs County University FURMAN

Opponent USC UPSTATE

USC UPSTATE GA. SOUTHERN at Liberty MONMOUTH CHATTANOOGA vs Villanova vs Richmond putrceBe

RUTGERS

RADFORD

vs DAYTON

vs Ohio State

LONGWOOD

SYRACUSE SYRACUSE at Virginia NOTRE DAME at #8 NC State NORTH CAROLINA FLORIDA ST.

at Miam

at Pitt

at Duke

VCU Totals

at Boston College

at Georgia Tech at Georgia Tech MIAMI at County Universive VIRGINIA WAKE FOREST vs Wake Forest vs County University

LOUISVILLE

MT. ST. MARY'S

Rebounds/game: 1.7 Rebounds/game: 1.7 Assists/game: 2.8 Turnovers/game: 2.5 Assist/turnover ratio: 1.1 Steals/game: 0.7 Blocks/game: 0.1

.000 1-2 .500 .467 48-58 .828

THE STAT CREW SYSTEM Virginia Tech Individual Game-by-Game (as of Mar 27, 2019) All games

#04 Dara Mabrey

3-Pointers

Total

4.5

5-10 2-6 5-9

3-12

4-10

3-5

1-6

3-4

5-8 5-9 1-10

2-6 2-14 2-6 7-13

1-5 7-9 7-12

7-14 2-7

2-7 4-10 3-10 2-5 4-6 4-5 1-9 1-6 6-8 2-5

24 2-5 .400 0-0 925 124-276 .449 78-167

 .750
 2-2

 .625
 5-8

 .556
 5-6

 .100
 1-7

 .333
 2-5

 .143
 1-6

 .333
 1-4

 .538
 5-9

 .200
 1-3

 .778
 6-7

 .583
 4-7

 .583
 4-7

 .583
 4.7

 .500
 3.6

 .286
 2.6

 .400
 2.7

 .300
 3.7

 .400
 1.3

 .667
 4.6

 .800
 2.3

 .111
 0.6

 .167
 0.3

 .750
 6.7

 .400
 0.0

 1.000
 2-2

 .625
 2-2

 .833
 0-0

 .143
 0-0

 .400
 0-0

 .167
 0-0

 .250
 0-0

 .556
 0-0

 .333
 0-0

 .857
 2-2

 .571
 8-8

 .600
 0-2

11/06/18 \* 11/10/18 \* 11/13/18 \* 11/16/18 \* 11/19/18 \* 11/24/18 \* 11/25/18 \*

11/25/18 \* 26 11/28/18 \* 22 12/04/18 \* 26 12/16/18 \* 26

12/20/18 \* 12/21/18 \*

12/29/18 \* 01/03/19 \*

01/03/19 \* 01/06/19 \* 01/10/19 \* 01/16/19 \* 01/20/19 \*

01/24/19

01/27/19

1/31/19

02/03/19 36

03/24/19

 02/03/19
 36

 02/10/19
 33

 02/14/19
 25

 02/17/19
 35

 02/21/19
 33

 02/24/19
 32

 02/21/19
 32

 02/24/19
 32

 02/24/19
 32

 02/303/19
 30

 03/06/19
 27

 03/07/19
 37

 03/24/19
 25

 03/24/19
 25

 03/24/19
 24

33

Free throws

Rehr

 571
 8.8
 1.000
 1
 2
 3
 1.8

 333
 0-0
 0.00
 0
 1
 1
 1.8

 .333
 0-0
 0.00
 0
 0
 0
 1
 1

 .333
 0-0
 0.00
 0
 3
 3
 1.8

 .333
 1-2
 .000
 0
 1
 1
 1.7

 .333
 1-2
 .500
 0
 3
 3
 1.8

 .667
 0-0
 0.00
 1
 1
 1.8

 .667
 0-0
 0.00
 3
 3
 1.8

 .000
 0-0
 0.00
 1
 1
 1.8

 .667
 0-0
 .000
 2
 0
 2
 1.8

 .000
 0-0
 .000
 0
 1
 1
 1.8

 .000
 4-6
 .000
 0
 0
 0
 1
 1

 .000
 4-6
 .000
 0
 0

 Los
 tot
 avg

 0
 3
 3
 3.0

 0
 0
 1
 1
 2.0

 3
 0
 3
 3
 2.0

 1
 1
 6
 7
 3.5

 0
 2
 2
 3.2

 0
 1
 1
 1
 1
 1

 0
 2
 2
 3.2

 0
 1
 1
 2.8

3 2 5 0 2 3 4 0

2

2 4 2 6 4 0 1 0

2 0 2 3

0 0

2 0 1 0 3 6 11.3 0 2 2 0 1 18 11.5

0 0 0 1.7 5 2 5 0 1 5 11.3 6 49 55 1.7 58 91 84 3 24 374 11.3

5 12.8 10 12.6 0

10 12.0 17 12.9 15 13.1 3 12.4 6 12.0

5 19 11. 3 11.2 22 11.7 12/

17 12.6 6 12.3

 I
 Straintern
 Free traves
 Reference
 Ref

# **10 KENDYL BROOKS**

Guard | 5-10 | Jr. Harrisonburg, Va. (Spotswood)

	SEASON HIGHS		CAREER HIGHS	
	Points	11 vs. Rutgers, 11/29/18	Points	23, at Boston College, 2/26/17
all shi	Minutes	41, vs. Syracuse, 1/6/19	Minutes	41, vs. Syracuse, 1/6/19
	FG Made	3, 6x last at NC State, 1/20/19	FG Made	7, at Boston College, 2/26/17
	FG Attempts	11 vs. Georgia Southern, 11/10/18	FG Attempts	14, vs. Gardner-Webb, 12/05/18
	3-pt FG Made	3, 6x last at NC State, 1/20/19	3-pt FG Made	3 vs. Richmond, 11/26/18
	3-pt FG Attempts	11 vs. Georgia Southern, 11/10/18	3-pt FG Attempts	7, at Boston College, 2/26/17
	FT Made	3, 2x last vs. Rutgers, 11/29/18	FT Made	12, 2x last at Boston College, 2/26/18
A REAL	FT Attempts	3, 2x last vs. Rutgers, 11/29/18	FT Attempts	5, at Boston College, 2/26/17
CANED ESSIX	Rebounds	6, vs. USC Upstate, 11/06/18	Rebounds	6, 2x last vs. USC Upstate, 12/06/18
	Assists	4, vs. USC Upstate, 11/06/18	Assists	4, 3x last vs. USC Upstate, 12/06/18
	Blocks	2, vs. Radford, 12/04/18	Blocks	2, 3x vs. Radford, 12/04/18
	Steals	2, vs. USC Upstate, 11/06/18	Steals	2, 4x last vs. USC Upstate, 12/06/18
		• •		•
			!	

#### **KENDYL BROOKS' CAREER STATISTICS**

Year	GP	GS	FGM	FG%	3FGM	3FG%	FT%	Reb	Avg.	Ast.	Avg.	то	Blk	Stl	Pts	Avg.	Min
16-17	32	4	67	.312	62	.330	.444	61	1.9	18	0.6	26	4	11	200	6.3	721
17-18	37	24	57	.282	56	.284	.667	65	1.8	32	0.9	26	4	12	178	4.8	869
18-19	33	19	43	.279	42	.296	.700	69	2.1	29	0.9	27	7	19	135	4.1	764
Career	102	47	167	.292	160	.304	.613	195	1.9	79	0.8	79	15	42	513	5.0	2354

#### **KENDYL BROOKS' CAREER HIGHLIGHTS**

 Holds the Virginia Tech record for consecutive games with a made 3-pointer with 21 in span that began her freshman season and continued well into her sophomore season. Brooks 62 triples her freshman season was a record for rookies until teammate Aisha Sheppard broke that mark a season ago with 76.

#### 2018-19 HIGHLIGHTS

 Recorded her 150th 3-pointer in the Hokies' victory over Pitt Scored 11 points in the Hokies' ACC/Big Ten Challenge win

over Rutgers.

#### **PRIOR TO VIRGINIA TECH**

 Rated the 12th best guard in Virginia by MaxPreps Brooks played four years at Spotswood High where she wasa four-time All-District selection. She also earned All-Conference honors during her junior and senior season. Brooks and the Blazers won the Virginia state title in 2016.

#### **OF NOTE**

 Brooks is the oldest daughter of Tech's Head Coach Kenny Brooks. Kendyl's sister Chloe is a freshman guard for the Hokies.

 Her uncle Cory Alexander played basketball at the University of Virginia before playing the NBA.

THE STAT CREW SYSTEM
Virginia Tech Individual Game-by-Game (as of Mar 27, 2019)
All games

#10 Kendyl Brooks

•				Tota		3-Poin		Free th			Rebou									
Opponent	Date	gs	min	fg-fga	pct	3fg-fga	pct	ft-fta	pct	off	def	tot	avg	pf	a		blk	stl	pts	av
USC UPSTATE	11/06/18		25	2-8	.250	2-8	.250	0-0	.000	1	5	6	6.0	0	4	2	0	2	6	6.0
GA. SOUTHERN	11/10/18		26	2-11	.182	2-11	.182	0-0	.000	0	1	1	3.5	1	0	2	0	0	6	6.0
at Liberty	11/13/18		30	3-5	.600	3-5	.600	0-0	.000	0	0	0	2.3	2	1	0	1	0	9	7.0
MONMOUTH	11/16/18	•	29	2-7	.286	2-7	.286	0-0	.000	1	3	4	2.8	0	1	1	1	1	6	6.6
CHATTANOOGA	11/19/18	•	30	2-6	.333	2-5	.400	0-0	.000	0	0	0	2.2	5	0	4	1	1	6	6.6
vs Villanova	11/24/18	•	27	0-1	.000	0-1	.000	1-2	.500	1	2	3	2.3	4	1	0	0	0	1	5.1
vs Richmond	11/25/18		27	1-5	.200	1-4	.250	3-3	1.000	0	3	3	2.4	3	0	1	0	1	6	5.
RUTGERS	11/28/18		30	3-6	.500	2-5	.400	3-3	1.000	0	0	0	2.1	1	0	3	0	0	11	6.4
RADFORD	12/04/18	•	26	0-3	.000	0-2	.000	0-0	.000	0	3	3	2.2	1	1	0	2	0	0	5.
MT. ST. MARY'S	12/16/18	•	32	1-7	.143	1-5	.200	0-0	.000	0	6	6	2.6	1	1	0	0	3	3	5.4
vs DAYTON	12/20/18	•	29	3-9	.333	3-8	.375	0-0	.000	0	4	4	2.7	4	1	0	0	1	9	5.
vs Ohio State	12/21/18	٠	28	3-5	.600	3-5	.600	0-2	.000	0	0	0	2.5	3	1	1	0	1	9	6.0
LONGWOOD	12/29/18	٠	27	3-7	.429	3-7	.429	0-0	.000	0	2	2	2.5	2	1	0	0	0	9	6.3
at Miami	01/03/19	٠	22	0-4	.000	0-4	.000	0-0	.000	0	2	2	2.4	2	1	1	0	2	0	5.8
SYRACUSE	01/06/19	٠	41	2-8	.250	2-7	.286	0-0	.000	0	5	5	2.6	3	0	0	0	0	6	5.8
at Virginia	01/10/19	٠	27	1-4	.250	1-3	.333	0-0	.000	0	5	5	2.8	3	1	0	0	1	3	5.6
NOTRE DAME	01/16/19	٠	22	1-7	.143	1-7	.143	0-0	.000	0	1	1	2.6	2	1	4	0	0	3	5.5
at #8 NC State	01/20/19	٠	34	3-5	.600	3-5	.600	0-0	.000	0	3	3	2.7	2	2	1	0	0	9	5.1
NORTH CAROLINA	01/24/19	٠	16	0-4	.000	0-4	.000	0-0	.000	0	2	2	2.6	0	1	0	0	0	0	5.4
FLORIDA ST.	01/27/19		18	0-0	.000	0-0	.000	0-0	.000	0	4	4	2.7	2	3	2	0	0	0	5.
at Pitt	1/31/19		28	1-4	.250	1-4	.250	0-0	.000	0	3	3	2.7	0	0	1	0	1	3	5.0
at Boston College	02/03/19		12	0-1	.000	0-1	.000	0-0	.000	0	0	0	2.6	0	0	0	0	0	0	4.8
LOUISVILLE	02/10/19		16	2-3	.667	2-2	1.000	0-0	.000	0	1	1	2.5	4	1	0	0	0	6	4.8
at Duke	02-14-19		5	1-1	1.000	1-1	1.000	0-0	.000	0	0	0	2.4	3	0	1	0	0	3	4.8
at Georgia Tech	02/17/19		20	0-7	.000	0-7	.000	0-0	.000	0	0	0	2.3	2	1	0	0	1	0	4.6
MIAMI	02/21/19		12	0-3	.000	0-2	.000	0-0	.000	0	0	0	2.2	0	1	0	0	1	0	4.4
at County University	02/24/19		19	2-5	.400	2-5	.400	0-0	.000	0	1	1	2.2	2	0	2	1	0	6	4.4
VIRGINIA	02/28/19		17	0-2	.000	0-2	.000	0-0	.000	0	1	1	2.1	1	1	0	0	0	0	4.3
WAKE FOREST	03/03/19		16	0-3	000	0-3	000	0-0	000	0	0	0	21	1	0	0	1	0	0	4
vs Wake Forest	03/06/19		20	2-5	.400	2-4	.500	0-0	.000	0	6	6	2.2	2	1	1	0	2	6	4.3
vs County University	03/07/19		15	1-1	1 000	1-1	1.000	0-0	000	0	1	1	22	1	0	0	0	1	3	4 3
FURMAN	03/21/19		20	1-5	200	1-5	200	0-0	000	0	1	1	21	1	2	0	0	0	3	4
VCU	03/24/19		18	1-2	500	1-2	500	0-0	000	ő	1	1	2.1	3	1	0	0	0	3	4.
Totals		19	764	43-154	279	42-142	296	7-10	700	3	66	69	21	61	29	27	7	19	135	4
Games played: 33 Minutes/game: 23.2 Points/game: 4.1 FG Pct: 27.9 3FG Pct: 29.6 FT Pct: 70.0	Reboundsigame: 2.1 Assistigame: 0.9 Turnoversigame: 0.8 Assistitumover raito: 1.1 Stealsigame: 0.6 Biokoskgame: 0.2																			

# **11 REGAN MAGARITY**

Forward | 6-3 | r-Sr.

Norkkoping, Sweden (Igelstavikens Gymnasium)



#### **REGAN MAGARITY'S CAREER STATISTICS**

Year	GP	GS	FGM	FG%	3FGM	3FG%	FT%	Reb	Avg.	Ast.	Avg.	то	Blk	Stl	Pts	Avg.	Min
14-15	5	5	29	.569	0	.000	.600	53	10.6	9	1.8	15	8	3	70	14.0	153
15-16	24	19	61	.404	8	.235	.719	138	5.8	20	0.8	61	15	24	176	7.3	557
16-17	33	33	174	.510	33	.347	.684	316	9.6	32	1.0	82	51	25	446	13.5	1101
17-18	37	37	188	.439	37	.316	.691	357	9.6	53	1.4	113	52	42	489	13.2	1271
18-19	33	33	182	.479	23	.307	.703	426	12.9	76	2.3	65	56	39	470	14.2	1164
Career	132	127	634	.469	101	.312	.693	1290	9.8	190	1.4	336	182	133	1651	12.5	4246

#### REGAN MAGARITY'S CAREER HIGHLIGHTS

 Already holds the school record for rebounds, became the first player in program history to record 1,000

 The only woman in Virginia Tech history to record 1,000 points and 1,000 blocks

Is first all-time in double-doubles and is ranked third in blocks

- WNIT All-Tournament Team 2018
- All-ACC Academic two times (2017 & 2018)

#### 2018-19 HIGHLIGHTS

 Season rebound tally is already third most in a single season at Virginia Tech

- Leading the conference in rebounds at 12.6 per contest.
- Is sixth nationally in total rebounds with 314 to her credit.

• One of 10 active players nationwide to have 1,000 points and 1,000 rebounds

• Was named the ACC's Player of the Week on February 4 after dropping a career best 30 points in a win at Boston College and tallying two double-doubles in road victories that week.

All-ACC Second Team

 Set the ACC record for career rebounds and rebounds in a single season

#### **PRIOR TO VIRGINIA TECH**

 Played club baskletball with SBBK and earned Swedish All-Stars honors in 2010 and 2011.

Named Swedish MVP competing in the U-16 and U-20 national championships

#### **OF NOTE**

• Magarity comes from a basketball family. Her father Bill played hoops at University of Georgia and oplayed for the New York Nets in the ABA. Her mother played for the Swedish national team and her brother Will played at Davidson.

#### THE STAT CREW SYSTEM Virginia Tech Individual Game-by-Game (as of Mar 27, 2019) All games

#11 Regan Magarity

				Total		3-Poin	ters	Free th	rows		Rebou	inds								
Opponent	Date	gs	min	fg-fga	pct	3fg-fga	pct	ft-fta	pct	off	def	tot	avg	pf	а	t/o	blk	stl	pts	av
USC UPSTATE	11/06/18	٠	31	3-7	.429	0-1	.000	6-10	.600	5	10	15	15.0	1	4	1	1	0	12	12.
GA. SOUTHERN	11/10/18	•	21	9-13	.692	0-2	.000	0-0	.000	2	9	11	13.0	2	1	1	0	0	18	15.
at Liberty	11/13/18	٠	39	4-10	.400	1-3	.333	0-2	.000	2	13	15	13.7	1	0	1	1	2	9	13.
MONMOUTH	11/16/18	٠	31	6-14	.429	1-2	.500	0-0	.000	3	11	14	13.8	1	2	3	6	2	13	13.
CHATTANOOGA	11/19/18	٠	28	5-10	.500	1-1	1.000	4-4	1.000	3	11	14	13.8	3	1	4	2	0	15	13.
vs Villanova	11/24/18	٠	39	5-12	.417	1-3	.333	7-10	.700	3	13	16	14.2	1	2	0	0	1	18	14.
vs Richmond	11/25/18	٠	32	7-9	.778	0-1	.000	4-5	.800	2	13	15	14.3	4	4	3	0	0	18	14.
RUTGERS	11/28/18	٠	37	2-6	.333	0-2	.000	5-6	.833	2	12	14	14.3	2	2	2	1	0	9	14.
RADFORD	12/04/18	٠	38	2-10	.200	0-1	.000	0-0	.000	1	15	16	14.4	2	2	2	6	2	4	12.
MT. ST. MARY'S	12/16/18	٠	32	8-17	.471	1-3	.333	1-1	1.000	2	8	10	14.0	3	1	2	2	1	18	13.
vs DAYTON	12/20/18	٠	38	7-14	.500	2-5	.400	4-6	.667	0	10	10	13.6	3	5	1	1	4	20	14.
vs Ohio State	12/21/18	٠	40	6-13	.462	3-4	.750	0-0	.000	1	14	15	13.8	1	3	0	2	0	15	14.
LONGWOOD	12/29/18	٠	26	6-11	.545	0-1	.000	1-2	.500	5	13	18	14.1	2	4	1	3	1	13	14.
at Miami	01/03/19	٠	34	5-12	.417	0-3	.000	0-0	.000	2	5	7	13.6	4	3	2	1	0	10	13.
SYRACUSE	01/06/19	٠	44	8-11	.727	2-3	.667	0-0	.000	2	8	10	13.3	2	5	7	1	1	18	14.
at Virginia	01/10/19	٠	40	4-10	.400	1-2	.500	1-1	1.000	3	8	11	13.2	3	1	3	2	0	10	13.
NOTRE DAME	01/16/19	٠	37	5-9	.556	0-0	.000	1-2	.500	3	5	8	12.9	4	1	3	3	0	11	13.
at #8 NC State	01/20/19	٠	41	4-11	.364	0-3	.000	0-0	.000	0	3	3	12.3	5	2	1	1	2	8	13.
NORTH CAROLINA	01/24/19	٠	33	2-8	.250	0-1	.000	5-6	.833	4	7	11	12.3	4	3	0	0	1	9	13.
FLORIDA ST.	01/27/19	٠	36	5-12	.417	0-3	.000	2-3	.667	3	7	10	12.2	3	1	2	4	1	12	13.
at Pitt	1/31/19	٠	34	6-11	545	1-3	333	1-3	333	5	12	17	12.4	2	7	4	3	2	14	13.
at Boston College	02/03/19	٠	37	11-16	688	1-3	333	7-7	1 000	2	12	14	12.5	4	0	2	1	3	30	13.
LOUISVILLE	02/10/19	٠	34	4-12	.333	0-3	.000	6-6	1.000	3	5	8	12.3	2	0	2	0	0		13.
at Duke	02-14-19	٠	39	9-15	.600	0-3	.000	4-5	800	5	13	18	12.5	1	3	4	1	1	22	14.
at Georgia Tech	02/17/19		40	8-13	615	3-4	750	0-1	000	4	10	14	12.6	4	2	2	3	2	19	14.
MIAMI	02/21/19	٠	40	3-15	.200	0-3	000	1-2	500	9	10	19	12.8	3	3	0	3	1		14.
at County University	02/24/19		29	8-12	667	0-1	000	1-1	1 000	2	8	10	12.7	5	1	1	0	1		14.
VIRGINIA	02/28/19	٠	40	6-12	500	2-4	500	4-4	1 000	3	14	17	12.9	2	0	3	2	1		14
WAKE FOREST	03/03/19		38	6-7	857	1-1	1 000	4-7	571	2	13	15	12.9	2	3	3	2	2	17	14.
vs Wake Forest	03/06/19	٠	28	7-12	.583	1-1	1.000	7-8	.875	5	9	14	13.0	3	3	1	1	1		14.
vs County University	03/07/19		44	3-13	231	0-1	000	0-0	000	5	5	10	12.9	3	3	3	1	0	6	14.
FURMAN	03/21/19	٠	33	5-11	455	0-2	000	4-8	.500	3	12	15	12.5	2	3	0	2	4		14
VCU	03/24/19		31	3-12	.455	1-2	.500	3-8	.300	1	11	12	12.9	3	1	1	0	3	10	14.
Totals	00/24/13	33	1164	182-380	479	23-75	307	83-118	703	97	329	426	12.9	87	76	65	56	39	470	14.

Games played: 33 Minutes/game: 35.3 Points/game: 14.2 FG Pct: 47.9 3FG Pct: 30.7 FT Pct: 70.3 Rebounds/game: 12.9 Assists/game: 2.3 Turnovers/game: 2.0 Assist/turnover ratio: 1.2 Steals/game: 1.2 Blocks/game: 1.7

# **14 KAELA KINDER**

• Guard | 5-10 | Jr. Inwood, N.Y. (Christ the King)

- Charles	SEASON HIGHS (has not appeared yet)	CAREER HIGHS	
	Points -	Points	10, vs. Delaware State, 12/30/16
	Minutes -	Minutes	26, vs. UMES, 12/06/17
	FG Made -	FG Made	5, vs. Delaware State, 12/30/16
19 Ch	FG Attempts -	FG Attempts	8, vs. Delaware State, 12/30/16
	3-pt FG Made -	3-pt FG Made	1, 3x last vs Notre Dame, 2/02/17
	3-pt FG Attempts -	3-pt FG Attempts	2, 4x last vs. UMES, 12/06/17
	FT Made -	FT Made	2, 5x last vs. High Point. 12/16/17
	FT Attempts -	FT Attempts	4, 2x last vs Bowling Green, 12/11/16
	Rebounds -	Rebounds	12, vs. Gardner-Webb, 12/05/16
	Assists -	Assists	3, vs. UMES, 12/06/17
	Blocks -	Blocks	2, 2x last vs. UMES, 12/06/17
	Steals -	Steals	4, vs. College of Charleston, 11/22/16

Year	GP	GS	FGM	FG%	3FGM	3FG%	FT%	Reb	Avg.	Ast.	Avg.	то	Blk	Stl	Pts	Avg.	Min
16-17	34	0	28	.394	3	.429	.353	101	3.0	13	0.4	20	9	7	65	1.9	354
7-18	15	0	7	.350	0	.000	.733	30	2.0	9	0.6	14	5	5	25	1.7	155
18-19	-	-	-	-	-	-	-	-	-	-	-	-	-	-	-	-	-
Career	49	0	35	.385	3	.273	.531	131	2.7	22	0.4	34	14	12	90	1.8	509

#### **KAELA KINDER'S CAREER HIGHLIGHTS**

• Has scored in double figures once in her career, a 88-48 win over Delaware State where she scored 10 points.

#### 2018-19 HIGHLIGHTS

• Has not appeared this season.

#### **PRIOR TO VIRGINIA TECH**

Kinder was rated a 3-star recruit by ESPN HoopGurlz and was 25th amongst guards.
As a senior, she was named a NYSSWA Fifth Team All-State member in addition to being an All-Queens first team selection. Her team won the CHSAA Brooklyn/Queens Division I crown and they were the varsity Diocesan Champions.

### **23 RACHEL CAMP**

• Guard | 5-10 | r-Sr. Forest City, N.C. (East Rutherford)



#### **RACHEL CAMP'S CAREER STATISTICS**

Year	GP	GS	FGM	FG%	3FGM	3FG%	FT%	Reb	Avg.	Ast.	Avg.	то	Blk	Stl	Pts	Avg.	Min
14-15	32	28	127	.394	22	.278	.693	178	5.6	58	1.8	92	8	21	364	10.0	886
15-16	27	3	41	.406	7	.250	.807	74	2.7	17	0.6	41	1	13	135	10.0	383
16-17	0	0	0	0	0	0	0	0	0	0	0	0	0	0	0	0	0
17-18	37	27	101	.383	19	.268	.733	193	5.2	71	1.9	98	10	27	317	8.6	999
18-19	32	16	44	.373	7	.269	.740	88	2.8	49	1.5	70	7	13	132	4.1	617
Career	128	74	313	.389	55	.270	.732	533	4.2	195	1.5	301	26	74	948	7.4	2885

#### **RACHEL CAMP'S CAREER HIGHLIGHTS**

 Scored 33 points in a win over Western Carolina in her freshman season

#### **2018-19 HIGHLIGHTS**

Reached double figures with 10 points at Liberty.

#### **PRIOR TO VIRGINIA TECH**

· Scored over 3,000 points during her four years at East Rutherford, earning MVP honors each season. Was tabbed an AP All-State and first team NCBCA All-State

performer after averaging 28.4 points per game her senior season.

All games #23 Rachel Camp																			
					#23	Rache	el Can	р											
			Tota		3-Poin		Free th			Rebou									
Opponent	Date g		fg-fga	pct	3fg-fga	pct	ft-fta	pct	off	def	tot	avg	pf	a		blk	sti	pts	av
USC UPSTATE	11/06/18	28	3-8	.375	0-1	.000	1-1	1.000	1	1	2	2.0	1	3	3	0	1	7	7
GA. SOUTHERN	11/10/18	26	2-5	.400	0-0	.000	0-0	.000	2	4	6	4.0	1	1	3	2	2	4	5
at Liberty	11/13/18	37	3-8	.375	2-2	1.000	2-4	.500	0	3	3	3.7	3	6	3	0	1	10	7
MONMOUTH	11/16/18 *	23	1-4	.250	1-2	.500	4-4	1.000	3	4	7	4.5	2	5	4	1	0	7	7.
CHATTANOOGA	11/19/18	16	0-4	.000	0-1	.000	0-0	.000	0	1	1	3.8	3	2	1	0	2	0	5
vs Villanova	11/24/18	31	3-7	.429	0-0	.000	2-2	1.000	2	4	6	4.2	3	2	5	0	1	8	6
vs Richmond	11/25/18	21	2-2	1.000	0-0	.000	2-2	1.000	3	2	5	4.3	1	2	6	0	1	6	6
RUTGERS	11/28/18 *	31	2-3	.667	0-0	.000	2-2	1.000	1	3	4	4.3	0	0	2	1	2	6	6
RADFORD	12/04/18	33	3-8	.375	1-3	.333	0-0	.000	0	3	3	4.1	0	0	4	0	1	7	6
MT. ST. MARY'S	12/16/18 *	17	2-5	.400	0-1	.000	1-1	1.000	4	5	9	4.6	0	0	2	0	0	5	6
vs DAYTON	12/20/18 *	26	0-1	.000	0-0	.000	1-4	.250	1	3	4	4.5	4	3	0	1	0	1	5
vs Ohio State	12/21/18	24	0-2	.000	0-1	.000	2-2	1.000	0	1	1	4.3	1	2	2	0	0	2	5
LONGWOOD	12/29/18 *	23	2-5	.400	0-2	.000	4-4	1.000	3	2	5	4.3	1	6	2	2	0	8	5
at Miami	01/03/19 *	28	2-4	.500	0-1	.000	0-0	.000	0	1	1	4.1	1	3	2	0	0	4	5
SYRACUSE	01/06/19 *	20	1-2	.500	0-0	.000	0-0	.000	1	1	2	3.9	2	0	4	0	0	2	5
NOTRE DAME	01/16/19	19	1-6	.167	0-1	.000	0-0	.000	2	0	2	3.8	2	1	4	0	0	2	4
at #8 NC State	01/20/19	14	2-3	.667	0-0	.000	0-1	.000	0	1	1	3.6	1	2	1	0	0	4	4
NORTH CAROLINA	01/24/19	17	1-3	.333	0-1	.000	0-0	.000	1	0	1	3.5	0	3	0	0	0	2	4
FLORIDA ST.	01/27/19	6	0-1	.000	0-0	.000	0-0	.000	0	0	0	3.3	2	1	3	0	0	0	4
at Pitt	1/31/19	9	0-1	.000	0-1	.000	1-2	.500	0	2	2	3.3	0	0	2	0	0	1	4
at Boston College	02/03/19 *	26	3-7	.429	0-1	.000	0-2	.000	0	1	1	3.1	2	1	4	0	0	6	4
LOUISVILLE	02/10/19	13	1-6	.167	0-0	.000	2-3	.667	1	4	5	3.2	1	1	3	0	0	4	4
at Duke	02-14-19	13	1-2	.500	0-0	.000	0-0	.000	2	1	3	3.2	1	1	1	0	0	2	4
at Georgia Tech	02/17/19	12	1-2	.500	0-0	.000	0-0	.000	0	2	2	3.2	1	1	0	0	0	2	4
MIAMI	02/21/19	7	0-1	.000	0-0	.000	0-0	.000	1	1	2	3.1	1	0	4	0	0	0	4
at County University	02/24/19	7	1-2	.500	0-1	.000	0-1	.000	0	0	0	3.0	0	0	0	0	0	2	3
VIRGINIA	02/28/19	4	0-1	.000	0-1	.000	0-0	.000	0	0	0	2.9	0	0	0	0	0	0	3
WAKE FOREST	03/03/19	14	1-3	.333	1-2	.500	0-0	.000	1	1	2	2.9	1	0	1	0	0	3	3
vs Wake Forest	03/06/19	16	0-1	.000	0-0	.000	3-4	.750	0	0	0	2.8	2	1	0	0	0	3	3
vs County University	03/07/19	14	2-4	.500	1-2	.500	0-0	.000	0	1	1	2.7	2	0	1	0	0	5	3
FURMAN	03/21/19	23	2-4	.500	1-2	.500	3-4	.750	1	1	2	2.7	1	2	1	0	0	8	3.
VCU	03/24/19	19	2-3	.667	0-0	000	7-7	1 000	2	3	5	28	1	0	2	0	2	11	4

Games played: 32 Minutes/game: 19.3 Points/game: 4.1 FG Pct: 37.3 3FG Pct: 26.9 FT Pct: 74.0

e: 2.8

atio: 0.7

ne: 1.5

17

# **25 ALEXIS JEAN**

• Forward | 6-1 | Sr.

Port St. Lucie, Fla. (Treasure Coast/Kennsesaw State/Palm Beach State)



#### **ALEXIS JEAN'S CAREER STATISTICS**

Year	GP	GS	FGM	FG%	3FGM	3FG%	FT%	Reb	Avg.	Ast.	Avg.	то	Blk	Stl	Pts	Avg.	Min
17-18	30	27	96	.390	34	.318	.649	182	6.1	30	1.0	49	18	18	263	8.8	778
18-19	20	3	20	.370	14	.368	.500	39	2.0	3	0.2	12	3	З	56	2.8	257
Career	50	30	116	.387	48	.331	.639	221	4.4	33	0.7	61	21	21	319	6.4	1035

#### **ALEXIS JEAN'S CAREER HIGHLIGHTS**

 Recorded three double-doubles in her first season in Blacksburg

#### 2018-19 HIGHLIGHTS

• Got her first minutes of the season against Rutgers logging 7 minutes. She made one 3-pointer.

Returned to the starting lineup on Jan. 27 against Florida State

#### PRIOR TO VIRGINIA TECH

• Played at Palm Beach State in 2016-17 starting 26 games. averaging 19.6 points and 9.8 rebounds. She was named the Southern Conference Player of the Year as well as a first team All-American and All-Tournament.

• Prior to State, Jean played for one year at Kennesaw State playing 20 games averaging 3.3 points and 2.7 rebounds.

THE STAT CREW SYSTEM
Virginia Tech Individual Game-by-Game (as of Mar 27, 2019)
All games

#25 Alexis Jean

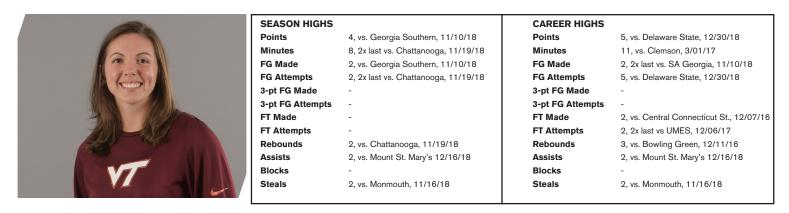
				Tot	al	3-Poin	ters	Free th	rows		Rebou	nds								
Opponent	Date	gs	min	fg-fga	pct	3fg-fga	pct	ft-fta	pct	off	def	tot	avg	pf	а	t/o	blk	stl	pts	avg
RUTGERS	11/28/18		7	1-1	1.000	1-1	1.000	0-0	.000	0	0	0	0.0	3	0	1	0	0	3	3.0
SYRACUSE	01/06/19		2	0-1	.000	0-0	.000	0-0	.000	1	1	2	1.0	0	0	0	0	0	0	1.5
at Virginia	01/10/19		7	0-1	.000	0-1	.000	0-0	.000	0	1	1	1.0	1	0	1	0	0	0	1.0
NOTRE DAME	01/16/19		7	0-0	.000	0-0	.000	0-0	.000	0	1	1	1.0	0	0	0	0	0	0	0.8
at #8 NC State	01/20/19		22	2-2	1.000	1-1	1.000	0-2	.000	0	2	2	1.2	0	0	0	0	3	5	1.6
NORTH CAROLINA	01/24/19		16	3-6	.500	2-5	.400	0-0	.000	0	5	5	1.8	2	0	0	0	0	8	2.7
FLORIDA ST.	01/27/19	٠	30	2-6	.333	2-5	.400	2-2	1.000	0	5	5	2.3	1	1	2	0	0	8	3.4
at Pitt	1/31/19	٠	16	0-5	.000	0-4	.000	0-0	.000	0	3	3	2.4	0	1	2	0	0	0	3.0
at Boston College	02/03/19		10	0-0	.000	0-0	.000	0-0	.000	0	2	2	2.3	1	0	1	0	0	0	2.7
LOUISVILLE	02/10/19		15	2-4	.500	1-1	1.000	0-0	.000	0	1	1	2.2	0	0	0	0	0	5	2.9
at Duke	02-14-19	٠	23	2-7	.286	2-5	.400	0-0	.000	1	0	1	2.1	0	0	0	0	0	6	3.2
at Georgia Tech	02/17/19		5	0-1	.000	0-1	.000	0-0	.000	1	0	1	2.0	0	0	1	0	0	0	2.9
MIAMI	02/21/19		5	0-1	.000	0-1	.000	0-0	.000	0	1	1	1.9	0	0	0	0	0	0	2.7
at County University	02/24/19		22	1-4	.250	0-2	.000	0-0	.000	1	3	4	2.1	2	0	0	1	0	2	2.6
VIRGINIA	02/28/19		2	0-1	.000	0-1	.000	0-0	.000	0	0	0	1.9	1	0	0	0	0	0	2.5
WAKE FOREST	03/03/19		11	0-2	.000	0-1	.000	0-0	.000	0	1	1	1.9	0	0	1	0	0	0	2.3
vs Wake Forest	03/06/19		24	3-5	.600	3-4	.750	0-0	.000	2	2	4	2.0	2	0	0	0	0	9	2.7
vs County University	03/07/19		8	0-1	.000	0-1	.000	0-0	.000	0	2	2	2.0	1	1	1	0	0	0	2.6
FURMAN	03/21/19		14	2-4	.500	0-2	.000	0-0	.000	1	0	1	1.9	1	0	1	2	0	4	2.6
VCU	03/24/19		11	2-2	1.000	2-2	1.000	0-0	.000	0	2	2	2.0	1	0	1	0	0	6	2.8
Totals		3	257	20-54	.370	14-38	.368	2-4	.500	7	32	39	2.0	16	3	12	3	3	56	2.8
Cames played: 20							D.	ahounde	laama: 2	0										

Games played: 20 Minutes/game: 12.9 Points/game: 2.8 FG Pct: 37.0 3FG Pct: 36.8 FT Pct: 50.0

Rebounds/game: 2.0
Assists/game: 0.2
Turnovers/game: 0.6
Assist/turnover ratio: 0.3
Steals/game: 0.2
Blocks/game: 0.2

# **34 ERINN BROOKS**

 Forward | 5-10 | Sr. Union Hall, Va. (Franklin County)



#### **ERINN BROOKS' CAREER STATISTICS** Stl Year GP GS FGM FG% 3FGM 3FG% FT% то Blk Pts Min Reb Avg. Ast. Avg. Avg. 15-16 7 5 0 1 .500 .000 1 0.2 0 0.0 З 0 0 2 0.4 16-17 18 6 .750 16 0.9 0 0.0 7 0 0 15 0.8 81 1 .333 \_ 17-18 14 0 .000 .500 З 0.2 0 0.0 3 0 0 0.1 51 0 1 \_ 18-19 23 .667 2 102 0 6 .000 10 0.4 4 0.2 З 0 12 0.5 \_ Career 2 241 60 13 .419 .667 30 0.5 4 0.1 13 0 30 0.5 1 -

#### **ERINN BROOKS' CAREER HIGHLIGHTS**

 Scored a career best five points in a 88-48 win over Delaware State in 2016-17.

#### 2018-19 HIGHLIGHTS

Has seen time in every game so far.

• Registered two buckets in the game versus Georgia Southern.

#### **PRIOR TO VIRGINIA TECH**

Was a two-time captain at Franklin County where she was All-District and All-Conference during her senior year. She averaged 13.4 points, 4.5 rebounds ans 2.6 steals per game.
Brooks also competed in track and was the team's MVP.

						-													
					#34	Erinn	Brool	s											
			Tot	al	3-Point	ers	Free th	rows		Rebou	nds	1							
Opponent	Date gs	min	fg-fga	pct	3fg-fga	pct	ft-fta	pct	off	def	tot	avg	pf	а	t/o	blk	sti	pts	avg
USC UPSTATE	11/06/18	5	1-1	1.000	0-0	.000	0-0	.000	0	1	1	1.0	0	0	1	0	0	2	2.0
GA. SOUTHERN	11/10/18	8	2-2	1.000	0-0	.000	0-0	.000	1	0	1	1.0	0	1	0	0	0	4	3.0
at Liberty	11/13/18	0	0-0	.000	0-0	.000	0-0	.000	0	0	0	0.7	0	0	0	0	0	0	2.0
MONMOUTH	11/16/18	5	1-1	1.000	0-0	.000	0-0	.000	1	0	1	0.8	1	0	0	0	2	2	2.0
CHATTANOOGA	11/19/18	8	1-2	.500	0-0	.000	0-0	.000	0	2	2	1.0	0	0	0	0	0	2	2.0
vs Villanova	11/24/18	7	0-0	.000	0-0	.000	0-0	.000	1	0	1	1.0	0	0	0	0	0	0	1.7
vs Richmond	11/25/18	6	0-1	.000	0-0	.000	0-0	.000	1	0	1	1.0	0	1	0	0	0	0	1.4
RUTGERS	11/28/18	0	0-0	.000	0-0	.000	0-0	.000	0	0	0	0.9	0	0	0	0	0	0	1.3
RADFORD	12/04/18	2	0-0	.000	0-0	.000	0-0	.000	0	0	0	0.8	0	0	0	0	0	0	1.1
MT. ST. MARY'S	12/16/18	10	0-0	.000	0-0	.000	0-0	.000	0	1	1	0.8	0	2	0	0	0	0	1.0
vs DAYTON	12/20/18	1	0-0	.000	0-0	.000	0-0	.000	0	0	0	0.7	0	0	0	0	0	0	0.9
vs Ohio State	12/21/18	dnp	-	-	-	-	-	-	-	-	-	-	-	-	-	-	-		-
LONGWOOD	12/29/18	16	0-0	.000	0-0	.000	0-0	.000	0	0	0	0.7	0	0	0	0	0	0	0.8
at Miami	01/03/19	2	0-0	.000	0-0	.000	0-0	.000	0	0	0	0.6	1	0	0	0	0	0	0.8
NOTRE DAME	01/16/19	1	0-0	.000	0-0	.000	0-0	.000	0	0	0	0.6	0	0	0	0	0	0	0.7
at #8 NC State	01/20/19	dnp		-	-		-	-	-	-	-	-	-		-		-		-
at Pitt	1/31/19	2	0-0	.000	0-0	.000	0-0	.000	0	1	1	0.6	1	0	0	0	0	0	0.7
at Boston College	02/03/19	3	0-0	.000	0-0	.000	0-0	.000	0	0	0	0.6	1	0	0	0	0	0	0.6
at Duke	02-14-19	0	0-0	.000	0-0	.000	0-0	.000	0	0	0	0.5	0	0	0	0	0	0	0.6
at Georgia Tech	02/17/19	0	0-0	.000	0-0	.000	0-0	.000	0	0	0	0.5	0	0	0	0	0	0	0.6
MIAMI	02/21/19	9	0-0	.000	0-0	.000	0-0	.000	0	0	0	0.5	0	0	0	0	0	0	0.5
at County University	02/24/19	dnp		-	-		-	-	-	-	-	-	-	-	-	-	-	-	-
WAKE FOREST	03/03/19	3	1-1	1.000	0-0	.000	0-0	.000	1	0	1	0.5	0	0	1	0	0	2	0.6
vs Wake Forest	03/06/19	7	0-0	.000	0-0	.000	0-0	.000	0	0	0	0.5	1	0	1	0	0	0	0.6
vs County University	03/07/19	dnp		-						-			-		-		-		-
FURMAN	03/21/19	4	0-1	.000	0-0	.000	0-0	.000	0	0	0	0.5	1	0	0	0	0	0	0.5
VCU	03/24/19	3	0-0	.000	0-0	.000	0-0	.000	0	0	0	0.4	0	0	0	0	0	0	0.5
Totals	0	102	6-9	.667	0-0	.000	0-0	.000	5	5	10	0.4	6	4	3	0	2	12	0.5
Games played: 23 Minutes/game: 4.4							abounds/ isists/gar	game: 0. ne: 0.2	4										

THE STAT CREW SYSTEM Virginia Tech Individual Game-by-Game (as of Mar 27, 2019) All games

windtoarganio. 4.	2
Points/game: 0.5	
FG Pct: 66.7	

Assists/game: 0.2 Turnovers/game: 0.1 Assist/turnover ratio: 1.3 Steals/game: 0.1

# **40 ALEX OBOUH FEGUE**

Center | 6-4 | r-So. Chatearoux, France (Pierre de Coubertin (Calais)

	SEASON HIGHS (has not appeared yet)	CAREER HIGHS (has not appeared yet)
	Points -	Points -
	Minutes -	Minutes -
1260	FG Made -	FG Made -
	FG Attempts -	FG Attempts -
	3-pt FG Made -	3-pt FG Made -
	3-pt FG Attempts -	3-pt FG Attempts -
	FT Made -	FT Made -
	FT Attempts -	FT Attempts -
	Rebounds -	Rebounds -
	Assists -	Assists -
	Blocks -	Blocks -
	Steals -	Steals -

ALEX OB	BOUH F	EGUE'	S CARE	ER ST/	ATISTIC	S											
Year	GP	GS	FGM	FG%	3FGM	3FG%	FT%	Reb	Avg.	Ast.	Avg.	то	Blk	Stl	Pts	Avg.	Min
18-19	-	-	-	-	-	-	-	-	-	-	-	-	-	-	-	-	-
Career	-	-	-	-	-	-	-	-	-	-	-	-	-	-	-	-	-

#### **OBOUH FEGUE'S CAREER HIGHLIGHTS**

#### 2018-19 HIGHLIGHTS

- Joined the Hokies at the end of the first semester from Eastern Florida, a junior college.

#### **PRIOR TO VIRGINIA TECH**

• Played at Eastern Florida where she earned first team All-Suncoast Conference honors.

• She also was on the All-State team, the 2018 All-Tournament team and was an honorable mention All-American.

• Obouh Fegue has represented France as well, helping the 3v3 U18 team to a second place finish at the European Championships.

• With France she also helped the U16 team place 5th at the Euros and earn qualification to the World Championships.

# HOKIES' STARTING LINEUPS

Game	Date	Орр.	Result	Guard	Guard	G/F	Forward	Forward	Record	This 5
1	Nov. 6	USC Upstate	W, 96-45	Mabrey	K. Brooks	Emery	Camp	Magarity	1-0	1-0
2	Nov. 10	Georgia Southern	W, 78-49	Mabrey	K. Brooks	Emery	Camp	Magarity	2-0	2-0
3	Nov. 13	at Liberty	W, 72-61	Mabrey	K. Brooks	Emery	Camp	Magarity	3-0	3-0
4	Nov. 16	Monmouth	W, 82-49	Mabrey	K. Brooks	Emery	Camp	Magarity	4-0	4-0
5	Nov. 19	Chattanooga	W, 74-59	Mabrey	K. Brooks	Emery	Camp	Magarity	5-0	5-0
6	Nov. 24	Villanova	W, 61-59	Mabrey	K. Brooks	Emery	Camp	Magarity	6-0	6-0
7	Nov. 25	Richmond	W, 85-57	Mabrey	K. Brooks	Emery	Camp	Magarity	7-0	7-0
8	Nov. 28	Rutgers	W, 67-51	Mabrey	K. Brooks	Emery	Camp	Magarity	8-0	8-0
9	Dec. 4	Radford	W, 55-44	Mabrey	K. Brooks	Emery	Camp	Magarity	9-0	9-0
10	Dec. 16	Mount St. Mary's	W, 83-51	Mabrey	K. Brooks	Emery	Camp	Magarity	10-0	10-0
11	Dec. 20	Dayton	W, 69-57	Mabrey	K. Brooks	Emery	Camp	Magarity	11-0	11-0
12	Dec. 21	Ohio State	W, 81-73	Mabrey	K. Brooks	Emery	Camp	Magarity	12-0	12-0
13	Dec. 29	Longwood	W, 93-39	Mabrey	K. Brooks	Emery	Camp	Magarity	13-0	13-0
14	Jan. 3	at Miami	L, 61-68	Mabrey	K. Brooks	Emery	Camp	Magarity	13-1	13-1
15	Jan. 6	No. 14 Syracuse	L, 73-75 OT	Mabrey	K. Brooks	Emery	Camp	Magarity	13-2	13-2
16	Jan. 10	at Virginia	L, 58-62	Mabrey	K. Brooks	Emery	Baptiste	Magarity	13-3	0-1
17	Jan. 16	No. 1 Notre Dame	L, 51-80	Mabrey	K. Brooks	Emery	Baptiste	Magarity	13-4	0-2
18	Jan. 20	at No. 8 NC State	L, 61-70 OT	Mabrey	K. Brooks	Emery	Baptiste	Magarity	13-5	0-3
19	Jan. 24	North Carolina	L, 69-81	Mabrey	K. Brooks	Emery	Baptiste	Magarity	13-6	0-4
20	Jan. 27	No. 22 Florida State	e L, 54-56	Mabrey	Emery	Baptsite	Jean	Magarity	13-7	0-1
21	Jan. 31	at Pitt	W, 74-58	Mabrey	Emery	Baptiste	Jean	Magarity	14-7	1-1
22	Feb. 3	at Boston College	W, 95-86	Mabrey	Emery	Camp	Baptiste	Magarity	15-7	1-0
23	Feb. 10	No. 2 Louisville	L, 63-72	Mabrey	Emery	Sheppard	Baptiste	Magarity	15-8	0-1
24	Feb. 14	at Duke	W, 64-57	Mabrey	Emery	Baptiste	Jean	Magarity	16-8	2-1
25	Feb. 17	at Georgia Tech	L, 68-76	Mabrey	Emery	Sheppard	Baptiste	Magarity	16-9	0-2
26	Feb. 21	No. 14 Miami	W, 73-65	Mabrey	Emery	Sheppard	Baptiste	Magarity	17-9	1-2
27	Feb. 24	at Clemson	L, 66-73	Mabrey	Emery	Sheppard	Baptiste	Magarity	17-10	1-3
28	Feb. 28	Virginia	W, 63-45	Mabrey	Emery	Sheppard	Baptsite	Magarity	18-10	2-3
29	March 3	Wake Forest	W, 69-57	Mabrey	Emery	Sheppard	Batpiste	Magarity	19-10	3-3
30	March 6	Wake Forest	W, 85-63	Mabrey	Emery	Sheppard	Batpiste	Magarity	20-10	4-3
31	March 7	Clemson	L, 79-80 OT	Mabrey	Emery	Sheppard	Baptiste	Magarity	20-11	4-4
32	March 21	Furman	W, 92-65	Mabrey	Emery	Sheppard	Baptiste	Magarity	21-11	5-4
33	March 24	VCU	W, 82-72	Mabrey	Emery	Sheppard	Baptiste	Magarity	22-11	6-4

#### MORE NOTES ON THE HOKIES

#### TECH SWEEPS WEEKLY AWARDS FOR FIRST TIME IN PROGRAM HISTORY

• On February 4, the league announced its weekly awards, with both going to Hokies. ACC Player of the Week was forward Regan Magarity and the Rookie of the Week was Dara Mabrey, the first sweep for the Hokies in program history. It was the first sweep in the league for women's basketball since December of 2016.

• On the men's side, Virginia Tech guard Nickeil Alexander-Walker claimed Player of the Week honors, marking the second time in history that the Hokies earned POW in the same week. The other was Dec. 9, 2013 when Uju Ugoka and Jarell Eddie each won.

#### HOKIES SNAP STREAKS, DEFEAT FOURTEENTH-RANKED MIAMI AT HOME

• After seven ACC lossed by single digits, Virginia Tech was on the other side of a close contest this past Thursday, knocking off No. 14 Miami 73-65.

- For Tech, it was the program's first victory over a ranked opponent since November of 2016, when they took down No. 17 Tennessee.
- The win also snapped a long drought against the Hurricanes who had won 15 straight games in the series.

#### MAGARITY PULLS DOWN A CAREER BEST 19 BOARDS IN UPSET

Redshirt senior forward Regan Magarity is on a record setting pace for rebounds in 2018-19, averaging 12.8 per game the most in the league. Her
 333 boards in already the second most in a single season, trailing only her own tally from a season ago (357).

- Her 19 rebounds in the win over Miami sets her new career high.
- In the last three games, Magarity has averaged 17 rebounds a game and helped the Hokies go 2-1.

#### **CAPITALIZING AT THE LINE**

- Virginia Tech continues to lead the nation in free throw percentage at 80.4 percent
- In the win over Miami, the Hokies were 21 of 24 from the line with Trinity Baptiste and Taylor Emery each converting 10 attempts.

#### THE STAT CREW SYSTEM Virginia Tech Combined Team Statistics (as of Mar 23, 2019) All games

		RECORD:			ov	ERA	LL	Н	ОМЕ		A	WAY	'		NEU <sup>.</sup>	TRA	۱L	_				
		ALL GAMES				21-11			12-5			4-5				-1						
		CONFERENC				6-10			3-5			3-5				-0						
		NON-CONFE	RENC	Έ		15-1			9-0			1-0			5	-1						
					Total		3-Poir	nt	F-Thro	w		Rebou	inds									
##	Player	gp-gs	min	avg		fg%		3fg%	ft-fta	ft%	off	def	tot	avg	pf	dq	а	to	blk	stl	pts	avg
00	Trinity Baptiste	32-17	868	27.1	116-238	.487	20-35	.571	70-81	.864	83	153	236	7.4	94	4	46	62	8	26	322	10.1
01	Taylor Emery	32-32	1094	34.2	209-481	.435	73-188	.388	113-132	.856	50	119	169	5.3	60	0	65	62	9	28	604	18.9
02	Aisha Sheppar	d 32-9	738	23.1	74-200	.370	54-149	.362	29-36	.806	8	54	62	1.9	63	2	48	63	8	22	231	7.2
04	Dara Mabrey	32-32	901	28.2	122-271	.450	78-167	.467	47-56	.839	6	49	55	1.7	53	0	89	79	3	23	369	11.5
05	Shaniya Jones	s 5-0	51	10.2	5-14	.357	1-2	.500	2-3	.667	2	3	5	1.0	8	0	7	3	1	3	13	2.6
10	Kendyl Brooks	32-19	746	23.3	42-152	.276	41-140	.293	7-10	.700	3	65	68	2.1	58	1	28	27	7	19	132	4.1
11	Regan Magarit	y 32-32	1133	35.4	179-368	.486	22-73	.301	80-110	.727	96	318	414	12.9	84	2	75	64	56	36	460	14.4
23	Rachel Camp	31-16	598	19.3	42-115	.365	7-26	.269	30-43	.698	30	53	83	2.7	40	0	49	68	7	11	121	3.9
25	Alexis Jean	19-3	246	12.9	18-52	.346	12-36	.333	2-4	.500	7	30	37	1.9	15	0	3	11	3	3	50	2.6
34	Erinn Brooks	22-0	99	4.5	6-9	.667	0-0	.000	0-0	.000	5	5	10	0.5	6	0	4	3	0	2	12	0.5
	Team										50	73	123					10				
	Total	32	6474		813-1900	.428	308-816	.377	380-475	.800	340	922	1262	39.4	481	9	414	452	102	173	2314	72.3
	Opponents	32	6478		757-1994	.380	172-580	.297	297-446	.666	350	756	1106	34.6	519	-	348	393	126	199	1983	62.0

TEAM STATISTICS	VT	OPP		Date	Opponent		Score	Att.
SCORING	2314	1983		11/06/18	USC UPSTATE	W	96-45	1591
Points per game	72.3	62.0		11/10/18	GA. SOUTHERN	W	78-49	1252
Scoring margin	+10.3	-		11/13/18	at Liberty	W	72-61	1573
FIELD GOALS-ATT	813-1900	757-1994		11/16/18	MONMOUTH	W	82-49	1233
Field goal pct	.428	.380		11/19/18	CHATTANOOGA	W	74-59	1167
3 POINT FG-ATT	308-816	172-580		11/24/18	vs Villanova	W	61-59	0
3-point FG pct	.377	.297		11/25/18	vs Richmond	W	85-57	0
3-pt FG made per game	9.6	5.4		11/28/18	RUTGERS	W	67-51	1181
FREE THROWS-ATT	380-475	297-446		12/04/18	RADFORD	W	55-44	1763
Free throw pct	.800	.666		12/16/18	MT. ST. MARY'S	W	83-51	1621
F-Throws made per game	11.9	9.3		12/20/18	vs DAYTON	W	69-57	200
REBOUNDS	1262	1106		12/21/18	vs Ohio State	W	81-73	127
Rebounds per game	39.4	34.6		12/29/18	LONGWOOD	W	93-39	1389
Rebounding margin	+4.9	-	*	01/03/19	at Miami	L	61-68	961
ASSISTS	414	348	*	01/06/19	SYRACUSE	Lot	73-75	2287
Assists per game	12.9	10.9	*	01/10/19	at Virginia	L	58-62	2703
TURNOVERS	452	393	*	01/16/19	NOTRE DAME	L	51-80	2131
Turnovers per game	14.1	12.3	*	01/20/19	at #8 NC State	Lot	61-70	3925
Turnover margin	-1.8	-	*	01/24/19	NORTH CAROLINA	L	69-81	1450
Assist/turnover ratio	0.9	0.9	*	01/27/19	FLORIDA ST.	L	54-56	1915
STEALS	173	199	*	1/31/19	at Pitt	W	74-58	588
Steals per game	5.4	6.2	*	02/03/19	at Boston College	W	95-86	1590
BLOCKS	102	126	*	02/10/19	LOUISVILLE	L	63-72	2006
Blocks per game	3.2	3.9	*	02-14-19	at Duke	W	64-57	3117
ATTENDANCE	28585	23425	*	02/17/19	at Georgia Tech	L	68-76	1445
Home games-Avg/Game	17-1681	9-1767	*	02/21/19	MIAMI	W	73-65	2213
Neutral site-Avg/Game	-	6-1254	*	02/24/19	at County University	L	66-73	0
			*	02/28/19	VIRGINIA	W	63-45	2287
Score by Periods 1st 2			*	03/03/19	WAKE FOREST	W	69-57	2418
5	545 587 58			03/06/19	vs Wake Forest	W	85-63	3172
Opponents 480 4	485 488 50	2 28 1983		03/07/19	vs County University	Lot	79-80	4024
				03/21/19	FURMAN	W	92-65	681

#### THE STAT CREW SYSTEM Virginia Tech Combined Team Statistics (as of Mar 03, 2019) Conference games only

		CORD:			0\	/ERA	LL	H	ЮМЕ			WAY	,		NEU		AL.	_				
		L GAMES				6-10			3-5			3-5				-0						
		NFEREN		~-		6-10			3-5			3-5				-0						
	NC	N-CONF	ERENC	'E		0-0			0-0			0-0			0-	-0						
					Tota	I	3-Poi	nt	F-Thro	w		Rebou	inds									
<u>##</u>	Player	gp-g	s min	avg	fg-fga	fg%	3fg-fga	3fg%	ft-fta	ft%	off	def	tot	avg	pf	dq	а	to	blk	stl	pts	avg
00	Trinity Baptiste	16-1	4 477	29.8	44-100	.440	12-20	.600	33-39	.846	40	70	110	6.9	49	2	24	38	3	17	133	8.3
01	Taylor Emery	16-1	6 578	36.1	102-248	.411	34-94	.362	52-61	.852	27	63	90	5.6	39	0	31	35	5	14	290	18.1
02	Aisha Sheppard	16-6	386	24.1	38-100	.380	30-78	.385	13-15	.867	2	20	22	1.4	31	2	19	33	3	10	119	7.4
04	Dara Mabrey	16-1	6 466	29.1	60-141	.426	43-92	.467	12-15	.800	1	22	23	1.4	28	0	47	46		10	175	10.9
10	Kendyl Brooks	16-6		20.3		.213	13-57	.228	0-0	.000	0	28	28	1.8	27	0	13	12	2	6	39	2.4
11	Regan Magarity	16-1			94-186	.505	11-40	.275		.771	52	140		12.0	50	2	35	39	27		236	14.8
23	Rachel Camp	15-3		13.9		.341	1-9	.111	3-9	.333	9	15	24	1.6	15	0	14	29	0	0	34	2.3
25	Alexis Jean	15-3		12.9	12-41	.293	8-28	.286	2-4	.500	4	26	30	2.0	8	0	2	8	1	3	34	2.3
34	Erinn Brooks	8-0			1-1	1.000	0-0	.000	0-0	.000	1	1	2	0.3	3	0	0	1	0	0	2	0.3
54		0-0	20	2.5	1-1	1.000	0-0	.000	0-0	.000	27	39		0.5	3	0	0	6	0	0	2	0.5
	Team	40	0050		070.000	444	450.440	201	450 404	700			66	00.7	050		405		40	70	4000	<u> </u>
	Total	16	3250		379-922		152-418		152-191	.796	163	424	587		250	6	185	247			1062	66.4
	Opponents	16	3250		408-1004	.406	94-290	.324	171-249	.687	187	391	578	36.1	236	-	197	178	68	110	1081	67.6
тс	AM STATISTICS			νт	OF	סמ			Date	0	ppone	nt							Scor	~		Att.
	ORING		1	062	100			*	01/03/19		Miam								61-6			961
	oints per game			66.4	67			*	01/03/19		YRAC						L Lo		73-7			901 287
	coring margin			-1.2	07	-		*	01/10/19		Virgir						L		58-6			207 703
	ELD GOALS-ATT		379-		408-10	04		*	01/16/19		OTRE		F				L		51-8			131
	ield goal pct			411		06		*	01/20/19		#8 N0						Lc		61-7			925
	POINT FG-ATT		152-	418	94-2	90		*	01/24/19				O OLINA	<b>\</b>			L		69-8			450
3.	-point FG pct			.364	.3	24		*	01/27/19		ORID						L		54-5			915
3.	pt FG made per gar	ne		9.5		5.9		*	1/31/19	at	Pitt						W		74-5	8		588
FR	EE THROWS-ATT		152-		171-24			*	02/03/19	at	Bosto	n Col	lege				W		95-8	6	1	590
	ree throw pct			796		87		*	02/10/19	LC	DUISV	/ILLE					L		63-7	2	2	006
	Throws made per g	ame		9.5	10			*	02-14-19		Duke						W		64-5			117
	BOUNDS			587		78		*	02/17/19		Geor	gia Te	ch				L		68-7			445
	ebounds per game			36.7	36			*	02/21/19		IAMI						W		73-6		2	213
	ebounding margin SISTS			+0.6 185	1	- 97		*	02/24/19			,	versity	/			L		66-7		~	0
	ssists per game			11.6		.3		*	02/28/19		RGIN		от				W		63-4			287
	RNOVERS			247				*	03/03/19	VV	AKE I	ORE	51				W		69-5	1	2	418
	urnovers per game			15.4	. 11																	
	urnover margin			-4.3		-																
	ssist/turnover ratio			0.7	1	.1																
ST	EALS			78	1	10																
S	teals per game			4.9	6	5.9																
	OCKS			43		68																
	locks per game			2.7		.3																
	TENDANCE			707	143																	
	ome games-Avg/Ga		8-2	880	8-17																	
N	eutral site-Avg/Gam	е		-	0	-0																
	ore by Periods		nd 3r			Total	_															
•	ginia Tech		65 25 55 25			106																
Op	ponents	265 2	255 25	0 28	4 19	108	I															

#### THE STAT CREW SYSTEM Virginia Tech Team Game-by-Game (as of Mar 27, 2019) All games

#### TEAM STATISTICS

				Total		3-Point	ers	Free th	rows		Rebou	inds								
Opponent	Date	Score		fg-fga	pct	3fg-fga	pct	ft-fta	pct	off	def	tot	avg	pf	а	t/o	blk	stl	pts	avg
USC UPSTATE	11/06/18	96-45	W	36-73	.493	13-35	.371	11-16	.688	18	35	53	53.0	8	22	18	3	11	96	96.0
GA. SOUTHERN	11/10/18	78-49	W	31-66	.470	8-30	.267	8-10	.800	13	38	51	52.0	11	19	16	7	4	78	87.0
at Liberty	11/13/18	72-61	W	24-52	.462	10-19	.526	14-21	.667	6	28	34	46.0	15	16	11	2	4	72	82.0
MONMOUTH	11/16/18	82-49	W	27-64	.422	12-26	.462	16-18	.889	15	34	49	46.8	10	18	14	9	8	82	82.0
CHATTANOOGA	11/19/18	74-59	W	27-59	.458	10-22	.455	10-12	.833	6	31	37	44.8	27	16	18	4	4	74	80.4
vs Villanova	11/24/18	61-59	W	19-58	.328	6-16	.375	17-22	.773	17	26	43	44.5	11	8	9	0	5	61	77.2
vs Richmond	11/25/18	85-57	W	26-49	.531	8-22	.364	25-29	.862	9	36	45	44.6	15	15	19	1	4	85	78.3
RUTGERS	11/28/18	67-51	W	20-47	.426	7-18	.389	20-24	.833	8	24	32	43.0	14	7	11	2	4	67	76.9
RADFORD	12/04/18	55-44	W	18-57	.316	6-19	.316	13-15	.867	6	34	40	42.7	12	6	10	9	5	55	74.4
MT. ST. MARY'S	12/16/18	83-51	W	32-64	.500	4-16	.250	15-17	.882	14	31	45	42.9	14	11	16	3	7	83	75.3
vs DAYTON	12/20/18	69-57	W	24-59	.407	6-25	.240	15-23	.652	5	34	39	42.5	23	15	11	3	8	69	74.7
vs Ohio State	12/21/18	81-73	W	26-56	.464	15-25	.600	14-16	.875	4	29	33	41.8	13	14	9	2	5	81	75.2
LONGWOOD	12/29/18	93-39	W	33-70	.471	16-37	.432	11-12	.917	19	32	51	42.5	11	20	8	6	4	93	76.6
at Miami	01/03/19	61-68	L	24-62	.387	7-28	.250	6-6	1.000	8	25	33	41.8	21	9	12	4	5	61	75.5
SYRACUSE	01/06/19	73-75	Lot	29-67	.433	12-31	.387	3-5	.600	11	30	41	41.7	20	16	24	1	4	73	75.3
at Virginia	01/10/19	58-62	L	20-54	.370	12-30	.400	6-6	1.000	5	29	34	41.2	17	9	17	2	3	58	74.2
NOTRE DAME	01/16/19	51-80	L	19-62	.306	4-20	.200	9-11	.818	17	23	40	41.2	16	6	18	3	3	51	72.9
at #8 NC State	01/20/19	61-70	Lot	23-53	.434	11-24	.458	4-8	.500	3	22	25	40.3	15	9	14	1	8	61	72.2
NORTH CAROLINA	01/24/19	69-81	L	25-69	.362	11-36	.306	8-10	.800	15	23	38	40.2	17	9	9	1	4	69	72.1
FLORIDA ST.	01/27/19	54-56	L	20-47	.426	7-18	.389	7-11	.636	8	30	38	40.0	18	11	23	4	1	54	71.2
at Pitt	1/31/19	74-58	W	27-57	.474	13-30	.433	7-10	.700	15	31	46	40.3	13	18	21	4	7	74	71.3
at Boston College	02/03/19	95-86	W	32-55	.582	11-20	.550	20-25	.800	5	25	30	39.9	18	9	11	1	7	95	72.4
LOUISVILLE	02/10/19	63-72	L	23-57	.404	7-17	.412	10-13	.769	11	25	36	39.7	15	8	12	5	2	63	72.0
at Duke	02-14-19	64-57	W	22-58	.379	8-26	.308	12-13	.923	12	29	41	39.8	10	11	11	3	4	64	71.6
at Georgia Tech	02/17/19	68-76	L	23-66	.348	8-30	.267	14-16	.875	15	22	37	39.6	20	16	18	3	9	68	71.5
MIAMI	02/21/19	73-65	W	19-60	.317	14-31	.452	21-24	.875	18	24	42	39.7	15	14	11	4	5	73	71.5
at County University	02/24/19	66-73	L	27-58	.466	6-26	.231	6-8	.750	8	32	40	39.7	19	11	19	2	5	66	71.3
VIRGINIA	02/28/19	63-45	W	21-44	.477	11-26	.423	10-12	.833	6	24	30	39.4	5	15	12	2	6	63	71.0
WAKE FOREST	03/03/19	69-57	W	25-53	.472	10-25	.400	9-13	.692	6	30	36	39.3	11	14	15	3	5	69	71.0
vs Wake Forest	03/06/19	85-63	W	28-67	.418	11-27	.407	18-21	.857	17	32	49	39.6	17	19	11	1	5	85	71.4
vs County University	03/07/19	79-80	Lot	28-69	.406	10-27	.370	13-15	.867	10	26	36	39.5	20	7	18	2	10	79	71.7
FURMAN	03/21/19	92-65	W	35-68	.515	14-34	.412	8-13	.615	10	28	38	39.4	10	16	6	5	7	92	72.3
VCU	03/24/19	82-72	W	23-49	.469	8-14	.571	28-38	.737	9	31	40	39.5	22	10	17	1	7	82	72.6
Virginia Tech		2396		836-1949	.429	316-830	.381	408-513	.795	349	953	1302	39.5	503	424	469	103	180	2396	72.6
Opponents		2055		782-2054	.381	177-596	.297	314-471	.667	356	775	1131	34.3	542	361	404	131	206	2055	62.3

Games played: 33 Points/game: 72.6 FG Pct: 42.9 3FG Pct: 38.1 FT Pct: 79.5 Rebounds/game: 39.5 Assists/game: 12.8 Turnovers/game: 14.2 Assist/turnover ratio: 0.9 Steals/game: 5.5 Blocks/game: 3.1

#### THE STAT CREW SYSTEM Virginia Tech Season Schedule/Results & Leaders (as of Mar 27, 2019) All games

<b>RECORD:</b>	OVERALL	НОМЕ		AWAY	NEUTRAL	
ALL GAMES	22-11	13-5		4-5	5-1	
CONFERENCE		3-5		3-5	0-0	
NON-CONFER	RENCE 16-1	10-0		1-0	5-1	
Date	Opponent		Score	At	tt. High Points	High Rebounds
11/06/18	USC UPSTATE	W	96-45	159	91 (18)Dara Mabrey	(15)Regan Magarity
					(18)Taylor Emery	
11/10/18	GA. SOUTHERN	W	78-49	125	52 (18)Regan Magarity	(12)Trinity Baptiste
11/13/18	at Liberty	W	72-61	157	73 (13)Taylor Emery	(15)Regan Magarity
					(13)Dara Mabrey	. ,
11/16/18	MONMOUTH	W	82-49	123	33 (26)Dara Mabrey	(14)Regan Magarity
11/19/18	CHATTANOOGA	W	74-59	116	57 (20)Taylor Emery	(14)Regan Magarity
11/24/18	vs Villanova	W	61-59		(22)Taylor Emery	(16)Regan Magarity
11/25/18	vs Richmond	W	85-57		(24)Trinity Baptiste	(15)Regan Magarity
11/28/18	RUTGERS	W	67-51	118	31 (22)Taylor Emery	(14)Regan Magarity
12/04/18	RADFORD	W	55-44	176	53 (21)Taylor Emery	(16)Regan Magarity
12/16/18	MT. ST. MARY'S	W	83-51	162	21 (24)Taylor Emery	(10)Regan Magarity
12/20/18	vs DAYTON	W	69-57		00 (20)Regan Magarity	(10)Regan Magarity
12/21/18	vs Ohio State	W	81-73		27 (27)Taylor Emery	(15)Regan Magarity
12/29/18	LONGWOOD	W	93-39		39 (22)Trinity Baptiste	(18)Regan Magarity
01/03/19	*at Miami		61-68		51 (20)Taylor Emery	(10)Taylor Emery
01/06/19	*SYRACUSE		73-75		37 (27)Taylor Emery	(10)Regan Magarity
01/10/19	*at Virginia		58-62		03 (26)Taylor Emery	(11)Regan Magarity
01/16/19	*NOTRE DAME		51-80		31 (15)Taylor Emery	(16)Trinity Baptiste
01/20/19	*at #8 NC State		61-70		25 (13)Trinity Baptiste	(5)Trinity Baptiste
01/24/19	*NORTH CAROLINA		69-81		50 (19)Dara Mabrey	(11)Regan Magarity
01/27/19	*FLORIDA ST.		54-56		15 (16)Trinity Baptiste	(10)Regan Magarity
1/31/19	*at Pitt	W	74-58	58	38 (24)Taylor Emery	(17)Regan Magarity
02/03/19	*at Boston College	W	95-86	159	90 (30)Regan Magarity	(14)Regan Magarity
02/10/19	*LOUISVILLE		63-72		06 (17)Dara Mabrey	(8)Taylor Emery
						(8)Regan Magarity
02-14-19	*at Duke	W	64-57	31:	17 (22)Regan Magarity	(18)Regan Magarity
02/17/19	*at Georgia Tech		68-76		15 (27)Taylor Emery	(14)Regan Magarity
02/21/19	*MIAMI	W	73-65		13 (24)Taylor Emery	(19)Regan Magarity
02/24/19	*at County University		66-73	L	(17)Regan Magarity	(10)Regan Magarity
02/28/19	*VIRGINIA	W	63-45		37 (19)Taylor Emery	(17)Regan Magarity
03/03/19	*WAKE FOREST	W	69-57		18 (20)Taylor Emery	(15)Regan Magarity
03/06/19	vs Wake Forest	W	85-63		72 (26)Taylor Emery	(15)Trinity Baptiste
03/07/19	vs County University		79-80		24 (35)Taylor Emery	(10)Regan Magarity
03/21/19	FURMAN	W	92-65		31 (23)Taylor Emery	(15)Regan Magarity
03/24/19	VCU	W	82-72		31 (21)Taylor Emery	(12)Regan Magarity
, = ., ===					( ))	( )

Attendance Summary	Games	Attend	Avg/Game
Home	18	29366	1631
Away	9	15902	1767
Neutral	6	7523	1254
Total	33	52791	1600

#### THE STAT CREW SYSTEM Virginia Tech Team High/Low Analysis (as of Mar 27, 2019) All games

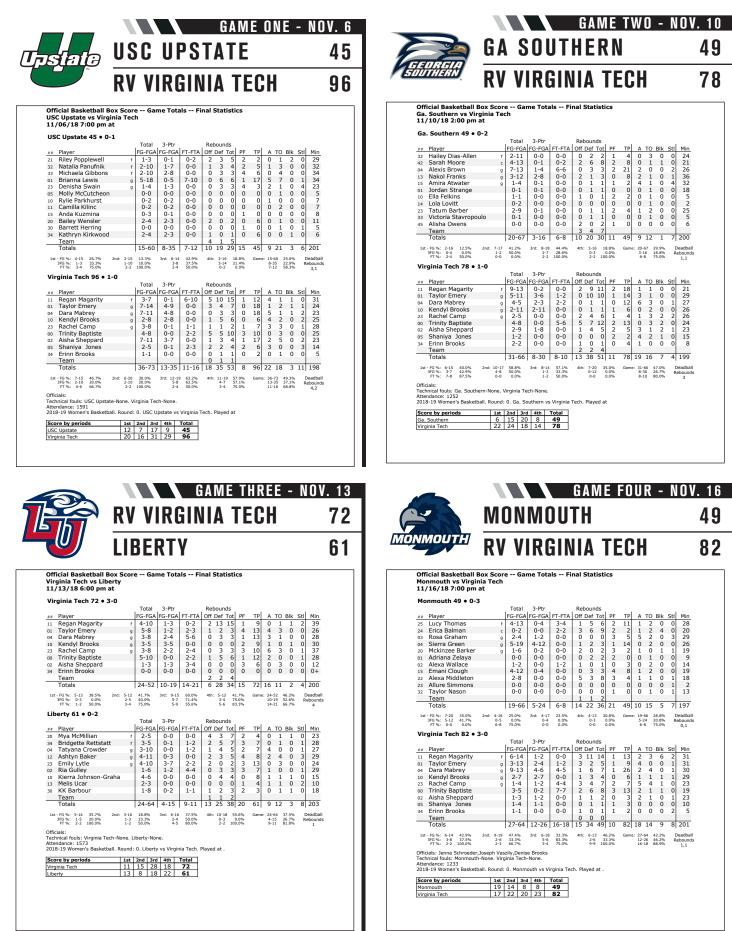
#### Virginia Tech - TEAM GAME HIGHS

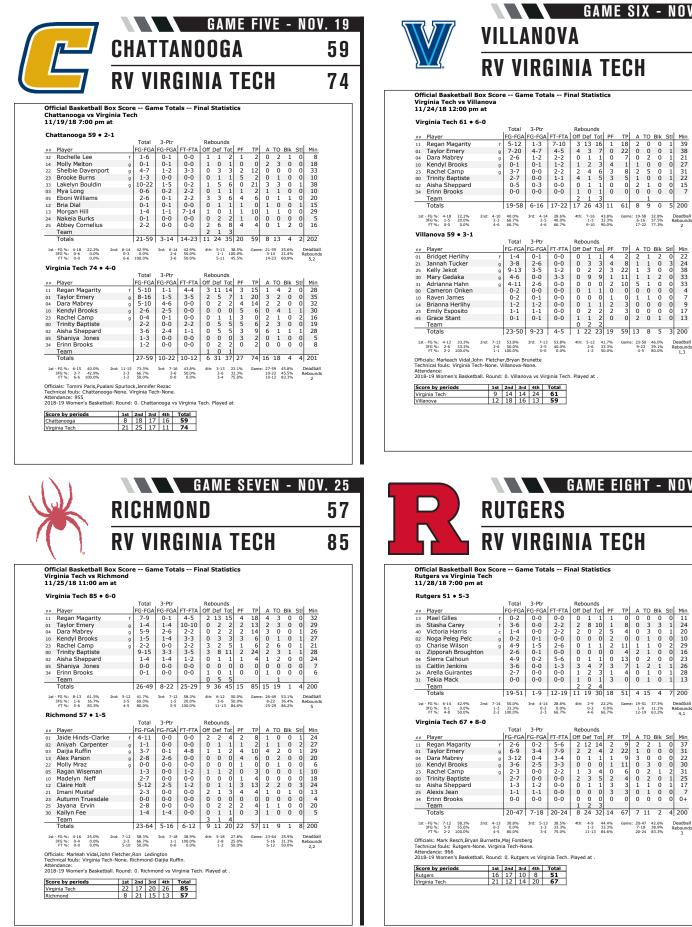
POINTS	96		USC UPSTATE (11/06/18)
	95		at Boston College (02/03/19)
	93		LONGWOOD (12/29/18)
	92		FURMAN (03/21/19)
	85		vs Wake Forest (03/06/19)
	85		vs Richmond (11/25/18)
FIELD GOALS MADE	36		USC UPSTATE (11/06/18)
	35		FURMAN (03/21/19)
FIELD GOAL ATTEMPTS	73		USC UPSTATE (11/06/18)
	70		LONGWOOD (12/29/18)
FIELD GOAL PERCENTAGE	.582		
	.531	(26-49)	vs Richmond (11/25/18)
3 PT FIELD GOALS MADE	16		LONGWOOD (12/29/18)
	15		vs Ohio State (12/21/18)
3 PT FG ATTEMPTS	37		LONGWOOD (12/29/18)
	36		NORTH CAROLINA (01/24/19)
3 PT FG PERCENTAGE	.600		
	.571	(8-14)	VCU (03/24/19)
FREE THROWS MADE	28		VCU (03/24/19)
	25		vs Richmond (11/25/18)
FREE THROW ATTEMPTS	38		VCU (03/24/19)
	29		vs Richmond (11/25/18)
FREE THROW PERCENTAGE	1.000	(6-6)	at Virginia (01/10/19)
	1.000	(6-6)	at Miami (01/03/19)
REBOUNDS	53		USC UPSTATE (11/06/18)
	51		LONGWOOD (12/29/18)
	51		GA. SOUTHERN (11/10/18)
ASSISTS	22		USC UPSTATE (11/06/18)
	20		LONGWOOD (12/29/18)
STEALS	11		USC UPSTATE (11/06/18)
	10		vs County University (03/07/19)
BLOCKED SHOTS	9		RADFORD (12/04/18)
	9		MONMOUTH (11/16/18)
TURNOVERS	24		SYRACUSE (01/06/19)
	23		FLORIDA ST. (01/27/19)
FOULS	27		CHATTANOOGA (11/19/18)
	23		vs DAYTON (12/20/18)

#### THE STAT CREW SYSTEM Virginia Tech Player High/Low Analysis (as of Mar 27, 2019) All games

#### Virginia Tech - INDIVIDUAL GAME HIGHS

Points	35		Taylor Emery vs County University (03/07/19)
	30		Regan Magarity at Boston College (02/03/19)
	27		Taylor Emery at Georgia Tech (02/17/19)
	27		Taylor Emery vs Syracuse (01/06/19)
	27		Taylor Emery vs Ohio State (12/21/18)
Field Goals Made	13		Taylor Emery vs County University (03/07/19)
	11		Regan Magarity at Boston College (02/03/19)
	11		Taylor Emery vs Syracuse (01/06/19)
Field Goal Att.	28		Taylor Emery vs County University (03/07/19)
	22		Taylor Emery vs Syracuse (01/06/19)
FG Pct (min 5 made)	1.000	(5-5)	Trinity Baptiste at County University (02/24/19)
	.857	(6-7)	Regan Magarity vs Wake Forest (03/03/19)
3-Point FG Made	6		Dara Mabrey vs Furman (03/21/19)
	6		Dara Mabrey at Pitt (1/31/19)
3-Point FG Att.	11		Taylor Emery vs County University (03/07/19)
	11		Kendyl Brooks vs Ga. Southern (11/10/18)
3-Pt FG Pct (min 2 made)	1.000	(3-3)	Trinity Baptiste vs Richmond (11/25/18)
	1.000	(2-2)	Alexis Jean vs VCU (03/24/19)
	1.000	(2-2)	Kendyl Brooks vs Louisville (02/10/19)
	1.000	(2-2)	Taylor Emery at Boston College (02/03/19)
	1.000	(2-2)	Trinity Baptiste vs Florida St. (01/27/19)
	1.000	(2-2)	Aisha Sheppard at #8 NC State (01/20/19)
	1.000	(2-2)	Trinity Baptiste vs Longwood (12/29/18)
	1.000	(2-2)	Dara Mabrey vs Ohio State (12/21/18)
	1.000	(2-2)	Rachel Camp at Liberty (11/13/18)
Free Throws Made	10		Taylor Emery vs Miami (02/21/19)
	10		Trinity Baptiste vs Miami (02/21/19)
	10		Taylor Emery vs Richmond (11/25/18)
Free Throw Att.	12		Trinity Baptiste vs Miami (02/21/19)
	10		Trinity Baptiste vs VCU (03/24/19)
	10		Taylor Emery vs Miami (02/21/19)
	10		Taylor Emery vs Richmond (11/25/18)
	10		Regan Magarity vs Villanova (11/24/18)
	10		Regan Magarity vs USC Upstate (11/06/18)
FT Pct (min 3 made)	1.000	(10-10)	Taylor Emery vs Miami (02/21/19)
	1.000	(10-10)	Taylor Emery vs Richmond (11/25/18)
	1.000	(8-8)	Dara Mabrey at Boston College (02/03/19)
	1.000	(8-8)	Taylor Emery vs Ohio State (12/21/18)
	1.000	(7-7)	Rachel Camp vs VCU (03/24/19)
	1.000	(7-7)	Regan Magarity at Boston College (02/03/19)
	1.000	(7-7)	Taylor Emery vs Radford (12/04/18)
	1.000	(7-7)	Trinity Baptiste vs Monmouth (11/16/18)
	1.000	(6-6)	Taylor Emery at Duke (02-14-19)
	1.000	(6-6)	Regan Magarity vs Louisville (02/10/19)
	1.000	(6-6)	Dara Mabrey vs Mt. St. Mary's (12/16/18)
	1.000	(5-5)	Taylor Emery vs County University (03/07/19)
	1.000	(4-4)	Aisha Sheppard vs VCU (03/24/19)
	1.000	(4-4)	Trinity Baptiste vs Virginia (02/28/19)
	1.000	(4-4)	Regan Magarity vs Virginia (02/28/19)
	1.000	(4-4)	Aisha Sheppard at County University (02/24/19)
	1.000	(4-4)	Trinity Baptiste at Georgia Tech (02/17/19)
	1.000	(4-4)	Trinity Baptiste vs Notre Dame (01/16/19)
	1.000	(4-4)	Trinity Baptiste at Virginia (01/10/19)





GAME SIX - NOV. 24

Rebounds

59

61

15 7

5 200

3 200

51

67

1 0 0 0

Game: 19-58 32.8% Deadball 6-16 37.5% Rebounds 17-22 77.3% 2

23-50 46.0% Deadball 9-23 39.1% Rebounds 4-5 80.0%

0 2 0

TP A TO BIK

8 22

11 1 1

10 5 1

0

3 3 0 0 0 2 0 0 0

59 13 8 5

GAME EIGHT - NOV. 28

4 15 4

19-51 37.3% Deadball 1-9 11.1% Rebounds 12-19 63.2% 4 1

11 4 13

7 4 0

1 3

PF TP

2 9 2 22

300

67 7 11 2

2-9 22.2% 0-3 0.0% 4-6 66.7%

32 14

Rebounds

12 2

0

1 2 8 24

4-14 28.6% 0-2 0.0% 2-3 66.7%

5-6 7-9 2 2

3-4 3-3 2-2 0-0 0-0 0-0 0-0 0-0 0 0 1 0

20-24

7 200

4 200

29

0

23 19

4th: 5-12 41.7% 2-6 33.3% 1-2 50.0%

Rebounds

43 11 61 8 0


4th: 7-16 43.8% 1-3 33.3% 9-10 90.0%

Rebound

3-3

0-0

	2018-19 VIRG	INIA T	ECH BOX SCORES
	GAMENINE - I	DEC. 4	GAME 10 - DEC. 16
RADFORD	RADFORD	44	MOUNT ST. MARY'S 51
	<b>RV VIRGINIA TECH</b>	55	RV VIRGINIA TECH 83
Official Basketbal Radford vs Virgini 12/04/18 7:00 pr			Official Basketball Box Score Game Totals Final Statistics Mt. St. Mary's vs Virginia Tech 12/16/18 2:00 pm at
Radford 44 • 3-3			Mt. St. Mary's 51 • 5-4
	Total 3-Ptr Rebounds	Min	Total 3-Ptr Rebounds
Technical fouls: Radford Attendance: 1763	$ \begin{array}{c ccccccccccccccccccccccccccccccccccc$	adball sounds 1,1 1 1 1 1 2 6 2 6 2 6 3 3 1 7 2 1 2 2 1 2 2	$ \begin{array}{ c c c c c c c c c c c c c c c c c c c$



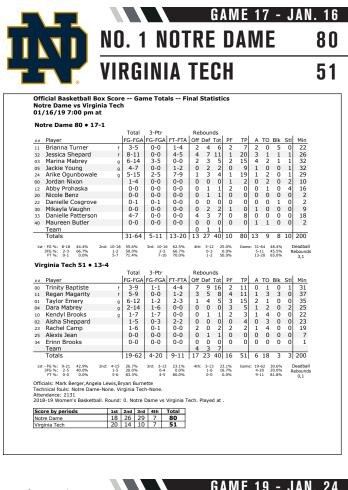


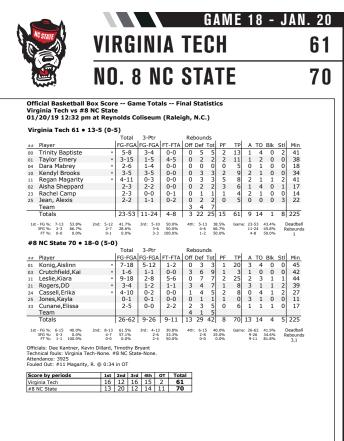
	Player		FG-FGA	FG-FGA	FT-FTA	Off	Def		PF	TP		то	Blk		Min
14	Dorka Juhasz	f	10-14	3-3	4-4	4	4	8	1	27	2	0	0	0	30
24	Makayla Waterman	f	1-3	0-0	0-0	1	2	3	4	2	1	2	2	0	29
01	Carmen Grande	g	3-13	1-2	2-2	1	4	5	4	9	9	3	0	2	37
10	Carly Santoro	9	3-9	2-4	0-0	2	4	6	4	8	3	1	0	2	36
23	Najah Queenland	g	0-3	0-0	0-0	1	2	3	1	0	0	1	0	1	13
03	Janai Crooms		2-4	0-1	0-1	0	2	2	2	4	1	1	0	0	7
15	Adreana Miller		3-9	2-4	0-2	0	2	2	0	8	0	0	0	0	19
32	Aaliyah Patty		2-5	0-1	0-0	0	3	3	0	4	0	0	1	0	16
33	Jensen Caretti		5-7	1-1	0-0	0	1	1	0	11	1	2	0	0	13
	Team					1	3	4							
	Totals		29-67	9-16	6-9	10	27	37	16	73	17	10	3	5	200
1st		nd: 7-18	38.9%	3rd: 6-15		4th:	5-1		5.7%	Gam	: 29-		3.3%		Deadball
	3FG %: 4-6 66.7% FT %: 0-0 0.0%	2-3 2-3	66.7% 66.7%	1-4 4-6	25.0% 66.7%		2-3	6	6.7% 0.0%		9-1	6 5	6.3%	R	ebounds 2
															2
vir	ginia Tech 81 • 12	-0	Total	3-Ptr		0.4	ooun								
				FG-FGA	-				PF	тр		-			
##	Player												Blk		Min
11	Regan Magarity	f	6-13	3-4	0-0	1	14	15	1	15	3	0	2	0	40
	Taylor Emery	9	7-15	5-9	8-8	0	4	4	1	27	4	2	0	1	38
01															
04	Dara Mabrey	9	3-4	2-2	2-2	0	3	3	2	10	3	4	0	0	29
	Kendyl Brooks		3-5	3-5	0-2	0	0	0	3	9	1	1	0	1	28
04 10 23	Kendyl Brooks Rachel Camp	9	3-5 0-2	3-5 0-1	0-2 2-2	0	0	0	3 1	9 2	1	1	0	1	28 24
04 10 23 00	Kendyl Brooks Rachel Camp Trinity Baptiste	9 9	3-5 0-2 5-12	3-5 0-1 0-1	0-2 2-2 2-2	0 0 3	0 1 7	0 1 10	3 1 3	9 2 12	1 2 0	1 2 0	0 0 0	1 0 2	28 24 28
04 10 23	Kendyl Brooks Rachel Camp Trinity Baptiste Aisha Sheppard	9 9	3-5 0-2	3-5 0-1	0-2 2-2	0 0 3 0	0 1 7 0	0 1 10 0	3 1	9 2	1	1	0	1	28 24
04 10 23 00	Kendyl Brooks Rachel Camp Trinity Baptiste Aisha Sheppard Team	9 9	3-5 0-2 5-12 2-5	3-5 0-1 0-1 2-3	0-2 2-2 2-2 0-0	0 0 3 0 0 0	0 1 7 0 0	0 1 10 0 0	3 1 3 2	9 2 12 6	1 2 0 1	1 2 0 0	0 0 0	1 0 2 1	28 24 28 13
04 10 23 00	Kendyl Brooks Rachel Camp Trinity Baptiste Aisha Sheppard	9 9	3-5 0-2 5-12	3-5 0-1 0-1 2-3	0-2 2-2 2-2 0-0	0 0 3 0	0 1 7 0	0 1 10 0 0	3 1 3	9 2 12	1 2 0 1	1 2 0	0 0 0	1 0 2 1	28 24 28
04 10 23 00 02	Kendyl Brooks Rachel Camp Trinity Baptiste Aisha Sheppard Team Totals	9 9 9	3-5 0-2 5-12 2-5 26-56	3-5 0-1 0-1 2-3 15-25 3rd: 8-15	0-2 2-2 2-2 0-0 14-16 53.3%	0 0 3 0 0 4	0 1 7 0 0 29 6-1	0 1 10 0 0 33	3 1 3 2 13 6.2%	9 2 12 6 81	1 2 0 1 14	1 2 0 0 9	0 0 0 0 2 6.4%	1 0 2 1 5	28 24 28 13 200
04 10 23 00 02	Kendyl Brooks Rachel Camp Trinity Baptiste Aisha Sheppard Team Totals	9 9 9	3-5 0-2 5-12 2-5 26-56	3-5 0-1 2-3 15-25 3rd: 8-15 4-8	0-2 2-2 2-2 0-0 14-16	0 0 3 0 0 4	0 1 7 0 0 29	0 1 10 0 0 33 3 4	3 1 3 2 13	9 2 12 6 81	1 2 0 1	1 2 0 0 9	0 0 0 0 2	1 0 2 1 5	28 24 28 13 200
04 10 23 00 02 1st Offic Tech Atte	Kendyl Brooks Rachel Camp Trinity Baptiste Aisha Sheppard Team Totals Index 2, 15 46,7% 296 4: 6-8 25,0% 216 4: 6-8 25,0% 216 4: 6-8 25,0% 216 5:10 5:10 5:10 5:10 5:10 5:10 5:10 5:10	9 9 9 9 10: 5-13 2-6 4-6 : Tieman, one. Viro	3-5 0-2 5-12 2-5 26-56 38.5% 33.3% 66.7% Marc Men jinia Tech	3-5 0-1 2-3 15-25 3rd: 8-15 4-8 2-2 rritt -None.	0-2 2-2 0-0 14-16 53.3% 50.0%	0 0 3 0 0 4	0 1 7 0 0 29 6-1: 3-3	0 1 10 0 0 33 3 4	3 1 3 2 13 6.2%	9 2 12 6 81	1 2 0 1 14 :: 26- 15-	1 2 0 0 9	0 0 0 0 2 6.4%	1 0 2 1 5	28 24 28 13 200 Deadball ebounds
04 10 23 00 02 1st Offic Tech Atte	Kendyl Brooks           Rachel Camp           Trinity Baptiste           Aisha Sheppard           Team           Totals           F6%: 7-15         46.7%           20:76: 6: 37.5%           F7%: 0: 0         0.0%           aish: 62: Solidsky, Maggie           nnical fouls: Ohio State-N           nañaere: 127           re by periods	9 9 9 9 9 9 1 2-6 4-6 1 7 1 9 1 9 9 9 9 9 9 9	3-5 0-2 5-12 2-5 26-56 38.5% 33.3% 66.7% Marc Mer jinia Tech	3-5 0-1 2-3 15-25 3rd: 8-15 4-8 2-2 rritt -None.	0-2 2-2 2-2 0-0 14-16 53.3% 50.0% 100.0%	0 0 3 0 0 4	0 1 7 0 0 29 6-1: 3-3	0 1 10 0 0 33 3 4	3 1 3 2 13 6.2%	9 2 12 6 81	1 2 0 1 14 :: 26- 15-	1 2 0 0 9	0 0 0 0 2 6.4%	1 0 2 1 5	28 24 28 13 200 Deadball ebounds
04 10 23 00 02 1st Offic Tech Atte Offic Offic Sco Ohio	Kendyl Brooks Rachel Camp Trinity Baptiste Aisha Sheppard Team Totals Index 2, 15 46,7% Index 2, 16 46,7%Index 2, 16 46,7% Index 2, 16 46,7% Index 2, 16 46,7%Index 2, 16 46,7%Index 2, 16 46,7% Index 2, 16 46,7%Index 2, 16 46	9 9 9 9 10: 5-13 2-6 4-6 : Tieman, one. Viro	3-5 0-2 5-12 2-5 26-56 38.5% 33.3% 66.7% Marc Men jinia Tech	3-5 0-1 2-3 15-25 3rd: 8-15 4-8 2-2 rritt -None.	0-2 2-2 0-0 14-16 53.3% 50.0%	0 0 3 0 0 4	0 1 7 0 0 29 6-1: 3-3	0 1 10 0 0 33 3 4	3 1 3 2 13 6.2%	9 2 12 6 81	1 2 0 1 14 :: 26- 15-	1 2 0 0 9	0 0 0 0 2 6.4%	1 0 2 1 5	28 24 28 13 200 Deadball ebounds


	RV	VI	RGIN	IT AIV	ECH	9	
Official Basketball B Longwood vs Virgini	a Tech	Gam	e Totals F	inal Statistics			
12/29/18 2:00 pm a Longwood 39 • 1-9	it						
	L		3-Ptr G-FGA FT-FTA	Rebounds Off Def Tot PF	TP A TO BIK	Stl Min	
## Player     Kristina Antonenko     Mallory Odell		2-9 0-7	0-0 0-0 0-0 0-0	4 1 5 5 1 5 6 1	TP A TO Blk 4 0 2 0 0 0 2 1	Stl Min 0 29 0 25	
os Stephanie Guihon Ciarah Bennett	9	0-7 5-14 0-1	0-0 0-0 0-0 0-0	2 1 3 4 0 0 0 0	$\begin{array}{cccccccccccccccccccccccccccccccccccc$	0 25 0 37 0 4	
21 Dayna Rouse 04 Jada Russell	9 9	4-7 0-1	0-0 0-0 0-0	2 0 2 3 0 1 1 0	8 0 3 0 0 0 0 0	2 20 0 3	
11 Khaila Hall 13 Akila Smith		6-11 0-1	3-5 0-1 0-0 0-0	$ \begin{array}{cccccccccccccccccccccccccccccccccccc$	$ \begin{array}{cccccccccccccccccccccccccccccccccccc$	0 27 0 13	
15 Ashlee Jones 30 Kate Spradlin		0-4 0-6	0-0 0-0 0-4 0-0		0 0 0 0 0 0 0 1 1 0	0 8 1 34	
Team Totals			3-10 2-6	1 4 5 11 16 27 14	39 6 15 3	3 200	
1st - FG %: 3-13 23.1%	2nd: 4-14 2-3	28.6% 3 66.7%	8rd: 4-17 23.5% 1-3 33.3%	4th: 6-17 35.3%	Game: 17-61 27.9% 3-10 30.0%	Deadball Rebounds	
FT %: 2-3 66.7% Virginia Tech 93 • 1	0-0	0.0%	0-3 0.0%	0-0 0.0%	2-6 33.3%	4,1	
## Player			3-Ptr G-FGA FT-FTA	Rebounds Off Def Tot PF	TP A TO BIK	Stl Min	
11 Regan Magarity 01 Taylor Emery	f	6-11 4-15	0-1 1-2 3-9 0-0	5 13 18 2 1 4 5 2	13 4 1 3 11 2 1 1	1 26 1 25	
04 Dara Mabrey 10 Kendyl Brooks	9 9	5-8 3-7	5-8 2-2 3-7 0-0	0 1 1 3 0 2 2 2	17 1 2 0 9 1 0 0	2 30 0 27	
23 Rachel Camp 00 Trinity Baptiste	g	2-5 9-15	0-2 4-4 2-2 2-2	3 2 5 1 7 4 11 1	8 6 2 2 22 4 0 0	0 23 0 28	
Aisha Sheppard Erinn Brooks		4-9 0-0	3-8 2-2 0-0 0-0	2 2 4 0 0 0 0 0	13 2 2 0 0 0 0 0	0 25 0 16	
Team Totals		33-70	16-37 11-12	1 4 5 19 32 51 11	93 20 8 6	4 200	
1st - FG %: 10-21 47.6% 3FG %: 6-10 60.0% FT %: 2-2 100.0%	2nd: 5-18 1-10 3-4	27.8% 3 10.0% 75.0%	8rd: 10-18 55.6% 6-10 60.0% 0-0 0.0%	4th: 8-13 61.5% 3-7 42.9% 6-6 100.0%	Game: 33-70 47.1% 16-37 43.2% 11-12 91.7%	Deadball Rebounds 2,1	
Officials: Deanna Jackson,N Technical fouls: Longwood-I	ykesha Tho	mpson,Ka	ren Preato			÷,1	
Attendance: 1389 2018-19 Women's Basketba				ch. Played at .			
Score by periods Longwood		2nd 3rd 10 9	4th Total 12 39				
Virginia Tech	28	14 26	25 <b>93</b>				
				G A	ME 15	- JAN.	
	NO	. 1	4 SY	GA Racu		- Jan. 7	
5					ISE		
Syracuse vs Virginia	RV ox Score Tech	VI	RGIN	'RACU Nia ti	ISE		
Syracuse vs Virginia 01/06/19 2:00 pm a	RV ox Score Tech	VI Gam	RGIN e Totals F	'RACU Nia ti	ISE		
Syracuse vs Virginia 01/06/19 2:00 pm a Syracuse 75 • 13-2	RV ox Score Tech tt	<b>VI</b> Gam	RGIN	RACU NIA TI inal Statistics	ISE ECH		
Syracuse vs Virginia 01/06/19 2:00 pm a Syracuse 75 • 13-2 ## Player 32 Miranda Drummon	RV ox Score Tech at	Total FG-FGA F 0-8 4-12	e Totals F 3-Ptr G-FGA FT-FTA 0-8 2-2 1-4 1-1	RACU IIA TI inal Statistics	TP         A TO Blk           2         0         1         0           10         4         3         2	7	
Syracuse vs Virginia D1/06/19 2:00 pm a Syracuse 75 • 13-2 ## Player Miranda Drummon 5 Digna Strautmane 2 Amaya Finklea-Gu 0 Tiana Mangakahia	RV ox Score Tech at	Total FG-FGA F 0-8 4-12 4-5 7-18	<b>RGIN</b> a-Ptr G-FGA FT-FTA 0-8 2-2 1-4 1-1 0-0 1-2 3-6 10-12	RACU           IIA TI           inal Statistics           Off Def Tot PF           2 7 9           4 6 10           1 1           2 4 6	TP         A TO Blk           2         0         1         0           10         4         3         2         9         0         2         0           29         0         2 <td< td=""><td>7 5tl Min 2 40 0 38 0 21 3 36</td><td></td></td<>	7 5tl Min 2 40 0 38 0 21 3 36	
Syracuse vs Virginia D1/06/19 2:00 pm a Syracuse 75 • 13-2 <sup>##</sup> Player 22 Miranda Drummon 45 Digna Strautmane 24 Amaya Finklea-Gu 40 Tiana Mangakahia 11 Gabrielle Cooper 30 Maeva Djaldi-Tabb	RV ox Score Tech ht	Total FG-FGA F 0-8 4-12 4-5 7-18 1-9 8-10	Bigs         Sector           a-Ptr	RACU           IIA TI           inal Statistics           Off Def Tet PF           2 7 9 1           4 6 10 2           0 1 1           2 4 6 10 2           1 5 6 2           3 4 7 2	TP         A TO Blk           2         0         1         0           10         4         3         2         9         0         2         0           27         9         0         2         0         3         1         0         0         3         2         0         3         2         0         3         2         0         3         2         0         3         2         0         3         2         0         3         1         0         0         3         2         0         3         2         0         3         2         0         3         2         0         3         2         0         3         2         0         3         2         0         3         2         0         3         2         0         3         2         0         3         2         0         3         2         0         3         2         0         3         2         0         3         2         0         3         2         0         3         2         0         3         2         0         3         2         0         3 <td< td=""><td>7 50 Min 2 40 0 38 0 21 3 36 1 33 1 24</td><td></td></td<>	7 50 Min 2 40 0 38 0 21 3 36 1 33 1 24	
Syracuse vs Virginia 001/06/19 2:00 pm a Syracuse 75 • 13-2 <sup>23</sup> Player <sup>23</sup> Miranda Drummon <sup>45</sup> Digna Strautmane <sup>23</sup> Amaya Finklea-Gu <sup>44</sup> Tiana Mangakahia <sup>11</sup> Gabrielle Cooper <sup>30</sup> Maeva Djaldi-Tabd <sup>20</sup> Kara Lewis <sup>20</sup> Kara Lewis <sup>20</sup> Emily Engstler	RV ox Score Tech ht	Total FG-FGA F 0-8 4-12 4-5 7-18 1-9 8-10 2-6 0-0	3-Ptr G-FGA FT-FTA 0-8 2-2 1-4 1-1 0-0 1-2 1-8 0-2 1-8 0-2 1-8 0-2 1-1 1-2 0-0 0-2 1-1 1-2 0-0 0-0 0-0	Rebounds           off Def Tot           0ff Def Tot           0ff Def Tot           2           1           4           0           1           2           5           6           2           3           3           3           3           1           1           2           0           1           1           2           0           1	TP         A TO Blk           2         0         1         0           10         4         3         2         9         0         2         0           27         9         0         2         0         1         0         0         3         1         0         0         3         2         0         1         1         0         0         3         2         0         1         1         0         0         0         2         0         1         1         0         0         0         2         0         1         1         0         0         0         2         0         1         1         0         0         0         0         2         0         1         1         0 <td< td=""><td>7 5t Min 2 40 336 1 33 26 1 33 26 1 24 2 24 2 24 2 5</td><td></td></td<>	7 5t Min 2 40 336 1 33 26 1 33 26 1 24 2 24 2 24 2 5	
Syracuse vs Virginia 01/06/19 2:00 pm a Syracuse 75 • 13-2 22 Miranda Drummon 45 Djan Strautmane 22 Amaya Finklea-Gu 11 Tiana Mangakahia 11 Gabrielle Coopaid-Tabd 20 Maeva Djaldi-Tabd 21 Emily Engstier 23 Isis Young Team	RV ox Score Tech it ity c 9 9 1i	Total FG-FGA F 0-8 4-12 4-5 7-18 1-9 8-10 2-6 0-0 0-1	3-Ptr           GG-FGA         FT-FTA           0-0         1-2           0-0         1-2           0-0         1-2           0-0         1-2           0-0         0-2           0-0         0-2           0-0         0-2           0-0         0-2           0-0         0-2           0-0         0-2           0-0         0-1           0-0         0-1	Rebounds           off Def Tot           0ff Def Tot           0           1           2           3           3           3           1           1           1           1           1           1           1	TP         A TO Blk           2         0         1         0           10         4         3         2         9         0         2         0           27         9         0         2         0         1         0         1         0         1         0         1         1         0         0         3         1         0         0         1         1         0         0         0         1         1         0         0         0         0         0         1         0         0         0         0         0         0         1         0         0         0         0         0         1         0         0         0         0         1         0         0         0         1         0         0         0         1         0         0         0         1         0         0         0         1         0         0         0         1         0         0         1         0         0         0         1         0         0         0         1         0         0         0         1         0         0         0         0 <td< td=""><td>7 5ti Min 2 40 0 24 3 36 1 33 3 36 1 33 3 26 1 24 2 24 0 4</td><td></td></td<>	7 5ti Min 2 40 0 24 3 36 1 33 3 36 1 33 3 26 1 24 2 24 0 4	
Syracuse vs Virginia 01/06/19 2:00 pm a Syracuse 75 • 13-2 <sup>22</sup> Miranda Drummon 45 Digna Strautmane 22 Amaya Finklea-Gu 04 Tiana Mangakahia 1 Gabrielle Cooper 03 Maeva Djaldi-Tabd Xiara Lewis 21 Emily Engstler 23 Isis Young Team Totals 11 - r6%: 818 44.4%	RV ox Score Tech tt d f ity c 9 9 11 2nd: 3-16	Total FG-FGA F 0-8 4-12 4-5 7-18 1-9 8-10 2-6 0-0 0-1 26-69 18.8%	3-Ptr           G-FGA         FT-FTA           0-8         2-2           1-4         1-1           0-0         1-2           3-6         10-12           3-7         10-20           6-28         17-25           6-28         17-25           6-10         10-12	Rebounds           Off Def Tot PF           2 7 9 1           4 6 10 2           1 1 1           2 4 6 12           3 4 7 2           0 0 0 0           1 0 1 1           0 1 1 1           0 1 2 4 1           2 3 4 7 2           0 1 0 1 1           0 1 1 2           3 4 7 2           0 1 0 1 1           0 1 1 3 28 41	TP         A TO Blk           2         0         1         0           0         4         3         2         9         0         2         0           0         4         3         2         9         0         2         0         1         0         8         0         2         0         1         1         0         0         1         1         0         0         1         1         0         0         0         1         1         0         0         0         0         1         0         1         1         0         0         0         0         1         0         1         5         15         1         4         1         1         1         1         0         0         0         0         1         0         1         0         1         0         1         1         1         1         1         1         0         0         0         1         0         1         1         1         1         1         1         1         1         1         1         1         1         1         1         1         1	7 7 5 5 5 5 5 5 5 7 7 7 7 7 7 7 7 7 7 7	
Syracuse vs Virginia 01/06/19 2:00 pm a Syracuse 75 • 13-2 <sup>22</sup> Miranda Drummon 45 Digna Strautmane 22 Amaya Finklea-Gu 11 Tiana Mangakahia 11 Gabrielle Cooper 40 Maeva Djaldi-Tabd 12 Kira Lewis 23 Emily Engstier 23 Isis Young Team Totals <sup>23</sup> Fo %: 918 44.4% 91%: 57 4.2% Ff %: 57 4.2%	RV ox Score Tech tt dd f ity c 9 9 9 2nd: 3-16 0-7 2,2 1	Total FG-FGA F 0-8 4-12 4-5 7-18 1-9 8-10 2-6 0-0 0-1 26-69	3-Ptr           G-FGA         FT-FTA           0-0         1-2           0-0         1-2           0-0         1-2           0-0         1-2           0-0         0-2           0-0         0-2           0-0         0-2           0-0         0-2           0-0         0-2           0-0         0-2           0-0         0-1           0-0         0-1	Rebounds           Off Def Tot PF           2 7 9 1           4 6 10 2           1 1 1           2 4 6 10 1           2 3 4 7 2           3 4 7 1	TF         A TO BIK           2         0         1         0           10         4         3         2           2         9         2         0           10         4         3         2           2         9         2         0         2           1         0         0         3         2           0         1         1         0         0           18         0         1         0         0           0         0         1         0         0           0         0         1         0         0           0         0         1         0         0           0         1         1         0         0           0         1         1         0         0           0         1         0         0         1         0           0         1         1         0         0         1         0           0         1         1         0         0         1         0           0         1         1         0         0         0	7 5t Min 2 40 38 0 21 3 36 1 33 2 24 2 24 0 4 9 225	
<ol> <li>Miranda Drummon</li> <li>Digna Strautmane</li> <li>Amaya Finklea-Gu</li> <li>Tiana Mangakahia</li> <li>Gabrielle Cooper</li> <li>Maeva Djaldi-Tabdi</li> <li>Kiara Lewis</li> <li>Emily Engstler</li> <li>Jasi Fig Str. Bus 44.4%</li> </ol>	RV ox Score Tech tt dd f ity c 9 9 9 2nd: 3-16 0-7 2,2 1	Total FG-FGA F 0-8 4-12 4-5 7-18 1-9 8-10 2-6 0-0 0-1 26-69 26-69	3-Ptr           G-FGA         FT-FTA           0-8         2-2           1-4         1-1           0-0         1-2           3-6         10-12           3-7         10-20           6-28         17-25           6-28         17-25           6-10         10-12	Rebounds           Off Def Tot PF           2 7 9 1           4 6 10 2           1 1 1           2 4 6 10           3 4 7 2           0 0 0 10           1 3 28 41 12           eff: 73 3 13#           1 3 28 41 12           eff: 73 3 13#           1 3 25.0%           Rebounds	TP         A TO Blk           2         0         1           0         4         3         2           9         0         2         0           10         4         3         2           9         0         2         0           10         4         3         2           9         0         2         0           31         1         0         0           80         3         2         6           1         1         0         0         1           0         0         1         0         0           75         15         15         4           Game:         26.00         12.14%           6.728         21.4%         5	7 7 5 5 5 5 5 5 5 7 7 7 7 7 7 7 7 7 7 7	
Syracuse vs Virginia 01/06/19 2:00 pm a Syracuse 75 • 13-2 = Player 23 Miranda Drummon 40 Olgna Strautmane 24 Anaya Finkles 16 Tiana Mangakahia 16 Tiana Mangakahia 16 Tiana Mangakahia 26 Tiana Mangakahia 26 Tiana Mangakahia 26 Tiana Mangakahia 21 Sis Young Team Totals 11 = 76 % 518 44.4% 319 % 527 71.2% • 1 = Player	RV ox Score Tech ity c 9 9 1 2nt: 3-16 0-7 2-2 3-2	Total FG-FGA F 0-8 4-12 4-5 7-18 8-10 0-0 0-1 1-9 8-10 0-0 0-1 26-69 0-0 0-1 1-9 8-10 1-9 8-11	Bigs         Constraint         Constraint <td>Rebounds           Off Def Tot PF           2 7 9 1           4 6 10 2           1 1 1           2 7 9 1           4 6 10 2           1 1 1           2 4 6 7           2 0 1 1           1 5 6 2           3 4 7           0 0 0 10           1 0 1 1           0 1 0 1           1 3 2 8 41           4tt: 713 93#%           3 4 30.05%</td> <td>TP         A TO BIK           2         0         1         0           4         3         2         9         0         2         0           0         4         3         2         9         0         2         0         1         0         8         0         3         1         0         0         2         0         1         1         0         0         1         1         1         0         0         0         1         1         1         0         0         0         1         0         1         1         0         0         0         1         0         1         5         15         4         4         2         9         0         3         1         0         0         0         1         0         0         0         0         0         1         0         1         5         15         4         4         4         4         2         9         0         3         1         0         0         1         0         1         0         1         1         1         4         2         4         4         2         <td< td=""><td>7 7 5 5 5 5 5 5 5 7 7 7 7 7 7 7 7 7 7 7</td><td></td></td<></td>	Rebounds           Off Def Tot PF           2 7 9 1           4 6 10 2           1 1 1           2 7 9 1           4 6 10 2           1 1 1           2 4 6 7           2 0 1 1           1 5 6 2           3 4 7           0 0 0 10           1 0 1 1           0 1 0 1           1 3 2 8 41           4tt: 713 93#%           3 4 30.05%	TP         A TO BIK           2         0         1         0           4         3         2         9         0         2         0           0         4         3         2         9         0         2         0         1         0         8         0         3         1         0         0         2         0         1         1         0         0         1         1         1         0         0         0         1         1         1         0         0         0         1         0         1         1         0         0         0         1         0         1         5         15         4         4         2         9         0         3         1         0         0         0         1         0         0         0         0         0         1         0         1         5         15         4         4         4         4         2         9         0         3         1         0         0         1         0         1         0         1         1         1         4         2         4         4         2 <td< td=""><td>7 7 5 5 5 5 5 5 5 7 7 7 7 7 7 7 7 7 7 7</td><td></td></td<>	7 7 5 5 5 5 5 5 5 7 7 7 7 7 7 7 7 7 7 7	
Syracuse vs Virginia           001/06/19 2:00 pm at           Syracuse 75 • 13-2           ##           Player           32           Miranda Drummon           bjans Strautmane           24           25           107           26           27           28           29           20           107           20           21           22           23           24           25           26           26           27           28           29           2014           2015           210           211           221           212           221           213           214           215           216           217           216           217           218           218           218           219           210           210           2110           211	RV ox Score Tech ity c 9 9 1 2nt: 3-16 0-7 2-2 3-2	Total FG-FGA F 0-8 4-12 4-5 7-18 8-10 2-6 0-1 2-6 0-1 2-6 0-1 2-6 0-1 2-6 0-1 2-6 0-1 7 18.8% 0.0%	Bigs         Constraint         Constraint <td>Rebounds           Off Def Tod         PF           2 7 9         1           4 6 10         1           2 7 9         1           4 6 10         1           2 4 7 9         1           4 6 10         2           3 4 7 2         0           0 1 0 1         1           2 3 4 7 2         0           0 1 0 1         1           0 1 0 1         1           0 1 0 1         1           1 3 28 41         12           4 2 20%         20%           Rebounds         20%</td> <td>TP         A TO BIK           2         0         1           10         4         3           9         0         2           10         4         3           9         2         0           1         0         0           1         1         0           0         1         1           0         1         1           0         1         1           0         1         1           0         1         1           0         1         2           0         1         1           0         1         2           0         1         1           0         1         2           0         1         1           0         1         2           0         1         0           0         1         0           0         1         0           0         1         0           0         1         0           0         1         0           0         1         0  &lt;</td> <td>7 St Min 2 40 3 36 0 21 3 36 1 33 2 24 0 4 9 225 Deadball Rebounds 7 St Min</td> <td></td>	Rebounds           Off Def Tod         PF           2 7 9         1           4 6 10         1           2 7 9         1           4 6 10         1           2 4 7 9         1           4 6 10         2           3 4 7 2         0           0 1 0 1         1           2 3 4 7 2         0           0 1 0 1         1           0 1 0 1         1           0 1 0 1         1           1 3 28 41         12           4 2 20%         20%           Rebounds         20%	TP         A TO BIK           2         0         1           10         4         3           9         0         2           10         4         3           9         2         0           1         0         0           1         1         0           0         1         1           0         1         1           0         1         1           0         1         1           0         1         1           0         1         2           0         1         1           0         1         2           0         1         1           0         1         2           0         1         1           0         1         2           0         1         0           0         1         0           0         1         0           0         1         0           0         1         0           0         1         0           0         1         0  <	7 St Min 2 40 3 36 0 21 3 36 1 33 2 24 0 4 9 225 Deadball Rebounds 7 St Min	
Syracuse vs Virginia           001/06/19 2:00 pm at           001/06/19 2:00 pm at           Syracuse 75 • 13-2           # Player           32           Miranda Drummon           45           22           Miranda Drummon           45           22           Maya Inklea-Gu           41           Gabrielle Cooper           31           42           13           21           14           15           14           14           15           14           14           14           15           15           16           17           18           19           19           19           10           10           10           10           10           10           10           10           10           10           10           10           11           11      <	RV	Total <u>FG-FGA F</u> Gam <u>FG-FGA F</u> Gam	3-Ptr           G-FGA         FT-FTA           0-8         2-2           1-4         1-1           0-0         1-2           3-6         10-12           3-6         10-12           3-6         10-12           3-6         10-12           3-6         10-12           3-7         0-0           3-Ptr         G-628           G-72-3         0-70           3-Ptr         G-73-00           3-7         0-3           3-7         0-0           3-7         0-0           3-7         0-0           3-7         0-0           3-7         0-0           3-7         0-0           0-0         0-0	Rebounds           Off Def Tot         PF           2         7         9         1           4         6         10         2           0 off Def Tot         PF         2         7         9           1         1         1         2         4         10           2         7         9         1         4         10         2           3         4         7         2         0         0         0         0         1         1         1         2         4         5         6         2         3         4         7         2         0         0<0	TP         A TO BIK           2         0         1           1         0         2         0           1         0         1         2           2         0         1         2         0           2         0         2         0         2           2         0         1         0         0           3         1         0         0         1         0           0         1         1         0         0         1         0           0         0         1         0         0         1         0           0         0         1         0         0         1         0           0         0         1         0         0         1         0           0         0         1         0         0         1         0           0         0         1         0         0         1         0           0         0         1         0         0         0         0           0         0         1         0         0         0         0           1	7 Sti Min 2 40 3 36 0 38 0 21 3 36 1 33 3 26 3 36 1 33 2 4 2 24 0 4 9 225 Deadball Rebounds 7 Sti Min 1 44 3 43	
Syracuse vs Virginia Syracuse 75 • 13-2 ** Player Siranda Drummon Siranda Drummon Sina Siranda Drummon Sina Siranda Drummon Amaya Finklea-Gu Tiana Mangakahia Gabrielle Cooper Team Totals Team Totals ** Player Sira Sira 44% Sira Lewis Team Totals ** Player Sira Maganty Virginia Tech 73 • 1 ** Player Sira Maganty Taylor Emery Dar Maganty Taylor Emery Dar Maganty Taylor Emery Dar Maganty Taylor Emery Dar Maganty Taylor Emery Dar Maganty Taylor Emery Dar Mabrey Dar Mabrey	RV ox Score Tech tt d f f t y g g 22 ti 3-16 2-2 3-2 f g g g g g g g g g g g g g	Total FG-FGA F Gam FG-FGA F Gam 	3-Ptr           G-FGA         FT-FTA           0-8         2-2         1-4           1-1         1-2         3-6         10-12           3-6         10-12         3-6         10-12           3-6         10-12         3-6         10-12           3-6         10-12         1-3         6-0           0-0         2-4         1-1         1-2           0-0         2-4         1-1         1-2           0-0         0-4         1-2         3-Ptr           G-G28         17-25         6-100         3-Ptr           3-Ptr	Rebounds           Off Def Tot PF           2 7 9 1           4 6 10 2           1 1 1           2 4 6 10           2 3 4 7 2           0 1 0 1 1           0 1 1 1           2 4 6 5 0.5           3 4 7 2           0 1 0 1 1           0 1 1 1           0 1 0 1 1           0 1 0 1 1           0 1 0 1 1           0 1 0 1 1           0 2 3 4 7 2           3 4 7 2           3 4 7 3 5.50%           Peteounds           Off Def Tot PF           2 8 4 10           2 8 4 1 12           3 4 7 2           3 4 7 3           3 4 7 3           3 1 1 2 2           3 6 9 4           4 7 3           3 6 9 4           1 1 2 2           3 6 9 4           0 3 3 5	TP         A TO Blk           2         0         1           0         4         3           9         0         2           0         4         3           2         9         0           3         1         0           0         1         1           0         2         0           1         1         0           0         1         1           0         1         1           0         1         1           0         1         1           0         1         1           0         1         2           1         0         3           1         1         3           1         1         4           0         1         4	7 Sti Min 2 40 0 38 0 21 3 36 1 24 0 5 0 4 9 225 Deadhall Rebounds 7 Nin 0 18 0 41 0 18 0 18 0 2 29	
Syracuse vs Virginia Syracuse 75 • 13-2 Syracuse 75 • 13-2 Syra	RV ox Score Tech id f f f t tr y g g g y zz zz zz zz zz zz zz zz	Total FG-FGA F 4-5 7-18 1-9 8-100 0-1 22-60 0-1 22-69 0-1 22-69 7 7 18 8-10 0-1 1-22-69 7 7 18 1-19 8-10 0-1 12 2-6 0-1 12 2-6 0-1 12 2-6 0-1 12 2-6 0-1 12 2-6 11 11 2-2 2-2	3-Ptr           G-FGA         FT-FTA           0-8         2-2           1-4         1-1           0-0         1-2           3-6         10-12           3-6         10-12           3-6         10-12           3-6         10-12           3-6         10-12           3-7         0-0           3-8tr         162%           2-3         0-0           3-8         2-3           7         0-0           7         0-0           0-7         0-0           0-0         0-4           4-6         12           0-0         0-0	Rebounds           Off Def Tod PF           2         7           9         1           4         6           0         0           1         1           2         7           9         1           4         6           2         7           1         1           2         4           3         4           1         2           3         4           1         1           0         1           1         1           0         1           1         1           0         1           1         1           1         1           0         1           1         1           1         2           3         4           2         5           3         4           2         4           3         4           3         4           3         5           3         5           3         5	TP         A TO Blk           2         0         1           10         4         3           2         0         1         0           10         4         3         2           9         0         2         0           10         4         3         2           9         0         2         0           15         1         1         0           0         1         1         0           0         1         1         0           0         1         1         0           0         1         2         0           17:55         6600         1         1           0         1         2         0         1           18         5         7         1         1           18         5         7         1         1           12         5         2         0         3         2         0           0         0         0         0         0         0         1	7 Sti Min 2 40 0 38 0 21 3 36 1 24 2 42 0 5 0 4 9 225 Deadball Rebounds 7 Sti Min 1 44 0 43 0 18 0 18 0 2 2 29 0 2	
Syracuse vs Virginia           D01/06/19 2:00 pm at           Syracuse 75 • 13-2           ## Player           32         Miranda Drummon           45         Dign Strautmane           22         Amaya Finklea-Gu           23         Miranda Drummon           24         Amaya Finklea-Gu           25         Marca Daildi-Tabd           26         Amaya Finklea-Gu           27         Marca Daildi-Tabd           28         Emily Engstler           23         Isis Young           Team         Totals           12         Fils           12         Fils           13         Regan Magarity           14         Totals           27         Traily Grows           29         Traily Grows           20         Taylor Grnery           40         Dara Mabrey           20         Traily Grows           20         Traily Grows           21         Traily Grows           22         Taylor Grnery           40         Tarylor Grnery           40         Tarylor Grnery           41         Traily Grows           22	RV ox Score Tech ad ( f f f f f f f f f f f f f f	Total         G-FGA F           G-FGA F         0-8           1-9         0-8           8-10         2-6           0-0         0-1           226-69         1           11-12         1-10           11-12         1-10           11-12         1-10           12-6-69         1           12-11         1-10           12-12         1-10           12-12         1-10           12-20         2-7           0-1         2-6-7	3-Ptr           G-FGA         FT-FTA           0-8         2-2           1-4         1-1           0-0         1-2           3-6         10-12           3-6         10-12           3-6         10-12           3-6         10-12           3-6         10-12           3-6         10-12           3-6         10-12           3-7         0-0           1-1         1-2           1-2         10-0%           3-Ptr         G-FGA           G-FGA         FT-FTA           2-3         0-2           1-7         0-0           0-1         0-0           1-3         0-0           0-1         0-0           1-3         0-0           0-1         0-0           0-1         0-0           0-1         0-0           0-1         0-0           0-1         0-0           0-1         0-0           0-1         0-0           0-1         0-0           0-1         0-0           0-1         0-0 <td< td=""><td>Rebounds           Off Def Tot PF           2 7 9 1           4 6 10 2           1 1 1           2 4 6 10           2 3 4 7 2           0 1 0 1           1 2 4 6 10           3 4 7 2           0 1 0 1           1 0 1 1           0 1 0 1           1 0 1 1           0 1 0 1           1 0 5 6           2 3 4 7           2 0 0 0 0           1 0 1 1           0 1 0 1           1 0 1 1           0 1 0 1           1 0 5 5           3 4 7           2 3 4 7           2 3 4 7           2 3 4 7           2 3 4 7           3 4 7           3 4 7           3 4 7           3 4 7           3 4 7           3 4 7           3 4 7           3 4 7           3 4 7           3 4 7           3 4 7           3 4 7           3 4 7           3 4 7           3 4 7           3 4 7           3 4 7           3 4 7           3 4 7</td><td>TP         A TO BIK           2         0         1         0           10         4         3         2           9         0         2         0         1           10         4         3         2         0           10         0         3         1         0         0           10         0         3         2         0         1         0           15         15         4         3         2         0         1         0         0         1         0         0         1         0         0         1         0         0         1         1         0         0         1         1         0         0         1         1         0         0         1         1         0         0         1         1         0         0         1         1         0         1</td><td>7 Sti Min 2 40 0 21 3 36 1 33 0 21 3 36 1 33 3 6 1 24 2 40 0 5 0 4 9 225 Sti Min 1 24 2 40 0 5 0 4 9 225 Sti Min 1 24 2 40 0 5 0 4 8 Beadward 1 24 2 40 0 5 0 4 1 24 2 40 0 4 1 3 1 24 2 40 0 4 1 20 2 40 0 4 1 20 2 40 0 4 1 20 2 40 0 4 1 20 2 40 0 4 2 8 2 9 0 2 2 9 4 4 2 9 2 9 2 9 4 4 2 9 2 9 2 9 4 4 2 9 5 9 2 9 4 4 2 9 5 9 2 9 4 4 2 9 5 9 2 9 4 4 2 9 5 5 2 9 5 5 7 7 7 7 7 7 7 7 7 7 7 7 7</td><td></td></td<>	Rebounds           Off Def Tot PF           2 7 9 1           4 6 10 2           1 1 1           2 4 6 10           2 3 4 7 2           0 1 0 1           1 2 4 6 10           3 4 7 2           0 1 0 1           1 0 1 1           0 1 0 1           1 0 1 1           0 1 0 1           1 0 5 6           2 3 4 7           2 0 0 0 0           1 0 1 1           0 1 0 1           1 0 1 1           0 1 0 1           1 0 5 5           3 4 7           2 3 4 7           2 3 4 7           2 3 4 7           2 3 4 7           3 4 7           3 4 7           3 4 7           3 4 7           3 4 7           3 4 7           3 4 7           3 4 7           3 4 7           3 4 7           3 4 7           3 4 7           3 4 7           3 4 7           3 4 7           3 4 7           3 4 7           3 4 7           3 4 7	TP         A TO BIK           2         0         1         0           10         4         3         2           9         0         2         0         1           10         4         3         2         0           10         0         3         1         0         0           10         0         3         2         0         1         0           15         15         4         3         2         0         1         0         0         1         0         0         1         0         0         1         0         0         1         1         0         0         1         1         0         0         1         1         0         0         1         1         0         0         1         1         0         0         1         1         0         1	7 Sti Min 2 40 0 21 3 36 1 33 0 21 3 36 1 33 3 6 1 24 2 40 0 5 0 4 9 225 Sti Min 1 24 2 40 0 5 0 4 9 225 Sti Min 1 24 2 40 0 5 0 4 8 Beadward 1 24 2 40 0 5 0 4 1 24 2 40 0 4 1 3 1 24 2 40 0 4 1 20 2 40 0 4 1 20 2 40 0 4 1 20 2 40 0 4 1 20 2 40 0 4 2 8 2 9 0 2 2 9 4 4 2 9 2 9 2 9 4 4 2 9 2 9 2 9 4 4 2 9 5 9 2 9 4 4 2 9 5 9 2 9 4 4 2 9 5 9 2 9 4 4 2 9 5 5 2 9 5 5 7 7 7 7 7 7 7 7 7 7 7 7 7	
Syracuse vs Virginia 01/06/19 2:00 pm at Syracuse 75 • 13-2 27 Miranda Drummon 28 Miranda Drummon 29 Miranda Drummon 20 Marea Dialdi-Tabd 20 Marea Dialdi-Tabd 20 Marea Dialdi-Tabd 21 Kina Lewis 23 Emily Fongster 23 Lis Young Team Totals 24 Froster 44,4% 37 Kin 27 12,4% Virginia Techt 73 • 1 25 Marea Dialdi-Tabd 25 Marea Dialdi-Tabd 26 Miran 27 12,4% Virginia Techt 73 • 1 25 Marea Dialdi-Tabd 27 Miran 27 12,4% Virginia Techt 73 • 1 25 Marea Dialdi-Tabd 27 Miran 27 12,4% Virginia Techt 73 • 1 27 Miran 28 Marea Dialdi-Tabd 27 Marea Dialdi-Tabd 27 Miran 28 Marea Dialdi-Tabd 28 Marea Dialdi-Tabd 29 Miran 20 Miran 20 Miran 20 Miran 20 Miran 20 Marea Dialdi-Tabd 20 Miran 20 Miran 20 Miran 20 Miran 20 Miran 20 Miran 20 Miran 20 Miran 20 Mi	red         1           id         f           id         f           id         f           id         f           2         id           2         3-2           id         f           9         9           9         10           10         10	Total           FG-FGA F           0-8           4-12           4-5           4-12           4-5           8-10           0-0           0-1           26-69           0-1           26-69           112           12-2           2-3           1-2           1-2           2-3           0-1           2-8           0-1           2-9-67	3-Ptr           G-FGA         FT-FTA           0-8         2-2           1-4         1-1           0-0         1-2           3-6         10-12           3-6         10-12           3-6         10-12           3-6         10-12           3-6         10-12           3-7         0-0           3-8tr         162%           2-3         0-0           3-8         2-3           7         0-0           7         0-0           0-7         0-0           0-0         0-4           4-6         12           0-0         0-0	Rebounds           Off Def Tot PF           2 7 9 1           4 6 10 2           1 1 1           2 4 6 10           2 3 4 7           3 4 7           3 4 7           3 4 7           3 4 7           2 3 4 7           3 4 7           2 3 4 7           3 4 7           2 3 4 7           3 4 7           2 3 4 7           3 4 7           3 4 7           3 4 7           3 4 7           3 4 7           3 4 7           3 4 7           3 6 7           3 6 7           3 6 7           3 1 1 2           3 6 9           1 1 2           3 6 9           1 1 2	TP         A TO Blk           2         0         1           10         4         3           2         0         1         0           10         4         3         2           9         0         2         0           10         4         3         2           9         0         2         0           15         1         1         0           0         1         1         0           0         1         1         0           0         1         1         0           0         1         2         0           17:55         6600         1         1           0         1         2         0         1           18         5         7         1         1           18         5         7         1         1           12         5         2         0         3         2         0           0         0         0         0         0         0         1	7 Sti Min 2 40 0 38 0 21 3 36 1 24 2 42 0 5 0 4 9 225 Deadball Rebounds 7 Sti Min 1 44 0 43 0 18 0 18 0 2 2 29 0 2	
Syracuse vs Virginia           01/06/19 2:00 pm at           Syracuse 75 • 13-2           ## Player           32         Miranda Drummon           32         Miranda Drummon           4         Digna Strautmane           2         Amaya Finklea-Gu           10         Tana Mangakahia           11         Gabrielle Cooper           12         Kira Lewis           2         Emily Fingster           23         Isign Amaya Finklea-Gu           12         Kira Lewis           2         Emily Fingster           23         Isign Amagakahia           13         Folso Bit 44.4%           97 %: 57 27.4%           Virginia Tech 73 • 1           **         Player           3         Regan Magarity           10         Dark Mabrey           10         Aprior Emery           25         Actexis Lean           Team         Team           Tcals         11*-70%: 540 21.4%           11*-70%: 540 21.4%         20.2%           77 %: 20 20.5%         20.2%           77 %: 20 20.5%         20.5%	RV           ox Score           Tech	Total         Formation           Ter-FGAF         0-8           0-8         4-12           4-5         7-18           1-9         2-6           0-0         2-6           0-1         2-6           26-69         1-2           100         2-6           112         1-12           12-2         2-6           1-12         2-2           1-2         2-6           0-1         2-6           2-6         0-1           29-67         1           29-667         1           29-667         1           29-667         1           29-667         1	Barbon         Control of the second sec	Rebounds           Off Def Tot PF           2 7 9 1           4 6 10 2           1 1 1           2 4 6 10           3 4 7 12           0 1 0 1 11           0 1 3 28 41           4th: 7 13 38%           1 3 28 41           4th: 7 13 38%           2 3 4 7 2           0 1 0 1 1           0 1 3 28 41           2 3 4 7 2           3 4 7 2           3 0 1 1 1           0 5 5 13           1 1 2 2           3 6 9 4           1 1 2           3 6 9 1           1 1 2           3 6 9 1           1 1 2           1 2 3 5	TP         A TO BIK           2         0         1           0         4         3           9         0         2           0         4         3           9         0         2           10         4         3           9         0         2           1         0         0           15         1         1           0         0         0           0         1         0           15         5         7           127         5         2           0         1         0           18         5         7           17.7%         3         2           0         0         1           3         2         0           0         0         0           3         2         0           0         0         0           13         2         0           13         2         0           13         2         4           0         0         0           13         2         4	7 Sti Min 2 40 40 3 36 1 33 1 24 2 45 0 4 9 225 Deadball Rebounds 7 Sti Min 1 44 0 43 0 43 0 43 0 43 0 43 0 44 0 43 0 43 0 43 0 43 0 44 0 43 0 43 0 44 0 43 0 44 0 43 0 44 0 44	
Syracuse vs Virginia B01/06/19 2:00 pm at Syracuse 75 • 13-2 ## Player Similar Alexandrowski and Strummon Digna Struttmane Amaya Finklea-Gu Tiana Mangakahia Gabrielle Cooper Maeva Digna Struttmane Sing Struttmane Sing Struttmane Totals ## Player Structure ## Player Structure ## Player Structure ## Player Structure ## Player Structure ## Player Structure ## Player Structure ## Player Structure Structure ## Player Structure ## Player Structure ## Player Structure ## Player Structure ## Player Structure ## Player Structure ## Player Structure ## Player Structure ## Player Structure ## Structure ## Structu	vid         f           vid         vid	Total           FG-FGA         F           0-8	3-Ptr           G-FGA         FT-FTA           0-8         2-2           1-4         1-1           0-0         1-2           3-6         10-12           3-6         10-12           3-6         10-12           3-6         10-12           3-6         10-12           3-7         0-0           0-0         0-4           1-1         1-2           0-0         0-4           1-1         16.2%           3-Ptr         G-GAB           G-GAB         FT-FTA           3-Ptr         G-GAB           G-GAB         FT-FTA           3-7         0-0           0-1         0-0           0-1         0-0           3-7         0-0           0-0         0-0           0-0         0-0           0-0         0-0           0-1         10-0           0-2         0-0           0-1         10-0           0-1         0-0           0-1         0-0           0-1         0-0      0-1         10-0           0-1<	Rebounds           Off Def Tot PF           2 7 9 1           4 6 10           1 1 1           2 7 9 1           4 6 10           1 4 6 10           1 5 6 2           0 1 0 1           1 3 4 7 2           0 0 0           1 0 1           0 2 2 3 4 1           1 4 5 6 2           2 8 10 2           3 4 7 3           3 4 7 3           3 1 1 1           0 5 5 3           3 1 1 2           3 6 9 4           1 1 2           3 5 5           1 1 2           3 4 7 3           3 5 1           1 1 2           3 6 9 4           3 5 1           1 1 2           3 6 9 4           1 1 2           1 1 2           1 1 2           1 1 2           1 1 2           1 1 3 50%	TP         A TO BIK           2         0         1           0         4         3           9         0         2           0         4         3           9         0         2           10         4         3           9         0         2           1         0         0           15         1         1           0         0         0           15         5         1           127         5         2           0         1         0           15         5         7           127         5         2           0         3         2           6         0         0           3         2         0           0         0         0           3         2         0           1         4         0           1         4         0           1         4         0           1         2         4           1         4         0           1         2         4     <	7 Sti Min 2 40 40 3 36 1 33 1 24 2 45 0 4 9 225 Deadball Rebounds 7 Sti Min 1 44 0 43 0 43 0 43 0 43 0 43 0 44 0 43 0 43 0 43 0 43 0 44 0 43 0 43 0 44 0 43 0 44 0 43 0 44 0 44	
Syracuse vs Virginia B01/06/19 2:00 pm a Syracuse 75 • 13-2 ** Player Syracuse 75 • 13-2 ** Player Syracuse 75 • 13-2 ** Player Digna Strautmane Digna Strautmane Tiana Mangalahia Gabrielle Cooper Mangalahia Gabrielle Cooper Syracuse 75 • 13-2 Kiara Lews Totals ** Player Totals ** Player 38 Regan Magarity 18 - FG ** 518 • 41.4% ** Syracuse 75 • 12.4% ** Player 38 Regan Magarity 18 - Totals ** Player 38 Regan Magarity 18 - Totals ** Player 38 Regan Magarity 18 - Totals 28 Alexis Stean Team Totals 29 Alexis Stean Team Totals 18 - FG ** 518 • 31.3% ** Stean Team Totals 18 - FG ** 518 • 31.3% ** Stean Team Totals ** Stean Team Totals ** Stean Team Totals ** Stean ** Ste	Image: state of the s	Total           FG-FGA         F           0-8	3-Ptr           G-FGA         FT-FTA           0-8         2-2           1-4         1-1           0-0         1-2           3-6         10-12           3-6         10-12           3-6         10-12           3-6         10-12           3-6         10-12           3-7         0-0           0-3         2-3           3-7         0-0           0-0         2-3           0-0         0-0           2-3         0-0           0-0         0-0           1-1         10-0           1-2         16.3%           2-3         0-0           0-0         0-0           0-1         0-0           0-0         0-0           0-1         0-0           0-0         0-0           0-0         0-0           0-1         10.00%           me.         ev s Virginia Tec.           ev s Virginia Tec.         4th er T           18         8         7	Rebounds           Off Def Tot         PF           2 7         9         1           4 6         10         2           0 1         1         1           2 4         7         9         1           4 6         10         2         1         1           2 4         7         9         1         1           2 4         7         9         1         1         1           2 4         7         7         1         1         2         1         5         2         2         1         1         1         1         1         0         0         1         1         1         0         0         1         1         1         0         0         1         1         1         0         0         1         1         1         0         1         1         1         0         1	TP         A TO BIK           2         0         1           0         4         3           9         0         2           0         4         3           9         0         2           10         4         3           9         0         2           1         0         0           15         1         1           0         0         0           15         5         1           127         5         2           0         1         0           15         5         7           127         5         2           0         3         2           6         0         0           3         2         0           0         0         0           3         2         0           1         4         0           1         4         0           1         4         0           1         2         4           1         4         0           1         2         4     <	7 Sti Min 2 40 40 3 36 1 33 1 24 2 45 0 4 9 225 Deadball Rebounds 7 Sti Min 1 44 0 43 0 43 0 43 0 43 0 43 0 44 0 43 0 43 0 43 0 43 0 44 0 43 0 43 0 44 0 43 0 44 0 43 0 44 0 44	

Official Basketball   Virginia Tech vs Mi	ami											
01/03/19 2:00 p.m Virginia Tech 61 •			ter   C	oral Ga	Dies,	, FIA	•					
Discourse	1.	Total	3-Ptr	FT-FTA		ound Def 1		TP		Blk	Stl Min	
## Player 11 Regan Magarity	f	5-12	0-3	0-0	2	5	7 4	10	A TO 3 2	1 1	5tl Min 0 34	
01 Taylor Emery	9	8-19	0-7	4-4	4		10 3	20	1 1	1	1 35	
04 Dara Mabrey	9	5-9	5-6	0-0	0	2	2 1	15	1 5	î	0 33	
10 Kendyl Brooks	9	0-4	0-4	0-0	0	2	2 2	0	1 1	0	2 22	
23 Rachel Camp	g	2-4	0-1	0-0	0	1	1 1	4	3 2	0	0 28	
00 Trinity Baptiste		2-6	1-2 1-5	0-0	1	5 2	6 4 2 5	5	0 1	1	1 25	
02 Aisha Sheppard 34 Erinn Brooks		2-8	1-5 0-0	2-2 0-0	0	0	2 5 0 1	0	0 0	0	1 21	
Team		50	00	00	1	2	3	Ű	5 0	0		
Totals		24-62	7-28	6-6	8	25	33 21	61	9 12	4	5 200	
1st - FG %: 5-14 35.7% 3FG %: 3-9 33.3% FT %: 2-2 100.0%		44.4% 33.3%	3rd: 6-17 1-6	16.7%	4th:	0-4	38.5% 0.0%	Game:	7-28	38.7% 25.0%	Deadball Rebounds	
	0-0	0.0%	0-0	0.0%		4-4	100.0%		6-6 1	00.0%	0	
Miami 68 • 13-3, 1	-U ACC	Total	3-Ptr		Reb	ounc	ls					
## Player	h			FT-FTA		Def 1		TP	Α ΤΟ	Blk	Stl Min	
21 Emese Hof	ť	9-14	0-0	5-8	4	3	7 2	23	2 1	4	1 31	
32 Beatrice Mompre	mier f	9-21	0-0	0-2	7	6	13 3	18	1 2	1	1 32	
01 Laura Cornelius	9	2-6	0-2	1-2	0	5	5 3	5	2 0	0	1 27	
05 Mykea Gray	9	2-10	2-6	7-9	0	4	4 0	13	4 2	0	1 32	
20 Kelsey Marshall	9	2-5	2-4	1-2	1	2	3 1	7	3 2	2	1 34	
<ul> <li>03 Endia Banks</li> <li>12 Sarah Mortensen</li> </ul>		0-3	0-1 0-0	0-0	1	1	2 2	0	0 1 0	0	0 17	
13 Taylor Mason		0-1	0-1	0-0	1	1	2 0	0	2 2	0	0 10	
15 Jamir Huston		0-0	0-0	0-0	0	1	1 0	0	0 0	Ō	0 3	
25 Khaila Prather		1-3	0-0	0-0	0	0	0 2	2	0 0	0	0 9	
Team					1	7	8		1			
Totals		25-63		14-23			45 13		14 11	7	5 200	
1st - FG %: 8-19 42.1% 3FG %: 2-4 50.0% FT %: 1-2 50.0%	1-4	38.5% 25.0% 66.7%	3rd: 6-14 0-2 6-9	42.9% 0.0% 66.7%	4th:	6-17 1-4 3-6	35.3% 25.0% 50.0%	Game:	4-14	39.7% 28.6% 60.9%	Deadball Rebounds	
Officials: Mark Resch,Pual				00.7%		2-0	30.0%		14-23	00.9%	7	
	ech-None. Mi	ami-None	2.									
Technical fouls: Virginia To Attendance: 961												
Attendance: 961	1et 3	ad 3rd										
Technical fouls: Virginia Te Attendance: 961 Score by periods Virginia Tech		2nd 3rd 19 13		Total 61								

Virgin													
	ia Tech 58 • 13-3												
			Tot	al 3-Ptr GA			oounds Def Tot	PF	тр	A TO	Blk	Stl Mi	-
	iyer	f	FG-F		4-4	2	5 7	5	7	A TO		1 3	
	inity Baptiste gan Magarity	f	4-1		1-1	3	8 11	3	10	1 3		0 4	
	ylor Emery	9	10-		1-1	0	5 5	2	26	0 5		0 3	
	ra Mabrey	9	2-		0-0	0	1 1	2	6	6 2		0 2	
	ndyl Brooks	q	1-4		0-0	l õ	5 5	3	3	1 0		1 2	
	sha Sheppard	9	2-1		0-0	0	1 1	1	6	1 3		1 3	
	exis Jean		0-		0-0	0	1 1	1	Ō	0 1			7
	am					0	3 3						
To	tals		20-	54 12-30	6-6	5	29 34	17	58	9 17	2	3 20	0
3FG	%: 5-14 35.7% 2nd: %: 3-9 33.3% %: 1-1 100.0%	5-12 4-6 2-2	41.79 66.79 100.09	4-	8 50.0%	4th:	1-7 1	1.4% 4.3% 0.0%	Game		37.0% 40.0% 100.0%	Deadl Rebou 1	
Virgin	ia 62 • 7-9												
-			Tot	al 3-Ptr		Ret	oounds						
## Pla	iyer		FG-F	GA FG-FG	FT-FTA	Off	Def Tot	PF	TP	A TO	Blk	Stl Mi	n
	oné Jones	f	1-	7 0-3	5-6	4	5 9	4	7	1 1		0 3	7
01 Br	ianna Tinsley	9	4-1	2 0-5	7-7	0	4 4	0	15	1 2	0	1 3	2
04 DC	minique Toussaint	9	7-1		3-3	1	4 5	1	19	2 1	0	4 3	8
13 JO	celyn Willoughby	9	3-1	2 2-4	2-2	2	3 5	1	10	0 1		1 3	
	a Jablonowski	9	2-		2-2	1	56	4	6	0 2		2 2	
	yasia Caldwell		1-3		1-2	2	0 2	1	3	0 0		1 1	
	ica Martinsen		0-		0-0	0	1 1	0	0	1 0			4 9
	licia Aiyeotan Jakyna Payne		1-		0-2	1	1 2	0	2	0 1			9 4
	am		0	L 0-0	0-0	1	3 4	0	0	1	0	0	4
	tals		19-	59 4-21	20-24	-	26 38	11	62	5 9	2	10 20	0
1st - FG 3FG	%: 4-15 26.7% 2nd: %: 1-4 25.0% %: 2-2 100.0%	4-12 1-6 0-0	33.39 16.79 0.09	6 3rd: 4-	15 26.7% 5 20.0%	4th:	7-17 4 1-6 1	1.2% 6.7% 2.9%		: 19-59 4-21	32.2% 19.0% 83.3%	Deadl Rebou 3,2	ball inds
Technica Attenda	: Norma Jones,Bruce Mo al fouls: Virginia Tech-No nce: 2703 9 Women's Basketball. Ro	ine. V	rginia	-None.	ginia Tech.	. Playe	d at .					-,-	
	oy periods	1st	2nd	3rd 4th	Total								
Virginia		14	16 9	19 9 14 28	58 62								
Virginia		11	9	14 28	62								









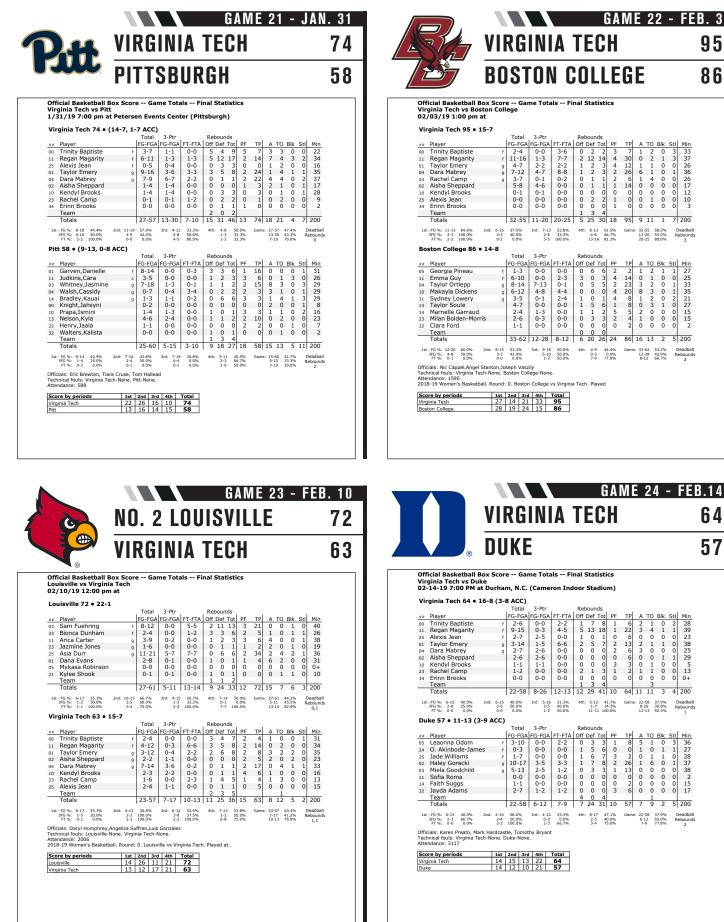
 1st
 2nd
 3rd
 4th
 Total

 11
 10
 16
 19
 56

 15
 13
 17
 9
 54

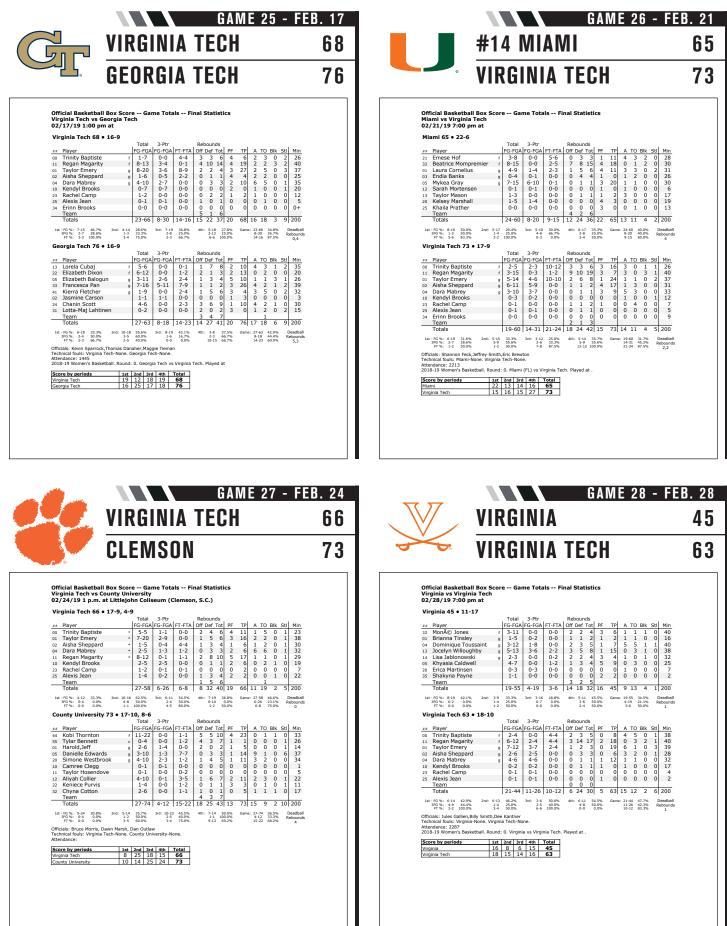
Score by periods

Florida St. Virginia Tech



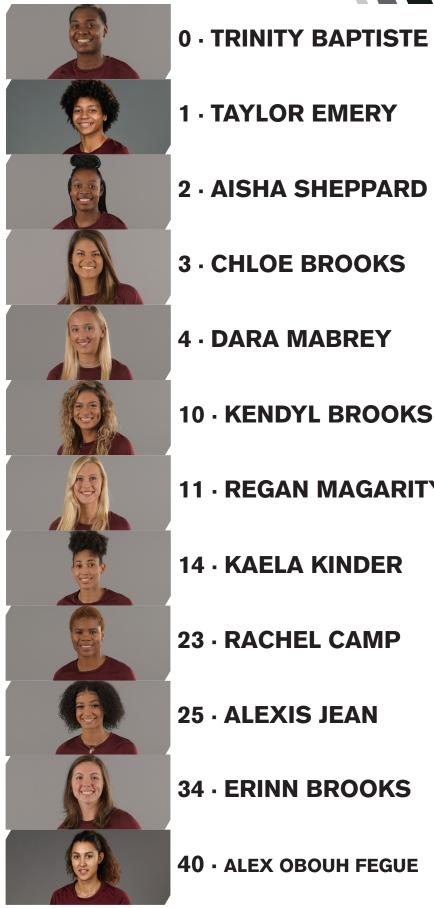
- 33

#Hokies



WAKE FOREST			GAME 30 - M	<u>ARCH 6</u>
	57		WAKE FOREST	63
VIRGINIA TECH	69		VIRGINIA TECH	85
$ \begin{array}{c} \mbox{Official Basketball Box Score Game Totals Final Statistics} \\ \mbox{Wake Forest vs Virginia Tech} \\ \mbox{O3/O3/19 2:00 pm at} \\ \mbox{Wake Forest V5 + ID-18} \\ Wak$		##         Player           00         Banks, Maya           11         Raca, Ivana           05         Conti, Gina           10         Hahne, Ellen           11         Branch, Raeg           12         Dickson, Kayi           12         Branch, Raeg           4         Udoh, Ona           50         Jarosinski, Lir           Team         Totals           12         Firstware, 63           14         Firstware, 63           16         Firstware, 63	$ \begin{array}{c ccccccccccccccccccccccccccccccccccc$	in_ 4 6 6 3 9 9 8 9 5 5 8 8 8 8 8 8 8 0 0 0 0 0 0 0 0
10         Kendyl Brooks         0-3         0-3         0-3         0-0         0         0         1         1         0         0         1         1         0         1         1         0         1         1         0         1 <th1< th="">         1         1         1</th1<>	CH 7 79	10 Brooks, Kend 23 Camp, Rachel 25 Jean, Alexis 34 Brooks, Frinn Team Total 15.74 Biology 15.74 Biology 20 Miclais Dee Kantner Technical fouls: Wake 20 Forest Wrapha Forest Wrapha Forest Virginia Tech	$\begin{array}{c ccccccccccccccccccccccccccccccccccc$	0 6 7 7 0 0 0 0 0 0 0 0 0 0 0 0 0 0 0 0
CLEMSON	80		VIRGINIA TECH	UJ
Official Basketball Box Score Game Totals Final Statistics		R		92

### 2018-19 VIRGINIA TECH BOX SCORES GAME 33 - MARCH 24 VCU 72 <u>Y</u>HT **VIRGINIA TECH** 82 Official Basketball Box Score -- Game Totals -- Final Statistics VCU vs Virginia Tech 03/24/19 2:00 pm at VCU 72 • 24-10 Payer Sydnei Archie Sydnei Archie Sofya Pashigoreva Taya Robinson Arra Reed Myra Williams Vira Williams Olga Petrva Iseniya Malashka Jordan Agustus Danielle Hammond Team Team Totals Virginia Tech 82 • 22-11 3-Ptr Tota ist - FG %: 6-15 40.0% Znd: 7-11 63.6% 3rd: 5-13 38.5% 4th: 5-10 50.0% Game: 23-49 46.9% Deadball 3FG %: 2-3 66.7% 4-5 80.0% 1-3 33.3% 1-3 33.3% 8-14 57.1% Rebounds FT %: 2-3 66.7% 7-8 87.5% 6-13 46.2% 13-14 92.9% 28-38 73.7% 6 Trifinit Jos Bellows, Tim Bryan, Mark Hardcastle Technical fouls: VCU-None. Virginia Tech-None. Attendance: 781 2018-19 Women's Basketball. Round: 0. VCU vs Virginia Tech. Played at . Score by periods 1st 2nd 3rd 4h Total VCU 15 15 21 21 72 Virginia Tech 16 25 17 24 82



- **0 · TRINITY BAPTISTE**
- **1 · TAYLOR EMERY**
- 2 · AISHA SHEPPARD
- **3 · CHLOE BROOKS**
- 4 DARA MABREY

 SO. | Tampla, Fla. (Hillsborough/Northwest Florida State)

RADIO CHART

- SR. | Tampla, Fla. (Freedom/Tulane/Gulf Coast State)
- SR. | Alexandria, Va. (St. John's HS)

FR. | Harrisonburg, Va. (Spotswood)

FR. Belmar, N.J. (Manasquan)

- JR. | Harrisonburg, Va. (Spotswood)
- 11 · REGAN MAGARITY

r-SR. | Norrkoping, Sweden (Igelstavikens Gymnasium)

- **14 · KAELA KINDER**
- 23 · RACHEL CAMP

JR. Inwood, N.Y. (Christ the King)

• r-SR. | Forest City, N.C. (East Rutherford)

- 25 · ALEXIS JEAN
- 34 · ERINN BROOKS

**40** · ALEX OBOUH FEGUE

SR. | Port St. Lucie, Fla. (Treasure Coast/Kennesaw State/Palm Beach State)

SR. | Union Hall, Va. (Franklin)

r-So. | Chatearoux, France (Pierre de Cubertin)