R

2019 Virginia Tech Softball Game Notes

#ThisIsHome

March 23-24 | Game 29-31 Vartabedian Field | Pittsburgh

INFORMATION

[RV/No. 24] Virginia Teo	h
Hokies	
Record	
All-Time Series	Tech leads 17-10-
Head Coach	Pete D'Amour
Record at School (Years)	
Pitt	

Panthers



Record.....4-22, 1-5 ACC Series Under RymanFirst meeting Head CoachJodi Hermanek Record at School (Years) 4-22 (1st)

NUMBERS TO KNOW



Tech has 11 shutouts this season, which is the most in the ACC. It had two straight shutouts -Sunday at NC State and Tuesday vs. Binghamton.



Pitcher Carrie Eberle earned her 15th win in the circle yesterday, making her one of only four players in the country to have 15 or more.



Coach D'Amour picked up his 100th career win versus NC State on Sunday, accomplishing the feat in 141 games.

PROJECTED LINEUP

#	Name	BA	н	R	RBI	HR
9	Al Velazquez (RF)	.352	31	25	15	1
4	Darby Trull (CF)	.452	33	21	23	4
13	Caitlyn Nolan (SS)	.289	24	21	25	8
14	Emma Strouth (LF)	.422	38	28	37	6
8	Kelsey Bennett (3B)	.382	29	16	14	6
2	Jayme Bailey (1B)	.386	22	16	11	4
28	Grace Chavez (DP)	.500	10	6	12	5
18	Mackenzie Lawter (C)	.263	10	10	8	4
29	Maddi Banks (2B)	.283	17	16	4	2
		ERA	IP	Κ	BB	WL
25	Carrie Eberle (P)	1.71	102.1	74	24	15-1

BASE TO BASE

 The 24th-ranked Virginia Tech softball team is currently on a seven-game winning streak, winning this past weekend in Raleigh and three more Ws to its name in the midweek portion of its schedule at Tech Softball Park. • The Hokies and Panthers met up last season on two occassions, a two-game series due to weather instead of a three-game series in Blacksburg and single game in the ACC Tournament in Atlanta. Pitt won all three games. • But a new page has turned in the rivalry, with the former BIG EAST foes having new skippers at the helm. The last time Tech beat Pitt in Pittsburgh was on April 18, 2015.

WHO TO WATCH



• For the first time this season, a Hokie hit two home runs in the same inning. After batting around in the bottom of the second versus Binghamton, Mackenzie Lawter did it again, this time with a solo shot after her 3-run HR.

 Pitcher Carrie Eberle almost had a no-hitter on Tuesday, with her lone hit being a dribble in between second and first base for a Bearcat hit.

 She did not allow a run to Binghamton in four innings of work.

LAST TIME OUT

• Outfielder Emma Strouth turned in a single, double and home run with four RBIs to lead No. 24 Virginia Tech softball to a 9-7 victory over Lipscomb on Wednesday night at Tech Softball Park.

• With the win, the Hokies (24-4, 5-1 ACC) moved past last season's win total of 23. A big reason for the win came by the way of the long ball, as four players hit a home run, including Strouth.

2019 Schedule

FEBRUAR	Y		
8	VS. [RV/RV] WICHITA STATE ¹	CHARLESTON, S.C.	W, 11-3 [5]
8	VS. CENTRAL MICHIGAN ¹	CHARLESTON, S.C.	W, 6-0
9	VS. PURDUE ¹	CHARLESTON, S.C.	W, 7-4
9	AT COLLEGE OF CHARLESTON ¹	CHARLESTON, S.C.	W, 13-0 [5]
10	VS. PURDUE ¹	CHARLESTON, S.C.	W, 5-0
16	VS. DETROIT MERCY ²	CHARLESTON, S.C.	W, 13-0 [5]
16	AT CHARLESTON SOUTHERN ²	CHARLESTON, S.C.	W, 4-0
17	vs. ETSU ²	CHARLESTON, S.C.	W, 8-3
17	AT CHARLESTON SOUTHERN ²	CHARLESTON, S.C.	W, 10-0
22			
	VS/[RV] TEXAS STATE ³	TAMPA, FLA.	L, 17-5 [5]
22	AT USF ³	TAMPA, FLA.	L, 7-2
23	VS. GEORGIA STATE ³	TAMPA, FLA.	W, 6-0
23	VS/[RV] TEXAS STATE ³	TAMPA, FLA.	W, 10-0 [5]
24	VS. GEORGIA STATE ³	TAMPA, FLA.	W, 5-1
27	at Radford	RADFORD, VA.	W, 10-0 [5]
MARCH			
1	AT NO. 8/8 GEORGIA ⁴	Athens, Ga.	W, 7-6 [8]
2	vs. UAB ⁴	Athens, Ga.	W, 8-6
2	AT NO. 8/8 GEORGIA ⁴	Athens, Ga.	L, 8-0 [5]
3	vs. UAB ⁴	ATHENS, GA.	W, 4-1
9	GEORGIA TECH*	BLACKSBURG, VA.	W, 5-1
10	GEORGIA TECH* (DH)	BLACKSBURG, VA.	L, 10-7 W, 5-4
15	AT NC STATE*	RALEIGH, N.C.	W, 4-2
16	AT NC STATE*	RALEIGH, N.C.	W, 12-1
17	AT NC STATE*	RALEIGH, N.C.	W, 1-0
19	BINGHAMTON (DH)		W, 12-0 [5] W, 9-1 [5]
20	LIPSCOMB	BLACKSBURG, VA.	W, 12-0 [5] [W, 9-7
20	AT PITT*	PITTSBURGH, PA.	5 p.m.
22			
	AT PITT*	PITTSBURGH, PA.	4 P.M.
24	AT PITT*	PITTSBURGH, PA.	NOON
27	RADFORD	BLACKSBURG, VA.	6 р.м.
29	LOUISVILLE*	BLACKSBURG, VA.	б Р.М.
30	LOUISVILLE*	BLACKSBURG, VA.	2 р.м.
31	LOUISVILLE*	BLACKSBURG, VA.	1 р.м.
APRIL 🗾			
5	at Duke*	Durham, N.C.	5 p.m.
б	at Duke*	DURHAM, N.C.	1 р.м.
7	at Duke*	DURHAM, N.C.	1 р.м.
10	No. 22/23 JMU (DH)	BLACKSBURG, VA.	4 & б р.м.
12	VIRGINIA*	BLACKSBURG, VA.	б Р.М.
13	VIRGINIA*	BLACKSBURG, VA.	2 р.м.
14	VIRGINIA*	BLACKSBURG, VA.	1 р.м.
17	AT CHARLOTTE (DH)	CHARLOTTE, N.C.	4 & б р.м.
19	NORTH CAROLINA* (DH)	BLACKSBURG, VA.	4 & б р.м.
20	North Carolina*	BLACKSBURG, VA.	1 p.m.
26	AT BOSTON COLLEGE*	CHESTNUT HILL, MA	
20	AT BOSTON COLLEGE*	CHESTNUT HILL, MA	
	AT BOSTON COLLEGE*		
28		CHESTNUT HILL, MA	
30	LONGWOOD (DH)	Blacksburg, Va.	4 & б р.м.
		D 1/	N 0.5
4	WESTERN CAROLINA (DH)	BLACKSBURG, VA.	NOON & 2 P.M.
8-11	ACC TOURNAMENT	Tallahassee, Fla.	TBA
Caps = home	AT = ROAD VS. = NEUTRAL SITE * =	ACC CONFERENCE GAME	

CAPS = HOME | AT = ROAD | VS. = NEUTRAL SITE | * = ACC CONFERENCE GAME | DH = DOUBLEHEADER

1 COUGAR CLASSIC | 2 WINGATE BY WYNDHAM INVITE | 3 USF-RAWLINGS INVITATIONAL | 4 BULLDOG CLASSIC

RANKINGS = USA TODAY/NFCA COACHES' POLL / ESPN.COM/USA SOFTBALL TOP 25

VIRGINIA TECH CONTACT

Lance Dozier Assistant Director, Strategic Communications Phone: (507) 993-1898

Email: lance17@vt.edu





NFCA Week 6 Top 25 Poll

March 19 | Opponents in italics

Теа	m (1st place)	Record	Points	Last
1	UCLA (31)	25-1	799	1
2	Oklahoma	25-2	760	2
3	Florida State (1)	27-3	717	3
4	Alabama	31-0	703	4
5	Tennessee	22-4	662	6
6	Florida	24-5	621	7
7	Washington	22-6	612	5
8	LSU	23-6	546	9
9	Louisiana	23-3	521	10
10	Texas	25-6	506	11
11	Arizona	21-7	459	12
12	Georgia	25-6	417	8
13	Kentucky	20-7	393	15
14	Texas Tech	27-2	383	13
15	Arkansas	21-7	368	14
16	South Carolina	21-7	307	16
17	Auburn	26-4	289	20
18	Arizona State	22-8	257	17
19	James Madison	15-5	173	22
20	Minnesota	19-8	170	21
21	Oklahoma State	20-7	154	18
22	Indiana	25-6	137	19
23	Wisconsin	21-3	130	23
24	Ole Miss	21-7	89	RV
25	Michigan	15-10	54	25

Receiving Votes: Virginia Tech (42), Northwestern (37), Illinois (21), Boise State (15), Stanford (13), Notre Dame (10), UNLV (9), Colorado State (6), Oregon State (6), Baylor (5), Mississippi State (5), Louisiana Tech (2), Missouri (1), USC Upstate (1)

USA Softball Week 6 Top 25 Poll

March 19 | Opponents in italics

Tea	m (1st place)	Record	Points	Last
1	UCLA (20)	25-1	500	1
2	Oklahoma	25-2	471	2
3	Alabama	31-0	451	4
4	Florida State	27-3	445	3
5	Tennessee	22-4	419	5
6	LSU	23-6	379	8
7	Florida	24-5	357	7
8	Washington	22-6	352	6
9	Louisiana	23-3	321	11
10	Arizona	21-7	314	12
11	Texas	25-6	288	13
12	Texas Tech	27-2	287	10
13	Auburn	26-4	260	16
14	Kentucky	20-7	235	18
15	Georgia	25-6	222	9
16	Arizona State	22-8	157	19
17	Oklahoma State	20-7	134	14
18	Arkansas	21-7	127	17
19	Minnesota	19-8	109	21
20	Indiana	25-6	102	15
21	JMU	15-5	101	23
22	Wisconsin	21-3	93	22
23	Ole Miss	21-7	75	RV
24	Virginia Tech	23-4	72	25
25	Michigan	15-10	54	24

Receiving Votes: South Carolina (60), Northwestern (41), Illinois (22), Boise State (11), Stanford (10), Houston (8), Oregon State (8), USC Upstate (6), Missouri (1), Notre Dame (1), USF (1)

Q UICK FACTS	
University Name	Virginia Tech
Location	Blacksburg, Va.
Founded	
Enrollment	
President	. Dr. Timothy Sands
Director of Athletics	Whit Babcock
Nickname	Hokies
Mascot	Hokie Bird
Colors Chicago Maroor	n and Burnt Orange
Affilliation	NCAA Division I
Conference	Atlantic Coast

2018 INFORMATION, 2019 PREVIEW	
Overall Record	23-30
ACC Record	7-14 (10th)
Starters Returning	6
Letterwinners Returning/Lost	
Newcomers	9
Home FieldTech	Softball Park
Capacity	

Key Information

No.	Name	Pos.	Ht.	Yr.	Hometown/High School/Last School
00	Jada Crittendon	OF	5-1	R-Fr.	Norfolk, Va. / Granby
2	Jayme Bailey	U	5-5	Fr.	Scott Depot, W.Va. / Hurricane
3	Keely Rochard	Р	5-8	So.	Williamsburg, Va. / Warhill
4	Darby Trull	OF	5-3	So.	Fort Mill, S.C. / Nation Ford
5	Dani Hugney	IF	5-4	Jr.	Fairfax Station, Va. / Robinson Secondary School
6	Lauren Duff	С	5-8	Sr.	Chesapeake, Va. / Hickory
7	Keara Napoli	Р	5-6	So.	Alpharetta, Ga. / Cambridge / Georgia
8	Kelsey Bennett	IF	5-5	Fr.	Jefferson, Ga. / Buford
9	Al Velazquez	OF	5-5	So.	Aurora, Colo. / Chanhassen / Minnesota
10	Olivia Lattin	IF	5-6	Sr.	Kingston, N.Y. / Kingston
11	Cana Davis	OF	5-9	So.	Harrisonburg, Va. / Turner Ashby
13	Caitlyn Nolan	IF	5-7	Sr.	Bennettsville, S.C. / Marlboro County
14	Emma Strouth	OF	5-7	Sr.	Julian, N.C. / Southeast Guilford
16	Meredith Slaw	IF	5-11	Fr.	Warsaw, Va. / Rappahannock
18	Mackenzie Lawter	С	5-5	So.	South Boston, Va. / Halifax County
19	Kinsey Johnson	OF	5-9	Sr.	Highland, Md. / River Hill
20	Sierra Walton	C/IF	5-7	Sr.	Des Moines, Iowa / Dowling Catholic/Indian Hills CC
21	Stacy Kalt	U	5-6	Fr.	Fallon, Nev. / Churchill
22	Mara Strum	Р	6-1	Fr.	Vinton, Va. / William Byrd
25	Carrie Eberle	Р	6-0	Jr.	Charlotte, N.C. / Charlotte Catholic
28	Grace Chavez	С	5-9	Fr.	Las Vegas, Nev. / West Career and Technical Academy
29	Maddi Banks	U	5-6	Fr.	Bettendorf, Iowa / Bettendorf
31	Kayleigh Addington	С	5-7	So.	Lexington, Va. / Rockbridge

Softball Staff:

Head Coach: Pete D'Amour (First season)

Assistant Coach: Kirin Kumar (First season)

Assistant Coach: Doug Gillis (First season)

Volunteer Assistant Coach: Matt Guemmer (First season)

Coordinator of Player Development: Sami Fagan (First season)

Director of Operations: Whitney Davis Showalter (Fifth season)

Recruiting Assistant: Lexi Denny (Second season)

Pronunciations:

Jada Crittendon: Jay-duh Jayme Bailey: JAY-me Keely Rochard: KEY-lee row-SHARD Dani Hugney: HUGH-gknee Keara Napoli: KEER-uh Cana Davis: KAY-nuh Emma Strouth: StrOWth Sierra Walton: See-AIR-uh Mara Strum: Mare-uh Carrie Eberle: Eb-er-lee Pete D'Amour: Duh-More Kirin Kumar: Kier-in Matt Guemmer: Gim-mer



ACC Standings

	Team	Overall	ACC	Pct.
1.	[RV/No. 24] Virginia Tech	24-4	5-1	.857
	North Carolina	15-9	5-1	.625
3.	Virginia	15-11	4-2	.577
4.	No. 3/4 Florida State	28-3	2-1	.903
	Louisville	19-8	2-1	.704
6.	Georgia Tech	19-11	3-3	.633
	Duke	12-16	3-3	.429
8.	[RV/RV] Notre Dame	16-9	1-2	.640
	Syracuse	9-16	1-2	.360
10.	Pitt	4-22	1-5	.154
11.	NC State	16-11	0-3	.593
	Boston College	7-14	0-3	.333

Preseason ACC Coaches' Poll

Florida State (121 points, 11 first-place votes)
 Notre Dame (102 points)
 North Carolina (95 points)
 Pitt (88 points)
 Louisville (75 points)
 Duke (69 points)
 Georgia Tech (55 points)
 Syracuse (51 points)
 Boston College (47 points)

10. Virginia Tech (41 points, 1 first-place vote)

- 11. NC State (29 points)
- 12. Virginia (19 points)

ACC Preseason All-Conference

Raine Wilson, JR, IF, Duke Carsyn Gordon, SR, IF, Florida State Sydney Sherrill, SO, IF, Florida State Sidney Melton, SR, IF, Louisville Olivia Gray, SR, IF, Pitt Zoe Casas, SR, OF Florida State Kiani Ramsey, SR, OF, North Carolina Bryce Holmgren, SR, OF, Syracuse Abby Sweet, SO, OF, Notre Dame Meghan King, SR, P, Florida State Brittany Pickett, JR, P, North Carolina Alexa Romero, JR, P, Syracuse **Carrie Eberle, JR, P, Virginia Tech** Anna Shelnutt, JR, C, Florida State Megan Hensley, SR, DP, Louisville

GREENSBORO, N.C. – Reigning national champion Florida State leads all ACC teams with five selections to the inaugural Preseason All-ACC Softball Team and has been chosen as the 2019 ACC softball preseason favorite in a vote of the league's 12 head coaches.

The Seminoles have won five straight ACC Softball Championships, and received all 11 possible first-place votes, as coaches were not allowed to vote for their own teams.

Louisville, North Carolina and Syracuse have two representatives each on the preseason team, with Duke, Notre Dame, Pitt and Virginia Tech earning one selection each.

The preseason squad includes nine members named 2018 First Team All-ACC, and five named Second Team All-ACC last year.

MOVIN' ON UP

After being ranked in the ESPN.com/USA Softball Top 25 for the first time since March 24, 2015, last week, Tech moved up one spot to No. 24 due to a perfect 3-0 weekend on the road at NC State.
 The Hokies are one of only two schools in the

ACC to be ranked by the poll, with No. 3/4 Florida State owning the four spot.

YOU ALREADY KNOW IT

• Tech's RBI leader last year, Olivia Lattin with 19, has already been topped by Emma Strouth, who boasts 37 runs brought in.

• Fellow senior Caitlyn Nolan has 25 RBIs and Darby Trull has 23, too, showcasing the improvement at the plate under D'Amour since he took over.

IT'S BEEN A MINUTE

When the Hokies beat the eighth-ranked Georgia Bulldogs last weekend, it marked their first win over a top 10-opponent since 2016 vs. No. 6 JMU.
Darby Trull hit the would be game-winning RBI in the top of the eighth to win it.

ACC AWARDS

• For the second time this season, the Hokies swept the weekly awards honored by the league office.

• After opening weekend, Caitlyn Nolan earned Player of the Week while Keely Rochard was tabbed Co-Pitcher of the Week.

• In similar fashion, the ACC selected two Hokies this last Tuesday (March 12), as well as two Fighting Irish, as the Co-Player and Co-Pitchers of the Week, including Kelsey Bennett (Player) and Carrie Eberle (Pitcher).

• It marked the first honor by the ACC for both of them this season.

A 10-SPOT

• The Hokies can score in bunches, as they have put that on display all year long. Their biggest bunch of the season came on Tuesday versus Binghamton, with them scoring 10 runs in an inning.

• Three homers in the second did the trick, thanks to Grace Chavez and Mackenzie Lawter, who did it twice.

THE BEST IN THE LAND

• Tech is one of the best teams in the land at the plate, owning the eight-bast batting average.

School	Games	At-bats	Hits	BA
Florida St. (ACC)	31	814	301	.370
Oklahoma (Big 12)	27	707	258	.365
George Wash. (A-10)	28	779	284	.365
Texas Tech (Big 12)	29	742	266	.358
Louisiana (Sun Belt)	26	644	227	.352
Tennessee (SEC)	27	683	238	.348
UCLA (Pac-12)	26	723	251	.347
Virginia Tech (ACC)	27	731	253	.346

A WIN WOULD

• If Tech wins the series against Pitt, it would mark its third straight ACC series won. It also would be mean Coach D'Amour has yet to lose one.

• If it were a sweep, it would be Tech's second straight time of doing so (NC State in Raleigh).

OUT AHEAD

• The Hokies typically get off to a fast start, outscoring their opponents 109-15 in the first three innings of the game.

• They have outscored their opponents 34-3 in the first inning, 42-6 in the second and 33-6 in the third.

• Tech is 23-2 when it scores first this year.

PLATE DISCIPLINE

• The Hokie have struck out the fewest times among ACC teams, only striking out 94 times. The next-best team is Virginia at 95.

LIKE I'M JORDAN, '96, '97

• Opening weekend, the Hokies had two players hit back-to-back home runs in Emma Strouth and Caitlyn Nolan against Central Michigan on Feb. 9.

• Seven days later, two different players did the same thing, as Hannah Jones and Maddi Banks cranked

out two in a row versus Detroit Mercy on Feb. 16. • At Georgia on March 1, Meredith Slaw and Caitlyn Nolan had back-to-back home runs against UAB on Sunday.

ROCHARD MAKES HISTORY

• Sophomore Keely Rochard was on her A-game in the circle in February, facing 38 batters and not surrendering a hit and only allowing three walks to Detroit Mercy and Charleston Southern.

• Her two no-hitters made her the third player in school history to have consecutive no-nos, joining Clarisa Crowell (1999) and Ashlee Dobbe (2000).

• She also became the first player since 2000 to accomplish the feat and only the sixth Hokie to post two or more no-hitters, as well as the first no-hitter since Feb. 24, 2017, when Aysha Richardson did it against Seton Hall in five innings.

Name	No-nos	Ex. Inn.	7 IP	5/6 IP vs.	P5
Anglea Tincher (05-08)	14	2	9	3	5
Ashlee Dobbe (99-02)	8	0	5	2	2
Clarissa Crowell (99-02)	4	0	4	0	1
Kelly Heinz (13-15)	3	0	0	3	0
Katie Maynard (03-06)	2	1	1	0	0
Keely Rochard (18-19)	2	0	1	1	0

ON THE COVER OF LETHAL WEAPON

• Third baseman Kelsey Bennett hit back-to-back home runs against [RV] Texas State, accomplishing the feat in the third and fifth frames.

• The Georgia native became the first Hokie to do so since March 10, 2017, when Breanna Davenport did it versus No. 1 Florida State.

• Bennett also was the first freshman to hit two homers in the same game since April 30, 2016, when Lauren Duff did it against rival Virginia. It marked the ninth time a freshman has ever hit two out of the park in the same contest.

• To top Bennett, Mackenzie Lawter hit back-to-back in the same inning, knocking two out in the second frame versus Bimghamton on Tuesday.

DOUBLE DOWN

• Outfielder Emma Strouth has been on a tear as of late, getting a double in three straight games for the first time of her career.

• The North Carolina native now has seven on th eseason. Ironically, it had been a while since she last had a two-bagger, getting it before her hot streak on Feb. 10 opening weekend versus Purdue.

MISCELLANEOUS

MISCLEAMEOU					
Multiple Hit Games	2	3	4	5+	Total
14 Emma Strouth	7	4	-	-	11
4 Darby Trull	4	3	2	-	9
9 Al Velazquez	7	1	-	-	8
13 Caitlyn Nolan	5	2	-	_	7
8 Kelsey Bennett	5	2	-	_	7
2 Jayme Bailey	4	1	_	_	5
29 Maddi Banks	3	1	-	-	4
6 Lauren Duff	3	-	-	-	
18 Mackenzie Lawter		2	-	-	3 2
	-		-	-	2
10 Olivia Lattin		1	-	-	2
28 Grace Chavez	2	-	-	-	
16 Meredith Slaw	1	-	-	-	1
20 Sierra Walton	1	-	-	-	1
TEAM	43	17	2	0	62
Hitting Streaks	Long	est	Curr	ent	
14 Emma Strouth	10)	3	_	
9 Al Velazquez	10)	-		
4 Darby Trull	9		2		
13 Caitlyn Nolan	7		1		
6 Lauren Duff	6		1		
8 Kelsey Bennett	6		1		
2 Jayme Bailey	6		3		
16 Meredith Slaw	4		-		
11 Cana Davis	4		-		
28 Grace Chavez	4		4		
20 Sierra Walton	3		3		
10 Olivia Lattin	3		3		
25 Carrie Eberle	2		5		
	2		-		
18 Mackenzie Lawter	2		-		
29 Maddi Banks			-		
12 Hannah Jones	1		-		
21 Stacy Kalt	1		-		
5 Dani Hugney	1		-		
19 Kinsey Johnson	1		-		
0 Jada Crittendon	1		-		
Multiple RBI Games	2	3	4	5+	Total
14 Emma Strouth	9	1	3	-	13
13 Caitlyn Nolan	3	4	-	-	7
4 Darby Trull	2	4	-	-	6
16 Meredith Slaw	2	1	-	-	3
28 Grace Chavez	2	1	-	-	
9 Al Velazquez	1	1	1	_	3 3 3 3 3 3
20 Sierra Walton	3	1	-	-	2
	2		1		2
8 Kelsey Bennett 2 Jayme Bailey	2	-	T	-	2
		-	-	-	3 2
18 Mackenzie Lawter	1	-	1	-	
12 Hannah Jones	-	1	-	-	1
29 Maddi Banks	1	-	-	-	1
TEAM	29	13	6	0	48
Reached Base Streaks	Long	est	Curr	ent_	

Reactieu base Streaks	Longest	current
9 Al Velazquez	14	14
8 Kelsey Bennett	10	2
2 Jayme Bailey	10	10
14 Emma Strouth	10	3
13 Caitlyn Nolan	10	2
4 Darby Trull	9	4
6 Lauren Duff	9	1
28 Grace Chavez	6	6
18 Mackenzie Lawter	5	3
11 Cana Davis	5	-
29 Maddi Banks	5	-
16 Meredith Slaw	4	-
20 Sierra Walton	4	4
10 Olivia Lattin	3	3
12 Hannah Jones	2	-
19 Kinsey Johnson	2	-
25 Carrie Eberle	2	-
21 Stacy Kalt	2	-
5 Dani Hugney	1	-
0 Jada Crittendon	1	-

HOKIES IN THE POLLS



Machess

A WEEKEND FOR FIRSTS

The long ball was a common theme for the Hokies in Charleston, who saw six players hit a home run. Of the six, five did it for the first time at the college level. The five consisted of three freshmen and two sophomores.
For the first-timers, freshman Maddi Banks homered to center versus Detroit Mercy to start it off.

• Sophomore Mackenzie Lawter drilled one down the left-field line against ETSU for a solo HR.

• Fellow sophomore Darby Trull answered two innings later with a solo shot to right center.

• Against Charleston Southern, freshman Kelsey Bennett belted a solo one to left center.

• And in the top of the seventh versus Charleston Southern, freshman Meredith Slaw pinch-hit and sent a rocket to right center, a three-run shot.

MARGIN OF VICTORY

• In Tech's 13-0 victory over College of Charleston on Feb. 9, the 13-run differential tied the sixth-best scoring margin in a win in school history.

• The Hokies followed it up a week later, beating Detroit Mercy by the same score, 13-0, on Feb. 16.

Opponent	Date	Score	Location
Florida A&M	Feb. 9, 2018	19-1 (18)	Gulf Shores, Ala.
Seton Hall	Feb. 21, 2015	18-0 (18)	Greenville, N.C.
St. Louis	Feb. 28, 1998	19-3 (16)	Atlanta, Ga.
Virginia	April 30, 2016	15-0 (15)	Blacksburg, Va.
Radford	March 30, 2002	15-0 (15)	Blacksburg, Va.
Detroit Mercy	Feb. 16, 2019	13-0 (13)	Charleston, S.C.
Col. of Charleston	Feb. 9, 2019	13-0 (13)	Charleston, S.C.
Seton Hall	Feb. 24, 2017	13-0 (13)	Greenville, N.C.
George Mason	March 7, 2004	15-2 (13)	Kissimme, Fla.
NC A&T	April 25, 1998	15-2 (13)	Blacksburg, Va.
St. Bonaventure	April 12, 1998	13-0 (13)	Blacksburg, Va.

AGAINST THE POWER FIVE

 While at Kennesaw State, Coach D'Amour had a knack for winning against teams from a Power Five conference.

D'Amour took down four Power Five schools, including two in extra innings.

Date	School	Site	Score
Feb. 25, 2018	Illinois	Kennesaw, Ga.	5-4 (8)
March 10, 2018	Michigan State	Kennesaw, Ga.	W, 9-8
March 11, 2018	Michigan State	Kennesaw, Ga.	W, 7-3
March 25, 2018	NC State	Raleigh, N.C.	W, 8-2
April 11, 2018	Georgia Tech	Kennesaw, Ga.	W, 1-0 (10)

BEST STARTS IN SCHOOL HISTORY

• With the Hokies starting the season 9-0 after winning two tourney in Charleston, they tie the second-best start in school history and have a chance to claim it outright this weekend.

• Below is the best starts in school history and how those teams ended up.

Year	Start	Overall Record	Postseason
2006	10-0	39-22 (12-8 ACC)	Regionals (Knoxville)
2019	9-0	13-2 (0-0 ACC)	
2015	9-0	34-23 (9-14 ACC)	Regionals (Knoxville)
2012	7-0	43-21 (12-8 ACC)	Regionals (Knoxville)

NEW POWER FIVE HEAD COACHES

• The offseason was an eventful one for the coaching carousel, especially in the Power Five. There were 58 coaching changes in Division I, including 11 in the Power Five.

General Notes

• D'Amour was one of the 11 and he is one of seven that came from a mid-major as a head coach. Two were sitting Power Five head coaches (Texas' Mike White and Louisville's Holly Aprile) and two were Power Five assistant coaches (Oregon's Melyssa Lombardi and Kansas' Jennifer McFalls).

• Interestingly enough, of the 11 Power Five head coaching moves, the ACC is the conference with the most change (5 moves), making up 45 percent.

Name	Old School	Title	New School
Larissa Anderson	Hofstra	HC	Missouri
Holly Aprile	Pitt	HC	Louisville
Kristen Butler	Toledo	HC	Rutgers
Pete D'Amour	Kennesaw State	HC	Virginia Tech
Shannon Doepking	Dartmouth	HC	Syracuse
Renee Gillipsie	UCF	HC	lowa
Jodi Hermanek	Ohio	HC	Pitt
Melyssa Lombardi	Oklahoma	Ass.	Oregon
Jennifer McFalls	Texas	Ass.	Kansas
Jennifer Patrick-Swift	St. Francis	HC	NC State
Mike White	Oregon	HC	Texas

YOUTH MOVEMENT

With three-year starter Olivia Lattin going down to injury, second base has come open and freshman Maddi Banks has filled that role with five starts there.
Fellow freshmen Kelsey Bennett and Jayme Bailey have enjoyed early playing time, as the two play in the infield at third and first base.

• The outfield has two underclassmen start as well, with sophomores Darby Trull (CF) and Al Velazquez (RF) holding it down, while Mackenzie Lawter is behind the dish.

• That means the five of the eight positions, excluding pitcher, are underclassmen. But the two seniors are key in LF Emma Strouth (.289, 25 RBIs) and SS Caitlyn Nolan (.422, 37 RBIs).

NFCA TIDBITS

• When Caitlyn Nolan was named NFCA DI National Player of the Week on Feb. 12 and teammate Keely Rochard followed up with NFCA DI National Pitcher of the Week the next week, it made history.

• Since 2015, it had only happened three times that a school repeated national player of the week. However, it was the same person in each instance, making Tech's situation the first in the last four years.

Name Ally Carda	School UCLA	Position Pitcher	Year 2015
Shelby Turnier	UCF	Pitcher	2015
Rachel Garcia	UCLA	Pitcher	2018
Caitlyn Nolan/Keely Rochard	Virginia Tech	SS/P	2019

A TOP-100 PLAYER

• Pitcher Carrie Eberle was named to Softball America's inaugural top-100 players lists, as announced by the newly formed organization on Feb. 7.

• The junior was one of 10 players from the ACC and one of 35 pitchers.

EBERLE NAMED AN ALL-AMERICAN

• After a breakout season in the circle in 2018, Carrie Eberle was named a preseason All-American by Justin's World of Softball (JWOS).

• Eberle boasts the second-best returning ERA and opponent batting average in the ACC.

FIRST TIME FOR EVERYTHING

• For the first time in ACC history, the league office asked the conference's coaches to submit a preseason ballot naming an all-conference team.

• Tech's Carrie Eberle found her name on the preseason all-conference team, being one of four pitchers named to the prestigious list. The Hokies were picked 10th in the preseason poll, including a first-place vote.

STROUTH RISING IN TRIPLES

• Senior Emma Strouth, a speedster in the outfield, also gets it done out of the box as she is now No. 2 all-time in the record books, following her triple against Purdue on Feb. 10.

• She is three away from tying the Hokies' all-time leader in Bronwyn Blair, who set the record at 12 her senior year in 2001.

Name	Game	Triples
Bronwyn Blair	1998-01	12
Emma Strouth	2016-19	9
Ashton Ward	2010-11	8
Charisse Mariconda	2006-09	8
Carmen Farmer	2000-03	8
Michelle Meadows	1997-00	8
Melissa Sanderson	1996	8

THE RETURN

• After deciding not to play last season, catcher Lauren Duff makes her return to the team this season.

• The 2016 ACC Freshman of the Year should contribute immediately behind the plate. During her rookie campaign, the Chesapeake, Virginia native batted .347 with 43 hits, 20 RBIs and five home runs, while throwing out 13 runners.

• Her sophomore season saw similar success, as Duff hit over .300 for the second consecutive season, drove in 21 RBIs and belted seven home runs behind a career-high 48 hits.

NEW YEAR, NEW FACES

• Tech's Pete D'Amour became only the second coach in school history this past summer and he brought in a new staff with him.

• His first hire came on June 27, 2018, when he tabbed Kirin Kumar as an assistant coach. Kumar, who has ties to the ACC, comes most recently from NC State and played at Georgia Tech.

• Coming with him from the Peach State, Doug Gillis was hired on August 10, 2018, after being the pitching coach at Kennesaw State. He holds the same role in Blacksburg.

• On Aug. 30, 2018, D'Amour added his volunteer assistant in Matt Guemmer. Guemmer, who graduated from Missouri, worked with D'Amour in Columbia as a student manager from 2012-13. He most recently comes from DeSoto High School, where he was the head softball coach and won a state title in 2014.

• Former All-American at Missouri Sami Fagan joined the staff in the winter after playing professionally in Japan and the United States. She holds the title of coordinator of player development.

STARTERS SUMMARY

						Ро	sitio	n								Batti	ng O	rder			
Player	GS	р	с	1b	2b	3b	SS	lf	cf	rf	of	dh	1st	2nd	3rd	4th	5th	6th	7th	8th	9th
8 Kelsey Bennett	28					28									1		10	13	3	1	
14 Emma Strouth	28							28						1	4	6	13	4			
13 Caitlyn Nolan	28						28								5	22		1			
9 Al Velazquez	27									26		1	24	3							
29 Maddi Banks	26				24				2											1	24
4 Darby Trull	24								24					23							1
2 Jayme Bailey	23			22	1								1	1				4	14	3	
18 Mackenzie Law	18		18																	13	3
6 Lauren Duff	15		10									5			5		1	1	4	4	
25 Carrie Eberle	15	15																	1	2	
3 Keely Rochard	13	13																			
11 Cana Davis	11								2	2		7			7			1	2	1	
20 Sierra Walton	9			6								3			3		1	3		2	
16 Meredith Slaw	8											8			2		2		3	1	
28 Grace Chavez	4											4			1		1	1	1		
10 Olivia Lattin	3				3								3								

2

3 - (9 times)

13, 2x, last vs. Detroit Mercy (2/16/19)

17 - [RV] Texas State (2/22/19)

HOME RUN TRACKER

Who	What	Count	When
Caitlyn Nolan	3-run HR to CF	1-0 (2 inn.)	vs. [RV] Wichita State (2/8/19)
Emma Strouth	Solo HR to LF	2-0 (4 inn.)	vs. Central Michigan (2/8/19)
Caitlyn Nolan	Solo HR to LF	2-2 (4 inn.)	vs. Central Michigan (2/8/19)
Olivia Lattin	Solo HR to LC	2-1 (2 inn.)	vs. Purdue (2/9/19)
Hannah Jones	3-run HR to CF	1-2 (5 inn.)	vs. Detroit Mercy (2/16/19)
Maddi Banks	Solo HR to CF	2-2 (5 inn.)	vs. Detroit Mercy (2/16/19)
Mackenzie Lawter	Solo HR to LFL	3-1 (2 inn.)	
Darby Trull	Solo HR to RC	2-1 (4 inn.)	vs. ETSU (2/17/19)
Kelsey Bennett	Solo HR to LC	1-0 (3 inn.)	vs. Charleston Southern (2/17/19)
Meredith Slaw	3-run HR to RC	1-0 (7 inn.)	vs. Charleston Southern (2/17/19)
Grace Chavez	2-run HR to CF	1-0 (5 inn.)	, ,
Darby Trull	2-run ITP HR	3-2 (3 inn.)	,
Grace Chavez	Solo HR to LFL	3-2 (1 inn.)	, ,
Emma Strouth	Solo HR to LC	1-0 (7 inn.)	5 . ,
Kelsey Bennett	2-run HR to LC	0-0 (3 inn.)	3
Kelsey Bennett	2-run HR to CF	1-0 (5 inn.)	,
Meredith Slaw	2-run HR to RF	0-0 (6 inn.)	,
Mackenzie Lawter		1-2 (2 inn.)	••• • • •
Caitlyn Nolan	Solo HR to LC	0-0 (3 inn.)	5
Kelsey Bennett	Solo HR to RF	2-1 (3 inn.)	, ,
Caitlyn Nolan	2-run HR to LFL	1-2 (4 inn.)	, ,
Kelsey Bennett	2-run HR to RFL	1-1 (2 inn.)	
Caitlyn Nolan	2-run HR to LF	2-2 (1 inn.)	3 · · · ·
Meredith Slaw	2-run HR to LC	3-1 (5 inn.)	
Caitlyn Nolan	Solo HR to RC	0-0 (5 inn.)	
Emma Strouth	2-run HR to CF	0-1 (4 inn.)	
Kelsey Bennett	Solo HR to LC	3-1 (5 inn.)	()
Darby Trull	3-run HR to CF	2-2 (3 inn.)	
Al Velazguez	2-run HR to LF	0-0 (4 inn.)	3 . ,
Caitlyn Nolan	Solo HR to LC	0-0 (5 inn.)	3 · · ·
Jayme Bailey	2-run HR to CF	2-1 (5 inn.)	3
Jayme Bailey	Solo HR to CF	1-1 (2 inn.)	5
Emma Strouth	2-run HR to LC	3-2 (6 inn.)	3 1
Emma Strouth	Grand slam - CF	. ,	5 ()
Maddi Banks	Solo HR to CF	1-1 (2 inn.)	
Darby Trull	2-run HR to CF	1-0 (2 inn.)	. ,
Jayme Bailey	2-run HR to RF	3-1 (2 inn.)	
Grace Chavez	2-run HR to LF	0-0 (5 inn.)	
Mackenzie Lawter		1-1 (2 inn.)	
Grace Chavez	2-run HR to RC	1-1 (2 inn.)	5
Mackenzie Lawter		1-0 (2 inn.)	5
Lauren Duff	Solo HR to LF	1-2 (5 inn.)	
Caitlyn Nolan	2-run HR to LF	0-0 (1 inn.)	
Grace Chavez	Solo HR to LF	3-1 (2 inn.)	
Emma Strouth	Solo HR to LF	0-1 (3 inn.)	
Jayme Bailey	Solo HR to RC	2-2 (3 inn.)	•
sayine buildy	5010 111 10 110	2 2 (3 1111.)	v3. Elp3comb (3/20/17)

Nolan (8) | Bennett (6) | Strouth (6) | Chavez (5) | Trull (4) | Lawter (4) | Bailey (4) | Slaw (3) | Banks (2) | Velazquez (1) | Lattin (1) | Jones (1) | Duff (1)

Notes

Total team HRs: 46 First-pitch HRs: 8 Strouth/Nolan's HRs vs. Central Michigan were back-to-back Jones/Banks' HRs vs. Detroit Mercy were back-to-back Trull's HR vs. ETSU was a leadoff shot Trull's HR vs. USF was inside the park Bennett's two HRs vs. [RV] Texas State were back-to-back Slaw/Nolan's HRs vs. UAB were back-to-back Nolan's HR vs. UAB were back-to-back Nolan's HR vs. Georgia Tech was a leadoff, first-pitch shot Strouth's HR vs. NC State was Tech's first swing of the inning, following three straight walks to Velazquez, Trull and Nolan Banks' HR vs. NC State was a leadoff shot Lawter's HRs vs. Binghamton were in the same inning after batting around Duff's HR vs. Binghamton was a leadoff shot

TEAM, PLAYER & OPPONENT HIGHS

HitsTeam17 vs. Detroit Mercy (2/16/19)Player4 - Darby Trull, 2x, last vs. No. 8 GeorgiaOpponent14 - Georgia Tech (3/10/19)

Runs

Team	
Player	
Opponent	

RBIs

 Team
 12 vs. Detroit Mercy (2/16/19)

 Player
 4, 5x, last Emma Strouth vs. Binghamton [2] (3/19/19)

 Opponent
 17 - [RV] Texas State (2/22/19)

HRs

Team	5 at NC State (3/16/19)
Player	2, 4x, last Mackenzie Lawter vs. Binghamton [1] (3/19/19)
Opponent	5 - Georgia Tech (3/10/19)

Steals

Team	7 vs. Purdue (2/10/19)
Player	2 - Maddi Banks vs. Purdue (2/10/19)
Opponent	2 - Georgia State (2/24/19)

Ks

Team	13, 2x, last at Charleston Southern (2/17/19)
Player	13, 2x, last Keely Rochard at Charleston Southern (2/17/19)
Opponent	9 - NC State (3/17/19)

Walks Allowed

Team	12 vs. [RV] Texas State (2/22/19)
Player	7 - Mara Strum vs. [RV] Texas State (2/22/19)
Opponent	7 - Purdue (2/10/19)

THE LAST TIME VIRGINIA TECH..

Recorded 10+ hits in a game	11, vs. Lipscomb (3/20/19)
Recorded 15+ hits in a game	15, vs. ETSU (2/17/19)
Scored 10+ runs in a game	12, vs. Binghamton [1] (3/19/19)
Scored 15+ runs in a game	19, vs . Florida A&M (2/9/18)
Drew eight walks or more in a game	8, at Virginia [1] (4/14/18)
Stole five or more bases in a game	7, vs. Purdue (2/10/19)
Hit 3 home runs in a game	4, vs. Lipscomb (3/20/19)
Hit 4 home runs in a game	4, vs. Lipscomb (3/20/19)
Hit 4+ home runs in a game	5, at NC State (4/15/19)
Had 3+ players with 3+ hits in a game	3-Lauren Duff, 3-Emma Strouth & 3-Carolina Schoenewald, WCU [1] (4/25/17)
Turned a triple play	No. 1 Florida State, L, 12-5 [5] [1] (3/10/17)
Highest ranked opponent defeated	No. 4 Michigan, 6-2, at Gainseville, Fla. (2/20/99)
Defeated ranked opponent at home	No. 6 JMU, 2-1 (4/6/16)
Highest ranked opponent defeated at h	ome No. 6 JMU, 2-1 (4/6/16)
Defeated ranked opponent on the road	No. 8 Georgia, 7-6 [8] (3/1/19)
Highest ranked opponent defeated on t	he road No. 6 Michigan, 6-1 (5/25/08)
Defeated ranked opponent at neutral sit	vs. No. 20 Michigan, 1-0 [8], in Austin, Texas (2/24/18)
Highest ranked opponent defeated at ne	eutral site No. 4 Michigan, 6-2, at Gainesville, Fla. (2/20/99)
Defeated a top-10 team	No. 8 Georgia, 7-6 [8] (3/1/19)
Won a run-rule game	vs. Binghamton, 9-1 [5] [2] (3/19/19)
Lost a run-rule game	No. 8 Georgia, 8-0 [5] (3/2/19)
Won an extra-inning game	No. 8 Georgia, 7-6 [8] (3/1/19)
Lost an extra-inning game	at North Carolina, 4-3 [8] (4/8/18)
Was no-hit by	Alexa Romero, vs. Syracuse, L, 2-0 (3/9/18)

THE LAST TIME A TECH PLAYER..

Recorded five hits in a game	Caroline Schoenewald, vs. Lamar (2/8/18)
Recorded four hits in a game	Darby Trull, at No. 8 Georgia (3/1/19)
Drove in 5+ runs in a game	6, Carrie Eberle vs. Florida A&M (2/9/18)
Scored 4+ runs in a game	Caroline Schoenewald, vs. Lamar (2/8/18)
Hit a grand slam	Emma Strouth at NC State (3/15/19)
Hit 2+ home runs in a game	2, Mackenzie Lawter vs. Binghamton [1] (3/19/19)
Player hit back-to-back home runs	2nd inn., Mackenzie Lawter vs. Binghamton [1] (3/19/19)
Players hit back-to-back home runs	Meredith Slaw & Caitlyn Nolan vs. UAB (3/3/19)
Players hit back-to-back-to-back home runs	2nd inn. K. McGoldrick, K. Smith and K. Mericka vs. Seton Hall (2/21/15)
Hit for the cycle	Never
Had 2+ doubles in a game	2, Darby Trull at No. 8 Georgia (3/1/19)
Had 2+ triples in a game	2, Courtney Brinkman at ETSU (4/25/02)
Drew 4+ walks in a game	4, Courtney Liddle vs. Miami (3/10/12)
Stole 3+ bases in a game	3, Kat Banks vs. Boston College (3/27/11)
Had a walk-off home run	Caroline Schoenewald vs. Liberty, 1-0 [8] (4/10/18)
Had a walk-off grand slam	Betty Rose vs. Cornell, 8-4 (3/20/12)
Had a walk-off hit	Caroline Schoenewald vs. Liberty 1-0 [8] (4/10/18)

THE LAST TIME A TECH PLAYER..

 Struck out 15+ batters
 15, Maggie Tyler at USC-Upstate (2/27/16)

 Struck out 10+ batters
 11, Keely Rochard vs. Binghamton [2] (3/19/19)

 Threw a no-hitter
 Keely Rochard vs. Charleston Southern (2/17/19)

 Threw a 7-inning no-hitter
 Keely Rochard vs. Charleston Southern (2/17/19)

 Threw a 7-plus-inning no hitter
 Angela Tincher vs. Florida State (5/10/08)

 Threw a 7-plus-inning perfect game
 Angela Tincher vs. Florida State [8 Inn.] (3/24/07)

THE LONGEST TECH GAMES..

 14 Innings
 Virginia Tech 3, Florida State 2; First Round of 2005 ACC Championship (College Park, Md.)

 13 Innings
 Virginia Tech 3, Marshall 2; 2013 NCAA Tournament (Lexington, Ky.)

 12 Innings
 BC 2,VT 1; 2003 (Chestnut Hill), VT 1, Louisville 0; 2005 NCAAs (Knoxville), Arizona 4,VT 3; 2008 (Cruscon)

 11 Innings
 VT 2, Liberty 1; 2000 (Chattanooga); VT 6, Nevada 5; 2005 (Las Vegas)

 10 Innings
 10 times; last. Virginia Tech 6, Pitt 3; 2015 (Pittsburgh, Pa.)

 9 Innings
 25 times; last. Lamar 10, Virginia Tech 9 (Gulf Shores, Ala .)

	Patt	VZ.
Batting average	.229	.346
Slugging percentage	.361	.600
On-base percentage	.311	.428
Fielding percentage	.949	.965
ERA	6.23	2.23
Opponent BA	.327	.220

TEAM AVERAGES

Heading into its second straight weekend on the road in ACC play, the Hokies find themselves with an advantage statistically. At the plate, Tech boasts all three categories to its name, owning more than a .115 better batting average.
In the circle, Tech has exactly a 4.00 better ERA than the Panthers, as well as holding its opponent to a batting average roughly .100 better.

What's a Hokie?



The answer leads all the way back to 1896 when Virginia Agricultural and Mechanical College changed its name to Virginia Polytechnic Institute. With the change came the necessity for writing a new cheer and a contest for such a purpose was held by the student body.

Senior O.M. Stull won first prize for his "Hokie" yell which is still used today. Later, when asked if "Hokie" had any special meaning, Stull explained the word was solely the product of his imagination and was used only as an attention-getter for his yell. It soon became a nickname for all Tech teams and for those people loyal to Tech athletics.

The official university school colors - Chicago Maroon and Burnt Orange - also were introduced in 1896. The colors were chosen by a committee because they made a 'unique combination' not worn elsewhere at the time. The official definition of "Hokie" is "a loyal Virginia Tech Fan".

'19 CLASS OF ACC COACHES

• The Atlantic Coast Conference enters 2019 with five new head coaches from its 12 member institutions, including Louisville's Holly Aprile, NC State's Jennifer Patrick-Swift, Pitt's Jodi Hermanek, Syracuse's Shannon Doepking and Virginia Tech's Pete D'Amour.

• Previously, Aprile was the head coach at Pitt, Patrick-Swift was the head coach at St. Francis, Hermanek was the head coach at Ohio, Doepking was the head coach at Dartmouth and D'Amour was the head coach at Kennesaw State.

Name	Team	Overall	ACC	Home	Away	Neutral
Pete D'Amour	Virginia Tech	24-4	5-1	5-1	8-2	11-1
Holly Aprile	Louisville	19-8	2-1	8-1	1-2	10-5
Jennifer Patrick-Swift	NC State	16-11	0-3	7-8	4-0	5-3
Shannon Doepking	Syracuse	9-16	1-2	0-0	2-9	7-7
Jodi Hermanek	Pitt	4-22	1-5	0-1	1-11	3-10

SOFTBALL INDOOR FACILITY

• The facility, which is attached to Rector Field House (track & field) and immediately adjacent to Tech Softball Park, opened this fall and provides the Hokies with an indoor infield for practice during inclement weather, along with four cages for hitting and pitching practice.

• The one-story building also features two coaches rooms, an equipment room, a team room, a film room, a mudroom and team facilities. The facility will be available to the program year-round and will have uses for practice, team events and gameday necessities. The new facility will encompass more than 16,000 square feet.

• The facility was designed by Cannon Designs and was built by Branch Associates of Salem, Virginia. This project was a part of a larger plan that vastly improved Rector Field House (track & field) and all of the adjacent athletics facilities. Total cost was roughly \$18 million.



D'AMOUR'S RECORD WHEN... GAMES SUMMARY 103-41 Total: Conference: 30-10 Score by innings **4** 28 28 **5** 41 1 2 Nonconference: 73-31 34 3 42 6 33 6 Virginia Ťech 11 Home: 50-17 Opponents 27-15 Away: Neutral: 26-9 Record when ... 24-4 5-1 Day: 75-27 Overall Conference Night: 28-14 19-3 Non-Conference 1-Run games: 24-14 Home games 5-1 2-Run games: 14-3 Away games 8 .7 5+Run games: 42-14 Neutral site 11 Extra innings: 7-5 Day games 20 Night games 4--0 Shutouts: 32-10 vs Left starter 4-0 Scoring 0-2 runs: 9-21 vs Right starter 20-4 Scoring 3-5 runs: 35-17 1-Run games 3-0 Scoring 6-9 runs: 43-3 2-Run games 4-0 Scoring 10+ runs: 16-0 5+Run games 13-3 Extra innings 1-0 Opponent 0-2 runs: 71-6 Shutouts 11-1 Opponent 3-5 runs: 26-13 Scoring 0-2 runs 3-5 runs 6-9 runs **Opponent 6-9 runs:** 6-18 1-2 Opponent 10+ runs: 0-5 7-1 Scored in 1st inning: 46-7 8-1 Scores first: 81-14 10+ runs 8-0 Opp. scores first: 22-27 Opponent 0-2 runs 17-0 After 4 leading: 73-3 3-5 runs 4-0 After 4 trailing: 9-27 6-9 runs 3-2 After 4 tied: 15-11 10+ runs 0-2 After 5 leading: 76-4 Scored in 1st inning 14-1 After 5 trailing: 6-29 Opp. scored in 1st After 5 tied: 13-6 Scores first After 6 leading: 71-2 Opp. scores first 1-2 After 6 trailing: 4-27 Record when team scores: After 6 tied: 10-6 Runs Hit 0 home runs: 34-31 0 1 0-1 1-0 0-1 0-0 3-0 W-L Hit 1 home run: 33-7 Hit 2+ home runs: 36-3 Record when opponent scores: Opponent 0 home runs: 71-17 Runs 0 W-L 11-0 5-0 1-0 2-0 1-0 Opponent 1 home run: 24-16 Opponent 2+ HRs: 7-8 **Record when leading after:** 41-18 Made 0 errors: Inn. 39-13 Made 1 error: 13-1 18-1 21-2 23-0 16-0 W-I Made 2+ errors: 21-10 **Record when trailing after:** Opp. made 0 errors: 30-14 6 0-2 5 4 Opp. made 1 error: 37-13 Inn. 3 1-2 0-2 1-2 W-L 1-1 0-4 Opp. made 2+ errors: 36-14 Out-hit opponent: 82-6 **Record when tied after:** Out-hit by opponent: 13-29 Λ 5 6 Inn. Hits are tied: 7-6 W-L 10-2 5-1 3-0 1-0 0-0 1-0



WHEN THE LONG BALL... · If a player under Coach D'Amour hits a home run, the outcome is likely over. D'Amour is 33-7 when there is a homer and 35-3 if two or more.

STATES iinia (10) Vi

#

rigin	lia (10)		
00	Jada Crittendon	#3	Keely Rochard
5	Dani Hugney	#6	Lauren Duff
11	Cana Davis	#12	Hannah Jones
16	Meredith Slaw	#18	Mackenzie Lawter
22	Mara Strum	#31	Kayleigh Addington



8

1

			After	traili ti 6 leadi traili	eđ ng	1-2 0-0 15-0 0-2							
				i ti nome ru	eď	1-0 5-1							
			6-2 13-1										
		21-2 2-0 1-2											
		Made 0 errors 1 error 2+ errors											
		Ор		e 0 erro 1 err 2+ erro	or	7-4 11-0 6-0							
		(Out	-hit by	oppone oppone ts are ti	nt	19-0 4-3 1-1							
	5 4-1	6 2-0	7 2-1	8 2-0	9 2-0	10+ 8-0							
	5 1-0	6 2-0	7 1-1	8 0-1	9 0-0	10+ 0-2							
)	6 15-0	• Tech	has 24 p			uad who							

Total

198

represent 10 states, including three out West and two each from the Midwest and Northeast.

• Virginia is where the most players (10) are from on the team, making up 42 percent.

· Tech boasts two players each from five states, including Georgia, Iowa, Nevada, North Carolina and South Carolina.

STATES

JIAILJ												
a (2)												
Keara Napoli	#8	Kelsey Bennett										
2)												
Sierra Walton	#29	Maddi Banks										
a (2)												
Stacy Kalt	#28	Grace Chavez										
Carolina (2)												
Emma Strouth	#25	Carrie Eberle										
Carolina (2)												
Darby Trull	#13	Caitlyn Nolan										
do (1)	Marylar	nd (1)										
Al Velazquez	#19	Kinsey Johnson										
ork (1)	West Vi	rginia (1)										
Olivia Lattin	#2	Jayme Bailey										
	Keara Napoli Sierra Walton a (2) Stacy Kalt Carolina (2) Emma Strouth Carolina (2) Darby Trull do (1) Al Velazquez ork (1)	Keara Napoli#82)Sierra Walton#29a (2)Stacy Kalt#28Carolina (2)Emma Strouth#25Carolina (2)Darby Trull#13do (1)MarylarAl Velazquez#19ork (1)West Vin										

		TEAM G	AME-I	BY-GAN			S (BATT	'ING)				
Date	Opponent	Total h/ab	vs Left	vs Right	With Runners	Bases Empty	Bases Loaded	With 2-outs	With RBI-op	Reach as Leadoff	3rd and LT 2out	LOB
Feb 08	vs Wichita State	13-28	7-11	6-17	9-19	4-9	1-1	1-6	5-13	4-5	3-6	4
Feb 08	vs Central Michigan	10-27	0-0	10-27	5-13	5-14	0-4	2-7	2-9	3-6	3-5	7
Feb 09	vs Purdue	11-31	0-0	11-31	4-17	7-14	0-0	3-10	3-11	3-7	2-3	8
Feb 09	at Col. of Charleston	13-27	0-0	13-27	10-21	3-6	1-1	3-7	8-12	3-5	5-5	4
Feb 10	vs Purdue	12-27	0-0	12-27	6-20	6-7	0-2	3-9	5-17	5-6	1-4	12
Feb 16	vs Detroit Mercy	17-30	0-0	17-30	10-19	7-11	0-0	3-7	7-15	3-5	4-5	4
Feb 16	at Charleston So.	10-31	0-0	10-31	6-23	4-8	0-0	1-8	3-15	5-7	2-4	9
Feb 17	vs ETSU	15-34	0-0	15-34	9-21	6-13	1-3	5-12	6-14	4-8	2-3	12
Feb 17	at Charleston So.	14-34	0-0	14-34	8-23	6-11	0-0	7-14	7-16	5-7	1-1	9
Feb 22	vs Texas State	6-20	0-0	6-20	5-10	1-10	1-3	1-6	3-7	2-5	2-3	5
Feb 22	at South Florida	5-24	0-0	5-24	2-10	3-14	0-2	3-8	1-3	1-7	0-1	5
Feb 23	vs Georgia State	10-31	0-0	10-31	5-16	5-15	0-0	7-14	3-9	3-7	1-1	8
Feb 23	vs Texas State	10-28	0-0	10-28	7-12	3-16	0-1	4-11	3-6	2-6	2-2	4
Feb 24	vs Georgia State	10-29	0-0	10-29	5-22	5-7	0-3	1-8	3-10	5-6	2-5	9
Feb 27	at Radford	8-23	0-0	8-23	3-11	5-12	1-1	3-9	2-8	2-5	1-1	5
Mar 01	at Georgia	11-34	5-18	6-16	8-21	3-13	0-0	3-11	5-13	3-8	0-1	10
Mar 02	vs UAB	11-32	0-0	11-32	5-20	6-12	0-2	2-9	1-12	4-7	1-2	7
Mar 02	at Georgia	1-16	0-0	1-16	1-2	0-14	0-1	1-6	0-1	0-5	0-0	3
Mar 03	vs UAB	7-25	4-14	3-11	1-12	6-13	0-0	1-7	0-6	4-6	0-0	6
*Mar 09	GEORGIA TECH	6-23	2-10	4-13	2-8	4-15	0-0	1-7	1-3	2-6	1-1	3
*Mar 10	GEORGIA TECH	8-29	1-9	7-20	4-13	4-16	0-1	1-8	2-9	3-7	1-2	7
*Mar 10	GEORGIA TECH	7-26	3-10	4-16	3-8	4-18	0-0	3-9	1-3	2-7	1-1	3
*Mar 15	at NC State	6-25	0-0	6-25	4-14	2-11	0-0	2-10	3-10	5-7	1-1	5
*Mar 16	at NC State	11-27	0-0	11-27	5-13	6-14	1-1	2-7	1-6	4-5	1-2	4
*Mar 17	at NC State	2-23	0-0	2-23	0-8	2-15	0-1	1-8	0-3	2-7	1-2	8
Mar 19	BINGHAMTON	10-22	0-0	10-22	6-14	4-8	1-2	4-8	3-7	4-4	3-5	5
Mar 19	BINGHAMTON	9-25	0-0 9-25 6-19 3-6		3-6	0-2	0-5	5-17	4-5	3-5	6	
Mar 20	LIPSCOMB	11-31	0-0	11-31	5-13	6-18	1-2	6-12	4-9	0-6	1-1	7
Totals		264-762	22-72	242-690	144-422	120-340	8-33	74-243	87-264	87-172	45-72	179
		.346	.306	.351	.341	.353	.242	.305	.330	.506	.625	

↓_

	TEAM GAME-BY-GAME SITUATIONS (PITCHING)														
		vs	With	Bases	With	Reach as	Gnd	Fly							
Date	Opponent	Score	h/ab	Left	Right	Runners	Empty	2-outs	Leadoff	Out	Out	ERA			
Feb 08	vs Wichita State	11-3	6-21	2-10	4-11	2-14	4-7	1-6	3-5	4	3	4.20			
Feb 08	vs Central Michigan	6-0	2-23	1-9	1-14	0-6	2-17	1-8	0-7	0	8	1.75			
Feb 09	vs Purdue	7-5	5-28	2-6	3-22	3-17	2-11	1-7	3-7	10	7	2.21			
Feb 09	at Col. of Charleston	13-0	1-16	0-8	1-8	1-6	0-10	0-5	1-5	1	7	1.75			
Feb 10	vs Purdue	5-0	3-24	0-4	3-20	2-6	1-18	2-9	0-7	1	10	1.35			
Feb 16	vs Detroit Mercy	13-0	0-14	0-4	0-10	0-1	0-13	0-4	0-5	2	3	1.17			
Feb 16	at Charleston So.	4-0	2-23	2-11	0-12	0-3	2-20	1-8	0-7	15	1	0.98			
Feb 17	vs ETSU	8-3	6-27	1-11	5-16	4-11	2-16	2-9	1-7	16	1	0.98			
Feb 17	at Charleston So.	10-0	0-21	0-7	0-14	0-4	0-17	0-7	0-7	2	6	0.86			
Feb 22	vs Texas State	5-17	6-21	2-9	4-12	5-12	1-9	4-10	1-5	6	7	1.69			
Feb 22	at South Florida	2-7	11-27	7-18	4-9	6-14	5-13	1-6	3-6	9	4	2.06			
Feb 23	vs Georgia State	6-0	4-25	2-6	2-19	1-6	3-19	2-9	1-7	2	10	1.87			
Feb 23	vs Texas State	10-0	6-24	2-9	4-15	2-15	4-9	3-9	4-6	8	4	1.73			
Feb 24	vs Georgia State	5-1	2-26	1-10	1-16	1-11	1-15	0-8	2-7	10	6	1.67			
Feb 27	at Radford	10-0	3-18	3-7	0-11	0-4	3-14	2-7	0-5	3	6	1.58			
Mar 01	at Georgia	7-6	12-35	7-15	5-20	5-17	7-18	7-14	2-8	11	4	1.66			
Mar 02	vs UAB	8-6	10-31	5-8	5-23	6-18	4-13	5-12	3-7	10	7	1.81			
Mar 02	at Georgia	0-8	8-19	3-8	5-11	4-10	4-9	1-5	3-5	4	6	2.19			
Mar 03	vs UAB	4-1	3-24	0-7	3-17	1-5	2-19	1-8	0-7	4	15	2.12			
*Mar 09	GEORGIA TECH	5-1	10-31	5-12	5-19	4-19	6-12	3-10	4-7	10	1	2.06			
*Mar 10	GEORGIA TECH	7-10	14-32	4-8	10-24	5-16	9-16	1-7	4-7	5	6	2.47			
*Mar 10	GEORGIA TECH	5-4	7-27	3-9	4-18	2-11	5-16	2-9	3-7	13	3	2.55			
*Mar 15	at NC State	4-2	7-28	2-4	5-24	3-10	4-18	3-10	2-7	11	3	2.52			
*Mar 16	at NC State	12-1	3-17	1-2	2-15	0-6	3-11	1-6	2-5	11	2	2.44			
*Mar 17	at NC State	1-0	3-22	0-1	3-21	1-8	2-14	1-8	1-7	13	3	2.33			
Mar 19	BINGHAMTON	12-0	3-19	0-0	3-19	1-11	2-8	0-6	3-5	5	4	2.26			
Mar 19	BINGHAMTON	9-1	2-18	0-0	2-18	0-13	2-5	0-5	3-5	1	3	2.20			
Mar 20	LIPSCOMB	9-7	9-32	6-16	3-16	5-17	4-15	3-11	2-7	9	5	2.23			
Totals		198-83	148-673	61-219	87-454	64-291	84-382	48-223	51-177	196	145	2.23			
			.220	.279	.192	.220	.220	.215	.288						

TEAM GAME-BY-GAME HITTING

Date	Opponent	ab	r	h	rbi	2b	3b	hr	tb	bb	ibb	sb	cs	hbp	sac	sf	gdp	k	ро	а	е	lob	avg
Feb 08	vs Wichita State	28	11	13	10	4	0	1	20	1	0	1	0	1	0	0	0	3	15	5	1	4	.464
Feb 08	vs Central Michigan	27	6	10	6	0	0	2	16	2	0	0	0	1	0	1	1	1	21	0	0	7	.418
Feb 09	vs Purdue	31	7	11	6	4	0	1	18	4	0	3	0	0	0	1	0	0	21	11	4	8	.395
Feb 09	at Col. of Charleston	27	13	13	11	1	0	0	14	5	0	3	0	0	0	0	0	0	15	2	0	4	.416
Feb 10	vs Purdue	27	5	12	5	5	1	0	19	7	0	7	0	0	0	1	1	1	21	2	0	12	.421
Feb 16	vs Detroit Mercy	30	13	17	12	2	0	2	25	2	0	2	1	0	0	0	0	2	15	2	0	4	.447
Feb 16	at Charleston So.	31	4	10	4	1	0	0	11	2	0	1	0	0	1	0	0	2	21	14	0	9	.428
Feb 17	vs ETSU	34	8	15	8	2	0	2	23	5	0	2	0	2	0	0	0	3	21	17	1	12	.430
Feb 17	at Charleston So.	34	10	14	10	4	0	2	24	6	0	2	0	0	0	0	0	1	21	3	0	9	.428
Feb 22	vs Texas State	20	5	6	5	0	0	1	9	3	0	1	0	1	1	0	0	4	15	5	1	5	.419
Feb 22	at South Florida	24	2	5	2	0	0	1	8	3	0	0	1	1	0	0	0	3	18	8	1	5	.403
Feb 23	vs Georgia State	31	6	10	5	0	0	2	16	3	0	2	0	1	0	0	0	2	21	2	0	8	.395
Feb 23	vs Texas State	28	10	10	10	2	0	3	21	2	0	2	1	2	0	0	0	2	18	10	3	4	.392
Feb 24	vs Georgia State	29	5	10	5	0	0	1	13	3	0	4	0	0	0	0	0	2	21	9	3	9	.389
Feb 27	at Radford	23	10	8	8	1	0	3	18	4	0	1	1	2	1	0	0	3	15	2	0	5	.387
Mar 01	at Georgia	34	7	11	7	5	1	1	21	5	0	0	0	1	1	0	0	8	24	11	1	10	.382
Mar 02	vs UAB	32	8	11	7	1	0	3	21	3	0	0	0	2	0	0	0	6	21	9	2	8	.380
Mar 02	at Georgia	16	0	1	0	1	0	0	2	2	0	0	0	0	0	0	0	2	12	4	1	3	.370
Mar 03	vs UAB	25	4	7	4	0	0	2	13	2	0	0	0	0	0	1	0	5	21	4	0	6	.365
*Mar 09	GEORGIA TECH	23	5	6	4	1	0	1	10	1	0	1	1	1	1	0	0	4	21	10	1	3	.361
*Mar 10	GEORGIA TECH	29	7	8	7	1	0	3	18	6	0	1	0	0	0	0	0	3	21	4	1	7	.357
*Mar 10	GEORGIA TECH	26	5	7	4	1	0	2	14	1	0	1	0	0	0	1	0	7	21	13	0	3	.353
*Mar 15	at NC State	25	4	6	3	1	0	0	7	3	0	0	2	0	1	1	0	6	21	11	0	5	.349
*Mar 16	at NC State	27	12	11	12	0	1	5	28	4	0	1	0	0	0	0	0	3	15	11	1	4	.351
*Mar 17	at NC State	23	1	2	1	0	1	0	4	4	0	0	0	2	0	1	0	9	21	12	0	8	.342
Mar 19	BINGHAMTON	22	12	10	11	2	1	3	23	5	0	1	0	1	0	1	1	3	15	4	1	5	.346
Mar 19	BINGHAMTON	25	9	9	8	3	0	1	15	5	0	3	0	0	0	0	0	7	15	1	1	7	.346
Mar 20	LIPSCOMB	31	9	11	9	3	0	4	26	3	0	0	0	0	0	0	0	2	21	7	3	7	.346
Totals		762	198	264	184	45	5	46	457	96	0	39	7	18	6	8	3	94	528	193	26	181	.346

¥

-

			٦	ΓΕΑΙ	M G/	AME	E-BY	-GA	MEI	PITC	HIN	G							
Date	Opponent	ір	h	r	er	bb	SO	2b	3b	hr	wp	bk	hbp	dp	ibb	score	w-l	sv	era
Feb 08	vs Wichita State	5.0	6	3	3	5	7	2	0	0	2	0	0	0	0	11-3	1-0	0	4.20
Feb 08	vs Central Michigan	7.0	2	0	0	1	13	0	0	0	0	0	1	0	0	6-0	2-0	0	1.75
Feb 09	vs Purdue	7.0	5	5	3	4	3	1	0	0	1	0	0	1	0	7-5	3-0	0	2.21
Feb 09	at Col. of Charleston	5.0	1	0	0	1	7	0	0	0	0	0	1	0	0	13-0	4-0	0	1.75
Feb 10	vs Purdue	7.0	3	0	0	1	10	0	0	0	0	0	0	0	0	5-0	5-0	0	1.35
Feb 16	vs Detroit Mercy	5.0	0	0	0	1	9	0	0	0	0	0	0	0	0	13-0	6-0	0	1.17
Feb 16	at Charleston So.	7.0	2	0	0	0	5	0	0	0	1	0	0	0	0	4-0	7-0	0	0.98
Feb 17	vs ETSU	7.0	6	3	1	1	4	1	0	0	1	0	1	0	0	8-3	8-0	0	0.98
Feb 17	at Charleston So.	7.0	0	0	0	2	13	0	0	0	1	0	0	0	0	10-0	9-0	0	0.86
Feb 22	vs Texas State	5.0	6	17	8	12	2	2	0	0	1	0	4	0	0	5-17	9-1	0	1.69
Feb 22	at South Florida	6.0	11	7	5	0	3	0	1	0	1	0	2	1	0	2-7	9-2	0	2.06
Feb 23	vs Georgia State	7.0	4	0	0	0	9	0	0	0	0	0	1	0	0	6-0	10-2	0	1.87
Feb 23	vs Texas State	6.0	6	0	0	1	5	0	0	0	0	0	0	1	0	10-0	11-2	0	1.73
Feb 24	vs Georgia State	7.0	2	1	1	3	6	0	0	0	0	0	0	0	0	5-1	12-2	1	1.67
Feb 27	at Radford	5.0	3	0	0	1	6	1	0	0	0	0	0	0	0	10-0	13-2	1	1.58
Mar 01	at Georgia	8.0	12	6	3	1	7	4	1	1	0	0	1	1	0	7-6	14-2	2	1.66
Mar 02	vs UAB	7.0	10	6	4	2	2	3	0	0	1	0	0	1	0	8-6	15-2	2	1.81
Mar 02	at Georgia	4.0	8	8	7	2	2	1	1	2	0	0	0	0	0	0-8	15-3	2	2.19
Mar 03	vs UAB	7.0	3	1	1	0	2	2	0	0	0	0	0	0	0	4-1	16-3	2	2.12
*Mar 09	GEORGIA TECH	7.0	10	1	1	0	10	1	0	0	1	0	1	0	0	5-1	17-3	2	2.06
*Mar 10	GEORGIA TECH	7.0	14	10	10	6	9	6	0	5	1	0	0	0	1	7-10	17-4	2	2.47
*Mar 10	GEORGIA TECH	7.0	7	4	4	2	4	0	0	2	0	0	0	0	0	5-4	18-4	2	2.55
*Mar 15	at NC State	7.0	7	2	2	1	7	1	1	1	0	0	0	0	0	4-2	19-4	2	2.52
*Mar 16	at NC State	5.0	3	1	0	2	1	2	0	0	0	0	0	1	0	12-1	20-4	2	2.44
*Mar 17	at NC State	7.0	3	0	0	2	3	0	0	0	0	0	1	1	0	1-0	21-4	2	2.33
Mar 19	BINGHAMTON	5.0	3	0	0	2	6	0	0	0	0	0	1	0	0	12-0	22-4	2	2.26
Mar 19	BINGHAMTON	5.0	2	1	0	3	11	1	0	0	0	0	2	0	0	9-1	23-4	2	2.20
Mar 20	LIPSCOMB	7.0	9	7	3	2	6	2	0	0	0	0	0	0	0	9-7	24-4	2	2.23
Totals		176.0	148	83	56	58	172	30	4	11	11	0	16	7	1	198-83	24-4	2	2.23

ł

				OPF	PON	ENT	G	AM	E-B	۲-G	AM	IE B	BAT	TIN	G								
Date	Opponent	ab	r	h	rbi	2b	3b	hr	tb	bb	ibb	sb	cs	hbp	sac	sf	gdp	k	ро	а	е	lob	avg
Feb 08	vs Wichita State	21	3	6	3	2	0	0	8	5	0	0	0	0	0	0	0	7	15	3	0	8	.286
Feb 08	vs Central Michigan	23	0	2	0	0	0	0	2	1	0	0	0	1	0	0	0	13	18	3	2	4	.182
Feb 09	vs Purdue	28	5	5	4	1	0	0	6	4	0	0	0	0	0	0	0	3	21	11	0	6	.181
Feb 09	at Col. of Charleston	16	0	1	0	0	0	0	1	1	0	0	0	1	0	0	0	7	15	5	2	3	.159
Feb 10	vs Purdue	24	0	3	0	0	0	0	3	1	0	0	0	0	0	0	0	10	18	6	0	4	.152
Feb 16	vs Detroit Mercy	14	0	0	0	0	0	0	0	1	0	0	0	0	0	0	0	9	15	6	1	0	.135
Feb 16	at Charleston So.	23	0	2	0	0	0	0	2	0	0	0	0	0	0	0	0	5	21	14	1	2	.128
Feb 17	vs ETSU	27	3	6	2	1	0	0	7	1	0	0	0	1	0	0	0	4	21	5	0	5	.142
Feb 17	at Charleston So.	21	0	0	0	0	0	0	0	2	0	0	0	0	0	0	0	13	21	8	1	2	.127
Feb 22	vs Texas State	21	17	6	17	2	0	0	8	12	0	1	0	4	0	1	0	2	15	3	0	6	.142
Feb 22	at South Florida	27	7	11	7	0	1	0	13	0	0	0	1	2	0	1	0	3	21	3	0	5	.171
Feb 23	vs Georgia State	25	0	4	0	0	0	0	4	0	0	0	0	1	0	0	0	9	21	7	0	5	.170
Feb 23	vs Texas State	24	0	6	0	0	0	0	6	1	0	1	0	0	0	0	0	5	18	8	1	7	.177
Feb 24	vs Georgia State	26	1	2	1	0	0	0	2	3	0	2	0	0	0	0	0	6	18	7	1	7	.169
Feb 27	at Radford	18	0	3	0	1	0	0	4	1	0	0	0	0	0	0	0	6	15	7	2	4	.169
Mar 01	at Georgia	35	6	12	6	4	1	1	21	1	0	0	0	1	0	0	1	7	24	5	0	7	.185
Mar 02	vs UAB	31	6	10	6	3	0	0	13	2	0	1	0	0	0	0	1	2	21	8	1	6	.196
Mar 02	at Georgia	19	8	8	8	1	1	2	17	2	0	1	0	0	1	1	0	2	15	8	0	3	.206
Mar 03	vs UAB	24	1	3	1	2	0	0	5	0	0	0	0	0	0	0	0	2	18	7	1	2	.201
*Mar 09	GEORGIA TECH	31	1	10	1	1	0	0	11	0	0	1	0	1	0	0	0	10	18	6	1	10	.209
*Mar 10	GEORGIA TECH	32	10	14	10	6	0	5	35	6	1	1	1	0	1	1	0	9	21	13	0	9	.224
*Mar 10	GEORGIA TECH	27	4	7	4	0	0	2	13	2	0	1	0	0	0	0	0	4	20	5	1	4	.225
*Mar 15	at NC State	28	2	7	2	1	1	1	13	1	0	0	0	0	0	0	0	7	21	6	2	6	.227
*Mar 16	at NC State	17	1	3	1	2	0	0	5	2	0	0	0	0	0	0	0	1	15	5	1	3	.225
*Mar 17	at NC State	22	0	3	0	0	0	0	3	2	0	0	0	1	0	0	1	3	21	2	0	4	.222
Mar 19	BINGHAMTON	19	0	3	0	0	0	0	3	2	0	3	0	1	0	0	0	6	12	4	2	7	.220
Mar 19	BINGHAMTON	18	1	2	0	1	0	0	3	3	0	1	0	2	0	0	0	11	14	2	3	7	.217
Mar 20	LIPSCOMB	32	7	9	6	2	0	0	11	2	0	2	0	0	0	0	0	6	18	6	1	6	.220
Totals		673	83	148	79	30	4	11	219	58	1	15	2	16	2	4	3	172	511	173	24	142	.220

¥.

			OP	PON	ENT	GA	ME-	BY-C	GAN	IE PI	TCH	linc	5						
Date	Opponent	ір	h	r	er	bb	SO	2b	3b	hr	wp	bk	hbp	dp	ibb	score	w-l	sv	era
Feb 08	vs Wichita State	5.0	13	11	11	1	3	4	0	1	1	0	1	0	0	3-11	0-1	0	15.40
Feb 08	vs Central Michigan	6.0	10	6	5	2	1	0	0	2	0	0	1	2	0	0-6	0-2	0	10.18
Feb 09	vs Purdue	7.0	11	7	7	4	0	4	0	1	2	0	0	0	0	5-7	0-3	0	8.94
Feb 09	at Col. of Charleston	5.0	13	13	11	5	0	1	0	0	1	0	0	1	0	0-13	0-4	0	10.35
Feb 10	vs Purdue	6.0	12	5	5	7	1	5	1	0	1	0	0	1	0	0-5	0-5	0	9.41
Feb 16	vs Detroit Mercy	5.0	17	13	12	2	2	2	0	2	0	0	0	1	0	0-13	0-6	0	10.50
Feb 16	at Charleston So.	7.0	10	4	3	2	2	1	0	0	0	0	0	0	0	0-4	0-7	0	9.22
Feb 17	vs ETSU	7.0	15	8	8	5	3	2	0	2	1	0	2	0	0	3-8	0-8	0	9.04
Feb 17	at Charleston So.	7.0	14	10	9	6	1	4	0	2	0	0	0	1	0	0-10	0-9	0	9.04
Feb 22	vs Texas State	5.0	6	5	5	3	4	0	0	1	0	0	1	0	0	17-5	1-9	0	8.87
Feb 22	at South Florida	7.0	5	2	2	3	3	0	0	1	0	0	1	1	0	7-2	2-9	0	8.15
Feb 23	vs Georgia State	7.0	10	6	6	3	2	0	0	2	1	0	1	0	0	0-6	2-10	0	7.95
Feb 23	vs Texas State	6.0	10	10	10	2	2	2	0	3	0	0	2	0	0	0-10	2-11	0	8.23
Feb 24	vs Georgia State	6.0	10	5	5	3	2	0	0	1	0	0	0	0	0	1-5	2-12	0	8.06
Feb 27	at Radford	5.0	8	10	7	4	3	1	0	3	0	0	2	0	0	0-10	2-13	0	8.15
Mar 01	at Georgia	8.0	11	7	7	5	8	5	1	1	1	0	1	0	0	6-7	2-14	0	7.99
Mar 02	vs UAB	7.0	11	8	7	3	6	1	0	3	2	0	2	0	0	6-8	2-15	0	7.92
Mar 02	at Georgia	5.0	1	0	0	2	2	1	0	0	0	0	0	0	0	8-0	3-15	0	7.57
Mar 03	vs UAB	6.0	7	4	4	2	5	0	0	2	0	0	0	0	0	1-4	3-16	0	7.42
*Mar 09	Georgia Tech	6.0	6	5	3	1	4	1	0	1	0	0	1	0	0	1-5	3-17	0	7.23
*Mar 10	Georgia Tech	7.0	8	7	7	6	3	1	0	3	3	0	0	0	0	10-7	4-17	0	7.22
*Mar 10	Georgia Tech	6.2	7	5	4	1	7	1	0	2	1	0	0	0	0	4-5	4-18	0	7.07
*Mar 15	at NC State	7.0	6	4	1	3	6	1	0	0	1	0	0	1	0	2-4	4-19	0	6.77
*Mar 16	at NC State	5.0	11	12	11	4	3	0	1	5	1	0	0	0	0	1-12	4-20	0	7.06
*Mar 17	at NC State	7.0	2	1	1	4	9	0	1	0	1	0	2	0	0	0-1	4-21	0	6.79
Mar 19	Binghamton	4.0	10	12	6	5	3	2	1	3	0	0	1	1	0	0-12	4-22	0	6.88
Mar 19	Binghamton	4.2	9	9	7	5	7	3	0	1	1	0	0	0	0	1-9	4-23	0	6.99
Mar 20	Lipscomb	6.0	11	9	9	3	2	3	0	4	0	0	0	0	0	7-9	4-24	0	7.11
Totals		170.1	264	198	173	96	94	45	5	46	18	0	18	9	0	83-198	4-24	0	7.11

ł

GAME-BY-GAME LEADERS

Opponent	Date	Hits	Runs	BB	RBI	HR	SB	Ks	IP
[RV/RV] Wichita State	2/8/19	3 - Lattin	3 - Nolan	1 - Nolan	3 - Nolan	1 - Nolan	1 - Nolan	7 - Eberle	5.0 - Eberle
Central Michigan	2/8/19	2 - (3 players)	2 - Nolan	1 - (2 players)	2 - (2 players)	1 - (2 players)	None	13 - Rochard	7.0 - Rochard
Purdue	2/9/19	3 - Bennett	2 - (2 players)	2 - Velazquez	2 - (2 players)	1 - Lattin	1 - (3 players)		7.0 - Rochard
College of Charleston	2/9/19	3 - (2 players)	2 - (2 players)	2 - Trull	3 - Velazquez	None		7 - Rochard	5.0 - Rochard
Purdue	2/10/19	3 - Strouth	3 - Velazquez	2 - Trull	3 - Strouth	None	2 - Banks	10 - Rochard	7.0 - Rochard
Detroit Mercy	2/16/19	3 - (2 players)	3 - Banks	1 - (2 players)	3 - (2 players)	1 - (2 players)	1 - (2 players)	9 - Rochard	5.0 - Rochard
Charleston Southern	2/16/19	3 - Strouth	2 - Trull	1 - (2 players)	2 - Strouth	None	1 - Nolan	5 - Eberle	7.0 - Eberle
ETSU	2/17/19	4 - Trull	3 - Lawter	1 - 5 players	3 - Trull	1 - (2 players)	1 - (2 players)	4 - Eberle	7.0 - Eberle
Charleston Southern	2/17/19	2 - (3 players)	2 - Bailey	2 - Duff	3 - Slaw	1 - (2 players)	1 - (2 players)	13 - Rochard	7.0 - Rochard
/[RV] Texas State	2/22/19	2 - Bennett	1 - (5 players)	1 - (3 players)	2 - (2 players)	1 - Chavez	1 - Kalt	1 - (2 players)	3.2 - Rochard
USF	2/22/19	2 - Trull	1 - (2 players)	1 - (3 players)	2 - Trull	1 - Trull	None	3 - Eberle	6.0 - Eberle
Georgia State	2/23/19	3 - Strouth	2 - Strouth	1 - (3 players)	2 - Strouth	1 - (2 players)	1 - (2 players)	9 - Rochard	7.0 - Rochard
/[RV] Texas State	2/23/19	3 - Bennett	3 - (2 players)	1 - (2 players)	4 - Bennett	2 - Bennett	1 - (2 players)	5 - Eberle	6.0 - Eberle
Georgia State	2/24/19	3 - Trull	1 - (5 players)	1 - (3 players)	2 - Lawter	1 - Lawter	1 - (4 players)	4 - Rochard	4.0 - Eberle
Radford	2/27/19	3 - Nolan	3 - Nolan	1 - (4 players)	3 - Nolan	2 - Nolan	1 - Lawter	5 - Rochard	3.0 - Rochard
No. 8/8 Georgia	3/1/19	4 - Trull	2 - (2 players)	2 - Bennett	3 - Trull	1 - Bennett	None	6 - Eberle	7.0 - Eberle
UAB	3/2/19	2 - (4 players)	3 - Trull	1 - (3 players)	3 - Nolan	2 - Nolan	None	2 - Eberle	6.1 - Eberle
No. 8/8 Georgia	3/2/19	1 - Velazquez	None	1 - (2 players)	None	None	None	2 - Rochard	4.0 - Rochard
UAB	3/3/19	2 - Bennett	1 - (4 players)	1 - (2 players)	2 - Strouth	1 - (2 players)	None	2 - Rochard	7.0 - Rochard
Georgia Tech	3/9/19	2 - (2 players)	1 - (5 players)	1 - Bennett	3 - Trull	None	None	10 - Eberle	7.0 - Eberle
Georgia Tech	3/10/19	2 - (2 players)	2 - Bailey	1 - (6 players)	4 - Velazquez	1 - (3 players)	1 - Velazquez	9 - Rochard	5.0 - Rochard
Georgia Tech	3/10/19	2 - Bailey	1 - (5 players)	1 - Strouth	2 - Strouth	1 - (2 players)	1 - Kalt	4 - Eberle	7.0 - Eberle
NC State	3/15/19	2 - Strouth	2 - Banks	2 - Velazquez	1 - 3 (players)	None	None	7 - Eberle	7.0 - Eberle
NC State	3/16/19	3 - Trull	3 - Velazquez	2 - Nolan	4 - Strouth	1 - (5 players)	None	1 - Eberle	5.0 - Eberle
NC State	3/17/19	1 - (2 players)	1 - Bennett	1 - (4 players)	1 - Bailey	None	None	3 - Eberle	7.0 - Eberle
Binghamton	3/19/19	3 - Lawter	2 - (4 players)	2 - Bailey	4 - Lawter	2 - Lawter	1 - Banks	5 - Eberle	4.0 - Eberle
Binghamton	3/19/19	2 - (2 players)	2 - (2 players)	1 - (5 players)	4 - Strouth	1 - Duff	1 - (3 players)	11- Rochard	5.0 - Rochard
Lipscomb	3/20/19	3 - (2 players)	2 - (3 players)	1 - (3 players)	4 - Strouth	1 - (4 players)	None	6 - Eberle	7.0 - Eberle


GAME-BY-GAME STARTERS

Opponent	Date	Ρ	С	1B	2B	3B	SS	LF	CF	RF	DP
[RV/RV] Wichita State	2/8/19	Eberle	Duff	Walton	Lattin	Bennett	Nolan	Strouth	Banks	Davis	Velazquez
Central Michigan	2/8/19	Rochard	Lawter	Bailey	Lattin	Bennett	Nolan	Strouth	Davis	Velazquez	Slaw
Purdue	2/9/19	Eberle	Lawter	Walton	Lattin	Bennett	Nolan	Strouth	Banks	Velazquez	Slaw
College of Charleston	2/9/19	Rochard	Duff	Walton	Bailey	Bennett	Nolan	Strouth	Trull	Velazquez	Slaw
Purdue	2/10/19	Rochard	Duff	Walton	Banks	Bennett	Nolan	Strouth	Trull	Velazquez	Slaw
Detroit Mercy	2/16/19	Rochard	Duff	Walton	Banks	Bennett	Nolan	Strouth	Trull	Velazquez	Slaw
Charleston Southern	2/16/19	Eberle	Lawter	Bailey	Banks	Bennett	Nolan	Strouth	Trull	Velazquez	Duff
ETSU	2/17/19	Eberle	Lawter	Bailey	Banks	Bennett	Nolan	Strouth	Trull	Velazquez	Duff
Charleston Southern	2/17/19	Rochard	Duff	Bailey	Banks	Bennett	Nolan	Strouth	Trull	Velazquez	Walton
/[RV] Texas State	2/22/19	Rochard	Duff	Walton	Banks	Bennett	Nolan	Strouth	Trull	Velazquez	Slaw
USF	2/22/19	Eberle	Lawter	Bailey	Banks	Bennett	Nolan	Strouth	Trull	Velazquez	Davis
Georgia State	2/23/19	Rochard	Duff	Bailey	Banks	Bennett	Nolan	Strouth	Trill	Velazquez	Chavez
/[RV] Texas State	2/23/19	Eberle	Lawter	Bailey	Banks	Bennett	Nolan	Strouth	Trull	Velazquez	Davis
Georgia State	2/24/19	Eberle	Lawter	Bailey	Banks	Bennett	Nolan	Strouth	Trull	Velazquez	Davis
Radford	2/27/19	Rochard	Lawter	Bailey	Banks	Bennett	Nolan	Strouth	Trull	Velazquez	Davis
No. 8/8 Georgia	3/1/19	Eberle	Lawter	Bailey	Banks	Bennett	Nolan	Strouth	Trull	Velazquez	Duff
UAB	3/2/19	Eberle	Duff	Bailey	Banks	Bennett	Nolan	Strouth	Trull	Velazquez	Davis
No. 8/8 Georgia	3/2/19	Rochard	Lawter	Bailey	Banks	Bennett	Nolan	Strouth	Trull	Velazquez	Slaw
UAB	3/3/19	Rochard	Lawter	Bailey	Banks	Bennett	Nolan	Strouth	Trull	Velazquez	Slaw
Georgia Tech	3/9/19	Eberle	Lawter	Bailey	Banks	Bennett	Nolan	Strouth	Trull	Velazquez	Davis
Georgia Tech	3/10/19	Rochard	Duff	Bailey	Banks	Bennett	Nolan	Strouth	Trull	Velazquez	Davis
Georgia Tech	3/10/19	Eberle	Lawter	Bailey	Banks	Bennett	Nolan	Strouth	Trull	Velazquez	Walton
NC State	3/15/19	Eberle	Lawter	Bailey	Banks	Bennett	Nolan	Strouth	Trull	Velazquez	Walton
NC State	3/16/19	Rochard	Lawter	Bailey	Banks	Bennett	Nolan	Strouth	Trull	Velazquez	Duff
NC State	3/17/19	Eberle	Lawter	Bailey	Banks	Bennett	Nolan	Strouth	Trull	Velazquez	Duff
Binghamton	3/19/19	Eberle	Lawter	Bailey	Banks	Bennett	Nolan	Strouth	Trull	Davis	Chavez
Binghamton	3/19/19	Rochard	Duff	Bailey	Banks	Bennett	Nolan	Strouth	Davis	Velazquez	Chavez
Lipscomb	3/20/19	Rochard	Lawter	Bailey	Banks	Bennett	Nolan	Strouth	Trull	Velazquez	Chavez

¥

-





First season at Virginia Tech 3rd as a head coach in Division I Led Kennesaw State to its first NCAA Regional apperance

Went to five super regionals and three Women's CWS at Missouri

The D'Amour File

PERSONAL

BORN: Jan. 7, 1980 HOMETOWN: Monrovia, Maryland FAMILY: Wife, Anna COACHING RECORD AT VIRGINIA TECH: 24-4 (1st year) CAREER HEAD COACHING RECORD: 103-41 (.715)

EDUCATION

Missouri - Bachelor's Degree in General Studies Missouri - Master's Degree in Sports Psychology JOINED TECH STAFF: May 31, 2018 YEARS OF COLLEGIATE HEAD COACHING: 2 YEARS OF COLLEGIATE COACHING: 12

COACHING HISTORY

2019- Virginia Tech (Head Coach)
2017-18 Kennesaw State (Head Coach)
2015-16 Missouri (Associate Head Coach)
2009-14 Missouri (Assistant Coach)
2007-08 Missouri (Volunteer Assistant Coach)

PLAYING HISTORY

Played SS and P in men's fastpitch for seven seasons MVP of the 2007 NSA World Series Played baseball at Texas A&M-Corpus Christi & Frostburg State

POSTSEASON EXPERIENCE

KSU 2018 (Regional - Tallahassee, Fla.) 2017 (NISC Semifinals - Lynchburg, Tenn.)

Missouri 2016 (Supers - Ann Arbor, Mich.) 2015 (Supers - Los Angleles, Calif.) 2014 (Regional - Columbia, Mo.) 2013 (Supers - Columbia, Mo.) 2012 (Supers - Columbia, Mo.) 2011 (WCWS - Oklahoma City, Okla.) 2010 (WCWS - Oklahoma City, Okla.) 2009 (WCWS - Oklahoma City, Okla.) Virginia Tech Director of Athletics Whit Babcock announced on May 31, 2018, the hiring of head softball coach Pete D'Amour.

D'Amour joins the Hokies after two seasons as the head coach at Kennesaw State, where he led the Owls to a 79-37 record and two postseason appearances. Before taking over the Kennesaw State program in 2017, he earned a reputation as one of the nation's premier recruiters during his 10-year tenure as assistant coach at the University of Missouri, a perennial NCAA tournament participant.

D'Amour coached Kennesaw State to the 2018 Atlantic Sun Conference regular season and tournament championships en route to the program's first NCAA Regional appearance since transitioning to the Division I level in 2006, as the Owls finished the year with a 39-17 record. In his inaugural year as head coach at Kennesaw State in 2017, he guided the Owls to a 40-20 overall record and a berth in the National Invitational Softball Championship.

Prior to accepting the head coaching job at Kennesaw State, D'Amour spent a decade at Missouri as an assistant coach, serving as associate head coach for his final two seasons in 2015-16. During his tenure in Columbia, the Tigers qualified for the NCAA tournament in each of his 10 seasons on the staff, reaching five NCAA super regionals and earning three consecutive trips to the Women's College World Series from 2009-11.

Kennesaw State went 39-17 and 14-3 in the ASUN this past season and earned a No. 3 seed in the Tallahassee Regional. D'Amour was named ASUN Coach of the Year and seven Owls earned ASUN all-conference accolades, including ASUN Pitcher of the Year Alley Cutting and ASUN Freshman of the Year Patricia Awald. Awald was one of 25 finalists up for NFCA National Freshman of the Year. Kennesaw State entered this year's NCAA tournament ranked No. 34 in the RPI, a program-best, while competing in arguably the best mid-major conference in the country.

In D'Amour's first season at Kennesaw State, the Owls went 40-20, the program's first ever 40-win season, and reached the quarterfinals of the National Invitational Softball Championship. The Owls peaked at No. 47 in the RPI and led the ASUN in all major offensive categories, including batting average (.303), runs scored (302), hits (505), doubles (83), triples (19), home runs (45) and slugging percentage (.456). D'Amour also helped Courtney Sutter and seven other student-athletes earn ASUN postseason accolades.

The Monrovia, Maryland native made a name for himself nationally as a staunch recruiter and a developer of pitchers and catchers in his decade on the coaching staff at Missouri. D'Amour, who called pitches for 11 no-hitters with the Tigers, mentored 11 NCAA Division I All-Americans, two SEC Freshmen of the Year, three conference pitchers of the year, a national earned run average leader and a defensive player of the year. The Tigers won two Big 12 championships in 2009 and 2012 and finished in the top three of the SEC twice thanks in large part to D'Amour's connections in the fertile recruiting grounds of California. In two seasons as associate head coach and recruiting coordinator, D'Amour put together FloSoftball's third-ranked recruiting class in 2017, and the Tigers went to back-to-back super regionals. D'Amour was a part of three coaching staffs that earned NFCA Midwest Staff of the Year honors.

D'Amour earned a bachelor's degree in general studies with an emphasis in business, English and history, and a master's degree in sports psychology from the University of Missouri. He started throwing underhand at the age of four while serving as batboy for his father's fast-pitch team. He played shortstop and pitched men's fast pitch for seven seasons, including three in the ISC Travel League and was the MVP of the NSA World Series in 2007. During his last ASA National Tournament, D'Amour hit .500 (7-for-14) with three home runs. He also played one year of college baseball at Texas A&M-Corpus Christi, where he was an infielder, in addition to a one-year stint at Frostburg State.

RECORD vs. OPPONENTS	
Akron	1-0
Auburn	0-3
Austin Peay	0-1
Belmont	3-0
Bethune-Cookman	1-0
Binghamton	2-0
Bucknell	2-0
Central Michigan	1-0
Charleston Southern	2-0
College of Charleston	1-0
Dartmouth	2-0
DePaul	0-2
Detroit Mercy	3-0
East Tennessee State	2-0
Eastern Illinois	1-1
Florida Gulf Coast	4-3
Florida A&M	1-0
Fort Wayne	2-0
Georgia	1-2
Georgia State	7-1
Georgia Tech	3-3
Hofstra	0-1
Illinois	1-1
IUPUI	1-0
Jacksonville	5-2
Jacksonville State	1-2
Lamar	0-1
Liberty	1-2
Lipscomb	6-0
LIU Brooklyn	1-0
Marist	2-0
Michigan State	2-0
Morehead State	2-1
NC State	4-1
Omaha-Nebraska	1-0
Niagara	1-0
North Florida	5-2
Northern Iowa	0-1
Purdue	2-0
Quinnipiac	0-1
Radford	3-1
Rutgers	0-2
Samford	1-0
South Carolina State	1-0
Southeast Missouri State	1-0
St. Louis	1-0
Stetson Taxaa Taala	5-1
Tennessee Tech	1-0
Texas State	1-1
UAB	5-0
UConn UNC Greensboro	2-0
	0-1
USC Upstaet USF	5-3 0-1
USF Weber State	0-1 1-0
Wichita State	1-0 1-0
WKU	1-0 1-0
WIND	1-0





JADA CRITTENDON

r-Freshman | 5-1 OF | R/R

Granby HS Norfolk, Va.

Major: Architecture

2017-18 ACC Academic Honor Roll

AT THE PLATE

• Has played in two games this year.

• Got her first career stolen base against Binghamton (3/19) in game two of the doubleheader.

• In her first at-bat as a Hokie, turned in a hit with a slap through the left side in the first game versus Binghamton (3/19).

- Redshirted last season.
- Two-time all-conference and one-time all-region at Granby.

 Played travel ball for coach Chris Smith and the Orion Hunter 18U.

• Her uncle, Kevin, ran track at North Carolina and was a threetime ACC outdoor champion in the triple jump.

SEASON/CAREER HIGHS

Hits	1 vs. Binghamton [1] (3/19/19)
Runs	
RBIs	
HRs	
Walks	
Stolen Bases	1 vs. Binghamton [2] (3/19/19)
Hitting Streak	

2019 GAME-BY-GAME STATS

Date Mar 19	Opponent BINGHAMTON-1	Pos	AB	R	H	RBI	2B	3B	HR	BB	SB	cs	HBP	SAC	SF	GDP	ĸ	PO	A	E	Avg 1.000
				0		0	0	0	0	0	U	0	0	0	0	0	0	0	0	U	1.000
Mar 19	BINGHAMTON-2	pr/dh	1	0	0	0	0	0	0	0	1	0	0	0	0	0	0	0	0	0	.500 .500
Totals		Oas	2	0	- 1	0	0	0	0	0	1	0	0	0	0	0	0	0	0		.500



JAYME **BAILEY**

Freshman | 5-5 U | R/R Hurricane HS Scott Depot, W.Va.

AT THE PLATE

• Has played in 25 games and has started at first base in 22 of those games.

• Tallied one hit in each game of the Binghamton (3/19) doubleheader, as well as earning two walks and scoring twice in the first game.

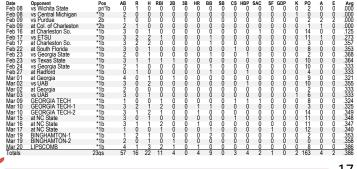
- Brought in the game-winning run off a sacrifice fly and got on base with one walk at NC State (3/17).
- Turned in a two-run home run against NC State (3/16).
- Registered two home runs in a doubleheader vs. Georgia Tech (3/10), with one in each game.
- Had a double versus No. 8 Georgia (3/1).
- Went 2 for 3 with two runs scored and a walk at Charleston Southern (2/17).

• Posted a career-high two hits, a walk and the first RBI of her career against ETSU (2/17).

- Recorded a career-high 14 putouts at first base and a single at Charleston Southern (2/16).
- Four-year letterwinner at Hurricane High School for coaches Josh Caldwell and Meghan Stevens.
- Four-time WVSSAC AAA state champion.
- Four-time first-team all-state selection.
- Triple crown 16U national champion in Austin, Texas in 2017 with Beverly Bandits.
- PGF 16U Premier national champion in Huntington Beach, California in 2017 with the Beverly Bandits.

SEASON/CAREER HIGHS

Hits	2, 4x, last vs. Georgia Tech (3/10/19)
Runs	2, 4x, last vs. Binghamton [1] (3/19/19)
RBIs	2, 2x, last at NC State (3/16/19)
HRs	1, 3x, last at NC State (3/16/19)
Walks	2 vs. Binghamton [1] (3/19/19)
Stolen Bases	
Hitting Streak	6 games (2/16/19 - 2/23/19)





KEELY ROCHARD

Sophomore | 5-8 P | R/R



Major: Management

NFCA DI National Pitcher of the Week (2/19/19) Fastpitch News DI Pitcher of the Week (2/19/19) 2x ACC Co-Pitcher of the Week (2/12/19) & (2/19/19)

Warhill HS Williamsburg, Va.

IN THE CIRCLE

• Has played in 15 games, starting 13 of those in the circle.

• Threw a two-hitter in five innings versus Binghamton (3/19) on her way to 11 strikeouts.

• Appeared in five innings versus Georgia Tech (3/10) and recorded nine strikeouts.

• Lasted 44.0 innings to start the year without giving up an extra-base hit, allowing a double to Radford (2/27) while allowing only two hits in three innings with five strikeouts.

• Threw two no-hitters in consecutive days on Feb. 16-17, becoming only the third player in school history to accomplish the feat and the first since 2000.

• Accomplished shutouts against all three opponents that she faced opening weekend.

SEASON HIGHS

Innings (High)7.0, 5x, last vs. UAB (3/3/19)Strikeouts (High)13, 2x, last at Charleston Southern (2/17/19)Hits (Low) (Min. 5 IP) 0, 2x, last at Charleston Southern (2/17/19)Runs (Low) (Min. 5 IP)0, 7x, last vs. Georgia State (2/24/19)Earned Runs (Low) (Min. 5 IP)0, 8x, last vs. BING [2] (3/19/19)Walks (Low) (Min. 5 IP)0, 2x, last vs. UAB (3/3/19)Number of Pitches (High)112 vs. Georgia Tech (3/10/19)

CAREER HIGHS

Innings7.0, 6x, last vs. UAB (3/3/19)Strikeouts13, 2x, last at Charleston Southern (2/17/19)Hits (Low) (Min. 5 IP)0, 4x, last at Georgia State (2/24/19)Runs (Low) (Min. 5 IP)0, 9x, last vs. Georgia State (2/24/19)Earned Runs (Low) (Min. 5 IP)0, 10x, last vs. BING [2] (3/19/19)Walks (Low) (Min. 5 IP)0, 4x, last vs. UAB (3/3/19)Most Number of Pitches129 vs. Ball State (3/6/18)

2019 GAME-BY-GAME STATS

Date	Opponent	GS	IP	н	R	ER	BB	SO	2B	3B	HR	WP	вк	HBP	IBB	Score	W-L	Sv	ERA NP
Feb 08	vs Central Michigan	*	7.0	2	0	0	1	13	0	0	0	0	0	1	0	6-0	1-0	0	0.00 100
Feb 09	at Col. of Charleston	*	5.0	1	0	0	1	7	0	0	0	0	0	1	0	13-0	2-0	0	0.00 72
Feb 10	vs Purdue	*	7.0	3	0	0	1	10	0	0	0	0	0	0	0	5-0	3-0	0	0.00 102
Feb 16	vs Detroit Mercy	*	5.0	0	0	0	1	9	0	0	0	0	0	0	0	13-0	4-0	0	0.00 67
Feb 17	at Charleston So.	*	7.0	0	0	0	2	13	0	0	0	1	0	0	0	10-0	5-0	0	0.00 91
Feb 22	vs Texas State	*	3.2	2	8	5	5	1	0	0	0	1	0	4	0	5-17	5-1	0	1.01 107
Feb 23	vs Georgia State	*	7.0	4	0	0	0	9	0	0	0	0	0	1	0	6-0	6-1	0	0.84 101
Feb 24	vs Georgia State		3.0	0	0	0	1	4	0	0	0	0	0	0	0	5-1	6-1	1	0.78 41
Feb 27	at Radford	*	3.0	2	0	0	1	5	1	0	0	0	0	0	0	10-0	7-1	1	0.73 58
Mar 01	at Georgia		1.0	1	0	0	0	1	1	0	0	0	0	1	0	7-6	7-1	2	0.72 21
Mar 02	at Georgia	*	4.0	8	8	7	2	2	1	1	2	0	0	0	0	0-8	7-2	2	1.59 74
Mar 03	vs UAB	*	7.0	3	- 1	1	0	2	2	0	0	0	0	0	0	4-1	8-2	2	1.53 76
Mar 10	GEORGIA TECH-1	*	5.0	12	9	9	3	9	5	0	5	0	0	0	0	7-10	8-3	2	2.38 112
Mar 16	at NC State	*	0.0	ō	Ō	Ō	Ž	Õ	Õ	Õ	Õ	Ő	Õ	Ō	Õ	12-1	8-3	2	2.38 8
Mar 19	BINGHAMTON-2	*	5.0	2	1	0	3	11	1	0	0	0	0	2	0	9-1	9-3	2	2.21 103
Totale		13	60.2	40	27	22	23	06	- 11	- 1	- 7	2	Ō	10	Ō	112 45	03	2	2.21



DARBY TRULL

Sophomore | 5-3 OF | L/L Nation Ford HS Fort Mill, S.C.



Major: Consumer Studies

College Sports Madness ACC Player of the Week (2/18/19)

AT THE PLATE

- Has played in 25 games, drawing 24 starts in center field.
- Hit her second triple of the season versus Binghamton (3/19), obtaining an RBI on it as well.
- Recorded three hits, including a home run, and three RBIs versus NC State (3/16).
- Notched a two-run home run against Georgia Tech (3/9).
- Tallied two hits, three runs and a walk versus UAB (3/2).
- Tied a career high in hits (4) and RBIs (3) at No. 8 Georgia (3/1).
- Tallied an inside the park-home-run versus USF (2/22).
- Racked up nine hits, six RBIs and her first-ever home run at the college level at the Wingate by Wyndham Invitational to earn College Sports Madness ACC Player of the Week.


• Tallied a career-high four hits, three RBIs and her first home run as a Hokie versus ETSU (2/17).

SEASON HIGHS

Hits	4, 2x, last vs. No. 8 Georgia (3/1/19)
Runs	3 vs. UAB (3/2/19)
RBIs	3, 4x, last at NC State (3/16/19)
HRs	1, 4x, last at NC State (3/16/19)
Walks	2, 2x, last vs. Purdue (2/10/19)
Stolen Bases	1, 4x, last at NC State (3/16/19)
Hitting Streak	9 games (2/9/10 - 2/23/19)

CAREER HIGHS

4, 2x, last at No. 8 Georgia (3/1/19)
3 vs. UAB (3/2/19)
3, 4x, last at NC State (3/16/19)
1, 4x, last at NC State (3/16/19)
3 vs. Lamar (2/8/18)
1, 5x, last at NC State (3/16/19)
9 games (2/9/10 - 2/23/19)





DANI HUGNEY

Junior | 5-4 IF | R/R

Fairfax Station, Va. **Robinson Secondary School**

Major: Biology

2017-18 ACC Academic Honor Roll

AT THE PLATE

Has played in six games.

- Had an at-bat at Radford (2/27) as a pinch hitter.
- Appeared in one at-bat versus [RV] Texas State (2/22).
- Pinch-hit at Charleston Southern (2/17).

· Singled to right field and scored a run, as well as swiping a base versus Detroit Mercy (2/16).

 Notched one run and one stolen base on the road at College of Charleston (2/9).

• Appeared in four games in 2018.

• Drew two walks and scored two runs against Florida A&M (2/9).

• Came in as a pinch runner at No. 15 Florida State (3/18).

• Went 2 for 2 with doubles and a run scored against Hampton (5/2).

SEASON HIGHS

Hits	1 vs. Detroit Mercy (2/16/19)
Runs	1, 2x, last vs. Detroit Mercy (2/16/19)
RBIs	
HRs	
Walks	
Stolen Bases	1, 2x, last vs. Detroit Mercy (2/16/19)
Hitting Streak	

CAREER HIGHS

Hits	2, 2x, last vs. Hampton (5/2/18)
Runs	2 vs. Hampton (5/2/18)
RBIs	
HRs	
Walks	2 vs. Florida A&M (2/9/18)
Stolen Bases	1, 2x, last vs. Detroit Mercy (2/16/19)
Hitting Streak	

2019 GAME-BY-GAME STATS

Date Feb 09	Opponent at Col. of Charleston	Pos pr	AB 0	R 1	H	RBI Û	2B 0	3B 0	HR 0	BB 0	SB 1	cs 0	HBP 0	sac 0	SF 0	GDP 0	ĸ	РО 0	A 0	E 0	Avg .000
Feb 16	vs Detroit Mercy	ph	1	1	1	0	0	0	0	0	1	0	0	0	0	0	0	0	0	0	1.000
Feb 17	at Charleston So.	ph	1	0	0	0	0	0	0	0	0	0	0	0	0	0	0	0	0	0	.500
Feb 22	vs Texas State	ph	1	0	0	0	0	0	0	0	0	0	0	0	0	0	1	0	0	0	.333
Feb 24	vs Georgia State	pr	0	0	0	0	0	0	0	0	0	0	0	0	0	0	0	0	0	0	.333
Feb 27	at Radford	ph	1	0	0	0	0	0	0	0	0	0	0	0	0	0	0	0	0	0	.250
Totals		Oas	4	2	1	0	0	0	0	0	2	0	0	0	0	0	1	0	0	0	250



LAUREN DUFF

Senior | 5-8 C | R/R

Hickory HS Chesapeake, Va.

Major: Criminolgy/Sociology

2016 ACC Freshman of the Year 2016 NFCA Mid-Atlantic Region third team

AT THE PLATE

 Has played in 18 games, drawing 10 starts at catcher and five as the designated player.


- Hit her first home run of the season versus Binghamton (3/19), a solo shot to left.
- Recorded one hit at NC State (3/16).
- Belted an RBI double, garnered two walks and a season-high
- 12 putouts behind the dish at Charleston Southern (2/17).
- Had two hits, including a double versus Purdue (2/10).
- Was not on the team last season.
- In 2017, started all 53 games and set career highs with 48 hits, seven home runs and 21 RBIs.
- In 2016, had a remarkable freshman season, becoming Tech's first-ever ACC Freshman of the Year.
- Owned a team-high .347 batting average, slugging percentage of .605 and five homers.

SEASON HIGHS

Hits	2, 3x, last at Charleston Southern (2/16/19)
Runs	2 vs. Detroit Mercy (2/16/19)
RBIs	1, 6x, last vs. Binghamton [2] (3/19/19)
HRs	1 vs. Binghamton [2] (3/19/19)
Walks	2 at Charleston Southern (2/17/19)
Stolen Bases	
Hitting Streak	6 games (2/10/19 – 2/17/19)

CAREER HIGHS

Hits	3, 4x, last at Western Carolina (4/25/17)
Runs	3, 2x, last vs. Virginia (4/30/16)
RBIs	6 vs. Virginia (4/30/16)
HRs	2, 2x, last vs. Seton Hall (2/26/17)
Walks	3 vs. Pitt (3/13/16)
Stolen Bases	1, 3x, last vs. Georgia Tech (3/31/17)
Hitting Streak	20 games (3/9/16 - 4/10/16)





KEARA NAPOLI (KEER-UH)

Sophomore | 5-6 P | R/R

Masters: Marketing

Cambridge HS/Georgia Alpharetta, Ga.

2018 SEC Academic Honor Roll

IN THE CIRCLE

Has pitched in four games.

 Came in the final inning versus Binghamton (3/19), allowing two hits and earning her first strikeout of the season to preserve the shutout win.

Pitched in one inning against UAB (3/2).

• Came in the final inning at Radford (2/27), getting three outs and allowing only one hit to preserve the shutout.

Debut as a Hokie came in the seventh inning vs. Purdue (2/9).

 Pitched in 8.1 innings in Athens, fanning three batters and only allowing two earned runs.

Led Cambridge High School to a 102-19 record with a career

1.04 ERA and 908 strikeouts.

 Guided the Bears to a GHSA state championship in 2016. Georgia's Gatorade Player of the Year.

• Won the Atlanta Journal Constitution (AJC) Player of the Year.

Played on the 2016 USA Elite Select All-America Team.

Played travel ball with the Ohana Tigers and Atlanta Vipers.

Father, Joseph, was a body builder.

Mother, Kerrie, competes in CrossFit Games and is currently ranked No. 43 in the world.

SEASON HIGHS

Innings (High) 1.0, 2x, last vs. Binghamton [1] (3/19/19) Strikeouts (High) 1 vs. Binghamton [1] (3/19/19) Hits (Low) (Min. 1 IP) 1 at Radford (2/27/19) Runs (Low) (Min. 1 IP) 1.0, 2x, last vs. Binghamton [1] (3/19/19) Earned Runs (Low) (Min. 1 IP) 1.0, 2x, last vs. BING [1] (3/19/19) Walks (Low) (Min. 1 IP) 0, 2x, last vs. Binghamton [1] (3/19/19) Number of Pitches (High) 19 vs. Binghamton [1] (3/19/19)

CAREER HIGHS

Innings (High) 2.0 at Kentucky (4/21/18) Strikeouts (High) 2 vs. Alabama (4/29/18) Hits (Low) (Min. 1 IP) 0 at USC Upstate (4/18/18) Runs (Low) (Min. 1 IP) 0, 6x, last vs. Binghamton [1] (3/19/19) Earned Runs (Low) (Min. 1 IP) 0, 6x, last vs. BING [1] (3/19/19) Walks (Low) (Min. 1 IP) 0, 6x, last vs. Binghamton [1] (3/19/19) Number of Pitches (High): 27 at Northwestern (5/19/18)

2019 GAME-BY-GAME STATS

Date	Opponent	GS	IP	н	R	ER	BB	SO	2B	3B	HR	WP	BK	HBP	IBB	Score	W-L	Sv	ERA	NP
Date Feb 09	vs Purdue		0.0	0	3	2	3	0	0	0	0	Q	0	0	0	7-5	0-0	0	999.00	13
Feb 27	at Radford		1.0	1	0	0	0	0	0	0	0	0	0	0	0	10-0	0-0	0	14.00	10
Mar 02	vs UAB		0.2	4	4	4	1	Q	2	Q	0	1	0	Q	0		0-0	Q	25.20	17
Mar 19	BINGHAMTON-1		1.0	2	0	0	0	1	0	0	0	0	0	0	<u> </u>	12-0	0-0	0	15.75	19
Totals		0	2.2	7	7	6	4	1	2	0	0	1	0	0	0	37-11	0-0	0	15.75	-



KELSEY BENNETT

Freshman | 5-5 IF | R/R

Buford HS

Jefferson, Ga.

Major: University Studies

ACC Co-Player of the Week (3/5/19)


AT THE PLATE

- Has started all 28 games at third base.
- Scored two runs and earned a walk in the Binghamton (3/19) doubleheader.
- Recorded her first triple and scored the game-winning run versus NC State (3/17).
- Collected two RBIs, two runs scored, one home run and earned two walks against No. 8 Georgia (3/1).
- Tied a career-high three hits, scored a career-best three runs and racked up her most RBIs in game with four against [RV] Texas State (2/23), hitting back-to-back home runs.
- Hit the first home run of her career at Charleston Southern (2/17), a solo homer to left center.
- Accomplished a career-high three hits, including a double in the first game against Purdue (2/9).
- In her college debut, started it off with a bang, recording two doubles, two RBIs and one run against [RV] Wichita State (2/8).
- Three-time GHSA state champion at Buford High School.
- 2018 Gwinnett County Player of the Year.
- 2018 GHSA AAAAA Player of the Year.

 Brother is Connor, who currently plays in the Cincinnati Reds organization.

SEASON/CAREER HIGHS

Hits	3, 2x, last vs. [RV] Texas State (2/23/19)
Runs	3 vs. [RV] Texas State (2/23/19)
RBIs	4 vs. [RV] Texas State (2/23/19)
HRs	2 vs. [RV] Texas State (2/23/19)
Walks	2 at No. 8 Georgia (3/1/19)
Stolen Bases	1 vs. Purdue (2/10/19)
Hitting Streak	6 games (2/23/19 – 3/2/19)





AL VELAZQUEZ

Sophomore | 5-5 OF | L/L

Chanhassen/Minnesota



Major: Criminology

Aurora, Colo.

AT THE PLATE

• Has started 27 games on the season, drawing 26 in right field and one as the designated player.

• Went 2 for 3 with an RBI double and a walk versus Binghamton (3/19).

• Scored three runs with a hit and a walk at NC State (3/16).

• Notched 4 RBIs, including a two-run homer, versus Georgia Tech (3/10).

• Tallied a career-high four RBIs vs. Georgia Tech (3/10).

• Brought in two runs and two hits, including a triple at No. 8 Georgia (3/1).

• Notched two runs and three RBIs on three hits at College of Charleston (2/9).

- Appeared in 22 games (8 starts) at Minnesota last year.
- Batted .235 with two doubles, four runs scored and five RBIs.
- A part of the 2018 Big Ten Tournament champions.

SEASON HIGHS

Hits	3 at College of Charleston (2/9/19)
Runs	3, 2x, last at NC State (3/16/19)
RBIs	4 vs. Georgia Tech (3/10/19)
HRs	1 vs. Georgia Tech (3/10/19)
Walks	2, 2x, last at NC State (3/15/19)
Stolen Bases	1, 2x, last vs. Georgia Tech (3/10/19)
Hitting Streak	10 games (2/8/19 – 2/22/19)

CAREER HIGHS

Hits	3 at College of Charleston (2/9/19)
Runs	3, 2x, last at NC State (3/16/19)
RBIs	4 at Georgia Tech (3/10/19)
HRs	1 at Georgia Tech (3/10/19)
Walks	2, 2x, last at NC State (3/15/19)
Stolen Bases	1, 3x, last vs. Georgia Tech (3/10/19)
Hitting Streak	10 games (2/8/19 – 2/22/19)

2019 GAME-BY-GAME STATS

Date Feb 08	Opponent vs Wichita State	Pos *dh	AB	R	H	RBI	2B	3B 0	HR 0	BB	SB	CS HI	BP S.	AC	SF	GDP 0	K	PO 0	A 0	E	Avg .250
Feb 08		*of	4				0	0	0	0	0	0	0	v v	0	0	0	0	0	0	.250
Feb 08 Feb 09	vs Central Michigan vs Purdue	*of	4	1	4	U N	Ň	U U	U N	ų,	Ň	N N	N.	Ň	N.	N N	U N	0	Ň	U U	.375
	vs Purdue				-	0	U U	U	U	2	U U	0	U 0	U U	U U	0	Ŭ		U U	U	
Feb 09	at Col. of Charleston	*of	4	4	3	3	U U	U U	U.	U U	U U	v v	N.	Ň	U U	v v	N.	U U	U.	U U	.538
Feb 10	vs Purdue	*of	3	3	4	U U	U U	U	U U			U U	U U	U.	Ŭ	U U	U U		U U	U	.562
Feb 16	vs Detroit Mercy	*of	2	1	1	U U	U U	Ŭ	U U	1	Ŭ,	Ŭ,	Ŭ,	U U	Ŭ	Ŭ,	Ŭ,	U U	U U	Ŭ	.556
Feb 16	at Charleston So.	*of	3	ų	1	U U	ų	Ŭ	Ŭ	1	Ŭ,	Ŭ,	Ŭ,	Ŭ,	Ŭ	Ŭ,	Ŭ	Ŭ	Ŭ,	Ŭ	.524
Feb 17	vs ETSU	*of	4	1	- 1	0	1	Ŭ	U.	1	Ū.	U	Ū.	Ū.	Ŭ	Ū.	Ū.	0	Ū.	U	.480
Feb 17	at Charleston So.	*of	5	1	- 2	Q	- 1	Q	Q	Q	Q	Q	õ	õ	Q	Q	Q	Q	Q	Q	.467
Feb 22	vs Texas State	*of	2	1	- 1	0	0	0	0	0	0	0	0	0	0	0	0	1	0	0	.469
Feb 22	at South Florida	*of	3	0	0	0	0	0	0	1	0	0	0	0	0	0	1	2	0	0	.429
Feb 23	vs Georgia State	*of	4	1	1	0	0	0	0	0	0	0	0	0	0	0	0	0	0	0	.410
Feb 23	vs Texas State	*of	4	0	0	1	0	0	0	0	0	0	0	0	0	0	0	0	0	0	.372
Feb 24	vs Georgia State	*of	4	0	2	0	0	0	0	0	0	0	0	0	0	0	1	0	0	0	.383
Feb 27	at Radford	*of	2	1	1	2	0	0	0	0	0	0	1	0	0	0	0	0	0	0	.388
Mar 01	at Georgia	*of	4	2	2	1	0	1	0	0	0	0	0	1	0	0	1	0	1	0	.396
Mar 02	vs UAB	*of	5	0	1	1	0	0	0	0	0	0	0	0	0	0	1	1	0	0	.379
Mar 02	at Georgia	*of	2	0	1	0	1	0	0	0	0	0	0	0	0	0	0	0	0	0	.383
Mar 03	vs UAB	*of	3	0	1	1	0	0	0	0	0	0	0	0	1	0	0	2	0	0	.381
Mar 09	GEORGIA TECH	*of	3	1	1	0	0	0	0	0	0	0	0	0	0	0	0	0	0	0	.379
Mar 10	GEORGIA TECH-1	*of	- Ă	1	2	- Ă	Õ	Õ	1	Õ	1	Õ	Õ	Õ	Õ	Õ	Õ	Õ	Õ	Õ	.386
Mar 10	GEORGIA TECH-2	*of	4	1	1	Ó	Ő	Ō	Ó	Õ	Ó	Õ	ñ	õ	Ō	õ	1	1	õ	Ő	.378
Mar 15	at NC State	*of	ż	ó	ó	ŏ	ŏ	ŏ	ŏ	ž	ŏ	ŏ	ŏ	ŏ	ŏ	ŏ	1	ó	ŏ	ŏ	.368
Mar 16	at NC State	*of	3	3	1	õ	Ő	Ō	Õ	1	Õ	Õ	ñ	õ	Ō	õ	1	1	õ	1	.367
Mar 17	at NC State	*of	3	ŏ	ó	ŏ	ŏ	ŏ	ŏ	ó	ŏ	ŏ	ĭ	ŏ	ŏ	ŏ	ó	ó	ŏ	ó	.354
Mar 19	BINGHAMTON-2	*of	3	ž	ž	ĭ	ĭ	ŏ	ŏ	ĭ	ŏ	ŏ	ó	ŏ	ŏ	ŏ	ŏ	ŏ	ŏ	ŏ	.365
Mar 20	LIPSCOMB	*of	3	1	ñ	ó	ó	ň	ň	1	ň	ő	ň	ň	ň	ő	ň	1	ň	ő	352
Totals		27gs	88	25	31	15	-4	1	- Ť	12	- 3	ŏ	3	Ť	1	ŏ	7	11	Ť	-ĭ-	.352
		2.90	50				-			.2	2	5	-			0					.002



OLIVIA LATTIN

Senior | 5-6 IF | R/R Kingston HS

Kingston, N.Y.

Major: Finance

AT THE PLATE

• Registered two runs, two hits and one RBI along with a home run versus Purdue (2/9) before being injured in a collision at first base.

- Finished with a hit and a run versus Central Michigan (2/8).
- Scored two runs, three hits and finished with one RBI in the victory over [RV] Wichita State (2/8).
- Started and played in every game at second base in 2018.
- Posted 11 doubles and six home runs for the second consec-
- utive season. Ranked second on the team with 114 assists.
- Led the team with 69 total bases, 19 RBI and tied for the team lead with 11 doubles.

SEASON HIGHS

Hits	3 vs. [RV] Wichita State (2/8/19)
Runs	2, 2x, last vs. Purdue (2/9/19)
RBIs	1, 2x, last vs. Purdue (2/9/19)
HRs	1 vs. Purdue (2/9/19)
Walks	
Stolen Bases	
Hitting Streak	3 games (2/8/19 – 2/9/19)
-	-

CAREER HIGHS

Hits	3, 6x, last vs. [RV] Wichita State (2/8/19)
Runs	3 vs. Pitt (3/12/16)
RBIs	5 vs. Hampton (4/3/16)
HRs	2 vs. Western Carolina (4/19/16)
Walks	3, 2x, last vs. Louisville 4/14/17)
Stolen Bases	2 vs. Coppin State (2/25/17)
Hitting Streak	7 games (2/26/17 - 3/10/17)

Date Feb 08 Feb 08	Opponent vs Wichita State vs Central Michigan	Pos *2b *2b	AB 4	R 2	H 3	RBI 1	2B 0	3B 0	HR 0	BB 0	SB 0	cs 0	HBP 0	SAC	SF 0	GDP 0	к 0	PO 0	A 2	E 0	Avg .750 .500
Feb 09 Totals	vs Purdue	*2b 3gs	3	25	2	1	Ö	ě	1	Ő	Ö	Ő	Ö	Ö	Ő	Ö	Ŏ	Ö	3	Ö	.545



CANA DAVIS

Sophomore | 5-9 OF | R/R

Turner Ashby HS

Harrisonburg, Va.

Maior: Multimedia Journalism

AT THE PLATE

 Has played in 14 games, starting nine of them with four in the outfield and seven as the designated player.

- Was hit by a pitch and scored a run versus Binghamton (3/19).
- Came into right field in the bottom of the seventh at NC State (3/16).

 Started as the designated player in two games versus Georgia Tech (3/9, 3/10).

- Earned a walk in the second matchup with UAB (3/3).
- Recorded an RBI double at No. 8 Georgia (3/1).
- Scored a run at Radford (2/27).
- Earned a walk versus Georgia State (2/24).
- Owned one hit at USF (2/22) and vs. [RV] Texas State (2/23).
- Earned a hit and one run versus Central Michigan (2/8/19).
- Posted one run and one hit vs. [RV] Wichita State (2/8).
- Registered 25 starts in 34 games played in 2018.

 Ranked second on the team with a .250 batting average in ACC play.

- Had three doubles and a triple against conference opponents.
- Posted four multi-hit games.

SEASON HIGHS

Hits:	1, 5x, last at No. 8 Georgia (3/1/19)
Runs:	1, 4x, last vs. Binghamton [1] (3/19/19)
RBIs	1 at No. 8 Georgia (3/1/19)
HRs	
Walks	1, 3x, last vs. UAB (3/3/19)
Stolen Bases	
Hitting Streak	4 games (2/8/19 – 2/23/19)

CAREER HIGHS

Hits

Runs

RBIs Walks

2, 4x, last at Virginia (4/14/18) 1, 10x, last vs. Binghamton [1] (3/19/19) 1, 3x, last at No. 8 Georgia (3/1/19) 2 vs. Florida A&M (2/9/18) Stolen Bases **Hitting Streak** 4 games, 2x, last (2/8/19 - 2/23/19)

2019 GAME-BY-GAME STATS



HANNAH JONES

Junior | 5-6 IF | L/R

Orange County HS Orange, Va.

Major: Public Relations

AT THE PLATE

- Had one at-bat versus UAB (3/2).
- Garnered a walk at Radford (2/27).
- Earned one walk against [RV] Texas State (2/22).
- Was a pinch-hitter against ETSU (2/17) and Charleston Southern (2/16).
- Knocked a three-run home run versus Detroit Mercy (2/16).
- Appeared in the road win over College of Charleston (2/9).
- Accomplished an RBI versus Central Michigan (2/8).
- Appeared in 18 games and registered eight starts.
- Five of her 10 hits came off the bench.
- Went 2 for 2 with four RBI vs. Florida A&M (2/9).
- Went 2 for 3 in a 6-4 win vs. Iowa State (3/4).
- Had a pinch hit two RBI double at No. 15 Florida State (3/17).
- Scored a run and a hit a double at No. 15 Florida State (3/18).

SEASON HIGHS

Hits	1 vs. Detroit Mercy (2/16/19)
Runs	1 vs. Detroit Mercy (2/16/19)
RBIs:	3, vs. Detroit Mercy (2/16/19))
HRs	1 vs. Detroit Mercy (2/16/19)
Walks	1, 3x, last at Radford (2/27/19)
Stolen Bases	
Hitting Streak	

CAREER HIGHS

Hits	2, 3x, last vs. Iowa State (3/4/18)
Runs	2 vs. Coppin State (2/24/17)
RBIs	4 vs. Florida A&M (2/24/17)
HRs	1, 2x, last vs. Detroit Mercy (2/16/19)
Walks	1, 10x, last at Radford (2/27/19)
Stolen Bases	
Hitting Streak	2 games (3/17/18 - 3/18/18)

Date Feb 08	Opponent vs Central Michigan	Pos ph	AB	R	Н	RBI	2B	3B	HR	BB	SB	cs	HBP	SAC	SF	GDP	K	PO	A	E	Avg .000
Feb 09	at Col. of Charleston	ph	ó	ő	ŏ	ó	ŏ	ő	ŏ	1	ŏ	ŏ	ŏ	ŏ	ŏ	ŏ	Ő	ŏ	ő	Ő	.000
Feb 16	vs Detroit Mercy	ph/1b	1	1	1	3	0	0	1	0	0	0	0	0	0	0	0	0	0	0	.500
Feb 16	at Charleston So.	ph	1	0	0	0	0	0	0	0	0	0	0	0	0	0	1	0	0	0	.333
Feb 17	vs ETSU	ph	1	0	0	0	0	0	0	0	0	0	0	0	0	0	0	0	0	0	.250
Feb 22	vs Texas State	ph	0	0	0	0	0	0	0	1	0	0	0	0	0	0	0	0	0	0	.250
Feb 27	at Radford	ph	0	0	0	0	0	0	0	1	0	0	0	0	0	0	0	0	0	0	.250
Mar 02	vs UAB	ph	1	0	0	0	0	0	0	0	0	0	0	0	0	0	1	0	0	0	.200
Totals		Ons	5	1	-1	4	0	0	1	3	0	0	0	0	0	0	2	0	0	0	200



CAITLYN NOLAN

Senior | 5-7 IF | R/R

Marlboro County HS Bennettsville, S.C.

Major: Human Development & Sociology

Louisville Slugger/NFCA DI National POTW (2/12/19) ACC Player of the Week (2/12/19) 2017-18 ACC Academic Honor Roll

AT THE PLATE

- Has started all 28 games at shortstop.
- Tallied an RBI off a sacrifice fly versus Binghamton (3/19)
- Collected a hit, RBI and run scored at NC State (3/15).
- Tied her career-high in home runs in a game with two versus UAB (3/2), recording three RBIs.
- Went a perfect 3 for 3 at Radford (2/27), tallying two home runs and a double with three RBIs and three runs scored.
- Had a .714 batting average (10 for 14) with nine RBIs opening weekend, earning her NFCA National Player of the Week.

SEASON HIGHS

Hits	3, 2x, last at Radford (2/27/19)
Runs	3, 2x, last at Radford (2/27/19)
RBIs	3, 4x, last vs. UAB (3/2/19)
HRs	2, 2x, last vs. UAB (3/2/19)
Walks	2, 2x, last at NC State (3/16/19)
Stolen Bases	1, 4x, last at Charleston Southern (2/16/19)
Hitting Streak	7 games (2/8/19 - 2/16/19)

CAREER HIGHS

Hits	3, 4x, last at Radford (2/27/19)
Runs	3, 2x, last at Radford (2/27/19)
RBIs	4, 2x, last vs. Charlotte (4/4/18)
HRs	2, 2x, last vs. UAB (3/2/19)
Walks	3 vs. Michigan (2/20/16)
Stolen Bases	1, 8x, last Charleston Southern (2/16/19)
Hitting Streak	7 games (2/8/19 - 2/16/19)

2019 GAME-BY-GAME STATS

Date Feb 08	Opponent vs Wichita State	Pos *SS	AB	R	H	RBI	2B	3B 0	HR	BB	SB	cs	HBP	SAC	SF	GDP	ĸ	PO	A	E	Avg 1.000
Feb 08	vs Central Michigan	*\$\$	2	2	2	2	0	0	- 1	6	6	0	0	0	1	0	ň	4		6	.800
Feb 09	vs Purdue	*\$\$	3	5	5	1	1	ň	ó	1	1	ň	ň	ň	<u>.</u>	ň	ň	3	4	1	.750
Feb 09	at Col. of Charleston	*\$\$	4	1	2	2	1	ň	ŏ	ò	ó	ň	ŏ	ň	ň	ň	ň	1	ō	ó	.750
Feb 10	vs Purdue	*\$\$	- 2	6	1	1	1	ň	ň	1	1	ň	ň	ň	1	ň	ň	2	1	ň	.714
Feb 16	vs Detroit Mercy	*\$\$	4	1	2	3	ò	ň	ŏ	ò	ó	ň	ŏ	ň	ó	ň	ň	2	ò	ň	.667
Feb 16	at Charleston So.	*\$\$	7	6	1	ň	ň	ň	ň	ň	1	ň	ň	ň	ň	ň	ň	1	3	ň	.591
Feb 17	vs ETSU	*\$\$	7	ň	ó	ň	ň	ň	ŏ	1	ó	ň	ŏ	ň	ň	ň	ň	2	6	ň	.500
Feb 17	at Charleston So.	*\$\$	7	1	1	ŏ	ň	ň	ň	- i	ň	ň	ŏ	ň	ň	ŏ	ň	1	ž	ň	.467
Feb 22	vs Texas State	*\$\$	1	1	ó	ň	ň	ň	ň	1	ň	ň	ň	ň	ň	ň	ň	2	3	ň	.452
Feb 22	at South Florida	*\$\$	3	ó	ň	ŏ	ň	ň	ň	ò	ň	ň	ŏ	ň	ň	ŏ	ň	1	a a	ň	.412
Feb 23	vs Georgia State	*\$\$	Ă	ň	ň	ň	ň	ň	ň	ň	ň	ň	ň	ň	ň	ň	ň	2	2	ň	.368
Feb 23	vs Texas State	*\$\$	7	ő	1	1	1	ň	ŏ	ŏ	ŏ	ő	ŏ	ň	ň	ŏ	ň	5	2	2	.357
Feb 24	vs Georgia State	*\$\$	7	ň	1	6	6	ň	ň	ň	ň	ň	ň	ň	ň	ň	ň	ž	6	ñ	.348
Feb 27	at Radford	*\$\$	3	3	2	3	1	ň	ž	ŏ	ŏ	ő	ŏ	ň	ň	ŏ	ň	1	1	ň	.388
Mar 01	at Georgia	*\$\$	3	ň	ň	ň	6	ň	ő	2	ň	ň	ň	ň	ň	ň	ň	3	3	1	.365
Mar 02	vs UAB	*\$\$	4	2	2	3	ň	ň	ž	6	ŏ	ő	ŏ	ň	ň	ŏ	ň	1	1	ó	.375
Mar 02	at Georgia	*\$\$	2	6	ñ	ň	ň	ň	ő	ň	ň	ň	ň	ň	ň	ň	1	6	ó	1	.362
Mar 03	vs UAB	*\$\$	2	ň	ň	ň	ň	ň	ň	1	ň	ň	ň	ň	ň	ŏ	ó	1	ő	ó	.350
Mar 09	GEORGIA TECH	*\$\$	3	ň	ň	ŏ	ň	ň	ŏ	ó	ŏ	ň	ŏ	ŏ	ň	ň	ĭ	ó	ĕ	ň	.333
Mar 10	GEORGIA TECH-1	*\$\$	3	1	1	1	ň	ň	1	1	ň	ň	ň	ň	ň	ŏ	ó	ň	ň	1	.333
Mar 10	GEORGIA TECH-2	*\$\$	ž	ó	ó	1	ň	ň	ó	ó	ŏ	ň	ŏ	ŏ	ĭ	ň	ň	1	Ă	ó	.324
Mar 15	at NC State	*\$\$	4	1	1	1	1	ň	ň	ň	ň	ň	ň	ň	ó	ŏ	1	2	2	ň	.319
Mar 16	at NC State	*\$\$	2	1	ó	ó	ó	ň	ŏ	ž	ŏ	ň	ŏ	ŏ	ň	ň	ó	ñ	2	ň	.311
Mar 17	at NC State	*\$\$	3	ó	ň	ň	ň	ň	ň	ñ	ň	ň	1	ň	ň	ŏ	2	2	3	ň	.299
Mar 19	BINGHAMTON-1	*\$\$	ĭ	ŏ	ŏ	ĭ	ŏ	ŏ	ŏ	ň	ŏ	ŏ	ó	ŏ	ĭ	ŏ	1	ő	2	ĭ	.295
Mar 19	BINGHAMTON-2	*\$\$	2	ň	ň	ó	ň	ň	ő	1	ň	ň	ň	ň	ó	ŏ	2	ň	ñ	ó	.287
Mar 20	LIPSCOMB	*\$\$	3	2	1	2	ŏ	ŏ	1	1	ŏ	ŏ	ŏ	ŏ	ŏ	ŏ	ő	ŏ	ă	ŏ	.289
Totale	21 000110	2800	83	21	24	25	ĕ	ň	-	11	- 1	0	- ĭ	- ŏ	- 1	<u> </u>	- R	35	54	- ă	280



EMMA STROUTH

Senior | 5-7 OF | R/R

Southeast Guilford Julian, N.C.

Major: Animal & Poultry Sciences

AT THE PLATE

3

- · Has started all 28 games in left field.
- Posted a two two-run doubles versus Binghamton (3/19), while finishing with six RBIs in the doubleheader
- Had a season-high 4 RBIs off a grand slam at NC State (3/16).
- Recorded two hits, one RBI and a walk at NC State (3/15).
- · Hit a two-run home run and drew a walk against Georgia Tech (3/10).
- Garnered a two-run home run versus Georgia Tech (3/10).
- Recorded three hits, two RBIs and two runs scored against Georgia State (2/23).
- Recorded three hits, including Tech's first triple of the season,


and three RBIs in the second matchup against Purdue (2/10). • Opened the year with a double, single, RBI and two runs versus [RV] Wichita State (2/8).

SEASON HIGHS

3, 3x, last vs. Georgia State (2/23/19)
3 vs. [RV] Texas State (2/23/19)
4, 2x, last vs. Binghamton [2] (3/19/19)
1, 5x, last at NC State (3/16/19)
1, 7x, last at NC State (3/15/19)
1, 4x, last vs. Binghamton [2] (3/19/19)
9 games (2/8/19 - 2/17/19)

CAREER HIGHS

Hits	3, 10x, last vs. Georgia State (2/23/19)
Runs	3, 2x, last vs. [RV] Texas State (2/23/19)
RBIs	5 vs. Western Carolina (4/19/16)
HRs	1, 17x, last at NC State (3/15/19)
Walks	2, 6x, last vs. [RV] Texas State (2/23/19)
Stolen Bases	1, 8x, last vs. Binghamton [2] (3/19/19)
Hitting Streak	10 games (2/24/18 - 3/6/18)





MEREDITH SLAW

Freshman | 5-11 IF | L/R

Rappahannock HS

Warsaw, Va.



Major: Business

AT THE PLATE

• Has played in 18 games, drawing eight starts as the designated player.

- Came in as a pinch hitter against Georgia Tech (3/9) and NC State (3/16) and Binghamton (3/19).
- Collected her first multi-hit game of her career versus UAB (3/2), owning a single and a home run.
- Had a two-run home run versus [RV] Texas State (2/23).
- Hit her first home run at the college level at Charleston
- Southern (2/17), a three-run shot to right center.
- Posted her first-ever double versus Detroit Mercy (2/16), driving in a run.
- Notched a base hit, RBI and scored a run at College of Charleston (2/9).
- First hit was in the season opener vs. [RV] Wichita State (2/8).
- Three-sport athlete in high school, playing softball, basketball and volleyball.
- · Four-year letterwinner in softball and basketball for coach Ellen Gaines in both sports.
- Two-time all-state selection.
- Three-time conference Player of the Year.
- Two-time region Player of the Year.
- VHSL Player of the Year.
- Comes from an athletics family uncle played for the Los Angeles Dodgers' AAA team.
- Has a cousin currently playing catcher for Wake Forest.
- Had two cousins run track for Virginia and William & Mary.

SEASON/CAREER HIGHS

SEASON/CAREER HIGHS 2 v. UAB (3/2/19) 1, 4x, last vs. UAB (3/2/19) 3 at Charleston Southern (2/17/19) 1, 3x, last vs. UAB (3/2/19) Stolen Bases

Hitting Streak:

Hits

Runs


RBIs

HRs

Walks

4 games (2/9/19 - 2/16/19)

2019 GAME-BY-GAME STATS





MACKENZIE LAWTER

Sophomore | 5-5 C | R/R

Halifax County HS South Boston, Va.

Major: Multimedia Journalism & Political Science

2017-18 ACC Academic Honor Roll

AT THE PLATE

- Has played in 17 games, drawing 17 starts at catcher.
- Went a perfect 3 for 3 with two home runs and four RBIs versus Binghamton (3/19).
- Collected a hit against NC State (3/17).
- Hit a two-run homer against Georgia State (2/24).
- Belted a solo home run down the left-field line on her way to
- a career-high three hits versus ETSU (2/17).
- · Had a season-high 14 putouts behind the dish vs. Purdue (2/9).
- Graduated from high school a semester early and joined the Hokies in January 2018.
- Threw out six base runners on 11 attempts in 2018.
- Caught two runners stealing vs. No. 20 Michigan.
- Recorded her first career hit vs. Florida A&M (2/9).
- · Father played baseball at Longwood University and was recognized as Virginia Player of the Year in 1985.

SEASON HIGHS


RBI

Hit

Hits	3, 2x, last vs. Binghamton [1] (3/19/19)
Runs	3 vs. ETSU (2/17/19)
RBIs	4 vs. Binghamton [1] (3/19/19)
HRs	2 vs. Binghamton [1] (3/19/19)
Walks	1 vs. ETSU (2/17/19)
Stolen Bases	1, 2x, last at Radford (2/27/19)
Hitting Streak	2 games, 2x, last (3/17/19 - 3/19/19)

CAREER HIGHS Hit

Hits	3, 2x, last vs. Binghamton [1] (3/19/19)
Runs	3 vs. ETSU (2/17/19)
RBIs	2 vs. Georgia State (2/24/19)
HRs	2 vs. Binghamton [1] (3/19/19)
Walks	1 vs. ETSU (2/17/19)
Stolen Bases	1, 2x, last at Radford (2/27/19)
Hitting Streak	2 games, 2x, last (3/17/19 - 3/19/19)





KINSEY JOHNSON

Senior | 5-9 OF | R/R

River Hill HS Highland, Md.

Major: Marketing Management

2017-18 ACC Academic Honor Roll

AT THE PLATE

• Has played in 17 games.

• Made her first putout of the season, catching a fly ball in the outfield against Binghamton (3/19).

• Pinch ran and scored in two games at NC State (3/15, 3/16).

- Scored two runs as a pinch runner in the Georgia Tech series (3/9, 3/10).
- Scored one run versus UAB (3/3).
- Stole a base in the second game against Georgia State (2/24).
- Scored a run in the first game versus Georgia State (2/23).
- Pinched-ran and swiped a base at Charleston Southern (2/17).

• Registered a hit and scored a run in the first matchup versus Purdue (2/9).

- Appeared in 31 games in 2018.
- Virginia Tech's top option off the bench as a pinch runner.
- Went 4 for 5 on stolen base attempts.

SEASON HIGHS

 Hits
 3 at NC State (3/5/16)

 Runs
 1, 8x, last at NC State (3/16/19)

 RBIs
 2 at Western Carolina (4/25/17)

 HRs
 1 at Western Carolina (4/25/17)

 Walks
 2 vs. Mercer (4/2/16)

 Stolen Bases
 1, 10x, last vs. Georgia State (2/24/19)

 Hitting Streak
 2 games (4/18/17 - 4/19/17)

CAREER HIGHS

 Hits
 3 at NC State (3/5/16)

 Runs
 1, 28x, last at NC State (3/16/19)

 RBIs
 2 at Western Carolina (4/25/17)

 HRs
 1 at Western Carolina (4/25/17)

 Walks
 2 vs. Mercer (4/2/16)

 Stolen Bases
 1, 10x, last vs. Georgia State (2/24/19)

 Hitting Streak
 2 games (4/18/17 - 4/19/17)

2019 GAME-BY-GAME STATS

Date Feb 08 Feb 09 Feb 16 Feb 17 Feb 22 Feb 22 Feb 23 Feb 24 Mar 01 Mar 03 Mar 09 Mar 10	Opponent vs Central Michigan vs Purdue vs Detroit Mercy at Charleston So. vs Texas State at South Florida vs Georgia State vs Georgia State at Georgia State vs UAB GEORGIA TECH GEORGIA TECH GEORGIA TECH	Pos pr/of pr/of pr ph pr pr pr pr pr pr pr	AB 0 1 0 0 1 0 0 0 0 0 0 0 0 0	R0110001001110	H01000000000000	RBI 0 1 0 0 0 0 0 0 0 0 0 0 0	2B 0 0 0 0 0 0 0 0 0 0 0 0 0 0 0 0	3B 0 0 0 0 0 0 0 0 0 0 0 0 0 0 0	HR 000000000000000000000000000000000000	BB 0 1 0 0 0 0 0 0 0 0 0 0	SB 0 0 1 0 0 0 0 0 0 0 0 0 0 0 0 0 0	cs 000000000000000000000000000000000000	HBP 0 0 0 0 0 0 0 0 0 0 0 0 0 0 0	SAC 0 0 0 0 0 0 0 0 0 0 0 0 0 0	SF 000000000000000000000000000000000000	GDP 0 0 0 0 0 0 0 0 0 0 0 0 0	K000010000000	PO 000000000000000000000000000000000000	A0000000000000000000000000000000000000		Avg 0000 1.000 1.000 500 .500 .500 .500 .50
Mar 09 Mar 10	GEORGIA TECH GEORGIA TECH-1	pr	Ö	1	Ö	Ő	Ö	Ő	Ö	Ő	Ö	Ő	Ő	Ö	Ö	Ö	Ő	Ö	Ő	Ö	.500
Mar 10 Mar 15	GEORGIA TECH-2 at NC State	pr pr	0	0	0	0	0	0	0	0	0	0	0	0	0	0	0	0	0	0	.500 .500
Mar 16 Mar 17 Mar 19	at NC State at NC State BINGHAMTON-1	pr pr ph/of	0	0	0	0	0	0	0	0	0	0	0	0	0	0	0	0	0	0	.500 .500 .250
Totals		Ogs	4	8	Ĭ	Ĭ	ŏ	Ŏ	Ŏ	Ĭ	2	Ŏ	Ŏ	Ő	Ő	Ő	Ż	1	Ŏ	Ŏ	.250



SIERRA WALTON

Senior | 5-7 C/1B | R/R

Dowling Catholic HS/Indian Hills CC Des Moines, Iowa

ls cc 20

Major: Public Relations

AT THE PLATE

• Has played in 11 games, drawing eight starts at first base and one as the designated player.

• Posted an RBI single and a walk in the Binghamton (3/19) doubleheader.

- Collected a hit at NC State (3/15).
- Hit a double versus Georgia Tech (3/10).
- Earned an 11-pitch walk and notched an RBI versus UAB (3/2).
- Turned in a season-high two doubles and two RBIs at Charleston Southern (2/17).
- Recorded at least one hit and one RBI in her first three games of the season.
- Finished with one hit and one RBI versus College of Charleston (2/9).

• Had a double and two RBIs in the season opener versus [RV] Wichita State (2/8) and the first contest against Purdue (2/9/19).

- Played in 46 games with 44 starts in 2018.
- Started the final 29 games of the season behind the plate.
- Ranked second on the team with a .266 batting average.

SEASON HIGHS

Hits
Runs
RBIs
HRs
Walks
Stolen Bases
Hitting Streak
RBIs HRs Walks Stolen Bases

CAREER HIGHS

Hits	2, 10x, last at Charleston Southern (2/17/19)
Runs	2 vs. Hampton (5/2/18)
RBIs	2, 3x, last at Charleston Southern (2/17/19)
HRs	1 vs. Hampton (5/2/18)
Walks	2, 2x, last vs. Duke (4/20/19)
Stolen Bases	
Hitting Streak	5 games (2/24/18 - 3/3/18)

Date	Opponent	Pos	AB	R	н	RBI	2B	3B	HR	BB	SB	CS	HBP	SAC	SF	GDP	ĸ	PO	Α	E	Avg
Feb 08	vs Wichita State	*1b	2	0	1	2	1	0	0	0	0	0	0	0	0	0	1	3	0	0	.50Ō
Feb 09	vs Purdue	*1b	4	0	1	2	1	0	0	0	0	0	0	0	0	0	0	9	0	1	.333 .300
Feb 09	at Col. of Charleston	*1Ď	4	0	1	1	0	0	0	0	0	0	0	0	0	0	0	2	0	0	.300
Feb 10	vs Purdue	*1b	3	0	0	0	0	0	0	1	0	0	0	0	0	0	1	2	0	0	.231
Feb 16	vs Detroit Mercy	*1b	2	0	0	0	0	0	0	0	0	0	0	0	0	0	0	3	0	0	.200
Feb 17	at Charleston So.	*dh	4	0	2	2	2	0	0	0	0	0	0	0	0	0	0	0	0	0	.263
Feb 22	vs Texas State	*1b	2	0	0	0	0	0	0	0	0	0	0	0	0	0	0	6	0	1	.238
Mar 02	vs UAB	ph	0	0	0	1	0	0	0	1	0	0	0	0	0	0	0	0	0	0	.238
Mar 10	GEORGIA TECH-1	ph *dh	1	0	0	0	0	0	0	0	0	0	0	0	0	0	0	0	0	0	.227
Mar 10	GEORGIA TECH-2	*dh	3	0	1	0	1	0	0	0	0	0	0	0	0	0	1	0	0	0	.240
Mar 15	at NC State	*dh	3	0	1	0	0	0	0	0	0	0	0	0	0	0	1	0	0	0	.250
Mar 19	BINGHAMTON-1	1b	0	0	0	0	0	0	0	1	0	0	0	0	0	0	0	0	0	0	.250
Mar 19	BINGHAMTON-2	1b	2	1	1	1	0	0	0	0	0	0	0	0	0	0	0	1	0	1	.267
Totals		9gs	30	1	8	9	5	0	0	3	0	0	0	0	0	0	4	26	0	3	.267



STACY KALT

Freshman | 5-6 U | R/R

Churchhill HS

Fallon, Nev.

Major: Human Nutrition, Foods and Exercise

AT THE PLATE

Has played in 19 games.

 Played third base for the first time this season, getting two putouts while scoring a run versus Binghamton (3/19).

- Pinch ran twice at NC State (3/15, 3/17).
- Recorded a stolen base on her way to scoring the game-winning walk-off run versus Georgia Tech (3/10).
- Scored a run and swiped a bag against Georgia State (2/24).

• Tallied a run scored and a stolen base versus [RV] Texas State (2/23).

• Earned a walk against [RV] Texas State (2/22), while stealing a base and scoring a run.

• Tallied her first career hit versus Detroit Mercy (2/16) and her first-ever run while swiping a steal.

• Saw her first action against Purdue (2/9) and stole a base.

• A three-sport athlete during her prep career, playing softball, volleyball and basketball.

• For softball, she had four region and state appearances, won two state championships and two region titles.

 Earned Team Offensive MVP, All-Conference and All-State Honors while being a captain.

 Was a setter for volleyball and a guard on the basketball team, earning a letter for basketball and making it to the region and state tournaments.

 Played travel ball under coach Michael Bastian for Team TFS Elite.

 2015 USSA Offensive Player, 2016 All-Star Tournament Team and 2018 Elite Eight team Colorado Sparkler.

SEASON/CAREER HIGHS

Hits	1 vs. Detroit Mercy (2/16/19)
Runs	1, 7x, last vs. Binghamton [2] (3/19/19)
RBIs	
HRs	
Walks	1 vs. [RV] Texas State (2/22/19)
Stolen Bases	1, 8x, last vs. Georgia Tech (3/10/19)
Hitting Streak	

2019 GAME-BY-GAME STATS

Date Feb 08 Feb 09 Feb 10 Feb 16 Feb 16 Feb 16 Feb 17 Feb 22 Feb 23 Feb 23 Feb 24 Mar 02	Opponent vs Central Michigan vs Purdue at Col. of Charleston vs Purdue vs Detroit Mercy at Charleston So. at Charleston So. at Charleston So. vs Texas State vs Georgia State vs Georgia State vs Georgia State vs Georgia State	Pos pr pr pr pr pr pr ph ph ph pr pr pr pr	AB 0 0 0 0 0 0 0 0 0 0 0 0	R 0 1 0 1 0 1 0 1 0	H000010000000	RBI 0 0 0 0 0 0 0 0 0 0 0	2B 0 0 0 0 0 0 0 0 0 0 0 0 0 0 0	3B 0 0 0 0 0 0 0 0 0 0 0 0	HR 000000000000000000000000000000000000	BB 0 0 0 0 0 0 0 0 0 0 0 0 0 0	SB 0 1 1 1 0 0 1 0	CS 000000000000000000000000000000000000	HBP 0 0 0 0 0 0 0 0 0 0 0 0 0 0	SAC 0 0 0 0 0 0 0 0 0 0 0 0 0	SF 000000000000000000000000000000000000	GDP 0 0 0 0 0 0 0 0 0 0 0 0	K000010000000	PO 000000000000000000000000000000000000	A 0 0 0 0 0 0 0 0 0 0 0 0 0 0 0 0 0 0 0	E0000000000000000000000000000000000000	Avg .000 .000 .500 .500 .500 .500 .500 .50	
Mar 10 Mar 10 Mar 15 Mar 17 Mar 19 Mar 19 Mar 20	GEORGIA TECH-1 GEORGIA TECH-2 at NC State at NC State BINGHAMTON-1 BINGHAMTON-2 LIPSCOMB	pr pr pr ph/3b pr pr/3b	0001000	0 1 0 0 1 0 7	000000	000000000000000000000000000000000000000	000000000000000000000000000000000000000	000000000000000000000000000000000000000	000000000000000000000000000000000000000	000000000000000000000000000000000000000	010000000000000000000000000000000000000	0 1 0 0 0 0	0000000	000000000000000000000000000000000000000	000000000000000000000000000000000000000	000000000000000000000000000000000000000	00000000	0000201	000000000000000000000000000000000000000	000000000000000000000000000000000000000	.500 .500 .500 .333 .333 .333 .333	
Totals		Ogs	3	/	1	0	0	0	0	1	8	1	0	U	0	0	1	3	0	1	.333	



MARA STRUM

Freshman | 6-1 P | R/R

William Byrd HS

Vinton, Va.

Major: Human Nutrition, Foods and Exercise

IN THE CIRCLE

- Has played in one game.
- Made her collegiate debut against [RV] Texas State (2/22).

 Pitched 1.1 innings, yielding three earned runs while striking out a batter.

- Has yet to see action.
- Four-year letterwinner for coach Greg Barton.
- · Guided William Byrd to a district and regional championship, while finishing third at the VHSL state tournament.
- Earned first-team VHSL all-state.
- First-team All-Timesland.
- First-team Region 4D.
- Region 4D Pitcher of the Year.
- Four-time first-team All-Blue Ridge District.

Two-time Blue Ridge District Pitcher of the Year.

• Blue Ridge District Player of the Year.

SEASON/CAREER HIGHS

Innings	1.1 vs. [RV] Texas State (2/22/19)
Strikeouts	1 vs. [RV] Texas State (2/22/19)
Hits (Low)	4 vs. [RV] Texas State (2/22/19)
Runs (Low)	9 vs. [RV] Texas State (2/22/19)
Earned Runs (Low)	3 vs. [RV] Texas State (2/22/19)
Walks (Low)	7 vs. [RV] Texas State (2/22/19)
Most Number of Pitches	70 vs. [RV] Texas State (2/22/19)

2019 GAME-BY-GAME STATS

Date Opponent Feb 22 vs Texas State GS IP H R ER BB SO 2B 3B HR WP BK HBP IBB Score <u>1.1 4 9 3 7 1 2 0 0 0 0 0 5-17</u> 0 11 4 9 3 7 1 2 0 0 0 0 0 0 5-17

ワフ



CARRIE **EBERLE**

Junior | 6-0 P | R/R Charlotte Catholic HS

Major: Biology

Charlotte, N.C.

2019 ACC Co-Pitcher of the Week (3/5/19) 2019 Softball American Top-100 Player 2019 JWOS Preseason All-American Third Team 2019 Preseason All-ACC 2018 ACC Academic Honor Roll 2018 VaSID All-State Second Team 2018 NFCA Second-Team All-Mid-Atlantic Region 2018 Second-Team All-ACC 2018 CoSIDA Academic All-District 2017 ACC All-Freshmen Team

IN THE CIRCLE

Has pitched in 18 games, starting 15 of those in the circle.
Threw a one-hitter in four innings of work versus Binghamton (3/19), while striking out five batters and not allowing a run.
Pitched in all three games at NC State, allowing only three runs in 19 innings of work with 11 strikeouts to help Tech get the sweep.
Allowed just one run in a complete-game win in the second game vs. the Pack (3/16), causing 11 of the 15 outs to be groundouts.

- Recorded a career-high 10 strikeouts against Georgia Tech (3/9).
- Posted six strikeouts in seven innings at No. 8 Georgia (3/1), earning her second career win in the circle versus a top-25 team.

SEASON HIGHS

Innings (High) Strikeouts Hits (Low) (Min. 5 IP) Runs (Low) (Min. 5 IP) Earned Runs (Low) (Min. 5 IP) Walks (Low) (Min. 5 IP) Number of Pitches (High) 7.0, 9x, last vs. Lipscomb (3/20/19) 10 vs. Georgia Tech (3/9/19) 2 at Charleston Southern (2/16/19) 0, 3x, last at NC State (3/17/19) 0, 5x, last at NC State (3/17/19) 0, 4x, last at NC State (3/16/19) 138 vs. Lipscomb (3/20/19)

CAREER HIGHS

Innings (High) Strikeouts Hits (Low) (Min. 5 IP) Runs (Low) (Min. 5 IP) Earned Runs (Low) (Min. 5 IP) Walks (Low) (Min. 5 IP) Number of Pitches (High) 8.0, 4x, last vs. Liberty (4/10/18) 10 vs Georgia Tech (3/9/19) 1, 3x, last vs. Liberty (4/10/18) 0, 11x, last at NC State (3/17/19) 0, 15x, last at NC State (3/17/19) 0, 7x, last at NC State (3/16/19) 138 vs. Lipscomb (3/20/19)

2019 GAME-BY-GAME STATS

Date	Opponent	GS	IP	H	R	ER	BB	so	2B	3B	HR	WP	BK	HBP	IBB	Score	W-L	Sv	ERA NI	
Feb 08	vs Wichita State		5.0	6	2	3	5	1	- 2	Ū.	Ū.	- 2	Ų	Ų	Ū.	11-3	1-0	Q	4.20 10	1
Feb 09	vs Purdue		7.0	5	- 2	- 1	1	3	1	0	0	1	0	0	0	7-5	2-0	0	2.33 93	
Feb 16	at Charleston So.		7.0	2	0	0	0	5	0	0	0	1	0	0	0	4-0	3-0	0	1.47 8	.5
Feb 17	vs ETSU	*	7.0	6	3	1	1	4	1	0	0	1	0	1	0	8-3	4-0	0	1.35 9	
Feb 22	at South Florida	*	6.0	-11	7	5	0	3	0	1	0	1	0	2	0	2-7	4-1	0	2.19 8	.0
Feb 23	vs Texas State	*	6.0	6	0	0	1	5	0	0	0	0	0	0	0	10-0	5-1	0	1.84 8	8
Feb 24	vs Georgia State	*	4.0	2	1	1	2	2	0	0	0	0	0	0	0	5-1	6-1	0	1.83 64	4
Feb 27	at Radford		1.0	0	0	0	0	1	0	0	0	0	0	0	0	10-0	6-1	0	1.79 12	
Mar 01	at Georgia	*	7.0	-11	6	3	1	6	3	1	1	0	0	0	0	7-6	7-1	0	1.96 112	
Mar 02	vs UAB	*	6.1	6	2	0	1	2	1	0	0	0	0	0	0	8-6	8-1	0	1.74 8	
Mar 09	GEORGIA TECH	*	7.0	10	1	- 1	0	10	1	0	0	1	0	1	0	5-1	9-1	0	1.66 12	.1
Mar 10	GEORGIA TECH-1		2.0	2	1	1	3	0	1	0	0	1	0	0	1	7-10	9-1	0	1.71 4	
Mar 10	GEORGIA TECH-2	*	7.0	7	4	4	2	4	0	0	2	0	0	0	0	5-4	10-1	0	1.94 11	
Mar 15	at NC State	*	7.0	7	2	2	1	7	1	1	1	0	0	0	0	4-2	11-1	0	1.94 10	5
Mar 16	at NC State		5.0	3	1	0	0	1	2	0	0	0	0	0	0	12-1	12-1	0	1.83 5	
Mar 17	at NC State	*	7.0	3	0	0	2	3	0	0	0	0	0	1	0	1-0	13-1	0	1.69 73	3
Mar 19	BINGHAMTON-1	*	4.0	1	0	0	2	5	0	0	0	0	0	1	0	12-0	14-1	0	1.62 6	7
Mar 20	LIPSCOMB	*	7.0	9	7	3	2	6	2	0	0	0	0	0	0	9-7	15-1	0	1.71 13	8
Totals		15	102.1	97	40	25	24	74	15	3	4	8	Ō	6	1	127-56	15-1	Ō	1.71	Ξ.



GRACE CHAVEZ

Freshman | 5-9 C | R/R

West Career & Techincal Academy Las Vegas, Nev.



Major: Biology

AT THE PLATE

• Has played in 14 games, drawing four starts as the designated player.

• Racked up three hits and four RBIs in the Binghamton (3/19) doubleheader, including a three-run home run to right center as well as an RBI single for her first multi-hit game.

- Drew a walk at NC State (3/17).
- Notched a two-run homer in at NC State (3/16).
- Drew a walk versus Georgia Tech (3/10).
- Recorded a hit, RBI and run scored against Georgia State (2/23).
- Belted a two-run homer versus [RV] Texas State (2/22).
- Pinch-hit at Charleston Southern (2/17) and earned a single.
- Pinch-hit versus Detroit Mercy (2/16) and got the first hit of her career.
- Recorded one RBI in her debut versus College of Charleston (2/9) as a pinch-hitter.
- Registered a base on balls in the victory over Purdue (2/10) as a pinch-hitter.
- Four-year letterwinner for coach Kelly Glass at Palo Verde.
- Three-time All-Northwest League selection.
- Led team to VHSL state title in 2017.
- Earned second-team all-state in 2018.
- All-state honorable mention in 2016.

SEASON/CAREER HIGHS

Hits	2 vs. [1] Binghamton (3/19/19)
Runs	2 vs. [1] Binghamton (3/19/19)
RBIs:	3 vs. [1] Binghamton (3/19/19)
HRs	1, 4x, last vs. [1] Binghamton (3/19/19)
Walks:	1, 5x, last vs. [1] Binghamton (3/19/19)
Stolen Bases	
Hitting Streak	4 games (2/16/19 – 2/23/19)

Date Feb 09	Opponent at Col. of Charleston	Pos ph	АВ 1	R 0	H 0	RBI 1	2B 0	3B 0	HR 0	BB 0	SB 0	cs 0	HBP 0	SAC	SF 0	GDP 0	ĸ	РО 0	A 0	E O	Avg .000
Feb 10	vs Purdue	ph ph	0	0	0	0	0	0	0	1	0	0	0	0	0	0	0	0	0	0	.000
Feb 16	vs Detroit Mercy	ph	1	0	- 1	0	0	0	0	0	0	0	0	0	0	0	0	0	0	0	.500
Feb 17	at Charleston So.	ph ph	1	0	1	0	0	0	0	0	0	0	0	0	0	0	0	0	0	0	.667 .750
Feb 22	vs Texas State	ph	1	1	- 1	2	0	0	1	0	0	0	0	0	0	0	0	0	0	0	.750
Feb 23	vs Georgia State	*dh	3	1	1	1	0	0	1	1	0	0	0	0	0	0	1	0	0	0	.571
Feb 24	vs Georgia State	ph	1	0	0	1	0	0	0	0	0	0	0	0	0	0	0	0	0	0	.500
Mar 01	at Georgia	ph/dh	3	0	0	0	0	0	0	0	0	0	0	0	0	0	0	0	0	0	.364
Mar 10	GEORGIA TECH-1	ph/dh	1	0	0	0	0	0	0	1	0	0	0	0	0	0	0	0	0	0	.333
Mar 16	at NC State	ph	1	1	1	2	0	0	1	0	0	0	0	0	0	0	0	0	0	0	.385 .385
Mar 17	at NC State	ph	0	0	0	0	0	0	0	1	0	0	0	0	0	0	0	0	0	0	.385
Mar 19	BINGHAMTON-1	*dh	2	2	2	3	1	0	1	1	0	0	0	0	0	0	0	0	0	0	.467 .500
Mar 19	BINGHAMTON-2	*dh	1	0	1	1	0	0	0	0	0	0	0	0	0	0	0	0	0	0	.500
Mar 20	LIPSCOMB	*dh	4	1	2	1	0	0	1	0	0	0	0	0	0	0	0	0	0	0	.500 .500
Totals		4gs	20	6	10	12	1	0	5	5	0	0	0	0	0	0	1	0	0	0	.500



MADDI BANKS

Freshman | 5-6 U | L/R

Bettendorf HS

Bettendorf, Iowa

Major: Communication Studies

AT THE PLATE

 Has played in 26 games, drawing two starts in center field and 24 at second base.

 Had one hit and a stolen base in each game of the Binghamton (3/19) doubleheader.

- Recorded a solo home run to left center at NC State (3/16).
- Collected two hits and stolen a base vs. Georgia Tech (3/9).
- Went 2 for 4 with a double and run at No. 8 Georgia (3/1).

• Tallied two hits, a career-high two RBIs and the first double of her career versus ETSU (2/17).

 Went a perfect 3 for 3 with her first-ever home run and scored a career-high three runs against Detroit Mercy (2/16).

 A three-sport athlete during her prep career, playing softball, track and basketball.

Played for the Beverly Bandits and Iowa Premier Firebirds.

 Won two championships with the Bandits – IDT Boulder and PGF Nationals.

 And won a championship with the Firebirds, as well as MVP honors for the national tournament.

• Ran in the sprints on the track team, earning a state title, four letters, all-conference, team MVP and a Drake Relay title on her way to setting two school records.

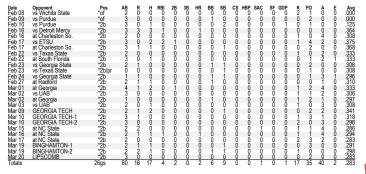
Earned Best Female Athlete award at Bettendorf.

 Academic awards include being on the academic honor roll, all-conference academic, Best Buddies and RSVP.

SEASON/CAREER HIGHS

Hits	3 vs. Detroit Mercy (2/16/19)
Runs	3 vs. Detroit Mercy (2/16/19)
RBIs	2 vs. ETSU (2/17/19)
HRs	1, 2x, last at NC State (3/16/19)
Walks	1, 6x, last vs. Binghamton [2] (3/19/19)
Stolen Bases	2 vs. Purdue (2/10/19)
Hitting Streak	2 games, 4x, last (3/3/19 - 3/9/19)

2019 GAME-BY-GAME STATS





KAYLEIGH ADDINGTON

Sophomore | 5-7 C | R/R

Rockbridge HS

Lexington, Va.

Major: Meteorology

2017-18 ACC Academic Honor Roll

AT THE PLATE

- · Has played in two games this year.
- Came in as a pinch hitter versus Binghamton (3/19).
- Pinched hit against Radford (2/27), blooping one behind third base but the shortstop dove and made the catch.
- Appeared in two games in 2018.
- Drew a walk vs. Florida A&M (2/9).
- Registered an at-bat vs. Hampton (5/2).

SEASON HIGHS

Hits
Runs
RBIs
HRs
Walks
Stolen Bases
Hitting Streak

CAREER HIGHS

Hits
Runs
RBIs
HRs
Walks
Stolen Bases
Hitting Streak

1 vs. Florida A&M (2/9/18)

Date Feb 27	Opponent at Radford	Pos ph	АВ 1	R 0	H O	RBI Û	2B 0	3B 0	HR 0	BB 0	SB 0	cs 0	HBP 0	SAC 0	SF 0	GDP 0	ĸ	РО 0	Â	E 0	Avg .000
Mar 19	BINGHAMTON-1	ph	1	0	0	0	0	0	0	0	0	0	0	0	0	1	0	0	0	0	.000
Totals		0gs	2	U	U	U	U	U	0	0	0	U	U	0	U		U	U	U	0	.000

			NCAA	\ STA	ATS			
Statistic	Player	National C Rank	onference, Rank	Value	National Leader	Value	Conference Leader	Value
Batting Average (149 ranked)	Darby Trull Kelsey Bennett Emma Strouth	34 88 128	3 6 10	0.418		0.558	Lacy Smith, Virginia	0.494
Doubles (17 ranked)					Megan Stevens, CSUN	15	Breanna Roper, Georgia Tech	11
Doubles Per Game (144 ranked)					Megan Stevens, CSUN Linda Rush, Drexel	0.56	Breanna Roper, Georgia Tech	0.38
Earned Run Average (150 ranked)	Carrie Eberle	81	5	1.69	Shealyn O'Leary, Texas	0.38	Meghan King, Florida St.	1.35
Hit Batters (21 ranked)					7 players tied	1	Danielle Watson, Louisville	2
Hit by Pitch per Game (142 ranked)					Jana Johns, South Carolina	0.57	Berlynne Delamora, North Carolina	0.42
Hits (146 ranked)	Emma Strouth Darby Trull	92 119	10 11		Sierra Lange, George Washington Lindsay Rood, California	44 44	Breanna Roper, Georgia Tech	43
Hits Allowed Per Seven Innings (150 ranked)	Keely Rochard	26	1	4.11	Kandra Lamb, Louisiana	2.10	Keely Rochard, Virginia Tech	4.11
Home Runs Per Game (144 ranked)	Caitlyn Nolan Kelsey Bennett	67 116	5 11	0.28 0.24	Mia Davidson, Mississippi St.	0.54	Cait Brooks, Notre Dame	0.46
Home runs (32 ranked)					Alyssa DiCarlo, Georgia	16	Brigette Nordberg, NC State	12
On Base Percentage (150 ranked)	Darby Trull Kelsey Bennett	38 54	3 6		Amanda Sanchez, LSU	0.639	Sydney Sherrill, Florida St.	0.587
RBIs (27 ranked)					Bailey Hemphill, Alabama	44	Brigette Nordberg, NC State	32
Runs Batted In Per Game (147 ranked)	Emma Strouth Darby Trull	51 108	4 8	1.08 0.96	Natalie Del Ponte, Wagner	1.60	Brigette Nordberg, NC State	1.19
Runs per Game (145 ranked)	Emma Strouth Al Velazquez	71 130	6 10	0.96 0.88	Linda Rush, Drexel	1.44	Cali Harrod, Florida St.	1.23
Sacrifice Flies (56 ranked)	Caitlyn Nolan	12	1	3	Madison Koger, Charleston So.	6	5 players tied	3
Sacrifice Hits per game (135 ranked)					Aubrion James, Southern U.	0.38	Jazmine Moreno, Duke	0.27
Saves (28 ranked)	Keely Rochard	28	3	2	Alyssa Rothwell, Ball St.	9	Brittany Pickett, North Carolina Morgan Bruce, Georgia Tech	3
Shutouts (11 ranked)	Keely Rochard	2	1	6	Christina Biggerstaff, USC Upstate	8	Keely Rochard, Virginia Tech	6
Slugging Percentage (299 ranked)	Kelsey Bennett Darby Trull Emma Strouth Caitlyn Nolan	67 89 160 179	6 7 11 14	0.735 0.663		1.176	Lacy Smith, Virginia	0.975
Stolen Bases (149 ranked)					Jaquelyn Ramon, Southeastern La	. 1.46	Cali Harrod, Florida St.	0.73
Strikeout-to-Walk Ratio (150 ranked)	Keely Rochard Carrie Eberle	62 121	2 6		Rachel Garcia, UCLA	11.64	Meghan King, Florida St.	5.47
Strikeouts (150 ranked)	Keely Rochard Carrie Eberle	50 108	5 9		Tara Trainer, Indiana	149	Morgan Bruce, Georgia Tech	94
Strikeouts Per Seven Innings (150 ranked)	Keely Rochard	24	1	9.2	Shannon Saile, Oklahoma	13.2	Keely Rochard, Virginia Tech	9.2
Total Bases (147 ranked)	Emma Strouth Kelsey Bennett Caitlyn Nolan Darby Trull	111 124 147 147	13 14 16 16	53 52 50 50		95	Lacy Smith, Virginia	79
Toughest to Strike Out (149 ranked)	Jayme Bailey Emma Strouth	55 94	2		Sara Jubas, James Madison	0.0	Lacy Smith, Virginia	27.0
Triples (26 ranked)					Celene Funke, Louisville	8	Celene Funke, Louisville	8
Triples Per Game (145 ranked)					Cydney Curran, CSU Bakersfield		Celene Funke, Louisville	0.30
Victories (47 ranked)	Carrie Eberle	6	2	13	Tara Trainer, Indiana		Meghan King, Florida St.	14
Walks (147 ranked)					Lauren Pitney, Manhattan		Carsyn Gordon, Florida St.	0.80
Walks Allowed Per Seven Innings (149 ranked	Carrie Eberle	101	3	1.53	Hannah Shields, Penn St.	0.50	Kathryn Sandercock, Florida St.	1.26

¥

-

NCAA STATS

Statistic	National	Conference	Value	National Leader	Value Conference	Value
Statistic	Rank	Rank	value	National Leader	Leader	value
Batting Average (295 ranked)	10	2	0.342	Oklahoma	0.365 Florida St.	0.365
Double Plays per Game (295 ranked)	141	6	0.28	CSU Bakersfield	0.85 Boston College	0.52
Doubles per Game (295 ranked)	59	4	1.48	Colorado St.	2.33 Georgia Tech	1.90
Earned Run Average (295 ranked)	46	4	2.33	USC Upstate	1.01 Louisville	1.71
Fielding Percentage (295 ranked)	46	3	0.969	Florida	0.992 Florida St.	0.976
Hit Batters (25 ranked)				4 teams tied	2 Notre Dame	2
Home Runs per game (294 ranked)	7	2	1.52	Arizona	1.82 Florida St.	1.60
On Base Percentage (30 ranked)	11	2	0.422	LSU	0.461 Florida St.	0.455
Scoring (295 ranked)	17	2	6.72	Arizona St.	8.53 Florida St.	7.60
Slugging Percentage (295 ranked)	13	2	0.575	Arizona St.	0.650 Florida St.	0.637
Stolen Bases per Game (295 ranked)	62	4	1.40	Southeastern La.	4.65 North Carolina	1.96
Strikeout-to-Walk Ratio (295 ranked)	28	2	2.92	Oklahoma	7.40 Florida St.	3.82
Triples per Game (283 ranked)	133	7	0.16	Louisville	0.63 Louisville	0.63
WL Percentage (294 ranked)	10	2	0.840	Alabama	1.000 Florida St.	0.900

¥

ACC

ACC

LAST FOUR BOX SCORES

<u></u>		

2019 VT Softball #25 Virginia Tech at NC State



Mar 17, 2019 at Raleigh, N.C. (Dail Stadium) Virginia Tech 1 (21-4,5-1 ACC) NC State 0 (16-11,0-3 ACC)

Player		ab	r	h	rbi	bb	50	ро	а	lob	Player	ab	r	h	rbi	bb	50	ро	а	lob
Al Velazquez rf		3	0	0	0	0	0	0	0	3	Russ If	1	0	0	0	2	0	1	0	C
Stacy Kalt pr		0	0	0	0	0	0	0	0	0	Nordberg rf	3	0	1	0	0	0	1	0	C
Darby Trull cf		3	0	0	0	1	1	0	0	0	Morris 3b	3	0	0	0	0	0	0	0	1
Caitlyn Nolan ss		3	0	0	0	0	2	2	3	2	Johnston dp	3	0	0	0	0	0	0	0	1
Emma Strouth If		3	0	0	0	0	1	1	0	1	Farricker 1b	3	0	1	0	0	0	2	0	C
Kelsey Bennett 3b		2	1	1	0	1	1	0	4	0	Jones, N. 2b	1	0	0	0	0	1	1	0	C
Kinsey Johnson pr		0	0	0	0	0	0	0	0	0	Garner ph	1	0	0	0	0	1	0	0	C
Jayme Bailey 1b		1	0	0	1	1	0	12	0	0	Moore ph	1	0	0	0	0	0	0	0	C
Lauren Duff dp		3	0	0	0	0	1	0	0	1	Rizzi cf	2	0	1	0	0	1	3	0	1
Mackenzie Lawter c		3	0	1	0	0	1	3	0	0	Wagner c	2	0	0	0	0	0	10	0	1
Maddi Banks 2b		2	0	0	0	0	2	3	2	1	Visser ss	2	0	0	0	0	0	3	2	C
Grace Chavez ph		0	0	0	0	1	0	0	0	0	Wallace p	0	0	0	0	0	0	0	0	C
Carrie Eberle p		0	0	0	0	0	0	0	3	0	Totals	22	0	3	0	2	3	21	2	4
Totals		23	1	2	1	4	9	21	12	8										
Score by Innings	1	2	3		4	5 (5	7	R	н	E									
Virginia Tech	0	0	0		1	0 0)	0	1	2	0									
NC State	0	0	0		0	0 0)	0	0	3	0									

Virginia Tech Carrie Eberle
 ip
 h
 r
 er
 bb
 so
 ab
 bf
 np

 7.0
 3
 0
 0
 2
 3
 22
 25
 73
 NC State Wallace
 ip
 h
 r
 er
 bb
 so
 ab
 bf
 np

 7.0
 2
 1
 1
 4
 9
 23
 30
 128

Win - C. Eberle (13-1). Loss - Wallace (7-7). Save - None. WP - Wallace(9). HBP - by Wallace (C. Nolan); by C. Eberle (Rizzi); by Wallace (A. Velazquez). PB - Wagner(11). Inherited runners/scored: None. Pitches/strikes: C. Eberle 73/41; Wallace 128/76.

Umpires - HP: Tim Kasate 1B: Alex Leap 3B: Anthony Small Start: 12:01 PM Time: 1:52 Attendance: 271

Weather: 50s and sunny

Binghamton 0 (6	-8)									Virginia Tech 12 (2	2-4)							
Player	ab	r	h		bb			а	lob	Player	ab		h	rbi			ро	а	
Braito 2b	2	0	0	0	1	0	2	1	0	Jayme Bailey 1b	1	2	1	0		0	2	0	
Martinez rf/lf	3	0	1	0	0	1	1	0	0	Sierra Walton 1b	0	0	0	0	1	0	0	0	
Lyons If	2	0	1	0	0	1	0	0	0	Darby Trull cf	1	2	1	1	1	0	0	0	
Ricci If	0	0	0	0	0	0	1	0	0	Kinsey Johnson ph/cf	2	0	0	0	0	1	1	0	
Pritchard pr/ss	1	0	0	0	0	1	0	1	0	Caitlyn Nolan ss	1	0	0	1	0	1	0	2	
Germano dp	2	0	0	0	0	1	0	0	1	Jada Crittendon ph	1	0	1	0	0	0	0	0	
Ragusa pr/rf	1	0	0	0	0	0	0	0	2	Emma Strouth If	3	1	1	2	0	0	1	0	
Alvarez ss/dp	1	0	0	0	0	1	0	1	0	Kelsey Bennett 3b	2	1	0	0	0	0	0	2	
Guav 1b	2	0	0	0	0	0	5	0	0	Stacy Kalt ph/3b	1	0	0	0	0	0	2	0	
Herskowitz c	1	0	0	0	1	0	3	0	0	Grace Chavez dp	2	2	2	3	1	0	0	0	
Benn 3b	2	0	0	0	0	1	0	1	4	Cana Davis rf	2	1	0	0	0	1	0	0	
Morgan cf	2	0	1	0	0	0	0	0	0	Mackenzie Lawter c	3	2	3	4	0	0	6	0	
Bienkowski p	0	0	0	0	0	0	0	0	0	Maddi Banks 2b	2	1	1	0	0	0	3	0	
Price p	0	0	0	0	0	0	0	0	0	Kayleigh Addington ph	1	0	0	0	0	0	0	0	
Totals	19	0	3	0	2	6	12	4	7	Carrie Eberle p	0	0	0	0	0	0	0	0	
										Keara Napoli p	0	0	0	0	0	0	0	0	
										Totals	22	12	10	11	5	3	15	4	
Score by Innings	1 2	3		4	5	R	н	Е											
Binghamton	0 0	0		0	0	0	3	2											
Virginia Tech	2 10	0		0	х	12	10	1											
E - Benn 2(3); C. Nolar	n(8). DP	- Be	earc	ats	1. L(ов ·	- Bea	rcat	s 7; V	т 5. 2В - Е. Strouth(5); G. C avis. SF - С. Nolan(4). SB - I				3 - C).				

2019 VT Softball

Win - C. Eberle (14-1). Loss - Bienkowski (0-4). Save - None. HBP - by Bienkowski (C. Davis); by C. Eberle (Alvarez). Inherited runners/scored: Price 2/2. Pitches/strikes: Bienkowski 37/17; Price 70/42; C. Eberle 67/41; K. Napoli 19/13.

Umpires - HP: Donald Pernell II 1B: Jon Chambers 3B: Eddle Hall Start: 4:01 PM Time: 1:44 Attendance: Weather: 50, clear, 2 MPH to RF Bienkowski faced 5 batters in the 2nd.



Binghamton 1 (6-9)

2019 VT Softball ACC Binghamton at #24 Virginia Tech (Game 2) Mar 19, 2019 at Blacksburg, Va. (Tech Softball Park)



Player		ab	r	h	rbi	bb	so	ро	а	lob	Player	ab	r	h	rbi	bb	so	ро	а	lob
Braito 2b		2	1	2	0	1	0	2	1	0	Al Velazquez rf	3	2	2	1	1	0	0	0	0
Morgan cf		3	0	0	0	0	1	0	0	0	Stacy Kalt pr	0	1	0	0	0	0	0	0	0
Lyons If		2	0	0	0	0	1	1	0	0	Jayme Bailey 1b	2	0	1	0	0	0	0	0	0
Ricci If		0	0	0	0	0	0	0	0	0	Sierra Walton 1b	2	1	1	1	0	0	1	0	0
Ragusa rf		0	0	0	0	0	0	0	0	0	Kelsey Bennett 3b	3	1	0	0	1	0	0	1	0
Germano dp		2	0	0	0	0	1	0	0	1	Emma Strouth If	3	1	2	4	0	0	1	0	1
Price ph		1	0	0	0	0	1	0	0	0	Grace Chavez dp	1	0	1	1	0	0	0	0	0
Martinez rf/lf		3	0	0	0	0	2	1	0	3	Jada Crittendon pr/dp	1	0	0	0	0	0	0	0	0
Guay 1b		1	0	0	0	0	1	3	0	0	Meredith Slaw ph	1	0	0	0	0	1	0	0	0
Richmond pr		0	0	0	0	0	0	0	0	0	Caitlyn Nolan ss	2	0	0	0	1	2	0	0	1
Herskowitz c		1	0	0	0	1	1	7	0	0	Lauren Duff c	2	1	1	1	1	0	11	0	0
Pritchard ss		1	0	0	0	1	1	0	1	0	Cana Davis cf	3	0	0	0	0	3	1	0	1
Benn 3b		1	0	0	0	0	1	0	0	1	Maddi Banks 2b	2	2	1	0	1	1	0	0	3
Seary ph		1	0	0	0	0	1	0	0	2	Keely Rochard p	0	0	0	0	0	0	1	0	0
Gibson p		0	0	0	0	0	0	0	0	0	Totals	25	9	9	8	5	7	15	1	7
Howard p		0	0	0	0	0	0	0	0	0										
Totals		18	1	2	0	3	11	14	2	7										
Score by Innings	1	2	3		4	5	R	н	E											
Binghamton	0	0	0		0	1	1	2	3											
Virginia Tech	3	0	0		3	3	9	9	1											

Note: 2 outs, 1 runner LOB when the game ended.

E - Herskowitz(4); Pritchard(1); Gibson(2); S. Walton. LOB - Bearcats 7; VT 7. 2B - Braito(1); A. Velazquez(4); J. Bailey(3); E. Strouth(6). HR - L. Duff(1). HBP - Lyons; Guay. SB - Braito(7); E. Strouth(4); Crittendon(1); M. Banks(9).

 ip
 h
 r
 er
 bb
 so
 ab
 bf
 np

 4.1
 8
 8
 7
 5
 7
 22
 27
 102

 0.1
 1
 1
 0
 0
 0
 3
 3
 11
 <u>Bingham</u> Gibson Howard

Virginia Tech Keely Rochard ip h r er bb so ab bf np 5.0 2 1 0 3 11 18 23 103

Win - K. Rochard (9-3). Loss - Gibson (3-4). Save - None.

WP - Gibson(3). HBP - by K. Rochard (Lyons); by K. Rochard (Guay). Inherited runners/scored: Howard 1/1. Pitches/strikes: Gibson 102/63; Howard 11/7; K. Rochard 103/68

Umpires - HP: Jon Chambers 1B: Eddie Hall 3B: Donald Pernell II Start: 6:16 pm Time: 1:54 Attendance: 208 Weather: 51 F, Sunny, Wind 2 MPH to RF



Player	ab	r	h	rbi	bb	so	ро	а	lob	Player	ab	r	h	rbi	bb	so	ро	а	lob
WARD ss	4	2	0	0	0	1	2	3	0	Al Velazquez rf	3	1	0	0	1	0	1	0	0
GREEN 3b	4	0	2	1	0	1	3	0	0	Darby Trull cf	4	2	1	0	0	1	2	0	2
FORTEL 1b	2	1	0	0	2	2	6	0	0	Caitlyn Nolan ss	3	2	1	2	1	0	0	4	0
DEVAULT 2b	4	1	1	3	0	0	0	2	1	Emma Strouth If	4	2	3	4	0	0	0	0	0
HIGGINS c	4	1	0	1	0	0	3	0	1	Kelsey Bennett 3b	4	0	1	0	0	0	0	1	0
DAVIS pr	0	0	0	0	0	0	0	0	0	Stacy Kalt pr/3b	0	0	0	0	0	0	1	0	0
PEALOR dp	4	0	2	1	0	0	0	0	0	Jayme Bailey 1b	4	1	3	2	0	0	8	0	0
GLADDEN rf	4	0	0	0	0	1	0	0	2	Grace Chavez dp	4	1	2	1	0	0	0	0	4
VETULA If	3	1	2	0	0	1	3	0	1	Jada Crittendon pr	0	0	0	0	0	0	0	0	0
BREWER cf	3	1	2	0	0	0	1	0	1	Mackenzie Lawter c	2	0	0	0	1	1	7	0	1
GRAY p	0	0	0	0	0	0	0	0	0	Maddi Banks 2b	3	0	0	0	0	0	2	0	0
TURNER, K. p	0	0	0	0	0	0	0	0	0	Carrie Eberle p	0	0	0	0	0	0	0	2	0
YEAGER p	0	0	0	0	0	0	0	1	0	Totals	31	9	11	9	3	2	21	7	7
Totals	32	7	9	6	2	6	18	6	6										
Score by Innings	1 2	3		4	5 e		7	R	н	E									

2019 VT Softball

Lipscomb at #24 Virginia Tech

Mar 20, 2019 at Blacksburg, Va. (Tech Softball Park)

Virginia Tech 9 (24-4)

Score by Innings	1	2	3	4	5	6	7	R	н	E	
Lipscomb	0	1	2	0	0	0	4	7	9	1	
Virginia Tech	2	1	2	4	0	0	х	9	11	3	

E - GREEN(4); E. Strouth(1); K. Bennett(5); S. Kalt(1). LOB - Bisons 6; Hokies 7. 2B - DEVAULT(11); PEALOR(4); D. Trull(6); E. Strouth(7); J. Bailey(4). HR - C. Nolan(8); E. Strouth(6); J. Bailey(4); G. Chavez(5). SB -WARD(14); GREEN(9).

Lipscomb	ip	h	r	er	bb	50	ab	bf	np	Virginia Tech	ip	h	r	er	bb	50	ab	bf	
GRAY	1.1	3	3	3	1	0	7	8	34	Carrie Eberle	7.0	9	7	3	2	6	32	34	1
TURNER, K.	2.0	4	6	6	2	1	12	14	54										
YEAGER	2.2	4	0	0	0	1	12	12	44										

Win - C. Eberle (15-1). Loss - GRAY (3-2). Save - None. Inherited runners/scored: TURNER, K. 1/0; YEAGER 1/1. Pitches/strikes: GRAY 34/15; TURNER, K. 54/26; YEAGER 44/27; C. Eberle 138/88.

Umpires - HP: Eddie Hall 1B: Donald Pernell II 3B: Jon Chambers Start: 6:00 PM Time: 2:26 Attendance: 181 Weather: 52 F, Ptly Cldy, Wind Calm



OVERALL SEASON STATS



2019 VT Softball Overall Statistics for Virginia Tech (as of Mar 20, 2019) (All games Sorted by Batting avg)



Record: 24-4 Home: 5-1 Away: 8-2 Neutral: 11-1 Conference: 5-1

Player	avg	qp-qs	ab	r	h	2b :	3b	hr	rbi	tb	slg%	bb	hp	so g	qdp	ob%	sf	sh	sb-att	ро	а	e f	d%
10 Olivia Lattin	.545	3-3	11	5	6	0	0	1	2	9	.818	0	0	0	0	.545	0	0	0-0	0	5	0 1	.000
28 Grace Chavez	.500	14-4	20	6	10	1	0	5	12	26	1.300	5	0	1	0	.600	0	0	0-0	0	0	0	.000
0 Jada Crittendon	.500	3-0	2	0	1	0	0	0	0	1	.500	0	0	0	0	.500	0	0	1-1	0	0	0	.000
4 Darby Trull	.452	25-24	73	21	33	6	2	4	23	55	.753	12	1	10	0	.529	1	1	4-6	30	1	0 1	.000
14 Emma Strouth	.422	28-28	90	28	38	7	1	6	37	65	.722	7	1	4	1	.465	1	0	4-4	30	0	1	.968
2 Jayme Bailey	.386	25-23	57	16	22	4	0	4	11	38	.667	9	4	2	0	.493	1	2	0-3	163	4	2	.988
8 Kelsey Bennett	.382	28-28	76	16	29	4	1	6	14	53	.697	13	2	5	0	.484	0	1	1-1	13	49	5	.925
9 Al Velazquez	.352	27-27	88	25	31	4	1	1	15	40	.455	12	2	7	0	.437	1	1	2-2	11	1	1	.923
21 Stacy Kalt	.333	19-0	3	7	1	0	0	0	0	1	.333	1	0	1	0	.500	0	0	8-9	3	0	1	.750
6 Lauren Duff	.304	18-15	46	6	14	4	0	1	6	21	.457	4	2	4	0	.385	0	0	0-0	78	5	1	.988
16 Meredith Slaw	.303	18-8	33	4	10	1	0	3	11	20	.606	0	1	5	0	.324	0	0	0-0	0	0	0	.000
13 Caitlyn Nolan	.289	28-28	83	21	24	6	0	8	25	54	.651	14	1	8	0	.382	4	0	4-4	35	54	8	.918
29 Maddi Banks	.283	26-26	60	16	17	2	0	2	4	25	.417	6	0	17	1	.348	0	1	9-9	35	40	2	.974
20 Sierra Walton	.267	13-9	30	1	8	5	0	0	9	13	.433	3	0	4	0	.333	0	0	0-0	26	0	3	.897
18 Mackenzie Lawter	.263	18-18	38	10	10	0	0	4	8	22	.579	2	2	7	0	.333	0	0	2-2	96	3	2	.980
25 Carrie Eberle	.250	18-15	8	1	2	0	0	0	1	2	.250	1	0	2	0	.333	0	0	0-0	3	29	0 1	.000
19 Kinsey Johnson	.250	17-0	4	8	1	0	0	0	1	1	.250	1	0	2	0	.400	0	0	2-2	1	0	0 1	.000
5 Dani Hugney	.250	6-0	4	2	1	0	0	0	0	1	.250	0	0	1	0	.250	0	0	2-2	0	0	0	.000
12 Hannah Jones	.200	8-0	5	1	1	0	0	1	4	4	.800	3	0	2	0	.500	0	0	0-0	0	0	0	.000
11 Cana Davis	.172	14-11	29	4	5	1	0	0	1	6	.207	3	2	12	0	.294	0	0	0-1	1	0	0 1	.000
31 Kayleigh Addington	.000	2-0	2	0	0	0	0	0	0	0	.000	0	0	0	1	.000	0	0	0-0	0	0	0	.000
22 Mara Strum	.000	1-0	0	0	0	0	0	0	0	0	.000	0	0	0	0	.000	0	0	0-0	0	0	0	.000
3 Keely Rochard	.000	15-13	0	0	0	0	0	0	0	0	.000	0	0	0	0	.000	0	0	0-0	3	2	0 1	.000
7 Keara Napoli	.000	4-0	0	0	0	0	0	0	0	0	.000	0	0	0	0	.000	0	0	0-0	0	0	0	.000
Totals	.346	28	762	198	264	45	5	46	184	457	.600	96	18	94	3	.428	8	6	39-46	528	193	26	.965
Opponents	.220	28	673	83	148	30	4	11	79	219	.325	58	16	172	3	.296	4	2	15-17	511	173	24	.966

LOB - Team (181), Opp (142). DPs turned - Team (7), Opp (9). IBB - Team (0), Opp (1).

(All games Sorted by Earned run avg)

Player	era	w-I	app gs	cg	sho	sv	ip	h	r	er	bb	so	2b	3b	hr	b/avg	wp	hp	bk s	fa s	ha
25 Carrie Eberle	1.71	15-1	18 15	10	3/2	0	102.1	97	40	25	24	74	15	3	4	.240	8	6	0	1	0
3 Keely Rochard	2.21	9-3	15 13	9	6/1	2	69.2	40	27	22	23	96	11	1	7	.163	2	10	0	3	2
7 Keara Napoli	15.75	0-0	4 0	0	0/2	0	2.2	7	7	6	4	1	2	0	0	.500	1	0	0	0	0
22 Mara Strum	15.75	0-0	1 0	0	0/0	0	1.1	4	9	3	7	1	2	0	0	.444	0	0	0	0	0
Totals	2.23	24-4	28 28	19	11/2	2	176.0	148	83	56	58	172	30	4	11	.220	11	16	0	4	2
Opponents	7.11	4-24	28 28	3	1/0	0	170.1	264	198	173	96	94	45	5	46	.346	18	18	0	8	6

PB - Team (2), L. D	uff 1, M. Lawter 1, Opp	(7). SBA	ATT - C	C. Eberle	(11-	-12), M	. Lawt	er (11	-11),	L. Duff	(4-5), K. Ro	ochard
(4-5).	Player	с	ро	а	е	fld%	dp	sba	csb	sba%	р	b ci	_

										<u></u> 0
			-						-	-
			-		-	-			-	0
					-					0
-			-		-					0
										0
_	_		-		-				-	0
									-	0
84	78		-		0	4	1			0
101	96	3	2	.980	0	11	0	1.000	1	0
77	35	40	2	.974	3	0	0		0	0
31	30	0	1	.968	0	0	0		0	0
67	13	49	5	.925	1	0	0		0	0
13	11	1	1	.923	0	0	0		0	0
97	35	54	8	.918	4	0	0		0	0
29	26	0	3	.897	1	0	0		0	0
4	3	0	1	.750	0	0	0		0	0
0	0	0	0	.000	0	0	0		0	0
0	0	0	0	.000	0	0	0		0	0
0	0	0	0	.000	0	0	0		0	0
0	0	0	0	.000	0	0	0		0	0
0	0	0	0	.000	0	0	0		0	0
0	0	0	0	.000	0	0	0		0	0
0	0	0	0	.000	0	0	0		0	0
0	0	0	0	.000	0	0	0		0	0
747	528	193	26	.965	7	15	2	.882	2	0
708	511	173	24	.966	9	39	7	.848	7	0
			- 🖡 -							
	c 32 31 5 5 1 1 1 6 7 31 6 7 31 6 7 1 3 9 7 2 9 4 0 0 0 0 0 0 0 0 0 0 0 7 4 7	c po 32 3 31 30 5 0 1 1 1 1 169 163 84 78 101 96 77 35 31 30 67 13 13 11 97 35 29 26 4 3 0 0 0 0 0 0 0 0 0 0 0 0 0 0 0 0 0 0 0 0 0 0 0 0 0 0 0 0 0 0 0 0 0 0 0 0 0 0 0 </td <td>c po a 32 3 29 31 30 1 5 3 22 5 0 5 1 1 0 11 1 0 169 163 40 84 78 50 101 96 31 377 35 400 31 30 0 67 13 49 13 11 1 97 35 54 29 26 0 13 11 1 97 35 54 29 26 0 0 0 0 0 0 0 0 0 0 0 0 0 0 0 0 0 0 0 0 0 0 0<td>c po a e 32 3 29 0 31 30 1 0 5 3 2 0 5 0 5 0 1 1 0 0 1 1 0 0 1 1 0 0 11 1 0 0 169 163 4 2 34 78 5 1 101 96 3 2 377 35 40 2 31 30 0 1 67 13 49 5 13 11 1 1 97 35 54 8 29 26 0 3 4 3 0 1 0 0 0 0 0 0 0 0 <</td><td>c po a e fld% 32 3 29 0 1.000 31 30 1 0 1.000 5 3 2 0 1.000 5 3 2 0 1.000 5 0 5 0 1.000 1 1 0 0 1.000 1 1 0 0 1.000 1 1 0 0 1.000 169 163 4 2 .988 84 78 5 1 .988 101 96 3 2 .974 31 30 0 1 .968 67 13 49 5 .925 13 11 1 1 .963 97 35 54 8 .918 29 26 0 .00 .000 <</td><td>cpoaefd%dp3232901.00013130101.000053201.000050501.000011001.000011001.000011001.0000169163442.9880169163402.988017135402.9743313001.968067134955.925113111.92309735548.9184292603.89714301.75000000.000000000.00000000.00<t< td=""><td>cpoaefld%dpsba3232901.00011113130101.0000053201.0000450501.000001011001.0000011001.0000011001.0000016916342.988041019632.9800117735402.97430313001.968006713495.925107335548.918400973503.897100900<td>cpoaefld%dpsbacsb3232901.000111113130101.00000053201.00004150501.000000011001.000000011001.000000016916342.9885000847851.9880411019632.9840007735402.974300313001.9680009735548.91844009735548.918440092603.897110000000.0000000000000000000000.000000001690000000001735548.918.440000</td><td>cpoaefld%dpsbacsbsba%3232901.0001.11119.73130101.00000007.553201.00000007.550501.00000007.511001.0000007.511001.0000007.516916342.98801101.00016916342.98801101.0007735402.9743007.5313001.968101007.5313001.92310007.5313001.96810007.5313001.92310007.5313111.92310007.5333001.92310007.5343001.75310007.535548.91814007.54301.7501000</td><td>$\begin{array}{c ccccccccccccccccccccccccccccccccccc$</td></td></t<></td></td>	c po a 32 3 29 31 30 1 5 3 22 5 0 5 1 1 0 11 1 0 169 163 40 84 78 50 101 96 31 377 35 400 31 30 0 67 13 49 13 11 1 97 35 54 29 26 0 13 11 1 97 35 54 29 26 0 0 0 0 0 0 0 0 0 0 0 0 0 0 0 0 0 0 0 0 0 0 0 <td>c po a e 32 3 29 0 31 30 1 0 5 3 2 0 5 0 5 0 1 1 0 0 1 1 0 0 1 1 0 0 11 1 0 0 169 163 4 2 34 78 5 1 101 96 3 2 377 35 40 2 31 30 0 1 67 13 49 5 13 11 1 1 97 35 54 8 29 26 0 3 4 3 0 1 0 0 0 0 0 0 0 0 <</td> <td>c po a e fld% 32 3 29 0 1.000 31 30 1 0 1.000 5 3 2 0 1.000 5 3 2 0 1.000 5 0 5 0 1.000 1 1 0 0 1.000 1 1 0 0 1.000 1 1 0 0 1.000 169 163 4 2 .988 84 78 5 1 .988 101 96 3 2 .974 31 30 0 1 .968 67 13 49 5 .925 13 11 1 1 .963 97 35 54 8 .918 29 26 0 .00 .000 <</td> <td>cpoaefd%dp3232901.00013130101.000053201.000050501.000011001.000011001.000011001.0000169163442.9880169163402.988017135402.9743313001.968067134955.925113111.92309735548.9184292603.89714301.75000000.000000000.00000000.00<t< td=""><td>cpoaefld%dpsba3232901.00011113130101.0000053201.0000450501.000001011001.0000011001.0000011001.0000016916342.988041019632.9800117735402.97430313001.968006713495.925107335548.918400973503.897100900<td>cpoaefld%dpsbacsb3232901.000111113130101.00000053201.00004150501.000000011001.000000011001.000000016916342.9885000847851.9880411019632.9840007735402.974300313001.9680009735548.91844009735548.918440092603.897110000000.0000000000000000000000.000000001690000000001735548.918.440000</td><td>cpoaefld%dpsbacsbsba%3232901.0001.11119.73130101.00000007.553201.00000007.550501.00000007.511001.0000007.511001.0000007.516916342.98801101.00016916342.98801101.0007735402.9743007.5313001.968101007.5313001.92310007.5313001.96810007.5313001.92310007.5313111.92310007.5333001.92310007.5343001.75310007.535548.91814007.54301.7501000</td><td>$\begin{array}{c ccccccccccccccccccccccccccccccccccc$</td></td></t<></td>	c po a e 32 3 29 0 31 30 1 0 5 3 2 0 5 0 5 0 1 1 0 0 1 1 0 0 1 1 0 0 11 1 0 0 169 163 4 2 34 78 5 1 101 96 3 2 377 35 40 2 31 30 0 1 67 13 49 5 13 11 1 1 97 35 54 8 29 26 0 3 4 3 0 1 0 0 0 0 0 0 0 0 <	c po a e fld% 32 3 29 0 1.000 31 30 1 0 1.000 5 3 2 0 1.000 5 3 2 0 1.000 5 0 5 0 1.000 1 1 0 0 1.000 1 1 0 0 1.000 1 1 0 0 1.000 169 163 4 2 .988 84 78 5 1 .988 101 96 3 2 .974 31 30 0 1 .968 67 13 49 5 .925 13 11 1 1 .963 97 35 54 8 .918 29 26 0 .00 .000 <	cpoaefd%dp3232901.00013130101.000053201.000050501.000011001.000011001.000011001.0000169163442.9880169163402.988017135402.9743313001.968067134955.925113111.92309735548.9184292603.89714301.75000000.000000000.00000000.00 <t< td=""><td>cpoaefld%dpsba3232901.00011113130101.0000053201.0000450501.000001011001.0000011001.0000011001.0000016916342.988041019632.9800117735402.97430313001.968006713495.925107335548.918400973503.897100900<td>cpoaefld%dpsbacsb3232901.000111113130101.00000053201.00004150501.000000011001.000000011001.000000016916342.9885000847851.9880411019632.9840007735402.974300313001.9680009735548.91844009735548.918440092603.897110000000.0000000000000000000000.000000001690000000001735548.918.440000</td><td>cpoaefld%dpsbacsbsba%3232901.0001.11119.73130101.00000007.553201.00000007.550501.00000007.511001.0000007.511001.0000007.516916342.98801101.00016916342.98801101.0007735402.9743007.5313001.968101007.5313001.92310007.5313001.96810007.5313001.92310007.5313111.92310007.5333001.92310007.5343001.75310007.535548.91814007.54301.7501000</td><td>$\begin{array}{c ccccccccccccccccccccccccccccccccccc$</td></td></t<>	cpoaefld%dpsba3232901.00011113130101.0000053201.0000450501.000001011001.0000011001.0000011001.0000016916342.988041019632.9800117735402.97430313001.968006713495.925107335548.918400973503.897100900 <td>cpoaefld%dpsbacsb3232901.000111113130101.00000053201.00004150501.000000011001.000000011001.000000016916342.9885000847851.9880411019632.9840007735402.974300313001.9680009735548.91844009735548.918440092603.897110000000.0000000000000000000000.000000001690000000001735548.918.440000</td> <td>cpoaefld%dpsbacsbsba%3232901.0001.11119.73130101.00000007.553201.00000007.550501.00000007.511001.0000007.511001.0000007.516916342.98801101.00016916342.98801101.0007735402.9743007.5313001.968101007.5313001.92310007.5313001.96810007.5313001.92310007.5313111.92310007.5333001.92310007.5343001.75310007.535548.91814007.54301.7501000</td> <td>$\begin{array}{c ccccccccccccccccccccccccccccccccccc$</td>	cpoaefld%dpsbacsb3232901.000111113130101.00000053201.00004150501.000000011001.000000011001.000000016916342.9885000847851.9880411019632.9840007735402.974300313001.9680009735548.91844009735548.918440092603.897110000000.0000000000000000000000.000000001690000000001735548.918.440000	cpoaefld%dpsbacsbsba%3232901.0001.11119.73130101.00000007.553201.00000007.550501.00000007.511001.0000007.511001.0000007.516916342.98801101.00016916342.98801101.0007735402.9743007.5313001.968101007.5313001.92310007.5313001.96810007.5313001.92310007.5313111.92310007.5333001.92310007.5343001.75310007.535548.91814007.54301.7501000	$\begin{array}{c ccccccccccccccccccccccccccccccccccc$

OVERALL CONFERENCE STATS



2019 VT Softball Conference statistics for Virginia Tech (as of Mar 19, 2019) (Conference games only Sorted by Batting avg)



Record: 5-1 Home: 2-1 Away: 3-0 Conference: 5-1

	I																					
Player	avg	gp-gs	ab	r	h	2b	3b	hr	rbi	tb	slg%	bb	hp	so g	gdp	ob%	sf	sh	sb-att	ро	а	e fld%
28 Grace Chavez	.500	3-0	2	1	1	0	0	1	2	4	2.000	2	0	0	0	.750	0	0	0-0	0	0	0 .000
8 Kelsey Bennett	.375	6-6	16	3	6	1	1	0	0	9	.563	3	0	1	0	.474	0	0	0-0	4	18	1 .957
4 Darby Trull	.368	6-6	19	3	7	1	1	2	7	16	.842	2	0	5	0	.409	1	0	1-1	4	0	0 1.000
2 Jayme Bailey	.357	6-6	14	4	5	0	0	3	7	14	1.000	2	1	0	0	.444	1	1	0-2	59	0	0 1.000
14 Emma Strouth	.294	6-6	17	4	5	0	0	2	7	11	.647	3	0	2	0	.400	0	0	0-0	1	0	0 1.000
20 Sierra Walton	.286	3-2	7	0	2	1	0	0	0	3	.429	0	0	2	0	.286	0	0	0-0	0	0	0 .000
9 Al Velazquez	.263	6-6	19	6	5	0	0	1	4	8	.421	3	1	3	0	.391	0	0	1-1	2	0	1 .667
6 Lauren Duff	.250	3-3	8	0	2	0	0	0	0	2	.250	1	0	1	0	.333	0	0	0-0	9	1	0 1.000
29 Maddi Banks	.214	6-6	14	5	3	0	0	1	1	6	.429	0	0	7	0	.214	0	1	1-1	10	16	0 1.000
25 Carrie Eberle	.167	6-4	6	0	1	0	0	0	0	1	.167	0	0	2	0	.167	0	0	0-0	1	7	0 1.000
18 Mackenzie Lawter	.143	5-5	7	0	1	0	0	0	0	1	.143	0	0	2	0	.143	0	0	0-0	25	1	0 1.000
13 Caitlyn Nolan	.118	6-6	17	3	2	1	0	1	3	6	.353	3	1	4	0	.273	1	0	0-0	5	17	1 .957
11 Cana Davis	.000	3-2	5	0	0	0	0	0	0	0	.000	0	0	3	0	.000	0	0	0-0	0	0	0 .000
16 Meredith Slaw	.000	2-0	2	0	0	0	0	0	0	0	.000	0	0	0	0	.000	0	0	0-0	0	0	0 .000
19 Kinsey Johnson	.000	6-0	0	4	0	0	0	0	0	0	.000	0	0	0	0	.000	0	0	0-0	0	0	0 .000
21 Stacy Kalt	.000	4-0	0	1	0	0	0	0	0	0	.000	0	0	0	0	.000	0	0	1-2	0	0	0 .000
3 Keely Rochard	.000	2-2	0	0	0	0	0	0	0	0	.000	0	0	0	0	.000	0	0	0-0	0	1	0 1.000
Totals	.261	6	153	34	40	4	2	11	31	81	.529	19	3	32	0	.348	3	2	4-7	120	61	3 .984
Opponents	.280	6	157	18	44	10	1	8	18	80	.510	13	2	34	1	.341	1	1	3-4	116	37	5 .968

LOB - Team (30), Opp (36). DPs turned - Team (2), Opp (1). IBB - Team (0), Opp (1).

(Conference games only Sorted by Earned run avg)

Player	era	w-l	app ge	cg	sho	sv	ip	h	r	er	bb	so	2b	3b	hr	b/avg	wp	hp	bk s	sfa s	sha
25 Carrie Eberle	1.60	5-0	6 4	. 4	1/0	0	35.0	32	9	8	8	25	5	1	3	.241	2	2	0	0	0
3 Keely Rochard	12.60	0-1	2 2	0	0/0	0	5.0	12	9	9	5	9	5	0	5	.500	0	0	0	1	1
Totals	2.97	5-1	6 6	2	1/0	0	40.0	44	18	17	13	34	10	1	8	.280	2	2	0	1	1
Opponents	4.89	1-5	6 6	2	0/0	0	38.2	40	34	27	19	32	4	2	11	.261	7	3	0	3	2

PB - Team (0), Opp (3). SBA/ATT - C. Eberle (2-2), K. Rochard (1-2), L. Duff (1-2), M. Lawter (2-2).

Player	c	ро	а	е	fld%	dp	sba	csb	sba%	pb	ci
2 Jayme Bailey	59	59	0	0	1.000	2	0	0		0	0
29 Maddi Banks	26	10	16	0	1.000	1	0	0		0	0
18 Mackenzie Lawter	26	25	1	0	1.000	0	2	0	1.000	0	0
6 Lauren Duff	10	9	1	0	1.000	0	1	1	.500	0	0
25 Carrie Eberle	8	1	7	0	1.000	0	2	0	1.000	0	0
4 Darby Trull	4	4	0	0	1.000	0	0	0		0	0
3 Keely Rochard	1	0	1	0	1.000	0	1	1	.500	0	0
14 Emma Strouth	1	1	0	0	1.000	0	0	0		0	0
13 Caitlyn Nolan	23	5	17	1	.957	2	0	0		0	0
8 Kelsey Bennett	23	4	18	1	.957	0	0	0		0	0
9 Al Velazquez	3	2	0	1	.667	0	0	0		0	0
16 Meredith Slaw	0	0	0	0	.000	0	0	0		0	0
28 Grace Chavez	0	0	0	0	.000	0	0	0		0	0
20 Sierra Walton	0	0	0	0	.000	0	0	0		0	0
11 Cana Davis	0	0	0	0	.000	0	0	0		0	0
21 Stacy Kalt	0	0	0	0	.000	0	0	0		0	0
19 Kinsey Johnson	0	0	0	0	.000	0	0	0		0	0
Totals	184	120	61	3	.984	2	3	1	.750	0	0
Opponents	158	116	37	5	.968	1	4	3	.571	3	0



Jada CRITTENDON OF | 5-1 | r-Fr. Norfolk, Va. Jay-duh



Keara NAPOLI P | 5-6 | So. Alpharetta, Ga. KEER-uh



Caitlyn NOLAN SS | 5-7 | Sr. Bennettsville, S.C.



Stacy KALT U | 5-6 | Fr. Fallon, Nev.



Pete D'AMOUR Head Coach 1st Season Duh-More



Jayme BAILEY U | 5-5 | Fr. Scott Depot, W.Va. JAY-me



Kelsey BENNETT U | 5-5 | Fr. Jefferson, Ga.



Emma STROUTH OF | 5-7 | Sr. Julian, N.C.



Mara STRUM P | 6-1 | Fr. Vinton, Va. Mare-uh



Kirin KUMAR Assistant Coach 1st Season Kier-in



Keely ROCHARD P | 5-8 | So. Williamsburg, Va. **KEY-lee row-SHARD**



AI VELAZQUEZ OF | 5-5 | So. Aurora, Colo.



Meredith SLAW 1B | 5-11 | Fr. Warsaw, Va.



Carrie EBERLE P | 6-0 | Jr. Charlotte, N.C. Eb-er-lee



Doug GILLIS Assistant Coach 1st Season



OF | 5-3 | So. Fort Mill, S.C.



Olivia LATTIN 2B | 5-6 | Sr. Kingston, N.Y.



Mackenzie LAWTER C | 5-5 | So. South Boston, Va.



Grace CHAVEZ C/1B | 5-9 | Fr. Las Vegas, Nev.



Matt GUEMMER Volunteer Assistant Coach 1st Season Gim-mer



Dani HUGNEY IF | 5-4 | Jr. Fairfax Station, Va. HUGH-gknee



Cana DAVIS OF | 5-9 | So. Harrisonburg, Va.



Kinsey JOHNSON OF | 5-9 | Sr. Highland, Md.



Maddi BANKS IF | 5-6 | Fr. Bettendorf, Iowa



Coordinator, Player Development 1st Season





KAY-nuh







Sami FAGAN



Lauren DUFF C | 5-8 | Sr. Chesapeake, Va.



Hannah JONES 1B | 5-6 | Jr. Orange, Va.



Sierra WALTON C | 5-7 | Sr. Des Moines, Iowa See-AIR-uh



Kayleigh ADDINGTON U | 5-7 | So. Lexington, Va.



Whitney DAVIS SHOWALTER Director of Operations 5th Season