## MEN'S BASKETBALL



## #16/15 VIRGINIA TECH

(24-8, 12-6 ACC)

Saint Louis

(23-12, 10-8 A-10)

## **2019 NCAA Tournament**

**SAP Center (17,496)** San Jose, California March 22, 2019





## 2018-19 SCHEDULE

	(=: 0, := 0)		
Date	Opponent	Time	TV
	<b>Hurricane Relief Exhibition</b>	(Lynchburg	g, Va.)
11/4	at Liberty	W	86-70
11/ 9	GARDNER-WEBB (ACCNE)	W	87-59
	Charleston Classic (Charles	ston, S.C.)	
11/15	vs. Ball State (ESPN2)	W	73-64
11/16	vs. Northeastern (ESPN2)	W	88-60
11/18	#23/22 PURDUE (ESPN2)	W	89-83
11/24	ST. FRANCIS (PA) (ACCNE)	W	75-37
	Big Ten/ACC Challenge (Ui	niversity Pa	rk, Pa.)
11/27	at Penn State (ESPN2)	L	62-63

11/2/	at Ferm State (ESFINZ)	L	02-03
	CCSU (ACCNE)	W	94-40
12/5	VMI (ACCNE)	W	89-68
12/ 9	SC STATE (ACCNE)	W	81-44

	<b>Boardwalk Classic (Atlantic</b>	City, N.J.)	
12/15	vs. Washington (ESPNU)	W	73-61
12/19	NC A&T (ACCNE)	W	82-60
12/28	UMES (ACCNE)	W	85-40
1/ 1	NOTRE DAME* (ESPNU)	W	81-66
1/5	BOSTON COLLEGE* (RSN)	W	77-66
1/ 9	at Georgia Tech* (RSN)	W	52-49
1/15	at #4/1Virginia* (Raycom)	L	59-81
1/19	WAKE FOREST* (RSN)	W	87-71
1/21	at #11/12 UNC* (ESPN)	L	82-103
1/26	SYRACUSE* (ESPN)	W	78-56
1/30	at Miami* (ESPN2)	W	82-70
2/ 2	at #23/22 NC State* (Raycom)	W	47-24
2/ 4	#16/17 LOUISVILLE* (ESPN)	L	64-72
2/ 9	at Clemson* (ESPN2)	L	51-59
2/13	GEORGIA TECH* (Raycom)	W	76-68
2/16	at Pittsburgh* (RSN)	W	70-64
2/18	#3/3 VIRGINIA* (ESPN)	L	58-64
2/23	at Notre Dame* (ESPN)	W	67-59
2/26	#3/2 DUKE* (ESPN)	W	77-72
3/5	at #14/13 FSU* (ESPNU)	L	64-73 (OT)
3/8	MIAMI* (ESPN2)	W	84-70

### NCAA East Regional (San Jose, Ca.)

71-56

63-65 (OT)

3/22 vs. Saint Louis truTV 10 pm

3/13 vs. Miami ^ (ESPN/Raycom) W

3/14 vs. #12/13 FSU^ (ESPN/Ray) L

# **HOKIE NOTES**

### **Entering the NCAA Tournament**

The Hokies enter the game 24-8 on the season and were 12-6 in ACC play ... Saint Louis is 23-12 overall and was 10-8 in the Atlantic 10 ... The Hokies are 16th in the AP poll and 15th in the USA Today Coaches poll ... Tech is the 4th seed in the East Region and Saint Louis is the 13th seed ... The games will be played in San Jose, California.

### **Last Game:** #12/13 FSU 65, #16/15 VT 63, OT

The Hokies dropped a heartbreaker, 65-63, in OT to Florida State in the guarterfinal of the 2019 New York Life ACC Tournament in Charlotte ... Terance Mann hit an off-balance runner in the waning seconds to give the Seminoles the win ... Nickeil Alexander-Walker scored 21 points, Kerry Blackshear Jr., had 17 points and Ahmed Hill added 16 points in the loss ... The Hokies outshot FSU and forced them into 17 turnovers, but lost the battle on the glass, 43-30.

### He's Back

Sunday March 17 was a day of big news for the Hokies ... Not only did Tech receive its third consecutive NCAA Tournament bid, the Hokies also received word that senior point guard,

Justin Robinson, had been cleared by the medical staff

to return to action ... Robinson has missed the last 12 games with a left foot injury ... He

is the school's all-time leader in assists and earlier this year set new school single game marks with 13 assists and nine three-point field goals made.

## **ACC Honors KJ & NAW** Kerry Blackshear Jr.

and Nickeil Alexander-Walker have been named to All-ACC teams, in voting by a panel of coaches, media and broadcasters ... Blackshear was named to the second team All-ACC, while Alexander-Walker was named to the third team ... This is the first time either player has been named to an All-ACC team.





Kerry Blackshear



Nickeil Alexander-Walker

# TOP TOPICS

- The Hokies are No. 16 in the AP poll and No. 15 in the USA Today/ Coaches poll
- \* The Hokies are the 4th seed in the East Region of the NCAA Tournament
- This year's 4th seed is the highest in school history
- The Hokies need one victory to tie the school record for wins in a season
- Justin Robinson has been medically cleared to return to action for the Hokies.



### Virginia Tech Hokies

### **Buzz Williams**

Overall: 251-154 (12 years) School: 98-68 (5 years) ACC Record: 44-46 **Home Record:** 66-22

Road Record: 19-34 **Neutral Record:** 13-12 **NCAA Record:** 6-10

# **SOCIAL MEDIA**

Twitter: @hokiesports & @HokiesMBB Instagram: HokiesMBB **Snapchat:** Hokiesports #Hokies

# **BROADCAST**

### Radio

Virginia Tech IMG Sports Network Jon Laaser & Mike Burnop

Sirius: 138 XM: 207 Internet: 974

### TV/Internet

truTV/NCAA.com

Spero Dedes, Steve Smith, Jim Jackson & Ros Gold-Onwude

# **National Radio**

Westwood One

Chris Carrino & Mike Montgomery





<sup>\* -</sup> Atlantic Coast Conference Games

<sup>^ -</sup> ACC Tournament Games



## **MEN'S BASKETBALL**

### Heading to San Jose and the NCAAs

The Hokies will play in the East Regional at the SAP Center in San Jose, California ...
This is Virginia Tech's third consecutive NCAA Tournament appearance and its fourth as a member of the ACC ... This will be the Hokies' first appearance in San Jose ... This will be the Hokies' fourth all-time appearance in the East Regional, and third consecutive ... Tech is 6-10 all-time in NCAA Tournament games.

### This is New

Two years ago, the Hokies made the NCAA Tournament for the first time in 10 years ... Last year made it two in a row ... With this season's bid, Tech will be making an NCAA appearance in three consecutive seasons for the first time in school history ... Buzz Williams has led the Hokies to three NCAA Tournament appearances, second only to Charles Moir, who took Tech to four NCAA Tournaments.

### A New High

The Hokies are the fourth seed in the East Region ... That marks the highest the Hokies have ever been seeded in an NCAA Tournament ... The previous high was a fifth seed in the 2007 tournament.

### They Are the Champions

The Hokies had great success against conference champions this season ... Tech was a combined 6-3 against both tournament and regular season champions from Division I conferences, including a perfect 3-0 against tournament champions ... Although it doesn't count, Tech defeated the ASUN champion, Liberty, in an exhibition game on the Flames' home court.

# **Tournament** ACC (Duke).....

Big South (Gardner-Webb)	1-0
Colonial (Northeastern)	1-0
Regular Season	
ACC (UVa/UNC)	0-3
Big Ten (Purdue)	
Northeast (St. Francis PA)	
PAC 12 (Washington)	1-0

### The Hokies vs. Saint Louis

Tech is 7-1 all-time against the Billikens ... Tech lost the last meeting, 77-71 on Nov. 16, 2017 in Madison Square Garden in the 2K Classic ... The Hokies have never faced Saint Louis in the post-season ... Tech was 6-0 against Saint Louis when both were members of the Metro Conference in the 1980s ... Tech is 0-1 against Saint Louis under **Buzz Williams**.

### The Hokies vs. NCAA Field

Virginia Tech has played 10 teams in the 2019 NCAA Tournament field, the six others from the ACC, plus Northeastern, Washington, Purdue and Gardner-Webb ... Tech is a combined 6-6 in those game ... Tech defeated top East Region seed, Duke this year ... Tech is 1-1 vs. teams in the East Region.

### Do We Know the Way to San Jose?

The Hokies will be making the cross-country trip to San Jose for the first time ... Dallas, Texas is the farthest west Tech has ever played an NCAA Tournament game ... The last time the Hokies played a game in California was two seasons ago, when Tech played in the Wooden Legacy in Anaheim.

### **Buzz in the NCAA Tournament**

This is the eighth time that **Buzz Williams** has led his team to the NCAA Tournament in his 12th season as a head coach ... Williams has also led his teams to two NIT appearances ... Williams is 8-7 all-time in NCAA Tournament competition ... Below is a list of his opponents in NCAA Tournament play:

Alabama	0-1
Butler	1-0
BYU	1-0
Davidson	1-0
Florida	0-1
Miami	1-0
Missouri	0-1
Murray State	1-0
North Carolina	0-1
Syracuse	1-1
Utah State	1-0
Washington	0-1
Wisconsin	0-1
Xavier	1-0

### The Hokies vs. Mississippi State

The Hokies are 7-2 all-time against the Bulldogs ... Tech won the last meeting, 88-57 on Dec. 18, 2010 on Paradise Island, Bahamas in the Battle at Atlantis ... The Hokies have never faced Mississippi State in the post-season.

### The Hokies vs. Liberty

The Hokies are 14-3 all-time against the Flames ... Tech has won the last two meetings, most recently a 73-63 victory on Nov. 19, 2014 in Cassell Coliseum ... The Hokies have never faced Liberty in the post-season ... The Hokies and Flames met this season in an exhibition game to benefit hurricane relief efforts ... Tech won, 86-70, in Lynchburg.

### A More Veteran Group

Entering the 2019 NCAA Tournament, seven Hokies have appeared in an NCAA Tournament game ... Justin Robinson, Kerry Blackshear Jr., Ty Outlaw, Nickeil Alexander-Walker, P.J. Horne, Wabissa Bede and Ahmed Hill have appeared in an NCAA Tournament game during their Virginia Tech careers.

### **Tech on a Neutral Court**

Following the ACC Tournament, Tech is 5-1 in neutral court games this season ... Tech is 10-6 in neutral site games under **Buzz Williams** ... The Hokies are 29-22 in neutral site games since joining the ACC in the 2004-05 season and 32-26 since 2000-01, the season Tech joined the Big East Conference.

### The Hokies vs. The Atlantic 10

The Hokies have never played an Atlantic 10 opponent in the NCAA Tournament, but are 0-1 against teams currently in the league ... In the 1967 tournament, Tech lost to Dayton in the Elite Eight in Evanston, Illinois ... This will be the first A-10 team Tech has played this season ... Tech is now 195-141 all-time against teams currently in the A-10 ... Tech was a member of the Atlantic 10 from 1995-2000.

### **VT in the NCAA Tournament**

Here is a list of Virginia Tech vs. opponents in the NCAA Tournament.

### VT versus...

Alabama	0-1
Dayton	0-1
Illinois	1-0
Indiana	1-1
Indiana State	0-1
Jacksonville	1-0
Kentucky	0-1
Southern Illinois	0-1
Temple	0-1
Toledo	1-0
Villanova	
Western Kentucky	1-0
Western Michigan	
Wisconsin	0-1
Wisconsin-Green Bay	1-0

### otal ......6-1

## **On This Date**


The Hokies are 3-0 all-time on March 22 ... Tech won its last game on this date, a 65-63 win over UConn in Cassell Coliseum in the 2010 NIT. ... All three wins have been in NIT games ... Tech has never played Saint Louis on March 22 ... Tech has never played as a ranked team on this date.







# 2019 NCAA Division I Men's Basketball Championship



First- and second-round sites for March 21 and 23 include Des Moines, Harfford, Jacksonville and Salt Lake City. First- and second-round sites for March 22 and 24 include Columbia, Columbus, San Jose and Tulsa. Regional sites for March 28 and 30 are Anaheim and Louisville. Regional sites for March 29 and 31 are Kansas City and Washington, D.C.

© 2019 National Collegiate Athletic Association. No commercial use without the NCAA's written permission. The NCAA opposes all forms of sports wagering.

# **Our Name, Please**

When referring to Virginia Tech, we ask that you please leave it at that - Virginia Tech ... Virginia Tech University is not now and never has been a name for the school ... The official name of the university is Virginia Polytechnic Institute and State University ... "Vah Tech", VPI, VPI&SU, VPI and SU and Va. Tech are also not recognized names and should not be used ... VT is acceptable as a shortened, agate form ... When referring to the school by its nickname, please use "Hokies" ... Your help in these matters is appreciated.

# STRATEGIC COMMUNICATIONS

### Primary Contact/Request for Interviews Men's Basketball SID

Bill Dyer (540) 231-8852 - office (540) 998-5906 - cell wdyer@vt.edu

### Secondary Contact/Social Media Assistant Director

Lance Dozier (540) 231-1494 - office (507) 993-1898 - cell Lance17@vt.edu

### **VT Media Availability**

Virginia Tech will abide by all media policies of the NCAA Tournament Tournament ... Virginia Tech will practice in the SAP Center from 4:10-4:50 p.m. on Thursday, March 21 ... Prior to the practice, Hokie players will be in the interview room from 3:30-3:45 p.m. and head coach Buzz Williams will be in the interview room from 3:45-4 p.m. ... Following this media period, Virginia Tech players will be available to the media only under prior arrangement or in a post-game situation ... For more information, contact **Bill Dyer**, Associate Director of Strategic Communications and the primary men's basketball contact for the Hokies ... Mr. Dyer will be staying at the team hotel and can be reached on his cell phone or by e-mail.



# **MRGINIA TECH**®

## MEN'S BASKETBALL

## The Hokies This Year

- ✓ The Hokies earned an NCAA bid in three consecutive seasons for the first time in school history.
- ✓ The Hokies won at least 20 games in four consecutive seasons for the first time since a five-year span that ended in 1985-86.
- ✓ The Hokies won at least 10 ACC games in four consecutive seasons for the first time since joining the ACC in 2004.
- ✓ The Hokies won a school-record 12 ACC games this season, surpassing the old mark of 10 ACC wins in a season.
- ✓ The Hokies had a winning road record (5-4) in conference games for the second consecutive season ... The five road wins are tied for the most for a Tech team since joining the ACC. Tech's seven home ACC wins are tied for the most home ACC wins along with the 2016-17, 2015-16 and 2009-10 seasons.
- ✓ The Hokies have defeated a Top 5 team in each of the last four seasons for the first time in school history.
- ✓ The Hokies defeated a Top 5 Duke team at home in each of the last three seasons for the first time.
- ✓ The Hokies earned a first round bye in the ACC

  Tournament for the fourth consecutive season, the first time
  the Hokies have achieved that mark.
- ✓ The Hokies played in three "Big Monday" games for the first time in school history.
- ✓ The Hokies had players win the ACC Player of the Week (Justin Robinson and Nickeil Alexander-Walker) for the first time since joining the ACC in the 2004-05 season.
- ✓ The Hokies placed two players on one of the three All-ACC teams (**Kerry Blackshear Jr.**, 2nd team; **Nickeil Alexander-Walker**, 3rd team) for the first time since 2011.
- ✓ The Hokies placed four players on the All-ACC Academic Men's Basketball team, second-highest number in the league this season.
- ✓ The Hokies earned a 3.22 cumulative grade point average in the first semester, highest in program history.
- ✓ Ty Outlaw received the Bob Bradley Award from the ACC and ACSMA.
- ✓ Buzz Williams won his 250th game as a collegiate head coach.

## The Buzz Williams Era

- ✓ The Hokies have earned an NCAA bid in three consecutive seasons for the first time in school history.
- ✓ The Hokies won at least 20 games in four consecutive seasons for the first time since a five-year span that ended in 1985-86.
- ✓ Over the last five years, the Hokies have won 12 games against ranked teams, the best five-year span in school history.
- ✓ The Hokies join Virginia, Duke and North Carolina as the only schools to win at least 10 ACC games in each of the last four seasons.
- ✓ Over the last four years, the Hokies have won 42 games against ACC teams, tied with Florida State for the fifth-best in the league.
- ✓ Over the last four years, the Hokies have won 87 games, tied for the best four-year span in school history.
- ✓ The Hokies have made it to the post season in each of the last four seasons, the third-longest streak in school history.
- ✓ The Hokies have defeated a Top 5 team in each of the last four seasons for the first time in school history.
- ✓ The Hokies earned a first round bye in the ACC Tournament for the fourth consecutive season, the first time the Hokies have achieved that mark.
- ✓ The Hokies have appeared on national television 79 times in the past five years, including 70 times on ESPN, ESPN2 or ESPNU, the most in school history.
- ✓ The Hokies have placed eight players on the All-ACC Men's Basketball Academic team over the last five years, with a total of 11 recognitions (Devin Wilson was honored three times and Justin Robinson twice).
- ✓ Buzz Williams has won 98 games in his five seasons at Virginia Tech, sixth-best in school history for total wins and the most in a head coach's first five years at Virginia Tech.

## A Lot in a Few

From the opening tip-off at 8 p.m. of the Hokies' game at Virginia on Tuesday, Jan. 15, until the logical conclusion time of North Carolina game (9 p.m.), Tech played three games in the span of 145 hours ... That is not the most games in the shortest span this ACC regular season ... Tech played three games in the span of 121 hours from the tip of the Wednesday, Jan. 30 game at Miami and the conclusion of the Louisville game ... Doing that one hour less was the 120 hours from the tip of the home win over Georgia Tech and the conclusion of the home Virginia game ... All three instances concluding in "Big Monday" games.

# MEN'S BASKETBALL



### **Being Ranked**

The Hokies are currently ranked 16th in the AP poll ... Tech is ranked for the 20th consecutive week (including the preseason poll), the longest streak in preseason and the regular season in school history ... Tech was ranked for 17 consecutive weeks in the 1995-96 season, plus the Final AP Poll of that season.

### The Big 250!

The Hokies defeat Miami, 84-70, on Friday night, March 8, 2019 ... In doing so, **Buzz Williams** earned his 250th career victory ... Williams earned his 200th career win in 2017, in a home win over Boston College ... Williams needs just two wins to reach 100 victories at Virginia Tech.

### **Thank You Seniors**

In the Hokies' 84-70 win on March 8 in the team's Senior Night game, two seniors came up BIG for Tech ... Making their final appearance on Carilion Clinic Court at Cassell Coliseum, both



Ty Outlaw

Ahmed Hill and Ty
Outlaw lit up the arena ...
Outlaw was 5-of-9 from
three-point range, scoring
19 points and Hill was
5-for-5 from three, scoring
17 points ... The duo shot
a combined 61.1 percent
from the field, including
71.4 percent from beyond

71.4 percent from beyond Ahmed Hill the arc ... Justin Robinson got the ceremonial start after missing the last nine games with a foot injury.

### **Big Classroom Honor**

When the ACC announced its 2019 All-Atlantic Coast Conference Academic Men's Basketball team on March 8, four Hokies were on the 25-man team ... Graduate students **Ahmed Hill** and **Justin Robinson**.



Wabissa Bede

along with sophomores **Nickeil Alexander-Walker** and **Wabissa Bede** were honored for their work in the classroom ... Tech's four players on the team is the second-most of any ACC team, trailing only Louisville's six honorees ... This is the second time that Robinson has been named to the team.

### **ACC Tournament Odds & Ends**

In the win over Miami in the ACC Tournament, Tech made 11 three-point field goals, topping the school's previous record for three-pointers in an ACC Tournament game of 10, set two years ago against Wake Forest ... **Kerry Blackshear Jr.'s** double-double was the Hokies' first double-double in an ACC Tournament game since Zach LeDay had 31 points and 15 rebounds in the win over Wake Forest in 2017 ... Tech has had a total of nine double-doubles in ACC Tournament play ... The Hokies' 65-63 overtime loss to Florida State was Tech's first-ever ACC Tournament overtime game.

### **That Makes 3**

The Hokies defeated Miami, 71-56, Wednesday in the ACC Tournament ... This marked the Hokies' third win over the Hurricanes in as many tries this season ... It is the first time Tech has a 3-game season sweep on an opponent since Tech joined the ACC in the 2004-05 season and the first time since Tech beat Southern Miss threes times in the 1982-83 season while a member of the Metro Conference.

### Big Honor on a Big Day

Ty Outlaw was named the recipient of the 13th annual Bob Bradley Spirit and Courage Award from the Atlantic Coast Sports Media Association (ACSMA) and the Atlantic Coast Conference ... A joint venture of the ACC and ACSMA, the Bradley Award is given annually in memory of Bob Bradley, the Hall of Fame sports information director at Clemson University whose positive attitude inspired all who knew him as he battled cancer ... The award goes to an ACC student-athlete, coach, administrator, or other personnel in men's or women's basketball who has overcome significant hardship to contribute to his or her team, or to society as a whole ... The award was presented before the Hokies' game against Miami in the first round of the ACC Tournament ... Outlaw went out and scored 14 points in the Virginia Tech win, going 4-8 from three-point range.

### **Unchartered Territory**

The Hokies finished the regular season 12-6 in ACC action ... That marks the most ACC wins in a season for the Hokies since joining the league in the 2004-05 season ... Tech had won 10 games in an ACC season five times previously, including each of the last three years.

### NAW on Offense vs. MIA

In the win at Miami, **Nickeil Alexander-Walker** scored 25 points, tying his career-high in an ACC game ... For the ninth time this season, Alexander-Walker dropped 20 or more points ... In the home win over the Hurricanes, NAW recorded his first career double-double, with 21 points and 10 rebounds, to go along with eight assists... The Toronto native averaged 19.3 points, 5.7 rebounds and 6.3 assists in the three games against Miami this season.

### KJ Reaches 1,000

Kerry Blackshear Jr., scored his 1,000th career point in the home Virginia game, becoming just the 48th player in Virginia Tech history to reach 1,000 points ... He joins teammates Ahmed Hill and Justin Robinson on the 1,000-career point list at Tech ... He grabbed his 500th career rebound at Clemson ... The Hokies are one of only 11 teams in Division I to boast three players with 1,000 career points ... Blackshear enters the NCAA Tournament in 42nd place in school history with 1,100 career points.

### The Big 24 and 12

The Hokies won their 24th game of the season on March 13, in the ACC Tournament against Miami ... This is the earliest the Hokies have reached the 24-win mark in school history ... The Hokies also won their 12th ACC game in the win over Miami ... This marks the most ACC wins since joining the ACC in the 2004-05 season.

### Virginia Tech Wins in a Season

25 1994-95 25 2009-10 **24 2018-19** 

### **Regular Season Wins**

The Hokies finished the 2018-19 regular season 23-7 overall ... The 23 victories are tied for the most victories in a regular season, tying the 23 regular season wins in the 2009-10 season.

### **Climbing the Lists**

Ahmed Hill is now in 20th place in career scoring at Virginia Tech with 1,434 career points, after passing Deron Washington in the home win over Miami ... Justin Robinson is 24th in career scoring at Virginia Tech with 1,347 points ... Kerry Blackshear Jr. moved into 42nd place with 1,100 points.



## **MEN'S BASKETBALL**

### **More About the Numbers**

With the 24 wins this season, Tech has recorded four consecutive 20-win seasons, second-best in school history ... Tech recorded five consecutive 20-win seasons from the 1981-82 season through the 1985-86 season ... With the 12 conference wins, Tech will have a winning conference record for the fourth consecutive season ... That is the longest such streak since joining the ACC in the 2004-05 season.

### **Getting on Track**

In the win over Saint Francis, **Ty Outlaw** was 5-of-9 from three-point range ... Outlaw entered the game with just four made three-pointers in the first four games ... Outlaw followed that by going 4-of-5 from behind the arc at Penn State and followed that with a 3-of-5 effort in the win over Central Connecticut State ... He was 6-of-12 in the home win over Georgia Tech and 5-9 in the Senior Night win over Miami ... He is 132-of-280 in this Tech career, for 47.1 percent ... He is on track to become the Virginia Tech career leader in three-point percentage, surpassing former teammate Justin Bibbs' record of 42.4 percent.

### Looking in the Mirror

This season, the Hokies had Georgia Tech and Notre Dame as its mirror opponents, along with permanent rivals Virginia and Miami ... Tech finished the regular season 6-2 in those eight games and swept the Yellow Jackets, Fighting Irish and Hurricanes in the process ... Tech added to that with a win over Miami in the second round of the 2019 ACC Tournament.

### **Board Talk**

Virginia Tech grabbed an ACC game season-high of 18 offensive rebounds at Notre Dame ... The last time Tech had more than 18 offensive rebounds in an ACC game was Feb. 27, 2010, when it grabbed 20 offensive rebounds at home against Maryland, in double overtime ... The school record for offensive rebounds in a regulation ACC game is 20, set on Jan. 26, 2008 at Boston College ... Tech grabbed a seasonhigh 49 rebounds at Notre Dame ... The last time Tech grabbed at least 49 rebounds in a non-overtime ACC game was on Feb. 17, 2005, 49 rebounds in a home win over Duke ... The last time the Hokies had more than 49 rebounds in a non-overtime ACC game was on Feb. 26, 2008, 50 rebounds in a road win at Boston College.

### **KJ** in February

Kerry Blackshear Jr. averaged 20.5 points and 9.4 rebounds per game in the month of February ... He scored in double figures in all eight games in February and scored at least 20 points in four straight of the eight games ... Blackshear played all 40 minutes against Duke for just the second time this season and the second time in the past three games.

### Take a 3, Make a 3

Virginia Tech is third nationally and leads the ACC in three-point field goal percentage, at 39.4 percent ... Tech leads the ACC and is 13th nationally in three-point field goals made per game, at 9.6 ... Tech has made at least 10 three-pointers in 17 of the 31 games this season, including a school-record 18 made three-pointers in the win over Central Connecticut State.

### **KJ Doubles**

In the win over Central Connecticut State, Kerry Blackshear Jr. recorded his first double-double of the season, with 12 points and 13 rebounds ... It was the first for the Hokies this season and the first by any Hokie since Justin Robinson had 10 points and 12 assists at Boston College on Jan. 31, 2018 ... With his 23 points and 10 rebounds in the win over Duke, Blackshear now has seven double-doubles this season, including double-doubles in the last three games ... He has six of his double-doubles this season against ACC competition and has 11 double-doubles for his career ... This is the first time a Hokie has had doubledoubles in three consecutive games since Jeff Allen in the 2010-11 season.

### From The Line

The Hokies have made 413 of 545 free throw attempts (75.8 percent) ... Tech shot 78.2 percent from the line in ACC regular season competition, setting a new school record ... This broke the old mark of 75.5 percent set in the 2010-11 season ... The school record for field goal percentage in a season is 75.0 percent in the 1980-81 season ... Tech is second in the ACC in free throw percentage overall and in conference games.

### **Buzz Williams Facts**

**Buzz Williams** has a record of 251-154 in his 12th season as a collegiate head coach ... He is 98-68 at Virginia Tech ... With the 98 wins, Williams is sixth in career wins at Tech.

### More from the Line

Virginia Tech set a season high at Clemson, making 16 of 17 from the line for 94.1, bettering the game at North Carolina, when Tech was 15 of 16 from the line, for 93.8 percent ... The 94.1 percent is the second-highest free throw percentage for the Hokies in an ACC game and the best percentage when attempting at least 15 free throws ... Tech shot 92.3 percent from the line in the regular season finale win over Miami, seventh-best in school history in ACC games ... The free throw percentages of the Clemson, North Carolina and Miami games are in the Hokies' top ten in ACC games ... Tech has made better than 80 percent from the line in 12 games so far this season and seven of its ACC games.

### **Vs. Ranked Teams**

With the loss to No. 12 Florida State in the ACC Tournament, the Hokies are 3-6 against ranked teams this season ... Before the win at NC State, Tech's last previous road win vs. a ranked team was Feb. 10, 2018, when Tech defeated No. 2 Virginia in Charlottesville, 61-60 in overtime ... Before the Duke win, Tech's previous win over a Top 5 team was on Feb. 26, 2018, a 64-63 home win over No. 5 Duke, exactly one year earlier ... The Hokies have now defeated at least one Top 5 ranked team in each of the last four seasons.

### Wins over Top 10 Teams Under Buzz Williams

Feb. 26, 2019	77-72 vs. #3 Duke
Feb. 26, 2018	64-63 vs. #5 Duke
Feb. 10, 2018	61-60 (OT) at #2 UVa
Jan. 22, 2018	80-69 vs. #10 UNC
Dec. 31, 2016	89-75 vs. #5 Duke
March 5, 2016	77-62 vs. #7 Miami
Jan. 4. 2016	70-68 vs. #4 UVa

### **More About 5**

In the record-breaking night against Syracuse, **Justin Robinson** also set a new Tech record for three-point field goals in a game, with nine ... The nine 3s is tied for fourth-best in ACC history ... That breaks the old mark of eight, set two seasons ago against Miami by teammate **Ty Outlaw** ... Robinson's 35 points is also a career-high and is tied for second in Virginia Tech school history for points in an ACC game, trailing on Malcolm Delaney's 37 points against Clemson in 2009 ... The 35 points is tied for the fourth-highest total by an ACC player this season and the nine three-pointers are the most by an ACC player this season.

## MEN'S BASKETBALL



## **Career Double-Doubles**

### 2015-16 Season

Kerry Blackshear Jr. (2)

vs. Lamar (11 pts./10 rebs.\*)

vs. Grambling State (11 pts./12 rebs\*)

### 2016-17 Season

Justin Robinson (1)

at Boston College (13 pts./11 asts.)

### 2017-18 Season

Kerry Blackshear Jr. (2)

vs. The Citadel (22 pts./15 rebs.\*) at Louisville (19 pts./12 rebs.)

### Justin Robinson (2)

vs. Pittsburgh (11 pts./10 asts.) at Boston College (10 pts./12 asts.\*)

# 2018-19 Season

Kerry Blackshear Jr. (8)

vs. South Carolina State (12 pts./13 rebs.)

at Georgia Tech (14 pts./10 rebs.)

at North Carolina (19 pts./17 rebs.\*)

at NC State (13 pts./13 rebs.)

vs. Virginia (23 pts./13 rebs.)

at Notre Dame (22 pts./14 rebs.)

vs. Duke (23 pts./10 rebs.)

vs. Miami (ACCT) (19 pts./10 rebs.)

### Nickeil Alexander-Walker (1)

vs. Miami (21 pts./10 rebs.)

\* - career highs at the time all current players' double-doubles

### **Analytics and All**

As of March 19, the Hokies are ranked 11th by Kenpom.com ... Tech leads the nation in defensive three-point field goals ... **Justin Robinson** is 29th in assist rate ... **Ty Outlaw** is 26th in effective field goal percentage, 29th in three-point percentage and 38th in true shooting percentage.

Def. 3pt. FG	1st
3pt%	8th
Adjusted Off. Eff.	11th
Effective FG%	8th
Raw Off. Eff.	10th
Free Throw%	24th
Assist%	25th
Off. 3pt. Field Goals	28th
Def. Turnover%	27th
Def. FT Rate	24th
Adjusted Def. Eff.	25th

### **NAW** on the Lists

Virginia Tech guard **Nickeil Alexander-Walker** is on the Lute Olson Award and Oscar Robertson Trophy Midseason Watch Lists ... He was named to *The Sporting News*' Midseason All-American third team.

## Career Scoring, I

Here is where **Justin Robinson** and **Ahmed Hill** stand on the all-time scoring list at Virginia
Tech.

### **Career Points**

18. Howard Pardue (1961-64)	1445
19. Shawn Smith (1992-96)	1440
20. Ahmed Hill (2014-present)	1434
21. Deron Washington (2004-08)	1408
22. Glen Combs (1965-68)	1361
23. Carlos Dixon (2000-05)	1348
24. Justin Robinson (2015-present	) 1347

# Career Scoring, II

Here is where **Kerry Blackshear Jr.** stands on the all-time scoring list at Virginia Tech.

### **Career Points**

42.	Kerry Blackshear Jr. (15-present)	.1100
	Brian Chase (1999-2003)	
	Coleman Collins (2003-07)	
39.	Dick Sayre (1947-51)	1165

### **Dishing It Out**

In the home win over Georgia Tech,
Kerry Blackshear Jr., led the Hokies with a
career-high-tying eight assists (also his high
in an ACC game) ... Nickeil AlexanderWalker dished out seven assists that game
... It was the second time this season that
Tech has had two players with at least seven
assists in the same game ... Tech made
its three times this season when NAW had
eight assists and Blackshear added seven
assists in the home win over Miami.

### Assisting for the Score

In the win over Syracuse, Tech assisted on 23 of its 25 made baskets, for 92.0 percent, a new season-high ... In the home win over Miami, the Hokies assisted on 19 of the team's 29 made baskets, for 65.5 percent ... That was the 11th time this season that Tech had assisted on at least 60 percent of their field goals ... Tech has exceeded 70 percent six times this season ... Tech is averaging 60.1 percent for the season on assists per made field goals ... The Syracuse game (92.0) is the highest percentage by an ACC team this season ... Across the Power 6, only two other teams have done so ... Ohio State assisted on 26 of 28 made field goals (92.9 percent) versus UCLA, and Kansas State assisted at a 92-percent clip against Georgia State.

# **Points for Pondering**

**Led VT in Scoring:** Alexander-Walker (14), Blackshear (9), Hill (4), Robinson (3), Wilkins (1), Outlaw (1)

Double Figure Scoring Games: Alexander-Walker (28), Blackshear (23), Hill (21), Robinson (14), Outlaw (12), Wilkins (4), Horne (3), Bede (1)

40-point Games: none

30-39-point Games: Robinson (1)

**20-29-point Games:** Alexander-Walker (11), Blackshear (7), Hill (3), Wilkins (1), Robinson (1),

Outlaw (1)

Led VT in Rebounding: Blackshear (14), Outlaw (8), Alexander-Walker (5), Hill (3), Robinson (2), Wilkins (2), Horne (1), Bede (1)

**Double Figure Rebounding Games:** Blackshear (8), Outlaw (1), Alexander-Walker (1)

**Led VT in Assists:** Alexander-Walker (15), Robinson (13), Bede (4), Blackshear (3), Outlaw (2), Wilkins (1)

**Double Figure Assist Games:** Robinson (1) **Triple-Doubles:** None

**Double-Doubles:** Blackshear (8), Alexander-Walker (1)

Most Points in a Half: 53 (2nd vs. Purdue)
Fewest Points in a Half: 20 (1st at NCSU)
Most Points Allowed in a Half: 44 (1st vs. Purdue and 1st at UVa)

Fewest Points Allowed in a Half: 10 (2nd at NCSU)

Largest Lead: 54 pts. (94-40 vs. CCSU)

Largest Deficit: 25 pts. (at UVa)

Largest Margin of Victory: 54 pts. (94-40 vs. CCSU) Largest Margin of Defeat: 22 pts. (59-81 at UVa) Largest Deficit Overcome in a Victory: 12 pts. (34-22 vs. Purdue)

Largest Lead Lost in a Loss: 14 pts. (29-15 at

Largest Halftime Lead: 28 pts. (50-22 vs. UMES)
Largest Halftime Deficit: 22 pts. (22-44 at UVa)
Largest Halftime Deficit Overcome in a Victory:
8 pts. (36-44 vs. Purdue)

Largest Halftime Lead Lost in a Loss: 14 pts. (33-19 at Florida State)

Average Margin of Victory: 18.8 ppv Average Margin of Defeat: 9.6 ppl Average Margin: +11.93

Average Margin:

### **Now Boarding**

**Ty Outlaw**, who missed last season with a knee injury, averaged 2.8 rebounds per game in the 2016-17 season, but has increased that to 5.2 boards per game this year ... He grabbed a career-high 11 rebounds against VMI and an ACC-game high nine rebounds at Pitt ... Outlaw had 93 rebounds in all of the 2016-17 season; he has 165 so far this season, second-most on the team.



## MEN'S BASKETBALL

# **Top Individual Performances**

	IIA TECH
Points	
35	Justin Robinson vs. Syracuse
29	Kerry Blackshear Jr., at Pitt
25	Nickeil Alexander-Walker vs. Purdue
25	Nickeil Alexander-Walker vs. BC
25	Nickeil Alexander-Walker at Miami
24	Ahmed Hill vs. CCSU
24	Nickeil Alexander-Walker vs. Washington
24	Nickeil Alexander-Walker vs. Wake Forest
23	Justin Robinson vs. Purdue
23	Ahmed Hill vs. Purdue
23	Kerry Blackshear Jr. vs. Virginia
23	Kerry Blackshear Jr. vs. Duke
22	Kerry Blackshear Jr. at Notre Dame
21	Nickeil Alexander-Walker vs. G-W
21	Isaiah Wilkins vs. G-W
21	
	Nickeil Alexander-Walker vs. Ball State
21	Kerry Blackshear Jr. vs. Notre Dame
21	Kerry Blackshear Jr. vs. Louisville
21	Nickeil Alexander-Walker vs. Miami
21	Nickeil Alexander-Walker vs. FSU (AT)
20	Nickeil Alexander-Walker vs. NU
20	Nickeil Alexander-Walker vs. NC A&T
20	Ahmed Hill vs. UMES
20	Kerry Blackshear Jr. vs. BC
20	Ty Outlaw vs. Georgia Tech
Rebound	ds
17	Kerry Blackshear Jr. at UNC
14	Kerry Blackshear Jr. at Notre Dame
13	Kerry Blackshear Jr. vs. SCSU
13	Kerry Blackshear Jr. at NCSU
13	Kerry Blackshear Jr. vs. Virginia
11	Ty Outlaw vs. VMI
10	Kerry Blackshear Jr. at Georgia Tech
10	Kerry Blackshear Jr. vs. Duke
10	Nickeil Alexander-Walker vs. Miami
10	Kerry Blackshear Jr. vs. FSU (ACCT)
Assists	nony Blackonear 31. vo. 1 00 (1001)
13	Justin Robinson vs. CCSU
8	Justin Robinson vs. G-W
8	Justin Robinson vs. Notre Dame
8	Justin Robinson vs. Syracuse
_	,
8	Nickeil Alexander-Walker vs. Syracuse
8	Kerry Blackshear Jr. vs. Georgia Tech
8	Nickeil Alexander-Walker vs. Miami
7	five times
Steals	
6	Nickeil Alexander-Walker at Miami
4	10 times
Blocks	
4	Kerry Blackshear Jr. vs. Wake Forest
3	Kerry Blackshear Jr. vs Louisville
3	Ty Outlaw vs. Georgia Tech

## More 20s

eight times

This season, Tech players had 25 games of at least 20 points, including **Justin Robinson**'s 35-point performance against Syracuse ... Opposing players had a combined 10 such games, none more than 30 points.

### **OPPONENTS**

Points	
28	Prondon Childrens Walsa Forest
26 26	Brandon Childress, Wake Forest
23	Carsen Edwards, Purdue
23 22	Kyle Guy, UVa (H) Shelton Mitchell, Clemson
22	
21	Michael Devoe, Georgia Tech (H) Tayler Persons, Ball State
21	Garrett Gilkeson, VMI
21	De'Andre Hunter, UVa (A)
21	RJ Barrett, Duke
20	Jose Alvarado, Georgia Tech (A)
Rebound	, , ,
12	Wyatt Walker, NCSU
11	Anthony Lawrence II, Miami (H)
11	Anthony Lawrence II, Miami (ACCT)
10	John Mooney, Notre Dame (H)
10	John Mooney, Notre Dame (A)
Assists	,
12	Ty Jerome, UVa (A)
9	Chris Lykes, Miami (H)
7	Carsen Edwards, Purdue
7	Prentiss Hubb, Notre Dame (A)
7	Chris Lykes, Miami (ACCT)
6	Kameron Langley, NC A&T
6	Christen Cunningham, Louisville
6	Ty Jerome, UVa (H)
5	eight times
Steals	
4	Matisse Thybulle, Washington
4	Frank Howard, Syracuse
4	Marcquise Reed, Clemson
3	eight times
Blocks	
7	Elijah Thomas, Clemson
4	Juwan Durham, Notre Dame
3	Deion Bute, CCSU
3 3	Javin DeLaurier, Duke
	Mfiondu Kabengele, FSU (ACCT)
2	12 times

# **Compare & Contrast**

VT		SLU
74.0	Points	67.1
62.1	Points Allowed	63.7
47.5%	FG%	41.8%
40.6%	FG% Defense	40.9%
39.4%	3FG%	30.8%
33.2%	3FG% Defense	31.4%
75.8%	FT%	59.8%
32.6	Rebounds	39.7
+2.7	Rebound Margin	+6.5
15.3	Assists	13.0
11.4	Turnovers	12.7
6.7	Steals	7.1
2.3	Blocks	4.1

## **ACC Players of the Week**

Nov. 19	Nickeil Alexander-Walker
Jan. 27	Justin Robinson
Feb. 3	Nickeil Alexander-Walker

## The Hokies When...

Leading at the half:	
Trailing at the half:	
Tied at the half:	0-0
Playing Overtime:	0-2
Shooting 50% or better:	12-0
Shooting between 40-49.9%:	9-6
Shooting less than 40%:	3-2
Opponents shoot 50% or better:	1-1
Opponents shoot less than 50%:	23-6
VT outrebounds its opponent:	17-2
Opponent outrebounds VT:	9-5
Teams are tied in rebounds:	
VT shoots 70% FT or better:	18-5
VT shoots less than 70% FT:	6-3
Scoring less than 50 points:	
Scoring 50-59 points:	
Scoring 60-69 points:	1-4
Scoring 70-79 points:	
Scoring 80-89 points:	
Scoring 90 or points:	1-0
Allowing less than 30 points:	
Allowing 30-39 points:	
Allowing 40-49 points:	
Allowing 50-59 points:	
Allowing 60-69 points:	
Allowing 70-79 points:	
Allowing 80-89 points:	
Allowing 90 or more points:	
Game decided by 1-4 points or OT:	1-2
Game decided by 5-10 points:	6-4
Game decided by 11+ points:	17-2
Playing in the morning:	
Playing at night:	12-6
Playing in the afternoon:	
Playing on Monday:	
Playing on Tuesday:	
Playing on Wednesday:	
Playing on Thursday:	
Playing on Friday:	
Playing on Saturday:	
Playing on Sunday:	
Playing in November:	
Playing in December	
Playing in January	
Playing in February	
Playing in March	

### More on KJ's Rebounds

Kerry Blackshear Jr., had 17 rebounds at North Carolina on Jan. 21 ... That is the third-highest rebounds in an ACC regular season game in school history ... Jeff Allen had 19 rebounds at Boston College on Feb. 5, 2011 and Coleman Collins had 18 rebounds in a win over Duke on Feb. 17, 2005 in Cassell Coliseum ... The 17 rebounds marks the first time a Hokie has had more than 15 rebounds in an ACC game in more than five years.

## MEN'S BASKETBALL



### **Much Improved**

**Nickeil Alexander-Walker** is fifth-best among ACC players in improved scoring average from last year to this year ... The sophomore averaged 10.7 points per game as a freshman and is currently at 16.6 ppg, for an increase of 5.8 points per game ... He is the only listed player to have averaged double figures last season.

### Winning Low

When the Hokies defeated NC State, 47-24, it marked the fewest points for the Hokies in an ACC regular season victory since defeating Virginia, 47-45 in Charlottesville on Jan. 22, 2012, which ties this game for the fewest points in an ACC win for the Hokies.

### A New All-Time Leader

Justin Robinson has become the all-time leader in career assists at Virginia Tech ... He now has 551 career assists ... Robinson averages 4.5 assists per game in his career and is averaging 5.2 assists per game this season ... He is first among active ACC players in career assists.

### **New Tech Record**

In the win over Central Connecticut State, **Justin Robinson** dished out a career-high 13 assists, breaking the old school mark of 12 assists in a game, most recently set by Robinson at Boston College last season ... Others with 12 assists in a game include Dave Sensibaugh, Bimbo Coles and Troy Manns ... It is the fourth time he has had double figures in assists in a game ... Robinson accomplished the feat in just 28 minutes of action.

### **Tech in NCAA Stats**

As of March 19, the Hokies are ninth nationally in three-point field goal percentage, 11th in scoring defense, 19th in scoring margin, 22nd in free throw percentage and tied for 28th in three-point field goals per game.

### **Good Months**

Virginia Tech finished 6-2 in January ... This marks the first month since joining the ACC in the 2004-05 season that the Hokies have won six ACC games ... Tech finished 5-3 in February ... Tech has won at least five games in every month it has played at least seven games this season.

### Duke and Feb. 26

The win over No. 3 Duke on Feb. 26 was the second consecutive year and the fourth time overall that the Hokies and Blue Devils have met on Feb. 26 ... Tech won last year's game, 64-63, in Cassell Coliseum, when Duke was ranked fifth in the AP poll ... The meeting before that on Feb. 26 was a 64-60 Virginia Tech win over top-ranked Duke in Cassell Coliseum in 2011 ... Duke defeated Virginia Tech, 23-16, on Feb. 26, 1913.

### Fridays & Saturdays

The Hokies are 8-1 in games played on Saturdays this season, including a 6-1 mark in ACC games on Saturdays ... The Hokies are 4-0 on Fridays this year (1-0 in ACC play) ... That 6-1 ACC Saturday mark includes a 4-1 road Saturday record.

### North of 80

Virginia Tech defeated Miami, 82-70, in Coral Gables on Jan. 30 ... The 82 points are the most for the Hokies in an ACC road win since Tech downed Boston College, 85-80, in overtime 364 days earlier ... It is the most points scored in a non-overtime ACC road game since Tech defeated Wake Forest in Winston-Salem, 83-75 on Jan. 10, 2018.

### KJ Likes Playing the Panthers

Kerry Blackshear Jr., scored 29 points and grabbed nine rebounds in Tech's win at Pitt ... The 29 points were two off his career high, set last season in a win over.....Pitt ... In the last two seasons, he is averaging 30.0 points and 6.5 rebounds against Pitt.

### Ah, Youth

Isaiah Wilkins is the 10th-youngest player in Division I basketball this season and the fourthyoungest among Power 6 players ... Wilkins was born on September 29, 2000.



Isaiah Wilkins

### **More About Wilkins**

Isaiah Wilkins was 5-of-7 from three-point range in the win over Gardner-Webb ... That is the most three-pointers in a game by a Virginia Tech freshman since Justin Bibbs was 5-of-6 from three-point range in a win over Miami of Ohio in the 2014-15 season ... The school record for three-pointers in a game by a freshman at Virginia Tech is six, by Carlos Dixon against High Point on Dec. 30, 2000.

### Where It Counts the Most

While the Hokies have gotten off to a great start on the court, their fall semester in the class room was even better ... Ten Hokies recorded at least a 3.00 grade point average, as the team recorded a 3.22 overall GPA, the best semester in program history ... Two Hokies, Ty Outlaw and Ahmed Hill entered the semester with their undergraduate degrees and two more, Kerry Blackshear Jr., and Justin Robinson, completed their requirements for graduation and will walk in Spring 2019 ceremonies.

### Home is Where the Wins Are

Since **Buzz Williams** arrived in Blacksburg, Tech is 66-22 (.750) in Cassell Coliseum and 57-13 (.814) since the beginning of the 2015-16 season ... Tech has won a school-record 24 consecutive home non-conference regular season games.

### Take-Aways from 1st Miami Game

In the Hokies' win at Miami, **Nickeil Alexander-Walker** tied a school-record for steals in an ACC game, with six ... It was also NAW's career-high in the category ... He is the seventh Hokie with six steals in an ACC game and the first since 2008.

### The 40s

Virginia Tech has held its opponents to less than 50 points six times this season, for the first time since the 2007-08 season ... Tech opponents are averaging 60.2 points per game this season.

### Call It a Comeback

In the win last season over No. 5 Duke, the Hokies came back from a 15-point first half deficit ... It was the second-largest deficit Tech overcame, as the Hokies fought back from a 16-point second half deficit at Ole Miss ... Tech's ACC record for largest comeback victory is 18 points, in a 91-87 overtime win over NC State on Feb. 8, 2009 in Cassell Coliseum ... Tech's largest comefrom-behind victory this season is 12 points against No. 23/22 Purdue.

### 530 and Counting

Tech has now hit a three-point field goal in 530 consecutive games ... Since the three-point arc was added for the 1986-87 season, the Hokies have hit at least one three in all but three games ... The last time Tech did not record a three-point field goal in a game was at Providence on Feb. 1, 2003.



# MEN'S BASKETBALL

### That's a TO

Virginia Tech forced Gardner-Webb into 29 turnovers in the season-opener, the most under **Buzz Williams** ... The 29 forced turnovers are the most by a Tech team since forcing UNCG into 29 turnovers on Nov. 21, 2010 in Greensboro ... The last time the Hokies forced 30-or-more turnovers in a game was 35 against Maryland-Eastern Shore on Nov. 23, 2004 in Cassell Coliseum ... The school record is 37 forced turnovers, twice, most recently against VMI in 1983.

### **Pomp and a Neat Circumstance**

When the Hokies tipped off at Georgia Tech in January, Tech starters were a rather unique group ... Four of the five starters, **Ty Outlaw, Ahmed Hill, Kerry Blackshear Jr.**, and **Justin Robinson** had all completed their requirements for graduation.

### **Sharing is Good**

Virginia Tech recorded a season-high 28 assists on 36 made baskets in the win over Central Connecticut State ... Tech has had 20-or-more assists seven times this season, plus four more games of 19 assists.

### **Working Overtime**

The overtime loss to Florida State in the ACC Tournament was the Hokies' second overtime game of the season (the OT loss at Florida State on March 5 was the first) ... Tech is now 68-51 overall in overtime games and 8-5 in overtime games under **Buzz Williams** ... Tech is 30-11 in home overtime games and 18-9 in overtime in ACC games ... Tech is 29-26 in road overtime games.

### **Non-Con Slate**

The Hokies finished with an 11-1 non-conference record ... This is the third consecutive season the Hokies have won 11 non-conference games ... The 11-1 is tied for the best-ever for 12 games for the Hokies since becoming a "Power 6" team in the 2000-01 season.

### **Big Week for NAW**

In leading the Hokies to the title, **Nickeil Alexander-Walker** was named the Most
Valuable Player, joining teammate **Justin Robinson** on the all-tournament team ...
On Monday, Nov. 19, Alexander-Walker was named the ACC Player of the Week for the first time in his career ... His 25 points in the win over Purdue was his second-highest career point total.

# This Week's Rankings

Here are the major rankings for this week. (as of March 19, 2018)

AP poll	16th
USA Today Coches poll	15th
NCAA NET	11th
CBSSports.com Top 25 and 1	15th
NBC Sports	16th
KenPom.com	11th
Jeff Sagarin	12th
ESPN BPI	11th

# **Vs. Conferences**

ACC REGULAR SEASON	12-6
ACC Tournament	1-1
Big South (Gardner-Webb)	1-0
Big Ten (Purdue, Penn State)	1-1
Colonial (Northeastern)	1-0
MAC (Ball State)	1-0
MEAC (SCSU, NC A&T, UMES)	3-0
Northeast (St. Francis PA, CCSU)	2-0
Pac 12 (Washington)	1-0
Southern (VMI)	1-0
Total	24-8

## **Hokies' Non-Con**

The Hokies' 11 non-conference wins in the last three seasons are tied for the best at Virginia Tech since the ACC went to an 18-game conference schedule beginning with the 2012-13 season.

2018-19	11-1
2017-18	11-2
2016-17	11-1
2015-16	8-5
2014-15	8-5
2013-14	7-5
2012-13	9-4

# **Coming Next Year**

Virginia Tech has announced the signing of four players to NLIs ... Joining the Hokies in Fall 2019 will be **Andre Gordon**, a 6-2 guard from Sidney, Ohio; **Yavuz Gultekin**, a 6-7 forward from Bel Air, Maryland, **Anthony Harris**, a 6-3 guard from Woodbridge, Virginia and **Emanuel Miller**, 6-6 forward from Toronto, Canada.

## **ACC Things**

In conference games, **Kerry Blackshear Jr.** was the only ACC player to be in the top 10 in scoring, rebounding and field goal percentage ... **Nickeil Alexander-Walker** was the only ACC player in the top 10 of scoring, assists and steals.

# Carilion Clinic Court at Cassell Coliseum

### 602 in the Cassell

After the win over Miami, the Hokies have a 602-196 overall record in Cassell Coliseum, for a .754 winning percentage ... The win over Florida State in 2011 was the 500th victory in Cassell and the win over Georgia Tech this season was the 600th victory in the building ... Tech was 14-2 this season on its home court.

### Most Wins in a Season in Cassell Coliseum

17-2	2009-10
16-1	1982-83
15-2	2016-17*
14-0	1975-76
14-1	1994-95
14-2	2018-19*
14-3	2007-08
14-4	2017-18*
14-5	2015-16*
* - Under	Buzz William

### **Selling Out the Cassell**

Virginia Tech ACC home games against UVa, Wake Forest, Syracuse, Duke, Louisville, Georgia Tech and Miami sold out this season ... Earlier this season, the CCSU game was a sell out ... The Hokies sold out nine games in the 2017-18 season, including seven of the nine home ACC games, a mark equaled this season.

### **About Attendance**

Virginia Tech has increased percentage of capacity in each of the last four seasons ... Tech ranked seventh in percent of capacity in the ACC last season at 83 percent ... The year before, the Hokies were eighth at 76 percent ... This past season, the Hokies had an average attendance of 7,678, up from 7,476 the year before and 5,744 in the 2014-15 season ... Tech is second in average attendance growth in the ACC over the past four seasons, with a 34 percent increase in attendance, trailing only Miami ... Season ticket sales increased by more than 1,000 last season and has a 62 percent increase in sales in the past four seasons ... Tech had an all-time high of 6,107 season tickets sold last season ... Tech is averaging 8,237 in Cassell Coliseum this season and 8,882 for the nine home ACC games.

## MEN'S BASKETBALL



# 2018-19 Roster

No.	Name	POS	HT	WT	CL	HOMETOWN	HS/OTHER
1	Isaiah Wilkins	G	6-3	230	Fr.	Winston-Salem, N.C.	Mount Tabor
3	Wabissa Bede	G	6-1	195	So.	North Andover, Mass.	Cushing Academy
4	Nickeil Alexander-Walker	G/F	6-5	205	So.	Toronto, Canada	Hamilton Heights Christian Acad.
5	Justin Robinson	G	6-1	195	Sr.	Manassas, Va.	St. James School (Md.)
10	Jonathan Kabongo	G	6-4	195	Fr.	Toronto, Canada	Thornlea Secondary
11	Brendan Palmer	G	6-3	190	Fr.	Lewisville, N.C.	Forsyth Country Day
13	Ahmed Hill	G	6-5	210	Gr.	Augusta, Ga.	Aquinas
14	P.J. Horne	F	6-5	230	So.	Tifton, Ga.	Tift County
21	Landers Nolley II	G/F	6-7	230	Fr.	Fairburn, Ga.	Langston Hughes
23	Tyrece Radford	G	6-2	195	Fr.	Baton Rouge, La.	McKinley
24	Kerry Blackshear Jr.	F	6-10	250	r-Jr.	Orlando, Fla.	Maynard Evans
42	Ty Outlaw	G/F	6-6	220	Gr.	Roxboro, N.C.	Person County/Lee College

### **Coaching Staff**

Head Coach: Buzz Williams (Oklahoma City, 1994)

Assistant Coaches: Jamie McNeilly (New Orleans, 2007), Christian Webster (Harvard, 2013), Devin Johnson (New Orleans, 2008)

Director of Basketball Operations: Lyle Wolf (Transylvania, 2010)

Director of Basketball Administration: Baylie Stous (Wichita State, 2015)
Director of Recruiting Operations: Josh Chambers (Virginia Tech, 2014)
Special Assistant to the Head Coach: Dale Layer (Eckerd, 1980)
Director of Player Personnel: Ryan Nadeau (Michigan State, 2016)
Asst. AD Strength & Conditioning: David Jackson (Virginia Tech, 1997)

Asst. AD Sports Medicine: Eddie Benion (Missouri, 1995)

# **2018-19 Starters**

Robinson, Alexander-Walker, Hill, Bede, Blackshear	8-3
Robinson, Alexander-Walker, Hill, Outlaw, Blackshear	6-0
Alexander-Walker, Bede, Hill, Outlaw, Blackshear	6-5
Robinson, Alexander-Walker, Hill, Horne, Blackshear	2-0
Wilkins, Alexander-Walker, Hill, Horne, Blackshear	1-0
Robinson, Bede, Hill, Horne, Blackshear	1-0

# Virginia Tech Pronunciation Guide

Nickeil Alexander-Walker	nuh-KEEL
Wabissa Bede	wa-BEE-sah BEE-dee
Ahmed Hill	uh-MED
Jonathan Kabongo	kuh-BONGO
Landers Nolley II	NAH-lee
Tyrece Radford	TIE-reese
Cassell Coliseum	Castle
Carilion Court	cuh-RILL-yun
Eddie Benion	BEN-yun
Baylie Stous	rhymes with HOUSE
Ryan Nadeau	

## **Buzz's Bunch**

Buzz's Bunch is a non-profit organization that Coach Buzz Williams created eight years ago when he was first named head coach at Marquette University.

Buzz's Bunch is a way to bring together children with disabilities and help them to fall in love with the game of basketball. Since its creation, the group has evolved into so much more. Buzz's Bunch members create some unforgettable relationships and memories. Most of all, every player, coach, or staff member feels lucky to learn from these members and be touched by them.

Being a Buzz's Bunch member includes an invitation to a camp over the summer, which includes spending time with the team and staff, lunch and a free t-shirt. Additionally, there is a Buzz's Bunch calendar at the beginning of the year and another event over the winter. The team tries to keep in touch

with members throughout the year and the organization changes with time as new opportunities exist.

For more information, contact info@buzzsbunch.com or log-on to http://coachbuzzwilliams.com/buzzsbunch/





## MEN'S BASKETBALL

# The Last Time...

Tech scored 100 points and won: 103-79, vs. Washington, 11-17-17

Tech scored 100 points and lost: 100-104 2OT vs. Maryland, 2-27-10

Tech played in overtime: 63-65, OT, vs. Florida State (ACC Tournament), 3-14-19

Tech played in consecutive overtime games: 82-77 vs. UAB, 11-28-15 & 79-81 vs. Northwestern, 12-1-15

Tech played 2 OT: 80-78, 2OT, vs. Virginia, 2-12-17

Tech played 3 OT: 86-90 at WVU, 2-2-83

Tech scored 100+ points: 103-79 vs. Washington, 11-17-17

Tech scored 90-99 points: 94-40 vs. Central Connecticut State, 12-1-18

Tech scored 80-89 points: 84-70 vs. Miami, 3-8-19

Tech scored 70-79 points: 71-56 vs. Miami (ACC Tournament), 3-13-19

Tech scored 60-69 points: 63-65, OT, vs. Florida State (ACC Tournament), 3-14-19

Tech scored 50-59 points: 58-64 vs. Virginia, 2-18-19 Tech scored 40-49 points: 47-24 at NC State, 2-2-19

Tech scored 30-39 points: 33-43 at East Carolina, 2-18-67 Tech scored 20-29 points: 27-40 at McGuire Hospital, 2-2-46

Tech scored 10-19 points: 16-45 at Virginia, 1-30-39

Tech scored less than 10 points: 9-29 vs. North Carolina, 1-12-35 Tech allowed 100+ points: 82-103 at North Carolina, 1-21-19 Tech allowed 90-99 points: 82-91 vs. Florida State, 1-20-18 Tech allowed 80-89 points: 59-81 at Virginia, 1-15-19

Tech allowed 70-79 points: 84-70 vs. Miami, 3-8-19

Tech allowed 60-69 points: 63-65, OT, vs. Florida State (ACC Tournament), 3-14-19

Tech allowed 50-59 points: 71-56 vs. Miami (ACC Tournament), 3-13-19

Tech allowed 40-49 points: 52-49 at Georgia Tech, 1-9-19 Tech allowed 30-39 points: 75-37 vs. Saint Francis, 11-24-18

Tech allowed 20-29 points: 47-24 at NC State, 2-2-19

Tech allowed 10-19 points: 60-19 vs. Lynchburg College, 1-9-46 Tech allowed less than 10 points: 28-9 vs. Hampden-Sydney, 1-17-23

Tech scored at least 60 points in a half: 66, 2nd half, vs. The Citadel, 11-12-17

Largest margin of victory: 83 points vs. Randolph Macon Academy, 87-4, 1-10-1911 Largest margin of victory in an ACC game: 29 points vs. Wake Forest, 94-65, 1-15-11

A Tech player recorded a triple-double: Chris Clarke (13 pts./12 rebs./10 ast.) vs. The Citadel, 12-17-16

Two Tech players recorded double-doubles in a game: Kerry Blackshear Jr. (22 pts./15 rebs.) & Chris Clarke (15 pts./10 rebs.) vs. The Citadel, 11-12-17

Two Tech players recorded double-doubles in consecutive games: vs. UNC, ACC Tournament, 3-13-09 and vs. Duquesne, NIT, 3-18-09

Tech player had five or more steals: Manny Atkins (5) vs. Mount St. Mary's, 1-2-11

Tech player had 10 or more assists in a game: Justin Robinson (13) vs. Central Connecticut State, 12-1-18

Tech player had 20 or more rebounds in a game: Jeff Allen (21) vs. Longwood, 12-14-08

Two Tech players had double figures in rebounds: Kerry Blackshear Jr. (15 rebs.) & Chris Clarke (10 rebs.) vs. The Citadel, 11-12-17

Two Tech players had five or more assists: Nickeil Alexander-Walker (6) & Wabissa Bede (5) vs. Miami (ACC Tournament), 3-13-19

Three Tech players had five or more assists: Chris Clarke (10) Justin Robinson (6), Seth Allen (6) vs. The Citadel, 12-17-16

Four Tech players had five or more assists: Kerry Blackshear (8), Devin Wilson (7), Justin Robinson (7), Chris Clarke (5) vs. The Citadel, 11-12-17 Two Tech players scored 20 or more points: Nickeil Alexander-Walker (25 points) & Kerry Blackshear Jr. (20 points) vs. Boston College, 1-5-19

Three Tech players scored 20 or more points: Nickeil Alexander-Walker (25 points), Ahmed Hill (23 points) and Justin Robinson (23 points)

vs. Purdue, 11-18-18

Same two Tech players scored 20 or more points in consecutive games: Nickeil Alexander-Walker & Kerry Blackshear Jr., 11-10 & 11-12-17 Tech freshman scored 20 or more points in a game: 21, Isaiah Wilkins, vs. Gardner-Webb, 11-9-18

Two Tech freshmen scored in double figures in a game: Nickeil Alexander-Walker (24 points) & P.J. Horne (10 points) vs. Detroit Mercy, 11-10-17





# The Last Time...

Three Tech freshmen scored in double figures in a game: Ahmed Hill (11 pts.), Jalen Hudson (23 pts.) & Justin Bibbs (10 pts.) vs. Duke, 2-25-15

Tech player scored 30-39 points in a game: 35, Justin Robinson vs. Syracuse, 1-26-19

Tech player scored 40-49 points in a game: 41, Dorenzo Hudson vs. Seton Hall, 1-2-10

Tech player scored 50+ points in a game: 51, Bimbo Coles vs. Southern Miss., 2-6-88

Tech defeated a ranked opponent on the road: 47-24 at No. 23/22 NC State, 2-2-19

Tech defeated a ranked opponent at home: 77-72 vs. No. 3/2 Duke, 2-26-19

Tech defeated a ranked opponent on a neutral court: 89-83, vs. No. 23 Purdue, 11-18-18, TD Arena, Charleston, S.C.

Tech defeated a defending national champion: 80-69 vs. North Carolina, 1-22-18

Tech player had consecutive double-doubles: Kerry Blackshear Jr., 2-18-19, 2-23-19 & 2-26-19

Tech player had three consecutive double-doubles: Kerry Blackshear Jr., 2-18-19, 2-23-19 & 2-26-19

Tech freshman had consecutive double-doubles: Kerry Blackshear Jr., 12-13-15 & 12-19-15

Tech player had seven consecutive double-doubles: Jeff Allen, 1-25-11, 1-30-11, 2-2-11, 2-5-11, 2-13-11, 2-15-11 & 2-19-11

Tech held opponent without a double-figure scorer: 65-47 vs. Miami, ACC Tournament, 3-12-09

No Tech player scored in double figures: 41-57 vs. Temple, 2-25-96

Tech had six players score in double figures: at Boston College, 2-25-17

Tech had seven players score in double figures: vs. The Citadel, 12-17-16

Tech did not make a three-point field goal: at Providence, 2-1-03

Tech's opponent did not make a three-point field goal: at NC State, 2-10-10

Tech did not shoot a free throw in the first half: at Miami, 12-8-13

Tech did not shoot a free throw in the second half: vs. Virginia, 12-5-10

Tech allowed a triple-double: Dennis Smith Jr. (27 pts., 11 rebs., 11 assists), at NCSU, 1-4-17

Tech held an opponent under 10 points in a half: 9 points, vs. Eastern Michigan, 12-22-11

Tech held an opponent under 20 points in a half: 10 pts., at NC State, 2-2-19

Tech had double-figures in blocked shots: 13, 87-82, vs. West Virginia, 11-12-13

Tech came back from a double-figure deficit to win: 12 pts. vs. No. 23 Purdue, 11-18-18

Lost a double-digit lead: 14 points at Florida State, 3-7-18

Tech led by 20-or-more points at half time of a game: 26 pts., vs. Central Connecticut State, 12-1-18

Tech had a walk-on score in double figures: Christian Beyer, 13 pts., vs. Alabama A&M, 12-14-14

Tech had 20-29 assists in a game: 20, vs. Georgia Tech, 2-13-19

Tech had 30-or-more assists: 36, vs. The Citadel, 11-12-17

Tech won a neutral court game: 73-61 vs. Washington (Atlantic City, NJ), 12-15-18

Tech held a team under 20 percent from the field: 16.7%, at NC State, 2-2-19

## **Drive for 25**

The Virginia Tech Athletics Department announced the "Drive for 25" campaign two years ago seeking to increase membership in the Virginia Tech Athletic Fund (aka the "Hokie Club") to 25,000 members ... If it reaches this goal, the Hokie Club – currently at approximately 16,000 members – would be the largest athletics fundraising group in the ACC ... The clubs at Clemson and Florida State were just shy of 25,000 members during the previous academic year ... Former Virginia Tech head football coach **Frank Beamer** is the spokesperson for the Drive for 25 ......For more information, go to: www.DriveFor25.com.





## MEN'S BASKETBALL



# Head Coach Buzz Williams

Buzz Williams has proven that hard work, determination and an eye for details are key aspects in building an elite-level collegiate basketball program. The head coach of the men's squad is in his fifth season in Blacksburg and has the Hokies poised to continue their growth as a program in the toughest conference in college basketball. He and his staff take a simplistic, yet very effective approach – "Get Better."

Though his program has earned growing acclaim nationally, Williams does not focus on such external praise. He wakes up every morning with a sense of purpose to make the Hokies the best that they can be.

On Jan. 29, 2017, the Hokies defeated Boston College, 85-79, to give Williams his 200th career victory. On March 8, 2019, the Hokies defeated Miami, 84-70, to give Williams his 250th career win. Both games were in Cassell Coliseum.

Now in his 12th season as a collegiate head coach, Williams has an overall record of 251-154. Williams has compiled a 98-68 record, now in his fifth season in Blacksburg.

To cap off the 2017-18 season, the Hokies made a second consecutive NCAA Tournament appearance, the first time the school could claim that in more than three decades. The Hokies finished the season 21-12 overall and 10-8 in the ACC. Tech made it three consecutive 20-win season and three consecutive 10-win ACC seasons.

The Hokies took care of business in the regular season. They defeated four nationally-ranked teams for the first time in school history, including three wins against top 10 programs. The Hokies also finished 11-2 in the nonconference regular season slate.

The 2016-17 season was their most successful season in the last decade. Tech finished the season 22-11 overall and earned its first NCAA Tournament bid since 2007. Tech was 10-8 in the ACC regular season for the second consecutive season. The Hokies claimed three top 25 victories against ACC foes and finished with an impressive 11-1 record in non-conference regular season action.

Williams led the Hokies through

many of the usual obstacles that beset college basketball programs each season. Injuries were one such obstacle, but the Hokies weathered the injuries and continued to achieve. Towards the end of the season, with just a handful of healthy bodies, Tech thrived and earned its at-large NCAA Tournament berth through its efforts.

In his second season, the Hokies were one of the most improved teams in the Atlantic Coast Conference and the NCAA. Predicted, once again, to reside near the bottom of the league standings, the Hokies finished with a 20-15 overall record under Williams, including a 10-8 mark in the ACC. Tech advanced to the second round of the 2016 NIT, defeating Princeton at home in overtime before falling at BYU two days later.

In his inaugural season at Virginia Tech, Williams led the Hokies to an 11-22 overall record. He began building the culture that would allow the Hokies to enjoy future successes. The team went a long ways toward establishing an identity – one predicated on hard work, accountability both on and off the court and playing with a tough, competitive nature.

Recruiting is the lifeblood of any intercollegiate athletics program, and Williams has led the Hokies to new



# MEN'S BASKETBALL





Williams came to Virginia Tech following six seasons as the head coach of the Marquette Golden Eagles. At Marquette, he had a record of 139-69 and led the team to five NCAA Tournament appearances, including a trip to the regional finals in the 2012-13 season – the same season that the team won the Big East Conference regular-season title. Williams led the Golden Eagles to a 69-39 Big East Conference record during his time in Milwaukee. During Williams' tenure, six Marquette players made it to the NBA.

Williams was an assistant at Marquette during the 2007-08 season. MU concluded the year 25-10 and advanced to the second round of the NCAA Tournament for the first time since 2003.

His coaching career has included stints as an assistant, associate head and head coach. He has been at the NCAA Division I level for 21 seasons, and 2018-19 will mark his 12th campaign as a head coach. Williams has recruited and coached more than 20 players who have earned all-conference accolades, including two league Players of the Year, two conference Freshmen of the Year and four Associated Press All-Americans.

Williams arrived in Milwaukee after serving for one season as the head coach at the University of New

Orleans. He guided the Privateers to a 14-win campaign in 2006-07. His roster featured Bo McCalebb, the Sun Belt Conference Player of the Year. **UNO** claimed fourth place in the Sun Belt's Western Division and advanced to the league tournament quarterfinals. The squad claimed as many victories on the road that season

as it had in the previous three seasons combined. His recruiting class for the 2007-08 season was ranked in the top 50 nationally by HoopScoopOnline.com.

Prior to UNO, Williams served as an assistant coach and recruiting coordinator at Texas A&M for two seasons (2004-05 and 2005-06) under head coach Billy Gillispie. Both of his recruiting classes with the Aggies were ranked among the best in the nation and featured some of the top-ranked talent at the prep level. The squad made its first NCAA Tournament appearance in

25 years in 2005-06. The previous team posted the top turnaround in the nation, improving its win total in 2004-05 by 14 games compared to 2003-04.

Williams spent four seasons (2000-01 through 2003-04) at Colorado State, where he served as an assistant the first three seasons before being promoted to associate head coach in 2003-04. Two of his recruiting classes were ranked among the 40 best in the nation, including the 2003 group, which was tabbed No. 1 in the Mountain West Conference. Colorado State made its first NCAA Tournament appearance in 13 years during his tenure, and HoopScoopOnline.com named him one of the top assistants in the country.

The Van Alstyne, Texas, native was previously an assistant at Northwestern State (1999-2000), Texas A&M-Kingsville (1998-99) and Texas-Arlington (1994-98). He earned a bachelor's degree in kinesiology from Oklahoma City University in 1994 before completing his master's work in the same field at Texas A&M-Kingsville in 1999.

Williams is married to the former Corey Norman and the couple have two daughters, Zera and Addyson, and two sons, Calvin and Mason.





# MEN'S BASKETBALL



Isaiah Wilkins G - Fr. - 6-3- Winston-Salem, N.C.



Wabissa Bede G - So. - 6-1- North Andover, Mass.



Nickeil Alexander-Walker G - So. - 6-5- Toronto, Canada



Justin Robinson G - Sr. - 6-2- Manassas, Va.



Jonathan Kabongo G - Fr. - 6-4- Toronto, Canada



Brendan Palmer G - Fr. - 6-3- Lewisville, N.C.



Ahmed Hill G - Gr. - 6-5- Augusta, Ga.



P.J. Horne F - So. - 6-6- Tifton, Ga.



Landers Nolley II G/F - Fr. - 6-7 - Fairburn, Ga.



Tyrece Radford G -Fr. - 6-2- Baton Rouge, La.



Kerry Blackshear Jr. F - r-Jr. - 6-10 - Orlando, Fla.



Ty Outlaw G/F - Gr. - 6-6- Roxboro, N.C.



Buzz Williams Head Coach



Jamie McNeilly Assistant Coach



Christian Webster Assistant Coach



Devin Johnson Assistant Coach



Lyle Wolf Dir., Basketball Operations

### MEN'S BASKETBALL



# ISAIAH WILKINS

Freshman • Guard • 6-3 • 230
Winston-Salem, N.C. • Mount Tabor

				Tota	ıl	3-Pointers		Free throws		Rebounds									
Opponent	Date	gs	min	fg-fga	pct	3fg-fga	pct	ft-fta	pct	off	def	tot	avg	pf	а	t/o	blk	stl	pts
GARDNER-WEBB	11/09/18		27	7-10	.700	5-7	.714	2-2	1.000	2	1	3	3.0	0	1	0	0	1	21
vs Ball State	11/15/18		22	1-5	.200	0-4	.000	0-0	.000	0	5	5	4.0	1	1	0	0	0	2
vs Northeastern	11/16/18		14	2-4	.500	1-2	.500	0-0	.000	1	0	1	3.0	1	1	0	2	0	5
vs Purdue	11/18/18		4	0-1	.000	0-0	.000	0-0	.000	0	0	0	2.3	1	1	0	0	0	0
SAINT FRANCIS (PA)	11/24/18		13	2-4	.500	1-2	.500	3-4	.750	3	5	8	3.4	2	1	2	0	0	8
CENTRAL CONN. ST.	12/01/18	*	18	3-4	.750	1-2	.500	1-2	.500	0	2	2	3.2	1	0	0	0	1	8
VMI	12/05/18		16	5-7	.714	1-3	.333	2-3	.667	1	1	2	3.0	1	2	1	0	1	13
SOUTH CAROLINA ST.	12/09/18		19	1-4	.250	1-2	.500	1-2	.500	3	0	3	3.0	2	1	1	0	2	4
vs Washington	12/15/18		15	1-6	.167	1-3	.333	0-0	.000	2	2	4	3.1	0	3	2	0	0	3
N.C. A&T	12/19/18		18	0-2	.000	0-0	.000	2-2	1.000	0	0	0	2.8	1	0	1	0	0	2
UMES	12/28/18		16	1-1	1.000	0-0	.000	3-4	.750	1	1	2	2.7	1	1	0	0	0	5
NOTRE DAME	01/01/19		3	0-0	.000	0-0	.000	0-0	.000	0	0	0	2.5	0	0	0	0	0	0
BOSTON COLLEGE	01/05/19		6	1-2	.500	1-1	1.000	0-0	.000	1	0	1	2.4	1	0	2	0	0	3
at Georgia Tech	01/09/19		10	1-3	.333	1-2	.500	0-0	.000	0	0	0	2.2	0	0	0	0	0	3
at Virginia	01/15/19		3	0-2	.000	0-1	.000	0-0	.000	0	0	0	2.1	1	0	0	0	0	0
WAKE FOREST	01/19/19		11	3-5	.600	0-2	.000	0-0	.000	0	1	1	2.0	1	1	1	0	2	6
at North Carolina	01/21/19		13	1-1	1.000	0-0	.000	0-0	.000	0	1	1	1.9	0	0	0	0	1	2
SYRACUSE	01/26/19		14	3-4	.750	0-0	.000	0-0	.000	0	2	2	1.9	2	1	1	0	1	6
at Miami (FL)	01/30/19		16	1-1	1.000	0-0	.000	0-0	.000	0	2	2	1.9	0	0	0	0	1	2
at NC State	02/02/19		17	1-2	.500	1-1	1.000	2-4	.500	3	4	7	2.2	2	0	1	0	0	5
LOUISVILLE	02/04/19		12	2-2	1.000	1-1	1.000	0-0	.000	0	1	1	2.1	5	0	1	0	1	5
at Clemson	02/09/19		14	0-5	.000	0-1	.000	0-0	.000	2	1	3	2.2	3	0	1	0	0	0
GEORGIA TECH	02/13/19		28	3-6	.500	2-3	.667	1-1	1.000	4	2	6	2.3	3	2	1	0	0	9
at Pitt	02/16/19		16	1-3	.333	1-3	.333	0-0	.000	0	1	1	2.3	2	0	0	0	0	3
VIRGINIA	02/18/19		7	1-1	1.000	0-0	.000	0-0	.000	0	0	0	2.2	0	0	0	0	1	2
at Notre Dame	02/23/19		16	2-3	.667	1-1	1.000	3-4	.750	4	3	7	2.4	0	0	2	0	1	8
DUKE	02/26/19		17	2-4	.500	0-1	.000	0-0	.000	0	1	1	2.3	1	0	0	0	1	4
at Florida State	03/05/19		12	0-0	.000	0-0	.000	0-0	.000	1	2	3	2.4	1	0	0	0	1	0
MIAMI (FL)	03/08/19		20	5-7	.714	1-3	.333	0-0	.000	2	0	2	2.3	1	0	2	0	0	11
vs Miami (FL)	03/13/19		22	3-6	.500	2-4	.500	2-2	1.000	0	3	3	2.4	2	0	1	0	1	10
vs Florida St.	03/14/19		21	2-6	.333	0-2	.000	1-1	1.000	0	3	3	2.4	1	1	0	0	1	5
Totals		1	460	55-111	.495	22-51	.431	23-31	.742	30	44	74	2.4	37	17	20	2	17	155

2018-19: Tallied five points, three rebounds, a block and an assist against No. 12/13 Florida State in the quarterfinals of the ACC Tournament ... Scored in double figures for the second straight game for the first time of his career, posting 10 points, three rebounds and a steal versus Miami (Fla.) in the second round of the ACC Tournament ... Played arguably his best ACC game versus Miami (Fla.), tallying an ACC-high 11 points and two rebounds in 20 minutes off the bench ... Was on the floor in 12 minutes off the bench at No. 14/13 Florida State, collecting three rebounds and a steal ... Tallied four points, one rebound a steal versus No. 3/2 Duke ... Scored his second-most point in an ACC game (8) at Notre Dame, while posting an ACC-high three made free throws and tied an ACC-high seven rebounds ... Swiped a steal and made a layup as time expired at halftime against No. 3/3 Virginia ... Hit a 3-pointer and pulled down a rebound at Pitt ... Racked up his most points in an ACC game and his most since Dec. 5, posting nine points, including an ACC-best two 3-pointers, six rebounds and two assists versus Georgia Tech ... Grabbed three rebounds at Clemson in 14 minutes off the bench ... Tallied five points, one rebound and a steal against No. 16/17 Louisville ... Pulled down his most rebounds in an ACC game with seven, including three offensive, at No. 23/22 NC State, while scoring five points and making two free throws for the first time in a league game ... Played in 16 minutes off the bench, tallying a steal at mid-court which led to a transition layup at Miami (Fla.) ... Had six points and grabbed two rebounds against Syracuse ... Chipped in two points, one rebound and a steal at North Carolina ... Posted six points, one rebound, one assist and an ACC-best two steals ... Came off the bench for three minutes at in-state rival Virginia ... Played 10 minutes off the bench, making a 3-pointer against Georgia Tech ... Scored his first points in an ACC game, hitting a 3-pointer in the corner versus Boston College ... Played for three minutes off the bench against Notre Dame ... Scored five points, pulled down one rebound and dished out an assist versus Maryland Eastern Shore ... Made two free throws against North Carolina A&T ... Posted three points, four rebounds and a career-high three assists versus Washington ... Registered four points, three rebounds, one assist and a career-high two steals against South Carolina State ... Dropped the second-most points of his career versus VMI, pouring in 13 while chipping in two rebounds, two assists and a steal ... Earned the first start of his career against Central Connecticut State, registering eight points and two rebounds ... Scored eight points in just 13 minutes of action versus St. Francis (Pa.), while pulling down a career-high eight rebounds ... Tallied five points, one rebound, an assist and two blocks against Northeastern ... Collected two points, five rebounds and an assist versus Ball State ... Opened the season with a career-high 21 points on 7-of-10 shooting with five triples, as well as three rebounds, one assist and one steal against Gardner-Webb.

#1



### **CAREER HIGHS**

**Points** 

Career 21 vs Gardner-Webb (11/9/18) ACC 11 vs Miami (Fla.) (3/8/19)

**Minutes Played** 

Career 28 vs Georgia Tech (2/13/19) ACC 28 vs Georgia Tech (2/13/19)

**Field Goals Made** 

Career 7 vs Gardner-Webb (11/9/18) ACC 5 vs Miami (Fla.) (3/8/19)

**Field Goal Attempts** 

Career 10 vs Gardner-Webb (11/9/18) ACC 7 vs Miami (Fla.) (3/8/19)

3-PT Field Goals Made

 Career
 5 vs Gardner-Webb (11/19/18)

 ACC
 2 vs Georgia Tech (2/13/19)

**3-PT Field Goal Attempts** 

Career 7 vs Gardner-Webb (11/9/18) ACC 3, 3x, last vs Miami (Fla.) (3/8/19)

Free Throws Made

Career 3, 3x, last at Notre Dame (2/23/19) ACC 3 at Notre Dame (2/23/19)

**Free Throw Attempts** 

Career 4, 2x, last vs UMES (12/28/18) ACC 4, 2x, last at Notre Dame (2/23/19)

Rebounds

Career 8 vs St. Francis (Pa.) (11/24/18) ACC 7, 2x, last at Notre Dame (2/23/19)

Assists

Career 3 vs Washington (12/15/18) ACC 2 vs Georgia Tech (2/13/19)

**Blocks** 

Career 2 vs Northeastern (11/16/18)

ACC

Steals

Career 2, 2x, last vs Wake Forest (1/19/19) ACC 2 at Wake Forest (1/19/19)

		1	Total		3-Point	:	F-Throw	rs	Rebounds									Scori	ng	
Season	gp-gs	min/avg	fg-fga	pct	fg-fga	pct	ft-fta	pct	off	def	tot	avg	pf	fo	ast	to	blk	stl	pts	avg
2018-19	31-1	460/14.8	55-111	.495	22-51	.431	23-31	.742	30	44	74	2.4	37	1	17	20	2	17	155	5.0
TOTAL	31-1	460/14.8	55-111	.495	22-51	.431	23-31	.742	30	44	74	2.4	37	1	17	20	2	17	155	5.0



MEN'S BASKETBALL

# **WABISSA BEDE**

Sophomore • Guard • 6-1 • 195 North Andover, Mass. • Cushing Academy

				Tota	ı	3-Poin	ters	Free th	rows		Rebou	nds							
Opponent	Date	gs	min	fg-fga	pct	3fg-fga	pct	ft-fta	pct	off	def	tot	avg	pf	а	t/o	blk	stl	pts
GARDNER-WEBB	11/09/18		16	1-4	.250	0-2	.000	0-2	.000	0	2	2	2.0	3	3	1	0	4	2
vs Ball State	11/15/18	*	18	2-4	.500	2-3	.667	0-0	.000	1	2	3	2.5	2	1	0	0	0	6
vs Northeastern	11/16/18	*	29	3-4	.750	2-2	1.000	0-0	.000	0	3	3	2.7	1	3	0	0	1	8
vs Purdue	11/18/18	*	19	0-3	.000	0-3	.000	0-0	.000	1	1	2	2.5	3	3	1	0	0	0
SAINT FRANCIS (PA)	11/24/18	*	24	0-4	.000	0-3	.000	0-0	.000	0	2	2	2.4	0	3	2	0	0	0
at Penn State	11/27/18	*	11	0-0	.000	0-0	.000	0-0	.000	0	1	1	2.2	1	3	0	0	1	0
CENTRAL CONN. ST.	12/01/18		18	3-3	1.000	2-2	1.000	0-0	.000	1	2	3	2.3	1	2	0	0	1	8
VMI	12/05/18		19	3-6	.500	1-3	.333	0-0	.000	0	3	3	2.4	2	0	0	0	0	7
SOUTH CAROLINA ST.	12/09/18		16	0-0	.000	0-0	.000	0-0	.000	0	1	1	2.2	1	0	1	0	1	0
vs Washington	12/15/18		12	1-2	.500	0-1	.000	0-0	.000	0	1	1	2.1	1	0	1	0	0	2
N.C. A&T	12/19/18		15	1-4	.250	0-1	.000	0-0	.000	0	0	0	1.9	0	0	1	0	0	2
UMES	12/28/18	*	34	5-6	.833	4-4	1.000	0-0	.000	0	7	7	2.3	2	6	3	0	1	14
NOTRE DAME	01/01/19	*	22	1-2	.500	1-2	.500	0-0	.000	0	0	0	2.2	0	3	0	0	0	3
BOSTON COLLEGE	01/05/19	*	30	1-4	.250	1-3	.333	0-0	.000	0	3	3	2.2	2	3	0	0	2	3
at Georgia Tech	01/09/19		13	0-1	.000	0-1	.000	0-0	.000	0	1	1	2.1	3	1	0	0	1	0
at Virginia	01/15/19	*	33	0-1	.000	0-0	.000	0-0	.000	0	3	3	2.2	0	1	2	1	3	0
WAKE FOREST	01/19/19		26	1-1	1.000	1-1	1.000	2-2	1.000	0	1	1	2.1	3	5	1	0	0	5
at North Carolina	01/21/19	*	23	1-3	.333	0-1	.000	0-0	.000	0	1	1	2.1	2	2	3	0	0	2
SYRACUSE	01/26/19	*	18	0-1	.000	0-1	.000	0-0	.000	0	2	2	2.1	1	0	1	0	2	0
at Miami (FL)	01/30/19	*	37	3-3	1.000	1-1	1.000	0-1	.000	0	1	1	2.0	2	2	4	0	1	7
at NC State	02/02/19	*	40	3-5	.600	3-4	.750	0-0	.000	0	3	3	2.0	3	2	1	0	4	9
LOUISVILLE	02/04/19	*	38	0-2	.000	0-1	.000	0-0	.000	1	3	4	2.1	1	5	1	0	0	0
at Clemson	02/09/19	*	39	0-7	.000	0-2	.000	0-0	.000	1	5	6	2.3	1	3	1	0	4	0
GEORGIA TECH	02/13/19	*	19	1-1	1.000	0-0	.000	0-0	.000	0	2	2	2.3	4	1	2	0	0	2
at Pitt	02/16/19	*	33	1-4	.250	0-2	.000	0-2	.000	0	1	1	2.2	3	7	3	1	2	2
VIRGINIA	02/18/19	*	19	0-4	.000	0-3	.000	0-0	.000	0	1	1	2.2	3	3	0	0	0	0
at Notre Dame	02/23/19	*	35	2-7	.286	0-3	.000	2-2	1.000	1	7	8	2.4	2	3	2	0	3	6
DUKE	02/26/19	*	32	2-7	.286	2-5	.400	2-2	1.000	0	2	2	2.4	2	2	1	0	1	8
at Florida State	03/05/19	*	41	3-8	.375	0-4	.000	0-0	.000	0	8	8	2.6	2	3	0	0	1	6
MIAMI (FL)	03/08/19		25	3-4	.750	0-1	.000	0-0	.000	0	0	0	2.5	2	2	0	0	2	6
vs Miami (FL)	03/13/19	*	32	3-4	.750	0-0	.000	0-0	.000	1	1	2	2.5	2	5	1	1	1	6
vs Florida St.	03/14/19	*	32	1-5	.200	0-1	.000	0-0	.000	0	3	3	2.5	2	2	1	0	0	2
Totals		23	818	45-114	.395	20-60	.333	6-11	.545	7	73	80	2.5	57	79	34	3	36	116

2018-19: Had two points, three rebounds and two assists versus No. 12/13 Florida State in the guarterfinals of the ACC Tournament ... Collected six points, two rebounds, five assists, one block and a steal against Miami (Fla.) in the second round of the ACC Tournament ... Recorded six points, two assists and two steals versus Miami (Fla.) ... Tallied six points, tied a career-high eight rebounds and three assists at No. 14/13 Florida State ... Posted eight points, two rebounds, two assists and a steal versus No. 3/2 Duke ... Collected six points, a career-high eight rebounds, three assists and three steals at Notre Dame ... Distributed three assists and pulled down a rebound against No. 3/3 Virginia ... Dished out a career-high seven assists at Pitt, while hitting a floater as time expired at halftime and tallying one rebound, a block and two steals ... Chipped in two points, two rebounds and an assist versus Georgia Tech ... Swiped four steals for the second time in his last three games, while pulling down six rebounds and three assists at Clemson ... Had five assists and pulled down four rebounds against No. 16/17 Louisville ... Has posted back-to-back ACC best in scoring, turning in nine points, three rebounds, two assists and tied a career-high four steals at No. 23/22 NC State ... Scored his most points in ACC play in his career at the time, racking up seven while grabbing a board and dished out two assists at Miami (Fla.) ... Had two rebounds and two steals against Syracuse . Posted two points, one rebound and two assists at North Carolina ... Delivered five points, one rebound and five assists versus Wake Forest ... Swiped three steals and pulled down three rebounds at in-state rival Virginia ... Grabbed a rebound, dished out an assist and swiped a steal against Georgia Tech ... Guarded and held preseason first-team All-ACC guard Ky Bowman of Boston College to 14 points on 4-of-14 shooting, including only one made field goal in the second half ... Also chipped in three points, three rebounds and three assists against the Eagles ... Tallied three points and three assists versus Notre Dame ... Dropped a career-high 14 points on 5-of-6 shooting, including a perfect 4 for 4 from downtown, as well as seven rebounds and six assists against Maryland Eastern Shore ... Scored two points versus North Carolina A&T ... Had two points and one rebound against Washington ... Grabbed a rebound and swiped a steal versus South Carolina State ... Tallied seven points against VMI, while also owning three rebounds ... Had eight points on two triples and a bucket while collecting three rebounds, two assists and a steal versus Central Connecticut State ... Collected three assists and chipped in a rebound and a steal against Penn State ... Registered two rebounds and three assists versus St. Francis (Pa.) ... Posted two rebounds and three assists against No. 23/22 Purdue ... Tallied eight points, three rebounds and three assists versus Northeastern ... Collected six points, three rebounds and an assist against Ball State ... Recorded two points, two rebounds, three assists and a career-high four steals versus Gardner-Webb in the season opener.

#3



### **CAREER HIGHS**

**Points** 

Career 14 vs UMES (12/28/18) ACC 9 at No. 23 NC State (2/2/19)

**Minutes Played** 

Career 41 at No. 14 Florida State (3/5/19) ACC 41 at No. 14 Florida State (3/5/19)

Field Goals Made

Career 5 vs UMES (12/28/18)

ACC 3, 3x, last at No. 14 Florida State (3/5/19)

**Field Goal Attempts** 

Career 8 at No. 14 Florida State (3/5/19) ACC 8 at No. 14 Florida State (3/5/19)

3-PT Field Goals Made

Career 4 vs UMES (12/28/18) ACC 3 at No. 23 NC State (2/2/19)

**3-PT Field Goal Attempts** 

Career 5 vs. No. 3 Duke (2/26/19) ACC 5 vs. No. 3 Duke (2/26/19)

**Free Throws Made** 

Career 6 vs Houston Baptist (11/21/17) ACC 2, 3x, last vs. No. 3 Duke (2/26/19)

Free Throw Attempts

Career 6 vs Houston Baptist (11/21/17) ACC 2, 5x, last vs. No. 3 Duke (2/26/19)

Rebounds

Career 8, 2x, last at No. 14 Florida State (3/5/19) ACC 8, 2x, last at No. 14 Florida State (3/5/19)

Assists

Career 7 at Pitt (2/16/19) ACC 7 at Pitt (2/16/19)

**Blocks** 

Career 2 vs The Citadel (11/12/17) ACC 1 at No. 4 Virginia (1/15/19)

Steals

Career 4, 2x, last at No. 23 NC State (2/2/19) ACC 4, 2x, last at Clemson (2/9/19)

			Total		3-Point		F-Throw	s		Rebo	ounds								Scori	ng
Season	gp-gs	min/avg	fg-fga	pct	fg-fga	pct	ft-fta	pct	off	def	tot	avg	pf	fo	ast	to	blk	stl	pts	avg
2017-18	28-0	233/8.3	25-51	.490	9-17	.529	11-18	.611	4	20	24	0.9	27	1	23	9	3	7	70	2.5
2018-19	32-23	818/25.6	45-114	.395	20-60	.333	6-11	.545	7	73	80	2.5	57	0	79	34	3	36	116	3.6
TOTAL	60-23	1051/17.5	70-165	.424	29-77	.377	17-29	.586	11	93	104	1.7	84	1	102	43	6	43	186	3.1

## MEN'S BASKETBALL



# NICKEIL ALEXANDER-WALKER #4

Sophomore • Guard • 6-5 • 210
Toronto, Canada. • Hamilton Heights Academy

				Total		3-Poin	ters	Free thi	rows		Rebou	ınds							
Opponent	Date	gs	min	fg-fga	pct	3fg-fga	pct	ft-fta	pct	off	def	tot	avg	pf	а	t/o	blk	stl	pts
GARDNER-WEBB	11/09/18	*	34	8-15	.533	1-4	.250	4-4	1.000	1	5	6	6.0	3	5	3	1	4	21
vs Ball State	11/15/18	*	38	9-15	.600	2-5	.400	1-1	1.000	1	5	6	6.0	1	3	1	0	1	21
vs Northeastern	11/16/18	*	32	8-17	.471	3-7	.429	1-1	1.000	0	4	4	5.3	3	7	0	1	4	20
vs Purdue	11/18/18	*	40	10-17	.588	2-4	.500	3-3	1.000	1	6	7	5.8	1	3	4	1	1	25
SAINT FRANCIS (PA)	11/24/18	*	30	3-7	.429	2-5	.400	3-4	.750	0	4	4	5.4	1	4	1	1	2	11
at Penn State	11/27/18	*	40	5-11	.455	1-3	.333	2-4	.500	0	4	4	5.2	2	3	2	0	3	13
CENTRAL CONN. ST.	12/01/18	*	24	5-8	.625	3-5	.600	1-2	.500	0	4	4	5.0	2	4	4	0	1	14
VMI	12/05/18	*	25	5-10	.500	1-1	1.000	4-5	.800	1	1	2	4.6	0	3	2	0	1	15
SOUTH CAROLINA ST.	12/09/18	*	29	8-11	.727	3-5	.600	0-0	.000	0	4	4	4.6	4	4	2	1	4	19
vs Washington	12/15/18	*	26	9-14	.643	2-4	.500	4-4	1.000	2	1	3	4.4	3	3	3	0	2	24
N.C. A&T	12/19/18	*	32	8-14	.571	2-4	.500	2-3	.667	0	3	3	4.3	2	3	3	1	4	20
NOTRE DAME	01/01/19	*	32	7-8	.875	1-1	1.000	2-3	.667	0	4	4	4.3	3	2	2	0	2	17
BOSTON COLLEGE	01/05/19	*	37	9-14	.643	2-5	.400	5-7	.714	2	1	3	4.2	3	0	3	2	2	25
at Georgia Tech	01/09/19	*	36	1-13	.077	0-6	.000	2-2	1.000	0	4	4	4.1	2	6	1	0	0	4
at Virginia	01/15/19	*	33	6-10	.600	2-3	.667	5-7	.714	0	4	4	4.1	2	3	3	0	0	19
WAKE FOREST	01/19/19	*	34	7-12	.583	3-7	.429	7-9	.778	1	6	7	4.3	4	4	2	0	1	24
at North Carolina	01/21/19	*	30	7-14	.500	5-10	.500	0-0	.000	0	3	3	4.2	3	3	2	0	3	19
SYRACUSE	01/26/19	*	32	0-6	.000	0-5	.000	4-4	1.000	2	2	4	4.2	4	8	5	0	1	4
at Miami (FL)	01/30/19	*	39	11-17	.647	3-7	.429	0-0	.000	0	4	4	4.2	1	5	4	1	6	25
at NC State	02/02/19	*	40	4-10	.400	1-3	.333	2-3	.667	1	4	5	4.3	0	3	5	2	3	11
LOUISVILLE	02/04/19	*	40	4-9	.444	3-5	.600	6-10	.600	0	4	4	4.2	4	4	6	1	0	17
at Clemson	02/09/19	*	38	3-14	.214	1-5	.200	6-7	.857	0	6	6	4.3	5	0	5	0	1	13
GEORGIA TECH	02/13/19	*	34	5-12	.417	3-7	.429	3-3	1.000	0	1	1	4.2	2	7	2	0	2	16
at Pitt	02/16/19	×	17	2-5	.400	1-2	.500	4-8	.500	0	1	1	4.0	4	3	3	0	1	9
VIRGINIA	02/18/19	*	40	4-14	.286	0-6	.000	3-6	.500	1	0	1	3.9	1	4	2	1	3	11
at Notre Dame	02/23/19	*	36	2-8	.250	1-3	.333	7-7	1.000	0	3	3	3.9	4	2	5	1	0	12
DUKE	02/26/19	*	40	3-10	.300	1-5	.200	6-8	.750	0	5	5	3.9	1	6	1	1	4	13
at Florida State	03/05/19	*	43	7-17	.412	1-6	.167	4-4	1.000	0	3	3	3.9	3	3	4	0	0	19
MIAMI (FL)	03/08/19	*	39	6-14	.429	3-5	.600	6-6	1.000	1	9	10	4.1	2	8	3	0	0	21
vs Miami (FL)	03/13/19	*	35	4-8	.500	2-5	.400	2-2	1.000	0	3	3	4.1	0	6	2	0	1	12
vs Florida St.	03/14/19	*	43	7-16	.438	1-4	.250	6-9	.667	0	4	4	4.1	1	4	6	2	1	21
Totals		31	1068	177-370	.478	56-147	.381	105-136	.772	14	112	126	4.1	71 ′	123	91	17	58	515

2018-19: Collected 21 points, his 11th 20-point game of the season, four rebounds, four assists, two blocks and a steal versus No. 12/13 Florida State in the quarterfinals of the ACC Tournament ... Tallied 12 points, three rebounds, six assists and a steal against Miami (Fla.) in the second round of the ACC Tournament ... Had a near triple-double versus Miami (Fla.), registering 21 points, a career-high 10 rebounds and tied a career-best eight assists ... Scored his most points since Jan. 30, recording 19 points, three rebounds and three assists at No. 14/13 Florida State ... Recorded 13 points, five rebounds, six assists and four steals versus No. 3/2 Duke ... Posted 12 points, including 7 of 7 from the charity stripe, three rebounds, two assists and a block at Notre Dame Tallied 11 points, one rebound, four assists, a block and three steals against No. 3/3 Virginia ... Played his fewest minutes (17) all season at Pitt (four fouls), recording nine points, one rebound, three assists and a steal ... Distributed the ball well versus Georgia Tech, owning his second-most assists (7) in league play while scoring 16 points and swiping two steals ... Hit six free throws for the second straight game, finishing with 13 points, six rebounds and a steal at Clemson ... Registered 17 points, four rebounds, four assists and a block against No. 16/17 Louisville ... Recorded 11 points, five rebounds, three assists, three steals and tied a season-high two blocks at No. 23/22 NC State ... Posted one of his most balanced games to date, tying a season-high 25 points, four rebounds, five assists and a career-high six steals to tie the most steals in an ACC game in program history at Miami (Fla.) ... Played a distributor role against Syracuse's 2-3 zone, dishing out a career-high eight assists while collecting four points - all off free throws - and four rebounds ... Hit a career-high five 3-pointers at North Carolina, finishing with 19 points, three rebounds, three assists and three steals ... Dropped his eighth 20-point performance of the season versus Wake Forest, racking up 24 points, including 7 of 9 from the charity stripe, tying a season-high seven rebounds and four assists ... Delivered 19 points, four rebounds and three assists at in-state rival Virginia ... Posted four points, four rebounds and six assists against Georgia Tech ... Tied a season high and scored his most points in an ACC game versus Boston College, registering 25 points, three rebounds and two steals ... Put together one of his most efficient games this year against Notre Dame, posting 17 points on 7-of-8 shooting, four rebounds, two assists and two steals ... Missed the Maryland Éastern Shore game due to an ankle sprain, snapping his 44-game streak of starting every game Scored 20 points for the sixth time this year while recording three rebounds, three assists and four steal versus North Carolina A&T . Dropped his fifth 20-point game of the season against Washington, tallying 24 points on 9-of-14 shooting, three rebounds, three assists and two steals ... Had 19 points on 8-of-11 shooting, four rebounds, four assists and four steals versus South Carolina State ... Tallied 15 points, two rebounds, three assists and a steal against VMI ... Posted 14 points, including three 3-pointers, four rebounds, four assists and a steal versus Central Connecticut State ... Registered 13 points, four rebounds, three assists and three steals against Penn State ... Delivered 11 points, four rebounds, four assists, two steals and a block versus St. Francis (Pa.) Won Charleston Classic MVP after scoring 20-plus points in all three games, as well as being named to the All-Tournament Team and ACC Player of the Week ... Posted a season-high 25 points, season-best seven rebounds and three assists against No. 23/22 Purdue ... Tallied 20 points, four rebounds, seven assists and four steals versus Northeastern ... Collected 21 points, six rebounds and three assists against Ball State ... Recorded 21 points, six rebounds, five assists and four steals versus Gardner-Webb in the



## **CAREER HIGHS**

**Points** 

Career 29 vs The Citadel (11/12/17) ACC 25, 2x, last at Miami (Fla.) (1/30/19)

**Minutes Played** 

Career 43, 2x, last vs No. 12 FSU (3/14/19) ACC 43, 2x, last vs No. 12 FSU (3/14/19)

**Field Goals Made** 

Career 11 at Miami (Fla.) (1/30/19) ACC 11 at Miami (Fla.) (1/30/19)

**Field Goal Attempts** 

Career 17, 4x, last at No. 14 Florida State (3/5/19) ACC 17, 2x, last at No. 14 Florida State (3/5/19)

3-PT Field Goals Made

Career 5 at No. 11 UNC (1/21/19) ACC 5 at No. 11 UNC (1/21/19)

**3-PT Field Goal Attempts** 

Career 10 at No. 11 UNC (1/21/19) ACC 10 at No. 11 UNC (1/21/19)

Free Throws Made

Career 7, 3x, last at Notre Dame (2/23/19) ACC 7, 2x, last at Notre Dame (2/23/19)

**Free Throw Attempts** 

Career 10 vs No. 16 Louisville (2/4/19) ACC 10 vs No. 16 Louisville (2/4/19)

Rebounds

Career 10 vs Miami (Fla.) (3/8/19) ACC 10 vs Miami (Fla.) (3/8/19)

**Assists** 

Career 8, 2x, last vs Miami (Fla.) (3/8/19) ACC 8, 2x, last vs Miami (Fla.) (3/8/19)

Blocks

Career 3 vs Presbyterian (12/19/17) ACC 2, 3x, last at No. 23 NC State (2/2/19)

Steals

Career 6 at Miami (Fla.) (1/30/19) ACC 6 at Miami (Fla.) (1/30/19)

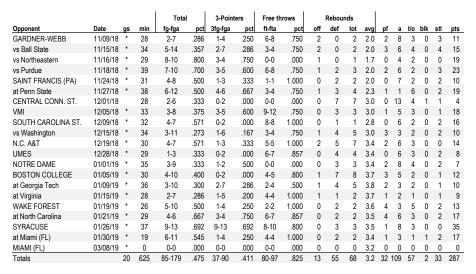
			Total		3-Point	:	F-Throw	ıs		Rebo	ounds								Scori	ing
Season	gp-gs	min/avg	fg-fga	pct	fg-fga	pct	ft-fta	pct	off	def	tot	avg	pf	fo	ast	to	blk	stl	pts	avg
2017-18	33-33	839/25.4	124-276	.449	58-148	.392	46-63	.730	23	104	127	3.8	49	0	49	52	18	28	352	10.7
2018-19	29-29	990/34.1	166-346	.480	53-138	.384	97-125	.776	14	105	119	4.1	70	1	113	83	15	56	482	16.6
TOTAL	62-62	1829/29.5	290-622	.466	111-286	.388	143-188	.761	37	209	246	4.0	119	1	162	135	33	84	834	13.5



MEN'S BASKETBALL

# JUSTIN ROBINSON #5

Senior • Guard• 6-2 • 190 Manassas, Va. • St. James School (Md.)



2018-19: Started and played in the opening tip versus Miami (Fla.) on Senior Night ... Recorded 17 points, two rebounds, three assists and two steals at Miami (Fla.) ... Turned in a historic night against Syracuse, tallying a career-high 35 points behind a school-record nine 3-pointers and eight dimes to become the school's record holder in career assists ... Collected 17 points, two rebounds and six assists at North Carolina ... Recorded 13 points, two rebounds, three assists and two steals against Wake Forest ... Posted nine points, two rebounds, two assists and a steal at in-state rival Virginia ... Registered 10 points, five rebounds, three assists and a steal versus Georgia Tech ... Tallied 12 points, tied a career-high eight rebounds and five assists against Boston College ... Posted seven points, three rebounds and tied his second-most assists of the season with eight versus Notre Dame ... Dished out six assists for the second straight game, while tallying eight points, four rebounds and two steals against Maryland Eastern Shore ... Delivered 14 points, including a 5-for-5 mark from the charity stripe, tied a season-high seven rebounds and six assists versus North Carolina A&T ... Recorded 10 points, five rebounds and three assists against Washington ... Collected 16 points, including a perfect 8-for-8 mark from the charity stripe, one rebounds, six assists and two steals versus South Carolina State ... Tallied 18 points, three rebounds, five assists and a steal against VMI ... Posted four points, a season-best seven rebounds and a school-record 13 assists versus Central Connecticut State ... Registered a game-high 19 points, including four triples, four rebounds, one assist and two steals against Penn State ... Collected 10 points, two rebounds, seven assists and two steals versus St. Francis (Pa.) ... Recorded 23 points, three rebounds and six assists against No. 23/22 Purdue, and was named to the All-Tournament Team with teammate Nickeil Alexander-Walker at the Charleston Classic ... Posted 19 points, one rebound and four assists versus Northeastern ... Tallied 15 points, two rebounds, six assists and tying a career-high four steals against Ball State ... Registered 11 points, two rebounds, eight assists and three steals versus Gardner-Webb in the season opener.



## **CAREER HIGHS**

Points

Career 35 vs Syracuse (1/26/19) ACC 35 vs Syracuse (1/26/19)

**Minutes Played** 

Career 43 at No. 2 Virginia (2/10/18) ACC 43 at No. 2 Virginia (2/10/18)

**Field Goals Made** 

Career 11 vs NC State (2/7/18) ACC 11 vs NC State (2/7/18)

**Field Goal Attempts** 

Career 17, 2x, last at No. 2 Virginia (2/10/18) ACC 17, 2x, last at No. 2 Virginia (2/10/18)

3-PT Field Goals Made

Career 9 vs Syracuse (1/26/19) ACC 9 vs Syracuse (1/26/19)

**3-PT Field Goal Attempts** 

Career 13 vs Syracuse (1/26/19) ACC 13 vs Syracuse (1/26/19)

Free Throws Made

Career 10 vs Wake Forest (1/13/16) ACC 10 vs Wake Forest (1/13/16)

**Free Throw Attempts** 

Career 14 vs NC State (2/7/18) ACC 14 vs NC State (2/7/18)

Rebounds

Career 8, 2x, last vs Boston College (1/5/19) ACC 8, 2x, last vs Boston College (1/5/19)

Assists

Career 13 vs Central Conn. St. (12/1/18) ACC 12 at Boston College (1/31/18)

**Blocks** 

Career 1, 14x, last at Miami (Fla.) (1/30/19) ACC 1, 11x, last at Miami (Fla.) (1/30/19)

Steals

Career 4, 3x, last vs. Ball State (11/15/18) ACC 4 at No. 10 Miami (2/17/16)

			Total		3-Point	i l	F-Throw	/S		Rebo	ounds								Scori	ng
Season	gp-gs	min/avg	fg-fga	pct	fg-fga	pct	ft-fta	pct	off	def	tot	avg	pf	fo	ast	to	blk	stl	pts	avg
2015-16	35-19	811/23.2	76-181	.420	20-57	.351	84-115	.730	11	53	64	1.8	68	1	97	57	4	22	256	7.3
2016-17	33-33	1040/31.5	100-242	.413	39-109	.358	103-134	.769	16	84	100	3.0	81	3	160	82	6	23	342	10.4
2017-18	33-33	1021/30.9	150-323	.464	51-128	.398	111-142	.782	24	68	92	2.8	76	1	185	83	2	41	462	14.0
2018-19	21-20	625/29.8	85-179	.475	37-90	.411	80-97	.825	13	55	68	3.2	32	0	109	57	2	33	287	13.7
TOTAL	122-105	3497/28.7	411-925	.444	147-384	.383	378-488	.775	64	260	324	2.7	257	5	551	279	14	119	1347	11.0





# JONATHAN KABONGO #10

Freshman • Guard • 6-5 • 195
Toronto, Canada • Thornlea Secondary



				Tota	ıl	3-Poin	ters	Free th	nrows		Rebou	nds							
Opponent	Date	gs	min	fg-fga	pct	3fg-fga	pct	ft-fta	pct	off	def	tot	avg	pf	а	t/o	blk	stl	pts
GARDNER-WEBB	11/09/18		4	0-0	.000	0-0	.000	0-0	.000	0	0	0	0.0	1	1	1	0	0	0
vs Ball State	11/15/18		1	0-0	.000	0-0	.000	0-0	.000	0	0	0	0.0	0	0	1	0	0	0
vs Northeastern	11/16/18		3	0-0	.000	0-0	.000	0-0	.000	0	2	2	0.7	0	0	1	0	0	0
SAINT FRANCIS (PA)	11/24/18		5	0-1	.000	0-1	.000	0-0	.000	0	0	0	0.5	1	0	0	0	0	0
CENTRAL CONN. ST.	12/01/18		6	1-4	.250	1-4	.250	0-1	.000	0	0	0	0.4	0	0	0	0	0	3
VMI	12/05/18		8	1-2	.500	1-2	.500	0-0	.000	0	1	1	0.5	0	1	0	0	0	3
SOUTH CAROLINA ST.	12/09/18		6	1-3	.333	0-1	.000	0-0	.000	0	1	1	0.6	1	1	0	0	1	2
UMES	12/28/18		14	2-5	.400	1-4	.250	1-2	.500	0	0	0	0.5	1	0	0	0	0	6
WAKE FOREST	01/19/19		1	0-0	.000	0-0	.000	0-0	.000	0	0	0	0.4	0	0	0	0	0	0
SYRACUSE	01/26/19		1	1-1	1.000	0-0	.000	0-0	.000	0	0	0	0.4	0	0	0	0	0	2
at NC State	02/02/19		5	0-1	.000	0-1	.000	0-0	.000	0	1	1	0.5	0	0	0	0	0	0
LOUISVILLE	02/04/19		1	0-0	.000	0-0	.000	0-0	.000	0	0	0	0.4	0	0	0	0	0	0
at Clemson	02/09/19		8	1-3	.333	1-3	.333	0-0	.000	0	0	0	0.4	0	0	0	0	0	3
at Pitt	02/16/19		13	2-3	.667	2-2	1.000	0-0	.000	0	2	2	0.5	3	1	0	0	1	6
VIRGINIA	02/18/19		9	1-1	1.000	0-0	.000	1-1	1.000	0	1	1	0.5	1	0	0	0	0	3
at Notre Dame	02/23/19		2	0-1	.000	0-1	.000	0-0	.000	0	0	0	0.5	1	0	0	0	1	0
DUKE	02/26/19		1	0-0	.000	0-0	.000	0-0	.000	0	1	1	0.5	0	0	0	0	0	0
MIAMI (FL)	03/08/19		5	0-0	.000	0-0	.000	0-0	.000	0	0	0	0.5	0	0	0	0	0	0
vs Miami (FL)	03/13/19		8	1-3	.333	1-3	.333	0-0	.000	0	2	2	0.6	1	0	1	1	0	3
vs Florida St.	03/14/19		1	0-0	.000	0-0	.000	0-0	.000	0	0	0	0.6	0	0	0	0	0	0
Totals		0	102	11-28	.393	7-22	.318	2-4	.500	0	11	11	0.6	10	4	4	1	3	31

2018-19: Played one minute off the bench versus No. 12/13 Florida State in the quarterfinals of the ACC Tournament ... Hit a 3-pointer, pulled down two rebounds and swatted a shot against Miami (Fla.) in the second round of the ACC Tournament ... Played five minutes off the bench versus Miami (Fla.) ... Grabbed a rebound in his minute of action off the bench versus No. 3/2 Duke ... Came off the bench at Notre Dame and played two minutes, swiping his second steal in an ACC game ... Played nine minutes off the bench against No. 3/3 Virginia, turning in an old school three-point play, making his first free throw in league play, to have three points and a rebound ... Tied a career-high and scored an ACC-high six points at Pitt, while collecting ACC highs in three categories - two rebounds, one assist and a steal in his second-most minutes of the season with 13 ... Played eight minutes off the bench at Clemson, hitting a 3-pointer for his first triple in league play ... Came in for one minute off the bench against No. 16/17 Louisville ... Totaled five minutes off the bench and grabbed a board at No. 23/22 NC State ... Scored his first points in ACC action, coming off the bench in the final minute and making a layup versus Syracuse ... Played in his first league game against Wake Forest ... Racked up a career-high six points and made his first collegiate free throw versus Maryland Eastern Shore ... Made his first two-pointer and swiped his first steal for the Hokies against South Carolina State ... Hit his second triple of the season versus VMI ... Scored his first points as a Hokie against Central Connecticut State, nailing a 3-pointer ... Put up his first shot as a Hokie, a 3-pointer that was no good versus St. Francis (Pa.) ... Played versus Ball State and Northeastern, grabbing a career-high two rebounds the Huskies ... Played in the season opener against Gardner-Webb, earning his first assist.

## **CAREER HIGHS**

**Points** 

Career 6, 2x, last at Pitt (2/16/19) ACC 6 at Pitt (2/16/19)

**Minutes Played** 

Career 14 vs UMES (12/28/18) ACC 13 at Pitt (2/16/19)

**Field Goals Made** 

Career 2, 2x, last at Pitt (2/16/19) ACC 2 at Pitt (2/16/19)

**Field Goal Attempts** 

Career 5 vs UMES (12/28/18) ACC 3, 2x, last at Pitt (2/16/19)

3-PT Field Goals Made

Career 2 at Pitt (2/16/19) ACC 2 at Pitt (2/16/19)

**3-PT Field Goal Attempts** 

Career 4, 2x, last vs UMES (12/28/18) ACC 3 at Clemson (2/9/19)

**Free Throws Made** 

Career 1, 2x, last vs No. 3 Virginia (2/18/19) ACC 1 vs. No. 3 Virginia (2/18/19)

**Free Throw Attempts** 

Career 2 vs UMES (12/28/18) ACC 1 vs. No. 3 Virginia (2/18/19)

Rebounds

Career 2, 2x, last at Pitt (2/16/19) ACC 2 at Pitt (2/16/19)

Assists

Career 1, 4x, last at Pitt (2/16/19) ACC 1 at Pitt (2/16/19)

**Blocks** Career ACC

Steals

Career 1, 3x, last at Notre Dame (2/23/19) ACC 1, 2x, last at Notre Dame (2/23/19)

			Total		3-Point	:	F-Throw	s		Rebo	unds								Scori	ng
Season	gp-gs	min/avg	fg-fga	pct	fg-fga	pct	ft-fta	pct	off	def	tot	avg	pf	fo	ast	to	blk	stl	pts	avg
2018-19	20-0	102/5.1	11-28	.393	7-22	.318	2-4	.500	0	11	11	0.6	10	0	4	4	1	3	31	1.6
TOTAL	20-0	102/5.1	11-28	.393	7-22	.318	2-4	.500	0	11	11	0.6	10	0	4	4	1	3	31	1.6



**MEN'S BASKETBALL** 

# **BRENDAN PALMER**

Freshman • Guard • 6-3 • 190
Lewisville, N.C. • Forsyth Country Day School

#11



				Tota	ıl	3-Point	ers	Free th	rows		Rebou	nds							
Opponent	Date	gs	min	fg-fga	pct	3fg-fga	pct	ft-fta	pct	off	def	tot	avg	pf	а	t/o	blk	stl	pts
vs Northeastern	11/16/18		1	0-0	.000	0-0	.000	0-0	.000	0	0	0	0.0	0	0	0	0	0	0
SAINT FRANCIS (PA)	11/24/18		0	0-0	.000	0-0	.000	0-0	.000	0	0	0	0.0	0	0	0	0	0	0
CENTRAL CONN. ST.	12/01/18		1	0-0	.000	0-0	.000	0-0	.000	0	0	0	0.0	0	0	0	0	0	0
MIAMI (FL)	03/08/19		1	0-0	.000	0-0	.000	0-0	.000	0	0	0	0.0	0	0	0	0	0	0
Totals		0	3	0-0	.000	0-0	.000	0-0	.000	0	0	0	0.0	0	0	0	0	0	0

**2018-19:** Played in his first ACC game against Miami (Fla.) ... Appeared versus Central Connecticut State ... Came in against St. Francis (Pa.) ... College debut was versus Northeastern.

**High School:** Attended Forsyth Country Day, lettering as a senior ... Member of the National Honor Society ... All-conference ... Lettered previous season at Calvary Day School, where he also ran track.

**Personal:** Brendan Taylor Palmer ... Born in Winston-Salem, North Carolina ... Son of Jackie Robinson and Melvin Palmer ... Has four siblings ... Majoring in business.

## **CAREER HIGHS**

**Points** 

Career ACC

**Minutes Played** 

Career 1, 2x, last vs Central Conn. St. (12/1/18)

ACC 1 vs Miami (Fla.) (3/8/19)

**Field Goals Made** 

Career ACC

**Field Goal Attempts** 

Career ACC

3-PT Field Goals Made

Career ACC

ACC

**3-PT Field Goal Attempts** 

Career ACC

**Free Throws Made** 

Career ACC

**Free Throw Attempts** 

Career ACC

Rebounds

Career ACC

Assists

Career

ACC

Blocks

Career ACC

Steals

Career

ACC

			Total		3-Point	:	F-Throw	/s		Rebo	unds								Scori	ng
Season	gp-gs	min/avg	fg-fga	pct	fg-fga	pct	ft-fta	pct	off	def	tot	avg	pf	fo	ast	to	blk	stl	pts	avg
2018-19	4-0	3/0.8	0-0	.000	0-0	.000	0-0	.000	0	0	0	0.0	0	0	0	0	0	0	0	0.0
TOTAL	4-0	3/0.8	0-0	.000	0-0	.000	0-0	.000	0	0	0	0.0	0	0	0	0	0	0	0	0.0

## MEN'S BASKETBALL



# AHMED HILL

Graduate Student • Guard • 6-5 • 205 Augusta, Ga. - Aquinas

				Total		3-Point	ters	Free th	rows		Rebou	nds	- 1						
Opponent	Date	gs	min	fg-fga	pct	3fg-fga	pct	ft-fta	pct	off	def	tot	avg	pf	а	t/o	blk	stl	pts
GARDNER-WEBB	11/09/18	*	33	5-10	.500	1-4	.250	0-0	.000	1	5	6	6.0	2	1	3	0	2	11
vs Ball State	11/15/18	*	36	3-9	.333	1-4	.250	2-2	1.000	0	4	4	5.0	3	1	1	0	2	9
vs Northeastern	11/16/18	*	33	6-10	.600	3-4	.750	0-0	.000	1	2	3	4.3	1	0	1	0	0	15
vs Purdue	11/18/18	*	40	8-14	.571	4-7	.571	3-4	.750	0	3	3	4.0	1	2	1	0	0	23
SAINT FRANCIS (PA)	11/24/18	*	33	7-11	.636	5-6	.833	0-0	.000	0	0	0	3.2	0	1	0	0	0	19
at Penn State	11/27/18	*	38	0-6	.000	0-3	.000	0-0	.000	1	2	3	3.2	2	0	2	1	3	0
CENTRAL CONN. ST.	12/01/18	*	29	9-13	.692	6-9	.667	0-0	.000	0	1	1	2.9	3	2	0	0	3	24
VMI	12/05/18	*	20	1-4	.250	1-4	.250	0-0	.000	1	1	2	2.8	5	3	2	0	0	3
SOUTH CAROLINA ST.	12/09/18	*	29	3-12	.250	2-7	.286	2-2	1.000	4	1	5	3.0	1	1	2	0	1	10
vs Washington	12/15/18	*	37	2-7	.286	2-5	.400	4-4	1.000	1	3	4	3.1	1	2	1	0	0	10
N.C. A&T	12/19/18	*	34	4-12	.333	3-8	.375	0-0	.000	1	6	7	3.5	0	1	2	0	0	11
UMES	12/28/18	*	26	7-10	.700	6-9	.667	0-0	.000	0	4	4	3.5	1	4	0	0	1	20
NOTRE DAME	01/01/19	*	36	7-8	.875	3-4	.750	0-0	.000	0	4	4	3.5	0	4	0	0	1	17
BOSTON COLLEGE	01/05/19	*	38	1-9	.111	0-5	.000	2-2	1.000	1	4	5	3.6	3	3	1	0	0	4
at Georgia Tech	01/09/19	*	35	6-14	.429	2-8	.250	1-1	1.000	1	1	2	3.5	3	1	1	0	0	15
at Virginia	01/15/19	*	38	5-12	.417	2-6	.333	2-2	1.000	1	1	2	3.4	2	2	0	0	0	14
WAKE FOREST	01/19/19	*	31	4-8	.500	1-4	.250	3-4	.750	0	3	3	3.4	4	0	1	0	0	12
at North Carolina	01/21/19	*	38	7-16	.438	4-7	.571	2-2	1.000	0	3	3	3.4	2	2	4	0	2	20
SYRACUSE	01/26/19	*	39	6-10	.600	2-6	.333	2-4	.500	3	3	6	3.5	1	1	1	0	0	16
at Miami (FL)	01/30/19	*	40	6-9	.667	1-2	.500	6-6	1.000	0	5	5	3.6	1	1	3	0	0	19
at NC State	02/02/19	*	40	3-13	.231	1-7	.143	2-3	.667	0	2	2	3.5	1	0	1	0	0	9
LOUISVILLE	02/04/19	*	39	4-12	.333	0-7	.000	1-2	.500	0	3	3	3.5	1	3	1	0	2	9
at Clemson	02/09/19	*	37	3-11	.273	0-3	.000	2-2	1.000	1	2	3	3.5	1	1	2	0	1	8
GEORGIA TECH	02/13/19	*	36	4-10	.400	1-6	.167	2-4	.500	0	6	6	3.6	1	1	2	0	0	11
at Pitt	02/16/19	*	33	4-11	.364	2-6	.333	4-5	.800	0	4	4	3.6	4	0	3	0	1	14
VIRGINIA	02/18/19	*	40	6-17	.353	1-9	.111	3-3	1.000	0	5	5	3.7	1	2	2	0	3	16
at Notre Dame	02/23/19	*	38	3-12	.250	1-4	.250	1-2	.500	1	3	4	3.7	3	0	0	0	0	8
DUKE	02/26/19	*	37	5-10	.500	2-6	.333	5-6	.833	0	4	4	3.7	3	3	0	0	0	17
at Florida State	03/05/19	*	40	6-12	.500	3-6	.500	3-4	.750	2	7	9	3.9	5	0	4	0	1	18
MIAMI (FL)	03/08/19	*	39	6-8	.750	5-5	1.000	0-0	.000	0	5	5	3.9	2	0	1	0	0	17
vs Miami (FL)	03/13/19	*	29	2-7	.286	1-4	.250	0-0	.000	0	3	3	3.9	0	2	0	1	0	5
vs Florida St.	03/14/19	*	44	7-13	.538	2-5	.400	0-0	.000	1	3	4	3.9	3	0	1	0	1	16
Totals		32	1135	150-340	.441	68-180	.378	52-64	.813	21	103	124	3.9	61	44	43	2	24	420

2018-19: Collected 16 points, four rebounds and a steal versus No. 12/13 Florida State in the quarterfinals of the ACC Tournament ... Had five points, three rebounds, two assists and a block against Miami (Fla.) in the second round of the ACC Tournament ... Nailed five 3-pointers on his way to 17 points and pulled down five rebounds versus Miami (Fla.) on Senior Night ... Turned in a near double-double at No. 14/13 Florida State, posting 18 points, nine rebounds, to tie a career high, and a steal ... Recorded 17 points, four rebounds and three assists versus No. 3/2 Duke ... Posted eight points and four rebounds at Notre Dame ... Tallied 16 points, five rebounds, two assists and tied a career-high three steals against No. 3/3 Virginia ... Collected 14 points, four rebounds and a steal at Pitt ... Registered 11 points, six rebounds and an assist versus Georgia Tech ... Tallied eight points, three rebounds, one assist and a steal at Clemson ... Scored nine points for the second assist versus every a term. I allied eight points, time elevating, one assist and a steal at Check points. The elevating three rebounds, three assists and two steals against No. 16/17 Louisville ... Posted nine points, two rebounds and an assist at No. 23/22 NC State ... Had another strong second half, scoring 15 of his 19 points in the second frame, while collecting five rebounds and an assist at Miami (Fla) ... Recorded 16 points, six rebounds and an assist versus Syracuse ... Tallied his fourth 20-point game of the season with exactly 20 at North Carolina, hitting four triples and owning three rebounds, two assists and two steals ... Posted game of the season with exactly 20 at North Carolina, nitting four triples and owning infere repounds, two assists and two steads... Posted 12 points and three rebounds against Wake Forest... Once again had another strong second half, scoring 12 of his 14 points in the second frame, while finishing with two rebounds and two assists at in-state rival Virginia ... Collected 15 points, including 10 in the second half, two rebounds and one assist versus Georgia Tech ... Chipped in four points, five rebounds and three assists against Boston College ... Kicked off ACC play with one of his best shooting games of the season, going 7 of 8 from the floor with 17 points, four rebounds and tied a season-high four assists versus Notre Dame ... Cracked the 20-point plateau for the third time this season, recording exactly 20 points on 6-of-9 shooting from beyond the arc, tying his career high, and pulled down four rebounds against Maryland Eastern Shore ... Delivered 11 points, seven rebounds and one assist versus North Carolina A&T ... Tallied 10 points, four rebounds and two assists against Washington ... Recorded 10 points, five rebounds, one assist and a steal versus South Carolina State ... Posted a 3-pointer, two rebounds and three assists against VMI ... Tied a career-best six 3-pointers on his way to a season-high 24 points while collecting one rebound, two assists and tying a career-best three steals versus Central Connecticut State ... Grabbed three rebounds and swiped a season-high three steals against Penn State ... Registered 19 points on 7-of-11 shooting, including 5 of 6 from downtown, and an assist versus St. Francis (Pa.) ... Went off in the second half against No. 23/22 Purdue, pouring in 18 of his 23 points, and finishing with four triples, three rebounds and two assists in 40 minutes of action ... Posted 15 points and three rebounds versus Northeastern ... Tallied nine points, four rebounds and an assist against Ball State ... Chipped in 11 points and six rebounds versus Gardner-Webb in the season opener.



## **CAREER HIGHS**

**Points** 

Career 26 vs Saint Louis (11/16/17) ACC 21 at Wake Forest (1/10/18)

**Minutes Played** 

44, 2x, last vs No. 12 FSU (3/14/19) Career 44, 2x, last vs No. 12 FSU (3/14/19)

**Field Goals Made** 

Career 10 vs Saint Louis (11/16/17) ACC 8 vs No. 10 North Carolina (1/22/18)

**Field Goal Attempts** 

Career 17 vs No. 3 Virginia (2/18/19) ACC 17 vs No. 3 Virginia (2/18/19)

3-PT Field Goals Made

6, 5x last vs UMES (12/28/18) Career 5 at Wake Forest (1/10/18)

**3-PT Field Goal Attempts** 

11, 3x, last at Boston College (1/31/18) ACC 11 at Boston College (1/31/18)

Career 8, 2x, last vs Charleston Southern (10/20/16)

ACC 6 at Miami (Fla.) (1/30/19)

Free Throw Attempts

11 vs Presbyterian (12/27/14) Career ACC

7 vs Pitt (1/27/15)

Rebounds

9, 4x, last at No. 14 Florida State (3/5/19) Career

ACC 9 at No. 14 Florida State (3/5/19)

**Assists** 

Career 5 vs Florida State (1/20/18) ACC 5 vs Florida State (1/20/18)

**Blocks** 

1, 13x, last at Penn State (11/27/18) Career ACC 1, 5x, last at Boston College (2/25/17)

Steals

Career 3, 4x, last vs No. 3 Virginia (2/18/19) ACC 3, 2x, last vs No. 3 Virginia (2/18/19)

			Total		3-Point		F-Throw	'S		Rebo	ounds								Scori	ng
Season	gp-gs	min/avg	fg-fga	pct	fg-fga	pct	ft-fta	pct	off	def	tot	avg	pf	fo	ast	to	blk	stl	pts	avg
2014-15	33-30	978/29.6	99-248	.399	32-83	.386	58-84	.690	35	87	122	3.7	74	2	51	51	4	15	288	8.7
2016-17	33-28	979/29.7	123-276	.446	59-158	.373	70-95	.737	10	97	107	3.2	74	1	40	37	6	8	375	11.4
2017-18	33-23	831/25.2	128-261	.490	64-156	.410	31-42	.738	18	80	98	3.0	46	0	30	27	2	12	351	10.6
2018-19	32-32	1135/35.5	150-340	.441	68-180	.378	52-64	.813	21	103	124	3.9	61	2	44	43	2	24	420	13.1
TOTAL	131-113	3923/29.9	500-1125	.444	223-577	.386	211-285	.740	84	367	451	3.4	255	5	165	158	14	59	1434	10.9



MEN'S BASKETBALL

# P.J. HORNE

Sophomore • Forward • 6-5 • 215 Tifton, Ga. • Tift County

					i														
				Tota	al	3-Poin	ters	Free th	rows		Rebou	nds							
Opponent	Date	gs	min	fg-fga	pct	3fg-fga	pct	ft-fta	pct	off	def	tot	avg	pf	а		blk		pts
GARDNER-WEBB	11/09/18		17	1-2	.500	0-0	.000	0-0	.000	0	0	0	0.0	5	0	5	1	0	2
vs Ball State	11/15/18		10	0-1	.000	0-0	.000	0-0	.000	0	0	0	0.0	3	0	0	1	0	0
vs Northeastern	11/16/18		16	1-3	.333	0-1	.000	1-2	.500	2	1	3	1.0	1	0	1	0	0	3
vs Purdue	11/18/18		20	1-2	.500	0-0	.000	0-0	.000	0	2	2	1.3	1	0	0	0	1	2
SAINT FRANCIS (PA)	11/24/18		20	4-6	.667	0-1	.000	0-0	.000	3	1	4	1.8	1	3	1	0	1	8
at Penn State	11/27/18		5	0-1	.000	0-0	.000	0-0	.000	1	0	1	1.7	2	0	0	0	0	0
CENTRAL CONN. ST.	12/01/18	*	22	0-4	.000	0-1	.000	0-0	.000	2	3	5	2.1	0	1	0	0	0	0
VMI	12/05/18	*	26	6-6	1.000	0-0	.000	0-0	.000	2	3	5	2.5	2	2	2	1	1	12
SOUTH CAROLINA ST.	12/09/18		12	4-7	.571	0-0	.000	1-1	1.000	3	1	4	2.7	2	0	4	2	0	9
vs Washington	12/15/18		23	3-4	.750	0-0	.000	0-0	.000	2	4	6	3.0	1	0	0	0	0	6
N.C. A&T	12/19/18		22	5-6	.833	0-0	.000	3-4	.750	3	3	6	3.3	0	1	0	1	0	13
UMES	12/28/18	*	29	5-5	1.000	0-0	.000	1-1	1.000	2	4	6	3.5	3	2	1	1	0	11
NOTRE DAME	01/01/19		10	1-1	1.000	0-0	.000	0-0	.000	0	1	1	3.3	3	0	0	0	0	2
BOSTON COLLEGE	01/05/19		14	1-2	.500	0-0	.000	2-2	1.000	1	2	3	3.3	1	0	0	0	0	4
at Georgia Tech	01/09/19		8	2-2	1.000	0-0	.000	0-0	.000	1	3	4	3.3	2	0	1	0	1	4
at Virginia	01/15/19		12	1-1	1.000	1-1	1.000	1-2	.500	1	0	1	3.2	0	0	0	0	0	4
WAKE FOREST	01/19/19	*	11	1-2	.500	0-0	.000	0-0	.000	1	0	1	3.1	2	0	0	0	1	2
GEORGIA TECH	02/13/19		9	1-2	.500	0-0	.000	0-0	.000	1	0	1	2.9	2	0	2	0	0	2
at Pitt	02/16/19		12	0-0	.000	0-0	.000	0-0	.000	0	0	0	2.8	2	0	1	0	0	0
VIRGINIA	02/18/19		5	0-0	.000	0-0	.000	0-0	.000	0	0	0	2.7	1	0	0	0	0	0
at Notre Dame	02/23/19		9	1-3	.333	0-0	.000	0-0	.000	3	0	3	2.7	1	0	1	1	0	2
DUKE	02/26/19		5	0-0	.000	0-0	.000	1-2	.500	1	0	1	2.6	1	0	1	0	0	1
at Florida State	03/05/19		22	1-3	.333	0-2	.000	0-0	.000	1	2	3	2.6	3	1	2	0	0	2
MIAMI (FL)	03/08/19		9	0-1	.000	0-0	.000	2-2	1.000	0	1	1	2.5	2	0	1	0	0	2
vs Miami (FL)	03/13/19		12	1-5	.200	0-1	.000	0-0	.000	2	1	3	2.6	3	0	3	0	0	2
vs Florida St.	03/14/19		4	1-1	1.000	0-0	.000	0-0	.000	0	0	0	2.5	0	0	0	0	0	2
Totals		4	364	41-70	.586	1-7	.143	12-16	.750	32	32	64	2.5	44	10	26	8	5	95

2018-19: Tallied two points in four minutes off the bench versus No. 12/13 Florida State in the quarterfinals of the ACC Tournament ... Had two points and three rebounds against Miami (Fla.) in the second round of the ACC Tournament ... Hit two free throws and had a rebound versus Miami (Fla.) ... Made a layup and pulled down three rebounds while dishing out an assist at No. 14/13 Florida State ... Hit a free throw and grabbed a board versus No. 3/2 Duke ... Collected two points, three rebounds and a block at Notre Dame ... Played in five minutes off the bench against No. 3/3 Virginia ... Came in off the bench for 12 minutes at Pitt, playing in his second game back from injury ... Played for the first time since Jan. 19, missing six games, and tallied a dunk and an offensive rebound in nine minutes of action off the bench versus Georgia Tech ... Started for the first time since Dec. 28, posting two points on a putback, one rebound and a steal against Wake Forest ... Posted four points and a rebound at in-state rival Virginia ... Registered four points, four rebounds and a steal versus Georgia Tech ... Tallied four points and three rebounds against Boston College ... In 10 minutes off the bench versus Notre Dame, threw down a thundering dunk and grabbed a rebound ... Scored in double figures for the second straight game for the first time in his career, tallying 11 points on 5-of-5 shooting, tied a season-high six rebounds, two assists and a block against Maryland Eastern Shore ... Put up a season-high 13 points on 5-of-6 shooting and a 3-for-4 clip from the foul line versus North Carolina A&T, while pulling down six rebounds to tie a season high ... Posted six points and a season-high six rebounds against Washington ... Racked up nine points, four rebounds and two blocks in just 12 minutes of action versus South Carolina State ... Started for the second consecutive game and did not disappoint, posting 12 points and five rebounds, while chipping in two assists, one block and a steal against VMI ... Earned his first start of the season versus Central Connecticut State, registering five rebounds and an assist ... Grabbed an offensive rebound against Penn State ... Recorded eight points, four rebounds and a career-high three assists versus St. Francis (Pa.) ... Posted two points, two rebounds and a steal against No. 23/22 Purdue ... Tallied three points and three rebounds versus Northeastern ... Registered one block against Ball State ... Collected two points and one block versus Gardner-Webb in the season opener.

#14



### **CAREER HIGHS**

**Points** 

Career 16 vs lowa (11/28/17) ACC 9 vs No. 15 Clemson (2/21/18)

**Minutes Played** 

Career 29 vs UMES (12/28/18) ACC 23 vs Miami (2/3/18)

**Field Goals Made** 

Career 6, 2x, last vs SMI (12/5/18) ACC 3, 3x, last vs Louisville (2/24/18)

**Field Goal Attempts** 

Career 10 vs Detroit Mercy (11/10/17) ACC 6 vs No. 15 Clemson (2/21/18)

3-PT Field Goals Made

Career 1, 3x, last at No. 4 Virginia (1/15/19) ACC 1, 2x, last at No. 4 Virginia (1/15/19)

**3-PT Field Goal Attempts** 

Career 2 vs No. 15 Clemson (2/21/18) ACC 2 vs No. 15 Clemson (2/21/18)

Free Throws Made

Career 4, 3x, last vs No. 15 Clemson (2/21/18) ACC 4 vs No. 15 Clemson (2/21/18)

**Free Throw Attempts** 

Career 7 vs Miami (2/3/18) ACC 7 vs Miami (2/3/18)

Rebounds

Career 7 vs Miami (2/3/18) ACC 7 vs Miami (2/3/18)

Assists

Career 3 vs St. Francis (Pa.) (11/24/18) ACC 1 at No. 14 Florida State (3/8/19)

**Blocks** 

Career 2, 2x, last vs South Carolina St. (12/9/18) ACC 1, 4x, last at Notre Dame (2/23/19)

Steals

Career 1, 9x, last vs Wake Forest (1/19/19) ACC 1, 5x, last vs Wake Forest (1/19/19)

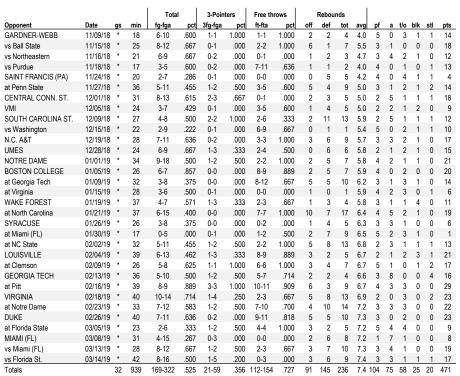
			Total		3-Point		F-Throw	rs		Rebo	ounds								Scori	ng
Season	gp-gs	min/avg	fg-fga	pct	fg-fga	pct	ft-fta	pct	off	def	tot	avg	pf	fo	ast	to	blk	stl	pts	avg
2017-18	28-1	327/11.7	49-83	.590	2-6	.333	28-42	.667	31	36	67	2.4	40	2	2	18	7	4	128	4.6
2018-19	26-4	364/14.0	41-70	.586	1-7	.143	12-16	.750	32	32	64	2.5	44	1	10	26	8	5	95	3.7
TOTAL	54-5	691/12.8	90-153	.588	3-13	.231	40-58	.690	63	68	131	2.4	84	3	12	44	15	9	223	4.1





# KERRY BLACKSHEAR JR. #24

r-Junior • Forward • 6-10 • 260 Orlando, Fla. • Maynard Evans



2018-19: Almost had a double-double versus No. 12/13 Florida State in the quarterfinals of the ACC Tournament, recording 17 points, nine rebounds, three assists, one block and a steal ... Racked up his eighth double-double of the season with 19 points, 10 rebounds and four assists against Miami (Fla.) in the second round of the NCAA Tournament ... Collected eight points, eight rebounds and his second-most assists with seven versus Miami (Fla.) ... Played in only 23 minutes due to foul trouble at No. 14/13 Florida State, owning nine points, five rebounds and four assists ... Scored 20-plus points for the fourth straight game for the first time in his career, collecting 23 points, including 9 of 11 from the foul line, 10 rebounds and two assists versus No. 3/2 Duke for his third straight double-double ... Recorded 22 points, 14 rebounds and three assists for his sixth double-double of the season at Notre Dame ... Posted 23 points, 13 rebounds and two steals against No. 3/3 Virginia to record his fifth double-double of the season ... Tallied a season-high 29 points on 8-of-9 shooting, including a 10-of-11 mark from the charity stripe and a career-high three 3-pointers, nine rebounds and three assists at Pitt ... One of the best passing bigs in the conference, an eight-assist performance, tying a career high, versus Georgia Tech put that notion on display while registering 16 points, four rebounds and tied a career-high four steals ... 17 points, seven rebounds, a block and two steals at Clemson ... Scored 20-plus points for the third time this season, recording 21 points, including an 8-of-9 mark from the charity stripe, five rebounds, one assist, a steal and three blocks against No. 16/17 Louisville ... Tallied his fourth double-double of the season at No. 23/22 NC State, recording a game-high 13 points, 13 rebounds, three assists, one block and a steal ... Grabbed nine rebounds, including eight in the first half, in just 17 minutes of action at Miami (Fla.) ... Had six points, five rebounds and three assists versus Syracuse ... Racked up his third double-double of the season at North Carolina, collecting 19 points and a career-high 17 rebounds, including 10 offensive, and five assists ... Was a rim protector against Wake Forest, tying a career high and setting a season-high four blocks, while owning 11 points, four rebounds and an assist ... Registered six points, one rebound and two assists at in-state rival Virginia ... Put together his second double-double of the season versus Georgia Tech, owning 14 points, including made free throws, 10 rebounds, one assist and a block ... Rattled off 20 points for the second straight game, marking the second time of his career having consecutive 20-point performanc es, while grabbing seven rebounds against Boston College and making 8 of 9 from the charity stripe ... Dropped 21 points, seven rebounds, two assists and a block versus Notre Dame ... Recorded 15 points, six rebounds, one assist and a block against Maryland Eastern Shore ... Almost had a double-double versus North Carolina A&T, collecting 17 points, nine rebounds, three assists and one block ... Tallied 12 points, 13 re-bounds, tied a season-best five assists, one block and a steal against Washington ... Posted 12 points, 13 rebounds, five assists, one block and a steal versus South Carolina State ... Registered nine points, five rebounds, two assists and two blocks against VMI ... Had 18 points on 8-of-13 shooting, including a season-best two 3-pointers, and tallied five rebounds, five assists, one block and a steal versus Central Connecticut State .. Almost had a double-double against Penn State, collecting 14 points and nine rebounds, as well as a season-best two steals ... Chipped in four points, five rebounds, one block and a steal versus St. Francis (Pa.) ... Posted 13 points and two rebounds in just 17 minutes of action against No. 23/22 Purdue ... Tallied 12 points, three rebounds and four assists versus Northeastern ... Recorded 18 points and seven rebounds against Ball State ... Delivered 14 points, four rebounds, one block and a steal versus Gardner-Webb in the season opener.



### CAREER HIGHS

**Points** 

Career 31 vs Pitt (1/6/18) ACC 31 vs Pitt (1/6/18)

**Minutes Played** 

43 at No. 2 Virginia (2/10/18) Career 43 at No. 2 Virginia (2/10/18)

**Field Goals Made** 

12 vs Pitt (1/6/18) Career ACC 12 vs Pitt (1/6/18)

**Field Goal Attempts** 

18 vs Notre Dame (1/1/19) Career 18 vs Notre Dame (1/1/19)

3-PT Field Goals Made 3 at Pitt (2/16/19) Career ACC 3 at Pitt (2/16/19)

**3-PT Field Goal Attempts** 

6 at No. 2 Virginia (2/10/18) Career ACC 6 at No. 2 Virginia (2/10/18)

Free Throws Made

Career 11 vs Radford (12/6/17) ACC 9 vs No. 3 Duke (2/26/19)

**Free Throw Attempts** 

Career 12 at Georgia Tech (1/9/19) ACC 12 at Georgia Tech (1/9/19)

Rebounds

17 at No. 11 UNC (1/21/19) Career ACC 17 at No. 11 UNC (1/21/19)

Assists

Career 8, 2x, last vs Georgia Tech (2/13/19) ACC 8 vs Georgia Tech (2/13/19)

**Blocks** 

Career 4, 2x, last vs Wake Forest (1/19/19)

ACC 4 vs Wake Forest (1/19/19)

Steals

Career 4, 2x, last vs Georgia Tech (2/13/19) ACC 4, 2x, last vs Georgia Tech (2/13/19)

			Total		3-Point	:	F-Throw	/S		Rebo	ounds								Scori	ng
Season	gp-gs	min/avg	fg-fga	pct	fg-fga	pct	ft-fta	pct	off	def	tot	avg	pf	fo	ast	to	blk	stl	pts	avg
2015-16	35-5	671/19.2	83-150	.553	4-17	.235	48-86	.558	59	97	156	4.5	97	5	20	35	15	17	218	6.2
2017-18	33-32	831/25.2	139-249	.558	15-49	.306	118-158	.747	56	140	196	5.9	102	8	40	50	30	27	411	12.5
2018-19	32-32	939/29.3	169-322	.525	21-59	.356	112-154	.727	91	145	236	7.4	104	5	75	58	25	20	471	14.7
TOTAL	100-69	2441/24.4	391-721	.542	40-125	.320	278-398	.698	206	382	588	5.9	303	18	135	143	70	64	1100	11.0



MEN'S BASKETBALL

# TY OUTLAW

Graduate Student • Guard/Forward • 6-6 • 220 Roxboro, N.C. • Person County/Lee College

				Tota	ıl	3-Point	ters	Free th	rows		Rebou	nds							
Opponent	Date	gs	min	fg-fga	pct	3fg-fga	pct	ft-fta	pct	off	def	tot	avg	pf	а	t/o	blk	stl	pts
GARDNER-WEBB	11/09/18	*	23	2-5	.400	1-3	.333	0-2	.000	1	5	6	6.0	4	1	1	0	1	5
vs Ball State	11/15/18		16	1-3	.333	0-2	.000	0-0	.000	0	2	2	4.0	1	1	1	2	0	2
vs Northeastern	11/16/18		22	2-5	.400	2-5	.400	0-0	.000	3	4	7	5.0	3	2	2	0	0	6
vs Purdue	11/18/18		21	1-3	.333	1-3	.333	0-0	.000	0	2	2	4.3	1	0	0	0	0	3
SAINT FRANCIS (PA)	11/24/18		24	5-9	.556	5-9	.556	0-0	.000	1	6	7	4.8	1	1	2	1	1	15
at Penn State	11/27/18		32	6-9	.667	4-5	.800	0-0	.000	0	4	4	4.7	3	1	2	1	0	16
CENTRAL CONN. ST.	12/01/18		23	5-8	.625	3-5	.600	2-4	.500	2	4	6	4.9	5	1	0	1	1	15
VMI	12/05/18		29	3-8	.375	3-6	.500	0-0	.000	2	9	11	5.6	3	1	0	0	0	9
SOUTH CAROLINA ST.	12/09/18	*	30	3-6	.500	3-5	.600	0-0	.000	1	5	6	5.7	1	1	0	1	1	9
vs Washington	12/15/18	*	31	3-3	1.000	2-2	1.000	0-0	.000	0	6	6	5.7	3	3	0	0	2	8
N.C. A&T	12/19/18	*	21	1-5	.200	1-2	.500	0-0	.000	2	3	5	5.6	1	0	0	0	0	3
UMES	12/28/18		28	2-5	.400	2-4	.500	0-0	.000	1	4	5	5.6	1	2	0	0	0	6
NOTRE DAME	01/01/19		28	5-9	.556	4-7	.571	0-0	.000	0	5	5	5.5	1	0	0	0	0	14
BOSTON COLLEGE	01/05/19		19	2-6	.333	2-6	.333	0-0	.000	0	1	1	5.2	1	2	1	0	0	6
at Georgia Tech	01/09/19	*	30	1-6	.167	0-3	.000	0-0	.000	1	3	4	5.1	0	0	0	1	0	2
at Virginia	01/15/19		25	2-5	.400	1-4	.250	2-2	1.000	1	2	3	5.0	0	0	0	0	1	7
WAKE FOREST	01/19/19		23	4-6	.667	4-5	.800	2-2	1.000	1	2	3	4.9	3	1	0	0	2	14
at North Carolina	01/21/19		30	1-6	.167	1-6	.167	0-0	.000	0	3	3	4.8	3	3	1	0	0	3
SYRACUSE	01/26/19		33	3-5	.600	3-5	.600	0-0	.000	1	6	7	4.9	3	2	0	2	0	9
at Miami (FL)	01/30/19		32	3-5	.600	3-4	.750	2-2	1.000	0	3	3	4.8	4	0	0	0	1	11
at NC State	02/02/19	*	26	0-3	.000	0-3	.000	0-1	.000	1	5	6	4.9	3	0	1	0	0	0
LOUISVILLE	02/04/19	*	31	4-7	.571	4-7	.571	0-0	.000	0	7	7	5.0	1	0	1	1	0	12
at Clemson	02/09/19	*	38	3-5	.600	2-4	.500	2-2	1.000	4	4	8	5.1	2	3	2	0	1	10
GEORGIA TECH	02/13/19	*	38	6-12	.500	6-12	.500	2-3	.667	0	3	3	5.0	1	1	0	3	1	20
at Pitt	02/16/19	*	37	3-6	.500	1-3	.333	0-0	.000	0	9	9	5.2	2	0	1	0	1	7
VIRGINIA	02/18/19	*	40	1-7	.143	1-6	.167	0-0	.000	5	0	5	5.2	3	0	1	1	0	3
at Notre Dame	02/23/19	*	31	2-6	.333	1-4	.250	4-6	.667	3	3	6	5.2	4	0	2	0	0	9
DUKE	02/26/19	*	28	4-8	.500	3-7	.429	0-0	.000	0	2	2	5.1	4	1	0	0	0	11
at Florida State	03/05/19	*	44	3-7	.429	3-7	.429	1-3	.333	0	6	6	5.1	2	0	0	0	0	10
MIAMI (FL)	03/08/19	*	31	5-10	.500	5-9	.556	4-5	.800	0	4	4	5.1	3	2	0	0	0	19
vs Miami (FL)	03/13/19	*	34	5-9	.556	4-8	.500	0-0	.000	1	7	8	5.2	4	0	0	0	1	14
vs Florida St.	03/14/19	*	38	0-2	.000	0-2	.000	0-0	.000	2	3	5	5.2	2	1	0	0	3	0
Totals		17	936	91-199	.457	75-163	.460	21-32	.656	33	132	165	5.2	73	30	18	14	17	278

2018-19: Grabbed five rebounds, dished out an assist and swiped a career-high three steals versus No. 12/13 Florida State in the quarterfinals of the ACC Tournament ... Turned in 14 points, eight rebounds and a steal against Miami (Fla.) in the second round of the ACC Tournament ... Made five 3-pointers to rack up 19 points, while collecting four rebounds and two assists versus Miami (Fla.) on Senior Night ... Hit three 3-pointers for the second straight game, turning in 10 points and six rebounds at No. 14/13 Florida State ... Tallied 11 points, including a crucial go-ahead 3-pointer with 1:28 remaining, two rebounds and an assist versus No. 3/2 Duke ... Recorded nine points, six rebounds and made a career-high four three throws at Notre Dame ... Hit a triple and pulled down five rebounds against No. 3/3 Virginia ... Posted seven points, his second-most rebounds of the season with nine and a steal at Pitt ... Dropped a season-high 20 points on six 3-pointers while owning three rebounds, an assist and a career-high three blocks versus Georgia Tech ... Tallied 10 points, an ACC-high eight rebounds, a steal and tied a season-high three assists at Clemson ... Hit four 3-pointers on his way to 12 points, seven rebounds, and a block against No. 16/17 Louisville ... Grabbed six rebounds at No. 23/22 NC State ... Posted his third double-digit ACC game at Miami (Fla.) and hit three 3-pointers for the second straight game, recording 11 points, three assists and a steal ... Tallied nine points – all on 3-pointers –seven rebounds, two assists and two blocks versus Syracuse ... Made a triple and collected three rebounds and tied a career-high three assists at North Carolina ... Hit four 3-pointers against Wake Forest, marking his fourth game this season of doing so, finishing with 14 points, three rebounds, one assist and two steals in only 23 minutes of action ... Recorded seven points and three rebounds at in-state rival Virginia ... Owned two points, four rebounds and a block versus Georgia Tech ... Chipped in six points, one rebound and two assists against Boston College ... Scored his most points since Dec. 1, registering 14 points and five rebounds versus Notre Dame ... Recorded six points, five rebounds and two assists against Maryland Eastern Shore ... Put together three points and five rebounds versus North Carolina A&T ... Filled up the stat sheet against Washington, recording eight points, six rebounds, a career-high three assists and two steals ... Earned his second start of the season versus South Carolina State and his first since the opener, tallying nine points, six rebounds, one assist and a steal ... Almost had a double-double against VMI, recording nine points and a career-high 11 rebounds ... Posted 15 points, including three 3-pointers, six rebounds, one assist, one block and a steal versus Central Connecticut State ... Delivered double figures for the second straight game, recording 16 points on 6-of-9 shooting with four rebounds against Penn State ... Scored 15 points, all on 3-pointers, hitting five, and pulled down seven rebounds versus St. Francis (Pa.) ... Chipped in three points and two rebounds against No. 23/22 Purdue ... Posted six points and seven rebounds versus Northeastern ... Tallied a bucket, an assist and two blocks against Ball State ... Registered five points, six rebounds, one assist and a steal in season opener versus Gardner-Webb.

**#42** 



### **CAREER HIGHS**

Points

Career 24 vs. Miami (2/27/17) ACC 24 vs. Miami (2/27/17)

**Minutes Played** 

Career 44 at No. 14 Florida State (3/5/19) ACC 44 at No. 14 Florida State (3/5/19)

**Field Goals Made** 

Career 8 vs. No. 25 Miami (2/27/17) ACC 8 vs. No. 25 Miami (2/27/17)

**Field Goal Attempts** 

Career 11, 2x, last vs. Wisconsin (3/17/17) ACC 11 vs. No. 25 Miami (2/27/17)

3-PT Field Goals Made

Career 8 vs. No. 25 Miami (2/27/17) ACC 8 vs. No. 25 Miami (2/27/17)

**3-PT Field Goal Attempts** 

Career 12 vs Georgia Tech (2/13/19) ACC 12 vs Georgia Tech (2/13/19)

**Free Throws Made** 

Career 4 at Notre Dame (2/23/19) ACC 4 at Notre Dame (2/23/19)

Free Throw Attempts

Career 6 at Notre Dame (2/23/19) ACC 6 at Notre Dame (2/23/19)

Rebounds

Career 11 vs VMI (12/5/18) ACC 9 at Pitt (2/16/19)

Assists

Career 3, 3x, last at Clemson (2/9/19) ACC 3, 2x, last at Clemson (2/9/19)

Blocks

Career 3 vs Georgia Tech (2/13/19) ACC 3 vs Georgia Tech (2/13/19)

Steals

Career 3 vs No. 12 Florida State (3/14/19) ACC 3 vs No. 12 Florida State (3/14/19)

			Total		3-Point	:	F-Throw	s		Rebo	ounds								Scori	ng
Season	gp-gs	min/avg	fg-fga	pct	fg-fga	pct	ft-fta	pct	off	def	tot	avg	pf	fo	ast	to	blk	stl	pts	avg
2016-17	33-14	585/17.7	71-146	.486	57-117	.487	8-10	.800	10	83	93	2.8	61	0	11	15	11	9	207	6.3
2018-19	32-17	936/29.3	91-199	.457	75-163	.460	21-32	.656	33	132	165	5.2	73	1	30	18	14	17	278	8.7
TOTAL	65-31	1521/23.4	162-345	.470	132-280	.471	29-42	.690	43	215	258	4.0	134	1	41	33	25	26	485	7.5



# MEN'S BASKETBALL

# TYRECE RADFORD

Freshman • Guard • 6-2 • 195 Baton Rouge, La. • McKinley #23



**High School:** Attended McKinley High School in Baton Rouge, Louisiana, starting four years ... All-Metro performer at McKinley as a senior ... Averaged 22.0 points, 6.0 rebounds and 4.0 assists as a senior, leading Panthers to state semifinals ... Second team All-State as a senior ... First team all-district and All-Metro and second-team Class 5A all-state performer, averaging 17.8 points, 4.5 rebounds and 4.2 assists as a junior.

**Personal:** Tyrece Martel D'von Radford ... Born April 22, 1999 in Baton Rouge, Louisiana ... Son of Tarsar Gilmore and Ben Radford ... Has four siblings ... Currently enrolled in university studies.

# LANDERS NOLLEY II

Freshman • Guard/Forward • 6-7 • 230 Fairburn, Ga. • Langston Hughes

**#21** 



**High School:** Attended Langston Hughes High School in Fairburn, Georgia, lettering two years ... Holds the school record for most career points ... His jersey has been retired ... Two-time All-Metro Player of the Year ... Atlanta Journal-Constitution Player of the Year and all-state as a senior ... Had 26 points, six rebounds and four blocks in the 2017 state 6A title game, leading Langston Hughes to first of two state titles ... Averaged 25 points and seven rebounds as a junior ... Led state of Georgia in scoring as a senior ... Recorded a 56-point game and holds school record for 10 three-pointers in a game ... Won a 4A state championship with Curie High School in Chicago, Illinois as a sophomore, therefore leading his high school team to three consecutive state titles in two different states ... Averaged 17 points per game as a sophomore.

**Personal:** Landers Nolley II ... Born March 5, 2000 in Atlanta, Georgia ... Son of Chrisma and Landers Nolley Sr. ... Has two siblings ... Father played basketball for Dale Brown at LSU ... Currently enrolled in university studies.



# THE STAT CREW SYSTEM Virginia Tech Combined Team Statistics (as of Mar 14, 2019) All games



RECORD:	OVERALL	HOME	AWAY	NEUTRAL
ALL GAMES	24-8	14-2	5-5	5-1
CONFERENCE	12-6	7-2	5-4	0-0
NON-CONFERENCE	12-2	7-0	0-1	5-1
	Total 3.	Point F-Throw	Rehounds	

					Total		3-Poir	nt	F-Thro	w		Rebou	ınds									
##	Player	qp-qs	min	avg	fg-fga	fg%		3fg%	ft-fta	ft%	off	def	tot	avg	pf	dq	а	to	blk	stl	pts	avg
04	N. Alexander-Walker	31-31	1068	34.5	177-370	.478	56-147		105-136	.772	14	112	126	4.1	71	1	123	91	17	58	515	16.6
24	Kerry Blackshear Jr.	32-32	939	29.3	169-322	.525	21-59	.356	112-154	.727	91	145	236	7.4	104	5	75	58	25	20	471	14.7
05	Justin Robinson	21-20	625	29.8	85-179	.475	37-90	.411	80-97	.825	13	55	68	3.2	32	0	109	57	2	33	287	13.7
13	Ahmed Hill	32-32	1135	35.5	150-340	.441	68-180	.378	52-64	.813	21	103	124	3.9	61	2	44	43	2	24	420	13.1
42	Ty Outlaw	32-17	936	29.3	91-199	.457	75-163	.460	21-32	.656	33	132	165	5.2	73	1	30	18	14	17	278	8.7
01	Isaiah Wilkins	31-1	460	14.8	55-111	.495	22-51	.431	23-31	.742	30	44	74	2.4	37	1	17	20	2	17	155	5.0
14	P.J. Horne	26-4	364	14.0	41-70	.586	1-7	.143	12-16	.750	32	32	64	2.5	44	1	10	26	8	5	95	3.7
03	Wabissa Bede	32-23	818	25.6	45-114	.395	20-60	.333	6-11	.545	7	73	80	2.5	57	0	79	34	3	36	116	3.6
10	Jonathan Kabongo	20-0	102	5.1	11-28	.393	7-22	.318	2-4	.500	0	11	11	0.6	10	0	4	4	1	3	31	1.6
11	Brendan Palmer	4-0	3	0.8	0-0	.000	0-0	.000	0-0	.000	0	0	0	0.0	0	0	0	0	0	0	0	0.0
	Team										44	51	95					13				
	Total	32	6450		824-1733	.475	307-779	.394	413-545	.758	285	758	1043	32.6	489	11	491	364	74	213	2368	74.0
	Opponents	32	6450		690-1701	.406	283-853	.332	324-449	.722	286	672	958	29.9	522	-	389	450	95	162	1987	62.1
	AM STATISTICS			VT	OP				Date	0	opone	ent							Scor	e		Att.
	ORING			368	198				11/09/18	G	ARDN	IER-W	/EBB				W		87-5	9	7	736
	oints per game			4.0	62	.1			11/15/18	VS	Ball S	State					W		73-6	4		0
	coring margin			1.9	/00 17/	-			11/16/18			neaste	rn				W		88-6			0
FIE	ELD GOALS-ATT		824-1	133	690-170	) [			11/18/18	VS	Purd	ue					W		89-8	3	3	985

TEAM STATISTICS	VT	OPP		Date	Opponent		Score	Att.
SCORING	2368	1987		11/09/18	GARDNER-WEBB	W	87-59	7736
Points per game	74.0	62.1		11/15/18	vs Ball State	W	73-64	0
Scoring margin	+11.9	-		11/16/18	vs Northeastern	W	88-60	0
FIELD GOALS-ATT	824-1733	690-1701		11/18/18	vs Purdue	W	89-83	3985
Field goal pct	.475	.406		11/24/18	SAINT FRANCIS (PA)	W	75-37	7474
3 POINT FG-ATT	307-779	283-853		11/27/18	at Penn State	L	62-63	8373
3-point FG pct	.394	.332		12/01/18	CENTRAL CONN. ST.	W	94-40	9275
3-pt FG made per game	9.6	8.8		12/05/18	VMI	W	89-68	7748
FREE THROWS-ATT	413-545	324-449		12/09/18	SOUTH CAROLINA ST.	W	81-44	5305
Free throw pct	.758	.722		12/15/18	vs Washington	W	73-61	5456
F-Throws made per game	12.9	10.1		12/19/18	N.C. A&T	W	82-60	6681
REBOUNDS	1043	958		12/28/18	UMES	W	85-40	7632
Rebounds per game	32.6	29.9	*	01/01/19	NOTRE DAME	W	81-66	8008
Rebounding margin	+2.7	-	*	01/05/19	BOSTON COLLEGE	W	77-66	7009
ASSISTS	491	389	*	01/09/19	at Georgia Tech	W	52-49	6166
Assists per game	15.3	12.2	*	01/15/19	at Virginia	L	59-81	14623
TURNOVERS	364	450	*	01/19/19	WAKĔ FOREST	W	87-71	9275
Turnovers per game	11.4	14.1	*	01/21/19	at North Carolina	L	82-103	21148
Turnover margin	+2.7	-	*	01/26/19	SYRACUSE	W	78-56	9275
Assist/turnover ratio	1.3	0.9	*	01/30/19	at Miami (FL)	W	82-70	6860
STEALS	213	162	*	02/02/19	at NC State	W	47-24	19500
Steals per game	6.7	5.1	*	02/04/19	LOUISVILLE	L	64-72	9275
BLOCKS	74	95	*	02/09/19	at Clemson	L	51-59	9000
Blocks per game	2.3	3.0	*	02/13/19	GEORGIA TECH	W	76-68	9275
ATTENDANCE	131793	164177	*	02/16/19	at Pitt	W	70-64	10289
Home games-Avg/Game	16-8237	10-11535	*	02/18/19	VIRGINIA	L	58-64	9275
Neutral site-Avg/Game	-	6-8137	*	02/23/19	at Notre Dame	W	67-59	8784
			*	02/26/19	DUKE	W	77-72	9275
Score by Periods 1st		<u>otals</u>	*	03/05/19	at Florida State	Lot	64-73	10611
Virginia Tech 1117		2368	*	03/08/19	MIAMI (FL)	W	84-70	9275
Opponents 898	1068 21	1987		03/13/19	vs Miami (FL)	W	71-56	19691
				03/14/19	vs Florida St	Lot	63-65	19691

				02/20/17	DUKL	VV	11-12	7213
Score by Periods	1st 2nd	OT	Totals	* 03/05/19	at Florida State	Lot	64-73	10611
Virginia Tech	1117 1241	10	2368	* 03/08/19	MIAMI (FL)	W	84-70	9275
Opponents	898 1068	21	1987	03/13/19	vs Miami (FL)	W	71-56	19691
				03/14/19	vs Florida St.	Lot	63-65	19691

<sup>\* =</sup> Conference game



### THE STAT CREW SYSTEM Virginia Tech Combined Team Statistics (as of Mar 08, 2019) Conference games only



RECORD:	OVERALL	HOME	AWAY	NEUTRAL
ALL GAMES	12-6	7-2	5-4	0-0
CONFERENCE	12-6	7-2	5-4	0-0
NON-CONFERENCE	0-0	0-0	0-0	0-0

					Total		3-Poir	nt	F-Thro	W		Rebou	ınds									
##	Player	gp-gs	min	avg	fg-fga	fg%	3fg-fga	3fg%	ft-fta	ft%	off	def	tot	avg	pf	dq	a	to	blk	stl	pts	avg
04	N. Alexander-Walker	18-18	640	35.6	88-207	.425	31-91	.341	72-94	.766	8	64	72	4.0	48	1	71	58	9	29	279	15.5
24	Kerry Blackshear Jr.	18-18	576	32.0	93-183	.508	12-31	.387	81-100	.810	62	86	148	8.2	60	3	46	35	13	11	279	15.5
13	Ahmed Hill	18-18	674	37.4	86-202	.426	31-101	.307	41-52	.788	10	65	75	4.2	38	1	24	27	0	11	244	13.6
05	Justin Robinson	9-9	240	26.7	36-76	.474	18-41	.439	30-36	.833	3	24	27	3.0	18	0	38	21	1	11	120	13.3
42	Ty Outlaw	18-11	564	31.3	52-119	.437	44-102	.431	19-26	.731	17	68	85	4.7	40	0	15	10	8	7	167	9.3
01	Isaiah Wilkins	18-0	235	13.1	27-51	.529	9-20	.450	6-9	.667	17	21	38	2.1	23	1	4	12	0	10	69	3.8
03	Wabissa Bede	18-15	523	29.1	22-65	.338	9-35	.257	6-9	.667	3	44	47	2.6	36	0	48	22	2	26	59	3.3
14	P.J. Horne	12-1	126	10.5	9-17	.529	1-3	.333	6-8	.750	10	9	19	1.6	20	0	1	9	1	2	25	2.1
10	Jonathan Kabongo	10-0	46	4.6	5-10	.500	3-7	.429	1-1	1.000	0	5	5	0.5	5	0	1	0	0	2	14	1.4
11	Brendan Palmer	1-0	1	1.0	0-0	.000	0-0	.000	0-0	.000	0	0	0	0.0	0	0	0	0	0	0	0	0.0
	Team										21	27	48					8				
	Total	18	3625		418-930	.449	158-431	.367	262-335	.782	151	413	564	31.3	288	6	248	202	34	109	1256	69.8
	Opponents	18	3625		398-945	.421	168-491	.342	223-297	.751	156	383	539	29.9	298	-	225	224	56	95	1187	65.9

TEAM STATISTICS	VT	OPP
SCORING	1256	1187
Points per game	69.8	65.9
Scoring margin	+3.8	-
FIELD GOALS-ATT	418-930	398-945
Field goal pct	.449	.421
3 POINT FG-ATT	158-431	168-491
3-point FG pct	.367	.342
3-pt FG made per game	8.8	9.3
FREE THROWS-ATT	262-335	223-297
Free throw pct	.782	.751
F-Throws made per game	14.6	12.4
REBOUNDS	564	539
Rebounds per game	31.3	29.9
Rebounding margin	+1.4	-
ASSISTS	248	225
Assists per game	13.8	12.5
TURNOVERS	202	224
Turnovers per game	11.2	12.4
Turnover margin	+1.2	-
Assist/turnover ratio	1.2	1.0
STEALS	109	95
Steals per game	6.1	5.3
BLOCKS	34	56
Blocks per game	1.9	3.1
ATTENDANCE	79942	106981
Home games-Avg/Game	9-8882	9-11887
Neutral site-Avg/Game	-	0-0

Score by Periods	1st	2nd	OT	Totals
Virginia Tech	568	685	3	1256
Opponents	529	646	12	1187

	Date	Opponent		Score	Att.
*	01/01/19	NOTRE DAME	W	81-66	8008
*	01/05/19	BOSTON COLLEGE	W	77-66	7009
*	01/09/19	at Georgia Tech	W	52-49	6166
*	01/15/19	at Virginia	L	59-81	14623
*	01/19/19	WAKE FOREST	W	87-71	9275
*	01/21/19	at North Carolina	L	82-103	21148
*	01/26/19	SYRACUSE	W	78-56	9275
*	01/30/19	at Miami (FL)	W	82-70	6860
*	02/02/19	at NC State	W	47-24	19500
*	02/04/19	LOUISVILLE	L	64-72	9275
*	02/09/19	at Clemson	L	51-59	9000
*	02/13/19	GEORGIA TECH	W	76-68	9275
*	02/16/19	at Pitt	W	70-64	10289
*	02/18/19	VIRGINIA	L	58-64	9275
*	02/23/19	at Notre Dame	W	67-59	8784
*	02/26/19	DUKE	W	77-72	9275
*	03/05/19	at Florida State	Lot	64-73	10611
*	03/08/19	MIAMI (FL)	W	84-70	9275

<sup>\* =</sup> Conference game



# THE STAT CREW SYSTEM Virginia Tech Combined Team Statistics (as of Mar 14, 2019) ACC Tournament



RECORD:	OVERALL	HOME	AWAY	NEUTRAL
ALL GAMES	1-1	0-0	0-0	1-1
CONFERENCE	0-0	0-0	0-0	0-0
NON-CONFERENCE	1-1	0-0	0-0	1-1

					Tota		3-Poi	nt	F-Thr	WC		Rebou	nds									
##	Player	gp-gs	min	avg	fg-fga	fg%	3fg-fga	3fg%	ft-fta	ft%	off	def	tot	avg	pf	dq	а	to	blk	stl	pts	avg
24	Kerry Blackshear Jr.	2-2	70	35.0	16-28	.571	2-7	.286	2-6	.333	6	13	19	9.5	6	0	7	2	1	1	36	18.0
04	N. Alexander-Walker	2-2	78	39.0	11-24	.458	3-9	.333	8-11	.727	0	7	7	3.5	1	0	10	8	2	2	33	16.5
13	Ahmed Hill	2-2	73	36.5	9-20	.450	3-9	.333	0-0	.000	1	6	7	3.5	3	0	2	1	1	1	21	10.5
01	Isaiah Wilkins	2-0	43	21.5	5-12	.417	2-6	.333	3-3	1.000	0	6	6	3.0	3	0	1	1	0	2	15	7.5
42	Ty Outlaw	2-2	72	36.0	5-11	.455	4-10	.400	0-0	.000	3	10	13	6.5	6	0	1	0	0	4	14	7.0
03	Wabissa Bede	2-2	64	32.0	4-9	.444	0-1	.000	0-0	.000	1	4	5	2.5	4	0	7	2	1	1	8	4.0
14	P.J. Horne	2-0	16	8.0	2-6	.333	0-1	.000	0-0	.000	2	1	3	1.5	3	0	0	3	0	0	4	2.0
10	Jonathan Kabongo	2-0	9	4.5	1-3	.333	1-3	.333	0-0	.000	0	2	2	1.0	1	0	0	1	1	0	3	1.5
	Team										1	3	4					1				
	Total	2	425		53-113	.469	15-46	.326	13-20	.650	14	52	66	33.0	27	0	28	19	6	11	134	67.0
	Opponents	2	425		41-113	.363	20-60	.333	19-25	.760	21	52	73	36.5	27	-	24	25	3	8	121	60.5

TEAM STATISTICS	VT	OPP
SCORING	134	121
Points per game	67.0	60.5
Scoring margin	+6.5	-
FIELD ĞOALŠ-ATT	53-113	41-113
Field goal pct	.469	.363
3 POINT FĠ-ATT	15-46	20-60
3-point FG pct	.326	.333
3-pt FG made per game	7.5	10.0
FREE THROWS-ATT	13-20	19-25
Free throw pct	.650	.760
F-Throws made per game	6.5	9.5
REBOUNDS	66	73
Rebounds per game	33.0	36.5
Rebounding margin	-3.5	-
ASSISTS	28	24
Assists per game	14.0	12.0
TURNOVERŠ	19	25
Turnovers per game	9.5	12.5
Turnover margin	+3.0	-
Assist/turnover ratio	1.5	1.0
STEALS	11	8
Steals per game	5.5	4.0
BLOCKS	6	3
Blocks per game	3.0	1.5
ATTENDANČE	0	39382
Home games-Avg/Game	0-0	0-0
Neutral site-Avg/Game	-	2-19691

Score by Periods	1st	2nd	OT	Totals
Virginia Tech	62	65	7	134
Opponents	47	65	9	121

Date	Opponent		Score	Att.
03/13/19	vs Miami (FL)	W	71-56	19691
03/14/19	vs Florida St	Lot	63-65	19691

<sup>\* =</sup> Conference game



# THE STAT CREW SYSTEM Virginia Tech Team Game-by-Game Comparison (as of Mar 14, 2019) All games



Opponent	1st	2nd	Score	Mar	Total FG	FG Pct	3-Pointers	3FG Pct	Free Throws	FT Pct	Rebo	unds	Assist	T/Over	Block	Steal	Fouls
GARDNER-WEBB	42/33	45/26	87-59	+28	32-63/21-45	.508/.467	10-25/6-21	.400/.286	13-19/11-21	.684/.524	33/24	+9	20/11	20/29	3/5	16/3	25/19
Ball State	43/29	30/35	73-64	+9	29-63/22-52	.460/.423	7-26/9-27	.269/.333	8-9/11-14	.889/.786	33/32	+1	14/11	9/14	3/6	7/4	17/11
Northeastern	46/26	42/34	88-60	+28	36-62/20-46	.581/.435	14-27/13-26	.519/.500	2-4/7-8	.500/.875	29/24	+5	21/15	9/18	4/2	5/1	13/11
Purdue	36/44	53/39	89-83	+6	30-55/31-61	.545/.508	10-24/14-33	.417/.424	19-26/7-11	.731/.636	28/33	(5)	15/18	10/13	1/1	6/7	14/21
SAINT FRANCIS (PA)	33/22	42/15	75-37	+38	27-57/15-58	.474/.259	14-31/4-22	.452/.182	7-9/3-3	.778/1000	35/37	(2)	20/6	14/22	3/2	7/6	10/15
Penn State	37/35	25/28	62-63	(1)	22-50/25-57	.440/.439	10-19/9-29	.526/.310	8-13/4-7	.615/.571	29/36	(7)	9/14	15/16	3/5	11/8	14/16
CENTRAL CONN. ST.	49/23	45/17	94-40	+54	36-63/14-54	.571/.259	18-33/7-28	.545/.250	4-10/5-7	.400/.714	37/26	+11	28/9	9/17	3/4	9/4	14/14
VMI	42/21	47/47	89-68	+21	30-58/26-60	.517/.433	11-25/6-25	.440/.240	18-25/10-14	.720/.714	35/29	+6	19/9	11/15	3/1	4/5	16/22
SOUTH CAROLINA ST.	34/23	47/21	81-44	+37	28-58/18-53	.483/.340	11-24/1-13	.458/.077	14-19/7-12	.737/.583	39/28	+11	19/6	13/19	5/3	13/5	14/18
Washington	39/21	34/40	73-61	+12	24-56/22-60	.429/.367	8-22/10-30	.364/.333	17-21/7-14	.810/.500	38/40	(2)	14/15	12/15	1/4	7/9	17/20
N.C. A&T	36/23	46/37	82-60	+22	30-61/24-53	.492/.453	7-20/10-24	.350/.417	15-17/2-4	.882/.500	42/20	+22	14/15	12/14	3/2	4/5	9/13
UMES	50/22	35/18	85-40	+45	29-44/13-44	.659/.295	14-26/6-24	.538/.250	13-18/8-12	.722/.667	35/17	+18	22/11	9/9	2/1	4/2	11/17
NOTRE DAME	30/28	51/38	81-66	+15	33-55/23-56	.600/.411	11-18/13-34	.611/.382	4-5/7-13	.800/.538	25/33	(8)	19/13	7/11	1/5	5/2	13/10
BOSTON COLLEGE	30/32	47/34	77-66	+11	25-54/19-48	.463/.396	6-22/8-27	.273/.296	21-25/20-25	.840/.800	39/25	+14	13/10	11/12	2/2	5/4	18/22
Georgia Tech	29/24	23/25	52-49	+3	17-57/17-38	.298/.447	5-27/6-16	.185/.375	13-19/9-16	.684/.563	35/32	+3	12/12	9/18	2/4	3/5	15/22
Virginia	22/44	37/37	59-81	(22)	19-44/31-53	.432/.585	7-21/13-24	.333/.542	14-17/6-6	.824/1000	19/27	(8)	10/18	9/9	1/2	6/4	10/10
WAKE FOREST	42/32	45/39	87-71	+16	29-51/18-48	.569/.375	11-26/8-24	.423/.333	18-22/27-38	.818/.711	23/33	(10)	15/8	11/16	4/0	8/3	24/18
North Carolina	31/45	51/58	82-103	(21)	27-61/36-67	.443/.537	13-28/16-34	.464/.471	15-16/15-17	.938/.882	32/35	(3)	21/25	16/13	1/2	8/9	18/13
SYRACUSE	43/24	35/32	78-56	+22	25-48/20-55	.521/.364	14-30/9-28	.467/.321	14-20/7-14	.700/.500	31/26	+5	23/7	13/14	2/2	4/8	15/17
Miami (FL)	34/27	48/43	82-70	+12	30-51/23-56	.588/.411	9-19/12-33	.474/.364	13-15/12-14	.867/.857	28/27	+1	13/14	15/16	3/1	11/11	14/12
NC State	20/14	27/10	47-24	+23	16-45/9-54	.356/.167	7-21/2-28	.333/.071	8-13/4-6	.615/.667	42/36	+6	8/2	12/10	3/3	8/5	11/16
LOUISVILLE	26/31	38/41	64-72	(8)	20-45/24-53	.444/.453	9-24/13-27	.375/.481	15-21/11-12	.714/.917	25/30	(5)	13/14	13/15	5/2	4/3	14/16
Clemson	29/33	22/26	51-59	(8)	15-53/19-46	.283/.413	5-19/11-28	.263/.393	16-17/10-13	.941/.769	37/31	+6	8/13	11/12	1/12	9/6	17/18
GEORGIA TECH	27/30	49/38	76-68	+8	25-53/23-53	.472/.434	13-30/11-27	.433/.407	13-18/11-13	.722/.846	26/31	(5)	20/15	9/13	3/4	7/2	16/14
Pitt	31/26	39/38	70-64	+6	21-41/20-43	.512/.465	10-21/6-22	.476/.273	18-26/18-27	.692/.667	27/24	+3	14/11	14/15	1/2	6/7	24/22
VIRGINIA	29/32	29/32	58-64	(6)	23-58/23-50	.397/.460	3-28/11-27	.107/.407	9-13/7-12	.692/.583	28/31	(3)	9/14	8/13	2/4	9/5	12/15
Notre Dame	30/23	37/36	67-59	+8	19-52/19-58	.365/.328	5-18/6-26	.278/.231	24-31/15-16	.774/.938	49/27	+22	8/9	16/10	2/2	5/9	18/25
DUKE	37/34	40/38	77-72	+5	23-50/25-50	.460/.500	8-26/7-21	.308/.333	23-29/15-19	.793/.789	28/29	(1)	12/11	6/12	1/4	6/1	15/20
Florida State	33/19	28/42	64-73	(9)	22-53/22-58	.415/.379	8-27/10-36	.296/.278	12-15/19-22	.800/.864	37/32	+5	11/12	14/7	0/1	3/6	21/15
MIAMI (FL)	45/31	39/39	84-70	+14	29-59/27-59	.492/.458	14-26/6-29	.538/.207	12-13/10-14	.923/.714	33/30	+3	19/17	8/8	0/4	2/5	13/13
Miami (FL)	38/21	33/35	71-56	+15	27-54/19-56	.500/.339	11-27/8-29	.407/.276	6-7/10-14	.857/.714	36/30	+6	17/10	10/8	3/0	4/3	15/10
Florida St.	24/26	32/30	63-65	(2)	26-59/22-57	.441/.386	4-19/12-31	.211/.387	7-13/9-11	.538/.818	30/43	(13)	11/14	9/17	3/3	7/5	12/17

Note: Game totals are displayed in the format TEAM/OPPONENT for each category



# THE STAT CREW SYSTEM Virginia Tech Points-Rebounds-Assists (as of Mar 14, 2019) All games



			01	03	04	05	10	11	13
Opponent	Date	Score	WILKINS,IS	BEDE,WABIS	ALEXANDER-	ROBINSON,J	KABONGO,JO	PALMER,BRE	HILL,AHMED
GARDNER-WEBB	11/09/18	87-59 w	21-3-1	2-2-3	21-6-5	11-2-8	0-0-1	DNP	11-6-1
vs Ball State	11/15/18	73-64 w	2-5-1	6-3-1	21-6-3	15-2-6	0-0-0	DNP	9-4-1
vs Northeastern	11/16/18	88-60 w	5-1-1	8-3-3	20-4-7	19-1-4	0-2-0	0-0-0	15-3-0
vs Purdue	11/18/18	89-83 w	0-0-1	0-2-3	25-7-3	23-3-6	DNP	DNP	23-3-2
SAINT FRANCIS (PA)	11/24/18	75-37 w	8-8-1	0-2-3	11-4-4	10-2-7	0-0-0	0-0-0	19-0-1
at Penn State	11/27/18	62-63 L	DNP	0-1-3	13-4-3	19-4-1	DNP	DNP	0-3-0
CENTRAL CONN. ST.	12/01/18	94-40 w	8-2-0	8-3-2	14-4-4	4-7-13	3-0-0	0-0-0	24-1-2
VMI	12/05/18	89-68 w	13-2-2	7-3-0	15-2-3	18-3-5	3-1-1	DNP	3-2-3
SOUTH CAROLINA ST.	12/09/18	81-44 w		0-1-0	19-4-4	16-1-6	2-1-1	DNP	10-5-1
vs Washington	12/15/18	73-61 w		2-1-0	24-3-3	10-5-3	DNP	DNP	10-4-2
N.C. A&T	12/19/18	82-60 w		2-0-0	20-3-3	14-7-6	DNP	DNP	11-7-1
UMES	12/28/18	85-40 w		14-7-6	DNP	8-4-6	6-0-0	DNP	20-4-4
NOTRE DAME	01/01/19	81-66 w		3-0-3	17-4-2	7-3-8	DNP	DNP	17-4-4
BOSTON COLLEGE	01/05/19	77-66 w		3-3-3	25-3-0	12-8-5	DNP	DNP	4-5-3
at Georgia Tech	01/09/19	52-49 w		0-1-1	4-4-6	10-5-3	DNP	DNP	15-2-1
at Virginia	01/15/19	59-81 և	0-0-0	0-3-1	19-4-3	9-2-2	DNP	DNP	14-2-2
WAKĔ FOREST	01/19/19	87-71 w		5-1-5	24-7-4	13-2-3	0-0-0	DNP	12-3-0
at North Carolina	01/21/19	82-103 L		2-1-2	19-3-3	17-2-6	DNP	DNP	20-3-2
SYRACUSE	01/26/19	78-56 w		0-2-0	4-4-8	35-3-8	2-0-0	DNP	16-6-1
at Miami (FL)	01/30/19	82-70 w		7-1-2	25-4-5	17-2-3	DNP	DNP	19-5-1
at NC State	02/02/19	47-24 w		9-3-2	11-5-3	DNP	0-1-0	DNP	9-2-0
LOUISVILLE	02/04/19	64-72 L	5-1-0	0-4-5	17-4-4	DNP	0-0-0	DNP	9-3-3
at Clemson	02/09/19	51-59 L	0-3-0	0-6-3	13-6-0	DNP	3-0-0	DNP	8-3-1
GEORGIA TECH	02/13/19	76-68 w		2-2-1	16-1-7	DNP	DNP	DNP	11-6-1
at Pitt	02/16/19	70-64 w		2-1-7	9-1-3	DNP	6-2-1	DNP	14-4-0
VIRGINIA	02/18/19	58-64 L		0-1-3	11-1-4	DNP	3-1-0	DNP	16-5-2
at Notre Dame	02/23/19	67-59 w		6-8-3	12-3-2	DNP	0-0-0	DNP	8-4-0
DUKE	02/26/19	77-72 w		8-2-2	13-5-6	DNP	0-1-0	DNP	17-4-3
at Florida State	03/05/19	64-73 L		6-8-3	19-3-3	DNP	DNP	DNP	18-9-0
MIAMI (FL)	03/08/19	84-70 w		6-0-2	21-10-8	0-0-0	0-0-0	0-0-0	17-5-0
vs Miami (FL)	03/13/19	71-56 w		6-2-5	12-3-6	DNP	3-2-0	DNP	5-3-2
vs Florida St.	03/14/19	63-65 L	5-3-1	2-3-2	21-4-4	DNP	0-0-0	DNP	16-4-0

				14	24	42
Opponent	Date	Score		HORNE,PJ	KERRY BLA	OUTLAW,TY
GARDNER-WEBB	11/09/18	87-59	W	2-0-0	14-4-0	5-6-1
vs Ball State	11/15/18	73-64	W	0-0-0	18-7-1	2-2-1
vs Northeastern	11/16/18	88-60	W	3-3-0	12-3-4	6-7-2
vs Purdue	11/18/18	89-83	W	2-2-0	13-2-0	3-2-0
SAINT FRANCIS (PA)	11/24/18	75-37	W	8-4-3	4-5-0	15-7-1
at Penn State	11/27/18	62-63	L	0-1-0	14-9-1	16-4-1
CENTRAL CONN. ST.	12/01/18	94-40	W	0-5-1	18-5-5	15-6-1
VMI	12/05/18	89-68	W	12-5-2	9-5-2	9-11-1
SOUTH CAROLINA ST.	12/09/18	81-44	W	9-4-0	12-13-5	9-6-1
vs Washington	12/15/18	73-61	W	6-6-0	10-1-0	8-6-3
N.C. A&T	12/19/18	82-60	W	13-6-1	17-9-3	3-5-0
UMES	12/28/18	85-40	W	11-6-2	15-6-1	6-5-2
NOTRE DAME	01/01/19	81-66	W	2-1-0	21-7-2	14-5-0
BOSTON COLLEGE	01/05/19	77-66	W	4-3-0	20-7-0	6-1-2
at Georgia Tech	01/09/19	52-49	W	4-4-0	14-10-1	2-4-0
at Virginia	01/15/19	59-81	L	4-1-0	6-1-2	7-3-0
WAKĔ FOREST	01/19/19	87-71	W	2-1-0	11-4-1	14-3-1
at North Carolina	01/21/19	82-103	L	DNP	19-17-5	3-3-3
SYRACUSE	01/26/19	78-56	W	DNP	6-5-3	9-7-2
at Miami (FL)	01/30/19	82-70	W	DNP	1-9-2	11-3-0
at NC State	02/02/19	47-24	W	DNP	13-13-3	0-6-0
LOUISVILLE	02/04/19	64-72	L	DNP	21-5-1	12-7-0
at Clemson	02/09/19	51-59	L	DNP	17-7-1	10-8-3
GEORGIA TECH	02/13/19	76-68	W	2-1-0	16-4-8	20-3-1
at Pitt	02/16/19	70-64	W	0-0-0	29-9-3	7-9-0
VIRGINIA	02/18/19	58-64	L	0-0-0	23-13-0	3-5-0
at Notre Dame	02/23/19	67-59	W	2-3-0	22-14-3	9-6-0
DUKE	02/26/19	77-72	W	1-1-0	23-10-0	11-2-1
at Florida State	03/05/19	64-73	L	2-3-1	9-5-4	10-6-0
MIAMI (FL)	03/08/19	84-70	W	2-1-0	8-8-7	19-4-2
vs Miami (FL)	03/13/19	71-56	W	2-3-0	19-10-4	14-8-0
vs Florida St.	03/14/19	63-65	L	2-0-0	17-9-3	0-5-1



# THE STAT CREW SYSTEM Virginia Tech Combined Team Statistics (as of Mar 18, 2019) Neutral site games



RECORD:	OVERALL	HOME	AWAY	NEUTRAL
ALL GAMES	5-1	0-0	0-0	5-1
CONFERENCE	0-0	0-0	0-0	0-0
NON-CONFERENCE	5-1	0-0	0-0	5-1

					Total		3-Poi	nt	F-Thr	OW		Rebou	ınds									
##	Player	gp-gs	min	avg	fg-fga	fg%	3fg-fga	3fg%	ft-fta	ft%	off	def	tot	avg	pf	dq	а	to	blk	stl	pts	avg
04	N. Alexander-Walker	6-6	214	35.7	47-87	.540	12-29	.414	17-20	.850	4	23	27	4.5	9	0	26	16	4	10	123	20.5
05	Justin Robinson	4-4	136	34.0	23-45	.511	9-22	.409	12-16	.750	5	6	11	2.8	8	0	19	10	0	9	67	16.8
24	Kerry Blackshear Jr.	6-6	155	25.8	35-63	.556	2-13	.154	17-29	.586	14	18	32	5.3	21	1	12	7	3	3	89	14.8
13	Ahmed Hill	6-6	219	36.5	28-60	.467	13-29	.448	9-10	.900	3	18	21	3.5	9	0	7	5	1	3	78	13.0
42	Ty Outlaw	6-3	162	27.0	12-25	.480	9-22	.409	0-0	.000	6	24	30	5.0	14	0	7	3	2	6	33	5.5
01	Isaiah Wilkins	6-0	98	16.3	9-28	.321	4-15	.267	3-3	1.000	3	13	16	2.7	6	0	7	3	2	2	25	4.2
03	Wabissa Bede	6-5	142	23.7	10-22	.455	4-10	.400	0-0	.000	3	11	14	2.3	11	0	14	4	1	2	24	4.0
14	P.J. Horne	6-0	85	14.2	7-16	.438	0-2	.000	1-2	.500	6	8	14	2.3	9	0	0	4	1	1	15	2.5
10	Jonathan Kabongo	4-0	13	3.3	1-3	.333	1-3	.333	0-0	.000	0	4	4	1.0	1	0	0	3	1	0	3	0.8
11	Brendan Palmer	1-0	1	1.0	0-0	.000	0-0	.000	0-0	.000	0	0	0	0.0	0	0	0	0	0	0	0	0.0
	Team										12	13	25					4				
	Total	6	1225		172-349	.493	54-145	.372	59-80	.738	56	138	194	32.3	88	1	92	59	15	36	457	76.2
	Opponents	6	1225		136-332	.410	66-176	.375	51-72	.708	67	135	202	33.7	90	-	83	85	16	29	389	64.8

TEAM STATISTICS	VT	OPP
SCORING	457	389
Points per game	76.2	64.8
Scoring margin	+11.3	-
FIELD GOALS-ATT	172-349	136-332
Field goal pct	.493	.410
3 POINT FG-ATT	54-145	66-176
3-point FG pct	.372	.375
3-pt FG made per game	9.0	11.0
FREE THROWS-ATT	59-80	51-72
Free throw pct	.738	.708
F-Throws made per game	9.8	8.5
REBOUNDS	194	202
Rebounds per game	32.3	33.7
Rebounding margin	-1.3	-
ASSISTS	92	83
Assists per game	15.3	13.8
TURNOVERS	59	85
Turnovers per game	9.8	14.2
Turnover margin	+4.3	-
Assist/turnover ratio	1.6	1.0
STEALS	36	29
Steals per game	6.0	4.8
BLOCKS	15	16
Blocks per game	2.5	2.7
ATTENDANCE	0	48823
Home games-Avg/Game	0-0	0-0
Neutral site-Avg/Game	-	6-8137

Score by Periods	1st	2nd	OT	Totals
Virginia Tech	226	224	7	457
Opponents	167	213	9	389

Date	Opponent		Score	Att.
11/15/18	vs Ball State	W	73-64	0
11/16/18	vs Northeastern	W	88-60	0
11/18/18	vs Purdue	W	89-83	3985
12/15/18	vs Washington	W	73-61	5456
03/13/19	vs Miami (FL)	W	71-56	19691
03/14/19	vs Florida St.	Lot	63-65	19691

<sup>\* =</sup> Conference game



# THE STAT CREW SYSTEM Virginia Tech Combined Team Statistics (as of Mar 11, 2019) Non-conference games



RECORD:	OVERALL	HOME	AWAY	NEUTRAL
ALL GAMES	11-1	7-0	0-1	4-0
CONFERENCE	0-0	0-0	0-0	0-0
NON-CONFERENCE	11-1	7-0	0-1	4-0

					Total		3-Poir	nt	F-Thro	W		Rebou	ınds									
##	Player	gp-gs	min	avg	fg-fga	fg%	3fg-fga	3fg%	ft-fta	ft%	off	def	tot	avg	pf	dq	a	to	blk	stl	pts	avg
04	N. Alexander-Walker	11-11	350	31.8	78-139	.561	22-47	.468	25-31	.806	6	41	47	4.3	22	0	42	25	6	27	203	18.5
05	Justin Robinson	12-11	385	32.1	49-103	.476	19-49	.388	50-61	.820	10	31	41	3.4	14	0	71	36	1	22	167	13.9
24	Kerry Blackshear Jr.	12-12	293	24.4	60-111	.541	7-21	.333	29-48	.604	23	46	69	5.8	38	2	22	21	11	8	156	13.0
13	Ahmed Hill	12-12	388	32.3	55-118	.466	34-70	.486	11-12	.917	10	32	42	3.5	20	1	18	15	1	12	155	12.9
42	Ty Outlaw	12-4	300	25.0	34-69	.493	27-51	.529	2-6	.333	13	54	67	5.6	27	1	14	8	6	6	97	8.1
01	Isaiah Wilkins	11-1	182	16.5	23-48	.479	11-25	.440	14-19	.737	13	17	30	2.7	11	0	12	7	2	5	71	6.5
14	P.J. Horne	12-3	222	18.5	30-47	.638	0-3	.000	6-8	.750	20	22	42	3.5	21	1	9	14	7	3	66	5.5
03	Wabissa Bede	12-6	231	19.3	19-40	.475	11-24	.458	0-2	.000	3	25	28	2.3	17	0	24	10	0	9	49	4.1
10	Jonathan Kabongo	8-0	47	5.9	5-15	.333	3-12	.250	1-3	.333	0	4	4	0.5	4	0	3	3	0	1	14	1.8
11	Brendan Palmer	3-0	2	0.7	0-0	.000	0-0	.000	0-0	.000	0	0	0	0.0	0	0	0	0	0	0	0	0.0
	Team										22	21	43					4				
	Total	12	2400		353-690	.512	134-302	.444	138-190	.726	120	293	413	34.4	174	5	215	143	34	93	978	81.5
	Opponents	12	2400		251-643	.390	95-302	.315	82-127	.646	109	237	346	28.8	197	-	140	201	36	59	679	56.6

TEAM STATISTICS	VT	OPP
SCORING	978	679
Points per game	81.5	56.6
Scoring margin	+24.9	-
FIELD ĞOALS-ATT	353-690	251-643
Field goal pct	.512	.390
3 POINT FG-ATT	134-302	95-302
3-point FG pct	.444	.315
3-pt FG made per game	11.2	7.9
FREE THROWS-ATT	138-190	82-127
Free throw pct	.726	.646
F-Throws made per game	11.5	6.8
REBOUNDS	413	346
Rebounds per game	34.4	28.8
Rebounding margin	+5.6	-
ASSISTS	215	140
Assists per game	17.9	11.7
TURNOVERS	143	201
Turnovers per game	11.9	16.8
Turnover margin	+4.8	-
Assist/turnover ratio	1.5	0.7
STEALS	93	59
Steals per game	7.8	4.9
BLOCKS	34	36
Blocks per game	2.8	3.0
ATTENDANCE	51851	17814
Home games-Avg/Game	7-7407	1-8373
Neutral site-Avg/Game	-	4-2360

Score by Periods	1st	2nd	Totals
Virginia Tech	487	491	978
Opponents	322	357	679

Date	Opponent		Score	Att.
11/09/18	GARDNER-WEBB	W	87-59	7736
11/15/18	vs Ball State	W	73-64	0
11/16/18	vs Northeastern	W	88-60	0
11/18/18	vs Purdue	W	89-83	3985
11/24/18	SAINT FRANCIS (PA)	W	75-37	7474
11/27/18	at Penn State	L	62-63	8373
12/01/18	CENTRAL CONN. ST.	W	94-40	9275
12/05/18	VMI	W	89-68	7748
12/09/18	SOUTH CAROLINA ST.	W	81-44	5305
12/15/18	vs Washington	W	73-61	5456
12/19/18	N.C. A&T	W	82-60	6681
12/28/18	UMES	W	85-40	7632

<sup>\* =</sup> Conference game



# THE STAT CREW SYSTEM Virginia Tech Combined Team Statistics (as of Mar 11, 2019) Home games



RECORD:	OVERALL	HOME	AWAY	NEUTRAL
ALL GAMES	14-2	14-2	0-0	0-0
CONFERENCE	7-2	7-2	0-0	0-0
NON-CONFERENCE	7-0	7-0	0-0	0-0

					Total		3-Poir	nt	F-Thro	W		Rebou	ınds									
##	Player	gp-gs	min	avg	fg-fga	fg%	3fg-fga	3fg%	ft-fta	ft%	off	def	tot	avg	pf	dq	а	to	blk	stl	pts	avg
04	N. Alexander-Walker	15-15	502	33.5	82-164	.500	28-70	.400	56-74	.757	9	53	62	4.1	36	0	66	41	9	31	248	16.5
24	Kerry Blackshear Jr.	16-16	481	30.1	90-168	.536	11-32	.344	47-66	.712	33	77	110	6.9	45	1	38	27	16	11	238	14.9
13	Ahmed Hill	16-16	539	33.7	79-164	.482	39-99	.394	20-27	.741	11	55	66	4.1	28	1	30	18	0	13	217	13.6
05	Justin Robinson	12-11	339	28.3	41-88	.466	17-42	.405	49-58	.845	5	37	42	3.5	15	0	75	34	1	16	148	12.3
42	Ty Outlaw	16-8	449	28.1	55-116	.474	50-98	.510	10-16	.625	17	66	83	5.2	36	1	16	6	10	7	170	10.6
01	Isaiah Wilkins	16-1	245	15.3	39-63	.619	14-27	.519	15-20	.750	17	17	34	2.1	22	1	10	13	0	11	107	6.7
14	P.J. Horne	14-4	211	15.1	29-44	.659	0-2	.000	10-12	.833	19	19	38	2.7	25	1	9	17	6	3	68	4.9
03	Wabissa Bede	16-9	371	23.2	22-53	.415	12-32	.375	4-6	.667	2	31	33	2.1	27	0	38	14	0	14	60	3.8
10	Jonathan Kabongo	12-0	61	5.1	7-17	.412	3-12	.250	2-4	.500	0	4	4	0.3	5	0	3	1	0	1	19	1.6
11	Brendan Palmer	3-0	2	0.7	0-0	.000	0-0	.000	0-0	.000	0	0	0	0.0	0	0	0	0	0	0	0	0.0
	Team										21	21	42					3				
	Total	16	3200		444-877	.506	174-414	.420	213-283	.753	134	380	514	32.1	239	5	285	174	42	107	1275	79.7
	Opponents	16	3200		333-839	.397	126-401	.314	161-233	.691	134	315	449	28.1	263	-	176	239	45	63	953	59.6

TEAM STATISTICS	VT	OPP
SCORING	1275	953
Points per game	79.7	59.6
Scoring margin	+20.1	-
FIELD ĞOALŠ-ATT	444-877	333-839
Field goal pct	.506	.397
3 POINT FG-ATT	174-414	126-401
3-point FG pct	.420	.314
3-pt FG made per game	10.9	7.9
FREE THROWS-ATT	213-283	161-233
Free throw pct	.753	.691
F-Throws made per game	13.3	10.1
REBOUNDS	514	449
Rebounds per game	32.1	28.1
Rebounding margin	+4.1	-
ASSISTS	285	176
Assists per game	17.8	11.0
TURNOVERS	174	239
Turnovers per game	10.9	14.9
Turnover margin	+4.1	-
Assist/turnover ratio	1.6	0.7
STEALS	107	63
Steals per game	6.7	3.9
BLOCKS	42	45
Blocks per game	2.6	2.8
ATTENDANCE	131793	0
Home games-Avg/Game	16-8237	0-0
Neutral site-Avg/Game	-	0-0

Score by Periods	1st	2nd	Totals
Virginia Tech	595	680	1275
Opponents	441	512	953

	Date	Opponent		Score	Att.
	11/09/18	GARDNER-WEBB	W	87-59	7736
	11/24/18	SAINT FRANCIS (PA)	W	75-37	7474
	12/01/18	CENTRAL CONN. ST.	W	94-40	9275
	12/05/18	VMI	W	89-68	7748
	12/09/18	SOUTH CAROLINA ST.	W	81-44	5305
	12/19/18	N.C. A&T	W	82-60	6681
	12/28/18	UMES	W	85-40	7632
*	01/01/19	NOTRE DAME	W	81-66	8008
*	01/05/19	BOSTON COLLEGE	W	77-66	7009
*	01/19/19	WAKE FOREST	W	87-71	9275
*	01/26/19	SYRACUSE	W	78-56	9275
*	02/04/19	LOUISVILLE	L	64-72	9275
*	02/13/19	GEORGIA TECH	W	76-68	9275
*	02/18/19	VIRGINIA	L	58-64	9275
*	02/26/19	DUKE	W	77-72	9275
*	03/08/19	MIAMI (FL)	W	84-70	9275

<sup>\* =</sup> Conference game



# THE STAT CREW SYSTEM Virginia Tech Combined Team Statistics (as of Mar 11, 2019) Away games



RECORD:	OVERALL	HOME	AWAY	NEUTRAL
ALL GAMES	5-5	0-0	5-5	0-0
CONFERENCE	5-4	0-0	5-4	0-0
NON-CONFERENCE	0-1	0-0	0-1	0-0

					Total		3-Poi	nt	F-Thro	W		Rebou	ınds									
##	Player	gp-gs	min	avg	fg-fga	fg%	3fg-fga	3fg%	ft-fta	ft%	off	def	tot	avg	pf	dq	a	to	blk	stl	pts	avg
24	Kerry Blackshear Jr.	10-10	303	30.3	44-91	.484	8-14	.571	48-59	.814	44	50	94	9.4	38	3	25	24	6	6	144	14.4
4	N. Alexander-Walker	10-10	352	35.2	48-119	.403	16-48	.333	32-42	.762	1	36	37	3.7	26	1	31	34	4	17	144	14.4
5	Justin Robinson	5-5	150	30.0	21-46	.457	11-26	.423	19-23	.826	3	12	15	3.0	9	0	15	13	1	8	72	14.4
13	Ahmed Hill	10-10	377	37.7	43-116	.371	16-52	.308	23-27	.852	7	30	37	3.7	24	1	7	20	1	8	125	12.5
42	Ty Outlaw	10-6	325	32.5	24-58	.414	16-43	.372	11-16	.688	10	42	52	5.2	23	0	7	9	2	4	75	7.5
3	Wabissa Bede	10-9	305	30.5	13-39	.333	4-18	.222	2-5	.400	2	31	33	3.3	19	0	27	16	2	20	32	3.2
01	Isaiah Wilkins	9-0	117	13.0	7-20	.350	4-9	.444	5-8	.625	10	14	24	2.7	9	0	0	4	0	4	23	2.6
10	Jonathan Kabongo	4-0	28	7.0	3-8	.375	3-7	.429	0-0	.000	0	3	3	8.0	4	0	1	0	0	2	9	2.3
14	P.J. Horne	6-0	68	11.3	5-10	.500	1-3	.333	1-2	.500	7	5	12	2.0	10	0	1	5	1	1	12	2.0
	Team										11	17	28					6				
	Total	10	2025		208-507	.410	79-220	.359	141-182	.775	95	240	335	33.5	162	5	114	131	17	70	636	63.6
	Opponents	10	2025		221-530	.417	91-276	.330	112-144	.778	85	222	307	30.7	169	-	130	126	34	70	645	64.5

TEAM STATISTICS	VT	OPP
SCORING	636	645
Points per game	63.6	64.5
Scoring margin	-0.9	-
FIELD GOALS-ATT	208-507	221-530
Field goal pct	.410	.417
3 POINT FĠ-ATT	79-220	91-276
3-point FG pct	.359	.330
3-pt FG made per game	7.9	9.1
FREE THROWS-ATT	141-182	112-144
Free throw pct	.775	.778
F-Throws made per game	14.1	11.2
REBOUNDS	335	307
Rebounds per game	33.5	30.7
Rebounding margin	+2.8	-
ASSISTS	114	130
Assists per game	11.4	13.0
TURNOVERŠ	131	126
Turnovers per game	13.1	12.6
Turnover margin	-0.5	-
Assist/turnover ratio	0.9	1.0
STEALS	70	70
Steals per game	7.0	7.0
BLOCKS	17	34
Blocks per game	1.7	3.4
ATTENDANCE	0	115354
Home games-Avg/Game	0-0	10-11535
Neutral site-Avg/Game	-	0-0

Score by Periods	1st	2nd	OT	Totals
Virginia Tech	296	337	3	636
Opponents	290	343	12	645

	Date	Opponent		Score	Att.
	11/27/18	at Penn State	L	62-63	8373
*	01/09/19	at Georgia Tech	W	52-49	6166
*	01/15/19	at Virginia	L	59-81	14623
*	01/21/19	at North Carolina	L	82-103	21148
*	01/30/19	at Miami (FL)	W	82-70	6860
*	02/02/19	at NC State	W	47-24	19500
*	02/09/19	at Clemson	L	51-59	9000
*	02/16/19	at Pitt	W	70-64	10289
*	02/23/19	at Notre Dame	W	67-59	8784
*	03/05/19	at Florida State	Lot	64-73	10611

<sup>\* =</sup> Conference game



## MEN'S BASKETBALL



Game Time: 7:01 PM Game Duration: 2:08

Officials: Fon Groover, James Breeding, Mark Schnur

Gardı	ner-Webb - 59		R	ecord: 0	-2													
				FG	3P	FT	Re	bou	ınds	Fo	uls	Ŧ	*0	то		Blo	cks	+/-
NO.	Name		Min	M-A	M-A	M-A	OR	DR	TOT	PF	FD	11-	Α3	10	31	BS	BA	+/-
2	Eric Jamison	O	23:19	1-4	0-1	1-2	0	5	5	2	3	3	0	4	0	1	2	-15
4	Christian Turner	G	19:50	0-1	0-1	1-2	0	2	2	3	3	1	3	4	0	0	0	-8
5	Jose Perez	G	20:48	2-4	0-2	5-6	0	4	4	3	2	9	0	4	0	0	0	-14
10	Nate Johnson	G	33:22	7-12	3-7	0-1	1	0	1	4	6	17	2	4	2	2	0	-14
11	David Efianayi	G	30:45	4-10	2-4	2-6	0	5	5	3	2	12	0	6	0	1	0	-18
14	Brandon Miller		05:44	1-1	0-0	0-0	0	0	0	0	0	2	0	1	0	1	0	-4
24	Ludovic Dufeal		13:01	2-2	0-0	0-0	0	1	1	1	2	4	1	0	0	0	0	-9
25	DJ Laster		17:08	3-4	1-1	1-2	0	1	1	2	3	8	0	1	0	0	0	-14
1	Jaheam Cornwall		20:10	1-4	0-2	0-0	0	1	1	1	1	2	4	3	0	0	1	-20
3	Justin Jenkins		15:53	0-3	0-3	1-2	1	1	2	0	2	1	1	2	1	0	0	-24
Tear	n						2	0	2			0		0				
Tota	ls			21-45	6-21	11-21	4	20	24	19	24	59	11	29	3	5	3	-28

-	Shoot	ing By Pe	eriod
1	1st FG%	12-23	52.2%
5	3PT%	4-9	44.4%
	FT%		55.6%
4	2 <sup>nd</sup> FG%	9-22	40.9%
	3PT%	2-12	16.7%
3	FT%	6-12	50%
1	GM FG%	21-45	46.7%
Т	3PT%	6-21	28.6%
	FT%	11-21	52.4%
	Dear	Ball Rebo	ounds: 7,

Virginia Tech - 87

		П		FG	3P	FT	Re	bou	nds	Fo	uls	TD	AC	то	от	Blo	cks	+/-
NO.	Name		Min	M-A	M-A	M-A	OR	DR	TOT	PF	FD	Ir	2	10	5:	BS	BA	+1-
24	Kerry Blackshear	П	18:00	6-10	1-1	1-1	2	2	4	5	1	14	0	3	1	1	1	5
42	Ty Outlaw	F	22:48	2-5	1-3	0-2	1	5	6	4	1	5	1	1	1	0	0	27
4	Nickeil Alexander-Walker	G	33:38	8-15	1-4	4-4	1	5	6	3	5	21	5	3	4	1	1	20
5	Justin Robinson	G	27:46	2-7	1-4	6-8	2	0	2	2	8	11	8	3	3	0	0	14
13	Ahmed Hill	G	33:59	5-10	1-4	0-0	1	5	6	2	1	11	1	3	2	0	1	23
14	P.J. Horne		17:06	1-2	0-0	0-0	0	0	0	5	0	2	0	5	0	1	0	16
1	Isaiah Wilkins		26:39	7-10	5-7	2-2	2	1	3	0	1	21	1	0	1	0	0	12
3	Wabissa Bede		16:37	1-4	0-2	0-2	0	2	2	3	1	2	3	1	4	0	2	22
10	Jonathan Kabongo		03:27	0-0	0-0	0-0	0	0	0	1	0	0	1	1	0	0	0	1
Tear	n						2	2	4			0		0				
Tota	als			32-63	10-25	13-19	11	22	33	25	18	87	20	20	16	3	5	28

Shootii	ng By Pe	riod
1st FG%	14-35	40.0%
3PT%	4-14	28.6%
FT%	10-10	100%
2 <sup>nd</sup> FG%	18-28	64.3%
3PT%	6-11	54.5%
FT%	3-9	33.3%
	32-63	50.8%
3PT%	10-25	40.0%
FT%	13-19	68.4%

Technical Fouls: Alexander-Walker 2<sup>nd</sup> 5:02

	GWU	Hokies
Biggest lead	1 (1 <sup>st</sup> 17:01)	29 (2 <sup>nd</sup> 0:48)
Best Scoring Run	6 (2 <sup>nd</sup> 19:43)	14 (1 <sup>st</sup> 9:55)
Lead Changes		2
Times Tied		D
Time with Lead	00:24	38:29
Times Tied		ř

oints from	GWU	Hokies	Perio	d by	/Per	iod S	corin
urnovers	10	35			1st	2nd	TO
aint	26	40	GW			26	-
econd Chance	4	12	GW	NU.	33	26	59
ast Breaks	12	13	Hok		42	45	87
ench	17	25	HOK	les	42	40	01



Official Basketball Box Score -- Game Totals -- Final Statistics Virginia Tech vs Northeastern 11/16/18 11:00 am at Charleston, S.C. (TD Arena)

### Virginia Tech 88 • 3-0

			Total	3-Ptr		Rel	ooun	ds .							
	Player		FG-FGA	FG-FGA	FT-FTA	Off	Def	Tot	PF	TP	Α	TO	Blk	Stl	Min
24	Kerry Blackshear Jr.	f	6-9	0-2	0-1	1	2	3	3	12	4	2	1	0	21
03	Wabissa Bede	g	3-4	2-2	0-0	0	3	3	1	8	3	0	0	1	29
04	N. Alexander-Walker	g	8-17	3-7	1-1	0	4	4	3	20	7	0	1	4	32
05	Justin Robinson	g	8-10	3-4	0-0	1	0	1	0	19	4	2	0	0	29
13	Ahmed Hill	g	6-10	3-4	0-0	1	2	3	1	15	0	1	0	0	33
01	Isaiah Wilkins		2-4	1-2	0-0	1	0	1	1	5	1	0	2	0	14
10	Jonathan Kabongo		0-0	0-0	0-0	0	2	2	0	0	0	1	0	0	3
11	Brendan Palmer		0-0	0-0	0-0	0	0	0	0	0	0	0	0	0	1
14	P.J. Horne		1-3	0-1	1-2	2	1	3	1	3	0	1	0	0	16
42	Ty Outlaw		2-5	2-5	0-0	3	4	7	3	6	2	2	0	0	22
	Team					1	1	2							
	Totals		36-62	14-27	2-4	10	19	20	13	88	21	a	4	5	200

FG % 1st Half:	19-34	55.9%	2nd half:	17-28	60.7%	Game:	36-62	58.1%	
3FG % 1st Half:	8-16	50.0%	2nd half:	6-11	54.5%	Game:	14-27	51.9%	
FT % 1st Half:	0-1	0.0%	2nd half:	2-3	66.7%	Game:	2-4	50.0%	
Northeaster	n 60 •	2-2							

		Total	3-Ptr		Rel	oour	ıds							
	Player	FG-FGA	FG-FGA	FT-FTA	Off	Def	Tot	PF	TP	Α	TO	Blk	Stl	Min
33	Murphy, Tomas f	5-6	1-2	0-0	0	0	0	1	11	0	2	0	0	22
30	Green, Anthony	2-4	0-0	0-0	2	4	6	1	4	0	0	2	0	17
04	Pusica, Vasa g	2-10	2-6	2-2	1	2	3	1	8	4	3	0	0	28
20	Brace, Bolden g	3-4	3-4	0-0	0	5	5	1	9	3	2	0	0	23
22	Gresham, Donnell g	2-4	2-4	0-0	0	3	3	1	6	5	3	0	0	26
00	Strong, Jason	2-3	1-1	0-0	2	0	2	0	5	0	0	0	0	12
11	Miller, Jeremy	0-1	0-1	0-0	0	1	1	1	0	0	1	0	0	12
12	Roland, Jordan	3-5	3-4	1-1	1	0	1	2	10	1	1	0	1	28
13	Franklin, Myles	1-5	1-2	0-1	1	1	2	2	3	1	3	0	0	13
24	Walters, Shaquille	0-4	0-2	4-4	0	1	1	1	4	1	1	0	0	19
	Team				0	0	0				2			
	Totals	20-46	13-26	7-8	7	17	24	11	60	15	18	2	1	200

Officials: John Higgins, Kipp Kissinger, Jeffrey Anderson Technical fouls: Virginia Tech-None. Northeastern-None

Attendance: Charleston Classic Semifinal #1

Score by periods	1st	2nd	Total
Virginia Tech	46	42	88
Northeastern	26	34	60

Northeastern	20	37		_
Last FG - VT 2nd-01:46, NU 2nd-00				
Largest lead - VT by 32 2nd-01:46,	NU by	1 1st	-06:12.	
VT led for 37:24. NU led for 00:16.	Game	was f	tied for 02:	20.

	In	Off	2nd	Fast	
Points	Paint	T/O	Chance	Break	Bencl
VT	36	26	11	6	14
NU	12	12	9	3	22

Score tied - 1 time. Lead changed - 2 times

Official Basketball Box Score -- Game Totals -- Final Statistics Ball State vs Virginia Tech 11/15/18 11:30 am at Charleston, S.C. (TD Arena)

#### Ball State 64 • 1-2

			Total	3-Ptr		Rel	boun	ds							
00	Player		FG-FGA	FG-FGA	FT-FTA	Off	Def	Tot	PF	TP	Α	TO	Blk	Stl	Min
14	MALLERS, Kyle	f	7-14	5-12	0-0	2	5	7	1	19	2	3	0	0	30
25	TEAGUE, Tahjai	f	3-6	0-1	1-2	4	4	8	2	7	0	3	3	1	27
24	MOSES, Trey	С	1-2	0-0	0-0	1	4	5	1	2	1	2	3	1	29
01	WALTON, K.J.	g	1-6	0-1	4-4	0	2	2	2	6	1	2	0	0	23
02	PERSONS, Tayler	g	7-13	2-5	5-5	2	2	4	3	21	5	2	0	0	31
03	THOMPSON, Josh		0-0	0-0	0-0	0	0	0	0	0	1	1	0	0	8
05	EL-AMIN, Ishmael		2-5	2-5	0-1	0	1	1	0	6	1	0	0	2	23
12	HAZEN, Brachen		0-4	0-2	1-2	1	0	1	1	1	0	0	0	0	16
15	GUNN, Zach		0-1	0-1	0-0	0	2	2	0	0	0	0	0	0	6
20	NEHLS, Austin		0-0	0-0	0-0	0	0	0	1	0	0	1	0	0	6
44	HUGGINS, Blake		1-1	0-0	0-0	0	0	0	0	2	0	0	0	0	1
	Team					1	1	2							
	Totals		22-52	0-27	11-1/	11	21	3.3	11	64	11	1/1	6	- 1	200

FG % 1st Half: 9-27 33.3% 2nd half: 13-25 52.0% Game: 22-52 42.3% 3FG % 1st Half: 4-14 28.6% 2nd half: 5-13 38.5% Game: 9-27 33.3% FT % 1st Half: 7-8 8 75.5% 2nd half: 4-6 6.7% Game: 11-14 78.6%

### Virginia Tech 73 ● 2-0

			Total	3-Ptr		Rel	bour	ıds							
00	Player		FG-FGA	FG-FGA	FT-FTA	Off	Def	Tot	PF	TP	Α	TO	Blk	Stl	Min
24	Kerry Blackshear Jr.	f	8-12	0-1	2-2	6	1	7	3	18	1	0	0	0	25
03	Wabissa Bede	g	2-4	2-3	0-0	1	2	3	2	6	1	0	0	0	18
04	N. Alexander-Walker	g	9-15	2-5	1-1	1	5	6	1	21	3	1	0	1	38
05	Justin Robinson	g	5-14	2-7	3-4	2	0	2	3	15	6	4	0	4	34
13	Ahmed Hill	g	3-9	1-4	2-2	0	4	4	3	9	1	1	0	2	36
01	Isaiah Wilkins		1-5	0-4	0-0	0	5	5	1	2	1	0	0	0	22
10	Jonathan Kabongo		0-0	0-0	0-0	0	0	0	0	0	0	1	0	0	1
14	P.J. Horne		0-1	0-0	0-0	0	0	0	3	0	0	0	1	0	10
42	Ty Outlaw		1-3	0-2	0-0	0	2	2	1	2	1	1	2	0	16
	Team					3	1	4				1			
	Totals	Ī	29-63	7-26	8-9	13	20	33	17	73	14	9	3	7	200

Officials: Joe DeRosa, Rick Crawford, Jeb Hartness Technical fouls: Ball State-PERSONS, Tayler. Virginia Tech-Kerry Blackshear

Attendance: Charleston Classic First Round

Ball State 29		
Dali State   25	35	64
Virginia Tech 43	30	73

### Official Basketball Box Score -- Game Totals -- Final Statistics Virginia Tech vs Purdue 11/18/18 8:30 pm at Charleston, S.C. (TD Arena)

### Virginia Tech 89 • 4-0

	_		Total	3-Ptr		Rel	bour	ds							
0.0	Player		FG-FGA	FG-FGA	FT-FTA	Off	Def	Tot	PF	TP	Α	TO	Blk	Stl	Min
24	Kerry Blackshear Jr.	f	3-5	0-2	7-11	1	1	2	4	13	0	1	0	1	17
03	Wabissa Bede	g	0-3	0-3	0-0	1	1	2	3	0	3	1	0	0	19
04	N. Alexander-Walker	g	10-17	2-4	3-3	1	6	7	1	25	3	4	1	1	40
05	Justin Robinson	g	7-10	3-5	6-8	1	2	3	2	23	6	2	0	3	39
13	Ahmed Hill	g	8-14	4-7	3-4	0	3	3	1	23	2	1	0	0	40
01	Isaiah Wilkins		0-1	0-0	0-0	0	0	0	1	0	1	0	0	0	4
14	P.J. Horne		1-2	0-0	0-0	0	2	2	1	2	0	0	0	1	20
42	Ty Outlaw		1-3	1-3	0-0	0	2	2	1	3	0	0	0	0	21
	Team					3	4	7				1			
	Totals		30-55	10-24	19-26	7	21	28	14	89	15	10	1	6	200

FG % 1st Half: 12-27 44.4% 2nd half: 18-28 64.3% Game: 30-55 54.5% 3FG % 1st Half: 4-15 26.7% 2nd half: 6-9 66.7% Game: 10-24 41.7% FT % 1st Half: 8-9 88.9% 2nd half: 11-17 64.7% Game: 19-26 73.1%

### Purdue 83 • 4-1

		Total	3-Ptr		Rel	oour	ds							
0.0	Player	FG-FGA	FG-FGA	FT-FTA	Off	Def	Tot	PF	TP	Α	TO	Blk	Stl	Min
24	Eifert,Grady f	3-3	2-2	0-1	2	5	7	3	8	1	2	0	1	28
32	Haarms,Matt c	0-1	0-1	0-0	0	2	2	1	0	1	1	1	0	16
03	Edwards, Carsen g	9-21	3-11	5-7	1	2	3	2	26	7	6	0	1	34
14	Cline,Ryan g	5-11	4-10	0-0	0	4	4	3	14	4	2	0	1	39
20	Eastern, Nojel g	4-7	0-0	0-0	2	0	2	4	8	1	2	0	2	26
01	Wheeler, Aaron	1-3	1-2	0-0	0	3	3	4	3	1	0	0	0	11
02	Hunter Jr., Eric	0-0	0-0	0-0	0	0	0	2	0	0	0	0	0	7
12	Boudreaux,Evan	7-11	2-3	2-3	6	1	7	1	18	3	0	0	2	24
55	Stefanovic, Sasha	2-4	2-4	0-0	0	2	2	1	6	0	0	0	0	15
	Team				0	3	3							
	Totals	31-61	14-33	7-11	11	22	33	21	83	18	13	1	7	200

FG % 1st Half: 17-30 56.7% 2nd half: 14-31 45.2% Game: 31-61 50.8% 3FG % 1st Half: 7-15 46.7% 2nd half: 7-18 38.9% Game: 14-33 42.4% FT % 1st Half: 3-5 60.0% 2nd half: 4-6 66.7% Game: 7-11 63.6%

Officials: John Higgins, Kipp Kissinger, Jeff Anderson Technical fouls: Virginia Tech-None. Purdue-None. Attendance: 3985 Charleston Classic Championship Game

Score by periods	1st	2nd	Total
Virginia Tech	36	53	89
Purdue	44	39	83

Last FG - VT 2nd-00:40, PURDUE 2nd-00:10. Largest lead - VT by 6 2nd-09:34, PURDUE by 12 1st-07:09. VT led for 13:41. PURDUE led for 23:28. Game was tied for 02:51.

| In Off 2nd Fast | Points | Paint | T/O | Chance Break | Bench | VT | 32 | 19 | 9 | 4 | 5 | 5 | PURDUE | 32 | 8 | 7 | 6 | 27 |



# MEN'S BASKETBALL



Official Basketball Box Score - Final Saint Francis (PA) at Virginia Tech 11/24/18 Cassell Obiseum, Blacksburg, Va. 2018-19 Men's Basketball

Game Time: 1:01 PM Game Duration: 1:49 Attendance: 7,474

				FG	3P	FT	Re	bou	nds	Fo	uls	TP	**	то	от.	Blo	cks	+/-
NO.	Name		Min	M-A	M-A	M-A	OR	DR	TOT	PF	FD	IP	AS	10	31	BS	BA	+/
5	Myles Thompson	F	25:01	6-10	2-4	0-0	4	3	7	1	0	14	0	2	0	0	0	-1
33	Luidgy Laporal	F	18:38	1-3	0-0	0-0	4	4	8	2	0	2	0	2	1	0	0	-1
3	Jamaal King	G	27:06	1-8	0-2	0-0	0	1	1	2	1	2	1	3	3	0	0	-2
13	Keith Braxton	G	30:14	3-8	0-4	2-2	0	5	5	3	3	8	1	2	0	2	0	-1
14	Andre Wolford	G	23:22	1-7	1-4	0-0	0	0	0	1	1	3	1	2	0	0	1	-2
30	Deivydas Kuzavas		12:31	1-1	0-0	0-0	1	3	4	0	1	2	1	2	1	0	0	-4
42	Mark Flagg		05:16	0-1	0-0	0-0	1	0	1	0	0	0	0	0	0	0	0	-1
1	Ramiir Dixon-Conover		05:18	1-2	0-0	1-1	1	0	1	1	2	3	0	4	1	0	0	3
4	Randall Gaskins		16:52	0-4	0-0	0-0	0	2	2	1	0	0	1	2	0	0	0	-2
11	Isaiah Blackmon		21:34	1-12	1-6	0-0	2	2	4	3	2	3	1	0	0	0	2	-1
15	Precious Ikediashi		07:23	0-0	0-0	0-0	0	0	0	1	0	0	0	1	0	0	0	-1
20	Dan Henry		02:15	0-0	0-0	0-0	0	0	0	0	0	0	0	0	0	0	0	-
23	A.J. Labriola		02:15	0-1	0-1	0-0	0	0	0	0	0	0	0	0	0	0	0	-1
24	Jordan Forehand		02:15	0-1	0-1	0-0	0	0	0	0	0	0	0	0	0	0	0	4
Tear	n						3	1	4			0		2				
Tota	ls			15-58	4-22	3-3	16	21	37	15	10	37	6	22	6	2	3	-3

15. L	costo Juneos, INE	ik Sullu,	Dian Doise
. 1	Shoot	ing By P	eriod
-	1st FG%	9-29	31.0%
8	3PT%	4-11	36.4%
8	FT%	0-0	0%
5	2 <sup>nd</sup> FG%	6-29	20.7%
9	3PT%	0-11	0.0%
4	FT%	3-3	100%
	GM FG%	15-58	25.9%
0	3PT%	4-22	18.2%
5	FT%	3-3	100.0%
	Dead	Ball Reb	ounds: 0, 0

Virgin	nia Tech - 75		Re	cord: 5	0													
				FG	3P	FT	Re	bou	nds	Fo	uls	Ŧ	*0	то	ОТ.	Blo	cks	+/-
NO.	Name		Min	M-A	M-A	M-A	OR	DR	TOT	PF	FD	IP	AS	10	31	BS	BA	+/-
24	Kerry Blackshear	F	19:58	2-7	0-1	0-0	0	5	5	4	2	4	0	4	1	1	0	12
3	Wabissa Bede	G	24:10	0-4	0-3	0-0	0	2	2	0	1	0	3	2	0	0	0	17
4	Nickeil Alexander-Walker	G	29:49	3-7	2-5	3-4	0	4	4	1	5	11	4	1	2	1	0	22
5	Justin Robinson	G	30:57	4-8	1-3	1-1	0	2	2	0	4	10	7	2	2	0	1	27
13	Ahmed Hill	G	32:06	7-11	5-6	0-0	0	0	0	0	0	19	1	0	0	0	0	30
42	Ty Outlaw		24:24	5-9	5-9	0-0	1	6	7	1	0	15	1	2	1	1	0	37
1	Isaiah Wilkins		12:43	2-4	1-2	3-4	3	5	8	2	2	8	1	2	0	0	1	11
10	Jonathan Kabongo		05:25	0-1	0-1	0-0	0	0	0	1	0	0	0	0	0	0	0	8
14	PJ Home		20:02	4-6	0-1	0-0	3	1	4	1	1	8	3	1	1	0	0	26
11	Brendan Palmer		00:26	0-0	0-0	0-0	0	0	0	0	0	0	0	0	0	0	0	0
Tean	n					•	1	2	3			0		0		•		
Tota	ls			27-57	14-31	7-9	8	27	35	10	15	75	20	14	7	3	2	38

Shooti	ng By P	eriod
1st FG%	12-29	41.4%
3PT%	6-17	35.3%
FT%	3-4	75%
2 <sup>nd</sup> FG%	15-28	53.6%
3PT%	8-14	57.1%
FT%	4-5	80%
GM FG%	27-57	47.4%
3PT%	14-31	45.2%
FT%	7-9	77.8%
Dead	Ball Reb	ounds: 3, 0

•	SFU	Hokies						
Biggest lead	2 (1 <sup>st</sup> 12:59)	38 (2 <sup>nd</sup> 0:39)						
Best Scoring Run	7 (1st 3:42)	15 (2 <sup>nd</sup> 7:33)						
Lead Changes		6						
Times Tied	1							
Time with Lead	01:07	36:12						

**VT** | <u>ACC</u>

Points from	SFU	Hokies
Turnovers	7	21
Paint	18	24
Second Chance	10	13
Fast Breaks	2	6
Bench	8	31

I	Period by			
1		1st	2nd	TOT
l	SFU	22	15	37
ł	Hokies	33	42	75

VIRGINIA TECH.

Official Basketball Box Score - Final

Central Connecticut State at Virginia Tech
12/01/18 Cassel Coleum, Backsburg, Va.
2018-19 Men's Basketball

ai Connecticut State - 40			coru: 4														
			FG	3P	FT	Re	bou	nds	Fo	uls	тп		то	от	Blo	cks	+/-
Name		Min	M-A	M-A	M-A	OR	DR	TOT	PF	FD	11-	AS	10	31	BS	BA	-/-
Tyler Kohl	F	11:23	0-4	0-2	0-0	0	0	0	2	1	0	1	3	1	0	1	-19
Jamir Coleman	F	30:10	1-4	0-1	0-0	0	3	3	1	1	2	3	1	0	0	0	-40
Deion Bute	С	28:06	2-5	0-0	0-1	2	3	5	2	5	4	1	0	0	3	0	-37
lan Krishnan	G	27:14	2-9	2-8	0-0	1	0	1	1	0	6	1	0	0	0	1	-40
Tyson Batiste	G	20:50	0-3	0-1	0-0	1	0	1	3	1	0	0	2	2	0	1	-27
Kashaun Hicks		17:05	1-5	1-4	0-0	0	3	3	3	0	3	1	3	1	0	0	-20
Thai Segwai		13:26	0-3	0-1	2-2	1	1	2	0	1	2	1	5	0	0	0	-19
Joe Hugley		23:22	5-13	3-8	0-0	0	4	4	1	3	13	0	0	0	1	0	-27
Karrington Wallace		14:54	2-3	0-0	1-2	1	3	4	1	1	5	1	3	0	0	0	-21
Chris Williams		03:32	1-2	1-2	2-2	0	0	0	0	1	5	0	0	0	0	0	-2
Will Ellis		05:44	0-2	0-0	0-0	0	0	0	0	0	0	0	0	0	0	0	-8
Harrison Kay		02:07	0-0	0-0	0-0	0	0	0	0	0	0	0	0	0	0	0	-5
Donyell Marshall, Jr.		02:07	0-1	0-1	0-0	0	0	0	0	0	0	0	0	0	0	0	-5
n						1	2	3			0		0				
ıls			14-54	7-28	5-7	7	19	26	14	14	40	9	17	4	4	3	-54
													Tech	nnica	I Fo	ile: N	IO NE
	Jamir Coleman Deion Bute lan Krishnan Tyson Batiste Kashaun Hicks Thai Segwai Joe Hugley Karrington Wallace Chris Williams Will Ellis Harrison Kay	Tyler Kohl F Jamir Coleman F Jamir Coleman F Deion Butle C Jan Krishnan G Jan Krishnan G Kashaun Hicks Thai Segwai Joe Hugley Karrington Wallace Chris Williams Will Elia Donyel Marshall, Jr.	Tyler Kohl F 1123 Jamir Coleman F 30:10 Delon Bute C 2206 But Krishnan G 27:14 Tyon Baltste G 20:50 Thai Segwai J 326 Joe Hugley 23:22 Karrington Wallace Chris Williams 03:32 Will Ellis 03:43 Will Ellis 03:44 Harrison Kay 02:07 Donyell Marshall, Jr. 02:07	Tyler Koh   F   1123   0.4   Jamic Coleman   F   3010   1.	Name         Min         Ms         Ms           Typer Kohl         F         112         4         2           Jamir Coleman         F         30:10         1.4         0.1           Delon Bude         B         20:20         1.4         0.2           Inyson Baltistle         G         27:4         2.9         2.8           Typon Baltistle         B         20:3         0.5         1.5         1.4           Thai Segwil         11:35         0.5         1.5         1.4           Marrigon Vallace         23:22         0.5         3.1         3.8           Karrigon Vallace         14:54         2.3         0.0         1.2         1.2           Will Ellis         05:44         0.2         0.0 <td< td=""><td>Name         Min         tuA         tuA         tuA           Typer Kohl         F 1123         44         92         04         92         04         92         04         92         04         92         04         92         04         92         04         92         08         03         04</td></td<> <td>Name         Min         Ms. Age         Ms. Age         RA         CR           Typer Kohl         F 1 30:10         1.4         0.2         0.0         0.0         0.0           Jamir Coleman         F 30:10         1.4         0.2         0.0         <t< td=""><td>Name         Min         Ma         Ma</td><td>Name         Min         Ms         Ms         Ms         CR         DR         DR</td><td>Name         Min         va.h         kA, br. or set         pc. or set         pc. pc.           Tyler Kchl         F 1920         14         92         0.0         10         2         0         0         0         0         0         0         0         3         3         1           Delon Bute         5         90.0         1         2         3         3         1         0         1         0         3         3         1           Inscription         2         27.4         2.9         2.8         0         0         0         0         3         3         1         0         1         3         3         1         0         1         3         3         1         0         1         3         3         1         0         1         3         3         1         0         1         3         3         1         0         1         3         3         1         0</td><td>Name         Min         Ms.         Last         Local Local</td><td>  Name</td><td>  Min</td><td>  Name</td><td>  Name</td><td>  Name</td><td>  Name</td></t<></td>	Name         Min         tuA         tuA         tuA           Typer Kohl         F 1123         44         92         04         92         04         92         04         92         04         92         04         92         04         92         04         92         08         03         04	Name         Min         Ms. Age         Ms. Age         RA         CR           Typer Kohl         F 1 30:10         1.4         0.2         0.0         0.0         0.0           Jamir Coleman         F 30:10         1.4         0.2         0.0 <t< td=""><td>Name         Min         Ma         Ma</td><td>Name         Min         Ms         Ms         Ms         CR         DR         DR</td><td>Name         Min         va.h         kA, br. or set         pc. or set         pc. pc.           Tyler Kchl         F 1920         14         92         0.0         10         2         0         0         0         0         0         0         0         3         3         1           Delon Bute         5         90.0         1         2         3         3         1         0         1         0         3         3         1           Inscription         2         27.4         2.9         2.8         0         0         0         0         3         3         1         0         1         3         3         1         0         1         3         3         1         0         1         3         3         1         0         1         3         3         1         0         1         3         3         1         0         1         3         3         1         0</td><td>Name         Min         Ms.         Last         Local Local</td><td>  Name</td><td>  Min</td><td>  Name</td><td>  Name</td><td>  Name</td><td>  Name</td></t<>	Name         Min         Ma         Ma	Name         Min         Ms         Ms         Ms         CR         DR         DR	Name         Min         va.h         kA, br. or set         pc. or set         pc. pc.           Tyler Kchl         F 1920         14         92         0.0         10         2         0         0         0         0         0         0         0         3         3         1           Delon Bute         5         90.0         1         2         3         3         1         0         1         0         3         3         1           Inscription         2         27.4         2.9         2.8         0         0         0         0         3         3         1         0         1         3         3         1         0         1         3         3         1         0         1         3         3         1         0         1         3         3         1         0         1         3         3         1         0         1         3         3         1         0	Name         Min         Ms.         Last         Local	Name	Min	Name	Name	Name	Name

	Shooti	ng By Pe	riod
1st	FG%	9-27	33.3%
	3PT%	5-15	33.3%
	FT%	0-0	0%
2 <sup>nd</sup>	FG%	5-27	18.5%
	3PT%	2-13	15.4%
	FT%	5-7	71.4%
GM	FG%	14-54	25.9%
	3PT%	7-28	25.0%
	FT%	5-7	71.4%

Game Time: 5:01 PM Game Duration: 1:51 Attendance: 9,275

Virgi	nia Tech - 94		R	cord: 6	-1													
				FG	3P	FT	Re	bou	ınds	Fo	uls	TD	**	то		Blo	cks	.,
NO.	Name		Min	M-A	M-A	M-A	OR	DR	TOT	PF	FD	IP	AS	10	31	BS	BA	+/-
14	P.J. Horne	F	22:14	0-4	0-1	0-0	2	3	5	0	1	0	1	0	0	0	1	17
24	Kerry Blackshear	F	30:31	8-13	2-3	0-1	2	3	5	2	2	18	5	1	1	1	1	51
1	Isaiah Wilkins	G	18:36	3-4	1-2	1-2	0	2	2	1	3	8	0	0	1	0	0	20
4	Nickeil Alexander-Walker	G	23:59	5-8	3-5	1-2	0	4	4	2	1	14	4	4	1	0	0	35
13	Ahmed Hill	G	28:30	9-13	6-9	0-0	0	1	1	3	2	24	2	0	3	0	1	36
42	Ty Outlaw		22:42	5-8	3-5	2-4	2	4	6	5	3	15	1	0	1	1	0	37
3	Wabissa Bede		18:43	3-3	2-2	0-0	1	2	3	1	0	8	2	0	1	0	0	28
5	Justin Robinson		27:49	2-6	0-2	0-0	0	7	7	0	1	4	13	4	1	1	1	48
10	Jonathan Kabongo		06:06	1-4	1-4	0-1	0	0	0	0	1	3	0	0	0	0	0	-2
11	Brendan Palmer		00:50	0-0	0-0	0-0	0	0	0	0	0	0	0	0	0	0	0	0
Tear	n				•	•	3	1	4			0		0		•		
Tota	ls			36-63	18-33	4-10	10	27	37	14	14	94	28	9	9	3	4	54

Shoo	ting By Pe	eriod
1 <sup>st</sup> FG%	19-29	65.5%
3PT%	9-15	60.0%
FT%	2-6	33.3%
2 <sup>nd</sup> FG%	17-34	50.0%
3PT%	9-18	50.0%
FT%	2-4	50%
GM FG%	36-63	57.1%
3PT%	18-33	54.5%
FT%	4-10	40.0%
Dea	d Ball Rebo	ounds: 4, 3

	ccs	Hokies
Biggest lead	3 (1 <sup>st</sup> 19:43)	54 (2 <sup>nd</sup> 0:49)
Best Scoring Run	5 (1 <sup>st</sup> 16:10)	15 (2 <sup>nd</sup> 12:54)
Lead Changes		3
Times Tied		1
Time with Lead	00:55	37:38
Game Notes: 7:37 1st - F	lagrant 2 on CCSL	J#1 - player ejected

			Te	chnic	al Fo	uls: NO	NE							
Points from	CCS	Hokies	Period by Period Scoring											
Turnovers	3	20		1st	2nd	TOT								
Paint	10	32	ccs	23	17	40								
Second Chance	2	11	CCS	23	17	40								
Fast Breaks	3	16	Hokies	49	45	94								
Bench	28	30	Hokies	49	45	94								

Official Basketball Box Score -- Game Totals -- Final Statistics Virginia Tech vs Penn State 11/27/18 7:00 p.m. at University Park, Pa. (Bryce Jordan Ctr.)

### Virginia Tech 62 • 5-1

			Total	3-Ptr		Rel	boun	ıds							
**	Player		FG-FGA	FG-FGA	FT-FTA	Off	Def	Tot	PF	TP	Α	TO	Blk	Stl	Min
24	Kerry Blackshear Jr.	f	5-11	1-2	3-5	5	4	9	3	14	1	2	1	2	36
13	Ahmed Hill	g	0-6	0-3	0-0	1	2	3	2	0	0	2	1	3	38
3	Wabissa Bede	g	0-0	0-0	0-0	0	1	1	1	0	3	0	0	1	11
4	N. Alexander-Walker	g	5-11	1-3	2-4	0	4	4	2	13	3	2	0	3	40
5	Justin Robinson	g	6-12	4-6	3-4	1	3	4	1	19	1	6	0	2	38
14	P.J. Horne		0-1	0-0	0-0	1	0	1	2	0	0	0	0	0	5
42	Ty Outlaw		6-9	4-5	0-0	0	4	4	3	16	1	2	1	0	32
	Team					0	3	3				1			
	Totals		22-50	10-19	8-13	8	21	29	14	62	9	15	3	11	200

FG % 1st Half:	12-24	50.0%	2nd half:	10-26	38.5%	Game:	22-50	44.0%
3FG % 1st Half:	8-13	61.5%	2nd half:	2-6	33.3%	Game:	10-19	52.6%
FT % 1st Half:	5-9	55.6%	2nd half:	3-4	75.0%	Game:	8-13	61.5%

#### Penn State 63 • 4-2

		Total	3-Ptr		Rel	boun	ds							
**	Player	FG-FGA	FG-FGA	FT-FTA	Off	Def	Tot	PF	TP	Α	TO	Blk	Stl	Min
11	Stevens, Lamar	6-16	0-3	2-2	5	3	8	1	14	3	2	1	0	38
21	Harrar, John	1-1	0-0	0-1	2	3	5	2	2	2	0	1	3	20
02	Dread, Myles	0-5	0-5	0-1	1	3	4	1	0	2	1	1	0	18
05	Wheeler, Jamari	3-6	1-4	0-0	1	3	4	5	7	2	0	0	0	25
23	Reaves, Josh	2-5	0-2	2-3	3	0	3	4	6	3	6	0	2	26
00	Jones, Myreon	7-11	4-8	0-0	0	1	1	0	18	0	1	0	0	22
13	Bolton, Rasir	4-10	3-6	0-0	0	3	3	1	11	1	4	0	0	28
24	Watkins, Mike	1-2	0-0	0-0	1	6	7	2	2	1	2	2	3	21
35	Buttrick, Trent	1-1	1-1	0-0	0	0	0	0	3	0	0	0	0	2
	Team				1	0	1							
	Totals	25-57	9-29	4-7	14	22	36	16	63	14	16	5	8	200

FG % 1st Half:	14-30	46.7%	2nd half:	11-27	40.7%	Game:	25-57	43.9%		Dе
3FG % 1st Half:	5-15	33.3%	2nd half:	4-14	28.6%	Game:	9-29	31.0%	R	eb
FT % 1st Half:	2-3	66.7%	2nd half:	2-4	50.0%	Game:	4-7	57.1%		

Officials: Bo Boroski, Terry Oglesby, Kelly Pfeifer Technical fouls: Virginia Tech-None. Penn State-None. Attendance: 8373 Flagrant-1 on PSU #5 at 1:24 of second half.

Score by periods	1s	t	2nd	Total
Virginia Tech	37	7	25	62
Penn State	35	;	28	63

| In Off | 2nd | Fast | Points | Paint | T/O | Chance | Break | Bench | VT | 20 | 17 | 8 | 2 | 16 | PSU | 22 | 12 | 10 | 8 | 34 |

Last FG - VT 2nd-03:28, PSU 2nd-03:14. Largest lead - VT by 8 1st-10:40, PSU by 4 1st-03:02. VT led for 14:56. PSU led for 11:55. Game was tied for 13:08.

Score tied - 13 times. Lead changed - 8 times.

**VT** | <u>ACC</u>

Official Basketball BoxScore - Final
VMI at Virginia Tech

Game Time: 7:01 PM Game Duration: 2:00 Attendance: 7,748

VMI -	68	R	ecord: 5	i-5																
			FG	3P	FT	Re	bou	ınds	Fo	uls	ΤD	۸0	то	от	Blo	cks	+/-	Shoot	ing By P	eriod
NO.	Name	Min	M-A	M-A	M-A	OR	DR	TOT	PF	FD	11-	~3	10	31	BS	BA	7/-	1st FG%	8-27	29.6
15	Myles Lewis F	29:46	3-11	0-1	0-2	0	6	6	3	1	6	0	1	0	0	2	-11	3PT%	2-11	18.2
25	Tyler Creammer F	15:34	0-0	0-0	1-2	1	2	3	0	3	1	1	2	0	0	0	-27	FT%	3-7	42.9
2	Garrett Gilkeson G	37:56	7-12	1-2	6-7	1	3	4	4	6	21	1	2	1	0	1	-18	2 <sup>nd</sup> FG%	18-33	54.5
3	Bubba Parham G	28:13	5-13	2-9	0-0	0	5	5	4	0	12	3	4	0	0	0	-8	3PT%	4-14	28.6
5	Greg Parham G	28:45	4-8	0-2	0-0	1	3	4	3	0	8	4	3	1	0	0	-2	FT%	7-7	100
21	Connor Arnold	03:48	1-3	0-2	0-0	0	0	0	0	0	2	0	1	1	0	0	-4	GM FG%	26-60	43.3
34	Jake Stephens	09:28	0-2	0-1	0-0	0	1	1	0	1	0	0	0	0	1	0	-12	3PT%		24.0
31	Sarju Patel	28:52	4-8	3-7	2-2	0	2	2	3	3	13	0	1	1	0	0	-12	FT%	10-14	71.4
12	Ta'Vonne Bond	17:38	2-3	0-1	1-1	0	0	0	5	2	5	0	0	1	0	0	-11	Dead	Ball Rebo	ounds:
Tear	n	•	•		•	4	0	4			0		1							
Tota	ils		26-60	6-25	10-14	7	22	29	22	16	68	9	15	5	1	3	-21			

													т	echr	nical	Fou	ıls: N	ONE			
Virgi	nia Tech - 89		R	ecord:	7-1																
				FG	3P	FT	Re	bou	nds	Fo	uls	TD	40	то	от	Blo	cks	+/-	Shootii	ng By Pe	eriod
NO.	Name		Min	M-A	M-A	M-A	OR	DR	TOT	PF	FD	11-	~3	10	31	BS	BA	7/-	1st FG%	16-35	45.7%
14	P.J. Horne	F	25:56	6-6	0-0	0-0	2	3	5	2	1	12	2	2	1	1	0	30	3PT%	7-15	46.7%
24	Kerry Blackshear	F	24:40	3-7	0-1	3-5	1	4	5	2	3	9	2	1	0	2	0	-13	FT%	3-5	60%
4	Nickeil Alexander-Walker	G	24:33	5-10	1-1	4-5	1	1	2	0	3	15	3	2	1	0	0	24	2 <sup>nd</sup> FG%	14-23	60.9%
5	Justin Robinson	G	32:48	3-8	3-5	9-12	0	3	3	1	9	18	5	3	1	0	0	18	3PT%	4-10	40.0%
13	Ahmed Hill	G	20:38	1-4	1-4	0-0	1	1	2	5	0	3	3	2	0	0	0	22	FT%	15-20	75%
42	Ty Outlaw		29:39	3-8	3-6	0-0	2	9	11	3	2	9	1	0	0	0	1	16	GM FG%	30-58	51.7%
	Jonathan Kabongo		07:58	1-2	1-2	0-0	0	1	1	0	0	3	1	0	0	0	0	-6	3PT%	11-25	44.0%
3	Wabissa Bede		18:34	3-6	1-3	0-0	0	3	3	2	1	7	0	0	0	0	0	11	FT%	18-25	72.0%
1	Isaiah Wilkins		15:14	5-7	1-3	2-3	1	1	2	1	3	13	2	1	1	0	0	3	Dead	Ball Rebo	unds: 3, 1
Tear	n		•				0	1	1			0		0							
Tota	ıls			30-58	11-25	18-25	8	27	35	16	22	89	19	11	4	3	1	21			
													Т	echr	nical	Fou	ls: N	ONE			

lotais			30-30	11-23	10-23	0	21	33	10	22	03	10		-4			21
												Т	ech	nical	Foul	s: NC	NE
	VMI	Hokie	es	Poir	nts from	n	_	VMI	Hok	ies	D	rio	d by	Dor	iod S	corin	~
	4 (1st 18:48)			Turi	novers		_	12	26	$\rightarrow$		3110	-ŕ	_	2nd	TOT	4
Best Scoring Run	7 (2 <sup>nd</sup> 9:52)	17 (2 <sup>nd</sup> 1	16:23)	Pair	ıt			30	36	3	Н						+
Lead Changes		3		Sec	ond Ch	and	се	9	- 11	1		VM	١	21	47	68	
Times Tied		1		Fast	Break	s		10	8			łoki		42	47	89	T
Time with Load	02.42	25.4	2	Ron	ch			20	21		1 5	IUKI	95	42	447	09	- 1





## **MEN'S BASKETBALL**

VT ACC

Official Basketball Box Score - Final South Carolina State at Virginia Tech 1209/18 Cassell Colineum, Blacksburg, Va. 2018-19 Men's Basketball

Game Time: 1:01 PM Game Duration: 1:53

st FG% 10-29
3PT% 2-9
FT% 12-15
nd FG% 18-29
3PT% 9-15
FT% 2-4
M FG% 28-58
3PT% 11-24
FT% 14-19

				FG	3P	FT	Re	bou	nds	Fo	uls	1				Blo	cks	+/-	Shootin	ng By Pe	riod
NO.	Name		Min	M-A	M-A	M-A	OR	DR	TOT	PF	FD	IP	AS	то	SI	BS	BA	+/-	1st FG%	9-26	34.6%
1	Armani Hill	F	21:25	1-3	0-0	1-2	0	0	0	3	4	3	0	2	0	0	0	-14	3PT%	1-12	8.3%
5	Ozante Fields	F	23:17	2-5	0-0	1-1	2	5	7	2	1	5	1	1	1	1	0	-22	FT%	4-5	80%
24	lan Kinard	F	19:58	2-7	0-2	1-4	0	4	4	3	2	5	0	0	0	0	1	-18	2 <sup>nd</sup> FG%	9-27	33.3%
35	Damani Applewhite	F	31:22	4-12	0-1	2-2	3	3	6	3	1	10	1	3	1	1	1	-32	3PT%	0-1	0.0%
11	Janai Raynor-Powell	G	24:39	1-7	0-3	0-0	1	1	2	1	0	2	2	4	1	0	1	-18	FT%	3-7	42.9%
3	Rayshawn Neal		23:13	3-4	0-1	1-2	1	2	3	2	2	7	2	2	2	0	0	-23	GM FG%	18-53	34.0%
4	Dwayne Banks		11:42	2-5	0-2	0-0	0	1	1	1	1	4	0	3	0	1	0	-10	3PT%	1-13	7.7%
10	Allen Hatchett		06:03	0-0	0-0	0-0	0	0	0	2	1	0	0	0	0	0	0	-4	FT%	7-12	58.3%
14	Jahmari Etienne		10:32	1-4	1-2	0-0	0	1	1	0	0	3	0	4	0	0	1	-13	Dead i	Ball Rebo	unds: 3,
12	Savion Dawkins		03:34	0-0	0-0	0-0	0	0	0	0	0	0	0	0	0	0	0	-5			
21	David Bottenberg		10:20	0-2	0-0	0-0	2	0	2	0	0	0	0	0	0	0	0	-11			
22	Fred Slater		13:55	2-4	0-2	1-1	1	0	1	1	2	5	0	0	0	0	1	-15			
Tear	n					•	0	1	1			0		0							
Tota	ls			18-53	1-13	7-12	10	18	28	18	14	44	6	19	5	3	5	-37			

Virgi	nia Tech - 81		R	ecord: 8	3-1													
				FG	3P	FT			ınds			ΤP	ΔS	то	ST		cks	+/
NO.	Name		Min	M-A	M-A	M-A	OR	DR	TOT	PF	FD		~~		٠.	BS	BA	1.,
24	Kerry Blackshear	F	27:00	4-8	2-2	2-6	2	11	13	2	5	12	5	1	1	1	0	32
42	Ty Outlaw	F	30:31	3-6	3-5	0-0	1	5	6	1	0	9	1	0	1	1	1	21
4	Nickeil Alexander-Walker	G	29:42	8-11	3-5	0-0	0	4	4	4	2	19	4	2	4	1	0	23
5	Justin Robinson	G	31:45	4-7	0-2	8-8	0	1	1	0	5	16	6	2	2	0	0	31
13	Ahmed Hill	G	28:49	3-12	2-7	2-2	4	1	5	1	4	10	1	2	1	0	2	35
1	Isaiah Wilkins		18:13	1-4	1-2	1-2	3	0	3	2	1	4	1	1	2	0	0	21
3	Wabissa Bede		15:52	0-0	0-0	0-0	0	1	1	1	0	0	0	1	1	0	0	12
10	Jonathan Kabongo		06:22	1-3	0-1	0-0	0	1	1	1	0	2	1	0	1	0	0	8
14	P.J. Horne		11:46	4-7	0-0	1-1	3	1	4	2	1	9	0	4	0	2	0	2
Tear	n						1	0	1			0		0				
Tota	ils			28-58	11-24	14-19	14	25	39	14	18	81	19	13	13	5	3	37
													т.	abe	laal	Earr	le: N	ONI

Team						Γ
Totals			28-58	11-24	14-19	Г
						Τ
	SCST	Hok	ies	Doin	ts fron	n
Biggest lead	6 (1 <sup>st</sup> 17:49)	37 (2 <sup>nd</sup>	0:07)		overs	
Best Scoring Run	6 (1 <sup>st</sup> 17:49)	11 (2 <sup>nd</sup>	15:36)	Pain		-
Lead Changes		1		Sec	ond Ch	a
Times Tied		1		Fast	Break	s
Time with Lead	08:24	29:	52	Ben	ch	Τ

**VT** | <u>ACC</u>

			rear	iicai	i ouia	5. 14014i
Points from	SCST	Hokies	Period b	Per	iod S	coring
Turnovers	14	23		1st	2nd	TOT
Paint	20	34	SCST	23	21	
Second Chance	6	12	SCST	23	21	44
Fast Breaks	5	17	Hokies	24	47	81
Rench	10	15	nonies	34	447	01

VIRGINIA TECH.

Official Basketball BoxScore - Final North Carolina A&T at Virginia Tech

North	Carolina A&T - 60		Re	ecord: 3	-7																
				FG	3P	FT	Re	bou	ınds	Fo	uls	TD	AC	то	от	Blo	cks	+/-	Shooti	ng By Pe	riod
NO.	Name		Min	M-A	M-A	M-A	OR	DR	TOT	PF	FD	115	Α3	10	31	BS	BA	7)-	1st FG%	9-24	37.5%
4	Terry Harris	F	32:42	4-9	3-7	0-0	0	2	2	2	0	11	1	2	0	0	0	-15	3PT%	4-11	36.4%
10	Ibrahim Sylla	F	17:15	0-3	0-0	1-2	2	3	5	4	1	1	0	2	0	1	1	-6	FT%	1-3	33.3%
3	Quavius Copeland	G	31:47	6-12	3-8	1-1	0	1	1	1	1	16	3	1	1	0	0	-8	2 <sup>nd</sup> FG%	15-29	51.7%
13	Kameron Langley	G	28:09	1-3	0-0	0-0	0	4	4	0	2	2	6	3	2	0	0	-22	3PT%	6-13	46.2%
22	Milik Gantz	G	37:09	6-13	2-4	0-0	0	4	4	3	2	14	4	2	0	0	1	-18	FT%	1-1	100%
0	Andre Jackson		05:19	0-1	0-1	0-0	0	0	0	0	0	0	0	3	1	0	0	-9	GM FG%	24-53	45.3%
1	Aaren Edmead		02:54	0-0	0-0	0-0	0	0	0	1	1	0	0	0	0	0	0	-5	3PT%	10-24	41.7%
15	Amari Hamilton		11:51	3-5	2-3	0-0	0	0	0	0	0	8	0	1	0	0	0	0	FT%	2-4	50.0%
21	Ronald Jackson		22:45	4-7	0-1	0-1	1	2	3	2	1	8	1	0	1	1	1	-16	Dead	Ball Rebo	ounds: 0, 0
35	Tyrone Lyons		10:09	0-0	0-0	0-0	0	0	0	0	1	0	0	0	0	0	0	-11			
Tear	m			-			0	1	1			0		0				•			
Tota	als			24-53	10-24	2-4	3	17	20	13	9	60	15	14	5	2	3	-22			
													_	a ale		F		MIL			

													- 1	ecnr	nicai	rou	IS: N	ONE			
Virgi	nia Tech - 82		Re	cord: 1	0-1																
				FG	3P	FT	Re	bou	ınds	Fo	uls	TD	**	то	0.7	Blo	cks	+/-	Shooti	ng By Pe	eriod
NO.	Name		Min	M-A	M-A	M-A	OR	DR	TOT	PF	FD	IP	AS	10	51	BS	BA	+/-	1st FG%	13-27	48.1%
24	Kerry Blackshear	F	28:17	7-11	0-2	3-3	3	6	9	3	3	17	3	2	0	1	0	18	3PT%	3-10	30.0%
42	Ty Outlaw	F	20:48	1-5	1-2	0-0	2	3	5	1	0	3	0	0	0	0	1	-1	FT%	7-7	100%
4	Nickeil Alexander-Walker	G	31:52	8-14	2-4	2-3	0	3	3	2	2	20	3	3	4	1	0	22	2 <sup>nd</sup> FG%	17-34	50.0%
5	Justin Robinson	G	30:45	4-7	1-3	5-5	2	5	7	2	4	14	6	3	0	0	0	23	3PT%	4-10	40.0%
13	Ahmed Hill	G	33:47	4-12	3-8	0-0	1	6	7	0	0	11	1	2	0	0	0	28	FT%	8-10	80%
14	P.J. Horne		21:42	5-6	0-0	3-4	3	3	6	0	3	13	1	0	0	1	1	7	GM FG%	30-61	49.2%
3	Wabissa Bede		15:15	1-4	0-1	0-0	0	0	0	0	0	2	0	1	0	0	0	-3	3PT%	7-20	35.0%
1	Isaiah Wilkins		17:34	0-2	0-0	2-2	0	0	0	1	1	2	0	1	0	0	0	16	FT%	15-17	88.2%
Tear	n				•	•	4	1	5			0		0					Dead	Ball Rebo	ounds: 1,
Tota	ils			30-61	7-20	15-17	15	27	42	9	13	82	14	12	4	3	2	22			

	Aggies	Hokies	Points fro
Biggest lead	3 (1 <sup>st</sup> 17:46)	28 (2 <sup>nd</sup> 7:07)	Turnover
Best Scoring Run	7 (1 <sup>st</sup> 7:00)	11 (2 <sup>nd</sup> 7:07)	
Lead Changes		3	Second C
Times Tied		1	Fast Brea
Time with Lead	01:25	32:58	Bench

	Aggies	Hokies	Period by	/Per	iod S	coring
Turnovers	6	16		1st	2nd	TOT
Paint	26	46		-	-	-
Second Chance	6	21	Aggies	23	37	60
Fast Breaks	4	11	Hokies	36	46	82
Bench	16	17	Hokies	36	46	82

Official Basketball Box Score -- Game Totals -- Final Statistics Virginia Tech vs Washington 12/15/18 7:00 pm at Atlantic City, NJ - Boardwalk Hall

Virginia Tech 73 • 9-1

			Total	3-Ptr		Rel	oour	ıds ˌ							
0.0	Player		FG-FGA	FG-FGA	FT-FTA	Off	Def	Tot	PF	TP	Α	TO	Blk	Stl	Min
24	Kerry Blackshear	f	2-9	0-1	6-9	0	1	1	5	10	0	2	1	1	22
42	Ty Outlaw	f	3-3	2-2	0-0	0	6	6	3	8	3	0	0	2	31
04	N. Alexander-Walker	g	9-14	2-4	4-4	2	1	3	3	24	3	3	0	2	26
05	Justin Robinson	g	3-11	1-6	3-4	1	4	5	3	10	3	2	0	2	34
13	Ahmed Hill	g	2-7	2-5	4-4	1	3	4	1	10	2	1	0	0	37
01	Isaiah Wilkins		1-6	1-3	0-0	2	2	4	0	3	3	2	0	0	15
03	Wabissa Bede		1-2	0-1	0-0	0	1	1	1	2	0	1	0	0	12
14	P.J.Horne		3-4	0-0	0-0	2	4	6	1	6	0	0	0	0	23
	Team					4	4	8				1			
	Totals	Ī	24-56	8-22	17-21	12	26	38	17	73	14	12	1	7	200

FG % 1st Half: 13-29 44.8% 2nd half: 11-27 40.7% Game: 24-56 42.9% 3FG % 1st Half: 4-12 33.3% 2nd half: 4-10 40.0% Game: 8-22 36.4% FT% 1st Half: 9-11 81.8% 2nd half: 8-10 80.0% Game: 17-21 81.0%

Total 3-Ptr

Washington 61 • 7-4

		1000			110	Doui	us							
	Player	FG-FGA	FG-FGA	FT-FTA	Off	Def	Tot	PF	TP	Α	TO	Blk	Stl	Min
13	Wright, Hameir f	0-2	0-1	0-0	0	0	0	1	0	1	1	0	0	7
15	Dickerson, Noah f	1-5	0-0	5-7	4	3	7	5	7	3	2	1	1	25
01	Crisp, David g	5-12	2-7	0-2	0	0	0	1	12	5	3	1	1	27
04	Thybulle, Matisse g	5-10	5-9	1-1	1	1	2	3	16	2	0	0	4	33
05	Nowell, Jaylen g	4-13	2-4	0-0	0	5	5	3	10	0	3	0	1	37
00	Bey, Jamal	0-0	0-0	0-0	0	0	0	1	0	0	0	0	1	5
11	Carter, Nahziah	5-8	0-1	1-2	5	4	9	3	11	1	2	0	1	29
22	Green, Dominic	2-9	1-8	0-0	1	4	5	0	5	1	2	0	0	22
33	Timmins, Sam	0-1	0-0	0-2	3	1	4	3	0	2	2	2	0	15
	Team				3	5	8							
	Totals	22-60	10-30	7-14	17	23	40	20	61	15	15	4	9	200

Officials: Chris Beaver, Brooks Wells, Bill McCarthy Technical fouls: Virginia Tech-None. Washington-None. Attendance: 5456 Hoophall Boardwalk Classic - Game Four Flagrant One Foul - UW #33 - 2:28/2nd

Score by periods	1st	2nd	Total
Virginia Tech	39	34	73
Washington	21	40	61

Score by periods	1st	2nd	Total
/irginia Tech	39	34	73
Washington	21	40	61

**VT** | <u>ACC</u>

Official Basketball Box Score - Final Maryland Eastern Shore at Virginia Tech

Game Time: 7:01 PM Game Duration: 1:47 Attendance: 7:632

Mary	land Eastern Shore - 40	R	cord: 1	-13																
			FG	3P	FT	Re	bou	ınds	Fo	uls	ΤD	40	то	от	Blo	cks	+/-	Shooti	ng By P	eriod
NO.	Name	Min	M-A	M-A	M-A	OR	DR	TOT	PF	FD	11-	~3	10	31	BS	BA	+/-	1st FG%	8-22	36.4%
15	Tyler Jones F	20:49	2-7	2-6	0-0	0	1	1	4	0	6	1	2	0	1	0	-18	3PT%	3-10	30.0%
22	Gabriel Gyamfi F	23:28	2-2	0-0	2-2	0	1	1	2	1	6	0	1	0	0	0	-26	FT%	3-4	75%
35	Isaac Taylor F	25:39	1-4	0-0	2-2	0	1	1	2	2	4	1	1	0	0	1	-31	2 <sup>nd</sup> FG%	5-22	22.7%
3	Canaan Bartley G	33:40	0-5	0-0	2-2	2	6	8	4	3	2	1	4	1	0	1	-38	3PT%	3-14	21.4%
13	Bryan Urrutia G	31:29	2-5	1-3	2-6	0	1	1	2	5	7	5	0	1	0	0	-31	FT%	5-8	62.5%
1	Rvan Andino	26:54	1-11	1-10	0-0	0	0	0	0	0	3	1	1	0	0	0	-30	GM FG%	13-44	29.5%
20	Dontae Caldwell	17:30	4-7	2-4	0-0	0	3	3	2	0	10	0	0	0	0	0	-25	3PT%	6-24	25.0%
4	Colen Gavnor	09:22	0-1	0-1	0-0	0	1	1	1	0	0	1	0	0	0	0	-7	FT%	8-12	66.7%
10	Montraz Oliver	11:09	1-2	0-0	0-0	0	1	1	0	0	2	1	0	0	0	0	-19	Dead	3all Rebo	ounds: 2, 0
Tear	n			1	1	0	0	0			0		0							
Tota	de		12 44	6 24	9 12	2	15	17	17	11	40	11	a	2	-1	2	45			

														CHI	ICai	i oui	10. IV	OIAL			
irgi	nia Tech - 85		Re	ecord: 1	11-1																
		Τ		FG	3P	FT	Re	bou	ınds	Fo	uls	TO	•	то		Blo	cks	+/-	Shooti	ng By Pe	eriod
NO.	Name	ı	Min	M-A	M-A	M-A	OR	DR	TOT	PF	FD	IP	AS	10	31	BS	BA	+/-	1st FG%	17-23	73.9%
14	P.J. Horne I	F	29:33	5-5	0-0	1-1	2	4	6	3	3	11	2	1	0	1	0	29	3PT%	11-16	68.8%
24	Kerry Blackshear	FÜ	25:00	6-9	1-3	2-4	0	6	6	2	4	15	1	2	0	1	1	34	FT%	5-7	71.4%
3	Wabissa Bede (	3	33:56	5-6	4-4	0-0	0	7	7	2	0	14	6	3	1	0	0	33	2 <sup>nd</sup> FG%	12-21	57.1%
5	Justin Robinson (	3	28:17	1-3	0-2	6-7	0	4	4	0	6	8	6	3	2	0	0	32	3PT%	3-10	30.0%
13	Ahmed Hill (	3	25:21	7-10	6-9	0-0	0	4	4	1	0	20	4	0	1	0	0	30	FT%	8-11	72.7%
42	Ty Outlaw	ı	28:02	2-5	2-4	0-0	1	4	5	1	0	6	2	0	0	0	0	32	GM FG%	29-44	65.9%
10	Jonathan Kabongo	I	14:37	2-5	1-4	1-2	0	0	0	1	1	6	0	0	0	0	0	12	3PT%	14-26	53.8%
1	Isaiah Wilkins	ı	15:14	1-1	0-0	3-4	1	1	2	1	3	5	1	0	0	0	0	23	FT%	13-18	72.2%
ear	n	•					0	1	1			0		0					Dead	Ball Rebo	ounds: 1, 0
ota	nls			29-44	14-26	13-18	4	31	35	11	17	85	22	9	4	2	1	45			
													Te	echn	ical	Foul	ls: N	ONE			

Hawks Hokies | Period by Period Scoring | 1st | 2nd | TOT | | Hawks | 22 | 18 | 40 | Biggest lead 0 (1st 20:00) 46 (2nd 5:26) Best Scoring Run 5 (1st 15:20) 12 (1st 10:09) Lead Changes Times Tied Time with Lead

VIRGINIA TECH.

VIRGINIA TECH.



## **MEN'S BASKETBALL**



Game Time: 1:01 PM Game Duration: 1:49 Attendance: 8 008

Officials: Ted Valentine, Clarence Armstrong, Brian Dorsay

Votre	Dame - 66		Re	cord: 1	0-4 (0-1)	1												
				FG	3P	FT	Re	bou	ınds	Fo	uls	ΤD	40	то	от	Blo	cks	+/-
NO.	Name		Min	M-A	M-A	M-A	OR	DR	TOT	PF	FD	IP	AS	10	31	BS	BA	+/-
11	Juwan Durham	F	14:08	1-2	0-0	0-0	2	0	2	5	1	2	2	2	0	4	0	-11
33	John Mooney	F	26:01	3-4	1-1	2-4	5	5	10	1	4	9	2	2	0	1	0	0
3	Prentiss Hubb	G	37:04	1-10	1-8	0-0	1	2	3	0	0	3	3	2	0	0	0	-14
5	D.J. Harvey	G	33:27	6-13	1-5	3-6	1	6	7	1	3	16	0	1	1	0	1	-9
10	T.J. Gibbs	G	38:11	6-13	5-10	2-3	1	0	1	2	3	19	4	2	0	0	0	-14
14	Nate Laszewski		24:19	5-9	4-8	0-0	0	1	1	1	0	14	0	0	0	0	0	-3
23	Dane Goodwin		25:42	1-5	1-2	0-0	3	3	6	0	2	3	2	2	1	0	0	-22
25	Liam Nelligan		01:08	0-0	0-0	0-0	0	0	0	0	0	0	0	0	0	0	0	-2
Tear	n				•		1	2	3			0		0				
Tota	ls			23-56	13-34	7-13	14	19	33	10	13	66	13	11	2	5	1	-15

	Shootii	ng By Po	eriod
+/-	1st FG%	11-27	40.7%
-11	3PT%	4-13	30.8%
0	FT%	2-2	100%
14	2 <sup>nd</sup> FG%	12-29	41.4%
-9	3PT%	9-21	42.9%
14	FT%	5-11	45.5%
-3	GM FG%	23-56	41.1%
-22	3PT%	13-34	38.2%
-2	FT%	7-13	53.8%
-2	Dead	Ball Rebo	ounds: 3, 0
15			

13-27 3-9 1-2 20-28 8-9 3-3 33-55 11-18 4-5 st FG% 3PT% FT% and FG% 3PT% FT% GM FG% 3PT% FT%

				FG	3P	FT	Re	bou	nds	Fo	uls	Τ.	*0	то		Blo	cks	.,
NO.	Name		Min	M-A	M-A	M-A	OR	DR	TOT	PF	FD	IP	AS	10	SI	BS	BA	+/-
24	Kerry Blackshear	F	34:07	9-18	1-2	2-2	2	5	7	4	4	21	2	1	0	1	2	10
3	Wabissa Bede	G	21:47	1-2	1-2	0-0	0	0	0	0	1	3	3	0	0	0	0	-1
4	Nickeil Alexander-Walker	G	31:32	7-8	1-1	2-3	0	4	4	3	2	17	2	2	2	0	1	19
5	Justin Robinson	G	35:12	3-9	1-2	0-0	0	3	3	2	2	7	8	4	2	0	1	19
13	Ahmed Hill	G	36:16	7-8	3-4	0-0	0	4	4	0	0	17	4	0	1	0	0	14
1	Isaiah Wilkins		03:10	0-0	0-0	0-0	0	0	0	0	0	0	0	0	0	0	0	1
42	Ty Outlaw		27:38	5-9	4-7	0-0	0	5	5	1	0	14	0	0	0	0	1	12
14	P.J. Home		10:18	1-1	0-0	0-0	0	1	1	3	1	2	0	0	0	0	0	1
Tear	n						1	0	1			0		0				
Tota	ls			33-55	11-18	4-5	3	22	25	13	10	81	19	7	5	1	5	15

						Tec	hnic	al Fou	ıls: NOI
	Irish	Hokies	Points from	Irish	Hokies	Period b	/ Por	ind S	coring
		18 (2 <sup>nd</sup> 5:14)		11	14	r criou b		2nd	
Best Scoring Run	10 (1st 0:32)	11 (2 <sup>nd</sup> 5:14)	Paint	14	34				
Lead Changes		1	Second Chance	14	3	Irish	28	38	66
Times Tied		3	Fast Breaks	5	6	Hokies	30		81
Time with Lead	00:37	36:31	Bench	17	16	Hokies	30	51	81

# VIRGINIA TECH.



Official Basketball Box Score – Game Totals – Final Statistics Virginia Tech vs Georgia Tech 01/09/19 7:00 pm at



### Virginia Tech 52 ● 14-1

							ou.								
**	Player		FG-FGA	FG-FGA	FT-FTA	Off	Def	Tot	PF	TP	Α	TO	Blk	Stl	Min
24	Kerry Blackshear Jr.	f	3-8	0-0	8-12	5	5	10	3	14	1	3	1	0	32
42	Ty Outlaw	f	1-6	0-3	0-0	1	3	4	0	2	0	0	1	0	30
04	N. Alexander-Walker	g	1-13	0-6	2-2	0	4	4	2	4	6	1	0	0	36
05	Justin Robinson	g	3-10	2-7	2-4	1	4	5	2	10	3	2	0	1	36
13	Ahmed Hill	g	6-14	2-8	1-1	1	1	2	3	15	1	1	0	0	35
01	Isaiah Wilkins		1-3	1-2	0-0	0	0	0	0	3	0	0	0	0	10
03	Wabissa Bede		0-1	0-1	0-0	0	1	1	3	0	1	0	0	1	13
14	P.J. Horne		2-2	0-0	0-0	1	3	4	2	4	0	1	0	1	8
	Team					4	1	5				1			
	Totals		17-57	5-27	13-19	13	22	35	15	52	12	9	2	3	200
3FC	6 % 1st Half: 9-28 32.1% 6 % 1st Half: 2-11 18.2% 7 % 1st Half: 9-10 90.0%	2nd	half: 3-	-29 27.6 -16 18.8 -9 44.4	8% Gan	ne: 1 ne: ! ne: 1	5-27	18	.8% .5% .4%						Deadball ebounds 4,1

### Georgia Tech 49 • 9-6

		· IOLAI	. 3-PU		. Rei	Doui	us							
**	Player	FG-FGA	FG-FGA	FT-FTA	Off	Def	Tot	PF	TP	Α	TO	Blk	Stl	Min
05	Moses Wright f	0-1	0-0	0-0	0	4	4	1	0	1	2	0	0	14
12	Khalid Moore f	1-2	0-0	0-0	0	3	3	4	2	2	1	0	0	15
01	James Banks III c	1-5	0-0	0-0	1	4	5	4	2	2	2	2	1	36
00	Michael Devoe g	3-7	1-4	0-2	0	6	6	1	7	3	3	0	2	40
10	Jose Alvarado g	6-11	3-5	5-8	0	1	1	4	20	4	4	0	2	39
02	Shembari Phillips	0-0	0-0	0-0	0	1	1	0	0	0	0	0	0	6
03	Evan Cole	0-1	0-1	0-0	0	0	0	1	0	0	1	0	0	6
04	Brandon Alston	2-4	1-3	2-2	0	3	3	3	7	0	3	0	0	17
34	Abdoulaye Gueye	4-7	1-3	2-4	1	5	6	4	11	0	2	2	0	27
	Team				1	2	3							
	Totals	17-38	6-16	9-16	3	29	32	22	49	12	18	4	7	200

FG % 1st Half: 9-17 52.9% 2nd half: 8-21 38.1% Game: 17-38 44.7% 3FG % 1st Half: 3-6 50.0% 2nd half: 3-10 30.0% Game: 6-16 37.5% FT % 1st Half: 3-6 50.0% 2nd half: 6-10 60.0% Game: 9-16 56.3%

Officials: Doug Sirmons,Bert Smith,Lee Cassell Technical fouls: Virginia Tech-None. Georgia Tech-None. Attendance: 6166 2018-19 Men's Basketball. Round: 0. Georgia Tech vs Virginia Tech. Played at .

Score by periods	1st	2nd	Total
Virginia Tech	29	23	52
Georgia Tech	24	25	49

### **VT** | <u>ACC</u>

## Official Basketball BoxScore - Final Boston College at Virginia Tech 01/05/19 Cassell Colliseum, Blacksburg, VA

Game Time: 12:05 PM Game Duration: 1:59 Attendance: 7:009

Officials: Pat Driscoll, Don Daily, Jerry Heater

Bosto	n College - 66		Re	cord: 9	-4 (0-1	)															
				FG	3P	FT	Re	bou	ınds	Fo	uls	Ŧ	40	то	ОТ.	Blo	cks	+/-	Shoot	ing By P	eriod
NO.	Name		Min	M-A	M-A	M-A	OR	DR	TOT	PF	FD	IP	AS	10	31	BS	BA	+/-	1st FG%	9-21	42.9%
21	Nik Popovic	П	24:10	4-5	1-1	2-2	2	4	6	5	3	11	0	2	2	0	0	-3	3PT%	5-13	38.5%
41	Steffon Mitchell	F	16:08	0-1	0-1	0-0	1	1	2	3	1	0	1	0	0	1	0	-18	FT%	9-11	81.8%
0	Ky Bowman	G	40:00	4-14	2-8	4-4	1	6	7	3	3	14	5	5	2	0	1	-11	2 <sup>nd</sup> FG%	10-27	37.0%
4	Chris Herren Jr.	G	22:07	0-3	0-3	2-2	1	0	1	5	1	2	1	0	0	0	0	-16	3PT%	3-14	21.4%
25	Jordan Chatman	G	29:39	4-11	0-6	10-13	0	1	1	4	6	18	2	2	0	0	1	0	FT%	11-14	78.6%
1	Jairus Hamilton		30:42	4-7	4-6	1-2	0	3	3	1	2	13	1	1	0	0	0	1	GM FG%	19-48	39.6%
3	Jared Hamilton		29:10	3-7	1-2	1-2	0	4	4	1	1	8	0	2	0	1	0	-6	3PT%		29.6%
12	Johncarlos Reves		06:30	0-0	0-0	0-0	0	1	1	0	0	0	0	0	0	0	0	1	FT%	20-25	80.0%
11	Vin Baker Jr.		01:34	0-0	0-0	0-0	0	0	0	0	0	0	0	0	0	0	0	-3	Dead	Ball Rebo	ounds: 0, I
Tear	n						0	0	0			0		0							
Tota	ils			19-48	8-27	20-25	5	20	25	22	17	66	10	12	4	2	2	-11			
	Technical Fouls: NONE																				

														ecili	IICdi	rou	15. IV	OINE			
Virgi	nia Tech - 77		Re	cord: 1	3-1 (1-	0)															
				FG	3P	FT	Re	bou	nds	Fo	uls	Ŧ	40	то		Blo	cks	+/-	Shootii	ng By Pe	riod
NO.	Name		Min	M-A	M-A	M-A	OR	DR	TOT	PF	FD	IP	AS	10	31	BS	BA	+/-	1st FG%	10-27	37.0%
24	Kerry Blackshear	F	26:04	6-7	0-0	8-9	2	5	7	4	6	20	0	2	0	0	0	5	3PT%	4-13	30.8%
3	Wabissa Bede	G	30:13	1-4	1-3	0-0	0	3	3	2	0	3	3	0	2	0	0	7	FT%	6-6	100%
4	Nickeil Alexander-Walker	G	37:01	9-14	2-5	5-7	2	1	3	3	4	25	0	3	2	2	1	2	2 <sup>nd</sup> FG%	15-27	55.6%
5	Justin Robinson	G	30:39	4-10	0-2	4-5	1	7	8	3	8	12	5	2	1	0	0	14	3PT%	2-9	22.2%
13	Ahmed Hill	G	37:45	1-9	0-5	2-2	1	4	5	3	3	4	3	1	0	0	0	11	FT%	15-19	78.9%
42	Ty Outlaw		18:28	2-6	2-6	0-0	0	1	1	1	0	6	2	1	0	0	0	6	GM FG%	25-54	46.3%
14	P.J. Horne		13:56	1-2	0-0	2-2	1	2	3	1	1	4	0	0	0	0	1	6	3PT% FT%	6-22 21-25	27.3%
1	Isaiah Wilkins		05:54	1-2	1-1	0-0	1	0	1	1	0	3	0	2	0	0	0	4			84.0%
Tear	n						2	6	8			0		0					Dead	san Rebo	unds: 3, 0
Tota	ıls			25-54	6-22	21-25	10	29	39	18	22	77	13	11	5	2	2	11			

ec	hnic	al F	ouls:	Rot	inson	1 <sup>St</sup>	3:49

	Eagles	Hokies	t						
	Edyles	HONIES	Points from	Eagles	Hokies	Period by	, Dor	2 hoi	coring
Biggest lead	5 (1st 1:49)	16 (2 <sup>nd</sup> 7:47)	Turnovers	16	8	r enou b		2nd	
Best Scoring Run	9 (1 <sup>st</sup> 10:56)	11 (2 <sup>nd</sup> 15:35)	Paint	14	36				
Lead Changes		4	Second Chance	1	8	Eagles	32	34	66
Times Tied		3	Fast Breaks	4	15	Hokies	30	4-7	77
Time with Lead	10:31	27:41	Bench	21	13	nokies	30	4/	11

## VIRGINIA TECH.

Official Basketball Box Score - Final Virginia Tech vs Virginia 01/15/19 John Rsul Jones Arena, Charlottesville, Va.

### Virginia Tech - 59 • 14-2 (3-1)

## Pla	aver					Total FG-FGA	3-Ptr FG-FGA	FT-F	TA	Rel	boun Def	ds Tot	PF	TP	Α	то	Blk	St	Min
24 Ke					F	3-6	0-1	0-0		1	0	1	4	6	2	3	0	1	28:11 33:17
	abiss:		ae Inder-V	Malko		0-1	0-0	0-4	- 1	0	-	3		0	1	_	1	3	
4	CREIL	NEXO	iliuei=v	Vaine	G	6-10	2-3	5-	7	0	4	4	2	19	3	3	0	0	32:44
	stin R		son		G	2-7	1-5	4		1	1	2	1	9	2	1	0	1	28:14
	med				G	5-12	2-6	2-2		1	1	2	2	14	2	0	0	0	37:36
	aiah V		s			0-2 2-5	0-1 1-4	0-4 2-3		0	0	0	0	0	0	0	0	0	03:27 24:42
42 Ty 14 P.						2 <del>-</del> 5	1-4	1-3		1	ő	3	Ü	4	0	0	0	0	11:49
Team	J. 1101	ne				1-1	1-1	1-7	۷	1	2	3	U	4	U	U	U	U	11.49
Totals	•					19-44	7-21	14-	17	6	13	19	10	59	10	9	1	6	200:00
FG % 3PT % FT %	1st: 1st: 1st:	7-20 2-9 6-9	35.0% 22.2% 66.7%	2nd: 2nd: 2nd:	12-2 5-11 8-8		Game: Game: Game:	19-44 7-21 14-17	43.2% 33.3% 82.4%										DeadBall Rebounds 3,0

Virginia - 81 • 16-0 (4-0)														
		Tota	3-Ptr	FT-FTA	Re	boun	ds	PF	TP	A	то	Blk	C4	Min
## Player		FG-FGA	FG-FGA	FI-FIA	Off	Def	Tot	""	115	_^	10	DIK	Su	IVIIII
25 Mamadi Diakite	F	2-4	0-1	0-0	2	1	3	1	4	0	0	1	0	16:22
33 Jack Salt	С	2-3	0-0	0-0	3	2	5	3	4	0	0	0	0	17:19
5 Kyle Guy	G	5-9	3-5	2-2	1	4	5	1	15	1	2	0	0	35:25
11 Ty Jerome	G	5-10	4-7	0-0	1	3	4	0	14	12	3	0	2	33:38
12 De'Andre Hunter	G	8-12	1-2	4-4	1	4	5	2	21	2	3	0	0	35:44
<ol><li>Kihei Clark</li></ol>		3-6	3-5	0-0	0	2	2	1	9	1	1	0	1	30:12
30 Jay Huff		3-3	1-1	0-0	0	2	2	0	7	0	0	1	0	11:10
<ol> <li>Francesco Badocchi</li> </ol>		0-0	0-0	0-0	0	0	0	0	0	0	0	0	0	01:23
2 Braxton Key		3-5	1-2	0-0	0	1	1	2	7	2	0	0	1	16:01
23 Kody Stattmann		0-0	0-0	0-0	0	0	0	0	0	0	0	0	0	01:23
24 Marco Anthony		0-1	0-1	0-0	0	0	0	0	0	0	0	0	0	01:23
Team					0	0	0							
Totals		31-53	13-24	6-6	8	19	27	10	81	18	9	2	4	200:00
FG % 1st: 17-25 68.0% 2n	d: 14	28 50.09	Game:	31-53 58.5	%									DeartBall

3PT% 1st: 10-14 71.4% 2nd: 3-10 30.0% Game: 13-24 54.2% FT% 1st: 0-0 0.0% 2nd: 6-6 100.0% Game: 6-6 100.0%

DeadBall Rebounds 1,0

Score by periods	1st	2nd	Total
Virginia Tech	22	37	59
Virginia	44	37	81

In Off 2nd Fast Points Paint T/O Chance Break Bench VAT 18 14 10 UVA 32 13 11 6 7 11 23

Last FG - VAT 2nd-0:49. UVA 2nd - 1:27. Largest lead - VAT by 0 1st - 20:00, UVA by 25 2nd - 9:31 VAT led for 0:00 LIVA led for 39:12. Game was tied for 00:00

Score tied -0 times. Lead changed -0 times.



## MEN'S BASKETBALL



Official Basketball Box Score - Final Wake Forest at Virginia Tech 01/19/19 Cassell Coliseum Backsburg, Va.

Game Time: 4:05 PM Game Duration: 2:11 Attendance: 9:275

Wake	Forest - 71	R	ecord: 8	9 (1-4	)												
			FG	3P	FT	Re	bou	ınds	Fo	uls	ΤP	40	то	от	Blo	cks	+/-
NO.	Name	Min	M-A	M-A	M-A	OR	DR	TOT	PF	FD	11-	Α3	10	31	BS	BA	+/-
10	Jaylen Hoard F	36:41	1-3	0-1	5-6	4	3	7	0	4	7	1	2	1	0	0	-20
30	Olivier Sarr C	18:00	2-2	0-0	3-3	3	3	6	4	3	7	1	1	0	0	0	-4
0	Brandon Childress G	39:55	7-12	5-9	9-11	0	2	2	3	7	28	2	4	2	0	0	-15
2	Sharone Wright, Jr. G	26:12	1-3	0-1	1-4	1	3	4	4	2	3	1	5	0	0	1	-13
23	Chaundee Brown G	33:05	3-10	0-3	0-0	2	2	4	1	1	6	3	0	0	0	2	-12
1	Isaiah Mucius	24:32	2-12	2-7	2-4	2	3	5	1	2	8	0	1	0	0	0	-19
4	Torry Johnson	12:13	2-5	1-2	2-4	0	2	2	1	2	7	0	1	0	0	1	0
20	Michael Wynn	09:22	0-1	0-1	5-6	0	0	0	4	3	5	0	0	0	0	0	3
Tear	n		•	•	•	2	1	3			0		2				
Tota	ıls		18-48	8-24	27-38	14	19	33	18	24	71	8	16	3	0	4	-16

\$1st FG% 7-22 3PT% 4-11 FT% 14-20 2nd FG% 11-26 3PT% 4-13 FT% 13-18 GM FG% 18-48 3PT% 8-24 FT% 27-38 31.8% 36.4% 70% 42.3% 30.8% 72.2% 37.5% 33.3% 71.1%

Record: 15-2 (4-1)

	na recir-or				13-2 (4-1)													
				FG	3P	FT	Re	bou	ınds	Fo	uls	TD	40	то	от	Blo	cks	+/-
NO.	Name		Min	M-A	M-A	M-A	OR	DR	TOT	PF	FD	11-	Α3	10	31	BS	BA	T/-
14	P.J. Horne	H	10:18	1-2	0-0	0-0	1	0	1	2	1	2	0	0	1	0	0	1
24	Kerry Blackshear	F	37:17	4-7	1-3	2-3	1	3	4	3	3	11	1	1	0	4	0	14
4	Nickeil Alexander-Walker	G	33:55	7-12	3-7	7-9	1	6	7	4	5	24	4	2	1	0	0	24
5	Justin Robinson	G	26:42	5-10	1-4	2-2	0	2	2	4	3	13	3	5	2	0	0	13
13	Ahmed Hill	G	30:39	4-8	1-4	3-4	0	3	3	4	3	12	0	1	0	0	0	1
42	Ty Outlaw		23:43	4-6	4-5	2-2	1	2	3	3	1	14	1	0	2	0	0	11
3	Wabissa Bede		25:25	1-1	1-1	2-2	0	1	1	3	1	5	5	1	0	0	0	5
1	Isaiah Wilkins		11:06	3-5	0-2	0-0	0	1	1	1	1	6	1	1	2	0	0	11
10	Jonathan Kabongo		00:55	0-0	0-0	0-0	0	0	0	0	0	0	0	0	0	0	0	0
Tear	n						0	1	1			0		0				
Tota	ile			29-51	11-26	18-22	4	19	23	24	18	87	15	11	8	4	٥	16

Shooting By Period Shoom t FG% 3PT% FT% ad FG% 3PT% FT% 3M FG% 3PT% FT% ng By Period 16-27 59.3% 6-14 42.9% 4-6 66.7% 13-24 54.2% 5-12 41.7% 14-16 87.5% 29-51 56.9% 11-26 42.3% 18-22 81.8%

Technical Fouls: NON

Technical Fouls: Hoard 1st 3:5

	WFU	Hokies	1
Biggest lead	4 (1 <sup>st</sup> 16:40)	20 (2 <sup>nd</sup> 12:14)	
Best Scoring Run	5 (2 <sup>nd</sup> 6:45)	11 (2 <sup>nd</sup> 12:14)	
Lead Changes		7	
Times Tied		2	
Time with Lead	04:16	33:04	

Points from	WFU	Hokies	Period by	Per	iod S	coring
Turnovers	10	15		1st	2nd	TOT
Paint	14	30	WFU	32	00	71
Second Chance	14	6	W-U	32	39	71
Fast Breaks	4	15	Hokies	•		87
Bench	20	25	Hokies	42	45	87

Game Notes: Official Mike Eades left the floor at 17:47 - 1st half (Knee) +

VIRGINIA TECH.

Official Basketball Box Score - Final Syracuse at Virginia Tech

20-55 9-28 7-14 9 17 26 17 14 56 7 14 8 2 2 -22

Game Time: 8:10 FM Game Duration: 2:01 Attendance: 9,275

| Min MA MA MA MA |
F 36:14 6-13 1-2 3-5 F 29:00 2-13 2-9 0-0 |
C 2046 1-2 0-0 0-0 |
G 34:59 5-13 3-9 0-0 |
G 34:59 5-13 3-9 0-0 |
G 36:14 3-10 2-6 2-3 16:33 1-1 0-0 0-0 |
G 29:9 1-1 0-0 0-0 |
G 29:9 1-1 0-0 0-0 |
G 34:6 0-0 0-0 2-0 |
G 34:6 0-0 0-0 0-0 0-0 2-0 |
G 34:6 0-0 0-0 0-0 0-0 NO. Name

11 Oshae Brissett
33 Elijah Hughes
13 Paschal Chukwu
23 Frank Howard
25 Tyus Battle
21 Marek Dolezaj
5 Jalen Carey
36 Bourama Sidibe
20 Robert Braswell
35 Buddy Boeheim

Shooti	ng By Pe	eriod
1st FG%	9-27	33.3%
3PT%	6-16	37.5%
FT%	0-0	0%
2 <sup>nd</sup> FG%	11-28	39.3%
3PT%	3-12	25.0%
FT%	7-14	50%
GM FG%	20-55	36.4%
3PT%	9-28	32.1%
FT%	7-14	50.0%
Dead	Ball Rebo	unds: 5, 1

**VT** | <u>ACC</u>

																Diano.	٠.	0.02
Virgi	nia Tech - 78		R	ecord: 1	6-3 (5-2	)												
				FG	3P	FT	Re	bor	ınds	Fo	uls	TD	40	то	ст	Blo	cks	+/-
NO.	Name		Min	M-A	M-A	M-A	OR	DR	TOT	PF	FD	11	~3	10	31	BS	BA	+/-
24	Kerry Blackshear	F	26:54	3-8	0-0	0-2	1	4	5	3	1	6	3	1	0	0	0	14
3	Wabissa Bede	G	17:30	0-1	0-1	0-0	0	2	2	1	0	0	0	1	2	0	0	3
4	Nickeil Alexander-Walker	G	31:49	0-6	0-5	4-4	2	2	4	4	2	4	8	5	1	0	1	18
5	Justin Robinson	G	37:14	9-13	9-13	8-10	0	3	3	1	10	35	8	3	0	0	1	20
13	Ahmed Hill	G	38:45	6-10	2-6	2-4	3	3	6	1	2	16	1	1	0	0	0	22
42	Ty Outlaw		32:43	3-5	3-5	0-0	1	6	7	3	1	9	2	0	0	2	0	25
1	Isaiah Wilkins		13:58	3-4	0-0	0-0	0	2	2	2	0	6	1	1	1	0	0	6
10	Jonathan Kabongo		01:07	1-1	0-0	0-0	0	0	0	0	0	2	0	0	0	0	0	2
Tear	n						1	1	2			0		1				
Tota	ls			25-48	14-30	14-20	8	23	31	15	16	78	23	13	4	2	2	22

	Shooti	ng By Pe	eriod								
1 <sup>st</sup>	FG%	14-26	53.8%								
	3PT%	10-19	52.6%								
	FT%	5-8	62.5%								
2 <sup>nd</sup>	FG%	11-22	50.0%								
	зрт%	4-11	36.4%								
	FT%	9-12	75%								
GM	FG%	25-48	52.1%								
	3PT%	14-30	46.7%								
	FT%	14-20	70.0%								
Dead Ball Rebounds: 3, 5											

Orange Hokies 0 (1<sup>st</sup> 20:00) 25 (2<sup>nd</sup> 3:57) Biggest lead | Designate | Designation | De

| Points from Orange | Mokies | Turnovers | 1 | 0/12 | Turnovers | 8 | 19 | Faint | 22 | 25 | Second Chance | 10 | 5 | Fast Breaks | 1 | 12 | Bench | 9 | 17 | Hokles | 43 | 35 | 78 |

Official Basketball Box Score – Game Totals – Final Statistics Virginia Tech vs North Carolina 01/21/19 7:00 PM at Smith Center



Virginia Tech 82 • 15-3, 4-2 ACC

				Total	3-Ptr		Rel	ooun	ıds							
	0	Player		FG-FGA	FG-FGA	FT-FTA	Off	Def	Tot	PF	TP	Α	TO	Blk	Stl	Min
- 2	24	Kerry Blackshear Jr.	f	6-15	0-0	7-7	10	7	17	4	19	5	2	1	0	37
0	03	Wabissa Bede	g	1-3	0-1	0-0	0	1	1	2	2	2	3	0	0	23
0	)4	N. Alexander-Walker	g	7-14	5-10	0-0	0	3	3	3	19	3	2	0	3	30
C	)5	Justin Robinson	g	4-6	3-4	6-7	0	2	2	4	17	6	3	0	2	29
1	13	Ahmed Hill	g	7-16	4-7	2-2	0	3	3	2	20	2	4	0	2	38
C	)1	Isaiah Wilkins		1-1	0-0	0-0	0	1	1	0	2	0	0	0	1	13
4	12	Ty Outlaw		1-6	1-6	0-0	0	3	3	3	3	3	1	0	0	30
		Team					0	2	2				1			
		Totals		27-61	13-28	15-16	10	22	32	18	82	21	16	1	8	200

North Carolina 103 • 15-4, 5-1 ACC

		Total	3-Ptr		Rel	ooun	ds							
00	Player	FG-FGA	FG-FGA	FT-FTA	Off	Def	Tot	PF	TP	Α	TO	Blk	Stl	Min
15	Brooks, Garrison	5-7	0-0	2-3	3	2	5	2	12	0	0	0	0	29
32	Maye, Luke	5-8	4-5	0-0	0	5	5	3	14	3	2	1	1	30
02	White, Coby	9-16	5-11	4-5	2	5	7	2	27	6	3	1	4	30
13	Johnson, Cameron	3-8	2-6	0-0	2	2	4	1	8	3	1	0	1	29
24	Williams, Kenny	4-7	2-5	0-0	0	1	1	4	10	4	1	0	0	27
00	Woods, Seventh	0-0	0-0	2-2	0	1	1	1	2	1	3	0	1	7
01	Black, Leaky	1-2	1-2	0-0	0	0	0	0	3	2	0	0	1	7
03	Platek, Andrew	0-1	0-1	0-0	0	0	0	0	0	0	0	0	0	3
04	Robinson, Brandon	0-3	0-1	0-0	0	1	1	0	0	2	0	0	0	12
05	Little, Nassir	7-12	2-3	7-7	2	4	6	0	23	3	2	0	1	20
11	Rush, Shea	0-0	0-0	0-0	0	0	0	0	0	0	0	0	0	1
22	Miller, Walker	2-3	0-0	0-0	1	0	1	0	4	0	0	0	0	2
30	Smith, KJ	0-0	0-0	0-0	0	0	0	0	0	1	0	0	0	2
42	Huffman, Brandon	0-0	0-0	0-0	0	1	1	0	0	0	0	0	0	1
	Team				0	3	3				1			
	Totals	36-67	16-34	15-17	10	25	35	13	103	25	13	2	9	200

FG % 1st Half: 16-34 47.1% 2nd half: 20-33 60.6% Game: 36-67 53.7% 3FG % 1st Half: 7-21 33.3% 2nd half: 9-13 69.2% Game: 16-34 47.1% FT% 1st Half: 6-6 10.00 2nd half: 9-11 81.8% Game: 15-17 88.5%

Officials: Doug Shows, John Higgins, Terry Wymer Technical fouls: Virginia Tech-Kerry Blackshear Jr.. North Carolina-None. Attendance: 21148 Attendance based on tickets distributed

 Score by periods
 1st | 2nd | Total

 Virginia Tech
 31 | 51 | 82

 North Carolina
 45 | 58 | 103

| In Off 2nd Fast | Points | Paint | T/O | Chance Break | Bench | VT | 28 | 18 | 9 | 8 | 5 | NC | 28 | 25 | 13 | 10 | 32 |

Last FG - VT 2nd-00:43, NC 2nd-00:34. Largest lead - VT by 9 1st-12:27, NC by 27 2nd-08:10. VT led for 15:34. NC led for 23:50. Game was tied for 00:36.

Score tied - 0 times. Lead changed - 1 time.

Official Basketball Box Score -- Game Totals -- Final Statistics Virginia Tech vs Miami (FL) 01/30/19 7:00 pm at Coral Gables, FL (Watsco Center)

Virginia Tech 82 • 17-3 (6-2)

			Total	3-Ptr		Re	bour	ıds							
00	Player		FG-FGA	FG-FGA	FT-FTA	Off	Def	Tot	PF	TP	Α	TO	Blk	Stl	Min
24	Kerry Blackshear	f	0-5	0-1	1-2	2	7	9	5	1	2	3	1	0	17
03	Wabissa Bede	g	3-3	1-1	0-1	0	1	1	2	7	2	4	0	1	37
04	Nickeil Alexander-Wa	g	11-17	3-7	0-0	0	4	4	1	25	5	4	1	6	39
05	Justin Robinson	g	6-11	1-4	4-4	0	2	2	1	17	3	1	1	2	19
13	Ahmed Hill	g	6-9	1-2	6-6	0	5	5	1	19	1	3	0	0	40
01	Isaiah Wilkins		1-1	0-0	0-0	0	2	2	0	2	0	0	0	1	16
42	Ty Outlaw		3-5	3-4	2-2	0	3	3	4	11	0	0	0	1	32
	Team					1	1	2							
	Totals		30-51	9-19	13-15	3	25	28	14	82	13	15	3	11	200

FG % 1st Half: 13-26 50.0% 2nd half: 17-25 68.0% Game: 30-51 58.8% 3FG % 1st Half: 3-10 30.0% 2nd half: 6-9 66.7% Game: 9-19 47.4% FT % 1st Half: 5-5 100.0 2nd half: 8-10 80.0% Game: 13-15 86.7%

Miami (FL) 70 • 9-11 (1-7

			lotai	3-PU		. Re	Doui	us .							
00	Player		FG-FGA	FG-FGA	FT-FTA	Off	Def	Tot	PF	TP	Α	TO	Blk	Stl	Min
15	Ebuka Izundu	С	2-2	0-0	0-0	1	1	2	3	4	0	4	0	2	22
00	Chris Lykes	g	6-10	3-7	4-6	0	0	0	2	19	4	5	0	2	37
01	DJ Vasiljevic	g	3-9	2-7	0-0	0	1	1	3	8	2	0	0	0	31
03	Anthony Lawrence	g	5-8	3-5	2-2	0	9	9	0	15	2	3	0	0	29
05	Zach Johnson	g	3-13	2-7	2-2	0	4	4	1	10	1	3	1	3	33
13	Anthony Mack		2-7	1-5	0-0	0	0	0	1	5	2	1	0	2	18
21	Sam Waardenburg		2-7	1-2	4-4	3	3	6	2	9	3	0	0	2	30
	Team					3	2	5							
	Totals		23-56	12-33	12-14	7	20	27	12	70	14	16	1	11	200

FG % 1st Half: 9-26 34.6% 2nd half: 14-30 46.7% Game: 23-56 41.1% 3FG % 1st Half: 3-13 23.1% 2nd half: 9-20 45.0% Game: 12-33 36.4% FT % 1st Half: 6-7 85.7% 2nd half: 6-7 85.7% Game: 12-14 85.7%

Officials: Jeffrey Anderson,Kipp Kissinger,Bert Smith Technical fouls: Virginia Tech-None. Miami (FL)-None Attendance: 6860

ore by periods	1st	2nd	Total		In
ginia Tech	34	48	82	Points	Paint
mi (FL)	27	43	70	UM	16

Last FG - VT 2nd-01:46, UM 2nd-00:47. Largest lead - VT by 21 2nd-09:46, UM by 3 1st-19:46. VT led for 33:21. UM led for 03:00. Game was tied for 03:39.

Score tied - 3 times. Lead changed - 9 times.





## **MEN'S BASKETBALL**



Official Basketball Box Score - Game Totals - Final Statistics Virginia Tech vs NC State 02/02/19 12:00 p.m. at Raleigh, NC (PNC Arena)



# Virginia Tech 47 • 18-3, 7-2 ACC

			lotal	3-Ptr		Re	boun	ds .							
##	Player		FG-FGA	FG-FGA	FT-FTA	Off	Def	Tot	PF	TP	Α	TO	Blk	StI	Min
03	BEDE, Wabissa		3-5	3-4	0-0	0	3	3	3	9	2	1	0	4	40
04	ALEXANDER-WALKER,Ni	*	4-10	1-3	2-3	1	4	5	0	11	3	5	2	3	40
13	HILL, Ahmed	*	3-13	1-7	2-3	0	2	2	1	9	0	- 1	0	0	40
24	BLACKSHEAR, Kerry		5-11	1-2	2-2	5	8	13	2	13	3	- 1	1	1	32
42	OUTLAW, Ty	٠	0-3	0-3	0-1	1	5	6	3	0	0	- 1	0	0	26
01	WILKINS, Isaiah		1-2	1-1	2-4	3	4	7	2	5	0	- 1	0	0	17
10	KABONGO, Jonathan		0-1	0-1	0-0	0	- 1	1	0	0	0	0	0	0	5
	Team					0	5	5				2			
	Totals		16-45	7-21	8-13	10	32	42	11	47	8	12	3	8	200
3	FG % 1st Half: 8-20 40.0% 8FG % 1st Half: 4-12 33.3% FT % 1st Half: 0-5 0.0%	2r	nd half: 3	-25 32.0 1-9 33.3 1-8 100.0	3% Gar	ne:	16-45 7-21 8-13	3	5.6% 3.3% 1.5%						Deadball Sebounds 2

### NC State 24 • 16-6, 4-5 ACC

			Total	3-Ptr		Re	boun	ds							
##	Player		FG-FGA	FG-FGA	FT-FTA	Off	Def	Tot	PF	TP	Α	TO	Blk	StI	Min
02	DORN, Torin	*	2-7	0-1	1-2	4	2	6	2	5	0	1	0	0	26
10	BEVERLY, Braxton	٠	0-12	0-9	0-0	0	2	2	1	0	0	2	0	1	33
11	JOHNSON, Markell	٠	0-5	0-5	2-2	0	3	3	2	2	2	4	1	1	23
13	BRYCE, CJ	٠	3-13	0-6	1-2	0	4	4	1	7	0	0	0	1	33
33	WALKER, Wyatt	٠	1-6	1-1	0-0	7	5	12	3	3	0	0	2	2	21
00	FUNDERBURK, DJ		0-0	0-0	0-0	0	2	2	3	0	0	0	0	0	11
04	HELLEMS, Jericole		2-6	0-2	0-0	1	0	1	3	4	0	2	0	0	18
05	LOCKETT, Eric		0-1	0-1	0-0	0	0	0	1	0	0	0	0	0	13
24	DANIELS, Devon		1-4	1-3	0-0	1	1	2	0	3	0	- 1	0	0	22
	Team					1	3	4							
	Totals		9-54	2-28	4-6	14	22	36	16	24	2	10	3	5	200

Officials: Ron Groover, Pat Driscoll, Tony Henderson Technical fouls: Virginia Tech-None. NC State-None.

Score by periods	1st	2nd	Total
Virginia Tech	20	27	47
NC State	14	10	24

Last FG - VT 2nd-03:11, ST 2nd-06:49. Largest lead - VT by 25 2nd-03:11, ST None. VT led for 33:27. ST led for 00:00. Game was tied for 06:33.

Points	In Paint	Off T/O	2nd Chance	Fast Break	Bench
VT	14	11	6	5	5
ST	8	2	2	0	7

Score tied - 1 time.



**VT** | <u>ACC</u>

#### Official Basketball Box Score - Final **Louisville at Virginia Tech** 02/04/19 Cassel Cofiseum Blacksburg, VA 2018-19 Men's Basketbal

Game Time: 7:02 PM Game Duration: 2:02 Attendance: 0:275

Officials: Mke Stephens, Jeff Clark, Doug Simons

Louis	ville - 72		R	ecord: 1	7-6 (8-2	)															
				FG	3P	FT	Re	bou	ınds	Fo	uls	ΤP	2	то	ОТ.	Blo	cks	+/-	Shootii	ng By Pe	eriod
NO.	Name		Min	M-A	M-A	M-A	OR	DR	TOT	PF	FD	IP	AS	10	31	BS	BA	+/-	1st FG%	12-27	44.4%
5	Malik Williams	F	20:47	1-6	0-3	2-2	4	1	5	4	3	4	0	3	0	0	0	19	3PT%	7-16	43.8%
24	Dwayne Sutton	F	38:17	6-8	3-4	2-3	4	5	9	1	4	17	4	2	0	0	1	6	FT%	0-0	0%
33	Jordan Nwora	F	34:18	6-17	3-9	0-0	0	8	8	1	0	15	1	2	1	0	1	4	2 <sup>nd</sup> FG%	12-26	46.2%
1	Christen Cunningham	G	37:37	3-7	1-2	0-0	0	4	4	3	2	7	6	1	0	0	3	8	3PT%	6-11	54.5%
4	Khwan Fore	G	18:54	0-1	0-0	0-0	0	0	0	2	0	0	0	2	1	0	0	9	FT%	11-12	91.7%
13	VJ Kina		07:13	1-4	0-1	0-0	1	0	1	2	0	2	1	1	0	0	0	6	GM FG%	24-53	45.3%
23	Steven Enoch		18:40	3-4	2-2	2-2	1	0	1	3	1	10	0	4	0	0	0	-12	3PT%	13-27	48.1%
30	Rvan McMahon		15:47	4-5	4-5	5-5	0	1	1	0	3	17	1	0	0	0	0	2	FT%	11-12	91.7%
2	Darius Perry		08:27	0-1	0-1	0-0	0	1	1	0	1	0	1	0	1	0	0	-2	Dead	3all Rebo	unds: 0, 1
Tear	n						0	0	0			0		0							
Tota	ils			24-53	13-27	11-12	10	20	30	16	14	72	14	15	3	0	5	8			
													Т	echi	nical	Fou	ıls: N	ONE			

/irgir	nia Tech - 64		R	ecord: 1	8-4 (7-	3)															
				FG	3P	FT	Re	bou	ınds	Fo	uls	TD	40	то	от	Blo	cks	+/-		ng By Pe	ric
NO.	Name		Min	M-A	M-A	M-A	OR	DR	TOT	PF	FD	11-	~	10	31	BS	BA	+/-	1st FG%	10-27	
24	Kerry Blackshear	F	38:54	6-13	1-3	8-9	3	2	5	2	8	21	1	2	1	3	0	-8	3PT%	3-15	
42	Ty Outlaw	F	31:24	4-7	4-7	0-0	0	7	7	1	0	12	0	1	0	1	0	-7	FT%	3-4	
3	Wabissa Bede	G	37:43	0-2	0-1	0-0	1	3	4	1	0	0	5	1	0	0	0	-9	2 <sup>nd</sup> FG%	10-18	
4	Nickeil Alexander-Walker	G	39:22	4-9	3-5	6-10	0	4	4	4	7	17	4	6	0	1	0	-9	3PT%	6-9	-
13	Ahmed Hill	G	39:33	4-12	0-7	1-2	0	3	3	1	1	9	3	1	2	0	0	-6	FT%	12-17	
1	Isaiah Wilkins		12:15	2-2	1-1	0-0	0	1	1	5	0	5	0	1	1	0	0	1	GM FG%	20-45	
10	Jonathan Kabongo		00:49	0-0	0-0	0-0	0	0	0	0	0	0	0	0	0	0	0	-2	3PT%	9-24	
Tear	n -						1	0	1			0		1					FT%	15-21	
Tota	ıls			20-45	9-24	15-21	5	20	25	14	16	64	13	13	4	5	0	-8	Dead	Ball Rebo	un
													Т	echr	ical	Fou	ls: N	ONE			

									0. 11011	•
	Cards	Hokies	Points from	Carde	Hokies	Period b	. D			r
Biggest lead	15 (2 <sup>nd</sup> 8:26)	0 (48) 00 00)			HOMES	Period b				
00				13	12		1st	2nd	TOT	
Best Scoring Run	9 (2 <sup>nd</sup> 11:06)	7 (1st 9:40)	Paint	20	20					Ĺ
ead Changes		0	Second Chance	6	2	Cards	31	41	72	
imes Tied		)	Fast Breaks	6	7	Hokies	26	38	64	ĺ
ime with Lead	38:29	00:00	Bench	29	5	Hokies	26	38	64	



#### Official Basketball Box Score -- Game Totals -- Final Statistics Virginia Tech vs Clemson 02/09/19 12:01 PM at Clemson, S.C. (Littlejohn Coliseum)



## Virginia Tech 51 • 18-5 (7-4 ACC)

			lotal	. 3-Ptr		. Rei	bour	ıas							
00	Player		FG-FGA	FG-FGA	FT-FTA	Off	Def	Tot	PF	TP	Α	TO	Blk	Stl	Min
24	Kerry Blackshear	f	5-8	1-1	6-6	3	4	7	5	17	1	0	1	2	26
03	Wabissa Bede	g	0-7	0-2	0-0	1	5	6	1	0	3	1	0	4	39
04	N. Alexander-Walker	g	3-14	1-5	6-7	0	6	6	5	13	0	5	0	1	38
13	Ahmed Hill	g	3-11	0-3	2-2	1	2	3	1	8	1	2	0	1	37
42	Ty Outlaw	g	3-5	2-4	2-2	4	4	8	2	10	3	2	0	1	38
01	Isaiah Wilkins		0-5	0-1	0-0	2	1	3	3	0	0	1	0	0	14
10	Jonathan Kabongo		1-3	1-3	0-0	0	0	0	0	3	0	0	0	0	8
	Team					3	1	4							
	Totals		15-53	5-19	16-17	14	23	37	17	51	8	11	1	9	200
3FG	G % 1st Half: 10-31 32.3% G % 1st Half: 3-12 25.0% F % 1st Half: 6-6 100.0	2nc	half: 2	-22 22.7 -7 28.6 -11 90.9	% Gan	ne: : ne: :	5-19	26	3.3% 5.3% 1.1%						Deadbal ebound 0

## Clemson 59 • 15-8 (5-5 ACC)

		Total	. 3-Ptr		Rel	oour	ıds į							
0.0	Player	FG-FGA	FG-FGA	FT-FTA	Off	Def	Tot	PF	TP	Α	TO	Blk	Stl	Min
14	THOMAS, Elijah f	3-5	0-0	0-2	2	7	9	4	6	2	1	7	0	25
24	SKARA, David f	1-6	1-5	0-1	1	0	1	1	3	3	0	2	1	37
25	SIMMS, Aamir f	3-5	2-4	0-0	1	2	3	4	8	1	1	2	1	25
02	REED, Marcquise g	3-10	2-5	7-7	0	5	5	3	15	4	5	0	4	36
04	MITCHELL, Shelton g	7-14	5-9	3-3	1	4	5	1	22	3	1	0	0	40
00	TRAPP, Clyde	0-2	0-2	0-0	0	3	3	1	0	0	3	0	0	11
05	TYSON, Hunter	2-3	1-2	0-0	0	1	1	1	5	0	1	0	0	11
15	NEWMAN III, John	0-1	0-1	0-0	0	0	0	1	0	0	0	0	0	8
35	WHITE, Javan	0-0	0-0	0-0	0	1	1	2	0	0	0	1	0	7
	Team				1	2	3							
	Totals	19-46	11-28	10-13	6	25	31	18	59	13	12	12	6	200

FG % 1st Half: 10-23 43.5% 2nd half: 9-23 39.1% Game: 19-46 41.3% 3FG % 1st Half: 7-17 41.2% 2nd half: 4-11 36.4% Game: 11-28 39.3% FT % 1st Half: 6-6 100.0 2nd half: 4-7 57.1% Game: 10-13 76.9%

Officials: Jamie Luckie, Raymie Styons, Clarence Armstrong Technical fouls: Virginia Tech-None. Clemson-None. Attendance: 9000

Score by periods	1st	2nd	Total
Virginia Tech	29	22	51
Clemson	33	26	59

Last FG - VT 2nd-00:13, CU 2nd-01:07. Largest lead - VT by 5 1st-18:26, CU by 11 2nd-00:25. VT led for 03:19. CU led for 35:43. Game was tied for 00:51.

	In	Off	2nd	Fast	
Points	Paint	T/O	Chance	Break	Bench
VT	20	8	7	6	3
CU	14	11	5	0	5

Score tied - 1 time. Lead changed - 1 time.

## VIRGINIA TECH.

Official Basketball Box Score - Final Georgia Tech at Virginia Tech 02/13/19 Cassel Colseum Blacksburg, VA 2018-19 Mbn's Basketbal

Game Duration: 1:5 Attendance: 9,27

Officials: Mike Eades, Ted Valentine, A.J. Desai

eon	gia Tech - 68	R	ecord: 1	11-14 (3	9)															
			FG	3P	FT	Re	bou	ınds	Fo	uls	TD	AC	то	от	Blo	cks	+/-	Shooti	ng By Pe	eriod
NO.	Name	Min	M-A	M-A	M-A	OR	DR	TOT	PF	FD	11-	Α3	10	31	BS	BA	+/-	1st FG%	11-28	39.3%
1	James Banks III C	35:53	5-8	0-0	5-6	5	3	8	4	6	15	3	2	0	2	1	-9	3PT%	4-12	33.3%
0	Michael Devoe G	37:25	6-11	4-7	6-7	0	5	5	2	4	22	5	2	0	1	0	-8	FT%	4-4	100%
4	Brandon Alston G	19:17	1-3	1-1	0-0	1	2	3	0	1	3	1	2	0	0	1	-18	2 <sup>nd</sup> FG%	12-25	48.0%
10	Jose Alvarado G	30:11	2-10	0-6	0-0	0	1	1	2	2	4	1	0	0	0	0	-14	3PT%	7-15	46.7%
13	Curtis Haywood II G	13:27	1-3	1-3	0-0	0	1	1	2	0	3	0	2	1	0	0	-5	FT%	7-9	77.8%
5	Moses Wright	23:35	3-9	1-2	0-0	0	2	2	1	1	7	1	1	1	0	1	-2	GM FG%	23-53	43.4%
35	Kristian Sjolund	25:37	4-8	3-7	0-0	1	5	6	3	2	11	0	1	0	1	0	11	3PT%	11-27	40.7%
34	Abdoulaye Gueye	04:07	0-0	0-0	0-0	0	0	0	0	0	0	1	0	0	0	0	1	FT%	11-13	84.6%
12	Khalid Moore	10:28	1-1	1-1	0-0	0	0	0	0	0	3	3	0	0	0	0	4	Dead	Ball Rebo	unds: 3, 1
ear	n			•		3	2	5			0		3							
ota	ıls		23-53	11-27	11-13	10	21	31	14	16	68	15	13	2	4	3	-8			
									•			Т	echi	nical	Fou	ls: N	IONE			

irgi	nia Tech - 76		R	ecord: 1	9-5 (8-4)	1																
				FG	3P	FT	Re	bou	ınds	Fo	uls	TD	40	то	ет	Blo	cks	+/-	S	hootir	ıg By Pe	riod
NO.	Name		Min	M-A	M-A	M-A	OR	DR	TOT	PF	FD	11	~	10	31	BS	BA	+/-	1 <sup>st</sup> F	G%	9-26	34.6%
24	Kerry Blackshear	F	36:21	5-10	1-2	5-7	2	2	4	3	6	16	8	0	4	0	1	14		PT%	5-14	35.7%
42	Ty Outlaw	F	37:58	6-12	6-12	2-3	0	3	3	1	1	20	1	0	1	3	0	3		T%	4-7	57.1%
3	Wabissa Bede	G	19:05	1-1	0-0	0-0	0	2	2	4	0	2	1	2	0	0	0	-3	2 <sup>nd</sup> F		16-27	59.3%
4	Nickeil Alexander-Walker	G	34:23	5-12	3-7	3-3	0	1	1	2	2	16	7	2	2	0	2	11		PT%	8-16	50.0%
13	Ahmed Hill	G	35:26	4-10	1-6	2-4	0	6	6	1	4	11	1	2	0	0	0	9		T%	9-11	81.8%
1	Isaiah Wilkins		28:06	3-6	2-3	1-1	4	2	6	3	1	9	2	1	0	0	1	11	GM F		25-53	47.2%
14	P.J. Horne		08:41	1-2	0-0	0-0	1	0	1	2	0	2	0	2	0	0	0	-5		PT%	13-30	43.3%
Tear							1	2	3			Ω		0						T%	13-18	72.2%
Γota				25-53	13-30	13-18	8	18	26	16	14	76	20	9	7	3	4	8		Dead E	lall Rebo	unds: 3, 1

otals		25-53	13-30	13-18	ø	18	26	16 14	,	76	20	9	-	3	4	8
											Te	chn	ica	l Fou	ls: N	ON
	GT	Hokies	Poin	ts fron	1	G	тЬ	Hokies	1 1	Do	riod	by I	Dor	iod S	cori	na
		12 (2 <sup>nd</sup> 1:46)	Turr	novers		-	9	17	1					2nd		
est Scoring Run	14 (1 <sup>st</sup> 1:07)	10 (1st 13:57)					2	24	11			1				
ead Changes		4	Sec	ond Ch	ance	9 1	1	9	1		GT	- 13	30	38	6	8
imes Tied		2	Fast	Break	8		2	13			okie		27	49	71	
ime with Lead	07:50	30:47	Ben	ch		2	1	11		п	okie	s .	21	49	/	9





# **MRGINIA TECH®**

## **MEN'S BASKETBALL**

Official Basketball Box Score -- Game Totals -- Final Statistics Virginia Tech vs Pitt

02/16/19 4:30 pm at Petersen Events Center (Pittsburgh, Pa.)

#### Virginia Tech 70 • (20-5, 9-4 ACC)

				Total	3-Ptr		Re	bour	ıds							
	o o	Player		FG-FGA	FG-FGA	FT-FTA	Off	Def	Tot	PF	TP	Α	TO	Blk	Stl	Min
	24	Blackshear Jr, Kerry	f	8-9	3-3	10-11	6	3	9	4	29	3	3	0	0	39
	42	Outlaw,Ty	f	3-6	1-3	0-0	0	9	9	2	7	0	1	0	1	37
-	03	Bede, Wabissa	g	1-4	0-2	0-2	0	1	1	3	2	7	3	1	2	33
	04	Alexander-Walker,N	g	2-5	1-2	4-8	0	1	1	4	9	3	3	0	1	17
	13	Hill,Ahmed	g	4-11	2-6	4-5	0	4	4	4	14	0	3	0	1	33
	01	Wilkins, Isaiah		1-3	1-3	0-0	0	1	1	2	3	0	0	0	0	16
	10	Kabongo, Jonathon		2-3	2-2	0-0	0	2	2	3	6	1	0	0	1	13
	14	Horne,PJ		0-0	0-0	0-0	0	0	0	2	0	0	1	0	0	12
		Team					0	0	0							
		Totals		21-41	10-21	18-26	6	21	27	24	70	14	14	1	6	200

FG % 1st Half: 9-20 45.0% 2nd half: 12-21 57.1% Game: 21-41 51.2% 3FG % 1st Half: 4-11 36.4% 2nd half: 6-10 60.0% Game: 10-21 47.6% FT % 1st Half: 9-13 69.2% 2nd half: 9-13 69.2% Game: 18-26 69.2%

## Pitt 64 ● (12-14,2-11 ACC)

			Total	3-Ptr		Rel	oour	ds							
0.0	Player		FG-FGA	FG-FGA	FT-FTA	Off	Def	Tot	PF	TP	Α	TO	Blk	Stl	Min
15	Chukwuka,Kene	f	2-3	0-0	1-3	2	1	3	4	5	0	2	0	0	18
01	Johnson, Xavier	g	5-9	2-4	6-9	1	2	3	4	18	5	5	0	0	26
02	McGowens,Trey	g	4-6	2-4	0-2	0	2	2	3	10	2	2	0	2	36
05	Toney, Au'Diese	g	2-4	0-1	1-2	1	3	4	3	5	1	0	0	2	37
11	N'Dir,Sidy	g	2-9	0-5	8-9	1	5	6	2	12	3	2	1	3	38
03	Ellison,Malik		0-0	0-0	0-0	0	0	0	1	0	0	1	0	0	2
04	Wilson-Frame, Jared		3-8	1-6	0-0	1	2	3	1	7	0	2	0	0	23
13	Davis,Khameron		2-4	1-2	2-2	0	1	1	2	7	0	1	0	0	13
21	Brown, Terrell		0-0	0-0	0-0	0	0	0	2	0	0	0	1	0	7
	Team					0	2	2							
	Totals	Т	20-43	6-22	18-27	6	18	24	22	64	11	15	2	7	200

FG % 1st Half: 8-20 40.0% 2nd half: 12-23 52.2% Game: 20-43 46.5% 3FG % 1st Half: 4-10 40.0% 2nd half: 2-12 16.7% Game: 6-22 27.3% FT % 1st Half: 6-7 85.7% 2nd half: 12-20 60.0% Game: 18-27 66.7%

Officials: Bill Covington, Jr., Mike Roberts, Jerry Heater Technical fouls: Virginia Tech-None. Pitt-None. Attendance: 10289

Score by periods	1st	2nd	Total
Virginia Tech	31	39	70
Pitt	26	38	64

Last FG - VT 2nd-02:13, UP 2nd-00:13. Largest lead - VT by 12 2nd-04:58, UP by 2 1st-17:48. VT led for 36:16. UP led for 01:41. Game was tied for 02:03.

### Official Basketball Box Score -- Game Totals -- Final Statistics Virginia Tech vs Notre Dame 02/23/19 4:00 pm at Notre Dame, Ind. (Purcell Pavilion)

### Virginia Tech 67 • 21-6, 10-5 ACC

			Total	3-Ptr		Re	bour	ıds							
0.0	Player		FG-FGA	FG-FGA	FT-FTA	Off	Def	Tot	PF	TP	Α	TO	Blk	Stl	Min
24	Kerry Blackshear	f	7-12	1-2	7-10	4	10	14	3	22	3	3	0	0	33
42	Ty Outlaw	f	2-6	1-4	4-6	3	3	6	4	9	0	2	0	0	31
03	Wabissa Bede	g	2-7	0-3	2-2	1	7	8	2	6	3	2	0	3	35
04	Nickeil Alexander-Wa	g	2-8	1-3	7-7	0	3	3	4	12	2	5	1	0	36
13	Ahmed Hill	g	3-12	1-4	1-2	1	3	4	3	8	0	0	0	0	38
01	Isaiah Wilkins		2-3	1-1	3-4	4	3	7	0	8	0	2	0	1	16
10	Jonathan Kabongo		0-1	0-1	0-0	0	0	0	1	0	0	0	0	1	2
14	P.J. Horne		1-3	0-0	0-0	3	0	3	1	2	0	1	1	0	9
	Team					2	2	4				1			
	Totals		19-52	5-18	24-31	18	31	49	18	67	8	16	2	5	200
3FG	6 % 1st Half: 10-26 38.5% 6 % 1st Half: 5-12 41.7% 7 % 1st Half: 5-6 83.3%	2nd		26 34.6 -6 0.0 -25 76.0	% Gan	ne: ne: ne:	5-18	27	.5% .8% .4%						Deadball ebound: 4

## Notre Dame 59 • 13-14, 3-11 ACC

			Total	3-Ptr		Re	bour	ıds							
0.0	Player		FG-FGA	FG-FGA	FT-FTA	Off	Def	Tot	PF	TP	Α	TO	Blk	Stl	Min
33	John Mooney	f	5-10	0-1	2-2	3	7	10	4	12	0	3	0	2	25
03	Prentiss Hubb	9	1-8	0-5	0-0	1	1	2	3	2	7	1	0	1	37
05	D.J. Harvey	9	3-9	1-3	0-0	2	2	4	5	7	1	3	0	1	24
10	T.J. Gibbs	9	5-17	3-10	5-6	0	2	2	3	18	0	1	0	3	38
13	Nikola Djogo	9	0-2	0-1	0-0	0	1	1	4	0	0	0	0	0	17
11	Juwan Durham		1-1	0-0	4-4	0	2	2	2	6	0	1	1	1	16
14	Nate Laszewski		4-9	2-6	2-2	1	0	1	2	12	0	1	1	0	20
23	Dane Goodwin		0-2	0-0	2-2	1	3	4	2	2	1	0	0	1	23
	Team					1	0	1							
	Totals	٦	19-58	6-26	15-16	9	18	27	25	59	9	10	2	9	200

FG % 1st Half: 6-25 24.0% 2nd half: 13-33 39.4% Game: 19-58 32.8% 3FG % 1st Half: 2-12 16.7% 2nd half: 4-14 28.6% Game: 6-26 23.1% FT % 1st Half: 9-9 100.0 2nd half: 6-7 85.7% Game: 15-16 93.8%

Officials: Joe Lindsay,AJ Desai,Tony Henderson Technical fouls: Virginia Tech-None. Notre Dame-None. Attendance: 8784 1st 2nd Total 30 37 67 23 36 59 Score by periods

### VT | ACC

### Official Basketball Box Score - run Virginia at Virginia Tech

Officials: Bert Smith, Mike Stephens, Doug Sermons

Virgi	nia - 64	R	ecord: 2	3-2 (11-	2)															
			FG	3P	FT	Re	bou	nds	Fo	uls	Ŧ	•	то		Blo	cks	+/-	Shooti	ng By Pe	eriod
NO.	Name	Min	M-A	M-A	M-A	OR	DR	TOT	PF	FD	IP	AS	10	31	BS	BA	+/-	1st FG%	12-26	46.2%
33	Jack Salt C	13:24	0-0	0-0	1-2	0	1	1	4	1	1	0	0	0	0	0	0	3PT%	5-14	35.7%
0	Kihei Clark G	22:00	0-3	0-2	0-0	1	1	2	0	1	0	2	1	0	0	1	4	FT%	3-5	60%
5	Kyle Guy G	37:15	8-15	6-13	1-2	1	6	7	0	1	23	3	4	2	0	0	4	2 <sup>nd</sup> FG%	11-24	45.8%
11	Ty Jerome G	38:23	6-10	3-6	1-1	0	3	3	2	2	16	6	2	1	0	0	6	3PT%	6-13	46.2%
12	De'Andre Hunter G	26:07	4-9	0-1	2-3	2	2	4	2	3	10	0	1	1	1	1	2	FT%	4-7	57.1%
2	Braxton Key	27:19	2-5	2-4	0-0	0	3	3	3	1	6	2	2	0	1	0	3	GM FG%	23-50	46.0%
25	Mamadi Diakite	30:54	3-8	0-1	2-4	2	4	6	3	3	8	1	2	1	2	0	5	3PT%	11-27	40.7%
30	Jay Huff	04:38	0-0	0-0	0-0	0	1	1	1	0	0	0	1	0	0	0	6	FT%	7-12	58.3%
Tear	n					4	0	4			0		0					Dead	Ball Rebo	unds: 5, 2
Tota	ils		23-50	11-27	7-12	10	21	31	15	12	64	14	13	5	4	2	6			
												Т	echr	ical	Fou	ls: N	ONE			

/irgi	nia Tech - 58		Re	ecord: 2	0-6 (9-	5)															
				FG	3P	FT	Re	bou	ınds	Fo	uls	TP	40	то	ОТ.	Blo	cks	+/-	Shootii	ng By Pe	eriod
NO.	Name		Min	M-A	M-A	M-A	OR	DR	TOT	PF	FD	IP	AS	10	31	BS	BA	+/-	1st FG%	13-28	46.4
24	Kerry Blackshear	F	39:45	10-14	1-4	2-3	5	8	13	2	4	23	0	3	2	0	0	-2	3PT%	2-13	15.4
42	Ty Outlaw	F	39:33	1-7	1-6	0-0	5	0	5	3	1	3	0	1	0	1	0	-6	FT%	1-2	50
3	Wabissa Bede	G	19:24	0-4	0-3	0-0	0	1	1	3	0	0	3	0	0	0	1	-8	2 <sup>nd</sup> FG%	10-30	33.3
4	Nickeil Alexander-Walker	G	40:00	4-14	0-6	3-6	1	0	1	1	5	11	4	2	3	1	2	-6	3PT%	1-15	6.7
13	Ahmed Hill	G	40:00	6-17	1-9	3-3	0	5	5	1	3	16	2	2	3	0	1	-6	FT%	8-11	72.7
14	P.J. Horne		05:06	0-0	0-0	0-0	0	0	0	1	1	0	0	0	0	0	0	-11	GM FG%	23-58	39.7
1	Isaiah Wilkins		07:48	1-1	0-0	0-0	0	0	0	0	0	2	0	0	1	0	0	3	3PT%	3-28	10.7
10	Jonathan Kabongo		08:24	1-1	0-0	1-1	0	1	1	1	1	3	0	0	0	0	0	6	FT%	9-13	69.2
Tear	n						2	0	2			0		0					Dead	Ball Rebo	unds: 3
Tota	als			23-58	3-28	9-13	13	15	28	12	15	58	9	8	9	2	4	-6			

						16	annic	al FUL	iis. NOI
	Cavs	Hokies	Points from	Cavs	Hokies	Period b	v Dor	ind S	coring
Biggest lead	13 (2 <sup>nd</sup> 5:51)	3 (1 <sup>st</sup> 18:09)	Turnovers	6	13	r eriou L			TOT
Best Scoring Run	8 (2 <sup>nd</sup> 5:51)	6 (1 <sup>st</sup> 4:44)	Paint	16	38		_		
Lead Changes	1	I	Second Chance	13	21	Cavs	32	32	64
Times Tied	8	3	Fast Breaks	4	8	Hokies	29	29	58
Time with Lead	27:50	06:02	Bench	14	5	Hokies	29	29	38

## VIRGINIA TECH.

**VT** | <u>ACC</u>

luke	- 72	R	ecord: 2	4-4 (12	2-3)															
			FG	3P	FT	Re	bou	nds	Fo	uls	TD	40	то	от	Blo	cks	+/-	Shoot	ing By Pe	riod
NO.	Name	Min	M-A	M-A	M-A	OR	DR	TOT	PF	FD	11	Α3	10	31	BS	BA	+/-	1st FG%	12-26	46.2%
2	Cam Reddish F	35:00	6-13	3-6	2-2	2	4	6	4	2	17	1	5	0	0	1	-11	3PT%	4-12	33.3%
5	RJ Barrett F	36:24	8-15	1-6	4-7	0	4	4	4	6	21	5	1	0	0	0	-4	FT%	6-6	100%
12	Javin DeLaurier F	26:07	0-0	0-0	1-2	1	3	4	3	2	1	0	1	0	3	0	0	2 <sup>nd</sup> FG%	13-24	54.2%
3	Tre Jones G	40:00	3-9	1-4	2-2	1	5	6	2	2	9	5	3	0	0	0	-5	3PT%	3-9	33.3%
15	Alex O'Connell G	19:54	2-2	2-2	0-0	0	2	2	0	0	6	0	0	0	0	0	-1	FT%	9-13	69.2%
20	Marques Bolden	24:45	4-5	0-0	6-6	1	1	2	4	3	14	0	0	0	1	0	-4	GM FG%	25-50	50.0%
41	Jack White	15:45	2-5	0-3	0-0	2	3	5	3	0	4	0	2	1	0	0	-3	3PT%	7-21	33.3% 78.9%
13	Joey Baker	01:10	0-1	0-0	0-0	0	0	0	0	0	0	0	0	0	0	0	2	FT%	15-19	
14	Jordan Goldwire	00:55	0-0	0-0	0-0	0	0	0	0	0	0	0	0	0	0	0	1	Dead	Ball Rebo	unas: 1, 1
Tear	n					0	0	0			0		0							
Γota	ils		25-50	7-21	15-19	7	22	29	20	15	72	11	12	1	4	1	-5			

													T	echr	ical	Fou	ls: N	ONE			
irgi	nia Tech - 77		Re	cord: 2	2-6 (11	-5)															
				FG	3P	FT	Re	bou	nds	Fo	uls	Ŧ	**	то		Blo	cks	+/-	Shootii	ng By Pe	riod
NO.	Name		Min	M-A	M-A	M-A	OR	DR	TOT	PF	FD	IP	AS	10	31	BS	BA	+/-	1st FG%	13-26	50.0%
24	Kerry Blackshear	F	39:39	7-11	0-2	9-11	5	5	10	3	6	23	0	2	0	0	0	3	3PT%	4-12	33.3%
42	Ty Outlaw	F	28:04	4-8	3-7	0-0	0	2	2	4	1	11	1	0	0	0	0	7	FT%	7-10	70%
3	Wabissa Bede	G	31:44	2-7	2-5	2-2	0	2	2	2	2	8	2	1	1	0	1	1	2 <sup>nd</sup> FG%	10-24	41.7%
4	Nickeil Alexander-Walker	G	40:00	3-10	1-5	6-8	0	5	5	1	6	13	6	1	4	1	2	5	3PT%	4-14	28.6%
13	Ahmed Hill	G	37:21	5-10	2-6	5-6	0	4	4	3	4	17	3	0	0	0	0	9	FT%	16-19	84.2%
1	Isaiah Wilkins		16:58	2-4	0-1	0-0	0	1	1	1	0	4	0	0	1	0	1	-2	GM FG%	23-50	46.0%
14	P.J. Horne		05:07	0-0	0-0	1-2	1	0	1	1	1	1	0	1	0	0	0	3	3PT%	8-26	30.8%
10	Jonathan Kabongo		01:07	0-0	0-0	0-0	0	1	1	0	0	0	0	0	0	0	0	-1	FT%	23-29	79.3%
ear	n			1	1	2			0		1					Dead	Jall Rebo	unds: 3, 0			
ota	ls			23-50	8-26	23-29	7	21	28	15	20	77	12	6	6	1	4	5			

	Devils	Hokies	Points from	Dovile	Hokies	Period b	. D		
Biggest lead	1 (1St 19-20)	7 (2 <sup>nd</sup> 4:30)			_	Period b			
00				6	13		1st	2nd	TOT
Best Scoring Run	7 (2 <sup>nd</sup> 1:51)	5 (1 <sup>st</sup> 15:41)		24	26				
Lead Changes	1	14	Second Chance	9	9	Devils	34	38	72
Times Tied		3	Fast Breaks	5	9		-		
Time with Lead	02:39	35:20	Bench	18	5	Hokies	37	40	77





# RGINIA TECH.

## MEN'S BASKETBALL

Official Basketball Box Score -- Game Totals -- Final Statistics Virginia Tech vs Florida State 03/05/19 7:00pm at the Tucker Center - Tallahassee, Florida

### Virginia Tech 64 • 22-7, 11-6 ACC

			Total	3-Ptr		Rel	bour	ıds							
00	Player		FG-FGA	FG-FGA	FT-FTA	Off	Def	Tot	PF	TP	Α	TO	Blk	Stl	Min
24	Blackshear, Kerry	f	2-6	1-2	4-4	3	2	5	5	9	4	4	0	0	23
42	Outlaw,Ty	f	3-7	3-7	1-3	0	6	6	2	10	0	0	0	0	44
03	Bede, Wabissa	g	3-8	0-4	0-0	0	8	8	2	6	3	0	0	1	41
04	Alexander-Walker,N	g	7-17	1-6	4-4	0	3	3	3	19	3	4	0	0	43
13	Hill,Ahmed	g	6-12	3-6	3-4	2	7	9	5	18	0	4	0	1	40
01	Wilkins, Isaiah		0-0	0-0	0-0	1	2	3	1	0	0	0	0	1	12
14	Horne,PJ		1-3	0-2	0-0	1	2	3	3	2	1	2	0	0	22
	Team					0	0	0							
	Totals		22-53	8-27	12-15	7	30	37	21	64	11	14	0	3	225

FG % 1st Half: 13-28 46.4% 2nd half: 8-18 44.4% OT: 1-7 14.3% Game: 22-53 41.5% Deadball 3FG % ist Half: 5-12 41.7% 2nd half: 3-12 25.0% OT: 0-3 0.0% Game: 8-27 29.6% Rebounds FT % ist Half: 2-2 100.0 2nd half: 9-11 81.8% OT: 1-2 50.0% Game: 12-15 80.0% 2

#### Florida State 73 • 24-6, 12-5 ACC

			Total	3-Ptr		Rel	oour	ıds							
0.0	Player		FG-FGA	FG-FGA	FT-FTA	Off	Def	Tot	PF	TP	Α	TO	Blk	Stl	Min
00	Cofer, Phil	f	4-9	2-5	1-2	1	2	3	1	11	0	1	0	0	36
21	Koumadje, Christ	С	0-0	0-0	0-0	0	0	0	3	0	0	0	0	0	7
05	Savoy, PJ	g	2-4	2-4	0-0	0	0	0	0	6	0	0	0	0	10
11	Nichols, David	g	2-7	1-6	0-0	0	2	2	2	5	2	0	0	0	26
14	Mann, Terance	g	4-10	2-7	4-4	1	5	6	2	14	4	1	0	2	40-
01	Gray, RaiQuan		1-1	0-0	0-0	2	3	5	0	2	0	1	0	0	8
03	Forrest, Trent		1-5	0-1	5-5	0	3	3	2	7	4	2	0	1	27
23	Walker, MJ		4-8	3-7	0-0	1	2	3	3	11	0	1	0	1	27
24	Vassell, Devin		0-1	0-1	0-0	0	0	0	1	0	0	0	1	0	6
25	Kabengele, Mfiondu		4-13	0-5	9-11	3	6	9	1	17	2	1	0	2	38
	Team					0	1	1							
	Totals		22-58	10-36	19-22	8	24	32	15	73	12	7	1	6	225

FG % 1st Half: 7-26 26.9% 2nd half: 13-26 50.0% CT: 2-6 33.3% Game: 22-58 37.9% Deadball 3/FG % 1st Half: 3-16 18.8% 2nd half: 6-17 35.3% CT: 1-7 33.3% Game: 10-36 27.8% Rebounds FT % 1st Half: 2-3 66.7% 2nd half: 10-11 90.9% CT: 7-8 87.5% Game: 19-22 86.4% 1.1

Officials: Roger Ayers, Bert Smith, Doug Sirmons Technical fouls: Virginia Tech-None. Florida State-None. Attendance: 10611 Fouled out for VT: #24-Blackshear at 2:46 (2nd) Fouled out for VT: #13-Hill at 0:21 (0T)

Score by periods	1st	2nd	ОТ	Total
Virginia Tech	33	28	3	64
Florida State	19	42	12	73

Last FG - VT OT-00:41, FS OT-01:10. Largest lead - VT by 14 1st-04:39, FS by 9 OT-00:21. VT led for 26:12. FS led for 14:59. Game was tied for 03:49.

	In	Off	2nd	Fast	
Points	Paint	T/O	Chance	Break	Bench
VT	20	8	12	0	2
FS	18	21	9	2	37

### **VT** | <u>ACC</u>

## Miami at Virginia Tech 08/19 Cassell Obiseum Blacksburg, VA

																niicia	5. DIN	i bursey, ieu va	permite, ru	illy richidelsor
liam	i - 70	R	ecord: 1	3-17 (5	i-13)															
			FG	3P	FT	Re	bοι	ınds	Fo	uls	TD	*0	то		Blo	cks	+/-	Shootii	ng By Pe	eriod
NO.	Name	Min	M-A	M-A	M-A	OR	DR	TOT	PF	FD	IP	AS	10	31	BS	BA	+/-	1st FG%	13-27	48.1%
15	Ebuka Izundu C	25:28	8-8	0-0	0-0	2	2	4	3	1	16	3	2	0	2	0	0	3PT%	2-13	15.4%
0	Chris Lykes G	37:57	5-15	2-10	4-4	0	3	3	2	5	16	9	2	3	0	0	-12	FT%	3-5	60%
1	DJ Vasiljevic G	32:01	4-14	0-8	1-1	3	3	6	0	2	9	0	0	1	0	0	-9	2 <sup>nd</sup> FG%	14-32	43.8%
3	Anthony Lawrence G	32:10	5-12	2-5	3-4	0	11	11	1	2	15	3	1	0	0	0	-7	3PT%	4-16	25.0%
5	Zach Johnson G	29:06	5-7	2-3	2-5	0	0	0	2	2	14	2	2	0	1	0	-19	FT%	7-9	77.8%
13	Anthony Mack	17:15	0-1	0-1	0-0	0	0	0	2	0	0	0	0	1	1	0	-5	GM FG%	27-59	45.8%
21	Sam Waardenburg	23:17	0-1	0-1	0-0	1	4	5	3	0	0	0	1	0	0	0	-21	3PT%	6-29	20.7%
2	Willie Herenton	02:46	0-1	0-1	0-0	0	0	0	0	1	0	0	0	0	0	0	3	FT%	10-14	71.4%
Tear						0	1	1	Ī		0	Ť	0				-	Dead	3all Rebo	unds: 2, 0
Cata	de		27 50	6 20	10 14	0	24	20	12	12	70	47	0	-	4	٥	14			

														CIII	licai	· ou	10. IV	DIVL	
Virgi	nia Tech - 84		R	ecord: 2	23-7 (12-	6)													
				FG	3P	FT	Re	bou	ınds	Fo	uls	TD	•	то	ОТ	Blo	cks	.,	Shoo
NO.	Name		Min	M-A	M-A	M-A	OR	DR	TOT	PF	FD	IP	AS	10	31	BS	BA	+/-	1st FG%
24	Kerry Blackshear	F	31:43	4-15	0-3	0-0	2	6	8	1	1	8	7	1	0	0	1	5	3PT%
42	Ty Outlaw	F	31:06	5-10	5-9	4-5	0	4	4	3	2	19	2	0	0	0	0	6	FT%
4	Nickeil Alexander-Walker	G	39:09	6-14	3-5	6-6	1	9	10	2	5	21	8	3	0	0	2	14	2 <sup>nd</sup> FG%
5	Justin Robinson	G	00:01	0-0	0-0	0-0	0	0	0	0	0	0	0	0	0	0	0	0	3PT%
13	Ahmed Hill	G	39:26	6-8	5-5	0-0	0	5	5	2	3	17	0	1	0	0	1	12	FT%
3	Wabissa Bede		25:15	3-4	0-1	0-0	0	0	0	2	1	6	2	0	2	0	0	1	GM FG%
14	P.J. Horne		08:17	0-1	0-0	2-2	0	1	1	2	1	2	0	1	0	0	0	9	3PT%
1	Isaiah Wilkins		19:26	5-7	1-3	0-0	2	0	2	1	0	11	0	2	0	0	0	20	FT%
10	Jonathan Kabongo		05:03	0-0	0-0	0-0	0	0	0	0	0	0	0	0	0	0	0	1	Dear
11	Brendan Palmer		00:34	0-0	0-0	0-0	0	0	0	0	0	0	0	0	0	0	0	2	
Tear	n						1	2	3			0		0					
Tota	ıls			29-59	14-26	12-13	6	27	33	13	13	84	19	8	2	0	4	14	
												•	т.	ahı	laal	Ear	los Ni	ONIE	

						Techr	nical	Fouls	: NONE
	Canes	Hokies	Points from	Canos	Hokies	Period by	·Dor	lad C	narina
ggest lead	8 (1 <sup>st</sup> 14:12)	21 (2 <sup>nd</sup> 12:37)	Turnovers	8	16	renou by		2nd	
est Scoring Run	7 (1 <sup>st</sup> 14:12)	10 (1st 7:06)	Paint	40	30	_			
ad Changes		3	Second Chance	5	4	Canes	31	39	70
mes Tied		1	Fast Breaks	11	6	Hokies	45	39	84
me with Lead	07:44	31:38	Bench	0	19	nukles	2	3	04





### Official Basketball Box Score -- Game Totals -- Final Statistics Miami (FL) vs Virginia Tech 03/13/19 2:00 pm at



### Miami (FL) 56 • 14-18

			TOLAT				Journ	ius .							
0.0	Player		FG-FGA	FG-FGA	FT-FTA	Off	Def	Tot	PF	TP	Α	TO	Blk	Stl	Min
15	Ebuka Izundu	С	4-7	0-0	1-3	2	3	5	2	9	1	0	0	1	27
00	Chris Lykes	g	7-17	3-8	2-2	1	1	2	0	19	1	2	0	1	32
01	DJ Vasiljevic	g	4-13	4-10	5-5	2	1	3	0	17	0	1	0	0	40
03	Anthony Lawrence	g	1-6	0-3	2-2	2	9	11	4	4	7	3	0	0	38
05	Zach Johnson	g	1-4	0-2	0-2	0	0	0	1	2	0	2	0	0	12
02	Willie Herenton		0-3	0-1	0-0	1	0	1	0	0	0	0	0	0	3
13	Anthony Mack		1-5	1-5	0-0	0	1	1	1	3	0	0	0	1	21
21	Sam Waardenburg		1-1	0-0	0-0	1	5	6	2	2	1	0	0	0	27
	Team					1	0	1							
	Totals		19-56	8-29	10-14	10	20	30	10	56	10	8	0	3	200

FG % 1st Half: 8-24 33.3% 2nd half: 11-32 34.4% Game: 19-56 33.9% 3FG % 1st Half: 5-15 33.3% 2nd half: 3-14 21.4% Game: 8-29 27.6% FT % 1st Half: 0-2 0.0% 2nd half: 10-12 83.3% Game: 10-14 71.4%

### Virginia Tech 71 • 24-7

		· IOCUI				Jour	ius .							
0.0	Player	FG-FGA	FG-FGA	FT-FTA	Off	Def	Tot	PF	TP	Α	TO	Blk	Stl	Min
24	Kerry Blackshear Jr. f	8-12	1-2	2-3	3	7	10	3	19	4	1	0	0	28
42	Ty Outlaw f	5-9	4-8	0-0	1	7	8	4	14	0	0	0	1	34
03	Wabissa Bede g	3-4	0-0	0-0	1	1	2	2	6	5	1	1	1	32
04	N. Alexander-Walker g	4-8	2-5	2-2	0	3	3	0	12	6	2	0	1	35
13	Ahmed Hill g	2-7	1-4	0-0	0	3	3	0	5	2	0	1	0	29
01	Isaiah Wilkins	3-6	2-4	2-2	0	3	3	2	10	0	1	0	1	22
10	Jonathan Kabongo	1-3	1-3	0-0	0	2	2	1	3	0	1	1	0	8
14	P.J. Horne	1-5	0-1	0-0	2	1	3	3	2	0	3	0	0	12
	Team				1	1	2				1			
	Totals	27-54	11-27	6-7	8	28	36	15	71	17	10	3	4	200

Officials: Clarence Armstrong,AJ Desai,Ron Groover Technical fouls: Mlami (FL)-None. Virginia Tech-None. Attendance: 19691 2018-19 Men's Basketball. Round: 0. Miami (FL) vs Virginia Tech. Played at .

Score by periods	1st	2nd	Total
Miami (FL)	21	35	56
Virginia Tech	38	33	71

FG % 1st Half: 14-26 53.8% 2nd half: 13-28 46.4% Game: 27-54 50.0% 3FG % 1st Half: 7-13 53.8% 2nd half: 4-14 28.6% Game: 11-27 40.7% FT % 1st Half: 3-4 75.0% 2nd half: 3-3 100.0 Game: 6-7 85.7%

Last FG - Miami 2nd-02:38, VT 2nd-01:29. Largest lead - Miami None, VT by 22 2nd-08:20. Miami led for 00:00. VT led for 38:20. Game was tied for 01:40.

In Off 2nd Fast
Paint T/O Chance Break Bench
20 9 14 2 5
28 12 5 4 15

Score tied - 0 times. Lead changed - 0 times.

### Official Basketball Box Score -- Game Totals -- Final Statistics Virginia Tech vs Florida St. 03/14/19 2:30 pm at



### Virginia Tech 63 • 24-8

		. 1	Total	3-Ptr		Re	boun	ıds ˌ							
0.0	Player	FG	G-FGA	FG-FGA	FT-FTA	Off	Def	Tot	PF	TP	Α	TO	Blk	Stl	Min
24	Kerry Blackshear Jr.	f 8	3-16	1-5	0-3	3	6	9	3	17	3	1	1	1	42
42	Ty Outlaw	F   1	0-2	0-2	0-0	2	3	5	2	0	1	0	0	3	38
03	Wabissa Bede	,	1-5	0-1	0-0	0	3	3	2	2	2	1	0	0	32
04	N. Alexander-Walker	1 7	7-16	1-4	6-9	0	4	4	1	21	4	6	2	1	43
13	Ahmed Hill	7	7-13	2-5	0-0	1	3	4	3	16	0	1	0	1	44
01	Isaiah Wilkins		2-6	0-2	1-1	0	3	3	1	5	1	0	0	1	21
10	Jonathan Kabongo		0-0	0-0	0-0	0	0	0	0	0	0	0	0	0	1
14	P.J. Horne		1-1	0-0	0-0	0	0	0	0	2	0	0	0	0	4
	Team					0	2	2							
	Totals	2	6-59	4-19	7-13	6	24	30	12	63	11	9	3	7	225

FG % 1st Half: 10-26 38.5% 2nd half: 13-25 52.0% OT: 3-8 37.5% Game: 26-59 44.1% Deadball 3FG % Ist Half: 0.11 0.0% 2nd half: 3-5 60.0% OT: 1-3 33.3% Game: 4-19 21.1% Rebounds FT % 1st Half: 4-4 100.0 2nd half: 3-9 33.3% OT: 0-0 0.0% Game: 7-13 53.8% 1

### Florida St. 65 • 26-6

			Total	3-Ptr		Rebounds									
00	Player		FG-FGA	FG-FGA	FT-FTA	Off	Def	Tot	PF	TP	Α	TO	Blk	Stl	Min
00	Cofer, Phil	f	3-7	3-5	0-0	0	5	5	2	9	1	0	0	0	37
21	Koumadje, Christ	С	1-3	0-0	1-1	1	4	5	2	3	0	2	0	0	14
03	Forrest, Trent	g	1-3	1-1	4-6	1	3	4	1	7	4	3	0	3	35
14	Mann, Terance	g	5-9	0-3	0-0	2	7	9	1	10	4	1	0	0	40
23	Walker, MJ	g	1-7	1-6	0-0	0	2	2	0	3	0	0	0	0	24
01	Gray, RaiQuan		1-2	0-0	2-2	1	2	3	2	4	0	2	0	0	9
05	Savoy, PJ		2-3	2-3	0-0	0	0	0	0	6	2	1	0	0	9
11	Nichols, David		1-3	0-2	0-0	1	1	2	3	2	2	0	0	0	12
24	Vassell, Devin		5-10	4-7	0-0	0	0	0	2	14	1	0	0	2	16
25	Kabengele, Mfiondu		2-10	1-4	2-2	2	6	8	4	7	0	4	3	0	29
	Team					3	2	5				4			
	Totals		22-57	12-31	9-11	11	32	43	17	65	14	17	3	5	225

FG % 1st Half: 9-24 37.5% 2nd half: 9-27 33.3% OT: 4-6 66.7% Game: 22-57 38.6% Deadball 3FG % Ist Half: 4-11 36.4% 2nd half: 7-18 89.9% OT: 1-2 50.0% Game: 12-31 38.7% Rebounds FT % 1st Half: 4-4 100. 2nd half: 5-7 71.4% OT: 0-0 0.0% Game: 9-11 81.8% 2

Officials: Jerry Heater,Raymie Styons,Roger Ayers Technical fouls: Virginia Tech-None. Florida St.-None. Attendance: 19691 2018-19 Men's Basketball. Round: 0. Florida St. vs Virginia Tech. Played at .

Score by periods	1st	2nd	ОТ	Total
Virginia Tech	24	32	7	63
Florida St.	26	30	9	65

In Off 2nd Fast
Paint T/O Chance Break Bench
38 19 4 8 7
14 8 11 16 33

Last FG - VT OT-01:43, FSU OT-00:01. Largest lead - VT by 3 2nd-00:18, FSU by 13 1st-12:04. VT led for 02:12. FSU led for 34:14. Game was tied for 08:34.

Score tied - 9 times. Lead changed - 4 times.