## MEN'S BASKETBALL



## #16/15 VIRGINIA TECH

(23-7, 12-6 ACC)

at the

# 2019 New York Life ACC Tournament

Spectrum Center (20,200) Charlotte, North Carolina March 12-16. 2019



## 2018-19 SCHEDULE

(23-7, 12-6)

Date	Opponent	Time	TV
	Hurricane Relief Exhibition		
11/4	at Liberty	W	86-70
11/ 9	GARDNER-WEBB (ACCNE)	W	87-59
	Charleston Classic (Charles	ston, S.C.)	
11/15	vs. Ball State (ESPN2)	W	73-64
11/16	vs. Northeastern (ESPN2)	W	88-60
11/18	#23/22 PURDUE (ESPN2)	W	89-83
11/24	ST. FRANCIS (PA) (ACCNE)	W	75-37
	Big Ten/ACC Challenge (Un	niversity Pa	rk, Pa.)
11/27	at Penn State (ESPN2)	L	62-63
12/ 1	CCSU (ACCNE)	W	94-40
12/ 5	VMI (ACCNE)	W	89-68
12/ 9	SC STATE (ACCNE)	W	81-44
	Boardwalk Classic (Atlantic	City M I )	
12/15	vs. Washington (ESPNU)	W W	73-61
12/19	NC A&T (ACCNE)	W	82-60
12/28	UMES (ACCNE)	W	85-40
1/ 1	NOTRE DAME* (ESPNU)	W	81-66
1/5	BOSTON COLLEGE* (RSN)	W	77-66
1/ 9	at Georgia Tech* (RSN)	W	52-49
1/15	at #4/1Virginia* (Raycom)	L	59-81
1/19	WAKE FOREST* (RSN)	W	87-71
1/21	at #11/12 UNC* (ESPN)	L	82-103
1/26	SYRACUSE* (ESPN)	W	78-56
1/30	at Miami* (ESPN2)	W	82-70
2/ 2	at #23/22 NC State* (Raycom)	W	47-24
2/ 4	#16/17 LOUISVILLE* (ESPN)	L	64-72
2/ 9	at Clemson* (ESPN2)	L	51-59
2/13	GEORGIA TECH* (Raycom)	W	76-68
2/16	at Pittsburgh* (RSN)	W	70-64
2/18	#3/3 VIRGINIA* (ESPN)	L	58-64
2/23	at Notre Dame* (ESPN)	W	67-59
2/26	#3/2 DUKE* (ESPN)	W	77-72
3/ 5	at #14/13 FSU* (ESPNU)	L	64-73 (OT)
3/ 8	MIAMI* (ESPN2)	W	84-70
3/13	vs. Wake Forest/Miami	2 p.m. ESP	N/2/Raycom
3/16	(Spectrum Center, Charlotte, N		,

<sup>\* -</sup> Atlantic Coast Conference Games All times are EST and are subject to change

## **HOKIE NOTES**

### **About Today's Game**

The Hokies enter the game 23-7 on the season and were 12-6 in ACC play ... The Hokies are 16th in the AP poll and 15th in the USA Today Coaches poll ... Tech will play the winner of the Miami/Wake Forest game at 2 p.m. on Wednesday, March 13.

### Last Game: #15/16 VT 84, Miami 70

The Hokies defeated Miami, 84-70, on Senior Night in Cassell Coliseum on Friday ... **Nickeil Alexander-Walker** recorded his first career double-double with 21 points and 10 rebounds, to go along with a career-high tying eight assists ... Seniors **Ty Outlaw** added 19 points and **Ahmed Hill** had 17 points in the win, while **Isaiah Wilkins** had 11 points for Tech ... Tech went on a 32-6 run in the first half to take the lead for good ... The Hokies made 14 three-pointers and shot 53.8 percent from behind the arc.

### **Heading to Charlotte**

Virginia Tech has clinched a bye in the first round of the New York Life ACC Tournament and will be the tournament's fifth seed ... This will mark the fourth consecutive season that Tech has earned a first round bye in the event and the eighth time in Tech's 15 years in the league.

### ACC Honors KJ and Nickeil Kerry Blackshear Jr.

and Nickeil Alexander-Walker have been named to All-ACC teams, in voting by a panel of coaches, media and broadcasters ... Blackshear was named to the second team All-ACC, while Alexander-Walker was named to the third team ... This is the first time either player has been named to an All-ACC team.

### The Big 250!

The Hokies defeat
Miami, 84-70, on Friday
night, March 8, 2019 ... In
doing so, **Buzz Williams**earned his 250th career
victory ... Williams earned his



Kerry Blackshear

Nickeil Alexander-Walker

200th career win in 2017, in a home win over Boston College.

## **TOP TOPICS**

- The Hokies are No. 16 in the AP poll and No. 15 in the USA Today/ Coaches poll
- The Hokies are the 5 seed in the New York Life ACC Tournament
- Nickeil Alexander-Walker recorded his first career double-double in the win over Miami with 21 points and 10 rebounds
- The Hokies won 12 ACC games for the first time since joining the league in the 2004-05 season



### **Virginia Tech Hokies**

### **Buzz Williams**

**Overall:** 250-153 (12 years) **School:** 97-67 (5 years)

ACC Record: 44-46 Home Record: 66-22 Road Record: 19-34 Neutral Record: 12-11

## **SOCIAL MEDIA**

## **BROADCAST**

Radio

Virginia Tech IMG Sports Network

Jon Laaser & Mike Burnop

op

Sirius: 84 XM: 84 Internet: 84

**TV/Internet** 

ESP i

RAYCOM

ESPN/ESPN app

Sean McDonough, Dan Dakich & Maria Taylor

**TV/Internet** 

Raycom/ACC Network Extra

Tim Brando, Mike Gminski & Brian Oliver

**GAME 31** 



## MEN'S BASKETBALL

### **Heading to Charlotte**

Virginia Tech will make its 15th appearance in the ACC Tournament this week in Charlotte ... Tech finished the regular season in fifth place ... Tech is the fifth-seed and will play the winner of the Miami/Wake Forest game on Wednesday afternoon



... The winner of that game will play fourthseed Florida State at 2:30 p.m. on Thursday ... The Hokies swept the Hurricanes and defeated the Demon Deacons in Blacksburg this season.

## More on Tech in the ACC Tournament

Virginia Tech is the fifth seed in the event ... This is the fifth ACC Tournament that Tech has been seeded fifth-or-higher, once as a three-seed, three times as a four-seed ... This marks the first time that Virginia Tech has received a first-round bye in four consecutive ACC Tournaments ... Tech has advanced to the semifinals in the ACC Tournament three times in its previous 14 ACC Tournament appearances.

### Vs. Miami

The Hokies are 16-22 all-time against Miami ... Tech swept the two meetings this season, most recently an 84-70 win in Cassell Coliseum on Friday night ... Tech is 2-4 in neutral court games against the Hurricanes, all games being played in ACC Tournament ... Tech is 4-8 against Miami under **Buzz Williams**.

### Vs. Wake Forest

The Hokies are 35-31 all-time against Wake Forest ... Tech defeated the Demon Deacons, 87-71, in Cassell Coliseum on Jan. 19 of this year... Tech is 3-3 in neutral court games against the Deacs ... Tech is 3-0 in ACC Tournament games against WFU ... Tech is 6-2 against Wake Forest under **Buzz Williams**.

### The Hokies in the Spectrum Center

Tech has played in the Spectrum Center twice over the years, with a 1-1 record ... Tech was 1-1 in the arena in the 2008 ACC Tournament.

### **Tech in Conference Tournaments**

This will be the 15th ACC Tournament for the Hokies and the 16th-consecutive conference tournament appearance for the Hokies ... Tech is 9-14 in ACC Tournament action ... The Hokies have a combined 35-55 all-time record in post-season conference tournaments ... Tech is 12-22 all-time against current ACC members in post-season conference tournaments.

### The ACC Tournament

This is the 66th annual ACC Tournament ... This is the first time the tournament has been played in the Spectrum Center since 2008 and the second time overall ... The tournament will return to Greensboro next season ... Greensboro has hosted 26 ACC Tournaments ... The next most-common venue is Reynolds Coliseum in Raleigh (13) ... Of the 10 other arenas to host the event, three, the Capital Centre in Landover, Maryland, the Charlotte Coliseum and the Omni in Atlanta, are no longer standing ... Virginia is the defending ACC Tournament Champion and is the top seed in this year's event.

### First Games in the ACC Tournament

Since Virginia Tech has been in the ACC, the post-season tournament has had multiple formats and brackets, depending on the number of teams in the league and competing in the tournament ... Virginia Tech is 8-6 in its first game in each year's tournament ... Tech has won its first game in the ACC Tournament three of the four years since **Buzz Williams** took over as head coach ... Tech is 3-4 in ACC Tournament games under Williams.

### **Tech on a Neutral Court**

With the win over Washington in Atlantic City, Tech is 4-0 in the neutral court games this season ... Tech is 9-5 in neutral site games under **Buzz Williams** ... The Hokies are 28-21 in neutral site games since joining the ACC in the 2004-05 season and 31-25 since 2000-01, the season Tech joined the Big East Conference.

# Hokies by Round at ACC Tournament

First Round	4-3
Second Round	2-2
Quarterfinals	3-6
Semifinals	0-3

# VT in the ACC Tournament

Here is a list of Virginia Tech vs. opponents in the ACC Tournament.

### VT versus...

Boston College	
Duke	
Florida State	
Georgia Tech	1-1
Louisville	0-0
Miami	2-4
North Carolina	0-2
NC State	0-2
Notre Dame	0-1
Pittsburgh	
Syracuse	0-0
Virginia	
Wake Forest	
Total	9-14

# VT Seeds in the ACC Tournament

Here is a list of Virginia Tech seeds and byes in the ACC Tournament.

bye	#4	2005
-	#10	2006
bye	#3	2007
bye	#4	2008
	#8	2009
bye	#4	2010
	#6	2011
	#10	2012
	#12	2013
	#15	2014
	#14	2015
bye	#6	2016
bye	#7	2017
bye	#7	2018
bye	#5	2019

# Hokies by Seed at ACC Tournament

Seed	Record	Seed	Record
#3	1-1	#10	1-2
#4	1-3	#12	0-1
#6	3-2	#14	1-1
#7	1-2	#15	0-1
#8	1-1		



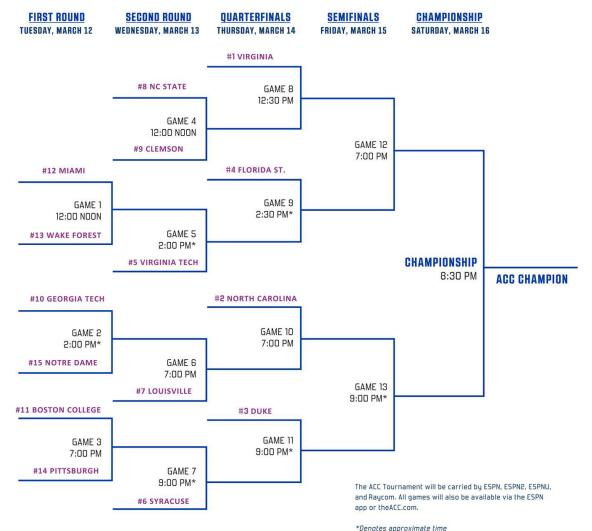








# 2019 NEW YORK LIFE ACC TOURNAMENT





### IEN'S BASKETBALL

2005 JVT #4 Seed J Washington D C

## **VT Media Availability at the ACC Tournament**

Virginia Tech will abide by all media policies of the Atlantic Coast Conference during the 2018 New York Life ACC Tournament ... Virginia Tech will practice in the Spectrum Center from 6-6:55 p.m. on Monday, March 11 ... Following the open practice, Hokie players and coaches will be available to the media for no more than 20 minutes in the locker room area of the arena ... Following this media period, Virginia Tech players will be available to the media only under prior arrangement or in a post-game situation ... For more information, contact Bill Dyer, Associate Director of Strategic Communications and the primary men's basketball contact for the Hokies ... Mr. Dyer will be staying at the team hotel and can be reached on his cell phone or by e-mail.

## STRATEGIC COMMUNICATIONS

### **Associate AD Strategic Communications**

Pete Moris (540) 231-9965 - office morisvt@vt.edu

### **Primary Contact/Request for Interviews** Men's Basketball SID

Bill Dyer

(540) 231-8852 - office (540) 998-5906 - cell wdyer@vt.edu

### **Secondary Contact/Social Media Assistant Director**

Lance Dozier (540) 231-1494 - office (507) 993-1898 - cell Lance17@vt.edu

### **Requests for Photos**

**Senior Director of Photography** 

Dave Knachel (540) 231-1838 dknachel@vt.edu



Bill Dyer



Lance Dozier

## **Buzz's Bunch**

Buzz's Bunch is a non-profit organization that Coach Buzz Williams created eight years ago when he was first named head coach at Marquette University.

Buzz's Bunch is a way to bring together children with disabilities and help them to fall in love with the game of basketball. Since its creation, the group has evolved into so much more. Buzz's Bunch members create some unforgettable relationships and memories. Most of all, every player, coach, or staff member feels lucky to learn from these members and be touched by them

Being a Buzz's Bunch member includes an invitation to a camp over the summer, which includes spending time with the team and staff, lunch and a free t-shirt. Additionally, there is a Buzz's Bunch calendar at the beginning of the year and another event over the winter. The team tries to keep in touch

with members throughout the year and the organization changes with time as new opportunities exist.

For more information, contact info@buzzsbunch.com or log-on to http://coachbuzzwilliams.com/ buzzsbunch/



## Year-by-Year at the **ACC Tournament**

2005   VT #4 Seed   Washington, D.C.			
M10	First Round	Bye	
	Quarterfinals	#5 Georgia Tech	L, 73-54
2006   \	/T #10 Seed   Greensb	oro, N.C.	
M9	First Round	#7 Virginia	L, 60-56
2007   \	/T #3 Seed   Tampa, Fla	a.	
M8	First Round	Bye	
M9	Quarterfinals	#11 Wake Forest	W, 71-52
M10	Semifinals	#10 NC State	L, 72-64
	/T #4 Seed   Charlotte,		
M13		Bye	
M14	Quarterfinals Semifinals	#5 Miami	W, 63-49
M15	Semifinals	#1 North Carolina	L, 68-66
	/T #8 Seed   Atlanta, G		
M12	First Round	#9 Miami	W, 65-47
M13	Quarterfinals	#1 North Carolina	L, 79-76
2010   1	T #4 C     C	N.C	
	<b>/T #4 Seed   Greensbo</b> First Round		
	Quarterfinals	Bye #12 Miami	1 70 65
MIZ	Quarternnais	#12 Miami	L, 70-65
2011   \	T #6 Seed   Greensbo	ro N.C	
			W, 59-43
M110	First Round Quarterfinals	#3 Florida State	W, 52-21
M12		#2 Duke	L, 77-63
IVIIZ	Seminiais	#2 Duke	L, //-03
2012   \	/T #10 Seed   Atlanta,	Ga.	
		#7 Clemson	W, 68-63
	Ouarterfinals	#2 Duke	L, 60-56
1115	Quartermais	"Z Dane	L, 00 30
2013   \	T #12 Seed   Greensb	oro, N.C.	
		#5 NC State	L, 80-63
			,
2014   \	T #15 Seed   Greensb	oro, N.C.	
M12	First Round	#10 Miami	L, 57-53
	/T #14 Seed   Greensb	oro, N.C.	
M10	First Round	#11 Wake Forest	W, 81-80
M11	Second Round	#6 Miami	L, 59-49
	T #6 Seed   Washingto		
	First Round	Bye	
M9	Second Round	#11 Florida State	W, 96-85
M10	Quarterfinals	#3 Miami	L, 88-82
2057	THE COURT OF	NI V	
	T #7 Seed   Brooklyn,	_	
M7	First Round	Bye	W 00 00
M8	Second Round	#10 Wake Forest	W, 99-90
M9	Quarterfinals	#2 Florida State	L, 74-68
2010   1	IT #7 Cood   Proching	NV	
2018   V	<b>T #7 Seed   Brooklyn,</b> First Round	_	
M7	Second Round	Bye #10 Notre Dame	I 71 65
IVI/	secona nouna	# 10 NOUE Daille	L, 71-65

## MEN'S BASKETBALL



### **Thank You Seniors**

In the Hokies' 84-70 win on Friday in the team's Senior Night game, two seniors came up BIG for Tech ... Making their final appearance on Carilion Clinic Court at Cassell Coliseum, both Ahmed Hill and Ty Outlaw lit up the arena ... Outlaw was 5-of-9 from three-point range, scoring 19 points and Hill was 5-for-5 from three, scoring 17 points ... The duo shot a combined 61.1 percent from the field, including 71.4 percent from beyond the arc ... Justin Robinson got the ceremonial start after missing the last nine games with a foot injury.



announced its 2019 All-Atlantic Coast Conference Academic Men's Basketball

team on March 8, four Hokies were on the 25-man team ... Graduate students Ahmed Hill and Justin Robinson, along with sophomores Nickeil Alexander-Walker and Wabissa Bede were honored for their work in the classroom ... Tech's four players on the team is the second-most of any ACC

team, trailing only Louisville's six honorees ... This is the second time that Robinson has been named to the team.

### **Unchartered Territory**

The Hokies finished the regular season 12-6 in ACC action ... That marks the most ACC wins in a season for the Hokies since joining the league in the 2004-05 season ... Tech had won 10 games in an ACC season five times previously, including each of the last three years.

### **Being Ranked**

The Hokies are currently ranked 16th in the AP poll ... Tech is ranked for the 19th consecutive week (including the preseason poll), the longest streak in preseason and the regular season in school history ... Tech was ranked for 17 consecutive weeks in the 1995-96 season, plus the Final AP Poll of that season.

### NAW on Offense vs. MIA

In the win at Miami, Nickeil Alexander-Walker scored 25 points, tying his careerhigh in an ACC game ... For the ninth time this season, Alexander-Walker dropped 20 or more points ... In the home win over the Hurricanes, NAW recorded his first career double-double, with 21 points and 10 rebounds, to go along with eight assists... The Toronto native averaged 23.0 points, 7.0 rebounds and 6.5 assists in the two games against Miami this season.

### KJ Reaches 1,000

Kerry Blackshear Jr., scored his 1,000th career point in the home Virginia game, becoming just the 48th player in Virginia Tech history to reach 1,000 points ... He joins teammates Ahmed Hill and Justin Robinson on the 1,000-career point list at Tech ... He grabbed his 500th career rebound at Clemson ... The Hokies are one of only 11 teams in Division I to boast three players with 1,000 career points ... Blackshear enters the ACC Tournament with 1,055 career points.



Justin Robinson

Ty Outlaw

### The Big 23 and 12

The Hokies won their 23rd game of the season on March 8, at home against Miami ... This is the earliest the Hokies have reached the 23-win mark in school history ... The Hokies also won their 12th ACC game in the win over Miami ... This marks the most ACC wins since joining the ACC in the 2004-05 season.

### Virginia Tech Wins in a Season

23	2018-19
23	1995-96
23	1982-83
25	2009-10
25	1994-95

### Regular Season Wins

The Hokies are currently 23-7 overall ... The 23 victories are tied for the most victories in a regular season, tying the 23 regular season wins in the 2009-10 season.

### **More About the Numbers**

With the 23 wins this season, Tech has recorded four consecutive 20-win seasons, second-best in school history ... Tech recorded five consecutive 20-win seasons from the 1981-82 season through the 1985-86 season ... With the 12 conference wins, Tech will have a winning conference record for the fourth consecutive season ... That is the longest such streak since joining the ACC in the 2004-05 season.

### **Getting on Track**

In the win over Saint Francis, Ty Outlaw was 5-of-9 from three-point range ... Outlaw entered the game with just four made threepointers in the first four games ... Outlaw followed that by going 4-of-5 from behind the arc at Penn State and followed that with a 3-of-5 effort in the win over Central Connecticut State ... He was 6-of-12 in the home win over Georgia Tech and 5-9 in the Senior Night win over Miami ... He is 128-of-270 in this Tech career, for 47.4 percent ... He is on track to become the Virginia Tech career leader in three-point percentage, surpassing former teammate Justin Bibbs' record of 42.4 percent.

### Looking in the Mirror

This season, the Hokies had Georgia Tech and Notre Dame as its mirror opponents, along with permanent rivals Virginia and Miami ... Tech finished the regular season 6-2 in those eight games and swept the Yellow Jackets, Fighting Irish and Hurricanes in the process.

### **KJ** in February

Kerry Blackshear Jr. averaged 20.5 points and 9.4 rebounds per game in the month of February ... He scored in double figures in all eight games in February and scored at least 20 points in four straight of the eight games ... Blackshear played all 40 minutes against Duke for just the second time this season and the second time in the past three games.

### Take a 3, Make a 3

Virginia Tech is third nationally and leads the ACC in three-point field goal percentage, at 39.8 percent ... Tech leads the ACC and is 13th nationally in three-point field goals made per game, at 9.7 ... Tech has made at least 10 three-pointers in 16 of the 30 games this season, including a school-record 18 made three-pointers in the win over Central Connecticut State ... Ty Outlaw leads the ACC in three-point field goal percentage.

### **Climbing the Lists**

Ahmed Hill is now in 20th place in career scoring at Virginia Tech with 1,413 career points, after passing Deron Washington in the home win over Miami ... Justin Robinson is 24th in career scoring at Virginia Tech with 1,347 points ... Kerry Blackshear Jr. moved past Marshall Ashford in the home Miami win and is now in 44th place with 1,062 points.



## MEN'S BASKETBALL

#### **KJ Doubles**

In the win over Central Connecticut State. Kerry Blackshear Jr. recorded his first double-double of the season, with 12 points and 13 rebounds ... It was the first for the Hokies this season and the first by any Hokie since Justin Robinson had 10 points and 12 assists at Boston College on Jan. 31, 2018 ... With his 23 points and 10 rebounds in the win over Duke, Blackshear now has seven double-doubles this season, including double-doubles in the last three games ... He has six of his double-doubles this season against ACC competition and has 11 double-doubles for his career ... This is the first time a Hokie has had doubledoubles in three consecutive games since Jeff Allen in the 2010-11 season.

### **Board Talk**

Virginia Tech grabbed an ACC game season-high of 18 offensive rebounds at Notre Dame ... The last time Tech had more than 18 offensive rebounds in an ACC game was Feb. 27, 2010, when it grabbed 20 offensive rebounds at home against Maryland, in double overtime ... The school record for offensive rebounds in a regulation ACC game is 20, set on Jan. 26, 2008 at Boston College ... Tech grabbed a seasonhigh 49 rebounds at Notre Dame ... The last time Tech grabbed at least 49 rebounds in a non-overtime ACC game was on Feb. 17, 2005. 49 rebounds in a home win over Duke ... The last time the Hokies had more than 49 rebounds in a non-overtime ACC game was on Feb. 26, 2008, 50 rebounds in a road win at Boston College.

### **From The Line**

The Hokies have made 400 of 525 free throw attempts (76.2 percent) ... Tech shot 78.2 percent from the line in ACC regular season competition, setting a new school record ... This broke the old mark of 75.5 percent set in the 2010-11 season ... The school record for field goal percentage in a season is 75.0 percent in the 1980-81 season ... Tech is second in the ACC in free throw percentage overall and in conference games.

### **Buzz Williams Facts**

**Buzz Williams** has a record of 250-153 in his 12th season as a collegiate head coach ... He is 97-67 at Virginia Tech ... With the 97 wins, Williams is sixth in career wins at Tech.

### More from the Line

Virginia Tech set a season high at Clemson, making 16 of 17 from the line for 94.1, bettering the game at North Carolina, when Tech was 15 of 16 from the line, for 93.8 percent ... The 94.1 percent is the second-highest free throw percentage for the Hokies in an ACC game and the best percentage when attempting at least 15 free throws ... Tech shot 92.3 percent from the line in the regular season finale win over Miami, seventh-best in school history in ACC games ... The free throw percentages of the Clemson, North Carolina and Miami games are in the Hokies' top ten in ACC games ... Tech has made better than 80 percent from the line in 11 games so far this season and seven of its ACC games.

### **Vs. Ranked Teams**

With the loss at No. 14 Florida State, the Hokies are 3-5 against ranked teams this season ... Before the win at NC State, Tech's last previous road win vs. a ranked team was Feb. 10, 2018, when Tech defeated No. 2 Virginia in Charlottesville, 61-60 in overtime ... Before the Duke win, Tech's previous win over a Top 5 team was on Feb. 26, 2018, a 64-63 home win over No. 5 Duke, exactly one year earlier ... The Hokies have now defeated at least one Top 5 ranked team in each of the last four seasons.

### Wins over Top 10 Teams Under Buzz Williams

77-72 vs. #3 Duke
64-63 vs. #5 Duke
61-60 (OT) at #2 UVa
80-69 vs. #10 UNC
89-75 vs. #5 Duke
77-62 vs. #7 Miami
70-68 vs. #4 UVa

### **More About 5**

In the record-breaking night against Syracuse, **Justin Robinson** also set a new Tech record for three-point field goals in a game, with nine ... The nine 3s is tied for fourth-best in ACC history ... That breaks the old mark of eight, set two seasons ago against Miami by teammate **Ty Outlaw** ... Robinson's 35 points is also a career-high and is tied for second in Virginia Tech school history for points in an ACC game, trailing on Malcolm Delaney's 37 points against Clemson in 2009 ... The 35 points is tied for the fourth-highest total by an ACC player this season and the nine three-pointers are the most by an ACC player this season.

### **Dishing It Out**

In the home win over Georgia Tech,

Kerry Blackshear Jr., led the Hokies with a
career-high-tying eight assists (also his high
in an ACC game) ... Nickeil AlexanderWalker dished out seven assists that game
... It was the second time this season that
Tech has had two players with at least seven
assists in the same game ... Tech made
its three times this season when NAW had
eight assists and Blackshear added seven
assists in the home win over Miami.

### **Assisting for the Score**

In the win over Syracuse, Tech assisted on 23 of its 25 made baskets, for 92.0 percent, a new season-high ... In the home win over Miami, the Hokies assisted on 19 of the team's 29 made baskets, for 65.5 percent ... That was the 11th time this season that Tech had assisted on at least 60 percent of their field goals ... Tech has exceeded 70 percent six times this season ... Tech is averaging 60.1 percent for the season on assists per made field goals ... The Syracuse game (92.0) is the highest percentage by an ACC team this season ... Across the Power 6, only two other teams have done so ... Ohio State assisted on 26 of 28 made field goals (92.9 percent) versus UCLA, and Kansas State assisted at a 92-percent clip against Georgia State.

### **Analytics and All**

As of March 11, the Hokies are ranked 11th by Kenpom.com ... Tech leads the nation in defensive three-point field goals ... **Justin Robinson** is 28th in assist rate ... **Ty Outlaw** is 24th in effective field goal percentage, 27th in three-point percentage and 37th in true shooting percentage.

Def. 3pt. FG	1st
3pt%	7th
Adjusted Off. Eff.	8th
Effective FG%	8th
Raw Off. Eff.	11th
Free Throw%	20th
Assist%	22nd
Off. 3pt. Field Goals	22nd
Def. Turnover%	26th
Def. FT Rate	28th

### **NAW** on the Lists

Virginia Tech guard **Nickeil Alexander-Walker** is on the Lute Olson Award and Oscar Robertson Trophy Midseason Watch Lists ... He was named to *The Sporting News*' Midseason All-American third team.

### MEN'S BASKETBALL



## **Career Double-Doubles**

### 2015-16 Season

Kerry Blackshear Jr. (2)

vs. Lamar (11 pts./10 rebs.\*)

vs. Grambling State (11 pts./12 rebs\*)

### 2016-17 Season

Justin Robinson (1)

at Boston College (13 pts./11 asts.)

### 2017-18 Season

Kerry Blackshear Jr. (2)

vs. The Citadel (22 pts./15 rebs.\*) at Louisville (19 pts./12 rebs.)

### Justin Robinson (2)

vs. Pittsburgh (11 pts./10 asts.) at Boston College (10 pts./12 asts.\*)

### 2018-19 Season Kerry Blackshear Jr. (7)

vs. South Carolina State (12 pts./13 rebs.)

at Georgia Tech (14 pts./10 rebs.)

at North Carolina (19 pts./17 rebs.\*)

at NC State (13 pts./13 rebs.)

vs. Virginia (23 pts./13 rebs.)

at Notre Dame (22 pts./14 rebs.)

vs. Duke (23 pts./10 rebs.)

### Nickeil Alexander-Walker (1)

vs. Miami (21 pts./10 rebs.)

\* - career highs at the time all current players' double-doubles

### **Now Boarding**

**Ty Outlaw**, who missed last season with a knee injury, averaged 2.8 rebounds per game in the 2016-17 season, but has increased that to 5.1 boards per game this year ... He grabbed a career-high 11 rebounds against VMI and an ACC-game high nine rebounds at Pitt ... Outlaw had 93 rebounds in all of the 2016-17 season; he has 152 so far this season.

### **Much Improved**

**Nickeil Alexander-Walker** is fifth-best among ACC players in improved scoring average from last year to this year ... The sophomore averaged 10.7 points per game as a freshman and is currently at 16.6 ppg, for an increase of 5.8 points per game ... He is the only listed player to have averaged double figures last season.

### Winning Low

When the Hokies defeated NC State, 47-24, it marked the fewest points for the Hokies in an ACC regular season victory since defeating Virginia, 47-45 in Charlottesville on Jan. 22, 2012, which ties this game for the fewest points in an ACC win for the Hokies.

## Career Scoring, I

Here is where **Justin Robinson** and **Ahmed Hill** stand on the all-time scoring list at Virginia
Tech

### **Career Points**

18.	Howard Pardue (1961-64)	1445
19.	Shawn Smith (1992-96)	1440
20.	Ahmed Hill (2014-present)	1413
21.	Deron Washington (2004-08)	1408
22.	Glen Combs (1965-68)	1361
23.	Carlos Dixon (2000-05)	1348
24.	Justin Robinson (2015-presei	nt) 1347

## Career Scoring, II

Here is where **Kerry Blackshear Jr.** stands on the all-time scoring list at Virginia Tech.

### **Career Points**

44.	Kerry Blackshear Jr. (15-present). 1064
43.	Jay Purcell (1990-94)1075
42.	Zach LeDay (2015-17)1086
41.	Brian Chase (1999-2003)1115

### A New All-Time Leader

Justin Robinson has become the all-time leader in career assists at Virginia Tech ... He now has 551 career assists ... Robinson averages 4.5 assists per game in his career and is averaging 5.2 assists per game this season ... He is first among active ACC players in career assists.

### **New Tech Record**

In the win over Central Connecticut State, **Justin Robinson** dished out a career-high 13 assists, breaking the old school mark of 12 assists in a game, most recently set by Robinson at Boston College last season ... Others with 12 assists in a game include Dave Sensibaugh, Bimbo Coles and Troy Manns ... It is the fourth time he has had double figures in assists in a game ... Robinson accomplished the feat in just 28 minutes of action.

### **Tech in NCAA Stats**

As of March 11, the Hokies are sevneth nationally in three-point field goal percentage, 12th in scoring defense, 17th in scoring margin, 19th in free throw percentage and 27th in three-point field goals per game ... **Nickeil Alexander-Walker** is tied for 39th in steals per game.

## **Points for Pondering**

**Led VT in Scoring:** Alexander-Walker (13), Blackshear (8), Hill (4), Robinson (3), Wilkins (1), Outlaw (1)

**Double Figure Scoring Games:** Alexander-Walker (26), Blackshear (21), Hill (20), Robinson (14), Outlaw (11), Horne (3), Wilkins (3), Bede (1)

40-point Games: none

30-39-point Games: Robinson (1)

20-29-point Games: Alexander-Walker (10), Blackshear (7), Hill (3), Wilkins (1), Robinson (1), Outlaw (1)

Led VT in Rebounding: Blackshear (12), Outlaw (8), Alexander-Walker (5), Hill (3), Robinson (2), Wilkins (2), Horne (1), Bede (1)

**Double Figure Rebounding Games:** Blackshear (7), Outlaw (1), Alexander-Walker (1)

Led VT in Assists: Robinson (13), Alexander-Walker (13), Bede (4), Blackshear (3), Outlaw (2), Wilkins (1) Double Figure Assist Games: Robinson (1)

Triple-Doubles: None

Double-Doubles: Blackshear (7), Alexander-Walker (1)

Most Points in a Half: 53 (2nd vs. Purdue)
Fewest Points in a Half: 20 (1st at NCSU)
Most Points Allowed in a Half: 44 (1st vs. Purdue and 1st at UVa)

Fewest Points Allowed in a Half: 10 (2nd at NCSU)

Largest Lead: 54 pts. (94-40 vs. CCSU)

Largest Deficit: 25 pts. (at UVa)

Largest Margin of Victory: 54 pts. (94-40 vs. CCSU) Largest Margin of Defeat: 22 pts. (59-81 at UVa) Largest Deficit Overcome in a Victory: 12 pts. (34-22 vs. Purdue)

**Largest Lead Lost in a Loss:** 14 pts. (29-15 at FSU)

Largest Halftime Lead: 28 pts. (50-22 vs. UMES) Largest Halftime Deficit: 22 pts. (22-44 at UVa) Largest Halftime Deficit Overcome in a Victory: 8 pts. (36-44 vs. Purdue)

Largest Halftime Lead Lost in a Loss: 14 pts. (33-19 at Florida State)

Average Margin of Victory: 18.9 ppv Average Margin of Defeat: 10.7 ppl

Average Margin: +12.3
\*- Includes ties

### More on KJ's Rebounds

Kerry Blackshear Jr., had 17 rebounds at North Carolina on Jan. 21 ... That is the third-highest rebounds in an ACC regular season game in school history ... Jeff Allen had 19 rebounds at Boston College on Feb. 5, 2011 and Coleman Collins had 18 rebounds in a win over Duke on Feb. 17, 2005 in Cassell Coliseum ... The 17 rebounds marks the first time a Hokie has had more than 15 rebounds in an ACC game in more than five years.



### MEN'S BASKETBALL

## **Top Individual Performances**

VIRGIN	NIA TECH
Points	
35	Justin Robinson vs. Syracuse
29	Kerry Blackshear Jr., at Pitt
25	Nickeil Alexander-Walker vs. Purdue
25	Nickeil Alexander-Walker vs. BC
25	Nickeil Alexander-Walker at Miami
24	Ahmed Hill vs. CCSU
24	Nickeil Alexander-Walker vs. Washington
24	Nickeil Alexander-Walker vs. Wake Fore
23	Justin Robinson vs. Purdue
23	Ahmed Hill vs. Purdue
23	Kerry Blackshear Jr. vs. Virginia
23	Kerry Blackshear Jr. vs. Duke
22	Kerry Blackshear Jr. at Notre Dame
21	Nickeil Alexander-Walker vs. G-W
21	Isaiah Wilkins vs. G-W
21	Nickeil Alexander-Walker vs. Ball State
21	Kerry Blackshear Jr. vs. Notre Dame
21	Kerry Blackshear Jr. vs. Louisville
21	Nickeil Alexander-Walker vs. Miami
20	Nickeil Alexander-Walker vs. NU
20	Nickeil Alexander-Walker vs. NC A&T
20	Ahmed Hill vs. UMES
20	Kerry Blackshear Jr. vs. BC
_ 20	Ty Outlaw vs. Georgia Tech
Reboun	
17	Kerry Blackshear Jr. at UNC
14	Kerry Blackshear Jr. at Notre Dame
13	Kerry Blackshear Jr. vs. SCSU
13	Kerry Blackshear Jr. at NCSU
13	Kerry Blackshear Jr. vs. Virginia
11	Ty Outlaw, VMI
10	Kerry Blackshear Jr. at Georgia Tech
10	Kerry Blackshear Jr. vs. Duke
10	Nickeil Alexander-Walker vs. Miami
Assists	Lastia Dalaissassas COOLI
13	Justin Robinson vs. CCSU
8 8	Justin Robinson vs. G-W Justin Robinson vs. Notre Dame
8	
8	Justin Robinson vs. Syracuse
8	Nickeil Alexander-Walker vs. Syracuse Kerry Blackshear Jr. vs. Georgia Tech
8	Nickeil Alexander-Walker vs. Miami
7	five times
Stools	nve times

## **Our Name, Please**

Ty Outlaw vs. Georgia Tech

Nickeil Alexander-Walker at Miami

Kerry Blackshear Jr. vs. Wake Forest

Kerry Blackshear Jr. vs Louisville

6 4

3

3

**Blocks** 

10 times

seven times

When referring to Virginia Tech, we ask that you please leave it at that - Virginia Tech ... Virginia Tech University is not now and never has been a name for the school ... The official name of the university is Virginia Polytechnic Institute and State University ... "Vah Tech", VPI, VPI&SU, VPI and SU and Va. Tech are also not recognized names and should not be used ... VT is acceptable as a shortened, agate form ... When referring to the school by its nickname, please use "Hokies" ... Your help in these matters is appreciated.

OPP	ON	<b>EN</b>	TS
-----	----	-----------	----

Points	
28	Brandon Childress, Wake Forest
26	Carsen Edwards, Purdue
23	Kyle Guy, UVa (H)
22	Shelton Mitchell, Clemson
22	Michael Devoe, Georgia Tech (H)
21	Tayler Persons, Ball State
21	Garrett Gilkeson, VMI
21	De'Andre Hunter, UVa (A)
21	RJ Barrett, Duke
20	Jose Alvarado, Georgia Tech (A)
Rebound	
12	Wyatt Walker, NCSU
11	Anthony Lawrence II, Miami (H)
10	John Mooney, Notre Dame (H)
10	John Mooney, Notre Dame (A)
Assists	
12	Ty Jerome, UVa (A)
9	Chris Lykes, Miami (H)
7	Carsen Edwards, Purdue
7	Prentiss Hubb, Notre Dame (A)
6	Kameron Langley, NC A&T
6	Christen Cunningham, Louisville
6	Ty Jerome, UVa (H)
5	eight times
Steals	
4	Matisse Thybulle, Washington
4	Frank Howard, Syracuse
4	Marcquise Reed, Clemson
3	seven times
Blocks	
7	Elijah Thomas, Clemson
4	Juwan Durham, Notre Dame
3 3	Deion Bute, CCSU
3	Javin DeLaurier, Duke

## A Lot in a Few

12 times

From the opening tip-off at 8 p.m. of the Hokies' game at Virginia on Tuesday, Jan. 15, until the logical conclusion time of North Carolina game (9 p.m.), Tech played three games in the span of 145 hours ... That is not the most games in the shortest span this ACC regular season ... Tech played three games in the span of 121 hours from the tip of the Wednesday, Jan. 30 game at Miami and the conclusion of the Louisville game ... Doing that one hour less was the 120 hours from the tip of the home win over Georgia Tech and the conclusion of the home Virginia game ... All three instances concluding in "Big Monday" games.

## **Coming Next Year**

Virginia Tech has announced the signing of four players to NLIs ... Joining the Hokies in Fall 2019 will be **Andre Gordon**, a 6-2 guard from Sidney, Ohio; **Yavuz Gultekin**, a 6-7 forward from Bel Air, Maryland, **Anthony Harris**, a 6-3 guard from Woodbridge, Virginia and **Emanuel Miller**, 6-6 forward from Toronto, Canada.

## The Hokies When...

Leading at the half:	
Trailing at the half:	
Tied at the half:	0-0
Playing Overtime:	0-0
Shooting 50% or better:	11-0
Shooting between 40-49.9%:	9-5
Shooting less than 40%:	3-2
Opponents shoot 50% or better:	1-1
Opponents shoot less than 50%:	22-5
VT outrebounds its opponent:	16-2
Opponent outrebounds VT:	9-4
Teams are tied in rebounds:	0-0
VT shoots 70% FT or better:	17-5
VT shoots less than 70% FT:	6-2
Scoring less than 50 points:	1-0
Scoring 50-59 points:	1-3
Scoring 60-69 points:	1-3
Scoring 70-79 points:	
Scoring 80-89 points:	11-1
Scoring 90 or points:	1-0
Allowing less than 30 points:	1-0
Allowing 30-39 points:	
Allowing 40-49 points:	
Allowing 50-59 points:	
Allowing 60-69 points:	
Allowing 70-79 points:	
Allowing 80-89 points:	
Allowing 90 or more points:	
Game decided by 1-4 points or OT:	1-1
Game decided by 5-10 points:	6-4
Game decided by 11+ points:	
Playing in the morning:	
Playing at night:	12-6
Playing in the afternoon:	
Playing on Monday:	
Playing on Tuesday:	
Playing on Wednesday:	
Playing on Thursday:	
Playing on Friday:	
Playing on Saturday:	
Playing on Sunday:	
Playing in November:	5-1
Playing in December	
Playing in January	
Playing in February	
Playing in March	

### **Good Months**

Virginia Tech finished 6-2 in January ... This marks the first month since joining the ACC in the 2004-05 season that the Hokies have won six ACC games ... Tech finished 5-3 in February ... Tech has won at least five games in every month it has played at least seven games this season.

### 5 was Honored

**Justin Robinson** has been named the Atlantic Coast Conference Men's Basketball Player of the Week, for the week ending Jan. 27, 2019 ... This is the first time Robinson has been honored by the ACC.

### MEN'S BASKETBALL



### Duke and Feb. 26

The win over No. 3 Duke on Feb. 26 was the second consecutive year and the fourth time overall that the Hokies and Blue Devils have met on Feb. 26 ... Tech won last year's game, 64-63, in Cassell Coliseum, when Duke was ranked fifth in the AP poll ... The meeting before that on Feb. 26 was a 64-60 Virginia Tech win over top-ranked Duke in Cassell Coliseum in 2011 ... Duke defeated Virginia Tech, 23-16, on Feb. 26, 1913.

### Fridays & Saturdays

The Hokies are 8-1 in games played on Saturdays this season, including a 6-1 mark in ACC games on Saturdays ... The Hokies are 4-0 on Fridays this year (1-0 in ACC play) ... That 6-1 ACC Saturday mark includes a 4-1 road Saturday record.

### North of 80

Virginia Tech defeated Miami, 82-70, in Coral Gables on Jan. 30 ... The 82 points are the most for the Hokies in an ACC road win since Tech downed Boston College, 85-80, in overtime 364 days earlier ... It is the most points scored in a non-overtime ACC road game since Tech defeated Wake Forest in Winston-Salem, 83-75 on Jan. 10, 2018.

### **KJ Likes Playing the Panthers**

Kerry Blackshear Jr., scored 29 points and grabbed nine rebounds in Tech's win at Pitt ... The 29 points were two off his career high, set last season in a win over.....Pitt ... In the last two seasons, He is averaging 30.0 points and 6.5 rebounds against the Panthers.

### **Stepping Up When Needed**

Entering the Hokies game at Pittsburgh, freshman **Jonathan Kabongo** had played a grand total of 16 minutes in ACC action ... In the Pitt win, Kabongo played an ACChigh 13 minutes and set new ACC highs in just about every category ... He hit two big three-pointers, grabbed a couple of traffic rebounds and came away with a crucial steal late in the second half ... He played eight minutes against Virginia, with an "old-fashioned 3-point play" and a rebound.

### Ah, Youth

**Isaiah Wilkins** is the 10th-youngest player in Division I basketball this season and the fourth-youngest among Power 6 players ... Wilkins was born on September 29, 2000.

### **More About Wilkins**

Isaiah Wilkins was 5-of-7 from three-point range in the win over Gardner-Webb ... That is the most three-pointers in a game by a Virginia Tech freshman since Justin Bibbs was 5-of-6 from three-point range in a win over Miami of Ohio in the 2014-15 season ... The school record for three-pointers in a game by a freshman at Virginia Tech is six, by Carlos Dixon against High Point on Dec. 30, 2000.

### Where It Counts the Most

While the Hokies have gotten off to a great start on the court, their fall semester in the class room was even better ... Ten Hokies recorded at least a 3.00 grade point average, as the team recorded a 3.22 overall GPA, the best semester in program history ... Two Hokies, Ty Outlaw and Ahmed Hill entered the semester with their undergraduate degrees and two more, Kerry Blackshear Jr., and Justin Robinson, completed their requirements for graduation and will walk in Spring 2019 ceremonies.

### Home is Where the Wins Are

Since **Buzz Williams** arrived in Blacksburg, Tech is 66-22 (.750) in Cassell Coliseum and 57-13 (.814) since the beginning of the 2015-16 season ... Tech has won a school-record 24 consecutive home non-conference regular season games.

### Take-Aways from 1st Miami Game

In the Hokies' win at Miami, **Nickeil Alexander-Walker** tied a school-record for steals in an ACC game, with six ... It was also NAW's career-high in the category ... He is the seventh Hokie with six steals in an ACC game and the first since 2008.

### **Gimme That!**

Virginia Tech recorded 16 steals in the win over Gardner-Webb ... That is the most steals in a game since Nov. 21, 2010, when Tech forced UNC Greensboro into 20 steals ... The 16 steals are the most in a game for the Hokies under **Buzz Williams** and just the sixth time that Tech has had double figure steals in a game under Williams ... That number moved up to eight times with double-digit steals with the 13 steals in the win over South Carolina State.

### The 40s

Virginia Tech has held its opponents to less than 50 points six times this season, for the first time since the 2007-08 season ... Tech opponents are averaging 60.2 points per game this season.

### Call It a Comeback

In the win last season over No. 5 Duke, the Hokies came back from a 15-point first half deficit ... It was the second-largest deficit Tech overcame, as the Hokies fought back from a 16-point second half deficit at Ole Miss ... Tech's ACC record for largest comeback victory is 18 points, in a 91-87 overtime win over NC State on Feb. 8, 2009 in Cassell Coliseum ... Tech's largest comefrom-behind victory this season is 12 points against No. 23/22 Purdue.

### That's a TO

Virginia Tech forced Gardner-Webb into 29 turnovers in the season-opener ... That is the most forced turnovers for the Hokies under **Buzz Williams** ... The 29 forced turnovers are the most by a Virginia Tech team since forcing UNC Greensboro into 29 turnovers on Nov. 21, 2010 in the Greensboro Coliseum ... The last time the Hokies forced 30-or-more turnovers in a game was 35 forced turnovers against Maryland-Eastern Shore on Nov. 23, 2004 in Cassell Coliseum ... The school record is 37 forced turnovers, twice, most recently against VMI in 1983.

### 528 and Counting

Tech has now hit a three-point field goal in 528 consecutive games ... Since the three-point arc was added for the 1986-87 season, the Hokies have hit at least one three in all but three games ... The last time Tech did not record a three-point field goal in a game was at Providence on Feb. 1, 2003.

### **NAW** was Honored

Nickeil Alexander-Walker was named the Atlantic Coast Conference Men's Basketball Player of the Week, for the week ending Feb. 3, 2019 ... This is the second time this season that Alexander-Walker has been honored by the ACC ... This was the first time that the Hokies had won back-to-back ACC Player of the Week honors, as Justin Robinson was the honoree the previous week.



# **VRGINATECH®**

### MEN'S BASKETBALL

## **Hokies in the ACC**

Justin Robinson leads all current ACC players with 551 career assists ... Ahmed Hill is fourth among active ACC players in points scored with 1,413 and Robinson is sixth with 1,347 ... Robinson's nine three-pointers against Syracuse are the most in the ACC this season and his 35 points in that game is tied for the fourth-highest point total in the ACC this season ... Nickeil Alexander-Walker is tied for fifth this season among ACC players with nine, 20-point games ... Robinson is third among active ACC players with three career games of 10-or-more assists and one of five ACC players with a double-digit assist game this season ... Robinson's 13 assists in the win over CCSU is the most by an ACC player this season ... Tech's 18 made three-pointers in the CCSU game is tied for the most by an ACC team this season.

### **Pomp and a Neat Circumstance**

When the Hokies tipped off at Georgia Tech in January, Tech starters were a rather unique group ... Four of the five starters, **Ty Outlaw**, **Ahmed Hill**, **Kerry Blackshear Jr.**, and **Justin Robinson** had all completed their requirements for graduation.

### **Sharing is Good**

Virginia Tech recorded a season-high 28 assists on 36 made baskets in the win over Central Connecticut State ... Tech has had 20-or-more assists seven times this season, plus four more games of 19 assists ... Tech reached the 20-assist mark eight times last year, including a school-record 36 assists in the win over The Citadel.

### **Working Overtime**

The overtime loss at Florida State was the Hokies' first overtime game of the season ... Tech is now 68-50 overall in overtime games and 8-4 in overtime games under **Buzz Williams** ... Tech is 30-11 in home overtime games and 18-9 in overtime in ACC games ... Tech is 29-26 in road overtime games.

### Wrapping Up the Duke Game

**Ty Outlaw** hit three of the Hokies' eight 3-pointers and has hit at least three 3-pointers in 12 games ... The Hokies have now defeated Duke in Cassell Coliseum in each of the last three season, the first time that has happened ... Duke was ranked in the top 5 in each of those three games ... This is the first time a ranked Virginia Tech team has defeated a ranked Duke team.

## This Week's Rankings

Here are the major rankings for this week. (as of March 11, 2018)

AP poll	15th
USA Today Coches poll	16th
NCAA Power Ranking	16th
NCAA NET	12th
CBSSports.com Top 25 and 1	15th
NBC Sports	16th
KenPom.com	11th
Jeff Sagarin	12th

## **Vs. Conferences**

ACC REGULAR SEASON	12-6
Big South (Gardner-Webb)	1-0
Big Ten (Purdue, Penn State)	1-1
Colonial (Northeastern)	1-0
MAC (Ball State)	1-0
MEAC (SCSU, NC A&T, UMES)	3-0
Northeast (St. Francis PA, CCSU)	2-0
Pac 12 (Washington)	1-0
Southern (VMI)	1-0
Total	23-7

### **Hokies' Non-Con**

The Hokies' 11 non-conference wins in the last three seasons are tied for the best at Virginia Tech since the ACC went to an 18-game conference schedule beginning with the 2012-13 season.

2018-19	11-1
2017-18	11-2
2016-17	11-1
2015-16	8-5
2014-15	8-5
2013-14	7-5
2012-13	9-4

### Non-Con Slate

The Hokies finished with an 11-1 non-conference record ... This is the third consecutive season the Hokies have won 11 non-conference games ... The 11-1 start is tied for the best-ever through 12 games for the Hokies since joining the ACC in the 2004-05 season and since becoming a "Power 6" team in the 2000-01 season.

### Big Week for NAW

In leading the Hokies to the title, **Nickeil Alexander-Walker** was named the Most Valuable Player, joining teammate **Justin Robinson** on the all-tournament team ... On Monday, Nov. 19, Alexander-Walker was named the ACC Player of the Week for the first time in his career ... His 25 points in the win over Purdue was his second-highest career point total.

# Carilion Clinic Court at Cassell Coliseum

### 602 in the Cassell

After the win over Miami, the Hokies have a 602-196 overall record in Cassell Coliseum, for a .754 winning percentage ... The win over Florida State in 2011 was the 500th victory in Cassell and the win over Georgia Tech this season was the 600th victory in the building ... Tech was 14-2 this season on its home court.

### Most Wins in a Season in Cassell Coliseum

17-2	2009-10
16-1	1982-83
15-2	2016-17*
14-0	1975-76
14-1	1994-95
14-2	2018-19*
14-3	2007-08
14-4	2017-18*
14-5	2015-16*
* - Under	<b>Buzz Williams</b>

### **Selling Out the Cassell**

Virginia Tech ACC home games against UVa, Wake Forest, Syracuse, Duke, Louisville, Georgia Tech and Miami sold out this season ... Earlier this season, the CCSU game was a sell out ... The Hokies sold out nine games in the 2017-18 season, including seven of the nine home ACC games, a mark equaled this season.

### **About Attendance**

Virginia Tech has increased percentage of capacity in each of the last four seasons ... Tech ranked seventh in percent of capacity in the ACC last season at 83 percent ... The year before, the Hokies were eighth at 76 percent ... This past season, the Hokies had an average attendance of 7,678, up from 7,476 the year before and 5,744 in the 2014-15 season ... Tech is second in average attendance growth in the ACC over the past four seasons, with a 34 percent increase in attendance, trailing only Miami ... Season ticket sales increased by more than 1,000 last season and has a 62 percent increase in sales in the past four seasons ... Tech had an all-time high of 6,107 season tickets sold last season ... Tech is averaging 8,237 in Cassell Coliseum this season and 8,882 for the nine home ACC games.







## 2018-19 Roster

No.	Name	POS	HT	WT	CL	HOMETOWN	HS/OTHER
1	Isaiah Wilkins	G	6-3	230	Fr.	Winston-Salem, N.C.	Mount Tabor
3	Wabissa Bede	G	6-1	195	So.	North Andover, Mass.	Cushing Academy
4	Nickeil Alexander-Walker	G/F	6-5	205	So.	Toronto, Canada	Hamilton Heights Christian Acad.
5	Justin Robinson	G	6-1	195	Sr.	Manassas, Va.	St. James School (Md.)
10	Jonathan Kabongo	G	6-4	195	Fr.	Toronto, Canada	Thornlea Secondary
11	Brendan Palmer	G	6-3	190	Fr.	Lewisville, N.C.	Forsyth Country Day
13	Ahmed Hill	G	6-5	210	Gr.	Augusta, Ga.	Aquinas
14	P.J. Horne	F	6-5	230	So.	Tifton, Ga.	Tift County
21	Landers Nolley II	G/F	6-7	230	Fr.	Fairburn, Ga.	Langston Hughes
23	Tyrece Radford	G	6-2	195	Fr.	Baton Rouge, La.	McKinley
24	Kerry Blackshear Jr.	F	6-10	250	r-Jr.	Orlando, Fla.	Maynard Evans
42	Ty Outlaw	G/F	6-6	220	Gr.	Roxboro, N.C.	Person County/Lee College

### **Coaching Staff**

Head Coach: Buzz Williams (Oklahoma City, 1994)

Assistant Coaches: Jamie McNeilly (New Orleans, 2007), Christian Webster (Harvard, 2013), Devin Johnson (New Orleans, 2008)

Director of Basketball Operations: Lyle Wolf (Transylvania, 2010)

Director of Basketball Administration: Baylie Stous (Wichita State, 2015)
Director of Recruiting Operations: Josh Chambers (Virginia Tech, 2014)
Special Assistant to the Head Coach: Dale Layer (Eckerd, 1980)
Director of Player Personnel: Ryan Nadeau (Michigan State, 2016)
Asst. AD Strength & Conditioning: David Jackson (Virginia Tech, 1997)

Asst. AD Sports Medicine: Eddie Benion (Missouri, 1995)

Only two teams in the Power 6 have had a game boasting two players with at least eight assists. Iowa State's Tyrese Haliburton (9) and Nick Weiler-Babb (8) versus Ole Miss on Jan. 26 and Virginia Tech's Justin Robinson (8) and Nickeil Alexander-Walker (8) versus Syracuse. It's only happened 11 times this year across all of Division I.

### --- NEXT GAME ---

### Virginia Tech at the ACC Tournament

Wednesday, March 13 Spectrum Center Charlotte, North Carolina 2 p.m.

## **2018-19 Starters**

Robinson, Alexander-Walker, Hill, Bede, Blackshear	8-3
Robinson, Alexander-Walker, Hill, Outlaw, Blackshear	6-0
Alexander-Walker, Bede, Hill, Outlaw, Blackshear	5-4
Robinson, Alexander-Walker, Hill, Horne, Blackshear	2-(
Wilkins, Alexander-Walker, Hill, Horne, Blackshear	1-0
Robinson, Bede, Hill, Horne, Blackshear	1-0

# Virginia Tech Pronunciation Guide

Nickeil Alexander-Walker	nuh-KEEL
Wabissa Bede	wa-BEE-sah BEE-dee
Ahmed Hill	uh-MED
Jonathan Kabongo	kuh-BONGO
Landers Nolley II	NAH-lee
Tyrece Radford	TIE-reese
Cassell Coliseum	Castle
Carilion Court	cuh-RILL-yun
Eddie Benion	BEN-yun
Baylie Stous	rhymes with HOUSE
Ryan Nadeau	NAY-do



### MEN'S BASKETBALL

## The Last Time...

Tech scored 100 points and won: 103-79, vs. Washington, 11-17-17 Tech scored 100 points and lost: 100-104 2OT vs. Maryland, 2-27-10

Tech played in overtime: 61-60, OT, at Virginia, 2-10-18

Tech played in consecutive overtime games: 82-77 vs. UAB, 11-28-15 & 79-81 vs. Northwestern, 12-1-15

Tech played 2 OT: 80-78, 2OT, vs. Virginia, 2-12-17

Tech played 3 OT: 86-90 at WVU, 2-2-83

Tech scored 100+ points: 103-79 vs. Washington, 11-17-17

Tech scored 90-99 points: 94-40 vs. Central Connecticut State, 12-1-18

Tech scored 80-89 points: 84-70 vs. Miami, 3-8-19
Tech scored 70-79 points: 77-72 vs. Duke, 2-26-19
Tech scored 60-69 points: 64-73 at Florida State, 3-5-19
Tech scored 50-59 points: 58-64 vs. Virginia, 2-18-19
Tech scored 40-49 points: 47-24 at NC State, 2-2-19
Tech scored 30-39 points: 33-43 at East Carolina, 2-18-67

Tech scored 10-19 points: 16-45 at Virginia, 1-30-39

Tech scored less than 10 points: 9-29 vs. North Carolina, 1-12-35 Tech allowed 100+ points: 82-103 at North Carolina, 1-21-19 Tech allowed 90-99 points: 82-91 vs. Florida State, 1-20-18 Tech allowed 80-89 points: 59-81 at Virginia, 1-15-19 Tech allowed 70-79 points: 84-70 vs. Miami, 3-8-19 Tech allowed 60-69 points: 58-64 vs. Virginia, 2-18-19 Tech allowed 50-59 points: 67-59 at Notre Dame, 2-23-19

Tech scored 20-29 points: 27-40 at McGuire Hospital, 2-2-46

Tech allowed 50-59 points: 67-59 at Notre Dame, 2-23-19 Tech allowed 40-49 points: 52-49 at Georgia Tech, 1-9-19 Tech allowed 30-39 points: 75-37 vs. Saint Francis, 11-24-18

Tech allowed 20-29 points: 47-24 at NC State, 2-2-19

Tech allowed 10-19 points: 60-19 vs. Lynchburg College, 1-9-46 Tech allowed less than 10 points: 28-9 vs. Hampden-Sydney, 1-17-23

Tech scored at least 60 points in a half: 66, 2nd half, vs. The Citadel, 11-12-17

Largest margin of victory: 83 points vs. Randolph Macon Academy, 87-4, 1-10-1911 Largest margin of victory in an ACC game: 29 points vs. Wake Forest, 94-65, 1-15-11

A Tech player recorded a triple-double: Chris Clarke (13 pts./12 rebs./10 ast.) vs. The Citadel, 12-17-16

Two Tech players recorded double-doubles in a game: Kerry Blackshear Jr. (22 pts./15 rebs.) & Chris Clarke (15 pts./10 rebs.) vs. The Citadel, 11-12-17

Two Tech players recorded double-doubles in consecutive games: vs. UNC, ACC Tournament, 3-13-09 and vs. Duquesne, NIT, 3-18-09

Tech player had five or more steals: Manny Atkins (5) vs. Mount St. Mary's, 1-2-11

Tech player had 10 or more assists in a game: Justin Robinson (13) vs. Central Connecticut State, 12-1-18

Tech player had 20 or more rebounds in a game: Jeff Allen (21) vs. Longwood, 12-14-08

Two Tech players had double figures in rebounds: Kerry Blackshear Jr. (15 rebs.) & Chris Clarke (10 rebs.) vs. The Citadel, 11-12-17

Two Tech players had five or more assists: Nickeil Alexander-Walker (8) & Kerry Blackshear Jr. (7) vs. Miami, 3-8-19

Three Tech players had five or more assists: Chris Clarke (10) Justin Robinson (6), Seth Allen (6) vs. The Citadel, 12-17-16

Four Tech players had five or more assists: Kerry Blackshear (8), Devin Wilson (7), Justin Robinson (7), Chris Clarke (5) vs. The Citadel, 11-12-17 Two Tech players scored 20 or more points: Nickeil Alexander-Walker (25 points) & Kerry Blackshear Jr. (20 points) vs. Boston College, 1-5-19

Three Tech players scored 20 or more points: Nickeil Alexander-Walker (25 points), Ahmed Hill (23 points) and Justin Robinson (23 points)

vs. Purdue, 11-18-18

Same two Tech players scored 20 or more points in consecutive games: Nickeil Alexander-Walker & Kerry Blackshear Jr., 11-10 & 11-12-17 Tech freshman scored 20 or more points in a game: 21, Isaiah Wilkins, vs. Gardner-Webb, 11-9-18

Two Tech freshmen scored in double figures in a game: Nickeil Alexander-Walker (24 points) & P.J. Horne (10 points) vs. Detroit Mercy, 11-10-17

## IRGINIA TECH: MEN'S BASKETBALL



## The Last Time...

Three Tech freshmen scored in double figures in a game: Ahmed Hill (11 pts.), Jalen Hudson (23 pts.) & Justin Bibbs (10 pts.) vs. Duke, 2-25-15

Tech player scored 30-39 points in a game: 35, Justin Robinson vs. Syracuse, 1-26-19

Tech player scored 40-49 points in a game: 41, Dorenzo Hudson vs. Seton Hall, 1-2-10

Tech player scored 50+ points in a game: 51, Bimbo Coles vs. Southern Miss., 2-6-88

Tech defeated a ranked opponent on the road: 47-24 at No. 23/22 NC State, 2-2-19

Tech defeated a ranked opponent at home: 77-72 vs. No. 3/2 Duke, 2-26-19

Tech defeated a ranked opponent on a neutral court: 89-83, vs. No. 23 Purdue, 11-18-18, TD Arena, Charleston, S.C.

Tech defeated a defending national champion: 80-69 vs. North Carolina, 1-22-18

Tech player had consecutive double-doubles: Kerry Blackshear Jr., 2-18-19, 2-23-19 & 2-26-19

Tech player had three consecutive double-doubles: Kerry Blackshear Jr., 2-18-19, 2-23-19 & 2-26-19

Tech freshman had consecutive double-doubles: Kerry Blackshear Jr., 12-13-15 & 12-19-15

Tech player had seven consecutive double-doubles: Jeff Allen, 1-25-11, 1-30-11, 2-2-11, 2-5-11, 2-13-11, 2-15-11 & 2-19-11

Tech held opponent without a double-figure scorer: 65-47 vs. Miami, ACC Tournament, 3-12-09

No Tech player scored in double figures: 41-57 vs. Temple, 2-25-96

Tech had six players score in double figures: at Boston College, 2-25-17

Tech had seven players score in double figures: vs. The Citadel, 12-17-16

Tech did not make a three-point field goal: at Providence, 2-1-03

Tech's opponent did not make a three-point field goal: at NC State, 2-10-10

Tech did not shoot a free throw in the first half: at Miami, 12-8-13

Tech did not shoot a free throw in the second half: vs. Virginia, 12-5-10

Tech allowed a triple-double: Dennis Smith Jr. (27 pts., 11 rebs., 11 assists), at NCSU, 1-4-17

Tech held an opponent under 10 points in a half: 9 points, vs. Eastern Michigan, 12-22-11

Tech held an opponent under 20 points in a half: 10 pts., at NC State, 2-2-19

Tech had double-figures in blocked shots: 13, 87-82, vs. West Virginia, 11-12-13

Tech came back from a double-figure deficit to win: 12 pts. vs. No. 23 Purdue, 11-18-18

Lost a double-digit lead: 14 points at Florida State, 3-7-18

Tech led by 20-or-more points at half time of a game: 26 pts., vs. Central Connecticut State, 12-1-18

Tech had a walk-on score in double figures: Christian Beyer, 13 pts., vs. Alabama A&M, 12-14-14

Tech had 20-29 assists in a game: 20, vs. Georgia Tech, 2-13-19

Tech had 30-or-more assists: 36, vs. The Citadel, 11-12-17

Tech won a neutral court game: 73-61 vs. Washington (Atlantic City, NJ), 12-15-18

Tech held a team under 20 percent from the field: 16.7%, at NC State, 2-2-19

### **Drive for 25**

The Virginia Tech Athletics Department announced the "Drive for 25" campaign two years ago seeking to increase membership in the Virginia Tech Athletic Fund (aka the "Hokie Club") to 25,000 members ... If it reaches this goal, the Hokie Club - currently at approximately 16,000 members - would be the largest athletics fundraising group in the ACC ... The clubs at Clemson and Florida State were just shy of 25,000 members during the previous academic year ... Former Virginia Tech head football coach Frank Beamer is the spokesperson for the Drive for 25 ......For more information, go to: www.DriveFor25.com.





## MEN'S BASKETBALL



# Head Coach Buzz Williams

Buzz Williams has proven that hard work, determination and an eye for details are key aspects in building an elite-level collegiate basketball program. The head coach of the men's squad is in his fifth season in Blacksburg and has the Hokies poised to continue their growth as a program in the toughest conference in college basketball. He and his staff take a simplistic, yet very effective approach – "Get Better."

Though his program has earned growing acclaim nationally, Williams does not focus on such external praise. He wakes up every morning with a sense of purpose to make the Hokies the best that they can be.

On Jan. 29, 2017, the Hokies defeated Boston College, 85-79, to give Williams his 200th career victory. On March 8, 2019, the Hokies defeated Miami, 84-70, to give Williams his 250th career win. Both games were in Cassell Coliseum.

Now in his 12th season as a collegiate head coach, Williams has an overall record of 250-153. Williams has compiled a 97-67 record, now in his fifth season in Blacksburg.

To cap off the 2017-18 season, the Hokies made a second consecutive NCAA Tournament appearance, the first time the school could claim that in more than three decades. The Hokies finished the season 21-12 overall and 10-8 in the ACC. Tech made it three consecutive 20-win season and three consecutive 10-win ACC seasons.

The Hokies took care of business in the regular season. They defeated four nationally-ranked teams for the first time in school history, including three wins against top 10 programs. The Hokies also finished 11-2 in the nonconference regular season slate.

The 2016-17 season was their most successful season in the last decade. Tech finished the season 22-11 overall and earned its first NCAA Tournament bid since 2007. Tech was 10-8 in the ACC regular season for the second consecutive season. The Hokies claimed three top 25 victories against ACC foes and finished with an impressive 11-1 record in non-conference regular season action.

Williams led the Hokies through

many of the usual obstacles that beset college basketball programs each season. Injuries were one such obstacle, but the Hokies weathered the injuries and continued to achieve. Towards the end of the season, with just a handful of healthy bodies, Tech thrived and earned its at-large NCAA Tournament berth through its efforts.

In his second season, the Hokies were one of the most improved teams in the Atlantic Coast Conference and the NCAA. Predicted, once again, to reside near the bottom of the league standings, the Hokies finished with a 20-15 overall record under Williams, including a 10-8 mark in the ACC. Tech advanced to the second round of the 2016 NIT, defeating Princeton at home in overtime before falling at BYU two days later.

In his inaugural season at Virginia Tech, Williams led the Hokies to an 11-22 overall record. He began building the culture that would allow the Hokies to enjoy future successes. The team went a long ways toward establishing an identity – one predicated on hard work, accountability both on and off the court and playing with a tough, competitive nature.

Recruiting is the lifeblood of any intercollegiate athletics program, and Williams has led the Hokies to new



## MEN'S BASKETBALL





Williams came to Virginia Tech following six seasons as the head coach of the Marquette Golden Eagles. At Marquette, he had a record of 139-69 and led the team to five NCAA Tournament appearances, including a trip to the regional finals in the 2012-13 season – the same season that the team won the Big East Conference regular-season title. Williams led the Golden Eagles to a 69-39 Big East Conference record during his time in Milwaukee. During Williams' tenure, six Marquette players made it to the NBA.

Williams was an assistant at Marquette during the 2007-08 season. MU concluded the year 25-10 and advanced to the second round of the NCAA Tournament for the first time since 2003.

His coaching career has included stints as an assistant, associate head and head coach. He has been at the NCAA Division I level for 21 seasons, and 2018-19 will mark his 12th campaign as a head coach. Williams has recruited and coached more than 20 players who have earned all-conference accolades, including two league Players of the Year, two conference Freshmen of the Year and four Associated Press All-Americans.

Williams arrived in Milwaukee after serving for one season as the head coach at the University of New

Orleans. He guided the Privateers to a 14-win campaign in 2006-07. His roster featured Bo McCalebb, the Sun Belt Conference Player of the Year. **UNO** claimed fourth place in the Sun Belt's Western Division and advanced to the league tournament quarterfinals. The squad claimed as many victories on the road that season

as it had in the previous three seasons combined. His recruiting class for the 2007-08 season was ranked in the top 50 nationally by HoopScoopOnline.com.

Prior to UNO, Williams served as an assistant coach and recruiting coordinator at Texas A&M for two seasons (2004-05 and 2005-06) under head coach Billy Gillispie. Both of his recruiting classes with the Aggies were ranked among the best in the nation and featured some of the top-ranked talent at the prep level. The squad made its first NCAA Tournament appearance in

25 years in 2005-06. The previous team posted the top turnaround in the nation, improving its win total in 2004-05 by 14 games compared to 2003-04.

Williams spent four seasons (2000-01 through 2003-04) at Colorado State, where he served as an assistant the first three seasons before being promoted to associate head coach in 2003-04. Two of his recruiting classes were ranked among the 40 best in the nation, including the 2003 group, which was tabbed No. 1 in the Mountain West Conference. Colorado State made its first NCAA Tournament appearance in 13 years during his tenure, and HoopScoopOnline.com named him one of the top assistants in the country.

The Van Alstyne, Texas, native was previously an assistant at Northwestern State (1999-2000), Texas A&M-Kingsville (1998-99) and Texas-Arlington (1994-98). He earned a bachelor's degree in kinesiology from Oklahoma City University in 1994 before completing his master's work in the same field at Texas A&M-Kingsville in 1999.

Williams is married to the former Corey Norman and the couple have two daughters, Zera and Addyson, and two sons, Calvin and Mason.







## MEN'S BASKETBALL



Isaiah Wilkins G - Fr. - 6-3- Winston-Salem, N.C.



Wabissa Bede G - So. - 6-1- North Andover, Mass.



Nickeil Alexander-Walker G - So. - 6-5- Toronto, Canada



Justin Robinson G - Sr. - 6-2- Manassas, Va.



Jonathan Kabongo G - Fr. - 6-4- Toronto, Canada



Brendan Palmer G - Fr. - 6-3- Lewisville, N.C.



Ahmed Hill G - Gr. - 6-5- Augusta, Ga.



P.J. Horne F - So. - 6-6- Tifton, Ga.



Landers Nolley II G/F - Fr. - 6-7 - Fairburn, Ga.



Tyrece Radford G -Fr. - 6-2- Baton Rouge, La.



Kerry Blackshear Jr. F - r-Jr. - 6-10 - Orlando, Fla.



Ty Outlaw G/F - Gr. - 6-6- Roxboro, N.C.



Buzz Williams Head Coach



Jamie McNeilly Assistant Coach



Christian Webster Assistant Coach



Devin Johnson Assistant Coach



Lyle Wolf Dir., Basketball Operations

### MEN'S BASKETBALL



## ISAIAH WILKINS

Freshman • Guard • 6-3 • 230 Winston-Salem, N.C. • Mount Tabor

				Tota	al	3-Poin	ters	Free throws			Rebou								
Opponent	Date	gs	min	fg-fga	pct	3fg-fga	pct	ft-fta	pct	off	def	tot	avg	pf	а	t/o	blk	stl	pts
GARDNER-WEBB	11/09/18		27	7-10	.700	5-7	.714	2-2	1.000	2	1	3	3.0	0	1	0	0	1	21
vs Ball State	11/15/18		22	1-5	.200	0-4	.000	0-0	.000	0	5	5	4.0	1	1	0	0	0	2
vs Northeastern	11/16/18		14	2-4	.500	1-2	.500	0-0	.000	1	0	1	3.0	1	1	0	2	0	5
vs Purdue	11/18/18		4	0-1	.000	0-0	.000	0-0	.000	0	0	0	2.3	1	1	0	0	0	0
SAINT FRANCIS (PA)	11/24/18		13	2-4	.500	1-2	.500	3-4	.750	3	5	8	3.4	2	1	2	0	0	8
CENTRAL CONN. ST.	12/01/18	*	18	3-4	.750	1-2	.500	1-2	.500	0	2	2	3.2	1	0	0	0	1	8
VMI	12/05/18		16	5-7	.714	1-3	.333	2-3	.667	1	1	2	3.0	1	2	1	0	1	13
SOUTH CAROLINA ST.	12/09/18		19	1-4	.250	1-2	.500	1-2	.500	3	0	3	3.0	2	1	1	0	2	4
vs Washington	12/15/18		15	1-6	.167	1-3	.333	0-0	.000	2	2	4	3.1	0	3	2	0	0	3
N.C. A&T	12/19/18		18	0-2	.000	0-0	.000	2-2	1.000	0	0	0	2.8	1	0	1	0	0	2
UMES	12/28/18		16	1-1	1.000	0-0	.000	3-4	.750	1	1	2	2.7	1	1	0	0	0	5
NOTRE DAME	01/01/19		3	0-0	.000	0-0	.000	0-0	.000	0	0	0	2.5	0	0	0	0	0	0
BOSTON COLLEGE	01/05/19		6	1-2	.500	1-1	1.000	0-0	.000	1	0	1	2.4	1	0	2	0	0	3
at Georgia Tech	01/09/19		10	1-3	.333	1-2	.500	0-0	.000	0	0	0	2.2	0	0	0	0	0	3
at Virginia	01/15/19		3	0-2	.000	0-1	.000	0-0	.000	0	0	0	2.1	1	0	0	0	0	0
WAKE FOREST	01/19/19		11	3-5	.600	0-2	.000	0-0	.000	0	1	1	2.0	1	1	1	0	2	6
at North Carolina	01/21/19		13	1-1	1.000	0-0	.000	0-0	.000	0	1	1	1.9	0	0	0	0	1	2
SYRACUSE	01/26/19		14	3-4	.750	0-0	.000	0-0	.000	0	2	2	1.9	2	1	1	0	1	6
at Miami (FL)	01/30/19		16	1-1	1.000	0-0	.000	0-0	.000	0	2	2	1.9	0	0	0	0	1	2
at NC State	02/02/19		17	1-2	.500	1-1	1.000	2-4	.500	3	4	7	2.2	2	0	1	0	0	5
LOUISVILLE	02/04/19		12	2-2	1.000	1-1	1.000	0-0	.000	0	1	1	2.1	5	0	1	0	1	5
at Clemson	02/09/19		14	0-5	.000	0-1	.000	0-0	.000	2	1	3	2.2	3	0	1	0	0	0
GEORGIA TECH	02/13/19		28	3-6	.500	2-3	.667	1-1	1.000	4	2	6	2.3	3	2	1	0	0	9
at Pitt	02/16/19		16	1-3	.333	1-3	.333	0-0	.000	0	1	1	2.3	2	0	0	0	0	3
VIRGINIA	02/18/19		7	1-1	1.000	0-0	.000	0-0	.000	0	0	0	2.2	0	0	0	0	1	2
at Notre Dame	02/23/19		16	2-3	.667	1-1	1.000	3-4	.750	4	3	7	2.4	0	0	2	0	1	8
DUKE	02/26/19		17	2-4	.500	0-1	.000	0-0	.000	0	1	1	2.3	1	0	0	0	1	4
at Florida State	03/05/19		12	0-0	.000	0-0	.000	0-0	.000	1	2	3	2.4	1	0	0	0	1	0
MIAMI (FL)	03/08/19		20	5-7	.714	1-3	.333	0-0	.000	2	0	2	2.3	1	0	2	0	0	11
Totals		1	417	50-99	.505	20-45	.444	20-28	.714	30	38	68	2.3	34	16	19	2	15	140

2018-19: Played arguably his best ACC game versus Miami (Fla.), tallying an ACC-high 11 points and two rebounds in 20 minutes off the bench ... Was on the floor in 12 minutes off the bench at No. 14/13 Florida State, collecting three rebounds and a steal ... Tallied four points, one rebound a steal versus No. 3/2 Duke ... Scored his second-most point in an ACC game (8) at Notre Dame, while posting an ACC-high three made free throws and tied an ACC-high seven rebounds ... Swiped a steal and made a layup as time expired at halftime against No. 3/3 Virginia ... Hit a 3-pointer and pulled down a rebound at Pitt ... Racked up his most points in an ACC game and his most since Dec. 5, posting nine points, including an ACC-best two 3-pointers, six rebounds and two assists versus Georgia Tech ... Grabbed three rebounds at Clemson in 14 minutes off the bench ... Tallied five points, one rebound and a steal against No. 16/17 Louisville ... Pulled down his most rebounds in an ACC game with seven, including three offensive, at No. 23/22 NC State, while scoring five points and making two free throws for the first time in a league game ... Played in 16 minutes off the bench, tallying a steal at mid-court which led to a transition layup at Miami (Fla.) ... Had six points and grabbed two rebounds against Syracuse ... Chipped in two points, one rebound and a steal at North Carolina ... Posted six points, one rebound, one assist and an ACC-best two steals ... Came off the bench for three minutes at in-state rival Virginia ... Played 10 minutes off the bench, making a 3-pointer against Georgia Tech ... Scored his first points in an ACC game, hitting a 3-pointer in the corner versus Boston College ... Played for three minutes off the bench against Notre Dame ... Scored five points, pulled down one rebound and dished out an assist versus Maryland Eastern Shore ... Made two free throws against North Carolina A&T ... Posted three points, four rebounds and a career-high three assists versus Washington ... Registered four points, three rebounds, one assist and a career-high two steals against South Carolina State ... Dropped the second-most points of his career versus VMI, pouring in 13 while chipping in two rebounds, two assists and a steal ... Earned the first start of his career against Central Connecticut State, registering eight points and two rebounds ... Scored eight points in just 13 minutes of action versus St. Francis (Pa.), while pulling down a career-high eight rebounds ... Tallied five points, one rebound, an assist and two blocks against Northeastern ... Collected two points, five rebounds and an assist versus Ball State ... Opened the season with a career-high 21 points on 7-of-10 shooting with five triples, as well as three rebounds, one assist and one steal against Gardner-Webb.

# #1



### **CAREER HIGHS**

**Points** 

Career 21 vs Gardner-Webb (11/9/18) ACC 11 vs Miami (Fla.) (3/8/19)

**Minutes Played** 

Career 28 vs Georgia Tech (2/13/19) ACC 28 vs Georgia Tech (2/13/19)

**Field Goals Made** 

Career 7 vs Gardner-Webb (11/9/18) ACC 5 vs Miami (Fla.) (3/8/19)

**Field Goal Attempts** 

Career 10 vs Gardner-Webb (11/9/18) ACC 7 vs Miami (Fla.) (3/8/19)

3-PT Field Goals Made

Career 5 vs Gardner-Webb (11/19/18) ACC 2 vs Georgia Tech (2/13/19)

**3-PT Field Goal Attempts** 

Career 7 vs Gardner-Webb (11/9/18) ACC 3, 3x, last vs Miami (Fla.) (3/8/19)

Free Throws Made

Career 3, 3x, last at Notre Dame (2/23/19) ACC 3 at Notre Dame (2/23/19)

**Free Throw Attempts** 

Career 4, 2x, last vs UMES (12/28/18) ACC 4, 2x, last at Notre Dame (2/23/19)

Rebounds

Career 8 vs St. Francis (Pa.) (11/24/18) ACC 7, 2x, last at Notre Dame (2/23/19)

Assists

Career 3 vs Washington (12/15/18) ACC 2 vs Georgia Tech (2/13/19)

**Blocks** 

Career 2 vs Northeastern (11/16/18)

ACC

Steals

Career 2, 2x, last vs Wake Forest (1/19/19) ACC 2 at Wake Forest (1/19/19)

			Total		3-Point		F-Throw	Rebounds									Scori	ng		
Season	gp-gs	min/avg	fg-fga	pct	fg-fga	pct	ft-fta	pct	off	def	tot	avg	pf	fo	ast	to	blk	stl	pts	avg
2018-19	29-1	417/14.4	50-99	.505	20-45	.444	20-28	.714	30	38	68	2.3	34	1	16	19	2	15	140	4.8
TOTAL	29-1	417/14.4	50-99	.505	20-45	.444	20-28	.714	30	38	68	2.3	34	1	16	19	2	15	140	4.8



MEN'S BASKETBALL

## **WABISSA BEDE**

Sophomore • Guard • 6-1 • 195 North Andover, Mass. • Cushing Academy

				ı	1		1		1				1						
				Tota	ıl	3-Poin	ters	Free th	rows		Rebou	nds							
Opponent	Date	gs	min	fg-fga	pct	3fg-fga	pct	ft-fta	pct	off	def	tot	avg	pf	а	t/o	blk	stl	pts
GARDNER-WEBB	11/09/18		16	1-4	.250	0-2	.000	0-2	.000	0	2	2	2.0	3	3	1	0	4	2
vs Ball State	11/15/18	*	18	2-4	.500	2-3	.667	0-0	.000	1	2	3	2.5	2	1	0	0	0	6
vs Northeastern	11/16/18	*	29	3-4	.750	2-2	1.000	0-0	.000	0	3	3	2.7	1	3	0	0	1	8
vs Purdue	11/18/18	*	19	0-3	.000	0-3	.000	0-0	.000	1	1	2	2.5	3	3	1	0	0	0
SAINT FRANCIS (PA)	11/24/18	*	24	0-4	.000	0-3	.000	0-0	.000	0	2	2	2.4	0	3	2	0	0	0
at Penn State	11/27/18	*	11	0-0	.000	0-0	.000	0-0	.000	0	1	1	2.2	1	3	0	0	1	0
CENTRAL CONN. ST.	12/01/18		18	3-3	1.000	2-2	1.000	0-0	.000	1	2	3	2.3	1	2	0	0	1	8
VMI	12/05/18		19	3-6	.500	1-3	.333	0-0	.000	0	3	3	2.4	2	0	0	0	0	7
SOUTH CAROLINA ST.	12/09/18		16	0-0	.000	0-0	.000	0-0	.000	0	1	1	2.2	1	0	1	0	1	0
vs Washington	12/15/18		12	1-2	.500	0-1	.000	0-0	.000	0	1	1	2.1	1	0	1	0	0	2
N.C. A&T	12/19/18		15	1-4	.250	0-1	.000	0-0	.000	0	0	0	1.9	0	0	1	0	0	2
UMES	12/28/18	*	34	5-6	.833	4-4	1.000	0-0	.000	0	7	7	2.3	2	6	3	0	1	14
NOTRE DAME	01/01/19	*	22	1-2	.500	1-2	.500	0-0	.000	0	0	0	2.2	0	3	0	0	0	3
BOSTON COLLEGE	01/05/19	*	30	1-4	.250	1-3	.333	0-0	.000	0	3	3	2.2	2	3	0	0	2	3
at Georgia Tech	01/09/19		13	0-1	.000	0-1	.000	0-0	.000	0	1	1	2.1	3	1	0	0	1	0
at Virginia	01/15/19	*	33	0-1	.000	0-0	.000	0-0	.000	0	3	3	2.2	0	1	2	1	3	0
WAKE FOREST	01/19/19		26	1-1	1.000	1-1	1.000	2-2	1.000	0	1	1	2.1	3	5	1	0	0	5
at North Carolina	01/21/19	*	23	1-3	.333	0-1	.000	0-0	.000	0	1	1	2.1	2	2	3	0	0	2
SYRACUSE	01/26/19	*	18	0-1	.000	0-1	.000	0-0	.000	0	2	2	2.1	1	0	1	0	2	0
at Miami (FL)	01/30/19	*	37	3-3	1.000	1-1	1.000	0-1	.000	0	1	1	2.0	2	2	4	0	1	7
at NC State	02/02/19	*	40	3-5	.600	3-4	.750	0-0	.000	0	3	3	2.0	3	2	1	0	4	9
LOUISVILLE	02/04/19	*	38	0-2	.000	0-1	.000	0-0	.000	1	3	4	2.1	1	5	1	0	0	0
at Clemson	02/09/19	*	39	0-7	.000	0-2	.000	0-0	.000	1	5	6	2.3	1	3	1	0	4	0
GEORGIA TECH	02/13/19	×	19	1-1	1.000	0-0	.000	0-0	.000	0	2	2	2.3	4	1	2	0	0	2
at Pitt	02/16/19	*	33	1-4	.250	0-2	.000	0-2	.000	0	1	1	2.2	3	7	3	1	2	2
VIRGINIA	02/18/19	*	19	0-4	.000	0-3	.000	0-0	.000	0	1	1	2.2	3	3	0	0	0	0
at Notre Dame	02/23/19	*	35	2-7	.286	0-3	.000	2-2	1.000	1	7	8	2.4	2	3	2	0	3	6
DUKE	02/26/19	×	32	2-7	.286	2-5	.400	2-2	1.000	0	2	2	2.4	2	2	1	0	1	8
at Florida State	03/05/19	*	41	3-8	.375	0-4	.000	0-0	.000	0	8	8	2.6	2	3	0	0	1	6
MIAMI (FL)	03/08/19		25	3-4	.750	0-1	.000	0-0	.000	0	0	0	2.5	2	2	0	0	2	6
Totals		21	754	41-105	.390	20-59	.339	6-11	.545	6	69	75	2.5	53	72	32	2	35	108

2018-19: Recorded six points, two assists and two steals versus Miami (Fla.) ... Tallied six points, tied a career-high eight rebounds and three assists at No. 14/13 Florida State ... Posted eight points, two rebounds, two assists and a steal versus No. 3/2 Duke ... Collected six points, a career-high eight rebounds, three assists and three steals at Notre Dame ... Distributed three assists and pulled down a rebound against No. 3/3 Virginia ... Dished out a career-high seven assists at Pitt, while hitting a floater as time expired at halftime and tallying one rebound, a block and two steals ... Chipped in two points, two rebounds and an assist versus Georgia Tech ... Swiped four steals for the second time in his last three games, while pulling down six rebounds and three assists at Clemson  $\dots$  Had five assists and pulled down four rebounds against No. 16/17 Louisville ... Has posted back-to-back ACC best in scoring, turning in nine points, three rebounds, two assists and tied a career-high four steals at No. 23/22 NC State ... Scored his most points in ACC play in his career at the time, racking up seven while grabbing a board and dished out two assists at Miami (Fla.) ... Had two rebounds and two steals against Syracuse ... Posted two points, one rebound and two assists at North Carolina ... Delivered five points, one rebound and five assists versus Wake Forest ... Swiped three steals and pulled down three rebounds at in-state rival Virginia ... Grabbed a rebound, dished out an assist and swiped a steal against Georgia Tech ... Guarded and held preseason first-team All-ACC guard Ky Bowman of Boston College to 14 points on 4-of-14 shooting, including only one made field goal in the second half ... Also chipped in three points, three rebounds and three assists against the Eagles ... Tallied three points and three assists versus Notre Dame ... Dropped a career-high 14 points on 5-of-6 shooting, including a perfect 4 for 4 from downtown, as well as seven rebounds and six assists against Maryland Eastern Shore ... Scored two points versus North Carolina A&T ... Had two points and one rebound against Washington ... Grabbed a rebound and swiped a steal versus South Carolina State ... Tallied seven points against VMI, while also owning three rebounds ... Had eight points on two triples and a bucket while collecting three rebounds, two assists and a steal versus Central Connecticut State ... Collected three assists and chipped in a rebound and a steal against Penn State ... Registered two rebounds and three assists versus St. Francis (Pa.) ... Posted two rebounds and three assists against No. 23/22 Purdue ... Tallied eight points, three rebounds and three assists versus Northeastern ... Collected six points, three rebounds and an assist against Ball State ... Recorded two points, two rebounds, three assists and a career-high four steals versus Gardner-Webb in the season opener.

#3



### **CAREER HIGHS**

**Points** 

Career 14 vs UMES (12/28/18) ACC 9 at No. 23 NC State (2/2/19)

**Minutes Played** 

Career 41 at No. 14 Florida State (3/5/19) ACC 41 at No. 14 Florida State (3/5/19)

Field Goals Made

Career 5 vs UMES (12/28/18)

ACC 3, 3x, last at No. 14 Florida State (3/5/19)

**Field Goal Attempts** 

Career 8 at No. 14 Florida State (3/5/19) ACC 8 at No. 14 Florida State (3/5/19)

3-PT Field Goals Made

Career 4 vs UMES (12/28/18) ACC 3 at No. 23 NC State (2/2/19)

**3-PT Field Goal Attempts** 

Career 5 vs. No. 3 Duke (2/26/19) ACC 5 vs. No. 3 Duke (2/26/19)

**Free Throws Made** 

Career 6 vs Houston Baptist (11/21/17) ACC 2, 3x, last vs. No. 3 Duke (2/26/19)

**Free Throw Attempts** 

Career 6 vs Houston Baptist (11/21/17) ACC 2, 5x, last vs. No. 3 Duke (2/26/19)

Rebounds

Career 8, 2x, last at No. 14 Florida State (3/5/19) ACC 8, 2x, last at No. 14 Florida State (3/5/19)

Assists

Career 7 at Pitt (2/16/19) ACC 7 at Pitt (2/16/19)

**Blocks** 

Career 2 vs The Citadel (11/12/17) ACC 1 at No. 4 Virginia (1/15/19)

Steals

Career 4, 2x, last at No. 23 NC State (2/2/19) ACC 4, 2x, last at Clemson (2/9/19)

			Total		3-Point		F-Throw	s		Rebo	ounds								Scori	ng
Season	gp-gs	min/avg	fg-fga	pct	fg-fga	pct	ft-fta	pct	off	def	tot	avg	pf	fo	ast	to	blk	stl	pts	avg
2017-18	28-0	233/8.3	25-51	.490	9-17	.529	11-18	.611	4	20	24	0.9	27	1	23	9	3	7	70	2.5
2018-19	30-21	754/25.1	41-105	.390	20-59	.339	6-11	.545	6	69	75	2.5	53	0	72	32	2	35	108	3.6
TOTAL	58-21	987/17.0	66-156	.423	29-76	.382	17-29	.586	10	89	99	1.7	80	1	95	41	5	42	178	3.1

### MEN'S BASKETBALL



# NICKEIL ALEXANDER-WALKER #4

Sophomore • Guard • 6-5 • 210
Toronto, Canada. • Hamilton Heights Academy

				Total	- 1	3-Point	ters	Free th	rows		Rebou	nds	1						
Opponent	Date	gs	min	fg-fga	pct	3fg-fga	pct	ft-fta	pct	off	def	tot	avg	pf	а	t/o	blk	stl	pts
GARDNER-WEBB	11/09/18	×	34	8-15	.533	1-4	.250	4-4	1.000	1	5	6	6.0	3	5	3	1	4	21
vs Ball State	11/15/18	*	38	9-15	.600	2-5	.400	1-1	1.000	1	5	6	6.0	1	3	1	0	1	21
vs Northeastern	11/16/18	*	32	8-17	.471	3-7	.429	1-1	1.000	0	4	4	5.3	3	7	0	1	4	20
vs Purdue	11/18/18	×	40	10-17	.588	2-4	.500	3-3	1.000	1	6	7	5.8	1	3	4	1	1	25
SAINT FRANCIS (PA)	11/24/18	*	30	3-7	.429	2-5	.400	3-4	.750	0	4	4	5.4	1	4	1	1	2	11
at Penn State	11/27/18	×	40	5-11	.455	1-3	.333	2-4	.500	0	4	4	5.2	2	3	2	0	3	13
CENTRAL CONN. ST.	12/01/18	*	24	5-8	.625	3-5	.600	1-2	.500	0	4	4	5.0	2	4	4	0	1	14
VMI	12/05/18	×	25	5-10	.500	1-1	1.000	4-5	.800	1	1	2	4.6	0	3	2	0	1	15
SOUTH CAROLINA ST.	12/09/18	*	29	8-11	.727	3-5	.600	0-0	.000	0	4	4	4.6	4	4	2	1	4	19
vs Washington	12/15/18	×	26	9-14	.643	2-4	.500	4-4	1.000	2	1	3	4.4	3	3	3	0	2	24
N.C. A&T	12/19/18	*	32	8-14	.571	2-4	.500	2-3	.667	0	3	3	4.3	2	3	3	1	4	20
NOTRE DAME	01/01/19	*	32	7-8	.875	1-1	1.000	2-3	.667	0	4	4	4.3	3	2	2	0	2	17
BOSTON COLLEGE	01/05/19	*	37	9-14	.643	2-5	.400	5-7	.714	2	1	3	4.2	3	0	3	2	2	25
at Georgia Tech	01/09/19	*	36	1-13	.077	0-6	.000	2-2	1.000	0	4	4	4.1	2	6	1	0	0	4
at Virginia	01/15/19	*	33	6-10	.600	2-3	.667	5-7	.714	0	4	4	4.1	2	3	3	0	0	19
WAKE FOREST	01/19/19	×	34	7-12	.583	3-7	.429	7-9	.778	1	6	7	4.3	4	4	2	0	1	24
at North Carolina	01/21/19	×	30	7-14	.500	5-10	.500	0-0	.000	0	3	3	4.2	3	3	2	0	3	19
SYRACUSE	01/26/19	×	32	0-6	.000	0-5	.000	4-4	1.000	2	2	4	4.2	4	8	5	0	1	4
at Miami (FL)	01/30/19	*	39	11-17	.647	3-7	.429	0-0	.000	0	4	4	4.2	1	5	4	1	6	25
at NC State	02/02/19	×	40	4-10	.400	1-3	.333	2-3	.667	1	4	5	4.3	0	3	5	2	3	11
LOUISVILLE	02/04/19	*	40	4-9	.444	3-5	.600	6-10	.600	0	4	4	4.2	4	4	6	1	0	17
at Clemson	02/09/19	*	38	3-14	.214	1-5	.200	6-7	.857	0	6	6	4.3	5	0	5	0	1	13
GEORGIA TECH	02/13/19	*	34	5-12	.417	3-7	.429	3-3	1.000	0	1	1	4.2	2	7	2	0	2	16
at Pitt	02/16/19	*	17	2-5	.400	1-2	.500	4-8	.500	0	1	1	4.0	4	3	3	0	1	9
VIRGINIA	02/18/19	×	40	4-14	.286	0-6	.000	3-6	.500	1	0	1	3.9	1	4	2	1	3	11
at Notre Dame	02/23/19	×	36	2-8	.250	1-3	.333	7-7	1.000	0	3	3	3.9	4	2	5	1	0	12
DUKE	02/26/19	*	40	3-10	.300	1-5	.200	6-8	.750	0	5	5	3.9	1	6	1	1	4	13
at Florida State	03/05/19	*	43	7-17	.412	1-6	.167	4-4	1.000	0	3	3	3.9	3	3	4	0	0	19
MIAMI (FL)	03/08/19	*	39	6-14	.429	3-5	.600	6-6	1.000	1	9	10	4.1	2	8	3	0	0	21
Totals		29	990	166-346	.480	53-138	.384	97-125	.776	14	105	119	4.1	70	113	83	15	56	482

2018-19: Had a near triple-double versus Miami (Fla.), registering 21 points, a career-high 10 rebounds and tied a career-best eight assists ... Scored his most points since Jan. 30, recording 19 points, three rebounds and three assists at No. 14/13 Florida State ... Recorded 13 points, five rebounds, six assists and four steals versus No. 3/2 Duke ... Posted 12 points, including 7 of 7 from the charity stripe, three rebounds, two assists and a block at Notre Dame ... Tallied 11 points, one rebound, four assists, a block and three steals against No. 3/3 Virginia ... Played his fewest minutes (17) all season at Pitt (four fouls), recording nine points, one rebound, three assists and a steal ... Distributed the ball well versus Georgia Tech, owning his second-most assists (7) in league play while scoring 16 points and swiping two steals ... Hit six free throws for the second straight game, finishing with 13 points, six rebounds and a steal at Clemson ... Registered 17 points, four rebounds, four assists and a block against No. 16/17 Louisville ... Recorded 11 points, five rebounds, three assists, three steals and tied a season-high two blocks at No. 23/22 NC State ... Posted one of his most balanced games to date, tying a season-high 25 points, four rebounds, five assists and a career-high six steals to tie the most steals in an ACC game in program history at Miami (Fla.) ... Played a distributor role against Syracuse's 2-3 zone, dishing out a career-high eight assists while collecting four points - all off free throws - and four rebounds ... Hit a career-high five 3-pointers at North Carolina, finishing with 19 points, three rebounds, three assists and three steals ... Dropped his eighth 20-point performance of the season versus Wake Forest, racking up 24 points, including 7 of 9 from the charity stripe, tying a season-high seven rebounds and four assists ... Delivered 19 points, four rebounds and three assists at in-state rival Virginia ... Posted four points, four rebounds and six assists against Georgia Tech ... Tied a season high and scored his most points in an ACC game versus Boston College, registering 25 points, three rebounds and two steals ... Put together one of his most efficient games this year against Notre Dame, posting 17 points on 7-of-8 shooting, four rebounds, two assists and two steals ... Missed the Maryland Eastern Shore game due to an ankle sprain, snapping his 44-game streak of starting every game ... Scored 20 points for the sixth time this year while recording three rebounds, three assists and four steal versus North Carolina A&T ... Dropped his fifth 20-point game of the season against Washington, tallying 24 points on 9-of-14 shooting, three rebounds, three assists and two steals ... Had 19 points on 8-of-11 shooting, four rebounds, four assists and four steals versus South Carolina State ... Tallied 15 points, two rebounds, three assists and a steal against VMI ... Posted 14 points, including three 3-pointers, four rebounds, four assists and a steal versus Central Connecticut State ... Registered 13 points, four rebounds, three assists and three steals against Penn State ... Delivered 11 points, four rebounds, four assists, two steals and a block versus St. Francis (Pa.) ... Won Charleston Classic MVP after scoring 20-plus points in all three games, as well as being named to the All-Tournament Team and ACC Player of the Week ... Posted a season-high 25 points, season-best seven rebounds and three assists against No. 23/22 Purdue ... Tallied 20 points, four rebounds, seven assists and four steals versus Northeastern ... Collected 21 points, six rebounds and three assists against Ball State ... Recorded 21 points, six rebounds, five assists and four steals versus Gardner-Webb in the season opener.



### **CAREER HIGHS**

**Points** 

Career 29 vs The Citadel (11/12/17) ACC 25, 2x, last at Miami (Fla.) (1/30/19)

**Minutes Played** 

Career 43 at No. 14 Florida State (3/5/19) ACC 43 at No. 14 Florida State (3/5/19)

**Field Goals Made** 

Career 11 at Miami (Fla.) (1/30/19) ACC 11 at Miami (Fla.) (1/30/19)

**Field Goal Attempts** 

Career 17, 4x, last at No. 14 Florida State (3/5/19) ACC 17, 2x, last at No. 14 Florida State (3/5/19)

3-PT Field Goals Made

Career 5 at No. 11 UNC (1/21/19) ACC 5 at No. 11 UNC (1/21/19)

**3-PT Field Goal Attempts** 

Career 10 at No. 11 UNC (1/21/19) ACC 10 at No. 11 UNC (1/21/19)

Free Throws Made

Career 7, 3x, last at Notre Dame (2/23/19) ACC 7, 2x, last at Notre Dame (2/23/19)

**Free Throw Attempts** 

Career 10 vs No. 16 Louisville (2/4/19) ACC 10 vs No. 16 Louisville (2/4/19)

Rebounds

Career 10 vs Miami (Fla.) (3/8/19) ACC 10 vs Miami (Fla.) (3/8/19)

**Assists** 

Career 8, 2x, last vs Miami (Fla.) (3/8/19) ACC 8, 2x, last vs Miami (Fla.) (3/8/19)

Blocks

Career 3 vs Presbyterian (12/19/17)

ACC 2, 3x, last at No. 23 NC State (2/2/19)

Steals

Career 6 at Miami (Fla.) (1/30/19) ACC 6 at Miami (Fla.) (1/30/19)

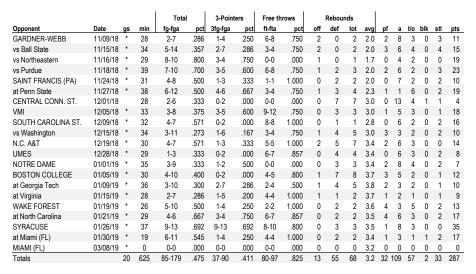
			Total		3-Point	:	F-Throw	rs		Rebo	ounds								Scor	ing
Season	gp-gs	min/avg	fg-fga	pct	fg-fga	pct	ft-fta	pct	off	def	tot	avg	pf	fo	ast	to	blk	stl	pts	avg
2017-18	33-33	839/25.4	124-276	.449	58-148	.392	46-63	.730	23	104	127	3.8	49	0	49	52	18	28	352	10.7
2018-19	29-29	990/34.1	166-346	.480	53-138	.384	97-125	.776	14	105	119	4.1	70	1	113	83	15	56	482	16.6
TOTAL	62-62	1829/29.5	290-622	.466	111-286	.388	143-188	.761	37	209	246	4.0	119	1	162	135	33	84	834	13.5



MEN'S BASKETBALL

# JUSTIN ROBINSON #5

Senior • Guard• 6-2 • 190 Manassas, Va. • St. James School (Md.)



2018-19: Started and played in the opening tip versus Miami (Fla.) on Senior Night ... Recorded 17 points, two rebounds, three assists and two steals at Miami (Fla.) ... Turned in a historic night against Syracuse, tallying a career-high 35 points behind a school-record nine 3-pointers and eight dimes to become the school's record holder in career assists ... Collected 17 points, two rebounds and six assists at North Carolina ... Recorded 13 points, two rebounds, three assists and two steals against Wake Forest ... Posted nine points, two rebounds, two assists and a steal at in-state rival Virginia ... Registered 10 points, five rebounds, three assists and a steal versus Georgia Tech ... Tallied 12 points, tied a career-high eight rebounds and five assists against Boston College ... Posted seven points, three rebounds and tied his second-most assists of the season with eight versus Notre Dame ... Dished out six assists for the second straight game, while tallying eight points, four rebounds and two steals against Maryland Eastern Shore ... Delivered 14 points, including a 5-for-5 mark from the charity stripe, tied a season-high seven rebounds and six assists versus North Carolina A&T ... Recorded 10 points, five rebounds and three assists against Washington ... Collected 16 points, including a perfect 8-for-8 mark from the charity stripe, one rebounds, six assists and two steals versus South Carolina State ... Tallied 18 points, three rebounds, five assists and a steal against VMI ... Posted four points, a season-best seven rebounds and a school-record 13 assists versus Central Connecticut State ... Registered a game-high 19 points, including four triples, four rebounds, one assist and two steals against Penn State ... Collected 10 points, two rebounds, seven assists and two steals versus St. Francis (Pa.) ... Recorded 23 points, three rebounds and six assists against No. 23/22 Purdue, and was named to the All-Tournament Team with teammate Nickeil Alexander-Walker at the Charleston Classic ... Posted 19 points, one rebound and four assists versus Northeastern ... Tallied 15 points, two rebounds, six assists and tying a career-high four steals against Ball State ... Registered 11 points, two rebounds, eight assists and three steals versus Gardner-Webb in the season opener.



### **CAREER HIGHS**

Points

Career 35 vs Syracuse (1/26/19) ACC 35 vs Syracuse (1/26/19)

**Minutes Played** 

Career 43 at No. 2 Virginia (2/10/18) ACC 43 at No. 2 Virginia (2/10/18)

**Field Goals Made** 

Career 11 vs NC State (2/7/18) ACC 11 vs NC State (2/7/18)

**Field Goal Attempts** 

Career 17, 2x, last at No. 2 Virginia (2/10/18) ACC 17, 2x, last at No. 2 Virginia (2/10/18)

3-PT Field Goals Made

Career 9 vs Syracuse (1/26/19) ACC 9 vs Syracuse (1/26/19)

**3-PT Field Goal Attempts** 

Career 13 vs Syracuse (1/26/19) ACC 13 vs Syracuse (1/26/19)

Free Throws Made

Career 10 vs Wake Forest (1/13/16) ACC 10 vs Wake Forest (1/13/16)

**Free Throw Attempts** 

Career 14 vs NC State (2/7/18) ACC 14 vs NC State (2/7/18)

Rebounds

Career 8, 2x, last vs Boston College (1/5/19) ACC 8, 2x, last vs Boston College (1/5/19)

Assists

Career 13 vs Central Conn. St. (12/1/18) ACC 12 at Boston College (1/31/18)

**Blocks** 

Career 1, 14x, last at Miami (Fla.) (1/30/19) ACC 1, 11x, last at Miami (Fla.) (1/30/19)

Steals

Career 4, 3x, last vs. Ball State (11/15/18) ACC 4 at No. 10 Miami (2/17/16)

			Total		3-Point	i l	F-Throw	/S		Rebo	ounds								Scori	ng
Season	gp-gs	min/avg	fg-fga	pct	fg-fga	pct	ft-fta	pct	off	def	tot	avg	pf	fo	ast	to	blk	stl	pts	avg
2015-16	35-19	811/23.2	76-181	.420	20-57	.351	84-115	.730	11	53	64	1.8	68	1	97	57	4	22	256	7.3
2016-17	33-33	1040/31.5	100-242	.413	39-109	.358	103-134	.769	16	84	100	3.0	81	3	160	82	6	23	342	10.4
2017-18	33-33	1021/30.9	150-323	.464	51-128	.398	111-142	.782	24	68	92	2.8	76	1	185	83	2	41	462	14.0
2018-19	21-20	625/29.8	85-179	.475	37-90	.411	80-97	.825	13	55	68	3.2	32	0	109	57	2	33	287	13.7
TOTAL	122-105	3497/28.7	411-925	.444	147-384	.383	378-488	.775	64	260	324	2.7	257	5	551	279	14	119	1347	11.0





# JONATHAN KABONGO #10

Freshman • Guard • 6-5 • 195
Toronto, Canada • Thornlea Secondary



			Tota	al	3-Poin	ters	Free th	nrows		Rebou	nds							
Opponent	Date g	s min	fg-fga	pct	3fg-fga	pct	ft-fta	pct	off	def	tot	avg	pf	а	t/o	blk	stl	pts
GARDNER-WEBB	11/09/18	4	0-0	.000	0-0	.000	0-0	.000	0	0	0	0.0	1	1	1	0	0	0
vs Ball State	11/15/18	1	0-0	.000	0-0	.000	0-0	.000	0	0	0	0.0	0	0	1	0	0	0
vs Northeastern	11/16/18	3	0-0	.000	0-0	.000	0-0	.000	0	2	2	0.7	0	0	1	0	0	0
SAINT FRANCIS (PA)	11/24/18	5	0-1	.000	0-1	.000	0-0	.000	0	0	0	0.5	1	0	0	0	0	0
CENTRAL CONN. ST.	12/01/18	6	1-4	.250	1-4	.250	0-1	.000	0	0	0	0.4	0	0	0	0	0	3
VMI	12/05/18	8	1-2	.500	1-2	.500	0-0	.000	0	1	1	0.5	0	1	0	0	0	3
SOUTH CAROLINA ST.	12/09/18	6	1-3	.333	0-1	.000	0-0	.000	0	1	1	0.6	1	1	0	0	1	2
UMES	12/28/18	14	2-5	.400	1-4	.250	1-2	.500	0	0	0	0.5	1	0	0	0	0	6
WAKE FOREST	01/19/19	1	0-0	.000	0-0	.000	0-0	.000	0	0	0	0.4	0	0	0	0	0	0
SYRACUSE	01/26/19	1	1-1	1.000	0-0	.000	0-0	.000	0	0	0	0.4	0	0	0	0	0	2
at NC State	02/02/19	5	0-1	.000	0-1	.000	0-0	.000	0	1	1	0.5	0	0	0	0	0	0
LOUISVILLE	02/04/19	1	0-0	.000	0-0	.000	0-0	.000	0	0	0	0.4	0	0	0	0	0	0
at Clemson	02/09/19	8	1-3	.333	1-3	.333	0-0	.000	0	0	0	0.4	0	0	0	0	0	3
at Pitt	02/16/19	13	2-3	.667	2-2	1.000	0-0	.000	0	2	2	0.5	3	1	0	0	1	6
VIRGINIA	02/18/19	9	1-1	1.000	0-0	.000	1-1	1.000	0	1	1	0.5	1	0	0	0	0	3
at Notre Dame	02/23/19	2	0-1	.000	0-1	.000	0-0	.000	0	0	0	0.5	1	0	0	0	1	0
DUKE	02/26/19	1	0-0	.000	0-0	.000	0-0	.000	0	1	1	0.5	0	0	0	0	0	0
MIAMI (FL)	03/08/19	5	0-0	.000	0-0	.000	0-0	.000	0	0	0	0.5	0	0	0	0	0	0
Totals	0	93	10-25	.400	6-19	.316	2-4	.500	0	9	9	0.5	9	4	3	0	3	28

2018-19: Played five minutes off the bench versus Miami (Fla.) ... Grabbed a rebound in his minute of action off the bench versus No. 3/2 Duke ... Came off the bench at Notre Dame and played two minutes, swiping his second steal in an ACC game ... Played nine minutes off the bench against No. 3/3 Virginia, turning in an old school three-point play, making his first free throw in league play, to have three points and a rebound ... Tied a career-high and scored an ACC-high six points at Pitt, while collecting ACC highs in three categories - two rebounds, one assist and a steal in his second-most minutes of the season with 13 ... Played eight minutes off the bench at Clemson, hitting a 3-pointer for his first triple in league play ... Came in for one minute off the bench against No. 16/17 Louisville ... Totaled five minutes off the bench and grabbed a board at No. 23/22 NC State ... Scored his first points in ACC action, coming off the bench in the final minute and making a layup versus Syracuse ... Played in his first league game against Wake Forest ... Racked up a career-high six points and made his first collegiate free throw versus Maryland Eastern Shore ... Made his first two-pointer and swiped his first steal for the Hokies against South Carolina State ... Hit his second triple of the season versus VMI ... Scored his first points as a Hokie against Central Connecticut State, nailing a 3-pointer ... Put up his first shot as a Hokie, a 3-pointer that was no good versus St. Francis (Pa.) ... Played versus Ball State and Northeastern, grabbing a career-high two rebounds the Huskies ... Played in the season opener against Gardner-Webb, earning his first assist.

### **CAREER HIGHS**

**Points** 

Career 6, 2x, last at Pitt (2/16/19) ACC 6 at Pitt (2/16/19)

**Minutes Played** 

Career 14 vs UMES (12/28/18) ACC 13 at Pitt (2/16/19)

**Field Goals Made** 

Career 2, 2x, last at Pitt (2/16/19) ACC 2 at Pitt (2/16/19)

**Field Goal Attempts** 

Career 5 vs UMES (12/28/18) ACC 3, 2x, last at Pitt (2/16/19)

3-PT Field Goals Made

Career 2 at Pitt (2/16/19) ACC 2 at Pitt (2/16/19)

**3-PT Field Goal Attempts** 

Career 4, 2x, last vs UMES (12/28/18) ACC 3 at Clemson (2/9/19)

**Free Throws Made** 

Career 1, 2x, last vs No. 3 Virginia (2/18/19) ACC 1 vs. No. 3 Virginia (2/18/19)

**Free Throw Attempts** 

Career 2 vs UMES (12/28/18) ACC 1 vs. No. 3 Virginia (2/18/19)

Rebounds

Career 2, 2x, last at Pitt (2/16/19) ACC 2 at Pitt (2/16/19)

Assists

Career 1, 4x, last at Pitt (2/16/19) ACC 1 at Pitt (2/16/19)

**Blocks** Career ACC

Steals

Career 1, 3x, last at Notre Dame (2/23/19) ACC 1, 2x, last at Notre Dame (2/23/19)

			Total		3-Point	:	F-Throw	/S		Rebo	unds								Scori	ng
Season	gp-gs	min/avg	fg-fga	pct	fg-fga	pct	ft-fta	pct	off	def	tot	avg	pf	fo	ast	to	blk	stl	pts	avg
2018-19	18-0	93/5.2	10-25	.400	6-19	.316	2-4	.500	0	9	9	0.5	9	0	4	3	0	3	28	1.6
TOTAL	18-0	93/5.2	10-25	.400	6-19	.316	2-4	.500	0	9	9	0.5	9	0	4	3	0	3	28	1.6



**MEN'S BASKETBALL** 

## **BRENDAN PALMER**

Freshman • Guard • 6-3 • 190
Lewisville, N.C. • Forsyth Country Day School

#11



				Tota	ıl	3-Point	ers	Free th	rows		Rebou	nds							
Opponent	Date	gs	min	fg-fga	pct	3fg-fga	pct	ft-fta	pct	off	def	tot	avg	pf	а	t/o	blk	stl	pts
vs Northeastern	11/16/18		1	0-0	.000	0-0	.000	0-0	.000	0	0	0	0.0	0	0	0	0	0	0
SAINT FRANCIS (PA)	11/24/18		0	0-0	.000	0-0	.000	0-0	.000	0	0	0	0.0	0	0	0	0	0	0
CENTRAL CONN. ST.	12/01/18		1	0-0	.000	0-0	.000	0-0	.000	0	0	0	0.0	0	0	0	0	0	0
MIAMI (FL)	03/08/19		1	0-0	.000	0-0	.000	0-0	.000	0	0	0	0.0	0	0	0	0	0	0
Totals		0	3	0-0	.000	0-0	.000	0-0	.000	0	0	0	0.0	0	0	0	0	0	0

**2018-19:** Played in his first ACC game against Miami (Fla.) ... Appeared versus Central Connecticut State ... Came in against St. Francis (Pa.) ... College debut was versus Northeastern.

**High School:** Attended Forsyth Country Day, lettering as a senior ... Member of the National Honor Society ... All-conference ... Lettered previous season at Calvary Day School, where he also ran track.

**Personal:** Brendan Taylor Palmer ... Born in Winston-Salem, North Carolina ... Son of Jackie Robinson and Melvin Palmer ... Has four siblings ... Majoring in business.

### **CAREER HIGHS**

**Points** 

Career ACC

**Minutes Played** 

Career 1, 2x, last vs Central Conn. St. (12/1/18)

ACC 1 vs Miami (Fla.) (3/8/19)

**Field Goals Made** 

Career ACC

**Field Goal Attempts** 

Career ACC

3-PT Field Goals Made

Career ACC

ACC

**3-PT Field Goal Attempts** 

Career ACC

**Free Throws Made** 

Career ACC

**Free Throw Attempts** 

Career ACC

Rebounds

Career ACC

Assists

Career

ACC

Blocks

Career ACC

Steals

Career

ACC

			Total		3-Point	:	F-Throw	/s		Rebo	unds								Scori	ng
Season	gp-gs	min/avg	fg-fga	pct	fg-fga	pct	ft-fta	pct	off	def	tot	avg	pf	fo	ast	to	blk	stl	pts	avg
2018-19	4-0	3/0.8	0-0	.000	0-0	.000	0-0	.000	0	0	0	0.0	0	0	0	0	0	0	0	0.0
TOTAL	4-0	3/0.8	0-0	.000	0-0	.000	0-0	.000	0	0	0	0.0	0	0	0	0	0	0	0	0.0

### MEN'S BASKETBALL



## AHMED HILL

Graduate Student • Guard • 6-5 • 205 Augusta, Ga. • Aquinas

				Total		3-Poin	ters	Free th	irows		Rebou	ınds							
Opponent	Date	gs	min	fg-fga	pct	3fg-fga	pct	ft-fta	pct	off	def	tot	avg	pf	а	t/o	blk	stl	pts
GARDNER-WEBB	11/09/18	*	33	5-10	.500	1-4	.250	0-0	.000	1	5	6	6.0	2	1	3	0	2	11
vs Ball State	11/15/18	*	36	3-9	.333	1-4	.250	2-2	1.000	0	4	4	5.0	3	1	1	0	2	9
vs Northeastern	11/16/18	*	33	6-10	.600	3-4	.750	0-0	.000	1	2	3	4.3	1	0	1	0	0	15
vs Purdue	11/18/18	*	40	8-14	.571	4-7	.571	3-4	.750	0	3	3	4.0	1	2	1	0	0	23
SAINT FRANCIS (PA)	11/24/18	*	33	7-11	.636	5-6	.833	0-0	.000	0	0	0	3.2	0	1	0	0	0	19
at Penn State	11/27/18	*	38	0-6	.000	0-3	.000	0-0	.000	1	2	3	3.2	2	0	2	1	3	0
CENTRAL CONN. ST.	12/01/18	*	29	9-13	.692	6-9	.667	0-0	.000	0	1	1	2.9	3	2	0	0	3	24
VMI	12/05/18	*	20	1-4	.250	1-4	.250	0-0	.000	1	1	2	2.8	5	3	2	0	0	3
SOUTH CAROLINA ST.	12/09/18	*	29	3-12	.250	2-7	.286	2-2	1.000	4	1	5	3.0	1	1	2	0	1	10
vs Washington	12/15/18	*	37	2-7	.286	2-5	.400	4-4	1.000	1	3	4	3.1	1	2	1	0	0	10
N.C. A&T	12/19/18	*	34	4-12	.333	3-8	.375	0-0	.000	1	6	7	3.5	0	1	2	0	0	11
UMES	12/28/18	*	26	7-10	.700	6-9	.667	0-0	.000	0	4	4	3.5	1	4	0	0	1	20
NOTRE DAME	01/01/19	*	36	7-8	.875	3-4	.750	0-0	.000	0	4	4	3.5	0	4	0	0	1	17
BOSTON COLLEGE	01/05/19	*	38	1-9	.111	0-5	.000	2-2	1.000	1	4	5	3.6	3	3	1	0	0	4
at Georgia Tech	01/09/19	*	35	6-14	.429	2-8	.250	1-1	1.000	1	1	2	3.5	3	1	1	0	0	15
at Virginia	01/15/19	*	38	5-12	.417	2-6	.333	2-2	1.000	1	1	2	3.4	2	2	0	0	0	14
WAKE FOREST	01/19/19	*	31	4-8	.500	1-4	.250	3-4	.750	0	3	3	3.4	4	0	1	0	0	12
at North Carolina	01/21/19	*	38	7-16	.438	4-7	.571	2-2	1.000	0	3	3	3.4	2	2	4	0	2	20
SYRACUSE	01/26/19	*	39	6-10	.600	2-6	.333	2-4	.500	3	3	6	3.5	1	1	1	0	0	16
at Miami (FL)	01/30/19	*	40	6-9	.667	1-2	.500	6-6	1.000	0	5	5	3.6	1	1	3	0	0	19
at NC State	02/02/19	*	40	3-13	.231	1-7	.143	2-3	.667	0	2	2	3.5	1	0	1	0	0	9
LOUISVILLE	02/04/19	*	39	4-12	.333	0-7	.000	1-2	.500	0	3	3	3.5	1	3	1	0	2	9
at Clemson	02/09/19	*	37	3-11	.273	0-3	.000	2-2	1.000	1	2	3	3.5	1	1	2	0	1	8
GEORGIA TECH	02/13/19	*	36	4-10	.400	1-6	.167	2-4	.500	0	6	6	3.6	1	1	2	0	0	11
at Pitt	02/16/19	*	33	4-11	.364	2-6	.333	4-5	.800	0	4	4	3.6	4	0	3	0	1	14
VIRGINIA	02/18/19	*	40	6-17	.353	1-9	.111	3-3	1.000	0	5	5	3.7	1	2	2	0	3	16
at Notre Dame	02/23/19	*	38	3-12	.250	1-4	.250	1-2	.500	1	3	4	3.7	3	0	0	0	0	8
DUKE	02/26/19	*	37	5-10	.500	2-6	.333	5-6	.833	0	4	4	3.7	3	3	0	0	0	17
at Florida State	03/05/19	*	40	6-12	.500	3-6	.500	3-4	.750	2	7	9	3.9	5	0	4	0	1	18
MIAMI (FL)	03/08/19	*	39	6-8	.750	5-5	1.000	0-0	.000	0	5	5	3.9	2	0	1	0	0	17
Totals		30	1062	141-320	.441	65-171	.380	52-64	.813	20	97	117	3.9	58	42	42	1	23	399

2018-19: Nailed five 3-pointers on his way to 17 points and pulled down five rebounds versus Miami (Fla.) on Senior Night ... Turned in a near double-double at No. 14/13 Florida State, posting 18 points, nine rebounds, to tie a career high, and a steal. Recorded 17 points, four rebounds and three assists versus No. 3/2 Duke ... Posted eight points and four rebounds at Notre Dame ... Tallied 16 points, five rebounds, two assists and tied a career-high three steals against No. 3/3 Virginia ... Collected 14 points, four rebounds and a steal at Pitt ... Registered 11 points, six rebounds and an assist versus Georgia Tech ... Tallied eight points, three rebounds, one assist and a steal at Clemson ... Scored nine points for the second straight game, while recording three rebounds, three assists and two steals against No. 16/17 Louisville ... Posted nine points, two rebounds and an assist at No. 23/22 NC State ... Had another strong second half, scoring 15 of his 19 points in the second frame, while collecting five rebounds and an assist at Miami (Fla.) ... Recorded 16 points, six rebounds and an assist versus Syracuse ... Tallied his fourth 20-point game of the season with exactly 20 at North Carolina, hitting four triples and owning three rebounds, two assists and two steals ... Posted 12 points and three rebounds against Wake Forest ... Once again had another strong second half, scoring 12 of his 14 points in the second frame, while finishing with two rebounds and two assists at in-state rival Virginia ... Collected 15 points, including 10 in the second half, two rebounds and one assist versus Georgia Tech ... Chipped in four points, five rebounds and three assists against Boston College ... Kicked off ACC play with one of his best shooting games of the season, going 7 of 8 from the floor with 17 points, four rebounds and tied a season-high four assists versus Notre Dame ... Cracked the 20-point plateau for the third time this season, recording exactly 20 points on 6-of-9 shooting from beyond the arc, tying his career high, and pulled down four rebounds against Maryland Eastern Shore ... Delivered 11 points, seven rebounds and one assist versus North Carolina A&T ... Tallied 10 points, four rebounds and two assists against Washington ... Recorded 10 points, five rebounds, one assist and a steal versus South Carolina State ... Posted a 3-pointer, two rebounds and three assists against VMI ... Tied a career-best six 3-pointers on his way to a season-high 24 points while collecting one rebound, two assists and tying a career-best three steals versus Central Connecticut State ... Grabbed three rebounds and swiped a season-high three steals against Penn State ... Registered 19 points on 7-of-11 shooting, including 5 of 6 from downtown, and an assist versus St. Francis (Pa.) ... Went off in the second half against No. 23/22 Purdue, pouring in 18 of his 23 points, and finishing with four triples, three rebounds and two assists in 40 minutes of action ... Posted 15 points and three rebounds versus Northeastern ... Tallied nine points, four rebounds and an assist against Ball State ... Chipped in 11 points and six rebounds versus Gardner-Webb in the season opener.

# #13



### **CAREER HIGHS**

**Points** 

Career 26 vs Saint Louis (11/16/17) ACC 21 at Wake Forest (1/10/18)

**Minutes Played** 

Career 44 vs No. 12 Virginia (2/12/17) ACC 44 vs No. 12 Virginia (2/12/17)

Field Goals Made

Career 10 vs Saint Louis (11/16/17) ACC 8 vs No. 10 North Carolina (1/22/18)

**Field Goal Attempts** 

Career 17 vs No. 3 Virginia (2/18/19) ACC 17 vs No. 3 Virginia (2/18/19)

3-PT Field Goals Made

Career 6, 5x last vs UMES (12/28/18) ACC 5 at Wake Forest (1/10/18)

**3-PT Field Goal Attempts** 

Career 11, 3x, last at Boston College (1/31/18) ACC 11 at Boston College (1/31/18)

ree Throws Made

Career 8, 2x, last vs Charleston Southern (10/20/16)

ACC 6 at Miami (Fla.) (1/30/19)

**Free Throw Attempts** 

Career 11 vs Presbyterian (12/27/14)

ACC 7 vs Pitt (1/27/15)

Rebounds

Career 9, 4x, last at No. 14 Florida State (3/5/19)

ACC 9 at No. 14 Florida State (3/5/19)

Assists

Career 5 vs Florida State (1/20/18) ACC 5 vs Florida State (1/20/18)

**Blocks** 

Career 1, 13x, last at Penn State (11/27/18) ACC 1, 5x, last at Boston College (2/25/17)

Steals

Career 3, 4x, last vs No. 3 Virginia (2/18/19) ACC 3, 2x, last vs No. 3 Virginia (2/18/19)

			Total		3-Point	:	F-Throw	s		Rebo	unds								Scori	ing
Season	gp-gs	min/avg	fg-fga	pct	fg-fga	pct	ft-fta	pct	off	def	tot	avg	pf	fo	ast	to	blk	stl	pts	avg
2014-15	33-30	978/29.6	99-248	.399	32-83	.386	58-84	.690	35	87	122	3.7	74	2	51	51	4	15	288	8.7
2016-17	33-28	979/29.7	123-276	.446	59-158	.373	70-95	.737	10	97	107	3.2	74	1	40	37	6	8	375	11.4
2017-18	33-23	831/25.2	128-261	.490	64-156	.410	31-42	.738	18	80	98	3.0	46	0	30	27	2	12	351	10.6
2018-19	30-30	1062/35.4	141-320	.441	65-171	.380	52-64	.813	20	97	117	3.9	58	2	42	42	1	23	399	13.3
TOTAL	129-111	3850/29.8	491-1105	.444	220-568	.387	211-285	.740	83	361	444	3.4	252	5	163	157	13	58	1413	11.0



MEN'S BASKETBALL

## P.J. HORNE

Sophomore • Forward • 6-5 • 215 Tifton, Ga. • Tift County

				Tota	al	3-Poin	ters	Free th	rows		Rebou	nds							
Opponent	Date	gs	min	fg-fga	pct	3fg-fga	pct	ft-fta	pct	off	def	tot	avg	pf	а	t/o	blk	stl	pts
GARDNER-WEBB	11/09/18		17	1-2	.500	0-0	.000	0-0	.000	0	0	0	0.0	5	0	5	1	0	2
vs Ball State	11/15/18		10	0-1	.000	0-0	.000	0-0	.000	0	0	0	0.0	3	0	0	1	0	0
vs Northeastern	11/16/18		16	1-3	.333	0-1	.000	1-2	.500	2	1	3	1.0	1	0	1	0	0	3
vs Purdue	11/18/18		20	1-2	.500	0-0	.000	0-0	.000	0	2	2	1.3	1	0	0	0	1	2
SAINT FRANCIS (PA)	11/24/18		20	4-6	.667	0-1	.000	0-0	.000	3	1	4	1.8	1	3	1	0	1	8
at Penn State	11/27/18		5	0-1	.000	0-0	.000	0-0	.000	1	0	1	1.7	2	0	0	0	0	0
CENTRAL CONN. ST.	12/01/18	*	22	0-4	.000	0-1	.000	0-0	.000	2	3	5	2.1	0	1	0	0	0	0
VMI	12/05/18	*	26	6-6	1.000	0-0	.000	0-0	.000	2	3	5	2.5	2	2	2	1	1	12
SOUTH CAROLINA ST.	12/09/18		12	4-7	.571	0-0	.000	1-1	1.000	3	1	4	2.7	2	0	4	2	0	9
vs Washington	12/15/18		23	3-4	.750	0-0	.000	0-0	.000	2	4	6	3.0	1	0	0	0	0	6
N.C. A&T	12/19/18		22	5-6	.833	0-0	.000	3-4	.750	3	3	6	3.3	0	1	0	1	0	13
UMES	12/28/18	*	29	5-5	1.000	0-0	.000	1-1	1.000	2	4	6	3.5	3	2	1	1	0	11
NOTRE DAME	01/01/19		10	1-1	1.000	0-0	.000	0-0	.000	0	1	1	3.3	3	0	0	0	0	2
BOSTON COLLEGE	01/05/19		14	1-2	.500	0-0	.000	2-2	1.000	1	2	3	3.3	1	0	0	0	0	4
at Georgia Tech	01/09/19		8	2-2	1.000	0-0	.000	0-0	.000	1	3	4	3.3	2	0	1	0	1	4
at Virginia	01/15/19		12	1-1	1.000	1-1	1.000	1-2	.500	1	0	1	3.2	0	0	0	0	0	4
WAKE FOREST	01/19/19	*	11	1-2	.500	0-0	.000	0-0	.000	1	0	1	3.1	2	0	0	0	1	2
GEORGIA TECH	02/13/19		9	1-2	.500	0-0	.000	0-0	.000	1	0	1	2.9	2	0	2	0	0	2
at Pitt	02/16/19		12	0-0	.000	0-0	.000	0-0	.000	0	0	0	2.8	2	0	1	0	0	0
VIRGINIA	02/18/19		5	0-0	.000	0-0	.000	0-0	.000	0	0	0	2.7	1	0	0	0	0	0
at Notre Dame	02/23/19		9	1-3	.333	0-0	.000	0-0	.000	3	0	3	2.7	1	0	1	1	0	2
DUKE	02/26/19		5	0-0	.000	0-0	.000	1-2	.500	1	0	1	2.6	1	0	1	0	0	1
at Florida State	03/05/19		22	1-3	.333	0-2	.000	0-0	.000	1	2	3	2.6	3	1	2	0	0	2
MIAMI (FL)	03/08/19		9	0-1	.000	0-0	.000	2-2	1.000	0	1	1	2.5	2	0	1	0	0	2
Totals		4	348	39-64	.609	1-6	.167	12-16	.750	30	31	61	2.5	41	10	23	8	5	91

2018-19: Hit two free throws and had a rebound versus Miami (Fla.) ... Made a layup and pulled down three rebounds while dishing out an assist at No. 14/13 Florida State ... Hit a free throw and grabbed a board versus No. 3/2 Duke ... Collected two points, three rebounds and a block at Notre Dame ... Played in five minutes off the bench against No. 3/3 Virginia ... Came in off the bench for 12 minutes at Pitt, playing in his second game back from injury ... Played for the first time since Jan. 19, missing six games, and tallied a dunk and an offensive rebound in nine minutes of action off the bench versus Georgia Tech ... Started for the first time since Dec. 28, posting two points on a putback, one rebound and a steal against Wake Forest ... Posted four points and a rebound at in-state rival Virginia ... Registered four points, four rebounds and a steal versus Georgia Tech ... Tallied four points and three rebounds against Boston College ... In 10 minutes off the bench versus Notre Dame, threw down a thundering dunk and grabbed a rebound ... Scored in double figures for the second straight game for the first time in his career, tallying 11 points on 5-of-5 shooting, tied a season-high six rebounds, two assists and a block against Maryland Eastern Shore ... Put up a season-high 13 points on 5-of-6 shooting and a 3-for-4 clip from the foul line versus North Carolina A&T, while pulling down six rebounds to tie a season high ... Posted six points and a season-high six rebounds against Washington ... Racked up nine points, four rebounds and two blocks in just 12 minutes of action versus South Carolina State ... Started for the second consecutive game and did not disappoint, posting 12 points and five rebounds, while chipping in two assists, one block and a steal against VMI ... Earned his first start of the season versus Central Connecticut State, registering five rebounds and an assist ... Grabbed an offensive rebound against Penn State ... Recorded eight points, four rebounds and a career-high three assists versus St. Francis (Pa.) ... Posted two points, two rebounds and a steal against No. 23/22 Purdue ... Tallied three points and three rebounds versus Northeastern ... Registered one block against Ball State ... Collected two points and one block versus Gardner-Webb in the season opener.

#14



### **CAREER HIGHS**

**Points** 

Career 16 vs Iowa (11/28/17) ACC 9 vs No. 15 Clemson (2/21/18)

**Minutes Played** 

Career 29 vs UMES (12/28/18) ACC 23 vs Miami (2/3/18)

**Field Goals Made** 

Career 6, 2x, last vs SMI (12/5/18) ACC 3, 3x, last vs Louisville (2/24/18)

**Field Goal Attempts** 

Career 10 vs Detroit Mercy (11/10/17) ACC 6 vs No. 15 Clemson (2/21/18)

3-PT Field Goals Made

Career 1, 3x, last at No. 4 Virginia (1/15/19) ACC 1, 2x, last at No. 4 Virginia (1/15/19)

**3-PT Field Goal Attempts** 

Career 2 vs No. 15 Clemson (2/21/18) ACC 2 vs No. 15 Clemson (2/21/18)

Free Throws Made

Career 4, 3x, last vs No. 15 Clemson (2/21/18) ACC 4 vs No. 15 Clemson (2/21/18)

**Free Throw Attempts** 

Career 7 vs Miami (2/3/18) ACC 7 vs Miami (2/3/18)

Rebounds

Career 7 vs Miami (2/3/18) ACC 7 vs Miami (2/3/18)

Assists

Career 3 vs St. Francis (Pa.) (11/24/18)

ACC

Blocks

Career 2, 2x, last vs South Carolina St. (12/9/18) ACC 1, 4x, last at Notre Dame (2/23/19)

Steals

Career 1, 9x, last vs Wake Forest (1/19/19) ACC 1, 5x, last vs Wake Forest (1/19/19)

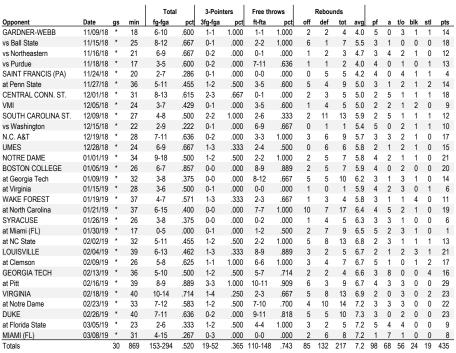
			Total		3-Point	:	F-Throw	/S		Rebo	ounds								Scori	ng
Season	gp-gs	min/avg	fg-fga	pct	fg-fga	pct	ft-fta	pct	off	def	tot	avg	pf	fo	ast	to	blk	stl	pts	avg
2017-18	28-1	327/11.7	49-83	.590	2-6	.333	28-42	.667	31	36	67	2.4	40	2	2	18	7	4	128	4.6
2018-19	24-4	348/14.5	39-64	.609	1-6	.167	12-16	.750	30	31	61	2.5	41	1	10	23	8	5	91	3.8
TOTAL	52-5	675/13.0	88-147	.599	3-12	.250	40-58	.690	61	67	128	2.5	81	3	12	41	15	9	219	4.2





# KERRY BLACKSHEAR JR. #24

r-Junior • Forward • 6-10 • 260 Orlando, Fla. • Maynard Evans



2018-19: Collected eight points, eight rebounds and his second-most assists with seven versus Miami (Fla.) ... Played in only 23 minutes due to foul trouble at No. 14/13 Florida State, owning nine points, five rebounds and four assists ... Scored 20-plus points for the fourth straight game for the first time in his career, collecting 23 points, including 9 of 11 from the foul line, 10 rebounds and two assists versus No. 3/2 Duke for his third straight double-double ... Recorded 22 points, 14 rebounds and three assists for his sixth double-double of the season at Notre Dame ... Posted 23 points, 13 rebounds and two steals against No. 3/3 Virginia to record his fifth double-double of the season ... Tallied a season-high 29 points on 8-of-9 shooting, including a 10-of-11 mark from the charity stripe and a career-high three 3-pointers, nine rebounds and three assists at Pitt ... One of the best passing bigs in the conference, an eight-assist performance, tying a career high, versus Georgia Tech put that notion on display while registering 16 points, four rebounds and tied a career-high four steals ... 17 points, seven rebounds, a block and two steals at Clemson ... Scored 20-plus points for the third time this season, recording 21 points, including an 8-of-9 mark from the charity stripe, five rebounds, one assist, a steal and three blocks against No. 16/17 Louisville ... Tallied his fourth double-double of the season at No. 23/22 NC State, recording a game-high 13 points, 13 rebounds, three assists, one block and a steal ... Grabbed nine rebounds, including eight in the first half, in just 17 minutes of action at Miami (Fla.) ... Had six points, five rebounds and three assists versus Syracuse ... Racked up his third double-double of the season at North Carolina, collecting 19 points and a career-high 17 rebounds, including 10 offensive, and five assists ... Was a rim protector against Wake Forest, tying a career high and setting a season-high four blocks, while owning 11 points, four rebounds and an assist ... Registered six points, one rebound and two assists at in-state rival Virginia ... Put together his second double-double of the season versus Georgia Tech, owning 14 points, including made free throws, 10 rebounds, one assist and a block ... Rattled off 20 points for the second straight game, marking the second time of his career having consecutive 20-point performances, while grabbing seven rebounds against Boston College and making 8 of 9 from the charity stripe ... Dropped 21 points, seven rebounds, two assists and a block versus Notre Dame ... Recorded 15 points, six rebounds, one assist and a block against Maryland Eastern Shore ... Almost had a double-double versus North Carolina A&T, collecting 17 points, nine rebounds, three assists and one block ... Tallied 12 points, 13 rebounds, tied a season-best five assists, one block and a steal against Washington ... Posted 12 points, 13 rebounds, five assists, one block and a steal versus South Carolina State ... Registered nine points, five rebounds, two assists and two blocks against VMI ... Had 18 points on 8-of-13 shooting, including a season-best two 3-pointers, and tallied five rebounds, five assists, one block and a steal versus Central Connecticut State ... Almost had a double-double against Penn State, collecting 14 points and nine rebounds, as well as a season-best two steals ... Chipped in four points, five rebounds, one block and a steal versus St. Francis (Pa.) ... Posted 13 points and two rebounds in just 17 minutes of action against No. 23/22 Purdue Tallied 12 points, three rebounds and four assists versus Northeastern ... Recorded 18 points and seven rebounds against Ball State ... Delivered 14 points, four rebounds, one block and a steal versus Gardner-Webb in the season opener.

## CAREER HIGHS

**Points** 

Career 31 vs Pitt (1/6/18) ACC 31 vs Pitt (1/6/18)

**Minutes Played** 

Career 43 at No. 2 Virginia (2/10/18) ACC 43 at No. 2 Virginia (2/10/18)

**Field Goals Made** 

Career 12 vs Pitt (1/6/18) ACC 12 vs Pitt (1/6/18)

**Field Goal Attempts** 

Career 18 vs Notre Dame (1/1/19) ACC 18 vs Notre Dame (1/1/19)

**3-PT Field Goals Made**Career 3 at Pitt (2/16/19)
ACC 3 at Pitt (2/16/19)

**3-PT Field Goal Attempts** 

Career 6 at No. 2 Virginia (2/10/18) ACC 6 at No. 2 Virginia (2/10/18)

Free Throws Made

Career 11 vs Radford (12/6/17) ACC 9 vs No. 3 Duke (2/26/19)

Free Throw Attempts

Career 12 at Georgia Tech (1/9/19) ACC 12 at Georgia Tech (1/9/19)

Rebounds

Career 17 at No. 11 UNC (1/21/19) ACC 17 at No. 11 UNC (1/21/19)

Assists

Career 8, 2x, last vs Georgia Tech (2/13/19) ACC 8 vs Georgia Tech (2/13/19)

Blocks

Career 4, 2x, last vs Wake Forest (1/19/19)

ACC 4 vs Wake Forest (1/19/19)

Steals

Career 4, 2x, last vs Georgia Tech (2/13/19) ACC 4, 2x, last vs Georgia Tech (2/13/19)

			Total		3-Point	:	F-Throw	ıs		Rebo	ounds								Scori	ing
Season	gp-gs	min/avg	fg-fga	pct	fg-fga	pct	ft-fta	pct	off	def	tot	avg	pf	fo	ast	to	blk	stl	pts	avg
2015-16	35-5	671/19.2	83-150	.553	4-17	.235	48-86	.558	59	97	156	4.5	97	5	20	35	15	17	218	6.2
2017-18	33-32	831/25.2	139-249	.558	15-49	.306	118-158	.747	56	140	196	5.9	102	8	40	50	30	27	411	12.5
2018-19	30-30	869/29.0	153-294	.520	19-52	.365	110-148	.743	85	132	217	7.2	98	5	68	56	24	19	435	14.5
TOTAL	98-67	2371/24.2	375-693	.541	38-118	.322	276-392	.704	200	369	569	5.8	297	18	128	141	69	63	1064	10.9



MEN'S BASKETBALL

## **TY OUTLAW**

Graduate Student • Guard/Forward • 6-6 • 220 Roxboro, N.C. • Person County/Lee College

				Tota	ıl	3-Poin	ters	Free th	irows		Rebou	ınds							
Opponent	Date	gs	min	fg-fga	pct	3fg-fga	pct	ft-fta	pct	off	def	tot	avg	pf	а	t/o	blk	stl	pts
GARDNER-WEBB	11/09/18	*	23	2-5	.400	1-3	.333	0-2	.000	1	5	6	6.0	4	1	1	0	1	5
vs Ball State	11/15/18		16	1-3	.333	0-2	.000	0-0	.000	0	2	2	4.0	1	1	1	2	0	2
vs Northeastern	11/16/18		22	2-5	.400	2-5	.400	0-0	.000	3	4	7	5.0	3	2	2	0	0	6
vs Purdue	11/18/18		21	1-3	.333	1-3	.333	0-0	.000	0	2	2	4.3	1	0	0	0	0	3
SAINT FRANCIS (PA)	11/24/18		24	5-9	.556	5-9	.556	0-0	.000	1	6	7	4.8	1	1	2	1	1	15
at Penn State	11/27/18		32	6-9	.667	4-5	.800	0-0	.000	0	4	4	4.7	3	1	2	1	0	16
CENTRAL CONN. ST.	12/01/18		23	5-8	.625	3-5	.600	2-4	.500	2	4	6	4.9	5	1	0	1	1	15
VMI	12/05/18		29	3-8	.375	3-6	.500	0-0	.000	2	9	11	5.6	3	1	0	0	0	9
SOUTH CAROLINA ST.	12/09/18	*	30	3-6	.500	3-5	.600	0-0	.000	1	5	6	5.7	1	1	0	1	1	9
vs Washington	12/15/18	*	31	3-3	1.000	2-2	1.000	0-0	.000	0	6	6	5.7	3	3	0	0	2	8
N.C. A&T	12/19/18	*	21	1-5	.200	1-2	.500	0-0	.000	2	3	5	5.6	1	0	0	0	0	3
UMES	12/28/18		28	2-5	.400	2-4	.500	0-0	.000	1	4	5	5.6	1	2	0	0	0	6
NOTRE DAME	01/01/19		28	5-9	.556	4-7	.571	0-0	.000	0	5	5	5.5	1	0	0	0	0	14
BOSTON COLLEGE	01/05/19		19	2-6	.333	2-6	.333	0-0	.000	0	1	1	5.2	1	2	1	0	0	6
at Georgia Tech	01/09/19	*	30	1-6	.167	0-3	.000	0-0	.000	1	3	4	5.1	0	0	0	1	0	2
at Virginia	01/15/19		25	2-5	.400	1-4	.250	2-2	1.000	1	2	3	5.0	0	0	0	0	1	7
WAKE FOREST	01/19/19		23	4-6	.667	4-5	.800	2-2	1.000	1	2	3	4.9	3	1	0	0	2	14
at North Carolina	01/21/19		30	1-6	.167	1-6	.167	0-0	.000	0	3	3	4.8	3	3	1	0	0	3
SYRACUSE	01/26/19		33	3-5	.600	3-5	.600	0-0	.000	1	6	7	4.9	3	2	0	2	0	9
at Miami (FL)	01/30/19		32	3-5	.600	3-4	.750	2-2	1.000	0	3	3	4.8	4	0	0	0	1	11
at NC State	02/02/19	*	26	0-3	.000	0-3	.000	0-1	.000	1	5	6	4.9	3	0	1	0	0	0
LOUISVILLE	02/04/19	*	31	4-7	.571	4-7	.571	0-0	.000	0	7	7	5.0	1	0	1	1	0	12
at Clemson	02/09/19	*	38	3-5	.600	2-4	.500	2-2	1.000	4	4	8	5.1	2	3	2	0	1	10
GEORGIA TECH	02/13/19	*	38	6-12	.500	6-12	.500	2-3	.667	0	3	3	5.0	1	1	0	3	1	20
at Pitt	02/16/19	*	37	3-6	.500	1-3	.333	0-0	.000	0	9	9	5.2	2	0	1	0	1	7
VIRGINIA	02/18/19	*	40	1-7	.143	1-6	.167	0-0	.000	5	0	5	5.2	3	0	1	1	0	3
at Notre Dame	02/23/19	*	31	2-6	.333	1-4	.250	4-6	.667	3	3	6	5.2	4	0	2	0	0	9
DUKE	02/26/19	*	28	4-8	.500	3-7	.429	0-0	.000	0	2	2	5.1	4	1	0	0	0	11
at Florida State	03/05/19	*	44	3-7	.429	3-7	.429	1-3	.333	0	6	6	5.1	2	0	0	0	0	10
MIAMI (FL)	03/08/19	*	31	5-10	.500	5-9	.556	4-5	.800	0	4	4	5.1	3	2	0	0	0	19
MIAMI (FL) Totals	03/08/19	* 15	31 864	5-10 86-188	.500 .457	5-9 71-153	.556	4-5 21-32	.800	30	122	152	5.1 5.1	67	29	18		14	

2018-19: Made five 3-pointers to rack up 19 points, while collecting four rebounds and two assists versus Miami (Fla.) on Senior Night ... Hit three 3-pointers for the second straight game, turning in 10 points and six rebounds at No. 14/13 Florida State ... Tallied 11 points, including a crucial go-ahead 3-pointer with 1:28 remaining, two rebounds and an assist versus No. 3/2 Duke ... Recorded nine points, six rebounds and made a career-high four three throws at Notre Dame ... Hit a triple and pulled down five rebounds against No. 3/3 Virginia ... Posted seven points, his second-most rebounds of the season with nine and a steal at Pitt ... Dropped a season-high 20 points on six 3-pointers while owning three rebounds, an assist and a career-high three blocks versus Georgia Tech ... Tallied 10 points, an ACC-high eight rebounds, a steal and tied a season-high three assists at Clemson ... Hit four 3-pointers on his way to 12 points, seven rebounds, and a block against No. 16/17 Louisville ... Grabbed six rebounds at No. 23/22 NC State ... Posted his third double-digit ACC game at Miami (Fla.) and hit three 3-pointers for the second straight game, recording 11 points, three assists and a steal ... Tallied nine points - all on 3-pointers -seven rebounds, two assists and two blocks versus Syracuse ... Made a triple and collected three rebounds and tied a career-high three assists at North Carolina ... Hit four 3-pointers against Wake Forest, marking his fourth game this season of doing so, finishing with 14 points, three rebounds, one assist and two steals in only 23 minutes of action ... Recorded seven points and three rebounds at in-state rival Virginia ... Owned two points, four rebounds and a block versus Georgia Tech ... Chipped in six points, one rebound and two assists against Boston College ... Scored his most points since Dec. 1, registering 14 points and five rebounds versus Notre Dame ... Recorded six points, five rebounds and two assists against Maryland Eastern Shore ... Put together three points and five rebounds versus North Carolina A&T ... Filled up the stat sheet against Washington, recording eight points, six rebounds, a career-high three assists and a season-high two steals ... Earned his second start of the season versus South Carolina State and his first since the opener, tallying nine points, six rebounds, one assist and a steal ... Almost had a double-double against VMI, recording nine points and a career-high 11 rebounds ... Posted 15 points, including three 3-pointers, six rebounds, one assist, one block and a steal versus Central Connecticut State ... Delivered double figures for the second straight game, recording 16 points on 6-of-9 shooting with four rebounds against Penn State ... Scored 15 points, all on 3-pointers, hitting five, and pulled down seven rebounds versus St. Francis (Pa.) ... Chipped in three points and two rebounds against No. 23/22 Purdue ... Posted six points and seven rebounds versus Northeastern ... Tallied a bucket, an assist and two blocks against Ball State ... Registered five points, six rebounds, one assist and a steal in season opener versus Gardner-Webb.

**#42** 



### **CAREER HIGHS**

**Points** 

Career 24 vs. Miami (2/27/17) ACC 24 vs. Miami (2/27/17)

**Minutes Played** 

Career 44 at No. 14 Florida State (3/5/19) ACC 44 at No. 14 Florida State (3/5/19)

Field Goals Made

Career 8 vs. No. 25 Miami (2/27/17) ACC 8 vs. No. 25 Miami (2/27/17)

**Field Goal Attempts** 

Career 11, 2x, last vs. Wisconsin (3/17/17) ACC 11 vs. No. 25 Miami (2/27/17)

3-PT Field Goals Made

Career 8 vs. No. 25 Miami (2/27/17) ACC 8 vs. No. 25 Miami (2/27/17)

**3-PT Field Goal Attempts** 

Career 12 vs Georgia Tech (2/13/19) ACC 12 vs Georgia Tech (2/13/19)

Free Throws Made

Career 4 at Notre Dame (2/23/19) ACC 4 at Notre Dame (2/23/19)

**Free Throw Attempts** 

Career 6 at Notre Dame (2/23/19) ACC 6 at Notre Dame (2/23/19)

Rebounds

Career 11 vs VMI (12/5/18) ACC 9 at Pitt (2/16/19)

Assists

Career 3, 3x, last at Clemson (2/9/19) ACC 3, 2x, last at Clemson (2/9/19)

Blocks

Career 3 vs Georgia Tech (2/13/19) ACC 3 vs Georgia Tech (2/13/19)

Steals

Career 2, 3x, last vs Washington (12/15/18) ACC 2, 4x, last vs Wake Forest (1/19/19)

			Total		3-Point		F-Throw	s		Rebo	ounds								Scori	ng
Season	gp-gs	min/avg	fg-fga	pct	fg-fga	pct	ft-fta	pct	off	def	tot	avg	pf	fo	ast	to	blk	stl	pts	avg
2016-17	33-14	585/17.7	71-146	.486	57-117	.487	8-10	.800	10	83	93	2.8	61	0	11	15	11	9	207	6.3
2018-19	30-15	864/28.8	86-188	.457	71-153	.464	21-32	.656	30	122	152	5.1	67	1	29	18	14	13	264	8.8
TOTAL	63-29	1449/23.0	157-334	.470	128-270	.474	29-42	.690	40	205	245	3.9	128	1	40	33	25	22	471	7.5



## MEN'S BASKETBALL

## TYRECE RADFORD

Freshman • Guard • 6-2 • 195 Baton Rouge, La. • McKinley #23



**High School:** Attended McKinley High School in Baton Rouge, Louisiana, starting four years ... All-Metro performer at McKinley as a senior ... Averaged 22.0 points, 6.0 rebounds and 4.0 assists as a senior, leading Panthers to state semifinals ... Second team All-State as a senior ... First team all-district and All-Metro and second-team Class 5A all-state performer, averaging 17.8 points, 4.5 rebounds and 4.2 assists as a junior.

**Personal:** Tyrece Martel D'von Radford ... Born April 22, 1999 in Baton Rouge, Louisiana ... Son of Tarsar Gilmore and Ben Radford ... Has four siblings ... Currently enrolled in university studies.

## LANDERS NOLLEY II

Freshman • Guard/Forward • 6-7 • 230 Fairburn, Ga. • Langston Hughes

**#21** 



**High School:** Attended Langston Hughes High School in Fairburn, Georgia, lettering two years ... Holds the school record for most career points ... His jersey has been retired ... Two-time All-Metro Player of the Year ... Atlanta Journal-Constitution Player of the Year and all-state as a senior ... Had 26 points, six rebounds and four blocks in the 2017 state 6A title game, leading Langston Hughes to first of two state titles ... Averaged 25 points and seven rebounds as a junior ... Led state of Georgia in scoring as a senior ... Recorded a 56-point game and holds school record for 10 three-pointers in a game ... Won a 4A state championship with Curie High School in Chicago, Illinois as a sophomore, therefore leading his high school team to three consecutive state titles in two different states ... Averaged 17 points per game as a sophomore.

**Personal:** Landers Nolley II ... Born March 5, 2000 in Atlanta, Georgia ... Son of Chrisma and Landers Nolley Sr. ... Has two siblings ... Father played basketball for Dale Brown at LSU ... Currently enrolled in university studies.



## THE STAT CREW SYSTEM Virginia Tech Combined Team Statistics (as of Mar 08, 2019) All games



RECORD:	OVERALL	HOME	AWAY	NEUTRAL
ALL GAMES	23-7	14-2	5-5	4-0
CONFERENCE	12-6	7-2	5-4	0-0
NON-CONFERENCE	11-1	7-0	0-1	4-0

					Total		3-Poir	nt	F-Thro	W		Rebou	ınds									
##	Player	gp-gs	min	avg	fg-fga	fg%	3fg-fga	3fg%	ft-fta	ft%	off	def	tot	avg	pf	dq	a	to	blk	stl	pts	avg
04	N. Alexander-Walker	29-29	990	34.1	166-346	.480	53-138	.384	97-125	.776	14	105	119	4.1	70	1	113	83	15	56	482	16.6
24	Kerry Blackshear Jr.	30-30	869	29.0	153-294	.520	19-52	.365	110-148	.743	85	132	217	7.2	98	5	68	56	24	19	435	14.5
05	Justin Robinson	21-20	625	29.8	85-179	.475	37-90	.411	80-97	.825	13	55	68	3.2	32	0	109	57	2	33	287	13.7
13	Ahmed Hill	30-30	1062	35.4	141-320	.441	65-171	.380	52-64	.813	20	97	117	3.9	58	2	42	42	1	23	399	13.3
42	Ty Outlaw	30-15	864	28.8	86-188	.457	71-153	.464	21-32	.656	30	122	152	5.1	67	1	29	18	14	13	264	8.8
01	Isaiah Wilkins	29-1	417	14.4	50-99	.505	20-45	.444	20-28	.714	30	38	68	2.3	34	1	16	19	2	15	140	4.8
14	P.J. Horne	24-4	348	14.5	39-64	.609	1-6	.167	12-16	.750	30	31	61	2.5	41	1	10	23	8	5	91	3.8
03	Wabissa Bede	30-21	754	25.1	41-105	.390	20-59	.339	6-11	.545	6	69	75	2.5	53	0	72	32	2	35	108	3.6
10	Jonathan Kabongo	18-0	93	5.2	10-25	.400	6-19	.316	2-4	.500	0	9	9	0.5	9	0	4	3	0	3	28	1.6
11	Brendan Palmer	4-0	3	0.8	0-0	.000	0-0	.000	0-0	.000	0	0	0	0.0	0	0	0	0	0	0	0	0.0
	Team										43	48	91					12				
	Total	30	6025		771-1620	.476	292-733	.398	400-525	.762	271	706	977	32.6	462	11	463	345	68	202	2234	74.5
	Opponents	30	6025		649-1588	.409	263-793	.332	305-424	.719	265	620	885	29.5	495	-	365	425	92	154	1866	62.2
TE	AM STATISTICS			VT	OP	P			Date	0	ppone	ent							Scor	е		Att.

TEAM STATISTICS	VT	OPP		Date	Opponent		Score	Att.
SCORING	2234	1866	_	11/09/18	GARDNER-WEBB	W	87-59	7736
Points per game	74.5	62.2		11/15/18	vs Ball State	W	73-64	0
Scoring margin	+12.3	-		11/16/18	vs Northeastern	W	88-60	0
FIELD GOALS-ATT	771-1620	649-1588		11/18/18	vs Purdue	W	89-83	3985
Field goal pct	.476	.409		11/24/18	SAINT FRANCIS (PA)	W	75-37	7474
3 POINT FG-ATT	292-733	263-793		11/27/18	at Penn State	L	62-63	8373
3-point FG pct	.398	.332		12/01/18	CENTRAL CONN. ST.	W	94-40	9275
3-pt FG made per game	9.7	8.8		12/05/18	VMI	W	89-68	7748
FREE THROWS-ATT	400-525	305-424		12/09/18	SOUTH CAROLINA ST.	W	81-44	5305
Free throw pct	.762	.719		12/15/18	vs Washington	W	73-61	5456
F-Throws made per game	13.3	10.2		12/19/18	N.C. A&T	W	82-60	6681
REBOUNDS	977	885		12/28/18	UMES	W	85-40	7632
Rebounds per game	32.6	29.5	*	01/01/19	NOTRE DAME	W	81-66	8008
Rebounding margin	+3.1	-	*	01/05/19	BOSTON COLLEGE	W	77-66	7009
ASSISTS	463	365	*	01/09/19	at Georgia Tech	W	52-49	6166
Assists per game	15.4	12.2	*	01/15/19	at Virginia	L	59-81	14623
TURNOVERS	345	425	*	01/19/19	WAKĔ FOREST	W	87-71	9275
Turnovers per game	11.5	14.2	*	01/21/19	at North Carolina	L	82-103	21148
Turnover margin	+2.7	-	*	01/26/19	SYRACUSE	W	78-56	9275
Assist/turnover ratio	1.3	0.9	*	01/30/19	at Miami (FL)	W	82-70	6860
STEALS	202	154	*	02/02/19	at NC State	W	47-24	19500
Steals per game	6.7	5.1	*	02/04/19	LOUISVILLE	L	64-72	9275
BLOCKS	68	92	*	02/09/19	at Clemson	L	51-59	9000
Blocks per game	2.3	3.1	*	02/13/19	GEORGIA TECH	W	76-68	9275
ATTENDANCE	131793	124795	*	02/16/19	at Pitt	W	70-64	10289
Home games-Avg/Game	16-8237	10-11535	*	02/18/19	VIRGINIA	L	58-64	9275
Neutral site-Avg/Game	-	4-2360	*	02/23/19	at Notre Dame	W	67-59	8784
			*	02/26/19	DUKE	W	77-72	9275
Score by Periods 1st		<u>otals</u>	*	03/05/19	at Florida State	Lot	64-73	10611
Virginia Tech 1055	1176 3 2	2234	*	03/08/19	MIAMI (FL)	W	84-70	9275

Opponents 851 1003 12 1866

<sup>\* =</sup> Conference game



### THE STAT CREW SYSTEM Virginia Tech Combined Team Statistics (as of Mar 08, 2019) Conference games only



RECORD:	OVERALL	HOME	AWAY	NEUTRAL
ALL GAMES	12-6	7-2	5-4	0-0
CONFERENCE	12-6	7-2	5-4	0-0
NON-CONFERENCE	0-0	0-0	0-0	0-0

					Total		3-Poir	nt	F-Thro	W		Rebou	ınds									
##	Player	gp-gs	min	avg	fg-fga	fg%	3fg-fga	3fg%	ft-fta	ft%	off	def	tot	avg	pf	dq	a	to	blk	stl	pts	avg
04	N. Alexander-Walker	18-18	640	35.6	88-207	.425	31-91	.341	72-94	.766	8	64	72	4.0	48	1	71	58	9	29	279	15.5
24	Kerry Blackshear Jr.	18-18	576	32.0	93-183	.508	12-31	.387	81-100	.810	62	86	148	8.2	60	3	46	35	13	11	279	15.5
13	Ahmed Hill	18-18	674	37.4	86-202	.426	31-101	.307	41-52	.788	10	65	75	4.2	38	1	24	27	0	11	244	13.6
05	Justin Robinson	9-9	240	26.7	36-76	.474	18-41	.439	30-36	.833	3	24	27	3.0	18	0	38	21	1	11	120	13.3
42	Ty Outlaw	18-11	564	31.3	52-119	.437	44-102	.431	19-26	.731	17	68	85	4.7	40	0	15	10	8	7	167	9.3
01	Isaiah Wilkins	18-0	235	13.1	27-51	.529	9-20	.450	6-9	.667	17	21	38	2.1	23	1	4	12	0	10	69	3.8
03	Wabissa Bede	18-15	523	29.1	22-65	.338	9-35	.257	6-9	.667	3	44	47	2.6	36	0	48	22	2	26	59	3.3
14	P.J. Horne	12-1	126	10.5	9-17	.529	1-3	.333	6-8	.750	10	9	19	1.6	20	0	1	9	1	2	25	2.1
10	Jonathan Kabongo	10-0	46	4.6	5-10	.500	3-7	.429	1-1	1.000	0	5	5	0.5	5	0	1	0	0	2	14	1.4
11	Brendan Palmer	1-0	1	1.0	0-0	.000	0-0	.000	0-0	.000	0	0	0	0.0	0	0	0	0	0	0	0	0.0
	Team										21	27	48					8				
	Total	18	3625		418-930	.449	158-431	.367	262-335	.782	151	413	564	31.3	288	6	248	202	34	109	1256	69.8
	Opponents	18	3625		398-945	.421	168-491	.342	223-297	.751	156	383	539	29.9	298	-	225	224	56	95	1187	65.9

TEAM STATISTICS	VT	OPP
SCORING	1256	1187
Points per game	69.8	65.9
Scoring margin	+3.8	-
FIELD GOALS-ATT	418-930	398-945
Field goal pct	.449	.421
3 POINT FG-ATT	158-431	168-491
3-point FG pct	.367	.342
3-pt FG made per game	8.8	9.3
FREE THROWS-ATT	262-335	223-297
Free throw pct	.782	.751
F-Throws made per game	14.6	12.4
REBOUNDS	564	539
Rebounds per game	31.3	29.9
Rebounding margin	+1.4	-
ASSISTS	248	225
Assists per game	13.8	12.5
TURNOVERS	202	224
Turnovers per game	11.2	12.4
Turnover margin	+1.2	-
Assist/turnover ratio	1.2	1.0
STEALS	109	95
Steals per game	6.1	5.3
BLOCKS	34	56
Blocks per game	1.9	3.1
ATTENDANCE	79942	106981
Home games-Avg/Game	9-8882	9-11887
Neutral site-Avg/Game	-	0-0

Score by Periods	1st	2nd	OT	Totals
Virginia Tech	568	685	3	1256
Opponents	529	646	12	1187

	Date	Opponent		Score	Att.
*	01/01/19	NOTRE DAME	W	81-66	8008
*	01/05/19	BOSTON COLLEGE	W	77-66	7009
*	01/09/19	at Georgia Tech	W	52-49	6166
*	01/15/19	at Virginia	L	59-81	14623
*	01/19/19	WAKE FOREST	W	87-71	9275
*	01/21/19	at North Carolina	L	82-103	21148
*	01/26/19	SYRACUSE	W	78-56	9275
*	01/30/19	at Miami (FL)	W	82-70	6860
*	02/02/19	at NC State	W	47-24	19500
*	02/04/19	LOUISVILLE	L	64-72	9275
*	02/09/19	at Clemson	L	51-59	9000
*	02/13/19	GEORGIA TECH	W	76-68	9275
*	02/16/19	at Pitt	W	70-64	10289
*	02/18/19	VIRGINIA	L	58-64	9275
*	02/23/19	at Notre Dame	W	67-59	8784
*	02/26/19	DUKE	W	77-72	9275
*	03/05/19	at Florida State	Lot	64-73	10611
*	03/08/19	MIAMI (FL)	W	84-70	9275

<sup>\* =</sup> Conference game



# THE STAT CREW SYSTEM Virginia Tech Team Game-by-Game Comparison (as of Mar 08, 2019) All games



Opponent	1st	2nd	Score	Mar	Total FG	FG Pct	3-Pointers	3FG Pct	Free Throws	FT Pct	Rebo	unds	Assist	T/Over	Block	Steal	Fouls
GARDNER-WEBB	42/33	45/26	87-59	+28	32-63/21-45	.508/.467	10-25/6-21	.400/.286	13-19/11-21	.684/.524	33/24	+9	20/11	20/29	3/5	16/3	25/19
Ball State	43/29	30/35	73-64	+9	29-63/22-52	.460/.423	7-26/9-27	.269/.333	8-9/11-14	.889/.786	33/32	+1	14/11	9/14	3/6	7/4	17/11
Northeastern	46/26	42/34	88-60	+28	36-62/20-46	.581/.435	14-27/13-26	.519/.500	2-4/7-8	.500/.875	29/24	+5	21/15	9/18	4/2	5/1	13/11
Purdue	36/44	53/39	89-83	+6	30-55/31-61	.545/.508	10-24/14-33	.417/.424	19-26/7-11	.731/.636	28/33	(5)	15/18	10/13	1/1	6/7	14/21
SAINT FRANCIS (PA)	33/22	42/15	75-37	+38	27-57/15-58	.474/.259	14-31/4-22	.452/.182	7-9/3-3	.778/1000	35/37	(2)	20/6	14/22	3/2	7/6	10/15
Penn State	37/35	25/28	62-63	(1)	22-50/25-57	.440/.439	10-19/9-29	.526/.310	8-13/4-7	.615/.571	29/36	(7)	9/14	15/16	3/5	11/8	14/16
CENTRAL CONN. ST.	49/23	45/17	94-40	+54	36-63/14-54	.571/.259	18-33/7-28	.545/.250	4-10/5-7	.400/.714	37/26	+11	28/9	9/17	3/4	9/4	14/14
VMI	42/21	47/47	89-68	+21	30-58/26-60	.517/.433	11-25/6-25	.440/.240	18-25/10-14	.720/.714	35/29	+6	19/9	11/15	3/1	4/5	16/22
SOUTH CAROLINA ST.	34/23	47/21	81-44	+37	28-58/18-53	.483/.340	11-24/1-13	.458/.077	14-19/7-12	.737/.583	39/28	+11	19/6	13/19	5/3	13/5	14/18
Washington	39/21	34/40	73-61	+12	24-56/22-60	.429/.367	8-22/10-30	.364/.333	17-21/7-14	.810/.500	38/40	(2)	14/15	12/15	1/4	7/9	17/20
N.C. A&T	36/23	46/37	82-60	+22	30-61/24-53	.492/.453	7-20/10-24	.350/.417	15-17/2-4	.882/.500	42/20	+22	14/15	12/14	3/2	4/5	9/13
UMES	50/22	35/18	85-40	+45	29-44/13-44	.659/.295	14-26/6-24	.538/.250	13-18/8-12	.722/.667	35/17	+18	22/11	9/9	2/1	4/2	11/17
NOTRE DAME	30/28	51/38	81-66	+15	33-55/23-56	.600/.411	11-18/13-34	.611/.382	4-5/7-13	.800/.538	25/33	(8)	19/13	7/11	1/5	5/2	13/10
BOSTON COLLEGE	30/32	47/34	77-66	+11	25-54/19-48	.463/.396	6-22/8-27	.273/.296	21-25/20-25	.840/.800	39/25	+14	13/10	11/12	2/2	5/4	18/22
Georgia Tech	29/24	23/25	52-49	+3	17-57/17-38	.298/.447	5-27/6-16	.185/.375	13-19/9-16	.684/.563	35/32	+3	12/12	9/18	2/4	3/5	15/22
Virginia	22/44	37/37	59-81	(22)	19-44/31-53	.432/.585	7-21/13-24	.333/.542	14-17/6-6	.824/1000	19/27	(8)	10/18	9/9	1/2	6/4	10/10
WAKE FOREST	42/32	45/39	87-71	+16	29-51/18-48	.569/.375	11-26/8-24	.423/.333	18-22/27-38	.818/.711	23/33	(10)	15/8	11/16	4/0	8/3	24/18
North Carolina	31/45	51/58	82-103	(21)	27-61/36-67	.443/.537	13-28/16-34	.464/.471	15-16/15-17	.938/.882	32/35	(3)	21/25	16/13	1/2	8/9	18/13
SYRACUSE	43/24	35/32	78-56	+22	25-48/20-55	.521/.364	14-30/9-28	.467/.321	14-20/7-14	.700/.500	31/26	+5	23/7	13/14	2/2	4/8	15/17
Miami (FL)	34/27	48/43	82-70	+12	30-51/23-56	.588/.411	9-19/12-33	.474/.364	13-15/12-14	.867/.857	28/27	+1	13/14	15/16	3/1	11/11	14/12
NC State	20/14	27/10	47-24	+23	16-45/9-54	.356/.167	7-21/2-28	.333/.071	8-13/4-6	.615/.667	42/36	+6	8/2	12/10	3/3	8/5	11/16
LOUISVILLE	26/31	38/41	64-72	(8)	20-45/24-53	.444/.453	9-24/13-27	.375/.481	15-21/11-12	.714/.917	25/30	(5)	13/14	13/15	5/2	4/3	14/16
Clemson	29/33	22/26	51-59	(8)	15-53/19-46	.283/.413	5-19/11-28	.263/.393	16-17/10-13	.941/.769	37/31	+6	8/13	11/12	1/12	9/6	17/18
GEORGIA TECH	27/30	49/38	76-68	+8	25-53/23-53	.472/.434	13-30/11-27	.433/.407	13-18/11-13	.722/.846	26/31	(5)	20/15	9/13	3/4	7/2	16/14
Pitt	31/26	39/38	70-64	+6	21-41/20-43	.512/.465	10-21/6-22	.476/.273	18-26/18-27	.692/.667	27/24	+3	14/11	14/15	1/2	6/7	24/22
VIRGINIA	29/32	29/32	58-64	(6)	23-58/23-50	.397/.460	3-28/11-27	.107/.407	9-13/7-12	.692/.583	28/31	(3)	9/14	8/13	2/4	9/5	12/15
Notre Dame	30/23	37/36	67-59	+8	19-52/19-58	.365/.328	5-18/6-26	.278/.231	24-31/15-16	.774/.938	49/27	+22	8/9	16/10	2/2	5/9	18/25
DUKE	37/34	40/38	77-72	+5	23-50/25-50	.460/.500	8-26/7-21	.308/.333	23-29/15-19	.793/.789	28/29	(1)	12/11	6/12	1/4	6/1	15/20
Florida State	33/19	28/42	64-73	(9)	22-53/22-58	.415/.379	8-27/10-36	.296/.278	12-15/19-22	.800/.864	37/32	+5	11/12	14/7	0/1	3/6	21/15
MIAMI (FL)	45/31	39/39	84-70	+14	29-59/27-59	.492/.458	14-26/6-29	.538/.207	12-13/10-14	.923/.714	33/30	+3	19/17	8/8	0/4	2/5	13/13

Note: Game totals are displayed in the format TEAM/OPPONENT for each category



# THE STAT CREW SYSTEM Virginia Tech Points-Rebounds-Assists (as of Mar 08, 2019) All games



			01	03	04	05	10	11	13
Opponent	Date	Score	WILKINS,IS	BEDE,WABIS	ALEXANDER-	ROBINSON,J	KABONGO,JO	PALMER,BRE	HILL,AHMED
GARDNER-WEBB	11/09/18	87-59 w	21-3-1	2-2-3	21-6-5	11-2-8	0-0-1	DNP	11-6-1
vs Ball State	11/15/18	73-64 w	2-5-1	6-3-1	21-6-3	15-2-6	0-0-0	DNP	9-4-1
vs Northeastern	11/16/18	88-60 w	5-1-1	8-3-3	20-4-7	19-1-4	0-2-0	0-0-0	15-3-0
vs Purdue	11/18/18	89-83 W	0-0-1	0-2-3	25-7-3	23-3-6	DNP	DNP	23-3-2
SAINT FRANCIS (PA)	11/24/18	75-37 w	8-8-1	0-2-3	11-4-4	10-2-7	0-0-0	0-0-0	19-0-1
at Penn State	11/27/18	62-63 l	. DNP	0-1-3	13-4-3	19-4-1	DNP	DNP	0-3-0
CENTRAL CONN. ST.	12/01/18	94-40 w	8-2-0	8-3-2	14-4-4	4-7-13	3-0-0	0-0-0	24-1-2
VMI	12/05/18	89-68 w	13-2-2	7-3-0	15-2-3	18-3-5	3-1-1	DNP	3-2-3
SOUTH CAROLINA ST.	12/09/18	81-44 w		0-1-0	19-4-4	16-1-6	2-1-1	DNP	10-5-1
vs Washington	12/15/18	73-61 w		2-1-0	24-3-3	10-5-3	DNP	DNP	10-4-2
N.C. A&T	12/19/18	82-60 w		2-0-0	20-3-3	14-7-6	DNP	DNP	11-7-1
UMES	12/28/18	85-40 w		14-7-6	DNP	8-4-6	6-0-0	DNP	20-4-4
NOTRE DAME	01/01/19	81-66 w		3-0-3	17-4-2	7-3-8	DNP	DNP	17-4-4
BOSTON COLLEGE	01/05/19	77-66 w		3-3-3	25-3-0	12-8-5	DNP	DNP	4-5-3
at Georgia Tech	01/09/19	52-49 w		0-1-1	4-4-6	10-5-3	DNP	DNP	15-2-1
at Virginia	01/15/19	59-81 เ	. 0-0-0	0-3-1	19-4-3	9-2-2	DNP	DNP	14-2-2
WAKĔ FOREST	01/19/19	87-71 w		5-1-5	24-7-4	13-2-3	0-0-0	DNP	12-3-0
at North Carolina	01/21/19	82-103 เ	. 2-1-0	2-1-2	19-3-3	17-2-6	DNP	DNP	20-3-2
SYRACUSE	01/26/19	78-56 w		0-2-0	4-4-8	35-3-8	2-0-0	DNP	16-6-1
at Miami (FL)	01/30/19	82-70 w		7-1-2	25-4-5	17-2-3	DNP	DNP	19-5-1
at NC State	02/02/19	47-24 w		9-3-2	11-5-3	DNP	0-1-0	DNP	9-2-0
LOUISVILLE	02/04/19	64-72 լ	. 5-1-0	0-4-5	17-4-4	DNP	0-0-0	DNP	9-3-3
at Clemson	02/09/19	51-59 เ	0-3-0	0-6-3	13-6-0	DNP	3-0-0	DNP	8-3-1
GEORGIA TECH	02/13/19	76-68 w		2-2-1	16-1-7	DNP	DNP	DNP	11-6-1
at Pitt	02/16/19	70-64 w		2-1-7	9-1-3	DNP	6-2-1	DNP	14-4-0
VIRGINIA	02/18/19	58-64 L	2-0-0	0-1-3	11-1-4	DNP	3-1-0	DNP	16-5-2
at Notre Dame	02/23/19	67-59 w		6-8-3	12-3-2	DNP	0-0-0	DNP	8-4-0
DUKE	02/26/19	77-72 W		8-2-2	13-5-6	DNP	0-1-0	DNP	17-4-3
at Florida State	03/05/19	64-73 I		6-8-3	19-3-3	DNP	DNP	DNP	18-9-0
MIAMI (FL)	03/08/19	84-70 w	11-2-0	6-0-2	21-10-8	0-0-0	0-0-0	0-0-0	17-5-0

				14	24	42
Opponent	Date	Score		HORNE,PJ	KERRY BLA	OUTLAW,TY
GARDNER-WEBB	11/09/18	87-59	W	2-0-0	14-4-0	5-6-1
vs Ball State	11/15/18	73-64	W	0-0-0	18-7-1	2-2-1
vs Northeastern	11/16/18	88-60	W	3-3-0	12-3-4	6-7-2
vs Purdue	11/18/18	89-83	W	2-2-0	13-2-0	3-2-0
SAINT FRANCIS (PA)	11/24/18	75-37	W	8-4-3	4-5-0	15-7-1
at Penn State	11/27/18	62-63	L	0-1-0	14-9-1	16-4-1
CENTRAL CONN. ST.	12/01/18	94-40	W	0-5-1	18-5-5	15-6-1
VMI	12/05/18	89-68	W	12-5-2	9-5-2	9-11-1
SOUTH CAROLINA ST.	12/09/18	81-44	W	9-4-0	12-13-5	9-6-1
vs Washington	12/15/18	73-61	W	6-6-0	10-1-0	8-6-3
N.C. A&T	12/19/18	82-60	W	13-6-1	17-9-3	3-5-0
UMES	12/28/18	85-40	W	11-6-2	15-6-1	6-5-2
NOTRE DAME	01/01/19	81-66	W	2-1-0	21-7-2	14-5-0
BOSTON COLLEGE	01/05/19	77-66	W	4-3-0	20-7-0	6-1-2
at Georgia Tech	01/09/19	52-49	W	4-4-0	14-10-1	2-4-0
at Virginia	01/15/19	59-81	L	4-1-0	6-1-2	7-3-0
WAKĚ FOREST	01/19/19	87-71	W	2-1-0	11-4-1	14-3-1
at North Carolina	01/21/19	82-103	L	DNP	19-17-5	3-3-3
SYRACUSE	01/26/19	78-56	W	DNP	6-5-3	9-7-2
at Miami (FL)	01/30/19	82-70	W	DNP	1-9-2	11-3-0
at NC State	02/02/19	47-24	W	DNP	13-13-3	0-6-0
LOUISVILLE	02/04/19	64-72	L	DNP	21-5-1	12-7-0
at Clemson	02/09/19	51-59	L	DNP	17-7-1	10-8-3
GEORGIA TECH	02/13/19	76-68	W	2-1-0	16-4-8	20-3-1
at Pitt	02/16/19	70-64	W	0-0-0	29-9-3	7-9-0
VIRGINIA	02/18/19	58-64	L	0-0-0	23-13-0	3-5-0
at Notre Dame	02/23/19	67-59	W	2-3-0	22-14-3	9-6-0
DUKE	02/26/19	77-72	W	1-1-0	23-10-0	11-2-1
at Florida State	03/05/19	64-73	L	2-3-1	9-5-4	10-6-0
MIAMI (FL)	03/08/19	84-70	W	2-1-0	8-8-7	19-4-2



# THE STAT CREW SYSTEM Virginia Tech Combined Team Statistics (as of Mar 11, 2019) Home games



RECORD:	OVERALL	HOME	AWAY	NEUTRAL
ALL GAMES	14-2	14-2	0-0	0-0
CONFERENCE	7-2	7-2	0-0	0-0
NON-CONFERENCE	7-0	7-0	0-0	0-0

					Total		3-Poir	nt	F-Thro	W		Rebou	ınds									
##	Player	gp-gs	min	avg	fg-fga	fg%	3fg-fga	3fg%	ft-fta	ft%	off	def	tot	avg	pf	dq	а	to	blk	stl	pts	avg
04	N. Alexander-Walker	15-15	502	33.5	82-164	.500	28-70	.400	56-74	.757	9	53	62	4.1	36	0	66	41	9	31	248	16.5
24	Kerry Blackshear Jr.	16-16	481	30.1	90-168	.536	11-32	.344	47-66	.712	33	77	110	6.9	45	1	38	27	16	11	238	14.9
13	Ahmed Hill	16-16	539	33.7	79-164	.482	39-99	.394	20-27	.741	11	55	66	4.1	28	1	30	18	0	13	217	13.6
05	Justin Robinson	12-11	339	28.3	41-88	.466	17-42	.405	49-58	.845	5	37	42	3.5	15	0	75	34	1	16	148	12.3
42	Ty Outlaw	16-8	449	28.1	55-116	.474	50-98	.510	10-16	.625	17	66	83	5.2	36	1	16	6	10	7	170	10.6
01	Isaiah Wilkins	16-1	245	15.3	39-63	.619	14-27	.519	15-20	.750	17	17	34	2.1	22	1	10	13	0	11	107	6.7
14	P.J. Horne	14-4	211	15.1	29-44	.659	0-2	.000	10-12	.833	19	19	38	2.7	25	1	9	17	6	3	68	4.9
03	Wabissa Bede	16-9	371	23.2	22-53	.415	12-32	.375	4-6	.667	2	31	33	2.1	27	0	38	14	0	14	60	3.8
10	Jonathan Kabongo	12-0	61	5.1	7-17	.412	3-12	.250	2-4	.500	0	4	4	0.3	5	0	3	1	0	1	19	1.6
11	Brendan Palmer	3-0	2	0.7	0-0	.000	0-0	.000	0-0	.000	0	0	0	0.0	0	0	0	0	0	0	0	0.0
	Team										21	21	42					3				
	Total	16	3200		444-877	.506	174-414	.420	213-283	.753	134	380	514	32.1	239	5	285	174	42	107	1275	79.7
	Opponents	16	3200		333-839	.397	126-401	.314	161-233	.691	134	315	449	28.1	263	-	176	239	45	63	953	59.6

TEAM STATISTICS	VT	OPP
SCORING	1275	953
Points per game	79.7	59.6
Scoring margin	+20.1	-
FIELD ĞOALŠ-ATT	444-877	333-839
Field goal pct	.506	.397
3 POINT FG-ATT	174-414	126-401
3-point FG pct	.420	.314
3-pt FG made per game	10.9	7.9
FREE THROWS-ATT	213-283	161-233
Free throw pct	.753	.691
F-Throws made per game	13.3	10.1
REBOUNDS	514	449
Rebounds per game	32.1	28.1
Rebounding margin	+4.1	-
ASSISTS	285	176
Assists per game	17.8	11.0
TURNOVERS	174	239
Turnovers per game	10.9	14.9
Turnover margin	+4.1	-
Assist/turnover ratio	1.6	0.7
STEALS	107	63
Steals per game	6.7	3.9
BLOCKS	42	45
Blocks per game	2.6	2.8
ATTENDANCE	131793	0
Home games-Avg/Game	16-8237	0-0
Neutral site-Avg/Game	-	0-0

Score by Periods	1st	2nd	Totals
Virginia Tech	595	680	1275
Opponents	441	512	953

	Date	Opponent		Score	Att.
	11/09/18	GARDNER-WEBB	W	87-59	7736
	11/24/18	SAINT FRANCIS (PA)	W	75-37	7474
	12/01/18	CENTRAL CONN. ST.	W	94-40	9275
	12/05/18	VMI	W	89-68	7748
	12/09/18	SOUTH CAROLINA ST.	W	81-44	5305
	12/19/18	N.C. A&T	W	82-60	6681
	12/28/18	UMES	W	85-40	7632
*	01/01/19	NOTRE DAME	W	81-66	8008
*	01/05/19	BOSTON COLLEGE	W	77-66	7009
*	01/19/19	WAKE FOREST	W	87-71	9275
*	01/26/19	SYRACUSE	W	78-56	9275
*	02/04/19	LOUISVILLE	L	64-72	9275
*	02/13/19	GEORGIA TECH	W	76-68	9275
*	02/18/19	VIRGINIA	L	58-64	9275
*	02/26/19	DUKE	W	77-72	9275
*	03/08/19	MIAMI (FL)	W	84-70	9275

<sup>\* =</sup> Conference game



# THE STAT CREW SYSTEM Virginia Tech Combined Team Statistics (as of Mar 11, 2019) Away games



RECORD:	OVERALL	HOME	AWAY	NEUTRAL
ALL GAMES	5-5	0-0	5-5	0-0
CONFERENCE	5-4	0-0	5-4	0-0
NON-CONFERENCE	0-1	0-0	0-1	0-0

					Total		3-Poi	nt	F-Thro	W		Rebou	ınds									
##	Player	gp-gs	min	avg	fg-fga	fg%	3fg-fga	3fg%	ft-fta	ft%	off	def	tot	avg	pf	dq	a	to	blk	stl	pts	avg
24	Kerry Blackshear Jr.	10-10	303	30.3	44-91	.484	8-14	.571	48-59	.814	44	50	94	9.4	38	3	25	24	6	6	144	14.4
4	N. Alexander-Walker	10-10	352	35.2	48-119	.403	16-48	.333	32-42	.762	1	36	37	3.7	26	1	31	34	4	17	144	14.4
5	Justin Robinson	5-5	150	30.0	21-46	.457	11-26	.423	19-23	.826	3	12	15	3.0	9	0	15	13	1	8	72	14.4
13	Ahmed Hill	10-10	377	37.7	43-116	.371	16-52	.308	23-27	.852	7	30	37	3.7	24	1	7	20	1	8	125	12.5
42	Ty Outlaw	10-6	325	32.5	24-58	.414	16-43	.372	11-16	.688	10	42	52	5.2	23	0	7	9	2	4	75	7.5
3	Wabissa Bede	10-9	305	30.5	13-39	.333	4-18	.222	2-5	.400	2	31	33	3.3	19	0	27	16	2	20	32	3.2
01	Isaiah Wilkins	9-0	117	13.0	7-20	.350	4-9	.444	5-8	.625	10	14	24	2.7	9	0	0	4	0	4	23	2.6
10	Jonathan Kabongo	4-0	28	7.0	3-8	.375	3-7	.429	0-0	.000	0	3	3	8.0	4	0	1	0	0	2	9	2.3
14	P.J. Horne	6-0	68	11.3	5-10	.500	1-3	.333	1-2	.500	7	5	12	2.0	10	0	1	5	1	1	12	2.0
	Team										11	17	28					6				
	Total	10	2025		208-507	.410	79-220	.359	141-182	.775	95	240	335	33.5	162	5	114	131	17	70	636	63.6
	Opponents	10	2025		221-530	.417	91-276	.330	112-144	.778	85	222	307	30.7	169	-	130	126	34	70	645	64.5

TEAM STATISTICS	VT	OPP
SCORING	636	645
Points per game	63.6	64.5
Scoring margin	-0.9	-
FIELD GOALS-ATT	208-507	221-530
Field goal pct	.410	.417
3 POINT FĠ-ATT	79-220	91-276
3-point FG pct	.359	.330
3-pt FG made per game	7.9	9.1
FREE THROWS-ATT	141-182	112-144
Free throw pct	.775	.778
F-Throws made per game	14.1	11.2
REBOUNDS	335	307
Rebounds per game	33.5	30.7
Rebounding margin	+2.8	-
ASSISTS	114	130
Assists per game	11.4	13.0
TURNOVERŠ	131	126
Turnovers per game	13.1	12.6
Turnover margin	-0.5	-
Assist/turnover ratio	0.9	1.0
STEALS	70	70
Steals per game	7.0	7.0
BLOCKS	17	34
Blocks per game	1.7	3.4
ATTENDANCE	0	115354
Home games-Avg/Game	0-0	10-11535
Neutral site-Avg/Game	-	0-0

Score by Periods	1st	2nd	OT	Totals
Virginia Tech	296	337	3	636
Opponents	290	343	12	645

	Date	Opponent		Score	Att.
	11/27/18	at Penn State	L	62-63	8373
*	01/09/19	at Georgia Tech	W	52-49	6166
*	01/15/19	at Virginia	L	59-81	14623
*	01/21/19	at North Carolina	L	82-103	21148
*	01/30/19	at Miami (FL)	W	82-70	6860
*	02/02/19	at NC State	W	47-24	19500
*	02/09/19	at Clemson	L	51-59	9000
*	02/16/19	at Pitt	W	70-64	10289
*	02/23/19	at Notre Dame	W	67-59	8784
*	03/05/19	at Florida State	Lot	64-73	10611

<sup>\* =</sup> Conference game



# THE STAT CREW SYSTEM Virginia Tech Combined Team Statistics (as of Mar 11, 2019) Neutral site games



RECORD:	OVERALL	HOME	AWAY	NEUTRAL
ALL GAMES	4-0	0-0	0-0	4-0
CONFERENCE	0-0	0-0	0-0	0-0
NON-CONFERENCE	4-0	0-0	0-0	4-0

					Total		3-Poir	nt	F-Thr	OW	ı	Rebou	ınds									
##	Player	gp-gs	min	avg	fg-fga	fg%	3fg-fga	3fg%	ft-fta	ft%	off	def	tot	avg	pf	dq	а	to	blk	stl	pts	avg
04	N. Alexander-Walker	4-4	136	34.0	36-63	.571	9-20	.450	9-9	1.000	4	16	20	5.0	8	0	16	8	2	8	90	22.5
05	Justin Robinson	4-4	136	34.0	23-45	.511	9-22	.409	12-16	.750	5	6	11	2.8	8	0	19	10	0	9	67	16.8
13	Ahmed Hill	4-4	146	36.5	19-40	.475	10-20	.500	9-10	.900	2	12	14	3.5	6	0	5	4	0	2	57	14.3
24	Kerry Blackshear Jr.	4-4	85	21.3	19-35	.543	0-6	.000	15-23	.652	8	5	13	3.3	15	1	5	5	2	2	53	13.3
42	Ty Outlaw	4-1	90	22.5	7-14	.500	5-12	.417	0-0	.000	3	14	17	4.3	8	0	6	3	2	2	19	4.8
03	Wabissa Bede	4-3	78	19.5	6-13	.462	4-9	.444	0-0	.000	2	7	9	2.3	7	0	7	2	0	1	16	4.0
14	P.J. Horne	4-0	69	17.3	5-10	.500	0-1	.000	1-2	.500	4	7	11	2.8	6	0	0	1	1	1	11	2.8
01	Isaiah Wilkins	4-0	55	13.8	4-16	.250	2-9	.222	0-0	.000	3	7	10	2.5	3	0	6	2	2	0	10	2.5
11	Brendan Palmer	1-0	1	1.0	0-0	.000	0-0	.000	0-0	.000	0	0	0	0.0	0	0	0	0	0	0	0	0.0
10	Jonathan Kabongo	2-0	4	2.0	0-0	.000	0-0	.000	0-0	.000	0	2	2	1.0	0	0	0	2	0	0	0	0.0
	Team										11	10	21					3				
	Total	4	800		119-236	.504	39-99	.394	46-60	.767	42	86	128	32.0	61	1	64	40	9	25	323	80.8
	Opponents	4	800		95-219	.434	46-116	.397	32-47	.681	46	83	129	32.2	63	-	59	60	13	21	268	67.0

TEAM STATISTICS	VT	OPP
SCORING	323	268
Points per game	80.8	67.0
Scoring margin	+13.8	-
FIELD GOALS-ATT	119-236	95-219
Field goal pct	.504	.434
3 POINT FG-ATT	39-99	46-116
3-point FG pct	.394	.397
3-pt FG made per game	9.8	11.5
FREE THROWS-ATT	46-60	32-47
Free throw pct	.767	.681
F-Throws made per game	11.5	8.0
REBOUNDS	128	129
Rebounds per game	32.0	32.2
Rebounding margin	-0.2	-
ASSISTS	64	59
Assists per game	16.0	14.8
TURNOVERS	40	60
Turnovers per game	10.0	15.0
Turnover margin	+5.0	-
Assist/turnover ratio	1.6	1.0
STEALS	25	21
Steals per game	6.3	5.3
BLOCKS	9	13
Blocks per game	2.3	3.3
ATTENDANCE	0	9441
Home games-Avg/Game	0-0	0-0
Neutral site-Avg/Game	-	4-2360

Score by Periods	1st	2nd	Totals
Virginia Tech	164	159	323
Opponents	120	148	268

Date	Opponent		Score	Att.
11/15/18	vs Ball State	W	73-64	0
11/16/18	vs Northeastern	W	88-60	0
11/18/18	vs Purdue	W	89-83	3985
12/15/18	vs Washington	W	73-61	5456

<sup>\* =</sup> Conference game



# THE STAT CREW SYSTEM Virginia Tech Combined Team Statistics (as of Mar 11, 2019) Non-conference games



RECORD:	OVERALL	HOME	AWAY	NEUTRAL
ALL GAMES	11-1	7-0	0-1	4-0
CONFERENCE	0-0	0-0	0-0	0-0
NON-CONFERENCE	11-1	7-0	0-1	4-0

					Total		3-Poir	nt	F-Thro	W		Rebou	ınds									
##	Player	gp-gs	min	avg	fg-fga	fg%	3fg-fga	3fg%	ft-fta	ft%	off	def	tot	avg	pf	dq	а	to	blk	stl	pts	avg
04	N. Alexander-Walker	11-11	350	31.8	78-139	.561	22-47	.468	25-31	.806	6	41	47	4.3	22	0	42	25	6	27	203	18.5
05	Justin Robinson	12-11	385	32.1	49-103	.476	19-49	.388	50-61	.820	10	31	41	3.4	14	0	71	36	1	22	167	13.9
24	Kerry Blackshear Jr.	12-12	293	24.4	60-111	.541	7-21	.333	29-48	.604	23	46	69	5.8	38	2	22	21	11	8	156	13.0
13	Ahmed Hill	12-12	388	32.3	55-118	.466	34-70	.486	11-12	.917	10	32	42	3.5	20	1	18	15	1	12	155	12.9
42	Ty Outlaw	12-4	300	25.0	34-69	.493	27-51	.529	2-6	.333	13	54	67	5.6	27	1	14	8	6	6	97	8.1
01	Isaiah Wilkins	11-1	182	16.5	23-48	.479	11-25	.440	14-19	.737	13	17	30	2.7	11	0	12	7	2	5	71	6.5
14	P.J. Horne	12-3	222	18.5	30-47	.638	0-3	.000	6-8	.750	20	22	42	3.5	21	1	9	14	7	3	66	5.5
03	Wabissa Bede	12-6	231	19.3	19-40	.475	11-24	.458	0-2	.000	3	25	28	2.3	17	0	24	10	0	9	49	4.1
10	Jonathan Kabongo	8-0	47	5.9	5-15	.333	3-12	.250	1-3	.333	0	4	4	0.5	4	0	3	3	0	1	14	1.8
11	Brendan Palmer	3-0	2	0.7	0-0	.000	0-0	.000	0-0	.000	0	0	0	0.0	0	0	0	0	0	0	0	0.0
	Team										22	21	43					4				
	Total	12	2400		353-690	.512	134-302	.444	138-190	.726	120	293	413	34.4	174	5	215	143	34	93	978	81.5
	Opponents	12	2400		251-643	.390	95-302	.315	82-127	.646	109	237	346	28.8	197	-	140	201	36	59	679	56.6

TEAM STATISTICS	VT	OPP
SCORING	978	679
Points per game	81.5	56.6
Scoring margin	+24.9	-
FIELD ĞOALS-ATT	353-690	251-643
Field goal pct	.512	.390
3 POINT FG-ATT	134-302	95-302
3-point FG pct	.444	.315
3-pt FG made per game	11.2	7.9
FREE THROWS-ATT	138-190	82-127
Free throw pct	.726	.646
F-Throws made per game	11.5	6.8
REBOUNDS	413	346
Rebounds per game	34.4	28.8
Rebounding margin	+5.6	-
ASSISTS	215	140
Assists per game	17.9	11.7
TURNOVERS	143	201
Turnovers per game	11.9	16.8
Turnover margin	+4.8	-
Assist/turnover ratio	1.5	0.7
STEALS	93	59
Steals per game	7.8	4.9
BLOCKS	34	36
Blocks per game	2.8	3.0
ATTENDANCE	51851	17814
Home games-Avg/Game	7-7407	1-8373
Neutral site-Avg/Game	-	4-2360

Score by Periods	1st	2nd	Totals
Virginia Tech	487	491	978
Opponents	322	357	679

Date	Opponent		Score	Att.
11/09/18	GARDNER-WEBB	W	87-59	7736
11/15/18	vs Ball State	W	73-64	0
11/16/18	vs Northeastern	W	88-60	0
11/18/18	vs Purdue	W	89-83	3985
11/24/18	SAINT FRANCIS (PA)	W	75-37	7474
11/27/18	at Penn State	L	62-63	8373
12/01/18	CENTRAL CONN. ST.	W	94-40	9275
12/05/18	VMI	W	89-68	7748
12/09/18	SOUTH CAROLINA ST.	W	81-44	5305
12/15/18	vs Washington	W	73-61	5456
12/19/18	N.C. A&T	W	82-60	6681
12/28/18	UMES	W	85-40	7632

<sup>\* =</sup> Conference game



### MEN'S BASKETBALL



## Official Basketball Box Score – Game Totals – Final Statistics Gardner-Webb vs Virginia Tech 11/09/18 7:00 pm at



#### Gardner-Webb 59 • 7-5

		Total	3-Ptr		. Re	oour	ıds į							
00	Player	FG-FGA	FG-FGA	FT-FTA	Off	Def	Tot	PF	TP	Α	TO	Blk	StI	Min
02	Eric Jamison g	1-4	0-1	1-2	0	5	5	2	3	0	4	1	0	23
04	Christian Turner g	0-1	0-1	1-2	0	2	2	3	1	3	4	0	0	20
05	Jose Perez g	2-4	0-2	5-6	0	4	4	3	9	0	4	0	0	21
10	Nate Johnson g	7-12	3-7	0-1	1	0	1	4	17	2	4	2	2	34
11	David Efianayi g	4-10	2-4	2-6	0	5	5	3	12	0	6	1	0	31
01	Jaheam Cornwall	1-4	0-2	0-0	0	1	1	1	2	4	3	0	0	20
03	Justin Jenkins	0-3	0-3	1-2	1	1	2	0	1	1	2	0	1	15
14	Brandon Miller	1-1	0-0	0-0	0	0	0	0	2	0	1	1	0	6
24	Ludovic Dufeal	2-2	0-0	0-0	0	1	1	1	4	1	0	0	0	13
25	DJ Laster	3-4	1-1	1-2	0	1	1	2	8	0	1	0	0	17
	Team				2	0	2							
	Totals	21-45	6-21	11-21	4	20	24	19	59	11	29	5	3	200

FG % 1st Half: 12-23 52.2% 2nd half: 9-22 40.9% Game: 21-45 46.7% 3FG % 1st Half: 4-9 44.4% 2nd half: 2-12 16.7% Game: 6-21 28.6% FT % 1st Half: 5-9 55.6% 2nd half: 6-12 50.0% Game: 11-21 52.4%

#### Virginia Tech 87 • 9-1

			Total	3-Ptr		Rel	ooun	ds							
00	Player		FG-FGA	FG-FGA	FT-FTA	Off	Def	Tot	PF	TP	Α	TO	Blk	Stl	Min
24	Kerry Blackshear Jr.	f	6-10	1-1	1-1	2	2	4	5	14	0	3	1	1	18
42	Ty Outlaw	f	2-5	1-3	0-2	1	5	6	4	5	1	1	0	1	23
04	N. Alexander-Walker	g	8-15	1-4	4-4	1	5	6	3	21	5	3	1	4	34
05	Justin Robinson	g	2-7	1-4	6-8	2	0	2	2	11	8	3	0	3	28
13	Ahmed Hill	g	5-10	1-4	0-0	1	5	6	2	11	1	3	0	2	33
01	Isaiah Wilkins		7-10	5-7	2-2	2	1	3	0	21	1	0	0	1	27
03	Wabissa Bede		1-4	0-2	0-2	0	2	2	3	2	3	1	0	4	16
10	Jonathan Kabongo		0-0	0-0	0-0	0	0	0	1	0	1	1	0	0	4
14	P.J. Horne		1-2	0-0	0-0	0	0	0	5	2	0	5	1	0	17
	Team					2	2	4							
	Totals		32-63	10-25	13-19	11	22	33	25	87	20	20	3	16	200

FG % 1st Half: 14-35 40.0% 2nd half: 18-28 64.3% Game: 32-63 50.0% 3FG % 1st Half: 4-14 28.6% 2nd half: 6-11 54.5% Game: 10-25 40.0% FT % 1st Half: 10-10 100.0 2nd half: 3-9 33.3% Game: 13-19 68.4%

Officials: Mark Schnur, James Breeding,Ron Groover Technical fouls: Gardner-Webb-Jose Perez. Virginia Tech-N. Alexander-Walker. Attendance: 7736 2018-19 Men's Basketball. Round: 0. Gardner-Webb vs Virginia Tech. Played at .

Score by periods	1st	2nd	Total
Gardner-Webb	33	26	59
Virginia Tech	42	45	87

Last FG - GW 2nd-02:33, VT 2nd-00:48. Largest lead - GW by 1 1st-17:01, VT by 29 2nd-00:48. GW led for 00:24. VT led for 38:33. Game was tied for 01:03.

	In	Off	2nd	Fast	
Points	Paint	T/O	Chance	Break	Bench
GW	26	10	1	12	17
VT	40	37	10	13	25

Score tied - 0 times. Lead changed - 2 times.

Official Basketball Box Score – Game Totals – Final Statistics Virginia Tech vs Northeastern 11/16/18 11:00 am at Charleston, S.C. (TD Arena)



### Virginia Tech 88 • 3-0

			Total	3-Ptr		Rel	ooun	ids							
**	Player		FG-FGA	FG-FGA	FT-FTA	Off	Def	Tot	PF	TP	Α	TO	Blk	Stl	Min
24	Kerry Blackshear Jr.	f	6-9	0-2	0-1	1	2	3	3	12	4	2	1	0	21
03	Wabissa Bede	g	3-4	2-2	0-0	0	3	3	1	8	3	0	0	1	29
04	N. Alexander-Walker	g	8-17	3-7	1-1	0	4	4	3	20	7	0	1	4	32
05	Justin Robinson	g	8-10	3-4	0-0	1	0	1	0	19	4	2	0	0	29
13	Ahmed Hill	g	6-10	3-4	0-0	1	2	3	1	15	0	1	0	0	33
01	Isaiah Wilkins		2-4	1-2	0-0	1	0	1	1	5	1	0	2	0	14
10	Jonathan Kabongo		0-0	0-0	0-0	0	2	2	0	0	0	1	0	0	3
11	Brendan Palmer		0-0	0-0	0-0	0	0	0	0	0	0	0	0	0	1
14	P.J. Horne		1-3	0-1	1-2	2	1	3	1	3	0	1	0	0	16
42	Ty Outlaw		2-5	2-5	0-0	3	4	7	3	6	2	2	0	0	22
	Team					1	1	2							
	Totals		36-62	14-27	2-4	10	19	29	13	88	21	9	4	5	200

FG % 1st Half: 19-34 55.9% 2nd half: 17-28 60.7% Game: 36-62 58.1% 3FG % 1st Half: 8-16 50.0% 2nd half: 6-11 54.5% Game: 14-27 51.9% FT% 1st Half: 0-1 0.0% 2nd half: 2-3 66.7% Game: 2-4 50.0%

### Northeastern 60 • 2-2

		lotal	3-Ptr		Ret	ooun	ıds							
**	Player	FG-FGA	FG-FGA	FT-FTA	Off	Def	Tot	PF	TP	Α	TO	Blk	Stl	Min
33	Murphy, Tomas f	5-6	1-2	0-0	0	0	0	1	11	0	2	0	0	22
30	Green, Anthony c	2-4	0-0	0-0	2	4	6	1	4	0	0	2	0	17
04	Pusica, Vasa g	2-10	2-6	2-2	1	2	3	1	8	4	3	0	0	28
20	Brace, Bolden g	3-4	3-4	0-0	0	5	5	1	9	3	2	0	0	23
22	Gresham, Donnell g	2-4	2-4	0-0	0	3	3	1	6	5	3	0	0	26
00	Strong, Jason	2-3	1-1	0-0	2	0	2	0	5	0	0	0	0	12
11	Miller, Jeremy	0-1	0-1	0-0	0	1	1	1	0	0	1	0	0	12
12	Roland, Jordan	3-5	3-4	1-1	1	0	1	2	10	1	1	0	1	28
13	Franklin, Myles	1-5	1-2	0-1	1	1	2	2	3	1	3	0	0	13
24	Walters, Shaquille	0-4	0-2	4-4	0	1	1	1	4	1	1	0	0	19
	Team				0	0	0				2			
	Totalc	20-46	12-26	7-9	7	17	24	11	60	15	10	2	- 1	200

FG % 1st Half: 8-19 42.1% 2nd half: 12-27 44.4% Game: 20-46 43.5% 3FG % 1st Half: 8-14 57.1% 2nd half: 5-12 41.7% Game: 13-26 50.0% FT % 1st Half: 2-2 100.0 2nd half: 5-6 83.3% Game: 7-8 87.5%

Officials: John Higgins, Kipp Kissinger, Jeffrey Anderson Technical fouls: Virginia Tech-None. Northeastern-None

Attendance: Charleston Classic Semifinal #1

Score by periods	1st	2nd	Total
Virginia Tech	46	42	88
Northeastern	26	34	60

Last FG - VT 2nd-01:46, NU 2nd-00:20. Largest lead - VT by 32 2nd-01:46, NU by 1 1st-06:12. VT led for 37:24. NU led for 00:16. Game was tied for 02:20.

| In Off 2nd Fast | Points | Paint T/O | Chance Break | Bench | VT 36 26 11 6 14 | NU 12 12 9 3 22

Score tied - 1 time. Lead changed - 2 times.

Official Basketball Box Score – Game Totals – Final Statistics
Ball State vs Virginia Tech
11/15/18 11:30 am at Charleston, S.C. (TD Arena)



#### Ball State 64 • 1-2

			Total	3-Ptr		Rel	boun	ds							
00	Player		FG-FGA	FG-FGA	FT-FTA	Off	Def	Tot	PF	TP	Α	TO	Blk	Stl	Min
14	MALLERS, Kyle	f	7-14	5-12	0-0	2	5	7	1	19	2	3	0	0	30
25	TEAGUE, Tahjai	f	3-6	0-1	1-2	4	4	8	2	7	0	3	3	1	27
24	MOSES, Trey	С	1-2	0-0	0-0	1	4	5	1	2	1	2	3	1	29
01	WALTON, K.J.	g	1-6	0-1	4-4	0	2	2	2	6	1	2	0	0	23
02	PERSONS, Tayler	g	7-13	2-5	5-5	2	2	4	3	21	5	2	0	0	31
03	THOMPSON, Josh		0-0	0-0	0-0	0	0	0	0	0	1	1	0	0	8
05	EL-AMIN, Ishmael		2-5	2-5	0-1	0	1	1	0	6	1	0	0	2	23
12	HAZEN, Brachen		0-4	0-2	1-2	1	0	1	1	1	0	0	0	0	16
15	GUNN, Zach		0-1	0-1	0-0	0	2	2	0	0	0	0	0	0	6
20	NEHLS, Austin		0-0	0-0	0-0	0	0	0	1	0	0	1	0	0	6
44	HUGGINS, Blake		1-1	0-0	0-0	0	0	0	0	2	0	0	0	0	1
	Team					1	1	2							
	Totals		22-52	9-27	11-14	11	21	32	11	64	11	14	6	4	200

FG % 1st Half: 9-27 33.3% 2nd half: 13-25 52.0% Game: 22-52 42.3% 3FG % 1st Half: 4-14 28.6% 2nd half: 5-13 38.5% Game: 9-27 33.3% FT % 1st Half: 7-8 8 75.5% 2nd half: 4-6 6.7% Game: 11-14 78.6%

#### Virginia Tech 73 • 2-0

		Total	3-Ptr		Rel	boun	ıds .							
0.0	Player	FG-FGA	FG-FGA	FT-FTA	Off	Def	Tot	PF	TP	Α	TO	Blk	Stl	Min
24	Kerry Blackshear Jr. f	8-12	0-1	2-2	6	1	7	3	18	1	0	0	0	25
03	Wabissa Bede g	2-4	2-3	0-0	1	2	3	2	6	1	0	0	0	18
04	N. Alexander-Walker	9-15	2-5	1-1	1	5	6	1	21	3	1	0	1	38
05	Justin Robinson g	5-14	2-7	3-4	2	0	2	3	15	6	4	0	4	34
13	Ahmed Hill g	3-9	1-4	2-2	0	4	4	3	9	1	1	0	2	36
01	Isaiah Wilkins	1-5	0-4	0-0	0	5	5	1	2	1	0	0	0	22
10	Jonathan Kabongo	0-0	0-0	0-0	0	0	0	0	0	0	1	0	0	1
14	P.J. Horne	0-1	0-0	0-0	0	0	0	3	0	0	0	1	0	10
42	Ty Outlaw	1-3	0-2	0-0	0	2	2	1	2	1	1	2	0	16
	Team				3	1	4				1			
	Totals	29-63	7-26	8-9	13	20	ų	17	73	14	9	3	7	200

FG % 1st Half: 17-33 51.5% 2nd half: 12-30 40.0% Game: 29-63 46.0% 3FG % 1st Half: 6-18 33.3% 2nd half: 1-8 12.5% Game: 7-26 26.9% FT % 1st Half: 3-3 100.0 2nd half: 5-6 83.3% Game: 8-9 88.9% Deadball Rebounds 1.1

Officials: Joe DeRosa, Rick Crawford, Jeb Hartness Technical fouls: Ball State-PERSONS, Tayler. Virginia Tech-Kerry Blackshear

Attendance: Charleston Classic First Round

Score by periods	1st	2nd	Total
Ball State	29	35	64
Virginia Tech	43	30	73

Off 2nd Fast T/O Chance Break Bench 15 17 4 9 20 14 4 4 Points Paint BSU 22 VT 42

Last FG - BSU 2nd-00:04, VT 2nd-02:03. Largest lead - BSU by 5 1st-09:23, VT by 17 2nd-05:36.



### Official Basketball Box Score -- Game Totals -- Final Statistics Virginia Tech vs Purdue 11/18/18 8:30 pm at Charleston, S.C. (TD Arena)



### Virginia Tech 89 • 4-0

			Total	3-Ptr		Rel	bour	ıds							
00	Player		FG-FGA	FG-FGA	FT-FTA	Off	Def	Tot	PF	TP	Α	TO	Blk	Stl	Min
24	Kerry Blackshear Jr.	f	3-5	0-2	7-11	1	1	2	4	13	0	1	0	1	17
03	Wabissa Bede	g	0-3	0-3	0-0	1	1	2	3	0	3	1	0	0	19
04	N. Alexander-Walker	g	10-17	2-4	3-3	1	6	7	1	25	3	4	1	1	40
05	Justin Robinson	g	7-10	3-5	6-8	1	2	3	2	23	6	2	0	3	39
13	Ahmed Hill	g	8-14	4-7	3-4	0	3	3	1	23	2	1	0	0	40
01	Isaiah Wilkins		0-1	0-0	0-0	0	0	0	1	0	1	0	0	0	4
14	P.J. Horne		1-2	0-0	0-0	0	2	2	1	2	0	0	0	1	20
42	Ty Outlaw		1-3	1-3	0-0	0	2	2	1	3	0	0	0	0	21
	Team					3	4	7				1			
	Totals		30-55	10-24	19-26	7	21	28	14	89	15	10	1	6	200

### Purdue 83 • 4-1

			lotal	. 3-Ptr		Ret	ooun	as .							
0.0	Player		FG-FGA	FG-FGA	FT-FTA	Off	Def	Tot	PF	TP	Α	TO	Blk	Stl	Min
24	Eifert, Grady	f	3-3	2-2	0-1	2	5	7	3	8	1	2	0	1	28
32	Haarms,Matt	с	0-1	0-1	0-0	0	2	2	1	0	1	1	1	0	16
03	Edwards, Carsen	g	9-21	3-11	5-7	1	2	3	2	26	7	6	0	1	34
14	Cline,Ryan	g	5-11	4-10	0-0	0	4	4	3	14	4	2	0	1	39
20	Eastern, Nojel	g	4-7	0-0	0-0	2	0	2	4	8	1	2	0	2	26
01	Wheeler, Aaron		1-3	1-2	0-0	0	3	3	4	3	1	0	0	0	11
02	Hunter Jr.,Eric		0-0	0-0	0-0	0	0	0	2	0	0	0	0	0	7
12	Boudreaux,Evan		7-11	2-3	2-3	6	1	7	1	18	3	0	0	2	24
55	Stefanovic,Sasha		2-4	2-4	0-0	0	2	2	1	6	0	0	0	0	15
	Team					0	3	3							
	Totals		31-61	14-33	7-11	11	22	33	21	83	18	13	1	7	200

FG % 1st Half: 17-30 56.7% 2nd half: 14-31 45.2% Game: 31-61 50.8% 3FG % 1st Half: 7-15 46.7% 2nd half: 7-18 38.9% Game: 14-33 42.4% FT % 1st Half: 3-5 60.0% 2nd half: 4-6 66.7% Game: 7-11 63.6%

Officials: John Higgins, Kipp Kissinger, Jeff Anderson Technical fouls: Virginia Tech-None. Purdue-None. Attendance: 3985 Charleston Classic Championship Game

Score by periods	1st	2nd	Total
Virginia Tech	36	53	89
Purdue	44	39	83

Last FG - VT 2nd-00:40, PURDUE 2nd-00:10. Largest lead - VT by 6 2nd-09:34, PURDUE by 12 1st-07:09. VT led for 13:41. PURDUE led for 23:28. Game was tied for 02:51.

Points Paint VT 32 PURDUE 32



### MEN'S BASKETBALL



## Official Basketball Box Score - Game Totals - Final Statistics Saint Francis (PA) vs Virginia Tech 11/24/18 1:00 pm at



## Saint Francis (PA) 37 • 1-3

			Total	3-Ptr		Rel	ooun	ids							
**	Player		FG-FGA	FG-FGA	FT-FTA	Off	Def	Tot	PF	TP	Α	TO	Blk	Stl	Min
05	Myles Thompson	f	6-10	2-4	0-0	4	3	7	1	14	0	2	0	0	26
33	Luidgy Laporal	f	1-3	0-0	0-0	4	4	8	2	2	0	2	0	1	19
03	Jamaal King	g	1-8	0-2	0-0	0	1	1	2	2	1	3	0	3	27
13	Keith Braxton	g	3-8	0-4	2-2	0	5	5	3	8	1	3	2	0	30
14	Andre Wolford	g	1-7	1-4	0-0	0	0	0	1	3	1	2	0	0	23
01	Ramiir Dixon-Conover		1-2	0-0	1-1	1	0	1	1	3	0	4	0	1	5
04	Randall Gaskins		0-4	0-0	0-0	0	2	2	1	0	1	2	0	0	17
11	Isaiah Blackmon		1-12	1-6	0-0	2	2	4	3	3	1	0	0	0	21
15	Precious Ikediashi		0-0	0-0	0-0	0	0	0	1	0	0	1	0	0	7
20	Dan Henry		0-0	0-0	0-0	0	0	0	0	0	0	0	0	0	2
23	A.J. Labriola		0-1	0-1	0-0	0	0	0	0	0	0	0	0	0	2
24	Jordan Forehand		0-1	0-1	0-0	0	0	0	0	0	0	0	0	0	2
30	Deivydas Kuzavas		1-1	0-0	0-0	1	3	4	0	2	1	2	0	1	13
42	Mark Flagg		0-1	0-0	0-0	1	0	1	0	0	0	0	0	0	6
	Team					3	1	4				1			
	Totals		15-58	4-22	3-3	16	21	37	15	37	6	22	2	6	200

FG % 1st Half: 9-29 31.0% 2nd half: 6-29 20.7% Game: 15-58 25.9% 3FG % 1st Half: 4-11 36.4% 2nd half: 0-11 0.0% Game: 4-22 18.2% FT % 1st Half: 0-0 0.0% 2nd half: 3-3 100.0 Game: 3-3 100.0

### Virginia Tech 75 • 4-0

			lotal	3-Ptr		Rel	bour	ıds							
**	Player		FG-FGA	FG-FGA	FT-FTA	Off	Def	Tot	PF	TP	Α	TO	Blk	Stl	Min
24	Kerry Blackshear Jr.	f	2-7	0-1	0-0	0	5	5	4	4	0	4	1	1	20
03	Wabissa Bede	g	0-4	0-3	0-0	0	2	2	0	0	3	2	0	0	24
04	N. Alexander-Walker	9 l	3-7	2-5	3-4	0	4	4	1	11	4	1	1	2	30
05	Justin Robinson	g	4-8	1-3	1-1	0	2	2	0	10	7	2	0	2	31
13	Ahmed Hill	g	7-11	5-6	0-0	0	0	0	0	19	1	0	0	0	33
01	Isaiah Wilkins		2-4	1-2	3-4	3	5	8	2	8	1	2	0	0	13
10	Jonathan Kabongo		0-1	0-1	0-0	0	0	0	1	0	0	0	0	0	5
11	Brendan Palmer		0-0	0-0	0-0	0	0	0	0	0	0	0	0	0	0+
14	P.J. Horne		4-6	0-1	0-0	3	1	4	1	8	3	1	0	1	20
42	Ty Outlaw		5-9	5-9	0-0	1	6	7	1	15	1	2	1	1	24
	Team					1	2	3							
	Totals	7	27-57	14-31	7-9	8	27	35	10	75	20	14	3	7	200

FG % 1st Half: 12-29 41.4% 2nd half: 15-28 53.6% Game: 27-57 47.4% 3FG % 1st Half: 6-17 35.3% 2nd half: 8-14 57.1% Game: 14-31 45.2% FT % 1st Half: 3-4 75.0% 2nd half: 4-5 80.0% Game: 7-9 77.8%

Officials: Brian Dorsey,Mark Schnur,Leslie Jones Technical fouls: Saint Francis (PA)-None. Virginia Tech-None. Attendance: 7474 2018-19 Men's Basketball. Round: 0. Saint Francis (PA) vs Virginia Tech. Playe

Score by periods	1st	2nd	Total
Saint Francis (PA)	22	15	37
Virginia Tech	33	42	75

Last FG - SF 2nd-02:15, VT 2nd-00:39. Largest lead - SF by 2 1st-12:59, VT by 38 2nd-00:39. SF led for 01:07. VT led for 36:32. Game was tied for 02:21.

| In Off 2nd Fast | Points | Paint | T/O | Chance Break | Bench | SF | 18 | 8 | 10 | 2 | 8 | VT | 24 | 21 | 12 | 6 | 31 |



## Official Basketball Box Score - Game Totals - Final Statistics Central Conn. St. vs Virginia Tech 12/01/18 1:00 pm at



### Central Conn. St. 40 • 4-5

			Total	3-Ptr		Rel	boun	ıds .							
**	Player		FG-FGA	FG-FGA	FT-FTA	Off	Def	Tot	PF	TP	Α	TO	Blk	Stl	Min
01	Tyler Kohl	f	0-4	0-2	0-0	0	0	0	2	0	1	3	0	1	11
15	Jamir Coleman	f	1-4	0-1	0-0	0	3	3	1	2	3	1	0	0	30
14	Deion Bute	с	2-5	0-0	0-1	2	3	5	2	4	1	0	3	0	28
03	Ian Krishnan	g	2-9	2-8	0-0	1	0	1	1	6	1	0	0	0	27
13	Tyson Batiste	g	0-3	0-1	0-0	1	0	1	3	0	0	2	0	2	21
00	Harrison Kay		0-0	0-0	0-0	0	0	0	0	0	0	0	0	0	2
02	Kashaun Hicks		1-5	1-4	0-0	0	3	3	3	3	1	3	0	1	17
05	Chris Williams		1-2	1-2	2-2	0	0	0	0	5	0	0	0	0	4
10	Will Ellis		0-2	0-0	0-0	0	0	0	0	0	0	0	0	0	6
11	Thai Segwai		0-3	0-1	2-2	1	1	2	0	2	1	5	0	0	13
21	Joe Hugley		5-13	3-8	0-0	0	4	4	1	13	0	0	1	0	24
23	Karrington Wallace		2-3	0-0	1-2	1	3	4	1	5	1	3	0	0	15
30	Donyell Marshall, Jr		0-1	0-1	0-0	0	0	0	0	0	0	0	0	0	2
	Team					1	2	3							
	Totals	П	14-54	7-28	5-7	7	19	26	14	40	9	17	4	4	200

FG % 1st Half: 9-27 33.3% 2nd half: 5-27 18.5% Game: 14-54 25.9% 3FG % 1st Half: 5-15 33.3% 2nd half: 2-13 15.4% Game: 7-28 25.0% FT % 1st Half: 0-0 0.0% 2nd half: 5-7 71.4% Game: 5-7 71.4%

### Virginia Tech 94 • 6-1

			Total	3-Ptr		Rel	ooun	ids							
**	Player		FG-FGA	FG-FGA	FT-FTA	Off	Def	Tot	PF	TP	Α	TO	Blk	Stl	Min
14	P.J. Horne	f	0-4	0-1	0-0	2	3	5	0	0	1	0	0	0	22
24	Kerry Blackshear Jr.	f	8-13	2-3	0-1	2	3	5	2	18	5	1	1	1	31
01	Isaiah Wilkins	g	3-4	1-2	1-2	0	2	2	1	8	0	0	0	1	18
04	N. Alexander-Walker	g	5-8	3-5	1-2	0	4	4	2	14	4	4	0	1	24
13	Ahmed Hill	g	9-13	6-9	0-0	0	1	1	3	24	2	0	0	3	29
03	Wabissa Bede		3-3	2-2	0-0	1	2	3	1	8	2	0	0	1	18
05	Justin Robinson		2-6	0-2	0-0	0	7	7	0	4	13	4	1	1	28
10	Jonathan Kabongo		1-4	1-4	0-1	0	0	0	0	3	0	0	0	0	6
11	Brendan Palmer		0-0	0-0	0-0	0	0	0	0	0	0	0	0	0	1
42	Ty Outlaw		5-8	3-5	2-4	2	4	6	5	15	1	0	1	1	23
	Team					3	1	4							ì
	Totals		36-63	18-33	4-10	10	27	37	14	94	28	9	3	9	200

FG % 1st Half: 19-29 65.5% 2nd half: 17-34 50.0% Game: 36-63 57.1% 3FG % 1st Half: 9-15 60.0% 2nd half: 9-18 50.0% Game: 18-33 54.5% FT % 1st Half: 2-6 33.3% 2nd half: 2-4 50.0% Game: 4-10 40.0%

Officials: A.J. Desai,Chance Moore,Ted Valentine
Technical fouls: Central Conn. St.-None. Virginia Tech-None.
Attendance: 9275
2018-19 Men's Basketball. Round: 0. Central Conn. St. vs Virginia Tech. Played

Last FG - CCSU 2nd-02:14, VT 2nd-00:49. Largest lead - CCSU by 3 1st-19:43, VT by 54 2nd-00:49. CCSU led for 00:55. VT led for 38:08. Game was tied for 00:57.

Score tied - 1 time. Lead changed - 3 times.

Official Basketball Box Score – Game Totals – Final Statistics **Virginia Tech vs Penn State** 11/27/18 7:00 p.m. at University Park, Pa. (Bryce Jordan Ctr.)



#### Virginia Tech 62 • 5-1

			Total	3-Ptr		Rel	oour	ıds							
0.0	Player		FG-FGA	FG-FGA	FT-FTA	Off	Def	Tot	PF	TP	Α	TO	Blk	Stl	Min
24	Kerry Blackshear Jr.	f	5-11	1-2	3-5	5	4	9	3	14	1	2	1	2	36
13	Ahmed Hill	g	0-6	0-3	0-0	1	2	3	2	0	0	2	1	3	38
3	Wabissa Bede	g	0-0	0-0	0-0	0	1	1	1	0	3	0	0	1	11
4	N. Alexander-Walker	g	5-11	1-3	2-4	0	4	4	2	13	3	2	0	3	40
5	Justin Robinson	g	6-12	4-6	3-4	1	3	4	1	19	1	6	0	2	38
14	P.J. Horne		0-1	0-0	0-0	1	0	1	2	0	0	0	0	0	5
42	Ty Outlaw		6-9	4-5	0-0	0	4	4	3	16	1	2	1	0	32
	Team					0	3	3				1			
	Totals		22-50	10-19	8-13	8	21	29	14	62	9	15	3	11	200

FG % 1st Half: 12-24 50.0% 2nd half: 10-26 38.5% Game: 22-50 44.0% 3FG % 1st Half: 8-13 61.5% 2nd half: 2-6 33.3% Game: 10-19 52.6% FT % 1st Half: 5-9 55.6% 2nd half: 3-4 75.0% Game: 8-13 61.5%

#### Penn State 63 • 4-2

		Total	3-Ptr		Rel	boun	ds .							
**	Player	FG-FGA	FG-FGA	FT-FTA	Off	Def	Tot	PF	TP	Α	TO	Blk	Stl	Min
11	Stevens, Lamar	6-16	0-3	2-2	5	3	8	1	14	3	2	1	0	38
21	Harrar, John	1-1	0-0	0-1	2	3	5	2	2	2	0	1	3	20
02	Dread, Myles	0-5	0-5	0-1	1	3	4	1	0	2	1	1	0	18
05	Wheeler, Jamari		1-4	0-0	1	3	4	5	7	2	0	0	0	25
23	Reaves, Josh	2-5	0-2	2-3	3	0	3	4	6	3	6	0	2	26
00	Jones, Myreon	7-11	4-8	0-0	0	1	1	0	18	0	1	0	0	22
13	Bolton, Rasir	4-10	3-6	0-0	0	3	3	1	11	1	4	0	0	28
24	Watkins, Mike	1-2	0-0	0-0	1	6	7	2	2	1	2	2	3	21
35	Buttrick, Trent	1-1	1-1	0-0	0	0	0	0	3	0	0	0	0	2
	Team				1	0	1							
	Totals	25-57	9-29	4-7	14	22	36	16	63	14	16	5	8	200

FG % 1st Half: 14-30 46.7% 2nd half: 11-27 40.7% Game: 25-57 43.9% 3FG % 1st Half: 5-15 33.3% 2nd half: 4-14 28.6% Game: 9-29 31.0% FT % 1st Half: 2-3 66.7% 2nd half: 2-4 50.0% Game: 4-7 57.1%

Officials: Bo Boroski, Terry Oglesby, Kelly Pfeifer Technical fouls: Virginia Tech-None. Penn State-None. Attendance: 8373 Flagrant-1 on PSU #5 at 1:24 of second half.

Score by periods	1st	2nd	Total
Virginia Tech	37	25	62
Penn State	35	28	63

Last FG - VT 2nd-03:28, PSU 2nd-03:14. Largest lead - VT by 8 1st-10:40, PSU by 4 1st-03:02. VT led for 14:56, PSU led for 11:55, Game was tied for 13:08.

| In Off | 2nd | Fast | Points | Paint | T/O | Chance | Break | Bench | VT | 20 | 17 | 8 | 2 | 16 | PSU | 22 | 12 | 10 | 8 | 34 |

Score tied - 13 times. Lead changed - 8 times



## Official Basketball Box Score -- Game Totals -- Final Statistics VMI vs Virginia Tech 12/05/18 7:00 pm at



### VMT 68 • 5-5

VM	11 09 • 2-2														
			Total	3-Ptr		Rel	boun	ds							
0.0	Player		FG-FGA	FG-FGA	FT-FTA	Off	Def	Tot	PF	TP	Α	TO	Blk	Stl	Min
15	Myles Lewis	f	3-11	0-1	0-2	0	6	6	3	6	0	1	0	0	30
25	Tyler Creammer	f	0-0	0-0	1-2	1	2	3	0	1	1	2	0	0	16
02	Garrett Gilkeson	g	7-12	1-2	6-7	1	3	4	4	21	1	2	0	1	38
03	Bubba Parham	g	5-13	2-9	0-0	0	5	5	4	12	3	4	0	0	28
05	Greg Parham	g	4-8	0-2	0-0	1	3	4	3	8	4	3	0	1	29
12	Ta'Vonne Bond		2-3	0-1	1-1	0	0	0	5	5	0	0	0	1	17
21	Connor Arnold		1-3	0-2	0-0	0	0	0	0	2	0	1	0	1	4
31	Sarju Patel		4-8	3-7	2-2	0	2	2	3	13	0	1	0	1	29
34	Jake Stephens		0-2	0-1	0-0	0	1	1	0	0	0	0	1	0	9
	Team					4	0	4				1			
	Totals		26-60	6-25	10-14	7	22	29	22	68	9	15	1	5	200

FG % 1st Half: 8-27 29.6% 2nd half: 18-33 54.5% Game: 26-60 43.3% 3FG % 1st Half: 2-11 18.2% 2nd half: 4-14 28.6% Game: 6-25 24.0% Game: 10-14 71.4%

### Virginia Tech 89 ● 7-1

			Total	3-Ptr		Re	boun	ds							
0.0	Player		FG-FGA	FG-FGA	FT-FTA	Off	Def	Tot	PF	TP	Α	TO	Blk	Stl	Min
14	P.J. Horne	f	6-6	0-0	0-0	2	3	5	2	12	2	2	1	1	26
24	Kerry Blackshear Jr.	f	3-7	0-1	3-5	1	4	5	2	9	2	1	2	0	24
04	N. Alexander-Walker	g	5-10	1-1	4-5	1	1	2	0	15	3	2	0	1	25
05	Justin Robinson	g	3-8	3-5	9-12	0	3	3	1	18	5	3	0	1	33
13	Ahmed Hill	g	1-4	1-4	0-0	1	1	2	5	3	3	2	0	0	20
01	Isaiah Wilkins		5-7	1-3	2-3	1	1	2	1	13	2	1	0	1	16
03	Wabissa Bede		3-6	1-3	0-0	0	3	3	2	7	0	0	0	0	19
10	Jonathan Kabongo		1-2	1-2	0-0	0	1	1	0	3	1	0	0	0	8
42	Ty Outlaw		3-8	3-6	0-0	2	9	11	3	9	1	0	0	0	29
	Team					0	1	1							
	Totals		30-58	11-25	18-25	8	27	35	16	89	19	11	3	4	200

FG % 1st Half: 16-35 45.7% 2nd half: 14-23 60.9% Game: 30-58 51.7% 3FG % 1st Half: 7-15 46.7% 2nd half: 4-10 40.0% Game: 11-25 44.0% FT % 1st Half: 3-5 60.0% 2nd half: 15-20 75.0% Game: 18-25 72.0%

Officials: Brent Hampton, Jerry Heater, James Breeding Technical fouls: VMI-None. Virginia Tech-None. Attendance: 7748 2018-19 Men's Basketball. Round: 0. VMI vs Virginia Tech. Played at .

Score by periods	1st	2nd	Total
VMI	21	47	68
10 1 1 m 1	42	47	89
Virginia Tech	42	4/	89

Last FG - VMI 2nd-01:13, VT 2nd-00:39. Largest lead - VMI by 4 1st-18:48, VT by 37 2nd-12:32. VMI led for 02:42. VT led for 36:13. Game was tied for 01:05.

Score tied - 1 time. Lead changed - 3 times.



### MEN'S BASKETBALL



## Official Basketball Box Score - Game Totals - Final Statistics South Carolina St. vs Virginia Tech 12/09/18 1:00 pm at



### South Carolina St. 44 • 2-8

		Total	3-Ptr		Rel	oour	ds							
0.0	Player	FG-FGA	FG-FGA	FT-FTA	Off	Def	Tot	PF	TP	Α	то	Blk	Stl	Min
01	Armani Hill f	1-3	0-0	1-2	0	0	0	3	3	0	2	0	0	22
05	Ozante Fields f	2-5	0-0	1-1	2	5	7	2	5	1	1	1	1	23
24	Ian Kinard f	2-7	0-2	1-4	0	4	4	3	5	0	0	0	0	20
35	Damani Applewhite f	4-12	0-1	2-2	3	3	6	3	10	1	3	1	1	32
11	Janai Raynor Powell g	1-7	0-3	0-0	1	1	2	1	2	2	4	0	1	25
03	Rayshawn Neal	3-4	0-1	1-2	1	2	3	2	7	2	2	0	2	23
04	Dwayne Banks	2-5	0-2	0-0	0	1	1	1	4	0	3	1	0	11
10	Allen Hatchett	0-0	0-0	0-0	0	0	0	2	0	0	0	0	0	6
12	Savion Dawkins	0-0	0-0	0-0	0	0	0	0	0	0	0	0	0	4
14	Jahmari Etienne	1-4	1-2	0-0	0	1	1	0	3	0	4	0	0	10
21	David Bottenberg	0-2	0-0	0-0	2	0	2	0	0	0	0	0	0	10
22	Fred SLATER	2-4	0-2	1-1	1	0	1	1	5	0	0	0	0	14
	Team				0	1	1							
	Totals	18-53	1-13	7-12	10	18	28	18	44	- 6	19	ď	5	200

FG % 1st Half: 9-26 34.6% 2nd half: 9-27 33.3% Game: 18-53 34.0% 37G % 1st Half: 1-12 8.3% 2nd half: 0-1 0.0% Game: 1-13 7.7% FT % 1st Half: 4-5 80.0% 2nd half: 3-7 42.9% Game: 7-12 58.3%

#### Virginia Tech 81 • 7-1

			Total	3-Ptr		Rel	bour	ıds							
	Player		FG-FGA	FG-FGA	FT-FTA	Off	Def	Tot	PF	TP	Α	TO	Blk	Stl	Min
24	Kerry Blackshear Jr.	f	4-8	2-2	2-6	2	11	13	2	12	5	1	1	1	27
42	Ty Outlaw	f	3-6	3-5	0-0	1	5	6	1	9	1	0	1	1	30
04	N. Alexander-Walker	g	8-11	3-5	0-0	0	4	4	4	19	4	2	1	4	29
05	Justin Robinson	g	4-7	0-2	8-8	0	1	1	0	16	6	2	0	2	32
13	Ahmed Hill	g	3-12	2-7	2-2	4	1	5	1	10	1	2	0	1	29
01	Isaiah Wilkins		1-4	1-2	1-2	3	0	3	2	4	1	1	0	2	19
03	Wabissa Bede		0-0	0-0	0-0	0	1	1	1	0	0	1	0	1	16
10	Jonathan Kabongo		1-3	0-1	0-0	0	1	1	1	2	1	0	0	1	6
14	P.J. Horne		4-7	0-0	1-1	3	1	4	2	9	0	4	2	0	12
	Team					1	0	1							
	Totals		28-58	11-24	14-19	14	25	39	14	81	19	13	5	13	200

FG % 1st Half: 10-29 34.5% 2nd half: 18-29 62.1% Game: 28-58 48.3% 3FG % 1st Half: 2-9 22.2% 2nd half: 9-15 60.0% Game: 11-24 45.8% FT% 1st Half: 12-15 80.0% 2nd half: 2-4 50.0% Game: 14-19 73.6%

Officials: Tommy Morrissey,Mark Schnur,Mike Eades Technical fouls: South Carolina St.-None. Virginia Tech-None. Attendance: 5305 2018-19 Men's Basketball. Round: 0. South Carolina St. vs Virginia Tech. Playe

Score by periods	1st	2nd	Total
South Carolina St.	23	21	44
Virginia Tech	34	47	81

Last FG - SCSU 2nd-02:28, VT 2nd-00:07. Largest lead - SCSU by 6 1st-17:49, VT by 37 2nd-00:07. SCSU led for 08:24. VT led for 29:59. Game was tied for 01:37.

	In	Off	2nd	Fast	
Points	Paint	T/O	Chance	Break	Bench
SCSU	20	14	6	5	19
VT	34	23	12	17	15

Score tied - 1 time. Lead changed - 1 time.



## Official Basketball Box Score -- Game Totals -- Final Statistics N.C. A&T vs Virginia Tech 12/19/18 7:00 pm at

T-1-1 2 Dt-



### N.C. A&T 60 • 3-7

			lotai	3-Ptr		. Kei	oour	ıas į							
00	Player		FG-FGA	FG-FGA	FT-FTA	Off	Def	Tot	PF	TP	Α	TO	Blk	Stl	Min
04	Terry Harris	f	4-9	3-7	0-0	0	2	2	2	11	1	2	0	0	33
10	Ibrahim Sylla	f	0-3	0-0	1-2	2	3	5	4	1	0	2	1	0	17
03	Quavius Copeland	g	6-12	3-8	1-1	0	1	1	1	16	3	1	0	1	32
13	Kameron Langley	g	1-3	0-0	0-0	0	4	4	0	2	6	3	0	2	28
22	Milik Gantz	g	6-13	2-4	0-0	0	4	4	3	14	4	2	0	0	37
00	Andre Jackson		0-1	0-1	0-0	0	0	0	0	0	0	3	0	1	5
01	Aaren Edmead		0-0	0-0	0-0	0	0	0	1	0	0	0	0	0	3
15	Amari Hamilton		3-5	2-3	0-0	0	0	0	0	8	0	1	0	0	12
21	Ronald Jackson		4-7	0-1	0-1	1	2	3	2	8	1	0	1	1	23
35	Tyrone Lyons		0-0	0-0	0-0	0	0	0	0	0	0	0	0	0	10
	Team					0	1	1							
	Totals		24-53	10-24	2-4	3	17	20	13	60	15	14	2	5	200

FG % 1st Half: 9-24 37.5% 2nd half: 15-29 51.7% Game: 24-53 45.3% 3FG % 1st Half: 4-11 36.4% 2nd half: 6-13 46.2% Game: 10-24 41.7% FT% 1st Half: 1-3 33.3% 2nd half: 1-1 01.00 Game: 2-4 50.0%

### Virginia Tech 82 • 10-1

Vii	ginia Tech 82 • 10-1														
			Total	3-Ptr		Rel	bour	ıds .							
0.0	Player		FG-FGA	FG-FGA	FT-FTA	Off	Def	Tot	PF	TP	Α	TO	Blk	Stl	Min
24	Kerry Blackshear Jr.	f	7-11	0-2	3-3	3	6	9	3	17	3	2	1	0	28
42	Ty Outlaw	f	1-5	1-2	0-0	2	3	5	1	3	0	0	0	0	21
04	N. Alexander-Walker	g	8-14	2-4	2-3	0	3	3	2	20	3	3	1	4	32
05	Justin Robinson	g	4-7	1-3	5-5	2	5	7	2	14	6	3	0	0	30
13	Ahmed Hill	g	4-12	3-8	0-0	1	6	7	0	11	1	2	0	0	34
01	Isaiah Wilkins		0-2	0-0	2-2	0	0	0	1	2	0	1	0	0	18
03	Wabissa Bede		1-4	0-1	0-0	0	0	0	0	2	0	1	0	0	15
14	P.J. Horne		5-6	0-0	3-4	3	3	6	0	13	1	0	1	0	22
	Team					4	1	5							
	Totals		30-61	7-20	15-17	15	27	42	9	82	14	12	3	4	200

FG % 1st Half: 13-27 48.1% 2nd half: 17-34 50.0% Game: 30-21 49.2% FT % 1st Half: 3-10 30.0% 2nd half: 4-10 40.0% Game: 7-20 35.0% FT % 1st Half: 7-7 100.0 2nd half: 8-10 80.0% Game: 15-17 88.2%

Officials: Jerry Heater,Mike Stephens,Roger Ayers Technical fouls: N.C. A&T-None. Virginia Tech-None. Attendance: 6681 2018-19 Men's Basketball. Round: 0. N.C. A&T vs Virginia Tech. Played at .

Score by periods	1st	2nd	Total
N.C. A&T	23	37	60
Virginia Tech	36	46	82

Last FG - NCAT 2nd-01:25, VT 2nd-01:58. Largest lead - NCAT by 3 1st-17:46, VT by 28 2nd-07:07. NCAT led for 01:25. VT led for 33:24. Game was tied for 05:10.

Score tied - 1 time. Lead changed - 3 times.

Official Basketball Box Score – Game Totals – Final Statistics Virginia Tech vs Washington 12/15/18 7:00 pm at Atlantic City, NJ - Boardwalk Hall



### Virginia Tech 73 • 9-1

		Total	3-Ptr		Rel	oour	ıds							
##	Player	FG-FGA	FG-FGA	FT-FTA	Off	Def	Tot	PF	TP	Α	TO	Blk	Stl	Min
24	Kerry Blackshear Jr. f	2-9	0-1	6-9	0	1	1	5	10	0	2	1	1	22
42	Ty Outlaw f	3-3	2-2	0-0	0	6	6	3	8	3	0	0	2	31
04	N. Alexander-Walker g	9-14	2-4	4-4	2	1	3	3	24	3	3	0	2	26
05	Justin Robinson g	3-11	1-6	3-4	1	4	5	3	10	3	2	0	2	34
13	Ahmed Hill g	2-7	2-5	4-4	1	3	4	1	10	2	1	0	0	37
01	Isaiah Wilkins	1-6	1-3	0-0	2	2	4	0	3	3	2	0	0	15
03	Wabissa Bede	1-2	0-1	0-0	0	1	1	1	2	0	1	0	0	12
14	P.J. Horne	3-4	0-0	0-0	2	4	6	1	6	0	0	0	0	23
	Team				4	4	8				1			
	Totals	24-56	8-22	17-21	12	26	38	17	73	14	12	1	7	200

FG % 1st Half: 13-29 44.8% 2nd half: 11-27 40.7% Game: 24-56 42.9% 3FG % 1st Half: 4-12 33.3% 2nd half: 4-10 40.0% Game: 8-22 36.4% FT % 1st Half: 9-11 81.8% 2nd half: 8-10 80.0% Game: 17-21 81.0%

Tatal 2 Dtm

### Washington 61 • 7-4

		lotai	3-Ptr		Kei	ooun	ias .							
	Player	FG-FGA	FG-FGA	FT-FTA	Off	Def	Tot	PF	TP	Α	TO	Blk	Stl	Min
13	Wright, Hameir f	0-2	0-1	0-0	0	0	0	1	0	1	1	0	0	7
15	Dickerson, Noah f	1-5	0-0	5-7	4	3	7	5	7	3	2	1	1	25
01	Crisp, David g	5-12	2-7	0-2	0	0	0	1	12	5	3	1	1	27
04	Thybulle, Matisse g	5-10	5-9	1-1	1	1	2	3	16	2	0	0	4	33
05	Nowell, Jaylen g	4-13	2-4	0-0	0	5	5	3	10	0	3	0	1	37
00	Bey, Jamal	0-0	0-0	0-0	0	0	0	1	0	0	0	0	1	5
11	Carter, Nahziah	5-8	0-1	1-2	5	4	9	3	11	1	2	0	1	29
22	Green, Dominic	2-9	1-8	0-0	1	4	5	0	5	1	2	0	0	22
33	Timmins, Sam	0-1	0-0	0-2	3	1	4	3	0	2	2	2	0	15
	Team				3	5	8							
	Totals	22-60	10-30	7-14	17	23	40	20	61	15	15	4	9	200

FG % 1st Half: 8-29 27.6% 2nd half: 14-31 45.2% Game: 22-60 36.7% 3FG % 1st Half: 2-11 18.2% 2nd half: 8-19 42.1% Game: 10-30 33.3% FT % 1st Half: 3-4 75.0% 2nd half: 4-10 40.0% Game: 7-14 50.0%

Officials: Chris Beaver, Brooks Wells, Bill McCarthy Technical fouls: Virginia Tech-None. Washington-None. Attendance: 5456 Hoophall Boardwalk Classic - Game Four Flagrant One Foul - UW #33 - 2:28/2nd

Score by periods	1st	2nd	Total
Virginia Tech	39	34	73
Washington	21	40	61

In Off 2nd Fast
Paint T/O Chance Break Bench
28 14 14 4 11
24 15 11 7 16

Score tied - 0 times. Lead changed - 0 times.



## Official Basketball Box Score -- Game Totals -- Final Statistics UMES vs Virginia Tech 12/28/18 7:00 pm at



Deadball Rebounds 2

### UMES 40 • 1-13

			Total	3-Ptr		Reb	oun	ds .							
**	Player		FG-FGA	FG-FGA	FT-FTA	Off	Def	Tot	PF	TP	Α	TO	Blk	Stl	Min
15	Tyler Jones	f	2-7	2-6	0-0	0	1	1	4	6	1	2	1	0	21
22	Gabriel Gyamfi	f	2-2	0-0	2-2	0	1	1	2	6	0	1	0	0	23
35	Isaac Taylor	f	1-4	0-0	2-2	0	1	1	2	4	1	1	0	0	26
03	Canaan Bartley	g	0-5	0-0	2-2	2	6	8	4	2	1	4	0	1	34
13	Bryan Urrutia	g	2-5	1-3	2-6	0	1	1	2	7	5	0	0	1	31
01	Ryan Andino		1-11	1-10	0-0	0	0	0	0	3	1	1	0	0	27
04	Colen Gaynor		0-1	0-1	0-0	0	1	1	1	0	1	0	0	0	9
10	Montraz Oliver		1-2	0-0	0-0	0	1	1	0	2	1	0	0	0	11
20	Dontae Caldwell		4-7	2-4	0-0	0	3	3	2	10	0	0	0	0	18
	Team					0	0	0							
	Totals		13-44	6-24	8-12	2	15	17	17	40	11	9	1	2	200

FG % 1st Half: 8-22 36.4% 2nd half: 5-22 22.7% Game: 13-44 29.5% 3FG % 1st Half: 3-10 30.0% 2nd half: 3-14 21.4% Game: 6-24 25.0% FT % 1st Half: 3-4 75.0% 2nd half: 5-8 6.5% Game: 8-12 66.7%

### Virginia Tech 85 • 11-1

	-		Total	3-Ptr		Rel	oour	nds							
	Player			FG-FGA	FT-FTA				PF	TP	Α	то	Blk	Stl	Min
14	P.J. Horne	f	5-5	0-0	1-1	2	4	6	3	11	2	1	1	0	29
24	Kerry Blackshear Jr.	f	6-9	1-3	2-4	0	6	6	2	15	1	2	1	0	24
03	Wabissa Bede	g	5-6	4-4	0-0	0	7	7	2	14	6	3	0	1	34
05	Justin Robinson	g	1-3	0-2	6-7	0	4	4	0	8	6	3	0	2	29
13	Ahmed Hill	g	7-10	6-9	0-0	0	4	4	1	20	4	0	0	1	26
01	Isaiah Wilkins		1-1	0-0	3-4	1	1	2	1	5	1	0	0	0	16
10	Jonathan Kabongo		2-5	1-4	1-2	0	0	0	1	6	0	0	0	0	14
42	Ty Outlaw		2-5	2-4	0-0	1	4	5	1	6	2	0	0	0	28
	Team					0	1	1							
	Totals		29-44	14-26	13-18	4	31	35	11	85	22	9	2	4	200

FG % 1st Half: 17-23 73.9% 2nd half: 12-21 57.1% Game: 29-44 65.9% 3FG % 1st Half: 11-16 68.8% 2nd half: 3-10 30.0% Game: 14-26 53.8% FT % 1st Half: 5-7 71.4% 2nd half: 8-11 72.7% Game: 13-18 72.2%

Deadball Rebounds

Officials: Tony Henderson,Tim Clougherty,Jamie Luckie Technical fouls: UMES-None. Virginia Tech-None. Attendance: 7632 2018-19 Men's Basketball. Round: 0. UMES vs Virginia Tech. Played at .

Score by periods	1st	2nd	Total
UMES	22	18	40
Virginia Tech	50	35	85

Last FG - UMES 2nd-04:52, VT 2nd-03:40. Largest lead - UMES None, VT by 46 2nd-05:26. UMES led for 00:00. VT led for 39:31. Game was tied for 00:29.

Score tied - 0 times. Lead changed - 0 times



### MEN'S BASKETBALL



## Official Basketball Box Score – Game Totals – Final Statistics Notre Dame vs Virginia Tech 01/01/19 1:00 pm at



#### Notre Dame 66 • 10-4

				TOLAI	3-PU		. Rei	Jour	ius .							
	00	Player		FG-FGA	FG-FGA	FT-FTA	Off	Def	Tot	PF	TP	Α	TO	Blk	Stl	Min
-	11	Juwan Durham	f	1-2	0-0	0-0	2	0	2	5	2	2	2	4	0	14
:	33	John Mooney	f	3-4	1-1	2-4	5	5	10	1	9	2	2	1	0	27
-	03	Prentiss Hubb	g	1-10	1-8	0-0	1	2	3	0	3	3	2	0	0	37
(	05	D.J. Harvey	g	6-13	1-5	3-6	1	6	7	1	16	0	1	0	1	33
-	10	T.J. Gibbs	g	6-13	5-10	2-3	1	0	1	2	19	4	2	0	0	38
:	14	Nate Laszewski		5-9	4-8	0-0	0	1	1	1	14	0	0	0	0	24
1	23	Dane Goodwin		1-5	1-2	0-0	3	3	6	0	3	2	2	0	1	26
2	25	Liam Nelligan		0-0	0-0	0-0	0	0	0	0	0	0	0	0	0	1
_		Team					1	2	3							
		Totals		23-56	13-34	7-13	14	19	33	10	66	13	11	5	2	200

#### Virginia Tech 81 • 12-1

			Total	3-Ptr		Re	boun	ds							
00	Player		FG-FGA	FG-FGA	FT-FTA	Off	Def	Tot	PF	TP	Α	TO	Blk	Stl	Min
24	Kerry Blackshear Jr.	f	9-18	1-2	2-2	2	5	7	4	21	2	1	1	0	34
03	Wabissa Bede	g	1-2	1-2	0-0	0	0	0	0	3	3	0	0	0	22
04	N. Alexander-Walker	g	7-8	1-1	2-3	0	4	4	3	17	2	2	0	2	32
05	Justin Robinson	g	3-9	1-2	0-0	0	3	3	2	7	8	4	0	2	35
13	Ahmed Hill	g	7-8	3-4	0-0	0	4	4	0	17	4	0	0	1	36
01	Isaiah Wilkins		0-0	0-0	0-0	0	0	0	0	0	0	0	0	0	3
14	P.J. Horne		1-1	0-0	0-0	0	1	1	3	2	0	0	0	0	10
42	Ty Outlaw		5-9	4-7	0-0	0	5	5	1	14	0	0	0	0	28
	Team					1	0	1							
	Totals		33-55	11-18	4-5	3	22	25	13	81	19	7	1	5	200

FG % 1st Half: 13-27 48.1% 2nd half: 20-28 71.4% Game: 33-55 60.0% 3FG % 1st Half: 3-9 33.3% 2nd half: 8-9 88.9% Game: 11-18 61.1% FT % 1st Half: 1-2 50.0% 2nd half: 3-3 100.0 Game: 4-5 80.0%

Deadball Rebounds

Officials: Brian Dorsay, Clarence Armstrong, Ted Valentine Technical fouls: Notre Dame-None. Virginia Tech-None. Attendance: 8008

Attendance: 8008 2018-19 Men's Basketball. Round: 0. Notre Dame vs Virginia Tech. Played at .

Score by periods	1st	2nd	Total
Notre Dame	28	38	66
Virginia Tech	30	51	81

Last FG - ND 2nd-00:30, VT 2nd-00:02. Largest lead - ND by 2 1st-19:33, VT by 18 2nd-05:14. ND led for 00:37. VT led for 36:34. Game was tied for 02:49.

Score tied - 3 times. Lead changed - 1 time.



## Official Basketball Box Score - Game Totals - Final Statistics Boston College vs Virginia Tech 01/05/19 12:00 pm at



#### Boston College 66 • 9-4, 0-1 ACC

			Total	3-Ptr		Rel	boun	ds .							
0.0	Player		FG-FGA	FG-FGA	FT-FTA	Off	Def	Tot	PF	TP	Α	TO	Blk	Stl	Min
21	Nik Popovic	f	4-5	1-1	2-2	2	4	6	5	11	0	2	0	2	25
41	Steffon Mitchell	f	0-1	0-1	0-0	1	1	2	3	0	1	0	1	0	16
00	Ky Bowman	g	4-14	2-8	4-4	1	6	7	3	14	5	5	0	2	40
04	Chris Herren Jr.	g	0-3	0-3	2-2	1	0	1	5	2	1	0	0	0	22
25	Jordan Chatman	g	4-11	0-6	10-13	0	1	1	4	18	2	2	0	0	30
01	Jairus Hamilton		4-7	4-6	1-2	0	3	3	1	13	1	1	0	0	30
03	Jared Hamilton		3-7	1-2	1-2	0	4	4	1	8	0	2	1	0	29
11	Vin Baker Jr.		0-0	0-0	0-0	0	0	0	0	0	0	0	0	0	2
12	Johncarlos Reyes		0-0	0-0	0-0	0	1	1	0	0	0	0	0	0	6
	Team					0	0	0							
	Totals		19-48	8-27	20-25	5	20	25	22	66	10	12	2	4	200

FG % 1st Half: 9-21 42.9% 2nd half: 10-27 37.0% Game: 19-48 39.6% 3FG % 1st Half: 5-13 38.5% 2nd half: 3-14 21.4% Game: 8-27 29.6% FT % 1st Half: 9-11 81.8% 2nd half: 11-14 78.6% Game: 20-25 80.6%

### Virginia Tech 77 • 13-1, 2-0 ACC

		· I Ottai				Journ	us							
00	Player	FG-FGA	FG-FGA	FT-FTA	Off	Def	Tot	PF	TP	Α	TO	Blk	Stl	Min
24	Kerry Blackshear Jr. f	6-7	0-0	8-9	2	5	7	4	20	0	2	0	0	26
03	Wabissa Bede g	1-4	1-3	0-0	0	3	3	2	3	3	0	0	2	30
04	N. Alexander-Walker g	9-14	2-5	5-7	2	1	3	3	25	0	3	2	2	37
05	Justin Robinson g	4-10	0-2	4-5	1	7	8	3	12	5	2	0	1	30
13	Ahmed Hill g	1-9	0-5	2-2	1	4	5	3	4	3	1	0	0	38
01	Isaiah Wilkins	1-2	1-1	0-0	1	0	1	1	3	0	2	0	0	6
14	P.J. Horne	1-2	0-0	2-2	1	2	3	1	4	0	0	0	0	14
42	Ty Outlaw	2-6	2-6	0-0	0	1	1	1	6	2	1	0	0	19
	Team				2	6	8							
	Totals	25-54	6-22	21-25	10	29	39	18	77	13	11	2	5	200

FG % 1st Half: 10-27 37.0% 2nd half: 15-27 55.6% Game: 25-54 46.3% 3FG % 1st Half: 4-13 30.8% 2nd half: 2-9 22.2% Game: 6-22 27.3% FT% 1st Half: 6-6 10.00 2nd half: 15-19 78.9% Game: 21-25 84.0%

Officials: Jerry Heater,Don Daily,Pat Driscoll Technical fouls: Boston College-None. Virginia Tech-Justin Robinson. Attendance: 7009 2018-19 Men's Basketball. Round: 0. Boston College vs Virginia Tech. Played at

Score by periods	1st	2nd	Total
Boston College	32	34	66
Virginia Tech	30	47	77

Last FG - BC 2nd-02:13, VT 2nd-00:43. Largest lead - BC by 5 1st-01:49, VT by 16 2nd-07:47. BC led for 10:31. VT led for 27:17. Game was tied for 01:41.

Score tied - 3 times. Lead changed - 4 times.



## Official Basketball Box Score -- Game Totals -- Final Statistics Virginia Tech vs Georgia Tech 01/09/19 7:00 pm at



### Virginia Tech 52 • 14-1

				Total	3-Ptr		Reb	oun	ds							
_	##	Player		FG-FGA	FG-FGA	FT-FTA	Off	Def	Tot	PF	TP	Α	TO	Blk	StI	Min
	24	Kerry Blackshear Jr.	f	3-8	0-0	8-12	5	5	10	3	14	1	3	1	0	32
	42	Ty Outlaw	f	1-6	0-3	0-0	1	3	4	0	2	0	0	1	0	30
	04	N. Alexander-Walker	g	1-13	0-6	2-2	0	4	4	2	4	6	1	0	0	36
	05	Justin Robinson	g	3-10	2-7	2-4	1	4	5	2	10	3	2	0	1	36
	13	Ahmed Hill	g	6-14	2-8	1-1	1	1	2	3	15	1	1	0	0	35
	01	Isaiah Wilkins		1-3	1-2	0-0	0	0	0	0	3	0	0	0	0	10
	03	Wabissa Bede		0-1	0-1	0-0	0	1	1	3	0	1	0	0	1	13
	14	P.J. Horne		2-2	0-0	0-0	1	3	4	2	4	0	1	0	1	8
		Team					4	1	5				1			
		Totals		17-57	5-27	13-19	13	22	35	15	52	12	9	2	3	200
	3FC	6 % 1st Half: 9-28 32.1% 6 % 1st Half: 2-11 18.2% 7 % 1st Half: 9-10 90.0%	2nd	half: 3	29 27.6 16 18.8 -9 44.4	8% Gan	ne: 1 ne: ! ne: 1	5-27	18	.8% .5% .4%						Deadball ebounds 4,1

### Georgia Tech 49 • 9-6

			TOTAL	. 3-PU		. Rei	Journ	ius .							
**	Player		FG-FGA	FG-FGA	FT-FTA	Off	Def	Tot	PF	TP	Α	TO	Blk	StI	Min
05	Moses Wright	f	0-1	0-0	0-0	0	4	4	1	0	1	2	0	0	14
12	Khalid Moore	f	1-2	0-0	0-0	0	3	3	4	2	2	1	0	0	15
01	James Banks III	С	1-5	0-0	0-0	1	4	5	4	2	2	2	2	1	36
00	Michael Devoe	g	3-7	1-4	0-2	0	6	6	1	7	3	3	0	2	40
10	Jose Alvarado	g	6-11	3-5	5-8	0	1	1	4	20	4	4	0	2	39
02	Shembari Phillips		0-0	0-0	0-0	0	1	1	0	0	0	0	0	0	6
03	Evan Cole		0-1	0-1	0-0	0	0	0	1	0	0	1	0	0	6
04	Brandon Alston		2-4	1-3	2-2	0	3	3	3	7	0	3	0	0	17
34	Abdoulaye Gueye		4-7	1-3	2-4	1	5	6	4	11	0	2	2	0	27
	Team					1	2	3							
	Totals		17-38	6-16	9-16	3	29	32	22	49	12	18	4	- 5	200

FG % 1st Half: 9-17 52.9% 2nd half: 8-21 38.1% Game: 17-38 44.7% 3FG % 1st Half: 3-6 50.0% 2nd half: 3-10 30.0% Game: 6-16 37.5% FT % 1st Half: 3-6 50.0% 2nd half: 6-10 60.0% Game: 9-16 56.3%

Officials: Doug Sirmons,Bert Smith,Lee Cassell Technical fouls: Virginia Tech-None. Georgia Tech-None. Attendance: 6166 2018-19 Men's Basketball. Round: 0. Georgia Tech vs Vir

2018-19 Mell'S Basketball, Roul	iiu. u.	Georg	lia recii v	s virginia recii. Piayeu at .					
Score by periods	1st	2nd	Total		In	Off	2nd	Fast	
Virginia Tech	29	23	52	Points VT	Paint 20	T/O	Chance	Break	Bench
Georgia Tech	24	25	49	GT	18	14	1	10	18

Last FG - VT 2nd-03:09, GT 2nd-03:25. Largest lead - VT by 10 2nd-17:02, GT by 2 1st-19:46. VT led for 36:58. GT led for 00:44. Game was tied for 02:18.

Score tied - 2 times. Lead changed - 3 times.



## Official Basketball Box Score - Game Totals -- Final Statistics Virginia Tech vs Virginia 01/15/19 8:00 pm at



### Virginia Tech 59 • 14-2

		Total	3-Ptr		Rel	oun	ıds								
22	Player	FG-FGA	FG-FGA	FT-FTA	Off	Def	Tot	PF	TP	Α	TO	Blk	Stl	Min	
24	Kerry Blackshear Jr. f	3-6	0-1	0-0	1	0	1	4	6	2	3	0	1	28	
03	Wabissa Bede g	0-1	0-0	0-0	0	3	3	0	0	1	2	1	3	33	
04	N. Alexander-Walker g	6-10	2-3	5-7	0	4	4	2	19	3	3	0	0	33	
05	Justin Robinson g	2-7	1-5	4-4	1	1	2	1	9	2	1	0	1	28	
13	Ahmed Hill g	5-12	2-6	2-2	1	1	2	2	14	2	0	0	0	38	
01	Isaiah Wilkins	0-2	0-1	0-0	0	0	0	1	0	0	0	0	0	3	
14	P.J. Horne	1-1	1-1	1-2	1	0	1	0	4	0	0	0	0	12	
42	Ty Outlaw	2-5	1-4	2-2	1	2	3	0	7	0	0	0	1	25	
	Team				1	2	3								
	Totals	19-44	7-21	14-17	6	13	19	10	59	10	9	1	6	200	

FG % 1st Half: 7-20 35.0% 2nd half: 12-24 50.0% Game: 19-44 43.2% 3FG % 1st Half: 2-9 22.2% 2nd half: 5-12 41.7% Game: 7-21 33.3% FT % 1st Half: 6-9 66.7% 2nd half: 8-8 10.0 Game: 14-17 8 7.2 12 13.3%

### Virginia 81 • 16-0

		Total	3-Ptr		Re	bour	nds							
Player		FG-FGA	FG-FGA	FT-FTA	Off	Def	Tot	PF	TP	Α	TO	Blk	Stl	Min
Mamadi Diakite	f	2-4	0-1	0-0	2	1	3	1	4	0	0	1	0	17
Jack Salt	c	2-3	0-0	0-0	3	2	5	3	4	0	0	0	0	17
Kyle Guy	g	5-9	3-5	2-2	1	4	5	1	15	1	2	0	0	35
Ty Jerome	g	5-10	4-7	0-0	1	3	4	0	14	12	3	0	2	34
De'Andre Hunter	g	8-12	1-2	4-4	1	4	5	2	21	2	3	0	0	36
Kihei Clark		3-6	3-5	0-0	0	2	2	1	9	1	1	0	1	30
Francesco Badocchi		0-0	0-0	0-0	0	0	0	0	0	0	0	0	0	2
Braxton Key		3-5	1-2	0-0	0	1	1	2	7	2	0	0	1	16
Kody Stattmann		0-0	0-0	0-0	0	0	0	0	0	0	0	0	0	1
Marco Anthony		0-1	0-1	0-0	0	0	0	0	0	0	0	0	0	1
Jay Huff		3-3	1-1	0-0	0	2	2	0	7	0	0	1	0	11
Team					0	0	0							
Totals		31-53	13-24	6-6	8	19	27	10	81	18	9	2	4	200
	Mamadi Diakite Jack Salt Kyle Guy Ty Jerome De'Andre Hunter Kihei Clark Francesco Badocchi Braxton Key Kody Stattmann Marco Anthony Jay Huff Team	Mamadi Diakite	Player   FG-FGA   F	Player	Player   FG-FGA   F	Player   FG-FGA   F	Player	Player	Player	Player   FG-FGA   FG-FGA   FF-FTA   Off Def Tot   PF   TR	Player   FG-FGA   F	Player   FG-FGA   FG-FGA   FG-FGA   FT-FTA   Off Def Tot   DF TP   A TO	Player	Player   FG-FGA   FG-FGA   FT-FTA   Off Def   Tot   PF   A TO BIK SHIP   A T

FG % 1st Half: 17-25 68.0% 2nd half: 14-28 50.0% Game: 31-53 58.5% 3FG % 1st Half: 10-14 71.4% 2nd half: 3-10 30.0% Game: 13-24 54.2% FT% 1st Half: 0-0 0.0% 2nd half: 6-6 100.0 Game: 6-6 100.0

Officials: Technical fouls: Virginia Tech-Justin Robinson. Virginia-None. Attendance: 14623 2018-19 Men's Basketball. Round: 0. Virginia vs Virginia Tech. Played at .

Score by periods		2nd	Total
Virginia Tech	22	37	59
Virginia	44	37	81

| In Off 2nd Fast | Points | Paint T/O Chance Break Bench | VT 18 14 10 6 11 | VA 32 13 13 7 23 | Score tied - 0 times. Lead changed - 0 times

Last FG - VT 2nd-00:49, VA 2nd-01:27. Largest lead - VT None, VA by 25 2nd-09:31. VT led for 00:00. VA led for 39:33. Game was tied for 00:27.



### MEN'S BASKETBALL



Official Basketball Box Score – Game Totals – Final Statistics Wake Forest vs Virginia Tech 01/19/19 4:00 pm at



#### Wake Forest 71 • 8-9

		lotal	. 3-Ptr		. Re	oour	ıds į							
00	Player	FG-FGA	FG-FGA	FT-FTA	Off	Def	Tot	PF	TP	Α	TO	Blk	Stl	Min
10	Jaylen Hoard f	1-3	0-1	5-6	4	3	7	0	7	1	2	0	1	36
30	Olivier Sarr	2-2	0-0	3-3	3	3	6	4	7	1	1	0	0	18
00	Brandon Childress g	7-12	5-9	9-11	0	2	2	3	28	2	4	0	2	40
02	Sharone Wright, Jr. g	1-3	0-1	1-4	1	3	4	4	3	1	5	0	0	26
23	Chaundee Brown g	3-10	0-3	0-0	2	2	4	1	6	3	0	0	0	33
01	Isaiah Mucius	2-12	2-7	2-4	2	3	5	1	8	0	1	0	0	24
04	Torry Johnson	2-5	1-2	2-4	0	2	2	1	7	0	1	0	0	13
20	Michael Wynn	0-1	0-1	5-6	0	0	0	4	5	0	0	0	0	10
	Team				2	1	3				2			
	Totals	18-48	8-24	27-38	14	19	33	18	71	8	16	0	3	200

FG % 1st Half: 7-22 31.8% 2nd half: 11-26 42.3% Game: 18-48 37.5% 3FG % 1st Half: 4-11 36.4% 2nd half: 4-13 30.8% Game: 2-24 33.3% FT % 1st Half: 14-20 70.0% 2nd half: 13-18 72.2% Game: 27-38 71.1%

#### Virginia Tech 87 • 15-2

			Total	3-Ptr		Rel	oour	ıds							
0.0	Player		FG-FGA	FG-FGA	FT-FTA	Off	Def	Tot	PF	TP	Α	TO	Blk	Stl	Min
14	P.J. Horne	f	1-2	0-0	0-0	1	0	1	2	2	0	0	0	1	11
24	Kerry Blackshear Jr.	f	4-7	1-3	2-3	1	3	4	3	11	1	1	4	0	37
04	N. Alexander-Walker	g	7-12	3-7	7-9	1	6	7	4	24	4	2	0	1	34
05	Justin Robinson	g	5-10	1-4	2-2	0	2	2	4	13	3	5	0	2	26
13	Ahmed Hill	g	4-8	1-4	3-4	0	3	3	4	12	0	1	0	0	31
01	Isaiah Wilkins		3-5	0-2	0-0	0	1	1	1	6	1	1	0	2	11
03	Wabissa Bede		1-1	1-1	2-2	0	1	1	3	5	5	1	0	0	26
10	Jonathan Kabongo		0-0	0-0	0-0	0	0	0	0	0	0	0	0	0	1
42	Ty Outlaw		4-6	4-5	2-2	1	2	3	3	14	1	0	0	2	23
	Team					0	1	1							
	Totals		29-51	11-26	18-22	4	19	23	24	87	15	11	4	8	200

FG % 1st Half: 16-27 59.3% 2nd half: 13-24 54.2% Game: 29-51 56.9% 3FG % 1st Half: 6-14 42.9% 2nd half: 5-12 41.7% Game: 11-26 42.3% FT % 1st Half: 4-6 66.7% 2nd half: 14-16 87.5% Game: 18-22 81.8%

Officials: Jerry Heater,Clarence Armstrong,Mike Eades Technical fouls: Wake Forest-None. Virginia Tech-None. Attendance: 9275 2018-19 Men's Basketball. Round: 0. Virginia Tech vs Wake Forest. Played at .

Score by periods	15	t 2	2nd	Total
Wake Forest	32	2 :	39	71
Virginia Tech	42	2 4	45	87

Last FG - WF 2nd-00:34, VT 2nd-00:09. Largest lead - WF by 4 1st-16:40, VT by 20 2nd-12:14. WF led for 04:16. VT led for 33:12. Game was tied for 02:32.

	In	Off	2nd	Fast	
Points	Paint	T/O	Chance	Break	Bench
WF	14	10	14	4	20
VT	30	15	6	15	25

Score tied - 2 times. Lead changed - 7 times.



### Official Basketball Box Score -- Game Totals -- Final Statistics Syracuse vs Virginia Tech 01/26/19 8:00 pm at



### Syracuse 56 • 14-6

00	Player		FG-FGA	FG-FGA	FT-FTA	Off	Def	Tot	PF	TP	Α	то	Blk	StI	Min
11	Oshae Brissett	f	6-13	1-2	3-5	2	5	7	3	16	1	2	1	1	36
33	Elijah Hughes	f	2-13	2-9	0-0	1	3	4	2	6	0	4	0	1	29
13	Paschal Chukwu	С	1-2	0-0	0-0	2	1	3	5	2	0	1	0	0	21
23	Frank Howard	g	5-13	3-9	0-0	1	0	1	2	13	2	3	0	4	35
25	Tyus Battle	g	3-10	2-6	2-3	1	1	2	2	10	2	3	1	1	36
05	Jalen Carey		1-1	0-0	0-2	0	1	1	0	2	1	1	0	0	9
20	Robert Braswell		0-0	0-0	2-2	0	0	0	0	2	1	0	0	1	4
21	Marek Dolezaj		1-1	0-0	0-0	1	1	2	1	2	0	0	0	0	16
34			0-0	0-0	0-2	0	2	2	2	0	0	0	0	0	10
35	Buddy Boeheim		1-2	1-2	0-0	0	1	1	0	3	0	0	0	0	4
	Team					1	2	3							
	Totals		20-55	9-28	7-14	9	17	26	17	56	7	14	2	8	200
3F	G % 1st Half: 9-27 33.3% G % 1st Half: 6-16 37.5% T % 1st Half: 0-0 0.0%	2nd		-28 39.3 -12 25.0 -14 50.0	% Gan		0-55 9-28 7-14	32	.4% .1% .0%						Deadball ebound 5,1

### Virginia Tech 78 • 16-3

			Total	3-Ptr		Rel	ooun	ıds							
00	Player		FG-FGA	FG-FGA	FT-FTA	Off	Def	Tot	PF	TP	Α	TO	Blk	Stl	Min
24	Kerry Blackshear Jr.	f	3-8	0-0	0-2	1	4	5	3	6	3	1	0	0	26
03	Wabissa Bede	g	0-1	0-1	0-0	0	2	2	1	0	0	1	0	2	18
04	N. Alexander-Walker	g	0-6	0-5	4-4	2	2	4	4	4	8	5	0	1	32
05	Justin Robinson	g	9-13	9-13	8-10	0	3	3	1	35	8	3	0	0	37
13	Ahmed Hill	g	6-10	2-6	2-4	3	3	6	1	16	1	1	0	0	39
01	Isaiah Wilkins		3-4	0-0	0-0	0	2	2	2	6	1	1	0	1	14
10	Jonathan Kabongo		1-1	0-0	0-0	0	0	0	0	2	0	0	0	0	1
42	Ty Outlaw		3-5	3-5	0-0	1	6	7	3	9	2	0	2	0	33
	Team					1	1	2				1			
	Totals		25-48	14-30	14-20	8	23	31	15	78	23	13	2	4	200

FG % 1st Half: 14-26 53.8% 2nd half: 11-22 50.9% Game: 24-30 45.7% FT % 1st Half: 5-8 62.5% 2nd half: 9-12 75.0% Game: 14-20 70.0%

Officials: Mike Roberts, James Breeding, Lee Cassell
Technical fouls: Syracuse-Bourama Sidibe, Virginia Tech-Kerry Blackshear

Jr.. Attendance: 9275 2018-19 Men's Basketball. Round: 0. Syracuse vs Virginia Tech. Played at .

Score by periods	1st	2nd	Total
Syracuse	24	32	56
Virginia Tech	43	35	78

Last FG - SU 2nd-01:37, VT 2nd-00:45. Largest lead - SU None, VT by 25 2nd-03:57. SU led for 00:00. VT led for 37:05. Game was tied for 02:55.



Score tied - 1 time. Lead changed - 0 times.

Official Basketball Box Score – Game Totals – Final Statistics Virginia Tech vs North Carolina 01/21/19 7:00 PM at Smith Center



### Virginia Tech 82 • 15-3, 4-2 ACC

			Total	3-Ptr		Rel	boun	ds							
	Player		FG-FGA	FG-FGA	FT-FTA	Off	Def	Tot	PF	TP	Α	TO	Blk	Stl	Min
24	Kerry Blackshear Jr.	f	6-15	0-0	7-7	10	7	17	4	19	5	2	1	0	37
03	Wabissa Bede	g	1-3	0-1	0-0	0	1	1	2	2	2	3	0	0	23
04	N. Alexander-Walker	g	7-14	5-10	0-0	0	3	3	3	19	3	2	0	3	30
05	Justin Robinson	g	4-6	3-4	6-7	0	2	2	4	17	6	3	0	2	29
13	Ahmed Hill	g	7-16	4-7	2-2	0	3	3	2	20	2	4	0	2	38
01	Isaiah Wilkins		1-1	0-0	0-0	0	1	1	0	2	0	0	0	1	13
42	Ty Outlaw		1-6	1-6	0-0	0	3	3	3	3	3	1	0	0	30
	Team					0	2	2				1			
	Totals		27-61	13-28	15-16	10	22	32	18	82	21	16	1	8	200

North Carolina 103 • 15-4, 5-1 ACC  Total 3-Ptr Rebounds															
			Total	3-Ptr		Rel	ooun	ds							
00	Player		FG-FGA	FG-FGA	FT-FTA	Off	Def	Tot	PF	TP	Α	TO	Blk	Stl	Min
15	Brooks, Garrison	f	5-7	0-0	2-3	3	2	5	2	12	0	0	0	0	29
32	Maye, Luke	f	5-8	4-5	0-0	0	5	5	3	14	3	2	1	1	30
02	White, Coby	g	9-16	5-11	4-5	2	5	7	2	27	6	3	1	4	30
13	Johnson, Cameron	g	3-8	2-6	0-0	2	2	4	1	8	3	1	0	1	29
24	Williams, Kenny	g	4-7	2-5	0-0	0	1	1	4	10	4	1	0	0	27
00	Woods, Seventh		0-0	0-0	2-2	0	1	1	1	2	1	3	0	1	7
01	Black, Leaky		1-2	1-2	0-0	0	0	0	0	3	2	0	0	1	7
03	Platek, Andrew		0-1	0-1	0-0	0	0	0	0	0	0	0	0	0	3
04	Robinson, Brandon		0-3	0-1	0-0	0	1	1	0	0	2	0	0	0	12
05	Little, Nassir		7-12	2-3	7-7	2	4	6	0	23	3	2	0	1	20
11	Rush, Shea		0-0	0-0	0-0	0	0	0	0	0	0	0	0	0	1
22	Miller, Walker		2-3	0-0	0-0	1	0	1	0	4	0	0	0	0	2
30	Smith, KJ		0-0	0-0	0-0	0	0	0	0	0	1	0	0	0	2
42	Huffman, Brandon		0-0	0-0	0-0	0	1	1	0	0	0	0	0	0	1
	Team					0	3	3				1			
	Totals	Ξ	36-67	16-34	15-17	10	25	35	13	103	25	13	2	9	200

FG % 1st Half: 16-34 47.1% 2nd half: 20-33 60.6% Game: 36-67 53.7% 3FG % 1st Half: 7-21 33.3% 2nd half: 9-13 69.2% Game: 16-34 47.1% FT % 1st Half: 6-6 100.0 2nd half: 9-11 81.8% Game: 15-17 88.2%

Officials: Doug Shows, John Higgins, Terry Wymer Technical fouls: Virginia Tech-Kerry Blackshear Jr.. North Carolina-None. Attendance: 21148 Attendance based on tickets distributed

Score by periods	1st	2nd	Total
Virginia Tech	31	51	82
North Carolina	45	58	103

| In Off 2nd Fast | Points | Paint | T/O | Chance | Break | Bench | VT | 28 | 18 | 9 | 8 | 5 | NC | 28 | 25 | 13 | 10 | 32 |

Last FG - VT 2nd-00:43, NC 2nd-00:34. Largest lead - VT by 9 1st-12:27, NC by 27 2nd-08:10. VT led for 15:34, NC led for 23:50. Game was tied for 00:36.

Score tied - 0 times. Lead changed - 1 time.



### Official Basketball Box Score -- Game Totals -- Final Statistics Virginia Tech vs Miami (FL) 01/30/19 7:00 pm at Coral Gables, FL (Watsco Center)



### Virginia Tech 82 • 17-3 (6-2)

			Total	3-Ptr		Rel	boun	ıds							
0.0	Player		FG-FGA	FG-FGA	FT-FTA	Off	Def	Tot	PF	TP	Α	TO	Blk	Stl	Min
24	Kerry Blackshear Jr.	f	0-5	0-1	1-2	2	7	9	5	1	2	3	1	0	17
03	Wabissa Bede	g	3-3	1-1	0-1	0	1	1	2	7	2	4	0	1	37
04	N. Alexander-Walker	g	11-17	3-7	0-0	0	4	4	1	25	5	4	1	6	39
05	Justin Robinson	g	6-11	1-4	4-4	0	2	2	1	17	3	1	1	2	19
13	Ahmed Hill	g	6-9	1-2	6-6	0	5	5	1	19	1	3	0	0	40
01	Isaiah Wilkins		1-1	0-0	0-0	0	2	2	0	2	0	0	0	1	16
42	Ty Outlaw		3-5	3-4	2-2	0	3	3	4	11	0	0	0	1	32
	Team					1	1	2							
	Totals		30-51	9-19	13-15	3	25	28	14	82	13	15	3	11	200

FG % 1st Half: 13-26 50.0% 2nd half: 17-25 68.0% Game: 30-51 58.8% 3FG % 1st Half: 3-10 30.0% 2nd half: 6-9 66.7% Game: 9-19 47.4% FT% 1st Half: 5-5 10.00. 2nd half: 8-10 80.0% Game: 13-15 86.7%

### Miami (FL) 70 • 9-11 (1-7

			Total	3-Ptr	Rebounds										
0.0	Player		FG-FGA	FG-FGA	FT-FTA	Off	Def	Tot	PF	TP	Α	TO	Blk	Stl	Min
15	Ebuka Izundu	С	2-2	0-0	0-0	1	1	2	3	4	0	4	0	2	22
00	Chris Lykes	g	6-10	3-7	4-6	0	0	0	2	19	4	5	0	2	37
01	DJ Vasiljevic	g	3-9	2-7	0-0	0	1	1	3	8	2	0	0	0	31
03	Anthony Lawrence	g	5-8	3-5	2-2	0	9	9	0	15	2	3	0	0	29
05	Zach Johnson	g	3-13	2-7	2-2	0	4	4	1	10	1	3	1	3	33
13	Anthony Mack		2-7	1-5	0-0	0	0	0	1	5	2	1	0	2	18
21	Sam Waardenburg		2-7	1-2	4-4	3	3	6	2	9	3	0	0	2	30
	Team					3	2	5							
	Totals		23-56	12-33	12-14	7	20	27	12	70	14	16	1	11	200

FG % 1st Half: 9-26 34.6% 2nd half: 14-30 46.7% Game: 23-56 41.1% 3FG % 1st Half: 3-13 23.1% 2nd half: 9-20 45.0% Game: 12-33 36.4% FT % 1st Half: 6-7 85.7% 2nd half: 6-7 85.7% Game: 12-14 85.7%

Officials: Jeffrey Anderson,Kipp Kissinger,Bert Smith Technical fouls: Virginia Tech-None. Miami (FL)-None Attendance: 6860

Score by periods	1st	2nd	Total		In	Off	2nd	
inia Tech	34	48	82	Points	Paint	T/O	Chance	
	37	40		VT	32	22	2	10
i (FL)	2/	43	70	UM	16	8	11	

Last FG - VT 2nd-01:46, UM 2nd-00:47. Largest lead - VT by 21 2nd-09:46, UM by 3 1st-19:46. VT led for 33:21. UM led for 03:00. Game was tied for 03:39.

Score tied - 3 times. Lead changed - 9 times.



### MEN'S BASKETBALL



Official Basketball Box Score – Game Totals – Final Statistics Virginia Tech vs NC State 02/02/19 12:00 p.m. at Raleigh, NC (PNC Arena)



#### Virginia Tech 47 • 18-3, 7-2 ACC

			lotai	3-Ptr		. Kei	oour	ias .							
00	Player		FG-FGA	FG-FGA	FT-FTA	Off	Def	Tot	PF	TP	Α	TO	Blk	Stl	Min
03	Wabissa Bede	*	3-5	3-4	0-0	0	3	3	3	9	2	1	0	4	40
04	N. Alexander-Walker	*	4-10	1-3	2-3	1	4	5	0	11	3	5	2	3	40
13	Ahmed Hill	*	3-13	1-7	2-3	0	2	2	1	9	0	1	0	0	40
24	Kerry Blackshear Jr.	*	5-11	1-2	2-2	5	8	13	2	13	3	1	1	1	32
42	Ty Outlaw	*	0-3	0-3	0-1	1	5	6	3	0	0	1	0	0	26
01	Isaiah Wilkins		1-2	1-1	2-4	3	4	7	2	5	0	1	0	0	17
10	Jonathan Kabongo		0-1	0-1	0-0	0	1	1	0	0	0	0	0	0	5
	Team					0	5	5				2			
	Totals		16-45	7-21	8-13	10	32	42	11	47	R	12	3	R	200

FG % 1st Half: 8-20 40.0% 2nd half: 8-25 32.0% Game: 16-45 35.6% 3FG % 1st Half: 4-12 33.3% 2nd half: 3-9 33.3% Game: 7-21 33.3% FT % 1st Half: 0-5 0.0% 2nd half: 8-8 100.0 Game: 8-13 61.5%

			Total	3-Ptr		Rel	ooun	ıds							
00	Player		FG-FGA	FG-FGA	FT-FTA	Off	Def	Tot	PF	TP	Α	TO	Blk	Stl	Min
02	DORN, Torin	*	2-7	0-1	1-2	4	2	6	2	5	0	1	0	0	26
10	BEVERLY, Braxton	*	0-12	0-9	0-0	0	2	2	1	0	0	2	0	1	33
11	JOHNSON, Markell	*	0-5	0-5	2-2	0	3	3	2	2	2	4	1	1	23
13	BRYCE, CJ	*	3-13	0-6	1-2	0	4	4	1	7	0	0	0	1	33
33	WALKER, Wyatt	*	1-6	1-1	0-0	7	5	12	3	3	0	0	2	2	21
00	FUNDERBURK, DJ		0-0	0-0	0-0	0	2	2	3	0	0	0	0	0	11
04	HELLEMS, Jericole		2-6	0-2	0-0	1	0	1	3	4	0	2	0	0	18
05	LOCKETT, Eric		0-1	0-1	0-0	0	0	0	1	0	0	0	0	0	13
24	DANIELS, Devon		1-4	1-3	0-0	1	1	2	0	3	0	1	0	0	22
	Team					1	3	4							
	Totals		9-54	2-28	4-6	14	22	36	16	24	2	10	3	- 5	200

FG % 1st Half: 6-31 19.4% 2nd half: 3-23 13.0% Game: 9-54 16.7% 3FG % 1st Half: 1-14 7.1% 2nd half: 1-14 7.1% Game: 2-28 7.1% FT % 1st Half: 1-2 50.0% 2nd half: 3-4 75.0% Game: 4-6 66.7%

Officials: Ron Groover, Pat Driscoll, Tony Henderson Technical fouls: Virginia Tech-None. NC State-None. Attendance: 19500

Score by periods	1st	2nd	Total
Virginia Tech	20	27	47
NC State	14	10	24

Last FG - VT 2nd-03:11, ST 2nd-06:49. Largest lead - VT by 25 2nd-03:11, ST None. VT led for 33:27. ST led for 00:00. Game was tied for 06:33.

Points VT	In Paint 14	Off T/O 11	2nd Chance 6	Fast Break 5	Bench 5
ST	8	2	2	0	7

Score tied - 1 time. Lead changed - 0 times

Official Basketball Box Score - Game Totals -- Final Statistics Louisville vs Virginia Tech 02/04/19 7:00 pm at Cassell Coliseum, Blacksburg, Va.



#### Louisville 72 ● 17-6

			Total	3-Ptr											
0.0	Player		FG-FGA	FG-FGA	FT-FTA	Off	Def	Tot	PF	TP	Α	TO	Blk	Stl	Min
05	Malik Williams	f	1-6	0-3	2-2	4	1	5	4	4	0	3	2	0	21
24	Dwayne Sutton	f	6-8	3-4	2-3	4	5	9	1	17	4	2	0	0	38
33	Jordan Nwora	f	6-17	3-9	0-0	0	8	8	1	15	1	2	0	1	35
01	Christen Cunningham	g	3-7	1-2	0-0	0	4	4	3	7	6	1	0	0	38
04	Khwan Fore	g	0-1	0-0	0-0	0	0	0	2	0	0	2	0	1	19
02	Darius Perry		0-1	0-1	0-0	0	1	1	0	0	1	0	0	1	8
13	VJ King		1-4	0-1	0-0	1	0	1	2	2	1	1	0	0	7
23	Steven Enoch		3-4	2-2	2-2	1	0	1	3	10	0	4	0	0	19
30	Ryan McMahon		4-5	4-5	5-5	0	1	1	0	17	1	0	0	0	15
	Team					0	0	0							
	Totals		24-53	13-27	11-12	10	20	30	16	72	14	15	2	3	200

FG % 1st Half: 12-27 44.4% 2nd half: 12-26 46.2% Game: 24-53 45.3% 3FG % 1st Half: 7-16 43.8% 2nd half: 6-11 54.5% Game: 13-27 48.1% FT % 1st Half: 0-0 0.0% 2nd half: 11-12 91.7% Game: 11-12 91.7%

Deadball Rebounds 0,1

#### Virginia Tech 64 • 18-4

		IOLAI	. 3-PU		Rei	Jour	ius .							
0.0	Player	FG-FGA	FG-FGA	FT-FTA	Off	Def	Tot	PF	TP	Α	TO	Blk	Stl	Min
24	Kerry Blackshear Jr. f	6-13	1-3	8-9	3	2	5	2	21	1	2	3	1	39
42	Ty Outlaw f	4-7	4-7	0-0	0	7	7	1	12	0	1	1	0	31
03	Wabissa Bede g	0-2	0-1	0-0	1	3	4	1	0	5	1	0	0	38
04	N. Alexander-Walker	4-9	3-5	6-10	0	4	4	4	17	4	6	1	0	40
13	Ahmed Hill g	4-12	0-7	1-2	0	3	3	1	9	3	1	0	2	39
01	Isaiah Wilkins	2-2	1-1	0-0	0	1	1	5	5	0	1	0	1	12
10	Jonathan Kabongo	0-0	0-0	0-0	0	0	0	0	0	0	0	0	0	1
	Team				1	0	1				1			
	Totals	20-45	9-24	15-21	5	20	25	14	64	13	13	5	4	200

FG % 1st Half: 10-27 37.0% 2nd half: 10-18 55.6% Game: 20-45 44.4% 3FG % 1st Half: 3-15 20.0% 2nd half: 6-9 66.7% Game: 9-24 37.5% FT % 1st Half: 3-4 75.0% 2nd half: 12-17 70.6% Game: 15-21 71.4%

ACC

Officials: Doug Sirmons, Jeff Clark, Mike Stephens Technical fouls: Louisville-None. Virginia Tech-None. Attendance: 9275

Score by periods	1st	2nd	Total
Louisville	31	41	72
Virginia Tech	26	38	64

Last FG - UL 2nd-00:54, VT 2nd-00:10. Largest lead - UL by 15 2nd-08:26, VT None. UL led for 38:32. VT led for 00:00. Game was tied for 01:20.

Score tied - 0 times. Lead changed - 0 times.



## Official Basketball Box Score -- Game Totals -- Final Statistics Virginia Tech vs Clemson 02/09/19 12:01 PM at Clemson, S.C. (Littlejohn Coliseum)



## Virginia Tech 51 • 18-5 (7-4 ACC) Total 3-Ptr

			IULai	J-FU		. rei	Jour	ius .							
00	Player		FG-FGA	FG-FGA	FT-FTA	Off	Def	Tot	PF	TP	Α	TO	Blk	Stl	Min
24	Kerry Blackshear Jr.	f	5-8	1-1	6-6	3	4	7	5	17	1	0	1	2	26
03	Wabissa Bede	g	0-7	0-2	0-0	1	5	6	1	0	3	1	0	4	39
04	N. Alexander-Walker	g	3-14	1-5	6-7	0	6	6	5	13	0	5	0	1	38
13	Ahmed Hill	g	3-11	0-3	2-2	1	2	3	1	8	1	2	0	1	37
42	Ty Outlaw	g	3-5	2-4	2-2	4	4	8	2	10	3	2	0	1	38
01	Isaiah Wilkins		0-5	0-1	0-0	2	1	3	3	0	0	1	0	0	14
10	Jonathan Kabongo		1-3	1-3	0-0	0	0	0	0	3	0	0	0	0	8
	Team					3	1	4							
	Totals		15-53	5-19	16-17	14	23	37	17	51	8	11	1	9	200

FG % 1st Half: 10-31 32.3% 2nd half: 5-22 22.7% Game: 15-53 28.3% 3FG % 1st Half: 3-12 25.0% 2nd half: 2-7 28.6% Game: 5-19 26.3% FT% 1st Half: 6-6 10.00 2nd half: 10-11 90.9% Game: 16-17 94.1%

	Player	FG-FGA	FG-FGA	FT-FTA	Off	Def	Tot	PF	TP	Α	то	Blk	Stl	Min
01	James Banks III c	5-8	0-0	5-6	5	3	8	4	15	3	2	2	0	36
00	Michael Devoe g	6-11	4-7	6-7	0	5	5	2	22	5	2	1	0	37
04	Brandon Alston g	1-3	1-1	0-0	1	2	3	0	3	1	2	0	0	19
10	Jose Alvarado g	2-10	0-6	0-0	0	1	1	2	4	1	0	0	0	31
13	Curtis Haywood II g	1-3	1-3	0-0	0	1	1	2	3	0	2	0	1	13
05	Moses Wright	3-9	1-2	0-0	0	2	2	1	7	1	1	0	1	24
12	Khalid Moore	1-1	1-1	0-0	0	0	0	0	3	3	0	0	0	10
34	Abdoulaye Gueye	0-0	0-0	0-0	0	0	0	0	0	1	0	0	0	4
35	Kristian Sjolund	4-8	3-7	0-0	1	5	6	3	11	0	1	1	0	26
	Team				3	2	5				3			
	Totals	23-53	11-27	11-13	10	21	31	14	68	15	13	4	2	200

Official Basketball Box Score - Game Totals -- Final Statistics Georgia Tech vs Virginia Tech 02/13/19 8:00 pm at

Rebounds

Total 3-Ptr

FG % 1st Half: 11-28 39.3% 2nd half: 12-25 48.0% Game: 23-53 43.4% 3FG % 1st Half: 4-12 33.3% 2nd half: 7-15 46.7% Game: 11-27 40.7% FT % 1st Half: 4-4 100.0 2nd half: 7-9 77.8% Game: 11-13 84.6%

### Clemson 59 • 15-8 (5-5 ACC)

		Total	3-Ptr				ds							
0.0	Player	FG-FG/	FG-FGA	FT-FTA	Off	Def	Tot	PF	TP	Α	TO	Blk	Stl	Min
14	THOMAS, Elijah	3-5	0-0	0-2	2	7	9	4	6	2	1	7	0	25
24	SKARA, David	1-6	1-5	0-1	1	0	1	1	3	3	0	2	1	37
25	SIMMS, Aamir	3-5	2-4	0-0	1	2	3	4	8	1	1	2	1	25
02	REED, Marcquise	3-10	2-5	7-7	0	5	5	3	15	4	5	0	4	36
04	MITCHELL, Shelton	7-14	5-9	3-3	1	4	5	1	22	3	1	0	0	40
00	TRAPP, Clyde	0-2	0-2	0-0	0	3	3	1	0	0	3	0	0	11
05	TYSON, Hunter	2-3	1-2	0-0	0	1	1	1	5	0	1	0	0	11
15	NEWMAN III, John	0-1	0-1	0-0	0	0	0	1	0	0	0	0	0	8
35	WHITE, Javan	0-0	0-0	0-0	0	1	1	2	0	0	0	1	0	7
	Team				1	2	3							
	Totals	19-46	11-28	10-13	6	25	31	18	59	13	12	12	6	200

FG % 1st Half: 10-23 43.5% 2nd half: 9-23 39.1% Game: 19-46 41.3% 3FG % 1st Half: 7-17 41.2% 2nd half: 4-11 36.4% Game: 11-28 39.3% FT % 1st Half: 6-6 100.0 2nd half: 4-7 57.1% Game: 10-13 76.9%

Officials: Jamie Luckie, Raymie Styons, Clarence Armstrong Technical fouls: Virginia Tech-None. Clemson-None. Attendance: 9000

Score by periods	1st	2nd	Total
Virginia Tech	29	22	51
	2.2	20	

Last FG - VT 2nd-00:13, CU 2nd-01:07. Largest lead - VT by 5 1st-18:26, CU by 11 2nd-00:25. VT led for 03:19. CU led for 35:43. Game was tied for 00:51.

	In	Off	2nd	Fast	
Points	Paint	T/O	Chance	Break	Bench
VT	20	8	7	6	3
CU	14	11	5	0	5

Score tied - 1 time. Lead changed - 1 time.

### Virginia Tech 76 ● 19-5

Georgia Tech 68 • 11-14

			Total	3-Ptr		Re	bour	ıds							
0.0	Player		FG-FGA	FG-FGA	FT-FTA	Off	Def	Tot	PF	TP	Α	TO	Blk	Stl	Min
24	Kerry Blackshear Jr.	f	5-10	1-2	5-7	2	2	4	3	16	8	0	0	4	36
42	Ty Outlaw	f	6-12	6-12	2-3	0	3	3	1	20	1	0	3	1	38
03	Wabissa Bede	g	1-1	0-0	0-0	0	2	2	4	2	1	2	0	0	19
04	N. Alexander-Walker	g	5-12	3-7	3-3	0	1	1	2	16	7	2	0	2	34
13	Ahmed Hill	g	4-10	1-6	2-4	0	6	6	1	11	1	2	0	0	36
01	Isaiah Wilkins		3-6	2-3	1-1	4	2	6	3	9	2	1	0	0	28
14	P.J. Horne		1-2	0-0	0-0	1	0	1	2	2	0	2	0	0	9
	Team					1	2	3							
	Totals		25-53	13-30	13-18	8	18	26	16	76	20	9	3	7	200

FG % 1st Half: 9-26 34.6% 2nd half: 16-27 59.3% Game: 25-53 47.2% 3FG % 1st Half: 5-14 35.7% 2nd half: 8-16 50.0% Game: 13-30 43.3% FT % 1st Half: 4-7 57.1% 2nd half: 9-11 81.8% Game: 13-18 72.2%

Deadball Rebounds 3.1

Officials: A.J. Desai,Ted Valentine,Mike Eades Technical fouls: Georgia Tech-None. Virginia Tech-None. Attendance: 9275 2018-19 Men's Basketball. Round: 0. Georgia Tech vs Virginia Tech. Played at .

Score by periods	1st	2nd	Total
Georgia Tech	30	38	68
Virginia Tech	27	49	76
Last FG - GT 2nd-00:07, VT 2nd-00 Largest lead - GT by 5 2nd-18:22, GT led for 07:50. VT led for 30:47.	VT by		

| In Off 2nd Fast | Points | Paint | T/O | Chance | Break | Bench | End | Points | Paint | T/O | Paint | Paint

Score tied - 2 times. Lead changed - 4 times.



### MEN'S BASKETBALL



Official Basketball Box Score – Game Totals – Final Statistics
Virginia Tech vs Pitt
02/16/19 4:30 pm at Petersen Events Center (Pittsburgh, Pa.)



#### Virginia Tech 70 • (20-5, 9-4 ACC)

			Total	Total 3-Ptr Rebounds											
00	Player		FG-FGA	FG-FGA	FT-FTA	Off	Def	Tot	PF	TP	Α	TO	Blk	Stl	Min
24	Kerry Blackshear Jr.	f	8-9	3-3	10-11	6	3	9	4	29	3	3	0	0	39
42	Ty Outlaw	f	3-6	1-3	0-0	0	9	9	2	7	0	1	0	1	37
03	Wabissa Bede	g	1-4	0-2	0-2	0	1	1	3	2	7	3	1	2	33
04	N. Alexander-Walker	g	2-5	1-2	4-8	0	1	1	4	9	3	3	0	1	17
13	Ahmed Hill	g	4-11	2-6	4-5	0	4	4	4	14	0	3	0	1	33
01	Isaiah Wilkins		1-3	1-3	0-0	0	1	1	2	3	0	0	0	0	16
10	Jonathan Kabongo		2-3	2-2	0-0	0	2	2	3	6	1	0	0	1	13
14	P.J. Horne		0-0	0-0	0-0	0	0	0	2	0	0	1	0	0	12
	Team					0	0	0							
	Totals		21-41	10-21	18-26	6	21	27	24	70	14	14	1	6	200

#### Pitt 64 • (12-14,2-11 ACC)

			Total 3-Ptr Rebounds												
00	Player		FG-FGA	FG-FGA	FT-FTA	Off	Def	Tot	PF	TP	Α	TO	Blk	Stl	Min
15	Chukwuka,Kene	f	2-3	0-0	1-3	2	1	3	4	5	0	2	0	0	18
01	Johnson, Xavier	g	5-9	2-4	6-9	1	2	3	4	18	5	5	0	0	26
02	McGowens, Trey	g	4-6	2-4	0-2	0	2	2	3	10	2	2	0	2	36
05	Toney, Au'Diese	g	2-4	0-1	1-2	1	3	4	3	5	1	0	0	2	37
11	N'Dir,Sidy	g	2-9	0-5	8-9	1	5	6	2	12	3	2	1	3	38
03	Ellison,Malik		0-0	0-0	0-0	0	0	0	1	0	0	1	0	0	2
04	Wilson-Frame, Jared		3-8	1-6	0-0	1	2	3	1	7	0	2	0	0	23
13	Davis,Khameron		2-4	1-2	2-2	0	1	1	2	7	0	1	0	0	13
21	Brown, Terrell		0-0	0-0	0-0	0	0	0	2	0	0	0	1	0	7
	Team					0	2	2							
	Totals		20-43	6-22	18-27	6	18	24	22	64	11	15	2	7	200

FG % 1st Half: 8-20 40.0% 2nd half: 12-23 52.2% Game: 20-43 46.5% 3FG % 1st Half: 4-10 40.0% 2nd half: 2-12 16.7% Game: 6-22 27.3% FT % 1st Half: 6-7 85.7% 2nd half: 12-20 60.0% Game: 18-27 66.7%

Officials: Bill Covington, Jr., Mike Roberts, Jerry Heater Technical fouls: Virginia Tech-None. Pitt-None. Attendance: 10289

Score by periods	1st	2nd	Total
Virginia Tech	31	39	70
Pitt	26	38	64

Last FG - VT 2nd-02:13, UP 2nd-00:13. Largest lead - VT by 12 2nd-04:58, UP by 2 1st-17:48. VT led for 36:16. UP led for 01:41. Game was tied for 02:03.

	In	Off	2nd	Fast	
Points	Paint	T/O	Chance	Break	Benc
VT	16	10	12	2	9
UP	24	16	9	12	14

Score tied - 2 times. Lead changed - 5 times.

### Official Basketball Box Score -- Game Totals -- Final Statistics Virginia Tech vs Notre Dame 02/23/19 4:00 pm at Notre Dame, Ind. (Purcell Pavilion)



### Virginia Tech 67 • 21-6, 10-5 ACC

			Total	3-Ptr	Rebounds										
0.0	Player		FG-FGA	FG-FGA	FT-FTA	Off	Def	Tot	PF	TP	Α	TO	Blk	Stl	Min
24	Kerry Blackshear Jr.	f	7-12	1-2	7-10	4	10	14	3	22	3	3	0	0	33
42	Ty Outlaw	f	2-6	1-4	4-6	3	3	6	4	9	0	2	0	0	31
03	Wabissa Bede	g	2-7	0-3	2-2	1	7	8	2	6	3	2	0	3	35
04	N. Alexander-Walker	g	2-8	1-3	7-7	0	3	3	4	12	2	5	1	0	36
13	Ahmed Hill	g	3-12	1-4	1-2	1	3	4	3	8	0	0	0	0	38
01	Isaiah Wilkins		2-3	1-1	3-4	4	3	7	0	8	0	2	0	1	16
10	Jonathan Kabongo		0-1	0-1	0-0	0	0	0	1	0	0	0	0	1	2
14	P.J. Horne		1-3	0-0	0-0	3	0	3	1	2	0	1	1	0	9
	Team					2	2	4				1			
	Totals		19-52	5-18	24-31	18	31	49	18	67	8	16	2	5	200

FG % 1st Half: 10-26 38.5% 2nd half: 9-26 34.6% Game: 19-52 36.5% 3FG % 1st Half: 5-12 41.7% 2nd half: 0-6 0.0% Game: 5-18 27.8% FT % 1st Half: 5-6 83.3% 2nd half: 19-25 76.0% Game: 24-31 77.8%

### Notre Dame 59 • 13-14, 3-11 ACC

		Total 3-Ptr R				bour	ıds ˌ							
0.0	Player	FG-FGA	FG-FGA	FT-FTA	Off	Def	Tot	PF	TP	Α	TO	Blk	Stl	Min
33	John Mooney	5-10	0-1	2-2	3	7	10	4	12	0	3	0	2	25
03	Prentiss Hubb	1-8	0-5	0-0	1	1	2	3	2	7	1	0	1	37
05	D.J. Harvey	3-9	1-3	0-0	2	2	4	5	7	1	3	0	1	24
10	T.J. Gibbs	5-17	3-10	5-6	0	2	2	3	18	0	1	0	3	38
13	Nikola Djogo	0-2	0-1	0-0	0	1	1	4	0	0	0	0	0	17
11	Juwan Durham	1-1	0-0	4-4	0	2	2	2	6	0	1	1	1	16
14	Nate Laszewski	4-9	2-6	2-2	1	0	1	2	12	0	1	1	0	20
23	Dane Goodwin	0-2	0-0	2-2	1	3	4	2	2	1	0	0	1	23
	Team				1	0	1							
	Totals	19-58	6-26	15-16	9	18	27	25	59	9	10	2	9	200

FG % 1st Half: 6-25 24.0% 2nd half: 13-33 39.4% Game: 19-58 32.8% 3FG % 1st Half: 2-12 16.7% 2nd half: 4-14 28.6% Game: 6-26 23.1% FT % 1st Half: 9-9 100.0 2nd half: 6-7 85.7% Game: 15-16 93.8%

Deadball Rebounds 0

Officials: Joe Lindsay,AJ Desai,Tony Henderson Technical fouls: Virginia Tech-None. Notre Dame-None. Attendance: 8784

Score by periods	1st	2nd	Total
Virginia Tech	30	37	67
Notre Dame	23	36	59

Last FG - VT 2nd-01:01, ND 2nd-00:05. Largest lead - VT by 13 2nd-06:45, ND None. VT led for 38:23. ND led for 00:00. Game was tied for 01:37.



Score tied - 0 times. Lead changed - 0 times.

## Official Basketball Box Score - Game Totals -- Final Statistics Virginia vs Virginia Tech 02/18/19 7:00 pm at



#### Virginia 64 • 23-2

		Total 3-Ptr Rebounds													
0.0	Player	FG-	FGA	FG-FGA	FT-FTA	Off	Def	Tot	PF	TP	Α	TO	Blk	Stl	Min
33	Jack Salt	0	-0	0-0	1-2	0	1	1	4	1	0	0	0	0	13
00	Kihei Clark	0	-3	0-2	0-0	1	1	2	0	0	2	1	0	0	22
05	Kyle Guy	8-	-15	6-13	1-2	1	6	7	0	23	3	4	0	2	37
11	Ty Jerome	6-	-10	3-6	1-1	0	3	3	2	16	6	2	0	1	39
12	De'Andre Hunter	4	-9	0-1	2-3	2	2	4	2	10	0	1	1	1	26
02	Braxton Key	2	-5	2-4	0-0	0	3	3	3	6	2	2	1	0	28
25	Mamadi Diakite	3	-8	0-1	2-4	2	4	6	3	8	1	2	2	1	30
30	Jay Huff	0	-0	0-0	0-0	0	1	1	1	0	0	1	0	0	5
	Team					4	0	4							
	Totals	23	-50	11-27	7-12	10	21	31	15	64	14	13	4	5	200

#### Virginia Tech 58 • 20-6

			Total	3-Ptr		Rel	bour	ıds į							
0.0	Player		FG-FGA	FG-FGA	FT-FTA	Off	Def	Tot	PF	TP	Α	TO	Blk	Stl	Min
24	Kerry Blackshear Jr.	f	10-14	1-4	2-3	5	8	13	2	23	0	3	0	2	40
42	Ty Outlaw	f	1-7	1-6	0-0	5	0	5	3	3	0	1	1	0	40
03	Wabissa Bede	g	0-4	0-3	0-0	0	1	1	3	0	3	0	0	0	19
04	N. Alexander-Walker	g	4-14	0-6	3-6	1	0	1	1	11	4	2	1	3	40
13	Ahmed Hill	g	6-17	1-9	3-3	0	5	5	1	16	2	2	0	3	40
01	Isaiah Wilkins		1-1	0-0	0-0	0	0	0	0	2	0	0	0	1	7
10	Jonathan Kabongo		1-1	0-0	1-1	0	1	1	1	3	0	0	0	0	9
14	P.J. Horne		0-0	0-0	0-0	0	0	0	1	0	0	0	0	0	5
	Team					2	0	2							
	Totals		23-58	3-28	9-13	13	15	28	12	58	9	8	2	9	200

FG % 1st Half: 13-28 46.4% 2nd half: 10-30 33.3% Game: 23-58 39.7% 3FG % 1st Half: 2-13 15.4% 2nd half: 1-15 6.7% Game: 3-28 10.7% FT % 1st Half: 1-2 50.0% 2nd half: 8-11 72.7% Game: 9-13 69.2%

Officials: Doug Sermons, Mike Stephens, Bert Smith Technical fouls: Virginia-None. Virginia Tech-None.

Attendance: 9275 2018-19 Men's Basketball. Round: 0. Virginia vs Virginia Tech. Played at .

Score by periods			
Virginia         32         32         64           Virginia Tech         29         29         58   Last FG - UVA 2nd-00:57, VT 2nd-00:03.			
Virginia Tech	29	29	58

Score tied - 8 times. Lead changed - 1 time



### Official Basketball Box Score -- Game Totals -- Final Statistics Duke vs Virginia Tech 02/26/19 12:00 am at



### Duke 72 • 23-4

			Total	3-Ptr		. Re	bour	ıds į							
0.0	Player	F	G-FGA	FG-FGA	FT-FTA	Off	Def	Tot	PF	TP	Α	TO	Blk	Stl	Min
02	Cam Reddish	Ŧ	6-13	3-6	2-2	2	4	6	4	17	1	5	0	0	35
05	RJ Barrett	-	8-15	1-6	4-7	0	4	4	4	21	5	1	0	0	36
12	Javin DeLaurier	-	0-0	0-0	1-2	1	3	4	3	1	0	1	3	0	26
03	Tre Jones	,	3-9	1-4	2-2	1	5	6	2	9	5	3	0	0	40
15	Alex O'Connell	,	2-2	2-2	0-0	0	2	2	0	6	0	0	0	0	20
13	Joey Baker		0-1	0-0	0-0	0	0	0	0	0	0	0	0	0	1
14	Jordan Goldwire		0-0	0-0	0-0	0	0	0	0	0	0	0	0	0	1
20	Marques Bolden		4-5	0-0	6-6	1	1	2	4	14	0	0	1	0	25
41	Jack White		2-5	0-3	0-0	2	3	5	3	4	0	2	0	1	16
	Team					0	0	0							
	Totals	T:	25-50	7-21	15-19	7	22	29	20	72	11	12	4	1	200

FG % 1st Half: 12-26 46.2% 2nd half: 13-24 54.2% Game: 25-50 50.0% 3FG % 1st Half: 4-12 33.3% 2nd half: 3-9 33.3% Game: 7-21 33.3% FT % 1st Half: 6-6 100.0 2nd half: 9-13 69.2% Game: 15-19 78.9%

### Virginia Tech 77 • 22-6

			Total	3-Ptr		Re	bour	ıds							
0.0	Player		FG-FGA	FG-FGA	FT-FTA	Off	Def	Tot	PF	TP	Α	TO	Blk	Stl	Min
24	Kerry Blackshear Jr.	f	7-11	0-2	9-11	5	5	10	3	23	0	2	0	0	40
42	Ty Outlaw	f	4-8	3-7	0-0	0	2	2	4	11	1	0	0	0	28
03	Wabissa Bede	g	2-7	2-5	2-2	0	2	2	2	8	2	1	0	1	32
04	N. Alexander-Walker	g	3-10	1-5	6-8	0	5	5	1	13	6	1	1	4	40
13	Ahmed Hill	g	5-10	2-6	5-6	0	4	4	3	17	3	0	0	0	37
01	Isaiah Wilkins		2-4	0-1	0-0	0	1	1	1	4	0	0	0	1	17
10	Jonathan Kabongo		0-0	0-0	0-0	0	1	1	0	0	0	0	0	0	1
14	P.J. Horne		0-0	0-0	1-2	1	0	1	1	1	0	1	0	0	5
	Team					1	1	2				1			
	Totals		23-50	8-26	23-29	7	21	28	15	77	12	6	1	6	200

FG % 1st Half: 13-26 50.0% 2nd half: 10-24 41.7% Game: 23-50 46.0% 3FG % 1st Half: 4-12 33.3% 2nd half: 4-14 28.6% Game: 8-26 30.8% FT % 1st Half: 7-10 70.0% 2nd half: 16-19 84.2% Game: 23-29 79.3%

Officials: Kipp Kissinger,Keith Kimble,Jeffrey Anderson Technical fouls: Duke-None. Virginia Tech-None. Attendance: 9275 2018-19 Men's Basketball. Round: 0. Duke vs Virginia Tech. Played at .

Score by periods	1st	2nd	Total
Duke	34	38	72
Virginia Tech	37	40	77

Last FG - Duke 2nd-00:12, VT 2nd-01:28. Largest lead - Duke by 1 1st-18:29, VT by 7 2nd-04:30. Duke led for 02:39. VT led for 35:45. Game was tied for 01:36.

Off 2nd Fast T/O Chance Break Bench 6 11 5 18 13 9 9 5

Score tied - 3 times. Lead changed - 14 times.



## MEN'S BASKETBALL



Official Basketball Box Score – Game Totals – Final Statistics Virginia Tech vs Florida State 03/05/19 7:00pm at the Tucker Center - Tallahassee, Florida



#### Virginia Tech 64 • 22-7, 11-6 ACC

	-		Total	3-Ptr		Re	boun	ds							
00	Player		FG-FGA	FG-FGA	FT-FTA	Off	Def	Tot	PF	TP	Α	TO	Blk	Stl	Min
24	Kerry Blackshear Jr.	f	2-6	1-2	4-4	3	2	5	5	9	4	4	0	0	23
42	Ty Outlaw	f	3-7	3-7	1-3	0	6	6	2	10	0	0	0	0	44
03	Wabissa Bede	g	3-8	0-4	0-0	0	8	8	2	6	3	0	0	1	41
04	N. Alexander-Walker	g	7-17	1-6	4-4	0	3	3	3	19	3	4	0	0	43
13	Ahmed Hill	g	6-12	3-6	3-4	2	7	9	5	18	0	4	0	1	40
01	Isaiah Wilkins		0-0	0-0	0-0	1	2	3	1	0	0	0	0	1	12
14	P.J. Horne		1-3	0-2	0-0	1	2	3	3	2	1	2	0	0	22
	Team					0	0	0							
	Totals		22-53	8-27	12-15	7	30	37	21	64	11	14	0	3	225

FG % 1st Half: 13-28 46.4% 2nd half: 8-18 44.4% OT: 1-7 14.3% Game: 22-53 41.5% Deadball 3FG % 1st Half: 5-12 41.7% 2nd half: 3-12 55.0% OT: 0-3 0.0% Game: 8-27 29.6% Rebounds FT% 1st Half: 2-2 100.0 2nd half: 9-11 81.8% OT: 1-2 50.0% Game: 12-15 80.0% 2

### Florida State 73 • 24-6, 12-5 ACC

			Total	3-Ptr		Rel	bour	ıds							
0.0	Player		FG-FGA	FG-FGA	FT-FTA	Off	Def	Tot	PF	TP	Α	TO	Blk	Stl	Min
00	Cofer, Phil	f	4-9	2-5	1-2	1	2	3	1	11	0	1	0	0	36
21	Koumadje, Christ	С	0-0	0-0	0-0	0	0	0	3	0	0	0	0	0	7
05	Savoy, PJ	g	2-4	2-4	0-0	0	0	0	0	6	0	0	0	0	10
11	Nichols, David	g	2-7	1-6	0-0	0	2	2	2	5	2	0	0	0	26
14	Mann, Terance	g	4-10	2-7	4-4	1	5	6	2	14	4	1	0	2	40-
01	Gray, RaiQuan		1-1	0-0	0-0	2	3	5	0	2	0	1	0	0	8
03	Forrest, Trent		1-5	0-1	5-5	0	3	3	2	7	4	2	0	1	27
23	Walker, MJ		4-8	3-7	0-0	1	2	3	3	11	0	1	0	1	27
24	Vassell, Devin		0-1	0-1	0-0	0	0	0	1	0	0	0	1	0	6
25	Kabengele, Mfiondu		4-13	0-5	9-11	3	6	9	1	17	2	1	0	2	38
	Team					0	1	1							
	Totals		22-58	10-36	19-22	8	24	32	15	73	12	7	1	6	225

FG % 1st Half: 7-26 26.9% 2nd half: 13-26 50.0% OT: 2-6 33.3% Game: 22-58 37.9% Deadball SFT % 1st Half: 3-16 18.8% 2nd half: 6-17 35.3% OT: 1-3 33.3% Game: 10-36 27.8% Rebounds FT % 1st Half: 2-3 66.7% 2nd half: 10-11 90.9% OT: 7-8 87.5% Game: 19-22 86.4% 1.1

Officials: Roger Ayers, Bert Smith, Doug Sirmons Technical fouls: Virginia Tech-None. Florida State-None. Attendance: 10611 Fouled out for VT: #24-Blackshear at 2:46 (2nd) Fouled out for VT: #13-Hill at 0:21 (0T)

Score by periods	1st	2nd	OT	Total
Virginia Tech	33	28	3	64
Florida State	19	42	12	73

Last FG - VT OT-00:41, FSU OT-01:10. Largest lead - VT by 14 1st-04:39, FSU by 9 OT-00:21. VT led for 26:12. FSU led for 14:59. Game was tied for 03:49.

FSU 18 21 9 2 37	Points Paint T/O Chance Br VT 20 8 12 FSU 18 21 9	eak Bench 0 2 2 37
------------------	---	--------------------------



## Official Basketball Box Score -- Game Totals -- Final Statistics Miami (FL) vs Virginia Tech 03/08/19 7:00 pm at



#### Miami (FL) 70 • 13-17

			Total	3-Ptr		Rel	oun	ıds							
00	Player		FG-FGA	FG-FGA	FT-FTA	Off	Def	Tot	PF	TP	Α	TO	Blk	Stl	Min
15	Ebuka Izundu	С	8-8	0-0	0-0	2	2	4	3	16	3	2	2	0	25
00	Chris Lykes	g	5-15	2-10	4-4	0	3	3	2	16	9	2	0	3	38
01	DJ Vasiljevic	g	4-14	0-8	1-1	3	3	6	0	9	0	0	0	1	32
03	Anthony Lawrence	g	5-12	2-5	3-4	0	11	11	1	15	3	1	0	0	32
05	Zach Johnson	g	5-7	2-3	2-5	0	0	0	2	14	2	2	1	0	29
02	Willie Herenton		0-1	0-1	0-0	0	0	0	0	0	0	0	0	0	3
13	Anthony Mack		0-1	0-1	0-0	0	0	0	2	0	0	0	1	1	18
21	Sam Waardenburg		0-1	0-1	0-0	1	4	5	3	0	0	1	0	0	23
	Team					0	1	1							
	Totals		27-59	6-29	10-14	6	24	30	13	70	17	8	4	5	200

FG % 1st Half: 13-27 48.1% 2nd half: 14-32 43.8% Game: 27-59 45.8% 3FG % 1st Half: 2-13 15.4% 2nd half: 4-16 25.0% Game: 6-29 20.7% FT % 1st Half: 3-5 60.0% 2nd half: 7-9 77.8% Game: 10-14 71.4%

### Virginia Tech 84 • 23-7

		Total	3-Ptr		Rei	ooun	ıds							
0.0	Player	FG-FGA	FG-FGA	FT-FTA	Off	Def	Tot	PF	TP	Α	TO	Blk	Stl	Min
24	Kerry Blackshear Jr. f	4-15	0-3	0-0	2	6	8	1	8	7	1	0	0	31
42	Ty Outlaw f	5-10	5-9	4-5	0	4	4	3	19	2	0	0	0	31
04	N. Alexander-Walker g	6-14	3-5	6-6	1	9	10	2	21	8	3	0	0	39
05	Justin Robinson g	0-0	0-0	0-0	0	0	0	0	0	0	0	0	0	0+
13	Ahmed Hill g	6-8	5-5	0-0	0	5	5	2	17	0	1	0	0	39
01	Isaiah Wilkins	5-7	1-3	0-0	2	0	2	1	11	0	2	0	0	20
03	Wabissa Bede	3-4	0-1	0-0	0	0	0	2	6	2	0	0	2	25
10	Jonathan Kabongo	0-0	0-0	0-0	0	0	0	0	0	0	0	0	0	5
11	Brendan Palmer	0-0	0-0	0-0	0	0	0	0	0	0	0	0	0	1
14	P.J. Horne	0-1	0-0	2-2	0	1	1	2	2	0	1	0	0	9
	Team				1	2	3							
	Totals	29-59	14-26	12-13	6	27	33	13	84	19	R	0	2	200

FG % 1st Half: 17-34 50.0% 2nd half: 12-25 48.0% Game: 29-59 49.2% Game i 14-26 53.8% FT % 1st Half: 2-1 100.0 2nd half: 10-11 90.9% Game: 14-26 53.8% Game: 12-13 92.3%

Officials: Tony Henderson,Ted Valentine,Brian Dorsey Technical fouls: Miami (FL)-None. Virginia Tech-None.

Attendance: 9275 2018-19 Men's Basketball. Round: 0. Miami (FL) vs Virginia Tech. Played at .

Score by periods	1st	2nd	Total		In	Off	2nd	Fast	
Miami (FL)	31	39	70	Points	Paint	T/O	Chance	Break	Be
Virginia Tech	45	39	84	UM VT	40 30	18	4	11	1

Last FG - UM 2nd-00:42, VT 2nd-00:16. Largest lead - UM by 8 1st-14:12, VT by 21 2nd-12:37. UM led for 07:44. VT led for 31:21. Game was tied for 00:38.

Score tied - 1 time. Lead changed - 3 times.