R

2019 Virginia Tech Softball Game Notes

#ThisIsHome

Feb. 22-24 | USF-Rawlings Invitational USF Softball Stadium | Tampa, Fla.

INFORMATION

Virginia Tech	
Hokies	
Record All-Time Series	,
Head Coach	
Record (Years)	9-0 (1st)
Georgia State	The second se

Panthers



Record	1-9, 0-0 Sun Belt
All-Time Series	Hokies lead 5-4
Head Coach	Roger Kincaid
Record (Years)	

--/[RV] Texas State

Bobcats

Record	5-5, 0-0 Sun Belt
All-Time Series	First meeting
Head Coach	Ricci Woodard
Record (Years)	646-400-1(19th)

USF **Bulls**



	TM
Record	4-6, 0-0 American
All-Time Series	Bulls lead 3-2
Head Coach	Ken Eriksen
Record (Years)	938-489-1 (23rd)

HONORS

• After throwing two no-hitters this past weeekend, pitcher Keely Rochard was honored nationally by two organizations and the league office. (More on page 3)

 Outfielder Darby Trull was named College Sports Madness ACC Player of the Week.

PROJECTED LINEUP

#	Name	BA	н	R	RBI	HR
9	Al Velazquez (RF)	.467	14	11	4	0
4	Darby Trull (CF)	.550	11	9	8	1
20	Sierra Walton (DP)	.263	5	0	7	0
13	Caitlyn Nolan (SS)	.467	14	10	12	2
14	Emma Strouth (LF)	.548	17	10	14	1
6	Lauren Duff (C)	.375	9	5	4	0
8	Kelsey Bennett (3B)	.360	9	3	4	1
2	Jayme Bailey (1B)	.357	5	6	1	0
29	Maddi Banks (2B)	.368	7	4	3	1
		ERA	IP	Κ	BB	WL
25	Carrie Eberle (P)	1.35	26.0	19	7	4-0

BASE TO BASE

• The new era of Virginia Tech is off to a hot start, as first-year coach Pete D'Amour has led the team to a 9-0 record, winning two tournaments in Charleston, South Carolina.

• The 9-0 start is tied for the second-best in school history. The top mark of 10-0 was set in 2006, and that team ended up making an NCAA Regional (Knoxville).

• This weekend will be Tech's first time in the Sunshine State, taking on two teams from the Sun Belt and one from the American.

• The Hokies will face their second opponent that is receiving votes in the USA Softball Top 25 Poll, taking on --/[RV] Texas State. Tech beat then-receiving votes Wichita State 11-3 in the season opener in five innings.

 Speaking of receiving votes, Tech is now garnering votes in both major polls, the NFCA and USA Softball Top 25. It was receiving votes in USA Softball's in the preseason, but just entered the NCFA's this week.

NUMBER TO KNOW



• Tech is No. 1 in the country in batting average, owning a .428 clip. Last season, it posted a mark of .242. That's a difference of .186, respectively.

WHO TO WATCH



 Rochard is No. 3 in the country in total strikeouts, racking up 52 Ks in 31.0 innings of work in the circle.

LAST TIME OUT

• Tech saw Keely Rochard dice up her first seven-inning no-hitter against host Charleston Southern and post her fifth shutout of the season, which is the top mark in the nation. • But there was more to the story line, as Tech got it done at the plate, getting at least 10 hits in every game for a total of 56 hits, including 15 extra-base hits.

 Tech's defense also shined, too, only making one error with 171 putouts and 56 assists.

2019 Schedule

FEBRUAR			
8	VS/[RV] WICHITA STATE ¹	CHARLESTON, S.C.	W, 11-3 [5]
o 8	VS/[RV] WICHITA STATE	CHARLESTON, S.C.	W, 11-5 [5] W, 6-0
9	vs. Purdue ¹	CHARLESTON, S.C.	W, 0-0 W, 7-4
9	AT COLLEGE OF CHARLESTON ¹	CHARLESTON, S.C.	W, 13-0 [5]
10	VS. PURDUE ¹	CHARLESTON, S.C.	W, 15-0 [5] W, 5-0
16	vs. Detroit Mercy ²	CHARLESTON, S.C.	W, 13-0 [5]
16	AT CHARLESTON SOUTHERN ²	CHARLESTON, S.C.	W, 13-0 [5] W, 4-0
17	vs. ETSU ²	CHARLESTON, S.C.	W, 4-0 W, 8-3
17	AT CHARLESTON SOUTHERN ²	CHARLESTON, S.C.	W, 10-0
22	vs/[RV] Texas State ³	TAMPA, FLA.	12:30 р.м.
22	AT USF ³	TAMPA, FLA.	12.30 P.M. 3 P.M.
22	VS. GEORGIA STATE ³	TAMPA, FLA. TAMPA, FLA.	5 р.м. 10 а.м.
23 23	vs/[RV] Texas State ³		12:30 р.м.
25 24	VS/[RV] TEXAS STATE ³	Tampa, Fla. Tampa, Fla.	
24 27	AT RADFORD	RADFORD, VA.	9 A.M.
	AT RADFORD	KADFORD, VA.	6 р.м.
MARCH	AT No. 8/9 Georgia ⁴	Athens, Ga.	б р.м.
2	vs. UAB ⁴	ATHENS, GA.	О Р.М. 1 Р.М.
2	AT No. 8/9 Georgia ⁴	ATHENS, GA.	3:30 р.м.
2	vs. UAB ⁴	ATHENS, GA.	10:30 р.м.
5 8	GEORGIA TECH*		
8 9		BLACKSBURG, VA.	6 р.м.
-	GEORGIA TECH*	BLACKSBURG, VA.	2 P.M.
10	GEORGIA TECH*	BLACKSBURG, VA.	1 p.m.
15	AT [RV]/ NC STATE*	RALEIGH, N.C.	б Р.М. Элин
16	AT [RV]/ NC STATE*	RALEIGH, N.C.	2 p.m.
17	AT [RV]/ NC STATE*	RALEIGH, N.C.	NOON
19	BINGHAMTON (DH)	BLACKSBURG, VA.	4&бр.м.
20	LIPSCOMB	BLACKSBURG, VA.	б Р.М.
22	AT PITT*	PITTSBURGH, PA.	5 p.m.
23	AT PITT*	PITTSBURGH, PA.	4 p.m.
24	AT PITT*	PITTSBURGH, PA.	NOON
27	RADFORD	BLACKSBURG, VA.	б р.м.
29	LOUISVILLE*	BLACKSBURG, VA.	6 р.м.
30	LOUISVILLE*	BLACKSBURG, VA.	2 р.м.
31	LOUISVILLE*	Blacksburg, Va.	1 р.м.
	D *		
5	AT DUKE*	DURHAM, N.C.	5 p.m.
6	AT DUKE*	DURHAM, N.C.	1 p.m.
7	AT DUKE*	DURHAM, N.C.	1 p.m.
10	No. 18/18 JMU (DH)	BLACKSBURG, VA.	4&бр.м.
12	VIRGINIA*	BLACKSBURG, VA.	6 р.м.
13	VIRGINIA*	BLACKSBURG, VA.	2 р.м.
14	VIRGINIA*	BLACKSBURG, VA.	1 P.M.
17	AT CHARLOTTE (DH)	CHARLOTTE, N.C.	4 & б р.м.
19	[RV/RV] UNC* (DH)	BLACKSBURG, VA.	4 & б р.м.
20	[RV/RV] UNC*	BLACKSBURG, VA.	1 p.m.
26	AT BOSTON COLLEGE*	CHESTNUT HILL, MASS.	б р.м.
27	AT BOSTON COLLEGE*	CHESTNUT HILL, MASS.	1 p.m.
28	AT BOSTON COLLEGE*	CHESTNUT HILL, MASS.	NOON
30	LONGWOOD (DH)	Blacksburg, Va.	4 & б р.м.
MAY			
4	WESTERN CAROLINA (DH)		NOON & 2 P.M.
8-11	ACC TOURNAMENT	Tallahassee, Fla.	TBA
Cans - uorral			

CAPS = HOME | AT = ROAD | VS. = NEUTRAL SITE | * = ACC CONFERENCE GAME | DH = DOUBLEHEADER

1 COUGAR CLASSIC | 2 WINGATE BY WYNDHAM INVITE | 3 USF-RAWLINGS INVITATIONAL | 4 BULLDOG CLASSIC

RANKINGS = USA TODAY/NFCA COACHES' POLL / ESPN.COM/USA SOFTBALL TOP 25

VIRGINIA TECH CONTACT

Lance Dozier Assistant Director, Strategic Communications Phone: (507) 993-1898 Email: lance17@vt.edu





NFCA Week 2 Top 25 Poll

Feb. 19 | Opponents in italics

Теа	m (1st place)	Record	Points	Last
1	Florida State (29)	11-0	793	1
2	UCLA (2)	9-0	767	2
3	Florida	11-0	721	4
4	Oklahoma	9-1	708	3
5	Washington (1)	8-1	676	5
6	Alabama	10-0	614	7
7	Tennessee	8-2	561	6
8	Georgia	9-1	544	10
9	LSU	9-2	536	8
10	Louisiana	11-0	511	13
11	Texas	7-1	485	11
12	Arkansas	8-1	461	12
13	Arizona State	8-1	404	14
14	Arizona	6-4	393	9
15	South Carolina	7-2	366	15
16	Kentucky	6-5	269	18
17	Oregon	7-2	242	19
18	JMU	3-2	227	23
19	Indiana	9-0	209	24
20	Oklahoma State	7-3	176	20
21	Baylor	7-4	144	16
22	Auburn	7-3	120	21
23	Texas Tech	10-0	89	RV
24	Minnesota	4-3	57	RV
25	Illinois	7-2	52	RV

Receiving Votes: Michigan (44), Texas A&M (44), Oregon State (35), Mississippi State (26), Louisiana Tech (23), North Carolina (23), Notre Dame (12), Northwestern (10), Ohio State (10), Boise State (9), Loyola Marymount (7), Nebraska (6), Ole Miss (6), Liberty (4), Missouri (4), NC State (4), New Mexico State (3), Southern Illinois (2), Virginia Tech (2), California (1)

USA Softball Week 2 Top 25 Poll

Feb. 19 | Opponents in italics

Tear	n (1st place)	Record	Points	Last
1	Florida State (12)	11-0	492	2
2	UCLA (8)	9-0	487	1
3	Florida	11-0	465	4
4	Oklahoma	9-1	434	3
5	Washington	8-1	415	5
6	Alabama	10-0	405	8
7	LSU	9-2	359	7
8	Tennessee	8-2	345	6
9	Georgia	9-1	333	T-9
10	Texas	7-1	307	12
11	Louisana	11-0	303	13
12	Arkansas	8-1	296	11
13	Arizona	6-4	247	T-9
14	South Carolina	7-2	228	14
15	Arizona State	8-2	201	16
16	Oklahoma State	7-3	164	17
17	Oregon	7-2	144	22
18	JMU	3-2	124	25
19	Indiana	9-0	103	RV
20	Kentucky	6-5	98	21
21	Auburn	7-3	90	20
22	Baylor	7-4	87	18
23	Texas A&M	8-3	67	19
24	Illinios	7-2	47	RV
25	Texas Tech	10-0	39	

Receiving Votes: Virginia Tech (38), Michigan (33), Oregon State (32), North Carolina (26), Northwestern (20), Ole Miss (18), *Texas State (10)*, Mississippi State (9), Ohio State (8), Minnesota (7), Wisconsin (6), Cal State Fullerton (5), Notre Dame (5), Coastal Carolina (4), Missouri (4), New Mexico State (3), California (2), Nebraska (2)

QUICK FACTS	
University Name	Virginia Tech
Location	Blacksburg, Va.
Founded	
Enrollment	
President	Dr. Timothy Sands
Director of Athletics	Whit Babcock
Nickname	Hokies
Mascot	Hokie Bird
Colors Chicago Maroon	and Burnt Orange
Affilliation	NCAA Division I
Conference	Atlantic Coast

2018 INFORMATION, 2019 PREVIEW	
Overall Record	23-30
ACC Record	7-14 (10th)
Starters Returning	6
Letterwinners Returning/Lost.	13/10
Newcomers	9
Home Field	Tech Softball Park
Capacity	

Key Information

No.	Name	Pos.	Ht.	Yr.	Hometown/High School/Last School
00	Jada Crittendon	OF	5-1	R-Fr.	Norfolk, Va. / Granby
2	Jayme Bailey	U	5-5	Fr.	Scott Depot, W.Va. / Hurricane
3	Keely Rochard	Р	5-8	So.	Williamsburg, Va. / Warhill
4	Darby Trull	OF	5-3	So.	Fort Mill, S.C. / Nation Ford
5	Dani Hugney	IF	5-4	Jr.	Fairfax Station, Va. / Robinson Secondary School
6	Lauren Duff	С	5-8	Sr.	Chesapeake, Va. / Hickory
7	Keara Napoli	Р	5-6	So.	Alpharetta, Ga. / Cambridge / Georgia
8	Kelsey Bennett	IF	5-5	Fr.	Jefferson, Ga. / Buford
9	Al Velazquez	OF	5-5	So.	Aurora, Colo. / Chanhassen / Minnesota
10	Olivia Lattin	IF	5-6	Sr.	Kingston, N.Y. / Kingston
11	Cana Davis	OF	5-9	So.	Harrisonburg, Va. / Turner Ashby
12	Hannah Jones	IF	5-6	Jr.	Orange, Va. / Orange County
13	Caitlyn Nolan	IF	5-7	Sr.	Bennettsville, S.C. / Marlboro County
14	Emma Strouth	OF	5-7	Sr.	Julian, N.C. / Southeast Guilford
16	Meredith Slaw	IF	5-11	Fr.	Warsaw, Va. / Rappahannock
18	Mackenzie Lawter	С	5-5	So.	South Boston, Va. / Halifax County
19	Kinsey Johnson	OF	5-9	Sr.	Highland, Md. / River Hill
20	Sierra Walton	C/IF	5-7	Sr.	Des Moines, Iowa / Dowling Catholic/Indian Hills CC
21	Stacy Kalt	U	5-6	Fr.	Fallon, Nev. / Churchill
22	Mara Strum	Р	6-1	Fr.	Vinton, Va. / William Byrd
25	Carrie Eberle	Р	6-0	Jr.	Charlotte, N.C. / Charlotte Catholic
28	Grace Chavez	С	5-9	Fr.	Las Vegas, Nev. / West Career and Technical Academy
29	Maddi Banks	U	5-6	Fr.	Bettendorf, Iowa / Bettendorf
31	Kayleigh Addington	С	5-7	So.	Lexington, Va. / Rockbridge

Softball Staff:

Head Coach: Pete D'Amour (First season) Assistant Coach: Kirin Kumar (First season) Assistant Coach: Doug Gillis (First season) Volunteer Assistant Coach: Matt Guemmer (First season) Coordinator of Player Development: Sami Fagan (First season) Director of Operations: Whitney Davis Showalter (Fifth season) Recruiting Assistant: Lexi Denny (Second season) **Pronunciations:** Jada Crittendon: Jay-duh Jayme Bailey: JAY-me Keely Rochard: KEY-lee row-SHARD Dani Hugney: HUGH-gknee Keara Napoli: Key-ruh

Cana Davis: KAY-nuh

Emma Strouth: StrOWth

Sierra Walton: See-AIR-uh

Mara Strum: Mare-uh

Carrie Eberle: Eb-er-lee Pete D'Amour: Duh-More

Kirin Kumar: Kier-in

Matt Guemmer: Gim-mer



ACC Standings

	Team	Overall	ACC	Pct.
1.	No. 1/1 Florida State	12-0	0-0	1.00
	[RV/RV] Virginia Tech	9-0	0-0	1.00
3.	[RV/RV] North Carolina	5-3	0-0	.625
4.	Georgia Tech	5-4	0-0	.556
	Duke	5-5	0-0	.500
6.	Louisville	4-5	0-0	.444
	Virginia	4-5	0-0	.444
	[RV/RV] Notre Dame	4-6	0-0	.400
9.	[RV]/ NC State	3-6	0-0	.333
10.	Boston College	2-6	0-0	.250
11.	Syracuse	2-6	0-0	.250
12.	Pitt	1-8	0-0	.111

Preseason ACC Coaches' Poll

1. Florida State (121 points, 11 first-place votes)

- 2. Notre Dame (102 points)
- 3. North Carolina (95 points)
- 4. Pitt (88 points)
- 5. Louisville (75 points)
- 6. Duke (69 points)
- 7. Georgia Tech (55 points)
- 8. Syracuse (51 points)

9. Boston College (47 points) 10. Virginia Tech (41 points, 1 first-place vote)

11. NC State (29 points)

12. Virginia (19 points)

ACC Preseason All-Conference

Raine Wilson, JR, IF, Duke Carsyn Gordon, SR, IF, Florida State Sydney Sherrill, SO, IF, Florida State Sidney Melton, SR, IF, Louisville Olivia Gray, SR, IF, Pitt Zoe Casas, SR, OF Florida State Kiani Ramsey, SR, OF, North Carolina Bryce Holmgren, SR, OF, Syracuse Abby Sweet, SO, OF, Notre Dame Meghan King, SR, P, Florida State Brittany Pickett, JR, P, North Carolina Alexa Romero, JR, P, Syracuse **Carrie Eberle, JR, P, Virginia Tech** Anna Shelnutt, JR, C, Florida State Megan Hensley, SR, DP, Louisville

GREENSBORO, N.C. – Reigning national champion Florida State leads all ACC teams with five selections to the inaugural Preseason All-ACC Softball Team and has been chosen as the 2019 ACC softball preseason favorite in a vote of the league's 12 head coaches.

The Seminoles have won five straight ACC Softball Championships, and received all 11 possible first-place votes, as coaches were not allowed to vote for their own teams.

Louisville, North Carolina and Syracuse have two representatives each on the preseason team, with Duke, Notre Dame, Pitt and Virginia Tech earning one selection each.

The preseason squad includes nine members named 2018 First Team All-ACC, and five named Second Team All-ACC last year.

THE BEST IN THE LAND

• After racking up 115 hits in a span of nine games at two tournaments in Charleston, South Carolina, the Hokies find themselves as the best team at the plate this season.

• They are one of only four teams in the country to own a batting average over .385.

School	Games	At-bats	Hits	BA
Virginia Tech (ACC)	9	269	115	.428
Grambling (SWAC)	6	142	60	.423
UCLA (Pac-12)	9	236	91	.386
Oklahoma (Big 12)	10	265	102	.385

ROCHARD MAKES HISTORY

• Sophomore Keely Rochard was on her A-game in the circle last weekend, facing 38 batters and not surrendering a hit and only allowing three walks to Detroit Mercy and Charleston Southern.

Her two no-hitters made her the third player in school history to have consecutive no-nos, joining Clarisa Crowell (1999) and Ashlee Dobbe (2000).
She also became the first player since 2000 to accomplish the feat and only the sixth Hokie to

post two or more no-hitters, as well as the first no-hitter since Feb. 24, 2017, when Aysha Richardson did it against Seton Hall in five innings.

Name	No-nos	Ex. Inn.	7 IP	5/6 IP vs.	P5
Anglea Tincher (05-08)	14	2	9	3	5
Ashlee Dobbe (99-02)	8	0	5	2	2
Clarissa Crowell (99-02)	4	0	4	0	1
Kelly Heinz (13-15)	3	0	0	3	0
Katie Maynard (03-06)	2	1	1	0	0
Keely Rochard (18-19)	2	0	1	1	0

BEST STARTS IN SCHOOL HISTORY

With the Hokies starting the season 9-0 after winning two tourney in Charleston, they tie the second-best start in school history and have a chance to claim it outright this weekend.
Below is the best starts in school history and how those teams ended up.

Year	Start	Overall Record	Postseason
2006	10-0	39-22 (12-8 ACC)	Regionals (Knoxville)
2019	9-0	9-0 (0-0 ACC)	
2015	9-0	34-23 (9-14 ACC)	Regionals (Knoxville)
2012	7-0	43-21 (12-8 ACC)	Regionals (Knoxville)

THE FEW, THE PROUD

• Only 10 Division I softball teams can boast that they have yet to lose, including the Hokies.

• The 10 schools include Alabama, Florida, Florida State, Grambling, Indiana, Louisiana, Loyola Chicago, Texas Tech, UCLA and Virginia Tech.

MARGIN OF VICTORY

• In Tech's 13-0 victory over College of Charleston on Feb. 9, the 13-run differential tied the sixthbest scoring margin in a win in school history.

• The Hokies followed it up a week later, beating Detroit Mercy by the same score, 13-0, on Feb. 16.

Opponent	Date	Score	Location
Florida A&M	Feb. 9, 2019	19-1 (18)	Gulf Shores, Ala.
Seton Hall	Feb. 21, 2015	18-0 (18)	Greenville, N.C.
St. Louis	Feb. 28, 1998	19-3 (16)	Atlanta, Ga.
Virginia	April 30, 2016	15-0 (15)	Blacksburg, Va.
Radford	March 30, 2002	15-0 (15)	Blacksburg, Va.
Detroit Mercy	Feb. 16, 2019	13-0 (13)	Charleston, S.C.
Col. of Charleston	Feb. 9, 2019	13-0 (13)	Charleston, S.C.
Seton Hall	Feb. 24, 2017	13-0 (13)	Greenville, N.C.
George Mason	March 7, 2004	15-2 (13)	Kissimme, Fla.
NC A&T	April 25, 1998	15-2 (13)	Blacksburg, Va.
St. Bonaventure	April 12, 1998	13-0 (13)	Blacksburg, Va.

ROCHARD SPINNING IT

• Pitcher Keely Rochard has been on a tear since the season opener, owning five shutouts.

• The sophomore is the only player in the country to pitch more than 17.0 innings and not give up either a run or an earned run.

Name	IP	R	ER	ERA
Keely Rochard (Virginia Tech)	31.0	0	0	0.00
Cassie Gasper (Missouri)	16.1	0	0	0.00
Andrea Scali (Kent State)	16.0	1	0	0.00
Allison Swinford (Chattanooga)	16.0	3	0	0.00

A WEEKEND FOR FIRSTS

• The long ball was a common theme last weekend for the Hokies, who saw six players hit a home run. Of the six, five did it for the first time at the college level. The five consisted of three freshmen and two sophomores.

For the first-timers, freshman Maddi Banks hom-

ered to center versus Detroit Mercy to start it off. • Sophomore Mackenzie Lawter drilled one down

the left-field line against ETSU for a solo HR.

• Fellow sophomore Darby Trull answered two innings later with a solo shot to right center.

Against Charleston Southern, freshman Kelsey
Bennett belted a solo one to left center.

 And in the top of the seventh versus Charleston Southern, freshman Meredith Slaw pinch-hit and sent a rocket to right center, a three-run shot.

LIKE I'M JORDAN, '96, '97

• Opening weekend, the Hokies had two players hit back-to-back home runs in Emma Strouth and Caitlyn Nolan against Central Michigan on Feb. 9.

• Seven days later, two different players did the same thing, as Hannah Jones and Maddi Banks cranked out two in a row versus Detroit Mercy on Feb. 16.

THE FIRST

• Opening games with a lead has been a staple so far in the Pete D'Amour era, as seven of the nine games the team has scored in the first inning.

• Typically getting a run the first time the starting pitcher goes through the lineup, Tech has scored before its opponent in all nine games this season.

Opponent	Date	1st Inn. Runs	Total Runs
[RV/RV] Wichita State	Feb. 8	4	11
Central Michigan	Feb. 8	2	6
Purdue	Feb. 9	3	7
College of Charleston	Feb. 9	0	13
Purdue	Feb. 10	2	5
Detroit Mercy	Feb. 16	1	13
Charleston Southern	Feb. 16	0	4
ETSU	Feb. 17	1	8
Charleston Southern	Feb. 17	3	10

YOUTH MOVEMENT

With three-year starter Olivia Lattin going down to injury, second base has come open and freshman Maddi Banks has filled that role with five starts there.
Fellow freshmen Kelsey Bennett and Jayme Bailey have enjoyed early playing time, as the two play in the infield at third and first base.


• The outfield has two underclassmen start as well, with sophomores Darby Trull (CF) and Al Velazquez (RF) holding it down.

• That means the five of the eight positions, excluding pitcher, are underclassmen. But the three seniors are key in LF Emma Strouth (.548, 14 RBIs), SS Caitlyn Nolan (.467, 12 RBIs) and C Lauren Duff (.375, 4 RBIs).

WEEKLY AWARDS



Feb. 12



Feb. 12



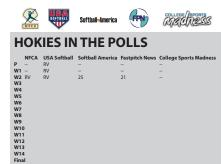
Feb. 12 & Feb. 19



Feb. 19



Feb. 18



NFCA TIDBITS

When Caitlyn Nolan was named NFCA DI National Player of the Week on Feb. 12 and teammate Keely Rochard followed up with NFCA DI National Pitcher of the Week the next week, it made history.
Since 2015, it had only happened three times that a

school repeated national player of the week. However, it was the same person in each instance, making Tech's situation the first in the last four years.

Name Ally Carda Shelby Turnier	School UCLA UCE	Position Pitcher Pitcher	Year 2015 2015
Rachel Garcia	UCLA	Pitcher	2013
Caitlyn Nolan/Keely Rochard	Virginia Tech	SS/P	2019

STROUTH RISING IN TRIPLES

• Senior Emma Strouth, a speedster in the outfield, also gets it done out of the box as she is now No. 2 alltime in the record books, following her triple against Purdue on Feb. 10.

• She is three away from tying the Hokies' all-time leader in Bronwyn Blair, who set the record at 12 her senior year in 2001.

Name	Game	Triples
Bronwyn Blair	1998-01	12
Emma Strouth	2016-19	9
Ashton Ward	2010-11	8
Charisse Mariconda	2006-09	8
Carmen Farmer	2000-03	8
Michelle Meadows	1997-00	8
Melissa Sanderson	1996	8

AGAINST THE POWER FIVE

While at Kennesaw State, Coach D'Amour had a knack for winning against teams from a Power Five conference.

 D'Amour took down four Power Five schools, including two in extra innings.

Date	School	Site	Score
Feb. 25, 2018	Illinois	Kennesaw, Ga.	5-4 (8)
March 10, 2018	Michigan State	Kennesaw, Ga.	W, 9-8
March 11, 2018	Michigan State	Kennesaw, Ga.	W, 7-3
March 25, 2018	NC State	Raleigh, N.C.	W, 8-2
April 11, 2018	Georgia Tech	Kennesaw, Ga.	W, 1-0 (10)

A TOP-100 PLAYER

 Pitcher Carrie Eberle was named to Softball America's inaugural top-100 players lists, as announced by the newly formed organization on Feb. 7.

 The junior was one of 10 players from the ACC and one of 35 pitchers.

EBERLE NAMED AN ALL-AMERICAN

• After a breakout season in the circle in 2018, Carrie Eberle was named a preseason All-American by Justin's World of Softball (JWOS).

• Eberle boasts the second-best returning ERA and opponent batting average in the ACC.

FIRST TIME FOR EVERYTHING

• For the first time in ACC history, the league office asked the conference's coaches to submit a preseason ballot naming an all-conference team.

• Tech's Carrie Eberle found her name on the preseason all-conference team, being one of four pitchers named to the prestigious list. The Hokies were picked 10th in the preseason poll, including a first-place vote.

THE RETURN

After deciding not to play last season, catcher Lauren Duff makes her return to the team this season.
The 2016 ACC Freshman of the Year should contribute immediately behind the plate. During her rookie campaign, the Chesapeake, Virginia native batted .347 with 43 hits, 20 RBIs and five home runs, while throwing out 13 runners.

• Her sophomore season saw similar success, as Duff hit over .300 for the second consecutive season, drove in 21 RBIs and belted seven home runs behind a career-high 48 hits.

• This season so far Duff has contributed with seven starts at catcher, a .375 batting average and four RBIs.

NEW YEAR, NEW FACES

• Tech's Pete D'Amour became only the second coach in school history this past summer and he brought in a new staff with him.

• His first hire came on June 27, 2018, when he tabbed Kirin Kumar as an assistant coach. Kumar, who has ties to the ACC, comes most recently from NC State and played at Georgia Tech.

• Coming with him from the Peach State, Doug Gillis was hired on August 10, 2018, after being the pitching coach at Kennesaw State. He holds the same role in Blacksburg.

On Aug. 30, 2018, D'Amour added his volunteer assistant in Matt Guemmer. Guemmer, who graduated from Missouri, worked with D'Amour in Columbia as a student manager from 2012-13. He most recently comes from DeSoto High School, where he was the head softball coach and won a state title in 2014.
Former All-American at Missouri Sami Fagan joined the staff in the winter after playing professionally in Japan and the United States. She holds the title of coordinator of player development.

NEW POWER FIVE HEAD COACHES

• The offseason was an eventful one for the coaching carousel, especially in the Power Five. There were 58 coaching changes in Division I, including 11 in the Power Five.

• D'Amour was one of the 11 and he is one of seven that came from a mid-major as a head coach. Two were sitting Power Five head coaches (Texas' Mike White and Louisville's Holly Aprile) and two were Power Five assistant coaches (Oregon's Melyssa Lombardi and Kansas' Jennifer McFalls).

• Interestingly enough, of the 11 Power Five head coaching moves, the ACC is the conference with the most change (5 moves), making up 45 percent.

Name	Old School	Title	New School
Larissa Anderson	Hofstra	HC	Missouri
Holly Aprile	Pitt	HC	Louisville
Kristen Butler	Toledo	HC	Rutgers
Pete D'Amour	Kennesaw State	HC	Virginia Tech
Shannon Doepking	Dartmouth	HC	Syracuse
Renee Gillipsie	UCF	HC	lowa
Jodi Hermanek	Ohio	HC	Pitt
Melyssa Lombardi	Oklahoma	Ass.	Oregon
Jennifer McFalls	Texas	Ass.	Kansas
Jennifer Patrick-Swift	St. Francis	HC	NC State
Mike White	Oregon	HC	Texas

THE LAST TIME VIRGINIA TECH..

Recorded 10+ hits in a gar	me	14, at Charleston Southern (2/17/19)
Recorded 15+ hits in a gar	me	15, vs. ETSU (2/17/19)
Scored 10+ runs in a game	e	10, at Charleston Southern (2/17/19)
Scored 15+ runs in a game	e	19, vs . Florida A&M (2/9/18)
Drew eight walks or more	in a game	8, at Virginia [1] (4/14/18)
Stole five or more bases in	n a game	7, vs. Purdue (2/10/19)
Hit 3 home runs in a game	2	3, at Longwood [2] (3/27/18)
Hit 4 home runs in a game	2	4, vs . Hampton (5/2/18)
Hit 4+ home runs in a gan	ne	5, vs. Virginia (4/30/16)
Had 3+ players with 3+ hi	ts in a game 3-Lauren Duff, 3	-Emma Strouth & 3-Carolina Schoenewald, WCU [1] (4/25/17)
Turned a triple play		No. 1 Florida State, L, 12-5 [5] [1] (3/10/17)
Highest ranked opponent	defeated	No. 4 Michigan, 6-2, at Gainseville, Fla. (2/20/99)
Defeated ranked opponer	nt at home	No. 6 JMU, 2-1 (4/6/16)
Highest ranked opponent	defeated at home	No. 6 JMU, 2-1 (4/6/16)
Defeated ranked opponer	nt on the road	No. 17 Kentucky, 2-0 (5/19/13)
Highest ranked opponent	defeated on the road	No. 6 Michigan, 6-1 (5/25/08)
Defeated ranked opponer	nt at neutral site	vs. No. 20 Michigan, 1-0 [8], in Austin, Texas (2/24/18)
Highest ranked opponent	defeated at neutral site	No. 4 Michigan, 6-2, at Gainesville, Fla. (2/20/99)
Defeated a top-10 team		No. 6 JMU, 2-1 (4/6/16)
Won a run-rule game		Detroit Mercy, 13-0 [5] (2/16/19)
Lost a run-rule game		at Radford, 8-0 [5] (4/19/17)
Won an extra-inning gam	e	Liberty, 1-0 [8] (4/10/18)
Lost an extra-inning game	2	at North Carolina, 4-3 [8] (4/8/18)
Was no-hit by		Alexa Romero, vs. Syracuse, L, 2-0 (3/9/18)

THE LAST TIME A TECH PLAYER..

Recorded five hits in a game	Caroline Schoenewald, vs. Lamar (2/8/18)
Recorded four hits in a game	Vanessa Gonzalez and Jessie Mehr, at Virginia (3/3/17)
Drove in 5+ runs in a game	6, Carrie Eberle vs. Florida A&M (2/9/18)
Scored 4+ runs in a game	Caroline Schoenewald, vs. Lamar (2/8/18)
Hit a grand slam	Olivia Lattin at Virginia [1] (4/14/18)
Hit 2+ home runs in a game	2, Carrie Eberle at Virginia (4/13/18)
Player hit back-to-back home runs	2nd & 4th inn., Breanna Davenport vs. No. 1 Florida State [2] (3/10/17)
Players hit back-to-back home runs	Hannah Jones & Maddi Banks vs. Detroit (2/16/19)
Players hit back-to-back-to-back home runs	2nd inn. K. McGoldrick, K. Smith and K. Mericka vs. Seton Hall (2/21/15)
Hit for the cycle	Never
Had 2+ doubles in a game	2, Sierra Walton at Charleston Southern (2/17/19)
Had 2+ triples in a game	2, Courtney Brinkman at ETSU (4/25/02)
Drew 4+ walks in a game	4, Courtney Liddle vs. Miami (3/10/12)
Stole 3+ bases in a game	3, Kat Banks vs. Boston College (3/27/11)
Had a walk-off home run	Caroline Schoenewald vs. Liberty, 1-0 [8] (4/10/18)
Had a walk-off grand slam	Betty Rose vs. Cornell, 8-4 (3/20/12)
Had a walk-off hit	Caroline Schoenewald vs. Liberty 1-0 [8] (4/10/18)

THE LAST TIME A TECH PLAYER..

 Struck out 15+ batters
 15, Maggie Tyler at USC-Upstate (2/27/16)

 Struck out 10+ batters
 13, Keely Rochard at Charleston Southern (2/17/19)

 Threw a no-hitter
 Keely Rochard vs. Charleston Southern (2/17/19)

 Threw a 7-inning no-hitter
 Keely Rochard vs. Charleston Southern (2/17/19)

 Threw a 7-plus-inning no hitter
 Angela Tincher vs. Florida State (5/10/08)

 Threw a 7-plus-inning perfect game
 Angela Tincher vs. Florida State (8 Inn.) (3/24/07)

THE LONGEST TECH GAMES..

 14 Innings
 Virginia Tech 3, Florida State 2; First Round of 2005 ACC Championship (College Park, Md.)

 13 Innings
 Virginia Tech 3, Marshall 2; 2013 NCAA Tournament (Lexington, Ky.)

 12 Innings
 BC2,VT1; 2003 (Chestnut Hill), VT 1, Louisville 0; 2005 NCAAs (Knoxville), Arizona 4,VT 3; 2008 (Chestnut Hill), VT 2, Liberty 1; 2000 (Chattanooga); VT 6, Nevada 5; 2005 (Las Vegas)

 10 Innings
 VT 2, Liberty 1; 2000 (Chattanooga); VT 6, Nevada 5; 2005 (Parks 4, VT 3)

 9 Innings
 25 times; last: Lamar 10, Virginia Tech 9 (Gulf Shores, Ala .)

	W		20	V7
Batting average	.236	.312	.198	.428
Slugging percentage	.289	.463	.273	.632
On-base percentage	.339	.418	.257	.494
Fielding percentage	.934	.949	.963	.974
ERA	6.65	3.91	3.37	0.86
Opponent BA	.329	.269	.234	.127

TEAM AVERAGES

• Coming into the USF-Rawlings Invitational, the Hokies boast the top spot in all six categories above. Their batting average is a little over .100 better than the next best in Texas State's .312, respectively.

• Tech also gets it done in the circle, owning a 0.86 ERA, 2.51 better than the next best in the Bulls' 2.88 clip. Tech also owns a .127 opponent batting average.

What's a Hokie?



The answer leads all the way back to 1896 when Virginia Agricultural and Mechanical College changed its name to Virginia Polytechnic Institute. With the change came the necessity for writing a new cheer and a contest for such a purpose was held by the student body.

Senior O.M. Stull won first prize for his "Hokie" yell which is still used today. Later, when asked if "Hokie" had any special meaning, Stull explained the word was solely the product of his imagination and was used only as an attention-getter for his yell. It soon became a nickname for all Tech teams and for those people loyal to Tech athletics.

The official university school colors - Chicago Maroon and Burnt Orange - also were introduced in 1896. The colors were chosen by a committee because they made a 'unique combination' not worn elsewhere at the time. The official definition of "Hokie" is "a loyal Virginia Tech Fan".

'19 CLASS OF ACC COACHES

• The Atlantic Coast Conference enters 2019 with five new head coaches from its 12 member institutions, including Louisville's Holly Aprile, NC State's Jennifer Patrick-Swift, Pitt's Jodi Hermanek, Syracuse's Shannon Doepking and Virginia Tech's Pete D'Amour.

• Previously, Aprile was the head coach at Pitt, Patrick-Swift was the head coach at St. Francis, Hermanek was the head coach at Ohio, Doepking was the head coach at Dartmouth and D'Amour was the head coach at Kennesaw State.

Name	Team	Overall	ACC	Home	Away	Neutral
Pete D'Amour	Virginia Tech	9-0	0-0	0-0	3-0	6-0
Holly Aprile	Louisville	4-5	0-0	0-0	1-0	3-5
Jennifer Patrick-Swift	NC State	3-6	0-0	0-4	1-0	2-2
Shannon Doepking	Syracuse	2-6	0-0	0-0	1-0	1-6
Jodi Hermanek	Pitt	1-8	0-0	0-0	0-1	1-7

SOFTBALL INDOOR FACILITY

• The facility, which is attached to Rector Field House (track & field) and immediately adjacent to Tech Softball Park, opened this fall and provides the Hokies with an indoor infield for practice during inclement weather, along with four cages for hitting and pitching practice.

• The one-story building also features two coaches rooms, an equipment room, a team room, a film room, a mudroom and team facilities. The facility will be available to the program year-round and will have uses for practice, team events and gameday necessities. The new facility will encompass more than 16,000 square feet.

• The facility was designed by Cannon Designs and was built by Branch Associates of Salem, Virginia. This project was a part of a larger plan that vastly improved Rector Field House (track & field) and all of the adjacent athletics facilities. Total cost was roughly \$18 million.



D'AMOUR'S RECORD WHEN		GAMES SUMMARY	
Total:	88-37	GAINES SOIWIIWIART	
Conference:	25-9		
Nonconference:	63-28	Score by innings 1 2 3 4 5 6 7 Total Virginia Tech 16 12 13 8 20 3 5 77	
Home:	45-16	Opponents 0 3 0 3 0 1 4 11	
Away:	22-13		
Neutral:	21-8	Record when Overall 9-0 After 4 leading 9-0	0
Day:	64-23	Conference 0-0 trailing 0-0	
Night:	24-14	Non-Conference 9-0 tied 0-0	
1-Run games:	21-14	Home games 0-0 After 5 leading 6-0 Away games 3-0 trailing 0-0	
2-Run games:	11-3	Neutral site 6-0 tied 0-0	0
5+Run games:	36-11	Day games 9-0 After 6 leading 6-(Night games 0-0 trailing 0-(
Extra innings:	6-5	Night games 0-0 trailing 0-0 vs Left starter 1-0 tied 0-0	
Shutouts:	27-9	vs Right starter 8-0	
Scoring 0-2 runs:	8-19	1-Run games 0-0 Hit 0 home runs 3-(2-Run games 1-0 1 home run 2-(
Scoring 3-5 runs:	30-16	5+Run games 7-0 2+ home runs 4-(
Scoring 6-9 runs:	38-2	Extra innings 0-0	
Scoring 10+ runs:	12-0	Shutouts 6-0 Opponent 0 home runs 9-(1 home run 0-(
Opponent 0-2 runs:	60-6	Scoring 0-2 runs 0-0 2+ HRs 0-0	
Opponent 3-5 runs:	25-13	3-5 runs 2-0	0
Opponent 6-9 runs:	3-15	6-9 runs 3-0 Made 0 errors 6-0 10+ runs 4-0 1 error 2-0	
Opponent 10+ runs:	0-3	2+ errors 1-0	
Scored in 1st inning:	39-6	Opponent 0-2 runs 6-0	0
Scores first:	67-12		
Opp. scores first:	21-25	10+ runs 0-0 2+ errors 2-0	
After 4 leading:	59-3	Scored in 1st inning 7-0 Out-hit opponent 9-(0
After 4 trailing:	9-23	Scored in 1st inning 7-0 Out-hit opponent 9-(Opp. scored in 1st 0-0 Out-hit by opponent 0-(
After 4 tied:	14-11	Scores first 9-0 Hits are tied 0-0	
After 5 leading:	66-4	Opp. scores first 0-0	
After 5 trailing:	5-27	Record when team scores:	
After 5 tied:	13-6	Runs 0 1 2 3 4 5 6 7 8 9 10	
After 6 leading:	63-2	W-L 0-0 0-0 0-0 0-0 1-0 1-0 1-0 1-0 1-0 0-0 4-	-0
After 6 trailing:	4-25	Record when opponent scores:	
After 6 tied:	9-6	Runs 0 1 2 3 4 5 6 7 8 9 10 W-L 6-0 0-0 0-0 2-0 0-0 1-0 0-0 0-0 0-0 0-0 0-	
Hit 0 home runs:	32-30	W-L 6-0 0-0 0-0 2-0 0-0 1-0 0-0 0-0 0-0 0-0 0-	0
Hit 1 home run:	29-5	Record when leading after:	
Hit 2+ home runs:	27-2	Inn. 1 2 3 4 5 6 W-L 7-0 7-0 9-0 9-0 6-0 6-0	
Opponent 0 home runs:	60-15	W-L 7-0 7-0 9-0 9-0 6-0 6-0	
Opponent 1 home run:	21-16	Record when trailing after:	
Opponent 2+ HRs:	6-6	Inn. 1 2 3 4 5 6 W-L 0-0 1-0 0-0 0-0 0-0 0-0	
Made 0 errors:	35-18		
Made 1 error:	33-9	Record when tied after:	
Made 2+ errors:	19-10	Inn. 1 2 3 4 5 6 W-L 2-0 1-0 0-0 0-0 0-0 0-0	
Opp. made 0 errors:	26-11		
Opp. made 1 error:	30-12	TEAM GAME-BY-GAME SITUATIONS (BATTING)	
Opp made 21 errors	22 14		

TEAM GAME-BY-GAME SITUATIONS (BATTING)

Date	Opponent	h/ab	Left	Right	Runners	Empty	Loaded	2-outs	RBI-op	Leadoff	LT 2out	LOB
Feb 08	vs Wichita State	13-28	7-11	6-17	9-19	4-9	1-1	1-6	5-13	4-5	3-6	4
Feb 08	vs Central Michigan	10-27	0-0	10-27	5-13	5-14	0-4	2-7	2-9	3-6	3-5	7
Feb 09	vs Purdue	11-31	0-0	11-31	4-17	7-14	0-0	3-10	3-11	3-7	2-3	8
Feb 09	at Col. of Charleston	13-27	0-0	13-27	10-21	3-6	1-1	3-7	8-12	3-5	5-5	4
Feb 10	vs Purdue	12-27	0-0	12-27	6-20	6-7	0-2	3-9	5-17	5-6	1-4	12
Feb 16	vs Detroit Mercy	17-30	0-0	17-30	10-19	7-11	0-0	3-7	7-15	3-5	4-5	4
Feb 16	at Charleston So.	10-31	0-0	10-31	6-23	4-8	0-0	1-8	3-15	5-7	2-4	9
Feb 17	vs ETSU	15-34	0-0	15-34	9-21	6-13	1-3	5-12	6-14	4-8	2-3	12
Feb 17	at Charleston So.	14-34	0-0	14-34	8-23	6-11	0-0	7-14	7-16	5-7	1-1	9
Totals		115-269	7-11	108-258	67-176	48-93	3-11	28-80	46-122	35-56	23-36	69
		.428	.636	.419	.381	.516	.273	.350	.377	.625	.639	

TEAM GAME-BY-GAME SITUATIONS (PITCHING)

Date	Opponent	Score	h/ab	Left	Right	Runners	Empty	2-outs	Leadoff	Out	Out	ERA
Feb 08	vs Wichita State	11-3	6-21	2-10	4-11	2-14	4-7	1-6	3-5	4	3	4.20
Feb 08	vs Central Michigan	6-0	2-23	1-9	1-14	0-6	2-17	1-8	0-7	0	8	1.75
Feb 09	vs Purdue	7-5	5-28	2-6	3-22	3-17	2-11	1-7	3-7	10	7	2.21
Feb 09	at Col. of Charleston	13-0	1-16	0-8	1-8	1-6	0-10	0-5	1-5	1	7	1.75
Feb 10	vs Purdue	5-0	3-24	0-4	3-20	2-6	1-18	2-9	0-7	1	10	1.35
Feb 16	vs Detroit Mercy	13-0	0-14	0-4	0-10	0-1	0-13	0-4	0-5	2	3	1.17
Feb 16	at Charleston So.	4-0	2-23	2-11	0-12	0-3	2-20	1-8	0-7	15	1	0.98
Feb 17	vs ETSU	8-3	6-27	1-11	5-16	4-11	2-16	2-9	1-7	16	1	0.98
Feb 17	at Charleston So.	10-0	0-21	0-7	0-14	0-4	0-17	0-7	0-7	2	6	0.86
Totals		77-11	25-197	8-70	17-127	12-68	13-129	8-63	8-57	51	46	0.86
			.127	.114	.134	.176	.101	.127	.140			



32-14

72-6

9-26

6-5

Opp. made 2+ errors:

Out-hit by opponent:

Out-hit opponent:

Hits are tied:

WHEN THE LONG BALL... • If a player under Coach D'Amour hits a home

run, the outcome is likely over. D'Amour is 29-5 when there is a homer and 27-2 if two or more.

TEAM GAME-BY-GAME HITTING

Date	Opponent	ab	r	h	rbi	2b	3b	hr	tb	bb	ibb	sb	CS	hbp	sac	sf	gdp	k	ро	а	е	lob	avg
Feb 08	vs Wichita State	28	11	13	10	4	0	1	20	1	0	1	0	1	0	0	0	3	15	5	1	4	.464
Feb 08	vs Central Michigan	27	6	10	6	0	0	2	16	2	0	0	0	1	0	1	1	1	21	0	0	7	.418
Feb 09	vs Purdue	31	7	11	6	4	0	1	18	4	0	3	0	0	0	1	0	0	21	11	4	8	.395
Feb 09	at Col. of Charleston	27	13	13	11	1	0	0	14	5	0	3	0	0	0	0	0	0	15	2	0	4	.416
Feb 10	vs Purdue	27	5	12	5	5	1	0	19	7	0	7	0	0	0	1	1	1	21	2	0	12	.421
Feb 16	vs Detroit Mercy	30	13	17	12	2	0	2	25	2	0	2	1	0	0	0	0	2	15	2	0	4	.447
Feb 16	at Charleston So.	31	4	10	4	1	0	0	11	2	0	1	0	0	1	0	0	2	21	14	0	9	.428
Feb 17	vs ETSU	34	8	15	8	2	0	2	23	5	0	2	0	2	0	0	0	3	21	17	1	12	.430
Feb 17	at Charleston So.	34	10	14	10	4	0	2	24	6	0	2	0	0	0	0	0	1	21	3	0	9	.428
Totals		269	77	115	72	23	1	10	170	34	0	21	1	4	1	3	2	13	171	56	6	69	.428

TEAM GAME-BY-GAME PITCHING

Date	Opponent	ір	h	r	er	bb	so	2b	3b	hr	wp	bk	hbp	dp	ibb	score	w-l	sv	era
Feb 08	vs Wichita State	5.0	6	3	3	5	7	2	0	0	2	0	0	0	0	11-3	1-0	0	4.20
Feb 08	vs Central Michigan	7.0	2	0	0	1	13	0	0	0	0	0	1	0	0	6-0	2-0	0	1.75
Feb 09	vs Purdue	7.0	5	5	3	4	3	1	0	0	1	0	0	1	0	7-5	3-0	0	2.21
Feb 09	at Col. of Charleston	5.0	1	0	0	1	7	0	0	0	0	0	1	0	0	13-0	4-0	0	1.75
Feb 10	vs Purdue	7.0	3	0	0	1	10	0	0	0	0	0	0	0	0	5-0	5-0	0	1.35
Feb 16	vs Detroit Mercy	5.0	0	0	0	1	9	0	0	0	0	0	0	0	0	13-0	6-0	0	1.17
Feb 16	at Charleston So.	7.0	2	0	0	0	5	0	0	0	1	0	0	0	0	4-0	7-0	0	0.98
Feb 17	vs ETSU	7.0	6	3	1	1	4	1	0	0	1	0	1	0	0	8-3	8-0	0	0.98
Feb 17	at Charleston So.	7.0	0	0	0	2	13	0	0	0	1	0	0	0	0	10-0	9-0	0	0.86
Totals		57.0	25	11	7	16	71	4	0	0	6	0	3	1	0	77-11	9-0	0	0.86

OPPONENT GAME-BY-GAME BATTING

Date	Opponent	ab	r	h	rbi	2b	3b	hr	tb	bb	ibb	sb	cs	hbp	sac	sf	gdp	k	ро	а	е	lob	avg
Feb 08	vs Wichita State	21	3	6	3	2	0	0	8	5	0	0	0	0	0	0	0	7	15	3	0	8	.286
Feb 08	vs Central Michigan	23	0	2	0	0	0	0	2	1	0	0	0	1	0	0	0	13	18	3	2	4	.182
Feb 09	vs Purdue	28	5	5	4	1	0	0	6	4	0	0	0	0	0	0	0	3	21	11	0	6	.181
Feb 09	at Col. of Charleston	16	0	1	0	0	0	0	1	1	0	0	0	1	0	0	0	7	15	5	2	3	.159
Feb 10	vs Purdue	24	0	3	0	0	0	0	3	1	0	0	0	0	0	0	0	10	18	6	0	4	.152
Feb 16	vs Detroit Mercy	14	0	0	0	0	0	0	0	1	0	0	0	0	0	0	0	9	15	6	1	0	.135
Feb 16	at Charleston So.	23	0	2	0	0	0	0	2	0	0	0	0	0	0	0	0	5	21	14	1	2	.128
Feb 17	vs ETSU	27	3	6	2	1	0	0	7	1	0	0	0	1	0	0	0	4	21	5	0	5	.142
Feb 17	at Charleston So.	21	0	0	0	0	0	0	0	2	0	0	0	0	0	0	0	13	21	8	1	2	.127
Totals		197	11	25	9	4	0	0	29	16	0	0	0	3	0	0	0	71	165	61	7	34	.127

OPPONENT GAME-BY-GAME PITCHING

Date	Opponent	ір	h	r	er	bb	so	2b	3b	hr	wp	bk	hbp	dp	ibb	score	w-l	sv	era
Feb 08	vs Wichita State	5.0	13	11	11	1	3	4	0	1	1	0	1	0	0	3-11	0-1	0	15.40
Feb 08	vs Central Michigan	6.0	10	6	5	2	1	0	0	2	0	0	1	2	0	0-6	0-2	0	10.18
Feb 09	vs Purdue	7.0	11	7	7	4	0	4	0	1	2	0	0	0	0	5-7	0-3	0	8.94
Feb 09	at Col. of Charleston	5.0	13	13	11	5	0	1	0	0	1	0	0	1	0	0-13	0-4	0	10.35
Feb 10	vs Purdue	6.0	12	5	5	7	1	5	1	0	1	0	0	1	0	0-5	0-5	0	9.41
Feb 16	vs Detroit Mercy	5.0	17	13	12	2	2	2	0	2	0	0	0	1	0	0-13	0-6	0	10.50
Feb 16	at Charleston So.	7.0	10	4	3	2	2	1	0	0	0	0	0	0	0	0-4	0-7	0	9.22
Feb 17	vs ETSU	7.0	15	8	8	5	3	2	0	2	1	0	2	0	0	3-8	0-8	0	9.04
Feb 17	at Charleston So.	7.0	14	10	9	6	1	4	0	2	0	0	0	1	0	0-10	0-9	0	9.04
Totals		55.0	115	77	71	34	13	23	1	10	6	0	4	6	0	11-77	0-9	0	9.04

2

GAME-BY-GAME LEADERS

Opponent	Date	Hits	Runs	BB	RBI	HR	SB	Ks	IP
[RV] Wichita State	2/8/19	3 - Lattin	3 - Nolan	1 - Nolan	3 - Nolan	1 - Nolan	1 - Nolan	7 - Eberle	5.0 - Eberle
Central Michigan	2/8/19	2 - (3 players)	2 - Nolan	1 - (2 players)	2 - (2 players)	1 - (2 players)	None	13 - Rochard	7.0 - Rochard
Purdue	2/9/19	3 - Bennett	2 - (2 players)	2 - Velazquez	2 - (2 players)	1 - Lattin	1 - (3 players)	3 - Eberle	7.0 - Rochard
College of Charleston	2/9/19	3 - (2 players)	2 - (2 players)	2 - Trull	3 - Velazquez	None	1 - (3 players)	7 - Rochard	5.0 - Rochard
Purdue	2/10/19	3 - Strouth	3 - Velazquez	2 - Trull	3 - Strouth	None	2 - Banks	10 - Rochard	7.0 - Rochard
Detroit Mercy	2/16/19	3 - (2 players)	3 - Banks	1 - (2 players)	3 - (2 players)	1 - (2 players)	1 - (2 players)	9 - Rochard	5.0 - Rochard
Charleston Southern	2/16/19	3 - Strouth	2 - Trull	1 - (2 players)	2 - Strouth	None	1 - Nolan	5 - Eberle	7.0 - Eberle
ETSU	2/17/19	4 - Trull	3 - Lawter	1 - 5 players	3 - Trull	1 - (2 players)	1 - (2 players)	4 - Eberle	7.0 - Eberle
Charleston Southern	2/17/19	2 - (3 players)	2 - Bailey	2 - Duff	3 - Slaw	1 - (2 players)	1 - (2 players)	13 - Rochard	7.0 - Rochard

GAME-BY-GAME STARTERS

Opponent	Date	Ρ	С	1B	2B	3B	SS	LF	CF	RF	DP
[RV] Wichita State	2/8/19	Eberle	Duff	Walton	Lattin	Bennett	Nolan	Strouth	Banks	Davis	Velazquez
Central Michigan	2/8/19	Rochard	Lawter	Bailey	Lattin	Bennett	Nolan	Strouth	Davis	Velazquez	Slaw
Purdue	2/9/19	Eberle	Lawter	Walton	Lattin	Bennett	Nolan	Strouth	Banks	Velazquez	Slaw
College of Charleston	2/9/19	Rochard	Duff	Walton	Bailey	Bennett	Nolan	Strouth	Trull	Velazquez	Slaw
Purdue	2/10/19	Rochard	Duff	Walton	Banks	Bennett	Nolan	Strouth	Trull	Velazquez	Slaw
Detroit Mercy	2/16/19	Rochard	Duff	Walton	Banks	Bennett	Nolan	Strouth	Trull	Velazquez	Slaw
Charleston Southern	2/16/19	Eberle	Lawter	Bailey	Banks	Bennett	Nolan	Strouth	Trull	Velazquez	Duff
ETSU	2/17/19	Eberle	Lawter	Bailey	Banks	Bennett	Nolan	Strouth	Trull	Velazquez	Duff
Charleston Southern	2/17/19	Rochard	Duff	Bailey	Banks	Bennett	Nolan	Strouth	Trull	Velazquez	Walton

HOME RUN TRACKER

Who	What	Count	When
Caitlyn Nolan	3-run HR to CF	1-0 (2 inn.)	vs. [RV] Wichita State (2/8/19)
Emma Strouth	Solo HR to LF	2-0 (4 inn.)	vs. Central Michigan (2/8/19)
Caitlyn Nolan	Solo HR to LF	2-2 (4 inn.)	vs. Central Michigan (2/8/19)
Olivia Lattin	Solo HR to LC	2-1 (2 inn.)	vs. Purdue (2/9/19)
Hannah Jones	3-run HR to CF	1-2 (5 inn.)	vs. Detroit Mercy (2/16/19)
Maddi Banks	Solo HR to CF	2-2 (5 inn.)	vs. Detroit Mercy (2/16/19)
Mackenzie Lawter	Solo HR to LFL	3-1 (2 inn.)	vs. ETSU (2/17/19)
Darby Trull	Solo HR to RC	2-1 (4 inn.)	vs. ETSU (2/17/19)
Kelsey Bennett	Solo HR to LC	1-0 (3 inn.)	vs. Charleston Southern (2/17/19)
Meredith Slaw	3-run HR to RC	1-0 (7 inn.)	vs. Charleston Southern (2/17/19)

TEAM, PLAYER & OPPONENT HIGHS

17 vs. Detroit Merc	·· ()/16/10
4 - Darby Trull vs. ETS	
	- (2 teams
13, 2x, last vs. Detroit Merc	y (2/16/19
3	3 - (4 times
5 - Purd	ue (2/9/19
12 vs. Detroit Merc	v (2/16/19
	3 - (7 times
	ue (2/9/19
2. Av last at Charleston Souther	n ()/17/10
2, 4x, last at Charleston Souther	- (10 time:
1.	Non
	NOI
13, 2x, last at Charleston Souther	n (2/17/19
13, 2x, last Keely Rochard at Charleston Souther	n (2/17/19
3 , 2x, last ETS	U (2/17/19
Allowed	
5 vs. [RV] Wichita Sta	ate (2/8/19
5 - Carrie Eberle vs. [RV] Wichita Sta	
	e (2/10/19
	- (_/ / .



Pete D'AMOUR • First season at Virginia Tech • 3rd as a head coach in Division I • Led Kennesaw State to its first NCAA Regional apperance Wort to fuo super regionals and

• Went to five super regionals and three Women's CWS at Missouri

The D'Amour File

PERSONAL

BORN: Jan. 7, 1980 HOMETOWN: Monrovia, Maryland FAMILY: Fiancée, Anna COACHING RECORD AT VIRGINIA TECH: 9-0 (1st year) CAREER HEAD COACHING RECORD: 88-37 (.704)

EDUCATION

Missouri - Bachelor's Degree in General Studies Missouri - Master's Degree in Sports Psychology JOINED TECH STAFF: May 31, 2018 YEARS OF COLLEGIATE HEAD COACHING: 2 YEARS OF COLLEGIATE COACHING: 12

COACHING HISTORY

2019- Virginia Tech (Head Coach)
2017-18 Kennesaw State (Head Coach)
2015-16 Missouri (Associate Head Coach)
2009-14 Missouri (Assistant Coach)
2007-08 Missouri (Volunteer Assistant Coach)

PLAYING HISTORY

Played SS and P in men's fastpitch for seven seasons MVP of the 2007 NSA World Series Played baseball at Texas A&M-Corpus Christi & Frostburg State

POSTSEASON EXPERIENCE

KSU 2018 (Regional - Tallahassee, Fla.) 2017 (NISC Semifinals - Lynchburg, Tenn.)

Missouri 2016 (Supers - Ann Arbor, Mich.) 2015 (Supers - Los Angleles, Calif.) 2014 (Regional - Columbia, Mo.) 2013 (Supers - Columbia, Mo.) 2012 (Supers - Columbia, Mo.) 2011 (WCWS - Oklahoma City, Okla.) 2010 (WCWS - Oklahoma City, Okla.) 2009 (WCWS - Oklahoma City, Okla.) Virginia Tech Director of Athletics Whit Babcock announced on May 31, 2018, the hiring of head softball coach Pete D'Amour.

D'Amour joins the Hokies after two seasons as the head coach at Kennesaw State, where he led the Owls to a 79-37 record and two postseason appearances. Before taking over the Kennesaw State program in 2017, he earned a reputation as one of the nation's premier recruiters during his 10-year tenure as assistant coach at the University of Missouri, a perennial NCAA tournament participant.

D'Amour coached Kennesaw State to the 2018 Atlantic Sun Conference regular season and tournament championships en route to the program's first NCAA Regional appearance since transitioning to the Division I level in 2006, as the Owls finished the year with a 39-17 record. In his inaugural year as head coach at Kennesaw State in 2017, he guided the Owls to a 40-20 overall record and a berth in the National Invitational Softball Championship.

Prior to accepting the head coaching job at Kennesaw State, D'Amour spent a decade at Missouri as an assistant coach, serving as associate head coach for his final two seasons in 2015-16. During his tenure in Columbia, the Tigers qualified for the NCAA tournament in each of his 10 seasons on the staff, reaching five NCAA super regionals and earning three consecutive trips to the Women's College World Series from 2009-11.

Kennesaw State went 39-17 and 14-3 in the ASUN this past season and earned a No. 3 seed in the Tallahassee Regional. D'Amour was named ASUN Coach of the Year and seven Owls earned ASUN all-conference accolades, including ASUN Pitcher of the Year Alley Cutting and ASUN Freshman of the Year Patricia Awald. Awald was one of 25 finalists up for NFCA National Freshman of the Year. Kennesaw State entered this year's NCAA tournament ranked No. 34 in the RPI, a program-best, while competing in arguably the best mid-major conference in the country.

In D'Amour's first season at Kennesaw State, the Owls went 40-20, the program's first ever 40-win season, and reached the quarterfinals of the National Invitational Softball Championship. The Owls peaked at No. 47 in the RPI and led the ASUN in all major offensive categories, including batting average (.303), runs scored (302), hits (505), doubles (83), triples (19), home runs (45) and slugging percentage (.456). D'Amour also helped Courtney Sutter and seven other student-athletes earn ASUN postseason accolades.

The Monrovia, Maryland native made a name for himself nationally as a staunch recruiter and a developer of pitchers and catchers in his decade on the coaching staff at Missouri. D'Amour, who called pitches for 11 no-hitters with the Tigers, mentored 11 NCAA Division I All-Americans, two SEC Freshmen of the Year, three conference pitchers of the year, a national earned run average leader and a defensive player of the year. The Tigers won two Big 12 championships in 2009 and 2012 and finished in the top three of the SEC twice thanks in large part to D'Amour's connections in the fertile recruiting grounds of California. In two seasons as associate head coach and recruiting coordinator, D'Amour put together FloSoftball's third-ranked recruiting class in 2017, and the Tigers went to back-to-back super regionals. D'Amour was a part of three coaching staffs that earned NFCA Midwest Staff of the Year honors.

D'Amour earned a bachelor's degree in general studies with an emphasis in business, English and history, and a master's degree in sports psychology from the University of Missouri. He started throwing underhand at the age of four while serving as batboy for his father's fast-pitch team. He played shortstop and pitched men's fast pitch for seven seasons, including three in the ISC Travel League and was the MVP of the NSA World Series in 2007. During his last ASA National Tournament, D'Amour hit .500 (7-for-14) with three home runs. He also played one year of college baseball at Texas A&M-Corpus Christi, where he was an infielder, in addition to a one-year stint at Frostburg State.

RECORD vs. OPPONENTS	
Akron	1-0
Auburn	0-3
Austin Peay	0-1
Belmont	3-0
Bethune-Cookman	1-0
Bucknell	2-0
Central Michigan	1-0
Charleston Southern	2-0
College of Charleston	1-0
Dartmouth	2-0
DePaul	0-2
Detroit Mercy	3-0
East Tennessee State	2-0
Eastern Illinois	1-1
Florida Gulf Coast	4-3
Florida A&M	1-0
Fort Wayne	2-0
Georgia	0-1
Georgia State	5-1
Georgia Tech	1-2
Hofstra	0-1
	1-1
Illinois IUPUI	
	1-0
Jacksonville	5-2
Jacksonville State	1-2
Lamar	0-1
Liberty	1-2
Lipscomb	5-0
LIU Brooklyn	1-0
Marist	2-0
Michigan State	2-0
Morehead State	2-1
NC State	1-1
Omaha-Nebraska	1-0
Niagara	1-0
North Florida	5-2
Northern Iowa	0-1
Purdue	2-0
Quinnipiac	0-1
Radford	2-1
Rutgers	0-2
Samford	1-0
South Carolina State	1-0
Southeast Missouri State	1-0
St. Louis	1-0
Stetson	5-1
Tennessee Tech	1-0
UAB	3-0
UConn	2-0
UNC Greensboro	0-1
USC Upstaet	5-3
Weber State	1-0
Wichita State	1-0
WKU	1-0





JADA CRITTENDON

r-Freshman | 5-1 OF | R/R

Granby HS Norfolk, Va.

Major: Architecture

2017-18 ACC Academic Honor Roll

AT THE PLATE

- Has yet to see action this year.
- Redshirted last season.
- Two-time all-conference and one-time all-region at Granby.
- Played travel ball for coach Chris Smith and the Orion Hunter 18U.
- Her uncle, Kevin, ran track at North Carolina and was a threetime ACC outdoor champion in the triple jump.

SEASON/CAREER HIGHS

Hits Runs RBIs HRs Walks Stolen Bases Hitting Streak

2019 GAME-BY-GAME STATS



JAYME BAILEY

Freshman | 5-5 U | R/R Hurricane HS Scott Depot, W.Va.

Major: University Studies

AT THE PLATE

- Has started at first base her last three games.
- Went 2-for-3 with two runs scored and a walk at Charleston Southern (2/17).
- Posted a career-high two hits, a walk and the first RBI of her career against ETSU (2/17).
- Recorded a career-high 14 putouts at first base and a single at Charleston Southern (2/16).
- Scored one run in the victory over College of Charleston (2/9).
- Registered two assists and two putouts in the first matchup against Purdue (2/9), playing seond base.
- Had two at-bats against Central Michigan (2/8).
- Recorded one run versus [RV] Wichita State (2/8).
- Four-year letterwinner at Hurricane High School for coaches Josh Caldwell and Meghan Stevens.
- Four-time WVSSAC AAA state champion.
- Four-time first-team all-state selection.
- Four-time all-conference selection.
- 2015 Freshman of the Year.
- Triple crown 16U national champion in Austin, Texas in 2017 with Beverly Bandits.
- PGF 16U Premier national champion in Huntington Beach,
- California in 2017 with the Beverly Bandits.
- PGF 18U national champion with the Georgia Impact in 2018
- Four-time A-honor roll student.

SEASON/CAREER HIGHS

Hits	2, 2x, last at Charleston Southern (2/17/19)
Runs	2, 2x, last at Charleston Southern (2/17/19)
RBIs	1 vs. ETSU (2/17/19)
HRs	
Walks	1, 2x, last at Charleston Southern (2/17/19)
Stolen Bases	
Hitting Streak	3 games (2/16/19 - 2/17/19)

Date	Opponent	Pos	AB	R	н	RBI	2B	3B	HR	BB	SB	CS	HBP :	SAC	SF	GDP	ĸ	PO	A	E	Avg	
Feb 08	vs Wichita State	pr/1b	0	1	0	0	0	0	0	0	0	0	0	0	0	0	0	2	0	0	.00Ō	
Feb 08	vs Central Michigan	*1b	2	0	0	0	0	0	0	0	0	0	0	0	0	0	1	0	0	0	.000	
Feb 09	vs Purdue	2b	1	0	0	0	0	0	0	0	0	0	0	0	0	0	0	2	2	2	.000	
Feb 09	at Col. of Charleston	*2b	2	1	0	0	0	0	0	0	0	0	0	0	0	0	0	1	1	0	.000	
Feb 16	at Charleston So.	*1b	3	0	1	0	0	0	0	0	0	0	0	1	0	0	0	14	0	0	.125	
Feb 17	vs ETSU	*1b	3	2	2	1	0	0	0	1	0	0	0	0	0	0	0	11	1	0	.273	
Feb 17	at Charleston So.	*1b	3	2	2	0	0	0	0	1	0	0	0	0	0	0	0	3	0	0	.357	
Totals		5as	14	6	5	1	0	0	0	2	0	0	0	1	0	0	1	33	4	2	.357	



KEELY ROCHARD

Sophomore | 5-8 P | R/R

Williamsburg, Va.



Major: Management

NFCA DI National Pitcher of the Week (2/19/19) Fastpitch News DI Pitcher of the Week (2/19/19) 2x ACC Co-Pitcher of the Week (2/12/19) & (2/19/19)

Warhill HS

IN THE CIRCLE

• hrew two no-hitters in consecutive days on Feb. 16-17, becoming only the third player in school history to accomplish the feat and the first since 2000.

• Tossed a seven-inning no-hitter at Charleston Southern (2/17), tying a career-high 13 strikeouts with two walks on 91 pitches.

• Collected a five-inning no-hitter versus Detroit Mercy (2/16), fanning nine batters with one walk on 67 pitches.

• Accomplished shutouts against all three opponents that she faced opening weekend.

• Recorded 10 strikeouts in her seven innings pitched versus Purdue (2/10).

• Threw a one-hitter in Tech's five-inning run rule against College of Charleston (2/9).

• Pitched a complete game of seven innings and posted 13 strikeouts versus Central Michigan (2/8).

• Went 5-4 in 18 appearances with 11 starts in 2018.

SEASON HIGHS

 Innings (High)
 7.0, 3x, last at Charleston Southern (2/17/19)

 Strikeouts (High)
 13, 2x, last at CSU (2/17/19)

 Hits (Low) (Min. 5 IP)
 0, 2x, last at CSU (2/17/19)

 Runs (Low) (Min. 5 IP)
 0, 7x, last at CSU (2/17/19)

 Earned Runs (Low) (Min. 5 IP)
 0, 7x, last at CSU(2/17/19)

 Walks (Low) (Min. 5 IP)
 1, 4x, last vs. Detroit Mercy (2/16/19)

 Number of Pitches (High)
 102 vs. Purdue (2/10/19)

CAREER HIGHS

Innings Strikeouts Hits (Low) (Min. 5 IP) Runs (Low) (Min. 5 IP) Earned Runs (Low) (Min. 5 IP) Walks (Low) (Min. 5 IP) Most Number of Pitches 7.0, 4x, last at CSU (2/17/19) 13, 2x, last at CSU (2/17/19) 0, 3x, last at CSU (2/17/19) 0, 7x, last at CSU (2/17/19) 0, 7x, last at CSU (2/17/19) 0, 2x, last vs. lowa State (3/4/18) 129 vs. Ball State (3/6/18)

2019 GAME-BY-GAME STATS

Date	Opponent	GS	IP	н	R	ER	BB	SO	2B	3B	HR	WP	BK	HBP	IBB	Score	W-L	Sv	ERA	NP
Feb 08	vs Central Michigan	*	7.0	2	0	0	1	13	0	0	0	0	0	1	0	6-0	1-0	0	0.00	100
Feb 09	at Col. of Charleston	*	5.0	1	0	0	1	7	0	0	0	0	0	1	0	13-0	2-0	0	0.00	72
Feb 10	vs Purdue	*	7.0	3	0	0	1	10	0	0	0	0	0	0	0	5-0	3-0	0	0.00	102
Feb 16	vs Detroit Mercy	*	5.0	0	0	0	1	9	0	0	0	0	0	0	0	13-0	4-0	0	0.00	67
Feb 17	at Charleston So.	*	7.0	0	0	0	2	13	0	0	0	1	0	0	0	10-0	5-0	0	0.00	91
Totals		5	31.0	6	0	0	6	52	0	0	0	1	0	2	0	47-0	5-0	0	0.00	-



DARBY TRULL

Sophomore | 5-3 OF | L/L Nation Ford HS Fort Mill, S.C.



Major: Consumer Studies

College Sports Madness ACC Player of the Week (2/18/19)

AT THE PLATE

• Racked up nine hits, six RBIs and her first-ever home run at the college level at the Wingate by Wyndham Invitational to earn College Sports Madness ACC Player of the Week.

- Earned a two RBI base knock at Charleston Southern (2/17).
- Tallied a career-high four hits, three RBIs and her first home run as a Hokie versus ETSU (2/17).

• Went 1-of-3 with two runs scored and a walk at Charleston Southern (2/16).

• Turned in a then-career high of three hits, one RBI and a run scored against Detroit Mercy (2/16)

• Finished with two runs, one hit, one RBI and one stolen base versus Purdue (2/10).

• Registered one hit, RBI and stolen base along with two scored runs at College of Charleston (2/9).

- Had one at-bat against [RV] Wichita State (2/8).
- Played in 32 games with 14 starts in 2018.

SEASON HIGHS

Hits	4 vs. ETSU (2/17/19)
Runs	2, 3x, last at Charleston Southern (2/16/19)
RBIs	3 vs. ETSU (2/17/19)
HRs	1 vs. ETSU (2/17/19)
Walks	2, 2x, last vs. Purdue (2/10/19)
Stolen Bases	1, 2x, last vs. Purdue (2/10/19)
Hitting Streak	6 games (2/9/10 - 2/17/19)

CAREER HIGHS

Hits	4 vs. ETSU (2/17/19)
Runs	2, 6x, last at Charleston Southern (2/16/19)
RBIs	3 vs. ETSU (2/17/19)
HRs	1 vs. ETSU (2/17/19)
Walks	3 vs. Lamar (2/8/18)
Stolen Bases	1, 3x, last vs. Purdue (2/10/19)
Hitting Streak	6 games (2/9/10 - 2/17/19)

Date	Opponent	Pos	AB	R	н	RBI	2B	3B	HR	BB	SB	CS	HBP	SAC	SF	GDP	ĸ	PO	Α	Е	Avg
Feb 08	vs Wichita State	ph/of	1	0	0	0	0	0	0	0	0	0	0	0	0	0	0	0	0	0	.00Ō
Feb 09	at Col. of Charleston	*of	1	2	1	1	0	0	0	2	1	0	0	0	0	0	0	3	0	0	.500
Feb 10	vs Purdue	*of	2	2	1	1	1	0	0	2	1	0	0	0	0	0	0	1	0	0	.500
Feb 16	vs Detroit Mercy	*of	4	1	3	1	0	0	0	0	0	1	0	0	0	0	0	0	0	0	.625
Feb 16	at Charleston So.	*of	3	2	1	0	0	0	0	1	0	0	0	0	0	0	0	0	0	0	.545
Feb 17	vs ETSU	*of	5	1	4	3	0	0	1	0	0	0	0	0	0	0	1	0	0	0	.625
Feb 17	at Charleston So.	*of	4	1	1	2	0	0	0	0	0	0	0	0	0	0	0	1	0	0	.550
Totals		6qs	20	9	-11	8	1	0	1	5	2	- 1	0	0	0	0	- 1	5	0	0	.550



DANI HUGNEY

Junior | 5-4 IF | R/R

Fairfax Station, Va. **Robinson Secondary School**

Major: Biology

2017-18 ACC Academic Honor Roll

AT THE PLATE

- Pinch-hit at Charleston Southern (2/17).
- · Singled to right field and scored a run, as well as swiping a base versus Detroit Mercy (2/16).
- Notched one run and one stolen base on the road at College of Charleston (2/9).
- Appeared in four games in 2018.
- Drew two walks and scored two runs against Florida A&M (2/9).
- Came in as a pinch runner at No. 15 Florida State (3/18).
- Went 2 for 2 with doubles and a run scored against Hampton (5/2).

SEASON HIGHS

Hits	1 vs. Detroit Mercy (2/16/19)
Runs	1, 2x, last vs. Detroit Mercy (2/16/19)
RBIs	
HRs	
Walks	
Stolen Bases	1, 2x, last vs. Detroit Mercy (2/16/19)
Hitting Streak	

CAREER HIGHS

Hits	2, 2x, last vs. Hampton (5/2/18)
Runs	2 vs. Hampton (5/2/18)
RBIs	
HRs	
Walks	2 vs. Florida A&M (2/9/18)
Stolen Bases	1, 2x, last vs. Detroit Mercy (2/16/19)
Hitting Streak	

2019 GAME-BY-GAME STATS



LAUREN DUFF

Senior | 5-8 C | R/R

Chesapeake, Va.

Hickory HS

Major: Criminolgy/Sociology

2016 ACC Freshman of the Year 2016 NFCA Mid-Atlantic Region third team

AT THE PLATE

 Belted an RBI double, garnered two walks and a season-high 12 putouts behind the dish at Charleston Southern (2/17).

- Tallied an RBI single versus ETSU (2/17).
- Posted two hits, including a double, one RBI at Charleston Southern (2/16).
- Turned in a double and a single with an RBI and two runs scored versus Detroit Mercy (2/16).
- Had two hits, including a double versus Purdue (2/10).
- Posted one run and one hit at College of Charleston (2/9).
- Recorded seven putouts and two at-bats versus [RV] Wichita State (2/8).
- Was not on the team last season.
- In 2017, started all 53 games and set career highs with 48 hits, seven home runs and 21 RBIs.
- In 2016, had a remarkable freshman season, becoming Tech's first-ever ACC Freshman of the Year.
- Owned a team-high .347 batting average, slugging percentage of .605 and five homers.

SEASON HIGHS

Hits	2, 3x, last at Charleston Southern (2/16/19)
Runs	2 vs. Detroit Mercy (2/16/19)
RBIs	1, 4x, last at Charleston Southern (2/17/19)
HRs	
Walks	2 at Charleston Southern (2/17/19)
Stolen Bases	
Hitting Streak	6 games (2/10/19 – 2/17/19)

CAREER HIGHS

Hits	3, 4x, last at Western Carolina (4/25/17)
Runs	3, 2x, last vs. Virginia (4/30/16)
RBIs	6 vs. Virginia (4/30/16)
HRs	2, 2x, last vs. Seton Hall (2/26/17)
Walks	3 vs. Pitt (3/13/16)
Stolen Bases	1, 3x, last vs. Georgia Tech (3/31/17)
Hitting Streak	20 games (3/9/16 - 4/10/16)

Date Feb 08	Opponent vs Wichita State	Pos *C	АВ 2	R 0	H	RBI Û	2B 0	3B 0	HR 0	BB 0	SB 0	cs 0	HBP 1	sac 0	SF 0	GDP 0	ĸ	РО 7	A 0	E 0	Avg .000
Feb 08	vs Central Michigan	ph	1	0	0	0	0	0	0	0	0	0	0	0	0	0	0	0	0	0	.000
Feb 09	vs Purdue	ph	1	0	0	0	0	0	0	0	0	0	0	0	0	0	0	0	0	0	.000
Feb 09	at Col. of Charleston	*ċ	3	1	1	0	0	0	0	0	0	0	0	0	0	0	0	6	1	0	.143
Feb 10	vs Purdue	*c	4	0	2	0	1	0	0	0	0	0	0	0	0	0	0	9	1	0	.273
Feb 16	vs Detroit Mercy	*c	4	2	2	1	1	0	0	0	0	0	0	0	0	0	0	9	1	0	.333
Feb 16	at Charleston So.	*dh	4	1	2	1	1	0	0	0	0	0	0	0	0	0	0	0	0	0	.368
Feb 17	vs ETSU	*dh	3	0	1	1	0	0	0	0	0	0	0	0	0	0	1	0	0	0	.364
Feb 17	at Charleston So.	*c	2	1	1	1	1	0	0	2	0	0	0	0	0	0	0	12	1	0	.375
Totals		7as	24	5	9	4	4	0	0	2	0	0	1	0	0	0	1	43	4	0	.375



KEARA NAPOLI (KEER-UH)

Sophomore | 5-6 P | R/R

Masters: Marketing

Cambridge HS/Georgia Alpharetta, Ga.

2018 SEC Academic Honor Roll

IN THE CIRCLE

• Debut as a Hokie came in the seventh inning versus Purdue (2/9).

• Pitched in 8.1 innings in Athens, fanning three batters and only allowing two earned runs.

Led Cambridge High School to a 102-19 record with a career 1.04 ERA and 908 strikeouts.

• Guided the Bears to a GHSA state championship in 2016. Georgia's Gatorade Player of the Year.

- Won the Atlanta Journal Constitution (AJC) Player of the Year.
- Played on the 2016 USA Elite Select All-America Team.
- Played travel ball with the Ohana Tigers and Atlanta Vipers.
- Father, Joseph, was a body builder.

• Mother, Kerrie, competes in CrossFit Games and is currently ranked No. 43 in the world.

SEASON HIGHS

Innings Strikeouts Hits Runs (Low) Earned Runs (Low) Walks (Low) Number of Pitches (High)

3 vs. Purdue (2/9/19) 2 vs. Purdue (2/9/19) 3 vs. Purdue (2/9/19)

CAREER HIGHS

Innings	2.0 at Kentucky (4/21/18)
Strikeouts	2 vs. Alabama (4/29/18)
Hits	0, 4x, last vs. Purdue (2/9/19)
Runs (Low)	0, 6x, last vs. Florida (5/31/18)
Earned Runs (Low)	0, 6x, last vs. Florida (5/31/18)
Walks (Low)	0, 5x, last vs. Alabama (4/29/18)
Number of Pitches (High)	27 at Northwestern (5/19/18)

2019 GAME-BY-GAME STATS

Date Feb 09 Totals	Opponent vs Purdue	GS	IP 0.0	н 0	R 3	ER 2	BB 3	SO	2B 0	3B 0	HR 0	WP 0	вк 0	HBP 0	IBB 0	Score 7-5		Sv E 0 999		
Totals		0	0.0	0	3	2	3	0	0	0	0	0	0	0	0	7-5	0-0	0 999	.00	-



KELSEY BENNETT

Freshman | 5-5 IF | R/R

Jefferson, Ga.

Buford HS

8

Major: University Studies

AT THE PLATE

- Has started all nine games at third base.
- Hit the first home run of her career at Charleston Southern (2/17), a solo homer to left center.
- Earned a walk and hit by pitch versus ETSU (2/17).
- Collected a career-high four assists at Charleston Southern (2/16).
- Registered one hit and one stolen base in the second matchup with Purdue (2/10).
- Posted one scored run and one hit at College of Charleston (2/9).
- Accomplished a career-high three hits, including a double in the first game against Purdue (2/9).
- Finished with a hit and an RBI versus Central Michigan (2/8).
- In her college debut, started it off with a bang, recording two doubles, two RBIs, two hits and one run against [RV] Wichita State (2/8).
- Four-year letterwinner at Buford High School for coach Tony Wolfe.
- Three-time GHSA state champion.
- Team also took third place at state her other year at Buford.
- 2018 Gwinnett County Player of the Year.
- 2018 GHSA AAAAA Player of the Year.
- Brother is Connor, who currently plays in the Cincinnati Reds organization.

SEASON/CAREER HIGHS

Hits	3 vs. Purdue (2/9/19)
Runs	1, 3x, last at Charleston Southern (2/17/19)
RBIs	2 vs. [RV] Wichita State (2/8/19)
HRs	1 at Charleston Southern (2/17/19)
Walks	1, 5x, last at Charleston Southern (2/17/19)
Stolen Bases	1 vs. Purdue (2/10/19)
Hitting Streak	5 games (2/8/19 – 2/10/19)

Date	Opponent	Pos	AB	R	н	RBI	2B	3B	HR	BB	SB	CS	HBP	SAC	SF	GDP	κ	PO	Α	Е	Avg
Feb 08	vs Wichita State	*3b	3	1	2	2	2	0	0	0	0	0	0	0	0	0	0	1	1	0	.667
Feb 08	vs Central Michigan	*3b	2	0	1	1	0	0	0	1	0	0	0	0	0	0	0	1	0	0	.600
Feb 09	vs Purdue	*3b	4	0	3	0	1	0	0	0	0	0	0	0	0	0	0	1	1	0	.667
Feb 09	at Col. of Charleston	*3b	2	1	1	0	0	0	0	1	0	0	0	0	0	0	0	1	0	0	.636
Feb 10	vs Purdue	*3b	3	0	1	0	0	0	0	1	1	0	0	0	0	0	0	1	0	0	.571
Feb 16	vs Detroit Mercy	*3b	2	0	0	0	0	0	0	0	0	0	0	0	0	0	0	1	1	0	.500
Feb 16	at Charleston So.	*3b	4	0	0	0	0	0	0	0	0	0	0	0	0	0	0	0	4	0	.400
Feb 17	vs ETSU	*3b	2	0	0	0	0	0	0	1	0	0	1	0	0	0	0	0	2	0	.364
Feb 17	at Charleston So.	*3b	3	1	1	1	0	0	1	1	0	0	0	0	0	0	1	0	0	0	.360
Totals		9ns	25	3	9	4	- 3	0	1	5	1	0	- 1	0	0	0	1	6	q	0	360



AL VELAZQUEZ

Sophomore | 5-5 OF | L/L

Chanhassen/Minnesota



Major: Criminology

Aurora, Colo.

AT THE PLATE

 Owned two hits, including a double, at Charleston Southern (2/17).

- Racked up one hit in each game against Detroit Mercy (2/16), Charleston Southern (2/16) and ETSU (2/17).
- Accomplished two hits and a career-high three runs scored versus Purdue (2/10).
- Notched two runs and a career-best three RBIs on three hits at College of Charleston (2/9).
- Recorded one hit and one run versus Purdue (2/9).

 Posted two hits and scored one run against Central Michigan (2/8).

• Finished with one hit, one run and one RBI versus [RV] Wichita State (2/8) in her Hokie debut.

• Appeared in 22 games for the Golden Gophers, including eight starts.

- Batted .235 with two doubles, four runs scored and five RBIs.
- Posted a multi-hit game against New Mexico State on March

17, driving in two runs.

• A part of the 2018 Big Ten Tournament champions.

SEASON HIGHS

Hits	3 at College of Charleston (2/9/19)
Runs	3 vs. Purdue (2/10/19)
RBIs	3 at College of Charleston (2/9/19)
HRs	
Walks	2 vs. Purdue (2/9/19)
Stolen Bases	1 vs. Purdue (2/10/19)
Hitting Streak	9 games (2/8/19 – 2/17/19)

CAREER HIGHS

Hits 3 at College of Charleston (2/9/19) Runs 3 vs. Purdue (2/10/19) RBIs 3 at College of Charleston (2/9/19) HRs Walks 2 vs. Purdue (2/9/19) Stolen Bases 1, 2x, last vs. Purdue (2/10/19) **Hitting Streak** 9 games (2/8/19 - 2/17/19)

2019 GAME-BY-GAME STATS

Date	Opponent	Pos	AB	R	н	RBI	2B	3B	HR	BB	SB	CS	HBP SA	C	SF	GDP	ĸ	PO	Α	Е	Avg
Feb 08	vs Wichita State	*dh	4	1	1	1	0	0	0	0	0	0	0	0	0	0	0	0	0	0	.250
Feb 08	vs Central Michigan	*of	4	1	2	0	0	0	0	0	0	0	0	0	0	0	0	0	0	0	.375
Feb 09	vs Purdue	*of	1	1	1	0	0	0	0	2	0	0	0	0	0	0	0	1	0	0	.444
Feb 09	at Col. of Charleston	*of	4	2	- 3	3	0	0	0	0	0	0	0	0	0	0	0	0	0	0	.538
Feb 10	vs Purdue	*of	3	3	2	0	0	0	0	1	1	0	0	0	0	0	0	1	0	0	.562
Feb 16	vs Detroit Mercy	*of	2	1	1	0	0	0	0	1	0	0	0	0	0	0	0	0	0	0	.556
Feb 16	at Charleston So.	*of	3	0	- 1	0	0	0	0	1	0	0	0	0	0	0	0	0	0	0	.524
Feb 17	vs ETSU	*of	4	1	1	0	1	0	0	1	0	0	0	0	0	0	0	0	0	0	.480
Feb 17	at Charleston So.	*of	5	1	2	0	1	0	0	0	0	0	0	0	0	0	0	0	0	0	.467
Totals		Qae	30	11	14	4	2	0	0	6	1	0	0	0	0	0	0	2	0	0	467



OLIVIA LATTIN

Senior | 5-6 IF | R/R **Kingston HS**

Major: Finance

AT THE PLATE

· Registered two runs, two hits and one RBI along with a home run versus Purdue (2/9) before being injured in a collision at first base.

- Finished with a hit and a run versus Central Michigan (2/8).
- Scored two runs, three hits and finished with one RBI in the victory over [RV] Wichita State (2/8).
- Started and played in every game at second base in 2018.
- Posted 11 doubles and six home runs for the second consec-
- utive season. Ranked second on the team with 114 assists.
- Led the team with 69 total bases, 19 RBI and tied for the team lead with 11 doubles.

SEASON HIGHS

Hits	3 vs. [RV] Wichita State (2/8/19)
Runs	2, 2x, last vs. Purdue (2/9/19)
RBIs	1, 2x, last vs. Purdue (2/9/19)
HRs	1 vs. Purdue (2/9/19)
Walks	
Stolen Bases	
Hitting Streak	3 games (2/8/19 – 2/9/19)

CAREER HIGHS

Hits	3, 6x, last vs. [RV] Wichita State (2/8/19)
Runs	3 vs. Pitt (3/12/16)
RBIs	5 vs. Hampton (4/3/16)
HRs	2 vs. Western Carolina (4/19/16)
Walks	3, 2x, last vs. Louisville 4/14/17)
Stolen Bases	2 vs. Coppin State (2/25/17)
Hitting Streak	7 games (2/26/17 - 3/10/17)

Date	Opponent	Pos	AB	R	н	RBI	2B	3B	HR	BB	SB	CS	HBP	SAC	SF	GDP	к	PO	Α	Е	Avg
Feb 08	vs Wichita State	*2b	4	2	3	1	0	0	0	0	0	0	0	0	0	0	0	0	2	0	.750
Feb 08	vs Central Michigan	*2b	4	1	1	0	0	0	0	0	0	0	0	0	0	0	0	0	0	0	.500
Feb 09	vs Purdue	*2b	3	2	2	1	0	0	1	0	0	0	0	0	0	0	0	0	3	0	.545
Totals		3gs	11	5	6	2	0	0	1	0	0	0	0	0	0	0	0	0	5	0	.545



CANA **DAVIS**

Sophomore | 5-9 OF | R/R

Turner Ashby HS

Harrisonburg, Va.

Major: Multimedia Journalism

AT THE PLATE

• Earned a hit and one run versus Central Michigan (2/8/19).

• Posted one run and one hit in the win over [RV] Wichita State (2/8).

• Registered 25 starts in 34 games played in 2018.

• Ranked second on the team with a .250 batting average in ACC play.

- Had three doubles and a triple against conference opponents.
- Posted four multi-hit games.

SEASON HIGHS

Hits	1 vs. Central Michigan (2/8/19)
Runs	1 vs. Central Michigan (2/8/19)
RBIs	
HRs	
Walks	
Stolen Bases	
Hitting Streak	2 games (2/8/19 - 2/8/19)

CAREER HIGHS

Hits	2, 4x, last at Virginia (4/14/18)
Runs	1, 7x, last vs. Central Michigan (2/8/19)
RBIs	1, 2x, last at Liberty (4/17/18)
HRs	
Walks	2 vs. Florida A&M (2/9/18)
Stolen Bases	
Hitting Streak	4 games (4/8/18 - 4/14/18)

2019 GAME-BY-GAME STATS

Date Feb 08 Feb 08	Opponent vs Wichita State vs Central Michigan	Pos *of *of	AB 3 2	R 1	н 1	RBI 0	2B 0	3B 0	HR 0	BB 0	0	0	0		SF 0	GDP 0	к 0	PO 0	A 0 0	E 0 0	Avg .333 .400	
Totals		2gs	5	2	2	Ō	Ō	Ō	Ō	1	Ō	Ō	Ō	Ō	Ō	Ō	Ō	Ō	Ō	Ō	.400	



HANNAH JONES

Junior | 5-6 IF | L/R Orange County HS Orange, Va. Major: Public Relations 12

AT THE PLATE

• Was a pinch-hitter against ETSU (2/17) and Charleston Southern (2/16).

- Knocked a three-run home run versus Detroit Mercy (2/16).
- Appeared in the road win over College of Charleston (2/9).
- Accomplished an RBI versus Central Michigan (2/8).
- Appeared in 18 games and registered eight starts.
- Five of her 10 hits came off the bench.
- Went 2 for 2 with four RBI vs. Florida A&M (2/9).
- Went 2 for 3 in a 6-4 win vs. Iowa State (3/4).
- Had a pinch hit two RBI double at No. 15 Florida State (3/17).
- Scored a run and a hit a double at No. 15 Florida State (3/18).

SEASON HIGHS

Hits	1 vs. Detroit Mercy (2/16/19)
Runs	1 vs. Detroit Mercy (2/16/19)
RBIs:	1, 2x, last vs. Detroit Mercy (2/16/19))
HRs	1 vs. Detroit Mercy (2/16/19)
Walks	1 at College of Charleston (2/9/19)
Stolen Bases	
Hitting Streak	

CAREER HIGHS

Hits	2, 3x, last vs. Iowa State (3/4/18)
Runs	2 vs. Coppin State (2/24/17)
RBIs	4 vs. Florida A&M (2/24/17)
HRs	1, 2x, last vs. Detroit Mercy (2/16/19)
Walks	1, 8x, last at College of Charleston (2/16/19)
Stolen Bases	
Hitting Streak	2 games (3/17/18 - 3/18/18)

Date Feb 08	Opponent vs Central Michigan	Pos ph	AB	R	Н	RBI	2B	3B	HR	BB	SB	cs	HBP	SAC	SF	GDP	ĸ	PO	A	E	Avg .000
Feb 08	at Col. of Charleston		0	0	0	0	ő	0	ő	1	0	ő	0	0	0	0	0	ő	0	0	.000
Feb 16	vs Detroit Mercy	ph ph/1b	Ĭ	ĭ	ĭ	3	ŏ	ŏ	ĭ	Ó	ŏ	ŏ	ŏ	ŏ	ŏ	ŏ	ŏ	ŏ	ŏ	ŏ	.500
Feb 16	at Charleston So.	ph	1	0	0	0	0	0	0	0	0	0	0	0	0	0	1	0	0	0	.333
Feb 17	vs ETSU	ph	1	0	0	0	0	0	0	0	0	0	0	0	0	0	0	0	0	0	.250
Totals		Ogs	4	1	1	4	0	0	1	1	0	0	0	0	0	0	1	0	0	0	.250



CAITLYN NOLAN

Senior | 5-7 IF | R/R

Marlboro County HS Bennettsville, S.C.

Major: Human Development & Sociology

Louisville Slugger/NFCA DI National POTW (2/12/19) ACC Player of the Week (2/12/19) 2017-18 ACC Academic Honor Roll

AT THE PLATE

• Tallied a hit, run and walk at Charleston Southern (2/17).

• Drove in three runs and scored two herself with two hits against Detroit Mercy (2/16).

• Recorded extra-base hits and at least one RBI in all five games opening weekend.

• Wrapped up the Cougar Classic with a double, RBI, walk and a stolen base versus Purdue (2/10).

• Notched three hits and three RBIs in the victory at College of Charleston (2/9).

• Posted two hits, including a double, one RBI and swiped a steal against Purdue (2/9).

• Tallied two hits, two RBIs and four putouts versus Central Michigan (2/8).

• Had two hits and three RBIs in the season opener against [RV] Wichita State (2/8).

• Started and played in all 53 games at shortstop in 2018.

SEASON HIGHS

Hits	3 at College of Charleston (2/9/19)
Runs	3 vs. Wichita State (2/8/19)
RBIs	3, 2x, last vs. Detroit Mercy (2/16/19)
HRs	1, 2x, last vs. Central Michigan (2/8/19)
Walks	1, 5x, last at Charleston Southern (2/17/19)
Stolen Bases	1, 4x, last at Charleston Southern (2/16/19)
Hitting Streak	7 games (2/8/19 – 2/16/19)

CAREER HIGHS

Hits	3, 3x, last at Col. of Charleston (2/9/19)
Runs	3 vs. Wichita State (2/8/19)
RBIs	4, 2x, last vs. Charlotte (4/4/18)
HRs	1, 10x, last vs. Central Michigan (2/8/19)
Walks	3 vs. Michigan (2/20/16)
Stolen Bases	1, 8x, last Charleston Southern (2/16/19)
Hitting Streak	7 games (2/8/19 – 2/16/19)

2019 GAME-BY-GAME STATS

Date	Opponent	Pos	AB	R	н	RBI	2B	3B	HR	BB	SB	CS	HBP	SAC	SF	GDP	ĸ	PO	A	E	Ava	
Feb 08 Feb 08	vs Wichita State	*ss	2	3	2	3	0	0	1	1	1	0	0	0	0	0	0	0	1	1	1.00Ŏ	
Feb 08	vs Central Michigan	*ss	3	2	2	2	0	0	1	0	0	0	0	0	1	0	0	4	0	0	.800	
Feb 09 Feb 09	vs Purdue	*ss	3	2	2	1	1	0	0	1	1	0	0	0	0	0	0	3	4	1	.750	
Feb 09	at Col. of Charleston	*ss	4	1	3	2	1	0	0	0	0	0	0	0	0	0	0	1	0	0	.750	
Feb 10	vs Purdue	*ss	2	0	1	1	1	0	0	1	1	0	0	0	- 1	0	0	2	1	0	.714	
Feb 16	vs Detroit Mercy	*ss	4	1	2	3	0	0	0	0	0	0	0	0	0	0	0	2	0	0	.667	
Feb 16	at Charleston So.	*ss	4	0	1	0	0	0	0	0	1	0	0	0	0	0	0	1	3	0	.591	
Feb 17	vs ETSU	*ss	4	0	0	0	0	0	0	1	0	0	0	0	0	0	0	2	5	0	.500	
Feb 17	at Charleston So.	*ss	4	1	1	0	0	0	0	1	0	0	0	0	0	0	0	1	2	0	.467	
Totals		9qs	30	10	14	12	3	0	2	5	4	0	0	0	2	0	0	16	16	2	.467	



EMMA STROUTH

Senior | 5-7 OF | R/R

Julian, N.C.

OF | R/R Southeast Guilford 14

Major: Animal & Poultry Sciences

AT THE PLATE

• Is currently on a nine-game hitting streak, getting a base knock in every game this season.

• Notched an RBI single, a run and a walk at Charleston Southern (2/17).

• Tallied two hits, one run scored and a stolen base versus ETSU (2/17).

• Tied her season high for hits with three at Charleston Southern (2/16), while driving in two runs and scoring one herself.

• Went 1-for-2 with a run and RBI against Detroit Mercy (2/16).

• Recorded three hits, including Tech's first triple of the season, and three RBIs in the second matchup against Purdue (2/10).

• Tallied two hits, two runs, two RBIs and a walk at College of Charleston (2/9).

• Tallied a double, two RBIs and a stolen base against Purdue (2/9).

• Registered two hits and two RBIs in the win versus Central Michigan (2/8).

• Opened the year with a double, single, RBI and two runs versus [RV] Wichita State (2/8).

• Started and played in all 53 games in right field.

SEASON HIGHS

Hits	3, 2x, last at Charleston Southern (2/16/19)
Runs	2, 2x, last at College of Charleston (2/9/19)
RBIs	3 vs. Purdue (2/10/19)
HRs	1 vs. Central Michigan (2/8/19)
Walks	1, 2x, last at Charleston Southern (2/17/19)
Stolen Bases	1, 2x, last vs. ETSU (2/17/19)
Hitting Streaks	9 games (2/8/19 – 2/17/19)

CAREER HIGHS

Hits	3, 9x, last at Charleston Southern (2/16/19)
Runs	3 vs. North Carolina (3/19/17)
RBIs	5 vs. Western Carolina (4/19/16)
HRs	1, 14x, last vs. Central Michigan (2/8/19)
Walks	2, 3x, last at Georgia Tech (4/28/18)
Stolen Bases	1, 6x, last vs. ETSU (2/17/19)
Hitting Streak	10 games (2/24/18 - 3/6/18)

Date Feb 08	Opponent vs Wichita State	Pos *Of	AB 4	R 2	н 2	rbi 1	2B 1	3B 0	HR 0	BB 0	SB 0	cs 0	HBP 0	sac 0	SF 0	GDP 0	ĸ	РО 0	A 0	E 0	Avg .500
Feb 08 Feb 09	vs Central Michigan vs Purdue	*of	4	1	2	2	0	0	1	0	0	0	0	0	0	1	0	2	0	0	.500
Feb 09	at Col. of Charleston	*of	3	2	2	2	Ó	Ŏ	Ő	1	Ó	Ő	Ő	Ő	Ó	ŏ	Ő	1	ŏ	Ŏ	.500
Feb 10 Feb 16	vs Purdue vs Detroit Mercy	*of *of	2	1	3	3	0	0	0	0	0	0	0	0	0	0	1	0	0	0	.556 .550
Feb 16 Feb 17	at Charleston So. vs ETSU	*of *of	4	1	3	2	0	0	0	0	0	0	0	0	0	0	0	1	0	0	.583
Feb 17	at Charleston So.	*of	3	1	1	1	ŏ	ŏ	ŏ	1	ó	ő	ó	ŏ	ő	ŏ	ő	2	ŏ	ŏ	.548
Totals		Qae	31	10	17	14	1	1	1	2	2	0	1	0	1	1	1	Q	0	0	548



MEREDITH **SLAW**

Freshman | 5-11 IF | L/R

Rappahannock HS

Major: Business

Warsaw, Va.

AT THE PLATE

• Hit her first home run at the college level at Charleston Southern (2/17), a three-run shot to right center.

- Tallied an RBI single at Charleston Southern (2/16).
- Posted her first-ever double versus Detroit Mercy (2/16), driving in a run.
- Reached base safely in four of her first five games of the season.
- Notched a base hit, RBI and scored a run at College of Charleston (2/9).
- Recorded a base hit in her only plate appearance in the season-opening win versus [RV] Wichita State (2/8).
- Three-sport athlete in high school, playing softball, basketball and volleyball.
- Four-year letterwinner in softball and basketball for coach Ellen Gaines in both sports.
- Two-time all-state selection.
- Three-time conference Player of the Year.
- Two-time region Player of the Year.
- VHSL Player of the Year.

 Comes from an athletics family - uncle played for the Los Angeles Dodgers' AAA team.

- · Has a cousin currently playing catcher for Wake Forest.
- Had two cousins run track for Virginia and William & Mary.

SEASON/CAREER HIGHS

Hits:	1, 7x, last at Charleston Southern (2/17/19)
Runs:	1, 2x, last at Charleston Southern (2/17/19)
RBIs:	3 at Charleston Southern (2/17/19)
HRs	1 at Charleston Southern (2/17/19)
Walks	
Stolen Bases	
Hitting Streak:	4 games (2/9/19 - 2/16/19)

2019 GAME-BY-GAME STATS

Date	Opponent	Pos	AB	R	н	RBI	2B	3B	HR	BB	SB	CS	HBP	SAC	SF	GDP	к	PO	Α	Е	Ava
Feb 08	vs Wichita State	ph	1	0	1	0	0	0	0	0	0	0	0	0	0	0	0	0	0	0	1.00Ŏ
Feb 08	vs Central Michigan	*dh	2	0	1	0	0	0	0	0	0	0	1	0	0	0	0	0	0	0	.667
Feb 09	vs Purdue	*dh	4	0	0	0	0	0	0	0	0	0	0	0	0	0	0	0	0	0	.286
Feb 09	at Col. of Charleston	*dh	3	1	1	1	0	0	0	0	0	0	0	0	0	0	0	0	0	0	.300
Feb 10	vs Purdue	*dh	3	0	1	0	0	0	0	0	0	0	0	0	0	0	0	0	0	0	.308
Feb 16	vs Detroit Mercy	*dh	2	0	1	1	1	0	0	0	0	0	0	0	0	0	0	0	0	0	.333
Feb 16	at Charleston So.	ph	1	0	1	1	0	0	0	0	0	0	0	0	0	0	0	0	0	0	.375
Feb 17	vs ETSU	ph	2	0	0	0	0	0	0	0	0	0	0	0	0	0	0	0	0	0	.333
Feb 17	at Charleston So.	ph	1	1	1	3	0	0	1	0	0	0	0	0	0	0	0	0	0	0	.368
Totalc		500																			



MACKENZIE LAWTER

Sophomore | 5-5 C | R/R

Halifax County HS South Boston, Va. 18

Major: Multimedia Journalism & Political Science

2017-18 ACC Academic Honor Roll

AT THE PLATE

• Belted a solo home run down the left-field line on her way to a career-high three hits versus ETSU (2/17).

- Made five putouts behind the dish at Charleston Southern (2/16).
- Saw playing time against Central Michigan (2/8), getting three putouts, and the first game against Purdue (2/9) with a season-high 14 putouts behind the dish.
- Graduated from high school a semester early and joined the Hokies in January.
- Threw out six base runners on 11 attempts in 2018.
- Caught two runners stealing vs. No. 20 Michigan.
- Recorded her first career hit vs. Florida A&M (2/9).
- Scored a run at Virginia (4/13).
- Threw a runner out trying steal second to end the game vs. Charlotte (4/4).
- Went 1 for 2 vs. Hampton (5/2).
- Father played baseball at Longwood University and was recognized as Virginia Player of the Year in 1985.

SEASON HIGHS

Hits	3 vs. ETSU (2/17/19)
Runs	3 vs. ETSU (2/17/19)
RBIs	1 vs. ETSU (2/17/19)
HRs	1 vs. ETSU (2/17/19)
Walks	1 vs. ETSU (2/17/19)
Stolen Bases	1 vs. ETSU (2/17/19)
Hitting Streak	

CAREER HIGHS

Hits	3 vs. ETSU (2/17/19)
Runs	3 vs. ETSU (2/17/19)
RBIs	1 vs. ETSU (2/17/19)
HRs	1 vs. ETSU (2/17/19)
Walks	1, 2x, last vs. ETSU (2/17/19)
Stolen Bases	1 vs. ETSU (2/17/19)
Hitting Streak	

Date Feb 08	Opponent vs Central Michigan	Pos *c	AB 2	R 0	H	RBI	2B	3B 0	HR	BB	SB	cs 0	HBP 0	SAC	SF	GDP	ĸ	PO 14	A 0	E	Avg .000
Feb 09 Feb 16	vs Purdue at Charleston So.	*c *c/pr	32	Ő	Ő	Ŏ	Ő	Ő	Ő	Ő	Ő	Ő	Ő	Ő	Ő	Ő	Ő	35	Ő	Ő	.000
Feb 17	vs ETSU	*c	3	3	3		Ő	Ő	1	_1	1	Ő	Ő	Ő	Ō	Ő	Ő	4	1	1	.300
Totals		4gs	10	3	3	1	0	0	1	1	1	0	0	0	0	0	0	26	1	1	.300



KINSEY JOHNSON

Senior | 5-9 OF | R/R

River Hill HS Highland, Md.

Major: Marketing Management

2017-18 ACC Academic Honor Roll

AT THE PLATE

- Pinch-ran and swiped a base at Charleston Southern (2/17).
- Pinch-hit against Detroit Mercy (2/16), earning a walk and later scoring.
- Registered a hit and scored a run in the first matchup versus Purdue (2/9).
- Appeared in 31 games in 2018.
- Virginia Tech's top option off the bench as a pinch runner.
- Went 4 for 5 on stolen base attempts.
- Had 10 runs scored, a career-high.
- The Hokies were 7-3 when she scored a run.

SEASON HIGHS

Hits:	1 vs. Purdue (2/9/19)
Runs:	1, 2x, last vs. Detroit Mercy (2/16/19)
RBIs	1 vs. Detroit Mercy (2/16/19)
HRs	
Walks	1 vs. Detroit Mercy (2/16/19)
Stolen Bases	1 at Charleston Southern (2/17/19)
Hitting Streak	

CAREER HIGHS

Hits	3 at NC State (3/5/16)
Runs	1, 18x, last vs. Detroit Mercy (2/16/19)
RBIs	2 at Western Carolina (4/25/17)
HRs	1 at Western Carolina (4/25/17)
Walks	2 vs. Mercer (4/2/16)
Stolen Bases	1, 9x, last at Charleston Southern (2/17/19)
Hitting Streak	2 games (4/18/17 - 4/19/17)

2019 GAME-BY-GAME STATS

Date Feb 08	Opponent vs Central Michigan	Pos pr/of	AB 0	R 0	H 0	RBI 0	2B 0	3B 0	HR 0	BB	SB 0	cs 0	HBP	SAC	SF	GDF (F	0	A 0	E 0	Av .00)Ŭ
Feb 09	vs Purdue	pr/of	1	1	1	0	0	0	0	0	0	0	0	0 0	0	(1 ()	0	0	0	1.00	JO
Feb 16	vs Detroit Mercy	pr/dh	0	1	0	1	0	0	0	1	0	0	0	0 0	0		1 ()	0	0	0	1.00	
Feb 17	at Charleston So.	pr	0	0	0	0	0	0	0	0	1	0	0	0 0	0	(()	0	0	0	1.00	
Totale		Dac	- 1	2	- 1	1	0	0	0	- 1	- 1	0						<u> </u>	0	0	0	1.00	in -



SIERRA WALTON

Senior | 5-7 C/1B | R/R

Dowling Catholic HS/Indian Hills CC Des Moines, Iowa

Major: Public Relations

AT THE PLATE

- Turned in a season-high two doubles and two RBIs at Charleston Southern (2/17).
- Earned three putouts versus Detroit Mercy (2/16).
- Recorded at least one hit and one RBI in her first three games of the season.

• Had a double and two RBIs in the season opener versus [RV] Wichita State (2/8) and the first contest against Purdue (2/9/19).

· Finished with one hit and one RBI versus College of Charleston (2/9).

- Played in 46 games with 44 starts in 2018.
- Started the final 29 games of the season behind the plate.
- Ranked second on the team with a .266 batting average.
- Her .242 average in ACC play ranked third.
- First career hit was a double vs. Florida A&M (2/9).

SEASON HIGHS

Hits	2 at Charleston Southern (2/17/19)
Runs	
RBIs	2, 3x, last at Charleston Southern (2/17/19)
HRs	
Walks	1 vs. Purdue (2/10/19)
Stolen Bases	
Hitting Streak	3 games (2/8/19 – 2/9/19)

CAREER HIGHS

Hits	2, 10x, last at Charleston Southern (2/17/19)
Runs	2 vs. Hampton (5/2/18)
RBIs	2, 3x, last at Charleston Southern (2/17/19)
HRs	1 vs. Hampton (5/2/18)
Walks	2, 2x, last vs. Duke (4/20/19)
Stolen Bases	
Hitting Streak	5 games (2/24/18 - 3/3/18)

Date	Opponent	Pos	AB	R	н	RBI	2B	3B	HR	BB	SB	CS	HBP	SAC	SF	GDP	ĸ	PO	Α	Е	Avg
Feb 08	vs Wichita State	*1b	2	0	1	2	1	0	0	0	0	0	0	0	0	0	1	3	0	0	.500
Feb 09	vs Purdue	*1b	4	0	1	2	1	0	0	0	0	0	0	0	0	0	0	9	0	1	.333 .300
Feb 09	at Col. of Charleston	*1b	4	0	1	1	0	0	0	0	0	0	0	0	0	0	0	2	0	0	.300
Feb 10	vs Purdue	*1b	3	0	0	0	0	0	0	1	0	0	0	0	0	0	1	2	0	0	.231 .200
Feb 16	vs Detroit Mercy	*1b	2	0	0	0	0	0	0	0	0	0	0	0	0	0	0	3	0	0	.200
Feb 17	at Charleston So.	*dh	4	0	2	2	2	0	0	0	0	0	0	0	0	0	0	0	0	0	.263
Totals		6gs	19	0	5	7	4	0	0	1	0	0	0	0	0	0	2	19	0	1	.263



STACY KALT

Freshman | 5-6 U | R/R

Churchhill HS

Fallon, Nev.

Major: Human Nutrition, Foods and Exercise

AT THE PLATE

 Pinch-ran against Charleston Southern in both games on Feb. 16 and Feb. 17.

• Tallied her first career hit versus Detroit Mercy (2/16) and her first-ever run while swiping a steal.

• Stole a base in each of her first three games played of the season.

- Scored a run in the victory over College of Charleston (2/9).
- Saw her first action against Purdue (2/9) and stole a base.

• A three-sport athlete during her prep career, playing softball, volleyball and basketball.

• For softball, she had four region and state appearances, won two state championships and two region titles.

 Offensively, tallied a .444 batting average, 15 home runs and 29 doubles.

 Earned Team Offensive MVP, All-Conference and All-State Honors while being a captain.

• Was a setter for volleyball and a guard on the basketball team, earning a letter for basketball and making it to the region and state tournaments.

• Played travel ball under coach Michael Bastian for Team TFS Elite.

 2015 USSA Offensive Player, 2016 All-Star Tournament Team and 2018 Elite Eight team Colorado Sparkler.

SEASON/CAREER HIGHS

Hits	1 vs. Detroit Mercy (2/16/19)
Runs	1, 2x, last vs. Detroit Mercy (2/16/19)
RBIs	
HRs	
Walks	
Stolen Bases	1, 4x, last vs. Detroit Mercy (2/16/19)
Hitting Streak	

2019 GAME-BY-GAME STATS

Date Feb 08	Opponent vs Central Michigan	Pos pr	AB 0	R 0	H 0	RBI Ü	2B 0	3B 0	HR 0	BB 0	SB 0	cs 0	HBP 0	SAC	SF 0	GDP 0	к 0	РО 0	A 0	E 0	Avg .000
Feb 09	vs Purdue	pr	0	0	0	0	0	0	0	0	1	0	0	0	0	0	0	0	0	0	.000
Feb 09	at Col. of Charleston	pr	0	1	0	0	0	0	0	0	1	0	0	0	0	0	0	0	0	0	.000
Feb 10	vs Purdue	pr	0	0	0	0	0	0	0	0	1	0	0	0	0	0	0	0	0	0	.000
Feb 16	vs Detroit Mercy	bh	2	1	- 1	0	0	0	0	0	1	0	0	0	0	0	1	0	0	0	.500
Feb 16	at Charleston So.	pr	0	0	0	0	0	0	0	0	0	0	0	0	0	0	0	0	0	0	.500
Feb 17	at Charleston So.	br	0	0	0	0	0	0	0	0	0	0	0	0	0	0	0	0	0	0	.500
Totals		Oas	2	2	1	0	0	0	0	0	A	0	0	0	0	0	1	0	0	0	500



MARA STRUM

Freshman | 6-1 P | R/R

William Byrd HS

Vinton, Va.

Major: Human Nutrition, Foods and Exercise

IN THE CIRCLE

- Has yet to see action.
- Four-year letterwinner for coach Greg Barton.
- · Guided William Byrd to a district and regional championship, while finishing third at the VHSL state tournament.
- Earned first-team VHSL all-state.
- First-team All-Timesland.
- First-team Region 4D.
- Region 4D Pitcher of the Year.

• Four-time first-team All-Blue Ridge District.

Two-time Blue Ridge District Pitcher of the Year.

• Blue Ridge District Player of the Year.

SEASON/CAREER HIGHS

Inninas (Hiah): Strikeouts: Hits (Low) (Min. 5 IP) Runs (Low) (Min. 5 IP) Earned Runs (Low) (Min. 5 IP) Walks (Low) (Min. 5 IP) Number of Pitches (High)

2019 GAME-BY-GAME STATS

))



CARRIE **EBERLE**

Junior | 6-0 P | R/R Charlotte Catholic HS

25

Major: Biology

Charlotte, N.C.

2019 Softball American Top-100 Player 2019 JWOS Preseason All-American Third Team 2019 Preseason All-ACC 2018 ACC Academic Honor Roll 2018 VaSID All-State Second Team 2018 NFCA Second-Team All-Mid-Atlantic Region 2018 Second-Team All-ACC 2018 CoSIDA Academic All-District 2017 ACC All-Freshmen Team

IN THE CIRCLE

Pitched seven innings, allowing six hits and one earned run while striking four batters on 99 pitches versus ETSU (2/17).
Threw a complete seven-inning game shutout, allowing only two hits while striking out five batters on 85 pitches at Charleston Southern (2/16).

• Hurled seven innings versus Purdue (2/9), yielding one run and striking out three batters in a win.

• Pitched a five-inning complete game in the season-opening run-rule win against [RV] Wichita State (2/8), recording seven strikeouts.

SEASON HIGHS


Innings (High) Strikeouts Hits (Low) (Min. 5 IP) 2 Runs (Low) (Min. 5 IP) Earned Runs (Low) (Min. 5 IP) Walks (Low) (Min. 5 IP) Number of Pitches (High)

7.0, 3x, last vs. ETSU (2/17/19) 7 vs. Wichita State (2/8/19) 2 at Charleston Southern (2/16/19) 0 at CSU (2/16/19) 0 at CSU(2/16/19) 0 at CSU (2/16/19) 101 vs. Wichita State (2/8/19)

CAREER HIGHS

Innings (High) Strikeouts Hits (Low) (Min. 5 IP) Runs (Low) (Min. 5 IP) Earned Runs (Low) (Min. 5 IP) Walks (Low) (Min. 5 IP) Number of Pitches (High) 8.0, 4x, last vs. Liberty (4/10/18)
8, 2x, last vs. Purdue (2/18/18)
1, 3x, last vs. Liberty (4/10/18)
0, 9x, last at CSU(2/16/19)
0, 12x, last at CSU(2/16/19)
0, 4x, last vs. Duke (4/20/18)
120 vs. lowa State (3/2/18)

2019 GAME-BY-GAME STATS





GRACE CHAVEZ

Freshman | 5-9 C | R/R

West Career & Techincal Academy Las Vegas, Nev.



Major: Biology

AT THE PLATE

• Pinch-hit at Charleston Southern (2/17) and earned a single.

- Pinch-hit versus Detroit Mercy (2/16) and got the first hit of her career.
- Recorded one RBI in her debut versus College of Charleston (2/9) as a pinch-hitter.
- Registered a base on balls in the victory over Purdue (2/10) as a pinch-hitter.
- Four-year letterwinner for coach Kelly Glass at Palo Verde.
- Three-time All-Northwest League selection.
- Led team to VHSL state title in 2017.
- Earned second-team all-state in 2018.
- All-state honorable mention in 2016.

SEASON/CAREER HIGHS

Hits	1, 2x, last at Charleston Southern (2/17/19)
Runs	
RBIs:	1 at College of Charleston (2/9/19)
HRs	
	1 vs. Purdue (2/10/19)
Hitting Streak	2 games (2/16/19 – 2/17/19)
	1 at College of Charleston (2/9/19) 1 vs. Purdue (2/10/19) 2 games (2/16/19 – 2/17/19)

Date	Opponent	Pos	AB	R	н	RBI	2B	3B	HR	BB	SB	CS	HBP	SAC	SF	GDP	K	PO	Α	E	Ava
Feb 09	at Col. of Charleston	ph	1	0	0	1	0	0	0	0	0	0	0	0	0	0	0	0	0	0	.00Ŭ
Feb 10	vs Purdue	ph	0	0	0	0	0	0	0	1	0	0	0	0	0	0	0	0	0	0	.000
Feb 16	vs Detroit Mercy	ph	1	0	- 1	0	0	0	0	0	0	0	0	0	0	0	0	0	0	0	.500
Feb 17	at Charleston So.	ph	1	0	1	0	0	0	0	0	0	0	0	0	0	0	0	0	0	0	.667
Totals		Oas	3	0	2	1	0	0	0	1	0	0	0	0	0	0	0	0	0	0	.667



MADDI BANKS

Freshman | 5-6 U | L/R

Bettendorf HS

Bettendorf, Iowa

Major: Communication Studies

AT THE PLATE

· Went 1-for-3 with a run scored and a stolen base at Charleston Southern (2/17).

 Tallied two hits, a career-high two RBIs and the first double of her career versus ETSU (2/17).

 Posted a career-high four assists at Charleston Southern (2/16).

• Went a perfect 3-for-3 with her first-ever home run, a solo shot to center, and scored a career-high three runs against Detroit Mercy (2/16).

• Started the season-opening victory versus [RV] Wichita State (2/8) at center field.

 Registered a hit and stole two bases in the second matchup against Purdue (2/10) at second base.

 A three-sport athlete during her prep career, playing softball, track and basketball.

 Played for the Beverly Bandits and Iowa Premier Firebirds for softball.

 Won two championships with the Bandits – IDT Boulder and PGF Nationals.

 And won a championship with the Firebirds, as well as MVP honors for the national tournament.

· Ran in the sprints on the track, earning a state title, four letters, all-conference, team MVP and a Drake Relay title on her way to setting two school records.

Earned Best Female Athlete award at Bettendorf.

 Academic awards include being on the academic honor roll, all-conference academic, Best Buddies and RSVP.

SEASON/CAREER HIGHS

Hits	3 vs. Detroit Mercy (2/16)
Runs	3 vs. Detroit Mercy (2/16)
RBIs	2 vs. ETSU (2/17)
HRs	1 vs. Detroit Mercy (2/16)
Walks	1 vs. Purdue (2/9/19)
Stolen Bases	2 vs. Purdue (2/10/19)
Hitting Streak	2 games (2/17/19 - 2/17/19)

2019 GAME-BY-GAME STATS

Date Feb 08	Opponent vs Wichita State	Pos *of	АВ 2	R 0	H O	RBI 0	2B 0	3B 0	HR 0	BB	SB 0	cs 0	HBP 0	SAC	SF 0	GDP 0	к 2	РО 1	A 0	E 0	Avg .000
Feb 09	vs Purdue	*of	3	0	0	0	0	0	0	1	0	0	0	0	0	0	0	2	0	0	.000
Feb 10	vs Purdue	*2b	3	0	1	0	0	0	0	0	2	0	0	0	0	1	0	1	0	0	.125
Feb 16	vs Detroit Mercy	*2b	3	3	3	1	0	0	1	0	0	0	0	0	0	0	0	0	0	0	.364
Feb 16	at Charleston So.	*2b	2	0	0	0	0	0	0	0	0	0	0	0	0	0	1	0	4	0	.308
Feb 17	vs ETSU	*2b	3	0	2	2	1	0	0	0	0	0	0	0	0	0	1	4	2	0	.375
Feb 17	at Charleston So.	*2b	3	1	1	0	0	0	0	0	1	0	0	0	0	0	0	2	0	0	.368
Totals		7as	19	4	7	3	1	0	1	1	3	0	0	0	0	1	4	10	6	0	368



KAYLEIGH ADDINGTON

Sophomore | 5-7 C | R/R

Rockbridge HS

Lexington, Va.

Major: Meteorology

2017-18 ACC Academic Honor Roll

AT THE PLATE

- Has not seen playing time.
- Appeared in two games in 2018.
- Drew a walk vs. Florida A&M (2/9).
- Registered an at-bat vs. Hampton (5/2).

SEASON HIGHS

Hits Runs RBIs HRs Walks Stolen Bases **Hitting Streak**

CAREER HIGHS

Hits
Runs
RBIs
HRs
Walks
Stolen Bases
Hitting Streak

1 vs. Florida A&M (2/9/18)



			NCAA	STA [®]	TS			
Statistic	Player	National Rank	Conference Rank	Value	National Leader	Value	Conference Leader	Value
Batting Average (149 ranked)	Darby Trull Emma Strouth Caitlyn Nolan Al Velazquez	22 24 113 113	1 2 7 7	0.548 0.467		1	Darby Trull, Virginia Tech	0.550
Doubles (16 ranked)					Amanda Sanchez, LSU Megan Stevens, CSUN	7	Hayley Busby, Virginia	5
Doubles Per Game (112 ranked)	Lauren Duff Emma Strouth	85 85	2 2		Courtney Cashman, UMass Lowe Anna Lonchar, UMBC	II 1.00 1.00	Hayley Busby, Virginia	0.56
Earned Run Average (150 ranked)	Keely Rochard Carrie Eberle	1 93	1 7		11 players tied	0.00	Keely Rochard, Virginia Tech	0.00
Hit Batters (0 ranked)								
Hit by Pitch per Game (147 ranked)					Victoria Tyler, Alcorn	1.20	Kiersten Licea, North Carolina	0.50
Hits (116 ranked)	Emma Strouth Caitlyn Nolan Al Velazquez	6 48 48	1 5 5	14	Katie Clark, North Texas		Cali Harrod, Florida St. Emma Strouth, Virginia Tech	17 17
Hits Allowed Per Seven Innings (150 ranked)	Keely Rochard Carrie Eberle	4 126	1 7		Kandra Lamb, Louisiana	0.95	Keely Rochard, Virginia Tech	1.35
Home Runs Per Game (138 ranked)					Alyssa DiCarlo, Georgia Kate Gordon, James Madison	0.80	Katie Krzus, Georgia Tech	0.56
Home runs (47 ranked)					Alyssa DiCarlo, Georgia	8	Katie Krzus, Georgia Tech	5
On Base Percentage (141 ranked)	Darby Trull Emma Strouth Al Velazquez	23 76 97	2 4 7		Courtney Cashman, UMass Lowe Danielle Sonnier, Texas Southerr		Bryce Holmgren, Syracuse	0.654
RBIs (21 ranked)	Emma Strouth		1		Alyssa DiCarlo, Georgia	23	Emma Strouth, Virginia Tech	14
Runs Batted In Per Game (149 ranked)	Emma Strouth Caitlyn Nolan Darby Trull		1 1 4 8	1.56 1.33	Brooke Perry, Gardner-Webb	_	Emma Strouth, Virginia Tech	1.56
Runs per Game (117 ranked)	Darby Trull Al Velazquez Caitlyn Nolan Emma Strouth	35 44 80	2 3 5 5	1.29 1.22 1.11	Aliyah Andrews, LSU	1.64	Patricia Awald, Georgia Tech	1.33
Sacrifice Flies (57 ranked)	Caitlyn Nolan Emma Strouth	757	1	2	Regan Hadley, Memphis Madison Koger, Charleston So.		Caitlyn Nolan, Virginia Tech Erika Osherow, Virginia	2
Sacrifice Hits per game (126 ranked)					Julia Keffler, UMBC T LEYDIG, Delaware St.		Jazmine Moreno, Duke Bailee Zeitler, Georgia Tech	0.22
Saves (20 ranked)					Alyssa Rothwell, Ball St.	4	7 players tied	1
Shutouts (7 ranked)	Keely Rochard	1	1	5	Keely Rochard, Virginia Tech	5	Keely Rochard, Virginia Tech	5
Slugging Percentage (299 ranked)	Emma Strouth Caitlyn Nolan Darby Trull	96 146 159	5 8 10	0.767		1.679	Sydney Sherrill, Florida St.	1.034
Stolen Bases (147 ranked)	Stacy Kalt Caitlyn Nolan Maddi Banks	66 121 138	4 6 7	0.57 0.44	Sydney Fisher, Radford	1.80	Deja Davis, Duke	1.00
Strikeout-to-Walk Ratio (143 ranked)	Keely Rochard		1		Matty Moss, Tennessee	29.00	Keely Rochard, Virginia Tech	8.67
Strikeouts (138 ranked)	Keely Rochard Keely Rochard Carrie Eberle		1	52	Nicole Newman, Drake	_	Keely Rochard, Virginia Tech	52
Strikeouts Per Seven Innings (147 ranked)	Keely Rochard		1		Courtney Coppersmith, UMBC	15.0	Keely Rochard, Virginia Tech	11.7
Total Bases (135 ranked)	Emma Strouth Caitlyn Nolan		3	26	Alyssa DiCarlo, Georgia	_	Sydney Sherrill, Florida St.	30
Toughest to Strike Out (148 ranked)	Caitlyn Nolan Al Velazquez Meredith Slaw Emma Strouth	1		0.0 0.0 0.0	128 players tied	0.0	4 players tied	0.0
Triples (8 ranked)		148	0	51.0	7 players tied		Celene Funke, Louisville	
Triples (8 ranked)								3
Triples Per Game (118 ranked) Victories (24 ranked)	Keely Rochard Carrie Eberle	7 24	1		Nicolette Barranger, Hartford Summer Ellyson, Louisiana	_	Celene Funke, Louisville Meghan King, Florida St. Keely Rochard, Virginia Tech Kathryn Sandercock, Florida St	0.33 5 5
Walks (149 ranked)	Darby Trull	149	5	0.71	Courtney Cashman, UMass Lowe	ll 1.60	Angie Rizzi, NC State	1.00
Walks Allowed Per Seven Innings (147 ranked			3		10 players tied	_	Morgan Ryan, Notre Dame	1.08

¥

NCAA STATS

	Conference	Value	National Leader	Value	Conference	Value
Rank	Rank	value	National Leader	Value	Leader	value
1	1	0.428	Virginia Tech	0.428	Virginia Tech	0.428
239	11	0.11	Hampton	1.33	Boston College	0.63
4	1	2.56	UAB	2.80	Virginia Tech	2.56
7	1	0.86	Loyola Chicago	0.36	Virginia Tech	0.86
30	2	0.974	Tennessee Robert Morris			0.979
			35 teams tied	1		
39	4	1.11	Bradley	2.20	Florida St.	1.73
2	1	0.494	Grambling	0.509	Virginia Tech	0.494
10	1	8.56	Georgia	10.50	Virginia Tech	8.56
8	2	0.632	Georgia	0.704	Florida St.	0.660
19	1	2.33	Radford	5.00	Virginia Tech	2.33
15	1	4.44	Arkansas	9.00	Virginia Tech	4.44
145	10	0.11	Southeast Mo. St.	0.80	North Carolina	0.63
1	1	1.000	10 teams tied	1.000		1.000
	1 239 4 7 30 30 39 2 2 10 8 9 2 10 10 8 9 19	1 1 239 11 4 1 7 1 30 2 30 2 30 2 30 2 10 1 8 2 19 1 15 1	1 1 0.428 239 11 0.11 4 1 2.56 7 1 0.86 30 2 0.974 30 2 0.974 39 4 1.11 2 1 0.494 10 1 8.56 8 2 0.632 19 1 2.33 15 1 4.44 145 10 0.11	1 0.428 Virginia Tech 239 11 0.11 Hampton 4 1 2.56 UAB 7 1 0.86 Loyola Chicago 30 2 0.974 Tennessee Robert Morris 35 teams tied 35 teams tied 39 4 1.11 Bradley 2 1 0.494 Grambling 10 1 8.56 Georgia 8 2 0.632 Georgia 19 1 2.33 Radford 15 1 4.44 Arkansas	Kank Kank 1 1 0.428 239 11 0.11 4 1 2.56 7 1 0.86 30 2 0.974 Robert Morris 1.000 8 2.11 8 2 10 1.856 Georgia 0.704 10 1 35 teams tied 1 10 1 8 2 0.632 19 1 2.33 19 1 2.33 10 1.8.56 119 1.33 10 1.33 110 1.35 110 1.35 110 1.35 110 1.35 110 1.33 111 1.350 111 1.350 111 1.350 110 1.350 110 1.30 110 </td <td>KankKankLeader110.428Virginia Tech0.428Virginia Tech239110.11Hampton1.33Boston College412.56UAB2.80Virginia Tech710.86Loyola Chicago0.36Virginia Tech3020.974Tennessee1.000Florida St.3035 teams tied113941.11Bradley2.20Florida St.210.494Grambling0.509Virginia Tech1018.56Georgia10.50Virginia Tech1912.33Radford5.00Virginia Tech145100.11Southeast Mo. St.0.80North Carolina</td>	KankKankLeader110.428Virginia Tech0.428Virginia Tech239110.11Hampton1.33Boston College412.56UAB2.80Virginia Tech710.86Loyola Chicago0.36Virginia Tech3020.974Tennessee1.000Florida St.3035 teams tied113941.11Bradley2.20Florida St.210.494Grambling0.509Virginia Tech1018.56Georgia10.50Virginia Tech1912.33Radford5.00Virginia Tech145100.11Southeast Mo. St.0.80North Carolina

¥.

ACC

LAST FOUR BOX SCORES

ACC

V7	
Virginia Tech 13 (6-0)	

Virginia Tech 13 (6-0	0)									Detroit Mercy 0 (3	-5)								
Player		ab	r	h	rbi	bb	50	ро	а	lob	Player	ab	r	h	rbi	bb	50	ро	а	lo
Al Velazquez rf		2	1	1	0	1	0	0	0	0	MANNO, Jorda c	2	0	0	0	0	1	2	2	
Grace Chavez ph		1	0	1	0	0	0	0	0	0	KEYES, Kori cf	1	0	0	0	1	1	2	1	
Darby Trull cf		4	1	3	1	0	0	0	0	0	GILBERT, Cou ss	2	0	0	0	0	1	1	2	- 0
Lauren Duff c		4	2	2	1	0	0	9	1	0	BOTELLER, El 1b/ph	2	0	0	0	0	1	4	0	- 0
Caitlyn Nolan ss		4	1	2	3	0	0	2	0	0	ROTH, Piper 1b	0	0	0	0	0	0	0	0	- (
Emma Strouth If		2	1	1	1	0	1	0	0	1	LANG, Alyssa 2b	2	0	0	0	0	1	2	0	- (
Stacy Kalt ph		2	1	1	0	0	1	0	0	2	WAGENBRENNER rf	2	0	0	0	0	2	3	1	- 0
Kelsey Bennett 3b		2	0	0	0	0	0	1	1	0	GAUTHIER, Ta If	1	0	0	0	0	0	1	0	- 0
Dani Hugney ph		1	1	1	0	0	0	0	0	0	PAVER, Liz If	0	0	0	0	0	0	0	0	- 0
Meredith Slaw dp		2	0	1	1	0	0	0	0	0	PERU, Taryn 3b	1	0	0	0	0	1	0	0	- (
Kinsey Johnson pr/dp		0	1	0	1	1	0	0	0	0	TANGUAY, McK dp	1	0	0	0	0	1	0	0	- 0
Sierra Walton 1b		2	0	0	0	0	0	3	0	1	MAUSER, Ashl p	0	0	0	0	0	0	0	0	- (
Hannah Jones ph/1b		1	1	1	3	0	0	0	0	0	GLENN, Regan p	0	0	0	0	0	0	0	0	- (
Maddi Banks 2b		3	3	3	1	0	0	0	0	0	GUERRERO, Er p	0	0	0	0	0	0	0	0	
Keely Rochard p		0	0	0	0	0	0	0	0	0	Totals	14	0	0	0	1	9	15	6	
Totals		30	13	17	12	2	2	15	2	4										
Score by Innings	1	2	3		4	5	R	н	Е											
Virginia Tech	1	0	5		2	5	13	17	0											
Detroit Mercy	0	0	0		0	0	0	0	1											

2019 VT Softball Virginia Tech vs Detroit Mercy

Feb 16, 2019 at Charleston, S.C. (CSU Softball Field)

E - GAUTHIER, Ta(1). DP - DETMERCY 1. LOB - VT 4. 2B - L. Duff(2); M. Slaw(1). HR - H. Jones(1); M. Banks(1). SB - S. Kalt(4); D. Hugney(2). CS - D. Trull(1).

Virginia Tech	ip	h	r	er	bb	so	ab	bf	np	Detroit Mercy	ip	h	r	er	bb	50	ab	bf	r
Keely Rochard	5.0	0	0	0	1	9	14	15	67	MAUSER, Ashl	2.1	8	6	6	1	1	13	14	1
										GLENN, Regan	1.2	5	5	4	1	0	10	11	
										GUERRERO, Er	1.0	4	2	2	0	1	7	7	

Win - K. Rochard (4-0). Loss - MAUSER, Ashl (0-3). Save - None. PB - MANNO, Jorda(3). Inherited runners/scored: GLENN, Regan 1/1; GUERRERO, Er 2/2. Pitches/strikes: K. Rochard 67/45; MAUSER, Ashl 58/33; GLENN, Regan 29/16; GUERRERO, Er 33/21.

Umpires -Start: 10:30am Time: 1:24 Attendance: 66 GLENN, Regan faced 3 batters in the 5th.

Ai Velazquez rf 4 1 1 0 1 0 0 1 Warren If 4 0 1 0 1 0 1 0 1 0 1 0 1 0 1 0 1 0 1 0 1 <th>VZ.</th> <th></th> <th></th> <th></th> <th>F</th> <th>eb</th> <th>17,</th> <th></th> <th>Vir</th> <th>gir</th> <th>nia</th> <th>Te</th> <th>Softball ch vs ETSU n, S.C. (CSU Softba</th> <th>ll Field)</th> <th></th> <th></th> <th></th> <th>4</th> <th></th> <th>1</th> <th></th> <th>L</th>	VZ.				F	eb	17,		Vir	gir	nia	Te	Softball ch vs ETSU n, S.C. (CSU Softba	ll Field)				4		1		L
Al Velazquez rf 4 1 1 1 0 1 0 0 0 1 Warren If 4 0 1 1 0 1 0 1 4 0 0 0 Darby Truli f 5 1 4 3 0 0 1 0 0 0 Lee ss 4 0 0 0 0 0 0 1 1 2 0 0 4 1 1 2 2 1 2 1 3 0 1 0 0 0 2 7 Toler C 3 0 0 0 0 0 0 0 0 0 0 1 1 5 0 0 0 0 0 0 0	Virginia Tech 8 (8-0)											ETSU 3 (6-1-2)									
Darby Truit of Lauren Duff dp 5 1 4 0 1 0 0 Less 4 0 0 0 1 1 2 Lauren Duff dp 3 0 1 1 0 0 2 Toler c 3 0 0 0 0 4 1 Meredith Siaw ph 2 0 0 0 1 0 2 Grupp 3b 3 0 1 0	Player	a	ab	r	h	rbi	ы) so	ро	a	lo	b	Player	ab		r	h rb	i bi	bs	о р	o a	l lo
Jauren Durf dp 3 0 1 0 1 0 0 2 Toler c 3 0	Al Velazquez rf		4	1	1	0	1	. 0	0	0		1	Warren If	4	+ () :	1 1	L () :	L 4	1 C) (
Interedit Slaw ph 2 0	Jarby Trull cf		5	1	4	3	() 1	0	0		0	Lee ss	4	+ () () () () :	L :	12	
Cattyn Nolan ss 4 0 0 0 1 0 2 5 0 Wright 1b 2 0 1 0 1 1 5 0 Wright 1b 2 0 1 0 0 0 0 0 2 Sarhatt pr 0 1 0 <td>auren Duff dp</td> <td></td> <td>3</td> <td>0</td> <td>1</td> <td>1</td> <td>(</td> <td>) 1</td> <td>0</td> <td>0</td> <td>1</td> <td>2</td> <td>Toler c</td> <td>3</td> <td>: (</td> <td>) (</td> <td>) (</td> <td>) (</td> <td>) (</td> <td>) (</td> <td>1 1</td> <td>. (</td>	auren Duff dp		3	0	1	1	() 1	0	0	1	2	Toler c	3	: () () () () () (1 1	. (
Emma Strouth If 4 1 2 0 0 0 0 2 Strikt pr 0 1 0	Meredith Slaw ph		2	0	0	0	(0 (0	0	1	2	Grupp 3b	3	: () :	1 () () () :	2 0) (
clasey Bennett 3b 2 0 0 0 1 0 2 2 Fritzpr 0	Caitlyn Nolan ss		4	0	0	0	1	0	2	5		0	Wright 1b	2	2 () :	1 () :	1 :	L !	5 0) (
Jayme Balley 1b 3 2 2 1 0 1 1 0 Schurr of 3 3 1 1 0 <td>Emma Strouth If</td> <td></td> <td>4</td> <td>1</td> <td>2</td> <td>0</td> <td>(</td> <td>0 (</td> <td>0</td> <td>0</td> <td></td> <td>2</td> <td>Sarhatt pr</td> <td>C</td> <td>1</td> <td>L (</td> <td>) (</td> <td>) (</td> <td>) (</td> <td>) (</td> <td>) (</td> <td>) (</td>	Emma Strouth If		4	1	2	0	(0 (0	0		2	Sarhatt pr	C	1	L () () () () () () (
Ackcardig Lawter c 3 3 3 1 0 4 1 0 Laughren dp 3 1 1 0	Kelsey Bennett 3b		2	0	0	0	1	0	0	2	1	2	Fritz pr	C) () () () () () () () (
Maddl Banks Zb 3 0 2 0 1 4 2 0 Durfin 2b 2 1 0 <td>Jayme Bailey 1b</td> <td></td> <td>3</td> <td>2</td> <td>2</td> <td>1</td> <td>1</td> <td>0</td> <td>11</td> <td>1</td> <td></td> <td>0</td> <td>Schurr cf</td> <td>3</td> <td>: (</td> <td>) :</td> <td>2 (</td> <td>) (</td> <td>) (</td> <td>) (</td> <td>3 0</td> <td>) (</td>	Jayme Bailey 1b		3	2	2	1	1	0	11	1		0	Schurr cf	3	: () :	2 () () () (3 0) (
Hannab Jones ph 1 0	Mackenzie Lawter c		3	3	3	1	1	0	4	1		0	Laughren dp	3	1	ι :	1 1	L () () () (1 1
Carrie Eberle p 0	Maddi Banks 2b		3	0	2	2	() 1	4	2		0	Durbin 2b	2	1	L () () () () :	1	. :
Totals 34 8 15 8 5 3 21 17 12 Pyson p 0	Hannah Jones ph		1	0	0	0	(0 (0	0		3	Coleman rf	3	: () () () () :	ι :	LC) (
Boiling p 0 0 0 0 0 0 0 0 0 1 1 Totals 27 3 6 2 1 4 21 5 Score by Innings 1 2 3 6 7 R H E Virginia Tech 1 1 3 1 2 0 8 15 1 ETSU 0 3 0 0 0 3 6 0 E - M. Lawter(1). LOB - VT 12; ETSU 5. 2B - A. Velazquez(1); M. Banks(1); Laughren(1). HR - D. Trull(1); M. Lawter(1). Lawter(1). HBP - E. Strouth; K. Bennett; Durbin. SB - E. Strouth(2); M. Lawter(1). Ip h r e b5 o o o o o b n 1 1 2 0	Carrie Eberle p		0	0	0	0	(0 (0	6	_	0	Schmidt p	C) () () () () () () () (
Totals 27 3 6 2 1 4 21 5 Score by Innings 1 2 3 6 7 R H E Urignia Tech 1 1 3 1 2 0 0 8 15 1 TSU 0 0 0 0 0 6 0 0 3 6 0 E- M. Lawter(1). LOB - VT 12; ETSU 5. 2B - A. Velazquez(1); M. Banks(1); Laughren(1). HR - D. Trull(1); M . <td< td=""><td>Totals</td><td>3</td><td>34</td><td>8</td><td>15</td><td>8</td><td>5</td><td>53</td><td>21</td><td>17</td><td>1</td><td>2</td><td>Dyson p</td><td>C</td><td>) (</td><td>) (</td><td>) (</td><td>) (</td><td>) (</td><td>) (</td><td>) (</td><td>) (</td></td<>	Totals	3	34	8	15	8	5	53	21	17	1	2	Dyson p	C) () () () () () () () (
Score by Innings 1 2 3 4 5 6 7 R H E Virginia Tech 1 1 3 1 2 0 0 8 15 1 ETSU 0 3 0 0 0 0 3 6 0 E - M. Lawter(1). LOB - VT 12; ETSU 5. 2B - A. Velazquez(1); M. Banks(1); Laughren(1). HR - D. Trull(1); M. Lawter(1). Lawter(1). HBP - E. Strouth; K. Bennett; Durbin. SB - E. Strouth(2); M. Lawter(1). Virginia Tech ip h r r bis o ab of np Carrie Eberle 7.0 6 3 1 4 27 29 9 Schmidt 2.0 6 2 1 3 11 12 Dyson 2.0 3 4 1 0 11 15 Dyson 2.0 6 2 1 3 11 12 12 13 11 12 Dyson 2.0 3 4 1 0 11 12													Boling p	C) () () () () () () 1	. (
Virginia Tech 1 1 1 2 0 0 8 15 1 ETSU 0 3 0 0 0 0 3 6 0 E - M. Lawter(1). LOB - VT 12; ETSU 5. 2B - A. Velazquez(1); M. Banks(1); Laughren(1). HR - D. Trull(1); M. Lawter(1). Lawter(1). HBP - E. Strouth; K. Bennett; Durbin. SB - E. Strouth(2); M. Lawter(1). Virginia Tech ip h r r bo ab bf ng Carrie Eberle 7.0 6 3 1 1 4 27 29 99 Schmidt 2.0 6 2 1 3 11 1 0 8 11 Dyson 2.0 3 4 1 0 8 11 2 1 3 11 1 0 8 11 1													Totals	27	1 3	3 (6 2	2	1 4	4 2	1 5	
ETSU 0 3 0 0 0 0 3 6 0 E - M. Lawter(1). LOB - VT 12; ETSU 5. 2B - A. Velazquez(1); M. Banks(1); Laughren(1). HR - D. Trull(1); M. Lawter(1). HBP - E. Strouth; K. Bennett; Durbin. SB - E. Strouth(2); M. Lawter(1). Image: Comparison of the second bit of the second b	Score by Innings	1	2			4		6		F	ł	н	E									
E - M. Lawter(1). LOB - VT 12; ETSU 5. 2B - A. Velazquez(1); M. Banks(1); Laughren(1). HR - D. Trull(1); M. Lawter(1). HBP - E. Strouth; K. Bennett; Durbin. SB - E. Strouth(2); M. Lawter(1). Virginia Tech ip h r er bb so ab bf np ETSU ip h r er bb so ab bf n Carrie Eberle 7.0 6 3 1 1 4 27 29 99 Schmidt 2.0 6 2 2 1 3 11 12 Dyson 2.0 3 4 4 1 0 8 11	√irginia Tech	1	1	3		1	2	0	0	8	3 3	15	1									
Lawter(1). HBP - E. Strouth; K. Bennett; Durbin. SB - E. Strouth(2); M. Lawter(1). Virginia Tech ip h r er bb so ab bf np ETSU ip h r er bb so ab bf n Carrie Eberle 7.0 6 3 1 1 4 27 29 99 Schmidt 2.0 6 2 2 1 3 11 12 Dyson 2.0 3 4 4 1 0 8 11	ETSU	0	3	0		0	0	0	0	3	3	6	0									
Carrie Eberle 7.0 6 3 1 4 27 29 99 Schmidt 2.0 6 2 1 3 11 12 Dyson 2.0 3 4 4 1 0 8 11														HR - D.	Tru	ıll(1	.); N	1.				
Dyson 2.0 3 4 4 1 0 8 11	Virginia Tech	ip	h	r	er	bb	50	ab	bf	np			ETSU	ip	h	r	er	bb	so	ab	bf	np
	Carrie Eberle	7.0	6	3	1	1	4	27	29	99			Schmidt	2.0	6	2	2	1	3	11	12	47
Boling 3.0 6 2 2 3 0 15 18															-							36
													Boling	3.0	6	2	2	3	0	15	18	61

Win - C WP - C 2(2). Inherited runners/scored: None. Pitches/strikes: C. Eberle 99/65; Schmidt 47/30; Dyson 36/20; Boling 61/36.

Umpires Start: 1:00pm Time: 1:49 Attendance: 77

Virginia Tech 4 (7	-0)									Charleston So. 0 (4	-6)								
Player	ab	r	h	rbi	bb	50	ро	а	lob	Player	ab	r	h	rbi	bb	so	ро	а	
Al Velazquez rf	3	0	1	0	1	0	0	0	2	BAKENHUS, A. cf	3	0	0	0	0	0	1	0	
Darby Trull cf	3	2	1	0	1	0	0	0	0	BREWINGTON IF	3	0	0	0	0	2	2	0	
Lauren Duff dp	4	1	2	1	0	0	0	0	0	GANDARA, J. 1b	3	0	1	0	0	0	11	0	
Stacy Kalt pr	0	0	0	0	0	0	0	0	0	EMBERSON, C. c	3	0	0	0	0	1	2	0	
Caitlyn Nolan ss	4	0	1	0	0	0	1	3	2	BROWN, S. 3b	3	0	0	0	0	0	2	3	
Emma Strouth If	4	1	3	2	0	0	1	0	0	MOORE, S. dp	2	0	0	0	0	1	0	0	
Kelsey Bennett 3b	4	0	0	0	0	0	0	4	2	KOGER, M. ss	2	0	0	0	0	0	0	2	
Jayme Bailey 1b	3	0	1	0	0	0	14	0	1	EWING, D. 2b	2	0	0	0	0	0	2	5	
Mackenzie Lawter c/pr	2	0	0	0	0	0	5	0	0	GAGLIANO, M. rf	2	0	1	0	0	1	1	0	
Meredith Slaw ph	1	0	1	1	0	0	0	0	0	PILGRIM, A. p	0	0	0	0	0	0	0	0	
Maddi Banks 2b	2	0	0	0	0	1	0	4	2	CLARK, H. p	0	0	0	0	0	0	0	4	
Hannah Jones ph	1	0	0	0	0	1	0	0	0	Totals	23	0	2	0	0	5	21	14	
Carrie Eberle p	0	0	0	0	0	0	0	3	0										
Totals	31	4	10	4	2	2	21	14	9										
Score by Innings	1 2			4	5 (5	7	R	н	E									
Virginia Tech	0 0	1		0	0	1	2	4	10	0									
Charleston So.	0 0	0		0	0 (С	0	0	2	1									

2019 VT Softball Virginia Tech at Charleston So.

Virginia Tech	ip	h	r	er	bb	so	ab	bf	np	Charleston So.	ip	h	r	er	bb	so	ab	bf	np
Carrie Eberle	7.0	2	0	0	0	5	23	23	85	PILGRIM, A.	0.0	0	0	0	1	0	0	1	4
										CLARK, H.	7.0	10	4	3	1	2	31	33	103

Win - C. Eberle (3-0). Loss - CLARK, H. (2-1). Save - None.
WP - C. Eberle (4). PB - M. Lawter(1). Inherited runners/scored: CLARK, H. 1/0. Pitches/strikes: C. Eberle 85/53;
PILGRIM, A. 470; CLARK, H. 103/66.

Umpires -Start: 2:30pm Time: 2:00 Attendance: 88 PILGRIM, A. faced 1 batter in the 1st.



2019 VT Softball Virginia Tech at Charleston So. Feb 17, 2019 at Charleston, S.C. (CSU Softball Field)



Virginia Tech 10 (9	-0)		Charleston So. 0 (4-8)
Player	ab r hrbi	bb so po a lob	Player ab r h rbi bb so po a lob
Al Velazquez rf	5 1 2 0	0 0 0 0 0	BAKENHUS, A. cf 3 0 0 0 0 3 0 1
Darby Trull cf	4 1 1 2	0 0 1 0 0	BREWINGTON IF 3 0 0 0 0 2 5 0 1
Dani Hugney ph	1 0 0 0	0 0 0 0 0	MOORE, S. 1b 2 0 0 0 2 4 0 0
Sierra Walton dp	4022	0 0 0 0 0	DEL RIO, N. 1b 1 0 0 0 1 2 0 0
Stacy Kalt pr	0 0 0 0	0 0 0 0 0	EMBERSON, C. c 2 0 0 0 2 2 0 0
Grace Chavez ph	1 0 1 0	0 0 0 0 0	CARVER, H. ph 1 0 0 0 1 0 0 0
Caitlyn Nolan ss	4 1 1 0	10123	BROWN, S. 3b 3 0 0 0 2 0 2 0
Emma Strouth If	3 1 1 1	10202	SATCHER, S. dp 2 0 0 0 1 0 0 0
Lauren Duff c	2 1 1 1	2 0 12 1 0	KOGER, M. ss 2 0 0 0 1 1 1 0
Kinsey Johnson pr	0 0 0 0	0 0 0 0 0	EWING, D. 2b 1 0 0 1 0 2 3 0
Kelsey Bennett 3b	3 1 1 1	1 1 0 0 1	GAGLIANO, M. rf 1 0 0 0 1 1 1 1 0
Jayme Bailey 1b	3220	10302	CLARK, H. p 0 0 0 0 0 0 1 1 0
Maddi Banks 2b	3 1 1 0	0 0 2 0 1	PILGRIM, A. p 0 0 0 0 0 0 0 0
Meredith Slaw ph	1 1 1 3	0 0 0 0 0	HEINRICH, A. p 0 0 0 0 0 0 0 0
Keely Rochard p	0 0 0 0	0 0 0 0 0	Totals 21 0 0 0 2 13 21 8 2
Totals	34 10 14 10	6 1 21 3 9	

Score by Innings	1	2	3	4	5	6	7	R	н	Е
Virginia Tech	3	1	1	0	0	2	3	10	14	0
Charleston So.	0	0	0	0	0	0	0	0	0	1

E - BAKENHUS, A., DP - CSU 1, LOB - VT 9; CSU 2, 2B - A, Velazquez; S, Walton 2; L, Duff, HR - K, Bennett; M. Slaw. SB - K. Johnson; M. Banks.

Virginia Tech	ip	h	r	er	bb	50	ab	bf	np	Charleston So.	ip	h	r	er	bb	so	ab	bf	np
Keely Rochard	7.0	0	0	0	2	13	21	23	91	CLARK, H.	3.0	8	5	5	2	0	16	18	54
										PILGRIM, A.	3.0	3	2	1	2	0	12	14	51
										HEINRICH, A.	1.0	3	3	3	2	1	6	8	18

Win - K. Rochard (6-0). Loss - CLARK, H. (2-2). Save - None.
WP - K. Rochard. PB - EMBERSON, C. Inherited runners/scored: None. Pitches/strikes: K. Rochard 91/63; CLARK, H. 54/36; PILGRIM, A. 51/27; HEINRICH, A. 18/10.

Umpires

Start: 3:15 Time: 2:00 Attendance: 88 Weather: Overcast

OVERALL SEASON STATS



2019 VT Softball Overall Statistics for Virginia Tech (as of Feb 17, 2019) (All games Sorted by Batting avg)



Record: 9-0 Home: 0-0 Away: 3-0 Neutral: 6-0 Conference: 0-0

	1																					
Player	avg	gp-gs	ab	r	h	2b	3b	hr	rbi	tb	slg%	bb	hp	so g	Jdp	ob%	sf	sh	sb-att	ро	а	e fld%
19 Kinsey Johnson	1.000	4-0	1	2	1	0	0	0	1	1	1.000	1	0	0	0	1.000	0	0	1-1	0	0	0 .000
28 Grace Chavez	.667	4-0	3	0	2	0	0	0	1	2	.667	1	0	0	0	.750	0	0	0-0	0	0	0 .000
4 Darby Trull	.550	7-6	20	9	11	1	0	1	8	15	.750	5	0	1	0	.640	0	0	2-3	5	0	0 1.000
14 Emma Strouth	.548	9-9	31	10	17	4	1	1	14	26	.839	2	1	1	1	.571	1	0	2-2	9	0	0 1.000
10 Olivia Lattin	.545	3-3	11	5	6	0	0	1	2	9	.818	0	0	0	0	.545	0	0	0-0	0	5	0 1.000
21 Stacy Kalt	.500	7-0	2	2	1	0	0	0	0	1	.500	0	0	1	0	.500	0	0	4-4	0	0	0 .000
5 Dani Hugney	.500	3-0	2	2	1	0	0	0	0	1	.500	0	0	0	0	.500	0	0	2-2	0	0	0 .000
9 Al Velazquez	.467	9-9	30	11	14	2	0	0	4	16	.533	6	0	0	0	.556	0	0	1-1	2	0	0 1.000
13 Caitlyn Nolan	.467	9-9	30	10	14	3	0	2	12	23	.767	5	0	0	0	.514	2	0	4-4	16	16	2 .941
11 Cana Davis	.400	2-2	5	2	2	0	0	0	0	2	.400	1	0	0	0	.500	0	0	0-0	0	0	0 .000
6 Lauren Duff	.375	9-7	24	5	9	4	0	0	4	13	.542	2	1	1	0	.444	0	0	0-0	43	4	0 1.000
16 Meredith Slaw	.368	9-5	19	2	7	1	0	1	6	11	.579	0	1	0	0	.400	0	0	0-0	0	0	0 .000
29 Maddi Banks	.368	7-7	19	4	7	1	0	1	3	11	.579	1	0	4	1	.400	0	0	3-3	10	6	0 1.000
8 Kelsey Bennett	.360	9-9	25	3	9	3	0	1	4	15	.600	5	1	1	0	.484	0	0	1-1	6	9	0 1.000
2 Jayme Bailey	.357	7-5	14	6	5	0	0	0	1	5	.357	2	0	1	0	.438	0	1	0-0	33	4	2.949
18 Mackenzie Lawter	.300	4-4	10	3	3	0	0	1	1	6	.600	1	0	0	0	.364	0	0	1-1	26	1	1 .964
20 Sierra Walton	.263	6-6	19	0	5	4	0	0	7	9	.474	1	0	2	0	.300	0	0	0-0	19	0	1 .950
12 Hannah Jones	.250	5-0	4	1	1	0	0	1	4	4	1.000	1	0	1	0	.400	0	0	0-0	0	0	0 .000
3 Keely Rochard	.000	5-5	0	0	0	0	0	0	0	0	.000	0	0	0	0	.000	0	0	0-0	1	0	0 1.000
7 Keara Napoli	.000	1-0	0	0	0	0	0	0	0	0	.000	0	0	0	0	.000	0	0	0-0	0	0	0 .000
25 Carrie Eberle	.000	4-4	0	0	0	0	0	0	0	0	.000	0	0	0	0	.000	0	0	0-0	1	11	0 1.000
Totals	.428	9	269	77	115	23	1	10	72	170	.632	34	4	13	2	.494	3	1	21-22	171	56	6 .974
Opponents	.127	9	197	11	25	4	0	0	9	29	.147	16	3	71	0	.204	0	0	0-0	165	61	7 .970

LOB - Team (69), Opp (34). DPs turned - Team (1), Opp (6).

(All games Sorted by Earned run avg)

Player	era	w-l	app gs	cg	sho	sv	ip	h	r	er	bb	so	2b	3b	hr l	b/avg	wp	hp	bk s	sfa s	sha
3 Keely Rochard	0.00	5-0	55	5	5/0	0	31.0	6	0	0	6	52	0	0	0	.061	1	2	0	0	0
25 Carrie Eberle	1.35	4-0	44	3	1/0	0	26.0	19	8	5	7	19	4	0	0	.192	5	1	0	0	0
7 Keara Napoli	99.00	0-0	1 0	0	0/0	0	0.0	0	3	2	3	0	0	0	0		0	0	0	0	0
Totals	0.86	9-0	99	8	6/0	0	57.0	25	11	7	16	71	4	0	0	.127	6	3	0	0	0
Opponents	9.04	0-9	99	0	0/0	0	55.0	115	77	71	34	13	23	1	10	.428	6	4	0	3	1

PB - Team (2), M. Lawter 1, L. Duff 1, Opp (4).



Jada CRITTENDON OF | 5-1 | r-Fr. Norfolk, Va. Jay-duh



Keara NAPOLI P | 5-6 | So. Alpharetta, Ga. Key-ruh



Caitlyn NOLAN SS | 5-7 | Sr. Bennettsville, S.C.



Stacy KALT U | 5-6 | Fr. Fallon, Nev.



Pete D'AMOUR Head Coach 1st Season Duh-More



Jayme BAILEY U | 5-5 | Fr. Scott Depot, W.Va. JAY-me



Kelsey BENNETT U | 5-5 | Fr. Jefferson, Ga.



Emma STROUTH OF | 5-7 | Sr. Julian, N.C.



Mara STRUM P | 6-1 | Fr. Vinton, Va. Mare-uh



Kirin KUMAR Assistant Coach 1st Season Kier-in



Keely ROCHARD P | 5-8 | So. Williamsburg, Va. **KEY-lee row-SHARD**



AI VELAZQUEZ OF | 5-5 | So. Aurora, Colo.



Meredith SLAW 1B | 5-11 | Fr. Warsaw, Va.



Carrie EBERLE P | 6-0 | Jr. Charlotte, N.C. Eb-er-lee



Doug GILLIS Assistant Coach 1st Season



Darby TRULL OF | 5-3 | So. Fort Mill, S.C.



Olivia LATTIN 2B | 5-6 | Sr. Kingston, N.Y.



Mackenzie LAWTER C | 5-5 | So. South Boston, Va.



Grace CHAVEZ C/1B | 5-9 | Fr. Las Vegas, Nev.



Matt GUEMMER Volunteer Assistant Coach 1st Season Gim-mer



Dani HUGNEY IF | 5-4 | Jr. Fairfax Station, Va. HUGH-gknee



Cana DAVIS OF | 5-9 | So. Harrisonburg, Va. KAY-nuh



Kinsey JOHNSON OF | 5-9 | Sr. Highland, Md.



Maddi BANKS IF | 5-6 | Fr. Bettendorf, Iowa



Sami FAGAN Coordinator, Player Development 1st Season



C | 5-8 | Sr. Chesapeake, Va.



Hannah JONES 1B | 5-6 | Jr. Orange, Va.



Sierra WALTON C | 5-7 | Sr. Des Moines, Iowa See-AIR-uh



Kayleigh ADDINGTON U | 5-7 | So. Lexington, Va.



Whitney DAVIS SHOWALTER Director of Operations 5th Season

