# VIRGINIA TECH Women's Basketball

16 POSTSEASON APPEARANCES = 9 NCAA'S - LAST 2006 = 7 WNIT'S - FOUR STRAIGHT = 57 STRAIGHT WINS AT HOME VS NON CONFERENCE OPPOSITION = FIVE CONSECUTIVE WINS IN BIG TEN/ACC CHALLENGE

GAME 9

#### VIRGINIA TECH (7-1) vs. GARDNER-WEBB (3-2)

DECEMBER 8 • 2 PM • BLACKSBURG, VA • CASSELL COLISEUM (9.275)

Kenny Brooks	Coach	Alex Simmons
James Madison (1992)	Alma Mater	Tennessee (2008)
72-41 (4th Season)	Record at School	19-17 (Second Season)
409-163 (18th Season)	Overall Record .	19-17 (Second Season)
0-0	Record vs. Opponer	nt 0-0
0-0 Record	l vs. Coach at curren	t school

# Games Played .3 Series .Tech leads 3-0 Series Began .1/2/1993 Home .3-0 Away .0-0 Neutral .0-0 Under Kenny Brooks .0-0 Last Meeting .Tech won 76-42 on 12/5/16

#### **57 STRAIGHT WINS AT CASSELL COLISEUM**

- •The Hokies have won each of the last 57 home games against non-conference opposition including postseason competition.
- •Tech's last home loss in the non-conference came December 6, 2014 against Longwood.
- •The Hokies begin the season with six home games out of 11 in the non-conference portion of the season leading up to the first ACC game 12/29 at Florida State. •Four of the other five games are at a neutral site.

#### SHEPPARD STARTS HER ASCENT TOWARDS TOP

- \*Junior guard Aisha Sheppard began the season with 138 3's to her credit, the eighth-most in program history. She needs just three more to reach the top five.
- •She trails teammate Kendyl Brooks by five.
- \*Sheppard has gotten off to a hot start in 2019-20, averaging 17.5 points through the first seven games, which included a career best 22 in a homecoming game at George Mason.

#### HOKIES DOMINATING NON-CONFERENCE PLAY

- \*Since his arrival in Blacksburg in 2016, Coach Brooks has owned the non-conference portion of the season. In two of his three seasons, he has led the Hokies to perfect records heading into ACC play. Including the postseason, the Hokies are 54-9 under Brooks in the non-conference.
- \*Brooks is 11-4 against schools from the other Power 4 conferences during his tenure in Blacksburg. He is now 4-0 in the Big Ten/ACC Challenge.

#### CARRYING THE FLAG FOR THE CONFERENCE

- •The Hokies have been highly successful in the Big Ten/ACC Challenge winning five straight games in the competition. Over that span, Tech's average margin of victory has been 18 points, thanks in part to a dominant 47-point victory at Illinois in 2017.
- •Tech has beaten Penn State (2015), Nebraska (2016), Illinois (2017) and Rutgers (2018) in consecutive seasons.
- •Overall, the Hokies are 7-6 in the competition.

#### **COLE AMONG THE NATION'S BEST**

- •Graduate transfer Taja Cole leads the ACC and is among the national leaders in assists per game at 6.37.
- \*She is on the Nancy Lieberman Award Watch List given to the nation's best points guard. A season ago she was on the list as well and led the SEC in assists.

#### **NEXT TIME ON THE HARDWOOD**

- •The Hokies will have 12 days between contests as the student-athletes complete fall exams. The next time on the court will be December 20 in San Juan, Puerto Rico in the Coqui Classic.
- •Tech will face Rice and Wichita State in that competition.

#### **NEXT TIME ON CARILION CLINIC COURT**

- •Tech will return to Carilion Clinic Court at Cassell Coliseum on Sunday, January 5 to take on North Carolina on ACC Network Extra. Tipoff for that contest is set for 2 p.m.
- •The Hokies are 6-19 all-time against the Tar Heels and fell 81-69 at home in last season's only meeting. This season, the programs will play a home-and-home as they are grouped together in the new ACC 'pod' format with 18 league games.

HOKIES' 2019-20 SCHEDULE				
DATE	OPP.	TIME	TV	
Nov. 5	St. Francis	W, 105-4	1 ACCNE	
Nov. 10	at George Mason	W, 77-58	ESPN+	
Nov. 15	Liberty	W, 73-69	ACCNE	
Nov. 19	MD Eastern Shore	W, 86-43	ACCN	
Nov. 24	Davidson	W, 88-68	ACCNE	
Nov. 29	^Belmont	W, 60-58		
Nov. 30	^Georgia	L, 72-77		
Dec. 5	#Purdue	W, 67-54	ACCNE	
Dec. 8	Gardner-Webb	2 PM	ACCNE	
Dec. 20	\$Rice	1:30 PM		
Dec. 21	\$Wichita State	11 AM		
Dec. 29	at Florida State*	2 PM	RSN	
Jan. 2	at NC State*	7 PM	ACCNE	
Jan. 5	North Carolina*	2 PM	ACCNE	
Jan. 9	Pitt*	7 PM	ACCNE	
Jan. 12	at Duke*	3 PM	RSN	
Jan. 19	at Virginia*	3 PM	RSN	
Jan. 23	Boston College*	7 PM	ACCNE	
Jan. 26	Clemson*	1 PM	RSN	
Jan. 30	at Syracuse*	8 PM	ACCN	
Feb. 2	Miami*	2 PM	ACCNE	
Feb. 6	NC State*	7 PM	ACCNE	
Feb. 9	at North Carolina*	2 PM	RSN	
Feb. 13	Georgia Tech*	7 PM	ACCNE	
Feb. 16	at Wake Forest*	1 PM		
Feb. 20	at Notre Dame*	8 PM	RSN	
Feb. 23	Virginia*	2 PM	ACCN	
Feb. 27	Duke*	7 PM	ACCNE	
March 1	at Louisville*	1 PM	RSN	
March 4-8	ACC Tournament Gree	ensboro Colis	eum	

March 4-8 ACC Tournament Greensboro Coliseum

- ^- Daytona Beach Invitational
- #- ACC/Big Ten Challenege
- \$-Coqui Classic (San Juan, Puerto Rico)
- \* ACC Conference game

#### **TECH HITS TWENTY WINS AGAIN**

- The Hokies have won 20 or more games in three consecutive seasons for the sixth time in school history
   They are one of seven ACC teams to accomplish the feat
- As a head coach, Kenny Brooks has won 20+ in 14 straights seasons dating back to his time at JMU.

### HOKIES STAMPING THEIR PASSPORTS AGAIN

- •Tech is slated to play in the Coqui Classic in San Juan, Puerto Rico in December. It will be the program's second appearance in Puerto Rico after also playing there in 1994 in the San Juan Shootout.
- •The Hokies won their first two games against Michigan St. and Oklahoma St. before losing to Texas Tech.

### STARTING SEVERAL NEW SERIES IN 2019-20

- •Tech will face three programs; Belmont, Rice and Wichita State for the first time in program history this season
- •Their Big Ten/ACC Challenge game against Purdue will be just the second ever meeting and first since 2002.
- Davidson has only one other appearance vs Tech too.

#### **BROOKS SUPERLATIVES**

Kenny Brooks	2019-20	At Tech
at home	5-0	47-15
non conference games	7-1	54-9
in December	1-0	19-1

#### **INSIDE THE SERIES: VIRGINIA TECH VS. GARDNER-WEBB**

• The Hokies and Runnin' Rebels have met three times previously with the Hokies earning victories in each contest.

Games Played - in the series: 3 First Meeting: March 24, 2003

Overall Record: 0-1 Home: 0-0 Away: 0-1 Neutral: 0-0

#### **LAST 10 MEETINGS**

Date	Ranked VT/Opp	Location	Score
Mon., Dec. 5, 2016	25/NR	Blacksburg, Va.	W, 76-42
Fri., Dec. 28, 2001	NR/NR	Blacksburg, Va.	W, 76-39
Sat., Jan. 2, 1993	NR/NR	Blacksburg, Va.	W, 89-59

# **BROADCAST INFORMATION**

<b>Television</b> ACC Network Extra
Play-by-PlayJon Laaser
Analyst Mack McCarthy
Courtside Bailey Angle
<b>Local Radio</b> . Virginia Tech Sports Properties
Play-by-PlayBryant Johnson
Flagship 100.7 FM
Digital
(VT feed; free on downloaded apps)

# 2019 ACC STANDINGS

As of Monday, December 2, 2019

TEAM	Conf.	Overall
Louisville	0-0	8-0
NC State	0-0	8-0
Florida State	0-0	7-0
North Carolina	0-0	6-0
Virginia Tech	0-0	6-1
Georgia Tech	0-0	5-1
Duke	0-0	6-2
Miami	0-0	5-2
Boston College	0-0	5-3
Syracuse	0-0	4-3
Wake Forest	0-0	4-3
Notre Dame	0-0	5-4
Virginia	0-0	4-4
Pitt	0-0	3-4
Clemson	0-0	3-5

# QUICK FACTS

Location:Blacksburg, Va.
Founded:
Enrollment: 34,000+
President:
Director of Athletics: Whit Babcock
Nickname: Hokies
Colors: Chicago Maroon & Burnt Orange
Venue: Cassell Coliseum
Head Coach: Kenny Brooks – 4th season
2018-19 Record:22-12 (WNIT Sweet 16)

# **WBB HISTORY**

All-Time Tech Record (1976- ; 44 seasons)
<b>Overall</b> 694-587
<b>Conference</b>
<b>Home</b> 418-200
On the road
<b>Neutral sites</b>
<b>Overtime games</b>
When ranked 58-34
<b>Opponent ranked</b>
Both teams ranked2-12
<b>VT</b> ranked higher
Opponent ranked higher 27-132

	<u>Tech</u>	Opp.
Total points scored (Avg.)	85,023 (66)	82,503 (64)
Most Points Scored	117 (1986)	108 (1977)
Fewest Points Scored	26 (2012)	12 (2014)
Largest Margin of Victory	67 (2017)	60 (1977)
Smallest Margin of Victory	1 (2017)	1 (2018)

# **TECH IN OVERTIME (22-25)**

#### Last 10 overtime games (3-7)

<u>Date</u>	Opp.	<u>Tech</u>	<b>Opp</b>	Result	<u>In</u>
1/20/19	at NC Stat	e 61	70	L	OT
1/6/19	Syracuse	73	75	L	OT
12/18/16	at Auburn	92	87	W	OT
2/21/16	at Miami	56	67	L	OT
2/9/14	NC State	71	72	L	OT
2/2/14	BC Eagles	70	63	W	OT
2/3/12	Clemson	51	55	L	OT
12/16/11	Charlotte	65	71	L	OT
12/18/10	at W&Mary	94	78	W	2OT

\*underlined games represent the Kenny Brooks era (1-2 in overtime games)

# **SOCIAL MEDIA INFO**

Twitter: @HokiesWBB Instagram: @HokiesWBB Facebook: @HokieSports

# Kenny Brooks

# 



# THE **BROOKS** FILE

Coaching Experience: 23rd season/4th at Virginia Tech 18th season, 4th at Virginia Tech **Head Coach:** 

Record at Tech: 72-41 Record at JMU: 337-122 **Overall Record:** 409-163

Hometown: Waynesboro, Virginia **High School:** Waynesboro (1987) James Madison (1992) College: James Madison (1988-92) Playing Exp:

#### COACHING HISTORY

Year	School	Position
2016-pres	Virginia Tech	Head Coach
2003-16	James Madison	Head Coach
2002-03	James Madison	Interim Head Cach
1998-02	James Madison	Assistant Coach
1994-98	VMI	Men's Assistant Coach

### POSTSEASON EXPERIENCE

2019	WNIT Rd. of 16	Virginia Tech
2018	WNIT Finals	Virginia Tech
2017	WNIT Rd. of 16	Virginia Tech
2016	NCAA First Rd.	James Madison
2015	NCAA First Rd.	James Madison
2014	NCAA 2nd Rd.	James Madison
2013	WNIT Qtrs	James Madison
2012	WNIT Finals	James Madison
2011	NCAA First Rd.	James Madison
2010	NCAA First Rd.	James Madison
2009	WNIT 2nd Rd.	James Madison
2008	WNIT 3rd Rd.	James Madison
2007	NCAA First Rd.	James Madison
2006	WNIT First Rd	lames Madison

Brooks has guided his squads to the postseason in each of the last 14 seasons and has amassed 20 or more wins

### MOST COACHING WINS AT VT

#### THROUGH FIRST THREE SEASONS

Coach	Wins	Seasons
1. Bonnie Hendrickson	70	1997-00
2. Kenny Brooks	65	2016-19
3. Beth Dunkenberger	57	2004-07
4. Carol Alfano	39	1978-81
<ol><li>Dennis Wolff</li></ol>	31	2011-14

#### BROOKS' PLAYERS GOING PRO

- Throughout his career, Brooks has sent several players to play in the professional ranks. Among those are Meredith Alexis, Tamera Young, Dawn Evans, Lauren Jimenez, Jasmine Gill, Lauren Okafor, Kirby Burkholder, Toia Giggetts and Jazmon Gwathmey from JMU.
- Since moving to Blacksburg, Brooks has helped Vanessa Panousis, Sidney Cook, Sami Hill, Regan Magarity and Taylor Emery find professional basketball success.

#### MR. DECEMBER


- Brooks' career record in the month of December is 77-29
- In the 17 seasons of head coaching that he has completed, Brooks' teams have been unbeaten in December three times including twice with the Hokies in 2016 and 2018.
- Brooks entered the season 142-50 (.740) before the New

- Kenny Brooks was named the seventh head women's basketball coach at Virginia Tech on March 28, 2016. He enters his fourth season at the helm of the Hokies' program heading into the 2019-20 season.
- Since Brooks' arrival in Blacksburg, the Hokies have enjoyed three consecutive 20-plus win seasons, all culminating with tournament runs in March. The Hokies made a WNIT Championship game appearance in 2018 and made it to the WNIT's Sweet Sixteen in 2017 and
- To begin his tenure, Brooks and the Hokies reeled off 15 straight wins to open the 2016-17 season, Tech's strongest start to a season in 18 years. Behind that strong start, Tech climbed to as high as No. 15 in the AP
- Brooks has ushered in a new era of uptempo basketball at Virginia Tech, as his Hokies have reset the program scoring record twice and surpassed the mark for 3-pointers made in every season.
- During his time in Blacksburg, brooks has recruited and developed All-ACC performer Taylor Emery, who set the single season scoring record in 2017-18 at 667 points. She also scored the most field goals in a single campaign with 236. She became the fastest player to 1,000 points (55 games) and was the first Hokie to earn first team All-ACC honors when she did so in 2019.
- Three Hokies have reached 1,000 points since Brooks joined Tech including All-ACC performers Emery and Regan Magarity.
- Magarity graduated in 2019 with her name imprinted all throughout the record book, with over 1,600 points and an ACC record 1.299 rebounds.
- Brooks joined the Hokies after an impressive 14-seasons at his alma mater, James Madison. He compiled a record of 337-122 (.756) making him the winningest coach in JMU program history. He guided the Dukes to 11 consecutive postseason appearances that included six NCAA bids and five trips to the WNIT.
- Over an 11-year stretch (2005-16), Brooks' squads never won fewer than 24 games, averaging 26.3 wins per year. The Dukes won three consecutive CAA championships under Brooks' tutelage (2014-16) and captured a total of five conference titles.
- During those final three seasons in Harrisonburg, Brooks and the Dukes compiled an impressive 60-3 record in
- He was named CAA Coach of the Year for a fourth time in 2015-16, while his student-athletes also garnered CAA Player and Rookie of the Year honors.





- Under Brooks, JMU tallied six CAA Players of the Year, three Rookies of the Year and two Defensive Players of the Year. The Duke also recorded 31 All-CAA selection, 11 Defensive Team and 10 All-Rookie Team selections during his tenure.
- The Waynesboro, Virginia native has coached four WNBA Draft picks; Tamera Young, Lauren Okafor anf Jazmon Gwathmey from JMU and Regan Magarity from Tech (2019).
- BA 1992 graduate of JMU, Brooks played for three seasons under legendary coach Lefty Driessel and made two NIT appearances while earning a degree in business manbagement. He began his coaching career as a part-time assistant for the 1993-94 JMU men's squad that won the CAA Tournament and advanced to the NCAA Tournament.
- After four seasons as an assistant for the men's program at VMI (1994-98), he moved back to his alma mater as a men's assistant from 1998-2002. He was named interim women's head coach on Dec. 6, 2002 before taking over those duties on a full-time basis on March 21, 2003.



# ALPHABETICAL

# **NUMERICAL**

No.	Name	Pos.	No.	Name	vl	Pos.	Ht.	CI.	Hometown	High School/Last School
0	Baptiste	F	0	Trinity Baptiste	1	F	6-0	Jr.	Tampa, Florida	Hillsborough/NW Florida St.
3	C. Brooks	G	2	Aisha Sheppard	2	G	5-9	Jr.	Alexandria, Virginia	St. John's (High School)
10	K. Brooks	G	3	Chloe Brooks	-	G	5-10	r-Fr.	Harrisonburg, Virginia	Spotswood
5	Cole	G	4	Dara Mabrey	1	G	5-7	So.	Belmar, New Jersey	Manasquan
15	Ennis	G/F	5	Taja Cole	-	G	5-8	Grad	Richmond, Virginia	L.C. Bird/Louisville/Georgia
35	Geiman	G/F	10	Kendyl Brooks	3	G	5-10	r-Fr.	Harrisonburg, Virginia	Spotswood
23	Jones	С	15	Makayla Ennis	-	G/F	6-0	Fr.	Brampton, Ontario, Canda	Lincoln Prep
22	King	G	21	Lydia Rivers	-	F	6-2	Grad	Kinston, North Carolina	Kinston/Radford University
33	Kitley	С	22	Cayla King	-	G	5-11	Fr.	Greensboro, North Carolina	Northwest Guilford
4	Mabrey	G	23	Asiah Jones	-	F	6-3	r-Jr.	Sacramento, California	Woodmont/USC
40	Obouh Fegue	С	33	Elizabeth Kitley	-	С	6-5	Fr.	Summerfield, North Carolina	Northwest Guilford
21	Rivers	F	35	Taylor Geiman	-	G/F	6-0	Fr.	Hannover, Pennsylvania	South Western
2	Sheppard	G	40	Alex Obouh Fegue	-	С	6-4	r-Jr.	Chateroux, France	Pierre de Coubertin (Calais)

# **PRONUNCIATIONS**


Trinity <b>BAPTISTE</b> Bap-teast	TAJA Cole	ASIAH Jones Asia
AISHA Sheppard Asia	KENDYL BrooksKendall	Taylor <b>GEIMAN</b> Guy-man
Dara MABREY Dare-uh May-bree	MAKAYLA Ennis Muh-kayla	Alex <b>OBOUH FEGUE</b> Oboe Feh-gee

### WHERE WE COME FROM

WHERE WE COME I KOM		
VIRGINIA 4 (C.Brooks, K. Brooks, Cole,	NEW JERSEY1 (Mabrey)	CALIFORNIA
Sheppard)	FLORIDA1 (Baptiste)	<b>CANADA</b> 1 (Ennis)
NORTH CAROLINA 3 (Rivers, King, Kitley)	PENNSYLVANIA 1 (Geiman)	FRANCE 1 (Obouh Fegue)

# **HOKIES BY CLASS**

FRESHMEN (5)	SOPHOMORES (1)	JUNIORS (4)	SENIORS (3)
Brooks, C.	Mabrey	Baptiste	Brooks, K.
Ennis		Jones	Cole
Geiman		Obouh Fegue	Rivers
King		Sheppard	
Kitley			



# TV/RADIO CHART



O TRINITY BAPTISTE
F | 6-0 | Jr.



2 AISHA SHEPPARD
G | 5-9 | Jr.
Alexandria, Va. (St. John's)



3 CHLOE BROOKS

• G | 5-10 | r-Fr.

Harrisonburg, Va. (Spotswood)



4 DARA MABREY
G | 5-7 | So.
Belmar, N.J. (Manasquan)



5 TAJA COLE
 G | 5-8 | Grad
 Richmond, Va. (L.C. Bird/Louisville/Georgia)



10 KENDYL BROOKS • G | 5-10 | Sr. Harrisonburg, Va. (Spotswood)



15 MAKAYLA ENNIS
G/F | 6-0 | Fr.
Brampton, Ontario, Canada (Lincoln Prep)



21 LYDIA RIVERS
F | 6-2 | Grad
Kinston, N.C. (Kinston/Radford)



22 CAYLA KING
G | 5-11 | Fr.
Greensboro, N.C. (Northwest Guildford)



23 ASIAH JONES

• F | 6-3 | r-Jr.

Sacramento, Calif. (Woodmont/USC)



33 ELIZABETH KITLEY

• C | 6-5 | Fr.

Summerfield, N.C. (Northewest Guilford)



35 TAYLOR GEIMAN
G/F | 6-0 | Fr.
Hannover, Pa. (South Western)



40 ALEX OBOUH FEGUE

■ C | 6-4 | r-Jr.

Chatearoux, France (Pierre de Coubertain/Eastern Florida)

**OVERALL: 7-1** 

**ACC**: 0-0

**HOME: 5-0** 

AWAY: 1-0

NEUTRAL: 1-1

# HOKIES SELECTED 10TH IN PRESEASON BALLOT BY COACHES, MEDIA ALIKE

- •The ACC announced in October that Virginia Tech was picked in the preseason poll to finish 10th in the 15-team league as voted on by both the coaches and the Blue Ribbon Panel comprised of media members.
- •Tech finished the 2018-19 season in 10th position in the conference after going 6-10 in league play. The previous season, Tech was the nine seed and heading into the 2017 ACC Tournament, Tech was the 11-seed.
- •The Coaches votes were as follows; Louisville, NC State, Florida State, Miami, Notre Dame, Syracuse, Duke, Clemson, North Carolina, Virginia Tech, Georgia Tech, Virginia, Boston College, Pittsburgh, Wake Forest.
- •The Blue Ribbon panel voted as follows: Louisville, NC State, Florida State, Notre Dame, Miami, Syracuse, Duke, Clemson, North Carolina, Virginia Tech, Virginia, Georgia Tech, Boston College, Pittsburgh, Wake Forest.
- •Tech had no student-athletes placed on either preseason All-ACC Team, with Mabrey and Baptiste available on the ballot. No newcomer was included on the Newcomer Watch List either.

#### COLE ONE OF THE NATION'S BEST PGs

- •Graduate transfer Taja Cole has been named to the Nancy Lieberman Award Watch List, the second consecutive season that she has been on the prestigious list. The Nancy Lieberman Award is given to the nation's top point guard. Last season's winner was Oregon's Sabrina Ionescu.
- •In 2018-19 at the University of Georgia, Cole averaged 11 points, 5.3 rebounds and 7 assists per game. Those 7 assists were an SEC-best.
- \*She ranked fifth nationally in assists per game and was also fifth in the SEC with a 2.17 assist-turnover ratio.
- •Cole was first in the SEC and eighth nationally with 202 total assists. That tally is the third-most in a single season at UGA.

#### **COACH BROOKS' PGs HAVE SUCCESS**

- •Cole is the fifth player to be coached by Kenny Brooks to appear on the Nancy Lieberman Award Watch List following Dawn Evans, Tariq Hislop and Angela Mickens at JMU and Chanette Hicks at Virginia Tech.
- \*Brooks was a point guard at JMU under legendary Hall of Fame coach Lefty Driessel from 1987-91. During that span, the Dukes won 65 games as Brooks started 34 games and appeared in 107, averaging 5.7 points and 2 assists per game.

#### THE BROOKS' ARE A BASKETBALL FAMILY

- •Head Coach Kenny Brooks' two oldest daughters are both members of the Virginia Tech women's basketball team, senior guard Kendyl and redshirt freshman guard Chloe Brooks.
- •Brooks' wife Chrissy is a former basketball coach and coached her daughters at the youth level previously.

#### KENDYL BROOKS TO MISS 2019-20 AS SHE RECOVERS FROM HIP SURGERY

- •Kenny Brooks announced on October 22nd just two weeks before the season that senior guard Kendyl Brooks will miss the entire 2019-20 season as she recovers from hip surgery.
- •Kendyl is the team's lone four-year player and is currently fourth all-time at Virginia Tech in 3-point field goals with 160. She has 47 starts on 103 career games and has been a part of 65 Hokie victories. For her career, Brooks averages 5.0 points per game and has a career shooting percentage of .292.

#### INTERNATIONAL FLARE

- •Tech has two international players on the roster for 2019-20, freshman G/F Makayla Ennis and C Alex Obouh Feque.
- •Ennis hails from Brampton, Ontario, Canada and has represented her country at the youth level, winning a silver medal at the FIBA Americas U-16 and she represented Canada at the U-17 level in 2018.
- •Obouh Fegue has played for the French U-16 team that placed fifth at the Euros and earned qualification to the World Championships. She has also played on the U-18 3v3 team that won second place at the European Championships.

#### **GRAD TRANSFERS MAKE SOLID DEBUTS**

- •Point guard Taja Cole who is featured on the Nancy Lieberman Award Watch List, leads the ACC in assists at 7.3 per game. She dished out nine against Saint Francis (11/5), then had seven helpers at George Mason (11/10). She also averages 9.0 points and 4.3 rebounds.
- •Forward Lydia Rivers' energy off the bench has been huge for Tech already during the young season. She averages 9.3 points and is second in the ACC at 10.3 rebounds per contest. Against George Mason, the Kinston, North Carolina native registered her first double-double for the Hokies with 16 points and 15 rebounds.

# PROGRAM RECORDS SET UNDER COACH BROOKS

#### 2016-17 Season

#### Team

- Cracked the top 25 for the first time in a decade
- •Three players recorded double-doubles against North Carolina. It was the third time in program history and the first in an ACC contest that happened
- Set the single game record for 3's at BC (15)
- Single season record for 3's with 247
- Single season points record (2,405)
- •Vanessa Panousis became the program's leader in 3-pointers
- Regan Magarity recorded seven double-doubles in a row, the longest streak in program history
- •Chanette Hicks sets record for most steals in a single season (123)
- Regan Magarity set the single season rebound record with 316
- Kendyl Brooks sets freshman class record with 62 3-ponters

#### 2017-18 Season

Team

- •Single season record for 3's (295), points (2,673), field goals record (946) and rebounds (1,471).
- Largest margin of victory in program history (67) against Wagner
- Individual
- Taylor Emery sets single season scoring record (667 points), and field goals (236)
- Regan Magarity sets single season rebound record (357)
- •Taylor Emery's 28 points vs Syracuse in ACC tournament most in a single game in that competition
- •Chanette Hicks becomes program's leader in
- Chanette Hicks and Regan Magairity become
   25th and 26th players to reach 1,000 points
- Aisha Sheppard makes 76 3's the most for a freshman and second most all-time
- Regan Magarity becomes the all-time leading rebounder in program history (864)

### 2018-19 Season

Team

- •Single season record for 3's (324)
- •Single game record for 3's (16 vs Longwood) Individual
- Regan Magarity sets single season rebound record (435) (also an ACC record)
- Regan Magarity graduates with program record 1,299 rebounds (also an ACC record)
- Dara Mabrey most 3's in a single season (80)
- Taylor Emery becomes the first Hokie to make first team All-ACC
- •Taylor Emery becomes 27th player to score 1,000 points (was the fastest to do so in 55 games)

#### **ACC Awards under Brooks**

- •All-Tournament Teams
- Taylor Emery Second Team 2018 & 2019
  - Taylor Emery First Team 2019, Second 2018 Regan Magarity Second Team 2019 Dara Mabrey All-Freshman 2019

# **ACTIVE STARTS CHART**

19-20	Streak	Career
7	-	26
-	-	-
-	0	47
8	8	8
0	0	0
-	-	-
-	-	-
0	0	0
8	8	8
8	42	42
0	0	0
1	1	1
8	18	29
	7 - - 8 0 - - 0 8 8 0	7 0 8 8 8 0 0 0 0 8 8 8 42 0 0 1

- Senior guard Kendyl Brooks is the Hokies' most experienced player with 47 career starts in 103 games played.
- Sophomore guard Dara Mabrey started all 34 of the Hokies' contests in 2018-19, the only returning player to do so.
- \*Streaks are calculated as such; games missed due to illness, injury or coaches decisions are counted as games that were not started by that student-athlete.

#### **LONGEST ACTIVE STREAKS**

- Mabrey 42
- Sheppard 18

# **CAREER 3-POINT FG MADE**

Player	FG Made	Years
1. Vanessa Panousis	269	2013-17
<ol><li>Carrie Mason</li></ol>	200	2002-06
<ol><li>Lindsay Biggs</li></ol>	188	2006-10
4. Kendyl Brooks	160	2016-pres
<ol><li>Sarah Hicks</li></ol>	157	1997-02
6. Aisha Sheppard	154	2017-pres
7. Taylor Emery	146	2017-19
8. Hannah Young	139	2012-16
9. Jeni Garber	127	1988-91
10. Dara Mabrey	103	2018-pres

# RECORD BY CONFERENCE

Conference	Record
American Athletic (Wichita State)	0-0
Atlantic Sun (Liberty)	1-0
Atlantic 10 (George Mason)	1-0
Big South (Davidson, Gardner-Wel	ob)1-0
Big Ten (Purdue)	1-0
Conference USA (Rice)	0-0
MEAC (Maryland Eastern Shore)	1-0
Northeast (Saint Francis)	1-0
Ohio Valley (Belmont)	1-0
SEC (Georgia)	0-1

#### NEW FACES IN MAROON AND ORANGE

- •Tech has seven newcomers to the program this season, including two graduate transfers who are eligible immediately and four freshmen.
- •The Hokies' roster now features seven student-athletes who are 6-feet tall or above

# EUROPEAN TRIP PAYS DIVIDENDS FOR HOKIES

- •Tech had an exciting summer trip flying to Paris and visiting Rome, Florence and Venice.
- •The Hokies played three games during the course of the 12-day trip, winning each one comfortably.
- •While abroad, the group did plenty of sightseeing, taking tours of the Seine River, the Roman Senate and Colosseum, the Vatican and much more.

#### KITLEY MAKES IMPACTFUL DEBUT

- •Freshman center Elizabeth Kitley stepped onto a collegiate court for the first time last week in the season opener vs. Saint Francis (11/5) and didn't miss a beat scoring 27 points on 13-15 shooting from the field.
- •It was the most points scored by a Tech freshmen in their first game and the second most, by just a point for any Virginia Tech player in their debut.
- •Kitley would add eight points and eight rebounds at George Mason (11/10) and would be recognized by the conference as the ACC Freshman of the Week.

# WELCOMING THE NEXT WAVE OF HOKIES

 Coach Brooks announced his 2020 signing class last week which includes four exceptional young women; Georgia Amoore, Nevaeh Dean, Shamarla King and Shelby Calhoun.

The Hokies Under Brooks	<u>2019-20</u>	<u>Tech</u>
Home		
Road		
Neutral	1-1	8-6
In non-conference games	7-1	54-9
In ACC games		
Won opening tip		
Lost opening tip		
After a win		
After a loss		
Longest win streak		
Longest losing streak	1	11
Brooks' Record When		
Leading after the 1st quarter	6-0	47-17
Trailing after the 1st quarter		
Tied after the 1st quarter	1-0	7-1
Leading at halftime	7-1	52-10
Trailing at halftime	0-0	18-27
Tied at halftime		
Leading after 3rd quarter	0 0	62-5
Telling after Srd quarter	/-1	63-5
Trailing after 3rd quarter	0-0	10-30
Tied after 3rd quarter		
Scores first		
Opponent scores first	1-1	29-21
In games decided by <5 points		
In games decided by 6-10 points	0-0	17-14
In games decided by 11-15 points	1-0	10-3
In games decided by 16-20 points	2-0	10-6
In games decided by 21+ points	2-0	25-7
In overtime games		
Brooks' Team's High & Low Wa	0-0	1-2
Brooks' leam's righ & Low wa	iter warks	
FG made		
FG att		
3FG made		
3FG att	30	37
FT made	22	31
FT att	33	40
Rebounds		
Assists		
Steals		
Blocks		
Turnovers		
Largest halftime lead		
Largest halftime deficit		
Most points scored in a half	54	60
Fewest points scored in a half	29	9
Most points scored	105	105
Fewest points scored		
Opponent most points scored		
Opponent fewest points scored		
Highest scoring quarter		
Lowest scoring quarter		
Opponent highest scoring quarter.		
Opponent lowest scoring quarter	7	4
Brooks' Teams For		
Day Games		
Night Games (5 p.m. tip-off or later	r) 6-0	40-17
Month of November	6-1	26-3
Month of December		
Month of January		
Month of February	0-0	8-1/
Month of March		
Monday's	0-0	5-0
Tuesday's	2-0	7-0
Wednesday's		
Thursday's		
Friday's		
Saturday's		
Sunday's		
Wearing White		
Wearing Maroon		
Wearing Orange		
Wearing Black	1-0	ე-გ

# 2019-20 GAME RECAPS

**GAME ONE** 



41 105

#### CASSELL COLISEUM - BLACKSBURG, VA - NOV. 5, 2019 - ATTENDANCE: 1,209

Freshman center Elizabeth Kitley scored a game high 27 points on 13 of 15 shooting and the rest of the Hokies' women's basketball squad as they rolled to a convincing 105-41 victory on Carilion Clinic Court at Cassell Coliseum Tuesday.

With the win, head coach Kenny Brooks moves to 4-0 in season openers at Tech. Saint Francis starts the season 0-1 under first year head coach Keila Whittington.

Tech won the opening tip which led to an Aisha Sheppard 3-pointer which would be an indicator of things to come. The Hokies, who never trailed in the game closed the opening quarter on a 16-0 run, extended the advantage with a 16-2 run to open up the second quarter.

By halftime, Tech had 17 assists on 21 field goals and led 51-15.

All nine Hokies who dressed saw time on the court and scored a basket, with Kitley's 27 points leading the way and four others; Sheppard, Dara Mabrey, Alex Obouh Fegue and Trinity Baptiste also in double figures.

Tech dominated the glass to the tune of 46 rebounds while holding Saint Francis to 18.

The Red Flash were led in scoring be Jenna Mastellone's eight points and Sam Sebino's seven.

The Hokies tied several Cassell Coliseum records recording 105 points, 44 field goals and 28 assists.

#### **GAME NOTES**

Tech topped 100 points for the first time since dropping 105 on visiting High Point in 2007. Six Hokies made their Virginia Tech debuts against the Red Flash, and all six scored buckets; Elizabeth Kitley (27 points, 5 rebounds), Taja Cole (7 points, 9 assists, 5 rebounds), Lydia Rivers (9 points, 8 rebounds, 6 assists), Cayla King (3 points), Alex Obouh Fegue (14 points, 5 rebounds), Makayla Ennis (4 points, 4 rebounds)

Five players were in double figures.

As a team, the Hokies shot 80% from the free throw line in 2018-19, tops in the nation. Tuesday Tech was 8 of 13 from the charity stripe.

Five different players connected on 3-pointers against the Red Flash.

Tech tied a school record with 28 assists at Cassell Coliseum. The Hokies' assist to turnover ratio was 3.11.

#### Official Basketball Box Score -- Game Totals -- Final Statistics Saint Francis (PA) vs Virginia Tech 11/05/19 7:00 pm at Saint Francis (PA) 41 • 0-1,0-0 NEC 15 Player 15 Haley Thomas 16 Sam Miller 17 Sam Sabino 18 Lili Benzel 19 Phee Allen 10 Phee Allen 10 Jada Dapaa 10 Katie Dettwiller 10 Caitlin Carroll 11 Kayley Koyac 20 17 21 22 19 18 15 12 20 13 1-7 2-8 3-6 2-8 0-4 1-2 0-2 2-4 0-2 0-1 1-1 1-3 1-3 1-2 2-5 0-0 0-0 0-0 0-0 0-0 0-0 2 2 1 2 1 0 1 2 0 Kayley Kovac Jenna Mastellone 14-53 5-15 8-10 5 13 18 11 3 200 41 8 17 2 2nd: 3-13 23.1% 1-4 25.0% 0-0 0.0% 1st - FG %: 3-13 23.1% 3FG %: 2-7 28.6% FT %: 0-0 0.0% 3rd: 4-12 33.3% 2-3 66.7% 7-8 87.5% 4-15 26.7% 0-1 0.0% 1-2 50.0% 14-53 26.4% Deadball 5-15 33.3% Rebounds 8-10 80.0% 0.2 Virginia Tech 105 • 1-0,0-0 ACC Player Trinity Baptiste Elizabeth Kitley Aisha Sheppard Dara Mabrey Taja Cole Makayla Ennis Def Tot PF TP A 6 6 3 10 1 3 5 0 27 0 3 3 3 3 16 5 4 5 3 15 5 5 5 0 7 7 9 2 4 2 4 1 6 8 1 9 6 0 0 2 3 0 3 5 1 14 1 4 5 36 46 15 105 28 0 0 2 0 2 1 1 0 24 21 27 28 26 11 26 21 16 4-5 13-15 6-10 6-12 3-4 2-2 3-7 1-3 6-10 0-0 3-4 3-8 0-0 0-0 1-2 1-3 0-0 1-1 1-2 1-1 0-0 1-1 0-0 2-4 0-0 2-4 2 0 1 0 2 2 2 0 0 1 5 2 5 1 9 2 1 0 0 0 0 1 Lydia Rivers Cayla King Alex Obouh Fegue Team Totals 44-68 9-18 8-13 10 2nd: 9-15 60.0% 3-4 75.0% 0-0 0.0% 3rd: 13-21 61.9% 3-6 50.0% 2-3 66.7% 1st - FG %: 12-18 66.7% 3FG %: 2-4 50.0% FT %: 4-6 66.7% 10-14 71.4% 1-4 25.0% 2-4 50.0% Game: 44-68 64.7% Deadball 9-18 50.0% Rebounds 8-13 61.5% 4 Officials: Ray Bullock Jr., MAggle Tieman, Tiara Cruse Technical fouls: Saint Francis (PA)-None. Virginia Tech-None. Attendance: 1209 2019-20 Women's Basketball. Round: 0. Saint Francis (PA) vs Virginia Tech. Pla

GAME TWO



# VIRGINIA TECH GEORGE MASON

<u>77</u>

#### EAGLEBANK ARENA = FAIRFAX, VA = NOV. 10, 2019 = ATTENDANCE: 1,282

The Virginia Tech women's basketball team raced past George Mason 77-58 Sunday afternoon at EagleBank Arena, moving to 2-0 on the young season.

The game was a homecoming of sorts for junior guard Aisha Sheppard the Alexandria native who had over 70 family members and friends in the stands. She played inspired basketball, scoring a career best 22 points.

Mason fell to 1-1 with the loss. The Patriots were led by Jacy Bolton who scored 15 points and added five rebounds.

Dara Mabrey got the Hokies going on the offensive end early, starting 3 of 4 from beyond the arc in the first half. Behind her and Sheppard, the Hokies knocked down nine triples in the game.

But the spark was Lydia Rivers, the grad transfer who registered her first double-double as a Hokie with 16 points and 15 rebounds. She was 6 of 9 from the field and converted all four of her opportunities from the free throw line. Perhaps her biggest impact however was on the glass, where she corralled 15, including six on the offensive end.

Mason threatened in the third quarter cutting the Hokies' advantage to single digits, but could get no closer than seven points.

Taja Cole scored in double figures with 11 points and dished out seven assists to go along with four rebounds. She played a game high 39 minutes.

#### **GAME NOTES**

- -Tech, who opened the season with a 58% shooting effort against Saint Francis on Tuesday shot 50% from the floor Sunday afternoon.
- -Four different Hokies were in double figures; Sheppard (22), Rivers (16), Mabrey (11) and Cole (11).
- -The Hokies had the advantage on the glass 43-30.
- -Both teams had an assist to turnover ratio of 1.0 (Virginia Tech 14-14 and George Mason 11-11).

Vii	ginia Tech 77 • 2-0,0	0-0									
			Total	3-Ptr			ounds				
22	Player		FG-FGA	FG-FGA	FT-FTA	Off D	ef Tot I	F TP	A TO	Blk	Stl Min
00	Trinity Baptiste	f	0-1	0-1	0-0	0	0 0	3 0	1 1		1 15
33		с	3-7	0-0	2-2	2	6 8	4 8	0 4		0 25
02	Aisha Sheppard	g	8-19	4-9	2-2	0	4 4	4 22	3 3		3 34
04	Dara Mabrey	g	4-11	3-9	0-0	0	5 5	3 11	1 1		1 39
05	Taja Cole	g	4-6	1-1	2-4	0	4 4	3 11	7 1		0 39
15	Makayla Ennis		0-0	0-0	0-0	0	0 0	0 0	0 0		0 1
21	Lydia Rivers		6-9	0-0	4-4 0-0	6	9 15	1 16 0 3	0 0		1 32
40	Cayla King Alex Obouh Fegue		2-2	0-0	2-2	0	3 3	2 6	0 0		0 8
40	Team		2-2	0-0	2-2	2	2 4	_ 0	, ,	, 1	0 8
	Totals		28-56	9-21	12-14			0 77	14 14	1 2	6 200
100		7-15	46.7%	3rd: 7-13		4th:			e: 28-56	50.0%	Deadball
150	3FG %: 3-6 50.0% FT %: 1-2 50.0%	2-4 4-4	50.0% 100.0%	2-6 4-4	33.3% 100.0%	401:	2-5 40.0 3-4 75.0	56	9-21 12-14	42.9% 85.7%	Rebounds 2
Ge	orge Mason 58 • 0-1,	,0-0	Atlanti	ic							
			Total	3-Ptr			ounds				
22	Player			FG-FGA				F TP		) Blk	
15	Devyn Wilson	f	0-0	0-0	0-0	0	2 2	2 0	0 0		0 9
33	Camarie Gatling	f	1-3	0-0	0-0	1	0 1	4 2	2 1		0 19
11	Jacy Bolton	g	5-13	3-10	2-2	1	4 5	0 15	1 (		0 36
14	Nicole Cardano-Hilla	g	3-14 2-8	0-2 2-6	0-1	2	3 5	4 6	0 0		2 21
01	Sarah Kaminski Jazmyn Doster	g	1-2	0-0	0-0	3	2 5	1 2	0 0		1 20
01	Tamia Lawhorne		3-8	0-0	2-5	1	1 2	2 8	0 1		0 28
04	Liviia Kaktaite		0-0	0-0	0-0	0	0 0	0 0	0 0		0 3
	Alexsis Grate		4-5	2-2	2-2	ő	1 1	0 12	3 2		1 18
12	Marika Korpinen		2-8	1-2	2-4	0	0 0	1 7	3 2	0	1 27
35	Allie McCool		0-0	0-0	0-0	0	1 1	1 0	0 0		0 12
	Team					2	4 6		1		
	Totals		21-61	8-24	8-16	12	18 30 1	7 58	11 11	2	5 200
1st	- FG %: 3-15 20.0% 2nd: 3FG %: 0-4 0.0% FT %: 1-2 50.0%	7-17 4-9 3-6	41.2% 44.4% 50.0%	3rd: 3-14 1-4 3-4		4th:	8-15 53.3 3-7 42.9 1-4 25.0	56	8-24 8-16	34.4% 33.3% 50.0%	Deadball Rebounds
Offic	cials: Kristi Mosley,Kevin Dill	ard,Jo	ohn Capol	ino			23.0	~	5-16	30.070	3
Atte	hnical fouls: Virginia Tech-No Indance: 1282 9-20 Women's Basketball. Ro		-			Tech.	Plaved at				
							.,				
			2nd 3rd		Total						
Sco			20 20	1 1 9 1							
Sco	ore by periods ginia Tech orge Mason	18	20 20 21 10		77 58						

# LIBERTY VIRGINIA TECH

#### CASSELL COLISEUM • BLACKSBURG, VA • NOV. 15, 2019 • ATTENDANCE: 1,422

The Virginia Tech women's program moved to 3-0 Friday evening with a 73-69 victory over in-state for Liberty.

Aisha Sheppard coming off a career best 22-point game last week at George Mason, continued her good form producing 20 points Friday to lead the team. The junior guard was 5 of 9 from the floor, but was clutch from the free throw line where she connected on 9 of 10 opportunities.

Tech's largest lead in the first half was just seven points as Liberty stayed within striking distance with timely buckets, especially from forward Keyene Green who scored 20 points before fouling out of the contest.

In the third quarter, a Cayla King 3-pointer capped an 8-0 Tech run to give the Hokies some breathing room in the form of an 11-point lead, and free throws from forward Trinity Baptiste extended the advantage to 14.

But Liberty wouldn't go away as the Flames strung together a 15-2 run to close the gap to just a single point at 3:28 in the fourth. From there, Sheppard and Dara Mabrey scored the Hokies' final 11 points to close the game and seal the victory.

Mabrey scored 19 in the game, including knocking down four 3-pointers and pulling down four rebounds. Taja Cole, the third member of the Hokies' starting backcourt added nine points, six assists and four boards.

Off the bench Lydia Rivers led the Hokies in rebounding with eight on the night.

Liberty fell to 1-3 with the result.

#### **GAME NOTES**

- -The Hokies were 22 of 33 from the free throw line the most attempts of the young season.
- -Liberty was 15 of 18 from the charity stripe.
- -The Flames outscored Tech in the paint 38-24
- -Tech got out in the open floor scoring 15 fast break points to Liberty's four.
- -The consecutive 20-points games for Sheppard was the first such two-game streak of her

NO. Name	Shooting By Period   FG% 6-16 37.5     3PT% 1-4 25.0     FT% 2-2 100     4FG% 7-16 43.8     3PT% 2-7 28.6     FT% 1-2 50     4FG% 4-13 30.8
NO. Name	t FG% 6-16 37.59 3PT% 1-4 25.09 FT% 2-2 1000 d FG% 7-16 43.89 3PT% 2-7 28.69 FT% 1-2 500 d FG% 4-13 30.89
MO. Name	3PT% 1-4 25.0° FT% 2-2 100° d FG% 7-16 43.8° 3PT% 2-7 28.6° FT% 1-2 50° d FG% 4-13 30.8°
38 Bridgette Retistant F 2537 18.8 02 0.0 1 5 6 5 0 2 4 2 0 0 1 1 10 ege FFG. 22 2 1 1 2 Ashtyn Baker G 25 2 4 0 0 0 1 2 3 1 1 0 0 1 4 3 9 1 2 2 1 0 0 0 3 1 1 10 0 1 1 2 Ashtyn Baker G 25 2 4 0 0 0 1 2 2 3 1 0 0 0 0 0 0 0 0 0 1 2 1 2 1 1 0 0 1 1 4 4 4 9 1 2 2 1 1 0 0 0 3 1 1 1 0 0 1 1 1 2 Ashtyn Baker G 25 2 1 1 0 0 0 2 2 2 2 1 0 0 0 0 1 1 1 1 0 0 1 1 1 1	FT% 2-2 100' d FG% 7-16 43.8' 3PT% 2-7 28.6' FT% 1-2 50' d FG% 4-13 30.8'
2 Ria Gulley G 2705 2-4 0-0 0.0 1 2 3 1 0 4 3 3 1 1 0 0 -6 generally 2 2 2 2 2 2 2 2 2 2 2 2 2 2 2 2 2 2	d FG% 7-16 43.8° 3PT% 2-7 28.6° FT% 1-2 50° d FG% 4-13 30.8°
12 Ashryn Baker   G   35.45   48   0.2   1.2   1.0   1   4   4   9   2   2   1   0   0   3   3   5   75   5   2   2   1   0   0   3   4   3   2   2   3   6   1   4   4   9   2   2   1   0   0   0   3   4   3   2   4   3   4   3   4   3   4   3   4   3   4   3   4   3   4   3   4   3   4   3   4   3   4   3   4   3   4   3   4   3   4   3   4   3   4   4	3PT% 2-7 28.6° FT% 1-2 50° d FG% 4-13 30.8°
23 Emily Lytle G 3238 413 2-5 9.10 0 2 2 2 7 19 2 2 0 0 0 1.1 575 5 5 0 0 0 2 0 0 0 0 0 0 0 0 0 0 0 0 0	FT% 1-2 50° d FG% 4-13 30.8°
20 Mys McMillian	<b>FG</b> % 4-13 30.8
1 Kenned Williams 1337 2 4 1-1 2-2 01 1 3 1 7 0 1 0 0 0 -1-3	
14 Asia Todd	3PT% 0-3 n.m
A Nema Lindstrom 11197 * 6-5 * 1-4 * 0-0 * 0 * 1 * 1 * 0 * 0 * 2 * 1 * 1 * 0 * 1 * 2 * 6 * 1 * 1 * 5 * 4 * 4 * 1 * 5 * 0 * 0 * 1 * 2 * 1 * 5 *	
15 Autrey Clark	FT% 4-6 66.7
15 Autrey Clark	h FG% 8-17 47.1
Totals	
25-62   4-16   15-18   14   22   36   26   21   39   13   16   5   4   6   -4   59   59   59   59   59   59   59   5	
Fig. 15-1   Fig.	
Fig. 15-1   Fig.	
NO. Name         Min         MA         MA         MA         OR DR TOT PF FD         BS BA         1st FG%         7-13           0 Trinity Baptiste         F 30:12         0-6         0-3         4-6         0         4         4         3         5         4         1         1         1         0         0         0         3PT%         1-5	Shooting By Period
2 100 01	
3F1/6 25	
4" FG% 4-1.	
Totals   22-49   7-20   22-33   11   20   31   21   26   73   11   15   6   6   4   4   3PT%   1-4	
	FT% 8-13 61.5
Technical Fouls::NONE FT% 8-13	
GM FG% 22-4	M FG% 22-49 44.9
GM FG% 22-4 3PT% 7-2	M FG% 22-49 44.9 3PT% 7-20 35.0
OM FG% 22-4 3PT% 7-2 FT% 25	M FG% 22-49 44.9 3PT% 7-20 35.0 FT% 22-33 66.7
GM FG% 224 3FF% 7-2 FF% 25 Dead Ball R	M FG% 22-49 44.9 3PT% 7-20 35.0
GM FOX 224   SPTN 7-2 2-2   FT% 224   Ceed Bell R	M FG% 22-49 44.9 3PT% 7-20 35.0 FT% 22-33 66.7
GM F05   224   97%   7-2   97%   7-2   97%   7-2   97%   7-2   97%   7-2   97%   7-2   97%   7-2   97%   7-2   97%   9	M FG% 22-49 44.9 3PT% 7-20 35.0 FT% 22-33 66.7
Flames   Hokkes     Flames   Hokkes	M FG% 22-49 44.9 3PT% 7-20 35.0 FT% 22-33 66.7
Color   Colo	M FG% 22-49 44.9 3PT% 7-20 35.0 FT% 22-33 66.7
Flames   Hokkes     Flames   Hokkes	M FG% 22-49 44.9 3PT% 7-20 35.0 FT% 22-33 66.7



#### CASSELL COLISEUM - BLACKSBURG, VA - NOV. 19, 2019 - ATTENDANCE: 1,110

Balanced scoring from all positions and an unselfish effort with 22 assists helped the Virginia Tech women's basketball team to an 86-43 victory over Maryland Eastern Shore Tuesday night on Carilion Clinic Court at Cassell Coliseum.

The win moves Tech to 4-0, the fourth consecutive season that the Hokies have reached that mark. The Hawks move to 1-4 with the loss.

The Hokies used a 9-0 spurt in the first quarter to seize control of the game early and would extend the lead early in the second quarter where they scored the first nine points.

Maryland Eastern Shore was led by 13 points from Makayla Adams, but struggled to find a rhythm on the offensive end, shooting just 25% for the night. The Hawks also turned the ball over 16 times.

Trinity Baptiste broke out of what might be described as a slump with no field goals over the course of the last two games, scoring a season best 20 points and adding eight rebounds. She was 7 of 10 from the field and also capitalized on the free throw line making all six

Four other Tech players reached double figures, representing a balanced offensive effort where the Hokies shot 46% from the field.

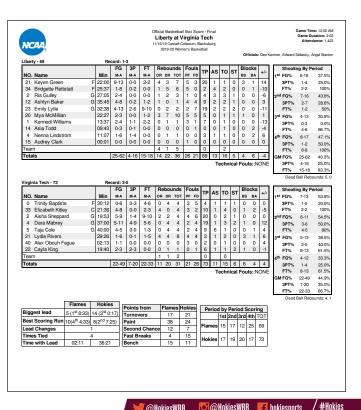
Aisha Sheppard continued her excellent start to the season, scoring 18 points, on another efficient night, 7 of 10 from the field. Like Baptiste, she was 6 of 6 from the free throw line as well and grabbed seven rebounds a new career best.

Elizabeth Kitley flirted with a double-double, scoring 10 points and securing nine boards while Alex Obouh Fegue contributed 12 points off of the bench in 16 minutes and had seven rebounds of her own.

In the backcourt, Dara Mabrey added 10 points and five assists and point guard Taja Cole, the ACC leader in helpers got everyone involved, dishing out eight assists on the night.

-The Hokies advanced to 4-0 for the fourth consecutive season and 11th time overall. Five players recorded double digit scoring nights for the second time this season; (Baptiste 20, Sheppard 18, Obouh Fegue 12, Mabrey 10, Kitley 10).

- -Off the bench, freshmen Cayla King added eight points and four rebounds and Makayla Ennis chipped in with four points and five boards.
- -Tech owned the glass 52-27.
- -The Hokies were 14 of 15 from the free throw line, their best percentage of the season.



# DAVIDSON VIRGINIA TECH

68

**GAME FIVE** 

88

#### CASSELL COLISEUM • BLACKSBURG, VA • NOV. 24, 2019 • ATTENDANCE: 1,256

BLACKSBURG – Four Hokies were in double figures Sunday, led by sophomore Dara Mabrey's 18 and the Virginia Tech women's basketball team outpaced Davidson 88-68 Sunday afternoon on Carilion Clinic Court at Cassell Coliseum.

With the win, the Hokies move to 5-0 for the fourth consecutive season under Kenny Brooks and the ninth time in the program's history.

#### Davidson fell to 4-2.

In what felt like a track meet in the first half, the teams but up a combined 91 points, with the Hokies holding a 17-point advantage. Tech had hit 19 of its first 29 shots from the floor, which included connecting on all four shots from beyond the arc to lead them to the advantage.

Tech's backcourt had a stellar afternoon with Mabrey leading the club in points for the first time in 2019-20, but also seeing Aisha Sheppard score 17, and Taja Cole added nine. The Hokies have come to expect around 40 points per game from the starting trio, but saw a slight uptick thanks in part to Cole's aggressive moves towards the basket. The grad student had a season high eight field goal attempts.

The pace slowed in the second half, with neither team grasping momentum.

Elizabeth Kitley flirted with her first double-double, scoring 17 points and also corralling nine boards. Off the bench Lydia Rivers made her impact felt in a lot of areas, scoring just six points but recording eight rebounds, three assists, three blocks and two steals.

As a team, Tech had nine blocks, the most in a single contest this season.

Davidson's Sarah Donovan was the game's high scorer with 25. She also had 11 rebounds.

#### **GAME NOTES**

- -Dara Mabrey scored in double figures for the fifth time this season
- -Aisha Sheppard has scored 16 or more in every game this season. Her five-game streak in double digits is her career long and the most since beginning her career in 2016-17 with three straight.
- -Trinity Baptiste followed up her 20-point performance Tuesday night with another solid effort against the Wildcats with 17 points and five rebounds.

Vic	44						)avi	Case	n at sell Coli	Vir	gini Blac	a Te	ch								uration: 1:5 dance: 1,25
	son - 68		_	cord: 4-	_		2	019-2	0 Wom	en's	Baskı	etball					Of	ficials:	Bruce Morris, Bi	lly Smith, F	Felicia Youn
avid	son - 68		He	FG	3P	FT	Re	ebou	ınds	Fo	uls					Blo	cks		Shootin	ng By Pe	eriod
NO.	Name		Min	M-A	M-A	M-A	OR	DR	тот	PF	FD	TP	AS	то	ST	BS	BA	+/-	1st FG%	6-15	40.0%
3	Ally Welling	F	11:35	1-2	0-0	0-0	0	1	1	2	1	2	0	1	0	1	0	-9	3PT%	0-1	0.0%
11	Sarah Donovan	F	29:56	8-17	0-1	9-15	5	6	11	3	11	25	3	3	0	0	3	-14	FT%	4-4	100%
1	Katie Turner	G	29:49	3-9	2-7	0-0	2	1	3	1	1	8	3	1	2	0	0	-25	2 <sup>nd</sup> FG%	8-22	36.4%
2	Chloe Welch	G	29:05	2-10	2-3	0-0	2	5	7	2	0	6	4	4	0	0	2	-10	3PT%	4-6	66.7%
14	Cassidy Gould	G	23:30	0-4	0-0	1-4	0	0	0	3	3	1	3	2	1	0	1	-8	FT%	1-5	20%
0	Suzi-Rose Deegan		24:02	1-8	1-3	7-8	4	5	9	2	4	10	0	3	0	0	2	-21	3rd FG%	2-12	16.7%
24	Adelaide Fuller		20:00	4-8	0-2	0-0	1	3	4	4	0	8	0	1	0	1	0	-12	3PT%	0-4	0.0%
10	Sarah Konstans		10:04	1-4	0-1	1-3	2	0	2	2	3	3	0	0	0	0	1	-6	FT%	10-16	62.5%
20	Cameron Tabor		09:08	1-2	0-1	0-0	0	0	0	0	0	2	0	0	0	0	0	4	4th FG%	5-17	29.4%
34	Alana Davidson		08:25	0-2	0-1	0-0	0	2	2	2	0	0	0	1	0	0	0	1	3PT%	1-8	12.5%
21	Peyton Carter		04:26	0-0	0-0	3-4	1	0	1	0	2	3	0	1	0	0	0	0	FT%	6-9	66.7%
ear	n		•	•	•	•	3	2	5			0		0					GM FG%	21-66	31.8%
Tota	ls			21-66	5-19	21-34	20	25	45	21	25	68	13	17	3	2	9	-20	3PT%	5-19	26.3%
	•												т.			Fa	lau\1	ONE	FT%	21-34	61.8%
ngn	nia Tech - 88		ne ne	FG	3P	FT			ınds		uls	ΤP	AS	то	ST		ocks	+/-	Shootin	ng By Pe	eriod
NO.	Name		Min	M-A	M-A	M-A	OR		TOT	PF	FD	115	2	.0	31	BS	BA	Ψ/-	1st FG%	10-17	58.8%
0	Trinity Baptiste	F	21:52	6-13	1-1	4-4	3	2	5	5	4	17	0	2	0	0	0	-1	3PT%	2-2	100.0%
	Elizabeth Kitley	С	30:01	8-14	0-0	1-2	2	7	9	2	5	17	0	3	0	1	2	22	FT%	5-6	83.3%
2	Aisha Sheppard	G	29:03	6-12	2-2	3-3	0		0	4	3	17	2	1	2	2	0	24	2 <sup>nd</sup> FG%	9-12	75.0%
	Dara Mabrey	G	34:46	6-9	1-3	5-6	0		6	2	5	18	3	3	1	0	0	25	3PT%	2-2	100.0%
4							2							3		0	0	8	FT%	7-8	87.5%
5	Taja Cole	G	24:28	4-8	0-0	1-2			7	3	1	9	3		0						011010
5 21	Lydia Rivers		19:26	3-4	0-0	0-1	1	7	8	5	2	6	3	0	2	3	0	22	3rd FG%	7-22	31.8%
5 21 22	Lydia Rivers Cayla King		19:26 25:37	3-4 0-4	0-0 0-2	0-1	1	7	8	5	2	6	3	0	2	3	0	0	3PT%	7-22 0-3	
5 21 22 15	Lydia Rivers Cayla King Makayla Ennis		19:26	3-4	0-0	0-1	1 1 1	7 3 1	8 4 2	5	2	6 0 4	3	0 2 1	2	3	0		0		31.8%
5 21 22 15	Lydia Rivers Cayla King Makayla Ennis		19:26 25:37	3-4 0-4 1-3	0-0 0-2 0-2	0-1 0-0 2-2	1 1 1 0	7 3 1 2	8 4 2	5 1 3	0	6 0 4	3 1 1	0 2 1	0 0	3 0 3	0 0	0	3PT%	0-3	31.8% 0.0%
5 21 22 15 Tear	Lydia Rivers Cayla King Makayla Ennis		19:26 25:37	3-4 0-4	0-0 0-2	0-1 0-0 2-2	1 1 1 0	7 3 1	8 4 2	5 1 3	2	6 0 4	3	0 2 1	2	3	0	0	3PT% FT%	0-3 1-2	31.8% 0.0% 50%
5 21 22 15 Tear	Lydia Rivers Cayla King Makayla Ennis		19:26 25:37	3-4 0-4 1-3	0-0 0-2 0-2	0-1 0-0 2-2	1 1 1 0	7 3 1 2	8 4 2	5 1 3	0	6 0 4	3 1 1	0 2 1 0	2 0 0	3 0 3	0 0 0	0	3PT% FT% 4 <sup>th</sup> FG% 3PT% FT%	0-3 1-2 8-16	31.8% 0.0% 50% 50.0%
5 21 22 15 Tear	Lydia Rivers Cayla King Makayla Ennis		19:26 25:37	3-4 0-4 1-3	0-0 0-2 0-2	0-1 0-0 2-2	1 1 1 0	7 3 1 2	8 4 2	5 1 3	0	6 0 4	3 1 1	0 2 1 0	2 0 0	3 0 3	0 0 0	0 0	3PT% FT% 4 <sup>th</sup> FG% 3PT%	0-3 1-2 8-16 0-3	31.8% 0.0% 50% 50.0% 0.0%
5 21 22 15 Tear	Lydia Rivers Cayla King Makayla Ennis		19:26 25:37	3-4 0-4 1-3	0-0 0-2 0-2	0-1 0-0 2-2	1 1 1 0	7 3 1 2	8 4 2	5 1 3	0	6 0 4	3 1 1	0 2 1 0	2 0 0	3 0 3	0 0 0	0 0	3PT% FT% 4 <sup>th</sup> FG% 3PT% FT%	0-3 1-2 8-16 0-3 3-4	31.8% 0.0% 50% 50.0% 0.0% 75%
5 21 22 15 Tear	Lydia Rivers Cayla King Makayla Ennis		19:26 25:37	3-4 0-4 1-3	0-0 0-2 0-2	0-1 0-0 2-2	1 1 1 0	7 3 1 2	8 4 2	5 1 3	0	6 0 4	3 1 1	0 2 1 0	2 0 0	3 0 3	0 0 0	0 0	3PT% FT% 4 <sup>th</sup> FG% 3PT% FT% GM FG%	0-3 1-2 8-16 0-3 3-4 34-67	31.8% 0.0% 50% 50.0% 0.0% 75% 50.7%
5 21 22 15 Tear	Lydia Rivers Cayla King Makayla Ennis n	G	19:26 25:37 14:47	3-4 0-4 1-3 34-67	0-0 0-2 0-2	0-1 0-0 2-2	1 1 1 0	7 3 1 2	8 4 2	5 1 3	0	6 0 4	3 1 1	0 2 1 0	2 0 0	3 0 3	0 0 0	0 0	3PT% FT% 4th FG% 3PT% FT% GM FG% 3PT% FT%	0-3 1-2 8-16 0-3 3-4 34-67 4-10 16-20	31.8% 0.0% 50% 50.0% 0.0% 75% 50.7% 40.0%
5 21 22 15 Tear	Lydia Rivers Cayla King Makayla Ennis n Is	G	19:26 25:37 14:47	3-4 0-4 1-3 34-67	0-0 0-2 0-2	0-1 0-0 2-2 16-20	1 1 0 10	7 3 1 2 33	8 4 2 2 43	5 1 3	2 0 1 21	6 0 4 0 88	3 1 1 13	0 2 1 0	2 0 0 5	3 0 3 9 Fou	0 0 0 2 <b>Is:</b> :N	0 0	3PT% FT% 4th FG% 3PT% FT% GM FG% 3PT% FT%	0-3 1-2 8-16 0-3 3-4 34-67 4-10 16-20	31.8% 0.0% 50% 50.0% 0.0% 75% 50.7% 40.0%
5 21 22 15 Tear Tota	Lydia Rivers Cayla King Makayla Ennis n Is  DA est lead 2 (1st	Q (7:41) 26	19:26 25:37 14:47 Hokies	3-4 0-4 1-3 34-67	0-0 0-2 0-2 4-10	0-1 0-0 2-2 16-20	1 1 1 0 10	7 3 1 2 1 33	8 4 2 2 43	5 1 3 25	2 0 1 21	6 0 4 0 88	3 1 1 13 To	0 2 1 0 15	2 0 0 5 ical	3 0 3 Fou	0 0 0 2 Is::N	0 0 20 ONE	3PT% FT% 4th FG% 3PT% FT% GM FG% 3PT% FT%	0-3 1-2 8-16 0-3 3-4 34-67 4-10 16-20	31.8% 0.0% 50% 50.0% 0.0% 75% 50.7% 40.0%
5 21 22 15 Tear Tota	Lydia Rivers Cayla King Makayla Ennis n Is  Diffusest lead 2 (1st Scoring Run 8(2nd	Q (7:41) 26	19:26 25:37 14:47	3-4 0-4 1-3 34-67	0-0 0-2 0-2 4-10	0-1 0-0 2-2 16-20	1 1 1 0 10	7 3 1 2 1 33 0 AV 17 28	8 4 2 2 43 Hok	5 1 3 25	2 0 1	6 0 4 0 88	3 1 1 13 Te	0 2 1 0 15 echn	2 0 0 5 ical	3 0 3 Fou	0 0 0 2 Is::N	0 0 20 ONE	3PT% FT% 4th FG% 3PT% FT% GM FG% 3PT% FT%	0-3 1-2 8-16 0-3 3-4 34-67 4-10 16-20	31.8% 0.0% 50% 50.0% 0.0% 75% 50.7% 40.0%
5 21 22 15 Tear Tota Bigg Best	Lydia Rivers Cayla King Makayla Ennis n Is  DI  est lead 2 (1st  Scoring Run   8(2nd)	AV 7:41) 26 5:57) 8	19:26 25:37 14:47 Hokies	3-4 0-4 1-3 34-67 34-67	0-0 0-2 0-2 1-2 4-10	0-1 0-0 2-2 16-20	1 1 1 0 10	7 3 1 2 33 17 28 13	8 4 2 2 43	5 1 3 25	2 0 1	6 0 4 0 88	3 1 1 13 To	0 2 1 0 15 echn	2 0 0 5 ical	3 0 3 Fou	0 0 0 2 Is::N	0 0 20 ONE	3PT% FT% 4th FG% 3PT% FT% GM FG% 3PT% FT%	0-3 1-2 8-16 0-3 3-4 34-67 4-10 16-20	31.8% 0.0% 50% 50.0% 0.0% 75% 50.7% 40.0%
5 21 22 15 Tear Tota Bigg Best	Lydia Rivers Cayla King Makayla Ennis n Is  Diffusest lead 2 (1st Scoring Run 8(2nd	AV 7:41) 26	19:26 25:37 14:47 Hokies	3-4 0-4 1-3 34-67 34-67	0-0 0-2 0-2 4-10	0-1 0-0 2-2 16-20	1 1 1 0 10	7 3 1 2 1 33 0 AV 17 28	8 4 2 2 43 Hok	5 1 3 25	2 0 1	6 0 4 0 88	3 1 1 13 Te	0 2 1 0 15 echn	2 0 0 5 ical 3rd	3 0 3 9 Fou 4th	0 0 0 2 Is::N	0 0 20 ONE	3PT% FT% 4th FG% 3PT% FT% GM FG% 3PT% FT%	0-3 1-2 8-16 0-3 3-4 34-67 4-10 16-20	31.8% 0.0% 50% 50.0% 0.0% 75% 50.7% 40.0%
5 21 22 15 Tear Tota Bigg Best Lead	Lydia Rivers Cayla King Makayla Ennis n Is  DI  est lead 2 (1st  Scoring Run   8(2nd)	7:41) 26 5:57) 8	19:26 25:37 14:47 Hokies	3-4 0-4 1-3 34-67 34-67 7) Pi	0-0 0-2 0-2 1-2 4-10	0-1 0-0 2-2 16-20	1 1 1 0 10	7 3 1 2 33 17 28 13	8 4 2 2 43 Hok 19 58	5 1 3 25	2 0 1	6 0 4 0 88	3 1 1 13 Te	0 2 1 0 15 echn	2 0 0 5 ical	3 0 3 Fou	0 0 0 2 Is::N	0 0 20 ONE	3PT% FT% 4th FG% 3PT% FT% GM FG% 3PT% FT%	0-3 1-2 8-16 0-3 3-4 34-67 4-10 16-20	31.8% 0.0% 50% 50.0% 0.0% 75% 50.7% 40.0%

**GAME SIX** 



# VIRGINIA TECH

UU

#### OCEAN CENTER - DAYTONA BEACH, FLA. - NOV. 29, 2019 - ATTENDANCE: 173

Forward Trinity Baptiste recorded a double-double Friday afternoon as the Virginia Tech women's basketball team earned a 60-58 victory against Belmont.

With the win, the Hokies move to 6-0 for the third time under head coach Kenny Brooks. The Bruins fall to 3-3 with the loss.

Baptiste got the ball rolling for the Hokies with her four points and two rebounds in the opening minutes of play. Tech would use that start to leap out to 11-2 run for their largest lead of the first half. Belmont would hang tough and keep it close into the end of the half with the Hokies due in large part to Maura Muensterman, who would lead the Bruins with 16 points.

Tech would use the third quarter to extend their lead as two made free throws by Taja Cole caped off a 11-3 run, giving the Hokies a nine-point lead heading into the forth.

Belmont would once again battle back as they used a 9-2 run to cut Tech's lead to two with 6:49 remaining. A timely layup by Lydia Rivers, two made free throws by Aisha Sheppard and a made three by Taylor Geiman would give the Hokies seven-point lead that the Bruins could not overtake

Baptiste took her hot start and turned in an 11 point, 13 rebound performance for here first double-double of the season. Sheppard (18) and Mabrey (10) both finished the day in double figures, as Cole tallied a team high seven rebounds to go along with her four rebounds and two points.

#### **GAME NOTES**

- -Dara Mabrey scored in double figures for the fifth time this season.
- -Aisha Sheppard has scored 16 or more in every game this season. Her streak of scoring double digits in games moves to six and extends her career-long streak.
- -Trinity Baptiste has recorded double figures in scoring for the third straight game. Her 13 rebounds were also a season high and the third-highest total of her career.
- -Taylor Geiman tallied six points in the first game of her career
- -Lydia Rivers lead Tech off bench with 7 points on 3 of 4 shooting, adding five rebounds and three assists

02 Sheppa	Name te,Trinity														
02 Sheppa	te,Trinity		FGM-A	3PM-A	FTM-A	OREB	DREB	REB	PF	TP	AST	то	BLK	STL	MIN
		*	5-12	0-1	1-2	3	10	13	2	11	0	0	0	0	29
04 Mahrey	rd,Aisha	*	6-16	1-6	5-6	0	7	7	4	18	1	1	0	0	37
	,Dara	*	4-8	0-2	2-2	0	2	2	0	10	2	2	0	0	29
05 Cole,T	aja	*	0-10	0-3	2-2	1	3	4	2	2	7	1	0	1	35
33 Kitley	,Elizabeth	*	3-7	0-0	0-0	0	2	2	4	6	0	1	0	0	18
15 Ennis,	Makayla		0-0	0-0	0-0	1	0	1	0	0	0	1	0	0	5
21 Rivers	,Lydia		3-4	1-1	0-0	1	4	5	1	7	3	1	3	2	27
	ayla		0-3	0-3	0-0	0	0	0	1	0	0	0	0	0	8
	,Taylor		1-3	1-3	3-4	2	0	2	1	6	0	0	0	1	12
						0	1	1	0			0			
Totals			22-63	3-19	13-16	8	29	37	15	60	13	7	3	4	200
TOTAL FG%	1st Otr : 35.3%	2nd	Otr : 46	.7%	3rd Otr	: 27.	.8%	4th	0tr		30.8%		Game:	: 34.	9%
3-Pt. FG%	1st Otr : 14.3%	2nd	Otr : 0%		3rd Otr	: 50	0%	4th	0tr		20.0%		Game:	: 15.	8%
F Throws															
HOME TEAM:	1st Qtr : 0% Belmont (3-3)	2nd	Qtr : 10	0.0%	3rd Qtr	: 100	0.0%	4th	Qtr		70.0%		Game:	: 81.	3%
HOME TEAM:	Belmont (3-3)	2nd	Qtr : 10		3rd Qtr		DREB								
# Player	Belmont (3-3)	2nd *													
# Player	Belmont (3-3)		FGM-A	3PM-A	FTM-A	OREB	DREB	REB	PF	TP	AST	то	BLK	STL	MIN
# Player 20 Chinn, 22 Cook,M	Belmont (3-3)  Name  Conley	*	FGM-A 0-1	3PM-A 0-0	FTM-A 1-2	OREB	DREB	REB 9	PF 2	TP	AST 0	T0 3	BLK 0	STL 0	MIN 28
# Player 20 Chinn, 22 Cook,M 30 Harmey	Belmont (3-3)  Name  Conley	*	FGM-A 0-1 4-10	3PM-A 0-0 0-0	FTM-A 1-2 0-0	OREB 3 0	DREB 6 3	<b>REB</b> 9 3	PF 2 4	TP 1 8	AST 0 2	T0 3 3	BLK 0 0	STL 0	MIN 28 31
# Player 20 Chinn, 22 Cook,M 30 Harmey 31 Muenst 55 Wright	Belmont (3-3)  Name  Conley addie er,Ellie erman,Maura	* * *	FGM-A 0-1 4-10 3-15	3PM-A 0-0 0-0 2-8	FTM-A 1-2 0-0 2-2	0REB 3 0	DREB 6 3 10	9 3 10	PF 2 4 2	TP 1 8	0 2 1	T0 3 3 4	BLK 0 0	STL 0 0	MIN 28 31 34
# Player 20 Chinn, 22 Cook,M 30 Harmey 31 Muenst 55 Wright	Belmont (3-3)  Name  Conley laddie  rer,Ellie erman,Maura	* * *	FGM-A 0-1 4-10 3-15 4-9	3PM-A 0-0 0-0 2-8 3-7	1-2 0-0 2-2 5-7	0REB 3 0 0	DREB 6 3 10 1	9 3 10 1 5	PF 2 4 2 1 2 0	TP 1 8 10 16 7	0 2 1 3	T0 3 3 4 1	BLK 0 0 0	STL 0 0 1	MIN 28 31 34 34 25 9
# Player 20 Chinn, 22 Cook,M 30 Harmey 31 Muenst 55 Wright 23 Baird,	Belmont (3-3)  Name  Conley addie er,Ellie erman,Maura	* * *	FGM-A 0-1 4-10 3-15 4-9 3-8 0-0 3-4	3PM-A 0-0 0-0 2-8 3-7 1-3	1-2 0-0 2-2 5-7 0-0 0-0 1-2	3 0 0 0	DREB 6 3 10 1 3	9 3 10 1	PF 2 4 2 1 2 0 3	1 8 10 16 7 0 7	0 2 1 3	3 3 4 1 2	BLK 0 0 0 0	STL 0 0 1 1	MIN 28 31 34 34 25
# Player 20 Chinn, 22 Cook,M 30 Harmey 31 Muenst 55 Wright 23 Baird, 24 Britzm 25 Smith,	Belmont (3-3)  Name  Conley addieer, Ellieerman, Maura , Maddie Nikki ann, Kiki Grace	* * *	FGM-A 0-1 4-10 3-15 4-9 3-8 0-0 3-4 0-2	3PM-A 0-0 0-0 2-8 3-7 1-3 0-0 0-0	1-2 0-0 2-2 5-7 0-0 0-0 1-2 0-0	3 0 0 0 2	DREB 6 3 10 1 3 2	9 3 10 1 5 2 4	PF 2 4 2 1 2 0 3 1	TP 1 8 10 16 7 0 7 0	0 2 1 3 1 0 1 0	T0 3 3 4 1 2 0 0 0	BLK 0 0 0 0 0	STL 0 0 1 1 0 0 0	MIN 28 31 34 34 25 9 22 4
# Player 20 Chinn, 22 Cook,M 30 Harmey 31 Muenst 55 Wright 23 Baird, 24 Britzm 25 Smith, 34 Browni	Belmont (3-3)  Name  Conley	* * *	FGM-A 0-1 4-10 3-15 4-9 3-8 0-0 3-4	3PM-A 0-0 0-0 2-8 3-7 1-3 0-0 0-0	1-2 0-0 2-2 5-7 0-0 0-0 1-2	3 0 0 0 2 0 0	DREB 6 3 10 1 3 2 4 0	9 3 10 1 5 2 4 0	PF 2 4 2 1 2 0 3 1 2	1 8 10 16 7 0 7	0 2 1 3 1 0	T0 3 3 4 1 2 0 0 0	BLK 0 0 0 0 0	STL 0 0 1 1 0 0	MIN 28 31 34 34 25 9 22
# Player 20 Chinn, 22 Cook,M 30 Harmey 31 Muenst 55 Wright 23 Baird, 24 Britzm 25 Smith, 34 Browni TM TEAM	Belmont (3-3)  Name  Conley laddie er, Ellie erman, Maura , Maddie Nikki farace ng, Cam	* * *	FGM-A 0-1 4-10 3-15 4-9 3-8 0-0 3-4 0-2 4-7	3PM-A 0-0 0-0 2-8 3-7 1-3 0-0 0-0 0-2 1-2	1-2 0-0 2-2 5-7 0-0 0-0 1-2 0-0	0REB 3 0 0 0 2 0 0 0 0 0 0	DREB 6 3 10 1 3 2 4 0 1 4	9 3 10 1 5 2 4 0 1 7	PF 2 4 2 1 2 0 3 1 2 0	1 8 10 16 7 0 7	0 2 1 3 1 0 1 0 0	T0 3 3 4 1 2 0 0 0	BLK 0 0 0 0 0 0	STL 0 0 1 1 0 0 0 1	MIN 28 31 34 34 25 9 22 4
# Player 20 Chinn, 22 Cook,M 30 Harmey 31 Muenst 55 Wright 23 Baird, 24 Britzm 25 Smith, 34 Browni TM TEAM	Belmont (3-3)  Name  Conley	* * *	FGM-A 0-1 4-10 3-15 4-9 3-8 0-0 3-4 0-2	3PM-A 0-0 0-0 2-8 3-7 1-3 0-0 0-0	1-2 0-0 2-2 5-7 0-0 0-0 1-2 0-0	3 0 0 0 2 0 0	DREB 6 3 10 1 3 2 4 0	9 3 10 1 5 2 4 0	PF 2 4 2 1 2 0 3 1 2	1 8 10 16 7 0 7	0 2 1 3 1 0 1 0	T0 3 3 4 1 2 0 0 0	BLK 0 0 0 0 0	STL 0 0 1 1 0 0 0	MIN 28 31 34 34 25 9 22 4
# Player 20 Chinn, 22 Cook,M 30 Harmey 31 Muenst 55 Wright 23 Baird, 24 Britzm 25 Smith, 34 Browni TM TEAM	Belmont (3-3)  Name  Conley laddie er, Ellie erman, Maura , Maddie Nikki farace ng, Cam	* * * * *	FGM-A 0-1 4-10 3-15 4-9 3-8 0-0 3-4 0-2 4-7	3PM-A 0-0 0-0 2-8 3-7 1-3 0-0 0-0 0-2 1-2	1-2 0-0 2-2 5-7 0-0 0-0 1-2 0-0	0REB 3 0 0 0 2 0 0 0 0 0 0 0 0 0 0 0 0 0 0 0	DREB  6 3 10 1 3 2 4 0 1 4 34	9 3 10 1 5 2 4 0 1 7 42	PF 2 4 2 1 2 0 3 1 2 0 17	TP 1 8 10 16 7 0 9 58	0 2 1 3 1 0 1 0 0	T0 3 3 4 1 2 0 0 0	BLK 0 0 0 0 0 0	STL 0 0 0 1 1 0 0 0 1 0 3	MIN 28 31 34 34 25 9 22 4 13
# Player 20 Chinn, 22 Cook, 30 Harmey 31 Muenst 55 Wright 23 Baird, 24 Britzm 25 Smith, 34 Browni TM TEAM Totals	Belmont (3-3)  Name Conley adadde er,Ellie er,Ellie Naddie Nikki sann,Kiki Grace ng,Cam	* * * * *	FGM-A 0-1 4-10 3-15 4-9 3-8 0-0 3-4 0-2 4-7 21-56	3PM-A 0-0 0-0 2-8 3-7 1-3 0-0 0-0 0-2 1-2 7-22	FTM-A 1-2 0-0 2-2 5-7 0-0 0-0 1-2 0-0 0-0	OREB 3 0 0 2 0 0 0 3 8	DREB  6 3 10 1 3 2 4 0 1 4 34	9 3 10 1 5 2 4 0 1 7 42 4th	PF 2 4 2 1 2 0 3 1 2 0 17 Otr	TP 1 8 10 16 7 0 9 58 : 5	AST 0 2 1 3 1 0 1 0 0 8	T0 3 3 4 1 2 0 0 0	BLK 0 0 0 0 0 0 0 0 0 0 0 0 0 0 0 0 0 0 0	STL 0 0 0 1 1 0 0 0 1 0 3	MIN 28 31 34 34 25 9 22 4 13 200



72

#### OCEAN CENTER - DAYTONA BEACH, FLA. - NOV. 30, 2019 - ATTENDANCE: 213

Dara Mabrey knocked down six 3-pointers and Tech made a late push, but ultimately were could not overcome Georgia, falling 77-72 in the second game of the Daytona Beach Invitational Saturday afternoon.

The loss was Tech's first of the season moving the Hokies' record to 6-1, while Georgia advanced to 6-2 with its second win in as many days.

The game got off to a sloppy start for the Hokies who racked up eight turnovers in the opening 10 minutes, a trend that would plague the squad all afternoon.

After trailing much of the game, Tech made a push in the second quarter to retake the lead and head into the locker room up a couple of buckets, 33-29. Mabrey scored the team's final 10 points of the half.

But Georgia would be the aggressor in the third quarter, opening up an 8-0 run and starting the quarter by making five of its first six shots.

All afternoon, the Bulldogs took advantage of their opportunities from the free throw line, going 20 of 26.

The Hokies ultimately turned the ball over 22 times, a season-high which allowed Georgia to have 20 points off turnovers, curiously one of the only categories where they had an advantage. Tech had more rebounds (44-26), shot a better percentage from the floor (46% to 44%) and had a huge advantage from beyond the arc with 10 triples to the Bulldogs' one. Georgia scored 44 points in the paint to Tech's 26.

Taja Cole (17) and Aisha Sheppard (12) were also in double figures for the Hokies, while forwards Trinity Baptiste and Elizabeth Kitley combined to add 17. Tech got just two points from its bench on 0-6 shooting.

Georgia was led by point guard Gabby Conally who scored an efficient 22 points, going 7 of 12 from the floor and a perfect 7 of 7 from the free throw line. Jenna Staiti and Que Morrison were also in double figures with 16 and 10 points respectively.

#### **GAME NOTES**

-Dara Mabrey's 24 points is her second highest single game and the six tripled tied her career best. The sophomore is averaging 14.6 points per game and now has 99 career 3's.

-Aisha Sheppard continued her streak of double digits games with her 12-point effort Saturday. Her seven-game streak in double digits is her career long and the most since beginning her career in 2016-17 with three straight.

#### Official Basketball Box Score -- Game Totals -- Final Statistics Georgia vs Virginia Tech 11/30/19 1:15 PM at Daytona Beach, Fla. - Ocean Center Georgia 77 • 6-2 FG-FGA FG-FGA FT-FTA Off Def Tot PF TP A TO Blk Stl Min ## Player Player Gabby Connally Stephanie Paul Caitlin Hose Maya Caldwell Jenna Staiti Kaila Hubbard Malury Bates Que Morrison A TO Blk Stl 3 2 0 3 2 0 0 1 1 1 0 0 2 3 0 0 2 0 3 1 1 0 0 1 0 1 1 0 0 1 1 0 0 1 1 0 0 1 1 0 0 1 1 0 0 1 1 0 0 1 1 0 0 1 1 0 0 1 0 1 0 1 1 0 0 1 1 1 0 0 1 1 1 0 0 1 1 1 0 0 1 1 1 0 0 0 1 1 1 0 0 1 1 1 0 0 0 1 1 1 0 0 0 1 1 1 0 0 0 1 1 1 0 7-12 3-10 0-1 3-13 7-12 3-5 1-3 3-6 1-2 7-7 3-4 1-2 3-3 2-4 0-0 0-0 4-5 0-1 2 2 1 5 1 1 1 2 1 1 1 5 5 5 3 3 0 2 2 4 17 26 22 9 1 9 16 6 2 10 3 4 0 3 2 0 0 2 1 0-0 0-1 0-3 0-1 0-0 0-0 0-0 Javyn Nicholson 28-64 20-26 77 13 12 200 15 10 1st - FG %: 5-19 26.3% 3FG %: 0-3 0.0% FT %: 5-8 62.5% Virginia Tech 72 • 6-1 Total 3-Ptr Rebounds Total 3-Ptr Rebounds | FG-FGA FG-FGA FT-FTA Off Def Tot | FG-FGA FG-FGA | FT-FTA Off Def Tot | FG-FGA FG-FGA FT-FTA Off Def Tot | FG-FGA FG-FG PF TP A TO Blk Stl Min 5 9 3 3 1 1 23 2 12 1 3 3 0 0 33 3 17 6 5 1 1 38 4 8 1 5 1 0 29 4 2 2 3 0 0 29 0 0 0 1 0 0 0 2 0 1 11 Player Baptiste,Trinity Sheppard,Aisha Mabrey,Dara Cole, Taja Kitley, Elizabeth Rivers.Lvdia King,Cayla Geiman,Taylor 15 29 44 23 26-56 10-19 10-18 72 14 22 9-17 3-8 1-2 52.9% 37.5% 50.0% 5-13 38.5% 2-4 50.0% 4-10 40.0% 8-14 57.1% 4-6 66.7% 3-4 75.0% 1st - FG %: 4-12 33.3% 3FG %: 1-1 100.0% FT %: 2-2 100.0% Officials: Billy Smith, Metta Christensen, Alexis Perez Technical fouts: Georgia-None. Virginia Tech-Cole,Taja Attendance: 213 2019 Daytona Beach Invitational

# PURDUE 54 VIRGINIA TECH 77

#### CASSELL COLISEUM • BLACKSBURG, VA • DEC. 5, 2019 • ATTENDANCE: 1,282

The Virginia Tech women's basketball team ran away from Purdue 67-54 Thursday night in the Big Ten/ACC Challenge against Purdue on Carilion Clinic Court at Cassell Coliseum.

The win brings the program's record to 7-6 in the competition all-time and advanced Kenny Brooks' squad to 7-1 on the season.

Purdue fell to 6-2.

Tech would never trail Thursday, as the Hokies got off to a quick start, scoring a basket on the first possession of the game through Elizabeth Kitley's jumper in the post and would go on to score nine of the game's first 13 points.

Sophomore Dara Mabrey connected on two first quarter 3's as she continues to climb the charts in that category.

At the half, the teams were seperated by just two points, after the Hokies were held to their lowest total after 20 minutes. In the third, the Hokies scored the first nine points behind buckets from Taja Cole, Mabrey, Lydia Rivers and Kitley. The Boilermakers would counter with a run of their own to keep the game close.

The game tilted firmly in the favor of the Hokies in the third quarter when Aisha Sheppard sparked a 10-2 run with seven points of her own. The junior, who leads the team in scoring finished with 17, with 15 coming after the break.

Tech sealed the victory with a 10-0 run in the fourth to take a 15-point lead, the largest of the night and Cole and Sheppard both scored late to salt it away.

Tamara Farquhar led all scorers in the game with 18 points and also added six rebounds. As a team, the Boilermakers shot 40% and committed 16 turnovers.

#### INSIDE THE BOX SCORE

Tech did not allow a 3-point field goal for the first time this season. Purdue went 0 for 3 from beyond the arc. The Hokies knocked down seven triples in the game.

The Boilermakers outscored Tech 34-36 in the paint.

The Hokies won the battle on the boards 39-31.

#### **GAME NOTES**

- -Lydia Rivers, a grad transfer from nearby Radford earned her first start as a Hokie in the contest. She had five points and six rebounds.
- -Freshman G/F Taylor Geiman made her Cassell Coliseum debut and registered an assist in nine minutes of game time.
- -With her 17 points, guard Dara Mabrey has now scored in double figures in all eight games this season. Mabrey climbed the charts to number nine all-time at Virginia Tech with 103 made 3-pointers in her career. She ascended to that position in just 42 games.
- -Trinity Baptiste recorded the second double-double of the season and her 10th overall with 13 points and a game-high 12 rebounds off of the bench.

мсад					1	PL 12/06/1	ırdu 19 Cas		irgir	ia T Blacks	ech burg, V.	١.						Game Du	ie: 12:00 AM iration: 1:45 lance: 1,282
							2019-2	20 Wom	en's Ba	sketb	all			Officia	der Di	noiro Pr	ooks, Thomas D	anaber Li	ie Gonzalov
urdue - 54		Re	cord: 6-2	2										Omen		anige Di	ooks, momes b	w.w.n., L.	JO COLLEGE
			FG	3P	FT		bour		Foul		AS	то	ST	Blo		+/-	Shootii	ng By Pe	eriod
NO. Name		Min	M-A	M-A	M-A		DR '		PF FI	)				BS	BA		1 <sup>st</sup> FG%	6-12	50.0%
32 Ae'Rianna			5-9	0-0	2-2	1	6		4 2			2	1	3	0	-5	3PT%	0-0	0.0%
1 Karissa M			2-10	0-4	2-2	0	1		0 1		7	2	0	0	0	-9	FT%	1-2	50%
11 Dominique			3-12	0-1	0-1	2	3		4 1	6	0	2	2	0	2	-8	2 <sup>nd</sup> FG%	6-18	33.3%
23 Kayana Tr			1-1	0-0	2-2	0	2		3 1	4		5	0	0	0	1	3PT%	0-3	0.0%
25 Tamara Fa 12 Roxane M		25:19	8-13	0-0	2-3 0-2	4	2		0 3			2	0	1	1	-6	FT%	2-2	100%
45 Fatou Diag		18:02	1-4 3-6	0-0	0-2	0	2		2 1	6	0	1	1	2	0	-4 -11	3rd FG%	6-12	50.0%
5 Cassidy H		06:05	0-1	0-0	0-0	0	0		1 0			1	0	0	0	-13	3PT%	0-1	0.0%
35 Rickie Wo		01:27	0-1	0-0	0-0	0	0		2 0		0	1	0	0	0	-13	FT%	5-8	62.5%
22 Jenelle Gr		05:51	0-0	0-0	0-0	0	1		0 0		0	0	0	0	0	-7	4th FG%	5-15	33.3%
30 Nyagoa G		00:42	0-0	0-0	0-0	0	0		0 1	0	0	0	0	0	0	0	3PT%	0-3	0.0%
	Jily	00.42	0-0	0-0	0-0	1	2	3	0 1	0	-	0	v	U		U	FT% GM FG%	0-0	0%
							-											23-57	40.4%
Team				0.7	0 40	^	00	04 .	40.4			40	-	۰	0	40			
Totals		Re	23-57 cord: 7-1	1	8-12	9			19 14	54	1			DI		-13 IONE	3PT% FT% Dead		0.0% 66.7% ounds: 3, 0
Totals Firginia Tech - 67		Re			8-12 FT M-A	F	22 Reboi	unds	Fou	54		echr	ical	Fou	_		3PT% FT% Dead	8-12	66.7% ounds: 3, 0
Totals  Virginia Tech - 67  NO. Name  21 Lydia Rive	rs F	Min 16:32	FG M-A 2-5	3P M-A 0-0	FT M-A 1-2	F 0	Reboi R DR	unds TOT	Fou PF	Is T 3	P AS	TO	ST 0	Fou Bis 0	ls::N	+/- 11	3PT% FT% Dead Shootii 1st FG% 3PT%	8-12 Ball Rebo ng By Pe 8-14 2-5	66.7% ounds: 3, 0 eriod 57.1% 40.0%
rirginia Tech - 67  NO. Name  21 Lydia Rive 33 Elizabeth I	rs F Kitley C	Min 16:32 30:09	FG M-A 2-5 3-10	3P M-A 0-0 0-0	FT M-A 1-2 1-2	F 0	Reboi	unds TOT 6	Fou PF 5	Is T 3 2	TP AS	TO	ST 0	Ble BS 0 2	ocks BA 1	+/- 11 16	3PT% FT% Dead Shootin 1st FG% 3PT% FT%	8-12 Ball Rebo ng By Pe 8-14 2-5 2-2	66.7% punds: 3, 0 eriod 57.1% 40.0% 100%
Virginia Tech - 67  NO. Name  21 Lydia Rive 33 Elizabeth I 2 Aisha She	rs F Kitley C	Min 16:32 30:09 36:17	FG M-A 2-5 3-10 6-13	3P M-A 0-0 0-0 2-8	FT M-A 1-2 1-2 3-4	F 0	R DR	unds 101 6 5 4	Fou PF 5 2	Is T 3 : 2 : 1	FP AS 5 1 7 2 7 1	TO	ST 0 1 2	Ble BS 0 2 0	DCKS BA 1 2	+/- 11 16 12	3PT% FT% Dead Shootii 1st FG% 3PT% FT% 2nd FG%	8-12 Ball Rebo ng By Pe 8-14 2-5	66.7% ounds: 3, 0 eriod 57.1% 40.0%
Totals  Virginia Tech - 6:  NO. Name  21 Lydia Rive 33 Elizabeth i 2 Aisha She 4 Dara Mabi	rs F Kitley C opard G ey G	Min 16:32 30:09 36:17 36:29	Cord: 7-1 FG M-A 2-5 3-10 6-13 6-12	3P M-A 0-0 0-0 2-8 4-8	FT M-A 1-2 1-2 3-4 1-2	F 0 0 1 1 1 1 1 1 1 1 1 1 1 1 1 1 1 1 1	R DR	unds : тот 6 5 4	Fou PF 5 2 1	IS T 3 : 2 : 1 4 : 1	FP AS 5 1 7 2 7 1 7 3	TO	ST 0 1 2	Blo BS 0 2 0 0	Is::N	+/- 11 16 12 13	3PT% FT% Dead Shootii 1st FG% 3PT% FT% 2nd FG% 3PT% 3PT%	8-12 Ball Rebo ng By Pe 8-14 2-5 2-2 3-13 1-6	66.7% bunds: 3, 0 eriod 57.1% 40.0% 100% 23.1% 16.7%
Totals  NO. Name  21 Lydia Rive 33 Elizabeth I 2 Aisha She 4 Dara Mabi 5 Taja Cole	rs F Kitley C opard G ey G	Min 16:32 30:09 36:17 36:29 33:00	cord: 7-1 FG M-A 2-5 3-10 6-13 6-12 3-9	3P M-A 0-0 0-0 2-8 4-8 0-1	FT M-A 1-2 1-2 3-4 1-2 2-2	F 6 9 1 1 1 1 1 1 1 1 1 1 1 1 1 1 1 1 1 1	R DR 1 3 3 1 3	6 5 4 1	Fou pr 5 2 1 1	Is T 3 : 2 : 1 4 : 1 3 : 3	FP AS 5 1 7 2 7 1 7 3 8 5	1 1 5 1 3	ST 0 1 2 0 3	Ble BS 0 2 0 0 0 0	DCKS BA 1 2 0 2	+/- 11 16 12 13 8	3PT% FT% Dead  Shootii 1st FG% 3PT% FT% 2nd FG% 3PT% FT%	8-12 Ball Rebo 8-14 2-5 2-2 3-13 1-6 2-2	66.7% bunds: 3, 0 eriod 57.1% 40.0% 100% 23.1% 16.7% 100%
rirginia Tech - 67  NO. Name  21 Lydia Rive 33 Elizabeth I 2 Aisha She 4 Dara Mab 5 Taja Cole 0 Trinity Bag	rs F Kitley C opard G ey G Gtiste	Min 16:32 30:09 36:17 36:29 33:00 29:44	2-5 3-10 6-13 6-12 3-9 4-7	3P M-A 0-0 0-0 2-8 4-8 0-1 1-2	FT M-A 1-2 1-2 3-4 1-2 2-2 4-4	F 6 0 1 1 1 1 1 1 1 1 1 1 1 1 1 1 1 1 1 1	R DR 5 1 4 3 3 1 3 3 1 9	unds 1 TOT 6 5 4 1 4	Four PF 5 2 1 1 1 3	Is T 3 : 2 : 1 4 : 1 3 : 4 : 1	5 1 7 2 7 1 7 3 8 5 3 1	1 1 5 1 3 3	ST 0 1 2 0 3 0	Bio BS 0 2 0 0 0 1	0 2 0 1	+/- 11 16 12 13 8 2	3PT% FT% Dead Shootii 1st FG% 3PT% FT% 2nd FG% 3PT% FT% 3rd FG%	8-12 Ball Rebo ng By Pe 8-14 2-5 2-2 3-13 1-6 2-2 8-15	66.7% punds: 3, 0 eriod 57.1% 40.0% 100% 23.1% 16.7% 100% 53.3%
Totals  NO. Name 21 Lydia Rive 33 Elizabeth I 2 Aisha She 4 Dara Mabi 5 Taja Cole 0 Trinity Bag 22 Cayla King	rs F ittley C ippard G ey G ittiste	Min 16:32 30:09 36:17 36:29 33:00 29:44 06:49	ecord: 7-1 FG M-A 2-5 3-10 6-13 6-12 3-9 4-7 0-0	3P M-A 0-0 0-0 2-8 4-8 0-1 1-2 0-0	FT M-A 1-2 1-2 3-4 1-2 2-2 4-4 0-0	F 0 0 1 1 1 1 1 1 1 1 1 1 1 1 1 1 1 1 1	R DR 5 1 4 3 3 1 3 9 0 0	6 5 4 1 4 12 0	Four PF 5 2 1 1 1 3	IS T 3 : 2 : 1 4 : 1 3 : 4 : 1 0	7 AS 5 1 7 2 7 1 7 3 8 5 3 1 0 0	1 1 5 1 3 3 0	STT 0 1 2 0 3 0 0	Bio BS 0 2 0 0 0 1 0 0	DCKS BA 1 2 0 2 0 1 0	+/- 11 16 12 13 8 2 -3	3PT% FT% Dead Shootii 1st FG% 3PT% FT% 2nd FG% 3PT% FT% 3rd FG% 3PT%	8-12 Ball Rebo ng By Pe 8-14 2-5 2-2 3-13 1-6 2-2 8-15 3-6	66.7% bunds: 3, 0 eriod 57.1% 40.0% 100% 10.0% 10.0% 53.3% 50.0%
Virginia Tech - 67  NO. Name 21 Lydia Rive 22 Liziabeth I 2 Aisha She 4 Dara Mabi 5 Taja Cole 0 Trinity Bag 22 Cayla King 35 Taylor Gei	rs F Gitley C ppard G ey G Gtiste	Min 16:32 30:09 36:17 36:29 33:00 29:44 06:49 09:03	COORD: 7-1 FG M-A 2-5 3-10 6-13 6-12 3-9 4-7 0-0 0-3	3P M-A 0-0 0-0 2-8 4-8 0-1 1-2 0-0 0-1	FT M-A 1-2 1-2 3-4 1-2 2-2 4-4 0-0 0-0	F 6 0 1 1 1 1 1 1 1 1 1 1 1 1 1 1 1 1 1 1	R DR DR 3 1 3 3 9 0 0 0	0 0	Four PF 5 2 1 1 1 3 1	Is T T T T T T T T T T T T T T T T T T T	7 AS 5 1 7 2 7 1 7 3 8 5 3 1 0 0 0 1	1 1 5 1 3 3 0 0	ST 0 1 2 0 3 0 0 0 0	Bis 0 2 0 0 1 0	1 2 0 2 0 1 0 0 0	+/- 11 16 12 13 8 2 -3 8	3PT% FT% Dead Shootii 1st FG% 3PT% FT% 2nd FG% 3PT% 5T% 3rd FG% 3PT% FT%	8-12 Ball Rebo eng By Pe 8-14 2-5 2-2 3-13 1-6 2-2 8-15 3-6 3-6	66.7% punds: 3, 0 eriod 57.1% 40.0% 100% 23.1% 100% 53.3% 50.0% 50%
rirginia Tech - 6:  NO. Name 21 Lydia Rive 33 Elizabeth I 2 Aisha She 4 Dara Mab 5 Taja Cole 0 Trinity Bag 22 Cayla King 35 Taylor Gei 15 Makayla E	rs F Gitley C ppard G ey G Gtiste	Min 16:32 30:09 36:17 36:29 33:00 29:44 06:49	ecord: 7-1 FG M-A 2-5 3-10 6-13 6-12 3-9 4-7 0-0	3P M-A 0-0 0-0 2-8 4-8 0-1 1-2 0-0	FT M-A 1-2 1-2 3-4 1-2 2-2 4-4 0-0	F 6 1 0 0 1 1 1 1 1 1 1 1 1 1 1 1 1 1 1 1	Reboi R DR 5 1 4 3 0 1 3 9 0 0 0 0	6 5 4 1 4 12 0 0	Four PF 5 2 1 1 1 3 1	Is T T 3 2 2 1 4 1 1 3 3 1 1 0 1 1 1 0 1 1 1 1 1 1 1 1 1	TP AS 5 1 7 2 7 1 7 3 8 5 3 1 0 0 0 1 0 0	1 1 5 1 3 3 0 0 0	STT 0 1 2 0 3 0 0	Bio BS 0 2 0 0 0 1 0 0	DCKS BA 1 2 0 2 0 1 0	+/- 11 16 12 13 8 2 -3	3PT% FT% Dead! Shootii 1st FG% 3PT% FT% 2nd FG% 3PT% FT% 3rd FG% 3PT% FT% 4th FG%	8-12 Ball Rebo eng By Pe 8-14 2-5 2-2 3-13 1-6 2-2 8-15 3-6 3-6 5-17	66.7% punds: 3, 0 eriod 57.1% 40.0% 100% 23.1% 100% 53.3% 50.0% 50% 29.4%
rirginia Tech - 67  NO. Name  21 Lydia Rive 33 Elizabeth 1 2 Aisha She 4 Dara Mab 5 Taja Cole 0 Trinity Bag 22 Cayla King 35 Taylor Gei 15 Makayla E	rs F Gitley C ppard G ey G Gtiste	Min 16:32 30:09 36:17 36:29 33:00 29:44 06:49 09:03	2-5 3-10 6-13 6-12 3-9 4-7 0-0 0-3 0-0	3P M-A 0-0 0-0 2-8 4-8 0-1 1-2 0-0 0-1 0-0	FT M-A 1-2 1-2 3-4 1-2 2-2 4-4 0-0 0-0	F F O O O O O O O O O O O O O O O O O O	Rebot R DR 5 1 4 4 3 3 3 9 0 0 0 0 0 0 0 0 0 0 0 0 0 0 0 0	unds : TOT 6 5 4 1 4 12 0 0 0 7	Fou pr 5 2 1 1 1 3 1 1 0	II 54	TP AS 5 1 7 2 7 1 7 3 8 5 3 1 0 0 0 1 0 0	1 1 5 1 3 0 0 0 1 1	ST 0 1 2 0 3 0 0 0 0	Blo BS 0 2 0 0 0 1 0 0 0 0	0 2 0 1 0 0 0 0	+/- 11 16 12 13 8 2 -3 8 -2	3PT% FT% Dead: Shootii 1st FG% 3PT% FT% 2nd FG% 3PT% FT% 3rd FG% 3PT% FT% 4th FG% 3PT%	8-12 Ball Rebo 8-14 2-5 2-2 3-13 1-6 2-2 8-15 3-6 3-6 5-17 1-3	66.7% punds: 3, 0 priod 57.1% 40.0% 100% 23.1% 16.7% 100% 53.3% 50.0% 29.4% 33.3%
rirginia Tech - 6:  NO. Name 21 Lydia Rive 33 Elizabeth I 2 Aisha She 4 Dara Mab 5 Taja Cole 0 Trinity Bag 22 Cayla King 35 Taylor Ge 15 Makayla E	rs F Gitley C ppard G ey G Gtiste	Min 16:32 30:09 36:17 36:29 33:00 29:44 06:49 09:03	FG M-A 2-5 3-10 6-13 6-12 3-9 4-7 0-0 0-3	3P M-A 0-0 0-0 2-8 4-8 0-1 1-2 0-0 0-1 0-0	FT M-A 1-2 1-2 3-4 1-2 2-2 4-4 0-0 0-0	F F O O O O O O O O O O O O O O O O O O	Reboi R DR 5 1 4 3 0 1 3 9 0 0 0 0	unds 1 TOT 6 5 4 1 4 12 0 0 0 7	Four PF 5 2 1 1 1 3 1	Is T T T T T T T T T T T T T T T T T T T	FP AS 5 1 7 2 7 1 7 3 8 5 3 1 0 0 0 0 1 0 0 0	TO 1 1 5 1 3 3 0 0 0 0 1 1 15	ST 0 1 2 0 3 0 0 0 0 0 0	Bid BS 0 2 0 0 0 0 1 0 0 0 0 0 0 0 0 0 0 0 0 0	0 0 0 0 0 0 0 0 0 0 0 0 0 0 0 0 0 0 0	+/- 11 16 12 13 8 2 -3 8 -2	3PT% FT% Dead Shootii 1st FG% 3PT% FT% 2nd FG% 3PT% 5rd FG% 3rd FG% 3PT% FT% 4th FG% 3PT% FT% 4th FG% 3PT% FT%	8-12 Ball Rebo 8-14 2-5 2-2 3-13 1-6 2-2 8-15 3-6 3-6 5-17 1-3 5-6	66.7% punds: 3, 0 priod 57.1% 40.0% 100% 23.1% 100% 53.3% 50% 29.4% 33.3% 83.3%
rirginia Tech - 67  NO. Name  21 Lydia Rive 33 Elizabeth 1 2 Aisha She 4 Dara Mab 5 Taja Cole 0 Trinity Bag 22 Cayla King 35 Taylor Gei 15 Makayla E	rs F Gitley C ppard G ey G Gtiste	Min 16:32 30:09 36:17 36:29 33:00 29:44 06:49 09:03	2-5 3-10 6-13 6-12 3-9 4-7 0-0 0-3 0-0	3P M-A 0-0 0-0 2-8 4-8 0-1 1-2 0-0 0-1 0-0	FT M-A 1-2 1-2 3-4 1-2 2-2 4-4 0-0 0-0	F F O O O O O O O O O O O O O O O O O O	Rebot R DR 5 1 4 4 3 3 3 9 0 0 0 0 0 0 0 0 0 0 0 0 0 0 0 0	unds : TOT 6 5 4 1 4 12 0 0 0 7	Fou pr 5 2 1 1 1 3 1 1 0	Is T T T T T T T T T T T T T T T T T T T	TP AS 5 1 7 2 7 1 7 3 8 5 3 1 0 0 0 1 0 0	TO 1 1 5 1 3 3 0 0 0 0 1 1 15	ST 0 1 2 0 3 0 0 0 0 0 0	Bid BS 0 2 0 0 0 0 1 0 0 0 0 0 0 0 0 0 0 0 0 0	0 0 0 0 0 0 0 0 0 0 0 0 0 0 0 0 0 0 0	+/- 11 16 12 13 8 2 -3 8 -2	3PT% FT% Dead Shootii 1st FG% 3PT% FT% 2nd FG% 3PT% FT% 3rd FG% 3PT% FT% 4th FG% 3PT% FT% 3PT% GM FG%	8-12 Ball Rebo 8-14 2-5 2-2 3-13 1-6 2-2 8-15 3-6 3-6 5-17 1-3 5-6 24-59	66.7% punds: 3, 0 priod 57.1% 40.0% 100% 100% 53.3% 50.0% 50% 29.4% 33.3% 40.7%
rorals  NO. Name  21 Lydia Rive 33 Elizabeth I 2 Aisha She 4 Dara Mabi 5 Taja Cole 0 Trinity Bar 22 Cayla King 315 Makayla E	rs F Gitley C ppard G ey G Gtiste	Min 16:32 30:09 36:17 36:29 33:00 29:44 06:49 09:03	2-5 3-10 6-13 6-12 3-9 4-7 0-0 0-3 0-0	3P M-A 0-0 0-0 2-8 4-8 0-1 1-2 0-0 0-1 0-0	FT M-A 1-2 1-2 3-4 1-2 2-2 4-4 0-0 0-0	F F O O O O O O O O O O O O O O O O O O	Rebot R DR 5 1 4 4 3 3 3 9 0 0 0 0 0 0 0 0 0 0 0 0 0 0 0 0	unds : TOT 6 5 4 1 4 12 0 0 0 7	Fou pr 5 2 1 1 1 3 1 1 0	Is T T T T T T T T T T T T T T T T T T T	FP AS 5 1 7 2 7 1 7 3 8 5 3 1 0 0 0 0 1 0 0 0	TO 1 1 5 1 3 3 0 0 0 0 1 1 15	ST 0 1 2 0 3 0 0 0 0 0 0	Bid BS 0 2 0 0 0 0 1 0 0 0 0 0 0 0 0 0 0 0 0 0	0 0 0 0 0 0 0 0 0 0 0 0 0 0 0 0 0 0 0	+/- 11 16 12 13 8 2 -3 8 -2	3PT% FT% Dead Shootin 1st FG% 3PT% FT% 2nd FG% 3PT% FT% 3rd FG% 3PT% FT% 4th FG% 3PT% FT% GM FG% 3PT%	8-12 Ball Rebo 8-14 2-5 2-2 3-13 1-6 2-2 8-15 3-6 3-6 5-17 1-3 5-6 24-59 7-20	66.7% punds: 3, 0 eriod 57.1% 40.0% 100% 23.1% 10.7% 50.0% 50.9% 29.4% 33.3% 83.3% 83.3% 35.0%
rirginia Tech - 67  NO. Name  21 Lydia Rive 33 Elizabeth 1 2 Aisha She 4 Dara Mab 5 Taja Cole 0 Trinity Bag 22 Cayla King 35 Taylor Gei 15 Makayla E	rs F Gitley C ppard G ey G Gtiste	Min 16:32 30:09 36:17 36:29 33:00 29:44 06:49 09:03	2-5 3-10 6-13 6-12 3-9 4-7 0-0 0-3 0-0	3P M-A 0-0 0-0 2-8 4-8 0-1 1-2 0-0 0-1 0-0	FT M-A 1-2 1-2 3-4 1-2 2-2 4-4 0-0 0-0	F F O O O O O O O O O O O O O O O O O O	Rebot R DR 5 1 4 4 3 3 3 9 0 0 0 0 0 0 0 0 0 0 0 0 0 0 0 0	unds : TOT 6 5 4 1 4 12 0 0 0 7	Fou pr 5 2 1 1 1 3 1 1 0	Is T T T T T T T T T T T T T T T T T T T	FP AS 5 1 7 2 7 1 7 3 8 5 3 1 0 0 0 0 1 0 0 0	TO 1 1 5 1 3 3 0 0 0 0 1 1 15	ST 0 1 2 0 3 0 0 0 0 0 0	Bid BS 0 2 0 0 0 0 1 0 0 0 0 0 0 0 0 0 0 0 0 0	0 0 0 0 0 0 0 0 0 0 0 0 0 0 0 0 0 0 0	+/- 11 16 12 13 8 2 -3 8 -2	3PT% FT% Dead  Shootil 1st FG% 3PT% FT% 3PT% FT% 3PT% FT% 3PT% FT% 4th FG% 3PT% FT% GM FG% 3PT% FT% SPT% FT% FT% FT% FT% FT% FT% FT% FT% FT% F	8-12 Ball Rebo 8-14 2-5 2-2 3-13 1-6 2-2 8-15 3-6 3-6 5-17 1-3 5-6 24-59 7-20 12-16	66.7% bunds: 3, 0 eriod 57.1% 40.0% 100% 23.1% 16.7% 100% 50.0% 50% 29.4% 33.3% 40.7% 55.0% 75.0%
rirginia Tech - 67  NO. Name  21 Lydia Rive 33 Elizabeth 1 2 Aisha She 4 Dara Mab 5 Taja Cole 0 Trinity Bag 22 Cayla King 35 Taylor Gei 15 Makayla E	rs F Gitley C ppard G ey G Gtiste	Min 16:32 30:09 36:17 36:29 33:00 29:44 06:49 09:03	COORD: 7-1 FG M-A 2-5 3-10 6-13 6-12 3-9 4-7 0-0 0-3 0-0 24-59	3P M-A 0-0 0-0 2-8 4-8 4-8 1-2 0-0 0-1 0-0 7-20	FT M-A 1-2 1-2 3-4 1-2 2-2 4-4 0-0 0-0 0-0	F F O O O O O O O O O O O O O O O O O O	Reboil R DR 5 1 4 3 0 1 3 3 1 9 0 0 0 0 0 0 3 4 4 25	12 0 0 7 39	Fou PF 5 2 1 1 1 3 1 1 0 15	I 54 Is T 3 2 2 14 11 0 11 10 11 11 11 11 11 11 11 11 11 1	7 Ass 5 1 7 2 7 7 1 7 3 8 5 3 1 1 0 0 0 1 0 0 0 0 0 0 0 0 0 0 0 0 0	TO 1 1 1 5 1 3 3 0 0 0 1 1 15 I Fou	ST 0 1 2 0 3 0 0 0 0 0 6 ls:B	Four	1 2 0 2 0 1 0 0 0 0 6 6 2 0 0 0 0 0 0 0 0 0 0 0 0 0	+/- 11 16 12 13 8 2 -3 8 -2 13	3PT% FT% Dead  Shootil 1st FG% 3PT% FT% 3PT% FT% 3PT% FT% 3PT% FT% 4th FG% 3PT% FT% GM FG% 3PT% FT% SPT% FT% FT% FT% FT% FT% FT% FT% FT% FT% F	8-12 Ball Rebo 8-14 2-5 2-2 3-13 1-6 2-2 8-15 3-6 3-6 5-17 1-3 5-6 24-59 7-20 12-16	66.7% punds: 3, 0 eriod 57.1% 40.0% 100% 23.1% 10.7% 50.0% 50.9% 29.4% 33.3% 83.3% 83.3% 35.0%
Totals  NO. Name 21 Lydia Rive, 33 Elizabeth I 2 Aisha She h 5 Taja Cole 0 Trinity Bag 22 Cayla Kin, 35 Taylor Ge 15 Makayla E	rs F Cittley C oppard G ey G G tiste man nnis	Min 16:32 30:09 36:17 36:29 33:00 29:44 06:49 09:03 01:57	Coord: 7-1 FG M-A 2-5 3-10 6-13 6-12 3-9 4-7 0-0 0-3 0-0 24-59	3P M-A 0-0 0-0 2-8 4-8 0-1 1-2 0-0 0-1 0-0 7-20	FT M-A 1-2 1-2 3-4 1-2 2-2 4-4 0-0 0-0 12-1	F F O O O O O O O O O O O O O O O O O O	R DR	unds 107 6 5 4 1 4 12 0 0 7 39	Fou pr 5 2 1 1 1 3 1 1 0	I 54 Is T 3 2 2 14 11 0 11 10 11 11 11 11 11 11 11 11 11 1	FP AS 5 1 7 2 7 1 7 3 8 5 3 1 0 0 0 0 1 0 0 0	TO 1 1 1 5 1 3 3 0 0 0 0 1 1 15 I Fou	ST 0 1 2 0 3 0 0 0 0 0 6 ls:B	Blue BS 0 2 2 0 0 0 0 1 0 0 0 0 3 aptis	1 2 0 2 0 1 0 0 0 0 6 de 2 n 6 6 6 6 6 6 6 6 6 6 6 6 6 6 6 6 6 6	+/- 11 16 12 13 8 2 -3 8 -2 13 dd:0:03	3PT% FT% Dead  Shootil 1st FG% 3PT% FT% 3PT% FT% 3PT% FT% 3PT% FT% 4th FG% 3PT% FT% GM FG% 3PT% FT% SPT% FT% FT% FT% FT% FT% FT% FT% FT% FT% F	8-12 Ball Rebo 8-14 2-5 2-2 3-13 1-6 2-2 8-15 3-6 3-6 5-17 1-3 5-6 24-59 7-20 12-16	66.7% bunds: 3, 0 eriod 57.1% 40.0% 100% 23.1% 16.7% 100% 50.0% 50% 29.4% 33.3% 40.7% 55.0% 75.0%
Totals  NO. Name 33 Elizabeth 12 2 Alsha She 4 Dara Malor 5 Taja Cole 0 Trinity Bag 22 Cayla King 32 Cayla King 34 King 35 Makayla E	rs Fittley C C C C C C C C C C C C C C C C C C C	Min 16:32 30:09 36:17 36:29 33:00 29:44 06:49 09:03 01:57 Hokie	Coord: 7-1 FG M-A 2-5 3-10 6-13 6-12 3-9 4-7 0-0 0-3 0-0	M-A 0-0 0-0 2-8 4-8 0-1 1-2 0-0 0-1 0-0 7-20	FT M-A 1-2 1-2 3-4 1-2 2-2 4-4 0-0 0-0 12-1	F F O O O O O O O O O O O O O O O O O O	R DR	unds 101 6 5 4 1 4 12 0 0 7 39	Four pr 5 2 1 1 1 3 1 1 0	I 54 Is T 3 2 2 14 11 0 11 10 11 11 11 11 11 11 11 11 11 1	7 Ass 5 1 7 2 7 7 1 7 3 8 5 3 1 1 0 0 0 1 0 0 0 0 0 0 0 0 0 0 0 0 0	TO 1 1 1 5 1 3 3 0 0 0 0 1 1 15 I Fou	ST 0 1 2 0 3 0 0 0 0 0 6 ls:B	Four	1 2 0 2 0 1 0 0 0 0 6 de 2 n 6 6 6 6 6 6 6 6 6 6 6 6 6 6 6 6 6 6	+/- 11 16 12 13 8 2 -3 8 -2 13	3PT% FT% Dead  Shootil 1st FG% 3PT% FT% 3PT% FT% 3PT% FT% 3PT% FT% 4th FG% 3PT% FT% GM FG% 3PT% FT% SPT% FT% FT% FT% FT% FT% FT% FT% FT% FT% F	8-12 Ball Rebo 8-14 2-5 2-2 3-13 1-6 2-2 8-15 3-6 3-6 5-17 1-3 5-6 24-59 7-20 12-16	66.7% bunds: 3, 0 eriod 57.1% 40.0% 100% 23.1% 16.7% 100% 50.0% 50% 29.4% 33.3% 40.7% 55.0% 75.0%
Totals  No. Name 21 Lydia Rive 33 Elizabeth 13 33 Elizabeth 22 Alaha She 4 Dara Mab 5 Taja Cole 0 Trinity Bag 22 Cayla King 35 Taylor Gel 15 Makayla E Totals  Totals	rs Fittley C C C C C C C C C C C C C C C C C C C	Min 16:32 30:09 36:17 36:29 33:00 29:44 06:49 09:03 01:57	2-5 3-10 6-13 3-9 4-7 0-0 24-59 24-59	M-A 0-0 0-0 2-8 4-8 0-1 1-2 0-0 0-1 0-0 7-20	FT M-A 1-2 1-2 3-4 1-2 2-2 4 4 0-0 0-0 0-0 0-0	F F O O O O O O O O O O O O O O O O O O	Reboi R DR DR 5 1 4 3 9 0 0 0 0 0 0 0 0 0 0 0 0 0 0 0	unds 1 Tot 6 5 4 1 4 12 0 0 0 7 7 39 39	Fou pF 5 2 1 1 1 3 1 1 0 15	Is TFD T 3 3 3 3 4 4 1 1 0 1 1 1 1 1 1 1 1 1 1 1 1 1 1 1	7 Ass 5 1 7 2 7 7 1 7 3 8 5 3 1 1 0 0 0 1 0 0 0 0 0 0 0 0 0 0 0 0 0	TO 1 1 5 1 3 0 0 0 1 15 Fou	ST 0 1 2 0 3 0 0 0 0 0 6 ls:B	Blue BS 0 2 2 0 0 0 0 1 0 0 0 0 3 aptis	1 2 0 2 0 1 0 0 0 0 6 de 2 n 6 6 6 6 6 6 6 6 6 6 6 6 6 6 6 6 6 6	+/- 11 16 12 13 8 2 -3 8 -2 13 dd:0:03	3PT% FT% Dead  Shootil 1st FG% 3PT% FT% 3PT% FT% 3PT% FT% 3PT% FT% 4th FG% 3PT% FT% GM FG% 3PT% FT% SPT% FT% FT% FT% FT% FT% FT% FT% FT% FT% F	8-12 Ball Rebo 8-14 2-5 2-2 3-13 1-6 2-2 8-15 3-6 3-6 5-17 1-3 5-6 24-59 7-20 12-16	66.7% bunds: 3, 0 eriod 57.1% 40.0% 100% 23.1% 16.7% 100% 50.0% 50% 29.4% 33.3% 40.7% 55.0% 75.0%
Totals  NO. Name 21 Lydia Rive 33 Elizabeth 13 33 Elizabeth 22 Alsha She 4 Dara Mab 5 Taja Cole 0 Trinity Ba 22 Cayla Kin 35 Tajulor Gei 15 Makayla E Team  Totals  Biggest lead Best Scoring F Lead Changes	rs F F Gittley C G F F F F F F F F F F F F F F F F F F	Min 16:32 30:09 36:17 36:29 33:00 29:44 06:49 09:03 01:57 Hokie	2-5 3-10 6-13 3-9 4-7 0-0 0-3 0-0 24-59	3P M-A 0-0 0-0 2-8 4-8 0-1 1-2 0-0 0-1 0-0 7-20	FTI M-A 1-2 1-2 1-2 2-2 4-4 0-0 0-0 0-0 12-1 12-1	F 6 0 0 0 0 0 0 0 0 0 0 0 0 0 0 0 0 0 0	Reboil R DR	0 0 7 7 39	Four PF 5 2 1 1 1 3 1 1 0 15 15 16 16 16 16 16 15 15	Is TFD T 3 3 3 3 4 4 1 1 0 1 1 1 1 1 1 1 1 1 1 1 1 1 1 1	7 AS 5 1 7 2 7 1 1 7 3 8 5 3 1 1 0 0 0 1 1 0 0 0 0 0 0 0 0 0 0 0 0	TO 1 1 5 1 3 0 0 0 1 15 Fou	ST 0 1 2 0 3 0 0 0 0 0 0 6 ls:B	Blue BS 0 2 2 0 0 0 0 1 1 0 0 0 0 3 aptis	1 2 0 2 0 1 0 0 0 0 6 de 2 n 6 6 6 6 6 6 6 6 6 6 6 6 6 6 6 6 6 6	+/- 11 16 12 13 8 2 -3 8 -2 13 dd0:03	3PT% FT% Dead  Shootil 1st FG% 3PT% FT% 3PT% FT% 3PT% FT% 3PT% FT% 4th FG% 3PT% FT% GM FG% 3PT% FT% SPT% FT% FT% FT% FT% FT% FT% FT% FT% FT% F	8-12 Ball Rebo 8-14 2-5 2-2 3-13 1-6 2-2 8-15 3-6 3-6 5-17 1-3 5-6 24-59 7-20 12-16	66.7% bunds: 3, 0 eriod 57.1% 40.0% 100% 23.1% 16.7% 100% 50.0% 50% 29.4% 33.3% 40.7% 55.0% 75.0%
Totals  No. Name 21 Lydia Rive 33 Elizabeth 13 33 Elizabeth 22 Alaha She 4 Dara Mab 5 Taja Cole 0 Trinity Bag 22 Cayla King 35 Taylor Gel 15 Makayla E Totals  Totals	Purdue   0 (1 <sup>st</sup> 10:00)   un 8(3 <sup>st</sup> 4.52)   0 3 3	Min 16:32 30:09 36:17 36:29 33:00 29:44 06:49 09:03 01:57 Hokie	Coord: 7-7-7 FG M-A 2-5 3-10 6-13 6-12 3-9 4-7 0-0 0-3 0-0 24-59 T T 2-28) F	3P M-A 0-0 0-0 2-8 4-8 0-1 1-2 0-0 0-1 0-0 7-20	FTI M-A 1-2 1-2 1-2 2-2 4-4 0-0 0-0 0-0 12-1 12-1	F 6 0 0 0 0 0 0 0 0 0 0 0 0 0 0 0 0 0 0	Reboi R DR DR 5 1 4 3 9 0 0 0 0 0 0 0 0 0 0 0 0 0 0 0	0 0 7 7 39 ddue H	Fou pF 5 2 1 1 1 3 1 1 0 15	I 54  Is T  3 : 2 : 1 : 1 : 1 : 1 : 1 : 1 : 1 : 1 : 1	7 AS 5 1 7 2 7 1 1 7 3 8 5 3 1 0 0 0 1 0 0 0 0 0 0 0 0 0 0 0 0 0 0	1 1 5 1 3 3 0 0 0 1 1 15 15 I Four	ST 0 1 2 0 3 0 0 0 0 0 0 6 ls:B	Blue BS 0 2 2 0 0 0 0 1 1 0 0 0 0 3 aptis	1 2 0 2 0 1 0 0 0 0 6 de 2 n 6 6 6 6 6 6 6 6 6 6 6 6 6 6 6 6 6 6	+/- 11 16 12 13 8 2 -3 8 -2 13 dd0:03	3PT% FT% Dead  Shootil 1st FG% 3PT% FT% 3PT% FT% 3PT% FT% 3PT% FT% 4th FG% 3PT% FT% GM FG% 3PT% FT% SPT% FT% FT% FT% FT% FT% FT% FT% FT% FT% F	8-12 Ball Rebo 8-14 2-5 2-2 3-13 1-6 2-2 8-15 3-6 3-6 5-17 1-3 5-6 24-59 7-20 12-16	66.7% bunds: 3, 0 eriod 57.1% 40.0% 100% 23.1% 16.7% 100% 50.0% 50% 29.4% 33.3% 40.7% 55.0% 75.0%



# 2019-20 Virginia Tech Women's Basketball Team Game-by-Game

Page 1/1 as of Dec 06, 2019

				Tota	I	3-Point	ers	Free thi	ows		Reb	ounds	;							
Opponent	Date	Score		FG-FGA	PCT	3FG-FGA	PCT	FT-FTA	PCT	OFF	DEF	TOT	AVG	PF	Α	T/O	BLK	STL	PTS	AVG
Saint Francis (PA)	11/05/19	105-41	W	44-68	.647	9-18	.500	8-13	.615	10	36	46	46.0	15	28	9	6	6	105	105.0
at George Mason	11/10/19	77-58	W	28-56	.500	9-21	.429	12-14	.857	10	33	43	44.5	20	14	14	2	6	77	91.0
Liberty	11/15/19	73-69	W	22-49	.449	7-20	.350	22-33	.667	11	20	31	40.0	21	11	15	6	6	73	85.0
UMES	11/19/19	86-43	W	32-70	.457	8-30	.267	14-15	.933	20	32	52	43.0	9	22	14	7	5	86	85.3
Davidson	11/24/19	88-68	W	34-67	.507	4-10	.400	16-20	.800	10	33	43	43.0	25	13	15	9	5	88	85.8
vs Belmont	11/29/19	60-58	W	22-63	.349	3-19	.158	13-16	.813	8	29	37	42.0	15	13	7	3	4	60	81.5
vs Georgia	11/30/19	72-77	L	26-56	.464	10-19	.526	10-18	.556	15	29	44	42.3	23	14	22	3	3	72	80.1
Purdue	12/05/19	67-54	W	24-59	.407	7-20	.350	12-16	.750	14	25	39	41.9	15	14	15	3	6	67	78.5
Total		628		232-488	.475	57-157	.363	107-145	.738	98	237	335	41.9	143	129	111	39	41	628	78.5
Opponents		468		167-475	.352	36-137	.263	98-142	.690	87	168	255	31.9	145	88	118	21	42	468	58.5

# **Team Averages**

Games Played	Points/ game	FG Pct	3FG Pct	FT Pct	Rebounds/ game	Assists/ game	Turnovers/ game	Assist/Turnover ratio	Steals/ game	Blocks/ game
8	78.5	47.5	36.3	73.8	41.9	16.1	13.9	1.2	5.1	4.9





# 2019-20 Virginia Tech Women's Basketball Points-Rebounds-Assists

Page 1/1 as of Dec 06, 2019

# Virginia Tech Points-Rebounds-Assists

O	D-4-	C		00	2	4	5	15	21
Opponent	Date	Score		BAPTISTE,T	SHEPPARD,A	MABREY,DAR	COLE,TAJA	ENNIS,MAKA	RIVERS,LYD
Saint Francis (PA)	11/05/19	105-41	W	10-6-1	16-3-5	15-5-5	7-5-9	4-4-1	9-8-6
at George Mason	11/10/19	77-58	W	0-0-1	22-4-3	11-5-1	11-4-7	0-0-0	16-15-2
Liberty	11/15/19	73-69	W	4-4-1	20-4-0	19-4-1	9-4-6	DNP	3-8-1
UMES	11/19/19	86-43	W	20-8-2	18-7-2	10-1-5	0-4-8	4-5-1	4-6-4
Davidson	11/24/19	88-68	W	17-5-0	17-0-2	18-6-3	9-7-3	4-2-1	6-8-3
vs Belmont	11/29/19	60-58	W	11-13-0	18-7-1	10-2-2	2-4-7	0-1-0	7-5-3
vs Georgia	11/30/19	72-77	L	9-10-3	12-2-1	24-0-0	17-4-6	DNP	2-7-2
Purdue	12/05/19	67-54	W	13-12-1	17-4-1	17-1-3	8-4-5	0-0-0	5-6-1
Opponent	Date	Score		22	33	35	40		
Орропенс	Date	Score		KING,CAYLA	KITLEY,ELI	GEIMAN,TAY	OBOUH FEGU		
Saint Francis (PA)	11/05/19	105-41	W	3-0-0	27-5-0	DNP	14-5-1		
at George Mason	11/10/19	77-58	W	3-0-0	8-8-0	DNP	6-3-0		
Liberty	11/15/19	73-69	W	6-1-1	10-4-1	DNP	2-0-0		
UMES	11/19/19	86-43	W	8-4-0	10-9-0	DNP	12-7-0		
Davidson	11/24/19	88-68	W	0-4-1	17-9-0	DNP	DNP		
vs Belmont	11/29/19	60-58	W	0-0-0	6-2-0	6-2-0	DNP		
vs Georgia	11/30/19	72-77	1	0-3-1	8-9-1	0-1-0	DNP		
vs deorgia	11/20/13	12-11	_ L	0-3-1	0-9-1	0-1-0	DINE		





Page 1/10 as of Dec 06, 2019

# **#00 BAPTISTE, Trinity**

		_		Tota	ıl	3-Point	ers	Free tl	hrows	F	Rebo	unds	5							
Opponent	Date	GS	MIN	FG-FGA	PCT	3FG-3FGA	PCT	FT-FTA	PCT	OFF	DEF	тот	AVG	PF	Α	T/O	BLK	STL	PTS	AVG
Saint Francis (PA)	11/05/19	*	23:55	4-5	.800	1-1	1.000	1-1	1.000	0	6	6	6.0	3	1	1	0	0	10	10.0
at George Mason	11/10/19	*	15:55	0-1	.000	0-1	.000	0-0	.000	0	0	0	3.0	3	1	1	0	1	0	5.0
Liberty	11/15/19	*	30:12	0-6	.000	0-3	.000	4-6	.667	0	4	4	3.3	3	1	1	0	1	4	4.7
UMES	11/19/19	*	22:51	7-10	.700	0-3	.000	6-6	1.000	3	5	8	4.5	0	2	1	0	0	20	8.5
Davidson	11/24/19	*	21:51	6-13	.462	1-1	1.000	4-4	1.000	3	2	5	4.6	5	0	2	0	0	17	10.2
vs Belmont	11/29/19	*	29:00	5-12	.417	0-1	.000	1-2	.500	3	10	13	6.0	2	0	0	0	0	11	10.3
vs Georgia	11/30/19	*	23:00	4-8	.500	1-2	.500	0-0	.000	3	7	10	6.6	5	3	3	1	1	9	10.1
Purdue	12/05/19		29:44	4-7	.571	1-2	.500	4-4	1.000	3	9	12	7.3	3	1	3	1	0	13	10.5
Totals		7	196:28	30-62	.484	4-14	.286	20-23	.870	15	43	58	7.3	24	9	12	2	3	84	10.5

Games Played	Minutes/ game	Points/ game	FG Pct	3FG Pct	FT Pct	Rebounds/ game	Assists/ game	Turnovers/ game	Assist/Turnover ratio	Steals/ game	Blocks/ game
8	24.6	10.5	48.4	48.4	87.0	7.3	1.1	1.5	0.8	0.4	0.3





Page 2/10 as of Dec 06, 2019

# #2 SHEPPARD, Aisha

				Tota	al	3-Point	ers	Free th	rows	ı	Rebo	unds	5							
Opponent	Date	GS	MIN	FG-FGA	PCT	3FG-3FGA	PCT	FT-FTA	PCT	OFF	DEF	тот	AVG	PF	Α	T/O	BLK	STL	PTS	AVG
Saint Francis (PA)	11/05/19	*	27:16	6-10	.600	3-4	.750	1-1	1.000	0	3	3	3.0	3	5	2	0	2	16	16.0
at George Mason	11/10/19	*	33:29	8-19	.421	4-9	.444	2-2	1.000	0	4	4	3.5	4	3	3	0	3	22	19.0
Liberty	11/15/19	*	19:53	5-9	.556	1-4	.250	9-10	.900	2	2	4	3.7	4	0	2	0	1	20	19.3
UMES	11/19/19	*	27:17	6-11	.545	4-8	.500	2-2	1.000	1	6	7	4.5	1	2	4	0	0	18	19.0
Davidson	11/24/19	*	29:03	6-12	.500	2-2	1.000	3-3	1.000	0	0	0	3.6	4	2	1	2	2	17	18.6
vs Belmont	11/29/19	*	37:00	6-16	.375	1-6	.167	5-6	.833	0	7	7	4.2	4	1	1	0	0	18	18.5
vs Georgia	11/30/19	*	33:00	4-7	.571	2-4	.500	2-2	1.000	0	2	2	3.9	2	1	3	0	0	12	17.6
Purdue	12/05/19	*	36:17	6-13	.462	2-8	.250	3-4	.750	1	3	4	3.9	1	1	5	0	2	17	17.5
Totals		8	243:15	47-97	.485	19-45	.422	27-30	.900	4	27	31	3.9	23	15	21	2	10	140	17.5

	- · · ·										
Games Played	Minutes/ game	Points/ game	FG Pct	3FG Pct	FT Pct	Rebounds/ game	Assists/ game	Turnovers/ game	Assist/Turnover ratio	Steals/ game	Blocks/ game
8	30.4	17.5	48.5	48.5	90.0	3.9	1.9	2.6	0.7	1.3	0.3





Page 3/10 as of Dec 06, 2019

# #4 MABREY, Dara

				Tota	al	3-Point	ers	Free th	rows	ı	Rebo	unds	5							
Opponent	Date	GS	MIN	FG-FGA	PCT	3FG-3FGA	PCT	FT-FTA	PCT	OFF	DEF	тот	AVG	PF	Α	T/O	BLK S	STL	PTS	AVG
Saint Francis (PA)	11/05/19	*	27:51	6-12	.500	3-8	.375	0-0	.000	1	4	5	5.0	3	5	1	0	0	15	15.0
at George Mason	11/10/19	*	38:04	4-11	.364	3-9	.333	0-0	.000	0	5	5	5.0	3	1	1	0	1	11	13.0
Liberty	11/15/19	*	37:00	5-11	.455	4-9	.444	5-6	.833	0	4	4	4.7	2	1	3	1	2	19	15.0
UMES	11/19/19	*	29:31	3-9	.333	2-8	.250	2-2	1.000	0	1	1	3.8	1	5	1	2	1	10	13.8
Davidson	11/24/19	*	34:46	6-9	.667	1-3	.333	5-6	.833	0	6	6	4.2	2	3	3	0	1	18	14.6
vs Belmont	11/29/19	*	29:00	4-8	.500	0-2	.000	2-2	1.000	0	2	2	3.8	0	2	2	0	0	10	13.8
vs Georgia	11/30/19	*	33:00	9-13	.692	6-9	.667	0-0	.000	0	0	0	3.3	4	0	1	0	0	24	15.3
Purdue	12/05/19	*	36:29	6-12	.500	4-8	.500	1-2	.500	0	1	1	3.0	1	3	1	0	0	17	15.5
Totals		8	265:41	43-85	.506	23-56	.411	15-18	.833	1	23	24	3.0	16	20	13	3	5	124	15.5

_												
	Games Played	Minutes/ game	Points/ game	FG Pct	3FG Pct	FT Pct	Rebounds/ game	Assists/ game	Turnovers/ game	Assist/Turnover ratio	Steals/ game	Blocks/ game
Γ	8	33.2	15.5	50.6	50.6	83.3	3.0	2.5	1.6	1.5	0.6	0.4





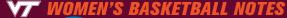
Page 4/10 as of Dec 06, 2019

# #5 COLE, Taja

				Tota	al	3-Point	ers	Free ti	hrows		Rebo	unds	5							
Opponent	Date	GS	MIN	FG-FGA	PCT	3FG-3FGA	PCT	FT-FTA	PCT	OFF	DEF	тот	AVG	PF	Α	T/O	BLK	STL	PTS	AVG
Saint Francis (PA)	11/05/19	*	26:25	3-4	.750	0-0	.000	1-1	1.000	0	5	5	5.0	0	9	2	1	2	7	7.0
at George Mason	11/10/19	*	38:35	4-6	.667	1-1	1.000	2-4	.500	0	4	4	4.5	3	7	1	0	0	11	9.0
Liberty	11/15/19	*	40:00	4-5	.800	0-0	.000	1-3	.333	0	4	4	4.3	2	6	1	0	0	9	9.0
UMES	11/19/19	*	26:11	0-1	.000	0-0	.000	0-0	.000	0	4	4	4.3	1	8	4	0	0	0	6.8
Davidson	11/24/19	*	24:28	4-8	.500	0-0	.000	1-2	.500	2	5	7	4.8	3	3	3	0	0	9	7.2
vs Belmont	11/29/19	*	35:00	0-10	.000	0-3	.000	2-2	1.000	1	3	4	4.7	2	7	1	0	1	2	6.3
vs Georgia	11/30/19	*	38:00	7-15	.467	1-2	.500	2-4	.500	0	4	4	4.6	3	6	5	1	1	17	7.9
Purdue	12/05/19	*	33:00	3-9	.333	0-1	.000	2-2	1.000	1	3	4	4.5	1	5	3	0	3	8	7.9
Totals		8	261:39	25-58	.431	2-7	.286	11-18	.611	4	32	36	4.5	15	51	20	2	7	63	7.9

Games Played	Minutes/ game	Points/ game	FG Pct	3FG Pct	FT Pct	Rebounds/ game	Assists/ game	Turnovers/ game	Assist/Turnover ratio	Steals/ game	Blocks/ game
8	32.7	7.9	43.1	43.1	61.1	4.5	6.4	2.5	2.6	0.9	0.3







Page 5/10 as of Dec 06, 2019

# **#15 ENNIS, Makayla**

				Tot	al	3-Pointe	ers	Free t	hrows		Rebo	unds	5						
Opponent	Date	GS	MIN	FG-FGA	PCT	3FG-3FGA	PCT	FT-FTA	PCT	OFF	DEF	тот	AVG	PF	ΑТ	/O BL	K ST	L PTS	AVG
Saint Francis (PA)	11/05/19		11:09	2-2	1.000	0-0	.000	0-0	.000	2	2	4	4.0	2	1	0	0 1	. 4	4.0
at George Mason	11/10/19		01:24	0-0	.000	0-0	.000	0-0	.000	0	0	0	2.0	0	0	0	0 (	0	2.0
UMES	11/19/19		13:20	2-4	.500	0-1	.000	0-0	.000	3	2	5	3.0	1	1	0	0 2	4	2.7
Davidson	11/24/19		14:47	1-3	.333	0-2	.000	2-2	1.000	1	1	2	2.8	3	1	1	3 (	) 4	3.0
vs Belmont	11/29/19		05:00	0-0	.000	0-0	.000	0-0	.000	1	0	1	2.4	0	0	1	0 (	0	2.4
Purdue	12/05/19		01:57	0-0	.000	0-0	.000	0-0	.000	0	0	0	2.0	0	0	0	0 (	0	2.0
Totals		0	47:37	5-9	.556	0-3	.000	2-2	1.000	7	5	12	2.0	6	3	2	3 3	12	2.0

Games Played	Minutes/ game	Points/ game	FG Pct	3FG Pct	FT Pct	Rebounds/ game	Assists/ game	Turnovers/ game	Assist/Turnover ratio	Steals/ game	Blocks/ game
6	7.9	2.0	55.6	55.6	100.0	2.0	0.5	0.3	1.5	0.5	0.5





Page 6/10 as of Dec 06, 2019

# #21 RIVERS, Lydia

				Tota	al	3-Point	ers	Free t	hrows		Rebo	und	S							
Opponent	Date	GS	MIN	FG-FGA	PCT	3FG-3FGA	PCT	FT-FTA	PCT	OFF	DEF	тот	AVG	PF	A	T/O	BLK	STL	PTS	AVG
Saint Francis (PA)	11/05/19		25:41	3-7	.429	1-2	.500	2-4	.500	2	6	8	8.0	1	6	0	4	1	9	9.0
at George Mason	11/10/19		32:23	6-9	.667	0-0	.000	4-4	1.000	6	9	15	11.5	1	2	4	0	1	16	12.5
Liberty	11/15/19		29:26	1-6	.167	0-1	.000	1-5	.200	4	4	8	10.3	4	1	2	3	0	3	9.3
UMES	11/19/19		17:09	1-8	.125	0-1	.000	2-2	1.000	4	2	6	9.3	0	4	0	1	0	4	8.0
Davidson	11/24/19		19:27	3-4	.750	0-0	.000	0-1	.000	1	7	8	9.0	5	3	0	3	2	6	7.6
vs Belmont	11/29/19		27:00	3-4	.750	1-1	1.000	0-0	.000	1	4	5	8.3	1	3	1	3	2	7	7.5
vs Georgia	11/30/19		29:00	0-4	.000	0-0	.000	2-4	.500	3	4	7	8.1	4	2	3	0	0	2	6.7
Purdue	12/05/19	*	16:33	2-5	.400	0-0	.000	1-2	.500	5	1	6	7.9	5	1	1	0	0	5	6.5
Totals		1	196:39	19-47	.404	2-5	.400	12-22	.545	26	37	63	7.9	21	22	11	14	6	52	6.5

ames layed	Minutes/ game	Points/ game	FG Pct	3FG Pct	FT Pct	Rebounds/ game	Assists/ game	Turnovers/ game	Assist/Turnover ratio	Steals/ game	Blocks/ game
8	24.6	6.5	40.4	40.4	54.5	7.9	2.8	1.4	2.0	0.8	1.8







Page 7/10 as of Dec 06, 2019

# #22 KING, Cayla

				Tot	al	3-Point	ers	Free th	rows		Rebo	und	5							
Opponent	Date	GS	MIN	FG-FGA	PCT	3FG-3FGA	PCT	FT-FTA	PCT	OFF	DEF	тот	AVG	PF	Α	T/O	BLK	STL	PTS	AVG
Saint Francis (PA)	11/05/19		21:10	1-3	.333	1-3	.333	0-0	.000	0	0	0	0.0	2	0	0	0	0	3	3.0
at George Mason	11/10/19		06:46	1-1	1.000	1-1	1.000	0-0	.000	0	0	0	0.0	0	0	0	1	0	3	3.0
Liberty	11/15/19		19:40	2-3	.667	2-3	.667	0-0	.000	0	1	1	0.3	0	1	1	1	2	6	4.0
UMES	11/19/19		23:41	3-11	.273	2-9	.222	0-0	.000	3	1	4	1.3	3	0	0	0	1	8	5.0
Davidson	11/24/19		25:37	0-4	.000	0-2	.000	0-0	.000	1	3	4	1.8	1	1	2	0	0	0	4.0
vs Belmont	11/29/19		08:00	0-3	.000	0-3	.000	0-0	.000	0	0	0	1.5	1	0	0	0	0	0	3.3
vs Georgia	11/30/19		06:00	0-0	.000	0-0	.000	0-0	.000	2	1	3	1.7	0	1	0	0	0	0	2.9
Purdue	12/05/19		06:49	0-0	.000	0-0	.000	0-0	.000	0	0	0	1.5	1	0	0	0	0	0	2.5
Totals		0	117:43	7-25	.280	6-21	.286	0-0	.000	6	6	12	1.5	8	3	3	2	3	20	2.5

Games Played	Minutes/ game	Points/ game	FG Pct	3FG Pct	FT Pct	Rebounds/ game	Assists/ game	Turnovers/ game	Assist/Turnover ratio	Steals/ game	Blocks/ game
8	14.7	2.5	28.0	28.0	0.0	1.5	0.4	0.4	1.0	0.4	0.3





Page 8/10 as of Dec 06, 2019

# #33 KITLEY, Elizabeth

				Tota	al	3-Pointe	ers	Free t	hrows		Rebo	unds	5							
Opponent	Date	GS	MIN	FG-FGA	PCT	3FG-3FGA	PCT	FT-FTA	PCT	OFF	DEF	тот	AVG	PF	A	T/O	BLK	STL	PTS	AVG
Saint Francis (PA)	11/05/19	*	21:18	13-15	.867	0-0	.000	1-2	.500	2	3	5	5.0	0	0	1	0	0	27	27.0
at George Mason	11/10/19	*	25:33	3-7	.429	0-0	.000	2-2	1.000	2	6	8	6.5	4	0	4	0	0	8	17.5
Liberty	11/15/19	*	21:36	4-8	.500	0-0	.000	2-3	.667	4	0	4	5.7	3	1	4	1	0	10	15.0
UMES	11/19/19	*	23:52	5-8	.625	0-0	.000	0-0	.000	3	6	9	6.5	1	0	2	4	0	10	13.8
Davidson	11/24/19	*	30:01	8-14	.571	0-0	.000	1-2	.500	2	7	9	7.0	2	0	3	1	0	17	14.4
vs Belmont	11/29/19	*	18:00	3-7	.429	0-0	.000	0-0	.000	0	2	2	6.2	4	0	1	0	0	6	13.0
vs Georgia	11/30/19	*	27:00	2-7	.286	0-0	.000	4-8	.500	3	6	9	6.6	4	1	5	1	0	8	12.3
Purdue	12/05/19	*	30:09	3-10	.300	0-0	.000	1-2	.500	1	4	5	6.4	2	2	1	2	1	7	11.6
Totals		8	197:28	41-76	.539	0-0	.000	11-19	.579	17	34	51	6.4	20	4	21	9	1	93	11.6

Games Played	Minutes/ game	Points/ game	FG Pct	3FG Pct	FT Pct	Rebounds/ game	Assists/ game	Turnovers/ game	Assist/Turnover ratio	Steals/ game	Blocks/ game
8	24.7	11.6	53.9	53.9	57.9	6.4	0.5	2.6	0.2	0.1	1.1







Page 9/10 as of Dec 06, 2019

# #35 GEIMAN, Taylor

				Tota	ıl	3-Pointe	ers	Free th	rows	I	Rebo	unds	5						
Opponent	Date	GS	MIN	FG-FGA	PCT	3FG-3FGA	PCT	FT-FTA	PCT	OFF	DEF	тот	AVG	PF	Α	T/O	BLK	STL	PTS AVG
vs Belmont	11/29/19		12:00	1-3	.333	1-3	.333	3-4	.750	2	0	2	2.0	1	0	0	0	1	6 6.0
vs Georgia	11/30/19		11:00	0-2	.000	0-2	.000	0-0	.000	0	1	1	1.5	1	0	2	0	1	0 3.0
Purdue	12/05/19		09:03	0-3	.000	0-1	.000	0-0	.000	0	0	0	1.0	1	1	0	0	0	0 2.0
Totals		0	32:03	1-8	.125	1-6	.167	3-4	.750	2	1	3	1.0	3	1	2	0	2	6 2.0

Games Played	Minutes/ game	Points/ game	FG Pct	3FG Pct	FT Pct	Rebounds/ game	Assists/ game	Turnovers/ game	Assist/Turnover ratio	Steals/ game	Blocks/ game
3	10.7	2.0	12.5	12.5	75.0	1.0	0.3	0.7	0.5	0.7	0.0





Page 10/10 **as of Dec 06, 2019** 

# #40 OBOUH FEGUE, Alex

				Tot	al	3-Pointe	ers	Free th	irows		Rebo	unds	5							
Opponent	Date	GS	MIN	FG-FGA	PCT	3FG-3FGA	PCT	FT-FTA	PCT	OFF	DEF	тот	AVG	PF	Α	T/O B	LK	STL	PTS	AVG
Saint Francis (PA)	11/05/19		15:15	6-10	.600	0-0	.000	2-4	.500	2	3	5	5.0	1	1	2	1	0	14	14.0
at George Mason	11/10/19		07:51	2-2	1.000	0-0	.000	2-2	1.000	0	3	3	4.0	2	0	0	1	0	6	10.0
Liberty	11/15/19		02:13	1-1	1.000	0-0	.000	0-0	.000	0	0	0	2.7	3	0	1	0	0	2	7.3
UMES	11/19/19		16:08	5-8	.625	0-0	.000	2-3	.667	3	4	7	3.8	1	0	1	0	1	12	8.5
Totals		0	41:27	14-21	.667	0-0	.000	6-9	.667	5	10	15	3.8	7	1	4	2	1	34	8.5

Games Played	Minutes/ game	Points/ game	FG Pct	3FG Pct	FT Pct	Rebounds/ game	Assists/ game	Turnovers/ game	Assist/Turnover ratio	Steals/ game	Blocks/ game
4	10.4	8.5	66.7	66.7	66.7	3.8	0.3	1.0	0.3	0.3	0.5





# 2019-20 Virginia Tech Women's Basketball Player Highs Analysis

Page 1/2 as of Dec 06, 2019

**Virginia Tech - INDIVIDUAL GAME HIGHS** 

Virginia Tech - INDIVIDUAL GAME HIGHS			
POINTS	27		Elizabeth Kitley - Saint Francis (PA) (11/05/19)
	24		Dara Mabrey - vs Georgia (11/30/19)
	22		Aisha Sheppard - at George Mason (11/10/19)
	20		Trinity Baptiste - UMES (11/19/19)
	20		Aisha Sheppard - Liberty (11/15/19)
FIELD GOALS MADE	13		Elizabeth Kitley - Saint Francis (PA) (11/05/19)
	9		Dara Mabrey - vs Georgia (11/30/19)
FIELD GOAL ATTEMPTS	19		Aisha Sheppard - at George Mason (11/10/19)
	16		Aisha Sheppard - vs Belmont (11/29/19)
FIELD GOAL PERCENTAGE (min 5 made)	.867	(13-15)	Elizabeth Kitley - Saint Francis (PA) (11/05/19)
	.700	(7-10)	Trinity Baptiste - UMES (11/19/19)
3 PT FG MADE	6		Dara Mabrey - vs Georgia (11/30/19)
	4		Dara Mabrey - Purdue (12/05/19)
	4		Aisha Sheppard - UMES (11/19/19)
	4		Dara Mabrey - Liberty (11/15/19)
	4		Aisha Sheppard - at George Mason (11/10/19)
3 PT FG ATTEMPTS	9		Dara Mabrey - vs Georgia (11/30/19)
	9		Cayla King - UMES (11/19/19)
	9		Dara Mabrey - Liberty (11/15/19)
	9		Dara Mabrey - at George Mason (11/10/19)
	9		Aisha Sheppard - at George Mason (11/10/19)
3 PT FG PERCENTAGE (min 2 made)	1.000	(2-2)	Aisha Sheppard - Davidson (11/24/19)
	.750	(3-4)	Aisha Sheppard - Saint Francis (PA) (11/05/19)
FREE THROWS MADE	9		Aisha Sheppard - Liberty (11/15/19)
	6		Trinity Baptiste - UMES (11/19/19)
FREE THROW ATTEMPTS	10		Aisha Sheppard - Liberty (11/15/19)
	8		Elizabeth Kitley - vs Georgia (11/30/19)
FREE THROW PERCENTAGE (min 3 made)	1.000	(6-6)	Trinity Baptiste - UMES (11/19/19)
	1.000	(4-4)	Trinity Baptiste - Purdue (12/05/19)
	1.000	(4-4)	Trinity Baptiste - Davidson (11/24/19)
	1.000	(4-4)	Lydia Rivers - at George Mason (11/10/19)
	1.000	(3-3)	Aisha Sheppard - Davidson (11/24/19)
REBOUNDS	15		Lydia Rivers - at George Mason (11/10/19)
	13		Trinity Baptiste - vs Belmont (11/29/19)
ASSISTS	9		Taja Cole - Saint Francis (PA) (11/05/19)
	8		Taja Cole - UMES (11/19/19)
STEALS	3		Taja Cole - Purdue (12/05/19)
	3		Aisha Sheppard - at George Mason (11/10/19)
BLOCKED SHOTS	4		Elizabeth Kitley - UMES (11/19/19)
	4		Lydia Rivers - Saint Francis (PA) (11/05/19)
TURNOVERS	5		Aisha Sheppard - Purdue (12/05/19)
	5		Taja Cole - vs Georgia (11/30/19)
	5		Elizabeth Kitley - vs Georgia (11/30/19)
FOULS	5		Lydia Rivers - Purdue (12/05/19)
	5		Trinity Baptiste - vs Georgia (11/30/19)
	5		Trinity Baptiste - Davidson (11/24/19)
	5		Lydia Rivers - Davidson (11/24/19)





# 2019-20 Virginia Tech Women's Basketball Player Highs Analysis

**Opponent - INDIVIDUAL GAME HIGHS** 

Opponent - INDIVIDUAL GAME HIGHS			
POINTS	25		Sarah Donovan - Davidson (11/24/19)
	22		Gabby Connally - vs Georgia (11/30/19)
	20		Keyen Green - Liberty (11/15/19)
	19		Emily Lytle - Liberty (11/15/19)
	18		Tamara Farquhar - Purdue (12/05/19)
FIELD GOALS MADE	9		Keyen Green - Liberty (11/15/19)
	8		Tamara Farquhar - Purdue (12/05/19)
	8		Sarah Donovan - Davidson (11/24/19)
FIELD GOAL ATTEMPTS	17		Sarah Donovan - Davidson (11/24/19)
	15		Ellie Harmeyer - vs Belmont (11/29/19)
FIELD GOAL PERCENTAGE (min 5 made)	.692	(9-13)	Keyen Green - Liberty (11/15/19)
TILLS GOAL I ENCENTAGE (IIIII 5 IIIdae)	.615	(8-13)	Tamara Farquhar - Purdue (12/05/19)
3 PT FG MADE	3	(0 13)	Maura Muensterman - vs Belmont (11/29/19)
3 FT FG MADE	3		Makayla Adams - UMES (11/19/19)
	3		Jacy Bolton - at George Mason (11/10/19)
3 PT FG ATTEMPTS	10		
3 PI FG ATTEMPTS			Jacy Bolton - at George Mason (11/10/19)
2 DT EC DEDCENTACE (min 2 made)	1.000	(2.2)	Ellie Harmeyer - vs Belmont (11/29/19)
3 PT FG PERCENTAGE (min 2 made)	'''	(2-2)	Alexsis Grate - at George Mason (11/10/19)
	.667	(2-3)	Chloe Welch - Davidson (11/24/19)
FREE THROWS MADE	9		Sarah Donovan - Davidson (11/24/19)
	9		Emily Lytle - Liberty (11/15/19)
FREE THROW ATTEMPTS	15		Sarah Donovan - Davidson (11/24/19)
	10		Emily Lytle - Liberty (11/15/19)
FREE THROW PERCENTAGE (min 3 made)	1.000	(7-7)	Gabby Connally - vs Georgia (11/30/19)
	1.000	(3-3)	Maya Caldwell - vs Georgia (11/30/19)
	1.000	(3-3)	Amanda Carney - UMES (11/19/19)
REBOUNDS	11		Sarah Donovan - Davidson (11/24/19)
	10		Ellie Harmeyer - vs Belmont (11/29/19)
	10		Mya McMillian - Liberty (11/15/19)
ASSISTS	7		Karissa McLaughlin - Purdue (12/05/19)
	5		Brooklyn Bailey - UMES (11/19/19)
STEALS	3		Gabby Connally - vs Georgia (11/30/19)
	2		Dominique Oden - Purdue (12/05/19)
	2		Maya Caldwell - vs Georgia (11/30/19)
	2		Que Morrison - vs Georgia (11/30/19)
	2		Caitlin Hose - vs Georgia (11/30/19)
	2		Katie Turner - Davidson (11/24/19)
	2		Porsha Sydnor - UMES (11/19/19)
	2		Emily Lytle - Liberty (11/15/19)
	2		Nicole Cardano-Hillary - at George Mason (11/10/19)
BLOCKED SHOTS	3		Ae'Rianna Harris - Purdue (12/05/19)
	3		Keyen Green - Liberty (11/15/19)
TURNOVERS	5		Kayana Traylor - Purdue (12/05/19)
	4		Ellie Harmeyer - vs Belmont (11/29/19)
	4		Chloe Welch - Davidson (11/24/19)
	4		Nicole Cardano-Hillary - at George Mason (11/10/19)
			Karson Swogger - Saint Francis (PA) (11/05/19)
	4		Raison Swogger Same Hanels (171) (11/05/15)
FOULS	5		÷
FOULS	-		Keyen Green - Liberty (11/15/19) Bridgette Rettstatt - Liberty (11/15/19)





Page 1/4 as of Dec 06, 2019

**Virginia Tech - GAME HIGHS** 

Virginia Tech - GAME HIGHS			
POINTS	105		Saint Francis (PA) (11/05/19)
	88		Davidson (11/24/19)
	86		UMES (11/19/19)
	77		at George Mason (11/10/19)
	73		Liberty (11/15/19)
FIELD GOALS MADE	44		Saint Francis (PA) (11/05/19)
	34		Davidson (11/24/19)
FIELD GOAL ATTEMPTS	70		UMES (11/19/19)
	68		Saint Francis (PA) (11/05/19)
FIELD GOAL PERCENTAGE	.647	(44-68)	Saint Francis (PA) (11/05/19)
	.507	(34-67)	Davidson (11/24/19)
3 PT FG MADE	10		vs Georgia (11/30/19)
	9		at George Mason (11/10/19)
	9		Saint Francis (PA) (11/05/19)
3 PT FG ATTEMPTS	30		UMES (11/19/19)
	21		at George Mason (11/10/19)
3 PT FG PERCENTAGE	.526	(10-19)	vs Georgia (11/30/19)
	.500	(9-18)	Saint Francis (PA) (11/05/19)
FREE THROWS MADE	22		Liberty (11/15/19)
	16		Davidson (11/24/19)
FREE THROW ATTEMPTS	33		Liberty (11/15/19)
	20		Davidson (11/24/19)
FREE THROW PERCENTAGE	.933	(14-15)	UMES (11/19/19)
	.857	(12-14)	at George Mason (11/10/19)
REBOUNDS	52		UMES (11/19/19)
	46		Saint Francis (PA) (11/05/19)
ASSISTS	28		Saint Francis (PA) (11/05/19)
	22		UMES (11/19/19)
STEALS	6		Purdue (12/05/19)
	6		Liberty (11/15/19)
	6		at George Mason (11/10/19)
	6		Saint Francis (PA) (11/05/19)
BLOCKED SHOTS	9		Davidson (11/24/19)
	7		UMES (11/19/19)
TURNOVERS	22		vs Georgia (11/30/19)
	15		Purdue (12/05/19)
	15		Davidson (11/24/19)
	15		Liberty (11/15/19)
FOULS	25		Davidson (11/24/19)
	23		vs Georgia (11/30/19)



Page 2/4 as of Dec 06, 2019

**Opponent - GAME HIGHS** 

Opponent - GAME HIGHS			
POINTS	77		vs Georgia (11/30/19)
	69		Liberty (11/15/19)
	68		Davidson (11/24/19)
	58		vs Belmont (11/29/19)
	58		at George Mason (11/10/19)
FIELD GOALS MADE	28		vs Georgia (11/30/19)
	25		Liberty (11/15/19)
FIELD GOAL ATTEMPTS	66		Davidson (11/24/19)
	64		vs Georgia (11/30/19)
FIELD GOAL PERCENTAGE	.438		vs Georgia (11/30/19)
	.404	(23-57)	Purdue (12/05/19)
3 PT FG MADE	8		at George Mason (11/10/19)
	7		vs Belmont (11/29/19)
3 PT FG ATTEMPTS	27		UMES (11/19/19)
	24		at George Mason (11/10/19)
3 PT FG PERCENTAGE	.333		at George Mason (11/10/19)
	.333	(5-15)	Saint Francis (PA) (11/05/19)
FREE THROWS MADE	21		Davidson (11/24/19)
	20		vs Georgia (11/30/19)
FREE THROW ATTEMPTS	34		Davidson (11/24/19)
	26		vs Georgia (11/30/19)
FREE THROW PERCENTAGE	.833	(15-18)	Liberty (11/15/19)
	.800	(8-10)	Saint Francis (PA) (11/05/19)
REBOUNDS	45		Davidson (11/24/19)
	42		vs Belmont (11/29/19)
ASSISTS	14		Purdue (12/05/19)
	13		vs Georgia (11/30/19)
	13		Davidson (11/24/19)
	13		Liberty (11/15/19)
STEALS	12		vs Georgia (11/30/19)
	6		UMES (11/19/19)
BLOCKED SHOTS	6		Purdue (12/05/19)
	4		Liberty (11/15/19)
TURNOVERS	17		Davidson (11/24/19)
	17		Saint Francis (PA) (11/05/19)
FOULS	26		Liberty (11/15/19)
	21		Davidson (11/24/19)





Page 3/4 as of Dec 06, 2019

**Virginia Tech - GAME LOWS** 

Virginia Tech - GAME LOWS			
POINTS	60		vs Belmont (11/29/19)
	67		Purdue (12/05/19)
	72		vs Georgia (11/30/19)
	73		Liberty (11/15/19)
	77		at George Mason (11/10/19)
FIELD GOALS MADE	22		vs Belmont (11/29/19)
	22		Liberty (11/15/19)
FIELD GOAL ATTEMPTS	49		Liberty (11/15/19)
	56		vs Georgia (11/30/19)
	56		at George Mason (11/10/19)
FIELD GOAL PERCENTAGE	.349	(22-63)	vs Belmont (11/29/19)
	.407	(24-59)	Purdue (12/05/19)
3 PT FG MADE	3		vs Belmont (11/29/19)
	4		Davidson (11/24/19)
3 PT FG ATTEMPTS	10		Davidson (11/24/19)
	18		Saint Francis (PA) (11/05/19)
3 PT FG PERCENTAGE	.158	(3-19)	vs Belmont (11/29/19)
	.267	(8-30)	UMES (11/19/19)
FREE THROWS MADE	8		Saint Francis (PA) (11/05/19)
	10		vs Georgia (11/30/19)
FREE THROW ATTEMPTS	13		Saint Francis (PA) (11/05/19)
	14		at George Mason (11/10/19)
FREE THROW PERCENTAGE	.556	(10-18)	vs Georgia (11/30/19)
	.615	(8-13)	Saint Francis (PA) (11/05/19)
REBOUNDS	31		Liberty (11/15/19)
	37		vs Belmont (11/29/19)
ASSISTS	11		Liberty (11/15/19)
	13		vs Belmont (11/29/19)
	13		Davidson (11/24/19)
STEALS	3		vs Georgia (11/30/19)
	4		vs Belmont (11/29/19)
BLOCKED SHOTS	2		at George Mason (11/10/19)
	3		Purdue (12/05/19)
	3		vs Georgia (11/30/19)
	3		vs Belmont (11/29/19)
TURNOVERS	7		vs Belmont (11/29/19)
	9		Saint Francis (PA) (11/05/19)
FOULS	9		UMES (11/19/19)
	15		Purdue (12/05/19)
	15		vs Belmont (11/29/19)
	15		Saint Francis (PA) (11/05/19)



Page 4/4 as of Dec 06, 2019

**Opponent - GAME LOWS** 

Opponent - GAME LOWS			
POINTS	41		Saint Francis (PA) (11/05/19)
	43		UMES (11/19/19)
	54		Purdue (12/05/19)
	58		vs Belmont (11/29/19)
	58		at George Mason (11/10/19)
FIELD GOALS MADE	14		UMES (11/19/19)
	14		Saint Francis (PA) (11/05/19)
FIELD GOAL ATTEMPTS	53		Saint Francis (PA) (11/05/19)
	56		vs Belmont (11/29/19)
	56		UMES (11/19/19)
FIELD GOAL PERCENTAGE	.250	(14-56)	UMES (11/19/19)
	.264	(14-53)	Saint Francis (PA) (11/05/19)
3 PT FG MADE	0		Purdue (12/05/19)
	1		vs Georgia (11/30/19)
3 PT FG ATTEMPTS	7		Purdue (12/05/19)
	7		vs Georgia (11/30/19)
3 PT FG PERCENTAGE	.000	(0-7)	Purdue (12/05/19)
	.143	(1-7)	vs Georgia (11/30/19)
FREE THROWS MADE	8		Purdue (12/05/19)
	8		at George Mason (11/10/19)
	8		Saint Francis (PA) (11/05/19)
FREE THROW ATTEMPTS	10		Saint Francis (PA) (11/05/19)
	12		Purdue (12/05/19)
FREE THROW PERCENTAGE	.500	(8-16)	at George Mason (11/10/19)
	.618	(21-34)	
REBOUNDS	18		Saint Francis (PA) (11/05/19)
	26		vs Georgia (11/30/19)
ASSISTS	8		vs Belmont (11/29/19)
	8		UMES (11/19/19)
	8		Saint Francis (PA) (11/05/19)
STEALS	3		vs Belmont (11/29/19)
	3		Davidson (11/24/19)
	3		Saint Francis (PA) (11/05/19)
BLOCKED SHOTS	0		vs Belmont (11/29/19)
	2		Davidson (11/24/19)
	2		UMES (11/19/19)
	2		at George Mason (11/10/19)
	2		Saint Francis (PA) (11/05/19)
TURNOVERS	10		vs Georgia (11/30/19)
	11		at George Mason (11/10/19)
FOULS	11		Saint Francis (PA) (11/05/19)
	15		vs Georgia (11/30/19)
		:	;



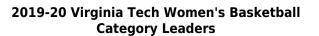


# 2019-20 Virginia Tech Women's Basketball Team Roster

Page 1/1 as of Dec 06, 2019

# **Virginia Tech Team Roster**

	Player	Pos	Year	Height
00	Trinity Baptiste	F	JR	6-0
2	Aisha Sheppard	G	JR	5-9
3	Chloe Brooks	G	FR	5-10
4	Dara Mabrey	G	SO	5-7
5	Taja Cole	G	SR	5-8
10	Kendyl Brooks	G	SR	5-10
15	Makayla Ennis	G	FR	6-0
21	Lydia Rivers	F	SR	6-2
22	Cayla King	G	FR	5-11
23	Asiah Jones	F	SR	6-3
33	Elizabeth Kitley	С	FR	6-5
35	Taylor Geiman	G	FR	6-0
40	Alex Obouh Fegue	С	JR	6-4





**Points** 

Player	G	Pts	Pts/G
SHEPPARD, Aisha	8	140	17.5
MABREY, Dara	8	124	15.5
KITLEY, Elizabeth	8	93	11.6
BAPTISTE, Trinity	8	84	10.5
COLE, Taja	8	63	7.9
RIVERS, Lydia	8	52	6.5
OBOUH FEGUE, Alex	4	34	8.5
KING, Cayla	8	20	2.5
ENNIS, Makayla	6	12	2.0
GEIMAN, Taylor	3	6	2.0

**Field Goal Percentage** 

Player	FG	Att	Pct
OBOUH FEGUE, Alex	14	21	.667
ENNIS, Makayla	5	9	.556
KITLEY, Elizabeth	41	76	.539
MABREY, Dara	43	85	.506
SHEPPARD, Aisha	47	97	.485
BAPTISTE, Trinity	30	62	.484
COLE, Taja	25	58	.431
RIVERS, Lydia	19	47	.404
KING, Cayla	7	25	.280
GEIMAN, Taylor	1	8	.125

**3-Point FG Percentage** 

Player	3FG	Att	Pct
SHEPPARD, Aisha	19	45	.422
MABREY, Dara	23	56	.411
RIVERS, Lydia	2	5	.400
BAPTISTE, Trinity	4	14	.286
COLE, Taja	2	7	.286
KING, Cayla	6	21	.286
GEIMAN, Taylor	1	6	.167

**Scoring Average** 

Player	G	Pts	Pts/G
SHEPPARD, Aisha	8	140	17.5
MABREY, Dara	8	124	15.5
KITLEY, Elizabeth	8	93	11.6
BAPTISTE, Trinity	8	84	10.5
OBOUH FEGUE, Alex	4	34	8.5
COLE, Taja	8	63	7.9
RIVERS, Lydia	8	52	6.5
KING, Cayla	8	20	2.5
ENNIS, Makayla	6	12	2.0
GEIMAN, Taylor	3	6	2.0

**Field Goal Attempts** 

Player	G	Att	Att/G
SHEPPARD, Aisha	8	97	12.1
MABREY, Dara	8	85	10.6
KITLEY, Elizabeth	8	76	9.5
BAPTISTE, Trinity	8	62	7.8
COLE, Taja	8	58	7.3

**Field Goals Made** 

Player	G	Made	Made/G
SHEPPARD, Aisha	8	47	5.9
MABREY, Dara	8	43	5.4
KITLEY, Elizabeth	8	41	5.1
BAPTISTE, Trinity	8	30	3.8
COLE, Taja	8	25	3.1

**3-Point FG Attempts** 

Player	G	Att	Att/G
MABREY, Dara	8	56	7.0
SHEPPARD, Aisha	8	45	5.6
KING, Cayla	8	21	2.6
BAPTISTE, Trinity	8	14	1.8
COLE, Taja	8	7	0.9

### 3-Point FG Made

Player	G	Made	Made/G
MABREY, Dara	8	23	2.9
SHEPPARD, Aisha	8	19	2.4
KING, Cayla	8	6	0.8
BAPTISTE, Trinity	8	4	0.5
COLE, Taja	8	2	0.3





# 2019-20 Virginia Tech Women's Basketball Category Leaders

Page 2/3 as of Dec 06, 2019

**Free Throw Percentage** 

Player	Made	Att	Pct
ENNIS, Makayla	2	2	1.000
SHEPPARD, Aisha	27	30	.900
BAPTISTE, Trinity	20	23	.870
MABREY, Dara	15	18	.833
GEIMAN, Taylor	3	4	.750
OBOUH FEGUE, Alex	6	9	.667
COLE, Taja	11	18	.611
KITLEY, Elizabeth	11	19	.579
RIVERS, Lydia	12	22	.545

**Free Throw Attempts** 

Player	G	Att	Att/G
SHEPPARD, Aisha	8	30	3.8
BAPTISTE, Trinity	8	23	2.9
RIVERS, Lydia	8	22	2.8
KITLEY, Elizabeth	8	19	2.4
MABREY, Dara	8	18	2.3

#### **Free Throws Made**

Player	G	Made	Made/G
SHEPPARD, Aisha	8	27	3.4
BAPTISTE, Trinity	8	20	2.5
MABREY, Dara	8	15	1.9
RIVERS, Lydia	8	12	1.5
KITLEY, Elizabeth	8	11	1.4

### **Rebounds**

Player	G	Reb	Reb/G
RIVERS, Lydia	8	63	7.9
BAPTISTE, Trinity	8	58	7.3
KITLEY, Elizabeth	8	51	6.4
COLE, Taja	8	36	4.5
SHEPPARD, Aisha	8	31	3.9

Assists

Player	G	Ast	Ast/G
COLE, Taja	8	51	6.4
RIVERS, Lydia	8	22	2.8
MABREY, Dara	8	20	2.5
SHEPPARD, Aisha	8	15	1.9
BAPTISTE, Trinity	8	9	1.1

**Rebounds Average** 

1100000110071101090			
Player	G	Reb	Reb/G
RIVERS, Lydia	8	63	7.9
BAPTISTE, Trinity	8	58	7.3
KITLEY, Elizabeth	8	51	6.4
COLE, Taja	8	36	4.5
SHEPPARD, Aisha	8	31	3.9

#### Steals

Player	G	Stl	StI/G
SHEPPARD, Aisha	8	10	1.3
COLE, Taja	8	7	0.9
RIVERS, Lydia	8	6	0.8
MABREY, Dara	8	5	0.6
BAPTISTE, Trinity	8	3	0.4

#### **Offensive Rebounds**

Player	G	OReb	OReb/G
RIVERS, Lydia	8	26	3.3
KITLEY, Elizabeth	8	17	2.1
BAPTISTE, Trinity	8	15	1.9
ENNIS, Makayla	6	7	1.2
KING, Cayla	8	6	0.8

#### **Blocked Shots**

Player	G	Blk	Blk/G
RIVERS, Lydia	8	14	1.8
KITLEY, Elizabeth	8	9	1.1
MABREY, Dara	8	3	0.4
ENNIS, Makayla	6	3	0.5
SHEPPARD, Aisha	8	2	0.3

### **Defensive Rebounds**

Player	G	DReb	DReb/G
BAPTISTE, Trinity	8	43	5.4
RIVERS, Lydia	8	37	4.6
KITLEY, Elizabeth	8	34	4.3
COLE, Taja	8	32	4.0
SHEPPARD, Aisha	8	27	3.4

### **Minutes**

Player	G	Min	Min/G
MABREY, Dara	8	265	33.1
COLE, Taja	8	261	32.6
SHEPPARD, Aisha	8	243	30.4
KITLEY, Elizabeth	8	197	24.6
RIVERS, Lydia	8	196	24.5





# 2019-20 Virginia Tech Women's Basketball Category Leaders

Page 3/3 as of Dec 06, 2019

#### **Fouls**

Player	G	PF	PF/G
BAPTISTE, Trinity	8	24	3.0
SHEPPARD, Aisha	8	23	2.9
RIVERS, Lydia	8	21	2.6
KITLEY, Elizabeth	8	20	2.5
MABREY, Dara	8	16	2.0

### **Turnovers**

Player	G	то	TO/G
SHEPPARD, Aisha	8	21	2.6
KITLEY, Elizabeth	8	21	2.6
COLE, Taja	8	20	2.5
MABREY, Dara	8	13	1.6
BAPTISTE, Trinity	8	12	1.5

# **Foul Outs**

Player	G	FO
RIVERS, Lydia	8	2
BAPTISTE, Trinity	8	2







# 2019-20 Virginia Tech Women's Basketball Team Overall Conference

Page 1/1 as of Dec 06, 2019

Summary

-				Over	all Sta	tistics							(	Confere	ence S	tatisti	ics			
Player	GP-GS	MIN/G	FG%	3FG%	FT%	R/G	A/G	STL	BLK	PTS/G	GP-GS	MIN/G	FG%	3FG%	FT%	R/G	A/G	STL	BLK	PTS/G
SHEPPARD, Aisha	8-8	30.4	.485	.422	.900	3.9	1.9	10	2	17.5	16-6	24.0	.380	.385	.867	1.4	1.2	10	3	7.4
MABREY, Dara	8-8	33.2	.506	.411	.833	3.0	2.5	5	3	15.5	16-16	29.1	.426	.467	.800	1.4	2.9	10	2	10.9
KITLEY, Elizabeth	8-8	24.7	.539	.000	.579	6.4	0.5	1	9	11.6	0-0	0.0	.000	.000	.000	0.0	0.0	0	0	0.0
BAPTISTE, Trinity	8-7	24.6	.484	.286	.870	7.3	1.1	3	2	10.5	16-14	29.8	.440	.600	.846	6.9	1.5	17	3	8.3
OBOUH FEGUE, Alex	4-0	10.4	.667	.000	.667	3.8	0.3	1	2	8.5	0-0	0.0	.000	.000	.000	0.0	0.0	0	0	0.0
COLE, Taja	8-8	32.7	.431	.286	.611	4.5	6.4	7	2	7.9	0-0	0.0	.000	.000	.000	0.0	0.0	0	0	0.0
RIVERS, Lydia	8-1	24.6	.404	.400	.545	7.9	2.8	6	14	6.5	0-0	0.0	.000	.000	.000	0.0	0.0	0	0	0.0
KING, Cayla	8-0	14.7	.280	.286	.000	1.5	0.4	3	2	2.5	0-0	0.0	.000	.000	.000	0.0	0.0	0	0	0.0
ENNIS, Makayla	6-0	7.9	.556	.000	1.000	2.0	0.5	3	3	2.0	0-0	0.0	.000	.000	.000	0.0	0.0	0	0	0.0
GEIMAN, Taylor	3-0	10.7	.125	.167	.750	1.0	0.3	2	0	2.0	0-0	0.0	.000	.000	.000	0.0	0.0	0	0	0.0
Totals	8		.475	.363	.738	41.9	16.1	41	39	78.5	16		.411	.364	.796	36.7	11.6	78	43	66.4
Opponent	8		.352	.263	.690	31.9	11.0	42	21	58.5	0		.000	.000	.000	0.0	0.0	0	0	0.0

Scoring

			Over	all Sta	tistics						Confe	rence S	tatistics			
Player	FG-FGA	FG%	3FG-3FGA	3FG%	FT-FTA	FT%	PTS	PTS/G	FG-FGA	FG%	3FG-3FGA	3FG%	FT-FTA	FT%	PTS	PTS/G
SHEPPARD, Aisha	47-97	.485	19-45	.422	27-30	.900	140	17.5	38-100	.380	30-78	.385	13-15	.867	119	7.4
MABREY, Dara	43-85	.506	23-56	.411	15-18	.833	124	15.5	60-141	.426	43-92	.467	12-15	.800	175	10.9
KITLEY, Elizabeth	41-76	.539	0-0	.000	11-19	.579	93	11.6	0-0	.000	0-0	.000	0-0	.000	0	0.0
BAPTISTE, Trinity	30-62	.484	4-14	.286	20-23	.870	84	10.5	44-100	.440	12-20	.600	33-39	.846	133	8.3
OBOUH FEGUE, Alex	14-21	.667	0-0	.000	6-9	.667	34	8.5	0-0	.000	0-0	.000	0-0	.000	0	0.0
COLE, Taja	25-58	.431	2-7	.286	11-18	.611	63	7.9	0-0	.000	0-0	.000	0-0	.000	0	0.0
RIVERS, Lydia	19-47	.404	2-5	.400	12-22	.545	52	6.5	0-0	.000	0-0	.000	0-0	.000	0	0.0
KING, Cayla	7-25	.280	6-21	.286	0-0	.000	20	2.5	0-0	.000	0-0	.000	0-0	.000	0	0.0
ENNIS, Makayla	5-9	.556	0-3	.000	2-2	1.000	12	2.0	0-0	.000	0-0	.000	0-0	.000	0	0.0
GEIMAN, Taylor	1-8	.125	1-6	.167	3-4	.750	6	2.0	0-0	.000	0-0	.000	0-0	.000	0	0.0
Totals	232-488	.475	57-157	.363	107-145	.738	628	78.5	379-922	.411	152-418	.364	152-191	.796	1062	66.4
Opponent	167-475	.352	36-137	.263	98-142	.690	468	58.5	0-0	.000	0-0	.000	0-0	.000	0	0.0

Totals

Totals																		
			0\	/erall	Stat	istics						Conf	ferend	e St	tatisti	CS		
Player	O-REB	D-REB	TOTAL	PF	FO	Α	TO	A/TO	HI PTS	O-REB	D-REB	TOTAL	PF	FO	Α	TO	A/TO	HI PTS
SHEPPARD, Aisha	4	27	31	23	0	15	21	0.7	22	2	20	22	31	0	19	33	0.6	0
MABREY, Dara	1	23	24	16	0	20	13	1.5	24	1	22	23	28	0	47	46	1.0	0
KITLEY, Elizabeth	17	34	51	20	0	4	21	0.2	27	0	0	0	0	0	0	0	0.0	0
BAPTISTE, Trinity	15	43	58	24	2	9	12	0.8	20	40	70	110	49	0	24	38	0.6	0
OBOUH FEGUE, Alex	5	10	15	7	0	1	4	0.3	14	0	0	0	0	0	0	0	0.0	0
COLE, Taja	4	32	36	15	0	51	20	2.6	17	0	0	0	0	0	0	0	0.0	0
RIVERS, Lydia	26	37	63	21	2	22	11	2.0	16	0	0	0	0	0	0	0	0.0	0
KING, Cayla	6	6	12	8	0	3	3	1.0	8	0	0	0	0	0	0	0	0.0	0
ENNIS, Makayla	7	5	12	6	0	3	2	1.5	4	0	0	0	0	0	0	0	0.0	0
GEIMAN, Taylor	2	1	3	3	0	1	2	0.5	6	0	0	0	0	0	0	0	0.0	0
Totals	98	237	335	143	4	129	111	1.2	105	163	424	587	250	0	185	248	0.7	0
Opponent	87	168	255	145	-	88	118	0.7	77	0	0	0	0	-	0	0	0.0	0





# 2019-20 Virginia Tech Women's Basketball Season/Career Statistics All games

Page 1/1 as of Dec 06, 2019

Summary

				Seaso	n Stati	stics								Caree	r Statis	stics				
Player	GP-GS	MIN/G	FG%	3FG%	FT%	R/G	A/G	STL	BLK	PTS/G	GP-GS	MIN/G	FG%	3FG%	FT%	R/G	A/G	STL	BLK	PTS/G
BAPTISTE, Trinity	8-7	24.6	.484	.286	.870	7.3	1.1	3	2	10.5	42-26	26.9	.494	.481	.858	7.5	1.4	31	10	10.4
COLE, Taja	8-8	32.7	.431	.286	.611	4.5	6.4	7	2	7.9	8-8	32.7	.431	.286	.611	4.5	6.4	7	2	7.9
ENNIS, Makayla	6-0	7.9	.556	.000	1.000	2.0	0.5	3	3	2.0	6-0	7.9	.556	.000	1.000	2.0	0.5	3	3	2.0
GEIMAN, Taylor	3-0	10.7	.125	.167	.750	1.0	0.3	2	0	2.0	3-0	10.7	.125	.167	.750	1.0	0.3	2	0	2.0
KING, Cayla	8-0	14.7	.280	.286	.000	1.5	0.4	3	2	2.5	8-0	14.7	.280	.286	.000	1.5	0.4	3	2	2.5
KITLEY, Elizabeth	8-8	24.7	.539	.000	.579	6.4	0.5	1	9	11.6	8-8	24.7	.539	.000	.579	6.4	0.5	1	9	11.6
MABREY, Dara	8-8	33.2	.506	.411	.833	3.0	2.5	5	3	15.5	42-42	29.0	.457	.450	.833	1.9	2.7	29	6	12.0
OBOUH FEGUE, Alex	4-0	10.4	.667	.000	.667	3.8	0.3	1	2	8.5	4-0	10.4	.667	.000	.667	3.8	0.3	1	2	8.5
RIVERS, Lydia	8-1	24.6	.404	.400	.545	7.9	2.8	6	14	6.5	8-1	24.6	.404	.400	.545	7.9	2.8	6	14	6.5
SHEPPARD, Aisha	8-8	30.4	.485	.422	.900	3.9	1.9	10	2	17.5	79-29	22.6	.401	.381	.819	2.0	1.4	63	27	8.9

Scoring

			Seas	on Sta	tistics						Car	er Sta	tistics			
Player	FG-FGA	FG%	3FG-3FGA	3FG%	FT-FTA	FT%	PTS	PTS/G	FG-FGA	FG%	3FG-3FGA	3FG%	FT-FTA	FT%	PTS	PTS/G
BAPTISTE, Trinity	30-62	.484	4-14	.286	20-23	.870	84	10.5	155-314	.494	25-52	.481	103-120	.858	438	10.4
COLE, Taja	25-58	.431	2-7	.286	11-18	.611	63	7.9	25-58	.431	2-7	.286	11-18	.611	63	7.9
ENNIS, Makayla	5-9	.556	0-3	.000	2-2	1.000	12	2.0	5-9	.556	0-3	.000	2-2	1.000	12	2.0
GEIMAN, Taylor	1-8	.125	1-6	.167	3-4	.750	6	2.0	1-8	.125	1-6	.167	3-4	.750	6	2.0
KING, Cayla	7-25	.280	6-21	.286	0-0	.000	20	2.5	7-25	.280	6-21	.286	0-0	.000	20	2.5
KITLEY, Elizabeth	41-76	.539	0-0	.000	11-19	.579	93	11.6	41-76	.539	0-0	.000	11-19	.579	93	11.6
MABREY, Dara	43-85	.506	23-56	.411	15-18	.833	124	15.5	169-370	.457	103-229	.450	65-78	.833	506	12.0
OBOUH FEGUE, Alex	14-21	.667	0-0	.000	6-9	.667	34	8.5	14-21	.667	0-0	.000	6-9	.667	34	8.5
RIVERS, Lydia	19-47	.404	2-5	.400	12-22	.545	52	6.5	19-47	.404	2-5	.400	12-22	.545	52	6.5
SHEPPARD, Aisha	47-97	.485	19-45	.422	27-30	.900	140	17.5	230-573	.401	154-404	.381	86-105	.819	700	8.9

Totals

Iotais																
			S	eason S	tatistic	S					С	areer S	tatistic	S		
Player	O-REB	D-REB	TOTAL	PF	FO	Α	TO	A/TO	O-REB	D-REB	TOTAL	PF	FO	Α	TO	A/TO
BAPTISTE, Trinity	15	43	58	24	2	9	12	0.8	103	212	315	127	5	59	84	0.7
COLE, Taja	4	32	36	15	0	51	20	2.6	4	32	36	15	0	51	20	2.6
ENNIS, Makayla	7	5	12	6	0	3	2	1.5	7	5	12	6	0	3	2	1.5
GEIMAN, Taylor	2	1	3	3	0	1	2	0.5	2	1	3	3	0	1	2	0.5
KING, Cayla	6	6	12	8	0	3	3	1.0	6	6	12	8	0	3	3	1.0
KITLEY, Elizabeth	17	34	51	20	0	4	21	0.2	17	34	51	20	0	4	21	0.2
MABREY, Dara	1	23	24	16	0	20	13	1.5	7	74	81	75	1	112	99	1.1
OBOUH FEGUE, Alex	5	10	15	7	0	1	4	0.3	5	10	15	7	0	1	4	0.3
RIVERS, Lydia	26	37	63	21	2	22	11	2.0	26	37	63	21	2	22	11	2.0
SHEPPARD, Aisha	4	27	31	23	0	15	21	0.7	19	139	158	152	1	111	151	0.7





# 2019-20 Virginia Tech Women's Basketball Season Box Score All games

Page 1/1 as of Dec 06, 2019

# **Game Records**

Record	Overall	Home	Away	Neutral
ALL GAMES	7-1	5-0	1-0	1-1
CONFERENCE	0-0	0-0	0-0	0-0
NON-CONFERENCE	7-1	5-0	1-0	1-1

#### **Team Box Score**

					Tota	ı	3-Poi	nt	F-Thr	ow		Rebo	ounds	3								
No.	Player	GP-GS	MIN	AVG	FG-FGA	FG%	3FG-FGA	3FG%	FT-FTA	FT%	OFF	DEF	тот	AVG	PF	DQ	Α	то	BLK	STL	PTS	AVG
2	SHEPPARD, Aisha	8-8	243:15	30.4	47-97	.485	19-45	.422	27-30	.900	4	27	31	3.9	23	0	15	21	2	10	140	17.5
4	MABREY, Dara	8-8	265:41	33.2	43-85	.506	23-56	.411	15-18	.833	1	23	24	3.0	16	0	20	13	3	5	124	15.5
33	KITLEY, Elizabeth	8-8	197:28	24.7	41-76	.539	0-0	.000	11-19	.579	17	34	51	6.4	20	0	4	21	9	1	93	11.6
00	BAPTISTE, Trinity	8-7	196:28	24.6	30-62	.484	4-14	.286	20-23	.870	15	43	58	7.3	24	2	9	12	2	3	84	10.5
40	OBOUH FEGUE, Alex	4-0	41:27	10.4	14-21	.667	0-0	.000	6-9	.667	5	10	15	3.8	7	0	1	4	2	1	34	8.5
5	COLE, Taja	8-8	261:39	32.7	25-58	.431	2-7	.286	11-18	.611	4	32	36	4.5	15	0	51	20	2	7	63	7.9
21	RIVERS, Lydia	8-1	196:39	24.6	19-47	.404	2-5	.400	12-22	.545	26	37	63	7.9	21	2	22	11	14	6	52	6.5
22	KING, Cayla	8-0	117:43	14.7	7-25	.280	6-21	.286	0-0	.000	6	6	12	1.5	8	0	3	3	2	3	20	2.5
15	ENNIS, Makayla	6-0	47:37	7.9	5-9	.556	0-3	.000	2-2	1.000	7	5	12	2.0	6	0	3	2	3	3	12	2.0
35	GEIMAN, Taylor	3-0	32:03	10.7	1-8	.125	1-6	.167	3-4	.750	2	1	3	1.0	3	0	1	2	0	2	6	2.0
Tea	am										11	19	30					2				
To	tal	8	1600		232-488	.475	57-157	.363	107-145	.738	98	237	335	41.9	143	4	129	111	39	41	628	78.5
Op	ponents	8	1600		167-475	.352	36-137	.263	98-142	.690	87	168	255	31.9	145	-	88	118	21	42	468	58.5

#### **Score by Periods**

Team	1st	2nd	3rd	4th	ОТ	ТОТ
Virginia Tech	176	175	152	125	0	628
Opponents	111	155	91	111	0	468





# 2019-20 Virginia Tech Women's Basketball Extended Season Box Score All games

# **Game Records**

Record	Overall	Home	
ALL GAMES	7-1	5-0	
CONFERENCE	0-0	0-0	
NON-CONFERENCE	7-1	5-0	

### **Team Box Score Extended**

Na	Blaver				Tota	ı	3-Po	int	F-Thr	ow		Reb	ounds	5							
NO.	Player	GP-GS	MIN	AVG	FG-FGA	FG%	3FG-FGA	3FG%	FT-FTA	FT%	OFF	DEF	TOT	AVG	PF	DQ	Α	A/G	TO	TO/G	A/
2	SHEPPARD, Aisha	8-8	243:15	30.4	47-97	.485	19-45	.422	27-30	.900	4	27	31	3.9	23	0	15	1.88	21	2.63	0.
4	MABREY, Dara	8-8	265:41	33.2	43-85	.506	23-56	.411	15-18	.833	1	23	24	3.0	16	0	20	2.50	13	1.63	1.
33	KITLEY, Elizabeth	8-8	197:28	24.7	41-76	.539	0-0	.000	11-19	.579	17	34	51	6.4	20	0	4	0.50	21	2.63	0.
00	BAPTISTE, Trinity	8-7	196:28	24.6	30-62	.484	4-14	.286	20-23	.870	15	43	58	7.3	24	2	9	1.13	12	1.50	0.
40	OBOUH FEGUE, Alex	4-0	41:27	10.4	14-21	.667	0-0	.000	6-9	.667	5	10	15	3.8	7	0	1	0.25	4	1.00	0.
5	COLE, Taja	8-8	261:39	32.7	25-58	.431	2-7	.286	11-18	.611	4	32	36	4.5	15	0	51	6.38	20	2.50	2.
21	RIVERS, Lydia	8-1	196:39	24.6	19-47	.404	2-5	.400	12-22	.545	26	37	63	7.9	21	2	22	2.75	11	1.38	2.
22	KING, Cayla	8-0	117:43	14.7	7-25	.280	6-21	.286	0-0	.000	6	6	12	1.5	8	0	3	0.38	3	0.38	1.
15	ENNIS, Makayla	6-0	47:37	7.9	5-9	.556	0-3	.000	2-2	1.000	7	5	12	2.0	6	0	3	0.50	2	0.33	1.
35	GEIMAN, Taylor	3-0	32:03	10.7	1-8	.125	1-6	.167	3-4	.750	2	1	3	1.0	3	0	1	0.33	2	0.67	0.
To	tal	8	1600		232-488	.475	57-157	.363	107-145	.738	98	237	335	41.9	143	4	129	16.13	111	13.88	1.
Ор	ponents	8	1600		167-475	.352	36-137	.263	98-142	.690	87	168	255	31.9	145	-	88	11.00	118	14.75	0.

# **Score by Periods**

Team	1st	2nd	3rd	4th	ОТ	ТОТ
Virginia Tech	176	175	152	125	0	628
Opponents	111	155	91	111	0	468





# 2019-20 Virginia Tech Women's Basketball Overall Team Statistics All games

Page 1/1 as of Dec 06, 2019

# **Team Statistics**

	HOKIES	OPP
Scoring	628	468
Points per game	78.5	58.5
Scoring margin	+20.0	-
Field goals-att	232-488	167-475
Field goal pct	.475	.352
3 point fg-att	57-157	36-137
3-point FG pct	.363	.263
3-pt FG made per game	7.1	4.5
Free throws-att	107-145	98-142
Free throw pct	.738	.690
F-Throws made per game	13.4	12.3
Rebounds	335	255
Rebounds per game	41.9	31.9
Rebounding margin	+10.0	-
Assists	129	88
Assists per game	16.1	11.0
Turnovers	111	118
Turnovers per game	13.9	14.8
Turnover margin	+0.9	-
Assist/turnover ratio	1.2	0.7
Steals	41	42
Steals per game	5.1	5.3
Blocks	39	21
Blocks per game	4.9	2.6
Winning streak	1	-
Home win streak	5	-
Attendance	6279	1282
Home games-Avg/Game	5-1256	1-1282
Neutral site-Avg/Game	-	2-193

# **Score by Periods**

Team	1st	2nd	3rd	4th	ОТ	ТОТ
Virginia Tech	176	175	152	125	0	628
Opponents	111	155	91	111	0	468





# 2019-20 Virginia Tech Women's Basketball Combined Team Statistics **All games**

Page 1/1 as of Dec 06, 2019

**Game Records** 

Record	Overall	Home	Away	Neutral
ALL GAMES	7-1	5-0	1-0	1-1
CONFERENCE	0-0	0-0	0-0	0-0
NON-CONFERENCE	7-1	5-0	1-0	1-1

core by Periods			
eam	1st	2nd	3rd

Team	1st	2nd	3rd	4th	ОТ	TOT
Virginia Tech	176	175	152	125	0	628
Opponents	111	155	91	111	0	468

**Team Box Score** 

No	Player				Tota	ıl	3-Poi	nt	F-Thr	ow		Rebo	ounds	;								
NO.	riayei	GP-GS	MIN	AVG	FG-FGA	FG%	3FG-FGA	3FG%	FT-FTA	FT%	OFF	DEF	TOT	AVG	PF	DQ	Α	то	BLK	STL	PTS	AVG
2	SHEPPARD, Aisha	8-8	243:15	30.4	47-97	.485	19-45	.422	27-30	.900	4	27	31	3.9	23	0	15	21	2	10	140	17.5
4	MABREY, Dara	8-8	265:41	33.2	43-85	.506	23-56	.411	15-18	.833	1	23	24	3.0	16	0	20	13	3	5	124	15.5
33	KITLEY, Elizabeth	8-8	197:28	24.7	41-76	.539	0-0	.000	11-19	.579	17	34	51	6.4	20	0	4	21	9	1	93	11.6
00	BAPTISTE, Trinity	8-7	196:28	24.6	30-62	.484	4-14	.286	20-23	.870	15	43	58	7.3	24	2	9	12	2	3	84	10.5
40	OBOUH FEGUE, Alex	4-0	41:27	10.4	14-21	.667	0-0	.000	6-9	.667	5	10	15	3.8	7	0	1	4	2	1	34	8.5
5	COLE, Taja	8-8	261:39	32.7	25-58	.431	2-7	.286	11-18	.611	4	32	36	4.5	15	0	51	20	2	7	63	7.9
21	RIVERS, Lydia	8-1	196:39	24.6	19-47	.404	2-5	.400	12-22	.545	26	37	63	7.9	21	2	22	11	14	6	52	6.5
22	KING, Cayla	8-0	117:43	14.7	7-25	.280	6-21	.286	0-0	.000	6	6	12	1.5	8	0	3	3	2	3	20	2.5
15	ENNIS, Makayla	6-0	47:37	7.9	5-9	.556	0-3	.000	2-2	1.000	7	5	12	2.0	6	0	3	2	3	3	12	2.0
35	GEIMAN, Taylor	3-0	32:03	10.7	1-8	.125	1-6	.167	3-4	.750	2	1	3	1.0	3	0	1	2	0	2	6	2.0
Tea	im										11	19	30					2				
Tot	:al	8	1600		232-488	.475	57-157	.363	107-145	.738	98	237	335	41.9	143	4	129	111	39	41	628	78.5
Op	ponents	8	1600		167-475	.352	36-137	.263	98-142	.690	87	168	255	31.9	145	-	88	118	21	42	468	58.5

### **Team Statistics**

	HOKIES	OPP
Scoring	628	468
Points per game	78.5	58.5
Scoring margin	+20.0	-
Field goals-att	232-488	167-475
Field goal pct	.475	.352
3 point fg-att	57-157	36-137
3-point FG pct	.363	.263
3-pt FG made per game	7.1	4.5
Free throws-att	107-145	98-142
Free throw pct	.738	.690
F-Throws made per game	13.4	12.3
Rebounds	335	255
Rebounds per game	41.9	31.9
Rebounding margin	+10.0	-
Assists	129	88
Assists per game	16.1	11.0
Turnovers	111	118
Turnovers per game	13.9	14.8
Turnover margin	+0.9	-
Assist/turnover ratio	1.2	0.7
Steals	41	42
Steals per game	5.1	5.3
Blocks	39	21
Blocks per game	4.9	2.6
Winning streak	1	-
Home win streak	5	-
Attendance	6279	1282
Home games-Avg/Game	5-1256	1-1282
Neutral site-Avg/Game	-	2-193

#### **Team Results**

realli Results						
Date	Opponent	Score	Att.			
11/05/2019	Saint Francis (PA)	W	105-41	1209		
11/10/2019	at George Mason	W	77-58	1282		
11/15/2019	Liberty	w	73-69	1422		
11/19/2019	UMES	W	86-43	1110		
11/24/2019	Davidson	w	88-68	1256		
11/29/2019	vs Belmont	W	60-58	173		
11/30/2019	vs Georgia	L	72-77	213		
12/05/2019	Purdue	W	67-54	1282		







# 2019-20 Virginia Tech Women's Basketball Season Schedule/Results & Leaders All games

Page 1/1 as of Dec 06, 2019

# **Game Records**

Record	Overall	Home	Away	Neutral
ALL GAMES	7-1	5-0	1-0	1-1
CONFERENCE	0-0	0-0	0-0	0-0
NON-CONFERENCE	7-1	5-0	1-0	1-1

#### **Team Results**

reali results						
Date	Opponent		Score	Att.	High Points	High Rebounds
11/05/2019	Saint Francis (PA)	W	105-41	1209	(27) KITLEY, Elizabeth	(8) RIVERS, Lydia
11/10/2019	at George Mason	W	77-58	1282	(22) SHEPPARD, Aisha	(15) RIVERS, Lydia
11/15/2019	Liberty	W	73-69	1422	(20) SHEPPARD, Aisha	(8) RIVERS, Lydia
11/19/2019	UMES	W	86-43	1110	(20) BAPTISTE, Trinity	(9) KITLEY, Elizabeth
11/24/2019	Davidson	W	88-68	1256	(18) MABREY, Dara	(9) KITLEY, Elizabeth
11/29/2019	vs Belmont	W	60-58	173	(18) SHEPPARD, Aisha	(13) BAPTISTE, Trinity
11/30/2019	vs Georgia	L	72-77	213	(24) MABREY, Dara	(10) BAPTISTE, Trinity
12/05/2019	Purdue	W	67-54	1282	(17) SHEPPARD, Aisha	(12) BAPTISTE, Trinity
					(17) MABREY, Dara	

### **Attendance Summary**

· · · · · · · · · · · · · · · · · · ·					
	Games	Attend	Avg/Game		
Home	5	6279	1256		
Away	1	1282	1282		
Neutral	2	386	193		
Total	8	7947	993		

