VIRGINIA TECIH *Women's Basketball*

Primary Contact: Carter Brown • Email: cart315@vt.edu

16 POSTSEASON APPEARANCES • 9 NCAA'S - LAST 2006 • 7 WNIT'S - FOUR STRAIGHT • 58 STRAIGHT WINS AT HOME VS NON CONFERENCE OPPOSITION • FIVE CONSECUTIVE WINS IN BIG TEN/ACC CHALLENGE

VIRGINIA TECH (10-1, 0-0) vs. No. 8 FLORIDA STATE (12-0, 1-0)

| 12 | DECEMBER 29 • 2 PM • TALLAHASSEE, FLORIDA • TUCKER CENTER (12,100) |
|----|---|
| шİ | Kenny Brooks Sue Semrau |
| | James Madison (1992) Alma Mater UC-San Diego (1985) |
| | 75-41 (4th Season) |
| | 412-163 (18th Season) Overall Record |
| | James Madison (1992) Alma Mater UC-San Diego (1985) 75-41 (4th Season) Record at School 441-249 (23rd Season) 412-163 (18th Season) Overall Record 441-249 (23rd Season) 0-3 Record vs. Coach at current school 3-0 |

58 STRAIGHT WINS AT CASSELL COLISEUM

•The Hokies have won each of the last 58 home games against non-conference opposition including postseason competition.

•Tech's last home loss in the non-conference came December 6, 2014 against Longwood.

•The Hokies begin the season with six home games out of 11 in the non-conference portion of the season leading up to the first ACC game 12/29 at Florida State.

•Four of the other five games are at a neutral site.

HOKIES DOMINATING NON-CONFERENCE PLAY

•Since his arrival in Blacksburg in 2016, Coach Brooks has owned the nonconference portion of the season. In two of his three seasons, he has led the Hokies to perfect records heading into ACC play.

Including the postseason, the Hokies are 55-9 under Brooks in the non-conference.

•Brooks is 11-4 against schools from the other Power 4 conferences during his tenure in Blacksburg. He is now 4-0 in the Big Ten/ACC Challenge.

CARRYING THE FLAG FOR THE CONFERENCE

•The Hokies have been highly successful in the Big Ten/ACC Challenge winning five straight games in the competition. Over that span, Tech's average margin of victory has been 18 points, thanks in part to a dominant 47-point victory at Illinois in 2017.

•Tech has beaten Penn State (2015), Nebraska (2016), Illinois (2017), Rutgers (2018) and Purdue (2019) in consecutive seasons.

•Overall, the Hokies are 7-6 in the competition.

COLE AMONG THE NATION'S BEST

•Graduate transfer Taja Cole leads the ACC and is among the national leaders in assists per game at 6.4.

•She is on the Nancy Lieberman Award Watch List given to the nation's best points guard. A season ago she was on the list as well and led the SEC in assists.

NEXT TIME ON THE HARDWOOD

•The Hokies will play at nationally ranked NC State on Thursday, January 2. Tipoff is set for 7 p.m. and the contest will be broadcast on ACC Network Extra. •Last season, the Wolfpack earned a 70-61 victory in overtime over the Hokies, also

at Reynolds Coliseum. •NC State leads the all-time series 19-1, with Tech's lone victory coming at the ACC Tournament in 2015, 57-56.

NEXT TIME ON CARILION CLINIC COURT

•Tech will return to Carilion Clinic Court at Cassell Coliseum on Sunday, January 5 to take on North Carolina on ACC Network Extra. Tipoff for that contest is set for 2 p.m.

•The Hokies are 6-19 all-time against the Tar Heels and fell 81-69 at home in last season's only meeting. This season, the programs will play a home-and-home as they are grouped together in the new ACC 'pod' format with 18 league games.

TECH HITS TWENTY WINS AGAIN

•The Hokies have won 20 or more games in three consecutive seasons for the sixth time in school history •They are one of seven ACC teams to accomplish the feat.

•As a head coach, Kenny Brooks has won 20+ in 14 straights seasons dating back to his time at JMU.

HOKIES JET SETTING AGAIN

Tech is slated to play in the Coqui Classic in San Juan, Puerto Rico in December. It will be the program's second appearance in Puerto Rico after also playing there in 1994 in the San Juan Shootout.
The Hokies won their first two games against Michigan

• The Hokies won their first two games against Michigan St. and Oklahoma St. before losing to Texas Tech.

| SERIES INFO | Games Played 38 Series Virginia Tech trails 10-28 Series Began 12/17/1979 Home 7-11 Away 2-16 Neutral 1-1 Under Kenny Brocks 0-2 |
|--------------------|--|
| SEI | Under Kenny Brooks 0-3 Last Meeting Tech lost 54-56 at home (1/27/19) |

| | IOKIES' 2019-20 \$ | | |
|-----------|-------------------------|-------------|---------|
| | | | |
| DATE | OPP. | | |
| Nov. 5 | St. Francis | W, 105-4 | |
| Nov. 10 | at George Mason | W, 77-58 | |
| Nov. 15 | Liberty | W, 73-69 | |
| Nov. 19 | MD Eastern Shore | W, 86-43 | |
| Nov. 24 | Davidson | W, 88-68 | ACCNE |
| Nov. 29 | ^Belmont | W, 60-58 | |
| Nov. 30 | ^Georgia | L, 72-77 | |
| Dec. 5 | #Purdue | W, 67-54 | |
| Dec. 8 | Gardner-Webb | W, 87-65 | |
| Dec. 20 | \$Rice | W, 54-45 | YouTube |
| Dec. 21 | \$Wichita State | W, 84-63 | YouTube |
| Dec. 29 | at No. 8 Florida State* | 2 PM | RSN |
| Jan. 2 | at NC State* | 7 PM | ACCNE |
| Jan. 5 | North Carolina* | 2 PM | ACCNE |
| Jan. 9 | Pitt* | 7 PM | ACCNE |
| Jan. 12 | at Duke* | 3 PM | RSN |
| Jan. 19 | at Virginia* | 3 PM | RSN |
| Jan. 23 | Boston College* | 7 PM | ACCNE |
| Jan. 26 | Clemson* | 1 PM | RSN |
| Jan. 30 | at Syracuse* | 8 PM | ACCN |
| Feb. 2 | Miami* | 2 PM | ACCNE |
| Feb. 6 | NC State* | 7 PM | ACCNE |
| Feb. 9 | at North Carolina* | 2 PM | RSN |
| Feb. 13 | Georgia Tech* | 7 PM | ACCNE |
| Feb. 16 | at Wake Forest* | 1 PM | |
| Feb. 20 | at Notre Dame* | 8 PM | RSN |
| Feb. 23 | Virginia* | 2 PM | ACCN |
| Feb. 27 | Duke* | 7 PM | ACCNE |
| March 1 | at Louisville* | 1 PM | RSN |
| March 4-8 | ACC Tournament Greens | sboro Colis | eum |
| | Reach Invitational | | |

- ^- Daytona Beach Invitational
- #- ACC/Big Ten Challenege
- \$ -Coqui Classic (San Juan, Puerto Rico)
- * ACC Conference game

STARTING SEVERAL NEW SERIES IN 2019-20

•Tech will face three programs; Belmont, Rice and Wichita State for the first time in program history this season.

Their Big Ten/ACC Challenge game against Purdue will be just the second ever meeting and first since 2002.
Davidson has only one other appearance vs Tech too.



CASSELL COLISEUM • BLACKSBURG, VA • JANUARY 27, 2019 • ATT: 1,915

Virginia Tech built a double-digit lead but Florida State's defensive pressure led to some easy opportunities for the twenty second-ranked Seminoles who escaped Cassell Coliseum with a 56-54 victory Sunday afternoon.

The win moves the Seminoles to 17-3 (5-2), while Tech slips to 13-7 (0-7).

Tech got out to a quick start with Trinity Baptiste's layup on the opening possession, followed by Dara Mabrey's three pointer and Regan Magarity's jumper leading to a Florida State timeout less than two minutes into the game.

Aisha Sheppard closed the first frame with a triple, as the Hokies lead 15-11.

A guick 9-2 run stretched Tech's advantage in the second guarter as the Hokies lead by 11. Florida State countered with a run of their own cutting the lead to just five before Kendyl Brooks grabbed a defensive rebound and found a streaking Taylor Emery who converted a layup as the time expired.

In the second half, FSU began to chip away, led by Nausia Woolfolk who scored 27 points in the game. The guard was 10 of 19 from the field and also had 6 steals on the defensive side of the court.

In the final minute, FSU took their first lead of the game with 22 seconds left on the clock

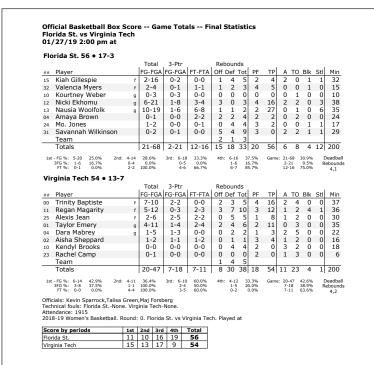
Baptise led Tech in scoring with 16, while Magarity had 12 points and 10 rebounds on the afternoon, tallying her 13th double-double of the season.

First lead of the game at 22 seconds for FSU on free throws by Woolfolk. Tech would have three good looks at the basket in the closing seconds, twice having the ball in Emery's hands and Mabrey also launched from three.

INSIDE THE BOX SCORE

-The Hokies, who shot it at 43 percent, held FSU to just 31 percent shooting on the afternoon. -Tech's defense only allowed the Seminoles to shoot 2 of 21 from beyond the arc. -The Hokies held an edge on the glass 38-33.

-FSU took advantage of 23 Tech turnovers, turning them into 22 points.



OUICK FACTS

| Location:Blacksburg, Va. |
|---------------------------------------|
| Founded: 1872 |
| Enrollment: 34,000+ |
| President:Dr. Tim Sands |
| Director of Athletics: Whit Babcock |
| Nickname: Hokies |
| Colors: Chicago Maroon & Burnt Orange |
| Venue: Cassell Coliseum |
| Head Coach: Kenny Brooks – 4th season |
| 2018-19 Record: |

WBB HISTORY

| All-Time Tech Record (1976- ; 44 seasons) |
|---|
| Overall |
| Conference |
| Home |
| On the road 200-306 |
| Neutral sites 79-81 |
| Overtime games |
| When ranked 58-34 |
| Opponent ranked |
| Both teams ranked2-12 |
| VT ranked higher 58-34 |
| Opponent ranked higher 27-132 |

| | Tech | <u>Орр.</u> |
|----------------------------|-------------|-------------|
| Total points scored (Avg.) | 85,248 (66) | 82,676 (64) |
| Most Points Scored | 117 (1986) | 108 (1977) |
| Fewest Points Scored | 26 (2012) | 12 (2014) |
| Largest Margin of Victory | 67 (2017) | 60 (1977) |
| Smallest Margin of Victory | 1 (2017) | 1 (2018) |

TECH IN OVERTIME (22-25)

Last 10 overtime games (3-7)

| =000000 | Joi time gai | | / | | |
|----------|--------------|-------------|------------|--------|-----------|
| Date | <u>Opp.</u> | <u>Tech</u> | <u>Opp</u> | Result | <u>In</u> |
| 1/20/19 | at NC Stat | e 61 | 70 | L | OT |
| 1/6/19 | Syracuse | 73 | 75 | L | OT |
| 12/18/16 | at Auburn | 92 | 87 | W | OT |
| 2/21/16 | at Miami | 56 | 67 | L | OT |
| 2/9/14 | NC State | 71 | 72 | L | OT |
| 2/2/14 | BC Eagles | 70 | 63 | W | OT |
| 2/3/12 | Clemson | 51 | 55 | L | OT |
| 12/16/11 | Charlotte | 65 | 71 | L | OT |
| 12/18/10 | at W&Mary | 94 | 78 | W | 2OT |
| | | | | | |

*underlined games represent the Kenny Brooks era (1-2 in overtime games)

SOCIAL MEDIA INFO

Twitter: @HokiesWBB Instagram: @HokiesWBB Facebook: @HokieSports



THE **BROOKS** FILE

| Coaching Experience: | |
|-----------------------------|--|
| Head Coach: | |
| Record at Tech: | |
| Record at JMU: | |
| Overall Record: | |
| Hometown: | |
| High School: | |
| College: | |
| Playing Exp: | |
| | |

23rd season/4th at Virginia Tech 18th season, 4th at Virginia Tech 75-41 337-122 412-163 Waynesboro, Virginia Waynesboro (1987) James Madison (1992) James Madison (1988-92)

COACHING HISTORY

| Year | School | Position |
|-----------|---------------|-----------------------|
| 2016-pres | Virginia Tech | Head Coach |
| 2003-16 | James Madison | Head Coach |
| 2002-03 | James Madison | Interim Head Cach |
| 1998-02 | James Madison | Assistant Coach |
| 1994-98 | VMI | Men's Assistant Coach |
| | | |

POSTSEASON EXPERIENCE

| 2014NCAA 2nd Rd.James Madison2013WNIT QtrsJames Madison2012WNIT FinalsJames Madison2011NCAA First Rd.James Madison2010NCAA First Rd.James Madison2009WNIT 2nd Rd.James Madison2008WNIT 3rd Rd.James Madison2007NCAA First Rd.James Madison2006WNIT First Rd.James Madison | 20 [°] 20 [°] 20 [°] 20 [°] 20 [°] 20 [°] 20 [°] 20 [°] | 18 17 16 15 14 13 12 11 10 09 08 07 | WNIT Otrs WNIT Finals NCAA First Rd. NCAA First Rd. WNIT 2nd Rd. WNIT 3rd Rd. NCAA First Rd. | Virginia Tech Virginia Tech James Madison James Madison James Madison James Madison James Madison James Madison James Madison James Madison | |
|---|--|--|--|--|--|
|---|--|--|--|--|--|

Brooks has guided his squads to the postseason in each of the last 14 seasons and has amassed 20 or more wins each time.

MOST COACHING WINS AT VT

- THROUGH FIRST THREE SEASONS

| Coach | Wins | Seasons |
|-----------------------|------|---------|
| 1. Bonnie Hendrickson | 70 | 1997-00 |
| 2. Kenny Brooks | 65 | 2016-19 |
| 3. Beth Dunkenberger | 57 | 2004-07 |
| 4. Carol Alfano | 39 | 1978-81 |
| 5. Dennis Wolff | 31 | 2011-14 |

BROOKS' PLAYERS GOING PRO

- Throughout his career, Brooks has sent several players to play in the professional ranks. Among those are Meredith Alexis, Tamera Young, Dawn Evans, Lauren Jimenez, Jasmine Gill, Lauren Okafor, Kirby Burkholder, Toia Giggetts and Jazmon Gwathmey from JMU.
- Since moving to Blacksburg, Brooks has helped Vanessa Panousis, Sidney Cook, Sami Hill, Regan Magarity and Taylor Emery find professional basketball success.

MR. DECEMBER


- Brooks' career record in the month of December is 80-29 (.734)
- In the 17 seasons of head coaching that he has completed, Brooks' teams have been unbeaten in December three times, including twice with the Hokies, in 2016 and 2018.
- Brooks entered the season 142-50 (.740) before the New Year.

- Kenny Brooks was named the seventh head women's basketball coach at Virginia Tech on March 28, 2016. He enters his fourth season at the helm of the Hokies' program heading into the 2019-20 season.
- Since Brooks' arrival in Blacksburg, the Hokies have enjoyed three consecutive 20-plus win seasons, all culminating with tournament runs in March. The Hokies made a WNIT Championship game appearance in 2018 and made it to the WNIT's Sweet Sixteen in 2017 and 2019.
- To begin his tenure, Brooks and the Hokies reeled off 15 straight wins to open the 2016-17 season, Tech's strongest start to a season in 18 years. Behind that strong start, Tech climbed to as high as No. 15 in the AP Poll.
- Brooks has ushered in a new era of uptempo basketball at Virginia Tech, as his Hokies have reset the program scoring record twice and surpassed the mark for 3-pointers made in every season.
- During his time in Blacksburg, brooks has recruited and developed All-ACC performer Taylor Emery, who set the single season scoring record in 2017-18 at 667 points. She also scored the most field goals in a single campaign with 236. She became the fastest player to 1,000 points (55 games) and was the first Hokie to earn first team All-ACC honors when she did so in 2019.
- Three Hokies have reached 1,000 points since Brooks joined Tech including All-ACC performers Emery and Regan Magarity.
- Magarity graduated in 2019 with her name imprinted all throughout the record book, with over 1,600 points and an ACC record 1,299 rebounds.
- Brooks joined the Hokies after an impressive 14-seasons at his alma mater, James Madison. He compiled a record of 337-122 (.756) making him the winningest coach in JMU program history. He guided the Dukes to 11 consecutive postseason appearances that included six NCAA bids and five trips to the WNIT.
- Over an 11-year stretch (2005-16), Brooks' squads never won fewer than 24 games, averaging 26.3 wins per year. The Dukes won three consecutive CAA championships under Brooks' tutelage (2014-16) and captured a total of five conference titles.
- During those final three seasons in Harrisonburg, Brooks and the Dukes compiled an impressive 60-3 record in conference play.
- He was named CAA Coach of the Year for a fourth time in 2015-16, while his student-athletes also garnered CAA Player and Rookie of the Year honors.





- Under Brooks, JMU tallied six CAA Players of the Year, three Rookies of the Year and two Defensive Players of the Year. The Duke also recorded 31 All-CAA selection, 11 Defensive Team and 10 All-Rookie Team selections during his tenure.
- The Waynesboro, Virginia native has coached four WNBA Draft picks; Tamera Young, Lauren Okafor anf Jazmon Gwathmey from JMU and Regan Magarity from Tech (2019).
- BA 1992 graduate of JMU, Brooks played for three seasons under legendary coach Lefty Driessel and made two NIT appearances while earning a degree in business manbagement. He began his coaching career as a part-time assistant for the 1993-94 JMU men's squad that won the CAA Tournament and advanced to the NCAA Tournament.
- After four seasons as an assistant for the men's program at VMI (1994-98), he moved back to his alma mater as a men's assistant from 1998-2002. He was named interim women's head coach on Dec. 6, 2002 before taking over those duties on a full-time basis on March 21, 2003.



BASKETBALL 1/15 MAT

2019-20 VIRGINIA TECH ROSTERS

| No. | Name | Pos. | No. | Name | vi | Pos. | Ht. | CI. | Hometown | High School/Last School |
|-----|-------------|------|-----|------------------|----|------|------|-------|-----------------------------|------------------------------|
| 0 | Baptiste | F | 0 | Trinity Baptiste | 1 | F | 6-0 | Jr. | Tampa, Florida | Hillsborough/NW Florida St. |
| 3 | C. Brooks | G | 2 | Aisha Sheppard | 2 | G | 5-9 | Jr. | Alexandria, Virginia | St. John's (High School) |
| 10 | K. Brooks | G | 3 | Chloe Brooks | - | G | 5-10 | r-Fr. | Harrisonburg, Virginia | Spotswood |
| 5 | Cole | G | 4 | Dara Mabrey | 1 | G | 5-7 | So. | Belmar, New Jersey | Manasquan |
| 15 | Ennis | G/F | 5 | Taja Cole | - | G | 5-8 | Grad | Richmond, Virginia | L.C. Bird/Louisville/Georgia |
| 35 | Geiman | G/F | 10 | Kendyl Brooks | 3 | G | 5-10 | r-Fr. | Harrisonburg, Virginia | Spotswood |
| 23 | Jones | С | 15 | Makayla Ennis | - | G/F | 6-0 | Fr. | Brampton, Ontario, Canda | Lincoln Prep |
| 22 | King | G | 21 | Lydia Rivers | - | F | 6-2 | Grad | Kinston, North Carolina | Kinston/Radford University |
| 33 | Kitley | С | 22 | Cayla King | - | G | 5-11 | Fr. | Greensboro, North Carolina | Northwest Guilford |
| 4 | Mabrey | G | 23 | Asiah Jones | - | F | 6-3 | r-Jr. | Sacramento, California | Woodmont/USC |
| 40 | Obouh Fegue | С | 33 | Elizabeth Kitley | - | С | 6-5 | Fr. | Summerfield, North Carolina | Northwest Guilford |
| 21 | Rivers | F | 35 | Taylor Geiman | - | G/F | 6-0 | Fr. | Hannover, Pennsylvania | South Western |
| 2 | Sheppard | G | 40 | Alex Obouh Fegue | - | С | 6-4 | r-Jr. | Chateroux, France | Pierre de Coubertin (Calais) |


| Trinity BAPTISTE Bap-teast | TAJA ColeTah-juh | ASIAH JonesAsia |
|------------------------------|-------------------------|-------------------------------|
| AISHA Sheppard Asia | KENDYL BrooksKendall | Taylor GEIMAN Guy-man |
| Dara MABREY Dare-uh May-bree | MAKAYLA Ennis Muh-kayla | Alex OBOUH FEGUE Oboe Feh-gee |

WHERE WE COME FROM

| VIRGINIA 4 (C.Brooks, K. Brooks, Cole, | NEW JERSEY1 (Mabrey) | CALIFORNIA1 (Jones) |
|---|-------------------------|------------------------|
| Sheppard) | FLORIDA1 (Baptiste) | CANADA 1 (Ennis) |
| NORTH CAROLINA 3 (Rivers, King, Kitley) | PENNSYLVANIA 1 (Geiman) | FRANCE 1 (Obouh Fegue) |

HOKIES BY CLASS

| FRESHMEN (5) | SOPHOMORES (1) | JUNIORS (4) | SENIORS (3) |
|--------------|----------------|-------------|-------------|
| Brooks, C. | Mabrey | Baptiste | Brooks, K. |
| Ennis | | Jones | Cole |
| Geiman | | Obouh Fegue | Rivers |
| King | | Sheppard | |
| Kitley | | | |
| | | | |





• F | 6-0 | Jr. Tampa, Fla. (Hillsborough/Northwest Florida St.)



• G | 5-7 | So. Belmar, N.J. (Manasquan)



15 MAKAYLA ENNIS • G/F | 6-0 | Fr. Brampton, Ontario, Canada (Lincoln Prep)



23 ASIAH JONES • F | 6-3 | r-Jr. Sacramento, Calif. (Woodmont/USC)



TV/RADIO CHART



 G | 5-9 | Jr. Alexandria, Va. (St. John's)



5 TAJA COLE • G | 5-8 | Grad Richmond, Va. (L.C. Bird/Louisville/Georgia)



21 LYDIA RIVERS • F | 6-2 | Grad Kinston, N.C. (Kinston/Radford)



33 ELIZABETH KITLEY • C | 6-5 | Fr. Summerfield, N.C. (Northewest Guilford)



3 CHLOE BROOKS • G | 5-10 | r-Fr. Harrisonburg, Va. (Spotswood)



10 KENDYL BROOKS • G | 5-10 | Sr. Harrisonburg, Va. (Spotswood)



22 CAYLA KING • G | 5-11 | Fr. Greensboro, N.C. (Northwest Guildford)



35 TAYLOR GEIMAN • G/F | 6-0 | Fr. Hannover, Pa. (South Western)

5

OVERALL: 10-1

ACC: 0-0

HOME: 6-0

HOKIES SELECTED 10TH IN PRESEASON BALLOT BY COACHES, MEDIA ALIKE

•The ACC announced in October that Virginia Tech was picked in the preseason poll to finish 10th in the 15-team league as voted on by both the coaches and the Blue Ribbon Panel comprised of media members.

•Tech finished the 2018-19 season in 10th position in the conference after going 6-10 in league play. The previous season, Tech was the nine seed and heading into the 2017 ACC Tournament, Tech was the 11-seed.

•The Coaches votes were as follows; Louisville, NC State, Florida State, Miami, Notre Dame, Syracuse, Duke, Clemson, North Carolina, Virginia Tech, Georgia Tech, Virginia, Boston College, Pittsburgh, Wake Forest.

The Blue Ribbon panel voted as follows: Louisville, NC State, Florida State, Notre

Dame, Miami, Syracuse, Duke, Clemson, North Carolina, Virginia Tech, Virginia, Georgia Tech, Boston College, Pittsburgh, Wake Forest.

•Tech had no student-athletes placed on either preseason All-ACC Team, with Mabrey and Baptiste available on the ballot. No newcomer was included on the Newcomer Watch List either.

COLE ONE OF THE NATION'S BEST PGs

•Graduate transfer Taja Cole has been named to the Nancy Lieberman Award Watch List, the second consecutive season that she has been on the prestigious list. The Nancy Lieberman Award is given to the nation's top point guard. Last season's winner was Oregon's Sabrina Ionescu.

•In 2018-19 at the University of Georgia, Cole averaged 11 points, 5.3 rebounds and 7 assists per game. Those 7 assists were an SEC-best.

•She ranked fifth nationally in assists per game and was also fifth in the SEC with a 2.17 assist-turnover ratio.

•Cole was first in the SEC and eighth nationally with 202 total assists. That tally is the third-most in a single season at UGA.

COACH BROOKS' PGs HAVE SUCCESS

•Cole is the fifth player to be coached by Kenny Brooks to appear on the Nancy Lieberman Award Watch List following Dawn Evans, Tariq Hislop and Angela Mickens at JMU and Chanette Hicks at Virginia Tech.

•Brooks was a point guard at JMU under legendary Hall of Fame coach Lefty Driessel from 1987-91. During that span, the Dukes won 65 games as Brooks started 34 games and appeared in 107, averaging 5.7 points and 2 assists per game.

THE BROOKS' ARE A BASKETBALL FAMILY

•Head Coach Kenny Brooks' two oldest daughters are both members of the Virginia Tech women's basketball team, senior guard Kendyl and redshirt freshman guard Chloe Brooks.

•Brooks' wife Chrissy is a former basketball coach and coached her daughters at the youth level previously.

KENDYL BROOKS TO MISS 2019-20 AS SHE RECOVERS FROM HIP SURGERY

•Kenny Brooks announced on October 22nd just two weeks before the season that senior guard Kendyl Brooks will miss the entire 2019-20 season as she recovers from hip surgery.

•Kendyl is the team's lone four-year player and is currently fourth all-time at Virginia Tech in 3-point field goals with 160. She has 47 starts on 103 career games and has been a part of 65 Hokie victories. For her career, Brooks averages 5.0 points per game and has a career shooting percentage of .292.

INTERNATIONAL FLARE

•Tech has two international players on the roster for 2019-20, freshman G/F Makayla Ennis and C Alex Obouh Fegue.

•Ennis hails from Brampton, Ontario, Canada and has represented her country at the youth level, winning a silver medal at the FIBA Americas U-16 and she represented Canada at the U-17 level in 2018.

•Obouh Fegue has played for the French U-16 team that placed fifth at the Euros and earned qualification to the World Championships. She has also played on the U-18 3v3 team that won second place at the European Championships.

GRAD TRANSFERS MAKE SOLID DEBUTS

•Point guard Taja Cole who is featured on the Nancy Lieberman Award Watch List, leads the ACC in assists at 7.3 per game. She dished out nine against Saint Francis (11/5), then had seven helpers at George Mason (11/10). She also averages 9.0 points and 4.3 rebounds.

•Forward Lydia Rivers' energy off the bench has been huge for Tech already during the young season. She averages 9.3 points and is second in the ACC at 10.3 rebounds per contest. Against George Mason, the Kinston, North Carolina native registered her first double-double for the Hokies with 16 points and 15 rebounds.

PROGRAM RECORDS SET UNDER COACH BROOKS

2016-17 Season

Team

•Cracked the top 25 for the first time in a decade •Three players recorded double-doubles against North Carolina. It was the third time in program history and the first in an ACC contest that happened

•Set the single game record for 3's at BC (15)

Single season record for 3's with 247

Single season points record (2,405)

Individual

•Vanessa Panousis became the program's leader in 3-pointers

 Regan Magarity recorded seven double-doubles in a row, the longest streak in program history

•Chanette Hicks sets record for most steals in a single season (123)

•Regan Magarity set the single season rebound record with 316

•Kendyl Brooks sets freshman class record with 62 3-ponters

2017-18 Season

Team

•Single season record for 3's (295), points (2,673), field goals record (946) and rebounds (1,471).

Largest margin of victory in program history (67) against Wagner

Individual

 Taylor Emery sets single season scoring record (667 points), and field goals (236)

 Regan Magarity sets single season rebound record (357)

 Taylor Emery's 28 points vs Syracuse in ACC tournament most in a single game in that competition

•Chanette Hicks becomes program's leader in steals

•Chanette Hicks and Regan Magairity become 25th and 26th players to reach 1,000 points •Aisha Sheppard makes 76 3's the most for a freshman and second most all-time

•Regan Magarity becomes the all-time leading rebounder in program history (864)

2018-19 Season

Team

•Single season record for 3's (324) •Single game record for 3's (16 vs Longwood) Individual

•Regan Magarity sets single season rebound record (435) (also an ACC record)

•Regan Magarity graduates with program record 1,299 rebounds (also an ACC record)

Dara Mabrey most 3's in a single season (80)
Taylor Emery becomes the first Hokie to make first team All-ACC

•Taylor Emery becomes 27th player to score 1,000 points (was the fastest to do so in 55 games)

ACC Awards under Brooks

•All-Tournament Teams

Taylor Emery Second Team 2018 & 2019 •All-ACC

Taylor Emery First Team 2019, Second 2018 Regan Magarity Second Team 2019 Dara Mabrey All-Freshman 2019

ACTIVE STARTS CHART

| | <u>19-20</u> | Streak | Career |
|------------------|--------------|---------------|--------|
| Trinity Baptiste | 7 | - | 26 |
| Chloe Brooks | - | - | - |
| Kendyl Brooks | - | 0 | 47 |
| Taja Čole | 11 | 11 | 11 |
| Makayla Ennis | 0 | 0 | 0 |
| Taylor Geiman | 0 | - | 0 |
| Asiah Jones | - | - | - |
| Cayla King | 0 | 0 | 0 |
| Elizabeth Kitley | 11 | 11 | 11 |
| Dara Mabrey | 11 | 45 | 45 |
| Alex Obouh Fegue | 0 | 0 | 0 |
| Lydia Rivers | 4 | 4 | 4 |
| Aisha Sheppard | 11 | 21 | 32 |
| | | | |

• Senior guard Kendyl Brooks is the Hokies' most experienced player with 47 career starts in 103 games played.

• Sophomore guard Dara Mabrey started all 34 of the Hokies' contests in 2018-19, the only returning player to do so.

• *Streaks are calculated as such; games missed due to illness, injury or coaches decisions are counted as games that were not started by that student-athlete.

LONGEST ACTIVE STREAKS

- Mabrey 45
- Sheppard 21

CAREER 3-POINT FG MADE

| Player | FG Made | Years |
|---------------------|---------|-----------|
| 1. Vanessa Panousis | 269 | 2013-17 |
| 2. Carrie Mason | 200 | 2002-06 |
| 3. Lindsay Biggs | 188 | 2006-10 |
| 4. Aisha Sheppard | 165 | 2017-pres |
| 5. Kendyl Brooks | 160 | 2016-pres |
| 6. Sarah Hicks | 157 | 1997-02 |
| 7. Taylor Emery | 146 | 2017-19 |
| 8. Hannah Young | 139 | 2012-16 |
| 9. Jeni Garber | 127 | 1988-91 |
| 10. Dara Mabrey | 111 | 2018-pres |

RECORD BY CONFERENCE

| Conference | Record |
|-----------------------------------|--------|
| American Athletic (Wichita State) | 1-0 |
| Atlantic Sun (Liberty) | 1-0 |
| Atlantic 10 (George Mason) | 1-0 |
| Big South (Davidson, Gardner-Wel | ob)2-0 |
| Big Ten (Purdue) | 1-0 |
| Conference USA (Rice) | 1-0 |
| MEAC (Maryland Eastern Shore) | 1-0 |
| Northeast (Saint Francis) | 1-0 |
| Ohio Valley (Belmont) | 1-0 |
| SEC (Georgia) | 0-1 |
| | |

SHEPPARD STARTS HER ASCENT TOWARDS TOP

•Junior guard Aisha Sheppard began the season with 138 3's to her credit, the eighth-most in program history. She needs just one more to reach the top five.

•She trails teammate Kendyl Brooks by four. •Sheppard has gotten off to a hot start in 2019-20, averaging 17.1 points through the first nine games, which included a career best 22 in a homecoming game at George Mason.

NEW FACES IN MAROON AND ORANGE

•Tech has seven newcomers to the program this season, including two graduate transfers who are eligible immediately and four freshmen.

•The Hokies' roster now features seven student-athletes who are 6-feet tall or above.

EUROPEAN TRIP PAYS DIVIDENDS FOR Hokies

•Tech had an exciting summer trip flying to Paris and visiting Rome, Florence and Venice.

•The Hokies played three games during the course of the 12-day trip, winning each one comfortably.

•While abroad, the group did plenty of sightseeing, taking tours of the Seine River, the Roman Senate and Colosseum, the Vatican and much more.

KITLEY MAKES IMPACTFUL DEBUT

•Freshman center Elizabeth Kitley stepped onto a collegiate court for the first time last week in the season opener vs. Saint Francis (11/5) and didn't miss a beat scoring 27 points on 13-15 shooting from the field.

 It was the most points scored by a Tech freshmen in their first game and the second most, by just a point for any Virginia Tech player in their debut.

•Kitley would add eight points and eight rebounds at George Mason (11/10) and would be recognized by the conference as the ACC Freshman of the Week.

WELCOMING THE NEXT WAVE OF HOKIES

 Coach Brooks announced his 2020 signing class last week which includes four exceptional young women; Georgia Amoore, Nevaeh Dean, Shamarla King and Shelby Calhoun.

| The Hokies Under Brooks Home | 2019-20 | Tech |
|--------------------------------------|-----------|-------|
| Home | 6-0 | 48-15 |
| | 0 0 | 40 10 |
| Road | 1-0 | 17-20 |
| Neutral | | |
| In non-conference games | 10-1 | 57-9 |
| In ACC games | 0-0 | 16-32 |
| Won opening tip | 7-0 | 35-7 |
| | | |
| Lost opening tip | 3-1 | 41-33 |
| After a win | 8-1 | 54-20 |
| After a loss | 1-0 | 17-21 |
| Longest win streak | | 15 |
| Longest losing streak | | |
| | | |
| Brooks' Record When | | |
| Scores first | | |
| Opponent scores first | 3-1 | 31-21 |
| Leading after the 1st quarter | | |
| Trailing after the 1st quarter | | 10 00 |
| | | |
| Tied after the 1st quarter | 1-0 | 7-1 |
| Leading at halftime | 10-1 | 55-10 |
| Trailing at halftime | | |
| Tied at halftime | 0_0 | 0_2 |
| | 0-0 | |
| Leading after 3rd quarter | 10-1 | 66-5 |
| Trailing after 3rd quarter | 0-0 | 10-30 |
| Tied after 3rd quarter | 0-0 | 0-2 |
| In games decided by <5 points | 0_1 | 10-11 |
| | | |
| In games decided by 6-10 points | 1-0 | 18-14 |
| In games decided by 11-15 points | 1-0 | 10-3 |
| In games decided by 16-20 points | 2-0 | 10-6 |
| In games decided by 21+ points | 4-0 | 07-7 |
| in games decided by 21 + points | 4-0 | |
| In overtime games | 0-0 | 1-2 |
| Brooks' Team's High & Low Wa | ter Marks | |
| FG made | 44 | |
| FG att | | |
| | | |
| 3FG made | | |
| 3FG att | 30 | 37 |
| FT made | 22 | 31 |
| FT att | | |
| | | |
| Rebounds | | |
| Assists | 28 | 28 |
| Steals | 6 | 14 |
| Blocks | 9 | 10 |
| Turnovers | | |
| | | |
| Largest halftime lead | | |
| Largest halftime deficit | | 27 |
| Most points scored in a half | 60 | |
| Fewest points scored in a half | 04 | 0 |
| rewest points scored in a nan | | 9 |
| Most points scored | 105 | 105 |
| Fewest points scored | 77 | 27 |
| Opponent most points scored | 69 | 107 |
| Opponent fewest points scored | | |
| | | |
| Highest scoring quarter | | |
| Lowest scoring quarter | 8 | 2 |
| Opponent highest scoring quarter | 25 | 32 |
| Opponent lowest scoring quarter | | |
| Brooks' Teams For | | |
| | | |
| vs. ranked opponents | | |
| vs. ranked ACC opponents | 0-0 | 1-16 |
| Day Games | | |
| Night Games (5 p.m. tip-off or later | | |
| Night Games (5 p.m. tip-on of later |) 0-0 | 40-17 |
| Month of November | 6-1 | 26-3 |
| Month of December | 4-0 | 22-1 |
| Month of January | | |
| | | |
| Month of February | | |
| Month of March | | |
| Monday's | 0-0 | 5-0 |
| Tuesday's | | 7-0 |
| Wednesday's | 0-0 | 8_2 |
| | | |
| Thursday's | | |
| Friday's | 3-0 | 11-2 |
| Saturday's | | 6-4 |
| Sunday's | 2-0 | 00_17 |
| Surluay S | 3-0 | 22-17 |
| Wearing White | 5-1 | 44-12 |
| Wearing Maroon | 1-0 | 10-16 |
| Wearing Orange | 3-0 | 15-5 |
| Wearing Black | | |
| Wearing Diack | 1-0 | |
| | | |

VT WOMEN'S BASKETBALL NOTES

2019-20 GAME RECAPS

GAME TWO

GAME ONE



CASSELL COLISEUM • BLACKSBURG, VA • NOV. 5, 2019 • ATTENDANCE: 1,209

Freshman center Elizabeth Kitley scored a game high 27 points on 13 of 15 shooting and the rest of the Hokies' women's basketball squad as they rolled to a convincing 105-41 victory on Carilion Clinic Court at Cassell Coliseum Tuesday.

With the win, head coach Kenny Brooks moves to 4-0 in season openers at Tech. Saint Francis starts the season 0-1 under first year head coach Keila Whittington.

Tech won the opening tip which led to an Aisha Sheppard 3-pointer which would be an indicator of things to come. The Hokies, who never trailed in the game closed the opening quarter on a 16-0 run, extended the advantage with a 16-2 run to open up the second quarter.

By halftime, Tech had 17 assists on 21 field goals and led 51-15.

All nine Hokies who dressed saw time on the court and scored a basket, with Kitley's 27 points leading the way and four others; Sheppard, Dara Mabrey, Alex Obouh Fegue and Trinity Baptiste also in double figures.

Tech dominated the glass to the tune of 46 rebounds while holding Saint Francis to 18.

The Red Flash were led in scoring be Jenna Mastellone's eight points and Sam Sebino's seven.

The Hokies tied several Cassell Coliseum records recording 105 points, 44 field goals and 28 assists.

GAME NOTES

Tech topped 100 points for the first time since dropping 105 on visiting High Point in 2007. Six Hokies made their Virginia Tech debuts against the Red Flash, and all six scored buckets; Elizabeth Kitley (27 points, 5 rebounds), Taja Cole (7 points, 9 assists, 5 rebounds), Lydia Rivers (9 points, 8 rebounds, 6 assists), Cayla King (3 points), Alex Obouh Fegue (14 points, 5 rebounds), Makayla Ennis (4 points, 4 rebounds)

Five players were in double figures.

As a team, the Hokies shot 80% from the free throw line in 2018-19, tops in the nation. Tuesday Tech was 8 of 13 from the charity stripe.

Five different players connected on 3-pointers against the Red Flash.

Tech tied a school record with 28 assists at Cassell Coliseum. The Hokies' assist to turnover ratio was 3.11.

| | - 41 | Be | cord: 0- | 1 | | | | | | | | | | | | | | Cruse, MAggie 1 | | ., |
|--|---|-----------------------|-----------------------------|------------------------------------|--------------------------------|----|----------------|------------|-------------|-----|----------|-------------------|------------------------|--------------|---------------------|--------------------|------------|-----------------------------|-----------------------|-------------------------|
| | | | FG | 3P | FT | | | unds | For | ıls | тр | AS | то | ST | Blo | icks | */- | | ng By P | eriod |
| NO. Name | | Min | M-A | M-A | M-A | | DR | TOT | | FD | | | | - | BS | BA | | 1 st FG% | 3-13 | 23.19 |
| 15 Haley Tho | | | 2-8 | 0-2 | 0-0 | 1 | 3 | 4 | 1 | 2 | 4 | 1 | 1 | 1 | 0 | 3 | -34 | 3PT% | 2.7 | 28.69 |
| 31 Sam Miller 3 Karson Sv | F Romer G | 16:34 | 1-7 | 1-3 | 0-0 | 1 | 1 | 2 | 3 | 1 | 3 | 0 | 1 | 0 | 1 | 1 | -24 | FT% | 0.0 | 23.13 |
| 3 Karson Sw 13 Sam Sabir | | 21:13 | 2-8 | 1-3 | 0-0 | 1 | 1 | 2 | 0 | 1 | 5 | 2 | 4 | 1 | 0 | 1 | -34 | 2 nd FG% 3PT% | 3-13 | 23.19 |
| 14 Lii Benzel | 0 G | 18:31 | 2-8 | 2-5 | 0-0 | 0 | 2 | 2 | 1 | 2 | 6 | 2 | 0 | 0 | 0 | 0 | -29 | SP1% FT% | 0-0 | 25.09 |
| 12 Katie Detty | viller | 20:30 | 2-4 | 0-0 | 2-2 | 0 | 2 | 2 | 2 | 3 | 6 | 0 | 2 | 0 | 1 | 0 | -37 | 3rd FG% | 4.12 | 33.31 |
| 00 Phee Aller | | 18:57 | 0-4 | 0-0 | 0-0 | 0 | 1 | 1 | 0 | 1 | 0 | 0 | 2 | 0 | 0 | 1 | -29 | 3PT% | 2-3 | 66.75 |
| 21 Kayley Ko | | 12:59 | 0-1 | 0-0 | 0-0 | 1 | 0 | 1 | 2 | 0 | 0 | 0 | 1 | 0 | 0 | 0 | -24 | FT% | 7.8 | 87.59 |
| 22 Jenna Mas | | 09:52 | 1-1 | 0-0 | 6-8 | 0 | 0 | 0 | 0 | 4 | 8 | 0 | 2 | 0 | 0 | 0 | -14 | 4 th FG% | 4-15 | 26.73 |
| 20 Caitlin Car | | 11:33 | 0-2 | 0-0 | 0-0 | 0 | 0 | 0 | 0 | 1 | 0 | 2 | 0 | 0 | 0 | 0 | -18 | 3PT% | 0-1 | 0.09 |
| 2 Halie Murp | | 15:08 | 1-2 | 0-0 | 0-0 | 0 | 0 | 0 | 0 | 0 | 2 | 1 | 3 | 0 | 0 | 0 | -24 | FT% | 1-2 | 509 |
| 11 Jada Dapa Team | 2 | 12:19 | 0-2 | 0-0 | 0-0 | 1 | 1 | 1 | 1 | U | 0 | U | 0 | 0 | U | 1 | -16 | GM FG% | 14-53 | 26.49 |
| Totals | | | 14-53 | 5-15 | 0.10 | 5 | 13 | 18 | 11 | 15 | 41 | 8 | 17 | 3 | 2 | 6 | -64 | 3PT% FT% | 5-15 8-10 | 33.35 |
| Totais | | | 14-00 | 0.10 | 0.10 | 0 | 13 | 10 | | 10 | 41 | | | | _ | o IIS::N | | | 8-10 Ball Rohe | |
| /irginia Tech - 10 | 5 | Be | cord: 1- | 0 | | | | | | | | | ecili | lical | FOU | 15.19 | ONE | Deau | Lastrices | 201108.0, |
| | | | FG | 3P | FT | | | inds | Fou | | тр | AS | то | ST | | ocks | | Shooti | ng By P | eriod |
| NO. Name | | Min | M-A | M-A | M-A | | DR | TOT | PF | | | | | ÷ | BS | BA | | 1 st FG% | 12-18 | 66.79 |
| 0 Trinity Bap | | 23:55 | 4-5 | 1-1 | 1-1 | 0 | 6 | 6 | 3 | 2 | 10 | 1 | 1 | 0 | 0 | 0 | 43 | 3PT% | 2-4 | 50.05 |
| 33 Elizabeth I | | | 13-15 | 0-0 | 1-2 | 2 | 3 | 5 | 0 | 1 | 27 | 0 | 1 | 0 | 0 | 1 | 41 | FT% | 4-6 9-15 | 66.75 |
| 2 Aisha She 4 Dara Mabr | | 27:16 27:51 | 6-10 6-12 | 3-4 3-8 | 1-1 0-0 | 0 | 3 | 3 | 3 | 3 | 16 15 | 5 | 2 | 2 | 0 | 0 | 44 40 | 2 ^{nd FG%} 3PT% | 9-15 3-4 | 60.03 75.03 |
| 5 Taia Cole | G G | 26:25 | 3-4 | 0-0 | 1-1 | 0 | 5 | 5 | 0 | 1 | 7 | 9 | 2 | 2 | 1 | 0 | 45 | SP1% FT% | 34 | 75.09 |
| 21 Lydia Rive | | 25:41 | 3-7 | 1-2 | 2-4 | 2 | 6 | 8 | 1 | 2 | 9 | 6 | 0 | 1 | 4 | 0 | 45 | and FG% | 13-21 | 61.93 |
| 40 Alex Obou | | 15:15 | 6-10 | 0-0 | 2-4 | 2 | 3 | 5 | 1 | 2 | 14 | 1 | 2 | 0 | 1 | 1 | 16 | 3PT% | 3.6 | 50.05 |
| 22 Cayla King | | 21:10 | 1-3 | 1-3 | 0-0 | 0 | 0 | 0 | 2 | 0 | 3 | 0 | 0 | 0 | 0 | 0 | 32 | FT% | 2.3 | 66.79 |
| 15 Makayla E | nnis | 11:09 | 2-2 | 0-0 | 0-0 | 2 | 2 | 4 | 2 | 0 | 4 | 1 | 0 | 1 | 0 | 0 | 14 | 4th FG% | 10-14 | 71.45 |
| | | | | | | 1 | 4 | 5 | | | 0 | | 0 | | | | | 3PT% | 1-4 | 25.09 |
| Team | | | | | | | | | | | | 28 | | | | | | | | 503 |
| Team Totals | | | 44-68 | 9-18 | 8-13 | 10 | 36 | 46 | 15 | 11 | 105 | | 9 | 6 | 6 | 2 | 64 | FT% | 24 | |
| | | | 44-68 | 9-18 | 8-13 | 10 | 36 | 46 | 15 | 11 | 105 | | | | | | 64 ONE | GM FG% | 44-68 | 64.79 |
| | | | 44-68 | 9-18 | 8-13 | 10 | 36 | 46 | 15 | 11 | 105 | | | | | | | | | 64.75 50.05 |
| | | | | 9-18 | 8-13 | 10 | 36 | 46 | 15 | 11 | 105 | | | | | | | GM FG% 3PT% FT% | 44-68 9-18 | 64.79 50.09 61.59 |
| Totals | Flash | Hokie | is f | 9-18 Points | | 10 | 36 Fla | | 15 okies | | | т | echr | nical | Fou | ls:N | ONE | GM FG% 3PT% FT% | 44-68 9-18 8-13 | 64.79 50.09 61.59 |
| Totals Biggest lead | 0 (1 st 10:00) | 64 (4 th C | 15 | Points | from | 10 | Fla | sh Hi | okie: | | | Ti | echr | erio | Fou | oring | ONE | GM FG% 3PT% FT% | 44-68 9-18 8-13 | 64.79 50.09 61.59 |
| Totals | 0 (1 st 10:00) | | 95 1:21) 1:01) | Points | from /ers | | Fla 8 | sh He | 21 70 | | Per | Tiod I | echr oy Pe st 2r | erio | Fou d Sc rd 4 | oring | ONE | GM FG% 3PT% FT% | 44-68 9-18 8-13 | 64.79 50.09 61.59 |
| Totals Biggest lead Best Scoring R Lead Changes | 0 (1 st 10:00) | 64 (4 th C | 1:21) 1:01) | Points Furnov Paint Secon | from vers | | Fla 8 11 | sh He B | 21 70 | | | Tiod I | echr oy Pe st 2r | erio | Fou | oring | ONE | GM FG% 3PT% FT% | 44-68 9-18 8-13 | 64.79 50.09 61.59 |
| Totals Biggest lead Best Scoring R | 0 (1 st 10:00) un 5(2 nd 8:29) | 64 (4 th C | 95 (1:21) 1:01) 5 | Points | from vers d Cha reaks | | Fla 8 | sh Hi B | 21 70 | | Per | Ti iod I 1: | oy Pe st 2n 3 7 | erio nd 3 | Fou d Sc rd 4 | oring h TC 4 | | GM FG% 3PT% FT% | 44-68 9-18 8-13 | 64.79 50.09 61.59 |



VIRGINIA TECH 77 George Mason 58

EAGLEBANK ARENA = FAIRFAX, VA = NOV. 10, 2019 = ATTENDANCE: 1,282

The Virginia Tech women's basketball team raced past George Mason 77-58 Sunday afternoon at EagleBank Arena, moving to 2-0 on the young season.

The game was a homecoming of sorts for junior guard Aisha Sheppard the Alexandria native who had over 70 family members and friends in the stands. She played inspired basketball, scoring a career best 22 points.

Mason fell to 1-1 with the loss. The Patriots were led by Jacy Bolton who scored 15 points and added five rebounds.

Dara Mabrey got the Hokies going on the offensive end early, starting 3 of 4 from beyond the arc in the first half. Behind her and Sheppard, the Hokies knocked down nine triples in the game.

But the spark was Lydia Rivers, the grad transfer who registered her first double-double as a Hokie with 16 points and 15 rebounds. She was 6 of 9 from the field and converted all four of her opportunities from the free throw line. Perhaps her biggest impact however was on the glass, where she corralled 15, including six on the offensive end.

Mason threatened in the third quarter cutting the Hokies' advantage to single digits, but could get no closer than seven points.

Taja Cole scored in double figures with 11 points and dished out seven assists to go along with four rebounds. She played a game high 39 minutes.

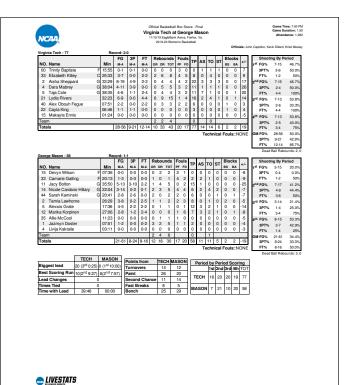
GAME NOTES

-Tech, who opened the season with a 58% shooting effort against Saint Francis on Tuesday shot 50% from the floor Sunday afternoon.

-Four different Hokies were in double figures; Sheppard (22), Rivers (16), Mabrey (11) and Cole (11).

-The Hokies had the advantage on the glass 43-30.

-Both teams had an assist to turnover ratio of 1.0 (Virginia Tech 14-14 and George Mason 11-11).



GAME THREE



CASSELL COLISEUM • BLACKSBURG, VA • NOV. 15, 2019 • ATTENDANCE: 1,422

The Virginia Tech women's program moved to 3-0 Friday evening with a 73-69 victory over in-state for Liberty.

Aisha Sheppard coming off a career best 22-point game last week at George Mason, continued her good form producing 20 points Friday to lead the team. The junior guard was 5 of 9 from the floor, but was clutch from the free throw line where she connected on 9 of 10 opportunities.

Tech's largest lead in the first half was just seven points as Liberty stayed within striking distance with timely buckets, especially from forward Keyene Green who scored 20 points before fouling out of the contest.

In the third quarter, a Cayla King 3-pointer capped an 8-0 Tech run to give the Hokies some breathing room in the form of an 11-point lead, and free throws from forward Trinity Baptiste extended the advantage to 14.

But Liberty wouldn't go away as the Flames strung together a 15-2 run to close the gap to just a single point at 3:28 in the fourth. From there, Sheppard and Dara Mabrey scored the Hokies' final 11 points to close the game and seal the victory.

Mabrey scored 19 in the game, including knocking down four 3-pointers and pulling down four rebounds. Taja Cole, the third member of the Hokies' starting backcourt added nine points, six assists and four boards.

Off the bench Lydia Rivers led the Hokies in rebounding with eight on the night.

Liberty fell to 1-3 with the result.

GAME NOTES

-The Hokies were 22 of 33 from the free throw line the most attempts of the young season. -Liberty was 15 of 18 from the charity stripe.

-The Flames outscored Tech in the paint 38-24

-Tech got out in the open floor scoring 15 fast break points to Liberty's four.

-The consecutive 20-points games for Sheppard was the first such two-game streak of her career.

| VC | AA | | | | | | | 1/16/ | 19 Ca | at V ssell C 0 Worr | olse | m, B | lacks | | | | ott | icials | : Dee H | antner, | | Game Du Attend | ance: 1,4 |
|---|--|--|-----------------------------|--|--|--|--|---|--|--|--|-----------------------|------------------------------------|--|--|---|--|---|-------------------------------|----------------------|---|---|--|
| ibert | y - 69 | | | Rec | ord: 1- | | | | | | | | | | | | | | | | | | |
| | | | | | FG | 3P | FT | | bou | | Fo | | ΤР | AS | то | ST | | cks | +/- | | | ng By Pe | |
| | Name | | | Min | M-A | M-A | M-A | | DR | | PF | | | - | | ••• | BS | BA | | 1 st | FG% | 6-16 | 37.5% |
| 21 | Keyen Green | | | 22:00 | 9-13 | 0-0 | 2-2 | 4 | 3 | 7 | 5 | 3 | 20 | 1 | 1 | 0 | 3 | 1 | 14 | | 3PT% | 1-4 | 25.0% |
| 34 | Bridgette Retts | | | 25:37 | 1-8 | 0-2 | 0-0 | 1 | 5 | 6 | 5 | 0 | 2 | 4 | 2 | 0 | 0 | 1 | -10 | | FT% | 2-2 | 100% |
| 2 | Ria Gulley | | | 27:05 | 2-4 | 0-0 | 0-0 | 1 | 2 | 3 | 1 | 0 | 4 | 3 | 3 | 1 | 0 | 0 | -6 | 2 nd | FG% | 7-16 | 43.8% |
| 12 | Ashtyn Baker | | | 35:45 | 4-8 | 0-2 | 1-2 | 1 | 0 | 1 | 4 | 4 | 9 | 2 | 2 | 1 | 0 | 0 | 3 | | 3PT% | 2-7 | 28.6% |
| 23 | Emily Lytle | | | 32:38 | 4-13 | 2-6 | 9-10 | 0 | 2 | 2 | 2 | 7 | 19 | 2 | 2 | 2 | 0 | 0 | -11 | | FT% | 1-2 | 50% |
| 20 | Mya McMillian | | | 22:27 | 2-3 | 0-0 | 1-2 | 3 | 7 | 10 | 5 | 5 | 5 | 0 | 1 | 1 | 1 | 0 | 1 | 3rd | FG% | 4-13 | 30.8% |
| 1 | Kennedi Williar | ms | | 13:37 | 2-4 | 1-1 | 2-2 | 0 | 1 | 1 | 3 | 1 | 7 | 0 | 1 | 0 | 0 | 0 | -13 | | 3PT% | 0-3 | 0.0% |
| | Asia Todd | | | 09:43 | 0-3 | 0-1 | 0-0 | 0 | 0 | 0 | 0 | 1 | 0 | 0 | 1 | 0 | 0 | 2 | -4 | | FT% | 4-6 | 66.7% |
| 4 | Nenna Lindstre | om | | 11:07 | 1-6 | 1-4 | 0-0 | 0 | 1 | 1 | 0 | 0 | 3 | 1 | 1 | 0 | 0 | 2 | 6 | 4 th | FG% | 8-17 | 47.1% |
| 15 | Audrey Clark | | 1 | 00:01 | 0-0 | 0-0 | 0-0 | 0 | 0 | 0 | 1 | 0 | 0 | 0 | 0 | 0 | 0 | 0 | 0 | | 3PT% | 1-2 | 50.0% |
| Fear | n | | | | | | | 4 | 1 | 5 | | | 0 | | 2 | | | | | | FT% | 8-8 | 100% |
| Fota | ls | | | | 25-62 | 4-16 | 15-18 | 14 | 22 | 36 | 26 | 21 | 69 | 13 | 16 | 5 | 4 | 6 | -4 | GM | FG% | 25-62 | 40.3% |
| | | | | | | | | | | | | | | Te | chn | ical | Fou | Is::N | ONE | | 3PT% | 4-16 | 25.0% |
| | | | | | | | | | | | | | | | | | | | | | FT% | 15-18 | 83.3% |
| | | | | | | | | | | | | | | | | | | | | | Dead B | Ball Rebo | unds: 5, |
| irgir | nia Tech - 73 | | _ | Ree | cord: 3- | | | | | | | | | | | _ | | | | _ | | | |
| | | | | | FG | 3P M-A | FT M-A | | DR | unds | | | TP | AS | то | ST | BIC | ocks | +/- | | | ng By Pe | |
| | Name | | _ | Min 30:12 | | M-A 0-3 | | | | | | | | | | | | BA | - | 150 | FG% | 7-13 | 53.8% |
| 0 33 | Trinity Baptiste | | | | 0-6 | | 4-6 | 0 | 4 | 4 | 3 | 5 | 4 | 1 | 1 | 1 | 0 | 0 | 0 | | 3PT% FT% | 1-5 2-2 | 20.0% |
| | Elizabeth Kitle | | | 21:36 19:53 | 4-8 | 0-0 | 2-3 9-10 | 4 | 2 | 4 | 3 | 2 | 10 20 | 1 | 4 | 0 | 1 | 2 | -5 | | | | 100% |
| | | | | | 5-9 | 1-4 | | | | | | | | | | | | | 0 | | EG% | 6-11 | 54.5% |
| 2 | Aisha Sheppar | | | | | | 5.0 | | | | | | | | | | | | 10 | ~ | | | |
| 2 4 | Dara Mabrey | | G | 37:00 | 5-11 | 4-9 | 5-6 | 0 | 4 | 4 | 2 | 4 | 19 | 1 | 3 | 2 | 1 | 0 | 12 | ĩ | 3PT% | 3-6 | |
| 2 4 5 | Dara Mabrey Taja Cole | | G | 37:00 40:00 | 5-11 4-5 | 4-9 0-0 | 1-3 | 0 0 | 4 | 4 | 2 2 | 4 | 19 9 | 1 6 | 3 1 | 2 0 | 1 0 | 0 | 4 | - | 3PT% FT% | 4-5 | 80% |
| 2 4 5 21 | Dara Mabrey Taja Cole Lydia Rivers | | G | 37:00 40:00 29:26 | 5-11 4-5 1-6 | 4-9 0-0 0-1 | 1-3 1-5 | 0 0 4 | 4 4 4 | 4 4 8 | 2 2 4 | 4 4 4 | 19 9 3 | 1 6 1 | 3 1 2 | 2 0 0 | 1 0 3 | 0 | 4 6 | - 3 rd | 3PT% FT% FG% | 4-5 5-13 | 80% 38.5% |
| 2 4 5 21 40 | Dara Mabrey Taja Cole Lydia Rivers Alex Obouh Fe | | G | 37:00 40:00 29:26 02:13 | 5-11 4-5 1-6 1-1 | 4-9 0-0 0-1 0-0 | 1-3 1-5 0-0 | 0 0 4 0 | 4 4 4 0 | 4 4 8 0 | 2 2 4 3 | 4 4 4 0 | 19 9 3 2 | 1 6 1 0 | 3 1 2 1 | 2 0 0 | 1 0 3 0 | 0 1 1 0 | 4 6 4 | - 3rd | 3PT% FT% FG% 3PT% | 4-5 5-13 2-5 | 80% 38.5% 40.0% |
| 2 4 5 21 40 22 | Dara Mabrey Taja Cole Lydia Rivers Alex Obouh Fe Cayla King | | G | 37:00 40:00 29:26 | 5-11 4-5 1-6 | 4-9 0-0 0-1 | 1-3 1-5 | 0 0 4 0 0 | 4 4 4 0 | 4 4 8 0 1 | 2 2 4 | 4 4 4 | 19 9 3 2 6 | 1 6 1 | 3 1 2 1 | 2 0 0 | 1 0 3 | 0 | 4 6 | Ē | 3PT% FT% FG% 3PT% FT% | 4-5 5-13 | 80% 38.5% |
| 2 4 5 21 40 22 Tear | Dara Mabrey Taja Cole Lydia Rivers Alex Obouh Fe Cayla King n | | G | 37:00 40:00 29:26 02:13 | 5-11 4-5 1-6 1-1 2-3 | 4-9 0-0 0-1 0-0 2-3 | 1-3 1-5 0-0 0-0 | 0 4 0 0 | 4 4 4 0 1 | 4 4 8 0 1 2 | 2 4 3 0 | 4 4 4 0 1 | 19 9 3 2 6 0 | 1 6 1 0 1 | 3 1 2 1 1 0 | 2 0 0 2 | 1 0 3 0 1 | 0 1 1 0 0 | 4 6 4 -1 | Ē | 3PT% FT% FG% 3PT% | 4-5 5-13 2-5 | 80% 38.5% 40.0% |
| 2 4 5 21 40 22 Tear | Dara Mabrey Taja Cole Lydia Rivers Alex Obouh Fe Cayla King n | | G | 37:00 40:00 29:26 02:13 | 5-11 4-5 1-6 1-1 | 4-9 0-0 0-1 0-0 | 1-3 1-5 0-0 | 0 0 4 0 0 | 4 4 4 0 | 4 4 8 0 1 | 2 4 3 0 | 4 4 4 0 | 19 9 3 2 6 0 | 1 6 1 0 | 3 1 2 1 | 2 0 0 | 1 0 3 0 | 0 1 1 0 | 4 6 4 | Ē | 3PT% FT% FG% 3PT% FT% | 4-5 5-13 2-5 8-13 | 80% 38.5% 40.0% 61.5% 33.3% |
| 2 4 5 21 40 22 Tear | Dara Mabrey Taja Cole Lydia Rivers Alex Obouh Fe Cayla King n | | G | 37:00 40:00 29:26 02:13 | 5-11 4-5 1-6 1-1 2-3 | 4-9 0-0 0-1 0-0 2-3 | 1-3 1-5 0-0 0-0 | 0 4 0 0 | 4 4 4 0 1 | 4 4 8 0 1 2 | 2 4 3 0 | 4 4 4 0 1 | 19 9 3 2 6 0 | 1 6 1 0 1 1 | 3 1 2 1 1 0 15 | 2 0 0 2 6 | 1 0 3 0 1 | 0 1 1 0 0 | 4 6 4 -1 | Ē | 3PT% FT% FG% 3PT% FT% FG% | 4-5 5-13 2-5 8-13 4-12 | 80% 38.5% 40.0% 61.5% 33.3% |
| 2 4 5 21 40 22 Tear | Dara Mabrey Taja Cole Lydia Rivers Alex Obouh Fe Cayla King n | | G | 37:00 40:00 29:26 02:13 | 5-11 4-5 1-6 1-1 2-3 | 4-9 0-0 0-1 0-0 2-3 | 1-3 1-5 0-0 0-0 | 0 4 0 0 | 4 4 4 0 1 | 4 4 8 0 1 2 | 2 4 3 0 | 4 4 4 0 1 | 19 9 3 2 6 0 | 1 6 1 0 1 1 | 3 1 2 1 1 0 15 | 2 0 0 2 6 | 1 0 3 0 1 | 0 1 1 0 0 | 4 6 4 -1 | 4 th | 3PT% FT% FG% 3PT% FT% FG% 3PT% | 4-5 5-13 2-5 8-13 4-12 1-4 | 80% 38.5% 40.0% 61.5% 33.3% 25.0% 61.5% |
| 2 4 5 21 40 22 Tear | Dara Mabrey Taja Cole Lydia Rivers Alex Obouh Fe Cayla King n | | G | 37:00 40:00 29:26 02:13 | 5-11 4-5 1-6 1-1 2-3 | 4-9 0-0 0-1 0-0 2-3 | 1-3 1-5 0-0 0-0 | 0 4 0 0 | 4 4 4 0 1 | 4 4 8 0 1 2 | 2 4 3 0 | 4 4 4 0 1 | 19 9 3 2 6 0 | 1 6 1 0 1 1 | 3 1 2 1 1 0 15 | 2 0 0 2 6 | 1 0 3 0 1 | 0 1 1 0 0 | 4 6 4 -1 | 4 th | 3PT% FT% FG% 3PT% FG% 3PT% FT% | 4-5 5-13 2-5 8-13 4-12 1-4 8-13 | 80% 38.5% 40.0% 61.5% 33.3% 25.0% 61.5% 44.9% |
| 2 4 5 21 40 22 Tear | Dara Mabrey Taja Cole Lydia Rivers Alex Obouh Fe Cayla King n | | G | 37:00 40:00 29:26 02:13 | 5-11 4-5 1-6 1-1 2-3 | 4-9 0-0 0-1 0-0 2-3 | 1-3 1-5 0-0 0-0 | 0 4 0 0 | 4 4 4 0 1 | 4 4 8 0 1 2 | 2 4 3 0 | 4 4 4 0 1 | 19 9 3 2 6 0 | 1 6 1 0 1 1 | 3 1 2 1 1 0 15 | 2 0 0 2 6 | 1 0 3 0 1 | 0 1 1 0 0 | 4 6 4 -1 | 4 th | 3PT% FT% FG% 3PT% FT% FG% 3PT% FT% FG% | 4-5 5-13 2-5 8-13 4-12 1-4 8-13 22-49 | 80% 38.5% 40.0% 61.5% 33.3% 25.0% 61.5% 44.9% |
| 2 4 5 21 40 22 Tear | Dara Mabrey Taja Cole Lydia Rivers Alex Obouh Fe Cayla King n | egue | G | 37:00 40:00 29:26 02:13 19:40 | 5-11 4-5 1-6 1-1 2-3 22-49 | 4-9 0-0 0-1 0-0 2-3 | 1-3 1-5 0-0 0-0 | 0 4 0 0 | 4 4 4 0 1 | 4 4 8 0 1 2 | 2 4 3 0 | 4 4 4 0 1 | 19 9 3 2 6 0 | 1 6 1 0 1 1 | 3 1 2 1 1 0 15 | 2 0 0 2 6 | 1 0 3 0 1 | 0 1 1 0 0 | 4 6 4 -1 | 4 th | 3PT% FG% 3PT% FG% 3PT% FG% 3PT% FG% 3PT% FT% | 4-5 5-13 2-5 8-13 4-12 1-4 8-13 22-49 7-20 | 80% 38.5% 40.0% 61.5% 33.3% 25.0% 61.5% 44.9% 35.0% 66.7% |
| 2 4 5 21 40 22 Tear | Dara Mabrey Taja Cole Lydia Rivers Alex Obouh Fe Cayla King n | | G | 37:00 40:00 29:26 02:13 | 5-11 4-5 1-6 1-1 2-3 22-49 | 4-9 0-0 0-1 2-3 7-20 | 1-3 1-5 0-0 0-0 | 0 4 0 1 11 | 4 4 4 0 1 1 20 | 4 4 8 0 1 2 31 | 2 4 3 0 21 | 4 4 4 0 1 | 19 9 3 2 6 0 73 | 1 6 1 0 1 1 11 T | 3 1 2 1 1 0 15 | 2 0 2 6 iical | 1 3 0 1 Fou | 0 1 1 0 0 4 | 4 6 4 -1 4 ONE | 4 th | 3PT% FG% 3PT% FG% 3PT% FG% 3PT% FG% 3PT% FT% | 4-5 5-13 2-5 8-13 4-12 1-4 8-13 22-49 7-20 22-33 | 80% 38.5% 40.0% 61.5% 33.3% 25.0% 61.5% 44.9% 35.0% 66.7% |
| 2 4 5 21 40 22 Tear Tota | Dara Mabrey Taja Cole Lydia Rivers Alex Obouh Fa Cayla King n Is | egue | G | 37:00 40:00 29:26 02:13 19:40 | 5-11 4-5 1-6 1-1 2-3 22-49 | 4-9 0-0 0-1 0-0 2-3 | 1-3 1-5 0-0 0-0 22-33 | 0 4 0 1 11 | 4 4 4 0 1 1 20 | 4 4 8 0 1 2 31 | 2 4 3 0 21 | 4 4 4 0 1 | 19 9 3 2 6 0 73 | 1 6 1 1 11 11 Te | 3 1 2 1 1 0 15 echn | 2 0 2 6 iical | 1 0 3 0 1 Fou | 0 1 1 0 0 4 s::N | 4 4 -1 4 ONE | 4 th | 3PT% FG% 3PT% FG% 3PT% FG% 3PT% FG% 3PT% FT% | 4-5 5-13 2-5 8-13 4-12 1-4 8-13 22-49 7-20 22-33 | 80% 38.5% 40.0% 61.5% 33.3% 25.0% 61.5% 44.9% 35.0% 66.7% |
| 2 4 5 21 40 22 Tear Tota | Dara Mabrey Taja Cole Lydia Rivers Alex Obouh Fe Cayla King n Is | egue | G : G : 14 | 37:00 40:00 29:26 02:13 19:40 | 5-11 4-5 1-6 1-1 2-3 22-49 | 4-9 0-0 0-1 0-0 2-3 7-20 | 1-3 1-5 0-0 0-0 22-33 | 0 4 0 1 11 | 4 4 4 0 1 1 20 | 4 4 8 0 1 2 31 | 2 4 3 0 21 | 4 4 4 0 1 | 19 9 3 2 6 0 73 | 1 6 1 0 1 1 11 Te | 3 1 2 1 1 1 5 echn | 2 0 2 iical | 1 0 3 0 1 Fou | 0 1 1 0 0 4 4 s::N | 4 6 4 -1 0NE | 4 th | 3PT% FG% 3PT% FG% 3PT% FG% 3PT% FG% 3PT% FT% | 4-5 5-13 2-5 8-13 4-12 1-4 8-13 22-49 7-20 22-33 | 38.5% 40.0% 61.5% 33.3% 25.0% 61.5% 44.9% 35.0% 66.7% |
| 2 4 5 21 40 22 Tear Tota Bigg Best | Dara Mabrey Taja Cole Lydia Rivers Alex Obouh Fe Cayla King n Is | egue Flames 5 (1 st 8:33) | G : G : 1 14 8(| 37:00 40:00 29:26 02:13 19:40 Hokie: (3 rd 0: | 5-11 4-5 1-6 1-1 2-3 22-49 22-49 | 4-9 0-0 0-1 0-0 2-3 7-20 7-20 | 1-3 1-5 0-0 0-0 22-33 | 0 0 4 0 0 1 1 1 1 1 1 1 1 1 1 1 1 1 1 1 | 4 4 4 0 1 1 20 Flam 17 | 4 4 8 0 1 2 31 | 2 4 3 0 21 | 4 4 4 0 1 | 19 9 3 2 6 0 73 | 1 6 1 0 1 1 11 Te | 3 1 2 1 1 1 5 echn | 2 0 2 6 iical | 1 0 3 0 1 Fou | 0 1 1 0 0 4 4 s::N | 4 4 -1 4 ONE | 4 th | 3PT% FG% 3PT% FG% 3PT% FG% 3PT% FG% 3PT% FT% | 4-5 5-13 2-5 8-13 4-12 1-4 8-13 22-49 7-20 22-33 | 80% 38.5% 40.0% 61.5% 33.3% 25.0% 61.5% 44.9% 35.0% 66.7% |
| 2 4 5 21 40 22 Tear Tota Bigg Best | Dara Mabrey Taja Cole Lydia Rivers Alex Obouh Fe Cayla King n Is est lead Scoring Run | Flames 5 (1 st 8:33) 10(4 th 4:33) | G : G : 1 14 8(| 37:00 40:00 29:26 02:13 19:40 Hokie: (3 rd 0: | 5-11 4-5 1-6 1-1 2-3 22-49 5 17) 17) 1 5) 5 | 4-9 0-0 0-1 0-0 2-3 7-20 7-20 | 1-3 1-5 0-0 0-0 22-33 from vers | 0 0 4 0 0 1 1 1 1 1 1 1 1 1 1 1 1 1 1 1 | 4 4 4 1 1 20 Flam 17 38 | 4 4 8 0 1 2 31 31 | 2 2 4 3 0 21 21 21 | 4 4 4 0 1 | 19 9 2 6 0 73 73 | 1 6 1 0 1 1 11 11 Te | 3 1 2 1 1 1 5 chn 1 5 1 5 | 2 0 2 6 iical Perid 2nd 17 | 1 0 3 0 1 Foul 3rd 12 | 0 1 1 0 0 4 is::N | 4 6 4 -1 0NE | 4 th | 3PT% FG% 3PT% FG% 3PT% FG% 3PT% FG% 3PT% FT% | 4-5 5-13 2-5 8-13 4-12 1-4 8-13 22-49 7-20 22-33 | 80% 38.5% 40.0% 61.5% 33.3% 25.0% 61.5% 44.9% 35.0% 66.7% |
| 2 4 5 21 40 22 Tear Tota Bigg Best Lead | Dara Mabrey Taja Cole Lydia Rivers Alex Obouh Fe Cayla King n Is est lead Scoring Run I Changes | Flames 5 (1 st 8:33) 10(4 th 4:33) | G : 1 G : 1 14 8(1 | 37:00 40:00 29:26 02:13 19:40 Hokie: (3 rd 0: | 5-11 4-5 1-6 1-1 2-3 22-49 22-49 5 17) 17) 17 5) 5 | 4-9 0-0 2-3 7-20 7-20 Points Turno Paint Secon | 1-3 1-5 0-0 0-0 22-33 from vers d Char reaks | 0 0 4 0 0 1 1 1 1 1 1 1 1 1 1 1 1 1 1 1 | 4 4 4 0 1 1 20 Flam 17 38 12 | 4 4 8 0 1 2 31 7 3 3 2 | 2 2 4 3 0 21 21 21 21 21 24 7 | 4 4 4 0 1 | 19 9 2 6 0 73 73 | 1 6 1 0 1 1 11 11 Te | 3 1 2 1 1 1 5 chn 1 5 1 5 | 2 0 2 6 iical Perid 2nd 17 | 1 0 3 0 1 Foul 3rd 12 | 0 1 1 0 0 4 4 s::N | 4 6 4 -1 0NE | 4 th | 3PT% FG% 3PT% FG% 3PT% FG% 3PT% FG% 3PT% FT% | 4-5 5-13 2-5 8-13 4-12 1-4 8-13 22-49 7-20 22-33 | 80% 38.5% 40.0% 61.5% 33.3% 25.0% 61.5% 44.9% 35.0% 66.7% |





CASSELL COLISEUM • BLACKSBURG, VA • NOV. 19, 2019 • ATTENDANCE: 1,110

Balanced scoring from all positions and an unselfish effort with 22 assists helped the Virginia Tech women's basketball team to an 86-43 victory over Maryland Eastern Shore Tuesday night on Carilion Clinic Court at Cassell Coliseum.

The win moves Tech to 4-0, the fourth consecutive season that the Hokies have reached that mark. The Hawks move to 1-4 with the loss.

The Hokies used a 9-0 spurt in the first quarter to seize control of the game early and would extend the lead early in the second quarter where they scored the first nine points.

Maryland Eastern Shore was led by 13 points from Makayla Adams, but struggled to find a rhythm on the offensive end, shooting just 25% for the night. The Hawks also turned the ball over 16 times.

Trinity Baptiste broke out of what might be described as a slump with no field goals over the course of the last two games, scoring a season best 20 points and adding eight rebounds. She was 7 of 10 from the field and also capitalized on the free throw line making all six attempts.

Four other Tech players reached double figures, representing a balanced offensive effort where the Hokies shot 46% from the field.

Aisha Sheppard continued her excellent start to the season, scoring 18 points, on another efficient night, 7 of 10 from the field. Like Baptiste, she was 6 of 6 from the free throw line as well and grabbed seven rebounds a new career best.

Elizabeth Kitley flirted with a double-double, scoring 10 points and securing nine boards while Alex Obouh Fegue contributed 12 points off of the bench in 16 minutes and had seven rebounds of her own.

In the backcourt, Dara Mabrey added 10 points and five assists and point guard Taja Cole, the ACC leader in helpers got everyone involved, dishing out eight assists on the night.

GAME NOTES

-The Hokies advanced to 4-0 for the fourth consecutive season and 11th time overall. Five players recorded double digit scoring nights for the second time this season; (Baptiste 20, Sheppard 18, Obouh Fegue 12, Mabrey 10, Kitley 10).

-Off the bench, freshmen Cayla King added eight points and four rebounds and Makayla Ennis chipped in with four points and five boards.

-Tech owned the glass 52-27.

-The Hokies were 14 of 15 from the free throw line, their best percentage of the season.

| | | | | | | 2 | 019-2 | 0 Worr | nen's I | Bask | etball | | | | Of | licials | : Dee P | antner, Edw | ard Sk | dlasky, A | ngel Stanto |
|--|--|--|---|---|---|--|--|---|---|---|---|---|---|---|---|---|---|--|--|---|---|
| iberty - 69 | | Re | cord: 1- FG | 3 3P | FT | Pr | bou | inde | Fo | ule | | | | _ | Pla | cks | | Chu | otine | a By Pe | wind |
| NO. Name | | Min | M-A | M-A | M-A | | DR | | PF | FD | TP | AS | то | ST | BS | BA | +/- | 1 st FG | | 6-16 | 37.5% |
| 21 Keyen Green | F | | 9-13 | 0-0 | 2-2 | 4 | 3 | 7 | 5 | 3 | 20 | 1 | 1 | 0 | 3 | 1 | 14 | 3P1 | | 1-4 | 25.0% |
| 34 Bridgette Rett | | 25:37 | 1-8 | 0-2 | 0-0 | 1 | 5 | 6 | 5 | 0 | 2 | 4 | 2 | 0 | 0 | 1 | -10 | FT9 | - | 2-2 | 100% |
| 2 Ria Gulley | G | 27:05 | 2-4 | 0-0 | 0-0 | 1 | 2 | 3 | 1 | 0 | 4 | 3 | 3 | 1 | 0 | 0 | -6 | 2 nd FG | | 7-16 | 43.8% |
| 12 Ashtyn Baker | G | 35:45 | 4-8 | 0-2 | 1-2 | 1 | 0 | 1 | 4 | 4 | 9 | 2 | 2 | 1 | 0 | 0 | 3 | 3P1 | | 2-7 | 28.6% |
| 23 Emily Lytle 20 Mya McMilliar | G | 32:38 22:27 | 4-13 2-3 | 2-6 0-0 | 9-10 1-2 | 0 | 2 | 2 | 2 | 7 5 | 19 5 | 2 | 2 | 2 | 0 | 0 | -11 1 | FT? | | 1-2 | 50% |
| Mya McMillia Kennedi Willia | | 13:37 | 2-3 | 1-1 | 2-2 | 3 | 1 | 10 | 3 | 5 | 5 7 | 0 | 1 | 0 | 0 | 0 | -13 | 3rd FG | | 4-13 | 30.8% |
| 14 Asia Todd | 1115 | 09:43 | 0-3 | 0-1 | 0-0 | 0 | 0 | 0 | 0 | 1 | 0 | 0 | 1 | 0 | 0 | 2 | -13 | 3PT FTS | | 0-3 | 0.0% |
| 4 Nenna Lindstr | om | 11:07 | 1-6 | 1-4 | 0-0 | 0 | 1 | 1 | 0 | 0 | 3 | 1 | 1 | 0 | 0 | 2 | 6 | | | 4-6 | 66.7% |
| 15 Audrey Clark | om | 00:01 | 0-0 | 0-0 | 0-0 | 0 | 0 | 0 | 1 | 0 | 0 | 0 | 0 | 0 | 0 | 0 | 0 | 4 th FG ⁴ 3P1 | | 8-17 | 47.1% 50.0% |
| Team | | | | | | 4 | 1 | 5 | , i | | 0 | - | 2 | | | | | 3P1 FTS | | 1-2 | 100% |
| Totals | | | 25-62 | 4-16 | 15-18 | 14 | 22 | 36 | 26 | 21 | 69 | 13 | 16 | 5 | 4 | 6 | -4 | GM FG | - | 25-62 | 40.3% |
| | | | | | | | | | | | | | | | | | ONE | 3P1 | | 4-16 | 25.0% |
| | | | | | | | | | | | | 16 | scriiri | Cal | FOU | 1514 | ONE | FTS | | 15-18 | 83.3% |
| | | | | | | | | | | | | | | | | | | | | | ounds: 5. 0 |
| | | | | | | | | | | | | | | | | | | D | ad Ba | | |
| 'irginia Tech - 73 | | Re | cord: 3- | | | | | | | | | | | | | | | | | | |
| - | | | FG | 3P | FT | | | unds | | uls | тр | AS | то | ST | | ocks | +/- | Sho | oting | g By Pe | |
| NO. Name | | Min | FG M-A | 3P M-A | M-A | OR | DR | тот | PF | FD | ΤР | AS | | | BS | BA | +/- | Sho 1 st FG | ioting 6 | g By Pe 7-13 | 53.8% |
| NO. Name 0 Trinity Baptist | | Min 30:12 | FG M-A 0-6 | 3P M-A 0-3 | M-A 4-6 | OR 0 | DR 4 | тот 4 | PF 3 | FD 5 | 4 | 1 | 1 | 1 | BS 0 | ва 0 | 0 | Sho 1 st FG ^o 3P1 | ioting 6 % | g By Pe 7-13 1-5 | 53.8% 20.0% |
| NO. Name 0 Trinity Baptist 33 Elizabeth Kitle | y C | Min 30:12 21:36 | FG M-A 0-6 4-8 | 3P M-A 0-3 0-0 | M-A 4-6 2-3 | 0R 0 4 | DR 4 0 | тот 4 4 | РF 3 3 | FD 5 2 | 4 10 | 1 | 1 4 | 1 | вs 0 1 | ва 0 2 | 0 -5 | Sho 1 st FG 3P1 FT? | ioting 6 % | g By Pe 7-13 1-5 2-2 | 53.8% 20.0% 100% |
| NO. Name 0 Trinity Baptist 33 Elizabeth Kitle 2 Aisha Sheppa | ry C rd G | Min 30:12 21:36 19:53 | FG M-A 0-6 4-8 5-9 | 3P M-A 0-3 0-0 1-4 | M-A 4-6 2-3 9-10 | 0R 0 4 2 | DR 4 0 2 | тот 4 4 4 | PF 3 3 4 | FD 5 2 6 | 4 10 20 | 1 1 0 | 1 4 2 | 1 0 1 | BS 0 1 0 | BA 0 2 0 | 0 -5 0 | Sho 1 st FG ^o 3P1 FT ^o 2 nd FG ^o | ioting 6 % 6 | g By Pe 7-13 1-5 2-2 6-11 | 53.8% 20.0% 100% 54.5% |
| NO. Name 0 Trinity Baptist 33 Elizabeth Kitle 2 Aisha Sheppa 4 Dara Mabrey | rd G G | Min 30:12 21:36 19:53 37:00 | FG M-A 0-6 4-8 5-9 5-11 | 3P M-A 0-3 0-0 1-4 4-9 | M-A 4-6 2-3 9-10 5-6 | 0R 0 4 2 0 | DR 4 0 2 4 | тот 4 4 4 4 | PF 3 3 4 2 | FD 5 2 6 4 | 4 10 20 19 | 1 1 0 1 | 1 4 2 3 | 1 0 1 2 | BS 0 1 0 1 | BA 0 2 0 0 | 0 -5 0 12 | Sho 1 st FG ^o 3P1 FT ^o 2 nd FG ^o 3P1 | ioting 6 % 6 % | g By Pe 7-13 1-5 2-2 6-11 3-6 | 53.8% 20.0% 100% 54.5% 50.0% |
| NO. Name 0 Trinity Baptist 33 Elizabeth Kitle 2 Aisha Sheppa 4 Dara Mabrey 5 Taja Cole | ry C rd G | Min 30:12 21:36 19:53 37:00 40:00 | FG M-A 0-6 4-8 5-9 5-11 4-5 | 3P M-A 0-3 0-0 1-4 4-9 0-0 | M-A 4-6 2-3 9-10 5-6 1-3 | 0R 0 4 2 0 0 | DR 4 0 2 4 4 | TOT 4 4 4 4 4 4 4 | PF 3 3 4 2 2 | FD 5 2 6 4 4 | 4 10 20 19 9 | 1 1 0 1 6 | 1 4 2 3 1 | 1 0 1 2 0 | BS 0 1 0 1 0 | BA 0 2 0 0 1 | 0 -5 0 12 4 | Sho 1 st FG ⁴ 3P1 FT ⁹ 2 nd FG ⁴ 3P1 FT ⁹ | ioting 6 % 6 % % | g By Pe 7-13 1-5 2-2 6-11 3-6 4-5 | 53.8% 20.0% 100% 54.5% 50.0% 80% |
| NO. Name 0 Trinity Baptist 33 Elizabeth Kitle 2 Aisha Sheppa 4 Dara Mabrey 5 Taja Cole 21 Lydia Rivers | iy C ird G G G | Min 30:12 21:36 19:53 37:00 40:00 29:26 | FG M-A 0-6 4-8 5-9 5-11 4-5 1-6 | 3P M-A 0-3 0-0 1-4 4-9 0-0 0-1 | M-A 4-6 2-3 9-10 5-6 1-3 1-5 | 0R 0 4 2 0 0 4 | DR 4 0 2 4 4 4 4 | тот 4 4 4 4 4 4 8 | PF 3 3 4 2 2 4 | FD 5 2 6 4 4 4 4 | 4 10 20 19 9 3 | 1 1 0 1 6 1 | 1 4 2 3 1 2 | 1 0 1 2 0 0 | BS 0 1 0 1 0 3 | BA 0 2 0 0 1 | 0 -5 0 12 4 6 | Sho 1 st FG ^o 3P1 FT ^o 2 nd FG ^o 3 rd FG ^o | oting 6 % 6 % % | g By Pe 7-13 1-5 2-2 6-11 3-6 4-5 5-13 | 53.8% 20.0% 100% 54.5% 50.0% 80% 38.5% |
| NO. Name 0 Trinity Baptist 33 Elizabeth Kitle 2 Aisha Sheppa 4 Dara Mabrey 5 Taja Cole 21 Lydia Rivers 40 Alex Obouh F | iy C ird G G G | Min 30:12 21:36 19:53 37:00 40:00 29:26 02:13 | FG M-A 0-6 4-8 5-9 5-11 4-5 1-6 1-1 | 3P M-A 0-3 0-0 1-4 4-9 0-0 0-1 0-1 0-0 | M-A 4-6 2-3 9-10 5-6 1-3 1-5 0-0 | 0 4 2 0 0 4 0 4 0 | DR 4 0 2 4 4 4 4 0 | TOT 4 4 4 4 4 4 4 | PF 3 3 4 2 2 4 3 | FD 5 2 6 4 4 4 4 0 | 4 10 20 19 9 3 2 | 1 1 0 1 6 1 0 | 1 4 2 3 1 2 1 | 1 0 1 2 0 0 0 | BS 0 1 0 1 0 3 0 | BA 0 2 0 1 1 1 0 | 0 -5 0 12 4 6 4 | Sho 1 st FG ^o 3P1 FT ^o 2 nd FG ^o 3 rd FG ^o 3P1 | eoting 6 % 6 % % % | g By Pe 7-13 1-5 2-2 6-11 3-6 4-5 5-13 2-5 | 53.8% 20.0% 100% 54.5% 50.0% 80% 38.5% 40.0% |
| NO. Name 0 Trinity Baptist 33 Elizabeth Kitle 2 Aisha Sheppa 4 Dara Mabrey 5 Taja Cole 21 Lydia Rivers 40 Alex Obouh F 22 Cayla King | iy C ird G G G | Min 30:12 21:36 19:53 37:00 40:00 29:26 | FG M-A 0-6 4-8 5-9 5-11 4-5 1-6 | 3P M-A 0-3 0-0 1-4 4-9 0-0 0-1 | M-A 4-6 2-3 9-10 5-6 1-3 1-5 | 0R 0 4 2 0 0 4 | DR 4 0 2 4 4 4 4 | TOT 4 4 4 4 4 4 4 8 0 | PF 3 3 4 2 2 4 | FD 5 2 6 4 4 4 4 | 4 10 20 19 9 3 | 1 1 0 1 6 1 | 1 4 2 3 1 2 | 1 0 1 2 0 0 | BS 0 1 0 1 0 3 | BA 0 2 0 0 1 | 0 -5 0 12 4 6 | Sho 1 st FG ^o 3P1 FT ^o 2 nd FG ^o 3 rd FG ^o 3P1 FT ^o | ooting 6 % 6 % % % % % % | g By Pe 7-13 1-5 2-2 6-11 3-6 4-5 5-13 2-5 8-13 | 53.8% 20.0% 100% 54.5% 50.0% 80% 38.5% 40.0% 61.5% |
| NO. Name 0 Trinity Baptist 33 Elizabeth Kitle 2 Aisha Sheppa 4 Dara Mabrey 5 Taja Cole 21 Lydia Rivers 40 Alex Obouh F 22 Cayla King Team | iy C ird G G G | Min 30:12 21:36 19:53 37:00 40:00 29:26 02:13 | FG M-A 0-6 4-8 5-9 5-11 4-5 1-6 1-1 2-3 | 3P M-A 0-3 0-0 1-4 4-9 0-0 0-1 0-0 2-3 | M-A 4-6 2-3 9-10 5-6 1-3 1-5 0-0 0-0 0-0 | 0R 0 4 2 0 0 4 0 4 0 0 1 | DR 4 2 4 4 4 4 0 1 | TOT 4 4 4 4 4 4 4 8 0 1 2 | PF 3 4 2 2 4 3 0 | FD 5 2 6 4 4 4 0 1 | 4 10 20 19 9 3 2 6 0 | 1 1 0 1 6 1 0 1 | 1 4 2 3 1 2 1 1 1 0 | 1 0 1 2 0 0 2 | BS 0 1 0 1 0 3 0 1 | BA 0 2 0 1 1 0 0 0 | 0 -5 0 12 4 6 4 -1 | Sha 1 st FG 3P1 FT 2 nd FG 3P1 FT 3 rd FG 3P1 FT 4 th FG | noting 6 % 6 % % % % | g By Pe 7-13 1-5 2-2 6-11 3-6 4-5 5-13 2-5 8-13 4-12 | 53.8% 20.0% 100% 54.5% 50.0% 80% 38.5% 40.0% 61.5% 33.3% |
| NO. Name 0 Trinity Baptist 33 Elizabeth Kitle 2 Aisha Sheppa 4 Dara Mabrey 5 Taja Cole 21 Lydia Rivers 40 Alex Obouh F 22 Cayla King | iy C ird G G G | Min 30:12 21:36 19:53 37:00 40:00 29:26 02:13 | FG M-A 0-6 4-8 5-9 5-11 4-5 1-6 1-1 | 3P M-A 0-3 0-0 1-4 4-9 0-0 0-1 0-1 0-0 | M-A 4-6 2-3 9-10 5-6 1-3 1-5 0-0 | 0R 0 4 2 0 0 4 0 4 0 0 0 | DR 4 2 4 4 4 0 1 1 | TOT 4 4 4 4 4 4 8 0 1 | PF 3 3 4 2 2 4 3 | FD 5 2 6 4 4 4 0 1 | 4 10 20 19 9 3 2 6 0 | 1 1 0 1 6 1 0 1 1 | 1 4 2 3 1 2 1 1 0 15 | 1 0 1 2 0 0 2 6 | BS 0 1 0 1 0 3 0 1 6 | BA 0 2 0 1 1 0 0 4 | 0 -5 0 12 4 6 4 -1 | Sho 1 st FG ³ 3P1 FT ⁹ 2 nd FG ⁹ 3 rd FG ⁹ 3 rd FG ⁹ 4 th FG ⁹ 3P1 | ioting 6 76 6 76 6 76 6 76 6 | g By Pe 7-13 1-5 2-2 6-11 3-6 4-5 5-13 2-5 8-13 4-12 1-4 | 53.8% 20.0% 100% 54.5% 50.0% 80% 38.5% 40.0% 61.5% 33.3% 25.0% |
| NO. Name 0 Trinity Baptist 33 Elizabeth Kitle 2 Aisha Sheppa 4 Dara Mabrey 5 Taja Cole 21 Lydia Rivers 40 Alex Obouh F 22 Cayla King Team | iy C ird G G G | Min 30:12 21:36 19:53 37:00 40:00 29:26 02:13 | FG M-A 0-6 4-8 5-9 5-11 4-5 1-6 1-1 2-3 | 3P M-A 0-3 0-0 1-4 4-9 0-0 0-1 0-0 2-3 | M-A 4-6 2-3 9-10 5-6 1-3 1-5 0-0 0-0 0-0 | 0R 0 4 2 0 0 4 0 4 0 0 1 | DR 4 2 4 4 4 4 0 1 | TOT 4 4 4 4 4 4 4 8 0 1 2 | PF 3 4 2 2 4 3 0 | FD 5 2 6 4 4 4 0 1 | 4 10 20 19 9 3 2 6 0 | 1 1 0 1 6 1 0 1 1 | 1 4 2 3 1 2 1 1 0 15 | 1 0 1 2 0 0 2 6 | BS 0 1 0 1 0 3 0 1 6 | BA 0 2 0 1 1 0 0 4 | 0 -5 0 12 4 6 4 -1 | Sho 1 st FG ³ 3P1 FT ⁹ 2 nd FG ⁹ 3 rd FG ⁹ 3 rd FG ⁹ 4 th FG ⁹ 3P1 FT ⁹ | ioting 6 96 6 86 6 86 86 86 86 86 86 86 86 86 86 8 | g By Pe 7-13 1-5 2-2 6-11 3-6 4-5 5-13 2-5 8-13 4-12 | 53.8% 20.0% 100% 54.5% 50.0% 80% 38.5% 40.0% 61.5% 33.3% 25.0% 61.5% |
| NO. Name 0 Trinity Baptist 33 Elizabeth Kitle 2 Aisha Sheppa 4 Dara Mabrey 5 Taja Cole 21 Lydia Rivers 40 Alex Obouh F 22 Cayla King Team | iy C ird G G G | Min 30:12 21:36 19:53 37:00 40:00 29:26 02:13 | FG M-A 0-6 4-8 5-9 5-11 4-5 1-6 1-1 2-3 | 3P M-A 0-3 0-0 1-4 4-9 0-0 0-1 0-0 2-3 | M-A 4-6 2-3 9-10 5-6 1-3 1-5 0-0 0-0 0-0 | 0R 0 4 2 0 0 4 0 4 0 0 1 | DR 4 2 4 4 4 4 0 1 | TOT 4 4 4 4 4 4 4 8 0 1 2 | PF 3 4 2 2 4 3 0 | FD 5 2 6 4 4 4 0 1 | 4 10 20 19 9 3 2 6 0 | 1 1 0 1 6 1 0 1 1 1 | 1 4 2 3 1 2 1 1 0 15 | 1 0 1 2 0 0 2 6 | BS 0 1 0 1 0 3 0 1 6 | BA 0 2 0 1 1 0 0 4 | 0 -5 0 12 4 6 4 -1 | Sho 1 st FG ³ 3P1 FT ⁹ 2 nd FG ⁹ 3 rd FG ⁹ 3 rd FG ⁹ 4 th FG ⁹ 3P1 | ioting 6 96 6 % % % % % % % % % % % % % % % % | g By Pe 7-13 1-5 2-2 6-11 3-6 4-5 5-13 2-5 8-13 4-12 1-4 8-13 | 53.8% 20.0% 100% 54.5% 50.0% 80% 38.5% 40.0% 61.5% 33.3% 25.0% 61.5% 44.9% |
| NO. Name 0 Trinity Baptist 33 Elizabeth Kitle 2 Aisha Sheppa 4 Dara Mabrey 5 Taja Cole 21 Lydia Rivers 40 Alex Obouh F 22 Cayla King Team | iy C ird G G G | Min 30:12 21:36 19:53 37:00 40:00 29:26 02:13 | FG M-A 0-6 4-8 5-9 5-11 4-5 1-6 1-1 2-3 | 3P M-A 0-3 0-0 1-4 4-9 0-0 0-1 0-0 2-3 | M-A 4-6 2-3 9-10 5-6 1-3 1-5 0-0 0-0 0-0 | 0R 0 4 2 0 0 4 0 4 0 0 1 | DR 4 2 4 4 4 4 0 1 | TOT 4 4 4 4 4 4 4 8 0 1 2 | PF 3 4 2 2 4 3 0 | FD 5 2 6 4 4 4 0 1 | 4 10 20 19 9 3 2 6 0 | 1 1 0 1 6 1 0 1 1 1 | 1 4 2 3 1 2 1 1 0 15 | 1 0 1 2 0 0 2 6 | BS 0 1 0 1 0 3 0 1 6 | BA 0 2 0 1 1 0 0 4 | 0 -5 0 12 4 6 4 -1 | Sho 1 st FG ³ 3P1 FT ⁹ 2 nd FG ⁹ 3 rd FG ⁹ | noting 6 76 6 76 6 8 76 6 8 6 76 6 76 76 | g By Pe 7-13 1-5 2-2 6-11 3-6 4-5 5-13 2-5 8-13 4-12 1-4 8-13 22-49 | 53.8% 20.0% 100% 54.5% 50.0% 80% 38.5% 40.0% 61.5% 33.3% 25.0% 61.5% |
| NO. Name 0 Trinity Baptist 33 Elizabeth Kitle 2 Aisha Sheppa 4 Dara Mabrey 5 Taja Cole 21 Lydia Rivers 40 Alex Obouh F 22 Cayla King Team | iy C ird G G G | Min 30:12 21:36 19:53 37:00 40:00 29:26 02:13 | FG M-A 0-6 4-8 5-9 5-11 4-5 1-6 1-1 2-3 | 3P M-A 0-3 0-0 1-4 4-9 0-0 0-1 0-0 2-3 | M-A 4-6 2-3 9-10 5-6 1-3 1-5 0-0 0-0 0-0 | 0R 0 4 2 0 0 4 0 4 0 0 1 | DR 4 2 4 4 4 4 0 1 | TOT 4 4 4 4 4 4 4 8 0 1 2 | PF 3 4 2 2 4 3 0 | FD 5 2 6 4 4 4 0 1 | 4 10 20 19 9 3 2 6 0 | 1 1 0 1 6 1 0 1 1 1 | 1 4 2 3 1 2 1 1 0 15 | 1 0 1 2 0 0 2 6 | BS 0 1 0 1 0 3 0 1 6 | BA 0 2 0 1 1 0 0 4 | 0 -5 0 12 4 6 4 -1 | Sho 1st FG 3PT FT 2nd FG 3rd FG 3rd FG 3PT FT 4th FG 3PT FT 5 GM FG 3PT | 6 96 6 96 6 96 6 86 96 6 96 6 96 6 | g By Pe 7-13 1-5 2-2 6-11 3-6 4-5 5-13 2-5 8-13 4-12 1-4 8-13 22-49 7-20 22-33 | 53.8% 20.0% 100% 54.5% 50.0% 80% 38.5% 40.0% 61.5% 33.3% 61.5% 44.9% 35.0% |
| NO. Name 0 Trinity Baptist 33 Elizabeth Kitle 2 Aisha Sheppa 4 Dara Mabrey 5 Taja Cole 21 Lydia Rivers 40 Alex Obouh F 22 Cayla King Team | iy C ird G G G | Min 30:12 21:36 19:53 37:00 40:00 29:26 02:13 | FG M-A 0-6 4-8 5-9 5-11 4-5 1-6 1-1 2-3 22-49 | 3P M-A 0-3 0-0 1-4 4-9 0-0 0-1 0-0 2-3 7-20 | M-A 4-6 2-3 9-10 5-6 1-3 1-5 0-0 0-0 22-33 | 0R 0 4 2 0 4 0 4 0 0 1 11 | DR 4 0 2 4 4 4 4 4 0 1 1 1 20 | тот 4 4 4 4 4 4 4 4 4 8 0 1 1 2 31 | PF 3 3 4 2 2 4 3 0 2 1 | FD 5 2 6 4 4 4 4 0 1 | 4 10 20 19 9 3 2 6 0 73 | 1 1 0 1 6 1 0 1 1 1 1 1 1 1 1 7 6 | 1 4 2 3 1 2 1 1 2 1 1 1 0 15 | 1 0 1 2 0 0 0 2 6 6 | BS 0 1 0 1 0 3 0 1 6 Fou | BA 0 2 0 0 1 1 1 0 0 4 4 | 0 -5 0 12 4 6 4 -1 4 0NE | Sho 1st FG 3PT FT 2nd FG 3rd FG 3rd FG 3PT FT 4th FG 3PT FT 5 GM FG 3PT | 6 96 6 96 6 96 6 86 96 6 96 6 96 6 | g By Pe 7-13 1-5 2-2 6-11 3-6 4-5 5-13 2-5 8-13 4-12 1-4 8-13 22-49 7-20 22-33 | 53.8% 20.0% 100% 54.5% 50.0% 80% 38.5% 40.0% 61.5% 33.3% 61.5% 44.9% 35.0% 66.7% |
| NO. Name O Trinity Baptist 33 Elizabeth Kitle 2 Aisha Sheppa 4 Dara Mabrey 5 Taja Cole 21 Lydia Rivers 40 Alex Obouh F 22 Cayla King Team Totals | ry C rd G egue Flames | Min 30:12 21:36 19:53 37:00 40:00 29:26 02:13 19:40 | FG M-A 0-6 4-8 5-9 5-11 4-5 1-6 1-1 2-3 22-49 | 3P M·A 0·3 0·0 1·4 4·9 0·0 0·1 0·1 0·0 2·3 7-20 | M-A 4-6 2-3 9-10 5-6 1-3 1-5 0-0 0-0 22-33 | 0R 0 4 2 0 4 0 4 0 0 1 11 | DR 4 0 2 4 4 4 4 0 1 1 20 | TOT 4 4 4 4 4 4 4 4 4 4 4 8 0 1 2 31 hes H | PF 3 3 4 2 2 4 3 0 21 | FD 5 2 6 4 4 4 4 0 1 | 4 10 20 19 9 3 2 6 0 73 | 1 1 0 1 6 1 0 1 1 1 1 1 1 Te | 1 4 2 3 1 2 1 1 2 1 1 1 0 15 echn | 1 0 1 2 0 0 2 6 ical | 85 0 1 0 1 0 3 0 1 1 6 Fou | BA 0 2 0 0 1 1 0 0 4 1 s::N | 0 -5 0 12 4 6 4 -1 4 0NE | Sho 1st FG 3PT FT 2nd FG 3rd FG 3rd FG 3PT FT 4th FG 3PT FT 5 GM FG 3PT | 6 96 6 96 6 96 6 86 96 6 96 6 96 6 | g By Pe 7-13 1-5 2-2 6-11 3-6 4-5 5-13 2-5 8-13 4-12 1-4 8-13 22-49 7-20 22-33 | 53.8% 20.0% 100% 54.5% 50.0% 80% 38.5% 40.0% 61.5% 33.3% 61.5% 44.9% 35.0% 66.7% |
| O. Name O Trinity Baptist Zisha Sheppa Zisha Sheppa Dara Mabrey S Taja Cole Lyda Rivers A O Alex Obouh F 22 Cayla King Team Totals | rd G G egue Flames 5 (1 st 8:33) 1 | Min 30:12 21:36 19:53 37:00 40:00 29:26 02:13 19:40 Hokie 4 (3 rd 0 | FG MA 0-6 4-8 5-9 5-11 4-5 1-6 1-1 2-3 22-49 22-49 | 3P M·A 0·3 0·0 1·4 4·9 0·0 0·1 0·1 2·3 7-20 7-20 | M-A 4-6 2-3 9-10 5-6 1-3 1-5 0-0 0-0 22-33 | 0R 0 4 2 0 4 0 4 0 0 1 11 | DR 4 0 2 4 4 4 4 0 1 1 20 Flan | TOT 4 4 4 4 4 4 4 4 4 4 4 4 1 2 31 Tes H | PF 3 3 4 2 2 4 3 0 21 | FD 5 2 6 4 4 4 4 0 1 | 4 10 20 19 9 3 2 6 0 73 | 1 1 0 1 6 1 0 1 1 1 1 1 7 6 | 1 4 2 3 1 2 1 1 0 15 echn | 1 0 1 2 0 0 0 2 6 ical | BS 0 1 0 1 0 3 0 1 1 6 Fou | BA 0 2 0 0 1 1 0 0 4 1 5 ::N | 0 -5 0 12 4 6 4 -1 -1 4 0NE | Sho 1st FG 3PT FT 2nd FG 3rd FG 3rd FG 3PT FT 4th FG 3PT FT 5 GM FG 3PT | 6 96 6 96 6 96 6 86 96 6 96 6 96 6 | g By Pe 7-13 1-5 2-2 6-11 3-6 4-5 5-13 2-5 8-13 4-12 1-4 8-13 22-49 7-20 22-33 | 53.8% 20.0% 100% 54.5% 50.0% 80% 38.5% 40.0% 61.5% 33.3% 61.5% 44.9% 35.0% 66.7% |
| NO. Name O Trinity Baptist 33 Elizabeth Kills 2 Aisha Sheppa 2 Dara Mabrey 5 Taja Cole 21 Lydia Rivers 40 Alex Obouh F 22 Cayla King Team Totals Biggest lead Best Scoring Run | rd G G egue 5 (1 st 8:33) 1 10(4 th 4:33) 8 | Min 30:12 21:36 19:53 37:00 40:00 29:26 02:13 19:40 Hokie | FG MA 0-6 4-8 5-9 5-11 4-5 1-6 1-1 2-3 22-49 22-49 22-49 | 3P M-A 0-3 0-0 1-4 4-9 0-0 0-1 0-0 2-3 7-20 7-20 7-20 | M-A 4-6 2-3 9-10 5-6 1-3 1-5 0-0 0-0 22-33 from /ers | 0R 0 4 2 0 4 0 4 0 1 11 | DR 4 0 2 4 4 4 4 0 1 1 20 Flan 17 38 | TOT 4 4 4 4 4 4 4 4 4 4 4 4 4 | PF 3 3 4 2 2 4 3 0 21 21 1 0 kit 21 24 | FD 5 2 6 4 4 4 4 0 1 | 4 10 20 19 9 3 2 6 0 73 73 | 1 1 0 1 6 1 0 1 1 1 1 1 7 6 | 1 4 2 3 1 2 1 1 2 1 1 0 15 echn | 1 0 1 2 0 0 0 2 6 ical | BS 0 1 0 1 0 3 0 1 1 6 Fou | BA 0 2 0 0 1 1 0 0 4 1 5 ::N | 0 -5 0 12 4 6 4 -1 4 0NE | Sho 1st FG 3PT FT 2nd FG 3rd FG 3rd FG 3PT FT 4th FG 3PT FT 5 GM FG 3PT | 6 96 6 96 6 96 6 86 96 6 96 6 96 6 | g By Pe 7-13 1-5 2-2 6-11 3-6 4-5 5-13 2-5 8-13 4-12 1-4 8-13 22-49 7-20 22-33 | 53.8% 20.0% 100% 54.5% 50.0% 80% 38.5% 40.0% 61.5% 33.3% 61.5% 44.9% 35.0% 66.7% |
| No. Name Trinity Baptist Trinity Baptist Zisha Sheppa Zisha Sheppa Dara Mabrey Taja Cole Lydia Rivers A O Alex Obouh F Ze Cayla King Team Totals | ry C rd G G G G G G G G S (1 st 8:33) 1 10(4 th 4:33) 1 | Min 30:12 21:36 19:53 37:00 40:00 29:26 02:13 19:40 Hokie 4 (3 rd 0 | FG MA 0-6 4-8 5-9 5-11 4-5 1-6 1-1 2-3 22-49 8 (17) 7 7 8 (17) 7 7 8 8 (17) 7 7 8 8 (17) 7 8 8 8 8 7 9 9 8 8 8 7 9 9 8 8 8 8 9 9 9 9 | 3P M-A 0-3 0-0 1-4 4-9 0-0 0-1 0-0 2-3 7-20 7-20 7-20 | MA 4-6 2-3 9-10 5-6 1-3 1-5 0-0 0-0 22-33 from vers | 0R 0 4 2 0 4 0 4 0 1 11 | DR 4 0 2 4 4 4 4 4 4 4 1 1 20 Flan 17 38 12 | TOT 4 4 4 4 4 4 4 4 4 4 4 4 4 | PF 3 3 4 2 2 4 3 0 21 21 24 7 | FD 5 2 6 4 4 4 4 0 1 | 4 10 20 19 9 3 2 6 0 73 73 Pe | 1 1 0 1 6 1 0 1 1 1 1 7 e | 1 4 2 3 1 2 1 1 2 1 1 0 15 echn | 1 0 1 2 0 0 0 2 6 ical | 85 0 1 0 1 0 3 0 1 0 1 0 5 0 7 0 1 7 0 1 1 0 3 0 1 1 0 5 7 0 1 0 1 0 3 0 1 1 0 5 7 1 0 1 0 5 7 1 0 1 0 1 0 1 0 1 0 1 0 1 0 1 0 1 1 0 1 0 1 1 0 1 0 1 1 1 0 1 | BA 0 2 0 0 1 1 1 0 0 4 1 5 ::N | 0 -5 0 12 4 6 4 -1 -1 4 0 NE | Sho 1st FG 3PT FT 2nd FG 3rd FG 3rd FG 3PT FT 4th FG 3PT FT 5 GM FG 3PT | 6 96 6 96 6 96 6 86 96 6 96 6 96 6 | g By Pe 7-13 1-5 2-2 6-11 3-6 4-5 5-13 2-5 8-13 4-12 1-4 8-13 22-49 7-20 22-33 | 53.8% 20.0% 100% 54.5% 50.0% 80% 38.5% 40.0% 61.5% 33.3% 61.5% 44.9% 35.0% 66.7% |
| 33 Elizabeth Kitle 2 Aisha Sheppa 4 Dara Mabrey 5 Taja Cole 21 Lydia Rivers 40 Alex Obouh F 22 Cayla King Team | rd G G egue 5 (1 st 8:33) 1 10(4 th 4:33) 8 | Min 30:12 21:36 19:53 37:00 40:00 29:26 02:13 19:40 Hokie 4 (3 rd 0 | FG MA 0-6 4-8 5-91 4-5 5-11 1-6 1-1 2-3 22-49 22-49 5 5 1-7 1-7 5 5 5 1-7 5 5 5 5 1-7 5 5 5 1-7 5 5 5 5 5 5 5 5 5 5 5 5 5 5 5 5 5 5 5 | 3P M-A 0-3 0-0 1-4 4-9 0-0 0-1 0-0 2-3 7-20 7-20 7-20 | MA 4-6 2-3 9-10 5-6 1-3 1-5 0-0 0-0 22-33 from vers d Chan reaks | 0R 0 4 2 0 4 0 4 0 1 11 | DR 4 0 2 4 4 4 4 0 1 1 20 Flan 17 38 | TOT 4 4 4 4 4 4 4 4 4 4 4 4 4 | PF 3 3 4 2 2 4 3 0 21 21 1 0 kit 21 24 | FD 5 2 6 4 4 4 4 0 1 | 4 10 20 19 9 3 2 6 0 73 73 | 1 1 0 1 6 1 0 1 1 1 1 7 e | 1 4 2 3 1 2 1 1 2 1 1 0 15 echn | 1 0 1 2 0 0 0 2 6 ical | 85 0 1 0 1 0 3 0 1 0 1 0 5 0 7 0 1 7 0 1 1 0 3 0 1 1 0 5 7 0 1 0 1 0 3 0 1 1 0 5 7 1 0 1 0 5 7 1 0 1 0 1 0 1 0 1 0 1 0 1 0 1 0 1 1 0 1 0 1 1 0 1 0 1 1 1 0 1 | BA 0 2 0 0 1 1 0 0 4 1 5 ::N | 0 -5 0 12 4 6 4 -1 -1 4 0NE | Sho 1st FG 3PT FT 2nd FG 3rd FG 3rd FG 3PT FT 4th FG 3PT FT 5 GM FG 3PT | 6 96 6 96 6 96 6 86 96 6 96 6 96 6 | g By Pe 7-13 1-5 2-2 6-11 3-6 4-5 5-13 2-5 8-13 4-12 1-4 8-13 22-49 7-20 22-33 | 53.8% 20.0% 100% 54.5% 50.0% 80% 38.5% 40.0% 61.5% 33.3% 61.5% 44.9% 35.0% 66.7% |

VT WOMEN'S BASKETBALL NOTES

GAME FIVE



CASSELL COLISEUM • BLACKSBURG, VA • NOV. 24, 2019 • ATTENDANCE: 1,256

BLACKSBURG – Four Hokies were in double figures Sunday, led by sophomore Dara Mabrey's 18 and the Virginia Tech women's basketball team outpaced Davidson 88-68 Sunday afternoon on Carilion Clinic Court at Cassell Coliseum.

With the win, the Hokies move to 5-0 for the fourth consecutive season under Kenny Brooks and the ninth time in the program's history.

Davidson fell to 4-2.

In what felt like a track meet in the first half, the teams but up a combined 91 points, with the Hokies holding a 17-point advantage. Tech had hit 19 of its first 29 shots from the floor, which included connecting on all four shots from beyond the arc to lead them to the advantage.

Tech's backcourt had a stellar afternoon with Mabrey leading the club in points for the first time in 2019-20, but also seeing Aisha Sheppard score 17, and Taja Cole added nine. The Hokies have come to expect around 40 points per game from the starting trio, but saw a slight uptick thanks in part to Cole's aggressive moves towards the basket. The grad student had a season high eight field goal attempts.

The pace slowed in the second half, with neither team grasping momentum.

Elizabeth Kitley flirted with her first double-double, scoring 17 points and also corralling nine boards. Off the bench Lydia Rivers made her impact felt in a lot of areas, scoring just six points but recording eight rebounds, three assists, three blocks and two steals.

As a team, Tech had nine blocks, the most in a single contest this season.

Davidson's Sarah Donovan was the game's high scorer with 25. She also had 11 rebounds.

GAME NOTES

-Dara Mabrey scored in double figures for the fifth time this season

-Aisha Sheppard has scored 16 or more in every game this season. Her five-game streak in double digits is her career long and the most since beginning her career in 2016-17 with three straight.

-Trinity Baptiste followed up her 20-point performance Tuesday night with another solid effort against the Wildcats with 17 points and five rebounds.

| NC | - | | | | | 0 | avi | dso Cass | ketbal n at ell Coli 0 Worr | Virg | jini Blac | a Te ksbur | ch | | | | | | | | Game Du Attend | e: 10:00 F ration: 1: ance: 1,2 |
|--------------------------------------|---|---|---|------------------------------------|----------------------------------|----------------|------------|----------------------|--------------------------------------|--------|---------------------|---------------|-----------|------------|-----------|-----------|------------|------------|-----------------|-------------|-------------------|---------------------------------------|
| | | | | | | | | | | | | | | | | | 01 | ficials: | Bruce | Morris, Bi | ly Smith, R | elicia You |
| Javid | son - 68 | | не | cord: 4 | 2 3P | FT | Re | hou | nds | Fo | ule | | | | | Blo | cke | | | Shooti | na By Pe | hoin |
| NO. | Name | | Min | M-A | M-A | M-A | | | тот | | FD | TP | AS | то | ST | BS | BA | +/- | 150 | FG% | 6-15 | 40.0% |
| 3 | Ally Welling | F | 11:35 | 1-2 | 0-0 | 0-0 | 0 | 1 | 1 | 2 | 1 | 2 | 0 | 1 | 0 | 1 | 0 | -9 | Ľ | 3PT% | 0-1 | 0.0% |
| 11 | Sarah Donova | in F | 29:56 | 8-17 | 0-1 | 9-15 | 5 | 6 | 11 | 3 | 11 | 25 | 3 | 3 | 0 | 0 | 3 | -14 | | FT% | 4-4 | 100% |
| 1 | Katie Turner | G | | 3-9 | 2-7 | 0-0 | 2 | 1 | 3 | 1 | 1 | 8 | з | 1 | 2 | 0 | 0 | -25 | 2 ⁿ⁰ | FG% | 8-22 | 36.4% |
| | Chloe Welch | G | | 2-10 | 2-3 | 0-0 | 2 | 5 | 7 | 2 | 0 | 6 | 4 | 4 | 0 | 0 | 2 | -10 | | 3PT% | 4-6 | 66.7% |
| | Cassidy Gould | | | 0-4 | 0-0 | 1-4 | 0 | 0 | 0 | 3 | 3 | 1 | з | 2 | 1 | 0 | 1 | -8 | | FT% | 1-5 | 20% |
| | Suzi-Rose De | | 24:02 | 1-8 | 1-3 | 7-8 | 4 | 5 | 9 | 2 | 4 | 10 | 0 | 3 | 0 | 0 | 2 | -21 | 3rd | FG% | 2-12 | 16.7% |
| | Adelaide Fuller | | 20:00 | 4-8 | 0-2 | 0-0 | 1 | 3 | 4 | 4 | 0 | 8 | 0 | 1 | 0 | 1 | 0 | -12 | | 3PT% | 0-4 | 0.0% |
| | Sarah Konstar | | 10:04 | 1-4 | 0-1 | 1-3 | 2 | 0 | 2 | 2 | 3 | 3 | 0 | 0 | 0 | 0 | 1 | -6 | | FT% | 10-16 | 62.5% |
| | Cameron Tabo | | 09:08 | 1-2 | 0-1 | 0-0 | 0 | 0 | 0 | 0 | 0 | 2 | 0 | 0 | 0 | 0 | 0 | 4 | 4 th | FG% | 5-17 | 29.4% |
| | Alana Davidso | n | 08:25 | 0-2 | 0-1 | 0-0 | 0 | 2 | 2 | 2 | 0 | 0 | 0 | 1 | 0 | 0 | 0 | 1 | | 3PT% | 1-8 | 12.5% |
| | Peyton Carter | | 04:26 | 0-0 | 0-0 | 3-4 | 1 | 0 | 1 | 0 | 2 | 3 | 0 | 1 | 0 | 0 | 0 | 0 | | FT% | 6-9 | 66.7% |
| Tear | | | | | | | 3 | 2 | 5 | | | 0 | | 0 | | | | | GN | IFG% | 21-66 | 31.8% |
| Tota | ls | | | 21-66 | 5-19 | 21-34 | 20 | 25 | 45 | 21 | 25 | 68 | 13 | 17 | 3 | 2 | 9 | -20 ONE | | 3PT% FT% | 5-19 21-34 | 26.3% 61.8% |
| | | | Min | FG M-A | 3P M-A | FT M-A | | | INds TOT | | uls FD | ΤР | AS | то | ST | Blo | BA | +/- | | | ng By Pe | |
| | Name Trinity Baptiste | • F | | 6-13 | M-A | M-A 4-4 | 3 | 2 | 5 | 5 | 4 | 17 | 0 | 2 | 0 | 0 | ВА 0 | -1 | 194 | FG% 3PT% | 10-17 2-2 | 58.8% |
| | Elizabeth Kitle | | | 8-14 | 0-0 | 1-2 | 2 | 7 | 9 | 2 | 5 | 17 | 0 | 3 | 0 | 1 | 2 | 22 | | 3P1% | 2-2 5-6 | 83.3% |
| | Aisha Sheppar | | | 6-12 | 2-2 | 3-3 | 0 | 0 | 0 | 4 | 3 | 17 | 2 | 1 | 2 | 2 | 0 | 24 | oBi | FG% | 9-12 | 75.0% |
| | Dara Mabrev | G | | 6-9 | 1-3 | 5-6 | 0 | 6 | 6 | 2 | 5 | 18 | 3 | 3 | 1 | 0 | 0 | 25 | 2 | 3PT% | 2-2 | 100.0% |
| 5 | Taia Cole | G | 24:28 | 4-8 | 0-0 | 1-2 | 2 | 5 | 7 | 3 | 1 | 9 | 3 | 3 | 0 | 0 | 0 | 8 | | FT% | 7-8 | 87.5% |
| 21 | Lydia Rivers | | 19:26 | 3-4 | 0-0 | 0-1 | 1 | 7 | 8 | 5 | 2 | 6 | 3 | 0 | 2 | 3 | 0 | 22 | ard | FG% | 7-22 | 31.8% |
| 22 | Cayla King | | 25:37 | 0-4 | 0-2 | 0-0 | 1 | 3 | 4 | 1 | 0 | 0 | 1 | 2 | 0 | 0 | 0 | 0 | ľ | 3PT% | 0-3 | 0.0% |
| 15 | Makayla Ennis | 5 | 14:47 | 1-3 | 0-2 | 2-2 | 1 | 1 | 2 | 3 | 1 | 4 | 1 | 1 | 0 | 3 | 0 | 0 | | FT% | 1-2 | 50% |
| 15 | n | | | | | | 0 | 2 | 2 | | | 0 | | 0 | | | | | 4 th | FG% | 8-16 | 50.0% |
| Tear | | | | 34-67 | 4-10 | 16-20 | 10 | 33 | 43 | 25 | 21 | 88 | 13 | 15 | 5 | 9 | 2 | 20 | Ľ | 3PT% | 0-3 | 0.0% |
| | IS | | | | | | | | | | | | Te | echn | ical | Fou | ls::N | IONE | | FT% | 3-4 | 75% |
| Tear | ls | | | | | | | | | | | | | | | | | | GN | FG% | 34-67 | 50.7% |
| Tear | IS | | | | | | | | | | | | | | | | | | | 3PT% | 4-10 | 40.0% |
| Tear | Is | | | | | | | | | | | | | | | | | | | | | |
| Tear | IS | | | | | | | | | | | | | | | | | | | FT% | 16-20 | 80.0% |
| Tear | IS | 247 | | _ | | | | | | | | | | | | | | | L | FT% | | 80.0% unds: 2, (|
| Tear Tota | I | DAV 2 (1 st 7:41) 2 | Hokies | P | oints | | | | | | P | erio | d by | | | | | | L | FT% | | |
| Tear Tota Bigg | est lead | 2 (1 st 7:41) 2 | 6 (4 th 5: | 09) T | urnov | | | 17 | 19 |) | P | erio | | Per 2nd | | | ing TOT | | | FT% | | |
| Tear Tota Bigg Best | est lead Scoring Run | 2 (1 st 7:41) 2 8(2 nd 5:57) 8 | | 09) T 7) P | urnov aint | ers | | 17 28 | 19 | 3 | | erio | | | | | | | | FT% | | |
| Tear Tota Bigg Best Lead | est lead Scoring Run I Changes | 2 (1 st 7:41) 2 8(2 nd 5:57) 8 4 | 6 (4 th 5: | 09) T 7) P S | urnov aint econo | ers I Chano | e, | 17 28 13 | 19 58 9 | 3 | | | 1st | 2nd | 3rd | 4th | тот | | | FT% | | |
| Tear Tota Bigg Best Lead | est lead Scoring Run I Changes Is Tied | 2 (1 st 7:41) 2 8(2 nd 5:57) 8 4 2 | 6 (4 th 5: (2 nd 3:1 | 7) P 5 5 5 5 5 5 | urnov aint econo ast Br | ers I Chano | e | 17 28 13 11 | 19 58 9 |) 3 | D | | 1st 16 | 2nd | 3rd | 4th | тот | | | FT% | | |
| Tear Tota Bigg Best Lead | est lead Scoring Run I Changes | 2 (1 st 7:41) 2 8(2 nd 5:57) 8 4 | 6 (4 th 5: | 7) P 5 5 5 5 5 5 | urnov aint econo | ers I Chano | e | 17 28 13 | 19 58 9 |) 3 | D | AV | 1st 16 | 2nd 21 | 3rd 14 | 4th 17 | тот 68 | | | FT% | | |



OCEAN CENTER • DAYTONA BEACH, FLA. • NOV. 29, 2019 • ATTENDANCE: 173

Forward Trinity Baptiste recorded a double-double Friday afternoon as the Virginia Tech women's basketball team earned a 60-58 victory against Belmont.

With the win, the Hokies move to 6-0 for the third time under head coach Kenny Brooks. The Bruins fall to 3-3 with the loss.

Baptiste got the ball rolling for the Hokies with her four points and two rebounds in the opening minutes of play. Tech would use that start to leap out to 11-2 run for their largest lead of the first half. Belmont would hang tough and keep it close into the end of the half with the Hokies due in large part to Maura Muensterman, who would lead the Bruins with 16 points.

Tech would use the third quarter to extend their lead as two made free throws by Taja Cole caped off a 11-3 run, giving the Hokies a nine-point lead heading into the forth.

Belmont would once again battle back as they used a 9-2 run to cut Tech's lead to two with 6:49 remaining. A timely layup by Lydia Rivers, two made free throws by Aisha Sheppard and a made three by Taylor Geiman would give the Hokies seven-point lead that the Bruins could not overtake.

Baptiste took her hot start and turned in an 11 point, 13 rebound performance for here first double-double of the season. Sheppard (18) and Mabrey (10) both finished the day in double figures, as Cole tallied a team high seven rebounds to go along with her four rebounds and two points.

GAME NOTES

-Dara Mabrey scored in double figures for the fifth time this season. -Aisha Sheppard has scored 16 or more in every game this season. Her streak of scoring

double digits in games moves to six and extends her career-long streak. -Trinity Baptiste has recorded double figures in scoring for the third straight game. Her 13 rebounds were also a season high and the third-highest total of her career.

-Taylor Geiman tallied six points in the first game of her career

-Lydia Rivers lead Tech off bench with 7 points on 3 of 4 shooting, adding five rebounds and three assists

| 11/25 | /2019 | | inia Te | etball E ch vs. E tona Bea | Belmon | t | Ocean | Cen | ter | | | | | |
|--|------------------------------------|---|--|---|---|---|---|--|---|--|---|---|---|---|
| /ISITORS: Virginia Tech (6-0) |) | | | | | | | | | | | | | |
| # Player Name | | FGM-A | 3PM-A | FTM-A | OREB | DREB | REB | PF | тр | AST | то | BLK | STL | MIN |
| 00 Baptiste, Trinity | * | 5-12 | 0-1 | 1-2 | 3 | 10 | 13 | 2 | 11 | 0 | 0 | 0 | 0 | 29 |
| 02 Sheppard, Aisha | * | 6-16 | 1-6 | 5-6 | 0 | 7 | 7 | 4 | 18 | 1 | 1 | 0 | 0 | 37 |
| 04 Mabrey,Dara | * | 4-8 | 0-2 | 2-2 | 0 | 2 | 2 | 0 | 10 | 2 | 2 | 0 | 0 | 29 |
| 05 Cole,Taja | * | 0-10 | 0-3 | 2-2 | 1 | 3 | 4 | 2 | 2 | 7 | 1 | 0 | 1 | 35 |
| 33 Kitley,Elizabeth | * | 3-7 | 0-0 | 0-0 | 0 | 2 | 2 | 4 | 6 | 0 | 1 | 0 | 0 | 18 |
| 15 Ennis,Makayla | | 0-0 | 0-0 | 0-0 | 1 | 0 | 1 | 0 | 0 | 0 | 1 | 0 | 0 | 5 |
| 21 Rivers,Lydia | | 3-4 | 1-1 | 0-0 | 1 | 4 | 5 | 1 | 7 | 3 | 1 | 3 | 2 | 27 |
| 22 King,Cayla | | 0-3 | 0-3 | 0-0 | 0 | 0 | 0 | 1 | 0 | 0 | 0 | 0 | 0 | 8 |
| 35 Geiman, Taylor | | 1-3 | 1-3 | 3-4 | 2 | 0 | 2 | 1 | 6 | 0 | 0 | 0 | 1 | 12 |
| TM TEAM | | | | | 0 | 1 | 1 | 0 | | | 0 | | | |
| Totals | | 22-63 | 3-19 | 13-16 | 8 | 29 | 37 | 15 | 60 | 13 | 7 | 3 | 4 | 200 |
| TOTAL FG% 1st Qtr : 35.3% | 2nd | Qtr : 46 | .7% | 3rd Qti | : 27 | .8% | 4th | Qti | | 30.8% | | Game: | 34. | 9% |
| 3-Pt. FG% 1st Qtr : 14.3% | 2nd | Qtr : 0% | | 3rd Qt | - : 50 | .0% | 4th | Qti | ::: | 20.0% | | Game: | 15. | 8% |
| F Throw% 1st Qtr : 0% | 2nd | Qtr : 10 | 0.0% | 3rd Qt | : 10 | 0.0% | 4th | Qti | :: | 70.0% | | Game: | 81. | 3% |
| HOME TEAM: Belmont (3–3) | | | | | | | | | | | | | | |
| HOME TEAM: Belmont (3-3) # Player Name | | FGM-A | 3PM-A | FTM-A | OREB | DREB | REB | PF | тр | AST | то | BLK | STL | MIN |
| | * | FGM-A 0-1 | 3PM-A 0-0 | FTM-A 1-2 | OREB 3 | DREB | REB 9 | PF 2 | TP 1 | AST | T0 | BLK | STL 0 | MIN 28 |
| # Player Name | * | | | | | | | | | | | | | |
| <pre># Player Name 20 Chinn,Conley</pre> | | 0-1 | 0-0 | 1–2 | 3 | 6 | 9 | 2 | 1 | 0 | 3 | 0 | 0 | 28 |
| <pre># Player Name 20 Chinn,Conley 22 Cook,Maddie</pre> | * | 0-1 4-10 | 0-0 0-0 | 1-2 0-0 | 3 Ø | 6 3 | 9 3 | 2 4 | 1 8 | 0 2 | 3 3 | 0 0 | 0 | 28 31 |
| <pre># Player Name 20 Chinn,Conley 22 Cook,Maddie 30 Harmeyer,Ellie</pre> | * | 0-1 4-10 3-15 | 0-0 0-0 2-8 | 1-2 0-0 2-2 | 3 0 0 | 6 3 10 | 9 3 10 | 2 4 2 | 1 8 10 | 0 2 1 | 3 3 4 | 0 0 0 | 0 0 1 | 28 31 34 |
| <pre># Player Name 20 Chinn,Conley 22 Cook,Maddie 30 Harmeyer,Ellie 31 Muensterman,Maura</pre> | * * * | 0-1 4-10 3-15 4-9 | 0-0 0-0 2-8 3-7 | 1-2 0-0 2-2 5-7 | 3 0 0 | 6 3 10 1 | 9 3 10 1 | 2 4 2 1 | 1 8 10 16 | 0 2 1 3 | 3 3 4 1 | 0 0 0 0 | 0 0 1 1 | 28 31 34 34 |
| # Player Name 20 Chinn, Conley 22 Cook, Maddie 30 Harmeyer, Ellie 31 Muensterman, Maura 55 Wright, Maddie | * * * | 0-1 4-10 3-15 4-9 3-8 | 0-0 0-0 2-8 3-7 1-3 | 1-2 0-0 2-2 5-7 0-0 | 3 0 0 0 2 | 6 3 10 1 3 | 9 3 10 1 5 | 2 4 2 1 2 | 1 8 10 16 7 | 0 2 1 3 1 | 3 3 4 1 2 | 0 0 0 0 | 0 0 1 1 0 | 28 31 34 34 25 |
| # Player Name 20 Chinn,Conley 22 Cook,Maddie 30 Harmeyer,Ellie 31 Muensterman,Maura 55 Wright,Maddie 23 Baird,Nikki | * * * | 0-1 4-10 3-15 4-9 3-8 0-0 | 0-0 0-0 2-8 3-7 1-3 0-0 | 1-2 0-0 2-2 5-7 0-0 0-0 | 3 0 0 2 0 | 6 3 10 1 3 2 | 9 3 10 1 5 2 | 2 4 2 1 2 0 | 1 8 10 16 7 0 | 0 2 1 3 1 0 | 3 3 4 1 2 0 | 0 0 0 0 0 | 0 0 1 1 0 0 | 28 31 34 34 25 9 |
| # Player Name 20 Chinn,Conley | * * * | 0-1 4-10 3-15 4-9 3-8 0-0 3-4 | 0-0 0-0 2-8 3-7 1-3 0-0 0-0 | 1-2 0-0 2-2 5-7 0-0 0-0 1-2 | 3 0 0 2 0 0 | 6 3 10 1 3 2 4 | 9 3 10 1 5 2 4 | 2 4 2 1 2 0 3 | 1 8 10 16 7 0 7 | 0 2 1 3 1 0 1 | 3 3 4 1 2 0 0 | 0 0 0 0 0 0 | 0 0 1 1 0 0 0 | 28 31 34 34 25 9 22 |
| # Player Name 20 Chinn,Conley | * * * | 0-1 4-10 3-15 4-9 3-8 0-0 3-4 0-2 | 0-0 0-0 2-8 3-7 1-3 0-0 0-0 0-2 | 1-2 0-0 2-2 5-7 0-0 0-0 1-2 0-0 | 3 0 0 2 0 0 0 | 6 3 10 1 3 2 4 0 | 9 3 10 1 5 2 4 0 | 2 4 2 1 2 0 3 1 | 1 8 10 16 7 0 7 0 | 0 2 1 3 1 0 1 0 | 3 3 4 1 2 0 0 0 | 0 0 0 0 0 0 | 0 0 1 0 0 0 1 | 28 31 34 34 25 9 22 4 |
| # Player Name 20 Chinn,Conley | * * * | 0-1 4-10 3-15 4-9 3-8 0-0 3-4 0-2 | 0-0 0-0 2-8 3-7 1-3 0-0 0-0 0-2 | 1-2 0-0 2-2 5-7 0-0 0-0 1-2 0-0 | 3 0 0 2 0 0 0 0 0 | 6 3 10 1 3 2 4 0 1 | 9 3 10 1 5 2 4 0 1 | 2 4 2 1 2 0 3 1 2 | 1 8 10 16 7 0 7 0 | 0 2 1 3 1 0 1 0 | 3 3 4 1 2 0 0 0 2 | 0 0 0 0 0 0 | 0 0 1 0 0 0 1 | 28 31 34 34 25 9 22 4 |
| # Player Name 20 Chinn, Conley | · * * * * * | 0-1 4-10 3-15 4-9 3-8 0-0 3-4 0-2 4-7 | 0-0 0-0 2-8 3-7 1-3 0-0 0-0 0-2 1-2 7-22 | 1-2 0-0 2-2 5-7 0-0 0-0 1-2 0-0 0-0 | 3 0 0 2 0 0 0 0 3 8 | 6 3 10 1 3 2 4 0 1 4 34 | 9 3 10 1 5 2 4 0 1 7 42 | 2 4 2 1 2 0 3 1 2 0 17 | 1 8 10 16 7 0 9 58 | 0 2 1 3 1 0 1 0 | 3 4 1 2 0 0 2 0 | 0 0 0 0 0 0 0 | 0 0 1 0 0 1 0 3 | 28 31 34 34 25 9 22 4 13 200 |
| # Player Name 20 Chinn, Conley | * * * 2r | 0-1 4-10 3-15 4-9 3-8 0-0 3-4 0-2 4-7 21-56 | 0-0 0-0 2-8 3-7 1-3 0-0 0-0 0-2 1-2 7-22 | 1-2 0-0 2-2 5-7 0-0 0-0 1-2 0-0 0-0 0-0 9-13 | 3 0 0 2 0 0 0 3 8 7 : 16 | 6 3 10 1 3 2 4 0 1 4 34 | 9 3 10 1 5 2 4 0 1 7 42 4th | 2 4 2 1 2 0 3 1 2 0 17 0 tr | 1 8 10 16 7 0 9 58 : 5 | 0 2 1 3 1 0 1 0 8 | 3 4 1 2 0 0 2 0 | 0 0 0 0 0 0 0 | 0 1 1 0 0 1 0 3 37. | 28 31 34 25 9 22 4 13 200 5% |
| # Player Name 20 Chinn, Conley | * * * * 2r 2r | 0-1 4-10 3-15 4-9 3-8 0-0 3-8 0-2 4-7 21-56 ad Qtr : | 0-0 0-0 2-8 3-7 1-3 0-0 0-0 0-2 1-2 7-22 7-22 | 1-2 0-0 2-2 5-7 0-0 0-0 1-2 0-0 0-0 9-13 3rd Qt | 3 0 0 2 0 0 3 8 r: 16 r : 20 | 6 3 10 1 3 2 4 0 1 4 34 34 | 9 3 10 1 5 2 4 0 1 7 42 4th 4th | 2 4 2 1 2 0 3 1 2 0 17 0 tr 0 tr | 1 8 10 16 7 0 9 58 : 5 : 5 | 0 2 1 3 1 0 1 0 8 | 3 4 1 2 0 0 2 0 | 0 0 0 0 0 0 0 0 0 0 0 0 0 0 0 0 0 0 0 | 0 0 1 1 0 0 0 1 0 3 3 37. 31. | 28 31 34 34 25 9 22 4 13 200 5% 8% |
| # Player Name 20 Chinn, Conley | * * * * 2r 2r | 0-1 4-10 3-15 4-9 3-8 0-0 3-4 0-2 4-7 21-56 ad Qtr : 1 ad Qtr : 1 | 0-0 0-0 2-8 3-7 1-3 0-0 0-0 0-2 1-2 7-22 7-22 | 1-2 0-0 2-2 5-7 0-0 0-0 1-2 0-0 0-0 9-13 3rd Qt 3rd Qt | 3 0 0 2 0 0 3 8 r: 16 r : 20 | 6 3 10 1 3 2 4 0 1 4 34 34 | 9 3 10 1 5 2 4 0 1 7 42 4th 4th | 2 4 2 1 2 0 3 1 2 0 17 0 tr 0 tr | 1 8 10 16 7 0 9 58 : 5 : 5 | 0 2 1 3 1 0 1 0 8 57.1% | 3 4 1 2 0 0 2 0 | 0 0 0 0 0 0 0 0 0 0 0 0 0 0 0 0 0 0 0 | 0 0 1 1 0 0 0 1 0 3 3 37. 31. | 28 31 34 34 25 9 22 4 13 200 5% 8% |
| # Player Name 20 Chinn, Conley | * * * * 2r 2r 2r | 0-1 4-10 3-15 4-9 3-8 0-0 3-4 0-2 4-7 21-56 ad Qtr : 1 ad Qtr : 1 ad Qtr : 1 21-56 | 0-0 0-0 2-8 3-7 1-3 0-0 0-0 0-2 1-2 7-22 10.0% 33.3% 50.0% | 1-2 0-0 2-2 5-7 0-0 0-0 1-2 0-0 0-0 9-13 3rd Qt 3rd Qt 3rd Qt | 3 0 0 2 0 0 3 8 r: 16 r : 20 | 6 3 10 1 3 2 4 0 1 4 34 34 | 9 3 10 1 5 2 4 0 1 7 42 4th 4th | 2 4 2 1 2 0 3 1 2 0 17 0 tr 0 tr | 1 8 10 16 7 0 9 58 : 5 : 5 | 0 2 1 3 1 0 1 0 8 57.1% | 3 4 1 2 0 0 2 0 | 0 0 0 0 0 0 0 0 0 0 0 0 0 0 0 0 0 0 0 | 0 0 1 1 0 0 0 1 0 3 3 37. 31. | 28 31 34 34 25 9 22 4 13 200 5% 8% |

GAME SEVEN



OCEAN CENTER • DAYTONA BEACH, FLA. • NOV. 30, 2019 • ATTENDANCE: 213

Dara Mabrey knocked down six 3-pointers and Tech made a late push, but ultimately were could not overcome Georgia, falling 77-72 in the second game of the Daytona Beach Invitational Saturday afternoon.

The loss was Tech's first of the season moving the Hokies' record to 6-1, while Georgia advanced to 6-2 with its second win in as many days.

The game got off to a sloppy start for the Hokies who racked up eight turnovers in the opening 10 minutes, a trend that would plague the squad all afternoon.

After trailing much of the game, Tech made a push in the second quarter to retake the lead and head into the locker room up a couple of buckets, 33-29. Mabrey scored the team's final 10 points of the half.

But Georgia would be the aggressor in the third quarter, opening up an 8-0 run and starting the quarter by making five of its first six shots.

All afternoon, the Bulldogs took advantage of their opportunities from the free throw line, going 20 of 26.

The Hokies ultimately turned the ball over 22 times, a season-high which allowed Georgia to have 20 points off turnovers, curiously one of the only categories where they had an advantage. Tech had more rebounds (44-26), shot a better percentage from the floor (46% to 44%) and had a huge advantage from beyond the arc with 10 triples to the Bulldogs' one. Georgia scored 44 points in the paint to Tech's 26.

Taja Cole (17) and Aisha Sheppard (12) were also in double figures for the Hokies, while forwards Trinity Baptiste and Elizabeth Kitley combined to add 17. Tech got just two points from its bench on 0-6 shooting.

Georgia was led by point guard Gabby Conally who scored an efficient 22 points, going 7 of 12 from the floor and a perfect 7 of 7 from the free throw line. Jenna Staiti and Que Morrison were also in double figures with 16 and 10 points respectively.

GAME NOTES

-Dara Mabrey's 24 points is her second highest single game and the six tripled tied her career best. The sophomore is averaging 14.6 points per game and now has 99 career 3's. -Aisha Sheppard continued her streak of double digits games with her 12-point effort Saturday. Her seven-game streak in double digits is her career long and the most since beginning her career in 2016-17 with three straight.

| | | 4/20/40 | | | ng Reac | | a C | vcea | III LE | | | | | | |
|--|---|--|--|--|---|--|---|---|--|--|--|---|---|---------------------------------|---|
| | 1 | 1/30/19 | 1:15 PM | at Dayto | | , | | | | | | | | | |
| Ge | orgia 77 • 6-2 | | | | | | | | | | | | | | |
| | • | | Total | 3-Ptr | | Rel | oouno | ds | | | | | | | |
| ## | Player | | FG-FGA | FG-FGA | FT-FTA | Off | Def | Tot | PF | TP | А | то | Blk | Stl | M |
| 02 | Gabby Connally | | 7-12 | 1-2 | 7-7 | 0 | 2 | 2 | 3 | 22 | 3 | 2 | 0 | 3 | 4 |
| 03 | Stephanie Paul | • | 3-10 | 0-0 | 3-4 | 4 | 1 | 5 | 4 | 9 | 2 | 0 | 0 | 1 | 2 |
| 10 | Caitlin Hose | • | 0-1 | 0-1 | 1-2 | 0 | 1 | 1 | 0 | 1 | 1 | 1 | 0 | 2 | 1 |
| 11 | Maya Caldwell | • | 3-13 | 0-3 | 3-3 | 1 | 1 | 2 | 3 | 9 | 3 | 0 | 0 | 2 | 3 |
| 14 | Jenna Staiti | • | 7-12 | 0-1 | 2-4 | 0 | 1 | 1 | 2 | 16 | 0 | 3 | 1 | 1 | 2 |
| 12 | Kaila Hubbard | | 3-5 | 0-0 | 0-0 | 0 | 1 | 1 | 0 | 6 | 0 | 1 | 0 | 0 | 1 |
| 22 | Malury Bates | | 1-3 | 0-0 | 0-0 | 0 | 5 | 5 | 0 | 2 | 0 | 1 | 2 | 0 | 1 |
| 23 | Que Morrison | | 3-6 | 0-0 | 4-5 | 0 | 3 | 3 | 2 | 10 | 4 | 1 | 0 | 2 | 3 |
| 35 | Javyn Nicholson | | 1-2 | 0-0 | 0-1 | 2 | 0 | 2 | 1 | 2 | 0 | 1 | 0 | 1 | |
| | Team | | | | | 2 | 2 | 4 | | | | | | | |
| | Totals | | 28-64 | 1-7 | 20-26 | 9 | 17 | 26 | 15 | 77 | 13 | 10 | 3 | 12 | 20 |
| 1 | 3FG %: 0-3 0.0% | 2nd: 7-15 0-3 | 46.7% 0.0% | 3rd: 11-17 0-0 | 64.7% 0.0% | 4th | 1-1 | 10 | 8.5% 0.0% | Game | e: 28-6 1-3 | 7 | 43.8% 14.3% | | Dead Reboi |
| | FT %: 5-8 62.5% | 0-0 | 0.0% | 4-5 | 80.0% | | 11-13 | 3 8 | 4.6% | | 20-2 | 36 | 76.9% | | 3.1 |
| Vir | rginia Tech 72 • 6-1 | | Total | 3-Ptr | | Rel | oound | | | | | | | | |
| Vir ## | Player | | FG-FGA | FG-FGA | | Off | Def | ds Tot | PF | TP | A | то | Blk | Stl | M |
| ## | Player Baptiste,Trinity | | FG-FGA 4-8 | FG-FGA 1-2 | 0-0 | Off 3 | Def 7 | ds Tot 10 | PF 5 | 9 | A 3 | <u>то</u> 3 | 1 | 1 | M |
| ## 00 02 | Player Baptiste,Trinity Sheppard,Aisha | ٠ | FG-FGA 4-8 4-7 | FG-FGA 1-2 2-4 | 0-0 2-2 | Off 3 0 | Def 7 2 | ds Tot 10 2 | PF 5 2 | 9 12 | A 3 1 | TO 3 3 | 1 | 1 0 | M |
| ## 00 02 04 | Player Baptiste,Trinity Sheppard,Aisha Mabrey,Dara | : | FG-FGA 4-8 4-7 9-13 | FG-FGA 1-2 2-4 6-9 | 0-0 2-2 0-0 | Off 3 0 0 | Def 7 2 0 | ds Tot 10 2 0 | PF 5 2 4 | 9 12 24 | A 3 1 0 | TO 3 3 | 1 0 0 | 1 0 0 | M 23 33 |
| ## 00 02 04 05 | Player Baptiste,Trinity Sheppard,Aisha Mabrey,Dara Cole,Taja | ٠ | FG-FGA 4-8 4-7 9-13 7-15 | FG-FGA 1-2 2-4 6-9 1-2 | 0-0 2-2 0-0 2-4 | Off 3 0 0 0 | Def 7 2 0 4 | ds Tot 10 2 0 4 | PF 5 2 4 3 | 9 12 24 17 | A 3 1 0 6 | TO 3 3 1 5 | 1 0 0 | 1 0 0 1 | Masses |
| ## 00 02 04 05 33 | Player Baptiste,Trinity Sheppard,Aisha Mabrey,Dara Cole,Taja Kitley,Elizabeth | : | FG-FGA 4-8 4-7 9-13 7-15 2-7 | FG-FGA 1-2 2-4 6-9 1-2 0-0 | 0-0 2-2 0-0 2-4 4-8 | Off 3 0 0 0 3 | Def 7 2 0 4 6 | ds Tot 10 2 0 4 9 | PF 5 2 4 3 4 | 9 12 24 17 8 | A 3 1 0 6 | TO 3 3 1 5 5 | 1 0 0 1 | 1 0 0 1 0 | M 4 5 5 5 4 |
| ## 00 02 04 05 33 21 | Player Baptiste,Trinity Sheppard,Aisha Mabrey,Dara Cole,Taja Kitley,Elizabeth Rivers,Lydia | : | FG-FGA 4-8 4-7 9-13 7-15 2-7 0-4 | FG-FGA 1-2 2-4 6-9 1-2 0-0 0-0 | 0-0 2-2 0-0 2-4 4-8 2-4 | Off 3 0 0 0 3 3 3 | Def 7 2 0 4 6 4 | ds Tot 10 2 0 4 9 7 | PF 5 2 4 3 4 4 | 9 12 24 17 8 2 | A 3 1 0 6 1 2 | TO 3 3 1 5 5 3 | 1 0 0 1 1 0 | 1 0 1 0 0 | M 4 5 5 5 4 |
| ## 00 02 04 05 33 21 22 | Player Baptiste, Trinity Sheppard Aisha Mabrey, Dara Cole, Taja Kitley, Elizabeth Rivers, Lydia King, Cayla | : | FG-FGA 4-8 4-7 9-13 7-15 2-7 0-4 0-0 | FG-FGA 1-2 2-4 6-9 1-2 0-0 0-0 0-0 | 0-0 2-2 0-0 2-4 4-8 2-4 0-0 | Off 3 0 0 3 3 3 2 | Def 7 2 0 4 6 4 1 | ds Tot 10 2 0 4 9 7 3 | PF 5 2 4 3 4 4 4 0 | 9 12 24 17 8 2 0 | A 3 1 0 6 1 2 1 | TO 3 3 1 5 5 3 0 | 1 0 1 1 0 0 | 1 0 1 0 0 | M 0 0 0 0 0 |
| ## 00 02 04 05 33 21 | Player Baptiste, Trinity Sheppard, Aisha Mabrey, Dara Cole, Taja Kitley, Elizabeth Rivers, Lydia King, Cayla Geiman, Taylor | : | FG-FGA 4-8 4-7 9-13 7-15 2-7 0-4 | FG-FGA 1-2 2-4 6-9 1-2 0-0 0-0 | 0-0 2-2 0-0 2-4 4-8 2-4 | Off 3 0 0 3 3 2 0 | Def 7 2 0 4 6 4 1 1 | ds Tot 10 2 0 4 9 7 3 1 | PF 5 2 4 3 4 4 | 9 12 24 17 8 2 | A 3 1 0 6 1 2 | TO 3 3 1 5 5 3 | 1 0 0 1 1 0 | 1 0 1 0 0 | M 0 0 0 0 0 |
| ## 00 02 04 05 33 21 22 | Player Baptiste, Trinity Sheppard, Aisha Mabrey, Dara Cole, Taja Kitley, Elizabeth Rivers, Lydia King, Cayla Geiman, Taylor Team | : | FG-FGA 4-8 4-7 9-13 7-15 2-7 0-4 0-0 0-2 | FG-FGA 1-2 2-4 6-9 1-2 0-0 0-0 0-0 0-0 0-2 | 0-0 2-2 0-0 2-4 4-8 2-4 0-0 0-0 | Off 3 0 0 3 3 2 0 4 | Def 7 2 0 4 6 4 1 1 1 | ds Tot 10 2 0 4 9 7 3 1 8 | PF 5 2 4 3 4 4 0 1 | 9 12 24 17 8 2 0 0 | A 3 1 0 6 1 2 1 0 | TO 3 3 1 5 5 3 0 2 | 1 0 1 1 0 0 0 | 1 0 1 0 0 0 | M 2 3 3 2 2 1 |
| ## 00 02 04 05 33 21 22 | Player Baptiste, Trinity Sheppard, Aisha Mabrey, Dara Cole, Taja Kitley, Elizabeth Rivers, Lydia King, Cayla Geiman, Taylor | : | FG-FGA 4-8 4-7 9-13 7-15 2-7 0-4 0-0 | FG-FGA 1-2 2-4 6-9 1-2 0-0 0-0 0-0 | 0-0 2-2 0-0 2-4 4-8 2-4 0-0 | Off 3 0 0 3 3 3 2 0 4 15 | Def 7 2 0 4 6 4 1 1 1 29 | ds Tot 10 2 0 4 9 7 3 1 | PF 5 2 4 3 4 4 0 1 | 9 12 24 17 8 2 0 | A 3 1 0 6 1 2 1 | TO 3 3 1 5 5 3 0 | 1 0 1 1 0 0 | 1 0 1 0 0 1 3 | M 2 3 3 3 2 2 2 1 |
| ## 00 02 04 05 33 21 22 35 | Player Baptiste, Trinity Sheppard, Aisha Mabrey, Dara Cole, Taja Kitley, Elizabeth Rivers, Lydia King, Cayla Geiman, Taylor Team Totals | • • • 2nd: 9-17 | FG-FGA 4-8 4-7 9-13 7-15 2-7 0-4 0-0 0-2 26-56 82.9% | FG-FGA 1-2 2-4 6-9 1-2 0-0 0-0 0-0 0-2 10-19 3rd: 5-13 | 0-0 2-2 0-0 2-4 4-8 2-4 0-0 0-0 0-0 10-18 38.5% | Off 3 0 0 3 3 2 0 4 | Def 7 2 0 4 6 4 1 1 1 29 8-14 | ds Tot 10 2 0 4 9 7 3 1 8 44 | PF 5 2 4 3 4 4 0 1 23 7.1% | 9 12 24 17 8 2 0 0 0 | A 3 1 0 6 1 2 1 0 1 2 1 0 | TO 3 3 1 5 5 3 0 2 2 22 22 | 1 0 1 1 0 0 0 0 3 46.4% | 1 0 1 0 0 1 3 | M 2 3 3 3 2 2 2 1 1 20 0 20 0 20 0 20 |
| ## 00 02 04 05 33 21 22 35 | Player Baptiste, Trinity Sheppard, Aisha Mabrey, Dara Cole, Taja Kitley, Elizabeth Rivers, Lydia King, Cayla Geiman, Taylor Team Totals | | FG-FGA 4-8 4-7 9-13 7-15 2-7 0-4 0-0 0-2 26-56 | FG-FGA 1-2 2-4 6-9 1-2 0-0 0-0 0-0 0-2 10-19 | 0-0 2-2 0-0 2-4 4-8 2-4 0-0 0-0 0-0 | Off 3 0 0 3 3 3 2 0 4 15 | Def 7 2 0 4 6 4 1 1 1 29 | ds Tot 10 2 0 4 9 7 3 1 8 44 | PF 5 2 4 3 4 4 0 1 23 | 9 12 24 17 8 2 0 0 0 | A 3 1 0 6 1 2 1 0 1 4 | TO 3 3 1 5 5 3 0 2 2 22 22 | 1 0 1 1 0 0 0 0 3 | 1 0 1 0 0 1 3 | M 2 3 3 2 2 1 |
| ## 00 02 04 05 33 21 22 35 | Player Baptiste,Trinity Sheppard,Aisha Mabrey,Dara Cole,Taja Kitey,Elizabeth Rivers,Lydia King,Cayla Geiman,Taylor Team Totals Safiet, 11, 100,9% | * * * 2nd: 9-17 3-8 1-2 | FG-FGA 4-8 4-7 9-13 7-15 2-7 0-4 0-0 0-2 26-56 52.9% 37.5% 50.0% | FG-FGA 1-2 2-4 6-9 1-2 0-0 0-0 0-0 0-2 10-19 3rd: 5-13 24 | 0-0 2-2 0-0 2-4 4-8 2-4 0-0 0-0 0-0 10-18 | Off 3 0 0 3 3 3 2 0 4 15 | Def 7 2 0 4 6 4 1 1 4 29 8-14 4-6 | ds Tot 10 2 0 4 9 7 3 1 8 44 | PF 5 2 4 3 4 4 0 1 23 7.1% | 9 12 24 17 8 2 0 0 0 | A 3 1 0 6 1 2 1 0 1 4 * 28-4 10- | TO 3 3 1 5 5 3 0 2 2 22 22 | 1 0 1 1 0 0 0 0 3 46.4% 52.6% | 1 0 1 0 0 1 3 | M 2 3 3 2 2 2 2 1 20 20 20 20 20 20 20 20 20 20 20 20 20 |
| ## 00 02 04 05 33 21 22 35 1 0 Office Tecc | Player Baptiste, Trinity Sheppard, Aisha Mabrey, Dara Cole, Taja Kitley, Elizabeth Rivers, Lydia King, Cayla Geiman, Taylor Team Totals Hr. 52: 412 33.3% : 3 3FG & 11 100.0% FT & 22 100.0% FT & 22 100.0% | * * 2nd: 9-17 3-8 1-2 tensen, Al- | FG-FGA 4-8 4-7 9-13 7-15 2-7 0-4 0-0 0-2 26-56 29% 37.5% 50.0% exis Perez | FG-FGA 1-2 2-4 6-9 1-2 0-0 0-0 0-0 0-0 0-2 10-19 3rd: 5-13 24 4-10 | 0-0 2-2 0-0 2-4 4-8 2-4 0-0 0-0 0-0 10-18 | Off 3 0 0 3 3 3 2 0 4 15 | Def 7 2 0 4 6 4 1 1 4 29 8-14 4-6 | ds Tot 10 2 0 4 9 7 3 1 8 44 | PF 5 2 4 3 4 4 0 1 23 7.1% | 9 12 24 17 8 2 0 0 0 | A 3 1 0 6 1 2 1 0 1 4 * 28-4 10- | TO 3 3 1 5 5 3 0 2 2 22 22 | 1 0 1 1 0 0 0 0 3 46.4% 52.6% | 1 0 1 0 0 1 3 | M 2 3 3 2 2 2 2 1 20 20 20 20 20 20 20 20 20 20 20 20 20 |
| ## 00 02 04 05 33 21 22 35 1 0 Offic Tecl Atte | Player Baptiste,Trinity Sheppard,Aisha Mabrey,Dara Cole,Taja Kitley,Elizabeth Rivers,Lydia Geiman,Taylor Team Totals Ist-Rök 412 33% Frök 1-1 000% FTK-22 1000% Colis: Billy Smhk Metta Christ hinkal folds: Georgia-None. V ndance: 213 | 2nd: 9-17 3-8 1-2 tensen, Al- | FG-FGA 4-8 4-7 9-13 7-15 2-7 0-4 0-0 0-2 26-56 29% 37.5% 50.0% exis Perez | FG-FGA 1-2 2-4 6-9 1-2 0-0 0-0 0-0 0-0 0-2 10-19 3rd: 5-13 24 4-10 | 0-0 2-2 0-0 2-4 4-8 2-4 0-0 0-0 0-0 10-18 | Off 3 0 0 3 3 3 2 0 4 15 | Def 7 2 0 4 6 4 1 1 4 29 8-14 4-6 | ds Tot 10 2 0 4 9 7 3 1 8 44 | PF 5 2 4 3 4 4 0 1 23 7.1% | 9 12 24 17 8 2 0 0 0 | A 3 1 0 6 1 2 1 0 1 4 * 28-4 10- | TO 3 3 1 5 5 3 0 2 2 22 22 | 1 0 1 1 0 0 0 0 3 46.4% 52.6% | 1 0 1 0 0 1 3 | M 2 3 3 2 2 2 2 1 1 20 0 Dead |
| ## 00 02 04 05 33 21 22 35 1 0 Offic Tecl Atte | Player Baptiste, Trinity Sheppard, Aisha Mabrey, Dara Cole, Taja Kitley, Elizabeth Rivers, Lydia King, Cayla Geiman, Taylor Team Totals Hr. 52: 412 33.3% : 3 3FG & 11 100.0% FT & 22 100.0% FT & 22 100.0% | 2nd: 9-17 3-8 1-2 tensen, Al- | FG-FGA 4-8 4-7 9-13 7-15 2-7 0-4 0-0 0-2 26-56 29% 37.5% 50.0% exis Perez | FG-FGA 1-2 2-4 6-9 1-2 0-0 0-0 0-0 0-0 0-2 10-19 3rd: 5-13 24 4-10 | 0-0 2-2 0-0 2-4 4-8 2-4 0-0 0-0 0-0 10-18 | Off 3 0 0 3 3 3 2 0 4 15 | Def 7 2 0 4 6 4 1 1 4 29 8-14 4-6 | ds Tot 10 2 0 4 9 7 3 1 8 44 | PF 5 2 4 3 4 4 0 1 23 7.1% | 9 12 24 17 8 2 0 0 0 | A 3 1 0 6 1 2 1 0 1 4 * 28-4 10- | TO 3 3 1 5 5 3 0 2 2 22 22 | 1 0 1 1 0 0 0 0 3 46.4% 52.6% | 1 0 1 0 0 1 3 | M 2 3 3 2 2 2 2 1 20 20 20 20 20 20 20 20 20 20 20 20 20 |
| ## 00 02 04 05 33 21 22 35 1 0 Offic Tecl Atte 201 | Player Baptiste,Trinity Sheppard,Aisha Mabrey,Dara Cole,Taja Kitley,Elizabeth Rivers,Lydia Geiman,Taylor Team Totals Ist-Rök 412 33% Frök 1-1 000% FTK-22 1000% Colis: Billy Smhk Metta Christ hinkal folds: Georgia-None. V ndance: 213 | 2nd: 9-17 3-8 1-2 tensen, Al- | FG-FGA 4-8 4-7 9-13 7-15 2-7 0-4 0-0 0-2 26-56 29% 37.5% 50.0% exis Perez | FG-FGA 1-2 2-4 6-9 1-2 0-0 0-0 0-0 0-0 0-0 0-0 0-0 0-2 3rd: 5-13 24 4-10 ja. | 0-0 2-2 0-0 2-4 4-8 2-4 0-0 0-0 0-0 10-18 | Off 3 0 0 3 3 3 2 0 4 15 | Def 7 2 0 4 6 4 1 1 4 29 8-14 4-6 | ds Tot 10 2 0 4 9 7 3 1 8 44 | PF 5 2 4 3 4 4 0 1 23 7.1% | 9 12 24 17 8 2 0 0 0 | A 3 1 0 6 1 2 1 0 1 4 * 28-4 10- | TO 3 3 1 5 5 3 0 2 2 22 22 | 1 0 1 1 0 0 0 0 3 46.4% 52.6% | 1 0 1 0 0 1 3 | M 2 3 3 2 2 2 2 1 20 20 20 20 20 20 20 20 20 20 20 20 20 |
| ## 00 02 04 05 33 21 22 35 1 0 0ffic Teci Atte 201: Scc | Player Baptiste,Trinity Sheppard,Aisha Mabrey,Dara Cole,Taja Kitley,Elizabeth Rivers,Lydia King,Cayla Geiman,Taylor Team Totals 19:15 - 4:12 - 23:3% 19:5% - 1:1 - 100.0% FT% - 22 - 100.0% ET% - 20 - 20 - 20 - 20 - 20 - 20 - 20 - 2 | 2nd: 9-17 3-8 1-2 Itensen, Ali | FG-FGA 4-8 4-7 9-13 7-15 2-7 0-4 0-0 0-2 26-56 52.9% 37.5% \$0.0% exis Perez ch-Cole, Ta | FG-FGA 1-2 2-4 6-9 1-2 0-0 0-0 0-0 0-0 0-2 10-19 3rd: 5-13 24 4-10 ja. | 0-0 2-2 0-0 2-4 4-8 2-4 0-0 0-0 10-18 38.5% \$500% 40.0% | Off 3 0 0 3 3 3 2 0 4 15 | Def 7 2 0 4 6 4 1 1 4 29 8-14 4-6 | ds Tot 10 2 0 4 9 7 3 1 8 44 | PF 5 2 4 3 4 4 0 1 23 7.1% | 9 12 24 17 8 2 0 0 0 | A 3 1 0 6 1 2 1 0 1 4 * 28-4 10- | TO 3 3 1 5 5 3 0 2 2 22 22 | 1 0 1 1 0 0 0 0 3 46.4% 52.6% | 1 0 1 0 0 1 3 | M 2 3 3 2 2 2 2 1 20 20 20 20 20 20 20 20 20 20 20 20 20 |

GAME EIGHT - BIG TEN/ACC CHALLENGE





CASSELL COLISEUM • BLACKSBURG, VA • DEC. 5, 2019 • ATTENDANCE: 1,282

The Virginia Tech women's basketball team ran away from Purdue 67-54 Thursday night in the Big Ten/ACC Challenge against Purdue on Carilion Clinic Court at Cassell Coliseum. The win brings the program's record to 7-6 in the competition all-time and advanced Kenny Brooks' squad to 7-1 on the season.

Purdue fell to 6-2.

Tech would never trail Thursday, as the Hokies got off to a quick start, scoring a basket on the first possession of the game through Elizabeth Kitley's jumper in the post and would go on to score nine of the game's first 13 points.

Sophomore Dara Mabrey connected on two first quarter 3's as she continues to climb the charts in that category.

At the half, the teams were seperated by just two points, after the Hokies were held to their lowest total after 20 minutes. In the third, the Hokies scored the first nine points behind buckets from Taja Cole, Mabrey, Lydia Rivers and Kitley. The Boilermakers would counter with a run of their own to keep the game close.

The game tilted firmly in the favor of the Hokies in the third quarter when Aisha Sheppard sparked a 10-2 run with seven points of her own. The junior, who leads the team in scoring finished with 17, with 15 coming after the break.

Tech sealed the victory with a 10-0 run in the fourth to take a 15-point lead, the largest of the night and Cole and Sheppard both scored late to salt it away.

Tamara Farquhar led all scorers in the game with 18 points and also added six rebounds. As a team, the Boilermakers shot 40% and committed 16 turnovers.

INSIDE THE BOX SCORE

Tech did not allow a 3-point field goal for the first time this season. Purdue went 0 for 3 from beyond the arc. The Hokies knocked down seven triples in the game. The Boilermakers outscored Tech 34-36 in the paint.

The Hokies won the battle on the boards 39-31.

GAME NOTES

-Lydia Rivers, a grad transfer from nearby Radford earned her first start as a Hokie in the contest. She had five points and six rebounds.

-Freshman G/F Taylor Geiman made her Cassell Coliseum debut and registered an assist in nine minutes of game time.

-With her 17 points, guard Dara Mabrey has now scored in double figures in all eight games this season. Mabrey climbed the charts to number nine all-time at Virginia Tech with 103 made 3-pointers in her career. She ascended to that position in just 42 games.

-Trinity Baptiste recorded the second double-double of the season and her 10th overall with 13 points and a game-high 12 rebounds off of the bench.

| NC | 'AA | | | | | , | P | urdi 19 Ca | askett Je al Issel (I-20 W | Vir | gini: m, Bl | a Te | ch urg, V | | | Officia | als: D | anise B | rooks. 1 | | Game Tim Game Du Attend | iration: lance: 1 |
|-----------|----------------------|---------------------------|-----------------------|------------|------------|------------|------|---------------|--------------------------------------|---------|----------------|------|--------------|-------------|------|----------------|-------------------|-------------------|-----------------|-------------|-------------------------------|----------------------|
| Purdu | ue - 54 | | Re | cord: 6 | | | | | | | | | | | | | | | | | | |
| | | | | FG | | FT | | DR | Inds TOT | FO | uls FD | ΤР | AS | то | sт | Blo | CKS BA | +/- | | | ng By Pe | |
| NO. 32 | Name Ae'Rianna Ha | and a | Min F 30:40 | M-A 5-9 | | M-A 2-2 | | DR 6 | 7 | PF 4 | FD 2 | 12 | 1 | 2 | 1 | BS 3 | ВА 0 | -5 | 1 st | FG% 3PT% | 6-12 0-0 | 50.0 0.0 |
| 32 | Karissa McLa | | G 35:50 | 2-10 | | 2-2 | 1 | 1 | 1 | 4 | 2 | 6 | 7 | 2 | 0 | 0 | 0 | -0 | | SP1% | 0-0 1-2 | 0.0 |
| 11 | Dominique O | | 3 36:22 | 3-12 | | 0-1 | 2 | 3 | 5 | 4 | 1 | 6 | 0 | 2 | 2 | 0 | 2 | -8 | ond | FG% | 6-18 | 33.3 |
| 23 | Kayana Trayl | | 3 16:47 | 1-1 | | 2-2 | 0 | 2 | 2 | 3 | 1 | 4 | 3 | 5 | 0 | 0 | 0 | 1 | 2.00 | 3PT% | 0-10 | 33.3 |
| 25 | Tamara Farg | | 3 25:19 | 8-13 | | 2-3 | 4 | 2 | 6 | 0 | 3 | 18 | 1 | 2 | 0 | 1 | 1 | -6 | | 3P1% | 2-2 | 100 |
| 12 | | | 22:55 | 1-4 | | 0-2 | 0 | 3 | 3 | 3 | 4 | 2 | 2 | 0 | 1 | 0 | 0 | -4 | - 11 | FG% | 6-12 | 50.0 |
| 45 | Fatou Diagne | | 18:02 | 3-6 | | 0-0 | 1 | 2 | 3 | 2 | 1 | 6 | 0 | 1 | 1 | 2 | 0 | -11 | 3.0 | 3PT% | 0-12 | 50.0 |
| 5 | Cassidy Hard | | 06:05 | 0-1 | 0-1 | 0-0 | 0 | 0 | Ő | 1 | 0 | 0 | 0 | 1 | 0 | 0 | 0 | -13 | | 3P1% | 5-8 | 62.5 |
| 35 | Rickie Woltm | | 01:27 | 0-0 | 0-0 | 0-0 | 0 | 0 | 0 | 2 | 0 | 0 | 0 | 1 | 0 | 0 | 0 | -3 | ath | FG% | 5-15 | 33.3 |
| 22 | Jenelle Grant | | 05:51 | 0-1 | 0-1 | 0-0 | 0 | 1 | 1 | 0 | 0 | 0 | 0 | 0 | 0 | 0 | 0 | -7 | 4 | 3PT% | 0-3 | 0.0 |
| 30 | Nyagoa Gony | / | 00:42 | 0-0 | 0-0 | 0-0 | 0 | 0 | 0 | 0 | 1 | 0 | 0 | 0 | 0 | 0 | 0 | 0 | | 5P1% | 0-3 | 0.0 |
| Tean | | | | | | | 1 | 2 | 3 | | | 0 | | 0 | | | | | C M | FG% | 23-57 | 40.4 |
| Tota | le | | | 23-5 | 7 0-7 | 8-12 | 9 | 22 | 31 | 19 | 14 | 54 | 14 | 16 | 5 | 6 | 3 | -13 | Cim | 3PT% | 0-7 | 40.4 |
| 1010 | | | | 20 0 | | 0 12 | | | 01 | 10 | 1.4 | 04 | | | | | - | IONE | | FT% | 8-12 | 66.7 |
| 21 | Name Lydia Rivers | | Min 16:32 | M-A 2-5 | M-A 0-0 | M-A | | 5 | | 5 8 | 5 3 | 5 | 1 | | 0 | BS 0 | 1 | 11 | 151 | FG% 3PT% | 8-14 2-5 | 57.1 40.0 |
| 33 | Elizabeth Kitle | ay (| 30:09 | 3-10 | 0-0 | 1-2 | | 1 4 | 1 5 | 1 | 2 | 7 | 2 | 1 | 1 | 2 | 2 | 16 | | FT% | 2-2 | 100 |
| 2 | Aisha Sheppa | | | 6-13 | | 3-4 | | 1 3 | | | | | | | 2 | 0 | 0 | 12 | 2 nd | FG% | 3-13 | 23.1 |
| 4 | Dara Mabrey | (| | 6-12 | | 1-2 | | 0 1 | | | | | | | 0 | 0 | 2 | 13 | | 3PT% | 1-6 | 16.7 |
| 5 | Taja Cole | (| | 3-9 | 0-1 | 2-2 | | 1 3 | | | | | | | 3 | 0 | 0 | 8 | | FT% | 2-2 | 100 |
| 0 | Trinity Baptist | e | 29:44 | 4-7 | 1-2 | 4-4 | | 3 9 | | | | | | | 0 | 1 | 1 | 2 | 3rd | FG% | 8-15 | 53.3 |
| 22 35 | Cayla King | | 06:49 09:03 | 0-0 | 0-0 | 0-0 | | | | | | 0 | | | 0 | 0 | 0 | -3 8 | | 3PT% | 3-6 | 50.0 |
| | Taylor Geima | | 09:03 | 0-3 | 0-1 | 0-0 | |) () (| | | | | 0 | | 0 | 0 | 0 | -2 | | FT% | 3-6 | 50 |
| Tean | Makayla Enni | s | 01:57 | 0-0 | 0-0 | 0-0 | | 34 | | | 0 | 0 | U | 1 | 0 | U | 0 | -2 | 4 th | FG% | 5-17 | 29.4 |
| Tean | | | | 04.50 | 9 7-20 | 12-1 | | 4 2 | | | 5 19 | | 1 | | 6 | 3 | 6 | 13 | | 3PT% | 1-3 | 33.3 |
| Tota | IS | | | 24-55 | 9 7-20 | 12-1 | ы | 4 2 | 5 3 | 9 1 | - | | | _ | | | - | | | FT% FG% | 5-6 24-59 | 83.3 |
| | | | | | | | | | | | 1 | Tech | nica | I Fou | ls:B | aptis | te 2 ^r | ^d 0:03 | GM | 3PT% | 24-59 | 40.7 35.0 |
| | | | | | | | | | | | | | | | | | | | | 3P1% | 12-16 | 75.0 |
| | | | | | | | | | | | | | | | | | | | L | | Ball Rebo | |
| | | Purdue | Hokie | e i | | | | | | | | | | | | | | | | Deau | Dall Nebu | Junus. a |
| Bigg | est lead | 0 (1 st 10:00) | 15 (4 th 4 | - | Points | | ۱ | | rdue 18 | | kies 6 | F | Perio | od by | | iod S I 3rd | | | | | | |
| Best | Scoring Run | 8(3 rd 4:52) | 10(4 th 4 | 28) | Paint | | | | 34 | | 6 | - | | - | 200 | - | 4tn | | | | | |
| l ead | Changes | 0(0 4.02) | | .20) | Secon | d Ch | ance | | 14 | | 5 | Pι | ırdu | e 13 | 14 | 17 | 10 | 54 | | | | |
| | s Tied | 3 | | | Fast E | | | 1 | 8 | | 0 | - | | - | - | | | _ | | | | |
| | with Lead | 00:00 | 37:48 | 2 | Bench | | · _ | + | 8 | | 3 | Ho | okie | s 20 | 9 | 22 | 16 | 67 | | | | |
| | | 00.00 | 07.40 | <u> </u> | 201.01 | | | - | - | | ~ | · L | | - | | | I | | | | | |
| | | | | | | | | | | | | | | | | | | | | | | |

GAME NINE



CASSELL COLISEUM • BLACKSBURG, VA • DEC. 8, 2019 • ATTENDANCE: 1,291

Four players registered double figures and Tech's defense ramped up in the second half as the Hokies defeated Gardner-Webb 87-65 at Cassell Coliseum Sunday afternoon. The win, Tech's eighth of the season, signaled the final home game of 2019, where the Hokies have now defeated 58 consecutive non-conference opponents.

The Runnin' Bulldogs fell to 3-3 on the season.

It wasn't always a blowout on Carilion Clinic Court as Gardner-Webb started the game making shots, to which the Hokies had to respond and did so, leading by three after the first quarter. Carley Plentovich, and her sister Savannah kept the Bulldogs within arm's reach as the pair combined for 34 points in the game.

Tech held a four-point lead at halftime a product of their high shooting percentage (48%) but they also turned the ball over 13 times, allowing Gardner-Webb to hang around.

The Hokies were back to their best after the break, scoring 13 of the first 15 points in the third quarter and would not look back, leading by as many as 24 in the game.

Tech saw four players (Dara Mabrey 22, Elizabeth Kitley 18, Trinity Baptiste 17 and Aisha Sheppard 14) score in double figures.

INSIDE THE BOX SCORE

The Hokies dominated on the glass, holding a 55-35 advantage. Tech finished with 21 turnovers in the game and also forced the Bulldogs into 21. The Hokies hit 10 3-pointers in the game to Gardner-Webb's seven.

GAME NOTES

-Tech used the same starting lineup as they did in the Big Ten/ACC Challenge game vs. Purdue with Lydia Rivers starting at forward.

-Aisha Sheppard continued her streak of nine straight games with 10+ points -Tech had two players record double-doubles, Trinity Baptiste (17 points, 17 rebounds) and Elizabeth Kitley (18 points, 11 rebounds). It is the duo's first time accomplishing that feat and for Kitley, a freshman, it was her first career double-double.

| vc | ад | | | | | Gar | dne 08/19 | er-W | ketbal ebb ell Coli 0 Wom | at V | irgi Blac | inia Iksbur | Tec | h | | 045- | | | | | Game Du Attend | me: 7:00 F iration: 1: lance: 1,2 stie Apelia |
|---|---|---|---|--|--|---|---|--|--|--|--|---|--|---|--|---|--|---|--|--|--|--|
| Sardr | ner-Webb - 65 | | Re | cord: 3- | 3 | | | | | | | | | | | Ome | als: B | ryan Bi | unette, | Hyan Du | rnam, krys | stie Apeilai |
| | | | | FG | 3P | FT | | bou | | Fo | | ΤР | AS | то | ST | | cks | +/- | | | ng By Pe | eriod |
| | Name | | Min | M-A | M-A | M-A | | DR | | PF | FD | | - | - | - | BS | BA | | | FG% | 7-18 | 38.9% |
| 34 | Alexis Hueston | F | | 4-7 | 0-1 | 1-2 | 0 | 2 | 2 | 4 | 2 | 9 | 1 | 1 | 0 | 3 | 0 | -9 | | 3PT% | 2-4 | 50.0% |
| | Gabrielle Capor | | | 2-8 | 0-1 | 0-2 | 1 | 5 | 6 | 2 | 2 | 4 | 0 | 2 | 1 | 2 | 1 | -21 | | FT% | 2-2 | 100% |
| 1 | Ki'Ari Cain | G | | 0-2 | 0-0 | 2-4 | 1 | 0 | 1 | 3 | 2 | 2 | 1 | 0 | 0 | 0 | 1 | -3 | 2 nd | FG% | 5-19 | 26.3% |
| 5 | Carley Plentovid | | | 4-12 | 2-4 | 5-6 | 0 | 4 | 4 | 1 | 7 | 15 | 2 | 2 | 2 | 1 | 1 | -14 | | 3PT% | 2-10 | 20.0% |
| | Savannah Plent | tovich G | | 5-19 | 3-11 | 6-10 | 1 | 6 | 7 | 0 | 6 | 19 | 3 | 2 | 3 | 0 | 1 | -13 | | FT% | 3-6 | 50% |
| | Lauren Bevis | | 15:52 | 2-5 | 2-5 | 0-0 | 1 | 0 | 1 | 1 | 1 | 6 | 0 | 2 | 0 | 0 | 1 | -19 | 3rd | FG% | 1-16 | 6.3% |
| | Morgan Pointer | | 13:48 | 0-2 | 0-2 | 0-0 | 1 | 0 | 1 | 3 | 0 | 0 | 1 | 1 | 1 | 0 | 0 | -9 | | 3PT% | 0-4 | 0.0% |
| 12 | Jhessyka Willia | ums | 20:27 | 4-12 | 0-2 | 2-2 | 3 | 2 | 5 | 4 | 2 | 10 | 0 | 1 | 0 | 0 | 1 | -17 | | FT% | 7-12 | 58.3% |
| 22 | Nia Lee | | 10:46 | 0-3 | 0-0 | 0-0 | 0 | 1 | 1 | 3 | 0 | 0 | 0 | 0 | 0 | 0 | 0 | -5 | 4th | FG% | 8-17 | 47.1% |
| Tear | n | | | | | | 4 | 3 | 7 | | | 0 | | 0 | | | | | | 3PT% | 3-8 | 37.5% |
| Tota | ls | | | 21-70 | 7-26 | 16-26 | 12 | 23 | 35 | 21 | 22 | 65 | 8 | 11 | 7 | 6 | 6 | -22 | | FT% | 4-6 | 66.7% |
| | | | | | | | | | | | | | Te | chni | ical | Foul | le…N | ONE | GM | EG% | 21-70 | 30.0% |
| | | | | | | | | | | | | | | | oui | | | 0.42 | | 3PT% | 7-26 | 26.9% |
| | | | | | | | | | | | | | | | | | | | | | | 61.5% |
| | | | | | | | | | | | | | | | | | | | | FT% | 16-26 | 61.5% |
| | | | | | | | | | | | | | | | | | | | | | | |
| irgir | nia Tech - 87 | | Re | cord: 8- | 1 | | | | | | | | | | | | | | | | | |
| irgir | nia Tech - 87 | | Re | cord: 8- FG | 1 3P | FT | R | ebo | unds | Fo | ouls | 70 | 46 | 10 | CT | Blo | ocks | | | Dead | | ounds: 7, |
| | nia Tech - 87 Name | | Re | | | FT M-A | | lebo R DR | | | ouls FD | тр | AS | то | ST | Blo | DCKS BA | +/- | | Dead | Ball Rebo | ounds: 7, |
| NO. | | F | Min | FG | 3P | | | R DR | | | | TP | AS 2 | 2 TO | ST 0 | | | +/- | 1 st | Dead I Shootin | Ball Rebo | eriod 50.0% |
| NO. 21 | Name | F | Min 17:06 | FG M-A | 3P M-A | M-A | OF | R DR | тот | PF | FD | | | | | BS | BA | +/- 14 13 | 1 st | Dead I Shootin FG% | Ball Rebo ng By Pe 8-16 | eriod 50.0% 33.3% |
| NO. 21 | Name Lydia Rivers | C | Min 17:06 22:28 | FG M-A 2-6 | 3P M-A 0-0 | M-A | оғ 1 | 6 DR | тот 7 | РF 4 | FD 2 | 5 | 2 | 2 | 0 | BS 1 | ва 1 | | 1 st | Dead I Shootir FG% 3PT% | Ball Rebo ng By Pe 8-16 2-6 | eriod 50.0% 33.3% 75% |
| NO. 21 33 | Name Lydia Rivers Elizabeth Kitley | C | Min 17:06 22:28 32:50 | FG M-A 2-6 6-8 | 3P M-A 0-0 0-0 | M-A 1-2 6-7 | 0F 1 4 | 6 08 0 | 7 11 | РF 4 3 | FD 2 8 | 5 18 | 2 0 | 2 | 0 | вs 1 4 | BA 1 | 13 | 1 st 2 nd | Dead I Shootin FG% 3PT% FT% | Ball Rebo ng By Pe 8-16 2-6 3-4 | eriod 50.0% 33.3% 75% 46.2% |
| NO. 21 33 2 | Name Lydia Rivers Elizabeth Kitley Aisha Sheppard | c i G | Min 17:06 22:28 32:50 33:17 | FG M-A 2-6 6-8 6-15 | 3P M-A 0-0 0-0 2-9 | M-A 1-2 6-7 0-2 | 0F 1 4 1 | 6 DR | 7 11 3 | РF 4 3 1 | FD 2 8 4 | 5 18 14 | 2 0 4 | 2 1 4 | 0 0 3 | вs 1 4 0 | BA 1 1 2 | 13 16 | 1 st 2 nd | Dead I Shootir FG% 3PT% FT% FG% | Ball Rebo ng By Pe 8-16 2-6 3-4 6-13 | eriod 50.0% 33.3% 75% 46.2% 42.9% |
| NO. 21 33 2 4 | Name Lydia Rivers Elizabeth Kitley Aisha Sheppard Dara Mabrey Taja Cole | i G | Min 17:06 22:28 32:50 33:17 | FG M-A 2-6 6-8 6-15 8-13 | 3P M-A 0-0 0-0 2-9 4-8 | M-A 1-2 6-7 0-2 2-2 | 0F 1 4 1 | 6 7 2 1 4 | 7 11 3 2 4 | PF 4 3 1 4 | FD 2 8 4 2 | 5 18 14 22 | 2 0 4 1 | 2 1 4 2 | 0 0 3 0 | BS 1 4 0 0 | BA 1 2 1 | 13 16 18 | 1 st 2 nd | Dead I Shootin FG% 3PT% FT% FG% 3PT% FT% | Ball Rebo 8-16 2-6 3-4 6-13 3-7 1-2 | eriod 50.0% 33.3% 75% 46.2% 42.9% 50% |
| NO. 21 33 2 4 5 0 | Name Lydia Rivers Elizabeth Kitley Aisha Sheppard Dara Mabrey Taja Cole Trinity Baptiste | i G | Min 17:06 22:28 32:50 33:17 27:03 | FG M-A 2-6 6-8 6-15 8-13 0-0 | 3P M-A 0-0 0-0 2-9 4-8 0-0 | M-A 1-2 6-7 0-2 2-2 2-2 | 0F 1 4 1 1 0 | 6 7 2 1 4 12 | 7 11 3 2 4 | PF 4 3 1 4 5 | FD 2 8 4 2 2 | 5 18 14 22 2 17 | 2 0 4 1 8 | 2 1 4 2 7 | 0 0 3 0 0 | BS 1 4 0 0 0 | BA 1 1 2 1 0 | 13 16 18 17 12 | 1 st 2 nd 3 rd | Dead I Shootir FG% 3PT% FG% 3PT% FG% FT% FG% | Ball Rebc 8-16 2-6 3-4 6-13 3-7 1-2 8-20 | eriod 50.0% 33.3% 75% 46.2% 42.9% 50% 40.0% |
| NO. 21 33 2 4 5 0 22 | Name Lydia Rivers Elizabeth Kitley Aisha Sheppard Dara Mabrey Taja Cole Trinity Baptiste Cayla King | i G | Min 17:06 22:28 32:50 33:17 27:03 28:13 16:58 | FG M-A 2-6 6-8 6-15 8-13 0-0 7-16 | 3P M-A 0-0 2-9 4-8 0-0 1-3 2-5 | M-A 1-2 6-7 0-2 2-2 2-2 2-2 2-4 | 0F 1 4 1 1 0 5 1 | 6 7 2 1 4 12 2 | 7 11 3 2 4 17 3 | PF 4 3 1 4 5 2 1 | FD 2 8 4 2 2 3 0 | 5 18 14 22 2 17 6 | 2 0 4 1 8 0 1 | 2 1 4 2 7 4 1 | 0 0 3 0 0 1 0 | BS 1 4 0 0 0 0 0 0 0 | BA 1 1 2 1 0 1 0 | 13 16 18 17 12 5 | 1 st 2 nd 3 rd | Dead I Shootin FG% 3PT% FG% 3PT% FG% 3PT% | Ball Rebo ng By Pe 8-16 2-6 3-4 6-13 3-7 1-2 8-20 3-7 | eriod 50.0% 33.3% 75% 46.2% 42.9% 50% 40.0% 42.9% |
| NO. 21 33 2 4 5 0 22 35 | Name Lydia Rivers Elizabeth Kitley Aisha Sheppard Dara Mabrey Taja Cole Trinity Baptiste Cayla King Taylor Geiman | i G | Min 17:06 22:28 32:50 33:17 27:03 28:13 16:58 13:03 | FG M-A 2-6 6-8 6-15 8-13 0-0 7-16 2-5 0-4 | 3P M-A 0-0 2-9 4-8 0-0 1-3 2-5 0-3 | M-A 1-2 6-7 0-2 2-2 2-2 2-2 2-4 0-0 0-0 | 0F 1 4 1 1 0 5 1 0 | R DR 6 7 2 1 4 12 2 1 2 1 2 1 1 2 1 1 2 1 1 | 1 TOT 7 11 3 2 4 17 3 1 | PF 4 3 1 4 5 2 1 0 | FD 2 8 4 2 2 3 0 0 0 | 5 18 14 22 2 17 6 0 | 2 0 4 1 8 0 1 0 | 2 1 4 2 7 4 1 0 | 0 0 3 0 1 0 1 | BS 1 4 0 0 0 0 0 0 1 | BA 1 2 1 0 1 0 0 0 | 13 16 18 17 12 5 4 | 1 st 2 nd 3 rd | Dead I FG% 3PT% FG% 3PT% FG% 3PT% FG% 3PT% FT% | Ball Rebo ng By Pe 8-16 2-6 3-4 6-13 3-7 1-2 8-20 3-7 5-7 | eriod 50.0% 33.3% 75% 46.2% 42.9% 50% 40.0% 42.9% 71.4% |
| NO. 21 33 2 4 5 0 22 35 15 | Name Lydia Rivers Elizabeth Kitley Aisha Sheppard Dara Mabrey Taja Cole Trinity Baptiste Cayla King Taylor Geiman Makayla Ennis | i G | Min 17:06 22:28 32:50 33:17 27:03 28:13 16:58 | FG MA 2-6 6-8 6-15 8-13 0-0 7-16 2-5 | 3P M-A 0-0 2-9 4-8 0-0 1-3 2-5 | M-A 1-2 6-7 0-2 2-2 2-2 2-2 2-4 0-0 | 0F 1 4 1 1 0 5 1 0 0 0 | 6 7 2 1 4 12 2 1 1 2 1 2 1 2 1 2 1 2 1 2 1 | 7 11 3 2 4 17 3 1 2 | PF 4 3 1 4 5 2 1 | FD 2 8 4 2 2 3 0 | 5 18 14 22 17 6 0 3 | 2 0 4 1 8 0 1 | 2 1 4 2 7 4 1 0 0 | 0 0 3 0 0 1 0 | BS 1 4 0 0 0 0 0 0 0 | BA 1 1 2 1 0 1 0 | 13 16 18 17 12 5 | 1 st 2 nd 3 rd | Dead 1 Shootin FG% 3PT% FG% 3PT% FG% 3PT% FG% 5G% FG% FG% | Ball Rebo ng By Pe 8-16 2-6 3-4 6-13 3-7 1-2 8-20 3-7 5-7 10-20 | eriod 50.0% 33.3% 75% 46.2% 42.9% 50% 40.0% 42.9% 71.4% 50.0% |
| NO. 21 33 2 4 5 0 22 35 15 Tear | Name Lydia Rivers Elizabeth Kitley Aisha Sheppard Dara Mabrey Taja Cole Trinity Baptiste Cayla King Taylor Geiman Makayla Ennis n | i G | Min 17:06 22:28 32:50 33:17 27:03 28:13 16:58 13:03 | FG M-A 2-6 6-8 6-15 8-13 0-0 7-16 2-5 0-4 1-2 | 3P M-A 0-0 2-9 4-8 0-0 1-3 2-5 0-3 1-2 | M-A 1-2 6-7 0-2 2-2 2-2 2-2 2-4 0-0 0-0 0-0 | OF 1 4 1 1 0 5 1 0 0 0 0 3 | R DR 6 7 2 1 1 4 12 2 1 1 2 1 2 1 2 1 2 1 2 1 2 | 7 11 3 2 4 17 3 1 2 5 | PF 4 3 1 4 5 2 1 0 2 | FD 2 8 4 2 2 3 0 0 0 0 | 5 18 14 22 17 6 0 3 0 | 2 0 4 1 8 0 1 0 0 | 2 1 4 2 7 4 1 0 0 0 | 0 0 3 0 1 0 1 1 | BS 1 4 0 0 0 0 0 1 0 | BA 1 1 2 1 0 1 0 0 0 0 | 13 16 18 17 12 5 4 11 | 1 st 2 nd 3 rd 4 th | Dead 1 FG% 3PT% FT% FG% 3PT% FG% 3PT% FG% 3PT% FG% 3PT% | Ball Rebo 8-16 2-6 3-4 6-13 3-7 1-2 8-20 3-7 5-7 10-20 2-10 | eriod 50.0% 33.3% 75% 46.2% 42.9% 50% 40.0% 42.9% 71.4% 50.0% 20.0% |
| NO. 21 33 2 4 5 0 22 35 15 Tear | Name Lydia Rivers Elizabeth Kitley Aisha Sheppard Dara Mabrey Taja Cole Trinity Baptiste Cayla King Taylor Geiman Makayla Ennis n | i G | Min 17:06 22:28 32:50 33:17 27:03 28:13 16:58 13:03 | FG M-A 2-6 6-8 6-15 8-13 0-0 7-16 2-5 0-4 | 3P M-A 0-0 2-9 4-8 0-0 1-3 2-5 0-3 | M-A 1-2 6-7 0-2 2-2 2-2 2-2 2-4 0-0 0-0 0-0 | OF 1 4 1 1 0 5 1 0 0 0 0 3 | R DR 6 7 2 1 1 4 12 2 1 1 2 1 2 1 2 1 2 1 2 1 2 | 111 3 2 4 17 3 1 2 5 | PF 4 3 1 4 5 2 1 0 2 | FD 2 8 4 2 2 3 0 0 0 | 5 18 14 22 17 6 0 3 | 2 0 4 1 8 0 1 0 0 0 16 | 2 1 4 2 7 4 1 0 0 0 21 | 0 0 3 0 0 1 0 1 1 1 6 | BS 1 4 0 0 0 0 0 1 0 1 0 6 | BA 1 1 2 1 0 1 0 0 0 0 0 | 13 16 18 17 12 5 4 11 22 | 1 st 2 nd 3 rd 4 th | Dead I Shootlin FG% 3PT% FG% 3PT% FG% 3PT% FG% 3PT% FG% 3PT% FT% | Ball Rebc Ball Rebc 8-16 2-6 3-4 6-13 3-7 1-2 8-20 3-7 5-7 10-20 2-10 4-6 | eriod 50.0% 33.3% 75% 46.2% 42.9% 50% 40.0% 42.9% 71.4% 50.0% 20.0% 66.7% |
| NO. 21 33 2 4 5 0 22 35 15 Tear | Name Lydia Rivers Elizabeth Kitley Aisha Sheppard Dara Mabrey Taja Cole Trinity Baptiste Cayla King Taylor Geiman Makayla Ennis n | i G | Min 17:06 22:28 32:50 33:17 27:03 28:13 16:58 13:03 | FG M-A 2-6 6-8 6-15 8-13 0-0 7-16 2-5 0-4 1-2 | 3P M-A 0-0 2-9 4-8 0-0 1-3 2-5 0-3 1-2 | M-A 1-2 6-7 0-2 2-2 2-2 2-2 2-4 0-0 0-0 0-0 | OF 1 4 1 1 0 5 1 0 0 0 0 3 | R DR 6 7 2 1 1 4 12 2 1 1 2 1 2 1 2 1 2 1 2 1 2 | 7 11 3 2 4 17 3 1 2 5 | PF 4 3 1 4 5 2 1 0 2 | FD 2 8 4 2 2 3 0 0 0 0 | 5 18 14 22 17 6 0 3 0 | 2 0 4 1 8 0 1 0 0 0 16 | 2 1 4 2 7 4 1 0 0 0 | 0 0 3 0 0 1 0 1 1 1 6 | BS 1 4 0 0 0 0 0 1 0 1 0 6 | BA 1 1 2 1 0 1 0 0 0 0 0 | 13 16 18 17 12 5 4 11 22 | 1 st 2 nd 3 rd 4 th | Dead I Shootiir FG% 3PT% FT% FG% 3PT% FG% 3PT% FG% 3PT% FG% 5PT% FG% | Ball Rebc 19 By Pe 8-16 2-6 3-4 6-13 3-7 1-2 8-20 3-7 5-7 10-20 2-10 4-6 32-69 | eriod 50.0% 33.3% 75% 46.2% 42.9% 50% 40.0% 42.9% 71.4% 50.0% 20.0% 66.7% 46.4% |
| NO. 21 33 2 4 5 0 22 35 15 Tear | Name Lydia Rivers Elizabeth Kitley Aisha Sheppard Dara Mabrey Taja Cole Trinity Baptiste Cayla King Taylor Geiman Makayla Ennis n | i G | Min 17:06 22:28 32:50 33:17 27:03 28:13 16:58 13:03 | FG M-A 2-6 6-8 6-15 8-13 0-0 7-16 2-5 0-4 1-2 | 3P M-A 0-0 2-9 4-8 0-0 1-3 2-5 0-3 1-2 | M-A 1-2 6-7 0-2 2-2 2-2 2-2 2-4 0-0 0-0 0-0 | OF 1 4 1 1 0 5 1 0 0 0 0 3 | R DR 6 7 2 1 1 4 12 2 1 1 2 1 2 1 2 1 2 | 7 11 3 2 4 17 3 1 2 5 | PF 4 3 1 4 5 2 1 0 2 | FD 2 8 4 2 2 3 0 0 0 0 | 5 18 14 22 17 6 0 3 0 | 2 0 4 1 8 0 1 0 0 0 16 | 2 1 4 2 7 4 1 0 0 0 21 | 0 0 3 0 0 1 0 1 1 1 6 | BS 1 4 0 0 0 0 0 1 0 1 0 6 | BA 1 1 2 1 0 1 0 0 0 0 0 | 13 16 18 17 12 5 4 11 22 | 1 st 2 nd 3 rd 4 th GM | Dead I Shootlir FG% 3PT% FT% FG% 3PT% FG% 3PT% FG% 3PT% FG% 3PT% | Ball Rebo Ball Rebo 8-16 2-6 3-4 6-13 3-7 1-2 8-20 3-7 5-7 10-20 2-10 4-6 32-69 10-30 | eriod 50.0% 33.3% 75% 46.2% 42.9% 50% 40.0% 42.9% 71.4% 50.0% 20.0% 26.7% 46.4% 33.3% |
| NO. 21 33 2 4 5 0 22 35 15 Tear | Name Lydia Rivers Elizabeth Kitley Aisha Sheppard Dara Mabrey Taja Cole Trinity Baptiste Cayla King Taylor Geiman Makayla Ennis n | i G | Min 17:06 22:28 32:50 33:17 27:03 28:13 16:58 13:03 | FG M-A 2-6 6-8 6-15 8-13 0-0 7-16 2-5 0-4 1-2 | 3P M-A 0-0 2-9 4-8 0-0 1-3 2-5 0-3 1-2 | M-A 1-2 6-7 0-2 2-2 2-2 2-2 2-4 0-0 0-0 0-0 | OF 1 4 1 1 0 5 1 0 0 0 0 0 3 | R DR 6 7 2 1 1 4 12 2 1 1 2 1 2 1 2 1 2 | 7 11 3 2 4 17 3 1 2 5 | PF 4 3 1 4 5 2 1 0 2 | FD 2 8 4 2 2 3 0 0 0 0 | 5 18 14 22 17 6 0 3 0 | 2 0 4 1 8 0 1 0 0 0 16 | 2 1 4 2 7 4 1 0 0 0 21 | 0 0 3 0 0 1 0 1 1 1 6 | BS 1 4 0 0 0 0 0 1 0 1 0 6 | BA 1 1 2 1 0 1 0 0 0 0 0 | 13 16 18 17 12 5 4 11 22 | 1 st 2 nd 3 rd 4 th GM | Dead I Shootlir FG% 3PT% FT% FG% 3PT% FG% 3PT% FG% 3PT% FG% 3PT% FG% 3PT% FT% | Ball Rebo 8-16 2-6 3-4 6-13 3-7 1-2 8-20 3-7 5-7 10-20 2-10 4-6 32-69 10-30 13-19 | eriod 50.0% 33.3% 75% 46.2% 42.9% 50% 40.0% 42.9% 71.4% 50.0% 20.0% 26.7% 46.4% 33.3% 68.4% |
| NO. 21 33 2 4 5 0 22 35 15 Tear | Name Lydia Rivers Elizabeth Kitley Aisha Sheppard Dara Mabrey Taja Cole Trinity Baptiste Cayla King Taylor Geiman Makayla Ennis n | | Min 17:06 22:28 32:50 33:17 27:03 28:13 16:58 13:03 09:02 | FG MA 2-6 6-8 6-15 8-13 0-0 7-16 2-5 0-4 1-2 32-69 | 3P M-A 0-0 2-9 4-8 0-0 1-3 2-5 0-3 1-2 | M-A 1-2 6-7 0-2 2-2 2-2 2-2 2-4 0-0 0-0 0-0 | OF 1 4 1 1 0 5 1 0 0 0 0 0 3 | R DR 6 7 2 1 1 4 12 2 1 1 2 1 2 1 2 1 2 | 7 11 3 2 4 17 3 1 2 5 | PF 4 3 1 4 5 2 1 0 2 | FD 2 8 4 2 2 3 0 0 0 0 | 5 18 14 22 17 6 0 3 0 | 2 0 4 1 8 0 1 0 0 0 16 | 2 1 4 2 7 4 1 0 0 0 21 | 0 0 3 0 0 1 0 1 1 1 6 | BS 1 4 0 0 0 0 0 1 0 1 0 6 | BA 1 1 2 1 0 1 0 0 0 0 0 | 13 16 18 17 12 5 4 11 22 | 1 st 2 nd 3 rd 4 th GM | Dead I Shootlir FG% 3PT% FT% FG% 3PT% FG% 3PT% FG% 3PT% FG% 3PT% FG% 3PT% FT% | Ball Rebo 8-16 2-6 3-4 6-13 3-7 1-2 8-20 3-7 5-7 10-20 2-10 4-6 32-69 10-30 13-19 | eriod 50.0% 33.3% 75% 46.2% 42.9% 50% 40.0% 42.9% 71.4% 50.0% 20.0% 26.7% 46.4% 33.3% 68.4% |
| NO. 21 33 2 4 5 0 22 35 15 Tear Tota | Name Lydia Rivers Elizabeth Kitley Aisha Sheppard Dara Mabrey Taja Cole Trinity Baptiste Cayla King Taylor Geiman Makayla Ennis n | i G | Min 17:06 22:28 32:50 33:17 27:03 28:13 16:58 13:03 | FG MA 2-6 6-8 6-15 8-13 0-0 7-16 2-5 0-4 1-2 32-69 | 3P M-A 0-0 2-9 4-8 0-0 1-3 2-5 0-3 1-2 | MA 1-2 6-7 0-2 2-2 2-4 0-0 0-0 0-0 0-0 13-19 | OF 1 4 1 1 0 5 1 0 0 0 3 0 1 6 | R DR 6 7 2 1 4 12 2 1 2 1 2 6 39 | 7 11 3 2 4 17 3 1 2 5 | PF 4 3 1 4 5 2 1 0 2 22 | FD 2 8 4 2 2 3 0 0 0 2 21 | 5 18 14 22 17 6 0 3 0 87 | 2 0 4 1 8 0 1 0 0 0 | 2 1 4 2 7 4 1 0 0 0 21 | 0 0 3 0 1 0 1 1 1 6 cal | BS 1 4 0 0 0 0 0 1 0 Foul | BA 1 1 1 1 0 1 0 0 0 6 is::N | 13 16 18 17 12 5 4 11 22 | 1 st 2 nd 3 rd 4 th GM | Dead I Shootlir FG% 3PT% FT% FG% 3PT% FG% 3PT% FG% 3PT% FG% 3PT% FG% 3PT% FT% | Ball Rebo 8-16 2-6 3-4 6-13 3-7 1-2 8-20 3-7 5-7 10-20 2-10 4-6 32-69 10-30 13-19 | eriod 50.0% 33.3% 75% 46.2% 42.9% 50% 40.0% 42.9% 71.4% 50.0% 20.0% 26.7% 46.4% 33.3% 68.4% |
| NO. 21 33 2 4 5 0 22 35 15 Tear Tota | Name Lydia Rivers Elizabeth Kitley Aisha Sheppard Dara Mabrey Taja Cole Trinity Baptiste Cayla King Taylor Geiman Makayla Ennis n | GWU | Min 17:06 22:28 32:50 33:17 27:03 28:13 16:58 13:03 09:02 | FG MA 2-6 6-8 6-15 8-13 0-0 7-16 2-5 0-4 1-2 32-69 | 3P M-A 0-0 0-0 2-9 4-8 0-0 1-3 2-5 0-3 1-2 10-3(| MA 1-2 6-7 0-2 2-2 2-4 0-0 0-0 0-0 0-0 13-19 from | OF 1 4 1 1 0 5 1 0 0 0 3 3 1 6 6 6 | R DR 6 7 2 1 4 12 2 1 2 1 2 6 39 | 1 TOT 7 11 3 2 4 17 3 2 4 17 3 1 2 5 5 55 | PF 4 3 1 4 5 2 1 0 2 2 22 | FD 2 8 4 2 2 3 0 0 0 2 21 | 5 18 14 22 17 6 0 3 0 87 | 2 0 4 1 8 0 1 0 0 16 Te | 2 1 4 2 7 4 1 0 0 0 21 21 | 0 0 3 0 1 0 1 1 1 6 ical | BS 1 4 0 0 0 0 0 1 0 6 Foul Scol | BA 1 1 2 1 0 1 0 0 0 6 Is::N | 13 16 18 17 12 5 4 11 22 0NE | 1 st 2 nd 3 rd 4 th GM | Dead I Shootlir FG% 3PT% FT% FG% 3PT% FG% 3PT% FG% 3PT% FG% 3PT% FG% 3PT% FT% | Ball Rebo 8-16 2-6 3-4 6-13 3-7 1-2 8-20 3-7 5-7 10-20 2-10 4-6 32-69 10-30 13-19 | eriod 50.0% 33.3% 75% 46.2% 42.9% 50% 40.0% 42.9% 71.4% 50.0% 20.0% 26.7% 46.4% 33.3% 68.4% |
| NO. 21 33 2 4 5 0 22 35 15 Tear Tota Bigg | Name Lydia Rivers Elizabeth Kitley Aisha Sheppard Dara Mabrey Taja Cole Trinity Baptiste Cayla King Taylor Geiman Makayla Ennis n Is | GWU (1#8:836) 2 | Min 17:06 22:28 32:50 33:17 27:03 28:13 16:58 13:03 09:02 Hokies 6 (4 th 3: | FG MA 2-6 6-8 6-15 8-13 0-0 7-16 2-5 0-4 1-2 32-69 32-69 | 3P M-A 0-0 0-0 2-9 4-8 0-0 1-3 2-5 0-3 1-2 10-30 10-30 | MA 1-2 6-7 0-2 2-2 2-4 0-0 0-0 0-0 0-0 13-19 from | OF 1 4 1 1 0 5 1 0 0 0 3 3 1 6 G | R DR 6 7 2 1 1 4 5 12 2 1 2 1 2 1 2 1 2 1 2 1 2 5 39 8 WU 19 | 1 TOT 7 11 3 2 4 17 3 1 2 5 5 5 5 Hok | PF 4 3 1 4 5 2 1 0 2 22 ies | FD 2 8 4 2 2 3 0 0 0 2 21 | 5 18 14 22 17 6 0 3 0 87 | 2 0 4 1 8 0 1 0 0 16 Te | 2 1 4 2 7 4 1 0 0 0 21 | 0 0 3 0 1 0 1 1 1 6 ical | BS 1 4 0 0 0 0 0 1 0 6 Foul Scol | BA 1 1 1 2 1 0 1 0 0 0 6 is::N | 13 16 18 17 12 5 4 11 22 0NE | 1 st 2 nd 3 rd 4 th GM | Dead I Shootlir FG% 3PT% FT% FG% 3PT% FG% 3PT% FG% 3PT% FG% 3PT% FG% 3PT% FT% | Ball Rebo 8-16 2-6 3-4 6-13 3-7 1-2 8-20 3-7 5-7 10-20 2-10 4-6 32-69 10-30 13-19 | eriod 50.0% 33.3% 75% 46.2% 42.9% 50% 40.0% 42.9% 71.4% 50.0% 20.0% 26.7% 46.4% 33.3% 68.4% |
| NO. 21 33 2 4 5 0 22 35 15 Tear Tota Bigg | Name Lydia Rivers Elizabeth Kitley Aisha Shoppard Dara Mabrey Taja Cole Trinity Baptiste Cayla King Taylor Geiman Makayla Ernis n test lead 4 Scoring Run 5 | GWU G G (1 st 8:36) 2 (2 nd 6:45) 8 | Min 17:06 22:28 32:50 33:17 27:03 28:13 16:58 13:03 09:02 Hokies | FG MA 2-6 6-8 6-15 8-13 0-0 7-16 2-5 0-4 1-2 32-69 32-69 32-69 | 3P M-A 0-0 0-0 2-9 4-8 0-0 1-3 2-5 0-3 1-2 10-30 10-30 000000000000000000000000000 | MA 1-2 6-7 0-2 2-2 2-2 2-4 0-0 0-0 0-0 0-0 13-19 from ers | OF 1 4 1 0 5 1 0 0 3 1 1 6 G | R DR 6 7 2 1 1 4 12 2 1 1 2 1 2 1 2 2 1 2 2 1 1 2 2 5 39 0 1 9 1 9 22 | 1 TOT 7 11 3 2 4 17 3 1 2 5 5 5 5 Hok 17 3 8 5 5 5 5 5 5 5 5 5 5 5 5 5 | PF 4 3 1 4 5 2 1 0 2 2 22 | FD 2 8 4 2 2 3 0 0 0 0 0 1 1 1 1 1 1 1 1 1 1 1 1 1 1 | 5 18 14 22 17 6 0 3 0 87 | 2 0 4 1 8 0 1 0 0 16 Te | 2 1 4 2 7 4 1 0 0 0 21 21 | 0 0 3 0 1 0 1 1 1 6 ical | BS 1 4 0 0 0 0 0 1 0 6 Foul Scol | BA 1 1 2 1 0 1 0 0 0 6 Is::N | 13 16 18 17 12 5 4 11 22 0NE | 1 st 2 nd 3 rd 4 th GM | Dead I Shootlir FG% 3PT% FT% FG% 3PT% FG% 3PT% FG% 3PT% FG% 3PT% FG% 3PT% FT% | Ball Rebo 8-16 2-6 3-4 6-13 3-7 1-2 8-20 3-7 5-7 10-20 2-10 4-6 32-69 10-30 13-19 | eriod 50.0% 33.3% 75% 46.2% 42.9% 50% 40.0% 42.9% 71.4% 50.0% 20.0% 26.7% 46.4% 33.3% 68.4% |
| NO. 21 33 2 4 5 0 22 35 15 Tear Tota Bigg Best Lead | Name Lydia Rivers Eizabeth Kitley Aisha Sheppard Dara Makrey Taja Cole Taiya Cole Taiya Cole Taiya Cole Taylor Geima Makayla Ennis n Is set lead 4 Scoring Run 5 (Changes | GWU (1 ⁴¹ 8:36) 2 (2 ⁶¹ 6:45) 8 | Min 17:06 22:28 32:50 33:17 27:03 28:13 16:58 13:03 09:02 Hokies 6 (4 th 3: | FG MA 2-6 6-8 6-15 8-13 0-0 7-16 2-5 0-4 1-2 32-69 32-69 500 FI FI 500 500 FI S | 3P M-A 0-0 0-0 2-9 4-8 0-0 1-3 2-5 0-3 1-2 10-30 10-30 10-30 000000000000000000000 | MA 1-2 6-7 0-2 2-2 2-4 0-0 0-0 0-0 0-0 13-19 from ers | OF 1 4 1 0 5 1 0 0 3 1 1 6 G | R DR 6 7 2 1 4 12 2 1 2 2 1 2 2 1 2 2 5 39 | 1 TOT 7 11 3 2 4 17 3 1 2 5 5 5 5 Hok 17 3 1 2 5 5 5 1 1 1 2 1 1 1 2 1 1 1 1 1 2 1 1 1 1 1 1 1 1 1 1 1 1 1 | PF 4 3 1 4 5 2 1 0 2 2 22 22 | FD 2 8 4 2 2 3 0 0 0 0 0 1 1 1 1 1 1 1 1 1 1 1 1 1 1 | 5 18 14 22 17 6 0 3 0 87 | 2 0 4 1 8 0 1 0 0 1 0 0 1 16 Te | 2 1 4 2 7 4 1 0 0 0 21 21 echni 2 1 2 1 2 1 | 0 0 3 0 1 1 1 1 6 cal | BS 1 4 0 0 0 0 1 0 6 Fou Scol 4th | BA 1 1 1 2 1 0 1 0 0 0 6 is::N | 13 16 18 17 12 5 4 11 22 0NE | 1 st 2 nd 3 rd 4 th GM | Dead I Shootlir FG% 3PT% FT% FG% 3PT% FG% 3PT% FG% 3PT% FG% 3PT% FG% 3PT% FT% | Ball Rebo 8-16 2-6 3-4 6-13 3-7 1-2 8-20 3-7 5-7 10-20 2-10 4-6 32-69 10-30 13-19 | eriod 50.0% 33.3% 75% 46.2% 42.9% 50% 40.0% 42.9% 71.4% 50.0% 20.0% 26.7% 46.4% 33.3% 68.4% |
| NO. 21 33 2 4 5 0 22 35 15 Tear Tota Bigg Best Lead Time | Name Lydia Rivers Elizabeth Kitley Aisha Shoppard Dara Mabrey Taja Cole Trinity Baptiste Cayla King Taylor Geiman Makayla Ernis n test lead 4 Scoring Run 5 | GWU G G (1 st 8:36) 2 (2 nd 6:45) 8 | Min 17:06 22:28 32:50 33:17 27:03 28:13 16:58 13:03 09:02 Hokies 6 (4 th 3: | FG MA 2-6 6-8 6-15 8-13 0-0 0-0 7-16 2-5 0-4 1-2 32-69 32-69 500 Fi S0 500 Fi S0 500 Fi S0 500 Fi S0 500 Fi S1 Fi S1 Fi Fi Fi S1 Fi Fi Fi Fi Fi Fi Fi Fi Fi Fi Fi Fi Fi | 3P M-A 0-0 0-0 2-9 4-8 0-0 1-3 2-5 0-3 1-2 10-30 10-30 000000000000000000000000000 | MA 1-2 6-7 0-2 2-2 2-4 0-0 0-0 0-0 0-0 13-19 from ers | OF 1 4 1 0 5 1 0 0 0 3 3 1 6 6 6 6 6 6 6 6 6 6 6 6 6 | R DR 6 7 2 1 1 4 12 2 1 1 2 1 2 1 2 2 1 2 2 1 1 2 2 5 39 0 1 9 1 9 22 | 1 TOT 7 11 3 2 4 17 3 1 2 5 5 5 5 Hok 17 3 8 5 5 5 5 5 5 5 5 5 5 5 5 5 | PF 4 3 1 4 5 2 1 0 2 22 | FD 2 8 4 2 3 0 0 0 1 21 F | 5 18 14 22 17 6 0 3 0 87 | 2 0 4 1 8 0 1 0 0 1 1 6 by 1 8 d by 1 8 | 2 1 4 2 7 4 1 0 0 0 21 21 echni 2 1 2 1 2 1 | 0 0 3 0 1 1 1 1 6 cal | BS 1 4 0 0 0 0 1 0 6 Fou Scol 4th | BA 1 1 1 2 1 0 1 0 0 0 6 is::N | 13 16 18 17 12 5 4 11 22 0NE | 1 st 2 nd 3 rd 4 th GM | Dead I Shootlir FG% 3PT% FT% FG% 3PT% FG% 3PT% FG% 3PT% FG% 3PT% FG% 3PT% FT% | Ball Rebo 8-16 2-6 3-4 6-13 3-7 1-2 8-20 3-7 5-7 10-20 2-10 4-6 32-69 10-30 13-19 | ounds: 7, |

GAME 10 - COQUI CLASSIC



MARIO MORALES COLISEO • SAN JUAN • DEC. 20, 2019 • ATTENDANCE: 100

The Virginia Tech women's basketball team opened the Coqui with a 54-45 victory over the Rice Owls at Mario Morales Coliseo on Friday afternoon. It marked the ninth win of the season in 10 games for the Hokies, and dropped Rice's record to 5-5.

Dara Mabrey started the game with a trademark 3-pointer, but the Hokies would go on to struggle offensively for much of the first half. All told, both teams found points hard to come by, the byproduct of sloppy offense as well as good defensive efforts. Mabrey scored a layup at the buzzer to give the Hokies the lead back as the first half ended 24-23.

Off of the bench, true freshman Cayla King turned in a career-high with nine points on 3 of 4 shooting from beyond the arc. She and junior guard Aisha Sheppard, who finished the game with 18 points breathed life into the offense that struggled to get into a rhythm especially when Rice was trapping the ball to try and speed up the game.

Still, Tech shot 41% from the floor and help the opposition to sub-30 percent.

Rice was led by guard Erica Ogwumike who had a game-high 23 points on 22 shots.

INSIDE THE BOX SCORE

-Tech turned it over 23 times, the Owls just 12. For the Hokies, that total is the most of the season.

-The Hokies outrebounded Rice 42-32.

-One of the national leaders in 3's, Tech buried nine in the game while Rice only connected on one shot from beyond the arc.

-Rice won the battle in the paint, outscoring the Hokies 30-16 in that category. -The Owls were also better in transition scoring 17 points to the Hokies' six.

GAME NOTES

-Tech used the same starting lineup for the third straight game - all victories by an average of 14.67 points.

-Aisha Sheppard continued her streak of 10 straight games with 10+ points, a career-long. She continues to lead the team in scoring at 17.2 points per game. With her three made 3-pointers this afternoon, Sheppard moved into fifth place all-time at Virginia Tech with 159. She trails teammate Kendyl Brooks by one.

-Elizabeth Kitley, after recording a double-double last time out, registered a career-best 14 rebounds in the game. She also had four blocks for the fourth time this season. -Forward Lydia Rivers recorded double figure rebounds for the second time in her Tech career,

-horward Lydia Rivers recorded double figure rebounds for the second time in her Tech career, hauling in 10.

| /irginia Tech - 54 | | - | | | | | | | | | | | | | | | | | | |
|--|--|---|--|---|---|---|--|--|--|--|---|---|---|--|--|--|---|--|--|---|
| | | He | Cord: 10 | 3P | FT | Pol | bour | de | Fou | ıle | | _ | | | Plo | cks | | Chooti | ng By P | anlad |
| NO. Name | | Min | MA | M·A | MA | | DR ' | | | FD | TP | AS | то | ST | BS | BA | +/- | 1st EG% | 6-14 | 42.9% |
| 21 Lydia Rivers | F | | 0-5 | 0-0 | 0-0 | 2 | | 10 | 4 | 1 | 0 | 4 | 3 | 1 | 0 | 1 | 15 | 3PT% | 3-5 | 60.0% |
| 33 Elizabeth Kitle | | | 4-7 | 0-0 | 0-1 | | 10 | 14 | 2 | 2 | 8 | 0 | 3 | 1 | 4 | 2 | 10 | FT% | 1-3 | 33.3% |
| 2 Aisha Sheppa | | | 6-13 | 3-5 | 3-7 | 1 | 2 | 3 | 3 | 7 | 18 | 0 | 3 | 1 | 0 | 0 | 4 | 2nd FG% | 4-10 | 40.0% |
| 4 Dara Mabrey | G | 38:14 | 5-13 | 2-6 | 0-2 | 1 | 2 | 3 | 1 | 3 | 12 | 1 | 1 | 1 | 0 | 2 | 8 | 3PT% | 0-2 | 0.0% |
| 5 Taja Cole | G | | 0-1 | 0-0 | 0-0 | 0 | 2 | 2 | 1 | 0 | 0 | 1 | 4 | 0 | 1 | 0 | -4 | FT% | 0-0 | 0% |
| 00 Trinity Baptist | te | 20:41 | 1-2 | 1-1 | 4-4 | 1 | 3 | 4 | 2 | 2 | 7 | 2 | 3 | 0 | 0 | 0 | 1 | 3rd FG% | 6-12 | 50.0% |
| 22 Cayla King | | 16:23 | 3-4 | 3-4 | 0-0 | 0 | 1 | 1 | 3 | 0 | 9 | 0 | 1 | 0 | 0 | 0 | 5 | 3PT% | 4-6 | 66.7% |
| 35 Taylor Geima | n | 13:05 | 0-1 | 0-1 | 0-0 | 0 | 2 | 2 | 1 | 1 | 0 | 0 | 2 | 1 | 0 | 0 | 6 | FT% | 0-3 | 0% |
| Team | | | - | 1 | | 1 | 2 | 3 | | _ | 0 | | 3 | | | | | 4 th FG% | 3-10 | 30.0% |
| Totals | | | 19-46 | 9-17 | 7-14 | 10 | 32 | 42 | 17 | 16 | 54 | 8 | 23 | 5 | 5 | 5 | 9 | 3PT% | 2-4 | 50.0% |
| | | | | | | | | | | | | Te | echn | ical | Foul | s::N | ONE | FT% | 6-8 | 75% |
| | | | | | | | | | | | | | | | | | | GM FG% | 19-46 | 41.3% |
| | | | | | | | | | | | | | | | | | | 3PT% | 9-17 | 52.9% 50.0% |
| | | | | | | | | | | | | | | | | | | | | |
| | | | | | | | | | | | | | | | | | | FT% | 7-14 | |
| lice - 45 | | Re | cord: 5- | 6 | | | | | | | | | | | | | | | | ounds: 4, I |
| lice - 45 | | Re | cord: 5- FG | 6 3P | FT | Re | bour | nds | For | uls | 70 | | 70 | 07 | Blo | cks | , | Dead | | |
| NO. Name | | Min | | | FT M-A | | | nds TOT | | uls FD | TP | AS | то | ST | Blo | CKS BA | +/- | Dead | Ball Reb | |
| | | Min 36:53 | FG | 3P | | | DR 2 | | | | 5 | 2 | 1 | ST | | | -7 | Dead Shooti 1 st FG% 3PT% | Ball Reb | eriod |
| NO. Name 15 Lauren Schwi 32 Nancy Mulke | y C | Min 36:53 24:12 | FG M-A 2-8 3-10 | 3P M-A 1-4 0-0 | M-A 0-0 | OR 2 1 | DR 2 2 | тот 4 3 | рF 3 4 | FD 1 | 5 6 | 2 | 1 | 1 | вs 0 3 | ва 0 1 | -7 2 | Dead Shooti 1 st FG% 3PT% FT% | Ball Reb ng By P 8-18 | eriod 44.4% |
| NO. Name 15 Lauren Schwi 32 Nancy Mulke 2 Sydne Wiggir | y C ns G | Min 36:53 24:12 35:53 | FG M-A 2-8 3-10 1-4 | 3P M-A 1-4 0-0 0-2 | M-A 0-0 0-0 3-4 | 0R 2 1 0 | DR 2 2 0 | 4 3 0 | PF 3 4 1 | FD 1 1 2 | 5 6 5 | 2 2 1 | 1 2 2 | 1 0 5 | BS 0 3 0 | BA 0 1 0 | -7 2 -9 | Dead Shooti 1 st FG% 3PT% FT% 2 nd FG% | Ball Reb ng By P 8-18 1-4 1-1 2-13 | eriod 44.4% 25.0% 100% 15.4% |
| NO. Name 15 Lauren Schwi 32 Nancy Mulke 2 Sydne Wiggir 10 Jasmine Smit | y C ns G th G | Min 36:53 24:12 35:53 01:31 | FG M-A 2-8 3-10 1-4 0-1 | 3P M-A 1-4 0-0 0-2 0-0 | M-A 0-0 0-0 3-4 0-0 | 0R 2 1 0 0 | DR 2 2 0 0 | 4 3 0 0 | PF 3 4 1 0 | FD 1 1 2 1 | 5 6 5 0 | 2 2 1 0 | 1 2 2 0 | 1 0 5 0 | BS 0 3 0 0 | BA 0 1 0 0 | -7 2 -9 -3 | Dead Shooti 1 st FG% 3PT% FT% 2 nd FG% 3PT% | Ball Reb ng By P 8-18 1-4 1-1 2-13 0-1 | eriod 44.4% 25.0% 100% 15.4% 0.0% |
| NO. Name 15 Lauren Schw. 32 Nancy Mulke 2 Sydne Wiggir 10 Jasmine Smil 13 Erica Ogwum | y C ns G th G tike G | Min 36:53 24:12 35:53 01:31 36:53 | FG M-A 2-8 3-10 1-4 0-1 8-22 | 3P M-A 1-4 0-0 0-2 0-0 0-4 | M-A 0-0 0-0 3-4 0-0 7-8 | 0R 2 1 0 0 2 | DR 2 2 0 0 4 | 4 3 0 0 6 | PF 3 4 1 0 2 | FD 1 1 2 1 6 | 5 6 5 0 23 | 2 2 1 0 3 | 1 2 2 0 2 | 1 0 5 0 3 | BS 0 3 0 0 2 | BA 0 1 0 0 1 | -7 2 -9 -3 -7 | Dead Shooti 1 st FG% 3PT% FT% 2 nd FG% 3PT% FT% | Ball Reb ng By P 8-18 1-4 1-1 2-13 0-1 1-2 | eriod 44.4% 25.0% 100% 15.4% 0.0% 50% |
| NO. Name 15 Lauren Schw. 32 Nancy Mulke 2 Sydne Wiggir 10 Jasmine Smil 13 Erica Ogwum 5 Destiny Jacks | y C ns G th G tike G | Min 36:53 24:12 35:53 01:31 36:53 28:41 | FG M-A 2-8 3-10 1-4 0-1 8-22 2-9 | 3P M-A 1-4 0-0 0-2 0-0 0-4 0-1 | M-A 0-0 0-0 3-4 0-0 7-8 0-0 | 0R 2 1 0 0 2 0 | DR 2 2 0 0 4 1 | 4 3 0 0 6 1 | PF 3 4 1 0 2 2 | FD 1 2 1 6 3 | 5 6 5 0 23 4 | 2 2 1 0 3 2 | 1 2 2 0 2 1 | 1 0 5 0 3 2 | BS 0 3 0 0 2 0 | BA 0 1 0 0 1 2 | -7 2 -9 -3 -7 -4 | Dead Shooti 1 st FG% 3PT% FT% 2 nd FG% 3 ^{pt} % 3 rd FG% | Ball Reb 8-18 1-4 1-1 2-13 0-1 1-2 2-10 | eriod 44.4% 25.0% 100% 15.4% 0.0% 50% 20.0% |
| NO. Name 15 Lauren Schwi 32 Nancy Mulke 2 Sydne Wiggir 10 Jasmine Smil 13 Erica Ogwum 5 Destiny Jacki 25 Kendall Ellig | y C ns G th G like G son | Min 36:53 24:12 35:53 01:31 36:53 28:41 18:07 | FG M-A 2-8 3-10 1-4 0-1 8-22 2-9 1-2 | 3P M-A 1-4 0-0 0-2 0-0 0-4 0-1 0-0 | M-A 0-0 0-0 3-4 0-0 7-8 0-0 0-0 | 0R 2 1 0 2 0 2 0 3 | DR 2 2 0 0 4 1 1 | TOT 4 3 0 0 6 1 4 | PF 3 4 1 0 2 2 1 | FD 1 2 1 6 3 1 | 5 6 5 0 23 4 2 | 2 2 1 0 3 2 3 | 1 2 2 0 2 1 1 | 1 0 5 0 3 2 0 | BS 0 3 0 0 2 0 0 0 | BA 0 1 0 0 1 2 1 | -7 2 -9 -3 -7 -4 -15 | Dead Shooti 1 st FG% 3PT% FT% 2 nd FG% 3PT% 3 rd FG% 3PT% | Ball Reb 8-18 1-4 1-1 2-13 0-1 1-2 2-10 0-5 | eriod 44.4% 25.0% 100% 15.4% 0.0% 50% 20.0% 0.0% |
| NO. Name 15 Lauren Schwa 32 Nancy Mulke 2 Sydne Wiggir 10 Jasmine Smil 13 Erica Ogwum 5 Destiny Jack: 25 Kendal Ellig 11 Haylee Sway. | y C ns G th G son ze | Min 36:53 24:12 35:53 01:31 36:53 28:41 18:07 11:39 | FG M-A 2-8 3-10 1-4 0-1 8-22 2-9 1-2 0-2 | 3P M-A 1-4 0-0 0-2 0-0 0-2 0-0 0-4 0-1 0-0 0-1 | M-A 0-0 3-4 0-0 7-8 0-0 0-0 0-0 0-0 | 0R 2 1 0 2 0 3 1 | DR 2 2 0 0 4 1 1 0 | TOT 4 3 0 0 6 1 4 1 4 1 | PF 3 4 1 0 2 2 1 2 | FD 1 1 2 1 6 3 1 2 | 5 6 5 0 23 4 2 0 | 2 2 1 0 3 2 3 0 | 1 2 2 0 2 1 1 0 | 1 0 5 0 3 2 0 0 | BS 0 3 0 2 0 0 0 0 0 0 | BA 0 1 0 0 1 2 1 0 | -7 2 -9 -3 -7 -4 -15 0 | Dead Shooti 1 st FG% 3PT% FT% 2 nd FG% 3PT% 3 rd FG% 3PT% FT% | Ball Reb ng By P 8-18 1-4 1-1 2-13 0-1 1-2 2-10 0-5 5-5 | eriod 44.4% 25.0% 100% 15.4% 0.0% 20.0% 0.0% 100% |
| NO. Name 15 Lauren Schwi 22 Nancy Mulke 2 Sydne Wiggin 10 Jasmine Smil 13 Erica Ogwum 5 Destiny Jacki 25 Kendall Ellig 11 Haylee Sway; 12 India Bellamy | y C ns G th G tike G son | Min 36:53 24:12 35:53 01:31 36:53 28:41 18:07 11:39 02:16 | FG M-A 2-8 3-10 1-4 0-1 8-22 2-9 1-2 0-2 0-0 | 3P M-A 1-4 0-0 0-2 0-0 0-2 0-0 0-4 0-1 0-0 0-1 0-0 | M-A 0-0 3-4 0-0 7-8 0-0 0-0 0-0 0-0 0-0 | 0R 2 1 0 2 0 2 0 3 1 0 | DR 2 2 0 4 1 1 0 0 0 | 4 3 0 0 6 1 4 1 0 | PF 3 4 1 0 2 2 1 2 1 2 1 | FD 1 2 1 6 3 1 2 0 | 5 6 5 0 23 4 2 0 0 | 2 2 1 0 3 2 3 0 0 | 1 2 2 0 2 1 1 0 0 0 | 1 0 5 0 3 2 0 0 0 | BS 0 3 0 2 0 0 0 0 0 0 0 | BA 0 1 0 1 2 1 0 0 | -7 2 -9 -3 -7 -4 -15 0 -2 | Dead Shooti 1 st FG% 3PT% FT% 2 nd FG% 3 rd FG% 3 rd FG% 4 th FG% | Ball Reb ng By P 8-18 1-4 1-1 2-13 0-1 1-2 2-10 0-5 5-5 5-18 | eriod 44.4% 25.0% 100% 15.4% 0.0% 20.0% 20.0% 100% 27.8% |
| NO. Name 15 Lauren Schwa 32 Nancy Mulke 2 Sydne Wiggir 10 Jasmine Smil 13 Erica Ogwum 5 Destiny Jack: 25 Kendal Ellig 11 Haylee Sway. | y C ns G th G like G son ze | Min 36:53 24:12 35:53 01:31 36:53 28:41 18:07 11:39 | FG M-A 2-8 3-10 1-4 0-1 8-22 2-9 1-2 0-2 | 3P M-A 1-4 0-0 0-2 0-0 0-2 0-0 0-4 0-1 0-0 0-1 | M-A 0-0 3-4 0-0 7-8 0-0 0-0 0-0 0-0 | 0R 2 1 0 2 0 3 1 | DR 2 2 0 0 4 1 1 0 | TOT 4 3 0 0 6 1 4 1 4 1 | PF 3 4 1 0 2 2 1 2 | FD 1 1 2 1 6 3 1 2 | 5 6 5 0 23 4 2 0 | 2 2 1 0 3 2 3 0 | 1 2 2 0 2 1 1 0 | 1 0 5 0 3 2 0 0 | BS 0 3 0 2 0 0 0 0 0 0 | BA 0 1 0 0 1 2 1 0 | -7 2 -9 -3 -7 -4 -15 0 | Dead Shooti 1 st FG% 3PT% FT% 2 nd FG% 3PT% FT% 3 rd FG% 3PT% 3PT% | Ball Reb ng By P 8-18 1-4 1-1 2-13 0-1 1-2 2-10 0-5 5-5 5-18 0-2 | eriod 44.4% 25.0% 100% 15.4% 0.0% 20.0% 0.0% 100% 27.8% 0.0% |
| NO. Name 15 Lauren Schwi 22 Nancy Mulke 2 Sydne Wiggir 10 Jasmine Smi 13 Erica Ogwum 5 Destiny Jacki 25 Kendall Ellig 11 Haylee Sway, 12 India Bellamy 22 Ashlee Austir | y C ns G th G like G son ze | Min 36:53 24:12 35:53 01:31 36:53 28:41 18:07 11:39 02:16 03:07 | FG M-A 2-8 3-10 1-4 0-1 8-22 2-9 1-2 0-2 0-2 0-0 0-1 | 3P M-A 1-4 0-0 0-2 0-0 0-4 0-1 0-0 0-1 0-0 0-1 0-0 0-0 | M-A 0-0 3-4 0-0 7-8 0-0 0-0 0-0 0-0 0-0 0-0 0-0 | OR 2 1 0 2 0 3 1 0 0 3 1 0 0 | DR 2 2 0 0 4 1 1 0 0 2 | TOT 4 3 0 6 1 4 1 0 2 | PF 3 4 1 2 2 1 2 1 2 1 0 | FD 1 2 1 6 3 1 2 0 0 | 5 6 5 23 4 2 0 0 0 | 2 2 1 0 3 2 3 0 0 0 0 | 1 2 2 1 1 0 0 1 0 1 | 1 0 5 0 3 2 0 0 0 0 | BS 0 3 0 2 0 0 0 0 0 0 0 0 0 | BA 0 1 0 1 2 1 0 0 0 0 | -7 2 -9 -3 -7 -4 -15 0 -2 -2 | Dead Shooti 1st FG% 3PT% FT% 2nd FG% 3PT% FT% 3rd FG% 3PT% FT% 4th FG% 3PT% FT% | Ball Reb ng By P 8-18 1-4 1-1 2-13 0-1 1-2 2-10 0-5 5-5 5-18 0-2 3-4 | eriod 44.4% 25.0% 100% 15.4% 50% 20.0% 20.0% 100% 27.8% 0.0% 75% |
| NO. Name 15 Lauren Schwi 32 Nancy Mulke 2 Sydne Wiggin 10 Jasmine Smil 13 Erica Ogwum 5 Destiny Jacks. 25 Kendall Ellig 11 Haylee Sway. 12 India Bellamy 22 Ashlee Austin 3 Alexah Chrisr | y C ns G th G like G son ze | Min 36:53 24:12 35:53 01:31 36:53 28:41 18:07 11:39 02:16 03:07 | FG M-A 2-8 3-10 1-4 0-1 8-22 2-9 1-2 0-2 0-2 0-0 0-1 | 3P M-A 1-4 0-0 0-2 0-0 0-4 0-1 0-0 0-1 0-0 0-0 0-0 0-0 0-0 | M-A 0-0 3-4 0-0 7-8 0-0 0-0 0-0 0-0 0-0 0-0 0-0 | 08 2 1 0 2 0 3 1 0 0 0 0 0 0 0 | DR 2 2 0 0 4 1 1 0 0 2 0 2 0 8 | TOT 4 3 0 0 6 1 4 1 0 2 0 | PF 3 4 1 0 2 2 1 2 1 0 0 0 | FD 1 2 1 6 3 1 2 0 0 | 5 6 5 0 23 4 2 0 0 0 0 | 2 2 1 0 3 2 3 0 0 0 0 | 1 2 2 1 1 0 1 0 1 0 | 1 0 5 0 3 2 0 0 0 0 | BS 0 3 0 2 0 0 0 0 0 0 0 0 0 | BA 0 1 0 1 2 1 0 0 0 0 | -7 2 -9 -3 -7 -4 -15 0 -2 -2 | Dead Shooti 1 st FG% 3PT% FT% 2 nd FG% 3PT% FT% 3 rd FG% 3PT% 3PT% | Ball Reb 8-18 1-4 1-1 2-13 0-1 1-2 2-10 0-5 5-5 5-18 0-2 3-4 17-59 | eriod 44.4% 25.0% 100% 15.4% 0.0% 20.0% 20.0% 0.0% 100% 27.8% 0.0% 75% 28.8% |
| NO. Name 15 Lauren Schwi 20 Narcy Mulke 22 Sydhe Wiggir 10 Jasmine Smil 11 Erica Ogwum 5 Destiny Jack: 25 Kendal Elig 11 Haylee Sway 12 India Bellamy 22 Ashlee Austir 23 Alexah Chrisr Team | y C ns G th G like G son ze | Min 36:53 24:12 35:53 01:31 36:53 28:41 18:07 11:39 02:16 03:07 | FG M-A 2-8 3-10 1-4 0-1 8-22 2-9 1-2 0-2 0-0 0-1 0-0 0-1 0-0 | 3P M-A 1-4 0-0 0-2 0-0 0-4 0-1 0-0 0-1 0-0 0-0 0-0 0-0 0-0 | M-A 0-0 0-0 3-4 0-0 7-8 0-0 0-0 0-0 0-0 0-0 0-0 0-0 0-0 | OR 2 1 0 2 0 2 0 3 1 0 0 0 0 0 0 3 3 1 0 0 0 3 3 3 | DR 2 2 0 0 4 1 1 0 0 2 0 2 0 8 | TOT 4 3 0 0 6 1 4 1 0 2 0 11 11 | PF 3 4 1 0 2 2 1 2 1 0 0 0 | FD 1 2 1 6 3 1 2 0 0 0 0 0 | 5 6 5 0 23 4 2 0 0 0 0 0 0 | 2 2 1 0 3 2 3 0 0 0 0 0 13 | 1 2 2 0 2 1 1 0 0 1 0 1 0 2 12 | 1 0 5 0 3 2 0 0 0 0 0 0 0 0 0 | BS 0 3 0 0 2 0 0 0 0 0 0 0 0 0 0 0 0 5 | BA 0 1 0 0 1 2 1 0 0 0 0 0 0 5 | -7 2-9 -3 -7 4-15 0-2-2 2 -9 | Dead Shooti 1 st FG% 3PT% FT% 2 nd FG% 3PT% FT% 4 th FG% 3PT% FT% GM FG% | Ball Reb ng By P 8-18 1-4 1-1 2-13 0-1 1-2 2-10 0-5 5-5 5-18 0-2 3-4 | eriod 44.4% 25.0% 100% 15.4% 50% 20.0% 20.0% 100% 27.8% 0.0% 75% |
| NO. Name 15 Lauren Schwi 20 Narcy Mulke 22 Sydhe Wiggir 10 Jasmine Smil 11 Erica Ogwum 5 Destiny Jack: 25 Kendal Elig 11 Haylee Sway 12 India Bellamy 22 Ashlee Austir 23 Alexah Chrisr Team | y C ns G th G like G son ze | Min 36:53 24:12 35:53 01:31 36:53 28:41 18:07 11:39 02:16 03:07 | FG M-A 2-8 3-10 1-4 0-1 8-22 2-9 1-2 0-2 0-0 0-1 0-0 0-1 0-0 | 3P M-A 1-4 0-0 0-2 0-0 0-4 0-1 0-0 0-1 0-0 0-0 0-0 0-0 0-0 | M-A 0-0 0-0 3-4 0-0 7-8 0-0 0-0 0-0 0-0 0-0 0-0 0-0 0-0 | OR 2 1 0 2 0 2 0 3 1 0 0 0 0 0 0 3 3 1 0 0 0 3 3 3 | DR 2 2 0 0 4 1 1 0 0 2 0 2 0 8 | TOT 4 3 0 0 6 1 4 1 0 2 0 11 11 | PF 3 4 1 0 2 2 1 2 1 0 0 0 | FD 1 2 1 6 3 1 2 0 0 0 0 0 | 5 6 5 0 23 4 2 0 0 0 0 0 0 | 2 2 1 0 3 2 3 0 0 0 0 0 13 | 1 2 2 0 2 1 1 0 0 1 0 1 0 2 12 | 1 0 5 0 3 2 0 0 0 0 0 0 0 0 0 | BS 0 3 0 2 0 0 0 0 0 0 0 0 0 0 0 0 0 | BA 0 1 0 0 1 2 1 0 0 0 0 0 0 5 | -7 2-9 -3 -7 4-15 0-2-2 2 -9 | Dead Shooli 1 st FG% SPT% FT% 2 nd FG% SPT% SPT% SPT% FT% GM FG% SPT% SPT% SPT% | Ball Reb Ball Reb 8-18 1-4 1-1 2-13 0-1 1-2 2-10 0-5 5-5 5-18 0-2 3-4 17-59 1-12 10-12 | eriod 44.4% 25.0% 100% 15.4% 0.0% 20.0% 20.0% 20.0% 27.8% 0.0% 75% 28.8% 8.3% |
| NO. Name 15 Lauren Schwi 20 Narcy Mulke 22 Sydhe Wiggir 10 Jasmine Smil 11 Erica Ogwum 5 Destiny Jack: 25 Kendal Elig 11 Haylee Sway 12 India Bellamy 22 Ashlee Austir 23 Alexah Chrisr Team | y C ns G th G like G son ze | Min 36:53 24:12 35:53 01:31 36:53 28:41 18:07 11:39 02:16 03:07 | FG MA 2-8 3-10 1-4 0-1 8-22 2-9 1-2 0-2 0-0 0-1 0-0 0-1 0-0 17-59 | 3P M-A 1-4 0-0 0-2 0-0 0-4 0-1 0-0 0-1 0-0 0-1 0-0 0-0 1-12 | M-A 0-0 3-4 0-0 7-8 0-0 0-0 0-0 0-0 0-0 0-0 0-0 0-0 10-12 | 08 2 1 0 2 0 2 0 3 1 0 0 0 3 1 1 2 0 3 1 12 | DR 2 2 0 0 4 1 1 0 0 2 0 8 20 | TOT 4 3 0 0 6 1 4 1 0 2 0 11 32 | PF 3 4 1 0 2 2 1 2 1 0 0 16 | FD 1 1 2 1 6 3 1 2 0 0 0 17 | 5 6 5 0 23 4 2 0 0 0 0 0 45 | 2 2 1 0 3 2 3 0 0 0 0 0 0 0 13 | 1 2 2 0 2 1 1 0 0 1 0 1 0 2 12 12 chn | 1 0 5 0 3 2 0 0 0 0 0 0 0 0 0 0 11 11 ical | BS 0 3 0 0 2 0 0 0 0 0 0 0 0 0 0 0 5 Foul | BA 0 1 0 0 1 2 1 0 0 0 0 0 0 5 | -7 2-9 -3 -7 4-15 0-2-2 2 -9 | Dead Shooli 1 st FG% SPT% FT% 2 nd FG% SPT% SPT% SPT% FT% GM FG% SPT% SPT% SPT% | Ball Reb Ball Reb 8-18 1-4 1-1 2-13 0-1 1-2 2-10 0-5 5-5 5-18 0-2 3-4 17-59 1-12 10-12 | eriod 44.4% 25.0% 100% 15.4% 0.0% 50% 20.0% 20.0% 100% 27.8% 0.0% 75% 28.8% 8.3% 83.3% |
| NO. Name 15 Lauren Schw. 32 Nancy Mulke 2 Sydne Wiggin 10 Jasmine Smil 13 Erica Qswum 5 Destiny Jack: 25 Kendal Eilig 26 Kendal Eilig 21 Haylee Sway 21 India Belamy 22 Ashlee Austin 23 Alexah Chrisr Team Totals | y C ns G th G son ze man | Min 36:53 24:12 35:53 01:31 36:53 28:41 18:07 11:39 02:16 03:07 00:48 RIC | FG MA 2-8 3-10 1-4 0-1 8-22 2-9 1-2 0-2 0-2 0-0 0-1 0-0 17-59 | 3P M-A 1-4 0-0 0-2 0-0 0-4 0-1 0-0 0-0 0-0 0-0 1-12 1-12 | M-A 0-0 0-0 3-4 0-0 7-8 0-0 0-0 0-0 0-0 0-0 0-0 0-0 0-0 10-12 | 0R 2 1 0 2 0 3 1 0 0 3 1 0 0 3 12 | DR 2 2 0 0 4 1 1 0 0 2 0 8 20 | TOT 4 3 0 6 1 4 1 0 2 0 11 32 RIC | PF 3 4 1 0 2 2 1 2 1 0 0 16 | FD 1 1 2 1 6 3 1 2 0 0 0 17 | 5 6 5 0 23 4 2 0 0 0 0 0 45 | 2 2 1 0 3 2 3 0 0 0 0 0 0 0 13 Te | 1 2 2 0 2 1 1 0 0 1 0 1 0 2 12 2 12 echn | 1 0 5 0 3 2 0 0 0 0 0 0 0 0 0 0 0 111 ical | BS 0 3 0 0 2 0 0 0 0 0 0 0 0 0 0 0 0 5 Foul | BA 0 1 0 0 1 2 1 0 0 0 0 0 0 5 | -7 2-9 -3 -7 4 -15 0-2 -2 2 -9 -9 | Dead Shooli 1 st FG% SPT% FT% 2 nd FG% SPT% SPT% SPT% FT% GM FG% SPT% SPT% SPT% | Ball Reb Ball Reb 8-18 1-4 1-1 2-13 0-1 1-2 2-10 0-5 5-5 5-18 0-2 3-4 17-59 1-12 10-12 | eriod 44.4% 25.0% 100% 15.4% 0.0% 50% 20.0% 20.0% 100% 27.8% 0.0% 75% 28.8% 8.3% 83.3% |
| 32 Nancy Mulke 2 Sydne Wiggin 10 Jasmine Smil 13 Erica Ogwum 5 Destiny Jack: 25 Kendall Ellig 11 Haylee Sway 12 India Bellamy 22 Ashlee Austin 23 Alexah Christ Team | y C Is G th G ike G son ze man VAT 12 (4 th 7:28) | Min 36:53 24:12 35:53 01:31 36:53 28:41 18:07 11:39 02:16 03:07 00:48 RIC 4 (1 st 4:2 | FG MA 2-8 3-10 1-4 0-1 8-22 2-9 1-2 0-2 0-2 0-2 0-1 0-0 0-1 0-0 17-59 | 3P M-A 1-4 0-0 0-2 0-0 0-4 0-1 0-0 0-1 0-0 0-1 0-0 0-0 1-12 | M-A 0-0 0-0 3-4 0-0 7-8 0-0 0-0 0-0 0-0 0-0 0-0 0-0 0-0 10-12 | 0R 2 1 0 2 0 3 1 0 0 0 3 1 1 0 0 0 3 1 12 | DR 2 2 0 0 4 1 1 0 0 2 0 8 20 /AT | TOT 4 3 0 0 6 1 4 1 0 2 0 11 32 | PF 3 4 1 0 2 2 1 2 1 0 0 16 F | FD 1 1 2 1 6 3 1 2 0 0 0 0 177 | 5 6 5 0 23 4 2 0 0 0 0 0 0 45 1st | 2 2 1 0 3 2 3 0 0 0 0 0 0 0 13 Te 2nd | 1 2 2 0 2 1 1 0 0 1 0 1 0 1 0 1 2 12 2 12 3rd | 1 0 5 0 3 2 0 0 0 0 0 0 0 0 0 0 11 11 ical Sco 4th | BS 0 3 0 0 2 0 0 0 0 0 0 0 0 0 0 0 0 0 0 0 | BA 0 1 0 0 1 2 1 0 0 0 0 0 0 5 | -7 2-9 -3 -7 4 -15 0-2 -2 2 -9 -9 | Dead Shooli 1 st FG% SPT% FT% 2 nd FG% SPT% SPT% SPT% FT% GM FG% SPT% SPT% SPT% | Ball Reb Ball Reb 8-18 1-4 1-1 2-13 0-1 1-2 2-10 0-5 5-5 5-18 0-2 3-4 17-59 1-12 10-12 | eriod 44.4% 25.0% 100% 15.4% 0.0% 50% 20.0% 20.0% 100% 27.8% 0.0% 75% 28.8% 8.3% 83.3% |
| NO. Name 15 Lauren Schw. 32 Nancy Milke 2 Syche Wiggin 10 Jasmine Smil 3 Erica Ogwum 5 Destiny Jack. 25 Kendal Elig 11 Haylee Sway. 22 Ashlee Austin 23 Alexah Christ Team Totals Biggest lead | y C Is G th G ike G son ze man VAT 12 (4 th 7:28) | Min 36:53 24:12 35:53 01:31 36:53 28:41 18:07 11:39 02:16 03:07 00:48 RIC | FG MA 2-8 3-10 1-4 0-1 8-22 2-9 1-2 0-2 0-0 0-1 0-0 17-59 P(1) TI 17 19 P(1) P | 3P M-A 1-4 0-0 0-2 0-0 0-4 0-1 0-0 0-1 0-0 0-0 0-0 1-12 Dints f urnove aint | M-A 0-0 0-0 3-4 0-0 7-8 0-0 0-0 0-0 0-0 0-0 0-0 0-0 0-0 10-12 | 0R 2 1 0 2 0 3 1 0 0 0 3 1 1 2 0 0 3 1 1 2 0 0 3 1 1 2 0 0 3 1 1 0 0 0 2 0 3 1 1 0 0 0 2 0 1 0 0 0 0 1 0 0 0 0 0 0 0 | DR 2 2 0 0 4 1 1 0 0 2 0 8 20 /AT 12 | TOT 4 3 0 0 6 1 4 1 0 2 0 11 32 RIC 14 | PF 3 4 1 0 2 2 1 2 1 0 0 16 F | FD 1 1 2 1 6 3 1 2 0 0 0 17 | 5 6 5 0 23 4 2 0 0 0 0 0 45 | 2 2 1 0 3 2 3 0 0 0 0 0 0 0 13 Te | 1 2 2 0 2 1 1 0 0 1 0 1 0 2 12 2 12 echn | 1 0 5 0 3 2 0 0 0 0 0 0 0 0 0 0 0 111 ical | BS 0 3 0 0 2 0 0 0 0 0 0 0 0 0 0 0 0 5 Foul | BA 0 1 0 0 1 2 1 0 0 0 0 0 0 5 | -7 2-9 -3 -7 4 -15 0-2 -2 2 -9 -9 | Dead Shooli 1 st FG% SPT% FT% 2 nd FG% SPT% SPT% SPT% FT% GM FG% SPT% SPT% SPT% | Ball Reb Ball Reb 8-18 1-4 1-1 2-13 0-1 1-2 2-10 0-5 5-5 5-18 0-2 3-4 17-59 1-12 10-12 | eriod 44.4% 25.0% 100% 15.4% 0.0% 50% 20.0% 20.0% 100% 27.8% 0.0% 75% 28.8% 8.3% 83.3% |
| NO. Name 15 Lauren Schw. 28 Nancy Mulke 2 Sydne Wiggin 10 Jasmine Smil 11 Erica Ogwum 5 Destiny Jack 25 Kendall Ellig 26 Kendall Ellig 27 Kendall Ellig 28 Ashlee Austin 28 Ashlee Austin 29 Ashlee Austin 29 Ashlee Austin 20 Ashlee Au | y C is G th G ike G son ze man VAT 12 (4 th 7:28) / 10(3 rd 5:03) | Min 36:53 24:12 35:53 01:31 36:53 28:41 18:07 11:39 02:16 03:07 00:48 RIC 4 (1 st 4:2 | FG MA 2-8 3-10 1-4 0-1 1-2 0-2 0-2 0-1 0-0 0-1 0-0 17-59 17-59 17-59 56 56 57 57 57 57 57 57 57 57 57 57 | 3P M-A 1-4 0-0 0-2 0-0 0-4 0-1 0-0 0-1 0-0 0-0 0-0 1-12 Dints f urnove aint | M-A 0-0 0-0 3-4 0-0 7-8 0-0 7-8 0-0 0-0 0-0 0-0 0-0 0-0 0-0 0-0 10-12 rom ers | OR 2 1 0 2 0 3 1 0 0 0 3 1 2 0 3 1 1 2 0 0 3 1 1 2 0 0 3 1 1 2 0 0 3 1 1 0 0 0 2 0 3 1 1 0 0 0 2 0 0 0 0 0 0 0 0 0 0 0 0 0 0 | DR 2 2 0 0 4 1 1 0 0 2 0 8 20 8 20 7 AT 12 16 | TOT 4 3 0 6 1 4 1 0 2 0 11 32 RIC 14 30 | PF 3 4 1 0 2 2 1 2 1 0 0 16 V | FD 1 1 2 1 6 3 1 2 0 0 0 0 177 | 5 6 5 0 23 4 2 0 0 0 0 0 0 45 1st | 2 2 1 0 3 2 3 0 0 0 0 0 0 0 13 Te 2nd | 1 2 2 0 2 1 1 0 0 1 0 1 0 1 0 1 2 12 2 12 3rd | 1 0 5 0 3 2 0 0 0 0 0 0 0 0 0 0 11 11 ical Sco 4th | BS 0 3 0 0 2 0 0 0 0 0 0 0 0 0 0 0 0 0 0 0 | BA 0 1 0 0 1 2 1 0 0 0 0 0 0 5 | -7 2-9 -3 -7 4 -15 0-2 -2 2 -9 -9 | Dead Shooli 1 st FG% SPT% FT% 2 nd FG% SPT% SPT% SPT% FT% GM FG% SPT% SPT% SPT% | Ball Reb Ball Reb 8-18 1-4 1-1 2-13 0-1 1-2 2-10 0-5 5-5 5-18 0-2 3-4 17-59 1-12 10-12 | eriod 44.4% 25.0% 100% 15.4% 0.0% 50% 20.0% 20.0% 100% 27.8% 0.0% 75% 28.8% 8.3% 83.3% |

GAME 11 - COQUI CLASSIC

63



MARIO MORALES COLISEO • SAN JUAN • DEC. 21, 2019 • ATTENDANCE: 100

Hot shooting from up and down the roster keyed the Virginia Tech women's basketball program's 84-63 victory against Wichita State in their second game of the Coqui Classic Saturday afternoon. Tech notched its 10th victory of the season and in the process set a program record with 18 made 3-pointers breaking the mark of 16 set last season vs. Longwood.

Junior guard Aisha Sheppard made six herself, vaulting her past teammate Kendyl Brooks into fourth place all-time in Tech history, now standing at 165.

She wasn't the only Hokie connecting from downtown, as Trinity Baptiste, Taylor Geiman and Taja Cole each added three in the game and guards Dara Mabrey and Cayla King combined for the other three. As a team, the Hokies were 18 of 30 from beyond the arc.

Wichita fell to 7-5 on the season. Maya Brewer and Ashlei Kirven came off the bench to lead the Shockers in scoring with 14 and 12 points respectively, and the duo was joined in double figures by Mariah McCully who added 10.

INSIDE THE BOX SCORE

-Tech shot 49% from the field and 60% from beyond the arc.

-The Hokies knocked down 18 triples, while surrendering just three.

-The Shockers had the advantage in the paint 38-16.

-Both benches produced for both clubs, with the Hokies' bench scoring 28 points and the Shockers' supplying 30.

GAME NOTES

-Tech used the same starting lineup for the fourth straight game - all victories by an average of 16.2 points.

-Aisha Sheppard continued her streak of 11 straight games with 10+ points, a career-long. She continues to lead the team in scoring at 17.2 points per game.

-Taylor Geiman recorded a career-high with 11 points and three 3-pointers made in 20 minutes.

-Lydia Rivers registered her second double-double of the season with 11 points and 12 rebounds.

-Chloe Brooks featured in the game for two minutes, the first collegiate action of her career.

| Vichita St 63 | | FG | 3P | FT | | bou | | Fou | | ΓP | AS | то | ст | | cks | +/- | | Shootin | ng By P | eriod |
|---|--|--|--|---|---|--|---|---|---|--|--|--|--|---|---|---|---|---|--|--|
| NO. Name | Min | M-A | M-A | M-A | | DR | | | D | | - | - | - | BS | BA | | 150 | FG% | 5-15 | 33.3% |
| | F 19:48 | 3-4 | 0-0 | 2-2 | 0 | 0 | 0 | | | 8 | 0 | 1 | 2 | 0 | 1 | -17 | | 3PT% | 1-4 | 25.0% |
| 34 Shyia Smith I 2 Mariah McCully (| | | 0-0 | 1-2 | 1 | 3 | 4 | | | 1 | 0 | 3 | 2 | 0 | 1 | -2 -14 | | FT% | 3-3 | 100% |
| 2 Mariah McCully C 12 Carla Bremaud C | | | 1-4 | 4-4 0-0 | 0 | 1 | 2 | | | 5 | 2 | 2 | 2 | 0 | 2 | -14 | 2 ⁿ⁰ | FG% | 6-16 | 37.5% |
| 23 Seraphine Bastin (| | 2-0 | 0-1 | 5-6 | 2 | 1 | 3 | | | 9 | 3 | 2 | 2 | 0 | 2 | -13 | | 3PT% FT% | 1-6 7-9 | 16.7% 77.8% |
| 5 Ashlev Reid | 18:40 | | 0-0 | 1-2 | 0 | 1 | 3 | | | 9 1 | 3 | 2 | 2 | 0 | 0 | -16 | | FG% | 4-13 | |
| 0 Diamond Eorrest | 01:38 | | 0-0 | 0-0 | 0 | 1 | 1 | | | 0 | 0 | 0 | 0 | 0 | 0 | 0 | 310 | 3PT% | 4-13 | 30.8% |
| 11 Ashlei Kirven | 17:01 | 5-10 | 0-0 | 2-2 | 4 | 3 | 7 | | | 12 | 1 | 1 | 0 | 0 | 2 | -16 | | 3P1% | 0-0 | 0.0% |
| 21 Maya Brewer | 16.17 | 6-11 | 1-4 | 1-2 | 0 | 1 | 1 | | | 14 | 0 | 0 | 2 | 0 | 0 | -8 | .** | FG% | 7-17 | 41.2% |
| 3 Natalia Ryng | 04:17 | 0-1 | 0-0 | 0-0 | 0 | 0 | 0 | 0 | 0 | 0 | 0 | 0 | 0 | 0 | 0 | -3 | 4 | 3PT% | 1-3 | 33.3% |
| 31 Vendela Danielsson | 08:00 | | 1-1 | 0-0 | 0 | 0 | 0 | 0 | 0 | 3 | 0 | 0 | 0 | 0 | 0 | -3 | | 3P1% | 0-0 | 33.3% |
| Team | | | | | 3 | 3 | 6 | | - | 0 | | 0 | | | | | GN | EG% | 22-61 | 36.1% |
| Fotals | | 22-61 | 3-13 | 16-20 | 11 | 15 | 26 | 16 | 19 6 | 33 | 10 | 11 | 13 | 0 | 6 | -21 | | 3PT% | 3-13 | 23.1% |
| | | | | - | | | | | | | | | | | | | | | | |
| irginia Tech - 84 | Re | cord: 11 | -1 3P | FT | B | eboi | inds | Fo | ıls | | | | | | | ONE | | | | 80.0% ounds: 3, (|
| NO. Name | Min | FG M-A | 3P M-A | M-A | OR | DR | unds TOT | Fo PF | FD | TP | AS | то | ST | Blo | DCKS BA | +/- | 1 st | Dead I Shootin FG% | Ball Reb ng By P 6-11 | ounds: 3, 1 eriod 54.5% |
| NO. Name 21 Lydia Rivers I | Min 27:02 | FG | 3P | | ов 2 | DR | | PF 3 | FD 4 | 11 | AS 1 | то 3 | ST | Blo | BA 0 | +/- | 158 | Dead I Shootin | Ball Reb | ounds: 3, i |
| NO. Name | Min 27:02 20:17 | FG M-A 3-3 | 3P M-A 0-0 | M-A 5-6 | OR | 10 | тот 12 | PF | FD | | AS | то | ST | Blo BS 2 | DCKS BA | +/- | 1 | Dead I Shootin FG% 3PT% | Ball Reb 19 By P 6-11 4-7 | ounds: 3, 1 eriod 54.5% 57.1% |
| NO. Name 21 Lydia Rivers I 33 Elizabeth Kitley 0 | Min 27:02 20:17 24:42 | FG M-A 3-3 0-2 | 3P M-A 0-0 0-0 | M-A 5-6 6-6 | ов 2 3 | 10 10 | тот 12 4 | PF 3 2 | FD 4 6 | 11 6 | AS 1 0 | TO 3 2 | ST 1 | Blo BS 2 2 | DCKS BA 0 0 | +/- 24 0 | 1 | Dead I Shootin FG% 3PT% FT% | Ball Reb ng By P 6-11 4-7 2-2 | ounds: 3, 1 eriod 54.5% 57.1% 100% |
| NO. Name 21 Lydia Rivers I 33 Elizabeth Kitley (0 2 Aisha Sheppard (0 | Min 27:02 20:17 24:42 3 18:27 | FG M-A 3-3 0-2 6-11 2-5 5-10 | 3P M-A 0-0 0-0 6-9 | M-A 5-6 6-6 0-0 | 08 2 3 1 | 10 10 1 1 1 5 | тот 12 4 2 | PF 3 2 2 3 3 3 | FD 4 6 2 2 0 | 11 6 18 6 15 | AS 1 0 1 2 10 | TO 3 2 2 6 3 | ST 1 2 1 0 | Blc BS 2 2 0 0 0 | 0 BA 0 0 0 0 0 0 | +/- 24 0 17 | 1 | Dead I Shootin FG% 3PT% FT% | Ball Reb 19 By P 6-11 4-7 2-2 8-18 | eriod 54.5% 57.1% 100% 44.4% |
| NO. Name 21 Lydia Rivers 23 Eizabeth Kitley 2 Aisha Sheppard 24 Dara Mabrey 25 Taja Cole 20 Trinity Baptiste | Min 27:02 20:17 24:42 318:27 37:58 33:33 | FG M-A 3-3 0-2 6-11 2-5 5-10 5-14 | 3P M-A 0-0 0-0 6-9 2-5 3-3 3-6 | M-A 5-6 6-6 0-0 0-0 2-2 1-2 | 08 2 3 1 1 0 4 | 10 10 11 11 11 11 11 11 11 11 11 11 11 1 | 12 4 2 2 5 10 | PF 3 2 3 3 3 1 | FD 4 2 2 0 2 | 11 6 18 6 15 14 | AS 1 0 1 2 10 4 | TO 3 2 2 6 3 2 | ST 1 2 1 0 0 | Blc BS 2 2 0 0 0 2 | DCKS BA 0 0 0 0 0 0 0 | +/- 24 0 17 1 21 27 | 2 ⁿⁱ | Dead Shootir FG% 3PT% FT% FG% 3PT% | Ball Reb 19 By P 6-11 4-7 2-2 8-18 4-7 | eriod 54.5% 57.1% 100% 44.4% 57.1% |
| NO. Name 21 Lydia Rivers II 33 Elizabeth Kitley C 2 Aisha Sheppard C 4 Dara Mabrey C 5 Taja Cole C 00 Trinity Baptiste 22 Cayla King | Min 27:02 20:17 24:42 18:27 37:58 33:33 12:07 | FG M-A 3-3 0-2 6-11 2-5 5-10 5-14 1-2 | 3P M-A 0-0 0-0 6-9 2-5 3-3 3-6 1-2 | M-A 5-6 6-6 0-0 0-0 2-2 1-2 0-0 | 0R 2 3 1 1 0 4 0 | 10 10 1 1 1 5 6 0 | TOT 12 4 2 2 5 10 0 | PF 3 2 3 3 1 2 | FD 4 6 2 2 0 2 0 | 11 6 18 6 15 14 3 | AS 1 0 1 2 10 4 0 | TO 3 2 2 6 3 2 0 | ST 1 2 1 0 0 1 | Blc BS 2 2 0 0 0 2 0 2 0 | 0 0 0 0 0 0 0 0 0 0 0 | +/- 24 0 17 1 21 27 -2 | 2 ⁿⁱ | Dead Shootin FG% 3PT% FT% FG% 3PT% FG% 3PT% | ng By P 6-11 4-7 2-2 8-18 4-7 2-2 5-10 3-5 | eriod 54.5% 57.1% 100% 44.4% 57.1% 100% 50.0% 60.0% |
| NO. Name 21 Lydia Rivers I 3 Elizabeth Kitley C 2 Aisha Sheppard C 4 Dara Mabrey C 5 Taja Cole C 00 Trinity Baptiste 22 Cayla King 3 Taylor Geiman | Min 27:02 20:17 24:42 37:58 33:33 12:07 20:13 | FG MA 3-3 0-2 6-11 2-5 5-10 5-14 1-2 4-6 | 3P M-A 0-0 6-9 2-5 3-3 3-6 1-2 3-5 | M-A 5-6 6-6 0-0 0-0 2-2 1-2 0-0 0-0 0-0 | 0R 2 3 1 1 0 4 0 1 | 10 10 1 1 1 5 6 0 3 | TOT 12 4 2 2 5 10 0 4 | PF 3 2 3 3 1 2 3 3 1 2 3 | FD 4 6 2 2 0 2 0 2 0 0 0 | 11 6 18 6 15 14 3 11 | AS 1 0 1 2 10 4 0 2 | TO 3 2 2 6 3 2 0 3 | ST 1 0 2 1 0 0 1 2 | Blc BS 2 2 0 0 0 2 0 0 0 0 | 0 0 0 0 0 0 0 0 0 0 0 0 0 | +/- 24 0 17 1 21 27 -2 24 | 2 ⁿⁱ | Dead Shootir FG% 3PT% FT% 4 FG% 3PT% FT% FT% | ng By P 6-11 4-7 2-2 8-18 4-7 2-2 5-10 | eriod 54.5% 57.1% 100% 44.4% 57.1% 100% 50.0% |
| NO. Name 21 Lydia Rivers II 33 Eitzabeth Killey (2 Alsha Sheppard (4 Dara Mabrey (5 Taja Cole (0 Trinity Baptiste 22 Gayla King 35 Taylor Geiman 15 Makayla Ennis | Min 27:02 20:17 24:42 18:27 33:33 12:07 20:13 04:07 | FG M-A 3-3 0-2 6-11 2-5 5-10 5-14 1-2 4-6 0-0 | 3P M-A 0-0 6-9 2-5 3-3 3-6 1-2 3-5 0-0 | M-A 5-6 6-6 0-0 2-2 1-2 0-0 0-0 0-0 0-0 0-0 | 0R 2 3 1 1 0 4 0 1 0 | 10 10 1 1 1 5 6 0 3 1 | TOT 12 4 2 5 10 0 4 1 | PF 3 2 3 3 1 2 3 0 | FD 4 2 2 0 2 0 0 0 0 0 | 11 6 18 6 15 14 3 11 0 | AS 1 0 1 2 10 4 0 2 0 | TO 3 2 2 6 3 2 0 3 0 3 0 | ST 1 0 2 1 0 0 1 2 0 | Blc BS 2 2 0 0 0 0 2 0 0 0 0 0 0 | 0 0 0 0 0 0 0 0 0 0 0 0 0 0 0 0 | +/- 24 0 17 1 21 27 -2 24 -4 | 2 ⁿⁱ 3 rd | Dead Shootin FG% 3PT% FT% FG% 3PT% FG% 3PT% FT% FG% 3PT% FG% 3PT% FG% 3PT% FG% 3PT% FG% 3PT% FG% 3PT% FG% 3PT% 5G% 5G% 3PT% 5G% 5G% 5G% 5G% 5G% 5G% 5G% 5G | 6-11 4-7 2-2 8-18 4-7 2-2 5-10 3-5 9-10 7-14 | eriod 54.5% 57.1% 100% 44.4% 57.1% 100% 50.0% 60.0% 90% 50.0% |
| NO. Name 21 Lydia Rivers 1 33 Elizabeth Killey (C 2 Aisha Sheppard (C 4 Dara Mabrey (C 5 Taja Cole (C 00 Trinity Baptiste 22 Cayla King 35 Taylor Geiman 15 Makayla Ennis 3 Chloe Brooks | Min 27:02 20:17 24:42 37:58 33:33 12:07 20:13 | FG MA 3-3 0-2 6-11 2-5 5-10 5-14 1-2 4-6 | 3P M-A 0-0 6-9 2-5 3-3 3-6 1-2 3-5 | M-A 5-6 6-6 0-0 0-0 2-2 1-2 0-0 0-0 0-0 | 0R 2 3 1 1 0 4 0 1 0 0 0 | 10 10 1 1 5 6 0 3 1 0 | TOT 12 4 2 5 10 0 4 1 0 | PF 3 2 3 3 1 2 3 3 1 2 3 | FD 4 6 2 2 0 2 0 2 0 0 0 | 11 6 18 6 15 14 3 11 0 0 | AS 1 0 1 2 10 4 0 2 | TO 3 2 2 6 3 2 0 3 0 0 0 0 | ST 1 0 2 1 0 0 1 2 | Blc BS 2 2 0 0 0 2 0 0 0 0 | 0 0 0 0 0 0 0 0 0 0 0 0 0 | +/- 24 0 17 1 21 27 -2 24 | 2 ⁿⁱ 3 rd | Dead Shootir FG% 3PT% FT% FG% 3PT% FG% 3PT% FG% 3PT% FG% 3PT% | 6-11 4-7 2-2 8-18 4-7 2-2 5-10 3-5 9-10 7-14 7-11 | eriod 54.5% 57.1% 100% 44.4% 57.1% 100% 50.0% 60.0% 90% 50.0% 63.6% |
| No. Name Name Z1 Lydia Rivers Il Lydia Rivers Z Asha Sheppard C Z Asha Sheppard C Z Asha Sheppard C C Tain Oxit Sand Sand C C Tain She C C T Sand C C T Sand C C Sand C C Sand C C C T Sand C C T Sand C Sand | Min 27:02 20:17 24:42 18:27 33:33 12:07 20:13 04:07 | FG M-A 3-3 0-2 6-11 2-5 5-10 5-14 1-2 4-6 0-0 0-0 0-0 | 3P M-A 0-0 0-0 6-9 2-5 3-3 3-6 1-2 3-5 0-0 0-0 0-0 | M-A 5-6 6-6 0-0 2-2 1-2 0-0 0-0 0-0 0-0 0-0 0-0 0-0 0-0 | 0R 2 3 1 1 0 4 0 1 0 0 1 1 0 0 0 | DR 10 1 1 1 5 6 0 3 1 0 1 | TOT 12 4 2 5 10 0 4 1 0 2 | PF 3 2 3 3 1 2 3 1 2 3 0 0 0 | FD 4 6 2 2 0 2 0 0 0 0 0 0 0 0 0 0 0 0 0 0 0 | 11 6 18 6 15 14 3 11 0 0 0 | AS 1 1 1 2 10 4 0 2 0 0 | TO 3 2 2 6 3 2 0 3 0 0 0 2 | ST 1 0 2 1 0 0 1 2 0 0 0 0 | Blc BS 2 2 2 0 0 0 0 2 0 0 0 0 0 0 0 0 | BA 0 0 0 0 0 0 0 0 0 0 0 0 0 0 0 0 0 | +/- 24 0 17 1 21 27 -2 24 -4 -3 | 2 ^{nt} 3 rd 4 th | Dead Shootin FG% 3PT% FT% FG% 3PT% FT% FG% 3PT% FT% | Ball Reb ng By P 6-11 4-7 2-2 8-18 4-7 2-2 5-10 3-5 9-10 7-14 7-11 1-2 | eriod 54.5% 57.1% 100% 44.4% 57.1% 100% 50.0% 60.0% 90% 50.0% 63.6% 50% |
| No. Name Name Z1 Lydia Rivers I Lydia Rivers Z Asha Sheppard C Z Asha Sheppard C Z Asha Sheppard C C Tain Oxit Sand Sand C C Tain She C C T Sand C C T Sand C C Sand C C Sand C Sand C C Sand Min 27:02 20:17 24:42 18:27 33:33 12:07 20:13 04:07 | FG M-A 3-3 0-2 6-11 2-5 5-10 5-14 1-2 4-6 0-0 0-0 0-0 | 3P M-A 0-0 0-0 6-9 2-5 3-3 3-6 1-2 3-5 0-0 0-0 0-0 | M-A 5-6 6-6 0-0 2-2 1-2 0-0 0-0 0-0 0-0 0-0 | 0R 2 3 1 1 0 4 0 1 0 0 1 1 0 0 | DR 10 1 1 1 5 6 0 3 1 0 1 | TOT 12 4 2 5 10 0 4 1 0 | PF 3 2 3 3 1 2 3 0 | FD 4 6 2 2 0 2 0 0 0 0 0 0 0 0 0 0 0 0 0 0 0 | 11 6 18 6 15 14 3 11 0 0 | AS 1 0 1 2 10 4 0 2 0 0 20 | TO 3 2 2 6 3 2 0 3 0 0 0 2 23 | ST 1 0 2 1 0 0 1 2 0 0 7 | Blc BS 2 2 0 0 0 2 0 0 0 0 0 0 0 0 0 0 0 0 0 | BA 0 0 0 0 0 0 0 0 0 0 0 0 0 0 0 0 0 0 0 | +/- 24 0 17 1 21 27 -2 24 -4 -3 21 | 2 ^{nt} 3 rd 4 th | Dead Shootir FG% 3PT% FT% FG% 3PT% FT% FG% 3PT% FT% FG% | Ball Reb 9 By P 6-11 4-7 2-2 8-18 4-7 2-2 5-10 3-5 9-10 7-14 7-11 1-2 26-53 | eriod 54.5% 57.1% 100% 44.4% 57.1% 100% 50.0% 60.0% 90% 50.0% 63.6% 50% 49.1% |
| No. Name Name Z1 Lydia Rivers I Lydia Rivers Z Asha Sheppard C Z Asha Sheppard C Z Asha Sheppard C C Tain Oxit Sand Sand C C Tain She C C T Sand C C T Sand C C Sand C C Sand C Sand C C Sand Min 27:02 20:17 24:42 18:27 33:33 12:07 20:13 04:07 | FG M-A 3-3 0-2 6-11 2-5 5-10 5-14 1-2 4-6 0-0 0-0 0-0 | 3P M-A 0-0 0-0 6-9 2-5 3-3 3-6 1-2 3-5 0-0 0-0 0-0 | M-A 5-6 6-6 0-0 2-2 1-2 0-0 0-0 0-0 0-0 0-0 0-0 0-0 0-0 0-0 | 0R 2 3 1 1 0 4 0 1 0 0 1 1 0 0 | DR 10 1 1 1 5 6 0 3 1 0 1 | TOT 12 4 2 5 10 0 4 1 0 2 | PF 3 2 3 3 1 2 3 1 2 3 0 0 0 | FD 4 6 2 2 0 2 0 0 0 0 0 0 0 0 0 0 0 0 0 0 0 | 11 6 18 6 15 14 3 11 0 0 0 | AS 1 0 1 2 10 4 0 2 0 0 20 | TO 3 2 2 6 3 2 0 3 0 0 0 2 23 | ST 1 0 2 1 0 0 1 2 0 0 7 | Blc BS 2 2 0 0 0 2 0 0 0 0 0 0 0 0 0 0 0 0 0 | BA 0 0 0 0 0 0 0 0 0 0 0 0 0 0 0 0 0 0 0 | +/- 24 0 17 1 21 27 -2 24 -4 -3 | 2 ^{nt} 3 rd 4 th | Dead 1 Shootin FG% 3PT% FT% 4 FG% 3PT% FT% 4 FG% 3PT% 5G% 3PT% 1 FG% 3PT% 1 FG% 3PT% | Ball Reb 1g By P 6-11 4-7 2-2 8-18 4-7 2-2 5-10 3-5 9-10 7-14 7-11 1-2 26-53 18-30 | eriod 54.5% 57.1% 100% 44.4% 57.1% 100% 50.0% 60.0% 63.6% 50.0% 63.6% 50.0% 63.6% |
| No. Name Name Z1 Lydia Rivers I Lydia Rivers Z Asha Sheppard C Z Asha Sheppard C Z Asha Sheppard C C Tain Oxit Sand Sand C C Tain She C C T Sand C C T Sand C C Sand C C Sand C Sand C C Sand Min 27:02 20:17 24:42 18:27 33:33 12:07 20:13 04:07 | FG M-A 3-3 0-2 6-11 2-5 5-10 5-14 1-2 4-6 0-0 0-0 0-0 | 3P M-A 0-0 0-0 6-9 2-5 3-3 3-6 1-2 3-5 0-0 0-0 0-0 | M-A 5-6 6-6 0-0 2-2 1-2 0-0 0-0 0-0 0-0 0-0 0-0 0-0 0-0 0-0 | 0R 2 3 1 1 0 4 0 1 0 0 1 1 0 0 | DR 10 1 1 1 5 6 0 3 1 0 1 | TOT 12 4 2 5 10 0 4 1 0 2 | PF 3 2 3 3 1 2 3 1 2 3 0 0 0 | FD 4 6 2 2 0 2 0 0 0 0 0 0 0 0 0 0 0 0 0 0 0 | 11 6 18 6 15 14 3 11 0 0 0 | AS 1 0 1 2 10 4 0 2 0 0 20 | TO 3 2 2 6 3 2 0 3 0 0 0 2 23 | ST 1 0 2 1 0 0 1 2 0 0 7 | Blc BS 2 2 0 0 0 2 0 0 0 0 0 0 0 0 0 0 0 0 0 | BA 0 0 0 0 0 0 0 0 0 0 0 0 0 0 0 0 0 0 0 | +/- 24 0 17 1 21 27 -2 24 -4 -3 21 | 2 ^{nt} 3 rd 4 th | Dead Shootin FG% 3PT% FT% FG% 3PT% FG% 3PT% FG% 3PT% FT% FG% 3PT% FT% | Ball Reb 1g By P 6-11 4-7 2-2 8-18 4-7 2-2 5-10 3-5 9-10 7-14 7-11 1-2 26-53 18-30 14-16 | eriod 54.5% 57.1% 100% 44.4% 57.1% 100% 50.0% 60.0% 60.0% 63.6% 50.% 63.6% 50.% 63.6% 50.% 63.5% |
| ON Name Z1 Lydia Rives Si Exizabin Killay A Dara Mahrey C Z Asha Sheppard C Z Asha Sheppard C Z Asha Sheppard C Z Cayla King S Taylor German S Taylor German S Taylor German S Taylor German S Chole Brooks Gam Gata | Min 27:02 20:17 24:42 37:58 33:33 12:07 20:13 04:07 01:34 | FG MA 3-3 0-2 6-11 2-5 5-10 5-14 1-2 4-6 0-0 0-0 26-53 | 3P M-A 0-0 0-9 2-5 3-3 3-6 1-2 3-5 0-0 0-0 18-30 | M-A 5-6 6-6 0-0 2-2 1-2 0-0 0-0 0-0 0-0 0-0 0-0 0-0 0-0 | 08 2 3 1 1 0 4 0 1 0 0 1 1 3 1 3 | DR 10 1 1 1 5 6 0 3 1 0 1 8 29 | TOT 12 4 2 5 10 0 4 1 0 2 42 | PF 3 2 3 3 1 2 3 1 2 3 0 0 0 | FD 4 6 2 2 0 2 0 0 0 0 0 0 0 0 0 0 0 0 0 0 0 | 11 6 18 6 15 14 3 11 0 0 0 | AS 1 0 1 2 10 4 0 2 0 0 20 | TO 3 2 2 6 3 2 0 3 0 0 2 23 | ST 1 0 2 1 0 0 1 2 0 0 7 | Blc BS 2 2 0 0 0 0 2 0 0 0 0 0 0 0 0 0 0 0 0 | BA 0 0 0 0 0 0 0 0 0 0 0 0 0 0 0 0 0 0 0 | +/- 24 0 17 1 21 27 -2 24 -4 -3 21 | 2 ^{nt} 3 rd 4 th | Dead Shootin FG% 3PT% FT% FG% 3PT% FG% 3PT% FG% 3PT% FT% FG% 3PT% FT% | Ball Reb 1g By P 6-11 4-7 2-2 8-18 4-7 2-2 5-10 3-5 9-10 7-14 7-11 1-2 26-53 18-30 14-16 | eriod 54.5% 57.1% 100% 44.4% 57.1% 100% 50.0% 60.0% 63.6% 50.0% 63.6% 50.0% 63.6% |
| Ox Name 21 Lyda Rivers 33 Etzabeth Ktöty 2 Asha Sheppard 2 Asha Sheppard 2 Asha Sheppard 2 Asha Sheppard 2 Taylor Genman 15 Makryla Ennis 3 Chlos Brooks Teatr Totals WSU | Min 27:02 20:17 24:42 18:27 33:33 12:07 20:13 04:07 01:34 VAT | FG MA 3-3 0-2 6-11 2-5 5-10 5-14 1-2 4-6 0-0 0-0 26-53 | 3P M-A 0-0 0-0 6-9 2-5 3-3 3-6 1-2 3-5 0-0 0-0 18-30 | MA 5-6 6-6 0-0 2-2 1-2 0-0 0-0 0-0 0-0 0-0 0-0 14-16 | OR 2 3 1 1 0 4 0 0 1 0 0 1 1 5 13 | DR 10 1 1 1 1 5 6 0 3 1 0 1 3 29 | TOT 12 4 2 5 10 0 4 1 0 2 42 VAT | PF 3 2 3 3 3 1 2 3 3 1 2 3 0 0 0 1 9 | FD 4 6 2 2 0 2 0 0 0 0 0 16 16 | 11 6 18 6 15 14 3 11 0 0 0 84 | AS 1 0 1 2 10 4 0 2 0 0 20 | TO 3 2 6 3 2 0 3 0 0 2 23 chni | ST 1 0 2 1 0 1 2 0 0 1 2 0 0 7 ical | Blc BS 2 2 2 0 0 0 2 0 0 0 0 0 0 0 0 0 5 6 Foul | 00000000000000000000000000000000000000 | +/- 24 0 17 1 21 27 -2 24 -4 -3 21 | 2 ^{nt} 3 rd 4 th | Dead Shootin FG% 3PT% FT% FG% 3PT% FG% 3PT% FG% 3PT% FT% FG% 3PT% FT% | Ball Reb 1g By P 6-11 4-7 2-2 8-18 4-7 2-2 5-10 3-5 9-10 7-14 7-11 1-2 26-53 18-30 14-16 | eriod 54.5% 57.1% 100% 44.4% 57.1% 100% 50.0% 60.0% 60.0% 63.6% 50.% 63.6% 50.% 63.6% 50.% 63.5% |
| ON Name Z1 Lyda Rives 33 Eizabah Kitay Q Asha Sheppard C Asha Sheppard Asha Sheppard C Asha Sheppard C Asha Sheppard Asha Sheppard C Asha Sheppard Asha Sheppard S Asha Sheppard Asha Sheppard S Asha Sheppard Asha Shepp | Min 27:02 20:17 24:42 37:58 37:58 33:33 12:07 20:13 04:07 01:34 VAT 4 (4 th 2:) | FG MA 3-3 0-2 6-11 2-5 5-10 5-14 1-2 4-6 0-0 0-0 26-53 26-53 | 3P M-A 0-0 0-0 6-9 2-5 3-3 3-6 1-2 3-5 0-0 0-0 18-30 18-30 | MA 5-6 6-6 0-0 2-2 1-2 0-0 0-0 0-0 0-0 0-0 0-0 14-16 | 08 2 3 1 1 0 4 0 1 0 0 1 1 5 13 0 0 0 1 1 5 13 | B DR 10 1 1 1 1 1 1 1 1 5 6 0 3 1 0 1 3 29 //SU 24 | TOT 12 4 2 5 10 0 4 1 0 42 VAT 10 | PF 3 2 3 3 3 1 2 3 3 1 2 3 0 0 0 1 9 | FD 4 6 2 2 0 2 0 0 0 0 0 0 0 16 erio | 11 6 18 6 15 14 3 11 0 0 0 84 6 0 | AS 1 0 1 2 10 4 0 2 0 0 20 Te | TO 3 2 6 3 2 0 3 0 0 2 23 chni riod | ST 1 0 2 1 0 1 2 0 0 7 ical | Blc BS 2 2 2 0 0 0 2 0 0 0 0 0 0 0 0 0 5 6 Foul | 00000000000000000000000000000000000000 | +/- 24 0 17 1 21 27 -2 24 -4 -3 21 | 2 ^{nt} 3 rd 4 th | Dead Shootin FG% 3PT% FT% FG% 3PT% FG% 3PT% FG% 3PT% FT% FG% 3PT% FT% | Ball Reb 1g By P 6-11 4-7 2-2 8-18 4-7 2-2 5-10 3-5 9-10 7-14 7-11 1-2 26-53 18-30 14-16 | eriod 54.5% 57.1% 100% 44.4% 57.1% 100% 50.0% 60.0% 60.0% 63.6% 50.% 63.6% 50.% 63.6% 50.% 63.5% |
| Ok Name 21 Lydia Rives 33 Eizabeth Kitley O 34 Dara Mahrey C 4 Dara Mahrey C 5 Taja Cole C 00 Trinity Baptiste C 22 Cayla King S 35 Tajar Coleman S 36 Tajar Ceiman S Totals Totals S | Min 27:02 20:17 24:42 18:27 33:33 12:07 20:13 04:07 01:34 VAT | FG MA 3-3 0-2 6-11 2-5 5-10 5-14 1-2 4-6 0-0 0-0 26-53 26-53 | 3P M-A 0-0 0-0 6-9 2-5 3-3 3-6 1-2 3-5 0-0 0-0 18-30 18-30 | MA 5-6 6-6 0-0 2-2 1-2 0-0 0-0 0-0 0-0 0-0 14-16 | OR 2 3 1 1 0 4 0 1 0 0 1 1 5 13 8 8 8 8 8 8 8 8 8 8 8 8 8 8 8 8 8 8 | DR 10 1 1 1 1 1 1 1 1 1 1 1 5 6 0 3 1 0 1 1 1 5 6 0 3 1 1 1 5 6 0 3 1 1 1 5 6 0 1 1 1 1 5 6 0 1 1 1 1 1 5 6 0 0 3 1 1 1 1 5 6 0 0 1 1 1 1 1 5 6 0 0 1 1 1 1 1 1 5 6 0 0 1 1 1 1 1 1 1 1 1 1 1 1 1 | TOT 12 4 2 5 10 0 42 42 42 10 10 16 | PF 3 2 3 3 1 2 3 0 0 0 1 9 | FD 4 6 2 2 0 0 0 0 0 0 0 16 erio | 11 6 18 6 15 14 3 11 0 0 0 84 84 d b | AS 1 0 1 2 10 4 0 2 0 0 20 Te 2nd | TO 3 2 6 3 2 0 3 0 0 2 23 chni riod | ST 1 0 2 1 0 0 1 2 0 0 1 2 0 0 1 2 0 0 1 2 1 0 0 1 2 1 0 0 1 2 1 5 5 5 5 5 5 5 5 5 5 5 5 5 | Bld BS 2 2 0 0 0 2 0 0 0 2 0 0 0 0 0 0 0 0 0 | 00000000000000000000000000000000000000 | +/- 24 0 17 1 21 27 -2 24 -4 -3 21 | 2 ^{nt} 3 rd 4 th | Dead Shootin FG% 3PT% FT% FG% 3PT% FG% 3PT% FG% 3PT% FT% FG% 3PT% FT% | Ball Reb 1g By P 6-11 4-7 2-2 8-18 4-7 2-2 5-10 3-5 9-10 7-14 7-11 1-2 26-53 18-30 14-16 | eriod 54.5% 57.1% 100% 44.4% 57.1% 100% 50.0% 60.0% 60.0% 63.6% 50.% 63.6% 50.% 63.6% 50.% 63.5% |
| 33 Eizzahh Kitey 0 2 Asha Shepadi C 4 Dara Mabrey C 5 Taja Cole C 00 Triniy Baptiste 2 22 Cayla King 35 23 Chize Brooks 4 Bargest Iedd 6 (1 st I6:34) 2 Biggest Iedd 6 (1 st I6:34) 2 Bard Changes 1 1 | Min 27:02 20:17 24:42 37:58 37:58 33:33 12:07 20:13 04:07 01:34 VAT 4 (4 th 2:) | FG MA 3-3 0-2 6-11 2-5 5-10 5-14 1-2 4-6 0-0 0-0 26-53 26-53 26-53 | 3P M-A 0-0 0-0 6-9 2-5 3-3 3-6 1-2 3-5 1-2 3-5 0-0 0-0 0-0 18-30 0-0 0-0 0-0 0-0 0-0 0-0 0-0 0-0 0-0 | MA 5-6 6-6 0-0 2-2 1-2 0-0 < | OR 2 3 1 1 0 4 0 1 0 0 1 1 5 13 8 8 1 2 3 8 8 1 1 1 1 2 3 1 1 1 0 0 0 1 1 1 1 0 0 0 1 1 1 1 1 0 0 0 1 | B DR 10 1 1 1 1 5 6 0 3 1 0 1 1 3 29 /SU 24 38 11 | TOT 12 4 2 5 10 0 4 1 0 2 44 10 2 42 VAT 10 16 23 | PF 3 2 3 3 1 2 3 0 0 0 1 9 | FD 4 6 2 2 0 0 0 0 0 0 0 16 erio | 11 6 18 6 15 14 3 11 0 0 0 84 6 0 | AS 1 0 1 2 10 4 0 2 0 0 20 Te | TO 3 2 6 3 2 0 3 0 0 2 23 chni riod | ST 1 0 2 1 0 1 2 0 0 7 ical | BIC BS 2 2 0 0 0 2 0 0 0 0 0 0 0 0 0 0 0 0 0 | 00000000000000000000000000000000000000 | +/- 24 0 17 1 21 27 -2 24 -4 -3 21 | 2 ^{nt} 3 rd 4 th | Dead Shootin FG% 3PT% FT% FG% 3PT% FG% 3PT% FG% 3PT% FT% FG% 3PT% FT% | Ball Reb 1g By P 6-11 4-7 2-2 8-18 4-7 2-2 5-10 3-5 9-10 7-14 7-11 1-2 26-53 18-30 14-16 | eriod 54.5% 57.1% 100% 44.4% 57.1% 100% 50.0% 60.0% 60.0% 63.6% 50.% 63.6% 50.% 63.6% 50.% 63.5% |
| Ok Name 21 Lydia Rives 33 Eizabeth Kitley O 34 Dara Mahrey C 4 Dara Mahrey C 5 Taja Cole C 00 Trinity Baptiste C 22 Cayla King S 35 Tajar Coleman S 36 Tajar Ceiman S Totals Totals S | Min 27:02 20:17 24:42 37:58 37:58 33:33 12:07 20:13 04:07 01:34 VAT 4 (4 th 2:) | FG MA 3-3 0-2 5-10 5-510 5-14 1-2 4-6 0-0 0-0 26-53 80 71 72 55 55 1-2 4-6 0-0 0-0 26-53 80 71 72 55 74 75 76 76 77 76 | 3P M-A 0-0 0-0 6-9 2-5 3-3 3-6 1-2 3-5 0-0 0-0 18-30 18-30 | MA 5-6 6-6 0-0 2-2 1-2 0-0 < | OR 2 3 1 1 1 0 4 0 1 0 0 1 1 1 3 1 3 1 2 3 0 0 1 1 1 3 1 2 3 1 1 1 1 0 4 0 0 0 1 1 1 1 1 1 0 4 0 0 0 1 1 1 1 | DR 10 1 1 1 1 1 1 1 1 1 1 1 1 1 | TOT 12 4 2 5 10 0 42 42 42 10 10 16 | PF 3 2 2 3 3 1 2 3 0 0 0 1 9 W | FD 4 6 2 2 0 0 0 0 0 0 0 0 0 0 0 0 0 0 0 0 0 | 11 6 18 6 15 14 3 11 0 0 0 84 84 d b | AS 1 0 1 2 10 4 0 2 0 0 20 Te 2nd | TO 3 2 6 3 2 0 3 0 0 2 23 chni riod | ST 1 0 2 1 0 0 1 2 0 0 1 2 0 0 1 2 0 0 1 2 1 0 0 1 2 1 0 0 1 2 1 5 5 5 5 5 5 5 5 5 5 5 5 5 | Bld BS 2 2 0 0 0 2 0 0 0 2 0 0 0 0 0 0 0 0 0 | 00000000000000000000000000000000000000 | +/- 24 0 17 1 21 27 -2 24 -4 -3 21 | 2 ^{nt} 3 rd 4 th | Dead Shootin FG% 3PT% FT% FG% 3PT% FG% 3PT% FG% 3PT% FT% FG% 3PT% FT% | Ball Reb 1g By P 6-11 4-7 2-2 8-18 4-7 2-2 5-10 3-5 9-10 7-14 7-11 1-2 26-53 18-30 14-16 | eriod 54.5% 57.1% 100% 44.4% 57.1% 100% 50.0% 60.0% 60.0% 63.6% 50.% 63.6% 50.% 63.6% 50.% 63.5% |



2819-28 Virginia Tech Women's Backetball Season Box Score All games

Game Records


| Record | Overall | Home | Away | Neutral |
|----------------|---------|------|------|---------|
| ALL GAMES | 10-1 | 6-0 | 1-0 | 3-1 |
| CONFERENCE | 0-0 | 0-0 | 0-0 | 0-0 |
| NON-CONFERENCE | 10-1 | 6-0 | 1-0 | 3-1 |

Team Box Score

| Ma | Player | | | | Tota | il 👘 | 3-Poi | int | F-Thr | ow | | Rebo | unds | ; | | | | | | | | |
|-----|--------------------------|-------|--------|------|---------|------|---------|------|---------|-------|-----|------|------|------|-----|----|-----|-----|-----|-----|-----|------|
| NO. | riayer | GP-GS | MIN | AVG | FG-FGA | FG% | 3FG-FGA | 3FG% | FT-FTA | FT% | OFF | DEF | TOT | AVG | PF | DQ | Α | TO | BLK | STL | PTS | AVG |
| 2 | SHEPPARD, Aisha | 11-11 | 331:50 | 30.2 | 65-136 | .478 | 30-68 | .441 | 30-39 | .769 | 7 | 32 | 39 | 3.5 | 29 | 0 | 20 | 30 | 2 | 16 | 190 | 17.3 |
| 4 | MABREY, Dara | 11-11 | 355:39 | 32.3 | 58-116 | .500 | 31-75 | .413 | 17-22 | .773 | 4 | 27 | 31 | 2.8 | 24 | 0 | 24 | 22 | 3 | 7 | 164 | 14.9 |
| 33 | KITLEY, Elizabeth | 11-11 | 271:52 | 24.7 | 51-93 | .548 | 0-0 | .000 | 23-33 | .697 | 28 | 52 | 80 | 7.3 | 27 | 0 | 4 | 27 | 19 | 2 | 125 | 11.4 |
| 00 | BAPTISTE, Trinity | 11-7 | 278:54 | 25.4 | 43-94 | .457 | 9-24 | .375 | 27-33 | .818 | 25 | 64 | 89 | 8.1 | 29 | 2 | 15 | 21 | 4 | 4 | 122 | 11.1 |
| 40 | OBOUH FEGUE, Alex | 4-0 | 41:27 | 10.4 | 14-21 | .667 | 0-0 | .000 | 6-9 | .667 | 5 | 10 | 15 | 3.8 | 7 | 0 | 1 | 4 | 2 | 1 | 34 | 8.5 |
| 5 | COLE, Taja | 11-11 | 340:35 | 31.0 | 30-69 | .435 | 5-10 | .500 | 15-22 | .682 | 4 | 43 | 47 | 4.3 | 24 | 1 | 70 | 34 | 3 | 7 | 80 | 7.3 |
| 21 | RIVERS, Lydia | 11-4 | 275:47 | 25.1 | 24-61 | .393 | 2-5 | .400 | 18-30 | .600 | 31 | 61 | 92 | 8.4 | 32 | 2 | 29 | 19 | 17 | 8 | 68 | 6.2 |
| 22 | KING, Cayla | 11-0 | 163:11 | 14.8 | 13-36 | .361 | 12-32 | .375 | 0-0 | .000 | 7 | 9 | 16 | 1.5 | 14 | 0 | 4 | 5 | 2 | 4 | 38 | 3.5 |
| 35 | GEIMAN, Taylor | 6-0 | 78:24 | 13.1 | 5-19 | .263 | 4-15 | .267 | 3-4 | .750 | 3 | 7 | 10 | 1.7 | 7 | 0 | 3 | 7 | 1 | 6 | 17 | 2.8 |
| 15 | ENNIS, Makayla | 8-0 | 60:46 | 7.6 | 6-11 | .545 | 1-5 | .200 | 2-2 | 1.000 | 7 | 8 | 15 | 1.9 | 8 | 0 | 3 | 2 | 3 | 4 | 15 | 1.9 |
| 3 | BROOKS, Chice | 1-0 | 01:34 | 1.6 | 0-0 | .000 | 0-0 | .000 | 0-0 | .000 | 0 | 0 | 0 | 0.0 | 0 | 0 | 0 | 0 | 0 | 0 | 0 | 0.0 |
| Tea | m | | | | | | | | | | 16 | 24 | 40 | | | | | 7 | | | | |
| Tot | al | 11 | 2200 | | 309-656 | .471 | 94-234 | .402 | 141-194 | .727 | 137 | 337 | 474 | 43.1 | 201 | 5 | 173 | 178 | 56 | 59 | 853 | 77.5 |
| Op | ponents | 11 | 2200 | | 227-665 | .341 | 47-188 | .250 | 140-200 | .700 | 122 | 226 | 348 | 31.6 | 198 | 4 | 119 | 152 | 32 | 73 | 641 | 58.3 |

Score by Periods

| Team | lst | 2nd | 3rd | 4th | от | тот |
|---------------|-----|-----|-----|-----|----|-----|
| Virginia Tech | 231 | 221 | 214 | 187 | 0 | 853 |
| Opponents | 161 | 195 | 123 | 162 | 0 | 641 |



POSITION NOTES THE BACKCOURT

2 AISHA SHEPPARD

• G | 5-9 | Jr.

Alexandria, Va. (St. John's)

Dropped a career best 22 points in a homecoming game vs. George Mason (11/11).

Ranks fourth all-time in 3-pointers made at VT (165). Began her career by breaking teammate Kendyl Brooks' record with 76 3's made her freshman season.

•Started 11 games as a sophomore and 10 as a freshman. Scored a career best 21 points by knocking down seven triples at Notre Dame (2/22/18). Her seven threes in that game are tied for the most in an ACC contest by a VT player.

•The Gatorade Player of the Year out of Washington D.C. her senior year. Also recognized as a USA Today High School All-American and an ESPN HoopGurlz 5 star.

SCORING STATS

YEAR GP/GS FG/ATT PCT. 3/ATT PCT. FT/ATT PCT. PTS AVG. **17-18** 37/10 103/265 .3976/202.37 26/35 .74 308 8.3 **18-19** 34/11 80-211 .3859/156.38 33/40 .83 252 7.4 **19-20** 11/11 65/136 .48 30/68 .44 30/39 .77 19017.3 TOTALS 82/32 248/612 .40165/427.39 88/114 .78 750 9.1

| DEFEN | SIVE | STATS | | | | | | | |
|--------|------|---------|-------|-----|------|------|-----|-----|------|
| | F | REBOUND | S | | ASS | ISTS | | | |
| YEAR | OFF | DEF | TOTAL | AVG | TOT. | AVG | TO | BLK | STL. |
| 17-18 | 7 | 54 | 61 | 1.6 | 46 | 1.2 | 64 | 16 | 30 |
| 18-19 | 8 | 58 | 66 | 1.9 | 50 | 1.5 | 66 | 9 | 23 |
| 19-20 | 7 | 32 | 39 | 3.5 | 20 | 1.8 | 30 | 2 | 16 |
| TOTALS | 22 | 144 | 166 | 2.0 | 116 | 1.4 | 160 | 27 | 69 |

MINUTES PLAYED

| YEAR | MIN | AVG |
|--------|------|-------|
| 17-18 | 743 | 20.08 |
| 18-19 | 801 | 23.55 |
| 19-20 | 332 | 30.18 |
| TOTALS | 1876 | 22.87 |

SEASON HIGHS

| Points | 22 at George Mason, 11/10/19 |
|--------------|------------------------------------|
| Minutes | 37 vs. Belmont, 11/29/19 |
| FG Made | 8 at George Mason, 11/10/19 |
| FG Attempts | 19 at George Mason, 11/10/19 |
| 3FG Made | 6 vs. Wichita State, 12/21/19 |
| 3FG Attempts | 9 last vs. Wichita State, 12/21/19 |
| FT Made | 9 vs. Liberty, 11/10/19 |
| FT Attempts | 10 vs. Liberty, 11/10/19 |
| Rebounds | 7 2x last vs. Belmont, 11/29/19 |
| Assists | 5 vs. Saint Francis, 11/5/19 |
| Blocks | 2 vs. Davidson, 11/24/19 |
| Steals | 3 last vs Gardner-Webb, 12/8/19 |
| | |

CAREER HIGHS Points

Minutes

FG Made

FG Attempts

3FG Attempts

FT Attempts

Rebounds

Assists

Blocks

Steals

3FG Made

FT Made

22 at George Mason, 11/10/19 37 2x last vs. Belmont, 11/29/19 8 at George Mason, 11/10/19 19 at George Mason, 11/10/19 7 at Notre Dame, 11/6/18 15 at Notre Dame, 11/6/18 9 vs. Liberty, 11/10/19 10 vs. Liberty, 11/10/19 7 2x last vs. Belmont, 11/29/19 6 vs. Chattanooga, 11/19/18 3 at Monmouth, 12/12/17 3 last vs Gardner-Webb, 12/8/19

3 CHLOE BROOKS G | 5-10 | r-Fr.

Harrisonburg, Va. (Spotswood)

Saw her first action as a Hokie at the Coqui Classic vs. Wichita State recording two minutes.

Redshirted her freshman season due to injury. A Virginia state champion with Spotswood in 2016. Older sister Kendyl is a senior guard on the Hokies, and father Kenny is the head coach.

SCORING STATS

| | | FG/ATT | | | | | | | | |
|--------|-----|--------|---|---|---|---|---|---|---|--|
| 18-19 | 0 | 0 | 0 | 0 | 0 | 0 | 0 | 0 | 0 | |
| 19-20 | 1/0 | 0 | 0 | 0 | 0 | 0 | 0 | 0 | 0 | |
| TOTALS | 1/0 | 0 | 0 | 0 | 0 | 0 | 0 | 0 | 0 | |

DEFENSIVE STATS

| | F | REBOUNDS | | | ASSISTS | | | | |
|--------|-----|----------|-------|-----|---------|-----|----|-----|------|
| YEAR | OFF | DEF | TOTAL | AVG | TOT. | AVG | TO | BLK | STL. |
| 18-19 | 0 | 0 | 0 | 0 | 0 | 0 | 0 | 0 | 0 |
| 19-20 | 0 | 0 | 0 | 0 | 0 | 0 | 0 | 0 | 0 |
| TOTALS | 0 | 0 | 0 | 0 | 0 | 0 | 0 | 0 | 0 |

MINUTES PLAYED

| YEAR | MIN | AVG |
|--------|-----|-----|
| 18-19 | 0 | 0 |
| 19-20 | 2 | 2 |
| TOTALS | 2 | 2 |

SEASON HIGHS

| Points | - |
|--------------|-------------------------------|
| Minutes | 2 vs. Wichita State, 12/21/19 |
| FG Made | - |
| FG Attempts | - |
| 3FG Made | - |
| 3FG Attempts | - |
| FT Made | - |
| FT Attempts | - |
| Rebounds | - |
| Assists | - |
| Blocks | - |
| Steals | - |
| | |

4 DARA MABREY

G | 5-7 | So. Belmar, N.J. (Manasquan)

Ranks 10th place all-time in 3-point field goals (111). ACC All-Freshman Team member in 2019. Set the program record with 80 3-pointers made her freshman season, breaking teammate Aisha Sheppard's mark of 76.

 Earned ACC Freshman of the Week honors on 2/4/19. Was also on the ACC All-Academic Team in 2019. She was third in the nation in 3-point field goal percentage (.462) and tops in the conference.

Won two state titles in New Jersey with Manasquan and was named the Gatorade Player of the Year in both 2017 and 2018.

Older sisters Marina and Michaela played at Notre Dame where Michaela is an assistant coach. Marina plays in the WNBA for the Los Angeles Sparks.

SCORING STATS

YEAR GP/GS FG/ATT PCT. 3/ATT PCT. FT/ATT PCT. PTS AVG. **18-19** 34/34 126/285 .44 80/173.46 50/60 .83 382 11.2 **19-20** 11/11 58/116 .50 31/75 .41 17/22 .77 16414.9 TOTALS 45/45 184/401 .46111/248.44 67/82 .82 546 12.1

DEFENSIVE STATS

| | | REBOUNDS | | | ASSISTS | | | | |
|--------|-----|----------|-------|-----|---------|-----|-----|-----|------|
| YEAR | OFF | DEF | TOTAL | AVG | TOT. | AVG | то | BLK | STL. |
| 18-19 | 6 | 51 | 57 | 1.7 | 92 | 2.7 | 86 | З | 24 |
| 19-20 | 4 | 27 | 31 | 2.2 | 24 | 2.2 | 22 | З | 7 |
| TOTALS | 10 | 77 | 87 | 2.0 | 116 | 2.6 | 108 | 6 | 31 |

MINUTES PLAYED

| MINUTES | 5 PLAYED | | | | | | |
|-----------|----------|-----------------------------------|--|--|--|--|--|
| YEAR | MIN | AVG | | | | | |
| 18-19 | 951 | 27.97 | | | | | |
| 19-20 | 357 | 32.45 | | | | | |
| TOTALS | 1308 | 29.06 | | | | | |
| | | | | | | | |
| SEASON | HIGHS | | | | | | |
| Points | | 24 vs. Georgia, 11/30/19 | | | | | |
| Minutes | | 39 at George Mason, 11/11/19 | | | | | |
| FG Made | | 9 vs. Georgia, 11/30/19 | | | | | |
| FG Atterr | npts | 13 last vs. Rice, 12/21/19 | | | | | |
| 3FG Mad | е | 6 vs. Georgia, 11/30/19 | | | | | |
| 3FG Atte | mpts | 9 3x last vs. Georgia, 11/30/19 | | | | | |
| FT Made | | 5 2x last vs. Davidson, 11/24/19 | | | | | |
| FT Attem | pts | 6 2x last vs. Davidson, 11/24/19 | | | | | |
| Rebound | s | 6 vs Davidson, 11/24/19 | | | | | |
| Assists | | 5 last vs. UMES, 11/19/19 | | | | | |
| Blocks | | 2 vs. UMES, 11/19/19 | | | | | |
| Steals | | 2 vs. Liberty, 11/15/19 | | | | | |
| | | | | | | | |
| CAREER | HIGHS | | | | | | |
| Points | | 26 last at Boston College, 2/3/19 | | | | | |
| Minutes | | 39 at George Mason, 11/11/19 | | | | | |
| FG Made | | 9 3x last vs. Georgia, 11/30/19 | | | | | |
| FG Atter | | 14 last vs. Louisville, 2/10/19 | | | | | |
| 3FG Mad | - | 6 3x last vs. Georgia, 11/30/19 | | | | | |
| 3FG Atte | mpts | 9 4x last vs. Georgia, 11/30/19 | | | | | |
| FT Made | | 8 at Boston College, 2/3/19 | | | | | |
| FT Attem | | 8 at Boston College, 2/3/19 | | | | | |
| Rebound | S | 7 vs. Monmouth, 11/16/18 | | | | | |
| Assists | | 6 last at Clemson, 2/26/19 | | | | | |
| Blocks | | 2 vs. UMES, 11/19/19 | | | | | |
| Steals | | 3 vs. Clemson, 3/7/19 | | | | | |

5 TAJA COLE

• G | 5-8 | Grad

Richmond, Va. (L.C. Bird/Louisville/Georgia)

Nancy Lieberman Award Watch List member.

Recorded six career double-doubles at Georgia, all last season. Five were points-assists and one was pointsrebounds

Graduate transfer from Georgia.

Started all 28 games for the Bulldogs, averaging 11 points, 5.3 rebounds and a league best 7 assists. She was a Nancy Lieberman Award Watch List member for the nation's top point guard in 2018-19 where she led the SEC and was fifth nationally in assists per game. She was also fifth in the SEC in assist-turnover ratio (2.17). Ranked first in the SEC and eighth in NCAA with 202 assists in 18-19. That mark was the third-most in a single season in UGA program history.

SCORING STATS

| YEAR | GP/GS | FG/ATT | PCT. | 3/ATT | PCT. | FT/ATT | PCT. | PTS | AVG. |
|--------|-------|--------|------|-------|------|--------|------|-----|------|
| 19-20 | 11/11 | 30/69 | .44 | 5/10 | .40 | 15/22 | .68 | 80 | 7.3 |
| TOTALS | 11/11 | 30/69 | .44 | 5/10 | .40 | 15/22 | .68 | 80 | 7.3 |

DEFENSIVE STATS

| | REBOUNDS | | | ASSISTS | | | | | |
|--------|----------|-----|-------|---------|------|-----|----|-----|-----|
| YEAR | OFF | DEF | TOTAL | AVG | TOT. | AVG | то | BLK | STL |
| 19-20 | 4 | 43 | 47 | 4.3 | 70 | 6.4 | 34 | 3 | 7 |
| TOTALS | 4 | 43 | 47 | 4.3 | 70 | 6.4 | 34 | 3 | 7 |

MINUTES PLAYED

| YEAR | MIN | AVG |
|--------|-----|-------|
| 19-20 | 342 | 31.09 |
| TOTALS | 342 | 31.09 |

SEASON HIGHS

| Points | 17 vs. Georgia, 11/30/19 |
|--------------|-------------------------------------|
| Minutes | 40 vs. Liberty, 11/15/19 |
| FG Made | 7 vs. Georgia, 11/30/19 |
| FG Attempts | 15 vs. Georgia, 11/30/19 |
| 3FG Made | 3 vs. Wichita State, 12/21/19 |
| 3FG Attempts | 3, last vs. Wichita State, 12/21/19 |
| FT Made | 2, last vs. Wichita State, 12/21/19 |
| FT Attempts | 4 2x last vs. Georgia, 11/30/19 |
| Rebounds | 7 vs. Davidson, 11/24/19 |
| Assists | 10 vs. Wichita State, 12/21/19 |
| Blocks | 1, last vs. Rice, 12/20/19 |
| Steals | 2 vs. Saint Francis, 11/5/19 |

22 at UCLA, 11/14/18

40 vs Arkansas, 3/7/19

9 at UCLA, 11/14/18

5 at Vanderbilt, 1/6/19

10 at UCLA, 11/14/18

10 at UCLA, 11/14/18

12 vs Florida, 2/10/19

5 vs Vanderbilt, 2/8/18

CAREER HIGHS

Points Minutes FG Made FG Attempts 20 vs Maryland, 11/24/18 3FG Made 3 last vs. Wichita State, 12/21/19 **3FG Attempts** 8 vs Tennessee, 1/13/19 FT Made **FT Attempts** Rebounds Assists Blocks 1 2x last vs. Georgia, 11/5/19 Steals

10 KENDYL BROOKS

• G | 5-10 | Sr. Harrisonburg, Va. (Spotswood)

Will miss the entire 2019-20 season as she recovers from hip surgery

•Fifth all-time in 3's at Virginia Tech with 160.

Set the freshmen record for triples in a season with 62 before teammates Aisha Sheppard and Dara Mabrey broke it in subserguent seasons.

Her seven threes against Boston College in 2017 are tied for the most in an ACC contest by a VT player.

Younger sister Chloe is a redshirt freshmen guard for the Hokies and father Kenny is the head coach.

Won a state title her senior year of high school (2016). Was rated the seventh best guard in the state of Virginia.

SCORING STATS

YEAR GP/GS FG/ATT PCT. 3/ATT PCT. FT/ATT PCT. PTS AVG. **15-17** 32/4 67/215 .3162/188.33 4/9 .44 200 6.3 17-18 37/24 57/202 .2856/197.28 8/12 .67 178 4.8 **18-19** 34/19 43/154 .2842/142.29 7/10 .70 135 4.0 0 0 0 0 0 0 0 0 **19-20** 0 TOTALS103/47167/571 .29160/527.30 19/31 .61 513 5.0

DEFENSIVE STATS

| | | REBOUND | S | | ASS | SISTS | | | |
|--------|-----|---------|-------|-----|------|-------|----|-----|------|
| YEAR | OFF | DEF | TOTAL | AVG | TOT. | AVG | то | BLK | STL. |
| 16-17 | 14 | 47 | 61 | 1.9 | 18 | .6 | 26 | 4 | 11 |
| 17-18 | 12 | 53 | 65 | 1.8 | 32 | .9 | 26 | 4 | 12 |
| 18-19 | 3 | 68 | 71 | 2.1 | 29 | .9 | 29 | 7 | 19 |
| 19-20 | 0 | 0 | 0 | 0 | 0 | 0 | 0 | 0 | 0 |
| TOTALS | 29 | 168 | 197 | 1.9 | 79 | .8 | 81 | 15 | 42 |

MINUTES PLAYED

| YEAR | MIN | AVG | |
|--------|------|-------|--|
| 16-17 | 721 | 22.53 | |
| 17-18 | 869 | 23.48 | |
| 18-19 | 779 | 22.91 | |
| 19-20 | 0 | 0 | |
| TOTALS | 2369 | 23.0 | |
| | | | |

SEASON HIGHS

| SEASON HIGHS | |
|--------------|------------------------------------|
| Points | - |
| Minutes | - |
| FG Made | - |
| FG Attempts | - |
| 3FG Made | - |
| 3FG Attempts | - |
| FT Made | - |
| FT Attempts | - |
| Rebounds | - |
| Assists | - |
| Blocks | - |
| Steals | - |
| | |
| CAREER HIGHS | |
| Points | 23 at Boston College, 2/26/17 |
| Minutes | 41 vs. Syracuse, 1/6/19 |
| FG Made | 7 at Boston College, 2/26/17 |
| FG Attempts | 14 vs. Garner-Webb, 12/5/18 |
| 3FG Made | 7 at Boston College, 2/26/17 |
| 3FG Attempts | 12 last at Boston College, 2/26/17 |
| FT Made | 3 last vs. Rutgers, 11/29/18 |
| FT Attempts | 5 at Boston College, 2/26/17 |
| Rebounds | 6 last vs. Wake Forest, 3/6/19 |
| Assists | 4 last vs. USC Upstate, 11/6/18 |
| Blocks | 2 last vs. Radford, 12/4/18 |
| Steals | 3 vs. Mount St. Mary's, 12/16/18 |
| | |

22 CAYLA KING

G | 5-11 | Fr. Greensboro, N.C. (Northwest Guildford)

.Won two state titles in high school with teammate Elizabeth Kitley

McDonald's All-American nominee and the North Carolina Basketball Coaches Association Player of the Year. Ranked 60th overall in her class by Prospect Nation.

SCORING STATS

| YEAR | GP/GS | FG/ATT | PCT. | 3/ATT | PCT. | FT/ATT | PCT. | PTS | AVG. |
|--------|-------|--------|------|-------|------|--------|------|-----|------|
| 19-20 | 11/0 | 13/36 | .38 | 12/32 | .38 | 0 | 0 | 38 | 3.5 |
| TOTALS | 11/0 | 13/36 | .38 | 12/32 | .38 | 0 | 0 | 38 | 3.5 |

DEFENSIVE STATS

| | REBOUNDS | | | | ASSISTS | | | | |
|--------|----------|-----|-------|-----|---------|-----|----|-----|------|
| YEAR | OFF | DEF | TOTAL | AVG | TOT. | AVG | то | BLK | STL. |
| 19-20 | 7 | 9 | 16 | 1.5 | 4 | 0.4 | 5 | 2 | 4 |
| TOTALS | 7 | 9 | 16 | 1.5 | 4 | 0.4 | 5 | 2 | 4 |

MINUTES PLAYED

SEA

| YEAR | MIN | AVG |
|--------|-----|-------|
| 19-20 | 162 | 14.72 |
| TOTALS | 162 | 14.72 |

| SEASON HIGHS | |
|--------------|----------------------------------|
| Points | 9 vs. Rice, 12/20/19 |
| Minutes | 25 vs. Davidson, 11/24/19 |
| FG Made | 3, last vs. vs. Rice, 12/20/19 |
| FG Attempts | 11 vs. UMES, 11/19/19 |
| 3FG Made | 3 vs. Rice, 12/20/19 |
| 3FG Attempts | 9 vs. UMES, 11/19/19 |
| FT Made | - |
| FT Attempts | - |
| Rebounds | 4 2x last vs. Davidson, 11/24/19 |
| Assists | 1last vs Gardner-Webb, 12/8/19 |
| Blocks | 1 last vs. Liberty, 11/15/19 |
| Steals | 2 vs. Liberty, 11/15/19 |
| | |

THE FRONTCOURT

0 TRINITY BAPTISTE

• F | 6-0 | Jr.

Tampa, Fla. (Hillsborough/Northwest Florida St.)

•Pulled down a career best 17 rebounds in the Hokies' win over Gardner-Webb

•Led the Hokies who were first in the nation in free throw percentage at a .856 clip in 2018-19. Tech shot .800 from the line.

Started 19 of 34 games in her first season with the Hokies

Recorded eight double-doubles including an 11-point, 16-rebound oerformance against No. 1 Notre Dame at Cassell Coliseum

•Shot the ball at a high percetnage from all around the court; .496 on field goals, .553 from beyond the arc and .856 from the free throw line.

Prior to Tech, played one season at Northwest Florida State College earning All-Conference honors.

SCORING STATS

YEAR GP/GS FG/ATT PCT. 3/ATT PCT. FT/ATT PCT. PTS AVG. **18-19** 34/19 125/252 49 21/38 55 83/97 86 354 10 4 **19-20** 11/7 43/94 .46 9/24 .38 27/33 .82 122 11.1 TOTALS 45/26 168/346 .49 30/62 .48 110/130.85 476 10.6

DEFENSIVE STATS

| | REBOUNDS | | | | ASSISTS | | | | |
|--------|----------|-----|-------|-----|---------|-----|----|-----|------|
| YEAR | OFF | DEF | TOTAL | AVG | TOT. | AVG | то | BLK | STL. |
| 18-19 | 88 | 169 | 257 | 7.6 | 50 | 1.5 | 72 | 8 | 28 |
| 19-20 | 25 | 64 | 89 | 8.1 | 15 | 1.4 | 21 | 4 | 4 |
| TOTALS | 113 | 233 | 346 | 7.7 | 65 | 1.4 | 93 | 12 | 32 |

MINUTES PLAYED

| YEAR | MIN | AVG |
|--------|------|-------|
| 18-19 | 937 | 27.55 |
| 19-20 | 278 | 25.27 |
| TOTALS | 1215 | 27 |

SEASON HIGHS

| 20 vs. UMES, 11/19/19 |
|---------------------------------|
| 34 vs. Wichita State, 12/20/19 |
| 7 last vs Gardner-Webb, 12/8/19 |
| 16 vs Gardner-Webb, 12/8/19 |
| 3, vs. Wichita State, 12/20/19 |
| 6, vs. Wichita State, 12/20/19 |
| 6 vs. UMES, 11/19/19 |
| 6 last vs. UMES, 11/19/19 |
| 17 vs. Gardner-Webb, 12/8/19 |
| 4, vs. Wichita State, 12/20/19 |
| 2, vs. Wichita State, 12/20/19 |
| 1 3x last vs. Georgia, 11/30/19 |
| |

CAREER HIGHS

| Points | 24 vs. Richmond, 11/26/18 |
|--------------|-------------------------------------|
| Minutes | 41 at NC State, 1/20/19 |
| FG Made | 9 last vs. Longwood, 12/29/18 |
| FG Attempts | 15 last vs. Longwood, 12/29/18 |
| 3FG Made | 3, last vs. Wichita State, 12/20/19 |
| 3FG Attempts | 6 vs. Wichita State, 12/20/19 |
| FT Made | 10 at Miami, 2/21/19 |
| FT Attempts | 12 at Miami, 2/21/19 |
| Rebounds | 17 vs. Gardner-Webb, 12/8/19 |
| Assists | 5 vs. Furman, 3/21/19 |
| Blocks | 2 vs. Georgia Southern, 11/10/18 |
| Steals | 3 at Boston College, 2/3/19 |
| | |

15 MAKAYLA ENNIS

G/F | 6-0 | Fr.

Brampton, Ontario, Canada (Lincoln Prep)

Rated a 4-star recruit according to Prospect Nation. She was the OSBA League MVP and First Team All-Stars in 2017 and 2018.

Also named TRC Academy MVP in 2018 and is a two-time Biosteel All-Canadian selection.

Won a silver medal at the FIBA Americas U-16 and was also a member of the Canadian U-17 National Team in 2018

Earned OSBA Second Team All-Star accolades her senior season.

SCORING STATS

| YEAR | GP/GS | FG/ATT | PCT. | 3/ATT | PCT. | FT/ATT | PCT. PTS | AVG. |
|--------|-------|--------|------|-------|------|--------|----------|------|
| 19-20 | 8/0 | 6/11 | .55 | 1/5 | .20 | 2/2 | 1.00 15 | 1.9 |
| TOTALS | 8/0 | 6/11 | .55 | 1/5 | .20 | 2/2 | 1.00 15 | 1.9 |

DEFENSIVE STATS

| | REBOUNDS | | | | ASSISTS | | | | | |
|--------|----------|-----|-------|-----|---------|-----|----|-----|------|--|
| YEAR | OFF | DEF | TOTAL | AVG | TOT. | AVG | то | BLK | STL. | |
| 19-20 | 7 | 8 | 15 | 1.9 | 3 | 0.4 | 2 | 3 | 4 | |
| TOTALS | 7 | 8 | 15 | 1.9 | 3 | 0.4 | 2 | 3 | 4 | |

MINUTES PLAYED

Y

| YEAR | MIN | AVG |
|--------|-----|------|
| 19-20 | 59 | 7.37 |
| TOTALS | 59 | 7.37 |

SEASON HIGH

Points Minutes FG Made FG Attempts 3FG Made **3FG Attempts** FT Made FT Attempts Rebounds Assists Blocks Steals

| S | |
|---|----------------------------------|
| | 4 3x last vs. Davidson, 11/24/19 |
| | 15 vs. Davidson, 11/24/19 |
| | 2 2x last vs. UMES, 11/19/19 |
| | 4 vs. UMES, 11/19/19 |
| | 1 vs. Gardner-Webb, 12/8/19 |
| | 2 last vs. Gardner-Webb, 12/8/19 |
| | 2 vs. Davidson, 11/24/19 |
| | 2 vs. Davidson, 11/24/19 |
| | 5 vs. UMES, 11/19/19 |
| | 1 3x last vs. Davidson, 11/24/19 |
| | 3 vs. Davidson, 11/24/19 |
| | 2 vs. UMES, 11/19/19 |

21 LYDIA RIVERS

F | 6-2 | Grad

Kinston, N.C. (Kinston/Radford)

Tallied 22 double-doubles in her career at Radford. Graduate transfer from nearby Radford Unviersity. Rivers appeared in 98 career games for the Highlanders, tallying 67 starts. She averaged 7.7 points and 8.6 rebounds for her career.

Her senior season in 2018-19, Rivers earned Big South First Team honors after averaging career bests in points (12.2) and rebounds (10.4).

•She totaled 15 double-doubles in 2018-19, leading the Highlanders to a Big South title and the NCAA tournament. Her father John Rivers played football and basketball for Virginia Tech in the 80's.

SCORING STATS

| YEAR | GP/GS | FG/ATT | PCT. | 3/ATT | PCT. | FT/ATT PCT. PTS AVG. |
|--------|-------|--------|------|-------|------|----------------------|
| 19-20 | 11/4 | 24/61 | .39 | 2/5 | .40 | 18/30 .60 68 6.2 |
| TOTALS | 11/4 | 24/61 | .39 | 2/5 | .40 | 18/30 .60 68 6.2 |

DEFENSIVE STATS

| | | REBOUND | s | | ASS | | | | |
|--------|-----|---------|-------|-----|------|-----|----|-----|------|
| YEAR | OFF | DEF | TOTAL | AVG | TOT. | AVG | то | BLK | STL. |
| 19-20 | 31 | 61 | 92 | 8.4 | 29 | 2.6 | 19 | 17 | 8 |
| TOTALS | 31 | 61 | 92 | 8.4 | 29 | 2.6 | 19 | 17 | 8 |

MINUTES PLAYED

| YEAR | MIN | AVG |
|--------|-----|-------|
| 19-20 | 277 | 25.18 |
| TOTALS | 277 | 25.18 |

SEASON HIGHS

Points Minutes FG Made FG Attempts 3FG Made 3FG Attempts FT Made **FT Attempts** Rebounds **Assists** Blocks Steals

16 at George Mason, 11/10/19 35 vs. Rice, 12/20/19 6 at George Mason, 11/10/19 9 at George Mason, 11/10/19 1 2x last vs. Belmont, 11/29/19 2 vs. Saint Francis, 11/5/19 5 vs. Wichita State, 12/21/19 6 vs. Wichita State, 12/21/19 15 at George Mason, 11/10/19 6 vs. Saint Francis, 11/5/19 4 vs. Saint Francis, 11/5/19 2 2x last vs Belmont, 11/29/19

CAREER HIGHS

Points Minutes FG Made FG Attempts 3FG Made 3FG Attempts FT Made FT Attempts Rebounds **∆**ssists Blocks Steals

25 vs. Presbyterian, 3/14/19 39 at High Point, 2/9/19 9 vs. Presbyterian, 1/20/18 16 vs. Campbell, 3/17/19 1 vs. Saint Francis, 11/5/19 1 vs. Winthrop, 1/9/16 15 vs. Presbyterian, 3/14/19 18 vs. Presbyterian, 3/14/19 16 last at High Point, 2/9/19 5 vs Winthrop, 1/9/16 6 vs Presbyterian, 3/14/19 5 at Western Carolina, 12/7/17

23 ASIAH JONES

• F | 6-3 | r-Jr.

Sacramento, Calif. (Woodmont/USC)

Is sitting out due to NCAA transfer rules

Jones spent the last three season at USC, competing in two and sitting out one due to injury. In 2018-19, she averaged 4.7 points and 3.2 rebounds for

the Trojans.

•For her career in Los Angeles, she appeared in 55 contests, makign 11 starts. She averaged 3.6 points and 3.2 rebounds in 13.2 minutes per game.

SCORING STATS

| YEAR | GP/GS | FG/ATT | PCT. | 3/ATT | PCT. | FT/ATT | PCT. | PTS | AVG. |
|--------|-------|--------|------|-------|------|--------|------|-----|------|
| 19-20 | 0 | 0 | 0 | 0 | 0 | 0 | 0 | 0 | 0 |
| TOTALS | 0 | 0 | 0 | 0 | 0 | 0 | 0 | 0 | 0 |
| DEFE | ISIVE | STATS | | | | | | | |

| | REBOUNDS | | | | ASS | | | | |
|--------|----------|-----|-------|-----|------|-----|----|-----|------|
| YEAR | OFF | DEF | TOTAL | AVG | TOT. | AVG | то | BLK | STL. |
| 19-20 | 0 | 0 | 0 | 0 | 0 | 0 | 0 | 0 | 0 |
| TOTALS | 0 | 0 | 0 | 0 | 0 | 0 | 0 | 0 | 0 |

MINUTES PLAYED

| YEAR | MIN | AVG | |
|--------|-----|-----|--|
| 19-20 | 0 | 0 | |
| TOTALS | 0 | 0 | |

SEASON HIGHS

| Points |
|--------------|
| Minutes |
| FG Made |
| FG Attempts |
| 3FG Made |
| 3FG Attempts |
| FT Made |
| FT Attempts |
| Rebounds |
| Assists |
| Blocks |
| Steals |
| |

VIRGINIA TECH CAREER HIGHS

| Points |
|--------------|
| Minutes |
| FG Made |
| FG Attempts |
| 3FG Made |
| 3FG Attempts |
| FT Made |
| FT Attempts |
| Rebounds |
| Assists |
| Blocks |
| Steals |
| |

33 ELIZABETH KITLEY

C | 6-5 | Fr.

Summerfield, N.C. (Northwest Guilford)

Named the ACC Freshman of the Week (11/11/19) Kitley is a 5-star rated center, ranked 33rd overall in her class.

She is a two-time state champion along with teammate Cayla King.

Named 4A State Tournament MVP and AP 4A All-State in 2017 and 2018.

Also named to USA Today's First Team NC in 2018 and was a McDonald's All-American nominee, scoring over 1,000 points in high school.

Participated in the Carolinas Classic where she recorded 13 points and 8 rebounds.

Member of the National Honor Society and was ranked 18th in her graduating class of 535 students.

SCORING STATS

YEAR GP/GS FG/ATT PCT. 3/ATT PCT. FT/ATT PCT. PTS AVG. **19-20** 11/11 51/93 .55 0 0 23/33 .70 125 11.4 TOTALS 11/11 51/93 .55 0 0 23/33 .70 125 11.4

DEFENSIVE STATS

| | | REBOUND | | | | ISTS | | | |
|--------|-----|---------|-------|-----|------|------|----|-----|------|
| YEAR | OFF | DEF | TOTAL | AVG | TOT. | AVG | то | BLK | STL. |
| 19-20 | 28 | 52 | 80 | 7.3 | 4 | 0.4 | 27 | 19 | 2 |
| TOTALS | 28 | 52 | 80 | 7.3 | 4 | 0.4 | 27 | 19 | 2 |

MINUTES PLAYED

_

same

same same

same

same same same same same same same same

| YEAR | MIN | AVG |
|-----------|-------|-------------------------------------|
| 19-20 | 271 | 24.64 |
| TOTALS | 271 | 24.64 |
| | | |
| SEASON | HIGHS | |
| Points | | 27 vs. Saint Francis, 11/5/19 |
| Minutes | | 32 vs. Rice, 12/20/19 |
| FG Made | | 12 vs. Saint Francis, 11/5/19 |
| FG Attem | pts | 14 vs. Saint Francis, 11/5/19 |
| 3FG Made | е | - |
| 3FG Atter | npts | - |
| FT Made | | 6, last vs. Wichita State, 12/21/19 |
| FT Attem | pts | 8 vs. Georgia, 11/30/19 |
| Rebounds | 5 | 14 vs. Rice, 12/20/19 |
| Assists | | 1 2x last vs. Georgia, 11/30/19 |
| Blocks | | 4 last vs. Gardner-Webb, 12/8/19 |
| Steals | | 1, last vs. Rice, 12/20/19 |
| | | |

35 TAYLOR GEIMAN

G/F | 6-0 | Fr.

Hanover, Pa. (South Western)

Geiman was the YAIAA Player of the Year in addition to being First Team All-County and Second Team All-State and her team's captain her senior year. She eclipsed the 1 000-point threshold as well.

Rated a 3-star recruit by ESPN.

Also played soccer and track. On the soccer field she was a First Team All-County player and named a GameTime PA YAIAA First Team All-Star. In track, she was a silver medalist at the county meet and district qualifier for javelin. She graduated high school with 12 varsity letters. •Was a member of the National Honor Society, Studetn Council and was president of the Varsity Club. She was also nominated for the Lewis Atwater Youth Award for outstanding contributions to human relations and was ranked second academically in her class out of 330 students.

SCORING STATS

Υ 1

Т

Steals

| | | FG/ATT | | | | | | | |
|--------|-----|--------|-----|------|-----|-----|-----|----|-----|
| 19-20 | 6/0 | 5/19 | .26 | 4/15 | .27 | 3/4 | .75 | 17 | 2.8 |
| TOTALS | 6/0 | 5/19 | .26 | 4/15 | .27 | 3/4 | .75 | 17 | 2.8 |

DEFENSIVE STATS

| | 1 | REBOUND | | ASS | | | | | |
|--------|-----|---------|-------|-----|------|-----|----|-----|------|
| YEAR | OFF | DEF | TOTAL | AVG | TOT. | AVG | то | BLK | STL. |
| 19-20 | 3 | 7 | 10 | 1.7 | 3 | 0.5 | 7 | 1 | 6 |
| TOTALS | 3 | 7 | 10 | 1.7 | 3 | 0.5 | 7 | 1 | 6 |

MINUTES PLAYED

| MIN | AVG |
|-----|-----|
| 78 | 13 |
| 78 | 13 |
| | 78 |

SEASON HIGHS Points 11 vs. Wichita State, 12/21/19 Minutes 20 vs. Wichita State, 12/21/19 FG Made 4 vs. Wichita State 12/21/19 **FG Attempts** 6 vs. Wichita State, 12/21/19 3FG Made 3 vs. Wichita State, 12/21/19 **3FG Attempts** 5 vs. Wichita State, 12/21/19 FT Made 3 vs. Belmont. 11/29/19 FT Attempts 4 vs. Belmont, 11/29/19 Rebounds 4 vs. Wichita State, 12/21/19 Assists Blocks

2 vs. Wichita State, 12/21/19 1 vs. Gardner-Webb, 12/8/19 2 vs. Wichita State, 12/21/19

40 ALEX OBOUH FEGUE

• C | 6-4 | r-Jr.

Chatearoux, France (Pierre de Coubertain, Eastern Florida State)

•Played at Eastern Florida State where she earned First Team All-Suncoast Conference honors.

•She was also on the All-State Team, the 2018

All-Tournament Team and was honorable mention All-American.

•Obouh Fegue has represented France as well, helping the 3v3 U-18 team to a second place finish at the European Championships.

•With France, she also helped the U-16 team place fifth at the Euros and earn qualification to the World Championships.

SCORING STATS

Rebounds

Assists

Blocks

Steals

| SCORING STATS | | | | | | | | | | | |
|---|--|----------|-------|-------|------|---------|------|-----|------|--|--|
| YEAR | GP/GS | FG/ATT | PCT. | 3/ATT | PCT. | FT/ATT | PCT. | PTS | AVG. | | |
| 19-20 | 4/0 | 14/21 | .67 | 0 | 0 | 6/9 | .67 | 34 | 8.5 | | |
| TOTALS | 4/0 | 14/21 | .67 | 0 | 0 | 6/9 | .67 | 34 | 8.5 | | |
| | | | | | | | | | | | |
| DEFENSIVE STATS | | | | | | | | | | | |
| | I | REBOUNDS | | | | ASSISTS | | | | | |
| YEAR | OFF | DEF | TOTAL | AVG | TOT. | AVG | TO | BLK | STL. | | |
| 19-20 | 5 | 10 | 15 | 3.8 | 1 | 0.3 | 4 | 2 | 1 | | |
| TOTALS | 5 | 10 | 15 | 3.8 | 1 | 0.3 | 4 | 2 | 1 | | |
| | | | | | | | | | | | |
| MINUTES PLAYED | | | | | | | | | | | |
| YEAR | | MIN | AVG | i | | | | | | | |
| 19-20 | | 42 | 10. | 5 | | | | | | | |
| TOTALS | S | 42 | 10.5 | | | | | | | | |
| | | | | | | | | | | | |
| SEASON HIGHS | | | | | | | | | | | |
| Points 14 vs. Saint Francis, 11/5/19 | | | | | | | 9 | | | | |
| Minutes 16 last vs. UMES, 11/19/19 | | | | | | | 9 | | | | |
| FG Ma | FG Made 6 vs. Saint Francis, 11/5/19 | | | | | | | 9 | | | |
| FG Attempts 10 vs. Saint Francis, 11/5/19 | | | | | | | 9 | | | | |
| 3FG N | lade | | | | | | | | - | | |
| 3FG A | ttemp | s | | | | | | | - | | |
| FT Ma | FT Made 2 last vs. UMES, 11/19/19 | | | | | | 9 | | | | |
| FT Attempts 4 vs. Saint Francis, 11/5/19 | | | | | | 9 | | | | | |

7 vs. UMES, 11/19/19

1 vs. UMES, 11/19/19

1 vs. Saint Francis, 11/5/19

1 last vs. UMES, 11/19/19

🎔 @HokiesWBB 🖸 @HokiesWBB F hokiesports / #Hokies 19