Primary Contact: Pete Moris • Email: morisvt@vt.edu Secondary Contact: Peter Long • Email: lpeter@vt.edu

LONGEST ACTIVE BOWL STREAK - 25 STRAIGHT • LONGEST ACTIVE RIVALRY STREAK - 15 STRAIGHT VS. UVA = 11 CONFERENCE TITLES - 4 ACC TITLES • HOME OF THE #LPD - 837.0 SACKS & 378 INTS LEAD FBS SINCE 1996

GAME 12

#### VIRGINIA TECH (5-6, 4-4) vs. MARSHALL (8-3, 6-2)

 DECEMBER 1 • 12:00 PM • BLACKSBURG, VA • LANE STADIUM (65,632) • ACCN EXTRA

 Justin Fuente
 Coach
 Doc Holliday

 Murray State (1999)
 Alma Mater
 West Virginia (1979)

 24-14 (3rd Season)
 Record at School
 68-45 (Ninth Season)

 50-37 (7th Season)
 Overall Record
 68-45 (Ninth Season)

 0-1
 Record vs. Opponent
 0-2

#### 

#### HOKIES, HERD SET TO PLAY 12TH GAME

- In a contest not originally on either team's schedule, circumstances made the 13th all-time meeting between Virginia Tech and Marshall a possibility this Saturday as the Hokies seek a sixth win and bowl eligibility.
- Both teams had contests cancelled on Sept. 15, presenting the opportunity for each squad to play a 12th game on December 1.
- Only 190 miles separate Blacksburg, Virginia from Huntington, W.Va., making this contest very logistically feasible for Marshall and its fans to return to Virginia Tech.
- This week's game will mark the first meeting between the two schools since Tech registered a 29-21 triple-OT thriller at Lane Stadium (9/21/13).
- Saturday's contest will be the first December game at Lane Stadium since a contest vs. Miami (12/1/01).
- The Hokies have won the last eight meetings in the series dating back to 1951. Marshall's two wins against Tech came in 1939 and 1940 in Huntington.
- Tech registered an emotional 34-31 OT win vs. Virginia (11/23) that extended the Hokies' streak of supremacy over the Cavaliers to 15 consecutive victories.
- The victory over UVA also marked the 50th career win for Justin Fuente as an FBS head coach. This week he's seeking his 25th victory at Virginia Tech.
- Marshall is coming off a 28-25 win at FIU (11/24), marking a third consecutive win for the Herd.
- VT head coach Justin Fuente owns a 5-1 record at Lane Stadium against non-conference foes with that lone loss coming at the hands of Notre Dame (10/6).
- Virginia Tech also suffered a tragic loss in the crash of Southern Airways Flight 932 that took the lives of all 75 souls on board on Nov. 14, 1970. An All-America safety and exceptional punt returner for Tech, Frank Loria was a member of the 1970 Marshall coaching staff. His No. 10 was retired by Tech prior to the 1971 season and he was inducted in the College Football Hall of Fame in 1999.

#### KEY SCORING STATS ON TECH, MARSHALL

- The Hokies have won 23 straight contests when holding foes to 21 points or fewer dating back to 2015.
- Marshall has never scored more than 21 points against the Hokies in the 12 previous games in the series.
- In the five post-2000 meetings between the two squads, Tech owns a 199-76 scoring edge, good for an average score of 39.8-15.2.
- Virginia Tech is 21-1 under Fuente when leading at halftime, including a 4-1 mark in 2018.
- Since 1996, Tech is 46-0 when holding non-conference foes to 17 points or fewer at Lane Stadium.
- Marshall owns a 4-17 record under head coach Doc Holliday when scoring 17 points or fewer.

#### WHAT TO WATCH ON OB RYAN WILLIS

- Tech QB Ryan Willis has started Tech's last eight contests in 2018, completing 57.4 percent of his passes with 17 TDs and only eight INTs with a 130.9 rating.
- Willis is the Hokies' second-leading rusher on the season with 336 yards and three TDs.
- He ranks fifth in the ACC in passing ypg (218.5) and total offense (252.1 ypg), while ranking seventh in pass efficiency (130.9).

#### **VIRGINIA TECH QB RYAN WILLIS - 2018 STARTS** Yards TD/INT Date Opp. Comp. Att. Pct. Rate 9/29 @Duke 17 27 63.0 332 3/0 2029 10/13 @UNC 20 36 55.6 2/2 114.3 221 22 68.2 201 2/0 174.9 10/25 GT 15 11/3 BC 1345 25 49 59.5 281 3/1 11/10 @Pitt 22 34 64.7 231 3/0 150.9 11/17 MIAMI 18 36 50.0 216 1/2 98.5 11/23 UVA 14 33 42.4 199 1/2 91.0 Totals 162 282 57.4 1,990 17/8 130.9

#### TIDBITS FROM THE TURNOVER TABLE

- Virginia Tech is +2 (16 takes/14 gives) on the season.
- Tech is +8 (13 takes/5 gives) in its five losses and are -6 (3 takes/9 gives) in their six losses in 2018.
- Marshall is +1 on the season (23 takes/22 gives), owning a +7 mark (19 takes/12 gives) in eight wins and going -6 (4 takes/10 gives) in their three losses.

#### MORE NUGGETS ON HOKIES, HERD

- Tech has won seven straight games against squads hailing from the state of West Virginia. VT's last such win was a 31-24 victory at FedExField vs. West Virginia (9/3/17). The Hokies also won games against WVU in 2004 and 2005. VT defeated Marshall in 2013, 2011, 2009 and 2005.
- Marshall is no stranger to playing current Power Five foes. In addition to Virginia Tech, the Herd has faced other P5 foes such as West Virginia, Ohio State, Pitt and NC State under Doc Holliday.
- In Holliday's second season as head coach, the Herd registered a 17-13 win at Louisville (10/1/11) against a Cardinals squad that was led by QB Teddy Bridgewater.

#### ACC RANKINGS FOR THE LPD

- Tech ranks second in the ACC in Red Zone defense (77.1%), allowing 19 TDs and eight FGs on 35 opponent possessions.
- Tech has forced an ACC-high five Red Zone turnovers. The LPD ranks fourth in the ACC in pass defense (193.1 ypg).
- VT is fifth in the ACC, allowing 20.2 first downs per game.

#### ACC RANKINGS FOR THE TECH OFFENSE

 Tech ranks fifth in the ACC in passing offense (251.7 ypg) and sixth in the ACC in total offense (424.5 ypg).

#### RUSHING NUMBERS OF NOTE ON VT, MARSHALL

- Senior RB Steven Peoples is Tech's leading rusher with 135 carries for 682 yards (5.2 avg.) and a team-high five TDs. Peoples registered 96 yards vs. UVA (11/23).
- Virginia Tech has limited its foes to 119.6 net rushing ypg in its five wins, holding three of those opponents to under 100 team net rushing yards and allowing only three rushing TDs.
- Tech's 254 net rushing yards vs. UVA (11/23) were the squad's third-highest total of the season. The Hokies owned a 90-yard rushing edge against UVA (164 gained).
- In its five losses Tech has allowed 274.7 net rushing ypg and 24 rushing TDs.
- Marshall ranks sixth in the nation in rushing defense (100.5 ypg).
   Last week at FIU (11/24), the Herd allowed a season-high 190 net rushing yards, marking the first time this season they had permitted over 150 net rushing yards.

#### HAZELTON LEADS ACC WITH EIGHT TD CATCHES

- WR Damon Hazelton is tied for the ACC lead with eight TD receptions. He ranks sixth in the conference, averaging 67.7 receiving ypg. He's eighth in the ACC, averaging 4.1 catches per game.
- Hazelton's eight TD catches are tied with WR Ricky Hall (8 in 1998) for the most-ever by a first-year Tech player.
- He owns three 100-yard receiving games for VT in 2018.

#### MORE SCORING TIDBITS ON TECH. MARSHALL

- Dating back to 2000, Virginia Tech is 32-0 at Lane Stadium when scoring 30+ points vs. non-conference foes.
- Tech's 34 points vs. UVA (11/23) marked the club's first 30-point outing since a 31-14 win at Duke (9/29).
- Marshall has lost 13 straight games when allowing 30+ points dating back to a 49-28 loss at Western Kentucky (11/27/15).
- The Herd has been outscored by an average margin of 32.3 to 22.7 in its their three losses in 2018.
- Marshall is 50-10 under Doc Holliday when scoring 30+ points, including seven straight wins and an 11-1 mark dating back to 2016
- Marshall has outscored its opponents by an average margin of 30.1 to 15.8 in its eight wins in 2018.

#### VT SEEKS A COMPLETE GAME AGAINST MARSHALL

- Virginia Tech has outscored its foes by a 39-point margin in the first half (179-140) this season, but has been outscored by a 71-point margin in the second half and OT (208-137).
- The Hokies have outscored their foes in the second half and OT of their five wins by a 80-58 scoring edge.
- Tech owned a 14-0 halftime lead last week vs. UVA (11/23).
- In Tech's last four losses, the Hokies have been outscored 94-36 in the second half of those games.
- The second quarter has been Tech's most productive scoring period in 2018 with 104 points.
- Marshall is 6-0 in 2018 when leading after the first quarter in 2018. MU has won 17 consecutive games when scoring first.

#### **FUENTE SUPERLATIVES**

Justin Fuente	2018	At Tech	Career
At home	2-4	12-6	27-16
Leading at halftime	4-1	21-1	41-5
In the state of Virginia	2-5	13-7	13-7

#### **VIRGINIA TECH VS. MARSHALL: INSIDE THE SERIES**

- Saturday's game will mark the 13th football meeting between Virginia Tech and Marshall University.
- Tech holds a 10-2 edge in the series, which began in 1913.
- Tech won the first two games of the series in Blacksburg during the 1913 and 1914 seasons. The Hokies traveled to Huntington, W.Va., in 1939 and 1940 to take on the Thundering Herd and lost both contests.
- From 1951-53, the two schools met in nightgames at Bluefield, W.Va., with the Hokies winning each game by seven points or less. The last of those meetings was a 7-0 Tech win in 1953.
- Head coach Justin Fuente is 0-1 in his career vs. Marshall after falling to the Herd in his initial season at Memphis, 38-28 (11/3/12).
- In regular season December contests, the Hokies are 1-4 all-time.
- Saturday's game will only be the second game ever played in Lane Stadium in December following a 26-24 loss to Miami on Dec. 1, 2001.

Games Played - in this series: 12 Series Started: 1913

Overall Record: 10-2 Home: 6-0 Away: 1-2

Last 10 meetings: 8-1 (below) Neutral: 3-0

Date	Ranked VT/Opp	Location	Score
Sat., Sep 21, 2013	-/-	Blacksburg, Va.	W, 29-21 (3 OT)
Sat., Sep 24, 2011	13 / -	Huntington, W.Va.	W, 30-10
Sat., Sep 12, 2009	14/-	Blacksburg, Va.	W, 52-10
Sat., Oct 8, 2005	3 / -	Blacksburg, Va.	W, 41-14
Thu., Sep 12, 2002	11 / 16	Blacksburg, Va.	W, 47-21
Sat., Sep 19, 1953	-/-	Bluefield, W.Va.	W, 7-0
Sat., Sep 13, 1952	-/-	Bluefield, W.Va.	W, 19-14
Sat., Sep 15, 1951	-/-	Bluefield, W.Va.	W, 18-12
Sat., Sep 28, 1940	-/-	Huntington, W.Va.	L, 7-13
Sat., Sep 30, 1939	-/-	Huntington, W.Va.	L, 0-20

#### **All Meetings**

	<u>lech</u>	Opponent
Total Points (Average)	351 (29)	141 (12)
Most Points Scored	54 (1914)	21 (2013)
Fewest Points Scored	0 (1939)	0 (1953)
Shutouts By	2 (1953)	1 (1939)

#### **VIRGINIA TECH-MARSHALL CONNECTIONS**

- Two Hokies **Frank Loria** and **Rick Tolley** were on the Marshall staff that was part of the Southern Airways Flight 932 that crashed on Nov. 14, 1970 as the team was returning from East Carolina.
- Loria played for the Hokies from 1965-1967, helping lead Tech to a berth in the 1966 Liberty Bowl. He joined the Marshall University coaching staff in 1969 as the defensive backs coach.
- Loria played safety in the same defensive backfield with former Tech head coach Frank Beamer. Tolley played football as a center and linebacker at Tech from 1958-61 and was the head coach of the Marshall football team during the 1969 and 1970 seasons.
- Marshall's defensive ends coach Cornell Brown was a defensive lineman for Virginia Tech from 1993-96 and is often regarded as one of the most important players in program history.
- A native of Lynchburg, his commitment to Frank Beamer in the early 1990s marked the beginning of the Hokies' run as one of the best and most consistent programs in college football.
- Brown's freshman season in 1993 kicked off the Hokies' streak of 25 consecutive bowl games and he earned consensus first-team All-America honors as a junior while helping lead Tech to a win over Texas in the 1995 Sugar Bowl.
- Brown's No. 58 jersey was retired by Virginia Tech in 2002.
- Marshall's defensive tackles coach **J.C. Price** was also a defensive lineman for Virginia Tech, helping the Hokies win a Big East title in 1995 while earning first-team All-Big East and third team All-America honors.
- He was a third round selection by the Carolina Panthers in the 1996 NFL Draft. Price earned bachelor's degrees in interdisciplinary studies (1998) and health and education (2002) from Tech.

#### **WHAT'S INSIDE**

- Virginia Tech Depth Chart Page 9
- Position Notes Page 17
- Virginia Tech Stats Page 25
- Virginia Tech Ranks in FBS Page 38
- The Last Time... Page 40
- 2018 Game Recaps Page 42

### **BROADCAST INFORMATION**

<b>Television</b> ACC Network Extra
Play-by-Play Josh Appel
Analyst Hutson Mason
<b>Local Radio</b> Virginia Tech IMG Sports
Play-by-PlayJon Laaser
Analyst Mike Burnop
Sideline Andrew Allegretta
Flagship
Digital
(VTfeed; free on downloaded apps)

## **2018 SCHEDULE**

DATE	OPP. TIME/I	RESULT	TV
Sept. 3	at Florida State*	W, 24-3	ESPN
Sept. 8	William & Mary	W, 62-17	ACCNE
Sept. 15	East Carolina	Canceled	ACCN
Sept. 22	at Old Dominion	L, 49-35	CBSSN
Sept. 29	at Duke*	W, 31-14	ESPN2
Oct. 6	Notre Dame	L, 45-23	ABC
Oct. 13	at North Carolina*	W, 22-19	ESPNU
Oct. 25	Georgia Tech* (Thurs.)	L, 49-28	ESPN
Nov. 3	Boston College*	L, 31-21	ACCN
Nov. 10	at Pitt*	L, 52-22	ESPNU
Nov. 17	Miami*	L, 38-14	ESPN
Nov. 23	Virginia* (Fri.)	W, 34-31	ABC
Dec. 1	Marshall	Noon	ACCNE

<sup>\*</sup>ACC Games

## 2018 ACC STANDINGS

COASTAL	Conf.	Overall
Pitt	6-2	7-5
Georgia Tech	5-3	7-5
Miami	4-4	7-5
Virginia	4-4	7-5
Virginia Tech	4-4	5-6
Duke	3-5	7-5
North Carolina	1-7	2-9

ATLANTIC	Conf.	Overall
Clemson	8-0	11-0
Syracuse	6-2	9-3
NC State	5-3	8-3
Boston College	4-4	7-5
Wake Forest	3-5	6-6
Florida State	3-5	5-7
Louisville	0-8	2-10

## **Justin Fuente**

## HEAD COACH - 3RD SEASON



#### THE **FUENTE** FILE

**Coaching Experience:** 18th season, 3rd at Virginia Tech **Head Coach:** 7th season, 3rd at Virginia Tech

Record at Tech: 24-14 Record at Memphis: 26-23 Overall Record: 50-37

 Hometown:
 Tulsa, Oklahoma

 High School:
 Union (1995)

 College:
 Murray State (1999)

 Playing Exp:
 Oklahoma (1995-96)

 Murray State (1997-98)

Family: Wife – Jenny

Daughters - Cecilia, Caroline

and Charlotte

#### COACHING HISTORY

2016-18	Virginia Tech	Head Coach
2012-15	Memphis	Head Coach
2012-13	Memphis	Head Coach
2009-11	TCU	Co-Offensive Coordinator/
		Quarterbacks
2007-08	TCU	Running Backs
2004-06	Illinois State	Offensive Coordinator/
		Quarterbacks
2001-03	Illinois State	Quarterbacks

School Position

#### BOWL GAMES/ PLAYOFFS COACHED (10)

2017	Camping World	Virginia Tech
2016	Belk	Virginia Tech
2015	Birmingham*	Memphis
2014	Miami Beach	Memphis
2011	Poinsettia*	TCU
2010	Rose	TCU
2009	Fiesta	TCU
2008	Poinsettia	TCU
2007	Texas	TCU
2006	FCS Playoffs	Illinois St.

\*Joined new team prior to bowl game

#### MOST TECH COACHING WINS

#### • OVER FIRST TWO SEASONS

Coach	Wins	Seasons
1. Justin Fuente	19	2016-17
2. B.C. Cubbage	15	1921-22
3. C.P. Miles	14	1905-06
4. Charles Bernier	13	1917-18
5. Jimmy Sharpe	12	1974-75
Henry B. Redd	12	1932-33
Branch Bocock	12	1909-10
8. A.F. Gustafson	10	1926-27

#### 2016 ACC COACH OF THE YEAR

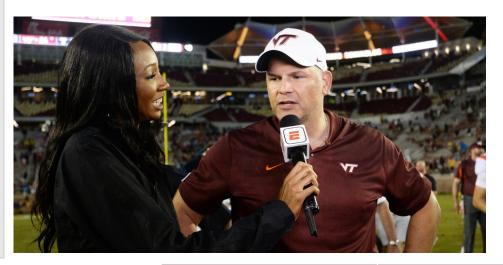
- The consensus 2016 ACC Coach of the Year, Fuente was also named the top first-year FBS head coach in the nation by the Football Writers Association of America, sharing that honor with USC's Clay Helton.
- Tech finished the 2016 season ranked No. 16 in both the AP Poll and the Coaches Poll, marking the highest final mark for the Hokies since 2010 (No. 16 AP, No. 15 Coaches).
- Virginia Tech, Penn State, Colorado, West Virginia and Western Michigan all finished in the AP Top 25 after getting zero votes in the AP Preseason Poll.
- Tech's 10 wins were the team's most since 2011 and the most ever by a first-year Virginia Tech head coach, surpassing the previous mark of nine wins by C.P. Miles in 1905.

- Named Virginia Tech's head coach on Nov. 29, 2015 after orchestrating one of the more dramatic program resurrections in recent college football history at Memphis.
- The Hokies are in their third season under Fuente in 2018, who has compiled a 24-14 record in Blacksburg, the most wins by any Tech coach in his first two campaigns.
- Georgia Tech's Paul Johnson is the only other active ACC head coach who can boast as many victories in his first two seasons at a conference school than Fuente (19).
- With 19 wins in his first two seasons at Tech, Fuente owns more victories than every Tech coach has accumulated in his first three seasons with the exception of B.C. Cubbage, who guided the program to 21 victories from 1921-23.
- The Hokies have finished back-to-back seasons in the final AP Poll for the first time since 2010-11. The Hokies will be seeking to conclude three straight seasons in the AP Top 25 for the first time since doing it eight consecutive years under Frank Beamer (2004-11).
- Fuente is one of only six FBS head coaches to register nine or more wins each of the past four seasons.
- Tech concluded the 2017 season with a 9-4 mark, finishing the year No. 24 in the AP Top 25 and No. 25 in the Amway USA Today Coaches Poll.
- Tech extended its streak of consecutive bowl appearances to 25 straight seasons in 2017 under Fuente, the longest active streak recognized by the NCAA. Should Tech earn its 26th straight bowl berth in 2018, that mark that would give VT sole possession of the third-longest streak in NCAA history.
- The Hokies have won 14 consecutive Commonwealth Cup games over Virginia, including both matchups under Fuente
- Tech has won 19 consecutive games during Fuente's tenure when leading at halftime.
- VT owns a 7-2 mark under Fuente in games immediately following a loss.
- Fuente's well-deserved reputation for his work with quarterbacks became apparent once again in 2017 as QB Josh Jackson orchestrated the most prolific season of any freshman in Tech history.
- Jackson's 2,991 passing yards were a VT freshman record and the most of any FBS freshman in 2017, while his 20 TDs and 135.2 rating were second among FBS



freshmen behind Georgia QB Jake Fromm (24 TDs, 160.1 ranking).

- Tech's traditionally stout Lunch Pail Defense also lived up to its reputation in 2017, pitching three shutouts.
- The #LPD finished the 2017 season fourth in the FBS in scoring defense (14.8 ppg) and posted an FBS-best three shutouts, while only Michigan (26.1%) held foes to a lower third-down conversion rate than VT (25.2).
- Virginia Tech continued its special teams success under Fuente as the Hokies tied for second in the FBS with six blocked kicks, finished second with 413 punt return yards and the led the nation in fewest return yards allowed with 335
- In total, the Hokies registered five return scores in 2017 (two punt return TDs, two INT return TDs and one fumble return TD).



## **Bud Foster & The Lunch Pail D**



## VIRGINIA TECH AMONG FBS DEFENSIVE LEADERS

#### 1996 - PRESENT

Rank	Category	No.
1st	Sacks	835.0
1st	Sack Yards	-5,699
1st	Interceptions	378
2nd	INT Pct.	4.3
1st	Third-Down Pct.	31.4
1st	Completion Pct.	50.8
4th	Pass Defense	190.4 ypg
T-1st	INT Return TDs	47
3rd	Passer Rating	107.8
2nd	Takeaways	609
3rd	Scoring	17.9 ppg
4th	TD/INT Ratio	0.81
3rd	Total Defense	310.1 ypg
7th	Rush Defense	119.7 ypg

#### THE LUNCH PAIL D

#### BY THE NUMBERS UNDER FOSTER

- 100-1 when holding foes to 10 points or fewer since 1996.
- 71 defensive TDs since 1996.
- 50 different Hokies have scored defensive TDs
- 45 players selected in NFL Draft since 1987.
- 11 players drafted in first or second rounds.
- 44 games with three or more INTs since 1987
- 34 shutouts since 1987.
- 3 players earned Super Bowl rings LB Cornell Brown, S Pierson Prioleau, S Kam Chancellor.
- 3 Pro Bowlers S Kam Chancellor, CB Brandon Flowers, CB DeAngelo Hall.



## THE **FOSTER** FILE

**Experience:** 38th season/32nd at Virginia Tech **Hometown:** Nokomis, III.

 High School:
 Nokomis (1977)

 College:
 Murray State (1981)

 Playing Exp:
 Murray State (1977-80)

#### **COACHING HISTORY**

JUNUIII		N. I
<b>′</b> ear	School	Position
2016-18	Virginia Tech	Assoc. HC/DC/LBs
996-15	Virginia Tech	Def. Coord./Inside LBs
995	Virginia Tech	Co-Defensive Coordinator/
		Inside Linebackers
994	Virginia Tech	Inside Linebackers/
		Special Teams
993	Virginia Tech	Linebackers/Special Teams
988-92	Virginia Tech	Outside Linebackers
987	Virginia Tech	Inside Linebackers
986	Murray State	Linebackers/Special Teams
983-85	Murray State	Outside Linebackers
981-82	Murray State	Graduate Assistant

## #LPD = TOUCHDOWNS 1987 - PRESENT

#### 93 Total TDs scored by the defense

- 60 pass interceptions last Greg Stroman (24 yds) at Georgia Tech (11/11/17)
- 31 fumble returns last Ricky Walker (12 yds) vs. North Carolina (10/21/17)
- 2 fumble recoveries last Carl Bradley (in End Zone) at Rutgers (8/30/97)
- 11 total safeties by the defense last vs. East Carolina (9/24/16)

#### FBS SHUTOUT LEADERS

#### **2000 - PRESENT**

1.	Alabama	27
2.	Virginia Tech	22
3.	Ohio State	15
	TCU	15
	LSU	15
6.	Boise State	13
	Oklahoma	13
8.	Florida State	12
	USC	12
	Texas	12
	Michigan	12
	Penn State	12

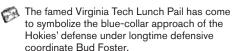
#### BUD AND CHARLEY BACK FOR ANOTHER SEASON

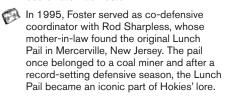
• Virginia Tech's Bud Foster and Charley Wiles are two of the longest tenured active FBS assistants that have served in consecutive years at the same institution.

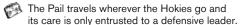
#### LONGEST TENURED FBS ASSISTANTS

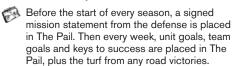
- 1. \*Bud Foster (1987), Virginia Tech
- 2. Odell Haggins (1994), Florida State Mo Latimore (1994), Kansas State
- 4. Charley Wiles (1996), Virginia Tech Andy Hill (1996), Missouri Dale Pehrson (1996), Navy
- \* Foster, who became the Hokies' co-defensive coordinator in 1995, is also the nation's longest-tenured DC.











Since 2007, The Pail has also contained the names of the 32 fallen Hokies taken in the April 16 tragedy.

Darryl Tapp is the only player who has ever earned lifetime possession of an incarnation of The Pail from Foster.

#### **SHUTOUTS DURING THE FOSTER ERA (34)**

Date	Score	Opponent
9/23/89	23-0	Temple
11/4/89	18-0	Vanderbilt
10/7/95	14-0	at Navy
10/28/95	27-0	at West Virginia
10/12/96	38-0	Temple
9/27/97	50-0	Arkansas State
11/1/97	37-0	UAB
9/12/98	37-0	at Clemson
10/8/98	17-0	at Boston College
10/24/98	41-0	at UAB
9/4/99	47-0	James Madison
10/16/99	62-0	Syracuse
9/16/00	49-0	Rutgers
9/8/01	31-0	Western Michigan
9/22/01	50-0	at Rutgers
10/6/01	35-0	at West Virginia
11/10/01	35-0	at Temple
9/28/02	30-0	at Western Michigan
9/6/03	43-0	James Madison
9/11/04	63-0	Western Michigan
10/16/04	62-0	Florida A&M
9/10/05	45-0	at Duke
9/17/05	45-0	Ohio
9/2/06	38-0	Northeastern
9/16/06	36-0	Duke
11/11/06	23-0	Kent State
11/25/06	17-0	Virginia
9/25/10	19-0	at Boston College
11/26/11	38-0	at Virginia
9/22/12	37-0	Bowling Green
9/17/16	49-0	Boston College
9/9/17	27-0	Delaware
9/23/17	38-0	Old Dominion
11/24/17	10-0	at Virginia

## \*BeamerBall By The Numbers

- Even though the namesake is no longer the big whistle in Blacksburg, Virginia Tech's BeamerBall philosophy has not waned under third-year head coach Justin Fuente.
- There have been 150 non-offensive touchdowns and 145 blocked kicks by Virginia Tech since Frank Beamer's first season as head coach in 1987.
- Under Fuente, the Hokies have scored 10 non-offensive touchdowns three punt return touchdowns, two fumble return touchdowns, two interception return touchdowns, two blocked punt return touchdowns and one blocked field goal return touchdown.
- Since Fuente's hiring, the Hokies are tied for eighth in Power Five with seven combined punt return, interception return and fumble return touchdowns.
- The Hokies have blocked more kicks over the last three seasons under Fuente (11) than the previous five seasons combined (9).



#### BEAMER NAMED TO COLLEGE FOOTBALL HALL OF FAME

- Former Virginia Tech head coach Frank Beamer was named College Football Hall of Fame's Class of 2018 in his initial year of eligibility.
- The induction is set for Dec. 4 in New York City.
- The winningest coach in Virginia Tech history, Beamer's 280 victories rank sixth overall in FBS history and are the 13th most by a college football coach at any NCAA division.
- He led the Hokies to their first ever national title game appearance as part of an impressive streak of 23 consecutive bowl berths in his final 23 seasons.
- Under Beamer, the Hokies posted five top-10 finishes and became one of only six programs in college football history to go to a bowl game in at least 20-straight seasons.
- A five-time conference Coach of the Year, Beamer won three BIG EAST titles and added four ACC titles in five conference championship game appearances.
- A monument of Beamer was unveiled at Moody Plaza prior to the Notre Dame game on Oct. 6. The naming of the Beamer-Lawson Indoor Practice Facility was also approved on Oct. 6.

## THE 25 JERSEY

- Head coach Justin Fuente and the Hokies pay homage to Frank Beamer and Virginia Tech's legacy of excellence on special teams by selecting a special teams player of the week who will wear No. 25.
- With Coach Beamer's blessing, his retired No. 25 was worn by a player who exemplified the role special teams played during Virginia Tech's rise to national prominence.

#### 2018 NO. 25 GAME BY GAME

Opponent	Honoree
at Florida State	Ricky Walker
William & Mary	Eric Kumah
at Old Dominion	Jovonn Quillen
at Duke	Oscar Bradburn
Notre Dame	Khalil Ladler
at North Carolina	. Chamarri Conner
Georgia Tech	Dax Hollifield
Boston College	Dalton Keene
at Pitt	Divine Deablo
Miami	Steven Peoples
Virginia	Ricky Walker
Marshall	

### NON-OFFENSIVE TOUCHDOWNS SINCE 1987

1987: Jon Jeffries, 92-yd. kickoff return vs. Clemson; Don Stokes, recovered blocked punt in end zone vs. Syracuse; Randy Cockrell, 90-yd. interception return vs. Navy.

1988: Don Stokes, recovered blocked punt in end zone vs. Southern Miss; Jock Jones, recovered blocked punt in end zone vs. West Virginia; Roger Brown, 55-yd. interception return vs. South Carolina; Leslie Bailey, 19-yd. interception return vs. South Carolina.

1989: Marcus Mickel, 90-yd. kickoff return vs. Clemson; Jock Jones, 55-yd. interception return vs. Tulane; Roger Brown, 55-yd. interception return vs. North Carolina State.

**1990:** The '90 season marked the first and only season to date during Beamer's tenure that Tech failed to score at least one TD on either defense or special teams.

**1991:** P.J. Preston, recovered fumble in end zone vs. Oklahoma; Ken Landrum, 18-yd. blocked punt return vs. Cincinnati; Kirk Alexander, 95-yd. interception return vs. Cincinnati

1992: Tyronne Drakeford, 40-yd. interception return vs. East Carolina; Tony Kennedy, 91-yd. kickoff return vs. Louisville; Ken Brown, 18-yd. interception return vs. Rutgers.

1993: William Ferrell, 7-yd. blocked punt return vs. Rutgers; DeWayne Knight, 23-yd. fumble return vs. Syracuse; Jeff Holland, 8-yd. fumble return vs. Virginia; Lawrence Lewis, 20-yd. fumble return vs. Indiana; Antonio Banks, 80-yd. blocked field goal return vs. Indiana.

1994: Torrian Gray, 66-yd. interception return vs. Boston College; Stacy Henley, 25-yd. blocked punt return vs. Temple; Lawrence Lewis, 60-yd. fumble return vs. East Carolina; Antonio Freeman, 80-yd. punt return vs. Pittsburgh.

1995: Jermaine Holmes, recovered blocked punt in end zone vs. Akron; Hank Coleman, 51-yd. fumble return vs. Rutgers; Myron Newsome, 71-yd. interception return vs. Rutgers; Larry Green, 37-yd. interception return vs. West Virginia; Jim Baron, 46-yd. fumble return vs. Temple; J.C. Price, 19-yd. interception return vs. Temple; Antonio Banks, 65-yd. interception return vs. Virginia; Bryan Still, 60-yd. punt return vs. Texas; Jim Baron, 20-yd. fumble return vs. Texas;

**1996:** Cornelius White, 60-yd. blocked punt return vs. Syracuse; Keion Carpenter, 100-yd. interception return vs. Miami.

1997: Carl Bradley, recovered fumble in end zone vs. Rutgers; Pierson Prioleau, 43-yd. fumble return vs. Rutgers; Lorenzo Ferguson, 84-yd. interception return vs. Arkansas St.; Anthony Midget, 22-yd. fumble return vs. Pittsburgh.

1998: Keion Carpenter, 16-yd. interception return vs. Pittsburgh; Pierson Prioleau, 85-yd. interception return vs. Boston College; Marcus Gildersleeve, recovered blocked punt in end zone vs. UAB; Ricky Hall, 17-yd. blocked punt return vs. West Virginia; Ricky Hall, recovered blocked punt in end zone vs. Syracuse; Loren Johnson, 78-yd. fumble return vs. Syracuse; Ike Charlton, 26-yd. interception return vs.

Rutgers; Jamel Smith, 98-yd. interception return vs. Rutgers; Anthony Midget, 27-yd. interception return vs. Alabama.

1999: Ike Charlton, 34-yd. interception return vs. Clemson; Corey Moore, 32-yd. fumble return vs. Clemson; Cory Bird, 26-yd. fumble return vs. Syracuse; Phillip Summers, 43-yd. interception return vs. Syracuse; Tee Butler, recovered fumble by punter in end zone vs. Syracuse; Ricky Hall, 64-yd. punt return vs. Miami; Ike Charlton, 51-yd. fumble return vs. Miami; Larry Austin, 31-yd. interception return vs. Temple.

2000: Willie Pile, 11-yd. interception return vs. Akron; Cory Bird, 9-yd. blocked punt return vs. East Carolina; André Davis, 87-yd. punt return vs. East Carolina; André Davis, 71-yd. punt return vs. Boston College; André Davis, 76-yd. punt return vs. WVU; Nathaniel Adibi, 36-yd. fumble return vs. UCF.

2001: Channing Reed, 8-yd. fumble return vs. Rutgers; Kevin McCadam, 69-yd. interception return vs. UCF; André Davis, 55-yd. punt return vs. UCF; Jim Davis (de), 27 yd. interception return vs. West Virginia; Kevin McCadam, 9-yd. fumble return vs. Boston College; Ronyell Whitaker, 71-yd. blocked field goal return vs. Pittsburgh; Brandon Manning, 22-yd. blocked punt return vs. Miami.

2002: DeAngelo Hall, 69-yd. punt return vs. Arkansas State; DeAngelo Hall, 49-yd. interception return vs. Arkansas State; Jason Lallis, 59-yd. fumble return vs. Arkansas State; Alex Markogiannakis , 25-yd. fumble return vs. Western Michigan; DeAngelo Hall, 51-yd. punt return vs. Rutgers; Darryl Tapp, 11-yd. blocked punt return vs. Virginia; Willie Pile, 96-yd. interception return vs. Miami.

2003: Jason Lallis, 45-yd. interception return vs. UCF; Eric Green, 84-yd. interception return vs. UConn; Mike Imoh, 91-yd. kickoff return vs. UConn; Chris Clifton, 16-yd. blocked punt return vs. UConn; Jimmy Williams, 55-yd. interception return vs. Rutgers; DeAngelo Hall, 58-yd. punt return vs. Syracuse; DeAngelo Hall, 60-yd. punt return vs. Syracuse; Vincent Fuller, 50-yd. fumble return vs. WU; DeAngelo Hall, 28-yd. fumble return vs. Miami; Eric Green, 51-yd. interception return vs. Miami; DeAngelo Hall, 52-yd. punt return vs. Cal.

2004: Jason Lallis, 28-yd. fumble return vs. Western Michigan; Brandon Flowers, 38-yd. interception return vs. Western Michigan; Vincent Fuller, 74-yd. blocked field goal return vs. West Virginia; Bl. Warren , 46-yd. interception return vs. Florida A&M; Roland Minor, 64-yd. interception return vs. Georgia Tech; Jimmy Williams, 34-yd. interception return vs. Maryland.

2005: Roland Minor, 23-yd. interception return vs. Duke; D.J. Parker, 78-yd. blocked field goal return vs. Georgia Tech; Xavier Adibi 25-yd. interception return vs. Georgia Tech; Chris Ellis, 29-yd. interception return vs. Georgia Tech; Vince Hall 15-yd. fumble return vs. Marshall; Vince Hall 13-yd. interception return vs. Boston College; James Anderson 39-yd. interception return vs. Louisville.

**2006:** Brenden Hill, 69-yd. interception return vs. North Carolina; Eddie Royal, 58-yd. punt return vs. Duke; Victor "Macho" Harris, 72-yd.

#### \* Nour

1. The foundational coaching philosophy of legendary Virginia Tech head coach Frank Beamer; the belief that scoring points is a team effort that can be done in all three phases of the game – offense, defense and special teams.

#### <sup>7</sup>2018**VIRGINIA TECH** *FOOTBAL***I**

interception return vs. Cincinnati; Noland Burchette, 15-yd. fumble return vs. Kent State; Xavier Adibi , 35-yd. fumble return vs. Wake Forest.

2007: Victor "Macho" Harris, 17-yd. interception return vs. East Carolina; Brandon Flowers, 49-yd. interception vs. East Carolina; Brandon Flowers, 49-yd. Interception return vs. William & Mary; Eddie Royal, 60-yd. punt return vs. William & Mary; D.J. Parker, 32-yd. interception return vs. Clemson; Eddie Royal, 82-yd. punt return vs. Clemson; Victor "Macho" Harris, 100-yd. kickoff return vs. Clemson; Chris Ellis, 5-yd. interception return vs. Florida State; Xavier Adibi, 40-yd. interception return vs. Boston College; Justin Harper, 84-punt return vs. Kansas.

**2008:** Stephan Virgil, 30-yd. fumble return vs. East Carolina; Brett Warren, 36-yd. interception return vs. Boston College; Victor "Macno" Harris, 55-yd. interception return vs. Boston College; Victor "Macho" Harris, 23-yd. interception return vs. Duke; Orion Martin, 17-yd. fumble return vs. Boston College.

2009: Dyrell Roberts, 98-yd. kickoff return vs. Alabama; Jayron Hosley, 64-yd. punt return vs. Marshall; Matt Reidy, 1-yd. blocked punt return vs. Miami; Rashad Carmichael 22-yd. interception return vs. Boston College. 2010: Rashad Carmichael, 68-yd. interception return vs. East Carolina; David Wilson, 92-yd. kickoff return vs. NC State; Jayron Hosley, 80-yd. punt return vs. Central Michigan; David Wilson, 90-yd. kickoff return vs. Georgia Tech; Jeron Gouveia-Winslow, 24-yd. interception return vs. Florida State.

2011: Kyle Fuller, recovered blocked punt in end zone vs.

**2012:** Kyshoen Jarrett, 94-yd. punt return vs. Pittsburgh; Demitri Knowles, 93-yd. kickoff return vs. North Carolina.

2013: Detrick Bonner, 37-yd. interception return vs. Western Carolina; Derek Di Nardo 11-yd. blocked punt return vs. Marshall.

2014: Donovan Riley, 63-yd. interception return vs. Ohio State; Andrew Motuapuaka 11-yd. fumble return on kickoff vs. Western Michigan; Kendall Fuller, 47-yd. interception return vs. North Carolina; Bucky Hodges recovered blocked punt in end zone vs. Virginia; Greg Stroman, 12-yd. fumble return vs. Cincinnati.

2015: Andrew Motuapuaka 18-yd. interception return vs. Furman; Chuck Clark 20-yd. fumble return vs. Purdue; Anthony Shegog 15-yd blocked punt return vs. Purdue; Andrew Motuapuaka 34-yd. fumble return vs. Boston College.

2016: Johnathan Galante and Terrell Edmunds, special teams safety vs. Liberty; Ken Ekanem and Tremaine Edmunds, defensive safety vs. East Carolina; Greg Stroman 87-yd. punt return vs. East Carolina; Adonis Alexander 75-yd. blocked FG return at Duke; Andrew Motuapuaka 70-yd. fumble return vs. Virginia.

**2017:** Greg Stroman 61-yd. punt return vs. Delaware; Ricky Walker 12-yd. fumble return vs. North Carolina, Reggie Floyd 69 -yd. interception return vs. North Carolina, Greg Stroman 91-yd. punt return vs. North Carolina; Greg Stroman 24-yd. INT return at Georgia Tech.

2018: Eric Kumah 3-yd. blocked punt return at Florida State; Jovonn Quillen 0-yd. blocked punt return vs. Virginia.

#### **BLOCKED KICKS SINCE 1987**

1987 (1 punt, 1 PAT, 1 FG)

Syracuse – punt\* (Jimmy Whitten) L East Carolina – PAT (na) L Cincinnati – FG (Roger Brown) W

1988 (4 punts, 3 FGs)

1988 (4 punts, 3 FGs)
at Clemson – punt (Jock Jones) L
at Southern Miss – punt\* (Archie Hopkins) L
West Virginia – punt\* (Archie Hopkins) L
at Cincinnati – punt+ (Jock Jones) W
at Louisville – FG (Jimmy Whitten) L
at Florida State – FG (Roger Brown);
FG+ (Roger Brown) L

1989 (1 punt, 1 FG) Tulane – punt+ (Archie Hopkins) W at NC State – FG (Jock Jones) W

1990 (2 punts, 4 PATs, 1 FG) at East Carolina – PAT (John Rivers) W South Carolina - PAT (John Rivers) L at Florida State – punt+ (Scott Jones) L West Virginia – FG+ (Bernard Basham) W vveta Viginia – Punt (Archie Hopkins) L NC State – PAT (Bernard Basham) W Virginia – PAT (Bernard Basham) W

1991 (3 punts, 3 FGs)

James Madison – FG (Bernard Basham) W at Oklahoma – FG (Bernard Basham) L Cincinnati – punt+ (PJ. Preston); punt\* (Kirk Alexander) W Louisville – FG (John Rivers) W East Carolina – punt (Marcus McClung) L

1992 (5 PATs, 1 FG) James Madison – PAT (John Rivers); FG+ (Kirk Alexander) W at East Carolina – PAT (Bernard Basham) L West Virginia – PAT (David Wimmer) L Miami – PAT (Bernard Basham) L Virginia - PAT (David Wimmer) L

1993 (4 punts, 2 FGs)

1993 (4 punts, 2 ress)
at Miami – punt@ (Willie Wilkins) L
Maryland – FG (George DelRicco) W
Rutgers – punt\* (Marcus McClung) W
Syracuse – punt\* (William Ferrell) W
at Virginia – punt# (Brandon Semones) W
vs. Indiana – FG\* (Jeff Holland) W

1994 (2 punts, 2 FGs)

Arkansas St. – FG (Cornell Brown) W
Temple – punt\* (William Ferrell) W
at Miami – punt# (Michael Williams) L
Rutgers – FG (Michael Williams) W

1995 (4 punts, 3 PATs, 1 FG) BC – PAT (Waverly Jackson) L Cincinnati – FG (Jim Baron); PAT (Lawrence Lewis) L Miami – punt# (Angelo Harrison) W at Pittsburgh – punt+ (Angelo Harrison); punt# (Angelo Harrison) W Akron -- punt\* (Okesa Smith); PAT (Lawrence Lewis) W

1996 (5 punts, 1 PAT) at Akron – PAT (John Engelberger) W at BC – punt+ (Keion Carpenter) W at Syracuse – punit\* (Cornelius White) L
Temple – punt (Keion Carpenter) W
SW Louisiana – punt (Michael Stuewe);
punt+ (Keion Carpenter) W

1997 (2 punts, 3 PATs, 2 FGs) Arkansas St. – FG+ (Carl Bradley) W at WVU – punt# (Phillip Summers) L Miami – PAT (Carl Bradley) W at Pittsburgh – PAT (Corey Moore); PAT (John Engelberger) L at Virginia – punt (Keion Carpenter); FG (John Engelberger) L

1998 (8 punts, 2 PATs, 2 FGs)
East Carolina – FG+ (Corey Moore) W
at Miami – PAT (John Engelberger) W
Pittsburgh – FG (Corey Moore);
punt# (Larry Austin) W
at Boston College – punt (Keion Carpenter);
punt+ (André Davis) W
at UAB – punt\* (Marcus Gildersleeve);
PAT (John Engelberger) W
at Syracuse – punt\* (Anthony Midget) L
vs. Alabama – punt (Keion Carpenter);
punt+ (Corey Moore) W

1999 (1 punt, 1 PAT) at Rutgers – PAT^ (Carl Bradley) W at Pittsburgh – punt+ (André Davis) W

2000 (4 punts, 2 FGs, 2 PATs)

Akron - FG+ (Cory Bird) W at East Carolina - punt\* (Wayne Ward); FG (Larry Austin) W Rutgers – punt+ (Eric Green) W Temple – punt+ (Wayne Ward) W West Virginia – punt (Lee Suggs) PAT (Lamar Cobb) W Pittsburgh – PAT (David Pugh) W

2001 (5 punts, 2 FGs) W. Michigan – punt+ (Wayne Ward) W at Rutgers – punt@ (Eric Green) W UCF – punt@ (Brandon Manning) W at Pittsburgh – FG\* (Lamar Cobb) L at Virginia – punt (Wayne Ward) W Miami – FG# (David Pugh); punt\* (Eric Green) L

2002 (5 punts, 2 FGs) LSU – punt+ (Justin Hamilton); punt@ (Jason Lallis) W Marshall – FG+ (Team) W at Western Michigan – FG (Jeff King) W Pittsburgh - punt+ (Nathaniel Adibi) L West Virginia – punt# (Ernest Wilford) L Virginia – punt\* (Justin Hamilton) W

2003 (1 punt, 3 FGs) UConn – punt\* (Nathaniel Adibi) W at Rutgers – FG (Jeff King) W Syracuse – FG (Vincent Fuller) W Miami - FG (Eric Green) W

**2004 (1 punt, 3 FGs)**W. Michigan – FG+ (Jim Davis); punt+ (Darryl Tapp) W West Virginia – FG\* (Jim Davis) W Virginia – FG (Jim Davis) W

2005 (2 FGs, 1 punt) Georgia Tech – FG\* (Jeff King) W North Carolina – FG+ (Darryl Tapp); punt+ (Macho Harris) W

2006 (3 punts, 2 FGs)

Vortheastern – punt+ (Cary Wade);
FG (Kory Robertson) W
at North Carolina – punt+ (Josh Morgan) W
Cincinnati – punt@ (Josh Morgan) W
at Miami – FG (Duane Brown) W

2007 (2 punts, 1 FG, 1 PAT)

at Duke – punt+ (Stephan Virgil) W at Virginia – punt# (Davon Morgan) W vs. Boston College (ACC) – FG (Duane Brown) PAT ^ (Duane Brown) W

2008 (2 PAT, 2 FGs, 1 punt) vs. East Carolina – PAT^ (John Graves) L Furman – FG (John Graves) W Georgia Tech - PAT (John Graves) W at Nebraska – punt@ (Stephan Virgil) W at BC – FG# (Jason Worilds) L

2009 (1 punt) Miami – punt\* (Jacob Sykes) W

2010 (2 PAT, 1 punt)

vs. Boise State – punt (Davon Morgan) PAT (Andre Smith) L vs. Stanford - PAT (Andre Smith) L

2011 (1 punt)

Appalachian State - punt\* (Tony Gregory) W

2012 (1 punt)

Austin Peay - punt+ (Tony Gregory) W

2013 (1 punt, 1 FG)

Marshall – punt+ (Kyle Fuller) FG (Derrick Hopkins) W

2014 (1 FG, 1 PAT, 1 punt) at Pitt - FG+ (Dadi Nicolas) L Miami - PAT (Dadi Nicolas) L Virginia - punt \* (C.J. Reavis) W

2015 (1 FG, 1 punt)

at Purdue – punt \* (Terrell Edmunds) W Pitt – FG (Vinny Mihota) L

**2016 (2 FG, 2 punts)** ECU – FG+ (Tim Settle)

punt+ (Cam Phillips) W at Syracuse – FG (Vinny Mihota) L at Duke – punt\* (Greg Stroman) W

**2017 (1 FG, 5 punts)** at ECU – FG+ (Tim Settle) W at Eco - FG+ (Tim Settle) W
at Boston College - punt# (Khalil Ladler) W
UNC - punt# (Deon Newsome) W
Pitt - punt (Anthony Shegog) W
Pitt - punt (Jovonn Quillen) W
at Virginia - punt# (Jovonn Quillen) W

2018 (2 punts) at FSU – punt\* (Chris Cunningham) W vs. UVA – punt\* (Tre Turner) W

- recovered or returned for TD:
- + led to TD; @ - led to safety;
- # led to field goal;
  ^ led to a two-point defensive extra point

#### NON-OFFENSIVE TD LEADERS

1. DeAngelo Hall . . . . 7 (5 PR/1 FR/1 IR)

2. Greg Stroman... 6 (4 PR/1 FR/1 INT)

3. Macho Harris . . . . . 5 (4 IR/1 KOR)

4. Andrew Motuapuaka . . 4 (1 IR/3 FR) 

Ike Charlton......3 (2 IR/1 FR)

Ricky Hall ...3 (1 PR/1 BPR/1 RBP) 

Eddie Royal ......3 (3 PR)

#### **BLOCKED KICK LEADERS**

1. Bernard Basham. . . . 7 (3 FG/4 PAT)

3. John Engelberger ... 5 (1 FG/4 PAT)

4. Eric Green...... 4 (3 Punts/1 FG) Archie Hopkins ......4 (4 punts)

Corey Moore....4 (2 FG, PAT, punt)

John Rivers . . . . . . . 4 (3 PAT, FG)

Wayne Ward .....4 (4 punts)

#### SPECIAL TEAMS SCORES

■ 1987 - PRESENT

#### 61 Total TDs scored by special teams

23 punt returns

last Greg Stroman (91 yds) vs. North Carolina (10/21/17)

22 blocked punts

last Jovonn Quillen (0 yds) vs. Virginia (11/23/18)

9 kickoff returns

last Demitri Knowles (93 yds) at North Carolina (10/6/12)

5 blocked field goals

last Adonis Alexander (75 yds) at Duke (11/5/16)

1 fumble recovery

last Tee Butler (in End Zone) vs. Syracuse (10/16/99)

1 fumble return

last Andrew Motuapuaka (on KO) vs. Western Michigan (9/27/14)

 11 total safeties on special teams last vs. Liberty (9/3/16)

## **2018 VIRGINIA TECH ROSTERS**

<u>ALPI</u>	<u> IABETICAL</u>		NUN	MERICAL							
No.	Name F	os.	No.	Name	vl	Pos.	Ht.	Wt.	CI.	Hometown	High School/Last School
46	Eli Adams	DL	2	Hendon Hooker	-	QB	6' 4"	225	r-Fr.	Greensboro, N.C.	Dudley
49	Keshon Artis	LB	2	Jeremy Webb	-	DB	6' 4"	202	Jr.	East Mims Fla.	Stevenson/ASA College
23	Rayshard Ashby	LB	3	Caleb Farley	-	DB	6' 2"	202	r-Fr.	Hickory, N.C.	Maiden
63	Daniel Bailey	OL	4	Dax Hollifield	-	LB	6' 1"	243	Fr.	Shelby, N.C.	Shelby
43	Cole Beck	RB	4	Quincy Patterson II	-	QB	6' 4"	236	Fr.	Chicago, III.	Solorio Academy
90	Jaevon Becton	DL	5	Bryce Watts	1	DB	6' 0"	177	So.	Toms River, N.J.	Toms River North
46	Malik Bell	TE	5	Ryan Willis	-	QB	6' 4"	223	r-Jr.	Overland Park, Kan.	Bishop Miege
40	Emmanuel Belmar	DL	6	Hezekiah Grimsley	1	WR	6' 0"	185	So.	Williamsburg, Va.	Lafayette
42	Cole Blaker	TE	7	Devon Hunter	1	DB	6' 0"	225	So.	Chesapeake, Va.	Indian River
34	Tink Boyd	WR	8	Phil Patterson	1	WR	6' 2"	202	r-So.	Virginia Beach, Va.	Bayside
91	Oscar Bradburn	Р	8	Ricky Walker	3	DL	6' 2"	300	r-Sr.	Hampton, Va.	Bethel
53	Aiden Brown	OL	9	Khalil Ladler	1	DB	5'11"	192	r-So.	Stone Mountain, Ga.	•
43	Xavier Burke	DL	11	Houshun Gaines	2	DL	6' 3"	235	r-Jr.	Rocky Mount, N.C.	Nash Central
52	Austin Cannon	OL	11	Tre Turner		WR	6' 2"	187	Fr.	Greensboro, N.C.	Northwest Guilford
27	Armani Chatman	DB	12	Nadir Thompson	-	DB	5'10"	177	Fr.	Rocky Mount, N.C.	Southern Nash
65	Matt Christ	OL	13	Jalen Holston	1	RB	5'11"	219	So.	Stockbridge, Ga.	Stockbridge
61	Kyle Chung	OL	14	Damon Hazelton	-	WR	6' 2"	222	r-So.	Baltimore, Md.	Franklin/Ball State
	Tre Coghill III	WR	16	Coleman Fox	1	WR	5'11"	195	r-Jr.	Salem, Va.	Salem
38	Nicolas Conforti	WR	16	Hunter Green Divine Deablo		DB DB	6' 1" 6' 3"	182	Fr. r-So.	Knoxville, Tenn. Winston-Salem. N.C.	Webb School
22	Chamarri Conner	DB	17		2	QВ	6'1"	220	r-So. r-So.		Saline
20	D.J. Crossen	DB	17	Josh Jackson	1	DB	6'1"	215 187	r-So. r-So.	Ann Arbor, Mich.	Camden Catholic
58	Walker Culver	OL	18 19	Tyree Rodgers DeJuan Ellis	<u>'</u>	WR	5'11"	171	1-30. Fr.	Camden, N.J. Accokeek, Md.	
	Chris Cunningham	TE	20	D.J. Crossen	_	DB	6'1"	191	Fr.	Greensboro, N.C.	McDonogh School Dudley
39	Sean Daniel	WR	21	Reggie Floyd	2	DB	6' 0"	222	Jr.	Manassas, Va.	Stonewall Jackson
77	Christian Darrisaw	OL	22	Chamarri Conner	-	DB	6' 0"	206	Fr.	Jacksonville, Fla.	Trinity Christian Academy
17	Divine Deablo	DB	23	Rayshard Ashby	_	LB	5'10"	230	r-Fr.	Chesterfield, Va.	L.C. Bird
	Clay Dean	DL	24	Terius Wheatley	_	RB	6'0"	197	r-Fr.	Ann Arbor, Mich.	Pioneer
35	Zion Debose	DL TE	26	Jovonn Quillen	2	DB	6' 0"	187	Jr.	Hampton, Va.	Hampton
89 64	Drake Deluliis Sam DeLuke	LS	27	Armani Chatman	-	DB	5'11"	183	Fr.	Virginia Beach, Va.	Bishop Sullivan Catholic
88	Samuel Denmark	WR	28	Jermaine Waller	_	DB	6' 1"	182	Fr.	Washington, D.C.	Avalon School
44	Devin Dews	WR	29	Dalton Keene	1	TE	6' 4"	246	So.	Littleton, Colo.	Chatfield
67	Gideon Driscoll	DL	29	Ishmiel Seisay	_	DB	5' 9"	190	r-Jr.	Springfield, Va.	St. Stephen's & St. Agnes
60	Silas Dzansi	OL	30	Tyler Matheny	_	DB	6'1"	196	Fr.	Fairfax, Va.	Lake Braddock
19	DeJuan Ellis	WR	30	Caleb Steward	_	RB	5'11"	215	Fr.	Jacksonville, Fla.	Ed White
3	Caleb Farley	DB	31	Nasir Peoples	-	DB	6'0''	190	Fr.	Abington, Pa.	Archbishop Wood
21	Reggie Floyd	DB	32	Steven Peoples	3	RB	5' 9"	222	Sr.	Galax, Va.	Galax
16	Coleman Fox	WR	33	Deshawn McClease	1	RB	5' 9"	197	r-Jr.	Chesapeake, Va.	Oscar Smith
47	Darius Fullwood	DL	34	Tink Boyd	_	WR	5' 10"	172	Fr.	Chesterfield, Va.	Trinity
11	Houshun Gaines	DL	34	Alan Tisdale	_	LB	6' 3"	214	Fr.	Greensboro, N.C.	Page
45	TyJuan Garbutt	DL	35	Zion Debose	-	DL	6' 1"	250	r-Fr.	Salisbury, N.C.	North Rowan
72	Brennon Garrison	OL	36	Bradley Parcell	-	DB	5'11"	198	r-Jr.	Rocky Mount, Va.	Franklin County
16	Hunter Green	DB	37	Nicolas Conforti	-	WR	5'11"	195	r-Fr.	Vienna, Va.	James Madison
	Jaylen Griffin	LB	37	Devante Smith	-	DB	6' 1"	211	r-Fr.	Manassas, Va.	Stonewall Jackson
	Daniel Griffith	LB	38	Tre Coghill III	-	WR	5'10"	173	r-Fr.	Fredericksburg, Va.	Mountain View
6	Hezekiah Grimsley	WR	39	Sean Daniel	-	WR	5' 9"	180	r-Jr.	Chesapeake, Va.	Oscar Smith
47	Justin Hairston	WR	39	Adam Lytle	-	DB	6'1"	203	Fr.	Yorktown, Va.	York
57	John Harris	OL	40	Emmanuel Belmar	1	DL	6' 2"	250	r-So.	Suwanee, Ga.	Collins Hill
14	Damon Hazelton	WR	40	Travis Williams	-	WR	6' 3"	204	Fr.	Lorton, Va.	Hayfield
55	Jarrod Hewitt	DL	41	Jaylen Griffin	-	LB	6' 1"	247	r-Fr.	Rome, Ga.	Rome
4	Dax Hollifield	LB	42	Cole Blaker	-	TE	6' 3"	245	r-Fr.	Narrows, Va.	Narrows
13	Jalen Holston	RB	43	Cole Beck	-	RB	6' 1"	194	Fr.	Blacksburg, Va.	Blacksburg
2	Hendon Hooker	QB	43	Xavier Burke	1	DL	6' 3"	285	r-Jr.	Lawrenceville, Va.	Brunswick
<b>7</b> 5	Zachariah Hoyt	OL	44	Devin Dews	-	WR	6' 1"	169	Fr.	Appomattox, Va.	Appomattox
7	Devon Hunter	DB	44	Dylan Rivers	1	LB	6' 1"	232	So.	Sherando, Va.	Sherando
17	Josh Jackson	QB	45	TyJuan Garbutt	-	DL	6' 1"	245	r-Fr.	Fredericksburg, Va.	Riverbend
71	T.J. Jackson	OL	45	Jacob Van Landingham	-	WR	5'11"	194	Fr.	Franklin, Tenn.	Page
93	Brian Johnson	K	46	Eli Adams	-	DL	5'11"	240	Fr.	Rock Hill, S.C.	South Pointe
56	Joe Kane	OL	46	Malik Bell	-	TE	6' 0"	249	Fr.	Mineral, Va.	Louisa
	Gene Kastleburg	OL	47	Darius Fullwood	1	DL	6' 3"	274	r-Jr.	College Park, Md.	Our Lady of Good Counsel
51		OL	47	Justin Hairston	-	WR	6' 0'	177	r-Fr.	Manassas, Va.	Osborn Park
51 50	Patrick Kearns								_	01 1 1/	
50			48	Daniel Griffith	1	LB	6' 0"	233	r-So.	Chesapeake, Va.	Nansemond-Suffolk Academ
	Dalton Keene Kenneth King	TE LS	48 49	Daniel Griffith Keshon Artis	1	LB LB	6' 0" 6' 0"	233 227	r-So. Fr.	Chesapeake, Va. Chesapeake, Va.	Nansemond-Suffolk Academ Oscar Smith

## VV 2018 VIRGINIA TECH FOOTBALL

70	Kevin Kish	OL	51	Gene Kastleburg	-	OL	6' 0"	301	r-Fr.	Richmond, Va.	Benedictine College Prep
83	Eric Kumah	WR	52	Austin Cannon	1	OL	6' 2"	317	r-So.	Mechanicsville, Va.	Atlee/Fork Union
9	Khalil Ladler	DB	53	Aiden Brown	-	OL	6' 2"	300	r-Fr.	Silver Spring, Md.	Bullis School
39	Adam Lytle	DB	54	Lecitus Smith	-	OL	6' 3"	313	r-Fr.	Fitzgerald, Ga.	Fitzgerald
30	Tyler Matheny	DB	55	Jarrod Hewitt	1	DL	6' 1"	282	r-So.	Venice, Fla.	Venice
33		RB	55	Luke Tenuta	-	OL	6' 7"	285	Fr.	Crozet, Va.	Western Albemarle
66	Louis Mihota	OL	56	Clay Dean	-	DL	6' 3"	280	r-So.	Waterford, Va.	Woodgrove
99	Vinny Mihota	DL	56	Joe Kane	-	OL	6' 2"	281	Fr.	Wake Forest, N.C.	Heritage
82	James Mitchell	TE	57	John Harris	-	OL	6' 3"	282	Fr.	Hoschton, Ga.	Mill Creek
69	Yosuah Nijman	OL	57	Zack Treser	-	LB	6' 5"	225	r-Jr.	Blacksburg, Va.	Blacksburg
36	Bradley Parcell	DB	58	Walker Culver	-	OL	6' 4"	277	Fr.	Soddy-Daisy, Tenn.	Baylor School
8	Phil Patterson	WR	58	Nathan Proctor	-	DL	6' 2"	240	r-Fr.	Indian Head, Md.	Lackey
4	Quincy Patterson II		59	Kenneth King	-	LS	6' 3"	207	Fr.	Roanoke, Va.	Patrick Henry
31	Nasir Peoples	DB	60	Silas Dzansi	-	OL	6' 5"	315	r-Fr.	Woodbridge, Va.	C.D. Hylton
32	Steven Peoples	RB	61	Kyle Chung	3	OL	6' 3"	310	r-Sr.	Ponte Vedra Beach,	
74	Braxton Pfaff	OL	63	Daniel Bailey	-	OL	6' 3"	303	r-Jr.	Abingdon, Va.	Abingdon
98	Robert Porcher	DL	64	Sam DeLuke	-	LS	5' 10"	235	Fr.	Wake Forest, N.C.	Wake Forest
58	Nathan Proctor	DL	65	Matt Christ	-	OL	6' 3"	280	r-Jr.	Sterling, Va.	Dominion
98	Caleb Quick	K	66	Louis Mihota	-	OL	6' 2"	278	Fr.	Fredericksburg, Va.	Massaponax
26	Jovonn Quillen	DB	67	Gideon Driscoll	-	DL	6' 5"	269	Fr.	Blacksburg, Va.	Blacksburg
87	Nick Reisenweaver	WR	68	Connor Kish	-	OL	6' 2"	305	r-Jr.	Oceanside, Calif.	El Camino
44	Dylan Rivers	LB	69	Yosuah Nijman	3	OL	6' 7"	314	Sr.	Maplewood, N.J.	Columbia
18	Tyree Rodgers	DB	70	Kevin Kish	-	OL	6' 2"	290	r-Jr.	Oceanside, Calif.	El Camino
29	Ishmiel Seisay	DB	71	T.J. Jackson	-	OL	6' 6"	333	r-So.	Cumberland, Va.	Cumberland County
97	Oscar Shadley	LS	72	Brennon Garrison	-	OL	6' 1"	296	r-Fr.	Orange, Va.	Fork Union
81	Darryle Simmons	WR	74	Braxton Pfaff	2	OL	6' 5"	315	r-Sr.	Lynchburg, Va.	Liberty Christian Academy
95	Nigel Simmons	DL	75	Zachariah Hoyt	1	OL	6' 5"	308	r-So.	Salem, Va.	Salem
37	Devante Smith	DB	77	Christian Darrisaw	-	OL	6' 5"	295	Fr.	Upper Marlboro, Md.	Riverdale Baptist/Fork Union
80	Kaleb Smith	WR	79	Tyrell Smith	2	OL	6' 3"	300	r-Jr.	N. Brunswick, N.J.	Don Bosco Prep
54	Lecitus Smith	OL	80	Kaleb Smith	-	WR	6' 2"	206	Fr.	Bumpass, Va.	Louisa County
79	Tyrell Smith	OL	81	Darryle Simmons	-	WR	6' 2"	212	Fr.	Philadelphia, Pa.	St. Joe's Prep
30	Caleb Steward	RB	82	James Mitchell	-	TE	6' 3"	239	Fr.	Big Stone Gap, Va.	Union
92	Jordan Stout	P/K	83	Eric Kumah	2	WR	6' 2"	225	Jr.	Woodbridge, Va.	Forest Park
96	Jimmie Taylor	DL	85	Chris Cunningham	2	TE	6' 2"	245	r-Jr.	Jacksonville, Fla.	Atlantic Coast
55	Luke Tenuta	OL	87	Nick Reisenweaver	-	WR	6' 1"	195	r-So.	Mechanicsville, Va.	Lee-Davis
90	Corey Thomas	WR	88	Samuel Denmark	-	WR	6' 0"	182	r-So.	Huger, S.C.	Hanahan
12	Nadir Thompson	DB	89	Drake Deluliis	-	TE	6' 5"	242	r-Fr.	Charlotte, N.C.	Providence
34	Alan Tisdale	LB	90	Jaevon Becton	-	DL	6' 4"	250	Fr.	Virginia Beach, Va.	Ocean Lakes
57	Zack Treser	LB	90	Corey Thomas	-	WR	6' 4"	223	So.	Chantilly, Va.	Chantilly
11	Tre Turner	WR	91	Oscar Bradburn	1	Р	6' 1"	211	So.	Sydney, Australia	Sydney Secondary College
45	Jacob Van Landingham	ı WR	92	Jordan Stout	-	P/K	6' 2"	197	r-Fr.	Honaker, Va.	Honaker
8	Ricky Walker	DL	93	Brian Johnson	-	K	6' 1"	185	r-So.	Washington, D.C.	Gonzaga
28	Jermaine Waller	DB	95	Nigel Simmons	-	DL	6' 2"	209	Fr.	Newport News, Va.	Heritage
5	Bryce Watts	DB	96	Jimmie Taylor	-	DL	6' 2"	265	r-So.	Jacksonville, N.C.	Southwest-Onslow
2	Jeremy Webb	DB	97	Oscar Shadley	-	LS	6' 0"	235	Fr.	Naples, Fla,	Golden Gate
24	Terius Wheatley	RB	98	Robert Porcher	-	DL	6' 1"	272	r-Fr.	Orlando, Fla.	Dr. Phillips
40	Travis Williams	WR	98	Caleb Quick	-	K	6' 1"	159	Fr.	Westfield, Ind.	Guerin Catholic
5	Ryan Willis	QB	99	Vinny Mihota	3	DL	6' 5"	297	r-Sr.	Fredericksburg, Va.	Massaponax

#### **PRONUNCIATIONS**

Robert <b>PORCHER</b> poor-SHAY	HEZEKIAH Grimsley hez-uh-KY-uh	RAYSHARD Ashby RAY-shard
JOVONN Quillenjoe-VAHN	JARROD HewittJared	JAEVON Becton JAY-vahn
Ishmiel <b>SEISAY</b> SEE-say	Dax <b>HOLLIFIELD</b> HOLLY-field	Matt CHRISTCRIST
<b>LECITUS</b> Smithleh-SEE-tis	<b>DEVON</b> Hunter DEVIN	CHAMARRI Conner
Luke <b>TENUTA</b>	KHALIL Ladlerkuh-LEEL	Zion <b>DEBOSE</b> duh-BOZE
TERIUS WheatleyTEH-ree-is	Vinny <b>MIHOTA</b> muh-HOE-ta	Drake <b>DEIULIIS</b> DUEL-ee-is
	YOSUAH NIJMAN YOSH-u-ah NYJ-man	Silas <b>DZANSI</b> JAN-zee
	Braxton <b>PFAFF</b> FAFF	HOUSHUN GainesHOW-shun

## UNOFFICIAL DEPTH CHART (AS OF 11/26/18)



## **OFFENSE**

Pos.	No.	Player	Yr., Ht., Wt., Hometown
WR	14	DAMON HAZELTON	r-So., 6-2, 222, Baltimore, Md.
	8	Phil Patterson	r-So., 6-2, 202, Virginia Beach, Va.
LT	77	CHRISTIAN DARRISAW	Fr., 6-5, 295, Upper Marlboro, Md.
	60	Silas Dzansi	r-Fr., 6-5, 315, Woodbridge, Va.
LG	61	KYLE CHUNG	r-Sr., 6-3, 310, Ponte Vedra Beach, Fla.
	54	Lecitus Smith	r-Fr., 6-3, 313, Fitzgerald, Ga.
С	75	ZACHARIAH HOYT	r-So., 6-5, 308, Salem, Va.
	79	Tyrell Smith	r-Jr., 6-3, 305, North Brunswick, N.J.
RG	74	BRAXTON PFAFF	r-Sr., 6-5, 315, Lynchburg, Va.
	52	Austin Cannon	r-So., 6-2, 317, Mechanicsville, Va.
RT	69	YOSUAH NIJMAN	Sr., 6-7, 314, Maplewood, N.J.
	71	T.J. Jackson	r-So., 6-6, 333, Cumberland, Va.
TE	29	Dalton Keene	So., 6-4, 246, Littleton, Colo.
OR	85	Chris Cunningham	r-Jr., 6-2, 245, Jacksonville, Fla.
QB	5	RYAN WILLIS	r-Jr., 6-4, 223, Overland Park, Kan.
	2	Hendon Hooker	r-Fr., 6-4, 225, Greensboro, N.C.
RB	32	Steven Peoples	Sr., 5-9, 222, Galax, Va.
OR	33	Deshawn McClease	r-So., 5-9, 197, Chesapeake, Va.
WR	6	HEZEKIAH GRIMSLEY	So., 6-0, 185, Williamsburg, Va.
	16	Coleman Fox	r-Jr., 5-11, 195, Salem, Va.
WR	83	ERIC KUMAH	Jr., 6-2, 225, Woodbridge, Va.
	11	Tré Turner	Fr., 6-2, 187, Greensboro, N.C.

## **DEFENSE**

Pos.	No.	Player	Yr., Ht., Wt., Hometown
LDE	35	ZION DEBOSE	r-Fr., 6-1, 250, Salisbury, N.C.
	58	Nathan Proctor	r-Fr., 6-2, 240, Indian Head, Md.
NT	55	JARROD HEWITT	r-So., 6-1, 282, Venice, Fla.
	98	Robert Porcher	r-Fr., 6-1, 260, Orlando, Fla.
DT	8	RICKY WALKER	r-Sr., 6-2, 300, Hampton, Va.
	99	Vinny Mihota	r-Sr., 6-5, 297, Fredericksburg, Va.
RDE	40	EMMANUEL BELMAR	r-So., 6-2, 250, Suwanee, Ga.
	45	TyJuan Garbutt	r-Fr., 6-1, 245, Fredericksburg, Va.
OLB	4	DAX HOLLIFIELD	Fr., 6-1, 243, Shelby, N.C.
	44	Dylan Rivers	So., 6-1, 232, Sherando, Va.
MLB	23	RAYSHARD ASHBY	So., 5-10, 230, Chesterfield, Va.
	49	Keshon Artis	Fr., 6-0, 233, Chesapeake, Va.
WHIP	9	KHALIL LADLER	r-So., 5-11, 192, Stone Mountain, Ga.
	31	Nasir Peoples	Fr., 6-0, 190, Abington Pa.
FS	17	DIVINE DEABLO	r-So., 6-3, 220, Winston-Salem, N.C.
	18	Tyree Rodgers	r-So., 6-1, 187, Camden, N.J.
ROVER	21	REGGIE FLOYD	Jr., 6-0, 222, Manassas, Va.
	22	Chamarri Conner	Fr., 6-0, 206, Jacksonville, Fla.
LCB	5	BRYCE WATTS	So., 6-0, 177, Toms River, N.J.
	28	Jermaine Waller	Fr., 6-1, 182, Washington, D.C.
RCB	3	CALEB FARLEY	r-Fr., 6-2, 202, Hickory, N.C.
	26	Jovonn Quillen	Jr., 6-0, 187, Hampton, Va.

## **SPECIALISTS**

**OSCAR BRADBURN** 

Pos.	No.	Player	Yr., Ht., Wt., Hometown	LS	97	OSCAR SHADLEY	Fr., 6-0, 235, Naples, Fla.
K	93	Brian Johnson	r-So., 6-1, 185, Washington, D.C.		64	Sam DeLuke	Fr., 5-10, 235, Wake Forest, N.C.
OR	92	Jordan Stout	r-Fr., 6-2, 197, Honaker, Va.				
				KR	3	Caleb Farley	r-Fr., 6-2, 202, Hickory, N.C.
P	91	OSCAR BRADBURN	So., 6-1, 211, Sydney, Australia	OR	24	Terius Wheatley	r-Fr., 6-0, 197, Ann Arbor, Mich.
	92	Jordan Stout	r-Fr., 6-2, 197, Honaker, Va.	OR	33	Deshawn McClease	r-So., 5-9, 197, Chesapeake, Va.
ко	92	JORDAN STOUT	r-Fr., 6-2, 197, Honaker, Va.	PR	14	Damon Hazelton	r-So., 6-2, 222, Baltimore, Md.
	93	Brian Johnson	r-So., 6-1, 185, Washington, D.C.				

So., 6-1, 211, Sydney, Australia

## **QB RECORDS SINCE 1987**

Sorted by winning percentage, minimum 13 starts.

Name	Years	Record	Pct.
Vick, Michael	1999-00	20-1	.952
Druckenmiller, Jim	1995-96	20-4	.833
Taylor, Tyrod	2007-10	34-8	.810
Noel, Grant	2001-02	10-4	.714
Evans, Jerod	2016	10-4	.714
Glennon, Sean	2006-08	18-8	.692
Jackson, Josh	2017-	11-5	.688
Randall, Bryan	2002-04	26-12	.684
Thomas, Logan	2011-13	26-14	.650
Clark, Al	1997-98	12-7	.632
DeShazo, Maurice	1992-94	19-14-1	.586
Brewer, Michael	2014-15	11-9	.550
Furrer, Will	1988-91	16-18-1	.486

## CAREER 300-YARD PASSING GAMES

Player	Years	Gms
1. Logan Thomas	2011-13	4
2. Jerod Evans	2016	3
Bryan Randall	2001-04	3
4. Michael Brewer	2014-15	2
Sean Glennon	2004-08	2
Josh Jackson	2017-	2
Ryan Willis	2018-	2
8. Maurice DeShazo	1990-94	1
Jim Druckenmiller	1993-96	1
Will Furrer	1988-91	1
Tyrod Taylor	2007-10	1
Marcus Vick	2003-05	1

## POWER FIVE WIN LEADERS

M	OST WINS				
199	96-Present				
1.	Ohio State	242			
2.	Oklahoma	225			
3.	Alabama	221			
4.	Florida State	220			
5.	Georgia	218			
6.	Wisconsin	214			
7.	LSU	212			
8.	Virginia Tech	211			
9.	Florida	210			
10.	USC	206			
MOST 10-WIN SEASONS 1999-Present					
1. (	1. Oklahoma 16				
2. (	2. Ohio State 14				

13

12

12

#### "BIG PLAY" TRE SHINES VS. UVA

- While freshman WR Tre Turner has turned into a key target when the Hokies need a "money play", a play resulting in a first down or a touchdown, he also got his first taste of BeamerBall against Virginia.
- After making an acrobatic, one-handed touchdown catch in the first quarter, Turner blocked his first career punt on the next UVA possession that was recovered in the end zone for a touchdown.
- Along with the blocked kick, Turner racked up 112 yards of offense (43 rushing, 69 receiving).
- Of Turner's 22 career receptions, 14 have gone for a first down and three have been touchdowns.
- Turner's first eight catches of his career went for first downs.
- His 18.0 yards per reception ranks fourth among FBS true freshmen:

## FBS Leaders - Yards Per Catch, True Freshmen Player YPC

1.	Seth Williams, Auburn	20.0
2.	Justyn Ross, Clemson	19.7
3.	Jaylen Waddle, Alabama	18.6
4.	Tre Turner, Virginia Tech	18.0
5.	Chatarius Atwell, Louisville	16.9

#### **HOKIES WINNING IN FIELD POSITION**

- Joey Slye's big leg was a weapon for Virginia Tech the past four seasons but redshirt freshman Jordan Stout has seamlessly carried on the Hokies' success in winning the hidden yardage battle.
- 54 of the Honaker, Virginia native's 59 kickoffs have gone for touchbacks, a percentage that leads the FBS.
- Between Stout and punter Oscar Bradburn, Tech's opponents have only 313 return yards this season.

#### FBS Leaders - Touchback Percentage

School	Pct.
1. Jordan Stout, Virginia Tech	91.5
2. Avery Atkins, LSU	91.4
4. Nick Vogel, UAB	88.0
3. Rodrigo Blankenship, Georgia	84.0
5. Austin Seibert, Oklahoma	83.3

#### FBS Leaders - Total Opp. Return Yards

DO Ecuacio	rotar opp. netam i
School	Yds
<ol> <li>Stanford</li> </ol>	179
2. LSU	184
3. UAB	198
4. Auburn	252
5. Virginia Tec	h 313

#### **HAZELTON MAKING AN IMPACT**

- Ball State transfer Damon Hazelton has lived up to the hype in 2018
- His eight TD catches are tied for the most in the ACC and his 67.7 receiving yards per game ranks sixth in the conference.
- •His eight receiving touchdowns are tied for sixth on Virginia Tech's single season TD chart.
- He has three 100-yard receiving games, tied for the second most in the conference.
- Hazelton put up 100-yard receiving games in back-to-back weeks (vs. W&M, at ODU) and scored a touchdown in his first five games as a Hokie.
- Against Notre Dame (10/6), Hazelton tied WR Isaiah Ford's program record of five consecutive games with a receiving TD (list below).
- He registered his first 100-yard receiving game as a Hokie vs. William & Mary (9/8) and

- his first catch in a VT uniform was a 10-yard TD catch vs. Florida State (9/3).
- The Baltimore native racked up 51 catches for 505 yards in 11 games for Ball State as a true freshman.
- He transferred from Ball State and was recommended to Tech wide receivers coach Holmon Wiggins by Texas A&M wide receivers coach Aaron Moorehead, who coached wide receivers for the Hokies from 2013-14.
- He sat out last season due to NCAA transfer rules, redshirted, and made friends with New York Giants wide receiver Odell Beckham, Jr. while working out with trainer Jamal Liggin.
- Hazelton is also on verge of setting Virginia Tech's single season for receiving TDs by a first year player

### Virginia Tech Record Book

Receiving TDS, First-Year Player						
Player	TDs	Year				
<ol> <li>Ricky Hall</li> </ol>	8	1998				
Damon Hazelton	8	2018				
<ol><li>Bucky Hodges</li></ol>	7	2014				
4. Isaiah Ford	6	2014				
<ol><li>Josh Hyman</li></ol>	5	2004				
6. Chris Cunningham	4	2016				
Sean Savoy	4	2017				

#### 11 PLAYERS MAKE FIRST STARTS FOR THE #LPD IN 2018

- Virginia Tech's defense has had 11 different players make their first career start this season, the most in the FBS.
- With only three starters back on defense, it's been a while since defensive coordinator Bud Foster has had a defensive unit this inexperienced when looking at career starts.
- The Hokies' 55 career returning starts are the fewest since the 2000 squad brought back 42 starts.
- Foster's fewest defensive starters since becoming defensive coordinator in 1996 was three following the National Championship game season in 1999.

YEAR	# STARTERS	CAREER STARTS
2018	3	55
2017	8	160
2016	6	104
2015	8	145
2014	5	106
2013	9	205
2012	9	148
2011	6	72
2010	5	64
2009	6	108
2008	4	69
2007	8	161
2006	5	74
2005	6	110
2004	5	100
2003	9	139
2002	4	84
2001	9	105
2000	3	42
1999	7	112
1998	8	94
1997	5	51
1996	6	122

#### **WILLIS ALREADY SETTING RECORDS**

- Redshirt junior Ryan Willis is already etching his name in the Virginia Tech record book through his first three starts as a Hokie.
- Willis is the first Tech QB since Logan Thomas in 2013 to throw for more than 300 yards in back-to-back games.

Alabama

**TCU** 

4. Virginia Tech

- He's also the first Hokie signal caller to throw for 300+ yards in his first two starts.
- In his first start since Nov. 11 2016 at Baylor as a Kansas Jayhawk, Willis threw for 332 yards on 17 of 27 passing with a career high three touchdown passes in Virginia Tech's 31-14 win at No. 22 Duke (9/29).
- Willis' 332 passing yards were the most for a QB making his first start at Virginia Tech.
- The win marked Willis' first career win as a starter and his third career 300-yard passing game.
- Willis was only the second Virginia Tech quarterback to make his first two starts with the Hokies against ranked teams; joining Bryan Randall in 2002 vs. No. 14 LSU and No. 16 Marshall.

#### **HOKIES HAVE NFL BLOODLINES**

 Virginia Tech has multiple players on its roster this season that grew up in NFL households:

C Kyle Chung: father, Eugene, was an All-American offensive lineman at Virginia Tech and a first round pick of the New England Patriots. He's currently on the Philadelphia Eagles' coaching staff.

DL Robert Porcher: father, Robert, was a first round pick of the Detroit Lions where he was a three-time Pro Bowler. He finished his career with 95.5 sacks in 12 seasons.

RB Terius Wheatley: father, Tyrone, was a three-time first-team All-Big Ten selection at Michigan, a first round pick of the New York Giants and went on to play 10 seasons in the NFL.

LB Keshon Artis: family cousin, Kenny Easley, was the fourth overall pick taken in 1981 by Seattle where he went to five Pro Bowls and had his No. 45 retired. He was inducted into the Pro Football Hall of Fame in 2017.

#### **HOKIES STOP ANOTHER STREAK**

- In its history, Virginia Tech has been known to stop some of their ranked opponents' significant streaks.
- This season, the Hokies halted yet another streak:

Significant Streaks Stopped by the Hokies Texas (12/31/95): 28-10 win in the 1995 Sugar Bowl snapped a nine-game win streak.

Texas A&M (9/21/02): 13-3 win broke the Aggies' 29-game non-conference win streak.

Miami (11/1/03): 31-7 victory snapped their 39-game regular season win streak.

Ohio State (9/6/14): 35-21 upset in broke its 25-game regular season win streak.

North Carolina (10/8/16): 34-3 drubbing over the Tar Heels broke their nine-game home win streak.

Duke (9/29/18): 31-14 win broke the Blue Devils' seven-game win streak dating back to 2017.

#### **GAME-WINNING DRIVE LIFTS VT**

The Hokies' 18 play, 98-yard game-winning touchdown drive at North Carolina (10/13) is tied for the fourth-longest drive in program history and stands as the longest game-winning drive in program history.

 North Carolina was ready to put the game away, driving to the Tech one-yard line midway through the fourth quarter. But then Tyree Rodgers forced a fumble from UNC tailback Michael Carter that Jovonn Quillen recovered at the Tech 2 with 6:13 remaining in the game.

The drive took 18 plays, tied for the third most in a TD drive in Tech history, in 5:54 that ended with a one-yard TD grab by TE Dalton Keene.

#### Longest TD Drives since 1987

Opponent	<u>Yds.</u>	Score
1. Virginia (11/26/16)	99	W, 52-10
Duke (10/26/13)	99	L, 13-10
at Maryland (10/20/05)	99	W, 28-9
4. at North Carolina (10/13/18)	98	W, 22-19
at Duke (11/15/14)	98	W, 17-16
Western Michigan (9/8/01)	98	W, 31-0
at Tulane (10/24/87)	98	L, 57-38

#### **FARLEY FIGHTS THROUGH ADVERSITY**

- It's been a long and tumultuous road for redshirt freshman DB Caleb Farley, who has two interceptions in three starts at cornerback for Virginia tech.
- After racking up 78 yards of total offense (61 receiving yards, 17 rushing yards) in the 2017 spring game, Farley tore his ACL on the first day of fall camp that kept him out the remainder of the season.
- Off the field, Farley dealt with another major blow personally in January 2018 when his mother succumbed to nearly a decade-long battle with
- Farley, who cornerbacks coach Brian Mitchell called a "borrowed wide receiver", moved from wideout to cornerback in the spring and is listed as a second-string corner and is expected to return punts and kicks.

#### ECU VS. VT: THE GAME THAT WASN'T

- The Hokies' week three contest vs. East Carolina was the first canceled game for Virginia Tech since its season opener vs. Georgia Tech in 2000.
- Tech went on to go 11-1 that season with a victory over Clemson in the 2001 Gator Bowl.
- Ironically enough, the Hokies' week three opponent that season was also East Carolina.

#### LPD LEADS TECH IN WIN AT FSU

- Virginia Tech's dominating 24-3 victory at Florida State was the Hokies' first win in Tallahassee since Nov. 16, 1974.
- The Hokies improved to 100-1 under Bud Foster at defensive coordinator when they hold opponents to 10 points or fewer.
- It was only the fifth time since 1996 under Foster and the third time on the road that the Hokies held a ranked opponent to three points or less.
- It marked the first time in program history that Virginia Tech opened with ranked opponents in back-to-back seasons and won both games after dropping its previous 10 matchups.
- The Hokies held the Seminoles to their lowest point total at home since 2008 when FSU also put up three points against Wake Forest.
- Justin Fuente moved to 4-0 all-time against Willie Taggart as a head coach.

#### **KUMAH BREAKS OUT VS. FSU**

 Junior WR Eric Kumah registered his first career multi-touchdown game in unique fashion at Florida State by becoming only the third Hokie since 1987 to have a return and receiving score in the same game.

## **ACTIVE STARTS CHART**

	2018	Streak	Career
Ashby, R. (LB)	9	2	9
Belmar, E. (DE)	8	2	9
Bradburn (P/H)	11	23	23
Chung, K. (OL)	11	24	27
Cunningham, C. (TE)	2	1	6
Darrisaw, C. (OL)	10	8	10
Deablo, D. (DB)	9	6	9
Dzansi, S. (OL)	2	1	2
Farley, C. (DB)	11	11	11
Floyd, R. (DB)	10	2	22
Gaines, H. (DL)	9	-	11
Garbutt, T. (DL)	3	3	3
Grimsley, H. (WR)	4	-	5
Hazelton, D. (WR)	9	-	9
Hewitt, J. (DL)	8	1	8
Hollifield, D. (LB)	4	1	4
Holston, J. (RB)	1	-	2
Hoyt, Z. (OL)	8	3	8
Jackson, J. (QB)	3	-	16
Johnson, B. (K)	11	11	13
Keene, D. (TE)	11	23	23
Kumah, E. (WR)	10	1	18
Ladler, K. (DB)	9	2	11
McClease, D. (RB)	2	-	3
Mihota, V. (DL)	3	-	28
Nijman, Y. (OL)	10	-	32
Peoples, S. (RB)	8	1	17
Pfaff, B. (OL)	11	24	24
Quillen, J. (DB)	1	-	1
Rivers, D. (LB)	7	_	7
Rodgers, T. (DB)	3	_	3
Shadley, O. (LS)	11	11	11
Smith, L. (OL)	3		3
Stout, J. (K)	11	11	11
Turner, T. (WR)	3	3	3
Walker, R. (DL)	11	24	28
Watts, B. (DB)	10	2	10
Wheatley, T. (RB)	2	-	2
Willis, R. (QB)	8	8	8
vviiilo, it. (QD)	U	O	U

#### LONGEST ACTIVE STREAKS

- Chung 24 ■ Pfaff - 24
- Walker 24
- Bradburn 24 ■ Keene - 23

## HOKIES' SCORING STREAK

 Virginia Tech has scored in 307 straight games dating back to the 1995 season.

			_
	School	Years	<u>Games</u>
1.	Florida	1988-	384
2.	Michigan	1984-14	365
3.	BYU	1975-03	361
4.	TCU	1992-	332
5.	Virginia Tech	1995-	307
6.	Air Force	1992-17	306
7.	Georgia	1995-	301
8.	Nebraska	1996-	295
9.	Tennessee	1994-17	289
10.	Ohio State^	1993-16	283
11.	Texas	1980-04	282
12.	Washington State	1984-08	280
13.	Boise State	1997-	275
14.	Georgia Tech	1997-	272
15.	Washington	1981-04	271
	Texas Tech	1997-	271
17.	Oregon	1985-07	267
18.	Oklahoma	1998-	265
19.	Colorado	1988-08	242
20.	Kansas State	1996-15	234

**Bold** = active streak ^ = 13 games vacated by NCAA

### V7 2018 VIRGINIA TECH FOOTBALL

- Kumah's TD off of a blocked punt by r-junior TE Chris Cunningham was Virginia Tech's 149th non-offensive touchdown scored since Frank Beamer's first season as head coach.
- His game-sealing TD catch in the 4th quarter went for 49 yards, a career-long reception.

## SINGLE GAMES SINCE 1987 - RETURN TD AND RECEIVING TD Eric Kumah at Florida State (9/3/18)

Bucky Hodges vs. Virginia (11/28/14) Ricky Hall vs. West Virginia (10/31/98)

#### DARRISAW JOINS EXCLUSIVE CO.

- True freshman Christian Darrisaw was one of only nine true freshmen in the FBS to start in his team's season opener.
- He was named to ESPN's Midseason Freshman All-America team and PFF's College national team of the week in week 13.

Player	Team	Pos.	Opponent
Spencer Burford	UTSA	LG	at Arizona State
Trace Clopton	So. Miss	s C	vs. Jackson St.
Christian Darrisaw	VT	LT	at FSU
Zuri Henry	UTEP	LT	vs. No. Arizona
Donovan Laie	Arizona	LT	vs. BYU
Ilm Manning	Hawaii	LT	vs. CSU
Christaphany Murray	UCLA	С	vs. Cincinnati
Penei Sewell	Oregon	LT	vs. BGSU
Solo Vaipulu	Hawaii	RG	vs. CSU

#### THE BELL COW LEADS THE LPD

- With all of the talent on last year's Lunch Pail Defense that finished fourth in the nation in scoring defense and featured seven players currently on NFL rosters, defensive coordinator Bud Foster still called senior defensive tackle Ricky Walker the "Bell Cow" of his unit.
- Walker and former Tech great Greg Stroman are the only two players to wear Frank Beamer's No. 25 jersey three times.
- After playing in 11 games as a true freshman, Walker took a redshirt year and came in 2016 as a redshirt sophomore where he racked up 28 tackles, 6.5 TFLs and four pass breakups.
- Last year was a career year for Walker who posted 41 tackles, 12.5 TFLs and 4.5 sacks in 13 starts.
- His performance helped him earn All-ACC Honorable Mention honors.
- Walker earned his degree in sociology in May and became a father over the summer.
- Walker's brother, Rijo, was a four-year letterwinner at UVA and is currently works on the staff with the College Football Playoff as its team operations coordinator.

#### **HOKIES MAKE HISTORY AT 2018 DRAFT**

- The 2018 NFL Draft was a historic one for the Hokies as the program saw Terrell and Tremaine Edmunds become the 12th and 13th first round draft picks in school history.
- The Edmunds brothers were the first set of brothers to be drafted in the first round of the draft.
- Virginia Tech had two players picked in the first for only the second time in program history and the first time since 2004.
- Tech's five draft picks overall were its most selections since five Hokies came off the board in 2010.
- When including Adonis Alexander's selection by Washington in the NFL's Supplemental Draft, the Hokies had six draftees, their most since 2008 (8).

Player	Pos.	Rd.	Pick	Team
Tremaine Edmunds	LB	1	16	Buffalo
Terrell Edmunds	S	1	28	Pittsburgh
Tim Settle	DT	5	26	Washington
Wyatt Teller	G	5	29	Buffalo
Greg Stroman	CB	7	23	Washington

#### **2018 TURNOVER SUMMARY**

	_		Points		Points	то	Points Off
Date	Opponent	Takes	Off	Gives	Off	Margin	Margin
9/3	at Florida State	5	10	0	0	+5	+10
9/8	William & Mary	2	14	1	0	+1	+14
9/15	East Carolina	-	-	-	-	-	-
9/22	at Old Dominion	0	0	1	7	-1	-7
9/29	at Duke	1	3	0	0	+1	+3
10/6	Notre Dame	1	3	2	7	-1	-4
10/13	at North Carolina	a 2	14	2	3	0	+11
10/25	Georgia Tech	0	0	1	7	-1	-7
11/3	Boston College	1	0	2	7	-1	-7
11/10	at Pitt	1	7	0	0	+1	+7
11/17	Miami	0	0	3	7	-3	-7
11/23	Virginia	3	0	2	3	+1	-3
	Totals	16	51	14	41	+2	+10

Teams Under Fuente Home	2018	Tech Career
Home	2-4	12-627-16
Road		
Neutral		
Grass		
Artificial Turf		
Won Coin Toss		
Lost Coin Toss		
Fuente Teams' Record When		720 10
Leading after the 1st quarter	<b>1-1</b>	16-3 39-19
Trailing after the 1st quarter		
Tied after the 1st quarter		
Tied after the 1st quarter	4 1	0-40-0
Leading at halftime	4-1	21-1 41-5
Trailing at halftime		
Tied at halftime		
Leading after 3rd quarter		
Trailing after 3rd quarter	1-4	3-12 4-31
Tied after 3rd quarter		
Leading with less than 2:00 to play	3-0	22-0 45-2
Trailing with less than 2:00 to play .	2-6	2-14 3-34
Tied with less than 2:00 to play		
Scores first	5-3	21-532-15
Opponent scores first		
Scores 20+ points	3-5	. 19-10 43-21
Opponent scores 20+ points		
Holds opponent to 20 points or less		
Game is decided by 3 points or less		
Game is decided by 10 points or les	ss 1-1	4-5 10-15
Fuente Teams' Record When		
Less than 150 yards rushing	2-3	. 4-8 9-26
150+ yards rushing		
200+ yards passing		
300+ yards passing	0_1	6-9 17-0
300+ yards passing	1.6	0-3 17-0
400+ yards total offense		
500+ yards total offense		
70+ total plays	2-4	. 17-11 33-23
80+ total plays	0-3	6-5 17-5
Fuente Teams' Record When		
Allowing less than 150 yards rushin		
150+ yards rushing	2-5	6-10 11-21
200+ yards passing	5-2	11-6 20-23
300+ yards passing	0-1	4-3 11-12
300+ yards total offense	4-5	. 12-11 25-31
400+ yards total offense		
500+ yards total offense	1-2	3-3 7-8
70+ total plays	2-3	6-6 18-22
80+ total plays	0-1	2-2 10-7
Fuente Teams' Record When		
Committing fewer turnovers	4-1	17-2 32-9
Committing more turnovers		
Turnovers are the same		
Having fewer penalty yards		
Having more penalty yards		
Penalty yards are even		
Leading time of possession		
Trailing time of possession		
Fuente Teams' High & Low Water		
Largest halftime lead		
Largest halftime deficit		
Highest number of plays		
Lowest number of plays		
Opponent highest number of plays.		
Opponent lowest number of plays .	47	47 47
Warmest Game Temperature	85°	85°94°
Coldest Game Temperature	32°	37°37°
Fuente Teams' For		
Day Games	2-4	14-7 26-18
Night Games (5 p.m. kickoff or later		
Games with temperature 49 or belo		
Games with temperatures in 50s		
Games with temperatures in 60s		
Games with temperatures in 70s		
Games with temperatures in 80s		
Games with temperatures in 90s		
Games with temperatures in 908	0-0	

#### JACKSON IN RARE COMPANY AS SOPHOMORE TEAM CAPTAIN

- Kyle Chung, Ricky Walker, Reggie Floyd and Josh Jackson were named the Hokies' team captains on 8/30.
- Jackson is one of only seven sophomores in the FBS to be named team captain:

Sophomore	Pos.	School
Paddy Fisher	LB	Northwestern
Armani Rogers	QB	UNLV
Jawon Pass	QB	Louisville
Adam Prentice	FB	Colorado State
Josh Jackson	QB	Virginia Tech
Collin Hill	QB	Colorado State
Tuf Borland	LB	Ohio State

#### **3 HOKIES EARN DEGREES IN SPRING 2018**

• Three Hokies, all key contributors, have already earned their degrees from Virginia Tech:

PlayerPos.MajorC.J. CarrollWRPublic RelationsKyle ChungOLSociologyRicky WalkerDLSociology

#### **HOKIES TOP TEAM OVER PAST 20 YEARS IN RIVALRY GAMES**

- Over the past 19 seasons, Virginia Tech has dominated its in-state FBS rival like no other major program.
- While not an exhaustive list, here is a look at how the Hokies 19-1 record vs. UVA stacks up over the past 20 years against some of the other national in-state rivalries.
- Asterisk denotes the inclusion of a game played this season.

	RECORD	TEAM	RIVAL	RIVALRY/TROPHY	CURRENT WIN STREAK	TEAM
1.	19-1 (.950)*	Virginia Tech	Virginia	Commonwealth Cup	15 Games	Virginia Tech
2.	16-4 (.800)*	Oklahoma	Oklahoma St.	Bedlam	4 Games	Oklahoma
3.	15-5 (.789)*	USC	UCLA	Victory Bell	1 Games	UCLA
4.	15-5 (.750)*	Washington	Washington St.	Apple Cup	6 Games	Washington
5.	14-6 (.700)*	Oregon	Oregon State	Civil War	2 Games	Oregon
6.	13-7 (.650)*	Clemson	South Carolina	The Palmetto Bowl	5 Games	Clemson
7.	12-7 (.632)	Stanford	California	Big Game	8 Games	Stanford
8.	11-10 (.523)*	Florida State	Miami	(includes a bowl game)	2 Games	Miami
9.	10-10 (.500)*	Auburn	Alabama	Iron Bowl	1 Game	Alabama
	10-10 (.500)*	Ole Miss	Miss. State	Egg Bowl	1 Game	Mississippi State
	10-10 (.500)*	Michigan St.	Michigan	Paul Bunyan	1 Game	Michigan
	10-10 (.500)*	Florida	Florida State	Sunshine Showdown	1 Game	Florida

#### 2018 HONORS

#### **Rayshard Ashby**

All-ACC Honorable Mention ACC Linebacker of the Week (9/4)

#### Oscar Bradburn

Third-Team All-ACC Preseason Athlon Second-Team All-ACC Ray Guy Award Watch List Ray's 8, Week 4 (9/26) Ray's 8, Week 5 (10/1)

#### Kyle Chung

All-ACC Honorable Mention Rimington Award Watch List

#### **Chris Cunningham**

Pro Football Focus ACC Team of the Week (9/5)

#### **Christian Darrisaw**

Pro Football Focus National Team of the Week (11/25) ESPN Midseason Freshman All-American (10/15) 24/7 Midseason True Freshman All-America Team (10/17)

#### **Caleb Farley**

ACC Defensive Back of the Week (9/4)
Athlon Defensive Freshman of the Week (9/5)
Mayo Clinic Comeback Award Nominee
Disney Spirit Award Nominee

#### Reggie Floyd

Preseason Athlon Third-Team All-ACC ACC Defensive Back of the Week (10/1)

#### **Damon Hazelton**

Second-Team All-ACC ACC Co-Wide Receiver of the Week (10/8) Pro Football Focus All-ACC Midseason Second Team (10/18)

#### **Dax Hollifield**

Pro Football Focus ACC Team of the Week (10/18)

#### Josh Jackson

Preseason Athlon Second-Team All-ACC Maxwell Award Watch List Manning Award Watch List

#### Dalton Keene

All-ACC Honorable Mention

#### Eric Kumah

Pro Football Focus ACC Team of the Week (10/18)

#### Yosuah Nijman

Preseason Athlon Third-Team All-ACC Reese's Senior Bowl Watch List

#### **Ricky Walker**

Second-Team All-ACC
ACC Defensive Lineman of the Week (11/26)
Preseason Athlon First-Team All-ACC
Preseason Athlon Third-Team All-American
Bednarik Award Watch List
Outland Trophy Watch List
Nagurski Trophy Watch List
Wuerffel Trophy Watch List
Reese's Senior Bowl Watch List

#### Ryan Willis

ACC Quarterback of the Week (10/1) Manning Award Star of the Week (10/1)

#### **Justin Fuente**

Dodd Trophy Watch List

## HOKIES ON **CURRENT NFL ROSTERS**

(as of Nov. 26; PS denotes practice squad)

	· · · · · · · · · · · · · · · · · · ·	1 /
34	CB Adonis Alexander	Washington
76	T Duane Brown	Seattle
36	S Chuck Clark	Baltimore
49	LB Tremaine Edmunds	Buffalo
33	RB Trey Edmunds (PS)	Pittsburgh
34	S Terrell Edmunds	Pittsburgh
36	CB Brandon Facyson	L.A. Chargers
84	WR Isaiah Ford (PS)	Miami
23	CB Kendall Fuller	Kansas City
23	CB Kyle Fuller	Chicago
84	TE Bucky Hodges (PS)	Pittsburgh
97	DT Tim Settle	Washington
37	CB Greg Stroman	Washington
5	QB Tyrod Taylor	Cleveland
75	G Wyatt Teller	Buffalo
82	TE Logan Thomas	Buffalo

## NO.1 OVERALL PICKS



#### MICHAFI **VICK**

#### #1 Overall Pick - 2001 NFL Draft

- Four-time Pro Bowl selection
- Most career rushing yards by a QB in NFL history (6,109)
- #7 jersey retired by Virginia Tech

#### BRIICE SMITH

## #1 Overall Pick

- Pro Football Hall of Fame Class of 2009
- NFL's all-time sack leader 200.0 career
- #78 retired by both Virginia Tech & Buffalo Bills
- Four Super Bowls, 11 Pro Bowls and 9-time All-Pro selection

## Hokies in the NFL

## **NFL DRAFT HISTORY**

Tremaine (left) and Terrell Edmunds (right) made history in the 2018 NFL Draft by becoming the only pair of brothers to ever be selected in the first round of the same NFL Draft. Tremaine was the 16th overall selection by Buffalo, while Terrell was introduced by Ryan Shazier as the 28th overall pick by Pittsburgh. Eldest brother, Trey, is a running back for the New Orleans Saints. Draft photos courtesy of the NFL.







## HOKIE GREATS **HANG IT UP**

- Two Virginia Tech legends who went on to have great careers in the NFL hung up their cleats over the summer as DeAngelo Hall confirmed his retirement and Kam Chancellor announced that he was stepping away from the game.
- Hall was a three-time Pro Bowl selection, the 2011 Pro Bowl game MVP and tied an NFL single game record with four interceptions.
- Chancellor, who suffered a career-ending neck injury, was a two-time second-team All-Pro, a four-time Pro Bowler and a Super Bowl champion in his eight-year career with Seattle.

## OTHER HOKIES IN NFL ROLES

Malcolm Blacken Washington Director of Player Development Eugene Chung Philadelphia Assistant O-Line/Tight Ends/Run Game Nathan DiGregorio Arizona Scouting Assistant Keith Gray Philadelphia Assistant Strength & Conditioning Torrian Gray Washington Defensive Backs Chad Grimm Washington Outside Linebackers Pro Scout Jeff King Chicago **Anthony Midget** Houston Secondary Sam Nichols Washington Assistant Equipment Manager Johnny Shelton **Baltimore** Team Chaplain Nick Sorensen Seattle Secondary



# LAST MEETINGMARSHALL21VIRGINIA TECH 30T29

#### LANE STADIUM/WORSHAM FIELD • BLACKSBURG, VA. • SEPT. 21, 2013 • ATTENDANCE: 64,060

Virginia Tech became just the 15th school in NCAA FBS history to reach the 700-win plateau with a three-overtime, 29-21,victory over Marshall University. Quarterback Logan Thomas rushed for a touchdown and a two-point conversion during the third overtime period to give Tech the comefrom-behind win in a rain-drenched game at Lane Stadium.

Thomas had staked the Hokies to a 14-7 first quarter lead with a 2-yard TD plunge, only to see the Thundering Herd post a 14-point second quarter for a 21-14 advantage that lasted deep into the fourth quarter. The senior quarterback finally pulled

Tech even with a 14-play, 83-yard scoring drive that was capped by a 2-yard, fourth down touchdown pass to Willie Byrn with 3:09 to go.

The Hokies' defense came up big in overtime, blocking a field goal in the first

OT, then forcing and recovering a fumble in the second. Tech missed field goals in each of the first two extra periods, before Thomas found the end zone. Marshall moved to the 14 on its last possession before missing on three consecutive passes.

The two teams combined for 174 plays, 743 yards of offense and 45 first downs. Tech redshirt freshman tailback Trey Edmunds posted his second career 100-yard rushing game with 110 yards on 22 carries. Meanwhile, Byrn, who made his first career start, grabbed his first collegiate touchdown pass.

SCORING	1	2	3	4	OT1	OT2	OT3	FINAL
Marshall	7	14	0	0	0	0	0	21
Virginia Tech	14	0	0	7	0	0	8	29

VT	(13:00, 1st)	- DiNardo 11 blocked punt return (Keyserling kick)
MU	(7:56, 1st)	- Smith 12 pass from Cato (Haig kick)
VT	(1:27, 1st)	- Thomas 2 run (Keyserling kick)
MU	(13:59, 2nd)	- Cato 4 run (Haig kick)
MU	(9:06, 2nd)	- Hoskins13 pass from Cato (Haig kick)
VT	(3:09, 4th)	- Byrn 2 pass from Thomas (Keyserling kick)
VT	(3rd OT)	- Thomas 2 run (Thomas run)

TEAM STATS	MU	VT
First downs	22	23
Rushing yds.	46-133	53-201
Passing yds.	228	181
Return yds.	37	83
Passes	19-41-2	18-34-2
Punts-avg.	5-35.8	5-44.2
Fumbles-lost	2-1	2-0
Penalties-yds.	11-66	4-45
Time of poss.	26:39	33:21
Sacks by	2-15	4-33

## **QUICK FACTS**

Location:Blacksburg, Va.
Founded:
Enrollment:
President: Dr. Tim Sands
Director of Athletics: Whit Babcock
Nickname: Hokies
Colors: Chicago Maroon & Burnt Orange
Stadium:Lane Stadium/Worsham Field
Head Coach: Justin Fuente – 3rd season
2017 Record:9-4 (Camping World Bowl)

## FOOTBALL HISTORY

All-Time Tech Record (1892- ; 124 seasons)
<b>Overall</b> 743*-471-46
<b>Conference</b>
<b>In Blacksburg</b>
Behind Lane Hall (1892)1-0-0
Sheib Field (1894-1901)
Gibboney Field (1902-08)
Miles Field (1909-25)60-3-3
Miles Stadium (1926-64) 67-25-4
Lane Stadium (1965-; 53rd season) 222-86-6
On the road
<b>Neutral sites</b>
<b>Televised games</b> 222-112
<b>Overtime games</b> 7-6
When ranked
<b>Opponent ranked</b>
Both teams ranked 36-30
VT ranked higher
Opponent ranked higher 13-19
* - includes forfeit by Temple during 1986 season

	recn	<u>орр.</u>
Total points scored (Avg.)	26,096 (21)	18,287 (14)
Most Points Scored	99 (1919)	77 (1973)
Shutouts By (last)	249 (2017)	144 (1995)
Largest Margin of Victory	99 (1919)	71 (1973)
Smallest Margin of Victory	1 (2014)	1 (2004)

## **TECH IN OVERTIME (7-6)**

<u>Date</u>	Opp.	<u>Tech</u>	<b>Opp</b>	Resul	t <u>In</u>
9/19/98	at Miami	27	20	W	OT
11/9/02	at Syracuse	42	50	L	ЗОТ
11/15/03	at Temple	24	23	W	OT
1/3/12	vs. Michigan	20	23	L	OT
9/3/12	Ga. Tech	20	17	W	OT
11/17/12	at BC	30	23	W	OT
12/28/12	vs. Rutgers	13	10	W	OT
9/21/13	Marshall	29	21	W	ЗОТ
11/16/13	Maryland	24	27	L	OT
11/22/14	at WF	3	6	L	2OT
10/24/15	Duke	43	45	L	4OT
11/21/15	UNC	27	30	L	OT
11/23/18	Virginia	34	31	W	OT

# Lane Stadium A TRUE HOMEFIELD ADVANTAGE



#### **No. 1**

## **Best Homefield Advantage in College Football (Rivals.com)**

Lane Stadium doesn't blow people away by the brute strength of a massive stadium, but with knowledgeable fans that always reach a frenzied pitch at the right time, the Hokies make the most of their numbers.

Every good stadium has at least one end designed for deafening noise levels, and the enclosed South End Zone at Lane Stadium fits the bill perfectly. Holding more than 11,000 screaming Virginia Tech fans, the section amplifies noise and renders audibles useless. That's not to mention the isolation factor. With the nearest major airport nearly 45 minutes away, opponents' fans are never out in force at Lane Stadium.

### No. 2

## Best College Football Town in America (USA Today Survey)

### No. 2

## **Scariest Venue for Opposing Teams (ESPN the Magazine)**

The two loudest places I've ever seen a game are Lane Stadium and the Orange Bowl, but the Hokies' home crowd is a lot more consistent. The whole place rocks when they crank up "Enter Sandman." I remember watching a decent BC team go there on a Thursday night and completely melt down.

### No. 2

## Best Entrances in College Football (Sports Illustrated)

This entrance is one of the purest slices of Americana you will ever experience.

## LANE STADIUM

### LANE STADIUM - HOME OF THE HOKIES

Rising high into the mountainous sky of the New River Valley, Virginia Tech's Lane Stadium enters its 53rd year of football competition in 2017. The Tech football team has enjoyed over two decades of success, going to 24 straight bowl games and winning 10 or more games eight straight seasons from 2004-11. A big part of that success is the home-field advantage the Hokies enjoy at Lane Stadium/Worsham Field.

Sitting at roughly 2,057 feet above sea level, the stadium is the second-highest among all FBS schools in the eastern United States, trailing only Appalachian State (3,300). Completed in 1965, Lane Stadium/Worsham Field has gone through numerous changes, renovations and additions. But through it all, it has always been regarded as one of the finest places to watch – and toughest places for opponents to play – a college football game.

#### THE HOKIE STONE

Before each home football game, Virginia Tech football players and coaching staff enter Lane Stadium through a tunnel. On the stadium-side entrance to Worsham Field, they pass beneath a Hokie Stone, which they touch for good luck and is flanked by these words: "For those who have passed. For those to come ... Reach for Excellence.

#### ENTER SANDMAN

The history behind Virginia Tech's use of Metallica's "Enter Sandman" started during the 2000 season. That summer, Tech added a new scoreboard to Lane Stadium and the athletics marketing team decided to use the song for an entrance video. The group considered "Welcome to the Jungle" by Guns N' Roses and "Sirius" by the Alan Parsons Project before settling on "Enter Sandman." As the song played on one chilly evening prior to the team's entrance, members of the Marching Virginians began to jump up and down in rhythm in an effort to stay warm. The Lane Stadium crowd followed suit and the jumping hasn't stopped since.

## **MILESTONE GAMES**

DATE	OPPONEN	RESULT	
Inaugural Game & Win	10/2/65	William & Mary	W 9-7
First Televised Game	10/29/66	Florida State	W 23-21
First Night Game	11/25/82	Virginia	W 21-14
First Win Under Beamer	10/3/87	Navy	W 31-11
First ESPN Game	11/24/90	Virginia	W 38-13
Worsham Field Dedicated	9/5/92	James Madison	W 49-10
First BIG EAST Game	9/26/92	West Virginia	L 16-7
First BIG EAST Win	10/16/93	Temple	W 55-7
100th Win	9/22/94	West Virginia	W 34-6
First Thursday Night Game	9/22/94	West Virginia	W 34-6
Program's 1,000th Game	9/4/99	James Madison	W 47-0
First College Gameday			
Appearance	10/16/99	Syracuse	W 62-0
First ACC Game & Win	9/18/04	Duke	W 41-17
200th Win	10/13/12	Duke	W 41-20
Beamer's Final Home Win	10/9/15	N.C. State	W 28-13
Beamer's Final Home Game	11/21/15	North Carolina	L 30-27 OT
Fuente's First Game	9/3/16	Liberty	W 36-13
300th Game	10/20/16	Miami	W 37-16

### **POSITION NOTES**

#### *QUARTERBACKS*

#### 17 JOSH JACKSON

- QB | 6-1 | 215 | R-So.
- Ann Arbor, Mich. (Saline)
- •Has not played following an injury at ODU (9/22).
- \*Underwent surgery on his fractured left fibula on Sept. 25
- •Ran for 58 yards and threw for 151 yards with two touchdown passes before leaving the game with a fractured left fibula in the second half at Old Dominion (9/22)
- •Went 12 of 16 passing with 217 yards and a 39-yard TD pass vs. William & Mary (9/8).
- •Threw for 207 yards on 16 of 26 passing with two touchdowns at Florida State (9/3).
- Has registered 11 200-yard passing games and two 300+ yard games.
- •Led all Power Five freshmen QBs in 2017 with 2,991 passing yards, 236 completions and ranked second with 20 TD passes.
- -Set Virginia Tech freshman records in TD passes (20), passing yards (2,991) and 200-yard passing games (9).
- •Threw 99 consecutive passes without an interception to start his career, the longest since Grant Noel's 108 straight pass attempts in starts between 1999-01.
- •His five TD passes at ECU tied Bryan Randall (vs. Syracuse, 11/9/02) and Jerod Evans (vs. Boston College, 9/17/16) for the most in a single game in program history.
- •ACC Freshman of the Week (9/18/17).
- •ACC Freshman of the Week (9/5/17).
- •The first true or redshirt freshman QB to start a game for the Hokies since Tyrod Taylor vs. Ohio (9/15/07).
- •The first true or redshirt freshman QB to start a season opener for the Hokies since Michael Vick vs. James Madison.
- •Older brother, Jeremy, played WR at Michigan.
- \*Son of longtime college coach Fred Jackson, whose career included a stint at Michigan (1992-2014).

#### **PASSING STATS**

YEAR	GP/GS	EFFIC.	CMP	ATT	PCT.	YDS	TD	LNG	INT
2017	13/13	135.16	236	396	59.6	2,991	20	70	9
2018	3/3	170.34	36	58	62.1	575	5	72	0
TOTALS	16/16	138.99	264	438	60.3	3415	23	72	1

#### **RUSHING STATS**

YEAR	ATT	YDS	YPC	LNG	TD
2017	124	324	2.6	46	6
2018	20	61	3.1	24	1
TOTALS	133	327	2.5	46	7

#### **CAREER HIGHS**

Completions	29 vs. Clemson, 9/30/17
Attempts	44 vs. Clemson, 9/30/17
Passing TDs	5 at East Carolina, 9/16/17
Passing Yards	372 at East Carolina, 9/16/17
Rushing Attempts	16 vs. Oklahoma State, 12/28/1
Rushing Yards	101 vs. West Virginia, 9/3/17
Rushing TDs	2 vs. Oklahoma State, 12/28/17

#### **5 RYAN WILLIS**

■ QB | 6-4 | 225 | R-Jr.

Overland Park, Kan. (Bishop Miege/Kansas)

 ${}^{\scriptscriptstyle \bullet}\textsc{Has}$  started the last eight games in place of injured QB Josh Jackson.

•Ranks fifth in the ACC in passing yards per game (218.5 ypg), passing TDs (18), total offense (252.1 ypg) and ranks seventh in pass efficiency (130.9).

•Tech's second-leading rusher with 336 yards and three TDs.

- •Rushed for 41 yards, had a seven-yard TD pass and registered on solo tackle that stopped a pick six before halftime vs. Virginia (11/23).
- •Threw for 216 yards and completed a 15-yard TD pass vs. Miami (11/17).
- •Registered three touchdown passes on 22-of-34 passing for 231 yards at Pitt (11/10).
- •Threw for 281 yards and matched his career high with three TD passes and led the squad with 49 rushing yards vs. Boston College (11/3).
- •Completed 15 of 22 passes, threw touchdowns of 46 and 41 yards and had a one-yard TD run vs. Georgia Tech (10/25).
- •Racked up 309 yards of total offense with a 33-yard rushing touchdown and two passing TDs on 20-of-36 passing at North Carolina (10/13).
- •Engineered a game-winning 98-yard scoring drive, the longest in program history since 1987, against the Heels.
- Threw for 309 yards with two touchdowns on 31-of-52 passing vs. Notre Dame (10/6).
- •Has two 300-yard passing games this season and four in his career.
- •Has seven 200-yard passing games this season and 12 in his career.
- •ACC Quarterback of the Week (10/1).
- Completed 17 of 27 passes for 332 yards with three TD passes in his first career win as a starter at Duke (9/29).
   His 332 passing yards are the most for a QB in his initial start at Virginia Tech.
- •Came on for an injured Jackson to throw for 131 yards on 9-of-18 passing with a 13-yard touchdown pass at Old Dominion (9/22).
- •Threw for 64 yards in the air on 4-of-7 passing and scored a seven-yard rushing TD vs. William & Mary (9/8).
- •Sat out the 2017 season due to NCAA transfer rules.
- \*Started the final eight games of his freshman season.
- •Threw for a Kansas freshman-record 1,719 yards with nine touchdowns.
- •Played in seven games as a sophomore with two starts. Threw for 811 yards and three touchdowns.
- •Rated as a three-star prospect by Rivals and 247Sports. com coming out of Bishop Miege HS.
- •Father, Steve, played football at Kansas State.
- •Mother, Lois, was an All-American performer in track and field at lowa State.
- •Sister, Lauren, played basketball at Oklahoma.
- •Sister, Abby, played basketball at Saint Louis University.

#### **PASSING STATS**

YEAR	GP/GS	EFFIC.	CMP	ATT	PCT.	YDS	TD	LNG	INT
2015	10/8	101.0	164	315	52.1	1,719	9	53	10
2016	6/2	116.3	72	117	61.5	811	3	71	7
2018	10/8	130.93	175	307	57.0	2,185	18	67	8
TOTALS	26/18	115.84	411	739	55.6	4,715	30	71	25

#### **RUSHING STATS**

YEAR	ATT	YDS	YPC	LNG	TD
2015	59	-79	-1.3	23	0
2016	38	-8	-0.2	21	1
2018	95	336	3.5	39	3
TOTALS	192	249	1.3	39	4

#### **CAREER HIGHS**

 Completions
 35 vs. Texas Tech, 10/17/15

 Attempts
 52 vs. Notre Dame, 10/6/18

 Passing TDs
 3, 3x; last at Pitt, 11/10/18

 Passing Yards
 348 at TCU, 10/8/16

 Rushing Attempts
 16 at Pitt, 11/10/18

 Rushing Yards
 88 at North Carolina, 10/14/18

 Rushing TDs
 1, 4x; last vs. Boston College, 11/3/18

#### **2 HENDON HOOKER**

■ QB | 6-4 | 225 | R-Fr.

Greensboro, N.C. (Dudley)

- •Took one snap vs. Boston College (11/3).
- •Tallied two carries at Duke (9/29).
- •Had a 69-yard TD run, his first score as a Hokie, vs. William & Mary (9/8).
- Redshirted in 2017.
- •Passed for 6,027 yards and 55 touchdowns and rushed for 2,975 yards with 48 touchdowns at Dudley HS.
- •Two-time Associated Press All-State team.
- •All-State Player of the Year by NC Preps.
- •Two-time state champion.
- •Finished his career as Dudley's all-time leading passer.

#### **PASSING STATS**

YEAR	GP/GS	EFFIC.	CMP	ATT	PCT.	YDS	TD	LNG	INT
2018	5/0	0	0	0	0	0	0	0	0

#### **RUSHING STATS**

YEAR	ATT	YDS	YPC LNG	TD
2018	4	57	14.3 69	1

#### CAREER HIGHS

 Rushing Attempts
 2 at Duke, 9/29/18

 Rushing Yards
 69 vs. William & Mary, 9/8/18

 Rushing TDs
 1 vs. William & Mary, 9/8/18

#### **4 QUINCY PATTERSON II**

- QB | 6-4 | 236 | Fr.

Chicago, Ill. (Solorio Academy)

- •Has seen action in three games
- •Registered five carries and completed a nine-yard pass at Pitt (11/10).
- •Had two carries for 10 yards vs. Boston College (11/3).
- •Rushed for 11 yards on two carries in his first career appearance at North Carolina (10/13).
- •Quarterback MVP at Nike's The Opening Regional.
- \*Earned an invitation to participate in Elite 11, the nation's premier quarterback competition, in Beaverton, Oregon.
- •Winner of the 2018 Watkins Award, given to the nation's top African-American high school senior male student-athlete.
- •Selected to play in the 2018 Blue-Grey All-American Bowl and International Bowl IX.
- •Majoring in general engineering.

#### **PASSING STATS**

 YEAR
 GP/GS
 EFFIC.
 CMP
 ATT
 PCT.
 YDS
 TD
 LNG
 INT

 2018
 3/0
 0
 1
 5
 20
 9
 9
 0
 0

#### **RUSHING STATS**

**YEAR ATT YDS YPC LNG TD 2018** 9 25 2.8 7 0

#### **CAREER HIGHS**

Rushing Attempts 5 at Pittsburgh, 11/10/18
Rushing Yards 11 at North Carolina, 10/13/18

#### Rushing TDs

#### RUNNING BACKS

#### **32 STEVEN PEOPLES**

RB | 5-9 | 222 | Sr. Galax, Va. (Galax)

•Has started eight games and is Tech's leading rusher with 682 yards and five TDs.

Rushed for 96 yards on 19 carries vs. Virginia (11/23).

•Returned four kickoffs for 98 yards, including a 45-yard return, and had 10 carries for 49 yards at Pitt (11/10).

Had 12 carries for 39 yards vs. Boston College (11/3).
Rushed six times for 51 yards (8.5 ypc) vs. Georgia Tech (10/25).

•Had nine carries for 64 yards, including a long run of 41 yards, vs. Notre Dame (10/6).

•Ran for 47 yards and scored on a six-yard touchdown run at Duke (9/29).

•Scored a touchdown in three straight games between William & Mary (9/8) and Duke (9/29).

•Rushed for a career-high 156 yards, his first career 100-yard rushing performance, and ran for two scores at Old Dominion (9/22).

•His 87-yard TD run vs. Old Dominion is tied for the fourth-longest in program history and is the longest since Kevin Jones' 87-yard run at Temple (11/10/01).

•Ran for two touchdowns on six carries and 55 yards on the ground vs. William & Mary (9/8).

•Rushed for 44 yards on 13 carries at Florida State (9/3).
•Played in only seven games with two starts due to a foot injury in 2017.

\*DNP vs. Clemson (9/30), Boston College (10/7/17), at Miami (11/4/17), at GT (11/11/17) and vs. Pitt (11/18/17) due to a foot injury.

•Caught three passes for 73 yards with two receiving TDs and rushed 13 times for 62 yards with a rushing TD vs. Old Dominion (9/23/17).

#### **CAREER STATS**

YEAR	GP/GS	ATT	YDS	YPC	LNG	TD	REC	YDS	YPC	TD
2015	13/0	0	0	0	0	0	0	0	0	0
2016	14/6	16	60	3.8	7	1	2	40	20.0	1
2017	7/2	70	267	3.8	13	2	4	79	19.8	2
2018	11/8	135	682	5.1	87	5	20	175	8.8	0
TOTALS	45/16	221	1,009	4.6	87	8	26	294	11.3	3

#### **CAREER HIGHS**

22 at Virginia, 11/24/17 Rushes **Rushing Yards** 156 vs. Old Dominion, 9/22/18 **Rushing TDs** 2. 2x: last vs. Old Dominion, 9/22/18 Receptions 4. 2x: last Boston College, 11/3/18 **Receiving Yards** 73 vs. Old Dominion, 9/23/17 87 vs. Old Dominion, 9/22/18 Long Rush Kickoff returns 4 at Pitt, 11/10/18 Kickoff return yards 98 at Pitt, 11/10/18 Long kickoff return 45 at Pitt, 11/10/18

#### **33 DESHAWN MCCLEASE**

■ RB | 5-9 | 197 | R-So.

Chesapeake, Va. (Oscar Smith)

•Ran for 44 yards on seven carries with a two-yard TD run vs. Virginia (11/23).

•DNP at Pitt (11/10) and vs. Miami (11/17).

•Returned two kickoffs for 36 yards at North Carolina (10/13).

•Had a one-yard TD run vs. William & Mary (9/8).

Led the Hokies with 77 rushing yards on 13 carries at Florida State (9/3).

•Set career-highs with 18 carries and 124 rushing yards vs. Oklahoma State (12/28/17).

•Carried the ball 13 times for 71 yards (5.5 avg.) at Virginia (11/24/17).

#### **CAREER STATS**

YEAR	GP/GS	ATT	YDS	YPC	LNG	TD	REC	YDS	YPC	TD
2016	1/0	8	27	3.4	7	0	0	0	0	0
2017	12/1	108	530	4.9	23	3	9	66	7.3	0
2018	9/2	75	321	4.3	27	2	5	30	6.0	0
TOTALS	22/3	191	878	4.6	27	5	14	96	6.9	0

#### **CAREER HIGHS**

 Rushes
 18 vs. Oklahoma State, 12/28/17

 Rushing Yards
 124 vs. Oklahoma State, 12/28/17

 Rushing TDs
 1, 5x; last vs. Virginia, 11/23/18

 Receptions
 2 vs. Old Dominion, 9/23/17

 Receiving Yards
 27 vs. Boston College, 11/3/18

 Long Rush
 27 vs. Old Dominion, 9/22/18

#### **13 JALEN HOLSTON**

■ RB | 5-11 | 219 | So.

Stockbridge, Ga. (Stockbridge)

Carried the ball six times for 33 yards vs. Miami (11/17).
 Registered 41 rushing yards on eight carries at Pitt (11/10).

•Had five carries for 29 yards with a one-yard TD run vs. Georgia Tech (10/25).

Ran 10 times for 47 yards vs. William & Mary (9/8).

•Played in 12 games with one start in 2017.

Registered 70 carries for 226 yards and three touchdowns

•Had 10 carries for 39 yards and one touchdown at East Carolina (9/16/17).

•Recorded 11 carries for 15 yards and one touchdown vs. North Carolina (10/21/17).

•Had 10 carries for 32 yards and one touchdown at Georgia Tech (11/11/17).

•Had a season-high 12 carries for 52 yards vs. Pitt (11/18/17).

•Recorded four carries for 12 yards against Oklahoma State in the Camping World Bowl (12/28/17).

#### **CAREER STATS**

YEAR	GP/GS	ATT	YDS	YPC	LNG	TD	REC	YDS	YPC	TD
2017	12/1	70	226	3.2	14	3	1	-1	-1.0	0
2018	10/1	43	187	4.3	26	1	3	7	-0.5	0
TOTALS	22/2	113	413	3.7	26	4	4	6	-0.7	0

#### CAREER HIGHS

Long Rush

 Rushes
 12 vs. Pitt, 11/18/17

 Rushing Yards
 52 vs. Pitt, 11/18/17

 Rushing TDs
 1, 4x; last vs. Georgia Tech, 11/25/18

 Receptions
 1, 4x; last vs. Virginia, 11/23/18

 Receiving Yards
 8 vs. Virginia, 11/23/18

26 vs. Miami, 11/17/18

#### **24 TERIUS WHEATLEY**

■ RB | 6-0 | 197 | R-Fr.

Ann Arbor, Mich. (Pioneer/Fork Union)

•Lined up in the slot to start the game vs. Miami (11/17).
•Posted six carries for 33 yards in his first career start at Pitt (11/10).

•DNP at Old Dominion (9/22) and at North Carolina (10/13) due to injury.

Rushed for 58 yards on seven carries and scored his first career TD vs. William & Mary (9/8).

•Had two carries for 22 yards in his first career game at Florida State (9/3).

Son of Tyrone Wheatley, a former running back at Michigan and 10-year NFL veteran who currently serves as RBs coach with the Jacksonville Jaguars.

#### **CAREER STATS**

YEAR	GP/GS	ATT	YDS	YPC	LNG	TD	REC	YDS	YPC	TD
2018	8/2	21	126	6.0	18	1	0	0	0.0	0

#### **CAREER HIGHS**

 Rushes
 7 vs. William & Mary, 9/8/18

 Rushing Yards
 58 vs. William & Mary, 9/8/18

 Rushing TDs
 1 vs. William & Mary, 9/8/18

#### WIDE RECEIVERS

#### 83 ERIC KUMAH

■ WR | 6-2 | 225 | Jr.

Woodbridge, Va. (Forest Park)

•Returned vs. Virginia (11/23) and had a 14-yard reception.

•DNP vs. Miami (11/17) due to injury.

•Had two TD catches, his first career multi-receiving TD performance, and posted six catches for 80 yards at Pitt (11/10).

•Caught a four-yard TD pass and had six receptions for 35 yards vs. Boston College (11/3).

•Tallied five receptions for 58 yards at North Carolina (10/13).

Pro Football Focus ACC Team of the Week (10/18)

\*Had a 24-yard TD catch vs. Notre Dame (10/6).

•Hauled in three passes for 67 yards at Duke (9/29).

•Caught four passes for 86 yards, scored on a 49-yard TD catch and a three-yard blocked punt return at Florida State (9/3).

•One of only three Hokies since 1987 to have scored a return TD and a receiving TD in the same game - Bucky Hodges vs. Virginia (11/28/14), Ricky Hall vs. West Virginia (10/31/98).

•Appeared in 13 games as a true freshman.

#### **CAREER STATS**

YEAR	GP/GS	REC	YDS	YPC	LNG	TD
2016	13/0	0	0	0	0	0
2017	13/8	28	324	11.6	31	2
2018	10/10	35	451	12.9	49	5
TOTAL	S 36/18	63	775	12.3	49	7

#### **CAREER HIGHS**

 Receptions
 6, 3x; at Pitt, 11/10/18

 Receiving Yards
 86 at Florida State, 9/3/18

 Receiving TDs
 2 at Pitt, 11/10/18

#### 14 DAMON HAZELTON

• WR | 6-2 | 222 | R-So.

Baltimore, Md. (Franklin/Ball State)

- •Owns a TD catch in eight of Tech's 11 games in 2018.
- Caught five passes for 58 yards vs. Miami (11/17).
   Registered a 24-yard TD grab and racked up 51
- receiving yards on three catches at Pitt (11/10).
- •Had a 26-yard TD catch vs. Boston College (11/3).
- •Tied for the ACC lead with eight receiving TDs and ranks sixth averaging 67.7 receiving yards per game. •Racked up 81 receiving yards on six catches and hauled
- in a 41-yard TD pass vs. Georgia Tech (10/25).
- •Caught a touchdown pass in five consecutive games to begin his career at Virginia Tech, tying WR Isaiah Ford's program record.
- •Caught 12 passes, matching a career high, for 131 yards and had a TD reception vs. Notre Dame (10/6).
- •His 12 receptions is tied for third in a single game in program history.
- •Had four catches for 65 yards and a 27-yard receiving TD at Duke (9/29).
- •Racked up 100+ receiving yards for the second straight week as part of a five-catch, one-TD and 154-yard receiving performance at Old Dominion (9/22).
- Had four catches for 107 yards, his second career 100-yard receiving game, and caught a 39-yard TD pass vs. William & Mary (9/8).
- •First catch as a Hokie was a 10-yard TD grab at Florida State (9/3).
- -Sat out last season due to NCAA transfer rules, redshirted, and made friends with New York Giants wide receiver Odell Beckham, Jr. while working out with trainer Jamal Liggin in Los Angeles.
- Appeared in 11 games with seven starts as a wideout at Ball State in 2016.
- •Led the team with four touchdown receptions.
- •Finished second on the team with 51 receptions and 505 receiving yards.
- •Notched season highs in both receptions (12) and receiving yards (102) at Toledo on 11/16/16.

#### **CAREER STATS**

YEAR	GP/GS	REC	YDS	YPC	LNG	TD	
2016	11/5	51	505	9.9	28	4	
2018	11/9	45	745	16.6	72	8	
TOTAL	S 22/14	96	1,250	13.0	72	12	

#### **CAREER HIGHS**

 Receptions
 12, 2x; last vs. Notre Dame, 10/6/18

 Receiving Yards
 154 vs. Old Dominion, 9/22/18

 Receiving TDs
 1, 11x; last vs. Boston College, 11/3/18

#### **8 PHIL PATTERSON**

■ WR | 6-2 | 202 | R-So.

Virginia Beach, Va. (Bayside)

- •Had three catches for 25 yards vs. Miami (11/17).
- •Caught two passes for 28 yards and hauled in his first career touchdown at Duke (9/29), a 10-yard score in the fourth quarter.
- Recorded two catches for 29 yards vs. Pitt (11/18/17).
  Caught seven passes for 59 yards against Oklahoma State in the Camping World Bowl (12/28/17).

#### CAREER STATS

YEAR	GP/GS	REC	YDS	YPC	LNG	TD
2017	5/0	9	88	9.8	22	0
2018	9/0	11	103	9.4	18	1
TOTALS	14/0	20	191	9.6	22	1

#### **CAREER HIGHS**

 Receptions
 6 at Georgia Tech, 11/11/17

 Receiving Yards
 82 at Georgia Tech, 11/11/17

 Receiving TDs
 1 at Duke, 9/29/18

#### **6 HEZEKIAH GRIMSLEY**

WR | 6-0 | 185 | So.
 Williamsburg, Va. (Lafayette)

•Returned vs. Virginia (11/23) and recovered a fumble by RB Steven Peoples in the end zone for a touchdown, the first of his career, that tied up the game in the fourth quarter.

- •DNP vs. Miami (11/17) due to injury.
- \*Led the team with six receptions for 53 yards vs. Boston College (11/3).
- \*Tallied two catches for 40 yards at Duke (9/29).
- Caught three passes for 68 yards vs. William & Mary (9/8).
- •Had 63 receiving yards on five catches vs. Oklahoma State (12/28/17).

#### **CAREER STATS**

YEAR	GP/GS	REC	YDS	YPC	LNG	TD	
2017	12/1	12	139	11.6	26	0	
2018	9/4	28	310	11.1	29	0	
TOTALS	3 21/5	40	449	11.2	29	0	

#### **CAREER HIGHS**

**Receptions** 6 vs. Boston College, 11/3/18 **Receiving Yards** 68 vs. William & Mary, 9/8/18

#### 11 TRE TURNER

■ WR | 6-2 | 187 | Fr.

Greensboro, N.C. (Northwest Guilford)

- •Racked up 112 yards of total offense (43 rushing, 69 receiving), caught a seven-yard TD and blocked a punt that was recovered for a TD vs. Virginia (11/23).
- Caught four passes for a career-high 80 yards and registered his first career rushing TD on a 20-yard run vs.
   Miami (11/17).
- Posted four receptions at Pitt (11/10), registering 38 receiving yards on the day
- Caught a 14-yard TD pass vs. Boston College (11/3).
   Had 62 receiving yards on two catches including a
- Had 62 receiving yards on two catches including a 46-yard TD grab, the first of his career, vs. Georgia Tech (10/25).
- •The first eight catches of his career went for first downs. •Posted two catches for 38 yards at North Carolina (10/13).
- •Hauled in a 33-yard reception at Duke (9/29).
- •Caught his first pass, a 26-yard reception, at Florida State (9/3).
- \*Amassed 123 receptions, 2,614 receiving yards and 31 total touchdowns at Northwest Guilford High School.
- •Missed the second half of the season due to a shoulder injury.
- \*Also played basketball at Northwest Guilford and was the 2016 HSXTRA Player of the Year.
- Brother, P.J. Hairston, played basketball at North Carolina and was a first-round draft pick of the Charlotte Hornets.

#### **CAREER STATS**

YEAR	GP/GS	REC	YDS	YPC	LNG	TD
2018	10/3	22	396	18.0	46	3

#### **CAREER HIGHS**

 Receptions
 4, 3; last Virginia, 11/23/18

 Receiving Yards
 80 vs. Miami, 11/17/18

 Receiving TDs
 1, 3x; last Virginia, 11/23/18

#### TIGHT ENDS

#### **85 CHRIS CUNNINGHAM**

■ TE | 6-2 | 245 | R-Jr.

Jacksonville, Fla. (Atlantic Coast)

- Had two catches for 21 yards vs. Virginia (11/23).
  Caught a 13-yard TD pass from QB Ryan Willis at Old Dominion (9/22)
- •Blocked his first career kick on a punt that was scooped up and scored by Eric Kumah at Florida State (9/3).
- •Registered an eight-yard TD catch at Virginia (11/24/17).

#### CAREER STATS

YEAR	GP/GS	REC	YDS	YPC	LNG	TD
2016	12/2	6	48	8.0	13	4
2017	13/3	9	175	19.4	39	1
2018	9/1	5	52	10.4	15	1
TOTAL	S 35/7	20	275	13.8	39	6

#### **CAREER HIGHS**

 Receptions
 3, vs. Duke, 10/28/17

 Receiving Yards
 48 vs. Duke, 10/28/17

Receiving TDs 1, 6x; last vs. Old Dominion, 9/22/18
Long Catch 39 vs. West Virginia, 9/3/17

#### **29 DALTON KEENE**

■ TE | 6-4 | 246 | So.

Littleton, Colo. (Chatfield)

- •Had a 45-yard catch on a third down that extended the Hokies' eventual game-tying scoring drive vs. Virginia (11/23).
- •Registered three receptions for 33 yards and caught a 15-yard TD pass vs. Miami (11/17).
- •Tied a career high with four catches at Pitt (11/10).
- •Posted three receptions for 65 yards vs. Boston College (11/3).
- •Had three catches and 27 receiving yards vs. Georgia Tech (10/25).
- •Had a game-winning, one-yard touchdown grab at North Carolina (10/13).
- •Led the team with a career high 82 receiving yards and caught a 67-yard TD pass at Duke (9/29).
- •Father, Wesley, was college roommates at Murray State with VT defensive line coach and Keene's coprimary recruiter, Charley Wiles.

#### CAREER STATS

YEAR	GP/GS	REC	YDS	YPC	LNG	TD
2017	13/12	10	167	16.7	40	0
2018	11/11	19	302	15.9	67	3
TOTAL	S 24/23	29	469	16.2	67	3

#### **CAREER HIGHS**

Receptions	4, 2x last at Pittsburgh, 11/10/18
Receiving Yards	82 at Duke, 9/29/18
Receiving TDs	1, 3x; vs. Miami, 11/17/18

#### OFFENSIVE LINE

#### **69 YOSUAH NIJMAN**

OL | 6-7 | 314 | Sr.

Maplewood, N.J. (Columbia/Fork Union)

- •DNP vs. Virginia (11/23) due to injury.
- •Has started 10 games at RT in 2018.
- •Made his first career start at right tackle at Florida State (9/3)
- •Made the move from left tackle to right tackle for his senior season.
- •Entered the season with 22 career starts, the most on the offensive line and the second-most on the team.
- •DNP the final five games of the season with an injury.
- •DNP at Miami (11/4/17) due to injury, snapping a 22-game start streak at left tackle.
- \*Appeared in all 14 games at left tackle in 2016, making 14 starts.
- •Majoring in consumer studies.
- Studied abroad in the summer of 2017 in Rwanda as part of the class UAP 3984: Sport, Policy and Society.

#### **CAREER STATS**

YEAR	GP/GS
2015	12/0
2016	14/14
2017	9/8
2018	10/10
TOTALS	45/32

#### **74 BRAXTON PFAFF**

• OL | 6-5 | 315 | R-Sr.

Lynchburg, Va. (Liberty Christian Academy)

- •Started his 24th consecutive game at right guard vs. Virginia (11/23).
- •Started in all 13 games in 2017 at right guard.
- •Played in a career-high nine games in 2016.
- •Signed with the Hokies in 2013, but deferred his enrollment
- •He later enrolled at Tech in January 2014.

#### **CAREER STATS**

YEAR	GP/GS
2014	1/0
2015	2/0
2016	9/0
2017	13/13
2018	10/10
TOTALS	36/24

#### **60 SILAS DZANSI**

■ OL | 6-5 | 315 | R-Fr.

Woodbridge, Va. (C.D. Hylton/Fork Union)

- •Started at RT vs. Virginia (11/23).
- Saw extended playing time at right tackles at Pitt (11/10).
- •Registered his first career start at left tackle at Old Dominion (9/22).
- •Made first appearance of the 2018 season vs. William & Mary (9/8).
- •Spent the 2016 season at Fork Union Military Academy playing for head coach John Shuman.

#### **CAREER STATS**

**YEAR GP/GS** 2018 8/1

#### **61 KYLE CHUNG**

OL | 6-3 | 310 | Sr.

Ponte Vedra Beach, Fla. | Ponte Vedra

•Started at center vs. North Carolina (10/13), Georgia Tech (10/25) and Boston College (11/4).

- •Played three different positions on the line (left guard, center, right tackle) vs. William & Mary (9/8).
- Started at left guard at Florida State (9/3).
- Versatile lineman returns to an interior position after previously working at center in 2016.
- Started in all 13 games at right tackle in 2017.
- •Played in six games in 2016, making two starts.
- Started against Tennessee and Boston College.
- \*Has battled injuries most of his career.
- •Father, Eugene, was an All-American offensive lineman at Virginia Tech and a first round NFL draft pick who now coaches with the Philadelphia Eagles.

#### **CAREER STATS**

YEAR	GP/GS
2014	1/0
2015	4/1
2016	6/2
2017	13/13
2018	10/10
TOTALS	35/27

#### 77 CHRISTIAN DARRISAW

OL | 6-5 | 295 | Fr.

Upper Marlboro, Md. (Riverdale Baptist/Fork Union)

- Pro Football Focus National Team of the Week Week 13
  Named to ESPN's Freshman Midseason All-America
- •Returned to start his third game at left tackle at Duke (9/29).
- •DNP at Old Dominion (9/22) due to injury.
- \*Started in his first collegiate game at left tackle at Florida State (9/3)
- •One of only nine true freshmen offensive linemen to start week one in the FBS.
- •Played for head coach John Shuman in 2017 at Fork Union Military Academy.
- \*Senior season at Riverdale Baptist earned him a spot on Team Baltimore in the 2016 Maryland Crab Bowl All-Star Game.
- Born in Petersburg, Virginia.

#### **CAREER STATS**

YEAR GP/GS 2018 10/10

#### **54 LECITUS SMITH**

■ OL | 6-3 | 313 | R-Fr.

Fitzgerald, Ga. (Fitzgerald)

- •Registered his first career start at left guard at North Carolina (10/13).
- \*Saw extended time at left guard vs. Notre Dame (10/6). \*Redshirted as a true freshman in 2017.
- \*Came to Blacksburg as a tight end weighing 280
- •2015 2A first-team all-state by the Atlanta Journal-Constitution.

#### **CAREER STATS**

YEAR GP/GS 2018 9/3

#### **75 ZACHARIAH HOYT**

OL | 6-5 | 308 | R-So. Salem, Va. (Salem)

- •Has started six games at center in 2018.
- Started at left guard at Old Dominion (9/22).
- •Made his first career start at center at Florida State (9/3).
- •Saw playing time in three games in 2017.
- Played at East Carolina (9/16/17), vs. Old Dominion

(9/23/17) and vs. North Carolina (10/21/17).

- •Has owned two 1993 Subaru Imprezas.
- •Majoring in accounting.

#### **CAREER STATS**

YEAR	GP/GS
2017	3/0
2018	11/8
TOTALS	14/8

#### **52 AUSTIN CANNON**

OL | 6-2 | 317 | R-Sr.

Mechanicsville, Va. (Atlee/Fork Union)

- •Prepped at Fork Union Military Academy.
- •First-team All-Metro and all-conference as a senior.
- •Won three state titles in track and field in the discus and indoor and outdoor shotput.

#### **CAREER STATS**

YEAR	GP/GS
2017	3/0
2018	10/0
TOTALS	13/0

#### 79 TYRELL SMITH

OL | 6-3 | 300 | R-Jr.

North Brunswick, N.J. (Don Bosco Prep/Cushing Academy)

- •Has appeared in 33 career games.
- •Was the second-string right tackle for most of the 2017 season.

#### **CAREER STATS**

YEAR	GP/GS
2016	14/0
2017	13/0
2018	11/0
TOTALS	38/0

#### DEFENSIVE LINE

#### **8 RICKY WALKER**

DL | 6-2 | 300 | R-Sr.
 Hampton, Va. (Bethel)

•Has started in all 11 games at DT.

•Registered seven tackles, 2.0 TFL and a forced fumble wearing Frank Beamer's No. 25 vs. Virginia

- \*Had five tackles, 2.5 TFL and a half sack vs. Miami (11/17).
- •Posted 1.5 TFL at Pitt (11/10).
- \*Had three tackles, 0.5 TFL and a PBU vs. Boston College (11/3).
- •Racked up a career-high eight tackles vs. Georgia Tech (10/25).
- •Posted three solo tackles and 1.0 TFL vs. Notre Dame (10/6).

- Registered five tackles, 0.5 TFL and one sack at Duke (9/29)
- •Had two tackles and 1.0 TFL at Florida State (9/3).
- ■2017 All-ACC Honorable Mention
- 2017 Third-Team All-ACC. Phil Steele
- \*ACC Defensive Lineman of the Week (10/23/17)
- •Older brother, Rijo, was a four-year letterwinner at

UVA and now serves as Team Operations Coordinator with the College Football Playoff.

 Graduated in the May 2018 with a degree in sociology and became a proud father over the

#### **CAREER STATS**

YEAR	GP/GS	UA	Α	TTL	TFL-YDS	SCK-YDS	PD	QBH
2014	11/0	1	8	9	1.0-5	0.0-0	0	0
2016	14/4	10	18	28	6.5-25	1.5-14	4	4
2017	13/13	19	22	41	12.5-49	4.5-28	1	6
2018	11/11	22	21	43	9.5-26	1.0-8	1	3
TOTALS	49/28	52	69	121	29.5-105	7.0-50	6	13

#### **CAREER HIGHS**

 Tackles
 8 at Georgia Tech, 10/25/18

 Sacks
 1.5 vs. North Carolina, 10/21/17

 Tackles for Loss
 2.5. 3x: last vs. Miami, 11/17/18

#### 99 VINNY MIHOTA

■ DL | 6-5 | 297 | R-Sr.

Fredericksburg, Va. (Massaponax)

- •Started at DT at Pitt (11/10).
- •Had four tackles vs. Georgia Tech (10/25).
- •Posted his first career interception at Florida State (9/3).
- •Moved back to defensive tackle from defensive end during the offseason.
- •Missed the remainder of the season after suffering a knee injury vs. Pitt (11/18/17).
- Brother, Louis, is a true freshman offensive lineman with the Hokies. Oldest brother, Anthony, was an All-ACC center at UVA.

#### CAREER STATS

YEAR	GP/GS	UA	Α	TTL	TFL-YDS	SCK-YDS	PD	QBH
2015	12/1	4	8	12	2.5-9	1.0-5	0	0
2016	13/13	20	23	43	7.0-23	2.0-16	3	3
2017	11/11	10	14	24	3.5-16	1.5-10	0	2
2018	10/3	2	4	6	0.0-0	0.0-0	1	0
TOTALS	47/28	36	49	85	13.0-48	4.5-31	4	5

#### **CAREER HIGHS**

 Tackles
 10 vs. Georgia Tech, 11/12/16

 Sacks
 2.0 vs. Miami, 10/20/16

 Tackles for Loss
 2.5 vs. Miami, 10/20/16

 Forced Fumble
 1 vs. North Carolina, 11/21/16

#### 11 HOUSHUN GAINES

■ DL | 6-3 | 235 | R-Jr.

Rocky Mount, N.C. (Nash Central)

- \*Suffered a season-ending knee injury at Pitt (11/10).
- •Tallied a sack at North Carolina (10/13).
- Posted 2.5 sacks and four tackles at Duke (9/29).
- •Had three QB hurries and three tackles at Old Dominion (9/22).
- Posted a sack, forced two fumbles and had a fumble recovery vs. William & Mary (9/8).
- \*Had four tackles, one fumble recovery and a PBU at Florida State (9/3).

#### **CAREER STATS**

YEAR	GP/GS	UA	Α	TTL	TFL-YDS	SCK-YDS	PD	QBH
2016	12/0	0	5	5	0.5-1	0.5-1	0	0
2017	12/2	17	7	24	7.0-26	3.0-19	1	2
2018	9/9	14	8	22	5.0-38	4.5-30	1	6
TOTALS	33/11	31	20	51	12.5-65	8.0-50	2	8

#### **CAREER HIGHS**

 Tackles
 4, 5x; last at Duke, 9/29/18

 Sacks
 2.5 at Duke, 9/29/18

 Tackles for Loss
 2.5 at Duke, 9/29/18

#### **35 ZION DEBOSE**

DL | 6-1 | 250 | R-Fr.

Salisbury, N.C. (North Rowan)

•Racked up five tackles and 0.5 TFL vs. William & Mary (9/8)

Redshirted in 2017.

•No. 2 defensive end in the state of North Carolina as rated by Scout.

Ranked as the No. 14 player in the state by ESPN.

#### **CAREER STATS**

 YEAR
 GP/GS
 UA
 A
 TTL
 TFL-YDS
 SCK-YDS
 PD
 QBH

 2018
 11/0
 2
 5
 7
 0.5-1
 0.0-0
 0
 0

#### **CAREER HIGHS**

Tackles 5 vs. William & Mary, 9/8/18

Sacks

Tackles for Loss 0.5 vs. William & Mary, 9/8/18

#### **45 TYJUAN GARBUTT**

■ DL | 6-1 | 245 | R-Fr.

Fredericksburg, Va. (Brunswick/Riverbend)

- \*Tallied four tackles and 1.0 TFL vs. Miami (11/17).
- •Had 3.0 TFL in his first career start at Pitt (11/10).
- Posted two tackles and 0.5 TFL vs. Notre Dame (10/6).
- •Had two tackles and 1.0 TFL at Duke (9/29).
- •Registered his first career sack and racked up three tackles at Florida State (9/3).
- Redshirted in 2017.
- Consensus four-star recruit as rated by ESPN, Scout and 247Sports.
- •No. 8 player in the state by 247Sports.com and No. 9 in the state by ESPN.

#### CAREER STATS

YEAR	GP/GS	UA	Α	TTL	TFL-YDS	SCK-YDS	PD	QBH
2018	11/3	13	8	21	6 5-29	1.0-8	0	2

#### **CAREER HIGHS**

 Tackles
 4, 2x; last vs. Virginia, 11/23/18

 Sacks
 1.0 at Florida State, 9/3/18

 Tackles for Loss
 3.0 at Pittsburgh, 11/10/18

#### **55 JARROD HEWITT**

■ DL | 6-1 | 282 | R-So.

Venice, Fla. (Venice)

•Has started seven games at DT in 2018.

•Returned vs. Miami (11/17) and had two tackles and 0.5 TFL.

\*DNP vs. Boston College (11/4) and at Pitt (11/10) due to injury

 Was a member of Venice High School's weightlifting team and qualified for the state tournament as a junior and senior.

#### **CAREER STATS**

YEAR	GP/GS	UA	Α	TTL	TFL-YDS	SCK-YDS	PD	QBH
2017	10/0	6	7	13	2.0-4	0.0-0	0	1
2018	9/8	6	6	12	0.5-2	0.0-0	0	1
TOTALS	19/8	11	13	25	2.5-6	0.0-0	0	2

#### **CAREER HIGHS**

**Tackles** 3, 2x last vs Old Dominion, 9/23/17 **Tackles for Loss** 1.0 at East Carolina, 9/16/17

#### **98 ROBERT PORCHER**

■ DL | 6-1 | 272 | R-Fr.

Orlando, Fla. (Dr. Phillips)

•Had 1.0 TFL vs. Virginia (11/23).

•Racked up three tackles at Duke (9/29).

•Had his first career TFL vs. William & Mary (9/8).

Redshirted in 2017.

•Totaled 104 tackles, 40 tackles for a loss, 17 sacks two fumble recoveries and an interception as a senior at Dr. Phillips.

•Orlando Sentinel's 2016 Defensive Player of the Year.

- •Left with the school record with 28 career sacks.
- Born in Detroit.

•Father, Robert III, played 12 seasons for the Detroit Lions and was a three-time Pro Bowl selection.

#### **CAREER STATS**

 YEAR
 GP/GS
 UA
 A
 TTL
 TFL-YDS
 SCK-YDS
 PD
 QBH

 2018
 10/0
 4
 8
 12
 1.0-2
 0.0-0
 0
 0

#### **CAREER HIGHS**

Tackles 3 at Duke, 9/29/18
Tackles for Loss 1.0 vs. William & Mary, 9/8/18

#### **40 EMMANUEL BELMAR**

DL | 6-2 | 250 | R-So.

Suwanee, Ga. (Collins Hill)

\*Had three tackles, 0.5 TFL and recovered the gamesealing fumble in overtime vs. Virginia (11/23).

•DNP at Pitt (11/10) due to injury.

•Racked up four tackles and one sack vs. Boston College (11/3).

•Had three tackles, a sack and a forced fumble at North Carolina (10/13).

•Posted three solo tackles at Duke (9/29).

•Tallied two tackles at Florida State (9/3).

•Had his first career TFL vs. North Carolina (10/21/17).

#### **CAREER STATS**

 YEAR
 GP/GS
 UA
 A
 TTL
 TFL-YDS
 SCK-YDS
 PD
 QBH

 2017
 10/1
 2
 2
 4
 1.0-1
 0.0-0
 0
 2

 2018
 10/8
 12
 11
 23
 4.0-20
 2.0-15
 0
 3

 TOTALS
 20/9
 14
 13
 27
 5.0-21
 2.0-15
 0
 5

#### **CAREER HIGHS**

 Tackles
 4 vs. Boston College, 11/3/18

 Tackles for Loss
 1.0, 3x; last vs. Boston College, 11/3/18

 Sacks
 1.0 2x; last vs. Boston College, 11/3/18

#### LINEBACKERS

#### **44 DYLAN RIVERS**

- LB | 6-1 | 232 | So.

Sherando, Va. (Sherando)

- DNP vs. Boston College (11/3) and at Pitt (11/10) due to injury.
- Posted a sack and three tackles at North Carolina (10/13). •Had two QB hurries, seven tackles and 0.5 TFL at Duke
- \*Led the team with nine tackles and had a half sack at Old Dominion (9/22).
- •Racked up seven tackles in his first career start at Florida State (9/3).
- •Appeared in seven games on special teams in 2017.
- •Had one tackle vs. North Carolina (10/21/17).
- Recorded two tackles against Oklahoma State in the Camping World Bowl (12/28/17).
- •A consensus four-star recruit as rated by ESPN, Scout and 247Sports.
- •No. 1 linebacker in Virginia by Scout, the No. 7 player in the state by 247Sports and the No. 14 player in the state

#### **CAREER STATS**

YEAR	GP/GS	UA	Α	TTL	TFL-YDS	SCK-YDS	INT	BU	PD
2017	7/0	2	1	3	0.0-0	0.0-0	0	0	0
2018	8/7	16	16	32	2.0-8	1.5-8	0	1	1
TOTALS	15/7	18	17	35	2.0-8	1.5-8	0	1	1

#### **CAREER HIGHS**

Tackles 9 vs. Old Dominion, 9/22/18 1.0 at North Carolina, 10/13/18 Tackles for Loss Sacks 1,0 at North Carolina, 10/13/18

#### 23 RAYSHARD ASBHY

LB | 5-10 | 230 | So.

Chesterfield, Va. (L.C. Bird)

- \*Led the team with eight tackles and recovered a fumble vs. Virginia (11/23).
- Leads the Hokies with 85 total tackles.
- Ranks fourth in the ACC with 8.5 tackles per game.
- Posted 14 tackles and 1.0 TFL vs. Miami (11/17).
- Dressed but DNP vs. Boston College (11/3).
- Racked up 11 tackles and had his first career sack vs. Georgia Tech (10/25).
- •Had 11 tackles to lead the team including 1.0 TFL at North Carolina (10/13).
- Registered 2.0 TFL for the second time this season vs. Notre Dame (10/6).
- Racked up a career-high 15 tackles and had a PBU at Duke (9/29).
- Posted nine tackles, a PBU and 1.0 TFL at Old Dominion (9/22).
- •ACC Linebacker of the Week (9/4).
- •Posted seven tackles, 2.0 TFL and forced a fumble in his first career start at Florida State (9/3).
- \*Appeared in all 13 games last season on special teams.
- \*Two-time All-Metro pick
- Richmond Times-Dispatch Defensive Player of the Year
- •2016 5A all-state first-team player and 5A state defensive player of the year.

#### CAREER STATS

YEAR	GP/GS	UA	Α	TTL	TFL-YDS	SCK-YDS	INT	BU	PD	
2017	13/0	0	0	0	0.0-0	0.0-0	0	0	0	
2018	10/9	46	39	85	8.5-28	1.0-5	0	2	2	
TOTALS	23/9	46	39	85	8.5-28	1.0-5	0	2	2	

#### **CAREER HIGHS**

Tackles 15 at Duke, 9/29/18

Tackles for Loss 2.0, 2x; last vs. Notre Dame, 10/6/18 1.0 vs. Georgia Tech, 10/25/18 Sacks

#### **4 DAX HOLLIFIELD**

LB | 6-1 | 243 | Fr.

Shelby, N.C. (Shelby)

Had six tackles, 1.0 TFL, a pass breakup and a fumble recovery vs. Virginia (11/23).

Racked up six tackles, 1.0 sack and 3.0 TFL vs. Miami (11/17).

•Recorded his first career sack in a start at Pitt (11/10).

- Started in place of an injured LB Dylan Rivers and posted had 10 tackles vs. Boston College (11/3).
- Posted six tackles vs. Georgia Tech (10/25).
- Racked up seven tackles and 1.0 TFL at North Carolina (10/13).
- Pro Football Focus ACC Team of the Week (10/18)
- •Tallied two tackles and 0.5 TFL at Duke (9/29).
- •Had five tackles and 1.5 TFL vs. William & Mary (9/8).
- •Turned in 150 tackles, 32 tackles for loss, eight sacks, two forced fumbles and one fumble recovery as a senior.
- 2018 U.S. Army All-American.
- 2017 MaxPreps.com All-American.
- •His 629 career tackles and 139 tackles for loss were both school and county records.
- \*Four-time NC Preps All-State selection and the Charlotte Observer's All-Region Defensive Player of the Year.

#### CAREER STATS

YEAR GP/GS UA A TTL TFL-YDS SCK-YDS INT BU PD **2018** 11/4 22 28 50 8.0-35 2.0-15 0 0 0

#### **CAREER HIGHS**

Tackles 10 vs. Boston College, 11/3/18 **Tackles for Loss** 3.0 vs. Miami, 11/17/18 Sacks 1.0, 2x; last vs. Miami, 11/17/18

#### DEFENSIVE BACKS

#### 21 REGGIE FLOYD

■ DB | 6-0 | 222 | Jr.

Manassas, Va. (Stonewall Jackson)

- •Had six tackles and 0.5 TFL vs. Virginia (11/23).
- •Finished second on the team with 11 tackles vs. Miami
- Posted a team-high six tackles and 1.5 TFL at Pitt (11/10).
- \*Had six tackles and 0.5 TFL vs. Boston College (11/3).
- Ranked second on the team with nine tackles at North Carolina (10/13).
- Racked up seven tackles and picked off his second pass of the season vs. Notre Dame (10/6).
- ACC Defensive Back of the Week (10/1).
- •Had eight tackles, 2.5 TFL, an interception and a PBU at Duke (9/29).
- \*Tallied seven tackles and 2.0 TFL vs. William & Mary
- •Led the Hokies with nine tackles to go along with 2.0 TFL at Florida State (9/3).
- ACC Co-Defensive Back of the Week (10/23/17)

#### **CAREER STATS**

YEAR	GP/GS	UA	Α	TTL	TFL-YDS	SCK-YDS	INT	BU	PD
2016	12/0	0	1	1	0.5-7	0.5-7	0	0	0
2017	13/12	44	28	72	3.0-9	0.0-0	3	1	4
2018	11/11	50	26	76	9.5-17	0.0-0	2	1	3
TOTALS	36/23	94	55	149	13.0-33	0.5-7	5	2	7

#### **CAREER HIGHS**

Tackles 11vs. Miami, 11/17/18 Tackles for Loss 2.5 at Duke, 9/29/18 Sacks 0.5 vs. East Carolina, 9/24/16 Interceptions 1, 5x; last vs. Notre Dame, 10/6/18 Pass Breakups 1, 2x last at Duke, 9/29/18

#### 17 DIVINE DEABLO

■ DB | 6-3 | 220 | R-So.

Winston-Salem, N.C. (Mount Tabor)

- Posted four tackles and 1.0 TFL wearing the Beamer No. 25 jersey at Pitt (11/10).
- Registered a career-high 14 tackles, 1.0 TFL, one pass breakup and a fumble recovery vs. Boston College (11/3).
- Racked up eight tackles and 0.5 TFL vs Georgia Tech (10/25)
- DNP vs. Notre Dame (10/6) due to injury.
- DNP at Old Dominion (9/22) due to injury.
- •Had four tackles and 2.0 TFL at Florida State (9/3).
- •Played in four games at safety last season.
- Suffered an injury vs. Old Dominion (9/23/17) and
- received a medical hardship waiver. •Made six stops and had one pass breakup in his first
- game as a DB vs. West Virginia (9/3/17). Played in all 14 games as a true freshman, making four tackles and forcing a fumble on special teams while
- working at wide receiver. Named after his great-grandfather, an American
- •First name was intended to "even out" his last name,
- pronounced like the Spanish word for devil.

#### **CAREER STATS**

YEAR	GP/GS	UA	Α	TTL	TFL-YDS	SCK-YDS	INT	BU	PD
2016	14/0	2	2	4	0.0-0	0.0-0	0	0	0
2017	4/0	6	2	8	1.5-6	0.5-5	1	3	4
2018	9/9	30	17	47	4.5-21	0.0-0	0	2	2
TOTALS	27/9	38	21	59	6.0-27	0.5-5	1	5	6

#### **CAREER HIGHS**

14 vs. Boston College, 11/3/18 **Tackles Tackles for Loss** 2.0 at Florida State, 9/3/18 0.5 at East Carolina, 9/16/17 Sacks Interceptions 1 vs Old Dominion 9/23/17 Pass Breakups 2 at East Carolina, 9/16/17

#### 31 NASIR PEOPLES

■ DB | 6-0 | 190 | Fr.

Abington, Pa. (Archbishop Wood)

•Won three 5A state championships in four seasons at Archbishop Wood.

•2017 Philadelphia Catholic League Red Division MVP.

 Accumulated 1,834 career rushing yards and 30 touchdowns on the ground as a running back.

- Born in Philadelphia, Pennsylvania
- Brother, Brandon Peoples, played wide receiver at Wagner College.

#### CARFER STATS

YEAR GP/GS UA A TTL TFL-YDS SCK-YDS INT BU PD 3/0 1 1 2 0.5-5 0.5-5 0 0 0 2018

#### **CAREER HIGHS**

1, 2x last vs. Miami, 11/17/18 Tackles Tackles for Loss 0.5 vs. Miami, 11/17/18 Sacks 0.5 vs. Miami, 11/17/18

#### **22 CHAMARRI CONNER**

- DB | 6-0 | 206 | Fr.

Jacksonville, Fla. (Trinity Christian Academy)

#### •Wore Frank Beamer's No. 25 at North Carolina (10/13).

Racked up five tackles - including three solo stops - vs. William & Mary (9/8).

\*Led Trinity Christian Academy to a 9-4 record as at the 5A level as a senior, following four-straight 3A titles.

A ballhawk safety who tallied 107 tackles, including 58 solo stops, 1.5 sacks, one forced fumble and one fumble recovery.

#### **CAREER STATS**

YEAR GP/GS UA A TTL TFL-YDS SCK-YDS INT BU PD **2018** 11/0 4 4 8 0.0-0 0.0-0 0 0

#### **CAREER HIGHS**

Tackles 5 vs. William & Mary, 9/8/18

#### **9 KHALIL LADER**

■ DB | 5-11 | 192 | R-So.

Stone Mountain, Ga. (IMG Academy)

#### •Tied for fifth in the ACC with two fumble recoveries.

- •Had three tackles and 1.0 TFL vs. Miami (11/17).
- \*Had a career-high 12 tackles vs. Georgia Tech (10/25).
- •Had eight tackles and a fumble recovery at North Carolina (10/13).
- \*Led the team with nine tackles and had his first career sack vs. Notre Dame (10/6).
- •Had six tackles and a pass breakup at Duke (9/29).
- Registered four tackles and 1.5 TFL vs. William & Mary

•Had two tackles, 1.0 TFL, a fumble recovery and a pass breakup at Florida State (9/3).

#### CAREER STATS

YEAR GP/GS UA A TTL TFL-YDS SCK-YDS INT BU PD 13/2 4 8 12 2.0-2 0.0-0 11/9 35 23 58 4.5-16 1.0-8 0 2 2 TOTALS 24/11 39 31 70 6.5-18 1.0-8 0 3

#### **CAREER HIGHS**

Tackles 12 vs. Georgia Tech, 10/25/18 Tackles for Loss 1.5, 2x; last vs William & Mary, 9/8/18 Pass Breakups 1, 3x; last vs. Notre Dame, 10/6/18

#### **28 JERMAINE WALLER**

■ DB | 6-1 | 182 | Fr.

Washington, D.C. (Avalon School)

#### •Forced a fumble at Pitt (11/10).

- •Had two tackles at Old Dominion (9/22).
- Registered his first career tackle at Florida State
- \*Threw for more than 2,600 yards and 24 touchdowns as a quarterback before at Archbishop Carroll.
- •Tallied six interceptions as a junior and was on The Washington Post's All-Met preseason watch list in 2017.

#### CAREER STATS

YEAR GP/GS UA A TTL TFL-YDS SCK-YDS INT BU PD **2018** 10/0 7 0 7 0.0-0 0.0-0 0 0

#### CARFER HIGHS

2, 2x; last at Pittsburgh, 11/10/18 Tackles

#### **26 JOVONN QUILLEN**

■ DB | 6-0 | 187 | Jr.

Hampton, Va. (Hampton)

Had two tackles, a PBU and recovered a blocked punt for a TD, the first of his career, vs. Virginia

\*Had a career-high eight tackles, 0.5 TFL and a pass breakup vs. Boston College (11/3).

Recovered a fumble in the fourth guarter that set up the game-winning TD drive at North Carolina (10/13). Also made a TD-saving tackle after an 80-yard catch earlier in that possession.

•Had six tackles and his first career sack vs. Notre Dame (10/6)

•Set a career high with seven tackles at Duke (9/29).

•Wore the No. 25 for the second time in his career at Old Dominion (9/22).

Partially blocked a punt wearing Frank Beamer's No. 25 at Virginia (11/24/17).

•Made three tackles on special teams and blocked a punt vs. Pitt (11/18/17).

#### **CAREER STATS**

YEAR GP/GS UA A TTL TFL-YDS SCK-YDS INT BU PD 2016 11/0 1 2 3 0.0-0 0.0-0 0 0 0 2017 2 0.0-0 0.0-0 Ω 11/0 3 5 1 10/1 23 8 31 1.5-4 10-3 0 2 2 TOTALS 32/1 27 12 39 1.5-4 1.0-3 0 3 3 **CAREER HIGHS** 

Tackles 8 vs. Boston College, 11/3/18 Pass Breakups 1, 3x; last vs. Boston College, 11/3/18

#### **3 CALEB FARLEY**

• DB | 6-2 | 202 | R-Fr.

Hickory, N.C. (Maiden)

- \*Tallied three tackles and two PBUs vs. Virginia (11/23). •Had four tackles at Pitt (11/10).
- Racked up four tackles and two PBUs vs. Boston College (11/4).

·Had three tackles, a pass breakup and a 32-yard kick off return at North Carolina (10/13).

•Tied for eighth in the ACC with two INTs.

•Had four tackles and two pass breakups at Old Dominion (9/22).

•ΔCC Defensive Back of the Week (9/4)

•Had a sack and two interceptions in his first collegiate game at Florida State (9/3).

Redshirted in 2017 after suffering a knee injury during

•Racked up 78 yards of total offense (61 receiving yards, 17 rushing yards) in the 2017 spring game at wide receiver.

Southern District 7 Player of the Year as a high school

 Second team all-state quarterback behind teammate Hendon Hooker.

•His 58 total touchdowns in a single season ranks third in North Carolina history.

•Was a 100-meter state champion in North Carolina.

#### **CAREER STATS**

YEAR GP/GS UA A TTL TFL-YDS SCK-YDS INT BU PD **2018** 10/10 24 3 27 1.0-2 1.0-2 2 5

#### CARFER HIGHS

Tackles 4, 3x; last at Pittsburgh, 11/10/18 Tackles for Loss 1.0 at Florida State, 9/3/18 Sacks 1.0 at Florida State, 9/3/18 Interceptions 2 at Florida State, 9/3/18 Pass Breakups 2, 2x; last vs. Boston College, 11/3/18

#### 12 NADIR THOMPSON

■ DB | 5-10 | 177 | Fr.

Rocky Mount, N.C. (Southern Nash)

Do-it-all athlete at Southern Nash High School.

Rushed for 115 yards on 21 carries, caught two passes for 78 yards and was 5 for 14 passing for 117 yards for a Southern Nash squad that went 12-2 in 2017.

Ran track at Southern Nash and was a two-time state champion in the 200 and 300-meter events.

#### CAREER STATS

YEAR GP/GS UA A TTL TFL-YDS SCK-YDS INT BU PD 3/0 0 0 0 0.0-0 0.0-0 0 0

#### **5 BRYCE WATTS**

■ DB | 6-0 | 177 | So.

Toms River, N.J. (Toms River North)

•Returned to the starting lineup vs. Miami (11/17).

•DNP at Pitt (11/10) due to a fractured arm suffered vs. Boston College (11/3).

Broke up three passes at Duke (9/29).

Posted six tackles and two PBUs at Old Dominion (9/22)

•Racked up six tackles in his first career start at Florida State (9/3).

•Had a tackle vs. Duke (10/28/17) and at Georgia Tech (11/11/17)

•Mother and stepfather ran track at Rutgers.

•Won the 100-meter state championship in New Jersey.

#### **CAREER STATS**

YEAR GP/GS UA A TTL TFL-YDS SCK-YDS INT BU PD 13/0 4 1 5 0.0-0 0.0-0 0 1 1 0.0-0 0 5 5 **2018** 10/10 20 0 20 0.0-0 TOTALS 23/10 24 1 25 0.0-0 0.0-0 0 6 6

#### **CAREER HIGHS**

Tackles 6, 2x; last vs. Old Dominion, 9/22/18 Pass Breakups 3 at Duke, 9/29/18

#### **18 TYREE RODGERS**

■ DB | 6-1 | 187 | R-So.

Camden, N.J. (Camden Catholic)

•Had three solo tackles at Pitt (11/10).

•Posted three tackles and forced a fumble in the fourth quarter at the goal line that set up the game-winning TD drive at North Carolina (10/13).

•Had a career-high six tackles in his first career start vs. Notre Dame (10/6).

•Played in seven games as a redshirt freshman, primarily on special teams.

#### **CAREER STATS**

YEAR	GP/GS	UA	Α	TTL	TFL-YDS	SCK-YDS	INT	BU	PD
2017	7/7	0	0	0	0.0-0	0.0-0	0	0	0
2018	10/3	10	6	16	0.0-0	0.0-0	0	0	0
TOTALS	17/3	10	6	16	0.0-0	0.0-0	0	0	0

#### **CAREER HIGHS**

Tackles 6 vs. Notre Dame, 10/6/18

#### **SPECIALISTS**

#### 91 OSCAR BRADBURN

■ P | 6-1 | 202 | So.

Sydney, Australia | Sydney Secondary

Ranks fourth in the ACC with a 42.5-yard gross punting average and is tied for fourth with 19 punts inside the 20.
Had punts land inside the 20 and averaged 42.4 yards per punt vs. Virginia (11/23).

\*Booted a career-long 72-yard punt and averaged 45.0 yards per punt vs. Boston College (11/3).

•Racked up 301 punting yards, averaged 43.0 yards per punt and placed two punts inside the 20 at North Carolina (10/13).

\*Averaged 42.0 yards per punt vs. Notre Dame (10/6).

•Wore Frank Beamer's No. 25 for the second time in his career at Duke (9/29).

•Booted a 63-yard punt and placed three punts inside the 20 at Old Dominion (9/22).

•Placed four punts inside the 20 and didn't allow a return at Florida State (9/3).

•Allowed only 42 punt return yards in 2017, a total that ranked seventh in the Power Five.

•Placed three punts inside the 20-yard line and averaged 46.5 yards per punt playing in his first American rules football game vs. West Virginia (9/3).

•Played Australian Rules Football for Sydney Swans Academy.

•Trained at Pro Kick Australia, a training facility in Melbourne that produced two of the three finalists for the 2016 Ray Guy Award.

#### **CAREER STATS**

YEAR	GP	NO.	YDS	AVG	LNG	ТВ	FC	120	50+
2017	10	66	2,798	42.4	57	6	32	24	12
2018	11	60	2,549	42.5	72	4	30	19	6
TOTALS	24	126	5,347	42.4	72	10	62	43	18

#### CAREER HIGHS

Punts9 vs. Old Dominion, 9/22/18Punting Yards372 vs. West Virginia, 9/3/17Punting Average46.5 vs. West Virginia, 9/3/17

#### 93 BRIAN JOHNSON

■ K | 6-1 | 180 | R-So.

Washington, D.C. (Gonzaga)

•Went 2 for 2 on field goals including the go-ahead 42-yard FG in overtime vs. Virginia (11/23).

•Made a career-high three FGs vs. Notre Dame (10/3).

Ranks eighth in the ACC in scoring (8.2 ppg).

\*Had a career long 45-yard field goal and was 2 for 2 on field goals for the day vs. William & Mary (9/8).

•Made a 29-yard field goal and was 3 for 3 on PATs at Florida State (9/3)

Scored his first collegiate points on a point after attempt at East Carolina (9/16).

•Made his first career field goal as part of a 2 for 2 day kicking vs. Pitt (11/18).

#### FIELD GOALS

YEA	R GP	M-A	PCT.	20-29	30-39	40-49	50+	LNG	BLKD
2017	5	3-4	75.0	1-1	2-3	0-0	0-0	30	0
2018	11	9-14	64.3	3-3	3-3	3-7	0-1	45	0
TOTA	LS 16	12-18	66.7	4-4	5-6	3-7	0-1	45	0

#### EXTRA POINTS

YEAR M-A POINTS 2017 5-5 14 2018 35-35 62 TOTALS 40-40 76

#### 92 JORDAN STOUT

■ P/K | 6-2 | 197 | R-Fr.

Honaker, Va. (Honaker)

•Had three touchbacks and kicked two PATs at Pitt (11/10).

 Leads the FBS with a 91.5 percent touchback percentage.

•54 of his 59 kickoffs have gone for touchbacks this season.

•Made two extra points vs. William & Mary (9/8).

 Booted four touchbacks on kickoffs in his first career start at Florida State (9/3).

Redshirted in 2017.

#### **KICKOFFS**

**YEAR GP NO. YDS. AVG. TB OB 2018** 11 59 3,841 65.1 54 0

#### **EXTRA POINTS**

**YEAR M-A POINTS** 2018 4-4 4

#### 97 OSCAR SHADLEY

LS | 6-0 | 235 | Fr.

Naples, Fla. (Golden Gate)

Had a tackle on punt coverage vs. Miami (11/17).

Saw his first collegiate action at Florida State (9/3).

•Earned first-team all-state, first-team, all-region and U.S. Army All-American honors in 2017.

•Was listed as the top long snapper in the nation, according to Rubio Long Snapping.

\*Didn't have a single bad snap on 120 punts, 44 point after attempts and 11 field goals as a senior at Golden

•Registered five tackles, recovered five fumbles and downed 16 punts.

#### GAMEDAY LOCATIONS

#### SIDELINE

Justin Fuente; Head Coach

Bud Foster; Defensive Coordinator, Linebackers

Tyrone Nix; Safeties

James Shibest; Special Teams, Tight Ends

Vance Vice; Offensive Line Holmon Wiggins; Wide Receivers Charley Wiles; Defensive Line

#### **PRESS BOX**

Zohn Burden; Running Backs

Brad Cornelsen; Offensive Coordinator, QBs Adam Lechtenberg; Assistant Head Coach

Brian Mitchell; Cornerbacks

## **2018 STATISTICS OVERALL: 5-6**HOME: 2-4 AWAY: 3-2 NEUTRAL: 0-0

			•		•		<u> </u>		·	
SCH	<b>IEDULI</b>	& RESULTS								
DATE	VT (RANK)	OPPONENT (RANK)	TV	LOCATION	TIME/RESULT	ATTEND.	TOP RUSHER	TOP PASSER	TOP RECEIVER	TOP TACKLER
Sept. 3	20/17	at (19/19) Florida State*	ESPN	Tallahassee, Fla.	W, 24-3	75,237	Deshawn McClease (13-26-0)	Josh Jackson (16-26-207-2)	Eric Kumah (4-86-1)	Reggie Floyd (9)
Sept. 8	12/14	William & Mary	ACC NETWORK EXTRA	Blacksburg, Va.	W, 62-17	65,632	Hendon Hooker (1-69-1)	Josh Jackson (12-16-217-1)	Damon Hazelton (4-107-1)	Reggie Floyd (7)
Sept. 15	13/11	East Carolina	RAYCOM SPORTS	Blacksburg, Va.	CANCELLED - HU	RRICANE FL	ORENCE			
Sept. 22	13/10	at Old Dominion	CBS SN	Norfolk, Va.	L, 35-49	20,532	Steven Peoples (20-156-2)	Josh Jackson (8-16-151-2)	Damon Hazelton (5-154-1)	Dylan Rivers/Rayshard Ashby (9)
Sept. 29	RV/24	at (22/23) Duke*	ESPN2	Durham, N.C.	W, 31-14	32,177	Steven Peoples (16-47-1)	Ryan Willis (17-27-332-3)	Damon Hazelton (4-65-1)	Rayshard Ashby (15)
Oct. 6	24/23	(6/7) Notre Dame	ABC	Blacksburg, Va.	L, 23-45	65,632	Steven Peoples (9-64-0)	Ryan Willis (31-52-309-2)	Damon Hazelton (12-131-1)	Khalil Ladler (9)
Oct. 13	NR/RV	at North Carolina*	ESPNU	Chapel Hill, N.C.	W, 22-19	50,500	Ryan Willis (15-88-1)	Ryan Willis (20-36-221-2)	Sean Savoy (6-58-1)	Rayshard Ashby (11)
Oct. 25	NR/RV	Georgia Tech*	ESPN	Blacksburg, Va.	L, 28-49	65,632	Steven Peoples (6-51-0)	Ryan Willis (15-22-201-2)	Damon Hazelton (6-81-1)	Khalil Ladler (12)
Nov. 3	NR/RV/NR	(24/25/22) Boston College* (HC)	RAYCOM SPORTS	Blacksburg, Va.	L, 21-31	65,632	Ryan Willis (9-51-0)	Ryan Willis (25-42-281-3)	Eric Kumah (6-35-1)	Rico Kearney (18)
Nov. 10		at (NR/RV/NR) Pitt*	ESPNU	Pittsburgh, Pa.	L, 22-52	44,398	Ryan Willis (16-65-0)	Ryan Willis (22-34-231-3)	Eric Kumah (6-80-2)	Reggie Floyd (6)
Nov. 17		Miami*	ESPN	Blacksburg, Va.	L, 14-38	62,379	Steven Peoples (10-40-0)	Ryan Willis (18-36-216-1)	Damon Hazelton (5-58-0)	Rayshard Ashby (14)
Nov. 23		(NR/RV) Virginia*	ABC	Blacksburg, Va.	W, 34-31 (OT)	60,776	Steven Peoples (19-96-0)	Ryan Willis (14-33-199-1)	Tré Turner (4-69-1)	Rayshard Ashby (8)
Dec. 1		Marshall	ACC NETWORK EXTRA	Blacksburg, Va.	NOON					
	/ /	- 1 (0 11 ) 110 11								

Rankings listed (AP/USA Today/CFP Ranking) HC - Homecoming \*- ACC Game

TEAM STATISTICS	HOKIES	OPPONENT
SCORING	316	348
Points Per Game	28.7	31.6
Points Off Turnovers	52	41
FIRST DOWNS	245	222
Rushing	107	102
Passing	127	101
Penalty	11	19
RUSHING YARDAGE	1900	2246
Yards gained rushing	2214	2550
Yards lost rushing	314	304
Rushing Attempts	437	430
Average Per Rush	4.3	5.2
Average Per Game	172.7	204.2
TDs Rushing	16	27
PASSING YARDAGE	2769	2542
Comp-Att-Int	212-372-9	199-325-5
Average Per Pass	7.4	7.8
Average Per Catch	13.1	12.8
Average Per Game	251.7	231.1
TDs Passing	23	16
TOTAL OFFENSE	4669	4788
Total Plays	809	755
Average Per Play	5.8	6.3
Average Per Game	424.5	435.3
KICK RETURNS: #-Yards	34-746	5-128
PUNT RETURNS: #-Yards	24-146	16-185
INT RETURNS: #-Yards	5-9	9-113
KICK RETURN AVERAGE	21.9	25.6
PUNT RETURN AVERAGE	6.1	11.6
INT RETURN AVERAGE	1.8	12.6
FUMBLES-LOST	19-5	19-11
PENALTIES-Yards	62-582	61-424
Average Per Game	52.9	38.5
PUNTS-Yards	60-2549	53-2131
Average Per Punt	42.5	40.2
Net punt average	38.1	37.5
KICKOFFS-Yards	59-3841	67-4167
Average Per Kick	65.1	62.2
Net kick average	40.1	39.9
TIME OF POSSESSION/Game	30:11	29:49
3RD-DOWN Conversions	62/166	59/152
3rd-Down Pct	37%	39%
4TH-DOWN Conversions	14/25	7/15
4th-Down Pct	56%	47%
SACKS BY-Yards	23-143	24-164
MISC YARDS	0	0
TOUCHDOWNS SCORED	41	45
FIELD GOALS-ATTEMPTS	9-15	11-16
ON-SIDE KICKS	0-1	0-0
RED-ZONE SCORES	(31-34) 91%	(36-45) 80%
RED-ZONE TOUCHDOWNS	(25-34) 74%	(26-45) 58%
	(39-39) 100%	(45-45) 100%
PAT-ATTEMPTS		
PAT-ATTEMPTS ATTENDANCE	385683	222844
PAT-ATTEMPTS		

SCORE BY QUARTERS	1ST	2ND	3RD	4TH	OT	TOTAL
Virginia Tech	75	104	56	78	3	316
Opponents	64	76	105	103	0	348

RUSHING									
NAME	GP	ATT	GAIN	LOSS	NET	AVG	TD	LONG	AVG/G
Steven Peoples	11	135	707	25	682	5.1	5	87	62.0
Ryan Willis	10	95	487	151	336	3.5	3	39	33.6
Deshawn McClease	9	75	341	20	321	4.3	2	27	35.7
Jalen Holston	10	43	190	3	187	4.3	1	26	18.7
Terius Wheatley	8	21	128	2	126	6.0	1	18	15.8
Tre Turner	10	4	72	4	68	17.0	1	43	6.8
Hezekiah Grimsley	10	11	66	0	66	6.0	1	17	6.6
Josh Jackson	3	20	102	41	61	3.0	1	24	20.3
Hendon Hooker	5	4	70	13	57	14.2	1	69	11.4
Quincy Patterson II	3	9	25	0	25	2.8	0	7	8.3
Sean Savoy	9	8	20	15	5	0.6	0	10	0.6
Damon Hazelton	11	1	4	0	4	4.0	0	4	0.4
Caleb Farley	11	1	2	0	2	2.0	0	2	0.2
Eric Kumah	10	1	0	0	0	0.0	0	0	0.0
Coleman Fox	10	1	0	2	-2	-2.0	0	0	-0.2
TEAM	11	8	0	38	-38	-4.8	0	0	-3.5
TOTAL	11	437	2214	314	1900	4.3	16	87	172.7
OPPONENTS	11	430	2550	304	2246	5.2	27	97	204.2

PASSING								
NAME	GP	EFFIC	ATT-CMP-INT	PCT	YDS	TD	LONG	AVG/G
Ryan Willis	10	130.93	175-307-8	57.0	2185	18	67	218.5
Josh Jackson	3	170.34	36-58-1	62.1	575	5	72	191.7
Quincy Patterson II	3	35.12	1-5-0	20.0	9	0	9	3.0
TEAM	11	0.00	0-1-0	0.0	0	0	0	0.0
Sean Savoy	9	0.00	0-1-0	0.0	0	0	0	0.0
TOTAL	11	135.08	212-372-9	57.0	2769	23	72	251.7
OPPONENTS	11	140.10	199-325-5	61.2	2542	16	80	231.1
· ·								

RECEIVING							
NAME	GP	NO.	YDS	AVG	TD	LONG	AVG/G
Damon Hazelton	11	45	745	16.6	8	72	67.7
Eric Kumah	10	35	451	12.9	5	49	45.1
Hezekiah Grimsley	10	28	310	11.1	0	29	31.0
Tre Turner	10	22	396	18.0	3	46	39.6
Steven Peoples	11	20	175	8.8	0	27	15.9
Dalton Keene	11	19	302	15.9	3	67	27.5
Sean Savoy	9	18	188	10.4	2	28	20.9
Phil Patterson	9	11	103	9.4	1	18	11.4
Chris Cunningham	10	5	52	10.4	1	15	5.2
Deshawn McClease	9	5	30	6.0	0	27	3.3
Jalen Holston	10	3	7	2.3	0	8	0.7
Coleman Fox	10	1	10	10.0	0	10	1.0
TOTAL	11	212	2769	13.1	23	72	251.7
OPPONENTS	11	199	2542	12.8	16	80	231.1

## VV 2018 VIRGINIA TECH FOOTBALL

PUNT RETURNS NAME		NO.	YDS	A <sup>v</sup>	/G	TD	)	LONG
Damon Hazelton		12	50		1.2	C	)	18
C.J. Carroll		8	54	(	3.8	C	)	20
Tre Turner		1	23	2	3.0	C	)	(
Sean Savoy	,	1	3	;	3.0	С	)	
Chris Cunningham		1	11	11	1.0	C	)	(
Hezekiah Grimsley		1	2		2.0	C	)	2
Jovonn Quillen		0	0	(	0.0	1		(
Eric Kumah		0	3		0.0	1		3
TOTAL		24	146		6.1	2	2	20
OPPONENTS		16	185	1	1.6	1		5
KICKOFF RETURN	ıs							
NAME		NO.	YDS	A <sup>v</sup>	/G	TD	)	LONG
Terius Wheatley		8	204	2	5.5	C	)	5
Deshawn McClease		7	152	2	1.7	C	)	28
Caleb Farley		7	152	2	1.7	С	)	32
Steven Peoples		7	159		2.7	C	)	45
Coleman Fox		3	64	2	1.3	C	)	23
T.J. Jackson		1	5		5.0	C	)	Ę
Zion Debose		1	10	10	0.0	C	)	10
TOTAL		34	746	2	1.9	0	)	5
OPPONENTS		5	128	2	5.6	0	)	33
INTERACTIONS								
INTERCEPTIONS NAME		NO.	YDS	A	/G	TD	)	LONG
Caleb Farley		2	0	(	0.0	C	)	(
Reggie Floyd		2	9		4.5	C	)	Ę
Vinny Mihota	,	1	0	(	0.0	C	)	(
TOTAL		5	9		1.8	0	)	
OPPONENTS		9	113	1:	2.6	0	)	62
FUMBLE RETURN	S							
NAME		NO.	YDS		/G	TD	)	LONG
Khalil Ladler		1	-10	-10	0.0	C	)	(
TOTAL		1	-10	-10		0		
OPPONENTS		2	49	24	4.5	1		42
PUNTING								
NAME	NO.	YDS	AVG LON		FC		50+	BLK
Oscar Bradburn	60	2549		2 4	30		6	
TOTAL	60	2549		2 4	12		6	(
OPPONENTS	53	2131	40.2 6	2 0	- 12	2 20	10	
KICKOFFS NAME	NO.	YDS	AVG	тв	ОВ	RETN	NET	YDLN
				ID		128	40.1	24
				E4	^			24
Jordan Stout	59	3841	65.1	54	0			- 0/
Jordan Stout TOTAL	59 <b>59</b>	3841 <b>3841</b>	65.1 <b>65.1</b>	54	0	128	40.1	24
Jordan Stout	59	3841	65.1					
Jordan Stout TOTAL OPPONENTS FIELD GOALS FIELD GOAL SEQUENCE	59 <b>59</b> <b>67</b> BY PLAYER	3841 3841 4167	65.1 <b>65.1</b> <b>62.2</b>	54 30	3	128 746	40.1 39.9	2
JORDAN STOUT TOTAL OPPONENTS FIELD GOALS FIELD GOAL SEQUENCE NAME	59 59 67 BY PLAYER FGM-FGA	3841 3841 4167 PCT 0	65.1 <b>65.1</b> <b>62.2</b> 1-19 20-29	54 30 30-39	0 3 40-49	128 746 50-99	40.1 39.9 LG	2! BLI
Jordan Stout TOTAL OPPONENTS FIELD GOALS FIELD GOAL SEQUENCE NAME Brian Johnson	59 59 67 BY PLAYER FGM-FGA 9-14	3841 3841 4167 PCT 0 64.3	65.1 65.1 62.2 1-19 20-29 0-0 3-3	30-39 3-3	0 3 40-49 3-7	128 746 50-99 0-1	40.1 39.9 LG 45	BLI
Jordan Stout TOTAL OPPONENTS FIELD GOALS FIELD GOAL SEQUENCE NAME Brian Johnson	59 59 67 BY PLAYER FGM-FGA	3841 3841 4167 PCT 0	65.1 <b>65.1</b> <b>62.2</b> 1-19 20-29	54 30 30-39	0 3 40-49	128 746 50-99	40.1 39.9 LG	BLI
Jordan Stout TOTAL OPPONENTS FIELD GOALS FIELD GOAL SEQUENCE NAME Brian Johnson Jordan Stout FIELD GOAL SEQUENCE	59 59 67 BY PLAYER FGM-FGA 9-14 0-1	3841 3841 4167 PCT 0 64.3 0.0	65.1 65.1 62.2 1-19 20-29 0-0 3-3 0-0 0-0	30-39 3-3 0-0	0 3 40-49 3-7	<b>50-99</b> 0-1 0-0	40.1 39.9 LG 45 0	BLI (
Jordan Stout TOTAL OPPONENTS FIELD GOALS FIELD GOAL SEQUENCE NAME Brian Johnson Jordan Stout FIELD GOAL SEQUENCE FG SEQUENCE	59 59 67 BY PLAYER FGM-FGA 9-14 0-1	3841 3841 4167 PCT 0 64.3 0.0	65.1 65.1 62.2 1-19 20-29 0-0 3-3 0-0 0-0	30-39 3-3 0-0	0 3 40-49 3-7	<b>50-99</b> 0-1 0-0	40.1 39.9 LG 45 0	BLI (
Jordan Stout TOTAL OPPONENTS FIELD GOALS FIELD GOAL SEQUENCE NAME Brian Johnson Jordan Stout FIELD GOAL SEQUENCE	59 59 67 BY PLAYER FGM-FGA 9-14 0-1	3841 3841 4167 PCT 0 64.3 0.0	65.1 65.1 62.2 1-19 20-29 0-0 3-3 0-0 0-0	30-39 3-3 0-0	0 3 40-49 3-7	<b>50-99</b> 0-1 0-0	40.1 39.9 LG 45 0	BLI (

Florida State	(29)	32,(22)
William & Mary	(31),(45)	(35)
East Carolina		
Old Dominion	-	37
Duke	(28)	43
Notre Dame	(39),(43),(22),47,52	(31)
North Carolina	-	(33),(30),43,(22),32,(35)
Georgia Tech	-	-
Boston College	46	(28)
Pitt	40	(48)
Miami	46	(33)
Virginia	43,(31),(42)	(28)
Marshall		

Numbers in (parentheses) indicate field goal was made. Numbers in [brackets] indicate field goal was blocked.

SCORING					PAT				
NAME	TD	FGS	KICK	RUSH	RCV	PASS	DXP	SAF	POINTS
Brian Johnson	0	9-14	35-35	0-0	0	0-0	0	0	62
Damon Hazelton	8	0-0	0-0	0-0	1	0-0	0	0	50
Eric Kumah	6	0-0	0-0	0-0	1	0-0	0	0	38
Steven Peoples	5	0-0	0-0	0-0	0	0-0	0	0	30
Tre Turner	4	0-0	0-0	0-0	0	0-0	0	0	24
Dalton Keene	3	0-0	0-0	0-0	0	0-0	0	0	18
Ryan Willis	3	0-0	0-0	0-0	0	2-2	0	0	18
Sean Savoy	2	0-0	0-0	0-0	0	0-0	0	0	12
Deshawn McClease	2	0-0	0-0	0-0	0	0-0	0	0	12
Jalen Holston	1	0-0	0-0	0-0	0	0-0	0	0	6
Hezekiah Grimsley	1	0-0	0-0	0-0	0	0-0	0	0	6
Chris Cunningham	1	0-0	0-0	0-0	0	0-0	0	0	6
Josh Jackson	1	0-0	0-0	0-0	0	0-0	0	0	6
Terius Wheatley	1	0-0	0-0	0-0	0	0-0	0	0	6
Phil Patterson	1	0-0	0-0	0-0	0	0-0	0	0	6
Hendon Hooker	1	0-0	0-0	0-0	0	0-0	0	0	6
Jovonn Quillen	1	0-0	0-0	0-0	0	0-0	0	0	6
Jordan Stout	0	0-1	4-4	0-0	0	0-0	0	0	4
TOTAL	41	9-15	39-39	0-0	2	2-2	0	0	316
OPPONENTS	45	11-16	45-45	0-0	0	0-0	0	0	348
TOTAL OFFENSE NAME		G	PLAYS	S R	USH	PASS	TOTA	L	AVG/G
Ryan Willis		10	402	2	336	2185	252	1	252.1

TOTAL OFFENSE	•	DI AVG	DUGU	D466	TOTAL	11/0/0
NAME	G	PLAYS	RUSH	PASS	TOTAL	AVG/G
Ryan Willis	10	402	336	2185	2521	252.1
Steven Peoples	11	135	682	0	682	62.0
Josh Jackson	3	78	61	575	636	212.0
Deshawn McClease	9	75	321	0	321	35.7
Jalen Holston	10	43	187	0	187	18.7
Terius Wheatley	8	21	126	0	126	15.8
Tre Turner	10	4	68	0	68	6.8
Hezekiah Grimsley	10	11	66	0	66	6.6
Hendon Hooker	5	4	57	0	57	11.4
Quincy Patterson II	3	14	25	9	34	11.3
Sean Savoy	9	9	5	0	5	0.6
Damon Hazelton	11	1	4	0	4	0.4
Caleb Farley	11	1	2	0	2	0.2
Coleman Fox	10	1	-2	0	-2	-0.2
TEAM	11	9	-38	0	-38	-3.5
TOTAL	11	809	1900	2769	4669	424.5
OPPONENTS	11	755	2246	2542	4788	435.3

ALL-PURPOSE								
NAME	G	RUSH	REC	PR	KOR	IR	TOT	AVG/G
Steven Peoples	11	682	175	0	159	0	1016	92.4
Damon Hazelton	11	4	745	50	0	0	799	72.6
Deshawn McClease	9	321	30	0	152	0	503	55.9
Tre Turner	10	68	396	23	0	0	487	48.7
Eric Kumah	10	0	451	3	0	0	454	45.4
Hezekiah Grimsley	10	66	310	2	0	0	378	37.8
Ryan Willis	10	336	0	0	0	0	336	33.6
Terius Wheatley	8	126	0	0	204	0	330	41.2
Dalton Keene	11	0	302	0	0	0	302	27.5
Sean Savoy	9	5	188	3	0	0	196	21.8
Jalen Holston	10	187	7	0	0	0	194	19.4
Caleb Farley	11	2	0	0	152	0	154	14.0
Phil Patterson	9	0	103	0	0	0	103	11.4
Coleman Fox	10	-2	10	0	64	0	72	7.2
Chris Cunningham	10	0	52	11	0	0	63	6.3
Josh Jackson	3	61	0	0	0	0	61	20.3
Hendon Hooker	5	57	0	0	0	0	57	11.4
C.J. Carroll	4	0	0	54	0	0	54	13.5
Quincy Patterson II	3	25	0	0	0	0	25	8.3
Zion Debose	11	0	0	0	10	0	10	0.9
Reggie Floyd	11	0	0	0	0	9	9	0.8
T.J. Jackson	9	0	0	0	5	0	5	0.6
TEAM	11	-38	0	0	0	0	-38	-3.5
TOTAL	11	1900	2769	146	746	9	5570	506.4
OPPONENTS	11	2246	2542	185	128	113	5214	474.0

2010	$M \leq M = 1$		
2010		STATIST	

			T	ACKLES			SACKS		PASS DEF				BLKD	
NO.	NAME	GP-GS	SOLO	AST	TOTAL	TFL/YDS	NO-YARDS	INT-YDS	BRUP	QBH	FR-YDS	FF	KICK	SAFETY
23	Rayshard Ashby	10-9	46	39	85	8.5-28	1.0-5		2	4	1-0	1		
21	Reggie Floyd	11-11	50	26	76	9.5-17		2-9	1	4				
9	Khalil Ladler	11-9	35	23	58	4.5-16	1.0-8		2		210			
4	Dax Hollifield	11-4	22	28	50	8.0-35	2.0-15		1	1	1-0			
17	Divine Deablo	9-9	30	17	47	4.5-21			2		1-0			
25	Ricky Walker	11-11	22	21	43	9.5-26	1.0-8		1	3		1		
38	Rico Kearney	10-2	15	20	35	2.0-4				1	1-0			
26	Jovonn Quillen	11-1	23	10	33	1.5-4	1.0-3		3		1-0			
44	Dylan Rivers	8-7	16	16	32	2.0-8	1.5-8		1	2				
3	Caleb Farley	11-11	25	5	30	1.0-2	1.0-2	2-0	7	1				
40	Emmanuel Belmar	10-8	12	11	23	4.0-20	2.0-15			3	1-0	1		
11	Houshun Gaines	9-9	14	8	22	5.0-38	4.5-30		1	6	2-0	2		
45	TyJuan Garbutt	11-3	13	8	21	6.5-29	1.0-8		1	2				
5	Bryce Watts	10-10	20		20				5					
18	Tyree Rodgers	10-3	10	6	16							1		
55	Jarrod Hewitt	9-8	6	6	12	0.5-2				1	1-0			
98	Robert Porcher IV	10-0	4	8	12	2.0-3	1.0-1							
94	Trevon Hill	3-2	6	5	11	4.5-35	3.5-33		11	3			-	
7	Devon Hunter	4-1	4	4	8	1.0-1	1.0-1						-	
22	Chamarri Conner	11-0	4	4	8	<u> </u>		-		1				
28	Jermaine Waller	10-0	7		7	<u> </u>			<u> </u>			1		
43	Xavier Burke	6-0	2	5	7	0.5-0			<u> </u>					
35	Zion Debose	11-0	2	5	7	0.5-1								
99	Vinny Mihota	11-3	2	4	6			1-0						
96	Jimmie Taylor	5-0	1	2	3				•					<u>-</u> _
58	Nathan Proctor	6-0		2	2	-			11					<u>-</u>
29	Ishmiel Seisay	4-0	1	11	2									
31	Nasir Peoples	3-0	1	11	2	0.5-5	0.5-5							
5Q	Ryan Willis	10-8	1	1	2							-		<u> </u>
16	Coleman Fox	10-0		2	2				•					
75	Zachariah Hoyt	11-8	1		11									
83	Eric Kumah	10-10		1	11	-			•					
6	Hezekiah Grimsley	10-4		1	111									
97	Oscar Shadley	11-0	1		1									<u>.</u>
14	Damon Hazelton	11-9	1		11									
41	Jaylen Griffin	7-0		11	1									
52	Austin Cannon	10-0	1		1									
TM	TEAM	11-0	1	<u> </u>	1	1.0-1	1.0-1				•			
61	Kyle Chung	11-11		11	1				<u> </u>	· :	•			<u> </u>
15	Sean Savoy	9-3		•	· .					1	•	· .	<u> </u>	<u> </u>
85	Chris Cunningham	10-2									•		1	<u> </u>
<u>1T</u>	Tre Turner	10-3										<u> </u>	1	<u> </u>
	TOTAL	11-0	399	292	691	77-296	23-143	5-9	29	33	1110	7	2	
	OPPONENTS	11-0	437	366	803	66.0-271	24-164	9-113	46	38	5-49	9		<u> </u>

OPPONENTS	11-0
RUSHING TACKLES	TOTAL
NAME	TOTAL 65
Rayshard Ashby	
Reggie Floyd	46
Dax Hollifield	40
Ricky Walker	38
Khalil Ladler	37
Rico Kearney	30
Divine Deablo	28
Dylan Rivers	18
Emmanuel Belmar	16
TyJuan Garbutt	15
Caleb Farley	15
Houshun Gaines	13
Jovonn Quillen	13
Robert Porcher IV	11
Jarrod Hewitt	10
Tyree Rodgers	9
Xavier Burke	7
Trevon Hill	6
Vinny Mihota	6
Bryce Watts	5
Chamarri Conner	5
Zion Debose	4
Devon Hunter	4
Nathan Proctor	2
Jimmie Taylor	2 2 2
Ishmiel Seisay	2
Jermaine Waller	2
Jaylen Griffin	1
TOTALS	450

437	300	803
PASSING TACI	KLES	TOTAL
Reggie Floyd		30
Khalil Ladler		18
Rayshard Ashby		16
Divine Deablo		15
Jovonn Quillen		15
		15
Bryce Watts		14
Caleb Farley		
Dylan Rivers		12
Dax Hollifield		8
Tyree Rodgers		6
TyJuan Garbutt		5
Rico Kearney		4
Jermaine Waller		4
Emmanuel Belma	r	4
Zion Debose		3
Chamarri Conner		3
Houshun Gaines		3
Jarrod Hewitt		3 3 2 2 2
Devon Hunter		2
Trevon Hill		
Jimmie Taylor		1
Ricky Walker		1
Nasir Peoples		1
TOTALS		183

## HOKIES ON COIN FLIPS Virginia Tech is 4-8 in coin tosses this season.

GAME	FLIP	SCORE
Florida State	LOST	W, 24-7
William & Mary	LOST	W, 62-17
East Carolina		
Old Dominion	LOST	L, 35-49
Duke	WON	W, 31-14
Notre Dame	WON	L, 23-45
North Carolina	WON	W, 22-19
Georgia Tech	LOST	L, 28-49
Boston College	WON	L, 21-31
Pitt	LOST	L, 22-52
Miami	LOST	L, 14-38
Virginia	LOST/LOST	W, 34-31
Marshall		

SPECIAL TEAN	IS TA	CKLE KO F	
Jovonn Quillen	4	1	3
Divine Deablo	3	1	2
Rayshard Ashby	2	0	2
Khalil Ladler	2	1	1
Coleman Fox	2	0	2
Rico Kearney	1	1	0
Oscar Shadley	1	0	1
Austin Cannon	1	0	1
Devon Hunter	1	1	0
TOTALS	17	5	12

HOKIES ON OI GAME	PENING OFFENSIN	/E DRIVES 2ND HALF
Florida State	TOUCHDOWN	Punt
William & Mary	Fumble	TOUCHDOWN
East Carolina		
Old Dominion	Punt	TOUCHDOWN
Duke	Downs	Punt
Notre Dame	Punt	Punt
North Carolina	TOUCHDOWN	Punt
Georgia Tech	TOUCHDOWN	Punt
Boston College	Punt	Punt
Pitt	Punt	TOUCHDOWN
Miami	TOUCHDOWN	Field Goal Attempt
Virginia	Field Goal Attempt	FIELD GOAL

HOKIES ON OF	PENING DEFENSIN	/E SERIES 2ND HALF
Florida State	Fumble	Punt
William & Mary	Fumble	Fumble
East Carolina		
Old Dominion	Punt	Punt
Duke	Punt	Downs
Notre Dame	TOUCHDOWN	TOUCHDOWN
North Carolina	Fumble	TOUCHDOWN
Georgia Tech	TOUCHDOWN	TOUCHDOWN
Boston College	Punt	Fumble
Pitt	FIELD GOAL	Punt
Miami	FIELD GOAL	Punt
Virginia	Punt	TOUCHDOWN

### **BIG PLAYS** (MORE THAN 20 YARDS)

20-1	(ARD	PLUS PLAYS	
YDS	TYPE	PLAYER(S)	OPPONENT
*87	Rush	Steven Peoples	Old Dominion
*72	Pass	Damon Hazelton from Josh Jackson	Old Dominion
*69	Rush	Hendon Hooker	William & Mary
*67	Pass	Dalton Keene from Ryan Willis	Duke
51	KR	Terius Wheatley	William & Mary
*49	Pass	Eric Kumah from Josh Jackson	Florida State
*46	Pass	Tre Turner from Ryan Willis	Georgia Tech
45	Pass	Tre Turner from Ryan Willis	Miami
45	Pass	Tre Turner from Ryan Willis	Virginia
45	KR	Steven Peoples	Pitt
45	Pass	Dalton Keene from Ryan Willis	Virginia
43	Rush	Tre Turner	Virginia
*41	Pass	Damon Hazelton from Ryan Willis	Georgia Tech
41	Rush	Steven Peoples	Notre Dame
39	Rush	Ryan Willis	Pitt
*39	Pass	Damon Hazelton from Josh Jackson	William & Mary
37	Pass	Damon Hazelton from Ryan Willis	William & Mary
36	Pass	Eric Kumah from Ryan Willis	Duke
34	KR	Steven Peoples	Pitt
33	Pass	Tre Turner from Ryan Willis	Duke
33	Pass	Eric Kumah from Ryan Willis	North Carolina
*33	Rush	Ryan Willis	North Carolina
32	Pass	Damon Hazelton from Ryan Willis	Old Dominion
32	KR	Caleb Farley	North Carolina
30	KR	Terius Wheatley	Duke
29	Pass	Damon Hazelton from Ryan Willis	North Carolina
29	Pass	Hezekiah Grimsley from Josh Jackson	William & Mary
*29	Pass	Eric Kumah from Ryan Willis	Pitt
*28	Pass	Sean Savoy from Josh Jackson	Old Dominion
28	KR	Deshawn McClease	Georgia Tech
28	Pass	Tre Turner from Ryan Willis	North Carolina
*27	Pass	Damon Hazelton from Ryan Willis	Duke
27	KR	Caleb Farley	William & Mary
27	Rush	Deshawn McClease	Old Dominion
27	Pass	Deshawn McClease from Ryan Willis	Boston College
27	Pass	Steven Peoples from Ryan Willis	Boston College
26	Rush	Jalen Holston	Miami
26	Pass	Tre Turner from Josh Jackson	Florida State
26	KR	Deshawn McClease	Georgia Tech
*26	Pass	Damon Hazelton from Ryan Willis	Boston College
25	Pass	Damon Hazelton from Josh Jackson	William & Mary
25	KR	Terius Wheatley	Notre Dame
*24	Pass	Damon Hazelton from Ryan Willis	Pitt
24	Pass	Hezekiah Grimsley from Ryan Willis	Duke
24	Pass	Eric Kumah from Ryan Willis	Notre Dame
24	KR	Terius Wheatley	Duke
24	Rush	Josh Jackson	Old Dominion
24	KR	Deshawn McClease	Georgia Tech
24	Rush	Steven Peoples	Georgia Tech
24	KR	Steven Peoples	Georgia Tech
24	Pass	Dalton Keene from Ryan Willis	Boston College
24	KR	Caleb Farley	Boston College
23	Rush	Ryan Willis	Miami
23	KR	Coleman Fox	Pitt

	,		
YDS	TYPE	PLAYER(S)	OPPONENT
23	Rush	Ryan Willis	Old Dominion
23	Rush	Deshawn McClease	Florida State
22	Pass	Sean Savoy from Ryan Willis	Notre Dame
22	Pass	Sean Savoy from Ryan Willis	Pitt
22	Pass	Tre Turner from Ryan Willis	Miami
21	KR	Coleman Fox	Pitt
21	Pass	Damon Hazelton from Ryan Willis	Pitt
21	Pass	Eric Kumah from Ryan Willis	Pitt
21	Pass	Hezekiah Grimsley from Josh Jackson	William & Mary
21	KR	Terius Wheatley	Notre Dame
21	Pass	Steven Peoples from Josh Jackson	William & Mary
21	Pass	Dalton Keene from Ryan Willis	Boston College
21	Rush	Deshawn McClease	Florida State
21	Rush	Ryan Willis	North Carolina
20	Rush	Steven Peoples	Pitt
20	KR	Deshawn McClease	Boston College
20	KR	Terius Wheatley	Notre Dame
20	KR	Coleman Fox	Boston College
20	KR	Steven Peoples	Miami
*20	Rush	Tre Turner	Miami
20	KR	Caleb Farley	Old Dominion
20	KR	Terius Wheatley	Notre Dame
20	Rush	Steven Peoples	Old Dominion
20	PR	C.J. Carroll	Notre Dame
* touc	hdown so	cored on play	

\* touchdown scored on play

#### **VT LONG PLAYS BY THE NUMBERS**

LONG PLAYS BY YARDS	NO.	TD
100+	0	0
90-99	0	0
80-89	1	1
70-79	1	1
60-69	2	2
50-59	1	0
40-49	9	3
30-39	11	2
20-29	56	6

LONG PLAYS BY TYPE	NO.	TD
Rushing	19	4
Passing	39	11
Punt returns	1	0
Kick returns	22	0
Interceptions	0	0
Fumble returns	0	0
Other	0	0
TOTAL	81	15

#### **20-YARD PLUS BY PLAYER**

PLAYER	NO.	TD	R	P	KR	PR	IR	FR
Player	No.	TD	R	Р	KR	PR	IR	FR
Steven Peoples	12	1	5	3	4	0	0	0
Damon Hazelton	11	6	0	11	0	0	0	0
Tre Turner	9	2	2	7	0	0	0	0
Deshawn McClease	8	0	3	1	4	0	0	0
Terius Wheatley	7	0	0	0	7	0	0	0
Eric Kumah	6	2	0	6	0	0	0	0
Ryan Willis	6	1	6	0	0	0	0	0
Dalton Keene	5	1	0	5	0	0	0	0
Caleb Farley	4	0	0	0	4	0	0	0
Sean Savoy	3	1	0	3	0	0	0	0
Coleman Fox	3	0	0	0	3	0	0	0
Hezekiah Grimsley	3	0	0	3	0	0	0	0
Hendon Hooker	1	1	1	0	0	0	0	0
C.J. Carroll	1	0	0	0	0	1	0	0
Josh Jackson	1	0	1	0	0	0	0	0
Jalen Holston	1	0	1	0	0	0	0	0
TOTAL	81	15	19	39	22	1	0	0

#### VIRGINIA TECH'S LONGEST PLAYS OF THE YEAR

Rushing	87	Steven Peoples vs Old Dominion (9/22/2018)
Rushing TD	87	Steven Peoples vs Old Dominion (9/22/2018)
Passing	72	Damon Hazelton from Josh Jackson vs Old Dominion (9/22/2018)
Passing TD	72	Damon Hazelton from Josh Jackson vs Old Dominion (9/22/2018)
Punt Return	20	C.J. Carroll vs Notre Dame (10/6/2018)
Kick Return	51	Terius Wheatley vs William & Mary (9/8/2018)
INT Return	5	Reggie Floyd vs Notre Dame (10/6/2018)
Fumble Return	-10	Khalil Ladler vs North Carolina (10/13/2018)
Punt	72	Oscar Bradburn vs Boston College (11/3/2018)
Field Goal	45	Brian Johnson vs William & Mary (9/8/2018)

#### MONEY PLAYS (PLAYS RESULTING IN A 1ST DOWN OR TD)

RUSHERS	1ST	TD	NO.	ATT
Steven Peoples	32	5	36	135
Ryan Willis	31	3	32	76
Deshawn McClease	13	2	15	75
Terius Wheatley	8	1	9	21
Jalen Holston	7	1	8	43
Hezekiah Grimsley	5	0	5	11
Josh Jackson	5	1	5	14
Quincy Patterson II	2	0	2	9
Tre Turner	2	1	2	4
Hendon Hooker	1	1	1	4
Sean Savoy	1	0	1	8
TOTALS	107	15	116	413
1st DOWN TOTALS	29	8	34	201
2nd DOWN TOTALS	42	3	44	141
3rd DOWN TOTALS	26	4	28	58
4th DOWN TOTALS	10	0	10	13

RECEIVERS	1ST	TD	NO.	ATT
Damon Hazelton	33	8	34	45
Eric Kumah	19	5	21	35
Tre Turner	16	3	17	22
Hezekiah Grimsley	16	0	16	28
Dalton Keene	14	3	15	19
Steven Peoples	11	0	11	20
Sean Savoy	9	2	9	18
Phil Patterson	5	1	6	11
Chris Cunningham	3	1	3	5
Deshawn McClease	1	0	1	5
TOTALS	127	23	133	212
1st DOWN TOTALS	52	13	56	88
2nd DOWN TOTALS	39	5	39	62
3rd DOWN TOTALS	33	3	34	58
3rd DOWN TOTALS				
310 DOWN TOTALS				
4th DOWN TOTALS	3	2	4	4

DRIVE START AVERAGES								
	но	KIES	OPPONENTS					
OBTAINED	#	AVG	#	AVG				
Kickoff	67	26.0	60	26.0				
Punt	53	29.2	60	26.2				
Field goal	5	22.2	6	28.5				
Fumble	11	37.3	5	56.8				
Interception	5	52.0	9	56.9				
Downs	8	44.0	10	34.2				
All drives	149	29.7	150	29.6				

#### SUPERLATIVES

Rushes	20	Steven Peoples at Old Dominion (Sep 22, 2018)
Yards Rushing	156	Steven Peoples at Old Dominion (Sep 22, 2018)
TD Rushes	2	Steven Peoples vs William & Mary (Sep 08, 2018)
		Steven Peoples at Old Dominion (Sep 22, 2018)
Long Rush	87	Steven Peoples at Old Dominion (Sep 22, 2018)
Pass attempts	52	Ryan Willis vs Notre Dame (Oct 06, 2018)
Pass completions	31	Ryan Willis vs Notre Dame (Oct 06, 2018)
Yards Passing	332	Ryan Willis at Duke (Sep 29, 2018)
TD Passes	3	Ryan Willis at Duke (Sep 29, 2018)
		Ryan Willis vs Boston College (Nov 03, 2018)
		Ryan Willis at Pitt (11/10/18)
Long Pass	72	Josh Jackson at Old Dominion (Sep 22, 2018)
Receptions	12	Damon Hazelton vs Notre Dame (Oct 06, 2018)
Yards Receiving	154	Damon Hazelton at Old Dominion (Sep 22, 2018)
TD Receptions	2	Eric Kumah at Pitt (11/10/18)
Long Reception	72	Damon Hazelton at Old Dominion (Sep 22, 2018)
Field Goals	3	Brian Johnson vs Notre Dame (Oct 06, 2018)
Long Field Goal	45	Brian Johnson vs William & Mary (Sep 08, 2018)
Punts	9	Oscar Bradburn at Florida State (Sep 03, 2018)
Punting Avg	45.0	Oscar Bradburn vs Boston College (Nov 03, 2018)
Long Punt	72	Oscar Bradburn vs Boston College (Nov 03, 2018)
Punts inside 20	4	Oscar Bradburn at Florida State (Sep 03, 2018)
		Oscar Bradburn vs Virginia (Nov 23, 2018)
Long Punt Return	20	C.J. Carroll vs Notre Dame (Oct 06, 2018)
Long Kickoff Return	51	Terius Wheatley vs William & Mary (Sep 08, 2018)
Tackles	18	Rico Kearney vs Boston College (Nov 03, 2018)
Sacks	2.5	Houshun Gaines at Duke (Sep 29, 2018)
Tackles For Loss	3.0	Trevon Hill at Florida State (Sep 03, 2018)
		TyJuan Garbutt at Pitt (11/10/18)
		Dax Hollifield vs Miami (Nov 17, 2018)
Interceptions	2	Caleb Farley at Florida State (Sep 03, 2018)

<b>VIRGINIA TEC</b>	H GAN	IE HIGHS
Rushes	49	at Old Dominion (Sep 22, 2018)
Yards Rushing	318	at Old Dominion (Sep 22, 2018)
Yards Per Rush	6.6	vs William & Mary (Sep 08, 2018)
TD Rushes	7	vs William & Mary (Sep 08, 2018)
Pass attempts	52	vs Notre Dame (Oct 06, 2018)
Pass completions	31	vs Notre Dame (Oct 06, 2018)
Yards Passing	332	at Duke (Sep 29, 2018)
Yards Per Pass	12.2	vs William & Mary (Sep 08, 2018)
TD Passes	3	at Old Dominion (Sep 22, 2018)
		at Duke (Sep 29, 2018)
		vs Boston College (Nov 03, 2018)
		at Pitt (11/10/18)
Total Plays	86	at Pitt (11/10/18)
Total Offense	600	at Old Dominion (Sep 22, 2018)
Yards Per Play	8.5	vs William & Mary (Sep 08, 2018)
Points	62	vs William & Mary (Sep 08, 2018)
Sacks By	5	at Florida State (Sep 03, 2018)
First Downs	32	vs William & Mary (Sep 08, 2018)
Penalties	8	at Old Dominion (Sep 22, 2018)
		at North Carolina (Oct 13, 2018)
		vs Georgia Tech (Oct 25, 2018)
		vs Boston College (Nov 03, 2018)
Penalty Yards	96	at Old Dominion (Sep 22, 2018)
Turnovers	3	vs Miami (Nov 17, 2018)
Interceptions By	3	at Florida State (Sep 03, 2018)
Punts	9	at Florida State (Sep 03, 2018)
Punting Avg	45.0	vs Boston College (Nov 03, 2018)
Long Punt	72	vs Boston College (Nov 03, 2018)
Punts inside 20	4	at Florida State (Sep 03, 2018)
		vs Virginia (Nov 23, 2018)
Long Punt Return	20	vs Notre Dame (Oct 06, 2018)
Yards Rushing	318	at Old Dominion (Sep 22, 2018)

#### **OPPONENT GAME HIGHS CONT...**

Punts	7	at Old Dominion (Sep 22, 2018)
		vs Boston College (Nov 03, 2018)
		vs Miami (Nov 17, 2018)
		vs Virginia (Nov 23, 2018)
Punting Avg	50.0	at Pitt (11/10/18)
Long Punt	62	at Old Dominion (Sep 22, 2018)
Punts inside 20	4	vs Miami (Nov 17, 2018)
Long Punt Return	51	vs Miami (Nov 17, 2018)

MOST BY AN C	PPOI	
Rushes	40	Oliver, T., vs Georgia Tech (Oct 25, 2018)
Yards Rushing	235	Ollison, Q., at Pitt (11/10/18)
TD Rushes	3	D. WILLIAMS, vs Notre Dame (Oct 06, 2018)
		Mason, J., vs Georgia Tech (Oct 25, 2018)
		Oliver, T., vs Georgia Tech (Oct 25, 2018)
		Ollison, Q., at Pitt (11/10/18)
Long Rush	97	D. WILLIAMS, vs Notre Dame (Oct 06, 2018)
		Ollison, Q., at Pitt (11/10/18)
Pass attempts	49	LARUSSA, Blake, at Old Dominion (Sep 22, 2018)
Pass completions	30	LARUSSA, Blake, at Old Dominion (Sep 22, 2018)
Yards Passing	494	LARUSSA, Blake, at Old Dominion (Sep 22, 2018)
TD Passes	4	LARUSSA, Blake, at Old Dominion (Sep 22, 2018)
Long Pass	80	Elliott, N, at North Carolina (Oct 13, 2018)
Receptions	9	DUHART, J., at Old Dominion (Sep 22, 2018)
		FULGHAM, Travis, at Old Dominion (Sep 22, 2018)
Yards Receiving	188	FULGHAM, Travis, at Old Dominion (Sep 22, 2018)
TD Receptions	3	DUHART, J., at Old Dominion (Sep 22, 2018)
Long Reception	80	Tucker, C, at North Carolina (Oct 13, 2018)
Field Goals	4	Jones, F, at North Carolina (Oct 13, 2018)
Long Field Goal	48	Kessman, A., at Pitt (11/10/18)
Punts	7	CATE, Bailey, at Old Dominion (Sep 22, 2018)
		Carlson,G, vs Boston College (Nov 03, 2018)
Punting Avg	50.0	Christodoulou, at Pitt (11/10/18)
Long Punt	62	CATE, Bailey, at Old Dominion (Sep 22, 2018)
Punts inside 20	3	CATE, Bailey, at Old Dominion (Sep 22, 2018)
		Parker, A, at Duke (Sep 29, 2018)
		Carlson,G, vs Boston College (Nov 03, 2018)
		Spicer, J, vs Miami (Nov 17, 2018)
Long Punt Return	51	Thomas, J, vs Miami (Nov 17, 2018)
Long Kickoff Return	33	Ffrench, M., at Pitt (11/10/18)
Tackles	14	Thornhill, J, vs Virginia (Nov 23, 2018)
Sacks	2.0	XIMINES, Oshane, at Old Dominion (Sep 22, 2018)
		HAYNES, Marcus, at Old Dominion (Sep 22, 2018)
		Carney, M, at North Carolina (Oct 13, 2018)
		Strowbridge, J, at North Carolina (Oct 13, 2018)
Tackles For Loss	2.5	XIMINES, Oshane, at Old Dominion (Sep 22, 2018)
14011001012000		K. KAREEM, vs Notre Dame (Oct 06, 2018)
		Strowbridge, J, at North Carolina (Oct 13, 2018)
-		
		Karafa,T, vs Boston College (Nov 03, 2018)
		Jackson, J, vs Miami (Nov 17, 2018)
Interceptions	1	HALL, Geronda, at Old Dominion (Sep 22, 2018)
		J. LOVE, vs Notre Dame (Oct 06, 2018)
		Britt, J, at North Carolina (Oct 13, 2018)
		Rene, P, at North Carolina (Oct 13, 2018)
		Sebastian,B, vs Boston College (Nov 03, 2018)
		Quarterman, S, vs Miami (Nov 17, 2018)
		Dean, J, vs Miami (Nov 17, 2018)
		Harris, T, vs Virginia (Nov 23, 2018)
-		Snowden, C, vs Virginia (Nov 23, 2018)
		5.10.1.35.1, 5, 10.1.1giilla (1107 20, 2010)

#### **OPPONENT GAME HIGHS**

Rushes	78	vs Georgia Tech (Oct 25, 2018)
Yards Rushing	492	at Pitt (11/10/18)
Yards Per Rush	13.7	at Pitt (11/10/18)
TD Rushes	7	vs Georgia Tech (Oct 25, 2018)
Pass attempts	50	at Old Dominion (Sep 22, 2018)
Pass completions	30	at Old Dominion (Sep 22, 2018)
Yards Passing	494	at Old Dominion (Sep 22, 2018)
Yards Per Pass	14.7	at Pitt (11/10/18)
TD Passes	4	at Old Dominion (Sep 22, 2018)
Total Plays	84	at Old Dominion (Sep 22, 2018)
Total Offense	654	at Pitt (11/10/18)
Yards Per Play	13.9	at Pitt (11/10/18)
Points	52	at Pitt (11/10/18)
Sacks By	4	at Old Dominion (Sep 22, 2018)
		at North Carolina (Oct 13, 2018)
		at Pitt (11/10/18)
		vs Miami (Nov 17, 2018)
First Downs	35	vs Georgia Tech (Oct 25, 2018)
Penalties	11	vs Miami (Nov 17, 2018)
Penalty Yards	71	vs Miami (Nov 17, 2018)
Turnovers	5	at Florida State (Sep 03, 2018)
Interceptions By	2	at North Carolina (Oct 13, 2018)
		vs Miami (Nov 17, 2018)
		vs Virginia (Nov 23, 2018)

## 2018 STATISTICS VIRGINIA TECH MISCELLANEOUS STATS 3RD-DOWN CONVERSIONS DATE OPPONENT SCORE OVERALL 1ST QTR

ATE	WN CONVERSION														_
	OPPONENT	SCORE		OVERALL		1ST QT			QTR		3RD QTR		4TH QTR		0
ept. 3	at Florida State	W 24-3		3-14 21.4%		1-3 33			0.0%		1-4 25.0%		1-3 33.3		
pt. 8	William & Mary	W 62-17		9-11 81.8%	Ď.	1-2 50	0.0%	3-3	100.0%		3-4 75.0%		2-2 100.	.0%	
pt. 15	East Carolina														
pt. 22	at Old Dominion	L 35-49		4-14 28.6%	b	0-3 0.0	0%	1-2	50.0%		2-4 50.0%		1-5 20.0	)%	
pt. 29	at Duke	W 31-14		6-16 37.5%	b	3-5 60	0.0%	1-3	33.3%		1-4 25.0%		1-4 25.0	)%	
t. 6	Notre Dame	L 23-45		10-21 47.6%		2-4 50		2-6	50.0%		2-5 40.0%		3-6 50.0		
t. 13	at North Carolina	W 22-19		8-17 47.1%		2-5 40			0.0%		3-4 75.0%		3-5 60.0		
t. 25	Georgia Tech	L 28-49		2-8 25.0%	0	1-1 10	00.0%	1-3	33.3%		0-2 0.0%		0-2 0.0%	6	
v. 3	Boston College	L 21-31		5-16 31.2%	b	2-4 50	0.0%	1-3	33.3%		0-5 0.0%		2-4 50.0	)%	
v. 10	at Pitt	L 22-52		7-19 36.8%	b	1-3 33	3.3%	2-6	33.3%		1-5 20.0%		3-5 60.0	)%	
v. 17	Miami	L 14-38		2-12 16.7%		1-3 33			33.3%		0-3 0.0%		0-3 0.0%		
v. 23	Virginia	W 34-31		6-18 33.3%		1-5 20			0.0%		3-4 75.0%		2-6 33.3		0-1
		VV 04 01		0 10 00.070		1 0 20	7.0 70	0 2	0.070		0 4 70.0%		2 0 00.0	70	0 1
c. 1	Marshall														
	Virginia Tech			2-166 37.3%		15-38 39			34.2%		6-44 36.4%		18-45 40.0		0-1
	Opponents		5	9-152 38.8%	<u> </u>	18-42 42	2.9%	13-43	30.2%	1	3-32 40.6%		15-35 42.9	1%	0-0
	WN CONVERSIO						_								_
ATE	OPPONENT	SCORE		OVERALL		1ST QT	R	2ND	QTR		3RD QTR		4TH QTR	!	
pt. 3	at Florida State	W 24-3		0-1 0.0%		0-0 0.0	0%	0-0	0.0%		0-1 0.0%		0-0 0.0%	6	
pt. 8	William & Mary	W 62-17		0-0 0.0%		0-0 0.0	0%	0-0	0.0%		0-0 0.0%		0-0 0.0%	6	
pt. 15	East Carolina														
pt. 22	at Old Dominion	L 35-49		1-2 50.0%	n .	0-0 0.0	0%	0-0	0.0%		0-0 0.0%		1-2 50.0	)%	
ot. 29	at Duke	W 31-14		2-3 66.7%		0-1 0.0			0.0%		0-0 0.0%		2-2 100.		
t. 6	Notre Dame	L 23-45		1-1 100.0		0-0 0.0			0.0%		0-0 0.0%		1-1 100.		
t. 13	at North Carolina	W 22-19		1-1 100.0		0-0 0.0			0.0%		0-0 0.0%		1-1 100.		
t. 25	Georgia Tech	L 28-49		1-2 50.0%	<u> </u>	0-0 0.0	0%	0-0	0.0%		0-0 0.0%		1-2 50.0	0%	
v. 3	Boston College	L 21-31		1-4 25.0%		0-0 0.0			50.0%		0-0 0.0%		0-2 0.0%		
v. 10	at Pitt	L 21-31		1-4 25.0%		0-0 0.0			50.0%		0-0 0.0%		0-2 0.0%		
/. 17	Miami	L 14-38		1-3 33.3%		0-0 0.0			0.0%		0-0 0.0%		1-3 33.3		
ı. 23	Virginia	W 34-31		1-1 100.0	%	1-1 10	00.0%	0-0	0.0%		0-0 0.0%		0-0 0.0%	6	0-0
c. 1	Marshall														
	Virginia Tech			14-25 56.0%		1-2 50			66.7%		4-5 80.0%		7-15 46.7		0-0
	Opponents			7-15 46.7%	<u> </u>	2-2 10	0.0%	2-5	40.0%		0-3 0.0%		3-5 60.0	1%	0-0
	POSSESSION														
ΓE	OPPONENT	SCORE		0\	/ERALL		1ST Q	rr	2	ND QTR		3RD Q	TR		4TH QTR
ot. 3	at Florida State	W 24-3			33:52		8:4	43		5:20		9:	36		10:13
ot. 8	William & Mary	W 62-17			30:46		7:	25		12:04		7:	31		3:46
ot. 15	East Carolina	02			000										00
		1 05 10			00.04			00		E 40		-			0.40
t. 22	at Old Dominion	L 35-49			30:31		6:			7:13			57		8:42
t. 29	at Duke	W 31-14			30:52		8:	17		5:37		7:	37		9:21
. 6	Notre Dame	L 23-45			32:42		7:	22		8:58		9:	15		7:07
. 13	at North Carolina	W 22-19			29:25		6:4			5:57		Q.	53		6:49
t. 25		L 28-49			17:42		2:						15		4:01
	Georgia Tech									6:33					
v. 3	Boston College	L 21-31			30:58		7:4			9:50			27		6:52
v. 10	at Pitt	L 22-52			34:52		6:	28		6:55		11:	42		9:47
4.0	Miami	L 14-38			28:41		5:	54		7:55		7:	53		6:59
v. 17	Virginia				31:43		8:4			6:26		10:	17		6:12
v. 17 v. 23															
v. 17 v. 23 c. 1		W 34-31													
v. 23	Marshall Virginia Tech	Total			332:04		77:			82:48		92:	23		79:49
v. 23	Marshall				332:04 30:11		77: 7:	04				92:	23 23		79:49 7:15
v. 23	Marshall	Total					7: 87:	04 00 56		82:48 7:31 82:12		92: 8: 72:	23 37		
. 23	Marshall Virginia Tech	Total Avg.			30:11		7:	04 00 56		82:48 7:31		92: 8: 72:	23		7:15
. 23 c. 1	Marshall Virginia Tech	Total Avg. Total Avg.			30:11 327:56		7: 87:	04 00 56		82:48 7:31 82:12		92: 8: 72:	23 37		7:15 85:11
23 .1	Marshall Virginia Tech Opponents ZONE STAT	Total Avg. Total Avg.	TIMES	TIMES	30:11 327:56		7: 87:	04 00 56 59	FGS	82:48 7:31 82:12	F	92: 8: 72: 6:	23 37	SIDE RZ	7:15 85:11
23 1	Marshall Virginia Tech Opponents	Total Avg. Total Avg.	TIMES IN RZ	TIMES SCORED	30:11 327:56 29:48	TDS	7: 87: 7:	04 00 56	FGS MADE	82:48 7:31 82:12	F/ DOWNS	92: 8: 72: 6:	23 37 36	SIDE RZ HALF	7:15 85:11
. 23 . 1	Marshall Virginia Tech Opponents  ZONE STAT TECH INSIDE OPPON OPPONENT at Florida State	Total Avg. Total Avg.  SENT RED-ZONE SCORE W 24-3	IN RZ	SCORED 2	30:11 327:56 29:48 TOTAL PTS	1	7:: 87:: 7:: RUSH TDS	04 00 56 59 PASS TDS	MADE 1	82:48 7:31 82:12 7:28 FGA	DOWNS 1	92: 8: 72: 6: MILED TO	23 37 36 SCORE INS FUMB	<b>HALF</b> 0	7:15 85:11 7:44 GAME
RED GINIA TE ot. 3 ot. 8	Marshall Virginia Tech Opponents  ZONE STAT TECH INSIDE OPPON OPPONENT at Florida State William & Mary	Total Avg. Total Avg.  S ENT RED-ZONE SCORE	IN RZ	SCORED	30:11 327:56 29:48 TOTAL PTS		7:: 87:: 7:: RUSH TDS	04 00 56 59 PASS TDS	MADE	82:48 7:31 82:12 7:28	DOWNS	92: 8: 72: 6: AILED TO	23 37 36 SCORE INS FUMB	HALF	7:15 85:11 7:44 GAME
7. 23 c. 1	Marshall Virginia Tech Opponents  ZONE STAT TECH INSIDE OPPON OPPONENT at Florida State	Total Avg. Total Avg.  IS ENT RED-ZONE SCORE W 24-3 W 62-17	3 8	SCORED 2 8	30:11 327:56 29:48 TOTAL PTS	6	7:: 87:: 7:: RUSH TDS	04 00 56 59 PASS TDS	1 2	82:48 7:31 82:12 7:28 FGA 0	DOWNS 1	92: 8: 72: 6: MILED TO	23 37 36 SCORE INS FUMB	<b>HALF</b> 0	7:15 85:11 7:44 GAME 0
CED GINIA TE ot. 3 ot. 8 ot. 15	Marshall Virginia Tech Opponents  ZONE STAT TECH INSIDE OPPON OPPONENT at Florida State William & Mary	Total Avg. Total Avg.  SENT RED-ZONE SCORE W 24-3	IN RZ	SCORED 2	30:11 327:56 29:48 TOTAL PTS	1	7:: 87:: 7:: RUSH TDS	04 00 56 59 PASS TDS	MADE 1	82:48 7:31 82:12 7:28 FGA	DOWNS 1	92: 8: 72: 6: MILED TO	23 37 36 SCORE INS FUMB	<b>HALF</b> 0	7:15 85:11 7:44 GAME
. 23 . 1 GINIA TE t. 3 t. 8 t. 15 t. 22	Marshall Virginia Tech Opponents  ZONE STAT TECH INSIDE OPPON OPPONENT at Florida State William & Mary East Carolina	Total Avg. Total Avg.  IS ENT RED-ZONE SCORE W 24-3 W 62-17	3 8	SCORED 2 8	30:11 327:56 29:48 TOTAL PTS 10 48	6	7:: 87:: 7:: RUSH TDS 0 6	04 00 56 59 PASS TDS 1 0	1 2	82:48 7:31 82:12 7:28 FGA 0	DOWNS 1 0	92: 8: 72: 6: MILED TO : INT 0	23 37 36 SCORE INS FUMB 0 0	0 0	7:15 85:11 7:44 GAME 0
23 1 1 <b>E</b> 1. 3 1. 8 1. 15 1. 22 1. 29	Marshall Virginia Tech Opponents  ZONE STAT TECH INSIDE OPPON OPPONENT at Florida State William & Mary East Carolina at Old Dominion at Duke	Total Avg. Total Avg.  IS  ENT RED-ZONE SCORE W 24-3 W 62-17  L 35-49 W 31-14	3 8 2 3	2 8 2 3	30:11 327:56 29:48 TOTAL PTS 10 48 14	1 6 2 2	7:: 87:: 7:: RUSH TDS 0 6	PASS TDS 1 0	1 2 0 1	82:48 7:31 82:12 7:28 FGA 0	0 0	92: 8: 72: 6: MILED TO: INT 0 0	23 37 36 SCORE INS FUMB 0 0	0 0 0	7:15 85:11 7:44 GAME 0 0
. 23 . 1 . 1 GINIA TE t. 3 t. 8 t. 15 t. 22 t. 29	Marshall Virginia Tech  Opponents  ZONE STAT  TECH INSIDE OPPON OPPONENT  at Florida State William & Mary East Carolina at Old Dominion at Duke Notre Dame	Total Avg. Total Avg.  SENT RED-ZONE SCORE W 24-3 W 62-17  L 35-49 W 31-14 L 23-45	3 8 2 3 3	2 8 2 3 3	30:11 327:56 29:48 TOTAL PTS 10 48 14 17	1 6 2 2 2	7:: 87:: 7:: RUSH TDS 0 6	PASS TDS 1 0	0 1 1 2	82:48 7:31 82:12 7:28 FGA 0 0	0 0 0	92: 8: 72: 6: MILED TO: INT 0 0	23 37 36 SCORE INS FUMB 0 0	0 0 0 0 0	7:15 85:11 7:44 GAME 0 0
. 23 . 1	Marshall Virginia Tech  Opponents  ZONE STAT  TECH INSIDE OPPON OPPONENT at Florida State William & Mary East Carolina at Old Dominion at Duke Notre Dame at North Carolina	Total Avg. Total Avg.  SENT RED-ZONE SCORE W 24-3 W 62-17  L 35-49 W 31-14 L 23-45 W 22-19	3 8 2 3 3 2	2 8 2 2 3 3 2	30:11 327:56 29:48 TOTAL PTS 10 48 14 17 17	1 6 2 2 2 2 2	7:: 87:: 7:: RUSH TDS 0 6	PASS TDS 1 0	0 1 1 0 0	82:48 7:31 82:12 7:28 FGA 0 0	0 0 0 0 0 0	92: 8: 72: 6: AILED TO: INT 0 0	23 37 36 SCORE INS FUMB 0 0	0 0 0 0 0 0	7:15 85:11 7:44 0 0 0 0 0
23 1 1 1 1 1 1 1 1 1 1 1 1 1 1 1 1 1 1 1	Marshall Virginia Tech  Opponents  ZONE STAT  TECH INSIDE OPPON OPPONENT at Florida State William & Mary East Carolina at Old Dominion at Duke Notre Dame at North Carolina Georgia Tech	Total Avg. Total Avg.  Total Avg.  IS  ENT RED-ZONE SCORE  W 24-3  W 62-17  L 35-49  W 31-14  L 23-45  W 22-19  L 28-49	3 8 2 3 3 2 2 2	2 8 2 2 3 3 3 2 2	30:11 327:56 29:48 TOTAL PTS 10 48 14 17 17 15	1 6 2 2 2 2 2 2	7:: 87:: 7::  RUSH TDS 0 6 1 1 0 0 2	PASS TDS 1 0 1 1 2 2 0	0 1 1 0 1 1 0 0	82:48 7:31 82:12 7:28 FGA 0 0	0 0 0 0 0 0 0 0	92: 8: 72: 6: AILED TO: INT 0 0	23 37 36 SCORE INS FUMB 0 0	0 0 0 0 0 0 0 0	7:15 85:11 7:44 GAME 0 0 0 0 0 0
23 . 1 . 1 . 1 . 1 . 1 . 1 . 1 . 1 . 1 . 1	Marshall Virginia Tech Opponents  ZONE STAT TECH INSIDE OPPON OPPONENT at Florida State William & Mary East Carolina at Old Dominion at Duke Notre Dame at North Carolina Georgia Tech Boston College	Total Avg. Total Avg.  TS  ENT RED-ZONE SCORE W 24-3 W 62-17  L 35-49 W 31-14 L 23-45 W 22-19 L 28-49 L 21-31	3 8 2 2 2 2 2	2 8 2 3 3 2 2 2 2	30:11 327:56 29:48 TOTAL PTS 10 48 14 17 17 15 14	1 6 2 2 2 2 2 2 2 2	7:: 87:: 7::  RUSH TDS 0 6 1 1 0 0 0 0 0	04 000 556 59 PASS TDS 1 0 1 1 2 2 0 2	0 1 1 0 1 1 0 0 0	82:48 7:31 82:12 7:28 FGA 0 0 0	0 0 0 0 0 0 0 0	92: 8: 72: 6: AILED TO 9 0 0 0 0	23 37 36 SCORE INS FUMB 0 0 0	0 0 0 0 0 0 0 0 0	7:15 85:11 7:44 GAME 0 0 0 0 0 0 0
23 . 1 . 1 . 1 . 1 . 1 . 2 . 1 . 3 . 4 . 8 . 1 . 1 . 1 . 1 . 1 . 1 . 1 . 1 . 1 . 1	Marshall Virginia Tech  Opponents  ZONE STAT  TECH INSIDE OPPON OPPONENT at Florida State William & Mary East Carolina at Old Dominion at Duke Notre Dame at North Carolina Georgia Tech	Total Avg. Total Avg.  Total Avg.  IS  ENT RED-ZONE SCORE  W 24-3  W 62-17  L 35-49  W 31-14  L 23-45  W 22-19  L 28-49	3 8 2 3 3 2 2	2 8 2 2 3 3 3 2 2	30:11 327:56 29:48 TOTAL PTS 10 48 14 17 17 15	1 6 2 2 2 2 2 2	7:: 87:: 7::  RUSH TDS 0 6 1 1 0 0 2	PASS TDS 1 0 1 1 2 2 0	0 1 1 0 1 1 0 0	82:48 7:31 82:12 7:28 FGA 0 0	0 0 0 0 0 0 0 0	92: 8: 72: 6: AILED TO: INT 0 0	23 37 36 SCORE INS FUMB 0 0	0 0 0 0 0 0 0 0	7:15 85:11 7:44 GAME 0 0 0 0 0 0
. 23 1 GGINIA TE t 3 . t 8 . t 15 . t 22 	Marshall Virginia Tech  Opponents  ZONE STAT  TECH INSIDE OPPON OPPONENT  at Florida State William & Mary East Carolina at Old Dominion at Duke Notre Dame at North Carolina Georgia Tech Boston College at Pitt	Total Avg. Total Avg.  Total Avg.  SCORE  W 24-3 W 62-17  L 35-49 W 31-14 L 23-45 W 22-19 L 28-49 L 21-31 L 22-52	3 8 2 2 2 2 2	2 8 2 3 3 2 2 2 2 1	30:11 327:56 29:48 TOTAL PTS 10 48 14 17 17 15 14 14 14	1 6 2 2 2 2 2 2 2 2 2	7:: 87:: 7::  RUSH TDS 0 6 1 1 0 0 0 0 0	04 000 556 59 PASS TDS 1 0 1 1 2 2 0 2	0 1 1 0 1 1 1 0 0 0	82:48 7:31 82:12 7:28 FGA 0 0 0 0 0 0	0 0 0 0 0 0 0 0 0 0 1 1	92: 8: 72: 6: AILED TO 9 0 0 0 0	23 37 36 SCORE INS FUMB 0 0 0	0 0 0 0 0 0 0 0 0	7:15 85:11 7:44 GAME 0 0 0 0 0 0 0 0
7. 23 6. 1 7 E ot. 3 ot. 8 ot. 15 ot. 22 ot. 29 ot. 6 ot. 13 ot. 13 ot. 22 ot. 29 ot. 6 ot. 13 ot. 14 ot. 14 ot. 15 ot. 17 ot. 17 ot. 17 ot. 18 ot. 19 ot. 10 ot. 1	Marshall Virginia Tech  Opponents  ZONE STAT  TECH INSIDE OPPON OPPONENT  at Florida State William & Mary East Carolina at Old Dominion at Duke Notre Dame at North Carolina Georgia Tech Boston College at Pitt Miami	Total Avg. Total Avg.  Total Avg.  SENT RED-ZONE SCORE  W 24-3  W 62-17  L 35-49  W 31-14  L 23-45  W 22-19  L 28-49  L 21-31  L 22-52  L 14-38	3 8 2 3 3 2 2 2 2 2	2 8 3 3 2 2 2 2 1 1 2 2	30:11 327:56 29:48 TOTAL PTS 10 48 14 17 17 15 14 14 14 18 8	1 6 2 2 2 2 2 2 2 2 2 2 2	7:: 87:: 7::  RUSH TDS 0 6 1 1 0 0 2 0 1 1 1 1 1 1 1 1 1 1 1 1 1 1	PASS TDS 1 0 1 1 2 2 0 2 1 1	0 1 2 0 1 1 1 0 0 0 0	82:48 7:31 82:12 7:28 FGA 0 0 0 0 0 0 0	0 0 0 0 0 0 0 0 0 1	92: 8: 72: 6: AILED TO: INT 0 0 0 0 0 0 0	23 37 36 SCORE INS FUMB 0 0 0 0 0 0 0 0	0 0 0 0 0 0 0 0 0 0 0	7:15 85:11 7:44 0 0 0 0 0 0 0 0 0 0 0 0 0 0 0 0 0 0
C. 23 C. 11 C. 23 C. 11 C. 11 C. 12 C. 13 C. 14 C. 15 C. 15 C. 15 C. 16 C. 17 C. 17	Marshall Virginia Tech Opponents  ZONE STAT TECH INSIDE OPPON OPPONENT at Florida State William & Mary East Carolina at Old Dominion at Duke Notre Dame at North Carolina Georgia Tech Boston College at Pitt Miami Virginia	Total Avg. Total Avg.  Total Avg.  SCORE  W 24-3 W 62-17  L 35-49 W 31-14 L 23-45 W 22-19 L 28-49 L 21-31 L 22-52	3 8 2 2 2 2 2 2 2	2 8 2 3 3 2 2 2 2 1	30:11 327:56 29:48 TOTAL PTS 10 48 14 17 17 15 14 14 14	1 6 2 2 2 2 2 2 2 2 2	7:: 87:: 7::  RUSH TDS 0 6 1 1 0 0 0 0 0	04 000 556 559 PASS TDS 1 0 1 1 1 2 2 0 2	0 1 1 0 1 1 1 0 0 0	82:48 7:31 82:12 7:28 FGA 0 0 0 0 0 0	0 0 0 0 0 0 0 0 0 0 1 1	92: 8: 72: 6: AILED TO: INT 0 0 0 0 0 0	23 37 36 SCORE INS FUMB 0 0 0 0 0 0	0 0 0 0 0 0 0 0 0 0 0	7:15 85:11 7:44 GAME 0 0 0 0 0 0 0 0
. 23 . 1 . 1 . 1 . 1 . 1 . 1 . 1 . 1 . 1 . 1	Marshall Virginia Tech  Opponents  ZONE STAT  TECH INSIDE OPPON OPPONENT  at Florida State William & Mary East Carolina at Old Dominion at Duke Notre Dame at North Carolina Georgia Tech Boston College at Pitt Miami	Total Avg. Total Avg.  Total Avg.  IS  ENT RED-ZONE SCORE W 24-3 W 62-17  L 35-49 W 31-14 L 23-45 W 22-19 L 28-49 L 21-31 L 22-52 L 14-38 W 34-31	3 8 2 3 3 2 2 2 2 2	2 8 3 3 2 2 2 2 1 1 2 2	30:11 327:56 29:48 TOTAL PTS 10 48 14 17 17 15 14 14 14 18 8	1 6 2 2 2 2 2 2 2 2 2 2 2	7:: 87:: 7::  RUSH TDS 0 6 1 1 0 0 2 0 1 1 1 1 1 1 1 1 1 1 1 1 1 1	PASS TDS 1 0 1 1 2 2 0 2 1 1	0 1 2 0 1 1 1 0 0 0 0	82:48 7:31 82:12 7:28 FGA 0 0 0 0 0 0 0	0 0 0 0 0 0 0 0 0 1	92: 8: 72: 6: AILED TO: INT 0 0 0 0 0 0 0	23 37 36 SCORE INS FUMB 0 0 0 0 0 0 0 0	0 0 0 0 0 0 0 0 0 0 0	7:15 85:11 7:44 0 0 0 0 0 0 0 0 0 0 0 0 0 0 0 0 0 0
23 . 1 . 1 . 1 . 1 . 1 . 1 . 1 . 1 . 1 . 1	Marshall Virginia Tech Opponents  ZONE STAT  TECH INSIDE OPPON OPPONENT at Florida State William & Mary East Carolina at Old Dominion at Duke Notre Dame at North Carolina Georgia Tech Boston College at Pitt Miami Virginia Marshall	Total Avg. Total Avg.  Total Avg.  IS  ENT RED-ZONE SCORE W 24-3 W 62-17  L 35-49 W 31-14 L 23-45 W 22-19 L 28-49 L 21-31 L 22-52 L 14-38 W 34-31	3 8 2 2 2 2 2 2 3 4	2 8 2 3 3 2 2 2 2 2 1 1	30:11 327:56 29:48 TOTAL PTS 10 48 14 17 17 15 14 14 8 14 24	1 6 2 2 2 2 2 2 2 2 1 1 2 3	7:: 87:: 7::  RUSH TDS 0 6 1 1 0 0 0 0 1 1 2	04 000 556 59 PASS TDS 1 0 1 1 2 2 2 0 2 1 1	0 1 1 0 1 1 1 0 0 0 0 0	82:48 7:31 82:12 7:28  FGA 0 0 0 0 0 0 0 0 0 0 0 0 0 0 0 0 0 0 0	0 0 0 0 0 0 0 0 0 0 1 1	92: 8: 72: 6: NAILED TO 9 0 0 0 0 0 0	23 37 36 SCORE INS FUMB 0 0 0 0 0 0 0 0	0 0 0 0 0 0 0 0 0 0 0 0	7:15 85:11 7:44 0 0 0 0 0 0 0 0 0 0 0
23 1 1 1 1 1 1 1 1 1 1 1 1 1 1 1 1 1 1 1	Marshall Virginia Tech  Opponents  ZONE STAT  TECH INSIDE OPPON OPPONENT  at Florida State William & Mary East Carolina at Old Dominion at Duke Notre Dame at North Carolina Georgia Tech Boston College at Pitt Miami Virginia Marshall Totals 31 of 34 (91)	Total Avg. Total Avg. Total Avg.  IS  ENT RED-ZONE SCORE W 24-3 W 62-17  L 35-49 W 31-14 L 23-45 W 22-19 L 28-49 L 21-31 L 22-52 L 14-38 W 34-31  L2%)  ECH RED-ZONE	1N RZ 3 8 2 2 3 3 2 2 2 2 4 TIMES	2 8 3 3 2 2 2 2 1 1 2 2 4 3 1 TIMES	30:11 327:56 29:48 TOTAL PTS 10 48 14 17 17 15 14 14 24 195 TOTAL	1 6 2 2 2 2 2 2 2 2 1 2 3	7:: 87:: 7::  RUSH TDS 0 6 1 1 0 0 2 0 1 1 2 RUSH TDS 0 0 0 0 0 0 0 0 0 0 0 0 0 0 0 0 0 0 0	PASS TDS 1 0 1 1 1 2 2 2 0 2 1 1 1 1 1	MADE 1 2 0 1 1 1 0 0 0 0 0 0 0 1 1 frage (	82:48 7:31 82:12 7:28  FGA 0 0 0 0 0 0 0 0 0 0 0 0 0 0 0 0 0 0 0	0 0 0 0 0 0 0 0 0 0 0 0 0 0 0 0 0 0 0	92: 8: 72: 6: INT 0 0 0 0 0 0 0 0 0	23 37 36  SCORE INS FUMB 0 0 0 0 0 0 0 0 0 SCORE INS SCORE INS FUMB 0 0 0 0 0 0 0 0 0 0 0 0 0 0 0 0 0 0 0	0 0 0 0 0 0 0 0 0 0 0 0 0 0 0 0 0 0 0	7:15 85:11 7:44 0 0 0 0 0 0 0 0 0 0 0 0 0 0 0 0 0 0
23 1 1 EDGINIA E : 3 : 8 : 15 : 22 : 29 : 6 : 13 : 25 3 10 17 23 1	Marshall Virginia Tech Opponents  ZONE STAT TECH INSIDE OPPON OPPONENT at Florida State William & Mary East Carolina at Old Dominion at Duke Notre Dame at North Carolina Georgia Tech Boston College at Pitt Miami Virginia Marshall Totals 31 of 34 (91) IT INSIDE VIRGINIA TOPPONENT	Total Avg. Total Avg. Total Avg.  TS  ENT RED-ZONE SCORE  W 24-3 W 62-17  L 35-49 W 31-14 L 23-45 W 22-19 L 28-49 L 21-31 L 22-52 L 14-38 W 34-31  1.2%)  ECH RED-ZONE SCORE	1N RZ 3 8 8 2 2 2 2 2 2 4 4 34 TIMES IN RZ	2 8 8 2 2 3 3 3 2 2 2 2 1 1 2 2 4 4 31 TIMES SCORED	30:11 327:56 29:48 TOTAL PTS 10 48 14 17 15 14 14 24 195 TOTAL PTS	1 6 2 2 2 2 2 2 2 1 2 3 2 5 5	7:: 87:: 7::  RUSH TDS 0 6 1 1 0 0 2 0 1 1 2 RUSH TDS	PASS TDS  1 2 2 1 1 1 1 1 1 12 PASS TDS	0 0 1 1 0 0 0 0 0 0 0 0 0 0 0 0 0 0 0 0	82:48 7:31 82:12 7:28  FGA 0 0 0 0 0 0 0 0 0 0 FGA	0 0 0 0 0 0 0 0 0 0 0 0 0 0 0 0 0 0 0	92: 8: 72: 6:  AILED TO: 0 0 0 0 0 0 0 0 AILED TO: INT	23 37 36 SCORE INS FUMB 0 0 0 0 0 0 0 0 0 0	0 0 0 0 0 0 0 0 0 0 0 0 0 0 0 0 0 0 0	7:15 85:11 7:44 0 0 0 0 0 0 0 0 0 0 0 0 0
23 1 1 2 2 3 1 1 2 3 1 1 2 3 1 1 7 2 3 1 1 7 2 3 1 1 7 7 7 7 7 8 7 7 7 7 7 7 7 7 7 7 7 7	Marshall Virginia Tech Opponents  ZONE STAT TECH INSIDE OPPON OPPONENT at Florida State William & Mary East Carolina at Old Dominion at Duke Notre Dame at North Carolina Georgia Tech Boston College at Pitt Miami Virginia Marshall Totals 31 of 34 (91) IT INSIDE VIRGINIA TO OPPONENT at Florida State	Total Avg. Total Avg. Total Avg.  Total Avg.  IS  ENT RED-ZONE SCORE  W 24-3  W 62-17  L 35-49  W 31-14  L 23-45  W 22-19  L 28-49  L 21-31  L 22-52  L 14-38  W 34-31  I.2%)  ECH RED-ZONE SCORE  W 24-3	1N RZ 3 8 8 2 2 3 3 2 2 2 2 2 3 3 4 TIMES IN RZ 4	2 8 3 3 3 2 2 2 1 1 2 4 4 31 TIMES SCORED 1	30:11 327:56 29:48 TOTAL PTS 10 48 14 17 17 15 14 14 24 195 TOTAL PTS	1 6 2 2 2 2 2 2 2 1 1 2 3 3 25	7:: 87:: 7::  RUSH TDS 0 6 1 1 0 0 2 0 1 1 2  TISH TDS 0 0 0 0 1 0 0 0 0 0 0 0 0 0 0 0 0 0 0	PASS TDS 1 1 1 1 1 1 1 1 1 1 1 1 1 1 1 1 1 1 1	MADE	82:48 7:31 82:12 7:28  FGA 0 0 0 0 0 0 0 0 FGA 1	0 0 0 0 0 0 0 0 0 0 0 0 0 0 0 0 0 0 0	92: 8: 72: 6:  AILED TO 9 0 0 0 0 0 0 0 0 0 0 0 1 NT 0 0 0 0 0 0 0 0 0 0 0 0 0 0 0 0 0 0	23 37 36  SCORE INS FUMB 0 0 0 0 0 0 0 0 0 SCORE INS FUMB 1	0 0 0 0 0 0 0 0 0 0 0 0 0 0 0 0 0 0 0	7:15 85:11 7:44 0 0 0 0 0 0 0 0 0 0 0 0 0 0 0 0 0 0
23 . 1 . 1	Marshall Virginia Tech Opponents  ZONE STAT TECH INSIDE OPPON OPPONENT at Florida State William & Mary East Carolina at Old Dominion at Duke Notre Dame at North Carolina Georgia Tech Boston College at Pitt Miami Virginia Marshall Totals 31 of 34 (91) IT INSIDE VIRGINIA TOPPONENT	Total Avg. Total Avg. Total Avg.  TS  ENT RED-ZONE SCORE  W 24-3 W 62-17  L 35-49 W 31-14 L 23-45 W 22-19 L 28-49 L 21-31 L 22-52 L 14-38 W 34-31  1.2%)  ECH RED-ZONE SCORE	1N RZ 3 8 8 2 2 2 2 2 2 4 4 34 TIMES IN RZ	2 8 8 2 2 3 3 3 2 2 2 2 1 1 2 2 4 4 31 TIMES SCORED	30:11 327:56 29:48 TOTAL PTS 10 48 14 17 15 14 14 24 195 TOTAL PTS	1 6 2 2 2 2 2 2 2 1 2 3 2 5 5	7:: 87:: 7::  RUSH TDS 0 6 1 1 0 0 2 0 1 1 2 RUSH TDS	PASS TDS  1 2 2 1 1 1 1 1 1 12 PASS TDS	0 0 1 1 0 0 0 0 0 0 0 0 0 0 0 0 0 0 0 0	82:48 7:31 82:12 7:28  FGA 0 0 0 0 0 0 0 0 0 0 FGA	0 0 0 0 0 0 0 0 0 0 0 0 0 0 0 0 0 0 0	92: 8: 72: 6:  AILED TO: 0 0 0 0 0 0 0 0 AILED TO: INT	23 37 36  SCORE INS FUMB 0 0 0 0 0 0 0 0 0 SCORE INS SCORE INS FUMB 0 0 0 0 0 0 0 0 0 0 0 0 0 0 0 0 0 0 0	0 0 0 0 0 0 0 0 0 0 0 0 0 0 0 0 0 0 0	7:15 85:11 7:44 0 0 0 0 0 0 0 0 0 0 0 0 0
23 .1 .1 .1 .1 .1 .1 .1 .1 .1 .1 .1 .1 .1	Marshall Virginia Tech Opponents  ZONE STAT TECH INSIDE OPPON OPPONENT at Florida State William & Mary East Carolina at Old Dominion at Duke Notre Dame at North Carolina Georgia Tech Boston College at Pitt Miami Virginia Marshall Totals 31 of 34 (91	Total Avg. Total Avg. Total Avg.  Total Avg.  IS  ENT RED-ZONE SCORE  W 24-3  W 62-17  L 35-49  W 31-14  L 23-45  W 22-19  L 28-49  L 21-31  L 22-52  L 14-38  W 34-31  I.2%)  ECH RED-ZONE SCORE  W 24-3	1N RZ 3 8 8 2 2 3 3 2 2 2 2 2 3 3 4 TIMES IN RZ 4	2 8 3 3 3 2 2 2 1 1 2 4 4 31 TIMES SCORED 1	30:11 327:56 29:48 TOTAL PTS 10 48 14 17 17 15 14 14 24 195 TOTAL PTS	1 6 2 2 2 2 2 2 2 1 1 2 3 3 25	7:: 87:: 7::  RUSH TDS 0 6 1 1 0 0 2 0 1 1 2  TISH TDS 0 0 0 0 1 0 0 0 0 0 0 0 0 0 0 0 0 0 0	PASS TDS 1 1 1 1 1 1 1 1 1 1 1 1 1 1 1 1 1 1 1	MADE	82:48 7:31 82:12 7:28  FGA 0 0 0 0 0 0 0 0 FGA 1	0 0 0 0 0 0 0 0 0 0 0 0 0 0 0 0 0 0 0	92: 8: 72: 6:  AILED TO 9 0 0 0 0 0 0 0 0 0 0 0 1 NT 0 0 0 0 0 0 0 0 0 0 0 0 0 0 0 0 0 0	23 37 36  SCORE INS FUMB 0 0 0 0 0 0 0 0 0 SCORE INS FUMB 1	0 0 0 0 0 0 0 0 0 0 0 0 0 0 0 0 0 0 0	7:15 85:11 7:44 0 0 0 0 0 0 0 0 0 0 0 0 0 0 0 0 0 0
23 1 1 1 1 1 1 1 1 1 1 1 1 1 1 1 1 1 1 1	Marshall Virginia Tech  Opponents  ZONE STAT  TECH INSIDE OPPON OPPONENT  at Florida State William & Mary East Carolina at Old Dominion at Duke Notre Dame at North Carolina Georgia Tech Boston College at Pitt Miami Virginia Marshall Totals 31 of 34 (91) IT INSIDE VIRGINIA TO OPPONENT at Florida State William & Mary East Carolina	Total Avg. Total Avg. Total Avg.  IS  ENT RED-ZONE SCORE W 24-3 W 62-17  L 35-49 W 31-14 L 23-45 W 22-19 L 28-49 L 21-31 L 22-52 L 14-38 W 34-31  I.2%)  ECH RED-ZONE SCORE W 24-3 W 62-17	1N RZ 3 8 2 2 3 3 3 4 4 TIMES IN RZ 4 2	2 8 2 3 3 3 2 2 2 2 4 4 31 TIMES SCORED 1 2 2	30:11 327:56 29:48 TOTAL PTS 10 48 14 17 17 15 14 14 24 195 TOTAL PTS 3 10	1 6 2 2 2 2 2 2 2 2 3 3 3 2 2 5 TDS 0 1	7:: 87:: 7::  RUSH TDS 0 6 1 1 0 0 2 0 1 1 2  13  RUSH TDS 0 1 1 1 1 1 1 1 1 1 1 1 1 1 1 1 1 1 1	PASS 1 0 0 1 1 1 1 1 1 1 1 1 1 1 1 1 1 1 1	MADE	82:48 7:31 82:12 7:28  FGA 0 0 0 0 0 0 0 FGA 1 0	0 0 0 0 0 0 0 0 0 0 0 0 0 0 0 0 0 0 0	92: 8: 72: 6:  NTT 0 0 0 0 0 0 0 0 0 0 0 0 0 0 0 0 0	23 37 36  SCORE INS FUMB 0 0 0 0 0 0 0 0 0 SCORE INS FUMB 1 0	0 0 0 0 0 0 0 0 0 0 0 0 0 0 0 0 0 0 0	7:15 85:11 7:44  GAME 0 0 0 0 0 0 0 0 0 0 0 0 0 0 0 0 0 0 0
. 23 1 	Marshall Virginia Tech Opponents  ZONE STAT  TECH INSIDE OPPON OPPONENT at Florida State William & Mary East Carolina at Old Dominion at Duke Notre Dame at North Carolina Georgia Tech Boston College at Pitt Miami Virginia Marshall Totals 31 of 34 (91)  IT INSIDE VIRGINIA TO OPPONENT at Florida State William & Mary East Carolina at Old Dominion	Total Avg. Total Avg. Total Avg.  Total Avg.  TS  ENT RED-ZONE SCORE  W 24-3  W 62-17  L 35-49  W 31-14  L 23-45  W 22-19  L 28-49  L 21-31  L 22-52  L 14-38  W 34-31  I.2%)  ECH RED-ZONE SCORE  W 24-3  W 62-17  L 35-49	1N RZ 3 8 8 2 2 2 2 2 2 4 TIMES IN RZ 4 2 5	2 8 8 2 2 3 3 3 2 2 2 2 1 1 2 2 4 4 3 3 1 TIMES SCORED 1 2 2 4 4 4 4 4 4 4 4 4 4 4 4 4 4 4 4 4	30:11 327:56 29:48 TOTAL PTS 10 48 14 17 17 15 14 14 24 195 TOTAL PTS 3 10	1 6 2 2 2 2 2 2 2 1 2 3 2 5 5 7 7 7 8 9 9 9 9 1 9 1 9 1 1 9 1 1 1 1 1 1 1 1	7:: 87:: 7::  RUSH TDS 0 6 1 1 0 0 2 0 1 1 2  RUSH TDS 0 1 1 2  13	PASS TDS 1 1 1 1 1 1 1 1 1 1 1 1 1 1 1 1 1 1 1	MADE	82:48 7:31 82:12 7:28  FGA 0 0 0 0 0 0 0 0 FGA 1 0	0 0 0 0 0 0 0 0 0 0 0 0 0 0 0 0 0 0 0	92: 8: 72: 6:  MILED TO 9  INT 0 0 0 0 0 0 0 0 MILED TO 9 INT 0 0 0 0 0 0 0 0 0 0 0 0 0 0 0 0 0 0 0	23 37 36  SCORE INS FUMB 0 0 0 0 0 0 0 0 0 SCORE INS FUMB 1 0 0	0 0 0 0 0 0 0 0 0 0 0 0 0 0 0 0 0 0 0	7:15 85:11 7:44 0 0 0 0 0 0 0 0 0 0 0 0 0 0 0 0 0 0
233	Marshall Virginia Tech Opponents  ZONE STAT  TECH INSIDE OPPON OPPONENT at Florida State William & Mary East Carolina at Old Dominion at Duke Notre Dame at North Carolina Georgia Tech Boston College at Pitt Miami Virginia Marshall Totals 31 of 34 (91)  IT INSIDE VIRGINIA TOPPONENT at Florida State William & Mary East Carolina at Old Dominion at Old Dominion at Old Dominion at Duke	Total Avg. Total Avg. Total Avg.  Total Avg.  IS  ENT RED-ZONE SCORE  W 24-3  W 62-17  L 35-49  W 31-14  L 23-45  W 22-19  L 28-49  L 21-31  L 22-52  L 14-38  W 34-31  I.2%)  ECH RED-ZONE SCORE  W 24-3  W 62-17  L 35-49  W 31-14	1N RZ 3 8 8 2 3 3 3 2 2 2 2 2 3 3 4 34 TIMES IN RZ 4 2	2 8 2 3 3 3 2 2 2 2 1 1 2 4 4 1 1 1 1 1 1 1 1 1 1 1	30:11 327:56 29:48 TOTAL PTS 10 48 14 17 17 15 14 14 24 195 TOTAL PTS 3 10	1 6 2 2 2 2 2 2 2 1 1 2 3 3 25 5 TDS 0 1	7:: 87:: 7::  RUSH TDS 0 6 1 1 0 0 2 0 1 1 2  TDS 0 1 1 2 1 1 1 1 1 1 1 1 1 1 1 1 1 1 1 1	PASS TDS  1 1 2 2 1 1 1 1 1 1 1 1 1 1 1 1 1 1 1	MADE	82:48 7:31 82:12 7:28  FGA 0 0 0 0 0 0 0 0 FGA 1 0	0 0 0 0 0 0 0 0 0 0 0 0 0 0 0 0 0 0 0	92: 8: 72: 6:  MILED TO 9 0 0 0 0 0 0 0 0 0 0 0 0 0 0 0 0 0 0 0	23 37 36  SCORE INS FUMB 0 0 0 0 0 0 0 0 0 0 SCORE INS FUMB 1 0 0 0 0 0 0 0 0 0 0 0 0 0 0 0 0 0 0	0 0 0 0 0 0 0 0 0 0 0 0 0 0 0 0 0 0 0	7:15 85:11 7:44  GAME 0 0 0 0 0 0 0 0 0 0 0 0 0 0 0 0 0 0 0
. 23 1 1 1 1 8 10 1 1 1 1 1 	Marshall Virginia Tech Opponents  ZONE STAT TECH INSIDE OPPON OPPONENT at Florida State William & Mary East Carolina at Old Dominion at Duke Notre Dame at North Carolina Georgia Tech Boston College at Pitt Miami Virginia Marshall Totals 31 of 34 (91  IT INSIDE VIRGINIA TI OPPONENT at Florida State William & Mary East Carolina at Old Dominion at Duke Notre Dame	Total Avg. Total Avg. Total Avg.  Total Avg.  IS  ENT RED-ZONE SCORE  W 24-3 W 62-17  L 35-49 W 31-14 L 23-45 W 22-19 L 28-49 L 21-31 L 22-52 L 14-38 W 34-31  I.2%)  ECH RED-ZONE SCORE W 24-3 W 62-17  L 35-49 W 31-14 L 23-45	1N RZ 3 8 8 2 2 3 3 3 4 1 11MES 1N RZ 4 2 5 1 1 3	2 8 3 3 3 2 2 2 2 1 1 2 2 4 4 5 5 5 CORED 1 2 2 4 4 1 1 3 3 5 CORED 1 3 3 1 3 5 CORED 1 3 1 3 3 5 CORED 1 3 1 3 3 5 CORED 1 3 3 1 3 5 CORED 1 3 3 1 3 3 5 CORED 1 3 3 3 CORED 1 3 3 CORED 1 3 3 CORED 1	30:11 327:56 29:48 TOTAL PTS 10 48 14 17 15 14 14 8 14 24 195 TOTAL PTS 3 10	1 6 2 2 2 2 2 2 2 1 1 2 3 3 25 5 TDS 0 1	7:: 87:: 7::  RUSH TDS 0 6 1 1 0 0 2 2 1 13 RUSH TDS 0 1 1 1 1 1 1 1	PASS TDS  1 1 2 2 2 1 1 1 1 1 1 2 PASS TDS  PASS TDS  1 0 0 2 1 1 1 1 1 1 1 1 1 1 1 1 1 1 1 1	MADE	82:48 7:31 82:12 7:28  FGA 0 0 0 0 0 0 0 0 0 FGA 1 0 0 0	0 0 0 0 0 0 0 0 0 0 0 0 0 0 0 0 0 0 0	92: 8: 72: 6:  MILED TO : 1NT 0 0 0 0 0 0 0 0 0 0 0 0 0 0 0 0 0 0 0	23 37 36  SCORE INS FUMB 0 0 0 0 0 0 0 0 0 SCORE INS FUMB 1 0 0 0 0 0 0 0 0 0 0 0 0 0 0 0 0 0 0	0 0 0 0 0 0 0 0 0 0 0 0 0 0 0 0 0 0 0	7:15 85:11 7:44  GAME 0 0 0 0 0 0 0 0 0 0 0 0 0 0 0 0 0 0 0
. 23 1 1 1 1 8 10 1 1 1 1 1 	Marshall Virginia Tech Opponents  ZONE STAT  TECH INSIDE OPPON OPPONENT at Florida State William & Mary East Carolina at Old Dominion at Duke Notre Dame at North Carolina Georgia Tech Boston College at Pitt Miami Virginia Marshall Totals 31 of 34 (91)  IT INSIDE VIRGINIA TOPPONENT at Florida State William & Mary East Carolina at Old Dominion at Old Dominion at Old Dominion at Duke	Total Avg. Total Avg. Total Avg.  Total Avg.  IS  ENT RED-ZONE SCORE  W 24-3  W 62-17  L 35-49  W 31-14  L 23-45  W 22-19  L 28-49  L 21-31  L 22-52  L 14-38  W 34-31  I.2%)  ECH RED-ZONE SCORE  W 24-3  W 62-17  L 35-49  W 31-14	1N RZ 3 8 8 2 3 3 3 2 2 2 2 2 3 3 4 34 TIMES IN RZ 4 2	2 8 2 3 3 3 2 2 2 2 1 1 2 4 4 1 1 1 1 1 1 1 1 1 1 1	30:11 327:56 29:48 TOTAL PTS 10 48 14 17 17 15 14 14 24 195 TOTAL PTS 3 10	1 6 2 2 2 2 2 2 2 1 1 2 3 3 25 5 TDS 0 1	7:: 87:: 7::  RUSH TDS 0 6 1 1 0 0 2 0 1 1 2  TDS 0 1 1 2 1 1 1 1 1 1 1 1 1 1 1 1 1 1 1 1	PASS TDS  1 1 2 2 1 1 1 1 1 1 1 1 1 1 1 1 1 1 1	MADE	82:48 7:31 82:12 7:28  FGA 0 0 0 0 0 0 0 0 FGA 1 0	0 0 0 0 0 0 0 0 0 0 0 0 0 0 0 0 0 0 0	92: 8: 72: 6:  MILED TO 9 0 0 0 0 0 0 0 0 0 0 0 0 0 0 0 0 0 0 0	23 37 36  SCORE INS FUMB 0 0 0 0 0 0 0 0 0 0 SCORE INS FUMB 1 0 0 0 0 0 0 0 0 0 0 0 0 0 0 0 0 0 0	0 0 0 0 0 0 0 0 0 0 0 0 0 0 0 0 0 0 0	7:15 85:11 7:44  GAME 0 0 0 0 0 0 0 0 0 0 0 0 0 0 0 0 0 0 0
. 23 1 GINIA IE t. 13 15 t. 22 t. 29 13 25 	Marshall Virginia Tech  Opponents  ZONE STAT  TECH INSIDE OPPON OPPONENT  at Florida State William & Mary East Carolina at Old Dominion at Duke Notre Dame at North Carolina Georgia Tech Boston College at Pitt Miami Virginia Marshall Totals 31 of 34 (91)  IT INSIDE VIRGINIA TO OPPONENT at Florida State William & Mary East Carolina at Old Dominion at Duke Notre Dame at North Carolina	Total Avg. Total Avg. Total Avg. Total Avg.  IS  ENT RED-ZONE SCORE  W 24-3 W 62-17  L 35-49 W 31-14 L 23-45 W 22-19 L 28-49 L 21-31 L 22-52 L 14-38 W 34-31  I.2%)  ECH RED-ZONE SCORE W 24-3 W 62-17  L 35-49 W 31-14 L 23-45 W 22-19	1N RZ 3 8 8 2 2 3 3 3 4 1 11MES 1N RZ 4 2 5 1 1 3	2 8 8 2 2 3 3 3 3 2 2 2 2 2 1 1 2 2 4 4 2 2 2 4 4 4 4 4 4	30:11 327:56 29:48 TOTAL PTS 10 48 14 17 15 14 14 8 14 24 195 TOTAL PTS 3 10	1 6 2 2 2 2 2 2 2 2 1 1 2 3 3 3 5 5 5 5 5 5 5 5 6 0 1 1 1 2 2 1 1 1 1 2 2 1 1	7:: 87:: 7::  RUSH TDS 0 6 1 1 0 0 2 0 1 1 2 13  RUSH TDS 0 1 1 2 11 1 1 0	PASS TDS  1 1 2 2 2 1 1 1 1 1 1 2 PASS TDS  PASS TDS  1 0 0 2 1 1 1 1 1 1 1 1 1 1 1 1 1 1 1 1	MADE	82:48 7:31 82:12 7:28  FGA 0 0 0 0 0 0 0 0 0 FGA 1 0 0 0	0 0 0 0 0 0 0 0 0 0 0 0 0 0 0 0 0 0 0	92: 8: 72: 6:  MILED TO : 1NT 0 0 0 0 0 0 0 0 0 0 0 0 0 0 0 0 0 0 0	23 37 36  SCORE INS FUMB 0 0 0 0 0 0 0 0 0 SCORE INS FUMB 1 0 0 0 0 0 0 0 0 0 0 0 0 0 0 0 0 0 0	0 0 0 0 0 0 0 0 0 0 0 0 0 0 0 0 0 0 0	7:15 85:11 7:44  GAME 0 0 0 0 0 0 0 0 0 0 0 0 0 0 0 0 0 0 0
23 .1 .1 .1 .1 .1 .1 .1 .1 .1 .1 .1 .1 .1	Marshall Virginia Tech Opponents  ZONE STAT  TECH INSIDE OPPON OPPONENT at Florida State William & Mary East Carolina at Old Dominion at Duke Notre Dame at North Carolina Georgia Tech Boston College at Pitt Miami Virginia Marshall Totals 31 of 34 (91)  IT INSIDE VIRGINIA TO OPPONENT at Florida State William & Mary East Carolina at Old Dominion at Duke Notre Dame at Old Dominion at Duke Notre Dame at North Carolina Georgia Tech	Total Avg. Total Avg. Total Avg. Total Avg.  ENT RED-ZONE SCORE  W 24-3 W 62-17  L 35-49 W 31-14 L 23-45 W 22-19 L 28-49 L 21-31 L 22-52 L 14-38 W 34-31  I.2%)  ECH RED-ZONE SCORE  W 24-3 W 62-17  L 35-49 W 31-14 L 23-45 W 22-19 L 28-49 L 28-49	3 8 8 2 2 2 2 2 2 2 2 3 3 4 4 4 4 2 2 5 5 1 1 3 7 7 7	2 8 8 2 2 3 3 3 2 2 2 2 4 4 3 3 1 TIMES SCORED 1 2 2 4 4 1 1 3 3 5 5 7 7	30:11 327:56 29:48  TOTAL PTS 10 48 14 17 15 14 14 24 195  TOTAL PTS 3 10 28 7 17 19 49	1 6 2 2 2 2 2 2 2 2 3 3 2 5 5 TDS 0 1 1 4 1 2 2 1 7 7	7:: 87:: 7::  RUSH TDS 0 6 1 1 0 0 2 0 1 2  TDS 0 1 1 2 1 1 1 1 0 7	PASS TDS  1 1 1 1 1 1 1 2 PASS TDS  0 0 1 1 1 1 1 1 0 0	MADE	82:48 7:31 82:12 7:28  FGA 0 0 0 0 0 0 0 0 0 FGA 1 0 0 1 0 0 0 0 0 0 0 0 0 0 0 0 0 0 0	DOWNS 1 0 0 0 0 0 0 0 1 1 1 0	92: 8: 72: 6:  MILED TO 9  INT 0 0 0 0 0 0 0 0  MILED TO 9  INT 0 0 0 0 0 0 0 0 0 0 0 0 0 0 0 0 0 0 0	23 37 36  SCORE INS FUMB 0 0 0 0 0 0 0 0 0 0 0 0 0 0 0 0 0 0 0	0 0 0 0 0 0 0 0 0 0 0 0 0 0 0 0 0 0 0	7:15 85:11 7:44  GAME 0 0 0 0 0 0 0 0 0 0 0 0 0 0 0 0 0 0 0
GINIA FE  st. 3 st. 10  GINIA FE  st. 3 st. 10 st. 15 st. 22 st. 29 st. 3 st. 10 st. 15 st. 22 st. 23 st. 10 st. 15 st. 22 st. 29 st. 23 st. 20 st. 23 st. 23 st. 24 st. 24 st. 25 st. 2	Marshall Virginia Tech Opponents  ZONE STAT  TECH INSIDE OPPON OPPONENT at Florida State William & Mary East Carolina at Old Dominion at Duke Notre Dame at North Carolina Georgia Tech Boston College at Pitt Miami Virginia Marshall Totals 31 of 34 (91)  IT INSIDE VIRGINIA TOPPONENT at Florida State William & Mary East Carolina at Old Dominion at Duke Notre Dame at North Carolina Georgia Tech Boston College	Total Avg. Total Avg. Total Avg. Total Avg.  IS  ENT RED-ZONE SCORE W 24-3 W 62-17  L 35-49 W 31-14 L 23-45 W 22-19 L 28-49 L 21-31 L 22-52 L 14-38 W 34-31  I.2%)  ECH RED-ZONE SCORE W 24-3 W 62-17  L 35-49 W 31-14 L 23-45 W 22-19 L 35-49 L 21-31	1N RZ 3 8 8 2 2 3 3 3 2 2 2 2 3 3 4 1 4 2 5 5 1 1 3 3 7 7 7 4 4	2 8 8 2 2 3 3 3 2 2 2 2 4 4 3 1 2 2 2 4 4 1 1 3 3 5 7 7 4 4	30:11 327:56 29:48  TOTAL PTS 10 48 14 17 15 14 14 24 195  TOTAL PTS 3 10 28 7 17 19 49 24	1 6 2 2 2 2 2 2 2 1 1 2 3 3 25 TDS 0 1 1 4 1 2 2 1 7 3 3	7:: 87:: 7::  RUSH TDS 0 6 1 1 0 0 2 0 1 1 2 1 1 1 0 1 1 1 0 7 2	PASS TDS  1 1 2 2 1 1 1 1 2 PASS TDS  1 1 1 1 1 1 1 1 1 1 1 1 1 1 1 1 1 1	MADE	82:48 7:31 82:12 7:28  FGA 0 0 0 0 0 0 0 0 0 0 1 1 0 0 0 0 0 0 0	DOWNS  1 0 0 0 0 0 0 0 0 1 1 1 0	92: 8: 72: 6:  MILED TO 9 0 0 0 0 0 0 0 0 0 0 0 0 0 0 0 0 0 0 0	23 37 36  SCORE INS FUMB 0 0 0 0 0 0 0 0 0 0 0 0 0 0 0 0 0 0 0	HALF	7:15 85:11 7:44  GAME 0 0 0 0 0 0 0 0 0 0 0 0 0 0 0 0 0 0 0
. 23 1 	Marshall Virginia Tech Opponents  ZONE STAT TECH INSIDE OPPON OPPONENT at Florida State William & Mary East Carolina at Old Dominion at Duke Notre Dame at North Carolina Georgia Tech Boston College at Pitt Miami Virginia Marshall Totals 31 of 34 (91  IT INSIDE VIRGINIA TI OPPONENT at Florida State William & Mary East Carolina at Old Dominion at Old Dominion at Horida State William & Mary East Carolina at Old Dominion at Olde Notre Dame at North Carolina Georgia Tech Boston College at Pitt	Total Avg. Total Avg. Total Avg.  IS  ENT RED-ZONE SCORE  W 24-3 W 62-17  L 35-49 W 31-14 L 23-45 W 22-19 L 28-49 L 21-31 L 22-52 L 14-38 W 34-31  I.2%)  ECH RED-ZONE SCORE W 24-3 W 62-17  L 35-49 W 31-14 L 23-45 W 22-19 L 28-49 L 21-31 L 22-52	1N RZ 3 8 8 2 2 3 3 3 2 2 2 2 2 1 3 4 1 11MES 1N RZ 4 2 5 1 3 7 7 4 4	2 8 8 2 3 3 3 2 2 2 2 1 1 2 2 4 4 1 1 3 3 5 7 7 4 4 3 3	30:11 327:56 29:48  TOTAL PTS 10 48 14 17 17 15 14 14 24 195  TOTAL PTS 3 10 28 7 17 19 49 24 21	1 6 2 2 2 2 2 2 2 1 1 2 2 3 3 3 2 5 5 TDS 0 1 1 2 2 1 1 7 7 3 3 3 3 3	7:: 87:: 7::  RUSH TDS 0 6 1 1 1 0 0 2 0 1 1 2  TISS  RUSH TDS 0 1 1 2 1 3  RUSH TDS 0 1 1 2 3 3	PASS TDS  1 0 2 1 1 1 1 2 2 1 1 1 1 1 1 1 1 1 1	MADE	82:48 7:31 82:12 7:28  FGA 0 0 0 0 0 0 0 0 0 0 1 0 0 1 0 0 0 0 0	DOWNS  1 0 0 0 0 0 0 0 1 1 1 0	92: 8: 72: 6:  MILED TO : 1NT 0 0 0 0 0 0 0 0 0 0 0 0 0 0 0 0 0 0 0	23 37 36  SCORE INS FUMB 0 0 0 0 0 0 0 0 0 0 0 0 1 1 0 0 1	#ALF 0 0 0 0 0 0 0 0 0 0 0 0 0 0 0 0 0 0 0	7:15 85:11 7:44  GAME 0 0 0 0 0 0 0 0 0 0 0 0 0 0 0 0 0 0 0
7. 23 2. 1 RIED GINIA TE bot. 3 20. 12 20. 129 20.	Marshall Virginia Tech Opponents  ZONE STAT  TECH INSIDE OPPON OPPONENT at Florida State William & Mary East Carolina at Old Dominion at Duke Notre Dame at North Carolina Georgia Tech Boston College at Pitt Miami Virginia Marshall Totals 31 of 34 (91)  IT INSIDE VIRGINIA TOPPONENT at Florida State William & Mary East Carolina at Old Dominion at Duke Notre Dame at North Carolina Georgia Tech Boston College	Total Avg. Total Avg. Total Avg. Total Avg.  IS  ENT RED-ZONE SCORE W 24-3 W 62-17  L 35-49 W 31-14 L 23-45 W 22-19 L 28-49 L 21-31 L 22-52 L 14-38 W 34-31  I.2%)  ECH RED-ZONE SCORE W 24-3 W 62-17  L 35-49 W 31-14 L 23-45 W 22-19 L 35-49 L 21-31	1N RZ 3 8 8 2 2 3 3 3 2 2 2 2 3 3 4 1 4 2 5 5 1 1 3 3 7 7 7 4 4	2 8 8 2 2 3 3 3 2 2 2 2 4 4 3 1 2 2 2 4 4 1 1 3 3 5 7 7 4 4	30:11 327:56 29:48  TOTAL PTS 10 48 14 17 15 14 14 24 195  TOTAL PTS 3 10 28 7 17 19 49 24	1 6 2 2 2 2 2 2 2 1 1 2 3 3 25 TDS 0 1 1 4 1 2 2 1 7 3 3	7:: 87:: 7::  RUSH TDS 0 6 1 1 0 0 2 0 1 1 2 1 1 1 0 1 1 1 0 7 2	PASS TDS  1 1 2 2 1 1 1 1 2 PASS TDS  1 1 1 1 1 1 1 1 1 1 1 1 1 1 1 1 1 1	MADE	82:48 7:31 82:12 7:28  FGA 0 0 0 0 0 0 0 0 0 0 1 1 0 0 0 0 0 0 0	DOWNS  1 0 0 0 0 0 0 0 0 1 1 1 0	92: 8: 72: 6:  MILED TO 9 0 0 0 0 0 0 0 0 0 0 0 0 0 0 0 0 0 0 0	23 37 36  SCORE INS FUMB 0 0 0 0 0 0 0 0 0 0 0 0 0 0 0 0 0 0 0	HALF	7:15 85:11 7:44  GAME 0 0 0 0 0 0 0 0 0 0 0 0 0 0 0 0 0 0 0
GINIA TE  Dt. 3 L. 125 L. 29 L. 6 L. 13 L. 125 L. 13 L. 13 L. 13 L. 13 L. 13 L. 15 L. 12 L. 13 L	Marshall Virginia Tech Opponents  ZONE STAT TECH INSIDE OPPON OPPONENT at Florida State William & Mary East Carolina at Old Dominion at Duke Notre Dame at North Carolina Georgia Tech Boston College at Pitt Miami Virginia Marshall Totals 31 of 34 (91  IT INSIDE VIRGINIA TI OPPONENT at Florida State William & Mary East Carolina at Old Dominion at Old Dominion at Horida State William & Mary East Carolina at Old Dominion at Olde Notre Dame at North Carolina Georgia Tech Boston College at Pitt	Total Avg. Total Avg. Total Avg.  IS  ENT RED-ZONE SCORE  W 24-3 W 62-17  L 35-49 W 31-14 L 23-45 W 22-19 L 28-49 L 21-31 L 22-52 L 14-38 W 34-31  I.2%)  ECH RED-ZONE SCORE W 24-3 W 62-17  L 35-49 W 31-14 L 23-45 W 22-19 L 28-49 L 21-31 L 22-52	1N RZ 3 8 8 2 2 3 3 3 2 2 2 2 2 1 3 4 1 11MES 1N RZ 4 2 5 1 3 7 7 4 4	2 8 8 2 3 3 3 2 2 2 2 1 1 2 2 4 4 1 1 3 3 5 7 7 4 4 3 3	30:11 327:56 29:48  TOTAL PTS 10 48 14 17 17 15 14 14 24 195  TOTAL PTS 3 10 28 7 17 19 49 24 21	1 6 2 2 2 2 2 2 2 1 1 2 2 3 3 3 2 5 5 TDS 0 1 1 2 2 1 1 7 7 3 3 3 3 3	7:: 87:: 7::  RUSH TDS 0 6 1 1 1 0 0 2 0 1 1 2  TISS  RUSH TDS 0 1 1 2 1 3  RUSH TDS 0 1 1 2 3 3	PASS TDS  1 0 2 1 1 1 1 2 2 1 1 1 1 1 1 1 1 1 1	MADE	82:48 7:31 82:12 7:28  FGA 0 0 0 0 0 0 0 0 0 0 1 0 0 1 0 0 0 0 0	DOWNS  1 0 0 0 0 0 0 0 1 1 1 0	92: 8: 72: 6:  MILED TO : 1NT 0 0 0 0 0 0 0 0 0 0 0 0 0 0 0 0 0 0 0	23 37 36  SCORE INS FUMB 0 0 0 0 0 0 0 0 0 0 0 0 1 1 0 0 1	#ALF 0 0 0 0 0 0 0 0 0 0 0 0 0 0 0 0 0 0 0	7:15 85:11 7:44  GAME 0 0 0 0 0 0 0 0 0 0 0 0 0 0 0 0 0 0 0
C. 23 1	Marshall Virginia Tech  Opponents  ZONE STAT  TECH INSIDE OPPON OPPONENT  at Florida State William & Mary East Carolina at Old Dominion at Duke Notre Dame at North Carolina Georgia Tech Boston College at Pitt Miami Virginia Marshall Totals 31 of 34 (91  IT INSIDE VIRGINIA T OPPONENT at Florida State William & Mary East Carolina at Old Dominion at Duke Notre Dame at North Carolina Georgia Tech Boston College at Pitt Miami  OPPONENT AT Florida State William & Mary East Carolina at Old Dominion at Duke Notre Dame at North Carolina Georgia Tech Boston College at Pitt Miami	Total Avg. Total Avg. Total Avg. Total Avg.  IS  ENT RED-ZONE SCORE  W 24-3 W 62-17  L 35-49 W 31-14 L 23-45 W 22-19 L 28-49 L 21-31 L 22-52 L 14-38 W 34-31  I.2%)  ECH RED-ZONE SCORE W 24-3 W 62-17  L 35-49 W 31-14 L 23-45 W 22-19 L 28-49 L 21-31 L 22-52 L 14-38	IN RZ  3 8  2 3 3 3 2 2 2 2 2 4  TIMES IN RZ  5 1 1 1 3 7 7 7 4 4 4	2 8 8 2 2 3 3 3 3 2 2 2 2 4 4 4 4 1 3 3 5 5 7 7 4 4 3 3 4 4	30:11 327:56 29:48  TOTAL PTS 10 48  14 17 17 15 14 14 24  195  TOTAL PTS 3 10 28 7 17 19 49 24 21 24	1 6 2 2 2 2 2 2 2 1 1 2 3 3 3 3 3 3 3	7:: 87:: 7::  RUSH TDS 0 6 1 1 0 0 2 0 1 1 2 13 RUSH TDS 0 1 1 1 0 7 2 3 1 1 1 1 1 1 1 1 1 1 1 1 1 1 1 1 1 1	PASS TDS  1 1 1 1 2 2 1 1 1 1 1 1 2 2 1 1 1 1 1	MADE 1 2 0 1 1 1 0 0 0 0 0 0 0 1 1 1 1 0 0 0 1 1 1 4 0 0 1 1 1 1	82:48 7:31 82:12 7:28  FGA 0 0 0 0 0 0 0 0 FGA 1 0 0 0 0 0 0 0 0 0 0 0 0 0 0 0 0 0 0	DOWNS  1 0 0 0 0 0 0 0 1 1 1 0   Both Services of the services	92: 8: 72: 6:  INT 0 0 0 0 0 0 0 0 0 0 0 0 0 0 0 0 0 0 0	23 37 36  SCORE INS FUMB 0 0 0 0 0 0 0 0 0 0 0 0 1 0 0 0 1 1 0 0 1	#ALF 0 0 0 0 0 0 0 0 0 0 0 0 0 0 0 0 0 0 0	7:15 85:11 7:44  GAME 0 0 0 0 0 0 0 0 0 0 0 0 0 0 0 0 0 0 0

#### **SCORING DRIVES**

	GINIA TECH	SCORING SCORING PLAY	PLAYS-YDSTOP
1	Florida State	Hazelton, D 10 Pass From Jackson, J (Johnson, B)	10-75-4:26
1	Florida State	FG Johnson, B 29	6-23-1:01
2	Florida State	Kumah, E 3 Punt Return (Johnson, B)	-
4	Florida State	Kumah, E 49 Pass From Jackson, J (Johnson, B)	7-85-4:38
1	William & Mary		2-27-0:41
1		FG Johnson, B 31	9-76-2:44
1		Hazelton, D 39 Pass From Jackson, J (Johnson, B)	6-66-2:49
2	William & Mary		7-64-3:56
	William & Mary		11-81-5:50
2	William & Mary		6-59-2:12
3	William & Mary		7-51-2:38
2 2 3 3 4		FG Johnson, B 45	9-21-3:23
3		Willis, R 7 Rush (Stout, J)	4-32-1:21
4		Hooker, H 69 Rush (Stout, J)	3-75-1:28
1	Old Dominion	Peoples, S 87 Rush (Johnson, B)	1-87-0:13
2	Old Dominion	Savoy, S 28 Pass From Jackson, J (Johnson, B)	5-55-1:32
2	Old Dominion	Peoples, S 1 Rush (Johnson, B)	11-84-5:17
3	Old Dominion	Hazelton, D 72 Pass From Jackson, J (Johnson, B)	1-72-0:11
4	Old Dominion	Cunningham, C 13 Pass From Willis, R (Johnson, B)	7-75-2:42
1	Duke	FG Johnson, B 28	9-38-2:29
	Duke	Hazelton, D 27 Pass From Willis, R (Johnson, B)	9-76-3:24
2 2 3	Duke	Keene, D 67 Pass From Willis, R (Johnson, B)	4-87-1:46
3	Duke	Peoples, S 6 Rush (Johnson, B)	5-50-1:14
4	Duke	Patterson, P 10 Pass From Willis, R (Johnson, B)	10-75-4:39
1	Notre Dame	FG Johnson, B 39	13-53-6:05
2	Notre Dame	FG Johnson, B 43	7-17-3:09
2	Notre Dame	FG Johnson, B 22	6-37-2:31
2	Notre Dame	Hazelton, D 3 Pass From Willis, R (Johnson, B)	8-75-0:56
2 4	Notre Dame	Kumah, E 15 Pass From Willis, R (Johnson, B)	13-80-3:19
1	North Carolina	Willis, R 33 Rush (Johnson, B)	4-45-1:45
3	North Carolina	Savoy, S 13 Pass From Willis, R (Johnson, B)	11-75-4:45
4	North Carolina	Keene, D 1 Pass From Willis, R (Hazelton, D pass)	18-98-5:54
1	Georgia Tech	Turner, T 46 Pass From Willis, R (Johnson, B)	5-73-1:34
1	Georgia Tech	Hazelton, D 41 Pass From Willis, R (Johnson, B)	3-70-0:58
2	Georgia Tech	Willis, R 1 Rush (Johnson, B)	11-73-4:40
4	Georgia Tech	Holston, J 1 Rush (Johnson, B)	10-65-2:35
1	Boston College	Hazelton, D 26 Pass From Willis, R (Johnson, B)	6-65-2:29
2	Boston College	Kumah, E 4 Pass From Willis, R (Johnson, B)	7-61-3:23
4	Boston College	Turner, T 14 Pass From Willis, R (Johnson, B)	10-75-3:44
3	Pitt	Kumah, E 29 Pass From Willis, R (Stout, J)	4-80-1:11
3	Pitt	Kumah, E 5 Pass From Willis, R (Kumah, E pass)	17-80-7:38
4	Pitt	Hazelton, D 24 Pass From Willis, R (Stout, J)	13-95-6:30
1	Miami	Keene, D 15 Pass From Willis, R (Johnson, B)	5-76-2:01
2	Miami	Turner, T 20 Rush (Johnson, B)	10-75-4:22
2	Virginia	Turner, T 7 Pass From Willis, R (Johnson, B)	7-62-3:03
2 2 2 3 4	Virginia	Quillen, J 0 Punt Return (Johnson, B)	-
3	Virginia	FG Johnson, B 31	14-61-6:20
4	Virginia	McClease, D 2 Rush (Johnson, B)	8-75-4:02
4	Virginia	Grimsley, H 0 Fumble Return (Johnson, B)	5-75-0:50
	Virginia	FG Johnson, B 42	4-0-0:00
5			
Tota			368-3075-144:18

50 Total Scores (15 Run, 23 Pass, 9 FG, 2 S.T., 0 Safety, 1 Defense) 13 First Quarter Scores (3 Run, 6 Pass, 4 FG, 0 S.T., 0 Safety, 0 Defense) 16 Second Quarter Scores (5 Run, 7 Pass, 2 FG, 2 S.T., 0 Safety, 0 Defense) 9 Third Quarter Scores (4 Run, 3 Pass, 2 FG, 0 S.T., 0 Safety, 0 Defense) 11 Fourth Quarter Scores (3 Run, 7 Pass, 0 FG, 1 S.T., 0 Safety, 1 Defense)
1 Overtime Score (0 Run, 0 Pass, 1 FG, 0 S.T., 0 Safety, 0 Defense)

Most plays in a scoring drive:	18 plays - vs. North Carolina (18-98-5:54 TD)
Longest scoring drive:	98 yards - vs. North Carolina (18-98-5:54 TD)
Longest TOP scoring drive:	7:38 - vs. Pitt (17-80-7:38 TD)
Average TOP on offensive scoring drives:	3:04

	PONENT SCO	ORING SCORING PLAY	PLAYS-YDSTOP
2	Florida State	FG Aguayo, R 22	12-65-3:33
2	William & Mary	Nate Evans 4 Rush (Kris Hooper)	2-75-0:49
3	William & Mary	DeVonte Dedmon 59 Pass From Shon Mitchell (Kris Hooper	) 3-75-1:27
4	William & Mary	FG Kris Hooper 35	17-57-9:50
1	Old Dominion	DUHART, J. 14 Pass From LARUSSA, Blake (RICE, Nick	) 6-75-2:36
2	Old Dominion	DUHART, J. 4 Pass From LARUSSA, Blake (RICE, Nick)	9-79-1:32
3	Old Dominion	LARUSSA, Blake 1 Rush (RICE, Nick)	9-65-3:38
4	Old Dominion	FULGHAM, Travis 25 Pass From LARUSSA, Blake (RICE, Nick	7-75-2:37
4	Old Dominion	COX, Jeremy 15 Rush (RICE, Nick)	5-67-1:10
4	Old Dominion	DUHART, J. 29 Pass From LARUSSA, Blake (RICE, Nick	8-75-2:04
4	Old Dominion	COX, Jeremy 40 Rush (RICE, Nick)	6-79-0:59
1	Duke	Gray, N 23 Pass From Jones, D (Wareham, C)	9-75-3:09
4	Duke	Jackson, D 1 Rush (Wareham, C)	9-49-2:48
1	Notre Dame	D. WILLIAMS 1 Rush (J. YOON)	12-75-5:36
1	Notre Dame	FG J. YOON 31	5-59-1:09
2	Notre Dame	J. LOVE 42 Fumble Return (J. YOON)	-
3	Notre Dame	D. WILLIAMS 97 Rush (J. YOON)	2-95-0:42
3	Notre Dame	M. BOYKIN 40 Pass From I. BOOK (J. YOON)	9-70-3:32
4	Notre Dame	M. BOYKIN 5 Pass From I. BOOK (J. YOON)	11-64-4:43
4	Notre Dame	D. WILLIAMS 31 Rush (J. YOON)	2-44-0:48
1	North Carolina	FG Jones, F 33	7-59-3:18
1	North Carolina		8-34-2:34
2	North Carolina		8-62-3:08
3	North Carolina		5-68-1:30
4		FG Jones, F 35	12-62-5:28
1	Georgia Tech	Howard, J. 8 Rush (Wells, W.)	12-75-6:30
1	Georgia Tech	Oliver, T. 1 Rush (Wells, W.)	11-75-5:37
2	Georgia Tech	Mason, J. 5 Rush (Wells, W.)	2-12-0:18
2	Georgia Tech	Oliver, T. 5 Rush (Wells, W.)	9-72-4:08
3	Georgia Tech	Oliver, T. 11 Rush (Wells, W.)	10-75-5:46
3	Georgia Tech	Mason, J. 14 Rush (Wells, W.)	8-64-4:42
4	Georgia Tech	Mason, J. 1 Rush (Wells, W.)	6-28-3:40
1	Boston College	Dillon, A 3 Rush (Lichtenberg, C)	13-75-3:53
3	Boston College	Levy,T 29 Rush (Lichtenberg,C)	5-70-1:44
3	Boston College	Idrizi,K 22 Pass From Brown,A (Lichtenberg,C)	2-19-0:17
4	Boston College	Levy,T 1 Rush (Lichtenberg,C)	5-49-1:56
4	Boston College	FG Lichtenberg,C 28	7-64-2:27
1	Pitt	FG Kessman, A. 48	11-57-6:10
1	Pitt	Ollison, Q. 8 Rush (Kessman, A.)	4-80-2:22
2	Pitt	Ffrench, M. 78 Pass From Pickett, K. (Kessman, A.)	1-78-0:12
2	Pitt	Ffrench, M. 12 Rush (Kessman, A.)	6-75-3:44
2	Pitt	Aston, G. 1 Rush (Kessman, A.)	6-52-1:03
3	Pitt	Hall, D. 73 Rush (Kessman, A.)	2-75-0:56
4	Pitt	Ollison, Q. 31 Rush (Kessman, A.)	7-50-3:46
4	Pitt	Ollison, Q. 97 Rush (Kessman, A.)	1-97-0:17
1	Miami	FG Baxa, B 33	13-60-6:30
2	Miami	Langham, D 3 Pass From Perry, N (Baxa, B)	1-3-0:05
2	Miami	Perry, N 1 Rush (Baxa, B)	10-71-2:36
3	Miami	Davis, C 42 Rush (Baxa, B)	8-71-2:18
3	Miami	Thomas, J 51 Punt Return (Baxa, B)	3 2.10
3	Miami	Davis, C 16 Pass From Perry, N (Baxa, B)	5-39-2:38
3	Virginia	Reed, J 29 Pass From Perkins, B (Delaney, B)	8-75-4:30
3	Virginia	Reed, J 75 Pass From Perkins, B (Delaney, B)	1-75-0:13
4	Virginia	Ellis, J 12 Rush (Delaney, B)	4-75-2:00
4	Virginia	Dubois, H 29 Pass From Perkins, B (Delaney, B)	6-85-3:24
4	Virginia	FG Delaney, B 28	4-1-1:01
Tota			371-3400-153:23
	age Scoring Drive		6.9 plays-63.0 yds.
	-g- 500g =1110		p.ayo co.c yası

56 Total Scores (27 Run, 16 Pass, 11 FG, 1 S.T., 0 Safety, 1 Defense)

12 First Quarter Scores (5 Run, 2 Pass, 5 FG, 0 S.T., 0 Safety, 0 Defense)

12 Second Quarter Scores (6 Run, 3 Pass, 2 FG, 1 S.T., 0 Safety, 1 Defense)

15 Third Quarter Scores (7 Run, 7 Pass, 0 FG, 1 S.T., 0 Safety, 0 Defense)

17 Fourth Quarter Scores (9 Run, 4 Pass, 4 FG, 0 S.T., 0 Safety, 0 Defense)

0 Overtime Scores (0 Run, 0 Pass, 0 FG, 0 S.T., 0 Safety, 0 Defense)

Most plays in a scoring drive:	17 plays - vs. William & Mary (17-57-9:50 FG)
Longest scoring drive:	97 yards - vs. Pitt (1-97-0:17 TD)
Longest TOP scoring drive:	9:50 - vs. William & Mary (17-57-9:50 FG)
Average TOP on offensive scoring drives:	2:50

### **OFFENSIVE GAME-BY-GAME**

OFFENSI	VE GA	ZIVIL-	DI-GA	-XIVIL									
PASSING	_										_		
#5 WILLIS, R		ATT	СОМР	INT	PCT	YARDS		TD	LONG	SACI		YDS	EFFIC
William & Mary		7	4	0	57.1	64		0	37		0	0	133.9
Old Dominion Duke		18 27	9 17	0	50.0	131 332		3	32 67		<u>1</u> 1	3 10	129.5 202.9
Notre Dame		52	31	1	59.6	309		2	24		2	21	118.4
North Carolina		36	20	2	55.6	221		2	33		<u> </u>	22	114.3
Georgia Tech		22	15	0	68.2	201		2	46		1	9	174.9
Boston College		42	25	1	59.5	281		3	27		)	0	134.5
Pitt		34	22	0	64.7	231		3	29		4	18	150.9
Miami		36	18	2	50.0	216		1	45		4	32	98.5
Virginia	,	33	14	2	42.4	199		1	45		1	9	91.0
TOTALS	3	307	175	8	57.0	2185		18	67	18	8	124	130.9
#17 JACKSON, J	A	ATT	СОМР	INT	РСТ	YARDS		TD	LONG	SACI	<	YDS	EFFIC
Florida State		26	16	0	61.5	207		2	49	;	3	20	153.8
William & Mary		16	12	0	75.0	217		1	39	(	0	0	209.5
Old Dominion		16	8	11	50.0	151		2	72		3	20	158.0
TOTALS		58	36	11	62.1	575		5	72	(	6	40	170.3
#4 PATTERSON II, Q	A	АТТ	СОМР	INT	РСТ	YARDS		TD	LONG	SACI	<b>&lt;</b>	YDS	EFFIC
Boston College		1	0	0	0.0	0		0	0	(	00	0	0.0
Pitt		4	1	0	25.0	9		0	9		0	0	43.9
TOTALS		5	1	0	20.0	9		0	9	(	0	0	35.1
#15 SAVOY, S		ATT	СОМР	INT	PCT	YARDS		TD	LONG	SACI		YDS	EFFIC
Duke		1	0	0	0.0	0		0	0		0	0	0.0
TOTALS		1	0	0	0.0	0		0	0	(	0	0	0.0
#TM TEAM		АТТ	СОМР	INT	PCT	YARDS		TD	LONG	SACI		YDS	EFFIC
Virginia		1	0	0	0.0	0		0	0		0	0	0.0
TOTALS		1	0	0	0.0	0		0	0		0	0	0.0
RUSHING													
PLAYER													
	NO-YDS/TD	FSU	WM	ECU ODU	DU	ND	UNC	GT	ВС	PITT	MIA	UVA	MU
Peoples, S RB	135-682/5	13-44/0	6-55/2	20-156/2	16-47/1	9-64/0	14-41/0	6-51/0	12-39/0	10-49/0	10-40/0	19-96/0	MU
Peoples, S RB Willis, R QB	135-682/5 95-336/3	13-44/0 DNP	6-55/2 1-7/1	20-156/2 4-30/0	16-47/1 9-5/0	9-64/0 11-16/0	14-41/0 15-88/1	6-51/0 8-22/1	12-39/0 9-49/0	10-49/0 16-65/0	10-40/0 11-13/0	19-96/0 11-41/0	MU
Peoples, S RB Willis, R QB McClease, D RB	135-682/5 95-336/3 75-321/2	13-44/0 DNP 13-77/0	6-55/2 1-7/1 10-35/1	20-156/2 4-30/0 12-75/0	16-47/1 9-5/0 10-27/0	9-64/0 11-16/0 6-33/0	14-41/0 15-88/1 7-14/0	6-51/0 8-22/1 3-3/0	12-39/0 9-49/0 7-13/0	10-49/0 16-65/0 DNP	10-40/0 11-13/0 DNP	19-96/0 11-41/0 7-44/1	MU
Peoples, S RB Willis, R QB McClease, D RB Holston, J RB	135-682/5 95-336/3 75-321/2 43-187/1	13-44/0 DNP 13-77/0 2-8/0	6-55/2 1-7/1 10-35/1 10-47/0	20-156/2 4-30/0 12-75/0 1-1/0	16-47/1 9-5/0 10-27/0 DNP	9-64/0 11-16/0 6-33/0 3-9/0	14-41/0 15-88/1 7-14/0 2-4/0	6-51/0 8-22/1 3-3/0 5-29/1	12-39/0 9-49/0 7-13/0 1-2/0	10-49/0 16-65/0 DNP 8-41/0	10-40/0 11-13/0 DNP 6-33/0	19-96/0 11-41/0 7-44/1 5-13/0	MU
Peoples, S RB Willis, R QB McClease, D RB Holston, J RB Wheatley, T RB	135-682/5 95-336/3 75-321/2 43-187/1 21-126/1	13-44/0 DNP 13-77/0	6-55/2 1-7/1 10-35/1	20-156/2 4-30/0 12-75/0 1-1/0 DNP	16-47/1 9-5/0 10-27/0 DNP 2-5/0	9-64/0 11-16/0 6-33/0	14-41/0 15-88/1 7-14/0	6-51/0 8-22/1 3-3/0	12-39/0 9-49/0 7-13/0	10-49/0 16-65/0 DNP	10-40/0 11-13/0 DNP 6-33/0 2-10/0	19-96/0 11-41/0 7-44/1 5-13/0	MU
Peoples, S RB Willis, R QB McClease, D RB Holston, J RB Wheatley, T RB Turner, T WR	135-682/5 95-336/3 75-321/2 43-187/1 21-126/1 4-68/1	13-44/0 DNP 13-77/0 2-8/0 2-22/0	6-55/2 1-7/1 10-35/1 10-47/0 7-58/1	20-156/2 4-30/0 12-75/0 1-1/0	16-47/1 9-5/0 10-27/0 DNP	9-64/0 11-16/0 6-33/0 3-9/0 12/0	14-41/0 15-88/1 7-14/0 2-4/0 DNP	6-51/0 8-22/1 3-3/0 5-29/1 DNP	12-39/0 9-49/0 7-13/0 1-2/0 1-0/0	10-49/0 16-65/0 DNP 8-41/0 6-33/0	10-40/0 11-13/0 DNP 6-33/0 2-10/0 3-25/1	19-96/0 11-41/0 7-44/1 5-13/0 - 1-43/0	MU
Peoples, S RB Willis, R QB McClease, D RB Holston, J RB Wheatley, T RB Turner, T WR Grimsley, H WR	135-682/5 95-336/3 75-321/2 43-187/1 21-126/1 4-68/1 11-66/1	13-44/0 DNP 13-77/0 2-8/0 2-22/0	6-55/2 1-7/1 10-35/1 10-47/0 7-58/1 - 3-18/0	20-156/2 4-30/0 12-75/0 1-1/0 DNP DNP	16-47/1 9-5/0 10-27/0 DNP 2-5/0	9-64/0 11-16/0 6-33/0 3-9/0 12/0	14-41/0 15-88/1 7-14/0 2-4/0 DNP	6-51/0 8-22/1 3-3/0 5-29/1 DNP - 2-13/0	12-39/0 9-49/0 7-13/0 1-2/0 1-0/0	10-49/0 16-65/0 DNP 8-41/0 6-33/0	10-40/0 11-13/0 DNP 6-33/0 2-10/0 3-25/1 DNP	19-96/0 11-41/0 7-44/1 5-13/0 - 1-43/0 1-17/1	MU
Peoples, S RB Willis, R QB McClease, D RB Holston, J RB Wheatley, T RB Turner, T WR	135-682/5 95-336/3 75-321/2 43-187/1 21-126/1 4-68/1	13-44/0 DNP 13-77/0 2-8/0 2-22/0	6-55/2 1-7/1 10-35/1 10-47/0 7-58/1	20-156/2 4-30/0 12-75/0 1-1/0 DNP	16-47/1 9-5/0 10-27/0 DNP 2-5/0	9-64/0 11-16/0 6-33/0 3-9/0 12/0	14-41/0 15-88/1 7-14/0 2-4/0 DNP	6-51/0 8-22/1 3-3/0 5-29/1 DNP	12-39/0 9-49/0 7-13/0 1-2/0 1-0/0	10-49/0 16-65/0 DNP 8-41/0 6-33/0	10-40/0 11-13/0 DNP 6-33/0 2-10/0 3-25/1	19-96/0 11-41/0 7-44/1 5-13/0 - 1-43/0	MU
Peoples, S RB Willis, R QB McClease, D RB Holston, J RB Wheatley, T RB Turner, T WR Grimsley, H WR Jackson, J QB	135-682/5 95-336/3 75-321/2 43-187/1 21-126/1 4-68/1 11-66/1 20-61/1	13-44/0 DNP 13-77/0 2-8/0 2-22/0 - - 618/0	6-55/2 1-7/1 10-35/1 10-47/0 7-58/1 - 3-18/0 3-21/1	20-156/2 4-30/0 12-75/0 1-1/0 DNP DNP	16-47/1 9-5/0 10-27/0 DNP 2-5/0	9-64/0 11-16/0 6-33/0 3-9/0 12/0 - 1-8/0 DNP	14-41/0 15-88/1 7-14/0 2-4/0 DNP - - DNP	6-51/0 8-22/1 3-3/0 5-29/1 DNP - 2-13/0 DNP	12-39/0 9-49/0 7-13/0 1-2/0 1-0/0 - 3-10/0 DNP	10-49/0 16-65/0 DNP 8-41/0 6-33/0 - 1-0/0 DNP	10-40/0 11-13/0 DNP 6-33/0 2-10/0 3-25/1 DNP DNP	19-96/0 11-41/0 7-44/1 5-13/0 - 1-43/0 1-17/1 DNP	MU
Peoples, S RB Willis, R QB McClease, D RB Holston, J RB Wheatley, T RB Turner, T WR Grimsley, H WR Jackson, J QB Hooker, H QB	135-682/5 95-336/3 75-321/2 43-187/1 21-126/1 4-68/1 11-66/1 20-61/1 4-57/1	13-44/0 DNP 13-77/0 2-8/0 2-22/0 - 618/0 DNP	6-55/2 1-7/1 10-35/1 10-47/0 7-58/1 - 3-18/0 3-21/1 1-69/1	20-156/2 4-30/0 12-75/0 1-1/0 DNP DNP - 11-58/0	16-47/1 9-5/0 10-27/0 DNP 2-5/0 - - DNP 2-0/0	9-64/0 11-16/0 6-33/0 3-9/0 12/0 - 1-8/0 DNP	14-41/0 15-88/1 7-14/0 2-4/0 DNP - - DNP DNP	6-51/0 8-22/1 3-3/0 5-29/1 DNP - 2-13/0 DNP DNP	12-39/0 9-49/0 7-13/0 1-2/0 1-0/0 - 3-10/0 DNP 112/0	10-49/0 16-65/0 DNP 8-41/0 6-33/0 - 1-0/0 DNP	10-40/0 11-13/0 DNP 6-33/0 2-10/0 3-25/1 DNP DNP	19-96/0 11-41/0 7-44/1 5-13/0 - 1-43/0 1-17/1 DNP DNP	MU
Peoples, S RB Willis, R QB McClease, D RB Holston, J RB Wheatley, T RB Turner, T WR Grimsley, H WR Jackson, J QB Hooker, H QB Patterson II, Q QB	135-682/5 95-336/3 75-321/2 43-187/1 21-126/1 4-68/1 11-66/1 20-61/1 4-57/1 9-25/0	13-44/0 DNP 13-77/0 2-8/0 2-22/0 - 618/0 DNP DNP	6-55/2 1-7/1 10-35/1 10-47/0 7-58/1 - 3-18/0 3-21/1 1-69/1 DNP	20-156/2 4-30/0 12-75/0 1-1/0 DNP DNP - 11-58/0	16-47/1 9-5/0 10-27/0 DNP 2-5/0 - - DNP 2-0/0 DNP	9-64/0 11-16/0 6-33/0 3-9/0 12/0 - 1-8/0 DNP	14-41/0 15-88/1 7-14/0 2-4/0 DNP - - DNP DNP DNP 2-11/0	6-51/0 8-22/1 3-3/0 5-29/1 DNP - 2-13/0 DNP DNP	12-39/0 9-49/0 7-13/0 1-2/0 1-0/0 - 3-10/0 DNP 112/0 2-10/0	10-49/0 16-65/0 DNP 8-41/0 6-33/0 - 1-0/0 DNP DNP 5-4/0	10-40/0 11-13/0 DNP 6-33/0 2-10/0 3-25/1 DNP DNP DNP	19-96/0 11-41/0 7-44/1 5-13/0 - 1-43/0 1-17/1 DNP DNP	MU
Peoples, S RB Willis, R QB McClease, D RB Holston, J RB Wheatley, T RB Turner, T WR Grimsley, H WR Jackson, J QB Hooker, H QB Patterson II, Q QB Savoy, S WR Hazelton, D WR Farley, C	135-682/5 95-336/3 75-321/2 43-187/1 21-126/1 4-68/1 11-66/1 20-61/1 4-57/1 9-25/0 8-5/0 1-4/0 1-2/0	13-44/0 DNP 13-77/0 2-8/0 2-22/0 - 618/0 DNP DNP 15/0	6-55/2 1-7/1 10-35/1 10-47/0 7-58/1 - 3-18/0 3-21/1 1-69/1 DNP 2-15/0	20-156/2 4-30/0 12-75/0 1-1/0 DNP DNP - 11-58/0	16-47/1 9-5/0 10-27/0 DNP 2-5/0 - DNP 2-0/0 DNP 15/0	9-64/0 11-16/0 6-33/0 3-9/0 12/0 - 1-8/0 DNP - DNP 1-4/0	14-41/0 15-88/1 7-14/0 2-4/0 DNP - - DNP DNP DNP 2-11/0 14/0	6-51/0 8-22/1 3-3/0 5-29/1 DNP - 2-13/0 DNP DNP DNP	12-39/0 9-49/0 7-13/0 1-2/0 1-0/0 - 3-10/0 DNP 112/0 2-10/0	10-49/0 16-65/0 DNP 8-41/0 6-33/0 - 1-0/0 DNP DNP 5-4/0 2-0/0	10-40/0 11-13/0 DNP 6-33/0 2-10/0 3-25/1 DNP DNP DNP DNP	19-96/0 11-41/0 7-44/1 5-13/0 - 1-43/0 1-17/1 DNP DNP DNP	MU
Peoples, S RB Willis, R QB McClease, D RB Holston, J RB Wheatley, T RB Turner, T WR Grimsley, H WR Jackson, J QB Hooker, H QB Patterson II, Q QB Savoy, S WR Hazelton, D WR Farley, C Kumah, E WR	135-682/5 95-336/3 75-321/2 43-187/1 21-126/1 4-68/1 11-66/1 20-61/1 4-57/1 9-25/0 8-5/0 1-4/0 1-2/0 1-0/0	13-44/0 DNP 13-77/0 2-8/0 2-22/0 - 618/0 DNP DNP DNP 15/0	6-55/2 1-7/1 10-35/1 10-47/0 7-58/1 - 3-18/0 3-21/1 1-69/1 DNP 2-15/0	20-156/2 4-30/0 12-75/0 1-1/0 DNP DNP - 11-58/0 - DNP	16-47/1 9-5/0 10-27/0 DNP 2-5/0 - - DNP 2-0/0 DNP 15/0 - 1-2/0	9-64/0 11-16/0 6-33/0 3-9/0 12/0 - 1-8/0 DNP - DNP 1-4/0 - 1-0/0	14-41/0 15-88/1 7-14/0 2-4/0 DNP - - - DNP DNP DNP 2-11/0 14/0	6-51/0 8-22/1 3-3/0 5-29/1 DNP - 2-13/0 DNP DNP DNP DNP - 1-4/0	12-39/0 9-49/0 7-13/0 1-2/0 1-0/0 - 3-10/0 DNP 112/0 2-10/0	10-49/0 16-65/0 DNP 8-41/0 6-33/0 - 1-0/0 DNP DNP 5-4/0 2-0/0	10-40/0 11-13/0 DNP 6-33/0 2-10/0 3-25/1 DNP DNP DNP DNP DNP DNP	19-96/0 11-41/0 7-44/1 5-13/0 1-43/0 1-17/1 DNP DNP DNP DNP	MU
Peoples, S RB Willis, R QB McClease, D RB Holston, J RB Wheatley, T RB Turner, T WR Grimsley, H WR Jackson, J QB Hooker, H QB Patterson II, Q QB Savoy, S WR Hazelton, D WR Farley, C Kumah, E WR Fox, C RB	135-682/5 95-336/3 75-321/2 43-187/1 21-126/1 4-68/1 11-66/1 20-61/1 4-57/1 9-25/0 8-5/0 1-4/0 1-2/0 1-0/0 1-2/0	13-44/0 DNP 13-77/0 2-8/0 2-22/0 - - 618/0 DNP DNP 15/0 - - - DNP	6-55/2 1-7/1 10-35/1 10-47/0 7-58/1 - 3-18/0 3-21/1 1-69/1 DNP 2-15/0	20-156/2 4-30/0 12-75/0 1-1/0 DNP DNP - 11-58/0 - DNP	16-47/1 9-5/0 10-27/0 DNP 2-5/0 - - - DNP 2-0/0 DNP 15/0 - 1-2/0	9-64/0 11-16/0 6-33/0 3-9/0 12/0 - 1-8/0 DNP - DNP 1-4/0 - 1-0/0	14-41/0 15-88/1 7-14/0 2-4/0 DNP - - - DNP DNP 2-11/0 14/0	6-51/0 8-22/1 3-3/0 5-29/1 DNP - 2-13/0 DNP DNP DNP - 1-4/0	12-39/0 9-49/0 7-13/0 1-2/0 1-0/0 - 3-10/0 DNP 112/0 2-10/0	10-49/0 16-65/0 DNP 8-41/0 6-33/0 - 1-0/0 DNP DNP 5-4/0 2-0/0	10-40/0 11-13/0 DNP 6-33/0 2-10/0 3-25/1 DNP DNP DNP DNP DNP DNP DNP DNP	19-96/0 11-41/0 7-44/1 5-13/0 - 1-43/0 1-17/1 DNP DNP DNP DNP	MU
Peoples, S RB Willis, R QB McClease, D RB Holston, J RB Wheatley, T RB Turner, T WR Grimsley, H WR Jackson, J QB Hooker, H QB Patterson II, Q QB Savoy, S WR Hazelton, D WR Farley, C Kumah, E WR	135-682/5 95-336/3 75-321/2 43-187/1 21-126/1 4-68/1 11-66/1 20-61/1 4-57/1 9-25/0 8-5/0 1-4/0 1-2/0 1-0/0	13-44/0 DNP 13-77/0 2-8/0 2-22/0 - 618/0 DNP DNP DNP 15/0	6-55/2 1-7/1 10-35/1 10-47/0 7-58/1 - 3-18/0 3-21/1 1-69/1 DNP 2-15/0	20-156/2 4-30/0 12-75/0 1-1/0 DNP DNP - 11-58/0 - DNP	16-47/1 9-5/0 10-27/0 DNP 2-5/0 - - DNP 2-0/0 DNP 15/0 - 1-2/0	9-64/0 11-16/0 6-33/0 3-9/0 12/0 - 1-8/0 DNP - DNP 1-4/0 - 1-0/0	14-41/0 15-88/1 7-14/0 2-4/0 DNP - - - DNP DNP DNP 2-11/0 14/0	6-51/0 8-22/1 3-3/0 5-29/1 DNP - 2-13/0 DNP DNP DNP DNP - 1-4/0	12-39/0 9-49/0 7-13/0 1-2/0 1-0/0 - 3-10/0 DNP 112/0 2-10/0	10-49/0 16-65/0 DNP 8-41/0 6-33/0 - 1-0/0 DNP DNP 5-4/0 2-0/0	10-40/0 11-13/0 DNP 6-33/0 2-10/0 3-25/1 DNP DNP DNP DNP DNP DNP	19-96/0 11-41/0 7-44/1 5-13/0 1-43/0 1-17/1 DNP DNP DNP DNP	MU
Peoples, S RB Willis, R QB McClease, D RB Holston, J RB Wheatley, T RB Turner, T WR Grimsley, H WR Jackson, J QB Hooker, H QB Patterson II, Q QB Savoy, S WR Hazelton, D WR Farley, C Kumah, E WR Fox, C RB TEAM	135-682/5 95-336/3 75-321/2 43-187/1 21-126/1 4-68/1 11-66/1 20-61/1 4-57/1 9-25/0 8-5/0 1-4/0 1-2/0 1-0/0 8-38/0	13-44/0 DNP 13-77/0 2-8/0 2-22/0 618/0 DNP DNP 15/0 DNP 316/0	6-55/2 1-7/1 10-35/1 10-47/0 7-58/1 - 3-18/0 3-21/1 1-69/1 DNP 2-15/0 - - 3-20/0	20-156/2 4-30/0 12-75/0 1-1/0 DNP DNP - 11-58/0 - DNP - - - - - - - - - - - - - - - - - - -	16-47/1 9-5/0 10-27/0 DNP 2-5/0 - - DNP 2-0/0 DNP 15/0 - 1-2/0	9-64/0 11-16/0 6-33/0 3-9/0 12/0 - 1-8/0 DNP - DNP 1-4/0 - 1-0/0	14-41/0 15-88/1 7-14/0 2-4/0 DNP 	6-51/0 8-22/1 3-3/0 5-29/1 DNP - 2-13/0 DNP DNP DNP - 1-4/0	12-39/0 9-49/0 7-13/0 1-2/0 1-0/0 - 3-10/0 DNP 112/0 2-10/0	10-49/0 16-65/0 DNP 8-41/0 6-33/0 - 1-0/0 DNP DNP 5-4/0 2-0/0	10-40/0 11-13/0 DNP 6-33/0 2-10/0 3-25/1 DNP DNP DNP DNP DNP - - - - - - - - - - - - -	19-96/0 11-41/0 7-44/1 5-13/0 1-43/0 1-17/1 DNP DNP DNP DNP - - - 1-0/0	
Peoples, S RB Willis, R QB McClease, D RB Holston, J RB Wheatley, T RB Turner, T WR Grimsley, H WR Jackson, J QB Hooker, H QB Patterson II, Q QB Savoy, S WR Hazelton, D WR Farley, C Kumah, E WR Fox, C RB TEAM  RECEIVING PLAYER	135-682/5 95-336/3 75-321/2 43-187/1 21-126/1 4-68/1 11-66/1 20-61/1 4-57/1 9-25/0 8-5/0 1-4/0 1-2/0 1-0/0 8-38/0	13-44/0 DNP 13-77/0 2-8/0 2-22/0 - - 618/0 DNP DNP 15/0 - - DNP DNP 316/0	6-55/2 1-7/1 10-35/1 10-47/0 7-58/1 - 3-18/0 3-21/1 1-69/1 DNP 2-15/0 - - - 320/0	20-156/2 4-30/0 12-75/0 1-1/0 DNP DNP - 11-58/0 - DNP - - - - - - - - - - - - -	16-47/1 9-5/0 10-27/0 DNP 2-5/0 - - - DNP 2-0/0 DNP 15/0 - 1-2/0	9-64/0 11-16/0 6-33/0 3-9/0 12/0 - 1-8/0 DNP - DNP 1-4/0 - 1-0/0	14-41/0 15-88/1 7-14/0 2-4/0 DNP - - - DNP DNP 2-11/0 14/0 - -	6-51/0 8-22/1 3-3/0 5-29/1 DNP - 2-13/0 DNP DNP DNP - 1-4/0	12-39/0 9-49/0 7-13/0 1-2/0 1-0/0 - 3-10/0 DNP 112/0 2-10/0	10-49/0 16-65/0 DNP 8-41/0 6-33/0 - 1-0/0 DNP 5-4/0 2-0/0 - -	10-40/0 11-13/0 DNP 6-33/0 2-10/0 3-25/1 DNP DNP DNP DNP DNP DNP 12/0	19-96/0 11-41/0 7-44/1 5-13/0 - 1-43/0 1-17/1 DNP DNP DNP DNP	MU
Peoples, S RB Willis, R QB McClease, D RB Holston, J RB Wheatley, T RB Turner, T WR Grimsley, H WR Jackson, J QB Hooker, H QB Patterson II, Q QB Savoy, S WR Hazelton, D WR Farley, C Kumah, E WR Fox, C RB TEAM  RECEIVING PLAYER Hazelton, D WR	135-682/5 95-336/3 75-321/2 43-187/1 21-126/1 4-68/1 11-66/1 20-61/1 4-57/1 9-25/0 8-5/0 1-4/0 1-2/0 1-0/0 1-2/0 8-38/0 NO-YDS/TD	13-44/0 DNP 13-77/0 2-8/0 2-22/0 618/0 DNP 15/0 DNP 316/0  FSU	6-55/2 1-7/1 10-35/1 10-47/0 7-58/1 - 3-18/0 3-21/1 1-69/1 DNP 2-15/0 320/0  WM 4-107/1	20-156/2 4-30/0 12-75/0 1-1/0 DNP DNP	16-47/1 9-5/0 10-27/0 DNP 2-5/0 - - DNP 2-0/0 DNP 15/0 - 1-2/0 - - -	9-64/0 11-16/0 6-33/0 3-9/0 12/0 - 1-8/0 DNP - DNP 1-4/0 - 1-0/0 - ND ND	14-41/0 15-88/1 7-14/0 2-4/0 DNP - - - DNP DNP 2-11/0 14/0 - - - - - - - - - - - - - - - - - - -	6-51/0 8-22/1 3-3/0 5-29/1 DNP - 2-13/0 DNP DNP DNP - 1-4/0 GT	12-39/0 9-49/0 7-13/0 1-2/0 1-0/0 - 3-10/0 DNP 112/0 2-10/0 - - - - - - -	10-49/0 16-65/0 DNP 8-41/0 6-33/0 - 1-0/0 DNP DNP 5-4/0 2-0/0 - - - - -	10-40/0 11-13/0 DNP 6-33/0 2-10/0 3-25/1 DNP DNP DNP DNP DNP 12/0 - MIA 5-58/0	19-96/0 11-41/0 7-44/1 5-13/0 - 1-43/0 1-17/1 DNP DNP DNP DNP - - - 1-0/0	
Peoples, S RB Willis, R QB McClease, D RB Holston, J RB Wheatley, T RB Turner, T WR Grimsley, H WR Jackson, J QB Hooker, H QB Patterson II, Q QB Savoy, S WR Hazelton, D WR Farley, C Kumah, E WR  RECEIVING PLAYER Hazelton, D WR Kumah, E WR	135-682/5 95-336/3 75-321/2 43-187/1 21-126/1 4-68/1 11-66/1 20-61/1 4-57/1 4-57/1 8-5/0 1-4/0 1-2/0 1-0/0 1-2/0 838/0 NO-YDS/TD 45-745/8 35-451/5	13-44/0 DNP 13-77/0 2-8/0 2-22/0 618/0 DNP 15/0 DNP 316/0  FSU 2-22/1 4-86/1	6-55/2 1-7/1 10-35/1 10-47/0 7-58/1 - 3-18/0 3-21/1 1-69/1 DNP 2-15/0 320/0  WM 4-107/1 2-23/0	20-156/2 4-30/0 12-75/0 1-1/0 DNP DNP 11-58/0 12/0  ECU ODU 5-154/1 3-35/0	16-47/1 9-5/0 10-27/0 DNP 2-5/0 - - - - - - - - - - - - -	9-64/0 11-16/0 6-33/0 3-9/0 12/0 - 1-8/0 DNP - DNP 1-4/0 - 1-0/0 - 1-0/0 ND 12-131/1 4-48/1	14-41/0 15-88/1 7-14/0 2-4/0 DNP 	6-51/0 8-22/1 3-3/0 5-29/1 DNP - 2-13/0 DNP DNP DNP - 1-4/0 GT 6-81/1 1-5/0	12-39/0 9-49/0 7-13/0 1-2/0 1-0/0 - 3-10/0 DNP 112/0 2-10/0 - - - - - - - - - - - - - - - - - -	10-49/0 16-65/0 DNP 8-41/0 6-33/0 - 1-0/0 DNP DNP 5-4/0 2-0/0 - - - - - - - - - - - - - - - - - -	10-40/0 11-13/0 DNP 6-33/0 3-25/1 DNP DNP DNP DNP DNP	19-96/0 11-41/0 7-44/1 5-13/0 1-43/0 1-17/1 DNP DNP DNP DNP - - - 1-0/0	
Peoples, S RB Willis, R QB McClease, D RB Holston, J RB Wheatley, T RB Turner, T WR Grimsley, H WR Jackson, J QB Hooker, H QB Patterson II, Q QB Savoy, S WR Hazelton, D WR Farley, C Kumah, E WR TEAM  RECEIVING PLAYER Hazelton, D WR Kumah, E WR Turner, T WR	135-682/5 95-336/3 75-321/2 43-187/1 21-126/1 4-68/1 11-66/1 20-61/1 4-57/1 9-25/0 8-5/0 1-4/0 1-2/0 1-0/0 1-2/0 838/0 NO-YDS/TD 45-745/8 35-451/5 22-396/3	13-44/0 DNP 13-77/0 2-8/0 2-22/0 - 618/0 DNP DNP 15/0 DNP 316/0  FSU 2-22/1 4-86/1 1-26/0	6-55/2 1-7/1 10-35/1 10-47/0 7-58/1 - 3-18/0 3-21/1 1-69/1 DNP 2-15/0 320/0  WM 4-107/1 2-23/0 1-15/0	20-156/2 4-30/0 12-75/0 1-1/0 DNP DNP	16-47/1 9-5/0 10-27/0 DNP 2-5/0	9-64/0 11-16/0 6-33/0 3-9/0 1-2/0 - 1-8/0 DNP - DNP 1-4/0 - 1-0/0 - 1-0/0 - ND 12-131/1 4-48/1 2-21/0	14-41/0 15-88/1 7-14/0 2-4/0 DNP DNP DNP 2-11/0 14/0 - - - - - - - - - - - - - - - - - - -	6-51/0 8-22/1 3-3/0 5-29/1 DNP - 2-13/0 DNP DNP DNP - 1-4/0 GT 6-81/1 1-5/0 2-62/1	12-39/0 9-49/0 7-13/0 1-2/0 1-0/0 - 3-10/0 DNP 112/0 2-10/0 - - - - - - - - - - - - - - - - - -	10-49/0 16-65/0 DNP 8-41/0 6-33/0 - 1-0/0 DNP DNP 5-4/0 2-0/0	10-40/0 11-13/0 DNP 6-33/0 2-10/0 3-25/1 DNP DNP DNP DNP DNP	19-96/0 11-41/0 7-44/1 5-13/0 1-43/0 1-17/1 DNP DNP DNP DNP - - 1-0/0 UVA - 1-14/0 4-69/1	
Peoples, S RB Willis, R OB McClease, D RB Holston, J RB Wheatley, T RB Turner, T WR Grimsley, H WR Jackson, J QB Hooker, H QB Patterson II, Q QB Savoy, S WR Hazelton, D WR Farley, C Kumah, E WR Fox, C RB TEAM  RECEIVING PLAYER Hazelton, D WR Kumah, E WR TUTNER, T WR Grimsley, H WR	135-682/5 95-336/3 75-321/2 43-187/1 21-126/1 4-68/1 11-66/1 20-61/1 4-57/1 9-25/0 8-5/0 1-4/0 1-2/0 1-0/0 1-2/0 8-38/0  NO-YDS/TD 45-745/8 35-451/5 22-396/3 28-310/0	13-44/0 DNP 13-77/0 2-8/0 2-22/0 618/0 DNP 15/0 DNP 316/0  FSU 2-22/1 4-86/1	6-55/2 1-7/1 10-35/1 10-47/0 7-58/1 - 3-18/0 3-21/1 1-69/1 DNP 2-15/0 320/0  WM 4-107/1 2-23/0 1-15/0 3-68/0	20-156/2 4-30/0 12-75/0 1-1/0 DNP DNP 	16-47/1 9-5/0 10-27/0 DNP 2-5/0 DNP 2-0/0 DNP 15/0 1-2/0	9-64/0 11-16/0 6-33/0 3-9/0 12/0 - 1-8/0 DNP - DNP 1-4/0 - 1-0/0 - 1-0/0 ND 12-131/1 4-48/1	14-41/0 15-88/1 7-14/0 2-4/0 DNP - - - DNP DNP 2-11/0 14/0 - - - - - - - - - - - - - - - - - - -	6-51/0 8-22/1 3-3/0 5-29/1 DNP - 2-13/0 DNP DNP DNP - 1-4/0 GT 6-81/1 1-5/0 2-62/1 1-11/0	12-39/0 9-49/0 7-13/0 1-2/0 1-0/0 - 3-10/0 DNP 112/0 2-10/0 - - - - - - - - - - - - -	10-49/0 16-65/0 DNP 8-41/0 6-33/0 - 1-0/0 DNP 5-4/0 2-0/0	10-40/0 11-13/0 DNP 6-33/0 2-10/0 3-25/1 DNP DNP DNP DNP	19-96/0 11-41/0 7-44/1 5-13/0 - 1-43/0 1-17/1 DNP DNP DNP 1-0/0  UVA - 1-14/0 4-69/1 3-31/0	
Peoples, S RB Willis, R QB McClease, D RB Holston, J RB Wheatley, T RB Turner, T WR Grimsley, H WR Jackson, J QB Hooker, H QB Patterson II, Q QB Savoy, S WR Hazelton, D WR Farley, C Kumah, E WR Fox, C RB TEAM  RECEIVING PLAYER Hazelton, D WR Kumah, E WR Turner, T WR Grimsley, H WR Keene, D TE	135-682/5 95-336/3 75-321/2 43-187/1 21-126/1 4-68/1 11-66/1 20-61/1 4-57/1 9-25/0 8-5/0 1-4/0 1-2/0 1-0/0 1-2/0 8-38/0  NO-YDS/TD 45-745/8 35-451/5 22-396/3 28-310/0 19-302/3	13-44/0 DNP 13-77/0 2-8/0 2-22/0 618/0 DNP DNP 15/0 DNP 316/0  FSU 2-22/1 4-86/1 1-26/0 4-28/0	6-55/2 1-7/1 10-35/1 10-47/0 7-58/1 - 3-18/0 3-21/1 1-69/1 DNP 2-15/0 320/0  WM 4-107/1 2-23/0 1-15/0 3-68/0 1-7/0	20-156/2 4-30/0 12-75/0 1-1/0 DNP DNP 11-58/0 1-2/0  ECU ODU 5-154/1 3-35/0 DNP 3-31/0 1-16/0	16-47/1 9-5/0 10-27/0 DNP 2-5/0	9-64/0 11-16/0 6-33/0 3-9/0 12/0 - 1-8/0 DNP 1-4/0 - 1-0/0 - 1-0/0 - ND 12-131/1 4-48/1 2-21/0 4-37/0	14-41/0 15-88/1 7-14/0 2-4/0 DNP - - - DNP 2-11/0 14/0 - - - - - - - - - - - - - - - - - - -	6-51/0 8-22/1 3-3/0 5-29/1 DNP - 2-13/0 DNP DNP DNP - 1-4/0 GT 6-81/1 1-5/0 2-62/1 1-11/0 3-27/0	12-39/0 9-49/0 7-13/0 1-2/0 1-0/0 - 3-10/0 DNP 112/0 2-10/0 - - - - - - - - - - - - - - - - - -	10-49/0 16-65/0 DNP 8-41/0 6-33/0 - 1-0/0 DNP 5-4/0 2-0/0	10-40/0 11-13/0 DNP 6-33/0 2-10/0 3-25/1 DNP DNP DNP DNP	19-96/0 11-41/0 7-44/1 5-13/0 - 1-43/0 1-17/1 DNP DNP DNP 1-0/0  UVA - 1-14/0 4-69/1 3-31/0 1-45/0	
Peoples, S RB Willis, R QB McClease, D RB Holston, J RB Wheatley, T RB Turner, T WR Grimsley, H WR Jackson, J QB Hooker, H QB Patterson II, Q QB Savoy, S WR Hazelton, D WR Farley, C Kumah, E WR TEAM  RECEIVING PLAYER Hazelton, D WR Kumah, E WR TUTNER, T WR Grimsley, H WR	135-682/5 95-336/3 75-321/2 43-187/1 21-126/1 4-68/1 11-66/1 20-61/1 4-57/1 9-25/0 8-5/0 1-4/0 1-2/0 1-0/0 1-2/0 8-38/0  NO-YDS/TD 45-745/8 35-451/5 22-396/3 28-310/0	13-44/0 DNP 13-77/0 2-8/0 2-22/0 - 618/0 DNP DNP 15/0 DNP 316/0  FSU 2-22/1 4-86/1 1-26/0	6-55/2 1-7/1 10-35/1 10-47/0 7-58/1 - 3-18/0 3-21/1 1-69/1 DNP 2-15/0 320/0  WM 4-107/1 2-23/0 1-15/0 3-68/0 1-7/0 1-14/0	20-156/2 4-30/0 12-75/0 1-1/0 DNP DNP 	16-47/1 9-5/0 10-27/0 DNP 2-5/0 DNP 2-0/0 DNP 15/0 - 1-2/0	9-64/0 11-16/0 6-33/0 3-9/0 12/0 - 1-8/0 DNP 1-4/0 - 1-0/0 - 1-0/0 ND 12-131/1 4-48/1 2-21/0 4-37/0 4-46/0	14-41/0 15-88/1 7-14/0 2-4/0 DNP - - - DNP DNP 2-11/0 14/0 - - - - - - - - - - - - - - - - - - -	6-51/0 8-22/1 3-3/0 5-29/1 DNP - 2-13/0 DNP DNP DNP - 1-4/0 GT 6-81/1 1-5/0 2-62/1 1-11/0	12-39/0 9-49/0 7-13/0 1-2/0 1-0/0 - 3-10/0 DNP 112/0	10-49/0 16-65/0 DNP 8-41/0 6-33/0 - 1-0/0 DNP 5-4/0 2-0/0	10-40/0 11-13/0 DNP 6-33/0 2-10/0 3-25/1 DNP DNP DNP DNP	19-96/0 11-41/0 7-44/1 5-13/0 - 1-43/0 1-17/1 DNP DNP DNP 1-0/0  UVA - 1-14/0 4-69/1 3-31/0	
Peoples, S RB Willis, R QB McClease, D RB Holston, J RB Wheatley, T RB Turner, T WR Grimsley, H WR Jackson, J QB Hooker, H QB Patterson II, Q QB Savoy, S WR Hazelton, D WR Farley, C Kumah, E WR Fox, C RB TEAM  RECEIVING PLAYER Hazelton, D WR Kumah, E WR Turner, T WR Grimsley, H WR Keene, D TE Savoy, S WR	135-682/5 95-336/3 75-321/2 43-187/1 21-126/1 4-68/1 11-66/1 20-61/1 4-57/1 9-25/0 8-5/0 1-4/0 1-2/0 1-0/0 1-2/0 8-38/0  NO-YDS/TD 45-745/8 35-451/5 22-396/3 28-310/0 19-302/3 18-188/2	13-44/0 DNP 13-77/0 2-8/0 2-22/0 618/0 DNP 15/0 - DNP 316/0  FSU 2-22/1 4-86/1 1-26/0 4-28/0 1-7/0	6-55/2 1-7/1 10-35/1 10-47/0 7-58/1 - 3-18/0 3-21/1 1-69/1 DNP 2-15/0 320/0  WM 4-107/1 2-23/0 1-15/0 3-68/0 1-7/0	20-156/2 4-30/0 12-75/0 1-1/0 DNP DNP 11-58/0	16-47/1 9-5/0 10-27/0 DNP 2-5/0	9-64/0 11-16/0 6-33/0 3-9/0 12/0 - 1-8/0 DNP 1-4/0 - 1-0/0 - 1-0/0 - ND 12-131/1 4-48/1 2-21/0 4-37/0	14-41/0 15-88/1 7-14/0 2-4/0 DNP 	6-51/0 8-22/1 3-3/0 5-29/1 DNP - 2-13/0 DNP DNP DNP - 1-4/0 GT 6-81/1 1-5/0 2-62/1 1-11/0 3-27/0 1-2/0	12-39/0 9-49/0 7-13/0 1-2/0 1-0/0 - 3-10/0 DNP 112/0 2-10/0 - - - - - - - - - - - - - - - - - -	10-49/0 16-65/0 DNP 8-41/0 6-33/0 - 1-0/0 DNP DNP 5-4/0 2-0/0	10-40/0 11-13/0 DNP 6-33/0 2-10/0 3-25/1 DNP DNP DNP DNP DNP 12/0 -  MIA 5-58/0 DNP 4-80/0 DNP 3-33/1 DNP	19-96/0 11-41/0 7-44/1 5-13/0 - 1-43/0 1-17/1 DNP DNP DNP 1-0/0  UVA - 1-14/0 4-69/1 3-31/0 1-45/0 DNP	
Peoples, S RB Willis, R QB McClease, D RB Holston, J RB Wheatley, T RB Turner, T WR Grimsley, H WR Jackson, J QB Hooker, H QB Patterson II, Q QB Savoy, S WR Hazelton, D WR Farley, C Kumah, E WR Fox, C RB TEAM  RECEIVING PLAYER HAzelton, D WR Kumah, E WR Turner, T WR Grimsley, H WR Keene, D TE Savoy, S WR Peoples, S RB	135-682/5 95-336/3 75-321/2 43-187/1 21-126/1 4-68/1 11-66/1 20-61/1 4-57/1 9-25/0 8-5/0 1-4/0 1-2/0 1-0/0 1-2/0 8-38/0  NO-YDS/TD 45-745/8 35-451/5 22-396/3 28-310/0 19-302/3 18-188/2 20-175/0	13-44/0 DNP 13-77/0 2-8/0 2-22/0 618/0 DNP 15/0 DNP 316/0  FSU 2-22/1 4-86/1 1-26/0 4-28/0 - 1-7/0	6-55/2 1-7/1 10-35/1 10-35/1 10-47/0 7-58/1 - 3-18/0 3-21/1 1-69/1 DNP 2-15/0 320/0  WM 4-107/1 2-23/0 1-15/0 3-68/0 1-7/0 1-14/0 2-34/0	20-156/2 4-30/0 12-75/0 1-1/0 DNP DNP	16-47/1 9-5/0 10-27/0 DNP 2-5/0	9-64/0 11-16/0 6-33/0 3-9/0 12/0 - 1-8/0 DNP 1-4/0 - 1-0/0 - 1-0/0 ND 12-131/1 4-48/1 2-21/0 4-37/0 4-46/0	14-41/0 15-88/1 7-14/0 2-4/0 DNP 	6-51/0 8-22/1 3-3/0 5-29/1 DNP - 2-13/0 DNP DNP DNP - 1-4/0 GT 6-81/1 1-5/0 2-62/1 1-11/0 3-27/0 1-13/0	12-39/0 9-49/0 7-13/0 1-2/0 1-0/0 - 3-10/0 DNP 112/0	10-49/0 16-65/0 DNP 8-41/0 6-33/0 - 1-0/0 DNP DNP DNP 5-4/0 2-0/0	10-40/0 11-13/0 DNP 6-33/0 2-10/0 3-25/1 DNP DNP DNP DNP DNP 12/0 -  MIA 5-58/0 DNP 4-80/0 DNP 3-33/1 DNP 2-10/0	19-96/0 11-41/0 7-44/1 5-13/0 - 1-43/0 1-17/1 DNP DNP DNP 1-0/0  UVA - 1-14/0 4-69/1 3-31/0 1-45/0 DNP	
Peoples, S RB Willis, R QB McClease, D RB Holston, J RB Wheatley, T RB Turner, T WR Grimsley, H WR Jackson, J QB Hooker, H QB Patterson III, Q QB Savoy, S WR Hazelton, D WR Farley, C Kumah, E WR Fox, C RB TEAM  RECEIVING PLAYER Hazelton, D WR Kumah, E WR Turner, T WR Grimsley, H WR Keene, D TE Savoy, S WR Peoples, S RB Patterson, P WR	135-682/5 95-336/3 75-321/2 43-187/1 21-126/1 4-68/1 11-66/1 20-61/1 4-57/1 9-25/0 8-5/0 1-4/0 1-2/0 1-0/0 1-2/0 838/0  NO-YDS/TD 45-745/8 35-451/5 22-396/3 28-310/0 19-302/3 18-188/2 20-175/0 11-103/1	13-44/0 DNP 13-77/0 2-8/0 2-22/0 618/0 DNP DNP 15/0 DNP 316/0  FSU 2-22/1 4-86/1 1-26/0 4-28/0 - 1-7/0 3-26/0	6-55/2 1-7/1 10-35/1 10-47/0 7-58/1 - 3-18/0 3-21/1 1-69/1 DNP 2-15/0 320/0  WM 4-107/1 2-23/0 1-15/0 3-68/0 1-7/0 1-14/0 2-34/0 1-16/0	20-156/2 4-30/0 12-75/0 1-1/0 DNP DNP	16-47/1 9-5/0 10-27/0 DNP 2-5/0 DNP 2-0/0 DNP 15/0 - 1-2/0	9-64/0 11-16/0 6-33/0 3-9/0 12/0 - 1-8/0 DNP - DNP 1-4/0 - 1-0/0 - 12-131/1 4-48/1 2-21/0 4-37/0 - 4-46/0 3-28/0	14-41/0 15-88/1 7-14/0 2-4/0 DNP DNP DNP 2-11/0 14/0 - - - - - - - - - - - - - - - - - - -	6-51/0 8-22/1 3-3/0 5-29/1 DNP	12-39/0 9-49/0 7-13/0 1-2/0 1-0/0 - 3-10/0 DNP 112/0 2-10/0	10-49/0 16-65/0 DNP 8-41/0 6-33/0 - 1-0/0 DNP DNP 5-4/0 2-0/0	10-40/0 11-13/0 DNP 6-33/0 2-10/0 3-25/1 DNP DNP DNP DNP 12/0  MIA 5-58/0 DNP 4-80/0 DNP 3-33/1 DNP 2-10/0 3-25/0	19-96/0 11-41/0 7-44/1 5-13/0 1-43/0 1-17/1 DNP DNP DNP 1-0/0  UVA - 1-14/0 4-69/1 3-31/0 1-45/0 DNP 1-6/0	
Peoples, S RB Willis, R OB McClease, D RB Holston, J RB Wheatley, T RB Turner, T WR Grimsley, H WR Jackson, J QB Hooker, H QB Patterson II, Q QB Savoy, S WR Hazelton, D WR Farley, C Kumah, E WR Fox, C RB TEAM  RECEIVING PLAYER Hazelton, D WR Kumah, E WR TUTTER, T WR Grimsley, H WR Keene, D TE Savoy, S WR Peoples, S RB Patterson, P WR Cunningham, C TE	135-682/5 95-336/3 75-321/2 43-187/1 21-126/1 4-68/1 11-66/1 20-61/1 9-25/0 8-5/0 1-4/0 1-2/0 1-0/0 1-2/0 8-38/0  NO-YDS/TD 45-745/8 35-451/5 22-396/3 28-310/0 19-302/3 18-188/2 20-175/0 55-52/1	13-44/0 DNP 13-77/0 2-8/0 2-22/0 618/0 DNP DNP 15/0 DNP 316/0  FSU 2-22/1 4-86/1 1-26/0 4-28/0 - 1-7/0 3-26/0 1-12/0	6-55/2 1-7/1 10-35/1 10-47/0 7-58/1 - 3-18/0 3-21/1 1-69/1 DNP 2-15/0 320/0  WM 4-107/1 2-23/0 1-15/0 3-68/0 1-7/0 1-14/0 2-34/0 DNP	20-156/2 4-30/0 12-75/0 1-1/0 DNP DNP	16-47/1 9-5/0 10-27/0 DNP 2-5/0 DNP 2-0/0 DNP 15/0 1-2/0	9-64/0 11-16/0 6-33/0 3-9/0 12/0 - 1-8/0 DNP 1-4/0 - 1-0/0 - 1-0/0 - ND 12-131/1 4-48/1 4-37/0 4-37/0 - 4-46/0 3-28/0	14-41/0 15-88/1 7-14/0 2-4/0 DNP - - - DNP 2-11/0 14/0 - - - - - - - - - - - - - - - - - - -	6-51/0 8-22/1 3-3/0 5-29/1 DNP - 2-13/0 DNP DNP DNP - 1-4/0 GT 6-81/1 1-5/0 2-62/1 1-11/0 3-27/0 1-2/0 DNP	12-39/0 9-49/0 7-13/0 1-2/0 1-0/0 S-10/0 DNP 112/0 2-10/0 BC 2-40/1 6-35/1 1-14/1 6-53/0 3-65/0 1-3/0 4-39/0 1-5/0	10-49/0 16-65/0 DNP 8-41/0 6-33/0 - 1-0/0 DNP 5-4/0 2-0/0	10-40/0 11-13/0 DNP 6-33/0 2-10/0 3-25/1 DNP DNP DNP DNP 12/0 - MIA 5-58/0 DNP 4-80/0 DNP 3-33/1 DNP 2-10/0	19-96/0 11-41/0 7-44/1 5-13/0 - 1-43/0 1-17/1 DNP DNP DNP 1-0/0  UVA - 1-14/0 4-69/1 3-31/0 1-45/0 DNP DNP 1-6/0 - 2-21/0	
Peoples, S RB Willis, R QB McClease, D RB Holston, J RB Wheatley, T RB Turner, T WR Grimsley, H WR Jackson, J QB Hooker, H QB Patterson II, Q QB Savoy, S WR Hazelton, D WR Farley, C Kumah, E WR Fox, C RB TEAM  RECEIVING PLAYER Hazelton, D WR Kumah, E WR Turner, T WR Grimsley, H WR Keene, D TE Savoy, S WR Peoples, S RB Patterson, P WR Cunningham, C TE McClease, D RB	135-682/5 95-336/3 75-321/2 43-187/1 21-126/1 4-68/1 11-66/1 20-61/1 4-57/1 9-25/0 8-5/0 1-4/0 1-2/0 1-2/0 8-38/0  NO-YDS/TD 45-745/8 35-451/5 22-396/3 28-310/0 19-302/3 18-188/2 20-175/0 11-103/1 5-52/1 5-30/0	13-44/0 DNP 13-77/0 2-8/0 2-22/0 618/0 DNP 15/0 - DNP 316/0  FSU 2-22/1 4-86/1 1-26/0 - 1-7/0 - 3-26/0	6-55/2 1-7/1 10-35/1 10-47/0 7-58/1 - 3-18/0 3-21/1 1-69/1 DNP 2-15/0 320/0  WM 4-107/1 2-23/0 1-15/0 3-68/0 1-7/0 1-14/0 2-34/0 DNP	20-156/2 4-30/0 12-75/0 1-1/0 DNP DNP 11-58/0 12/0  ECU ODU 5-154/1 3-35/0 DNP 3-31/0 1-16/0 2-28/1 1-3/0 1-13/1 1-2/0	16-47/1 9-5/0 10-27/0 DNP 2-5/0 DNP 2-0/0 DNP 15/0 - 1-2/0	9-64/0 11-16/0 6-33/0 3-9/0 12/0 - 1-8/0 DNP 1-4/0 - 1-0/0 - 12-131/1 4-48/1 2-21/0 4-37/0 - 4-46/0 3-28/0 - 14/0	14-41/0 15-88/1 7-14/0 2-4/0 DNP	6-51/0 8-22/1 3-3/0 5-29/1 DNP - 2-13/0 DNP DNP - 1-4/0  GT 6-81/1 1-5/0 2-62/1 1-11/0 3-27/0 1-13/0 DNP	12-39/0 9-49/0 7-13/0 1-2/0 1-0/0 - 3-10/0 DNP 112/0 2-10/0	10-49/0 16-65/0 DNP 8-41/0 6-33/0 - 1-0/0 DNP 5-4/0 2-0/0	10-40/0 11-13/0 DNP 6-33/0 2-10/0 3-25/1 DNP DNP DNP DNP 12/0 - MIA 5-58/0 DNP 4-80/0 DNP 3-33/1 DNP 2-10/0 3-25/0 - DNP	19-96/0 11-41/0 7-44/1 5-13/0 - 1-43/0 1-17/1 DNP DNP DNP 1-0/0  UVA - 1-14/0 4-69/1 3-31/0 1-45/0 DNP 1-6/0 1-5/0	

## **DEFENSIVE GAME-BY-GAME**TOTAL TACKLES

Asing REB 46-98 85 3-4 2-1	TOTAL TACKLES PLAYER	UA-A	тот	FSU	WM	ECU	ODU	DU	ND	UNC	GT	вс	PITT	MIA	UVA	MU
Floor   Floo						LCO										IVIO
Linder, DR 80 92 08 9 20 81	Floyd, R DB															
Histanton   13	Ladler, K DB															
Wilson, RDL 22-21 49 1-1 - 1-1 2-3 3-0 3-1 4-4 1-2 3-1 1-4 3-4	Hollifield, D LB	22-28	50	-	3-2		0-2	0-2	0-3	5-2	3-3	4-6	2-1	3-3	2-4	
Signing RLD   15:00   35	Deablo, D DB				2-0		DNP	4-2	DNP	1-2			3-1	2-2	0-2	
Collect   DB   29-10   33																
Figure   19-18   32   52   9-1   4-5   2-5   2-2   3-0   DNP   D																
Fishey, CDB																
Selement P.D.   19-11   23																
Garee, R.D. 14-8 22 3-1 2-0 1-2 2-2 1-1 1-1 2-1 1-0 1-0 0NP NPP NPP NPP NPP NPP NPP NPP NPP NP																
Ginbut TDL 1988 21 1-2 1-1 0-2 2-0 - 1-0 3-0 4-0 1-3																
Resigner, TOR   10-8														4-0		
Heaving J.D.K.   6-6	Watts, B DB	20-0	20	6-0	-		6-0	-	2-0	2-0	1-0	-	DNP	2-0	1-0	
Fischer Mr. R.D. 48 12 - 1-0	Rodgers, T DB	10-6	16	-	1-0		-	-	4-2	2-1	-	0-3	3-0	DNP	-	
Hill TOL	Hewitt, J DL						1-1							1-1		
Hamber, DBB																
Common, CDB																
Weller, 10B																
Buthe, X D.   2-5   7																
Debone, ZDL															DNP	
Mighody   Dil.   2-4   6																
Taylor, D.D. 1-12 3 DNP 1-1 DNP DNP DNP DNP 0-1 DNP CROTON, D.D. 0-2 2 - 0-1 DNP DNP DNP DNP DNP 0-1 DNP CROTON, D.D. 0-2 2 - 0-1 DNP	Mihota, V DL									-	2-2	-	-	-	0-1	
Selaging   10		1-2	3	DNP					DNP			0-1		-	DNP	
Papples   NB																
Wile, R																
Fig. C												DNP				
Hoyl Z 1-9 1 1												- 0 1				
Kumah, E																
Gimsely H  O-1  1																
Shading O																
Hazelton D 1-0 1 1 NP 0-1 1 NP 0-1 1 NP 0-1 NP 0-1 NP    Cannon, A 1-0 1 1 NP 0-1 NP 0-1 NP    Cannon, A 1-0 1 1 NP 0-1 NP 0-1 NP    EARM 1-0 1 1 0 NP 0-1 NP 0-1 NP 0-1 NP 0-1 NP 0-1 NP 0-1 NP    Chung, K 0-1 1 1				-	-			-	-	-	-	-	-			
Cannen, A	Hazelton, D	1-0	1	-	-		-	-	1-0	-	-	-	-	-	-	
TEAM 1-0 1 1 1-0	Griffin, J LB	0-1	1	DNP	0-1		DNP	DNP	-	-	-	-	-	-	DNP	
SACKS					-		-	-	-	-	-	1-0	-	-	-	
SACKIS PLAYER  UA-A  TOT FSU WM ECU ODU DU ND UNC GT BC PITT MIA UVA MU CO DU																
PLAYER   UA-A   107   FSU   WIM   ECU   DOU   DU   ND   UNC   GT   BC   PITT   MIA   UVA   MU   MU   Gaines, H DL   4-1   4.5   5   - 1.0-7   2.5-18   - 1.0-5   - 1.0-5   - 1.0-8   DNP	Chung, K	0-1	1	-			-	-	-	-	-	-		0-1		
PLAYER   UA-A   107   FSU   WIM   ECU   DOU   DU   ND   UNC   GT   BC   PITT   MIA   UVA   MU   MU   Gaines, H DL   4-1   4.5   5   - 1.0-7   2.5-18   - 1.0-5   - 1.0-5   - 1.0-8   DNP																
Hill, T.D.   3-1   3.5   2.0-18   -   1.5-15   DNP   D	SACKS															
Hollfield, DLB	SACKS PLAYER	UA-A		FSU		ECU	ODU		ND		GT	вс	PITT			MU
Belmar, EDL	PLAYER Gaines, H DL	4-1	4.5	-	1.0-7	ECU	-	2.5-18	-	1.0-5	-	-	-	DNP	DNP	MU
Rivers, D.LB  1-1  1-5  1-7  Cuillen, J.DB  1-0  1-0  1-0  1-0  1-0  1-0  1-0  1-	Gaines, H DL Hill, T DL	4-1 3-1	4.5 3.5	2.0-18	1.0-7	ECU	- 1.5-15	2.5-18	- DNP	1.0-5	- DNP	- DNP	- DNP	DNP DNP	DNP DNP	MU
Ashby, RLB	PLAYER Gaines, H DL Hill, T DL Hollifield, D LB	4-1 3-1 2-0	4.5 3.5 2.0	2.0-18	1.0-7	ECU	- 1.5-15 -	2.5-18 DNP	DNP	1.0-5 DNP	DNP	DNP	DNP 1.0-8	DNP DNP 1.0-7	DNP DNP	MU
Quillen, JDB         1-0         1.0 <t< td=""><td>PLAYER Gaines, H DL Hill, T DL Hollifield, D LB Belmar, E DL</td><td>4-1 3-1 2-0 2-0</td><td>4.5 3.5 2.0 2.0</td><td>- 2.0-18 - -</td><td>1.0-7</td><td>ECU</td><td>- 1.5-15 - -</td><td>2.5-18 DNP -</td><td>DNP -</td><td>1.0-5 DNP - 1.0-8</td><td>DNP -</td><td>DNP - 1.0-7</td><td>DNP 1.0-8 DNP</td><td>DNP DNP 1.0-7</td><td>DNP DNP -</td><td>ми</td></t<>	PLAYER Gaines, H DL Hill, T DL Hollifield, D LB Belmar, E DL	4-1 3-1 2-0 2-0	4.5 3.5 2.0 2.0	- 2.0-18 - -	1.0-7	ECU	- 1.5-15 - -	2.5-18 DNP -	DNP -	1.0-5 DNP - 1.0-8	DNP -	DNP - 1.0-7	DNP 1.0-8 DNP	DNP DNP 1.0-7	DNP DNP -	ми
TEAM 1-0 1.0 1.0 1.0-1	PLAYER Gaines, H DL Hill, T DL Hollifield, D LB Belmar, E DL Rivers, D LB	4-1 3-1 2-0 2-0 1-1	4.5 3.5 2.0 2.0 1.5	- 2.0-18 - - -	1.0-7 - - -	ECU	- 1.5-15 - - - 0.5-3	2.5-18 DNP - -	- DNP - -	1.0-5 DNP - 1.0-8 1.0-5	- DNP - -	- DNP - 1.0-7 DNP	DNP 1.0-8 DNP DNP	DNP DNP 1.0-7	DNP DNP - DNP	MU
Hunter, DBB 1-0 1.0 1.0 - 1.0-1 - DNP	PLAYER Gaines, H DL Hill, T DL Hollifield, D LB Belmar, E DL Rivers, D LB Ashby, R LB	4-1 3-1 2-0 2-0 1-1 1-0	4.5 3.5 2.0 2.0 1.5 1.0	- 2.0-18 - - -	1.0-7 - - - -	ECU	1.5-15 - - - 0.5-3	2.5-18 DNP - - -	- DNP - - -	1.0-5 DNP - 1.0-8 1.0-5	DNP 1.0-5	DNP - 1.0-7 DNP DNP	DNP 1.0-8 DNP DNP	DNP DNP 1.0-7 - -	DNP DNP - DNP	MU
Walker, R DL	PLAYER Gaines, H DL Hill, T DL Hollifield, D LB Belmar, E DL Rivers, D LB Ashby, R LB	4-1 3-1 2-0 2-0 1-1 1-0 1-0	4.5 3.5 2.0 2.0 1.5 1.0	- 2.0-18 - - - - -	1.0-7 - - - - -	ECU	1.5-15 - - - 0.5-3 -	2.5-18 DNP - - - -	- DNP - - -	1.0-5 DNP - 1.0-8 1.0-5	- DNP - - - - 1.0-5	- DNP - 1.0-7 DNP DNP	DNP 1.0-8 DNP DNP -	DNP DNP 1.0-7 - - -	DNP DNP	MU
Garbutt, T DL. 1-0 1.0 1.0-8	PLAYER Gaines, H DL Hill, T DL Hollifed, D LB Belmar, E DL Rivers, D LB Ashby, R LB Quillen, J DB	4-1 3-1 2-0 2-0 1-1 1-0 1-0	4.5 3.5 2.0 2.0 1.5 1.0 1.0	- 2.0-18 - - - - - - 1.0-1	1.0-7	ECU	- 1.5-15 - - 0.5-3 - -	2.5-18 DNP - - - -	DNP 1.0-3	1.0-5 DNP - 1.0-8 1.0-5	- DNP - - - - 1.0-5	- DNP - 1.0-7 DNP DNP	- DNP 1.0-8 DNP DNP	DNP DNP 1.0-7 - - -	DNP DNP DNP DNP	MU
Ladler, K DB 1-0 1.0 1.0 1.0-8 1.0-8	PLAYER Gaines, H DL Hill, T DL Hollifield, D LB Belmar, E DL Rivers, D LB Ashby, R LB Quillen, J DB TEAM Hunter, D DB Porcher IV, R DL	4-1 3-1 2-0 2-0 1-1 1-0 1-0 1-0	4.5 3.5 2.0 2.0 1.5 1.0 1.0	- 2.0-18 - - - - - - 1.0-1	1.0-7	ECU	1.5-15 - - 0.5-3 - - - 1.0-1	2.5-18 DNP - - - - - -	- DNP	1.0-5 DNP - 1.0-8 1.0-5 - - DNP	- DNP DNP	DNP 1.0-7 DNP DNP	DNP 1.0-8 DNP DNP DNP	DNP DNP 1.0-7 DNP	DNP DNP DNP DNP DNP DNP	MU
Farley, C DB 1-0 1.0 1.0-1 0.5 DNP - DNP	PLAYER Gaines, H DL Hill, T DL Hollifield, D LB Belmar, E DL Rivers, D LB Ashby, R LB Quillen, J DB TEAM Hunter, D DB Porcher IV, R DL Walker, R DL	4-1 3-1 2-0 2-0 1-1 1-0 1-0 1-0 1-0 0-2	4.5 3.5 2.0 2.0 1.5 1.0 1.0 1.0 1.0	- 2.0-18 - - - - - - 1.0-1	1.0-7	ECU	1.5-15 - - 0.5-3 - - 1.0-1	2.5-18 DNP - - - - - -	- DNP	1.0-5 DNP - 1.0-8 1.0-5 DNP -	- DNP	- DNP - 1.0-7 DNP DNP DNP	DNP 1.0-8 DNP DNP DNP DNP DNP DNP	DNP DNP 1.0-7 DNP	DNP DNP - DNP	MU
Peoples, N DB         0-1         0.5         DNP         -         DNP         DNP <th< td=""><td>PLAYER Gaines, H DL Hill, T DL Hollifield, D LB Belmar, E DL Rivers, D LB Ashby, R LB Quillen, J DB TEAM Hunter, D DB Porcher IV, R DL Walker, R DL Garbutt, T DL</td><td>4-1 3-1 2-0 2-0 1-1 1-0 1-0 1-0 1-0 1-0 1-1 1-0</td><td>4.5 3.5 2.0 2.0 1.5 1.0 1.0 1.0 1.0 1.0</td><td>- 2.0-18 - - - - - 1.0-1 - - - 1.0-8</td><td>1.0-7</td><td>ECU</td><td>- 1.5-15 - - 0.5-3 - - - 1.0-1</td><td>2.5-18 DNP - - - - - - - - - - - - -</td><td>- DNP 1.0-3 - DNP</td><td>1.0-5 DNP - 1.0-8 1.0-5</td><td>- DNP</td><td>- DNP - DNP - DNP</td><td>DNP 1.0-8 DNP DNP DNP DNP DNP DNP</td><td>DNP DNP 1.0-7 DNP - 0.5-4</td><td>DNP DNP DNP DNP DNP</td><td>MU</td></th<>	PLAYER Gaines, H DL Hill, T DL Hollifield, D LB Belmar, E DL Rivers, D LB Ashby, R LB Quillen, J DB TEAM Hunter, D DB Porcher IV, R DL Walker, R DL Garbutt, T DL	4-1 3-1 2-0 2-0 1-1 1-0 1-0 1-0 1-0 1-0 1-1 1-0	4.5 3.5 2.0 2.0 1.5 1.0 1.0 1.0 1.0 1.0	- 2.0-18 - - - - - 1.0-1 - - - 1.0-8	1.0-7	ECU	- 1.5-15 - - 0.5-3 - - - 1.0-1	2.5-18 DNP - - - - - - - - - - - - -	- DNP 1.0-3 - DNP	1.0-5 DNP - 1.0-8 1.0-5	- DNP	- DNP - DNP - DNP	DNP 1.0-8 DNP DNP DNP DNP DNP DNP	DNP DNP 1.0-7 DNP - 0.5-4	DNP DNP DNP DNP DNP	MU
TACKLES FOR LOSS PLAYER         UA-A         TOT         FSU         WM         ECU         ODU         DU         ND         UNC         GT         BC         PITT         MIA         UVA         MU           Floyd, R DB         7-5         9.5         2.0-5         2.0-2         -         2.5-4         -         -         0.5-0         1.5-6         2.5-6         0.5-1           Walker, R DL         5-9         9.5         1.0-5         -         -         1.0-4         1.0-2         -         -         0.5-0         1.5-6         2.5-6         2.0-3           Ashby, R LB         7-3         8.5         2.0-11         0.5-1         1.0-4         -         2.0-5         1.0-1         1.0-5         DNP         -         1.0-1         -           Hollifield, D LB         5-6         8.0         -         1.5-1         -         0.5-1         -         1.0-1         -         1.0-8         3.0-23         1.0-1           Garbatt, T DL         6-1         6.5         1.0-8         -         1.0-2         0.5-8         1.0-5         -         -         DNP         DNP         DNP         DNP         DNP         DNP         DNP         DNP <td>PLAYER Gaines, H DL Hill, T DL Hollifield, D LB Belmar, E DL Rivers, D LB Ashby, R LB Quillen, J DB TEAM Hunter, D DB Porcher IV, R DL Walker, R DL Garbutt, T DL Ladler, K DB</td> <td>4-1 3-1 2-0 2-0 1-1 1-0 1-0 1-0 1-0 1-0 1-0 1-0</td> <td>4.5 3.5 2.0 2.0 1.5 1.0 1.0 1.0 1.0 1.0 1.0</td> <td>- 2.0-18 </td> <td>1.0-7</td> <td>ECU</td> <td>1.5-15 - - 0.5-3 - - - 1.0-1</td> <td>2.5-18 DNP - - - - - - - - - - - - -</td> <td>- DNP 1.0-3 - DNP</td> <td>1.0-5 DNP - 1.0-8 1.0-5</td> <td>- DNP</td> <td>- DNP DNP</td> <td>DNP 1.0-8 DNP DNP DNP DNP DNP DNP</td> <td>DNP DNP 1.0-7 DNP 0.5-4</td> <td>DNP DNP DNP DNP</td> <td>MU</td>	PLAYER Gaines, H DL Hill, T DL Hollifield, D LB Belmar, E DL Rivers, D LB Ashby, R LB Quillen, J DB TEAM Hunter, D DB Porcher IV, R DL Walker, R DL Garbutt, T DL Ladler, K DB	4-1 3-1 2-0 2-0 1-1 1-0 1-0 1-0 1-0 1-0 1-0 1-0	4.5 3.5 2.0 2.0 1.5 1.0 1.0 1.0 1.0 1.0 1.0	- 2.0-18 	1.0-7	ECU	1.5-15 - - 0.5-3 - - - 1.0-1	2.5-18 DNP - - - - - - - - - - - - -	- DNP 1.0-3 - DNP	1.0-5 DNP - 1.0-8 1.0-5	- DNP	- DNP DNP	DNP 1.0-8 DNP DNP DNP DNP DNP DNP	DNP DNP 1.0-7 DNP 0.5-4	DNP DNP DNP DNP	MU
PLAYER         UA-A         TOT         FSU         WM         ECU         ODU         DU         ND         UNC         GT         BC         PITT         MIA         UVA         MU           Hollfield, DLB         7-5         9.5         2.0-5         2.0-2         -         2.5-4         -         -         0.5-0         1.5-6         2.5-6         2.0-51           Ashby, RLB         7-3         8.5         2.0-11         0.5-1         1.0-4         -         2.0-5         1.0-1         1.0-5         DNP         -         1.0-1         -           Hollfield, DLB         5-6         8.0         -         1.5-1         -         0.5-1         1.0-1         -         1.0-8         3.0-23         1.0-1           Garbutt, T DL         6-1         6.5         1.0-8         -         1.0-2         0.5-8         -         -         3.0-8         1.0-1         -         1.0-8         3.0-23         1.0-1         -         1.0-8         1.0-3         1.0-1         -         -         1.0-8         1.0-3         1.0-1         -         -         1.0-1         -         -         1.0-1         -         1.0-1         -         -         1.0-1 <th>PLAYER Gaines, H DL Hill, T DL Hollifield, D LB Belmar, E DL Rivers, D LB Ashby, R LB Quillen, J DB TEAM Hunter, D DB Porcher IV, R DL Walker, R DL Garbutt, T DL Ladler, K DB Farley, C DB</th> <th>4-1 3-1 2-0 2-0 1-1 1-0 1-0 1-0 1-0 1-0 1-0 1</th> <th>4.5 3.5 2.0 2.0 1.5 1.0 1.0 1.0 1.0 1.0 1.0 1.0</th> <th>2.0-18 1.0-1 1.0-8 - 1.0-2</th> <th>1.0-7</th> <th>ECU</th> <th>1.5-15 - - 0.5-3 - - 1.0-1</th> <th>2.5-18 DNP</th> <th>- DNP</th> <th>1.0-5 DNP - 1.0-8 1.0-5</th> <th>- DNP</th> <th>- DNP - 1.0-7 DNP DNP</th> <th>DNP 1.0-8 DNP DNP DNP DNP DNP</th> <th>DNP DNP 1.0-7 DNP 0.5-4</th> <th>DNP DNP DNP DNP</th> <th>MU</th>	PLAYER Gaines, H DL Hill, T DL Hollifield, D LB Belmar, E DL Rivers, D LB Ashby, R LB Quillen, J DB TEAM Hunter, D DB Porcher IV, R DL Walker, R DL Garbutt, T DL Ladler, K DB Farley, C DB	4-1 3-1 2-0 2-0 1-1 1-0 1-0 1-0 1-0 1-0 1-0 1	4.5 3.5 2.0 2.0 1.5 1.0 1.0 1.0 1.0 1.0 1.0 1.0	2.0-18 1.0-1 1.0-8 - 1.0-2	1.0-7	ECU	1.5-15 - - 0.5-3 - - 1.0-1	2.5-18 DNP	- DNP	1.0-5 DNP - 1.0-8 1.0-5	- DNP	- DNP - 1.0-7 DNP DNP	DNP 1.0-8 DNP DNP DNP DNP DNP	DNP DNP 1.0-7 DNP 0.5-4	DNP DNP DNP DNP	MU
Floyd, R DB 7-5 9.5 2.0-5 2.0-2 - 2.5-4 0.5-1 1.5-2 0.5-2 0.5-1 Walker, R DL 5-9 9.5 1.0-5 1.0-4 1.0-2 0.5-0 1.5-6 2.5-6 2.0-3 Ashby, R LB 7-3 8.5 2.0-11 0.5-1 1.0-4 - 2.0-5 1.0-1 1.0-5 DNP - 1.0-1 - Hollifield, D LB 5-6 8.0 - 1.5-1 - 0.5-1 1.0-4 1.0-2 0.5-8 - 1.0-1 1.0-5 DNP - 1.0-1 - 1.0-8 3.0-23 1.0-1 Garbutt, T DL 6-1 6.5 1.0-8 - 1.0-7 - 1.0-2 0.5-8 1.0-1 1.0-8 3.0-23 1.0-1 Garbutt, T DL 4-1 4.5 2.0-6 - DNP - 2.5-18 0.5-8 1.0-5 DNP	PLAYER Gaines, H DL Hill, T DL Hollifield, D LB Belmar, E DL Rivers, D LB Ashby, R LB Quillen, J DB TEAM Hunter, D DB Porcher IV, R DL Walker, R DL Garbutt, T DL Ladler, K DB	4-1 3-1 2-0 2-0 1-1 1-0 1-0 1-0 1-0 1-0 1-0 1	4.5 3.5 2.0 2.0 1.5 1.0 1.0 1.0 1.0 1.0 1.0 1.0	2.0-18 1.0-1 1.0-8 - 1.0-2	1.0-7	ECU	1.5-15 - - 0.5-3 - - 1.0-1	2.5-18 DNP	- DNP	1.0-5 DNP - 1.0-8 1.0-5	- DNP	- DNP - 1.0-7 DNP DNP	DNP 1.0-8 DNP DNP DNP DNP DNP	DNP DNP 1.0-7 DNP 0.5-4	DNP DNP DNP DNP	MU
Walker, R DL         5-9         9.5         1.0-5         -         -         1.0-4         1.0-2         -         -         0.5-0         1.5-6         2.5-6         2.0-3           Ashby, R LB         7-3         8.5         2.0-11         0.5-1         1.0-4         -         2.0-5         1.0-1         1.0-5         DNP         -         1.0-1         -         -         -         -         -         -         1.0-2         DNP         -         1.0-1         -         -         -         -         -         1.0-1         -         -         1.0-1         -         -         1.0-1         -         -         1.0-1         -         -         1.0-8         3.0-23         1.0-1         -         -         1.0-8         3.0-23         1.0-1         -         -         -         3.0-8         1.0-3         1.0-1         -         -         3.0-8         1.0-1         -         -         -         0.5-8         1.0-5         -         -         DNP         DNP <td< th=""><th>PLAYER Gaines, H DL Hill, T DL Hollifield, D LB Belmar, E DL Rivers, D LB Ashby, R LB Quillen, J DB TEAM Hunter, D DB Porcher IV, R DL Walker, R DL Garbutt, T DL Ladler, K DB Farley, C DB Peoples, N DB</th><th>4-1 3-1 2-0 2-0 1-1 1-0 1-0 1-0 1-0 1-0 1-0 1-0 1-0 1</th><th>4.5 3.5 2.0 2.0 1.5 1.0 1.0 1.0 1.0 1.0 1.0 1.0 1.0</th><th>2.0-18 1.0-1 1.0-8 - 1.0-2 DNP</th><th>1.0-7</th><th></th><th>1.5-15 - 0.5-3 - - 1.0-1 - - - DNP</th><th>2.5-18 DNP DNP</th><th>DNP</th><th>1.0-5 DNP - 1.0-8 1.0-5 DNP</th><th>- DNP</th><th>- DNP - 1.0-7 DNP DNP DNP</th><th>DNP 1.0-8 DNP DNP DNP DNP DNP DNP DNP DNP DNP</th><th>DNP DNP 1.0-7 DNP 0.5-4 - 0.5-5</th><th>DNP DNP DNP</th><th></th></td<>	PLAYER Gaines, H DL Hill, T DL Hollifield, D LB Belmar, E DL Rivers, D LB Ashby, R LB Quillen, J DB TEAM Hunter, D DB Porcher IV, R DL Walker, R DL Garbutt, T DL Ladler, K DB Farley, C DB Peoples, N DB	4-1 3-1 2-0 2-0 1-1 1-0 1-0 1-0 1-0 1-0 1-0 1-0 1-0 1	4.5 3.5 2.0 2.0 1.5 1.0 1.0 1.0 1.0 1.0 1.0 1.0 1.0	2.0-18 1.0-1 1.0-8 - 1.0-2 DNP	1.0-7		1.5-15 - 0.5-3 - - 1.0-1 - - - DNP	2.5-18 DNP DNP	DNP	1.0-5 DNP - 1.0-8 1.0-5 DNP	- DNP	- DNP - 1.0-7 DNP DNP DNP	DNP 1.0-8 DNP DNP DNP DNP DNP DNP DNP DNP DNP	DNP DNP 1.0-7 DNP 0.5-4 - 0.5-5	DNP DNP DNP	
Ashby, R LB         7-3         8.5         2.0-11         0.5-1         1.0-4         -         2.0-5         1.0-1         1.0-5         DNP         -         1.0-1         -           Hollifield, D LB         5-6         8.0         -         1.5-1         -         0.5-1         -         1.0-1         -         -         1.0-8         3.0-23         1.0-1           Garbutt, T DL         6-1         6.5         1.0-8         -         1.0-7         -         2.5-18         0.5-8         -         -         -         3.0-8         1.0-3         -           Gaines, H DL         4-2         5.0         -         1.0-7         -         2.5-18         0.5-8         1.0-5         -         DNP         DNP           Deablo, D DB         4-1         4.5         2.0-6         -         DNP         DNP         -         0.5-0         1.0-14         1.0-1         -         -         -         -         DNP	PLAYER Gaines, H DL Hill, T DL Hollifield, D LB Belmar, E DL Rivers, D LB Ashby, R LB Quillen, J DB TEAM Hunter, D DB Porcher IV, R DL Walker, R DL Garbutt, T DL Ladler, K DB Farley, C DB Peoples, N DB  TACKLES FOR LOSS PLAYER	4-1 3-1 2-0 2-0 1-1 1-0 1-0 1-0 1-0 1-0 1-0 0-2 1-0 1-0 0-1	4.5 3.5 2.0 2.0 1.5 1.0 1.0 1.0 1.0 1.0 1.0 1.0 1.0 5 1.0	- 2.0-18 	1.0-7		1.5-15 - 0.5-3 1.0-1 DNP	2.5-18 DNP DNP - DNP	DNP	1.0-5 DNP - 1.0-8 1.0-5	- DNP	- DNP - 1.0-7 DNP - DNP	DNP 1.0-8 DNP	DNP DNP 1.0-7 DNP - 0.5-4 - 0.5-5	DNP DNP DNP	
Hollifield, D LB 5-6 8.0 - 1.5-1 - 0.5-1 - 1.0-1 1.0-8 3.0-23 1.0-1 Garbutt, T DL 6-1 6.5 1.0-8 - 1.0-7 - 2.5-18 0.5-8 3.0-8 1.0-3 - 0.0-8 Gaines, H DL 4-2 5.0 - 1.0-7 - 2.5-18 0.5-8 1.0-5 DNP DNP Deablo, D DB 4-1 4.5 2.0-6 - DNP - DNP DNP DNP DNP DNP DNP DNP Hill, T DL 4-1 4.5 3.0-20 - 1.5-15 DNP DNP DNP DNP DNP DNP DNP DNP Ladler, K DB 4-1 4.5 1.0-3 1.5-2 1.0-8 1.0-3 - 1.0-3 - 1.0-3 - 1.0-3 - 1.0-4 Belmar, E DL 2-4 4.0 - 0.5-2 0.5-1 - 1.0-8 0.5-1 1.0-7 DNP - 0.5-1 Kearney, R LB 1-2 2.0 - 0.5-2 0.5-1 - 1.0-8 0.5-1 1.0-7 DNP - 0.5-1 Rivers, D LB 1-2 2.0 - 1.0-2 DNP Quillen, J DB 1-1 1.5 0.5-3 0.5-0 - 1.0-3 0.5-1 DNP Quillen, J DB 1-0 1.0 1.0-2 1.0-1	PLAYER Gaines, H DL Hill, T DL Hollifield, D LB Belmar, E DL Rivers, D LB Ashby, R LB Quillen, J DB TEAM Hunter, D DB Porcher IV, R DL Walker, R DL Garbutt, T DL Ladler, K DB Farley, C DB Peoples, N DB  TACKLES FOR LOSS PLAYER Floyd, R DB	4-1 3-1 2-0 2-0 1-1 1-0 1-0 1-0 0-2 1-0 1-0 0-1 1-0 0-1	4.5 3.5 2.0 2.0 1.5 1.0 1.0 1.0 1.0 1.0 1.0 1.0 5 1.0 1.0 1.0 1.0 1.0 1.0 1.0 1.0 1.0 1.0	2.0-18	1.0-7		1.5-15 - 0.5-3 - 1.0-1 - DNP	2.5-18 DNP 0.5-4 DNP  DU	DNP	1.0-5 DNP - 1.0-8 1.0-6	- DNP - 1.0-5 - DNP	- DNP - 1.0-7 DNP DNP DNP DNP DNP DNP DNP DNP DNP	DNP 1.0-8 DNP DNP DNP DNP DNP DNP DNP	DNP DNP 1.0-7 DNP - 0.5-4 - 0.5-5	DNP DNP DNP DNP DNP 1.0-1 DNP UVA	
Garbutt, T DL 6-1 6.5 1.0-8 1.0-2 0.5-8 3.0-8 1.0-3 - Gaines, H DL 4-2 5.0 - 1.0-7 - 2.5-18 0.5-8 1.0-5 DNP	PLAYER Gaines, H DL Hill, T DL Hollifield, D LB Belmar, E DL Rivers, D LB Ashby, R LB Quillen, J DB TEAM Hunter, D DB Porcher IV, R DL Walker, R DL Garbutt, T DL Ladler, K DB Farley, C DB Peoples, N DB  TACKLES FOR LOSS PLAYER Floyd, R DB Walker, R DL	4-1 3-1 2-0 2-0 1-1 1-0 1-0 1-0 1-0 1-0 0-2 1-0 1-0 0-1  UA-A 7-5 5-9	4.5 3.5 2.0 2.0 1.5 1.0 1.0 1.0 1.0 1.0 1.0 1.0 5 1.0 1.0 1.0 1.0 1.0 1.0 1.0 1.0 1.0 1.0	2.0-18 1.0-1 1.0-8 - 1.0-2 DNP  FSU 2.0-5 1.0-5	1.0-7		1.5-15 - 0.5-3 1.0-1 DNP  ODU	2.5-18 DNP DNP	DNP	1.0-5 DNP - 1.0-8 1.0-5	- DNP	- DNP - 1.0-7 DNP	DNP 1.0-8 DNP DNP DNP DNP DNP DNP DNP 1.5-2 1.5-6	DNP DNP 1.0-7 DNP 0.5-4 - 0.5-5	DNP	
Gaines, H DL 4-2 5.0 - 1.0-7 - 2.5-18 0.5-8 1.0-5 DNP DNP DNP DNP Dablo, D DB 4-1 4.5 2.0-6 - DNP - DNP	PLAYER Gaines, H DL Hill, T DL Hollifield, D LB Belmar, E DL Rivers, D LB Ashby, R LB Quillen, J DB TEAM Hunter, D DB Porcher IV, R DL Walker, R DL Garbutt, T DL Ladler, K DB Farley, C DB Peoples, N DB TACKLES FOR LOSS PLAYER Floyd, R DB Walker, R DL Ashby, R LB	4-1 3-1 2-0 2-0 1-1 1-0 1-0 1-0 1-0 1-0 1-0 1-0 1-0 1	4.5 3.5 2.0 2.0 1.5 1.0 1.0 1.0 1.0 1.0 1.0 1.0 5 5 7 7 7 7 8 7 8 8 8 9 8 9 8 9 8 9 8 9 8 9	2.0-18 1.0-1 1.0-8 - 1.0-2 DNP  FSU 2.0-5 1.0-5 2.0-11	1.0-7		1.5-15 - 0.5-3 - 1.0-1 - DNP  ODU - 1.0-4	2.5-18 DNP	DNP	1.0-5 DNP - 1.0-8 1.0-5	- DNP	- DNP - 1.0-7 DNP - DNP DNP DNP DNP DNP DNP DNP	DNP 1.0-8 DNP DNP DNP DNP DNP DNP	DNP DNP 1.0-7 DNP 0.5-4 0.5-5  MIA 0.5-2 2.5-6 1.0-1	DNP DNP	
Deablo, D DB         4-1         4.5         2.0-6         -         DNP         -         DNP         -         0.5-0         1.0-14         1.0-1         -         -           Hill, T DL         4-1         4.5         3.0-20         -         1.5-15         DNP	PLAYER Gaines, H DL Hill, T DL Hollifield, D LB Belmar, E DL Rivers, D LB Ashby, R LB Quillen, J DB TEAM Hunter, D DB Porcher IV, R DL Walker, R DL Garbutt, T DL Ladler, K DB Farley, C DB Peoples, N DB  TACKLES FOR LOSS PLAYER Floyd, R DB Walker, R DL Walker, R DL AShby, R LB Hollifield, D LB	4-1 3-1 2-0 2-0 1-1 1-0 1-0 1-0 1-0 1-0 1-0 1-0 1-0 1	4.5 3.5 2.0 2.0 1.5 1.0 1.0 1.0 1.0 1.0 1.0 1.0 5.0 1.0 1.0 1.0 1.0 1.0 1.0 1.0 1	2.0-18	1.0-7		1.5-15 - 0.5-3 - 1.0-1 - DNP  ODU - 1.0-4	2.5-18 DNP	DNP	1.0-5 DNP - 1.0-8 1.0-5 DNP UNC - 1.0-1	- DNP	- DNP - 1.0-7 DNP - DNP	DNP 1.0-8 DNP 1.0-8	DNP DNP 1.0-7 DNP 0.5-4 0.5-5  MIA 0.5-2 2.5-6 1.0-1 3.0-23	DNP DNP	
Hill, T DL 4-1 4.5 3.0-20 - 1.5-15 DNP	PLAYER Gaines, H DL Hill, T DL Hollifield, D LB Belmar, E DL Rivers, D LB Ashby, R LB Quillen, J DB TEAM Hunter, D DB Porcher IV, R DL Walker, R DL Garbutt, T DL Ladler, K DB Farley, C DB Peoples, N DB  TACKLES FOR LOSS PLAYER Floyd, R DB Walker, R DL Ashby, R LB Hollifield, D LB Garbutt, T DL	4-1 3-1 2-0 2-0 1-1 1-0 1-0 1-0 1-0 1-0 1-0 0-2 1-0 1-0 0-1  UA-A 7-5 5-9 7-3 5-6 6-1	4.5 3.5 2.0 2.0 1.5 1.0 1.0 1.0 1.0 1.0 1.0 0.5 TOT 9.5 9.5 8.5 8.0 6.5	2.0-18	1.0-7		1.5-15 - 0.5-3 - 1.0-1 - DNP  ODU - 1.0-4	2.5-18 DNP 0.5-4 DNP  DU 2.5-4 1.0-4 - 0.5-1 1.0-2	DNP	1.0-5 DNP - 1.0-8 1.0-5	- DNP - 1.0-5 - DNP	- DNP - 1.0-7 DNP DNP DNP	DNP 1.0-8 DNP DNP DNP DNP DNP DNP	DNP DNP 1.0-7	DNP DNP DNP DNP 1.0-1 DNP 1.0-1	
Ladler, K DB       4-1       4.5       1.0-3       1.5-2       -       -       1.0-8       -       -       -       -       1.0-3       -         Belmar, E DL       2-4       4.0       -       0.5-2       0.5-1       -       -       1.0-8       0.5-1       1.0-7       DNP       -       0.5-1         Kearney, R LB       1-2       2.0       -       0.5-2       -       -       -       -       1.5-2       -       -       DNP         Porcher IV, R DL       2-0       2.0       -       1.0-2       -       -       -       -       -       -        DNP       -       DNP       -       DNP       -       DNP       -       DNP       -       DNP       -       DNP	PLAYER Gaines, H DL Hill, T DL Hollifield, D LB Belmar, E DL Rivers, D LB Ashby, R LB Quillen, J DB TEAM Hunter, D DB Porcher IV, R DL Walker, R DL Garbutt, T DL Ladler, K DB Farley, C DB Peoples, N DB  TACKLES FOR LOSS PLAYER Floyd, R DB Walker, R DL Ashby, R LB Hollifield, D LB Garbutt, T DL Gaines, H DL	4-1 3-1 2-0 2-0 1-1 1-0 1-0 1-0 1-0 1-0 0-2 1-0 1-0 0-1  UA-A 7-5 5-9 7-3 5-6 6-1 4-2	4.5 3.5 2.0 2.0 1.5 1.0 1.0 1.0 1.0 1.0 1.0 1.0 5 5 7 7 7 8 9.5 8.5 8.5 8.5 8.5	2.0-18 1.0-1 1.0-8 1.0-2	1.0-7		1.5-15 - 0.5-3 1.0-1 DNP  ODU - 1.0-4	2.5-18 DNP	DNP	1.0-5 DNP - 1.0-8 1.0-6 DNP	- DNP - 1.0-5 - DNP	- DNP - 1.0-7 DNP DNP DNP DNP DNP DNP DNP DNP	DNP 1.0-8 DNP DNP DNP DNP DNP DNP	DNP DNP 1.0-7	DNP DNP DNP	
Kearney, R LB         1-2         2.0         -         0.5-2         -         -         -         -         1.5-2         -         DNP           Porcher IV, R DL         2-0         2.0         -         1.0-2         -         -         -         -         -         DNP         -         1.0-1           Rivers, D LB         1-2         2.0         -         -         0.5-3         0.5-0         -         1.0-5         -         DNP         DNP <td< td=""><td>PLAYER Gaines, H DL Hill, T DL Hollifield, D LB Belmar, E DL Rivers, D LB Ashby, R LB Quillen, J DB TEAM Hunter, D DB Porcher IV, R DL Walker, R DL Garbutt, T DL Ladler, K DB Farley, C DB Peoples, N DB  TACKLES FOR LOSS PLAYER Floyd, R DB Walker, R DL Ashby, R LB Hollifield, D LB Garbutt, T DL</td><td>4-1 3-1 2-0 2-0 1-1 1-0 1-0 1-0 1-0 1-0 1-0 0-2 1-0 1-0 0-1  UA-A 7-5 5-9 7-3 5-6 6-1 4-2 4-1</td><td>4.5 3.5 2.0 2.0 1.5 1.0 1.0 1.0 1.0 1.0 1.0 1.0 5 5 7 7 8.5 8.5 8.0 6.5 5.0 4.5</td><td>2.0-18</td><td>1.0-7</td><td></td><td>- 1.5-15 0.5-3</td><td>2.5-18 DNP</td><td>DNP</td><td>1.0-5 DNP - 1.0-8 1.0-5 DNP</td><td>- DNP - 1.0-5 - DNP</td><td>- DNP - 1.0-7 DNP - DNP DNP</td><td>DNP 1.0-8 DNP DNP DNP DNP DNP DNP 1.5-2 1.5-6 1.0-8 3.0-8</td><td>DNP DNP 1.0-7</td><td>DNP DNP DNP DNP DNP DNP DNP DNP DNP DNP</td><td></td></td<>	PLAYER Gaines, H DL Hill, T DL Hollifield, D LB Belmar, E DL Rivers, D LB Ashby, R LB Quillen, J DB TEAM Hunter, D DB Porcher IV, R DL Walker, R DL Garbutt, T DL Ladler, K DB Farley, C DB Peoples, N DB  TACKLES FOR LOSS PLAYER Floyd, R DB Walker, R DL Ashby, R LB Hollifield, D LB Garbutt, T DL	4-1 3-1 2-0 2-0 1-1 1-0 1-0 1-0 1-0 1-0 1-0 0-2 1-0 1-0 0-1  UA-A 7-5 5-9 7-3 5-6 6-1 4-2 4-1	4.5 3.5 2.0 2.0 1.5 1.0 1.0 1.0 1.0 1.0 1.0 1.0 5 5 7 7 8.5 8.5 8.0 6.5 5.0 4.5	2.0-18	1.0-7		- 1.5-15 0.5-3	2.5-18 DNP	DNP	1.0-5 DNP - 1.0-8 1.0-5 DNP	- DNP - 1.0-5 - DNP	- DNP - 1.0-7 DNP - DNP	DNP 1.0-8 DNP DNP DNP DNP DNP DNP 1.5-2 1.5-6 1.0-8 3.0-8	DNP DNP 1.0-7	DNP	
Porcher IV, R DL         2-0         2.0         -         1.0-2         -         -         -         -         -         -         DNP         -         1.0-1           Rivers, D LB         1-2         2.0         -         -         0.5-3         0.5-0         -         1.0-5         -         DNP         DNP         DNP           Quillen, J DB         1-1         1.5         -         -         -         -         1.0-3         -         0.5-1         -         -         -           Farley, C DB         1-0         1.0         1.0-2         -         -         -         -         0.5-1         -	PLAYER Gaines, H DL Hill, T DL Hollifield, D LB Belmar, E DL Rivers, D LB Ashby, R LB Quillen, J DB TEAM Hunter, D DB Porcher IV, R DL Walker, R DL Garbutt, T DL Ladler, K DB Farley, C DB Peoples, N DB  TACKLES FOR LOSS PLAYER Floyd, R DB Walker, R DL Ashby, R LB Hollifield, D LB Garbutt, T DL Gaines, H DL Ashby, R LB Hollifield, D LB Garbutt, T DL Gaines, H DL Deablo, D DB	4-1 3-1 2-0 2-0 1-1 1-0 1-0 1-0 1-0 1-0 1-0 1-0 1-0 1	4.5 3.5 2.0 2.0 1.5 1.0 1.0 1.0 1.0 1.0 1.0 1.0 5 5 7 7 7 8.5 8.5 8.0 6.5 6.5 4.5	2.0-18	1.0-7		- 1.5-15 - 0.5-3 	2.5-18 DNP	DNP	1.0-5 DNP	- DNP - 1.0-5 - DNP	- DNP - 1.0-7 DNP	DNP 1.0-8 3.0-8 3.0-8 1.0-1 DNP	DNP DNP 1.0-7	DNP	
Rivers, D LB         1-2         2.0         -         -         0.5-3         0.5-0         -         1.0-5         -         DNP         DNP         -         DNP           Quillen, J DB         1-1         1.5         -         -         -         1.0-3         -         -         0.5-1         -         -         -           Farley, C DB         1-0         1.0         1.0-2         -	PLAYER Gaines, H DL Hill, T DL Hollifield, D LB Belmar, E DL Rivers, D LB Ashby, R LB Quillen, J DB TEAM Hunter, D DB Porcher IV, R DL Walker, R DL Garbutt, T DL Ladler, K DB Peoples, N DB TACKLES FOR LOSS PLAYER Floyd, R DB Walker, R DL Ashby, R LB Hollifield, D LB Garbutt, T DL Gaines, H DL Deablo, D DB Hill, T DL Ladler, K DB Belmar, E DL	4-1 3-1 2-0 2-0 1-1 1-0 1-0 1-0 1-0 1-0 1-0 1-0 1-0 1	4.5 3.5 2.0 2.0 1.5 1.0 1.0 1.0 1.0 1.0 1.0 0.5 TOT 9.5 9.5 8.0 6.5 5.0 4.5 4.5	2.0-18	1.0-7		- 1.5-15 0.5-3	2.5-18 DNP	DNP	1.0-5 DNP - 1.0-8 1.0-5	- DNP - 1.0-5 - DNP	- DNP - 1.0-7 DNP - DNP	DNP 1.0-8 DNP 1.0-8 DNP 1.0-1 DNP DNP DNP 1.5-2 1.5-6 1.0-8 3.0-8 - 1.0-1 DNP	DNP DNP 1.0-7	DNP DNP	
Quillen, J DB     1-1     1.5     -     -     -     -     1.0-3     -     -     0.5-1     -     -     -       Farley, C DB     1-0     1.0     1.0-2     -     -     -     -     -     -     -     -     -     -     -     -       Hunter, D DB     1-0     1.0     -     -     -     -     -     DNP	PLAYER Gaines, H DL Hill, T DL Hollifield, D LB Belmar, E DL Rivers, D LB Ashby, R LB Quillen, J DB TEAM Hunter, D DB Porcher IV, R DL Walker, R DL Garbutt, T DL Ladler, K DB Farley, C DB Peoples, N DB  TACKLES FOR LOSS PLAYER Floyd, R DB Walker, R DL Ashby, R LB Hollifield, D LB Garbutt, T DL Gaines, H DL Deablo, D DB Hill, T DL Ladler, K DB Garbutt, T DL Ladler, K DB Garbutt, T DL Ladler, K DB Garbutt, T DL Ladler, K DB Belmar, E DL Kearney, R LB	4-1 3-1 2-0 2-0 1-1 1-0 1-0 1-0 1-0 1-0 1-0 1-0 1-0 1	4.5 3.5 2.0 2.0 1.5 1.0 1.0 1.0 1.0 1.0 1.0 0.5 TOT 9.5 9.5 8.5 8.0 6.5 5.0 4.5 4.5 4.0 2.0	2.0-18 1.0-1 1.0-8 - 1.0-8 - 2.0-6 3.0-20 1.0-3	1.0-7		1.5-15 - 0.5-3 1.0-1	2.5-18 DNP	DNP 1.0-3 - DNP - 1.0-3 - DNP - 1.0-8 - DNP  1.0-2 2.0-5 - 0.5-8 0.5-8 DNP DNP 1.0-8	1.0-5 DNP - 1.0-8 1.0-5 - DNP	- DNP - 1.0-5 - DNP	- DNP - 1.0-7 - DNP	DNP 1.0-8 DNP	DNP DNP 1.0-7	DNP DNP	
Farley, C DB         1-0         1.0         1.0-2         -	PLAYER Gaines, H DL Hill, T DL Hollifield, D LB Belmar, E DL Rivers, D LB Ashby, R LB Quillen, J DB TEAM Hunter, D DB Porcher IV, R DL Walker, R DL Garbutt, T DL Ladler, K DB Farley, C DB Peoples, N DB  TACKLES FOR LOSS PLAYER Floyd, R DB Walker, R DL Ashby, R LB Hollifield, D LB Garbutt, T DL Gaines, H DL Gaines, H DL Deablo, D DB Hill, T DL Ladler, K DB Belmar, E DL Kearney, R LB Porcher IV, R DL	4-1 3-1 2-0 2-0 1-1 1-0 1-0 1-0 1-0 1-0 1-0 0-2 1-0 1-0 0-1  UA-A 7-5 5-9 7-3 5-6 6-1 4-2 4-1 4-1 4-1 2-4 1-2 2-0	4.5 3.5 2.0 2.0 1.5 1.0 1.0 1.0 1.0 1.0 1.0 1.0 5 5 7 7 8.5 8.5 8.0 6.5 6.5 4.5 4.5 4.5 4.5 4.5 4.5 4.5 4.5 4.5 4	2.0-18	1.0-7		- 1.5-15 0.5-3	2.5-18 DNP	DNP	1.0-5 DNP - 1.0-8 1.0-5 DNP	- DNP - 1.0-5 - DNP	- DNP - 1.0-7 - DNP DNP DNP	DNP 1.0-8 DNP	DNP DNP 1.0-7	DNP	
Hunter, D DB         1-0         1.0         -         -         1.0-1         -         DNP         DNP         DNP         DNP         DNP         DNP           TEAM         1-0         1.0         1.0-1         - <td>PLAYER Gaines, H DL Hill, T DL Hollifield, D LB Belmar, E DL Rivers, D LB Ashby, R LB Quillen, J DB TEAM Hunter, D DB Porcher IV, R DL Walker, R DL Garbutt, T DL Ladler, K DB Peoples, N DB TACKLES FOR LOSS PLAYER Floyd, R DB Walker, R DL Ashby, R LB Hollifield, D LB Garbutt, T DL Gaines, H DL Deablo, D DB Hill, T DL Ladler, K DB Belmar, E DL Kearney, R LB Porcher IV, R DL</td> <td>4-1 3-1 2-0 2-0 1-1 1-0 1-0 1-0 1-0 1-0 1-0 1-0 1-0 1</td> <td>4.5 3.5 2.0 2.0 1.5 1.0 1.0 1.0 1.0 1.0 1.0 1.0 1.0</td> <td>2.0-18</td> <td>1.0-7</td> <td></td> <td>- 1.5-15</td> <td>2.5-18 DNP</td> <td>DNP</td> <td>1.0-5 DNP</td> <td>- DNP - 1.0-5 - DNP</td> <td>- DNP - 1.0-7 - DNP</td> <td>DNP 1.0-8 3.0-8 3.0-8 1.0-1 DNP DNP DNP DNP DNP DNP DNP DNP DNP DNP</td> <td>DNP DNP 1.0-7</td> <td>DNP DNP DNP DNP DNP DNP DNP DNP DNP DNP</td> <td></td>	PLAYER Gaines, H DL Hill, T DL Hollifield, D LB Belmar, E DL Rivers, D LB Ashby, R LB Quillen, J DB TEAM Hunter, D DB Porcher IV, R DL Walker, R DL Garbutt, T DL Ladler, K DB Peoples, N DB TACKLES FOR LOSS PLAYER Floyd, R DB Walker, R DL Ashby, R LB Hollifield, D LB Garbutt, T DL Gaines, H DL Deablo, D DB Hill, T DL Ladler, K DB Belmar, E DL Kearney, R LB Porcher IV, R DL	4-1 3-1 2-0 2-0 1-1 1-0 1-0 1-0 1-0 1-0 1-0 1-0 1-0 1	4.5 3.5 2.0 2.0 1.5 1.0 1.0 1.0 1.0 1.0 1.0 1.0 1.0	2.0-18	1.0-7		- 1.5-15	2.5-18 DNP	DNP	1.0-5 DNP	- DNP - 1.0-5 - DNP	- DNP - 1.0-7 - DNP	DNP 1.0-8 3.0-8 3.0-8 1.0-1 DNP	DNP DNP 1.0-7	DNP	
TEAM         1-0         1.0         1.0-1         - <t< td=""><td>PLAYER Gaines, H DL Hill, T DL Hollifield, D LB Belmar, E DL Rivers, D LB Ashby, R LB Quillen, J DB TEAM Hunter, D DB Porcher IV, R DL Walker, R DL Garbutt, T DL Ladler, K DB Peoples, N DB TACKLES FOR LOSS PLAYER Floyd, R DB Walker, R DL Gaines, H DL Gaines, H DL Deablo, D DB Hill, T DL Ladler, K DB Belmar, E DL Kearney, R LB Porcher IV, R DL Kearney, R LB Porcher IV, R DL Rivers, D LB Quillen, J DB</td><td>4-1 3-1 2-0 2-0 1-1 1-0 1-0 1-0 1-0 1-0 1-0 1-0 1-0 1</td><td>4.5 3.5 2.0 2.0 1.0 1.0 1.0 1.0 1.0 1.0 1.0 1</td><td>2.0-18 </td><td>1.0-7</td><td></td><td>- 1.5-15 0.5-3</td><td>2.5-18 DNP </td><td>DNP</td><td>1.0-5 DNP 1.0-8</td><td>- DNP - 1.0-5 DNP</td><td>- DNP - 1.0-7 - DNP</td><td>DNP 1.0-8 DNP DNP</td><td>DNP DNP 1.0-7</td><td>DNP DNP</td><td></td></t<>	PLAYER Gaines, H DL Hill, T DL Hollifield, D LB Belmar, E DL Rivers, D LB Ashby, R LB Quillen, J DB TEAM Hunter, D DB Porcher IV, R DL Walker, R DL Garbutt, T DL Ladler, K DB Peoples, N DB TACKLES FOR LOSS PLAYER Floyd, R DB Walker, R DL Gaines, H DL Gaines, H DL Deablo, D DB Hill, T DL Ladler, K DB Belmar, E DL Kearney, R LB Porcher IV, R DL Kearney, R LB Porcher IV, R DL Rivers, D LB Quillen, J DB	4-1 3-1 2-0 2-0 1-1 1-0 1-0 1-0 1-0 1-0 1-0 1-0 1-0 1	4.5 3.5 2.0 2.0 1.0 1.0 1.0 1.0 1.0 1.0 1.0 1	2.0-18	1.0-7		- 1.5-15 0.5-3	2.5-18 DNP	DNP	1.0-5 DNP 1.0-8	- DNP - 1.0-5 DNP	- DNP - 1.0-7 - DNP	DNP 1.0-8 DNP	DNP DNP 1.0-7	DNP DNP	
Debose, Z DL         0-1         0.5         -         0.5-1         -	PLAYER Gaines, H DL Hill, T DL Hollifield, D LB Belmar, E DL Rivers, D LB Ashby, R LB Quillen, J DB TEAM Hunter, D DB Porcher IV, R DL Walker, R DL Garbutt, T DL Ladler, K DB Farley, C DB Peoples, N DB  TACKLES FOR LOSS PLAYER Floyd, R DB Walker, R DL Ashby, R LB Hollifield, D LB Garbutt, T DL Ladler, K DB Hill, T DL Ladler, K DB Belmar, E DL Caines, H DL Deablo, D DB Hill, T DL Ladler, K DB Belmar, E DL Kearney, R LB Porcher IV, R DL Rivers, D LB Quillen, J DB Farley, C DB	4-1 3-1 2-0 2-0 1-1 1-0 1-0 1-0 1-0 1-0 1-0 1-0 0-1 1-0 0-1  UA-A 7-5 5-9 7-3 5-6 6-1 4-2 4-1 4-1 2-4 1-2 2-0 1-2 1-0 1-0 1-0 1-0 1-0 1-0 1-0 1-0 1-0 1-0	4.5 3.5 2.0 2.0 1.5 1.0 1.0 1.0 1.0 1.0 1.0 0.5 TOT 9.5 9.5 8.5 6.5 5.0 4.5 4.5 4.0 2.0 2.0 2.0 1.5	2.0-18 1.0-1 1.0-8 1.0-5 2.0-11 - 1.0-8 - 2.0-6 3.0-20 1.0-3 1.0-2	1.0-7		1.5-15 0.5-3 1.0-1 DNP  ODU - 1.0-4 DNP 1.5-15 - 0.5-3	2.5-18 DNP	DNP 1.0-3 - 1.0-3 - 1.0-3 1.0-8 - 0.5-8 0.5-8 DNP DNP 1.0-8	1.0-5 DNP - 1.0-8 1.0-6 DNP	- DNP - 1.0-5 - DNP	- DNP - 1.0-7 - DNP	DNP 1.0-8 3.0-8 3.0-8 1.0-1 DNP DNP DNP	DNP DNP 1.0-7	DNP DNP	
Peoples, N DB         0-1         0.5         DNP         -         DNP         DNP <th< td=""><td>PLAYER Gaines, H DL Hill, T DL Hollifield, D LB Belmar, E DL Rivers, D LB Ashby, R LB Quillen, J DB TEAM Hunter, D DB Porcher IV, R DL Walker, R DL Garbutt, T DL Ladler, K DB Farley, C DB Peoples, N DB  TACKLES FOR LOSS PLAYER Floyd, R DB Walker, R DL Ashby, R LB Hollifield, D LB Garbutt, T DL Gaines, H DL Deablo, D DB Hill, T DL Ladler, K DB Belmar, E DL Kearney, R LB Porcher IV, R DL Rivers, D LB Quillen, J DB Farley, C DB Houle, G DB Hollifield, D LB Remay, E DL Remay, E DL Remay, E DL Remay, R LB Rocher IV, R DL Rivers, D LB Quillen, J DB Farley, C DB Hunter, D DB</td><td>4-1 3-1 2-0 2-0 1-1 1-0 1-0 1-0 1-0 1-0 1-0 1-0 1-0 1</td><td>4.5 3.5 2.0 2.0 1.5 1.0 1.0 1.0 1.0 1.0 1.0 1.0 1.0</td><td>2.0-18</td><td>1.0-7</td><td></td><td>- 1.5-15</td><td>2.5-18 DNP</td><td>DNP  1.0-3  - DNP  1.0-3  - DNP  1.0-8  0.5-8  0.5-8  DNP  DNP  1.0-8 </td><td>1.0-5 DNP - 1.0-8 1.0-5 DNP</td><td>- DNP - 1.0-5 - DNP</td><td>- DNP - 1.0-7 - DNP</td><td>DNP 1.0-8 DNP DNP DNP DNP DNP DNP DNP DNP DNP DNP</td><td>DNP DNP 1.0-7</td><td>DNP DNP DNP DNP DNP DNP DNP DNP DNP DNP</td><td></td></th<>	PLAYER Gaines, H DL Hill, T DL Hollifield, D LB Belmar, E DL Rivers, D LB Ashby, R LB Quillen, J DB TEAM Hunter, D DB Porcher IV, R DL Walker, R DL Garbutt, T DL Ladler, K DB Farley, C DB Peoples, N DB  TACKLES FOR LOSS PLAYER Floyd, R DB Walker, R DL Ashby, R LB Hollifield, D LB Garbutt, T DL Gaines, H DL Deablo, D DB Hill, T DL Ladler, K DB Belmar, E DL Kearney, R LB Porcher IV, R DL Rivers, D LB Quillen, J DB Farley, C DB Houle, G DB Hollifield, D LB Remay, E DL Remay, E DL Remay, E DL Remay, R LB Rocher IV, R DL Rivers, D LB Quillen, J DB Farley, C DB Hunter, D DB	4-1 3-1 2-0 2-0 1-1 1-0 1-0 1-0 1-0 1-0 1-0 1-0 1-0 1	4.5 3.5 2.0 2.0 1.5 1.0 1.0 1.0 1.0 1.0 1.0 1.0 1.0	2.0-18	1.0-7		- 1.5-15	2.5-18 DNP	DNP  1.0-3  - DNP  1.0-3  - DNP  1.0-8  0.5-8  0.5-8  DNP  DNP  1.0-8	1.0-5 DNP - 1.0-8 1.0-5 DNP	- DNP - 1.0-5 - DNP	- DNP - 1.0-7 - DNP	DNP 1.0-8 DNP	DNP DNP 1.0-7	DNP	
Burke, X DL 0-1 0.5 - DNP 0.5-0 DNP DNP DNP DNP	PLAYER Gaines, H DL Hill, T DL Hollifield, D LB Belmar, E DL Rivers, D LB Ashby, R LB Quillen, J DB TEAM Hunter, D DB Porcher IV, R DL Walker, R DL Garbutt, T DL Ladler, K DB Farley, C DB Peoples, N DB  TACKLES FOR LOSS PLAYER Floyd, R DB Walker, R DL Garbutt, T DL Ladler, K DB Farley, C DB Peoples, N DB  TACKLES FOR LOSS PLAYER Floyd, R DB Walker, R DL Ashby, R LB Hollifield, D LB Garbutt, T DL Gaines, H DL Deablo, D DB Hill, T DL Ladler, K DB Belmar, E DL Kearney, R LB Porcher IV, R DL Rivers, D LB Quillen, J DB Farley, C DB Hunter, D DB Farley, C DB Hunter, D DB TEAM	4-1 3-1 2-0 2-0 1-1 1-0 1-0 1-0 1-0 1-0 1-0 1-0 1-0 1	4.5 3.5 2.0 2.0 1.5 1.0 1.0 1.0 1.0 1.0 1.0 1.0 1.0	2.0-18	1.0-7		- 1.5-15	2.5-18 DNP	DNP	1.0-5 DNP - 1.0-8 DNP	- DNP - 1.0-5 - DNP	- DNP - 1.0-7 - DNP DNP DNP DNP DNP	DNP 1.0-8 DNP	DNP DNP 1.0-7	DNP	
	PLAYER Gaines, H DL Hill, T DL Hollifield, D LB Belmar, E DL Rivers, D LB Ashby, R LB Quillen, J DB TEAM Hunter, D DB Porcher IV, R DL Walker, R DL Garbutt, T DL Ladler, K DB Peoples, N DB TACKLES FOR LOSS PLAYER Floyd, R DB Walker, R DL Gaines, H DL Gaines, H DL Gaines, H DL Ladler, K DB Garbutt, T DL Ladler, K DB Hollifield, D LB Garbutt, T DL Ladler, K DB Garbutt, T DL Caines, H DL Ladler, K DB Belmar, E DL Kearney, R LB Porcher IV, R DL Rivers, D LB Quillen, J DB Farley, C DB Hunter, D DB TEAM Debose, Z DL	4-1 3-1 2-0 2-0 1-1 1-0 1-0 1-0 1-0 1-0 1-0 1-0 1-0 1	4.5 3.5 2.0 2.0 1.5 1.0 1.0 1.0 1.0 1.0 1.0 1.0 1.0 5  TOT 9.5 8.5 8.0 6.5 4.5 4.5 4.5 4.5 4.0 2.0 2.0 1.5 1.0 1.0 1.0 1.0 1.0 1.0 1.0 1.0 1.0 1.0	2.0-18	1.0-7		- 1.5-15	2.5-18 DNP	DNP	1.0-5 DNP 1.0-8 1.0-5 DNP	- DNP - 1.0-5 - DNP	- DNP - 1.0-7 DNP	DNP 1.0-8 3.0-8 3.0-8 1.0-1 DNP DNP DNP	DNP DNP 1.0-7	DNP DNP	
	PLAYER Gaines, H DL Hill, T DL Hollifield, D LB Belmar, E DL Rivers, D LB Ashby, R LB Quillen, J DB TEAM Hunter, D DB Porcher IV, R DL Garbutt, T DL Ladler, K DB Peoples, N DB  TACKLES FOR LOSS PLAYER Floyd, R DB Walker, R DL Garbutt, T DL Ladler, K DB Farley, C DB Peoples, N DB  TACKLES FOR LOSS PLAYER Floyd, R DB Walker, R DL Garbutt, T DL Gaines, H DL Deablo, D DB Hill, T DL Ladler, K DB Belmar, E DL Kearney, R LB Porcher IV, R DL Rivers, D LB Quillen, J DB Farley, C DB Hunter, D DB TEAM Debose, Z DL Peoples, N DB	4-1 3-1 2-0 2-0 1-1 1-0 1-0 1-0 1-0 1-0 1-0 1-0 1-0 1	4.5 3.5 2.0 2.0 1.5 1.0 1.0 1.0 1.0 1.0 1.0 1.0 0.5 TOT 9.5 9.5 8.5 6.5 5.0 4.5 4.0 2.0 2.0 2.0 2.0 2.0 2.0 2.0 2	- 2.0-18	1.0-7		1.5-15 - 0.5-3 - 1.0-1 DNP  ODU - 1.0-4 DNP 1.5-15 - 0.5-3 - 1.0-1 DNP 1.0-1 DNP	2.5-18 DNP	DNP  1.0-3  1.0-3  DNP  1.0-8  0.5-8  DNP  1.0-8  1.0-3  DNP  DNP  DNP  DNP  DNP	1.0-5 DNP - 1.0-8 1.0-5	- DNP - 1.0-5 - DNP	- DNP - 1.0-7 DNP	DNP 1.0-8 DNP	DNP DNP 1.0-7	DNP	

### **DEFENSIVE GAME-BY-GAME**

	URNS													
PLAYER	NO-YDS	FSU	WM	ECU	ODU	DU	ND	UNC	GT	ВС	PITT	MIA	UVA	MU
Floyd, R	2-9		-			1-4	1-5	-	-	-	-	-	-	
Farley, C	2-0	2-0	-		-	_	-	-	-	-	-	-	-	
Mihota, V	1-0	1-0	-		-	-	-	-	-	-	-	-	-	
<b>FUMBLES FORCED</b>														
PLAYER	NO-YDS	FSU	WM	ECU	ODU	DU	ND	UNC	GT	BC	PITT	MIA	UVA	MU
Gaines, H	2	-	2		-	-	-	-	-	-	-	DNP	DNP	
Belmar, E	1	-	-		-	-	-	1	-	-	DNP	-	-	
Ashby, R	1	1	-		-	-	-	-	-	DNP	-	-	-	
Waller, J	1	-	-		-	DNP	-	-	-	-	1	-	-	
Walker, R	1	-	-		-	-	-	-	-	-	-	-	1	
Rodgers, T	1	-	-		-	-	-	1	-	-	-	DNP	-	
FUMBLES RECOVE	DED													
PLAYER	NO-YDS	FSU	WM	ECU	ODU	DU	ND	UNC	GT	BC	PITT	MIA	UVA	MU
Gaines, H												DAID		
Gairies, Fr	2	1	1		-	-	-	-	-	-	-	DNP	DNP	
Ladler, K	2	1	-		-	<del>-</del>	-	1	-	-	-	DNP -	DNP -	
		1 1 -	-											
Ladler, K		1			-	-	-	1	-	-		-		
Ladler, K Hollifield, D	2				-	-	-	1 -	-	-	-	-	- 1	
Ladler, K Hollifield, D Hewitt, J	2 1 1	-	- 1		- - -	- - -	- - -	1 - -	- - -	- DNP	- - DNP	- - -	- 1 -	
Ladler, K Hollifield, D Hewitt, J Quillen, J Ashby, R	2 1 1 1	-	- 1 -		- - -	- - -	- - - -	1 - - 1	- - -	- DNP -	- DNP	- - -	- 1 -	
Ladler, K Hollifield, D Hewitt, J Quillen, J	2 1 1 1 1	- - -	- 1 - -		- - - -	- - - -	- - - -	1 - - 1	- - - -	- DNP - DNP	- DNP -	- - - -	- 1 - - 1	
Ladler, K Hollifield, D Hewitt, J Quillen, J Ashby, R Kearney, R	2 1 1 1 1 1	- - -	- 1 - -		- - - -	- - - - -	- - - - -	1 - - 1 -	- - - - -	- DNP - DNP	- - DNP - - 1	- - - - -	- 1 - - 1	
Ladler, K Hollifield, D Hewitt, J Quillen, J Ashby, R Kearney, R Belmar, E Deablo, D	2 1 1 1 1 1 1	- - - -	- 1 - - -		- - - - - -	- - - - - -	- - - - - -	1 - - 1 -	- - - - - -	- DNP - DNP	- DNP - - 1 DNP	- - - - - -	- 1 - - 1 DNP	
Ladler, K Hollifield, D Hewitt, J Quillen, J Ashby, R Kearney, R Belmar, E	2 1 1 1 1 1 1	- - - -	- 1 - - -	ECU	- - - - - -	- - - - - -	- - - - - -	1 - - 1 -	- - - - - -	- DNP - DNP	- DNP - - 1 DNP	- - - - - -	- 1 - - 1 DNP	MU

### **SPECIAL TEAMS GAME-BY-GAME**

PUNT RETURNS														
PLAYER	NO-YDS	FSU	WM	ECU	ODU	DU	ND	UNC	GT	BC	PITT	MIA	UVA	MU
Carroll, C.J.	8-54	2-18	1-0		DNP	2-9	3-27	DNP	DNP	DNP	DNP	DNP	DNP	
Hazelton, D	12-50	-	2-28		3-8	12	-	1-0	1-0	3-16	-	-	1-0	
Turner, T	1-23	-	-		DNP	-	-	-	-	-	-	-	1-23	
Cunningham, C	1-11	1-11	DNP		-	-	-	-	-	-	-	-	-	
Savoy, S	1-3	-	-		-	-	-	-	1-3	-	-	DNP	DNP	
Grimsley, H	1-2	-	-		-	-	-	-	-	-	1-2	DNP	-	
KICK RETURNS PLAYER	NO-YDS	FSU	WM	ECU	ODU	DU	ND	UNC	GT	вс	PITT	MIA	UVA	MU
Wheatley, T	8-204	-	1-51		DNP	2-54	5-99	DNP	DNP	-	-	-	-	
Peoples, S	7-159	-	-		-	-	-	-	2-41	-	4-98	1-20	-	
McClease, D	7-152	-	-		-	-	-	2-36	4-96	1-20	DNP	DNP	-	
Farley, C	7-152	-	2-46		3-50	-	-	1-32	-	1-24	-	-	-	
Fox, C	3-64	DNP	-		-	-	-	-	-	1-20	2-44	-	-	
Debose, Z	1-10	_	-		-	-	-	-	-	-	-	1-10	-	
Jackson, T.J.	1-5	-	DNP		-	-	-	-	DNP	-	1-5	-	-	
FIELD GOALS PLAYER	FG-FGA (LG)	FSU	WM	ECU	ODU	DU	ND	UNC	GT	вс	PITT	MIA	UVA	MU
Johnson, B	9-14 (45)	1-1 (29)	2-2 (45)		-	1-1 (28)	3-5 (43)	-	-	0-1	0-1	0-1	2-2 (42)	
Stout, J	0-1	-	-	-	-	-	-	-	-	-	-	-	0-1	

## **STARTING LINEUPS**

OFFENSE	QB	TE	WR	WR	RB	LT	LG	RT	RG	С	WR	TE	PK	P
at Florida State	J. Jackson	D. Keene	H. Grimsley	D. Hazelton	D. McClease	C. Darrisaw	K. Chung	Y. Nijman	B. Pfaff	Z. Hoyt	E. Kumah	-	J. Stout	O. Bradburn
William & Mary	J. Jackson	D. Keene	H. Grimsley	D. Hazelton	D. McClease	C. Darrisaw	K. Chung	Y. Nijman	B. Pfaff	Z. Hoyt	E. Kumah	-	J. Stout	-
East Carolina														
at Old Dominion	J. Jackson	D. Keene	H. Grimsley	D. Hazelton	S. Peoples	S. Dzansi	Z. Hoyt	Y. Nijman	B. Pfaff	K. Chung	E. Kumah	-	J. Stout	O. Bradburn
at Duke	R. Willis	D. Keene	H. Grimsley	D. Hazelton	S. Peoples	C. Darrisaw	K. Chung	Y. Nijman	B. Pfaff	Z. Hoyt	E. Kumah	-	J. Stout	O. Bradburn
Notre Dame	R. Willis	D. Keene	S. Savoy	D. Hazelton	S. Peoples	C. Darrisaw	K. Chung	Y. Nijman	B. Pfaff	Z. Hoyt	E. Kumah	-	J. Stout	O. Bradburn
at North Carolina	R. Willis	D. Keene	S. Savoy	D. Hazelton	S. Peoples	C. Darrisaw	L. Smith	Y. Nijman	B. Pfaff	K. Chung	E. Kumah	-	J. Stout	O. Bradburn
Georgia Tech	R. Willis	D. Keene	-	D. Hazelton	S. Peoples	C. Darrisaw	L. Smith	Y. Nijman	B. Pfaff	K. Chung	E. Kumah	C. Cunningham	J. Stout	O. Bradburn
Boston College	R. Willis	D. Keene	S. Savoy	D. Hazelton	S. Peoples	C. Darrisaw	L. Smith	Y. Nijman	B. Pfaff	K. Chung	E. Kumah	-	J. Stout	O. Bradburn
at Pitt	R. Willis	D. Keene	T. Turner	T. Wheatley	S. Peoples	C. Darrisaw	K. Chung	Y. Nijman	B. Pfaff	Z. Hoyt	E. Kumah	-	J. Stout	O. Bradburn
Miami	R. Willis	D. Keene	T. Turner	D. Hazelton	J. Holston	C. Darrisaw	K. Chung	Y. Nijman	B. Pfaff	Z. Hoyt	T. Wheatley	-	J. Stout	O. Bradburn
Virginia	R. Willis	D. Keene	T. Turner	-	S. Peoples	C. Darrisaw	K. Chung	S. Dzansi	B. Pfaff	Z. Hoyt	E. Kumah	C. Cunningham	J. Stout	O. Bradburn
Marshall														

DEFENSE	LCB	RCB	WHIP	LDE	FS	ROV	MIKE	NT	RDE	LB	DT
at Florida State	C. Farley	B. Watts	K. Ladler	H. Gaines	D. Deablo	R. Floyd	R. Ashby	R. Walker	E. Belmar	D. Rivers	J. Hewitt
William & Mary	C. Farley	B. Watts	K. Ladler	H. Gaines	D. Deablo	R. Floyd	R. Ashby	R. Walker	T. Hill	D. Rivers	J. Hewitt
East Carolina											
at Old Dominion	C. Farley	B. Watts	D. Hunter	H. Gaines	K. Ladler	R. Floyd	R. Ashby	J. Hewitt	T. Hill	D. Rivers	R. Walker
at Duke	C. Farley	B. Watts	K. Ladler	H. Gaines	D. Deablo	R. Floyd	R. Ashby	J. Hewitt	E. Belmar	D. Rivers	R. Walker
Notre Dame	C. Farley	B. Watts	K. Ladler	H. Gaines	T. Rodgers	R. Floyd	R. Ashby	J. Hewitt	E. Belmar	D. Rivers	R. Walker
at North Carolina	C. Farley	B. Watts	K. Ladler	H. Gaines	D. Deablo	R. Floyd	R. Ashby	J. Hewitt	E. Belmar	D. Rivers	R. Walker
Georgia Tech	C. Farley	B. Watts	K. Ladler	H. Gaines	D. Deablo	R. Floyd	R. Ashby	J. Hewitt	E. Belmar	D. Rivers	R. Walker
Boston College	C. Farley	B. Watts	T. Rodgers	H. Gaines	D. Deablo	R. Floyd	R. Kearney	V. Mihota	E. Belmar	D. Hollifield	R. Walker
at Pitt	J. Quillen	C. Farley	D. Deablo	T. Garbutt	T. Rodgers	R. Floyd	R. Kearney	R. Walker	H. Gaines	D. Hollifield	V. Mihota
Miami	B. Watts	C. Farley	K. Ladler	T. Garbutt	D. Deablo	R. Floyd	R. Ashby	V. Mihota	E. Belmar	D. Hollifield	R. Walker
Virginia	B. Watts	C. Farley	K. Ladler	T. Garbutt	D. Deablo	R. Floyd	R. Ashby	J. Hewitt	E. Belmar	D. Hollifield	R. Walker
Marshall						-	•				

### **PARTICIPATION GAME-BY-GAME**

46 Adams, E 49 Artis, K 23 Ashby, R	2/- 9/-													MU
23 Ashby, R	9/-									XXX			XXX	
	٠,		XXX		XXX	XXX	XXX	XXX	XXX	XXX	XXX		XXX	
40 D-I E	10/9	START	START		START	START	START	START	START		XXX	START	START	
40 Belmar, E	10/8	START	XXX		XXX	START	START	START	START	START		START	START	
91 Bradburn, O	11/-	XXX	XXX		XXX	XXX	XXX	XXX	XXX	XXX	XXX	XXX	XXX	
43 Burke, X	6/-	XXX			XXX	XXX	XXX		XXX	XXX				
52 Cannon, A	10/-	 VVV	XXX		XXX	XXX	XXX	XXX	XXX	XXX	XXX	XXX	XXX	
86 Carroll, C.J. 27 Chatman, A	<u>4/-</u> 2/-	XXX	XXX			XXX	XXX					XXX	XXX	
61 Chung, K	11/11	START	START		START	START	START	START	START	START	START	START	START	
22 Conner, C	11/-	XXX	XXX		XXX	XXX	XXX	XXX	XXX	XXX	XXX	XXX	XXX	
20 Crossen, D.J.	2/-	XXX	XXX										7070	
85 Cunningham, C	10/2	XXX	7001		XXX	XXX	XXX	XXX	START	XXX	XXX	XXX	START	
39 Daniel, S	6/-		XXX				XXX		XXX		XXX	XXX	XXX	
77 Darrisaw, C	10/10	START	START			START	START	START	START	START	START	START	START	
17 Deablo, D	9/9	START	START			START		START	START	START	START	START	START	
56 Dean, C	7/-	XXX	XXX				XXX		XXX	XXX		XXX	XXX	
35 Debose, Z	11/-	XXX	XXX		XXX	XXX	XXX	XXX	XXX	XXX	XXX	XXX	XXX	
89 Deluliis, D	3/-		XXX								XXX	XXX		
88 Denmark, S	3/-		XXX				XXX			XXX				
60 Dzansi, S	8/2		XXX		START		XXX		XXX	XXX	XXX	XXX	START	
3 Farley, C	11/11	START	START		START	START	START	START	START	START	START	START	START	
21 Floyd, R	11/11	START	START		START	START	START	START	START	START	START	START	START	
16 Fox, C 47 Fullwood, D	10/- 8/-	XXX	XXX		XXX	XXX	XXX	XXX	XXX	XXX	XXX	XXX	XXX	
11 Gaines, H	9/9	START	START		START	START	START	START	START	START	START			
45 Garbutt, T	11/3	XXX	XXX		XXX	XXX	XXX	XXX	XXX	XXX	START	START	START	
41 Griffin, J	7/-		XXX				XXX	XXX	XXX	XXX	XXX	XXX		
48 Griffith, D	11/-	XXX	XXX		XXX	XXX	XXX	XXX	XXX	XXX	XXX	XXX	XXX	
6 Grimsley, H	10/4	START	START		START	START	XXX	XXX	XXX	XXX	XXX		XXX	
5H Harris, J	2/-		XXX				XXX							
14 Hazelton, D	11/9	START	START		START	START	START	START	START	START	XXX	START	XXX	
55 Hewitt, J	9/8	START	START		START	START	START	START	START			XXX	START	
94 Hill, T	3/2	XXX	START		START									
4 Hollifield, D	11/4	XXX	XXX		XXX	XXX	XXX	XXX	XXX	START	START	START	START	
13 Holston, J	10/1	XXX	XXX		XXX		XXX	XXX	XXX	XXX	XXX	START	XXX	
2 Hooker, H	5/-		XXX		XXX	XXX	XXX			XXX				
75 Hoyt, Z	11/8	START	START		START	START	START	XXX	XXX	XXX	START	START	START	
7 Hunter, D	4/1	XXX	XXX	1.	START	XXX								
1Q Jackson, J	3/3	START	START		START									
71 Jackson, T.J.	9/-	XXX			XXX	XXX	XXX	XXX		XXX	XXX	XXX	XXX	
93 Johnson, B	11/-	XXX	XXX		XXX	XXX	XXX	XXX	XXX	XXX	XXX	XXX	XXX	
38 Kearney, R 2K Keene, D	10/2 11/11	START	START		START	START	XXX START	START	START	START START	START START	START	START	
70 Kish, K	1/-		SIARI		SIAKI	SIARI	SIARI	SIARI		XXX			SIARI	
83 Kumah, E	10/10	START	START		START	START	START	START	START	START	START		START	
9 Ladler, K	11/9	START	START		START	START	START	START	START	XXX	XXX	START	START	
33 McClease, D	9/2	START	START		XXX	XXX	XXX	XXX	XXX	XXX			XXX	
99 Mihota, V	11/3	XXX	XXX		XXX	XXX	XXX	XXX	XXX	START	START	START	XXX	
82 Mitchell, J	11/-	XXX	XXX		XXX	XXX	XXX	XXX	XXX	XXX	XXX	XXX	XXX	
69 Nijman, Y	10/10	START	START		START	START	START	START	START	START	START	START		
4Q Patterson II, Q	3/-							XXX		XXX	XXX			
8P Patterson, P	9/-	XXX	XXX		XXX	XXX	XXX	XXX		XXX		XXX	XXX	
31 Peoples, N	3/-		XXX					XXX				XXX		
32 Peoples, S	11/8	XXX	XXX		START	START	START	START	START	START	START	XXX	START	
74 Pfaff, B	11/11	START	START		START	START	START	START	START	START	START	START	START	
62 Plantin, D	2/- 10/-	 VVV	XXX		XXX	XXX	 VVV	 VVV	 VVV	 VVV		 VVV	 VVV	
98 Porcher IV, R 58 Proctor, N	6/-	XXX	XXX		XXX		XXX	XXX	XXX	XXX	XXX	XXX	XXX	
26 Quillen, J	11/1	XXX	XXX		XXX	XXX	XXX	XXX	XXX	XXX	START	XXX	XXX	
44 Rivers, D	8/7	START	START		START	START	START	START	START			XXX		
18 Rodgers, T	10/3	XXX	XXX		XXX	XXX	START	XXX	XXX	START	START		XXX	
15 Savoy, S	9/3	XXX	XXX		XXX	XXX	START	START	XXX	START	XXX			
29 Seisay, I	4/-	XXX			XXX				XXX			XXX		
97 Shadley, O	11/-	XXX	XXX		XXX	XXX	XXX	XXX	XXX	XXX	XXX	XXX	XXX	
81 Simmons, D	1/-		XXX											
54 Smith, L	9/3		XXX		XXX	XXX	XXX	START	START	START	XXX	XXX		
79 Smith, T	11/-	XXX	XXX		XXX	XXX	XXX	XXX	XXX	XXX	XXX	XXX	XXX	
92 Stout, J	11/-	XXX	XXX		XXX	XXX	XXX	XXX	XXX	XXX	XXX	XXX	XXX	
96 Taylor, J	5/-		XXX						XXX	XXX	XXX	XXX		
12 Thompson, N	3/-	XXX	XXX		XXX									
1T Turner, T	10/3	XXX	XXX			XXX	XXX	XXX	XXX	XXX	START	START	START	
25 Walker, R	11/11	START	START		START	START	START	START	START	START	START	START	START	
28 Waller, J	10/-	XXX	XXX		XXX		XXX	XXX	XXX	XXX	XXX	XXX	XXX	
5 Watts, B	10/10	START	START		START	START	START	START	START	START		START	START	
24 Wheatley, T	8/2	XXX	XXX		 VVV	XXX	XXX	CTA DT	OTA DT	XXX	START	START	XXX	
50 Willis, R	10/8		XXX		XXX	START	START	START	START	START	START	START	START	

Starts indicated by START; XXX - Played; ... - Did Not Play

35

## 77 2018 VIRGINIA TECH FOOTBALL

#### **2018 STATISTICS**

#### **VIRGINIA TECH TEAM STATISTICS** RUSHING REVEIVING PASSING KICK RETURN PUNT RETURN TOT LG CMP-ATT-INT YDS TD LG NO YDS TD OPPONENT TD LG NO. YDS LG DATE NO. YDS TD NO YDS TD LG OFF Sept. 3 at Florida State 23 16 16-26-0 2 49 0 Sept. 8 William & Mary 16-23-0 Sept. 15 East Carolina Sept. 22 at Old Dominion 17-34-1 Sept. 29 at Duke 14 17 17-28-0 3 67 2 Oct. 6 Notre Dame 31-52-1 Oct. 13 at North Carolina 20-36-2 Oct. 25 15-22-0 Georgia Tech Nov. 3 Boston College 25-43-1 Nov. 10 at Pitt 23-38-0 Nov. 17 Miami 18-36-2 Nov. 23 Virginia 14-34-2 45 0 Marshall Dec. 1 1900 16 87 212 2769 23 72 212-372-9 2769 23 72 34 746 0 Totals 430 2246 27 97 199 2542 16 80 199-325-5 2542 16 80 5 Opponent

Games: 11 Avg/rush: 4.3 Avg/catch: 13.1 Pass effic: 135.08 KR avg: 21.9 PR avg: 6.1

All purpose avg/game: 506.4 Total offense avg/gm: 424.5

				TACKLES		SACKS	FU	MBLE	PA	SS DEFEN	ISE	BLKD	P/	T ATTEMP	TS		
DATE	OPPONENT	SOLO	AST	TOTAL	TFL-YDS	NO-YDS	FF	FR-YDS	INT-YDS	QBH	BRK	KICK	KICK	RUN	RCV	SAF	PTS
Sept. 3	at Florida State	43	12	55	14.0-61	5.0-29	1	2-0	3-0	1	3	1	3-3	0	0	0	24
Sept. 8	William & Mary	28	24	52	9.0-20	1.0-7	2	2-0	0-0	6	1	0	8-8	0	0	0	62
Sept. 15	East Carolina																
Sept. 22	at Old Dominion	34	34	68	5.0-24	3.0-19	0	0-0	0-0	8	7	0	5-5	0	0	0	35
Sept. 29	at Duke	39	36	75	8.0-29	3.0-22	0	0-0	1-4	2	8	0	4-4	0	0	0	31
Oct. 6	Notre Dame	36	28	64	6.0-34	2.0-11	0	0-0	1-5	2	0	0	2-2	0	0	0	23
Oct. 13	at North Carolina	40	28	68	5.0-20	3.0-18	2	210	0-0	1	1	0	2-2	0	1	0	22
Oct. 25	Georgia Tech	50	34	84	2.0-6	1.0-5	0	0-0	0-0	0	0	0	4-4	0	0	0	28
Nov. 3	Boston College	36	40	76	5.0-25	1.0-7	0	1-0	0-0	4	5	0	3-3	0	0	0	21
Nov. 10	at Pitt	28	6	34	8.0-25	1.0-8	1	1-0	0-0	1	0	0	2-2	0	1	0	22
Nov. 17	Miami	35	28	63	10.0-45	2.0-16	0	0-0	0-0	3	0	0	2-2	0	0	0	14
Nov. 23	Virginia	30	22	52	5.0-7	1.0-1	1	3-0	0-0	5	4	1	4-4	0	0	0	34
Dec. 1	Marshall																
	Totals	399	292	691	77.0-296	23.0-143	7	1110	5-9	33	29	2	39-39	0	2	0	316
	Opponent	437	366	803	66.0-271	24.0-164	9	5-49	9-113	38	46	0	45-45	0	0	0	348

			PUNTING									D GOALS			K	ICKOFFS		
DATE	OPPONENT	NO	YDS	AVG	LG	BLKD	TB	FC	50+	120	ATT-MADE	LG	BLKD	NO	YDS	AVG	TB	OB
Sept. 3	at Florida State	9	359	39.9	49	0	0	8	0	4	1-1	29	0	5	325	65.0	4	0
Sept. 8	William & Mary	0	0	0.0	0	0	0	0	0	0	2-2	45	0	11	715	65.0	11	0
Sept. 15	East Carolina																	
Sept. 22	at Old Dominion	7	314	44.9	63	0	1	4	2	3	0-0	0	0	6	390	65.0	6	0
Sept. 29	at Duke	6	269	44.8	49	0	0	2	0	1	1-1	28	0	6	388	64.7	5	0
Oct. 6	Notre Dame	4	168	42.0	45	0	1	2	0	1	5-3	43	0	5	325	65.0	5	0
Oct. 13	at North Carolina	7	301	43.0	49	0	0	1	0	2	0-0	0	0	4	260	65.0	4	0
Oct. 25	Georgia Tech	4	166	41.5	47	0	0	4	0	1	0-0	0	0	5	325	65.0	5	0
Nov. 3	Boston College	6	270	45.0	72	0	0	3	2	1	1-0	0	0	4	256	64.0	3	0
Nov. 10	at Pitt	4	163	40.8	47	0	1	2	0	1	1-0	0	0	4	258	64.5	3	0
Nov. 17	Miami	6	242	40.3	49	0	0	2	0	1	1-0	0	0	3	195	65.0	3	0
Nov. 23	Virginia	7	297	42.4	51	0	1	2	2	4	3-2	42	0	6	404	67.3	5	0
Dec. 1	Marshall																	
	Totals	60	2549	42.5	72	0	4	30	6	19	15-9	45	0	59	3841	65.1	54	0
	Opponent	53	2131	40.2	62	2	0	12	10	20	16-11	48	0	67	4167	62.2	30	3

#### **OPPONENT TEAM STATISTICS** RUSHING REVEIVING PASSING KICK RETURN PUNT RETURN TOT OPPONENT TD LG NO. YDS TD LG CMP-ATT-INT YDS TD LG NO YDS TD LG DATE NO. YDS NO YDS TD LG OFF Sept. 3 at Florida State 0 85 22 0 37 22-35-3 233 0 37 1 Sept. 8 William & Mary 18-30-0 Sept. 15 East Carolina Sept. 22 at Old Dominion 30-50-0 4 45 0 Sept. 29 at Duke 10 25 25-39-1 31 1 Oct. 6 Notre Dame 25-35-1 Oct. 13 at North Carolina 80 0 22-35-0 Oct. 25 0-1-0 Georgia Tech Nov. 3 Boston College 15-26-0 Nov. 10 at Pitt 7-11-0 Nov. 17 Miami 21-34-0 Nov. 23 Virginia 14 259 14-29-0 3 75 Dec. 1 Marshall Opponent totals 430 2246 27 97 199 2542 16 80 199-325-5 2542 16 80 5 128 0 437 1900 16 87 212 2769 23 72 212-372-9 2769 23 72 34 746 Virginia Tech

Games: 11 Avg/rush: 5.2 Avg/catch: 12.8 Pass effic: 140.10 KR avg: 25.6 PR avg: 11.6

All purpose avg/game: 474.0 Total offense avg/gm: 435.3

				TACKLES		SACKS	FU	MBLE	PAS	SS DEFEN	ISE	BLKD	PA	T ATTEMP	TS		
DATE	OPPONENT	SOLO	AST	TOTAL	TFL-YDS	NO-YDS	FF	FR-YDS	INT-YDS	QBH	BRK	KICK	KICK	RUN	RCV	SAF	PTS
Sept. 3	at Florida State	35	30	65	7.0-29	3.0-20	2	0-0	0-0	2	2	0	0-0	0	0	0	3
Sept. 8	William & Mary	35	42	77	2.0-5	0.0-0	2	1-0	0-0	1	4	0	2-2	0	0	0	17
Sept. 15	East Carolina																
Sept. 22	at Old Dominion	42	36	78	6.0-28	4.0-23	0	0-0	11	2	4	0	7-7	0	0	0	49
Sept. 29	at Duke	38	36	74	6.0-25	1.0-10	1	0-0	0-0	2	2	0	2-2	0	0	0	14
Oct. 6	Notre Dame	47	38	85	6.0-33	2.0-21	1	1-42	1-4	3	5	0	6-6	0	0	0	45
Oct. 13	at North Carolina	42	30	72	9.0-39	4.0-22	0	0-0	2-17	3	5	0	1-1	0	0	0	19
Oct. 25	Georgia Tech	34	16	50	4.0-16	1.0-9	0	1-0	0-0	2	0	0	7-7	0	0	0	49
Nov. 3	Boston College	39	40	79	3.0-6	0.0-0	0	1-0	1-1	9	5	0	4-4	0	0	0	31
Nov. 10	at Pitt	56	34	90	9.0-33	4.0-18	0	0-0	0-0	6	3	0	7-7	0	0	0	52
Nov. 17	Miami	31	34	65	11.0-44	4.0-32	1	1-7	2-30	3	8	0	5-5	0	0	0	38
Nov. 23	Virginia	38	30	68	3.0-13	1.0-9	2	0-0	2-62	5	8	0	4-4	0	0	0	31
Dec. 1	Marshall																
	Opponent totals	437	366	803	66.0-271	24.0-164	9	5-49	9-113	38	46	0	45-45	0	0	0	348
	Virginia Tech	399	292	691	77.0-296	23.0-143	7	1110	5-9	33	29	2	39-39	0	2	0	316

						PUNTING					FIEL	D GOALS			K	ICKOFFS		
DATE	OPPONENT	NO	YDS	AVG	LG	BLKD	TB	FC	50+	120	ATT-MADE	LG	BLKD	NO	YDS	AVG	TB	OB
Sept. 3	at Florida State	6	199	33.2	54	1	0	0	1	1	2-1	22	0	2	130	65.0	2	0
Sept. 8	William & Mary	5	201	40.2	44	0	0	2	0	1	1-1	35	0	4	259	64.8	1	0
Sept. 15	East Carolina																	
Sept. 22	at Old Dominion	7	275	39.3	62	0	0	2	1	3	1-0	0	0	8	480	60.0	4	1
Sept. 29	at Duke	6	283	47.2	55	0	0	2	3	3	1-0	0	0	3	195	65.0	1	0
Oct. 6	Notre Dame	3	143	47.7	58	0	0	0	1	1	1-1	31	0	8	503	62.9	3	0
Oct. 13	at North Carolina	2	73	36.5	38	0	0	0	0	1	6-4	35	0	6	382	63.7	3	0
Oct. 25	Georgia Tech	2	85	42.5	43	0	0	0	0	1	0-0	0	0	8	500	62.5	1	1
Nov. 3	Boston College	7	289	41.3	52	0	0	3	1	3	1-1	28	0	6	372	62.0	2	1
Nov. 10	at Pitt	1	50	50.0	50	0	0	0	1	0	1-1	48	0	9	525	58.3	2	0
Nov. 17	Miami	7	264	37.7	50	0	0	1	1	4	1-1	33	0	7	431	61.6	5	0
Nov. 23	Virginia	7	269	38.4	52	1	0	2	1	2	1-1	28	0	6	390	65.0	6	0
Dec. 1	Marshall																	
	Opponent totals	53	2131	40.2	62	2	0	12	10	20	16-11	48	0	67	4167	62.2	30	3
	Virginia Tech	60	2549	42.5	72	0	4	30	6	19	15-9	45	0	59	3841	65.1	54	0

Statistic	National Rank	Conference Rank	Value	National Leader	Value Conferenc Leader	e Value
3rd Down Conversion Pct (129 ranked)	Rank 87		0.373	Army West Point	0.571 NC State	0.497
3rd Down Conversion Pct Defense (129 ranked)	65	-		Miami (FL)	0.237 Miami (FL)	0.237
4th Down Conversion Pct (129 ranked)	56			Army West Point	0.909 Virginia	0.583
-til bown conversion i ot (120 famea)		<u></u>	0.000	Turny West Form	NC State	0.583
4th Down Conversion Pct Defense (129 ranked)	37	4	0.467	UAB	0.214 Clemson	0.278
Blocked Kicks (79 ranked)	40	5	2	Toledo	7 Boston Colle	ge 5
				Auburn	7	
				Baylor	7	
Blocked Kicks Allowed (129 ranked)	1			28 teams tied	0 5 teams tied	C
Blocked Punts (25 ranked)	10	) 1	2	Toledo	6 Boston Colle	-
Planked Punto Allowed (125 ranked)	1	1		58 teams tied	Virginia Tech 0 7 teams tied	2
Blocked Punts Allowed (125 ranked)	92			Washington St.	0.705 NC State	0.673
Completion Percentage (129 ranked)  Defensive TDs (36 ranked)	92	9	0.570	Temple	7 Wake Forest	_
, ,	30	7	61	Northwestern		_
Fewest Penalties (129 ranked)  Fewest Penalties Per Game (129 ranked)	45			Northwestern	34 Georgia Tec 2.83 Georgia Tec	_
Fewest Penalty Yards (129 ranked)	43			Northwestern	320 Duke	422
Fewest Penalty Yards Per Game (129 ranked)	57			Northwestern	26.67 Duke	35.17
First Downs Defense (129 ranked)	37			Southern Miss.	161 Clemson	184
First Downs Offense (129 ranked)	78			Ohio St.	350 Clemson	298
Fumbles Lost (128 ranked)	16			Mississippi St.	2 NC State	5
Tumbles Lost (120 famed)		ʻ  '		Northwestern	2 Virginia Tech	
Fumbles Recovered (129 ranked)	14	3	11	Ohio	15 Georgia Tec	_
,				Boise St.	15 Syracuse	13
Kickoff Return Defense (129 ranked)	124	13	25.60	New Mexico	14.89 Duke	18.64
Kickoff Returns (129 ranked)	41	8	21.94	Utah St.	29.68 Pittsburgh	25.68
Net Punting (129 ranked)	50	5	38.07	Texas A&M	44.96 Georgia Tec	h 41.03
Passes Had Intercepted (129 ranked)	55	6	9	Ga. Southern	0 Georgia Tec	ո 4
Passes Intercepted (127 ranked)	114	12	5	4 teams tied	18 Boston Colle	ge 18
Passing Offense (129 ranked)	44	5	251.7	Washington St.	379.8 NC State	319.2
Passing Yards Allowed (129 ranked)	65	9	231.2	Miami (FL)	140.8 Miami (FL)	140.8
Passing Yards per Completion (129 ranked)	40	3	13.06	Army West Point	20.34 Georgia Tec	h 19.84
Punt Return Defense (129 ranked)	112	13	11.56	Arkansas St.	-1.88 Virginia	3.21
Punt Returns (129 ranked)	101	13	6.08	Minnesota	22.25 Miami (FL)	20.00
Red Zone Defense (129 ranked)	34	4	0.800	Fresno St.	0.591 Clemson	0.724
Red Zone Offense (128 ranked)	10	2	0.912	Miami (OH)	0.977 Clemson	0.917
Rushing Defense (129 ranked)	103	11	204.2	Michigan St.	81.3 Clemson	84.8
Rushing Offense (129 ranked)	60			Georgia Tech	334.9 Georgia Tec	h 334.9
Sacks Allowed (129 ranked)	68			Army West Point	0.18 NC State	0.73
Scoring Defense (129 ranked)	93	11	31.6	Mississippi St.	12.0 Clemson	14.0
Scoring Offense (129 ranked)	67			Oklahoma	50.3 Clemson	45.7
Tackles for Loss Allowed (129 ranked)	62			Army West Point	3.00 Clemson	3.33
Team Passing Efficiency (129 ranked)	60			Alabama	208.51 Clemson	154.19
Team Passing Efficiency Defense (129 ranked)	90			Mississippi St.	97.27 Miami (FL)	100.64
Team Sacks (129 ranked)	63			Northern III.	3.83 Clemson	3.58
Team Tackles for Loss (129 ranked)	39			Miami (FL)	10.5 Miami (FL)	10.5
Time of Possession (129 ranked)	60			Army West Point	39:15 Georgia Tec	_
Total Defense (129 ranked)	96			Michigan	262.5 Miami (FL)	268.3
Total Offense (129 ranked)	49			Oklahoma	583.8 Clemson	539.1
Turnover Margin (128 ranked)	49			Ga. Southern	1.83 Syracuse	1.17
Turnovers Gained (128 ranked)	86	9	16	Ohio	30 Syracuse	30
				Syracuse	30	
Turnovers Lost (129 ranked)	25	3	14	Ga. Southern	5 NC State	13
					Pittsburgh	13

Statistic	Player	National Rank	Conference Rank	Value	National Leader	Value	Conference Leader	Value
All Purpose (200 ranked)	Steven Peoples	117	15	92.36	Darrell Henderson, Memphis	175.75	Greg Dortch, Wake Forest	145.83
Blocked Kicks (5 ranked)					Reggie Gilliam, Toledo	4	Zach Allen, Boston College	2
Combined Kick Returns (200 ranked)	Steven Peoples	174	21	159	Michael Walker, Boston College	1,294	Michael Walker, Boston College	1,294
	Caleb Farley	181	23	152				
	Deshawn McClease		23	152				
Completion Percentage (116 ranked)	Ryan Willis	88	9	0.570	Jack Abraham, Southern Miss.	0.731	Ryan Finley, NC State	0.674
Completions Per Game (100 ranked)	Ryan Willis	51	6	17.50	Gardner Minshew II, Washington St	36.08	Ryan Finley, NC State	25.00
Field Goal Percentage (107 ranked)	Brian Johnson	92	10	0.643	Cooper Rothe, Wyoming	0.941	Andre Szmyt, Syracuse	0.875
Field Goals Per Game (135 ranked)	Brian Johnson	96	10	0.82	Andre Szmyt, Syracuse	2.33	Andre Szmyt, Syracuse	2.33
Forced Fumbles (29 ranked)					Sean Williams, Navy	0.45	Cole Holcomb, North Carolina Dane Jackson, Pittsburgh	0.36 0.36
Fumbles Recovered (21 ranked)	Houshun Gaines Khalil Ladler	21 21	3		Chapelle Russell, Temple	5	Charlie Thomas, Georgia Tech Rashad Weaver, Pittsburgh	3
Interceptions Per Game (128 ranked)	Caleb Farley Reggie Floyd	128 128			Hamp Cheevers, Boston College Andre Cisco, Syracuse		Hamp Cheevers, Boston College Andre Cisco, Syracuse	0.6
Kickoff Return TDs (6 ranked)					Jason Huntley, New Mexico St.	_	Maurice Ffrench, Pittsburgh Juanyeh Thomas, Georgia Tech	2 2
Kickoff Returns (70 ranked)	1				Savon Scarver, Utah St.	34.2	Maurice Ffrench, Pittsburgh	29.0
Passes Defended (24 ranked)					Bryce Hall, Virginia	_	Bryce Hall, Virginia	1.8
Passing Efficiency (116 ranked)	Ryan Willis	68	7	130.9	Tua Tagovailoa, Alabama	+	Trevor Lawrence, Clemson	156.8
Passing TDs (163 ranked)	Ryan Willis	50	5		Dwayne Haskins, Ohio St.	_	Trevor Lawrence, Clemson	22
,	Josh Jackson	146	17	5			Bryce Perkins, Virginia	22
Passing Yards (130 ranked)	Ryan Willis	68	7		Gardner Minshew II, Washington St	+ -	Ryan Finley, NC State	3,380
Passing Yards Per Game (130 ranked)	Ryan Willis	52	5	218.5	Gardner Minshew II, Washington St	. 373.1	Ryan Finley, NC State	307.3
Passing Yards per Completion (116 ranked)	Ryan Willis	50	3	12.49	Kyler Murray, Oklahoma	17.01	Anthony Brown, Boston College	13.42
Points Responsible For (197 ranked)	Ryan Willis	61	7	130	D'Eriq King, Houston	302	Eric Dungey, Syracuse	192
Points Responsible For Per Game (199 ranked	Ryan Willis	40	3	13.0	D'Eriq King, Houston	27.5	Eric Dungey, Syracuse	16.0
Punt Return TDs (5 ranked)	Eric Kumah Jovonn Quillen	5 5			4 players tied	2	Travis Levy, Boston College Greg Dortch, Wake Forest	2
Punt Returns (52 ranked)					Marcus Hayes, New Mexico	21.2	Sean Riley, Syracuse	16.4
Punting (97 ranked)	Oscar Bradburn	38	3	42.5	Braden Mann, Texas A&M	_	Sterling Hofrichter, Syracuse	43.3
Receiving TDs (174 ranked)	Damon Hazelton	42	1	_	John Ursua, Hawaii	_	4 players tied	8
	Eric Kumah	129	16	5	1		. playere tied	
Receiving Yards (200 ranked)	Damon Hazelton	80	7	745	Andy Isabella, Massachusetts	1,698	Kelvin Harmon, NC State	1,119
Receiving Yards Per Game (200 ranked)	Damon Hazelton Eric Kumah	66 190	6 23		Andy Isabella, Massachusetts	141.5	Kelvin Harmon, NC State	101.7
Receptions Per Game (200 ranked)	Damon Hazelton Eric Kumah	122 180	8 18	4.1 3.5	Laviska Shenault, Colorado	9.6	Jakobi Meyers, NC State	7.6
Rush Yards Per Carry (165 ranked)	Steven Peoples	92	9	5.05	Kennedy Brooks, Oklahoma	9.64	Travis Etienne, Clemson	7.97
Rushing TDs (191 ranked)	Steven Peoples	191	21	5	Devin Singletary, Fla. Atlantic	22	Travis Etienne, Clemson	19
Rushing Yards (200 ranked)	Steven Peoples	122	17	_	Jonathan Taylor, Wisconsin	_	Travis Etienne, Clemson	1,307
Rushing Yards Per Game (200 ranked)	Steven Peoples	112	16	62.0	Jonathan Taylor, Wisconsin	+ -	AJ Dillon, Boston College	110.8
Sacks (149 ranked)	Houshun Gaines	78			Jaylon Ferguson, Louisiana Tech	_	Clelin Ferrell, Clemson	0.88
Scoring (200 ranked)	Brian Johnson	157	16		Andre Szmyt, Syracuse	_	Andre Szmyt, Syracuse	11.8
Solo Tackles (47 ranked)	Dian comicon	101		- 0.0	Joe Dineen Jr., Kansas	+	Cameron Glenn, Wake Forest	5.6
Tackles For Loss (36 ranked)					Nate Harvey, East Carolina	_	Gerald Willis III, Miami (FL)	1.5
Total Interceptions (36 ranked)					Hamp Cheevers, Boston College	7	Hamp Cheevers, Boston College	7
Total Offense (200 ranked)	Ryan Willis	42	5	252.1	Andre Cisco, Syracuse Gardner Minshew II, Washington St	_	Andre Cisco, Syracuse  Ryan Finley, NC State	310.4
Total Points Scored (142 ranked)	,				Andre Szmyt, Syracuse	_	Andre Szmyt, Syracuse	141
Total Tackles (487 ranked)	Rayshard Ashby	66	4	2.5	Javahn Fergurson, New Mexico St.		Germaine Pratt, NC State	9.8
. Stat. Lacking (For Faringa)	Reggie Floyd	160			-	10.2	Somano Fran, NO State	5.0
	Khalil Ladler	384						
	Divine Deablo	402	42					
Total Touchdowns (107 ranked)					Darrell Henderson, Memphis Devin Singletary, Fla. Atlantic	22 22	Travis Etienne, Clemson	20
Yards per Pass Attempt (116 ranked)	Ryan Willis	72	6	7.12	Kyler Murray, Oklahoma	_	Ryan Finley, NC State	8.28
Yards per Reception (199 ranked)	Tre Turner	29	5		Taysir Mack, Pittsburgh	_	Taysir Mack, Pittsburgh	23.29
,	Damon Hazelton	59					,,	

## The Last Time

## **TEAM**

Scored 90+ points	99, vs. Emory & Henry (11/22/19)
Scored 80-89 points	86, vs. Roanoke College (9/30/1905)
Scored 70-79 points	77, vs. Akron (10/14/95)
Scored 60-69 points	62, vs. William & Mary (9/08/18)
Scored 50-59 points	59, vs North Carolina (10/21/17)
Scored 40-49 points	49, vs. Boston College (9/17/16)
Back-to-back 40+ games	vs. BC (49), vs. ECU (54), 2016
Three straight 40+ games at NCSU	(41), vs. CMU (45), vs. WF (52), 2010
Four straight 40+ gamesNCSU (41)	, CMU (45), WF (52), Duke (44), 2010
Rushed for 500+ yards	500, at Pittsburgh (9/11/93)
Rushed for 400-499 yards	444, vs. Marshall (9/12/09)
Rushed for 300-399 yards	318, at Old Dominion (9/22/18)
Rushed for 200-299 yards	248, vs Oklahoma State (12/28/17)
Passed for 500+ yards	504, at Syracuse (11/09/02)
Passed for 400-499 yards	406, at Pittsburgh (10/27/16)
Passed for 300-399 yards	309, vs Notre Dame (10/06/18)
Passed for 200-299 yards	240, at Pittsburgh (11/10/18)
Rushed/Passed for 200+ yards	600, at Old Dominion (9/22/18)
	318 rush, 282 pass
Had 600+ yards in total offense	600, at Old Dominion (9/22/18)
Had 500-599 yards in total offense	582, vs. ODU (9/23/17)
Scored on first offensive play	vs. Appalachian State, 2011
	David Wilson, 20-yard run
Won on final offensive play	vs. Virginia (11/24/12)
	Cody Journell 29 yd FG
Lost on final offensive play	North Carolina (11/21/15)
Quinshad Davis	5-yd pass from Marquise Williams (OT)
Won in overtime	34-31, vs. Virginia (11/23/18)
Lost in overtime 30	-27 (OT), vs. North Carolina (11/21/15)
Recorded a safety	vs. East Carolina (9/24/16)
Recorded two defensive TDs	vs North Carolina (10/21/17)
Zero punts in a game	vs. William & Mary (9/08/18)
Zero sacks allowed in a game	vs. Boston College (11/03/18)
Recorded a shutout	at Virginia (11/24/17)
Held opp. to 0 yards or less rushing	-15, vs. Florida State (11/08/12)
Blocked two kicks in a game	vs. Pitt (11/18/17)
Scored special teams TD	vs. Virginia (11/23/18)
Scored defensive & special teams TI	
Played an overtime game	vs. Virginia (11/23/18)

## INDIVIDUAL

Rushed for 200+ yards	253, Darren Evans, vs. Maryland (11/06/08)
Rushed for 150-199 yards	156, Steven Peoples, at ODU (9/22/18)
Two players rushed for 100	yards NC State (10/02/10)
(	Darren Evans, 160 yds. & Tyrod Taylor, 121 yds.)
Three players rushed for 10	of yards at South Carolina (10/12/74)
Phil Rogers (1	20), Roscoe Coles (111) & George Heath (104)
Had 40+ carries	42, Cyrus Lawrence, vs. Memphis St. (10/03/81)
Had 30-39 carries 33	, Travon McMillian, at Boston College (10/31/15)
Had 20-29 carries <b>20,</b> 9	Steven Peoples, at Old Dominion (9/22/18)
Had two players with 20+ of	
	Trey Edmunds (22) vs. Marshall (9/21/13)
Rushed for 6 TDs	Tommy Francisco, vs. VMI (11/24/66)
Rushed for 5 TDs	Lee Suggs, at UCF (11/11/00)
Rushed for 4 TDs	Trey Edmunds, at Miami (11/09/13)
Rushed for 3 TDs	David Wilson, vs. Appalachian State (9/03/11)
Rushed for 2 TDs	<b>Steven Peoples at Old Dominion (9/22/18)</b>
Passed for 500+ yards	504, Bryan Randall, at Syracuse (11/09/02)
Passed for 300-499 yards	309, Ryan Willis vs Notre Dame (10/06/18)
Passed for 200-299 yards	231, Ryan Willis at Pittsburgh (11/10/18)
Two QBs each pass for 100	0+ yards at Old Dominion (9/22/18)
(los	sh Jackson, 151 vds. & Rvan Willis, 131 vds.)

Passed for 5 TDs	Josh Jackson, at ECU (9/16/17)
Passed for 4 TDs	Jerod Evans, vs. Liberty (9/03/16)
Passed for 3 TDs	Ryan Willis, at Pittsburgh (11/10/18)
Passed for 2 TDs	Ryan Willis, vs. Georgia Tech (10/25/18)
Two QBs with 2 TD passes	s apiece Logan Thomas and Mark Leal
	vs. Appalachian State (9/03/11)
Had 50+ pass attempts	52, Ryan Willis, vs Notre Dame (10/06/18)
Had 40-49 pass attempts	42, vs. Boston College (11/03/18)
Had 30-39 pass attempts	33, Ryan Willis, vs Virginia (11/23/18)
Had 20-29 pass attempts	26, Josh Jackson at Florida State (9/03/18)
Had 30+ pass completions	31, Ryan Willis, vs Notre Dame (10/06/18)
Had 20-29 pass completion	ns 22, Ryan Willis, at Pittsburgh (11/10/18)
QB rush/pass for 100 yard	s Logan Thoms vs. Duke (10/26/13)
	(101 rush, 214 pass)
Had 10+ receptions 12,	Damon Hazelton, vs Notre Dame (10/06/18)
Had 250+ yards receiving	279, Ernest Wilford, at Syracuse (11/09/02)
Had 200-249 yards received	ng 227, Isaiah Ford, vs. Tulsa (12/26/15)
Had 100+ yards receiving	131, Damon Hazelton at ODU (9/22/18)
Three players with 100+ re	
Isaiah Ford	d (143), Bucky Hodges (145), Cam Phillips (109)
Had 4 TD receptions	Ernest Wilford at Syracuse (11/09/02)
Had 3 TD receptions	Eric Kumah at Pittsburgh (11/10/18)
Had 2 TD receptions	Steven Peoples, vs. ODU (9/23/17)
Intercepted 3 passes	Kendall Fuller, vs. Duke (10/26/13)
Intercepted 2 passes	Caleb Farley at Florida State (9/03/18)
Returned a KO for TD	Demitri Knowles, at North Carolina (10/06/12)
Returned punt for TD	Greg Stroman, vs North Carolina (10/21/17)
Returned an INT for TD	Greg Stroman, at Georgia Tech (11/11/17)
Returned a fumble for TD	Ricky Walker, vs North Carolina (10/21/17)
Returned blocked punt for	
Returned blocked FG for T	` .
Returned blocked PAT for 2	
Blocked an extra point	Dadi Nicolas, vs. Miami (10/23/14)
Blocked a FG	Tim Settle at Virginia (11/24/17)
Blocked a punt	Tre Turner vs. Virginia (11/23/18)
Scored a def. and special t	
	Arkansas St. (8/25/02) (49-yd. INT & 69-yd. PR)
Returned two punts for TD:	
0 (10 ::	vs. Syracuse (10/11/03) (58 & 60 yds.)
Successful 2-point convers	
	Travon McMillian, rush
Made 6 FGs	Joey Slye, at Pittsburgh (10/27/16)
Made 5 FGs	Chris Kinzer, vs. Vanderbilt (11/15/86)
Made 4 FGs	Joey Slye, at Boston College (10/31/15)
Made 3 FGs	Brian Johnson, vs Notre Dame (10/06/18)
	1, Wayne Latimer, vs. Florida State (10/11/1975)
Kicked a 50-59 FG	50, Joey Slye, at Miami (11/04/17)
	3, Brian Johnson, vs Notre Dame (10/06/18)
Kicked two 40+ yards FGs	
	car Bradburn vs. Boston College (11/03/18)
Kicked a 60-69 punt <b>63,</b>	Oscar Bradburn, at Old Dominion (9/22/18)

## The Last Time - Opponent

## **TEAM**

Convert 70 to make	77 Alabama (10/07/70)
Scored 70+ points	77, Alabama (10/27/73)
Scored 60-69 points	66, Washington & Lee (11/03/51)
Scored 50-59 points	52, at Pittsburgh (11/10/18)
Scored 40-49 points	49, vs. Georgia Tech (10/25/18)
Rushed for 500+ yards	748, Alabama (10/27/73)
Rushed for 400-499 yards	492, at Pittsburgh (11/10/18)
Rushed for 300-399 yards	309, vs. Georgia Tech (11/12/16)
Rushed for 200-299 yards	281, vs. Boston College (11/03/18)
Had 50-99 yards rushing	94, at Florida State (9/03/18)
Had FEWER than 50 yards rushing	34 vs. William & Mary (9/08/18)

Passed for 500+ yards	NEVER
Passed for 400-499 yards	494, at Old Dominion (9/22/18)
Had 50-99 yards passing	85, vs. ODU (9/23/17)
Had FEWER than 50 yards passing	0, vs. Georgia Tech (10/25/18)
Had 800+ yards in total offense	833, Alabama (10/27/73)
Had 700-799 yards in total offense	NEVER
Had 600-699 yards in total offense	654, at Pittsburgh (11/10/18)
Had 500-599 yards in total offense	522, at North Carolina (10/13/18)

Recorded a safety	Boston College [2] (10/18/08)
Recorded a defensive TD	vs. Clemson (9/30/17)
Shut out Tech	Cincinnati (9/16/95)
Blocked two kicks in a game	Duke (9/16/06)
Scored a special teams TD	vs Miami (11/17/18)
Scored defensive & special teams TD	Alabama (8/31/13)

## INDIVIDUAL

Rushed for 200+ yards 235, Qadree Ollison, at Pittsburgh (11/10/18)
Rushed for 150-199 yards 186, Darrin Hall at Pittsburgh (11/10/18)
Rushed for 100-149 yards 178, Dexter Williams, vs Notre Dame (10/06/18)

Two players rushed for 100	yards at Pittsburgh (11/10/18)
	Qadree Ollison (235), Darrin Hall (186)
Three players rushed for 100	) yards NEVER
Had 40+ carries 40	, Tobias Oliver vs. Georgia Tech (10/25/18)
Had 35-39 carries	38, Derrick Knight, Boston College (11/22/03)
Rushed for 6 TDs	Willis McGahee, Miami (12/07/02)
Rushed for 5 TDs	NEVER
Rushed for 4 TDs	Chris Brantley, Rutgers (10/31/92)
Rushed for 3 TDs	Qadree Ollison, at Pittsburgh (11/10/18)
Rushed for 2 TDs	Travis Levy, vs. Boston College (11/03/18)
Passed for 500+ yards	NEVER
Passed for 400-499 yards	494, Blake LaRussa, at ODU (9/22/18)
Passed for 300-399 yards	371, Will Grier vs. West Virginia (9/03/17)
Passed for 5 TDs	NEVER
Passed for 4 TDs	Blake LaRussa, at ODU (9/22/18)
Passed for 3 TDs	Bryce Perkins, vs Virginia (11/23/18)
Had 50+ pass attempts	53, Will Grier vs. West Virginia (9/03/17)
Had 40-49 pass attempts	49, Blake LaRussa, at ODU (9/22/18) Had
30-39 pass attempts	34, N'Kosi Perry, vs Miami (11/17/18)
Had 30+ pass completions	30, Blake LaRussa, at ODU (9/22/18)
Had 20-29 pass comps	21, N'Kosi Perry, vs Miami (11/17/18)
QB rush/pass for 100 yards	Bryce Perkins, vs Virginia (11/23/18)
	259 yds passing, 112 yds rushing
Had 11+ receptions 1	3, Gary Jennings Jr., vs. West Virginia (9/03/17)

Had 250+ yards receivin	g NEVER
Had 200-249 yards rece	
Had 100+ yards receivin	g 119, Joe Reed, vs Virginia (11/23/18)
Two players w/100+ yard	ds receiving at Old Dominion (9/22/18)
	Travis Fulgham, 188, Jonathan Duhart, 142
Had 4 TD receptions	Chris Brantley, Rutgers (10/31/92)
Had 3 TD receptions	Coby Fleener, Stanford (1/03/11)
Had 2 TD receptions	Joe Reed, vs Virginia (11/23/18)
Intercepted 3 passes	Aaron Beasley, West Virginia (9/22/94)
Intercepted 2 passes	Cordrea Tankersley, vs. Clemson, 2016 (12/03/16)
Returned a KO for TD	Christion Jones, Alabama (8/31/13)
Returned punt for TD	Jeff Thomas, vs Miami (11/17/18)
Returned an INT for TD	Dorian O'Daniel, vs. Clemson (9/30/17)
Returned/recovered a fur	mble for TD Julian Love, vs Notre Dame
(10/06/18)	
Returned blocked punt for	, , ,
Returned blocked FG for	
Returned blocked PAT fo	, , ,
Blocked an extra point	Richard Ash, Western Michigan (9/27/14)
Blocked a FG	Nasir Adderley, vs. Delaware (9/09/17)
Blocked a punt	Gabriel Terry, Miami (11/1/2012)
2-point conversion	at Pittsburgh (10/27/16)
	Nathan Peterman pass to James Conner
Made 6 FGs	NEVER
Made 5 FGs	Alex Henery, Nebraska (9/19/09)
Made 4 FGs	Freeman Jones, at North Carolina (10/13/18)
Made 3 FGs	Matt Amendola vs. Okla. State (12/28/17)
Kicked a 60+ FG	NEVER
Kicked a 50-59 FG	51, Cole Murphy, at Syracuse (10/15/16)
Kicked two 50+ FGs	51 & 53, Ross Martin, Duke (10/26/13)
Kicked a 40-49 FG	40, Harrison Butker, vs. Georgia Tech (11/12/16)
Kicked a 70+ punt	76, Alex Henery, Nebraska (9/19/09)
Kicked a 60-69 punt	67, Nicholas Conte, vs. Virginia (11/26/16)

## TURNOVERS

Threw five interceptions

Threw six or more interceptions

#### THE LAST TIME TECH...

Lost two fumbles	at Miami (11/04/17)
Lost three fumbles	vs. Miami (10/23/14)
Lost four fumbles	vs. Liberty (9/03/16)
Lost five or more fumbles	5, vs. Tennessee (9/10/16)
Threw three interceptions	at Miami, Brenden Motley (10/17/15)
Threw four interceptions	Logan Thomas vs. Duke (10/26/13)

Maurice DeShazo vs. Virginia (11/19/94)

7, vs. Florida St. (10/10/59)

#### THE LAST TIME AN OPPONENT...

Lost two fumbles	at North Carolina (10/13/18)
Lost three fumbles	vs Virginia (11/23/18)
Lost four fumbles	Arkansas St. (8/25/02)
Lost five or more fumbles	5, Clemson (9/14/85)
Threw three interceptions	at Florida State (9/03/18)
Threw four interceptions	Duke (10/26/13)
Threw five interceptions	Georgia Tech (11/1/07)
Threw six or more interceptions	6, Rutgers (11/21/98)



## #20 VIRGINIA TECH 24 #19 FLORIDA STATE 3

#### DOAK CAMPBELL • TALLAHASSEE, FLA. • SEPT. 3, 2018 • ATT: 75,237

Virginia Tech jumped out to a quick lead and never relinquished it, rolling to a 24-3 victory over Florida State at Doak Campbell Stadium on Monday night in an ACC game that marked the season opener for both squads.

With the victory, Virginia Tech, ranked No. 20 in the Associated Press poll, snapped a six-game losing streak to the Seminoles in Tallahassee. Florida State came in ranked No. 19.

The Hokies played a strong first half, taking a 17-3 lead into the locker room. A Josh Jackson touchdown pass to Damon Hazelton and a field goal by Brian Johnson on the Hokies' first two possessions gave them a 10-0 lead.

Tech's special teams made the biggest play of the first half when tight end Chris Cunningham blocked the punt of FSU punter Logan Tyler. Tech's Eric Kumah caught the deflection and ran it three yards into the end zone for a touchdown, which gave the Hokies the 17-3 cushion.

Tech then put the game away late in the fourth quarter when Jackson threw a 49-yard touchdown pass to Kuman with 5: 11 remaining.

Jackson threw for 207 yards and two touchdowns. Tech's defense forced five turnovers, recorded four sacks and held Florida State to just 94 yards rushing.

#### **GAME NOTES**

- Kumah's blocked punt return for a score marked the Hokies' first since Anthony Shegog returned one for a touchdown in Tech's win at Purdue in 2015.
- Cunningham's blocked punt marked the Hokies' 11th blocked kick under Justin Fuente and the ninth non-offensive touchdown.
- Tech brought 14 true freshmen on the trip and two of them started left tackle Christian Darrisaw and long snapper Oscar Shadley.
- Caleb Farley intercepted two passes and had a sack in his collegiate debut.
- Tech's defense recorded 14 tackles for a loss. Trevon Hill had three tackles for a loss and two sacks.

SCORING	1	2	3	4		F
Virginia Tech	10	7	0	7	-	24
Florida State	0	3	0	0	-	3

VT (10:34 - 1st) - Hazelton 10 yd pass from Jackson (Johnson kick)

**VT (7:52 - 1st)** - Johnson 29 yd field goal **FS (7:26 - 2nd)** - Aguayo 22 yd field goal

 VT (3:57 - 2nd)
 Kumah 3 yd punt return (Johnson kick)

 VT (5:11 - 4th)
 Kumah 49 pass from Jackson (Johnson Kick)

TEAM STATS	VT	FS
First downs	15	12
Rushing yds.	40-112	28-94
Passing yds.	207	233
Punt return yds.	32	0
Passes	16-26-0	22-35-3
Punts-avg.	9-39.9	6-33.2
Fumbles-lost	4-0	2-2
Penalties-yds.	5-55	7-36
Time of poss.	31:52	26:08

#### **INDIVIDUAL STATS**

**Rushing** — VT: McClease 13-77, Peoples 13-44, Wheatley 2-22, Holston 2-8, Savoy 1(-5), TEAM 3 (-16), Jackson 6 (-18); FS: Akers 14-82, Patrick 7-40, Francois 7 (-28).

Passing — VT: Jackson 16-26-0 207; FS: Francois 22-35-3 233.

Receiving — VT: Kumah 4-86, Grimsely 4-28, Turner 1-26, Patterson 3-26, Hazelton 2-22, Cunningham 1-12, Savoy 1-7; FS: Gavin 3-54, Murray 5-52, Terry 2-39, Laborn 1-37, McKitty 5-25, Patrick 5-14, Wilson 1-12.



## **WILLIAM & MARY**

17

GAME

### #12 VIRGINIA TECH 62

#### LANE STADIUM • BLACKSBURG, VA. • SEPT. 8, 2018 • ATT: 65,632

Josh Jackson threw a touchdown pass and ran for a touchdown and Steven Peoples rushed for two touchdowns, as No. 12 Virginia Tech blasted in-state foe William & Mary 62-17 in a non-conference game at Lane Stadium on Saturday in a game that marked the Hokies' home opener.

The Hokies (2-0) showed no hangover coming off their huge win over Florida State on Monday night, scoring on 10 straight possessions during one stretch of the game and never punting. They racked up more than 400 yards offense in the first 30 minutes alone, and not to be outdone, Tech's defense held William & Mary to 100 first-half yards and just three first downs.

Peoples scored on runs of 6 and 4 yards and Jackson scored on an 8-yard run. Jackson, who played the entire first half and one series in the second, completed 12 of 16 for 217 yards and threw a 39-yard touchdown pass to Damon Hazelton.

The Hokies finished with 586 yards of total offense. William & Mary had 266, led by quarterback Shon Mitchell's 208 yards passing.

Hazelton caught four passes for a career-high 107 yards for the Hokies.

#### **GAME NOTES**

- The Hokies now have beaten William & Mary 12 consecutive times.
- The 62 points are tied for the seventh-most points in a single game in program history.
- Tech defensive tackle Ricky Walker injured his left foot in the first quarter and did not return to the game.
- The Hokies' 401 yards in the first half were there most in a half since amassing 434 against Wake Forest in 2010.
- Nine different players caught a pass, as well as nine players ran the ball, and six different players scored rushing touchdowns.

 SCORING
 1
 2
 3
 4
 F

 William & Mary
 0
 7
 7
 3
 17

 Virginia Tech
 17
 21
 17
 7
 62

VT (11:47 - 1st) - Peoples 6 yd run (Johnson kick)

**VT (6:54 - 1st)** - Johnson 31 yd field goal

VT (2:15 - 1st) - Hazelton 39 yd pass from Jackson (Johnson kick)

 VT (11:04 - 2nd)
 Jackson 8 yd run (Johnson kick)

 WM (10:15 - 2nd)
 Evans 4 yd run (Hooper Kick)

 VT (4:19 - 2nd)
 Peoples 4 yd run (Johnson kick)

 VT (0:39 - 2nd)
 McClease 1 yd run (Johnson kick)

 VT (9:50 - 3rd)
 Wheatley 1 yd run (Johnson kick)

 VM (8:23 - 3rd)
 Dedmon 59 yd pass (Hooper kick)

 VT (4:51 - 3rd)
 Johnson 45 yd field goal

VT (2:28 - 3rd) - Willis 7 yd run (Johnson kick)
WM (7:38 - 4th) - Hooper 35 yd field goal
VT (6:10 - 4th) - Hooker 69 yd run (Johnson kick)

**TEAM STATS** wM VT First downs 12 32 Rushing yds. 29-34 46-305 Passing yds. 232 281 Punt return yds. 0 28 18-30-0 16-23-0 **Passes** Punts-avg. 5-40.2 0-00.0 Fumbles-lost 2-2 3-1 2-22 Penalties-yds. 4-22 Time of poss. 30:46

#### INDIVIDUAL STATS

**Rushing** — VT: Hooker 1-69, Wheatley 7-58, Peoples 6-55, Holston 10-47, McClease 10-35, Jackson 3-21, Grimsley 3-18, Savoy 2-15, Willis 1-7, TEAM 3 (-20); WM: Wright 10-19, Funderburke 8-19, Evans 7-9, Anderson 1-0, TEAM 1 (-5), Mitchell2 (-8).

Passing — VT: Jackson 12-16-0 217; Willis 4-7-0 64; WM: Mitchell 14-24-0 208, Hefter 4-5-0 24.

**Receiving** — VT: Hazelton 4-107, Grimsley 3-68, Peoples 2-34, Kumah 2-23, Patterson 1-16, Turner 1-15, Savoy 1-14, Keene 1-7, Holston 1 (-3); WM: Dedmon 6-96, Muse 4-92, Klaus 3-22, Armstrong 3-18, Anderson 1-6, Evans 1 (-2).



# #13 VIRGINIA TECH 35

#### BALLARD STADIUM • NORFOLK, VA. • SEPT. 22, 2018 • ATT: 20,532

Despite Steven Peoples' career-best rushing performance, Virginia Tech struggled for much of the afternoon against in-state foe Old Dominion, and the No. 13 Hokies fell 49-35 to the Monarchs in a nonconference game at Ballard Stadium.

Peoples rushed for 156 yards on 20 carries and scored on runs of 87 yards and 1 yard. Quarterback Josh Jackson threw two touchdown passes.

But the Hokies struggled against ODU's offense, led by backup quarterback Blake LaRussa. The 5-foot-11 LaRussa completed 30 of 49 for 495 yards and threw touchdown passes of 14, 4, 25 and 29 yards. He also rushed for a touchdown on a day in which ODU's offense finished with 632 yards.

The Hokies led 28-21 with 32 seconds left in the third quarter, but ODU scored on its next two possessions, taking a 35-28 lead – its first lead of the game.

Things got worse for Tech, as Jackson went down with a lower leg injury on the first play of the ensuing drive. Backup quarterback Ryan Willis led the Hokies on a 75-yard march that ended with a touchdown pass, tying the game at 35.

But the Hokies simply had no answer for ODU. LaRussa polished off a 75-yard drive with 5:11 left and Jeremy Cox's 40-yard touchdown run sealed the win.

#### **GAME NOTES**

- Peoples' rushing performance marked the fourth 100-yard rushing performance by a player in head coach Justin Fuente's tenure.
- Peoples' 87-yard touchdown run tied for the fourth-longest touchdown run in program history.
- Jackson's 72-yard touchdown pass to Hazelton was the longest completion of his career.
- Hazelton has caught a touchdown pass in each off the Hokies' three games and is averaging 25.7 yards per catch this season.
- Cunningham has caught 17 passes in his career six for touchdowns.

SCORING	1	2	3	4		F
Virginia Tech	7	7	14	7	-	35
Old Dominion	7	7	7	28	-	49
NT (40 44 4 1)	D   05		(1.1			

VI (10:14 - 15t)	-	Peoples 87 ya run (Johnson Kick)
OD (7:38 - 1st)	-	Duhart 14 yd pass from LaRussa (Rice kick)
VT (7:42 - 2nd)	-	Savoy 28 yd pass from Jackson (Johnson kick)
OD (0:07 - 2nd)	-	Duhart 8 yd pass from LaRussa (Rice kick)
VT (9:38 - 3rd)	-	Peoples 1 yd run (Johnson Kick)
OD (3:40 - 3rd)	-	LaRussa 1 yd run (Rice kick)
VT (0:32 - 3rd)	-	Hazelton 72 yd pass from Jackson (Johnson kick)
OD (12:55 - 4th)	-	Fulgham 25 yd pass from LaRussa (Rice kick)

OD (9:57 - 4th) - Cox 15 yd run (Rice kick)
VT (7:15 - 4th) - Cox 15 yd run (Rice kick)
Cunningham 13 yd pass from Willis (Johnson kick)

OD (5:11 - 4th) - Duhart 29 yd pass from LaRussa (Rice kick)

**OD (1:34 - 4th)** - Cox 40 yd run (Rice kick)

TEAM STATS	VT	OD
First downs	26	30
Rushing yds.	49-318	34-137
Passing yds.	282	494
Punt return yds.	8	0
Passes	17-34-1	30-50-0
Punts-avg.	7-44.9	7-39.3
Fumbles-lost	0-0	0-0
Penalties-yds.	8-96	2-10
Time of poss.	30:31	29:29

#### **INDIVIDUAL STATS**

**Rushing** — VT: Peoples 20-156, McClease 12-75, Jackson 11-58, Willis 4-30, Holston 1-1, TEAM 1 (-2); OD: Cox 20-130, LaRussa 8-19, Jackson 1-2, Williams 1-1, Davis 4 (-2). **Passing** — VT: Jackson 8-16-1 151, Willis 9-18-0 131; OD: LaRussa 30-49-0 494, Williams 0-1-0 0.

Receiving — VT: Hazelton 5-154, Kumah 3-35, Grimsley 3-31, Savoy 2-28, Keene 1-16, Cunningham 1-13, Patterson 1-3, McClease 1-2; OD: Fulgham 9-188, Duhart 9-142, Patterson 1-37, Harper 3-37, Brown 2-34, Spencer 2-31, Cox 4-25.

#### GAME FOUR



## VIRGINIA TECH

31

## #22 DUKE

1 4

#### BROOKS FIELD • DURHAM, N.C. • SEPT. 29, 2018 • ATT: 32,177

Making his first start as a Hokie, quarterback Ryan Willis threw for 332 yards and three touchdowns to lead Virginia Tech to a 31-14 bounce-back victory over No. 22 Duke in an ACC game played Saturday night at Wallace Wade Stadium.

Playing in place of injured starter Josh Jackson, Willis looked like a veteran, throwing the ball accurately and making good decisions, as the Hokies rebounded from a loss to ODU last Saturday. He completed 17 of 27 in the game.

Willis, who transferred from Kansas in 2017, made a beautiful throw over Damon Hazelton's outside shoulder for a 27-yard touchdown pass on the first play of the second quarter to give the Hokies a 10-7 lead, and Tech never trailed again. The Hokies padded their score on their next possession when tight end Dalton Keene hauled in a short pass from Willis and broke several tackles en route to a 67-yard touchdown. Those two scores in a three-minute span enabled the Hokies to take control of the game.

Duke cut the lead to 24-14 on a 1-yard run by Deon Jackson with 13:47 left in the game, but Willis and the Hokies answered. A 75-yard drive ended with a 10-yard touchdown pass from Willis to Phil Jackson.

Tech finished with 413 yards of offense. The Hokies' defense held Duke to 327 yards and sacked Duke's Daniel Jones three times.

#### GAME NOTES

- Tech beat a ranked team for the fourth time in Justin Fuente's tenure as the head coach (UNC in 2016, West Virginia in 2017, FSU 2018).
- The 300-yard passing game marked the third of Willis' career. He twice went over 300 yards during his two years at Kansas.
- Hazelton's touchdown reception in the second quarter gave him a touchdown reception in all four games this season.
- After missing the ODU game with injuries, both left tackle Christian Darrisaw and safety Divine Deablo returned to their starting roles.
- Patterson's 10-vard touchdown catch was the first receiving TD of his career.
- Steven Peoples scored on a 6-yard run in the third quarter and now has scored a touchdown in three straight games.

SCORING	1	2	3	4		F
Virginia Tech	3	14	7	7	-	31
Duke	7	0	0	7	_	14

**VT (6:34 - 1st)** - Johnson 28 yd field goal

DU (3:25 - 1st) - Gray 23 yd pass from Jones (Wareham kick)
VT (14:55 - 2nd) - Hazelton 27 yd pass from Willis (Johnson kick)
VT (11:34 - 2nd) - Keene 67 yd pass from Willis (Johnson kick)

**VT (9:35 - 3rd)** - Peoples 6 yd run (Johnson Kick) **DU (13:47 - 4th)** - Jackson 1 yd run (Wareham kick)

VT (9:38 - 4th) - Patterson 10 yd pass from Willis (Johnson kick)

TEAM STATS	VT	DU
First downs	17	18
Rushing yds.	41-81	36-71
Passing yds.	332	256
Punt return yds.	7	0
Passes	17-28-0	25-39-1
Punts-avg.	6-44.8	6-47.2
Fumbles-lost	2-0	0-0
Penalties-yds.	4-26	3-15
Time of poss.	30:52	29:08

#### INDIVIDUAL STATS

**Rushing** — VT: Peoples 16-47, McClease 10-31, Willis 9-5, Wheatley 2-5, Farley 1-2, Hooker, 2-0, Savoy 1 (-5); DU: Brown 12-35, Jackson 15-34, Harris 1-4, Jones 6-1, TEAM 1 (-1), Hubbard III 1 (-2).

Passing — VT: Willis 17-27-0 332, Savoy 0-1-0 0; DU: Jones 23-35-1 226, Harris 2-4-0 30. Receiving — VT: Keene 2-82, Kumah 3-67, Hazelton 4-65, Grimsley 2-40, Turner 1-33, Patterson 2-28, Peoples 1-11, Cunningham 1-6; McClease 1-0; DU: Taylor 5-58, Lloyd 8-44, Gray 2-38, Jackson 3-34, Bobo 1-31, Rahming 3-30, Helm 1-15, Koppenhaver 1-7, Hubbard III 1 (-1).



#### \_\_\_\_ GAME FIVE **NOTRE DAME** 45

#### VIRGINIA TECH 22

#### LANE STADIUM - BLACKSBURG, VA. - OCT. 6, 2018 - ATT: 65,632

Despite another solid performance from quarterback Ryan Willis and a big game from receiver Damon Hazelton, Virginia Tech struggled to stop Notre Dame's offense in the second half, falling to the No. 6 Irish 45-23 in a non-conference game played Saturday night at Lane Stadium.

The Hokies trailed by just a point at halftime, 17-16, after Willis connected with Hazelton for a 3-yard touchdown with 12 seconds left in the first half. But Notre Dame made several big plays in the second half to pull away.

The Irish scored touchdowns on four of their first five possessions of the second half, including on their first two possessions the third quarter (a 97-yard touchdown run by Dexter Williams and a 40-yard touchdown pass from quarterback lan Book to Miles Boykin). The latter score gave the Irish a 31-16 lead with 4:59 left in the third quarter.

Notre Dame all but sealed the game early in the fourth quarter when an 11-play, 64yard drive ended with a 5-yard touchdown pass from Book to Boykin that gave the Irish a 38-16 lead with 9:08 remaining.

Tech cut into that lead when Willis threw a 15-yard touchdown pass to Eric Kuman with 5:40 remaining, but Notre Dame answered with a 31-yard touchdown run by Williams to account for the final margin.

ND (0.04 4.1)

- Hazelton recorded his third 100-yard receiving game of the season and now has caught at least one touchdown pass in all five of the Hokies' games this season, tying Isaiah Ford's program record.
- Hazelton's 12 receptions tied a career high. He caught 12 in a game while playing at Ball State before transferring to Tech.
- Willis became the first Tech quarterback since Logan Thomas in 2013 to throw for at least 300 yards in back-to-back games.
- Willis' 52 pass attempts were the most by a Tech guarterback since Michael Brewer threw the ball 56 times in a 28-21 loss to East Carolina in 2014.

SCORING	1	2	3	4		F
Notre Dame	10	7	14	14	-	45
Virginia Tech	3	13	0	7	-	23

ND (9:24 - 1st)	-	Williams 1 yd run (Yoon kick)
ND (6:58 - 1st)	-	Yoon 31 yd field goal
VT (0:53 - 1st)	-	Johnson 39 yd field goal
VT (10:06 - 2nd)	-	Johnson 43 yd field goal
VT (3:21 - 2nd)	-	Johnson 22 yd field goal
ND (1:08 - 2nd)	-	Love 42 yd fumble recovery (Yoon kick)
VT (0:12 - 2nd)	-	Hazelton 3 yd pass from Willis (Johnson k

kick) ND (11:49 - 3rd) -Williams 97 yd run (Yoon kick) ND (4:59 - 3rd) Boykin 40 yd pass from Book (Yoon kick)

ND (9:08 - 4th) Boykin 5 yd pass from Book (Yoon kick) VT (5:40 - 4th) Kumah 15 yd pass from Willis (Johnson Kick)

ND (4:50 - 4th) Williams 31 yd run (Yoon kick)

1 A CIII

TEAM STATS	ND	VT
First downs	19	25
Rushing yds.	32-167	33-132
Passing yds.	271	309
Punt return yds.	0	27
Passes	25-35-1	31-52-1
Punts-avg.	3-47.7	4-42.0
Fumbles-lost	0-0	2-1
Penalties-yds.	5-19	6-41
Time of poss.	27:18	32:42

Rushing - VT: Peoples 9-64, McClease 6-33, Willis 11-16, Holston 3-9, Grimsley 1-8, Savoy, 1-4, Kumah 1-0, Wheatley 1 (-2); ND: Williams 17-178, Wimbush 3-8, Davis 1-5, Flemister 1-0, Jones 2 (-1), Book 6 (-17), TEAM 2 (-17).

Passing - VT: Willis 31-52-1 309; ND: Book 25-35-1 271.

Receiving - VT: Hazelton 12-131, Kumah 4-48, Savoy 4-46, Grimsley 4-37, Peoples 3-28, Turner 2-21, Holston 1-2, McClease 1 (-4); ND: Boykin 8-117, Finke 3-71, Mack 6-39, Claypool 4-26, Kmet 3-18, Young 1-0.

#### GAME SIX



#### **VIRGINIA TECH** 22 NORTH CAROLINA

#### KENAN STADIUM • CHAPEL HILL, N.C. • OCT. 13, 2018 • ATT: 50,500

Virginia Tech quarterback Ryan Willis threw a touchdown pass to Dalton Keene with 19 seconds left to lift the Hokies to a 22-19 victory over North Carolina in an ACC game played Saturday night at Kenan Stadium.

North Carolina was ready to put the game away, driving to the Tech 1 midway through the fourth quarter. But the Hokies' Tyree Rodgers forced a fumble from North Carolina tailback Michael Carter that Jovonn Quillen recovered at the Tech 2 with 6:13 remaining in the game.

Willis then led Tech on a 98-yard march, with the Hokies converting on third down on four occasions and on fourth down once. The drive ended with Willis connecting with Keene on a 1-vard touchdown with 19 seconds left. The Hokies went for two points and Willis hit Hazelton, giving the Hokies a 22-19 lead.

North Carolina had one final chance, but couldn't advance the ball past midfield.

Willis paced the Tech offense with 309 total yards. He completed 20 of 36 for 221 yards, with two touchdowns and two interceptions. He also rushed for 88 yards on 15 carries.

The Tar Heels finished with 522 yards. Carter led the way, rushing for 165 yards.

- All three of the Hokies' conference wins this season have come on the road.
- The Hokies have beaten the Tar Heels three straight times and in five of the past six
- Keene now has caught touchdown passes in two of the Hokies' past three games.
- Sean Savoy's 13-yard touchdown reception marked his first of the season and the third of his career. His last TD reception came against Georgia Tech last year.
- Savoy's six receptions are the most for him this season and the second-most for him in his career. He caught nine passes in the Hokies' win over BC last year.
- Willis' 33-yard touchdown run was the longest rush of his career.
- The forced fumble by Emmanuel Belmar in the first quarter was the first of his career. Khalil Ladler notched his second fumble recovery on the season.

SCORING	1	2	3	4		F
Virginia Tech	7	0	7	8	-	22
North Carolina	6	3	7	3	_	19

VT (13:05 - 1st) Willis 33 yd run (Johnson kick)

NC (9:47 - 1st) Jones 33 yd field goal NC (1:11 - 1st) Jones 30 yd field goal NC (0:49 - 2nd) Jones 22 vd field goal

Ratliff 3 yd pass from Elliott (Jones kick) NC (12:02 - 3rd) -Savoy 13 pass from Willis (Johnson kick) VT (7:17 - 3rd)

NC (9:59 - 4th) Jones 35 yd field goal

VT (0:19 - 4th) Keene 1 yd pass from Willis (Hazelton pass)

TEAM STATS	VT	NC
First downs	20	21
Rushing yds.	41-154	38-235
Passing yds.	221	287
Punt return yds.	0	51
Passes	20-36-2	22-35-0
Punts-avg.	7-43.0	2-36.5
Fumbles-lost	1-0	4-2
Penalties-yds.	8-59	7-35
Time of poss.	29:25	30:35

Rushing - VT: Willis 15-88, Peoples 14-41, McClease 7-14, Patterson II 2-11, Holston 2-4, Savoy, 1 (-4); NC: Carter 18-165, Fortin 6-44, Williams 7-27, Brown 2-6, Elliott 4 (-1), TEAM

Passing - VT: Willis 20-36-2 221; NC: Elliott 11-15-0 147, Fortin 10-18-0 97, Newsome 1-1-0 43, Ratliff 0-1-0 0.

Receiving - VT: Savoy 6-58, Kumah 5-58, Turner 2-38, Hazelton 2-36, Peoples 4-30, Keene 1-1; NC: Tucker 2-123, Newsome 5-53, Williams 3-21, Carer 2-19, Groves 1-18, Jackson 2-16, Ratliff 3-12, Brown 2-12, Corrales 1-7, Brown 1-6.



## **GEORGIA TECH** VIRGINIA TECH

49

## 28

#### LANE STADIUM • BLACKSBURG, VA. • OCT. 25, 2018 • ATT: 65,632

Despite two passing touchdowns and one rushing score from quarterback Ryan Willis, Virginia Tech struggled to slow down Georgia Tech's rushing attack and fell 49-28 to the Yellow Jackets in an ACC game played Thursday night at Lane Stadium.

With the loss, the Hokies dropped to 4-3 overall, 3-1 in the ACC. Georgia Tech moved to 4-4, 2-3.

The key play in the game came midway through the second quarter when the Hokies, leading 21-14, forced Georgia Tech to punt. But Virginia Tech punt returner Sean Savoy muffed the punt, and Georgia Tech recovered at the Virginia Tech 12. Two plays later, Jordan Mason scored on a 5-yard run to tie the game at 21 with 6:57 left in the first half.

That touchdown was the first of four consecutive touchdowns scored by the Yellow Jackets, as Georgia Tech's ground game was in full throttle. Behind quarterback Tobias Oliver - starting in place of injured Taquon Marshall - the Yellow Jackets rushed for 465 yards and registered 35 first downs. Oliver finished with 40 carries for 215 yards and three touchdowns.

The Hokies finished with 323 yards of offense. Willis completed 15 of 22 for 201 yards and two touchdowns, and he also rushed for 22 yards and a score.

SCODING

- Willis now has thrown at least two touchdown passes in each of his four starts. He has 10 touchdown passes and just three interceptions on the season
- Damon Hazleton's 41-yard touchdown reception in the first quarter marked his team-best sixth touchdown catch of the season.
- Hazelton's 81 yards receiving marked the fifth time in seven games this season that he has recorded at least 50 yards in receiving.
- Tre Turner's 46-yard touchdown reception in the first guarter marked the first touchdown catch of his career. It also marked the longest reception of his career.
- Jalen Holston's touchdown run in the fourth quarter was the fourth of his career.

SCORING				•	-			
Georgia Tech		14	14	14	7	-	49	
Virginia Tech		14	7	0	7	-	28	
· ·								
VT (13:26 - 1st)	-	Turner 46	yd pas	s from V	Villis (J	lohns	on kick)	,
GT (6:56 - 1st)	-	Howard 8	yd run	(Wells I	tick)			
VT (5:52 - 1st)	-	Hazelton 4	11 yd p	ass fron	n Willis	s (Joh	nnson kid	ck)
GT (0:15 - 1st)	-	Oliver 1 yo	d run (V	Vells kic	k)			
VT (10:30 - 2nd)	-	Willis 1 yo	l run (Jo	ohnson l	kick)			
GT (6:57 - 2nd)	-	Mason 5 y	d run (	Wells ki	ck)			
GT (1:27 - 2nd)	-	Oliver 5 yo	d run (V	Vells kic	k)			
GT (9:14 - 3rd)	-	Oliver 11	yd run (	(Wells k	ck)			
GT (3:02 - 3rd)	-	Mason 14	yd run	(Wells I	kick)			
GT (6:23 - 4th)	-	Mason 1 y	rd run (	Wells ki	ck)			
VT (3:48 - 4th)	-	Holston 1 yd run (Johnson Kick)						

TEAM STATS	GT	VT
First downs	35	16
Rushing yds.	78-465	25-122
Passing yds.	0	201
Punt return yds.	0	3
Passes	0-1-0	15-22-0
Punts-avg.	2-42.5	4-41.5
Fumbles-lost	1-0	2-1
Penalties-yds.	6-50	8-87
Time of poss.	42:18	17:42

#### **INDIVIDUAL STATS**

Rushing - VT: Peoples 6-51, Holston 5-29, Willis 8-22, Grimsley 2-13, Hazelton 1-4, McClease, 3-3; GT: Oliver 40-215, Mason 12-82, Howard 12-76, Malloy 4-27, Graham 2-25, Cottrell 3-21, Searcy 2-15, Lynch 2-3, Gantt 1-1.

Passing - VT: Willis 12-22-0 201; GT: Oliver 0-1-0 0.

Receiving - VT: Hazelton 6-81, Turner 2-62, Keene 3-27, Peoples 1-13, Grimsely 1-11, Kumah 1-5, Savoy 1-2; GT: None caught a pass.

#### GAME EIGHT

## #24 BOSTON COLLEGE 31

## VIRGINIA TECH

#### LANE STADIUM • BLACKSBURG, VA. • NOV. 3, 2018 • ATT: 65,632

Despite leading at halftime, Virginia Tech saw No. 24 Boston College score 21 unanswered points in the second half and pull away for a 31-21 victory over the Hokies in an ACC game played Saturday at Lane Stadium.

The Hokies trailed 7-0 after BC tailback AJ Dillon scored on a 3-yard run in the first quarter, but Tech answered, scoring on a 26-yard touchdown pass from quarterback Ryan Willis to Damon Hazelton on the ensuing possession to tie the game at 7. Then the Hokies took a 14-7 lead early in the second quarter when Willis connected with Eric Kumah for a 4-vard touchdown.

BC, though, dominated most of the second half, scoring 21 unanswered points to take a 28-14 lead. The Hokies cut into the lead on a Willis touchdown pass to Tre Turner with 4:58 remaining, but the Eagles answered with a field goal with 2:31 remaining to seal the game.

Willis led the Hokies' offense, completing 25 of 42 for 281 yards, with three touchdowns and an interception. He also rushed for 49 yards.

BC finished with 396 yards of offense, including 219 on the ground. Dillon led the way with 96 yards on the ground.

#### **GAME NOTES**

- Willis' three touchdown passes give him 13 on the season. He's thrown just four interceptions - none in the past two games.
- Hazelton finished with two receptions for 40 yards and a touchdown. Hazelton's touchdown reception was his seventh of the season, moving him to within four of Isaiah Ford's single-season school record of 11 set in 2015.
- Rico Kearney and Dax Hollifield received the starts because of injuries to linebackers Rayshard Ashby and Dylan Rivers. Both Kearney and Hollifield made their first career starts.
- Also, Tyree Rodgers received the start in place of Khalil Ladler, who had to sit out the first half after being called for targeting in the Georgia Tech game. The start marked the second of Rodgers' career - he also started in the Notre Dame game.

SCORING Boston College Virginia Tech		1 7 7	<b>2</b> 0 7	3 14 0	4 10 7	-	<b>F</b> 31 21
BC (6:40 - 1st) VT (4:11 - 1st) VT (10:44 - 2nd) BC (7:37 - 3rd) BC (3:58 - 3rd) BC (8:51 - 4th) VT (4:48 - 4th) BC (2:31 - 4th)	-	Dillon 3 yd ru Hazelton 26 Kumah 4 yd Levy 29 yd ru Idrizi 22 yd p Levy 1 yd ru Turner 14 yd Lichtenberg	yd p pass un (L pass n (Lic pas	ass from V from V ichtenb from Br chtenbe s from V	n Willis Villis (Joerg kid own (L rg kick Villis (J	s (Johoshus) k) ichte	on kick) enberg kick)

TEAM STATS	ВС	VT
First downs	19	23
Rushing yds.	49-219	36-111
Passing yds.	177	218
Punt return yds.	33	16
Passes	15-26-0	25-43-1
Punts-avg.	7-41.3	6-45.0
Fumbles-lost	2-1	1-1
Penalties-yds.	4-39	8-59
Time of poss.	29:02	30:58

#### **INDIVIDUAL STATS**

Rushing - VT: Willis 9-49, Peoples 12-39, McClease 7-13, Patterson II 2-10, Grimsley 3-10, Holston, 1-2, Wheatley 1-0, Hooker 1 (-12); BC: Dillon 24-96, Levy 11-75, Brown 7-37, Smith 1-17, Walker 1-9, Glines 1-4, TEAM 4 (-19).

Passing — VT: Willis 25-42-1 281, BC: Patterson II 0-1-0 0; BC: Brown 15-26-0 177. Receiving - VT: Keene 3-65, Grimsley 6-53, Hazelton 2-40, Peoples 4-39, Kumah 6-35, McClease 1-27, Turner 1-14, Patterson 1-5, Savoy 1-3; BC: Sweeney 4-61, Idrizi 2-49, Levy 3-28. Glines 2-17. White 1-11. Garrison 1-8. Burt. 1-2. Smith 1-1.

## VIRGINIA TECH

22

\_\_

#### HEINZ FIELD • PITTSBURGH, PA. • NOV. 10, 2018 • ATT: 44,398

Virginia Tech fell behind early and couldn't get back in the game, falling 52-22 to Pitt in an ACC game played Saturday night at Heinz Field.

Pitt jumped out to a 17-0 lead and never looked back. The Panthers got an early field goal from Alex Kessman and then used a 53-yard run from Darrin Hall to set up an 8-yard touchdown run by Quadree Ellison toward the end of the first quarter. A 78-yard touchdown pass from Kenny Pickett to Maurice Ffrench early in the second quarter gave the Panthers the 17-point advantage.

The Hokies got on the board when quarterback Ryan Willis threw a 29-yard touchdown pass to receiver Eric Kumah. The play capped an 80-yard drive and cut the Panthers' lead to 17-7.

But Pitt scored touchdowns on its final two possessions to end the first half and ultimately pulled away.

Willis threw two more touchdown passes in the second half. He completed 22 of 34 for 231 yards, with three touchdown passes, and he also rushed for 65 yards. The Hokies amassed 432 yards of offense, while Pitt finished with 654 yards of offense.

#### **GAME NOTES**

- Willis' three touchdown passes give him 16 on the season against just four interceptions. He has thrown at least two touchdown passes in all six of his starts since entering the starting lineup for injured starter Josh Jackson.
- Kumah's touchdown receptions were his fourth and fifth of the season. He now has seven in his career. His six receptions tied a career high, and his 80 yards receiving were the third-most in his career.
- Damon Hazelton hauled in a 24-yard touchdown pass in the fourth quarter and now has at least one touchdown reception in eight of nine games this season.
- The Hokies' second scoring drive of the game the one that ended with the 5-yard touchdown pass from Willis to Kumah took 7:38 off the clock. That is the Hokies' longest scoring drive this season (previous 6:05 vs. Notre Dame).

SCORING	1	2	3	4		F
Virginia Tech	0	7	8	7	-	22
Pitt	10	21	7	14	-	52

UP (6:35 - 1st)	-	Kessman 48 yd field goal
UP (1:59 - 1st)	_	Ollison 8 vd run (Kessman kick)

UP (14:01 - 2nd) - Ffrench 78 yd pass from Pickett (Kessman kick)
VT (6:38 - 2nd) - Kumah 29 yd pass fron Willis (Stout kick)

UP (2:54 - 2nd) - Ffrench 12 yd run (Kessman kick)
UP (0:35 - 2nd) - Aston 1 yd run (Kessman kick)

VT (5:00 - 3rd) - Kumah 5 yd pass from Willis (Kumah pass)

**UP (4:04 - 3rd)** - Hall 73 yd run (Kessman kick)

VT (12:34 - 4th) - Hazelton 24 yd pass from Willis (Stout kick)

 UP (8:48 - 4th)
 Ollison 31 yd run (Kessman kick)

 UP (4:43 - 4th)
 Ollison 97 yd run (Kessman kick)

TEAM STATS	VT	UP
First downs	25	17
Rushing yds.	48-192	36-492
Passing yds.	240	162
Punt return yds.	2	16
Passes	23-38-0	7-11-0
Punts-avg.	4-40.8	1-50.0
Fumbles-lost	0-0	2-1
Penalties-yds.	3-34	5-65
Time of poss.	34:52	25:08

#### INDIVIDUAL STATS

Rushing — VT: Willis 16-65, Peoples 10-49, Holston 8-41, Wheatley 6-33, Patterson II 5-4, Grimsley, 1-0, Savoy 2-0; UP: Ollison 16-235, Hall 7-186, Pickett 9-58, Ffrench 1-12, Davis 1-2, Aston 1-1, TEAM 1(-2).

Passing — VT: Willis 22-34-0 231; UP: Pickett 1-11-0 162.

**Receiving** — VT: Kumah 6-80, Hazelton 3-51, Turner 4-38, Savoy 2-30, Keene 4-26, Grimsley 2-11, Peoples 2-4; UP: Ffrench 2-83, Mack 3-78, Araujo-Lopes, 2-1.

GAME 10



## MIAMI

#### VIRGINIA TECH

#### LANE STADIUM - BLACKSBURG, VA. - NOV. 17, 2018 - ATT: 62,379

Miami scored 28 unanswered points midway through the game, and the 'Canes went on to a 38-14 victory over Virginia Tech in an ACC game played Saturday at Lane Stadium.

The Hokies took a 14-10 lead in the second quarter when receiver Tre Turner scored on a 20-yard jet sweep with 10:06 remaining in the first half. But the wheels fell off after that, as Miami scored on a 1-yard run by quarterback N'Kosi Perry with 33 seconds left in the half to retake the lead, 17-14.

That touchdown marked the first of four unanswered scores for the 'Canes. Miami scored three touchdowns in the third quarter, including two on its final two possessions of the period. Jeff Thomas returned a punt 51 yards for a touchdown, and Cam'Ron Davis scored on a 16-yard pass from Perry.

The Hokies' only other score in the game came on a 15-yard touchdown pass from Ryan Willis to tight end Dalton Keene on Tech's first possession of the game. Willis completed just 18 of 36 passes for 216 yards, with a touchdown and two interceptions, to lead a Tech offense that amassed 335 yards.

Perry threw for 171 yards and two touchdowns for Miami, which finished with 339 yards.

#### GAME NOTES

- Keene's touchdown reception marked his third of the season and the third of his career. The sophomore has caught 18 passes this season after catching just 10 a year ago.
- Turner's rushing touchdown marked his first rushing attempt of his career.
- Willis now has thrown 17 touchdown passes, with just five interceptions on the season.
- Rayshard Ashby led the Hokies with 14 tackles, including one for a loss, in his return from an injury. The sophomore linebacker leads the Hokies with 77 tackles this season, including 38 solo.

SCORING	1	2	3	4		F
Miami	3	14	21	0	-	38
Virginia Tech	7	7	0	0	-	14

VT (12:59 - 1st) - Keene 15 yd pass from Willis (Johnson kick)

UM (6:29 - 1st) - Baxa 33 yd field goal

UM (14:28 - 2nd) - Langham 3 yd pass from Perry (Baxa kick)
VT (10:06 - 2nd) - Turner 29 yd pass fron Willis (Johnson kick)

**UM (0:33 - 2nd)** - Perry 1 yd run (Baxa kick) **UM (9:40 - 3rd)** - Davis 42 yd run (Baxa kick)

 UM (5:47 - 3rd)
 Thomas 51 yd punt return (Baxa kick)

 UM (1:17 - 3rd)
 Davis 16 yd pass from Perry (Baxa kick)

<b>TEAM STATS</b>	UM	VT
First downs	17	22
Rushing yds.	32-168	33-119
Passing yds.	171	216
Punt return yds.	77	0
Passes	21-34-0	18-36-2
Punts-avg.	7-37.7	6-40.3
Fumbles-lost	1-0	1-1
Penalties-yds.	11-71	3-35
Time of poss.	31:19	28:41

#### INDIVIDUAL STATS

**Rushing** — VT: Peoples 10-40, Holston 6-36, Turner 3-29, Willis 11-13, Wheatley 2-10, Fox, 1 (-2); UM: Davis 7-77, Homer 12-69, Perry 9-20, Dallas 2 (-2).

Passing — VT: Willis 18-36-2 216; UM: Perry 21-34-0 171.

Receiving — VT: Turner 4-80, Hazelton 5-58, Keene 3-33, Patterson 3-25, Fox 1-10, Peoples 2-10; UM: Cager 1-33, Thomas 4-32, Mallory 3-28, Dallas 3-24, Homer 2-21, Davis 1-16, Pope 1-11, Wiggins 1-9, Jordan 1-5, Harley 2-4, Langham 1-3, Perry 1 (-15).



## VIRGINIA

31

## VIRGINIA TECH

34

#### LANE STADIUM - BLACKSBURG, VA. - NOV. 24, 2018 - ATT: 60,776

Virginia Tech kicker Brian Johnson made a 42-yard field goal in overtime, and the Hokies' Emmanuel Belmar recovered a fumble on Virginia's ensuing possession, all of which gave the Hokies a 34-31 victory over rival Virginia in a Commonwealth Clash game played Saturday evening at Lane Stadium.

With the win, the Hokies snapped their four-game losing streak and extended their winning streak over Virginia to 15 consecutive games.

Tech appeared to be on the ropes after Virginia kicker Brian Delaney made a 28-yard field goal with 2:41 remaining in regulation to give the Cavaliers a 31-24 lead. But the Hokies made several big plays in the final 2:30 of regulation and overtime.

The biggest came on third-and-10 from the Tech 25 when quarterback Ryan Willis connected with tight end Dalton Keene for a 45-yard gain to the Virginia 30. Two plays later, the Hokies tied the game at 31 when Hezekiah Grimsley recovered a Steven Peoples fumble in the end zone for a touchdown. The extra point tied the game at 31 with 1:51 left.

Neither team scored on their final possessions, thus sending the game into overtime for the first time in the 100 games of the series.

Tech got the ball first and settled for Johnson's 42-yard field goal to take a 34-31 lead – but only after Willis somehow avoided a sack by Virginia's Charles Snowden. On the Cavaliers' possession, Bryce Perkins completed an 11-yard pass to Hasise Dubois on the first play, but on the next play, Perkins botched an exchange with tailback Jordan Ellis, and the Hokies' Belmar recovered to give Tech the win.

#### **GAME NOTES**

- Turner's blocked punt marked just the second blocked kick of the season for the Hokies. Tech's only other blocked kick came in the season opener against Florida State when Chris Cunningham blocked a punt that Eric Kumah recovered and returned for a touchdown.
- Peoples' 96 rushing yards marked the second-most in a game in his career. He rushed for 156 in the Hokies' loss at Old Dominion.
- Willis now has thrown at least one touchdown pass in all eight of his starts and in nine straight games.
- Johnson's 31-yard field goal marked his first since the Hokies' loss to Notre Dame.

SCORING	1	2	3	4	ОТ	F
Virginia	0	0	14	17	0	31
Virginia Tech	0	14	3	3	3	34

VT (2:44 - 2nd)	-	Turner 7 yd pass from Willis (Johnson kick)
VT (1:40 - 2nd)	-	Quillen 0 yd punt return (Johnson kick)
VA (10:30 - 3rd)	-	Reed 29 yd pass from Perkins (Delaney kick)
VT (4:10 - 3rd)	-	Johnson 31 yd field goal
VA (3:57 - 3rd)	-	Reed 75 yd pass from Perkins (Delaney kick)
VT (14:55 - 4th)	-	McClease 2 yd run (Johnson kick)
VA (12:55 - 4th)	-	Ellis 12 yd run (Delaney kick)
VA (6:51 - 4th)	-	Dubois 29 yd pass from Perkins (Delaney kick)
VA (2:41 - 4th)	-	Delaney 28 yd field goal
VET (4.54 446)		0:10 0 10 11 11 11

VT (1:51 - 4th) - Grimsley 0 yd fumble recovery (Johnson kick)

VT (0:00 - OT) - Johnson 42 yd field goal

TEAM STATS	VA	VT
First downs	22	21
Rushing yds.	38-164	45-254
Passing yds.	259	199
Punt return yds.	3	23
Passes	14-29-0	14-34-2
Punts-avg.	7-38.4	7-42.4
Fumbles-lost	5-3	3-0
Penalties-yds.	7-62	7-70
Time of poss.	28:17	31:43

#### **INDIVIDUAL STATS**

Rushing — VT: Peoples 19-96, McClease 7-44, Turner 1-43, Willis, 11-41, Grimsley 1-17, Holston 5-13, TEAM 1-0; UV: Perkins 24-122, Ellis 12-52, Kelly 1-1, TEAM 1 (-1).

Passing — VT: Willis 14-33-2 199, TEAM 1-0; UV: Perkins 14-29-0 259.

Receiving — VT: Turner 4-69, Keene 1-45, Grimsely 3-31, Cunningham 2-21, Kumah 1-14, Holston 1-8, Peoples 1-6, McClease 1-5; UV: Reed 4-119, Dubois 3-58, Zaccheaus 4-55, Jana 2-19, Ellis 1-8.