Primary Contact: Pete Moris • Email: morisvt@vt.edu Secondary Contact: Peter Long • Email: lpeter@vt.edu

LONGEST ACTIVE BOWL STREAK - 25 STRAIGHT • LONGEST ACTIVE RIVALRY STREAK - 14 STRAIGHT VS. UVA • 11 CONFERENCE TITLES - 4 ACC TITLES • HOME OF THE #LPD - 825.0 SACKS & 377 INTS LEAD FBS SINCE 1996

S ≥

\*\*24 **VIRGINIA TECH** (3-1, 2-0) **vs.** \*\*6 **NOTRE DAME** (5-0) OCTOBER 6 • 8:00 PM • BLACKSBURG. VA • LANE STADIUM (65.632) • ABC

 
 Justin Fuente
 Coach
 Brian Kelly

 Murray State (1999)
 Alma Mater
 Assumption College (1983)
 

0	Games Played         1           Series         VT leads 1-0           Series Began         Nov. 19, 2016
正	<b>Series</b>
21	Series Began
SERIES I	<b>Home</b> 0-0
ш	<b>Away</b> 1-0
$\equiv$	<b>Neutral</b>
歯	<b>Under Fuente</b>
S	Last Meeting VT won 34-31 at Notre Dame (11/19/16)

#### NOTRE DAME MAKES DEBUT IN BLACKSBURG

- Virginia Tech (No. 24 AP/No. 23 USA Today Coaches) returns home to face AP No. 6/Coaches No. 7 Notre Dame (10/6) following a 31-14 win at Duke (9/29). The Irish are coming off a 38-17 home win vs. Stanford (9/29).
- Notre Dame has played in iconic college, NFL and MLB venues across the nation and has even competed in Ireland, but Saturday's contest will mark the initial trek by the Fighting Irish to Blacksburg, Virginia.
- VT overcame a pair of 17-point deficits on a cold and blustery day to register a dramatic 34-31 victory in its initial meeting with the Irish at Notre Dame (11/19/16).
- ND is 15-3 dating back to the start of the 2017 campaign with those three losses all coming at the hands of foes ranked in the AP Top 25 (Georgia, Miami and Stanford).
- Tech owns four victories against ranked opponents under head coach Justin Fuente, but is seeking its first win against a Top 25 foe at Lane Stadium since Frank Beamer led the Hokies to a 31-7 win vs. No. 9 Miami (9/26/09).
- The Hokies are also seeking to knock off AP Top 25 teams in consecutive games for the first time since getting a 16-15 win at No. 19 Nebraska (9/19/09) and that victory vs. No. 9 Miami (9/26/09).
- Notre Dame is 8-12 in its last 20 true road contests, including a 1-8 mark against AP Top 25 foes. That lone win was a 24-20 victory at No. 21 Temple (10/31/15).
- VT is 5-0 at Lane vs. non-conference foes under Fuente, outscoring those foes by a 217-47 margin.

#### **#SACKSBURG = HOME OF THE #LPD**

- Since Bud Foster took over the reins of Virginia Tech's vaunted Lunch Pail Defense in 1996, no FBS team owns more sacks (825.0) or has forced more INTs (377).
- Since 1996, Tech is 66-1 when holding non-conference foes to 17 points or fewer. That lone setback was a 16-13 loss to No. 3 Auburn in the 2005 Sugar Bowl.
- The Hokies have won 22 straight contests when holding foes to 21 points or fewer dating back to 2015.
- Notre Dame has lost six straight road games when being held to 21 points or fewer.
- Tech is 16-2 in its last 18 non-conference games at Lane Stadium. The only opponent to score more than 28 points against The #LPD over that span was No. 1 Ohio State, which registered a 42-24 win (9/7/15).
- Dating back to 1996, Virginia Tech is 40-4 when forcing three or more INTs.
- Tech is tied for fifth in the nation in Red Zone defense, allowing opponents to score 66.7% of the time (8 scores on 12 possessions.
- The Hokies are tied for second in the ACC, allowing 72 total first downs on the season.
- LB Rayshard Ashby leads all ACC freshman and ranks third overall, averaging 8.5 tackles per game.

#### VT. ND BOTH SEEK TO POUND IT ON THE GROUND

- Tech has produced the top two rushing contests of the Fuente Era over its past three contests, racking up a combined 704 net rushing yards over that three-game span (234.7 ypg).
- The Hokies own 10 rushing TDs over that three-game span, including five from RB Steven Peoples.
- Tech owns a +480 yard rushing differential (816 gained/336 allowed), outgaining foes by an average of 120.0 ypg.
- Notre Dame has posted 40+ rushing attempts in each of its first five games, averaging rushing ypg in those contests and racking up 12 TDs on the ground. Last week vs. Stanford (9/29), the Irish ran the ball 55 times for 272 vards.
- The #LPD leads the ACC and is tied for fourth among FBS squads in rushing defense, allowing 84.0 ypg.
- Dating back to 2017, the Irish are 13-1 when registering 150 or more net rushing yards. That lone loss was a 38-20 loss at Stanford
- ND has lost seven straight road games when being held under 150 net rushing yards dating back to a 28-21 loss at Pitt (11/9/13).
- Since Fuente's arrival at VT in 2016, Tech is 11-2 at home. The only team to register more than 150 net rushing yards against the Hokies was Georgia Tech (11/12/16). In those 12 other games, Tech permitted an average of 77.2 rushing ypg and four rushing TDs.
- In those 13 home games under Fuente, Tech is averaging 194.5 rushing ypg and owns 25 rushing scores.
- In those 13 home games the Hokies have outgained their foes by an over two-to-one margin on the ground (2,529 gained/1,235 allowed), giving Tech a 99.5 rushing ypg advantage. The Hokies also own a +18 edge in rushing TDs (25 scored/7 allowed).

#### THE TALE OF THE TURNOVER TAPE

- Virginia Tech is second in the ACC with a +6 turnover differential (8 takes/2 gives). Notre Dame is +4 (9 takes/5 gives).
- In 11 home wins during the Fuente era, Virginia Tech is +12 (23) takes/11 gives). In two home losses since 2016, the Hokies are -6 (1 take/7 gives).

#### **BEAMER BALL LIVES HERE!**

- Iconic former Virginia Tech head coach Frank Beamer will receive his on-field salute at halftime of Saturday's game from the National Football Foundation and will be enshrined into the College Football Hall of Fame in December.
- During his tenure at Tech's head coach the Hokies blocked 136 kicks and registered 13 seasons with 10 or more victories.

#### THAT'S WHAT WE'RE TALKING ABOUT. WILLIS!

- QB Ryan Willis started last week's contest at Duke (9/29) after relieving an injured QB Josh Jackson in the second half at ODU (9/22). Willis responded by throwing for 332 yards and registered a career-high three TDs.
- The contest marked his first start since opening for Kansas at Baylor (11/15/16). The Overland Park, Kansas native transferred from Kansas after throwing for 2,530 yards and 12 TDs in two seasons (2015-16).
- His 332 yards at Duke (9/29) marked the second-highest tally of his career and his third career 300-yard game. He threw for a career-high 348 yards vs. TCU (10/8/16).
- Willis hails from an athletic family. Father, Steve, was a kicker at Kansas State. Mother, Lois, was an All-America track athlete at lowa State, while his older sisters Lauren (Oklahoma) and Abby (St. Louis University) both played D1 college basketball.

#### HAZELTON OFF TO A HOT START FOR HOKIES

- After sitting out the 2017 season after transferring from Ball State, Baltimore native WR Damon Hazelton has produced backto-back 100-yard receiving games for the Hokies.
- Hazelton owns a TD catch in each of his first four games for VT.
- · Hazelton's 154 receiving yards at ODU (9/22) were a career high and the third 100-yard game of his collegiate career. His 72-yard TD catch was the longest of his career and the longest pass play of the Fuente era.
- Hazelton ranks fourth in the ACC, averaging 87.0 rec. ypg., while his four TD catches rank third.

#### MORE STATISTICAL TIDBITS ON THE HOKIES

- Tech is second in the ACC in both passing ypg (275.5) and pass efficiency (167.8). The Hokies are fourth in total offense (479.5).
- The Hokies lead the ACC in Red Zone offense, scoring on 93.8% of their possessions (11 TDs/4 FGs on 16 RZ trips).
- Tech is averaging 501.7 ypg to rank fourth in the ACC in total offense and 40.3 ppg to rank fifth in the ACC.
- Tech leads the ACC with a 25.1-yard KO return average and is second with a 41.9-yard net punting average.
- Only Oklahoma (29) has allowed fewer combined KO and punt return yards than Virginia Tech (45). The Hokies have allowed zero punt return yards and 45 KO return yards.
- DL Houshun Gaines is tied for the ACC led with two forced fumbles and is second in the ACC with two fumble recoveries.
- DB Caleb Farley is tied for third in the ACC with two INTs.

#### MORE TECH. NOTRE DAME SCORING STATS

- VT has allowed 34 points (11.3 ppg) in their three wins and haven't permitted more than 17 points in any of those contests.
- The Irish have allowed 17 points or fewer in four of their five victories and are allowing 18.8 ppg on the season.
- Virginia Tech owns a +69 scoring differential in 2018 (152) scored/83 allowed).
- Notre Dame owns a +70 scoring differential in 2018 (164 scored/94 allowed).
- Virginia Tech is 20-0 under Fuente when leading at halftime, including a 3-0 mark in 2018.
- The Hokies own a +55 point advantage in the first half (86 scored/31 allowed), while the Irish have an almost identical +54 first-half scoring edge (100 scored/46 allowed).
- The only quarter both Tech (38-28) and Notre Dame (31-27) have both been outscored in this year is the fourth quarter.

#### **FUENTE SUPERLATIVES**

Justin Fuente	2018	At Tech	Career
At home	1-0	11-2	26-12
With ranked team	2-1	13-7	15-9
Against ranked teams	1-1	4-5	5-9
Leading at halftime	3-0	20-0	40-4

#### **INSIDE THE SERIES: VIRGINIA TECH-NOTRE DAME**

- Saturday's contest will only be the second game played in the all-time series between Notre Dame and Virginia Tech.
- The Hokies took the first meeting in South Bend, 34-31, in a game where they twice faced a 17-point deficit.
- •11 players on Tech's current roster played in the 2016 game including WR C.J. Carroll, OL Yosuah Nijman (who both started on offense), DL Ricky Walker and DL Vinny Mihota (who started on the defensive side of the ball.
- Notre Dame will be the 70th different opponent to play in Lane Stadium.
- •Virginia Tech is 51-16-2 against teams playing in their first game at Lane Stadium since the building's first season in 1965.
- •Of the last 10 Lane Stadium rookies, No. 8 Ohio State was the only one to have won in their Blacksburg debut.

#### **LAST MEETING**

Date	Ranked V	T/Opp	Location	Score
11/19/16	NR/N	R	Notre Dame, Ind.	W, 34-31
		<u>Tech</u>	Opponent	
Total Points (Ave	erage)	34 (34)	31 (31)	
Most Points Sco	red	34 (2016)	31 (2016)	
Fewest Points So	cored	34 (2016)	31 (2016)	
Shutouts By		-	-	
Largest Margin o	of Victory	3 (2016)	-	
Smallest Margin	of Victory	3 (2016)	-	

#### **NOTABLE LANE STADIUM DEBUTS**

Opponent	Date	Result
#19 Oklahoma State	Oct 14, 1972	W, 34-32
#7 Texas A&M	Sep 17, 1977	L, 27-6
#14 LSU	Sep 1, 2002	W, 26-8
#16 Marshall	Sep 12, 2002	W, 47-21
#15 Georgia Tech	Sep 24, 2005	W, 51-7
#19 Nebraska	Sep 19, 2009	W, 16-15
#1 Ohio State	Sep 7, 2015	L, 24-42

#### **CONNECTIONS: VIRGINIA TECH-NOTRE DAME**

- As the big whistle at Cincinnati, Notre Dame head coach Brian Kelly led the Bearcats to its first BCS bowl game, which came against Virginia Tech in the 2009 Orange Bowl.
- The Hokies, led Tyrod Taylor and Kam Chancellor went on to beat Kelly and Bearcats, 20-7, to cap a 10-4 season that also included the ACC championship.
- Current Tech QB Ryan Willis was recruited to the University of Kansas by former Notre Dame QB Ron Powlus, who served as the Jayhawks' quarterbacks coach under head coach Charlie Weis, who previously served as Notre Dame's head coach.

#### **MOST WINS IN FBS HISTORY**

NO.	ieam
947	Michigan
903	Ohio State
902	Texas
896	Alabama
893	Nebraska
890	Notre Dame
889	Oklahoma
882	Penn State
837	USC
835	Tennessee
813	Georgia
792	LŠU
763	Auburn
746	West Virginia
741	Virginia Tech
735	Texas A&M
734	Clemson
730	Georgia Tech
729	Washington
719	Pittsburgh
	947 903 902 896 893 <b>890</b> 889 882 837 835 813 792 763 746 <b>741</b> 735 734 730 729

# **BROADCAST INFORMATION**

Television ABC
Play-by-Play
Analyst Kirk Herbstreit
Sideline Maria Taylor
Local Radio Virginia Tech IMG Sports
Play-by-PlayJon Laaser
Analyst Mike Burnop
Sideline Andrew Allegretta
Flagship
Digital
(VTfeed; free on downloaded apps)

# 2018 SCHEDULE

DATE	OPP. TIME/I	RESULT	TV
Sept. 3	at Florida State*	W, 24-3	ESPN
Sept. 8	William & Mary	W, 62-17	ACCNE
Sept. 15	East Carolina	Canceled	ACCN
Sept. 22	at Old Dominion	L, 49-35	CBSSN
Sept. 29	at Duke*	W, 31-14	ESPN2
Oct. 6	Notre Dame	8 PM	ABC
Oct. 13	at North Carolina*	TBA	TBA
Oct. 25	Georgia Tech* (Thurs.)	7:30 PM	ESPN
Nov. 3	Boston College*	TBA	TBA
Nov. 10	at Pitt*	TBA	TBA
Nov. 17	Miami*	TBA	TBA
Nov. 23	Virginia* (Fri.)	TBA	TBA

<sup>\*</sup>ACC Games

# 2018 ACC STANDINGS

COASTAL	Conf.	Overall
Miami	1-0	4-1
Virginia Tech	2-0	3-1
Virginia	1-1	3-2
Pitt	1-1	2-3
North Carolina	1-1	1-3
Duke	0-1	4-1
Georgia Tech	0-2	2-3

ATLANTIC	Conf.	Overall
Clemson	2-0	5-0
NC State	1-0	4-0
Boston College	1-0	4-1
Syracuse	1-1	4-1
Florida State	1-2	3-2
Wake Forest	0-1	3-2
Florida State	0-2	2-3

# **Justin Fuente**

# HEAD COACH - 3RD SEASON



### THE **FUENTE** FILE

**Coaching Experience:** 18th season, 3rd at Virginia Tech **Head Coach:** 7th season, 3rd at Virginia Tech

Record at Tech: 22-9 Record at Memphis: 26-23 Overall Record: 48-32

 Hometown:
 Tulsa, Oklahoma

 High School:
 Union (1995)

 College:
 Murray State (1999)

 Playing Exp:
 Oklahoma (1995-96)

 Murray State (1997-98)

Family: Wife – Jenny

Daughters - Cecilia, Caroline

and Charlotte

#### **COACHING HISTORY**

Juli	001	FUSITION
8 Virgi	nia Tech	Head Coach
5 Mem	phis	Head Coach
1 TCU		Co-Offensive Coordinator/
		Quarterbacks
8 TCU		Running Backs
6 Illino	is State	Offensive Coordinator/
		Quarterbacks
3 Illino	is State	Quarterbacks
	8 Virgi 5 Mem 1 TCU 8 TCU 6 Illino	5 Memphis 1 TCU 8 TCU 6 Illinois State

### BOWL GAMES/ PLAYOFFS COACHED (10)

2017	Camping World	Virginia Tech
2016	Belk	Virginia Tech
2015	Birmingham*	Memphis
2014	Miami Beach	Memphis
2011	Poinsettia*	TCU
2010	Rose	TCU
2009	Fiesta	TCU
2008	Poinsettia	TCU
2007	Texas	TCU
2006	FCS Playoffs	Illinois St

\*Joined new team prior to bowl game

#### MOST TECH COACHING WINS

#### • OVER FIRST TWO SEASONS

Coach	Wins	Seasons
1. Justin Fuente	19	2016-17
2. B.C. Cubbage	15	1921-22
3. C.P. Miles	14	1905-06
4. Charles Bernier	13	1917-18
5. Jimmy Sharpe	12	1974-75
Henry B. Redd	12	1932-33
Branch Bocock	12	1909-10
8. A.F. Gustafson	10	1926-27

#### 2016 ACC COACH OF THE YEAR

- The consensus 2016 ACC Coach of the Year, Fuente was also named the top first-year FBS head coach in the nation by the Football Writers Association of America, sharing that honor with USC's Clay Helton.
- Tech finished the 2016 season ranked No. 16 in both the AP Poll and the Coaches Poll, marking the highest final mark for the Hokies since 2010 (No. 16 AP, No. 15 Coaches).
- Virginia Tech, Penn State, Colorado, West Virginia and Western Michigan all finished in the AP Top 25 after getting zero votes in the AP Preseason Poll.
- Tech's 10 wins were the team's most since 2011 and the most ever by a first-year Virginia Tech head coach, surpassing the previous mark of nine wins by C.P. Miles in 1905

- Named Virginia Tech's head coach on Nov. 29, 2015 after orchestrating one of the more dramatic program resurrections in recent college football history at Memphis.
- The Hokies are in their third season under Fuente in 2018, who has compiled a 21-8 record in Blacksburg, the most wins by any Tech coach in his first two campaigns.
- Georgia Tech's Paul Johnson is the only other active ACC head coach who can boast as many victories in his first two seasons at a conference school than Fuente (19).
- With 19 wins in his first two seasons at Tech, Fuente owns more victories than every Tech coach has accumulated in his first three seasons with the exception of B.C. Cubbage, who guided the program to 21 victories from 1921-23.
- The Hokies have finished back-to-back seasons in the final AP Poll for the first time since 2010-11. The Hokies will be seeking to conclude three straight seasons in the AP Top 25 for the first time since doing it eight consecutive years under Frank Beamer (2004-11).
- Fuente is one of only six FBS head coaches to register nine or more wins each of the past four seasons.
- Tech concluded the 2017 season with a 9-4 mark, finishing the year No. 24 in the AP Top 25 and No. 25 in the Amway USA Today Coaches Poll.
- Tech extended its streak of consecutive bowl appearances to 25 straight seasons in 2017 under Fuente, the longest active streak recognized by the NCAA. Should Tech earn its 26th straight bowl berth in 2018, that mark that would give VT sole possession of the third-longest streak in NCAA history.
- The Hokies have won 14 consecutive Commonwealth Cup games over Virginia, including both matchups under Fuente
- Tech has won 19 consecutive games during Fuente's tenure when leading at halftime.
- VT owns a 7-2 mark under Fuente in games immediately following a loss.
- Fuente's well-deserved reputation for his work with quarterbacks became apparent once again in 2017 as QB Josh Jackson orchestrated the most prolific season of any freshman in Tech history.
- Jackson's 2,991 passing yards were a VT freshman record and the most of any FBS freshman in 2017, while his 20 TDs and 135.2 rating were second among FBS



freshmen behind Georgia QB Jake Fromm (24 TDs, 160.1 ranking).

- Tech's traditionally stout Lunch Pail Defense also lived up to its reputation in 2017, pitching three shutouts.
- The #LPD finished the 2017 season fourth in the FBS in scoring defense (14.8 ppg) and posted an FBS-best three shutouts, while only Michigan (26.1%) held foes to a lower third-down conversion rate than VT (25.2).
- Virginia Tech continued its special teams success under Fuente as the Hokies tied for second in the FBS with six blocked kicks, finished second with 413 punt return yards and the led the nation in fewest return yards allowed with 335
- In total, the Hokies registered five return scores in 2017 (two punt return TDs, two INT return TDs and one fumble return TD).



# **Bud Foster & The Lunch Pail D**



# VIRGINIA TECH AMONG FBS DEFENSIVE LEADERS

#### 1996 - PRESENT

Rank	Category	No.
1st	Sacks	825.0
1st	Sack Yards	-5,650
1st	Interceptions	377
2nd	INT Pct.	4.4
1st	Third-Down Pct.	31.2
1st	Completion Pct.	50.6
3rd	Pass Defense	190.6 ypg
T-1st	INT Return TDs	46
3rd	Passer Rating	107.3
2nd	Takeaways	604
3rd	Scoring	17.6 ppg
4th	TD/INT Ratio	0.79
3rd	Total Defense	306.9 ypg
5th	Rush Defense	116.3 ypg

#### THE LUNCH PAIL D

#### BY THE NUMBERS UNDER FOSTER

- 100-1 when holding foes to 10 points or fewer since 1996.
- 71 defensive TDs since 1996.
- 50 different Hokies have scored defensive TDs
- 45 players selected in NFL Draft since 1987.
- 11 players drafted in first or second rounds.
- 44 games with three or more INTs since 1987
- 34 shutouts since 1987.
- 3 players earned Super Bowl rings LB Cornell Brown, S Pierson Prioleau, S Kam Chancellor.
- 3 Pro Bowlers S Kam Chancellor, CB Brandon Flowers, CB DeAngelo Hall.



# THE **FOSTER** FILE

**Experience:** 38th season/32nd at Virginia Tech **Hometown:** Nokomis, III.

High School: Nokomis (1977)
College: Murray State (1981)
Playing Exp: Murray State (1977-80)

#### **COACHING HISTORY**

ONOIII	iiia iiioioi	**
'ear	School	Position
016-18	Virginia Tech	Assoc. HC/DC/LBs
996-15	Virginia Tech	Def. Coord./Inside LBs
995	Virginia Tech	Co-Defensive Coordinator
		Inside Linebackers
994	Virginia Tech	Inside Linebackers/
	•	Special Teams
993	Virginia Tech	Linebackers/Special Teams
988-92	Virginia Tech	Outside Linebackers
987	Virginia Tech	Inside Linebackers
986	Murray State	Linebackers/Special Teams
983-85	Murray State	Outside Linebackers
981-82	Murray State	Graduate Assistant

# #LPD = TOUCHDOWNS 1987 - PRESENT

#### 93 Total TDs scored by the defense

- 60 pass interceptions last Greg Stroman (24 yds) at Georgia Tech (11/11/17)
- 31 fumble returns last Ricky Walker (12 yds) vs. North Carolina (10/21/17)
- 2 fumble recoveries last Carl Bradley (in End Zone) at Rutgers (8/30/97)
- 11 total safeties by the defense last vs. East Carolina (9/24/16)

#### FBS SHUTOUT LEADERS

#### **2000 - PRESENT**

1.	Alabama	25
2.	Virginia Tech	22
3.	Ohio State	15
	TCU	15
	LSU	15
6.	Boise State	13
	Oklahoma	13
8.	Florida State	12
	USC	12
	Texas	12
	Michigan	12
	Penn State	12

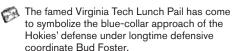
# BUD AND CHARLEY BACK FOR ANOTHER SEASON

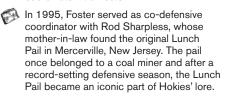
• Virginia Tech's Bud Foster and Charley Wiles are two of the longest tenured active FBS assistants that have served in consecutive years at the same institution.

#### LONGEST TENURED FBS ASSISTANTS

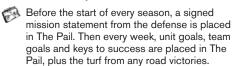
- 1. \*Bud Foster (1987), Virginia Tech
- 2. Odell Haggins (1994), Florida State Mo Latimore (1994), Kansas State
- 4. Charley Wiles (1996), Virginia Tech Andy Hill (1996), Missouri Dale Pehrson (1996), Navy
- \* Foster, who became the Hokies' co-defensive coordinator in 1995, is also the nation's longest-tenured DC.







The Pail travels wherever the Hokies go and its care is only entrusted to a defensive leader.



Since 2007, The Pail has also contained the names of the 32 fallen Hokies taken in the April 16 tragedy.

Darryl Tapp is the only player who has ever earned lifetime possession of an incarnation of The Pail from Foster.

### **SHUTOUTS DURING THE FOSTER ERA (34)**

Date	Score	Opponent
9/23/89	23-0	Temple
11/4/89	18-0	Vanderbilt
10/7/95	14-0	at Navy
10/28/95	27-0	at West Virginia
10/12/96	38-0	Temple
9/27/97	50-0	Arkansas State
11/1/97	37-0	UAB
9/12/98	37-0	at Clemson
10/8/98	17-0	at Boston College
10/24/98	41-0	at UAB
9/4/99	47-0	James Madison
10/16/99	62-0	Syracuse
9/16/00	49-0	Rutgers
9/8/01	31-0	Western Michigan
9/22/01	50-0	at Rutgers
10/6/01	35-0	at West Virginia
11/10/01	35-0	at Temple
9/28/02	30-0	at Western Michigan
9/6/03	43-0	James Madison
9/11/04	63-0	Western Michigan
10/16/04	62-0	Florida A&M
9/10/05	45-0	at Duke
9/17/05	45-0	Ohio
9/2/06	38-0	Northeastern
9/16/06	36-0	Duke
11/11/06	23-0	Kent State
11/25/06	17-0	Virginia
9/25/10	19-0	at Boston College
11/26/11	38-0	at Virginia
9/22/12	37-0	Bowling Green
9/17/16	49-0	Boston College
9/9/17	27-0	Delaware
9/23/17	38-0	Old Dominion
11/24/17	10-0	at Virginia
		_

# \*BeamerBall By The Numbers

- Even though the namesake is no longer the big whistle in Blacksburg, Virginia Tech's BeamerBall philosophy has not waned under third-year head coach Justin Fuente.
- There have been 149 non-offensive touchdowns and 144 blocked kicks by Virginia Tech since Frank Beamer's first season as head coach in 1987.
- Under Fuente, the Hokies have scored nine non-offensive touchdowns three punt return touchdowns, two fumble return touchdowns, two interception return touchdowns, one blocked punt return and one blocked field goal return.
- Since Fuente's hiring, the Hokies are tied for eighth in Power Five with seven combined punt return, interception return and fumble return touchdowns.
- The Hokies have blocked more kicks over the last three seasons under Fuente (11) than the previous five seasons combined (9).



#### BEAMER NAMED TO COLLEGE FOOTBALL HALL OF FAME

- Former Virginia Tech head coach Frank Beamer was named College Football Hall of Fame's Class of 2018 in his initial year of eligibility.
- The induction is set for Dec. 4 in New York City.
- The winningest coach in Virginia Tech history, Beamer's 280 victories rank sixth overall in FBS history and are the 13th most by a college football coach at any NCAA division.
- He led the Hokies to their first ever national title game appearance as part of an impressive streak of 23 consecutive bowl berths in his final 23 seasons.
- Under Beamer, the Hokies posted five top-10 finishes and became one of only six programs in college football history to go to a bowl game in at least 20-straight seasons.
- A five-time conference Coach of the Year, Beamer won three BIG EAST titles and added four ACC titles in five conference championship game appearances.

# THE 25 JERSEY

- Head coach Justin Fuente and the Hokies pay homage to Frank Beamer and Virginia Tech's legacy of excellence on special teams by selecting a special teams player of the week who will wear No. 25.
- With Coach Beamer's blessing, his retired No. 25 was worn by a player who exemplified the role special teams played during Virginia Tech's rise to national prominence.

#### 2018 NO. 25 GAME BY GAME

Opponent Honoree
at Florida State Ricky Walker
William & Mary Eric Kumah
at Old Dominion Jovonn Quillen
at DukeOscar Bradburn
Notre Dame
at North Carolina
Georgia Tech
Boston College
at Pitt
Miami
Virginia

### NON-OFFENSIVE TOUCHDOWNS SINCE 1987

**1987:** Jon Jeffries, 92-yd. kickoff return vs. Clemson; Don Stokes, recovered blocked punt in end zone vs. Syracuse; Randy Cockrell , 90-yd. interception return vs. Navy.

1988: Don Stokes, recovered blocked punt in end zone vs. Southern Miss; Jock Jones, recovered blocked punt in end zone vs. West Virginia; Roger Brown, 55-yd. interception return vs. South Carolina; Leslie Bailey, 19-yd. interception return vs. South Carolina.

**1989:** Marcus Mickel, 90-yd. kickoff return vs. Clemson; Jock Jones, 55-yd. interception return vs. Tulane; Roger Brown, 55-yd. interception return vs. North Carolina State.

**1990:** The '90 season marked the first and only season to date during Beamer's tenure that Tech failed to score at least one TD on either defense or special teams.

**1991:** P.J. Preston, recovered fumble in end zone vs. Oklahoma; Ken Landrum, 18-yd. blocked punt return vs. Cincinnati; Kirk Alexander, 95-yd. interception return vs. Cincinnati

1992: Tyronne Drakeford, 40-yd. interception return vs. East Carolina; Tony Kennedy, 91-yd. kickoff return vs. Louisville; Ken Brown, 18-yd. interception return vs. Rutgers.

1993: William Ferrell, 7-yd. blocked punt return vs. Rutgers; DeWayne Knight, 23-yd. fumble return vs. Syracuse; Jeff Holland, 8-yd. fumble return vs. Virginia; Lawrence Lewis, 20-yd. fumble return vs. Indiana; Antonio Banks, 80-yd. blocked field goal return vs. Indiana.

1994: Torrian Gray, 66-yd. interception return vs. Boston College; Stacy Henley, 25-yd. blocked punt return vs. Temple; Lawrence Lewis, 60-yd. fumble return vs. East Carolina; Antonio Freeman, 80-yd. punt return vs. Pittsburgh.

1995: Jermaine Holmes, recovered blocked punt in end zone vs. Akron; Hank Coleman, 51-yd. fumble return vs. Rutgers; Myron Newsome, 71-yd. interception return vs. Rutgers; Larry Green, 37-yd. interception return vs. West Virginia; Jim Baron, 46-yd. fumble return vs. Temple; J.C. Price, 19-yd. interception return vs. Temple; Antonio Banks, 65-yd. interception return vs. Virginia; Bryan Still, 60-yd. punt return vs. Texas; Jim Baron, 20-yd. fumble return vs. Texas;

**1996:** Cornelius White, 60-yd. blocked punt return vs. Syracuse; Keion Carpenter, 100-yd. interception return vs. Miami.

1997: Carl Bradley, recovered fumble in end zone vs. Rutgers; Pierson Prioleau, 43-yd. fumble return vs. Rutgers; Lorenzo Ferguson, 84-yd. interception return vs. Arkansas St.; Anthony Midget, 22-yd. fumble return vs. Pittsburgh.

1998: Keion Carpenter, 16-yd. interception return vs. Pittsburgh; Pierson Prioleau, 85-yd. interception return vs. Boston College; Marcus Gildersleeve, recovered blocked punt in end zone vs. UAB; Ricky Hall, 17-yd. blocked punt return vs. West Virginia; Ricky Hall, recovered blocked punt in end zone vs. Syracuse; Loren Johnson, 78-yd. fumble return vs. Syracuse; Ike Charlton, 26-yd. interception return vs.

Rutgers; Jamel Smith, 98-yd. interception return vs. Rutgers; Anthony Midget, 27-yd. interception return vs. Alabama.

1999: Ike Charlton, 34-yd. interception return vs. Clemson; Corey Moore, 32-yd. fumble return vs. Clemson; Cory Bird, 26-yd. fumble return vs. Syracuse; Phillip Summers, 43-yd. interception return vs. Syracuse; Tee Butler, recovered fumble by punter in end zone vs. Syracuse; Ricky Hall, 64-yd. punt return vs. Miami; Ike Charlton, 51-yd. fumble return vs. Miami; Larry Austin, 31-yd. interception return vs. Temple.

2000: Willie Pile, 11-yd. interception return vs. Akron; Cory Bird, 9-yd. blocked punt return vs. East Carolina; André Davis, 87-yd. punt return vs. East Carolina; André Davis, 71-yd. punt return vs. Boston College; André Davis, 76-yd. punt return vs. WVU; Nathaniel Adibi, 36-yd. fumble return vs. UCF.

2001: Channing Reed, 8-yd. fumble return vs. Rutgers; Kevin McCadam, 69-yd. interception return vs. UCF; André Davis, 55-yd. punt return vs. UCF; Jim Davis (de), 27 yd. interception return vs. West Virginia; Kevin McCadam, 9-yd. fumble return vs. Boston College; Ronyell Whitaker, 71-yd. blocked field goal return vs. Pittsburgh; Brandon Manning, 22-yd. blocked punt return vs. Miami.

2002: DeAngelo Hall, 69-yd. punt return vs. Arkansas State; DeAngelo Hall, 49-yd. interception return vs. Arkansas State; Jason Lallis, 59-yd. fumble return vs. Arkansas State; Alex Markogiannakis , 25-yd. fumble return vs. Western Michigan; DeAngelo Hall, 51-yd. punt return vs. Rutgers; Darryl Tapp, 11-yd. blocked punt return vs. Virginia; Willie Pile, 96-yd. interception return vs. Miami.

2003: Jason Lallis, 45-yd. interception return vs. UCF; Eric Green, 84-yd. interception return vs. UConn; Mike Imoh, 91-yd. kickoff return vs. UConn; Chris Clifton, 16-yd. blocked punt return vs. UConn; Jimmy Williams, 55-yd. interception return vs. Rutgers; DeAngelo Hall, 58-yd. punt return vs. Syracuse; DeAngelo Hall, 60-yd. punt return vs. Syracuse; Vincent Fuller, 50-yd. fumble return vs. WU; DeAngelo Hall, 28-yd. fumble return vs. Miami; Eric Green, 51-yd. interception return vs. Miami; DeAngelo Hall, 52-yd. punt return vs. Cal.

2004: Jason Lallis, 28-yd. fumble return vs. Western Michigan; Brandon Flowers, 38-yd. interception return vs. Western Michigan; Vincent Fuller, 74-yd. blocked field goal return vs. West Virginia; Bl. Warren , 46-yd. interception return vs. Florida A&M; Roland Minor, 64-yd. interception return vs. Georgia Tech; Jimmy Williams, 34-yd. interception return vs. Maryland.

2005: Roland Minor, 23-yd. interception return vs. Duke; D.J. Parker, 78-yd. blocked field goal return vs. Georgia Tech; Xavier Adibi 25-yd. interception return vs. Georgia Tech; Chris Ellis, 29-yd. interception return vs. Georgia Tech; Vince Hall 15-yd. fumble return vs. Marshall; Vince Hall 13-yd. interception return vs. Boston College; James Anderson 39-yd. interception return vs. Louisville.

**2006:** Brenden Hill, 69-yd. interception return vs. North Carolina; Eddie Royal, 58-yd. punt return vs. Duke; Victor "Macho" Harris, 72-yd.

#### \* Nour

1. The foundational coaching philosophy of legendary Virginia Tech head coach Frank Beamer; the belief that scoring points is a team effort that can be done in all three phases of the game – offense, defense and special teams.

### <sup>7</sup>2018**VIRGINIA TECH** *FOOTBAL***I**

interception return vs. Cincinnati; Noland Burchette, 15-yd. fumble return vs. Kent State; Xavier Adibi , 35-yd. fumble return vs. Wake Forest.

2007: Victor "Macho" Harris, 17-yd. interception return vs. East Carolina; Brandon Flowers, 49-yd. interception vs. East Carolina; Brandon Flowers, 49-yd. Interception return vs. William & Mary; Eddie Royal, 60-yd. punt return vs. William & Mary; D.J. Parker, 32-yd. interception return vs. Clemson; Eddie Royal, 82-yd. punt return vs. Clemson; Victor "Macho" Harris, 100-yd. kickoff return vs. Clemson; Chris Ellis, 5-yd. interception return vs. Florida State; Xavier Adibi, 40-yd. interception return vs. Boston College; Justin Harper, 84-punt return vs. Kansas.

**2008:** Stephan Virgil, 30-yd. fumble return vs. East Carolina; Brett Warren, 36-yd. interception return vs. Boston College; Victor "Macno" Harris, 55-yd. interception return vs. Boston College; Victor "Macho" Harris, 23-yd. interception return vs. Duke; Orion Martin, 17-yd. fumble return vs. Boston College.

2009: Dyrell Roberts, 98-yd. kickoff return vs. Alabama; Jayron Hosley, 64-yd. punt return vs. Marshall; Matt Reidy, 1-yd. blocked punt return vs. Miami; Rashad Carmichael 22-yd. interception return vs. Boston College. 2010: Rashad Carmichael, 68-yd. interception return vs. East Carolina; David Wilson, 92-yd. kickoff return vs. NC State; Jayron Hosley, 80-yd. punt return vs. Central Michigan; David Wilson, 90-yd. kickoff return vs. Georgia Tech; Jeron Gouveia-Winslow, 24-yd. interception return vs. Florida State.

2011: Kyle Fuller, recovered blocked punt in end zone vs.

**2012:** Kyshoen Jarrett, 94-yd. punt return vs. Pittsburgh; Demitri Knowles, 93-yd. kickoff return vs. North Carolina.

2013: Detrick Bonner, 37-yd. interception return vs. Western Carolina; Derek Di Nardo 11-yd. blocked punt return vs. Marshall.

2014: Donovan Riley, 63-yd. interception return vs. Ohio State; Andrew Motuapuaka 11-yd. fumble return on kickoff vs. Western Michigan; Kendall Fuller, 47-yd. interception return vs. North Carolina; Bucky Hodges recovered blocked punt in end zone vs. Virginia; Greg Stroman, 12-yd. fumble return vs. Cincinnati.

2015: Andrew Motuapuaka 18-yd. interception return vs. Furman; Chuck Clark 20-yd. fumble return vs. Purdue; Anthony Shegog 15-yd blocked punt return vs. Purdue; Andrew Motuapuaka 34-yd. fumble return vs. Boston College.

2016: Johnathan Galante and Terrell Edmunds, special teams safety vs. Liberty; Ken Ekanem and Tremaine Edmunds, defensive safety vs. East Carolina; Greg Stroman 87-yd. punt return vs. East Carolina; Adonis Alexander 75-yd. blocked FG return at Duke; Andrew Motuapuaka 70-yd. fumble return vs. Virginia.

**2017:** Greg Stroman 61-yd. punt return vs. Delaware; Ricky Walker 12-yd. fumble return vs. North Carolina, Reggie Floyd 69-yd. interception return vs. North Carolina, Greg Stroman 91-yd. punt return vs. North Carolina; Greg Stroman 24-yd. INT return at Georgia Tech.

2018: Eric Kumah 3-yd. blocked punt return at Florida State

### **BLOCKED KICKS SINCE 1987**

1987 (1 punt, 1 PAT, 1 FG)

Syracuse – punt\* (Jimmy Whitten) L East Carolina – PAT (na) L Cincinnati – FG (Roger Brown) W

1988 (4 punts, 3 FGs)

1988 (4 punts, 3 FGs)
at Clemson – punt (Jock Jones) L
at Southern Miss – punt\* (Archie Hopkins) L
West Virginia – punt\* (Archie Hopkins) L
at Cincinnati – punt+ (Jock Jones) W
at Louisville – FG (Jimmy Whitten) L
at Florida State – FG (Roger Brown);
FG+ (Roger Brown) L

1989 (1 punt, 1 FG) Tulane – punt+ (Archie Hopkins) W at NC State – FG (Jock Jones) W

1990 (2 punts, 4 PATs, 1 FG) at East Carolina – PAT (John Rivers) W South Carolina - PAT (John Rivers) L at Florida State – punt+ (Scott Jones) L West Virginia – FG+ (Bernard Basham) W vveta Viginia – Punt (Archie Hopkins) L NC State – PAT (Bernard Basham) W Virginia – PAT (Bernard Basham) W

1991 (3 punts, 3 FGs)

James Madison – FG (Bernard Basham) W at Oklahoma – FG (Bernard Basham) L Cincinnati – punt+ (PJ. Preston); punt\* (Kirk Alexander) W Louisville – FG (John Rivers) W East Carolina – punt (Marcus McClung) L

1992 (5 PATs, 1 FG) James Madison – PAT (John Rivers); FG+ (Kirk Alexander) W at East Carolina – PAT (Bernard Basham) L West Virginia – PAT (David Wimmer) L Miami – PAT (Bernard Basham) L Virginia - PAT (David Wimmer) L

1993 (4 punts, 2 FGs)

1993 (4 punts, 2 ress)
at Miami – punt@ (Willie Wilkins) L
Maryland – FG (George DelRicco) W
Rutgers – punt\* (Marcus McClung) W
Syracuse – punt\* (William Ferrell) W
at Virginia – punt# (Brandon Semones) W
vs. Indiana – FG\* (Jeff Holland) W

1994 (2 punts, 2 FGs)

Arkansas St. – FG (Cornell Brown) W
Temple – punt\* (William Ferrell) W
at Miami – punt# (Michael Williams) L
Rutgers – FG (Michael Williams) W

1995 (4 punts, 3 PATs, 1 FG) BC – PAT (Waverly Jackson) L Cincinnati – FG (Jim Baron); PAT (Lawrence Lewis) L Miami – punt# (Angelo Harrison) W at Pittsburgh – punt+ (Angelo Harrison); punt# (Angelo Harrison) W Akron -- punt\* (Okesa Smith); PAT (Lawrence Lewis) W

1996 (5 punts, 1 PAT) at Akron – PAT (John Engelberger) W at BC – punt+ (Keion Carpenter) W at Syracuse – punit\* (Cornelius White) L
Temple – punt (Keion Carpenter) W
SW Louisiana – punt (Michael Stuewe);
punt+ (Keion Carpenter) W

1997 (2 punts, 3 PATs, 2 FGs) Arkansas St. – FG+ (Carl Bradley) W at WVU punt# (Phillip Summers) L Miami - PAT (Carl Bradley) W at Pittsburgh – PAT (Corey Moore); PAT (John Engelberger) L at Virginia – punt (Keion Carpenter); FG (John Engelberger) L

1998 (8 punts, 2 PATs, 2 FGs)
East Carolina – FG+ (Corey Moore) W
at Miami – PAT (John Engelberger) W
Pittsburgh – FG (Corey Moore);
punt# (Larry Austin) W
at Boston College – punt (Keion Carpenter);
punt+ (André Davis) W
at UAB – punt\* (Marcus Gildersleeve);
PAT (John Engelberger) W
at Syracuse – punt\* (Anthony Midget) L
vs. Alabama – punt (Keion Carpenter);
punt+ (Corey Moore) W

1999 (1 punt, 1 PAT) at Rutgers – PAT^ (Carl Bradley) W at Pittsburgh – punt+ (André Davis) W

2000 (4 punts, 2 FGs, 2 PATs)

Akron – FG+ (Cory Bird) W at East Carolina – punt\* (Wayne Ward); FG (Larry Austin) W Rutgers – punt+ (Eric Green) W Temple – punt+ (Wayne Ward) W West Virginia – punt (Lee Suggs) PAT (Lamar Cobb) W Pittsburgh – PAT (David Pugh) W

2001 (5 punts, 2 FGs) W. Michigan – punt+ (Wayne Ward) W at Rutgers – punt@ (Eric Green) W UCF – punt@ (Brandon Manning) W at Pittsburgh – FG\* (Lamar Cobb) L at Virginia – punt (Wayne Ward) W Miami – FG# (David Pugh); punt\* (Eric Green) L

2002 (5 punts, 2 FGs) LSU – punt+ (Justin Hamilton); punt@ (Jason Lallis) W Marshall – FG+ (Team) W at Western Michigan – FG (Jeff King) W Pittsburgh - punt+ (Nathaniel Adibi) L West Virginia – punt# (Ernest Wilford) L Virginia – punt\* (Justin Hamilton) W

2003 (1 punt, 3 FGs) UConn – punt\* (Nathaniel Adibi) W at Rutgers – FG (Jeff King) W Syracuse – FG (Vincent Fuller) W Miami - FG (Eric Green) W

**2004 (1 punt, 3 FGs)**W. Michigan – FG+ (Jim Davis); punt+ (Darryl Tapp) W West Virginia – FG\* (Jim Davis) W Virginia – FG (Jim Davis) W

2005 (2 FGs, 1 punt) Georgia Tech – FG\* (Jeff King) W North Carolina – FG+ (Darryl Tapp); punt+ (Macho Harris) W

2006 (3 punts, 2 FGs)

Vortheastern – punt+ (Cary Wade);
FG (Kory Robertson) W
at North Carolina – punt+ (Josh Morgan) W
Cincinnati – punt@ (Josh Morgan) W
at Miami – FG (Duane Brown) W

2007 (2 punts, 1 FG, 1 PAT)

at Duke – punt+ (Stephan Virgil) W at Virginia – punt# (Davon Morgan) W vs. Boston College (ACC) – FG (Duane Brown) PAT ^ (Duane Brown) W

2008 (2 PAT, 2 FGs, 1 punt) vs. East Carolina – PAT^ (John Graves) L Furman – FG (John Graves) W Georgia Tech - PAT (John Graves) W at Nebraska – punt@ (Stephan Virgil) W at BC – FG# (Jason Worilds) L

2009 (1 punt) Miami – punt\* (Jacob Sykes) W

2010 (2 PAT, 1 punt)

vs. Boise State – punt (Davon Morgan) PAT (Andre Smith) L vs. Stanford - PAT (Andre Smith) L

2011 (1 punt)

Appalachian State - punt\* (Tony Gregory) W

2012 (1 punt)

Austin Peay - punt+ (Tony Gregory) W

2013 (1 punt, 1 FG)

Marshall – punt+ (Kyle Fuller) FG (Derrick Hopkins) W

2014 (1 FG, 1 PAT, 1 punt) at Pitt - FG+ (Dadi Nicolas) L Miami - PAT (Dadi Nicolas) L Virginia - punt \* (C.J. Reavis) W

2015 (1 FG, 1 punt)

at Purdue – punt \* (Terrell Edmunds) W Pitt – FG (Vinny Mihota) L

**2016 (2 FG, 2 punts)** ECU – FG+ (Tim Settle)

punt+ (Cam Phillips) W at Syracuse – FG (Vinny Mihota) L at Duke – punt\* (Greg Stroman) W

**2017 (1 FG, 5 punts)** at ECU – FG+ (Tim Settle) W at Boston College - punt# (Khalil Ladler) W UNC – punt# (Deon Newsome) W Pitt – punt (Anthony Shegog) W Pitt – punt (Jovonn Quillen) W at Virginia – punt# (Jovonn Quillen) W

2018 (1 punt) at FSU – punt\* (Chris Cunningham) W

- \* recovered or returned for TD;
- + led to TD:
- @ led to safety; # - led to field goal;
- ^ led to a two-point defensive extra point

#### NON-OFFENSIVE TD LEADERS

1. DeAngelo Hall . . . . 7 (5 PR/1 FR/ 1 IR)

2. Greg Stroman... 6 (4 PR/1 FR/1 INT)

3. Macho Harris . . . . . . 5 (4 IR/1 KOR)

4. Andrew Motuapuaka . . 4 (1 IR/3 FR)

Ike Charlton......3 (2 IR/1 FR)

Ricky Hall ...3 (1 PR/1 BPR/1 RBP) 

Eddie Royal ......3 (3 PR)

#### **BLOCKED KICK LEADERS**

1. Bernard Basham. . . . 7 (3 FG/4 PAT)

3. John Engelberger ... 5 (1 FG/4 PAT)

4. Eric Green...... 4 (3 Punts/1 FG) Archie Hopkins ......4 (4 punts)

Corey Moore....4 (2 FG, PAT, punt) John Rivers . . . . . . . 4 (3 PAT, FG)

Wayne Ward .....4 (4 punts)

#### SPECIAL TEAMS SCORES

■ 1987 - PRESENT

#### 60 Total TDs scored by special teams

23 punt returns

last Greg Stroman (91 yds) vs. North Carolina (10/21/17)

21 blocked punts

last Eric Kumah (3 yds) at Florida State (9/3/18)

9 kickoff returns

last Demitri Knowles (93 yds) at North Carolina (10/6/12)

5 blocked field goals

last Adonis Alexander (75 yds) at Duke (11/5/16)

1 fumble recovery

last Tee Butler (in End Zone) vs. Syracuse (10/16/99)

1 fumble return

last Andrew Motuapuaka (on KO) vs. Western Michigan (9/27/14)

 11 total safeties on special teams last vs. Liberty (9/3/16)

# **2018 VIRGINIA TECH ROSTERS**

	HABETICAL	Des		MERICAL Name	vl	Pos.	Ht.	Wt.	CI.	Hometown	High School/Last Schoo
		Pos.	2	Hendon Hooker	VI -	QB	пι. 6' 4"	225	r-Fr.	Greensboro, N.C.	Dudley
6	Eli Adams	DL	2	Jeremy Webb		DB	6' 4"	202	Jr.	East Mims Fla.	Stevenson/ASA College
9	Keshon Artis	LB	3	Caleb Farley	-	DB	6' 2"	202	r-Fr.	Hickory, N.C.	Maiden
3	Rayshard Ashby	LB	4	Dax Hollifield	-	LB	6'1"	243	Fr.	•	Shelby
3	Daniel Bailey	OL			-		6' 4"			Shelby, N.C.	•
3	Cole Beck	RB	4	Quincy Patterson II		QB	6 4 6' 0"	236	Fr.	Chicago, III.	Solorio Academy
0	Jaevon Becton	DL	5	Bryce Watts	1	DB		177	So.	Toms River, N.J.	Toms River North
6	Malik Bell	TE	5	Ryan Willis	-	QB	6' 4"	223	r-Jr.	Overland Park, Kan.	Bishop Miege
0	Emmanuel Belmar	DL	6	Hezekiah Grimsley	1	WR	6' 0"	185	So.	Williamsburg, Va.	Lafayette
2	Cole Blaker	TE	7	Devon Hunter	1	DB	6' 0"	225	So.	Chesapeake, Va.	Indian River
4	Tink Boyd	WR	8	Phil Patterson	1	WR	6' 2"	202	r-So.	Virginia Beach, Va.	Bayside
1	Oscar Bradburn	Р	8	Ricky Walker	3	DL	6' 2"	300	r-Sr.	Hampton, Va.	Bethel
3	Aiden Brown	OL	9	Khalil Ladler	1	DB	5' 11"	192	r-So.	Stone Mountain, Ga.	•
3	Xavier Burke	DL	11	Houshun Gaines	2	DL	6' 3"	235	r-Jr.	Rocky Mount, N.C.	Nash Central
2	Austin Cannon	OL	11	Tre Turner	-	WR	6' 2"	187	Fr.	Greensboro, N.C.	Northwest Guilford
6	C.J. Carroll	WR	12	Nadir Thompson	-	DB	5' 10"	177	Fr.	Rocky Mount, N.C.	Southern Nash
7	Armani Chatman	DB	13	Jalen Holston	1	RB	5'11"	219	So.	Stockbridge, Ga.	Stockbridge
5	Matt Christ	OL	14	Damon Hazelton	-	WR	6' 2"	222	r-So.	Baltimore, Md.	Franklin/Ball State
1	Kyle Chung	OL	15	Sean Savoy	1	WR	5' 9"	192	So.	Washington, D.C.	Woodrow Wilson
7	Tre Coghill III	WR	16	Coleman Fox	1	RB	5'11"	195	r-Jr.	Salem, Va.	Salem
8	Nicolas Conforti	WR	16	Hunter Green	-	DB	6' 1"	182	Fr.	Knoxville, Tenn.	Webb School
2	Chamarri Conner	DB	17	Divine Deablo	2	DB	6' 3"	220	r-So.	Winston-Salem, N.C.	
0	D.J. Crossen	DB	17	Josh Jackson	1	QB	6' 1"	215	r-So.	Ann Arbor, Mich.	Saline
8	Walker Culver	OL	18	Tyree Rodgers	1	DB	6' 1"	187	r-So.	Camden, N.J.	Camden Catholic
5	Chris Cunningham	TE	19	DeJuan Ellis	-	WR	5'11"	171	Fr.	Accokeek, Md.	McDonogh School
9	Sean Daniel	WR	20	D.J. Crossen	-	DB	6'1"	191	Fr.	Greensboro, N.C.	Dudley
7	Christian Darrisaw	OL	21	Reggie Floyd	2	DB	6' 0"	222	Jr.	Manassas, Va.	Stonewall Jackson
7	Divine Deablo	DB	22	Chamarri Conner	-	DB	6' 0"	206	Fr.	Jacksonville, Fla.	Trinity Christian Academy
6	Clay Dean	DL	23	Rayshard Ashby	-	LB	5'10"	230	r-Fr.	Chesterfield, Va.	L.C. Bird
5	Zion Debose	DL	24	Terius Wheatley	-	RB	6' 0"	197	r-Fr.	Ann Arbor, Mich.	Pioneer
9	Drake Deluliis	TE	26	Jovonn Quillen	2	DB	6' 0"	187	Jr.	Hampton, Va.	Hampton
4	Sam DeLuke	LS	27	Armani Chatman	-	DB	5'11"	183	Fr.	Virginia Beach, Va.	Bishop Sullivan Catholic
8	Samuel Denmark	WR	28	Jermaine Waller	-	DB	6' 1"	182	Fr.	Washington, D.C.	Avalon School
4	Devin Dews	WR	29	Dalton Keene	1	TE	6' 4"	246	So.	Littleton, Colo.	Chatfield
7	Gideon Driscoll	DL	29	Ishmiel Seisay	-	DB	5' 9"	190	r-Jr.	Springfield, Va.	St. Stephen's & St. Agnes
60	Silas Dzansi	OL	30	Tyler Matheny	_	DB	6' 1"	196	Fr.	Fairfax, Va.	Lake Braddock
9	DeJuan Ellis	WR	30	Caleb Steward	_	RB	5'11"	215	Fr.	Jacksonville, Fla.	Ed White
3	Caleb Farley	DB	31	Nasir Peoples	_	DB	6'0"	190	Fr.	Abington, Pa.	Archbishop Wood
) 21	Reggie Floyd	DB	32	Steven Peoples	3	RB	5' 9"	222	Sr.	Galax, Va.	Galax
6	Coleman Fox	RB	33	Deshawn McClease	1	RB	5' 9"	197	r-Jr.	Chesapeake, Va.	Oscar Smith
	Darius Fullwood	DL	34	Tink Boyd		WR	5' 10"	172	Fr.	Chesterfield, Va.	Trinity
7			34	Alan Tisdale	_	LB	6' 3"	214	Fr.	Greensboro, N.C.	Page
1	Houshun Gaines	DL	35	Zion Debose		DL	6'1"	250	r-Fr.	Salisbury, N.C.	North Rowan
5	TyJuan Garbutt	DL	36	Bradley Parcell	_	DB	5'11"	198	r-Jr.	Rocky Mount, Va.	Franklin County
2	Brennon Garrison	OL		•			5'11"			•	•
6	Hunter Green	DB	37	Nicolas Conforti	-	WR		195	r-Fr.	Vienna, Va.	James Madison
1	Jaylen Griffin	LB	37	Devante Smith	-	DB	6' 1"	211	r-Fr.	Manassas, Va.	Stonewall Jackson
В	Daniel Griffith	LB	38	Tre Coghill III	-	WR	5' 10"	173	r-Fr.	Fredericksburg, Va.	Mountain View
	Hezekiah Grimsley		38	Rico Kearney	-	LB	6' 0"	228	r-Fr.	Jacksonville, Fla.	Mandarin
7	Justin Hairston	WR	39	Sean Daniel	-	WR	5' 9"	180	r-Jr.	Chesapeake, Va.	Oscar Smith
7	John Harris	OL	39	Adam Lytle	-	DB	6' 1"	203	Fr.	Yorktown, Va.	York
4	Damon Hazelton	WR	40	Emmanuel Belmar	1	DL	6' 2"	250	r-So.	Suwanee, Ga.	Collins Hill
5	Jarrod Hewitt	DL	40	Travis Williams	-	WR	6' 3"	204	Fr.	Lorton, Va.	Hayfield
	Dax Hollifield	LB	41	Jaylen Griffin	-	LB	6' 1"	247	r-Fr.	Rome, Ga.	Rome
3	Jalen Holston	RB	42	Cole Blaker	-	TE	6' 3"	245	r-Fr.	Narrows, Va.	Narrows
	Hendon Hooker	QB	43	Cole Beck	-	RB	6' 1"	194	Fr.	Blacksburg, Va.	Blacksburg
5	Zachariah Hoyt	OL	43	Xavier Burke	1	DL	6' 3"	285	r-Jr.	Lawrenceville, Va.	Brunswick
	Devon Hunter	DB	44	Devin Dews	-	WR	6' 1"	169	Fr.	Appomattox, Va.	Appomattox
7	Josh Jackson	QB	44	Dylan Rivers	1	LB	6' 1"	232	So.	Sherando, Va.	Sherando
1	T.J. Jackson	OL	45	TyJuan Garbutt	-	DL	6'1"	245	r-Fr.	Fredericksburg, Va.	Riverbend
3	Brian Johnson	K	45	Jacob Van Landingham	-	WR	5'11"	194	Fr.	Franklin, Tenn.	Page
ა 6	Joe Kane	OL	46	Eli Adams	-	DL	5'11"	240	Fr.	Rock Hill, S.C.	South Pointe
o 1	Gene Kastleburg	OL	46	Malik Bell	_	TE	6' 0"	249	Fr.	Mineral, Va.	Louisa
			47	Darius Fullwood	1	DL	6' 3"	274	r-Jr.	College Park, Md.	Our Lady of Good Counse
8	Rico Kearney	LB	47	Justin Hairston	-	WR	6' O'	177	r-Jr. r-Fr.	Manassas, Va.	Osborn Park
0	Patrick Kearns	OL		Daniel Griffith	1	WR LB	6' 0"	233	r-Fr. r-So.	Manassas, va. Chesapeake, Va.	Nansemond-Suffolk Acade
9	Dalton Keene	TE	48								

# V7 2018 VIRGINIA TECH FOOTBALL

59	Kenneth King	LS	49	Keshon Artis	-	LB	6' 0"	227	Fr.	Chesapeake, Va.	Oscar Smith
68	Connor Kish	OL	50	Patrick Kearns	-	OL	6' 5"	297	r-So.	Adairsville, Ga.	Darlington School
70	Kevin Kish	OL	51	Gene Kastleburg	-	OL	6' 0"	301	r-Fr.	Richmond, Va.	Benedictine College Prep
83	Eric Kumah	WR	52	Austin Cannon	1	OL	6' 2"	317	r-So.	Mechanicsville, Va.	Atlee/Fork Union
9	Khalil Ladler	DB	53	Aiden Brown	-	OL	6' 2"	300	r-Fr.	Silver Spring, Md.	Bullis School
39	Adam Lytle	DB	54	Lecitus Smith	-	OL	6' 3"	313	r-Fr.	Fitzgerald, Ga.	Fitzgerald
30	Tyler Matheny	DB	55	Jarrod Hewitt	1	DL	6' 1"	282	r-So.	Venice, Fla.	Venice
33	Deshawn McClease	RB	55	Luke Tenuta	-	OL	6' 7"	285	Fr.	Crozet, Va.	Western Albemarle
66	Louis Mihota	OL	56	Clay Dean	-	DL	6' 3"	280	r-So.	Waterford, Va.	Woodgrove
99	Vinny Mihota	DL	56	Joe Kane	-	OL	6' 2"	281	Fr.	Wake Forest, N.C.	Heritage
82	James Mitchell	TE	57	John Harris	-	OL	6' 3"	282	Fr.	Hoschton, Ga.	Mill Creek
69	Yosuah Nijman	OL	57	Zack Treser	-	LB	6' 5"	225	r-Jr.	Blacksburg, Va.	Blacksburg
36	Bradley Parcell	DB	58	Walker Culver	-	OL	6' 4"	277	Fr.	Soddy-Daisy, Tenn.	Baylor School
8	Phil Patterson	WR	58	Nathan Proctor	-	DL	6' 2"	240	r-Fr.	Indian Head, Md.	Lackey
4	Quincy Patterson II	QB	59	Kenneth King	-	LS	6' 3"	207	Fr.	Roanoke, Va.	Patrick Henry
31	Nasir Peoples	DB	60	Silas Dzansi	-	OL	6' 5"	315	r-Fr.	Woodbridge, Va.	C.D. Hylton
32	Steven Peoples	RB	61	Kyle Chung	3	OL	6' 3"	310	r-Sr.	Ponte Vedra Beach,	Fla. Ponte Vedra
74	Braxton Pfaff	OL	62	D'Andre Plantin	1	OL	6' 5"	315	r-Jr.	Norcross, Ga.	Norcross
62	D'Andre Plantin	OL	63	Daniel Bailey	-	OL	6' 3"	303	r-Jr.	Abingdon, Va.	Abingdon
98	Robert Porcher	DL	64	Sam DeLuke	-	LS	5'10"	235	Fr.	Wake Forest, N.C.	Wake Forest
58	Nathan Proctor	DL	65	Matt Christ	-	OL	6' 3"	280	r-Jr.	Sterling, Va.	Dominion
98	Caleb Quick	K	66	Louis Mihota	-	OL	6' 2"	278	Fr.	Fredericksburg, Va.	Massaponax
26	Jovonn Quillen	DB	67	Gideon Driscoll	-	DL	6' 5"	269	Fr.	Blacksburg, Va.	Blacksburg
87	Nick Reisenweaver	WR	68	Connor Kish	-	OL	6' 2"	305	r-Jr.	Oceanside, Calif.	El Camino
44	Dylan Rivers	LB	69	Yosuah Nijman	3	OL	6' 7"	314	Sr.	Maplewood, N.J.	Columbia
18	Tyree Rodgers	DB	70	Kevin Kish	-	OL	6' 2"	290	r-Jr.	Oceanside, Calif.	El Camino
15	Sean Savoy	WR	71	T.J. Jackson	-	OL	6' 6"	333	r-So.	Cumberland, Va.	Cumberland County
29	Ishmiel Seisay	DB	72	Brennon Garrison	-	OL	6' 1"	296	r-Fr.	Orange, Va.	Fork Union
97	Oscar Shadley	LS	74	Braxton Pfaff	2	OL	6' 5"	315	r-Sr.	Lynchburg, Va.	Liberty Christian Academy
81	Darryle Simmons	WR	75	Zachariah Hoyt	1	OL	6' 5"	308	r-So.	Salem, Va.	Salem
95	Nigel Simmons	DL	77	Christian Darrisaw	-	OL	6' 5"	295	Fr.	Upper Marlboro, Md.	Riverdale Baptist/Fork Union
37	Devante Smith	DB	79	Tyrell Smith	2	OL	6' 3"	300	r-Jr.	N. Brunswick, N.J.	Don Bosco Prep
80	Kaleb Smith	WR	80	Kaleb Smith	-	WR	6' 2"	206	Fr.	Bumpass, Va.	Louisa County
54	Lecitus Smith	OL	81	Darryle Simmons	-	WR	6' 2"	212	Fr.	Philadelphia, Pa.	St. Joe's Prep
79	Tyrell Smith	OL	82	James Mitchell	-	TE	6' 3"	239	Fr.	Big Stone Gap, Va.	Union
30	Caleb Steward	RB	83	Eric Kumah	2	WR	6' 2"	225	Jr.	Woodbridge, Va.	Forest Park
92	Jordan Stout	P/K	85	Chris Cunningham	2	TE	6' 2"	245	r-Jr.	Jacksonville, Fla.	Atlantic Coast
96	Jimmie Taylor	DL	86	C.J. Carroll	2	WR	5' 8"	173	r-Sr.	Olney, Md.	Our Lady of Good Counsel
55	Luke Tenuta	OL	87	Nick Reisenweaver	-	WR	6' 1"	195	r-So.	Mechanicsville, Va.	Lee-Davis
12	Nadir Thompson	DB	88	Samuel Denmark	-	WR	6' 0"	182	r-So.	Huger, S.C.	Hanahan
34	Alan Tisdale	LB	89	Drake Deluliis	-	TE	6' 5"	242	r-Fr.	Charlotte, N.C.	Providence
57	Zack Treser	LB	90	Jaevon Becton	-	DL	6' 4"	250	Fr.	Virginia Beach, Va.	Ocean Lakes
11	Tre Turner	WR	91	Oscar Bradburn	1	Р	6' 1"	211	So.	Sydney, Australia	Sydney Secondary College
45	Jacob Van Landingham	ı WR	92	Jordan Stout	-	P/K	6' 2"	197	r-Fr.	Honaker, Va.	Honaker
8	Ricky Walker	DL	93	Brian Johnson	-	K	6' 1"	185	r-So.	Washington, D.C.	Gonzaga
28	Jermaine Waller	DB	95	Nigel Simmons	-	DL	6' 2"	209	Fr.	Newport News, Va.	Heritage
5	Bryce Watts	DB	96	Jimmie Taylor	-	DL	6' 2"	265	r-So.	Jacksonville, N.C.	Southwest-Onslow
2	Jeremy Webb	DB	97	Oscar Shadley	-	LS	6' 0"	235	Fr.	Naples, Fla,	Golden Gate
24	Terius Wheatley	RB	98	Robert Porcher	-	DL	6'1"	272	r-Fr.	Orlando, Fla.	Dr. Phillips
40	Travis Williams	WR	98	Caleb Quick	-	K	6'1"	159	Fr.	Westfield, Ind.	Guerin Catholic
5	Ryan Willis	QB	99	Vinny Mihota	3	DL	6' 5"	297	r-Sr.	Fredericksburg, Va.	Massaponax

# **PRONUNCIATIONS**

RAYSHARD AshbyRAY-shard	HEZEKIAH Grimsley hez-uh-KY-uh	Braxton <b>PFAFF</b>
JAEVON Becton	JARROD HewittJared	Robert <b>PORCHER</b> poor-SHAY
Matt CHRISTCRIST	Dax <b>HOLLIFIELD</b> HOLLY-field	JOVONN Quillenjoe-VAHN
CHAMARRI Connerchuh-MAR-ee	<b>DEVON</b> HunterDEVIN	Ishmiel <b>SEISAY</b> SEE-say
Zion <b>DEBOSE</b> duh-BOZE	Rico <b>KEARNEY</b> KERN-ee	LECITUS Smithleh-SEE-tis
Drake <b>DEIULIIS</b> DUEL-ee-is	KHALIL Ladlerkuh-LEEL	Luke <b>TENUTA</b>
Silas <b>DZANSI</b> JAN-zee	Vinny <b>MIHOTA</b> muh-HOE-ta	TERIUS WheatleyTEH-ree-is
HOUSHUN GainesHOW-shun	YOSUAH NIJMANYOSH-u-ah NYJ-man	

# **UNOFFICIAL DEPTH CHART** (AS OF 10/1/18)



# **OFFENSE**

01		IOL	
Pos.	No.	Player	Yr., Ht., Wt., Hometown
WR	14	DAMON HAZELTON	r-So., 6-2, 222, Baltimore, Md.
	8	Phil Patterson	r-So., 6-2, 202, Virginia Beach, Va.
LT	77	CHRISTIAN DARRISAW	Fr., 6-5, 295, Upper Marlboro, Md.
	60	Silas Dzansi	r-Fr., 6-5, 315, Woodbridge, Va.
LG	61	KYLE CHUNG	r-Sr., 6-3, 310, Ponte Vedra Beach, Fla.
	54	Lecitus Smith	r-Fr., 6-3, 313, Fitzgerald, Ga.
С	75	ZACHARIAH HOYT	r-So., 6-5, 308, Salem, Va.
	79	Tyrell Smith	r-Jr., 6-3, 305, North Brunswick, N.J.
RG	74	BRAXTON PFAFF	r-Sr., 6-5, 315, Lynchburg, Va.
	62	D'Andre Plantin	r-Jr., 6-5, 315, Norcross, Ga.
RT	69	YOSUAH NIJMAN	Sr., 6-7, 314, Maplewood, N.J.
	71	T.J. Jackson	r-So., 6-6, 333, Cumberland, Va.
TE	29	Dalton Keene	So., 6-4, 246, Littleton, Colo.
OR	85	Chris Cunningham	r-Jr., 6-2, 245, Jacksonville, Fla.
QB	5	RYAN WILLIS	r-Jr., 6-4, 223, Overland Park, Kan.
	2	Hendon Hooker	r-Fr., 6-4, 225, Greensboro, N.C.
RB	33	Deshawn McClease	r-So., 5-9, 197, Chesapeake, Va.
OR	32	Steven Peoples	Sr., 5-9, 222, Galax, Va.
WR	6	HEZEKIAH GRIMSLEY	So., 6-0, 185, Williamsburg, Va.
	15	Sean Savoy	So., 5-9, 192, Washington, D.C.
WR	83	ERIC KUMAH	Jr., 6-2, 225, Woodbridge, Va.
	11	Tré Turner	Fr., 6-2, 187, Greensboro, N.C.

# DEFENSE Pos. No. Player

Pos.	No.	Player	Yr., Ht., Wt., Hometown
LDE	11	HOUSHUN GAINES	r-Jr., 6-3, 235, Rocky Mount, N.C.
	35	Zion Debose	r-Fr., 6-1, 250, Salisbury, N.C.
NT	55	JARROD HEWITT	r-So., 6-1, 282, Venice, Fla.
	43	Xavier Burke	r-Jr., 6-3, 285, Lawrenceville, Va.
DT	8	RICKY WALKER	r-Sr., 6-2, 300, Hampton, Va.
	99	Vinny Mihota	r-Sr., 6-5, 297, Fredericksburg, Va.
RDE	40	EMMANUEL BELMAR	r-So., 6-2, 250, Suwanee, Ga.
	45	TyJuan Garbutt	r-Fr., 6-1, 245, Fredericksburg, Va.
OLB	44	DYLAN RIVERS	So., 6-1, 232, Sherando, Va.
	4	Dax Hollifield	Fr., 6-1, 243, Shelby, N.C.
MLB	23	RAYSHARD ASHBY	So., 5-10, 230, Chesterfield, Va.
	38	Rico Kearney	r-Fr., 6-0, 228, Jacksonville, Fla.
WHIP	9	KHALIL LADLER	r-So., 5-11, 192, Stone Mountain, Ga.
	7	Devon Hunter	So., 6-0, 225, Chesapeake, Va.
FS	17	DIVINE DEABLO	r-So., 6-3, 220, Winston-Salem, N.C.
	18	Tyree Rodgers	r-So., 6-1, 187, Camden, N.J.
ROVER	21	REGGIE FLOYD	Jr., 6-0, 222, Manassas, Va.
	22	Chamarri Conner	Fr., 6-0, 206, Jacksonville, Fla.
LCB	5	BRYCE WATTS	So., 6-0, 177, Toms River, N.J.
	28	Jermaine Waller	Fr., 6-1, 182, Washington, D.C.
RCB	3	CALEB FARLEY	r-Fr., 6-2, 202, Hickory, N.C.
	26	Jovonn Quillen	Jr., 6-0, 187, Hampton, Va.

# **SPECIALISTS**

C.J. Carroll

Pos. K	<b>No. 93</b> 92	Player BRIAN JOHNSON Jordan Stout	Yr., Ht., Wt., Hometown r-So., 6-1, 185, Washington, D.C. r-Fr., 6-2, 197, Honaker, Va.
P	<b>91</b> 92	OSCAR BRADBURN Jordan Stout	<b>So., 6-1, 211, Sydney, Australia</b> r-Fr., 6-2, 197, Honaker, Va.
ко	<b>92</b> 93	JORDAN STOUT Brian Johnson	<b>r-Fr., 6-2, 197, Honaker, Va.</b> r-So., 6-1, 185, Washington, D.C.
н	91	OSCAR BRADBURN	So., 6-1, 211, Sydney, Australia

r-Sr., 5-8, 173, Olney, Md.

LS	97	OSCAR SHADLEY	Fr., 6-0, 235, Naples, Fla.
	64	Sam DeLuke	Fr., 5-10, 235, Wake Forest, N.C.
KR	3	Caleb Farley	r-Fr., 6-2, 202, Hickory, N.C.
OR	24	Terius Wheatley	r-Fr., 6-0, 197, Ann Arbor, Mich.
PR	86	C.J. Carroll	r-Sr., 5-8, 173, Olney, Md.
OR	14	Damon Hazelton	r-So., 6-2, 222, Baltimore, Md.

# **QB RECORDS SINCE 1987**

Sorted by winning percentage, minimum 13 starts.

Name	Years	Record	Pct.
Vick, Michael	1999-00	20-1	.952
Druckenmiller, Jim	1995-96	20-4	.833
Taylor, Tyrod	2007-10	34-8	.810
Noel, Grant	2001-02	10-4	.714
Evans, Jerod	2016	10-4	.714
Glennon, Sean	2006-08	18-8	.692
Jackson, Josh	2017-	11-5	.688
Randall, Bryan	2002-04	26-12	.684
Thomas, Logan	2011-13	26-14	.650
Clark, Al	1997-98	12-7	.632
DeShazo, Maurice	1992-94	19-14-1	.586
Brewer, Michael	2014-15	11-9	.550
Furrer, Will	1988-91	16-18-1	.486

# CAREER 200-YARD PASSING GAMES

Player	Years	Gms
1. Logan Thomas	2011-13	27
2. Jim Druckenmiller	1993-96	13
3. Jerod Evans	2016	12
Will Furrer	1988-91	12
5. Tyrod Taylor	2007-10	11
Josh Jackson	2017-	11
6. Maurice DeShazo	1990-94	10
7. Bryan Randall	2001-04	9
9. Michael Vick	1999-00	8
Sean Glennon	2004-08	8
Michael Brewer	2014-15	8

# **POWER FIVE WIN LEADERS**

#### MOST WINS

#### 1996-Present

5. Virginia Tech	209
4. Alabama	213
3. Florida State	217
2. Oklahoma	219
1. Ohio State	235

#### MOST 10-WIN SEASONS

#### 1999-Present

1. Oklahoma	15
2. Ohio State	13
3. Virginia Tech	12
Alabama	12
TCU	12

#### **WILLIS SHINES IN TECH DEBUT**

- In his first start since Nov. 11 2016 at Baylor as a Kansas Jayhawk, r-junior QB Ryan Willis threw for 332 yards on 17 of 27 passing with a career high three touchdown passes in Virginia Tech's 31-14 win at No. 22 Duke.
- Willis' 332 passing yards were the most for a QB making his first start at Virginia Tech.
- The win marked Willis' first career win as a starter and his third career 300-yard passing game.
- Willis will be only the second Virginia Tech quarterback to make his first two starts with the Hokies against ranked teams; joining Bryan Randall in 2002 vs. #14 LSU and #16 Marshall.

#### **HOKIES WINNING IN FIELD POSITION**

- Joey Slye's big leg was a weapon for Virginia Tech the past four seasons but redshirt freshman Jordan Stout has seamlessly carried on the Hokies' success in winning the hidden yardage battle.
- 26 of the Honaker, Virginia native's 28 kickoffs have gone for touchbacks, a total that leads the FBS.
- Between Stout and punter Oscar Bradburn, Tech's opponents have only 45 return yards this season and their average drive starts at the 23-yard line, compared to the 33-yard line for the Hokies.

#### FBS Leaders - Touchback Percentage

School	Pct.
1. Rodrigo Blankenship, Georgia	94.8
2. Austin Seibert, Oklahoma	94.5
3. Jordan Stout, Virginia Tech	92.8
4. Nick Vogel, UAB	88.0
5. Avery Akins, SLU	87.8

#### FBS Leaders - Opponent Punt Return Yards

School	Pct.
1. Cody Grace, Arkansas State	-13
2. Joe Doyle, Tennessee	-2
3. Austin Seibert, Oklahoma	-1
Sterling Hofrichter, Syracuse	-1
5. Oscar Bradburn, Virginia Tech	0

#### FBS Leaders - Total Opp. Return Yards

School	Yds
1. Oklahoma	29
2. Virginia Tech	45
3. UAB	56
4. Stanford	64
Wyoming	64

#### ECU VS. VT: THE GAME THAT WASN'T

- The Hokies' week three contest vs. East Carolina was the first canceled game for Virginia Tech since its season opener vs. Georgia Tech in 2000.
- Tech went on to go 11-1 that season with a victory over Clemson in the 2001 Gator Bowl.
- Ironically enough, the Hokies' week three opponent that season was also East Carolina.

#### OFFENSE HITS THE GROUND VS. W&M

- The Hokies' 305 rushing yards vs. William & Mary (9/8) was the second-highest total under head coach Justin Fuente.
- The previous time the Hokies rushed for 300+ yards in a game was vs. Western Michigan (9/27/14) when Tech rushed for 308 yards.
- Tech's 586 yards of total offense against the Tribe ranks 10th in a single game in program history. Its the seventh most total yards of

- offense gained in Lane Stadium since 1987.
- The offense was so effective that sophomore P Oscar Bradburn didn't need to punt. The last time Virginia Tech didn't register a punt in a game was 9/11/10 vs. James Madison.
- Virginia Tech had three quarterbacks Josh Jackson, Ryan Willis and Hendon Hooker rush for a touchdown, a first in program history.
- This is only the second season since 1996 where Virginia Tech has had three different quarterbacks rush for touchdowns in a single season. 2015 (Dwayne Lawson, Michael Brewer, Brenden Motley) being the other.
- Tech's 22 first downs in the first half tied for the second most in a half in program history since 1987. The Hokies also had 22 first downs against Wake Forest on Oct. 16, 2010. The program record is 24 in the first half against UCF on August 31, 2003.
- Tech's 401 total yards in the first half was its third most in a half since 1987, the hokies had 420 total yards in the first half against Rutgers on 10/9/99 and the record is 434 against Wake Forest with 434 10/16/10.

#### LPD LEADS TECH IN WIN AT FSU

- Virginia Tech's dominating 24-3 victory at Florida State was the Hokies' first win in Tallahassee since Nov. 16, 1974.
- The Hokies improved to 100-1 under Bud Foster at defensive coordinator when they hold opponents to 10 points or fewer.
- It was only the fifth time since 1996 under Foster and the third time on the road that the Hokies held a ranked opponent to three points or less.
- It marked the first time in program history that Virginia Tech opened with ranked opponents in back-to-back seasons and won both games after dropping its previous 10 matchups.
- The Hokies held the Seminoles to their lowest point total at home since 2008 when FSU also put up three points against Wake Forest.
- Justin Fuente moved to 4-0 all-time against Willie Taggart as a head coach.

# FARLEY FIGHTS THROUGH ADVERSITY

- It's been a long and tumultuous road for redshirt freshman DB Caleb Farley, who has two interceptions in three starts at cornerback for Virginia tech.
- After racking up 78 yards of total offense (61 receiving yards, 17 rushing yards) in the 2017 spring game, Farley tore his ACL on the first day of fall camp that kept him out the remainder of the season.
- Off the field, Farley dealt with another major blow personally in January 2018 when his mother succumbed to nearly a decade-long battle with cancer.
- Farley, who cornerbacks coach Brian Mitchell called a "borrowed wide receiver", moved from wideout to cornerback in the spring and is listed as a second-string corner and is expected to return punts and kicks.

#### **KUMAH BREAKS OUT VS. FSU**

- Junior WR Eric Kumah registered his first career multi-touchdown game in unique fashion at Florida State by becoming only the third Hokie since 1987 to have a return and receiving score in the same game.
- Kumah's TD off of a blocked punt by r-junior TE Chris Cunningham was Virginia Tech's 149th non-offensive touchdown scored since Frank Beamer's first season as head coach.
- His game-sealing TD catch in the fourth quarter went for 49 yards, a new career-high.

SINGLE GAME – RETURN AND RECEIVING TDs Eric Kumah at Florida State (9/3/18) Bucky Hodges vs. Virginia (11/28/14) Ricky Hall vs. West Virginia (10/31/98)

#### DARRISAW JOINS EXCLUSIVE CO.

• True freshman Christian Darrisaw was one of only nine true freshmen in the FBS to start in his team's season opener.

Player	Team	Pos.	Opponent
Spencer Burford	UTSA	LG	at Arizona State
Trace Clopton	So. Miss	s C	vs. Jackson St.
Christian Darrisaw	VT	LT	at FSU
Zuri Henry	UTEP	LT	vs. No. Arizona
Donovan Laie	Arizona	LT	vs. BYU
Ilm Manning	Hawaii	LT	vs. CSU
Christaphany Murray	UCLA	С	vs. Cincinnati
Penei Sewell	Oregon	LT	vs. BGSU
Solo Vaipulu	Hawaii	RG	vs. CSU

#### THE BELL COW IS BACK

- With all of the talent on last year's Lunch Pail Defense that finished fourth in the nation in scoring defense and featured seven players currently on NFL rosters, defensive coordinator Bud Foster still called senior defensive tackle Ricky Walker the "Bell Cow" of his unit.
- After playing in 11 games as a true freshman, Walker took a redshirt year and came in 2016 as a redshirt sophomore where he racked up 28 tackles, 6.5 TFLs and four pass breakups.
- Last year was a career year for Walker who posted 41 tackles, 12.5 TFLs and 4.5 sacks in 13 starts.
- His performance helped him earn All-ACC Honorable Mention honors.
- Walker earned his degree in sociology in May and became a father over the summer.
- Walker's brother, Rijo, was a four-year letterwinner at UVA and is currently works on the staff with the College Football Playoff as its team operations coordinator.

#### **HAZELTON MAKING AN IMPACT EARLY**

- Expected to be make an instant impact at wideout for the Hokies entering the 2018 season, Ball State transfer Damon Hazelton has lived up to the hype in the early going.
- Hazelton put up two 100-yard receiving games in back-to-back weeks (vs. W&M, at ODU) and has scored a touchdown in all four games.
- His 87.0 receiving yards per game ranks fourth in the ACC.
- He registered his first 100-yard receiving game as a Hokie vs. William & Mary (9/8) and his first catch in a VT uniform was a 10-yard TD catch vs. Florida State (9/3).
- The Baltimore native racked up 51 catches for 505 yards in 11 games for Ball State as a true freshman.
- He transferred from Ball State and was recommended to Tech wide receivers coach Holmon Wiggins by Texas A&M wide receivers coach Aaron Moorehead, who coached wide receivers for the Hokies from 2013-14.
- He sat out last season due to NCAA transfer rules, redshirted, and made friends with New York Giants wide receiver Odell Beckham, Jr. while working out with trainer Jamal Liggin.

#### **FOSTER WITH RETURNING STARTERS**

- With only three starters back on defense, it's been a while since defensive coordinator Bud Foster has had a defensive unit this inexperienced when looking at career starts.
- The Hokies' 55 career returning starts are the fewest since the 2000 squad brought back 42 starts. The last time Tech brought back four starters on defense was also 2000.

- Foster's fewest defensive starters since becoming defensive coordinator in 1996 was three following the National Championship game season in 1999.
- Here's a breakdown of returning starters and their total number of career starts:

# STARTERS	<b>CAREER STARTS</b>
3	55
8	160
6	104
8	145
5	106
9	205
9	148
6	72
5	64
6	108
4	69
8	161
5	74
6	110
5	100
9	139
4	84
9	105
	42
	112
8	94
5	51
6	122
	<b>3</b> 8 6 8 5 9 9 6 5 6 4 8 5 6 5 9 4 9 <b>3</b> 7 8 5

#### **O-LINE TECH'S VETERAN UNIT**

- The most experienced position group for the Hokies is the offensive line who return 51 career starts between Kyle Chung (16), Yosuah Nijman (22) and Braxton Pfaff (13).
- Chung and Pfaff started and played in all 13 games last season while Nijman posted eight starts before an injury ended his season.
- For his senior season, Nijman (6'7", 314) will play at right tackle for the first time in his career.
- Chung, who was granted a sixth year of eligibility during the offseason, moved from right tackle to left guard.
- It won't be Chung's first go-around working inside as he started two games at center vs. Tennessee in the Battle at Bristol and the following game vs. Boston College in 2016.
- Chung is the son of Eugene Chung, an All-American for the Hokies in 1991 and a first-round draft pick of the New England Patriots. He's currently an assistant coach with the Philadelphia Eagles.

#### **HOKIES MAKE HISTORY AT 2018 DRAFT**

- The 2018 NFL Draft was a historic one for the Hokies as the program saw Terrell and Tremaine Edmunds become the 12th and 13th first round draft picks in school history.
- The Edmunds brothers were the first set of brothers to be drafted in the first round of the draft.
- Virginia Tech had two players picked in the first for only the second time in program history and the first time since 2004.
- Tech's five draft picks overall were its most selections since five Hokies came off the board in 2010
- When including Adonis Alexander's selection by Washington in the NFL's Supplemental Draft, the Hokies had six draftees, their most since 2008 (8).

Player	Pos.	Rd.	Pick	Team
Tremaine Edmunds	LB	1	16	Buffalo
Terrell Edmunds	S	1	28	Pittsburgh
Tim Settle	DT	5	26	Washington
Wyatt Teller	G	5	29	Buffalo
Greg Stroman	CB	7	23	Washington

### **ACTIVE STARTS CHART**

	2018	<b>Streak</b>	Career
Ashby, R. (LB)	4	4	4
Belmar, E. (DE)	2	1	3
Bradburn (P/H)	4	17	17
Carroll, C. (WR)	-	-	2
Chung, K. (OL)	4	17	20
Cunningham, C. (TE)	-	-	4
Darrisaw, C. (OL)	3	1	3
Deablo, D. (DB)	3	1	3
Dzansi, S. (OL)	1	-	1
Farley, C. (DB)	4	4	4
Floyd, R. (DB)	4	7	16
Gaines, H. (DL)	4	6	6
Grimsley, H. (WR)	4	4	5
Hazelton, D. (WR)	4	4	4
Hewitt, J. (DL)	4	4	4
Holston, J. (RB)	-	-	1
Hoyt, Z. (OL)	4	4	4
Hunter, D. (DB)	1	-	1
Jackson, J. (QB)	3	-	16
Johnson, B. (K)	4	4	6
Keene, D. (TE)	4	16	16
Kumah, E. (WR)	4	12	12
Ladler, K. (DB)	4	6	6
McClease, D. (RB)	2	-	3
Mihota, V. (DL)	-	-	25
Nijman, Y. (OL)	4	4	26
Peoples, S. (RB)	2	2	11
Pfaff, B. (OL)	4	17	17
Rivers, D. (LB)	4	4	4
Savoy, S. (WR)	-	-	11
Stout, J. (K)	4	4	4
Walker, R. (DL)	4	17	21
Watts, B. (DB)	4	4	4
Willis, R. (QB)	1	1	1

#### **LONGEST ACTIVE STREAKS**

- Chung 17Keene 17
- Pfaff 17
- Fiaii 17 • Walker - 17
- Keene 16

# **HOKIES' SCORING STREAK**

- Virginia Tech has scored in **300** straight games dating back to the 1995 season.
- The streak is the sixth-longest streak ever in the history of the NCAA by an FBS school & is now the third-longest active streak.

Rk.	School	Years	Games
1.	Florida	1988-	377
2.	Michigan	1984-14	365
3.	BYU	1975-03	361
4.	TCU	1992-	325
5.	Air Force	1992-17	306
6.	Virginia Tech	1995-	300
7.	Georgia	1995-	294
8.	Tennessee	1994-17	289
9.	Nebraska	1996-	287
10.	Ohio State^	1993-16	283
11.	Texas	1980-04	282
12.	Washington State	1984-08	280
13.	Washington	1981-04	271
14.	Oregon	1985-07	267
	Boise State	1997-	267
16.	Georgia Tech	1997-	265
17.	Texas Tech	1997-	264
18.	Oklahoma	1998-	258
19.	Colorado	1988-08	242
20.	Kansas State	1996-15	234

**Bold** = active streak ^ = 13 games vacated by NCAA

## V7 2018 VIRGINIA TECH FOOTBALL

#### JACKSON IN RARE COMPANY AS SOPHOMORE TEAM CAPTAIN

- Kyle Chung, Ricky Walker, Reggie Floyd and Josh Jackson were named the Hokies' team captains on 8/30.
- Jackson is one of only seven sophomores in the FBS to be named team captain:

Sophomore	Pos.	School
Paddy Fisher	LB	Northwestern
Armani Rogers	QB	UNLV
Jawon Pass	QB	Louisville
Adam Prentice	FB	Colorado State
Josh Jackson	QB	Virginia Tech
Collin Hill	QB	Colorado State
Tuf Borland	LB	Ohio State

#### **3 HOKIES EARN DEGREES IN SPRING 2018**

• Three Hokies, all key contributors, have already earned their degrees from Virginia Tech:

Player	Pos.	Major
C.J. Carroll	WR	Public Relations
Kyle Chung	OL	Sociology
Ricky Walker	DL	Sociology

#### **2018 TURNOVER SUMMARY**

Date	Opponent	Takes	Points Off	Gives	Points Off	TO Margin	Points Off Margin
9/3	at Florida State	5	10	0	0	+5	+10
9/8	William & Mary	2	14	1	0	+1	+14
9/15	East Carolina	-	-	-	-	-	-
9/22	at Old Dominion	0	0	1	7	-1	-7
9/29	at Duke	1	3	0	0	+1	+3
10/6	Notre Dame	-	-	-	-	-	-
10/13	at North Carolina	a -	-	-	-	-	-
10/25	Georgia Tech	-	-	-	-	-	-
11/3	Boston College	-	-	-	-	-	-
11/10	at Pitt	-	-	-	-	-	-
11/17	Miami	-	-	-	-	-	-
11/23	Virginia	-	-	-	-	-	-
	Totals	8	27	2	7	+6	+20

Teams Under Fuente	2018	Tech	Career
Teams Under Fuente Home	. 1-0	11-2	26-12
Road	. 2-1	9-4	19-17
Neutral			
Grass			
Artificial Turf			
Won Coin Toss			
Lost Coin Toss	. 2-1	13-4	27-15
Fuente Teams' Record When Leading after the 1st quarter	2.0	15.0	01 11
Trailing after the 1st quarter	0-0	2-5	10-10
Tied after the 1st quarter	0-0	1-9	5-3
Leading at halftime	3-0	20-0	40-4
Trailing at halftime			
Tied at halftime	. 0-1	0-1	1-3
Leading after 3rd quarter	. 3-1	20-1	44-3
Trailing after 3rd quarter	. 0-0	2-8	3-27
Tied after 3rd quarter	. 0-0	0-0	1-2
Leading with less than 2:00 to play .	. 3-0	22-0	45-2
Trailing with less than 2:00 to play	. 0-1	0-9	1-29
Tied with less than 2:00 to play	. 0-0	0-0	2-1
Scores first			
Opponent scores first	0-0	3-6	14-19
Opponent scores 20+ points	0-1	18-6 6-0	14-20
Holds opponent to 20 points or less	3-0	16-0	24-30
Game is decided by 3 points or less			
Game is decided by 10 points or less	s 0-0	3-4	9-14
Fuente Teams' Record When	3 0 0	0 +	0 14
Less than 150 yards rushing	. 2-0	4-5	9-23
150+ yards rushing	. 1-1	18-5	39-11
200+ yards passing	. 2-1	18-7	35-17
300+ yards passing	. 1-0	5-2	16-7
300+ yards total offense	. 2-1	20-7	45-20
400+ yards total offense	. 1-1	13-5	31-10
500+ yards total offense	. 1-1	6-2	17-3
70+ total plays	. 0-1	15-8	31-20
80+ total plays	. 0-1	6-3	17-3
Fuente Teams' Record When Allowing less than 150 yards rushing	. 0 1	17.0	00.15
150+ yards rushing	0-0	I/-3 4-5	0-16
200+ yards passing	3-1	9-5	18-22
300+ yards passing	0-1	4-3	11-19
300+ yards total offense	. 2-1	10-7	23-27
400+ yards total offense	. 0-1	4-5	10-16
500+ yards total offense	. 0-1	2-2	6-7
70+ total plays	. 1-1	5-4	17-20
80+ total plays	. 0-1	2-2	10-7
Fuente Teams' Record When			
Committing fewer turnovers	. 3-0	16-1	31-8
Committing more turnovers			
Turnovers are the same			
Having fewer penalty yards			
Having more penalty yards			
Penalty yards are even Leading time of possession			
Trailing time of possession			
Fuente Teams' High & Low Wate			1 4 10
Largest halftime lead			56
Largest halftime deficit			
Highest number of plays			
Lowest number of plays			
Opponent highest number of plays	. 84	100	100
Opponent lowest number of plays			
Warmest Game Temperature	. 85°	85°	94°
Coldest Game Temperature	. 73°	37°	37°
Fuente Teams' For			05.45
Day Games			
Night Games (5 p.m. kickoff or later)			
Games with temperature 49 or below Games with temperatures in 50s			
Games with temperatures in 60s			
Games with temperatures in 70s			
Games with temperatures in 70s			
Games with temperatures in 90s			

#### **HOKIES IN THE RANKINGS**

- Virginia Tech has been either ranked or receiving votes in the AP Top 25 in every week since week four of the 2016 season.
- The Hokies' No. 20 ranking marks the second consecutive season that they will enter the year ranked in the AP Top 25. It's the first time that's happened since Tech earned a preseason AP ranking in eight straight seasons from 2005-12.
- No. 20 in the AP Top 25 preseason poll is the highest poll position of the Fuente Era.

	Pre	2	3	4	5	6	7	8	9	10	11	12	13	14	15	F
AP	20	12	13	13	RV	24	-	-	-	-	-	-	-	-	-	-
Coaches	17	14	11	10	24	23	-	-	-	-	-	-	-	-	-	-
CFP	-	-	-	-	-	-	-	-	-	-	-	-	-	-	-	-

#### YOUNG HOKIES BALL OUT IN BOWL GAME

- A group of young Hokies took advantage of their opportunities in the final two games of the season in 2017, especially in the Camping World Bowl against Oklahoma State.
- Their performances showed Hokie Nation a glimpse into the future as DB Khalil Ladler, DL Houshun Gaines, WR Hezekiah Grimsley and WR Phil Patterson notched either their first starts of the season or career-best numbers in the final two games of the season.
- Gaines and Ladler started the final two games of the season while Grimsely and Patterson set career highs in receiving yards against the Cowboys.

#### **DB Khalil Ladler**

DD Kilalli Laulei								
	Tkl	Ast	Ttl	TFL	Sacks	Int	BU	PD
11/24 at Virginia	1	3	4	0.0-0	0.0-0	0	0	0
12/28 vs. Oklahoma St	t. 2	1	3	0.0-0	0.0-0	0	1	1
DE Houshun Gain	es							
	Tkl	Ast	Ttl	TFL	Sacks	Int	BU	PD
11/24 at Virginia	3	1	4	2.0-6	1.0-2	0	0	0
12/28 vs. Oklahoma St	t. 4	0	4	2.0-9	1.0-8	0	0	0
WR Hezekiah Grir	nsley							
	Rec	Yds	Av	g Lng	TD			
11/24 at Virginia	5	56	11.	2 25	0			
12/28 vs. Oklahoma St	t. 5	63	12.	6 26	0			
WR Phil Patterson	1							
	Rec	Yds	Av	g Lng	TD			
11/24 at Virginia	0	0	0.0	0	0			
12/28 vs. Oklahoma St	t. 7	59	8.4	22	0			

## 2018 HONORS

#### Rayshard Ashby

ACC Linebacker of the Week (9/4)

#### **Oscar Bradburn**

Preseason Athlon Second-Team All-ACC Ray Guy Award Watch List Ray's 8, Week 4 (9/26) Ray's 8, Week 5 (10/1)

#### **Kyle Chung**

Rimington Award Watch List

#### **Chris Cunningham**

Pro Football Focus ACC Team of the Week (9/5)

#### Caleb Farley

ACC Defensive Back of the Week (9/4) Athlon Defensive Freshman of the Week (9/5)

#### Reggie Floyd

Preseason Athlon Third-Team All-ACC ACC Defensive Back of the Week (10/1)

#### Josh Jackson

Preseason Athlon Second-Team All-ACC Maxwell Award Watch List Manning Award Watch List

#### Yosuah Nijman

Preseason Athlon Third-Team All-ACC Reese's Senior Bowl Watch List

#### **Ricky Walker**

Preseason Athlon First-Team All-ACC
Preseason Athlon Third-Team All-American
Bednarik Award Watch List
Outland Trophy Watch List
Nagurski Trophy Watch List
Wuerffel Trophy Watch List
Reese's Senior Bowl Watch List

#### **Ryan Willis**

ACC Quarterback of the Week (10/1) Manning Award Star of the Week (10/1)

#### **Justin Fuente**

**Dodd Trophy Watch List** 

# HOKIES ON **CURRENT NFL ROSTERS**

(as of Oct. 1; PS denotes practice squad)

(40 0)	son 1,1 o donotos prastico	oquady
34	CB Adonis Alexander	Washington
76	T Duane Brown	Seattle
36	S Chuck Clark	Baltimore
33	RB Trey Edmunds (PS)	Pittsburgh
49	LB Tremaine Edmunds	Buffalo
34	S Terrell Edmunds	Pittsburgh
36	CB Brandon Facyson	L.A. Chargers
84	WR Isaiah Ford (PS)	Miami
23	CB Kendall Fuller	Kansas City
23	CB Kyle Fuller	Chicago
84	TE Bucky Hodges (PS)	Pittsburgh
5	WR Cam Phillips (PS)	Buffalo
97	DT Tim Settle	Washington
37	CB Greg Stroman	Washington
5	QB Tyrod Taylor	Cleveland
75	G Wyatt Teller	Buffalo
82	TE Logan Thomas	Buffalo

# **NO.1 OVERALL PICKS**



#### MICHAEL **VIC**K

#### #1 Overall Pick - 2001 NFL Draft

- Four-time Pro Bowl selection
- Most career rushing yards by a QB in NFL history (6,109)
- #7 jersey retired by Virginia Tech

#### RRIICF SMITH

# #1 Overall Pick

- Pro Football Hall of Fame Class of 2009
- NFL's all-time sack leader 200.0 career
- #78 retired by both Virginia Tech & Buffalo Bills
- Four Super Bowls, 11 Pro Bowls and 9-time All-Pro selection

# **Hokies in the NFL**

# **NFL DRAFT HISTORY**

Tremaine (left) and Terrell Edmunds (right) made history in the 2018 NFL Draft by becoming the only pair of brothers to ever be selected in the first round of the same NFL Draft. Tremaine was the 16th overall selection by Buffalo, while Terrell was introduced by Ryan Shazier as the 28th overall pick by Pittsburgh. Eldest brother, Trey, is a running back for the New Orleans Saints. Draft photos courtesy of the NFL.







# HOKIE GREATS HANG IT UP

- Two Virginia Tech legends who went on to have great careers in the NFL hung up their cleats over the summer as DeAngelo Hall confirmed his retirement and Kam Chancellor announced that he was stepping away from the game.
- Hall was a three-time Pro Bowl selection, the 2011 Pro Bowl game MVP and tied an NFL single game record with four interceptions.
- Chancellor, who suffered a career-ending neck injury, was a two-time second-team All-Pro, a four-time Pro Bowler and a Super Bowl champion in his eight-year career with Seattle.

# OTHER HOKIES IN NFL ROLES

Malcolm Blacken Washington Director of Player Development Eugene Chung Philadelphia Assistant O-Line/Tight Ends/Run Game Nathan DiGregorio Arizona Scouting Assistant Keith Gray Philadelphia Assistant Strength & Conditioning Torrian Gray Washington Defensive Backs Chad Grimm Washington Outside Linebackers Pro Scout Jeff King Chicago **Anthony Midget** Houston Secondary Sam Nichols Washington Assistant Equipment Manager Johnny Shelton **Baltimore** Team Chaplain Nick Sorensen Seattle Secondary



# LAST MEETING

# VIRGINIA TECH **NOTRE DAME**

NOTRE DAME STADIUM • SOUTH BEND, IND. • NOV. 19, 2016 • ATTENDANCE: 80,795 SOUTH BEND, IND. - Virginia Tech kicker Joey Slye hit a 20-yard field goal with 4:21 left and that was the game winner, as the Hokies twice rallied from 17-point deficits to knock off Notre Dame 34-31 on a blustery Saturday evening at historic Notre Dame Stadium.

The Hokies trailed 17-0 and 24-7 in the first half, but rallied in the second half. They cut the lead to 24-21 on their first possession of the second half when Steven Peoples scored on a 2-yard run.

Notre Dame pushed the lead back to 10 when Josh Adams scored on a 67-vard run with 3:49 left in the third guarter. But the Hokies scored the final 13 points of the game.

Tech tied the game at 31 on a 7-yard touchdown pass from quarterback Jerod Evans to Bucky Hodges with 9:13 remaining. After a stop, the Hokies got the ball back and embarked on a 10-play, 51-yard drive that led to Slye's game-winning field goal.

SCORING	1	2	3	4		F
VIRGINIA TECH	0	14	7	13	-	34
NOTRE DAME	10	14	7	0	-	31

ND (11:51 - 1st) - Adams 1 yd run (Yoon kick)

ND (04:26 - 1st) - Yoon 25 yd field goal

ND (14:53 - 2nd) - Finke 31 yd pass from Kizer (Yoon kick)

VT (11:28 - 2nd) - Evans 23 yd run (Slye kick)

ND (06:00 - 2nd) - Boykin 18 yd pass from Kizer (Yoon kick)

VT (01:18 - 2nd) - Phillips 16 yd pass from Evans (Slye kick)

VT (12:39 - 3rd) - Peoples 2 yd run (Slye kick)

ND (03:49 - 3rd) - Adams 67 yd run (Yoon kick)

VT (13:35 - 4th) - Slye 23 yd field goal

VT (09:13 - 4th) - Hodges 7 yd pass from Evans (Slye kick)

VT (04:16 - 4th) - Slye 20 yd field goal

VT	ND
25	22
7-152	36-200
267	249
107	78
2-29-1	17-34-0
4-122	7-266
4-1	1-0
5-35	10-78
32:45	27:15
	25 17-152 267 107 2-29-1 4-122 4-1 5-35

#### **INDIVIDUAL STATS**

**Rushing** — VT, Evans 18-67, Peoples 11-32, Williams 8-28, Rogers 4-26, Phillips 1-4, Ford 1-3, McMillian 1-2, TEAM 3-(-10); ND, Adams 13-100, Kizer 16-69, Folston 5-23, Sanders 2-8

Passing - VT, Evans 22-29-2, 267; ND, Kizer 16-33-2, 235, Zaire 1-1-0, 14 Receiving - VT, Ford 7-86, Carroll 3-80, Phillips 6-56, Rogers 4-30, Hodges 2-15; ND, St. Brown 6-90, Finke 1-31, Holmes 2-26, Sanders 3-24, Adams 1-22, Claypool 1-20, Stepherson 2-18, Boykin 1-18

# **QUICK FACTS**

Location:Blacksburg, Va.
Founded:
Enrollment: 31,000+
President: Dr. Tim Sands
Director of Athletics: Whit Babcock
Nickname: Hokies
Colors: Chicago Maroon & Burnt Orange
Stadium:Lane Stadium/Worsham Field
Head Coach: Justin Fuente – 3rd season
2017 Record:9-4 (Camping World Bowl)

# FOOTBALL HISTORY

All-Time Tech Record (1892- ; 124 seasons)					
<b>Overall</b> 741*-466-46					
<b>Conference</b>					
<b>In Blacksburg</b>					
Behind Lane Hall (1892)					
Sheib Field (1894-1901)					
Gibboney Field (1902-08)					
Miles Field (1909-25)60-3-3					
Miles Stadium (1926-64) 67-25-4					
Lane Stadium (1965-; 53rd season) 221-82-6					
On the road					
<b>Neutral sites</b>					
<b>Televised games</b> 221-107					
Overtime games					
When ranked 167-60-1					
<b>Opponent ranked</b> 55-91-1					
Both teams ranked 36-29					
VT ranked higher					
Opponent ranked higher 13-18					
* - includes forfeit by Temple during 1986 season					

	<u>Tech</u>	Opp.
Total points scored (Avg.)	25,932 (21)	18,022 (14)
Most Points Scored	99 (1919)	77 (1973)
Shutouts By (last)	249 (2017)	144 (1995)
Largest Margin of Victory	99 (1919)	71 (1973)
Smallest Margin of Victory	1 (2014)	1 (2004)

# **TECH IN OVERTIME (6-6)**

<u>Date</u>	Opp.	<u>Tech</u>	<b>Opp</b>	Resul	t <u>In</u>
9/19/98	at Miami	27	20	W	OT
11/9/02	at Syracuse	42	50	L	3OT
11/15/03	at Temple	24	23	W	OT
1/3/12	vs. Michigan	20	23	L	OT
9/3/12	Ga. Tech	20	17	W	OT
11/17/12	at BC	30	23	W	OT
12/28/12	vs. Rutgers	13	10	W	OT
9/21/13	Marshall	29	21	W	3OT
11/16/13	Maryland	24	27	L	OT
11/22/14	at WF	3	6	L	2OT
10/24/15	Duke	43	45	L	4OT
11/21/15	UNC	27	30	L	OT

# Lane Stadium A TRUE HOMEFIELD ADVANTAGE



### **No. 1**

# **Best Homefield Advantage in College Football (Rivals.com)**

Lane Stadium doesn't blow people away by the brute strength of a massive stadium, but with knowledgeable fans that always reach a frenzied pitch at the right time, the Hokies make the most of their numbers.

Every good stadium has at least one end designed for deafening noise levels, and the enclosed South End Zone at Lane Stadium fits the bill perfectly. Holding more than 11,000 screaming Virginia Tech fans, the section amplifies noise and renders audibles useless. That's not to mention the isolation factor. With the nearest major airport nearly 45 minutes away, opponents' fans are never out in force at Lane Stadium.

# No. 2

# Best College Football Town in America (USA Today Survey)

# No. 2

# **Scariest Venue for Opposing Teams (ESPN the Magazine)**

The two loudest places I've ever seen a game are Lane Stadium and the Orange Bowl, but the Hokies' home crowd is a lot more consistent. The whole place rocks when they crank up "Enter Sandman." I remember watching a decent BC team go there on a Thursday night and completely melt down.

# No. 2

# Best Entrances in College Football (Sports Illustrated)

This entrance is one of the purest slices of Americana you will ever experience.

# LANE STADIUM

# LANE STADIUM - HOME OF THE HOKIES

Rising high into the mountainous sky of the New River Valley, Virginia Tech's Lane Stadium enters its 53rd year of football competition in 2017. The Tech football team has enjoyed over two decades of success, going to 24 straight bowl games and winning 10 or more games eight straight seasons from 2004-11. A big part of that success is the home-field advantage the Hokies enjoy at Lane Stadium/Worsham Field.

Sitting at roughly 2,057 feet above sea level, the stadium is the second-highest among all FBS schools in the eastern United States, trailing only Appalachian State (3,300). Completed in 1965, Lane Stadium/Worsham Field has gone through numerous changes, renovations and additions. But through it all, it has always been regarded as one of the finest places to watch – and toughest places for opponents to play – a college football game.

### THE HOKIE STONE

Before each home football game, Virginia Tech football players and coaching staff enter Lane Stadium through a tunnel. On the stadium-side entrance to Worsham Field, they pass beneath a Hokie Stone, which they touch for good luck and is flanked by these words: "For those who have passed. For those to come ... Reach for Excellence.

### ENTER SANDMAN

The history behind Virginia Tech's use of Metallica's "Enter Sandman" started during the 2000 season. That summer, Tech added a new scoreboard to Lane Stadium and the athletics marketing team decided to use the song for an entrance video. The group considered "Welcome to the Jungle" by Guns N' Roses and "Sirius" by the Alan Parsons Project before settling on "Enter Sandman." As the song played on one chilly evening prior to the team's entrance, members of the Marching Virginians began to jump up and down in rhythm in an effort to stay warm. The Lane Stadium crowd followed suit and the jumping hasn't stopped since.

# **MILESTONE GAMES**

DATE	OPPONEN	NT	RESULT
Inaugural Game & Win	10/2/65	William & Mary	W 9-7
First Televised Game	10/29/66	Florida State	W 23-21
First Night Game	11/25/82	Virginia	W 21-14
First Win Under Beamer	10/3/87	Navy	W 31-11
First ESPN Game	11/24/90	Virginia	W 38-13
Worsham Field Dedicated	9/5/92	James Madison	W 49-10
First BIG EAST Game	9/26/92	West Virginia	L 16-7
First BIG EAST Win	10/16/93	Temple	W 55-7
100th Win	9/22/94	West Virginia	W 34-6
First Thursday Night Game	9/22/94	West Virginia	W 34-6
Program's 1,000th Game	9/4/99	James Madison	W 47-0
First College Gameday			
Appearance	10/16/99	Syracuse	W 62-0
First ACC Game & Win	9/18/04	Duke	W 41-17
200th Win	10/13/12	Duke	W 41-20
Beamer's Final Home Win	10/9/15	N.C. State	W 28-13
Beamer's Final Home Game	11/21/15	North Carolina	L 30-27 OT
Fuente's First Game	9/3/16	Liberty	W 36-13
300th Game	10/20/16	Miami	W 37-16

# **POSITION NOTES**

#### *QUARTERBACKS*

#### 17 JOSH JACKSON

- QB | 6-1 | 215 | R-So.
   Ann Arbor, Mich. (Saline)
- •DNP at Duke (9/30).
- •Underwent surgery on his left fibula the week of the Duke game.
- •Ran for 58 yards and threw for 151 yards with two touchdown passes before leaving the game with a fractured left fibula in the second half at Old Dominion (9/22)
- •Went 12 of 16 passing with 217 yards and a 39-yard TD pass vs. William & Mary (9/8).
- •Threw for 207 yards on 16 of 26 passing with two touchdowns at Florida State (9/3).
- Has registered 11 200-yard passing games and two 300+ yard games.
- •Led all Power Five freshmen QBs in 2017 with 2,991 passing yards, 236 completions and ranked second with 20 TD passes.
- -Set Virginia Tech freshman records in TD passes (20), passing yards (2,991) and 200-yard passing games (9).
- Started his career with six consecutive 200-yard passing games.
- •Threw 99 consecutive passes without an interception to start his career, the longest since Grant Noel's 108 straight pass attempts in starts between 1999-01.
- •Completed 24 of 31 passes for 372 yards and threw for five TDs at East Carolina (9/16/17).
- •His five TD passes at ECU tied Bryan Randall (vs. Syracuse, 11/9/02) and Jerod Evans (vs. Boston College, 9/17/16) for the most in a single game in program history.
- •His 372 yards passing were the most by a Tech freshman signal caller and the fifth most for any Tech QB since 1987.
- •ACC Freshman of the Week (9/18/17).
- •ACC Freshman of the Week (9/5/17).
- •Finished with 235 passing yards and 101 rushing yards with two total TDs vs. West Virginia (9/3/17).
- •The first true or redshirt freshman QB to start a game for the Hokies since Tyrod Taylor vs. Ohio (9/15/07).
- •The first true or redshirt freshman QB to start a season opener for the Hokies since Michael Vick vs. James Madison.
- •Older brother, Jeremy, played WR at Michigan.
- \*Son of longtime college coach Fred Jackson, whose career included a stint at Michigan (1992-2014).

#### **PASSING STATS**

YEAR	GP/GS	EFFIC.	CMP	ATT	PCT.	YDS	TD	LNG	INT
2017	13/13	135.16	236	396	59.6	2,991	20	70	9
2018	3/3	170.34	36	58	62.1	575	5	72	0
TOTALS	16/16	138.99	264	438	60.3	3415	23	72	1

#### **RUSHING STATS**

YEAR	ATT	YDS	YPC	TD	
2017	124	324	2.6	46	6
2018	20	61	3.1	24	1
TOTALS	133	327	2.5	46	7

#### **CAREER HIGHS**

 Completions
 29 vs. Clemson, 9/30/17

 Attempts
 44 vs. Clemson, 9/30/17

 Passing TDs
 5 at East Carolina, 9/16/17

 Passing Yards
 372 at East Carolina, 9/16/17

 Rushing Attempts
 16 vs. Oklahoma State, 12/28/17

 Rushing Yards
 101 vs. West Virginia, 9/3/17

 Rushing TDs
 2 vs. Oklahoma State, 12/28/17

#### **5 RYAN WILLIS**

■ QB | 6-4 | 225 | R-Jr.

Overland Park, Kan. (Bishop Miege/Kansas)

ACC Quarterback of the Week (10/1)

Completed 17 of 27 passes for 332 yards with three TD passes in his first career win as a starter at Duke (9/29).
 His 332 passing yards are the most for a QB in his initial start at Virginia Tech.

•Has three career 300-yard passing games.

•Came on for an injured Josh Jackson to throw for 131 yards on 9-of-18 passing with a 13-yard touchdown pass at Old Dominion (9/22).

- Threw for 64 yards in the air on 4-of-7 passing and scored a seven-yard rushing TD vs. William & Mary (9/8).
   Sat out the 2017 season due to NCAA transfer rules.
- •Used his first two seasons of eligibility at Kansas.
- Started the final eight games of his freshman season.
- •Threw for a Kansas freshman-record 1,719 yards with nine touchdowns.
- •Threw for a touchdown in six straight contests.
- •Played in seven games as a sophomore with two starts. Threw for 811 yards and three touchdowns.
- •Rated as a three-star prospect by Rivals and 247Sports. com coming out of Bishop Miege HS.
- Father, Steve, played football at Kansas State.
- •Mother, Lois, was an All-American performer in track and field at Iowa State.
- Sister, Lauren, played basketball at Oklahoma.
- •Sister, Abby, played basketball at Saint Louis University.

#### PASSING STATS

YEAR	GP/GS	EFFIC.	CMP	ATT	PCT.	YDS	TD	LNG	INT
2018	3/1	168.21	30	52	57.7	527	4	67	0
TOTALS	3/1	168.21	30	52	57.7	527	4	67	0

#### **RUSHING STATS**

YEAR	ATT	YDS	YPC	TD	
2018	14	42	3.0	23	1
TOTALS	14	42	3.0	23	1

#### **CAREER HIGHS**

 Completions
 17 at Duke, 9/29/18

 Attempts
 27 at Duke, 9/29/18

 Passing TDs
 3 at Duke, 9/29/18

 Passing Yards
 332 at Duke, 9/29/18

 Rushing Attempts
 4 vs. Old Dominion, 9/22/18

 Rushing Yards
 30 vs. Old Dominion, 9/22/18

 Rushing TDs
 1 vs. William & Mary, 9/8/18

#### **2 HENDON HOOKER**

QB | 6-4 | 225 | R-Fr.
 Greensboro, N.C. (Dudley)

- \*Tallied two carries at Duke (9/29).
- •Had a 69-yard TD run, his first score as a Hokie, vs. William & Mary (9/8).
- Redshirted in 2017.
- •Passed for 6,027 yards and 55 touchdowns and rushed for 2,975 yards with 48 touchdowns at Dudley HS.

- \*Three-time all-conference selection.
- •Two-time Associated Press All-State team.
- All-State Player of the Year by NC Preps.
- •Two-time state champion.
- •Named the 2016 championship game MVP after accounting for six TDs.
- •Finished his career as Dudley's all-time leading passer.

#### **PASSING STATS**

YEAR	GP/GS	EFFIC.	CMP	ATT	PCT.	YDS	TD	LNG	INT
2018	3/0	0	0	0	0	0	0	0	0
TOTALS	3/0	0.0	0	0	0	0	0	0	0

#### **RUSHING STATS**

YEAR	ATT	YDS	YPC	TD	
2018	3	69	23.0	69	1
TOTALS	3	69	23.0	69	1

#### **CAREER HIGHS**

 Rushing Attempts
 2 at Duke, 9/29/18

 Rushing Yards
 69 vs. William & Mary, 9/8/18

 Rushing TDs
 1 vs. William & Mary, 9/8/18

#### **4 QUINCY PATTERSON II**

■ QB | 6-4 | 236 | Fr.

Chicago, III. (Solorio Academy)

- •Quarterback MVP at Nike's The Opening Regional.
- •Earned an invitation to participate in Elite 11, the nation's premier quarterback competition, in Beaverton, Oregon.
- •Winner of the 2018 Watkins Award, given to the nation's top African-American high school senior male studentathlete
- •Selected to play in the 2018 Blue-Grey All-American Bowl and International Bowl IX.
- •Majoring in general engineering.

#### RUNNING BACKS

#### **32 STEVEN PEOPLES**

RB | 5-9 | 222 | Sr. Galax, Va. (Galax)

•Ran for 47 yards and scored a six-yard touchdown at Duke (9/29).

•Has scored a touchdown in three straight games.

•Rushed for a career-high 156 yards, his first career 100-yard rushing performance, and ran for two scores at Old Dominion (9/22).

•Tied for fifth in the ACC in scoring with 7.5 ppg.

•Ranks eighth in the ACC in rushing (75.5 ypg).

•His 87-yard TD run vs. Old Dominion is tied for the fourth-longest in program history and is the longest since Kevin Jones' 87-yard run at Temple (11/10/01).

•Ran for two touchdowns on six carries and 55 yards on the ground vs. William & Mary (9/8).

Rushed for 44 yards on 13 carries at Florida State (9/3).
Played in only seven games with two starts due to a foot injury in 2017.

•Rushed for 71 yards on 22 carries, both career highs, at Virginia (11/24/17).

•Rushed for seven yards and caught a six-yard pass vs. Duke (10/28/17).

\*DNP vs. Clemson (9/30), Boston College (10/7/17), at Miami (11/4/17), at GT (11/11/17) and vs. Pitt (11/18/17) due to a foot injury.

•Caught three passes for 73 yards with two receiving TDs and rushed 13 times for 62 yards with a rushing TD vs. Old Dominion (9/23/17).

#### **CAREER STATS**

YEAR	GP/GS	ATT	YDS	YPC	LNG	TD	REC	YDS	YPC	TD
2015	13/0	0	0	0	0	0	0	0	0	0
2016	14/6	16	60	3.8	7	1	2	40	20.0	1
2017	7/2	70	267	3.8	13	2	4	79	19.8	2
2018	4/2	55	302	5.5	87	5	3	45	15.0	0
TOTALS	38/10	141	629	4.5	87	8	9	164	18.2	3

#### **CAREER HIGHS**

 Rushes
 22 at Virginia, 11/24/17

 Rushing Yards
 156 vs. Old Dominion, 9/22/18

 Rushing TDs
 2, 2x; last vs. Old Dominion, 9/22/18

 Receptions
 3 vs. Old Dominion, 9/23/17

 Receiving Yards
 73 vs. Old Dominion, 9/23/17

 Long Rush
 87 vs. Old Dominion, 9/22/18

#### **33 DESHAWN MCCLEASE**

■ RB | 5-9 | 197 | R-So.

Chesapeake, Va. (Oscar Smith)

- •Had a one-yard TD run vs. William & Mary (9/8).
- •Led the Hokies with 77 rushing yards on 13 carries at Florida State (9/3).
- \*Set career-highs with 18 carries and 124 rushing yards vs. Oklahoma State (12/28/17).
- •Carried the ball 13 times for 71 yards (5.5 avg.) at Virginia (11/24/17).
- •Had 14 carries for 70 yards (5.0 avg.) vs. Pitt (11/18/17).
- •Had 15 carries for 75 yards to the lead the Hokies vs. Duke (10/28/17).
- Ran the ball 11 times for 55 yards at East Carolina (9/16/17)
- •Had eight carries and 51 rushing yards to go along with a 12-yard TD run vs. West Virginia (9/3/17).

#### CAREER STATS

YEAR	GP/GS	ATT	YDS	YPC	LNG	TD	REC	YDS	YPC	TD
2016	1/0	8	27	3.4	7	0	0	0	0	0
2017	12/1	108	530	4.9	23	3	9	66	7.3	0
2018	4/2	45	214	4.8	27	1	2	2	1.0	0
TOTALS	17/3	161	771	4.8	27	4	11	68	6.2	0

#### **CAREER HIGHS**

 Rushes
 18 vs. Oklahoma State, 12/28/17

 Rushing Yards
 124 vs. Oklahoma State, 12/28/17

 Rushing TDs
 1, 4x; last vs. William & Mary, 10/28/17

 Receptions
 2 vs. Old Dominion, 9/23/17

 Receiving Yards
 23 vs. Old Dominion, 9/23/17

 Long Rush
 27 vs. Old Dominion, 9/22/18

#### 13 JALEN HOLSTON

■ RB | 5-11 | 219 | So.

Stockbridge, Ga. (Stockbridge)

- ${}^{\bullet}\text{Ran}$  10 times for 47 yards vs. William & Mary (9/8).
- Played in 12 games with one start in 2017.
- Registered 70 carries for 226 yards and three touchdowns.
- •Had 10 carries for 39 yards and one touchdown at East Carolina (9/16/17).
- Recorded 11 carries for 15 yards and one touchdown vs. North Carolina (10/21/17).
- •Had 10 carries for 32 yards and one touchdown at Georgia Tech (11/11/17).
- •Had a season-high 12 carries for 52 yards vs. Pitt (11/18/17).
- \*Recorded four carries for 12 yards against Oklahoma State in the Camping World Bowl (12/28/17).

#### **CAREER STATS**

YEAR	GP/GS	ATT	YDS	YPC	LNG	TD	REC	YDS	YPC	TD	
2017	12/1	70	226	3.2	14	3	1	-1	-1.0	0	
2018	3/0	13	56	4.3	16	0	1	-3	-3.0	0	
TOTALS	15/1	83	282	3.4	16	3	2	-4	-4.0	0	

#### **CAREER HIGHS**

**Rushes** 12 vs. Pitt, 11/18/17 **Rushing Yards** 52 vs. Pitt, 11/18/17

Rushing TDs 1, 3x; last vs. Georgia Tech, 11/11/17
Receptions 1, 2x; last vs. Old Dominion, 9/23/17

**Receiving Yards** 

Long Rush 16 vs. William & Mary, 9/8/18

#### WIDE RECEIVERS

#### 86 C.J. CARROLL

■ WR | 5-8 | 173 | R-Sr.

Olney, Md. | Our Lady of Good Counsel

- Worked as a punt returner at Duke
- Returned two punts for 18 yards at Florida State (9/3).
- Battled injuries most of the 2017 season.
- \*Had two catches for 12 yards at Virginia (11/24/17).
- •DNP at Boston College (10/7/17), vs. North Carolina (10/21/17), vs. Duke (10/28/17), at Miami (11/4/17), at Georgia Tech (11/11/17) and vs. Pitt (11/18/17) due to a foot injury.
- •Caught three passes for 45 yards vs. Clemson (9/30/17).
- •Posted his first career TD on a five-yard catch vs. Old Dominion (9/23/17).
- •Had 56 yards receiving on three receptions vs. Delaware (9/9/17).
- •Appeared in 13 games, making one start as a redshirt sophomore in 2016.
- •Was awarded a scholarship at the conclusion of the 2016 season.

#### CAREER STATS

YEAR	GP/GS	REC	YDS	YPC	LNG	TD	
2015	2/0	0	0	0	0	0	
2016	13/1	18	258	14.3	62	0	
2017	7/1	15	157	10.5	35	1	
2018	3/0	0	0	0	0	0	
TOTALS	5 25/2	33	415	12.6	62	1	

#### **CAREER HIGHS**

Receptions	5 vs. Georgia Tech, 11/12/16
Receiving Yards	80 at Notre Dame, 11/19/16
Receiving TDs	1 vs. Old Dominion, 9/23/17
Long Catch	62 at Notre Dame, 11/19/16

#### 83 ERIC KUMAH

■ WR | 6-2 | 225 | Jr.

Woodbridge, Va. (Forest Park)

Hauled in three passes for 67 yards at Duke (9/29).

- •Caught four passes for 86 yards, scored on a 49-yard TD catch and a three-yard blocked punt return at Florida State (9/3).
- •One of only three Hokies since 1987 to have scored a return TD and a receiving TD in the same game - Bucky Hodges vs. Virginia (11/28/14), Ricky Hall vs. West Virginia (10/31/98).

•Caught five passes for 72 yards and caught a nine-yard TD pass vs. Oklahoma State (12/28).

Appeared in 13 games as a true freshman.

#### RECEIVING

YEAR	GP/GS	REC	YDS	YPC	LNG	TD
2016	13/0	0	0	0	0	0
2017	13/8	28	324	11.6	31	2
2018	4/4	12	211	17.6	49	1
TOTAL	S 30/12	40	535	13.4	49	3

#### CARFER HIGHS

 Receptions
 6 at Georgia Tech, 11/11/17

 Receiving Yards
 86 at Florida State, 9/3/18

 Receiving TDs
 1, 3x; last vs. William & Mary, 9/8/18

#### 14 DAMON HAZELTON

■ WR | 6-2 | 222 | R-So.

Baltimore, Md. (Franklin/Ball State)

- Owns a TD catch in every game in 2018.
- •Had four catches for 65 yards and a 27-yard receiving TD at Duke (9/29).
- Ranks third in the ACC with four receiving TDs and
- ranks fourth averaging 87.0 receiving yards per game.

  Racked up 100+ receiving yards for the second straight week as part of a five-catch, one-TD and 154-yard
- •His 72-yard TD catch at ODU was the longest pass play of the Fuente Era.

receiving performance at Old Dominion (9/22).

- \*Had four catches for 107 yards, his second career 100-yard receiving game, and caught a 39-yard TD pass vs. William & Mary (9/8).
- •First catch as a Hokie was a 10-yard TD grab at Florida State (9/3).
- •Sat out due to NCAA transfer rules.
- •He sat out last season due to NCAA transfer rules, redshirted, and made friends with New York Giants wide receiver Odell Beckham, Jr. while working out with trainer Jamal Liggin in Los Angeles.
- •Appeared in 11 games with seven starts as a wideout at Ball State in 2016.
- •Earned the John Hodge Award, presented to Ball State's top freshman
- •Led the team with four touchdown receptions.
- •Finished second on the team with 51 receptions and 505 receiving yards.
- •Notched season highs in both receptions (12) and receiving yards (102) at Toledo on Nov. 16.

#### **CAREER STATS**

YEAR	GP/GS	REC	YDS	YPC	LNG	TD
2018	4/4	15	348	23.2	72	4
ΤΟΤΔΙ	S 4/4	15	348	23.2	72	4

#### **CAREER HIGHS**

 Receptions
 5 vs. Old Dominion, 9/22/18

 Receiving Yards
 154 vs. Old Dominion, 9/22/18

 Receiving TDs
 1, 4x; last at Duke, 9/29/18

#### **8 PHIL PATTERSON**

WR | 6-2 | 202 | R-So.
 Virginia Beach, Va. (Bayside)

•Caught two passes for 28 yards and caught his first career touchdown at Duke (9/29), a 10-yard score in the fourth quarter.

- Recorded two catches for 29 yards vs. Pitt (11/18/17).
- •Caught seven passes for 59 yards against Oklahoma State in the Camping World Bowl (12/28/17).

#### RECEIVING

YEAR	GP/GS	REC	YDS	YPC	LNG	TD
2017	5/0	9	88	9.8	22	0
2018	4/0	7	73	10.4	18	1
TOTALS	9/0	16	161	10.1	22	1

#### **CAREER HIGHS**

Receptions6 at Georgia Tech, 11/11/17Receiving Yards82 at Georgia Tech, 11/11/17

Receiving TDs 1 at Duke, 9/29/18

#### **15 SEAN SAVOY**

WR | 5-9 | 192 | So.

Washington, D.C. (Woodrow Wilson)

- •Had a 28-yard TD catch at Old Dominion (9/22).
- \*Caught nine passes for 139 yards, both career highs, and hauled in a 53-yard TD pass at Boston College (10/7/17).
- •His 139 receiving yards were the most by a VT true freshman since at least 1987.
- •His 139 receiving yards vs. the Eagles marked his first career 100-yard receiving game.
- •Only hours after a victory at Boston College (10/7/17) he learned that his older brother Omar Rodgers was tragically shot and killed in Washington, D.C.
- •ACC Rookie of the Week (10/9/17).
- •Caught a 30-yard TD pass and had a six-yard TD run, his first multi-TD game, vs. Clemson (9/30/17).
- Registered a 14-yard rushing TD, his second of the season, at Georgia Tech (11/11/17).
- •Racked up 30 yards receiving on four catches and registered his first career TD catch at East Carolina (9/16/17).

#### **CAREER STATS**

YEAR	GP/GS	REC	YDS	YPC	LNG	TD	
2017	12/12	39	454	11.6	53	4	
2018	4/0	4	49	12.3	28	1	
TOTAL	S 16/12	43	503	11.7	53	5	

#### **CAREER HIGHS**

 Receptions
 9 at Boston College, 10/7/17

 Receiving Yards
 139 at Boston College, 10/7/17

 Receiving TDs
 1, 5x; last vs. Old Dominion, 9/23/17

#### **6 HEZEKIAH GRIMSLEY**

• WR | 6-0 | 185 | So.

Williamsburg, Va. (Lafayette)

- •Tallied two catches for 40 yards at Duke (9/29).
- •Caught three passes for 68 yards vs. William & Mary (9/8).
- "Had 63 receiving yards on five catches vs. Oklahoma State (12/28).
- •Had five catches and 56 receiving yards at Virginia (11/24).
- •Notched his first career catch at East Carolina (9/16).

#### **CAREER STATS**

YEAR	GP/GS	REC	YDS	YPC	LNG	TD
2017	12/1	12	139	11.6	26	0
2018	4/4	12	167	13.9	29	0
TOTALS	16/5	24	306	12.8	29	0

#### **CAREER HIGHS**

Receptions 5, 2x; last vs. Oklahoma State, 12/28/17
Receiving Yards 68 vs. William & Mary, 9/8/18

#### 11 TRE TURNER

• WR | 6-2 | 187 | Fr.

Greensboro, N.C. (Northwest Guilford)

- •Hauled in a 33-yard reception at Duke (9/29).
- •Caught his first pass, a 26-yard reception, at Florida State (9/3).
- •Amassed 123 receptions, 2,614 receiving yards and 31 total touchdowns at Northwest Guilford High School.
- •Two-time HSXtra.com All-Area honoree at wide receiver.
- •Preseason all-state selection by The Charlotte Observer.
- •Totaled 567 yards and six touchdowns in the first half of the season as a senior.
- •Missed the second half of the season due to a shoulder injury.
- •Also played basketball at Northwest Guilford and was the 2016 HSXTRA Player of the Year.
- Brother, P.J. Hairston, played basketball at North
  Carolina and was a first-round draft pick of the Charlotte

YEAR	GP/GS	REC	YDS	YPC	LNG	TD
2018	3/0	3	74	24.7	33	0

Receptions 1, 3x; last at Duke, 9/29/18
Receiving Yards 33 at Duke, 9/29/18

#### TIGHT ENDS

#### **85 CHRIS CUNNINGHAM**

■ TE | 6-2 | 245 | R-Jr.

Jacksonville, Fla. (Atlantic Coast)

•Caught a 13-yard TD pass from QB Ryan Willis at Old Dominion (9/22)

- •Blocked his first career kick on a punt that was scooped up and scored by Eric Kumah at Florida State (9/3).
- •Registered an eight-yard TD catch at Virginia (11/24/17).
- Caught a 37 yard pass vs. Pitt (11/18/17).
- Had four catches for 48 yards vs. Duke (10/28/17).

#### **CAREER STATS**

YEAR	GP/GS	REC	YDS	YPC	LNG	TD	
2016	12/2	6	48	8.0	13	4	
2017	13/3	9	175	19.4	39	1	
2018	3/0	3	31	10.3	13	1	
TOTALS	28/5	18	254	14.1	39	6	

#### **CAREER HIGHS**

Receptions	3, vs. Duke, 10/28/17
Receiving Yards	48 vs. Duke, 10/28/17
Receiving TDs	1, 6x; last vs. Old Dominion, 9/22/18
Long Catch	39 vs. West Virginia, 9/3/17

#### **29 DALTON KEENE**

■ TE | 6-4 | 246 | So.

Littleton, Colo. (Chatfield)

- \*Led the team with a career high 82 receiving yards and caught a 67-yard TD pass at Duke (9/29).
- \*Caught one pass for 16 yards at Old Dominion (9/24).
- Had a catch for 40 yards vs. Duke (10/28/17).
   Caught four passes for 66 yards at Boston College
- (10/7/17).

•Caught his first career pass for 14 yards at ECU (9/16/17).

•Father, Wesley, was college roommates at Murray State with VT defensive line coach and Keene's coprimary recruiter, Charley Wiles.

#### **CAREER STATS**

YEAR	GP/GS	REC	YDS	YPC	LNG	TD	
2017	13/12	10	167	16.7	40	0	
2018	4/4	4	105	26.3	67	1	
TOTAL	S 17/15	14	272	19.4	67	1	
CARE	ER HIGH	S					
<b>Receptions</b> 4 at Boston College, 10/7/17						7	
Receiv	ing Yards	5	66 at E	Boston (	College	, 10/7/	/17

1 at Duke, 9/29/18

#### OFFENSIVE LINE

Receiving TDs

#### **69 YOSUAH NIJMAN**

OL | 6-7 | 314 | Sr.

Maplewood, N.J. (Columbia/Fork Union)

•Made his first career start at right tackle at Florida State (9/3).

- •Made the move from left tackle to right tackle for his senior season.
- •Entered the season with 22 career starts, the most on the offensive line and the second-most on the team.
- •DNP the final five games of the season with an injury.
- •DNP at Miami (11/4/17) due to injury, snapping a 22-game start streak at left tackle.
- Appeared in all 14 games at left tackle in 2016, making 14 starts.
- •Majoring in consumer studies.
- Studied abroad in the summer of 2017 in Rwanda as part of the class UAP 3984: Sport, Policy and Society.

#### **CAREER STATS**

YEAR	GP/GS
2015	12/0
2016	14/14
2017	9/8
2018	4/4
TOTALS	39/26

#### **74 BRAXTON PFAFF**

OL | 6-5 | 315 | R-Sr.

Lynchburg, Va. (Liberty Christian Academy)

- •Started his 17th consecutive game at right guard at Duke (9/29).
- •Started in all 13 games in 2017 at right guard.
- •Played in a career-high nine games in 2016.
- \*Signed with the Hokies in 2013, but deferred his enrollment.
- •He later enrolled at Tech in January 2014.

#### **CAREER STATS**

CD/CS

VEAD

IEAR	GP/G5
2014	1/0
2015	2/0
2016	9/0
2017	13/13
2018	4/4
TOTALS	29/17

#### **60 SILAS DZANSI**

OL | 6-5 | 315 | R-Fr.

Woodbridge, Va. (C.D. Hylton/Fork Union)

- •Registered his first career start at left tackle at Old Dominion (9/22).
- •Made first appearance of the 2018 season vs. William & Mary (9/8).
- •Slotted to see a majority of playing time at left tackle. •Redshirted in 2017.
- •Spent the 2016 season at Fork Union Military Academy playing for head coach John Shuman.

#### CAREER STATS YEAR GP/GS

2018 2/1 TOTALS 2/1

#### **61 KYLE CHUNG**

OL | 6-3 | 310 | Sr.

Ponte Vedra Beach, Fla. | Ponte Vedra

- \*Played three different positions on the line (left guard, center, right tackle) vs. William & Mary (9/8).
- Started at left guard at Florida State (9/3).
- Versatile lineman returns to an interior position after previously working at center in 2016.
- •Started in all 13 games at right tackle in 2017.
- •Played in six games in 2016, making two starts.
- •Started against Tennessee and Boston College.
- •Has battled injuries most of his career.
- •Father, Eugene, was an All-American offensive lineman at Virginia Tech and a first round NFL draft pick who now coaches with the Philadelphia Eagles.

#### **CAREER STATS**

YEAR	GP/GS
2014	1/0
2015	4/1
2016	6/2
2017	13/13
2018	4/4
TOTALS	28/20

#### 77 CHRISTIAN DARRISAW

■ OL | 6-5 | 295 | Fr.

Upper Marlboro, Md. (Riverdale Baptist/Fork Union)

- •Returned to start his third game at left tackle at Duke (9/29)
- \*DNP at Old Dominion (9/22) due to injury.
- •Started in his first collegiate game at left tackle at Florida State (9/3).
- •One of only nine true freshmen offensive linemen to start week one in the FBS.
- •Worked extensively at left tackle during camp.
- •Played for head coach John Shuman in 2017 at Fork Union Military Academy.
- Senior season at Riverdale Baptist earned him a spot on Team Baltimore in the 2016 Maryland Crab Bowl All-Star Game.
- Born in Petersburg, Virginia.

#### **CAREER STATS**

YEAR GP/GS 2018 3/3 TOTALS 3/3

#### **54 LECITUS SMITH**

OL | 6-3 | 313 | R-Fr.

Fitzgerald, Ga. (Fitzgerald)

- •Redshirted as a true freshman in 2017.
- •Came to Blacksburg as a tight end weighing 280 pounds.
- •2015 2A first-team all-state by the Atlanta Journal-Constitution.

#### **CAREER STATS**

YEAR GP/GS 2018 3/0

#### **75 ZACHARIAH HOYT**

OL | 6-5 | 308 | R-So.
 Salem, Va. (Salem)

- Started at left guard at Old Dominion (9/22).
- •Made his first career start at center at Florida State (9/3).
- Saw playing time in three games in 2017.
- •Played at East Carolina (9/16/17), vs. Old Dominion (9/23/17) and vs. North Carolina (10/21/17).
- •Spent the 2016 season redshirting.
- Has owned two 1993 Subaru Imprezas.
- Majoring in accounting.

#### **CAREER STATS**

YEAR	GP/GS
2017	3/0
2018	4/4
TOTALS	7/4

#### **52 AUSTIN CANNON**

■ OL | 6-2 | 317 | R-Sr.

Mechanicsville, Va. (Atlee/Fork Union)

- Prepped at Fork Union Military Academy.
- •First-team All-Metro and all-conference as a senior.
- •Won three state titles in track and field in the discus and indoor and outdoor shotput.

#### **CAREER STATS**

YEAR	GP/GS
2017	3/0
2018	3/0
TOTALS	6/0

#### **79 TYRELL SMITH**

OL | 6-3 | 300 | R-Jr.

North Brunswick, N.J. (Don Bosco Prep/Cushing Academy)

- •Has appeared in 27 career games.
- •Was the second-string right tackle for most of the 2017 season.

#### **CAREER STATS**

OAILE	
YEAR	GP/GS
2016	14/0
2017	13/0
2018	4/0
TOTALS	31/0

#### DEFENSIVE LINE

#### **8 RICKY WALKER**

■ DL | 6-2 | 300 | R-Sr.

Hampton, Va. (Bethel)

•Registered five tackles, 0.5 TFL and one sack at Duke (9/29).

•Had two tackles and 1.0 TFL at Florida State (9/3).

■2017 All-ACC Honorable Mention

-2017 Third-Team All-ACC, Phil Steele

•Tallied four tackles, 2.0 TFL and 1.0 sack vs. Oklahoma State (12/28/17).

•Had three tackles, 1.5 TFL and 1.0 sack at UVA (11/24/17).

Racked up two tackles and 1.0 sack at Miami (11/4/17).
 Posted 1.0 TFL, four tackles and a pass breakup vs.
 Duke (10/28/17).

•ACC Defensive Lineman of the Week (10/23/17)
•Had a 12-yard fumble return TD and set a careerhigh with 1.5 sacks vs. North Carolina (10/21/17).

•Tallied six tackles, 2.5 TFL and a QB hurry at Boston College (10/7/17).

•Tied for second on the team with five tackles vs. Old Dominion (9/23/17).

\*Had two tackles, 0.5 TFL and a QB hurry vs. West Virginia (9/3/17)

•Older brother, Rijo, was a four-year letterwinner at UVA and now serves as Team Operations Coordinator with the College Football Playoff.

•Graduated in the May 2018 with a degree in sociology and became a proud father over the summer.

#### CAREER STATS

YEAR	GP/GS	UA	Α	TTL	TFL-YDS	SCK-YDS	PD	QBH
2014	11/0	1	8	9	1.0-5	0.0-0	0	0
2016	14/4	10	18	28	6.5-25	1.5-14	4	4
2017	13/13	19	22	41	12.5-49	4.5-28	1	6
2018	4/4	4	5	9	2.0-9	0.5-4	0	1
<b>TOTALS</b>	42/21	34	53	87	22.0-88	6.5-46	5	11

#### **CAREER HIGHS**

 Tackles
 6 at Boston College, 10/7/17

 Sacks
 1.5 vs. North Carolina, 10/21/17

 Tackles for Loss
 2.5, 2x; last at Boston College, 10/7/17

#### 99 VINNY MIHOTA

■ DL | 6-5 | 297 | R-Sr.

Fredericksburg, Va. (Massaponax)

 Posted his first career interception at Florida State (9/3).

•Moved back to defensive tackle from defensive end during the offseason.

•Missed the remainder of the season after suffering a knee injury vs. Pitt (11/18/17).

Posted three tackles and 0.5 TFL at Miami (11/4/17).

 $^{\bullet}\text{Had}$  0.5 sacks, two tackles and a QB hurry vs. Duke (10/28/17).

•Was in on a half sack vs. North Carolina (10/21/17).

•Had four tackles at Boston College (10/7/17).

•Posted four tackles , 2.0 TFL and 0.5 sacks vs. Delaware (9/9/17).

\*Brother, Louis, is a true freshman offensive lineman with the Hokies. Oldest brother, Anthony, was an All-ACC center at UVA.

#### CAREER STATS

YEAR	GP/GS	UA	Α	TTL	TFL-YDS	SCK-YDS	PD	QBH
2015	12/1	4	8	12	2.5-9	1.0-5	0	0
2016	13/13	20	23	43	7.0-23	2.0-16	3	3
2017	11/11	10	14	24	3.5-16	1.5-10	0	2
2018	4/0	0	0	0	0.0-0	0.0-0	1	0
TOTALS	40/25	34	45	79	13.0-48	4.5-31	4	5

#### **CAREER HIGHS**

 Tackles
 10 vs. Georgia Tech, 11/12/16

 Sacks
 2.0 vs. Miami, 10/20/16

 Tackles for Loss
 2.5 vs. Miami, 10/20/16

 Forced Fumble
 1 vs. North Carolina, 11/21/16

#### 11 HOUSHUN GAINES

• DL | 6-3 | 235 | R-Jr.

Rocky Mount, N.C. (Nash Central)

- Posted 2.5 sacks and four tackles at Duke (9/29).
   Ranks seventh in the ACC with 3.5 sacks.
- Had three QB hurries and three tackles at Old Dominion (9/22).
- •His two forced fumbles are tied for the ACC lead, while his two fumble recoveries are tied for second in the conference.
- Posted a sack, forced two fumbles and had a fumble recovery vs. William & Mary (9/8).
- •Had four tackles, one fumble recovery and a PBU at Florida State (9/3).
- •Posted a sack, 2.0 TFL and four tackles vs. Oklahoma State (12/28/17).
- •Had a career day at Virginia (11/24/17), posting four tackles, 2.0 TFL, 1.0 sack and recovered a fumble.
- Racked up four tackles vs. Pitt (11/18/17).
- •Tallied two tackles and 1.0 TFL at Georgia Tech (11/11/17).
- •Had 1.0 TFL, three tackles and one QB hurry vs. Duke (10/28/17).
- •Posted two tackles and a sack vs. UNC (10/21/17).
- •Tallied his first career pass breakup vs. ODU (9/23/17).

#### **CAREER STATS**

YEAR	GP/GS	UA	Α	TTL	TFL-YDS	SCK-YDS	PD	QBH
2016	12/0	0	5	5	0.5-1	0.5-1	0	0
2017	12/2	17	7	24	7.0-26	3.0-19	1	2
2018	4/4	8	5	13	3.5-25	3.5-25	1	4
TOTALS	28/6	25	17	43	11.0-52	7.0-45	2	6

#### **CAREER HIGHS**

 Tackles
 4, 5x; last at Duke, 9/29/18

 Sacks
 2.5 at Duke, 9/29/18

 Tackles for Loss
 2.5 at Duke, 9/29/18

#### **35 ZION DEBOSE**

■ DL | 6-1 | 250 | R-Fr.

Salisbury, N.C. (North Rowan)

- •Racked up five tackles and 0.5 TFL vs. William & Mary (9/8).
- Redshirted in 2017.
- •No. 2 defensive end in the state of North Carolina as rated by Scout.
- Ranked as the No. 14 player in the state by ESPN.

#### **CAREER STATS**

YEAR	GP/GS	UA	Α	TTL	TFL-YDS	SCK-YDS	PD	QBH
2018	4/0	1	4	5	0.5-1	0.0-0	0	0
TOTALS	4/0	1	4	5	0.5-1	0.0-0	0	0

#### **CAREER HIGHS**

Tackles 5 vs. William & Mary, 9/8/18

Sacks

Tackles for Loss 0.5 vs. William & Mary, 9/8/18

#### **43 XAVIER BURKE**

■ DL | 6-3 | 285 | R-Jr.

Lawrenceville, Va. (Brunswick/Fork Union)

- •Was in on 0.5 TFL at Old Dominion (9/22).
- Appeared in seven games in 2017 after making the transition from tight end to the defensive line.
- •Made one tackle at East Carolina (9/16/17), at Boston College (10/7/17) and vs. North Carolina (10/21/17).
- •Moved to the defensive line after his redshirt freshman season
- \*Saw the field in six games as a tight end in 2016.

  \*Appeared in one game at East Carolina as a true freshman

YEAR	GP/GS	UA	Α	TTL	TFL-YDS	SCK-YDS	PD	QBH
2015	1/0	0	0	0	0.0-0	0.0-0	0	0
2016	6/0	0	0	0	0.0-0	0.0-0	0	0
2017	7/0	0	3	3	0.5-1	0.0-0	0	1
2018	3/0	0	2	2	0.5-0	0.0-0	0	0
TOTALS	17/0	0	5	5	1.0-1	0.0-0	0	1

#### **CAREER HIGHS**

**Tackles** 1, 5x; last at Duke, 9/29/18

Sacks

Tackles for Loss 0.5, 2x; last vs. Old Dominion, 9/22/18

#### **45 TYJUAN GARBUTT**

DL | 6-1 | 245 | R-Fr.

Fredericksburg, Va. (Brunswick/Riverbend)

- •Had two tackles and 1.0 TFL at Duke (9/29).
- •Registered his first career sack and racked up three tackles at Florida State (9/3).
- Redshirted in 2017.
- ${}^{\blacksquare}\textsc{Consensus}$  four-star recruit as rated by ESPN, Scout and 247Sports.
- •No. 2 defensive end in the state of Virginia by Scout and No. 3 in the East Region.
- •No. 8 player in the state by 247Sports.com and No. 9 in the state by ESPN.

YEAR	GP/GS	UA	Α	TTL	TFL-YDS	SCK-YDS	PD	QBH
2018	3/0	2	2	5	2.0-10	1.0-8	0	0
TOTALS	3/0	2	2	5	2 0-10	1.0-8	٥	0

#### **CAREER HIGHS**

 Tackles
 3 at Florida State, 9/3/18

 Sacks
 1.0 at Florida State, 9/3/18

 Tackles for Loss
 1.0, 2x; last at Duke, 9/29/18

#### **55 JARROD HEWITT**

■ DL | 6-1 | 282 | R-So.

Venice, Fla. (Venice)

- •Has started four games at DT in 2018.
- •Had 0.5 TFL vs. Duke (10/28/17).
- Posted two tackles vs. North Carolina (10/21/17).
- Was a member of Venice High School's weightlifting team and qualified for the state tournament as a junior and senior.

#### **CAREER STATS**

YEAR	GP/GS	UA	Α	TTL	TFL-YDS	SCK-YDS	PD	QBH
2017	10/0	6	7	13	2.0-4	0.0-0	0	1
2018	4/4	2	2	4	0.0-0	0.0-0	0	1
TOTALS	14/4	8	9	17	2.0-4	0.0-0	0	2

#### **CAREER HIGHS**

**Tackles** 3, 2x last vs Old Dominion, 9/23/17 **Tackles for Loss** 1.0 at East Carolina, 9/16/17

#### **98 ROBERT PORCHER**

■ DL | 6-1 | 272 | R-Fr.

Orlando, Fla. (Dr. Phillips)

- •Racked up three tackles at Duke (9/29).
- •Had his first career TFL vs. William & Mary (9/8).
- Redshirted in 2017.
- •Totaled 104 tackles, 40 tackles for a loss, 17 sacks two fumble recoveries and an interception as a senior at Dr. Phillips.
- Orlando Sentinel's 2016 Defensive Player of the Year.
- •Left with the school record with 28 career sacks.
- Born in Detroit.
- •Father, Robert III, played 12 seasons for the Detroit Lions and was a three-time Pro Bowl selection.

#### **CAREER STATS**

YEAR	GP/GS	UA	Α	TTL	TFL-YDS	SCK-YDS	PD	QBH
2018	4/0	1	3	4	1.0-2	0.0-0	0	0
TOTALS	4/0	1	3	4	1.0-2	0.0-0	0	0

#### **CAREER HIGHS**

Tackles 1 at Duke, 9/29/18

Tackles for Loss 1.0 vs. William & Mary, 9/8/18

#### **40 EMMANUEL BELMAR**

■ DL | 6-2 | 250 | R-So.

Suwanee, Ga. (Collins Hill)

- Posted three solo tackles at Duke (9/29).
- •Tallied two tackles at Florida State (9/3).
- •Had his first career TFL vs. North Carolina (10/21/17).
- •Was in on tackles vs. Clemson (9/30/17) and Boston College (10/7/17).

#### **CAREER STATS**

YEAR	GP/GS	UA	Α	TTL	TFL-YDS	SCK-YDS	PD	QBH
2017	10/1	2	2	4	1.0-1	0.0-0	0	2
2018	4/2	4	4	8	1.0-3	0.0-0	0	0
TOTALS	14/3	6	6	12	2.0-4	0.0-0	0	2

#### **CAREER HIGHS**

**Tackles** 3 at Duke, 9/29/18

Tackles for Loss 1.0 vs. North Carolina, 10/21/17

#### LINEBACKERS

#### **44 DYLAN RIVERS**

LB | 6-1 | 232 | So.

Sherando, Va. (Sherando)

•Had two QB hurries, seven tackles and 0.5 TFL at Duke (9/29).

- •Led the team with nine tackles and had a half sack at Old Dominion (9/22).
- •Racked up seven tackles in his first career start at Florida State (9/3)
- Appeared in seven games on special teams in 2017.

# VV 2018 VIRGINIA TECH FOOTBALL

- •Had one tackle vs. North Carolina (10/21/17).
- •Recorded two tackles against Oklahoma State in the Camping World Bowl (12/28/17).
- •A consensus four-star recruit as rated by ESPN, Scout and 247Sports.
- •No. 1 linebacker in Virginia by Scout, the No. 7 player in the state by 247Sports and the No. 14 player in the state by ESPN.

#### **CAREER STATS**

YEAR	GP/GS	UA	Α	TTL	TFL-YDS	SCK-YDS	INT	BU	PD
2017	7/0	2	1	3	0.0-0	0.0-0	0	0	0
2018	4/4	11	13	24	1.0-3	0.5-3	0	1	1
TOTALS	11/4	13	14	27	1.0-3	0.5-3	0	1	1

#### **CAREER HIGHS**

 Tackles
 9 vs. Old Dominion, 9/22/18

 Tackles for Loss
 0.5, 2x; last at Duke, 9/29/18

 Sacks
 0.5 vs. Old Dominion, 9/22/18

#### 23 RAYSHARD ASBHY

- LB | 5-10 | 230 | So.

Chesterfield, Va. (L.C. Bird)

- •Racked up a career-high 15 tackles and had a PBU at Duke (9/29).
- Ranks third in the ACC with 8.5 tackles per game.
   Posted nine tackles, a PBU and 1.0 TFL at Old Dominion (9/22).
- \*ACC Linebacker of the Week (9/4).
- •Posted seven tackles, 2.0 TFL and forced a fumble in his first career start at Florida State (9/3).
- •Appeared in all 13 games last season on special teams.
- •Two-time All-Metro pick
- •Richmond Times-Dispatch Defensive Player of the Year as a senior.
- •2016 5A all-state first-team player and 5A state defensive player of the year.

#### **CAREER STATS**

YEAR	GP/GS	UA	Α	TTL	TFL-YDS	SCK-YDS	INT	BU	PD
2017	13/0	0	0	0	0.0-0	0.0-0	0	0	0
2018	4/4	12	22	34	3.5-16	0.0-0	0	2	2
TOTALS	17/4	12	22	34	3.5-16	0.0-0	0	2	2

#### **CAREER HIGHS**

Tackles 15 at Duke, 9/29/18
Tackles for Loss 2.0 at Florida State, 9/3/18

#### **4 DAX HOLLIFIELD**

• LB | 6-1 | 243 | Fr.

Shelby, N.C. (Shelby)

- •Tallied two tackles and 0.5 TFL at Duke (9/29).
- $^{\bullet}\text{Had}$  five tackles and 1.5 TFL vs. William & Mary (9/8).
- •Turned in 150 tackles, 32 tackles for loss, eight sacks, two forced fumbles and one fumble recovery as a senior.
- •2018 U.S. Army All-American.
- •2017 MaxPreps.com All-American.
- •His 629 career tackles and 139 tackles for loss were both school and county records.
- •Four-time NC Preps All-State selection and the Charlotte Observer's All-Region Defensive Player of the Year.

#### **CAREER STATS**

YEAR	GP/GS	UA	Α	TTL	TFL-YDS	SCK-YDS	INT	BU	PD
2018	4/0	3	6	9	2.0-2	0.0-0	0	0	0
TOTALS	4/0	3	6	9	2.0-2	0.0-0	0	0	0

#### **CAREER HIGHS**

Tackles 5 vs. William & Mary, 9/8/18
Tackles for Loss 1.5 vs. William & Mary, 9/8/18

#### **38 RICO KEARNEY**

■ LB | 6-0 | 228 | R-Fr.

Jacksonville, Fla. (Mandarin)

- Posted three tackles and 0.5 TFL vs. William & Mary (9/8).
- Redshirted as a true freshman in 2017.
- •Finished his career with 240 tackles, 40 TFLs and 18 sacks
- Rushed for 1,217 yards with 23 touchdowns.
- •Two-time All-Gateway Conference.

#### **CAREER STATS**

 YEAR
 GP/GS
 UA
 A
 TIL TFL-YDS SCK-YDS
 INT
 BU
 PD

 2018
 4/0
 1
 0
 6
 0.5-2
 0.0-0
 0
 0
 0
 0

 TOTALS
 4/0
 1
 5
 6
 0.5-2
 0.0-0
 0
 0
 0
 0

#### **CAREER HIGHS**

Tackles 3 vs. William & Mary, 9/8/18
Tackles for Loss 0.5 vs. William & Mary, 9/8/18

#### DEFENSIVE BACKS

#### **21 REGGIE FLOYD**

■ DB | 6-0 | 222 | Jr.

Manassas, Va. (Stonewall Jackson)

#### •ACC Defensive Back of the Week (10/1).

- •Had eight tackles, 2.5 TFL, an interception and a PBU at Duke (9/29).
- Ranks eighth in the ACC with 1.62 TFL per game.
- •Tallied seven tackles and 2.0 TFL vs. William & Mary (9/8).
- •Led the Hokies with nine tackles to go along with 2.0 TFL at Florida State (9/3).
- •Tied for the team lead with seven tackles vs. Oklahoma State (12/28/17).
- •Racked up three tackles and returned an INT 37 yards at Miami (11/4/17).
- ACC Co-Defensive Back of the Week (10/23/17)
- •Had seven tackles, 1.0 TFL and a 69-yard INT return for a TD, his first career score, vs. North Carolina (10/21/17).
- •Tied for the team lead with 10 tackles vs. Clemson (9/30/17).
- •Had five tackles and a PBU in his first career start vs. West Virginia (9/3).

#### **CAREER STATS**

YEAR	GP/GS	UA	Α	TTL	TFL-YDS	SCK-YDS	INT	BU	PD
2016	12/0	0	1	1	0.5-7	0.5-7	0	0	0
2017	13/12	44	28	72	3.0-9	0.0-0	3	1	4
2018	4/4	20	7	27	6.5-11	0.0-0	1	1	2
TOTALS	29/16	64	36	100	10.0-27	0.5-7	4	2	6

#### **CAREER HIGHS**

 Tackles
 10, 2x; last vs. Clemson, 9/30/17

 Tackles for Loss
 2.5 at Duke, 9/29/18

 Sacks
 0.5 vs. East Carolina, 9/24/16

 Interceptions
 1, 4x; at Duke, 9/29/18

 Pass Breakups
 1, 2x last at Duke, 9/29/18

#### 17 DIVINE DEABLO

■ DB | 6-3 | 220 | R-So.

Winston-Salem, N.C. (Mount Tabor)

•Had six tackles and a pass breakup at Duke (9/29).

- •DNP at Old Dominion (9/22) due to injury.
- •Had four tackles and 2.0 TFL at Florida State (9/3).
- •Played in four games at safety last season.
- \*Suffered an injury vs. Old Dominion (9/23/17) and received a medical redshirt.
- •Tallied eight tackles, three pass breakups and one interception.
- •Made six stops and had one pass breakup vs. West Virginia (9/3/17).
- •Recorded one tackle and two pass breakups at East Carolina (9/16/17).
- •Registered first career interception vs. Old Dominion (9/23/17).
- •Played in all 14 games as a true freshman, making four tackles and forcing a fumble on special teams while working at wide receiver.
- •Named after his great-grandfather, an American Indian
- •First name was intended to "even out" his last name, pronounced like the Spanish word for devil.

#### **CAREER STATS**

YEAR	GP/GS	UA	Α	TTL	TFL-YDS	SCK-YDS	INT	BU	PD
2016	14/0	2	2	4	0.0-0	0.0-0	0	0	0
2017	4/0	6	2	8	1.5-6	0.5-5	1	3	4
2018	3/3	10	2	12	2.0-5	0.0-0	0	1	1
TOTALS	21/3	18	6	24	3.5-12	0.5-5	1	4	5

#### **CAREER HIGHS**

Tackles	6, 2x; last at Duke, 9/29/18
Tackles for Loss	2.0 at Florida State, 9/3/18
Sacks	0.5 at East Carolina, 9/16/17
Interceptions	1, vs. Old Dominion, 9/23/17
Pass Breakups	2 at East Carolina, 9/16/17

#### **7 DEVON HUNTER**

■ DB | 6-0 | 225 | So.

Chesapeake, Va. (Indian River)

•Made his first career start at Old Dominion (9/22) where he racked up five tackles, a PBU and 1.0 sack.

- •Had a tackle vs. Florida State (9/8).
- •Was in on a tackle vs. North Carolina (10/21/17).
- •A five-star recruit as rated by Scout and a four-star by ESPN and 247Sports.

#### **CAREER STATS**

YEAR	GP/GS	UA	Α	TTL	TFL-YDS	SCK-YDS	INT	BU	PD
2017	10/0	0	1	1	0.0-0	0.0-0	0	0	0
2018	4/1	4	4	8	1.0-1	0.0-0	0	0	0
TOTALS	14/1	4	5	9	1.0-1	0.0-0	0	0	0

#### **CAREER HIGHS**

Tackles5 vs. Old Dominion, 9/22/18Tackles for Loss1.0 vs. Old Dominion, 9/22/18

#### 20 D.J. CROSSEN

■ DB | 6-1 | 191 | Fr.

Greensboro, N.C. (Dudley)

A three-time all-conference selection, two-time all-area honoree and a 2017 NCHSAA all-state pick.

•Turned in 143 tackles, 28 pass breakups, eight interceptions and 20 touchdowns in his career.

•Was a high school teammate with QB Hendon Hooker.

#### **CAREER STATS**

YEAR GP/GS UA A TTL TFL-YDS SCK-YDS INT BU PD 2018 2/0 0 0 0 0.0-0 0.0-0 0 0 0 0

#### **22 CHAMARRI CONNER**

■ DB | 6-0 | 206 | Fr.

Jacksonville, Fla. (Trinity Christian Academy)

•Racked up five tackles - including three solo stops - vs. William & Mary (9/8).

\*Led Trinity Christian Academy to a 9-4 record as at the 5A level as a senior, following four-straight 3A titles.

 A ballhawk safety who tallied 107 tackles, including 58 solo stops, 1.5 sacks, one forced fumble and one fumble recovery.

#### **CAREER STATS**

 YEAR
 GP/GS
 UA
 A
 TTL
 TFL-YDS
 SCK-YDS
 INT
 BU
 PD

 2018
 4/0
 3
 2
 5
 0.0-0
 0.0-0
 0
 0
 0
 0

#### CARFER HIGHS

Tackles 5 vs. William & Mary, 9/8/18

#### **9 KHALIL LADER**

■ DB | 5-11 | 192 | R-So.

Stone Mountain, Ga. (IMG Academy)

- Had six tackles and a pass breakup at Duke (9/29).
- Posted eight tackles at Old Dominion (9/22).
- Registered four tackles and 1.5 TFL vs. William & Mary (9/8).
- •Had two tackles, 1.0 TFL, a fumble recovery and a pass breakup at Florida State (9/3).
- •Tallied four tackles and a pass breakup vs. Oklahoma State (12/28/17).
- \*Had four tackles and made his first career start at Virginia (11/24/17).
- •Made two tackles and had a 0.5 TFL on Virginia Tech's goal-line stand vs. Pitt (11/18/17).
- •Blocked a punt at Boston College (10/7/17).

#### **CAREER STATS**

 YEAR
 6P/GS
 UA
 A
 TIL
 TFL-YDS SCK-YDS
 INT
 BU
 PD

 2017
 13/2
 4
 8
 12
 2.0-2
 0.0-0
 0
 1
 1
 1

 2018
 4/4
 13
 7
 20
 2.5-5
 0.0-0
 0
 1
 1
 1

 TOTALS
 17/6
 17
 15
 32
 4.5-7
 0.0-0
 0
 2
 2
 2

#### **CAREER HIGHS**

 Tackles
 8 vs. Old Dominion, 9/22/18

 Tackles for Loss
 1.5, 2x; last vs William & Mary, 9/8/18

 Pass Breakups
 1, 2x; last at Florida State, 9/3/18

#### **28 JERMAINE WALLER**

■ DB | 6-1 | 182 | Fr.

Washington, D.C. (Avalon School)

- •Had two tackles at Old Dominion (9/22).
- •Registered his first career tackle at Florida State (9/3).
- Spent his first two seasons at Archbishop Carroll.
- •Threw for more than 2,600 yards and 24 touchdowns as

a quarterback before at Archbishop Carroll.

Moved to defensive back at the Avalon School

•Tallied six interceptions as a junior and was on The Washington Post's All-Met preseason watch list in 2017.

#### **CAREER STATS**

 YEAR
 GP/GS
 UA
 A
 TIL TFL-YDS SCK-YDS
 INT
 BU
 PD

 2018
 3/0
 4
 0
 4
 0.0-0
 0.0-0
 0
 0
 0
 0
 0
 0
 0
 0
 0
 0
 0
 0
 0
 2
 2
 2

#### **CAREER HIGHS**

Tackles 2 vs. Old Dominion, 9/22/18

#### **26 JOVONN QUILLEN**

■ DB | 6-0 | 187 | Jr.

Hampton, Va. (Hampton)

•Set a career high with seven tackles at Duke (9/29).

•Wore the No. 25 for the second time in his career at Old Dominion (9/22).

•Had three solo tackles and a pass breakup vs. William & Mary (9/8).

•Partially blocked a punt wearing Frank Beamer's No. 25 at Virginia (11/24/17).

•Made three tackles on special teams and blocked a punt vs. Pitt (11/18/17).

•Appeared in 11 games as a true freshman.

#### **CAREER STATS**

YEAR GP/GS UA A TTL TFL-YDS SCK-YDS INT BU PD 2016 11/0 1 2 3 0.0-0 0.0-0 0 0 0 2017 11/0 3 2 5 0.0-0 0.0-0 0 1 2018 4/0 10 0 10 0.0-0 0 1 1 0.0-0 TOTALS 26/0 14 4 18 0.0-0 0.0-0 0 2 2

#### **CAREER HIGHS**

 Tackles
 7 at Duke, 9/29/18

 Passes Defended
 1 vs. Duke, 10/28/17

#### **3 CALEB FARLEY**

DB | 6-2 | 202 | R-Fr.
 Hickory, N.C. (Maiden)

#### •Tied for third in the ACC with two INTs.

•Had four tackles and two pass breakups at Old Dominion (9/22).

ACC Defensive Back of the Week (9/4).

\*Had a sack and two interceptions in his first collegiate game at Florida State (9/3).

•Redshirted in 2017 after suffering a knee injury during fall camp.

•Racked up 78 yards of total offense (61 receiving yards, 17 rushing yards) in the 2017 spring game at wide receiver.

•Southern District 7 Player of the Year as a high school senior.

\*Second team all-state quarterback behind teammate Hendon Hooker.

•Added 37 touchdowns on the ground to go along with 1,776 passing yards and 21 touchdowns in 2016.

•His 58 total touchdowns in a single season ranks third in North Carolina history.

•Was a 100-meter state champion in North Carolina.

#### **CAREER STATS**

 YEAR
 GP/GS
 UA
 A
 TIL
 TFL-YDS
 SCK-YDS
 INT
 BU
 PD

 2018
 4/4
 9
 0
 9
 1.0-2
 1.0-2
 2
 2
 2
 4

 TOTALS
 4/4
 9
 0
 9
 1.0-2
 1.0-2
 0
 2
 4

#### **CAREER HIGHS**

 Tackles
 4 vs. Old Dominion, 9/22/18

 Tackles for Loss
 1.0 at Florida State, 9/3/18

 Sacks
 1.0 at Florida State, 9/3/18

 Interceptions
 2 at Florida State, 9/3/18

 Pass Breakups
 2 vs. Old Dominion, 9/22/18

#### 12 NADIR THOMPSON

DB | 5-10 | 177 | Fr.

Rocky Mount, N.C. (Southern Nash)

•Do-it-all athlete at Southern Nash High School.

•Rushed for 115 yards on 21 carries, caught two passes for 78 yards and was 5 for 14 passing for 117 yards for a Southern Nash squad that went 12-2 in 2017.

Saw time at defensive back and punt returner.

•Ran track at Southern Nash and was a two-time state champion in the 200 and 300-meter events.

#### **CAREER STATS**

 YEAR
 GP/GS
 UA
 A
 TIL
 TFL-YDS
 SCK-YDS
 INT
 BU
 PD

 2018
 3/0
 0
 0
 0.0-0
 0.0-0
 0
 0
 0
 0
 0
 0
 0
 0
 0
 0
 0
 0
 0
 0
 0
 0
 0
 0
 0
 0
 0
 0
 0
 0
 0
 0
 0
 0
 0
 0
 0
 0
 0
 0
 0
 0
 0
 0
 0
 0
 0
 0
 0
 0
 0
 0
 0
 0
 0
 0
 0
 0
 0
 0
 0
 0
 0
 0
 0
 0
 0
 0
 0
 0
 0
 0
 0
 0
 0
 0
 0
 0
 0
 0
 0
 0
 0
 0
 0
 0
 0
 0
 0
 0
 0
 0
 0
 0

#### **5 BRYCE WATTS**

■ DB | 6-0 | 177 | So.

Toms River, N.J. (Toms River North)

#### Broke up three passes at Duke (9/29).

•Posted six tackles and two PBUs at Old Dominion (9/22).

•Racked up six tackles in his first career start at Florida State (9/3).

•Had a tackle vs. Duke (10/28/17) and at Georgia Tech (11/11/17).

Mother and stepfather ran track at Rutgers.Won the 100-meter state championship in New

#### CAREER STATS

Jersey.

 YEAR
 GP/GS
 UA
 A
 TIL
 TFL-YDS SCK-YDS
 INT
 BU
 PD

 2017
 13/0
 4
 1
 5
 0.0-0
 0.0-0
 0
 1
 1
 1

 2018
 4/4
 12
 0
 12
 0.0-0
 0.0-0
 0
 5
 5
 5

 TOTALS
 17/4
 16
 1
 17
 0.0-0
 0.0-0
 0
 6
 6
 6

#### **CAREER HIGHS**

Tackles 6, 2x; last vs. Old Dominion, 9/22/18

Passes Defended3 at Duke, 9/29/18Pass Breakups3 at Duke, 9/29/18

#### SPECIALISTS

#### 91 OSCAR BRADBURN

P | 6-1 | 202 | So.

Sydney, Australia | Sydney Secondary

•Wore Frank Beamer's No. 25 for the second time in his career at Duke (9/29).

•Has allowed four returns and no return yards, a total that's tied for fifth in the FBS.

\*Booted a career-long 63-yard punt and placed three punts inside the 20 at Old Dominion (9/22).

•Placed four punts inside the 20 and didn't allow a return at Florida State (9/3).

•Opponents allowed only 42 punt return yards, a total that ranked seventh in the Power Five.

•Placed three punts inside the 20-yard line and averaged 46.5 yards per punt playing in his first American rules football game vs. West Virginia (9/3).

# 77 2018 VIRGINIA TECH FOOTBALL

- •Played Australian Rules Football for Sydney Swans Academy.
- •Trained at Pro Kick Australia, a training facility in Melbourne that produced two of the three finalists for the 2016 Ray Guy Award.

#### **CAREER STATS**

YEAR	GP	NO.	YDS	AVG	LNG	TB	FC	120	50+
2017	13	66	2,798	42.4	57	6	32	24	12
2018	4	22	942	42.8	63	1	14	8	2
TOTALS	17	88	3,740	42.5	63	7	46	32	14

#### **CAREER HIGHS**

 Punts
 9 vs. Old Dominion, 9/22/18

 Punting Yards
 372 vs. West Virginia, 9/3/17

 Punting Average
 46.5 vs. West Virginia, 9/3/17

#### 93 BRIAN JOHNSON

• K | 6-1 | 180 | R-So.

Washington, D.C. (Gonzaga)

•Ranks tied for sixth in the ACC in scoring averaging 7.5 ppg.

•Had a career long 45-yard field goal and was 2 for 2 on field goals for the day vs. William & Mary (9/8).

•Made a 29-yard field goal and was 3 for 3 on PATs at Florida State (9/3)

•Scored his first collegiate points on a point after attempt at East Carolina (9/16).

•Made his first career field goal as part of a 2 for 2 day kicking vs. Pitt (11/18).

#### **FIELD GOALS**

YEAR	GP	M-A	PCT.	20-29	30-39	40-49	50+	LNG	BLKD
2017	5	3-4	75.0	1-1	2-3	0-0	0-0	30	0
2018	4	4-4	100.0	2-2	1-1	1-1	0-0	45	0
TOTALS	9	7-8	87.5	3-3	3-4	1-1	0-0	45	0

#### **EXTRA POINTS**

YEAR M-A POINTS

2017 5-5 14 2018 18-18 30 TOTALS 23-23 44

#### 92 JORDAN STOUT

■ P/K | 6-2 | 197

Honaker, Va. (Honaker)

•Ranks third in the FBS with a 98.8 percent TB percentage.

•26 of his 28 kickoffs have gone for touchbacks this season.

•Made two extra points vs. William & Mary (9/8).

 Booted four touchbacks on kickoffs in his first career start at Florida State (9/3).

•Redshirted in 2017.

•Earned three letters at Honaker High under coach Douglas Hubbard.

•First Team All-Conference, All-Region and All-State.

•Also competed in track and soccer in high school.

#### **KICKOFFS**

YEAR GP NO. YDS. AVG. TB OB 2018 4 28 1,818 64.9 26 0

#### **EXTRA POINTS**

**YEAR M-A POINTS 2018** 2-2 2

#### **97 OSCAR SHADLEY**

LS | 6-0 | 235

Naples, Fla. (Golden Gate)

Saw his first collegiate action at Florida State (9/3).

•Earned first-team all-state, first-team, all-region and U.S. Army All-American honors in 2017.

•Was listed as the top long snapper in the nation,

according to Rubio Long Snapping.

•Didn't have a single bad snap on 120 punts, 44 point after attempts and 11 field goals as a senior at Golden

Registered five tackles, recovered five fumbles and

downed 16 punts.

#### **GAMEDAY LOCATIONS**

#### SIDELINE

Justin Fuente; Head Coach

Bud Foster; Defensive Coordinator, Linebackers

Tyrone Nix; Safeties

James Shibest; Special Teams, Tight Ends

Vance Vice; Offensive Line Holmon Wiggins; Wide Receivers Charley Wiles; Defensive Line

#### **PRESS BOX**

Zohn Burden; Running Backs

Brad Cornelsen; Offensive Coordinator, QBs Adam Lechtenberg; Assistant Head Coach

Brian Mitchell; Cornerbacks

# **2018 STATISTICS OVERALL: 3-1**ACC: 2-0 HOME: 1-0 AWAY: 2-1 NEUTRAL: 0-0

SCH	HEDULE	E & RESULTS								
DATE	VT (RANK)	OPPONENT (RANK)	TV	LOCATION	TIME/RESULT	ATTEND.	TOP RUSHER	TOP PASSER	TOP RECEIVER	TOP TACKLER
Sept. 3	20/17	at (19/19) Florida State*	ESPN	Tallahassee, Fla.	W, 24-3	75,237	Deshawn McClease (13-26-0)	Josh Jackson (16-26-207-2)	Eric Kumah (4-86-1)	Reggie Floyd (9)
Sept. 8	12/14	William & Mary	ACC NETWORK EXTRA	Blacksburg, Va.	W, 62-17	65,632	Hendon Hooker (1-69-1)	Josh Jackson (12-16-217-1)	Damon Hazelton (4-107-1)	Reggie Floyd (7)
Sept. 15	13/11	East Carolina	RAYCOM SPORTS	Blacksburg, Va.	CANCELLED - HU	IRRICANE FL	.ORENCE			
Sept. 22	13/10	at Old Dominion	CBS SN	Norfolk, Va.	L, 35-49	20,532	Steven Peoples (20-156-2)	Josh Jackson (8-16-151-2)	Damon Hazelton (5-154-1)	Dylan Rivers/Rayshard Ashby (9
Sept. 29	ARV/24	at (22/23) Duke*	ESPN2	Durham, N.C.	W, 31-14	32,177	Steven Peoples (16-47-1)	Ryan Willis (17-27-332-3)	Damon Hazelton (4-65-1)	Rayshard Ashby (15)
Oct. 6	24/23	(6/7) Notre Dame	ABC	Blacksburg, Va.	8 PM					
Oct. 13		at North Carolina*		Chapel Hill, N.C.						
Oct. 25		Georgia Tech*	ESPN	Blacksburg, Va.						
Nov. 3		Boston College* (HC)		Blacksburg, Va.						
Nov. 10		at Pitt*		Pittsburgh, Pa.						
Nov. 17		Miami*		Blacksburg, Va.						
Nov. 23		Virginia*		Blacksburg, Va.						
Dec. 1		ACC Championship ^		Bank of America Stadium						
Pankings	listed (AD/IISA	Today/CFP Ranking) HC - Hon	necomina * . A	CC Game A . Atlantic vs. Coa	tal Charlotte N.C.					

TEAM STATISTICS	HOKIES	OPPONENT
SCORING	152	83
Points Per Game	38.0	20.8
Points Off Turnovers	27	
FIRST DOWNS	90	72
Rushing	42	17
Passing	46	49
Penalty	2	(
RUSHING YARDAGE	816	330
Yards gained rushing	943	468
Yards lost rushing	127	133
Rushing Attempts	176	12'
Average Per Rush	4.6	2.0
Average Per Game	204.0	84.0
TDs Rushing	10	
PASSING YARDAGE	1102	121
Comp-Att-Int	66-111-1	95-154-4
Average Per Pass	9.9	7.9
Average Per Catch	16.7	12.8
Average Per Game	275.5	303.8
TDs Passing	9	
TOTAL OFFENSE	1918	155
Total Plays	287	28
Average Per Play	6.7	5.5
Average Per Game	479.5	387.8
KICK RETURNS: #-Yards	8-201	2-4
PUNT RETURNS: #-Yards	12-75	4-0
INT RETURNS: #-Yards	4-4	11
KICK RETURN AVERAGE	25.1	22.5
PUNT RETURN AVERAGE	6.2	0.0
INT RETURN AVERAGE	1.0	-1.0
FUMBLES-LOST	9-1	4-4
PENALTIES-Yards	19-197	16-8
Average Per Game	49.2	20.8
PUNTS-Yards	22-942	24-95
Average Per Punt	42.8	39.9
Net punt average	41.9	36.8
KICKOFFS-Yards	28-1818	17-106
Average Per Kick	64.9	62.0
Net kick average	40.1	39.0
TIME OF POSSESSION/Game	31:30	28:30
3RD-DOWN Conversions	22/55	19/60
3rd-Down Pct	40%	32%
4TH-DOWN Conversions	3/6	4/8
4th-Down Pct	50%	50%
SACKS BY-Yards	12-77	8-5
MISC YARDS	0	
TOUCHDOWNS SCORED	20	11
FIELD GOALS-ATTEMPTS	4-4	2-
ON-SIDE KICKS	0-0	0-0
RED-ZONE SCORES	(15-16) 94%	(8-12) 67%
RED-ZONE TOUCHDOWNS	(11-16) 69%	(6-12) 50%
PAT-ATTEMPTS	(20-20) 100%	(11-11) 100%
ATTENDANCE	65632	127940
Games/Avg Per Game	1/65632	3/42649
Neutral Site Games		

SCORE BY QUARTERS	1ST	2ND	3RD	4TH	TOTAL
Virginia Tech	37	49	38	28	152
Opponents	14	17	14	38	83

RUSHING									
NAME	GP	ATT	GAIN	LOSS	NET	AVG	TD	LONG	AVG/G
Steven Peoples	4	55	310	8	302	5.5	5	87	75.5
Deshawn McClease	4	45	227	13	214	4.8	1	27	53.5
Terius Wheatley	3	11	85	0	85	7.7	1	18	28.3
Hendon Hooker	3	3	70	1	69	23.0	1	69	23.0
Josh Jackson	3	20	102	41	61	3.0	1	24	20.3
Jalen Holston	3	13	56	0	56	4.3	0	16	18.7
Ryan Willis	3	14	58	16	42	3.0	1	23	14.0
Hezekiah Grimsley	4	3	18	0	18	6.0	0	7	4.5
Sean Savoy	4	4	15	10	5	1.2	0	10	1.2
Caleb Farley	4	1	2	0	2	2.0	0	2	0.5
TEAM	4	7	0	38	-38	-5.4	0	0	-12.7
TOTAL	4	176	943	127	816	4.6	10	87	204.0
OPPONENTS	4	127	468	132	336	2.6	5	85	84.0

PASSING								
NAME	GP	EFFIC	ATT-CMP-INT	PCT	YDS	TD	LONG	AVG/G
Josh Jackson	3	170.34	36-58-1	62.1	575	5	72	191.7
Ryan Willis	3	168.21	30-52-0	57.7	527	4	67	175.7
Sean Savoy	4	0.00	0-1-0	0.0	0	0	0	0.0
TOTAL	4	167.81	66-111-1	59.5	1102	9	72	275.5
OPPONENTS	4	135.62	95-154-4	61.7	1215	6	71	303.8

RECEIVING							
NAME	GP	NO.	YDS	AVG	TD	LONG	AVG/G
Damon Hazelton	4	15	348	23.2	4	72	87.0
Eric Kumah	4	12	211	17.6	1	49	52.8
Hezekiah Grimsley	4	12	167	13.9	0	29	41.8
Phil Patterson	4	7	73	10.4	1	18	18.2
Dalton Keene	4	4	105	26.2	1	67	26.2
Sean Savoy	4	4	49	12.2	1	28	12.2
Tre Turner	3	3	74	24.7	0	33	24.7
Steven Peoples	4	3	45	15.0	0	21	11.2
Chris Cunningham	3	3	31	10.3	1	13	10.3
Deshawn McClease	4	2	2	1.0	0	2	0.5
Jalen Holston	3	1	-3	-3.0	0	0	-1.0
TOTAL	4	66	1102	16.7	9	72	275.5
OPPONENTS	4	95	1215	12.8	6	71	303.8

# <sup>7</sup>2018**VIRGINIA TECH** *F00TBALL*

2018 STATIST PUNT RETURNS									
NAME		NO.		YDS	A <sup>v</sup>	VG	TE	)	LONG
Damon Hazelton		6		34	į	5.7	(	)	18
C.J. Carroll		5		27	į	5.4	(	)	18
Chris Cunningham		1		11	11	1.0	(	)	0
Eric Kumah		0		3	(	0.0		1	3
TOTAL		12		75	- (	6.2		1	18
OPPONENTS		4		0	(	0.0	(	0	1
KICKOFF RETUR	NS	NO.		YDS	Δ	VG	TI	)	LONG
Caleb Farley		5		96		9.2			27
Terius Wheatley		3		105		5.0		) )	51
TOTAL		8		201		5.1		0	51
OPPONENTS		2		45		2.5		0	25
OFF CHENTS				40		2.0			20
INTERCEPTIONS NAME		NO.		YDS		VG	т		LONG
Caleb Farley		2		0		0.0		)	0
Reggie Floyd		1_		4		4.0		)	4
Vinny Mihota		1		0	(	0.0	(	)	0
TOTAL		4		4		1.0	(	0	4
OPPONENTS		1		-1	-	1.0	(	0	0
FUMBLE RETURN	IS	NO.		YDS	Δ	VG	TI	)	LONG
TOTAL		0		0		0.0		0	0
OPPONENTS		0		0		0.0		0	0
PUNTING NAME	NO.	YDS	ΔVG	LONG	і ТВ	FC	120	50+	BLKD
Oscar Bradburn	22	942	42.8			14		2	0
TOTAL	22	942	42.8			14		2	0
OPPONENTS	24	958	39.9			- 6			1
KICKOFFS NAME	NO	. YD	S A	VG	тв	ОВ	RETN	NET	YDLN
NAME	NO 28			<b>VG</b> 4.9	<b>TB</b> 26	<b>OB</b>	<b>RETN</b> 45	<b>NET</b> 40.1	<b>YDLN</b> 25
NAME Jordan Stout		3 181	8 6						
NAME Jordan Stout TOTAL	28	3 181 3 181	8 6 1 <b>8 6</b>	4.9	26	0	45	40.1	25
NAME Jordan Stout TOTAL OPPONENTS FIELD GOALS FIELD GOAL SEQUENCINAME	28 28 17 E BY PLAYER FGM-FGA	3 181 3 181 7 106	8 6 18 6 64 6	4.9 <b>4.9</b> <b>2.6</b>	26 26 8 30-39	0 0 1	45 45 201 50-99	40.1 40.1 39.0	25 24 26 BLK
NAME Jordan Stout TOTAL OPPONENTS FIELD GOALS FIELD GOAL SEQUENCINAME	28 28 17 E BY PLAYER	3 181 3 181 7 106	8 6 18 6 64 6	4.9 <b>4.9</b> <b>2.6</b>	26 <b>26</b> <b>8</b>	0 0 1	45 45 201	40.1 40.1 39.0	25 24 26 BLK
NAME Jordan Stout TOTAL OPPONENTS FIELD GOALS FIELD GOAL SEQUENCE NAME Brian Johnson FIELD GOAL SEQUENCE FG SEQUENCE	28 28 17 E BY PLAYER FGM-FGA 4-4	3 181 3 181 7 106	8 6 8 6 64 6 01-19	4.9 4.9 2.6 20-29 2-2	26 26 8 30-39 1-1	0 0 1	45 45 201 50-99 0-0	40.1 40.1 39.0 LG 45	25 24 26 BLK 0
NAME Jordan Stout TOTAL OPPONENTS FIELD GOALS FIELD GOAL SEQUENCI NAME Brian Johnson FIELD GOAL SEQUENCI FIELD GOAL SEQUENCE FOR SEQUENCE Florida State	28 28 17 E BY PLAYER FGM-FGA 4-4	3 181 3 181 7 106	8 6 8 6 64 6 01-19	4.9 4.9 2.6 20-29 2-2	26 26 8 30-39 1-1	0 0 1	45 45 201 50-99 0-0	40.1 40.1 39.0 LG 45	25 24 26 8LK 0 NENTS
NAME Jordan Stout TOTAL OPPONENTS FIELD GOALS FIELD GOALS Brian Johnson FIELD GOAL SEQUENCE FIG SEQUENCE FIORIGE FIORI	28 28 17 E BY PLAYER FGM-FGA 4-4	3 181 3 181 7 106	8 6 8 6 64 6 01-19	4.9 4.9 2.6 20-29 2-2	26 26 8 30-39 1-1	0 0 1	45 45 201 50-99 0-0	40.1 40.1 39.0 LG 45	25 24 26 BLK 0 NENTS 32,(22)
NAME Jordan Stout TOTAL OPPONENTS FIELD GOALS FIELD GOALS Brian Johnson FIELD GOAL SEQUENCE FIELD GOAL SEQUENCE FIELD GOAL SEQUENCE FIELD GOAL SEQUENCE FIORIDA STATE William & Mary	28 28 17 E BY PLAYER FGM-FGA 4-4	3 181 3 181 7 106	8 6 8 6 64 6 01-19	4.9 4.9 2.6 20-29 2-2	26 26 8 30-39 1-1	0 0 1	45 45 201 50-99 0-0	40.1 40.1 39.0 LG 45	25 24 26 8LK 0 NENTS
NAME Jordan Stout TOTAL OPPONENTS FIELD GOALS FIELD GOAL SEQUENCE Brian Johnson FIELD GOAL SEQUENCE FIG SEQUENCE Florida State William & Mary East Carolina	28 28 17 E BY PLAYER FGM-FGA 4-4	3 181 3 181 7 106	8 6 8 6 64 6 01-19	4.9 4.9 2.6 20-29 2-2	26 26 8 30-39 1-1	0 0 1	45 45 201 50-99 0-0	40.1 40.1 39.0 LG 45	25 24 26 BLK 0 NENTS 32,(22)
NAME Jordan Stout TOTAL OPPONENTS FIELD GOALS FIELD GOAL SEQUENCE Brian Johnson FIELD GOAL SEQUENCE FG SEQUENCE FOID GOAL SEQUENCE William & Mary East Carolina Old Dominion	28 28 17 E BY PLAYER FGM-FGA 4-4	3 181 3 181 7 106	8 6 8 6 64 6 01-19	4.9 4.9 2.6 20-29 2-2 NIA TEC (2 (31),(4	26 26 8 30-39 1-1	0 0 1	45 45 201 50-99 0-0	40.1 40.1 39.0 LG 45	25 24 26 BLK 0 NENTS 32,(22) (35)
NAME Jordan Stout TOTAL OPPONENTS FIELD GOALS FIELD GOAL SEQUENCE NAME Brian Johnson FIELD GOAL SEQUENCE FG SEQUENCE Florida State William & Mary East Carolina Old Dominion Duke	28 28 17 E BY PLAYER FGM-FGA 4-4	3 181 3 181 7 106	8 6 8 6 64 6 01-19	4.9 4.9 2.6 20-29 2-2 NIA TEC (2 (31),(4	26 26 8 30-39 1-1 CH	0 0 1	45 45 201 50-99 0-0	40.1 40.1 39.0 LG 45	25 24 26 BLK 0 NENTS 32,(22) (35)
NAME Jordan Stout TOTAL OPPONENTS FIELD GOALS FIELD GOAL SEQUENCE NAME Brian Johnson FIELD GOAL SEQUENCE FG SEQUENCE Florida State William & Mary East Carolina Old Dominion Duke Notre Dame	28 28 17 E BY PLAYER FGM-FGA 4-4	3 181 3 181 7 106	8 6 8 6 64 6 01-19	4.9 4.9 2.6 20-29 2-2 NIA TEC (2 (31),(4	26 26 8 30-39 1-1 CH	0 0 1	45 45 201 50-99 0-0	40.1 40.1 39.0 LG 45	25 24 26 BLK 0 NENTS 32,(22) (35)
NAME Jordan Stout TOTAL OPPONENTS FIELD GOALS FIELD GOAL SEQUENCE NAME Brian Johnson FIELD GOAL SEQUENCE FG SEQUENCE Florida State William & Mary East Carolina Old Dominion Duke Notre Dame North Carolina	28 28 17 E BY PLAYER FGM-FGA 4-4	3 181 3 181 7 106	8 6 8 6 64 6 01-19	4.9 4.9 2.6 20-29 2-2 NIA TEC (2 (31),(4	26 26 8 30-39 1-1 CH	0 0 1	45 45 201 50-99 0-0	40.1 40.1 39.0 LG 45	25 24 26 BLK 0 NENTS 32,(22) (35)
	28 28 17 E BY PLAYER FGM-FGA 4-4	3 181 3 181 7 106	8 6 8 6 64 6 01-19	4.9 4.9 2.6 20-29 2-2 NIA TEC (2 (31),(4	26 26 8 30-39 1-1 CH	0 0 1	45 45 201 50-99 0-0	40.1 40.1 39.0 LG 45	25 24 26 BLK

SCORING					ΡΔΤ				
NAME	TD	FGS	KICK R	IICH	RCV	PASS	DXP	CVE	POINTS
Steven Peoples	5	0-0	0-0	0-0	0	0-0	0	0	30
Brian Johnson	0	4-4	18-18	0-0	0	0-0	0	0	30
Damon Hazelton	4	0-0	0-0	0-0	0	0-0	0	0	24
Eric Kumah	2	0-0	0-0	0-0	0	0-0	0	0	12
Terius Wheatley	1	0-0	0-0	0-0	0	0-0	0	0	- 6
Josh Jackson	1	0-0	0-0	0-0	0	0-0	0	0	6
Ryan Willis	1	0-0	0-0	0-0	0	0-0	0	0	6
Hendon Hooker	1	0-0	0-0	0-0	0	0-0	0	0	6
Sean Savoy	1	0-0	0-0	0-0	0	0-0	0	0	6
Chris Cunningham	1	0-0	0-0	0-0	0	0-0	0	0	6
Deshawn McClease	1	0-0	0-0	0-0	0	0-0	0	0	6
Phil Patterson	1	0-0	0-0	0-0	0	0-0	0	0	6
Dalton Keene	1	0-0	0-0	0-0	0	0-0	0	0	6
Jordan Stout	0	0-0	2-2	0-0	0	0-0	0	0	2
TOTAL	20	4-4	20-20	0-0	0	0-0	0	0	152
OPPONENTS	11	2-5	11-11	0-0	0	0-0	0	0	83
TOTAL OFFENSE		_							
NAME		G	PLAYS	RU	JSH	PASS	TOTA		AVG/G
Josh Jackson		3	78		61	575	63		212.0
Ryan Willis		3	66		42	527	56		189.7
Steven Peoples		4	55		302	0	30		75.5
Deshawn McClease		4	45		214	0	21		53.5
Terius Wheatley		3	11		85	0	8		28.3
		3	3		69	0	6		23.0
Hendon Hooker					56	0	5	6	18.7
Jalen Holston		3	13						
Jalen Holston Hezekiah Grimsley		4	3		18	0	1	8	4.5
Jalen Holston Hezekiah Grimsley Sean Savoy		4	3 5		18	0		8 5	1.2
Jalen Holston Hezekiah Grimsley Sean Savoy Caleb Farley		4 4 4	3 5 1		18 5 2	0		8 5 2	1.2 0.5
Jalen Holston Hezekiah Grimsley Sean Savoy		4	3 5		18	0		8 5 2 8	1.2

ALL-PURPOSE								
NAME	G	RUSH	REC	PR	KOR	IR	TOT	AVG/G
Damon Hazelton	4	0	348	34	0	0	382	95.5
Steven Peoples	4	302	45	0	0	0	347	86.8
Deshawn McClease	4	214	2	0	0	0	216	54.0
Eric Kumah	4	0	211	3	0	0	214	53.5
Terius Wheatley	3	85	0	0	105	0	190	63.3
Hezekiah Grimsley	4	18	167	0	0	0	185	46.2
Dalton Keene	4	0	105	0	0	0	105	26.2
Caleb Farley	4	2	0	0	96	0	98	24.5
Tre Turner	3	0	74	0	0	0	74	24.7
Phil Patterson	4	0	73	0	0	0	73	18.2
Hendon Hooker	3	69	0	0	0	0	69	23.0
Josh Jackson	3	61	0	0	0	0	61	20.3
Sean Savoy	4	5	49	0	0	0	54	13.5
Jalen Holston	3	56	-3	0	0	0	53	17.7
Chris Cunningham	3	0	31	11	0	0	42	14.0
Ryan Willis	3	42	0	0	0	0	42	14.0
C.J. Carroll	3	0	0	27	0	0	27	9.0
Reggie Floyd	4	0	0	0	0	4	4	1.0
TEAM	4	-38	0	0	0	0	-38	-12.7
TOTAL	4	816	1102	75	201	4	2198	549.5
OPPONENTS	4	336	1215	0	45	-1	1595	398.8

281

336

1215

387.8

1551

**OPPONENTS** 

Pitt Miami

Virginia ACC Championship

Numbers in (parentheses) indicate field goal was made. Numbers in [brackets] indicate field goal was blocked.

# **2018 DEFENSIVE STATISTICS**

			T/	ACKLES			SACKS		PASS DEF				BLKD	
NO.	NAME	GP-GS	SOLO	AST	TOTAL	TFL/YDS	NO-YARDS	INT-YDS	BRUP	QBH	FR-YDS	FF	KICK	SAFETY
23	Rayshard Ashby	4-4	12	22	34	3.5-16			2	2		1		
21	Reggie Floyd	4-4	20	7	27	6.5-11		1-4	1	1				
44	Dylan Rivers	4-4	11	13	24	1.0-3	0.5-3		1	2				
9	Khalil Ladler	4-4	13	7	20	2.5-5			2		1-0			
11	Houshun Gaines	4-4	8	5	13	3.5-25	3.5-25		1	4	2-0	2		
17	Divine Deablo	3-3	10	2	12	2.0-6			1					
5	Bryce Watts	4-4	12		12				5					
94	Trevon Hill	3-2	6	5	11	4.5-35	3.5-33		1	3				
26	Jovonn Quillen	4-0	10		10	-			1					
8	Ricky Walker	4-4	4	5	9	2.0-9	0.5-4			1				
4	Dax Hollifield	4-0	3	6	9	2.0-2								
3	Caleb Farley	4-4	9		9	1.0-2	1.0-2	2-0	2	1				
7	Devon Hunter	4-1	4	4	8	1.0-1	1.0-1							
40	Emmanuel Belmar	4-2	4	4	8	1.0-3								
38	Rico Kearney	4-0	1	5	6	0.5-2								
22	Chamarri Conner	4-0	3	2	5					1				
45	TyJuan Garbutt	4-0	2	3	5	2.0-10	1.0-8		1					
35	Zion Debose	4-0	1	4	5	0.5-1								
98	Robert Porcher IV	4-0	1	3	4	1.0-2								
28	Jermaine Waller	3-0	4		4									
55	Jarrod Hewitt	4-4	2	2	4					1	1-0			
96	Jimmie Taylor	1-0	1	1	2									
43	Xavier Burke	3-0		2	2	0.5-0								
18	Tyree Rodgers	4-0	1		1									
41	Jaylen Griffin	1-0		1	1									
31	Nasir Peoples	1-0	1		1									
6	Hezekiah Grimsley	4-4		1	1									
83	Eric Kumah	4-4		1	1									
58	Nathan Proctor	2-0		1	1				1					
TM	TEAM	4-0	1		1	1.0-1	1.0-1							
85	Chris Cunningham	3-0											1	
15	Sean Savoy	4-0								1	-			
99	Vinny Mihota	4-0						1-0						
	TOTAL	4-0	144	106	250	36-134	12-77	4-4	19	17	4-0	3	1	
	OPPONENTS	4-0	150	144	294	21.0-87	8-53	11	12	7	1-0	5		

RUSHING TACKLES	TOTAL
Rayshard Ashby	25
Dylan Rivers	16
Reggie Floyd	12
Dax Hollifield	9
Khalil Ladler	8
Ricky Walker	7
Emmanuel Belmar	6
Houshun Gaines	6
Trevon Hill	6
Divine Deablo	6
Devon Hunter	4
Robert Porcher IV	4
Rico Kearney	4
Caleb Farley	4
Jovonn Quillen	3
Jarrod Hewitt	3 3 3 3 2 2 2
Zion Debose	3
TyJuan Garbutt	3
Bryce Watts	3
Xavier Burke	2
Jermaine Waller	2
Chamarri Conner	2
Jimmie Taylor	
Nathan Proctor	1
Tyree Rodgers	1
Jaylen Griffin	1
TOTALS	142

PASSING TACKLES NAME	TOTAL
Reggie Floyd	15
Khalil Ladler	11
Bryce Watts	9
Rayshard Ashby	8
Dylan Rivers	7
Jovonn Quillen	6
Divine Deablo	5
Caleb Farley	4
Chamarri Conner	3
Houshun Gaines	3 2 2 2 2 2 2
Devon Hunter	2
Zion Debose	2
Emmanuel Belmar	2
Jermaine Waller	2
TyJuan Garbutt	1
Rico Kearney	1
Jimmie Taylor	1
Trevon Hill	1
Ricky Walker	1
Nasir Peoples	1
Jarrod Hewitt	1
TOTALS	85
CDECIAL TEAMS TAG	WI EC

#### SPECIAL TEAMS TACKLES NAME T KO PUNT Devon Hunter 0 Divine Deablo 1 1 Jovonn Quillen Khalil Ladler 0 0 1 Rico Kearney 0 TOTALS

#### **HOKIES ON COIN FLIPS** Virginia Tech is 0-3 in coin tosses this season.

GAME	FLIP	SCORE
Florida State	LOST	W, 24-7
William & Mary	LOST	W, 62-17
East Carolina		
Old Dominion	LOST	L, 35-49
Duke	WON	W, 31-14
Notre Dame		
North Carolina		
Georgia Tech		
Boston College		
Pitt		
Miami		
Virginia		
ACC Championship		

GAME	1ST HALF	2ND HALF
Florida State	TOUCHDOWN	Punt
William & Mary	Fumble	TOUCHDOWN
East Carolina		
Old Dominion	Punt	TOUCHDOWN
Duke	Downs	Punt
Notre Dame		
North Carolina		
Georgia Tech		
Boston College		
Pitt		
Miami		
Virginia		
ACC Championship		

GAME	1ST HALF	2ND HALF	
Florida State	Fumble	Punt	
William & Mary	Fumble	Fumble	
East Carolina			
Old Dominion	Punt	Punt	
Duke	Punt	Downs	
Notre Dame			
North Carolina			
Georgia Tech			
Boston College			
Pitt			
Miami			
Virginia			
ACC Championship	)		

#### **BIG PLAYS** (MORE THAN 20 YARDS)

		PLUS PLAYS	
YDS	TYPE	PLAYER(S)	OPPONENT
*87	Rush	Steven Peoples	Old Dominion
*72	Pass	Damon Hazelton from Josh Jackson	Old Dominion
*69	Rush	Hendon Hooker	William & Mary
*67	Pass	Dalton Keene from Ryan Willis	Duke
51	KR	Terius Wheatley	William & Mary
*49	Pass	Eric Kumah from Josh Jackson	Florida State
*39	Pass	Damon Hazelton from Josh Jackson	William & Mary
37	Pass	Damon Hazelton from Ryan Willis	William & Mary
36	Pass	Eric Kumah from Ryan Willis	Duke
33	Pass	Tre Turner from Ryan Willis	Duke
32	Pass	Damon Hazelton from Ryan Willis	Old Dominion
30	KR	Terius Wheatley	Duke
29	Pass	Hezekiah Grimsley from Josh Jackson	William & Mary
*28	Pass	Sean Savoy from Josh Jackson	Old Dominion
27	Rush	Deshawn McClease	Old Dominion
27	KR	Caleb Farley	William & Mary
*27	Pass	Damon Hazelton from Ryan Willis	Duke
26	Pass	Tre Turner from Josh Jackson	Florida State
25	Pass	Damon Hazelton from Josh Jackson	William & Mary
24	Pass	Hezekiah Grimsley from Ryan Willis	Duke
24	Rush	Josh Jackson	Old Dominion
24	KR	Terius Wheatley	Duke
23	Rush	Deshawn McClease	Florida State
23	Rush	Ryan Willis	Old Dominion
21	Pass	Hezekiah Grimsley from Josh Jackson	William & Mary
21	Pass	Steven Peoples from Josh Jackson	William & Mary
21	Rush	Deshawn McClease	Florida State
20	KR	Caleb Farley	Old Dominion
20	Rush	Steven Peoples	Old Dominion

<sup>\*</sup> touchdown scored on play

VT LONG PLAYS BY THE NUM	MBERS
--------------------------	-------

NO.	TD
0	0
0	0
1	1
1	1
2	2
1	0
1	1
6	1
17	2
	0 0 1 1 2 1 1 6

NO.	TD
8	2
16	6
0	0
5	0
0	0
0	0
0	0
29	8
	8 16 0 5 0 0

#### 20-YARD PLUS BY PLAYER

PLAYER	NO.	` TD	R	P	KR	PR	IR	FR
Damon Hazelton	6	3	0	6	0	0	0	0
Steven Peoples	3	1	2	1	0	0	0	0
Terius Wheatley	3	0	0	0	3	0	0	0
Deshawn McClease	3	0	3	0	0	0	0	0
Hezekiah Grimsley	3	0	0	3	0	0	0	0
Eric Kumah	2	1	0	2	0	0	0	0
Caleb Farley	2	0	0	0	2	0	0	0
Tre Turner	2	0	0	2	0	0	0	0
Sean Savoy	1	1	0	1	0	0	0	0
Dalton Keene	1	1	0	1	0	0	0	0
Hendon Hooker	1	1	1	0	0	0	0	0
Josh Jackson	1	0	1	0	0	0	0	0
Ryan Willis	1	0	1	0	0	0	0	0
TOTAL	29	8	8	16	5	0	0	0

#### **VIRGINIA TECH'S LONGEST PLAYS OF THE YEAR**

Rushing	87	Steven Peoples vs Old Dominion (9/22/2018)
Rushing TD	87	Steven Peoples vs Old Dominion (9/22/2018)
Passing	72	Damon Hazelton from Josh Jackson vs Old Dominion (9/22/2018)
Passing TD	72	Damon Hazelton from Josh Jackson vs Old Dominion (9/22/2018)
Punt Return	18	C.J. Carroll vs Florida State (9/3/2018)
		Damon Hazelton vs William & Mary (9/8/2018)
Kick Return	51	Terius Wheatley vs William & Mary (9/8/2018)
INT Return	4	Reggie Floyd vs Duke (9/29/2018)
Fumble Return		None
Punt	63	Oscar Bradburn vs Old Dominion (9/22/2018)
Field Goal	45	Brian Johnson vs William & Mary (9/8/2018)

## MONEY PLAYS (PLAYS RESULTING IN A 1ST DOWN OR TD)

RUSHERS	1ST	TD	NO.	ATT
Steven Peoples	12	5	16	55
Deshawn McClease	9	1	10	45
Terius Wheatley	5	1	6	11
Josh Jackson	5	1	5	14
Ryan Willis	4	1	4	12
Jalen Holston	3	0	3	13
Hezekiah Grimsley	2	0	2	3
Sean Savoy	1	0	1	4
Hendon Hooker	1	1	1	3
TOTALS	42	10	48	168
1st DOWN TOTALS	11	7	16	87
2nd DOWN TOTALS	21	1	22	58
3rd DOWN TOTALS	8	2	8	19
4th DOWN TOTALS	2	0	2	4

RECEIVERS	1ST	TD	NO.	ATT
Damon Hazelton	13	4	13	15
Eric Kumah	9	1	9	12
Hezekiah Grimsley	7	0	7	12
Dalton Keene	4	1	4	4
Phil Patterson	3	1	4	7
Tre Turner	3	0	3	3
Steven Peoples	3	0	3	3
Sean Savoy	2	1	2	4
Chris Cunningham	2	1	2	3
TOTALS	46	9	47	66
1st DOWN TOTALS	15	5	16	25
2nd DOWN TOTALS	16	2	16	19
3rd DOWN TOTALS	14	1	14	21
4th DOWN TOTALS	1	1	1	1

#### **DRIVE START AVERAGES HOKIES OPPONENTS OBTAINED** AVG AVG Kickoff 17 25.9 28 24.9 Punt 24 33.0 22 21.3 Field goal 3 21.7 0 0.0 Fumble 4 50.5 1 34.0 Interception 4 50.5 1 21.0 Downs 43.8 3 23.0 All drives

### **SUPERLATIVES**

MOST BY A HO	OKIE	Steven Peoples at Old Dominion (Sep 22, 2018)
Yards Rushing	156	
TD Rushes	2	
TD INUSTICS		Steven Peoples at Old Dominion (Sep 22, 2018)
Long Rush	87	Steven Peoples at Old Dominion (Sep 22, 2018)
Pass attempts	27	Ryan Willis at Duke (Sep 29, 2018)
Pass completions	17	Ryan Willis at Duke (Sep 29, 2018)
Yards Passing	332	Ryan Willis at Duke (Sep 29, 2018)
TD Passes	3	Ryan Willis at Duke (Sep 29, 2018)
Long Pass	72	Josh Jackson at Old Dominion (Sep 22, 2018)
Receptions	5	Damon Hazelton at Old Dominion (Sep 22, 2018)
Yards Receiving	154	Damon Hazelton at Old Dominion (Sep 22, 2018)
TD Receptions	1	Damon Hazelton at Florida State (Sep 03, 2018)
		Eric Kumah at Florida State (Sep 03, 2018)
		Damon Hazelton vs William & Mary (Sep 08, 2018)
		Chris Cunningham at Old Dominion (Sep 22, 2018)
		Sean Savoy at Old Dominion (Sep 22, 2018)
		Damon Hazelton at Old Dominion (Sep 22, 2018)
		Phil Patterson at Duke (Sep 29, 2018)
		Dalton Keene at Duke (Sep 29, 2018)
		Damon Hazelton at Duke (Sep 29, 2018)
Long Reception	72	Damon Hazelton at Old Dominion (Sep 22, 2018)
Field Goals	2	
Long Field Goal	45	Brian Johnson vs William & Mary (Sep 08, 2018)
Punts	9	Oscar Bradburn at Florida State (Sep 03, 2018)
Punting Avg	44.9	Oscar Bradburn at Old Dominion (Sep 22, 2018)
Long Punt	63	Oscar Bradburn at Old Dominion (Sep 22, 2018)
Punts inside 20	4	Oscar Bradburn at Florida State (Sep 03, 2018)
Long Punt Return	18	C.J. Carroll at Florida State (Sep 03, 2018)
		Damon Hazelton vs William & Mary (Sep 08, 2018)
Long Kickoff Return	51	Terius Wheatley vs William & Mary (Sep 08, 2018)
Tackles	15	Rayshard Ashby at Duke (Sep 29, 2018)
Sacks	2.5	Houshun Gaines at Duke (Sep 29, 2018)
Tackles For Loss	3.0	Trevon Hill at Florida State (Sep 03, 2018)
Interceptions	2	Caleb Farley at Florida State (Sep 03, 2018)

W	IRGINIA	TECH	CAME	TICHE

<b>VIRGINIA TEC</b>	H GAN	
Rushes	49	at Old Dominion (Sep 22, 2018)
Yards Rushing	318	at Old Dominion (Sep 22, 2018)
Yards Per Rush	6.6	vs William & Mary (Sep 08, 2018)
TD Rushes	7	vs William & Mary (Sep 08, 2018)
Pass attempts	34	at Old Dominion (Sep 22, 2018)
Pass completions	17	at Old Dominion (Sep 22, 2018)
		at Duke (Sep 29, 2018)
Yards Passing	332	at Duke (Sep 29, 2018)
Yards Per Pass	12.2	vs William & Mary (Sep 08, 2018)
TD Passes	3	at Old Dominion (Sep 22, 2018)
		at Duke (Sep 29, 2018)
Total Plays	83	at Old Dominion (Sep 22, 2018)
Total Offense	600	at Old Dominion (Sep 22, 2018)
Yards Per Play	8.5	vs William & Mary (Sep 08, 2018)
Points	62	vs William & Mary (Sep 08, 2018)
Sacks By	5	at Florida State (Sep 03, 2018)
First Downs	32	vs William & Mary (Sep 08, 2018)
Penalties	8	at Old Dominion (Sep 22, 2018)
Penalty Yards	96	at Old Dominion (Sep 22, 2018)
Turnovers	1	vs William & Mary (Sep 08, 2018)
		at Old Dominion (Sep 22, 2018)
Interceptions By	3	at Florida State (Sep 03, 2018)
Punts	9	at Florida State (Sep 03, 2018)
Punting Avg	44.9	at Old Dominion (Sep 22, 2018)
Long Punt	63	at Old Dominion (Sep 22, 2018)
Punts inside 20	4	at Florida State (Sep 03, 2018)
Long Punt Return	18	at Florida State (Sep 03, 2018)
		vs William & Mary (Sep 08, 2018)

MOST	BY	ΔN (	OPP	ONE	νт

Rushes	20	COX, Jeremy, at Old Dominion (Sep 22, 2018)
Yards Rushing	130	COX, Jeremy, at Old Dominion (Sep 22, 2018)
TD Rushes	2	COX, Jeremy, at Old Dominion (Sep 22, 2018)
Long Rush	85	Akers, C, at Florida State (Sep 03, 2018)
Pass attempts	49	LARUSSA, Blake, at Old Dominion (Sep 22, 2018)
Pass completions	30	LARUSSA, Blake, at Old Dominion (Sep 22, 2018)
Yards Passing	494	LARUSSA, Blake, at Old Dominion (Sep 22, 2018)
TD Passes	4	LARUSSA, Blake, at Old Dominion (Sep 22, 2018)
Long Pass	71	Shon Mitchell, vs William & Mary (Sep 08, 2018)
Receptions	9	DUHART, J., at Old Dominion (Sep 22, 2018)
		FULGHAM, Travis, at Old Dominion (Sep 22, 2018)
Yards Receiving	188	FULGHAM, Travis, at Old Dominion (Sep 22, 2018)
TD Receptions	3	DUHART, J., at Old Dominion (Sep 22, 2018)
Long Reception	71	Nick Muse, vs William & Mary (Sep 08, 2018)
Field Goals	1	Aguayo, R, at Florida State (Sep 03, 2018)
		Kris Hooper, vs William & Mary (Sep 08, 2018)
Long Field Goal	35	Kris Hooper, vs William & Mary (Sep 08, 2018)
Punts	7	CATE, Bailey, at Old Dominion (Sep 22, 2018)
Punting Avg	47.2	Parker, A, at Duke (Sep 29, 2018)
Long Punt	62	CATE, Bailey, at Old Dominion (Sep 22, 2018)
Punts inside 20	3	CATE, Bailey, at Old Dominion (Sep 22, 2018)
		Parker, A, at Duke (Sep 29, 2018)
Long Punt Return	1	Rahming, T.J., at Duke (Sep 29, 2018)
Long Kickoff Return	25	Laborn, K, at Florida State (Sep 03, 2018)
Tackles	12	CARTER, Sean, at Old Dominion (Sep 22, 2018)
Sacks	2.0	XIMINES, Oshane, at Old Dominion (Sep 22, 2018)
		HAYNES, Marcus, at Old Dominion (Sep 22, 2018)
Tackles For Loss	2.5	XIMINES, Oshane, at Old Dominion (Sep 22, 2018)
Interceptions	1	HALL, Geronda, at Old Dominion (Sep 22, 2018)
		·

#### **OPPONENT GAME HIGHS**

OPPONENT G		
Rushes	36	at Duke (Sep 29, 2018)
Yards Rushing	137	at Old Dominion (Sep 22, 2018)
Yards Per Rush	4.0	at Old Dominion (Sep 22, 2018)
TD Rushes	3	at Old Dominion (Sep 22, 2018)
Pass attempts	50	at Old Dominion (Sep 22, 2018)
Pass completions	30	at Old Dominion (Sep 22, 2018)
Yards Passing	494	at Old Dominion (Sep 22, 2018)
Yards Per Pass	9.9	at Old Dominion (Sep 22, 2018)
TD Passes	4	at Old Dominion (Sep 22, 2018)
Total Plays	84	at Old Dominion (Sep 22, 2018)
Total Offense	631	at Old Dominion (Sep 22, 2018)
Yards Per Play	7.5	at Old Dominion (Sep 22, 2018)
Points	49	at Old Dominion (Sep 22, 2018)
Sacks By	4	at Old Dominion (Sep 22, 2018)
First Downs	30	at Old Dominion (Sep 22, 2018)
Penalties	7	at Florida State (Sep 03, 2018)
Penalty Yards	36	at Florida State (Sep 03, 2018)
Turnovers	5	at Florida State (Sep 03, 2018)
Interceptions By	1	at Old Dominion (Sep 22, 2018)
Punts	7	at Old Dominion (Sep 22, 2018)
Punting Avg	47.2	at Duke (Sep 29, 2018)
Long Punt	62	at Old Dominion (Sep 22, 2018)
Punts inside 20	3	at Old Dominion (Sep 22, 2018)
		at Duke (Sep 29, 2018)
Long Punt Return	1	at Duke (Sep 29, 2018)

# 2018 STATISTICS VIRGINIA TECH MISCELLANEOUS STATS 3RD-DOWN CONVERSIONS DATE OPPONENT SCORE OVERALL 1ST QTR

3RD-DO	WN CONVERSION OPPONENT	NS SCORE		OVERALL		1ST	ОТР		2ND QTR		3DI	O QTR		4TH QTR	
Sept. 3	at Florida State	W 24-3		3-14 21.49	<u></u> ‰		33.3%		0-4 0.0%			4 25.0%		1-3 33.3	
Sept. 8	William & Mary	W 62-17		9-11 81.89			50.0%		3-3 100.0	)%		1 75.0%		2-2 100	
Sept. 15	East Carolina														
Sept. 22	at Old Dominion	L 35-49		4-14 28.69	%	0-3	0.0%		1-2 50.09	6	2-4	1 50.0%		1-5 20.0	)%
Sept. 29	at Duke	W 31-14		6-16 37.59	%	3-5	60.0%		1-3 33.39	6	1-4	1 25.0%		1-4 25.0	)%
Oct. 6	Notre Dame														
Oct. 13	at North Carolina														
Oct. 25	Georgia Tech														
Nov. 3	Boston College														
Nov. 10	at Pitt														
Nov. 17	Miami														
Nov. 23	Virginia											-			
Dec. 1	ACC Championship			00 FF 40 00	· · · · · · · · · · · · · · · · · · ·	F 10	20 504		F 10 41 70	,	7.1	3 40 00/		E 14 0E 7	10/
	Virginia Tech Opponents			22-55 40.09 19-60 31.79			38.5% 28.6%		5-12 41.7% 4-17 23.5%			3 30.8%		5-14 35.7 7-16 43.8	
				19-00 31.77	70	4-14	20.070		4-17 23.37	0	4-10	30.070		7-10 43.0	170
ATH-DO	WN CONVERSIO OPPONENT	SCORE		OVERALL		1ST	QTR		2ND QTR		3RI	QTR		4TH QTR	
Sept. 3	at Florida State	W 24-3		0-1 0.0%	1		0.0%		0-0 0.0%			1 0.0%		0-0 0.09	
Sept. 8	William & Mary	W 62-17		0-0 0.0%	1	0-0	0.0%		0-0 0.0%		0-0	0.0%		0-0 0.09	6
Sept. 15	East Carolina														
Sept. 22	at Old Dominion	L 35-49		1-2 50.09	%	0-0	0.0%		0-0 0.0%		0-0	0.0%		1-2 50.0	)%
Sept. 29	at Duke	W 31-14		2-3 66.79	%	0-1	0.0%		0-0 0.0%		0-0	0.0%		2-2 100	.0%
Oct. 6	Notre Dame														
Oct. 13 Oct. 25	at North Carolina														
Nov. 3	Georgia Tech Boston College														
Nov. 10	at Pitt														
Nov. 17	Miami														
Nov. 23	Virginia														
Dec. 1	ACC Championship														
	Virginia Tech			3-6 50.09	%		0.0%		0-0 0.0%		0-	0.0%		3-4 75.0	1%
	Opponents			4-8 50.09	%	0-0	0.0%		2-3 66.7%	6	0-2	2 0.0%		2-3 66.7	<b>'</b> %
	POSSESSION														
DATE	OPPONENT	SCORE		0	VERALL		1ST QT		2	ND QTR		3RD (			4TH QTR
Sept. 3	at Florida State	W 24-3			33:52		8:4			5:20			9:36		10:13
Sept. 8	William & Mary	W 62-17			30:46		7:2	25		12:04			7:31		3:46
Sept. 15 Sept. 22	East Carolina at Old Dominion	L 35-49			30:31		6:3	30		7:13			7:57		8:42
Sept. 29	at Duke	W 31-14			30:52		8:1			5:37			7:37		9:21
Oct. 6	Notre Dame				55.52		011			0.07					0.21
Oct. 13	at North Carolina														
Oct. 25	Georgia Tech														
Nov. 3	Boston College														
Nov. 10	at Pitt														
Nov. 17	Miami														
Nov. 23	Virginia														
Dec. 1	ACC Championship	Total			126:01		21./	24		20:14		21	0.41		32:02
	Virginia Tech				120.01		31:0			30:14		34	2:41		
					31.30		7./						2-10		
	Opponents	Avg.			31:30 113:59		7:4 28:5	16		7:33			3:10 7:19		8:00
	Opponents				31:30 113:59 28:29		7:4 28:5 7:1	16 56		7:33 29:46 7:26		27	3:10 7:19 6:49		
PED		Avg. Total Avg.			113:59		28:	16 56		29:46		27	7:19		8:00 27:58
	ZONE STAT	Avg. Total Avg.			113:59 28:29		28:t 7:1	16 56 14		29:46		27	7:19 6:49		8:00 27:58
VIRGINIA 1	ZONE STAT	Avg. Total Avg.  TS  ENT RED-ZONE	TIMES	TIMES	113:59 28:29 TOTAL	TDC	28:5 7:1 RUSH	46 56 14 PASS	FGS	29:46 7:26	DOWNS	FAILED TO	7:19 6:49 SCORE IN		8:00 27:58 6:59
VIRGINIA 1 DATE	ZONE STAT	Avg. Total Avg.  FS ENT RED-ZONE SCORE	IN RZ	SCORED	113:59 28:29 TOTAL PTS	TDS	28:5 7:1 RUSH TDS	46 56 14 PASS TDS	MADE	29:46 7:26 FGA	DOWNS 1	FAILED TO	7:19 6:49 9 SCORE IN FUMB	HALF	8:00 27:58 6:59 GAME
VIRGINIA 1 DATE Sept. 3	ZONE STAT TECH INSIDE OPPON OPPONENT at Florida State	Avg. Total Avg.  TS  ENT RED-ZONE SCORE W 24-3	IN RZ	SCORED 2	113:59 28:29 TOTAL PTS	1	28:5 7:1 RUSH TDS	PASS TDS	MADE 1	29:46 7:26 FGA	1	FAILED TO INT 0	7:19 6:49 9 SCORE IN FUMB	HALF 0	8:00 27:58 6:59 GAME
VIRGINIA 1 DATE Sept. 3 Sept. 8	ZONE STAT TECH INSIDE OPPON OPPONENT at Florida State William & Mary	Avg. Total Avg.  FS ENT RED-ZONE SCORE	IN RZ	SCORED	113:59 28:29 TOTAL PTS		28:5 7:1 RUSH TDS	46 56 14 PASS TDS	MADE	29:46 7:26 FGA		FAILED TO	7:19 6:49 9 SCORE IN FUMB	HALF	8:00 27:58 6:59 GAME
VIRGINIA 1 DATE Sept. 3	ZONE STAT TECH INSIDE OPPON OPPONENT at Florida State	Avg. Total Avg.  TS  ENT RED-ZONE SCORE W 24-3	IN RZ	SCORED 2	113:59 28:29 TOTAL PTS	1	28:5 7:1 RUSH TDS	PASS TDS	MADE 1	29:46 7:26 FGA	1	FAILED TO INT 0	7:19 6:49 9 SCORE IN FUMB	HALF 0	8:00 27:58 6:59 GAME
VIRGINIA 1 DATE Sept. 3 Sept. 8 Sept. 15 Sept. 22 Sept. 29	ZONE STAT TECH INSIDE OPPON OPPONENT at Florida State William & Mary East Carolina	Avg. Total Avg.  TS  ENT RED-ZONE SCORE W 24-3 W 62-17	3 8	SCORED 2 8	113:59 28:29 TOTAL PTS 10 48	6	28:: 7:: RUSH TDS 0 6	PASS TDS	1 2	29:46 7:26 FGA 0	0	FAILED TO INT 0	7:19 5:49 9 SCORE IN FUMB 0	0 0	8:00 27:58 6:59 GAME 0 0
VIRGINIA 1 DATE Sept. 3 Sept. 8 Sept. 15 Sept. 22 Sept. 29 Oct. 6	ZONE STAT TECH INSIDE OPPON OPPONENT at Florida State William & Mary East Carolina at Old Dominion at Duke Notre Dame	Avg. Total Avg.  S ENT RED-ZONE SCORE W 24-3 W 62-17 L 35-49	3 8 2	2 8 2	113:59 28:29 TOTAL PTS 10 48	1 6	28:: 7::  RUSH TDS 0 6	PASS TDS 1	1 2 0	29:46 7:26 FGA 0 0	0	### PAILED TO 1811 0 0 0 0 0 0 0 0 0 0 0 0 0 0 0 0 0	7:19 6:49 9 SCORE IN FUMB 0 0	0 0	8:00 27:58 6:59 GAME 0 0
VIRGINIA 1 DATE Sept. 3 Sept. 8 Sept. 15 Sept. 22 Sept. 29 Oct. 6 Oct. 13	ZONE STAT TECH INSIDE OPPON OPPONENT at Florida State William & Mary East Carolina at Old Dominion at Duke Notre Dame at North Carolina	Avg. Total Avg.  S ENT RED-ZONE SCORE W 24-3 W 62-17 L 35-49	3 8 2	2 8 2	113:59 28:29 TOTAL PTS 10 48	1 6	28:: 7::  RUSH TDS 0 6	PASS TDS 1	1 2 0	29:46 7:26 FGA 0 0	0	### PAILED TO 1811 0 0 0 0 0 0 0 0 0 0 0 0 0 0 0 0 0	7:19 6:49 9 SCORE IN FUMB 0 0	0 0	8:00 27:58 6:59 GAME 0
VIRGINIA 1 DATE Sept. 3 Sept. 8 Sept. 15 Sept. 22 Sept. 29 Oct. 6 Oct. 13 Oct. 25	ZONE STAT TECH INSIDE OPPON OPPONENT at Florida State William & Mary East Carolina at Old Dominion at Duke Notre Dame at North Carolina Georgia Tech	Avg. Total Avg.  S ENT RED-ZONE SCORE W 24-3 W 62-17 L 35-49	3 8 2	2 8 2	113:59 28:29 TOTAL PTS 10 48	1 6	28:: 7::  RUSH TDS 0 6	PASS TDS 1	1 2 0	29:46 7:26 FGA 0 0	0	### PAILED TO 1811 0 0 0 0 0 0 0 0 0 0 0 0 0 0 0 0 0	7:19 6:49 9 SCORE IN FUMB 0 0	0 0	8:00 27:58 6:59 GAME 0 0
VIRGINIA 1 DATE Sept. 3 Sept. 8 Sept. 15 Sept. 22 Sept. 29 Oct. 6 Oct. 13 Oct. 25 Nov. 3	ZONE STAT TECH INSIDE OPPON OPPONENT at Florida State William & Mary East Carolina at Old Dominion at Duke Notre Dame at North Carolina Georgia Tech Boston College	Avg. Total Avg.  S ENT RED-ZONE SCORE W 24-3 W 62-17 L 35-49	3 8 2	2 8 2	113:59 28:29 TOTAL PTS 10 48	1 6	28:: 7::  RUSH TDS 0 6	PASS TDS 1	1 2 0	29:46 7:26 FGA 0 0	0	### PAILED TO 1811 0 0 0 0 0 0 0 0 0 0 0 0 0 0 0 0 0	7:19 6:49 9 SCORE IN FUMB 0 0	0 0	8:00 27:58 6:59 GAME 0 0
VIRGINIA 1 DATE Sept. 3 Sept. 8 Sept. 15 Sept. 22 Sept. 29 Oct. 6 Oct. 13 Oct. 25 Nov. 3 Nov. 10	ZONE STAT TECH INSIDE OPPON OPPONENT at Florida State William & Mary East Carolina at Old Dominion at Duke Notre Dame at North Carolina Georgia Tech Boston College at Pitt	Avg. Total Avg.  S ENT RED-ZONE SCORE W 24-3 W 62-17 L 35-49	3 8 2	2 8 2	113:59 28:29 TOTAL PTS 10 48	1 6	28:: 7::  RUSH TDS 0 6	PASS TDS 1	1 2 0	29:46 7:26 FGA 0 0	0	### PAILED TO 1811 0 0 0 0 0 0 0 0 0 0 0 0 0 0 0 0 0	7:19 6:49 9 SCORE IN FUMB 0 0	0 0	8:00 27:58 6:59 GAME 0 0
VIRGINIA 1 DATE Sept. 3 Sept. 8 Sept. 15 Sept. 22 Sept. 29 Oct. 6 Oct. 13 Oct. 25 Nov. 3 Nov. 10 Nov. 17	ZONE STAT TECH INSIDE OPPON OPPONENT at Florida State William & Mary East Carolina at Old Dominion at Duke Notre Dame at North Carolina Georgia Tech Boston College at Pitt Miami	Avg. Total Avg.  S ENT RED-ZONE SCORE W 24-3 W 62-17 L 35-49	3 8 2	2 8 2	113:59 28:29 TOTAL PTS 10 48	1 6	28:: 7::  RUSH TDS 0 6	PASS TDS 1	1 2 0	29:46 7:26 FGA 0 0	0	### PAILED TO 1811	7:19 6:49 9 SCORE IN FUMB 0 0	0 0	8:00 27:58 6:59 GAME 0 0
VIRGINIA 1 DATE Sept. 3 Sept. 8 Sept. 15 Sept. 22 Sept. 29 Oct. 6 Oct. 13 Oct. 25 Nov. 3 Nov. 10 Nov. 17 Nov. 23	ZONE STAT TECH INSIDE OPPON OPPONENT at Florida State William & Mary East Carolina at Old Dominion at Duke Notre Dame at North Carolina Georgia Tech Boston College at Pitt Miami Virginia	Avg. Total Avg.  IS  ENT RED-ZONE SCORE W 24-3 W 62-17 L 35-49 W 31-14	3 8 2	2 8 2	113:59 28:29 TOTAL PTS 10 48	1 6	28:: 7::  RUSH TDS 0 6	PASS TDS 1	1 2 0	29:46 7:26 FGA 0 0	0	### PAILED TO 1811	7:19 6:49 9 SCORE IN FUMB 0 0	0 0	8:00 27:58 6:59 GAME 0 0
VIRGINIA 1 DATE Sept. 3 Sept. 8 Sept. 15 Sept. 22 Sept. 29 Oct. 6 Oct. 13 Oct. 25 Nov. 3 Nov. 10 Nov. 17	ZONE STAT TECH INSIDE OPPON OPPONENT at Florida State William & Mary East Carolina at Old Dominion at Duke Notre Dame at North Carolina Georgia Tech Boston College at Pitt Miami	Avg. Total Avg.  IS  ENT RED-ZONE SCORE W 24-3 W 62-17 L 35-49 W 31-14	3 8 2	2 8 2	113:59 28:29 TOTAL PTS 10 48	1 6	28:: 7::  RUSH TDS 0 6	PASS TDS 1	1 2 0	29:46 7:26 FGA 0 0	0	### PAILED TO 1811	7:19 6:49 9 SCORE IN FUMB 0 0	0 0	8:00 27:58 6:59 GAME 0 0
VIRGINIA 1 DATE Sept. 3 Sept. 8 Sept. 15 Sept. 22 Sept. 22 Sept. 29 Oct. 6 Oct. 13 Oct. 25 Nov. 3 Nov. 10 Nov. 17 Nov. 23 Dec. 1	ZONE STAT TECH INSIDE OPPON OPPONENT at Florida State William & Mary East Carolina at Old Dominion at Duke Notre Dame at North Carolina Georgia Tech Boston College at Pitt Miami Virginia ACC Championship	Avg. Total Avg.  IS  ENT RED-ZONE SCORE W 24-3 W 62-17 L 35-49 W 31-14	3 8 2 3	2 8 2 3	113:59 28:29 TOTAL PTS 10 48 14 17	1 6 2 2 2	28:: 7:1  RUSH TDS 0 6 1 1	PASS TDS 1 0 1 1 1 1	MADE 1 2 0 1	29:46 7:26 FGA 0 0	0 0	27 6 FAILED TO INT 0 0	7:19 6:49 D SCORE IN FUMB 0 0 0	0 0 0 0	8:00 27:58 6:59 GAME 0 0
VIRGINIA 1 DATE Sept. 3 Sept. 8 Sept. 15 Sept. 22 Sept. 22 Sept. 29 Oct. 6 Oct. 13 Oct. 25 Nov. 3 Nov. 10 Nov. 17 Nov. 23 Dec. 1	ZONE STAT TECH INSIDE OPPON OPPONENT at Florida State William & Mary East Carolina at Old Dominion at Duke Notre Dame at North Carolina Georgia Tech Boston College at Pitt Miami Virginia ACC Championship Totals 15 of 16 (93	Avg. Total Avg.  IS  ENT RED-ZONE SCORE W 24-3 W 62-17 L 35-49 W 31-14	16 TIMES	2 8 2 2 3	113:59 28:29 TOTAL PTS 10 48 14 17	1 6 2 2 2	28:: 7:1  RUSH TDS 0 6 1 1	PASS TDS  1  1  3	0 1 2 4	29:46 7:26 FGA 0 0	1 0 0 0	27 6 FAILED TO INT 0 0	7:19 6:49 D SCORE IN FUMB 0 0 0	0 0 0 0	8:00 27:58 6:59 GAME 0 0 0
VIRGINIA 1 DATE Sept. 3 Sept. 8 Sept. 15 Sept. 22 Sept. 29 Oct. 6 Oct. 13 Oct. 25 Nov. 3 Nov. 10 Nov. 17 Nov. 23 Dec. 1  OPPONEN DATE Sept. 3	ZONE STAT  TECH INSIDE OPPON OPPONENT  at Florida State William & Mary East Carolina at Old Dominion at Duke Notre Dame at North Carolina Georgia Tech Boston College at Pitt Miami Virginia ACC Championship Totals 15 of 16 (93 T INSIDE VIRGINIA TI OPPONENT at Florida State	Avg. Total Avg.  IS  ENT RED-ZONE SCORE W 24-3 W 62-17  L 35-49 W 31-14  3.8%) ECH RED-ZONE SCORE W 24-3	16 TIMES IN RZ 4	2 8 2 3 3 TIMES SCORED	113:59 28:29 TOTAL PTS 10 48 14 17 17 17 17	1 6 2 2 2 2 11 TDS	28:: 7::  RUSH TDS 0 6 1 1 1 RUSH RUSH	PASS TDS  1 1 1 1 1 1 1 1 1 1 1 1 1 1 1 1 1 1 1	0 1 4 FGS	29:46 7:26 FGA 0 0 0 0 0 FGA 1	1 0 0 0	0 FAILED TO INT 0 0 0 0 FAILED TO INT	7:19 6:49 0 SCORE IN FUMB 0 0 0 0 0 0 0 0 0 0 0 0 0	0 0 0 0 0 0 0 0 0 0 0 0 0 0 0 0 0 0 0	8:00 27:58 6:59 GAME 0 0 0
VIRGINIA 1 DATE Sept. 3 Sept. 8 Sept. 15 Sept. 15 Sept. 29 Oct. 6 Oct. 25 Nov. 3 Nov. 10 Nov. 17 Nov. 23 Dec. 1  OPPONEN DATE Sept. 3 Sept. 3 Sept. 8	ZONE STAT TECH INSIDE OPPON OPPONENT at Florida State William & Mary East Carolina at Old Dominion at Duke Notre Dame at North Carolina Georgia Tech Boston College at Pitt Miami Virginia ACC Championship Totals 15 of 16 (9:3 T INSIDE VIRGINIA TI OPPONENT at Florida State William & Mary	Avg. Total Avg.  IS  ENT RED-ZONE SCORE  W 24-3 W 62-17  L 35-49 W 31-14  3.8%) ECH RED-ZONE SCORE	16 TIMES	2 8 3 3 1 15 TIMES SCORED	113:59 28:29 TOTAL PTS 10 48 14 17	1 6 2 2 2	28:: 7::  RUSH TDS 0 6 1 1 1 1  RUSH TDS	PASS TDS  1 1 1 1 1 1 1 1 1 1 1 1 1 1 1 1 1 1 1	0 1 4 FGS MADE	29:46 7:26 FGA 0 0 0	1 0 0 0	FAILED TO INT 0 0 0 0 FAILED TO INT	7:19 6:49 0 SCORE IN FUMB 0 0 0 0 0 0 0 0 0 0 0 0 0	HALF 0 0 0 0 0 siside RZ HALF	8:00 27:58 6:59 GAME 0 0 0
VIRGINIA 1 DATE Sept. 3 Sept. 8 Sept. 15 Sept. 22 Sept. 29 Oct. 6 Oct. 13 Oct. 25 Nov. 3 Nov. 10 Nov. 17 Nov. 23 Dec. 1  OPPONEN DATE Sept. 3 Sept. 8 Sept. 8 Sept. 15	ZONE STAT  TECH INSIDE OPPON OPPONENT  at Florida State William & Mary East Carolina at Old Dominion at Duke Notre Dame at North Carolina Georgia Tech Boston College at Pitt Miami Virginia ACC Championship Totals 15 of 16 (93 T INSIDE VIRGINIA T OPPONENT at Florida State William & Mary East Carolina	Avg. Total Avg.  IS  ENT RED-ZONE SCORE W 24-3 W 62-17 L 35-49 W 31-14  3.8%)  ECH RED-ZONE SCORE W 24-3 W 62-17	16 TIMES IN RZ	2 8 2 3 3 15 TIMES SCORED	113:59 28:29 TOTAL PTS 10 48 14 17	11 11 TDS 0	28:: 7::  RUSH TDS 0 6 1 1 1 1 8 RUSH TDS 0 1 1 1 1 1 1 1 1 1 1 1 1 1 1 1 1 1 1	### PASS   TDS   1   1   1   1   1   1   1   1   1	## MADE  1 2  0 1  1 4  FGS  MADE  1 1	29:46 7:26 FGA 0 0 0 0 FGA 1 0	1 0 0 0	## PAILED TO   INT   O   O   O   PAILED TO   INT   O   O   O   O   O   O   O   O   O	7:19 6:49 SCORE IN FUMB 0 0 0 0 SCORE IN FUMB 1 0	0 0 0 0 0 0 0 0 0 0 0 0 0 0 0 0 0 0 0	8:00 27:58 6:59 GAME 0 0 0 0 GAME
VIRGINIA 1 DATE Sept. 3 Sept. 8 Sept. 15 Sept. 22 Sept. 29 Oct. 6 Oct. 13 Oct. 25 Nov. 10 Nov. 17 Nov. 23 Dec. 1  OPPONEN DATE Sept. 3 Sept. 8 Sept. 15 Sept. 22	ZONE STAT  TECH INSIDE OPPON OPPONENT  at Florida State William & Mary East Carolina at Old Dominion at Duke Notre Dame at North Carolina Georgia Tech Boston College at Pitt Miami Virginia ACC Championship Totals 15 of 16 (93 T INSIDE VIRGINIA TI OPPONENT at Florida State William & Mary East Carolina at Old Dominion	Avg. Total Avg.  Total Avg.  ENT RED-ZONE SCORE W 24-3 W 62-17  L 35-49 W 31-14  3.8%) ECH RED-ZONE SCORE W 24-3 W 62-17  L 35-49	10 RZ 3 8 2 2 3 3 16 TIMES IN RZ 4 2 5	15 TIMES SCORED	113:59 28:29 TOTAL PTS 10 48 14 17 17 89 TOTAL PTS 3 10	11 11 11 11 11 11 11 11	28:: 7:1  RUSH TDS 0 6 1 1 1 1  8 RUSH TDS 0 1 1 1 2	### PASS TDS	### MADE  1 2  0 1  1   4   FGS   MADE  1  1  0  0  0  0  0  0  0  0  0  0  0  0  0	29:46 7:26 FGA 0 0 0 0 FGA 1 0	1 0 0 0 1 <b>DOWNS</b>	### PAILED TO  INT  0 0 0  0  FAILED TO  FAILED TO  INT  0 0  0  FAILED TO  INT  0 0 0	7:19 6:49  SCORE IN FUMB 0 0 0 0  FUMB 0 0 0 0 0 0 0 0 0 0 0 0 0 0 0 0 0 0 0	0 0 0 0 0 0 0 0 0 0 0 0 0 0 0 0 0 0 0	8:00 27:58 6:59 GAME 0 0 0 0 GAME
VIRGINIA 1 DATE Sept. 3 Sept. 8 Sept. 15 Sept. 22 Sept. 29 Oct. 6 Oct. 13 Oct. 25 Nov. 3 Nov. 10 Nov. 17 Nov. 23 Dec. 1  OPPONEN DATE Sept. 3 Sept. 8 Sept. 15 Sept. 22 Sept. 29	ZONE STAT  TECH INSIDE OPPON OPPONENT  at Florida State William & Mary East Carolina at Old Dominion at Duke Notre Dame at North Carolina Georgia Tech Boston College at Pitt Miami Virginia ACC Championship Totals 15 of 16 (93 T INSIDE VIRGINIA TI OPPONENT at Florida State William & Mary East Carolina at Old Dominion at Duke	Avg. Total Avg.  IS  ENT RED-ZONE SCORE W 24-3 W 62-17 L 35-49 W 31-14  3.8%)  ECH RED-ZONE SCORE W 24-3 W 62-17	16 TIMES IN RZ	2 8 2 3 3 15 TIMES SCORED	113:59 28:29 TOTAL PTS 10 48 14 17	11 11 TDS 0	28:: 7::  RUSH TDS 0 6 1 1 1 1 8 RUSH TDS 0 1 1 1 1 1 1 1 1 1 1 1 1 1 1 1 1 1 1	### PASS   TDS   1   1   1   1   1   1   1   1   1	## MADE  1 2  0 1  1 4  FGS  MADE  1 1	29:46 7:26 FGA 0 0 0 0 FGA 1 0	1 0 0 0	## PAILED TO   INT   O   O   O   PAILED TO   INT   O   O   O   O   O   O   O   O   O	7:19 6:49 SCORE IN FUMB 0 0 0 0 SCORE IN FUMB 1 0	0 0 0 0 0 0 0 0 0 0 0 0 0 0 0 0 0 0 0	8:00 27:58 6:59 GAME 0 0 0 0 GAME
VIRGINIA 1 DATE Sept. 3 Sept. 8 Sept. 15 Sept. 22 Sept. 29 Oct. 6 Oct. 25 Nov. 3 Nov. 10 Nov. 17 Nov. 23 Dec. 1  OPPONEN DATE Sept. 3 Sept. 8 Sept. 15 Sept. 29 Oct. 6	ZONE STAT  TECH INSIDE OPPON OPPONENT  at Florida State William & Mary East Carolina at Old Dominion at Duke Notre Dame at North Carolina Georgia Tech Boston College at Pitt Miami Virginia ACC Championship Totals 15 of 16 (93 T INSIDE VIRGINIA TI OPPONENT at Florida State William & Mary East Carolina at Old Dominion	Avg. Total Avg.  Total Avg.  ENT RED-ZONE SCORE W 24-3 W 62-17  L 35-49 W 31-14  3.8%) ECH RED-ZONE SCORE W 24-3 W 62-17  L 35-49	10 RZ 3 8 2 2 3 3 16 TIMES IN RZ 4 2 5	15 TIMES SCORED	113:59 28:29 TOTAL PTS 10 48 14 17 17 89 TOTAL PTS 3 10	11 11 11 11 11 11 11 11	28:: 7:1  RUSH TDS 0 6 1 1 1 1  8 RUSH TDS 0 1 1 1 2	### PASS TDS	### MADE  1 2  0 1  1   4   FGS   MADE  1  1  0  0  0  0  0  0  0  0  0  0  0  0  0	29:46 7:26 FGA 0 0 0 0 FGA 1 0	1 0 0 0 1 <b>DOWNS</b>	### PAILED TO  INT  0 0 0  0  FAILED TO  FAILED TO  INT  0 0  0  FAILED TO  INT  0 0 0	7:19 6:49  SCORE IN FUMB 0 0 0 0  FUMB 0 0 0 0 0 0 0 0 0 0 0 0 0 0 0 0 0 0 0	0 0 0 0 0 0 0 0 0 0 0 0 0 0 0 0 0 0 0	8:00 27:58 6:59 GAME 0 0 0 0 GAME
VIRGINIA 1 DATE Sept. 3 Sept. 8 Sept. 15 Sept. 22 Sept. 29 Oct. 6 Oct. 13 Oct. 25 Nov. 3 Nov. 10 Nov. 17 Nov. 23 Dec. 1 OPPONEN DATE Sept. 3 Sept. 8 Sept. 8 Sept. 15 Sept. 22 Sept. 29 Oct. 6 Oct. 13	ZONE STAT  TECH INSIDE OPPON OPPONENT  at Florida State William & Mary East Carolina at Old Dominion at Duke Notre Dame at North Carolina Georgia Tech Boston College at Pitt Miami Virginia ACC Championship Totals 15 of 16 (93 T INSIDE VIRGINIA TO OPPONENT at Florida State William & Mary East Carolina at Old Dominion at Duke Notre Dame at North Carolina	Avg. Total Avg.  Total Avg.  ENT RED-ZONE SCORE W 24-3 W 62-17  L 35-49 W 31-14  3.8%) ECH RED-ZONE SCORE W 24-3 W 62-17  L 35-49	10 RZ 3 8 2 2 3 3 16 TIMES IN RZ 4 2 5	15 TIMES SCORED	113:59 28:29 TOTAL PTS 10 48 14 17 17 89 TOTAL PTS 3 10	11 11 11 11 11 11 11 11	28:: 7:1  RUSH TDS 0 6 1 1 1 1  8 RUSH TDS 0 1 1 1 2	### PASS TDS	### MADE  1 2  0 1  1   4   FGS   MADE  1  1  0  0  0  0  0  0  0  0  0  0  0  0  0	29:46 7:26 FGA 0 0 0 0 FGA 1 0	1 0 0 0 1 <b>DOWNS</b>	### PAILED TO  INT  0 0 0  0  FAILED TO  FAILED TO  INT  0 0  0  FAILED TO  INT  0 0 0	7:19 6:49  SCORE IN FUMB 0 0 0 0  FUMB 0 0 0 0 0 0 0 0 0 0 0 0 0 0 0 0 0 0 0	0 0 0 0 0 0 0 0 0 0 0 0 0 0 0 0 0 0 0	8:00 27:58 6:59 GAME 0 0 0 0 GAME
VIRGINIA 1 DATE Sept. 3 Sept. 8 Sept. 15 Sept. 22 Sept. 29 Oct. 6 Oct. 13 Oct. 25 Nov. 3 Nov. 10 Nov. 17 Nov. 23 Dec. 1  OPPONEN DATE Sept. 3 Sept. 8 Sept. 15 Sept. 22 Sept. 29 Oct. 6 Oct. 13 Oct. 25 Sept. 29 Oct. 6 Oct. 25 Sept. 3 Sept. 8 Sept. 15 Sept. 22 Sept. 29 Oct. 6 Oct. 13 Oct. 25	ZONE STAT  TECH INSIDE OPPON OPPONENT  at Florida State William & Mary  East Carolina at Old Dominion at Duke Notre Dame at North Carolina Georgia Tech Boston College at Pitt Miami Virginia ACC Championship Totals 15 of 16 (93 T INSIDE VIRGINIA TO OPPONENT at Florida State William & Mary East Carolina at Old Dominion at Duke Notre Dame at North Carolina Georgia Tech	Avg. Total Avg.  Total Avg.  ENT RED-ZONE SCORE W 24-3 W 62-17  L 35-49 W 31-14  3.8%) ECH RED-ZONE SCORE W 24-3 W 62-17  L 35-49	10 RZ 3 8 2 2 3 3 16 TIMES IN RZ 4 2 5	15 TIMES SCORED	113:59 28:29 TOTAL PTS 10 48 14 17 17 89 TOTAL PTS 3 10	11 11 11 11 11 11 11 11	28:: 7:1  RUSH TDS 0 6 1 1 1 1  8 RUSH TDS 0 1 1 1 2	### PASS TDS	### MADE  1 2  0 1  1   4   FGS   MADE  1  1  0  0  0  0  0  0  0  0  0  0  0  0  0	29:46 7:26 FGA 0 0 0 0 FGA 1 0	1 0 0 0 1 <b>DOWNS</b>	### PAILED TO  INT  0 0 0  0  FAILED TO  FAILED TO  INT  0 0  0  FAILED TO  INT  0 0 0	7:19 6:49  SCORE IN FUMB 0 0 0 0  FUMB 0 0 0 0 0 0 0 0 0 0 0 0 0 0 0 0 0 0 0	0 0 0 0 0 0 0 0 0 0 0 0 0 0 0 0 0 0 0	8:00 27:58 6:59 GAME 0 0 0 0 GAME
VIRGINIA 1 DATE Sept. 3 Sept. 8 Sept. 15 Sept. 22 Sept. 29 Oct. 6 Oct. 13 Oct. 25 Nov. 3 Nov. 10 Nov. 17 Nov. 23 Dec. 1  OPPONEN DATE Sept. 3 Sept. 8 Sept. 12 Sept. 29 Oct. 6 Oct. 13 Oct. 6 Oct. 13 Oct. 6 Oct. 13 Oct. 6	ZONE STAT  TECH INSIDE OPPON OPPONENT  at Florida State William & Mary East Carolina at Old Dominion at Duke Notre Dame at North Carolina Georgia Tech Boston College at Pitt Miami Virginia ACC Championship Totals 15 of 16 (93 T INSIDE VIRGINIA TI OPPONENT at Florida State William & Mary East Carolina at Old Dominion at Duke Notre Dame at North Carolina Georgia Tech Boston College	Avg. Total Avg.  Total Avg.  ENT RED-ZONE SCORE W 24-3 W 62-17  L 35-49 W 31-14  3.8%) ECH RED-ZONE SCORE W 24-3 W 62-17  L 35-49	10 RZ 3 8 2 2 3 3 16 TIMES IN RZ 4 2 5	15 TIMES SCORED	113:59 28:29 TOTAL PTS 10 48 14 17 17 89 TOTAL PTS 3 10	11 11 11 11 11 11 11 11	28:: 7:1  RUSH TDS 0 6 1 1 1 1  8 RUSH TDS 0 1 1 1 2	### PASS TDS	### MADE  1 2  0 1  1   4   FGS   MADE  1  1  0  0  0  0  0  0  0  0  0  0  0  0  0	29:46 7:26 FGA 0 0 0 0 FGA 1 0	1 0 0 0 1 <b>DOWNS</b>	### PAILED TO  INT  0 0 0  0  FAILED TO  FAILED TO  INT  0 0  0  FAILED TO  INT  0 0 0	7:19 6:49  SCORE IN FUMB 0 0 0 0  FUMB 0 0 0 0 0 0 0 0 0 0 0 0 0 0 0 0 0 0 0	0 0 0 0 0 0 0 0 0 0 0 0 0 0 0 0 0 0 0	8:00 27:58 6:59 GAME 0 0 0 0 GAME
VIRGINIA 1 DATE Sept. 3 Sept. 8 Sept. 15 Sept. 22 Sept. 29 Oct. 6 Oct. 13 Oct. 25 Nov. 3 Nov. 10 Nov. 17 Nov. 23 Dec. 1  OPPONEN DATE Sept. 3 Sept. 8 Sept. 15 Sept. 22 Sept. 29 Oct. 6 Oct. 13 Oct. 25 Nov. 3 Nov. 10 Nov. 17 Nov. 27 Nov. 3 Nov. 10	ZONE STAT  TECH INSIDE OPPON OPPONENT  at Florida State William & Mary  East Carolina at Old Dominion at Duke Notre Dame at North Carolina Georgia Tech Boston College at Pitt Miami Virginia ACC Championship Totals 15 of 16 (93 T INSIDE VIRGINIA TO OPPONENT at Florida State William & Mary East Carolina at Old Dominion at Duke Notre Dame at North Carolina Georgia Tech	Avg. Total Avg.  Total Avg.  ENT RED-ZONE SCORE W 24-3 W 62-17  L 35-49 W 31-14  3.8%) ECH RED-ZONE SCORE W 24-3 W 62-17  L 35-49	10 RZ 3 8 2 2 3 3 16 TIMES IN RZ 4 2 5	15 TIMES SCORED	113:59 28:29 TOTAL PTS 10 48 14 17 17 89 TOTAL PTS 3 10	11 11 11 11 11 11 11 11	28:: 7:1  RUSH TDS 0 6 1 1 1 1  8 RUSH TDS 0 1 1 1 2	### PASS TDS	### MADE  1 2  0 1  1   4   FGS   MADE  1  1  0  0  0  0  0  0  0  0  0  0  0  0  0	29:46 7:26 FGA 0 0 0 0 FGA 1 0	1 0 0 0 1 <b>DOWNS</b>	### PAILED TO  INT  0 0 0  0  FAILED TO  FAILED TO  INT  0 0  0  FAILED TO  INT  0 0 0	7:19 6:49  SCORE IN FUMB 0 0 0 0  FUMB 0 0 0 0 0 0 0 0 0 0 0 0 0 0 0 0 0 0 0	0 0 0 0 0 0 0 0 0 0 0 0 0 0 0 0 0 0 0	8:00 27:58 6:59 GAME 0 0 0 0 GAME
VIRGINIA 1 DATE Sept. 3 Sept. 8 Sept. 15 Sept. 15 Sept. 29 Oct. 6 Oct. 13 Oct. 25 Nov. 3 Nov. 10 Nov. 17 Nov. 23 Dec. 1  OPPONEN DATE Sept. 3 Sept. 8 Sept. 15 Sept. 29 Oct. 6 Oct. 13 Oct. 25 Nov. 3 Nov. 10 Nov. 17 Nov. 23 Dec. 1	ZONE STAT  TECH INSIDE OPPON OPPONENT  at Florida State William & Mary East Carolina at Old Dominion at Duke Notre Dame at North Carolina Georgia Tech Boston College at Pitt Miami Virginia ACC Championship Totals 15 of 16 (93 T INSIDE VIRGINIA T OPPONENT at Florida State William & Mary East Carolina at Old Dominion at Duke Notre Dame at North Carolina Georgia Tech Boston College at Pitt Miami Virginia	Avg. Total Avg.  Total Avg.  ENT RED-ZONE SCORE W 24-3 W 62-17  L 35-49 W 31-14  3.8%) ECH RED-ZONE SCORE W 24-3 W 62-17  L 35-49	10 RZ 3 8 2 2 3 3 16 TIMES IN RZ 4 2 5	15 TIMES SCORED	113:59 28:29 TOTAL PTS 10 48 14 17 17 89 TOTAL PTS 3 10	11 11 11 11 11 11 11 11	28:: 7:1  RUSH TDS 0 6 1 1 1 1  8 RUSH TDS 0 1 1 1 2	### PASS TDS	### MADE  1 2  0 1  1   4   FGS   MADE  1  1  0  0  0  0  0  0  0  0  0  0  0  0  0	29:46 7:26 FGA 0 0 0 0 FGA 1 0	1 0 0 0 1 <b>DOWNS</b>	### PAILED TO  INT  0 0 0  0  FAILED TO  FAILED TO  INT  0 0  0  FAILED TO  INT  0 0 0	7:19 6:49  SCORE IN FUMB 0 0 0 0  FUMB 0 0 0 0 0 0 0 0 0 0 0 0 0 0 0 0 0 0 0	0 0 0 0 0 0 0 0 0 0 0 0 0 0 0 0 0 0 0	8:00 27:58 6:59 GAME 0 0 0 0 GAME
VIRGINIA 1 DATE Sept. 3 Sept. 8 Sept. 15 Sept. 22 Sept. 29 Oct. 6 Oct. 13 Oct. 25 Nov. 3 Nov. 10 Nov. 17 Nov. 23 Dec. 1  OPPONEN DATE Sept. 3 Sept. 8 Sept. 15 Sept. 22 Sept. 29 Oct. 6 Oct. 13 Oct. 25 Sept. 29 Oct. 6 Oct. 25 Sept. 3 Sept. 8 Sept. 15 Sept. 22 Sept. 29 Oct. 6 Oct. 13 Oct. 25	ZONE STAT  TECH INSIDE OPPON OPPONENT  at Florida State William & Mary East Carolina at Old Dominion at Duke Notre Dame at North Carolina Georgia Tech Boston College at Pitt Miami Virginia ACC Championship Totals 15 of 16 (93 T INSIDE VIRGINIA TI OPPONENT at Florida State William & Mary East Carolina at Old Dominion at Duke Notre Dame at North Carolina Georgia Tech Boston College at Pitt Miami Virginia ACC Championship	Avg. Total Avg.  Total Avg.  IS  ENT RED-ZONE SCORE W 24-3 W 62-17  L 35-49 W 31-14  3.8%) ECH RED-ZONE SCORE W 24-3 W 62-17 L 35-49 W 31-14	16 TIMES IN RZ 4 2	2 8 2 3 3 15 TIMES SCORED 1 2	113:59 28:29 TOTAL PTS 10 48 14 17 17 89 TOTAL PTS 3 10 28 7	11 TDS 0 1 4 1	28:: 7:1  RUSH TDS 0 6 1 1 1 1 2 1	### PASS   TDS   1   1   1   1   1   1   1   1   1	## ADE     1	29:46 7:26 FGA 0 0 0 0 FGA 1 0	1 0 0 0 0 1 DOWNS	## PAILED TO  INT  0 0 0 0  FAILED TO  0  FAILED TO  0  0  0  0  0  0  0  0  0  0  0  0  0	7:19 6:49 0 SCORE IN FUMB 0 0 0 0 0 0 SCORE IN FUMB 0 0 0	HALF	8:00 27:58 6:59  GAME 0 0 0 0 0 GAME 0 0 0 0 0 0 0 0 0 0 0 0 0 0 0 0 0 0 0
VIRGINIA 1 DATE Sept. 3 Sept. 8 Sept. 15 Sept. 22 Sept. 29 Oct. 6 Oct. 13 Oct. 25 Nov. 3 Nov. 10 Nov. 17 Nov. 23 Dec. 1 OPPONEN DATE Sept. 3 Sept. 8 Sept. 15 Sept. 22 Sept. 29 Oct. 6 Oct. 13 Oct. 25 Nov. 3 Nov. 10 Nov. 17 Nov. 23	ZONE STAT  TECH INSIDE OPPON OPPONENT  at Florida State William & Mary East Carolina at Old Dominion at Duke Notre Dame at North Carolina Georgia Tech Boston College at Pitt Miami Virginia ACC Championship Totals 15 of 16 (93 T INSIDE VIRGINIA T OPPONENT at Florida State William & Mary East Carolina at Old Dominion at Duke Notre Dame at North Carolina Georgia Tech Boston College at Pitt Miami Virginia	Avg. Total Avg.  Total Avg.  IS  ENT RED-ZONE SCORE W 24-3 W 62-17  L 35-49 W 31-14  3.8%) ECH RED-ZONE SCORE W 24-3 W 62-17 L 35-49 W 31-14	10 RZ 3 8 2 2 3 3 16 TIMES IN RZ 4 2 5	15 TIMES SCORED	113:59 28:29 TOTAL PTS 10 48 14 17 17 89 TOTAL PTS 3 10	11 11 11 11 11 11 11 11	28:: 7:1  RUSH TDS 0 6 1 1 1 1  8 RUSH TDS 0 1 1 1 2	### PASS TDS	### MADE  1 2  0 1  1   4   FGS   MADE  1  1  0  0  0  0  0  0  0  0  0  0  0  0  0	29:46 7:26 FGA 0 0 0 0 FGA 1 0	1 0 0 0 1 <b>DOWNS</b>	### PAILED TO  INT  0 0 0  0  FAILED TO  FAILED TO  INT  0 0  0  FAILED TO  INT  0 0 0	7:19 6:49  SCORE IN FUMB 0 0 0 0  FUMB 0 0 0 0 0 0 0 0 0 0 0 0 0 0 0 0 0 0 0	0 0 0 0 0 0 0 0 0 0 0 0 0 0 0 0 0 0 0	8:00 27:58 6:59 GAME 0 0 0 0 GAME

#### **SCORING DRIVES**

VIR	GINIA TECH		PLAYS-YDSTOP
1	Florida State	Hazelton, D 10 Pass From Jackson, J (Johnson, B)	10-75-4:26
1	Florida State	FG Johnson, B 29	6-23-1:01
2	Florida State	Kumah, E 3 Punt Return (Johnson, B)	-
4	Florida State	Kumah, E 49 Pass From Jackson, J (Johnson, B)	7-85-4:38
1	William & Mary	Peoples, S 6 Rush (Johnson, B)	2-27-0:41
1	William & Mary	FG Johnson, B 31	9-76-2:44
1	William & Mary	Hazelton, D 39 Pass From Jackson, J (Johnson, B)	6-66-2:49
2	William & Mary	Jackson, J 8 Rush (Johnson, B)	7-64-3:56
2	William & Mary	Peoples, S 4 Rush (Johnson, B)	11-81-5:50
2	William & Mary	McClease, D 1 Rush (Johnson, B)	6-59-2:12
3	William & Mary	Wheatley, T 1 Rush (Johnson, B)	7-51-2:38
3	William & Mary	FG Johnson, B 45	9-21-3:23
3	William & Mary	Willis, R 7 Rush (Stout, J)	4-32-1:21
4	William & Mary	Hooker, H 69 Rush (Stout, J)	3-75-1:28
1	Old Dominion	Peoples, S 87 Rush (Johnson, B)	1-87-0:13
2	Old Dominion	Savoy, S 28 Pass From Jackson, J (Johnson, B)	5-55-1:32
3	Old Dominion	Peoples, S 1 Rush (Johnson, B)	11-84-5:17
3	Old Dominion	Hazelton, D 72 Pass From Jackson, J (Johnson, B)	1-72-0:11
4	Old Dominion	Cunningham, C 13 Pass From Willis, R (Johnson, B)	7-75-2:42
1	Duke	FG Johnson, B 28	9-38-2:29
2	Duke	Hazelton, D 27 Pass From Willis, R (Johnson, B)	9-76-3:24
2	Duke	Keene, D 67 Pass From Willis, R (Johnson, B)	4-87-1:46
3	Duke	Peoples, S 6 Rush (Johnson, B)	5-50-1:14
4	Duke	Patterson, P 10 Pass From Willis, R (Johnson, B)	10-75-4:39
Tota	als		149-1434-60:34
Aver	age Scoring Drive		6.5 plays-62.3 yds.

- 24 Total Scores (10 Run, 9 Pass, 4 FG, 1 S.T., 0 Safety, 0 Defense)

  - 7 First Quarter Scores (2 Run, 2 Pass, 3 FG, 0 S.T., 0 Safety, 0 Defense)
    7 Second Quarter Scores (3 Run, 3 Pass, 0 FG, 1 S.T., 0 Safety, 0 Defense)
  - 6 Third Quarter Scores (4 Run, 1 Pass, 1 FG, 0 S.T., 0 Safety, 0 Defense)
  - 4 Fourth Quarter Scores (1 Run, 3 Pass, 0 FG, 0 S.T., 0 Safety, 0 Defense)
  - 0 Overtime Scores (0 Run, 0 Pass, 0 FG, 0 S.T., 0 Safety, 0 Defense)

Most plays in a scoring drive:	11 plays - vs. William & Mary (11-81-5:50 TD)
	11 plays - vs. Old Dominion (11-84-5:17 TD)
Longest scoring drive:	87 yards - vs. Old Dominion (1-87-0:13 TD)
	87 yards - vs. Duke (4-87-1:46 TD)
Longest TOP scoring drive:	5:50 - vs. William & Mary (11-81-5:50 TD)
Average TOP on offensive scoring drives:	2:38

OP	PONENT SCC		
	OPPONENT	SCORING PLAY	PLAYS-YDSTOP
2	Florida State	FG Aguayo, R 22	12-65-3:33
2	William & Mary	Nate Evans 4 Rush (Kris Hooper)	2-75-0:49
3	William & Mary	DeVonte Dedmon 59 Pass From Shon Mitchell (Kris Hooper)	3-75-1:27
4	William & Mary	FG Kris Hooper 35	17-57-9:50
1	Old Dominion	DUHART, J. 14 Pass From LARUSSA, Blake (RICE, Nick)	6-75-2:36
2	Old Dominion	DUHART, J. 4 Pass From LARUSSA, Blake (RICE, Nick)	9-79-1:32
3	Old Dominion	LARUSSA, Blake 1 Rush (RICE, Nick)	9-65-3:38
4	Old Dominion	FULGHAM, Travis 25 Pass From LARUSSA, Blake (RICE, Nick)	7-75-2:37
4	Old Dominion	COX, Jeremy 15 Rush (RICE, Nick)	5-67-1:10
4	Old Dominion	DUHART, J. 29 Pass From LARUSSA, Blake (RICE, Nick)	8-75-2:04
4	Old Dominion	COX, Jeremy 40 Rush (RICE, Nick)	6-79-0:59
1	Duke	Gray, N 23 Pass From Jones, D (Wareham, C)	9-75-3:09
4	Duke	Jackson, D 1 Rush (Wareham, C)	9-49-2:48
Tota	als		102-911-36:12
Aver	age Scoring Drive	7.	.8 plays-70.1 yds.

- 13 Total Scores (5 Run, 6 Pass, 2 FG, 0 S.T., 0 Safety, 0 Defense)
  - 2 First Quarter Scores (0 Run, 2 Pass, 0 FG, 0 S.T., 0 Safety, 0 Defense)
  - 3 Second Quarter Scores (1 Run, 1 Pass, 1 FG, 0 S.T., 0 Safety, 0 Defense)
  - 2 Third Quarter Scores (1 Run, 1 Pass, 0 FG, 0 S.T., 0 Safety, 0 Defense)
  - 6 Fourth Quarter Scores (3 Run, 2 Pass, 1 FG, 0 S.T., 0 Safety, 0 Defense)
  - 0 Overtime Scores (0 Run, 0 Pass, 0 FG, 0 S.T., 0 Safety, 0 Defense)

Most plays in a scoring drive:	17 plays - vs. William & Mary (17-57-9:50 FG)
Longest scoring drive:	79 yards - vs. Old Dominion (9-79-1:32 TD)
	79 yards - vs. William & Mary (6-79-0:59 TD)
Longest TOP scoring drive:	9:50 - vs. William & Mary (17-57-9:50 FG)
Average TOP on offensive scoring drives:	2:47

### **OFFENSIVE GAME-BY-GAME**

OFFENS	IVE GA	ME-	BY-G/	AME										
PASSING #17 JACKSON, J	^	ATT .	СОМР	INT		РСТ	YARDS	TD		LONG	SACK	,	YDS	EFFIC
Florida State		26	16	0		61.5	207	2		49	3		20	153.8
William & Mary		16	12	0		75.0	217	1		39	0		0	209.5
Old Dominion		16	8	1		50.0	151	2		72	3		20	158.0
TOTALS		58	36	1		<b>62.1</b>	575	5		72 72	6		40	170.3
IOIALS		30	30			02.1	373	<u> </u>		12			-40	170.5
#5 WILLIS, R	Δ	TT	СОМР	INT		PCT	YARDS	TD		LONG	SACK	•	YDS	EFFIC
William & Mary		7	4	0		57.1	64	0		37	0		0	133.9
Old Dominion		18	9	0		50.0	131	1		32	1		3	129.5
Duke		27	17	0		63.0	332	3		67	11		10	202.9
TOTALS		52	30	0		57.7	527	4		67	2		13	168.2
#15 SAVOY, S	Δ	ATT .	СОМР	INT		РСТ	YARDS	TD		LONG	SACK	,	YDS	EFFIC
Duke		1	0	0		0.0	0	0		0	0		0	0.0
TOTALS		1	0	0		0.0	0	0		0	0		0	0.0
RUSHING PLAYER	NO-YDS/TD	FSU	WM	ECU	ODU	DU	ND	UNC	GT	вс	PITT	MIA	UVA	ACCCG
Peoples, S RB	55-302/5	13-44/0	6-55/2		20-156/2	16-47/1	ND_	ONC	<u> </u>			IVIIA	OTA	
McClease, D RB	45-214/1	13-77/0	10-35/1		12-75/0	10-27/0								
Wheatley, T RB	11-85/1	2-22/0	7-58/1		DNP	2-5/0								
Hooker, H QB	3-69/1	DNP	1-69/1			2-0/0								
Jackson, J QB	20-61/1	618/0	3-21/1		11-58/0	DNP								
Holston, J RB	13-56/0	2-8/0	10-47/0		1-1/0	DNP								
Willis, R QB	14-42/1	DNP	1-7/1		4-30/0	9-5/0								
Grimsley, H WR	3-18/0	-	3-18/0		-	-								
Savoy, S WR	4-5/0	15/0	2-15/0		-	15/0								
Farley, C	1-2/0	_	-		-	1-2/0								
TEAM	738/0	316/0	320/0		12/0	-								
DE0511/11/0														
RECEIVING PLAYER	NO-YDS/TD	FSU	WM	ECU	ODU	DU	ND	UNC	GT	ВС	PITT	MIA	UVA	ACCCG
Hazelton, D WR	15-348/4	2-22/1	4-107/1		5-154/1	4-65/1								
Kumah, E WR	12-211/1	4-86/1	2-23/0		3-35/0	3-67/0								
Grimsley, H WR	12-167/0	4-28/0	3-68/0		3-31/0	2-40/0								
Keene, D TE	4-105/1	-	1-7/0		1-16/0	2-82/1	,							
Turner, T WR	3-74/0	1-26/0	1-15/0		DNP	1-33/0								
Patterson, P WR	7-73/1	3-26/0	1-16/0		1-3/0	2-28/1								
Savoy, S WR	4-49/1	1-7/0	1-14/0		2-28/1	-								
Peoples, S RB	3-45/0	-	2-34/0		-	1-11/0								
Cunningham, C TE	3-31/1	1-12/0	DNP		1-13/1	1-6/0								
McClease, D RB	2-2/0	-	-		1-2/0	1-0/0								
Holston, J RB	13/0	-	13/0		-	DNP								

# **DEFENSIVE GAME-BY-GAME**TOTAL TACKLES

TOTAL TACKLES PLAYER	UA-A	тот	FSU	WM	ECU	ODU	DU	ND	UNC	GT	ВС	PITT	MIA	UVA	ACCCG
Ashby, R LB	12-22	34	3-4	2-1		2-7	5-10								
Floyd, R DB	20-7	27	9-0	4-3		1-2	6-2								
Rivers, D LB	11-13	24	5-2	0-1		4-5	2-5								
Ladler, K DB	13-7	20	2-0	3-1		6-2	2-4								
Gaines, H DL	8-5	13	3-1	2-0		1-2	2-2								
Watts, B DB	12-0	12	6-0	_		6-0	-								
Deablo, D DB	10-2	12	4-0	2-0		DNP	4-2								
Hill, T DL	6-5	11	3-1	0-1		3-3	DNP								
Quillen, J DB	10-0	10	-	3-0		-	7-0								
Walker, R DL	4-5	9	1-1			1-1	2-3								
Farley, C DB	9-0	9	2-0	-		4-0	3-0								
Hollifield, D LB	3-6	9		3-2		0-2	0-2								
Belmar, E DL	4-4	8	1-1	0-1		0-2	3-0								
Hunter, D DB	4-4	8	1-0	0-2		3-2	-								
Kearney, R LB	1-5	6		0-3		0-2	1-0								
Conner, C DB	3-2	5	_	3-2		-									
Debose, Z DL	1-4	5	_	1-4		_	_								
Garbutt, T DL	2-3	5	1-2			_	1-1								
Hewitt, J DL	2-2	4				1-1	1-1								
Porcher IV, R DL	1-3	4		1-0			0-3								
Waller, J DB	4-0	4	1-0	1-0		2-0	DNP								
Burke, X DL	0-2	2	-	DNP		0-1	0-1								
Taylor, J DL	1-1	2	DNP	1-1		DNP	DNP								
Kumah, E	0-1	1	DINI -	1-1		0-1				-					
Peoples, N DB	1-0	1	DNP	1-0		DNP	DNP								
Griffin, J LB	0-1	1	DNP	0-1		DNP	DNP								
Grimsley, H	0-1	1	DINF -	-		0-1	- DINF								
TEAM	1-0	1	1-0			-									
	0-1	1	1-0	0-1		DNP	DNP								
Proctor, N DL Rodgers, T DB	1-0	1		1-0		- DINP	DINP -								
Rodgers, 1 DB	1-0	<u> </u>		1-0											
SACKS PLAYER	UA-A	тот	FSU	WM	ECU	ODU	DU	ND	UNC	GT	вс	PITT	MIA	UVA	ACCCG
PLAYER	<b>UA-A</b> 3-1	<b>TOT</b> 3.5	FSU	<b>WM</b>	ECU	ODU		ND	UNC	GT	ВС	PITT	MIA	UVA	ACCCG
PLAYER Gaines, H DL	3-1	3.5	-	<b>WM</b> 1.0-7	ECU	-	2.5-18	ND	UNC	GТ	ВС	PITT	MIA	UVA	ACCCG
Gaines, H DL Hill, T DL	3-1 3-1	3.5 3.5	2.0-18	1.0-7	ECU			ND	UNC	GT	ВС	PITT	MIA	UVA	ACCCG
PLAYER Gaines, H DL Hill, T DL TEAM	3-1 3-1 1-0	3.5 3.5 1.0	-	1.0-7	ECU	1.5-15	2.5-18 DNP	ND	UNC	GT	ВС	PITT	MIA	UVA	ACCCG
PLAYER Gaines, H DL Hill, T DL TEAM Hunter, D DB	3-1 3-1 1-0 1-0	3.5 3.5 1.0 1.0	2.0-18 1.0-1	1.0-7 - - -	ECU	1.5-15 - 1.0-1	2.5-18 DNP	ND	UNC	GT	ВС	PITT	MIA	UVA	ACCCG
PLAYER Gaines, H DL Hill, T DL TEAM Hunter, D DB Garbutt, T DL	3-1 3-1 1-0 1-0	3.5 3.5 1.0 1.0	2.0-18 1.0-1 - 1.0-8	1.0-7 - - -	ECU	1.5-15	2.5-18 DNP - -	ND	UNC	GT	ВС	PITT	MIA	UVA	ACCCG
PLAYER Gaines, H DL Hill, T DL TEAM Hunter, D DB Garbutt, T DL Farley, C DB	3-1 3-1 1-0 1-0 1-0	3.5 3.5 1.0 1.0 1.0	2.0-18 1.0-1 - 1.0-8 1.0-2	1.0-7	ECU	1.5-15 - 1.0-1 -	2.5-18 DNP - - -	ND	UNC	GT	ВС	PITT	MIA	UVA	ACCCG
PLAYER Gaines, H DL Hill, T DL TEAM Hunter, D DB Garbutt, T DL Farley, C DB Rivers, D LB	3-1 3-1 1-0 1-0 1-0 1-0 0-1	3.5 3.5 1.0 1.0 1.0 1.0 0.5	2.0-18 1.0-1 - 1.0-8 1.0-2	1.0-7	ECU	1.5-15 - 1.0-1 - - 0.5-3	2.5-18 DNP - - - -	ND	UNC	GT	ВС	PITT	MIA	UVA	ACCCG
PLAYER Gaines, H DL Hill, T DL TEAM Hunter, D DB Garbutt, T DL Farley, C DB	3-1 3-1 1-0 1-0 1-0	3.5 3.5 1.0 1.0 1.0	2.0-18 1.0-1 - 1.0-8 1.0-2	1.0-7	ECU	1.5-15 - 1.0-1 -	2.5-18 DNP - - -	ND	UNC	GT	BC	PITT	MIA	UVA	ACCCG
PLAYER Gaines, H DL Hill, T DL TEAM Hunter, D DB Garbutt, T DL Farley, C DB Rivers, D LB Walker, R DL	3-1 3-1 1-0 1-0 1-0 1-0 0-1	3.5 3.5 1.0 1.0 1.0 1.0 0.5	2.0-18 1.0-1 - 1.0-8 1.0-2	1.0-7	ECU	1.5-15 - 1.0-1 - - 0.5-3	2.5-18 DNP - - - -	ND	UNC	GT	ВС	PITT	MIA	UVA	ACCCG
PLAYER Gaines, H DL Hill, T DL TEAM Hunter, D DB Garbutt, T DL Farley, C DB Rivers, D LB	3-1 3-1 1-0 1-0 1-0 1-0 0-1	3.5 3.5 1.0 1.0 1.0 1.0 0.5	2.0-18 1.0-1 - 1.0-8 1.0-2	1.0-7	ECU	1.5-15 - 1.0-1 - - 0.5-3	2.5-18 DNP - - - -	ND	UNC	GT	BC	PITT	MIA	UVA	ACCCG
PLAYER Gaines, H DL Hill, T DL TEAM Hunter, D DB Garbutt, T DL Farley, C DB Rivers, D LB Walker, R DL TACKLES FOR LOSS	3-1 3-1 1-0 1-0 1-0 1-0 0-1	3.5 3.5 1.0 1.0 1.0 1.0 0.5 0.5	2.0-18 1.0-1 - 1.0-8 1.0-2	1.0-7		1.5-15 - 1.0-1 - - 0.5-3	2.5-18 DNP - - - - - - - - - - - - -								
PLAYER Gaines, H DL Hill, T DL TEAM Hunter, D DB Garbutt, T DL Farley, C DB Rivers, D LB Walker, R DL TACKLES FOR LOSS PLAYER Floyd, R DB Hill, T DL	3-1 3-1 1-0 1-0 1-0 1-0 0-1 0-1	3.5 3.5 1.0 1.0 1.0 1.0 0.5 0.5	2.0-18 1.0-1 - 1.0-8 1.0-2 -	1.0-7		1.5-15 - 1.0-1 - - 0.5-3	2.5-18 DNP - - - - - 0.5-4								
PLAYER Gaines, H DL Hill, T DL TEAM Hunter, D DB Garbutt, T DL Farley, C DB Rivers, D LB Walker, R DL  TACKLES FOR LOSS PLAYER Floyd, R DB	3-1 3-1 1-0 1-0 1-0 1-0 0-1 0-1 UA-A	3.5 3.5 1.0 1.0 1.0 1.0 0.5 0.5	2.0-18 1.0-1 - 1.0-8 1.0-2 - - - FSU 2.0-5	1.0-7		1.5-15 - 1.0-1 - - 0.5-3 -	2.5-18 DNP - - - - 0.5-4								
PLAYER Gaines, H DL Hill, T DL TEAM Hunter, D DB Garbutt, T DL Farley, C DB Rivers, D LB Walker, R DL TACKLES FOR LOSS PLAYER Floyd, R DB Hill, T DL	3-1 3-1 1-0 1-0 1-0 0-1 0-1 0-1 UA-A 6-1 4-1	3.5 3.5 1.0 1.0 1.0 1.0 0.5 0.5 TOT 6.5 4.5	2.0-18 1.0-1 - 1.0-8 1.0-2 - - - FSU 2.0-5 3.0-20	1.0-7		- 1.5-15 - 1.0-1 - - 0.5-3 - ODU	2.5-18 DNP - - - - - - - - - - - - -								
PLAYER Gaines, H DL Hill, T DL TEAM Hunter, D DB Garbutt, T DL Farley, C DB Rivers, D LB Walker, R DL  TACKLES FOR LOSS PLAYER Floyd, R DB Hill, T DL Ashby, R LB	3-1 3-1 1-0 1-0 1-0 0-1 0-1 0-1 UA-A 6-1 4-1 3-1	3.5 3.5 1.0 1.0 1.0 0.5 0.5 TOT 6.5 4.5 3.5	2.0-18 1.0-1 - 1.0-8 1.0-2 - - - FSU 2.0-5 3.0-20	1.0-7		- 1.5-15 - 1.0-1 - 0.5-3 - ODU - 1.5-15 1.0-4	2.5-18 DNP - - - - 0.5-4 DU 2.5-4 DNP								
PLAYER Gaines, H DL Hill, T DL TEAM Hunter, D DB Garbutt, T DL Farley, C DB Rivers, D LB Walker, R DL  TACKLES FOR LOSS PLAYER Floyd, R DB Hill, T DL Ashby, R LB Gaines, H DL	3-1 3-1 1-0 1-0 1-0 0-1 0-1 <b>UA-A</b> 6-1 4-1 3-1	3.5 3.5 1.0 1.0 1.0 0.5 0.5 TOT 6.5 4.5 3.5	2.0-18 1.0-1 1.0-8 1.0-2 - - - - - - - - - - - - - - - - - -	1.0-7		1.5-15 1.0-1 - 0.5-3 - ODU  1.5-15 1.0-4	2.5-18 DNP - - - - - 0.5-4 DU 2.5-4 DNP - - - - - - - - - - - - -								
PLAYER Gaines, H DL Hill, T DL TEAM Hunter, D DB Garbutt, T DL Farley, C DB Rivers, D LB Walker, R DL TACKLES FOR LOSS PLAYER Floyd, R DB Hill, T DL Ashby, R LB Gaines, H DL Ladler, K DB	3-1 3-1 1-0 1-0 1-0 0-1 0-1 0-1 UA-A 6-1 4-1 3-1 3-1 2-1	3.5 3.5 1.0 1.0 1.0 0.5 0.5 TOT 6.5 4.5 3.5 3.5 2.5	-2.0-18 1.0-1 1.0-8 1.0-2 	1.0-7		-1.5-151.0-1	2.5-18 DNP 0.5-4  DU 2.5-4  DNP - 2.5-18								
PLAYER Gaines, H DL Hill, T DL TEAM Hunter, D DB Garbutt, T DL Farley, C DB Rivers, D LB Walker, R DL TACKLES FOR LOSS PLAYER Floyd, R DB Hill, T DL Ashby, R LB Gaines, H DL Ladler, K DB Walker, R DL	3-1 3-1 1-0 1-0 1-0 0-1 0-1 0-1 0-1 0-1 0-1 0	3.5 3.5 1.0 1.0 1.0 0.5 0.5 0.5 TOT 6.5 4.5 3.5 2.5 2.0	-2.0-18 1.0-1 -1.0-8 1.0-2 	1.0-7		- 1.5-15 - 1.0-1 	2.5-18 DNP  0.5-4  DU  2.5-4  DNP - 2.5-18 - 1.0-4								
PLAYER Gaines, H DL Hill, T DL TEAM Hunter, D DB Garbutt, T DL Farley, C DB Rivers, D LB Walker, R DL  TACKLES FOR LOSS PLAYER Floyd, R DB Hill, T DL Ashby, R LB Gaines, H DL Ladler, K DB Walker, R DL Hollifield, D LB	3-1 3-1 1-0 1-0 1-0 0-1 0-1 0-1 0-1 0-1 0-1 1-0 0-1 0-1	3.5 3.5 1.0 1.0 1.0 0.5 0.5 0.5 <b>TOT</b> 6.5 4.5 3.5 2.5 2.0	-2.0-18 1.0-1 -1.0-8 1.0-2 	1.0-7		- 1.5-15 - 1.0-1 	2.5-18 DNP  0.5-4  DU  2.5-4  DNP - 2.5-18 - 1.0-4  0.5-1								
PLAYER Gaines, H DL Hill, T DL TEAM Hunter, D DB Garbutt, T DL Farley, C DB Rivers, D LB Walker, R DL  TACKLES FOR LOSS PLAYER Floyd, R DB Hill, T DL Ashby, R LB Gaines, H DL Ladler, K DB Walker, R DL Hollifield, D LB Garbutt, T DL	3-1 3-1 1-0 1-0 1-0 0-1 0-1 0-1 UA-A 6-1 4-1 3-1 3-1 2-1 1-2 1-2	3.5 3.5 1.0 1.0 1.0 0.5 0.5 TOT 6.5 4.5 3.5 2.5 2.0 2.0	2.0-18 1.0-1 1.0-8 1.0-2 - - - - - - - - - - - - - - - - - -	1.0-7		1.5-15 - 1.0-1 - 0.5-3 - 0.5-3 - 1.5-15 1.0-4 	2.5-18 DNP  0.5-4  DU  2.5-4  DNP - 2.5-18 - 1.0-4  0.5-1  1.0-2								
PLAYER Gaines, H DL Hill, T DL TEAM Hunter, D DB Garbutt, T DL Farley, C DB Rivers, D LB Walker, R DL  TACKLES FOR LOSS PLAYER Floyd, R DB Hill, T DL Ashby, R LB Gaines, H DL Ladler, K DB Walker, R DL Hollifield, D LB Garbutt, T DL Deablo, D DB	3-1 3-1 1-0 1-0 1-0 0-1 0-1 0-1 UA-A 6-1 4-1 3-1 3-1 2-1 1-2 1-2 2-0 2-0	3.5 3.5 1.0 1.0 1.0 0.5 0.5 TOT 6.5 4.5 3.5 2.5 2.0 2.0	2.0-18 1.0-1 1.0-8 1.0-2	1.0-7		-1.5-15	2.5-18 DNP  0.5-4  DU  2.5-4  DNP - 2.5-18 - 1.0-4 0.5-1 1.0-2								
PLAYER Gaines, H DL Hill, T DL TEAM Hunter, D DB Garbutt, T DL Farley, C DB Rivers, D LB Walker, R DL  TACKLES FOR LOSS PLAYER Floyd, R DB Hill, T DL Ashby, R LB Gaines, H DL Ladler, K DB Walker, R DL Hollifield, D LB Garbutt, T DL Deablo, D DB Porcher IV, R DL Rivers, D LB	3-1 3-1 1-0 1-0 1-0 0-1 0-1 0-1 0-1 0-1 0-1 0	3.5 3.5 1.0 1.0 0.5 0.5 TOT 6.5 4.5 3.5 2.5 2.0 2.0 2.0 1.0	-2.0-18 1.0-1 1.0-8 1.0-2 	1.0-7		- 1.5-15 1.0-1 0.5-3 	2.5-18 DNP  0.5-4  DU  2.5-4  DNP  - 2.5-18  - 1.0-4  0.5-1  1.0-2								
PLAYER Gaines, H DL Hill, T DL TEAM Hunter, D DB Garbutt, T DL Farley, C DB Rivers, D LB Walker, R DL  TACKLES FOR LOSS PLAYER Floyd, R DB Hill, T DL Ashby, R LB Gaines, H DL Ladler, K DB Walker, R DL Hollifield, D LB Garbutt, T DL Deablo, D DB Porcher IV, R DL	3-1 3-1 1-0 1-0 1-0 0-1 0-1 UA-A 6-1 4-1 3-1 3-1 2-1 1-2 2-0 2-0 1-0 0-2 1-0	3.5 3.5 1.0 1.0 1.0 0.5 0.5 TOT 6.5 4.5 3.5 2.0 2.0 2.0 2.0 1.0	2.0-18 1.0-1 1.0-8 1.0-2	1.0-7		- 1.5-15 1.0-1 0.5-3 	2.5-18 DNP  0.5-4  DU  2.5-4  DNP  - 2.5-18  - 1.0-4  0.5-1  1.0-2  - 0.5-0								
PLAYER Gaines, H DL Hill, T DL TEAM Hunter, D DB Garbutt, T DL Farley, C DB Rivers, D LB Walker, R DL  TACKLES FOR LOSS PLAYER Floyd, R DB Hill, T DL Ashby, R LB Gaines, H DL Ladler, K DB Walker, R DL Hollifield, D LB Garbutt, T DL Deablo, D DB Porcher IV, R DL Rivers, D LB Farley, C DB	3-1 3-1 1-0 1-0 1-0 0-1 0-1 0-1 0-1 0-1 0-1 0	3.5 3.5 1.0 1.0 0.5 0.5 0.5 TOT 6.5 4.5 3.5 2.5 2.0 2.0 2.0 1.0	FSU 2.0-18 1.0-1 - 1.0-8 1.0-2	1.0-7		0.5-15  0.5-3  0.5-15  0.5-3  0.5-15  1.0-4  0.5-15  0.0-4  0.5-3	2.5-18 DNP  0.5-4  DU  2.5-4  DNP  - 2.5-18  - 1.0-4  0.5-1  1.0-2  - 0.5-0								
PLAYER Gaines, H DL Hill, T DL TEAM Hunter, D DB Garbutt, T DL Farley, C DB Rivers, D LB Walker, R DL  TACKLES FOR LOSS PLAYER Floyd, R DB Hill, T DL Ashby, R LB Gaines, H DL Ladler, K DB Walker, R DL Hollifield, D LB Garbutt, T DL Deablo, D DB Porcher IV, R DL Rivers, D LB Farley, C DB TEAM Hunter, D DB	3-1 3-1 1-0 1-0 1-0 1-0 0-1 0-1  UA-A 6-1 4-1 3-1 2-1 1-2 2-0 2-0 1-0 0-2 1-0 1-0	3.5 3.5 1.0 1.0 0.5 0.5 TOT 6.5 4.5 3.5 2.0 2.0 2.0 1.0 1.0	2.0-18 1.0-1 1.0-8 1.0-2	1.0-7		-1.5-15 -1.0-1 -1.0-1 -1.0-1 -1.0-1 -1.0-1	2.5-18 DNP  0.5-4  DU  2.5-4  DNP 2.5-18 - 1.0-4 0.5-1 1.0-2 - 0.5-0								
PLAYER Gaines, H DL Hill, T DL TEAM Hunter, D DB Garbutt, T DL Farley, C DB Rivers, D LB Walker, R DL  TACKLES FOR LOSS PLAYER Floyd, R DB Hill, T DL Ashby, R LB Gaines, H DL Ladler, K DB Walker, R DL Hollifield, D LB Garbutt, T DL Deablo, D DB Porcher IV, R DL Rivers, D LB Farley, C DB TEAM Hunter, D DB Belmar, E DL	3-1 3-1 1-0 1-0 1-0 0-1 0-1 0-1 UA-A 6-1 4-1 3-1 3-1 2-1 1-2 2-0 2-0 1-0 0-2 1-0	3.5 3.5 1.0 1.0 0.5 0.5 0.5 TOT 6.5 4.5 3.5 3.5 2.0 2.0 2.0 1.0 1.0 1.0	2.0-18 1.0-1 1.0-8 1.0-2	1.0-7		-1.5-15	2.5-18 DNP 0.5-4  DU 2.5-4  DNP - 2.5-18 - 1.0-4 0.5-1 1.0-2 - 0.5-0								
PLAYER Gaines, H DL Hill, T DL TEAM Hunter, D DB Garbutt, T DL Farley, C DB Rivers, D LB Walker, R DL  TACKLES FOR LOSS PLAYER Floyd, R DB Hill, T DL Ashby, R LB Gaines, H DL Ladler, K DB Walker, R DL Hollifield, D LB Garbutt, T DL Deablo, D DB Porcher IV, R DL Rivers, D LB Farley, C DB TEAM Hunter, D DB Belmar, E DL Kearney, R LB	3-1 3-1 1-0 1-0 1-0 1-0 0-1 0-1 0-1  UA-A 6-1 4-1 3-1 3-1 2-1 1-2 2-0 2-0 1-0 0-2 1-0 0-2 0-1 0-2 0-1	3.5 3.5 1.0 1.0 0.5 0.5 0.5 TOT 6.5 4.5 3.5 2.0 2.0 2.0 1.0 1.0 1.0 1.0 1.0 1.0 1.0 1.0 1.0 1	FSU 2.0-18 1.0-1 1.0-8 1.0-2	1.0-7		- 1.5-15 1.0-1 0.5-3 1.5-15 1.0-4 	2.5-18 DNP  0.5-4  DU  2.5-4  DNP  - 2.5-18  - 1.0-4  0.5-1  1.0-2  - 0.5-0								
PLAYER Gaines, H DL Hill, T DL TEAM Hunter, D DB Garbutt, T DL Farley, C DB Rivers, D LB Walker, R DL  TACKLES FOR LOSS PLAYER Floyd, R DB Hill, T DL Ashby, R LB Gaines, H DL Ladler, K DB Walker, R DL Hollifield, D LB Garbutt, T DL Deablo, D DB Porcher IV, R DL Rivers, D LB Farley, C DB TEAM Hunter, D DB Belmar, E DL	3-1 3-1 1-0 1-0 1-0 0-1 0-1 0-1 UA-A 6-1 4-1 3-1 3-1 2-1 1-2 2-0 2-0 1-0 0-2 1-0	3.5 3.5 1.0 1.0 0.5 0.5 0.5 TOT 6.5 4.5 3.5 3.5 2.0 2.0 2.0 1.0 1.0 1.0	FSU 2.0-18 1.0-1 1.0-8 1.0-2	1.0-7		- 1.5-15 1.0-1 - 0.5-3 	2.5-18 DNP  0.5-4  DU  2.5-4  DNP  - 2.5-18  - 1.0-4  0.5-1  1.0-2								

### **DEFENSIVE GAME-BY-GAME**

INTERCEPTION RET	URNS													
PLAYER	NO-YDS	FSU	WM	ECU	ODU	DU	ND	UNC	GT	BC	PITT	MIA	UVA	ACCCG
Farley, C	2-0	2-0	-		-	-								
Mihota, V	1-0	1-0	-		-	-								
Floyd, R	1-4	-	-		-	1-4								
<b>FUMBLES FORCED</b>														
PLAYER	NO-YDS	FSU	WM	ECU	ODU	DU	ND	UNC	GT	BC	PITT	MIA	UVA	ACCCG
Gaines, H	2	-	2		-	-								
Ashby, R	1	1	-		-	-								
FUMBLES RECOVER	RED													
PLAYER	NO-YDS	FSU	WM	ECU	ODU	DU	ND	UNC	GT	BC	PITT	MIA	UVA	ACCCG
Gaines, H	2	1	1		-	-								
Ladler, K	1	1	-		-	-								
Hewitt, J	1	-	1		-	-								
FUMBLE RETURNS PLAYER	NO-YDS	FSU	WM	ECU	ODU	DU	ND	UNC	GT	вс	PITT	MIA	UVA	ACCCG
														7.0000

## **SPECIAL TEAMS GAME-BY-GAME**

PUNT RETURNS PLAYER	NO-YDS	FSU	WM	ECU	ODU	DU	ND	UNC	GT	вс	PITT	MIA	UVA	ACCCG
Hazelton, D	6-34	-	2-28		3-8	12								
Carroll, C.J.	5-27	2-18	1-0		DNP	2-9								
Cunningham, C	1-11	1-11	DNP		-									
KICK RETURNS PLAYER	NO-YDS	FSU	WM	ECU	ODU	DU	ND	UNC	GT	вс	PITT	MIA	UVA	ACCCG
Wheatley, T	3-105	-	1-51		DNP	2-54								
Farley, C	5-96	-	2-46		3-50									
FIELD GOALS PLAYER	FG-FGA (LG)	FSU	WM	ECU	ODU	DU	ND	UNC	GT	вс	PITT	MIA	UVA	ACCCG
Johnson, B	4-4 (45)	1-1 (29)	2-2 (45)		-	1-1 (28)								
PUNTING PLAYER	NO-YDS-AVG	FSU	WM	ECU	ODU	DU	ND	UNC	GT	вс	PITT	MIA	UVA	ACCCG
Bradburn, O	22-942-42.8	9-359-39.9	-		7-314-44.9	6-269-44.8								

# **STARTING LINEUPS**

OFFENSE	QB	TE	WR	WR	RB	LT	LG	RT	RG	С	WR	PK	P
at Florida State	J. Jackson	D. Keene	H. Grimsley	D. Hazelton	D. McClease	C. Darrisaw	K. Chung	Y. Nijman	B. Pfaff	Z. Hoyt	E. Kumah	J. Stout	O. Bradburn
William & Mary	J. Jackson	D. Keene	H. Grimsley	D. Hazelton	D. McClease	C. Darrisaw	K. Chung	Y. Nijman	B. Pfaff	Z. Hoyt	E. Kumah	J. Stout	-
East Carolina													
at Old Dominion	J. Jackson	D. Keene	H. Grimsley	D. Hazelton	S. Peoples	S. Dzansi	Z. Hoyt	Y. Nijman	B. Pfaff	K. Chung	E. Kumah	J. Stout	O. Bradburn
at Duke	R. Willis	D. Keene	H. Grimsley	D. Hazelton	S. Peoples	C. Darrisaw	K. Chung	Y. Nijman	B. Pfaff	Z. Hoyt	E. Kumah	J. Stout	O. Bradburn
Notre Dame													
at North Carolina													
Georgia Tech													
Boston College													
at Pitt													
Miami													
Virginia													
ACC Championship	)												
DEFENSE	LCB	RCB	WHIP	LDE	F	S	ROV	MIKE	NT	RDE	L	В	DT
at Florida State	C. Farley	B. Watts	K. Ladl	er H. G	iaines D	. Deablo	R. Floyd	R. Ashby	R. Walke	er E. Be	lmar D	. Rivers	J. Hewitt
William & Mary	C. Farley	B. Watts	K. Ladl	er H. G	iaines D	. Deablo	R. Floyd	R. Ashby	R. Walke	er T. Hill	l D	. Rivers	J. Hewitt
East Carolina													
at Old Dominion	C. Farley	B. Watts	D. Hun	ter H. G	iaines K	. Ladler	R. Floyd	R. Ashby	J. Hewitt	T. Hil	l D	. Rivers	R. Walker
at Duke	C. Farley	B. Watts	K. Ladl	er H. G	iaines D	. Deablo	R. Floyd	R. Ashby	J. Hewitt	E. Be	elmar D	. Rivers	R. Walker
Notre Dame													
at North Carolina													
Georgia Tech													
Boston College													
at Pitt													
Miami													
Virginia													
ACC Championship													

## **PARTICIPATION GAME-BY-GAME**

PARTICIPATION NO. PLAYER	GP/GS	FSU	WM	ECU	ODU	DU	ND	UNC	GT	ВС	PITT	MIA	UVA	ACCCG
49 Artis, K	3/-		XXX		XXX	XXX								
23 Ashby, R	4/4	START	START		START	START								
40 Belmar, E	4/2	START	XXX		XXX	START								
91 Bradburn, O	4/-	XXX	XXX		XXX	XXX								
43 Burke, X	3/-	XXX			XXX	XXX								
52 Cannon, A	3/-		XXX		XXX	XXX								
86 Carroll, C.J.	3/- 4/4	XXX	XXX		CTADT	XXX								
61 Chung, K 22 Conner, C	4/4	START XXX	START XXX		START	START								
20 Crossen, D.J.	2/-	XXX	XXX											
85 Cunningham, C	3/-	XXX			XXX	XXX								
39 Daniel, S	1/-		XXX											
77 Darrisaw, C	3/3	START	START			START								
17 Deablo, D	3/3	START	START			START								
56 Dean, C	2/-	XXX	XXX											
35 Debose, Z	4/-	XXX	XXX		XXX	XXX								
89 Deluliis, D	1/-		XXX											
88 Denmark, S 60 Dzansi, S	1/- 2/1		XXX		START									
3 Farley, C	4/4	START	START		START	START								
21 Floyd, R	4/4	START	START		START	START								
16 Fox, C	3/-		XXX		XXX	XXX	-							
47 Fullwood, D	4/-	XXX	XXX		XXX	XXX								
11 Gaines, H	4/4	START	START		START	START								
45 Garbutt, T	4/-	XXX	XXX		XXX	XXX								
41 Griffin, J	1/-		XXX											
48 Griffith, D	4/-	XXX	XXX		XXX	XXX								
6 Grimsley, H	4/4	START	START		START	START								
5H Harris, J 14 Hazelton, D	1/- 4/4	OTA DT	START		OTA DT	START								
55 Hewitt, J	4/4	START START	START		START	START								
94 Hill, T	3/2	XXX	START		START									
4 Hollifield, D	4/-	XXX	XXX	-	XXX	XXX			-					
13 Holston, J	3/-	XXX	XXX		XXX									
2 Hooker, H	3/-		XXX		XXX	XXX						,		
75 Hoyt, Z	4/4	START	START		START	START								
7 Hunter, D	4/1	XXX	XXX		START	XXX								
1Q Jackson, J	3/3	START	START		START									
71 Jackson, T.J. 93 Johnson, B	3/- 4/-	XXX	XXX		XXX	XXX								
38 Kearney, R	4/-	XXX	XXX		XXX	XXX								
2K Keene, D	4/4	START	START		START	START								
83 Kumah, E	4/4	START	START		START	START								
9 Ladler, K	4/4	START	START		START	START								
33 McClease, D	4/2	START	START		XXX	XXX								
99 Mihota, V	4/-	XXX	XXX		XXX	XXX								
82 Mitchell, J	4/-	XXX	XXX		XXX	XXX								
69 Nijman, Y	4/4	START	START		START	START								
8P Patterson, P 31 Peoples, N	4/- 1/-	XXX	XXX		XXX	XXX								
32 Peoples, S	4/2	XXX	XXX		START	START								
74 Pfaff, B	4/4	START	START		START	START								
62 Plantin, D	2/-		XXX		XXX									
98 Porcher IV, R	4/-	XXX	XXX		XXX	XXX								
58 Proctor, N	2/-	XXX	XXX											
26 Quillen, J	4/-	XXX	XXX		XXX	XXX								
44 Rivers, D	4/4	START	START		START	START								
18 Rodgers, T	4/-	XXX	XXX		XXX	XXX								
15 Savoy, S 29 Seisay, I	2/-	XXX	XXX		XXX	XXX								
97 Shadley, O	4/-	XXX	XXX		XXX	XXX								
81 Simmons, D	1/-		XXX											
54 Smith, L	3/-		XXX		XXX	XXX								
79 Smith, T	4/-	XXX	XXX		XXX	XXX								
92 Stout, J	4/-	XXX	XXX		XXX	XXX								
96 Taylor, J	1/-		XXX											
12 Thompson, N	3/-	XXX	XXX		XXX									
1T Turner, T	3/-	XXX	XXX			XXX								
25 Walker, R	3/-	START	START		START	START								
28 Waller, J 5 Watts, B	4/4	XXX START	START		START	START								
24 Wheatley, T	3/-	XXX	XXX			XXX								
5Q Willis, R	3/1		XXX		XXX	START								
Charter in directed by CTART, VVV. Dissert														

Starts indicated by START; XXX - Played; ... - Did Not Play

# V7 2018 VIRGINIA TECH FOOTBALL

#### **2018 STATISTICS**

VIRG	INIA TECH TEAN	M STA	TIST	[ICS	5																	
			RUSHI	ING			REVEIV	/ING		PAS	SSING				KICK R	ETUR	N		PUNT R	ETURN		тот
DATE	OPPONENT	NO.	YDS	TD	LG	NO.	YDS	TD	LG	CMP-ATT-INT	YDS	TD	LG	NO	YDS	TD	LG	NO	YDS	TD	LG	OFF
Sept. 3	at Florida State	40	112	0	23	16	207	2	49	16-26-0	207	2	49	0	0	0	0	3	32	1	18	319
Sept. 8	William & Mary	46	305	7	69	16	281	1	39	16-23-0	281	1	39	3	97	0	51	3	28	0	18	586
Sept. 15	East Carolina																					
Sept. 22	at Old Dominion	49	318	2	87	17	282	3	72	17-34-1	282	3	72	3	50	0	20	3	8	0	6	600
Sept. 29	at Duke	41	81	1	14	17	332	3	67	17-28-0	332	3	67	2	54	0	30	3	7	0	7	413
Oct. 6	Notre Dame												=			=						
Oct. 13	at North Carolina																					
Oct. 25	Georgia Tech																					
Nov. 3	Boston College																					
Nov. 10	at Pitt																					
Nov. 17	Miami												=			=						
Nov. 23	Virginia																					
Dec. 1	ACC Championship																					
	Totals	176	816	10	87	66	1102	9	72	66-111-1	1102	9	72	8	201	0	51	12	75	1	18	1918
	Opponent	127	336	5	85	95	1215	6	71	95-154-4	1215	6	71	2	45	0	25	4	0	0	1	1551

Games: 4 Avg/rush: 4.6 Avg/catch: 16.7 Pass effic: 167.81 KR avg: 25.1 PR avg: 6.2

All purpose avg/game: 549.5 Total offense avg/gm: 479.5

				SACKS	FU	MBLE	PA:	SS DEFEN	SE	BLKD	PA	T ATTEMP	TS				
DATE	OPPONENT	SOLO	AST	TOTAL	TFL-YDS	NO-YDS	FF	FR-YDS	INT-YDS	QBH	BRK	KICK	KICK	RUN	RCV	SAF	PTS
Sept. 3	at Florida State	43	12	55	14.0-61	5.0-29	1	2-0	3-0	1	3	1	3-3	0	0	0	24
Sept. 8	William & Mary	28	24	52	9.0-20	1.0-7	2	2-0	0-0	6	1	0	8-8	0	0	0	62
Sept. 15	East Carolina																
Sept. 22	at Old Dominion	34	34	68	5.0-24	3.0-19	0	0-0	0-0	8	7	0	5-5	0	0	0	35
Sept. 29	at Duke	39	36	75	8.0-29	3.0-22	0	0-0	1-4	2	8	0	4-4	0	0	0	31
Oct. 6	Notre Dame																
Oct. 13	at North Carolina																
Oct. 25	Georgia Tech																
Nov. 3	Boston College																
Nov. 10	at Pitt																
Nov. 17	Miami																
Nov. 23	Virginia																
Dec. 1	ACC Championship																
	Totals	144	106	250	36.0-134	12.0-77	3	4-0	4-4	17	19	1	20-20	0	0	0	152
	Opponent	150	144	294	21.0-87	8.0-53	5	1-0	11	7	12	0	11-11	0	0	0	83

						PUNTING					FIEL	D GOALS	i		H	CICKOFFS		
DATE	OPPONENT	NO	YDS	AVG	LG	BLKD	TB	FC	50+	120	ATT-MADE	LG	BLKD	NO	YDS	AVG	TB	OB
Sept. 3	at Florida State	9	359	39.9	49	0	0	8	0	4	1-1	29	0	5	325	65.0	4	0
Sept. 8	William & Mary	0	0	0.0	0	0	0	0	0	0	2-2	45	0	11	715	65.0	11	0
Sept. 15	East Carolina																	
Sept. 22	at Old Dominion	7	314	44.9	63	0	1	4	2	3	0-0	0	0	6	390	65.0	6	0
Sept. 29	at Duke	6	269	44.8	49	0	0	2	0	1	1-1	28	0	6	388	64.7	5	0
Oct. 6	Notre Dame																	
Oct. 13	at North Carolina																	
Oct. 25	Georgia Tech																	
Nov. 3	Boston College																	
Nov. 10	at Pitt																	
Nov. 17	Miami																	
Nov. 23	Virginia																	
Dec. 1	ACC Championship																	
	Totals	22	942	42.8	63	0	1	14	2	8	4-4	45	0	28	1818	64.9	26	0
	Opponent	24	958	39.9	62	1	0	6	5	8	5-2	35	0	17	1064	62.6	8	1

#### **OPPONENT TEAM STATISTICS** RUSHING REVEIVING PASSING KICK RETURN PUNT RETURN TOT OPPONENT TD LG NO. YDS TD LG CMP-ATT-INT YDS TD LG NO YDS TD LG DATE NO. YDS NO YDS TD LG OFF Sept. 3 at Florida State 28 94 0 85 22 233 0 37 22-35-3 233 0 37 1 25 0 25 0 0 0 0 327 Sept. 8 William & Mary 29 11 18 232 71 18-30-0 71 0 0 0 0 0 266 Sept. 15 East Carolina Sept. 22 at Old Dominion 34 137 3 40 30 494 4 45 30-50-0 494 4 45 0 0 0 0 0 0 0 0 631 10 25 256 Sept. 29 at Duke 36 71 1 1 31 25-39-1 256 1 31 1 20 0 20 4 0 0 327 Oct. 6 Notre Dame Oct. 13 at North Carolina Oct. 25 Georgia Tech Nov. 3 Boston College Nov. 10 at Pitt Nov. 17 Miami Nov. 23 Virginia ACC Championship Dec. 1 Opponent totals 5 85 95 1215 6 71 95-154-4 1215 6 71 2 45 0 1551 Virginia Tech 10 87 66 1102 9 72 66-111-1 1102 9 72 8 201 75 18 1918

Games: 4 Avg/rush: 2.6 Avg/catch: 12.8 Pass effic: 135.62 KR avg: 22.5 PR avg: 0.0

All purpose avg/game: 398.8 Total offense avg/gm: 387.8

			1	TACKLES		SACKS	FU	MBLE	PAS	SS DEFEN	SE	BLKD	PA	T ATTEMP	TS		
DATE	OPPONENT	SOLO	AST	TOTAL	TFL-YDS	NO-YDS	FF	FR-YDS	INT-YDS	QBH	BRK	KICK	KICK	RUN	RCV	SAF	PTS
Sept. 3	at Florida State	35	30	65	7.0-29	3.0-20	2	0-0	0-0	2	2	0	0-0	0	0	0	3
Sept. 8	William & Mary	35	42	77	2.0-5	0.0-0	2	1-0	0-0	1	4	0	2-2	0	0	0	17
Sept. 15	East Carolina																
Sept. 22	at Old Dominion	42	36	78	6.0-28	4.0-23	0	0-0	11	2	4	0	7-7	0	0	0	49
Sept. 29	at Duke	38	36	74	6.0-25	1.0-10	1	0-0	0-0	2	2	0	2-2	0	0	0	14
Oct. 6	Notre Dame																
Oct. 13	at North Carolina																
Oct. 25	Georgia Tech																
Nov. 3	Boston College																
Nov. 10	at Pitt																
Nov. 17	Miami																
Nov. 23	Virginia																
Dec. 1	ACC Championship																
	Opponent totals	150	144	294	21.0-87	8.0-53	5	1-0	11	7	12	0	11-11	0	0	0	83
	Virginia Tech	144	106	250	36.0-134	12.0-77	3	4-0	4-4	17	19	1	20-20	0	0	0	152

						PUNTING					FIEL	D GOALS	;		H	CICKOFFS		
DATE	OPPONENT	NO	YDS	AVG	LG	BLKD	TB	FC	50+	120	ATT-MADE	LG	BLKD	NO	YDS	AVG	TB	OB
Sept. 3	at Florida State	6	199	33.2	54	1	0	0	1	1	2-1	22	0	2	130	65.0	2	0
Sept. 8	William & Mary	5	201	40.2	44	0	0	2	0	1	1-1	35	0	4	259	64.8	1	0
Sept. 15	East Carolina																	
Sept. 22	at Old Dominion	7	275	39.3	62	0	0	2	1	3	1-0	0	0	8	480	60.0	4	1
Sept. 29	at Duke	6	283	47.2	55	0	0	2	3	3	1-0	0	0	3	195	65.0	1	0
Oct. 6	Notre Dame																	
Oct. 13	at North Carolina																	
Oct. 25	Georgia Tech																	
Nov. 3	Boston College																	
Nov. 10	at Pitt																	
Nov. 17	Miami																	
Nov. 23	Virginia																	
Dec. 1	ACC Championship																	
	Opponent totals	24	958	39.9	62	1	0	6	5	8	5-2	35	0	17	1064	62.6	8	1
	Virginia Tech	22	942	42.8	63	0	1	14	2	8	4-4	45	0	28	1818	64.9	26	0

# The Last Time

# **TEAM**

IEAW	
Scored 90+ points	99, vs. Emory & Henry (11/22/19)
Scored 80-89 points	86, vs. Roanoke College (9/30/1905)
Scored 70-79 points	77, vs. Akron (10/14/95)
Scored 60-69 points	62, vs. William & Mary (9/08/18)
Scored 50-59 points	59, vs North Carolina (10/21/17)
Scored 40-49 points	49, vs. Boston College (9/17/16)
Back-to-back 40+ games	vs. BC (49), vs. ECU (54), 2016
Three straight 40+ games at NCSU	(41), vs. CMU (45), vs. WF (52), 2010
Four straight 40+ gamesNCSU (41)	, CMU (45), WF (52), Duke (44), 2010
Rushed for 500+ yards	500, at Pittsburgh (9/11/93)
Rushed for 400-499 yards	444, vs. Marshall (9/12/09)
Rushed for 300-399 yards	318, at Old Dominion (9/22/18)
Rushed for 200-299 yards	248, vs Oklahoma State (12/28/17)
Passed for 500+ yards	504, at Syracuse (11/09/02)
Passed for 400-499 yards	406, at Pittsburgh (10/27/16)
Passed for 300-399 yards	332, at Duke (9/29/18)
Passed for 200-299 yards	282, at Old Dominion (9/22/18)
Rushed/Passed for 200+ yards	600, at Old Dominion (9/22/18)
	318 rush, 282 pass
Had 600+ yards in total offense	600, at Old Dominion (9/22/18)
Had 500-599 yards in total offense	582, vs. ODU (9/23/17)
Scored on first offensive play	vs. Appalachian State, 2011
	David Wilson, 20-yard run
Won on final offensive play	vs. Virginia (11/24/12)
	Cody Journell 29 yd FG
Lost on final offensive play	North Carolina (11/21/15)
	5-yd pass from Marquise Williams (OT)
Won in overtime	29-21, vs. Marshall (11/21/13)
Lost in overtime 30-	-27 (OT), vs. North Carolina (11/21/15)
Recorded a safety	vs. East Carolina (9/24/16)
Recorded two defensive TDs	vs North Carolina (10/21/17)
Zero punts in a game	vs. William & Mary (9/08/18)
Zero sacks allowed in a game	vs. William & Mary (9/08/18)
Recorded a shutout	at Virginia (11/24/17)
Held opp. to 0 yards or less rushing	-15, vs. Florida State (11/08/12)
Blocked two kicks in a game	vs. Pitt (11/18/17)
Scored special teams TD	at Florida State (9/03/18)
Scored defensive & special teams TI	
Played an overtime game	vs. Duke [4 OT] (10/14/15)

# INDIVIDUAL

INDIVIDUAL										
Rushed for 200+ yards	253, Darren Evans, vs. Maryland (11/06/08)									
Rushed for 150-199 yards	156, Steven Peoples, at ODU (9/22/18)									
Two players rushed for 100 ya	ards NC State (10/02/10)									
(Da	arren Evans, 160 yds. & Tyrod Taylor, 121 yds.)									
Three players rushed for 100	yards at South Carolina (10/12/74)									
Phil Rogers (120	)), Roscoe Coles (111) & George Heath (104)									
Had 40+ carries 42	, Cyrus Lawrence, vs. Memphis St. (10/03/81)									
Had 30-39 carries 33, To	ravon McMillian, at Boston College (10/31/15)									
Had 20-29 carries <b>20, St</b>	even Peoples, at Old Dominion (9/22/18)									
Had two players with 20+ car	ries Logan Thomas (23) &									
	Trey Edmunds (22) vs. Marshall (9/21/13)									
Rushed for 6 TDs	Tommy Francisco, vs. VMI (11/24/66)									
Rushed for 5 TDs	Lee Suggs, at UCF (11/11/00)									
Rushed for 4 TDs	Trey Edmunds, at Miami (11/09/13)									
Rushed for 3 TDs	David Wilson, vs. Appalachian State (9/03/11)									
Rushed for 2 TDs S	teven Peoples at Old Dominion (9/22/18)									
Passed for 500+ yards	504, Bryan Randall, at Syracuse (11/09/02)									
Passed for 300-499 yards	332, Ryan Willis at Duke (9/29/18)									
Passed for 200-299 yards	217, Josh Jackson vs. W&M (9/08/18))									
Two QBs each pass for 100+	Two QBs each pass for 100+ yards at Old Dominion (9/22/18)									
(Josh	Jackson, 151 yds. & Ryan Willis, 131 yds.)									

Passed for 5 TDs	Josh Jackson, at ECU (9/16/17)
Passed for 4 TDs	Jerod Evans, vs. Liberty (9/03/16)
Passed for 3 TDs	Ryan Willis, at Duke (9/29/18)
Passed for 2 TDs	Josh Jackson at Old Dominion (9/22/18)
Two QBs with 2 TD passes a	piece Logan Thomas and Mark Leal
·	vs. Appalachian State (9/03/11)
Had 50+ pass attempts 5	6, Michael Brewer, vs. East Carolina (9/13/14)
Had 40-49 pass attempts	41, Josh Jackson, vs Ok State (12/28/17)
Had 30-39 pass attempts	37, Josh Jackson, vs. Pitt (11/18/17)
Had 20-29 pass attempts 2	6, Josh Jackson at Florida State (9/03/18)
Had 30+ pass completions	32, Jerod Evans, vs. Georgia Tech (11/12/16)
Had 20-29 pass completions	22, Josh Jackson, Ok State (12/28/17)
QB rush/pass for 100 yards	Logan Thoms vs. Duke (10/26/13)
	(101 rush, 214 pass)
Had 10+ receptions	14, Cam Phillips, at ECU (9/16/17)
Had 250+ yards receiving	279, Ernest Wilford, at Syracuse (11/09/02)
Had 200-249 yards receiving	227, Isaiah Ford, vs. Tulsa (12/26/15)
Had 100+ yards receiving	154, Damon Hazelton at ODU (9/22/18)
Three players with 100+ rece	eiving at Pittsburgh (10/27/16)
Isaiah Ford (	143), Bucky Hodges (145), Cam Phillips (109)
Had 4 TD receptions	Ernest Wilford at Syracuse (11/09/02)
Had 3 TD receptions	Bucky Hodges, vs. Duke (4 OT) (10/24/15)
Had 2 TD receptions	Steven Peoples, vs. ODU (9/23/17)
Intercepted 3 passes	Kendall Fuller, vs. Duke (10/26/13)
Intercepted 2 passes	Caleb Farley at Florida State (9/03/18)
Returned a KO for TD	Demitri Knowles, at North Carolina (10/06/12)
Returned punt for TD	Greg Stroman, vs North Carolina (10/21/17)
Returned an INT for TD	Greg Stroman, at Georgia Tech (11/11/17)
Returned a fumble for TD	Ricky Walker, vs North Carolina (10/21/17)
Returned blocked punt for TD	• •
Returned blocked FG for TD	Adonis Alexander vs. Duke (11/05/16)
Returned blocked PAT for 2 p	
Blocked an extra point	Dadi Nicolas, vs. Miami (10/23/14)
Blocked a FG	Tim Settle at Virginia (11/24/17)
•	ris Cunningham at Florida State (9/03/18)
Scored a def. and special tea	ms TD in a game DeAngelo Hall rkansas St. (8/25/02) (49-yd. INT & 69-yd. PR)
	DeAngelo Hall
Returned two punts for TDs	vs. Syracuse (10/11/03) (58 & 60 yds.)
Successful 2-point conversio	
Successiul 2-politi conversio	Travon McMillian, rush
Made 6 FGs	Joey Slye, at Pittsburgh (10/27/16)
Made 5 FGs	Chris Kinzer, vs. Vanderbilt (11/15/86)
Made 4 FGs	Joey Slye, at Boston College (10/31/15)
Made 3 FGs	Joey Slye, at Boston College (10/07/17)
	Wayne Latimer, vs. Florida State (10/11/1975)
Kicked a 50-59 FG	50, Joey Slye, at Miami (11/04/17)
	rian Johnson vs. William & Mary (9/08/18)
Kicked two 40+ yards FGs in	
Kicked a 70+ punt	75, Michael Branthover, at Duke (10/29/11)
	scar Bradburn, at Old Dominion (9/22/18)

# The Last Time - Opponent

# **TEAM**

Scored 70+ points	77, Alabama (10/27/73)
Scored 60-69 points	66, Washington & Lee (11/03/51)
Scored 50-59 points	52 ,Tulsa (12/26/15)
Scored 40-49 points	49, at Old Dominion (9/22/18)
Rushed for 500+ yards	748, Alabama (10/27/73)
Rushed for 400-499 yards	461, Alabama (11/18/72)
Rushed for 300-399 yards	309, vs. Georgia Tech (11/12/16)
Rushed for 200-299 yards	261, at Georgia Tech (11/11/17)
Had 50-99 yards rushing	94, at Florida State (9/03/18)
Had FEWER than 50 yards rushing	34 vs. William & Mary (9/08/18)

Passed for 500+ yards NEVER
Doggod for 500+ yarda NEVED
rassed for 500+ yards
Passed for 400-499 yards <b>494, at Old Dominion (9/22/18)</b>
Had 50-99 yards passing 85, vs. ODU (9/23/17)
Had FEWER than 50 yards passing 34, vs. Georgia Tech (11/12/16)
Had 800+ yards in total offense 833, Alabama (10/27/73)
Had 700-799 yards in total offense NEVER
Had 600-699 yards in total offense 631, at Old Dominion (9/22/18)
Had 500-599 yards in total offense 592, vs. West Virginia (9/03/17)
Recorded a safety Boston College [2] (10/18/08)
Recorded a defensive TD vs. Clemson (9/30/17)
Shut out Tech Cincinnati (9/16/95)
Blocked two kicks in a game Duke (9/16/06)
Scored a special teams TD Alabama (8/31/13)
Scored defensive & special teams TD Alabama (8/31/13)

# INDIVIDUAL

INDIVIDUA	<b>-</b>
Rushed for 200+ yards	249, Duke Johnson, Miami (10/23/14)
Rushed for 150-199 yards	169, James Summers, East Carolina (9/26/15)
Rushed for 100-149 yards	120, Justice Hill vs. Ok State (12/28/17)
Two players rushed for 100	yards vs. Georgia Tech (11/12/16)
	Marcus Marshall (143) & Matthew Jordan (142)
Three players rushed for 10	00 yards NEVER
Had 40+ carries	44, Paul Palmer, Temple (10/18/86)
Had 35-39 carries	38, Derrick Knight, Boston College (11/22/03)
Rushed for 6 TDs	Willis McGahee, Miami (12/07/02)
Rushed for 5 TDs	NEVER
Rushed for 4 TDs	Chris Brantley, Rutgers (10/31/92)
Rushed for 3 TDs	James Connor, at Pittsburgh (10/27/16)
Rushed for 2 TDs	Jeremy Clark, at Old Dominion (9/22/18)
Passed for 500+ yards	NEVER
Passed for 400-499 yards	494, Blake LaRussa, at ODU (9/22/18)
Passed for 300-399 yards	371, Will Grier vs. West Virginia (9/03/17)
Passed for 5 TDs	NEVER
Passed for 4 TDs	Blake LaRussa, at ODU (9/22/18)
Passed for 3 TDs	Will Grier vs. West Virginia (9/03/17)
Had 50+ pass attempts	53, Will Grier vs. West Virginia (9/03/17)
Had 40-49 pass attempts	49, Blake LaRussa, at ODU (9/22/18) Had
30-39 pass attempts	35, Daniel Jones, at Duke (9/29/18)
Had 30+ pass completions	30, Blake LaRussa, at ODU (9/22/18)
Had 20-29 pass comps	23, Daniel Jones, at Duke (9/29/18)
QB rush/pass for 100 yard	s Eric Dungey, at Syracuse (10/15/16)
	311 yds passing, 109 yds rushing
Had 11+ receptions	13, Gary Jennings Jr., vs. West Virginia (9/03/17)

Had 250+ yards receiving	NEVER
Had 200-249 yards receivi	ng 224, Cam Worthy, East Carolina (9/13/14)
Had 100+ yards receiving	126, Jester Weah, vs. Pitt (11/18/17)
Two players w/100+ yards	receiving at Old Dominion (9/22/18)
	Travis Fulgham, 188, Jonathan Duhart, 142
Had 4 TD receptions	Chris Brantley, Rutgers (10/31/92)
Had 3 TD receptions	Coby Fleener, Stanford (1/03/11)
Had 2 TD receptions	David Sills V, vs. West Virginia (9/03/17)
Intercepted 3 passes	Aaron Beasley, West Virginia (9/22/94)
Intercepted 2 passes Co	ordrea Tankersley, vs. Clemson, 2016 (12/03/16)
Returned a KO for TD	Christion Jones, Alabama (8/31/13)
Returned punt for TD	William Likely, Maryland (11/16/13)
Returned an INT for TD	Dorian O'Daniel, vs. Clemson (9/30/17)
Returned/recovered a fumb	ole for TD Alpha Jalloh, vs. Liberty (9/03/16)
Returned blocked punt for	
Returned blocked FG for T	D NEVER
Returned blocked PAT for 2	
Blocked an extra point	Richard Ash, Western Michigan (9/27/14)
Blocked a FG	Nasir Adderley, vs. Delaware (9/09/17)
Blocked a punt	Gabriel Terry, Miami (11/1/2012)
2-point conversion	at Pittsburgh (10/27/16)
	Nathan Peterman pass to James Conner
Made 6 FGs	NEVER
Made 5 FGs	Alex Henery, Nebraska (9/19/09)
Made 4 FGs	Will Snyderwine, Duke (9/19/09)
Made 3 FGs	Matt Amendola vs. Okla. State (12/28/17)
Kicked a 60+ FG	NEVER
Kicked a 50-59 FG	51, Cole Murphy, at Syracuse (10/15/16)
Kicked two 50+ FGs	51 & 53, Ross Martin, Duke (10/26/13)
	40, Harrison Butker, vs. Georgia Tech (11/12/16)
Kicked a 70+ punt	76, Alex Henery, Nebraska (9/19/09)
Kicked a 60-69 punt	67, Nicholas Conte, vs. Virginia (11/26/16)

# TURNOVERS

#### THE LAST TIME TECH

Lost two fumbles	at Miami (11/04/17)
Lost three fumbles	vs. Miami (10/23/14)
Lost four fumbles	vs. Liberty (9/03/16)
Lost five or more fumbles	5, vs. Tennessee (9/10/16)
Threw three interceptions	at Miami, Brenden Motley (10/17/15)
Threw four interceptions	Logan Thomas vs. Duke (10/26/13)
Threw five interceptions	Maurice DeShazo vs. Virginia (11/19/94)
Threw six or more interceptions	7, vs. Florida St. (10/10/59)

#### THE LAST TIME AN OPPONENT...

Lost two fumbles	vs. William & Mary (9/08/18)
Lost three fumbles	North Carolina (OT) (11/21/15)
Lost four fumbles	Arkansas St. (8/25/02)
Lost five or more fumbles	5, Clemson (9/14/85)
Threw three interceptions	at Florida State (9/03/18)
Threw four interceptions	Duke (10/26/13)
Threw five interceptions	Georgia Tech (11/1/07)
Threw six or more interceptions	6, Rutgers (11/21/98)