

SCORE BY QUARTERS

| Team | 1st | 2nd | 3rd | 4th | Total |
|------------|-----|-----|-----|-----|-------|
| Fresno St. | 7 | 10 | 8 | 14 | 39 |
| Purdue | 7 | 14 | 7 | 7 | 35 |

SCORING SUMMARY

| Qtr | Time | Scoring Play | V-H |
|-----|-------|---|-------|
| 1st | 11:40 | PUR - #4 D.Burks 84 yd pass from #1 H.Card (#39 B.Freehill kick), 3-92, 01:15 | 0-7 |
| 1st | 07:26 | FSU - #3 E.Brooks 29 yd pass from #1 M.Keene (#46 D.Lynch kick), 6-55, 02:22 | 7-7 |
| 2nd | 14:57 | PUR - #3 T.Tracy Jr. 1 yd rush (#39 B.Freehill kick), 8-17, 04:01 | 7-14 |
| 2nd | 12:29 | FSU - #18 J.Moss 8 yd pass from #1 M.Keene (#46 D.Lynch kick), 6-75, 02:28 | 14-14 |
| 2nd | 09:05 | PUR - #4 D.Burks 17 yd pass from #1 H.Card (#39 B.Freehill kick), 6-59, 03:20 | 14-21 |
| 2nd | 00:00 | FSU - #46 D.Lynch 52 yd FG, 4-20, 00:22 | 17-21 |
| 3rd | 14:49 | PUR - #3 T.Tracy Jr. 98 yd kickoff return (#39 B.Freehill kick), 00:00 | 17-28 |
| 3rd | 06:44 | FSU - #5 J.Gill 18 yd pass from #1 M.Keene (#18 J.Moss pass from #1 M.Keene), 9-74, 03:59 | 25-28 |
| 4th | 13:44 | FSU - #22 M.Sherrod 1 yd rush (#46 D.Lynch kick), 14-85, 05:44 | 32-28 |
| 4th | 04:36 | PUR - #45 D.Mockobee 11 yd rush (#39 B.Freehill kick), 2-55, 00:41 | 32-35 |
| 4th | 00:59 | FSU - #3 E.Brooks 22 yd pass from #1 M.Keene (#46 D.Lynch kick), 9-79, 03:31 | 39-35 |

TIME DETAILS

Kickoff time: 12:01 PM End of Game: 03:37 PM Total elapsed: 03:36

OFFICIALS

Referee: Ron Snodgrass Umpire: Brad Hudak Linesman: Ric Hinkamper Line judge: Jeff Szink Back judge: Jake Kemp Field judge: Kyle DeBuse Side judge: Matt Kukar Center judge: Gregory Nelson Replay Official: Brian Smith

WEATHER

Weather: Sunny 79 F Wind: South West 6 mph





FRESNO ST.

| RUSHING | | | No | o. (| Gaiı | n | Lo | ss | Ne | et | Т | כ | Lg | I | Avg |
|----------------|------|-----|----|------|------|----|------|-----|----|-----|----|----|------|----|------|
| Elijah Gilliam | | | 2 | 0 | 94 | | 1 | | 9 | 3 | 0 | | 22 | 2 | 4.6 |
| Devon Rivers | | | 4 | 1 | 19 | | C |) | 19 | 9 | 0 | | 14 | | 4.8 |
| Malik Sherrod | | | 8 | 3 | 17 | | C |) | 1 | 7 | 1 | | 7 | | 2.1 |
| TEAM | | | 2 | 2 | 0 | | З | 3 | -3 | 3 | 0 | | 0 | | -1.5 |
| Mikey Keene | | | З | 3 | 2 | | 1 | 2 | -1 | 0 | 0 | | 2 | | -3.3 |
| | Tota | ls: | 3 | 7 | 132 | 2 | 1 | 6 | 11 | 6 | 1 | | 22 | 2 | 3.1 |
| PASSING | | | | C-/ | A-I | | Yd | s | Т | D | L | on | g | S | ack |
| Mikey Keene | | | | 31-4 | 4-1 | | 36 | 6 | 4 | ł | | 49 | | | 2 |
| Logan Fife | | | | 1-1 | -0 | | 5 | | 0 |) | | 5 | | | 0 |
| | Tot | als | : | 32-4 | 5-1 | | 37 | 1 | 4 | ŀ | | 49 | | | 2 |
| RECEIVING | | | ٦ | ΓAR | N | о. | Y | ard | s | Y۶ | C | T | D | L | ong |
| Erik Brooks | | | | 12 | 9 | Э | | 170 | | 5 | 6 | | 2 | | 49 |
| Jaelen Gill | | | | 9 | 8 | В | | 65 | | 1 | 2 | | 1 | | 18 |
| Jalen Moss | | | | 7 | ę | 5 | | 38 | | 1 | 3 | | 1 | | 14 |
| Tre Watson | | | | 4 | 4 | 4 | | 40 | | 2 | 2 | | 0 | | 15 |
| Mac Dalena | | | | 5 | 2 | 2 | | 22 | | 1 | | | 0 | | 16 |
| Elijah Gilliam | | | | 1 | · · | 1 | | 14 | | 1 | 7 | | 0 | | 14 |
| Jake Boust | | | | 1 | - | 1 | | 12 | | 7 | 7 | | 0 | | 12 |
| Josiah Freeman | | | | 1 | - | 1 | | 8 | | 0 |) | | 0 | | 8 |
| Malik Sherrod | | | | 1 | - | 1 | | 2 | | 1 | | | 0 | | 2 |
| Devon Rivers | | | | 1 | (| 0 | | 0 | | 0 |) | | 0 | | 0 |
| | Tot | als | : | 42 | 3 | 2 | : | 371 | | 10 |)9 | | 4 | | 49 |
| PUNTING | | | 1 | No. | Yo | ds | A | lvg | l | -01 | ng | I | n20 |) | тв |
| Carson King | | | | 4 | 16 | 51 | 4 | 0.2 | | 49 | 9 | | 2 | | 0 |
| | Tot | als | : | 4 | 16 | 61 | 4 | 0.2 | | 49 | 9 | | 2 | | 0 |
| RETURNS | | Pu | nt | | | I | Kic | kol | ff | | | In | tero | ce | pt |
| | No | Yd | ls | Lg | Ν | lo | Y | ds | L | g | N | D | Yd | s | Lg |
| Erik Brooks | 1 | C |) | 0 | | 1 | | 35 | 3 | | 0 | | 0 | | 0 |
| Jaelen Gill | 0 | 0 |) | 0 | _ | 1 | 1 | 5 | 1 | 5 | 0 | | 0 | | 0 |
| Totals: | 1 | 0 |) | 0 | : | 2 | 5 | 50 | 3 | 5 | 0 | | 0 | | 0 |
| FIELD GOALS | | | | Qtr | | Ti | me | ¢ | D | ist | | | Res | su | lt |
| Dylan Lynch | | | | 2nd | | 00 |):57 | 7 | 2 | 20 | | Ν | ИIS | SI | ED |
| Dylan Lynch | | | | 2nd | | 00 |):00 |) | Ę | 52 | | | GC | 0 | D |
| KICKOFFS | | | | No. | | Ya | rds | 3 | Α | vg | | Т | В | | ОВ |
| Dylan Lynch | | | | 6 | | 3 | 83 | | 6 | 3.8 | ; | ÷ | 3 | | 0 |
| ALL-PURPOSE | | | I | Rusl | h | Rc | v | KF | 2 | PI | R | 11 | R | т | otal |
| Erik Brooks | | | | 0 | | 17 | 0 | 35 | 5 | 0 |) | 0 |) | 2 | 205 |

93

0

0

0

15

0

14

65

40

0 0

0

0 0

0

| Elijah Gilliam | |
|----------------|--|
| Jaelen Gill | |
| Tre Watson | |

FUMBLES

Fresno St. - None

Purdue - Devin Mockobee 1-0

PURDUE

| RUSHING | | No. | Gain | Loss | Net | TD | Lç | g Avg |
|--|---------|---------------------------------|----------------------------|-----------------------------------|-----------------------|---------------------------------|----------------------------|--------------------------------|
| Devin Mockobee | | 16 | 67 | 7 | 60 | 1 | 20 | 3.8 |
| Hudson Card | | 6 | 29 | 0 | 29 | 0 | 13 | 3 4.8 |
| Dylan Downing | | 5 | 17 | 0 | 17 | 0 | 8 | 3.4 |
| Tyrone Tracy Jr. | | 3 | 3 | 0 | 3 | 1 | 2 | 1.0 |
| | Totals: | 30 | 116 | 7 | 109 | 2 | 20 |) 3.6 |
| | | | | | | | | |
| PASSING | | C- | A-I | Yds | TD | Lo | ng | Sack |
| Hudson Card | | 17-3 | 30-0 | 254 | 2 | 8 | 4 | 0 |
| | Totals: | 17-3 | 30-0 | 254 | 2 | 8 | 4 | 0 |
| | | | | | | | | |
| | | | | | | | | |
| RECEIVING | | TAR | No. | Yard | s Y/ | AC | TD | Long |
| RECEIVING Deion Burks | | TAR 9 | No. | Yard 152 | - | AC | TD 2 | Long 84 |
| | | 1 | - | | 9 | - | | . <u> </u> |
| Deion Burks | | 9 | 4 | 152 | 9 | 0 | 2 | 84 |
| Deion Burks Abdur-Rahmaan Yaseen | | 9 | 4 | 152 46 | 9 | 0 | 2 0 | 84 18 |
| Deion Burks Abdur-Rahmaan Yaseen TJ Sheffield | | 9 6 4 | 4 4 3 | 152 46 22 | 9 | 0 1 7 | 2 0 0 | 84 18 11 |
| Deion Burks Abdur-Rahmaan Yaseen TJ Sheffield Devin Mockobee | | 9 6 4 3 | 4 4 3 3 | 152 46 22 16 | 9 1 2 2 | 0 1 7 2 | 2 0 0 0 | 84 18 11 6 |
| Deion Burks Abdur-Rahmaan Yaseen TJ Sheffield Devin Mockobee Max Klare | | 9 6 4 3 4 | 4 4 3 3 2 | 152 46 22 16 22 | 9 1 2 2 (| 0 1 7 2 1 | 2 0 0 0 | 84 18 11 6 16 |
| Deion Burks Abdur-Rahmaan Yaseen TJ Sheffield Devin Mockobee Max Klare Tyrone Tracy Jr. | Totals: | 9 6 4 3 4 1 1 | 4 4 3 3 2 1 | 152 46 22 16 22 -4 | | 0 1 7 2 1 1 0 | 2 0 0 0 0 0 | 84 18 11 6 16 0 |

| PUNTING | | | No. | Yds | Avg | Lo | ng | In20 | тв |
|------------------|-----|------|-----|-----|--------|------|----|--------|----|
| Jack Ansell | | | 4 | 166 | 41.5 | 4 | 9 | 2 | 0 |
| | Tot | als: | 4 | 166 | 41.5 | 4 | 9 | 2 | 0 |
| RETURNS Put | | | t | 1 | Kickof | f | l | nterce | pt |
| | No | Yds | Lg | No | Yds | Lg | No | Yds | Lg |
| TJ Sheffield | 1 | 29 | 29 | 0 | 0 | 0 | 0 | 0 | 0 |
| Tyrone Tracy Jr. | 0 | 0 | 0 | 3 | 144 | 98 | 0 | 0 | 0 |
| Dillon Thieneman | 0 | 0 | 0 | 0 | 0 | 0 | 1 | 0 | 0 |
| Totals: | 1 | 29 | 29 | 3 | 144 | 98 | 1 | 0 | 0 |
| FIELD GOALS | _ | | Qtr | Ti | me | Dist | | Resu | lt |
| Ben Freehill | | | 3rd | 10 | :43 | 43 | | MISS | ED |

| KICKOFFS | No. | Yard | s . | Avg | тв | OB |
|------------------|------|------|-----|------|----|-------|
| Caleb Krockover | 5 | 305 | | 61.0 | 4 | 0 |
| Ben Freehill | 1 | 59 | 4 | 59.0 | 0 | 0 |
| ALL-PURPOSE | Rush | Rcv | KR | PR | IR | Total |
| Deion Burks | 0 | 152 | 0 | 0 | 0 | 152 |
| Tyrone Tracy Jr. | 3 | -4 | 144 | 0 | 0 | 143 |
| Devin Mockobee | 60 | 16 | 0 | 0 | 0 | 76 |
| TJ Sheffield | 0 | 22 | 0 | 29 | 0 | 51 |



107

80

40



| FULL GAME | FSU | PUR |
|--|---------------|---------|
| FIRST DOWNS | 27 | 19 |
| Rushing | 8 | 7 |
| Passing | 18 | 9 |
| Penalty | 1 | 3 |
| NET YARDS RUSHING | 116 | 109 |
| Rushing Attempts | 37 | 30 |
| Average Per Rush | 3.1 | 3.6 |
| Rushing Touchdowns | 1 | 2 |
| Yards Gained Rushing | 132 | 116 |
| Yards Lost Rushing | 16 | 7 |
| NET YARDS PASSING | 371 | 254 |
| Completions-Attempts-Int | 32-45-1 | 17-30-0 |
| Average Per Attempt | 8.2 | 8.5 |
| Average Per Completion | 11.6 | 14.9 |
| Passing Touchdowns | 4 | 2 |
| TOTAL OFFENSE YARDS | 487 | 363 |
| Total offense plays | 82 | 60 |
| Average Gain Per Play | 5.9 | 6.0 |
| Fumbles: Number-Lost | 0-0 | 1-0 |
| Penalties: Number-Yards | 7-66 | 4-35 |
| PUNTS-YARDS | 4-161 | 4-166 |
| Average Yards Per Punt | 40.2 | 41.5 |
| Net Yards Per Punt | 33 | 41.5 |
| Inside 20 | 2 | 2 |
| 50+ Yards | 0 | 0 |
| Touchbacks | 0 | 0 |
| Fair catch | 2 | 1 |
| KICKOFF-YARDS | 6-383 | 6-364 |
| Average Yards Per Kickoff | 63.8 | 60.7 |
| Net Yards Per Kickoff | 27.3 | 35.7 |
| Touchbacks | 3 | 4 |
| Fair Catch Yards | 0 | 0 |
| Punt returns: Number-Yards-TD | 1-0-0 | 1-29-0 |
| | | |
| Average Per Return Kickoff returns: Number-Yds-TD | 0.0 2-50-0 | 29.0 |
| | | 3-144-1 |
| Average Per Return | 25.0 | 48.0 |
| Interceptions: Number-Yds-TD | 0-0-0 | 1-0-0 |
| Fumble Returns: Number-Yds-TD | 0-0-0 | 0-0-0 |
| Miscellaneous Yards | 0 | 0 |
| Possession Time | 36:22 | 23:38 |
| 1st Quarter | 07:33 | 07:27 |
| 2nd Quarter | 10:58 | 04:02 |
| 3rd Quarter | 09:31 | 05:29 |
| 4th Quarter | 08:20 | 06:40 |
| Third-Down Conversions | 11-17 | 3-12 |
| Fourth-Down Conversions | 0-0 | 2-4 |
| Red-Zone Scores-Chances | 3-4 | 3-4 |
| Touchdowns | 3-4 | 3-4 |
| Field goals | 0-4 | 0-4 |
| Sacks By: Number-Yards | 0-0 | 2-12 |
| PAT Kicks | 4-4 | 5-5 |
| 2Pts Conversions | 1-1 | 0-0 |
| Field Goals | 1-2 | 0-1 |
| Points off Turnover | 0 | 7 |
| | | |





FULL GAME FRESNO ST.

| # | Name | Solo | Ast | Total | Sacks-Yds | TFL-Yds | FF | FR-Yds | Int-Yds | BrUp | Blks | QBH |
|----|----------------------|------|-----|-------|-----------|---------|----|--------|---------|------|------|-----|
| 32 | Dean Clark | 4 | 3 | 7 | 0.0-0 | 0.0-0 | 0 | 0-0 | 0-0 | 1 | 0 | 0 |
| 6 | Levelle Bailey | 4 | 1 | 5 | 0.0-0 | 0.5-1 | 1 | 0-0 | 0-0 | 2 | 0 | 0 |
| 7 | Morice Norris Jr. | 4 | 1 | 5 | 0.0-0 | 1.0-1 | 0 | 0-0 | 0-0 | 0 | 0 | 0 |
| 9 | Malachi Langley | 3 | 2 | 5 | 0.0-0 | 0.5-1 | 0 | 0-0 | 0-0 | 0 | 0 | 0 |
| 20 | Cameron Lockridge | 4 | 0 | 4 | 0.0-0 | 1.0-4 | 0 | 0-0 | 0-0 | 0 | 0 | 0 |
| 2 | Carlton Johnson | 2 | 2 | 4 | 0.0-0 | 0.0-0 | 0 | 0-0 | 0-0 | 2 | 0 | 0 |
| 10 | Kosi Agina | 2 | 1 | 3 | 0.0-0 | 0.0-0 | 0 | 0-0 | 0-0 | 0 | 0 | 0 |
| 1 | Raymond Scott | 2 | 1 | 3 | 0.0-0 | 0.0-0 | 0 | 0-0 | 0-0 | 0 | 0 | 0 |
| 18 | Isaiah Johnson | 1 | 2 | 3 | 0.0-0 | 0.0-0 | 0 | 0-0 | 0-0 | 0 | 0 | 0 |
| 5 | Devo Bridges | 2 | 0 | 2 | 0.0-0 | 0.0-0 | 0 | 0-0 | 0-0 | 0 | 0 | 1 |
| 92 | Gavriel Lightfoot | 2 | 0 | 2 | 0.0-0 | 0.0-0 | 0 | 0-0 | 0-0 | 0 | 0 | 0 |
| 42 | Tyler Mello | 0 | 2 | 2 | 0.0-0 | 0.0-0 | 0 | 0-0 | 0-0 | 0 | 0 | 0 |
| 90 | Dupre Mendoza | 1 | 0 | 1 | 0.0-0 | 0.0-0 | 0 | 0-0 | 0-0 | 0 | 0 | 0 |
| 23 | Jacob Holmes | 1 | 0 | 1 | 0.0-0 | 1.0-4 | 0 | 0-0 | 0-0 | 0 | 0 | 0 |
| 97 | Jahzon Jacks | 1 | 0 | 1 | 0.0-0 | 0.0-0 | 0 | 0-0 | 0-0 | 0 | 0 | 0 |
| 37 | Ryan Wilson | 1 | 0 | 1 | 0.0-0 | 0.0-0 | 0 | 0-0 | 0-0 | 0 | 0 | 0 |
| 3 | Al'zillion Hamilton | 1 | 0 | 1 | 0.0-0 | 0.0-0 | 0 | 0-0 | 0-0 | 0 | 0 | 0 |
| 99 | Ezra Christensen | 1 | 0 | 1 | 0.0-0 | 0.0-0 | 0 | 0-0 | 0-0 | 0 | 0 | 0 |
| 17 | Johnny Hudson Jr. | 1 | 0 | 1 | 0.0-0 | 0.0-0 | 0 | 0-0 | 0-0 | 0 | 0 | 0 |
| 27 | Camryn Bracha | 0 | 1 | 1 | 0.0-0 | 0.0-0 | 0 | 0-0 | 0-0 | 0 | 0 | 0 |
| 35 | Kemari Munier-Bailey | 0 | 0 | 0 | 0.0-0 | 0.0-0 | 0 | 0-0 | 0-0 | 0 | 0 | 1 |
| | Totals | 37 | 16 | 53 | 0.0-0 | 4.0-11 | 1 | 0-0 | 0-0 | 5 | 0 | 2 |

PURDUE

| # Name | | Solo | Ast | Total | Sacks-Yds | TFL-Yds | FF | FR-Yds | Int-Yds | BrUp | Blks | QBH |
|---------------------|--------|------|-----|-------|-----------|---------|----|--------|---------|------|------|-----|
| 31 Dillon Thieneman | | 10 | 0 | 10 | 0.0-0 | 0.0-0 | 0 | 0-0 | 1-0 | 0 | 0 | 0 |
| 1 Markevious Brow | n | 8 | 1 | 9 | 0.0-0 | 1.0-3 | 0 | 0-0 | 0-0 | 1 | 0 | 0 |
| 4 Kydran Jenkins | | 5 | 1 | 6 | 1.0-8 | 2.0-9 | 0 | 0-0 | 0-0 | 0 | 0 | 1 |
| 5 Nic Scourton | | 4 | 2 | 6 | 0.0-0 | 0.0-0 | 0 | 0-0 | 0-0 | 0 | 0 | 1 |
| 93 Isaiah Nichols | | 4 | 1 | 5 | 0.0-0 | 0.0-0 | 0 | 0-0 | 0-0 | 0 | 0 | 0 |
| 16 Marquis Wilson | | 4 | 0 | 4 | 0.0-0 | 0.0-0 | 0 | 0-0 | 0-0 | 2 | 0 | 0 |
| 8 O.C. Brothers | | 3 | 1 | 4 | 1.0-4 | 1.0-4 | 0 | 0-0 | 0-0 | 0 | 0 | 0 |
| 10 Cam Allen | | 3 | 1 | 4 | 0.0-0 | 0.0-0 | 0 | 0-0 | 0-0 | 1 | 0 | 0 |
| 21 Sanoussi Kane | | 3 | 1 | 4 | 0.0-0 | 0.0-0 | 0 | 0-0 | 0-0 | 0 | 0 | 0 |
| 95 Joe Anderson | | 2 | 0 | 2 | 0.0-0 | 0.0-0 | 0 | 0-0 | 0-0 | 0 | 0 | 0 |
| 11 Antonio Stevens | | 2 | 0 | 2 | 0.0-0 | 0.0-0 | 0 | 0-0 | 0-0 | 0 | 0 | 0 |
| 35 Malik Langham | | 1 | 1 | 2 | 0.0-0 | 0.0-0 | 0 | 0-0 | 0-0 | 0 | 0 | 0 |
| 42 Clyde Washingto | า | 1 | 1 | 2 | 0.0-0 | 0.0-0 | 0 | 0-0 | 0-0 | 0 | 0 | 0 |
| 15 Will Heldt | | 1 | 1 | 2 | 0.0-0 | 0.0-0 | 0 | 0-0 | 0-0 | 0 | 0 | 0 |
| 14 Yanni Karlaftis | | 1 | 1 | 2 | 0.0-0 | 0.0-0 | 0 | 0-0 | 0-0 | 0 | 0 | 0 |
| 19 Botros Alisandro | | 1 | 0 | 1 | 0.0-0 | 0.0-0 | 0 | 0-0 | 0-0 | 0 | 0 | 0 |
| 50 Sulaiman Kpaka | | 1 | 0 | 1 | 0.0-0 | 0.0-0 | 0 | 0-0 | 0-0 | 0 | 0 | 0 |
| 3 Tyrone Tracy Jr. | | 1 | 0 | 1 | 0.0-0 | 0.0-0 | 0 | 0-0 | 0-0 | 0 | 0 | 0 |
| | Totals | 55 | 12 | 67 | 2.0-12 | 4.0-16 | 0 | 0-0 | 1-0 | 4 | 0 | 2 |





FRESNO ST.

| Pos | ## | OFFENSE | Pos | ## | OFFENSE |
|--|---|--|--|--------------------------------------|---|
| WR | 0 | Dalena, Mac | QB | 1 | Card, Hudson |
| QB | 1 | Keene, Mikey | WR | 2 | Yaseen, Abdur-Rahmaan |
| WR | 18 | Moss, Jalen | WR | 4 | Burks, Deion |
| RB | 22 | Sherrod, Malik | RB | 45 | Mockobee, Devin |
| WR | 3 | Brooks, Erik | OL | 52 | Nichols, Preston |
| OL | 50 | Sampson Jr., Tyrone | OL | 58 | Johnson, Austin |
| OL | 51 | Vavao, Mose | OL | 63 | Mbow, Marcus |
| OL | 69 | Spomer, Jacob | OL | 75 | Grant, Jalen |
| OL | 73 | Isaia, Jacob | OL | 77 | Moussa, Mahamane |
| OL | 75 | Nelson, Braylen | WR | 8 | Sheffield, TJ |
| TE | 84 | Watson, Tre | TE | 86 | Klare, Max |
| | | | | | |
| | | | | | |
| Pos | ## | DEFENSE | Pos | ## | DEFENSE |
| Pos DL | ## 17 | DEFENSE Hudson Jr., Johnny | Pos DB | ## 1 | DEFENSE Brown, Markevious |
| | | - | | | - |
| DL | 17 | Hudson Jr., Johnny | DB | 1 | Brown, Markevious |
| DL DE | 17 18 | Hudson Jr., Johnny Johnson, Isaiah | DB DB | 1 10 | Brown, Markevious Allen, Cam |
| DL DE DB | 17 18 2 | Hudson Jr., Johnny Johnson, Isaiah Johnson, Carlton | DB DB DB | 1 10 16 | Brown, Markevious Allen, Cam Wilson, Marquis |
| DL DE DB DB | 17 18 2 20 | Hudson Jr., Johnny Johnson, Isaiah Johnson, Carlton Lockridge, Cameron | DB DB DB DB | 1 10 16 21 | Brown, Markevious Allen, Cam Wilson, Marquis Kane, Sanoussi |
| DL DE DB DB DB | 17 18 2 20 22 | Hudson Jr., Johnny Johnson, Isaiah Johnson, Carlton Lockridge, Cameron Comstock, Steven | DB DB DB DB DB | 1 10 16 21 31 | Brown, Markevious Allen, Cam Wilson, Marquis Kane, Sanoussi Thieneman, Dillon |
| DL DE DB DB DB DB DB | 17 18 2 20 22 32 | Hudson Jr., Johnny Johnson, Isaiah Johnson, Carlton Lockridge, Cameron Comstock, Steven Clark, Dean | DB DB DB DB DB DL | 1 10 16 21 31 35 | Brown, Markevious Allen, Cam Wilson, Marquis Kane, Sanoussi Thieneman, Dillon Langham, Malik |
| DL DE DB DB DB DB DB DE | 17 18 2 20 22 32 5 | Hudson Jr., Johnny Johnson, Isaiah Johnson, Carlton Lockridge, Cameron Comstock, Steven Clark, Dean Bridges, Devo | DB DB DB DB DB DL LB | 1 10 16 21 31 35 4 | Brown, Markevious Allen, Cam Wilson, Marquis Kane, Sanoussi Thieneman, Dillon Langham, Malik Jenkins, Kydran |
| DL DE DB DB DB DB DB DE LB | 17 18 2 20 22 32 5 6 | Hudson Jr., Johnny Johnson, Isaiah Johnson, Carlton Lockridge, Cameron Comstock, Steven Clark, Dean Bridges, Devo Bailey, Levelle | DB DB DB DB DB DL LB LB | 1 10 21 31 35 4 5 | Brown, Markevious Allen, Cam Wilson, Marquis Kane, Sanoussi Thieneman, Dillon Langham, Malik Jenkins, Kydran Scourton, Nic |

PURDUE

Fresno St.

0-Charles, Charlotin, 1-Scott, Raymond, 10-Fife, Logan, 10-Agina, Kosi, 11-Davis, Jayden, 17-Beachem, Kamron, 19-Freeman, Josiah, 20-Rivers, Devon, 23-Holmes, Jacob, 24-Gordon, Chrishawn, 26-Thomas, Tim, 27-Bracha, Camryn, 28-Briggs, Jomarion, 3-Hamilton, Al'zillion, 30-Blount, Tanner, 31-Ramirez, Brandon, 31-Jackson, Phoenix, 33-Gilliam, Elijah, 35-Munier-Bailey, Kemari, 36-D'Ambra, Nick, 37-Wilson, Ryan, 42-Mello, Tyler, 45-King, Carson, 46-Lynch, Dylan, 5-Gill, Jaelen, 50-Remlinger, Charles, 53-Scheidt, Steven, 63-Taumalolo, Daniel, 74-Polendo, Julian, 78-Velez, Osmar, 8-Williams, Jalen, 86-Boust, Jake, 87-Tarwater, Jake, 90-Mendoza, Dupre, 97-Jacks, Jahzon, 98-Baumgartner, Kavika, 99-Christensen, Ezra

Purdue

0-M'ba, Jeffrey, 0-Dixon-Veal, Jayden, 11-Stevens, Antonio, 12-Steptoe, Zion, 13-Rogers Jr., Derrick, 14-Karlaftis, Yanni, 15-Heldt, Will, 19-Alisandro, Botros, 22-Downing, Dylan, 23-Dean, Mondrell, 24-Brown, Anthony, 26-Sowinski, Andrew, 3-Tracy Jr., Tyrone, 30-Ansell, Jack, 32-Jefferson II, Joseph, 34-Lewis, Damarjhe, 39-Freehill, Ben, 40-Miller, Hudson, 41-Krockover, Caleb, 41-Furtney, Ben, 42-Washington, Clyde, 46-Humpich, Scotty, 47-Cropsey, Brendan, 5-Canion, Elijah, 50-Kpaka, Sulaiman, 64-Farrell, Ben, 74-Griffin, Luke, 82-Biber, Drew, 85-Jones, Luke, 9-Rice, Mershawn, 92-Omonode, Mo, 95-Anderson, Joe, 96-Sydnor, Khordae, 97-Taylor, Nick





FRESNO ST.

| | | | Driv | e Started | | | Drive En | ded | Cons | umed |
|------------|--------------|-------|-------|-----------|-----------|-------|----------|-------------------|----------|-------|
| Team | Qtr | Spot | Time | Obi | tained | Spot | Time | How lost | PI - Yds | TOP |
| FSU | 1st | FSU45 | 14:47 | Ki | ckoff | PUR47 | 12:55 | Punt | 3 - 8 | 01:52 |
| FSU | | FSU25 | 11:40 | Ki | ckoff | FSU33 | 10:44 | Punt | 3 - 8 | 00:56 |
| FSU | | FSU45 | 09:48 | F | Punt | PUR00 | 07:26 | *TOUCHDOWN | 6 - 55 | 02:22 |
| FSU | | FSU15 | 06:08 | F | Punt | FSU06 | 03:58 | Punt | 39 | 02:10 |
| FSU | 2nd | FSU25 | 14:57 | Ki | ckoff | PUR00 | 12:29 | *TOUCHDOWN | 6 - 75 | 02:28 |
| FSU | | FSU25 | 09:05 | Ki | ckoff | PUR03 | 00:57 | Missed FG | 17 - 72 | 08:08 |
| FSU | | FSU47 | 00:22 | F | Punt | PUR33 | 00:00 | *FIELD GOAL | 4 - 20 | 00:22 |
| FSU | 3rd | FSU25 | 14:49 | Ki | ckoff | FSU27 | 13:45 | Punt | 3 - 2 | 01:04 |
| FSU | | FSU26 | 10:43 | FieldGo | calMissed | PUR00 | 06:44 | *TOUCHDOWN | 9 - 74 | 03:59 |
| FSU | | FSU15 | 04:28 | F | Punt | PUR00 | 13:44 | *TOUCHDOWN | 14 - 85 | 05:44 |
| FSU | 4th | FSU01 | 08:13 | De | owns | FSU27 | 05:17 | Interception | 5 - 26 | 02:56 |
| FSU | | FSU21 | 04:30 | Ki | ckoff | PUR00 | 00:59 | *TOUCHDOWN | 9 - 79 | 03:31 |
| FSU | | PUR44 | 00:31 | Do | owns | PUR47 | 00:00 | End of half | 23 | 00:31 |
| Fresno St | t. | | | Q1 | Q2 | Q3 | Q4 | H1 | H2 | Total |
| Time of po | ossession | | | 07:33 | 10:58 | 09:31 | 08:20 | 18:31 | 17:51 | 36:22 |
| 3rd down | conversion | S | | 1-4 | 5-6 | 4-5 | 1-2 | 6-10 | 5-7 | 11-17 |
| Average fi | ield positio | n | | FSU33 | FSU32 | FSU22 | FSU26 | FSU32 | FSU24 | FSU29 |
| 4th down | conversion | S | | 0-0 | 0-0 | 0-0 | 0-0 | 0-0 | 0-0 | 0-0 |

PURDUE

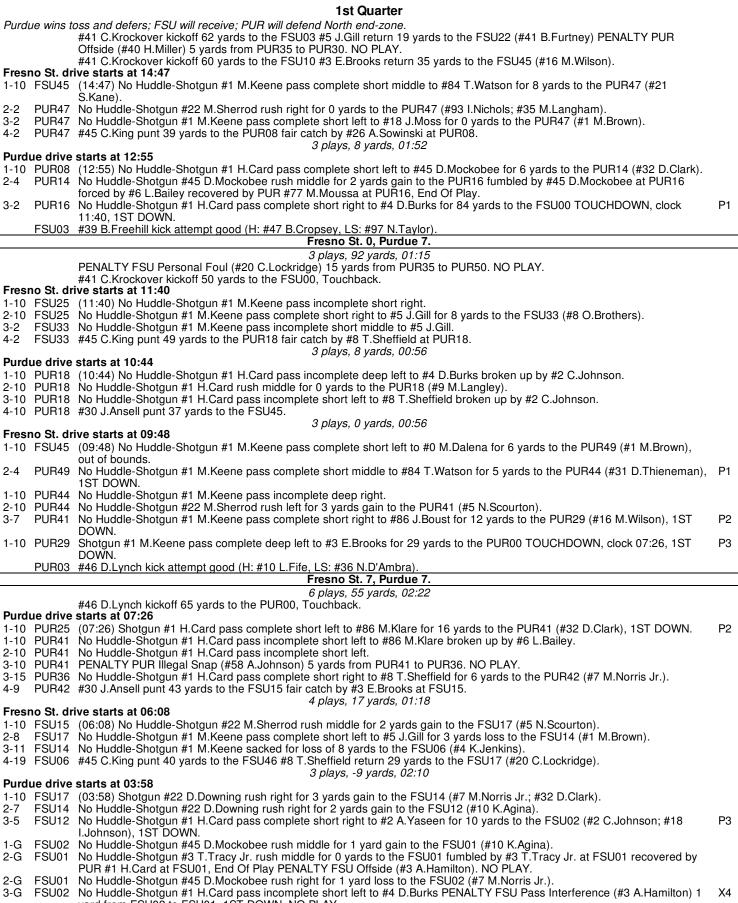
| | | | Driv | e Started | | | Drive En | ded | Consumed | | |
|------------|--------------|-------|-------|-----------|-----------|-------|----------|------------|----------|-------|--|
| Team | Qtr | Spot | Time | Ob | tained | Spot | Time | How lost | PI - Yds | TOP | |
| PUR | 1st | PUR08 | 12:55 | ł | Punt | FSU00 | 11:40 | *TOUCHDOWN | 3 - 92 | 01:15 | |
| PUR | | PUR18 | 10:44 | I | Punt | PUR18 | 09:48 | Punt | 3 - 0 | 00:56 | |
| PUR | | PUR25 | 07:26 | К | ickoff | PUR42 | 06:08 | Punt | 4 - 17 | 01:18 | |
| PUR | | FSU17 | 03:58 | í | Punt | FSU00 | 14:57 | *TOUCHDOWN | 8 - 17 | 04:01 | |
| PUR | 2nd | PUR41 | 12:25 | К | ickoff | FSU00 | 09:05 | *TOUCHDOWN | 6 - 59 | 03:20 | |
| PUR | | PUR20 | 00:57 | FieldG | oalMissed | PUR16 | 00:22 | Punt | 34 | 00:35 | |
| PUR | 3rd | PUR40 | 13:45 | í | Punt | FSU26 | 10:43 | Missed FG | 7 - 34 | 03:02 | |
| PUR | | PUR15 | 06:35 | К | ickoff | PUR36 | 04:28 | Punt | 7 - 21 | 02:07 | |
| PUR | 4th | PUR25 | 13:44 | К | ickoff | FSU01 | 08:13 | Downs | 13 - 74 | 05:31 | |
| PUR | | PUR45 | 05:17 | Inte | rception | FSU00 | 04:36 | *TOUCHDOWN | 2 - 55 | 00:41 | |
| PUR | | PUR25 | 00:59 | K | ickoff | PUR44 | 00:31 | Downs | 5 - 19 | 00:28 | |
| Purdue | | | | Q1 | Q2 | Q3 | Q4 | H1 | H2 | Total | |
| Time of po | ossession | | | 07:27 | 04:02 | 05:29 | 06:40 | 11:29 | 12:09 | 23:38 | |
| 3rd down | conversion | S | | 3-5 | 0-1 | 0-3 | 0-3 | 3-6 | 0-6 | 3-12 | |
| Average fi | ield positio | n | | PUR34 | PUR31 | PUR28 | PUR32 | PUR33 | PUR30 | PUR31 | |
| 4th down | conversion | S | | 0-0 | 0-0 | 1-1 | 1-3 | 0-0 | 2-4 | 2-4 | |





| | | | Drive | Started | | Drive | Ended | Consu | med |
|------|-----|-------|-------|-----------------|-------|-------|-------------------|----------|-------|
| Team | Qtr | Spot | Time | Obtained | Spot | Time | How lost | PI - Yds | TOP |
| FSU | 1st | FSU45 | 14:47 | Kickoff | PUR47 | 12:55 | Punt | 3 - 8 | 01:52 |
| PUR | | PUR08 | 12:55 | Punt | FSU00 | 11:40 | *TOUCHDOWN | 3 - 92 | 01:15 |
| FSU | | FSU25 | 11:40 | Kickoff | FSU33 | 10:44 | Punt | 3 - 8 | 00:56 |
| PUR | | PUR18 | 10:44 | Punt | PUR18 | 09:48 | Punt | 3 - 0 | 00:56 |
| FSU | | FSU45 | 09:48 | Punt | PUR00 | 07:26 | *TOUCHDOWN | 6 - 55 | 02:22 |
| PUR | | PUR25 | 07:26 | Kickoff | PUR42 | 06:08 | Punt | 4 - 17 | 01:18 |
| FSU | | FSU15 | 06:08 | Punt | FSU06 | 03:58 | Punt | 39 | 02:10 |
| PUR | | FSU17 | 03:58 | Punt | FSU00 | 14:57 | *TOUCHDOWN | 8 - 17 | 04:01 |
| FSU | 2nd | FSU25 | 14:57 | Kickoff | PUR00 | 12:29 | *TOUCHDOWN | 6 - 75 | 02:28 |
| PUR | | PUR41 | 12:25 | Kickoff | FSU00 | 09:05 | *TOUCHDOWN | 6 - 59 | 03:20 |
| FSU | | FSU25 | 09:05 | Kickoff | PUR03 | 00:57 | Missed FG | 17 - 72 | 08:08 |
| PUR | | PUR20 | 00:57 | FieldGoalMissed | PUR16 | 00:22 | Punt | 34 | 00:35 |
| FSU | | FSU47 | 00:22 | Punt | PUR33 | 00:00 | *FIELD GOAL | 4 - 20 | 00:22 |
| FSU | 3rd | FSU25 | 14:49 | Kickoff | FSU27 | 13:45 | Punt | 3 - 2 | 01:04 |
| PUR | | PUR40 | 13:45 | Punt | FSU26 | 10:43 | Missed FG | 7 - 34 | 03:02 |
| FSU | | FSU26 | 10:43 | FieldGoalMissed | PUR00 | 06:44 | *TOUCHDOWN | 9 - 74 | 03:59 |
| PUR | | PUR15 | 06:35 | Kickoff | PUR36 | 04:28 | Punt | 7 - 21 | 02:07 |
| FSU | | FSU15 | 04:28 | Punt | PUR00 | 13:44 | *TOUCHDOWN | 14 - 85 | 05:44 |
| PUR | 4th | PUR25 | 13:44 | Kickoff | FSU01 | 08:13 | Downs | 13 - 74 | 05:31 |
| FSU | | FSU01 | 08:13 | Downs | FSU27 | 05:17 | Interception | 5 - 26 | 02:56 |
| PUR | | PUR45 | 05:17 | Interception | FSU00 | 04:36 | *TOUCHDOWN | 2 - 55 | 00:41 |
| FSU | | FSU21 | 04:30 | Kickoff | PUR00 | 00:59 | *TOUCHDOWN | 9 - 79 | 03:31 |
| PUR | | PUR25 | 00:59 | Kickoff | PUR44 | 00:31 | Downs | 5 - 19 | 00:28 |
| FSU | | PUR44 | 00:31 | Downs | PUR47 | 00:00 | End of half | 23 | 00:31 |





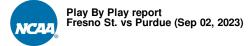
Play By Play report Fresno St. vs Purdue (Sep 02, 2023)

C-1 /1

Date: Sep 02, 2023 Site: West Lafayette, Indiana Stadium: Ross-Ade Attendance: 54898

3-G yard from FSU02 to FSU01, 1ST DOWN. NO PLAY.

POWERED BY genius sports



1-G FSU01 No Huddle-Shotgun #1 H.Card rush middle for 0 yards to the FSU01 (#90 D.Mendoza).

| 2-G | FSU01 | No Huddle-Shotgun #3 | T.Tracy Jr. rusł | n middle for 0 yard | ds to the FSU01 | (#9 M.Langley). |
|-----|-------|----------------------|------------------|---------------------|-----------------|-----------------|
|-----|-------|----------------------|------------------|---------------------|-----------------|-----------------|

| | | Time | | 1st D | owns | | Conve | ersions | | | |
|------------|-------|-------|---|-------|------|---|-------|---------|---------|-----------|-----------|
| Summary | Score | Poss | R | Р | Х | Т | 3rd | 4td | Rushing | Passing | Penalties |
| Fresno St. | 7 | 07:33 | 0 | 3 | 0 | 3 | 1-4 | 0-0 | 43 | 8-11-0-65 | 3-16 |
| Purdue | 7 | 07:27 | 0 | 3 | 1 | 4 | 2-4 | 0-0 | 8-7 | 5-9-0-122 | 2-10 |





| FIRST QUARTER | | | | | | | | FSU | | | | PUR | | |
|---|--------------------------|------|--------|-------|-----------------|------|--------------------|-------|------|-------|-----|--------|------|-------------------|
| Score | | | | | | | | 7 | | | | 7 | | |
| FIRST DOWNS | | | | | | | | 3 | | | | 4 | | |
| RUSHES-YARDS (N | ET) | | | | | | | 43 | | | | 8-7 | | |
| PASSING YDS (NET | Г) | | | | | | | 65 | | | | 122 | | |
| Passes Cmp-Att-Int | | | | | | | 8 | -11-0 | | | | 5-9-0 |) | |
| TOTAL OFFENSE P | LAYS-YA | RDS | | | | | 1 | 5-62 | | | | 17-12 | 9 | |
| Fumble Returns-Yarc | ls | | | | | | | 0-0 | | | | 0-0 | | |
| Punt Returns-Yards | | | | | | | | 0-0 | | | | 1-29 | | |
| Kickoff Returns-Yard | s | | | | | | | 1-35 | | | | 0-0 | | |
| Interception Returns- | Yards | | | | | | | 0-0 | | | | 0-0 | | |
| Punts (Number-Avg) | | | | | | | 3 | -42.7 | | | | 2-40. | 0 | |
| Fumbles-Lost | | | | | | | | 0-0 | | | | 1-0 | | |
| Penalties-Yards | | | | | | | ; | 3-16 | | | | 2-10 | | |
| Possession Time | | | | | | | | 7:33 | | | | 07:27 | | |
| Third-Down Conversi | ons | | | | | | | of 4 | | | | 2 of 4 | | |
| Fourth-Down Convers | | | | | | | | of 0 | | | | 0 of (| | |
| Red-Zone Scores-Ch | | | | | | | | 0-0 | | | | 1-1 | | |
| | | REGN | IO ST. | | | | | | PURD | IIE | | • • | | |
| Rushing | No. | Gain | Loss | Net T | D Lg | Avg | Rushing | No. | Gain | Loss | Net | TD | Lg | Av |
| Malik Sherrod | 3 | 5 | 0 | | 3) 3 | 1.7 | Dylan Downing | 2 | 5 | 0 | 5 | 0 | 3 | 2. |
| Mikey Keene | 1 | 0 | 8 | | 0 0 | -8.0 | Devin Mockobee | 3 | 3 | 1 | 2 | 0 | 2 | 0. |
| | • | Ū | Ū | 0 | | 0.0 | Hudson Card | 2 | 0 | 0 | 0 | 0 | 0 | 0. |
| | | | | | | | Tyrone Tracy Jr. | 1 | 0 | 0 | 0 | 0 | 0 | 0. |
| Passing | C-A- | I | Yds 1 | D L | ong | Sack | Passing | C-A-I | - | ds T | - | Long | - | Sack |
| Mikey Keene | 8-11- | | | | 29 | 1 | Hudson Card | 5-9-0 | | 22 1 | | 84 | , | 0 |
| Receiving | TAR | No. | Yards | YAC | TD | Long | Receiving | TAR | No. | Yards | YA | AC | TD | Lon |
| Tre Watson | 2 | 2 | 13 | 2 | 0 | 8 | Deion Burks | 2 | 1 | 84 | 8 | 1 | 1 | 84 |
| Jaelen Gill | 3 | 2 | 5 | 3 | 0 | 8 | Max Klare | 2 | 1 | 16 | 1 | 6 | 0 | 16 |
| Erik Brooks | 1 | 1 | 29 | 1 | 1 | 29 | Abdur-Rahmaan Yase | en 1 | 1 | 10 | 4 | 1 | 0 | 10 |
| Jake Boust | 1 | 1 | 12 | 7 | 0 | 12 | Devin Mockobee | 1 | 1 | 6 | | 7 | 0 | 6 |
| Punting | No. | Yds | Avg | Long | In20 | ТВ | Punting | No. | Yds | Avg | Lon | | In20 | T |
| Carson King | 3 | 128 | 42.7 | 49 | 2 | 0 | Jack Ansell | 2 | 80 | 40.0 | 43 | - | 1 | 0 |
| Punt Returns | No. | | Yards | TD | | ong | Punt Returns | No. | | Yards | | D | | ong |
| | | | 14.40 | | - | | TJ Sheffield | 1 | | 29 | | 0 | | 29 |
| Kick Returns | No. | | Yards | TD | | ong | Kick Returns | No. | | Yards | | D | | ong |
| Erik Brooks | 1 | _ | 35 | 0 | | 35 | | | | | | - | _ | |
| | UA- | A | Total | Sac | ks | TFL | Tackles | UA-A | 4 | Total | S | acks | | TFL |
| Tackles | | | 3 | 0.0 | | 0.0 | Markevious Brown | 3-0 | | 3 | | 0.0 | | 1.0 |
| Tackles | | | | 51. | | | | 2-0 | | | | | | 0.0 |
| Tackles Dean Clark | 2-1 | | | 0.0 | 0 | 1.0 | Marquis Wilson | | | 2 | | 0.0 | | |
| Tackles Dean Clark Morice Norris Jr. | 2-1 2-1 | | 3 | 0.0 | | 1.0 | Marquis Wilson | | | 2 | | 0.0 | | |
| Tackles Dean Clark Morice Norris Jr. Kosi Agina | 2-1 2-1 2-0 | | 3 2 | 0.0 | 0 | 0.0 | Nic Scourton | 2-0 | | 2 | | 0.0 | | 0.0 |
| Tackles Dean Clark Morice Norris Jr. | 2-1 2-1 2-0 2-0 | | 3 | | 0 | | | | | | | | | 0.0 0.0 0.0 |

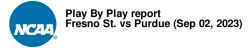


2nd Quarter

3-G FSU01 (15:00) No Huddle-Shotgun #3 T.Tracy Jr. rush middle for 1 yard gain to the FSU00 TOUCHDOWN, clock 14:57. FSU03 #39 B.Freehill kick attempt good (H: #47 B.Cropsey, LS: #97 N.Taylor).

| 3-G | | #39 B.Freehill kick attempt good (H: #47 B.Cropsey, LS: #97 N.Taylor). | |
|----------------------------|----------------------------------|--|-----|
| | 10000 | Fresno St. 7, Purdue 14. | |
| F ree | | <i>8 plays, 17 yards, 04:01</i> #41 C.Krockover kickoff 65 yards to the FSU00, Touchback. | |
| 1-10 | FSU25 | ive starts at 14:57 (14:57) No Huddle-Shotgun #22 M.Sherrod rush left for 7 yards gain to the FSU32 (#1 M.Brown). No Huddle-Shotgun #1 M.Keene pass complete short right to #3 E.Brooks for 49 yards to the PUR19 (#31 D.Thieneman), out of hounds _1ST_DOWN | P4 |
| 2-2 3-2 | PUR11 PUR11 PUR08 | out of bounds, 1ST DOWN. No Huddle-Shotgun #1 M.Keene pass complete short right to #19 J.Freeman for 8 yards to the PUR11 (#1 M.Brown). No Huddle-Shotgun #20 D.Rivers rush middle for 0 yards to the PUR11 (#35 M.Langham). Shotgun #33 E.Gilliam rush middle for 3 yards gain to the PUR08 (#42 C.Washington; #5 N.Scourton), 1ST DOWN. Shotgun #1 M.Keene pass complete short left to #18 J.Moss for 8 yards to the PUR00 TOUCHDOWN, clock 12:29 PENALTY FSU UNS: Unsportsmanlike Conduct (#18 J.Moss) 15 yards from PUR00 to PUR03. | R5 |
| r | PUR03 | #46 D.Lynch kick attempt good (H: #10 L.Fife, LS: #36 N.D'Ambra). Fresno St. 14, Purdue 14. | |
| | | 6 plays, 75 yards, 02:28 | |
| . | | #46 D.Lynch kickoff 61 yards to the PUR19 #3 T.Tracy Jr. return 22 yards to the PUR41 (#10 K.Agina; #42 T.Mello). | |
| | | starts at 12:25 (12:25) No Huddle-Shotgun #1 H.Card pass incomplete deep right to #4 D.Burks PENALTY FSU Pass Interference (#7 M.Norris Jr.) 15 yards from PUR41 to FSU44, 1ST DOWN. NO PLAY. | X5 |
| 1-10 2-9 | FSU44 FSU43 | No Huddle-Shotgun #45 D.Mockobee rush right for 1 yard gain to the FSU43 (#18 I.Johnson; #42 T.Mello). No Huddle-Shotgun #1 H.Card pass complete short right to #2 A.Yaseen for 18 yards to the FSU25 (#1 R.Scott; #32 | P6 |
| 1-10 | FSU25 | D.Clark), 1ST DOWN. No Huddle-Shotgun #22 D.Downing rush middle for 4 yards gain to the FSU21 (#1 R.Scott). No Huddle-Shotgun #22 D.Downing rush right for 8 yards gain to the FSU13 (#1 R.Scott), 1ST DOWN. | R7 |
| 1-10 | FSU13 | No Huddle-Shotgun #1 H.Card pass complete short left to #3 T.Tracy Jr. for 4 yards loss to the FSU17 (#20 C.Lockridge). No Huddle-Shotgun #1 H.Card pass complete short middle to #4 D.Burks for 17 yards to the FSU00 TOUCHDOWN, clock | P8 |
| | ESI 103 | 09:05, 1ST DOWN. #39 B.Freehill kick attempt good (H: #47 B.Cropsey, LS: #97 N.Taylor). | |
| | F3003 | Fresno St. 14, Purdue 21. | |
| | | 6 plays, 59 yards, 03:20 | • |
| Fres | no St. dr | #41 C.Krockover kickoff 65 yards to the FSU00, Touchback. ive starts at 09:05 | |
| 1-10 | FSU25 | (09:05) No Huddle-Shotgun #22 M.Sherrod rush right for 0 yards to the FSU25 (#95 J.Anderson). No Huddle-Shotgun #1 M.Keene pass complete short left to #3 E.Brooks for 7 yards to the FSU32 (#1 M.Brown; #4 | |
| 3-3 | FSU32 | K.Jenkins). No Huddle-Shotgun #1 M.Keene pass complete short middle to #3 E.Brooks for 8 yards to the FSU40 (#1 M.Brown), 1ST DOWN. | P6 |
| 2-9 3-1 1-10 2-10 | FSU41 FSU49 FSU50 FSU50 | No Huddle-Shotgun #22 M.Sherrod rush right for 1 yard gain to the FSU41 (#10 C.Allen). No Huddle-Shotgun #1 M.Keene pass complete short left to #18 J.Moss for 8 yards to the FSU49 (#1 M.Brown). No Huddle-Shotgun #33 E.Gilliam rush middle for 1 yard gain to the FSU50 (#95 J.Anderson), 1ST DOWN. No Huddle-Shotgun #1 M.Keene pass incomplete deep right to #18 J.Moss broken up by #16 M.Wilson. No Huddle-Shotgun #1 M.Keene pass complete short right to #5 J.Gill for 7 yards to the PUR43 (#15 W.Heldt). No Huddle-Shotgun #1 M.Keene pass incomplete short right PENALTY FSU Holding (#69 J.Spomer) 10 yards from PUR43 | R7 |
| 3-13 | FSU47 | to FSU47. NO PLAY. No Huddle-Shotgun #1 M.Keene pass complete short middle to #33 E.Gilliam for 14 yards to the PUR39 (#31 D.Thieneman), 1ST DOWN. | P8 |
| 2-14 | PUR43 | No Huddle-Shotgun #1 M.Keene sacked for loss of 4 yards to the PUR43 (#8 O.Brothers). No Huddle-Shotgun #33 E.Gilliam rush left for 4 yards gain to the PUR39 (#19 B.Alisandro). No Huddle-Shotgun #1 M.Keene pass complete short middle to #3 E.Brooks for 19 yards to the PUR20 (#15 W.Heldt; #10 | P9 |
| 1-G | PUR06 | C.Allen), 1ST DOWN. No Huddle-Shotgun #33 E.Gilliam rush left for 14 yards gain to the PUR06 (#31 D.Thieneman), out of bounds, 1ST DOWN. No Huddle-Shotgun #33 E.Gilliam rush middle for 1 yard gain to the PUR05 (#50 S.Kpaka). No Huddle-Shotgun #1 M.Keene pass complete short left to #22 M.Sherrod for 2 yards to the PUR03 (#16 M.Wilson), out of | R10 |
| 3-G 4-G | PUR03 PUR03 | bounds. No Huddle-Shotgun #1 M.Keene pass incomplete short right. #46 D.Lynch field goal attempt from 20 yards NO GOOD (H: #10 L.Fife, LS: #36 N.D'Ambra), clock 00:57. 17 plays, 72 yards, 08:08 | |
| | | starts at 00:57 | |
| 2-10 | PUR20 | (00:57) No Huddle-Shotgun #1 H.Card rush middle for 0 yards to the PUR20 (#5 D.Bridges). No Huddle-Shotgun #1 H.Card pass incomplete deep left to #4 D.Burks. No Huddle-Shotgun #45 D.Mockobee rush middle for 4 yards loss to the PUR16 (#23 J.Holmes). | |
| 4-14 | PUR16 | (00:30) Timeout by FSU. #30 J.Ansell punt 37 yards to the FSU47, out of bounds at FSU47. 3 plays, -4 yards, 00:35 | |
| | | ive starts at 00:22 (00:22) No Huddle-Shotgun #1 M.Keene pass complete short middle to #84 T.Watson for 15 yards to the PUR38 (#31 | P11 |
| 1-10 | PUR38 | D.Thieneman), 1ST DOWN. No Huddle-Shotgun #1 M.Keene pass incomplete short middle to #20 D.Rivers QB hurried by #4 K.Jenkins and #5 | |
| 2-10 | PUR38 | N.Scourton. No Huddle-Shotgun #10 L.Fife pass complete short middle to #3 E.Brooks for 5 yards to the PUR33 (#10 C.Allen). (00:03) Timeout by FSU. | |
| | | | |





(00:03) Timeout by PUR.

3-5 PUR33 #46 D.Lynch field goal attempt from 52 yards GOOD (H: #10 L.Fife, LS: #36 N.D'Ambra), clock 00:00. Fresno St. 17, Purdue 21.

| | | | | | - | | 0 yards, 00 | - | | | |
|----------------------|----------|----------------|--------|--------|--------|--------|-------------|------------|---------------|-------------------------|-------------|
| | | Time | | 1st D | owns | | Conve | rsions | | | |
| Summary | Score | Poss | R | Ρ | Х | т | 3rd | 4td | Rushing | Passing | Penalties |
| Fresno St. Purdue | 10 14 | 10:58 04:02 | 3 1 | 5 2 | 0 1 | 8 4 | 5-6 1-2 | 0-0 0-0 | 10-27 6-10 | 12-15-0-150 3-4-0-31 | 3-40 0-0 |





| SECOND QUARTER | | | | | | | | FSU | | | | PUR | | |
|------------------------|----------|---------|------------|----------|-----------|--------------|--------------------|--------|------|-------|------|--------|------|-------------|
| Score | | | | | | | | 10 | | | | 14 | | |
| FIRST DOWNS | | | | | | | | 8 | | | | 4 | | |
| RUSHES-YARDS (NE | Г) | | | | | | 1 | 0-27 | | | | 6-10 | | |
| PASSING YDS (NET) | | | | | | | | 150 | | | | 31 | | |
| Passes Cmp-Att-Int | | | | | | | 12 | 2-15-0 | | | | 3-4-0 |) | |
| TOTAL OFFENSE PL | AYS-YAF | rds | | | | | 2 | 5-177 | | | | 10-41 | l | |
| Fumble Returns-Yards | | | | | | | | 0-0 | | | | 0-0 | | |
| Punt Returns-Yards | | | | | | | | 0-0 | | | | 0-0 | | |
| Kickoff Returns-Yards | | | | | | | | 0-0 | | | | 1-22 | | |
| Interception Returns-Y | ards | | | | | | | 0-0 | | | | 0-0 | | |
| Punts (Number-Avg) | | | | | | | (| 0-0.0 | | | | 1-37. | 0 | |
| Fumbles-Lost | | | | | | | | 0-0 | | | | 0-0 | | |
| Penalties-Yards | | | | | | | : | 3-40 | | | | 0-0 | | |
| Possession Time | | | | | | | 1 | 0:58 | | | | 04:02 | 2 | |
| Third-Down Conversior | IS | | | | | | 5 | of 6 | | | | 1 of 2 | 2 | |
| Fourth-Down Conversion | ons | | | | | | 0 | of 0 | | | | 0 of (|) | |
| Red-Zone Scores-Char | | | | | | | | 1-2 | | | | 1-1 | | |
| | FI | RESN | IO ST. | | | | | | PURD | UE | | | | |
| Rushing | No. | Gain | Loss | Net T | D Lg | Avg | Rushing | No. | Gain | Loss | Net | TD | Lg | Avg |
| Elijah Gilliam | 5 | 23 | 0 | 23 | 0 14 | 4.6 | Dylan Downing | 2 | 12 | 0 | 12 | 0 | 8 | 6.0 |
| Malik Sherrod | 3 | 8 | 0 | 8 | 0 7 | 2.7 | Tyrone Tracy Jr. | 1 | 1 | 0 | 1 | 1 | 1 | 1.(|
| Devon Rivers | 1 | 0 | 0 | 0 | 0 0 | 0.0 | Hudson Card | 1 | 0 | 0 | 0 | 0 | 0 | 0.0 |
| Mikey Keene | 1 | 0 | 4 | -4 | 0 0 | -4.0 | Devin Mockobee | 2 | 1 | 4 | -3 | 0 | 1 | -1. |
| Passing | C-A- | ·I | Yds | TD L | Long | Sack | Passing | C-A-I | Y | ds T | D | Long | J | Sack |
| Mikey Keene | 11-14 | -0 | 145 | 1 | 49 | 1 | Hudson Card | 3-4-0 | 3 | 1 1 | 1 | 18 | | 0 |
| Logan Fife | 1-1-(| 0 | 5 | 0 | 5 | 0 | | | | | | | | |
| Receiving | TAR | No. | Yards | YAC | TD | Long | Receiving | TAR | No. | Yards | 5 Y/ | AC | TD | Long |
| Erik Brooks | 5 | 5 | 88 | 51 | 0 | 49 | Abdur-Rahmaan Yase | en 1 | 1 | 18 | 7 | 7 | 0 | 18 |
| Jalen Moss | 3 | 2 | 16 | 1 | 1 | 8 | Deion Burks | 2 | 1 | 17 | (| C | 1 | 17 |
| Tre Watson | 1 | 1 | 15 | 0 | 0 | 15 | Tyrone Tracy Jr. | 1 | 1 | -4 | (| C | 0 | 0 |
| Elijah Gilliam | 1 | 1 | 14 | 17 | 0 | 14 | | | | | | | | |
| Punting | No. | Yds | Avg | Long | In20 | тв | Punting | No. | Yds | Avg | Lon | g | In20 | ТВ |
| | | | | | | | Jack Ansell | 1 | 37 | 37.0 | 37 | | 0 | 0 |
| Punt Returns | No. | | Yards | TD | | Long | Punt Returns | No. | | Yards | ٦ | D | L | ong |
| Kick Returns | No. | | Yards | TD | | Long | Kick Returns | No. | | Yards | ٦ | D | L | ong |
| | | | | | | - | Tyrone Tracy Jr. | 1 | | 22 | | 0 | | 22 |
| Tackles | UA-A | 4 | Total | Sac | ks | TFL | Tackles | UA-A | 4 | Total | | Sacks | | TFL |
| Raymond Scott | 2-1 | | 3 | 0. | | 0.0 | Markevious Brown | 4-1 | | 5 | | 0.0 | | 0.0 |
| Tyler Mello | 0-2 | | 2 | 0. | | 0.0 | Dillon Thieneman | 4-0 | | 4 | | 0.0 | | 0.0 |
| Cameron Lockridge | 1-0 | | 1 | 0. | | 1.0 | Cam Allen | 2-1 | | 3 | | 0.0 | | 0.0 |
| Dean Clark | 0-1 | | 1 | 0. | | 0.0 | Joe Anderson | 2-0 | | 2 | | 0.0 | | 0.0 |
| Qtr Time Scoring F | | | | 5. | - | | | 23 | | _ | | | | 0.0 V-Н |
| | | r 1 vo | rush (#20 | B Freehi | II kick) | 3-17 04.01 | | | | | | | | 0-7 |
| | | | | | | | | | | | | | | 0-7 |
| 2nd 14:57 PUR - #3 | | | • | | , | |) 6-75 02:28 | | | | | | | 7.7 |
| | J.Moss 8 | 3 yd pa | ass from # | 1 M.Keer | ne (#46 E |).Lynch kick | | | | | | | | 7-7 7-14 |

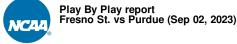


3rd Quarter

#46 D.Lynch kickoff 63 yards to the PUR02 #3 T.Tracy Jr. return 98 yards to the FSU00 TOUCHDOWN, clock 14:49.

| | FSU03 | #39 B.Freehi | Il kick atten | npt good | (H: #4 | 7 B.Crop | sey, LS: # | #97 N.Tay | lor). | 1 3000 10001 | IDOWN, CIOCK 14 | .43. |
|------------------------|-----------|---------------------------------|-------------------|--------------------|--------|------------|---------------------|----------------------------------|----------------|---------------------------------------|---|---------------------------|
| | | #41 O Kee also | | 05 | 4 - 4 | | | 7, Purdue | 28. | | | |
| Fresr | 10 St. dr | #41 C.Krocko ive starts at | | 65 yards | to the | e FSU00, | Touchba | CK. | | | | |
| 1-10 | FSU25 | (14:49) No H | uddle-Shot | | | | | | | 7 (#8 O.Brothers | | |
| | | | | | | | | | | en up by #16 M | .Wilson. | |
| | | No Huddle-S | | | | | | | E.Brooks. | | | |
| 4-8 | F5027 | #45 C.King p | uni 33 yaro | is to the r | -0R4(| | | /ards, 01:0 | 14 | | | |
| Purd | ue drive | starts at 13:4 | 45 | | | 0 | piay3, 2 y | <i>arus, or.</i> c | /- | | | |
| | | | | | | | | | | e PUR47 (#32 D | | |
| | | | | | | | | | | 6 (#18 I.Johnson | | R9 |
| 1-10 | FSU46 | No Huddle-S | notgun #1 | H.Card ru | isn mi | ddle for 1 | 3 yards g | jain to the | FSU33 (#97 | ′ J.Jacks), 1ST E 7 M.Norris Jr.). | DOWN. | R10 |
| 2-6 | FSU29 | No Huddle-S | hotaun #45 | D.Mock | bee r | ush riaht | for 2 var | ds loss to t | he FSU31 (# | #6 L.Bailey; #9 N | 1.I angley). | |
| 3-8 | FSU31 | No Huddle-S | hotgun #1 | H.Card pa | ass co | mplete sl | hort left to | o #8 T.She | ffield for 5 y | ards to the FSU2 | 26 (#2 C.Johnsor | ı). |
| 4-3 | FSU26 | #39 B.Freehi | ll field goal | attempt f | rom 4 | 3 yards N | 10 GOOE |) (H: #47 E | 3.Cropsey, L | S: #97 N.Taylor) | , clock 10:43. | |
| Ereer | a Ct dr | ivo otorto ot - | 10.42 | | | 7 µ | olays, 34 | yards, 03: | 02 | | | |
| | | ive starts at 1 (10:43) No H | | aun #20 | | re ruch r | iaht for 3 | varde gair | to the ESU | 29 (#5 N.Scourto | n) | |
| | | | | | | | | | | K.Jenkins), 1ST | | R12 |
| | | | | | | | | | | | R43 (#1 M.Brow | |
| | | DOWN. | | | | | | | | | , | |
| | | No Huddle-S | | | | | | | | kins). | | |
| | | No Huddle-S | | | | | | | | 4 vards to the Pl | JR19, End Of Pla | y, 1ST P14 |
| 0 10 | 1 01140 | DOWN. | notgan " i | | pubb | somplete | deep ng | It to #0 E. | | y yardo to the r | | <i>y</i> , 101 114 |
| | | No Huddle-S | | | | | | | | | | |
| | | No Huddle-S | | | | | | | | | | |
| 3-9 | PUR18 | DOWN. | vi.keene pa | ass comp | ete sr | iort right | to #5 J.G | ill for 18 ya | ards to the P | | OWN, clock 06:44 | 4, 1ST P15 |
| | PUR03 | #18 J.Moss p | oass attemr | ot Succes | sful. | | | | | | | |
| | | | | | | Free | sno St. 2 | 5, Purdue | 28. | | | |
| | | | | | | | | yards, 03: | | | | |
| | | #46 D.Lynch PENALTY PL | | | | | | | | e PUR25 (#37 R. | Wilson), out of be | ounds |
| Purd | ue drive | starts at 06:3 | | (#11 A.5 | levens | s) to yard | IS HOLL P | UNZO 10 P | UNID. | | | |
| | | | | gun #1 H | .Card | pass con | nplete she | ort left to # | 45 D.Mocko | bee for 4 yards | to the PUR19 (#7 | M.Norris |
| | | Jr.). | | | | | | | <i>.</i> – | | | \ . |
| 2-6 | PUR19 | No Huddle-S bounds. | hotgun #1 | H.Card pa | ass co | mplete sl | hort right | to #2 A.Ya | seen for 5 y | ards to the PUR | 24 (#3 A.Hamilto | n), out of |
| 3-1 | PUR24 | | hotaun #45 | 5 D.Mocko | bee r | ush midd | lle for 0 va | ards to the | PUR24 (#9 | 9 E.Christensen | . The previous p | lav is |
| • • | | | | | | | | | | | (OVERTURNED | |
| | | Huddle-Shot | gun #45 D. | Mockobe | e rush | middle f | or 1 yard | gain to the | e PUR25 (#9 | 9 E.Christensen |), 1ST DOWN). | |
| | | | | | | | | | | 92 G.Lightfoot), | | R11 |
| 1-10 | PUR26 | vards from P | | | | | | IL LO #2 A. | raseen PEN | ALTY FSU HOID | ng (#20 C.Lockri | dge) 10 X12 |
| 1-10 | PUR36 | No Huddle-S | | | | | | to #4 D.B | urks. | | | |
| | | No Huddle-S | | | | | | | | | | |
| | | | | | | | | | | urried by #35 K | | |
| 4-10 | PUR36 | #30 J.Ansell | punt 49 yai | ras to the | F501 | | | urn 0 yard: <i>vards, 02:</i> | | 15 (#31 D.Thien | eman). | |
| Fresr | no St. dr | ive starts at (| 04:28 | | | <i>'</i> | Juy3, 21 | yarus, 02. | 07 | | | |
| 1-10 | FSU15 | (04:28) Shote | gun #22 M. | | | | | | | courton), out of I | | |
| | | | | | | | | | | | 21 S.Kane), 1ST | DOWN. P16 |
| | | No Huddle-S | | | | | | | | ols). s to the FSU35 (a | 411 A Stovana) | |
| | | | | | | | | | | | SU42 (#11 A.Ste | vens), PX18 |
| | | 1ST DOWN, | PEŇALTY | PUR Rou | ghing | The Pass | ser (#5 N. | Scourton) | 15 yards fro | m FSU42 to PU | R43, 1ST DOWN | |
| | | No Huddle-S | | | | | | | | | | - · - |
| | | | | | | | | | | Of Play, 1ST DO | | R19 |
| | | | | | | | | | | ken up by #1 M. N.Scourton: #14 | 4 Y.Karlaftis), 1S | DOWN. R20 |
| | | | | | | | | | | ken up by #10 C | | |
| | | | | | | | | | | | n), 1ST DOWN. | R21 |
| | | | T ! | | | Downs | | A a a | | | | |
| | | | | | | | | | | | | |
| Sum | marv | Score | Time Poss | R | _ | | т | | ersions 4td | Rushing | Paseina | Penalties |
| Sumr Fresr | | Score 8 | Poss | R 4 | Р | Х | T | 3rd | 4td | Rushing 11-63 | Passing 6-12-0-80 | Penalties |
| Sumr Fresr Purdu | no St. | Score 8 7 | Poss 09:31 | R 4 3 | _ | | T 10 4 | | | Rushing 11-63 7-31 | Passing 6-12-0-80 3-6-0-14 | Penalties 1-10 2-25 |

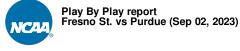






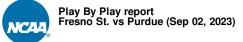
| THIRD QUARTER | | | | | | | | | FSU | | | | PUF | 1 | |
|------------------------|--------|----------|-----------|----------|-------|------|----------------|--------------------|--------|-------|-----------------|-----|-------|------|------|
| Score | | | | | | | | | 8 | | | | 7 | | |
| FIRST DOWNS | | | | | | | | | 10 | | | | 4 | | |
| RUSHES-YARDS (NE | T) | | | | | | | | 11-63 | | | | 7-31 | l | |
| PASSING YDS (NET) |) | | | | | | | | 80 | | | | 14 | | |
| Passes Cmp-Att-Int | | | | | | | | 6 | 6-12-0 | | | | 3-6- | 0 | |
| TOTAL OFFENSE PL | AYS-YA | RDS | | | | | | 2 | 3-143 | | | | 13-4 | 5 | |
| Fumble Returns-Yards | 6 | | | | | | | | 0-0 | | | | 0-0 | | |
| Punt Returns-Yards | | | | | | | | | 1-0 | | | | 0-0 | | |
| Kickoff Returns-Yards | ; | | | | | | | | 0-0 | | | | 2-12 | 2 | |
| Interception Returns-Y | ards | | | | | | | | 0-0 | | | | 0-0 | | |
| Punts (Number-Avg) | | | | | | | | 1 | -33.0 | | | | 1-49 | 0 | |
| Fumbles-Lost | | | | | | | | | 0-0 | | | | 0-0 | | |
| Penalties-Yards | | | | | | | | | 1-10 | | | | 2-25 | 5 | |
| Possession Time | | | | | | | | (| 09:31 | | | | 05:2 | 9 | |
| Third-Down Conversio | ns | | | | | | | : | 3 of 4 | | | | 0 of | 3 | |
| Fourth-Down Conversi | ions | | | | | | | (|) of 0 | | | | 1 of | 1 | |
| Red-Zone Scores-Cha | inces | | | | | | | | 2-2 | | | | 0-0 | | |
| | F | RESN | IO ST. | | | | | | | PURE | DUE | | | | |
| Rushing | No. | Gain | Loss | Net | TD | Lg | Avg | Rushing | No. | Gain | Loss | Net | TD | Lg | Av |
| Elijah Gilliam | 7 | 41 | 0 | 41 | 0 | 17 | 5.9 | Devin Mockobee | 5 | 18 | 2 | 16 | 0 | 7 | 3. |
| Devon Rivers | 3 | 19 | 0 | 19 | 0 | 14 | 6.3 | Hudson Card | 1 | 13 | 0 | 13 | 0 | 13 | 13. |
| Malik Sherrod | 1 | 3 | 0 | 3 | 0 | 3 | 3.0 | Tyrone Tracy Jr. | 1 | 2 | 0 | 2 | 0 | 2 | 2.0 |
| Passing | C-A- | I | Yds | TD | Lon | g | Sack | Passing | C-A- | I Y | ds ⁻ | ГD | Lon | g | Sack |
| Mikey Keene | 6-12- | 0 | 80 | 1 | 24 | | 0 | Hudson Card | 3-6-0 |) 1 | 14 | 0 | 5 | | 0 |
| Receiving | TAR | No. | Yards | S YA | C | TD | Long | Receiving | TAF | R No. | Yard | s Y | AC | TD | Long |
| Erik Brooks | 5 | 2 | 31 | 4 | | 0 | 24 | TJ Sheffield | 1 | 1 | 5 | | 0 | 0 | 5 |
| Jaelen Gill | 2 | 2 | 23 | 0 | | 1 | 18 | Abdur-Rahmaan Yase | en 2 | 1 | 5 | | 0 | 0 | 5 |
| Jalen Moss | 2 | 1 | 14 | 7 | | 0 | 14 | Devin Mockobee | 1 | 1 | 4 | | 6 | 0 | 4 |
| Tre Watson | 1 | 1 | 12 | 0 | | 0 | 12 | Deion Burks | 1 | 0 | 0 | | 0 | 0 | 0 |
| Punting | No. | Yds | Avg | Lon | g | In20 | тв | Punting | No. | Yds | Avg | Lo | ng | In20 | TE |
| Carson King | 1 | 33 | 33.0 | 33 | | 0 | 0 | Jack Ansell | 1 | 49 | 49.0 | 49 | 9 | 1 | 0 |
| Punt Returns | No. | | Yards | ٦ | ٦D | I | ong | Punt Returns | No. | | Yards | | TD | L | .ong |
| Erik Brooks | 1 | | 0 | | 0 | | 0 | | | | | | | | |
| Kick Returns | No. | | Yards | ٦ | D | I | ong | Kick Returns | No. | | Yards | | TD | L | .ong |
| | | | | | | | | Tyrone Tracy Jr. | 2 | | 122 | | 1 | | 98 |
| Tackles | UA- | A | Total | 5 | Sacks | | TFL | Tackles | UA- | A | Total | | Sacks | ; | TFL |
| Morice Norris Jr. | 2-0 | | 2 | | 0.0 | | 0.0 | Nic Scourton | 2-1 | l | 3 | | 0.0 | | 0.0 |
| Al'zillion Hamilton | 1-0 | | 1 | | 0.0 | | 0.0 | Sanoussi Kane | 2-1 | l | 3 | | 0.0 | | 0.0 |
| Carlton Johnson | 1-0 | | 1 | | 0.0 | | 0.0 | Antonio Stevens | 2-0 |) | 2 | | 0.0 | | 0.0 |
| Dean Clark | 1-0 | | 1 | | 0.0 | | 0.0 | Dillon Thieneman | 2-0 |) | 2 | | 0.0 | | 0.0 |
| Qtr Time Scoring | Play | | | | | | | | | | | | | | V-H |
| 3rd 14:49 PUR - #3 | | lr. 98 v | d kickoff | return (| #39 B | Free | hill kick). 00 | :00 | | | | | | | 0-7 |
| | | | s from #1 | | | | | | | | | | | | 01 |





| | | 4th Quarter | |
|-------------|----------------|--|-----|
| 1-G | PUR03 | (15:00) No Huddle-Shotgun #33 E.Gilliam rush middle for 2 yards gain to the PUR01 (#31 D.Thieneman). | |
| 2-G | PUR01 | Shotgun #33 E.Gilliam rush middle for 0 yards to the PUR01 (#14 Y.Karlaftis). The previous play is under review. The ruling on the field stands. | |
| 3-G | | #22 M.Sherrod rush right for 1 yard gain to the PUR00 TOUCHDOWN, clock 13:44. #46 D.Lynch kick attempt good (H: #10 L.Fife, LS: #36 N.D'Ambra). | |
| | | Fresno St. 32, Purdue 28. | |
| | | <i>14 plays, 85 yards, 05:44</i> #46 D.Lynch kickoff 65 yards to the PUR00, Touchback. | |
| | | starts at 13:44 | |
| | | (13:44) No Huddle-Shotgun #1 H.Card pass complete short right to #86 M.Klare for 6 yards to the PUR31 (#6 L.Bailey). No Huddle-Shotgun #45 D.Mockobee rush middle for 11 yards gain to the PUR42 (#2 C.Johnson; #27 C.Bracha), 1ST DOWN. | R13 |
| 1-10 | PUR42 | No Huddle-Shotgun #1 H.Card pass complete short right to #2 A.Yaseen for 13 yards to the FSU45 (#20 C.Lockridge), 1ST DOWN. | P14 |
| | | No Huddle-Shotgun #1 H.Card rush left for 8 yards gain to the FSU37 (#6 L.Bailey). | |
| 2-2 3-1 | FSU37 FSU36 | No Huddle-Shotgun #45 D.Mockobee rush middle for 1 yard gain to the FSU36 (#17 J.Hudson Jr.). No Huddle-Shotgun #22 D.Downing rush middle for 0 yards to the FSU36 (#32 D.Clark). | |
| 4-1 1-10 | FSU36 | No Huddle-Shotgun #1 H.Card pass complete short left to #4 D.Burks for 7 yards to the FSU29 (#5 D.Bridges), 1ST DOWN. No Huddle-Shotgun #1 H.Card pass incomplete short left QB hurried by #5 D.Bridges. | P15 |
| 2-10 | FSU29 | (10:33) Timeout by PUR. No Huddle-Shotgun #45 D.Mockobee rush right for 20 yards gain to the FSU09 (#20 C.Lockridge), 1ST DOWN. | R16 |
| 1-G | FSU09 | No Huddle-Shotgun #45 D.Mockobee rush middle for 2 yards gain to the FSU07 (#92 G.Lightfoot). No Huddle-Shotgun #1 H.Card pass complete short left to #45 D.Mockobee for 6 yards to the FSU01 (#9 M.Langley; #32 D.Clark). | |
| 3-G 4-G | | No Huddle-Shotgun #1 H.Card pass incomplete short left to #5 E.Canion broken up by #32 D.Clark. No Huddle-Shotgun #45 D.Mockobee rush middle for 0 yards to the FSU01 (#6 L.Bailey). | |
| | | 13 plays, 74 yards, 05:31 | |
| | | ive starts at 08:13 (08:13) #1 M.Keene rush middle for 2 yards gain to the FSU03 (#93 I.Nichols). | |
| 2-8 | FSU03 | No Huddle-Shotgun #33 E.Gilliam rush right for 22 yards gain to the FSU25 (#31 D.Thieneman), 1ST DOWN. | R22 |
| 1-10 | FSU25 | No Huddle-Shotgun #33 E.Gilliam rush right for 2 yards gain to the FSU27 (#4 K.Jenkins). No Huddle-Shotgun #33 E.Gilliam rush right for 0 yards to the FSU27 (#42 C.Washington). | |
| 2-0 3-8 | FSU27 | No Huddle-Shotgun #33 E.Gillian rush right for 9 yards to the P3027 (#42 C.Washington). No Huddle-Shotgun #1 M.Keene pass intercepted by #31 D.Thieneman at PUR45, End Of Play. The previous play is under | |
| | | review. The ruling on the field has been overturned. The pass was intercepted (OVERTURNED PLAY: No Huddle-Shotgun | |
| | | #1 M.Keene pass incomplete short left to #0 M.Dalena broken up by #31 D.Thieneman). 5 plays, 26 yards, 02:56 | |
| | | starts at 05:17 | |
| 1-10 | PUR45 | (05:17) No Huddle-Shotgun #1 H.Card pass complete deep left to #4 D.Burks for 44 yards to the FSU11 (#2 C.Johnson), 1ST DOWN. | P17 |
| 1-10 | FSU11 FSU03 | No Huddle-Shotgun #45 D.Mockobee rush middle for 11 yards gain to the FSU00 TOUCHDOWN, clock 04:36, 1ST DOWN. #39 B.Freehill kick attempt good (H: #47 B.Cropsey, LS: #97 N.Taylor). | R18 |
| | | Fresno St. 32, Purdue 35. | |
| | | <i>2 plays, 55 yards, 00:41</i> #39 B.Freehill kickoff 59 yards to the FSU06 #5 J.Gill return 15 yards to the FSU21 (#3 T.Tracy Jr.). | |
| | | ive starts at 04:30 | |
| | | (04:30) No Huddle-Shotgun #33 E.Gilliam rush middle for 1 yard gain to the FSU22 (#93 I.Nichols). No Huddle-Shotgun #1 M.Keene pass complete short left to #0 M.Dalena for 16 yards to the FSU38, End Of Play, 1ST DOWN. | P23 |
| | | No Huddle-Shotgun #1 M.Keene pass complete short left to #18 J.Moss for 8 yards to the FSU46 (#16 M.Wilson). | |
| 2-2 3-3 | | No Huddle-Shotgun #33 E.Gilliam rush middle for 1 yard loss to the FSU45 (#4 K.Jenkins). No Huddle-Shotgun #1 M.Keene pass complete short right to #5 J.Gill for 6 yards to the PUR49, out of bounds at PUR49, | P24 |
| | | 1ST DOWN. | |
| | | No Huddle-Shotgun #1 M.Keene pass complete short middle to #5 J.Gill for 14 yards to the PUR35 (#31 D.Thieneman), 1ST DOWN. | P25 |
| 1-10 | PUR35 | No Huddle-Shotgun #1 M.Keene pass complete short middle to #5 J.Gill for 10 yards to the PUR25 (#10 C.Allen), 1ST DOWN. | P26 |
| | | No Huddle-Shotgun #33 E.Gilliam rush right for 3 yards gain to the PUR22 (#8 O.Brothers). (01:04) Timeout by FSU. | _ |
| 2-7 | | No Huddle-Shotgun #1 M.Keene pass complete deep left to #3 E.Brooks for 22 yards to the PUR00 TOUCHDOWN, clock 00:59, 1ST DOWN. | P27 |
| | PUR03 | #46 D.Lynch kick attempt good (H: #10 L.Fife, LS: #36 N.D'Ambra). Fresno St. 39, Purdue 35. | |
| | | 9 plays, 79 yards, 03:31 | ł |
| Purd | ue drive | #46 D.Lynch kickoff 65 yards to the PUR00, Touchback. starts at 00:59 | |
| | | (00:59) No Huddle-Shotgun #1 H.Card pass complete short left to #8 T.Sheffield for 11 yards to the PUR36, out of bounds | P19 |
| 1-10 | PUR36 | at PUR36, 1ST DOWN. No Huddle-Shotgun #1 H.Card pass incomplete short left to #4 D.Burks. | |
| 2-10 | PUR36 | No Huddle-Shotgun #1 H.Card pass incomplete deep middle to #4 D.Burks. | |
| 3-10 | | No Huddle-Shotgun #1 H.Card rush right for 8 yards gain to the PUR44 (#9 M.Langley). (00:35) Timeout by PUR. | |
| 4-2 | PUR44 | No Huddle-Shotgun #1 H.Card pass incomplete short left to #2 A.Yaseen broken up by #6 L.Bailey. 5 plays, 19 yards, 00:28 | |
| | | | |





Fresno St. drive starts at 00:31

1-10 PUR44 Kneel down by #1 M.Keene at PUR45 for loss of 1 yard. (00:14) Timeout by FSU.

2-11 PUR45 Kneel down by #1 M.Keene at PUR47 for loss of 2 yards. 2 plays, -3 yards, 00:31

| | | Time | | 1st D | owns | | Conve | ersions | | | |
|------------|-------|-------|---|-------|------|---|-------|---------|---------|-----------|-----------|
| Summary | Score | Poss | R | Р | Х | Т | 3rd | 4td | Rushing | Passing | Penalties |
| Fresno St. | 14 | 08:20 | 1 | 5 | 0 | 6 | 2-3 | 0-0 | 12-29 | 6-7-1-76 | 0-0 |
| Purdue | 7 | 06:40 | 3 | 4 | 0 | 7 | 0-3 | 1-3 | 9-61 | 6-11-0-87 | 0-0 |





| FOURTH QUARTER | | | | | | | | FS | U | | | | PUR | 1 | |
|------------------------|--------|---------|----------|-----------|--------|---------|------------|----------------------|--------|-------|----------|------|----------|------|------|
| Score | | | | | | | | 14 | ŀ | | | | 7 | | |
| FIRST DOWNS | | | | | | | | 6 | | | | | 7 | | |
| RUSHES-YARDS (NE | T) | | | | | | | 12-2 | 29 | | | | 9-61 | | |
| PASSING YDS (NET) | | | | | | | | 76 | 6 | | | | 87 | | |
| Passes Cmp-Att-Int | 6-7-1 | | | | 6-11-0 | | | | | | | | | | |
| TOTAL OFFENSE PL | 19-105 | | | | 20-148 | | | | | | | | | | |
| Fumble Returns-Yards | | | | | | | | 0-0 |) | | | | 0-0 | | |
| Punt Returns-Yards | | | | | | | | 0-0 |) | | | | 0-0 | | |
| Kickoff Returns-Yards | | | | | | | | 1-1 | 5 | | | | 0-0 | | |
| Interception Returns-Y | ards | | | | | | | 0-0 |) | | | | 1-0 | | |
| Punts (Number-Avg) | | | | | | | | 0-0 | .0 | | | | 0-0.0 |) | |
| Fumbles-Lost | | | | | | | | 0-0 |) | | | | 0-0 | | |
| Penalties-Yards | | | | | | | | 0-0 |) | | | | 0-0 | | |
| Possession Time | | | | | | | | 08:2 | 20 | | | | 06:40 |) | |
| Third-Down Conversion | ns | | | | | | | 2 of | 3 | | | | 0 of 3 | 3 | |
| Fourth-Down Conversion | ons | | | | | | | 0 of | 0 | | | | 1 of 3 | 3 | |
| Red-Zone Scores-Cha | nces | | | | | | | 0-0 |) | | | | 1-2 | | |
| | FF | | | | | | PURDU | | | JE | | | | | |
| Rushing | No. | Gain | Loss | Net | TD | Lg | Avg | Rushing | No. | Gain | Loss | Net | TD | Lg | Avç |
| Elijah Gilliam | 8 | 30 | 1 | 29 | 0 | 22 | 3.6 | Devin Mockobee | 6 | 45 | 0 | 45 | 1 | 20 | 7.5 |
| Mikey Keene | 1 | 2 | 0 | 2 | 0 | 2 | 2.0 | Hudson Card | 2 | 16 | 0 | 16 | 0 | 8 | 8.0 |
| Malik Sherrod | 1 | 1 | 0 | 1 | 1 | 1 | 1.0 | Dylan Downing | 1 | 0 | 0 | 0 | 0 | 0 | 0.0 |
| TEAM | 2 | 0 | 3 | -3 | 0 | 0 | -1.5 | | | | | | | | |
| Passing | C-A-I | - | | D Lor | | ıg | Sack | Passing | C-A-I | | Yds | TD | Lon | g | Sack |
| Mikey Keene | 6-7-1 | 7 | 76 | 1 | 22 | | 0 | Hudson Card | 6-11-(|) | 87 | 0 | 44 | | 0 |
| Receiving | TAR | No. | Yards | YA | AC | TD | Long | Receiving | TAR | No. | Yard | s Y/ | AC | TD | Long |
| Jaelen Gill | 3 | 3 | 30 | 7 | 7 | 0 | 14 | Deion Burks | 4 | 2 | 51 | ç | 9 | 0 | 44 |
| Erik Brooks | 1 | 1 | 22 | (|) | 1 | 22 | Abdur-Rahmaan Yaseen | 2 | 1 | 13 | (| 0 | 0 | 13 |
| Mac Dalena | 2 | 1 | 16 | (|) | 0 | 16 | TJ Sheffield | 1 | 1 | 11 | : | 3 | 0 | 11 |
| Jalen Moss | 1 | 1 | 8 | Ę | 5 | 0 | 8 | Max Klare | 1 | 1 | 6 | ę | 5 | 0 | 6 |
| Punting | No. | Yds | Avg | Lor | ng | In20 | ТВ | Punting | No. | Yds | Avg | Lon | g | In20 | тв |
| Punt Returns | No. | | Yards | | TD | L | .ong | Punt Returns | No. | | Yards | 1 | ٢D | L | .ong |
| Kick Returns | No. | | Yards | | TD | L | .ong | Kick Returns | No. | Yards | | TD | | Long | |
| Jaelen Gill | 1 | | 15 | | 0 | | 15 | | | | | | | | |
| Tackles | UA-A | | Total | otal Sack | | 5 | TFL | Tackles | UA-A | | Total Sa | | acks TFL | | TFL |
| Levelle Bailey | 3-0 | | 3 | | 0.0 | | 0.0 | Dillon Thieneman | 3-0 | | 3 | | 0.0 | | 0.0 |
| Cameron Lockridge | 2-0 | | 2 | | 0.0 | | 0.0 | Isaiah Nichols | 2-0 | | 2 | | 0.0 | | 0.0 |
| Carlton Johnson | 1-1 | | 2 | | 0.0 | | 0.0 | Kydran Jenkins | 2-0 | | 2 | | 0.0 | | 1.0 |
| Dean Clark | 1-1 | | 2 | | 0.0 | | 0.0 | Cam Allen | 1-0 | | 1 | | 0.0 | | 0.0 |
| Qtr Time Scoring F | Play | | | | | | | | | | | | | | V-H |
| 4th 13:44 FSU - #22 | - | od 1 yd | rush (#4 | 6 D.Lv | nch ki | ck), 14 | -85, 05:44 | | | | | | | | 7-0 |
| 4th 04:36 PUR - #45 | | | • | | | , | | :41 | | | | | | | 7-7 |
| 4th 00:59 FSU - #3 | | | • | • | | | , | | | | | | | | 14-7 |

