021 PURDUE BASEB



№ 2012 BIG TEN CHAMPIONS PurdueSports.com • @PurdueBaseball SID Contact Info: Ben Turner // benturner@purdue.edu // Office: 765-494-3198 // Cell: 217-549-7965

MARCH	(3-11)) —
	J-11	, —

	– MARCH (3-11) –											
5	% vs Nebraska	W	6-5									
6	% vs Nebraska	L	7-2 (7)									
	% vs Nebraska	L	10-0 (7)									
7	% vs Nebraska	L	4-0									
12	+ vs #19 Michigan	L	9-1									
13	+ vs #19 Michigan	L	4-0 (7)									
	+ vs #19 Michigan	L	9-2									
14	+ vs #19 Michigan	L	11-6									
19	at #30 Indiana	L	2-1									
20	at #30 Indiana	W	8-5									
21	at #30 Indiana	L	9-4									
26	Rutgers	L	7-5									
27	Rutgers	W	7-4									
28	Rutgers	L	15-4									

- APRIL (7-7) -

2	Iowa	L	4-2 (10)
3	lowa	W	10-8
4	lowa	L	8-5
10	 vs Penn State 	L	11-0
11	 vs Penn State 	W	8-5
11	at Michigan State	L	5-2
12	at Michigan State	W	8-2
17	* vs Michigan State	W	2-1 (11)
18	* vs Michigan State	W	8-3
18	at Illinois	W	6-4
19	at Illinois	W	20-6
23	Illinois	L	6-5
24	Illinois	L	12-4
25	Illinois	L	1-0
30	at Ohio State	L	11-3

- MAY (4-6) -

at Ohio State	L	12-2
at Ohio State	W	16-15
Northwestern	Ca	nceled
Northwestern	Ca	nceled
Northwestern	Ca	nceled
Ohio State	L	5-1
at Maryland	L	11-0
at Maryland	L	6-1
at Maryland	L	7-2
at Minnesota	W	9-3
at Minnesota	W	12-5
at Minnesota	W	17-4
at Minnesota	L	9-8
Penn State (BTN)		4 p.m.
Penn State		2 p.m.
Minnesota		6 p.m.
Minnesota (BTN)		4 p.m.
	at Ohio State Northwestern Northwestern Ohio State at Maryland at Maryland at Maryland at Minnesota at Minnesota at Minnesota at Minnesota Benn State (BTN) Penn State Minnesota	at Ohio StateWNorthwesternCaNorthwesternCaNorthwesternCaOhio StateLat MarylandLat MarylandLat MarylandLat MinnesotaWat MinnesotaWat MinnesotaLPenn State (BTN)Penn StateMinnesotaW

% Series Played in Round Rock, Texas

- + Series Played in Greenville, S.C.
- Games Played in East Lansing, Mich.
- * Games Played in Champaign, Ill.

Home Games in Bold at Alexander Field

Stream games on BTNplus.com & BTN+ App WSHY 104.3 FM is radio home of Purdue Baseball All Times Eastern

С

1B

3B

SS

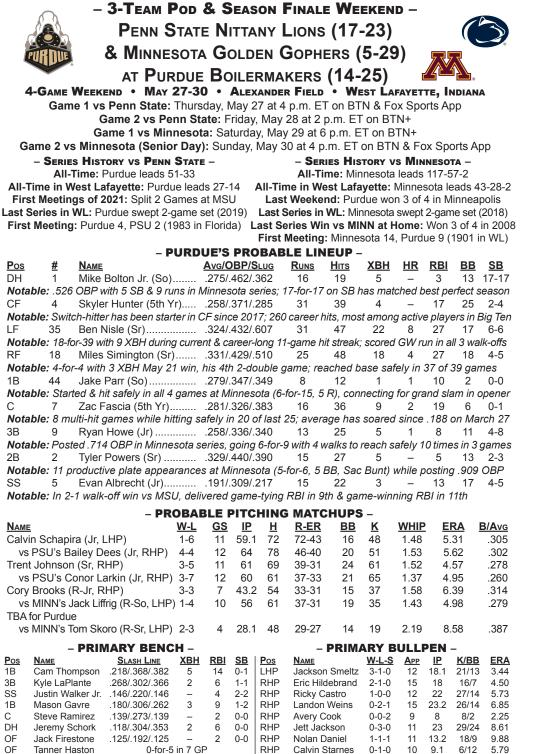
1B

С

DH

OF

OF



 Purdue closes out its season with its first-ever four-game weekend at Alexander Field, hosting Penn State and Minnesota for the Big Ten's final three-team pod of the unique 2021 campaign. Prior to Nebraska winning all four games vs. Ohio State and Indiana last weekend in Bloomington, the Boilermakers had been the only team to sweep a three-team pod this year (April 17-19 in Champaign).

RHP

LHP

LHP

RHP

Kyle Wade

James Kulak

Griffin Lohman

Joseph Whitman 0-0-0

0-0-0

0-1-0

0-0-0

9 10

6 2

4 2.2

1

1

5/4

1/3

6/9

2/0

7.20

13.50

16.88

36.00

· Purdue's graduates will be awarded their diplomas Thursday at 3:30 p.m. in a special commencement ceremony with university provost Jay Akridge. Senior Day is Sunday at 3:30 p.m. before the season finale.

SENIOR RECOGNITION DAY • SUNDAY, MAY 30 PURDUE VS. MINNESOTA • ALEXANDER FIELD



#14 CORY BROOKS PITCHER HILLIARD, OHIO

• Three-year letterwinner has been part of the program since the fall of 2017.

• Made 12 of his 14 career starts on weekends.

• Returned from Tommy John Surgery, which he underwent in May 2018, in less than a year, working 2 scoreless innings vs. Butler on April 16, 2019 in a game televised live by FS1.

• Was Purdue's top pitcher in April this season, highlighted by working 18 1/3 innings of 3-run ball in starts vs. Michigan State and Illinois (2).

• Worked 8 scoreless innings vs. Illinois at Alexander Field this year, becoming the only Boilermaker to accomplish the feat since 2017.

• Worked 11 consecutive scoreless innings across five appearances to begin his career.

• Pitched 15 innings of 3-run ball over his first three appearances of 2020, going 5 innings in each outing and striking out a career-high 7 vs. NC State's prolific offense.

• Had the honor of being the first Boilermaker out of the bullpen this year.

BROOKS' CAREER STATISTICS AT PURDUE

SEASON	W-L	APP	GS	sv	IP	н	R-ER	BB	κ	ERA	B/AVG	
2018		 Redshirted – 										
2019	1-0	6	4	0	11.2	12	8-8	2	9	6.17	.261	
2020	2-2	4	3	0	19.1	22	11-11	7	16	5.12	.289	
2021	3-3	13	7	0	43.2	54	33-31	15	37	6.39	.314	
CAREER	6-5	23	14	0	74.2	88	52-50	24	62	6.03	.299	



#13 MASON GAVRE FIRST BASEMAN TUCSON. ARIZ.

• Two-year Opening Day starter at first base after joining the program in the fall of 2019 as a transfer from Paradise Valley College.

• Came to Purdue as a third baseman but has made all but 1 start as a Boilermaker at first base, where he has been the team's top performer defensively the last 2 years.

• Hit the first walk-off home run by a Boilermaker since 2006 when he capped the 7-run ninth inning vs. Rutgers with a 3-run blast.

• Recorded an RBI in the season-opening win each of his 2 seasons, driving in Purdue's first run of the 2020 campaign with a hit in his first at-bat as a Boilermaker.

• Delivered RBI doubles in wins vs. Michigan State and Ohio State this season.

• Connected for an RBI double vs. Duke ace Bryce Jarvis, who was selected 18th overall in the 2020 MLB Draft.

• Played in a team-high 18 games off the bench this year.

• Two-time Academic All-Big Ten honoree has compiled a 3.26 GPA while majoring in Selling & Sales Management.

GAVRE'S CAREER STATISTICS AT PURDUE												
SEASON	GP-GS	AB	R	н	2B	3B	HR	RBI	BB	AVG	OBP	SB
2020	13-11	36	4	6	1	0	0	5	4	.167	.286	0-2
2021	33-15	61	4	11	2	0	1	9	10	.180	.306	1-2
CAREER	46-26	97	8	17	3	0	1	14	14	.175	.298	1-4

• Three-year starter has started 99 of Purdue's 107 games since the start of 2019, serving as the Opening Day catcher all three years.

• First full-time catcher to be a 3-year starter since program great and current big leaguer Kevin Plawecki (2010-12).

• Selected for the Buster Posey Award Watch List all 3 seasons.

• His 4-for-4 game in the 2019 win vs. Xavier, a night in which he had 3 XBH and scored all 4 runs, remains one of the most impressive offensive performances in the history of Alexander Field.

• Enjoyed a monster series vs. Hofstra to open 2020, finishing the 4 games 7-for-14 with 3 XBH, 3 RBI and 6 runs.

• His seventh-inning home run accounted for the only runs in Purdue's series-opening win vs. Michigan State in 2019.

• Threw out 18 base stealers in 2019 to lead the Big Ten.

• Posted a 15-game hit streak in 2019, which remains the longest by a Boilermaker since 2011.

· Graduated this month with a degree in Global Studies.

FASCIA'S CAREER STATISTICS AT PURDUE

SEASON	GP-GS	AB	R	н	2B	3B	HR	RBI	BB	AVG	OBP	SB
2019	54-53	202	21	56	10	1	4	37	19	.277	.351	1-1
2020	14-14	47	13	12	3	1	1	9	6	.255	.387	0-1
2021	36-32	128	16	36	7	0	2	19	6	.281	.326	0-1
CAREER	104-99	377	50	104	20	2	7	65	31	.276	348	1-3

• Five-year starter in center field, starting 216 of Purdue's 222 games since the start of 2017.

• Switch-hitter ranks fourth in program history in hits (260) and was just the sixth Boilermaker to reach the 200-hit milestone as a junior.

• Also top 10 all-time in games played, runs scored and triples.

• Hit safely in every game of a weekend 24 times and has 77 career multi-hit games.

• Big Ten All-Tournament Team in 2018 and Big Ten All-Freshman in 2017.

• Led the Big Ten with six triples in 2019, second most on the Purdue single-season list.

 Only Boilermaker since 2001 with a 20game on-base streak in 3 different seasons.

• Reached base safely in 37 consecutive games vs. Big Ten teams from April 13, 2018 to April 21, 2019 – including all 4 at the 2018 Big Ten Tournament where he went 8-for-17

· Graduated this month with a degree in Sociology.

HUNTER'S CAREER STATISTICS AT PURDUE

SEASON	GP-GS	AB	R	н	2B	3B	HR	RBI	BB	AVG	OBP	SB
2017	54-53	201	28	65	9	2	0	34	10	.323	.355	8-13
2018	59-59	234	49	78	13	3	1	39	14	.333	.385	11-15
2019	50-50	199	37	61	10	6	0	17	20	.307	.385	7-9
2020	14-14	54	8	17	5	0	0	10	7	.315	.391	1-2
2021	39-38	151	31	39	4	0	0	17	25	.258	.371	2-4
CAREER	216-214	839	153	260	41	11	1	117	76	.310	.376	29-43

#7 ZAC FASCIA CATCHER BRAMPTON. ONT.

#4 SKYLER HUNTER

CENTER FIELDER

HOOD RIVER, ORE.

SENIOR RECOGNITION DAY • SUNDAY, MAY 30 PURDUE VS. MINNESOTA • ALEXANDER FIELD



#36 TRENT JOHNSON PITCHER

• Four-year member of the weekend rotation, making all but one of his 28 career starts on weekends.

· Career mark of 9.46 strikeouts per 9 innings is a program record, minimum 125 inninas.

· Also set a single-season Ks per 9 benchmark (10.89) in 2019, minimum 60 inninas.

• Just the seventh pitcher in team history to register his 100th career strikeout as a sophomore, reaching the century mark in a May 3 shutout win vs. Michigan State.

• In 2019, led the league with a .163 batting average against in Big Ten play.

 Joined former big leaguer Jay Buente as the only Boilermakers this century to pitch on Opening Day in 4 straight seasons.

· Recognized as the team's Pitcher of the CRAWFORDSVILLE, IND. Year in 2019 after his 73 Ks were the most

· Posted multi-homer games as a fresh-

man and senior; his 7 homers in 2018 are

the most by a Purdue freshman in the BB-

COR bat era (2011-present).

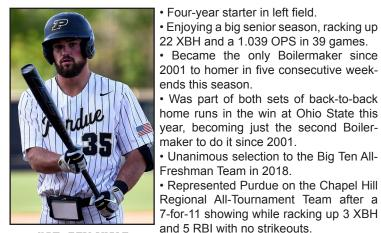
ever by a sophomore. • Had a rare 10-strikeout game as a reliever at Northwestern in 2019.

• 2018 Big Ten All-Freshman Team selection as a starting pitcher.

 Three-time Academic All-Big Ten honoree graduated this month with a 3.24 GPA and degree in Financial Counseling & Planning.

JOHNSON'S CAREER STATISTICS AT PURDUE

SEASON	W-L	APP	GS	sv	IP	н	R-ER	BB	κ	ERA	B/AVG
2018	3-1	18	9	0	41	21	13-8	30	39	1.76	.156
2019	3-3	22	5	1	60.1	43	22-19	19	73	2.83	.201
2020	1-1	4	3	0	14.2	11	7-6	9	13	3.68	.220
2021	3-5	12	11	0	61	69	39-31	24	61	4.57	.278
CAREER	10-10	56	28	1	177	144	81-64	82	186	3.25	.223



#35 BEN NISLE LEFT FIELDER SCHERERVILLE. IND.

SEASON

2018

2019

2020

2021

CAREER

• Just the 14th Boilermaker since 2000 to homer in 4 straight years.

• Hit Purdue's first home run of the 2018, 2019 and 2021 seasons.

• Currently riding a career-best 11-game hit streak.

 Three-time Academic All-Big Ten honoree has compiled a 3.21 GPA while majoring in Construction Management.

NISLE'S CAREER STATISTICS AT PURDUE

GP-GS AB R H 2B 3B HR RBI BB AVG OBP SB

 Two-year Opening Day starter on the left side of the infield after joining the program in the fall of 2019 as a transfer from Niagara County College.

 Recorded multiple hits and multiple RBI in both season-opening wins while starting at shortstop in 2020 and third base in 2021.

• In April of this season, teamed with Rvan Howe for Purdue's first set of backto-back home runs at Alexander Field.

· With Ben Nisle also homering in that inning, the Boilermakers hit 3 home runs in a frame for just the fourth time since 2001.

• Drove in a run in all 4 games of the 2020 season-opening series vs. Hofstra, highlighted by the go-ahead, 3-run double in the eighth inning of the opener.

THIRD BASEMAN LANCASTER. N.Y. • Hit Purdue's first home run of the 2020 season.

· Posted multi-hit games vs. Nebraska, Michigan, Illinois and Minnesota this season.

· Earned his degree in just 2 years at Purdue, graduating with a 3.41 GPA and bachelor's in Kinesiology.

LAPLANTE'S CAREER STATISTICS AT PURDUE

SEASON	GP-GS	AB	R	н	2B	3B	HR	RBI	BB	AVG	OBP	SB
2020	14-13	43	8	12	1	0	1	8	2	.279	.358	1-1
2021	21-9	41	4	11	1	0	1	6	0	.268	.302	1-1
CAREER	35-22	84	12	23	2	0	2	14	2	.274	.333	2-2

 Two-vear starter in right field after ioining the program in the fall of 2019 as a transfer from Heartland College.

• Leads the team in batting average, hits, RBI and doubles this season while batting in the heart of the order all season.

• First Boilermaker since Drew Madia in 2009 and 2010 to hit a grand slam in 2 different seasons.

• His grand slam in game 3 of 2020 was Purdue's first since April 2017 and doubled as his first hit as a Boilermaker.

· Posted a team-long 21-game on-base streak this year and reached safely in 37 of the first 39 games total.

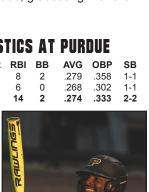
· Registered 4 two-double games this season, including a 4-for-4 effort last week in Minneapolis in which he became the first Boilermaker since 2019 with 3 XBH in a game.

· Opened the 2021 season with an 8-game hit streak and connected for a double in five straight games from March 27 to April 4.

 Had 2 hits in all 3 games of the Rutgers series at Alexander Field. • Two-time Academic All-Big Ten honoree has compiled a 3.17 GPA

while majoring in Law & Society.

58-54	184	28	56	12	1	7	43	16	.304	.368	6-8		<u> </u>	JIUN	191	5AN	EEN	911			JA	I FUI	IUUE	
19-18	65	10	17	3	0	1	8	6	.262	.342	4-5	SEASON	GP-GS	AB	R	н	2B	3B	HR	RBI	BB	AVG	OBP	SB
14-14	50	16	16	3	0	1	6	7	.320	.433	3-4	2020	13-12	39	10	9	4	0	1	10	6	.231	.375	0-1
39-39	145	31	47	11	3	8	27	17	.324	.432	6-6	2021	39-39	145	25	48	14	0	4	27	18	.331	.429	4-5
130-125	444	85	136	29	4	17	84	46	.306	.393	19-23	CAREER	52-51	184	35	57	18	0	5	37	24	.310	.418	4-6



#20 KYLE LAPLAN

#18 MILES SIMING **RIGHT FIELDER BLOOMINGTON, ILL.**

PURDUE'S WEEKEND ROSTER

No	<u>Name</u>	<u>Pos</u>	<u>B/T</u>	<u>Ht</u>	<u>Wt</u>	<u>Yr</u>	Hometown (High School/Previous College)
PIT	ICHERS						
14	Cory Brooks	RHP	R/R	6-2	210	R-Jr.	Hilliard, Ohio (Hilliard Darby)
16	Nolan Daniel	RHP	R/R	6-4	225	Jr.	Dublin, Ga. (West Laurens/Tallahassee JC)
17	Jackson Smeltz	LHP	L/L	6-3	210	R-So.	Lafayette, Ind. (McCutcheon)
28	James Kulak	LHP	L/L	6-3	185	Jr.	Naperville, III. (Neuqua Valley)
32	Calvin Starnes	RHP	R/R	6-4	180	Jr.	Coloma, Mich. (Coloma/Northwest Florida State JC)
33	Landon Weins	RHP	L/R	6-2	180	Jr.	Frankton, Ind. (Frankton/Wabash Valley JC)
36	Trent Johnson	RHP	R/R	6-2	200	Sr.	Crawfordsville, Ind. (Crawfordsville)
37	Joseph Whitman	LHP	L/L	6-3	185	Fr.	Hudson, Ohio (Hudson)
38	Kyle Wade	RHP	R/R	6-3	230	Jr.	Kokomo, Ind. (Kokomo)
40	Calvin Schapira	LHP	R/L	6-5	230	Jr.	Scottsdale, Ariz. (Pinnacle/Central Arizona JC)
41	Ricky Castro	RHP	R/R	6-1	200	Jr.	Naperville, III. (Neuqua Valley/Parkland JC)
43	Avery Cook	RHP	R/R	6-6	235	R-Fr.	Utica, N.Y. (Whitesboro/St. John's)
45	Jett Jackson	RHP	R/R	6-4	190	So.	Burns, Tenn. (Dickson County)
47	Eric Hildebrand	RHP	R/R	6-0	180	Jr.	Chesterfield, Mich. (Anchor Bay/Jackson JC)
48	Griffin Lohman	RHP	L/R	6-5	190	Fr.	Fishers, Ind. (Hamilton Southeastern)
CA	TCHERS						
7	Zac Fascia	С	L/R	6-1	225	5th Yr.	Brampton, Ontario (Turner Fonton/Indian Hills JC)
22	Steve Ramirez	С	R/R	5-11	195	Jr.	San Bernadino, Calif. (Etiwanda/Riverside JC)
IN	FIELDERS						
2	Tyler Powers	3B/2B	R/R	5-9	165	Jr.	Lafayette, Ind. (Central Catholic)
5	Evan Albrecht	2B/SS	R/R	5-10	170	So.	West Bend, Wis. (West Bend West)
9	Ryan Howe	2B/3B	R/R	6-2	180	Fr.	Mount Prospect, III. (Prospect)
10	Justin Walker Jr.	SS	S/R	6-0	185	R-Jr.	Lafayette, Ind. (Jefferson/Indiana)
13	Mason Gavre	1B	R/R	6-0	200	Sr.	Tucson, Ariz. (Canyon del Oro/Paradise Valley JC)
20	Kyle LaPlante	3B	R/R	6-3	190	Sr.	Lancaster, N.Y. (Kenmore West/Niagara County JC)
29	Cam Thompson	1B/OF	R/R	6-2	200	R-Fr.	Owasso, Okla. (Owasso/Oklahoma State)
31	Jeremy Schork	1B/C	L/R	6-0	200	Fr.	Fenton, Mo. (Rockwood Summit)
44	Jake Parr	1B	R/R	6-7	225	So.	New Market, Ala. (Buckhorn)
OU	TFIELDERS						
1	Mike Bolton Jr.	OF	L/R	5-9	160	Fr.	Calumet City, III. (Brother Rice)
3	Tanner Haston	OF	R/R	5-11	180	R-So.	Mooresville, Ind. (Mooresville)
4	Skyler Hunter	OF	S/R	5-11	210	5th Yr.	Hood River, Ore. (Hood River Valley)
18		OF	L/L	5-9	210	Sr.	Bloomington, III. (Normal Community/Heartland JC)
27	Jack Firestone	OF	L/R	6-2	205	R-Fr.	Zionsville, Ind. (Zionsville)
35	Ben Nisle	OF	R/R	6-2	210	Sr.	Schererville, Ind. (Lake Central)
00	20111000	0.		<u> </u>	2.0	0	

COACHING & SUPPORT STAFF

- LU	ACHING & SUPPOR	(I JIAFF		
39	Greg Goff	Head Coach	2nd Year, 4th Year	Third Base Coach
11	Cooper Fouts	Assistant Coach	3rd Year	Hitting Coach/Recruiting Coordinator
	Former assistant at Pe	pperdine, Utah Valley & C	ollege of Southern Nevada; 3-yeaı	r starting catcher at Texas Tech
21	Chris Marx	Assistant Coach	2nd Year	Pitching Coach/Mound Visits & Changes
	Served as both a hitting	g coach & pitching coach a	t Little Rock & Campbell; assistant (on Southern Indiana's 2010 D-II national title team
30	Harry Shipley	Volunteer Asst. Coach	a 2nd Year	First Base Coach
	4-year starting shortsto	op at Purdue (2015-18) mis	sed just 1 game in his career; Team	n MVP of 38-win team in 2018
12	John Madia	Director of Player Dev	elop. 6th Year	Bullpen/Bench
	First Baseman for Purc	due in the late 1970s has n	ow served under 3 head coaches;	son Drew also played for Purdue from 2007-10
	Drew DelaCuesta	Bullpen Catcher	4th Year	Undergrad Team Manager
	Tim Sarhage	Operations	2nd Year, 5th Year	
	Lead team manager fr	om 2017-19 graduated in	3 1/2 years; promoted to full-time	e role in December 2019
	Casey Kohr	Athletic Trainer	13th Year	
	Longest-tenured mem	ber of team's travel party;	longest-tenured baseball trainer	in the Big Ten
	Will Thornburg	Equipment Manager		
	Purdue alumnus was a	a roommate of NFL defens	ive end Ryan Kerrigan (Philadelph	ia Eagles) as an undergraduate
	Rance Terry	Strength Coach	2nd Year	
	Previously worked in t	he St. Louis Cardinals & Ko	ansas City Royals organizations	

- PRONUNCIATION GUIDE -

#3 Tanner HASTON: HAY-stun
#5 Evan ALBRECHT: ALL-breck-tt
#7 Zac FASCIA: FASH-uh
#13 Mason GAVRE: GAV-ray
#17 Jackson SMELTZ: Smelts
#18 Miles SIMINGTON: SIM-ing-ton
#20 Kyle LaPLANTE: Luh-Plant

#28 James KULAK: koo-LACK
#33 Landon WEINS: Wines
#35 Ben NISLE: Nis-UHL (like Missile)
#40 Calvin SCHAPIRA: Shuh-PY-ruh
#47 Eric HILDEBRAND: HILL-duh-brand
#48 Griffin LOHMAN: LOW-man

COACHES & STAFF #12 John MADIA: MAY-dee-uh Drew DELACUESTA: Day-luh-quest-uh Casey KOHR: Core Tim SARHAGE: Sarge

– PURDUE'S WEEKEND ROTATION –



CALVIN SCHAPIRA JUNIOR LHP SCOTTSDALE, ARIZ. **PINNACLE HS CENTRAL ARIZONA JC**

· By pitching into the 9th vs. Michigan State, put together the longest outing by a Boilermaker since Tanner Andrews' CG on day 1 of 2018 B1G Tournament. · Put together quality starts in each of his first 3 outings at Alexander Field, registering 11 strikeouts vs. 8 hits allowed over 12 1/3 innings vs Rutgers & Iowa. • Defense did not do him any favors in his first 2 starts as a Boilermaker, with only 2 of the 8 runs he allowed vs. Nebraska & Michigan being earned. · Pitched for Central Arizona College during the abbreviated 2020 season, registering a 0.49 ERA and 56 strikeouts in 36 2/3 innings.

• JUCO All-Star honoree gave up only 18 hits and 12 walks in 36 2/3 innings. • Pitched in 7 games for USC in 2019, giving up only 1 extra-base hit.

· Struck out the only batter he faced in the 8th inning vs. UCLA in a game played at Dodger Stadium.

· Played baseball & basketball at Pinnacle High School on the Northeast Side of Phoenix, helping Pinnacle win the 2018 Arizona Class 6A state title in basketball. · Pitched for USA Baseball's 17U National Team Development Program as a junior while posting a 3.32 ERA & 42 strikeouts in 31 innings during HS season. · Named to Perfect Game's All-West Coast first team & honorable mention All-American as a senior; PG ranked him as Arizona's No. 2 pitcher in his class. · Posted a 2.12 ERA as a sophomore on varsity · Honored as team's hustle player of the year on basketball court as a senior.

_	-								
		SCHAPIRA'S	CAR	EER	ουτι	NGS			
	DATE	O PPONENT	DEC	<u>IP</u>	<u>H</u>	<u>R-ER</u>	<u>BB</u>	<u>K</u>	
		-	- 2021	-					
	3/06/21	vs Nebraska	L	2.2	6	6-1	2	3	
	3/13/21	vs Michigan	L	4.2	6	2-1	0	4	
	3/20/21	at Indiana	ND	4.1	7	4-4	2	7	
	3/28/21	Rutgers	ND	6.1	5	2-2	2	5	
	4/02/21	lowa	ND	6	3	2-1	2	6	
	4/10/21	vs Penn St.	L	6.1	10	5-5	0	7	
	4/17/21	vs Michigan St.	ND	8+	3	1-1	1	7	
	4/23/21	Illinois	L	6.1	8	4-3	1	0	
	4/30/21	at Ohio State	L	3+	7	5-5	4	2	
	5/14/21	at Maryland	L	5.2	12	9-9	1	2	
	5/20/21	at Minnesota	W	7+	5	3-3	1	5	
	Purdue	Record When H	e Sta	rts: 4	-7				

DEC

ND 5 10

ND 6

ND 7 6 3 7 1-1 4-4

W

W 7+ 6 2-2 0 8

L

L 4.2 4 2-1 5 5

L W

2020 -W 6 2

- 2019 -ND W 4.1

ND 6.1 7

ND

Т 2018 -5

W

W 5+ 2

2021

<u>IP</u>

5 8 2 6-5 2 4 5

5 6 6-6

3+ 5 5-1 3 3

6 8 9 5-3 0 4

5.1

6 2 0-0

7.1

3 5+

> 1 0-0 0

3

4 1-1

6 5-5

1 0-0 0-0

H R-ER BB

0-0

4-4 1 1

3-2 4 6

0-0 0 <u>K</u>

7

6

5 10

10

8 5 1

5 7

6

6

2 4 1 4


1 3

2

3

2

SEASON	ERA	W-L	APP	GS	CG	SHO	SV	IP	Н	R	ER	BB	SO	BF	B/AVG
2019 (USC)	3.86	0 -0	7	0	0	0/0	0	7	8	3	3	5	4	36	.286
2021	5.31	1 -6	11	11	0	0/0	0	59.1	72	43	35	16	48	271	.305
		• J	ust the 2nd	d Boilermal	ker this cer	ntury to pitc	h on Openi	ng Day in 4 s	traight ve	ears,	JOH	NSON'S	NOTAB	LE CARE	ER OUTINGS



TRI S CRAW CRAW

3-T

19 (050) 3.00 0	-0 /	0	0	0/0	0	1	0	3	3	5	4
21 5.31 1	-6 11	11	0	0/0	0	59.1	72	43	35	16	48
21 5.31 1	 Just the 2n earning the s 1st Boilern in his careet His 9.46 st Also ranks innings (7.33) Recognize Moved to after serving In Big Ten ranked 2nd Just the 7t 	d Boilermak start in 2020 naker since (2019 at N rikeouts per among the 2, 6th) & WH d as the tea Purdue's Fr J as the bull play in 2011 with a 1.67 h pitcher in	er this ce & 2021 a Lance E orthwes 9 inning program HIP (1.1 m's co-l iday sta ben's fire 9, led th ERA in I team his	entury to pitcl after pitching treedlove in tern in relief gs is a progr 's top 10 in 7, 6th). Pitcher of the rter role for eman for the e league wi eague play. story to reac	in relief as 2012 to h , 2021 vs. am record ERA (3.25 e Year hor the final e first 2 mo th a .163 h h 100 care	ing Day in 4 st s an underclas ave 2 10-strik Penn State). d (minimum 12 5, T-3rd), fewe noree in 2019. weekend of A onths. batting average eer strikeouts	raight ye sman. 25 inning 25 inning 25 hits p April in 2 ge again as a sop	ears, mes gs). per 9 2019 st & pho-	JC DATE 3/05/21 3/12/21 3/19/21 3/26/21 4/04/21 4/14/21 4/18/21 4/18/21 4/18/21 5/01/21 5/01/21 5/21/21 2/21/20	DHNSON'S OPPONENT vs Nebrask vs Michigar at Indiana Rutgers Iowa vs Penn St vs Michigar	NOTAI I ka n St. d d tate d d tata
RENT JOHNSON SENIOR RHP VFORDSVILLE, IND. WFORDSVILLE HS	9 innings ma • 2018 Big T end rotation • Surrendere	ark in 2019 en All-Frest in mid-Marc ed only 21 h	remains nman Te ch and n nits in 41	a team reco am as a sta naking 5 sta I innings for	ord (minim rting pitch rts in Big ⁻ an impres	ssive mark of	s). to the we 4.6 hits	eek-	4/20/19 5/03/19 5/10/19	at Northwe at Rutgers Michigan S at Illinois Ohio St.	
Time Academic All-Big Ten	• First-team	all-conferen	ce in foo	otball, baske	tball & bas	innings away seball as a ser ading the state	nior at C	HS.	4/29/18	at Penn St. Rutgers Record Wh	

ALL-B	g Ten	• R	ecorded 1	27 Ks as	a junior &	124 Ks as a	a senior, lea	ading the stat	te both ye		urdue R			Starts: 14	I-14 II *Relief Outin
SEASON	ERA	W-L	APP	GS	CG	SHO	SV	IP	Н	R	ER	BB	SO	BF	B/AVG
2018	1.76	3 -1	18	9	0	0/2	0	41	21	13	8	30	39	177	.156
2019	2.83	3 -3	22	5	0	0/2	1	60.1	43	22	19	19	73	244	.201
2020	3.68	1 -1	4	3	0	0/0	0	14.2	11	7	6	9	13	61	.220
2021	4.57	3 -5	12	11	0	0/0	0	61	69	39	31	24	61	277	.278
CAREER	3.25	10-10	56	28	0	0/0	1	177	144	81	64	82	186	759	.223



CORY BROOKS REDSHIRT JUNIOR RHP HILLIARD, OHIO HILLIARD DARBY HS

ERA

6.17

5.12

6.39

6.03

W

1

2

3

6 -5

23

14

0

0/0

SEASON

2019

2020

2021

CAREER

Surrer	dered o	only 3 run	s on 12 ł	nits over 1	8 1/3 inning	as in return	to the rot	a-	E	BROOKS' NO	TABLE C	ARE	ER C	UTING	S	
						SU & Sunda			DATE	O PPONENT	DEC	IP	<u>H</u>	<u>R-ER</u>	<u>BB</u>	<u>K</u>
 1st Bo 	lermake	er since M	arch 201	7 & just the	17th since	2001 to wor	rk 8 shuto	ut			- 2021					
						eries at Alex				vs Nebraska		2.2	4	1-1	2	5
		0.1	0 0			, working 2		10		at Michigan		5.1	6	1-1	1	3
				walk-off fa	•	, wonning z	2/0 111111	,0		at Illinois	ND	5+	3	2-2	1	3
										Illinois	ND	8	3	0-0	4	4
		0			0 11	bearances,	earning tr	ie		at Ohio State		3	8	6-5	1	2
			•	f) & Maine	· /					Ohio State	L	3	3	3-3	1	4
						ommy Johr				at Maryland		1+	7	4-4	2	2
May 20	18; says	he suffer	ed injury	in Decemb	ber 2017 du	iring semes	ter break.		5/22/21	at Minnesota		7	4	2-2	0	6
Made	his colle	giate deb	ut in Apri	16, 2019	home win v	vs. Butler liv	e on FS1.				- 2020					
		•				college care				vs Hofstra*	W	5	4	1-1	2	5
				0	0	wanted to		'n		vs Maine	W	5	1	0-0	2	3
			-			eliever for 2	•	,,,,		vs NC State		5+	8	2-2	0	7
								. .	3/07/20	at Western k		4.1	9	8-8	3	1
			Pitcher o	r the Year	& Onio Cap	oital Confere	ence Play				- 2019) —				
of the Y									4/16/19		ND	2	1	0-0	0	3
						to conference		ct		Chicago St.		4	0	0-0	0	5
titles; al	so part o	of confere	nce char	npionship 1	teams in 20	15 and 201	6.			at Illinois	ND	2	0	0-0	1	0
Went	I-1 with	a 0.44 EF	RA and 43	3 strikeouts	s in 31 innir	ngs pitched	as a junio	r.	Purdue	Record Whe	en He Sta	rts: 7	-7 //	*Relief	Outing	1
/-L A	PP	GS	CG	SHO	SV	IP	Н	R	ER	BB	SO	BF		B/AVG		
-0	3	4	0	0/0	0	11.2	12	8	8	2	9	51		.261		
-2	4	3	0	0/0	0	19.1	22	11	11	7	16	84		.289		
-3 1	3	7	0	0/0	0	43.2	54	33	31	15	37	196		.314		

SENIOR DAY WEEKEND: PURDUE BASEBALL HOSTS PENN STATE & MINNESOTA FOR 3-TEAM POD

74.2

88

52

50

24

62

331

.299

0



2ND YEAR AS HEAD COACH 4TH YEAR AT PURDUE 16TH YEAR AS A HEAD COACH

Career Record Breakdown

21-32
224-174
152-84
67-47
19-34-1
477-357-1

Biographical Information

Hometown	Jackson, Tenn.
Bachelor's & Master's	Degrees Delta State
Wife	Tina
Daughters	Kara, Kiley, Kolby & Kenzie
College Career Pt. 1	1990-91, Jackson State CC
College Career Pt. 2	

Coaching Experience

June 2019, Hired as Head Coach
2008-14, Head Coach
2004-07, Head Coach
ouri St1998-99, Assistant Coach

Goff's NCAA Regional Teams

9 Appearances with 6 Programs						
Purdue: Boilers Qualify in Goff's 1st Year						
2018	38-21, 17-6 Big Ten					
Louisiana Tech: 1st	t Appearance Since 1987					
2016	42-20, 19-11 C-USA					
Campbell: 1st App	earance Since 1990					
2014	41-21, 18-8 Big South					
Montevallo: 2006 D	-II College World Series					
	47-17, 13-5 Gulf South					
2006	43-18, 16-4 Gulf South					
SE Missouri State:	1st Appearance as D-I					
1998	32-24, 15-9 OVC					
Delta State: D-II C\	NS in 1994 & 1996					
	53-8, 15-1 Gulf South					
	40-15, 19-5 Gulf South					
1994	45-13, 19-4 Gulf South					

Head Coach Greg Goff

Greg Goff joined Purdue baseball as an assistant coach in July 2017 and was promoted to head coach in June 2019. The 2021 season will be his 16th as a collegiate head coach.

Previously a head coach at four universities, Goff succeeded his friend and longtime colleague Mark Wasikowski, who returned to the University of Oregon as the Ducks' new head coach in June 2019.

Goff has previously served as the head coach at Campbell University (2008-14), Louisiana Tech University (2015-16) and the University of Alabama (2017) as well as Division II University of Montevallo (2004-07). He also helped lead the Boilermakers to a memorable 38-win season in 2018, punctuated by the program's third NCAA Regional bid in program history. Purdue finished second in the Big Ten standings and was also the runner-up at the Big Ten Tournament in Goff's first year with the program.

Along with bringing an upbeat personality to the dugout and contagious energy to his role as the first-base coach, Goff helped numerous Boilermakers develop offensively the last two years. He played a leading role in coaching the base running and outfield defense. He also filled in as the program's pitching coach for a few games during a 2018 home sweep of Michigan while Steve Holm was with his wife for the birth of their second child. Purdue has compiled a 28-15 record at Alexander since Goff joined the coaching staff, headlined by a program-record 13-game home win streak to close the 2018 campaign. That represents Purdue's best two-year mark at home since 2011 to 2012.

In his first two years at Purdue, Goff helped develop and organize new community events for the program like the preseason fan fest and first pitch dinner. Both events proved very popular and helped generate preseason interest going into the new campaign. He has also served as the director of Purdue baseball camps.

Twenty-six Boilermakers registered a grade-point average of 3.0 or better during the 2019 fall semester. During the 2016-17 school year, Alabama's 3.259 team GPA established a program record.

Over 40 Purdue players completed at least 10 hours of community service during the 2019 fall semester as part of the program's increased emphasis in that aspect of the student-athlete experience. As a team, Goff's team logged over 450 hours of community service during the first half of the 2019-20 school year.

Goff and his wife, Tina, are the parents of four daughters: Kara, Kiley, Kolby and Kenzie. Kara plays softball at Louisiana Tech and Kiley joined Purdue softball for the 2020-21 school year.

SIX 40-WIN SEASONS

• As a head coach, Goff's teams have won over 40 games six times. Campbell was one of only eight Division I programs to win 40-plus games for three straight years from 2012 to 2014, posting 131 total victories during that span. The Camels enjoyed a historic 49-10 campaign in 2013.

• He also won 42 games in his final season at Louisiana Tech, helping lead the Bulldogs to an NCAA Regional bid.

• Montevallo was a DII College World Series qualifier in 2006 under his guidance. As an assistant coach at Delta State, the Statesmen also qualified for the DII College World Series in 1994 and 1996.

ENDED NCAA REGIONAL DROUGHTS AT CAMPBELL & LOUISIANA TECH

• In Goff's final season at Campbell (2014), the Camels qualified for their first NCAA Regional in 24 years. Two years later, he led Louisiana Tech to its first Regional bid in 29 years. The 2014 Camels and 2016 Bulldogs both won at least one game in their Regionals, with La Tech coming through the loser's bracket to reach a Regional final at Mississippi State.

HISTORY OF TURNAROUNDS

• Goff's teams have had a losing record only five times in his 14 years as a head coach. Four of those five seasons were his first at a respective university. He has led his teams to some impressive turnarounds.

• In just two seasons, Louisiana Tech went from 15-35 the year before Goff's arrival to 42-20 in 2016, ending a 29-year NCAA Regional drought in the process. At Campbell, he inherited a team that was 11-45 in 2007. But under Goff, the Camels posted a winning record (27-24) in his second season and won 40 games by his fifth year (2012).

• Purdue's win total also jumped from 29-27 in 2017 to 38-21 in Goff's first year on the staff in 2018.

COACHING HONORS

• Goff was named the South Central Region Coach of the Year by the American Baseball Coaches Association at both Louisiana Tech (2016) and Montevallo (2006). He was the 2013 Big South Coach of the Year at Campbell after leading his team to a school-record 49 wins and a conference title. Montevallo won a combined 100 games over his final two seasons, posting a new single-season record both years.

BEFORE BECOMING A HEAD COACH

• Goff has coached 10 future big leaguers and over 50 MLB Draft picks, highlighted by Cy Young award winner Brandon Webb while he was the pitching coach at Kentucky (2000-03). Longtime big leaguer and World Series champion Joe Blanton also pitched for Goff at Kentucky.

A• long with his years as the pitching coach at Kentucky, Goff served as an assistant at Southeast Missouri State (1998-99) and his alma mater Delta State (1994-97) before becoming a head coach for the first time in the summer of 2003 at Montevallo. It was at SEMO in the late 1990s where he first worked with Wasikowski. They helped lead the Redhawks to an NCAA Regional in 1998.

HUNTER'S PURSUIT

Skyler Hunter is chasing Purdue's all-time records for hits and triples as a fifth-year senior this season. He is the Big Ten's active career leader and ranks among the top 10 nationally in both categories. Hunter has been a starter in center field since the beginning of the 2017 season. • Hits in 2021: 39 in 39 Games

- Hits III 2021. 39 III 39 Gallies
- Career Hits: 260 in 216 Games (4th Place)
 Purdue All-Time Record: 279 (Daryl Hallada, 1997-00)
- 3rd Place on All-Time List: 266 (Daniel Underwood, 2000-03)
- Career Multi-Hit Games: 77
- Career Triples: 11 // Career Triples in Big Ten Play: 6 (Purdue Records: 13, 6)
- · Hit Safely in Every Game of a Weekend (Minimum 3 Games): 24 Times

BOLTON BURNING UP THE BASE PATHS

• Mike Bolton Jr. has racked up 16 stolen bases in Purdue's last 18 games, moving into second place in the Big Ten in steals while remaining perfect on the season at 17-for-17. Around the league, Iowa's Ben Norman (12-for-12) is the only other player to reach double figures while remaining perfect on the season.

Bolton has become the third Boilermaker since 2001 to reach the double-figure mark without being thrown out. Only eight Boilermakers since 2001, including Ben Nisle this year and assistant coach Harry Shipley (in 2016), have swiped at least five bases in a season

PERFECT STOLEN BASE SEASONS Minimum 5 Attempts, Since 2001								
	Minimum 5 Allemp	is, since z	001					
EAR	B OILERMAKER	<u>Season</u>	<u>Career SB</u>					
)21	Mike Bolton Jr.	17-17	18-19					
)11	Stephen Talbott	17-17	55-63					
)14	Jeff Evak	11-11	15-15					
)04	Andy Dahl	8-8	20-23					
003	Ben Fritz	7-7	14-17					
)16	Harry Shipley	7-7	51-68					
)21	Ben Nisle	6-6	19-23					
)13	Sean McHugh	5-5	8-13					
)10	Stephen Talbott	5-5	55-63					

without being thrown out. Stephen Talbott did it in both of his underclassman seasons and Bolton has matched Talbott's 17-for-17 showing in 2011 when Talbott was an All-Big Ten outfielder.

BOILERMAKERS ALL OVER THE BASE PATHS IN MINNEAPOLIS

• Purdue posted a remarkable .474 team on-base percentage in the Minnesota series, racking up 39 free passes (30 walks, 9 HBP) to go along with 51 hits. It was a big reason why the Boilermakers scored 46 runs, their most in a four-game series since a March 2008 sweep of Western Illinois (47) at Lambert Field.

• Six Purdue players with a minimum 10 plate appearances had an OBP of .500+ – **Tyler Powers** (.909), **Ryan Howe** (.714), **Ben Nisle** (.600), **Mike Bolton Jr.** (.526), **Miles Simington** (.524) and **Evan Albrecht** (.500). Powers and Howe joined Cam Thompson (vs Iowa) as Boilermakers with a .700+ OBP in a series this season. They also accomplished the feat for the second time in their careers, joining Bryce Bonner as the only Boilermakers to do it twice since 2016.

BOILERMAKERS WITH .700+ OBP IN A SERIES/WEEKEND

Minimum 8 Plate Appearances, Since 2016

Year	BOILERMAKER	OBP (PA)	WEEKEND STATS	OPPONENT/TOURNEY
2021	Tyler Powers	.909 (11)	5-for-6, 2B, 4 BB, 4 R, Sac Bunt	at Minnesota
2021	Ryan Howe	.714 (11)	6-for-9, 2B, 2 RBI, 4 BB, 3 R, SF	at Minnesota
2021	Cam Thompson	.778 (9)	5-for-7, 3 2B, 4 RBI, 2 HBP, 3 R	Iowa
2020	Bryce Bonner	.750 (8)	3-for-5, 2B, 4 RBI, 3 HBP, R	vs. Hofstra
2019	Ryan Howe	.714 (8)	5-for-7, Sac Bunt	Penn State
2018	Ben Nisle	.714 (14)	7-for-11, 2 2B, HR, 5 RBI, 3 BB, 3 R	at NCAA Regional
2018	Tyler Powers	.700 (11)	4-for-7, 3 RBI, 3 BB, 4 R, Sac Bunt	at Penn State
2018	Nick Dalesandro	.714 (14)	8-for-11, 2 2B, 4 RBI, 2 BB, 3 R, SF	at Stetson Tourney
2018	Jacson McGowan	.714 (14)	5-for-9, 2B, 2 HR, 6 RBI, 4 BB, HBP, 6 R	at Stetson Tourney
2017	Bryce Bonner	.778 (9)	4-for-5, 3B, 4 RBI, 3 BB, 2 R, SF	at Texas State
2016	Harry Shipley	.818 (11)	3-for-5, RBI, 3 BB, 3 HBP, 4 R	at Indiana

NISLE FINISHING STRONG WITH CAREER LONG HIT STREAK

Ben Nisle has hit safely in every game dating back to the April 30 series opener at Ohio State, posting a team season-best and career-long 11-game hit streak. He's slugging .795 during the streak.
Nisle's Streak: .462 (18-for-39), 7 2B, 2 HR, 11 RBI, 7 BB, 7 R, 2 SB

BEST WEEKENDS FOR THE BULLPEN IN 2021

• The Boilermakers only scored three runs in their series at Maryland so the pitching really had no margin for error. The bullpen did its part to keep Purdue within striking distance. Highlighted by **Ricky Castro's** career-high eight strikeouts Friday, the bullpen posted season-best marks for hits per nine innings (6.57) and strikeouts per nine (12.41). The relievers also posted a respectable 4.25 strikeout-to-walk ratio.

• vs Nebraska: 16 2/3 IP, 13 H, 14 BB, 22 K, 3.24 ERA, .220 B/Avg, 7.02 H/9, 11.88 K/9

- at Champaign Pod: 15 IP, 11 H, 9 BB, 14 K, 3.60 ERA, .204 B/Avg, 6.6 H/9, 8.4 K/9
- at Maryland: 12 1/3 IP, 9 H, 4 BB, 17 K, 4.38 ERA, .209 B/Avg, 6.57 H/9, 12.41 K/9
- at East Lansing Pod: 15 IP, 19 H, 12 BB, 18 K, 4.80 ERA, .306 B/Avg, 11.4 H/9, 10.8 K/9
 at Indiana: 12 1/3 IP, 17 H, 3 BB, 17 K, 5.11 ERA, .333 B/Avg, 12.41 H/9, 12.41 K/9
- астнована. т. 175 п., т. 11, 5 DD, т. К. 5. П. ЕКА, 355 D/AVY, 12.41 П/9, 12.41 МУ

<u>PLAYER</u> Miles Siminaton	2 13	<u>3</u>	<u>4</u> 1	<u>5+</u>	<u>10tal</u> 14
Miles Simington Skyler Hunter	9	1	1	_	14
Ben Nisle	8	3	_	_	11
Tyler Powers	5	1	1	_	8
Zac Fascia	6	2	_	_	8
Ryan Howe	3	1	1	_	5
Mike Bolton Jr.	5	_	_	_	5
Kyle LaPlante	4	_	_	_	4
Jake Parr	3	_	_	_	3
Cam Thompson	1	1	_	_	2
Evan Albrecht	_	1	_	_	1
Mason Gavre	1	-	_	_	1
Justin Walker Jr.	1	-	_	_	1
Теам	59	11	4	-	74
CAREER MULT		GAMI	ES A'	T PU	RDUE *
PLAYER	<u>2</u>	<u>3</u>	<u>4</u>	<u>5+</u>	TOTAL
Skyler Hunter	61	14	2	-	77
Ben Nisle	27	6	1	-	34
Zac Fascia	24	2	1	-	27
Tyler Powers	15	5	1	-	21
Miles Simington	14	1	1	-	16
Ryan Howe	8	2	1	_	11
Evan Albrecht	6	1 2	-	1	8
Kyle LaPlante	5 5	2	-	-	7 5
Mike Bolton Jr. Jake Parr	3	-	-	-	3
Mason Gavre	2	_	_	-	2
MULTI		- 	5. 2	021	2
PLAYER	2		4	<u>5+</u>	TOTAL
Ben Nisle	4	<u>3</u> 3	-	_	7
Miles Simington	3	_	3	_	6
Cam Thompson	3	1	1	_	5
Zac Fascia	1	3	_	_	4
Skyler Hunter	3	1	_	-	4
Skyler Hunter Jake Parr	3 2	1	_ 1	_	
Skyler Hunter Jake Parr Evan Albrecht	2 3	_	_ 1 _	- - -	
Skyler Hunter Jake Parr Evan Albrecht Mason Gavre	2 3 1	1 - - 1	_ 1 _	- - -	
Skyler Hunter Jake Parr Evan Albrecht Mason Gavre Kyle LaPlante	2 3 1 2	_	_ _ _	- - - -	
Skyler Hunter Jake Parr Evan Albrecht Mason Gavre Kyle LaPlante Jeremy Schork	2 3 1	- - 1 -	_ 1 _ _ 1	- - - -	3 3 2 2 1
Skyler Hunter Jake Parr Evan Albrecht Mason Gavre Kyle LaPlante Jeremy Schork Tyler Powers	2 3 1 2 -	_	_ _ _	- - - - -	3 3 2 2 1 1
Skyler Hunter Jake Parr Evan Albrecht Mason Gavre Kyle LaPlante Jeremy Schork Tyler Powers Jack Firestone	2 3 1 2 - 1	- - 1 -	_ _ _	 	3 2 2 1 1 1
Skyler Hunter Jake Parr Evan Albrecht Mason Gavre Kyle LaPlante Jeremy Schork Tyler Powers Jack Firestone Ryan Howe	2 3 1 2 - 1 1	- 1 - 1 - 1 -	- - 1 -	- - - - -	3 2 2 1 1 1
Skyler Hunter Jake Parr Evan Albrecht Mason Gavre Kyle LaPlante Jeremy Schork Tyler Powers Jack Firestone Ryan Howe T EAM	2 3 1 2 - 1 1 24	- 1 - 1 - 1 - 10	- - 1 - - 6	- - - - - - - - -	3 2 2 1 1 1 1 40
Skyler Hunter Jake Parr Evan Albrecht Mason Gavre Kyle LaPlante Jeremy Schork Tyler Powers Jack Firestone Ryan Howe TEAM CAREER MULT	2 3 1 2 - 1 1 24 I-RBI	- 1 - 1 - 1 - 10 GAMI	- - 1 - - 6 ES A		3 2 2 1 1 1 1 40 RDUE*
Skyler Hunter Jake Parr Evan Albrecht Mason Gavre Kyle LaPlante Jeremy Schork Tyler Powers Jack Firestone Ryan Howe TEAM CAREER MULT PLAYER	2 3 1 2 - 1 1 24 I- RBI (2	- 1 - 1 - 10 GAMI	- - 1 - 6 ES A'	- - - - - - - - - - - - - - - - -	3 2 2 1 1 1 1 40 RDUE * <u>Total</u>
Skyler Hunter Jake Parr Evan Albrecht Mason Gavre Kyle LaPlante Jeremy Schork Tyler Powers Jack Firestone Ryan Howe TEAM CAREER MULT <u>PLAYER</u> Skyler Hunter	2 3 1 2 - 1 1 24 I-RBI	- 1 - 1 - 1 - 10 GAMI	- - 1 - - 6 ES A	<u>5+</u>	3 2 2 1 1 1 1 40 RDUE*
Skyler Hunter Jake Parr Evan Albrecht Mason Gavre Kyle LaPlante Jeremy Schork Tyler Powers Jack Firestone Ryan Howe TEAM CAREER MULT PLAYER	2 3 1 2 - 1 1 24 I-RBI (1 24 I-RBI 1 7	- 1 - 1 - 1 10 GAMI <u>3</u> 7	- 1 - 6 ES A 4	<u>5+</u>	3 2 2 1 1 1 40 RDUE* <u>Total</u> 29
Skyler Hunter Jake Parr Evan Albrecht Mason Gavre Kyle LaPlante Jeremy Schork Tyler Powers Jack Firestone Ryan Howe TEAM CAREER MULT PLAYER Skyler Hunter Ben Nisle Zac Fascia	2 3 1 2 - 1 1 24 I-RBI (17 15	- 1 - 1 - 10 GAMI 3 7 7	- - 1 - 6 ES A 4 4 1	<u>5+</u>	3 2 2 1 1 1 40 RDUE* <u>Total</u> 29 23
Skyler Hunter Jake Parr Evan Albrecht Mason Gavre Kyle LaPlante Jeremy Schork Tyler Powers Jack Firestone Ryan Howe TEAM CAREER MULT PLAYER Skyler Hunter Ben Nisle	2 3 1 2 - 1 1 24 I-RBI 1 2 17 15 9	- 1 - 1 - 10 GAMI 3 7 7	- 1 - 6 55 A 4 1 2	<u>5+</u>	3 2 2 1 1 1 40 RDUE* <u>Total</u> 29 23 15
Skyler Hunter Jake Parr Evan Albrecht Mason Gavre Kyle LaPlante Jeremy Schork Tyler Powers Jack Firestone Ryan Howe TEAM CAREER MULT <u>PLAYER</u> Skyler Hunter Ben Nisle Zac Fascia Miles Simington	2 3 1 2 - 1 1 24 17 15 9 5 6 6	- 1 - 1 - 10 GAMI 3 7 7 4 -	- 1 - 6 55 A 4 1 2	<u>5+</u>	3 2 2 1 1 1 40 RDUE* <u>Total</u> 29 23 15 9
Skyler Hunter Jake Parr Evan Albrecht Mason Gavre Kyle LaPlante Jeremy Schork Tyler Powers Jack Firestone Ryan Howe TEAM CAREER MULT <u>PLAYER</u> Skyler Hunter Ben Nisle Zac Fascia Miles Simington Evan Albrecht	2 3 1 2 - 1 1 24 17 15 9 5 6 6 4	- - 1 - 1 - 10 GAMI 3 7 7 4 - 1	- 1 - 6 55 A 4 1 2	<u>5+</u>	3 2 2 1 1 1 40 RDUE* <u>TotAL</u> 29 23 15 9 7 7 4
Skyler Hunter Jake Parr Evan Albrecht Mason Gavre Kyle LaPlante Jeremy Schork Tyler Powers Jack Firestone Ryan Howe TEAM CAREER MULT <u>PLAYER</u> Skyler Hunter Ben Nisle Zac Fascia Miles Simington Evan Albrecht Tyler Powers	2 3 1 2 - 1 24 17 15 9 5 6 6 4 2	- - 1 - 1 - 10 GAMI 3 7 7 4 - 1		<u>5+</u>	3 2 2 1 1 1 1 40 RDUE* TotAL 29 23 15 9 7 7 4 3
Skyler Hunter Jake Parr Evan Albrecht Mason Gavre Kyle LaPlante Jeremy Schork Tyler Powers Jack Firestone Ryan Howe TEAM CAREER MULT PLAYER Skyler Hunter Ben Nisle Zac Fascia Miles Simington Evan Albrecht Tyler Powers Ryan Howe Mason Gavre Jake Parr	2 3 1 2 - 1 24 17 15 9 5 6 6 4 2 2	- 1 - 1 - 10 GAMI 3 7 7 4 - 1 1 1 - 1	- 1 - 6 55 A 4 1 2	<u>5+</u>	3 2 2 1 1 1 1 40 RDUE* <u>TotAL</u> 29 23 15 9 7 7 4 3 3
Skyler Hunter Jake Parr Evan Albrecht Mason Gavre Kyle LaPlante Jeremy Schork Tyler Powers Jack Firestone Ryan Howe TEAM CAREER MULT PLAYER Skyler Hunter Ben Nisle Zac Fascia Miles Simington Evan Albrecht Tyler Powers Ryan Howe Mason Gavre Jake Parr Kyle LaPlante	2 3 1 2 - 1 1 24 17 15 9 5 6 6 4 2 2 2 2	- 1 - 1 - 1 10 GAMI 3 7 7 4 - 1 1 - 1 - 1 1 - 1		5+ 1 - - - - - - -	3 2 2 1 1 1 40 RDUE* <u>TotAL</u> 29 23 15 9 7 7 4 3 3 3
Skyler Hunter Jake Parr Evan Albrecht Mason Gavre Kyle LaPlante Jeremy Schork Tyler Powers Jack Firestone Ryan Howe TEAM CAREER MULT PLAYER Skyler Hunter Ben Nisle Zac Fascia Miles Simington Evan Albrecht Tyler Powers Ryan Howe Mason Gavre Jake Parr	2 3 1 2 - 1 1 24 17 15 9 5 6 6 4 2 2 2 2	- 1 - 1 - 1 10 GAMI 3 7 7 4 - 1 1 - 1 - 1 1 - 1		5+ 1 - - - - - - -	3 2 2 1 1 1 40 RDUE* <u>TotAL</u> 29 23 15 9 7 7 4 3 3 3
Skyler Hunter Jake Parr Evan Albrecht Mason Gavre Kyle LaPlante Jeremy Schork Tyler Powers Jack Firestone Ryan Howe TEAM CAREER MULT PLAYER Skyler Hunter Ben Nisle Zac Fascia Miles Simington Evan Albrecht Tyler Powers Ryan Howe Mason Gavre Jake Parr Kyle LaPlante *Active Multi-Ye	2 3 1 2 - 1 1 24 1-RBI 2 17 15 9 5 6 6 4 2 2 2 2 2 2 2 2	- 1 - 1 - 1 10 GAMI <u>3</u> 7 4 - 1 1 1 - 1 1 0 ue Le	6 ES A ¹ 4 4 1 2 4 - - 1 - - - - - - - - - - - - -	5+ 1 - - - - - - - - - - - - - -	3 3 2 1 1 1 40 RDUE* <u>Total</u> 29 23 15 9 7 7 4 3 3 3 5 <i>Only</i>
Skyler Hunter Jake Parr Evan Albrecht Mason Gavre Kyle LaPlante Jeremy Schork Tyler Powers Jack Firestone Ryan Howe TEAM CAREER MULT PLAYER Skyler Hunter Ben Nisle Zac Fascia Miles Simington Evan Albrecht Tyler Powers Ryan Howe Mason Gavre Jake Parr Kyle LaPlante *Active Multi-Ye 2021 INHERI	2 3 1 2 - 1 1 24 1-RBI 2 17 15 9 5 6 6 4 2 2 2 2 2 2 2 2 2 2 2 2 7 7 17 15 9 5 6 6 4 2 2 2 2 2 7 7 7 7 7 7 7 7 7 7 7 7 7 7	- 1 - 1 - 10 GAMI 3 7 7 4 - 1 1 - 1 1 - 1 0 ue Le RUNI		5+ 1 - - - - - - - - - - - - - - - - - -	3 3 2 1 1 1 40 RDUE* <u>Total</u> 29 23 15 9 7 7 4 3 3 3 5 <i>Only</i>
Skyler Hunter Jake Parr Evan Albrecht Mason Gavre Kyle LaPlante Jeremy Schork Tyler Powers Jack Firestone Ryan Howe TEAM CAREER MULT PLAYER Skyler Hunter Ben Nisle Zac Fascia Miles Simington Evan Albrecht Tyler Powers Ryan Howe Mason Gavre Jake Parr Kyle LaPlante *Active Multi-Ye 2021 INHERI	2 3 1 2 - 1 1 24 1-RBI 2 17 15 9 5 6 6 4 2 2 2 2 2 2 2 2	- 1 - 1 - 10 GAMI 3 7 7 4 - 1 1 - 1 due Lee RUNI Score 0		5+ 1 - - - - - - - - - - - - - - - - - -	3 3 2 1 1 1 1 40 RDUE* <u>Total</u> 29 23 15 9 7 7 4 3 3 5 <i>Only</i> ECAP 6
Skyler Hunter Jake Parr Evan Albrecht Mason Gavre Kyle LaPlante Jeremy Schork Tyler Powers Jack Firestone Ryan Howe TEAM CAREER MULT PLAYER Skyler Hunter Ben Nisle Zac Fascia Miles Simington Evan Albrecht Tyler Powers Ryan Howe Mason Gavre Jake Parr Kyle LaPlante *Active Multi-Yee 2021 INHERI PITCHER IMH Joseph Whitman Jett Jackson	2 3 1 2 - 1 1 24 17 15 9 5 6 4 2 2 2 war Purce TED I ERITED I 3 1	- 1 - 1 - 10 GAMI 3 7 7 4 - 1 1 - 1 due Lee RUNI <u>Score</u> 0 0		5+ 1 - - - - - - - - - - - - - - - - - -	3 3 2 1 1 1 1 40 RDUE* <u>Total</u> 29 23 15 9 7 7 7 4 3 3 5 <i>Only</i> CAP 6 5
Skyler Hunter Jake Parr Evan Albrecht Mason Gavre Kyle LaPlante Jeremy Schork Tyler Powers Jack Firestone Ryan Howe TEAM CAREER MULT PLAYER Skyler Hunter Ben Nisle Zac Fascia Miles Simington Evan Albrecht Tyler Powers Ryan Howe Mason Gavre Jake Parr Kyle LaPlante *Active Multi-Yee 2021 INHERI PITCHER INH Joseph Whitman Jett Jackson Cory Brooks	2 3 1 2 - 1 1 24 17 15 9 5 6 4 2 2 2 car Purce 3 1 7	- - 1 - - 10 GAMI 3 7 7 4 - 1 - 1 - 1 - 1 - 1 - 0 0 1 - - - - - - - - - - - - -	- - - - - - - - - - - - - - - - - - -	5+ 1 - - - - - - - - - - - - - - - - - -	3 3 2 1 1 1 1 40 RDUE* <u>Total</u> 29 23 15 9 7 7 4 3 3 5 <i>Only</i> CAP 6 5 6
Skyler Hunter Jake Parr Evan Albrecht Mason Gavre Kyle LaPlante Jeremy Schork Tyler Powers Jack Firestone Ryan Howe TEAM CAREER MULT PLAYER Skyler Hunter Ben Nisle Zac Fascia Miles Simington Evan Albrecht Tyler Powers Ryan Howe Mason Gavre Jake Parr Kyle LaPlante *Active Multi-Yer 2021 INHERI PITCHER INH Joseph Whitman Jett Jackson Cory Brooks Calvin Starnes	2 3 1 2 - 1 1 24 17 15 9 5 6 6 4 2 2 2 car Purce 3 1 7 10	- - 1 - 1 - 10 GAMI 3 7 4 - 1 1 - 1 - 1 - 1 - 1 - 1 - 1 - 1 - - - - - - - - - - - - -		5+ 1 - - - - - - - - - - - - - - - - - -	3 3 2 1 1 1 1 40 RDUE* <u>Total</u> 29 23 15 9 7 7 4 3 3 5 <i>Only</i> CAP 6 5 6 9
Skyler Hunter Jake Parr Evan Albrecht Mason Gavre Kyle LaPlante Jeremy Schork Tyler Powers Jack Firestone Ryan Howe TEAM CAREER MULT <u>PLAYER</u> Skyler Hunter Ben Nisle Zac Fascia Miles Simington Evan Albrecht Tyler Powers Ryan Howe Mason Gavre Jake Parr Kyle LaPlante *Active Multi-Ye 2021 INHERI <u>PITCHER</u> INH Joseph Whitman Jett Jackson Cory Brooks Calvin Starnes Eric Hildebrand	2 3 1 2 - 1 1 24 17 15 9 5 6 4 2 2 2 car Purce 3 1 7	- - 1 - - 10 GAMI 3 7 7 4 - 1 - 1 - 1 - 1 - 1 - 0 0 1 - - - - - - - - - - - - -	- - - - - - - - - - - - - - - - - - -	5+ 1 - - - - - - - - - - - - - - - - - -	3 3 2 1 1 1 1 40 RDUE* <u>Total</u> 29 23 15 9 7 7 4 3 3 5 <i>Only</i> CAP 6 5 6

50%

50%

53%

55%

56%

63%

78%

100%

46%

9

4

11

12

9

9

10

1

1

122

2

1

8

11

5

5

7

2

0

56

MULTI-HIT GAMES: 2021

3

4 5+ TOTAL

2

PLAYER

SENIOR DAY WEEKEND: PURDUE BASEBALL HOSTS PENN STATE & MINNESOTA FOR 3-TEAM POD

Nick Alvarado

James Kulak

Nolan Daniel

Ricky Castro

Avery Cook

Kyle Wade

Теам

Jackson Smeltz

Trent Johnson

Griffin Lohman

4

2

15

20

9

8

9

2

0

121

GRAND SLAM NOTABLES

• Jake Parr and Miles Simington hit grand slams on consecutive days over the first two days of the Minnesota series. Purdue accomplished the feat in consecutive games for the first time since Kyle Johnson and Kyle Wood did in it March 2016 (at Ball State, vs. Louisville).

• Cam Thompson and Jeremy Schrok have also hit grand slams this year. Since 2001, the 2008 campaign was the only other year that Purdue has also hit four in a season. However, this is the first time in the last 20 years that four different players have done it.

• Simington became the first Boilermaker since Johnson with multiple grand slams. Johnson hit both of his in March 2016. Drew Madia (3 from 2009-10) was the last player to hit a slam in consecutive seasons as Simington has now done.

• Simington's slam in Game 2 at Minnesota was an opposite-field blast to left field. Each of the Boilermakers' first three of the year had been to the pullside of the field by the hitter.

PURDUE GRAND SLAMS (SINCE 2001)

DATE	BOILERMAKER	OPPONENT	LOCATION	INNING	GAME RESULT	
5/21/2021	Miles Simington	Minnesota	Minneapolis, Minn.	T-3rd	W, 12-5	4
5/20/2021	Jake Parr*	Minnesota	Minneapolis, Minn.	T-5th	W, 9-3	IN A
4/19/2021	Jeremy Schork*	Illinois	Champaign, Ill.	T-9th	W, 20-6	SEASON
3/26/2021	Cam Thompson*	Rutgers	Alexander Field	B-9th	L, 7-5	
2/15/2020	Miles Simington*	Hofstra	Sanford, Fla.	B-8th	W, 10-4	
4/09/2017	Nick Dalesandro	Indiana	Alexander Field	B-9th	L, 14-9	
3/23/2016	Kyle Wood	Louisville	Alexander Field	B-6th	L, 9-4	
3/22/2016	Kyle Johnson	Ball State	Muncie, Ind.	T-2nd	L, 9-8	
3/05/2016	Kyle Johnson	East Tennessee State	Johnson City, Tenn.	T-7th	W, 19-6	
3/20/2015	Jack Picchiotti	Rutgers	Alexander Field	B-7th	W, 9-5	
3/15/2015	Ted Snidanko*	Northern Illinois	Westfield, Ind.	B-6th	W, 23-5	
3/15/2013	Sean McHugh	Michigan	Ann Arbor, Mich.	T-6th	W, 12-9	
4/27/2012	Barrett Serrato	Michigan State	Lambert Field	B-4th	W, 6-2	
2/19/2012	Cameron Perkins	Notre Dame	St. Petersburg, Fla.	T-6th	W, 15-8	
4/16/2010	Drew Madia	Penn State	Lambert Field	B-2nd	W, 18-7	
4/06/2010	Dominick D'Agata*	Valparaiso	Lambert Field	B-7th	W, 14-5	
5/14/2009	Drew Madia	Illinois	Lambert Field	B-8th	W, 12-5	
4/01/2009	Drew Madia	Purdue Fort Wayne	Fort Wayne, Ind.	T-3rd	L, 22-19	
4/19/2008	Dan Black	Ohio State	Columbus, Ohio	T-3rd	W, 8-0	4
4/11/2008	Eric Nielsen	Penn State	Lambert Field	B-8th	W, 13-8	INA
4/06/2008	Dan Black	Iowa	Iowa City, Iowa	T-2nd	W, 16-3	SEASON
3/23/2008	Kyle Reesing	Western Illinois	Lambert Field	B-6th	W, 22-10	
5/19/2007	Dan Black	Northwestern	Evanston, III.	T-5th	L, 9-6	
4/28/2007	Ryne White	Ohio State	Lambert Field	B-5th	W, 16-0	
4/16/2006	Neal Gorka	Indiana	Bloomington, Ind.	T-2nd	W, 25-8	
4/14/2006	Neal Gorka	Indiana	Bloomington, Ind.	T-6th	L, 8-4	
2/25/2005	Andy Dahl	Florida Atlantic	Boca Raton, Fla.	T-6th	L, 6-4	
5/26/2004	Andy Dahl	Michigan State	Minneapolis, Minn. (BTT)	T-8th	W, 6-5	
5/02/2004	John Hunter	Minnesota	Minneapolis, Minn.	T-1st	W, 15-6	
3/28/2004	Ben Fritz	Western Michigan	Lambert Field	B-6th	W, 12-1	
4/02/2003	Daniel Underwood	Ball State	Muncie, Ind.	T-5th	L, 17-14	
5/15/2002	Daniel Underwood	Evansville	Lambert Field	T-2nd	W, 6-2	
4/27/2002	David Harrell	Ohio State	Columbus, Ohio	T-4th	W, 10-7	
5/08/2001	Brad Kriner	at Chicago State	Chicago, III.	T-3rd	W, 10-7	
4/21/2001	Daniel Underwood	at Illinois	Champaign, III.	T-3rd	W, 16-2	
3/24/2001	Nate Sickler	Minnesota	Lambert Field	B-2nd	L, 11-10	
*Eirot Uomo	Dun as a Dailarmakar					

*First Home Run as a Boilermaker

PURDUE'S MOST 9TH INNING RUNS (SINCE 2001)

Year	<u>Runs in 9th</u>	GAMES BATTED IN 9TH	RECORD	Home / Away / Neutral
2021	41	35	14-25	2-8/8-9/4-8
2012	39	42	45-14	13-3 / 20-8 / 12-3
2009	35	42	25-26	9-8 /12-12 / 4-6
2011	31	43	37-20	14-4 / 19-13 / 4-3
2018	30	39	38-21	15-5 / 11-12 / 12-4
2017	30	50	29-27	10-10 / 18-15 / 1-2
2013	26	46	17-34	5-14 / 9-17 / 3-3
2010	25	41	33-24	15-6 / 15-11 / 3-7
2001	24	35	32-24	10-6 / 21-11 / 1-7

NISLE'S EXTRA-BASE HITS ADD UP TO 1.000 OPS

• Ben Nisle has already become the only Boilermaker since 2001 to homer in five consecutive weekends. He nearly made it six straight weekends but his drive to deep left field in the series finale at Maryland hit off the top of the wall for a double, his third double of the series in College Park. He had two more doubles at Minnesota.

• With nine extra-base hits, a .795 slugging percentage and .569 OBP during his current 11-game hit streak, Nisle improved his chances of posting a 1.000 OPS this season. With 22 extra-base hits in 39 games, he has compiled an extra-base hits per game mark (.564) that is among the best by any Boilermaker since 2001. With Purdue only scheduled to play 43 games this season, the per-game rate (along with slugging percentage and OPS) is the fairest way to provide context to the remarkable season Nisle is having.

1.000+ OPS SEASONS (SINCE 2001)

	(-				
Minimui	m 60 At-Bats				
Year	BOILERMAKER	<u>OBP</u>	<u>SLUG</u>	<u>OPS</u>	AT-BATS
2009	Dan Black	.518	.667	1.185	174
2007	Ryne White	.521	.663	1.184	199
2008	Dan Black	.444	.675	1.119	194
2010	Payton Bieker	.468	.631	1.099	65
2001	Nate Sickler	.440	.651	1.091	195
2009	Brandon Haveman	.462	.616	1.078	185
2003	Daniel Underwood	.420	.658	1.078	199
2007	Jordan Comadena	.455	.620	1.075	100
2021	Ben Nisle	.432	.607	1.039	145
2006	Mitch Hilligoss	.453	.579	1.032	228
2012	Kevin Plawecki	.445	.578	1.023	223
2008	Ryne White	.439	.576	1.015	210
2008	Jonathan Lilly	.480	.529	1.009	87
2010	Drew Madia	.454	.552	1.006	143
2009	John Cummins	.465	.536	1.001	110

BEST XBHs PER GAME MARKS (SINCE 2001)

Minimum 10 XBH

wiinina							
Year	BOILERMAKER	<u>GP</u>	<u>2B</u>	<u>3B</u>	<u>HR</u>	<u>XBH</u>	<u>XBH/G</u>
2007	Jordan Comadena	28	13	0	5	18	.643
2001	Nate Sickler	55	21	5	8	34	.618
2009	Brandon Haveman	43	20	2	4	26	.605
2009	Dan Black	51	13	2	15	30	.588
2008	Dan Black	58	15	0	18	33	.569
2021	Ben Nisle	39	11	3	8	22	.564
2003	Daniel Underwood	54	30	16	2	12	.556
2012	Kevin Plawecki	59	20	4	7	31	.525
2011	Cameron Perkins	56	15	4	8	27	.482
2010	Cameron Perkins	57	17	2	8	27	.474
2007	Ryne White	53	16	1	8	25	.472
2006	Mitch Hilligoss	58	16	5	6	27	.466
2008	Ryne White	58	15	0	12	27	.466
2017	Jacson McGowan	56	15	3	8	26	.464
2021	Miles Simington	39	14	0	4	18	.462

SIMINGTON STREAKS INTO THE 20s

Miles Simington became the 23rd Boilermaker since 2001 to record a reached base safely streak of at least 20 games. He's was on base in 21 straight from March 26 to May 11. For the season, he's reached base safely in 33 of Purdue's first 35 games this season. The outfielder recorded 10 multi-hit efforts (all two-hit games) during the 21-game streak while only going hitless three times. Three of those multi-hit efforts were two-double games.
Simington reached base safely multiple times in 18 of the 21 games. He was on base three times in a game five times during the streak. During the Illinois series (April 23-25), he was on base twice in all three games.

• With 28 hits and 17 free passes, he reached base safely 45 times during the streak. He recorded more walks (9) than strikeouts (8) during the surge. • Simington's Streak: .350/.455/.600, 28-for-80, 11 2B, 3 HR, 17 RBI, 9 BB, 8 HBP, 16 R, 8 K

CLOSE UP ON BOLTON'S STREAK AS A STARTER

• Mike Bolton Jr. also put together an impressive on-base streak, reaching safely multiple times in nine straight games he started from April 17 to May 11. In the process, he played his way into a role as Purdue's regular designated hitter. The speedy outfielder reached base safely at least three times in six of the nine games during the streak.

• With 10 hits and 15 free passes, Bolton reached base 25 times during his streak. He was also 9-for-9 in stolen bases during the surge and is now 12-for-12 in steal this season. He enters the weekend fourth in the Big Ten in stolen bases.

• Bolton's Streak: .357/.581/.393, 10-for-28, 2B, RBI, 5 R, 11 BB, 4 HBP, 9-9 SB

April 17 vs MSU: 2 Singles, BB, SB
April 18 at ILL: Single, 2 Walks, SB, R
April 19 at ILL: 2 Singles, 2 Walks, 2 R
April 23 vs ILL: Single, Walk, 2 SB
April 24 vs ILL: Single, Double, Walk, R
April 25 vs ILL: Walk, HBP, SB
April 30 at OSU: Single, Walk, 2 SB
May 2 at OSU: Single, Walk, HBP, SB, R
May 11 vs OSU: 2 HBP, Walk, SB

BOLTON'S 9-START STREAK

ACTIVE BOILERMAKERS TO HIT SAFELY IN ALL 4 GAMES OF A SERIES/WEEKEND Skyler Hunter – 6 Times

- 2021 at Champaign Pod: 8-for-19, 2B, 3 RBI, 3 BB, 7 R, SB
- 2018 at Big Ten Tournament: 8-for-17, 2 2B, 4 RBI, 5 R, Sac Fly
- 2018 at San Antonio Tournament: 5-for-16, 2 2B, 5 RBI, BB, 4 R, Sac Fly
- 2017 at Santa Clara: 5-for-13, 2B, 6 RBI, 2 BB, HBP, 2 R, 2 Sac Flies, Sac Bunt, SB
- 2017 at Cal State Northridge: 7-for-14, 2 2B, 2 RBI, BB, 5 R, Sac Fly, SB
- 2017 at Texas State: 7-for-15, 4 RBI, BB, HBP, 3 R, SB, 0 K

Ben Nisle – 4 Times

- 2021 at Minnesota: 6-for-13, 2 2B, 5 RBI, 3 BB, 3 HBP, 3 R, Sac Fly, SB
- 2021 at Champaign Pod: 4-for-15, HR, 5 RBI, 4 BB, HBP, 5 R, Sac Fly, 2 SB
- 2021 vs Michigan: 6-for-15, 2 2B, 2 HR, 4 RBI, HBP, 3 R, 0 K
- 2019 at Texas: 6-for-16, 2 2B, RBI, HBP, R, SB

Zac Fascia – 3 Times

- 2021 at East Lansing Pod: 6-for-12, 2B, 2 RBI, 2 BB, 4 R, Sac Fly, 0 K
- 2021 vs Nebraska: 4-for-12, 2 2B, 2 RBI, BB, HBP, 2 R, Sac Fly
- 2020 vs Hofstra: 7-for-14, 2 2B, 3B, 3 RBI, 2 HBP, 6 R, 2 Sac Flies, 0 K Miles Simington – 3 Times
- 2021 at Champaign Pod: 7-for-20, 2 2B, HR, 7 RBI, BB, 3 R, SB, 0 K
- 2021 vs Michigan: 5-for-14, 2 BB, 2 R, SB
- 2021 vs Nebraska: 5-for-11, 2B, 2 RBI, BB, 2 HBP, R, Sac Fly
- Jake Parr 1st Time this Year
- 2021 at Minnesota: 6-for-15, HR, 6 RBI, BB, HBP, 5 R, Sac Fly
- Tyler Powers 1st Time this Year
- 2021 at East Lansing Pod: 5-for-17, 2 2B, RBI, HBP, 3 R, Sac Bunt
- Evan Albrecht 1st Time this Year
- 2021 vs Michigan: 4-for-15, 2B, RBI, BB, R, SB

SUNDAY SLUGFEST NOTABLES FROM 16-15 WIN AT OHIO STATE

 The finale of the Purdue-Ohio State series May 2 in Columbus was a 31-run slugfest that featured some wild back and forth scoring surges.

- ...Ohio State scored the first five runs
- ...Purdue answered with consecutive four-run innings while scoring eight in a row
- ...Ohio State responded with seven straight runs to go back in front 12-8
- ...Purdue scored eight unanswered runs to build a 16-12 lead

... The Boilermakers hung on for the 16-15 victory after OSU scored the final three runs and left the tying run on the third base as the final out was recorded by **Jack**son Smeltz.

• Purdue scored four runs in the third, fourth and seventh innings. They scored at least four times in consecutive innings and in three different frames in the same game for the first time since a May 2018 win vs. Purdue Fort Wayne. The final score that night at Alexander Field was 27-3, marking the program's only other game with a combined 30 runs of the BBCOR bat era (2011-present).

• The 15 runs were the most surrendered in a victory since defeating Boston University 36-16 in March 1991. The 31 combined runs were the most in a game featuring Purdue since a 22-14 loss (36) at Missouri in March 2010.

• Ben Nisle (2), Miles Simington and Zac Fascia all went deep as the Boilermakers hit four home runs in a game for the first time since a March 2017 win at Southeast Missouri State. Nisle posted his second career multi-homer game and the first by a Boilermaker since Jacson McGowan in April 2018 at Maryland. He was part of both set of back-to-back jacks. Nisle has homered in five consecutive weekends.

• As of April 22, the Boilermakers had only one set of back-to-back home runs since the start of the 2011 season - McGowan and Nisle vs. Houston at an NCAA Regional in June 2018. Purdue has now done it three times in its last six games. Meanwhile, the 2021 team joined the 2003 and 2010 Boilermakers as the only teams since 2001 with three sets of back-to-back jacks in the same season.

• Nisle joined Daniel Underwood (4, 2000-03) and Ryne White (3, 2006-08) as the only Boilermakers since 2001 to be part of three sets of back-to-back home runs. Nisle is also the first Boilermaker with multiple multi-homer games in his career since Cameron Perkins had four from 2010 to 2012.

MOST COMBINED RUNS IN A GAME (SINCE 1991)			BACK-TC	BACK HOME RUN	IS (SINCE 2007)			
COMBINED RUNS	OPPONENT	FINAL SCORE	S EASON	DATE	BOILERMAKERS	OPPONENT	INNING	GAME RESULT
52	vs Boston University	W, 36-16	1991	5/02/21	Ben Nisle	at Ohio State	6th	W, 16-15
41	at Purdue Fort Wayne	L, 22-19	2009		Zac Fascia			
36	at Missouri	L, 22-14	2010	5/02/21	Miles Simington	at Ohio State	3rd	W, 16-15
35	vs Princeton	L, 21-14	1999		Ben Nisle			
34	at Georgia Tech	L, 16-18	2004	4/23/21	Ryan Howe	Illinois	9th	L, 6-5
34	at Coastal Carolina	L, 21-13	2002		Kyle LaPlante			
33	at Indiana	W, 25-8	2006	6/03/18	Jacson McGowan	vs Houston	5th	L, 8-4
33	Evansville	L, 20-13	2001		Ben Nisle			
32	vs West Virginia	L, 18-14	2010	4/14/10	Drew Madia	at Illinois State	2nd	W, 11-3
32	Western Illinois	W, 22-10	2008	4/0/40	Kevin Plawecki	Valazzaizz	Qued	
32	IUPUI	W, 27-5	2000	4/6/10	David Blount	Valparaiso	3rd	W, 14-5
32	vs Ferris State	W, 22-10	1992	3/17/10	Jon Moore Cameron Perkins	at Eastern Kentucky	8th	W, 7-3
31	at Ohio State	W, 16-15	2021	3/17/10	Drew Madia	al Eastern Kentucky	ouri	vv, 7-3
31	at Ball State	L, 17-14	2003	5/17/08	Ryne White	at Illinois	5th	W, 11-2
31	at Northwestern	W, 20-11	2001	5/17/00	Dan Black		501	vv, 11- <u>2</u>
30	Purdue Fort Wayne	W, 27-3	2018	5/12/07	Dan Black	lowa	3rd	W, 11-6
30	at Ball State	L, 23-7	1999	5/12/01	Carlos Pupo	10100	010	w, 110

	3 HOME RUNS IN	THE SAME INNING	(SINCE 20	001)
DATE	O PPONENT	BOILERMAKERS	INNING	GAME RESULT
4/23/21	Illinois	Ben Nisle	9th	L, 6-5
		Ryan Howe		
		Kyle LaPlante		
2/18/17	at Texas State	Mike Madej	1st	W, 12-8
		Jacson McGowan		
		Logan Posiall		
5/11/03	at Indiana	John Hunter	2nd	W, 20-4
		Daniel Underwood		
		Nick McIntyre		
5/04/02	Minnesota	Daniel Underwood	8th	L, 10-9
		Kris Luce		
		Adam Fazio		

MOST RUNS ALLOWED IN A WIN (SINCE 1991)							
Opponent	FINAL SCORE	SEASON					
vs Boston University	36-16	1991					
at Ohio State	16-15	2021					
at Cincinnati	16-12	2001					
at Saint Joseph's (Ind.)	17-12	1999					
Indiana	13-11	1997					
at Illinois	18-11	1997					
	<u>Орронент</u> vs Boston University <i>at Ohio State</i> at Cincinnati at Saint Joseph's (Ind.) Indiana	OPPONENTFINAL SCOREvs Boston University36-16at Ohio State16-15at Cincinnati16-12at Saint Joseph's (Ind.)17-12Indiana13-11					

HOMER	ED IN 4+ CON	SECUTIVE V	VEEKENDS (SINCE 2	001)
S EASON	PLAYER	WEEKENDS	OPPONENTS	TOTAL HRS
2021	Ben Nisle	5	Iowa	6
			at Michigan State	
			at Illinois	
			Illinois	
			at Ohio State	
2016	Kyle Wood	4	at ETSU	7
			at Kansas Tourney	
			vs Ohio	
			Nebraska	
2015	Kyle Johnson	4	at Michigan	5
			Maryland	
			at Michigan State	
			at Nebraska	
2012	Barrett Serrat	o 4	at Nebraska	4
			Michigan State	
			at UCLA	
			Michigan	
2008	Ryne White	4	at Ohio	4
			Western Illinois	
			Northwestern	
			at Iowa	
2007	Ryne White	4	Ohio State	5
			at Penn State	
			Iowa	
			at Northwestern	
2003	Nick McIntyre	4	at Middle Tennessee	e 7
			Miami (Ohio)	
			Penn State	
			Illinois	

NOTABLES FROM 4-0 WEEKEND IN CHAMPAIGN

• Purdue was two outs away from losing its first game of the weekend in 1-0 fashion. By the time the bus headed east along I-74 back to Greater Lafayette on Monday, the Boilermakers had posted their first 4-0 weekend since March 2017 and become the first Big Ten team to sweep a three-team weekend pod this season. They beat Michigan State twice and Illinois twice.

• Miles Simington and Zac Fascia homered in the first two innings, powering Purdue to an early lead and 20-6 victory vs. Illinois on Monday to punctuate the perfect 4-0 weekend. The 20 runs were the program's most since scoring 27 in a May 2018 blow-out of Purdue Fort Wayne at Alexander Field. Purdue had not scored 20 in a Big Ten game since a 25-8 win at Indiana in April 2006.

Including a game-tying run Saturday in the 11-inning walk-off vs. Michigan State, the Boilermakers scored 13 runs in the ninth inning in Champaign and have registered 33 ninth inning runs in their first 25 games. That's the program's third most since 2001.
Evan Albrecht recorded both RBI in the 2-1 win vs. MSU as Purdue won in walk-off

fashion for the third time (most since 2017) this season. All three victories have come in three different stadiums. Also in all three walk-offs, **Ben Nisle** has scored the game-

winning run and Jackson Smeltz has been the winning pitcher. Miles Simington delivered a go-ahead two-run double with the bases loaded in the ninth inning of the Sunday win vs. Illinois.

Calvin Schapira pitched into the ninth inning in Purdue's weekend opener vs. MSU, surrendering just one run while striking out seven for the third time this season. It was the longest outing by a Boilermaker since Tanner Andrews' complete game on the opening day of the 2018 Big Ten Tournament.
Purdue won a series vs. the Illini in Champaign for the first time since May 2010 and swept them for the first time since taking both games of a double-header in April 1988. Entering the weekend, the Boilermakers were 1-11 in Champaign since 2013.

• Purdue won three of four in the season series with MSU. By winning the final three meetings this year, it marked the first time since May 2005 (vs. Iowa) that Purdue rallied to win a four-game regular-season series vs. any opponent after losing the first game. Including a Big Ten Tournament matchup, the Boilermakers also won three straight vs. MSU in 2009 after dropping the series opener in East Lansing.

DEFEATED 2 DIFFERENT TEAMS ON SAME DAY (SINCE 1990)

- April 18, 2021 Michigan State (8-3) & Illinois (6-4) in Champaign, Ill.
- Feb. 23, 2018 Saint Louis (5-2) & Incarnate Word (5-4 in 10 Innings) in San Antonio, Texas
- Feb. 18, 2012 Connecticut (9-4 in Clearwater, Fla.) & Cincinnati (6-0 in St. Petersburg, Fla.)
- March 1, 2003 Detroit Mercy (14-3) & Boston College (1-0) in Homestead, Fla.
- Feb. 24, 1996 TCU (5-0) & Texas-Pan American (8-2) in Edinburg, Texas
- March 11, 1993 Florida State (11-1 in DeLand, Fla.) & Rollins College (7-4 in Orlando, Fla.)

	20	-RUN OUTBURSTS	(SINCE 1990)	
DATE	<u>Runs</u>	O PPONENT	LOCATION	FINAL
3/09/91	36	Boston Univ.	Boca Raton, Fla.	36-16
5/08/18	27	Fort Wayne	Alexander Field	27-3
4/25/00	27	IUPUI	Lambert Field	27-5
4/16/06	25	Indiana	Bloomington, Ind.	25-8
3/15/15	23	Northern Illinois	Westfield, Ind.	23-5
3/10/12	22	Murray State	Murray, Ky.	22-1
3/23/08	22	Western Illinois	Lambert Field	22-10
4/12/97	22	Michigan State	Lambert Field	22-3
3/26/92	22	Ferris State	Lambert Field	22-10
4/19/21	20	Illinois	Champaign, Ill.	20-6
4/24/13	20	Illinois-Chicago	Alexander Field	20-0
5/11/03	20	Indiana	Bloomington, Ind.	20-4
4/07/01	20	Northwestern	Evanston, III.	20-11

8+ SCORELESS INNINGS IN AN OUTING (SINCE 2010)

DATE	PITCHER	OPPONENT	SHUTOUT INNINGS	GAME RESULT
4/25/2021	Cory Brooks	Illinois	8	L, 1-0
4/22/2017	Gareth Stroh	Illinois	8 2/3	W, 4-1
3/03/2017	Tanner Andrews	at SE Missouri	9	W, 5-0
5/20/2016	Matt Frawley	Cal State Northridg	ge 8 1/3	W, 1-0 (10)
5/19/2016	Gavin Downs	Cal State Northridg	ge 9	W, 5-0
4/22/2015	Shane Bryant	Ball State	8	W, 6-0
5/11/2012	Joe Haase	Michigan	9	W, 4-0
4/06/2012	Joe Haase	at Northwestern	9	W, 7-0
3/31/2012	Lance Breedlove	Penn State	9	W, 2-0
3/24/2012	Lance Breedlove	at Ohio State	8 2/3	W, 8-1
4/02/2011	Joe Haase	at Minnesota	9	W, 7-0
3/04/2011	Matt Morgan	at Lipscomb	9	W, 1-0
4/24/2010	Matt Bischoff	Northwestern	8	W, 2-1
3/12/2010	Matt Bischoff	vs Le Moyne	8	W, 3-0

PITCHERS EXCELLED IN OFFENSIVE BALLPARK WHILE PURDUE SCORED 36 RUNS

• Perhaps overshadowed by the 20-run outburst April 19 at Illinois, Purdue's first in a Big Ten game since 2006, was the fact that the pitching staff surrendered only 24 hits over 38 innings during the 4-0 weekend in Champaign. The staff racked up 30-plus strikeouts in a four-game weekend for the third time this year, but this time the Boilermakers did it while giving up only 14 runs. The opposition's hits and runs totals were both the fewest in a four-game weekend since Purdue won three of four vs. Cal State Northridge (6 runs on 24 hits) at Alexander Field to close the 2016 season. Most impressively, the pitching staff did it in a ballpark that produced 90 runs over the course of the six games played at Illinois Field the weekend of April 16 to 19.

FEWEST HITS ALLOWED IN 4-GAME SERIES/WEEKEND (SINCE 2001)

YEAR	OPPONENT(S)	HITS ALLOWED	INNINGS	<u>H/9</u>	, <u>Results</u>
2006	at Iowa	18	31	5.23	Split 2-2
2005	Minnesota	19	32	5.34	Won All 4
2008	Western Illinois	22	36	5.50	Won All 4
2001	lowa	20	32	5.63	Won 3 of 4
2021	vs Michigan St. / at Illir	nois 24	38	5.68	Won All 4
2016	Cal State Northridge	24	37	5.84	Won 3 of 4
2018	at San Antonio Tourne	y 25	36 1/3	6.19	Won 3 of 4
2019	at Texas	25	33	6.82	Lost 3 of 4
2006	Michigan State	25	32	7.03	Won 3 of 4
2018	at Big Ten Tournament	30	35	7.71	Won 3 of 4
2017	at Santa Clara	31	36	7.75	Won All 4
2007	Indiana	28	32	7.88	Won 3 of 4

PURDUE'S MOST STRIKEOUTS IN A 4-GAME SERIES (SINCE 2001)

Year	O PPONENT	S TRIKEOUTS	INNINGS	<u>K/9</u>	RESULTS
2021	vs Nebraska	46	32	12.94	Lost 3 of 4
2006	Northwestern	41	32	11.53	Split 2-2
2021	vs PSU / at MSU	39	35	10.03	Split 2-2
2017	at Santa Clara	35	36	8.75	Won All 4
2021	vs MSU / at ILL	33	38	7.82	Won All 4
2017	at Texas State	33	34 2/3	8.57	Split 2-2
2011	at Morehead State	e 32	35 2/3	8.07	Won 3 of 4
2020	vs Hofstra	31	36	7.75	Won 3 of 4
2019	at Texas	31	33	8.45	Lost 3 of 4
2004	Michigan State	31	32	8.72	Won 3 of 4
2007	lowa	30	32	8.44	Split 2-2

NEUTRAL SITE WALK-OFFS (SINCE 1999)

<u>Date</u>	<u>Opponent</u>	Location	Score (Innings)	<u>GW RBI</u>	GW Run
4/17/2021	Michigan State	Champaign, III.	2-1 (11)	Evan Albrecht	Ben Nisle
3/05/2021	Nebraska	Round Rock, Texas	6-5 (9)	Zac Fascia	Ben Nisle
3/09/2019	NJIT	Marion, N.C.	9-8 (9)	Cole McKenzie	Tyler Powers
5/24/2018	Michigan*	Omaha, Neb.	5-4 (9)	Evan Warden	Milo Beam
2/23/2018	Incarnate Word	San Antonio, Texas	5-4 (10)	Nick Dalesandro	Skyler Hunter
3/19/2016	Ohio	Kokomo, Ind.	5-4 (15)	Alec Olund	Nick Dalesandro
2/21/2015	Sam Houston St.	Corpus Christi, Texas	4-3 (12)	Michael Vilardo	Alec Olund
5/27/2005	Illinois*	Champaign, III.	4-3 (11)	John Hunter	Eric Wolfe
3/01/2003	Boston College	Homestead, Fla.	1-0 (9)	Daniel Underwood	Nick McIntyre
3/19/1999	Rider	Homestand, Fla.	6-5 (10)	Ryan Cole	Ryan Cole
*Dia Tan Tai	rnomant Cama (Illinai	a booted in 2005 but Durd	in was designated by	mataam	-

*Big Ten Tournament Game (Illinois hosted in 2005, but Purdue was designated home team)

THREE LEFTIES HOMER IN SAME GAME FOR FIRST TIME IN AT LEAST 20 YEARS

• Purdue's 20-run outburst April 19 at Illinois was made possible in part by three different Boilermakers going deep to right field with runners on base. **Miles Simington**, **Zac Fascia** and **Jeremy Schork**, all left-handed hitters, each connected for their first home runs of the season. It marked the first time since April 2017 that three different Purdue players homered in a game. The Boilermakers did it again in the ninth inning of the April 23 game vs. Illinois at Alexander Field. In the BBCOR bat era (since 2011), it has only happened eight times. Meanwhile, going back to 2001, another game could not be found in which three lefties all went deep.

• Schork joined **Cam Thompson** as Boilermakers to hit a grand slam this season. Both slams came in the ninth inning and are a big reason why Purdue has scored 38 runs (including 13 during the 4-0 weekend in Champaign) in the ninth inning this year, already the program's third most since 2001. The Boilermakers had not hit multiple grand slams in a season since 2016. Dating back to Simington's grand slam during the opening weekend of the abbreviated 2020 campaign, each of Purdue's last three grand slams have doubled as the first home run for that Boilermaker.

	_		(BBCOR BAI ERA, 2011)	,
<u>Date</u>	OPPONENT	BOILERMAKERS	STYLE OF HOME RUNS	GAME RESULT
4/23/2021	Illinois	Ben Nisle	Solo HR in 9th	L, 6-5
		Ryan Howe	2-Run HR in 9th	
		Kyle LaPlante	Solo HR in 9th	
4/19/2021	at Illinois	Miles Simington	2-Run HR in 1st	W, 20-9
		Zac Fascia	3-Run HR in 2nd	
		Jeremy Schork	Grand Slam in 9th	
4/09/2017	Indiana	Jacson McGowan	Solo HR in 2nd	L, 14-9
		Bryce Bonner	Solo HR in 8th	
		Nick Dalesandro	Grand Slam in 9th	
3/05/2017	at SE Missouri	Jacson McGowan	2-Run HR in 4th	L, 17-7
		Nick Dalesandro	Solo HR in 6th	
		John LeGare	2-Run HR in 7th	
3/04/2017	at SE Missouri	Harry Shipley	Solo HR in 4th	W, 13-5
		Nick Dalesandro	2-Run HR in 8th	
		Alec Olund	2-Run HR in 8th	
		John LeGare	2-Run HR in 9th	
2/18/2017	at Texas State	Mike Madej	2-Run HR in 1st	W, 12-8
		Jacson McGowan	Solo HR in 1st	
		Logan Posiall	Solo HR in 1st	
5/17/2012	at Iowa	Cameron Perkins	Solo HR in 1st	W, 11-8
		Cameron Perkins	3-Run HR in 2nd	
		Sean McHugh	Solo HR in 3rd	
		Ryan Bridges	Solo HR in 5th	
3/18/2011	at Tennessee Tech	David Miller	3-Run HR in 1st	W, 13-3
		Ryan Bridges	2-Run HR in 3rd	,
		Tyler Spillner	2-Run HR in 4th	
		J - I		

3 DIFFERENT BOILERMAKERS TO HOMER IN A GAME (BBCOR BAT ERA, 2011-PR)

THE GOOD STRIKEOUTS

• Led by **Trent Johnson's** 10 strikeouts over six innings April 11 vs. Penn State, Purdue racked up 39 Ks over 35 innings in the four games in East Lansing. That's the program's third most in a four-game weekend since 2001. The Boilermakers already set what is believed to be a team record with 46 strikeouts in the season-opening, four-game series vs. Nebraska.

• Johnson's career mark of 9.75 strikeouts per nine innings is best all-time among Boilermakers with a minimum 125 career innings. With 10-strikeout outings vs. Northwestern (2019) and Penn State, he's also just the ninth Purdue pitcher since 2001 with multiple double-figure strikeout totals. As a team, the Boilermakers only had one individual 10-K performance from 2013 to 2018.

• Jett Jackson struck out 10 vs. Nebraska in his season debut this year. Jackson and Johnson have teamed up to give the Boilermakers two different pitchers with a 10-K performance in the same season for the first time since 2010.

CAREER DOUBLE-FIGURE STRIKEOUT PERFORMANCES (SINCE 2001)

* -- Neutral-Site Game

8 – Matt Bischoff, 2007-10

Career High & Most Dominant: 12 vs Mississippi Valley State*, 2009 (28 Batters Faced, 43%)

3 – Matt Morgan, 2008-11

• Career High & Most Dominant: 14 at Ohio, 2010 (31 Batters Faced, 45%)

3 - Dan Sattler, 2004-07

Career High: 12 vs Northwestern, 2006; Most Dominant: 10 vs. Chicago State, 2006 (26 Batters Faced, 38%)

3 – Scott Byrnes, 2002-05

• Career High: 11 on Two Occasions in 2004; Most Dominant: 11 vs Indiana, 2004 (26 Batters Faced, 42%)

3 – Chadd Blasko, 2000-02

• Career High & Most Dominant: 15 vs Miami (Ohio), 2002 (30 Batters Faced, 50%)

2 - Trent Johnson, 2018-Pr

• Career High & Most Dominant: 10 at Northwestern, 2019 (15 Batters Faced, 67%)

2 – Lance Breedlove, 2011-12

Career High & Most Dominant: 11 vs Cincinnati*, 2012 (24 Batters Faced, 46%)

2 – Jay Buente, 2003-06

Career High: 11 at Louisiana, 2006; Most Dominant: 10 vs. Northwestern (21 Batters Faced, 48%)

2 – Matt Jansen, 2007-10

• Career High: 11 at Evansville, 2009; Most Dominant: 10 at Evansville, 2010 (29 Batters Faced, 34%)

1 – Jett Jackson, 2020-Pr

Career High: 10 vs Nebraska*, 2021 (20 Batters Faced, 50%)

MOST PROLIFIC 9TH-INNING RALLIES (SINCE 2001)

DATE	O PPONENT	<u>Runs IN 9TH</u>	Score Entering 91	<u>'h Final</u>
5/06/2012	at UCLA	10	Trailed 10-5	W, 15-11
3/10/2012	at Murray State	8	Led 14-1	W, 22-1
3/20/2011	at Tennessee Tech	7	Tied 4-4	W, 12-4
3/27/2021	Rutgers	7	Trailed 4-0	W, 7-4
4/17/2002	at Eastern Illinois	7	Trailed 8-5	W, 12-10
2/24/2001	vs Illinois State	7	Trailed 11-2	L, 11-9
4/19/2021	at Illinois	6	Led 14-6	W, 20-6
5/13/2007	lowa	6	Trailed 10-3	L, 10-9
4/23/2021	Illinois	5	Trailed 6-0	L, 6-5
5/09/2018	at Ball State	5	Trailed 8-5	W, 10-8
2/25/2018	vs Notre Dame	5	Trailed 7-3	W, 8-7
5/10/2009	at Michigan State	5	Led 4-3	W, 9-8
3/01/2003	vs Detroit Mercy	5	Led 9-3	W, 14-3
Special Men	tions – Games Shorte	er Than 9 Innings		
4/28/2009	at Ball State	5 in 8th	Led 9-6	W, 14-6 (8 – Rain)
4/26/2008	Minnesota	4 in 7th	Trailed 6-3	W, 7-6 (7 – B1G DH)
3/30/2002	at Penn State	5 in 7th	Trailed 2-1	W, 6-3 (7 – B1G DH)

SIMINGTON STREAKS INTO SELECT COMPANY

• Miles Simington placed his name among some select company with a pair of notable streaks during the six-game homestand. He joined current big leaguer Kevin Plawecki (2012) as the only Boilermakers since 2001 with a double in five consecutive games. Simington is also just one of 10 Purdue players since 2001 with an extra-base hit in five straight contests.

• Simington also had two hits in each of the first four games of the six-game homestand, finishing his first action at Alexander Field 11-for-26 with six doubles, four RBI and five runs scored over the six games. He was just the ninth Boilermaker since 2013 with multiple hits in at least four straight games.

NOTABLE EXTRA-BASE HIT STREAKS (SINCE 2001)

Year	BOILERMAKER	XBH STREAK	DOUBLE STREAK	XBH DURING STREAK		GEST STREAKS V			KEOL
2016	Kyle Wood	10 Games	2 Games	12 – 5 2B, 3B, 6 HR	LONG		2008	AJIKI	REUU
2012	Kevin Plawecki	7 Games	5 Games	9 – 6 2B, 3 HR	YEAR	PLAYER	GAMES	<u>ABs</u>	<u>PAs</u>
2007	Ryne White	7 Games	2 Games	7 – 4 2B, 3 HR	2008	Ryne White	<u>0 AMES</u> 16	66	76
2015	Kyle Johnson	6 Games	NA	6 – 2B, 2 3B, 3 HR	2000	Kevin Plawecki	14	58	69
2009	Brandon Haveman	6 Games	2 Games (2x)	6 – 4 2B, 2 HR	2008	Jon Moore	15	49	58
2021	Miles Simington	5 Games	5 Games	6 – All Doubles	2000	David Miller	13	47	56
2012	Kevin Plawecki	5 Games	3 Games	6 – 5 2B, 3B	2012	David Miller	12	42	54
2008	Ryne White	5 Games	NA	6 – 3 2B, 3 HR		Kevin Plawecki	12	46	53
2007	Jordan Comadena	5 Games	4 Games	6 – 4 2B, 2 HR	2012	Ben Nisle	13	40 45	52
2004	Mike Coles	5 Games	2 Games	5 – 2 2B, 3B, 2 HR		Stephen Talbott	13	43 46	52
2004	Mike Coles	5 Games	3 Games	7 – 6 2B, HR	2012	Miles Simington		40 44	51
2003	Nick McIntyre	5 Games (All HR)	NA	7 – All Home Runs	2021	Eric Charles	10	44 42	51
2001	Nate Sickler	5 Games	3 Games	8 – 6 2B, 3B, HR	2011	Enc chanes	12	42	51

STRUGGLES PERSIST IN BIG TEN RUBBER GAMES

• The Boilermakers had an opportunity to win four of their first five series this season, but they dropped a rubber game in three straight weekend once three game series began March 19 to 21. Since mid-April 2019, the program has lost six straight Big Ten rubber games. Purdue has also lost 10 of its last 11 Big Ten rubber games since mid-April 2017 and is just 8-26 in Big Ten rubber games since the beginning of the 2010 campaign. Coincidentally, Purdue went 5-0 in Big Ten rubber games in 2009

NINTH-INNING MAGIC DURING HOME-OPENING WEEKEND

• Purdue's home-opening weekend was highlighted by Saturday's memorable ninth-inning comeback, which produced the ninth walk-off win in Alexander Field history. The seven-run rally in the bottom of the ninth was the program's most prolific do-or-die inning at home in the last 20 years. An April 2008 win vs. Minnesota at Lambert Field, which was a seven-inning affair as part of a Saturday doubleheader, marked the only other time the Boilermakers scored at least four runs in the final frame for a walk-off win. Coincidentally, Purdue also scored six times in the bottom of the sixth of the seven-inning nightcap that day to rally for a 7-5 win, eventually sweeping the series with Minnesota on Sunday.

• Mason Gavre's three-run homer Saturday was the program's first walk-off home run since Ryne White hit a solo shot in the ninth inning of an April 2006 win vs. Illinois State at Lambert Field. Ben Nisle also scored the game-winning run in the Opening Day walk-off vs. Nebraska. He's the first Boilermaker since Milo Beam in 2017 to score the winning run in multiple walk-offs in the same season.

WALK-OFF WINS AT ALEXANDER FIELD (SINCE 2013)

DATE	O PPONENT	SCORE (INNINGS)	GW RBI	GW RUN
3/27/2021	Rutgers	7-4 (9)	Mason Gavre	Ben Nisle
3/31/2019	Penn State	2-1 (10)	Cole McKenzie	Seth Gergely
5/06/2017	Northwestern	2-1 (12)	Alec Olund	Hayden Grant
4/29/2017	Saint Louis	4-3 (9)	Harry Shipley	Milo Beam
4/23/2017	Illinois	2-1 (9)	NA - Fielding Error	Milo Beam
3/28/2017	Kent State	3-2 (9)	Logan Poisall	Skyler Hunter
5/20/2016	Cal State Northridge	1-0 (10)	Nick Dalesandro	Kyle Johnson
4/25/2014	Ohio State	4-3 (13)	Kyle Wood	Cody Strong
4/15/2014	Butler	5-4 (10)	Brandon Krieg	Jeff Evak

		TING STR			_
PL N/FR	. –	021 CURRENT			IG TEN CURRENT
<u>Player</u> Zac Fascia	Long 7	3	<u>Lоng</u> 15	Long 7	<u>CURRENT</u> 3
Skyler Hunter	7	3	14	7	3
Ben Nisle	11	11	11	11	11
Miles Simington	8	3	9	8	3
Ryan Howe	5	5	9	5	5
Mike Bolton Jr.	6	_	6	6	_
Tyler Powers	6	2	6	6	2
Evan Albrecht	5	-	5	5	-
Jake Parr	4	4	4	4	4
Justin Walker Jr.	3	_	3	3	_
Kyle LaPlante	-	2	3	- 1	2
- R ea		ASE SAFE	LY STRI Career		IG TEN
PLAYER	Long		<u>Long</u>	Long	CURRENT
Skyler Hunter	12	7	24	12	7
Miles Simington	21	6	21	21	6
Ben Nisle	16	11	16	16	11 5
Tyler Powers Zac Fascia	15 7	5 3	15 15	15 7	5 3
Mason Gavre	10	1	10	10	3 1
Mike Bolton Jr.	9	5	9	9	5
Ryan Howe	6	6	9	6	6
Evan Albrecht	7	4	7	7	4
Jake Parr	6	6	6	6	6
Steve Ramirez	5	1	5	5	1
Justin Walker Jr.	5	_	5	5	-
Cam Thompson	4	3	4	4	3
Kyle LaPlante	3	2	4	3	2
REACHING BASE SA					BP.
STREAK IS DEFINED		MORE CONS		GAMES.	
PLAYER (SEASON #	<u>t)</u>	PPONENT	<u>On</u>	<u>О</u> ит	INNING
Ben Nisle (1)		lichigan (C		1	T-9th
Ben Nisle (2)		lichigan (C		2	T-5th
Cam Thompson		Rutgers (G		2	B-9th
Mason Gavre (1)		Rutgers (G		2	B-9th
Ben Nisle (3)		owa (G1)	0	1	B-3rd
Ben Nisle (4)		lich St. (G		2	T-5th
Ben Nisle (5) Miles Simington		linois (G1)		1 2	T-1st T-1st
Zac Fascia (1)		linois (G2) linois (G2)		2	T-2nd
Jeremy Schork (linois (G2)		1	T-9th
Ben Nisle (6)		linois (G3)		0	B-9th
Ryan Howe (1)		linois (G3)		2	B-9th
Kyle LaPlante (1		linois (G3)		2	B-9th
Miles Simington)hio St. (G		1	T-3rd
Ben Nisle (7)	C)hio St. (G	3) 0	1	T-3rd
Ben Nisle (8))hio St. (G		2	T-6th
Zac Fascia (2))hio St. (G		2	T-6th
Jake Parr (1)		linnesota		1	T-5th
Miles Simington		linnesota		0	T-3rd
Cam Thompson 2021 Purdue HF		linnesota		0 Nowod	T-9th
2021 Purdue HF 2021 HR at Alex	ander F	Field – Pul	rdue: 6	• Oppo	nents: 9
– Purdue	RECO	RD WHEN	HE H	OMERS	-
PLAYER (CAREER H		<u>21</u> <u>2020</u>		<u>2018</u>	CAREER 7-8
Ben Nisle (17) Zac Fascia (7)		-4 1-0 -0 1-0	0-1 3-1	3-3 NA	7-8 6-1
Miles Simington		-0 1-0	NA	NA	4-0
Ryan Howe (3)		-0 1-0	1-1	NA	1-2
Cam Thompson		-1 NA	NA	NA	1-1
Kyle LaPlante (2	· /	-1 1-0	NA	NA	1-1
Mason Gavre (1)		-0 –	NA	NA	1-0
Jake Parr (1)		-0 —	NA	NA	1-0
Jeremy Schork (1) 1·	-0 NA	NA	NA	1-0
Skyler Hunter (1)) -		1-0	-	1-0
		ULTI-HOM			2 Darr
<u>Player</u> Ben Nisle	1	<u>-IRs</u> 2 at	Ohio St	ONENT 6	
Ben Nisle		2 at	Minnes		
	- 0	∠ TFIELD A s		•	10/10)
	<u>2021</u>	<u>2020</u> 20 ²	<u>19</u> <u>201</u>		
Skyler Hunter	3	0 2		2	10
Ben Nisle Miles Simington	2	1 0 1 N/		NA NA	
2021 Team Total:					, I
				-	

THE LAST TIME PURDUE TEAM/PLAYER/PITCHER... • Had 7 at-bats (7 - Ties Purdue record) - Skyler Hunter at Minnesota (5/22/21) Had 5 hits (5 – Ties Purdue record)
 5 - Evan Albrecht at Western Kentucky (3/8/20) · Had 4 walks 4 - Kyle Johnson - IPFW (4/1/15) · Reached base safely 6 times 6 - Brandon Krieg - Butler (4/15/14) • Stole 3 bases (4 – Ties Purdue record) 3 - T. Powers & C. McKenzie - Chicago St. (4/23/19) • Scored 5 runs (5 - Ties Purdue record) 5 - David Blount at Morehead St. (2/27/11) • Had 7 RBI (9 - Ties Purdue record) 7 - Ted Snidanko - vs Northern III. (3/15/15) • Hit 3 doubles (4 – Ties Purdue record) 3 - Owen Jansen at Southern Miss (2/15/19) • Hit 2 triples (2 – Ties Purdue record) 2 - Tyler Spillner - Chicago State (3/27/10) • Hit for the Cycle Nate Sickler at Butler (4/11/01) Hit 2 home runs 2 - Ben Nisle at Ohio State (5/2/21) Hit 3 home runs (3 – Ties Purdue record)
3 - Dan Black vs Indiana (5/24/08) Hit a grand slam Miles Simington at Minnesota (5/21/21) • Hit an inside the park home run Harry Shipley at Ball State (5/9/18) · Hit a pinch-hit home run Evan Kennedy - Oral Roberts (5/15/18) · Hit a leadoff home run to begin a game Evan Warden vs Fort Wayne (5/16/17) · Hit back-to-back home runs Ben Nisle & Zac Fascia at Ohio State (5/2/21) · Homered in both games of a doubleheader Jacson McGowan vs Western Mich. (2/17/18) · Recorded 10 total bases 10 - Kyle Johnson at ETSU (3/5/16) · Recorded a walk-off hit Mason Gavre (HR) - Rutgers (3/27/21) • Recorded a walk-off RBI Evan Albrecht (Sac Fly) vs Mich. St. (4/17/21) Recorded 10 strikeouts 10 by Trent Johnson vs Penn Sate (4/11/21) Pitched a 9-inning complete game Tanner Andrews vs Ohio State (5/23/18) • Pitched a 9-inning complete game shutout Tanner Andrews at Southeast Missouri (3/3/17) • Pitched more than 9 innings 10 2/3 by Robert Ramer - Iowa (5/16/13) Shut out an opponent Won 1-0 - Penn State (3/29/19) · Won an extra-innings game Won 2-1 in 11 vs Michigan St. (4/17/21) · Played in consecutive extra-innings games Won vs Butler, 5-4 & Lost vs U-M, 7-6 (April 2014) Swept a doubleheader Won 8-3 vs MSU & 6-4 at Illinois (4/18/21) Swept a doubleheader vs. single team Won 6-3 & 9-0 at Penn State (3/31/18) Swept a 3-game weekend series #17 Michigan (5/17-19/18) Swept a 4-game weekend series at Santa Clara (3/16-18/17) • Swept a 4-game weekend 2 vs MSU, 2 at Illinois (4/17-19/21) • Scored 20 runs (Purdue record, 37) 20 at Illinois (4/19/21) • Recorded 20 hits (Purdue record, 30) 21 at Ball State (3/22/17) • Recorded 20 RBI (Purdue record, 27) 26 - Fort Wayne (5/8/18) • Hit 7 doubles (Purdue record, 10) 8 at Morehead State (2/27/11) • Hit 3 triples (Purdue record, 4) 3 at Santa Clara (3/16/17) • Hit 3 home runs (Purdue record, 6) 4 at Ohio State (5/2/21) · Hit 3 home runs in an inning 3 - Illinois, Bottom 9th (4/23/21 Stole 6 bases (Purdue record, 10) 10 - Chicago State (4/23/19) Struck out 12 batters (Purdue record, 18) 12 - Ohio State (5/11/21) • Turned 4 double plays (*Purdue record, 5*) 4 vs Virginia Tech (3/3/18) • Purdue scored 10+ runs in an inning 15 - 2nd Inning vs Illinois-Chicago (4/24/13) Purdue batter did not strikeout at Illinois (5/12/19)

L

				S AT PUI	RDUE -
I		Hits (N			
I	PLAYER	TOTAL			NENT & DATE
I	Evan Albrecht		West		icky (3/8/20)
T	Skyler Hunter	4			o Occasions
I	M	lost Rec	ently:		State (5/2/21)
T	Zac Fascia	4		Xav	ier (5/14/19)
I	Ryan Howe	4	a		ota (5/20/21)
I	Ben Nisle	4		vs N.C. A	&T (6/02/18)
I	Tyler Powers	4			ers (3/27/21)
I	Miles Simington	4	6		ota (5/21/21)
	Milo Beam	3		at Minnes	ota (5/18/17)
I	Kyle LaPlante	3			o Occasions
T		-			ucky (3/7/20)
I	Cam Thompson	3			wa (4/03/21)
I		RBIs (N			wa (4/00/21)
I					
T	PLAYER Olysten Liveten	TOTAL			NENT & DATE
I	Skyler Hunter	5			ate (3/22/17)
I	Zac Fascia	4			o Occasions
I			t Wes	tern Kent	ucky (3/8/20)
I	Ben Nisle	4			&T (6/02/18)
I	Jake Parr	4	6	at Minneso	ota (5/20/21)
I	Jeremy Schork	4		at Illin	ois (4/19/21)
T	Miles Simington	4		on Fou	r Occasions
I	Мо	st Rece	ently: a	at Minnes	ota (5/21/21)
I	Cam Thompson	4			ers (3/26/21)
I	Evan Albrecht	3			tra (2/15/20)
I	Mason Gavre	3			ers (3/27/21)
I	Kyle LaPlante	3			tra (2/14/20)
I	Tyler Powers	3			wa (4/03/21)
I					
I	-		HED (
I	PLAYER Open December	TOTAL			NENT & DATE
I	Cory Brooks	8			ois (4/25/21)
T	Calvin Schapira		vs Mi		ate (4/17/21)
T	Trent Johnson	7 1/3			ate (5/16/21)
T	Jett Jackson	6			na (3/01/20)
I	Kyle Wade	6	Bo	wling Gre	en (3/20/19)
T	Nick Alvarado	4			ers (3/26/21)
T	Jackson Smeltz	4		vs Hofs	tra (2/15/20)
I	Ricky Castro	3 2/3			an (3/13/21)
I	Eric Hildebrand	3 2/3			tra (2/15/20)
T	Landon Weins	3 2/3	at Mi		ate (4/11/21)
T	James Kulak	3 1/3	ativii		na (4/10/19)
I	Nolan Daniel	3 1/3			ois (4/18/21)
I			. (
I			5 (1411	NIMUM 3	
T	<u>PLAYER</u> Trent Johnson	TOTAL			NENT & DATE
		10			o Occasions
I					
	Mos			s Penn St	
	Mos Jett Jackson	10		vs Nebras	ka (3/07/21)
	<i>Mos</i> Jett Jackson Ricky Castro	10 8	,	vs Nebras at Maryla	ka (3/07/21) nd (5/14/21)
	Mos Jett Jackson Ricky Castro Cory Brooks	10 8 7	,	vs Nebras at Maryla vs NC Sta	ka (3/07/21) nd (5/14/21) ate (2/29/20)
	Mos Jett Jackson Ricky Castro Cory Brooks Calvin Schapira	10 8 7 7	,	vs Nebras at Maryla vs NC Sta on Thre	ka (3/07/21) nd (5/14/21) ate (2/29/20) e Occasions
	Mos Jett Jackson Ricky Castro Cory Brooks Calvin Schapira	10 8 7 7	,	vs Nebras at Maryla vs NC Sta on Thre	ka (3/07/21) nd (5/14/21) ate (2/29/20) e Occasions
	Mos Jett Jackson Ricky Castro Cory Brooks Calvin Schapira	10 8 7 7	,	vs Nebras at Maryla vs NC Sta on Thre ichigan St	ka (3/07/21) nd (5/14/21) ate (2/29/20)
	Mos Jett Jackson Ricky Castro Cory Brooks Calvin Schapira Most Re	10 8 7 7 ecently:	vs Mi Bo	vs Nebras at Maryla vs NC Sta on Thre <i>ichigan St</i> at India wiling Gre	ka (3/07/21) nd (5/14/21) ate (2/29/20) e Occasions ate (4/17/21) na (4/10/19) en (3/20/19)
	Mos Jett Jackson Ricky Castro Cory Brooks Calvin Schapira Most Re James Kulak	10 8 7 7 ecently: 6	vs Mi Bo	vs Nebras at Maryla vs NC Sta on Thre <i>ichigan St</i> at India wiling Gre	ka (3/07/21) nd (5/14/21) ate (2/29/20) e Occasions ate (4/17/21) na (4/10/19) en (3/20/19)
	Mos Jett Jackson Ricky Castro Cory Brooks Calvin Schapira <i>Most Re</i> James Kulak Kyle Wade Nolan Daniel	10 8 7 7 ecently: 6 5	vs Mi Bo	vs Nebras at Maryla vs NC Sta on Thre ichigan St at India owling Gre vs Nebras	ka (3/07/21) nd (5/14/21) ate (2/29/20) e Occasions ate (4/17/21) na (4/10/19) en (3/20/19) ka (3/07/21)
	Mos Jett Jackson Ricky Castro Cory Brooks Calvin Schapira <i>Most Re</i> James Kulak Kyle Wade	10 8 7 7 ecently: 6 5 4	vs Mi Bo	vs Nebras at Maryla vs NC Sta on Thre ichigan St at India wiling Gre vs Nebras Rutge	ka (3/07/21) nd (5/14/21) ate (2/29/20) e Occasions ate (4/17/21) na (4/10/19) en (3/20/19) ka (3/07/21) ers (3/27/21)
	Mos Jett Jackson Ricky Castro Cory Brooks Calvin Schapira Most Re James Kulak Kyle Wade Nolan Daniel Jackson Smeltz Landon Weins	10 8 7 7 ecently: 6 5 4 4	vs Mi Bo	vs Nebras at Maryla vs NC Sta on Thre ichigan St at India wiling Gre vs Nebras Rutge chigan Sta	ka (3/07/21) nd (5/14/21) ate (2/29/20) e Occasions ate (4/17/21) na (4/10/19) en (3/20/19) ka (3/07/21) ers (3/27/21) ate (4/11/21)
	Mos Jett Jackson Ricky Castro Cory Brooks Calvin Schapira <i>Most Re</i> James Kulak Kyle Wade Nolan Daniel Jackson Smeltz Landon Weins Eric Hildebrand	10 8 7 7 ecently: 6 5 4 4 4 4 3	<i>vs Mi</i> Bo at Mi	vs Nebras at Maryla vs NC Sta on Thre ichigan St at India wiling Gre vs Nebras Rutge chigan Sta on Tw	ka (3/07/21) nd (5/14/21) ate (2/29/20) e Occasions ate (4/17/21) na (4/10/19) en (3/20/19) ka (3/07/21) ers (3/27/21) ate (4/11/21) o Occasions
	Mos Jett Jackson Ricky Castro Cory Brooks Calvin Schapira <i>Most Re</i> James Kulak Kyle Wade Nolan Daniel Jackson Smeltz Landon Weins Eric Hildebrand	10 8 7 6 5 4 4 4 3 <i>Most R</i>	vs Mi Bo at Mi	vs Nebras at Maryla vs NC Sta on Thre ichigan St at India wiling Gre vs Nebras Rutge chigan Sta on Tw ly: at India	ka (3/07/21) nd (5/14/21) ate (2/29/20) e Occasions ate (4/17/21) na (4/10/19) en (3/20/19) ka (3/07/21) ate (4/11/21) o Occasions ana (3/20/21)
	Mos Jett Jackson Ricky Castro Cory Brooks Calvin Schapira <i>Most Re</i> James Kulak Kyle Wade Nolan Daniel Jackson Smeltz Landon Weins Eric Hildebrand	10 8 7 6 5 4 4 4 3 <i>Most R</i>	vs Mi Bo at Mi	vs Nebras at Maryla vs NC Sta on Thre ichigan St at India wiling Gre vs Nebras Rutge chigan Sta on Tw ly: at India	ka (3/07/21) nd (5/14/21) ate (2/29/20) e Occasions ate (4/17/21) na (4/10/19) en (3/20/19) ka (3/07/21) ate (4/11/21) o Occasions ana (3/20/21)
	Mos Jett Jackson Ricky Castro Cory Brooks Calvin Schapira <i>Most Re</i> James Kulak Kyle Wade Nolan Daniel Jackson Smeltz Landon Weins Eric Hildebrand - Big-Inning	10 8 7 7 6 5 4 4 3 <i>Most R</i> 6 BREA	vs Mi Bo at Mi ecent	vs Nebras at Maryla vs NC Sta on Thre ichigan St at India wiling Gre vs Nebras Rutga chigan St on Tw ly: at India a (MIN. 4	ka (3/07/21) nd (5/14/21) ate (2/29/20) e Occasions ate (4/17/21) na (4/10/19) en (3/20/19) ka (3/07/21) ers (3/27/21) ate (4/11/21) o Occasions ana (3/20/21) Runs) –
	Mos Jett Jackson Ricky Castro Cory Brooks Calvin Schapira <i>Most Re</i> James Kulak Kyle Wade Nolan Daniel Jackson Smeltz Landon Weins Eric Hildebrand - Big-Inning PURDUE Runs Opponent	10 8 7 6 5 4 4 3 <i>Most R</i> 6 BREA	vs Mi Bo at Mi ecenti COOM	vs Nebras at Maryla vs NC Sta on Thre ichigan St at India owling Gre vs Nebras Rutge chigan Sta on Tw ly: at India d (MIN. 4	ka (3/07/21) nd (5/14/21) ate (2/29/20) e Occasions ate (4/17/21) na (4/10/19) en (3/20/19) ka (3/07/21) ers (3/27/21) ate (4/11/21) o Occasions na (3/20/21) Runs) – <u>Won GAME</u>
	Mos Jett Jackson Ricky Castro Cory Brooks Calvin Schapira <i>Most Re</i> James Kulak Kyle Wade Nolan Daniel Jackson Smeltz Landon Weins Eric Hildebrand BIG-INNING PURDUE Runs <u>Opponent</u> 7 at Minnes	10 8 7 <i>ccently:</i> 6 5 4 4 3 <i>Most Ra</i> 5 6 5 4 3 <i>Most Ra</i> 6 5 1 1 1 1 1 1 1 1 1 1	vs Mi Bo at Mi ecent coom	vs Nebras at Maryla vs NC Sta on Thre ichigan St at India wiling Gre vs Nebras Rutge chigan Sta on Tw ly: at India a (MIN. 4 Date 5/21/21	ka (3/07/21) nd (5/14/21) ate (2/29/20) e Occasions ate (4/17/21) na (4/10/19) en (3/20/19) ka (3/07/21) ers (3/27/21) ate (4/11/21) o Occasions ana (3/20/21) Runs) – <u>Won GAME</u> Yes, 12-5
	Mos Jett Jackson Ricky Castro Cory Brooks Calvin Schapira <i>Most Re</i> James Kulak Kyle Wade Nolan Daniel Jackson Smeltz Landon Weins Eric Hildebrand - Big-Inning PURDUE Runs Opponent	10 8 7 <i>ccently:</i> 6 5 4 4 3 <i>Most Ra</i> 5 6 5 4 3 <i>Most Ra</i> 6 5 1 1 1 1 1 1 1 1 1 1	vs Mi Bo at Mi ecenti COOM	vs Nebras at Maryla vs NC Sta on Thre ichigan St at India owling Gre vs Nebras Rutge chigan Sta on Tw ly: at India d (MIN. 4	ka (3/07/21) nd (5/14/21) ate (2/29/20) e Occasions ate (4/17/21) na (4/10/19) en (3/20/19) ka (3/07/21) ers (3/27/21) ate (4/11/21) o Occasions ana (3/20/21) RUNS) – <u>Won GAME</u> Yes, 12-5 Yes, 7-4
	Mos Jett Jackson Ricky Castro Cory Brooks Calvin Schapira <i>Most Re</i> James Kulak Kyle Wade Nolan Daniel Jackson Smeltz Landon Weins Eric Hildebrand BIG-INNING PURDUE Runs <u>Opponent</u> 7 at Minnes	10 8 7 <i>ccently:</i> 6 5 4 4 3 <i>Most R</i> 5 BREAM I <u>IN</u> Sota T B	vs Mi Bo at Mi ecent coom	vs Nebras at Maryla vs NC Sta on Thre ichigan St at India wiling Gre vs Nebras Rutge chigan Sta on Tw ly: at India a (MIN. 4 Date 5/21/21	ka (3/07/21) nd (5/14/21) ate (2/29/20) e Occasions ate (4/17/21) na (4/10/19) en (3/20/19) ka (3/07/21) ers (3/27/21) ate (4/11/21) o Occasions ana (3/20/21) RUNS) – <u>Won GAME</u> Yes, 12-5 Yes, 7-4
	Mos Jett Jackson Ricky Castro Cory Brooks Calvin Schapira <i>Most Re</i> James Kulak Kyle Wade Nolan Daniel Jackson Smeltz Landon Weins Eric Hildebrand BIG-INNING PURDUE Runs OPPONENT 7 at Minne: 7 Rutgers 6 at Illinois	10 8 7 6 5 4 4 3 <i>Most R</i> 5 5 4 4 5 5 8 BREAM I <u>IN</u> 5 5 7 7 7 8 7 7 7 7 7 7 7 7 7 7 7 7 7 7	vs Mi Bo at Mi ecent coom -3rd -3rd	vs Nebras at Maryla vs NC Sta on Thre ichigan St at India wiling Gre vs Nebras Rutge chigan Sta on Tw ly: at India a (Min. 4 <u>Date</u> 5/21/21 3/27/21	ka (3/07/21) nd (5/14/21) ate (2/29/20) e Occasions ate (4/17/21) na (4/10/19) en (3/20/19) ka (3/07/21) ers (3/27/21) ate (4/11/21) o Occasions ana (3/20/21) RUNS) – <u>Won GAME</u> Yes, 12-5 Yes, 7-4 Yes, 20-6
	Mos Jett Jackson Ricky Castro Cory Brooks Calvin Schapira <i>Most Re</i> James Kulak Kyle Wade Nolan Daniel Jackson Smeltz Landon Weins Eric Hildebrand DEBUBLIE Runs OPPONENT 7 at Minnet 7 Rutgers 6 at Illinois 6 lowa	10 8 7 6 6 5 4 4 4 3 <i>Most R</i> 5 BREAV 5 BREAV 5 5 7 8 8 8 8 8 7 7 7 7 7 7 7 7 7 7 7 7	vs Mi Bo at Mi ecenti court co	vs Nebras at Maryla vs NC Sta on Thre ichigan St at India wiling Grevs Nebras Rutga chigan Sta on Tw ly: at India a (MIN. 4 <u>Date</u> 5/21/21 3/27/21 4/19/21 4/03/21	ka (3/07/21) nd (5/14/21) ate (2/29/20) e Occasions ate (4/17/21) na (4/10/19) en (3/20/19) ka (3/07/21) ers (3/27/21) ate (4/11/21) o Occasions ana (3/20/21) RUNS) – <u>Won GAME</u> Yes, 12-5 Yes, 7-4 Yes, 20-6 Yes, 10-8
	Mos Jett Jackson Ricky Castro Cory Brooks Calvin Schapira <i>Most Re</i> James Kulak Kyle Wade Nolan Daniel Jackson Smeltz Landon Weins Eric Hildebrand - Big-Inning PURDUE Runs 7 at Minne: 7 Rutgers 6 at Illinois 5 Illinois	10 8 7 6 5 4 4 3 <i>Most R</i> 6 5 4 4 3 8 8 8 8 8 8 8 8 8 8	vs Mi Bo at Mi ecent. Scown -3rd -3rd -3rd -9th -9th -6th -6th -9th	vs Nebras at Maryla vs NC Sta on Thre ichigan St at India owling Gre vs Nebras Rutge chigan St on Tw ly: at India a (MIN- 4 <u>DATE</u> 5/21/21 3/27/21 4/19/21 4/03/21 4/23/21	ka (3/07/21) nd (5/14/21) ate (2/29/20) e Occasions ate (4/17/21) na (4/10/19) en (3/20/19) ka (3/07/21) en (3/20/21) res (3/27/21) ate (4/11/21) o Occasions ana (3/20/21) Runs) – <u>Won Game</u> Yes, 12-5 Yes, 7-4 Yes, 20-6 Yes, 10-8 No
	Mos Jett Jackson Ricky Castro Cory Brooks Calvin Schapira <i>Most Re</i> James Kulak Kyle Wade Nolan Daniel Jackson Smeltz Landon Weins Eric Hildebrand - Big-Inning PURDUE Runs 7 at Minne: 7 Rutgers 6 at Illinois 5 at Illinois	10 8 7 6 5 4 4 3 <i>Most R</i> 5 4 5 8 8 8 8 8 8 8 8 8 8	vs Mi Bo at Mi eccent: Coow -3rd -3rd -3rd -9th -9th -9th -9th -2nd	vs Nebras at Maryla vs NC Sta on Thre ichigan St at India wiling Gre vs Nebras Rutga chigan St on Tw ly: at India a (MIN. 4 <u>Dare</u> 5/21/21 3/27/21 4/19/21 4/23/21 4/19/21	ka (3/07/21) nd (5/14/21) ate (2/29/20) e Occasions ate (4/17/21) na (4/10/19) en (3/20/19) ka (3/07/21) ers (3/27/21) ate (4/11/21) o Occasions ana (3/20/21) RUNS) – <u>Won Game</u> Yes, 12-5 Yes, 7-4 Yes, 20-6 Yes, 10-8 No Yes, 20-6
	Mos Jett Jackson Ricky Castro Cory Brooks Calvin Schapira <i>Most Re</i> James Kulak Kyle Wade Nolan Daniel Jackson Smeltz Landon Weins Eric Hildebrand PURDUE RUNS OPPONENT 7 at Minnee 7 Rutgers 6 at Illinois 5 Illinois 5 at Illinois 4 on 8 Occ	10 8 7 6 5 4 4 3 <i>Most R</i> 5 BREA 5 8 8 8 8 7 7 5 2 8 7 7 5 2 8 8 7 7 8 8 8 8 7 7 8 7 8 8 7 7 7 7 8 7	vs Mi Bo at Mi ecent. Cover -3rd -3rd -9th -6th -9th -9th -2nd Most	vs Nebras at Maryla vs NC Sta on Thre ichigan St at India wiling Gre vs Nebras Rutge chigan Sta on Tw ly: at India (MIN. 4 DATE 5/21/21 3/27/21 4/19/21 4/03/21 4/19/21 Recently.	ka (3/07/21) nd (5/14/21) ate (2/29/20) e Occasions ate (4/17/21) na (4/10/19) en (3/20/19) ka (3/07/21) ers (3/27/21) ate (4/11/21) o Occasions ana (3/20/21) RUNS) – <u>Won GAME</u> Yes, 12-5 Yes, 7-4 Yes, 20-6 Yes, 10-8 No Yes, 20-6
	Mos Jett Jackson Ricky Castro Cory Brooks Calvin Schapira <i>Most Re</i> James Kulak Kyle Wade Nolan Daniel Jackson Smeltz Landon Weins Eric Hildebrand - Big-Inning PURDUE Runs OPPONENT 7 Rutgers 6 at Illinois 6 Iowa 5 Illinois 5 at Illinois 4 on 8 Occ at Minner	10 8 7 6 5 4 4 3 <i>Most R</i> 5 4 3 BREAM 1 I N 5 BREAM 1 B 5 5 1 1 1 1 1 1 1 1 1 1	vs Mi Bo at Mi ecent. Gown -3rd -3rd -9th -9th -9th -9th -9th -9th -9th -9th	vs Nebras at Maryla vs NC Sta on Thre ichigan St at India wiling Gre vs Nebras Rutge chigan Sta on Tw ly: at India on Tw ly: at India Date 5/21/21 3/27/21 4/03/21 4/23/21 4/19/21 Recently. 5/23/21	ka (3/07/21) nd (5/14/21) ate (2/29/20) e Occasions ate (4/17/21) na (4/10/19) en (3/20/19) ka (3/07/21) ers (3/27/21) ate (4/11/21) o Occasions na (3/20/21) RUNS) – <u>Won GAME</u> Yes, 12-5 Yes, 7-4 Yes, 20-6 Yes, 20-6 No
	Mos Jett Jackson Ricky Castro Cory Brooks Calvin Schapira <i>Most Re</i> James Kulak Kyle Wade Nolan Daniel Jackson Smeltz Landon Weins Eric Hildebrand - Big-Inning PURDUE Runs Opponent 7 Rutgers 6 at Illinois 5 at Illinois 5 at Illinois 5 at Illinois 5 at Illinois 7 No 8 Occ at Minner	10 8 7 6 5 4 4 3 <i>Most R</i> 5 4 3 BREAM 1 I N 5 BREAM 1 B 5 5 1 1 1 1 1 1 1 1 1 1	vs Mi Bo at Mi ecent. Gown -3rd -3rd -9th -9th -9th -9th -9th -9th -9th -9th	vs Nebras at Maryla vs NC Sta on Thre ichigan St at India wiling Gre vs Nebras Rutge chigan Sta on Tw ly: at India on Tw ly: at India Date 5/21/21 3/27/21 4/03/21 4/23/21 4/19/21 Recently. 5/23/21	ka (3/07/21) nd (5/14/21) ate (2/29/20) e Occasions ate (4/17/21) na (4/10/19) en (3/20/19) ka (3/07/21) ers (3/27/21) ate (4/11/21) o Occasions na (3/20/21) RUNS) – <u>Won GAME</u> Yes, 12-5 Yes, 7-4 Yes, 20-6 Yes, 20-6 No
	Mos Jett Jackson Ricky Castro Cory Brooks Calvin Schapira <i>Most Re</i> James Kulak Kyle Wade Nolan Daniel Jackson Smeltz Landon Weins Eric Hildebrand PURDUE Runs OPPONENT Big-Inning 7 Rutgers 6 at Illinois 5 at Illinois 5 at Illinois 5 at Illinois 5 at Illinois 5 at Illinois 5 at Illinois	10 8 7 7 6 5 4 4 3 <i>Most Ra</i> 5 8 BREAM 1 I I 8 5 5 7 7 8 8 8 8 8 7 7 8 8 8 8 8 7 7 8 9 8 8 8 8	vs Mi Bo at Mi ecent. Com -3rd -3rd -9th -2rd -2rd Most -2rd Most -6th 2021:	vs Nebras at Maryla vs NC Sta on Thre ichigan St at India wiling Gre vs Nebras Rutge chigan Sta on Tw ly: at India a (MIN. 4 <u>Dare</u> 5/21/21 3/27/21 4/19/21 4/23/21 4/19/21 Recently. 5/23/21 : 14, in 20	ka (3/07/21) nd (5/14/21) ate (2/29/20) e Occasions ate (4/17/21) na (4/10/19) en (3/20/19) ka (3/07/21) ers (3/27/21) ate (4/11/21) o Occasions na (3/20/21) Runs) – <u>Won Game</u> Yes, 12-5 Yes, 7-4 Yes, 20-6 Yes, 10-8 No Yes, 20-6 No 20: 9
	Mos Jett Jackson Ricky Castro Cory Brooks Calvin Schapira <i>Most Re</i> James Kulak Kyle Wade Nolan Daniel Jackson Smeltz Landon Weins Eric Hildebrand - Big-Inning PURDUE Runs Opponent 7 Rutgers 6 at Illinois 5 at Illinois 5 at Illinois 5 at Illinois 5 at Illinois 7 No 8 Occ at Minner	10 8 7 7 6 5 4 4 3 <i>Most Ra</i> 5 8 BREAM 1 I I 8 5 5 7 7 8 8 8 8 8 7 7 8 8 8 8 8 7 7 8 9 8 8 8 8	vs Mi Bo at Mi ecent. Gown -3rd -3rd -9th -9th -9th -9th -9th -9th -9th -9th	vs Nebras at Maryla vs NC Sta on Thre ichigan St at India wiling Gre vs Nebras Rutge chigan Sta on Tw ly: at India on Tw ly: at India Date 5/21/21 3/27/21 4/03/21 4/23/21 4/19/21 Recently. 5/23/21	ka (3/07/21) nd (5/14/21) ate (2/29/20) e Occasions ate (4/17/21) na (4/10/19) en (3/20/19) ka (3/07/21) ers (3/27/21) ate (4/11/21) o Occasions ana (3/20/21) RUNS) – <u>Won GAME</u> Yes, 12-5 Yes, 7-4 Yes, 20-6 Yes, 10-8 No Yes, 20-6 No 20: 9 <u>Lost GAME</u>
	Mos Jett Jackson Ricky Castro Cory Brooks Calvin Schapira <i>Most Re</i> James Kulak Kyle Wade Nolan Daniel Jackson Smeltz Landon Weins Eric Hildebrand PURDUE Runs OPPONENT Big-Inning 7 Rutgers 6 at Illinois 5 at Illinois 5 at Illinois 5 at Illinois 5 at Illinois 5 at Illinois 5 at Illinois	10 8 7 6 5 4 4 3 <i>Most Ra</i> 5 BREAM I I 8 BREAM 5 Sota T 8 8 5 5 5 5 5 5 5 5 7 7 8 8 8 8 7 7 7 7	vs Mi Bo at Mi ecent. Com -3rd -3rd -9th -2rd -2rd Most -2rd Most -6th 2021:	vs Nebras at Maryla vs NC Sta on Thre ichigan St at India wiling Gre vs Nebras Rutge chigan Sta on Tw ly: at India a (MIN. 4 <u>Dare</u> 5/21/21 3/27/21 4/19/21 4/23/21 4/19/21 Recently. 5/23/21 : 14, in 20	ka (3/07/21) nd (5/14/21) ate (2/29/20) e Occasions ate (4/17/21) na (4/10/19) en (3/20/19) ka (3/07/21) ate (3/27/21) ate (4/11/21) o Occasions ana (3/20/21) RUNS) – <u>Won Game</u> Yes, 12-5 Yes, 7-4 Yes, 20-6 Yes, 10-8 No Yes, 20-6 No 20: 9 <u>Lost Game</u> Yes, 8-5
	Mos Jett Jackson Ricky Castro Cory Brooks Calvin Schapira <i>Most Re</i> James Kulak Kyle Wade Nolan Daniel Jackson Smeltz Landon Weins Eric Hildebrand PURDUE Runs Corponent 7 Rutgers 6 at Illinois 5 at Illinois 7 Rutgers 7 Rutgers 7 Rutgers 8 at Illinois 7 Rutgers 8 at Illinois 7 Rutgers 8 at Illinois 8 at Illinois 8 at Illinois 8 at Illinois 8 at Illinois 8 at Illinois 9 at Illinois 8 at Illinois 9 at Illi	10 8 7 7 6 5 4 4 3 <i>Most R</i> 6 BREAM I 8 8 8 8 7 7 7 8 8 8 8 7 7 8 8 8 8 7 7 8 8 8 8 8 7 8 8 8 8 8 7 9 7 7 7 7	vs Mi Bo at Mi eccent Gown -3rd -3rd -3rd -9th -3rh -2rh -2rh Most -2rh Most -2rh 2021:	vs Nebras at Maryla vs NC Sta on Thre ichigan St at India wiling Grevs Nebras Rutge chigan Sta on Tw ly: at India at India (MIN. 4 <u>DATE</u> 5/21/21 3/27/21 4/19/21 4/19/21 4/19/21 Recently. 5/23/21 : 14, in 20 <u>DATE</u>	ka (3/07/21) nd (5/14/21) ate (2/29/20) e Occasions ate (4/17/21) na (4/10/19) en (3/20/19) ka (3/07/21) ate (3/27/21) ate (4/11/21) o Occasions ana (3/20/21) RUNS) – <u>Won Game</u> Yes, 12-5 Yes, 7-4 Yes, 20-6 Yes, 10-8 No Yes, 20-6 No 20: 9 <u>Lost Game</u> Yes, 8-5
	Mos Jett Jackson Ricky Castro Cory Brooks Calvin Schapira <i>Most Re</i> James Kulak Kyle Wade Nolan Daniel Jackson Smeltz Landon Weins Eric Hildebrand - Big-Inning PURDUE Runs 7 at Minne: 7 Rutgers 6 at Illinois 5 at Illinois 5 at Illinois 5 at Illinois 5 at Illinois 5 at Minne: 7 Rutgers 6 at Owa 5 Illinois 7 Rutgers 8 OPPONENTS PURDUE PURDUE BUNS OPPONENTS RUNS OPPONENTS RUNS OPPONENTS RUNS OPPONENTS RUNS OPPONENTS RUNS OPPONENTS RUNS OPPONENTS	10 8 7 7 eccently: 6 5 4 4 3 <i>Most R</i> 5 4 4 3 5 BREAM I I I I I I I Sota T T casions, sota T ings in I I I I I I I I I I	vs Mi Bo at Mi ecent. Com -3rd -3rd -9th -9th -9th -2nd Most -6th 2021: 2021: -8th	vs Nebras at Maryla vs NC Stä on Thre ichigan St at India wiling Gre vs Nebras Rutga chigan St on Tw ly: at India a (MIN. 4 <u>Dare</u> 5/21/21 3/27/21 4/19/21 Recently. 5/23/21 : 14, in 20 <u>Dare</u> 4/04/21 3/27/21	ka (3/07/21) nd (5/14/21) ate (2/29/20) e Occasions ate (4/17/21) na (4/10/19) en (3/20/19) ka (3/07/21) ers (3/27/21) ate (4/11/21) o Occasions ana (3/20/21) RUNS) – <u>Won Game</u> Yes, 12-5 Yes, 7-4 Yes, 20-6 Yes, 20-6 No Yes, 20-6 No 20: 9 <u>Lost Game</u> Yes, 8-5 Yes, 15-4
	Mos Jett Jackson Ricky Castro Cory Brooks Calvin Schapira <i>Most Re</i> James Kulak Kyle Wade Nolan Daniel Jackson Smeltz Landon Weins Eric Hildebrand DERONENT BIG-INNING PURDUE RUNS OPPONENT 7 at Minnei 7 Rutgers 6 at Illinois 5 at Illinois 5 at Illinois 5 at Illinois 5 at Minnei 7 Rutgers 6 at Minnei 7 Rutgers 6 at Minnei 7 Rutgers 7 Rutgers 7 Rutgers 8 Illinois	10 8 7 7 eccently: 6 5 4 4 3 <i>Most R</i> 5 4 3 <i>Most R</i> 6 BREAM 1 1 1 1 1 1 1 1 1 1	vs Mi Bo at Mi ecent. Goown -3rd -3rd -9th -6th -9th -6th 2021: -8th -2nd Most -6th 2021: -8th -4th -9th	vs Nebras at Maryla vs NC Sta on Thre ichigan St at India wiling Gre vs Nebras Rutge chigan St on Tw ly: at India a (MIN. 4 <u>Date</u> 5/21/21 3/27/21 4/19/21 4/23/21 4/19/21 Recently. 5/23/21 : 14, in 20 <u>Date</u> 4/04/21 3/27/21 4/24/21	ka (3/07/21) nd (5/14/21) ate (2/29/20) e Occasions ate (4/17/21) na (4/10/19) en (3/20/19) ka (3/07/21) ers (3/27/21) ate (4/11/21) o Occasions ana (3/20/21) RUNS) – <u>Won GAME</u> Yes, 12-5 Yes, 7-4 Yes, 20-6 Yes, 20-6 Yes, 20-6 No 20: 9 <u>Lost GAME</u> Yes, 8-5 Yes, 12-4
	Mos Jett Jackson Ricky Castro Cory Brooks Calvin Schapira <i>Most Re</i> James Kulak Kyle Wade Nolan Daniel Jackson Smeltz Landon Weins Eric Hildebrand PURDUE Runs OPPONENT 7 at Minnes 7 Rutgers 6 at Illinois 6 Iowa 5 Illinois 5 at Illinois 4 on 8 Occ at Minnes 7 Rutgers 6 at Minnes 7 Rutgers 6 at Illinois 6 Iowa 5 Illinois 7 Rutgers 7 Rutgers 8 at Minnes 7 At Mi	10 8 7 7 eccently: 6 5 4 4 3 Most R 3 BREAM 1 1 N 5 6 5 4 4 3 3 8 8 8 8 8 8 8 1 1 1 1 1 1 1 1 1 1	vs Mi Bo at Mi ecent. Goww -3rd -3rd -9th -9th -9th -9th -9th -9th -9th -9th	vs Nebras at Maryla vs NC Sta on Thre ichigan St at India wiling Gre vs Nebras Rutge chigan Sta on Tw y: at India on Tw y: at India (MIN. 4 DATE 5/21/21 3/27/21 4/19/21 Recently. 5/23/21 : 14, in 20 DATE 4/04/21 3/27/21 4/22/21 3/27/21 3/27/21 4/22/21	ka (3/07/21) nd (5/14/21) ate (2/29/20) e Occasions ate (4/17/21) na (4/10/19) en (3/20/19) ka (3/07/21) ers (3/27/21) ate (4/11/21) o Occasions <i>ina (3/20/21)</i> RUNS) – <u>Won GAME</u> Yes, 12-5 Yes, 7-4 Yes, 20-6 Yes, 20-6 No 20: 9 <u>Lost GAME</u> Yes, 8-5 Yes, 12-4 Yes, 12-4 Yes, 7-2
	Mos Jett Jackson Ricky Castro Cory Brooks Calvin Schapira <i>Most Re</i> James Kulak Kyle Wade Nolan Daniel Jackson Smeltz Landon Weins Eric Hildebrand PURDUE Runs OPPONENT 7 at Minnes 7 Rutgers 6 at Illinois 6 Iowa 5 Illinois 5 at Illinois 5 at Illinois 4 on 8 Occ at Minnes 7 Rutgers 6 Illinois 5 at Illinois 6 Jowa 5 Illinois 5 at Illinois 6 Jowa 5 Illinois 5 at Illinois 6 Jowa 5 Illinois 6 Jowa 7 Rutgers 6 Illinois 6 Jowa 7 Rutgers 6 Illinois 6 VS Nebra 5 Jowa 7 Rutgers 6 Illinois 6 VS Nebra 5 Jowa 7 Rutgers 6 Jowa	10 8 7 7 eccently: 6 5 4 4 3 <i>Most R</i> 5 BREAM 1 Most R 5 BREAM 1 Sota T 5 5 5 5 5 5 5 7 7 7 7 7 7 7 8 8 8 8 7 7 7 7	vs Mi Bo at Mi ecent. Cover -3rd -9th -9th -9th -9th -9th -9th 2021: -8th -8th -3rd Most -3rd Most -3rd -3rd Most	vs Nebras at Maryla vs NC Sta on Thre ichigan St at India wiling Gre vs Nebras Rutge chigan St on Tw ly: at India on Tw ly: at India Date 5/21/21 3/27/21 4/19/21 4/23/21 4/19/21 Recently. 5/23/21 14, in 20 Date 4/04/21 3/27/21 4/24/21 3/27/21 Recently.	ka (3/07/21) nd (5/14/21) ate (2/29/20) e Occasions ate (4/17/21) na (4/10/19) en (3/20/19) ka (3/07/21) ers (3/27/21) ate (4/11/21) o Occasions ana (3/20/21) Runs) – <u>Won Game</u> Yes, 12-5 Yes, 7-4 Yes, 20-6 Yes, 20-6 No 20: 9 <u>Lost Game</u> Yes, 8-5 Yes, 15-4 Yes, 12-4 Yes, 7-2
	Mos Jett Jackson Ricky Castro Cory Brooks Calvin Schapira <i>Most Re</i> James Kulak Kyle Wade Nolan Daniel Jackson Smeltz Landon Weins Eric Hildebrand - Big-Inning PURDUE Runs Opponent 7 Rutgers 6 at Illinois 6 Iowa 5 Illinois 5 at Illinois 5 at Illinois 5 at Illinois 6 Iowa 7 Rutgers 6 Iowa 7 Rutgers 7 Rutgers 6 Iowa 7 Rutgers 6 Illinois 8 Or PONENTS Runs 7 Rutgers 6 Illinois 8 Or Soccuration 7 Rutgers 6 Illinois 8 VS Nebra 5 Or 4 Occuration 8 On 4 Occuration 7 Naventa	10 8 7 7 6 5 4 4 3 <i>Most Readed</i> 5 5 4 4 3 8 Most Readed 5 5 4 4 3 8 BREADE 5 5 5 5 5 5 5 5 5 5 7 7 8 8 8 8 8 7 7 7 7	vs Mi Bo at Mi ecent. Gown -3rd -3rd -9th -9th -9th -9th -9th -9th -9th -3rd 2021: -3rd -9th -3rd -3rd -3rd -3rd -3rd -3rd -3rd -3rd	vs Nebras at Maryla vs NC Sta on Thre ichigan St at India wiling Gre vs Nebras Rutge chigan Sta on Tw ly: at India on Tw ly: at India (MIN. 4 DATE 5/21/21 3/27/21 4/19/21 Recently. 5/23/21 th, in 20 DATE 4/04/21 3/06/21 Recently. 5/14/21	ka (3/07/21) nd (5/14/21) ate (2/29/20) e Occasions ate (4/17/21) na (4/10/19) en (3/20/19) ka (3/07/21) ers (3/27/21) ate (4/11/21) o Occasions nna (3/20/21) RUNS) – <u>Won GAME</u> Yes, 12-5 Yes, 7-4 Yes, 20-6 Yes, 10-8 No Yes, 20-6 No 20: 9 <u>Lost GAME</u> Yes, 8-5 Yes, 15-4 Yes, 7-2 Yes, 11-0
	Mos Jett Jackson Ricky Castro Cory Brooks Calvin Schapira <i>Most Re</i> James Kulak Kyle Wade Nolan Daniel Jackson Smeltz Landon Weins Eric Hildebrand PURDUE Runs Corponent 7 at Minnes 7 Rutgers 6 at Illinois 5 at Illinois 5 at Illinois 5 at Illinois 5 at Illinois 5 at Minnes 7 Rutgers 6 at Maryla 4 on 4 Occ at Maryla 7 Rutgers 7 Rutgers 6 at Illinois	10 8 7 7 6 5 4 4 3 <i>Most Reserved</i> 5 5 4 5 5 5 5 5 5 5 5 5 5 5 5 5 5 5 5	vs Mi Bo at Mi ecent. Gown -3rd -9th -9th -9th -9th -9th -9th -9th -3rd -3th -3th -3th -3th -3th -3th -3th -3th	vs Nebras at Maryla vs NC Sta on Thre ichigan St at India wiling Grev vs Nebras Rutge chigan Sta on Tw vy: at India a (MIN. 4 Date 5/21/21 3/27/21 4/19/21 Recently. 5/23/21 14, in 20 Date 4/04/21 3/06/21 Recently. 5/14/21 st Recently.	ka (3/07/21) nd (5/14/21) ate (2/29/20) e Occasions ate (4/17/21) na (4/10/19) en (3/20/19) ka (3/07/21) per (3/27/21) ate (4/11/21) o Occasions nna (3/20/21) RUNS) – Won GAME Yes, 12-5 Yes, 7-4 Yes, 20-6 Yes, 7-4 Yes, 20-6 Yes, 20-6 No 20: 9 <u>Lost GAME</u> Yes, 8-5 Yes, 15-4 Yes, 12-4 Yes, 12-4 Yes, 12-4 Yes, 11-0 y
	Mos Jett Jackson Ricky Castro Cory Brooks Calvin Schapira <i>Most Re</i> James Kulak Kyle Wade Nolan Daniel Jackson Smeltz Landon Weins Eric Hildebrand - Big-Inning PURDUE Runs Opponent 7 Rutgers 6 at Illinois 6 Iowa 5 Illinois 5 at Illinois 5 at Illinois 5 at Illinois 6 Iowa 7 Rutgers 6 Iowa 7 Rutgers 7 Rutgers 6 Iowa 7 Rutgers 6 Illinois 8 Or PONENTS Runs 7 Rutgers 6 Illinois 8 Or Soccuration 7 Rutgers 6 Illinois 8 VS Nebra 5 Or 4 Occuration 8 On 4 Occuration 7 Naventa	10 8 7 7 6 5 4 4 3 <i>Most Reserved</i> 5 5 4 5 5 5 5 5 5 5 5 5 5 5 5 5 5 5 5	vs Mi Bo at Mi ecent. Gown -3rd -9th -9th -9th -9th -9th -9th -9th -3rd -3th -3th -3th -3th -3th -3th -3th -3th	vs Nebras at Maryla vs NC Sta on Thre ichigan St at India wiling Gre vs Nebras Rutge chigan Sta on Tw ly: at India on Tw ly: at India (MIN. 4 DATE 5/21/21 3/27/21 4/19/21 Recently. 5/23/21 th, in 20 DATE 4/04/21 3/06/21 Recently. 5/14/21	ka (3/07/21) nd (5/14/21) ate (2/29/20) e Occasions ate (4/17/21) na (4/10/19) en (3/20/19) ka (3/07/21) ers (3/27/21) ate (4/11/21) o Occasions nna (3/20/21) RUNS) – <u>Won GAME</u> Yes, 12-5 Yes, 7-4 Yes, 20-6 Yes, 10-8 No Yes, 20-6 No 20: 9 <u>Lost GAME</u> Yes, 8-5 Yes, 15-4 Yes, 7-2 Yes, 11-0
	Mos Jett Jackson Ricky Castro Cory Brooks Calvin Schapira <i>Most Re</i> James Kulak Kyle Wade Nolan Daniel Jackson Smeltz Landon Weins Eric Hildebrand PURDUE Runs Corponent 7 at Minnes 7 Rutgers 6 at Illinois 5 at Illinois 5 at Illinois 5 at Illinois 5 at Illinois 5 at Minnes 7 Rutgers 6 at Maryla 4 on 4 Occ at Maryla 7 Rutgers 7 Rutgers 6 at Illinois	10 8 7 7 6 5 4 4 3 <i>Most R</i> 6 5 4 4 3 <i>Most R</i> 6 5 8 8 8 8 8 8 8 8 8 7 7 8 8 8 8 7 7 8 8 8 8 7 7 8 8 8 8 8 7 8	vs Mi Bo at Mi ecent. Coom -3rd -3rd -9th -9th -9th -9th -9th -9th -9th -9th	vs Nebras at Maryla vs NC Stä on Thre ichigan St at India wiling Grev vs Nebras Rutge chigan St on Tw ly: at India DATE 5/21/21 3/27/21 4/19/21 Recently. 5/23/21 2 4/04/21 3/27/21 4/04/21 3/27/21 4/04/21 3/27/21 4/24/21 3/27/21 4/24/21 3/27/21 4/24/21 3/27/21 4/24/21 3/27/21 4/24/21 3/27/21 4/24/21 3/27/21 4/24/21 3/27/21 4/24/21 3/27/21 4/24/21 3/27/21 4/24/21 3/27/21	kka (3/07/21) nd (5/14/21) ate (2/29/20) e Occasions ate (4/17/21) na (4/10/19) en (3/20/19) kka (3/07/21) per (3/27/21) ate (4/11/21) o Occasions ana (3/20/21) RUNS) – <u>Won Game</u> Yes, 12-5 Yes, 7-4 Yes, 20-6 Yes, 20-6 Yes, 20-6 No Yes, 20-6 Yes, 10-8 No Yes, 10-8 Yes, 7-2

- CAREER-HIGH GAMES AT PURDUE -

SENIOR DAY WEEKEND: PURDUE BASEBALL HOSTS PENN STATE & MINNESOTA FOR 3-TEAM POD

2021 Purdue Baseball Overall Statistics for Purdue (as of May 26, 2021) (vs Penn State in East Lansing Sorted by Batting avg)

Record: 1-1 Home: 0-0 Away: 0-0 Neutral: 1-1 Big Ten: 1-1

Player	avg	gp-gs	ab	r	h	2b	3b	hr	rbi	tb	slg%	bb	hp	SO (gdp	ob%	sf	sh	sb-att	ро	а	e fld%
35 NISLE, Ben	.500	2-2	6	3	3	0	0	0	1	3	.500	1	2	1	0	.667	0	0	1-1	3	0	0 1.000
9 HOWE, Ryan	.375	2-2	8	1	3	1	0	0	0	4	.500	0	0	2	0	.375	0	0	0-1	6	2	0 1.000
7 FASCIA, Zac	.375	2-2	8	1	3	0	0	0	1	3	.375	1	0	0	0	.444	0	0	0-0	21	5	1.963
4 HUNTER, Skyler	.300	2-2	10	0	3	0	0	0	1	3	.300	0	0	1	0	.300	0	0	0-0	3	0	0 1.000
2 POWERS, Tyler	.222	2-2	9	1	2	1	0	0	0	3	.333	0	0	3	1	.222	0	0	0-0	2	4	1.857
18 SIMINGTON, Miles	.167	2-2	6	2	1	0	0	0	0	1	.167	0	3	0	0	.444	0	0	1-1	0	0	0.000
29 THOMPSON, Cam	.143	2-2	7	0	1	0	0	0	2	1	.143	0	1	2	0	.250	0	0	0-0	6	2	0 1.000
13 GAVRE, Mason	.333	1-1	3	0	1	0	0	0	2	1	.333	2	0	0	0	.600	0	0	0-0	9	1	0 1.000
5 ALBRECHT, Evan	.000	1-1	3	0	0	0	0	0	1	0	.000	0	0	2	0	.000	1	1	0-0	0	5	0 1.000
10 WALKER Jr., Justin	.000	1-1	3	0	0	0	0	0	0	0	.000	0	0	2	0	.000	0	0	0-0	2	3	0 1.000
27 FIRESTONE, Jack	.000	1-1	2	0	0	0	0	0	0	0	.000	0	0	0	0	.000	0	0	0-0	0	0	0.000
31 SCHORK, Jeremy	.000	1-0	1	0	0	0	0	0	0	0	.000	0	0	1	0	.000	0	0	0-0	0	0	0.000
3 HASTON, Tanner	.000	1-0	1	0	0	0	0	0	0	0	.000	0	0	1	0	.000	0	0	0-0	0	0	0.000
1 BOLTON Jr., Mike	.000	1-0	1	0	0	0	0	0	0	0	.000	0	0	1	0	.000	0	0	0-0	0	0	0.000
Totals	.250	2	68	8	17	2	0	0	8	19	.279	4	6	16	1	.342	1	1	2-3	54	24	2.975
Opponents	.342	2	76	16	26	5	2	4	15	47	.618	8	0	25	2	.400	1	0	3-4	54	16	1.986

LOB - Team (18), Opp (15). DPs turned - Team (2), Opp (1). IBB - Team (0), Opp (1).

(vs Penn State in East Lansing Sorted by Earned run avg)

Player	era	w-I	app gs	cg	sho	sv	ip	h	r	er	bb	so	2b	3b	hr l	b∕avg	wp	hp	bk s	sfa s	sha
46 ALVARADO, Nick	3.00	0-0	1 0	0	0/0	1	3.0	2	1	1	4	3	1	0	0	.200	1	0	0	0	0
36 JOHNSON, Trent	6.00	1-0	1 1	0	0/0	0	6.0	7	4	4	1	10	3	1	2	.280	1	0	0	0	0
40 SCHAPIRA, Calvin	7.11	0-1	1 1	0	0/0	0	6.1	10	5	5	0	7	1	0	0	.385	0	0	0	1	0
16 DANIEL, Nolan	6.75	0-0	1 0	0	0/0	0	1.1	3	1	1	1	3	0	0	0	.429	1	0	0	0	0
32 STARNES, Calvin	27.00	0-0	1 0	0	0/0	0	0.1	0	1	1	2	0	0	0	0	.000	2	0	0	0	0
48 LOHMAN, Griffin	36.00	0-0	1 0	0	0/0	0	1.0	4	4	4	0	2	0	1	2	.571	0	0	0	0	0
Totals	8.00	1-1	2 2	0	0/0	1	18.0	26	16	16	8	25	5	2	4	.342	5	0	0	1	0
Opponents	4.00	1-1	2 2	0	1/1	0	18.0	17	8	8	4	16	2	0	0	.250	2	6	1	1	1

PB - Team (2), FASCIA 2. Pickoffs - Team (1), SCHAPIRA 1. SBA/ATT - FASCIA (3-4), SCHAPIRA (2-3), DANIEL (1-1).

2021 Purdue Baseball Overall Statistics for Purdue (as of May 23, 2021) (Minnesota Series Sorted by Batting avg)

Record: 3-1 Home: 0-0 Away: 3-1 Big Ten: 3-1

Player	avg	gp-gs	ab	r	h	2b	3b	hr	rbi	tb	slg%	bb	hp	so g	gdp	ob%	sf	sh	sb-att	ро	а	e fld%
9 HOWE, Ryan	.667	4-3	9	3	6	1	0	0	2	7	.778	4	0	1	0	.714	1	0	1-1	4	6	0 1.000
35 NISLE, Ben	.462	4-4	13	3	6	2	0	0	5	8	.615	3	3	3	0	.600	1	0	1-1	4	0	0 1.000
18 SIMINGTON, Miles	.400	4-4	15	5	6	2	0	1	6	11	.733	5	0	3	0	.524	1	0	0-0	7	0	0 1.000
44 PARR, Jake	.400	4-4	15	5	6	0	0	1	6	9	.600	1	1	0	1	.444	1	0	0-0	35	2	0 1.000
20 LaPLANTE, Kyle	.375	3-1	8	1	3	0	0	0	0	3	.375	0	0	0	0	.375	0	0	0-0	0	2	0 1.000
1 BOLTON Jr., Mike	.308	4-4	13	9	4	1	0	0	1	5	.385	2	4	2	0	.526	0	1	5-5	0	0	0.000
4 HUNTER, Skyler	.250	4-4	20	6	5	1	0	0	5	6	.300	3	0	2	0	.348	0	0	0-0	12	0	0 1.000
5 ALBRECHT, Evan	.222	4-4	9	3	2	1	0	0	3	3	.333	6	0	3	0	.500	1	1	0-1	1	9	0 1.000
7 FASCIA, Zac	.214	3-3	14	3	3	1	0	0	2	4	.286	0	1	2	0	.267	0	0	0-1	18	2	0 1.000
10 WALKER Jr., Justin	.100	3-2	10	0	1	0	0	0	1	1	.100	0	0	2	2	.100	0	1	0-0	3	7	0 1.000
2 POWERS, Tyler	.833	3-2	6	4	5	1	0	0	0	6	1.000	5	0	0	0	.909	0	1	0-0	2	9	1.917
13 GAVRE, Mason	.667	4-0	3	0	2	0	0	0	1	2	.667	0	0	1	0	.667	0	0	0-0	5	1	0 1.000
27 FIRESTONE, Jack	.500	2-0	2	1	1	0	0	0	0	1	.500	0	0	1	0	.500	0	0	0-0	2	0	0 1.000
29 THOMPSON, Cam	.500	1-0	2	1	1	0	0	1	3	4	2.000	0	0	0	0	.500	0	0	0-0	1	0	0 1.000
22 RAMIREZ, Steve	.000	2-1	5	2	0	0	0	0	0	0	.000	1	0	1	0	.167	0	0	0-0	10	1	0 1.000
31 SCHORK, Jeremy	.000	2-0	1	0	0	0	0	0	1	0	.000	0	0	1	0	.000	1	0	0-0	0	0	0.000
Totals	.352	4	145	46	51	10	0	3	36	70	.483	30	9	22	3	.474	6	4	7-9	106	46	2.987
Opponents	.271	4	140	21	38	2	0	7	17	61	.436	10	5	29	2	.340	1	1	1-1	108	50	6 .963

LOB - Team (40), Opp (30). DPs turned - Team (2), Opp (4). IBB - Team (2), NISLE 1, SIMINGTON 1, Opp (1).

(Minnesota Series Sorted by	Earned run avg)
-----------------------------	-----------------

			`							5				57								
Player	era	w-I	app g	s	cg	sho	sv	ip	h	r	er	bb	so	2b	3b	hr	b∕avg	wp	hp	bk s	sfa s	sha
14 BROOKS, Cory	2.57	1-0	1	1	0	0/0	0	7.0	4	2	2	0	6	0	0	1	.174	0	0	0	1	1
40 SCHAPIRA, Calvin	3.86	1-0	1	1	0	0/0	0	7.0	5	3	3	1	5	1	0	1	.200	1	1	0	0	0
36 JOHNSON, Trent	6.75	1-0	1	1	0	0/0	0	5.1	9	4	4	1	1	0	0	3	.375	0	0	0	0	0
38 WADE, Kyle	0.00	0-0	1	0	0	0/0	0	1.0	0	0	0	0	1	0	0	0	.000	0	0	0	0	0
16 DANIEL, Nolan	0.00	0-0	1	0	0	0/0	0	1.0	2	1	0	0	2	0	0	0	.333	0	0	0	0	0
37 WHITMAN, Joseph	0.00	0-0	1	0	0	0/0	0	0.1	0	0	0	0	0	0	0	0	.000	0	0	0	0	0
41 CASTRO, Ricky	2.70	0-0	2	0	0	0/0	0	3.1	3	1	1	1	3	0	0	1	.250	1	1	0	0	0
17 SMELTZ, Jackson	3.38	0-0	1	0	0	0/0	0	2.2	1	1	1	2	3	0	0	1	.111	1	2	1	0	0
32 STARNES, Calvin	9.00	0-0	1	0	0	0/0	0	1.0	1	1	1	1	0	0	0	0	.250	2	0	1	0	0
45 JACKSON, Jett	10.12	0-0	1	1	0	0/0	0	2.2	7	3	3	3	3	1	0	0	.467	1	0	0	0	0
47 HILDEBRAND, Eric	10.80	0-0	1	0	0	0/0	0	1.2	2	2	2	0	2	0	0	0	.286	0	0	0	0	0
33 WEINS, Landon	11.57	0-1	2	0	0	0/0	0	2.1	4	3	3	1	3	0	0	0	.364	1	1	0	0	0
Totals	5.09	3-1	4	4	0	0/0	0	35.1	38	21	20	10	29	2	0	7	.271	7	5	2	1	1
Opponents	9.50	1-3	4	4	0	0/0	0	36.0	51	46	38	30	22	10	0	3	.352	10	9	1	6	4

PB - Team (2), FASCIA 2, Opp (1). Pickoffs - Team (1), CASTRO 1. SBA/ATT - JACKSON (1-1), FASCIA (1-1).

2021 Purdue Baseball Overall Statistics for Purdue (as of May 23, 2021) (Last 5 Games Sorted by Batting avg)

Record: 3-2 Home: 0-0 Away: 3-2 Big Ten: 3-2

Player	avg	gp-gs	ab	r	h	2b	3b	hr	rbi	tb	slg%	bb	hp	so g	gdp	ob%	sf	sh	sb-att	ро	а	e fld%
9 HOWE, Ryan	.538	5-4	13	3	7	1	0	0	2	8	.615	4	0	2	0	.611	1	0	1-1	4	10	0 1.000
35 NISLE, Ben	.471	5-5	17	3	8	3	0	0	7	11	.647	3	3	4	0	.583	1	0	1-1	5	0	0 1.000
44 PARR, Jake	.400	4-4	15	5	6	0	0	1	6	9	.600	1	1	0	1	.444	1	0	0-0	35	2	0 1.000
18 SIMINGTON, Miles	.368	5-5	19	5	7	2	0	1	6	12	.632	5	0	3	0	.480	1	0	0-0	8	0	0 1.000
1 BOLTON Jr., Mike	.313	5-5	16	9	5	1	0	0	1	6	.375	2	5	3	0	.522	0	1	6-6	0	0	0.000
4 HUNTER, Skyler	.217	5-5	23	8	5	1	0	0	5	6	.261	4	0	2	0	.333	0	0	0-0	14	0	0 1.000
7 FASCIA, Zac	.167	4-4	18	3	3	1	0	0	2	4	.222	0	1	2	0	.211	0	0	0-1	28	3	0 1.000
5 ALBRECHT, Evan	.167	5-5	12	3	2	1	0	0	3	3	.250	6	0	4	0	.421	1	1	0-1	2	9	0 1.000
10 WALKER Jr., Justin	.100	4-2	10	0	1	0	0	0	1	1	.100	0	0	2	2	.100	0	1	0-0	5	7	0 1.000
2 POWERS, Tyler	.714	4-3	7	4	5	1	0	0	0	6	.857	6	0	1	0	.846	0	1	0-0	2	9	1.917
13 GAVRE, Mason	.500	5-0	4	0	2	0	0	0	1	2	.500	0	0	1	0	.500	0	0	0-0	6	1	0 1.000
29 THOMPSON, Cam	.500	1-0	2	1	1	0	0	1	3	4	2.000	0	0	0	0	.500	0	0	0-0	1	0	0 1.000
20 LaPLANTE, Kyle	.375	3-1	8	1	3	0	0	0	0	3	.375	0	0	0	0	.375	0	0	0-0	0	2	0 1.000
27 FIRESTONE, Jack	.333	3-0	3	1	1	0	0	0	0	1	.333	0	0	2	0	.333	0	0	0-0	2	0	0 1.000
22 RAMIREZ, Steve	.000	3-2	7	2	0	0	0	0	0	0	.000	1	0	2	0	.125	0	0	0-0	15	1	0 1.000
31 SCHORK, Jeremy	.000	3-0	2	0	0	0	0	0	1	0	.000	0	0	2	0	.000	1	0	0-0	0	0	0.000
Totals	.318	5	176	48	56	11	0	3	38	76	.432	32	10	30	3	.438	6	4	8-10	130	55	2.989
Opponents	.285	5	172	28	49	5	1	8	24	80	.465	15	6	37	2	.361	1	3	3-3	135	62	7.966

LOB - Team (45), Opp (39). DPs turned - Team (2), Opp (4). IBB - Team (2), SIMINGTON 1, NISLE 1, Opp (1). Picked off - BOLTON 1.

Player	010		900	20	69	cho	C 1 (in	h	r	or	bb	60	2b	3b	br	o∕avq	14/10	hn	bk	sfo c	ho
	era	w-l	app g	gs	cg	sho	SV	ip			er	aa	SO	20		nr		wp	np			<u>ina</u>
40 SCHAPIRA, Calvin	3.86	1-0	1	1	0	0/0	0	7.0	5	3	3	1	5	1	0	1	.200	1	1	0	0	0
14 BROOKS, Cory	6.75	1-1	2	2	0	0/0	0	8.0	11	6	6	2	8	1	1	2	.344	0	0	0	1	1
36 JOHNSON, Trent	6.75	1-0	1	1	0	0/0	0	5.1	9	4	4	1	1	0	0	3	.375	0	0	0	0	0
45 JACKSON, Jett	7.50	0-0	2	1	0	0/0	0	6.0	9	5	5	5	4	3	0	0	.360	1	1	0	0	2
43 COOK, Avery	0.00	0-0	1	0	0	0/0	0	1.1	0	0	0	0	2	0	0	0	.000	0	0	0	0	0
16 DANIEL, Nolan	0.00	0-0	1	0	0	0/0	0	1.0	2	1	0	0	2	0	0	0	.333	0	0	0	0	0
38 WADE, Kyle	0.00	0-0	1	0	0	0/0	0	1.0	0	0	0	0	1	0	0	0	.000	0	0	0	0	0
37 WHITMAN, Joseph	0.00	0-0	1	0	0	0/0	0	0.1	0	0	0	0	0	0	0	0	.000	0	0	0	0	0
17 SMELTZ, Jackson	2.45	0-0	2	0	0	0/0	0	3.2	1	1	1	2	5	0	0	1	.083	1	2	1	0	0
41 CASTRO, Ricky	2.70	0-0	2	0	0	0/0	0	3.1	3	1	1	1	3	0	0	1	.250	1	1	0	0	0
47 HILDEBRAND, Eric	9.00	0-0	2	0	0	0/0	0	3.0	4	3	3	1	3	0	0	0	.308	0	0	0	0	0
32 STARNES, Calvin	9.00	0-0	1	0	0	0/0	0	1.0	1	1	1	1	0	0	0	0	.250	2	0	1	0	0
33 WEINS, Landon	11.57	0-1	2	0	0	0/0	0	2.1	4	3	3	1	3	0	0	0	.364	1	1	0	0	0
Totals	5.61	3-2	5	5	0	0/0	0	43.1	49	28	27	15	37	5	1	8	.285	7	6	2	1	3
Opponents	7.80	2-3	5	5	0	0/0	1	45.0	56	48	39	32	30	11	0	3	.318	11	10	1	6	4

(Last 5 Games Sorted by Earned run avg)

PB - Team (3), FASCIA 2, RAMIREZ 1, Opp (1). Pickoffs - Team (2), BROOKS 1, CASTRO 1, Opp (1). SBA/ATT - RAMIREZ (2-2), HILDEBRAND (2-2), JACKSON (1-1), FASCIA (1-1).

2021 Purdue Baseball Overall Statistics for Purdue (as of May 23, 2021) (Last 10 Games Sorted by Batting avg)

Record: 4-6 Home: 0-1 Away: 4-5 Big Ten: 4-6

Player	avg	gp-gs	ab	r	h	2b	3b	hr	rbi	tb	slg%	bb	hp	so g	jdp	ob%	sf	sh	sb-att	ро	а	e f	ld%
35 NISLE, Ben	.472	10-10	36	6	17	6	0	2	11	29	.806	6	4	10	0	.574	1	0	2-2	14	0	0	1.000
4 HUNTER, Skyler	.333	10-9	42	12	14	2	0	0	9	16	.381	4	0	5	0	.391	0	0	0-0	22	0	1	.957
9 HOWE, Ryan	.323	10-9	31	4	10	1	0	0	2	11	.355	7	0	6	0	.436	1	0	1-1	9	22	1	.969
18 SIMINGTON, Miles	.308	10-10	39	8	12	2	0	3	11	23	.590	7	0	7	2	.404	1	0	0-0	14	0	0	1.000
44 PARR, Jake	.304	8-6	23	5	7	0	0	1	6	10	.435	2	1	2	1	.370	1	0	0-0	43	2	0	1.000
5 ALBRECHT, Evan	.231	10-10	26	7	6	1	0	0	3	7	.269	7	1	7	1	.400	1	2	1-2	5	28	1	.971
7 FASCIA, Zac	.225	9-9	40	4	9	1	0	1	5	13	.325	1	1	6	0	.262	0	0	0-1	63	11	1	.987
1 BOLTON Jr., Mike	.207	10-9	29	10	6	1	0	0	2	7	.241	4	9	8	0	.452	0	1	8-8	1	0	0	1.000
2 POWERS, Tyler	.500	8-5	14	4	7	1	0	0	0	8	.571	7	0	2	0	.667	0	1	1-2	6	15	2	.913
20 LaPLANTE, Kyle	.333	5-1	9	1	3	0	0	0	0	3	.333	0	1	0	0	.400	0	0	0-0	0	2	0	1.000
13 GAVRE, Mason	.333	9-0	9	0	3	1	0	0	2	4	.444	0	0	3	1	.333	0	0	0-0	22	3	0	1.000
27 FIRESTONE, Jack	.250	5-0	4	1	1	0	0	0	0	1	.250	0	0	3	0	.250	0	0	0-0	2	0	0	1.000
29 THOMPSON, Cam	.222	4-3	9	2	2	0	0	1	3	5	.556	1	1	3	0	.364	0	0	0-0	16	0	0	1.000
10 WALKER Jr., Justin	.158	8-5	19	2	3	0	0	0	1	3	.158	3	0	5	2	.273	0	2	1-1	6	13	1	.950
22 RAMIREZ, Steve	.000	6-3	9	2	0	0	0	0	0	0	.000	2	0	4	0	.182	0	0	0-0	27	2	0	1.000
31 SCHORK, Jeremy	.000	5-1	5	0	0	0	0	0	1	0	.000	1	0	4	0	.143	1	0	0-0	0	0	0	.000
Totals	.291	10	344	68	100	16	0	8	56	140	.407	52	18	75	7	.405	6	6	14-17	256	111	8	.979
Opponents	.318	10	352	77	112	17	3	20	68	195	.554	31	12	81	2	.388	5	6	12-14	270	118	10	.975

LOB - Team (88), Opp (73). DPs turned - Team (4), Opp (9). IBB - Team (2), SIMINGTON 1, NISLE 1, Opp (1). Picked off - HOWE 1, NISLE 1, BOLTON 1.

Player	era	w-I	app gs	cq	sho	sv	qi	h	r	er	bb	so	2b	3b	hr ł	b∕avg	wn	hn	hks	sfa s	sha
36 JOHNSON, Trent	4.24	1-2	<u>4</u> 3	0	0/0	0	17.0	22	11	8	7	13	4	0	6	.319	<u>- 1</u>	0	0	0	2
14 BROOKS, Cory	9.00	1-2	4 4	0	0/0	0	14.0	22	15	14	4	14	1	2	3	.373	0	0	0	2	1
40 SCHAPIRA, Calvin	9.26	1-1	2 2	0	0/0	0	11.2	17	12	12	2	7	3	1	2	.347		3	0	2	0
						-															
43 COOK, Avery	0.00	0-0	2 0	0	0/0	0	2.1	0	0	0	0	3	0	0	0	.000	0	0	0	0	0
38 WADE, Kyle	0.00	0-0	1 0	0	0/0	0	1.0	0	0	0	0	1	0	0	0	.000	0	0	0	0	0
37 WHITMAN, Joseph	0.00	0-0	1 0	0	0/0	0	0.1	0	0	0	0	0	0	0	0	.000	0	0	0	0	0
17 SMELTZ, Jackson	3.18	0-0	4 0	0	0/0	1	5.2	3	2	2	2	8	1	0	1	.150	2	2	1	0	0
41 CASTRO, Ricky	4.05	0-0	3 0	0	0/0	0	6.2	7	3	3	2	11	0	0	2	.269	1	1	1	0	0
32 STARNES, Calvin	5.40	0-0	2 0	0	0/0	0	1.2	1	1	1	1	1	0	0	0	.167	2	0	1	0	0
47 HILDEBRAND, Eric	6.35	1-0	4 0	0	0/0	0	5.2	6	4	4	2	3	0	0	1	.261	0	0	0	0	0
16 DANIEL, Nolan	9.00	0-0	3 0	0	0/0	0	3.0	7	5	3	0	3	1	0	1	.438	2	1	0	1	0
45 JACKSON, Jett	10.12	0-0	4 1	0	0/0	0	8.0	11	9	9	8	6	4	0	0	.344	2	1	0	0	2
33 WEINS, Landon	12.15	0-1	50	0	0/0	0	6.2	12	9	9	3	8	3	0	2	.387	2	1	0	0	1
46 ALVARADO, Nick	21.60	0-0	1 0	0	0/0	0	1.2	4	6	4	0	3	0	0	2	.400	1	3	0	0	0
Totals	7.28	4-6	10 10	0	0/0	1	85.1	112	77	69	31	81	17	3	20	.318	15	12	3	5	6
Opponents	5.70	6-4	10 10	0	1/1	2	90.0	100	68	57	52	75	16	0	8	.291	18	18	2	6	6

(Last 10 Games Sorted by Earned run avg)

PB - Team (4), FASCIA 3, RAMIREZ 1, Opp (1). Pickoffs - Team (4), CASTRO 1, BROOKS 1, FASCIA 1, SCHAPIRA 1, Opp (3). SBA/ATT - FASCIA (10-12), SCHAPIRA (3-3), JOHNSON (1-2), JACKSON (2-2), BROOKS (1-2), WEINS (2-2), RAMIREZ (2-2), HILDEBRAND (2-2), CASTRO (1-1).

2021 Purdue Baseball Overall Statistics for Purdue (as of May 11, 2021) (Home games Sorted by Batting avg)

Record: 2-8 Home: 2-8 Away: 0-0 Big Ten: 2-8

Player	avg	gp-gs	ab	r	h	2b	3b	hr	rbi	tb	slg%	bb	hp	so g	gdp	ob%	sf	sh	sb-att	ро	а	е	fld%
18 SIMINGTON, Miles	.371	10-10	35	7	13	7	0	0	4	20	.571	5	5	3	1	.500	1	0	0-0	21	0	1	.955
2 POWERS, Tyler	.360	9-7	25	4	9	1	0	0	4	10	.400	2	0	3	1	.393	1	3	0-0	4	17	4	.840
7 FASCIA, Zac	.286	9-8	35	3	10	3	0	0	6	13	.371	1	0	3	0	.297	1	0	0-0	66	10	0	1.000
35 NISLE, Ben	.195	10-10	41	6	8	0	1	2	3	16	.390	3	2	14	0	.283	0	0	1-1	13	0	0	1.000
4 HUNTER, Skyler	.156	10-9	32	4	5	0	0	0	1	5	.156	5	1	8	0	.289	0	1	0-0	27	0	1	.964
5 ALBRECHT, Evan	.152	10-10	33	2	5	0	0	0	2	5	.152	2	0	10	0	.200	0	0	0-0	20	29	0	1.000
10 WALKER Jr., Justin	.150	8-6	20	1	3	0	0	0	2	3	.150	3	0	3	0	.250	1	0	0-0	4	15	1	.950
9 HOWE, Ryan	.133	9-8	30	4	4	0	0	1	3	7	.233	1	0	5	0	.161	0	0	1-1	6	16	0	1.000
29 THOMPSON, Cam	.438	7-5	16	5	7	3	0	1	8	13	.813	1	3	6	0	.550	0	0	0-0	47	1	0	1.000
1 BOLTON Jr., Mike	.267	6-5	15	1	4	1	0	0	0	5	.333	4	3	5	0	.500	0	0	5-5	0	0	0	.000
44 PARR, Jake	.222	6-2	9	2	2	0	0	0	2	2	.222	0	2	1	0	.364	0	0	0-0	5	0	0	1.000
20 LaPLANTE, Kyle	.200	5-3	10	2	2	0	0	1	1	5	.500	0	0	4	0	.200	0	0	0-0	1	3	3	.571
22 RAMIREZ, Steve	.143	3-2	7	0	1	0	0	0	1	1	.143	0	1	1	0	.222	1	0	0-0	14	2	1	.941
13 GAVRE, Mason	.133	8-4	15	2	2	0	0	1	3	5	.333	0	1	4	2	.188	0	0	0-0	43	3	3	.939
31 SCHORK, Jeremy	.000	5-1	6	0	0	0	0	0	0	0	.000	1	0	4	0	.143	0	0	0-0	0	0	0	.000
27 FIRESTONE, Jack	.000	4-0	4	0	0	0	0	0	0	0	.000	0	0	3	0	.000	0	0	0-0	0	0	0	.000
3 HASTON, Tanner	.000	3-0	2	0	0	0	0	0	0	0	.000	0	0	1	0	.000	0	0	0-0	0	0	0	.000
Totals	.224	10	335	43	75	15	1	6	40	110	.328	28	18	78	4	.313	5	4	7-7	273	107	17	.957
Opponents	.251	10	351	70	88	19	2	9	66	138	.393	58	13	80	6	.374	3	7	8-11	269	100	11	.971

LOB - Team (79), Opp (89). DPs turned - Team (7), Opp (5). CI - Team (0), Opp (1). IBB - Team (0), Opp (8). Picked off - NISLE 1, HOWE 1.

(Home games	Sorted by	Earned run	avg)
-------------	-----------	------------	------

Player	era	w-I	app gs	cg	sho	sv	ip	h	r	er	bb	so	2b	3b	hr l	b∕avg	wp	hp	bk s	sfa s	sha
40 SCHAPIRA, Calvin	2.89	0-1	33	0	0/0	0	18.2	16	8	6	5	11	2	0	1	.232	1	1	0	0	3
36 JOHNSON, Trent	4.50	0-2	4 3	0	0/0	0	16.0	15	12	8	10	15	3	0	3	.234	6	2	0	1	0
14 BROOKS, Cory	5.87	1-1	4 2	0	0/0	0	15.1	14	11	10	6	11	4	2	2	.255	0	1	0	0	2
						i.						i									
17 SMELTZ, Jackson	0.00	1-0	4 1	0	0/0	0	7.2	3	0	0	2	9	1	0	0	.120	0	0	0	0	1
32 STARNES, Calvin	0.00	0-0	3 0	0	0/0	0	3.1	2	0	0	1	3	0	0	0	.182	1	1	0	1	0
46 ALVARADO, Nick	4.91	0-0	4 0	0	0/0	0	7.1	6	5	4	8	10	1	0	0	.214	2	2	0	0	0
43 COOK, Avery	5.40	0-0	4 0	0	0/0	1	3.1	4	2	2	1	3	2	0	0	.286	0	0	0	0	0
47 HILDEBRAND, Eric	6.75	0-1	60	0	0/0	0	4.0	3	4	3	4	4	0	0	0	.200	0	2	0	0	0
38 WADE, Kyle	6.75	0-0	3 0	0	0/0	0	2.2	4	3	2	1	1	1	0	0	.333	1	1	0	1	0
28 KULAK, James	9.00	0-1	2 0	0	0/0	0	1.0	2	1	1	0	2	1	0	0	.333	0	0	0	0	0
33 WEINS, Landon	10.50	0-1	4 0	0	0/0	0	6.0	5	7	7	6	7	2	0	0	.238	1	1	0	0	1
16 DANIEL, Nolan	10.80	0-0	4 0	0	0/0	0	3.1	3	4	4	4	2	0	0	0	.250	3	0	0	0	0
45 JACKSON, Jett	33.75	0-1	31	0	0/0	0	1.1	6	7	5	6	1	1	0	0	.600	2	1	0	0	0
41 CASTRO, Ricky	45.00	0-0	3 0	0	0/0	0	1.0	4	5	5	4	1	1	0	2	.500	0	1	0	0	0
37 WHITMAN, Joseph	99.00	0-0	1 0	0	0/0	0	0.0	1	1	1	0	0	0	0	1	1.000	0	0	0	0	0
Totals	5.74	2-8	10 10	0	0/0	1	91.0	88	70	58	58	80	19	2	9	.251	17	13	0	3	7
Opponents	3.21	8-2	10 10	0	1/1	3	89.2	75	43	32	28	78	15	1	6	.224	7	18	1	5	4

PB - Team (4), FASCIA 4, Opp (3). Pickoffs - Team (3), SCHAPIRA 1, BROOKS 1, WEINS 1, Opp (2). SBA/ATT - FASCIA (6-9), WEINS (3-3), JOHNSON (2-3), SCHAPIRA (2-3), RAMIREZ (2-2), BROOKS (0-1), STARNES (1-1).

2021 Purdue Baseball Overall Statistics for Purdue (as of May 22, 2021) (Games won Sorted by Batting avg)

Record: 14-0 Home: 2-0 Away: 8-0 Neutral: 4-0 Big Ten: 14-0

Player	avg	gp-gs	ab	r	h	2b	3b	hr	rbi	tb	slg%	bb	hp	so	gdp	ob%	sf	sh	sb-att	ро	а	e	fld%
9 HOWE, Ryan	.447	12-10	38	9	17	3	1	0	5	22	.579	9	0	4	0	.542	1	0	3-6	13	24	2	.949
35 NISLE, Ben	.412	14-14	51	21	21	4	1	4	16	39	.765	11	9	11	0	.569	1	0	4-4	21	0	0	1.000
2 POWERS, Tyler	.382	11-10	34	9	13	3	0	0	5	16	.471	5	3	6	3	.488	1	5	0-0	9	20	4	.879
7 FASCIA, Zac	.375	12-11	48	12	18	3	0	2	13	27	.563	4	3	7	0	.439	2	0	0-1	88	17	1	.991
18 SIMINGTON, Miles	.373	14-14	59	14	22	6	0	3	23	37	.627	7	5	5	1	.459	3	0	2-2	23	0	0	1.000
4 HUNTER, Skyler	.277	14-14	65	21	18	3	0	0	11	21	.323	9	0	15	0	.365	0	1	2-2	23	0	0	1.000
5 ALBRECHT, Evan	.250	14-14	44	12	11	2	0	0	11	13	.295	10	1	11	0	.386	2	6	2-3	15	48	0	1.000
10 WALKER Jr., Justin	.133	12-7	30	5	4	0	0	0	1	4	.133	3	0	8	3	.212	0	2	1-1	11	21	0	1.000
20 LaPLANTE, Kyle	.500	7-2	14	3	7	0	0	0	4	7	.500	0	0	3	0	.500	0	0	0-0	1	6	0	1.000
1 BOLTON Jr., Mike	.435	10-7	23	13	10	1	0	0	2	11	.478	8	5	5	0	.639	0	1	9-9	0	0	0	.000
44 PARR, Jake	.360	9-6	25	6	9	0	0	1	7	12	.480	0	1	2	1	.370	1	0	0-0	29	2	0	1.000
13 GAVRE, Mason	.320	14-5	25	3	8	2	0	1	9	13	.520	6	0	5	1	.452	0	2	1-1	79	5	0	1.000
29 THOMPSON, Cam	.269	10-8	26	4	7	2	0	1	8	12	.462	3	3	10	0	.406	0	0	0-0	39	2	0	1.000
27 FIRESTONE, Jack	.200	7-0	5	2	1	0	0	0	0	1	.200	1	0	1	0	.333	0	0	0-0	2	0	0	1.000
31 SCHORK, Jeremy	.167	6-1	6	1	1	0	0	1	5	4	.667	1	0	5	0	.250	1	0	0-0	0	0	0	.000
22 RAMIREZ, Steve	.083	6-3	12	2	1	0	0	0	0	1	.083	1	0	2	0	.154	0	0	0-0	26	2	0	1.000
3 HASTON, Tanner	.000	3-0	3	0	0	0	0	0	0	0	.000	0	0	3	0	.000	0	0	0-0	0	0	0	.000
Totals	.331	14	508	137	168	29	2	13		240	.472		30	103	9	.439		17	24-29	384	164	9	.984
Opponents	.264	14	493	70	130	20	2	23	64	223	.452	45	8	123	12	.333	3	8	6-10	378	147	19	.965

LOB - Team (132), Opp (103). DPs turned - Team (15), Opp (13). CI - Team (0), Opp (2). IBB - Team (1), BOLTON 1, Opp (3). Picked off - WALKER 1.

(Games won Sorted by Earned run avg)

Player	era	w-I	app gs	cg	sho	sv	ip	h	r	er	bb	so	2b	3b	hr l	b∕avg	wp	hp	bk s	sfa s	sha
40 SCHAPIRA, Calvin	3.51	1-0	4 4	0	0/0	0	25.2	20	10	10	6	24	6	0	1	.217	4	3	0	1	3
14 BROOKS, Cory	5.19	3-0	64	0	0/0	0	26.0	30	17	15	6	21	2	1	6	.297	4	1	0	2	3
36 JOHNSON, Trent	5.40	3-0	4 4	0	0/0	0	23.1	32	14	14	3	26	4	1	10	.327	2	0	0	0	0
43 COOK, Avery	0.00	0-0	3 0	0	0/0	2	2.0	1	0	0	1	2	0	0	0	.143	0	0	0	0	0
17 SMELTZ, Jackson	1.04	3-0	51	0	0/0	1	8.2	6	1	1	2	11	2	0	0	.200	1	0	0	0	1
46 ALVARADO, Nick	1.80	0-0	2 0	0	0/0	1	5.0	3	1	1	4	6	1	0	0	.176	1	0	0	0	0
41 CASTRO, Ricky	3.18	1-0	3 0	0	0/0	0	5.2	5	2	2	1	5	0	0	2	.238	0	0	0	0	0
16 DANIEL, Nolan	3.60	1-0	3 0	0	0/0	1	5.0	4	3	2	3	7	0	0	1	.200	0	1	0	0	0
32 STARNES, Calvin	4.50	0-0	2 0	0	0/0	0	2.0	1	1	1	1	1	0	0	0	.143	2	0	1	0	0
47 HILDEBRAND, Eric	6.14	2-0	70	0	0/0	0	7.1	11	6	5	3	5	1	0	1	.333	0	1	0	0	0
33 WEINS, Landon	6.75	0-0	6 0	0	0/0	1	8.0	10	6	6	6	8	3	0	2	.294	2	1	0	0	1
45 JACKSON, Jett	6.75	0-0	4 1	0	0/0	0	6.2	5	5	5	7	5	1	0	0	.217	1	1	0	0	0
37 WHITMAN, Joseph	9.00	0-0	3 0	0	0/0	0	1.0	0	1	1	1	1	0	0	0	.000	0	0	0	0	0
38 WADE, Kyle	16.20	0-0	2 0	0	0/0	0	1.2	2	3	3	1	1	0	0	0	.286	0	0	0	0	0
Totals	4.64	14-0	14 14	0	0/0	6	128.0	130	70	66	45	123	20	2	23	.264	17	8	1	3	8
Opponents	8.29	0-14	14 14	0	0/0	0	126.0	168	137	116	78	103	29	2	13	.331	22	30	3	12	17

PB - Team (5), FASCIA 5, Opp (2). Pickoffs - Team (2), CASTRO 1, FASCIA 1, Opp (1). SBA/ATT - FASCIA (6-10), SCHAPIRA (4-4), BROOKS (1-3), JOHNSON (0-2), HILDEBRAND (1-1).

2021 Purdue Baseball Miscellaneous Stats for Purdue (as of May 23, 2021) (All games)

STARTERS SUMMARY

	I												I				-				
							sitio										-	rder			
Player	GS	р	С	1b	2b	3b	SS	lf	cf	rf	of	dh	1st	2nd			5th	6th	7th	8th	9th
18 SIMINGTON, M	39									38		1			21	17		1			
35 NISLE, Ben	39							38		1			2	1	18	18					
5 ALBRECHT, Eva	38				22		16							7						3	28
4 HUNTER, Skyler	38								38				24	10					4		
7 FASCIA, Zac	32		27	4								1		1		2	19	9	1		
9 HOWE, Ryan	28				11	14						3		1			3	9	9	6	
2 POWERS, Tyler	24				6	18							1	11						9	3
10 WALKER Jr., Ju	23						23							4					1	11	7
29 THOMPSON, C	19			14								5	.			1	4	7	5	2	
1 BOLTON Jr., Mi	18							1	1			16	12	4					1		1
13 GAVRE, Mason	15			15									.			1	4	5	4	1	
22 RAMIREZ, Stev	12		12														1	3	6	2	
40 SCHAPIRA, Cal	11	11																			
36 JOHNSON, Tre	11	11																			
44 PARR, Jake	10			6								4					5	2	3		
20 LaPLANTE, Kyl	9					7						2					1	1	4	3	
14 BROOKS, Cory	7	7																			
45 JACKSON, Jett	6	6																			
27 FIRESTONE, Ja	4											4					1	1		2	
31 SCHORK, Jere	3											3					1	1	1		
17 SMELTZ, Jacks	2	2																			
32 STARNES, Calv	1	1																			
46 ALVARADO, Ni	1	1																			

2021 Purdue Baseball Team Game-by-Game for Purdue (as of May 23, 2021) Batting (All games)

Date	Opponent	ab	r	h	rbi	2b	3b	hr	tb		ibb	sb	CS	hbp		sf	gdp	k	ро	а	е	lob	avg
*Mar 05	vs Nebraska	33	6	11	5	1	1	0	14	5	0	2	0	1	1	1	0	10	27	10	0	10	.333
*Mar 06	vs Nebraska	27	2	9	2	1	2	0	14	1	0	0	1	2	0	1	1	5	21	12	3	8	.333
*Mar 06	vs Nebraska	22	0	2	0	1	0	0	3	3	0	0	1	2	0	0	0	7	21	8	1	6	.268
*Mar 07	vs Nebraska	32	0	7	0	0	0	0	7	5	0	0	0	0	0	0	2	13	27	7	0	10	.254
*Mar 12	vs Michigan	31	1	6	1	2	0	0	8	3	0	0	0	2	0	0	2	7	24	11	3	8	.241
*Mar 13	vs Michigan	24	0	6	0	1	0	0	7	2	0	2	1	1	1	0	0	5	18	5	2	7	.243
*Mar 13	vs Michigan	32	2	8	2	2	0	1	13	1	0	0	1	0	0	0	1	9	24	9	2	4	.244
*Mar 14	vs Michigan	32	6	7	3	1	0	1	11	8	0	2	1	0	1	0	0	12	24	6	0	8	.240
*Mar 19	at Indiana	28	1	2	1	0	0	0	2	6	0	0	0	2	1	0	0	15	24	7	2	9	.222
*Mar 20	at Indiana	39	8	11	6	3	0	0	14	6	0	0	0	1	2	0	0	12	27	7	0	13	.230
*Mar 21	at Indiana	34	4	6	2	1	0	0	7	2	0	0	0	1	0	0	1	11	24	5	1	6	.225
*Mar 26	RUTGERS	33	5	6	5	0	1	1	11	2	0	1	0	0	0	0	0	3	27	7	3	3	.221
*Mar 27	RUTGERS	37	7	11	6	1	0	1	15	0	0	0	0	2	0	1	0	10	27	11	0	7	.228
*Mar 28	RUTGERS	38	4	9	3	2	0	0	11	2	0	0	0	1	0	0	2	5	27	13	2	10	.229
*Apr 02	IOWA	35	2	7	2	1	0	1	11	2	0	0	0	1	0	1	1	13	30	14	2	7	.226
*Apr 03	IOWA	33	10	11	10	5	0	0	16	3	0	1	0	3	1	1	0	5	27	9	1	8	.233
*Apr 04	IOWA	35	5	12	5	3	0	0	15	1	0	0	0	3	2	2	0	2	27	9	2	11	.240
*Apr 10	vs Penn State	33	0	5	0	0	0	0	5	0	0	0	0	1	0	0	0	8	27	12	1	7	.235
*Apr 11	vs Penn State	35	8	12	8	2	0	0	14	4	0	2	1	5	1	1	1	8	27	12	1	11	.241
*Apr 11	at Michigan State	34	2	8	2	4	0	0	12	3	0	0	0	1	0	0	0	7	24	10	2	9	.241
*Apr 12	at Michigan State	30	8	9	8	2	0	1	14	5	0	0	1	2	3	2	0	3	27	10	1	7	.244
*Apr 17	vs Michigan State	35	2	8	2	0	0	0	8	4	1	2	0	1	3	1	1	6	33	12	1	10	.243
*Apr 18	vs Michigan State	31	8	9	8	1	1	0	12	5	0	5	1	3	1	0	1	7	27	12	2	5	.245
*Apr 18	at Illinois	36	6	11	6	3	0	1	17	5	0	2	0	0	0	1	1	6	27	14	0	9	.248
*Apr 19	at Illinois	45	20	16	17	1	0	3	26	12	0	2	0	4	0	0	0	7	27	13	0	14	.254
*Apr 23	ILLINOIS	33	5	6	5	2	0	3	17	2	0	3	0	2	0	0	0	10	27	12	3	5	.251
*Apr 24	ILLINOIS	33	4	7	4	1	0	0	8	5	0	0	0	2	0	0	1	8	27	9	3	9	.249
*Apr 25	ILLINOIS	27	0	0	0	0	0	0	0	5	0	1	0	2	1	0	0	9	27	12	1	8	.242
*Apr 30	at Ohio State	35	3	9	3	1	0	0	10	4	0	4	1	0	0	0	0	14	24	8	2	9	.243
*May 01	at Ohio State	30	2	4	2	1	0	1	8	3	0	2	0	1	0	0	0	11	24	12	3	5	.239
*May 02	at Ohio State	42	16	18	15	2	0	4	32	7	0	2	0	1	2	0	2	10	27	18	1	9	.247
*May 11	OHIO STATE	31	1	6	0	0	0	0	6	6	0	1	0	2	0	0	0	13	27	11	0	11	.245
*May 14	at Maryland	32	0	7	0	2	0	0	9	2	0	0	0	3	0	0	0	8	24	6	1	10	.245
*May 15	at Maryland	33	1	9	1	0	0	0	9	2	0	1	1	1	0	0	2	3	24	9	1	8	.246
*May 16	at Maryland	31	2	5	2	1	0	0	6	2	0	1	0	1	0	0	0	8	24	9	0	5	.243
*May 20	at Minnesota	35	9	10	7	2	0	1	15	5	0	4	1	3	1	0	1	6	27	9	1	8	.245
*May 20	at Minnesota	35	12	10	, 9	5	0	1	20	10	0	4	1	1	1	1	2	7	27	17	0	9	.243
*May 22	at Minnesota	42	17	12	13	1	0	1	23	7	0	1	0	3	1	3	0	6	27	10	1	12	.247
*May 22	at Minnesota	33	8	19	7	2	0	0	23 12	8	2	1	0	2	1	2	0	3	27	10	0	12	.254
Totals		1296	0 197	331	172	58	5	21	462	0 158	2	43	12	63	24	18	22		1006	397	49	326	.255
TUIDIS		1290	197	221	172	20	С	21	40Z	100	3	43	12	03	24	IŎ	22	312	1000	241	49	320	.200

2021 Purdue Baseball Team Game-by-Game for Purdue (as of May 23, 2021) Pitching (All games)

Date	Opponent	ip	h	r	er	bb	SO	2b	3b	hr	wp	bk	hbp	dp	ibb	score	w-l	SV	era
*Mar 05	vs Nebraska	9.0	15	5	5	3	15	1	0	3	3	0	0	1	0	6-5	1-0	0	5.00
*Mar 06	vs Nebraska	7.0	12	7	1	2	8	1	0	0	2	0	1	0	0	2-7	1-1	0	3.38
*Mar 06	vs Nebraska	7.0	7	10	10	14	7	1	0	0	2	1	1	2	0	0-10	1-2	0	6.26
*Mar 07	vs Nebraska	9.0	4	4	4	6	16	1	0	2	3	0	0	0	0	0-4	1-3	0	5.62
*Mar 12	vs Michigan	8.0	11	9	6	3	7	3	0	1	4	0	0	0	0	1-9	1-4	0	5.85
*Mar 13	vs Michigan	6.0	8	4	3	1	6	0	1	0	0	0	0	0	0	0-4	1-5	0	5.67
*Mar 13	vs Michigan	8.0	8	9	6	7	4	1	0	1	1	0	1	1	0	2-9	1-6	0	5.83
*Mar 14	vs Michigan	8.0	11	11	11	10	10	4	0	2	1	1	2	2	1	6-11	1-7	0	6.68
*Mar 19	at Indiana	8.0	6	2	2	5	8	2	0	0	0	0	0	0	2	1-2	1-8	0	6.17
*Mar 20	at Indiana	9.0	11	5	5	3	15	5	0	0	2	0	3	1	0	8-5	2-8	1	6.04
*Mar 21	at Indiana	8.0	14	9	9	3	12	1	0	2	2	0	1	1	1	4-9	2-9	1	6.41
*Mar 26	RUTGERS	9.0	10	7	6	3	8	2	0	2	0	0	2	0	0	5-7	2-10	1	6.38
*Mar 27	RUTGERS	9.0	8	4	4	2	9	1	0	0	1	0	0	0	0	7-4	3-10	1	6.17
*Mar 28	RUTGERS	9.0	16	15	13	8	9	6	0	2	3	0	2	0	1	4-15	3-11	1	6.71
*Apr 02	IOWA	10.0	5	4	3	7	12	1	0	0	2	0	3	0	2	2-4	3-12	1	6.39
*Apr 03	IOWA	9.0	10	8	7	6	7	1	1	3	0	0	1	3	0	10-8	4-12	2	6.43
*Apr 04	IOWA	9.0	9	8	8	6	6	4	0	0	4	0	2	1	2	5-8	4-13	2	6.53
*Apr 10	vs Penn State	9.0	17	11	11	3	12	1	1	2	3	0	0	0	0	0-11	4-14	2	6.79
*Apr 11	vs Penn State	9.0	9	5	5	5	13	4	1	2	2	0	0	2	1	8-5	5-14	3	6.69
*Apr 11	at Michigan State	8.0	9	5	.3	6	8	0	0	0	0	0	0	0	0	2-5	5-15	3	6.54
*Apr 12	at Michigan State	9.0	9	2	2	5	6	1	0	1	1	0	0	3	0	8-2	6-15	3	6.31
*Apr 17	vs Michigan State	11.0	5	1	1	2	11	1	0	0	1	0	0	0	0	2-1	7-15	3	5.98
*Apr 18	vs Michigan State	9.0	8	3	2	1	10	0	0	2	1	0	0	2	1	8-3	8-15	4	5.80
*Apr 18	at Illinois	9.0	4	4	4	4	5	1	0	2	1	0	1	0	1	6-4	9-15	5	5.72
*Apr 19	at Illinois	9.0	7	6	6	6	7	0	0	0	0	0	1	1	0	20-6	10-15	5	5.73
*Apr 23	ILLINOIS	9.0	11	6	4	4	3	2	0	1	1	0	2	1	1	5-6	10-16	5	5.67
*Apr 24	ILLINOIS	9.0	9	12	8	11	9	1	0	1	5	0	1	1	2	4-12	10-17	5	5.76
*Apr 25	ILLINOIS	9.0	5	1	0	5	5	1	0	0	0	0	0	1	0	0-1	10-18	5	5.54
*Apr 30	at Ohio State	8.0	13	11	11	13	9	1	1	1	1	0	2	1	0	3-11	10-19	5	5.76
*May 01	at Ohio State	8.0	13	12	8	5	10	4	0	3	4	0	4	2	0	2-12	10-20	5	5.86
*May 02	at Ohio State	9.0	20	15	14	3	5	4	0	4	2	0	0	0	0	16-15	11-20	6	6.13
*May 11	OHIO STATE	9.0	5	5	5	6	12	0	1	0	0	0	0	0	0	1-5	11-21	6	6.10
*May 14	at Maryland	8.0	16	11	11	2	10	2	1	2	1	1	2	0	0	0-11	11-22	6	6.27
*May 15	at Maryland	8.0	9	6	4	0	7	2	0	3	1	0	0	0	0	1-6	11-23	6	6.23
*May 16	at Maryland	8.0	11	7	7	5	8	3	1	1	0	0	1	0	0	2-7	11-24	6	6.27
*May 20	at Minnesota	9.0	6	3	3	2	8	1	0	1	1	0	2	1	0	9-3	12-24	6	6.17
*May 21	at Minnesota	9.0	11	5	5	2	4	0	0	4	0	0	0	1	0	12-5	13-24	6	6.14
*May 22	at Minnesota	9.0	7	4	3	1	8	0	0	1	2	1	0	0	0	17-4	14-24	6	6.06
*May 23	at Minnesota	8.1	14	9	9	5	9	1	0	1	4	1	3	0	1	8-9	14-25	6	6.15
Totals		335.1	383	265	229	185	338	65	8	50	61	5	38	28	16	197-265	14-25	6	6.15

2021 Purdue Baseball Games Summary for Purdue (as of May 23, 2021) (All games)

Score by innings Purdue Opponents	1 15 34	2 18 36	3 30 16	4 17 30	5 18 36	6 27 30	7 19 30	8 11 29	9 41 22	EX 1 2		otal 197 265
C Non-C Hor Aw D Nig Vs Lu	when . Overa onference onference ay game eutral sit ay game oft starte ht starte		14-2 14-2 2- 8- 4- 12-2 2- 6-1 8-1	5 0 8 9 8 2 3 1				Afte	r 7 le tr r 8 le tr	railin tie eadin railin tie eadin	g g g g g g g g g g g g g g g g g	9-2 4-20 1-3 11-2 2-17 1-3 10-1 2-19 2-2
1-R 2-R 5+R	un game un game un game ra inning	es es es Js	3- 2- 6-1 1-	4 2 4 1		0.5		. 2+	hom home	ne ru e run	n IS	6-19 6-5 2-1
	Shutou 9	าร าร	0- 1-1 0- 8-	6 7		Op				ne ru + HR	n Is	4-9 3-7 7-9 6-5
	10+ rur	IS	5- 2-	0					1 . 2+ (erro	or	7-6 1-14
· · · · · · · · · · · · · · · · · · ·	. 3-5 rur . 6-9 rur 10+ rur	ns ns	9- 2-1 1-	5 0				. mao	1	erro	or	4-14 5-7 5-4
		st st	6- 5-1 8- 6-2	1 5				ut-hi hit by H		oner	nt	10-4 2-19 2-2
Record when team Runs 0 1 W-L 0-6 0-4	scores: 2 1-6	3 0-1	2 0-	1 - 3	5 0-3	6 2-	5 -1	7 1-0	8 4-		9 1-0	10+ 5-0
Record when oppor Runs 0 1 W-L 0-0 1-1	nent sco 2 1-1	ores: 3 2-0		1 - 3	5 4-2		5 -2	7 0-3	8 1-		9 0-4	10+ 1-8
Record when leadir Inn. 1 2 W-L 6-2 8-1	3	: 4 11-3		5 - 1	6 9-2		7 -2	8 10-1				
Record when trailir Inn. 1 2 W-L 3-11 2-17	ng after 3 1-18	4 0-19		5 21	6 4-20		7 17	8 2-19				
Record when tied a Inn. 1 2 W-L 5-12 4-7	3	4 3-3		5 -3	6 1-3		7 - 3	8 2-2				
Current losing streak Longest winning strea Longest losing streak	ak: 5											
Home attendance : Away attendance : ! Total attendance: 10	5803 (`2	27 da	tes a	vg =	21	91) 4) 9)						

2021 Purdue Baseball Season Game Highs for Purdue (as of May 23, 2021) (All games)

TEAM GAME HIGHS

Batting

At bats: 45 - at Illinois (Apr 19, 2021)	
Runs scored: 20 - at Illinois (Apr 19, 2021)	
Hits: 19 - at Minnesota (May 22, 2021)	
RBIs: 17 - at Illinois (Apr 19, 2021)	
Doubles: 5 - vs Iowa (Apr 03, 2021)	
5 - at Minnesota (May 21, 2021)	
Triples: 2 - vs Nebraska (Mar 06, 2021 at Round Rock, Texas)	
Home runs: 4 - at Ohio State (May 02, 2021)	
Total bases: 32 - at Ohio State (May 02, 2021)	
Walks: 12 - at Illinois (Apr 19, 2021)	
Strikeouts: 15 - at Indiana (Mar 19, 2021)	
Sac hits: 3 - at Michigan State (Apr 12, 2021)	
3 - vs Michigan State (Apr 17, 2021 at Champaign, Illi	nois)
Sac flies: 3 - at Minnesota (May 22, 2021)	,
Stolen bases: 5 - vs Michigan State (Apr 18, 2021 at Champaign, Illi	nois)
Hit by pitch: 5 - vs Penn State (Apr 11, 2021 at East Lansing, Mich.	
Caught stealing: 1 - (12 times)	,
Runners LOB: 14 - at Illinois (Apr 19, 2021)	
Hit into DP: 3 - vs Michigan (Mar 12, 2021 at Greenville, S.C.)	
Fielding	
· · · · · · · · · · · · · · · · · · ·	
Putouts: 33 - vs Michigan State (Apr 17, 2021 at Champaign, Illi	nois)
Assists: 18 - at Ohio State (May 02, 2021)	,,,,,,,,,,,,,,,,,,,,,,,,,,,,,,,,,,,,,,,
Errors: 3 - (6 times)	
Passed balls: 2 - vs Michigan (Mar 12, 2021 at Greenville, S.C.)	
2 - at Minnesota (May 20, 2021)	
DPs turned: 3 - vs Iowa (Apr 03, 2021)	
3 - at Michigan State (Apr 12, 2021)	
Pitching	
Innings pitched: 11.0 - vs Michigan State (Apr 17, 2021 at Champaign, Illi	nois)
Runs allowed: 15 - vs Rutgers (Mar 28, 2021)	,
15 - at Ohio State (May 02, 2021)	

	15	-	at Onio State (May 02, 2021)
Earned runs:	14	-	at Ohio State (May 02, 2021)
Walks allowed:	14	-	vs Nebraska (Mar 06, 2021 at Round Rock, Texas)
Strikeouts:	16	-	vs Nebraska (Mar 07, 2021 at Round Rock, Texas)
Hits allowed:	20	-	at Ohio State (May 02, 2021)
Doubles allowed:	6	-	vs Rutgers (Mar 28, 2021)
Triples allowed:	1	-	(8 times)
Homers allowed:	4	-	at Ohio State (May 02, 2021)
	4	-	at Minnesota (May 21, 2021)
Wild pitches:	5	-	vs Illinois (Apr 24, 2021)
Hit batters:	4	-	at Ohio State (May 01, 2021)

2021 Purdue Baseball Season Game Highs for Purdue (as of May 23, 2021) (All games)

INDIVIDUAL GAME HIGHS

Batting

At bats:	7	- HUNTER, Skyler at Illinois (Apr 19, 2021)
		- HUNTER, Skyler at Minnesota (May 22, 2021)
Runs scored:		- BOLTON Jr., Mike at Minnesota (May 22, 2021)
Hits:		- (4 times)
RBIs:		- (6 times)
Doubles:		- (7 times)
Triples:	1	- (5 times)
Home runs:		- NISLE, Ben at Ohio State (May 02, 2021)
Total bases:		- NISLE, Ben at Ohio State (May 02, 2021)
Total bases.		- SIMINGTON, Miles at Minnesota (May 21, 2021)
Walks:		- HUNTER, Skyler vs Michigan (Mar 14, 2021 at Greenville, S.C.)
waiks.		- HOWE, Ryan at Minnesota (May 21, 2021)
		- ALBRECHT, Evan at Minnesota (May 21, 2021)
Strikeouts:		- (12 times)
Sac hits:		- ALBRECHT, Evan at Indiana (Mar 20, 2021)
Sac mis.		
See flice		- POWERS, Tyler vs Iowa (Apr 04, 2021)
Sac flies:	1	- (18 times)
Stolen bases:		- (4 times)
Hit by pitch:		- (6 times)
Caught stealing:	1	- (12 times)
Runners LOB:	6	- BOLTON Jr., Mike vs Rutgers (Mar 28, 2021)
		Fielding
		Fleiding
Putouts:	15	- FASCIA, Zac vs Nebraska (Mar 07, 2021 at Round Rock, Texas)
Assists:		- ALBRECHT, Evan at Ohio State (May 02, 2021)
Errors:		- FASCIA, Zac vs Michigan (Mar 12, 2021 at Greenville, S.C.)
Passed balls:		- FASCIA, Zac vs Michigan (Mar 12, 2021 at Greenville, S.C.)
	2	- FASCIA, Zac vs Michigan (Mar 12, 2021 at Greenvine, 5.0.)
	2	
		Pitching
Innings pitched:	8.0	- SCHAPIRA, Calvin vs Michigan State (Apr 17, 2021 at Champaign, Illin
0		- BROOKS, Cory vs Illinois (Apr 25, 2021)
Runs allowed:		- SCHAPIRA, Calvin at Maryland (May 14, 2021)
Earned runs:		- SCHAPIRA, Calvin at Maryland (May 14, 2021)
Walks allowed:		- (5 times)
Strikeouts:		- JACKSON, Jett vs Nebraska (Mar 07, 2021 at Round Rock, Texas)
	10	- JOHNSON, Trent vs Penn State (Apr 11, 2021 at East Lansing, Mich.)
Hits allowed:	12	- SCHAPIRA, Calvin at Maryland (May 14, 2021)
Doubles allowed:	4	- SCHAPIRA, Calvin at Indiana (Mar 20, 2021)
Triples allowed:	1	- (8 times)
Homers allowed:	3	- JOHNSON, Trent vs Nebraska (Mar 05, 2021 at Round Rock, Texas)
	3	- JOHNSON, Trent at Maryland (May 15, 2021)
	3	- JOHNSON, Trent at Minnesota (May 21, 2021)
Wild pitches:	4	- JOHNSON, Trent vs Iowa (Apr 04, 2021)
Hit batters:	3	- ALVARADO, Nick at Ohio State (May 01, 2021)
	~	-,

2021 Purdue Baseball Overall Statistics for Purdue (as of May 23, 2021) (All games Sorted by Batting avg)

Record: 14-25 Home: 2-8 Away: 8-9 Neutral: 4-8 Big Ten: 14-25

Player	avg	gp-gs	ab	r	h	2b	3b	hr	rbi	tb	slg%	bb	hp	SO	gdp	ob%	sf	sh	sb-att	ро	а	e	fld%
18 SIMINGTON, Miles	.331	39-39	145	25	48	14	0	4	27	74	.510	18	10	20	3	.429	4	0	4-5	60	0	3	.952
2 POWERS, Tyler	.329	31-24	82	15	27	5	0	0	5	32	.390	13	4	18	4	.440	1	7	2-3	21	47	10	.872
35 NISLE, Ben	.324	39-39	145	31	47	11	3	8	27	88	.607	17	12	40	0	.432	2	0	6-6	61	2	0	1.000
7 FASCIA, Zac	.281	36-32	128	16	36	7	0	2	19	49	.383	6	4	15	1	.326	3	0	0-1	243	38	7	.976
4 HUNTER, Skyler	.258	39-38	151	31	39	4	0	0	17	43	.285	25	2	28	2	.371	0	2	2-4	79	3	2	.976
9 HOWE, Ryan	.258	34-28	97	13	25	3	1	1	8	33	.340	11	1	15	0	.336	1	0	4-8	31	60	5	.948
5 ALBRECHT, Evan	.191	38-38	115	15	22	3	0	0	13	25	.217	17	4	34	2	.309	3	6	4-5	51	100	3	.981
10 WALKER Jr., Justin	.146	33-23	82	6	12	0	0	0	4	12	.146	8	0	25	4	.220	1	3	2-2	31	53	3	.966
44 PARR, Jake	.279	20-10	43	8	12	0	0	1	10	15	.349	2	3	6	1	.347	1	0	0-0	50	2	0	1.000
1 BOLTON Jr., Mike	.275	31-18	69	16	19	4	1	0	3	25	.362	13	11	21	1	.462	0	2	17-17	1	0	0	1.000
20 LaPLANTE, Kyle	.268	21-9	41	4	11	1	0	1	6	15	.366	0	2	15	0	.302	0	1	1-1	3	16	4	.826
29 THOMPSON, Cam	.218	26-19	55	7	12	3	0	2	14	21	.382	5	8	23	0	.368	0	0	0-1	96	7	1	.990
13 GAVRE, Mason	.180	33-15	61	4	11	2	0	1	9	16	.262	10	1	16	4	.306	0	2	1-2	164	15	3	.984
22 RAMIREZ, Steve	.139	20-12	36	3	5	0	0	0	2	5	.139	6	1	12	0	.273	1	1	0-0	95	8	1	.990
27 FIRESTONE, Jack	.125	22-4	24	2	3	0	0	0	2	3	.125	2	0	9	0	.192	0	0	0-0	2	0	0	1.000
31 SCHORK, Jeremy	.118	19-3	17	1	2	1	0	1	6	6	.353	5	0	12	0	.304	1	0	0-0	0	0	0	.000
3 HASTON, Tanner	.000	7-0	5	0	0	0	0	0	0	0	.000	0	0	3	0	.000	0	0	0-0	0	0	0	.000
Totals	.255	39	1296	197	331	58	5	21	172	462	.356	158	63	312	22	.360	18	24	43-55	1006	397	49	.966
Opponents	.287	39	1334	265	383	65	8	50	241	614	.460	185	38	338	17	.385	15	24	37-49	1038	381	36	.975

LOB - Team (326), Opp (325). DPs turned - Team (28), Opp (29). CI - Team (0), Opp (2). IBB - Team (3), SIMINGTON 1, NISLE 1, BOLTON 1, Opp (16). Picked off - ALBRECHT 1, WALKER 1, NISLE 1, POWERS 1, HOWE 1, BOLTON 1.

Player	era	w-I	app gs	cg	sho	sv	ip	h	r	er	bb	so	2b	3b	hr	b∕avg	wp	hp	bk s	fa s	sha
36 JOHNSON, Trent	4.57	3-5	12 11	0	0/0	0	61.0	69	39	31	24	61	14	1	17	.278	11	2	0	1	2
40 SCHAPIRA, Calvin	5.31	1-6	11 11	0	0/0	0	59.1	72	43	35	16	48	12	2	4	.305	6	8	0	5	6
14 BROOKS, Cory	6.39	3-3	13 7	0	0/0	0	43.2	54	33	31	15	37	7	3	8	.314	4	2	0	3	4
43 COOK, Avery	2.25	0-0	90	0	0/0	2	8.0	4	2	2	2	8	2	0	0	.148	0	0	0	1	0
17 SMELTZ, Jackson	3.44	3-1	12 2	0	0/0	1	18.1	12	7	7	13	21	3	0	1	.190	2	2	2	0	3
47 HILDEBRAND, Eric	4.50	2-1	15 0	0	0/0	0	18.0	21	13	9	7	16	2	0	1	.280	2	2	0	0	0
41 CASTRO, Ricky	5.73	1-0	12 0	0	0/0	0	22.0	24	14	14	14	27	2	1	4	.282	1	2	2	2	0
32 STARNES, Calvin	5.79	0-1	10 1	0	0/0	0	9.1	4	7	6	12	6	0	0	1	.133	7	2	1	1	0
33 WEINS, Landon	6.85	0-2	15 0	0	0/0	1	23.2	22	19	18	14	26	6	0	3	.244	5	2	0	0	4
38 WADE, Kyle	7.20	0-0	90	0	0/0	0	10.0	19	12	8	4	5	2	0	0	.380	3	1	0	1	0
45 JACKSON, Jett	8.61	0-3	11 6	0	0/0	0	23.0	28	24	22	24	29	7	0	3	.304	5	5	0	0	4
46 ALVARADO, Nick	9.15	0-1	10 1	0	0/0	1	19.2	25	23	20	19	27	5	0	2	.309	7	7	0	0	0
16 DANIEL, Nolan	9.88	1-1	11 0	0	0/0	1	13.2	20	17	15	9	18	2	0	3	.339	7	2	0	1	1
37 WHITMAN, Joseph	13.50	0-0	6 0	0	0/0	0	2.0	2	3	3	3	1	0	0	1	.286	0	1	0	0	0
28 KULAK, James	16.88	0-1	4 0	0	0/0	0	2.2	3	5	5	9	6	1	0	0	.250	1	0	0	0	0
48 LOHMAN, Griffin	36.00	0-0	1 0	0	0/0	0	1.0	4	4	4	0	2	0	1	2	.571	0	0	0	0	0
Totals	6.15	14-25	39 39	0	0/0	6	335.1	383	265	229	185	338	65	8	50	.287	61	38	5	15	24
Opponents	4.40	25-14	39 39	0	6/6	7	346.0	331	197	169	158	312	58	5	21	.255	41	63	5	18	24

(All games Sorted by Earned run avg)

PB - Team (16), FASCIA 13, RAMIREZ 3, Opp (9). Pickoffs - Team (9), SCHAPIRA 4, BROOKS 2, CASTRO 1, WEINS 1, FASCIA 1, Opp (6). SBA/ATT - FASCIA (27-37), SCHAPIRA (11-14), RAMIREZ (10-12), JOHNSON (2-6), STARNES (3-4), SMELTZ (3-4), BROOKS (2-4), HILDEBRAND (4-4), ALVARADO (2-3), WEINS (3-3), JACKSON (2-2), CASTRO (2-2), WADE (1-1), DANIEL (1-1), KULAK (1-1).

2021 Purdue Baseball Individual Season/Career Summary for Purdue (as of May 23, 2021) (All games Sorted by Batting avg)

Record: 14-25 Home: 2-8 Away: 8-9 Neutral: 4-8 Big Ten: 14-25

						SEA	SON												CAR	EER						
Player	Avg	G-GS	AB	R	Н	2B	3B	HR	RBI	BB F	lbp	SO	Sb-Att	Avg	G-GS	AB	R	Н	2B	3B	HR	RBI	BB F	Hbp	SO	Sb-Att
18 SIMINGTON, Miles	.331	39-39	145	25	48	14	0	4	27	18	10	20	4-5	.310	52-51	184	35	57	18	0	5	37	24	13	28	4-6
2 POWERS, Tyler	.329	31-24	82	15	27	5	0	0	5	13	4	18	2-3	.249	147-125	382	63	95	9	1	0	31	53	5	80	15-22
35 NISLE, Ben	.324	39-39	145	31	47	11	3	8	27	17	12	40	6-6	.306	130-125	444	85	136	29	4	17	84	46	24	98	19-23
7 FASCIA, Zac	.281	36-32	128	16	36	7	0	2	19	6	4	15	0-1	.276	104-99	377	50	104	20	2	7	65	31	15	51	1-3
4 HUNTER, Skyler	.258	39-38	151	31	39	4	0	0	17	25	2	28	2-4	.310	216-214	839	153	260	41	11	1	117	76	21	145	29-43
9 HOWE, Ryan	.258	34-28	97	13	25	3	1	1	8	11	1	15	4-8	.225	91-74	275	31	62	7	3	3	26	18	7	51	8-14
5 ALBRECHT, Evan	.191	38-38	115	15	22	3	0	0	13	17	4	34	4-5	.207	103-93	271	38	56	8	0	0	32	39	15	88	10-14
10 WALKER Jr., Justin	.146	33-23	82	6	12	0	0	0	4	8	0	25	2-2	.146	33-23	82	6	12	0	0	0	4	8	0	25	2-2
44 PARR, Jake	.279	20-10	43	8	12	0	0	1	10	2	3	6	0-0	.235	26-11	51	9	12	0	0	1	11	2	4	11	0-0
1 BOLTON Jr., Mike	.275	31-18	69	16	19	4	1	0	3	13	11	21	17-17	.263	40-19	76	20	20	5	1	0	3	13	11	25	18-19
20 LaPLANTE, Kyle	.268	21-9	41	4	11	1	0	1	6	0	2	15	1-1	.274	35-22	84	12	23	2	0	2	14	2	7	28	2-2
29 THOMPSON, Cam	.218	26-19	55	7	12	3	0	2	14	5	8	23	0-1	.218	26-19	55	7	12	3	0	2	14	5	8	23	0-1
13 GAVRE, Mason	.180	33-15	61	4	11	2	0	1	9	10	1	16	1-2	.175	46-26	97	8	17	3	0	1	14	14	3	24	1-4
22 RAMIREZ, Steve	.139	20-12	36	3	5	0	0	0	2	6	1	12	0-0	.139	20-12	36	3	5	0	0	0	2	6	1	12	0-0
27 FIRESTONE, Jack	.125	22-4	24	2	3	0	0	0	2	2	0	9	0-0	.125	22-4	24	2	3	0	0	0	2	2	0	9	0-0
31 SCHORK, Jeremy	.118	19-3	17	1	2	1	0	1	6	5	0	12	0-0	.118	19-3	17	1	2	1	0	1	6	5	0	12	0-0
3 HASTON, Tanner	.000	7-0	5	0	0	0	0	0	0	0	0	3	0-0	.125	11-0	8	1	1	0	0	0	1	0	0	4	0-0
Totals	.255	39-39	1296	197	331	58	5	21	172	158	63	312	43-55													
Opponents	.287	39-39	1334	265	383	65	8	50	241	185	38	338	37-49													

	(All games Sorted by Earned run avg)																									
	SEASON												CAREER													
Player	ERA	W-L	Арр	GS	CG	Sho	Sv	IP	Н	R	ER	BB	SO	ERA	W-L	Арр	GS	CG	Sho	Sv	IP	Н	R	ER	BB	SO
36 JOHNSON, Trent	4.57	3-5	12	11	0	0	0	61.0	69	39	31	24	61		10-10	56	28	0	0	1	177.0	144	81	64	82	186
40 SCHAPIRA, Calvin	5.31	1-6	11	11	0	0	0	59.1	72	43	35	16	48	5.31	1-6	11	11	0	0	0	59.1	72	43	35	16	48
14 BROOKS, Cory	6.39	3-3	13	7	0	0	0	43.2	54	33	31	15	37	6.03	6-5	23	14	0	0	0	74.2	88	52	50	24	62
43 COOK, Avery	2.25	0-0	9	0	0	0	2	8.0	4	2	2	2	8	2.25	0-0	9	0	0	0	2	8.0	4	2	2	2	8
17 SMELTZ, Jackson	3.44	3-1	12	2	0	0	1	18.1	12	7	7	13	21	3.68	4-1	17	3	0	0	1	29.1	27	13	12	16	30
47 HILDEBRAND, Eric	4.50	2-1	15	0	0	0	0	18.0	21	13	9	7	16	5.55	2-2	20	0	0	0	0	24.1	29	19	15	13	20
41 CASTRO, Ricky	5.73	1-0	12	0	0	0	0	22.0	24	14	14	14	27	6.39	1-0	15	0	0	0	0	25.1	31	19	18	16	30
32 STARNES, Calvin	5.79	0-1	10	1	0	0	0	9.1	4	7	6	12	6	5.79	0-1	10	1	0	0	0	9.1	4	7	6	12	6
33 WEINS, Landon	6.85	0-2	15	0	0	0	1	23.2	22	19	18	14	26	6.85	0-2	15	0	0	0	1	23.2	22	19	18	14	26
38 WADE, Kyle	7.20	0-0	9	0	0	0	0	10.0	19	12	8	4	5	5.40	3-2	29	2	0	0	0	56.2	75	45	34	16	34
45 JACKSON, Jett	8.61	0-3	11	6	0	0	0	23.0	28	24	22	24	29	5.57	1-3	15	10	0	0	0	42.0	40	28	26	36	42
46 ALVARADO, Nick	9.15	0-1	10	1	0	0	1	19.2	25	23	20	19	27	9.15	0-1	10	1	0	0	1	19.2	25	23	20	19	27
16 DANIEL, Nolan	9.88	1-1	11	0	0	0	1	13.2	20	17	15	9	18	9.88	1-1	11	0	0	0	1	13.2	20	17	15	9	18
37 WHITMAN, Joseph	13.50	0-0	6	0	0	0	0	2.0	2	3	3	3	1	13.50	0-0	6	0	0	0	0	2.0	2	3	3	3	1
28 KULAK, James	16.88	0-1	4	0	0	0	0	2.2	3	5	5	9	6	7.11	2-2	19	7	0	0	0	31.2	41	27	25	23	37
48 LOHMAN, Griffin	36.00	0-0	1	0	0	0	0	1.0	4	4	4	0	2	36.00	0-0	1	0	0	0	0	1.0	4	4	4	0	2
Totals	6.15	14-25	39	39	0	0	6	335.1	383	265	229	185	338													
Opponents	4.40	25-14	39	39	0	6	7	346.0	331	197	169	158	312													