NEBRASKA SOFTBALL

NEBRASKA vs #19 MICHIGAN						
FRIDAY	SATURDAY	SUNDAY	HUSKER SCHEDULE (19-9 Doc Halverson UNI-Dome Classic (Ceo			
at #19 Michigan 5:30 p.m. (CT)	a t #19 Michigan 1 p.m. (CT)	at #19 Michigan 2 p.m. (CT)	Feb. 11 vs. Omaha Feb. 11 at Northern Iowa Feb. 12 vs. Iowa State			
Video: FS1	Video: BTN+ (\$)	Video: BTN	Feb. 12 vs. Drake Feb. 13 vs. South Dakota State			
Radio : Huskers Radio Network	Radio : Huskers Radio Network	Radio : Huskers Radio Network	Troy Cox Classic (Las Cruces, New Me Feb. 17 at New Mexico State Feb. 18 vs. Southeastern Louisiar Feb. 19 vs. UT Arlington			

The Nebraska softball team travels to Ann Arbor, Mich., this weekend for a three-game Big Ten Conference series with the No. 19 Michigan Wolverines. The teams will open conference play with a game on Friday at 5:30 p.m. (CT) followed by a game on Saturday at 1 p.m. (CT). The series finale is set for 2 p.m. (CT) on Sunday.

Friday's game will be broadcasted live on FS1 while Sunday's game will be on the Big Ten Network. Saturday's game will be available on BTN+ (subscription required). Fans can also listen to the live broadcast for all three games on the Huskers Radio Network or Huskers.com with the call from Nate Rohr. Live updates will be available on Twitter (@ HuskerSoftball).

Nebraska (19-9) has won five of its last seven games with an offense that leads the Big Ten in numerous categories including hits, runs, RBIs, home runs, on base percentage and batting average. Sophomore Billie Andrews has led offensively with a .415 batting average and 16 home runs. Junior-transfer Mya Felder holds a .400 batting average, adding 26 hits and 16 RBIs.

In the circle, seniors Olivia Ferrell and Courtney Wallace have been leaders through the first half of the season. Ferrell (10-4) holds a 2.35 ERA with 96 strikeouts through 86.1 innings. Wallace (9-4) has a 3.64 ERA through 80.2 innings and has tossed 59 strikeouts.

QUICK HITTERS

- Nebraska (19-9) will face No. 19 Michigan (18-7), the first ranked opponent of the season.
- Nebraska ranks first in the conference with a .311 batting average.
- The Huskers also rank first in the Big Ten in home runs per game (1.54), on base percentage (.404), scoring (6.18), and walks (110).
- Billie Andrews set the sophomore school record for home runs in a season with 16.
- Billie Andrews leads the nation in home runs (16), home runs per game (0.57) and total bases (92).

- Billie Andrews leads the conference in hits (39), RBIs (25), RBIs per game (1.25) and slugging percentage (0.979).
- Cam Ybarra has tallied three triples this season, a number that ranks third in the Big Ten.
- Sydney Gray is second in the conference in walks per game with 0.75.
- Sydney Gray is fourth in the conference in total bases (57) and fifth in home runs (7) and on base percentage (0.495).
- Olivia Ferrell ranks fifth in the conference with 10 wins while Courtney Wallace ranks seventh with nine.

HUSKERS TO WATCH



Billie Andrews leads the nation in home runs with 16, a total that is three more above the rest. Andrews holds a .415 batting average with 39 hits and 35 RBIs.

Olivia Ferrell is 10-4 in the circle with a 2.35 ERA. The senior has tallied 96 strikeouts through 86.1 innings. Ferrell has tossed nine complete games and two shutouts.

	on UNI-Dome Classic (Cedar	
Feb. 11	vs. Omaha	W, 6-1
Feb. 11	at Northern Iowa	L, 1-2
Feb. 12	vs. Iowa State	L, 3-7
Feb. 12	vs. Drake	W, 10-1 (6)
Feb. 13	vs. South Dakota State	L, 2-6
	assic (Las Cruces, New Mexic	
Feb. 17	at New Mexico State	W, 14-4 (6)
Feb. 18	vs. Southeastern Louisiana	L, 0-2
Feb. 19	vs. UT Arlington	W, 6-2
Feb. 19	vs. Northern Colorado	W, 15-3 (5)
Feb. 20	vs. Southeastern Louisiana	W, 11-1 (6)
Feb. 27	at Kansas	L, 5-13 (6)
Feb. 27	at Kansas	W, 6-4
Feb. 27	at Kansas	W, 5-3
March 3	Wichita State	W, 10-4
March 4	Wichita State	W, 12-4 (6)
March 4	South Dakota State	W, 9-0 (6)
March 5	South Dakota State	L, 4-16 (6)
Cal State Fu	Illerton/Long Beach State Tou	ırnament
March 11	vs. Sacramento State	W, 10-9
March 11	at Cal State Fullerton	W, 3-1
March 12	vs. Boston University	W, 5-2
March 13	vs. Central Florida	L, 3-7
March 13	at Long Beach State	W, 9-0
March 15	at San Diego (Game 1)	L, 2-4
March 15	at San Diego (Game 2)	L, 0-4
Rock Chalk	Challenge (Lawrence, Kan.)	
March 19	vs. Tulsa	W, 7-6
March 19	vs. South Dakota	W, 3-1
March 20	vs. South Dakota	W, 9-3
March 20	vs. Tulsa	W, 3-0
March 23	#25 Stanford	Canceled
March 25	at Michigan (FS1)	5:30 p.m.
March 26	at Michigan	1 p.m.
March 27	at Michigan (BTN)	2 p.m.
March 29	Creighton	5 p.m.
April 1	Rutgers	5:30 p.m.
April 2	Rutgers	1 p.m.
April 3	Rutgers	12 p.m.
April 8	at Michigan State	5 p.m.
April 9	at Michigan State	1 p.m.
April 10	at Michigan State	12 p.m.
April 12	lowa (Game 1 - BTN)	4 p.m.
April 12	Iowa (Game 2 - BTN)	6:30 p.m.
April 15	Minnesota (BTN)	5 p.m.
April 16	Minnesota	1 p.m.
April 17	Minnesota	12 p.m.
April 22	at Wisconsin	5 p.m.
April 23	at Wisconsin	1 p.m.
April 24	at Wisconsin	1 p.m.
April 29	at Ohio State	5 p.m.
April 30	at Ohio State	1 p.m.
May 1	at Ohio State	11 a.m.
May 6	Indiana	5:30 p.m.
May 7	Indiana	1 p.m.
May 8	Indiana	12 p.m.
May 12-14	Big Ten Tournament	TBA
May 21-23	NCAA Regionals	
May 27-30	NCAA Super Regionals	
June 3-9	NCAA Women's College W	orld Series

RECORD)

NEBRASKA SOFTBALL -

NEBRASKA SOFTBALL FACTS

UNIVERSITY INFORMATION					
Location	Lincoln, Neb.				
Population	280,369				
Founded	1869				
Enrollment	24,431				
Nickname	Cornhuskers, Huskers				
Colors	Scarlet & Cream				
Conference	Big Ten				
Chancellor	Ronnie Green				
Vice Chancellor of Athle	tics Trev Alberts				

ATHLETIC COMMUNICATIONS

Softball Contact	Kassidy Otteman
E-Mail	kotteman@huskers.com
Phone	(402) 689-9504

2022 COACHING STAFF

Head Coach	Rhonda Revelle (30th year)
Nebraska Record	1,039-616 (30 years)
Career Record	1,047-629 (31 years)
Assoc. Head Coach	n Lori Sippel (33rd year)
Assistant Coach	Diane Miller (14th year)
Dir. of Softball Ope	er. Erin Bohling (3rd year)

2021 SEASON REVIEW

Overall Record	22-22
Big Ten Record (Finish)	N/A

2022 TEAM OUTLOOK

Letterwinners Returning/Lost	14/6
Total Starters Returning/Lost	8/4
Pitchers Returning/Lost	5/0
Returning All-Conference Players	2*
Returning All-Region Players	2*
Returning All-Americans	0
Newcomers	3

*includes honors at a player's previous school

STADIUM INFORMATION

Stadium	Bowlin	Stadium (2,500)
First Season		2002
Record at Bowlin	Stadium	244-105 (.699)

PROGRAM HISTORY

First Year of Softball	1976
All-Time Record	1,520-908 (.625)
All-Time Conference Record	410-303 (.575)
Big Ten Record	129-94 (.578)
Overall Conference Titles	19
Big Eight Titles	12
Big 12 Titles	6
Big Ten Titles	1
NCAA Tournament Appearar	nces 24
WCWS Appearances	7
NCAA Tournament Record	62-52 (.544)
NCAA Regional Record	52-35 (.598)
NCAA Super Regional Record	d 2-3 (.400)
WCWS Record	8-14 (.363)
NFCA All-Americans	27
CoSIDA Academic All-Americ	ans 30

- NEBRASKA 2022 SEASON NOTEBOOK
- Nebraska's roster features 18 players from **seven** different states.
- There are seven players who are Nebraska natives.
- Rhonda Revelle is in her 30th season leading her alma mater in 2022. Revelle is the second-longest serving female head coach in the history of Nebraska Athletics.
- Revelle owns 1,039 wins at Nebraska. She is the all-time wins leader (male or female) in the history of Nebraska Athletics.
- Associate Head Coach **Lori Sippel** is in her 33rd year at Nebraska. Sippel is the longest-tenured female assistant coach in the history of Nebraska Athletics.
- Revelle (1981-83) and Sippel (1985-88) also played for NU. Including their playing and coaching careers, Revelle and Sippel have been a part of 1,343 of Nebraska's 1,520 all-time victories (88 percent).
- In her 14th season, assistant coach **Diane Miller** rounds out the Husker coaching staff. Miller has helped Nebraska's offense set more than 40 school records.
- **Courtney Wallace** received NFCA All-Region honors after her performance during the 2021 season. Wallace earned NFCA All-Midwest Region second team honors.
- Billie Andrews had a standout freshman season in 2021. The Gretna, Neb., native, was one of only two freshmen named to the 18-player All-Big Ten first team. Andrews will look to repeat those honors during the 2022 season.
- Fifth year senior **Olivia Ferrell** took advantage of the NCAA waiver for an extra year of eligibility due to the COVID-19 pandemic.

- The roster features three newcomers including two freshmen and one transfer.
- NU added two freshmen catchers to the roster. **Mckinley Malecha** and **Ava Bredwell** are both expected to add depth to the position.
- **Mya Felder**, an Oregon-transfer, joins the Huskers after receiving NFCA All-Pacific Region honors after her 2021 season with Oregon.
- Sophomore **Abbie Squier** received the first weekly Big Ten honor of the season. Squier was named the Co-Big Ten Player of the Week for her performance at the UNI-Dome Classic.
- Sydney Gray earned the second Big Ten honor of the season as she was named the Co-Big Ten Player of the Week for her performance at the Troy Cox Classic.
- Billie Andrews was named Big Ten Player of the Week after notching five homers in the first weekend at Bowlin Stadium.
- Nebraska will travel to seven different states during the 2022 season including lowa, New Mexico, California, Kansas, Michigan, Wisconsin and Ohio.
- The Big Red will host 17 games at Bowlin Stadium in 2022. The schedule will feature only 15 home dates as two of the dates will be doubleheaders.

2021 NEBRASKA NUMERICAL ROSTER						
No.	Name	B/T	Pos.	Ht.	Yr.	Hometown
00	Mckinley Malecha	R/R	С	5-8	Fr.	Lakeville, Minn.
5	Mya Felder	R/R	INF	5-6	Jr.	Fresno, Calif.
6	Billie Andrews	R/R	INF	5-8	So.	Gretna, Neb.
7	Sydney Gray	R/R	INF	5-5	So.	Tuscon, Ariz.
8	Abbie Squier	R/R	OF	5-7	So.	Lincoln, Neb.
13	Peyton Glatter	L/R	OF	5-5	Jr.	Omaha, Neb.
14	Camyl Armendariz	R/R	INF/OF	5-7	So.	La Verne, Calif.
19	Cailtynn Neal	L/R	RHP/UTL	5-3	So.	Dewey, Ariz.
20	Abbey Newlun	R/R	INF	5-7	So.	The Woodlands, Texas
23	Courtney Wallace	R/R	RHP	5-5	Sr.	Omaha, Neb.
24	Ava Bredwell	R/R	C/UTL	5-7	Fr.	Shawnee, Kan.
27	Brooke Andrews	R/R	INF/OF	5-8	Jr.	Gretna, Neb.
30	Karlee Seevers	R/R	RHP	5-6	Sr.	York, Neb.
32	Cam Ybarra	L/R	INF	5-8	Sr.	Mission Viejo, Calif.
33	Anni Raley	R/R	С	5-6	Sr.	Clovis, Calif.
39	Olivia Ferrell	R/R	RHP	5-9	Sr.	Omaha, Neb.
44	Kaylin Kinney	R/R	RHP	5-10	So.	Cedar Rapids, Iowa

NEBRASKA SOFTBALL

HUSKERS IN THE RANKS

- The Huskers are currently ranked No. 1 in the Big Ten Conference with a .311 batting average.
- Ranking first in the Big Ten Conference, the Big Red averages 1.50 homers per game. This average ranks 15th in the NCAA.
- The Huskers also lead the conference with 42 homers on the season, a number that ranks eighth in the nation.
- NU is No. 1 in the Big Ten Conference with a .408 on-base percentage.
- The Big Red is first in slugging percentage in the conference with a 0.552.
- Nebraska has been walked 110 times this season. This numbers leads the Big Ten and is ninth in the nation.
- The Huskers bring in 5.93 runs per game, ranking second in the conference.

NEBRASKA QUICK HITS

- **Billie Andrews** leads the nation with 16 home runs on the season, a total that is three above the players in second.
- The sophomore also ranks No. 1 in the NCAA in home runs per game with an average of 0.59.
- Andrews also ranks first in total bases with 91.
- The Gretna, Neb., native ranks first in the Big Ten Conference in slugging percentage (1.011).
- Andrews is also ranked first in the conference in RBIs with 1.30 per game.
- **Cam Ybarra** ranks second in the conference in triples with 3 and triples per game (0.18).
- **Sydney Gray** ranks fourth in the Big Ten with seven home runs.
- In the game against Northern Colorado, **Olivia Ferrell** made her 100th career appearance in the circle.
- Billie Andrews, Sydney Gray, Abbie Squier and Kaylin Kinney have all slugged two home runs in one game this season.
- Against New Mexico State, **Camyl Armendariz** smashed her first career hit, a home run, to help the Huskers to a 14-4 win.
- **Courtney Wallace** set a career-high with 10 strikeouts against Central Florida.
- In the game against Long Beach State, **Olivia Ferrell** matched her career-high with 10 strikeouts.

BIG RED RECORDS

- The Huskers set a new Nebraska record with 35 home runs through the first 20 games of the season. The previous record was 28 in 2016.
- **Billie Andrews** set the record for most homers as an individual through 20 games with 13. The record was previously held by MJ Knighten who had 12 in the first 20 games in 2016.
- Andrews also set the Nebraska sophomore record for most home runs in a season with 16. The previous record was held by Ali Viola who had 15 in 1996.

NEBRASKA'S 2022 RECORD WHEN.

	HEBRAORA O 201
Overall	19-9
Non-Conference	19-9
Big Ten Conference	0-0
Home	3-1
Neutral	11-4
Road	5-4
Night Games	2-0
Day Games	17-9
Sunday	5-3
Monday	1-0
Tuesday	0-2
Wednesday	0-0
Thursday	2-0
Friday	5-2
Saturday	6-2
vs. Ranked Opponent	s 0-0
vs. Unranked Oppone	nts 19-9
Extra Innings	1-0
1-Run Games	2-1

Out-Hitting Opponent	13-1
Out-Hit by Opponent	3-6
Scoring First	12-2
Opponent Scores First	7-7
Scoring in the First Inning	6-0
Scoring Fewer than 3 Runs	0-5
Scoring 5 or More Runs	12-1
Scoring 10 or More Runs	7-0
Allowing Fewer Than 3 Runs	10-2
Allowing 5 or More Runs	1-5
Allowing 10 or More Runs	2-6
Leading After Five Innings	14-1
Leading After Six Innings	10-0
Trailing After Five Innings	3-6
Trailing After Six Innings	1-6
Tied After Five Innings	2-2
Tied After Six Innings	2-1
Committing 0 Errors	10-3
Committing 2 or More Errors	2-2
-	

PROJECTED LINEUP

#6 BILLIE ANDREWS • SS .356 • 64 R • 84 H • 7 2B • 23 HR • 66 RBI 72 Career Starts • 72 Starts at SS



#32 CAM YBARRA • 2B .298 • 37 R • 119 H • 34 2B • 10 HR • 61 RBI 125 Career Start • 120 Starts at 2B

#7 SYDNEY GRAY • 3B

.368 • 24 R • 46 H • 10 2B • 8 HR • 33 RBI 42 Career Starts • 42 Starts at 3B

#5 MYA FELDER • 1B

.339 • 58 R • 130 H • 27 2B • 21 HR • 93 RBI 148 Career Starts • 58 Starts at 1B



#39 OLIVIA FERRELL • DP/P .211 • 16 R • 35 H • 26 RBI | 35-36 • 3.77 ERA 84 Career Starts • 73 Starts at P

#8 ABBIE SQUIER • LF .272 • 26 R • 31 H • 6 2B • 4 HR • 16 RBI 28 Carpor Starte • 23 Starte at LE

38 Career Starts • 33 Starts at LF

#13 PEYTON GLATTER • RF .211 • 39 R • 71 H • 15 2B • 11 HR • 50 RBI 110 Career Starts • 71 Starts at RF



#27 BROOKE ANDREWS • CF .254 • 29 R • 48 H • 11 2B • 5 HR • 25 RBI 71 Career Starts • 21 Starts at CF



#23 COURTNEY WALLACE • DP/P .240 • 48 R • 69 H • 32 RBI J 26-22 • 4.05 ERA 92 Career Starts • 49 Starts at P

#33 ANNI RALEY • C .205 • 24 R • 16 H • 3 2B • 2 HR • 9 RBI 43 Career Starts • 37 Starts at C

PROJECTED SUBSTITUTES

#00 MCKINLEY MALECHA • C .000 • 0 R • 0 H • 0 2B • 0 HR • 0 RBI

#14 CAMYL ARMENDARIZ • INF .111 • 14 R • 2 H • 0 2B • 1 HR • 2 RBI

#19 CAITLYN NEAL • OF .211 • 18 R • 19 H • 3 2B • 0 HR • 14 RBI

#20 ABBEY NEWLUN • INF .111 • 1 R • 1 H • 0 2B • 0 HR • 0 RBI

#24 AVA BREDWELL • C/UTL .276 • 12 R • 8 H • 1 2B • 1 HR • 5 RBI

#30 KARLEE SEEVERS • RHP .000 • 3 R • 0 H • 0 RBI | 0-0 • 17.77 ERA

#44 KAYLIN KINNEY • RHP .228 • 19 R • 26 H • 21 RBI | 1-3 • 5.22 ERA

BIG TEN STANDINGS

Rk.	Team	Big Ten Record
1.	Northwestern	0-0
1. 2. 3. 4. 5. 6. 7. 8. 9.	Ohio State	0-0
3.	Michgian	0-0
4.	Indiana	0-0
5.	Wisconsin	0-0
6.	Nebraska	0-0
7.	Rutgers	0-0
8.	lowa	0-0
	Michigan State	0-0
10.	Illinois	0-0
11.	Penn State	0-0
12.	Minnesota	0-0
13.	Purdue	0-0
14.	Maryland	0-0

NEBRASKA CONFERENCE TITLES

BIG EIGHT CONFERENCE (1976-1995)				
Year	Record	Finish	Tournament	
1977	1-4	t-4th	N/A	
1978	4-3	7th	t-6th	
1979	3-8	6th	t-6th	
1980	8-9	4th	N/A	
1981	5-6	3rd	3rd	
1982	9-3	1st	1st	
1983	3-7	7th	N/A	
1984	6-2	1st	1st	
1985	11-1	1st	1st	
1986	9-3	1st	1st	
1987	8-2	1st	1st	
1988	7-3	1st	1st	
1989	6-4	3rd	t-5th	
1990	3-5	5th	2nd	
1991	3-5	5th	t-4th	
1992	2-6	5th	t-4th	
1993	5-11	5th	N/A	
1994	5-15	6th	N/A	
1995	10-6	3rd	N/A	
TOTAL	108-103		12 total titles	

BIG 12 CONFERENCE (1996-2011)

DIG IZ	DIG 12 CONTENENCE (1550-2011)				
Year	Record	Finish	Tournament		
1996	10-8	4th	2nd		
1997	10-6	4th	5th		
1998	16-0	1st	1st		
1999	10-8	4th	2nd		
2000	15-2	2nd	1st		
2001	16-2	1st	5th		
2002	11-5	2nd	2nd		
2003	10-8	6th	t-4th		
2004	14-3	1st	1st		
2005	9-9	7th	t-5th		
2006	13-4	2nd	t-3rd		
2007	10-8	5th	t-5th		
2008	4-14	t-9th	2nd		
2009	9-9	5th	t-5th		
2010	7-11	t-6th	t-5th		
2011	9-9	6th	N/A		
TOTAL	173-106		6 total titles		

BIG TEN CONFERENCE (2012-PRES.)

Year	Record	Finish	Tournament
2012	14-9	3rd	N/A
2013	16-6	2nd	t-3rd
2014	18-5	t-1st	t-5th
2015	17-6	3rd	2nd
2016	13-9	5th	t-5th
2017	13-10	5th	t-9th
2018	9-13	9th	t-9th
2019	9-14	t-8th	t-9th
2020	No Big Ter	n Season Due	to Pandemic
2021	22-22	8th	N/A
TOTAL	131-94		1 total title

NEBRASKA SOFTBALL -

HUSKERS MAKE MARK IN RECORD BOOK WITH FOUR GRAND SLAMS

The 2022 Nebraska softball team has already made its mark tallying four grand slams through 22 games.

At the Troy Cox Classic, the Big Red smashed three grand slams. On Saturday, Feb. 19, the Huskers faced Northern Colorado, tallying four home runs. Cam Ybarra added the first grand slam of the year against the Bears. Ybarra hit a deep ball over the right center field fence in the top of the second inning to mark the first grand slam of the day.

Billie Andrews added her own grand slam to the mix in the top of the fifth inning. The sophomore hit one over the right center field fence also, to make it two on the day, and the season. On Sunday, Feb. 20, NU took on Southeastern Louisiana. Olivia Ferrell smashed one over the left center field fence to bring in four runs and mark the third grand slam of the weekend. Kaylin Kinney added another grand slam against Wichita State in Bowlin Stadium, the first of her career. Kinney also recorded a two-run homer for a career-high six RBIs, the RBIs by a Husker in any game this season.

HUSKER GRAND SLAMS SEASON TOTALS

1.		2014 (8)
2.		2013 (6)
3.		2015 (5)
4.		2022 (4)
5.		2012 (3)
6	2	seven times (Most Recently 2019)

6. 2.....seven times (Most Recently 2019)

BILLIE ANDREWS LEADS NATION IN HOME RUNS

Billie Andrews currently leads the nation in homers with 16, a number three more than the players behind her.

	NCAA HOME RUN RANKINGS	
1.	BILLIE ANDREWS, NEBRASKA	16
2.	ADDISON BARNARD, WICHITA STATE	13
2.	BAYLEE KINGLER, WASHINGTON	13
4.	JOCELYN ALO, OKLAHOMA	12
4.	MAC BARBARA, SAN DIEGO STATE	12
4.	NATALIE DENHARTOG, MINNESOTA	12
4.	MIKAYLA RAMOS, IOWA STATE	12

ANDREWS CLIMBING IN NEBRASKA SEASON RANKS

Billie Andrews is moving up in the record book with 16 home runs on the season.

MOST HOME RUNS IN A SEASON BY A HUSKER			
1.	ALI VIOLA, 1998	22	
2.	MJ KNIGHTEN, 2016	21	
3.	TAYLOR EDWARDS, 2011	18	
4.	TAYLOR EDWARDS, 2014	18	
5.	CHRISTIE MCCOY, 1998	17	
6.	BILLIE ANDREWS, 2022	16	
6.	JENNIFER LIZAMA, 1999	16	

THE LAST TIME A HUSKER...

Had 6+ At Bats	5 players vs. Wisconsin (5/8/16)
Had 5+ Hits	Lizzy Rock (5) vs. Illinois (2/24/06)
Scored 4+ Runs	Tristen Edwards (4) vs. Pittsburgh (2/17/19)
Had 3+ Doubles	Cam Ybarra (4) vs. Lehigh (3/7/20)
Had 2+ Homers	Abbie Squier (2) vs. South Dakota (3/20/22)
Had 3+ Homers	Kaylan Jablonski (3) at Cal State Fullerton (3/17/18)
Homered in 1st Career AB	Hailey Decker vs. UIC (2/8/13)
Stole 3+ Bases	Nikki Haget (3) vs. La Salle (3/12/11)
Drew 4+ Walks	MJ Knighten (4) at Northwestern (4/17/16)
Had 2+ HBP	Abbie Squier (2) at Kansas (2/27/22)
Had 5+ RBIs	Billie Andrews (5) vs. Long Beach State (3/13/22)
Hit a Walk-Off Homer	Cam Ybarra vs. Sacramento State (3/11/22)
Threw a No-Hitter	Kaylan Jablonski vs. Purdue (4/29/16)
Threw a Perfect Game	Ashley DeBuhr vs. Iowa St. (4/13/05)
Had 10+ Strikeouts	Olivia Ferrell (10) vs. Long Beach State (3/13/22)
Had 15+ Strikeouts	Ashley Hagemann (17) at Omaha (4/19/12)
Had a 10-Game Hit Streak	Billie Andrews (21) in 2022
Had a 15-Game Hit Streak	Billie Andrews (21) in 2022
Had a 20-Game Hit Streak	Billie Andrews (21) in 2022
Had a 25-Game Hit Streak	Taylor Edwards (25) in 2013-14

ANDREWS AVERAGING AT LEAST 1.0 RUN, RBI AND HIT PER GAME

Billie Andrews is one of six current NCAA players to have average at least 1.0 run, RBI and hit per game. The list includes:

NAME	SCHOOL	CONFERENCE
Abby Sweet	Notre Dame	ACC
Addison Barnard	Wichita State	AAC
Billie Andrews	Nebraska	Big Ten
Danielle Gibson	Arkansas	SEC
Jocelyn Alo	Oklahoma	Big 12
Skylar Wallace	Florida	SEC

ANDREWS LEADS BIG TEN OFFENSIVE STATISTICS

Billie Andrews has put up big numbers for Nebraska through the first half of the 2022 season. She leads in numerous categories across the Big Ten Conference and is in the top three of multiple offensive statistic categories.

The sophomore from Gretna, Neb., has tallied 39 hits including a nation-leading 16 home runs. Andrews has added three doubles and one triple She has also totaled 35 RBIs and 32 runs.

Along with leading in the categories below, Andrews is also third in the conference in batting average (.415) and second in hits (39).

SLUGGING PERCENTAGE

1.	Billie Andrews, NEB	.979
2.	Natalie DenHartog, MINN	.857
3.	Sam Hackenbracht, OSU	.836

ON BASE + SLUGGING PERCENTAGE

1.	Billie Andrews, NEB	1.484
2.	Cora Bassett, IND	1.317
3.	Natalie DenHartog, MINN	1.310

RUNS SCORED

1.	Billie Andrews, NEB	32
2.	Kyleigh Sand, RUT	31
3.	Natalie DenHartog	27

RUNS	BATT	ED	IN	

1.	Billie Andrews, NEB	35
2.	Gabrielle Callaway, RUT	39
3.	Chloe Evans, MINN	26

HOME RUNS

1.	Billie Andrews, NEB	16
2.	Natalie DenHartog, MINN	12
3.	Rachel Lewis, NU	8

THE LAST TIME	NEBRASKA
Beat a No. 1 Team	vs. No. 1 Michigan (1-0 on 4/8/16)
Beat a Top-5 Team	vs. No. 1 Michigan (1-0 on 4/8/16)
Beat a Top-10 Team	vs. No. 6 Texas A&M (6-3 on 2/22/18)
Beat a Ranked Team	at No. 24 Minnesota (6-4 on 4/18/21)
Won When Trailing After 6 Innings	vs. Sacramento State (3/11/22)
Lost When Leading After 6 Innings	at No. 24 Minnesota (4/16/21)
Had a Walk-Off Win	vs. Sacramento State (3/11/22)
Scored 10+ Runs	vs. Sacramento State [10] (3/11/22)
Scored 15+ Runs	vs. Northern Colorado [15] (2/20/22)
Scored 20+ Runs	at Maryland [26] (4/3/16)
Allowed 10+ Runs	vs. South Dakota State [16] (3/5/22)
Allowed 15+ Runs	vs. South Dakota State [16] (3/5/22)
Allowed 20+ Runs	never
Recorded 15+ Hits	at Rutgers - 2 [19] (4/8/17)
Recorded 20+ Hits	at Maryland [21] (4/3/16)
Hit 6+ Doubles	vs. Lamar [7] (2/8/19)
Hit 4+ Home Runs	vs. South Dakota State [4] (3/4/22)
Hit Back-to-Back Home Runs	vs. Boston University (3/12/22)
Hit Back-to-Back-to-Back Home Runs	at New Mexico State (2/17/22)
Hit 2+ Grand Slams	vs. Northern Colorado (2/20/22)
Stole 6+ Bases	at Purdue [60] (4/13/19)
Drew 10+ Walks	vs. Omaha [10] (2/11/22)
Was No-Hit	at No. 24 Minnesota (Game 2, 4/7/21)

BOWLIN STADIUM



The 2022 season marks the 21st season Nebraska has called Bowlin Stadium home. The stadium's inaugural season was in 2002.

One of the top facilities in the country, Bowlin Stadium features seating for 2,500 fans, an underground system that heats the field and a large video board. Just past the right field fence is the Alex Gordon Training Complex, a spacious indoor facility that is large enough for Nebraska to take live batting practice inside the complex. The clubhouse features a locker room, players' lounge, training room and coaches' offices.

Nebraska has won nearly 70 percent of its games at Bowlin Stadium. The Huskers have hosted four NCAA Regionals at Bowlin Stadium and ranked in the top 25 nationally in attendance 14 times, including four seasons ranked in the top 10.

YEARLY RE	CORDS	
Year	Record	Pct.
2002	9-5	.643
2003	14-7	.667
2004	14-6	.700
2005	9-7	.563
2006	20-1	.952
2007	18-5	.783
2008	13-9	.591
2009	13-5	.722
2010	12-8	.600
2011	10-4	.714
2012	15-1	.938
2013	18-4	.818
2014	13-3	.813
2015	11-6	.647
2016	11-5	.688
2017	13-6	.684
2018	10-7	.588
2019	7-10	.412
2020	0-0	.000
2021	11-5	.687
2022	3-1	.750
TOTAL	244-105	.699

LARGEST CROWDS

1. 2,302	Michigan	April 9, 2016
2. 2,204	Ohio State	April 19, 2014
3. 1,960	Texas	April 9, 2011
4. 1,844	lowa	May 17, 2003
5. 1,840	Michigan	April 27, 2013
6. 1,752	Wisconsin	May 12, 2012
7. 1,692	Indiana	May 3, 2014
8. 1,673	Illinois	April 22, 2017
9. 1,601	Wisconsin	April 28, 2018
10. 1,585	Lehigh	May 20, 2004

NEBRASKA SOFTBALL -

HEAD COACH RHONDA REVELLE

COACHING STOPS

Nebraska (Head Coach)	1993-present
San Jose State (Assistant)	1989-92
Cal State-Hayward (Assistant)	1988
Nebraska Wesleyan (Head Coa	ich) 1987
Nebraska Wesleyan (Assistant)	1986

NEBRASKA WESLEYAN (1987)

Year	Record	Conf.	Finish	Tourn.	<u>Finish</u>
1987	8-16	7-5	N/A		


NEBRASKA (1993-PRESENT)

INLDI		T332-L	KLOLI	41/	
Year	Record	Conf.	Finish	Tourn.	Finish
1993	18-23	5-11	5th		
1994	25-33	5-15	6th		
1995	43-20	10-6	3rd		
1996	42-23	10-8	4th	3-2	2nd
1997	29-24	10-6	4th	1-2	t-5th
1998	48-12	16-0	1st	4-0	1st
1999	35-21	10-8	4th	3-1	2nd
2000	52-21	15-2	2nd	4-1	1st
2001	51-15	16-2	1st	2-2	t-3rd
2002	50-14	11-5	3rd	3-1	2nd
2003	39-17	10-8	6th	2-2	t-3rd
2004	45-17	14-3	1st	4-0	1st
2005	36-23	9-9	7th	2-2	t-5th
2006	44-12	13-4	2nd	2-2	t-3rd
2007	37-20	10-8	5th	0-1	t-7th
2008	25-28	4-14	t-9th	3-1	2nd
2009	35-19	9-9	5th	0-1	t-7th
2010	30-29	7-11	t-6th	0-1	t-7th
2011	41-14	9-9	6th		
2012	33-22	14-9	3rd		
2013	45-16	16-6	2nd	1-1	t-3rd
2014	44-18	18-5	t-1st	0-1	t-5th
2015	35-23	17-6	3rd	2-1	2nd
2016	35-21	13-9	5th	1-1	t-5th
2017	24-29	13-11	5th	0-1	t-9th
2018	31-23	9-13	9th	0-1	t-9th
2019	21-31	9-14	9th	0-1	t-9th
2020	9-14	0-0			
2021	22-22	22-22	8th		
2022	19-9	0-0			
NEBRASKA RECORD: 1,039-616					

CAREER RECORD: 1,047-629

NCAA TOURNAMENT (NEBRASKA)

Year	Round	Record	Finish	Rank
1993				
1994				
1995	Regional	1-2	t-17th	18th
1996	Regional	1-2	t-17th	18th
1997	Regional	2-2	t-9th	25th
1998	WCWS	4-2	t-5th	5th
1999	Regional	4-2	t-9th	20th
2000	Regional	3-2	t-17th	14th
2001	Regional	2-2	t-17th	14th
2002	WCWS	5-2	t-5th	6th
2003	Regional	3-2	t-17th	13th
2004	Regional	3-2	t-9th	14th
2005	Regional	1-2	t-33rd	25th
2006	Regional	2-2	t-17th	15th
2007	Regional	0-2	t-49th	
2009	Regional	1-2	t-33rd	
2010	Regional	1-2	t-33rd	
2011	Regional	2-2	t-17th	21st
2013	WCWS	5-3	t-7th	8th
2014	Super Reg.	4-3	t-9th	16th
2015	Regional	1-2	t-33rd	
2016	Regional	2-2	t-17th	
Totals	20 app.	47-42		



COACHING NUMBERS

4
1
2
1
7
1
6
20
3
21
14

NFCA HALL-OF-FAME COACHES

(ACTIVE DIVISION I COACHES ONLY)

ACTIVE DIVISION COACHE	J OINLI)
Coach	Induction Year
Carol Hutchins, Michigan	2006
Rhonda Revelle, Nebraska	2010
Melinda Fischer, Illinois State	2010
Patty Gasso, Oklahoma	2012
Donna Papa, North Carolina	2012
Joan Joyce, Florida Atlantic	2013
Patrick Murphy, Alabama	2013
Jo Evans, Texas A&M	2015
Jacquie Joseph, Michigan St	ate* 2016
Karen Weekly, Tennessee	2018

*inducted as member of Pioneer Category

WINS AT CURRENT SCHOOL

(ACTIVE DIVISION I COACHES ONLY)	
1. Carol Hutchins, Michigan	1,687
2. Patty Gasso, Oklahoma	1,363
3. Donna Papa, North Carolina	1,335
4. Patrick Murphy, Alabama	1,174
5. Bob Coolen, Hawaii	1,049
6. Melinda Fischer, Illinois State	1,145
7. Rhonda Revelle, Nebraska	1,039
(LIST INCLUDES GAMES THROUGH MAI	RCH 24)

MOST NCAA TOURNAMENTS

5. Rhonda Revelle, Nebraska	20
4. Jo Evans, Texas A&M	21
3. Patrick Murphy, Alabama	22
2. Patty Gasso, Oklahoma	26
1. Carol Hutchins, Michigan	28
(ACTIVE DIVISION I COACHES ONLY)	

ACADEMIC ALL-AMERICANS

(A	LL-	T	١N	ΛE	ļ	٩M	0	NG	D) '	VI	S	0	Ν	I	COA	AC	HI	ES
	-																		

4. Rhonda Revelle, Nebraska	14
3. Tim Walton, Florida	21
2. Karen Weekly, Tennessee	24
1. Patrick Murphy, Alabama	33
(ALL-TIME AMONG DIVISION I COACHES)	

STATISTICAL COMPARISON							
TEAM	W-L	AVG.	SCORING	OPP. SCORING	ERA	FLD%	
Nebraska	19-9	.311	6.1	3.9	3.48	.971	
Michigan	18-7	.298	5.2	1.9	1.62	.976	
NEB DIFF.	+1	+.013	+0.9	-2.0	-1.86	005	

SCOUTING THE #19 MICHIGAN WOLVERINES (18-7)

Michigan is ranked No. 19 by the NFCA and No. 16 in the USA Softbal coaches' polls. The Wolverines (18-7) are coming off of a midweek loss to Miami (Ohio), falling to the Redhawks, 7-3.

Nebraska and Michigan share two common non-conference opponents this season in Central Florida and Drake.

Michigan is second in the conference in doubles (43), doubles per game (1.72), ERA (1.66) and fielding percentage (.978).

Michigan ranks second with a .976 fielding percentage.

The Wolverines lead the conference in shutouts with 10.

Head Coach Carol Hutchins became the winningest coach in NCAA history after the Wolverines beat Northern Kentucky for Hutchins 1,676th win.


Kristina Burkhardt leads the Big Ten in batting average (.463), doubles (15) and doubles per game (0.60).

Alex Storako leads the conference in strikeouts (139), strikeouts per seven innings (12.3) and victories (13). She has the third-best ERA in the Big Ten with a 1.16.

Alex Storako is second in the conference in wins (12), losses (1) and opponent batting average (.143) and third in runs (13) and strikeouts (127).

Hannah Carson is second in the Big Ten with 1.10 RBIs per game.

Nebraska and Michigan rank in the top two in Academic All-Americans, Combined Academic & Athletic All-Americans, NCAA Tournament Apperances and WCWS Appearances across the Big Ten Conference.



SERIES HISTORY

- Series Record: 11-15
- In Lincoln: 3-3
- At Michigan: 0-3
- At a Neutral Site: 8-9
- Current Win Streak: 1-0
 Revelle vs. Michigan: 10-12
- Hutchins vs. Nebraska: 15-10
- Revelle vs. Hutchins: 10-12

ALL-TIME MEETINGS					
DATE	LOCATION	RESULT			
3/30/84	Neutral	W, 1-0			
3/2/89	Neutral	L, 5-6			
3/23/91	Neutral	L, 0-7			
3/28/92	Neutral	L, 0-3			
3/26/93	Neutral	W, 3-1			
3/1/96	Neutral	W, 9-5			
2/28/97	Neutral	L, 0-2			
3/2/97	Neutral	L, 0-4			
2/28/98	Neutral	W, 3-2			
3/17/01	Neutral	W, 5-0			
5/25/02	Neutral	W, 1-0			
2/14/04	Neutral	W, 5-4			
2/27/04	Neutral	L, 1-5 (8)			
4/26/13	Home	W, 6-1			
4/27/13	Home	L, 3-5			
4/28/13	Home	W, 7-4			
5/9/15	Neutral	L, 1-6			
4/8/16	Home	W, 1-0			
4/9/16	Home	L, 1-4			
4/10/16	Home	L, 6-8			
3/23/19	Away	L, 0-8 (6)			
3/23/19	Away	L, 2-7			
3/24/19	Away	L, 0-12 (5)			
3/11/21	Neutral	L, 1-2 (8)			
3/11/21	Neutral	L, 0-2			
3/12/21	Neutral	W, 5-4 (8)			

NOTABLE GAMES NEBRASKA 1, MICHIGAN 0 MAY 25, 2002

The seventh-ranked Huskers took on the sixthseeded Wolverines in the Women's College World Series elimination game. Despite having a season-high four errors on defense, NU was able to shut out Michigan to stay alive in Oklahoma City.

NEBRASKA 7, MICHIGAN 4 APRIL 28, 2013

The 16th-ranked Nebraska clinched the series against No. 9 Michigan after scoring five times in the bottom of the sixth inning to rally for a 7-5 victory. Both teams went on to play in the Women's College World Series.

NEBRASKA 1, MICHIGAN 0 APRIL 8, 2016

Nebraska beat top-ranked Michigan, 1-0, in the first game of the series. It marked the third time in program history that the Huskers have defeated a No. 1 team. The Wolverines were in scoring position in the top of the seventh, but a double play ended Michigan's hopes of a late rally.

HUSKER INDIVIDUAL NOTES



#00 MCKINLEY MALECHA · C · FR.

- NU's first player from Minnesota since All-American Anne Steffan
- Received All-State honors as a catcher for Lakeville North
- One of 22 players in the state selected for a series of all-star games



#5 MYA FELDER • INF • JR.

- NFCA Third-Team All-Pacific Region (2021 at Oregon)
- Has made 21 starts at first base this season
- Boasts a .339 career average with 27 doubles, 21 homers and 93 RBIs.



#6 BILLIE ANDREWS · INF · SO.

- Leads the nation in home runs with 16
- Set a new sophomore school record for homers in a season (16)
- Named to the All-Freshman and First-Team All-Big Ten in 2021



#7 SYDNEY GRAY · INF · SO.

- Named Co-Big Ten Player of the Week (Feb. 21, 2022)
- Has started all 28 games this season at third base • Holds a .369 batting average on the year with 31 hits, 5 doubles, 7 home runs and 25 RBIs



#8 ABBIE SQUIER · OF · SO.

- Named Co-Big Ten Player of the Week (Feb. 14, 22)
- Notched her first two career home runs at the UNI Dome Tournament
- Hit two homers in the 9-3 win over South Dakota



#13 PEYTON GLATTER · INF · JR. • Has started in 110 games for the Huskers

- Leads the team in doubles with 6 this season
- Holds a career .225 batting average



#14 CAMYL ARMENDARIZ · INF/OF · SO.

- Recorded her first career hit, a home run, against Northern Colorado
- Made her first career start at second base against NMSU Two-time Nebraska Scholar-Athlete Honor Roll selection



#19 CAITLYNN NEAL · RHP/UTL · SO.

- Hit a single, double and triple in the 9-3 win against South Dakota
- Had a career-high 4 RBIs against South Dakota
- Has started 33 games for the Huskers in her career



#20 ABBEY NEWLUN · INF · SO.

- Has made seven starts this season
- Recorded 1 hit against Northern Colorado
- Three-time Nebraska Scholar-Athlete Honor Roll selection





#23 COURTNEY WALLACE · RHP/UTL · SR.

- Holds a 9-4 record in the circle with 59 strikeouts
- NFCA All-Midwest Region Second-Team in 2021
- Led Nebraska in wins, appearances, complete games, innings
- pitched and ERA in 2021 • 2022 Team Captain



- #24 AVA BREDWELL · C/UTL · FR.
- Has started 15 games as the catcher this season • Hit a two-run homer in the top of the eighth to lift the Huskers to a win over Tulsa
- Holds a .276 batting average with 8 hits, 1 double, 1 home run and 5 RBIs

#27 BROOKE ANDREWS · INF/OF · JR.

- Holds a career .254 batting average with 48 hits, 11 doubles, 2 triple, 5 home runs and 25 RBIs
- Has recorded starts at third base and center field this season
- Five-Time Nebraska Scholar-Athlete Honor Roll selection

#30 KARLEE SEEVERS · RHP · SR.

- 2022 Team Captain
- Big Ten Distinguished Scholar (2020, 2021)
- Two-Time Academic All-Big Ten selection
- Sam Foltz 27 Hero Leadership Award

#32 CAM YBARRA · INF · SR.

- Has made 89 starts for the Huskers
- Holds a .357 batting average this season
- Named to the Pac-12 All-Freshman and All-Defensive Team in 2018 (at Oregon State)



#33 ANNI RALEY · C · SR.

- Notched a home run in a 9-3 win against South Dakota
- Has made 43 career starts for Nebraska
- Seven-Time Nebraska Scholar-Athlete Honor Roll selection



- #39 OLIVIA FERRELL · RHP/UTL · SR.
- Has appeared in the circle 112 for the Huskers
- Holds a 10-4 record on the season with 96 strikeouts • Has a .211 batting average on the season with 8 hits, 1
- homer and 7 RBIs. • 2022 Team Captain



#44 KAYLIN KINNEY · RHP/UTL · SO.

- Holds a 1-3 career record in the circle
- Has tallied 14 strikeouts this year
- Holds a .228 career batting average with 26 hits, 5 doubles, 6 home runs and 21 RBIs.





INDIVIDUAL SEASON & CAREER HIGHS

#00 MCKINLEY MALECHA • FR. • C

SEASON HIGH	CATEGORY	CAREER HIGH
none	Hits	none
none	Runs	none
none	RBIs	none
none	2B	none
none	HR	none

#5 MYA FELDER • JR. • INF

SEASON HIGH	CATEGORY	CAREER HIGH
3 twice	Hits	4 at CSU Bakersfield (at NMSU)
2 three times	Runs	2 seventeen times
3 at Kansas - 1	RBIs	6 at CSU Bakersfield (at NMSU)
2 at Kansas - 1	2B	2 three times
1 twice	HR	2 three times (at NMSU)

#6 BILLIE ANDREWS • SO. • INF

CATEGORY	CAREER HIGH
Hits	4 at Rutgers (2021)
Runs	same
RBIs	same
2B	1 four times
HR	2 four times
	Hits Runs RBIs 2B

#7 SYDNEY GRAY • SO. • INF

SEASON HIGH	CATEGORY	CAREER HIGH
3 three times	Hits	3 four times
3 vs. Southeastern Louisiana	Runs	same
5 vs. Drake	RBIs	same
1 vs. Drake	2B	1 six times
2 twice	HR	same

#8 ABBIE SQUIER • SO. • OF

SEASON HIGH	CATEGORY	CAREER HIGH
3 twice	Hits	same
3 vs. Drake	Runs	same
3 vs. South Dakota	RBIs	2 twice
1 three times	2B	1 five times
2 vs. South Dakota	HR	same

#13 PEYTON GLATTER • JR. • OF

SEASON HIGH	CATEGORY	CAREER HIGH
2 twice	Hits	3 twice
2 at New Mexico State	Runs	3 twice
1 three times	RBIs	4 vs. Maryland (2019)
2 vs. Northern Iowa	2B	same
1 vs. Boston University	HR	1 eleven times

*14 CAMYL ARMENDARIZ • SO. • INF

SEASON HIGH	CATEGORY	CAREER HIGH
1 twice	Hits	1 twice
1 four times	Runs	1 twelve times
2 at New Mexico State	RBIs	2 at New Mexico State
none	2B	none
1 at New Mexico State	HR	1 at New Mexico State

#19 CAITLYNN NEAL • SO. • UTL

SEASON HIGH	CATEGORY	CAREER HIGH
3 vs. South Dakota	Hits	3 twice
2 vs. Northern Colorado	Runs	2 three times
4 vs. South Dakota	RBIs	same
1 vs. South Dakota	2B	same
none	HR	none

#20 ABBEY NEWLUN • SO. • INF

SEASON HIGH	CATEGORY	CAREER HIGH
1 vs. Northern Colorado	Hits	1 vs. Northern Colorado
1 vs. UT Arlington	Runs	1 vs. UT Arlington
none	RBIs	none
none	2B	none
none	HR	none

#23 COURTNEY WALLACE • SR. • UTL

CATEGORY	CAREER HIGH
Hits	2 fifteen times
Runs	3 twice
RBIs	same
2B	2 vs. Texas Tech (2019)
HR	1 five times
	Hits Runs RBIs 2B

#24 AVA BREDWELL • FR. • C

SEASON HIGH	CATEGORY	CAREER HIGH
2 vs. Tulsa	Hits	same
3 vs. Wichita State	Runs	same
3 vs. Tulsa	RBIs	same
1 vs. Central Florida	2B	same
1 vs. Tulsa	HR	same

#27 BROOKE ANDREWS • JR. • INF

SEASON HIGH	CATEGORY	CAREER HIGH
2 twice	Hits	3 vs. Wisconsin (2021)
2 twice	Runs	3 at Rutgers (2021)
2 twice	RBIs	5 at Rutgers (2021)
2 vs. Drake	2B	2 twice
1 twice	HR	2 at Rutgers (2021)

INDIVIDUAL SEASON & CAREER HIGHS

#30 KARLEE SEEVERS • SR. • UTL

SEASON HIGH	CATEGORY	CAREER HIGH
none	Hits	none
1 vs. Omaha	Runs	1 three times
none	RBIs	none
none	2B	none
none	HR	none

#32 CAM YBARRA • SR. • INF

SEASON HIGH	CATEGORY	CAREER HIGH
3 three times	Hits	4 twice
2 five times	Runs	2 eight times (1 at OSU)
4 twice	RBIs	4 three times
2 vs. Wichita State	2B	3 vs. Lehigh (at OSU)*
1 four times	HR	1 thirteen times (5 at OSU)

*tied school record

#33 ANNI RALEY • SR. • C

SEASON HIGH	CATEGORY	CAREER HIGH
2 vs. South Dakota	Hits	3 at Minnesota (2021)
1 vs. South Dakota	Runs	2 twice
1 vs. South Dakota	RBIs	2 twice
none	2B	1 three times
1 vs. South Dakota	HR	1 twice

#39 OLIVIA FERRELL • SR. • UTL

SEASON HIGH	CATEGORY	CAREER HIGH
2 vs. South Dakota State	Hits	3 at #21 Missouri (2020)
1 vs. Southeastern Louisiana	Runs	2 twice
4 vs. Southeastern Louisiana	RBIs	same
none	2B	1 eight times
1 vs. Southeastern Louisiana	HR	1 four times

#44 KAYLIN KINNEY • SO. • UTL

SEASON HIGH	CATEGORY	CAREER HIGH
2 twice	Hits	2 four times
3 vs. Wichita State	Runs	same
6 vs. Wichita State	RBIs	same
1 twice	2B	1 five times
2 vs. Wichita State	HR	2 twice

#19 CAITLYNN NEAL • SO. • UTL

SEASON HIGH	CATEGORY	CAREER HIGH
0.2 vs. South Dakota State	IP	1.1 at Rutgers (2021)
1 vs. South Dakota State	Ks	same
none	H (low)*	none
3 vs. South Dakota State	H (high)	3 twice
none	BB (low)*	none
3 vs. South Dakota State	BB (high)	same
none	R (low)*	none
7 vs. South Dakota State	R (high)	same
none	ER (low)*	none
7 vs. South Dakota State	ER (high)	same
*ctarte only		

*starts only

#23 COURTNEY WALLACE • SR. • UTL

SEASON HIGH	CATEGORY	CAREER HIGH
7.0 four times	IP	7.0 nine times
10 vs. Central Florida	Ks	same
2 vs. Drake	H (low)*	1 vs. Maryland (2019)
12 vs. Central Florida	H (high)	same
0 vs. Southeastern Louisiana	BB (low)*	0 six times
6 vs. Central Florida	BB (high)	7 twice
0 vs. Tulsa	R (low)*	0 four times
7 vs. Central Florida	R (high)	10 vs. #3 Oklahoma (2020)
0 vs. Tulsa	ER (low)*	0 four times
6 twice	ER (high)	9 vs. #3 Oklahoma (2020)
	*starts only	

#30 KARLEE SEEVERS • SR. • RHP

SEASON HIGH	CATEGORY	CAREER HIGH
none	IP	1.1 vs. Wichita St 1 (2020)
none	Ks	none
none	H (low)*	none
none	H (high)	6 vs. Wichita St. (2020)
none	BB (low)*	none
none	BB (high)	6 vs. Wichita St. (2020)
none	R (low)*	none
none	R (high)	9 vs. Wichita St. (2020)
none	ER (low)*	none
none	ER (high)	7 vs. Wichita St. (2020)
	*starts only	

#39 OLIVA FERRELL • SR. • RHP

SEASON HIGH	CATEGORY	CAREER HIGH
7.0 six times	IP	7.2 vs. #23 Michigan - 1 (2021)
10 twice	Ks	10 twice
1 vs. South Dakota State	H (low)*	1 three times
8 three times	H (high)	11 at #21 Missouri (2020)
1 five times	BB (low)*	0 eight times
5 at Long Beach State	BB (high)	7 twice
0 twice	R (low)*	0 seven times
5 twice	R (high)	8 twice
0 twice	ER (low)*	0 eight times
5 vs. Tulsa	ER (high)	7 four times
	*atanta anli	

*starts only

#44 KAYLIN KINNEY • SO. • RHP

SEASON HIGH	CATEGORY	CAREER HIGH
3.2 vs. Iowa State	IP	5.2 vs. Wisconsin (2021)
5 vs. Iowa State	Ks	4 vs. Wisconsin (2021)
4 vs. Iowa State	H (low)*	2 vs. #23 Michigan (2021)
10 at Kansas - 1	H (high)	same
1 vs. Iowa State	BB (low)*	1 vs. #23 Michigan (2021)
1 three times	BB (high)	5 at Iowa (2021)
6 vs. Iowa State	R (low)*	1 twice
7 at Kansas - 1	R (high)	same
6 vs. Iowa State	ER (low)*	1 twice
6 vs. Iowa State	ER (high)	6 twice
	*starts only	

10

2022 OVERALL STATISTICS

Record: 19-9 Home: 3-1 Away: 5-4 Neutral: 11-4 Big Ten: 0-0

Player	avg	gp-gs	ab	r	h	2b	3b	hr	rbi	tb	slg%	bb	hp	so	gdp	ob%	sf	sh	sb-att	ро	а	е	fld%
Andrews, Billie	.415	28-28	94	32	39	3	1	16	35	92	.979	16	1	18	0	.505	0	3	7-8	35	59	7	.931
Felder, Mya	.400	21-21	65	8	26	4	0	2	16	36	.554	8	0	7	2	.459	1	0	0-0	134	2	1	.993
Gray, Sydney	.369	28-28	84	16	31	5	0	7	25	57	.679	21	0	12	2	.495	0	0	0-0	30	56	3	.966
Ybarra, Cam	.357	23-22	84	15	30	5	3	4	20	53	.631	3	0	5	1	.371	2	0	0-0	38	37	2	.974
Squier, Abbie	.329	28-28	79	22	26	4	0	4	12	42	.532	10	5	14	2	.427	2	1	2-3	28	0	1	.966
Wallace, Courtney	.313	26-22	67	15	21	3	1	1	5	29	.433	7	0	8	0	.378	0	1	4-5	6	27	0	1.000
Bredwell, Ava	.276	21-15	29	12	8	1	0	1	5	12	.414	4	0	4	2	.364	0	0	0-0	109	12	2	.984
Neal, Caitlynn	.250	23-12	32	7	8	1	1	0	8	11	.344	2	0	8	0	.294	0	0	1-2	16	0	2	.889
Andrews, Brooke	.244	27-26	78	14	19	5	1	2	8	32	.410	10	1	17	1	.337	0	1	3-3	19	3	1	.957
Glatter, Peyton	.211	24-23	57	8	12	6	0	1	6	21	.368	13	3	13	1	.384	0	0	1-1	10	2	1	.923
Ferrell, Olivia	.211	15-14	38	2	8	0	0	1	7	11	.289	4	0	7	0	.286	0	1	0-1	2	14	1	.941
Kinney, Kaylin	.206	16-13	34	11	7	2	0	2	10	15	.441	7	3	8	0	.378	1	0	1-2	0	1	0	1.000
Raley, Anni	.167	17-13	12	3	2	0	0	1	1	5	.417	2	1	1	0	.333	0	0	2-2	72	1	2	.973
Armendariz, Camyl	.167	13-3	12	6	2	0	0	1	2	5	.417	1	0	3	0	.231	0	0	0-0	0	1	0	1.000
Newlun, Abbey	.143	9-7	7	1	1	0	0	0	0	1	.143	2	0	4	0	.333	0	0	0-0	55	2	0	1.000
Seevers, Karlee	.000	2-0	0	1	0	0	0	0	0	0	.000	0	0	0	0	.000	0	0	0-0	0	0	0	.000
Malecha, McKinley	.000	1-0	0	0	0	0	0	0	0	0	.000	0	0	0	0	.000	0	0	0-0	0	0	0	.000
Totals	.311	28	772	173	240	39	7	43	160	422	.547	110	14	129	11	.404	6	7	21-27	554	217	23	.971
Opponents	.281	28	744	110	209	42	3	16	98	305	.410	75	14	170	9	.357	2	9	18-25	547	193	32	.959

LOB - Team (190), Opp (180). DPs turned - Team (10), Opp (14).

(All games Sorted by Earned run avg)

Player	era	w-l	app gs	cg	sho	sv	ip	h	r	er	bb	so	2b	3b	hr l	b/avg	wp	hp	bk s	fa s	<u>sha</u>
Ferrell, Olivia	2.35	10-4	17 13	9	2/0	0	86.1	87	39	29	30	96	20	2	7	.256	3	6	0	2	3
Wallace, Courtney	3.64	9-4	16 14	6	1/0	1	80.2	95	45	42	39	59	17	1	7	.293	11	2	0	0	6
Kinney, Kaylin	5.76	0-1	11 1	0	0/0	0	17.0	24	19	14	3	14	4	0	1	.324	2	5	0	0	0
Neal, Caitlynn	49.00	0-0	2 0	0	0/0	0	1.0	3	7	7	3	1	1	0	1	.500	0	1	0	0	0
Totals	3.48	19-9	28 28	15	3/0	1	185.0	209	110	92	75	170	42	3	16	.281	16	14	0	2	9
Opponents	5.49	9-19	28 28	6	2/1	2	182.1	240	173	143	110	129	39	7	43	.311	18	14	0	6	7

PB - Team (4), Raley 4, Opp (3). SBA/ATT - Bredwell (14-20), Wallace (8-12), Ferrell (9-12), Raley (4-4), Kinney (1-1).

HUSKER INDIVIDUAL CAREER STATS

								And	drew	vs, E	Billie												
Year	avo o	ID-QS	ab	r	h	2b	3b	hr	rbi	tb	slg%	bb	hbp	SO	adp	ob%	sf	sh	sb-att	po	а	е	fld%
2021		4-44	142	32	45	4	2	7	31	74	.521	11	2	30	0	.367	3	1			102	16	.912
2022		8-28	94	32	39	3	1	16	35	92	.979	16	1	18	Ő	.505	0	3	7-8	35	59	7	.931
TOTAL	.356 7		236	64	84	7	3	23		166	.703	27	3	48	0	.424	3		17-22		161		.918
								andr	^	s Ri	rooke	2											
							/	thui	0	וטונ	IUUKU	,											
Year	avg g	p-gs	ab	r	h	2b	3b	hr	rbi	tb	slg%	bb	hbp	S O	gdp	ob%	sf	sh	sb-att	ро	а	е	fld%
2020	.273 1	8-14	33	2	9	1	0	0	3	10	.303	1	1	12	0	.314	0	0	1-1	37	29	7	.904
2021	.256 3	8-31	78	13	20	5	1	3	14	36	.462	6	2	10	0	.322	1	0	2-6	29	63	8	.920
2022	.244 2	7-26	78	14	19	5	1	2	8	32	.410	10	1	17	1	.337	0	1	3-3	19	3	1	.957
TOTAL	.254 8	3-71	189	29	48	11	2	5	25	78	.413	17	4	39	1	.327	1	1	6-10	85	95	16	.918
							А	rme	nda	riz,	Cam	yl											
Year	avg g	ID-QS	ab	r	h	2b	3b	hr	rbi	tb	slg%	bb	hbp	SO	qdp	ob%	sf	sh	sb-att	ро	а	е	fld%
2021		25-1	6	8	0	0	0	0	0	0	.000	0	0	3	0	.000	0	0	1-1	0	0		.000
2022		13-3	12	6	2	0	Ő	1	2	5	.417	1	0	3	0	.231	0	0	0-0	0	1		1.000
TOTAL		38-4	18	14	2	0	0	1	2	5	.278	1	0	6	Ő	.158	0	0	1-1	0	1		1.000
				•••	-	Ū	·	·	-	Ū			· ·	Ū	· ·		Ū	Ū		· ·		•	
								Bre	edw	ell,	Ava												
Year	avg g	p-gs	ab	ſ	h	2b	3b	hr	rbi	tb	slg%	bb	hbp	SO	gdp	ob%	sf	sh	sb-att	ро	а	е	fld%
2022	.276 2	1-15	29	12	8	1	0	1	5	12	.414	4	0	4	2	.364	0	0	0-0	109	12	2	.984
TOTAL	.276 2	1-15	29	12	8	1	0	1	5	12	.414	4	0	4	2	.364	0	0	0-0	109	12	2	.984
								F	elde	er, M	ya												
Year	avq q	ip-gs	ab	r	h	2b	3b	hr	rbi	tb	slg%	bb	hbp	SO	adp	ob%	sf	sh	sb-att	po	а	е	fld%
2019*	.357 5		157	32	56	16	1	12		110	.701	22	3	12	<u>yup</u> 3	.443	1	31	5-12	56	86		.953
2020*		0-17	45	6	16	1	0	2	10	23	.511		0	7	0	.463	0	1	0-0	63	3	1	.985
2021*	.274 5		117	12	32	6	0	5	21	53	.453	21	4	18	2	.399	1	0	0-0	81	5	3	.966
2022	.400 2		65	8	26	4	0	2	16	36	.554	8	0	7	2	.459	1	0	0-0	134	2	1	.993
TOTAL	.400 2		65	8	26	4	0	2	16	36	.554	8	0	7	2	.459	1	0	0-0	134	2	1	.993
All*	.33914		384		130	27	1	21	93	222	.578	60	7	44	7	.434	3	4	5-12	334	96	12	.973
* Statistics from prior	team/scho	ool																					
								Fe	rrell	. 01	ivia												
							0.1																AL 1.4.
Year		p-gs	ab	r	<u>h</u>	2b	3b	hr	rbi	tb			hbp	S O	gdp	<u>ob%</u>	sf	<u>sh</u>	sb-att	po	a	e	fld%
2018		6-11	21	3	7	2	0	0	4	9	.429	2	2	3	1	.440	0	0	0-0	6	16	1	
2019		11-4	21	2	3	1	0	1	4	7	.333	0	0	6	0	.136	1	0	0-0	3	13		.889
2020		5-13	32	7	11	2	0	2	10	19	.594	8	0	8	1	.475	0	0	1-1	6	8		1.000
2021		7-21	54	2	6	3	0	0	1	9	.167	2	0	13	0	.143	0	1	1-1	3	28	1	
2022	.211 1	5-14	38	2	8	0	0	1	7	11	.289	4	0	7	0	.286	0	1	0-1	2	14	1	.941

2022 TOTAL		15-14 84-63	38 166	2 16	-	0	0 0	1 4	7 26		289 331	4 16	0 2	7 37	0 2	.286	0 1	0-1 2 2-3		2 20	14 79		.941 .952
Year	era	w -1	app	gs	сg	sho	SV	ip	h	r	er	bb	SO	2b	3b	hr	bf	bavg	wp	hbp	bk	sfa	sha
2018	4.35	9-8	31	20	3	0/3	2	109.1	141	72	68	47	53	26	2	19	516	.316	5	6	0	5	12
2019	5.07	3-6	18	8	2	0/0	0	59.1	73	56	43	30	38	14	0	10	291	.294	4	2	0	2	9
2020	4.14	3-7	18	11	3	0/0	0	66.0	71	45	39	34	50	19	2	12	306	.269	1	7	0	0	1
2021	3.39	10-11	28	21	7	1/0	2	117.2	117	66	57	50	100	24	4	9	521	.258	2	11	0	2	5
2022	2.35	10-4	17	13	9	2/0	0	86.1	87	39	29	30	96	20	2	7	381	.256	3	6	0	2	3
TOTAL	3.77	35-36	112	73	24	3/3	4	438.2	489	278	236	191	337	103	10	57	2015	.279	15	32	0	11	30

HUSKER INDIVIDUAL CAREER STATS

								Gla	tter	, Pe	eyton													
Year	ava	an as	ah	r	h	2b	3b	hr	rbi	th	slg%	hh	hbp	so q	dp	ob%	cf	sh	sb-at	++	no	а	е	fld%
2019	avg 265	<u>gp-gs</u> 38-32	ab 98	11	26	6	0	2	14	38		10	1	25	0	.336	1	0	2-3		ро 26	3		.935
2020		23-22	66	10	13	1	0	3	11	23		7	1	16	2	.284	0	0	0-1		20	2		.917
2021		37-33	94	10	20	2	0	5	19	37		9	1	26	2	.286	1	3	1-2		16	0		1.000
2022	.211	24-23	57	8	12	6	0	1	6	21		13	3	13	1	.384	0	0	1-1		10	2	1	.923
TOTAL	.225	122-11(315	39	71	15	0	11	50	119	.378	39	6	80	5	.320	2	3	4-7		72	7	5	.940
								Gr	ay, S	Syc	dney													
Year	avg	gp-gs	ab	r	h	2b	3b	hr	rbi	tb	slg%	bb	hbp	so g	ldb	ob%	sf	sh	sb-at	tt	ро	а	е	fld%
2021		15-14	41	8	15	5	0	1	8	23		1	0	10	0	.381	0	1	1-1		17	31		.941
2022		28-28	84	16	31	5	0	7	25	57		21	0	12	2	.495	0	0	0-0		30	56		.966
TOTAL	.368	43-42	125	24	46	10	0	8	33	80	.640	22	0	22	2	.463	0	1	1-1		47	87	6	.957
								Kin	ney	', K	aylin													
Year	avg	gp-gs	ab	٢	h	2b	3b	hr	rbi	tb	slg%	bb	hbp		dp	ob%	sf	sh	sb-at	tt	ро	а	е	fld%
2021		37-26	80	8	19	3	0	4	11	34		11	2	21	1	.344	0	0	0-0		2	8		000.1
2022		16-13	34	11	7	2	0	2	10	15		7	3	8	0	.378	1	0	1-2		0	1		000.1
TOTAL	.228	53-39	114	19	26	5	0	6	21	49	.430	18	5	29	1	.355	1	0	1-2		2	9	01	1.000
Year	era	W -	app	gs	сg	sho	SV		ip	h	r er	bb) SO	2b	3b	hr		bf	bavg	wp	hbp	bk	sfa	sha
2021	4.96	1-2	16	5	0	0/0	2	36			27 26	17		6	2			75	.281	13	1	0	0	4
2022	5.76	0-1	11	1	0	0/0	0	17.			19 14	3		4	0			32	.324	2	5	0	0	0
TOTAL	5.22	1-3	27	6	0	0/0	2	53	.2 6	67	46 40	20	31	10	2	2	25	57	.295	15	6	0	0	4
							N	laled	cha,	Mc	cKinle	у												
Year	avg	gp-gs	ab	r	h	2b	3b	hr	rbi	tb	slg%	bb	hbp	so g	dp	ob%	sf	sh	sb-at	tt	ро	а	е	fld%
2022	.000	1-0	0	0	0	0	0	0	0	0		0	0	0	0	.000	0	0	0-0		0	0		.000
TOTAL	.000	1-0	0	0	0	0	0	0	0	0	.000	0	0	0	0	.000	0	0	0-0		0	0	0	.000
								Ne	al, C	Cait	lynn													
Year	avg	gp-gs	ab	r	h	2b	3b	hr	rbi	tb	slg%	bb	hbp	so g	ldb	ob%	sf	sh	sb-at	tt	ро	а	е	fld%
2021	.190	31-21	58	12	11	2	0	0	6	13		0	0	16	0	.186	1	0	3-3		30	6	1	.973
2022		23-12	32	7	8	1	1	0	8	11		2	0	8	0	.294	0	0	1-2		16	0	2	.889
TOTAL	.211	54-33	90	19	19	3	1	0	14	24	.267	2	0	24	0	.226	1	0	4-5		46	6	3	.945
Year	era	W -	app	gs	сg	sho	SV		ip	h	r er	bb) SO	2b	3b	hr		bf	bavg	wp	hbp	bk	sfa	sha
2021	10.50		3	0	0	0/0	0	2		6	4 4	1	0	0	0				.500	0	0	0	0	1
2022	49.00		2	0	0	0/0	0	1.		3	7 7			1	0				.500	0	1	0	0	0
TOTAL	21.00	0-0	5	0	0	0/0	0	3	.2	9	11 11	4	- 1	1	0	3	2	24	.500	0	1	0	0	1
								Nev	vlur	1, A	bbey													
Year	avg	gp-gs	ab	r	h	2b	3b	hr	rbi		slg%		hbp	so g	dp				sb-at	tt	ро	а		fld%
2021	.000	2-0	2	0	0	0	0	0	0		.000	0	0	1	0	.000	0	0	0-0		0	0		.000
2022	.143		7	1	1	0	0	0	0		.143	2	0	4	0	.333	0	0	0-0		55	2		000.1
TOTAL	.111	11-7	9	1	1	0	0	0	0	1	.111	2	0	5	0	.273	0	0	0-0		55	2	01	000.1

HUSKER INDIVIDUAL CAREER STATS

				Raley, Anni		
Voor	ava ap ac ab	r	b 26 26	br rbi th cla%	hh hhn so ada ab%	of chick atting a confider
Year 2019	avg_gp-gsab .000_33-06		h 2b 3b	hr rbi tb slg% 0 0 0 .000	bb hbp so gdp ob% 0 0 1 0 .000	sf sh sb-att po a e fld% 0 0 0-1 0 2 1 .667
2020	.182 9-7 11		2 1 1	0 1 5 .455	2 1 3 0 .357	0 1 0-0 32 3 1 .972
2021	.245 32-23 49	8 1	12 2 1	1 7 19 .388	2 4 18 0 .327	0 0 0-0 94 15 1 .991
2022	.167 17-13 12		2 0 0	1 1 5 .417	2 1 1 0 .333	0 0 2-2 72 1 2 .973
TOTAL	.205 91-43 78	24 1	16 3 2	2 9 29 .372	6 6 23 0 .311	0 1 2-3 198 21 5 .978
				Seevers, Karlee		
Year	avq qp-qs ab	r	h 2b 3b	hr rbi tb slg%	bb hbp so qdp ob%	sf sh sb-att po a e fld%
2019	.000 1-0 0	0	0 0 0	0 0 0 .000	0 0 0 0 .000	0 0 0 0 0 0 0 000
2020	.000 3-0 0	2	0 0 0	0 0 0 .000	000.000.000	0 0 0-0 0 1 0 1.000
2021	.000 1-0 0	0	0 0 0	000.000	000.0000	0 0 0 0 0 0 0 0 0 0
2022	.000 2-0 0		0 0 0	0 0 0 .000	0 0 0 0 .000	0 0 0-0 0 0 0.000
TOTAL	.000 7-0 0	3	0 0 0	0 0 0 .000	0 0 0 0 .000	0 0 0-0 0 1 0 1.000
Year	era w-l app	gs cg	g sho sv	ip h r er	r bb so 2b 3b hr	bf bavg wp hbp bk sfa sha
2020	27.00 0-0 2	0 0	0 0/0 0	2.1 8 11 9	6 0 0 0 3	23 .500 0 1 0 0 0
2021	7.00 0-0 2	0 0		2.0 4 2 2		8 .500 0 0 0 0 0
TOTAL	17.77 0-0 4	0 0	0 0/0 0	4.1 12 13 11	6 0 0 0 4	31 .500 0 1 0 0 0
				Squier, Abbie		
Year	avg gp-gs ab		h 2b 3b	hr rbi tb slg%	bb hbp so gdp ob%	sf sh sb-att po a e fld%
2021	.143 28-10 35		5 2 0	0 4 7 .200	3 3 8 0 .268	0 0 0-0 6 1 1 .875
2022 TOTAL	.329 28-28 79 .272 56-38 114		26 4 0 31 6 0	4 12 42 .532 4 16 49 .430	10 5 14 2 .427 13 8 22 2 .380	2 1 2-3 28 0 1 .966 2 1 2-3 34 1 2 .946
TOTAL	.272 30-30 114	20 0	01 0 0	- 10 -1330	10 0 22 2 .000	2 1 2-5 54 1 2 .546
			V	Vallace, Courtne	У	
Year	avg gp-gs ab	r	h 2b 3b	hr rbi tb slg%	bb hbp so gdp ob%	sf sh sb-att po a e fld%
2019	.227 47-40 119	17 2	27 5 4	3 15 49 .412	11 2 16 2 .301	1 0 6-8 30 37 5 .931
2020	.238 15-5 21	8	5 0 1	0 1 7 .333	2 0 2 0 .304	0 0 2-2 0 13 0 1.000
2021	.200 32-25 80		16 3 1	1 11 24 .300	6 0 13 2 .253	1 0 1-1 9 40 2 .961
2022	.313 26-22 67		21 3 1	1 5 29 .433 5 32 109 .380	7 0 8 0 .378	0 1 4-5 6 27 0 1.000
TOTAL	.240 120-92 287	48 6	69 11 7	5 32 109 .380	26 2 39 4 .306	2 1 13-16 45 117 7 .959
Year	era w-l app	gs cg		ip h r er		bf bavg wp hbp bk sfa sha
2019	4.82 4-7 29	14 2		97.1 124 83 67		489 .305 7 6 0 6 7
2020	7.49 2-2 10	3 2		33.2 60 42 36		191 .380 6 1 0 2 3
2021 2022	2.86 11-9 29 3.64 9-4 16	18 8 14 6		132.0 133 72 54 80.2 95 45 42		
TOTAL	4.05 26-22 84	49 18		343.2 412 242 199		371 .293 11 2 0 6 1629 .295 35 17 0 12 25
TOTAL	4.00 20 22 04	40 10	0 0/1 0	040.2 412 242 100		
				Ybarra, Cam		
Year	avg gp-gs ab	r	h 2b 3b	hr rbi tb slg%	bb hbp so gdp ob%	sf sh sb-att po a e fld%
2019*	.235 35-31 98		23 9 0	2 10 38 .388	9 2 12 1 .309	1 0 0-0 22 11 3 917
2020	.312 23-23 77		24 9 1	0 4 35 .455	4 1 5 0 .349	1 0 0-0 28 32 2 .968
2021	.298 44-44 141		42 11 0	4 27 65 .461	9 0 9 1 .336	2 0 3-5 74 72 2 .986
2022	.357 23-22 84		30 5 3	4 20 53 .631	3 0 5 1 .371	2 0 0-0 38 37 2 .974
TOTAL	.318 90-89 302		96 25 4	8 51 153 .507	16 1 19 2 .349	5 0 3-5 140 141 6 .979
All*	.298125-120 400	37 11	19 34 4	10 61 191 .478	25 3 31 3 .339	6 0 3-5 162 152 9 .972

* Statistics from prior team/school

------ NEBRASKA SOFTBALL -------

HUSKER STARTERS IN 2022

	Pitcher	Catcher	First	Second	Third	Shortstop	Left	Center	Right	DP
vs. Omaha	Wallace	Raley	Felder	Br. Andrews	Gray	Bi. Andrews	Squier	Neal	Glatter	Kinney
at Northern Iowa	Ferrell	Raley	Felder	Br. Andrews	Gray	Bi. Andrews	Squier	Neal	Glatter	Wallace
vs. Iowa State	Kinney	Raley	Felder	Br. Andrews	Gray	Bi. Andrews	Squier	Neal	Glatter	Ferrel
vs. Drake	Wallace	Raley	Felder	Br. Andrews	Gray	Bi. Andrews	Squier	Neal	Glatter	Ferrel
vs. SDSU	Wallace	Raley	Felder	Br. Andrews	Gray	Bi. Andrews	Squier	Neal	Glatter	Ferrel
at New Mexico State	Wallace	Bredwell	Felder	Armendariz	Gray	Bi. Andrews	Squier	Br. Andrews	Glatter	Ferrel
vs. SELA	Ferrell	Bredwell	Felder	Ybarra	Gray	Bi. Andrews	Squier	Br. Andrews	Glatter	Kinney
vs. UT Arlington	Wallace	Bredwell	Newlun	Ybarra	Gray	Bi. Andrews	Squier	Br. Andrews	Glatter	Armendariz
vs. Northern Colorado	Ferrell	Bredwell	Newlun	Ybarra	Gray	Bi. Andrews	Squier	Br. Andrews	Glatter	Wallace
vs. SELA	Wallace	Bredwell	Newlun	Ybarra	Gray	Bi. Andrews	Squier	Br. Andrews	Glatter	Ferrel
at Kansas	Wallace	Raley	Felder	Ybarra	Gray	Bi. Andrews	Squier	Br. Andrews	Glatter	Kinney
at Kansas	Ferrell	Bredwell	Felder	Ybarra	Gray	Bi. Andrews	Squier	Br. Andrews	Neal	Wallace
at Kansas	Ferrell	Raley	Felder	Ybarra	Gray	Bi. Andrews	Squier	Br. Andrews	Neal	Wallace
vs. Wichita State	Ferrell	Bredwell	Felder	Ybarra	Gray	Bi. Andrews	Squier	Br. Andrews	Glatter	Wallace
vs. Wichita State	Wallace	Bredwell	Felder	Ybarra	Gray	Bi. Andrews	Squier	Br. Andrews	Glatter	Kinney
vs. SDSU	Ferrell	Raley	Felder	Ybarra	Gray	Bi. Andrews	Squier	Br. Andrews	Neal	Kinney
vs. SDSU	Wallace	Raley	Felder	Ybarra	Gray	Bi. Andrews	Squier	Br. Andrews	Glatter	Kinney
vs. Sac. State	Wallace	Raley	Felder	Ybarra	Gray	Bi. Andrews	Squier	Br. Andrews	Glatter	Kinney
at Fullerton	Ferrell	Bredwell	Felder	Ybarra	Gray	Bi. Andrews	Squier	Neal	Glatter	Kinney
vs. Boston	Ferrell	Bredwell	Felder	Ybarra	Gray	Bi. Andrews	Squier	Br. Andrews	Glatter	Wallace
vs. Central Florida	Wallace	Bredwell	Felder	Ybarra	Gray	Bi. Andrews	Squier	Br. Andrews	Glatter	Ferrel
at Long Beach St.	Ferrell	Bredwell	Felder	Ybarra	Gray	Bi. Andrews	Squier	Br. Andrews	Glatter	Wallace
at San Diego	Ferrell	Bredwell	Felder	Ybarra	Gray	Bi. Andrews	Squier	Br. Andrews	Glatter	Kinney
at San Diego	Wallace	Raley	Felder	Ybarra	Gray	Bi. Andrews	Squier	Br. Andrews	Neal	Armendariz
vs. Tulsa	Ferrell	Bredwell	Newlun	Ybarra	Gray	Bi. Andrews	Squier	Br. Andrews	Glatter	Wallace
vs. South Dakota	Wallace	Raley	Newlun	Ybarra	Gray	Bi. Andrews	Squier	Br. Andrews	Glatter	Kinney
vs. South Dakota	Ferrell	Bredwell	Newlun	Ybarra	Gray	Bi. Andrews	Squier	Br. Andrews	Neal	Kinney
vs. Tulsa	Wallace	Raley	Newlun	Ybarra	Gray	Bi. Andrews	Squier	Neal	Glatter	Kinney

2022 NEBRASKA PHOTO ROSTER



#00 Mckinley Malecha C - Fr.



#5 Mya Felder INF - Jr.




#6 Billie Andrews INF - So.



#7 Sydney Gray INF - So.



#8 Abbie Squier OF - So.



#13 Peyton Glatter OF - Jr.



#14 Camyl Armendariz INF - So.



#19 Caitlynn Neal RHP/UTL - So.



#20 Abbey Newlun INF - So.



#23 Courtney Wallace RHP/UTL - Sr.



#24 Ava Bredwell C/OF - Fr.



#27 Brooke Andrews INF - Jr.



#30 Karlee Seevers RHP - Sr.



#32 Cam Ybarra INF - Sr.



#33 Anni Raley C - Sr.



#39 Olivia Ferrell RHP - Sr.



RHP/UTL - So.