

# NEBRASKA BASKETBALL 2021-22 GAME NOTES

**HUSKERHOOPS** 





ON THE AIR

and the Huskers app.

## **GAME #24**

**OPPONENT:** MINNESOTA **DATE:** WEDNESDAY, FEB. 9

TIPOFF: 8 P.M.

ARENA: PINNACLE BANK ARENA (15,000)
TICKETS: HUSKERS.COM/TICKETS

## **GAME AT A GLANCE**



2021-22 Record:	11-9, 2-9 B1G
Head Coach:	Ben Johnson
Record at Minn:	11-9 (1st year)
Career Record:	Same



٦	Huskers Radio Netw	ork
þ	Play-by-Play:	Kent Pavelka
'	Play-by-Play: Analyst:	Jake Muhleiser
J	Allalyst	Jake Williels

2021-22 Record:	6-17, 0-12 B10
Head Coach:	Fred Hoiberg
Record at Nebraska: .	20-62 (3rd year
Career Record:	135-118 (8th year

Last Matchup.... NEB 78, MInn 74 (2/27/21)

.. Minn. leads, 57-23



ı	prd inermork	
۱	Play-by-Play:	Kevin Kugler
۱	Analyst:	Stephen Bardo
	Also available on Fox	Sports app

**TV/Online:** Wednesday's game will be televised on BTN with Kevin Kugler and Stephen Bardo on the call. It is also available on the web, mobile devices and connected TVs via the Fox Sports App.

Radio: Wednesday's game will be carried on the Huskers Radio Network with Kent Pavelka and Jake Muhleisen, including KLIN (1400 AM) in Lincoln, KXSP (590 AM) in Omaha and KRVN (880 AM) in Lexington and will also be available on Huskers.com

# HUSKERS HOST GOLDEN GOPHERS WEDNESDAY NIGHT AT PBA

The Nebraska men's basketball team wraps up a short two-game homestand on Wednesday night, as the Minnesota Golden Gophers visit Pinnacle Bank Arena. Tipoff is set for 8 p.m. and the game will be carried on the Big Ten Network and the Huskers Radio Network. A limited number of tickets for Wednesday's game are available at Huskers.com/Tickets, calling 800-8-BIGRED during business hours or at the PBA Ticket Office beginning at 6:30 p.m. on Wednesday.

The Huskers (6-17, 0-12 Big Ten) look to bounce back following a disappointing 87-63 loss to Northwestern on Saturday. Nebraska, which held its two previous opponents to a combined 5-of-34 from 3-point range, gave up 13 3-pointers to the Wildcats, including 10 in the first half as Northwestern built a 22-point halftime advantage. Boo Buie's game-high 27 points led three Wildcats in double figures, as Northwestern shot 49 percent and converted 15 Husker turnovers into 22 points.

Freshman C.J. Wilcher provided one of the bright spots with a team-high 15 points on 6-of-10 shooting off the bench, while fellow freshman Bryce McGowens added 10 markers. It marked the first time since Jan. 14 that McGowens was held below 20 points, as he averaged 24.0 points per game over NU's previous four outings.

Wilcher has been a solid producer off the bench this season, averaging 7.9 points per game while shooting 45 percent from the field, including 39 percent from 3-point range. The 6-foot-5 guard leads NU with 37 3-pointers, and needs only a trio of 3-pointers to move into fifth place on the Huskers' single-season freshmen list.

Minnesota (11-9, 2-9 Big Ten) comes off a 71-59 loss at Iowa Sunday afternoon. The Golden Gophers led 38-34 at the break and led 47-42 before Iowa used a 26-5 spurt to take control. Minnesota shot 48 percent in the first half, but just 23 percent in the final 20 minutes. Luke Loewe led the Golden Gophers with 19 points, while Payton Willis added 16 points and eight rebounds.

Wednesday's game is the only regular-season meeting of the 2021-22 season between the Huskers and Golden Gophers.

According to CBB reference, only 20 players nationally have hit at least 100 free throws at an 80 percent clip in 2021-22. Of those 20, Bryce McGowens is the only freshman to accomplish the mark, as he is currently at 83.3 percent from the line.

	2021-22 SCHEDULE						
Date	RK	Opponent	TV/Online	Time			
Nov. 9	-/-	Western Illinois	B1G+	L, 74-75			
Nov. 12	-/-	Sam Houston	B1G+	W, 74-65			
Nov. 16	-/-	Creighton (Gavitt Games)	FS1	L, 69-77			
Nov. 19	-/-	Idaho State	B1G+	W, 78-60			
Nov. 21	-/-	Southern	ESPNU	W, 82-59			
Nov. 23	-/-	Tennessee State	B1G Network	W, 79-73			
Nov. 27	-/-	South Dakota	B1G+	W, 83-70			
Dec. 1	-/-	at NC State (B1G/ACC Challenge)	ESPNU	L, 100-104 (4OT)			
Dec. 4	-/RV	at Indiana *	B1G Network	L, 55-68			
Dec. 7	-/RV	Michigan *	ESPN2	L, 67-102			
Dec. 11	-/18	vs. Auburn (Holiday Hoopsgiving)	ESPN2	L, 68-99			
Dec. 19	-/-	Kansas State	B1G Network	L, 58-67			
Dec. 22	-/-	Kennesaw State	ESPNU	W, 88-74			
Jan. 2	-/13	Ohio State *	B1G Network	L, 79-87 (OT)			
Jan. 5	-/10	at Michigan State *	B1G Network	L, 67-79			
Jan. 8	-/-	at Rutgers *	B1G Network	L, 65-93			
Jan. 11	-/25	Illinois *	B1G Network	L, 71-81			
Jan. 14	-/7	at Purdue *	FS1	L, 65-93			
Jan. 17	-/-	Indiana *	B1G Network	L, 71-78			
Jan. 22	-/19	at Ohio State *	B1G Network	ppd.			
Jan. 27	-/11	Wisconsin *	B1G Network	L, 65-73			
Jan. 29	-/-	Rutgers *	B1G Network	L, 61-63			
Feb. 1	-/-	at Michigan *	B1G Network	L, 79-85			
Feb. 5	-/-	Northwestern *	B1G Network	L, 63-87			
Feb. 9	-/-	Minnesota *	B1G Network	8 p.m.			
Feb. 13	-/-	at Iowa *	FS1	1 p.m.			
Feb. 18		Maryland *	B1G Network	8 p.m.			
Feb. 22		at Northwestern *	B1G Network	7 p.m.			
Feb. 25		lowa *	FS1	8 p.m.			
Feb. 28		at Penn State *	B1G Network	6 p.m.			
March 6		at Wisconsin *	B1G Network	1 p.m.			
March 9-13		at Big Ten Tournament		TBA			
*-Big Ten Co	nference	Game; Home games are in red an	d bold; All times lis	ted as central.			

	2021-22 ROSTER AT A GLANCE										
No	Name	Pos.	Ht.	Wt.	Yr.	Hometown	GP/GS	MPG	PPG	RPG	APG
0	C.J. Wilcher	G	6-5	221	Fr.	Plainfield, N.J.	23/1	25.0	7.9	2.6	0.9
1	Alonzo Verge Jr.	G	6-3	164	Sr.	Chicago, Ill.	22/22	27.8	13.6	4.6	5.2
2	Trey McGowens	G	6-4	196	Jr.	Pendleton, S.C.	8/7	24.9	6.6	4.0	1.5
3	Quaran McPherson	G	6-3	199	Fr.	Queens, N.Y.	DNP				
4	Jackson Cronin	G	6-1	187	Fr.	Great Neck, N.Y.	10/0	1.2	0.2	0.1	0.0
5	Bryce McGowens	G	6-7	179	Fr.	Pendleton, S.C	23/23	33.7	16.7	5.4	1.5
10	Kobe Webster	G	6-0	176	Sr.	Indianapolis, Ind.	21/1	20.5	6.0	1.5	1.6
11	Lat Mayen	F	6-9	217	Jr.	Adelaide, Australia	22/22	22.4	5.2	4.0	0.8
12	Sam Hoiberg	G	6-0	183	Fr.	Lincoln, Neb.	DNP				
13	Derrick Walker Jr.	F	6-9	239	Jr.	Kansas City, Mo.	23/23	26.0	9.3	5.7	1.4
14	Trevor Lakes	F	6-8	220	Sr.	Lebanon, Ind.	8/0	8.9	1.5	0.9	0.3
15	Chris McGraw	G	6-0	176	So.	Columbus, Ohio	6/0	1.3	0.0	0.0	0.2
21	Jace Piatkowski	G	6-3	177	RFr.	Omaha, Neb.	DNP				
23	Keon Edwards	G	6-7	204	Fr.	Houston, Texas	16/5	6.4	0.6	0.7	0.1
24	Denim Dawson	G/F	6-6	185	Fr.	San Bernardino, Calif.	DNP				
30	Keisei Tominaga	G	6-2	178	So.	Moriyama Nagoya Aichi, Japan	23/11	19.3	6.8	1.6	0.7
32	Wilhelm Breidenbach	F	6-10	227	Fr.	Rancho Santa Margarita, Calif	10/0	15.7	3.7	2.7	0.6
33	Oleg Kojenets	F	7-0	223	Fr.	Kaunas, Lithuania	DNP				
35	Eduardo Andre	F	6-11	236	Fr.	London, England	21/0	11.9	3.2	3.5	0.3

	2021-22 NEBRASKA BASKETBALL ROSTER									
No.	VL	Name	Pos.	Ht.	Wt.	Yr.	Hometown	Previous School	Twitter	Instagram
0		C.J. Wilcher	G	6-5	221	Fr.	Plainfield, N.J.	Xavier	@CJWilcher	cj_wilcher
1		Alonzo Verge Jr.	G	6-3	164	Sr.	Chicago, III.	Arizona State	@zo_verge1	
2	*	Trey McGowens	G	6-4	196	Jr.	Pendleton, S.C.	Pittsburgh	@Trey5mac_	trey.mac
3		Quaran McPherson	G	6-3	199	Fr.	Queens, N.Y.	Link Year [Mo.] School	@cbg_quaran	
4		Jackson Cronin	G	6-1	187	Fr.	Great Neck, N.Y.	North	@jackson_cronin	jacksoncronin_
5		Bryce McGowens	G	6-7	179	Fr.	Pendleton, S.C	Legacy Early College	@BryceMcgowens5	bryce.mcgowens
10	*	Kobe Webster	G	6-0	176	Sr.	Indianapolis, Ind.	Western Illinois	@k10webster	k10webster
11	*	Lat Mayen	F	6-9	217	Jr.	Adelaide, Australia	Chipola (Fla.) College	@lattmayen	
12		Sam Hoiberg	G	6-0	183	Fr.	Lincoln, Neb.	Pius X	@samhoiberg	samhoiberg
13	*	Derrick Walker Jr.	F	6-9	239	Jr.	Kansas City, Mo.	Tennessee	@derrick	derric_k
14	*	Trevor Lakes	F	6-8	220	Sr.	Lebanon, Ind.	Indianapolis	@T_lakes14	tlakes14
15		Chris McGraw	G	6-0	176	So.	Columbus, Ohio	Otterbein	@chrismcgraw14	chrismcgraw14
21	**	Jace Piatkowski	G	6-3	177	RFr.	Omaha, Neb.	Elkhorn South	@jacepiatkowski6	jacepiatkowski
23		Keon Edwards	G	6-7	204	Fr.	Houston, Texas	DePaul	@KeonEdwards	kce35
24		Denim Dawson	G/F	6-6	185	Fr.	San Bernardino, Calif.	Southern California Academy	@D2dawsonn	ddeenim
30		Keisei Tominaga	G	6-2	178	So.	Moriyama Nagoya Aichi, Japan	Ranger (Texas) College	@KeiseiTominaga	keisei.kbz30
32		Wilhelm Breidenbach	F	6-10	227	Fr.	Rancho Santa Margarita, Calif.	Mater Dei	@wilhelmd13	wil.helm
33		Oleg Kojenets	F	7-0	223	Fr.	Kaunas, Lithuania	Western Reserve (Ohio) Academy		
35	*	Eduardo Andre	F	6-11	236	Fr.	London, England	AZ Compass Prep	@EastLDNAndre	andreswrld_

## 2021-22 NEBRASKA BASKETBALL COACHING STAFF

## **Head Coach**

Fred Hoiberg, third season (Iowa State, 1995)

## **Assistant Coaches**

Matt Abdelmassih, second season (St. John's, 2007) Armon Gates, third season (Kent State, 2006) Nate Loenser, first season (Iowa State, 2002)

## Special Assistant to the Head Coach

Doc Sadler, first season as special assistant, ninth season overall (Arkansas, 1982)

## **Support Staff**

Director of Men's Basketball Strength & Conditioning: Video Coordinator:
Director of Basketball Operations:
Assistant Director of Basketball Operations:
Director of Player Development:
Recruiting Coordinator:
Graduate Manager:
Athletic Trainer:
Team Nutritionist:

Kurt Joseph
Matt Holt
Luca Virgilio
Sheryl Burbach
Bertram "Buzzy" Caruthers
Athan Katsantonis
Keenan Holdman
R.J. Pietig
Jake Blattner
Brett Woods
Chris Bach
Pat Norris

PRONUNCIATION GUIDE	
Name	Pronunciation
Matt Abdelmassih	Abdel-massey
Wilheim Breidenbach	bride-en-bock
Athen Katsatonis	kat-san-to-nis
Oleg Kojenets	Oh-leg Co-yah-net
Nate Loenser	Len-zer
Lat Mayen	
Quaran McPherson	kr-aan
Jace Piatkowski	Pie-it-COW-ski
Keisei Tominaga	Kay-say Toe-may-nawga
C.J. Wilcher	WILL-chur

Frequency

# HUSKERS RADIO NETWORK



Sports Psychologist:

Equipment Manager:

NAPL Director:

## **KENT PAVELKA**

- Is in his 35th season of calling Husker men's basketball
- Called NU basketball for two stretches from 1974-1996 before returning to play-by-play duties full time in 2006-07
- Called his 1,000th Husker basketball game in 2018-19
- Six-time Nebraska Sportscaster of the Year who was inducted into the Nebraska Broadcasters Hall of Fame in 2019



## **JAKE MUHLEISEN**

- Is in his fourth season as full-time color analyst after serving in a part-time basis for five seasons
- $\bullet$  Was a four-year starter at guard for Nebraska from 2002-05
- Three-year team captain and started 98 games in his career
- Served as a graduate assistant at Creighton from 2005-07

City	Station	Frequency
Ainsworth	KBRB-AM	1400
Alliance	KCOW-AM	1400
Beatrice	KWBE-AM	1450
Broken Bow	KBBN-FM	95.3
Chadron	KCSR-AM	610
Columbus	KJSK-AM	900
Cozad	KAMI-AM	1580
Fairbury	KGMT-AM	1310
Falls City	KTNC-AM	1230
Fremont	KFMT-FM	105.5
Grand Island	KRGI-AM	1430
Hastings	KHAS-AM	1230
Hastings	KLIQ-FM	94.5
Holdrege	KUVR-AM	1380
Imperial	KADL-FM	102.9
Kearney	KGFW-AM	1340
Lexington	KRVN-AM	880
Lincoln	KLIN-AM	1400
Lincoln	KLIN-FM	99.3
McCook	KSWN-FM	93.9

McCook	KZMC-FM	102.1
City	Station	Frequency
Nebraska City	KNCY-AM	1600
Norfolk	KNEN-FM	94.7
North Platte	KODY-AM	1240
Omaha	KXSP-AM	590
Omaha	KXSP-AM	590
Scottsbluff	KNEB-AM	960
Scottsbluff	KNEB-FM	94.1
Sidney	KSID-AM	1340
Sioux City, Iowa.	KSEZ-FM	97.9
Superior	KRFS-AM	1600
Superior	KRFS-FM	103.9
Valentine	KVSH-AM	940
West Point	KTIC-AM	840

Also available nationwide on Huskers.com and the Huskers App. Inside Pinnacle Bank Arena, fans can listen on 87.7 FM.

## PROBABLE STARTERS VS. MINNESOTA

## #1 ALONZO VERGE JR. | G | SR. | 6-4 | 164 | CHICAGO, ILL.

**2021-22 Averages: PPG**: 13.6 | **RPG**: 4.6 | **APG**: 5.2 | **SPG**: 1.5

Worth Noting: Grad transfer is second in the B1G in assists and is sixth in steals...Team-high four double-doubles...Finished with nine points and six assists vs. Northwestern...Had 19 points and four steals vs. Indiana. Totaled 14 points and nine assists against No. 25 Illinois..Dished out a season-high 12 assists vs. Kennesaw State....Led NU with 31 points and eight caroms vs. Michigan...Nearly posted a triple-double at NC State with 25 points, 11 assists and nine boards....Averaged 14.0 ppg, 3.8 apg and 3.9 rpg per game at ASU in 2020-21... Was among the Pac-12 leaders in scoring (15th), assists (seventh) and assist-to-turnover ratio (sixth) in 2020-21...Pac-12 Sixth Man of the Year in 2019-20, averaging 14.6 points per game, including a 43-point

Career Bests (includes ASU): Pts: 43 | Reb: 13 | Ast: 12 | Stl: 4 (4x) | Bl: 2



## #5 BRYCE MCGOWENS | G | FR. | 6-7 | 179 | PENDLETON, S.C.

**2021-22 Averages: PPG**: 16.7 | **RPG**: 5.4 | **APG**: 1.5

Worth Noting: Five-star recruit who is second nationally in scoring by true freshmen...Four-time B1G Freshman of the Week...Held to 10 points vs. Northwestern...Had 24 points, six boards and three steals at Michigan for his eighth 20-point game of 2021-22...Matched his season high with 29 points and added seven boards vs. Rutgers...Had 23 points vs. No. 11 Wisconsin...Had 24 points and nine rebounds at NC State...Posted double-double (18 pts./11 reb.) vs. Southern...Totaled 2,341 points in high school...Played in the 2021 Allen Iverson Classic...Averaged 21.6 points, 4.7 rebounds and 3.1 assists for Legacy Early College in 2020-21...South Carolina Player of the Year by Gatorade and Max Preps.

Career Bests: Pts: 29 (2x) | Reb: 11 | Ast: 4 (4x) | Stl: 3



## #2 TREY MCGOWENS | G | JR. | 6-4 | 196 | PENDLETON, S.C.

**2021-22 Averages: PPG**: 6.6 | **RPG**: 4.0 | **APG**: 1.5

Worth Noting: Has started NU's last four games returning from injury...Totaled eight points, three boards and two assists vs. Northwestern...Had a season-high 11 point effort with seven boards vs. Rutgers... Returned to action on Jan. 17 after missing 15 games with a broken bone in his right foot...Matched career high with nine boards and had eight points vs. Sam Houston..Second on the team in scoring (10.7 ppg) while ranking fifth in the Big Ten in steals (1.4 spg)...Had a season-high 20 points vs. No. 17 Michigan State...Started 32 games at Pitt in 2019-20 and ranked in the top 10 in the ACC in steals (4th) and assists (10th)...Two-time ACC Freshman of the Week...Posted a pair of 30-point games in 2018-19.

Career Bests (includes Pittsburgh): Pts: 33 | Reb: 9 (2x) | Ast: 9 | Stl: 7



## #11 LAT MAYEN | F | JR. | 6-9 | 217 | ADELAIDE, AUSTRALIA

**2021-22 Averages: PPG**: 5.2 | **RPG**: 4.0

Worth Noting: Second-year starter who was held scoreless in 17 minutes vs. Northwestern...Had seven points but played eight minutes at Michigan....Team highs in rebounds (eight) and assists (three) vs. Rutgers...Scored a season-high 11 points vs. No. 11 Wisconsin...Grabbed eight boards and had seven points at No. 7 Purdue...Started all 27 games in 2020-21, averaging 8.6 ppg and 4.5 rpg...Posted first career double-double at No. 5 lowa with 14 points and 13 boards...Had a career-high 25 points on 9-of-11 shooting vs. Rutgers...Rated No. 18 JUCO player in 2020 class by JUCORecruiting.com...Averaged 11.8 points and 8.4 boards per game at Chipola...Began career at TCU, where he played in 17 games in 2018-19.

Career Bests (includes TCU): Pts: 25 | Reb: 13 | Ast: 4 | Stl: 2 (4x)



## #13 DERRICK WALKER | F | JR. | 6-9 | 239 | KANSAS CITY, MO.

2021-22 Averages: PPG: 9.3 | RPG: 5.7 | BPG: 1.0 | APG: 1.4

Worth Noting: Second-year starter who is shooting 68% from the field...Had six points and six boards vs. Northwestern...12 double-figure efforts this season...Finished with 14 points and seven boards vs. No. 25 Illinois...Matched career high with 16 points on 8-of-9 shooting at No. 10 MSU...Posted 15 points, 10 rebounds and four steals vs. No. 13 Ohio State...Also had double-doubles vs. No. 18 Auburn (10 pts., 10 reb.) and at NC State (12 pts., 13 reb.)...Started NU's final 16 games of 2020-21, averaging 5.9 ppg...Was a reserve on Tennessee's 2018-19 NCAA Sweet 16 team...Helped Volunteers to an SEC title in 2017-18... Played at Sunrise Christian..MOKAN Elite AAU teamamtes with Trae Young and Michael Porter Jr.

Career Bests (includes Tennessee): Pts: 16 (2x) | Reb: 13 | Ast: 6 | BI: 3 | St: 4

THE UNIVERSITY OF NEBRASKA-LINCOLN CURRENTLY REQUIRES A FACE COVERING IN ALL INDOOR SPACES.

## **NATIONAL POLLS**

## **ASSOCIATED PRESS (FEB. 7)**

No	Team (1st)	Record	Points	Prev.
1	Auburn (48)	22-1	1,506	1
2	Gonzaga (13)	19-2	1,477	2
3	Purdue	20-3	1,329	4
4	Arizona	19-2	1,300	7
5	Kentucky	19-4	1,288	5
6	Houston	20-2	1,205	6
7	Duke	19-3	1,179	9
8	Kansas	19-3	1,173	10
9	Texas Tech	18-5	947	14
10	Baylor	19-4	921	8
11	Providence	20-2	899	15
12	UCLA	16-4	881	3
13	Illinois	17-5	818	18
14	Wisconsin	18-4	706	11
15	Villanova	17-6	634	12
16	Ohio State	14-5	628	16
17	Michigan State	17-5	536	13
18	Marquette	16-7	522	24
19	Tennessee	16-6	377	22
20	Texas	17-6	294	23
21	Southern California	19-4	278	19
22	Saint Mary's	19-4	185	NR
23	Murray State	22-2	178	NR
24	UConn	15-6	118	17
25	Xavier	16-6	91	21

Others receiving votes: Wyoming 82, Arkansas 74, Iowa State 48, Davidson 35, Boise State 22, Wake Forest 21, Alabama 18, Loyola Chicago 13, LSU 11, Indiana 11, Iowa 7, Oregon 5, San Francisco 3, Notre Dame 3, Ohio 2

## **USATODAY COACHES (FEB. 7)**

ı	UJA	TODAL COAC		J. / /	
ı	No	Team (1st)	Record	Points	Prev.
ı	1	Gonzaga (18)	19-2	786	1
ı	2	Auburn (14)	22-1	782	1
ı	3	Purdue	20-3	698	3
ı	4	Kentucky	19-4	682	7
ı	5	Arizona	19-2	666	5
ı	6	Duke	19-3	649	6
ı	7	Houston	20-2	605	9
ı	8	Kansas	19-3	602	10
ı	9	Texas Tech	18-5	481	14
ı	10	Baylor	19-4	478	8
ı	11	Providence	20-2	477	15
ı	12	UCLA	16-4	424	4
ı	13	Illinois	17-5	411	18
ı	14	Wisconsin	18-4	389	11
ı	15	Villanova	17-6	368	12
ı	16	Ohio State	14-5	308	16
ı	17	Michigan State	17-5	280	13
ı	18	Tennessee	16-6	231	20
ı	19	Marquette	16-7	193	24
ı	20	Texas	17-6	157	21
ı	21	USC	19-4	148	19
ı	22	Saint Mary's	19-4	89	NR
ı	23	Connecticut	15-6	85	17
ı	24	Murray State	22-2	68	NR
ı	25	Wake Forest	19-5	51	NR
ı					

Others receiving votes: Wyoming 44; Xavier 35; lowa State 34; Alabama 28; Arkansas 27; Davidson 24; Boise St. 21; Loyola-Chicago 15; Colorado St. 15; Notre Dame 10; Miami-Florida 9; Oregon 7; New Mexico St. 5; Texas Christian 4; Louisiana State 4; San Francisco 3; Indiana 3; Southern Methodist 2: Seton Hall 2.

## **BIG TEN STANDINGS (AS OF FEB. 6)**

Team	B1G	Pct.	Overall	Pct.
Illinois	10-2	0.833	17-5	0.773
Purdue	9-3	0.750	20-3	0.870
Wisconsin	9-3	0.750	18-4	0.818
Michigan State	8-3	0.727	17-5	0.773
Ohio State	7-3	0.700	14-5	0.737
Indiana	7-5	0.583	16-6	0.727
Rutgers	7-5	0.583	13-9	0.591
Michigan	5-5	0.500	11-9	0.550
lowa	5-6	0.455	15-7	0.682
Penn State	4-7	0.364	9-10	0.474
Northwestern	4-8	0.333	11-10	0.524
Maryland	3-9	0.250	11-12	0.478
Minnesota	2-9	0.182	11-9	0.550
Nebraska	0-12	0.000	6-17	0.261

Date	Matchup or Result	Time
Feb. 5	* Indiana 57, Illinois 74	
	* Northwestern 87, Nebraska 63	
	* Purdue 82, Michigan 76	
	* Michigan State 63, Rutgers 84	
	* Wisconsin 51, Penn State 49	
Feb. 6	*Maryland 67, Ohio State 82 * Minnesota 59, Iowa 71	
Feb. 8	Wisconsin at Michigan State	6 p.m.
i eu. o	Illinois at Purdue	•
	Indiana at Northwestern	8 p.m.
		8 p.m.
	Michigan at Penn State	8 p.m.
Feb. 9	Ohio State at Rutgers	6 p.m.
	Minnesota at Nebraska	8 p.m.
Feb. 10	Iowa at Maryland	6 p.m.
	Purdue at Michigan	8 p.m.
Feb. 12	Rutgers at Wisconsin	1 p.m.
	Indiana at Michigan State	2:30 p.m.
	Ohio State at Michigan	5 p.m.
	Penn State at Minnesota	7:30 p.m.
Feb. 13	Maryland at Purdue	Noon
	Northwestern at Illinois	1 p.m.
	Nebraska at Iowa	1 p.m.
Feb. 15	Michigan State at Penn State	5:30 p.m.
	Minnesota at Ohio State	7:30 p.m.
	Wisconsin at Indiana	8 p.m.
Feb. 16	Illinois at Rutgers	7 p.m.
	Purdue at Northwestern	8 p.m.
Feb. 17	Minnesota at Penn State	3 p.m.
	Michigan at Iowa	6 p.m.
Feb. 18	Maryland at Nebraska	8 p.m.
Feb. 19	Indiana at Ohio State	11 a.m.
	Illinois at Michigan State	1:30 p.m.
	Northwestern at Minnesota	3 p.m.
Feb. 20	Michigan at Wisconsin	Noon
	Rutgers at Purdue	4:30 p.m.
Feb. 21	Penn State at Maryland	6 p.m.
Feb. 22	Michigan State at Iowa	5 p.m.
	Nebraska at Northwestern	7 p.m.

Nebraska Cornhuskers						
2021-22 Team Statistics (Record: 6-17, 0-12 Big Ten)						
Category	Nebraska	OPP				
SCORING	1661	1811				
Points per game	72.2	78.7				
Scoring margin	-6.5	-				
FIELD GOALS-ATT	592-1371	650-1475				
Field goal pct	.432	.441				
3 POINT FG-ATT	160-523	209-591				
3-point FG pct	.306	.354				
3-pt FG made per game	7.0	9.1				
FREE THROWS-ATT	317-445	302-426				
Free throw pct	.712	.709				
F-Throws made per game	13.8	13.1				
REBOUNDS	771	973				
Rebounds per game	33.5	42.3				
Rebounding margin	-8.8	-				
ASSISTS	296	334				
Assists per game	12.9	14.5				
TURNOVERS	298	333				
Turnovers per game	13.0	14.5				
Turnover margin	+1.5	-				
Assist/turnover ratio	1.0	1.0				
STEALS	168	171				
Steals per game	7.3	7.4				
BLOCKS	66	83				
Blocks per game	2.9	3.6				

Category	Minn.	OPP
Scoring	1369	1360
Points per game	68.5	68.0
Scoring margin	+0.5	
Field goals-att	513-1137	527-1198
Field goal pct	451	.440
3 point fg-att	151-415	127-416
3-point FG pct	364	.305
3-pt FG made per game	7.6	6.4
Free throws-att	192-272	179-246
Free throw pct	.706	.728
F-Throws made per game	9.6	9.0
Rebounds	633	755
Rebounds per game	31.7	37.8
Rebounding margin	-6.1	-
Assists	247	271
Assists per game	12.4	13.6
Turnovers	187	208
Turnovers per game	9.4	10.4
Turnover margin	+1.1	-
Assist/turnover ratio	1.3 1.3	
Steals	109	93
Steals per game	5.5	4.7
Blocks	59	76
Blocks per game	3.0	3.8

## **ABOUT MINNESOTA**

Ben Johnson is in his first season in charge of the Golden Gophers. Johnson, who played at both Minnesota and Northwestern during his college career, spent the last three seasons at Xavier as an assistant. Previously, he had been an assistant with the Golden Gophers from 2013 to 2018. Johnson spent one season at Nebraska as an assistant coach under Tim Miles in 2012-13.

The Gophers feature a revamped roster from a year ago. Jamison Battle, a transfer from George Washington, leads Minnesota in scoring at 16.9 points per game. Payton Willis, who spent the 2019-20 season at Minnesota before returning in the offseason, is at 16.7 ppg while leading the Gophers in assists (4.2 apg), steals (1.7 spg) and 3-pointers (53). He ranks in the top 10 in the Big Ten in all three areas. Battle and Willis have combined for 100 of the Gophers' 151 3-pointers this season. E.J. Stephens also averages double figures, as he chips in 11.2 points per game.

Series History: Nebraska and Minnesota will meet for the 81st time on Wednesday, which is the most between the Huskers and any other Big Ten member. It is NU's longest-running series in the Big Ten, dating back to February of 1902. The Gophers lead the all-time series, 57-23, while the Huskers have won eight of the past 13 meetings. In all, 14 of the last 15 meetings have been won by the home team dating back to March of 2012. Nebraska is 8-8 against the Golden Gophers as Big Ten members. Prior to joining the Big Ten in 2011-12, NU and Minnesota met in non-conference action every year from 1995 until 2004 after not playing for 16 years.

Last meeting: Nebraska put five players in double figures and withstood a late Minnesota rally in a 78-74 win over the Gophers on Feb. 27, 2021. Kobe Webster, Thorir

## SERIES AT A GLANCE

BY THE NUMBERS

Minnesota Golden Gophers

2021-22 Team Statistics (Record: 11-9, 2-9 Big Ten)

- All-time: Minnesota leads 57-23\*
- In Lincoln: Nebraska leads, 15-11
  - At Pinnacle Bank Arena: Nebraska leads, 6-0
- In Minneapolis: Minnesota leads 42-9
  - At Williams Arena: Minnesota leads 23-5
- In Hilo, Hawaii: Nebraska leads 1-0
- In Big Ten Conference games: Minnesota leadss, 7-6
- In Big Ten Tournament games: 0-0
- \*Note: Minnesota vacated wins vs. NU in 1995, 1996 & 1998

## **Husker-Golden Gopher Superlatives**

- Most consecutive wins (year ended): Nebraska 3 (1934-36; 2013-15); Minnesota 17 (1937-58)
- Most points scored: Nebraska, 96, at Hilo, Hawaii, Nov. 26, 1995; Minnesota, 107, at Minneapolis, Minn., March 8, 2020
- Highest combined score: 182, Minnesota 107, Nebraska 75, at Minneapolis, Minn., March 8, 2020
- Biggest winning margin: Nebraska, 29, at Lincoln, Neb., Dec. 8, 2002; Minnesota, 42, at Minneapolis, Minn., Feb. 15, 1902

## RECENT MEETINGS (SINCE NU JOINED BIG TEN)

Date	Site	Rankings	Result	Neb.	Minn.
2-5-12	Н	-/-	L	61	69
3-3-12	Α	-/-	L	69	81
1-29-13	Α	-/23	L	65	84
3-6-13	Н	-/-	W	53	51
1-26-14	Н	-/-	W	82	78
1-20-15	Н	-/-	W	52	49
1-31-15	Α	-/-	L	42	60
1-12-16	Н	-/-	W	84	59
3-2-17	Α	-/-	L	73	88
12-5-17	Н	-/14	W	78	68
2-5-18	Α	-/-	W	91	85
12-5-18	Α	24/-	L	78	85
2-13-19	Н	-/-	W	62	61
3-8-20	Α	-/-	L	75	107
2-8-21	Α	-/-	L	61	79
2-27-21	Н	-/-	W	78	74

Thorbjarnarson and Derrick Walker combined for the Huskers final nine points after Minnesota whittled a 13-point deficit to 69-66 with 2:39 left. Thorbjarnarson found Walker for a pair of baskets, the second making it 73-68 with 1:38 left. Walker finished with season highs of 12 points and nine rebounds. Minnesota, behind a 41-point effort from Marcus Carr, pulled to with 74-73 with 13.6 seconds left, but Webster and Thorbjarnarson each hit a pair of free throws in the final 10 seconds to preserve the win. Dalano Banton paced the Huskers with 14 points and seven rebounds, while Trey McGowens had 11 points and five assists, as NU shot 55 percent, including 9-of-17 from 3-point range. Thorbjarnarson and Webster finished with 10 points apiece for the Big Red.

## **CAREER TOTALS VS. MINNESOTA**

Player	GP-GS	Min-Avg	FG-FGA	Pct	3FG-FGA	Pct	FT-FTA	Pct	Off	Def	Tot	Avg	PF	A	TO	Blk	Stl	Pts	Avg
Mayen	2-2	47-23.5	8-15	.533	6-12	.500	2-2	1.000	0	7	7	3.5	9	1	3	0	1	24	12.0
McGowens	2-2	61-30.5	7-16	.438	1-2	.500	3-7	.429	2	8	10	5.0	7	8	5	0	3	18	9.0
Webster	2-1	56-28.0	6-13	.462	2-5	.400	3-4	.750	0	3	3	1.5	1	4	3	0	2	17	8.5
Walker	2-2	40-20.0	7-15	.467	0-0	.000	2-5	.400	4	9	13	6.5	7	2	6	4	1	16	8.0
Andre	2-0	28-14.0	3-5	.600	0-0	.000	1-2	.500	2	7	9	4.5	3	2	0	1	0	7	3.5
Lakes	1-1	5-5.0	0-0	.000	0-0	.000	0-0	.000	0	0	0	0.0	1	0	0	0	0	0	0.0

Minnesota Starters			2021-22 Stats						
No.	Name	Pos.	Yr.	Ht.	Wt.	G/GS	PPG	RPG	Other
0	Payton Willis	G	Sr.	6-4	200	20/20	16.7	4.7	4.2 apg.
20	Eylijah Stephens	G	Sr.	6-3	175	19/19	11.2	3.5	1.2 spg
12	Luke Loewe	G	Sr.	6-4	185	20/20	8.1	2.4	2.4 apg
10	Jamison Battle	F	So.	6-7	225	19/19	16.9	6.3	.359 3pt pc
1	Eric Curry	F	Sr.	6-9	240	17/16	8.3	6.6	1.8 apg

## MCGOWENS 5X BIG FRESHMAN OF WEEK

Nebraska's Bryce McGowens was honored on Feb. 7, as he was named Big Ten Freshmen of the Week for the fifth time this season. McGowens, a 6-foot-7 guard, averaged 17.0 points, 4.5 rebounds and 1.5 steals per game in two games last week.

In Wednesday's loss at Michigan, McGowens finished with a team-high 24 points, marking his fourth consecutive 20-point outing while also posting team highs in both rebounds (six) and steals (three). The four consecutive 20-point outings set a school record for a Husker freshman.

## **WORTH NOTING**

- Bryce McGowens is averaging 16.5 ppg in conference play entering Wednesday's game with Minnesota. Over the last decade, only six freshmen have averaged at least 16.0 ppg in conference play with the last being Romeo Langford of Indiana in 2018-19 (16.5). McGowen's total is on pace to be the highest since Miles Bridges of Michigan State averaged 16.6 ppg in 2016-17.
- Bryce McGowens saw his string of 20-point games end against Northwestern on Saturday. McGowens became the first Husker freshman to record four straight 20-point games, breaking the freshmen mark of three set by Dave Hoppen during the 1982-83 season. McGowens' eight 20-point games this season leads all Big Ten freshmen Ohio State's Malaki Branham is second with three and is fifth among all conference players.
- Since changing its offense in late December, the Huskers have improved their offensive numbers. NU is shooting nearly 45 percent from the field and 38 percent from 3-point range over the last 10 contests dating back to Dec. 22. As a team, the Huskers have shot 45 percent or better in seven of the last nine games dating back to Jan. 8.

20-PT. GAMES BY NU FRESHMEN								
No.	Name	20+ Games	Year					
1.	Joe McCray	10	2004-05					
2.	<b>Bryce McGowens</b>	8	2021-22					
3.	Jerry Fort	6	1972-73					
4.	Dave Hoppen	5	1982-83					

MOST BIG FRESHMAN HONORS

2010-11

2011-12

2011-12

2013-14

2014-15

2019-20

2020-21

2021-22

2021-22

2016-17

2019-20

Player, School
Jared Sullinger, OSU

Cody Zeller, IND

Trey Burke, MICH

Noah Vonleh, IND

Kofi Cockburn, ILL

Max Christie, MSU Miles Bridges, MSU

D'Angelo Russell, OSU

Hunter Dickinson, MICH

Bryce McGowens, NEB

Trayce Jackson-Davis, IND

12

NU'S IMPROVED SHOOTING							
Games	FG Pct	3pt Pct.	3/GM				
First 12 Games	.420	.252	6.4				
Last 11 Games	.446	.382	7.5				

- Trey McGowens' return to the lineup has helped the Husker defensive efforts. NU has held its last four opponents to a combined 42.5 percent shooting. In the seven games he has completed (only played 10 minutes vs. Creighton before his injury), NU is holding opponents to 42.5 percent shooting, including 41 percent from 3-point range.
- Bryce McGowens ranks second nationally among all true freshmen in scoring at 16.7 points per game as of Feb. 3. McGowens is one of only four true freshmen nationally averaging at least 15 points per game.

McGowens, who leads all Big Ten freshmen in scoring and is second in rebounding, is on pace to break NU's freshman single-season scoring mark (15.5, Joe McCray, 2004-05). Only six freshmen in school history finished the season averaging double figures, the most recent was Ryan Anderson in 2006-07.

SCORIITO LLADERS (AS OF FEB. 7)							
No.	Name, School	PPG					
1.	Paolo Banchero, Duke	17.5					
2.	Bryce McGowens, Nebraska	16.7					
3.	Terquavion Smith, NC State	15.8					
4.	Jabari Smith, Auburn	15.3					

NCAATRUE FRESHMAN

SCOPING I FADEDS (AS OF FEB 7)

• Nebraska finished the month of January playing five ranked teams, which tied a single-season school record. NU also played five ranked teams four other times (Feb. 2010, Jan. 2002, Feb. 1995 and Feb. 1992). The Huskers would have played a sixth ranked team in January, but the Jan. 22 game at No. 19 Ohio State on Jan. 22 was

Nebraska has gotten 15 double-figure efforts from its bench this season, the most recent being a 15-point effort from C.J. Wilcher against Northwestern on Saturday. Wilcher has been in double figures nine times this season while coming off the bench.

## TOP-10 PINNACLE BANK ARENA CROWDS

No.	Attend.	Opponent	Date
1.	15,998	Wisconsin	March 9, 2014
2.	15,991	Penn State	Feb. 25, 2018
3.	15,987	Tennessee-Martin	Nov. 28, 2014
4.	15,978	Northwestern	March 1, 2014
5.	15,952	lowa	Jan. 27, 2018
6.	15,950	Creighton	Dec. 8, 2018
7.	15,949	Arkansas State	Dec. 14, 2013
8.	15,946	South Dakota State	Nov. 15, 2019
9	15,945	Minnesota	Jan. 26, 2014
10.	15,939	Creighton	Nov. 16, 2021

## RECORD AT PINNACLE BANK ARENA

Season	Wins	Losses	Pct.
2013-14	15	1	.938
2014-15	10	6	.625
2015-16	10	8	.556
2016-17	8	8	.500
2017-18	16	1	.941
2018-19	13	5	.722
2019-20	5	11	.313
2020-21	6	9	.400
2021-22	6	10	.375
Total	89	59	.601

## **2021-22 MISC. STATS**

## TEAM LEADERS

40-Point Games:

Double-Figure Scoring Games: ............. Verge-16; B. McGowens-18; Walker-11; Wilcher-9; Tominaga-7; Webster-2; Andre-1; Mayen-1; T. McGowens-1

 Double-Doubles:
 Verge-4; Walker-3; B. McGowens-1

 Triple-Doubles:
 None

20-Point Games: .. B. McGowens-8; Verge-4; Webster-1; Tominaga-1
30-Point Games: ......Verge-1

Games Leading NU in Scoring:\* ...........Verge-6; B. McGowens-10; Webster-1; Walker-2; Tominaga-3; Wilcher-2

Games Leading NU in Rebounding:\* .. B. McGowens-9; Walker-10 Verge-7; T. McGowens-1; Mayen-5; Webster-1

Games Leading NU in Assists:\*......verge-19; Webster-2; Wilcher-1; B. McGowens-1; Walker-2; Mayen-1

Games Leading NU in Steals ........ Verge-9; Wilcher-4; Webster-4; T. McGowens-2; Tominaga-5; B. McGowens-6; Breidenbach-2; Walker-5; Andre-4; Mayen-1

## **HUSKER DOUBLE-DOUBLES IN 2021-22**

Player	Opponent	Double-Double
McGowens	Southern	18 pts./11 reb.
Verge	at NC State	25 pts/11 asst.*
Verge	Tennessee St.	18 pts./10 asst.
Verge	Western Illinois	26 pts./13 reb.
Verge	Kennesaw State	16 pts./12 asst.
Walker	at NC State	12 pts./13 reb.
Walker	vs. No. 18 Auburn	10 pts./10 reb.
Walker	vs. No. 13 Ohio State	15 pts./10 reb.
*-Verge was on		

## 2021-22 MBB QUICK FACTS

## **UNIVERSITY INFO**

Location	Lincoln, Neb.
Founded	1869
Enrollment	24,431
Nickname	. Cornhuskers, Huskers
Colors	Scarlet & Cream
Affiliation	
Conference	Big Ten Conference
Home Arena	Pinnacle Bank Arena
Capacity/Year Opened	15,000/2013
Chancellor	Ronnie Green
Faculty Rep	Scott M. Fuess Jr.
Vice Chancellor, Director of Athletics	Trev Alberts
Athletic Dept. Phone	(402) 472-4224
Assistant A.D./Ticketing	Holly Adam
Ticket Office Phone(402) 472-3	111 or 1-800-8BIGRED
Website	Huskers.com

## BASKETBALL HISTORY

First year of basketball	1896-97
Regular-season conference titles (last)	7 (1950)
Postseason conference titles (last)	1 (1994)
All-time postseason appearances	26
All-time postseason record	24-25
NCAA Appearances (last)	7 (2014)
NIT Appearances (last)	19 (2019)

## **BASKETBALL STAFF**

DAGRET BALL CTAIT
Head Coach Fred Hoiberg
Alma Mater (Year)lowa State (1995)
Record at Nebraska
Overall Coaching Record135-118 (8th season)
Assistant Coaches Matt Abdelmassih (3rd season)
Armon Gates (4th season)
Nate Loenser (1st season)
Special Assistant to the Head Coach Doc Sadler (3rd season)
Director of Men's Basketball
Strength & ConditioningKurt Joseph
Director of OperationsLuca Virgilio
Asst. Director of OperationsSheryl Burbach
Video Coordinator Matt Holt
Director of Player Development Bertram "Buzzy" Caruthers
Recruiting Coordinator Athan Katsantonis
NAPL Director
Sports Psychologist Brett Woods
Graduate ManagersKeenan Holdman
Assistant Athletic Trainer
Equipment Manager Pat Norris

## 2021-22 TEAM INFORMATION

Head Coach	Fred Hoiberg
2020-21 Record	7-20 (6-9 H, 1-10 A, 0-1 N)
Big Ten Record (Finish)	3-16 (14th)
Big Ten Championship	0-1; lost to Penn State, 66-72
Postseason	None
Starters Returning/Lost	3/2
Lettermen Returning/Lost	7/7
Scholarship Newcomers	8

## COMMUNICATIONS INFORMATION

	17 11 44
Associate A.D./Communications	Keith Mann
Office Phone	(402) 472-2263
Sr. Assoc. Director/MBB Contact	Shamus McKnight
Office/Cell Phone(402)	472-7772/ (402) 540-0268
E-Mail	smcknight@huskers.com
Press Row Phone	(402) 904-5925
Communications Mailing Address	P.O. Box 880123,
800 Stadium Driv	e, Lincoln, NE 68588-0123

## **MEDIA WEBSITE**

Media can access Nebraska's media site for headshots, press conference video and more.

Huskers.com/media

**20.8** 

Five of Bryce McGowens' eight 20-point games this season have come with his brother Trey in the lineup. In the eight games they have played together this season, Bryce is averaging 20.8 ppg on 44 percent shooting.

postponed because of NU's pause.

- Nebraska has a total of 14 20-point efforts this season (Bryce McGowens-8; Alonzo Verge Jr.-4; Kobe Webster-1; Keisei Tominaga-1) which already exceeds NU's season total last year (12). Bryce McGowens' eight 20-point games this season is the second most by a Husker freshman, trailing only Joe McCray, who had a school-record 10 in 2004-
- While Derrick Walker is threatening the single-season school field goal percentage mark, he has also made significant strides from the foul line. A career 38 percent shooter from the foul line entering the season, he has jumped up to 69.2 percent this season.
- Alonzo Verge Jr. reached the 1,000-point plateau following a 19-point effort against Indiana on Jan. 17. Verge became the fourth current Husker to go over 1,000 career points, joining Kobe Webster, Trey McGowens and Trevor Lakes.

Verge has averaged 14.1 points per game during his collegiate career, which also included two seasons at Arizona State. He also scored over 1,600 points in his two years at Moberly (III.) Junior

NU CAREER 1,000-POINT SCORERS		
PlayerCareer Points		
Kobe Webster1,757		
Trey McGowens		
Trevor Lakes		
Alonzo Verge Jr		

- Nebraska players have combined for eight double-doubles (Verge-4; Walker-3; B. McGowens-1) this season after just having three in 2020-21. The last time NU had 10 double-doubles as a team in a season was 2007-08 (17). In all, NU has six players who have had at least one double-double in their respective careers (Trevor Lakes-2; Kobe Webster-1; Lat Mayen-1).
- Nebraska's 15 3-pointers against Kennesaw State on Dec. 22, were not only a season high, but marked just the sixth time since 1990 that Nebraska hit at least 15 3-pointers in a game. It was NU's highest total since Nov. 6,
- Alonzo Verge Jr.'s 16-point, 12-assist performance against Kennesaw State on Dec. 22 marked the eighth pointsassist double-double by a Husker in Fred Hoiberg's two-plus seasons at Nebraska (Cam Mack-4; Dalano Banton-1; Alonzo Verge Jr.-3). Over the previous 30 years (1989-90 to 2018-19), it occurred just five times. Verge is only the second Husker to have multiple points-assists double-doubles in the same season since 1990.
- Alonzo Verge Jr. has become more of a playmaker during his time at NU. He is second in the Big Ten with 5.2 assists per game after averaging 2.9 assists per game during his two-year career at Arizona State.

Verge has three games with 10+ assists this season and currently ranks 23rd nationally in assists per game as of Feb. 7.

- Nebraska added a player over the break as Denim Dawson enrolled for the start of the spring semester. Dawson is a 6-foot-6 wing who attended Southern California Academy as a postgrad. He played at Orange Lutheran in 2020-21, averaging 16 points and five rebounds per game as the school reached the California Division 2AA CIF-SS quarterfinals last spring. Dawson, who started practicing on Dec. 29, is expected to redshirt this season.
- Nebraska's 2021-22 roster features a trio of college graduates in Derrick Walker, Alonzo Verge Jr. and Kobe Webster. Walker became the first member of his family to get a degree

when he graduated in May of 2021, while Webster (2020, Western Illinois) and Verge (2021, Arizona State) came to

#### Year Player APG NCAA Rk. 2010-11 Diante Garrett (ISU) 6.1 11 2013-14 Deandre Kane (ISU) 5.9 18 2019-20 Cam Mack (NEB) 6.4 14

APG

2.94

5.23

**TOP-25 NATIONALLY IN ASSISTS/GM** 

Asst.-to-TO Ratio

5.2

1.3-to-1

1.5-to-1

23

TRACKING VERGE

Tenure (Schools)

**UNDER HOIBERG** 

2021-22 Alonzo Verge Jr. (NEB)

2019-21 (ASU)

2021-22 (Neb.)

Nebraska as graduate transfers.

## LAST TIME OUT

Freshman C.J. Wilcher had 15 off the bench, but Nebraska was unable to slow down Northwestern in an 87-63 loss on Feb. 5.

Wilcher hit 6-of-10 shots from the floor, including a trio of 3-pointers, but the visitors made nine straight shots during a 25-8 first-half run to overcome an early deficit. Nebraska was within 14-13 after Wilcher's second 3-pointer, but the Wildcats responded with 12 unanswered points, including five from Ryan Green, to take a 13-point lead and force a Husker timeout.

The Wildcats hit 10 3-pointers in the opening 20

minutes and shot 46 percent from the floor in opening up a 49-27 halftime lead. Boo Buie had 16 of his game-high 27 points in the first half, including four 3-pointers before the break.

## POSTGAME NOTES VS. NORTHWESTERN

- CJ Wilcher led Nebraska with 15 points on 6-of-10 shooting, including 3-of-6 from 3-point range. Wilcher's 15 points were his most in a Big Ten Conference game and were just two shy of his career high (17 vs. Auburn).
- Nebraska had 30 bench points in the game, the Huskers' highest bench total in Big Ten play this season.
- Northwestern was 13-of-31 from the 3-point line after Nebraska had held its previous two opponents to just 5-of-34 from beyond the arc.



Junior forward Derrick Walker is putting together one of the top shooting seasons in Nebraska basketball history. The 6-foot-9 forward is shooting 68.1 percent from the floor entering Wednesday's game vs. Minnesota. He is bidding to be just the seventh player in school history to shoot at least 60 percent from the field for a season.

WALKER MAKING BIG JUMPS

Category

Scoring/Gm

Rebounds/Gm

**Double-Doubles** 

**Double-Figure Games** 

**BRYCE AT A GLANCE** 

Player (Year)

Joe McCray (2005)

Dave Hoppen (1983)

Jake Muhleisen (2002)

Eric Piatkowski (1991)

Ryan Anderson (2007)

Jerry Fort (1973)

No.

16.7

.833

33.7

**NU FRESHMAN POINTS/GAME** 

Bryce McGowens (2022)

Category

Scoring

T. Pct.

1.

2.

4.

5.

6.

Minutes

Blocks/Gm

Games

FG Pct.

FT Pct.

Pre 2021-22\*

80

2.3

.588

.379

2.3

0.3

4

0

\*-Includes Tennessee (2017-19) and Nebraska (2020-21)

2021-22

22

9.3

.681

.692

5.7

1.0

12

3

B1G Rk.

9th

3rd

10th

PPG

15.5

14.5

13.9

11.7

10.9

10.1

## HIGHEST FIELD GOAL PCT. IN SCHOOL HISTORY

No.	Player (Year)	Pct.
-	Derrick Walker (2021-22)	.681
1.	Larry Cox (1975-76)	.672
2.	Dave Hoppen (1984-85)	.646
3.	Kimani Ffriend (2000-01)	.623
4.	Dave Hoppen (1985-86)	.616
5.	Andre Smith (1979-80)	.611
6.	Steffon Bradford (2000-01)	.603
Min 5	FGA/GM	

Chase Audige added 16 while Ryan Young chipped in 12 off the bench for the Wildcats, who shot 49 percent from the field, including 13-of-31 from long distance.

Bryce McGowens was the only other Husker to finish in double figures, as he had 10 points, snapping a streak of four consecutive 20-point outings. In all, the Huskers shot 45 percent, but just 33 percent in the opening 20 minutes

## "GOOD THINGS HAPPEN WHEN WE PLAY THROUGH DERRICK"

Fred Hoiberg understands the importance of having Derrick Walker on the floor for the Big Red, and Walker's play has been a focal point for the Huskers, especially after

adjusting the offensive attack in December.

The 6-foot-9 center is enjoying his best year in 2021-22,

averaging 9.3 points, 5.7 rebounds and 1.4 assists per game while shooting nearly 70 percent from the field.

- Walker has played his best against NU's ranked opponents, averaging 11.6 points on 63 percent shooting, 6.2 rebounds, 2.5 assists and 1.7 steals per game in six contests against ranked foes.
- He totaled 10 points on 5-of-6 shooting before fouling out against Michigan on Feb. 3.
- In the Huskers' loss to No. 25 Illinois on Jan. 11, he finished with 14 points and seven rebounds, while helping to limit Kofi Cockburn to 8-of-18 shooting.
- He turned in a strong performance at No. 10 Michigan State on Jan. 5 with 16 points on 8-of-9 shooting to match his career high in points.
- Walker tied or set a career best in scoring in three straight games during non-conference action, including 16 points on 7-of-7 shooting against Tennessee State on Nov. 23.
  - He matched a school record with 15 consecutive made field goals from Nov. 21 to Nov. 27.
- Walker has three double-doubles this season, including 12 points and 13 rebounds in a career-high 50 minutes in the four OT loss at NC State. In the loss at No. 18 Auburn, he had 10 points, 10 rebounds, four assists, two blocks and two steals. Walker's most recent double-double came against No. 13 Ohio State on Jan. 2 when he had 15 points, 10 rebounds and four steals against the Buckeyes.

## MCGOWENS BROTHERS REUNITED ON COURT

After a two-month hiatus, the McGowens brothers were reunited on the court on Jan. 17, and back together in the starting lineup for the last four games. Before the first three games of the season, the pair had not played together in a competitive environment since they were kids.

- Bryce is ninth in the Big Ten in scoring at 17.0 ppg while grabbing 5.4 rebounds per game as of Feb. 3. He ranks among the B1G leaders in scoring, free throw percentage and minutes played.
- A five-time Big Ten Freshman of the Week, he leads all conference rookies in scoring and is second in rebounding. He is the only Big Ten freshmen averaging 10 points and five rebounds per game.
- He is the only Husker freshmen in either the Big 12 (1996-97 to 2010-11) or Big Ten (2011-12 to present) eras more than two weekly freshman honors (Shavon Shields, 2012-13).
- McGowens has reached double figures in scoring 18 times, including eight 20-point efforts. He had a season-high 29 points against Sam Houston (Nov. 12) and Rutgers (Jan. 29).
  - McGowens leads the Big Ten and ranks 11th nationally in free throws made (115) as of Feb. 7. He is the only

## HUSKERS SIGN FOUR RECRUITS

Nebraska Men's Basketball Coach Fred Hoiberg announced the signings of Denim Dawson, Blaise Keita, Jamarques Lawrence and Ramel Lloyd Jr. to National Letters-of-Intent during the fall signing period. The four-member group is rated among the top-35 classes nationally by Rivals and 247Sports and follows up a top-20 class the Huskers signed in 2021.

Player	Pos.	Ht.	Wt.	Hometown
Denim Dawson	G/F	6-6	180	San Bernardino, Calif.
Blaise Keita	F	6-11	240	Bamako, Republic of Mal
Jamarques Lawrence	G	6-4	180	Plainfield, N.J.
Ramel Lloyd Jr.	G	6-6	190	Woodland Hills, Calif.
Blaise Keita Jamarques Lawrence	F G	6-11 6-4	240 180	Bamako, Republic of Ma Plainfield, N.J.

## **Denim Dawson**

- Attended Southern California Academy, but enrolled at Nebraska in December of 2021.
- Three-star recruit by both Rivals and 247Sports, and he is rated just outside the top-250 recruits nationally by 247Sports.
- Averaged 16 points and five rebounds per game for Orange Lutheran High School, which reached the Division 2AA CIF-SS quarterfinals last spring.

## Blaise Keita (prounounced KAY-tuh)

- He is a four-star selection by Rivals and is ranked by 247Sports as the No. 3 junior college player in the 2022 recruiting class.
- Led Coffeyville CC to a 26-3 record and the school's first national title since 1962 last spring, averaging 10.5 points, 7.8 rebounds and 1.6 blocks per game.
- Was the Jayhawk Conference Freshman of the Year and a second-team all-region pick.
- Poured in a career-high 27 points on 13-of-16 shooting, and added nine rebounds and four blocks in Coffeyville's 108-99 victory over Cowley County CC in the NJCAA title game.

## Jamarques Lawrence

- Plays at Roselle Catholic, which is 15th in the Max Preps preseason Top 25.
- A three-star recruit by Rivals and 247Sports, which ranked him No. 232 nationally in the class of 2022.
- Averaged 13.6 points, 2.8 rebounds, 2.7 assists and 1.5 steals per game as a junior.

## Ramel Lloyd Jr.

- Plays at Sierra Canyon High School, which is No. 1 in the Max Preps Preseason Top 25.
- Is a four-star recruit by ESPN and the No. 8 prospect in California, while being ranked in the top 150 by 247Sports.
- Averaged 16.9 points, 7.7 rebounds, and 5.1 assists per game as Sierra Canyon went 15-2 and lost in the Southern Section Open Division Finals in 2021.
- Selected Nebraska over Arkansas, Oregon, Arizona State and Georgetown.

## TIME CHANGE FOR NU-IOWA ON FEB. 13

The Big Ten Conference announced that Nebraska's game at Iowa on Sunday, Feb. 13, will now start at 1 p.m. (central). The game was originally scheduled for a 2 p.m. start.

The game will be televised on FS1 and carried on the Huskers Radio Network.

## **HUSKERS IN THE PROS**





Player (Years at NU)	Current Team League
Dalano Banton (2020-21)	Toronto RaptorsNBA
Isaiah Roby (2017-19)	OKC Thunder NBA
Overseas	
Player (Years at NU)	Current Team League
Kris Douse (2007)	BC MessLuxembourg
Sek Henry (2007-10)	DigonFrance
Ryan Anderson (2007-10)	Niagara Canada
Christian Standhardinger (2010-11)	BerangayPhillipines
Caleb Walker (2011-12)	NancyFrance
Jorge Brian Diaz (2010-12)	QuebradillasPuerto Rico
Ray Gallegos (2010-14)	DoradosMexico
Terran Petteway (2014-15)	Peristeri Greece
Shavon Shields (2013-16)	Olimpia MilanoItaly
Andrew White III (2015-16)	BuyukcekmeceTurkey
Tai Webster (2014-17)	ZalgrisLithuania
Jack McVeigh (2016-18)	Adelaide Australia
Duby Okeke (2018)	LeonesDominican Republic
Anton Gill (2017-18)	CorsariosColombia
Evan Taylor (2017-18)	NurembergGermany
Glynn Watson Jr. (2016-19)	LavrioGreece
James Palmer Jr. (2018-19)	Stai Poland
Isaac Copeland Jr. (2018-19)	Yokohama Ex Japan
Dachon Burke Jr. (2019-20)	PrishtinaKosovo
Matej Kavas (2020)	LleidaSpain
Haanif Cheatham (2020)	Apollon Cyprus
Thorir Thorbjarnarson (2018-21)	Zwolle Nertherlands
Shamiel Stevenson (2021)	Metalac Siberia

## **HOIBERG'S HUSKER TIES**

While Fred Hoiberg grew up in Ames and played his high school (Ames High School) and college basketball (Iowa State) there, he was born in Lincoln and has numerous ties to the city and to the University of Nebraska.

- Fred's father (Eric) and mother (Karen) both earned their undergraduate degrees from Nebraska in 1966. In fact, Eric earned his undergraduate degree, Master's degree, and Ph.D. in sociology from the university.
- His maternal grandfather was former Husker basketball coach Jerry Bush. Known as the "Big Bear of the Coliseum," Bush guided NU from 1955 to 1963, and directed two of the greatest upsets ever – a 43-41 victory over top-ranked Kansas and Wilt Chamberlain, and a 55-48 victory over No. 4 Kansas State and Olympian Bob Boozer during the 1957-58 campaign.
- His paternal grandfather (Otto) received his Master's Degree and Ph.D from Nebraska. He joined the faculty of the University of Nebraska in 1948, where he taught sociology and served as director of the community development program in the University of Nebraska Extension Division.
- Fred's son (Sam) is in his first season on the Husker basketball team after walking on. Fred and Sam are one of 20 father-son duos in Division I this season.

freshman nationally to rank in the top 25 of free throws made.

- Bryce enters Wednesday's game with Minnesota with 385 points, which is third on NU's all-time freshmen list. He is 15 points away from being the third Husker freshman with 400 points in a season.
- He collected his first career double-double on Nov. 21 against Southern with 18 points and 11 rebounds. McGowens also had four assists and two steals in 31 minutes.
- He is just the second Husker freshman to ever put up multiple 25-point games, as he had 25 in the opener against Western Illinois and 29 against both Sam Houston and Rutgers. He joins Dave Hoppen, who accomplished the feat during the 1982-83 season (27 vs. K-State; 25 vs. Iowa State).
- As a high schooler, he totaled 2,341 points, including 285 3-pointers and was selected for the 2021 Iverson Classic. He was also selected to the Jordan Brand Classic, but the event was not held.
- Last season, he was the Gatorade South Carolina Player of the Year, averaging 21.6 points, 4.7 rebounds and 3.1 assists per contest for Legacy Early College and Coach BJ Jackson.

Trey has been a proven performer throughout his career, as he has started 98 of 101 games at the college level for Pittsburgh and Nebraska and scored over 1,000 career points. He has started 34 of the 35 games he has played at Nebraska. He is averaging 6.6 points, 4.0 rebounds and 1.6 assists per game in seven contests.

- After being on a minute restriction in his first two games, McGowens had a season-high 11 points and seven rebounds against Rutgers on Jan. 29 and eight points against Northwestern.
- Considered NU's best defender, McGowens usually is assigned to the opponent's top perimeter scorer. Against No. 11 Wisconsin on Jan. 27, he limited Johnny Davis to a season-low 13 points, including none in the first half and followed up holding Ron Harper Jr. to 1-of-9 shooting
- He helped limit Sam Houston's Demarkus Lampley, a returning first-team all-conference performer, to 2-of-14 shooting on Nov. 12, while McGowens grabbed a season-high nine rebounds.

١	TRACKING TREY'S STEALS/GM		
1	Year	SPG	Conf. Rank
1	2018-19	1.9	3rd (ACC)
1	2019-20	1.9	4th (ACC)
l	2020-21	1.4	5th (B1G)

NU FRESHMAN SINGLE-GAME SCORING

30

Pts. Opponent (Date)

vs. Oregon (11/25/95)

Sam Houston (11/12/21)

at Penn State (1/19/13)

Rutgers (1/29/22)

29 at Hawaii (12/22/06)

No. Player

1. Tyronn Lue

2. Bryce McGowens 29

Ryan Anderson

Bryce McGowens 29

Shavon Shields 29

- Last season, Trey averaged 10.7 points, 3.9 rebounds and
- 2.1 assists per game, while starting all 27 games. He reached double figures 17 times, including a season-high 20 points against No. 17 Michigan State.
- Trey has ranked among the conference leaders in steals in each of his first three seasons in college. He is one of only two active power conference players who ranked in the top five in steals in each of the past three seasons (Jamari Wheeler, PSU/OSU).
- In his final season at Pittsburgh (2019-20), he averaged 11.5 ppg, while ranking in the top 15 of the ACC in steals (fourth), assists (3.6, 10th), assist-to-turnover ratio (15th) and minutes played.
  - The McGowens brothers are one of 15 brother combos on the same college roster this season.

## **ZO TAKES THE POINT**

on Jan. 29.

Alonzo Verge took over the point guard duties from 2021 NBA Draft pick Dalano Banton, and Verge has provided an immediate impact, averaging 13.6 points, 4.6 rebounds, 5.2 assists and 1.5 steals per game. The 6-foot-4 guard from Chicago ranks among conference leaders in both assists (second) and steals (sixth) as of Feb. 6.

- He has a 1.51-to-1 assist-to-turnover ratio after posting a 1.29-to-1 ratio in his two seasons at Arizona State.
- His 5.23 assists per game would rank fifth in school history, while only four players in school history have averaged at least 5.00 assists in a season.
- Verge is one of two Big Ten players (also Minnesota's Payton Willis) with both a points/assist double-double and a points/rebound double-double. Verge is 10th in the Big Ten with four double-doubles (vs. Western. Illinois, vs. Tennessee State, at NC State and Kennesaw State).
- He nearly collected his fifth double-double of the season with 14 points and nine assists vs. No. 25 Illinois on Jan. 11.
- Assists
   5.2
   2nd

   Steals
   1.5
   6th

   FT. Pct.
   .753
   10th

   Double-Doubles
   4
   10th

   FG Pct.
   .433
   12th

  SINGLE-SEASON ASSISTS/GM

  No. Player (Year)

  APG

No.

13.6

B1G Rk.

18th

7.90

6.70

6.39

5.77

5.23

5.03

LOOKING AT ALONZO

Brian Carr (1985)

Brian Carr (1986)

Cam Mack (2020)

Brian Carr (1987)

Charles Richardson Jr. (2007)

Alonzo Verge Jr. (2022)

Category

Scoring

1.

2.

3.

4.

- He posted his fourth double-double of the year with 16 points and a career-high 12 assists in the win over Kennesaw State on Dec. 22.
- He had his fourth 20-point effort of the season with 21 points, five assists, five rebounds and four steals in the loss to Kansas State on Dec. 19.
- Verge posted his second career 30-point game against Michigan on Dec. 7, as he had 31 points and eight boards. It was his first 30-point game since the 2019-20 season when he was at Arizona State.
- Verge nearly had a triple-double in the Huskers' epic game at NC State on Dec. 1 with 25 points, a career-high 11 assists and nine rebounds before fouling out in the fourth OT.
  - He led NU with 18 points and 10 assists in the Huskers' win over Tennessee State on Nov. 23.
  - He posted his first collegiate double-double in the opener with 26 points the most points ever in a Husker



## **FILLING UP THE VAULT IN 2021-22**

With no fans allowed in 2020-21, Nebraska missed out on the fan support which has ranked among the nation's best since opening Pinnacle Bank Arena in August of 2013. From 2013-14 to 2020-21, Nebraska annually ranked in the top 15 nationally in average attendance, averaging sellout crowds in the 15,000-seat arena.

Two years ago, the Huskers established a single-season record with an average of 15,605 fans per game despite posting a 7-25 record. That set NU's single-season record, breaking the mark of 15,569 per game set during the 2014-15 season. Nebraska was one of nine schools in the country to average 15,000+ fans per contest from 2013-14 to 2019-20, joining Kentucky, Syracuse, Louisville, North Carolina, Wisconsin, Indiana, Kansas and Creighton.

debut - a career-high 13 rebounds and five assists.

- Verge was a combo guard during his two seasons at Arizona State, where he teamed with current Kansas guard Remy Martin in one of the highest scoring backcourts in the Pac-12.
- He averaged 14.0 points, 3.8 assists and 3.9 rebounds per game in 2020-21, ranking among the Pac-12 leaders in scoring (15th), assists (seventh), assist-to-turnover ratio (1.55-to-1, sixth), steals (1.2, 13th) and free throw percentage (.809, 13th).
- In his first season at ASU, he was the 2020 Pac-12 Sixth Man of the Year and an honorable-mention all-conference pick after averaging 14.6 points per game, 3.5 rebounds, 2.3 assists and 1.4 steals per game.
- A two-time NJCAA All-American at Moberly Area (III.) CC, he ranked in the top three nationally in both scoring and assists in 2018-19. He tallied 1,086 points (30.9 ppg in 35 games), but also dished out 8.2 assists per game en route to first-team accolades.

## **KEISEI FOR 3**

The addition of Keisei Tominaga has helped the Huskers' 3-point shooting. The 6-foot-2 guard is fifth on the team in scoring at 6.8 points per game while connecting on 34 3-pointers to rank second on the team heading into the Minnesota contest. He is shooting 35 percent from 3-point range and has also committed just 10 turnovers in 440 minutes this season. Tominaga has posted seven double-figure games this season, including a career-high 23 points against South Dakota on Nov. 27 and 18 points in the win over Kennesaw State on Dec. 22.

Last summer, Tominaga represented Japan in 3x3 basketball in the Tokyo Olympics, helping Japan reach the medal round. He finished third among all players in scoring (6.9 ppg), fourth in 1-point shooting (74 percent) and seventh in 2-point shooting (36 percent). He was one of only two active NCAA players to play in the Olympics, joining Virginia's Francisco Caffaro, who played for Argentina in men's basketball.

## **HUSKER INJURY UPDATE**

The Huskers have a pair of scholarship players currently out with injuries. Trevor Lakes is out indefinitely because of a lingering shoulder injury. Lakes, who underwent surgery on his right shoulder last March, managed the injury throughout the year, but has not played since Jan. 8.

Wilhelm Breidenbach underwent season-ending leg surgery on Dec. 22 for an injury suffered in Nebraska's game against Michigan. Breidenbach, a 6-foot-10, 227-pound forward from Rancho Santa Margarita, Calif., had played in each of Nebraska's first 10 games, averaging 3.7 points, 2.7 rebounds and 1.0 steals per game.

## FOUR OT THRILLER AT NC STATE

Nebraska's four-overtime game at NC State on Dec. 1, was one for the record books. The four OT game matched Nebraska's school record set in 1979 and was the longest Big Ten game in at least a decade. It tied for the second-longest Division I game in the past 10 seasons, trailing only a five OT game between Louisville and Notre Dame on Eab 9, 2013

- It was the longest game in Big Ten/ACC Challenge history, but was one of three OT games in the 2021 challenge. The Big Ten won the challenge, 8-6, with three of the six losses coming in overtime.
  - It marked only the eighth time in school history where both teams scored over 100 points.
- The 100 points NU scored marked the 44th 100-point game in school history, but only the fifth time that NU scored 100 points and lost.
- NU had a pair of double-doubles from Alonzo Verge (25 points/11 assists) and Derrick Walker (12 points, 13 rebounds). Verge (assists) and Walker (rebounds) both set personal bests on their way to double-doubles.

## NU GRADUATION SUCCESS RATE HITS ALL-TIME HIGH OF 95 PERCENT

Nebraska student-athletes have posted a 95 percent NCAA Graduation Success Rate (GSR), continuing the

## WORLDWIDE HUSKERS

NU's roster has had an international flavor in recent seasons and that trend will continue in 2021-21. Four Huskers hail from overseas, including Eduardo Andre (London, England), Oleg Kojenets (Kaunas, Lithuania), Lat Mayen (Adelaide, Australia) and Keisei Tominaga (Moriyama Nagoya Aichi, Japan). In three seasons under Hoiberg, NU has had players on its roster from a host of countries, including Australia, Canada, England, France, Iceland and Slovenia.

## INTERNATIONAL FLAVOR

Player	Hometown
Eduardo Andre	London, England
Oleg Kojenets	Kaunas, Lithuania
Lat Mayen	Adelaide, Australia
Keisei Tominaga	

## **BANTON AND ROBY ON NBA ROSTERS**

Nebraska had a pair of former players on openingnight NBA rosters with Isaiah Roby and Dalano Banton. The pair gives Nebraska multiple NBA players for the first time since the 2008-09 season (Tyronn Lue and Mikki Moore). In addition, Tyronn Lue is beginning his second season as the head coach of the Los Angeles Clippers.

Roby, a second-round pick in 2019, is in his second full season with the Oklahoma City Thunder after averaging 8.7 points and 5.6 rebounds per game last season. Roby played three seasons at Nebraska and helped the Huskers to a pair of postseason appearances.

Banton was a second-round pick of Toronto in 2021, becoming the Huskers' second NBA Draft pick in the last three years. Banton spent two years at NU and averaged 9.6 points per game in 2020-21 while leading the Huskers in both rebounding (5.9) and assists (3.9) per game. He became the first Husker since 1974 to lead NU in both rebounds and assists in the same season.

## **FINDING 20-20 VISION**

Nebraska has already had three games this season with multiple 20-point scorers, most recently against NC State on Dec. 1. Prior to this season, NU had only three games over the last two seasons with multiple 20-point scorers.

## **MULTIPLE 20-POINT SCORING GAMES UNDER HOIBERG**

Opponent	Date	Players
So. Florida	11/27/19	Cheatham 26; Burke 21
Indiana	12/13/19	Burke 25, Chetham 21
Michigan St.	1/2/21	Allen 23, T. McGowens 20
Western III.	11/9/21	Verge 26, B. McGowens 25
S. Dakota	11/27/21	Tominaga 23; B. McGowens 22
NC State	12/1/21	Verge 25, McGowens 24

## SCORING PRODUCTION OFF THE BENCH

Nebraska has gotten good production from its bench in 2021-22, averaging 22.0 points per game from its reserves entering the game against Minnesota. NU has gotten a total of 15 double-digit scoring nights from its bench including a pair of 20-point efforts.

## 20-POINT BENCH PERFORMANCES UNDER HOIBERG

Player	Pts.	Opponent (Year)
Keisei Tominaga	23	South Dakota (2021-22)
Kobe Webster	20	Creighton (2021-22)
Kobe Webster	23	at Northwestern (2020-21)
Kobe Webster	20	Georgia Tech (2020-21)
Kevin Cross	23	Indiana (2019-20 B1G)
Dachon Burke	21	Michigan State (2019-20)

## **WORKING OVERTIME**

- NU is 0-2 in overtime games this season and is now 63-53 all-time in overtime games.
- Of the 116 overtime games in program history, 22 games have been at least two overtimes, including a trio of 3 OT games and a pair of quadruple overtime contests.
- Nebraska's game against NC State marked the longest Big Ten game in the last decade. In fact, only three other Big Ten games had reached triple overtime dating back to the start of the 2011-12 season.

Date

## **LONGEST NCAA GAMES SINCE 2011-12**

Matchun

Materiap	0.0	Dute		
Louisville at Notre Dame	5	2/9/2013		
Nebraska at NC State	4	12/1/21		
FIU at Eastern Michigan	4	12/11/2021		
LONGEST BIG GAMES SINCE 2011-12				
Matchup	OTs	Date		

Matchup	OTs	Date
Nebraska at NC State	4	12/1/21
Penn State at Indiana	3	2/1/17
Illinois at Rutgers	3	2/3/16
Minnesota at Purdue	3	2/5/14

## FROSH OPENER STARTERS (SINCE 1995)

Freshman	.Pos	Year
Bryce McGowens	.G	2021-22
C.J. Wilcher**		
Yvan Ouedraogo	.F	2019-20
Tai Webster	.G	2013-14
Benny Parker	.G	2012-13
Jorge Brian Diaz*		
Brandon Ubel		
Cookie Miller		
Sek Henry		
Ryan Anderson		
Marcus Walker		
Jake Muhleisen	.G	2001-02
Brian Conklin*		
Cookie Belcher		
Tyronn Lue		
*-redshirt freshman; **-second-yea		

Huskers' long tradition of being a national leader in the classroom. The NCAA released its GSR scores on Dec. 2, with Nebraska improving its GSR for the 11th straight year.

- The 95 percent GSR rate for all student-athletes ranks third among 14 Big Ten schools. On the national scale, Nebraska's GSR is tied for 10th out of 130 FBS institutions. The 95 percent GSR rate marks the 11th straight year Nebraska has increased its GSR.
- The Husker men's basketball program achieved a 100 percent GSR for the second straight season and was one of 13 Husker programs to post a 100 GSR in the latest rankings. NU was one of five Big Ten teams with a perfect GSR this year.

## **HUSKER RECRUITING CLASS SEEING STARS**

The Huskers brought one of the nation's top recruiting classes to campus this fall. The class is ranked as high as 13th by ESPN as well as 18th by 247Sports and 21st by Rivals and is the third-highest ranked class in the Big Ten.

Nebraska's five signees are headlined by five-star Bryce McGowens and four-star recruit Wilhelm Breidenbach, both of whom were top-100 recruits. McGowens was a consensus top-25 recruit who played in the Iverson Classic and was selected to the Jordan Brand team. NU rounded out the class with junior college All-American Keisei Tominaga and freshmen Oleg Kojenets and Quaran McPherson.

## **UP-TEMPO BASKETBALL**

One trait of any Fred Hoiberg-coached team is to play at a fast pace. The Huskers have led the Big Ten in pace in each of the last two seasons, ranking 16th nationally by KenPom in 2019-20 and 35th in 2020-21. NU has been the only Big Ten team to rank in the top-50 nationally in each of the past two seasons.

In seven full seasons as a college head coach (five at lowa State and two at NU), Hoiberg's teams have ranked in the top-50 in tempo five times, including three times in the top-20. Prior to Hoiberg's arrival, the last time a Husker team was in the top-100 nationally in tempo according to KenPom was in 1999-2000 under Danny Nee.

Year	Hoiberg-Coached Team	Big Ten Leader
2010-11	Iowa State (34th)	Iowa (100th)
2011-12	Iowa State (128th)	Iowa (70th)
2012-13	Iowa State (30th)	Iowa (95th)
2013-14	Iowa State (12th)	Iowa (29th)
2014-15	Iowa State (10th)	Minnesota (47th)
2019-20	Nebraska (16th)	Nebraska
2020-21	Nebraska (35th)	Nebraska
2021-22	Nebraska (12th)	Nebraska

## **ALL IN THE FAMILY**

Several members of the 2021-22 Huskers have family members who have played basketball at the college or professional levels. The list is led by former NBA players Eric Piatkowski, who spent 14 years in the NBA after scoring nearly 2,000 career points at Nebraska, and Fred Hoiberg, who played in the NBA for a decade after a standout career at Iowa State. Keisei Tominaga's father didn't play college basketball, but was a center on the Japanese national team at the 1998 FIBA World Championship and played professionally in Japan for a decade.

Player	Relative	College (Sport)
Jackson Cronin	Steve (Father)	Tufts (MBB)
Keon Edwards	Kyre (Brother)	Texas A&M-Kingsville
Sam Hoiberg	Fred (Father)	Iowa State/NBA (MBB)
	Jack (Brother)	Michigan State/UT-Arlington (MBB)
Oleg Kojenets	Aleh (Father)	UNC Wilmington
	Jurga Paliaukaite (Mother)	UNC Wilmington
Trey & Bryce McGowens	Bobby McGowens (Father)	Clemson (FB)/South Carolina State (MBB/FB)
	Pam Owens (Mother)	Western Carolina (WBB)
Jace Piatkowski	Eric Piatkowski (Father)	Nebraska (MBB)
Keisei Tominaga	Hiroyuki (Father)	Played Internationally for Japan
Alonzo Verge Jr.	Alonzo (Father)	Eastern New Mexico (MBB)
C.J. Wilcher	Sergio (Father)	Morgan State (MBB)

## NBA COACHES GO BACK TO SCHOOL

Nebraska Coach Fred Hoiberg is one of nine active NCAA coaches to have coached in the NBA, as he spent three-plus seasons with the Chicago Bulls. Hoiberg's 270 regular-season NBA games rank third among the 10 former NBA coaches in the collegiate ranks.

Coach, School	NBA Head Coach, Years
John Calipari, Kentucky	New Jersey, 1996-99
Leonard Hamilton, Miami	Washington, 2000-01
Fred Hoiberg, Nebraska	Chicago, 2015-18
Lindsey Hunter, Mississippi Valley State	Phoenix, 2013
Eric Musselman, Arkansas	Golden State, 2002-04; Sacramento, 2006-07
Rick Pitino, Iona	New York, 1987-89; Boston, 1997-2001
Reggie Theus, Bethune-Cookman	Sacramento, 2007-09
Darrell Walker, Arkansas Little Rock	Toronto, 1996-98; Washington, 1999-2000
Mike Woodson, Indiana	Atlanta 2004-2010; New York, 2011-14

# NEBRASKA HEAD COACH FRED HOIBERG

## **NEBRASKA (2019-PRESENT)**

 Hired as Nebraska's 28th men's basketball coach on March 30, 2019, a position his grandfather (Jerry Bush) held for nine seasons from 1954 to 1963.

 Brought in the highest-ranked recruiting class in school history, as his 2021 class was ranked 13th nationally by ESPN.com

## **CHICAGO BULLS (2015-18)**

- Coached the Chicago Bulls for three-plus seasons, posting a 115-155 record.
- Became just the fifth coach in franchise history to post a winning record in his debut season.
- Took the Bulls to the 2017 NBA Playoffs where they won the first two games against the top-seeded Boston Celtics, as the Bulls were the first No. 8 seed to take a 2-0 lead against a No. 1 seed since 1993.
- Was the fifth coach in NBA history to have each of his first two career playoff victories come on the road.

## **IOWA STATE (2010-15)**

Served as head coach at his alma mater for five seasons, posting a 115-56 record, which is the top winning
percentage in school history (.673).

• Led the Cyclones to four straight NCAA Tournament appearances - a program record - while his 115 wins were the most in a five-year stretch in school history.

• Guided Iowa State to back-to-back Big 12 Tournament titles in 2014 and 2015.

• Produced four All-Americans, 12 All-Big 12 honorees and 10 players who played in the NBA.

 Named Big 12 Coach of the Year in 2012, as the Cyclones went from three conference wins to 12 in one season.

• Won 28 games and reached the NCAA Sweet 16 in 2014.

 Led the Big 12 in scoring offense in two of his last four seasons and topped the conference in 3-pointers four times in five years.

## **MINNESOTA TIMBERWOLVES (2005-10)**

 Served as Vice President of Basketball Operations in 2009-10, overseeing the day-today operations of basketball programs including college and pro scouting, salary cap management and NBA Draft preparations.

 Was the Assistant General Manager for three seasons, helping the Timberwolves orchestrate a draft-day trade for five-time all-star Kevin Love in 2008.

## **AS AN NBA PLAYER (1995-2005)**

- Spent 10 years in the NBA with the Indiana Pacers (four seasons), Chicago Bulls (four seasons) and Minnesota Timberwolves (two seasons) after being selected in the second round of the 1995 NBA Draft.
- Was a member of three NBA Playoff Teams, including a Timberwolves team that reached the 2004 Western Conference Finals.
- Shot 40 percent from 3-point range during his career and led the NBA in 3-point shooting in his final season (48.3, 2004-05).
- Ended his NBA career abruptly at the age of 33 after undergoing open-heart surgery to repair an aneurysm in his aortic root.

## AS A PLAYER AT IOWA STATE (1991-95)

- Started all four seasons at Iowa State, averaging 15.8 points, 6.9 rebounds, 2.8 assists and 1.6 steals per game in his collegiate career.
- His No. 32 was retired by lowa State in 1997 and Hoiberg is a member of the lowa State Hall of Fame.
- Garnered third-team All-America honors as a senior in 1994-95, averaging 19.9 points per game to help the Cyclones win a then-schoolrecord 23 games and was named Big Eight Co-Male Athlete of the Year in 1995.
- Two-time Academic All-American who was inducted into the CoSIDA Academic Hall of Fame in 2016.

# pipped the conference in the day-to-tring, mberwolves acago or second acago or

## FRED HOIBERG'S COLLEGIATE COACHING RECORD

Year	School	Overall Record	Pct.	Conf. Record	Pct	Conf. Finish	Postseason
2010-11	Iowa State	16-16	.500	3-13	.188	12th	None
2011-12	Iowa State	23-11	.676	12-6	.677	T-3rd	NCAA Third Round
2012-13	Iowa State	23-12	.657	11-7	.611	T-4th	NCAA Third Round
2013-14	Iowa State	28-8	.778	11-7	.611	T-3rd	NCAA Sweet 16
2014-15	Iowa State	25-9	.735	12-6	.677	T-2nd	NCAA Second Round
2019-20	Nebraska	7-25	.219	2-18	.100	14th	None
2020-21	Nebraska	7-20	.259	3-16	.158	14th	None
2021-22	Nebraska	6-17	.261	0-12	.000	-	<u> </u>
Totals		135-118	.534	54-86	.388		

## **BROADCAST NOTES**

## 2021-22 RECORD

## 6-17 / 0-12 Big Ten

## NEXT GAMES Wed., Feb. 9

vs. Minnesota (8 p.m./BTN)

## at Iowa (1 p.m./FS1)

# LAST GAME

## Lost to Northwestern, 63-87

## HEAD COACH Fred Hoiberg (Iowa St., 1995) Nebraska: 20-62 / 3rd Career: 135-118 / 8th

# ASSISTANTS

## Matt Abdelmassih Armon Gates Doc Sadler, Special Assistant

## 2021-22 SCHEDULE

9	Western Illinois L, 74-75
12	Sam Houston
16	Creighton L, 69-77
19	Idaho StateW, 78-60
21	Southern W, 82-59
23	Tennessee State W, 79-73
27	South DakotaW, 83-70

## DEC

1	at NC State L, 100-104 (401)
4	at Indiana * L, 55-68
7	Michigan * L, 67-102
11	vs. No. 18 Auburn L, 68-99
19	Kansas State L, 58-67
22	Kennesaw State W, 88-74
IAN	

MIA	
2	No. 13 Ohio St. * .L, 77-89 (07
5	at No. 10 Mich. St. * L, 67-7
8	at Rutgers * L, 65-9
11	No. 25 Illinois * L, 71-8
14	at No. 7 Purdue * L, 56-9
17	Indiana * L, 71-7
22	at No. 19 Ohio State * PP
26	No. 11 Wisconsin * L, 65-7
29	Rutgers * L, 61-6

FEB	
1	at Michigan * L, 79-85
5	Northwestern * L, 63-87
9	Minnesota * 8 p.m
13	at lowa * 1 p.m
18	Maryland * 8 p.m
22	at Northwestern * 7 p.m
25	lowa * 8 p.m
28	at Penn State * 6 p.m

## MARCH

6	at Wisconsin * 1 p.
9-13	at Big Ten TournamentTI

B1G

J. WILCHER	(WILL-CHUR)					G / 6-5	/ 221/	Fr. / Pla	infield, N.	J
		GP/GS	PPG	RPG	APG	SPG	FG%	3PT%	FT%	
(元后)	Season	23/1	7.9	2.6	0.9	0.9	.442	.385	.600	
	B1G	12/0	7.6	2.2	0.6	0.8	.423	.396	.545	
	Career	37/2	6.2	1.9	0.6	0.6	.441	.385	.630	

## ALO

NZO VERGE	JR.					G / 6	6-3 / 16	4 / Sr. / C	Chicago, I	II.
		GP/GS	PPG	RPG	APG	SPG	FG%	3PT%	FT%	_
	Season	22/22	13.6	4.6	5.2	1.5	.432	.297	.753	
	B1G	11/11	12.0	3.5	4.0	1.1	.420	.353	.788	
	Career	73/52	14.1	3.9	3.6	1.4	.421	.309	.766	

## TREY MCGOWENS

<b>VENS</b> G / 6-4 / 196 / Jr. / Pend	iictori, J.C.
GP/GS PPG RPG APG SPG FG% 3PT%	FT%
Season 8/7 6.6 4.0 1.5 0.9 .395 .286	.656
B1G 5/4 6.8 3.4 1.6 0.6 .400 .286	.667
Career 101/98 10.9 3.4 2.5 1.7 .390 .329	.717

## **QUARAN MCP**

PHERSON (KR-AAN) G							G / 6-3 / 199 / Fr. / Queens, N.Y.					
		GP/GS	PPG	RPG	APG	SPG	FG%	3PT%	FT%	_		
	Season	0/0	0.0	0.0	0.0	0.0	.000	.000	.000			
	B1G	0/0	0.0	0.0	0.0	0.0	.000	.000	.000	_		
	Career	0/0	0.0	0.0	0.0	0.0	.000	.000	.000			

CGOWENS	3			(	3 / 6-7	/ 179 / F	r. / Pend	lleton,	S.C.
	GP/GS	PPG	RPG	APG	SPG	FG%	3PT%	FT%	
Sea:	son 23/23	16.7	5.4	1.5	0.8	.404	.280	.833	
<u>B10</u>	12/12	16.5	4.8	1.3	0.8	.380	.296	.866	
Card	eer 23/23	16.7	5.4	1.5	0.8	.404	.280	.833	

BE WEBSTER					G/	6-0 / 1	76 / Sr.	/ Indiana	apolis, I
		GP/GS	PPG	RPG	APG	SPG	FG%	3PT%	FT%
200	Season	21/1	6.0	1.5	1.6	0.5	.355	.306	.656
	B1G	12/1	5.3	1.6	1.7	0.4	.319	.270	.588
	Career	133/91	13.2	3.1	2.7	0.8	.414	.369	.732

# LAT MAYEN (LATT [RHYMES W/ MATT] MAY-EN)

RF	RICK WALK	ER JR.				F	/6-9/	239 / Jr	. / Kansa	s City, N	vI
1		Career	66/49	5.8	3.5	0.6	0.4	.384	.330	.738	
		B1G	12/12	5.5	4.5	0.7	0.3	.371	.324	.600	
	i	Season	22/22	5.2	4.0	0.8	0.4	.351	.290	.680	
			GP/GS	PPG	RPG	APG	SPG	FG%	3PT%	FT%	

F / 6-9 / 217 / Jr. / Adelaide, Australia

		ur/us	rru	nru	AFG	Jru	ru/o	3F I /0	FI/0
9.5	Season	23/23	9.3	5.7	1.4	0.9	.681	.000	.692
	B1G	12/12	8.9	4.6	1.3	1.0	.610	.000	.583
13	Career	103/39	3.9	3.0	0.7	0.4	.635	.000	.495
TREVOR LA	KES					F / 6-8	3 / 220 /	Sr. / Leb	anon,
		00/00						0.000/	

## Т

						. ,	,,	J / LCC	
		GP/GS	PPG	RPG	APG	SPG	FG%	3PT%	FT%
( T. E.)	Season	7/0	1.7	0.7	0.1	0.3	.333	.273	.500
100	B1G	3/0	0.0	1.3	0.3	0.3	.000	.000	.000
14	Career	105/57	9.9	3.8	0.7	0.4	.433	.399	.789
CEON EDWARDS	•					167	/204/5	- / Hau	ston To

3					(	0-//	204 / 1	r. / Hous	ston, le	5X
		GP/GS	PPG	RPG	APG	SPG	FG%	3PT%	FT%	
	Season	16/5	0.6	0.7	0.1	0.1	.211	.071	.500	
	B1G	7/0	0.7	0.3	0.0	0.0	.333	.333	.000	
	Career	21/5	0.9	0.7	0.1	0.1	.250	.118	.750	

DAWSON				G/	F / 6-6	/ 185 /	Fr. / Sa	n Bernar	dino, Calif.
DE CONTRACTOR DE		GP/GS	PPG	RPG	APG	SPG	FG%	3PT%	FT%
	Season	0/0	0.0	0.0	0.0	0.0	.000	.000	.000
	B1G	0/0	0.0	0.0	0.0	0.0	.000	.000	.000
	Career	0/0	0.0	0.0	0.0	0.0	.000	.000	.000

## 24 KEISEI TOMINAGA

30

A (KAY-S	AY TOE-M	AY-NAV	VGA)	G / 6-2 / 178 / So. / Moriyama Nagoya						
	GP/GS	PPG	RPG	APG	SPG	FG%	3PT%	FT%		
Season	23/11	6.8	1.6	0.7	1.0	.400	.354	.786		
B1G	12/8	5.2	1.8	0.8	0.6	.390	.333	.750		
Career	23/11	6.8	1.6	0.7	1.0	.400	.354	.786		

## WILHELM BREIDENBACH (BRIDE-EN-BOCK) F / 6-10 / 227 / Fr. / Rancho Santa Margarita, Calif.

**SAM HOIBERG** 

B1G

◀ Walk-on who intends to redshirt this season

All-state guard at Pius X HS (14.5 ppg, 4.5 rpg, 3.5 apg in 2020-21)

п		NI D	KE	IDEI
	1	×		
2		4	A	
_	1/	<u> </u>		ETC

	GP/GS	PPG	RPG	APG	SPG	FG%	3PT%	FT%	
	10/0	3.7	2.7	0.6	1.0	.359	.150	.500	
B1G	2/0	4.5	4.0	0.0	1.0	.400	.000	1.000	
Career	10/0	3.7	0.6	2.7	1.0	.359	.150	.500	

## **OLEG KOJENETS**

(OH-LEG	CO-YAH-I	NET)		F/	7-0 / 2	20 / Fr. ,	/ Kaunas	, Lithu	an
	GP/GS	PPG	RPG	APG	SPG	FG%	3PT%	FT%	
Season	0/0	0.0	0.0	0.0	0.0	.000	.000	.000	
B1G	0/0	0.0	0.0	0.0	0.0	.000	.000	.000	
Caroor	0/0	0.0	0.0	0.0	0.0	nnn	000	nnn	

## **EDUARDO ANDRE**



GP/GS PPG RPG APG SPG FG% 3PT% FT%

10/0 0.2 0.1 0.0 0.0 .333 .000 .000

10/0 0.2 0.1 0.0 0.0 .333 .000 .000

5/0 0.4 0.0 0.0 0.0 .500 .000

JACKSON CRONIN G / 6-1 / 187 / Fr. / Great Neck, N.Y.

■ Walk-on who has played in 10 games in 2021-22; Had hoop vs. NW

2x All-County pick at Great Neck (N.Y.) HS (21.3 ppg in 2020-21)

GP/GS	PPG	RPG	APG	SPG	FG%	3PT%	FT%
			F/	6-11/2	236 / Fr.	/ Londo	n, England

	GP/GS	PPG	RPG	APG	SPG	FG%	3PT%	FT%	
Season	21/0	3.2	3.5	0.3	0.7	.556	.000	.486	
B1G	12/0	3.2	3.7	0.33	0.9	.652	.000	.400	
Career	41/0	3.0	2.8	0.4	0.5	.595	.000	.474	

G / 6-0 / 183 / Fr. / Lincoln. Neb. 
 GP/GS
 PPG
 RPG
 APG
 SPG
 FG%
 3PT%
 FT%

 0/0
 0.0
 0.0
 0.0
 0.00
 0.00
 0.00
 0.00

0/0 0.0 0.0 0.0 0.0 .000 .000 .000

0/0 0.0 0.0 0.0 0.0 0.0 0.00 0.00

#### Last Game: 15 points (6-10 FG, 3-6 3PT) in 28 minutes

◆ Played in all 23 games and has reached double figures nine times, including four with 15+ points

17, vs. Auburn (12/11/21

6, Two times (last, 1/27/22

4, Southern (12/21/21

3. Idaho State (11/19/21)

4. Five time

33, Louisville (1/9/19

9. Two Times (12/9/20

9. Georgia Tech (2/8/20

11 Southern (11/21/21)

3. at Michigan (2/1/22

40, Omaha (2/22/20

25, Rutgers (3/1/21

13. at Iowa (3/4/21)

2. Four Time

4. South Dakota (12/1/20)

13. at NC State (12/1/21

6. vs. Penn St. (3/10/21)

4. vs. Ohio State (1/2/21

27, Elmhurst (11/14/18)

. William Jewell (2/17/18)

16, Quincy (1/3/19

3. Twice (2/5/22

2, Three Time

1 Twice (last 11/23/21)

23. South Dakota (11/27/21

9, Idaho State (11/19/21

5. South Dakota (11/27/21

5. South Dakota (11/27/21

2. Twice (last 11/19/21)

3. Three Time

10. Twice (last. 11/6/18)

St. 4, St. Mary's (Minn.), 11/11/1

4. Four time

Reh 13 Western Illinois (11/9/21

Asst. 12. Kennesaw St. (12/22/21

Reb.

Reh

Asst

Reb.

Reh

Reh

Reb.

- ◆ Had a career-high 17 points on 6-of-9 shooting (4-of-7 from 3) vs. No. 18 Auburn
- ◆ Played 125 games at Xavier in 2020-21, averaging 3.3 points and 1.1 rebounds per game
- ◀ Four-star recruit who was No. 81 in the class of 2020 at Roselle (N.J.) Catholic High School

## Last Game: Nine points (3-5 FG, 1-1 3PT), six assists and four rebounds in 24 minutes

- ◀ Grad transfer who went over 1,000 career points vs. Indiana and ranks in top-10 in assists and steals
- ◀ Spent two seasons at Arizona State, where he was the Pac-12 Sixth Man of the Year in 2019-20 Scored a career-high 43 points against St. Mary's in 2019.
- ▼ Two-time NJCAA All-American at Moberly CC, totaling 1,603 points and 486 assists in two years

## Last Game: Had eight points (3-6 FG, 2-4 FT) three rebounds and two assists in 20 minutes

- ◀ Had a season-high 11 points and seven boards vs. Rutgers on Jan. 29
- Missed 15 games with a broken bone in his right foot before returning on Jan. 17 vs. Indiana
- ◀ Started all 27 games in 2020-21, ranking second on the team with 10.7 ppg and 2.3 apg
- ◆ Started two seasons at Pittsburgh and averaged 11.5 ppg, 3.9 rpg, 3.6 apg and 1.9 spg in 2019-20

## Last Game: DNP

- ◀ True freshman guard who is likely to redshirt this season
- Energetic and talkative presence on sidelines who is always encouraging teammates
- ◆ Played at Link Year (Mo.) School, averaging 19 ppg and 4 apg, while helping team to 26-4 record
- ◀ Was teammates at Christ the King High School in 2018-19 with Kofi Cockburn and Tyson Walker

## Last Game: 10 points (2-8 FG, 1-3 3PT, 5-6 FT) and three rebounds in 27 minutes

- ◀ Leads all Big Ten freshmen in scoring, is second in rebounding and posted eight 20+ point games ◆ Five-time Big Ten Freshman of the Week (Nov. 15, Nov. 29, Dec. 20, Jan. 31, Feb. 7)
- ◀ Top-25 recruit who was selected for Jordan Brand Classic and played in Iverson Classic selection ◆ South Carolina Player of the Year at Legacy Early College (21.6 ppg, 4.7 rpg, 3.1 apg) in 2020-21

## Last Game: Five points (2-5 FG; 1-3 3PT) and an assist in 17 minutes

- Had a season-high 20 points on 8-of-11 shooting, including four 3-pointers, vs. Creighton
- ◆ Played in all 27 games in 2020-21 averaging 8.1 ppg and 1.3 apg, including 12.8 ppg in last six games
- ◆ Three-year starter at Western Illinois who earned All-Summit League honors in 2018-19 and 2019-20

## ◀ Third-team CoSIDA Academic All-American who is working on master's in educational administration

## Last Game: Scoreless (0-1 FG) with three rebounds in 17 minutes

- ◀ Has started NU's last 22 games after being slowed by several injuries over the summer and fall
- ◀ Started all 27 games in 2020-21, averaging 8.6 ppg, 4.5 rpg, including 25-point effort against Rutgers
- ◆ No. 18 JUCO player at Chipola (Fla.) College, averaging 11.8 ppg, 8.7 rpg and 2.7 apg in 2019-20
- ◀ Started college career at TCU, but played just 17 games before a knee injury ended his 2018-19 year

## Last Game: Six points (3-6 FG) and six rebound in 21 minutes

- Averaging career highs in scoring, rebounds, steals and blocks and has three double-doubles
- ◀ Started last 16 games in 2020-21, averaging 5.9 ppg on 60 percent shooting and 4.8 rpg
- ◆ Spent two years at Tennessee, helping the Vols to an SEC title (2017-19) and NCAA Sweet 16 (2018-19). ■ Working on his master's degree after being the first member of his family to graduate college

## Last Game: DNP-Injury

- Fifth-year senior who has been out since Jan. 10 with a shoulder injury
- Planned to redshirt in 2020-21, but played in 14 games (3.2 ppg, 1.1 rpg) after being granted a free year
- ◀ Spent three seasons at Division II University of Indianapolis, and was a two-time all-conference pick
- ◆ Averaged 15.7 ppg, 6.2 rpg while leading his conference in 3-pointers per game (3.4/gm) in 2019-20
- Last Game: Three points (1-2 FG, 1-1 3PT) and a rebound in eight minutes
- ◀ Transfer who has started five games after Trey McGowens' injury but has seen limited time recently. ◆ Played at DePaul in 2020-21 after reclassifying in December of 2020, and played in five games
- ◆ Was the No. 41 player nationally by ESPN.com in the 2021 class before reclassifying,
- ◆ Averaged 14.3 ppg, 5.5 rpg, 2.6 apg, 2.4 spg and 1.9 bpg at Hillcrest Prep in 2019-20

- ◀ Enrolled at Nebraska for the spring semester and will likely redshirt as he adjusts to college hoops
- ◀ Three-star recruit by both Rivals and 247Sports, and was rated just outside the top-250 recruits nationally by 247Sports in the class of 2022
- 16 ppg and 5 rpg at Orange Lutheran HS, which reached the Division 2AA CIF-SS quarterfinals in 2021

## hi, Japan Last Game: Two points (1-4 FG; 0-3 3PT) with three rebounds in 16 minutes

- ◆ Has seven double-figure efforts, including a season-high 23 points vs. South Dakota (8/11 FG)
- ◆ Represented Japan in the Tokyo Olympics, ranking 3rd in scoring (6.9 ppg) to help Japan to medal round
- ◆ Spent two years at Ranger College, earning All-America honors in 2020-21 (16.3 ppg, 3.4 3/gm)
- ◆ Hit 198 3-pointers in two years and shot 48 percent from 3-point range in that span

## Last Game: DNP-Injury

- Had season-ending surgery on Dec. 22 after suffering a right leg injury against Michigan on Dec. 7
- ◆ Played in NU's first 10 games, averaging 3.7 points, 2.7 rebounds and 1.0 steals per game in 2021-22
- ◆ Top-100 recruit who was a four-year starter at Mater Dei High School for Coach Gary McKnight
- Averaged 15.5 ppg, 7.0 rpg, 2.8 rpg as a senior in helping Mater Dei to a 21-0 record before an injury

## Last Game: DNP

- True freshman forward who is likely to redshirt this season
- Was a three-star recruit who played just nine games at Western Reserve (Ohio) Academy in 2020-21
- Was invited to play for Lithuania at the FIBA U-19 Championships, but could not play due to injury
- Is just the fifth 7-footer to attend Nebraska in the last 60 years

## Last Game: Three points (1-3 FG), three rebounds and two blocked shots in 17 minutes

- Posted career bests in both points (11) and rebounds (seven) against Sam Houston on Nov. 12
- ◆ Played in 20 games in 2020-21, averaging 2.7 ppg on 65 percent shooting and 2.2 rpg
- ◆ Averaged 10.3 ppg, 9.8 rpg, and 3.9 bpg at AZ Compass Prep in 2019-20 ◀ Did not begin playing competitively until he was a teenager, as he played soccer growing up

## CHRIS MCGRAW G / 6-0 / 176 / So. / Columbus, Ohio



	GP/GS	PPG	RPG	APG	SPG	FG%	3PT%	FT%
Season	6/0	0.0	0.0	0.2	0.0	.000	.000	.000
B1G	1/0	0.0	0.0	1.0	0.0	.000	.000	.000
Season B1G Career	10/0	0.0	0.0	0.1	0.0	.000	.000	.000

## ◀ Walk-on who has played in six games in 2021-22

◀ Began career as a walk-on at Ohio, playing four games in 2018-19

JACE PIATKOWSKI G / 6-3 / 177 / RFr. / Omaha, Neb. GP/GS PPG RPG APG SPG FG% 3PT% FT% 0.0 0.0 0.0 0.0 0.0 0.0 0.0 

◀ Has not played in 2021-22 because of injury Played in 10 contests as a redshirt freshman last season

# **NEBRASKA BASKETBALL RADIO/TV ROSTER**



**0 | C.J. WILCHER** Fr. | G | 6-5 | 221 Plainfield, N.J.



1 | ALONZO VERGE JR. Sr. | G | 6-3 | 164 Chicago, III.



**2 | TREY MCGOWENS**  *Jr.* | *G* | 6-4 | 196 *Pendleton, S.C.* 



**3 | QUARAN MCPHERSON** Fr. | G | 6-3 | 199 Queens, N.Y.



**4 | JACKSON CRONIN**Fr. | G | 6-1 | 187
Great Neck, N.Y.



5 | BRYCE MCGOWENS Fr. | G | 6-7 | 179 Pendleton, S.C.



10 | KOBE WEBSTER Sr. | G | 6-0 | 176 Indianapolis, Ind.



II | LAT MAYEN Jr. | F | 6-9 | 217 Adelaide, Australia



12 | SAM HOIBERG Fr. | G | 6-0 | 183 Lincoln, Neb.



**13 | DERRICK WALKER JR.** *Jr.* | *F* | 6-9 | 239 *Kansas City, Mo.* 



14 | TREVOR LAKES Sr. | F | 6-8 | 220 Lebanon, Ind.



15 | CHRIS MCGRAW So. | G | 6-0 | 176 Columbus, Ohio



21 | JACE PIATKOWSKI RFr. | G | 6-3 | 177 Omaha, Neb.



23 | KEON EDWARDS Fr. | G | 6-7 | 204 Houston, Texas



24 | DENIM DAWSON Fr. | G/F | 6-6 | 185 San Bernardino, Calif.



30 | KEISEI TOMINAGA So. | G | 6-2 | 178 Moriyama Nagoya Aichi, Japan



32 | WILHELM BREIDENBACH Fr. | F | 6-10 | 227 Rancho Santa Margarita, Calif



33 | OLEG KOJENETS Fr. | F | 7-0 | 223 Kaunas, Lithuania



**35 | EDUARDO ANDRE**Fr. | F | 6-11 | 236

London, England



FRED HOIBERG Head Coach



MATT ABDELMASSIH Assistant Coach



**ARMON GATES**Assistant Coach



NATE LOENSER
Assistant Coach



DOC SADLER
Special Assistant to
the Head Coach



**LUCA VIRGILIO**Director of Basketball
Operations



KURT JOSEPH
Director of Men's
Basketball Strength &
Conditioning



MATT HOLT Video Coordinator



BUZZY CARUTHERS Director of Player Development



R.J. PIETIG Athletic Trainer



PAT NORRIS
Equipment Manager



SHERYL BURBACH Assistant Director of Basketball Operations



ATHAN
KATSANTONIS
Recruiting
Coordinator



KEENAN HOLDMAN Graduate Manager

# THE LAST TIME...

Nebraska Team	
Ranked in the top 5 (AP Poll)	Never Happened
Ranked in the top 10 (AP Poll)	March 1, 1966
Ranked in the top 20 (AP Poll)	Jan. 2, 1995
Ranked in the top 25 (AP Poll)	Dec. 31, 2018 (No. 24)
Ranked in the top 25 (USA Today Coaches Poll)	
Played AP Poll No. 1 ranked team	
Defeated AP Poll No. 1 ranked team	
Played AP Poll No. 2 ranked team	
Defeated AP Poll No. 2 ranked team	
Played Team Ranked 1-5 by AP	
Defeated Team Ranked 1-5 by AP	
Played Team Ranked 6-10 by AP	
Defeated Team Ranked 6-10 by AP	vs. No. 9 Wisconsin (77-68), 3/9/2014
Defeated Team Ranked 11-25 by AP	vs. No. 21 Maryland (68-61), 3/14/2019
Defeated Team Ranked 1-10 by AP on Road	at No. 9 Michigan State (60-51), 2/16/2014
Defeated Ranked Team by AP on Road	vs. No. 25 Indiana (66-51), 1/14/2019
C	400 -1 NG 51-1 - 42/4/2024
Scored 100 or more points	
Scored 90 or more points	
Scored 80 or more points	
Scored less than 50 points	
Scored less than 40 points	
Shot 75% from the field	
Shot 70% from the field	
Shot 60% from the field	
Made 50 or more free throws	Never Hannened
Made 40 or more free throws	• • • • • • • • • • • • • • • • • • • •
Made 30 or more free throws	
Made 25 or more free throws	
Attempted 60 or more free throws	
Attempted 50 or more free throws	
Attempted 40 or more free throws	
•	
Attempted 30 or more free throws	
Shot 100% from the foul line (min 10 att.)	
Shot 95% from the foul line (min 10 att.)	
Shot 90% from the foul line (min 10 att.)	, , , , ,
Made 20 or more 3-pointers	
Made 15 or more 3-pointers	
Made 10 or more 3-pointers	
Made 0 3-pointers	0; vs. Jacksonville State (0-5), 12/18/2012
Held Opponent to 0 3-pointers	
Attempted 40 or more 3-pointers	
Attempted 30 or more 3-pointers	
Attempted 20 or more 3-pointers	
Shot 75% from 3-point range (min. 10 att)75	
Shot 60% from 3-point range (min. 10 att)	
Shot 50% from 3-point range (min. 10 att)	
Shot 50% from 3-point range (min. 20 att)	500; vs. Illinois (6-12), 1/11/2022
Had CO and the sale	CO - O - I Dala da 42/22/4000
Had 60 or more rebounds	
Had 50 or more rebounds	31; VS. NC State, 12/1/2021
Had 30 or more assists	35, vs. Northeastern Illinois, 12/21/1994
Had 25 or more assists	
Had 20 or more assists	
Had 15 or more assists	
Had 20 or more steals	
Had 15 or more steals	
Had 10 or more steals	10; vs. Kennesaw State, 12/22/2021
Had 15 or more blocked shots	The state of the s
Had 10 or more blocked shots	14; at Northwestern, 1/2/2018
U. 420	04 10 11/
Had 30 or more turnovers	
Had 20 or more turnovers	20; vs. Auburn, 3/11/2021

24; Bryce McGowens at Michigan, 2/1/2022
31; Alonzo Verge Jr. vs. Michigan, 12/7/2021
41; Teddy Allen vs. Penn State, 2/23/2021
20; Lat Mayen vs. Rutgers (1st), 3/1/2021
vs. Ohio State, 1/21/2012
vs. Minnesota, 2/27/2021
owens (11), Kobe Webster (10), Thorir Thorbjarnarson (10
vs. McNeese State, 11/25/2020
IcGowens (14); Shamiel Stevenson (14) Dalano Banton Kobe Webster (13); Lat Mayen (13
ne: at NC State, 12/1/2021 Alonzo Verge Jr. (25), Bryce McGowens (24
ne:vs. Western Illinois, 11/9/21
Alonzo Verge Jr. (26), Bryce McGowens (25
ame:lowa, 3/10/2019
lmer Jr. (30), Glynn Watson Jr. (23), Isaiah Roby (23)
ne:vs. Oregon, 11/25/1995
30) & Jaron Boone (30) - only time in school history
10; Derrick Walker vs. Ohio State, 1/2/2022
19; Yvan Ouedraogo vs. Northwestern, 3/1/2020
21, Kimani Ffriend vs. Oral Roberts, 12/22/1999
26, Bill Johnson vs. Iowa State, 1/4/1954 - \$
game:vs. Doane, 12/17/2020
(Yvan Ouedraogo-13; Dalano Banton-11)
e game:vs. Texas Tech, 1/19/2000 n Bradford 16; Kimani Ffriend 12; Louis Truscott 11)
5; Keisei Tominaga at NC State (5-11), 12/1/2021
.7; Kobe Webster at Northwestern (7-12), 3/7/2021
.7; Kobe Webster at Northwestern (7-12), 3/7/2021 8; Cary Cochran, vs. Baylor (8-13), 2/27/2002 -\$
6, Cary Cocinali, vs. bayior (6-15), 2/21/2002 -3
6; Alonzo Verge Jr. vs. Northwesten, 2/5/2022
2; Alonzo Verge Jr. vs. Kennesaw State, 12/22/2021
15; Charles Richardson vs. Rutgers, 12/2/2006
18; Brian Carr, at Evansville, 1/3/1985 - \$
6; Isaiah Roby vs. Eastern Illinois, 11/11/2017
7; John Turek vs. Colorado, 3/2/2005
9; Mikki Moore vs. Coppin State, 12/6/1996 - \$
Never Happened
Wilhelm Breidenbach vs. South Dakota, 11/27/2021
Glynn Watson Jr. vs. Long Beach State, 11/26/2017
7; Brandon Richardson at Ohio State, 1/3/2012
8, Cookie Belcher vs. Oklahoma St., 2/7/2001 - \$
Alonzo Verge Jr. at NC State (25/11), 12/1/2021
Alonzo Verge Jr. at NC State (25/11), 12/1/2021 Derrick Walker vs. Ohio State (15/10), 1/2/2022
onzo Verge Jr. (25 pt./11 asst.) at NC State, 12/1/21Alonzo Verge Jr. at NC State (25/11), 12/1/2021Derrick Walker vs. Ohio State (15/10), 1/2/2022Never HappenedNever Happened

\$ - School Record - #- Tied School record As of 2/6/2022

2021-22 GAME BY GAME															
<u>Team</u>	FG-FGA	Pct.	3FG-3FGA	Pct.	FT-FTA	Pct.	O-D	Reb.	PF	Α	то	В	S	Pts.	W/L
Western Illinois at Nebraska	30-77 23-59	.390 .390	9-33 5-20	.273 .250	6-14 23-31	.429 .742	23-34 7-30	57 37	25 18	11 6	18 12	1 3	7 8	75 74	L
Sam Houston at Nebraska	24-64 22-54	.375 .407	9-30 4-22	.300 .182	8-16 26-36	.500 .722	16-29 10-30	45 40	30 16	10 10	18 11	1 6	4 8	65 74	W
Creighton at Nebraska	28-60 26-70	,467 .371	10-23 10-26	.435 .385	11-20 7-9	.550 .778	13-37 9-27	50 36	14 18	16 15	16 7	7 5	5 9	77 69	L
Idaho State at Nebraska	20-51 31-57	.392 .544	12-37 8-23	.324 .348	8-14 8-11	.571 .727	10-21 6-25	31 31	14 18	11 18	15 8	2	5 8	60 78	W
Southern at Nebraska	22-65 27-51	.338 .529	6-21 4-23	.286 .174	9-10 24-30	.900 .800	8-22 3-35	30 38	23 18	12 18	16 15	1	5 4	59 82	W
Tennessee State at Nebraska	26-64 28-53	.406 .528	13-33 6-25	.394 .240	8-15 17-27	.533 .630	12-25 6-29	37 35	21 13	15 18	13 10	2	3 6	73 79	W
South Dakota at Nebraska	25-59 28-61	.424 .459	12-25 9-23	.480 .391	8-16 18-26	.500 .692	13-27 9-26	40 35	21 16	16 18	18 10	1	8 10	70 83	W
at NC State Nebraska	33-90 40-96	.367 .417	6-35 9-37	.171 .243	32-43 11-15	.744 .733	25-45 14-35	70 49	19 29	12 18	20 16	11 4	9 11	104 100	L (40T)
at Indiana Nebraska	23-57 23-61	.404 .377	8-22 5-22	.364 .227	14-17 4-5	.824 .800	8-33 5-27	41 32	12 18	10 9	15 14	5 1	7 9	68 55	L
Michigan at Nebraska	39-76 32-72	.513 .319	15-32 5-35	.469 .143	9-12 16-21	.750 .762	15-39 14-24	54 38	18 15	25 6	12 9	2	7 4	102 67	L
vs. No. 18 Auburn Nebraska	39-76 23-54	.513 .426	14-31 7-22	.452 .318	7-11 15-17	.636 .882	12-24 9-24	36 33	15 14	26 12	8 20	3	16 6	99 68	L
Kansas State at Nebraska	23-59 19-58	.390 .328	6-26 5-28	.231 .179	15-18 15-22	.833 .682	10-34 9-27	44 36	20 15	12 9	19 17	3	9 12	67 58	L
Kennesaw State at Nebraska	26-63 30-57	.413 .526	7-26 15-29	.269 .517	15-19 13-21	.789 .619	11-31 3-28	42 31	21 21	8 20	21 17	0	7 10	74 88	W
No. 13 Ohio State at Nebraska	30-63 27-65	.476 .415	16-34 8-23	.471	11-14 17-23	.786 .739	13-29 11-23	42 34	19 16	17 13	16	5	4	87 79	L (OT)
at No. 10 Michigan State Nebraska	29-56 27-60	.518 .450	8-17 7-23	.471	13-19 6-11	.684 .545	11-29 6-21	40 27	12 15	18 15	19 15	5	13 12	79 67	L
at Rutgers Nebraska	35-60 26-53	.583 .491	10-18 6-18	.556	13-14 7-12	.929 .583	9-28 4-17	37 21	17 18	23 12	13 14	1 3	9	93 65	L
No. 25 Illinois Nebraska	31-66 27-59	.470 .458	7-19 6-12	.368	12-19 11-14	.632 .786	15-27 6-25	42 31	15 15	13 13	9	8 2	6 4	81 71	L
at No. 7 Purdue Nebraska	32-65 26-57	.491 .456	9-29 8-19	.310 .421	19-27 5-13	.704 .385	14-27 8-23	41 31	16 21	19 14	10 17	5 1	7 6	92 65	L
Indiana at Nebraska	27-50 24-51	.540 .471	4-13 6-17	.308	20-28 17-21	.714 .810	9-21 7-17	30 24	22	10 11	14 13	2	7 8	78 71	L
No. 11 Wisconsin at Nebraska	25-68 22-55	.362	10-22 7-20	.455 .350	13-18 14-17	.722 .824	13-34 2-32	47 34	18 16	12 10	10 13	2 2	7 5	73 65	L
Rutgers	23-60	.383	3-19	.158	14-17	.824	8-31	39	21	10	11	10	10	63	
at Nebraska at Michigan	17-58 28-60	.293 .467	6-20 2-15	.300	21-29 27-33	.724 .818	13-31 12-27	44 49	18 17	9	15 11	6	4 5	61 85	L
Nebraska Northwestern	30-59 32-66	.508 .485	7-18 13-13	.389	12-15 10-12	.800	4-20 9-30	24 39	22 18	9	11	2	6 11	79 87	L
at Nebraska	23-51	.485 .451	7-18	.389	10-12	.526	9-30 4-26	39	18	14 13	11 15	4	4	63	L

# 2021-22 SUPERLATIVES

2021-22 NE	BRASKATEAM (	SAME HIGHS
POINTS	100	at NC State (12/01/21)
	88	KENNESAW ST. (12/22/21)
	83	SOUTH DAKOTA (11/27/21)
FIELD GOALS MADE	40	at NC State (12/01/21)
	31	IDAHO ST. (11/19/21)
FIELD GOAL ATTEMPTS	96	at NC State (12/01/21)
	72	MICHIGAN (12/07/21)
FIELD GOAL PERCENTAGE	.544 (31-57)	IDAHO ST. (11/19/21)
	.529 (27-51)	SOUTHERN U. (11/21/21)
3 PT FIELD GOALS MADE	15	KENNESAW ST. (12/22/21)
	10	CREIGHTON (11/16/21)
3 PT FG ATTEMPTS	37	at NC State (12/01/21)
	35	MICHIGAN (12/07/21)
3 PT FG PERCENTAGE	.517 (15-29)	KENNESAW ST. (12/22/21)
	.500 (6-12)	ILLINOIS (01/11/22)
FREE THROWS MADE	26	SAM HOUSTON (11/12/21)
	24	SOUTHERN U. (11/21/21)
FREE THROW ATTEMPTS	36	SAM HOUSTON (11/12/21)
	31	WESTERN ILL. (11/09/21)
FREE THROW PERCENTAGE	.882 (15-17)	vs Auburn (12/11/21)
	.824 (14-17)	WISCONSIN (01/27/22)
REBOUNDS	49	at NC State (12/01/21)
	44	RUTGERS (01/29/22)
ASSISTS	20	KENNESAW ST. (12/22/21)
	18	Five Times
STEALS	12	at Michigan St. (1/5/2022)
	12	KANSAS ST. (12/19/21)
BLOCKED SHOTS	6	RUTGERS (01/29/22)
	6	SAM HOUSTON (11/12/21)
TURNOVERS	20	vs Auburn (12/11/21)
	17	at Purdue (01/14/22)
	17	KENNESAW ST. (12/22/21)
	17	KANSAS ST. (12/19/21)
FOULS	29	at NC State (12/01/21)
	22	at Michigan (02/01/22)

2021-22 OPI	PONENT TEAM	GAME HIGHS
POINTS	104	at NC State (12/01/21)
	102	MICHIGAN (12/07/21)
	99	vs Auburn (12/11/21)
FIELD GOALS MADE	39	vs Auburn (12/11/21)
	39	MICHIGAN (12/07/21)
FIELD GOAL ATTEMPTS	90	at NC State (12/01/21)
	77	WESTERN ILL. (11/09/21)
FIELD GOAL PERCENTAGE	.583 (35-60)	at Rutgers (01/08/22)
	.540 (27-50)	INDIANA (01/17/22)
3 PT FIELD GOALS MADE	16	OHIO ST. (1/2/2022)
	15	MICHIGAN (12/07/21)
3 PT FG ATTEMPTS	37	IDAHO ST. (11/19/21)
	35	at NC State (12/01/21)
3 PT FG PERCENTAGE	.556 (10-18)	at Rutgers (01/08/22)
	.480 (12-25)	SOUTH DAKOTA (11/27/21)
FREE THROWS MADE	32	at NC State (12/01/21)
	27	at Michigan (02/01/22)
FREE THROW ATTEMPTS	43	at NC State (12/01/21)
	33	at Michigan (02/01/22)
FREE THROW PERCENTAGE	.929 (13-14)	at Rutgers (01/08/22)
	.900 (9-10)	SOUTHERN U. (11/21/21)
REBOUNDS	70	at NC State (12/01/21)
	57	WESTERN ILL. (11/09/21)
ASSISTS	26	vs Auburn (12/11/21)
	25	MICHIGAN (12/07/21)
STEALS	16	vs Auburn (12/11/21)
	13	at Michigan St. (1/5/2022)
BLOCKED SHOTS	11	at NC State (12/01/21)
	10	RUTGERS (01/29/22)
TURNOVERS	21	KENNESAW ST. (12/22/21)
	20	at NC State (12/01/21)
FOULS	30	SAM HOUSTON (11/12/21)
	25	WESTERN ILL. (11/09/21)

2021-22 N	EBRASKA TEAM	GAME LOWS
POINTS	55	at Indiana (12/04/21)
	58	KANSAS ST. (12/19/21)
	61	RUTGERS (01/29/22)
FIELD GOALS MADE	17	RUTGERS (01/29/22)
	19	KANSAS ST. (12/19/21)
FIELD GOAL ATTEMPTS	51	SOUTHERN U. (11/21/21)
	51	INDIANA (01/17/22)
	51	NORTHWESTERN (02/05/22)
FIELD GOAL PERCENTAGE	.293 (17-58)	RUTGERS (01/29/22)
	.319 (23-72)	MICHIGAN (12/07/21)
3 PT FIELD GOALS MADE	4	SAM HOUSTON (11/12/21)
	4	SOUTHERN U. (11/21/21)
3 PT FG ATTEMPTS	12	ILLINOIS (01/11/22)
	17	INDIANA (01/17/22)
3 PT FG PERCENTAGE	.143 (5-35)	MICHIGAN (12/07/21)
	.174 (4-23)	SOUTHERN U. (11/21/21)
FREE THROWS MADE	4	at Indiana (12/04/21)
	5	at Purdue (01/14/22)
FREE THROW ATTEMPTS	5	at Indiana (12/04/21)
	9	CREIGHTON (11/16/21)
FREE THROW PERCENTAGE	.385 (5-13)	at Purdue (01/14/22)
	.526 (10-19)	NORTHWESTERN (02/05/22)
REBOUNDS	21	at Rutgers (01/08/22)
	24	INDIANA (01/17/22)
	24	at Michigan (02/01/22)
ASSISTS	6	WESTERN ILL. (11/09/21)
	6	MICHIGAN (12/07/21)
STEALS	4	Five Times
BLOCKED SHOTS	0	OHIO ST. (1/2/2022)
	0	INDIANA (01/17/22)
TURNOVERS	7	CREIGHTON (11/16/21)
	8	IDAHO ST. (11/19/21)
	8	OHIO ST. (1/2/2022)
FOULS	13	TENNESSEE ST. (11/23/21)

2221 22 25		
2021-22 OF	PPONENT TEAM	GAME LOWS
POINTS	59	SOUTHERN U. (11/21/21)
	60	IDAHO ST. (11/19/21)
	63	RUTGERS (01/29/22)
FIELD GOALS MADE	20	IDAHO ST. (11/19/21)
	22	SOUTHERN U. (11/21/21)
FIELD GOAL ATTEMPTS	50	INDIANA (01/17/22)
	51	IDAHO ST. (11/19/21)
FIELD GOAL PERCENTAGE	.338 (22-65)	SOUTHERN U. (11/21/21)
	.367 (33-90)	at NC State (12/01/21)
3 PT FIELD GOALS MADE	2	at Michigan (02/01/22)
	3	RUTGERS (01/29/22)
3 PT FG ATTEMPTS	13	INDIANA (01/17/22)
	15	at Michigan (02/01/22)
3 PT FG PERCENTAGE	.133 (2-15)	at Michigan (02/01/22)
	.158 (3-19)	RUTGERS (01/29/22)
FREE THROWS MADE	6	WESTERN ILL. (11/09/21)
	7	vs Auburn (12/11/21)
FREE THROW ATTEMPTS	10	SOUTHERN U. (11/21/21)
	11	vs Auburn (12/11/21)
FREE THROW PERCENTAGE	.429 (6-14)	WESTERN ILL. (11/09/21)
	.500 (8-16)	SAM HOUSTON (11/12/21)
	.500 (8-16)	SOUTH DAKOTA (11/27/21)
REBOUNDS	30	SOUTHERN U. (11/21/21)
	30	INDIANA (01/17/22)
ASSISTS	8	KENNESAW ST. (12/22/21)
	10	Four Times
STEALS	3	TENNESSEE ST. (11/23/21)
	4	SAM HOUSTON (11/12/21)
	4	OHIO ST. (1/2/2022)
BLOCKED SHOTS	0	KENNESAW ST. (12/22/21)
	1	Five Times
TURNOVERS	8	vs Auburn (12/11/21)
	9	ILLINOIS (01/11/22)
FOULS	12	at Indiana (12/04/21)
	12	at Michigan St. (1/5/2022)

# 2021-22 SUPERLATIVES

									WO	N/LOS	SS M	ARG	IN									
	1	2	3	4	5	6	7	8	9	10		11	12	13	14	15	16	17	18	19	20	+20
Husker Wins	0	0	0	0	0	1	0	0	1	0		0	0	1	1	0	0	0	1	0	0	1
Husker Losses	1	1	0	1	0	1	1	3	1	1		0	1	1	0	0	0	0	0	0	0	5

2	2021-22 INDV	IDUAL GAME HIGHS	20	)21-22 OPP	ONENT GAME HIGHS
Points	31	Alonzo Verge Jr. vs Michigan (12/07/21)	Points	39	Dereon Seabron at NC State (12/01/21)
	29	Bryce McGowens vs Rutgers (01/29/22)		35	Malaki Branham vs Ohio St. (1/2/2022)
	29	Bryce McGowens vs Sam Houston (11/12/21)		31	Savion Flagg vs Sam Houston (11/12/21)
	26	Alonzo Verge Jr. vs Western III. (11/09/21)		29	Trent Frazier vs Illinois (01/11/22)
Field Goals Made	12	Alonzo Verge Jr. vs Michigan (12/07/21)		29	Ron Harper Jr. at Rutgers (01/08/22)
	11	Alonzo Verge Jr. at NC State (12/01/21)	Field Goals Made	13	Malaki Branham vs Ohio St. (1/2/2022)
Field Goal Att.	23	Bryce McGowens at NC State (12/01/21)		12	Savion Flagg vs Sam Houston (11/12/21)
	22	Alonzo Verge Jr. at NC State (12/01/21)	Field Goal Att.	22	Savion Flagg vs Sam Houston (11/12/21)
FG Pct (min 5 made)	1.000 (7-7)	Walker, Derrick vs Tennessee St. (11/23/21)		21	Dereon Seabron at NC State (12/01/21)
	1.000 (5-5)	Walker, Derrick vs Idaho St. (11/19/21)	FG Pct (min 5 made)	.833 (5-6)	Malik Hall at Michigan St. (1/5/2022)
3-Point FG Made	5	Tominaga, Keisei at NC State (12/01/21)	(	.778 (7-9)	Max Christie at Michigan St. (1/5/2022)
	5	Tominaga, Keisei vs South Dakota (11/27/21)	3-Point FG Made	6	Boo Buie vs Northwestern (02/05/22)
3-Point FG Att.	11	Tominaga, Keisei vs Michigan (12/07/21)	3 1 0 111 0 111 0 0	6	Malaki Branham vs Ohio St. (1/2/2022)
	11	Tominaga, Keisei at NC State (12/01/21)		6	Dedric Boyd vs Tennessee St. (11/23/21)
3-Pt FG Pct (min 2 made)	1.000 (2-2)	Mayen, Lat vs Illinois (01/11/22)	3-Point FG Att.	11	Boo Buie vs Northwestern (02/05/22)
	.833 (5-6)	Tominaga, Keisei vs South Dakota (11/27/21)	3-FOIRE FO ALL.	11	
Free Throws Made	14	Bryce McGowens vs Rutgers (01/29/22)		11	Dedric Boyd vs Tennessee St. (11/23/21)
	10	Bryce McGowens vs Southern U. (11/21/21)	2 Dt FC Det (min 2 mode)		Brion Whitley vs Southern U. (11/21/21)
	10	Bryce McGowens vs Western III. (11/09/21)	3-Pt FG Pct (min 2 made)	1.000 (3-3)	Terrance Williams II vs Michigan (12/07/21)
Free Throw Att.	18	Bryce McGowens vs Rutgers (01/29/22)		1.000 (2-2)	Aundre Hyatt at Rutgers (01/08/22)
FT D-t (:- 2 d-)	12	Bryce McGowens vs Western III. (11/09/21)		1.000 (2-2)	Dean Reiber at Rutgers (01/08/22)
FT Pct (min 3 made)	, ,	Bryce McGowens vs Southern U. (11/21/21)		1.000 (2-2)	Mark Smith vs Kansas St. (12/19/21)
	1.000 (6-6)	Bryce McGowens vs Wisconsin (01/27/22)		1.000 (2-2)	Kenny Cooper vs Tennessee St. (11/23/21)
	1.000 (6-6)	Bryce McGowens at Rutgers (01/08/22)	Free Throws Made	17	Dereon Seabron at NC State (12/01/21)
	1.000 (6-6)	Alonzo Verge Jr. vs Michigan (12/07/21)		10	Ron Harper Jr. at Rutgers (01/08/22)
Dohounds	1.000 (6-6)	Alonzo Verge Jr. vs Southern U. (11/21/21)	Free Throw Att.	20	Dereon Seabron at NC State (12/01/21)
Rebounds	13 13	Walker, Derrick at NC State (12/01/21) Alonzo Verge Jr. vs Western III. (11/09/21)		10	Trent Frazier vs Illinois (01/11/22)
Acciete	12	,		10	Ron Harper Jr. at Rutgers (01/08/22)
Assists	11	Alonzo Verge Jr. vs Kennesaw St. (12/22/21) Alonzo Verge Jr. at NC State (12/01/21)	FT Pct (min 3 made)	1.000 (10-10)	Ron Harper Jr. at Rutgers (01/08/22)
Steals	5	Breidenbach, Wilhelm vs South Dakota (11/27/21)		1.000 (7-7)	Terrell Burden vs Kennesaw St. (12/22/21)
Stears	4	Alonzo Verge Jr. vs Indiana (01/17/22)		1.000 (6-6)	Hunter Dickinson at Michigan (02/01/22)
	4	Walker, Derrick vs Ohio St. (1/2/2022)		1.000 (6-6)	Sasha Stefanovic at Purdue (01/14/22)
	4	Alonzo Verge Jr. vs Kansas St. (12/19/21)		1.000 (6-6)	Xavier Johnson at Indiana (12/04/21)
	4	Alonzo Verge Jr. vs Sam Houston (11/12/21)		1.000 (5-5)	Ismael Massoud vs Kansas St. (12/19/21)
Blocked Shots	3	Derrick Walker vs Kennesaw St. (12/22/21)	Rebounds	19	Dereon Seabron at NC State (12/01/21)
Diocked Shots	2	Andre, Eduardo vs Northwestern (02/05/22)		14	Zed Key vs Ohio St. (1/2/2022)
	2	Trey McGowens vs Rutgers (01/29/22)	Assists	8	Paul Mulcahy at Rutgers (01/08/22)
	2	Andre, Eduardo vs Rutgers (01/29/22)		8	DeVante' Jones vs Michigan (12/07/21)
	2	Walker, Derrick vs Auburn (12/11/21)		8	Kenny Cooper vs Tennessee St. (11/23/21)
	2	Alonzo Verge Jr. vs Auburn (12/11/21)	Steals	5	Walker Kessler vs Auburn (12/11/21)
	2	Walker, Derrick at NC State (12/01/21)		5	Zep Jasper vs Auburn (12/11/21)
	2	Walker, Derrick vs Southern U. (11/21/21)	Blocked Shots	8	Ebenezer Dowuona at NC State (12/01/21)
	2	Breidenbach, Wilhelm vs Creighton (11/16/21)	Biocked Silots	4	Clifford Omoruyi vs Rutgers (01/29/22)
	2	Walker, Derrick vs Creighton (11/16/21)		4	Omar Payne vs Illinois (01/11/22)
	2	Walker, Derrick vs Sam Houston (11/12/21)		4	Trayce Jackson-Davis at Indiana (12/04/21)
Turnovers	7	Alonzo Verge Jr. vs Kennesaw St. (12/22/21)	Turnovors	7	A.J. Hoggard at Michigan St. (1/5/2022)
	7	Alonzo Verge Jr. vs Auburn (12/11/21)	Turnovers	7	00 (111)
Minutes	58	Bryce McGowens at NC State (12/01/21)		/	Dereon Seabron at NC State (12/01/21)
		Alonzo Verge Jr. at NC State (12/01/21)			
	54	Alonzo verge ii. at NC State (12/01/21)			

	2021-22 HUSKER LINEUPS
No.	Starting Lineup
1.	B. McGowens, T. McGowens, Verge Jr., Walker, Wilcher0-1
2.	Mayen, B. McGowens, T. McGowens, Verge Jr., Walker1-4
3.	Edwards, Mayen, B.McGowens, Verge Jr., Walker4-1
4.	Mayen, B. McGowens, Tominaga, Verge Jr., Walker1-10
5.	Mayen, B. McGowens, T., McGowens, Walker, Webster 0-1

2021-22 GAME RECAPS								
					(	Nebraska Individual Le	aders	)
Date	Opponent	Result	Record (B1G)	Attend.	Points	Rebounds	Assists	Steals
1/9	Western Illinois	L, 74-75	0-1 (0-0)	15,312	Verge (26)	Verge (13)	Verge (5)	T. McGowens, Tominaga (3
11/12	Sam Houston	W, 74-65	1-1 (0-0)	15,474	McGowens (29)	T. McGowens (9)	Verge (7)	Verge (4)
1/16	Creighton	L, 69-77	1-2 (0-0)	15,939	Webster (20)	4 players (5)	Verge (4)	Wilcher, Webster (2)
1/19	Idaho State	W, 78-60	2-2 (0-0)	15,274	Walker (14)	B. McGowens (7)	Webster (5)	Wilcher (2)
1/21	Southern	W, 82-59	3-2 (0-0)	15,252	B. McGowens (18)	B. McGowens (11)	Three players (4)	Webster, B. McGowens (2)
1/23	Tennessee State	W, 79-73	4-2 (0-0)	15,236	B. McGowens, Verge (18)	B. McGowens, Walker (6)	Verge (10)	Verge (3)
1/27	South Dakota	W, 83-70	5-2 (0-0)	15,685	Tominaga (23)	B. McGowens (8)	Verge (5)	Breidenbach (5)
2/1	at NC State	L 100-104 (4OT)	5-3 (0-0)	11,562	Verge (25)	Walker (13)	Verge (11)	Verge (3)
2/4	at Indiana	L, 55-68	5-4 (0-1)	17,222	Verge (15)	Verge, B. McGowens (5)	Verge (3)	Walker, Webster, Andre (2)
2/7	Michigan	L, 67-102	5-5 (0-2)	15,426	Verge (31)	Verge (8)	Verge (3)	Briedenbach (2)
2/11	vs. No. 18 Auburn	L, 68-99	5-6 (0-2)		Wilcher (17)	Walker (10)	Walker, Verge (4)	Tominaga (3)
2/19	Kansas State	L, 58-67	5-7 (0-2)	15,043	Verge (21)	Walker (9)	Verge (5)	Verge (4)
2/22	Kennesaw State	W, 88-74	6-7 (0-2)	14,519	Tominaga (18)	Verge (7)	Verge (12)	Verge, B. McGowens (2)
/2	No. 13 Ohio State	L, 79-88 (OT)	6-8 (0-3)	14,478	McGowens (18)	Walker (10)	Verge (4)	Walker (4)
/5	at No. 10 Michigan St.	L, 67-79	6-9 (0-4)	14,797	Walker (16)	Four players (4)	Verge (5)	Four players (2)
/8	at Rutgers	L, 65-93	6-10 (0-5)	8,000	B. McGowens (17)	Walker (6)	Verge (4)	Five players (1)
/11	No. 25 Illinois	L, 71-81	6-11 (0-6)	14,069	B. McGowens (19)	Walker (7)	Verge (9)	Four players (1)
/14	at No. 7 Purdue	L, 65-92	6-12 (0-7)	14.804	Tominaga (11)	Mayen (8)	Webster (5)	Tominaga (2)
/17	Indiana	L, 71-77	6-13 (0-8)	15,290	B. McGowens (20)	B. McGowens, Andre (5)	Verge (4)	Verge (4)
/27	No. 11 Wisconsin	L, 65-73	6-14 (0-9)	15,385	B. McGowens (23)	Mayen, Walker, Verge (5)	Walker (4)	Mayen (2)
/29	Rutgers	L, 61-63	6-15 (0-10)	15,671	B. McGowens (29)	Mayen (8)	Mayen (3)	Four players (1)
/1	at Michigan	L, 79-85	6-16 (0-11)	9,301	B. McGowens (24)	B. McGowens (6)	Verge (3)	B. McGowens (3)
2/5	Northwestern	L, 63-87	6-17 (0-12)	15, 609	Wilcher (15)	Walker (6)	Verge (6)	Verge (2)

THE LAST TIME						
	Nebraska	A Nebraska Opponent				
Scored 100 or more points	100; at NC State, 12/1/21	102; Michigan, 12/7/21				
Scored 90 or more points	100; at NC State, 12/1/21	92; at Purdue, 1/14/22				
Scored 41 to 50 points	48; Wisconsin, 2/10/21	50; Northwestern, 2/16/19				
Scored 40 or fewer points	38; at Oregon, 12/15/12	38; Southwest Minnesota State, 12/28/18				
Shot 70% from the field	723; vs. UNC Wilmington 12/5/97 (34-47)	.723; Kansas, 2/2/85 (34-47)				
Shot 60% from the field	628; vs. Northwestern, 2/3/15 (27-43)	.630; Michigan, 3/5/17 (34-54)				
Shot 90% from the free throw line (Min 10 attempts)	909; vs. Southwest Minnesota State, 12/28/18 (10-11)	.929; at Rutgers, 1/8/22 (13-14)				
Made 10, 3-Point Field Goals	15; Kennesaw State, 12/22/2021 (15-29)	13, Northwestern, 1/5/22 (13-31)				
Had 60 rebounds	60; vs. Oral Roberts, 12/22/99	70; at NC State, 12/1/21				
Had 50 rebounds	51; at NC State, 12/1/21	54; Michigan, 12/7/21				
Had 30 assists	35, vs. Northeastern Illinois, 12/21/94	32; at Minnesota, 3/8/20				
Had 15 steals	16, vs. McNeese State, 11/25/20	16; at Creighton, 12/11/2020				
Had 10 blocked shots	14; at Northwestern, 1/2/18	11; at NC State, 12/1/21				
Had 10 or fewer turnovers	8; Ohio State, 1/2/22	10; Wisconsin, 1/27/2022				
Had 20 or more turnovers	20; vs. Auburn, 12/11/21	21; Kennesaw State, 12/22/21				
Had three players with 20 points	vs. Iowa, 3/10/19	Michigan, 1/14/17				
	(Palmer Jr. 27; Watson Jr. 23; Roby 23)	(Wagner 23, Irvin 21, Walton 20)				
Had three players with 10 rebounds	vs. Texas Tech, 1/19/00	at Kansas, 1/9/02				
	(Bradford 16, Ffriend 12, Truscott 11)	(Collison 13, Gooden 12, Simien 10)				
Had five players reach double-figure points	vs. Minnesota, 2/27/21	Auburn, 12/11/21				
	(Banton-14; Walker-12; McGowens-11; Webster-10; Thorbjarnarson-10)	(Smith-21; Green-19; Cambridge-14; Johnson-12; Williams-10)				
Had a player score 40 points	41; Teddy Allen vs. Penn State 2/23/21	41; Marcus Carr, Minnesota, 2/27/21				
Had a player score 30 points	41; Teddy Allen vs. Penn State 2/23/21	36. Malaki Branham, Ohio State, 1/2/22				
Had a player grab 15 rebounds	19; Yvan Ouedraogo vs. Northwestern, 3/1/20	19; Dereon Seabron, NC State, 12/1/21				
Had a player dish out 10 assists	12; Alonzo Verge Jr. vs. Kennesaw State, 12/22/21	11; Marcus Carr, at Minnesota, 3/8/20				
Had a player collect five steals	5; Wilhelm Breidenbach vs. South Dakota, 11/27/21	5; Walker Kessler and Zep Jasper, vs. Auburn, 12/11/21				
Had a player block five shots	5; Isaiah Roby vs. Maryland, 2/6/18	8; Evebezer Dowuowa, NC State, 12/1/2021				
Had a player with a triple double	13 pt/11 reb/10 asst.; Dalano Banton vs. Doane, 12/17/20					

# SPECALITY STATS

						MISO	C. REVIEW							
Nebraska Record When:	All (W)	All(L)	H(W)	H(L)	A (W)	A (L)	Rebounds are Even	1	0	1	0	0	0	
Ahead at Halftime	4	6	4	4	0	2	Committing More TOs than Opp	0	8	0	5	0	3	
Behind at Halftime	2	11	2	6	0	5	Committing Fewer TOs than Opp	6	8	6	5	0	3	
Tied at Halftime	0	0	0	0	0	0	Turnovers are Even	0	1	0	0	0	1	
Bench Outscores Opponent's	5	5	5	3	0	2	Leading with 5:00 left	6	4	6	2	0	2	
Opponent Bench Outscores NU	1	11	1	7	0	4	Trailing with 5:00 left	0	13	0	8	0	5	
Bench scoring is even	0	1	0	0	0	1	Tied with 5:00 left	0	0	0	0	0	0	
Shooting 50% or Better	4	1	4	0	0	1	In Overtime	0	2	0	1	0	1	
Shooting Under 50%	2	16	2	10	0	6	Scoring 80 or more points	3	1	3	0	0	1	
Opp. Shoots 50% or Better	0	5	0	2	0	3	Scoring 61 to 79 points	3	14	3	9	0	5	
Opp. Shoots Under 50%	6	12	6	8	0	4	Scoring 60 or fewer points	0	2	0	1	0	1	
Outshooting Opponent (pct.)	6	3	6	1	0	2	Allowing 80 or more points	0	9	0	4	0	5	
Outshot by Opponent (pct.)	0	13	0	8	0	5	Allowing 61 to 79 points	4	8	4	6	0	2	
Shooting is even	0	1	0	1	0	0	Allowing 60 or fewer points	2	0	2	0	0	0	
Outrebounding Opponent	1	1	1	1	0	0								
Outrebounded by Opponent	4	16	4	9	0	7								

Biggest margin of victory	
Biggest margin of defeat	
Largest deficit overcome in win	
Largest halftime deficit overcome in win	5, Sam Houston (11/12)
Largest lead surrendered in loss	14. at NC State (12/1)

Largest halftime lead surrendered in loss	9, at Michigan (2/1)
Largest lead at any time	28, Southern (11/21)
Largest deficit at any time	35, Michigan (12/7); Northwestern (2/5)
Largest runs without opponent scoring	15, South Dakota (11/27); Kennesaw State (12/22)
Largest opponent run without NU scoring14	4, at NC State (12/1); vs. Auburn (12/11); at Purdue (1/14)

				SPECIALI"	TY STATS			
Opponent	NU-Opp Paint	NU-Opp off TO	NU-Opp 2nd Ch.	NU-Opp Bench	Largest Lead	Largest Deficit	Tip	1st Sub(s)
Western Illinois	30-42	21-13	8-22	3-18	7 (6:54, 1st)	7 (13:54 1st)	W	Tominaga, Breidenbach
Sam Houston	36-24	18-8	14-14	17-12	11 (0:35, 2nd)	10 (1st, 7:22)	W	Wilcher, Tominaga
Creighton	30-34	24-7	9-12	42-11	4 (18:45, 1st)	19 (1st, 10:27)	L	Breidenbach
Idaho State	42-14	25-6	7-8	37-12	26 (5:14, 2nd)	3 (1st, 14:36)	W	Wilcher
Southern	46-20	23-6	4-3	33-32	28 (2:34, 2nd)	-	L	Wilcher
Tennessee State	34-18	21-12	9-11	20-37	10 (16:11, 1st)	4 (1st, 2:18)	L	Wilcher, Breidenbach
South Dakota	36-26	24-7	5-20	43-17	23 (4:50, 2nd)	6 (1st, 9:19)	L	Wilcher, Webster
at NC State	52-46	13-20	7-22	31-19	14 (9:51, 2nd)	9 (1st, 10:05)	L	Wilcher
at Indiana	28-28	11-21	6-6	17-26	10 (13:26, 1st)	15 (2nd, 9:13)	L	Wilcher, Webster, Andre
Michigan	34-42	8-11	10-18	12-38	-	(35, 2nd, 1:41)	L	Wilcher, Andre
vs. No. 18 Auburn	26-48	10-30	10-17	25-41	1 (17:10, 1st)	32 (2nd, 6:51)	L	Wilcher
Kansas State	28-34	11-22	6-15	6-23	10 (1st, 8:48)	10 (2nd, 0:26)	L	Wilcher, Webster, Andre
Kennesaw State	28-34	19-20	3-10	26-23	25 (2nd, 8:10)	8 (1st, 14:10)	W	Webster
No. 13 Ohio State	38-28	14-6	12-12	25-14	5, (2nd, 2:10)	8 (1st, 11:36)	W	Wilcher, Webster
at No. 10 Michigan State	34-28	20-16	7-16	27-27	5 (1st, 15:05)	16 (2nd, 1:55)	L	Wilcher
at Rutgers	34-44	13-25	9-7	22-32	5 (1st, 15:51)	30 (2nd, 0:55)	L	Wilcher, Webster
No. 25 Illinois	36-44	12-14	10-13	10-12	12 (1st, 15:59)	10 (2nd, 1:05)	L	Andre
at No. 7Purdue	24-46	7-28	4-21	20-36	-	30 (2nd, 9:06)	L	Andre
Indiana	34-36	14-20	6-9	17-21	-	10 (1st, 6:51)	L	T. McGowens
No. 11 Wisconsin	26-30	14-14	3-7	12-10	5 (1st, 13:20)	18 (2nd, 12:14)	L	Webster, Andre
Rutgers	22-28	13-10	14-14	4-20	11 (1st, 11:04)	3 (2nd, 0:10)	L	Wilcher, Andre
at Michigan	36-36	17-19	4-18	26-9	10 (1st, 4:57)	10 (2nd, 13:57)	L	Wilcher
Northwestern	30-36	15-22	0-4	30-32	2 (1st. 14:36)	35 (2nd, 6:01)	L	Wilcher, Andre

## #0 - C.J. WILCHER | FR. | G | 6-5 | 221 | PLAINFIELD, N.J.



CAREE	ER S	TAT	S																						
					Tota	al								Reb	ounds										
Year	GP	GS	Min	Avg	FG	FGA	Pct	3FG	3FGA	Pct	FT	FTA	Pct	Off	Def	Tot	Avg	PF	FO	Ast	TO	Blk	Stl	Pts	Avg
2020-21*	14	1	131	9.4	17	39	.436	10	26	.385	2	2	1.000	4	6	10	0.7	8	0	4	6	0	4	46	3.3
2021-22	23	1	575	25.0	65	147	.442	37	96	.385	15	25	.600	14	45	59	2.6	26	1	20	23	3	20	182	7.9
TOTAL	23	1	575	25.0	65	147	.442	37	96	.385	15	25	.600	14	45	59	2.6	26	1	20	23	3	20	182	7.9
All*	37	2	706	19.1	82	186	.441	47	122	.385	17	27	.630	18	51	69	1.9	34	1	24	29	3	24	228	6.2
*-Statistic	s fron	n Xavi	∍r																						

Category	2021-22	Caree
Double-Figure Scoring	9	10
Double-Figure Rebounding	0	0
Double-Figure Assists	0	0
Double-Doubles	0	0
Led NU in Scoring	2	2
Led NU in Rebounding	0	0
Led NU in Assists	1	1
20+ Point Games	0	0
30+ Point Games	0	0
40+ Point Games	0	0

2021-22 GA	ME-BY	<b>/-</b> C	AN	ΙE	OT	ALS																		
				T01	ΓAL		3-	PTS					REE	BOUNE	os									
Opponent	Date	GS	Min	FG	FGA	Pct	3FG	FGA	Pct	FT	FTA	Pct	Off	Def	Tot	Avg	PF	FO	Α	TO	Blk	Stl	Pts	Avg
W. Illinois	11/9/21	*	32	2	4	.500	2	4	.500	1	2	.500	0	3	3	3.0	3	0	1	3	0	0	7	7.0
Sam Houston	11/12/21		18	1	4	.250	0	3	.000	1	2	.500	1	3	4	3.5	0	0	0	1	0	1	3	5.0
Creighton	11/16/21		31	6	11	.545	3	6	.500	0	0	.000	1	3	4	3.7	1	0	1	1	0	2	15	8.3
Idaho State	11/19/21		24	4	5	.800	2	3	.667	0	0	.000	2	2	4	3.8	1	0	2	2	0	3	10	8.8
Southern	11/21/21		26	1	3	.333	1	3	.333	0	0	.000	0	2	2	3.4	2	0	4	1	0	0	3	7.6
Tennessee State	11/23/21		27	5	10	.500	3	7	.429	2	2	1.000	0	4	4	3.5	1	0	1	1	0	0	15	8.8
South Dakota	11/27/21		20	2	6	.333	1	3	.333	0	0	.000	3	1	4	3.6	1	0	2	0	1	0	5	8.3
at NC State	12/1/21		37	1	8	.125	0	7	.000	0	0	.000	0	4	4	3.6	5	1	2	0	0	2	2	7.5
at Indiana	12/4/21		24	1	4	.250	1	4	.250	0	0	.000	0	3	3	3.6	0	0	1	2	0	1	3	7.0
Michigan	12/7/21		18	1	8	.125	0	5	.000	0	0	.000	0	2	2	3.4	1	0	0	0	0	1	2	6.5
vs. No. 18 Auburn	12/11/21		25	6	9	.667	4	6	.667	1	2	.500	1	0	1	3.2	2	0	0	2	0	0	17	7.5
Kansas State	12/19/21		24	1	5	.200	1	4	.250	3	4	.750	1	2	3	3.2	1	0	0	1	0	2	6	7.3
Kennesaw State	12/22/21		16	3	4	.750	1	2	.500	1	2	.500	0	0	0	2.9	1	0	0	1	1	1	8	7.4
No. 13 Ohio State	1/2/22		34	5	8	.625	3	4	.750	0	0	.000	1	0	1	2.8	2	0	1	0	0	0	13	7.8
at No. 10 Michigan St.	1/5/22		21	4	9	.444	2	4	.500	0	1	.000	0	1	1	2.7	1	0	0	0	0	1	10	7.9
at Rutgers	1/8/22		26	4	6	.667	2	4	.500	1	2	.500	0	0	0	2.5	1	0	1	0	0	0	11	8.1
No. 25 Illinois	1/11/22		22	2	5	.400	1	3	.333	1	2	.500	1	1	2	2.5	0	0	0	1	0	1	6	8.0
at No. 7 Purdue	1/14/22		28	4	7	.571	2	5	.400	0	0	.000	0	1	1	2.4	1	0	1	1	0	0	10	8.1
Indiana	1/17/22		20	2	5	.400	1	3	.333	1	2	.500	1	2	3	2.4	0	0	1	0	0	0	6	8.0
No. 11 Wisconsin	1/27/22		19	1	6	.167	1	4	.250	0	0	.000	0	2	2	2.4	0	0	0	1	0	1	3	7.8
Rutgers	1/29/22		23	1	6	.167	1	3	.333	1	2	.500	2	4	6	2.6	1	0	1	2	0	1	4	7.6
at Michigan	2/1/22		32	2	4	.500	2	3	.667	2	2	1.000	0	4	4	2.6	1	0	0	1	0	2	8	7.6
Northwestern	2/5/22		28	6	10	.600	3	6	.500	0	0	.000	0	1	1	2.6	0	0	1	2	1	1	15	7.9
Totals		1	575	65	147	.442	37	96	.385	15	25	.600	14	45	59	2.6	26	1	20	23	3	20	182	7.9

## SEASON/NEB/CAREER HIGHS

Points	
Season:	17, vs. Auburn (12/11/21)
College Career:	Same
Rebounds	
Season:	6, Rutgers (1/29/22)
College Career:	6, Two times (last, 1/29/22)
Field Goals	
Season:	6, Three times (last, 2/5/22)
College Career:	Same
3-Point Field Goals	
Season:	4, vs. Auburn (12/11/21)
College Career:	Same
Free Throws	
Season:	3, Kansas State (12/19/21)
College Career:	Same
Free Throw Attempts	
Season:	4, Kansas State (12/19/21)
College Career:	Same
Assists	
Season:	4, Southern (11/21/21)
College Career:	same
Steals	
Season:	3, Idaho State (11/19/21)
College Career:	Same
Blocks	
Season:	1, Three times (last, 2/5/22)
College Career:	same
Minutes Played	
Season:	38, at NC State (12/1/21)

Same

College Career:

## **NOTING C.J. WILCHER**

- Former top-100 recruit who has become one of NU's top scorers off the bench with eight double-figure efforts
- Led NU with 15 points, including a trio of 3-pointers, in the loss to Northwestern
- Had eight points, including a pair of 3-pointers, along with four rebounds and two steals at Michigan
- Finished with four points and a career-high six rebounds vs. Rutgers
- Had six points in 20 minutes in the loss to Indiana
- Reached double figures with 10 points, including a pair of 3-pointers, in the loss to No. 7 Purdue
- Had 11 points and an assist in 26 minutes at Rutgers
- Gave the Huskers a spark with 10 points in 21 minutes at No. 10 Michigan State
- Came off the bench with 13 points on 5-of-8 shooting in NU's overtime loss to No. 13 Ohio State
- Had eight points on 3-of-4 shooting along with a block and a steal against Kennesaw State
- Broke out of a slump with a career-high 17 points at Auburn, including 4-of-6 from 3-point range, against the Tigers
- Went just 1-of-8 at NC State with his basket giving NU a four-point lead in triple OT, but had two assists and four boards before
- Matched his then-career high with 15 points and grabbed four rebounds in the win against Tennessee State
- Totaled 10 points on 4-of-5 shooting, four rebounds, two assists and a career-high three steals vs. Idaho State
- Put together a strong performance off the bench against Creighton with career highs in points (15), field goals (six), 3-pointers (three) and minutes (32)
  - Made his Husker debut against Western Illinois, totaling seven points and three boards in 32 minutes of work
- Spent the 2020-21 season at Xavier, playing in 15 games and averaging 3.3 points and 1.1 rebounds per game.
- Had season bests in points (10) and minutes (32) in his first career start at Marquette
- Had seven points in 20 minutes off the bench against Butler in the Big East Tournament
- Was a four-star recruit who ranked No. 81 by ESPN in the class of 2021
- Spent his senior season playing for Dave Boff at Roselle Catholic, averaging 18.8 points, 4.5 rebounds and 2.8 assists per game to earn first-team all-state honors
- Totaled 50 3-pointers as a senior, highlighted by hitting six 3-pointers in a 59-58 win over Gill St. Bernard's in the sectional championship
- Starred for St. Benedict's Prep in Newark during his sophomore and junior campaigns, averaging 18 points, 5.0 rebounds and 4.5 assists in 2018-19 en route to a state runner-up finish.
  - Played AAU ball for both Team Rio and City Rocks on the EYBL Circuit, averaging 19.7 points per game with City Rocks in 2019

## #1 - ALONZO VERGE JR. | SR. | G | 6-4 | 164 | CHICAGO, ILL.



CAREE	RS	TAT	S																						
					Tota	ıl								Reb	ounds										
<u>Year</u>	GP	GS	Min	Avg	FG	FGA	Pct	3FG	3FGA	Pct	FT	FTA	Pct	Off	Def	Tot	Avg	PF	FO	Ast	TO	Blk	Stl	Pts	Avg
2019-20*	28	9	479	17.1	158	361	.438	22	76	.289	70	95	.737	18	79	97	3.5	45	1	63	60	3	39	408	14.6
2020-21*	23	21	685	29.8	111	284	.391	27	81	.333	72	89	.809	14	76	90	3.9	59	1	87	56	4	28	321	14.0
2021-22	22	22	612	27.8	112	259	.432	11	37	.297	64	85	.753	11	90	101	4.6	42	1	115	76	4	33	299	13.6
TOTAL	22	22	612	27.8	112	259	.432	11	37	.297	64	85	.753	11	90	101	4.6	42	1	115	76	4	33	299	13.6
All*	73	52	1776	24.3	381	904	.421	60	194	.309	206	269	.766	43	245	288	3.9	146	3	265	192	11	100	1028	14.1
*-Statistics	fron	Λrizo	na State	۵																					

MISC. STATS		
Category	2021-22	Career'
Double-Figure Scoring	16	49
Double-Figure Rebounding	1	1
Double-Figure Assists	3	3
Double-Doubles	4	4
Led NU in Scoring	6	6
Led NU in Rebounding	7	7
Led NU in Assists	19	19
20+ Point Games	4	16
30+ Point Games	1	2
40+ Point Games	0	1
*-Includes Arizona State		

2021-22 GA	ME-BY	/-G	AN	E 1	OT	ALS																		
				тот	AL		3-	PTS					RE	BOUNI	os									
Opponent	Date	GS	Min	FG	FGA	Pct	3FG	FGA	Pct	FT	FTA	Pct	Off	Def	Tot	Avg	PF	FO	Α	TO	Blk	Stl	Pts	Avg
W. Illinois	11/9/21	*	35	9	20	.450	1	2	.500	7	9	.778	2	11	13	13.0	2	0	5	3	1	0	26	26.0
Sam Houston	11/12/21	*	31	4	16	.250	0	4	.000	5	8	.625	0	1	1	1.0	1	0	7	3	0	4	13	13.0
Creighton	11/16/21	*	22	5	15	.333	0	1	.000	0	0	.000	1	4	5	6.3	2	0	4	1	0	1	10	16.3
Idaho State	11/19/21	*	21	5	10	.500	1	2	.500	0	0	.000	0	4	4	5.8	3	0	4	1	0	2	11	15.0
Southern	11/21/21	*	24	4	5	.800	0	0	.000	6	6	1.000	0	6	6	5.8	1	0	4	4	0	0	14	14.8
Tennessee State	11/23/21	*	33	7	11	.636	1	3	.333	3	7	.429	1	4	5	5.7	0	0	10	2	0	3	18	15.3
South Dakota	11/27/21	*	16	1	7	.143	0	3	.000	1	1	1.000	0	2	2	5.1	2	0	5	2	0	1	3	13.6
at NC State	12/1/21	*	54	11	22	.500	0	0	.000	3	4	.750	1	8	9	5.6	5	1	11	5	0	3	25	15.0
at Indiana	12/4/21	*	33	6	13	.462	1	2	.500	2	2	1.000	0	5	5	5.6	3	0	3	6	0	0	15	15.0
Michigan	12/7/21	*	29	12	21	.571	1	3	.333	6	6	1.000	2	6	8	5.8	2	0	3	4	0	0	31	16.6
vs. No. 18 Auburn	12/11/21	*	27	4	11	.364	0	1	.000	2	2	1.000	0	5	5	5.7	2	0	4	7	2	1	10	16.0
Kansas State	12/19/21	*	35	7	14	.500	0	1	.000	7	9	.778	1	4	5	5.7	0	0	5	6	0	4	21	16.4
Kennesaw State	12/22/21	*	31	5	9	.556	2	3	.667	4	6	.667	0	7	7	5.8	2	0	12	7	1	2	16	16.4
No. 13 Ohio State	1/2/22	*	23	1	6	.167	0	1	.000	4	6	.667	0	2	2	5.5	0	0	4	1	0	2	6	15.6
at No. 10 Michigan St.	1/5/22	*	29	2	10	.200	0	1	.000	1	1	1.000	1	3	4	5.4	2	0	5	3	0	2	5	14.9
at Rutgers	1/8/22	*	20	2	7	.286	0	1	.000	0	1	.000	0	1	1	5.1	3	0	4	2	0	1	4	14.3
No. 25 Illinois	1/11/22	*	30	5	13	.385	0	1	.000	4	4	1.000	0	4	4	5.1	3	0	9	5	0	0	14	14.2
at No. 7 Purdue	1/14/22	*	24	4	8	.500	1	2	.500	1	3	.333	1	2	3	4.9	1	0	2	3	0	1	10	14.0
Indiana	1/17/22	*	31	7	15	.467	1	2	.500	4	4	1.000	1	1	2	4.8	4	0	4	3	0	4	19	14.3
No. 11 Wisconsin	1/27/22	*	20	5	12	.417	0	1	.000	1	1	1.000	0	5	5	4.8	0	0	1	2	0	0	11	14.1
Rutgers	1/29/22		DNP																					
at Michigan	2/1/22	*	21	3	9	.333	1	2	.500	1	2	.500	0	1	1	4.6	3	0	3	1	0	0	8	13.8
Northwestern	2/5/22	*	24	3	5	.600	1	1	1.000	2	3	.667	0	4	4	4.6	1	0	6	5	0	2	9	13.6
Totals		22	612	112	259	.432	11	37	.297	64	85	.753	11	90	101	4.6	42	1	115	76	4	33	299	13.6

## SEASON/NEB/CAREER HIGHS

#### **Points** Season 31. Michigan (12/7/21) College Career: 43, vs. Saint Mary's (12/18/19) Season: 13, Western Illinois (11/9/21) College Career: Same Field Goals Season: 12, Michigan (12/7/21) 18, vs. Saint Mary's (12/18/19) College Career: 3-Point Field Goals 2, Kennesaw State (12/22/21) Season 7, San Diego State (12/10/20) College Career: Free Throws Season 7, Western Illinois (11/9/21) College Career: 10. at Cal (2/16/20) Free Throw Attempts Season 9. Western Illinois (11/9/21) College Career: 11, Two times (11/26/20) **Assists** 12, Kennesaw State (12/22/21) Season College Career: Steals 4, Three times (last, 1/17/22) Season: College Career: 4. Five times (last. 1/17/22) Blocks 2, vs. Auburn (12/11/21) Season College Career: Same Minutes Played

Season:

College Career:

54. at NC State (12/1/21)

Same

## **NOTING ALONZO VERGE JR.**

- Transferred to Nebraska in July of 2021, after testing the waters for the NBA Draft
- Dished out six assists and added nine points and four rebounds in the loss to Northwestern
- Tallied 19 points and four assists in the loss to Indiana, going over 1,000 career points for his collegiate career
- Nearly posted a double-double against Illinois with 14 points and nine assists along with four boards
- Had his fourth double-double of the season with 16 points, a career-high 12 assists and seven boards vs. Kennesaw State, as his 12 assists were the most by a Big Ten player this season
  - Finished with a game-high 21 points, along with five boards, five assists and four steals vs. Kansas State
  - Totaled 10 points, five rebounds and four assists in the loss to No. 18 Auburn
  - Posted his second career 30-point game in the loss to Michigan with 31 points, eight rebounds and three assists
  - Led NU with 15 points, five rebounds and three assists in the loss at Indiana
  - Posted his third double-double of the season with 25 points, a career-high 11 assists and nine rebounds at NC State
  - Recorded his second double-double against Tennessee State, finishing with 18 points and a career-high 10 assists
  - Had 14 points on just five shots along with six boards and four assists in 24 minutes against Southern
  - Finished with 11 points, four assists and four rebounds in 21 minutes against Idaho State
  - Talliad 12 mainta serven assists and tied his serven high with four steele vs. Com Herrston
  - Tallied 13 points, seven assists and tied his career high with four steals vs. Sam Houston
- Posted his first career double-double in the Huskers' opener with 26 points, a career-high 13 rebounds and five assists
- Spent the last two seasons at Arizona State, where he averaged in double figures in each of the past two seasons and was the Pac-12 Sixth Man of the Year in 2019-20
- Averaged 14.0 points, 3.8 assists and 3.9 rebounds per game in 2020-21, ranking among the Pac-12 leaders in scoring (15th), assists (seventh), assist-to-turnover ratio (1.55-to-1, sixth), steals (1.2, 13th) and free throw percentage (.809, 13th).
- Had five games of at least 20 points, including a season-high 28-point, eight-rebound effort against Oregon in the Pac-12 Tournament, as he averaged 27.0 ppg, 7.0 rpg, and 3.0 apg in two conference tournament games
- Was 2020 Pac-12 Sixth Man of the Year and an honorable-mention all-conference pick, as he averaged 14.6 points per game, 3.5 rebounds, 2.3 assists and 1.4 steals per game
- Led all bench scorers in Division 1 with 16.9 ppg in 19 games he came off the bench, highlighted by a 43-point effort against Saint Mary's
- Was a two-time NJCAA All-American at Moberly Area CC, where he set school marks with 1,603 points and 486 assists in two seasons
- Earned first-team NJCAA All-American as a sophomore, averaging a national best 30.9 points per game along with 8.2 assists and 4.2 rebounds per outing
- First-team all-state by Chicago Tribune and Chicago Sun Times as a senior at Thornton High School, where he averaged 26 points, eight rebounds and seven assists per game

## #2 - TREY MCGOWENS | JR. | G | 6-4 | 196 | PENDLETON, S.C



CAREE	RS	TAT	S																						
					Tota	ıl								Reb	ounds										
<u>Year</u>	GP	GS	Min	Avg	FG	FGA	Pct	3FG	3FGA	Pct	FT	FTA	Pct	Off	Def	Tot	Avg	PF	FO	Ast	TO	Blk	Stl	Pts	Avg
2018-19*	33	32	918	27.8	113	271	.417	32	98	.327	126	165	.764	20	85	105	3.2	93	3	55	80	3	64	384	11.6
2019-20*	33	32	1110	33.6	124	338	.367	41	132	.311	91	126	.722	13	93	106	3.2	78	1	118	94	2	63	380	11.5
2020-21	27	27	765	28.3	95	243	.391	29	79	.367	69	105	.657	13	92	105	3.9	70	1	63	62	4	38	288	10.7
2021-22	8	7	199	24.9	15	38	.395	2	7	.286	21	32	.656	4	28	32	4.0	18	1	12	13	4	7	53	6.6
TOTAL	35	34	964	27.5	110	281	.391	31	86	.360	90	137	.657	17	120	137	3.9	88	2	75	75	8	45	341	9.7
All*	101	98	2992	29.6	347	890	.390	104	316	.329	307	428	.717	50	298	348	3.4	259	6	248	249	13	172	1105	10.9
*-Statistics	from	n Pitts	burgh																						

MISC. STATS		
Category	2021-22	Career
Double-Figure Scoring	1	55
Double-Figure Rebounding	0	0
Double-Figure Assists	0	0
Double-Doubles	0	0
Led NU in Scoring	0	4
Led NU in Rebounding	1	3
Led NU in Assists	0	3
20+ Point Games	0	8
30+ Point Games	0	3
40+ Point Games	0	0

2021-22 GAN	AL-DI		/=11/			-1E-0																		_
				TOT	AL		3-	PTS					RE	BOUND	S									
Opponent	Date	GS	Min	FG	FGA	Pct	3FG	FGA	Pct	FT	FTA	Pct	Off	Def	Tot	Avg	PF	FO	Α	TO	Blk	Stl	Pts	Avg
W. Illinois	11/9/21	*	26	3	6	.500	0	0	.000	3	6	.500	1	2	3	3.0	3	0	0	2	0	3	9	9.0
Sam Houston	11/12/21	*	33	2	5	.400	0	0	.000	4	6	.667	0	9	9	6.0	2	0	2	2	1	0	8	8.5
Creighton	11/16/21	*	10	0	2	.000	0	0	.000	2	2	1.000	2	1	3	5.0	0	0	2	1	1	1	2	6.3
Idaho State	11/19/21		DNP																					
Southern	11/21/21		DNP																					
Tennessee State	11/23/21		DNP																					
South Dakota	11/23/21		DNP																					
at NC State	12/1/21		DNP																					
at Indiana	12/4/21		DNP																					
Michigan	12/7/21		DNP																					
vs. No. 18 Auburn	12/11/21		DNP																					
Kansas State	12/19/21		DNP																					
Kennesaw State	12/22/21		DNP																					
No. 13 Ohio State	1/2/22		DNP																					
at No. 10 Michigan State	1/5/22		DNP																					
at Rutgers	1/8/22		DNP																					
No. 25 Illinois	1/11/22		DNP																					
at No. 7 Purdue	1/14/22		DNP																					
Indiana	1/17/22		21	1	2	.500	1	2	.500	4	4	1.000	0	2	2	4.3	2	0	1	1	0	2	7	6.5
No. 11 Wisconsin	1/27/22	*	29	1	3	.333	0	1	.000	2	4	.500	0	3	3	4.0	2	0	2	0	0	0	4	6.0
Rutgers	1/29/22	*	35	4	10	.400	1	4	.250	2	3	.667	0	7	7	4.5	5	1	1	3	2	1	11	6.8
	2/1/22	*	25	1	4	.250	0	0	.000	2	3	.667	0	2	2	4.1	2	0	2	3	0	0	4	6.4
Northwestern	2/5/22	*	20	3	6	.500	0	0	.000	2	4	.500	1	2	3	4.0	2	0	2	1	0	0	8	6.6
Totals		7	199	15	38	.395	2	7	.286	21	32	.656	4	28	32	4.0	18	1	12	13	4	7	53	6.6

## SEASON/NEB/CAREER HIGHS

## **Points**

11, Rutgers (1/29/21) Season **NEB Career** 20, Michigan State (1/2/21) 33, Louisville (1/9/19) College Career:

## Rebounds

9, Sam Houston (11/12/21) Season: 9. Two times (last. 11/12/20) **NEB Career** College Career:

# Field Goals

4. Rutgers (1/29/21) Season: 7 vs. North Dakota State (11/28/20) NFB Career College Career: 12, Louisville (1/9/19) 3-Point Field Goals

## Season

1 Two times (last, 1/29/22) NEB Career 3, at Creighton (12/11/20) College Career: 4, Three times (last, 1/8/20)

## Free Throws Season

4, Two times (last, 1/17/22) NEB Career: 6, Two times (last, 1/2/21) College Career: 18, Florida State (1/14/19)

## Free Throw Attempts

Season: 6. Two times (last. 11/12/21) NEB Career 9, at Wisconsin (12/20/20) College Career: 19, Florida State (1/14/19)

## **Assists**

Season 2, Five times (last, 2/5/22) **NEB Career** 6, Indiana (1/10/21) College Career: 9, Georgia Tech (2/8/20) Steals Season: 3, Western Illinois (11/9/21)

## NEB Career College Career:

**Blocks** 2, Rutgers (1/29/21) Season: NEB Career: Same 2, Two times (last, 1/29/22) College Career: Minutes Played

3. Seven times (last, 11/9/21)

7, at West Virginia (12/8/18)

#### 34. Rutgers (1/29/21) Season: 37, Indiana (1/10/21) **NEB Career:** 39. Two times (last, 2/29/20) College Career:

## **NOTING TREY MCGOWENS**

- Made his return to action after breaking a bone in his right foot against Creighton on Nov. 16, as he missed 15 games
- Had eight points and two assists in 20 minutes vs. Northwestern
- Finished with four points, two rebounds and two assists in 25 minutes at Michigan
- Scored a season-high 11 points against Rutgers and helped limit Ron Harper Jr. to just 1-of-9 shooting
- Tallied four points, three rebounds and two assists in 28 minutes vs. No. 11 Wisconsin, as he limited Johnny Davis to 13 points
- Had seven points and a pair of steals in 21 minutes against Indiana in his first game since Nov. 16
- Three-year starter at the college level who has scored over 1,000 career points and ranked in the top five in the conference in steals the last three years
  - Tied his career high with nine boards and also tallied eight points, two assists and a blocked shot against Sam Houston
  - Matched his Husker best with three steals, along with nine points and three rebounds in the loss to Western Illinois
- Ranked second on the team in scoring (10.7 ppg) and assists (2.3), while finishing fifth in the Big Ten with 1.4 steals per game in his first season at Nebraska in 2020-21
  - Reached double figures 17 times in 2020-21, including a season-high 20 points against No. 17 Michigan State
  - Was a two-year starter at Pittsburgh, starting 64 of 66 games at the school
- Averaged 11.5 points, 3.6 assists, 3.3 rebounds and 1.9 steals per game, as he ranked among ACC leaders in steals (fourth), assists (10th), assist-to-turnover ratio (15th, 1.26-to-1) and minutes played (13th, 33.8 per game)
  - Posted 20 double-figure scoring games, including three games of at least 20 points
- Started 32 games as a freshman, averaging 11.6 points, 3.2 rebounds, 1.9 steals and 1.7 assists per game, finishing third in the ACC in steals per game
- Reached double figures 17 times and tied or set three single-game Pitt freshman records, including points (33), steals (7) and free
  - Scored a career-high 33 points against Louisville, going 12-of-19 from the field against the Cardinals
  - Attended Hargrave (Va.) Military Academy as a senior, averaging 18.4 ppg, 6.3 apg, 5.4 rpg and 3.2 spg
- Led Wren (S.C.) High School to a 25-3 record and the AAAA State Championship game in 2017 after averaging 18.3 ppg, 6.8 apg, 4.3 rpg and 3.6 spg
- His father (Bobby) played football at Clemson before transferring to South Carolina State to play both football and basketball, finishing as the school's all-time receiving leader and helped the school make two NCAA Tournament appearances
  - His mother (Pam) played basketball at Western Carolina and is a high school basketball coach

## #3 - QUARAN MCPHERSON | FR. | G | 6-3 | 199 | QUEENS, N.Y.



20+ Point Games

30+ Point Games

## CAREER STATS

Total	Rebounds

GP GS Min FG FGA Pct 3FG 3FGA Pct FT FTA Pct Off Def Tot Avg PF FO Ast TO Blk Stl <u>Year</u> 2020-21 DNP



0

0

0

0

2021-22 G	SAME-B	Y-G	AM	IE 1	TOT.	ALS																
				TOT	ΓAL		3-PTS					REBOUND	os									
Opponent	Date	GS	Min	FG	FGA	Pct	3FG FGA	Pct	FT	FTA	Pct	Off Def	Tot	Avg	PF	FO	Α	TO	Blk	Stl	Pts	Avg
Has not played this	season																					

## SEASON/NEB/CAREER HIGHS

#### **Points** Season None **NEB Career** Same Rebounds None Season: **NEB Career** Same Field Goals Season: None NEB Career Same 3-Point Field Goals Season: None **NEB Career:** Same Free Throws Season: None NEB Career Same Free Throw Attempts Season: None **NEB Career** Same **Assists** Season None NEB Career Steals Season: NEB Career Blocks Season: NEB Career Same Season: None NEB Career Same

## **NOTING QUARAN MCPHERSON**

- Has not played in 2021-22 and will likely redshirt this season
- Spent 2020-21 at Link Year (Mo.) School, helping the program to a 26-4 record and a runner-up finish at the 2021 Post-Grad **Nationals**
- Averaged 19 points and four assists per game at Link Year in 2020-21 and was also invited to the 2020 Pangos All-America festival, which featured 40 of the top players in the country in November of 2020.
- Spent his senior season playing for Woodstock (Conn.) Academy, averaging 14.6 points, 7.0 rebounds, 3.0 assists and 1.2 steals per game on a roster which sent 10 players to Division I programs
- Began his high school career at national power Christ the King High School, helping the school to a 19-10 record and a CHSAA Championship in 2019 despite missing the second half of the season to knee surgery, as he was on a 2018-19 roster which also featured Kofi Cockburn (Illinois) and Tyson Walker (Michigan State)
  - Had offers from Arizona State, Georgia, St. John's and other high-major programs before choosing Nebraska

## #5 - BRYCE MCGOWENS | FR. | G | 6-7 | 179 | PENDLETON, S.C



CARE	ER S	TAT	S																						
					Tota	ıl								Reb	ounds										
Year	GP	GS	Min	Avg	FG	FGA	Pct	3FG	3FGA	Pct	FT	FTA	Pct	Off	Def	Tot	Avg	PF	FO	Ast	TO	Blk	Stl	Pts	Avg
2021-22	23	23	776	33.7	120	297	.404	30	107	.280	115	138	.833	19	105	124	5.4	51	1	35	48	9	18	385	16.7
TOTAL	23	23	776	33.7	120	297	.404	30	107	.280	115	138	.833	19	105	124	5.4	51	1	35	48	9	18	385	16.7

Category	2021-22	Caree
Double-Figure Scoring	18	18
Double-Figure Rebounding	1	1
Double-Figure Assists	0	0
Double-Doubles	1	1
Led NU in Scoring	10	10
Led NU in Rebounding	8	8
Led NU in Assists	1	1
20+ Point Games	8	8
30+ Point Games	0	0

2021-22 GA	ME-B	<b>/-</b> G	AN	1E 1	TOT.	ALS																		
				TO1	AL		3-	PTS					RE	BOUNE	S									
Opponent	Date	GS	Min	FG	FGA	Pct	3FG	FGA	Pct	FT	FTA	Pct	Off	Def	Tot	Avg	PF	FO	Α	TO	Blk	Stl	Pts	Avg
W. Illinois	11/9/21	*	39	7	18	.389	1	6	.167	10	12	.833	0	6	6	6.0	1	0	0	2	0	1	25	25.0
Sam Houston	11/12/21	*	36	9	13	.692	4	7	.571	7	9	.778	1	4	5	5.5	2	0	1	1	1	0	29	27.0
Creighton	11/16/21	*	29	3	10	.300	0	3	.000	0	0	.000	0	5	5	5.3	3	0	0	1	0	0	6	20.0
Idaho State	11/19/21	*	27	3	6	.500	0	1	.000	0	0	.000	1	6	7	5.8	1	0	3	1	1	1	6	16.5
Southern	11/21/21	*	31	4	9	.444	0	4	.000	10	10	1.000	1	10	11	6.8	4	0	4	4	1	2	18	16.8
Tennessee State	11/23/21	*	31	5	10	.500	1	5	.200	7	8	.875	1	5	6	6.7	1	0	4	3	0	1	18	17.0
South Dakota	11/27/21	*	33	6	12	.500	2	5	.400	8	10	.800	2	6	8	6.9	1	0	4	4	1	1	22	17.7
at NC State	12/1/21	*	58	9	23	.391	1	5	.200	5	7	.714	2	7	9	7.1	3	0	0	0	1	0	24	18.5
at Indiana	12/4/21	*	33	3	14	.214	1	5	.200	1	1	1.000	0	5	5	6.9	3	0	1	3	0	1	8	17.3
Michigan	12/7/21	*	27	2	9	.222	0	4	.000	4	5	.800	2	4	6	6.8	0	0	1	0	0	0	8	16.4
vs. No. 18 Auburn	12/11/21	*	29	4	12	.333	0	4	.000	6	7	.857	0	2	2	6.4	4	0	1	2	1	0	14	16.2
Kansas State	12/19/21	*	33	4	14	.286	2	8	.250	4	7	.571	0	3	3	6.1	3	0	2	0	1	0	14	16.0
Kennesaw State	12/22/21	*	26	4	7	.571	3	5	.600	0	1	.000	0	4	4	5.9	5	1	0	3	0	2	11	15.6
No. 13 Ohio State	1/2/22	*	38	6	19	.316	2	6	.333	4	4	1.000	2	3	5	5.9	1	0	2	1	0	1	18	15.8
at No. 10 Michigan St.	1/5/22	*	32	5	16	.313	1	7	.143	2	2	1.000	1	3	4	5.7	1	0	4	5	0	2	13	15.6
at Rutgers	1/8/22	*	32	5	9	.556	1	2	.500	6	6	1.000	0	2	2	5.5	3	0	1	4	0	1	17	15.7
Illinois	1/11/22		35	6	15	.400	1	2	.500	6	7	.857	2	4	6	5.5	3	0	0	1	1	0	19	15.9
at No. 7 Purdue	1/14/22	*	34	4	9	.444	1	2	.500	0	1	.000	1	4	5	5.5	3	0	1	1	0	1	9	15.5
Indiana	1/17/22	*	36	6	13	.462	1	4	.250	7	8	.875	1	4	5	5.5	3	0	2	4	0	0	20	15.7
No. 11 Wisconsin	1/27/22	*	33	7	14	.500	3	7	.429	6	6	1.000	0	4	4	5.4	2	0	0	2	0	0	23	16.1
Rutgers	1/29/22	*	38	6	17	.353	3	7	.429	14	18	.778	1	6	7	5.5	2	0	2	2	1	1	29	16.7
at Michigan	2/1/22	*	38	10	20	.500	1	5	.200	3	3	1.000	1	5	6	5.5	1	0	1	1	0	3	24	17.0
Northwestern	2/5/22	*	28	2	8	.250	1	3	.333	5	6	.833	0	3	3	5.4	1	0	1	3	0	0	10	16.7
Totals		23	776	120	297	.404	30	107	.280	115	138	.833	19	105	124	5.4	51	1	35	48	9	18	385	16.7

## SEASON/NEB/CAREER HIGHS

SEASON/NE	CAREER HIGHS
Points	
Season:	29, Two times (last, 1/29/22)
NEB Career:	Same
Rebounds	
Season:	11, Southern (11/21/21)
NEB Career:	Same
Field Goals	
Season:	10, at Michigan (2/1/22)
NEB Career:	Same
3-Point Field Goals	
Season:	4, Sam Houston (11/12/21)
NEB Career:	Same
Free Throws	
Season:	14, Rutgers (1/29/21)
NEB Career:	Same
Free Throw Attempts	
Season:	18, Rutgers (1/29/21)
NEB Career:	Same
Assists	
Season:	4, Four times (last, 1/5/22)
NEB Career:	Same
Steals	
Season:	3, at Michigan (2/1/22)
NEB Career:	Same
Blocks	
Season:	1, Nine times (last, 1/29/22)
NEB Career:	Same
Minutes Played	

Season: NEB Career: 58, at NC State (12/1/21)

## **NOTING BRYCE MCGOWENS**

- Big Ten Freshman of the Week (Nov. 15, Nov. 29, Dec. 20, Jan. 21)
- Freshman School Record for Points in a Conference Games (29 vs. Rutgers)
- Five-star recruit who was a consensus top-25 player in the class of 2021 and joined his older brother, Trey, in the Husker program
- Leads all Big Ten freshmen in scoring and is second in rebounding
- Was held to 10 points against Northwestern, snapping a streak of four straight 20-point efforts.
- Led NU with 24 points while adding six rebounds and a season-high three steals at Michigan
- Tied his season high with 29 points, including 14-of-18 from the foul line, against Rutgers, as his 29 points matched NU's school record for a freshman in a conference game
  - Led NU with 23 points, including a trio of 3-pointers, in the loss to No. 11 Wisconsin
  - Picked up his fifth 20-point game of the season in the loss to Indiana, finishing with 20 points, five rebounds and two assists
  - Scored a team-high 19 points and added six rebounds in the loss to No. 25 Illinois
  - Led NU with 18 points and added five rebounds and a pair of assists in the OT loss to No. 13 Ohio State
  - Went over 20 points for the fourth time this year with 24 points and nine rebounds at NC State
  - Picked up his third 20-point game of the year with 22 points and a team-high 11 boards vs. South Dakota
  - Finished with 18 points, six rebounds and four assists in the win over Tennessee State
  - Posted his first career double-double with 18 points, 11 rebounds and four assists in the win over Southern
  - Led NU with 29 points against Sam Houston, hitting 9-of-13 shot, including four 3-pointers, while adding five boards
- His 29-point effort was one off Nebraska's freshman mark (Tyronn Lue), and he is one of only two Husker players to ever have multiple 25-point games as a freshman (Dave Hoppen)
  - Set Nebraska school record for most points by a freshman in his debut with 25 points vs. Western Illinois
  - Selected to the Iverson Classic and was a Jordan Brand Classic selection as a senior
- Totaled 2,341 points in high school, including 285 3-pointers while shooting 41 percent from beyond the arc, while also carrying a weighted 4.15 GPA
- Named Gatorade and Max Preps Player of the Year in South Carolina in 2020-21, as he averaged 21.6 points, 4.7 rebounds and 3.1 assists per contest for Legacy Early College and Coach BJ Jackson.
- Spent his first three seasons at Wren High School, totaling 1,882 points and was a three-time all-state performer and two-time Region 1-AAAA Player of the Year
- His junior season was highlighted by a school-record 67-point performance in the second round of the state tournament, as he hit 22-of-28 shots from the field, including eight 3-pointers.
- His father (Bobby) played football at Clemson before transferring to South Carolina State to play both football and basketball, finishing as the school's all-time receiving leader and helped the school make two NCAA Tournament appearances
  - His mother (Pam) played basketball at Western Carolina and is a high school basketball coach

## #10 - KOBE WEBSTER | SR. | G | 6-0 | 176 | INDIANAPOLIS, IND.



CAREE	RS	TAT:	S																						
					Tota	ıl								Reb	ounds										
Year	GP	GS	Min	Avg	FG	FGA	Pct	3FG	3FGA	Pct	FT	FTA	Pct	Off	Def	Tot	Avg	PF	FO	Ast	TO	Blk	Stl	Pts	Avg
2017-18*	28	28	935	33.4	165	383	.431	59	161	.366	57	73	.781	10	106	116	4.1	44	0	97	63	3	20	446	15.9
2018-19*	31	31	1054	34.0	195	455	.429	76	184	.413	60	85	.706	14	123	137	4.4	60	0	97	50	1	34	526	17.0
2019-20*	26	26	876	33.7	173	415	.417	49	147	.333	50	64	.781	12	71	83	3.2	37	0	93	54	3	23	445	17.1
2020-21	27	5	627	23.2	78	204	.382	46	121	.380	17	26	.654	4	43	47	1.7	25	0	34	25	1	16	219	8.1
2021-22	21	1	431	20.5	43	121	.355	19	62	.306	21	32	.656	1	30	31	1.5	28	0	34	19	0	11	126	6.0
TOTAL	48	6	1058	22.0	121	325	.372	65	183	.355	38	58	.655	5	73	78	1.6	53	0	68	44	1	27	345	7.2
All*	133	91	3923	29.5	654	1578	.414	249	675	.369	205	280	.732	41	373	414	3.1	194	0	355	211	8	104	1762	13.2
* Statistics	from	Wester	n Illinois	;																					

MISC. STATS		
Category	2021-22	Career
Double-Figure Scoring	2	85
Double-Figure Rebounding	0	1
Double-Figure Assists	0	0
Double-Doubles	0	1
Led NU in Scoring	1	4
Led NU in Rebounding	1	1
Led NU in Assists	2	2
20+ Point Games	1	27
30+ Point Games	0	1
40+ Point Games	0	1
*-Includes Western Illinois		

2021-22 GA	ME-BY	<b>/-</b> G	AN	IE 1	TOT.	ALS																		
				TOI	ΓAL		3-	PTS					RE	BOUNI	os									
Opponent	Date	GS	Min	FG	FGA	Pct	3FG	FGA	Pct	FT	FTA	Pct	Of	f Def	Tot	Avg	PF	FO	Α	TO	Blk	Stl	Pts	Avg
W. Illinois	11/9/21		DNP																					_
Sam Houston	11/12/21		DNP																					
Creighton	11/16/21		23	8	11	.727	4	7	.571	0	0	.000	0	1	1	1.0	2	0	2	0	0	2	20	20.0
Idaho State	11/19/21		29	3	6	.500	0	0	.000	1	1	1.000	0	3	3	2.0	3	0	5	0	0	1	7	13.5
Southern	11/21/21		19	1	4	.250	1	3	.333	3	4	.750	1	1	2	2.0	0	0	1	0	0	2	6	11.0
Tennessee State	11/23/21		12	1	1	1.000	0	0	.000	0	0	.000	0	3	3	2.3	1	0	1	1	0	0	2	8.8
South Dakota	11/27/21		29	3	10	.300	1	3	.333	2	3	.667	0	0	0	1.8	1	0	3	0	0	0	9	8.8
at NC State	12/1/21		22	3	7	.429	1	4	.250	0	0	.000	0	0	0	1.5	2	0	0	1	0	0	7	8.5
at Indiana	12/4/21		18	3	9	.333	1	3	.333	0	0	.000	0	1	1	1.4	0	0	2	0	0	2	7	8.3
Michigan	12/7/21		12	0	5	.000	0	4	.000	0	0	.000	0	0	0	1.3	0	0	0	0	0	0	0	7.3
vs. No. 18 Auburn	12/11/21		15	1	3	.333	1	3	.333	2	2	1.000	0	1	1	1.2	0	0	1	3	0	0	5	7.0
Kansas State	12/19/21		17	0	3	.000	0	2	.000	0	0	.000	0	0	0	1.1	2	0	0	0	0	1	0	6.3
Kennesaw State	12/22/21		23	1	7	.143	1	3	.333	3	5	.600	0	2	2	1.2	2	0	1	0	0	0	6	6.3
No. 13 Ohio State	1/2/22		31	2	6	.333	2	3	.667	2	3	.667	0	3	3	1.3	1	0	2	1	0	0	8	6.4
at No. 10 Michigan St.	1/5/22		20	5	8	.625	2	4	.500	1	3	.333	0	4	4	1.5	2	0	2	1	0	0	13	6.9
at Rutgers	1/8/22		18	2	4	.500	1	2	.500	0	1	.000	0	0	0	1.4	0	0	2	2	0	1	5	6.8
No. 25 Illinois	1/11/22		14	1	2	.500	0	1	.000	0	0	.000	0	0	0	1.3	0	0	1	1	0	0	2	6.5
at No. 7 Purdue	1/14/22		27	2	7	.286	1	3	.333	0	0	.000	0	2	2	1.4	1	0	5	2	0	1	5	6.4
Indiana	1/17/22		11	0	2	.000	0	2	.000	0	0	.000	0	0	0	1.3	2	0	1	1	0	0	0	6.0
No. 11 Wisconsin	1/27/22		25	3	5	.600	1	3	.333	2	2	1.000	0	3	3	1.4	2	0	1	2	0	1	9	6.2
Rutgers	1/29/22	*	26	0	10	.000	0	4	.000	3	5	.600	0	4	4	1.5	3	0	1	2	0	0	3	6.0
at Michigan	2/1/22		22	2	6	.333	1	5	.200	2	3	.667	0	2	2	1.6	1	0	2	2	0	0	7	6.1
Northwestern	2/5/22		17	2	5	.400	1	3	.333	0	0	.000	0	0	0	1.5	3	0	1	0	0	0	5	6.0
Totals		1	431	43	121	.355	19	62	.306	21	32	.656	1	30	31	1.5	28	0	34	19	0	11	126	6.0

## SEASON/NEB/CAREER HIGHS

## Points

Season

 Season:
 20, vs. Creighton (11/16/21)

 NEB Career:
 23, at Northwestern (3/7/21)

 College Career:
 40, Omaha (2/22/20)

 Rebounds
 8

 Season:
 4, Two times (last, 1/29/22)

 NEB Career:
 5, Rutgers (3/1/21)

 College Career:
 10, Two times (11/6/18)

 Field Goals
 Season:

 Season:
 8, vs. Creighton (11/16/21)

 NEB Career:
 8, Two times (last, 11/16/21)

 College Career:
 15, Omaha (2/22/20)

3-Point Field Goals
Season: 4, vs. Creighton (11/16/21)
NEB Career: 7, at Northwestern (3/7/21)
College Career: Same
Free Throws

 NEB Career:
 3, Three times (last, 1/29/22)

 College Career:
 8, Denver (1/11/20)

 Free Throw Attempts
 5, Rutgers (1/29/22)

 NEB Career:
 Same

 College Career:
 10, vs. Denver (1/11/20)

3, Two times (last, 1/29/22)

 Assists

 Season:
 5, Two times (last 1/22/21)

 NEB Career:
 5, Three times (last 1/22/21)

 College Career:
 8, Two times (last, 11/28/17)

 Steals

 Season:
 2, Two times (last, 11/21/21)

 NEB Career:
 3, Nevada (11/26/20)

 College Career:
 4, St. Mary's (11/11/17)

 Blocks

 Season:
 None

 NEB Career:
 1, at Creighton (12/11/10)

 College Career:
 1, Eight times (last, 12/11/20)

 Minutes Plaved

 Season:
 31, Ohio State (1/2/22)

 NEB Career:
 34, Three times (3/10/21)

 College Career:
 43, at Omaha (1/23/20)

## **NOTING KOBE WEBSTER**

- Super senior who has made 133 appearances at the Division I level and has nearly a 2-to-1 assist-to-turnover ratio in 2021-22
- Returning third-team Academic All-American who is pursuing a master's degree in higher education administration at Nebraska
- Had five points and an assist in 17 minutes against Northwestern
- Finished with seven points and two assists in 22 minutes at Michigan
- Made his first start of the year against Rutgers, finishing with three points and four rebounds
- Finished with nine points and three rebounds in 24 minutes against No. 11 Wisconsin
- Matched his NU career high with five assists and added five points at No. 7 Purdue
- Came off the bench with 13 points on 5-of-8 shooting and a season-high four rebounds at No. 10 Michigan State
- Had eight points, three rebounds and two assists in 31 minutes in the loss to No. 13 Ohio State
- Totaled seven points, two assists and two steals in the loss at Indiana
- Had nine points and three assists in a season-high 29 minutes against South Dakota
- Had seven points and matched his NU best with five assists in 29 minutes against Idaho State
- Made his 2021-22 debut against Creighton, finishing with 20 points on 8-of-11 shooting in 23 minutes off the bench
- Missed the first two games because of an injury, the first game he has missed in his collegiate career
- Played in all 27 games in 2020-21, including five starts, and averaged 8.1 points and 1.3 assists per game in 2020-21
- Led the Huskers in 3-point percentage (.380) and was second on the team with 46 3-pointers
- Totaled double figures 12 times, including a season-high 23 points and five assists at Northwestern, which included 7-of-12 from 3-point range, and 20 points against ACC Tournament champion Georgia Tech, when he hit 7-of-9 shots from the field, including six 3-pointers
  - Three-year starter at Western Illinois, starting 85 games and earning All-Summit League honors in 2019 and 2020
- Started 26 games at WIU in 2019-20, averaging 17.1 points, 3.6 assists and 3.2 rebounds per game en route to second-team all-conference honors
  - Ranked among league leaders in scoring (sixth), assists (fifth) and assist-to-turnover ratio (1.72-to-1, fourth)
  - Had six 20-point games, including a school-record 40-point performance against Omaha, in 2019-20
- Garnered second-team all-Summit League honors in 2018-19 after averaging 17.0 points, 4.0 rebounds and 3.1 assists per game, while finishing fifth in scoring, assist-to-turnover ratio and 3-pointers per game
  - Graduated from WIU with a degree in management in 2020, and was a first-team CoSIDA Academic All-District pick in 2019
- Attended Park Tudor School in Indianapolis, helping the school to a pair of state titles in 2014 and 2015 with Jaren Jackson Jr. (Michigan State) and Trevon Bluiett (Xavier)
- Started three seasons at Park Tutor, averaging 16 points, four rebounds and four assists per game as a senior to earn third-team all-state by the AP

## #11 - LAT MAYEN | JR. | F | 6-9 | 217 | ADELAIDE, AUSTRALIA



CAREE	RS	TAT	S																						
					Tota	al								Reb	ounds										
<u>Year</u>	GP	GS	Min	Avg	FG	FGA	Pct	3FG	3FGA	Pct	FT	FTA	Pct	Off	Def	Tot	Avg	PF	FO	Ast	TO	Blk	Stl	Pts	Avg
2018-19*	17	0	134	7.9	11	26	.423	7	20	.350	7	9	.778	5	16	21	1.2	14	0	4	11	4	4	36	2.1
2020-21	27	27	690	25.6	82	207	.396	48	138	.348	21	27	.778	22	101	123	4.6	69	2	17	41	15	13	233	8.6
2021-22	22	22	492	22.4	39	111	.351	20	69	.290	17	25	.680	14	73	87	4.0	54	1	17	23	6	9	115	5.2
TOTAL	49	49	1182	24.1	121	318	.381	68	207	.329	38	52	.731	36	174	210	4.3	123	3	34	64	21	22	348	7.1
All*	66	49	1316	19.9	132	344	.384	75	227	.330	45	61	.738	41	190	231	3.5	137	3	38	75	25	26	384	5.8
*-Statistics	from	TCU																							

Category	2021-22	Career'
Double-Figure Scoring	1	12
Double-Figure Rebounding	0	2
Double-Figure Assists	1	1
Double-Doubles	0	1
Led NU in Scoring	0	4
Led NU in Rebounding	5	8
Led NU in Assists	0	1
20+ Point Games	0	1
30+ Point Games	0	0
*-Includes TCU		

				TO1	AL		3-	PTS					REE	OUND	S									
Opponent	Date	GS	Min	FG	FGA	Pct	3FG	FGA	Pct	FT	FTA	Pct	Off	Def	Tot	Avg	PF	FO	Α	TO	Blk	Stl	Pts	Αv
W. Illinois	11/9/21		DNP													_								
Sam Houston	11/12/21	*	18	0	4	.000	0	4	.000	0	0	.000	0	0	0	0.0	0	0	0	1	0	0	0	0.
Creighton	11/16/21	*	20	2	6	.333	2	4	.500	3	5	.600	0	5	5	2.5	4	0	0	1	0	0	9	4.
Idaho State	11/19/21	*	18	3	7	.429	2	5	.400	0	0	.000	0	2	2	2.3	0	0	2	0	0	1	8	5.
Southern	11/21/21	*	18	1	4	.250	0	3	.000	0	0	.000	0	1	1	2.0	1	0	0	1	0	0	2	4.
Tennessee State	11/23/21	*	36	1	4	.250	1	4	.250	2	2	1.000	1	4	5	2.6	2	0	2	1	1	1	5	4.
South Dakota	11/27/21	*	14	1	2	.500	0	0	.000	0	0	.000	0	4	4	2.8	4	0	1	2	1	0	2	4.
at NC State	12/1/21	*	17	3	7	.429	2	6	.333	0	0	.000	1	3	4	3.0	4	0	1	2	0	1	8	4.
at Indiana	12/4/21	*	14	1	4	.250	0	2	.000	0	0	.000	0	2	2	2.9	2	0	1	0	0	0	2	4.
Michigan	12/7/21	*	20	1	5	.200	1	5	.200	1	2	.500	1	2	3	2.9	2	0	0	1	1	0	4	4.
vs. No. 18 Auburn	12/11/21	*	26	2	5	.400	0	1	.000	2	2	1.000	2	5	7	3.3	1	0	1	1	0	0	6	4.
Kansas State	12/19/21	*	18	1	4	.250	0	3	.000	1	1	1.000	1	2	3	3.3	2	0	0	2	1	1	3	4.
Kennesaw State	12/22/21	*	20	2	6	.333	2	5	.400	0	0	.000	0	2	2	3.2	3	0	2	0	0	1	6	4.
No. 13 Ohio State	1/2/22	*	31	3	8	.375	0	4	.000	2	4	.500	3	4	7	3.5	5	1	1	1	0	0	8	4.
at No. 10 Michigan St.	1/5/22	*	26	1	3	.333	1	3	.333	0	0	.000	1	3	4	3.5	1	0	1	1	0	1	3	4.
at Rutgers	1/8/22	*	22	2	4	.500	0	2	.000	0	0	.000	0	4	4	3.5	3	0	0	3	0	0	4	4.
No. 25 Illinois	1/11/22	*	34	2	5	.400	2	2	1.000	0	0	.000	0	6	6	3.7	4	0	0	0	0	0	6	4.
at No. 7 Purdue	1/14/22	*	31	3	9	.333	1	3	.333	0	0	.000	2	6	8	3.9	3	0	1	3	1	1	7	4.
Indiana	1/17/22	*	25	3	7	.429	2	4	.500	1	3	.333	1	2	3	3.9	3	0	0	1	0	0	9	5.
No. 11 Wisconsin	1/27/22	*	28	3	8	.375	2	4	.500	3	4	.750	0	5	5	3.9	2	0	1	1	1	2	11	5.
Rutgers	1/29/22	*	31	2	5	.400	1	2	.500	0	0	.000	1	7	8	4.2	3	0	3	0	0	0	5	5.
at Michigan	2/1/22	*	8	2	3	.667	1	2	.500	2	2	1.000	0	1	1	4.0	3	0	0	0	0	0	7	5.
Northwestern	2/5/22	*	18	0	1	.000	0	1	.000	0	0	.000	0	3	3	4.0	2	0	0	1	0	0	0	5.
Totals		22	492	39	111	.351	20	69	.290	17	25	.680	14	73	87	4.0	54	1	17	23	6	9	115	5.

## SEASON/NEB/CAREER HIGHS

SEASUN/INED/	CAREER HIGHS
Points	
Season:	9, Two times (1/17/22)
NEB Career:	25, Rutgers (3/1/21)
College Career:	Same
Rebounds	
Season:	8, Two times (last, 1/29/22)
NEB Career:	13, at Iowa (3/4/21)
College Career:	Same
Field Goals	
Season:	3, Five times (last, 1/17/22)
NEB Career:	9, Rutgers (3/1/21)
College Career:	Same
3-Point Field Goals	
Season:	2, Six times (last, 1/17/22)
NEB Career:	5, Rutgers (3/1/21)
College Career:	Same
Free Throws	
Season:	3, Two times (last, 1/2/22)
NEB Career:	3, four times (last, 1/2/22)
College Career:	3, five times (last, 1/2/22)

 NEB Career:
 Same

 College Career:
 Same

 Assists
 Season:

 Season:
 3, Rutgers (1/29/22)

 NEB Career:
 4, South Dakota (12/1/20)

5, vs. Creighton (11/16/21)

Free Throw Attempts

College Career:

Season:

 Steals
 2 Wisconsin (1/27/22)

 NEB Career:
 2, Three times (last, 1/27/22)

 College Career:
 2, Four times (last, 1/27/22)

 Blocks
 1, Six times (last, 1/27/22)

 Season:
 1, Six times (last, 1/27/22)

 NEB Career:
 3, Wisconsin (12/22/20)

 College Career:
 Same

 Minutes Played

 Season:
 36, Tennessee State (11/23/21)

 NEB Career:
 37, Illinois (2/12/21)

 College Career:
 Same

## **NOTING LAT MAYEN**

- Returning frontcourt starter who is finding his groove after being sidelined by an ankle injury
- Was held scoreless and grabbed three rebounds in 18 minutes against Northwestern
- Played just eight minutes because of foul trouble and finished with seven points on 2-of-3 shooting
- Led NU in both in rebounds (eight) and assists (three), setting or tying season highs in both categories
- Finished with a season-high 11 points and five rebounds against No. 11 Wisconsin
- Tied his season high with nine points, including 2-of-4 from 3-point range, in the loss to Indiana
- Led NU with eight rebounds and added seven points in the loss at No. 7 Purdue
- Had six points, including 2-of-2 from 3-point range, and six rebounds in the loss to No. 25 Illinois
- Finished with eight points and matched his season high with seven rebounds in the loss to No. 13 Ohio State
- Had six points, two rebounds and a pair of assists in the win over Kennesaw State
- Finished with six points and a season-high seven rebounds in 26 minutes against No. 18 Auburn
- Had eight points and four rebounds in 16 minutes at NC State
- Totaled eight points and two boards in 18 minutes in the win over Idaho State
- Had nine points and five boards in 20 minutes against Creighton
- Was one of two Huskers to start all 27 games in 2020-21, as he averaged 8.6 points and 4.5 rebounds per game
- Ranked fourth on the team in scoring and third in rebounding while shooting 35 percent from 3-point range
- Averaged 13.3 points and 6.3 rebounds per game in his final four games, shooting 40 percent from 3-point range
- Posted his first career double-double with 14 points and a career-high 13 rebounds at No. 5 lowa
- Scorched the nets for a career-high 25 points on 9-of-11 shooting, including five 3-pointers, against Rutgers
- Rated the No. 18 JUCO player nationally in 2019-20 at Chipola (Fla.) College, as he averaged 11.8 points, 8.4 rebounds and 2.7 isists per game
- Shot 38 percent from 3-point range while posting eight double-doubles on the year
- Played in 17 games at TCU in 2018-19 before a knee injury ended his redshirt freshman season
- Was one of the top recruits in Australia in the 2017 class, as he was a four-star recruit and the No. 2 ranked player in Australia by
- Was a member of the Australian National Program, playing in the 2016 Albert Schweitzer Tournament in Germany on the U18 team and was in the U19 National Team program.
- Averaged 12.0 points, 5.3 rebounds and 0.8 assists for Basketball Australia Centre of Excellence during the 2016-17 season, shooting 39.5 percent from 3-point range

## #13 - DERRICK WALKER | JR. | F | 6-9 | 239 | KANSAS CITY, MO.



CAREE	RS	TAT	S																						
					Tota	al								Reb	ounds										
<u>Year</u>	GP	GS	Min	Avg	FG	FGA	Pct	3FG	3FGA	Pct	FT	FTA	Pct	Off	Def	Tot	Avg	PF	FO	Ast	TO	Blk	Stl	Pts	Avg
2017-18*	34	0	299	8.8	28	47	.596	0	0	.000	10	25	.400	29	46	75	2.2	43	0	9	21	7	3	66	1.9
2018-19*	30	0	160	5.3	10	19	.526	0	0	.000	5	19	.263	8	24	32	1.1	28	0	7	6	3	6	25	0.8
2020-21	16	16	332	20.8	42	70	.600	0	1	.000	10	22	.455	23	52	75	4.7	48	1	25	26	13	13	94	5.9
2021-22	23	23	597	26.0	94	138	.681	0	1	.000	27	39	.692	41	89	130	5.7	65	3	31	45	22	20	215	9.3
TOTAL	39	39	929	23.8	136	208	.654	0	2	.000	37	61	.607	64	141	205	5.3	113	4	56	71	35	33	309	7.9
All*	103	39	1388	13.5	174	274	.635	0	2	.000	52	105	.495	101	211	312	3.0	184	4	72	98	45	42	400	3.9
* Statistics	from '	Tennes	ssee																						

MISC. STATS		
Category	2021-22	Career
Double-Figure Scoring	12	16
Double-Figure Rebounding	3	3
Double-Figure Assists	0	0
Double-Doubles	3	3
Led NU in Scoring	2	2
Led NU in Rebounding	10	10
Led NU in Assists	2	4
20+ Point Games	0	0
30+ Point Games	0	0
*-Includes Tennessee		

				TOT	AL		3-	PTS					REE	BOUND	S									
Opponent	Date	GS	Min	FG	FGA	Pct	3FG	FGA	Pct	FT	FTA	Pct	Off	Def	Tot	Avg	PF	FO	Α	TO	Blk	Stl	Pts	Αv
W. Illinois	11/9/21	*	29	1	3	.333	0	1	.000	2	2	1.000	2	6	8	8.0	2	0	0	1	1	0	4	4.0
Sam Houston	11/12/21	*	20	2	2	1.000	0	0	.000	3	4	.750	3	5	8	8.0	4	0	0	2	2	1	7	5.5
Creighton	11/16/21	*	19	0	2	.000	0	0	.000	0	0	.000	3	2	5	7.0	2	0	3	1	2	0	0	3.7
Idaho State	11/19/21	*	21	5	5	1.000	0	0	.000	4	5	.800	0	3	3	6.0	2	0	0	2	0	0	14	6.3
Southern	11/21/21	*	22	7	8	.875	0	0	.000	1	2	.500	0	4	4	5.6	3	0	3	2	2	0	15	8.0
Tennessee State	11/23/21	*	29	7	7	1.000	0	0	.000	2	6	.333	0	6	6	5.7	3	0	0	1	1	0	16	9.3
South Dakota	11/27/21	*	19	6	7	.857	0	0	.000	1	1	1.000	1	4	5	5.6	1	0	0	1	1	1	13	9.9
at NC State	12/1/21	*	50	5	8	.625	0	0	.000	2	2	1.000	4	9	13	6.5	4	0	4	3	2	2	12	10.1
at Indiana	12/4/21	*	24	4	5	.800	0	0	.000	0	1	.000	3	1	4	6.2	4	0	0	1	0	2	8	9.9
Michigan	12/7/21	*	19	0	0	.000	0	0	.000	1	2	.500	1	3	4	6.0	2	0	0	0	1	0	1	9.0
vs. No. 18 Auburn	12/11/21	*	30	4	4	1.000	0	0	.000	2	2	1.000	5	5	10	6.4	3	0	4	0	2	2	10	9.:
Kansas State	12/19/21	*	33	3	5	.600	0	0	.000	0	0	.000	3	6	9	6.6	2	0	1	6	1	1	6	8.8
Kennesaw State	12/22/21	*	24	4	5	.800	0	0	.000	3	3	1.000	2	2	4	6.4	1	0	1	2	3	1	11	9.0
No. 13 Ohio State	1/2/22	*	35	6	10	.600	0	0	.000	3	4	.750	3	7	10	6.6	3	0	1	3	0	4	15	9.4
at No. 10 Michigan St.	1/5/22	*	32	8	9	.889	0	0	.000	0	0	.000	0	1	1	6.3	1	0	2	4	1	2	16	9.9
at Rutgers	1/8/22	*	23	6	11	.545	0	0	.000	0	1	.000	2	4	6	6.3	3	0	1	0	1	1	12	10.0
No. 25 Illinois	1/11/22	*	28	7	11	.636	0	0	.000	0	0	.000	3	4	7	6.3	2	0	2	2	0	1	14	10.2
at No. 7 Purdue	1/14/22	*	19	3	8	.375	0	0	.000	2	2	1.000	2	2	4	6.2	5	1	2	3	0	0	8	10.1
Indiana	1/17/22	*	19	2	3	.667	0	0	.000	0	0	.000	1	3	4	6.1	4	0	0	1	0	1	4	9.
No. 11 Wisconsin	1/27/22	*	30	2	6	.333	0	0	.000	0	0	.000	0	5	5	6.0	5	1	4	2	0	1	4	9.5
Rutgers	1/29/22	*	30	4	7	.571	0	0	.000	1	1	1.000	2	1	3	5.9	3	0	1	4	1	0	9	9.5
at Michigan	2/1/22	*	22	5	6	.833	0	0	.000	0	0	.000	0	1	1	5.6	5	1	0	2	0	0	10	9.5
Northwestern	2/5/22	*	21	3	6	.500	0	0	.000	0	1	.000	1	5	6	5.7	1	0	2	2	1	0	6	9.3
Totals		23	597	94	138	.681	0	1	.000	27	39	.692	41	89	130	5.7	65	3	31	45	22	20	215	9.3

## SEASON/NEB/CAREER HIGHS

#### **Points** 16, Two times (last, 1/5/22) Season **NEB Career** Same College Career: Same Rebounds 13, at NC State (12/1/21) Season: **NEB Career** Same College Career: Same Field Goals 8. at Michigan State (1/5/22) Season: NFB Career Same College Career: Same 3-Point Field Goals Season None NEB Career None College Career: None Free Throws Season 4, Idaho State (11/19/21) **NEB Career** Same College Career: Same Free Throw Attempts Season: 6. Tennessee State (11/23/21) NEB Career College Career: **Assists** Season 4. Three times (last, 1/27/22) **NEB Career** 6, vs. Penn State (3/10/21) College Career: Steals Season: 4, Ohio State (1/2/22) NEB Career Same College Career: **Blocks** 3, Kennesaw State (12/22/21)

3, Two Times (last, 12/22/21)

50. at NC State (12/1/21)

Same

Same

Same

Season: NEB Career:

Season:

**NEB Career:** 

College Career:

College Career:

Minutes Played

## NOTING DERRICK WALKER

- School Record Holder for Most Consecutive Field Goals (15, Nov. 21-27, 2021)
- Graduated from Nebraska in May of 2021 and was the first member of his family to earn a college degree
- Is putting together his best season, posting career highs in both scoring and rebounding while shooting 68 percent from the field
- Had six points, six rebounds and two assists against Northwestern
- Finished with 10 points on 5-of-6 shooting at Michigan, his first double-figure effort since Jan. 11
- Reached double figures for the fifth straight game with 14 points, seven rebounds and two assists against No. 25 Illinois
- Had 12 points and six rebounds in 23 minutes at Rutgers as he battled foul trouble in the first half
- Matched his career high with 16 points on 8-of-9 shooting and added two steals at No. 10 Michigan State
- Posted his third double-double of the season with 15 points, 10 rebounds and a career-high four steals in the OT loss to No. 13 OSU
- Grabbed nine rebounds and had six points in 33 minutes vs. Kansas State
- Recorded his second double-double of the season against No. 18 Auburn with 10 points, 10 rebounds as well as season bests in assists (four), steals (two) and blocked shots (two) in 30 minutes
- Posted his first career double-double with 12 points and a career-high 13 rebounds along with four assists, two blocks and two steals in 50 minutes at NC State
  - Reached double figures for the fourth straight game with 13 points and five boards against South Dakota
  - Hit all seven shots from the field in posting a career high 16 points and six boards against Tennessee State
  - Set a career high with 15 points on 7-of-8 shooting, four rebounds, three assists and two blocks in the win over Southern
  - Matched his career high with 14 points on 5-of-5 shooting and three boards vs. Idaho State
  - Totaled eight points, seven rebounds and two blocks in 20 minutes against Sam Houston
  - Had four points and eight rebounds in the loss to Western Illinois in the season opener
- Started all 16 games after he was eligible in January of 2021, averaging 5.9 ppg on 60 percent shooting and 4.8 caroms per game
- Closed the 2020-21 season with one of his best performances of the season an eight-point, eight-rebound, six-assist performance against Penn State in the Big Ten Tournament
- Missed NU's first 11 games after an NCAA suspension dating back from his time at Tennessee
- Played in 30 games at Tennessee in 2018-19 as the Volunteers reached the NCAA Sweet 16
- Helped the Volunteers to an SEC title in 2017-18, playing in 34 games and averaging 1.9 points and 2.2 rebounds per outing
- A four-star prospect by ESPN who played at Sunrise (Kan.) Christian Academy, averaging 14 points and seven rebounds per game in
- Played on MOKAN Elite AAU program with NBA stars Trae Young and Michael Porter Jr.
- Spent freshman-junior years at Raytown High School, the alma mater of former Husker great and current Los Angeles Clippers Coach Tyronn Lue

## #14 - TREVOR LAKES | SR. | F | 6-8 | 220 | LEBANON, IND.



CAREE	R S	TAT	S																						
					Tota	al								Reb	ounds										
Year	GP	GS	Min	Avg	FG	FGA	Pct	3FG	3FGA	Pct	FT	FTA	Pct	Off	Def	Tot	Avg	PF	FO	Ast	TO	Blk	Stl	Pts	Avg
2017-18*	28	3	378	13.5	53	118	.449	47	104	.452	4	7	.571	9	43	52	1.9	43	0	12	14	6	12	157	5.6
2018-19*	25	25	751	30.0	119	278	.428	87	219	.397	27	32	.844	17	121	138	5.5	55	0	21	19	17	8	352	14.1
2019-20*	30	28	966	32.2	157	344	.456	101	254	.398	55	69	.797	25	162	187	6.2	60	0	29	27	18	20	470	15.7
2020-21	14	1	137	9.8	15	40	.375	12	36	.333	3	4	.750	2	14	16	1.1	4	0	5	2	1	1	45	3.2
2021-22	8	0	71	8.9	4	14	.286	3	13	.231	1	2	.500	1	6	7	0.9	7	0	2	1	1	2	12	1.5
TOTAL	22	1	208	9.5	19	54	.352	15	49	.306	4	6	.667	3	20	23	1.0	11	0	7	3	2	3	57	2.6
All*	105	57	2304	21.9	348	804	.433	250	626	.399	90	114	.789	54	346	400	3.8	169	0	69	63	43	43	1036	9.9
* Statistics	from	Indiana	apolis																						

MISC. STATS		
Category	2021-22	Career*
Double-Figure Scoring	0	52
Double-Figure Rebounding	0	2
Double-Figure Assists	0	0
Double-Doubles	0	2
Led NU in Scoring	0	0
Led NU in Rebounding	0	0
Led NU in Assists	0	0
20+ Point Games	0	15
30+ Point Games	0	0
*-Includes Indianapolis		

2021-22 GA	ME-BY	<b>′-</b> G	AM	Εī	TOT.	ALS																		
				TO	ΓAL		3	-PTS					REI	BOUND	os									
Opponent	Date	GS	Min	FG	FGA	Pct	3F0	FGA	Pct	FT	FTA	Pct	Off	Def	Tot	Avg	PF	FO	Α	TO	Blk	Stl	Pts	Avg
W. Illinois	11/9/21		4	0	0	.000	0	0	.000	0	0	.000	0	0	0	0.0	1	0	0	0	0	0	0	0.0
Sam Houston	11/12/21		DNP																					
Creighton	11/16/21		DNP																					
Idaho State	11/19/21		5	0	2	.000	0	2	.000	0	0	.000	0	1	1	0.5	1	0	0	0	0	0	0	0.0
Southern	11/21/21		3	0	1	.000	0	1	.000	1	2	.500	0	0	0	0.3	0	0	0	0	0	0	1	0.3
Tennessee State	11/23/21		DNP																					
South Dakota	11/27/21)		DNP																					
at NC State	12/1/21		DNP																					
at Indiana	12/4/21		DNP																					
Michigan	12/7/21		DNP																					
vs. No. 18 Auburn	12/11/21		10	1	3	.333	1	3	.333	0	0	.000	0	1	1	0.5	1	0	0	0	0	0	3	1.0
Kansas State	12/19/21		DNP																					
Kennesaw State	12/22/21		15	3	5	.600	2	4	.500	0	0	.000	0	1	1	0.6	1	0	1	0	0	1	8	2.4
No. 13 Ohio State	1/2/22		6	0	1	.000	0	1	.000	0	0	.000	0	0	0	0.5	1	0	0	0	0	0	0	2.0
at No. 10 Michigan St.	1/5/22		11	0	0	.000	0	0	.000	0	0	.000	0	2	2	0.7	0	0	0	0	0	1	0	1.7
at Rutgers	1/8/22		17	0	2	.000	0	2	.000	0	0	.000	1	1	2	0.9	2	0	1	1	1	0	0	1.5
No. 25 Illinois	1/11/22		DNP																					
at No. 7 Purdue	1/14/22		DNP																					
Indiana	1/17/22		DNP																					
No. 11 Wisconsin	1/27/22		DNP																					
Rutgers	1/29/22		DNP																					
at Michigan	2/1/22		DNP																					
Northwestern	2/5/22		DNP																					
Total			71	4	14	.286	3	13	.231	1	2	.500	1	6	7	0.9	7	0	2	1	1	2	12	1.5

## SEASON/NEB/CAREER HIGHS

## Points

Field Goals

College Career:

 Season:
 8, Kennesaw State (12/22/21)

 NEB Career:
 12, Doane (12/17/20)

 College Career:
 27, Elmhurst (11/14/18)

 Rebounds

 Season:
 2, at Two times (last, 1/8/22)

 NEB Career:
 6, Doane (12/17/20)

 College Career:
 16, Quincy (1/3/19)

 Season:
 3, Kennesaw State (12/22/21)

 NEB Career:
 4, Doane (12/17/20)

 College Career:
 9, Three times (last, 2/20/20)

 3-Point Field Goals
 2, Kennesaw State (12/22/21)

 NEB Career:
 4, Doane (12/17/20)

College Career: 7, Five times (last, 2/20/20)
Free Throws
Season: 1, Southern (11/21/21)
NEB Career: 3, at lowa (3/4/21)

8, Two times (last, 1/9/20)

 Free Throw Attempts
 2, Southern (11/21/21)

 Season:
 2, Southern (11/21/21)

 NEB Career:
 3, at lowa (3/4/21)

 College Career:
 9, Southern Indiana (1/9/20)

 Assists

 Season:
 1, Two times (last, 1/8/22)

 NEB Career:
 2, Doane (12/17/20)

 College Career:
 4, at William Jewell (2/17/18)

 Steals
 1, Two times (last, 1/5/22)

 NEB Career:
 1, Three times (last, 1/5/22

 College Career:
 4, Truman State (2/15/20)

 Blocks
 5

 Season:
 1, at Rutgers (1/8/22)

 NEB Career:
 1, Two times (1/9/22)

 College Career:
 4, vs. Truman State (3/7/20)

 Minutes Played

 Season:
 17, at Rutgers (1/8/22)

 NEB Career:
 26, Doane (12/17/20)

 College Career:
 44, at Illinois-Springfield (2/1/20)

## **NOTING TREVOR LAKES**

- Is in his second season at Nebraska after transferring from Division II University of Indianapolis, but is out with a shoulder injury
- Played 17 minutes at Rutgers on Jan. 8 with an assist and a blocked shot
- Was held scoreless in 11 minutes against No. 10 Michigan State
- Came off the bench and scored a season-high eight points, including a pair of 3-pointers, in 15 minutes vs. Kennesaw State
- Saw his first action since Nov. 21 against No. 18 Auburn, finishing with three points and a rebound in 10 minutes of work
- Had played just 12 minutes in NU's first 10 contests
- Was originally slated to redshirt in 2020-21, but was ruled eligible on Dec. 17, 2020, and played in 14 games, averaging 3.2 points and 1.1 rebounds per game
- Saw more time after the departure of Teddy Allen, averaging 4.8 ppg in his final four games, including six points at No. 5 Iowa and five points at Northwestern and against Penn State at the Big Ten Tournament
- Established season highs in points (12), rebounds (six), assists (two) and minutes (26) against Doane, when he hit 4-of-5 shots from 3-point range
- Averaged 15.7 points and 6.2 rebounds per game last season while leading his conference in 3-pointers per game (3.4/gm) for the second straight year, helping Indianapolis to a 24-6 record and a No. 1 seed in the 2020 NCAA Division II Regional Tournament
- Collected All-GLVC honors as a sophomore in 2018-19, as he led the team in scoring at 14.1 ppg, while pulling down 5.5 rebounds per contest. Lakes paced the conference with 3.5 3-pointers per game and shot 39.7 percent from 3-point range, while ranking among conference leaders in scoring (11th) and rebounding (12th)
- Played at Lebanon High School, averaging 22.5 points, 6.7 rebounds and 1.5 blocks per game as a senior en route to earning IBCA Honorable Mention All-State honors

## #23 - KEON EDWARDS | FR. | G | 6-7 | 204 | HOUSTON, TEXAS



CAREE	RS	TAT	S																						
					Tota	al								Reb	ounds										
Year	GP	GS	Min	Avg	FG	FGA	Pct	3FG	3FGA	Pct	FT	FTA	Pct	Off	Def	Tot	Avg	PF	FO	Ast	TO	Blk	Stl	Pts	Avg
2020-21*	5	0	39	7.8	3	9	.333	1	3	.333	2	2	1.000	2	2	4	0.8	5	0	0	1	0	0	9	1.8
2021-22	16	5	102	6.4	4	19	.211	1	14	.071	1	2	.500	3	8	11	0.7	12	0	2	3	0	2	10	0.6
TOTAL	16	5	102	6.4	4	19	.211	1	14	.071	1	2	.500	3	8	11	0.7	12	0	2	3	0	2	10	0.6
All*	21	5	141	6.7	7	28	.250	2	17	.118	3	4	.750	5	10	15	0.7	17	0	2	4	0	2	19	0.9
*-Statistics	s from	n DePa	aul																						

Category	2021-22	Caree
Double-Figure Scoring	0	0
Double-Figure Rebounding	0	0
Double-Figure Assists	0	0
Double-Doubles	0	0
Led NU in Scoring	0	0
Led NU in Rebounding	0	0
Led NU in Assists	0	0
20+ Point Games	0	0
30+ Point Games	0	0

2021-22 GAI	ME-BY	<b>/-</b> G	AM	Εī	TOT.	ALS																		
				TO1	TAL		3-	PTS					RE	BOUNI	os									
Opponent	Date	GS	Min	FG	FGA	Pct	3FG	FGA	Pct	FT	FTA	Pct	Off	Def	Tot	Avg	PF	FO	Α	TO	Blk	Stl	Pts	Avg
W. Illinois	11/9/21	0	6	0	0	.000	0	0	.000	0	0	.000	1	0	1	1.0	2	0	0	0	0	0	0	0.0
Sam Houston	11/12/21		2	0	1	.000	0	1	.000	0	0	.000	0	0	0	0.5	2	0	0	0	0	0	0	0.0
Creighton	11/16/21		5	0	1	.000	0	1	.000	0	0	.000	1	1	2	1.0	0	0	1	0	0	1	0	0.0
Idaho State	11/19/21	*	15	1	1	1.000	0	0	.000	0	0	.000	0	0	0	0.8	1	0	0	0	0	0	2	0.5
Southern	11/21/21	*	11	0	2	.000	0	2	.000	0	0	.000	0	1	1	0.8	1	0	0	2	0	0	0	0.4
Tennessee State	11/23/21	*	9	1	4	.250	0	3	.000	0	0	.000	0	2	2	1.0	1	0	0	0	0	1	2	0.7
South Dakota	11/27/21	*	12	0	3	.000	0	3	.000	0	0	.000	0	1	1	1.0	0	0	0	0	0	0	0	0.6
at NC State	12/1/21	*	4	0	1	.000	0	1	.000	0	0	.000	1	0	1	1.0	0	0	0	0	0	0	0	0.5
at Indiana	12/4/21		1	0	0	.000	0	0	.000	0	0	.000	0	0	0	0.9	0	0	0	0	0	0	0	0.4
Michigan	12/7/21		11	1	3	.333	0	1	.000	0	0	.000	0	0	0	0.8	2	0	0	1	0	0	2	0.6
vs. No. 18 Auburn	12/11/21		DNP																					
Kansas State	12/19/21		DNP																					
Kennesaw State	12/22/21		3	0	0	.000	0	0	.000	1	2	.500	0	1	1	0.8	0	0	1	0	0	0	1	0.6
No. 13 Ohio State	1/2/22		DNP																					
at No. 10 Michigan State			DNP																					
at Rutgers	1/8/22		4	0	0	.000	0	0	.000	0	0	.000	0	0	0	0.8	0	0	0	0	0	0	0	0.6
No. 25 Illinois	1/11/22		DNP																					
at No. 7 Purdue	1/14/22		7	0	1	.000	0	1	.000	0	0	.000	0	1	1	0.8	2	0	0	0	0	0	0	0.5
Indiana	1/17/22		DNP																					
No. 11 Wisconsin	1/27/22		DNP																					
Rutgers	1/29/22		2	0	0	.000	0	0	.000	0	0	.000	0	0	0	0.7	0	0	0	0	0	0	0	0.5
at Michigan	2/1/22		2	0	0	.000	0	0	.000	0	0	.000	0	0	0	0.7	0	0	0	0	0	0	0	0.5
Northwestern	2/5/22		8	1	2	.500	1	1	1.000	0	0	.000	0	1	1	0.7	1	0	0	0	0	0	3	0.6
Totals		5	102	4	19	.211	1	14	.071	1	2	.500	3	8	11	0.7	12	0	2	3	0	2	10	0.6

## SEASON/NEB/CAREER HIGHS

#### **Points** 3, Northwestern (2/5/22) Season College Career: 3, Two times (last, 2/5/22) 2. Tennessee State (11/23/21) Season: 2, Two times (last, 11/23/21) College Career: Field Goals 1. Four times (last, 2/5/22) Season: College Career: 1, Six times (last, 2/5/22) 3-Point Field Goals 1. Northwestern (2/5/22) Season: College Career: 1, Two times (last, 2/5/22) Free Throws Season 1. Kannesaw State (12/22/21) College Career: 2, vs. UConn (3/11/21) **Free Throw Attempts** Season: 2. Kannesaw State (12/22/21) College Career: 2, vs. UConn (3/11/21) **Assists** Season 1, Two times (last, 12/22/21) College Career: Steals Season 1, Two times (last, 11/23/21) College Career: Blocks Season College Career: **Minutes Played**

15, Idaho State (11/19/21)

Same

Season

College Career:

## **NOTING KEON EDWARDS**

- Second-year player who provides the Huskers with size, shooting and athleticism from the wing and has added 20 pounds since getting on to campus in June
  - Had a 3-pointer in eight minutes against Northwestern
  - Grabbed a rebound in seven minutes off the bench at No. 7 Purdue
  - Has played just seven minutes since Dec. 7, with three against Kennesaw State and four against Rutgers
  - Had two points in 10 minutes of work against Michigan
  - Started five games replacing Trey McGowens during non-conference play
  - Tallied two points and two boards in nine minutes in the win over Tennessee State
  - Made his first career start against Idaho State, finishing with two points in 15 minutes of work
  - Has two rebounds and an assist in five minutes against Creighton
  - Grabbed an offensive rebound in his minutes of work off the bench against Western Illinois
- Reclassified in December of 2021 and played at DePaul the second semester, totaled nine points and four rebounds in 39 minutes for the Blue Demons
- Played in 14 minutes against UConn in the Big East Tournament and set season bests with three points and two rebounds at
- Was No. 41 by ESPN.com in the 2021 class before reclassifying, as he was the No. 8 small forward in the class
- Played at Hillcrest (Ariz.) Prep in 2019-20, averaging 14.3 points, 5.5 rebounds, 2.6 assists, 2.4 steals and 1.9 blocks per game while shooting 43 percent from beyond the arc
  - Participated in a pair of USA Basketball Men's Junior National Team minicamps in July and October of 2019

## #30 - KEISEI TOMINAGA | SO. | G | 6-2 | 178 | MORIYAMA NAGOYA AICHI, JAPAN



CARE	ER S	TAT	S																						
					Tota	al								Reb	ounds										
Year	GP	GS	Min	Avg	FG	FGA	Pct	3FG	3FGA	Pct	FT	FTA	Pct	Off	Def	Tot	Avg	PF	FO	Ast	TO	Blk	Stl	Pts	Avg
2021-22	23	11	443	19.3	56	140	.400	34	96	.354	11	14	.786	6	30	36	1.6	20	0	15	10	1	22	157	6.8
TOTAL	23	11	443	19.3	56	140	.400	34	96	.354	11	14	.786	6	30	36	1.6	20	0	15	10	1	22	157	6.8

Category	2021-22	Caree
Double-Figure Scoring	7	7
Double-Figure Rebounding	0	0
Double-Figure Assists	0	0
Double-Doubles	0	0
Led NU in Scoring	3	3
Led NU in Rebounding	0	0
Led NU in Assists	0	0
20+ Point Games	1	1
30+ Point Games	0	0

2021-22 GA	ME-B	/-G	AN	ΙEΊ	TOT.	ALS																		
				TOI	ΓAL		3-	PTS					RE	BOUNE	os									
Opponent	Date	GS	Min	FG	FGA	Pct	3FG	FGA	Pct	FT	FTA	Pct	Of	f Def	Tot	Avg	PF	FO	Α	TO	Blk	Stl	Pts	Avg
W. Illinois	11/9/21		18	1	5	.200	1	5	.200	0	0	.000	0	1	1	1.0	0	0	0	0	0	3	3	3.0
Sam Houston	11/12/21		10	0	2	.000	0	2	.000	0	0	.000	1	1	2	1.5	0	0	0	0	0	0	0	1.5
Creighton	11/16/21		10	0	2	.000	0	1	.000	0	0	.000	0	0	0	1.0	0	0	0	0	0	1	0	1.0
Idaho State	11/19/21		17	4	7	.571	1	4	.250	2	3	.667	0	1	1	1.0	1	0	0	0	0	0	11	3.5
Southern	11/21/21		11	3	6	.500	2	5	.400	3	4	.750	0	2	2	1.2	1	0	0	0	0	0	11	5.0
Tennessee State	11/23/21		8	1	4	.250	0	2	.000	0	0	.000	0	0	0	1.0	0	0	0	0	0	0	2	4.5
South Dakota	11/27/21		22	8	11	.727	5	6	.833	2	2	1.000	0	0	0	0.9	2	0	2	0	0	2	23	7.1
at NC State	12/1/21		44	5	14	.357	5	11	.455	1	1	1.000	1	1	2	1.0	1	0	0	2	0	2	16	8.3
at Indiana	12/4/21	*	22	2	7	.286	1	5	.200	0	0	.000	0	3	3	1.2	1	0	0	0	0	1	5	7.9
Michigan	12/7/21	*	34	4	14	.286	3	11	.273	0	0	.000	0	3	3	1.4	0	0	1	0	0	0	11	8.2
vs. No. 18 Auburn	12/11/21	*	24	1	5	.200	1	4	.250	0	0	.000	0	2	2	1.5	0	0	1	0	0	3	3	7.7
Kansas State	12/19/21	*	33	3	13	.231	2	10	.200	0	0	.000	0	4	4	1.7	1	0	0	1	0	3	8	7.8
Kennesaw State	12/22/21	*	27	7	12	.583	4	7	.571	0	0	.000	0	1	1	1.6	2	0	2	2	0	1	18	8.5
No. 13 Ohio State	1/2/22	*	17	2	5	.400	1	4	.250	2	2	1.000	0	0	0	1.5	1	0	1	0	0	0	7	8.4
at No. 10 Michigan St.	1/5/22	*	21	1	4	.250	1	4	.250	0	0	.000	0	2	2	1.5	2	0	1	1	0	1	3	8.1
at Rutgers	1/8/22	*	22	2	5	.400	2	5	.400	0	0	.000	0	1	1	1.5	2	0	2	0	0	0	6	7.9
No. 25 Illinois	1/11/22	*	26	3	6	.500	2	3	.667	0	0	.000	0	2	2	1.5	1	0	1	0	0	1	8	7.9
at No. 7 Purdue	1/14/22	*	16	4	5	.800	2	3	.667	1	2	.500	1	2	3	1.6	1	0	1	0	0	2	11	8.1
Indiana	1/17/22	*	16	1	2	.500	0	0	.000	0	0	.000	0	0	0	1.5	1	0	1	1	0	1	2	7.8
No. 11 Wisconsin	1/27/22		9	0	1	.000	0	0	.000	0	0	.000	0	1	1	1.5	1	0	1	1	0	0	0	7.4
Rutgers	1/29/22		5	0	3	.000	0	0	.000	0	0	.000	2	0	2	1.5	0	0	0	1	0	1	0	7.0
at Michigan	2/1/22		16	3	3	1.000	1	1	1.000	0	0	.000	0	1	1	1.5	2	0	1	1	1	0	7	7.0
Northwestern	2/5/22		15	1	4	.250	0	3	.000	0	0	.000	1	2	3	1.6	0	0	0	0	0	0	2	6.8
Totals		11	443	56	140	.400	34	96	.354	11	14	.786	6	30	36	1.6	20	0	15	10	1	22	157	6.8

## SEASON/NEB/CAREER HIGHS

#### **Points** 23, South Dakota (11/27/21) Season Rebounds 4, Kansas State (12/19/21) Season: Field Goals 8, South Dakota (11/27/21) Season 3-Point Field Goals 5. Two Times (last, 12/1/21) Season: Free Throws 3. Southern (11/21/21) Season Free Throw Attempts 4, Southern (11/21/21) Season Assists Season 2, Three times (last, 1/8/22) Steals Season 3. Three times (last. 12/19/21) Blocks 1, at Michigan (2/1/21) Season Minutes Played 43, at NC State (12/1/21) Season

## **NOTING KEISEI TOMINAGA**

- Junior college transfer who has become a fan favorite with his shooting ability and love of basketball
- Totaled two points on 1-of-4 shooting and three boards in 15 minutes against Northwestern
- Had seven points on 3-of-3 shooting, a block and an assist in 16 minutes off the bench at Michigan
- Led NU with 11 points all in the second half on 4-of-5 shooting along with three boards and two steals at No. 7 Purdue
- Had eight points, two rebounds, an assist and a steal in 26 minutes against No. 25 Illinois
- Finished with seven points and an assist in 17 minutes against No. 13 Ohio State
- Led NU with 18 points on 7-of-12 shooting, including four 3-pointers, in the win over Kennesaw State
- Totaled eight points and a career-high four rebounds in the loss to Kansas State
- Reached double figures for the fifth time in a seven-game stretch with 11 points and three boards vs. Michigan
- Had 16 points, including five 3-pointers and two steals in a career-high 44 minutes at NC State
- Keyed NU's win over South Dakota with a career-high 23 points on 8-of-11 shooting, including 5-of-6 from 3-point range, while also adding two assists and two steals in 22 minutes
  - Reached double figures for the second straight game with 11 points and two boards in 11 minutes against Southern
  - $\bullet$  Had a then-season-high 11 points in 17 minutes off the bench against Idaho State
  - Came off the bench in the opener vs. Western Illinois and had three points and a team-high three steals in 18 minutes of work
- Represented Japan in 3x3 Basketball in the 2020 Tokyo Olympics, finishing third in scoring (6.9 ppg), fourth in 1-point shooting (74 percent) and seventh in 3-point shooting (36 percent) in helping Japan to the medal round
- Spent two seasons at Ranger (Texas) College, helping the program to a 22-4 record and a NJCAA National Tournament semifinals appearance in 2021, and 50 wins in two seasons at the school
  - Connected on 198 3-pointers in the last two years, hitting at a 48 percent clip in that span
- Earned second-team NJCAA All-America honors, averaging 16.3 points per game on 51 percent shooting, ranking ninth in 3-pointer per game (3.4/gm) and 19th in 3-point percentage (48.7)
- Led Ranger to the semifinals of the 2021 NJCAA Tournament, averaging 20.3 points, 3.5 rebounds and 2.5 assists per game and earning a spot on the all-tournament team
  - Had a 39-point effort, including a school-record 11 3-pointers in 2020-21
- Earned first-team all-conference recognition in 2019-20, averaging 16.8 ppg on 55 percent shooting, including 48 percent from 3-point range, as Ranger went 28-3 before the pandemic ended the season
- His father, Hiroyuki, was a center on the Japan national team and played in the 1998 FIBA World Championship and played professionally in Japan for a decade

## #32 - WILHELM BREIDENBACH | FR. | F | 6-10 | 227 | RANCHO SANTA MARGARITA, CALIF.



CARE	ER S	TAT	S																						
					Tota	al								Reb	ounds										
Year	GP	GS	Min	Avg	FG	FGA	Pct	3FG	3FGA	Pct	FT	FTA	Pct	Off	Def	Tot	Avg	PF	FO	Ast	TO	Blk	Stl	Pts	Avg
2021-22	10	0	157	15.7	14	39	.359	3	20	.150	6	12	.500	7	20	27	2.7	33	2	6	7	6	10	37	3.7
TOTAL	10	0	157	15.7	14	39	.359	3	20	.150	6	12	.500	7	20	27	2.7	33	2	6	7	6	10	37	3.7

MISC. STATS		
Category	2021-22	Caree
Double-Figure Scoring	0	0
Double-Figure Rebounding	0	0
Double-Figure Assists	0	0
Double-Doubles	0	0
Led NU in Scoring	0	0
Led NU in Rebounding	0	0
Led NU in Assists	0	0
20+ Point Games	0	0
30+ Point Games	0	0

				TOT	AL		3-	PTS					REE	BOUND	S									
Opponent	Date	GS	Min	FG	FGA	Pct	3FG	FGA	Pct	FT	FTA	Pct	Off	Def	Tot	Avg	PF	FO	Α	TO	Blk	Stl	Pts	Av
W. Illinois	11/9/21		11	0	3	.000	0	2	.000	0	0	.000	0	0	0	0.0	4	0	0	1	1	1	0	0.0
Sam Houston	11/12/21		17	1	3	.333	0	1	.000	1	1	1.000	1	2	3	1.5	5	1	0	1	1	1	3	1.5
Creighton	11/16/21		18	1	5	.200	1	3	.333	0	0	.000	0	2	2	1.7	3	0	2	0	2	0	3	2.0
Idaho State	11/19/21		16	3	6	.500	2	5	.400	1	2	.500	1	2	3	2.0	3	0	2	0	0	0	9	3.8
Southern	11/21/21		19	2	4	.500	0	2	.000	0	2	.000	0	4	4	2.4	3	0	1	1	0	0	4	3.8
Tennessee State	11/23/21		10	0	2	.000	0	1	.000	0	0	.000	0	0	0	2.0	3	0	0	0	0	0	0	3.2
South Dakota	11/27/21		21	0	0	.000	0	0	.000	3	5	.600	1	4	5	2.4	2	0	1	1	0	5	3	3.1
at NC State	12/1/21		14	3	6	.500	0	3	.000	0	1	.000	1	1	2	2.4	5	1	0	2	1	1	6	3.5
at Indiana	12/4/21		17	2	3	.667	0	1	.000	1	1	1.000	0	4	4	2.6	4	0	0	0	1	0	5	3.7
Michigan	12/7/21		14	2	7	.286	0	2	.000	0	0	.000	3	1	4	2.7	1	0	0	1	0	2	4	3.7
vs. No. 18 Auburn	12/11/21		DNP																					
Kansas State	12/19/21		DNP																					
Kennesaw State	12/22/21		DNP																					
No. 13 Ohio State	1/2/22		DNP																					
at No. 10 Michigan State	1/5/22		DNP																					
at Rutgers	1/8/22		DNP																					
No. 25 Illinois	1/11/22		DNP																					
at No. 7 Purdue	1/14/22		DNP																					
Indiana	1/17/22		DNP																					
No. 11 Wisconsin	1/27/22		DNP																					
Rutgers	1/29/22		DNP																					
at Michigan	2/1/22		DNP																					
Northwestern	2/5/22		DNP																					
Totals		0	157	14	39	.359	3	20	.150	6	12	.500	7	20	27	2.7	33	2	6	7	6	10	37	3.7

## SEASON/NEB/CAREER HIGHS

Points	
Season:	9, Idaho State (11/19/21)
Rebounds	
Season:	5, South Dakota (11/27/21)
Field Goals	
Season:	3, Two times (last, 12/1/21)
3-Point Field Goals	
Season:	2, Idaho State (11/19/21)
Free Throws	
Season:	3, South Dakota (11/27/21)
Free Throw Attempts	
Season:	5, South Dakota (11/27/21)
Assists	
Season:	2, Idaho State (11/19/21)
Steals	
Season:	5, South Dakota (11/27/21)
Blocks	
Season:	2, Creighton (11/16/21)
Minutes Played	
Season:	21, South Dakota (11/27/21)

## **NOTING WILHELM BREIDENBACH**

- Top 100 recruit who brings a combination of size and skill along with a high basketball IQ
- Underwent season-ending surgery on Dec. 22, as he suffered a leg injury in the second half of the Michigan game on Dec. 7
- Had four points and four rebounds against Michigan before leaving the game early in the second half
- Gave NU 17 good minutes off the bench with five points, four boards and a blocked shot against Indiana
- Had six points, two rebounds and a blocked shot in 14 minutes before fouling out at NC State
- Made a major impact vs. South Dakota without taking a shot, setting season bests in steals (five), rebounds (five) and minutes (21)
- Played just nine minutes because of foul trouble vs. Tennessee State
- Finished with four points and four rebounds in 19 minutes against Southern
- Had nine points, three boards and two assists vs. Idaho State, scoring six of his points in an 11-0 first half run
- Finished with three points, two boards, two assists and two blocked shots in 18 minutes against Creighton
- Totaled three points, three boards, a block and steal in 17 minutes against Sam Houston
- A four-star prospect, he ranked No. 75 in the 2021 ESPN100 and was ranked No. 97 nationally in the 247Sports Composite, which combines all of the major recruiting services
- Was a four-year starter at Mater Dei High School and legendary Coach Gary McKnight, scoring nearly 1,300 points and more than
- Starred in a frontcourt with three Division I signees, averaging 15.5 points, 7.0 rebounds and 2.8 assists per game in 21 contests before suffering a season-ending knee injury after Mater Dei was 24-0
- Averaged 11.9 points and 8.0 rebounds per game during his junior season, as Mater Dei went 25-8 and reached the CIF Open **Division Regional semifinals** 
  - Played his AAU ball with Team Why Not on the EYBL circuit, helping the team to a runner-up finish in the 2019 Peach Jam
  - Selected NU over Marquette, Michigan, Cal and Utah

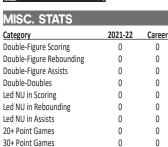
## #33 - OLEG KOJENETS | FR. | F | 7-0 | 223 | KAUNAS, LITHUANIA



## CAREER STATS

Total Rebounds

Year GP GS Min Avg FG FGA Pct 3FG 3FGA Pct FT FTA Pct Off Def Tot Avg PF FO Ast TO Blk Stl Pts Avg 2021-22 DNP



2021-22 G	AME-B	Y-C	AM	<b>IE</b> 1	TOT.	ALS																
				TOT	AL		3-PTS					REBOUND	os									
Opponent	Date	GS	Min	FG	FGA	Pct	3FG FGA	Pct	FT	FTA	Pct	Off Def	Tot	Avg	PF	FO	Α	TO	Blk	Stl	Pts	Avg
Has not played this s	eacon													_								

## SEASON/NEB/CAREER HIGHS

#### **Points** Season None Rebounds Season: None Field Goals Season: None 3-Point Field Goals Season: None Free Throws Season None Free Throw Attempts Season: None Assists Season: None Steals Season: None **Blocks** Season: None **Minutes Played** Season:

## **NOTING OLEG KOJENETS**

- Seven-foot center who provides frontcourt depth and an evolving skill set who is expected to redshirt
- Was a three-star recruit by both 247Sports and Rivals and was ranked in the top-100 nationally by 247Sports prior to his senior season. He was rated No. 208 nationally and the No. 26 center nationally, in the 2020-21 247Sports Composite
- Was limited to just nine games at Western Reserve Academy in Ohio because of COVID-19, but teamed with Wisconsin freshman Markus Ilver
- Played for Zalgiris Kaunas' U-18 team at the 2020 adidas Next Generation Tournament, averaging 6.8 points on 50 percent shooting and 4.0 rebounds per game
- Represented Lithuania at the 2019 FIBA U16 European Championships, averaging 9.1 points, 6.3 rebounds and 1.7 blocked shots per game while shooting 49 percent from the field
- Both parents played at UNC Wilmington, as his father (Aleh) was a 6-foot-11 center who played in 114 games and an NCAA Tournament appearance in 2000 before playing professionally overseas
- His mother (Jurgita), was a 6-foot-6 center who holds the school record with 10 blocked shots in a game and ranks in the top-five at UNCW for blocks in season (71, 1998-99) and career (122, 1997-2000).

## #35 - EDUARDO ANDRE | FR. | F | 6-11 | 236 | LONDON, ENGLAND



CARE	ER S	TAT	S																						
					Tota	al								Reb	ounds										
Year	GP	GS	Min	Avg	FG	FGA	Pct	3FG	3FGA	Pct	FT	FTA	Pct	Off	Def	Tot	Avg	PF	FO	Ast	TO	Blk	Stl	Pts	Avg
2020-21	20	0	176	8.8	22	34	.647	0	0	.000	9	20	.450	12	31	43	2.2	41	1	9	9	5	5	53	2.7
2021-22	21	0	250	11.9	25	45	.556	0	1	.000	18	37	.486	22	51	73	3.5	48	2	6	28	10	14	68	3.2
TOTAL	41	0	426	10.4	47	79	.595	0	1	.000	27	57	.474	34	82	116	2.8	89	3	15	37	15	19	121	3.0

MISC. STATS		
Category	2021-22	Career
Double-Figure Scoring	1	1
Double-Figure Rebounding	0	0
Double-Figure Assists	0	0
Double-Doubles	0	0
Led NU in Scoring	0	0
Led NU in Rebounding	1	1
Led NU in Assists	0	0
20+ Point Games	0	0
30+ Point Games	0	0

Date 11/9/21 11/12/21 11/16/21	GS	Min	TOT FG									REE											
11/9/21 11/12/21				FGA	Pct	3F6	PTS FGA	Pct	FT	FTA	Pct		Def	Tot	Avg	PF	FO	Α	TO	Blk	Stl	Pts	Avg
		DINE																					
11/16/21		15	3	4	.750	0	0	.000	5	6	.833	2	5	7	7.0	0	0	0	0	1	1	11	11.0
		13	1	5	.200	0	0	.000	2	2	1.000	0	3	3	5.0	1	0	0	1	0	1	4	7.5
11/19/21		5	0	2	.000	0	1	.000	0	0	.000	2	0	2	4.0	2	0	0	2	0	0	0	5.0
11/21/21		13	4	5	.800	0	0	.000	0	0	.000	1	1	2	3.5	2	0	1	0	0	0	8	5.8
11/23/21		5	0	0	.000	0	0	.000	1	2	.500	1	0	1	3.0	1	0	0	1	0	0	1	4.8
11/27/21		12	1	2	.500	0	0	.000	1	4	.250	2	3	5	3.3	2	0	0	0	0	0	3	4.5
12/1/21		DNP																					
12/4/21		14	1	2	.500	0	0	.000	0	0	.000	1	2	3	3.3	1	0	1	2	0	2	2	4.1
12/7/21		12	0	0	.000	0	0	.000	4	6	.667	4	2	6	3.6	5	1	0	2	1	1	4	4.1
12/11/21		12	0	2	.000	0	0	.000	0	0	.000	0	1	1	3.3	1	0	0	4	0	0	0	3.7
12/19/21		7	0	0	.000	0	0	.000	0	1	.000	1	2	3	3.3	4	0	1	1	0	0	0	3.3
12/22/21		13	1	2	.500	0	0	.000	1	2	.500	1	4	5	3.5	4	0	0	2	0	1	3	3.3
1/2/22		10	2	2	1.000	0	0	.000	0	0	.000	0	3	3	3.4	2	0	1	1	0	2	4	3.3
1/5/22		8	1	1	1.000	0	0	.000	2	4	.500	1	2	3	3.4	5	1	0	0	0	2	4	3.4
1/8/22		14	3	4	.750	0	0	.000	0	1	.000	0	3	3	3.4	1	0	0	2	1	1	6	3.6
1/11/22		12	1	2	.500	0	0	.000	0	1	.000	0	4	4	3.4	2	0	0	1	1	1	2	3.5
1/14/22		13	2	3	.667	0	0	.000	1	5	.200	0	2	2	3.3	4	0	1	4	0	0	5	3.6
1/17/22		21	2	2	1.000	0	0	.000	0	0	.000	2	3	5	3.4	1	0	1	1	0	0	4	3.6
1/27/22		7	0	0	.000	0	0	.000	0	0	.000	1	3	4	3.4	2	0	0	2	1	0	0	3.4
1/29/22		10	0	0	.000	0	0	.000	0	0	.000	1	2	3	3.4	1	0	0	1	2	0	0	3.2
2/1/22		14	2	4	.500	0	0	.000	0	0	.000	2	2	4	3.5	4	0	0	0	1	1	4	3.3
2/5/22		19	1	3	.333	0	0	.000	1	3	.333	0	4	4	3.5	3	0	0	1	2	1	3	3.2
	11/23/21 11/27/21 12/1/21 12/1/21 12/7/21 12/1/21 12/12/1 12/19/21 12/22/21 1/2/22 1/5/22 1/11/22 1/11/22 1/11/22 1/11/22 1/27/22 1/29/22 2/1/22	11/23/21 11/27/21 12/4/21 12/4/21 12/4/21 12/1/21 12/11/21 12/11/21 12/22/21 1/2/22 1/8/22 1/11/22 1/11/22 1/11/22 1/11/22 1/17/22 1/27/22 1/27/22 1/29/22 2/1/22	11/23/21 5 11/27/21 12 12/12/1 DNP 12/4/21 14 12/7/21 12 12/7/21 12 12/13/21 12 12/13/21 12 12/13/21 13 12/2/22 10 15/5/22 14 1/11/22 12 1/11/22 12 1/11/22 12 1/11/22 12 1/11/22 12 1/11/22 13 1/17/22 13 1/17/22 14 1/11/22 12 1/17/22 16 1/17/22 16 1/17/22 17 1/17/22 17 1/17/22 10 1/19/22 10 1/19/22 14	11/23/21 5 0 11/27/21 12 1 12/1/21 DNP 12/14/21 14 1 12/7/21 12 0 12/14/21 12 0 12/11/21 12 0 12/11/21 12 0 12/11/21 12 0 12/12/22 10 2 11/2/22 10 2 11/2/22 10 2 11/2/22 14 3 11/11/22 12 1 1/11/12 12 1 1/11/12 12 1 1/11/12 12 1 1/11/12 12 1 1/11/12 12 1 1/11/12 12 1 1/11/12 12 1 1/11/12 13 2 1/11/12 21 2 1/17/12 21 2 1/17/12 21 2 1/17/12 13 2 1/17/12 13 2 1/17/12 14 2 1/17/12 17 0 1/19/12 10 0 1/19/12 14 2 1/19/12 14 2 1/19/12 19 1	11/23/21 5 0 0 0 11/27/21 12 1 2 11/27/21 12 1 2 12/4/21 DNP 12/4/21 14 1 2 12/7/21 12 0 0 12/11/21 12 0 0 12/11/21 12 0 2 12/11/21 13 1 2 12/2/21 13 1 2 12/2/22 10 2 2 15/2/2 8 1 1 15/2/2 8 1 1 15/2/2 14 3 4 111/2/2 12 1 2 17/4/22 13 2 3 1/17/22 12 1 2 17/27/2 7 0 0 17/27/2 7 0 0 17/27/2 7 0 0 17/27/2 14 2 4 17/27/2 14 2 4 17/27/2 14 2 4 17/27/2 14 2 4	$\begin{array}{cccccccccccccccccccccccccccccccccccc$	$\frac{11/23/21}{11/27/21}  \begin{array}{ccccccccccccccccccccccccccccccccccc$	$\begin{array}{cccccccccccccccccccccccccccccccccccc$															

## SEASON/NEB/CAREER HIGHS

#### **Points** Season 11, Sam Houston (11/12/21) NEB Career Same Rebounds Season 7, Sam Houston (11/12/21) NEB Career: Same **Field Goals** 4, Southern (11/21/21) Season: **NEB Career** 4. Two times (last, 11/21/21) 3-Point Field Goals None Season: NEB Career: Same Free Throws 5. Sam Houston (11/12/21) Season: NEB Career: Same Free Throw Attempts 6, Two times (last, 12/7/21) Season: NFB Career Same Assists Season 1 Six times (last 1/17/22) NFB Career 2, Two times (last, 3/4/21) Steals Season 2. Two times (last 1/2/22) NEB Career 2, Three times (last, 1/2/22) Blocks Season 2, Rutgers (1/29/22) NEB Career 2, Two times (last, 1/29/22)

21, Indiana (1/17/22)

Minutes Played

Season: NEB Career

## **NOTING EDUARDO ANDRE**

- Second-year freshman who possesses size (6-foot-11) and wingspan (7-foot-5) while adding nearly 15 pounds from last season
- Played 14 minutes at Michigan, finishing with four points, four boards and a blocked shot
- Blocked two shots and had three boards in 10 minutes of work against Rutgers
- Grabbed four rebounds in seven minutes of work against No. 11 Wisconsin
- Played a career-high 21 minutes against Indiana, finishing with four points and five rebounds
- Finished with five points and two rebounds in 13 minutes at No. 7 Purdue
- Totaled two points and four rebounds in 12 minutes against No. 25 Illinois
- Finished with six points on 3-of-4 shooting and three rebounds in 14 minutes at Rutgers
- Had four points, three rebounds and two steals in eight minutes at No. 10 Michigan State before fouling out
- Gave the Huskers 10 good minutes off the bench against No. 13 Ohio State with four points, three boards and two steals
- Finished with five rebounds and three points in 13 minutes against Kennesaw State
- Totaled four points and six rebounds including four offensive boards against Michigan
- Had three rebounds, two steals and a basket in 14 minutes at Indiana
- Gave the Huskers good minutes against South Dakota, grabbing five rebounds and adding two points in 12 minutes
- Hit 4-of-5 shots and grabbed two rebounds in 13 minutes against Southern
- Grabbed two offensive rebounds in five minutes off the bench against Idaho
- Had four points and three boards in 13 minutes against Creighton
- Put together one of his best games in the win over Sam Houston, setting career highs in points (11) and rebounds (seven) in 15 minutes, providing a spark off the bench
  - Appeared in 20 games as a true freshman, averaging 2.7 points on nearly 65 percent shooting and 2.2 rebounds per game
- Played more extensively in the final stretch of the year, averaging 4.7 ppg on 80 percent shooting and 2.8 rpg over his final six contests
  - Played one of his best games of the 2020-21 season against Minnesota with seven points and six boards in 15 minutes
- Made his debut against Doane on Dec. 17, 2020, finishing with nine points on 4-of-4 shooting, four rebounds and two blocked shots after missing NU's first six games due to Big Ten protocols
- Three-star recruit who averaged 10.3 points, 9.8 rebounds and 3.9 blocked shots per game at AZ Compass Prep as a high school senior in 2019-20
- Moved to America prior to his sophomore season and spent two years at Woodrow Wilson High School in Dallas, averaging 12.3 points, 11.5 rebounds and 4.3 blocks per game and was named district defensive player of the year
  - Was a late bloomer to the sport, as he didn't start playing basketball competitively until he was 14 years old and grew up playing soccer
  - Chose NU over offers from Illinois, Maryland and Texas A&M among others

## #4 - JACKSON CRONIN | FR. | G | 6-1 | 187 | GREAT NECK, N.Y.



CAREE	RS	TAT	S																						
					Tota	al								Reb	ounds										
Year	GP	GS	Min	Avg	FG	FGA	Pct	3FG	3FGA	Pct	FT	FTA	Pct	Off	Def	Tot	Avg	PF	FO	Ast	TO	Blk	Stl	Pts	Avg
2021-22	8	0	9	1.1	0	2	.000	0	0	.000	0	0	.000	0	1	1	0.1	0	0	0	0	0	0	0	0.0
TOTAL	8	0	9	1.1	0	2	.000	0	0	.000	0	0	.000	0	1	1	0.1	0	0	0	0	0	0	0	0.0

## **NOTING JACKSON CRONIN**

- One of two walk-ons added this season, as Cronin earned first-team all-county honors after averaging 21.3 points, 8.0 rebounds and 6.1 assists per game at Great Neck North High School in 2020-21
- Was a four-year performer and two-time All-Nassau County selection, averaging more than 20 points per game as a junior and senior
- Played in the Maccabi Pan American games in 2019 for the U16 USA Team, earning a gold medal.
- Father (Steve) played collegiately at Tufts

## #12 - SAM HOIBERG | FR. | G | 6-0 | 184 | LINCOLN, NEB.



CARE	ER STAT	S																						
				Tota	al								Reb	ounds										
Year	GP GS	Min	Avg	FG	FGA	Pct	3FG	3FGA	Pct	FT	FTA	Pct	Off	Def	Tot	Avg	PF	FO	Ast	TO	Blk	Stl	Pts	Avg
2021-22	DNP																							

## **NOTING SAM HOIBERG**

- Walk-on who is in his first season at Nebraska after averaging 14.9 points, 4.2 rebounds and 3.8 assists at Lincoln Pius X High School in 2020-21
- Garnered honorable-mention all-state honors as a senior helping the school to an 18-4 mark and berth in the Class A (largest class) state tournament
- Was a two-year starter at Pius X, averaging 14.5 ppg, 4.5 rpg and 3.5 apg in his first season at the school after moving to Lincoln
- Is an accomplished golfer who helped Pius X to state runner-up honors in 2021
- Is the son of NU Head Coach Fred Hoiberg, who played collegiately at Iowa State and in the NBA for a decade, while his oldest brother Jack, spent four seasons at Michigan State before transferring to UT-Arlington for the 2021-22 campaign

## #15 - CHRIS MCGRAW | SO. | G | 6-0 | 176 | COLUMBUS, OHIO



CAREE	R S	TAT	S																						
					Tota	al								Reb	ounds										
<u>Year</u>	GP	GS	Min	Avg	FG	FGA	Pct	3FG	3FGA	Pct	FT	FTA	Pct	Off	Def	Tot	Avg	PF	FO	Ast	TO	Blk	Stl	Pts	Avg
2018-19*	4	0	6	1.5	0	1	.000	0	0	.000	0	0	.000	0	0	0	0.0	0	0	0	2	0	0	0	0.0
<u>2021-22</u>	6	0	8	1.3	0	0	.000	0	0	.000	0	0	.000	0	0	0	0.0	0	0	1	0	0	0	0	0.0
TOTAL	6	0	8	1.3	0	0	.000	0	0	.000	0	0	.000	0	0	0	0.0	0	0	1	0	0	0	0	0.0
All*	10	0	14	1.4	0	1	.000	0	0	.000	0	0	.000	0	0	0	0.0	0	0	1	2	0	0	0	0.0
* Statistics	from	Ohio L	Jniversit	у																					

## **NOTING CHRIS MCGRAW**

- Walk-on who is in his second season at Nebraska after transferring from Division III Otterbein University, where he did not play last season because of injury
- Began his collegiate career at Ohio University in 2018-19, playing in four games and recording two assists in six minutes of action
- Was a teammate of Trey McGowens at Hargrave Military Academy in 2017-18, as the team went 33-4 and was ranked fourth nationally

## #21 - JACE PIATKOWSKI | R-FR. | G | 6-3 | 177 | OMAHA, NEB.



CAREE	ER S	TAT	S																						
					Tota	al								Reb	ounds										
Year	GP	GS	Min	Avg	FG	FGA	Pct	3FG	3FGA	Pct	FT	FTA	Pct	Off	Def	Tot	Avg	PF	FO	Ast	TO	Blk	Stl	Pts	Avg
2020-21	10	0	18	1.8	1	1	1.000	1	1	1.000	1	2	.500	1	1	2	0.2	0	0	0	1	0	0	4	0.4
2021-22	DNF	)																							
TOTAL	10	0	18	1.8	1	1	1.000	1	1	1.000	1	2	.500	1	1	2	0.2	0	0	0	1	0	0	4	0.4
TOTAL	10	0	18	1.8	1	1	1.000	1	1	1.000	1	2	.500	1	1	2	0.2	0	0	0	1	0	0	4	0.4

## **NOTING JACE PIATKOWSKI**

- Third-year walk-on who played in 10 games in 2020-21, including seven times in Big Ten play
- Made his debut and hit a 3-pointer in a season-high four minutes against McNeese State
- Played at Elkhorn South, averaging 18.6 points and 3.3 rebounds per game as a senior, to earn honorable-mention all-state honors from the Omaha World-Herald
- His father (Eric) played at Nebraska from 1991-94 and spent 14 years in the NBA
- The elder Piatkowski ranks second in school history with 1,934 points and was a two-time All-Big Eight pick and 1994 Big Eight Tournament MVP

## **2021-22 BOXSCORES**

33.3% 10.2% 88.9% 46.2% 33.3% 68.2% 39.0% 25.0% 74.2%

## **WESTERN ILLINOIS 75, NEBRASKA 74**

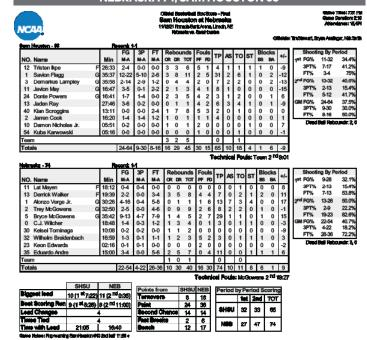
## Cities Business Buc State - Free Western III. at Nebrusian 15082: Pinash Buck-fern, Llook Nibrato ve, Wester Buck NC44 Airtie, Jife Fig. 6 Shooting By Period A PG% 13-38 34 3PT% 3-15 2f FT% 3-15 2f FT% 6-18 FT% 6-18 FT% 9-33 FT% 9-33 FT% 9-33 FT% 9-31 Dead Ball Red FT Rebounds Fouls TP AS OR ON TOT OF FT D TP AS OR ON TOT OF TOT OR ON TOT OF TOT OR ON TOT OR O FG 3P MA MA 3-9 0-2 4-15 2-8 5-11 2-6 3-9 1-6 8-16 4-8 1-2 0-1 3-4 0-0 0-2 0-1 3-8 0-0 0-1 0-1 NO. Name 2 Tamell Pearson 25 Will Carlus 44 Lufa Bartsic 15 Cotton Sandage 5 Trenton Massner 11 Jadrian Flores 24 George Doon 22 KJ Lee 3 Cameron Burrell 4 Bardsel Parses BS BA 0 1 0 0 0 0 0 0 0 1 0 1 0 1 0 1 0 0 1 0 0 34.2% 20.0% 50% 43.0% 33.3% 39.0% 27.3% 42.9% 32:43 19:37 17:54 32:49 15:36 21:52 08:41 20:58 13 Braden Lamar

Nobrania - 74		boord:	и																
NO. Name	Min	FG M-A	3P M-A	FT M-A			ınds TOT		uls FD		AS	то	ST		ocks BA	+/-	Shootii 1 <sup>st</sup> FG%	ng By Po 11-33	ariod 33.39
13 Derrick Walker 0 C.J. Wilcher	F 28:1: G 32:1:		0-1 2-4	2-2 1-2	2	6	8	2	2	4	0	1 3	0	1	0	-5 -6	3PT% FT%	2-11 8-9	18.29 88.99
1 Alonzo Verge Jr.	G 34:2		1-2	7-9	2	11	13	2	5	26	5	3	0	1	1	6	2 <sup>nd</sup> FG% 3PT%	12-26	46.29
2 Trey McGowens 5 Bryce McGowens	G 25:4: G 39:2		0-0 1-6	3-6 10-12	0	6	6	1	7	9 25	0	2	1	0	0	-6	FT%	15-22	68.2%
30 Keisei Tominaga 32 Wilhelm Breidenbach	17:5		1-5 0-2	0-0	0	1	1	0	4	3	0	0	3	0	0	-1	GM FG% 3PT%	23-59 5-20	39.0% 25.0%
23 Keon Edwards	06:1	0-0	0-0	0-0	1	0	1	2	0	0	0	0	o	0	0	3	FT%	23-31 Bull Rubs	74.2%
14 Trevor Lakes Team	04:2	0-0	0-0	0-0	1	1	2	1	0	0	0	0	0	0	0	-3			
Totals		23-59	5-20	23-31	7	30	37	18	25	74		12		3	1	-1			
			_								Ţ	echi	ion)	Fou	in: N	ONE			

	WU	NEB
Biggest lead	7 (1 <sup>64</sup> 13:57)	7 (1 <sup>et</sup> 8:54)
Beet Scoring Nun	8 (2 <sup>nd</sup> 10:41)	12 (1 <sup>et</sup> 11:37)
Load Changes	1	2
Times Tied		•
Time with Load	19:02	16:37

Points from	WIU	NEB	Period	by P	eriod S	Scoring
Turnovers	報	21		1et	2nd	ποτ
Palet	42	30	****			_
Becond Chance	22		750	33	42	75
Post Brooks	2	13	Nee	32	42	74
Bench	18	3	-	32	**	, ra

## **NEBRASKA 74, SAM HOUSTON 65**



				IGH			77,				1	7.0	<b>U</b> ,					T1846: USO
кад						Crei	ghtori President	at No Buck/s	brasi en, Lis	COR							Atlen	Puredon: dance: 18
orbeiten - 77			eord: 1		_					_	_	_				Ret Criscosi, Tim	_	
NO. Name		Min	FG M-A	3P M-A	FT M-A		bound DR TO			P AS	то	ST	Bloo	ks BA	+/-	shooti	ng By P 15-29	51.79
	ma F		2-3	0-0	0-1	0	0 0	3	1 4		2	0	1	0	2	3PT%	4-11	36.49
24 Arthur Kalu 44 Rvan Hawk			5-10	3-7	2-2	6	4 10		1 1		0	1	2	1	7	FT%	6-11	54.59
			5-10	0-0	2-2	4	5 9	1	3 1		1	0	3	2	12	and EG%	13-31	41.95
			6-11	4-5	6-9		4 5	3	8 2		5	2	0	0	6	3PT%	6-12	50.09
<ol> <li>Ryan Nemb</li> <li>Alex O'Con</li> </ol>			5-14	4-5 2-8	1-2		9 9	0	1 1		5	1	0	0	8	FT%	59	55.65
															-3	GM FG%	28-60	46.75
1 KeyShawn		10:56	1-3	0-0	0-1		3 3	1	2 2		0	0	0	1		3PT%	10-23	43.5
4 Shereef Mit		16:38	2-6	0-1	0-0	0	2 2	2	1 4		4	0	0	1	6	FT%	11-20	55.05
23 Trey Alexar	ider	26:48	2-4	1-2	0-1	0	8 8	1	1 5		0	1	1	0	2	Desd	Bed Reb	unde 1
Team						2	2 4		0		0	_		_	_			,
Totals			28-60	10-23	11-2	0 13	37 50	14	18 7	7 16	16	5	7	5	8			
										Ti	ochi	nicei	Foun	: N	ᆴ			
lebraska - 80		R	ocord: 1	12														
			FG	3P	FT	Reb	ounds	Foul	TP	AS	то	ет	Bloc	ks	+/-		ng By P	eriod
NO. Name		Min	M-A	M-A	M-A	OR D	R TOT	PF F	o  ''"	140	10	31	BS I	BA	49-	1st FG%	12-36	33.35
11 Lat Mayen	F	20:40	2-6	2-4	3-5	0 5	5 5	4 2	9	0	1	0	0	1	-1	3PT%	8-15	53.35
13 Demick Wa	iker F	18:41	0-2	0-0	0-0	3 2	2 5	2 (	0	3	1	0	2	1	-3	FT%	4-5	809
1 Alonzo Ver		22:19	5-15	0-1	0-0	1 4	5	2 3	10	4	1	1			-13	2nd FG%	14-34	41.29
2 Trey McGo		09:42	0-2	0-0	2-2	2 '	1 3	0 1	2	2	1	1	1	1	-9	3PT%	2-11	18.29
5 Bryce McG		28:44	3-10	0-3	0-0	0 5	5 5	3 (	6	0	1	0	0		-7	FT%	34	759
		17:11	1-5	1-3	0-0	0 2	2 2	3 1	3	2	0	0	2		-7	GM FG%	26-70	37.19
32 Wilhelm Br				3-6	0-0	1 3		1 2		1	1	2		1	-3	3PT%		38.5
	r	31:56	6-11							ó	0	1				FT%	7-9	77.89
32 Wilhelm Br 0 C.J. Wilche		31:56 10:20		0-1	0-0	0 (	0 0	0 1	0					1	0			unde D
32 Wilhelm Br	inaga		6-11 0-2 1-5		0-0	0 0		0 1		ő	1					Dead		
32 Wilhelm Br 0 C.J. Wilche 30 Keisei Tom	inaga ndre	10:20	0-2	0-1			3 3	1 1	4	ŏ	1	1	0		-13	Deed		
32 Wilhelm Br 0 C.J. Wilche 30 Keisei Tom 35 Eduardo Ar 10 Kobe Webs	inaga ndre ster	10:20 12:36 22:48	0-2 1-5 8-11	0-1 0-0 4-7	0-0 2-2 0-0	0 3	3 3	1 1	20	0 2	0	1 2	0	1	-13 9	Deed	DES PERS	
32 Wilhelm Br 0 C.J. Wilche 30 Keisei Tom 35 Eduardo Ar 10 Kobe Webs 23 Keon Edwa	inaga ndre ster	10:20 12:36	0-2 1-5	0-1 0-0	0-0 2-2	0 :	3 3 1 1 1 2	1 1	20	ŏ	0	1	0	1	-13	Dead		
32 Wilhelm Br 0 C.J. Wilche 30 Keisei Tom 35 Eduardo Ar 10 Kobe Webs 23 Keon Edwa Team	inaga ndre ster	10:20 12:36 22:48	0-2 1-5 8-11 0-1	0-1 0-0 4-7 0-1	0-0 2-2 0-0 0-0	0 3	3 3 1 1 1 2	1 1 2 3 0 0	20 0 0	0 2 1	0 0	1 2 1	0 0 0	0	-13 9 7	Dead		
32 Wilhelm Br 0 C.J. Wilche 30 Keisei Tom 35 Eduardo Ar 10 Kobe Webs 23 Keon Edwa Team	inaga ndre ster	10:20 12:36 22:48	0-2 1-5 8-11	0-1 0-0 4-7 0-1	0-0 2-2 0-0 0-0	0 :	3 3 1 1 1 2	1 1	20 0 0	0 2 1	0 0 0 7	1 2 1	0 0 0	7	-13 9 7 -8	Direct		
32 Wilhelm Br 0 C.J. Wilche 30 Keisei Tom 35 Eduardo Ar 10 Kobe Webs 23 Keon Edwa Team	inaga idre ster ords	10:20 12:36 22:48 05:03	0-2 1-5 8-11 0-1 26-70	0-1 0-0 4-7 0-1	0-0 2-2 0-0 0-0	0 3	3 3 1 1 1 2	1 1 2 3 0 0	20 0 0	0 2 1	0 0 0 7	1 2 1	0 0 0	7	-13 9 7 -8	Deed		
32 Wilhelm Br 0 C.J. Wilche 30 Keisel Tom 35 Eduardo Ar 10 Kobe Webe 23 Keon Edwa Team Totals	inaga ndre ster ords	10:20 12:36 22:48 05:03	0-2 1-5 8-11 0-1 26-70	0-1 0-0 4-7 0-1	0-0 2-2 0-0 0-0	0 3 0 1 1 0 9 2	3 3 1 1 1 2 0 1 7 36	1 1 2 3 0 0	4 20 0 0 0 4 69	15	0 0 0 7	1 2 1	0 0 0 5	1 0 0 7	-13 9 7 -8	Deed		
32 Wilhelm Br 0 C.J. Wilche 30 Keisel Tom 35 Eduardo Ar 10 Kobe Webs 23 Keon Edwa Team Totals	inaga ndre ster ords CRE	10:20 12:36 22:48 05:03	0-2 1-5 8-11 0-1 26-70	0-1 0-0 4-7 0-1	0-0 2-2 0-0 0-0	0 3 0 4 1 6 9 2	3 3 1 1 1 2 0 1 7 36	1 1 2 3 0 0	4 20 0 0 0 4 69	0 2 1 15	0 0 0 7	1 2 1 9	0 0 0 5 Fould	1 0 0 7	-13 9 7 -8	Deed		
32 Wilhelm Br 0 C.J. Wilche 30 Keisel Tom 35 Eduardo Ar 10 Kobe Webs 23 Keon Edwa Team Totals	inaga ndre ster ords CRE	10:20 12:36 22:48 05:03	0-2 1-5 8-11 0-1 26-70	0-1 0-0 4-7 0-1 10-26	0-0 2-2 0-0 0-0 7-9	0 3 0 4 1 6 9 2	3 3 1 1 1 2 0 1 7 36	1 1 2 3 0 0 18 1 NEB	4 20 0 0 0 4 69	0 2 1 15	0 0 0 7	1 2 1 9	0 0 0 5	1 0 0 7	-13 9 7 -8	Dead		
32 Wilhelm Br 0 C.J. Wilche 10 C.J. Wilche 13 Eduardo Ar 10 Kobe Webe 13 Keon Edws Team Totals  Biggest lead Best Scoring N	inaga ndre ster ords CRE	10:20 12:36 22:48 05:03	0-2 1-5 8-11 0-1 26-70	0-1 0-0 4-7 0-1 10-26	0-0 2-2 0-0 0-0 7-9	0 3 0 4 1 6 9 2	3 3 1 1 1 2 0 1 7 36	1 1 2 3 0 0 1 18 1 NEB 24 30	4 20 0 0 0 4 69	0 2 1 15	0 0 0 7	1 2 1 9	5 Fould	1 0 0 7	-13 9 7 -8	Dead		
32 Wilhelm Br 0 C.J. Wilche 30 Keisel Tom 35 Eduardo Ar 10 Kobe Webe 25 Keon Edwa Team Totals  Biggest lead Beet Scoring R Lead Changes	inaga ndre ster ords CRE	10:20 12:36 22:48 05:03	0-2 1-5 8-11 0-1 26-70	0-1 0-0 4-7 0-1 10-26	0-0 2-2 0-0 0-0 7-9	0 3 0 1 1 0 9 2	3 3 1 1 1 2 1 7 36 CRE 7 34 12	1 1 1 2 3 0 0 0 1 1 8 1 1 1 1 1 1 1 1 1 1 1 1 1 1	4 20 0 0 0 4 69	0 2 1 15	0 0 0 7	1 2 1 9 nicel	5 Fould	1 0 0 7 R: NC	-13 9 7 -8	Dead		
32 Wilhelm Br 0 C.J. Wilche 35 Eduardo Ar 10 Kobe Webe 23 Keon Edws Team Totals	inaga ndre ster ords CRE	10:20 12:36 22:48 05:03	0-2 1-5 8-11 0-1 26-70	0-1 0-0 4-7 0-1 10-26	0-0 2-2 0-0 0-0 7-9	0 3 0 1 1 0 9 2	3 3 1 1 1 2 0 1 7 36	1 1 2 3 0 0 1 18 1 NEB 24 30	4 20 0 0 0 4 69	0 2 1 15	0 0 0 7	1 2 1 9 nicel	5 Fould Sco	1 0 0 7 R: NC	-13 9 7 -8	Dead		

NC	<b>244</b>						ld:	i Bukeb Bho St. El Pimoi Nitrada	at N	obs:	ecto L Liv				•		رادما د	- Carrie	ero, Brian	Omer P. Alberta	ann 921 F Andres 1: anna 10,2 ann Hara
delte	- SL - 10		De	eord: 1		_	-		1-		_	_		_			_	_			
	Name		Min	FG M-A	3P M-A	FT M-A		bounds DR TOT		uls FD	TΡ	AS	то	ST	Blo	CKS BA	+/-	196		ng By P 11-26	erlod 42.3%
	Daxton Carr	F		2-5	2-5	0-0	0	2 2	3	0	6	1	0	1	0	0	-26	٦~	3PT%	7-19	36.8%
	Brayden Park			3-5	0-2	1-2	0	3 3	3	2	7	3	1	1	1	0	-2		FT%	2-19	100%
	Tarik Cool	ier C		4-6	2-3	0-1	0	3 3	3	2	10	1	5	'n	ò	0	-20	one	FG%	9-25	36.0%
5	Austin Smellie			3-10	2-6	4-4	1	3 4	1	6	12	3	2	2	0	1	-22	2			
20				4-9	3-8	2-3	ó	3 3	o	4	13	0	3	0	0	0	-18		зрт%	5-18	27.8%
	AJ Burgin		02:34	1-2	1-2	1-2	1	0 1	0	1	4	0	1	0	0	0	-3		FT%	6-12	50%
0	Zach Visentin		10:53	0-2	0-0	0-0	i	0 1	0	1	0	0	0	0	0	0	-20	GN	FG%	20-51	39.2%
	Jared Rodrigu		10:53	1-2	1-2	0-0	1	2 3	2	1	3	0	1	0	0	0	4		зрт%	12-37	
4			10:30	1-7	1-7	0-0	0	1 1	2	0	3	1	0	0	0	0	-3	ш	FT%	8-14	57.1%
	Emmit Taylor												-						Dead	Dail Path	runde: 2,
1	Liam Sorense	en	05:14	0-1	0-1	0-0	0	1 1	0	0	0	1	1	0	0	0	3				
3	Malk Porter		04:37	1-1	0-0	0-2	2	0 2	0	1	2	1	1	0	1	0	1				
14		90	01:19	0-1	0-1	0-0	0	0 0	0	0	0	0	0	0	0	0	4				
24	Pablo Tamba		01:19	0-0	0-0	0-0	0	1 1	0	0	0	0	0	0	0	0	4				
	Gedeon Buza		01:19	0-0	0-0	0-0	0	0 0	0	0	0	0	0	0	0	0	4				
	Louis Storma	rk	01:19	0-0	0-0	0-0	1	0 1	0	0	0	0	0	0	0	0	4				
Tear							3	2 5			0		0	ᆫ							
					12-37	8-14	10	21 31	14	18	60	11 TR	15	5		1 lec:N	-18 ONE				
	nin-79		П	FG	3P	FT	Rei	bounds	Fo	uls	60 TP		-	lou!	Blo	le: N		Γ.		ng By P	
NO.	. Name		Min	FG M-A	3P M-A	FT M-A	Rei	bounds or tot	Fo	uls FD	TΡ	AS	то	ST	Blo BS	cks BA	+/-	156	FG%	17-30	56.7%
NO.	Name		Min 18:12	FG M-A 3-7	3P M-A 2-5	FT M-A 0-0	Rei or 0	bounds or tot 2 2	Fo PF	uls FD	TP 8	AS 2	το 0	ST 1	Blo BS 0	cks BA	*/- 6	150	FG% 3PT%	17-30 6-13	56.7% 46.2%
NO.	Name Lat Mayen Derrick Walke	er F	Min 18:12 20:35	FG M-A 3-7 5-5	3P M-A 2-5 0-0	FT M-A 0-0 4-5	Rei or 0	bounds DR TOT 2 2 3 3	Fo PF 0 2	uls FD 0 5	TP 8 14	AS 2 0	TO 0 2	<b>ST</b>	Blo BS 0 0	ocks BA 0	+/- 6 13	Ĺ	FG% 3PT% FT%	17-30 6-13 1-2	56.7% 46.2% 50%
NO. 11 13 23	Name Lat Mayen Derrick Walke Keon Edward	er F	Min 18:12 20:35 15:16	FG M-A 3-7 5-5 1-1	3P M-A 2-5 0-0 0-0	FT M-A 0-0 4-5 0-0	Rei or 0 0	bounds DR TOT 2 2 3 3 0 0	F0 PF 0 2	uls FD 0 5	TP 8 14 2	AS 2 0 0	TO 0 2 0	ST 1 0 0	Blo BS 0 0	ocks BA 0 0	+/- 6 13 -5	Ĺ	FG% 3PT% FT% FG%	17-30 6-13 1-2 14-27	56.7% 46.2% 50% 51.9%
NO. 11 13 23 1	Name Lat Mayen Derrick Walke Keon Edward Alonzo Verge	er F Is F Jr. G	Min 18:12 20:35 15:16 20:53	FG M-A 3-7 5-5 1-1 5-10	3P M-A 2-5 0-0 0-0 1-2	FT M-A 0-0 4-5 0-0 0-0	Rei OR O O	bounds DR TOT 2 2 3 3 0 0 4 4	F0 PF 0 2 1 3	<b>uls FD</b> 0 5 0	TP 8 14 2 11	AS 2 0 0 4	TO 0 2 0 1	ST 1 0 0 2	Bio BS 0 0 0	BA 0 0 0	+/- 6 13 -5 3	Ĺ	FG% SPT% FT% FG% SPT%	17-30 6-13 1-2 14-27 2-10	56.7% 46.2% 50% 51.9% 20.0%
NO. 11 13 23 1 5	. Name Lat Mayen Derrick Walk Keon Edward Alonzo Verge Bryce McGoo	er F Is F Jr. G	Min 18:12 20:35 15:16 20:53 26:40	FG M-A 3-7 5-5 1-1 5-10 3-6	3P M-A 2-5 0-0 0-0 1-2 0-1	FT M-A 0-0 4-5 0-0 0-0 0-0	Rei 0 0 0 0 0	bounds DR TOT 2 2 3 3 0 0 4 4 6 7	F0 PF 0 2 1 3	Uls FD 0 5 0 1 2	TP 8 14 2 11 6	AS 2 0 0 4 3	TO 0 2 0 1 1	ST 1 0 0 2 1	Bio BS 0 0 0 0	OCKS BA 0 0 0 0	+/- 6 13 -5 3 16	201	FG% SPT% FT% FG% SPT% FT%	17-30 6-13 1-2 14-27 2-10 7-9	56.7% 46.2% 50% 51.9% 20.0% 77.8%
NO. 11 13 23 1 5	Name Lat Mayen Derrick Walk Keon Edward Alonzo Verge Bryce McGoo C.J. Wilcher	er F Is F I Jr. G wens G	Min 18:12 20:35 15:16 20:53 26:40 23:25	FG M-A 3-7 5-5 1-1 5-10 3-6 4-5	3P M-A 2-5 0-0 0-0 1-2 0-1 2-3	FT M-A 0-0 4-5 0-0 0-0 0-0 0-0	Rei 0 0 0 0 1 2	bounds DR TOT 2 2 3 3 0 0 4 4 6 7 2 4	Fo PF 0 2 1 3 1	0 5 0 1 2 0	TP 8 14 2 11 6 10	AS 2 0 0 4 3 2	TO 0 2 0 1 1 2	ST 1 0 0 2 1 3	Bio BS 0 0 0 0 1	OCKS BA 0 0 0 0 0	+/- 6 13 -5 3 16 24	201	FG% SPT% FG% SPT% FT%	17-30 6-13 1-2 14-27 2-10 7-9 31-57	56.7% 46.2% 50% 51.9% 20.0% 77.8% 54.4%
NO. 11 13 23 1 5 0	Name Lat Mayen Derrick Walk Keon Edward Alonzo Verge Bryce McGoo C.J. Wilcher Kobe Webste	er F Is F I Jr. G wens G	Min 18:12 20:35 15:16 20:53 26:40 23:25 28:29	FG H-A 3-7 5-5 1-1 5-10 3-6 4-5 3-6	3P M-A 2-5 0-0 0-0 1-2 0-1 2-3 0-0	FT M-A 0-0 4-5 0-0 0-0 0-0 1-1	Rei 0 0 0 0 1 2	bounds DR TOT 2 2 3 3 0 0 4 4 6 7 2 4 3 3	F0 PF 0 2 1 3 1 1 3	UIS FD 0 5 0 1 2 0 2	TP 8 14 2 11 6 10 7	AS 2 0 0 4 3 2 5	TO 0 2 0 1 1 2 0	ST 1 0 0 2 1 3 1	Bio BS 0 0 0 0 1 0	0 0 0 0 0 0	+/- 6 13 -5 3 16 24 24	201	FG% SPT% FG% SPT% FT% FG% SPT%	17-30 6-13 1-2 14-27 2-10 7-9 31-57 8-23	56.7% 46.2% 50% 51.9% 20.0% 77.8% 54.4% 34.8%
NO. 11 13 23 1 5 0 10 30	Name Lat Mayen Derrick Walk Keon Edward Alonzo Verge Bryce McGoo C.J. Wilcher Kobe Webste Kelsel Tomini	er F Is F IJr. G wens G Ir aga	Min 18:12 20:35 15:16 20:53 26:40 23:25 28:29 16:59	FG H-A 3-7 5-5 1-1 5-10 3-6 4-5 3-6 4-7	3P M-A 2-5 0-0 0-0 1-2 0-1 2-3 0-0 1-4	FT M-A 0-0 4-5 0-0 0-0 0-0 1-1 2-3	Rei 0 0 0 0 0 1 2 0	bounds DR TOT 2 2 3 3 0 0 4 4 6 7 2 4 3 3 1 1	F0 PF 0 2 1 3 1 1 3	Uls FD 0 5 0 1 2 0 2	TP 8 14 2 11 6 10 7	AS 2 0 0 4 3 2 5 0	TO 0 2 0 1 1 2 0 0	ST 1 0 0 2 1 3 1 0	Bio BS 0 0 0 0 1 0 0	BA 0 0 0 0 0 0	+/- 6 13 -5 3 16 24 24 14	201	FG% SPT% FG% SPT% FT% FG% SPT% FT%	17-30 6-13 1-2 14-27 2-10 7-9 31-57 8-23 8-11	56.7% 46.2% 50% 51.9% 20.0% 77.8% 54.4% 34.8% 72.7%
NO. 11 13 23 1 5 0 10 30 32	Name Lat Mayen Derrick Walk Keon Edward Alonzo Verge Bryce McGov C.J. Wilcher Kobe Webste Keisel Tomlin Wilhelm Breid	er F Is F I Jr. G wens G Ir aga Jenbach	Min 18:12 20:35 15:16 20:53 26:40 23:25 28:29 16:59 16:27	FG M-A 3-7 5-5 1-1 5-10 3-6 4-5 3-6 4-7 3-6	3P M-A 2-5 0-0 0-0 1-2 0-1 2-3 0-0 1-4 2-5	FT M-A 0-0 4-5 0-0 0-0 0-0 1-1 2-3 1-2	Rei 0 0 0 0 1 2 0 0 1	bounds DR TOT 2 2 3 3 0 0 4 4 6 7 2 4 3 3 1 1 2 3	F0 PF 0 2 1 3 1 1 3 1 3	Uls FD 0 5 0 1 2 0 2 2	TP 8 14 2 11 6 10 7 11 9	AS 2 0 0 4 3 2 5 0 2	TO 0 2 0 1 1 2 0 0 0 0	ST 1 0 0 2 1 3 1 0 0	Bio 88 0 0 0 0 1 0 0 0	0 0 0 0 0 0 0 0	6 13 -5 3 16 24 24 14 19	201	FG% SPT% FG% SPT% FT% FG% SPT% FT%	17-30 6-13 1-2 14-27 2-10 7-9 31-57 8-23 8-11	56.7% 46.2% 50% 51.9% 20.0% 77.8% 54.4% 34.8%
NO. 11 13 23 1 5 0 10 30 32 14	Name Lat Mayen Derrick Walk Keon Edward Alonzo Verge Bryce McGoo C.J. Wilcher Kobe Webste Kelsel Tomini Wilhelm Breic Trevor Lakes	er Fis	Min 18:12 20:35 15:16 20:53 26:40 23:25 28:29 16:59 16:27 05:13	FG M-A 3-7 5-5 1-1 5-10 3-6 4-5 3-6 4-7 3-6 0-2	3P M-A 2-5 0-0 0-0 1-2 0-1 2-3 0-0 1-4 2-5 0-2	FT M-A 0-0 4-5 0-0 0-0 1-1 2-3 1-2 0-0	Rei 0 0 0 0 1 2 0 0 1 0	bounds DR TOT 2 2 3 3 0 0 4 4 4 6 7 2 4 3 3 1 1 2 3 1 1	F0 PF 0 2 1 3 1 1 3 1 3 1 3	0 5 0 1 2 0 2 2 0 0	TP 8 14 2 11 6 10 7 11 9 0	AS 2 0 0 4 3 2 5 0 2 0	TO 0 2 0 1 1 2 0 0 0 0 0	ST 1 0 0 2 1 3 1 0 0 0	Bio BS 0 0 0 0 1 0 0 0 0 0	0 0 0 0 0 0 0 0 1 1	+/- 6 13 -5 3 16 24 24 14 19 -8	201	FG% SPT% FG% SPT% FT% FG% SPT% FT%	17-30 6-13 1-2 14-27 2-10 7-9 31-57 8-23 8-11	56.7% 46.2% 50% 51.9% 20.0% 77.8% 54.4% 34.8% 72.7%
NO. 11 13 23 1 5 0 10 30 32 14 35	Name Lat Mayen Derrick Walk Keon Edward Alonzo Verge Bryce McGot C.J. Wilcher Kobe Webste Keisel Tomin Wilhelm Breic Trevor Lakes Eduardo Andi	er F Is F Jr. G wens G Ir aga aga tenbach	Min 18:12 20:35 15:16 20:53 26:40 23:25 28:29 16:59 16:27 05:13 05:13	FG M-A 3-7 5-5 1-1 5-10 3-6 4-5 3-6 4-7 3-6 0-2 0-2	3P M-A 2-5 0-0 0-0 1-2 0-1 2-3 0-0 1-4 2-5 0-2 0-1	FT M-A 0-0 4-5 0-0 0-0 1-1 2-3 1-2 0-0 0-0	Rei 0 0 0 0 0 1 2 0 0 1 0 2	bounds DR TOT 2 2 3 3 0 0 4 4 4 6 7 2 4 3 3 1 1 1 2 3 1 1 0 2	F0 2 1 3 1 1 3 1 2	Uls FD 0 5 0 1 2 0 2 2 2 0 0	TP 8 14 2 11 6 10 7 11 9 0 0	AS 2 0 0 4 3 2 5 0 2 0 0	TO 0 2 0 1 1 2 0 0 0 0 0 2	ST 1 0 0 2 1 3 1 0 0 0 0	Bio BS 0 0 0 0 0 0 0 0 0 0 0 0 0 0 0 0 0 0	0 0 0 0 0 0 0 0 1 1 1	6 13 -5 3 16 24 24 14 19 -8 -8	201	FG% SPT% FG% SPT% FT% FG% SPT% FT%	17-30 6-13 1-2 14-27 2-10 7-9 31-57 8-23 8-11	56.7% 46.2% 50% 51.9% 20.0% 77.8% 54.4% 34.8% 72.7%
NO. 11 13 23 1 5 0 10 30 32 14 35 4	Name Lat Mayen Derrick Walkt Keon Edward Alonzo Verge Bryce McGo CJ. Wilcher Kobe Webste Kelsel Tomlin Wilhelm Breic Trevor Lakes Eduardo Andi Jackson Cror	er F ls F Jr. G wens G r aga denbach ire	Min 18:12 20:35 15:16 20:53 26:40 23:25 28:29 16:59 16:27 05:13 01:19	FG M-A 3-7 5-5 1-1 5-10 3-6 4-5 3-6 4-7 3-6 0-2 0-2	3P M-A 2-5 0-0 0-0 1-2 0-1 2-3 0-0 1-4 2-5 0-2 0-1 0-0	FT M-A 0-0 4-5 0-0 0-0 0-0 1-1 2-3 1-2 0-0 0-0 0-0 0-0	Rei 0 0 0 0 0 1 2 0 0 1 0 2 0	bounds DR TOT 2 2 3 3 0 0 4 4 4 6 7 2 4 3 3 1 1 2 3 1 1 0 2 0 0	F0 2 1 3 1 1 3 1 2 0	0 5 0 1 2 0 2 2 0 0 0 0	TP 8 14 2 11 6 10 7 11 9 0 0 0	AS 2 0 0 4 3 2 5 0 2 0 0 0	TO 0 2 0 1 1 2 0 0 0 0 0 2 0	ST 1 0 0 2 1 3 1 0 0 0 0 0	Bio 0 0 0 0 0 0 0 0 0 0 0 0 0	0 0 0 0 0 0 0 0 1 1 0 0 0 0 0 0 0 0 0 0	+/- 6 13 -5 3 16 24 24 14 19 -8 -8	201	FG% SPT% FG% SPT% FT% FG% SPT% FT%	17-30 6-13 1-2 14-27 2-10 7-9 31-57 8-23 8-11	56.7% 46.2% 50% 51.9% 20.0% 77.8% 54.4% 34.8% 72.7%
NO. 11 13 23 1 5 0 10 30 32 14 35 4 15	Name Lat Mayen Derrick Walk Keon Edward Alonzo Verge Bryce McGoo CJ. Wilcher Kobe Webste Kelsel Tomin Wilhelm Brick Trevor Lakes Eduardo And Jackson Croo Chris McGray	er F ls F Jr. G wens G r aga denbach ire	Min 18:12 20:35 15:16 20:53 26:40 23:25 28:29 16:59 16:27 05:13 05:13	FG M-A 3-7 5-5 1-1 5-10 3-6 4-5 3-6 4-7 3-6 0-2 0-2	3P M-A 2-5 0-0 0-0 1-2 0-1 2-3 0-0 1-4 2-5 0-2 0-1	FT M-A 0-0 4-5 0-0 0-0 1-1 2-3 1-2 0-0 0-0	Re 00 0 0 0 1 2 0 0 1 0 2 0 0 0	bounds DR TOT 2 2 3 3 0 0 4 4 4 6 7 2 4 3 3 1 1 2 3 1 1 0 2 0 0 0 0	F0 2 1 3 1 1 3 1 2	Uls FD 0 5 0 1 2 0 2 2 2 0 0	TP 8 14 2 11 6 10 7 11 9 0 0 0 0	AS 2 0 0 4 3 2 5 0 2 0 0	TO 0 2 0 1 1 2 0 0 0 0 2 0 0 0	ST 1 0 0 2 1 3 1 0 0 0 0	Bio BS 0 0 0 0 0 0 0 0 0 0 0 0 0 0 0 0 0 0	0 0 0 0 0 0 0 0 1 1 1	6 13 -5 3 16 24 24 14 19 -8 -8	201	FG% SPT% FG% SPT% FT% FG% SPT% FT%	17-30 6-13 1-2 14-27 2-10 7-9 31-57 8-23 8-11	56.7% 46.2% 50% 51.9% 20.0% 77.8% 54.4% 34.8% 72.7%
NO. 11 13 23 1 5 0 10 30 32 14 35 4 15 Tear	Name Lat Mayen Derrick Walk Keno Edward Alonzo Verge Bryce McGo C.J. Witcher Kobe Webselt Trevor Lakes Eduardo And Jackson Crot Chris McGran	er F ls F Jr. G wens G r aga denbach ire	Min 18:12 20:35 15:16 20:53 26:40 23:25 28:29 16:59 16:27 05:13 01:19	FG M-A 3-7 5-5 1-1 5-10 3-6 4-5 3-6 4-7 3-6 0-2 0-2 0-0 0-0	3P M-A 2-5 0-0 0-0 1-2 0-1 2-3 0-0 1-4 2-5 0-2 0-1 0-0 0-0	FT M-A 0-0 4-5 0-0 0-0 0-0 1-1 2-3 1-2 0-0 0-0 0-0 0-0 0-0 0-0 0-0 0-0 0-0 0	Rei OR 0 0 0 0 1 2 0 0 0 0 0 0 0 0 0 0 0 0 0 0	bounds  DR TOT  2 2 3 3 0 0 4 4 6 7 2 4 3 3 1 1 2 3 1 1 0 2 0 0 0 0 1 1	FO PF 0 2 1 3 1 1 3 1 2 0 0	UIS FD 0 5 0 1 2 0 2 2 2 0 0 0 0 0	TP 8 14 2 11 6 10 7 11 9 0 0 0 0 0	AS 2 0 0 4 3 2 5 0 2 0 0 0 0 0	TO 0 2 0 0 0 0 0 0 0 0 0 0 0 0 0 0 0 0 0	ST 1 0 0 2 1 3 1 0 0 0 0 0 0 0	Bio BS 0 0 0 0 0 0 0 0 0 0 0 0 0 0 0 0 0 0	BA 0 0 0 0 0 0 0 0 0 0 0 0 0 0 0 0 0 0 0	+/- 6 13 -5 3 16 24 24 14 19 -8 -8 -4 -4	201	FG% SPT% FG% SPT% FT% FG% SPT% FT%	17-30 6-13 1-2 14-27 2-10 7-9 31-57 8-23 8-11	56.7% 46.2% 50% 51.9% 20.0% 77.8% 54.4% 34.8% 72.7%
NO. 11 13 23 1 5 0 10 30 32 14 35 4 15 Tear	Name Lat Mayen Derrick Walk Keno Edward Alonzo Verge Bryce McGo C.J. Witcher Kobe Webselt Trevor Lakes Eduardo And Jackson Crot Chris McGran	er F ls F Jr. G wens G r aga denbach ire	Min 18:12 20:35 15:16 20:53 26:40 23:25 28:29 16:59 16:27 05:13 01:19	FG M-A 3-7 5-5 1-1 5-10 3-6 4-5 3-6 4-7 3-6 0-2 0-2 0-0 0-0	3P M-A 2-5 0-0 0-0 1-2 0-1 2-3 0-0 1-4 2-5 0-2 0-1 0-0	FT M-A 0-0 4-5 0-0 0-0 0-0 1-1 2-3 1-2 0-0 0-0 0-0 0-0 0-0 0-0 0-0 0-0 0-0 0	Re 00 0 0 0 1 2 0 0 1 0 2 0 0 0	bounds DR TOT 2 2 3 3 0 0 4 4 4 6 7 2 4 3 3 1 1 2 3 1 1 0 2 0 0 0 0	FO PF 0 2 1 3 1 1 3 1 2 0 0	0 5 0 1 2 0 2 2 0 0 0 0	TP 8 14 2 11 6 10 7 11 9 0 0 0 0	AS 2 0 0 4 3 2 5 0 2 0 0 0	TO 0 2 0 0 0 0 0 0 0 0 8	ST 1 0 0 2 1 3 1 0 0 0 0 0 0 0 0 0 8	Bio Bio 0 0 0 0 0 0 0 0 0 0 0 0 1	BA 0 0 0 0 0 0 0 0 0 0 0 0 0 0 0 0 0 0 0	+/- 6 13 -5 3 16 24 24 14 19 -8 -8	201	FG% SPT% FG% SPT% FT% FG% SPT% FT%	17-30 6-13 1-2 14-27 2-10 7-9 31-57 8-23 8-11	56.7% 46.2% 50% 51.9% 20.0% 77.8% 54.4% 34.8% 72.7%
NO. 11 13 23 1 5 0 10 30 32 14 35 4 15 Tear	Name Lat Mayen Derrick Walk Keno Edward Alonzo Verge Bryce McGo C.J. Witcher Kobe Webselt Trevor Lakes Eduardo And Jackson Crot Chris McGran	er F ls F Jr. G wens G r aga denbach ire	Min 18:12 20:35 15:16 20:53 26:40 23:25 28:29 16:59 16:27 05:13 01:19	FG M-A 3-7 5-5 1-1 5-10 3-6 4-7 3-6 0-2 0-0 0-0 31-57	3P MA 25 0-0 0-0 1-2 0-1 1-2 2-3 0-0 1-4 2-5 0-2 0-1 0-0 0-0	FT M-A 0-0 4-5 0-0 0-0 0-0 1-1 2-3 1-2 0-0 0-0 0-0 0-0 0-0 0-0 0-0 0-0 0-0 0	Rei OR 0 0 0 0 1 2 0 0 0 0 0 0 0 0 0 0 0 0 0 0	bounds DR TOT 2 2 3 3 0 0 4 4 4 6 7 2 4 3 1 1 2 3 1 1 0 2 0 0 0 0 1 1 1 25 31	Fo pr 0 2 1 3 1 1 3 1 3 1 2 0 0	UIS FD 0 5 0 1 2 0 2 2 2 0 0 0 0 0	TP 8 14 2 11 6 10 7 11 9 0 0 0 0 78	AS 2 0 0 4 3 2 5 0 2 0 0 0 0 0 18	TO 0 2 0 1 1 2 0 0 0 0 0 0 8	ST 1 0 0 2 1 3 1 0 0 0 0 0 0 0 0 0 0 0 0 0 0 0 0 0	Bio BS 0 0 0 0 0 0 0 0 0 0 0 0 0	0 0 0 0 0 0 0 0 0 0 0 0 0 0 0 0 0 0 0	+/- 6 13 -5 3 16 24 24 14 19 -8 -8 -4 -4	201	FG% SPT% FG% SPT% FT% FG% SPT% FT%	17-30 6-13 1-2 14-27 2-10 7-9 31-57 8-23 8-11	56.7% 46.2% 50% 51.9% 20.0% 77.8% 54.4% 34.8% 72.7%
NO. 11 13 23 1 5 0 10 30 32 14 35 4 15 Tear	Name Lat Mayen Derrick Walk Keno Edward Alonzo Verge Bryce McGo C.J. Witcher Kobe Webselt Trevor Lakes Eduardo And Jackson Crot Chris McGran	er F Is	Min 18:12 20:35 15:16 20:53 26:40 23:25 28:29 16:59 16:27 05:13 01:19 01:19	FG M-A 3-7 5-5 1-1 5-10 3-6 4-5 3-6 4-7 3-6 0-2 0-0 0-0 31-57	3P 8-A 2-5 0-0 0-0 1-2 1-2-3 0-0 1-4 2-5 0-2 0-1 0-0 0-0	FT M-A 0-0 4-5 0-0 0-0 0-0 1-1 2-3 1-2 0-0 0-0 0-0 0-0 8-11	Rei OR 0 0 0 0 1 2 0 0 0 0 0 0 0 0 0 0 0 0 0 0	bounds DR TOT 2 2 3 3 0 0 0 4 4 4 6 7 2 4 3 3 1 1 2 3 1 1 1 0 2 0 0 0 0 1 1 1 25 31	F0 PF 0 2 1 3 1 1 3 1 2 0 0	UIS FD 0 5 0 1 2 0 2 2 2 0 0 0 0 0	TP 8 14 2 11 6 10 7 11 9 0 0 0 0 78	AS 2 0 0 4 3 2 5 0 2 0 0 0 0 18 by F	TO 0 2 0 1 1 2 0 0 0 0 0 0 8 0 0 0 0 8	ST 1 0 0 2 1 3 1 0 0 0 0 0 0 0 0 0 0 0 0 0 0 0 0 0	Bio BS 0 0 0 0 0 0 0 0 0 0 0 0 0 0 0 0 0 0	0 0 0 0 0 0 0 0 0 0 0 0 0 0 0 0 0 0 0	+/- 6 13 -5 3 16 24 24 14 19 -8 -8 -4 -4	201	FG% SPT% FG% SPT% FT% FG% SPT% FT%	17-30 6-13 1-2 14-27 2-10 7-9 31-57 8-23 8-11	56.7% 46.2% 50% 51.9% 20.0% 77.8% 54.4% 34.8% 72.7%
NO. 11 13 23 1 5 0 10 30 32 14 35 4 15 Tear	Name Lat Mayen Derrick Walk Keon Edward Alonzo Verge Bryce McGon C.J. Witcher Kobe Webste Kelsel Tomin Withelm Breis Trevor Lakes Eduardo And Jackson Cror Orhits McGram ale	er Fis	Min 18:12 20:35 10:16 20:53 26:40 23:25 28:29 16:59 16:27 05:13 01:19 01:19	FG M-A 3-7 5-5 1-1 5-10 3-6 4-5 3-6 4-7 3-6 0-2 0-0 0-0 31-57 3-5140	3P M-A 2-5 0-0 0-0 1-2 1-2-3 0-0 1-4 2-5 0-2 0-1 0-0 0-0 0-0	FT M-A 0-0 4-5 0-0 0-0 0-0 1-1 2-3 1-2 0-0 0-0 0-0 0-0 8-11	Rei OR 0 0 0 0 1 2 0 0 0 0 0 0 0 0 0 0 0 0 0 0	bounds  DR TOT  2 2 3 3 0 0 4 4 4 6 7 7 2 4 3 3 1 1 2 3 1 1 0 2 0 0 0 1 1 1 25 31	F0 PF 0 2 1 3 1 1 3 1 2 0 0	UIS FD 0 5 0 1 2 0 2 2 2 0 0 0 0 0	TP 8 14 2 11 6 10 7 11 9 0 0 0 0 78	AS 2 0 0 4 3 2 5 0 2 0 0 0 0 18 by F	TO 0 2 0 1 1 2 0 0 0 0 0 0 8	ST 1 0 0 2 1 3 1 0 0 0 0 0 0 0 0 0 0 0 0 0 0 0 0 0	Bio BS 0 0 0 0 0 0 0 0 0 0 0 0 0	0 0 0 0 0 0 0 0 0 0 0 0 0 0 0 0 0 0 0	+/- 6 13 -5 3 16 24 24 14 19 -8 -8 -4 -4	201	FG% SPT% FG% SPT% FT% FG% SPT% FT%	17-30 6-13 1-2 14-27 2-10 7-9 31-57 8-23 8-11	56.7% 46.2% 50% 51.9% 20.0% 77.8% 54.4% 34.8% 72.7%
NO. 11 13 23 1 5 0 10 30 32 14 35 4 15 Tear	Name Lat Mayen Derrick Walke Keon Edward Alonzo Verge Bryce McGoo CJ. Witcher Kobe Webste Kelsel Tomin Wilhelm Breic Trevor Lakes Eduardo And Jackson Crot Chris McGram m ile peat leed Soorking Run	er Fish Fish Fish Fish Fish Fish Fish Fish	Min 18:12 20:53 12:540 23:25 28:29 16:59 16:59 16:59 10:119 NEE	FG M-A 3-7 5-5 1-1 5-10 3-6 4-5 3-6 4-7 3-6 0-2 0-0 0-0 31-57 3-5140	3P 8-A 2-5 0-0 0-0 1-2 0-1 1-4 2-5 0-2 0-1 0-0 0-0 1-4 1-4 2-5 1-4 1-4 1-4 1-4 1-4 1-4 1-4 1-4 1-4 1-4	FT M-A 0-0 4-5 0-0 0-0 0-0 1-1 1-2 3 1-2 0-0 0-0 0-0 0-0 0-0 1-1 1-1 1-2 1-2 1-2 1-2 1-2 1-2 1-2 1-2	Rei OR 0 0 0 0 1 2 0 0 0 1 0 2 0 0 0 6	bounds for 10 and 10 an	Fo PF 0 2 1 3 1 1 3 1 2 0 0 0 18	UIS FD 0 5 0 1 2 0 2 2 2 2 0 0 0 0	TP 8 14 2 11 6 10 7 11 9 0 0 0 0 78	AS 2 0 0 4 3 2 5 0 2 0 0 0 0 18 by F	TO 0 2 0 1 1 2 0 0 0 0 0 0 8 0 0 0 0 8	ST 1 0 0 2 1 3 1 0 0 0 0 0 0 0 0 0 0 0 0 0 0 0 0 0	Bio BS 0 0 0 0 0 0 0 0 0 0 0 0 0 0 0 0 0 0	0 0 0 0 0 0 0 0 0 0 0 0 0 0 0 0 0 0 0	+/- 6 13 -5 3 16 24 24 14 19 -8 -8 -4 -4	201	FG% SPT% FG% SPT% FT% FG% SPT% FT%	17-30 6-13 1-2 14-27 2-10 7-9 31-57 8-23 8-11	56.7% 46.2% 50% 51.9% 20.0% 77.8% 54.4% 34.8% 72.7%
NO. 11 13 23 1 5 0 10 30 32 14 35 4 15 Tear	Name Lat Mayen Derrick Walk Keon Edward Alonzo Verge Bryce McGon C.J. Witcher Kobe Webste Kelsel Tomin Withelm Breis Trevor Lakes Eduardo And Jackson Cror Orhits McGram ale	er Fis	Min 1 1015 1 101	FG M-A 3-7 5-5 1-1 5-10 3-6 4-5 3-6 4-7 3-6 0-2 0-0 0-0 31-57 3-5140	3P M-A 2-5 0-0 0-0 1-2 1-2-3 0-0 1-4 2-5 0-2 0-1 0-0 0-0 0-0	FT M-A 0-0 4-5 0-0 0-0 0-0 1-1 2-3 1-2 0-0 0-0 0-0 0-0 0-0 0-0 0-0 0-0 0-0 0	Rei OR 0 0 0 0 1 2 0 0 0 1 0 0 0 0 6	bounds for 10 and 10 an	F0 PF 0 2 1 3 1 1 3 1 2 0 0	UIS FD 0 5 0 1 2 0 2 2 2 2 0 0 0 0	TP 8 14 2 11 6 10 7 11 9 0 0 0 0 78	AS 2 0 0 4 3 2 5 0 0 0 0 0 0 18 TR	TO 0 2 0 1 1 2 0 0 0 0 0 0 8 10 10 10 10 10 10 10 10 10 10 10 10 10	ST 1 0 0 2 1 3 1 0 0 0 0 0 0 0 0 0 0 0 0 0 0 0 0 0	Bio   Bio	0 0 0 0 0 0 0 0 0 0 0 0 0 0 0 0 0 0 0	+/- 6 13 -5 3 16 24 24 14 19 -8 -8 -4 -4	201	FG% SPT% FG% SPT% FT% FG% SPT% FT%	17-30 6-13 1-2 14-27 2-10 7-9 31-57 8-23 8-11	56.7% 46.2% 50% 51.9% 20.0% 77.8% 54.4% 34.8% 72.7%

SOU

## **2021-22 BOXSCORES**

## **NEBRASKA 82, SOUTHERN 59** Mild Bestellet Bockow - Pre Southern U. at Nebraeka 1/2/2/ Presid Best/Fore, Licob NC44 Rebounds Fouls OR DR TOT FF FD 10 4 4 2 1 2 3 3 14 5 2 1 1 4 5 3 4 4 0 2 2 2 2 1 1 2 3 3 3 3 2 3 5 1 3 0 1 1 1 3 0 0 0 0 1 1 1 3P FT M-A M-A 0-2 2-2 0-0 0-0 0-0 0-0 1-2 0-0 4-11 3-3 0-1 2-2 0-2 0-0 1-1 1-1 1-1 NO. Name 0 Terrell Williams Jr. 12 Damlen Sears 3 P.J. Byrd 5 Jayden Saddler 35 Tyrone Lyons 22 Brion Whitley 2 J'Quan Ewing 4 Isalah Rollins 30 Brendon Brooks Shooting By P It FG% 10-30 3PT% 1-7 FT% 1-1 Id FG% 12-35 3PT% 5-14 FT% 8-9 M FG% 22-65 3PT% 6-21 FT% 9-10 3-10 0-2 1-6 4-12 4-9 5-14 4-7 0-3 1-1 0-1 33.3% 14.3% 100% 34.3% 35.7% 88.9% 33.8% 28.6% 90.0% BA 0 0 0 1 1 0 0 0 0 0 0 0 0 0 1 0 0 0 0 16:20 G 30:10 20:04 23:45 23:40 06:33 08:16 Gavin Harris 2 0 2 0 0 0 0 22-65 6-21 9-10 8 22 30 23 18 59 12 16 5 FT Rebounds MA OR DR TOT 0-0 0 1 1 1-2 0 4 4 0-0 0 1 1 0 1-6-6 0 6 6 10-0 1 1 0 11 0-0 0 2 2 3-4 1 1 2 0-2 0-2 0 4 4 0-0 1 1 1 2 1-2 0 0 0 0-0 0 1 1 0-0 0 0 0 0 0-0 0 0 0 0 FG 3P MA MA 1-4 0-3 7-8 0-0 0-2 0-2 4-5 0-0 4-9 0-4 1-3 1-3 1-4 1-3 3-6 2-5 2-4 0-2 4-5 0-0 0-1 0-1 0-0 0-0 NO. Name 13 Dentck Walker 13 Dentck Walker 13 Dentck Walker 14 Alorso Verge Jr. 5 Bryce McOwens 0 C.J. Witcher 10 Kobe Webster 30 Kolsel Tominaga 20 Willenia Preichebach 35 Eduardo Andre 4 Jackson Cronin 15 Chris McGraw Team TP AS TO ST \$\$\text{shooting By P}\$ 1st FG\(^4\) 13-28 3PT\(^4\) 12-13 2nd FG\(^4\) 14-23 3PT\(^4\) 3-9 FT\(^4\) 12-17 GM FG\(^4\) 22-51 3PT\(^6\) 4-23 FT\(^4\) 24-30 FT\(^4\) 24-30 BS BA 0 0 0 2 0 0 0 0 0 1 1 1 0 46.4% 7.1% 92.3% 60.9% 33.3% 70.6% 52.9% 17.4% 80.0% F 17:07 F 22:46 F 10:24 G 24:53 G 30:35 25:21 19:03 11:01 19:11 12:59 03:13 1 2 2 4 4 1 0 0 1 0 0 0 0 1 0 3 3 1 0 1 3 4 8 2 0 0 2 1 2 3 1 2 3 0 1 0 0 0 0 01:02 0-0 0-0 0-0

Points from Turnovers Paint Second Chance Fast Breaks

Period by Period Scoring tet 2nd TOT

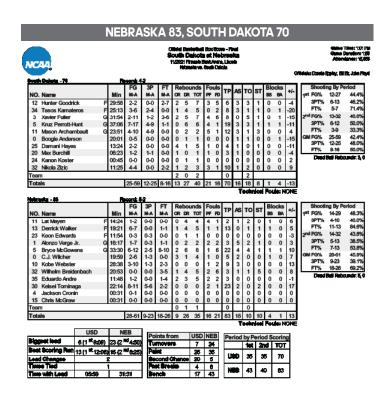
**90U** 22 37 59

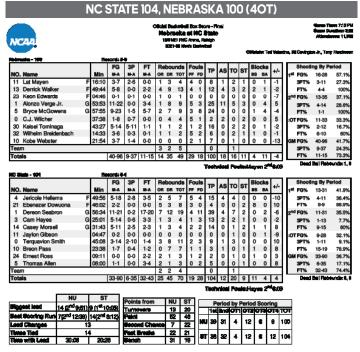
NES

## **NEBRASKA 79, TENNESSEE STATE 73** see St. at No. 3P M-A 1-3 1-4 0-2 2-5 2-2 1-6 0-0 6-11 0-0 Shooting By P st FG% 13-32 3PT% 10-19 FT% 5-7 and FG% 13-32 3PT% 3-14 FT% 3-8 M FG% 26-64 3PT% 13-33 FT% 8-15 Dead Bull Reb NO. Name 4 Christian Brown 11 Kassim Nicholson 24 Jalen Dupree 1 Marcus Fitzgerald Jr. 1-3 6-13 1-5 3-7 3-5 2-11 2-5 8-15 0-0 BS BA 0 0 0 0 0 0 0 0 0 1 0 0 0 2 1 0 0 0 0 0 52.6% 71.4% 40.0% 21.4% 37.5% 40.6% 39.4% 53.3% 0 1 5 5 1 5 0 2 0 3 0 0 4 7 0 2 0 0 0 0 -16 -2 -14 -25 1 4 4 12 1 5 34:24 G 26:16 21 Kenny Cooper 2 Carlos Marshall, Jr. 34:55 22:34 23 Emmanuel Dowuona 20 Dedric Boyd 15 Hercy Miller 44 David Acosta 20:41 20:36 03:57 FG M-A 1-4 7-7 1-4 7-11 5-10 5-10 0-2 0-0 1-4 1-1 2-2 2-6 0-0 3-7 7-8 2-2 0-0 1-2 0-0 0-0 eriod 51.7% 21.4% 62.5% 54.2% 27.3% 63.2% 52.6% 24.0% 63.0% Shooti FT% FT% FT% and FG% 3PT% FT% 3PT% FT% 15-29 3-14 5-8 13-24 3-11 12-19 20-53 6-25 17-27 NO. Name 11 Lat Mayen 13 Derrick Walker 23 Keon Edwards 1 Alonzo Verge Jr. 5 Bryce McGowens 0 C.J. Wilcher 23 Wilhelm Breidenbach 35 Eduardo Andre 30 Kelsel Tominaga 10 Kobe Webster Team 1-4 0-0 0-3 1-3 1-5 3-7 0-1 0-0 0-2 0-0 35:49 29:30 09:18 32:47 31:28 26:46 09:23 05:09 08:00 35 13 21 79 18 10 6 2 2 6 TSU NEB | Higgest lead | 4 (1 42 to) | 10 (1 4 10:11) | | Best Booring Plun | 9 (1 4 10:11) | 11 (1 10:11) | | Points from | TSU | NEB | Turnovere | 12 | 21 | Paint | 18 | 34 | Second Chence | 11 | 9 | Fast Breets | 5 | 9 | Senoh | 37 | 20 | Period by Period Scoring 1st 2nd TOT **T9U** 41 32 73

07:24

NEB 38 41 78





## **2021-22 BOXSCORES**

## **INDIANA 68, NEBRASKA 55**

# NC44

# Olicial Businetial Box Score-Pinel Plebrasius at Incliena El Gazo Stoti Assembly Hal, Discaingl EEE-El North Emineball

# **MICHIGAN 102, NEBRASKA 67**



# Cital Baketel Box Secre-Final Michigan et Nebrueka 190321 Finade Box Ares, Lineis Natronia ve Molgen

18-36 9-22 6-6 21-40 6-10 3-6 39-76 15-32 9-12

50.0% 40.9% 100% 52.5% 60.0% 50% 51.3% 46.9% 75.0%

35.1% 16.7% 100% 28.6% 11.8% 72.2% 31.9% 14.3% 76.2%

1004 14.3% 100% 30.5% 33.3% 76.9% 39.0% 23.1% 83.3%

																	98		aul Borto, Cirris	DOO'T, E	
Plater	ale-67		Rec	ord: 8-	P-D																
				FG	3P	FT	Re	bou	ınds	Fo	uls		AS	3		Blo	cks	+/-	Shooti	ng By P	bolts
NO.	Name		Min	M-A	M-A	M-A	OR	DR	TOT	PF	FD	IP	AS	10	31	BS	BA	+/-	1# FG%	9-30	30.0%
11	Lat Mayen	F	13:56	1-4	0-2	0-0	0	2	2	2	0	2	1	0	0	0	1	1	3PT%	1-10	10.0%
13	Derrick Walker	F	23:40	4-5	0-0	0-1	3	1	4	4	2	8	0	1	2	0	0	-7	FT%	3-3	100%
1	Alonzo Verge Jr.	G	33:09	6-13		2-2	0	5	5	3	4	15	3	6	0	0	0	-5	2 <sup>nd</sup> FG%	14-31	45.2%
5	Bryce McGowens	G	33:04	3-14	1-5	1-1	0	5	5	3	3	8	1	3	1	0	4	-16	зрт%	4-12	33.3%
30	Kelsel Tominaga	G	21:47	2-7	1-5	0-0	0	3	3	1	0	5	0	0	1	0	0	-4	FT%	1-2	50%
0	C.J. Wilcher		23:48	1-4	1-4	0-0	0	3	3	0	0	3	1	2	1	0	0	-13	GM FG%	23-61	37.7%
10	Kobe Webster		18:04	3-9	1-3	0-0	0	1	1	0	1	7	2	0	2	0	0	-11	3PT%	5-22	22.7%
35	Eduardo Andre		14:27	1-2	0-0	0-0	1	2	3	1	1	2	1	2	2	0	0	-7	FT%	4-5	80.0%
32	Wilhelm Breidenbach		16:51	2-3	0-1	1-1	0	4	4	4	1	5	0	0	0	1	0	-5	Deed	Dail Pab	ounder 0, 0
23	Keon Edwards		01:14	0-0	0-0	0-0	0	0	0	0	0	0	0	0	0	0	0	2			
Tear	n						1	1	2	Г		0	Г	٥				$\neg$			
Tota	ls			23-61	5-22	4-5	5	27	32	18	12	55	9	14	9	1	5	-13			
													_		-	E/a		746			

30 Eddardo Andre	14.27	1-2	0-0												ш.		
32 Wilhelm Breidenbach	16:51	2-3	0-1	1-1	0 4	4	4 1	5	0	0	0	1	0	-5		Dead	Dall Rad
23 Keon Edwards	01:14	0-0	0-0	0-0	0 0	0	0 0	0	0	0	0	0	0	2	ı		
Team					1 1	2		0		0					1		
Totals		23-61	5-22	4-5	5 2	32	18 12	55	9	14	9	1	5	-13	1		
									-	į	Į	4	į	ONE	-		
												_		~~			
Indiana - 10	Tie.	eord: 7-	101-00											<b>∨14</b>	· 		
Indiana - 10	Te .	FG.		FT	Ret	ounds	Foul	3 TO	_		_	Bla				Shootin	ng By I
NO. Name	Min			FT M-A	Ret			TIP	AS		_	Bla	ocks		ī	Shootin	ng By I
		FG	3P	FT M-A 0-0				TIP	_		_	Blo	ocks		ī		
NO. Name	Min	FG M-A	3P M-A					TIP	_		_	Blo	ocks		ī		11-30

•				
1	. 1.	Shooti	ng By Pe	riod
ı	***	1st FG%	11-30	36.7%
Ī	٥	3PT%	4-12	33.3%
	6	FT%	0-0	0%
	12	2nd FG%	12-27	44.4%
	7	3PT%	4-10	40.0%
	2	FT%	14-17	82.4%
	6	GM FG%	23-57	40.4%
	9	3PT%	8-22	36.4%
	16	FT%	14-17	82.4%
	4	Dead	Dail Rabe	undix 2, 1
ı	3			
-		l		

Shoot	ng By Pe	orlod
i <sup>st</sup> FG%	11-30	36.7%
3PT%	4-12	33.3%
FT%	0-0	0%
nd FG%	12-27	44.4%
3PT%	4-10	40.0%
FT%	14-17	82.4%
3M FG%	23-57	40.4%
3PT%	8-22	36.4%
FT%	14-17	82.4%
Deed	Dail Rabe	rundik 2. 1
		-

ı				FG	3P	FT	Re	bou	nds	Fo	uls	TD	40	то	ОТ	Blo	cks	+/-		Shooti	ng By Pe	me
NO.	. Name		Min	M-A	M-A	M-A	OR	DR	TOT	PF	FD		AS		31	BS	BA		1 <sup>st</sup>	FG%	18-36	
23	Brandon Johns Jr.		21:00	6-9	2-3	6-7	1	4	5	3	5	20	0	2	1	٥	1	12		зрт%	9-22	
1	Hunter Dickinson	С	29:04		1-3	0-0	6	6	12	2	3	15	3	2	0	1	2	17		FT%	6-6	
12	DeVante' Jones	G		1-5	1-3	0-0	2	3	5	2	3	3	8	0	3	1	0	25	200	FG%	21-40	-
22	Caleb Houstan		27:00	6-9	4-7	0-0	0	6	6	2	0	16	3	3	2	0	0	22		зрт%	6-10	
55	Eli Brooks	G	27:29	3-10	2-8	2-2	1	2	3	1	2	10	2	0	0	0	0	25		FT%	3-6	
5	Terrance Williams II		21:52	9-12	3-3	1-1	2	3	5	0	1	22	3	1	0	0	0	34	GM	FG%	39-76	
10	Frankle Collins		14:58	1-4	0-1	0-2	0	2	2	3	1	2	3	0	0	0	0	10		зрт%	15-32	
3	Zeb Jackson		15:07	2-4	1-3	0-0	0	5	5	2	0	5	1	2	0	0	0	18		FT%	9-12	1
2	Kobe Bufkin		10:24	2-5	1-1	0-0	1	5	6	1	0	5	1	2	1	0	0	5		Dead	Dail Rabo	w
44	Jaron Faulds		06:36	2-4	0-0	0-0	1	0	1	2	0	4	0	0	0	0	0	7				
13	lan Burns		01:28	0-0	0-0	0-0	0	0	0	0	0	0	1	0	0	0	0	2				
Tear							1	3	4			0		0								
Tota	als			39-76	15-32	9-12	15	39	54	18	15	102	25	12	7	2	3	35				
													М	olin				-				
	- <del> </del>		ne.	FG	3P	FT	Re	bou	ınds	Fo	uls		_		_	Blo				Shooti	ng By Pe	ric
	Name		Min			FT M-A				Fo	uls ro	ΤP	_	то	_			+/-	1 <sup>ed</sup>	Shootii	ng By Po	ric
		F		FG	3P					١		TP 4	_		_	Blo	cks					ric
NO.	Name	F	Min 20:17	FG M-A 1-5	3P m-a	M-A		DR	тот	PF	PD		AS	то	ST	Blo	cks BA	+/-		FG%	13-37	ric
NO.	Name Lat Mayen	F	Min 20:17	FG M-A 1-5 0-0	3P M-A	M-A		2	тот	2	2	4	AS 0	TO 1	<b>ST</b>	Blo	cks BA 0	+/-	1 <sup>et</sup>	FG% 3PT%	13-37 3-18	iric
NO.	Name Lat Mayen Derrick Walker Alonzo Verge Jr. Bryce McGowens	F G	Min 20:17 18:14	FG M-A 1-5 0-0 12-21	3P M-A 1-5 0-0	M-A 1-2 1-2	0R 1	2 3	тот 3 4	2 2	2	4	<b>AS</b> 0	<b>TO</b>	<b>ST</b> 0	Blo 86 1	CKS BA 0 0	+/- -14 -13	1 <sup>et</sup>	FG% 3PT% FT%	13-37 3-18 3-3	inic
NO. 11 13 1	Name Lat Mayen Derrick Walker Alonzo Verge Jr. Bryce McGowens Keisel Tominaga	F G	Min 20:17 18:14 29:50 27:05 33:24	FG M-A 1-5 0-0 12-21 2-9 4-14	3P M-A 1-5 0-0 1-3 0-4 3-11	M-A 1-2 1-2 6-6 4-5 0-0	1 1 2	2 3 6 4 3	3 4 8 6 3	2 2 2	2 1 6	4 1 31 8 11	0 0 3	1 0 4	<b>ST</b> 0 0	Blo 88 1 1 0	0 0 1 1	+/- -14 -13 -22 -23 -25	1 <sup>et</sup>	FG% 3PT% FT% FG%	13-37 3-18 3-3 10-35	iric
NO. 11 13 1 5	Name Lat Mayen Derrick Walker Alonzo Verge Jr. Bryce McGowens Keisel Tomlinaga C.J. Wilcher	G G	Min 20:17 18:14 29:50 27:05 33:24 18:09	FG M-A 1-5 0-0 12-21 2-9	3P 1-5 0-0 1-3 0-4 3-11 0-5	1-2 1-2 6-6 4-5 0-0 0-0	0R 1 1 2 2	2 3 6 4 3 2	3 4 8 6 3 2	2 2 2 0	2 1 6 4	4 1 31 8	0 0 3 1	1 0 4 0 0	<b>ST</b> 0 0 0	Blo 85 1 1 0 0	0 0 1	+/- -14 -13 -22 -23 -25 -20	1 <sup>et</sup>	FG% SPT% FT% FG% SPT%	13-37 3-18 3-3 10-35 2-17	iric
NO. 11 13 1 5 30	Name Lat Mayen Derrick Walker Alonzo Verge Jr. Bryce McGowens Kelsel Tominaga C.J. Wilcher Eduardo Andre	G G	Min 20:17 18:14 29:50 27:05 33:24 18:09 11:56	FG M-A 1-5 0-0 12-21 2-9 4-14 1-8 0-0	3P 1-5 0-0 1-3 0-4 3-11 0-5 0-0	M-A 1-2 1-2 6-6 4-5 0-0 0-0 4-6	08 1 1 2 2 0	2 3 6 4 3 2	3 4 8 6 3 2 6	2 2 2 0	2 1 6 4 0 0 3	4 1 31 8 11	0 0 3 1	1 0 4 0 0 0	<b>ST</b> 0 0 0	Blo 85 1 1 0 0	0 0 1 1 0 0 0	+/- -14 -13 -22 -23 -25	1 <sup>et</sup>	FG% SPT% FT% FG% SPT% FT%	13-37 3-18 3-3 10-35 2-17 13-18	iric
NO. 11 13 1 5 30 0	Name Lat Mayen Derrick Walker Alonzo Verge Jr. Bryce McGowens Keisel Tominaga C.J. Wilcher Eduardo Andre Wilhelm Breidenbach	G G	Min 20:17 18:14 29:50 27:05 33:24 18:09 11:56 14:18	FG M-A 1-5 0-0 12-21 2-9 4-14 1-8 0-0 2-7	3P 1-5 0-0 1-3 0-4 3-11 0-5 0-0 0-2	1-2 1-2 6-6 4-5 0-0 0-0 4-6 0-0	1 1 2 2 0 4 3	2 3 6 4 3 2 2	3 4 8 6 3 2 6 4	2 2 2 0 0 1	2 1 6 4 0 3 2	4 1 31 8 11 2 4	0 0 3 1 1 0 0	1 0 4 0 0 0 2 1	0 0 0 0 0	Blo 85 1 1 0 0 0 0 0 1 0	0 0 1 1 0 0 0 0 0	-14 -13 -22 -23 -25 -20 -13 -14	1 <sup>et</sup>	FG% 3PT% FT% FG% 3PT% FT% FG%	13-37 3-18 3-3 10-35 2-17 13-18 23-72	iric
NO. 11 13 1 5 30 0 35 32 10	Name Lat Mayen Derrick Walker Alorzo Verge Jr. Bryce McGowens Kelsel Tomlinaga C.J. Wilcher Eduardo Andre Wilhelm Breidenbach Kobe Webster	G G	Min 20:17 18:14 29:50 27:05 33:24 18:09 11:56 14:18 11:47	FG M-A 1-5 0-0 12-21 2-9 4-14 1-8 0-0 2-7 0-5	3P 1-5 0-0 1-3 0-4 3-11 0-5 0-0 0-2 0-4	1-2 1-2 6-6 4-5 0-0 0-0 4-6 0-0 0-0	1 1 2 2 0 0 4 3 0	2 3 6 4 3 2 2 1	3 4 8 6 3 2 6 4	2 2 2 0 0 1 5 1 0	2 1 6 4 0 0 3 2	4 1 31 8 11 2 4 4	0 0 3 1 1 0 0 0 0	1 0 4 0 0 0	0 0 0 0 0 1 1 2	Blo 85 1 1 0 0 0 0 1 0 0 0 0 0 0 0 0 0 0 0 0	0 0 1 1 0 0 0	+/14 -13 -22 -23 -25 -20 -13 -14 -20	1 <sup>et</sup>	FG% 3PT% FT% FG% 3PT% FT% FG% 3PT% FT%	13-37 3-18 3-3 10-35 2-17 13-18 23-72 5-35	
NO. 11 13 1 5 30 0 35 32	Name Lat Mayen Derrick Walker Alorazo Verge Jr. Bryce McGowens Kelsel Tominaga C.J. Wilcher Eduardo Andre Wilhelm Breidenbach Kobe Webster Keon Edwards	G G	Min 20:17 18:14 29:50 27:05 33:24 18:09 11:56 14:18 11:47 10:14	FG M-A 1-5 0-0 12-21 2-9 4-14 1-8 0-0 2-7 0-5 1-3	3P 1-5 0-0 1-3 0-4 3-11 0-5 0-0 0-2 0-4 0-1	1-2 1-2 6-6 4-5 0-0 0-0 4-6 0-0 0-0 0-0	1 1 2 2 0 4 3	2 3 6 4 3 2 2	3 4 8 6 3 2 6 4 0	2 2 2 0 0 1 5 1	2 1 6 4 0 3 2	4 1 31 8 11 2 4 4 0 2	0 0 3 1 1 0 0	1 0 4 0 0 0 2 1 0 1	ST 0 0 0 0 0 1 1	Blo 85 1 1 0 0 0 0 0 1 0	0 0 1 1 0 0 0 0 0	+/14 -13 -22 -23 -25 -20 -13 -14 -20 -7	1 <sup>et</sup>	FG% 3PT% FT% FG% 3PT% FT% FG% 3PT% FT%	13-37 3-18 3-3 10-35 2-17 13-18 23-72 5-35 16-21	
NO. 11 13 1 5 30 0 35 32 10	Name Lat Mayen Derrick Walker Alonzo Verge Jr. Bryce McGowens Kelsel Tominaga CJ. Wilcher Eduardo Andre Wilhelm Breidenbach Kobe Webster Keon Edwards Chris McGraw	G G	Min 20:17 18:14 29:50 27:05 33:24 18:09 11:56 14:18 11:47 10:14 03:18	FG M-A 1-5 0-0 12-21 2-9 4-14 1-8 0-0 2-7 0-5 1-3 0-0	3P 1-5 0-0 1-3 0-4 3-11 0-5 0-0 0-2 0-4 0-1 0-0	1-2 1-2 6-6 4-5 0-0 0-0 4-6 0-0 0-0 0-0 0-0	1 1 2 2 0 0 4 3 0 0	2 3 6 4 3 2 2 1 0 0	3 4 8 6 3 2 6 4 0 0	2 2 2 0 0 1 5 1 0 2	2 1 6 4 0 0 3 2 0 0	4 1 31 8 11 2 4 4 0 2 0	0 0 3 1 1 0 0 0 0 1	1 0 4 0 0 0 2 1 0	ST 0 0 0 0 1 1 2 0 0 0	Blo 85 1 1 0 0 0 0 1 0 0 0 0 0 0 0 0 0 0 0 0	0 0 1 1 0 0 0 0 0 0 0 0 0 0 0 0 0 0 0 0	+/14 -13 -22 -23 -25 -20 -13 -14 -20 -7 -2	1 <sup>et</sup>	FG% 3PT% FT% FG% 3PT% FT% FG% 3PT% FT%	13-37 3-18 3-3 10-35 2-17 13-18 23-72 5-35 16-21	
NO. 11 13 1 5 30 0 35 32 10 23	Name Lat Mayen Derrick Walker Alorazo Verge Jr. Bryce McGowens Kelsel Tominaga C.J. Wilcher Eduardo Andre Wilhelm Breidenbach Kobe Webster Keon Edwards	G G	Min 20:17 18:14 29:50 27:05 33:24 18:09 11:56 14:18 11:47 10:14	FG M-A 1-5 0-0 12-21 2-9 4-14 1-8 0-0 2-7 0-5 1-3	3P 1-5 0-0 1-3 0-4 3-11 0-5 0-0 0-2 0-4 0-1	1-2 1-2 6-6 4-5 0-0 0-0 4-6 0-0 0-0 0-0	1 1 2 2 0 4 3 0	2 3 6 4 3 2 2 1 0	3 4 8 6 3 2 6 4 0 0	2 2 2 0 0 1 5 1 0 2	2 1 6 4 0 0 3 2 0	4 1 31 8 11 2 4 4 0 2 0	0 0 3 1 1 0 0 0 0	1 0 4 0 0 0 2 1 0 1	ST 0 0 0 0 0 1 1 2 0 0	Blo 1 1 0 0 0 0 1 0 0 0	0 0 1 1 0 0 0 0	+/14 -13 -22 -23 -25 -20 -13 -14 -20 -7	1 <sup>et</sup>	FG% 3PT% FT% FG% 3PT% FT% FG% 3PT% FT%	13-37 3-18 3-3 10-35 2-17 13-18 23-72 5-35 16-21	
NO. 11 13 1 5 30 0 35 32 10 23 15 4 Tear	Name  Lat Mayen Derrick Walker Alorzo Verge Jr. Bryce McGowens Kelsel Tominaga C.J. Wilcher Eduardo Andre Wilhelm Breidenbach Kobe Webster Keon Edwards Chris McGraw Jackson Cronin	G G	Min 20:17 18:14 29:50 27:05 33:24 18:09 11:56 14:18 11:47 10:14 03:18	FG MA 1-5 0-0 12-21 2-9 4-14 1-8 0-0 2-7 0-5 1-3 0-0 0-0	3P 1-5 0-0 1-3 0-4 3-11 0-5 0-0 0-2 0-4 0-1 0-0 0-0	1-2 1-2 6-6 4-5 0-0 0-0 4-6 0-0 0-0 0-0 0-0	0 1 1 2 2 0 0 4 3 0 0 0 0 1	2 3 6 4 3 2 2 1 0 0 0	3 4 8 6 3 2 6 4 0 0 0	2 2 2 0 0 1 5 1 0 2 0	2 1 6 4 0 0 3 2 0 0 0	4 1 31 8 11 2 4 4 0 2 0 0	0 0 3 1 1 0 0 0 0 1	1 0 4 0 0 0 2 1 0 1 0 0	ST 0 0 0 0 1 1 2 0 0 0	Bio 1 1 0 0 0 0 1 0 0 0 0 0	0 0 1 1 0 0 0 0 0 0	+/14 -13 -22 -23 -25 -20 -13 -14 -20 -7 -2 -2	1 <sup>et</sup>	FG% 3PT% FT% FG% 3PT% FT% FG% 3PT% FT%	13-37 3-18 3-3 10-35 2-17 13-18 23-72 5-35 16-21	3 1 1 7 3
NO. 11 13 1 5 30 0 35 32 10 23 15 4	Name  Lat Mayen Derrick Walker Alorzo Verge Jr. Bryce McGowens Kelsel Tominaga C.J. Wilcher Eduardo Andre Wilhelm Breidenbach Kobe Webster Keon Edwards Chris McGraw Jackson Cronin	G G	Min 20:17 18:14 29:50 27:05 33:24 18:09 11:56 14:18 11:47 10:14 03:18	FG M-A 1-5 0-0 12-21 2-9 4-14 1-8 0-0 2-7 0-5 1-3 0-0	3P 1-5 0-0 1-3 0-4 3-11 0-5 0-0 0-2 0-4 0-1 0-0 0-0	1-2 1-2 6-6 4-5 0-0 0-0 4-6 0-0 0-0 0-0 0-0	0 1 1 2 2 0 0 4 3 0 0 0 0 1	2 3 6 4 3 2 2 1 0 0 0	3 4 8 6 3 2 6 4 0 0	2 2 2 0 0 1 5 1 0 2 0	2 1 6 4 0 0 3 2 0 0 0	4 1 31 8 11 2 4 4 0 2 0	0 0 3 1 1 0 0 0 0 1	1 0 4 0 0 0 2 1 0 1	ST 0 0 0 0 1 1 2 0 0 0	Blo 85 1 1 0 0 0 0 1 0 0 0 0 0 0 0 0 0 0 0 0	0 0 1 1 0 0 0 0 0 0 0 0 0 0 0 0 0 0 0 0	+/14 -13 -22 -23 -25 -20 -13 -14 -20 -7 -2	1 <sup>et</sup>	FG% 3PT% FT% FG% 3PT% FT% FG% 3PT% FT%	13-37 3-18 3-3 10-35 2-17 13-18 23-72 5-35 16-21	

							-		
	MICH	NEB	Points from	MICH	MED		_		
Magest lead	36 (2 <sup>nd</sup> 1:41)	o cuttors and		MICE	NED	Period I	y Pe	riod S	coring
•				11	8		100	244	TOT
<b>Beat Gooring Run</b>	8187911	W1#1960	Palet	40	34	-	-		
Leed Changes	<u> </u>	)	Becond Chance	18	10	MICH	51	61	102
Times Tied	1		Pack Breaks	8	3			~	67
Three with Load	38:36	00:00	Bench	36	12		¥	30	O/

## 0-2 0-1 3-6 1-3 1-1 3-7 0-0 1-2 2 9 6-6 1 5 0-0 0 3 0-0 2 2 0-0 0 1 2-2 0 0 1-2 1 1 0-0 1 1 Xavier Johnson Xavier Johnson Parker Stewart Rob Phinisee Anthony Leal Tamar Bates Jordan Geronin Michael Durr G 15:32 G 24:45 24:28 12:23 24:39 05:32 6 3 4 8 3 2 0 9 4 2 1 5 1 1 0 3 0 0 2 13 2 1 1 3 2 0 1 2 1-5 3-7 2-7 1-1 4-9 1-2 1-1 23-57 8-22 14-17 8 33 41 12 18 68 10 15 7 5 1 13

	NEB	IND	Doir
Magest lead	10 (14 13:28)	15 (2 <sup>rd</sup> 8:13)	Poli
Best Gooring Run	801 <sup>86</sup> 15459	8(2 <sup>nd</sup> 9:13)	Pelik
Leed Changes	- 1		900
Times Tied		!	Pass
Time with Load	12:30	24:34	Ben

NEB	IND	Period	by P	eriod S	coring
11	21		tet	and	TOT
28	28	_	-	-	
		_	22	33	<b>8</b> 6
9	12			46	86
17	26	-	20	~	-
	NEB 11 28 0 0	NEB IND 11 21 28 28 6 6 9 12 17 28	11 21 28 28 0 0	11 21 1et 28 28 0 0 0 12	NEB   IND   Period by Period S   11   21   28   28   8   8   22   33   8   8   12   17   28   8   12   17   28   8   18   20   42   42   8   18   18   18   18   18   18   18

## NO. 18 AUBURN 99, NEBRASKA 68



# Olicial Baskethall Box Store-Pire Mobranics at Authorn 1871/21 Sale Form Aven, Alarka 1821-81 Morts Baskethal

	ala-65		eord: 5-															and annual na		
			FG	3P	FT	Re	por	nds	Fo	uls	_				Blo	cks		Shooti	ng By Pe	rlod
NO.	Name	Min	M-A	M-A	M-A	OR	DR	TOT	PF	FD	IP	AS	ļιο	SI	BS	BA	+/-	1st FG%	9-28	32.1
11	Lat Mayen	F 25:12	2-5	0-1	2-2	2	5	7	1	1	6	1	1	0	0	0	-24	3PT%	2-10	20.0
13	Derrick Walker	F 30:06	4-4	0-0	2-2	5	5	10	3	2	10	4	0	2	2	0	-12	FT%	8-9	88.9
1	Alonzo Verge Jr.	G 26:38	4-11	0-1	2-2	0	5	5	2	3	10	4	7	1	2	1	-19	2 <sup>nd</sup> FG%	14-26	53.8
5	Bryce McGowens	G 29:41	4-12	0-4	6-7	0	2	2	4	4	14	1	2	0	1	1	-19	3PT%	5-12	41.7
30	Keisei Tominaga	G 24:03	1-5	1-4	0-0	0	2	2	0	1	3	1	0	3	0	0	-9	FT%	7-8	87.5
0	C.J. Wilcher	24:55	6-9	4-6	1-2	1	0	1	2	2	17	0	2	0	0	0	-22	GM FG%	23-54	42.6
10	Kobe Webster	15:30	1-3	1-3	2-2	0	1	1	0	2	5	1	3	0	0	0	-16	3PT%	7-22	31.8
14	Trevor Lakes	09:05	1-3	1-3	0-0	0	1	1	1	0	3	0	0	0	0	0	-5	FT%	15-17	88.2
35	Eduardo Andre	11:48	0-2	0-0	0-0	0	1	1	1	0	0	0	4	0	0	1	-23	Deed	Buil Rubi	undic (
4	Jackson Cronin	01:31	0-0	0-0	0-0	0	0	0	0	0	0	0	0	0	0	0	-3			
15	Chris McGraw	01:31	0-0	0-0	0-0	0	0	0	0	0	0	0	0	0	0	0	-3			
Tear	n					1	2	3			0		1	Г						
Tota	ils		23-54	7-22	15-17	9	24	33	14	15	68	12	20	6	5	3	-31			

													70	-		Sec.		ONE			
	m- <b>m</b>		Be	eord: 8-									_		_	_		-			
				FG	3P	FT	Re	bou	nds	Fo	uls		40	то		Blo	cks		Shooti	ing By Pe	orlod
NO.	Name		Min	M-A	M-A	M-A	OR	DR	тот	PF	FD	I۳	AS	ľ	31	85	BA	+/-	1 <sup>et</sup> FG%	17-43	39.5
10	Jabari Smith	F	22:38	7-13	3-6	4-4	0	5	5	1	2	21	4	1	2	0	0	4	3PT%	7-17	41.2
13	Walker Kessler	F	21:11	2-5	0-1	1-2	2	5	7	3	3	5	2	1	5	1	1	20	FT%	4-6	66.7
0	K.D. Johnson	G	22:51	6-16	0-5	0-1	1	2	3	4	1	12	1	2	0	0	2	9	2nd FG%	22-33	66.7
12	Zep Jasper	G	27:28	2-5	2-4	0-0	0	0	0	2	1	6	5	1	5	0	0	27	3PT%	7-14	50.0
35	Devan Cambridge	G	21:49	6-8	2-3	0-0	0	0	0	1	1	14	2	0	0	0	0	4	FT%	3-5	60
1	Wendell Green Jr.		26:04	7-12	4-6	1-2	2	4	6	3	3	19	6	2	2	0	2	22	GM FG%	39-76	51.3
44	Dylan Cardwell		11:36	1-2	0-0	0-0	2	1	3	0	1	2	0	1	0	2	0	13	3PT%	14-31	45.2
2	Jaylin Williams		18:16	4-7	1-2	1-2	2	2	4	0	2	10	3	0	1	0	0	19	FT%	7-11	63.6
24	Lior Berman		18:46	3-6	2-3	0-0	0	0	0	1	0	8	1	0	1	0	0	25	Dead	Dail Rabe	aundis:
23	Babatunde Akingbola		04:48	1-2	0-1	0-0	0	2	2	0	0	2	1	0	0	0	0	3			
14	Preston Cook		01:31	0-0	0-0	0-0	0	0	0	0	0	0	1	0	0	0	0	3			
20	Carter Sobera		01:31	0-0	0-0	0-0	0	1	1	0	0	0	0	0	0	0	0	3			
33	Chase Maasdorp		01:31	0-0	0-0	0-0	0	0	0	0	0	0	0	0	0	٥	0	3			
Геал	n						3	2	5			0		0							
Γota	is			39-76	14-31	7-11	12	24	36	15	14	99	26	8	16	3	5	31			
													TR			Faul	e: N	ONE			

	NEB	AUB	Points from	MED	LAUR				
Moceet lead	4 200 4740	32 (2 <sup>rd</sup> 6.51)	Points from	NED	AUB	Period	by P	eriod S	Scoring
			Turnovers	10	30		168		ल
<b>Seet Gooring Run</b>	7(2** 14:37)	14(2 <sup>rd</sup> 8:34)	Peint	20	48				
Leed Changes		2	Second Chance	10	17	_	28	40	66
Times Tied		0	Feat Breaks	4	27				86
Time with Load	00:47	38:50	<b>G</b> ench	25	41	~~	40	27	-

## KANSAS STATE 67, NEBRASKA 58

Citied Sevieted Box State - Plea Kanness St. at Nebraeks SPR2 (Presid Sectors, Licob

	•											_					a		Million March. Pt	-	
	m 8 67		В	eoord: 7													-		,,_		,
				FG	3P	FT	Re	bou	nds	Fo	uls			то	~~	Blo	cks		Shooti	ng By Po	erio
10.	. Name		Min	M-A	M-A	M-A	OR	DR	TOT	PF	FD	IP	100	10	31	BS	BA	+/-	1st FG%	13-33	3
20	Kaosi Ezeagu	F	21:49	3-4	0-0	3-4	4	5	9	1	3	9	0	0	1	0	1	1	3PT%	2-14	- 1
25	Ismael Massoud	F	20:24	2-4	1-3	5-5	0	4	4	4	2	10	0	2	0	0	0	5	FT%	5-5	
1	Markquis Nowell	G	25:16	2-11	0-5	0-0	0	4	4	1	1	4	3	5	3	0	2	-5	2nd FG%	10-26	1
13	Mark Smith	G	20:01	2-3	2-2	0-0	2	5	7	4	0	6	0	6	0	0	0	-4	3PT%	4-12	3
24	Nijel Pack	G	33:42	5-13	2-9	3-4	1	7	8	1	4	15	5	2	2	0	0	13	FT%	10-13	7
3	Selton Miguel		29:13	2-10	1-4	2-2	1	3	4	1	2	7	1	2	0	1	0	15	GM FG%	23-59	3
21	Davion Bradford		14:28	4-7	0-0	1-2	2	3	5	2	1	9	0	1	1	1	0	8	3PT%	6-26	-
22	Luke Kasubke		12:41	1-2	0-1	0-0	0	0	0	1	1	2	1	1	2	1	0	7	FT%	15-18	•
00	Mike McGuirl		20:07	2-5	0-2	1-1	0	1	1	5	1	5	2	0	0	0	0	8	Deed	Bull Pubo	ш
33	Logan Landers		02:19	0-0	0-0	0-0	0	0	0	0	0	0	0	0	0	0	0	-3			
ear	m						0	2	2	Г		0	П	0							
ota	als			23-59	6-26	15-18	10	34	44	20	15	67	12	19	9	3	3	9			
										Ŧ	*	nice	i Po	ule: I	den	oral I	14	65-03			
			_		_																

Nete	uka - 88			oord: 1	17																
Г				FG	3P	FT	Re	bou	ınds	Fo	uls	70	40	то		Blo	cks	+/-	Shooti	ng By Po	eriod
NO.	Name		Min	M-A	M-A	M-A	OR	DR	TOT	PF	FD	IP	AS	ייו	SI.	BS	BA	4/-	1st FG%	9-25	36.0%
11	Lat Mayen	F	17:43	1-4	0-3	1-1	1	2	3	2	2	3	0	2	1	1	0	2	3PT%	5-17	29.4%
13	Demick Walker	F	32:20	3-5	0-0	0-0	3	6	9	2	2	6	1	6	1	1	0	-1	FT%	4-7	57.1%
1	Alonzo Verge Jr.	G	35:15	7-14	0-1	7-9	1	4	5	0	6	21	5	6	4	0	1	-5	2 <sup>nd</sup> FG%	10-33	30.3%
5	Bryce McGowens	G	33:12	4-14	2-8	4-7	0	3	3	3	5	14	2	0	0	1	2	-4	3PT%	0-11	0.0%
30	Keisei Tominaga	G	33:30	3-13	2-10	0-0	0	4	4	1	0	8	0	1	3	0	0	-6	FT%	11-15	73.3%
0	C.J. Wilcher		23:59	1-5	1-4	3-4	1	2	3	1	2	6	0	1	2	0	0	-11	GM FG%	19-58	32.8%
10	Kobe Webster		16:52	0-3	0-2	0-0	0	0	0	2	0	0	0	0	1	0	0	-13	3PT%	5-28	17.9%
35	Eduardo Andre		07:09	0-0	0-0	0-1	1	2	3	4	2	0	1	1	0	0	0	-7	FT%	15-22	68.2%
Tear	n						2	4	6	Т		٥	г	0		_		$\neg$	Dead	Self Plato	mar 94
Tota				19-58	5-28	15-22	9	27	36	15	19	58	9	17	12	3	3	-9			
													7	-	des	Fox	de: N	ONE			

	KAN	NEB
Biggest lead	10 (2 <sup>nd</sup> 0:26)	10 (1 <sup>61</sup> 8:48)
Best Scoring Run	16 (1 <sup>62</sup> 0:40)	9 (2 <sup>nd</sup> 17:30)
Lead Changes	1	0
Times Tied		4
Time with Load	21:00	16:31

Points from	KAN	NEB	Period	by Pe	eriod S	coring
Turnovere	22	11		let	2md	TOT
Peint	34	20	KAN			-
Second Chance	15	6	~~	39	34	वर
Fact Breeks	15	10		_	31	_
Bench	23	6	1	27	अ।	8

NO. Name

0 Demond Robinson

1 Terrell Burden

3 Chris Youngblood

5 Brandon Stroud

22 Spencer Rodgers

2 Nate Springs

12 Jamir Moultrie

13 Kasen Jennings

21 Armani Harris

4 Cole LaRue

10 Alex Peterson

15 Mayson Quartiebe
Teem

## **2021-22 BOXSCORES**

## **NEBRASKA 88, KENNESAW STATE 74**

NC44

										_						de Ro	Samuel.	es Pinte.	Edmin You
	Re	eord: 4	•																
		FG	3P	FT	Re	bou	ınds	Fo	uls	ΤP	AS	то	ST	Blo	cks	. 1.	Shoo	ting By P	bolte
	Min	M-A	M-A	M-A	OR	DR	TOT	PF	FD	"	^3	ľ۷	١,	BS	BA	+/-	1# FG%	13-33	39.4%
F	23:20	1-4	0-0	0-0	2	0	2	0	1	2	1	0	2	0	0	-21	3PT9	4-12	33.3%
G	35:11	10-14	0-1	7-7	1	7	8	2	9	27	6	4	1	0	0	-10	FT%	4-5	80%
G	35:31	4-13	2-9	1-2	4	8	12	1	2	11	0	2	1	0	1	-14	2 <sup>nd</sup> FG%	13-30	43.3%
G	22:58	1-5	0-2	1-3	1	5	6	4	3	3	1	3	0	0	2	-11	3PT9	3-14	21.4%
G	30:03	3-11	2-7	0-0	0	4	4	2	2	8	0	6	1	0	1	-18	FT%	11-14	78.6%
	05:32	0-2	0-1	0-0	1	1	2	2	0	0	0	0	0	0	0	-1	GM FG%	26-63	41.3%
	22:57	4-9	2-5	2-3	0	0	0	4	2	12	0	2	1	0	0	11	3PT9		26.9%
	12:32	2-3	1-1	0-0	0	0	0	5	0	5	0	3	1	0	0	0	FT%	15-19	78.9%
	04:36	0-0	0-0	0-0	1	2	3	0	0	0	0	1	0	0	0	-8	Dee	d Buil Rub	rundir 2.
	02:24	0-0	0-0	0-0	0	0	0	0	0	0	0	0	0	0	0	0			
	01:25	0-1	0-0	0-0	0	0	0	0	0	0	0	0	0	0	1	-4			
	03:31	1-1	0-0	4-4	1	0	1	1	2	6	0	0	0	0	0	6			
				•	0	4	4			0	г	0	Г						
		26-63	7-26	15-19	11	31	42	21	21	74	8	21	7	0	5	-14			
											7	w.	les.	Fou	le:N	ONE			
	-	annel di																	


Tota	ils			26-63	7-26	15-19	11	31	42	21 .	21	74	8	21	7	0	5	-14		
													R	obn	الووا	·	6:N	ONE		
	do-6		. De	eord: 4	7															
				FG	3P	FT	Re	bou	nds	Fo	uls	ΤP	AG	то	ST	Blo	cks	+/-	Shoot	ng By
NO.	Name		Min	M-A	M-A	M-A	OR	DR	TOT	PF	FD	••	~~	ı.~	٥.	88	BA	*/-	1st FG%	16-31
11	Lat Mayen	F	19:23	2-6	2-5	0-0	0	2	2	3	0	6	2	0	1	0	0	-1	3PT%	9-17
13	Derrick Walker	F	24:18	4-5	0-0	3-3	2	2	4	1	5	11	1	2	1	3	0	18	FT%	4-6
1	Alonzo Verge Jr.	G	31:22	5-9	2-3	4-6	0	7	7	2	6	16	12	7	2	1	0	23	2nd FG%	14-26
5	Bryce McGowens	G	26:01	4-7	3-5	0-1	0	4	4	5	1	11	0	3	2	0	0	19	3PT%	6-12
30	Keisei Tominaga	G	26:20	7-12	4-7	0-0	0	1	1	2	1	18	2	2	1	0	0	-3	FT%	9-15
10	Kobe Webster		22:46	1-7	1-3	3-5	0	2	2	2	4	6	1	0	0	0	0	5	GM FG%	30-57
0	C.J. Wilcher		16:25	3-4	1-2	1-2	0	0	0	1	1	8	0	1	1	1	0	17	3PT%	15-29
35	Eduardo Andre		13:01	1-2	0-0	1-2	1	4	5	4	2	3	0	2	1	0	0	0	FT%	13-21
14	Trevor Lakes		15:28	3-5	2-4	0-0	0	1	1	1	0	8	1	0	1	0	0	-1	Dead	Dail Re
23	Keon Edwards		03:10	0-0	0-0	1-2	0	1	1	0	1	1	1	0	0	0	0	-5		
4	Jackson Cronin		00:53	0-0	0-0	0-0	0	0	0	0	0	0	0	0	0	0	0	-1		
15	Chris McGraw		00:53	0-0	0-0	0-0	0	0	0	0	0	0	0	0	0	0	0	-1		
Tea	n						٥	4	4			0		0	Г					
Tota	ils			30-57	15-29	13-21	3	28	31	21	21	88	20	17	10	5	0	14		

	KSU	NEB	ı
Magest lead	8 (14:10)	25 (2 <sup>md</sup> 8:10)	ŀ
Beet Gooring Run	7(1 <sup>44</sup> 14:10)	15(1 <sup>46</sup> 9:26)	l
Leed Changes		1	I
Times Tied		0	I
Time with Load	08:26	30:18	Į

Points from	KSU	NEB
Tumovere	20	18
Paint	3	26
Becord Chance	10	9
Pack Breaks	12	18
Bench	23	26

ЕΒ	Period	by P	eriod S	coring	ı
θ		1at	240	TOT	ı
8	200	24	40	74	ı
9_		ş	ř	,,	ı
8		-	49	-	ı
		70	70	•	ı

## NO. 13 OHIO STATE 87, NEBRASKA 79 (OT)



													F			Fou	in:N	ONE				
	da-7		De .	eord: 4	104	1																
				FG	3P	FT	Re	bou	ınds	Fo	uls	то	AS	ŦΩ	ОТ	Blo	cks	+/-	- 1	Shooti	ng By Po	bolne
NO.	. Name		Min	M-A	M-A	M-A	OR	DR	TOT	PF	FD	"	AS	ľ۳	la.	BS	BA	+/-	1 <sup>st</sup>	FG%	12-27	44.4
11	Lat Mayen	F	31:05	3-8	0-4	2-4	3	4	7	5	3	8	1	1	0	0	1	-6	ш	зрт%	3-12	25.0
13	Derrick Walker	F	34:21	6-10	0-0	3-4	3	7	10	3	3	15	1	3	4	0	1	-15	Ш	FT%	5-6	83.3
1	Alonzo Verge Jr.	G	22:26	1-6	0-1	4-6	0	2	2	0	5	6	4	1	2	0	1	-10	2 <sup>nd</sup>	FG%	13-31	41.9
5	Bryce McGowens	G	38:21	6-19	2-6	4-4	2	3	5	1	5	18	2	1	1	0	3	-7		3PT%	4-10	40.0
30	Keisei Tominaga	G	16:41	2-5	1-4	2-2	0	0	0	1	1	7	1	0	0	0	0	-2	Ш	FT%	10-15	66.7
0	G.J. Wilcher		34:11	5-8	3-4	0-0	1	0	1	2	1	13	1	0	0	0	0	-5	:ОТ	FG%	2-7	28.6
10	Kobe Webster		30:56	2-6	2-3	2-3	0	3	3	1	1	8	2	1	0	0	0	-4	ш	зрт%	1-1	100.0
35	Eduardo Andre		10:36	2-2	0-0	0-0	0	3	3	2	0	4	1	1	2	0	0	7	Ш	FT%	2-2	100
14	Trevor Lakes		06:23	0-1	0-1	0-0	0	0	0	1	0	0	0	0	0	0	0	2	GM	FG%	27-65	41.5
Tear	m						2	1	3			0		0	П					зрт%	8-23	34.8
Tota	als			27-65	8-23	17-23	11	23	34	16	19	79	13	8	9	0	6	-8		FT%	17-23	73.9
							_				_			_	_					Dead	Bail Rabi	under f

	OSU	NEB	Dointo (
Piggest lead	8 (14 11:36)	5 (2**12:10)	Points
Seat Gooring Run	11(1 <sup>st (77</sup> 3:36)	10(100,000)	Paint
Load Changes	8		Geoond
Three Tied	11		Peat Br
Time with Load	30:00	98,08	Bench

Jimmy Sotos

oints from	OSU	NEB	Perio	d by	Peri	od Sc	oring	
Carriero	•	14		101	244	OTI	TOT	
<b>Wint</b>	28	38			_	15	_	
lecond Chance	12	12	9	34	36	70	8/	
ant Breaks	5	5		_		-	_	
	14	-		32	70	7	78	

## NO. 10 MICHIGAN STATE 79, NEBRASKA 67

NC44

Olicial Darkschall Box Score - Final Nebruschus all Milchigers St. CUCHE Brests Erents Center, East Land EXXI-III Merts Eastwist

	ale-47		Ne	ord: 44	P-9																
				FG	3P	FT	Re	bou	ınds	Fo	uls	-	AS	-		Blo	cks		Shooti	ng By Pe	rlod
NO.	Name		Min	M-A	M-A	M-A	OR	DR	TOT	PF	FD	"	AS	ľ	31	BS	BA	+/-	1st FG%	15-31	48.4%
11	Lat Mayen	F	26:04	1-3	1-3	0-0	1	3	4	1	0	3	1	1	1	0	0	-6	3PT%	3-11	27.3%
13	Derrick Walker	F	31:55	8-9	0-0	0-0	0	1	1	1	2	16	2	4	2	1	1	-8	FT%	1-1	100%
1	Alonzo Verge Jr.	G	29:18	2-10	0-1	1-1	1	3	4	2	2	5	5	3	2	0	2	-12	2 <sup>nd</sup> FG%	12-29	41.49
5	Bryce McGowens	G	32:08	5-16	1-7	2-2	1	3	4	1	1	13	4	5	2	0	1	-4	3PT%	4-12	33.3%
30	Keisel Tominaga	G	20:19	1-4	1-4	0-0	0	2	2	2	0	3	1	1	1	0	0	-13	FT%	5-10	50%
0	C.J. Wilcher		21:14	4-9	2-4	0-1	0	1	1	1	1	10	0	0	1	0	0	-8	GM FG%	27-60	45.0%
10	Kobe Webster		19:55	5-8	2-4	1-3	0	4	4	2	2	13	2	1	0	0	1	1	3PT%	7-23	30.4%
14	Trevor Lakes		11:02	0-0	0-0	0-0	0	2	2	0	1	0	0	0	1	0	0	-6	FT%	6-11	54.5%
35	Eduardo Andre		07:53	1-1	0-0	2-4	1	2	3	5	3	4	0	0	2	0	0	-2	Deed	Dail Rabo	under 2.
4	Jackson Cronin		00:12	0-0	0-0	0-0	0	0	0	0	0	0	0	0	0	0	0	-2			
Tear	n						2	0	2	Г		0		0	Г						
Tota	ls			27-60	7-23	6-11	6	21	27	15	12	67	15	15	12	1	-5	-12			

Totals					0-11					_							ONE			
Achieur St 70		De	eord: 13	4184										_						
			FG	3P	FT	Re	bou	nds	Fo	uls		AS	Ŧ		Blo	cks	+/-	Shooti	ng By Pe	priod
NO. Name		Min	M-A	M-A	M-A	OR	DR	TOT	PF	FD	115	AS		91	B\$	BA	+/-	1st FG%	17-31	54.
10 Joey Hauser	F	21:13	1-3	0-1	1-1	2	6	8	3	1	3	5	3	1	0	0	8	3PT%	3-8	37.
30 Marcus Bingham Jr.	F	19:04	2-4	0-1	0-0	0	4	4	0	0	4	1	0	1	0	0	-1	FT%	1-2	5
44 Gabe Brown	F	32:35	6-15	2-5	0-0	0	4	4	1	2	14	1	1	4	2	0	16	2 <sup>nd</sup> FG%	12-25	48.
2 Tyson Walker	G	22:40	3-6	2-3	2-2	0	0	0	2	2	10	5	2	2	0	0	6	3PT%	5-9	55.
5 Max Christie	G	30:34	7-9	3-4	4-4	2	2	4	1	2	21	1	3	1	0	0	0	FT%	12-17	70.
11 A.J. Hoggard		20:10	3-5	0-0	0-1	1	1	2	1	2	6	3	7	1	2	0	11	GM FG%	29-56	51.
25 Malk Hall		22:18	5-6	1-1	1-5	2	4	6	1	3	12	2	1	1	1	0	8	3PT%	8-17	47.
34 Julius Marble		12:48	1-2	0-0	1-2	2	2	4	2	1	3	0	2	0	0	0	8	FT%	13-19	68.
3 Jaden Akins		11:56	1-4	0-2	2-2	0	3	3	0	1	4	0	0	2	0	0	5	Deed	Dail Rabe	undik
22 Mady Sissoko		04:37	0-2	0-0	0-0	0	2	2	1	0	0	0	0	0	0	1	1			
1 Pierre Brooks		02:05	0-0	0-0	2-2	0	0	0	0	1	2	0	0	0	٥	0	-2			
Team						2	1	3			0		0							
Totals			29-56	8-17	13-19	11	29	40	12	15	79	18	19	13	5	1	12			
									_						_		ONE			

							Te.	olunica	i Foule	H١
	NEB	MSU	Points from	MER	MSH	Dardad	b D.	and a d C		7
Magnet lead	80:81 PN 6	18 (2** 1:35)	Tumovere	20	18	Period	Dy P	eriod	coring	4
Seet Gooring Run	814 D-801	9(1 <sup>46</sup> 12:21)		74	28	$\vdash$	100	24	TOT	4
Lead Chances		10	Becond Chance	7	18	HEE	34	33	87	
Three Tied		4	Past Breeks	18	13	-	$\vdash$	⊢	_	4
These with Lond	07:00	31:24	The state of the s	27	7	MOU	36	41	79	1
	07300	3127		u	ZI.					_

## **RUTGERS 93, NEBRASKA 65**

Moial Baskeball Box Score-Final Mobreaks at Rudgors SME Jerry Histo Jerus, Persisny MET-III Mort Essivited NC44 F 22:32 2-4 F 22:32 2-4 F 22:35 6-11 G 20:09 2-7 G 31:42 5-9 G 22:01 2-5 26:30 4-6 18:15 2-4 16:42 0-2 14:46 3-4 03:45 0-0 01:33 0-1 3P M-A 0-2 0-0 0-1 1-2 2-5 2-4 1-2 0-2 0-0 0-0 NO. Name

11 Lat Mayen
13 Derrick Walker
1 Alonzo Verge Jr.
5 Bryce McGlowers
0 Kelsel Tominaga
0 C.J. Wilcher
10 Kobe Webster
14 Trevor Lakes
35 Eduardo Andre
23 Keon Edwards
4 Jackson Cronin
Team 50.0% 20.0% 60% 48.1% 50.0% 57.1% 49.1% 33.3% 58.3% SPT%
FT%
AND FG%
SPT%
FT%
SPT%
SPT%
FT% 13-26 2-10 3-5 13-27 4-8 4-7 26-53 6-18 7-12 6-6 0-0 1-2 0-1 0-0 0-1 0-0 1 1 2 0 0 0 26-53 6-18 7-12 4 17 21 18 17 65 12 14 5 3

													P	onn		œ	N;N	ONE			
	m - W		No.	eord: 6	<b>50</b> 0														_		
				FG	3P	FT	Re	ebou	ınds	Fo	uls	TD	AS	ΤΛ.	ОТ	Blo	ocks	+/-	Г	Shooti	ng By I
NO.	Name		Min	M-A	M-A	M-A	OR	DR	TOT	PŦ	FD	"	43	l'۷	l°'	88	BA	+/-	1*	FG%	16-31
11	Clifford Omoruyi	С	17:00	5-7	0-0	0-0	0	2	2	3	1	10	0	2	0	1	1	5	Н	зрт%	2-8
0	Geo Baker	G	26:46	2-7	1-4	0-0	1	2	3	2	3	5	6	2	2	0	0	15	Н	FT%	10-11
4	Paul Mulcahy	G	31:23	5-11	0-2	0-0	5	2	7	3	3	10	8	4	1	0	1	13	2"	d FG%	19-29
22	Caleb McConnell	G	22:52	3-4	1-1	0-0	0	2	2	4	2	7	4	3	2	0	0	4		зрт%	8-10
24	Ron Harper Jr.	G	33:20	8-13	3-6	10-10	1	3	4	0	5	29	2	0	1	0	0	24	П	FT%	3-3
21	Dean Reiber		16:49	4-6	2-2	0-0	0	4	4	2	0	10	0	0	0	0	0	20	GI	M FG%	35-60
5	Aundre Hyatt		20:27	4-6	2-2	3-4	0	6	6	1	3	13	2	0	0	0	0	33	11	зрт%	10-18
2	Jalen Miller		16:43	2-3	0-0	0-0	1	2	3	1	1	4	0	0	2	0	0	19	Н	FT%	13-14
35	Ralph Agee		02:40	0-0	0-0	0-0	0	0	0	0	0	0	0	0	1	0	0	-1	-	Deed	Dail Rad
1	Oskar Palmquist		03:45	0-0	0-0	0-0	0	1	1	0	0	0	0	1	0	0	0	1			
45	Jaden Jones		03:45	2-3	1-1	0-0	0	0	0	0	0	5	0	0	0	0	1	1			
25	Alden Terry		02:15	0-0	0-0	0-0	0	3	3	1	0	0	1	1	0	0	0	3			
55	Luke Nathan		02:15	0-0	0-0	0-0	0	0	0	0	0	0	0	0	0	0	0	3			
Tea	n						1	1	2			0		0	Г						
Tota	als			35-60	10-18	13-14	9	28	37	17	18	93	23	13	9	1	3	28			
													_			_					

	NEB	RU	m. I. d. d						
Second land	5 (18:51)	30 (2*** 0:85)	Points from	MEB	ΗU	Period	by Po	ariod S	Scoring
			Tumovere	13	26		1et	244	TOT
Seat Gooring Flun	7(1 <sup>64</sup> 16:51)	11(148:20)	Paint	34	44				
Leed Changes		3	Becond Chance		7	1	31	34	65
Times Tied		4	Pact Breaks	10	16	_	44		93
Time with Load	05:36	31:27	Bench	22	89	RU	•	P	93
									_

## **2021-22 BOXSCORES**

42.9% 55.6% 100% 48.4% 33.3% 66.7% 45.8% 50.0% 78.6%

Moceet lead

1 by Period Scoring
1st 2nd TOT

ш 31 50 81

## NO. 25 ILLINOIS 81, NEBRASKA 71

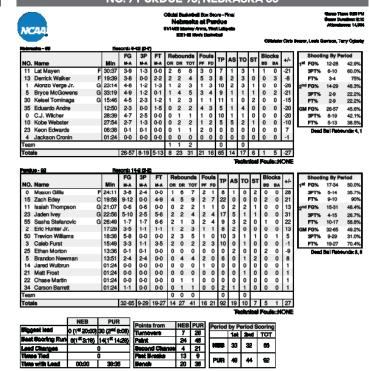
#### NC44 FT M-A 0-0 0-5 Shooting By P 1st FG% 14-30 3PT% 3-10 FT% 0-3 2nd FG% 17-30 3PT% 4-9 FT% 12-16 GM FG% 31-66 3PT% 7-19 FT% 12-19 BS BA 1 0 1 0 0 1 0 1 0 0 1 0 4 0 0 0 46.7% 30.0% 0% 47.2% 44.4% 75% 47.0% 36.8% 63.2% NO. Name 5-9 8-18 9-18 4-12 1-2 2-4 2-3 0-0 2-6 0-0 3-6 1-5 1-2 0-0 0-0 PF FD 1 0 4 6 3 6 0 1 2 0 2 0 3 2 0 0 0 0 No. Name 3 Jacob Grandison 21 Kofi Cockbum 1 Trent Frazier 11 Affonso Plummer 23 Coleman Hawkins 4 Omar Payne 0 Brandin Podziemsi 3 2 1 1 1 0 1 0 0 1 4 0 1 0 0 0 9 -7 8 -2 3 14 17 6 2 30:13 8-10 0-0 0-0 0-0 4-4 0-0 30:04 33:11 09:47 04:33 Luke Goode 1 3 4 0 0 0 31-66 7-19 12-19 15 27 42 15 15 81 13 9 6 8

														e o m	100	PO.	100 P	ONE		
H.	eta -71		R	oort (	410	•														
				FG	3P	FT	Re	bou	ınds	Fo	uls					Blo	cks	.,	Shooti	ng By Pe
NO.	Name		Min	M-A	M-A	M-A	OR	DR	TOT	PF	FD	און	AS	то	51	BS	BA	+/-	1 <sup>st</sup> FG%	12-28
11	Lat Mayen	F	33:39	2-5	2-2	0-0	0	6	6	4	0	6	0	0	0	٥	2	-8	3PT%	5-9
13	Derrick Walker	F	27:52	7-11	0-0	0-0	3	4	7	2	1	14	2	2	1	0	1	-11	FT%	5-5
1	Alonzo Verge Jr.	G	29:36	5-13	0-1	4-4	0	4	4	3	2	14	9	5	0	0	2	-1	2 <sup>nd</sup> FG%	15-31
5	Bryce McGowens	G	34:40	6-15	1-2	6-7	2	4	6	3	8	19	0	1	0	1	3	-5	3PT%	1-3
30	Kelsei Tominaga	G	25:47	3-6	2-3	0-0	0	2	2	1	0	8	1	0	1	0	0	14	FT%	6-9
35	Eduardo Andre		12:08	1-2	0-0	0-1	0	4	4	2	2	2	0	1	1	1	0	1	GM FG%	27-59
0	C.J. Wilcher		22:00	2-5	1-3	1-2	1	1	2	0	1	6	0	1	1	0	0	-25	3PT%	6-12
10	Kobe Webster		14:18	1-2	0-1	0-0	0	0	0	0	1	2	1	1	0	0	0	-15	FT%	11-14
Tear	n						0	0	0	Г		0		0	Г				Deed	Bull Rubo
Tota	ils			27-59	6-12	11-14	6	25	31	15	15	71	13	11	4	2	8	-10		
							_			_		_	7	-	100	Res	day N	ONE		

	ILL	NEB	
Biggest lend	10 (2 <sup>nd</sup> 1:05)	12 (1 <sup>ed</sup> 15:59)	
Beet Scoring Nun	11 (1 <sup>62</sup> 5:49)	13 (2 <sup>nd</sup> 19:43)	
Load Changes		5	
Times Tied		3	
Time with Load	20:18	16:40	

Of Column 2		•	GOODING CHIRA	2	10
nee Tied		3	Fast Breeke	8	9
ne with Lead	20:18	1640	Bench	12	10
a Makasa Marawarah	a Salbar street he	14			

## NO. 7 PURDUE 93, NEBRASKA 65



HR 33 32

65

## INDIANA 78, NEBRASKA 71 Olicial Busineball Box Store - Pinal Inteliana all Piobracia 01/7/88 Pinacia Busi Arus, Linuis Nobrada, vs. Indian NC44 una - 79 NO. Name 12 Miller Kopp 23 Trayce Jackson-Dar 25 Fasce Thompson 0 Xavier Johnson 45 Parker Stewart 22 Jordan Geronimo 1 Rob Phinises 2 Michael Durr 32 Trey Galloway 53 Tamar Bates FG% SPT% FG% SPT% FT% FG% SPT% FG% SPT% FF% 16-26 1-7 12-16 11-24 3-6 8-12 27-50 4-13 20-28 61.5% 14.3% 75% 45.8% 50.0% 66.7%, 54.0% 30.8% 71.4% F 21:10 F 30:39 F 24:32 G 24:45 G 26:52 21:18 16:28 01:45 20:36 11:55 Techn FG M-A 3-7 2-3 7-15 6-13 1-2 1-2 2-5 2-2 0-2 FT M-A 1-3 0-0 4-4 7-8 0-0 4-4 1-2 0-0 0-0 3P 8-A 0-0 1-2 1-4 0-0 1-2 1-3 0-0 12-25 5-10 10-12 NO. Name 48.0% 50.0% 83.3% 46.2% 14.3% 77.8% 47.1% 35.3% 81.0% 11 Lat Mayen 13 Derrick Walker 1 Alonzo Verge Jr. 5 Bryce McGowens 30 Kelsel Tomlinaga 2 Trey McGowens 0 C.J. Wilcher 35 Eduardo Andre F 24:23 F 19:03 G 30:40 G 35:23 3 3 4 2 5 0 2 3 5 0 3PT% FT% FT% SPT% FT% SPT% SPT% FT% 12-26 40 7-15 1-2 4-4 1 1 7-8 1 4 7-8 1 4 7-8 1 4 25 1-2 0-0 0-0 1-7 7-9 24-51 6-17 17-21 G 16:25 21:15 20:56 20:56 Kobe Webster | Points from | IND | NEB | Tumovere | 20 | 14 | Paint | 36 | 34 | Becand Chance | 9 | 6 | Pet Breaks | 13 | 7 | Bendh | 21 | 17 |

46 HD

33 78

			NO.	11 V	VIS	CO	NS	418	J 7	/3	N	ΙE	Ble	Δ	SI	ζΔ	6	5				
VC	<b>744</b>		10.			c	Wilel Wile 1,0770	Bade COTA	edeal aim a cob B	Box of N	Sec.	e-l'i	nel B	•							Attend	ann 421 P redirer 85 anns 15,70
			_														Om.		Den E	-	r Harmid,	Orlan Maria
	nain - 173			FG	3P	FT	De	bou	nde	E	uls					Ple	cks			Shoot	ing By P	eriod
NO.	Name		Min	M-A	M-A	M-A			TOT		FD	TP	AS	то	ST	BS	BA	+/-	.,		13-38	34.2%
	Tyler Wahl	F		1-5	0-0	2-2	1	9	10	3	1	4	1	3	0	0	1	11	Г	3PT%	9-14	64.3%
	Steven Crowl	F	23:25	4-10	2-5	2-2	2	0	2	4	1	12	1	1	0	0	0	-2	ı	FT%	4-7	57.1%
1	Johnny Davis	G	30:48	5-12	0-1	3-5	1	8	9	2	7	13	2	1	1	0	1	9	20	₫ FG%	12-30	40.0%
	Chucky Hepb	ım G		5-9	3-5	0-0	1	2	3	3	1	13	2	1	3	0	0	5	r	3PT%	1-8	12.5%
	Brad Davison		34:31	6-14	5-8	4-5	0	7	7	3	4	21	4	2	3	0	0	11	ı	FT%	9-11	81.8%
20	Ben Carlson		21:56	3-7	0-1	0-0	4	1	5	0	0	6	0	0	0	0	0	4	G	M FG%	25-68	36.8%
	Lorne Bowma	n II	13:11	1-4	0-1	2-4	0	1	1	1	2	4	ō	1	ō	0	0	i	ľ	3PT%		45.5%
	Chris Vogt		15:11	0-4	0-0	0-0	2	3	5	2	0	0	1	1	o	1	0	13	ı	FT%	13-18	72.2%
	Jahcobi Neath		02:21	0-1	0-0	0-0	0	0	0	0	0	0	0	0	0	0	0	1	_			eundic 2. (
2	Jordan Davis		09:08	0-2	0-1	0-0	1	1	2	0	0	0	1	0	0	1	0	-4				
10	Isaac Lindsey		00:54	0-0	0-0	0-0	0	0	0	0	0	0	0	0	0	0	0	-5				
	Carter Gilmon	,	00:54	0-0	0-0	0-0	0	0	0	0	0	0	0	0	0	0	0	-4				
Геал	1						1	2	3	Ť	-	0	Ť	0	Ť	_						
Tota	ls			25-68	10-22	13-18	13	34	47	18	16	73	12	10	7	2	2	8				
													-	_	-	Foul		-				
	do-6		-		44 64								_		_	_		-				
				FG	3P	FT	Ret	oun	de	Fou	ıla	_				Blo	dka		г	Shoot	ing By P	erlod
NO.	Name		Min	M-A	M-A	M-A		DR 1			FD	TΡ	AS	то	ST		BA	+/-	19	FG%	11-28	39.3%
11	Lat Mayen		28:26	3-8	2-4	3-4	0	5	5	2	3	11	1	1	2	1	0	0	Г	зрт%	3-10	30.0%
	Derrick Walke	r i	30:25	2-6	0-0	0-0	0	5	5	5	2	4	4	2	1	0	0	-4	ı	FT%	6-7	85.7%
1	Alonzo Verge	Jr. G	19:42	5-12	0-1	1-1	0	5	5	0	3	11	1	2	0	0	1	-14	on	d FG%	11-27	40.7%
2	Trey McGowe	ns G	28:07	1-3	0-1	2-4	0	3	3	2	4	4	2	0	0	0	0	-3	r	зрт%	4-10	40.0%
5	Bryce McGow	rens G	33:39	7-14	3-7	6-6	0	4	4	2	5	23	0	2	0	0	0	1		FT%	8-10	80%
0	C.J. Wilcher		19:10	1-6	1-4	0-0	0	2	2	0	0	3	0	1	1	0	0	-10	GI	II FG%	22-55	40.0%
10	Kobe Webster		24:46	3-5	1-3	2-2	0	3	3	2	1	9	1	2	1	0	0	-1	Г	зрт%	7-20	35.0%
35	Eduardo Andr	9	07:06	0-0	0-0	0-0	1	3	4	2	0	0	0	2	0	1	0	-6	ı	FT%	14-17	82.4%
30	Keisel Tomina	ga	08:39	0-1	0-0	0-0	0	1	1	1	0	0	1	1	0	0	1	-3	_	Deec	Buil Rub	rundic 0, 0
Геал	n						1	1	2			0		0								.,.
Tota	is			22-55	7-20	14-17	2 :	32	34	16	18	65	10	13	5	2	2	-8				
													Te	olini	loui	Foul	K:N	ONE				
		WIS	NI	B	m. t.				n I no		_	_		_	_	_	_					
100	eet leed	18 (270 12:14	9 6 Mª	1320	Point	ts from	1	WE	BN	EB  4	Pé	erioc				cori						
	Gooring Run	802 <sup>nd</sup> 17:34			Peter			30		28	⊩		100	1 2	nd	Ρ	ч					
•				0.225		nd Ch				3	I١		36	1 :	34	75	ш					
leet	Charles																					
leed Leed	Changes		8	-						_	Н		-	+	_	$\vdash$	-					
Foot Look Time	Changes e Tied with Lead		3 06	_		Break		14		8	ŀ	•	31	١,	94	8	╗					

NO. Name

11 Cilliord Omoruyi
0 Geo Baker
4 Paul Muclarly
22 Caleb McConnell
24 Ron Harper Jr.
5 Aundre Hyatt
1 Oskar Palmquist
21 Dean Reiber
45 Jaden Jones
3 Mawot Mag
35 Raiph Agee
2 Jalen Miller
Team

## **2021-22 BOXSCORES**

## **RUTGERS 63, NEBRASKA 61**

NC44 

Shooling By Period

IF G9% 12-28 42-9%

3PT% 1-7 14.3%

FT% 3-4 75%

3PT% 2-12 16.7%

FT% 11-13 84.6%

3PT% 3-19 18.5%

FT% 14-17 82-6%

Deed Buil Rebeunder 1, 1

# NCAA

## MICHIGAN 85, NEBRASKA 79

												_				<b>OTEN</b>	abe C	) Car		n, disere lai	salunkina, i	Man Con
	win-17		De	eord: 4-	W (P+	0													_			
				FG	3P	FT	Re	ebou	nds	Fo	uls			то		Blo	cks		lГ	Shooti	ng By Pe	bolne
NO.	. Name		Min	M-A	M-A	M-A	OR	DR	TOT	PF	FD	IP	AS	ľ	31	BS	BA	+/-	12	FG%	17-31	54.81
11	Lat Mayen	F	08:25	2-3	1-2	2-2	0	1	1	3	1	7	0	0	0	0	0	-9	Ш	зрт%	4-7	57.19
13	Derrick Walker	F	21:38	5-6	0-0	0-0	0	1	1	5	1	10	0	2	0	0	0	-3	Ш	FT%	6-8	751
1	Alonzo Verge Jr.	G	21:45	3-9	1-2	1-2	0	1	1	3	3	8	3	1	0	0	0	-4	2	id FG%	13-28	46.41
2	Trey McGowens	G	25:35	1-4	0-0	2-3	0	2	2	2	2	4	2	3	0	0	1	-7	ш	зрт%	3-11	27.35
5	Bryce McGowens	G	37:56	10-20	1-5	3-3	1	5	6	1	3	24	1	1	3	0	1	-5	ш	FT%	6-7	85.75
0	C.J. Wilcher		32:00	2-4	2-3	2-2	0	4	4	1	1	8	0	1	2	0	0	4	G	M FG%	30-59	50.85
35	Eduardo Andre		14:00	2-4	0-0	0-0	2	2	4	4	1	4	0	0	1	1	0	-1	П	3PT%	7-18	38.91
10	Kobe Webster		21:22	2-6	1-5	2-3	0	2	2	1	5	7	2	2	0	0	0	0	Ш	FT%	12-15	80.01
30	Keisei Tominaga		15:04	3-3	1-1	0-0	0	1	1	2	0	7	1	1	0	1	0	0	_	Dead	Dail Rabe	undic 0.
23	Keon Edwards		02:15	0-0	0-0	0-0	0	0	0	0	0	0	0	0	0	0	0	-5	l			
Tear	n						1	1	2	Г		0	Π	0	Г				l			
Tota	als			30-59	7-18	12-15	4	20	24	22	17	79	9	11	6	2	2	-6				

By Po	rlod	
9-31	29.0%	
4-11	36.4%	
9-11	81.8%	
8-27	29.6%	
2-9	22.2%	
2-18	66.7%	
7-58	29.3%	
6-20	30.0%	
1-29	72.4%	
Pate	undic 4, 8	

	uder-01		Re	eord: 4	48 (P4	9														
				FG	3P	FT	Re	bοι	ınds	Fo	uls	TD	AS	7	ОТ	Blo	ocks	+/-	Shooti	ng By
NO.	. Name		Min	M-A	M-A	M-A	OR	DR	TOT	PF	FD	IP	AS	2	91	BS	BA	+/-	1 <sup>st</sup> FG%	9-31
11	Lat Mayen	F	31:08	2-5	1-2	0-0	1	7	8	3	2	5	3	0	0	0	1	1	3PT%	4-11
13	Derrick Walker	F	29:29	4-7	0-0	1-1	2	1	3	3	2	9	1	4	0	1	2	1	FT%	9-11
2	Trey McGowens	G	34:25	4-10	1-4	2-3	0	7	7	5	3	11	1	3	1	2	1	6	2 <sup>nd</sup> FG%	8-27
5	Bryce McGowens	G	37:39	6-17	3-7	14-18	1	6	7	2	9	29	2	2	1	1	2	0	3PT%	2-9
10	Kobe Webster	G	26:06	0-10	0-4	3-5	0	4	4	3	2	3	1	2	0	0	1	-1	FT%	12-18
0	C.J. Wilcher		23:18	1-6	1-3	1-2	2	4	6	1	2	4	1	2	1	0	1	-6	GM FG%	17-58
35	Eduardo Andre		10:35	0-0	0-0	0-0	1	2	3	1	0	0	0	1	0	2	0	-3	3PT%	6-20
30	Keisei Tominaga		04:59	0-3	0-0	0-0	2	0	2	0	0	0	0	1	1	0	2	-6	FT%	21-29
23	Keon Edwards		02:21	0-0	0-0	0-0	0	0	0	0	0	0	0	0	0	0	0	-2	Dead	Dail Pa
Tear	m						4	0	4			0		0	П					
Tota	als			17-58	6-20	21-29	13	31	44	18	20	61	9	15	4	6	10	-2	l	
					_					_		_		_		-		_		

	RUT	NEB
Magest lead	3 (2 <sup>74</sup> 0:10)	11 (1 <sup>84</sup> 4:09)
<b>Seat Gooring Fluin</b>	8(1 <sup>st</sup> 0:08)	7(1#4:04)
Leed Changes		1
Times Tied		1
Time with Load	01:32	37:38

terificoments NSI RAT Solidi 4

Points from	RUT	NEB
Turnovere	10	13
Paint	29	22
Becond Chance	14	14
Foot Breaks	11	8
Sanch	20	4

1	Period	by P	eriod S	Scoring
l		1et	310	TOT
	克	25	35	8
		31	98	81

| February NO. Name

14 Moussa Diabate
1 Hunter Dickinson
12 DeVante' Jones
22 Caleb Houstan
55 Eii Brooks
23 Brandon Johns Jr.
5 Terrance Williams II
10 Frankie Collins
2 Koba Bruffen Kobe Bufkin 

Shooti	ng By Pe	riod
1 <sup>st</sup> FG%	12-25	48.0%
3PT%	1-6	16.7%
FT%	12-17	70.6%
2 <sup>nd</sup> FG%	16-35	45.7%
3PT%	1-9	11.1%
FT%	15-16	93.8%
GM FG%	28-60	46.7%
3PT%	2-15	13.3%
FT%	27-33	81.8%
Dead	Dail Rabe	undic 4, 1

	Neb	Mich	Dointe fr
Magnet lead	10 (1 <sup>41</sup> 4:57)	10 (2** 13:57)	Tumova
Beet Gooring Run Lead Channes	9(2 <sup>74</sup> 8:51)	12(2 <sup>44</sup> 15:33)	Peint Count C
Three Tied		8	Past Bree
Three with Load	21:18	14:05	Bench

				-			•
oints from	Neb	Mich	Period	by Pe	eriod S	coring	
Lambrida in the Control of the Contr	17	18		1st	2nd	TOT	
Palint	30	38	-	44	_		
Record Chance	4	18	1000	77	35	79	
'ant Breaks	•	8	- Control	37	49	85	
Bench	20	9	-	av.	P	8	

## **NORTHWESTERN 87, NEBRASKA 63**



# Oticial Busineball Box Store-Pinal Florithme-electra all Flebruscus (2000) Pinacio Busi Arusa, Linario Habraria vo. Firellamation

<u> </u>																		-	n MBL Land	Gentron, I	in the
-	metern - 67		De	eord: 11	F-10 (FH	•															
				FG	3P	FT	Re	bou	ınds	Fo	uls	-	AS	-		Blo	cks		Shoot	ing By Po	riod
NO.	Name		Min	M-A	M-A	M-A	OR	DR	TOT	PF	FD	IP	AS	10	31	BS	BA	+/-	1st FG%	17-37	45.9%
22	Pete Nance	F	20:04	3-6	1-3	1-2	0	5	5	3	1	8	1	1	0	0	0	15	3PT%	10-23	43.5%
31	Robbie Beran	F	17:24	0-4	0-4	0-0	1	5	6	2	1	0	0	1	4	1	0	14	FT%	5-6	83.31
0	Boo Bule	G	25:57	10-15	6-11	1-1	0	1	1	2	3	27	3	1	2	0	0	24	2 <sup>nd</sup> FG%	15-29	51.79
1	Chase Audige	G	25:00	6-13	2-5	2-3	2	2	4	2	3	16	1	0	2	1	0	22	3PT%	3-8	37.51
5	Julian Roper II	G	24:49	2-4	0-0	0-0	2	2	4	2	1	4	0	2	0	1	1	1	FT%	5-6	83.31
3	Ту Вепу		15:53	3-7	3-5	0-0	0	3	3	2	0	9	1	1	0	0	0	24	GM FG%	32-66	48.51
15	Ryan Young		15:48	5-9	0-0	2-2	0	6	6	2	2	12	2	2	1	0	2	20	3PT%	13-31	41.9
21	Elyjah Williams		20:46	1-1	0-0	2-2	1	2	3	2	1	4	2	0	2	0	0	15	FT%	10-12	83.31
2	Ryan Greer		18:10	2-3	1-2	2-2	1	1	2	0	1	7	4	0	0	0	0	22	Deed	Ball Rabe	undic 1.
14	Casey Simmons		06:01	0-2	0-0	0-0	0	1	1	0	0	0	0	0	0	0	1	-10			
13	Brooks Barnhizer		04:08	0-2	0-1	0-0	0	1	1	0	1	0	0	1	0	1	0	-11			
34	Matthew Nicholson		04:08	0-0	0-0	0-0	0	0	0	0	0	0	0	1	0	0	0	-11			
53	Roy Dixon III		01:52	0-0	0-0	0-0	0	0	0	1	0	0	0	1	0	0	0	-5			
Tear	n						2	1	3	Г		0		0	Г						
Tota	ls			32-66	13-31	10-12	9	30	39	18	14	87	14	11	11	4	4	24			

_			T	FG	3P	FT	Re	bou	nds	Fo	uls					Blo	cks	٠.
NO.	Name		Min	M-A	M-A	M-A			TOT	PF	FD	TP	AS	то	ST	BS		+/-
11	Lat Mayen		17:42	0-1	0-1	0-0	0	3	3	2	0	0	٥	1	٥	0	0	-16
13	Derrick Walke	er l	20:53	3-6	0-0	0-1	1	5	6	1	3	6	2	2	0	1	1	-20
1	Alonzo Verge	Jr. C	23:55	3-5	1-1	2-3	0	4	4	1	5	9	6	5	2	0	0	-14
2	Trey McGowe	ens G	19:48	3-6	0-0	2-4	1	2	3	2	3	8	2	1	0	0	1	-18
5	Bryce McGov	vens 0	27:26	2-8	1-3	5-6	0	3	3	1	4	10	1	3	0	0	1	-2
0	C.J. Wilcher		28:26	6-10	3-6	0-0	0	1	1	0	0	15	1	2	1	1	1	-26
35	Eduardo Andr	ө	19:07	1-3	0-0	1-3	0	4	4	3	2	3	0	1	1	2	0	-4
10	Kobe Webste	r	16:45	2-5	1-3	0-0	0	0	0	3	0	5	1	0	0	0	0	-9
30	Keisei Tomina	aga	15:39	1-4	0-3	0-0	1	2	3	0	0	2	0	0	0	0	0	0
23	Keon Edward	8	08:27	1-2	1-1	0-0	0	1	1	1	0	3	0	0	0	0	0	7
4	Jackson Cror	in	01:52	1-1	0-0	0-2	0	0	0	0	1	2	0	0	0	0	0	5
Геал	n						1	1	2			0		0				
<b>Fota</b>	ils			23-51	1 7-18	10-19	4	26	30	14	18	63	13	15	4	4	4	-2
													TR	nchin		Fou	le::N	O.
		NOR	NE	_	Point	s from	_	NO	RN	B	De	wi o d	by F	Porto	40	204		
ĸ,	poot load	36 (2 <sup>nd</sup> 6:01)	1,202	4:30)	Turns		_	22		5	FE	riou	toy :			TO		
lee	Gooring Run				Peint			30		ŏ	$\vdash$		-	-	_	10	4	
	Changes	2				ed Che	***			Ť	ı	OR	48	8		87	1	
	e Tied				Feet I	le table		8	7	3	١.		١	١.		63	1	
u	with Load	38:54	00:1		Tend	_		32		0	1 5	-	27	1.3	ю I	- 64		

NE	В	Dalat		_	luo.	olw	-	_						_	
										TA	e de la		Fou	le: N	ON
	23-51	7-18	10-19	4	26	30	14	18	63	13	15	4	4	4	-24
				1	1	2									
01:52	1-1	0-0	0-2	0	0	0	0	1	2	0	0	0	0	0	5
08:27 01:52	1-2	1-1	0-0	0	1	1	1	0	3	0	0	0	0	0	7

Shoot	ing By Pe	riod
1 <sup>st</sup> FG%	9-27	33.3%
3PT%	4-11	36.4%
FT%	5-7	71.4%
2 <sup>nd</sup> FG%	14-24	58.3%
зрт%	3-7	42.9%
FT%	5-12	41.7%
GM FG%	23-51	45.1%
3PT%	7-18	38.9%
FT%	10-19	52.6%
Dead	Dail Pabe	under 3, 6

R	NEB	Period	Period by Period Scoring										
2	15		tet	2nd	TOT								
8	30		49	-	-								
	۰	HUT.	70	38	87								
,	13		3	8	3								
2	30	-	er	8	2								
2	13 30	NES	27	36	63								



## 2021-22 Nebraska Men's Basketball Combined Team Statistics All games

Page 1/1 as of Feb 05, 2022

 Game Records

 Record
 Overall
 H

 ALL GAMES
 6-17
 CONFERENCE

 NON-CONFERENCE
 0-12
 CONFERENCE

 Overall
 Home
 Away
 Neutral

 6-17
 6-10
 0-6
 0-1

 0-12
 0-7
 0-5
 0-0

 6-5
 6-3
 0-1
 0-1

Score by Periods											
Team	1st	2nd	ОТ	тот							
Nebraska	785	839	37	1661							
Opponents	854	908	49	1811							

Tea	eam Box Score																					
No	Player				Tota	l	3-Poi	nt	F-Thre	ow		Rebo	unds	i								
NO.	Player	GP-GS	MIN	AVG	FG-FGA	FG%	3FG-3FGA	3FG%	FT-FTA	FT%	OFF	DEF	TOT	AVG	PF	DQ	Α	TO	BLK	STL	PTS	AVG
5	MCGOWENS, Bryce	23-23	775:11	33.7	120-297	.404	30-107	.280	115-138	.833	19	105	124	5.4	51	1	35	48	9	18	385	16.7
1	VERGE JR., Alonzo	22-22	612:56	27.9	112-259	.432	11-37	.297	64-85	.753	11	90	101	4.6	42	1	115	76	4	33	299	13.6
13	WALKER, Derrick	23-23	594:26	25.8	94-138	.681	0-1	.000	27-39	.692	41	89	130	5.7	65	3	31	45	22	20	215	9.3
0	WILCHER, C.J.	23-1	579:46	25.2	65-147	.442	37-96	.385	15-25	.600	14	45	59	2.6	26	1	20	23	3	20	182	7.9
30	TOMINAGA, Keisei	23-11	440:27	19.2	56-140	.400	34-96	.354	11-14	.786	6	30	36	1.6	20	0	15	10	1	22	157	6.8
2	MCGOWENS, Trey	8-7	197:24	24.7	15-38	.395	2-7	.286	21-32	.656	4	28	32	4.0	18	1	12	13	4	7	53	6.6
10	WEBSTER, Kobe	21-1	428:56	20.4	43-121	.355	19-62	.306	21-32	.656	1	30	31	1.5	28	0	34	19	0	11	126	6.0
11	MAYEN, Lat	22-22	491:06	22.3	39-111	.351	20-69	.290	17-25	.680	14	73	87	4.0	54	1	17	23	6	9	115	5.2
32	BREIDENBACH, Wilhelm	10-0	157:26	15.7	14-39	.359	3-20	.150	6-12	.500	7	20	27	2.7	33	2	6	7	6	10	37	3.7
35	ANDRE, Eduardo	21-0	251:03	12.0	25-45	.556	0-1	.000	18-37	.486	22	51	73	3.5	48	2	6	28	10	14	68	3.2
14	LAKES, Trevor	8-0	71:25	8.9	4-14	.286	3-13	.231	1-2	.500	1	6	7	0.9	7	0	2	1	1	2	12	1.5
23	EDWARDS, Keon	16-5	103:12	6.5	4-19	.211	1-14	.071	1-2	.500	3	8	11	0.7	12	0	2	3	0	2	10	0.6
4	CRONIN, Jackson	10-0	13:07	1.3	1-3	.333	0-0	.000	0-2	.000	0	1	1	0.1	0	0	0	0	0	0	2	0.2
15	MCGRAW, Chris	6-0	08:33	1.4	0-0	.000	0-0	.000	0-0	.000	0	0	0	0.0	0	0	1	0	0	0	0	0.0
Tea	m										26	26	52					2				
Tot	:al	23	4725		592-1371	.432	160-523	.306	317-445	.712	169	602	771	33.5	404	12	296	298	66	168	1661	72.2
Op	ponents	23	4725		650-1475	.441	209-591	.354	302-426	.709	289	684	973	42.3	428	10	335	333	84	171	1811	78.7

## **Team Statistics**

	NEBR	OPI
Scoring	1661	1811
Points per game	72.2	78.7
Scoring margin	-6.5	-
Field goals-att	592-1371	650-1475
Field goal pct	.432	.441
3 point fg-att	160-523	209-591
3-point FG pct	.306	.354
3-pt FG made per game	7.0	9.1
Free throws-att	317-445	302-426
Free throw pct	.712	.709
F-Throws made per game	13.8	13.1
Rebounds	771	973
Rebounds per game	33.5	42.3
Rebounding margin	-8.8	
Assists	296	335
Assists per game	12.9	14.6
Turnovers	298	333
Turnovers per game	13.0	14.5
Turnover margin	+1.5	
Assist/turnover ratio	1.0	1.0
Steals	168	171
Steals per game	7.3	7.4
Blocks	66	84
Blocks per game	2.9	3.7
Winning streak	0	
Home win streak	0	
Attendance	243665	75686
Home games-Avg/Game	16-15229	6-12614
Neutral site-Avg/Game	-	1-8557

## **Team Results**

Date	Opponent		Score	Att.
11/09/2021	Western III.	L	74-75	15312
11/12/2021	Sam Houston			15474
11/16/2021	Creighton	L	69-77	15939
11/19/2021	Idaho St.	W	78-60	15274
11/21/2021	Southern U.	w	82-59	15255
11/23/2021	Tennessee St.	w	79-73	15236
11/27/2021	South Dakota	w	83-70	15685
12/01/2021	at NC State	Lot4	100-104	11562
12/04/2021	at Indiana	L	55-68	17222
12/07/2021	Michigan	L	67-102	15426
12/11/2021	vs Auburn	L	68-99	8557
12/19/2021	Kansas St.	L	58-67	15043
12/22/2021	Kennesaw St.	w	88-74	14519
01/02/2022	Ohio St.	Lot	79-87	14478
01/05/2022	at Michigan St.	L	67-79	14797
01/08/2022	at Rutgers	L	65-93	8000
01/11/2022	Illinois	L	71-81	14069
01/14/2022	at Purdue	L	65-92	14804
01/17/2022	Indiana	L	71-78	15290
01/27/2022	Wisconsin	L	65-73	15385
01/29/2022	Rutgers	L	61-63	15671
02/01/2022	at Michigan	L	79-85	9301
02/05/2022	Northwestern	L	63-87	15609





## 2021-22 Nebraska Men's Basketball Combined Team Statistics In Conference games

Page 1/1 as of Feb 05, 2022

**Game Records** 

Record	Overall	Home	Away	Neutral
ALL GAMES	0-12	0-7	0-5	0-0
CONFERENCE	0-12	0-7	0-5	0-0
NON-CONFERENCE	0-0	0-0	0-0	0-0

Score by Periods				
Team	1st	2nd	ОТ	тот
Nebraska	390	411	7	808
Opponents	470	503	15	988

**Team Box Score** 

	n.				Tota	ı	3-Poir	nt	F-Thr	ow		Rebo	ounds	,								
NO.	Player	GP-GS	MIN	AVG	FG-FGA	FG%	3FG-3FGA	3FG%	FT-FTA	FT%	OFF	DEF	тот	AVG	PF	DQ	Α	то	BLK	STL	PTS	AVG
5	MCGOWENS, Bryce	12-12	402:22	33.5	62-163	.380	16-54	.296	58-67	.866	11	47	58	4.8	23	0	16	27	2	10	198	16.5
1	VERGE JR., Alonzo	11-11	283:45	25.8	50-119	.420	6-17	.353	26-33	.788	5	34	39	3.5	22	0	44	35	0	12	132	12.0
13	WALKER, Derrick	12-12	299:14	24.9	50-82	.610	0-0	.000	7-12	.583	18	37	55	4.6	38	3	15	24	5	12	107	8.9
0	WILCHER, C.J.	12-0	298:22	24.9	33-78	.423	19-48	.396	6-11	.545	5	21	26	2.2	8	0	7	10	1	9	91	7.6
2	MCGOWENS, Trey	5-4	129:09	25.8	10-25	.400	2-7	.286	12-18	.667	1	16	17	3.4	13	1	8	8	2	3	34	6.8
11	MAYEN, Lat	12-12	288:14	24.0	23-62	.371	11-34	.324	9-15	.600	9	45	54	4.5	33	1	8	12	3	4	66	5.5
10	WEBSTER, Kobe	12-1	241:06	20.1	22-69	.319	10-37	.270	10-17	.588	0	19	19	1.6	15	0	20	14	0	5	64	5.3
30	TOMINAGA, Keisei	12-8	216:32	18.0	23-59	.390	13-39	.333	3-4	.750	4	17	21	1.8	12	0	10	5	1	7	62	5.2
32	BREIDENBACH, Wilhelm	2-0	31:09	15.6	4-10	.400	0-3	.000	1-1	1.000	3	5	8	4.0	5	0	0	1	1	2	9	4.5
35	ANDRE, Eduardo	12-0	156:19	13.0	15-23	.652	0-0	.000	8-20	.400	12	32	44	3.7	31	2	4	17	9	11	38	3.2
23	EDWARDS, Keon	7-0	34:54	5.0	2-6	.333	1-3	.333	0-0	.000	0	2	2	0.3	5	0	0	1	0	0	5	0.7
4	CRONIN, Jackson	5-0	06:29	1.3	1-2	.500	0-0	.000	0-2	.000	0	0	0	0.0	0	0	0	0	0	0	2	0.4
15	MCGRAW, Chris	1-0	03:18	3.3	0-0	.000	0-0	.000	0-0	.000	0	0	0	0.0	0	0	1	0	0	0	0	0.0
14	LAKES, Trevor	3-0	34:07	11.4	0-3	.000	0-3	.000	0-0	.000	1	3	4	1.3	3	0	1	1	1	1	0	0.0
Tea	ım										15	8	23									
Tot	al	12	2425		295-701	.421	78-245	.318	140-200	.700	84	286	370	30.8	208	7	134	155	25	76	808	67.3
Op	ponents	12	2425		354-747	.474	105-271	.387	175-230	.761	136	355	491	40.9	205	0	186	151	52	93	988	82.3

## **Team Statistics**

	NEBR	OPF
Scoring	808	988
Points per game	67.3	82.3
Scoring margin	-15.0	-
Field goals-att	295-701	354-747
Field goal pct	.421	.474
3 point fg-att	78-245	105-271
3-point FG pct	.318	.387
3-pt FG made per game	6.5	8.8
Free throws-att	140-200	175-230
Free throw pct	.700	.761
F-Throws made per game	11.7	14.6
Rebounds	370	491
Rebounds per game	30.8	40.9
Rebounding margin	-10.1	-
Assists	134	186
Assists per game	11.2	15.5
Turnovers	155	151
Turnovers per game	12.9	12.6
Turnover margin	-0.3	-
Assist/turnover ratio	0.9	1.2
Steals	76	93
Steals per game	6.3	7.8
Blocks	25	52
Blocks per game	2.1	4.3
Winning streak	0	
Home win streak	0	-
Attendance	105928	64124
Home games-Avg/Game	7-15133	5-12825
Neutral site-Avg/Game	- 1	0-0

## **Team Results**

Date	Opponent		Score	Att.
12/04/2021	at Indiana	L	55-68	17222
12/07/2021	Michigan	L	67-102	15426
01/02/2022	Ohio St.	Lot	79-87	14478
01/05/2022	at Michigan St.	L	67-79	14797
01/08/2022	at Rutgers	L	65-93	8000
01/11/2022	Illinois	L	71-81	14069
01/14/2022	at Purdue	L	65-92	14804
01/17/2022	Indiana	L	71-78	15290
01/27/2022	Wisconsin	L	65-73	15385
01/29/2022	Rutgers	L	61-63	15671
02/01/2022	at Michigan	L	79-85	9301
02/05/2022	Northwestern	L	63-87	15609

