

EBRASKA BASKETBALL 21-22 GAME NOTES O HUSKERHOOPS

GAME #23

OPPONENT: NORTHWESTERN DATE: SATURDAY, FEB. 5 TIPOFF: NOON (CT) ARENA: PINNACLE BANK ARENA (15,000) TICKETS: HUSKERS.COM/TICKETS



GAME AT A GLANCE 2021-22 Record: 10-10, 3-8 B1G

Same

Chris Collins



2021-22 Record: 6-16, 0-11 B1G Head Coach: Fred Hoiberg Record at Nebraska: 20-61 (3rd year) Career Record:..... 135-117 (8th year)

Last Matchup NW 79, NEB 78 (3/7/21)

Record at NW: 128-144 (9th year)

Head Coach:

Career Record:

Series History:.....

HUSKERHOOPS

B1G Network

BIC

. Kevin Kugler Play-by-Play: Analyst:...Rapheal Davis Also available on Fox Sports app

2021-22 SCHEDULE

... Tied 9-9

Date	RK	Opponent	TV/Online	Time
Nov. 9	-/-	Western Illinois	B1G+	L, 74-75
Nov. 12	-/-	Sam Houston	B1G+	W, 74-65
Nov. 16	-/-	Creighton (Gavitt Games)	FS1	L, 69-77
Nov. 19	-/-	Idaho State	B1G+	W, 78-60
Nov. 21	-/-	Southern	ESPNU	W, 82-59
Nov. 23	-/-	Tennessee State	B1G Network	W, 79-73
Nov. 27	-/-	South Dakota	B1G+	W, 83-70
Dec. 1	-/-	at NC State (B1G/ACC Challenge)	ESPNU	L, 100-104 (4OT)
Dec. 4	-/RV	at Indiana *	B1G Network	L, 55-68
Dec. 7	-/RV	Michigan *	ESPN2	L, 67-102
Dec. 11	-/18	vs. Auburn (Holiday Hoopsgiving)	ESPN2	L, 68-99
Dec. 19	-/-	Kansas State	B1G Network	L, 58-67
Dec. 22	-/-	Kennesaw State	ESPNU	W, 88-74
Jan. 2	-/13	Ohio State *	B1G Network	L, 79-87 (OT)
Jan. 5	-/10	at Michigan State *	B1G Network	L, 67-79
Jan. 8	-/-	at Rutgers *	B1G Network	L, 65-93
Jan. 11	-/25	Illinois *	B1G Network	L, 71-81
Jan. 14	-/7	at Purdue *	FS1	L, 65-93
Jan. 17	-/-	Indiana *	B1G Network	L, 71-78
Jan. 22	-/19	at Ohio State *	B1G Network	ppd.
Jan. 27	-/11	Wisconsin *	B1G Network	L, 65-73
Jan. 29	-/-	Rutgers *	B1G Network	L, 61-63
Feb. 1	-/-	at Michigan *	B1G Network	L, 79-85
Feb. 5	-/-	Northwestern *	B1G Network	Noon
Feb. 9		Minnesota *	B1G Network	8 p.m.
Feb. 13		at Iowa *	FS1	1 p.m.
Feb. 18		Maryland *	B1G Network	8 p.m.
Feb. 22		at Northwestern *	B1G Network	7 p.m.
Feb. 25		lowa *	FS1	8 p.m.
Feb. 28		at Penn State *	B1G Network	6 p.m.
March 6		at Wisconsin *	B1G Network	1 p.m.
March 9-13		at Big Ten Tournament		TBA
*-Big Ten Co	nference	Game; Home games are in red an	d bold; All times lis	ted as central.

ON THE AIR

HUSKERHOOPS

Radio: Saturday's game will be carried on the Huskers Radio Network with Kent Pavelka and Jake Muhleisen, including KLIN (1400 AM) in Lincoln, KXSP (590 AM) in Omaha and KRVN (880 AM) in Lexington and will also be available on Huskers.com and the Huskers app.

TV/Online: Saturday's game will be televised on BTN with Kevin Kugler and Rapheal Davis on the call. It is also available on the web, mobile devices and connected TVs via the Fox Sports App.

HUSKERS BATTLE 'CATS SATURDAY AFTERNOON

The Nebraska men's basketball team returns home on Saturday for an afternoon matchup with the Northwestern Wildcats. Tipoff is set for Noon and the game will be carried on the Big Ten Network and the Huskers Radio Network. A limited number of tickets for Saturday's game are available at Huskers.com/Tickets, calling 800-8-BIGRED during business hours or at the PBA Ticket Office beginning at 10:30 a.m. on Saturday.

The Huskers (6-16, 0-11 Big Ten) were in a battle for 40 minutes at Michigan Tuesday night and nearly earned their first road win of the year. Nebraska used a 19-3 run to take a 73-66 lead with just over six minutes remaining. Michigan responded with a 10-2 spurt to regain the lead before the Huskers tied it up at 79 with 1:20 left after a pair of C.J. Wilcher free throws. Michigan scored the final six points to escape with an 85-79 victory. Nebraska shot 51 percent from the field and got 24 points from Bryce McGowens, while Hunter Dickinson scored 20 of his gamehigh 26 points for the Wolverines in the second half.

While the Huskers look to snap a nine-game losing streak, the emergence of Bryce McGowens as one of the frontrunners for Big Ten Freshman of the Year has been evident over the last few weeks. The 6-foot-7 freshman is averaging 20.1 points per game over the Huskers' last seven games, including 45 percent shooting and 38 percent from 3-point range. Last week's Big Ten Freshman of the Week, he posted his fourth straight 20-point game on Tuesday while also setting team highs in both rebounds (six) and steals (three).

Northwestern (10-10, 3-8 Big Ten) broke a four-game losing streak with a 79-78 overtime win at Rutgers on Tuesday. The Wildcats built a 24-point second-half lead only to see the Scarlet Knights come back in the final 17 minutes to force overtime. In the extra session, Northwestern got 3-pointers from Chase Audige and Boo Buie highlighted by a 7-0 run after Rutgers took a 72-70 lead and eventually held on, as Ron Harper Jr. missed a potential go-ahead jumper in the final seconds. Buie had 18 points, including six in the overtime session, while Audige added 15 to pace four Wildcats in double figures.

Bryce McGowens will look for his fifth straight 20-point game on Saturday against Northwestern. The last Husker to have at least five consecutive 20-point games is Tyronn Lue, who strung together seven straight 20+ point games from Feb. 11-March 6, 1998.

	2021-22 ROSTER AT A GLANCE										
No	Name	Pos.	Ht.	Wt.	Yr.	Hometown	GP/GS	MPG	PPG	RPG	APG
0	C.J. Wilcher	G	6-5	221	Fr.	Plainfield, N.J.	22/1	24.9	7.6	2.6	0.9
1	Alonzo Verge Jr.	G	6-3	164	Sr.	Chicago, Ill.	21/21	28.0	13.8	4.6	5.2
2	Trey McGowens	G	6-4	196	Jr.	Pendleton, S.C.	7/6	25.6	6.4	4.1	1.4
3	Quaran McPherson	G	6-3	199	Fr.	Queens, N.Y.	DNP				
4	Jackson Cronin	G	6-1	187	Fr.	Great Neck, N.Y.	9/0	1.1	0.0	0.1	0.0
5	Bryce McGowens	G	6-7	179	Fr.	Pendleton, S.C	22/22	34.0	17.0	5.5	1.6
10	Kobe Webster	G	6-0	176	Sr.	Indianapolis, Ind.	20/1	20.7	6.1	1.6	1.7
11	Lat Mayen	F	6-9	217	Jr.	Adelaide, Australia	21/21	22.6	5.5	4.0	0.8
12	Sam Hoiberg	G	6-0	183	Fr.	Lincoln, Neb.	DNP				
13	Derrick Walker Jr.	F	6-9	239	Jr.	Kansas City, Mo.	22/22	26.2	9.5	5.6	1.3
14	Trevor Lakes	F	6-8	220	Sr.	Lebanon, Ind.	8/0	8.9	1.5	0.9	0.3
15	Chris McGraw	G	6-0	176	So.	Columbus, Ohio	6/0	1.3	0.0	0.0	0.2
21	Jace Piatkowski	G	6-3	177	RFr.	Omaha, Neb.	DNP				
23	Keon Edwards	G	6-7	204	Fr.	Houston, Texas	15/5	6.3	0.5	0.7	0.1
24	Denim Dawson	G/F	6-6	185	Fr.	San Bernardino, Calif.	DNP				
30	Keisei Tominaga	G	6-2	178	So.	Moriyama Nagoya Aichi, Japan	22/11	19.5	7.0	1.5	0.7
32	Wilhelm Breidenbach	F	6-10	227	Fr.	Rancho Santa Margarita, Calif	10/0	15.7	3.7	2.7	0.6
33	Oleg Kojenets	F	7-0	223	Fr.	Kaunas, Lithuania	DNP				
35	Eduardo Andre	F	6-11	236	Fr.	London, England	20/0	11.6	3.3	3.5	0.3

COMMUNICATIONS CONTACT: SHAMUS MCKNIGHT | SMCKNIGHT@HUSKERS.COM | OFFICE: (402) 472-7772 | MOBILE: (402) 540-0268

2021-22 NEBRASKA BASKETBALL ROSTER

No.	VL	Name	Pos.	Ht.	Wt.	Yr.	Hometown	Previous School	Twitter	Instagram
0		C.J. Wilcher	G	6-5	221	Fr.	Plainfield, N.J.	Xavier	@CJWilcher	cj_wilcher
1		Alonzo Verge Jr.	G	6-3	164	Sr.	Chicago, III.	Arizona State	@zo_verge1	
2	*	Trey McGowens	G	6-4	196	Jr.	Pendleton, S.C.	Pittsburgh	@Trey5mac_	trey.mac
3		Quaran McPherson	G	6-3	199	Fr.	Queens, N.Y.	Link Year [Mo.] School	@cbg_quaran	
4		Jackson Cronin	G	6-1	187	Fr.	Great Neck, N.Y.	North	@jackson_cronin	jacksoncronin_
5		Bryce McGowens	G	6-7	179	Fr.	Pendleton, S.C	Legacy Early College	@BryceMcgowens5	bryce.mcgowens
10	*	Kobe Webster	G	6-0	176	Sr.	Indianapolis, Ind.	Western Illinois	@k10webster	k10webster
11	*	Lat Mayen	F	6-9	217	Jr.	Adelaide, Australia	Chipola (Fla.) College	@lattmayen	
12		Sam Hoiberg	G	6-0	183	Fr.	Lincoln, Neb.	Pius X	@samhoiberg	samhoiberg
13	*	Derrick Walker Jr.	F	6-9	239	Jr.	Kansas City, Mo.	Tennessee	@derrick	derric_k
14	*	Trevor Lakes	F	6-8	220	Sr.	Lebanon, Ind.	Indianapolis	@T_lakes14	tlakes14
15		Chris McGraw	G	6-0	176	So.	Columbus, Ohio	Otterbein	@chrismcgraw14	chrismcgraw14
21	**	Jace Piatkowski	G	6-3	177	RFr.	Omaha, Neb.	Elkhorn South	@jacepiatkowski6	jacepiatkowski
23		Keon Edwards	G	6-7	204	Fr.	Houston, Texas	DePaul	@KeonEdwards	kce35
24		Denim Dawson	G/F	6-6	185	Fr.	San Bernardino, Calif.	Southern California Academy	@D2dawsonn	ddeenim
30		Keisei Tominaga	G	6-2	178	So.	Moriyama Nagoya Aichi, Japan	Ranger (Texas) College	@KeiseiTominaga	keisei.kbz30
32		Wilhelm Breidenbach	F	6-10	227	Fr.	Rancho Santa Margarita, Calif.	Mater Dei	@wilhelmd13	wil.helm
33		Oleg Kojenets	F	7-0	223	Fr.	Kaunas, Lithuania	Western Reserve (Ohio) Academy		
35	*	Eduardo Andre	F	6-11	236	Fr.	London, England	AZ Compass Prep	@EastLDNAndre	andreswrld_

2021-22 NEBRASKA BASKETBALL COACHING STAFF

Head Coach

Fred Hoiberg, third season (Iowa State, 1995)

Assistant Coaches

Matt Abdelmassih, second season (St. John's, 2007) Armon Gates, third season (Kent State, 2006) Nate Loenser, first season (Iowa State, 2002)

Special Assistant to the Head Coach

Doc Sadler, first season as special assistant, ninth season overall (Arkansas, 1982)

Support Staff

Director of Men's Basketball Strength & Conditioning: Video Coordinator: Director of Basketball Operations: Assistant Director of Basketball Operations: Director of Player Development: Recruiting Coordinator: Graduate Manager: Athletic Trainer: Team Nutritionist: Sports Psychologist: NAPL Director: Equipment Manager: Kurt Joseph Matt Holt Luca Virgilio Sheryl Burbach Bertram "Buzzy" Caruthers Athan Katsantonis Keenan Holdman R.J. Pietig Jake Blattner Brett Woods Chris Bach Pat Norris

PRONUNCIATION GUIDE

Name	Pronunciation
Matt Abdelmassih	Abdel-massey
Wilheim Breidenbach	bride-en-bock
Athen Katsatonis	kat-san-to-nis
Oleg Kojenets	Oh-leg Co-yah-net
Nate Loenser	Len-zer
Lat Mayen	Latt [rhymes w/ Matt] MAY-en
Quaran McPherson	kr-aan
Jace Piatkowski	Pie-it-COW-ski
Keisei Tominaga	Kay-say Toe-may-nawga
C.J. Wilcher	WILL-chur

HUSKERS RADIO NETWORK



KENT PAVELKA

- Is in his 35th season of calling Husker men's basketball
- Called NU basketball for two stretches from 1974-1996 before returning to play-by-play duties full time in 2006-07
- Called his 1,000th Husker basketball game in 2018-19
 Six-time Nebraska Sportscaster of the Year who was inducted into the Nebraska Broadcasters Hall of Fame in 2019



- JAKE MUHLEISEN • Is in his fourth season as full-t
- Is in his fourth season as full-time color analyst after serving in a part-time basis for five seasons
- Was a four-year starter at guard for Nebraska from 2002-05
- Three-year team captain and started 98 games in his career
- Served as a graduate assistant at Creighton from 2005-07

City	Station	Frequency
Ainsworth	.KBRB-AM	1400
Alliance	. KCOW-AM	1400
Beatrice	.KWBE-AM	1450
Broken Bow	.KBBN-FM	95.3
Chadron	KCSR-AM	610
Columbus	. KJSK-AM	900
Cozad	KAMI-AM	1580
Fairbury	KGMT-AM	
Falls City	.KTNC-AM	1230
Fremont	. KFMT-FM	
Grand Island	.KRGI-AM	1430
Hastings	KHAS-AM	
Hastings	. KLIQ-FM	
Holdrege	.KUVR-AM	
Imperial	KADL-FM	
Kearney	KGFW-AM	1340
Lexington	KRVN-AM	
Lincoln	KLIN-AM	
Lincoln	KLIN-FM	
McCook	.KSWN-FM	93.9

McCook	KZMC-FM	
City	Station	Frequency
Nebraska City	KNCY-AM	
Norfolk	KNEN-FM	94.7
North Platte	KODY-AM	1240
Omaha	KXSP-AM	
Omaha	KXSP-AM	
Scottsbluff	KNEB-AM	
Scottsbluff	KNEB-FM	
Sidney	KSID-AM	1340
Sioux City, Iowa	KSEZ-FM	97.9
Superior	KRFS-AM	
Superior	KRFS-FM	
Valentine	KVSH-AM	
West Point	KTIC-AM	

Also available nationwide on Huskers.com and the Huskers App. Inside Pinnacle Bank Arena, fans can listen on 87.7 FM.

PROBABLE STARTERS VS. NORTHWESTERN



#1 ALONZO VERGE JR. | G | SR. | 6-4 | 164 | CHICAGO, ILL.

2021-22 Averages: PPG: 13.8 | RPG: 4.6 | APG: 5.2 | SPG: 1.5

Worth Noting: Grad transfer leads B1G in assists and is sixth in steals...Team-high four double-doubles... Finished with eight points and three assists at Michigan...Had 19 points and four steals vs. Indiana...Totaled 14 points and nine assists against No. 25 Illinois..Dished out a season-high 12 assists vs. Kennesaw State....Led NU with 31 points and eight caroms vs. Michigan...Nearly posted a triple-double at NC State with 25 points, 11 assists and nine boards....Averaged 14.0 ppg, 3.8 apg and 3.9 rpg per game at ASU in 2020-21...Was among the Pac-12 leaders in scoring (15th), assists (seventh) and assist-to-turnover ratio (sixth) in 2020-21...Pac-12 Sixth Man of the Year in 2019-20, averaging 14.6 points per game, including a 43-point performance vs. Saint Mary's.

Career Bests (includes ASU): Pts: 43 | Reb: 13 | Ast: 12 | Stl: 4 (4x) | Bl: 2




#5 BRYCE MCGOWENS | G | FR. | 6-7 | 179 | PENDLETON, S.C.

2021-22 Averages: PPG: 17.0 | RPG: 5.5 | APG: 1.6

Worth Noting: Five-star recruit who is second nationally in scoring by true freshmen...Four-time B1G Freshman of the Week...Had 24 points, six boards and three steals at Michigan for his 8th 20-point game of 2021-22...Matched his season high with 29 points and added seven boards vs. Rutgers... Had 23 points vs. No. 11 Wisconsin...Had 24 points and nine rebounds at NC State...Posted doubledouble (18 pts./11 reb.) vs. Southern...Totaled 2,341 points in high school...Played in the 2021 Allen Iverson Classic...Averaged 21.6 points, 4.7 rebounds and 3.1 assists for Legacy Early College in 2020-21...South Carolina Player of the Year by Gatorade and Max Preps.

Career Bests: Pts: 29 (2x) | Reb: 11 | Ast: 4 (4x) | Stl: 3



#2

2 TREY MCGOWENS | G | JR. | 6-4 | 196 | PENDLETON, S.C.

2021-22 Averages: PPG: 6.4 | RPG: 4.2 | APG: 1.4 | SPG: 1.0

Worth Noting: Has started NU's last three games returning from injury...Finished with four points, two boards and two assists at Michigan...Had a season-high 11 point effort with seven boards vs. Rutgers... Returned to action on Jan. 17 after missing 15 games with a broken bone in his right foot...Matched career high with nine boards and had eight points vs. Sam Houston..Second on the team in scoring (10.7 ppg) while ranking fifth in the Big Ten in steals (1.4 spg)...Had a season-high 20 points vs. No. 17 Michigan State...Started 32 games at Pitt in 2019-20 and ranked in the top 10 in the ACC in steals (4th) and assists (10th)....Two-time ACC Freshman of the Week...Posted a pair of 30-point games in 2018-19.

Career Bests (includes Pittsburgh): Pts: 33 | Reb: 9 (2x) | Ast: 9 | Stl: 7

#11 LAT MAYEN | F | JR. | 6-9 | 217 | ADELAIDE, AUSTRALIA

2021-22 Averages: PPG: 5.4 | RPG: 4.2

Worth Noting: Second-year starter is averaging a team-high 5.1 rpg over last nine contests...Had seven points but played eight minutes at Michigan....Team highs in rebounds (eight) and assists (three) vs. Rutgers...Scored a season-high 11 points vs. No. 11 Wisconsin...Grabbed eight boards and had seven points at No. 7 Purdue..Started all 27 games in 2020-21, averaging 8.6 ppg and 4.5 rpg...Posted first career double-double at No. 5 lowa with 14 points and 13 boards...Had a career-high 25 points on 9-of-11 shooting vs. Rutgers...Rated No. 18 JUCO player in 2020 class by JUCORecruiting.com.. Averaged 11.8 points and 8.4 boards per game at Chipola...Began career at TCU, where he played in 17 games in 2018-19.

Career Bests (includes TCU): Pts: 25 | Reb: 13 | Ast: 4 | Stl: 2 (4x)



#13 DERRICK WALKER | F | JR. | 6-9 | 239 | KANSAS CITY, MO.

2021-22 Averages: PPG: 9.5 | RPG: 5.6 | BPG: 1.0 | APG: 1.3

Worth Noting: Second-year starter who is shooting 69% from the field...Has 10 points on 5-of-6 shooting at Michigan...Finished with 14 points and seven boards vs. No. 25 Illinois...Matched career high with 16 points on 8-of-9 shooting at No. 10 MSU...Posted 15 points, 10 rebounds and four steals vs. No. 13 Ohio State...Also had double-doubles vs. No. 18 Auburn (10 pts., 10 reb.) and at NC State (12 pts., 13 reb.)...Started NU's final 16 games of 2020-21, averaging 5.9 ppg...Was a reserve on Tennessee's 2018-19 NCAA Sweet 16 team...Helped Volunteers to an SEC title in 2017-18...Played at Sunrise Christian..MOKAN Elite AAU teamamtes with Trae Young and Michael Porter Jr.

Career Bests (includes Tennessee): Pts: 16 (2x) | Reb: 13 | Ast: 6 | Bl: 3 | St: 4

THE UNIVERSITY OF NEBRASKA-LINCOLN CURRENTLY REQUIRES A FACE COVERING IN ALL INDOOR SPACES.

3 | NEBRASKA BASKETBALL VS. NORTHWESTERN

NEBRASKA BASKETBALL

NATIONAL POLLS

ASSO	OCIATED PRES	S (JAN. 3	31)	
No	Team (1st)	Record	Points	Prev.
1	Auburn (49)	20-1	1,508	1
2	Gonzaga (12)	17-2	1,475	2
3	UCLA	16-2	1,338	7
4	Purdue	18-3	1,282	6
5	Kentucky	17-4	1,195	12
6	Houston	18-2	1,164	7
7	Arizona	17-2	1,159	3
8	Baylor	18-3	1,141	4
9	Duke	17-3	1,107	9
10	Kansas	17-3	1,014	5
11	Wisconsin	17-3	938	11
12	Villanova	16-5	807	14
13	Michigan State	16-4	751	10
14	Texas Tech	16-5	741	13
15	Providence	18-2	709	17
16	Ohio State	13-5	548	16
17	UConn	15-4	483	20
18	Illinois	15-5	445	24
19	Southern California	18-3	337	15
20	Iowa State	16-5	324	23
21	Xavier	15-5	255	21
22	Tennessee	14-6	234	18
23	Texas	16-5	203	NR
24	Marquette	15-7	188	22
25	LSU	16-5	180	19

Others receiving votes: Alabama 97, Murray State 42, Saint Mary's 32, Boise State 32, Miami (FL) 29, Indiana 22, Davidson 10, Arkansas 7, Iowa 6, Iona 6, TCU 4, Notre Dame 4, Loyola Chicago 4, Colorado State 3, Toledo 1

USA TODAY COACHES (JAN. 31)

No	Team (1st)	Record	Points	Prev.
1	Gonzaga (16)	17-2	784	1
1	Auburn (16)	20-1	784	2
3	Purdue	18-3	691	6
4	UCLA	16-2	647	8
5	Arizona	17-2	618	3
6	Duke	17-3	604	7
7	Kentucky	17-4	595	13
8	Baylor	18-3	584	4
9	Houston	18-2	567	9
10	Kansas	17-3	511	5
11	Wisconsin	17-3	478	11
12	Villanova	16-5	461	12
13	Michigan State	16-4	405	10
14	Texas Tech	16-5	386	14
15	Providence	18-2	384	17
16	Ohio State	13-5	296	16
17	Connecticut	15-4	260	19
18	Illinois	15-5	256	21
19	USC	18-3	199	15
20	Tennessee	14-6	147	20
21	Texas	16-5	134	25
22	Iowa State	16-5	129	24
23	Xavier	15-5	113	23
24	Marquette	15-7	80	NR
25	LSU	16-5	78	18

Others receiving votes: Alabama 39; Boise St. 27; Saint Mary's 22; Colorado St. 22; Miami-Florida 19; Indiana 16; Texas Christian 10; Murray St. 9; Wake Forest 8; Davidson 8; Iowa 7; Florida State 7; Seton Hall 5; Notre Dame 3; Arkansas 3; Wyoming 1; Toledo 1; Oregon 1; Oklahoma 1.

BIG TEN STANDINGS (AS OF FEB. 3)

Team	B1G	Pct.	Overall	Pct.
Illinois	9-2	.818	16-5	.762
Michigan State	8-2	.800	17-4	.810
Wisconsin	8-3	.727	17-4	.810
Purdue	8-3	.727	19-3	.864
Ohio State	6-3	.667	13-5	.722
Indiana	7-4	.636	16-5	.762
Michigan	5-4	.556	11-8	.579
Rutgers	6-5	.545	12-9	.571
lowa	4-6	.400	14-7	.667
Penn State	4-6	.400	9-9	.500
Northwestern	3-8	.273	10-10	.500
Maryland	3-8	.273	11-11	.500
Minnesota	2-8	.200	11-8	.579
Nebraska	0-11	.000	6-16	.273

Upcoming Schedule/Results

Date	Matchup or Result	Time
Jan. 29	* Indiana 68, Maryland 55 * Michigan State 83, Michigan 67 * Northwestern 56, Illinois 59	
	* Rutgers 63, Nebraska 61	
Jan. 30	* Purdue 81, Ohio State 78 * Minnesota 60, Wisconsin 66	
Jan. 31	* Iowa 86, Penn State 90	
Feb. 1	* Maryland 63, Michigan State 65 * Northwestern 79, Rutgers 78 * Michigan 85, Nebraska 79	
Feb. 2	* Purdue 88, Minnesota 73 * Illinois 80, Wisconsin 67	
Feb. 3	Iowa at Ohio State	ppd
Feb. 5	Illinois at Indiana	11 a.m.
	Northwestern at Nebraska	Noon
	Michigan at Purdue	1:30 p.m.
	Michigan State at Rutgers Penn State at Wisconsin	3 p.m. 5 p.m.
Feb. 6	Maryland at Ohio State	Noon
	Minnesota at Iowa	3:30 p.m.
Feb. 8	Wisconsin at Michigan State	6 p.m.
	Illinois at Purdue	8 p.m.
	Indiana at Northwestern	8 p.m.
	Michigan at Penn State	8 p.m.
Feb. 9	Ohio State at Rutgers	6 p.m.
	Minnesota at Nebraska	8 p.m.
Feb. 10	Iowa at Maryland	6 p.m.
	Purdue at Michigan	8 p.m.

Nebraska Cornhuskers 2021-22 Team Statistics (Record: 6-16, 0-11 Big Ten) Category Nebraska OPP 1598 SCORING 1724 Points per game 72.6 78.4 -5.7 Scoring margin FIELD GOALS-ATT 569-1320 618-1409 Field goal pct .431 .439 3 POINT FG-ATT 153-505 196-560 3-point FG pct .303 .350 7.0 8.9 3-pt FG made per game FREE THROWS-ATT 307-426 292-414 .705 Free throw pct .721 F-Throws made per game 14.0 13.3 REBOUNDS 741 934 Rebounds per game 33.7 42.5 Rebounding margin -8.8 ASSISTS 283 320 Assists per game 12.9 14.5 TURNOVERS 283 322 12.9 14.6 Turnovers per game Turnover margin +1.8Assist/turnover ratio 1.0 1.0 STEALS 164 160 Steals per game 7.5 7.3 BLOCKS 62 79 Blocks per game 2.8 3.6

ABOUT NORTHWESTERN

Northwestern comes into the first of two matchups with the Huskers this month with a 10-10 record after a 79-78 overtime win over Rutgers on Tuesday night. The Wildcats led by 24 in the second half, only to see Rutgers rally and send it to overtime. Boo Buie scored six of his 18 points in the extra session to lift the Wildcats to the win and snap a four-game losing streak.

Chris Collins is in his ninth season in charge of the Wildcats and his team has been in nearly every game in Big Ten play this season. Nine of the Wildcats' 11 games in conference play have been decided by six points or less or gone to overtime. Northwestern's wins include a twopoint win at Michigan State in mid-January.

The Wildcats, who returned four starters and 10 letterwinners from last season, feature a trio of doublefigure scorers. Pete Nance leads Northwestern in scoring (15.9 ppg), rebounding (6.9 rpg) and blocked shots (1.3 bpg), while shooting over 50 percent from the field and 43 percent from 3-point range. Boo Buie averages 14.8 points per game and is second in the Big Ten with 5.1 assists per game. Chase Audige is the third Wildcat in double figures as he averages 11.2 points and 1.8 steals per game. Northwestern commits just 9.7 turnovers per game and is second in the Big Ten with a 1.7 assist-to-turnover ratio.

Series History: Nebraska and Northwestern meet for the 19th time on Saturday, as the series is deadlocked at nine wins apiece. Nebraska is 6-8 against Northwestern since joining the Big Ten in 2011-12 with the Wildcats winning the last three meetings. The last three matchups have been decided by a total of 11 points.

Last meeting: Kobe Webster had a season-high 23 points and five assists, as Nebraska rallied back from a

16-point deficit but Ryan Young's putback with 2.7 seconds left lifted Northwestern to a 79-78 victory on March 7, 2021. Nebraska trailed 65-56 before the Huskers used a 14-2 run to take a 70-67 lead with 3:53 remaining. The Huskers eventually led 75-71 on Derrick Walker's putback with 2:22 left, but Northwestern scored the next six points to go ahead 77-75. Nebraska would regain the lead at 78-77 after a 3-point play from Trey McGowens with 1:00 remaining, but Northwestern got one last chance with 11.5 seconds left, as NU forced Pete Nance into a tough shot, but Young was there for the game winner.

McGowens joined Webster in double figures with 15 markers and dished out five of the Huskers' 21 assists. Audige led six Northwestern players in double figures with 14.

BY THE NUMBERS

Northwestern Wildcats		
2021-22 Team Statistics (Record:	: 10-10, 3-8 Big	Ten)
Category	NW	OPP
Scoring	1506	1377
Points per game	75.3	68.9
Scoring margin	+6.4	
Field goals-att	550-1248	457-1094
Field goal pct	.441	.418
3 point fg-att	163-462	161-449
3-point FG pct	.353	.359
3-pt FG made per game	8.2	8.1
Free throws-att	243-333	302-411
Free throw pct	.730	.735
F-Throws made per game	12.2	15.1
Rebounds	725	704
Rebounds per game	36.3	35.2
Rebounding margin	+ 1.1	-
Assists	336	280
Assists per game	16.8	14.0
Turnovers	193	277
Turnovers per game	9.7	13.9
Turnover margin	+4.2	-
Assist/turnover ratio	1.7	1.0
Steals	131	93
Steals per game	6.6	4.7
Blocks	69	71
Blocks per game	3.5	3.6

SERIES AT A GLANCE

- All-time: Tied. 9-9
- In Lincoln: Nebraska leads 5-3
- At Pinnacle Bank Arena: Tied, 3-3
- In Evanston: Northwestern leads, 6-3
- At Welsh-Ryan Arena: Northwestern leads, 5-2 Rosemont, Ill.: Nebraska leads, 1-0
- St. Charles, Mo.: Nebraska leads 1-0
- In Big Ten Conference games: Northwestern leads, 8-6
- In Big Ten Tournament games: 0-0

Husker-Wildcat Superlatives

 Most consecutive wins (year ended): Nebraska 4 (2013-15); Northwestern 4 (2015-17)

• Most points scored: Nebraska, 79, at Lincoln, Neb., Nov. 29, 1975; Northwestern, 84, at Evanston, Ill., Feb. 2, 2012

• Highest combined score: 158, Northwestern, 84, Nebraska, 74, at Evanston, Ill., Feb. 2, 2012

• Biggest winning margin: Nebraska, 16, at Lincoln, Neb., Feb. 3, 2015; Northwestern, 13, at Evanston, Ill., Dec. 21, 1933

RECENT MEETINGS (SINCE NU JOINED BIG TEN)

Date	Site	Rankings	Result	Neb.	NW
2-2-12	А	-/-	L	74	84
1-26-13	Н	-/-	W	64	49
2-8-14	А	-/-	W	53	49
3-1-14	Н	-/-	W	54	47
2-3-15	Н	-/-	W	76	60
12-30-15	Н	-/-	L	72	81
3-6-16	А	-/-	L	54	65
1-18-17	Н	-/-	L	66	74
1-26-17	А	-/-	L	61	73
1-2-18 #	А	-/-	W	70	55
2-16-19	Н	-/-	W	59	50
1-22-20	А	-/-	L	57	62
3-1-20	Н	-/-	L (OT)	76	81
3-7-21	Α	-/-	L	78	79

CAREER TOTALS VS. NORTHWESTERN

Player	GP-GS	Min-Avg	FG-FGA	Pct	3FG-FGA	Pct	FT-FTA	Pct	Off	Def	Tot	Avg	PF	Α	TO	Blk	Stl	Pts	Avg
Webster	1-1	34-34.0	8-16	.500	7-12	.583	0-0	.000	1	0	1	1.0	1	5	2	0	1	23	23.0
T. McGowen	s 1-1	33-33.0	4-10	.400	2-6	.333	5-6	.833	1	5	6	6.0	3	5	3	0	0	15	15.0
Walker	1-1	30-30.0	4-5	.800	0-0	.000	0-0	.000	2	4	6	6.0	2	2	2	1	2	8	8.0
Mayen	1-1	28-28.0	2-9	.222	1-6	.167	2-2	1.000	1	3	4	4.0	3	0	3	0	2	7	7.0
Andre	1-0	10-10.0	2-2	1.000	0-0	.000	2-4	.500	0	3	3	3.0	4	0	0	0	1	6	6.0
Lakes	1-0	12-12.0	2-5	.400	1-4	.250	0-0	.000	0	0	0	0.0	1	1	0	0	0	5	5.0

Nort	hwestern Starters	2021-22 Stats								
No.	Name	Pos.	Yr.	Ht.	Wt.	G/GS	PPG	RPG	Other	
0	Boo Buie	G	Jr.	6-2	180	20/20	14.8	2.7	5.1 apg	
5	Julian Roper II	G	Fr.	6-3	150	18/4	3.7	3.5	1.1 spg	
1	Chase Audige	G	Jr.	6-4	200	13/13	11.2	4.3	1.9 spg	
31	Robbie Beran	F	Jr.	6-9	215	20/20	6.6	4.3	0.8 spg	
22	Pete Nance	F	Sr.	6-10	225	19/19	15.9	6.9	1.3 bpg	

RED CROSS DAY SET FOR SATURDAY

Saturday's game against Northwestern is the annual American Red Cross Day. Volunteers will be on the main concourse of Pinnacle Bank Arena collecting donations from 10:30 a.m. until tipoff at Noon.

SATURDAY'S GAME IS HUSKER HOOPS REUNION

Saturday's game against Northwestern is the annual Husker Hoops Reunion, and nearly 30 former players are expected to be back in town for the matchup between the Huskers and Wildcats. The former players will be recognized during halftime ceremonies.

WORTH NOTING

• Bryce McGowens is averaging 17.1 ppg in conference play entering Saturday's game. The last conference freshmen to average at least 17.0 ppg in conference play was D'Angelo Russell of Ohio State in 2014-15 (20.3 ppg).

• Bryce McGowens became the first Husker freshmen to ever score 20+ points in four straight games following his 24-point effort at Michigan. Previously, the longest streak of 20+ games by a Husker freshman was by Dave Hoppen, who had three straight games during the 1982-83 season. McGowens' seven 20-point games this season leads all Big Ten freshmen and is tied for fourth among all conference players, trailing only Keegan Murray (Iowa), Johnny Davis (Wisconsin) and Kofi Cockburn (Illinois).

• Trey McGowens' return to the lineup has helped the Husker defensive efforts. NU has held its last three opponents to a combined 40.4 percent shooting. In the six games he has completed (only played 10 minutes vs. Creighton before his injury), NU is holding opponents to 41.4 percent shooting, including 29 percent from 3-point range.

• Nebraska finished the month of January playing five ranked teams, which tied a single-season school record. NU also played five ranked teams four other times (Feb. 2010, Jan. 2002, Feb. 1995 and Feb. 1992). The Huskers would have played a sixth ranked team in January, but the Jan. 22 game at No. 19 Ohio State on Jan. 22 was postponed because of NU's pause.

• Since changing its offense in late December, the Huskers have improved their offensive numbers. NU is shooting nearly 45 percent from the field and 38 percent from 3-point range over the last 10 contests dating back to Dec. 22.

• Nebraska has a total of 14 20-point efforts this season (Bryce McGowens-8; Alonzo Verge Jr.-4; Kobe Webster-1; Keisei Tominaga-1) which already exceeds NU's season total last year (12). Bryce McGowens' eight 20-point games this season is the second most by a Husker freshman, trailing only Joe McCray, who had a school-record 10 in 2004-05.

• Bryce McGowens ranks second nationally among all true freshmen in scoring at 17.0 points per game as of Feb. 3 following his 24-point game at Michigan. McGowens is one of only four true freshmen nationally averaging at least 15 points per game.

McGowens, who leads all Big Ten freshmen in scoring and is second in rebounding, is on pace to break NU's freshman single-season scoring mark (15.5, Joe McCray, 2004-05). Only six freshmen in school history with the most recent being Ryan Anderson in 2006-07.

eisei	20-PT. GAMI	ES BY NU	J FRESHN	/EN
	Last 10 Games	.446	.382	
e	First 12 Games	.420	.252	

FG Pct

IMPROVED SHOOTING

Games

No.	Name	20+ Games	Year
1.	Joe McCray	10	2004-05
2.	Bryce McGowens	8	2021-22
3.	Jerry Fort	6	1972-73
4.	Dave Hoppen	5	1982-83

3pt Pct.

3/GM

6.4

7.6

NCAA TRUE FRESHMAN SCORING LEADERS (AS OF FEB. 3)

Name, School	PPG
Paolo Banchero, Duke	17.8
Bryce McGowens, Nebraska	17.0
Terquavion Smith, NC State	15.7
Jabari Smith, Auburn	15.6
	Paolo Banchero, Duke Bryce McGowens, Nebraska Terquavion Smith, NC State

Lat Mayen has increased his production in recent games. Despite playing eight minutes at Michigan because of foul trouble, he is averaging 7.5 points and 5.2 rebounds per game over his last six games and is 9-of-17 from 3-point range in that stretch. Mayen had averaged 4.7 ppg and 3.5 rpg in his first 15 games.

NEBRASKA BASKETBALL TOP-10 PINNACLE BANK ARENA CROWDS

No.	Attend.	Opponent	Date
1.	15,998	Wisconsin	March 9, 2014
2.	15,991	Penn State	Feb. 25, 2018
3.	15,987	Tennessee-Martin	Nov. 28, 2014
4.	15,978	Northwestern	March 1, 2014
5.	15,952	lowa	Jan. 27, 2018
6.	15,950	Creighton	Dec. 8, 2018
7.	15,949	Arkansas State	Dec. 14, 2013
8.	15,946	South Dakota State	Nov. 15, 2019
9	15,945	Minnesota	Jan. 26, 2014
10.	15,939	Creighton	Nov. 16, 2021

RECORD AT PINNACLE BANK ARENA

Season	Wins	Losses	Pct.
2013-14	15	1	.938
2014-15	10	6	.625
2015-16	10	8	.556
2016-17	8	8	.500
2017-18	16	1	.941
2018-19	13	5	.722
2019-20	5	11	.313
2020-21	6	9	.400
<u>2021-22</u>	6	9	.400
Total	89	58	.605

2021-22 MISC. STATS

TEAM LEADERS

10+ Rebounding Games: Walker-3; Verge-1; B. McGowens-1		
10+ Assist Games: Verge-3		
Double-Doubles: Verge-4; Walker-3; B. McGowens-1		
Triple-Doubles:		
20-Point Games: B. McGowens-8; Verge-4; Webster-1; Tominaga-1		
30-Point Games:Verge-1		
40-Point Games: None		

Games Leading NU in Scoring:*Verge-6; B. McGowens-10; Webster-1; Walker-2; Tominaga-3; Wilcher-1

Games Leading NU in Rebounding:* B. McGowens-9; Walker-9 Verge-7; T. McGowens-1; Mayen-5; Webster-1

- Games Leading NU in Steals Verge-8; Wilcher-4; Webster-4; T. McGowens-2; Tominaga-5; B. McGowens-6; Breidenbach-2; Walker-5; Andre-4; Mayen-1

HUSKER DOUBLE-DOUBLES IN 2021-22

Player	Opponent	Double-Double
McGowens	Southern	18 pts./11 reb.
Verge	at NC State	25 pts/11 asst.*
Verge	Tennessee St.	18 pts./10 asst.
Verge	Western Illinois	26 pts./13 reb.
Verge	Kennesaw State	16 pts./12 asst.
Walker	at NC State	12 pts./13 reb.
Walker	vs. No. 18 Auburn	10 pts./10 reb.
Walker	vs. No. 13 Ohio State	15 pts./10 reb.
*-Verge was on	e rebound shy of a triple double	

2021-22 MBB QUICK FACTS

UNIVERSITY INFO

Location	Lincoln, Neb.
Founded	1869
Enrollment	24,431
Nickname	Cornhuskers, Huskers
Colors	Scarlet & Cream
Affiliation	NCAA Division I
Conference	Big Ten Conference
Home Arena	Pinnacle Bank Arena
Capacity/Year Opened	
Chancellor	Ronnie Green
Faculty Rep	Scott M. Fuess Jr.
Vice Chancellor, Director of Athle	etics Trev Alberts
Athletic Dept. Phone	(402) 472-4224
Assistant A.D./Ticketing	Holly Adam
Ticket Office Phone(402)	472-3111 or 1-800-8BIGRED
Website	Huskers.com

BASKETBALL HISTORY

First year of basketball	1896-97
Regular-season conference titles (last)	7 (1950)
Postseason conference titles (last)	1 (1994)
All-time postseason appearances	
All-time postseason record	
NCAA Appearances (last)	7 (2014)
NIT Appearances (last)	19 (2019)

BASKETBALL STAFF

Head Coach	Fred Hoiberg
Alma Mater (Year)	Iowa State (1995)
Record at Nebraska	
Overall Coaching Record	135-117 (8th season)
Assistant Coaches N	Natt Abdelmassih (3rd season)
	Armon Gates (4th season)
	Nate Loenser (1st season)
Special Assistant to the Head Co	bach Doc Sadler (3rd season)
Director of Men's Basketball	
Strength & Conditioning	Kurt Joseph
Director of Operations	Luca Virgilio
Asst. Director of Operations	Sheryl Burbach
Video Coordinator	Matt Holt
Director of Player Developmen	it Bertram "Buzzy" Caruthers
Recruiting Coordinator	Athan Katsantonis
NAPL Director	
Sports Psychologist	
Graduate ManagersHall	
Assistant Athletic Trainer	R.J. Pietig
Equipment Manager	Pat Norris

2021-22 TEAM INFORMATION

Head Coach	Fred Hoiberg
2020-21 Record	7-20 (6-9 H, 1-10 A, 0-1 N)
Big Ten Record (Finish)	3-16 (14th)
Big Ten Championship	0-1; lost to Penn State, 66-72
Postseason	None
Starters Returning/Lost	
Lettermen Returning/Lost	7/7
Scholarship Newcomers	

COMMUNICATIONS INFORMATION

Associate A.D./Communications	Keith Mann
Office Phone	(402) 472-2263
Sr. Assoc. Director/MBB Contact	Shamus McKnight
Office/Cell Phone(402)	472-7772/ (402) 540-0268
E-Mail	.smcknight@huskers.com
Press Row Phone	(402) 904-5925
Communications Mailing Address.	P.O. Box 880123,
	e, Lincoln, NE 68588-0123

MEDIA WEBSITE

Media can access Nebraska's media site for headshots, press conference video and more.

Huskers.com/media



Five of Bryce McGowens' 20-point games this season have come with his brother Trey in the lineup. In the seven games they have played together, Bryce is averaging 22.3 ppg on 46 percent shooting.

• Derrick Walker is shooting 68 percent from the floor and is now one of just 10 players nationally shooting 65 percent from the field and 70 percent from the line while averaging at least five points per game. Walker's 9.5 points per game ranks fourth in that group of 10. The last Huskers to shoot at least 60 percent and average double figures were Kimani Ffriend and Steffon Bradford in 2000-01.

• Alonzo Verge Jr. reached the 1,000-point plateau following a 19-point effort against Indiana on Jan. 17. Verge became the fourth current Husker to go over 1,000 career points, joining Kobe Webster, Trey McGowens and Trevor Lakes.

Verge has averaged 14.2 points per game during his collegiate career, which also included two seasons at Arizona State. He also scored over 1,600 points in his two years at Moberly (III.) Junior College.

NU CAREER 1,000-POINT SCORERS		
Player	Career Points	
Kobe Webster		
Trey McGowens		
Trevor Lakes		
Alonzo Verge Jr		

MOST 3-POINTERS BY NU SINCE 1990

Year Feb. 24, 2002

Dec. 19, 2005

Dec. 22, 2021

Jan. 19, 2002

Nov. 6. 2018

Dec. 30, 2006

Asst.-to-TO Ratio

1.3-to-1

1.5-to-1

APG NCAA Rk.

11

18

14

23

6.1

5.9

6.4

5.2

Opponent

North Carolina A&T

Mississippi Valley State

APG

2.94

5 1 9

TOP-25 NATIONALLY IN ASSISTS/GM

Kennesaw State

Kansas

at Texas

vs. Miami

TRACKING VERGE

Tenure (Schools)

UNDER HOIBERG

2010-11 Diante Garrett (ISU)

2013-14 Deandre Kane (ISU)

2021-22 Alonzo Verge Jr. (NEB)

2019-20 Cam Mack (NEB)

Year Player

2019-21 (ASU)

2021-22 (Neb.)

• Nebraska players have combined for eight double-doubles (Verge-4; Walker-3; B. McGowens-1) this season after just having three in 2020-21. The last time NU had 10 double-doubles as a team in a season was 2007-08 (17). In all, NU has six players who have had at least one double-double in their respective careers (Trevor Lakes-2; Kobe Webster-1; Lat Mayen-1).

No.

18

16

15

15

15

15

• Nebraska's 15 3-pointers against Kennesaw State on Dec. 22, were not only a season high, but marked just the sixth time since 1990 that Nebraska hit at least 15 3-pointers in a game. It was NU's highest total since Nov. 6, 2018.

• Over the last four games, the Huskers are 64-of-82 (.780) from the foul line. NU is shooting 72.1 percent as a team this year after shooting just 63.9 percent in 2020-21.

• Alonzo Verge Jr.'s 16-point, 12-assist performance against Kennesaw State on Dec. 22 marked the eighth points-assist double-double by a Husker in Fred Hoiberg's two-plus seasons at Nebraska (Cam Mack-4; Dalano Banton-1; Alonzo Verge Jr.-3). Over the previous 30 years (1989-90 to 2018-19), it occurred just five times. Verge is only the second Husker to have multiple points-assists double-doubles in the same season since 1990.

• Alonzo Verge Jr. has become more of a playmaker during his time at NU. He leads the Big Ten with 5.2 assists per game after averaging 2.9 assists per game during his two-year career at Arizona State.

Verge has three games with 10+ assists this season and currently ranks 23rd nationally in assists per game as of Feb. 3. Saturday's game features the top two in assists in the Big Ten in Verge and Northwestern's Boo Buie.

• Nebraska added a player over the break as Denim Dawson enrolled for the start of the spring semester. Dawson is a 6-foot-6 wing who attended Southern California Academy as a postgrad. He played at Orange Lutheran in 2020-21, averaging 16 points and five rebounds per game as the school reached the California Division 2AA CIF-SS quarterfinals last spring. Dawson, who started practicing on Dec. 29, is expected to redshirt this season.

• Nebraska's 2021-22 roster features a trio of college graduates in Derrick Walker, Alonzo Verge Jr. and Kobe Webster. Walker became the first member of his family to get a degree when he graduated in May of 2021, while Webster (2020, Western Illinois) and Verge (2021, Arizona State) came to Nebraska as graduate transfers.

LAST TIME OUT

Nebraska stormed back from a 10-point second-half deficit with a 19-3 run, but Michigan held on for an 85-79 win over the Huskers on Tuesday night.

Bryce McGowens poured in a team-high 24 points to lead Nebraska, becoming the first freshman in program history to score at least 20 points in four consecutive games. Derrick Walker added 10 points on 5-of-6 shooting followed by eight points apiece by Alonzo Verge Jr. and C.J. Wilcher.

Nebraska shot 50.8 percent from the field, including 12-of-15 from the free throw line. NU shot 7-of-18 from

POSTGAME NOTES VS. MICHIGAN

Bryce McGowens finished with a team-high 24 points for his eighth 20-point game of the year. He now has scored 20+ in each of the last four games, becoming the first Husker freshman to accomplish the feat.
Nebraska shot 50.8 percent from the floor, its best shooting night in Big Ten play this season and its best shooting effort since shooting 52.6 percent against Kennesaw State.

•-Nebraska's 44-point first half was its highest in a Big Ten game since also scoring 44 at Minnesota during the 2018-19 season.

three-point range while limiting Michigan to 2-of-15 shooting from long distance.

Hunter Dickinson led Michigan with 26 points and eight rebounds while Eli Brooks added 20 for the winners.



Junior forward Derrick Walker is putting together one of the top shooting seasons in Nebraska basketball history. The 6-foot-9 forward is shooting 68.9 percent from the floor entering Saturday's game vs. Northwestern. He is bidding to be just the seventh player in school history to shoot at least 60 percent from the field for a season.

HIGHEST FIELD GOAL PCT. IN SCHOOL HISTORY

Player (Year)	Pct.
Derrick Walker (2021-22)	.689
Larry Cox (1975-76)	.672
Dave Hoppen (1984-85)	.646
Kimani Ffriend (2000-01)	.623
Dave Hoppen (1985-86)	.616
Andre Smith (1979-80)	.611
Steffon Bradford (2000-01)	.603
n 5 FGA/GM	

"GOOD THINGS HAPPEN WHEN WE PLAY THROUGH DERRICK"

No.

1. 2. 3. 4. 5. 6. *Min*

Fred Hoiberg understands the importance of having Derrick Walker on the floor for the Big Red, and Walker's play has been a focal point for the Huskers.

The 6-foot-9 center is enjoying his best year in 2021-22, averaging 9.5 points, 5.6 rebounds and 1.3 assists per game while shooting nearly 70 percent from the field.

• Walker has played his best against NU's ranked opponents, averaging 11.6 points on 63 percent shooting, 6.2 rebounds, 2.5 assists and 1.7 steals per game in six contests against ranked foes.

• He totaled 10 points on 5-of-6 shooting before fouling out against Michigan on Tuesday night.

In the Huskers' loss to No. 25 Illinois on Jan. 11, he finished

with 14 points and seven rebounds, while helping to limit Kofi Cockburn to 8-of-18 shooting.

• He turned in a strong performance at No. 10 Michigan State on Jan. 5 with 16 points on 8-of-9 shooting to match his career high in points.

• Walker has been in double figures 11 times in NU's last 14 games, and he tied or set a career best in scoring in three straight games, including 16 points on 7-of-7 shooting against Tennessee State on Nov. 23.

• He matched a school record with 15 consecutive made field goals from Nov. 21 to Nov. 27.

• Walker has three double-doubles since Dec. 1 including 12 points and 13 rebounds in a career-high 50 minutes in the four OT loss at NC State. In the loss at No. 18 Auburn, he had 10 points, 10 rebounds, four assists,

two blocks and two steals. Walker's most recent double-double came against No. 13 Ohio State on Jan. 2 when he had 15 points, 10 rebounds and four steals against the Buckeyes.

MCGOWENS BROTHERS REUNITED ON COURT

After a two-month hiatus, the McGowens brothers were reunited on the court on Jan. 17, and back in the starting lineup for the last two games. Before the first three games of the season, the pair had not played together in a competitive environment since they were kids.

• Bryce is eighth in the Big Ten in scoring at 17.0 ppg while grabbing 5.5 rebounds per game as of Feb. 3. He ranks among the B1G leaders in scoring, free throw percentage and minutes played.

• A four-time Big Ten Freshman of the Week (Nov. 15, Nov. 29, Dec. 20), he leads all conference rookies in scoring and is second in rebounding.

• He is the only Husker freshmen in either the Big 12 (1996-97 to 2010-11) or Big Ten (2011-12 to present) eras to be a four-time honoree as a freshman.

• McGowens has reached double figures in scoring 17 times, including eight 20-point efforts. He has been in double figures in each of the last four games, highlighted by a 29-point effort against Rutgers on Jan. 29.

• McGowens leads the Big Ten and ranks ninth nationally in free throws made (111) as of Feb. 4. He is the only freshmen nationally to rank in the top-20 of free throws made.

• Bryce enters Saturday's game with Northwestern with 375 points, which is fourth on NU's all-time freshmen list. He will tie Jerry Fort (376, third) with his first point against the Wildcats and is 25 points away from being the third Husker freshman with 400 points in a season.

• He collected his first career double-double on Nov. 21 against Southern with 18 points and 11 rebounds. McGowens also had four assists and two steals in 31 minutes.

WALKER MAKING BIG JUMPS		
Category	Pre 2021-22*	2021-22
Games	80	22
Scoring/Gm	2.3	9.5
FG Pct.	.588	.688
FT Pct.	.379	.711
Rebounds/Gm	2.3	5.6
Blocks/Gm	0.3	1.0
Double-Figure Games	5 4	12
Double-Doubles	0	3
*-Includes Tennessee (2017-19) and Nebraska (2020-21)		

HUSKERS SIGN FOUR RECRUITS

Nebraska Men's Basketball Coach Fred Hoiberg announced the signings of Denim Dawson, Blaise Keita, Jamarques Lawrence and Ramel Lloyd Jr. to National Letters-of-Intent during the fall signing period. The four-member group is rated among the top-35 classes nationally by Rivals and 247Sports and follows up a top-20 class the Huskers signed in 2021.

Player	Pos.	Ht.	Wt.	Hometown
Denim Dawson	G/F	6-6	180	San Bernardino, Calif.
Blaise Keita	F	6-11	240	Bamako, Republic of Mali
Jamarques Lawrence	G	6-4	180	Plainfield, N.J.
Ramel Lloyd Jr.	G	6-6	190	Woodland Hills, Calif.

Denim Dawson

• Attended Southern California Academy, but enrolled at Nebraska in December of 2021.

• Three-star recruit by both Rivals and 247Sports, and he is rated just outside the top-250 recruits nationally by 247Sports.

• Averaged 16 points and five rebounds per game for Orange Lutheran High School, which reached the Division 2AA CIF-SS quarterfinals last spring.

Blaise Keita (prounounced KAY-tuh)

• He is a four-star selection by Rivals and is ranked by 247Sports as the No. 3 junior college player in the 2022 recruiting class.

• Led Coffeyville CC to a 26-3 record and the school's first national title since 1962 last spring, averaging 10.5 points, 7.8 rebounds and 1.6 blocks per game.

• Was the Jayhawk Conference Freshman of the Year and a second-team all-region pick.

• Poured in a career-high 27 points on 13-of-16 shooting, and added nine rebounds and four blocks in Coffeyville's 108-99 victory over Cowley County CC in the NJCAA title game.

Jamarques Lawrence

• Plays at Roselle Catholic, which is 15th in the Max Preps preseason Top 25.

• A three-star recruit by Rivals and 247Sports, which ranked him No. 232 nationally in the class of 2022.

• Averaged 13.6 points, 2.8 rebounds, 2.7 assists and 1.5 steals per game as a junior.

Ramel Lloyd Jr.

B1G Rk.

8th

3rd

9th

PPG

17.0

15.5

14.5

13.9

11.7

10.9

10.1

• Plays at Sierra Canyon High School, which is No. 1 in the Max Preps Preseason Top 25.

• Is a four-star recruit by ESPN and the No. 8 prospect in California, while being ranked in the top 150 by 247Sports.

• Averaged 16.9 points, 7.7 rebounds, and 5.1 assists per game as Sierra Canyon went 15-2 and lost in the Southern Section Open Division Finals in 2021.

• Selected Nebraska over Arkansas, Oregon, Arizona State and Georgetown.

TIME CHANGE FOR NU-IOWA ON FEB. 13

The Big Ten Conference announced that Nebraska's game at Iowa on Sunday, Feb. 13, will now start at 1 p.m. (central). The game was originally scheduled for a 2 p.m. start.

The game will be televised on FS1 and carried on the Huskers Radio Network.

BRYCE AT A GLANCE

Player (Year)

Joe McCray (2005)

Dave Hoppen (1983)

Jake Muhleisen (2002)

Eric Piatkowski (1991)

Ryan Anderson (2007)

Jerry Fort (1973)

No.

17.1

.833

34.0

NU FRESHMAN POINTS/GAME

Bryce McGowens (2022)

Category

Scoring

Minutes

T. Pct.

No.

1.

2.

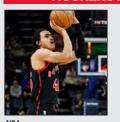
3.

4.

5.

6.

HUSKERS IN THE PROS





NDA	Comment Team
Player (Years at NU)	•
Dalano Banton (2020-21)	
Isaiah Roby (2017-19)	OKC Thunder NBA
Overseas	
Player (Years at NU)	•
Kris Douse (2007)	°
Sek Henry (2007-10)	0
Ryan Anderson (2007-10)	Niagara Canada
Christian Standhardinger (2010-11)	Berangay Phillipines
Caleb Walker (2011-12)	NancyFrance
Jorge Brian Diaz (2010-12)	Quebradillas Puerto Rico
Ray Gallegos (2010-14)	DoradosMexico
Terran Petteway (2014-15)	Peristeri Greece
Shavon Shields (2013-16)	Olimpia MilanoItaly
Andrew White III (2015-16)	BuyukcekmeceTurkey
Tai Webster (2014-17)	ZalgrisLithuania
Jack McVeigh (2016-18)	Adelaide Australia
Duby Okeke (2018)	LeonesDominican Republic
Anton Gill (2017-18)	Corsarios Colombia
Evan Taylor (2017-18)	NurembergGermany
Glynn Watson Jr. (2016-19)	LavrioGreece
James Palmer Jr. (2018-19)	Stai Poland
Isaac Copeland Jr. (2018-19)	Yokohama Ex Japan
Dachon Burke Jr. (2019-20)	
Matej Kavas (2020)	LleidaSpain
Haanif Cheatham (2020)	
Thorir Thorbjarnarson (2018-21)	
Shamiel Stevenson (2021)	

HOIBERG'S HUSKER TIES

While Fred Hoiberg grew up in Ames and played his high school (Ames High School) and college basketball (Iowa State) there, he was born in Lincoln and has numerous ties to the city and to the University of Nebraska.

• Fred's father (Eric) and mother (Karen) both earned their undergraduate degrees from Nebraska in 1966. In fact, Eric earned his undergraduate degree, Master's degree, and Ph.D. in sociology from the university.

• His maternal grandfather was former Husker basketball coach Jerry Bush. Known as the "Big Bear of the Coliseum," Bush guided NU from 1955 to 1963, and directed two of the greatest upsets ever – a 43-41 victory over top-ranked Kansas and Wilt Chamberlain, and a 55-48 victory over No. 4 Kansas State and Olympian Bob Boozer during the 1957-58 campaign.

• His paternal grandfather (Otto) received his Master's Degree and Ph.D from Nebraska. He joined the faculty of the University of Nebraska in 1948, where he taught sociology and served as director of the community development program in the University of Nebraska Extension Division.

• Fred's son (Sam) is in his first season on the Husker basketball team after walking on. Fred and Sam are one of 20 father-son duos in Division I this season. • He is just the second Husker freshman to ever put up multiple 25-point games, as he had 25 in the opener against Western Illinois and 29 against both Sam Houston and Rutgers. He joins Dave Hoppen, who accomplished the feat during the 1982-83 season (27 vs. K-State; 25 vs. Iowa State).

• As a high schooler, he totaled 2,341 points, including 285 3-pointers and was selected for the 2021 lverson Classic. He was also selected to the Jordan Brand Classic, but the event was not held.

NU FRESHMAN SINGLE-GAME SCORING

<u>No.</u>	Player	Pts.	Opponent (Date)
1.	Tyronn Lue	30	vs. Oregon (11/25/95)
2.	Bryce McGowens	29	Rutgers (1/29/22)
	Bryce McGowens	29	Sam Houston (11/12/21)
	Shavon Shields	29	at Penn State (1/19/13)
	Ryan Anderson	29	at Hawaii (12/22/06)

• Last season, he was the Gatorade South Carolina Player of the Year, averaging 21.6 points, 4.7 rebounds and 3.1 assists per contest for Legacy Early College and Coach BJ Jackson.

Trey has been a proven performer throughout his career, as he has started 97 of 100 games at the college level for Pittsburgh and Nebraska and scored over 1,000 career points. He has started 33 of the 34 games he has played at Nebraska. He is averaging 6.4 points, 4.1 rebounds and 1.0 steals per game in seven contests

• After being on a minute restriction in his first two games, McGowens had 11 points and seven rebounds against Rutgers on Jan. 29.

• Considered NU's best defender, McGowens usually is assigned to the opponent's top perimeter scorer. Against No. 11 Wisconsin, he limited Johnny Davis to a season-low 13 points, including none in the first half and followed up holding Ron Harper Jr. to 1-of-9 shooting on Jan. 29.

• He helped limit Sam Houston's Demarkus Lampley, a returning first-team all-conference performer, to 2-of-14 shooting on Nov. 12, while McGowens grabbed a season-high nine rebounds.

• Last season, Trey averaged 10.7 points, 3.9 rebounds and 2.1 assists per game, while starting all 27 games.

He reached double figures 17 times, including a season-high 20 points against No. 17 Michigan State.

• Trey has ranked among the conference leaders in steals in each of his first three seasons in college. He is one of only two active power conference players who ranked in the top five in steals in each of the past three seasons (Jamari Wheeler, PSU/ OSU).

TRACKING TREY'S STEALS/GM		
Year	SPG	Conf. Rank
2018-19	1.9	3rd (ACC)
2019-20	1.9	4th (ACC)
2020-21	1.4	5th (B1G)

B1G Rk.

18th

1st

6th

9th

9th

15th

APG

7.90

6.70

6.39

5.77

5.19

5.03

LOOKING AT ALONZO

No.

14.1

5.3

1.6

.763

4

.433

SINGLE-SEASON ASSISTS/GM

Charles Richardson Jr. (2007)

Alonzo Verge Jr. (2022)

Player (Year)

Brian Carr (1985)

Brian Carr (1986)

Cam Mack (2020)

Brian Carr (1987)

Category

Scoring

Assists

Steals

FT. Pct.

FG Pct.

No.

1.

2.

3.

4.

5.

Double-Doubles

• In his final season at Pittsburgh (2019-20), he averaged 11.5 ppg, while ranking in the top 15 of the ACC in steals (fourth), assists (3.6, 10th), assist-to-turnover ratio (15th) and minutes played.

• The McGowens brothers are one of 15 brother combos on the same college roster this season.

ZO TAKES THE POINT

Alonzo Verge took over the point guard duties from 2021 NBA Draft pick Dalano Banton, and Verge has provided an immediate impact, averaging 13.8 points, 4.6 rebounds, 5.2 assists and 1.5 steals per game. The 6-foot-4 guard from Chicago ranks among conference leaders in both assists (first) and steals (sixth) as of Feb. 4.

• He has a 1.54-to-1 assist-to-turnover ratio after posting a 1.29-to-1 ratio in his two seasons at Arizona State.

• His 5.19 assists per game would rank fifth in school history, while only four players in school history have averaged at least 5.00 assists in a season.

• Verge is ninth in the Big Ten with four double-doubles (vs. W. Illinois, vs. Tennessee State, at NC State and Kennesaw State).

• He nearly collected his fifth double-double of the season with 14 points and nine assists vs. No. 25 Illinois on Jan. 11.

• He posted his fourth double-double of the year with 16 points and a career-high 12 assists in the win over Kennesaw State on Dec. 22.

• He had his fourth 20-point effort of the season with 21 points, five assists, five rebounds and four steals in the loss to Kansas State on Dec. 19.

• Verge posted his second career 30-point game against Michigan on Dec. 7, as he had 31 points and eight boards. It was his first 30-point game since the 2019-20 season when he was at Arizona State.

• Verge nearly had a triple-double in the Huskers' epic game at NC State on Dec. 1 with 25 points, a career-high 11 assists and nine rebounds before fouling out in the fourth OT.

• He led NU with 18 points and 10 assists in the Huskers' win over Tennessee State on Nov. 23.

• He posted his first collegiate double-double in the opener with 26 points - the most points ever in a Husker debut - a career-high 13 rebounds and five assists.

• Verge was a combo guard during his two seasons at Arizona State, where he teamed with current Kansas guard Remy Martin in one of the highest scoring backcourts in the Pac-12.

• He averaged 14.0 points, 3.8 assists and 3.9 rebounds per game in 2020-21, ranking among the Pac-12 leaders in scoring (15th), assists (seventh), assist-to-turnover ratio (1.55-to-1, sixth), steals (1.2, 13th) and free throw percentage (.809, 13th).

• In his first season at ASU, he was the 2020 Pac-12 Sixth Man of the Year and an honorable-mention all-



FILLING UP THE VAULT IN 2021-22

With no fans allowed in 2020-21, Nebraska missed out on the fan support which has ranked among the nation's best since opening Pinnacle Bank Arena in August of 2013. From 2013-14 to 2020-21, Nebraska annually ranked in the top 15 nationally in average attendance, averaging sellout crowds in the 15,000-seat arena.

Two years ago, the Huskers established a single-season record with an average of 15,605 fans per game despite posting a 7-25 record. That set NU's single-season record, breaking the mark of 15,569 per game set during the 2014-15 season. Nebraska was one of nine schools in the country to average 15,000+ fans per contest from 2013-14 to 2019-20, joining Kentucky, Syracuse, Louisville, North Carolina, Wisconsin, Indiana, Kansas and Creighton.

conference pick after averaging 14.6 points per game, 3.5 rebounds, 2.3 assists and 1.4 steals per game.

• A two-time NJCAA All-American at Moberly Area (III.) CC, he ranked in the top three nationally in both scoring and assists in 2018-19. He tallied 1,086 points (30.9 ppg in 35 games), but also dished out 8.2 assists per game en route to first-team accolades.

KEISEI FOR 3

The addition of Keisei Tominaga has helped the Huskers' 3-point shooting. The 6-foot-2 guard is fifth on the team in scoring at 7.0 points per game while connecting on a team-high 33 3-pointers entering the Michigan game. He has also committed just nine turnovers in 409 minutes this season.

Tominaga started slowly as he had just three points in his first three games, but is averaging 8.0 points per game on 43 percent shooting, including 38 percent from 3-point range in NU's last 19 games dating back to Nov. 19. He has seven double-figure games in that stretch, including a career-high 23 points against South Dakota on Nov. 27 and 18 points in the win over Kennesaw State on Dec. 22.

Last summer, Tominaga represented Japan in 3x3 basketball in the Tokyo Olympics, helping Japan reach the medal round. He finished third among all players in scoring (6.9 ppg), fourth in 1-point shooting (74 percent) and seventh in 2-point shooting (36 percent). He was one of only two active NCAA players to play in the Olympics, joining Virginia's Francisco Caffaro, who played for Argentina in men's basketball.

HUSKER INJURY UPDATE

The Huskers have a pair of scholarship players currently out with injuries. Trevor Lakes is out indefinitely because of a lingering shoulder injury. Lakes, who underwent surgery on his right shoulder last March, managed the injury throughout the year, but has not played since Jan. 8.

Wilhelm Breidenbach underwent season-ending leg surgery on Dec. 22 for an injury suffered in Nebraska's game against Michigan. Breidenbach, a 6-foot-10, 227-pound forward from Rancho Santa Margarita, Calif., had played in each of Nebraska's first 10 games, averaging 3.7 points, 2.7 rebounds and 1.0 steals per game.

FOUR OT THRILLER AT NC STATE

Nebraska's four-overtime game at NC State on Dec. 1, was one for the record books. The four OT game matched Nebraska's school record set in 1979 and was the longest Big Ten game in at least a decade. It tied for the second-longest Division I game in the past 10 seasons, trailing only a five OT game between Louisville and Notre Dame on Feb. 9. 2013.

• It was the longest game in Big Ten/ACC Challenge history, but was one of three OT games in the 2021 challenge. The Big Ten won the challenge, 8-6, with three of the six losses coming in overtime.

• It marked only the eighth time in school history where both teams scored over 100 points.

• The 100 points NU scored marked the 44th 100-point game in school history, but only the fifth time that NU scored 100 points and lost.

• NU had a pair of double-doubles from Alonzo Verge (25 points/11 assists) and Derrick Walker (12 points, 13 rebounds). Verge (assists) and Walker (rebounds) both set personal bests on their way to double-doubles.

NU GRADUATION SUCCESS RATE HITS ALL-TIME HIGH OF 95 PERCENT

Nebraska student-athletes have posted a 95 percent NCAA Graduation Success Rate (GSR), continuing the Huskers' long tradition of being a national leader in the classroom. The NCAA released its GSR scores on Dec. 2, with Nebraska improving its GSR for the 11th straight year.

• The 95 percent GSR rate for all student-athletes ranks third among 14 Big Ten schools. On the national scale, Nebraska's GSR is tied for 10th out of 130 FBS institutions. The 95 percent GSR rate marks the 11th straight year Nebraska has increased its GSR.

WORLDWIDE HUSKERS

NU's roster has had an international flavor in recent seasons and that trend will continue in 2021-21. Four Huskers hail from overseas, including Eduardo Andre (London, England), Oleg Kojenets (Kaunas, Lithuania), Lat Mayen (Adelaide, Australia) and Keisei Tominaga (Moriyama Nagoya Aichi, Japan). In three seasons under Hoiberg, NU has had players on its roster from a host of countries, including Australia, Canada, England, France, Iceland and Slovenia.

INTERNATIONAL FLAVOR

Player	Hometown
Eduardo Andre	London, England
Oleg Kojenets	Kaunas, Lithuania
Lat Mayen	Adelaide, Australia
Keisei Tominaga	Moriyama Nagoya Aichi, Japan

RED CARPET EXPERIENCE EXPANDS TO MEN'S BASKETBALL

Nebraska Athletics announced that the Red Carpet Experience will expand for men's basketball for select games during the 2021-22 season. The program provides an opportunity for underserved youth across the state of Nebraska to receive complimentary tickets and experience Husker game days. For men's basketball, the last Red Carpet Experience game of 2021-22 is scheduled for Feb. 5 (Northwestern).

Fans can participate in one of two ways
Log in to their ticket accounts on huskers.com/myaccount and select Return for selected Red Carpet events.

• Make a monetary donation to the Red Carpet Experience through the Husker Athletic Fund

Complimentary tickets through the Red Carpet Experience are limited to students in 8th grade or younger, along with one or two accompanying parents/ guardians. The students must be present to get tickets.

For more information on the Red Carpet Experience, contact Dr. Lawrence Chatters at redcarpet@huskers.com.

BANTON AND ROBY ON NBA ROSTERS

Nebraska had a pair of former players on openingnight NBA rosters with Isaiah Roby and Dalano Banton. The pair gives Nebraska multiple NBA players for the first time since the 2008-09 season (Tyronn Lue and Mikki Moore). In addition, Tyronn Lue is beginning his second season as the head coach of the Los Angeles Clippers.

Roby, a second-round pick in 2019, is in his second full season with the Oklahoma City Thunder after averaging 8.7 points and 5.6 rebounds per game last season. Roby played three seasons at Nebraska and helped the Huskers to a pair of postseason appearances.

Banton was a second-round pick of Toronto in 2021, becoming the Huskers' second NBA Draft pick in the last three years. Banton spent two years at NU and averaged 9.6 points per game in 2020-21 while leading the Huskers in both rebounding (5.9) and assists (3.9) per game. He became the first Husker since 1974 to lead NU in both rebounds and assists in the same season.

FINDING 20-20 VISION

Nebraska has already had three games this season with multiple 20-point scorers, most recently against NC State on Dec. 1. Prior to this season, NU had only three games over the last two seasons with multiple 20-point scorers.

MULTIPLE 20-POINT SCORING GAMES UNDER HOIBERG

Opponent	Date	Players
So. Florida	11/27/19	Cheatham 26; Burke 21
Indiana	12/13/19	Burke 25, Chetham 21
Michigan St.	1/2/21	Allen 23, T. McGowens 20
Western III.	11/9/21	Verge 26, B. McGowens 25
S. Dakota	11/27/21	Tominaga 23; B. McGowens 22
NC State	12/1/21	Verge 25, McGowens 24

SCORING PRODUCTION OFF THE BENCH

Nebraska has gotten good production from its bench in 2021-22, averaging 21.6 points per game from its reserves entering the game against Northwestern. NU has gotten a total of 14 double-digit scoring nights from its bench including a pair of 20-point efforts.

20-POINT BENCH PERFORMANCES UNDER HOIBERG

Player	Pts.	Opponent (Year)
Keisei Tominaga	23	South Dakota (2021-22)
Kobe Webster	20	Creighton (2021-22)
Kobe Webster	23	at Northwestern (2020-21)
Kobe Webster	20	Georgia Tech (2020-21)
Kevin Cross	23	Indiana (2019-20 B1G)
Dachon Burke	21	Michigan State(2019-20)

WORKING OVERTIME

• NU is 0-2 in overtime games this season and is now 63-53 all-time in overtime games.

• Of the 116 overtime games in program history, 22 games have been at least two overtimes, including a trio of 3 OT games and a pair of quadruple overtime contests.

• Nebraska's game against NC State marked the longest Big Ten game in the last decade. In fact, only three other Big Ten games had reached triple overtime dating back to the start of the 2011-12 season.

LONGEST NCAA GAMES SINCE 2011-12

Matchup	OTs	Date
Louisville at Notre Dame	5	2/9/2013
Nebraska at NC State	4	12/1/21
FIU at Eastern Michigan	4	12/11/2021

LONGEST BIG GAMES SINCE 2011-12

Matchup	OTs	Date
Nebraska at NC State	4	12/1/21
Penn State at Indiana	3	2/1/17
Illinois at Rutgers	3	2/3/16
Minnesota at Purdue	3	2/5/14

FROSH OPENER STARTERS (SINCE 1995)

Freshman	Pos	Year
Bryce McGowens	G	2021-22
C.J. Wilcher**	G	2021-22
Yvan Ouedraogo	F	2019-20
Tai Webster	G	2013-14
Benny Parker	G	2012-13
Jorge Brian Diaz*	C	
Brandon Ubel	F	
Cookie Miller	G	
Sek Henry	G	
Ryan Anderson	G	
Marcus Walker	G	
Jake Muhleisen		
Brian Conklin*	F	
Cookie Belcher	G	
Tyronn Lue		
*		

*-redshirt freshman; **-second-year freshman because of COVID-19

• The Husker men's basketball program achieved a 100 percent GSR for the second straight season and was one of 13 Husker programs to post a 100 GSR in the latest rankings. NU was one of five Big Ten teams with a perfect GSR this year.

HUSKER RECRUITING CLASS SEEING STARS

The Huskers brought one of the nation's top recruiting classes to campus this fall. The class is ranked as high as 13th by ESPN as well as 18th by 247Sports and 21st by Rivals and is the third-highest ranked class in the Big Ten.

Nebraska's five signees are headlined by five-star Bryce McGowens and four-star recruit Wilhelm Breidenbach, both of whom were top-100 recruits. McGowens was a consensus top-25 recruit who played in the Iverson Classic and was selected to the Jordan Brand team. NU rounded out the class with junior college All-American Keisei Tominaga and freshmen Oleg Kojenets and Quaran McPherson.

UP-TEMPO BASKETBALL

One trait of any Fred Hoiberg-coached team is to play at a fast pace. The Huskers have led the Big Ten in pace in each of the last two seasons, ranking 16th nationally by KenPom in 2019-20 and 35th in 2020-21. NU has been the only Big Ten team to rank in the top-50 nationally in each of the past two seasons.

In seven full seasons as a college head coach (five at lowa State and two at NU), Hoiberg's teams have ranked in the top-50 in tempo five times, including three times in the top-20. Prior to Hoiberg's arrival, the last time a Husker team was in the top-100 nationally in tempo according to KenPom was in 1999-2000 under Danny Nee.

Year	Hoiberg-Coached Team	Big Ten Leader
2010-11	Iowa State (34th)	Iowa (100th)
2011-12	Iowa State (128th)	Iowa (70th)
2012-13	Iowa State (30th)	Iowa (95th)
2013-14	Iowa State (12th)	Iowa (29th)
2014-15	Iowa State (10th)	Minnesota (47th)
2019-20	Nebraska (16th)	Nebraska
2020-21	Nebraska (35th)	Nebraska
2021-22	Nebraska (14th)	Nebraska

ALL IN THE FAMILY

Several members of the 2021-22 Huskers have family members who have played basketball at the college or professional levels. The list is led by former NBA players Eric Piatkowski, who spent 14 years in the NBA after scoring nearly 2,000 career points at Nebraska, and Fred Hoiberg, who played in the NBA for a decade after a standout career at Iowa State. Keisei Tominaga's father didn't play college basketball, but was a center on the Japanese national team at the 1998 FIBA World Championship and played professionally in Japan for a decade.

Player	Relative	College (Sport)
Jackson Cronin	Steve (Father)	Tufts (MBB)
Keon Edwards	Kyre (Brother)	Texas A&M-Kingsville
Sam Hoiberg	Fred (Father)	lowa State/NBA (MBB)
	Jack (Brother)	Michigan State/UT-Arlington (MBB)
Oleg Kojenets	Aleh (Father)	UNC Wilmington
	Jurga Paliaukaite (Mother)	UNC Wilmington
Trey & Bryce McGowens	Bobby McGowens (Father)	Clemson (FB)/South Carolina State (MBB/FB)
	Pam Owens (Mother)	Western Carolina (WBB)
Jace Piatkowski	Eric Piatkowski (Father)	Nebraska (MBB)
Keisei Tominaga	Hiroyuki (Father)	Played Internationally for Japan
Alonzo Verge Jr.	Alonzo (Father)	Eastern New Mexico (MBB)
C.J. Wilcher	Sergio (Father)	Morgan State (MBB)

NBA COACHES GO BACK TO SCHOOL

Nebraska Coach Fred Hoiberg is one of nine active NCAA coaches to have coached in the NBA, as he spent three-plus seasons with the Chicago Bulls. Hoiberg's 270 regular-season NBA games rank third among the 10 former NBA coaches in the collegiate ranks.

Coach, School	NBA Head Coach, Years
John Calipari, Kentucky	New Jersey, 1996-99
Leonard Hamilton, Miami	
Fred Hoiberg, Nebraska	Chicago, 2015-18
Lindsey Hunter, Mississippi Valley State	Phoenix, 2013
Eric Musselman, Arkansas	Golden State, 2002-04; Sacramento, 2006-07
Rick Pitino, Iona	New York, 1987-89; Boston, 1997-2001
Reggie Theus, Bethune-Cookman	Sacramento, 2007-09
Darrell Walker, Arkansas Little Rock	Toronto, 1996-98; Washington, 1999-2000
Mike Woodson, Indiana	Atlanta 2004-2010; New York, 2011-14

IT IS ACADEMIC FOR WEBSTER

Kobe Webster became the latest Husker men's basketball player to earn CoSIDA Academic All-America honors, as he was a third-team selection in May of 2021. Webster, who graduated from Western Illinois in 2020, has a 3.75 GPA while working on his master's degree in educational administration.

Webster was the first Husker men's basketball player to be honored since Shavon Shields in 2015 and 2016. NU Head Coach Fred Hoiberg was a two-time Academic All-American at Iowa State (1994 and 1995) and was inducted into the CoSIDA Academic All-America[®] Hall of Fame in 2016.



HUSKERS UNVEIL SYMBOLIC HONORING BLACK EXCELLENCE UNIFORMS

The Nebraska men's and women's basketball programs will honor and celebrate Black History Month with a uniquely symbolic uniform. The jerseys which will be worn at a home game this month, are part of adidas' Honoring Black Excellence (HBE) initiative, celebrating the achievements of Black individuals and Black culture as a whole. HBE pays homage and recognizes individuals who are positively impacting others' lives within and around their communities.

"In the Black community, we often channel and celebrate the perseverance of our ancestors who have overcome adversities while also recognizing that some of them never received the flowers while they could still smell them. People like Ida B. Wells, Frederick Douglass and Martin Luther King Jr." said Dr. Lawrence Chatters, Executive Associate Athletic Director for Diversity, Equity and Inclusion for Nebraska Athletics. "These uniforms are symbolic of overcoming the struggle and represent hope and optimism for a better and brighter tomorrow."

The Huskers' cream-colored jersey features two distinct pieces. The multi-color pastels along the sides represent the tearing down of obstacles to create something beautiful, while the goldenrods on the lettering show gratitude and appreciation for the contributions of Black individuals within the program over the years. The goldenrod is the state flower of Nebraska. All of adidas' power conference and HBCU schools will wear similar-themed jerseys for a game during the month of February.

The men's jersey will honor the first African American basketball player in school history, Wilbur Wood. Wood was one of the first black players to gain prominence in collegiate hoops playing for the Huskers from 1908 to 1910. He helped the Huskers to three straight second-place finishes in the Missouri Valley Conference and later coached the Husker freshman team following his college career. The N logo on the front of the jersey is modeled after the jerseys the Huskers wore during Wood's tenure.

The Husker men will wear the Honoring Black Excellence uniform for the game against Northwestern this Saturday, Feb. 5. Nebraska will honor Al Maxey Sr. during an in-game presentation. A 1995 inductee into Nebraska Men's Basketball Hall of Fame, Maxey has also received the Bus Whitehead Distinguished Alumni for his post-basketball contributions in the Lincoln community.

The Husker women's team will wear the HBE uniform for its game against Indiana on Monday, Feb. 14. During this game, the Huskers plan to honor Maurtice Ivy, who was inducted into the University of Nebraska Athletic Hall of Fame last fall. The Omaha Central graduate led Nebraska to the 1988 Big Eight Conference championship and the Huskers' first NCAA Tournament appearance.





NEBRASKA HEAD COACH FRED HOIBERG

NEBRASKA (2019-PRESENT)

- Hired as Nebraska's 28th men's basketball coach on March 30, 2019, a position his grandfather (Jerry Bush) held for nine seasons from 1954 to 1963.
- Brought in the highest-ranked recruiting class in school history, as his 2021 class was ranked 13th nationally by ESPN.com

CHICAGO BULLS (2015-18)

- Coached the Chicago Bulls for three-plus seasons, posting a 115-155 record.
- Became just the fifth coach in franchise history to post a winning record in his debut season.
- Took the Bulls to the 2017 NBA Playoffs where they won the first two games against the top-seeded Boston Celtics, as the Bulls were the first No. 8 seed to take a 2-0 lead against a No. 1 seed since 1993.
- Was the fifth coach in NBA history to have each of his first two career playoff victories come on the road.

IOWA STATE (2010-15)

- Served as head coach at his alma mater for five seasons, posting a 115-56 record, which is the top winning percentage in school history (.673).
- Led the Cyclones to four straight NCAA Tournament appearances a program record while his 115 wins were the most in a five-year stretch in school history.
- Guided Iowa State to back-to-back Big 12 Tournament titles in 2014 and 2015.
- Produced four All-Americans, 12 All-Big 12 honorees and 10 players who played in the NBA.
- Named Big 12 Coach of the Year in 2012, as the Cyclones went from three conference wins to 12 in one season.
- Won 28 games and reached the NCAA Sweet 16 in 2014.
- Led the Big 12 in scoring offense in two of his last four seasons and topped the conference in 3-pointers four times in five years.

MINNESOTA TIMBERWOLVES (2005-10)

- Served as Vice President of Basketball Operations in 2009-10, overseeing the day-today operations of basketball programs including college and pro scouting, salary cap management and NBA Draft preparations.
- Was the Assistant General Manager for three seasons, helping the Timberwolves orchestrate a draft-day trade for five-time all-star Kevin Love in 2008.

AS AN NBA PLAYER (1995-2005)

- Spent 10 years in the NBA with the Indiana Pacers (four seasons), Chicago Bulls (four seasons) and Minnesota Timberwolves (two seasons) after being selected in the second round of the 1995 NBA Draft.
- Was a member of three NBA Playoff Teams, including a Timberwolves team that reached the 2004 Western Conference Finals.
- Shot 40 percent from 3-point range during his career and led the NBA in 3-point shooting in his final season (48.3, 2004-05).
- Ended his NBA career abruptly at the age of 33 after undergoing open-heart surgery to repair an aneurysm in his aortic root.

AS A PLAYER AT IOWA STATE (1991-95)

- Started all four seasons at Iowa State, averaging 15.8 points, 6.9 rebounds, 2.8 assists and 1.6 steals per game in his collegiate career.
- His No. 32 was retired by Iowa State in 1997 and Hoiberg is a member of the Iowa State Hall of Fame.
- Garnered third-team All-America honors as a senior in 1994-95, averaging 19.9 points per game to help the Cyclones win a then-schoolrecord 23 games and was named Big Eight Co-Male Athlete of the Year in 1995.
- Two-time Academic All-American who was inducted into the CoSIDA Academic Hall of Fame in 2016.

FRED HOIBERG'S COLLEGIATE COACHING RECORD

Year	School	Overall Record	Pct.	Conf. Record	Pct	Conf. Finish	Postseason
2010-11	Iowa State	16-16	.500	3-13	.188	12th	None
2011-12	Iowa State	23-11	.676	12-6	.677	T-3rd	NCAA Third Round
2012-13	Iowa State	23-12	.657	11-7	.611	T-4th	NCAA Third Round
2013-14	Iowa State	28-8	.778	11-7	.611	T-3rd	NCAA Sweet 16
2014-15	Iowa State	25-9	.735	12-6	.677	T-2nd	NCAA Second Round
2019-20	Nebraska	7-25	.219	2-18	.100	14th	None
2020-21	Nebraska	7-20	.259	3-16	.158	14th	None
2021-22	Nebraska	6-16	.273	0-11	.000	-	
Totals		135-117	.536	54-84	.391		

				EBRASKA BASKE I BA
	C.J. WILCHER (WILL-C		Last Game: 8 points (2-4 FG, 2-3 3PT), four rebounds and two steals in 32 minutes Played in all 22 games and has reached double figures eight times, including three with	Pts. 17, vs. Auburn (12/11/21) 15+ points Pts. 6, Two times (last, 1/27/22)
		GP/GS PPG RPG APG SPG FG% 3PT% FT% Season 22/1 7.6 2.6 0.9 0.9 .431 .378 .600	 Had a career-high 17 points on 6-of-9 shooting (4-of-7 from 3) vs. No. 18 Auburn Played 125 games at Xavier in 2020-21, averaging 3.3 points and 1.1 rebounds per game 	H Asst A Southers (12/21/21)
		B1G 11/0 6.9 2.3 0.6 0.7 .397 .381 .545 Career 36/2 5.9 1.9 0.6 0.6 .432 .379 .630	 Four-star recruit who was No. 81 in the class of 2020 at Roselle (N.J.) Catholic High Scho 	4
	ALONZO VERGE JI	JR. G / 6-3 / 164 / Sr. / Chicago, III.	Last Game: Eight points (3-9 FG, 1-2 3PT), and three assists in 22 minutes	운 Pts. 43 vs. St. Mary's (12/18/19)
BROADCAST		GP/GS PPG RPG APG Season FG% 3PT% FT% Season 21/21 13.8 4.6 5.2 1.5 .429 .278 .756	 Grad transfer who went over 1,000 career points vs. Indiana and ranks in top-10 in assis Spent two seasons at Arizona State, where he was the Pac-12 Sixth Man of the Year in 2 	019-20
NOTES	B	BIG 10/10 12.3 3.5 3.8 1.0 412 313 .800 Career 72/51 14.2 3.9 3.6 1.4 .420 .306 .767	 Scored a career-high 43 points against St. Mary's in 2019 Two-time NJCAA All-American at Moberly CC, totaling 1,603 points and 486 assists in two 	o years St. 4, Five times
2021-22 RECORD	TREY MCGOWENS		Last Game: Had four points, two rebounds and two assists in 26 minutes	۲۰۰۰ ۲۰۰۰ ۲۰۰۰ ۲۰۰۰ ۲۰۰۰ ۲۰۰۰ ۲۰۰۰ ۲۰۰
6-16 / 0-11 Big Ten NEXT GAMES	**	GP/GS PPG RPG APG SPG FG% 3PT% FT%	Had a season-high 11 points and seven boards vs. Rutgers on Jan. 29	₽ Reb. 9. Two Times (12/9/20)
Feb. 5	O LEADER C	Season 7/6 6.4 4.1 1.4 1.0 .375 .286 .679 B1G 4/3 6.5 3.5 1.5 0.8 .368 .286 .714	 Missed 15 games with a broken bone in his right foot before returning on Jan. 17 vs. India Started all 27 games in 2020-21, ranking second on the team with 10.7 ppg and 2.3 apg 	Asst. 9, Georgia Tech (2/8/20)
vs. Northwestern (Noon/BTN)		Career 100/97 11 3.5 2.5 1.7 .389 .329 .719	Started two seasons at Pittsburgh and averaged 11.5 ppg, 3.9 rpg, 3.6 apg and 1.9 spg in	2019-20 St. 7, West Virginia (12/8/18)
Wed., Feb. 9 vs. Minnesota (8 p.m./BTN)	QUARAN MCPHER		Last Game: DNP True freshman guard who is likely to redshirt this season	Pts. N/A 은 Reb. N/A
LAST GAME		GP/GS PPG RPG APG SPG FG% 3PT% FT% Season 0/0 0.0 0.0 0.0 0.00 .000 .000	 Energetic and talkative presence on sidelines who is always encouraging teammates Played at Link Year (Mo.) School, averaging 19 ppg and 4 apg, while helping team to 26- 	Acct N/A
Feb. 1		<u>B1G 0/0 0.0 0.0 0.0 0.0 .000 .000</u> Career 0/0 0.0 0.0 0.0 0.0 .000 .000	 Prayed at Link Year (Wo.) School, averaging 19 ppg and 4 apg, while helping team to 20-4 Was teammates at Christ the King High School in 2018-19 with Kofi Cockburn and Tyson 	
Lost at Michigan, 79-85	BRYCE MCGOWEN	NS G / 6-7 / 179 / Fr. / Pendleton, S.C.	Last Game: 24 points (10-20 FG, 1-5 3PT) and six rebounds in 38 minutes	약 Pts. 29, Two times (last, 1/29/22)
HEAD COACH Fred Hoiberg (Iowa St., 1995)		GP/GS PPG RPG APG SPG FG% 3PT% FT% Season 22/22 17.0 5.5 1.6 0.8 .408 .279 .833	 Leads all Big Ten freshmen in scoring, is second in rebounding and posted eight 20+ poir Four-time Big Ten Freshman of the Week (Nov. 15, Nov. 29, Dec. 20, Jan. 31) 	nt games Reb. 11, Southern (11/21/21)
Nebraska: 20-61 / 3rd Career: 135-117 / 8th	B	<u>B1G 11/11 17.1 5.0 1.4 0.9 .387 .294 .869</u>	Top-25 recruit who was selected for Jordan Brand Classic and played in Iverson Classic sr South Carolina Player of the Year at Legacy Early College (21.6 ppg, 4.7 rpg, 3.1 apg) in 2	
		Career 22/22 17.0 5.5 1.6 0.8 .408 .279 .833		
ASSISTANTS Matt Abdelmassih	KOBE WEBSTER	G / 6-0 / 176 / Sr. / Indianapolis, Ind. GP/GS PPG RPG APG SPG FG% 3PT% FT%	Last Game: Seven points (2-6 FG; 1-5 3PT), two assists and two rebounds in 21 minutes 4 Had a season-high 20 points on 8-of-11 shooting, including four 3-pointers, vs. Creightor the second	
Armon Gates Nate Loenser	and the second se	Season 20/1 6.1 1.6 1.7 0.6 .353 .305 .656 B1G 11/1 5.4 1.7 1.7 0.5 .313 .265 .588	 Played in all 27 games in 2020-21 averaging 8.1 ppg and 1.3 apg, including 12.8 ppg in la Three-year starter at Western Illinois who earned All-Summit League honors in 2018-19 	ist six games
Doc Sadler, Special Assistant	10 💽 💦 c	Career 132/91 13.3 3.1 2.7 0.8 .414 .369 .732	Third-team CoSIDA Academic All-American who is working on master's in educational ac	
2021-22 SCHEDULE NOV			Last Game: Seven points (2-3 FG; 1-2 3PT) in eight minutes Has started NU's last 21 games after being slowed by several injuries over the summer a	nd fall Pts. 25, Rutgers (3/1/21) Reb. 13, at Iowa (3/4/21)
9 Western Illinois L, 74-75 12 Sam Houston W, 74-65	5	GP/GS PPG RPG APG Space FG% 3PT% FT% Season 21/21 5.5 4.0 0.8 0.4 .355 .294 .680	Started all 27 games in 2020-21, averaging 8.6 ppg, 4.5 rpg, including 25-point effort aga	inst Rutgers Asst 4 South Dakota (12/1/20)
16 Creighton L, 69-77		B1G 11/11 6.0 4.6 0.7 0.4 .377 .333 .600 Career 65/48 5.9 3.5 0.6 0.4 .385 .332 .738	 No. 18 JUCO player at Chipola (Fla.) College, averaging 11.8 ppg, 8.7 rpg and 2.7 apg in 2 Started college career at TCU, but played just 17 games before a knee injury ended his 2 	019-20
19 Idaho StateW, 78-60 21 SouthernW, 82-59	DERRICK WALKER	F / 6-9 / 239 / Jr. / Kansas City, Mo.	Last Game: 10 points (5-6 FG) and a rebound in 21 minutes	약 Pts. 16, Two Times (last, 1/5/22)
23 Tennessee State W, 79-73 27 South Dakota W, 83-70		GP/GS PPG RPG APG SPG FG% 3PT% FT%	 Averaging career highs in scoring, rebounds, steals and blocks and has three double-dou Started last 16 games in 2020-21, averaging 5.9 ppg on 60 percent shooting and 4.8 rpg 	ibles Reb. 13, at NC State (12/1/21)
DEC		Season 22/22 9.5 5.6 1.3 0.9 .689 .000 .711 BIG 11/11 9.2 4.5 1.2 1.1 .618 .000 .636	Spent two years at Tennessee, helping the Vols to an SEC title (2017-19) and NCAA Sweet	
1 at NC State L, 100-104 (40T) 4 at Indiana * L, 55-68		Career 102/38 3.9 3.0 0.7 0.4 .638 .000 .500	• Working on his master's degree after being the first member of his family to graduate co	
7 Michigan * L, 67-102 11 vs. No. 18 Auburn L, 68-99		F / 6-8 / 220 / Sr. / Lebanon, Ind. GP/GSPPGRPGAPGSPGFG%3PT%T%	Last Game: DNP-Injury ◀ Fifth-year senior who has been out since Jan. 10 with a shoulder injury	Pts. 27, Elmhurst (11/14/18) Reb. 16, Quincy (1/3/19)
19 Kansas State L, 58-67	A CONTRACT OF	Season 7/0 1.7 0.7 0.1 0.3 .333 .273 .500 B1G 3/0 0.0 1.3 0.3 0.3 .000 .000	 Planned to redshirt in 2020-21, but played in 14 games (3.2 ppg, 1.1 rpg) after being grantu Spent three seasons at Division II University of Indianapolis, and was a two-time all-configuration 	ed a free year
22 Kennesaw State W, 88-74		Career 105/57 9.9 3.8 0.7 0.4 .433 .399 .789	Averaged 15.7 ppg, 6.2 rpg while leading his conference in 3-pointers per game (3.4/gm	
JAN 2 No. 13 Ohio St. * .L, 77-89 (OT)	KEON EDWARDS	G / 6-7 / 204 / Fr. / Houston, Texas	Last Game: Scoreless in two minutes Transfer who has started five games after Trey McGowens' injury but has seen limited ti	Pts. 3, at Creighton (2/24/21)
5 at No. 10 Mich. St. * L, 67-79 8 at Rutgers * L, 65-93		GP/GS PPG RPG APG SPG FG% 3PT% FT% Season 15/5 0.5 0.7 0.1 0.1 0.10 .500	Played at DePaul in 2020-21 after reclassifying in December of 2020, and played in five generation of the second secon	- NEU. 2, THEE TIMES
11 No. 25 Illinois * L, 71-81 14 at No. 7 Purdue * L, 56-93	and the second se	B1G 6/0 0.3 0.2 0.0 0.0 .250 .000 .000 Career 20/5 0.8 0.7 0.1 0.1 .231 .063 .750	 Was the No. 41 player nationally by ESPN.com in the 2021 class before reclassifying, Averaged 14.3 ppg, 5.5 rpg, 2.6 apg, 2.4 spg and 1.9 bpg at Hillcrest Prep in 2019-20 	St. 1, Twice (last, 11/23/21)
17 Indiana * L, 71-78	DENIM DAWSON	G/F / 6-6 / 185 / Fr. / San Bernardino, Calif.	Last Game: DNP	ዋ Pts. N/A
22 at No. 19 Ohio State * PPD 26 No. 11 Wisconsin * L, 65-73	120s	GP/GS PPG RPG APG SPG FG% 3PT% FT%	 Enrolled at Nebraska for the spring semester and will likely redshirt as he adjusts to colle Three-star recruit by both Rivals and 247Sports, and was rated just outside the top-250 	
29 Rutgers * L, 61-63	B	Season 0/0 0.0 0.0 0.0 0.0 .000 .000 .000 BIG 0/0 0.0 0.0 0.0 0.0 .000 .000 .000	nationally by 247Sports in the class of 2022	Asst. N/A
FEB 1 at Michigan * L, 79-85		Career 0/0 0.0 0.0 0.0 0.0 .000 .000	I6 ppg and 5 rpg at Orange Lutheran HS, which reached the Division 2AA CIF-SS quarterf	
5 Northwestern *		KAY-SAY TOE-MAY-NAWGA) G / 6-2 / 178 / So. / Moriyama Nagoya Aichi, Japan GP/GS PPG RPG APG SPG FG% 3PT% FT%	Last Game: Seven points (3-3 FG; 1-1 3PT) with one rebound and a blocked shot in 15 minu Has seven double-figure efforts, including a season-high 23 points vs. South Dakota (8/1	1 FG) 😫 Reb. 4. Kansas State (12/19/21)
13 at Iowa *1 p.m.	1 2 3	Season 22/11 7.0 1.5 0.7 1.0 .404 .366 .786	Represented Japan in the Tokyo Olympics, ranking 3rd in scoring (6.9 ppg) to help Japan to Spent two years at Ranger College, earning All-America honors in 2020-21 (16.3 ppg, 3.4	medal round
18 Maryland *		B1G 11/8 5.5 1.6 0.9 0.6 .400 .361 .750 Career 22/11 7.0 1.5 0.7 1.0 .404 .366 .786	Hit 198 3-pointers in two years and shot 48 percent from 3-point range in that span	St. 3, Three Times
25 lowa *	WILHELM BREIDEN	IBACH (BRIDE-EN-BOCK) F/6-10/227/Fr./Rancho Santa Margarita, Calif.	Last Game: DNP-Injury	9, Idaho State (11/19/21)
MARCH		GP/GS PPG RPG APG Season Season 10/0 3.7 2.7 0.6 1.0 .359 .150 .500	 Had season-ending surgery on Dec. 22 after suffering a right leg injury against Michigan Played in NU's first 10 games, averaging 3.7 points, 2.7 rebounds and 1.0 steals per gam 	e in 2021-22
6 at Wisconsin * 1 p.m. 9-13 at Big Ten Tournament TBA	B	BIG 2/0 4.5 4.0 0.0 1.0 .400 .000 1.000 Career 10/0 3.7 0.6 2.7 1.0 .359 .150 .500	 Top-100 recruit who was a four-year starter at Mater Dei High School for Coach Gary Mo Averaged 15.5 ppg, 7.0 rpg, 2.8 rpg as a senior in helping Mater Dei to a 21-0 record bef 	
			Last Game: DNP	♀ Pts. N/A
		GP/GS PPG RPG APG SPG FG% 3PT% FT%	 True freshman forward who is likely to redshirt this season Was a three-star recruit who played just nine games at Western Reserve (Ohio) Academ 	Reb. N/A
	B	Season 0/0 0.0 0.0 0.0 0.0 .000 .000 .000 BIG 0/0 0.0 0.0 0.0 0.0 .000 .000 .000	Was invited to play for Lithuania at the FIBA U-19 Championships, but could not play du	e to injury 🗒 Asst. N/A
	7.	Career 0/0 0.0 0.0 0.0 0.0 .000 .000	Is just the fifth 7-footer to attend Nebraska in the last 60 years	St. N/A
	EDUARDO ANDRE	F / 6-11 / 236 / Fr. / London, England GP/GS PPG RPG APG SPG FG% 3PT% FT%	Last Game: Four points (2-4 FG), four rebounds and a blocked shot in 14 minutes Posted career bests in both points (11) and rebounds (seven) against Sam Houston on N	ov. 12 Pts. 11, Sam Houston (11/12/21) Reb. 7, Sam Houston (11/12/21)
		Season 20/0 3.3 3.5 0.3 0.7 .571 .000 .500	Played in 20 games in 2020-21, averaging 2.7 ppg on 65 percent shooting and 2.2 rpg Averaged 10.3 ppg, 9.8 rpg, and 3.9 bpg at AZ Compass Prep in 2019-20	Asst. 2, Twice (last, 2/8/21)
		BIG 10/0 3.1 3.6 0.4 0.9 .750 .000 .412 Career 40/0 3.0 2.8 0.4 0.5 .605 .000 .481	 Averaged 10.5 ppg, 9.6 pg, and 5.9 ppg at A2 compass Prep in 2019-20 Did not begin playing competitively until he was a teenager, as he played soccer growing 	
JACKSON CRONIN	G / 6-1 / 187 / Fr. / Great Neck, N.Y.	SAM HOIBERG G / 6-0 / 183 / Fr. / Lincoln, Neb.	CHRIS MCGRAW G/6-0/176/So./Columbus, Ohio JACE PL	ATKOWSKI G / 6-3 / 177 / RFr. / Omaha, Neb.
GP/GS PP	G POI / 10/ 71.7 Great Neck, N.I. G RPG APG SPG FG% 3PT% FT% 0 0.1 0.0 0.0 0.000 0.000 0.000	GP/GS PPG RPG APG SPG FG% 3PT% FT%	GP/GS PPG RPG APG SPG FG% 3PT% FT%	GP/GS PPG RPG APG SPG FG% 3PT% FT%
B1G 4/0 0.0	0.1 0.0 0.0 0.00 0.00 0.00 0.0 0.0 0.0 0.00 0.00 0.00 0.1 0.0 0.0 0.00 0.00 0.00 0.1 0.0 0.0 0.00 0.00 0.00	BIG 0/0 0.0 0.0 0.0 0.0 0.00 0.000	BIG 1/0 0.0 0.0 1.0 0.0 0.00 000 000	Season 0/0 0.0 0.0 0.0 0.0 0.00 .000 .000 BIG 0/0 0.0 0.0 0.0 0.0 0.00 .000 .000 .000 Career 10/0 0.4 0.2 0.0 0.0 1.000 1.000 .500
4		2		
 Walk-on who has played in seve 2x All-County pick at Great Neck 		 Walk-on who intends to redshirt this season All-state guard at Pius X HS (14.5 ppg, 4.5 rpg, 3.5 apg in 2020-21) 		ved in 2021-22 because of injury I contests as a redshirt freshman last season
		13 I NEBRASKA BASKETBALL VS		

13 | NEBRASKA BASKETBALL VS. NORTHWESTERN

NEBRASKA BASKETBALL RADIO/TV ROSTER

3 | QUARAN MCPHERSON

Fr. | G | 6-3 | 199

Queens. N.Y.



0 | C.J. WILCHER Fr. | G | 6-5 | 221 Plainfield, N.J.



11 | LAT MAYEN Jr. | F | 6-9 | 217 Adelaide, Australia



24 | DENIM DAWSON Fr. | G/F | 6-6 | 185

San Bernardino, Calif.



ARMON GATES Assistant Coach



VERGE JR. Sr. | G | 6-3 | 164 Chicago, Ill.



12 | SAM HOIBERG Fr. | G | 6-0 | 183 Lincoln, Neb.



30 | KEISEI TOMINAGA So. | G | 6-2 | 178

Moriyama Nagoya Aichi, Japan



NATE LOENSER Assistant Coach



MCGOWENS Jr. | G | 6-4 | 196 Pendleton, S.C.



13 | DERRICK WALKER JR. Jr. | F | 6-9 | 239 Kansas City, Mo.



32 | WILHELM BREIDENBACH Fr. | F | 6-10 | 227 Rancho Santa



the Head Coach



DOC SADLER Special Assistant to

LUCA VIRGILIO Director of Basketball Operations

ATHAN

KATSANTONIS

Recruiting

Coordinator

14 | NEBRASKA BASKETBALL VS. NORTHWESTERN





33 | OLEG **KOJENETS** Fr. | F | 7-0 | 223





KEENAN Graduate Manager



5 | BRYCE MCGOWENS Fr. | G | 6-7 | 179 Pendleton, S.C.















23 | KEON

EDWARDS

Fr. | G | 6-7 | 204

Houston, Texas

10 | KOBE

WEBSTER

Sr. | G | 6-0 | 176

Indianapolis, Ind.

MATT ABDELMASSIH Assistant Coach



KURT JOSEPH Director of Men's Basketball Strength & Conditioning



HOLDMAN



MATT HOLT Video Coordinator



BUZZY CARUTHERS Director of Player Development



R.J. PIETIG Athletic Trainer



PAT NORRIS Equipment Manager



SHERYL BURBACH Assistant Director of **Basketball Operations**





4 | JACKSON

CRONIN

Fr. | G | 6-1 | 187

Great Neck, N.Y.

15 | CHRIS

MCGRAW



THE LAST TIME...

Nebraska Team Ranked in the top 5 (AP Poll) Never Happened Ranked in the top 10 (AP Poll) March 1, 1966 Ranked in the top 20 (AP Poll) Jan. 2, 1995 Ranked in the top 25 (AP Poll) Dec. 31, 2018 (No. 24) Ranked in the top 25 (USA Today Coaches Poll) Dec. 31, 2018 (No. 23) Played AP Poll No. 1 ranked team.....lost at No. 1 Indiana (47-76), 2/13/2013 Defeated AP Poll No. 1 ranked team at No. 1 Missouri (67-51), 2/6/1982 Played AP Poll No. 2 ranked team.....lost at No. 2 Michigan (47-62), 1/9/13 Defeated AP Poll No. 2 ranked team vs. No. 2 Oklahoma State (85-69), 2/5/1992 Played Team Ranked 1-5 by AP.....lost at No. 5 lowa (64-102), 3/4/2021 Defeated Team Ranked 1-5 by AP.....vs. No. 3 Texas (70-67), 2/19/2011 Played Team Ranked 6-10 by AP.....lost to No. 7 Purdue (65-93), 1/14/2022 Defeated Team Ranked 6-10 by AP.....vs. No. 9 Wisconsin (77-68), 3/9/2014 Defeated Team Ranked 11-25 by AP.....vs. No. 21 Maryland (68-61), 3/14/2019 Defeated Team Ranked 1-10 by AP on Road..... at No. 9 Michigan State (60-51), 2/16/2014 Defeated Ranked Team by AP on Road......vs. No. 25 Indiana (66-51), 1/14/2019 Scored 100 or more points 100; at NC State, 12/1/2021 Shot 70% from the field......723; vs. UNC Wilmington (34-47), 12/5/1997 Made 50 or more free throws Never Happened

1.000; at Penn State (16-16), 1/19/2013
913; vs. Oklahoma State (21-23), 12/16/2018
Never Happened
0; vs. Jacksonville State (0-5), 12/18/2012
0; Southeastern Louisiana, 11/22/2015
41; vs. Nevada (9-41), 11/26/2020 \$
750, vs. UT-Pan American (9-12), 12/2/2009 - \$

Shot 50% from 3-point range (min. 10 att)......517; vs. Kennesaw State (15-29), 12/22/2021

Had 60 or more rebounds	
Had 50 or more rebounds	
Had 30 or more assists	
Had 25 or more assists	
Had 20 or more assists	
Had 15 or more assists	
Had 20 or more steals	23, vs. Texas Tech, 3/4/1999 - \$
Had 15 or more steals	
Had 10 or more steals	
Had 15 or more blocked shots	
Had 10 or more blocked shots	14; at Northwestern, 1/2/2018
Had 30 or more turnovers	, , , , ,
Had 20 or more turnovers	

Ν

Nebraska Player	
Had 30 or more points:	
Had 40 or more points:	41; Teddy Allen vs. Penn State, 2/23/2021
Had 20 or more points in a half:	
Had No Player in Double Figures:	vs. Ohio State, 1/21/2012
	vs. Minnesota, 2/27/2021
	McGowens (11), Kobe Webster (10), Thorir Thorbjarnarson (10)
	vs. McNeese State, 11/25/2020
	rey McGowens (14); Shamiel Stevenson (14) Dalano Banton;
	Kobe Webster (13); Lat Mayen (13) • game:at NC State, 12/1/2021
-	
	game:vs. Western Illinois, 11/9/21
-	Alonzo Verge Jr. (26), Bryce McGowens (25)
Three Huskers with 20 or more points, san	ne game:lowa, 3/10/2019
Jame	s Palmer Jr. (30), Glynn Watson Jr. (23), Isaiah Roby (23)
	e game:vs. Oregon, 11/25/1995
Tyronn L	ue (30) & Jaron Boone (30) - only time in school history.
Had 10 or more rehounds:	10; Derrick Walker vs. Ohio State, 1/2/2022
	ame game:vs. Doane, 12/17/2020
	(Yvan Ouedraogo-13; Dalano Banton-11)
Three Huskers with 10 or more rebounds,	same game: vs. Texas Tech, 1/19/2000
	effon Bradford 16; Kimani Ffriend 12; Louis Truscott 11)
•	7; Kobe Webster at Northwestern (7-12), 3/7/2021 7; Kobe Webster at Northwestern (7-12), 3/7/2021
-	
Had 5 or more assists:	5; Kobe Webster at Purdue, 1/14/2022
	12; Alonzo Verge Jr. vs. Kennesaw State, 12/22/2021
	15; Charles Richardson vs. Rutgers, 12/2/2006
Had 18 or more assists:	
Had 5 or more blocked shots:	
Had 9 or more blocked shots:	9; Mikki Moore vs. Coppin State, 12/6/1996 - \$
Had 10 or more blocked shots:	Never Happened
	5; Wilhelm Breidenbach vs. South Dakota, 11/27/2021
	6; Glynn Watson Jr. vs. Long Beach State, 11/26/2017
	never nappeneu
Had Triple-Double (Points/Rebounds/Assis	sts):
· · · · · · · · · · · · · · · · · · ·	10; Dalano Banton vs. Doane, 12/17/2020, 13/11/10
	nd Alonzo Verge Jr. (25 pt./11 asst.) at NC State, 12/1/21
	Alonzo Verge Jr. at NC State (25/11), 12/1/2021
	Derrick Walker vs. Ohio State (15/10), 1/2/2022
· · · ·	Never Happened
	Never Happened

\$ - School Record - #- Tied School record As of 2/2/2022

				2	2021-22 GAME BY GAME										
Team	FG-FGA	Pct.	3FG-3FGA	Pct.	FT-FTA	Pct.	O-D	Reb.	PF	А	то	В	s	Pts.	W/L
Western Illinois at Nebraska	30-77 23-59	.390 .390	9-33 5-20	.273	6-14 23-31	.429 .742	23-34 7-30	57 37	25 18	11 6	18 12	1 3	7 8	75 74	L
Sam Houston	24-64	.375	9-30	.300	8-16	.500	16-29	45	30	10	18	1	4	65	W
at Nebraska	22-54	.407	4-22	.182	26-36	.722	10-30	40	16	10	11	6	8	74	
Creighton	28-60	,467	10-23	.435	11-20	.550	13-37	50	14	16	16	7	5	77	L
at Nebraska	26-70	.371	10-26	.385	7-9	.778	9-27	36	18	15	7	5	9	69	
ldaho State	20-51	.392	12-37	.324	8-14	.571	10-21	31	14	11	15	2	5	60	W
at Nebraska	31-57	.544	8-23	.348	8-11	.727	6-25	31	18	18	8	1	8	78	
Southern	22-65	.338	6-21	.286	9-10	.900	8-22	30	23	12	16	1	5	59	W
at Nebraska	27-51	.529	4-23	.174	24-30	.800	3-35	38	18	18	15	3	4	82	
Tennessee State	26-64	.406	13-33	.394	8-15	.533	12-25	37	21	15	13	2	3	73	W
at Nebraska	28-53	.528	6-25	.240	17-27	.630	6-29	35	13	18	10	2	6	79	
South Dakota	25-59	.424	12-25	.480	8-16	.500	13-27	40	21	16	18	1	8	70	W
at Nebraska	28-61	.459	9-23	.391	18-26	.692	9-26	35	16	18	10	4	10	83	
at NC State	33-90	.367	6-35	.171	32-43	.744	25-45	70	19	12	20	11	9	104	L (40T)
Nebraska	40-96	.417	9-37	.243	11-15	.733	14-35	49	29	18	16	4	11	100	
at Indiana	23-57	.404	8-22	.364	14-17	.824	8-33	41	12	10	15	5	7	68	L
Nebraska	23-61	.377	5-22	.227	4-5	.800	5-27	32	18	9	14	1	9	55	
Michigan	39-76	.513	15-32	.469	9-12	.750	15-39	54	18	25	12	2	7	102	L
at Nebraska	32-72	.319	5-35	.143	16-21	.762	14-24	38	15	6	9	3	4	67	
vs. No. 18 Auburn	39-76	.513	14-31	.452	7-11	.636	12-24	36	15	26	8	3	16	99	L
Nebraska	23-54	.426	7-22	.318	15-17	.882	9-24	33	14	12	20	5	6	68	
Kansas State	23-59	.390	6-26	.231	15-18	.833	10-34	44	20	12	19	3	9	67	L
at Nebraska	19-58	.328	5-28	.179	15-22	.682	9-27	36	15	9	17	3	12	58	
Kennesaw State	26-63	.413	7-26	.269	15-19	.789	11-31	42	21	8	21	0	7	74	W
at Nebraska	30-57	.526	15-29	.517	13-21	.619	3-28	31	21	20	17	5	10	88	
No. 13 Ohio State	30-63	.476	16-34	.471	11-14	.786	13-29	42	19	17	16	5	4	87	L (OT)
at Nebraska	27-65	.415	8-23	.348	17-23	.739	11-23	34	16	13	8	0	9	79	
at No. 10 Michigan State	29-56	.518	8-17	.471	13-19	.684	11-29	40	12	18	19	5	13	79	L
Nebraska	27-60	.450	7-23	.304	6-11	.545	6-21	27	15	15	15	1	12	67	
at Rutgers	35-60	.583	10-18	.556	13-14	.929	9-28	37	17	23	13	1	9	93	L
Nebraska	26-53	.491	6-18	.333	7-12	.583	4-17	21	18	12	14	3	5	65	
No. 25 Illinois	31-66	.470	7-19	.368	12-19	.632	15-27	42	15	13	9	8	6	81	L
Nebraska	27-59	.458	6-12	.500	11-14	.786	6-25	31	15	13	11	2	4	71	
at No. 7 Purdue	32-65	.491	9-29	.310	19-27	.704	14-27	41	16	19	10	5	7	92	L
Nebraska	26-57	.456	8-19	.421	5-13	.385	8-23	31	21	14	17	1	6	65	
Indiana	27-50	.540	4-13	.308	20-28	.714	9-21	30	22	10	14	2	7	78	L
at Nebraska	24-51	.471	6-17	.353	17-21	.810	7-17	24	10	11	13	0	8	71	
No. 11 Wisconsin	25-68	.362	10-22	.455	13-18	.722	13-34	47	18	12	10	2	7	73	L
at Nebraska	22-55	.400	7-20	.350	14-17	.824	2-32	34	16	10	13	2	5	65	
Rutgers	23-60	.383	3-19	.158	14-17	.824	8-31	39	21	10	11	10	10	63	L
at Nebraska	17-58	.293	6-20	.300	21-29	.724	13-31	44	18	9	15	6	4	61	
at Michigan	28-60	.467	2-15	.133	27-33	.818	12-27	49	17	14	11	2	5	85	L
Nebraska	30-59	.508	7-18	.389	12-15	.800	4-20	24	22	9	11	2	6	79	

2021-22 SUPERLATIVES

2021-22 OPPONENT TEAM GAME HIGHS

1/21)	POINTS	104	at NC State (12/01/21)
2/21)		102	MICHIGAN (12/07/21)
7/21)		99	vs Auburn (12/11/21)
1/21)	FIELD GOALS MADE	39	vs Auburn (12/11/21)
9/21)		39	MICHIGAN (12/07/21)
1/21)	FIELD GOAL ATTEMPTS	90	at NC State (12/01/21)
7/21)		77	WESTERN ILL. (11/09/21)
9/21)	FIELD GOAL PERCENTAGE	.583 (35-60)	at Rutgers (01/08/22)
1/21)		.540 (27-50)	INDIANA (01/17/22)
2/21)	3 PT FIELD GOALS MADE	16	OHIO ST. (1/2/2022)
6/21)		15	MICHIGAN (12/07/21)
1/21)	3 PT FG ATTEMPTS	37	IDAHO ST. (11/19/21)
7/21)		35	at NC State (12/01/21)
2/21)	3 PT FG PERCENTAGE	.556 (10-18)	at Rutgers (01/08/22)
1/22)		.480 (12-25)	SOUTH DAKOTA (11/27/21)
2/21)	FREE THROWS MADE	32	at NC State (12/01/21)
1/21)		27	at Michigan (02/01/22)
2/21)	FREE THROW ATTEMPTS	43	at NC State (12/01/21)
9/21)		33	at Michigan (02/01/22)
1/21)	FREE THROW PERCENTAGE	.929 (13-14)	at Rutgers (01/08/22)
7/22)		.900 (9-10)	SOUTHERN U. (11/21/21)
1/21)	REBOUNDS	70	at NC State (12/01/21)
9/22)		57	WESTERN ILL. (11/09/21)
2/21)	ASSISTS	26	vs Auburn (12/11/21)
Times		25	MICHIGAN (12/07/21)
2022)	STEALS	16	vs Auburn (12/11/21)
9/21)		13	at Michigan St. (1/5/2022)
9/22)	BLOCKED SHOTS	11	at NC State (12/01/21)
2/21)		10	RUTGERS (01/29/22)
1/21)	TURNOVERS	21	KENNESAW ST. (12/22/21)
4/22)		20	at NC State (12/01/21)
2/21)	FOULS	30	SAM HOUSTON (11/12/21)
9/21)		25	WESTERN ILL. (11/09/21)
-//			

2021-22 NE	BRASKA TEAM (SAME HIGHS
POINTS	100	at NC State (12/01/21)
	88	KENNESAW ST. (12/22/21)
	83	SOUTH DAKOTA (11/27/21)
FIELD GOALS MADE	40	at NC State (12/01/21)
	31	IDAHO ST. (11/19/21)
FIELD GOAL ATTEMPTS	96	at NC State (12/01/21)
	72	MICHIGAN (12/07/21)
FIELD GOAL PERCENTAGE	.544 (31-57)	IDAHO ST. (11/19/21)
	.529 (27-51)	SOUTHERN U. (11/21/21)
3 PT FIELD GOALS MADE	15	KENNESAW ST. (12/22/21)
	10	CREIGHTON (11/16/21)
3 PT FG ATTEMPTS	37	at NC State (12/01/21)
	35	MICHIGAN (12/07/21)
3 PT FG PERCENTAGE	.517 (15-29)	KENNESAW ST. (12/22/21)
	.500 (6-12)	ILLINOIS (01/11/22)
FREE THROWS MADE	26	SAM HOUSTON (11/12/21)
	24	SOUTHERN U. (11/21/21)
FREE THROW ATTEMPTS	36	SAM HOUSTON (11/12/21)
	31	WESTERN ILL. (11/09/21)
FREE THROW PERCENTAGE	.882 (15-17)	vs Auburn (12/11/21)
	.824 (14-17)	WISCONSIN (01/27/22)
REBOUNDS	49	at NC State (12/01/21)
	44	RUTGERS (01/29/22)
ASSISTS	20	KENNESAW ST. (12/22/21)
	18	Five Times
STEALS	12	at Michigan St. (1/5/2022)
	12	KANSAS ST. (12/19/21)
BLOCKED SHOTS	6	RUTGERS (01/29/22)
	6	SAM HOUSTON (11/12/21)
TURNOVERS	20	vs Auburn (12/11/21)
	17	at Purdue (01/14/22)
	17	KENNESAW ST. (12/22/21)
	17	KANSAS ST. (12/19/21)
FOULS	29	at NC State (12/01/21)
	22	at Michigan (02/01/22)

IELD GOALS MADE FIELD GOAL ATTEMPTS FIELD GOAL PERCENTAGE	60 63 20 22 50 51	SOUTHERN U. (11/21/21) IDAHO ST. (11/19/21) RUTGERS (01/29/22) IDAHO ST. (11/19/21) SOUTHERN U. (11/21/21) INDIANA (01/17/22)
FIELD GOAL ATTEMPTS	20 22 50 51	RUTGERS (01/29/22) IDAHO ST. (11/19/21) SOUTHERN U. (11/21/21) INDIANA (01/17/22)
FIELD GOAL ATTEMPTS	22 50 51	SOUTHERN U. (11/21/21) INDIANA (01/17/22)
	50 51	INDIANA (01/17/22)
	51	INDIANA (01/17/22)
FIELD GOAL PERCENTAGE		(, , , ,
FIELD GOAL PERCENTAGE	000 (00 07)	IDAHO ST. (11/19/21)
	.338 (22-65)	SOUTHERN U. (11/21/21)
	.367 (33-90)	at NC State (12/01/21)
3 PT FIELD GOALS MADE	2	at Michigan (02/01/22)
	3	RUTGERS (01/29/22)
3 PT FG ATTEMPTS	13	INDIANA (01/17/22)
	15	at Michigan (02/01/22)
3 PT FG PERCENTAGE	.133 (2-15)	at Michigan (02/01/22)
	.158 (3-19)	RUTGERS (01/29/22)
FREE THROWS MADE	6	WESTERN ILL. (11/09/21)
	7	vs Auburn (12/11/21)
FREE THROW ATTEMPTS	10	SOUTHERN U. (11/21/21)
	11	vs Auburn (12/11/21)
FREE THROW PERCENTAGE	.429 (6-14)	WESTERN ILL. (11/09/21)
	.500 (8-16)	SAM HOUSTON (11/12/21)
	.500 (8-16)	SOUTH DAKOTA (11/27/21)
REBOUNDS	30	SOUTHERN U. (11/21/21)
	30	INDIANA (01/17/22)
ASSISTS	8	KENNESAW ST. (12/22/21)
	10	Four times
STEALS	3	TENNESSEE ST. (11/23/21)
	4	SAM HOUSTON (11/12/21)
	4	OHIO ST. (1/2/2022)
BLOCKED SHOTS	0	KENNESAW ST. (12/22/21)
TURNOVERS	8	vs Auburn (12/11/21)
	9	ILLINOIS (01/11/22)
FOULS	12	at Indiana (12/04/21) at Michigan St. (1/5/2022)

2021-22 NEBRASKA TEAM GAME LOWS								
POINTS	55	at Indiana (12/04/21)						
	58	KANSAS ST. (12/19/21)						
	61	RUTGERS (01/29/22)						
FIELD GOALS MADE	17	RUTGERS (01/29/22)						
	19	KANSAS ST. (12/19/21)						
FIELD GOAL ATTEMPTS	51	SOUTHERN U. (11/21/21)						
	51	INDIANA (01/17/22)						
FIELD GOAL PERCENTAGE	.293 (17-58)	RUTGERS (01/29/22)						
	.319 (23-72)	MICHIGAN (12/07/21)						
3 PT FIELD GOALS MADE	4	SAM HOUSTON (11/12/21)						
	4	SOUTHERN U. (11/21/21)						
3 PT FG ATTEMPTS	12	ILLINOIS (01/11/22)						
	17	INDIANA (01/17/22)						
3 PT FG PERCENTAGE	.143 (5-35)	MICHIGAN (12/07/21)						
	.174 (4-23)	SOUTHERN U. (11/21/21)						
FREE THROWS MADE	4	at Indiana (12/04/21)						
	5	at Purdue (01/14/22)						
FREE THROW ATTEMPTS	5	at Indiana (12/04/21)						
	9	CREIGHTON (11/16/21)						
FREE THROW PERCENTAGE	.385 (5-13)	at Purdue (01/14/22)						
	.545 (6-11)	at Michigan St. (1/5/2022)						
REBOUNDS	21	at Rutgers (01/08/22)						
	24	INDIANA (01/17/22)						
	24	at Michigan (02/01/22)						
ASSISTS	6	WESTERN ILL. (11/09/21)						
	6	MICHIGAN (12/07/21)						
STEALS	4	Four Times						
BLOCKED SHOTS	0	OHIO ST. (1/2/2022)						
	0	INDIANA (01/17/22)						
TURNOVERS	7	CREIGHTON (11/16/21)						
	8	IDAHO ST. (11/19/21)						
	8	OHIO ST. (1/2/2022)						
FOULS	13	TENNESSEE ST. (11/23/21)						
	14	vs Auburn (12/11/21)						

2021-22 SUPERLATIVES

WON/LOSS MARGIN																					
	1	2	3	4	5	6	7	8	9	10	11	12	13	14	15	16	17	18	19	20	+20
Husker Wins	0	0	0	0	0	1	0	0	1	0	0	0	1	1	0	0	0	1	0	0	1
Husker Losses	1	1	0	1	0	1	1	3	1	1	0	1	1	0	0	0	0	0	0	0	4

2	021-22 INDV	/IDUAL GAME HIGHS	2	021-22 OPP	ONENT GAME HIGHS
oints	31	Alonzo Verge Jr. vs Michigan (12/07/21)	Points	39	Dereon Seabron at NC State (12/01/21)
	29	Bryce McGowens vs Rutgers (01/29/22)		35	Malaki Branham vs Ohio St. (1/2/2022)
	29	Bryce McGowens vs Sam Houston (11/12/21)		31	Savion Flagg vs Sam Houston (11/12/21)
eld Goals Made	12	Alonzo Verge Jr. vs Michigan (12/07/21)		29	Trent Frazier vs Illinois (01/11/22)
	11	Alonzo Verge Jr. at NC State (12/01/21)		29	Ron Harper Jr. at Rutgers (01/08/22)
eld Goal Att.	23	Bryce McGowens at NC State (12/01/21)	Field Goals Made	13	Malaki Branham vs Ohio St. (1/2/2022)
	22	Alonzo Verge Jr. at NC State (12/01/21)		12	Savion Flagg vs Sam Houston (11/12/21)
6 Pct (min 5 made)	1.000 (7-7)	Walker, Derrick vs Tennessee St. (11/23/21)	Field Goal Att.	22	Savion Flagg vs Sam Houston (11/12/21)
	1.000 (5-5)	Walker, Derrick vs Idaho St. (11/19/21)		21	Dereon Seabron at NC State (12/01/21)
Point FG Made	5	Tominaga, Keisei at NC State (12/01/21)	FG Pct (min 5 made)	.833 (5-6)	Malik Hall at Michigan St. (1/5/2022)
	5	Tominaga, Keisei vs South Dakota (11/27/21)		.778 (7-9)	Max Christie at Michigan St. (1/5/2022)
Point FG Att.	11	Tominaga, Keisei vs Michigan (12/07/21)	3-Point FG Made	6	Malaki Branham vs Ohio St. (1/2/2022)
	11	Tominaga, Keisei at NC State (12/01/21)		6	Dedric Boyd vs Tennessee St. (11/23/21)
Pt FG Pct (min 2 made)	1.000 (2-2)	Mayen, Lat vs Illinois (01/11/22)	3-Point FG Att.	11	Dedric Boyd vs Tennessee St. (11/23/21)
	.833 (5-6)	Tominaga, Keisei vs South Dakota (11/27/21)	5 Tollit TO Att.	11	Brion Whitley vs Southern U. (11/21/21)
ee Throws Made	14	Bryce McGowens vs Rutgers (01/29/22)	2 Dt CC Dat (min 2 made)		
	10	Bryce McGowens vs Southern U. (11/21/21)	3-Pt FG Pct (min 2 made)	1.000 (3-3)	Terrance Williams II vs Michigan (12/07/21)
	10	Bryce McGowens vs Western III. (11/09/21)		1.000 (2-2)	Dean Reiber at Rutgers (01/08/22)
ee Throw Att.	18	Bryce McGowens vs Rutgers (01/29/22)		1.000 (2-2)	Aundre Hyatt at Rutgers (01/08/22)
	12	Bryce McGowens vs Western III. (11/09/21)		1.000 (2-2)	Mark Smith vs Kansas St. (12/19/21)
Pct (min 3 made)	1.000 (10-10)			1.000 (2-2)	Kenny Cooper vs Tennessee St. (11/23/21)
	1.000 (6-6)	Bryce McGowens vs Wisconsin (01/27/22)	Free Throws Made	17	Dereon Seabron at NC State (12/01/21)
	1.000 (6-6)	Bryce McGowens at Rutgers (01/08/22)		10	Ron Harper Jr. at Rutgers (01/08/22)
	1.000 (6-6)	Alonzo Verge Jr. vs Michigan (12/07/21)	Free Throw Att.	20	Dereon Seabron at NC State (12/01/21)
	1.000 (6-6)	Alonzo Verge Jr. vs Southern U. (11/21/21)		10	Trent Frazier vs Illinois (01/11/22)
bounds	13	Walker, Derrick at NC State (12/01/21)		10	Ron Harper Jr. at Rutgers (01/08/22)
	13	Alonzo Verge Jr. vs Western III. (11/09/21)	FT Pct (min 3 made)	1.000 (10-10)	Ron Harper Jr. at Rutgers (01/08/22)
ssists	12	Alonzo Verge Jr. vs Kennesaw St. (12/22/21)		1.000 (7-7)	Terrell Burden vs Kennesaw St. (12/22/21)
	11	Alonzo Verge Jr. at NC State (12/01/21)		1.000 (6-6)	Hunter Dickinson at Michigan (02/01/22)
eals	5	Breidenbach, Wilhelm vs South Dakota (11/27/21)		1.000 (6-6)	Sasha Stefanovic at Purdue (01/14/22)
	4	Alonzo Verge Jr. vs Indiana (01/17/22)		1.000 (6-6)	Xavier Johnson at Indiana (12/04/21)
	4	Walker, Derrick vs Ohio St. (1/2/2022)		1.000 (5-5)	Ismael Massoud vs Kansas St. (12/19/21)
	4	Alonzo Verge Jr. vs Kansas St. (12/19/21)	Rebounds	19	Dereon Seabron at NC State (12/01/21)
	4	Alonzo Verge Jr. vs Sam Houston (11/12/21)	neboundo	14	Zed Key vs Ohio St. (1/2/2022)
ocked Shots	3	Derrick Walker vs Kennesaw St. (12/22/21)	Assists	8	Paul Mulcahy at Rutgers (01/08/22)
	2	Andre, Eduardo vs Rutgers (01/29/22)	A331313	8	DeVante' Jones vs Michigan (12/07/21)
	2	Trey McGowens vs Rutgers (01/29/22)		8	
	2	Walker, Derrick vs Auburn (12/11/21)	Chaolo		Kenny Cooper vs Tennessee St. (11/23/21)
	2	Alonzo Verge Jr. vs Auburn (12/11/21)	Steals	5	Zep Jasper vs Auburn (12/11/21)
	2	Walker, Derrick at NC State (12/01/21)		5	Walker Kessler vs Auburn (12/11/21)
	2	Walker, Derrick vs Southern U. (11/21/21)	Blocked Shots	8	Ebenezer Dowuona at NC State (12/01/21)
	2	Walker, Derrick vs Creighton (11/16/21)		4	Clifford Omoruyi vs Rutgers (01/29/22)
	2	Breidenbach, Wilhelm vs Creighton (11/16/21)		4	Omar Payne vs Illinois (01/11/22)
	2	Walker, Derrick vs Sam Houston (11/12/21)		4	Trayce Jackson-Davis at Indiana (12/04/21)
rnovers	7	Alonzo Verge Jr. vs Kennesaw St. (12/22/21)	Turnovers	7	A.J. Hoggard at Michigan St. (1/5/2022)
	7	Alonzo Verge Jr. vs Auburn (12/11/21)		7	Dereon Seabron at NC State (12/01/21)
nutes	58	Bryce McGowens at NC State (12/01/21)	Fouls	5	Kasen Jennings vs Kennesaw St. (12/22/21)
	54	Alonzo Verge Jr. at NC State (12/01/21)		5	Mike McGuirl vs Kansas St. (12/19/21)
	50	Walker, Derrick at NC State (12/01/21)		5	Jericole Hellems at NC State (12/01/21)
	44	Tominaga, Keisei at NC State (12/01/21)		5	Mason Archambault vs South Dakota (11/27/
	39	Bryce McGowens vs Western III. (11/09/21)		5	Carlos Marshall, Jr. vs Tennessee St. (11/23/2
	2021 221		1	5	Kian Scroggins vs Sam Houston (11/12/21)
		HUSKER LINEUPS		5	Tristan Ikpe vs Sam Houston (11/12/21)
 Starting Lineup 		Record	Ł	5	Colton Sandago vs Western III. (11/02/21)

No.	Starting Lineup Record
1.	B. McGowens, T. McGowens, Verge Jr., Walker, Wilcher 0-1
2.	Mayen, B. McGowens, T. McGowens, Verge Jr., Walker 1-3
3.	Edwards, Mayen, B.McGowens, Verge Jr., Walker 4-1
4.	Mayen, B. McGowens, Tominaga, Verge Jr., Walker 1-10
5.	Mayen, B. McGowens, T., McGowens, Walker, Webster 0-1

Trenton Massner vs Western III. (11/09/21) Will Carius vs Western III. (11/09/21)

Colton Sandage vs Western III. (11/09/21)

5

5

5

2021-22 GAME RECAPS

					(Nebraska Individual Le	aders)
Date	Opponent	Result	Record (B1G)	Attend.	Points	Rebounds	Assists	Steals
11/9	Western Illinois	L, 74-75	0-1 (0-0)	15,312	Verge (26)	Verge (13)	Verge (5)	T. McGowens, Tominaga (3)
11/12	Sam Houston	W, 74-65	1-1 (0-0)	15,474	McGowens (29)	T. McGowens (9)	Verge (7)	Verge (4)
11/16	Creighton	L, 69-77	1-2 (0-0)	15,939	Webster (20)	4 players (5)	Verge (4)	Wilcher, Webster (2)
11/19	Idaho State	W, 78-60	2-2 (0-0)	15,274	Walker (14)	B. McGowens (7)	Webster (5)	Wilcher (2)
11/21	Southern	W, 82-59	3-2 (0-0)	15,252	B. McGowens (18)	B. McGowens (11)	Three players (4)	Webster, B. McGowens (2)
11/23	Tennessee State	W, 79-73	4-2 (0-0)	15,236	B. McGowens, Verge (18)	B. McGowens, Walker (6)	Verge (10)	Verge (3)
11/27	South Dakota	W, 83-70	5-2 (0-0)	15,685	Tominaga (23)	B. McGowens (8)	Verge (5)	Breidenbach (5)
12/1	at NC State	L 100-104 (4OT)	5-3 (0-0)	11,562	Verge (25)	Walker (13)	Verge (11)	Verge (3)
12/4	at Indiana	L, 55-68	5-4 (0-1)	17,222	Verge (15)	Verge, B. McGowens (5)	Verge (3)	Walker, Webster, Andre (2)
12/7	Michigan	L, 67-102	5-5 (0-2)	15,426	Verge (31)	Verge (8)	Verge (3)	Briedenbach (2)
12/11	vs. No. 18 Auburn	L, 68-99	5-6 (0-2)		Wilcher (17)	Walker (10)	Walker, Verge (4)	Tominaga (3)
12/19	Kansas State	L, 58-67	5-7 (0-2)	15,043	Verge (21)	Walker (9)	Verge (5)	Verge (4)
12/22	Kennesaw State	W, 88-74	6-7 (0-2)	14,519	Tominaga (18)	Verge (7)	Verge (12)	Verge, B. McGowens (2)
1/2	No. 13 Ohio State	L, 79-88 (OT)	6-8 (0-3)	14,478	McGowens (18)	Walker (10)	Verge (4)	Walker (4)
1/5	at No. 10 Michigan St.	L, 67-79	6-9 (0-4)	14,797	Walker (16)	Four players (4)	Verge (5)	Four players (2)
1/8	at Rutgers	L, 65-93	6-10 (0-5)	8,000	B. McGowens (17)	Walker (6)	Verge (4)	Five players (1)
1/11	No. 25 Illinois	L, 71-81	6-11 (0-6)	14,069	B. McGowens (19)	Walker (7)	Verge (9)	Four players (1)
1/14	at No. 7 Purdue	L, 65-92	6-12 (0-7)	14.804	Tominaga (11)	Mayen (8)	Webster (5)	Tominaga (2)
1/17	Indiana	L, 71-77	6-13 (0-8)	15,290	B. McGowens (20)	B. McGowens, Andre (5)	Verge (4)	Verge (4)
1/27	No. 11 Wisconsin	L, 65-73	6-14 (0-9)	15,385	B. McGowens (23)	Mayen, Walker, Verge (5)	Walker (4)	Mayen (2)
1/29	Rutgers	L, 61-63	6-15 (0-10)	15,671	B. McGowens (29)	Mayen (8)	Mayen (3)	Four players (1)
2/1	at Michigan	L, 79-85	6-16 (0-11)	9,301	B. McGowens (24)	B. McGowens (6)	Verge (3)	B. McGowens (3)

THE LAST TIME...

	Nebraska	A Nebraska Opponent
Scored 100 or more points	100; at NC State, 12/1/21	102; Michigan, 12/7/21
Scored 90 or more points	100; at NC State, 12/1/21	92; at Purdue, 1/14/22
Scored 41 to 50 points		50; Northwestern, 2/16/19
Scored 40 or fewer points		38; Southwest Minnesota State, 12/28/18
Shot 70% from the field		.723; Kansas, 2/2/85 (34-47)
Shot 60% from the field		.630; Michigan, 3/5/17 (34-54)
Shot 90% from the free throw line (Min 10 attempts)		.929; at Rutgers, 1/8/22 (13-14)
Made 10, 3-Point Field Goals	15; Kennesaw State, 12/22/2021 (15-29)	10, Wisconsin, 1/27/22 (10-22)
Had 60 rebounds	60; vs. Oral Roberts, 12/22/99	70; at NC State, 12/1/21
Had 50 rebounds	51; at NC State, 12/1/21	54; Michigan, 12/7/21
Had 30 assists	35, vs. Northeastern Illinois, 12/21/94	32; at Minnesota, 3/8/20
Had 15 steals	16, vs. McNeese State, 11/25/20	16; at Creighton, 12/11/2020
Had 10 blocked shots	14; at Northwestern, 1/2/18	11; at NC State, 12/1/21
Had 10 or fewer turnovers	8; Ohio State, 1/2/22	10; Wisconsin, 1/27/2022
Had 20 or more turnovers	20; vs. Auburn, 12/11/21	21; Kennesaw State, 12/22/21
Had three players with 20 points	vs. Iowa, 3/10/19	Michigan, 1/14/17
	(Palmer Jr. 27; Watson Jr. 23; Roby 23)	(Wagner 23, Irvin 21, Walton 20)
Had three players with 10 rebounds	vs. Texas Tech, 1/19/00	at Kansas, 1/9/02
	(Bradford 16, Ffriend 12, Truscott 11)	(Collison 13, Gooden 12, Simien 10)
Had five players reach double-figure points	vs. Minnesota, 2/27/21	Auburn, 12/11/21
	(Banton-14; Walker-12; McGowens-11; Webster-10; Thorbjarnarson-10)	(Smith-21; Green-19; Cambridge-14; Johnson-12; Williams-10)
Had a player score 40 points	41; Teddy Allen vs. Penn State 2/23/21	41; Marcus Carr, Minnesota, 2/27/21
Had a player score 30 points	41; Teddy Allen vs. Penn State 2/23/21	36. Malaki Branham, Ohio State, 1/2/22
Had a player grab 15 rebounds	19; Yvan Ouedraogo vs. Northwestern, 3/1/20	19; Dereon Seabron, NC State, 12/1/21
Had a player dish out 10 assists	12; Alonzo Verge Jr. vs. Kennesaw State, 12/22/21	11; Marcus Carr, at Minnesota, 3/8/20
Had a player collect five steals	5; Wilhelm Breidenbach vs. South Dakota, 11/27/21	5; Walker Kessler and Zep Jasper, vs. Auburn, 12/11/21
Had a player block five shots	5; Isaiah Roby vs. Maryland, 2/6/18	8; Evebezer Dowuowa, NC State, 12/1/2021
Had a player with a triple double	13 pt/11 reb/10 asst.; Dalano Banton vs. Doane, 12/17/20	

SPECALITY STATS

					MIS	C. RE
All (W)	All(L)	H(W)	H(L)	A (W)	A (L)	F
4	6	4	4	0	2	C
2	10	2	5	0	5	C
0	0	0	0	0	0	Т
5	5	5	3	0	2	L
1	10	1	6	0	4	Т
0	1	0	0	0	1	Т
4	1	4	0	0	1	l
2	15	2	9	0	6	S
0	5	0	2	0	3	S
6	11	6	7	0	4	S
6	3	6	1	0	2	A
0	12	0	7	0	5	A
0	1	0	1	0	0	A
1	1	1	1	0	0	
4	15	4	8	0	7	
	4 2 0 5 1 0 4 2 0 6 6 6	4 6 2 10 0 0 5 5 1 10 0 1 4 1 2 15 0 5 6 11 6 3 0 12 0 1 1 1	$\begin{array}{cccccccccccccccccccccccccccccccccccc$	$\begin{array}{cccccccccccccccccccccccccccccccccccc$	$\begin{array}{cccccccccccccccccccccccccccccccccccc$	All (W) All(L) H(W) H(L) A (W) A (L) 4 6 4 0 2 2 10 2 5 0 5 0 0 0 0 0 0 5 5 5 3 0 2 1 10 1 6 0 4 0 1 0 0 0 1 4 1 4 0 0 1 2 15 2 9 0 6 0 5 0 2 0 3 6 11 6 7 0 4 6 3 6 1 0 2 0 12 0 7 0 5 0 12 0 7 0 5 0 1 0 1 0 0

REVIEW						
Rebounds are Even	1	0	1	0	0	0
Committing More TOs than Opp	0	7	0	4	0	3
Committing Fewer TOs than Opp	6	8	6	5	0	3
Turnovers are Even	0	1	0	0	0	1
Leading with 5:00 left	6	4	6	2	0	2
Trailing with 5:00 left	0	12	0	7	0	5
Tied with 5:00 left	0	0	0	0	0	0
In Overtime	0	2	0	1	0	1
Scoring 80 or more points	3	1	3	0	0	1
Scoring 61 to 79 points	3	13	3	8	0	5
Scoring 60 or fewer points	0	2	0	1	0	1
Allowing 80 or more points	0	8	0	3	0	5
Allowing 61 to 79 points	4	8	4	6	0	2
Allowing 60 or fewer points	2	0	2	0	0	0

MISC. TOTALS

Biggest margin of victory 23, Southern (11/21) Biggest margin of defeat 35, Michigan (12/7) Largest deficit overcome in win 10, Sam Houston (11/12) Largest halftime deficit overcome in win 5, Sam Houston (11/12) Largest lead surrendered in loss 14, at NC State (12/1)	Largest halftime lead surrendered in loss 9, at Michigan (2/1) Largest lead at any time 28, Southern (11/21) Largest deficit at any time 35, Michigan (12/7) Largest runs without opponent scoring 15, South Dakota (11/27); Kennesaw State (12/22) Largest opponent run without NU scoring 14, at NC State (12/1); vs. Auburn (12/11); at Purdue (1/14)
---	--

				SPECIALI	TY STATS			
Opponent	NU-Opp Paint	NU-Opp off TO	NU-Opp 2nd Ch.	NU-Opp Bench	Largest Lead	Largest Deficit	Tip	1st Sub(s)
Western Illinois	30-42	21-13	8-22	3-18	7 (6:54, 1st)	7 (13:54 1st)	Ŵ	Tominaga, Breidenbach
Sam Houston	36-24	18-8	14-14	17-12	11 (0:35, 2nd)	10 (1st, 7:22)	W	Wilcher, Tominaga
Creighton	30-34	24-7	9-12	42-11	4 (18:45, 1st)	19 (1st, 10:27)	L	Breidenbach
daho State	42-14	25-6	7-8	37-12	26 (5:14, 2nd)	3 (1st, 14:36)	W	Wilcher
Southern	46-20	23-6	4-3	33-32	28 (2:34, 2nd)	-	L	Wilcher
Tennessee State	34-18	21-12	9-11	20-37	10 (16:11, 1st)	4 (1st, 2:18)	L	Wilcher, Breidenbach
South Dakota	36-26	24-7	5-20	43-17	23 (4:50, 2nd)	6 (1st, 9:19)	L	Wilcher, Webster
at NC State	52-46	13-20	7-22	31-19	14 (9:51, 2nd)	9 (1st, 10:05)	L	Wilcher
at Indiana	28-28	11-21	6-6	17-26	10 (13:26, 1st)	15 (2nd, 9:13)	L	Wilcher, Webster, Andre
Michigan	34-42	8-11	10-18	12-38	-	(35, 2nd, 1:41)	L	Wilcher, Andre
vs. No. 18 Auburn	26-48	10-30	10-17	25-41	1 (17:10, 1st)	32 (2nd, 6:51)	L	Wilcher
Kansas State	28-34	11-22	6-15	6-23	10 (1st, 8:48)	10 (2nd, 0:26)	L	Wilcher, Webster, Andre
Kennesaw State	28-34	19-20	3-10	26-23	25 (2nd, 8:10)	8 (1st, 14:10)	W	Webster
No. 13 Ohio State	38-28	14-6	12-12	25-14	5, (2nd, 2:10)	8 (1st, 11:36)	W	Wilcher, Webster
at No. 10 Michigan State	34-28	20-16	7-16	27-27	5 (1st, 15:05)	16 (2nd, 1:55)	L	Wilcher
at Rutgers	34-44	13-25	9-7	22-32	5 (1st, 15:51)	30 (2nd, 0:55)	L	Wilcher, Webster
No. 25 Illinois	36-44	12-14	10-13	10-12	12 (1st, 15:59)	10 (2nd, 1:05)	L	Andre
at No. 7Purdue	24-46	7-28	4-21	20-36	-	30 (2nd, 9:06)	L	Andre
ndiana	34-36	14-20	6-9	17-21	-	10 (1st, 6:51)	L	T. McGowens
No. 11 Wisconsin	26-30	14-14	3-7	12-10	5 (1st, 13:20)	18 (2nd, 12:14)	L	Webster, Andre
Rutgers	22-28	13-10	14-14	4-20	11 (1st, 11:04)	3 (2nd, 0:10)	L	Wilcher, Andre
at Michigan	36-36	17-19	4-18	26-9	10 (1st, 4:57)	10 (2nd, 13:57)	L	Wilcher

#0 - C.J. WILCHER | FR. | G | 6-5 | 221 | PLAINFIELD, N.J.



CAREE	R S	TAT	S																						
					Tota	al								Reb	ounds										
Year	GP	GS	Min	Avg	FG	FGA	Pct	3FG	3FGA	Pct	FT	FTA	Pct	Off	Def	Tot	Avg	PF	FO	Ast	то	Blk	Stl	Pts	Avg
2020-21*	14	1	131	9.4	17	39	.436	10	26	.385	2	2	1.000	4	6	10	0.7	8	0	4	6	0	4	46	3.3
2021-22	22	1	547	24.9	59	137	.431	34	90	.378	15	25	.600	14	44	58	2.6	26	1	19	21	2	19	167	7.6
TOTAL	22	1	547	24.9	59	137	.431	34	90	.378	15	25	.600	14	44	58	2.6	26	1	19	21	2	19	167	7.6
All*	36	2	678	18.8	76	176	.432	44	116	.379	17	27	.630	18	50	68	1.9	34	1	23	27	2	23	213	5.9
*-Statistic	s fron	n Xavie	er																						

MISC. STATS	Μ	ISC.	STATS	
-------------	---	------	-------	--

MISC. STATS			2021-22 GA	ME-BI	-G/	AM			ALS																		
Category	2021-22	Career					тот	AL		3-	PTS					REE	BOUNE	S									
Double-Figure Scoring	8	9	Opponent	Date	GS		FG	FGA	Pct	3FC	G FGA	Pct	FT	FTA			Def	Tot	Avg	PF	FO	Α	TO	Blk	Stl	Pts	
Double-Figure Rebounding	0	0	W. Illinois	11/9/21	*	32	2	4	.500	2	4	.500	1	2	.500	0	3	3	3.0	3	0	1	3	0	0	7	7.0
•			Sam Houston	11/12/21		18	1	4	.250	0	3	.000	1	2	.500	1	3	4	3.5	0	0	0	1	0	1	3	5.0
Double-Figure Assists	0	0	Creighton	11/16/21		31	6	11	.545	3	6	.500	0	0	.000	1	3	4	3.7	1	0	1	1	0	2	15	8.3
Double-Doubles	0	0	Idaho State	11/19/21		24	4	5	.800	2	3	.667	0	0	.000	2	2	4	3.8	1	0	2	2	0	3	10	8.8
Led NU in Scoring	1	1	Southern	11/21/21		26	1	3	.333	1	3	.333	0	0	.000	0	2	2	3.4	2	0	4	1	0	0	3	7.6
Led NU in Rebounding	0	0	Tennessee State	11/23/21		27	5	10	.500	3	/	.429	2	2	1.000	0	4	4	3.5	1	0	1	1	0	0	15	8.8
0	0	0	South Dakota	11/27/21		20 37	2	6	.333 .125	1	3	.333 .000	0	0	.000. .000.	3	1	4	3.6 3.6	1	1	2	0	1	0	5	8.3 7.5
Led NU in Assists	1	1	at NC State at Indiana	12/1/21 12/4/21		37 24	1	8	.125	1	/	.000	0	0	.000	0	4	4	3.6	2	1	4	2	0	1	2	7.5
20+ Point Games	0	0	Michigan	12/4/21		24 18	1	4 0	.250	1	4	.250	0	0	.000	0	3	3	3.0 3.4	1	0	1	2	0	1	3	6.5
30+ Point Games	0	0	vs. No. 18 Auburn	12/11/21		25	6	9	.667	4	6	.667	1	2	.500	1	0	1	3.2	2	0	0	2	0	0	17	7.5
40+ Point Games	0	0	Kansas State	12/19/21		24	1	5	.200	1	4	.250	3	4	.750	1	2	3	3.2	1	0	0	1	0	2	6	7.3
do i font dunes	0	v	Kennesaw State	12/22/21		16	3	4	.750	1	2	.500	1	2	.500	0	0	0	2.9	1	0	0	1	1	1	8	7.4
			No. 13 Ohio State	1/2/22		34	5	8	.625	3	4	.750	0	0	.000	1	0	1	2.8	2	0	1	0	0	0	13	7.8
			at No. 10 Michigan St.	1/5/22		21	4	9	.444	2	4	.500	0	1	.000	0	1	1	2.7	1	0	0	0	0	1	10	7.9
			at Rutgers	1/8/22		26	4	6	.667	2	4	.500	1	2	.500	0	0	0	2.5	1	0	1	0	0	0	11	8.1
			No. 25 Illinois	1/11/22		22	2	5	.400	1	3	.333	1	2	.500	1	1	2	2.5	0	0	0	1	0	1	6	8.0
			at No. 7 Purdue	1/14/22		28	4	7	.571	2	5	.400	0	0	.000	0	1	1	2.4	1	0	1	1	0	0	10	8.1
			Indiana	1/17/22		20	2	5	.400	1	3	.333	1	2	.500	1	2	3	2.4	0	0	1	0	0	0	6	8.0
			No. 11 Wisconsin	1/27/22		19	1	6	.167	1	4	.250	0	0	.000	0	2	2	2.4	0	0	0	1	0	1	3	7.8
			Rutgers	1/29/22		23	1	6	.167	1	3	.333	1	2	.500	2	4	6	2.6	1	0	1	2	0	1	4	7.6
			at Michigan	2/1/22		32	2	4	.500	2	3	.667	2	2	1.000	0	4	4	2.6	1	0	0	1	0	2	8	7.6

34 90 .378

SEASON/NEB/CAREER HIGHS

Totals

Points	
Season:	17, vs. Auburn (12/11/21)
College Career:	Same
Rebounds	
Season:	6, Rutgers (1/29/22)
College Career:	6, Two times (last, 1/29/22)
Field Goals	
Season:	6, Two times (last, 12/11/21)
College Career:	Same
3-Point Field Goals	
Season:	4, vs. Auburn (12/11/21)
College Career:	Same
Free Throws	
Season:	3, Kansas State (12/19/21)
College Career:	Same
Free Throw Attempts	
Season:	4, Kansas State (12/19/21)
College Career:	Same
Assists	
Season:	4, Southern (11/21/21)
College Career:	same
Steals	
Season:	3, Idaho State (11/19/21)
College Career:	Same
Blocks	
Season:	1, Two times (last, 12/22/21)
College Career:	same
Minutes Played	
Season:	38, at NC State (12/1/21)
College Career:	Same

NOTING C.J. WILCHER

15 25

.600

58 2.6 26

14 44

19 21 2 19

1

167 7.6

- Former top-100 recruit who has become one of NU's top scorers off the bench with eight double-figure efforts
- Had eight points, including a pair of 3-pointers, along with four rebounds and two steals at Michigan
- Finished with four points and a career-high six rebounds vs. Rutgers

1 547 59 137 .431

Had six points in 20 minutes in the loss to Indiana

1 22 CANE DV CAME TOTAL C

- Reached double figures with 10 points, including a pair of 3-pointers, in the loss to No. 7 Purdue
- Had 11 points and an assist in 26 minutes at Rutgers
- Gave the Huskers a spark with 10 points in 21 minutes at No. 10 Michigan State
- Came off the bench with 13 points on 5-of-8 shooting in NU's overtime loss to No. 13 Ohio State
- Had eight points on 3-of-4 shooting along with a block and a steal against Kennesaw State
- Broke out of a slump with a career-high 17 points at Auburn, including 4-of-6 from 3-point range, against the Tigers
- Went just 1-of-8 at NC State with his basket giving NU a four-point lead in triple OT, but had two assists and four boards before fouling out
- Matched his then-career high with 15 points and grabbed four rebounds in the win against Tennessee State
- Totaled 10 points on 4-of-5 shooting, four rebounds, two assists and a career-high three steals vs. Idaho State

• Put together a strong performance off the bench against Creighton with career highs in points (15), field goals (six), 3-pointers (three) and minutes (32)

- Made his Husker debut against Western Illinois, totaling seven points and three boards in 32 minutes of work
- Spent the 2020-21 season at Xavier, playing in 15 games and averaging 3.3 points and 1.1 rebounds per game.
- Had season bests in points (10) and minutes (32) in his first career start at Marquette
- Had seven points in 20 minutes off the bench against Butler in the Big East Tournament
- Was a four-star recruit who ranked No. 81 by ESPN in the class of 2021

 Spent his senior season playing for Dave Boff at Roselle Catholic, averaging 18.8 points, 4.5 rebounds and 2.8 assists per game to earn first-team all-state honors

 Totaled 50 3-pointers as a senior, highlighted by hitting six 3-pointers in a 59-58 win over Gill St. Bernard's in the sectional championship

• Starred for St. Benedict's Prep in Newark during his sophomore and junior campaigns, averaging 18 points, 5.0 rebounds and 4.5 assists in 2018-19 en route to a state runner-up finish.

Played AAU ball for both Team Rio and City Rocks on the EYBL Circuit, averaging 19.7 points per game with City Rocks in 2019

#1 - ALONZO VERGE JR. | SR. | G | 6-4 | 164 | CHICAGO, ILL



CAREE	RS	TAT	S																						
					Tota									Reb	ounds										
Year	GP	GS	Min	Avg	FG	FGA	Pct	3FG	3FGA	Pct	FT	FTA	Pct	Off	Def	Tot	Avg	PF	FO	Ast	TO	Blk	Stl	Pts	Avg
2019-20*	28	9	479	17.1	158	361	.438	22	76	.289	70	95	.737	18	79	97	3.5	45	1	63	60	3	39	408	14.6
2020-21*	23	21	685	29.8	111	284	.391	27	81	.333	72	89	.809	14	76	90	3.9	59	1	87	56	4	28	321	14.0
2021-22	21	21	588	28.0	109	254	.429	10	36	.278	62	82	.756	11	86	97	4.6	41	1	109	71	4	31	290	13.8
TOTAL	21	21	588	28.0	109	254	.429	10	36	.278	62	82	.756	11	86	97	4.6	41	1	109	71	4	31	290	13.8
All*	72	51	1752	24.3	378	899	.420	59	193	.306	204	266	.767	43	241	284	3.9	145	3	259	187	11	98	1019	14.2
*-Statistics	from	n Arizo	na State	5																					

MISC. STATS

Category	2021-22	Career*
Double-Figure Scoring	16	49
Double-Figure Rebounding	1	1
Double-Figure Assists	3	3
Double-Doubles	4	4
Led NU in Scoring	6	6
Led NU in Rebounding	7	7
Led NU in Assists	18	18
20+ Point Games	4	16
30+ Point Games	1	2
40+ Point Games	0	1
*-Includes Arizona State		

				тот	AL		3-	PTS					REE	BOUND	S									
Opponent	Date	GS	Min	FG	FGA	Pct	3FG	FGA	Pct	FT	FTA	Pct	Off	Def	Tot	Avg	PF	FO	Α	то	Blk	Stl	Pts	Av
W. Illinois	11/9/21	*	35	9	20	.450	1	2	.500	7	9	.778	2	11	13	13.0	2	0	5	3	1	0	26	26.0
Sam Houston	11/12/21	*	31	4	16	.250	0	4	.000	5	8	.625	0	1	1	1.0	1	0	7	3	0	4	13	13.0
Creighton	11/16/21	*	22	5	15	.333	0	1	.000	0	0	.000	1	4	5	6.3	2	0	4	1	0	1	10	16.3
Idaho State	11/19/21	*	21	5	10	.500	1	2	.500	0	0	.000	0	4	4	5.8	3	0	4	1	0	2	11	15.0
Southern	11/21/21	*	24	4	5	.800	0	0	.000	6	6	1.000	0	6	6	5.8	1	0	4	4	0	0	14	14.8
Tennessee State	11/23/21	*	33	7	11	.636	1	3	.333	3	7	.429	1	4	5	5.7	0	0	10	2	0	3	18	15.3
South Dakota	11/27/21	*	16	1	7	.143	0	3	.000	1	1	1.000	0	2	2	5.1	2	0	5	2	0	1	3	13.6
at NC State	12/1/21	*	54	11	22	.500	0	0	.000	3	4	.750	1	8	9	5.6	5	1	11	5	0	3	25	15.0
at Indiana	12/4/21	*	33	6	13	.462	1	2	.500	2	2	1.000	0	5	5	5.6	3	0	3	6	0	0	15	15.0
Michigan	12/7/21	*	29	12	21	.571	1	3	.333	6	6	1.000	2	6	8	5.8	2	0	3	4	0	0	31	16.6
vs. No. 18 Auburn	12/11/21	*	27	4	11	.364	0	1	.000	2	2	1.000	0	5	5	5.7	2	0	4	7	2	1	10	16.0
Kansas State	12/19/21	*	35	7	14	.500	0	1	.000	7	9	.778	1	4	5	5.7	0	0	5	6	0	4	21	16.4
Kennesaw State	12/22/21	*	31	5	9	.556	2	3	.667	4	6	.667	0	7	7	5.8	2	0	12	7	1	2	16	16.4
No. 13 Ohio State	1/2/22	*	23	1	6	.167	0	1	.000	4	6	.667	0	2	2	5.5	0	0	4	1	0	2	6	15.6
at No. 10 Michigan St.	1/5/22	*	29	2	10	.200	0	1	.000	1	1	1.000	1	3	4	5.4	2	0	5	3	0	2	5	14.9
at Rutgers	1/8/22	*	20	2	7	.286	0	1	.000	0	1	.000	0	1	1	5.1	3	0	4	2	0	1	4	14.3
No. 25 Illinois	1/11/22	*	30	5	13	.385	0	1	.000	4	4	1.000	0	4	4	5.1	3	0	9	5	0	0	14	14.2
at No. 7 Purdue	1/14/22	*	24	4	8	.500	1	2	.500	1	3	.333	1	2	3	4.9	1	0	2	3	0	1	10	14.0
Indiana	1/17/22	*	31	7	15	.467	1	2	.500	4	4	1.000	1	1	2	4.8	4	0	4	3	0	4	19	14.3
No. 11 Wisconsin	1/27/22	*	20	5	12	.417	0	1	.000	1	1	1.000	0	5	5	4.8	0	0	1	2	0	0	11	14.1
Rutgers	1/29/22		DNP																					
at Michigan	2/1/22	*	21	3	9	.333	1	2	.500	1	2	.500	0	1	1	4.6	3	0	3	1	0	0	8	13.8
Totals		21	588	109	254	.429	10	36	.278	62	82	.756	11	86	97	4.6	41	1	109	71	4	31	290	13.8

SEASON/NEB/CAREER HIGHS

Points
Season:
College Career:
Rebounds
Season:
College Career:
Field Goals
Season:
College Career:
3-Point Field Goals
Season:
College Career:
Free Throws
Season:
College Career:
Free Throw Attempts
Season:
College Career:
Assists
Season:
College Career:
Steals
Season:
College Career:
Blocks
Season:
College Career:
Minutes Played
Season:
College Career:

31, Michigan (12/7/21) 43, vs. Saint Mary's (12/18/19) 13, Western Illinois (11/9/21) 12, Michigan (12/7/21) 18, vs. Saint Mary's (12/18/19) 2. Kennesaw State (12/22/21) 7, San Diego State (12/10/20) 7. Western Illinois (11/9/21)

10, at Cal (2/16/20)

9 Western Illinois (11/9/21) 11. Two times (11/26/20)

12. Kennesaw State (12/22/21) Same 4. Three times (last, 1/17/22)

4. Five times (last. 1/17/22)

2, vs. Auburn (12/11/21) Same

54. at NC State (12/1/21) Same

NOTING ALONZO VERGE JR.

• Transferred to Nebraska in July of 2021, after testing the waters for the NBA Draft

Had eight points and three assists at Michigan

- Tallied 19 points and four assists in the loss to Indiana, going over 1,000 career points for his collegiate career
- Nearly posted a double-double against Illinois with 14 points and nine assists along with four boards
- Had his fourth double-double of the season with 16 points, a career-high 12 assists and seven boards vs. Kennesaw State, as his 12 assists were the most by a Big Ten player this season
 - Finished with a game-high 21 points, along with five boards, five assists and four steals vs. Kansas State
 - Totaled 10 points, five rebounds and four assists in the loss to No. 18 Auburn
 - Posted his second career 30-point game in the loss to Michigan with 31 points, eight rebounds and three assists
 - Led NU with 15 points, five rebounds and three assists in the loss at Indiana
 - Posted his third double-double of the season with 25 points, a career-high 11 assists and nine rebounds at NC State
 - Recorded his second double-double against Tennessee State, finishing with 18 points and a career-high 10 assists
- Had 14 points on just five shots along with six boards and four assists in 24 minutes against Southern
- Finished with 11 points, four assists and four rebounds in 21 minutes against Idaho State
- Tallied 13 points, seven assists and tied his career high with four steals vs. Sam Houston
- Posted his first career double-double in the Huskers' opener with 26 points, a career-high 13 rebounds and five assists
- . Spent the last two seasons at Arizona State, where he averaged in double figures in each of the past two seasons and was the Pac-12 Sixth Man of the Year in 2019-20
- Averaged 14.0 points, 3.8 assists and 3.9 rebounds per game in 2020-21, ranking among the Pac-12 leaders in scoring (15th), assists (seventh), assist-to-turnover ratio (1.55-to-1, sixth), steals (1.2, 13th) and free throw percentage (.809, 13th).
- Had five games of at least 20 points, including a season-high 28-point, eight-rebound effort against Oregon in the Pac-12 Tournament, as he averaged 27.0 ppg, 7.0 rpg, and 3.0 apg in two conference tournament games

• Was 2020 Pac-12 Sixth Man of the Year and an honorable-mention all-conference pick, as he averaged 14.6 points per game, 3.5 rebounds, 2.3 assists and 1.4 steals per game


• Led all bench scorers in Division 1 with 16.9 ppg in 19 games he came off the bench, highlighted by a 43-point effort against Saint Marv's

• Was a two-time NJCAA All-American at Moberly Area CC, where he set school marks with 1,603 points and 486 assists in two seasons

 Earned first-team NJCAA All-American as a sophomore, averaging a national best 30.9 points per game along with 8.2 assists and 4.2 rebounds per outing

 First-team all-state by Chicago Tribune and Chicago Sun Times as a senior at Thornton High School, where he averaged 26 points, eight rebounds and seven assists per game

#2 - TREY MCGOWENS | JR. | G | 6-4 | 196 | PENDLETON, S.C



	CAREE	:R S	TAT	5																						
						Tota	l								Reb	ounds										
	Year	GP	GS	Min	Avg	FG	FGA	Pct	3FG	3FGA	Pct	FT	FTA	Pct	Off	Def	Tot	Avg	PF	FO	Ast	TO	Blk	Stl	Pts	Avg
	2018-19*	33	32	918	27.8	113	271	.417	32	98	.327	126	165	.764	20	85	105	3.2	93	3	55	80	3	64	384	11.6
	2019-20*	33	32	1110	33.6	124	338	.367	41	132	.311	91	126	.722	13	93	106	3.2	78	1	118	94	2	63	380	11.5
	2020-21	27	27	765	28.3	95	243	.391	29	79	.367	69	105	.657	13	92	105	3.9	70	1	63	62	4	38	288	10.7
	2021-22	7	6	179	25.6	12	32	.375	2	7	.286	19	28	.679	3	26	29	4.1	16	1	10	12	4	7	45	6.4
	TOTAL	34	33	944	27.8	107	275	.389	31	86	.360	88	133	.662	16	118	134	3.9	86	2	73	74	8	45	333	9.8
m	All*	100	97	2972	29.7	344	884	.389	104	316	.329	305	424	.719	49	296	345	3.5	257	6	246	248	13	172	1097	11.0
15	*-Statistics	from	n Pittsk	ourgh																						

2021-22 GAME-BY-GAME TOTALS MISC. STATS REBOUNDS Category 2021-22 Career TOTAL 3-PTS Opponent W. Illinois Date GS Min FG FG 3FG FGA FTΔ Off Def **Double-Figure Scoring** 55 1 11/9/21 3.0 6.0 5.0 .500 26 0 .500 .667 0 0 **Double-Figure Rebounding** Sam Houston 11/12/21 33 2 5 .400 0 0 .000 4 6 0 2 9 9 3 0 8.5 Creighton Idaho State 11/16/21 10 0 2 .000 0 0 .000 2 1.000 **Double-Figure Assists** 0 0 11/19/21 DNF Double-Doubles 0 0 Southern Tennessee State 11/21/21 DNP DNF Led NU in Scoring 0 4 11/23/21 DNF South Dakota 11/23/21 Led NU in Rebounding 0 3 at NC State 12/1/21 DNP Led NU in Assists 0 3 at Indiana 12/4/21 Michigan vs. No. 18 Auburn 12/7/21 12/11/21 0 DNF 20+ Point Games 8 DNP 30+ Point Games 0 3 Kansas State 12/19/21 DNP Kennesaw State No. 13 Ohio State DNP 40+ Point Games 0 0 12/22/21 1/2/22 at No. 10 Michigan State at Rutgers 1/5/22 1/8/22 DNF DNP No 25 Illinois 1/11/22 DNP at No. 7 Purdue 1/14/22 DNP 1 Indiana 1/17/22 21 .500 .500 1.000 .333 .400 .000 .500 No. 11 Wisconsin 1/27/22 29 35 3 10 0 1 2 0 4.0 4.5 0 6.0 11 Rutgers 1/29/22 6.8

250

SEASON/NEB/CAREER HIGHS

at Michigan Totals

2/1/22

6 179 12 32 .375

SEASUNIT		
Points		
Season:	11, Rutgers (1/29/21)	
NEB Career:	20, Michigan State (1/2/21)	
College Career:	33, Louisville (1/9/19)	
Rebounds		
Season:	9, Sam Houston (11/12/21)	
NEB Career:	9, Two times (last, 11/12/20)	
College Career:	Same	
Field Goals		
Season:	4, Rutgers (1/29/21)	
NEB Career:	7 vs. North Dakota State (11/28/20)	
College Career:	12, Louisville (1/9/19)	
3-Point Field Goals		
Season:	1 Two times (last, 1/29/22)	
NEB Career:	3, at Creighton (12/11/20)	
College Career:	4, Three times (last, 1/8/20)	
Free Throws		
Season:	4, Two times (last, 1/17/22)	
NEB Career:	6, Two times (last, 1/2/21)	
College Career:	18, Florida State (1/14/19)	
Free Throw Attempt	IS	
Season:	6, Two times (last, 11/12/21)	
NEB Career:	9, at Wisconsin (12/20/20)	
College Career:	19, Florida State (1/14/19)	
Assists		
Season:	2, Four times (last, 2/1/22)	
NEB Career:	6, Indiana (1/10/21)	
College Career:	9, Georgia Tech (2/8/20)	
Steals		
Season:	3, Western Illinois (11/9/21)	
NEB Career:	3, Seven times (last, 11/9/21)	
College Career:	7, at West Virginia (12/8/18)	
Blocks		
Season:	2, Rutgers (1/29/21)	
NEB Career:	Same	
College Career:	2, Two times (last, 1/29/22)	
Minutes Played		
Season:	34, Rutgers (1/29/21)	
NEB Career:	37, Indiana (1/10/21)	
College Career:	39, Two times (last, 2/29/20)	

NOTING TREY MCGOWENS

667

6.4

• Made his return to action after breaking a bone in his right foot against Creighton on Nov. 16, as he missed 15 games

.000

19

- Finished with four points, two rebounds and two assists in 25 minutes at Michigan
- Scored a season-high 11 points against Rutgers and helped limit Ron Harper Jr. to just 1-of-9 shooting
- Tallied four points, three rebounds and two assists in 28 minutes vs. No. 11 Wisconsin, as he limited Johnny Davis to 13 points
- Had seven points and a pair of steals in 21 minutes against Indiana in his first game since Nov. 16
- Three-year starter at the college level who has scored over 1,000 career points and ranked in the top five in the conference in steals the last three years
 - Tied his career high with nine boards and also tallied eight points, two assists and a blocked shot against Sam Houston
 - Matched his Husker best with three steals, along with nine points and three rebounds in the loss to Western Illinois
- Ranked second on the team in scoring (10.7 ppg) and assists (2.3), while finishing fifth in the Big Ten with 1.4 steals per game in his first season at Nebraska in 2020-21
 - Reached double figures 17 times in 2020-21, including a season-high 20 points against No. 17 Michigan State Was a two-year starter at Pittsburgh, starting 64 of 66 games at the school
- Averaged 11.5 points, 3.6 assists, 3.3 rebounds and 1.9 steals per game, as he ranked among ACC leaders in steals (fourth), assists (10th), assist-to-turnover ratio (15th, 1.26-to-1) and minutes played (13th, 33.8 per game)
- Posted 20 double-figure scoring games, including three games of at least 20 points
- Started 32 games as a freshman, averaging 11.6 points, 3.2 rebounds, 1.9 steals and 1.7 assists per game, finishing third in the ACC in steals per game
- Reached double figures 17 times and tied or set three single-game Pitt freshman records, including points (33), steals (7) and free throws (18)
- Scored a career-high 33 points against Louisville, going 12-of-19 from the field against the Cardinals
- Attended Hargrave (Va.) Military Academy as a senior, averaging 18.4 ppg, 6.3 apg, 5.4 rpg and 3.2 spg
- Led Wren (S.C.) High School to a 25-3 record and the AAAA State Championship game in 2017 after averaging 18.3 ppg, 6.8 apg, 4.3

rpg and 3.6 spg

 His father (Bobby) played football at Clemson before transferring to South Carolina State to play both football and basketball, finishing as the school's all-time receiving leader and helped the school make two NCAA Tournament appearances

His mother (Pam) played basketball at Western Carolina and is a high school basketball coach

#3 - QUARAN MCPHERSON | FR. | G | 6-3 | 199 | QUEENS, N.Y.



CAREER STATS Total Rebounds FG FGA Pct Off Def Tot Avg <u>Year</u> 2020-21 GP GS Min 3FG 3FGA Pct FT FTA Pct PF FO Ast TO Blk Stl Pts Avg Avg DNP

MISC. STATS			2021-22 GAN	NE-B)	/-G	AM	E TOT	ALS															
Category	2021-22	Career					TOTAL		3-PTS					REBOUND									
Double-Figure Scoring	0	0	Opponent	Date	GS		FG FGA	Pct	3FG FGA	Pct	FT	FTA	Pct	Off Def	Tot	Avg	PF	FO	Α	TO	Blk Stl	Pts	Avg
Double-Figure Rebounding	0	0	W. Illinois Sam Houston	11/9/21 11/12/21		DNP DNP																	
Double-Figure Assists	0	0 0	Creighton	11/16/21		DNP																	
Double-Doubles	0	0	Idaho State	11/19/21		DNP																	
			Southern	11/21/21		DNP																	
Led NU in Scoring	0	0	Tennessee State	11/23/21		DNP																	
Led NU in Rebounding	0	0	South Dakota	11/23/21		DNP																	
Led NU in Assists	0	0	at NC State at Indiana	12/1/21 12/4/21		DNP DNP																	
20+ Point Games	0	0	Michigan	12/7/21		DNP																	
		õ	vs. No. 18 Auburn	12/11/21		DNP																	
30+ Point Games	0	0	Kansas State	12/19/21		DNP																	
			Kennesaw State	12/22/21		DNP																	
			No. 13 Ohio State	1/2/22		DNP																	
			at No. 10 Michigan State	1/5/22		DNP																	
			at Rutgers	1/8/22		DNP																	
			No. 25 Illinois	1/11/22		DNP																	
			at No. 7 Purdue	1/14/22		DNP																	
			Indiana	1/17/22		DNP																	
			No. 11 Wisconsin	1/27/22		DNP																	
			Rutgers	1/29/22		DNP																	
			at Michigan	2/1/22		DNP																	

SEASON/NEB/CAREER HIGHS

Points	
Season:	None
NEB Career:	Same
Rebounds	
Season:	None
NEB Career:	Same
Field Goals	
Season:	None
NEB Career:	Same
3-Point Field Goals	
Season:	None
NEB Career:	Same
Free Throws	
Season:	None
NEB Career:	Same
Free Throw Attempts	
Season:	None
NEB Career:	Same
Assists	
Season:	None
NEB Career:	Same
Steals	
Season:	None
NEB Career:	Same
Blocks	
Season:	None
NEB Career:	Same
Minutes Played	
Season:	None
NEB Career:	Same

NOTING QUARAN MCPHERSON

• Has not played in 2021-22 and will likely redshirt this season

• Spent 2020-21 at Link Year (Mo.) School, helping the program to a 26-4 record and a runner-up finish at the 2021 Post-Grad Nationals

• Averaged 19 points and four assists per game at Link Year in 2020-21 and was also invited to the 2020 Pangos All-America festival, which featured 40 of the top players in the country in November of 2020.

 Spent his senior season playing for Woodstock (Conn.) Academy, averaging 14.6 points, 7.0 rebounds, 3.0 assists and 1.2 steals per game on a roster which sent 10 players to Division I programs

• Began his high school career at national power Christ the King High School, helping the school to a 19-10 record and a CHSAA Championship in 2019 despite missing the second half of the season to knee surgery, as he was on a 2018-19 roster which also featured Kofi Cockburn (Illinois) and Tyson Walker (Michigan State)

• Had offers from Arizona State, Georgia, St. John's and other high-major programs before choosing Nebraska

#5 - BRYCE MCGOWENS | FR. | G | 6-7 | 179 | PENDLETON, S.C



	ER S	TAT	S																						
					Tota	I								Reb	ounds										
Year	GP	GS	Min	Avg	FG	FGA	Pct	3FG	3FGA	Pct	FT	FTA	Pct	Off	Def	Tot	Avg	PF	FO	Ast	TO	Blk	Stl	Pts	Avg
2021-22	22	22	748	34.0	118	289	.408	29	104	.279	110	132	.833	19	102	121	5.5	50	1	34	45	9	18	375	17.0
TOTAL	22	22	748	34.0	118	289	.408	29	104	.279	110	132	.833	19	102	121	5.5	50	1	34	45	9	18	375	17.0



Category	2021-22
Double-Figure Scoring	17
Double-Figure Rebounding	1
Double-Figure Assists	0
Double-Doubles	1
Led NU in Scoring	10
Led NU in Rebounding	8
Led NU in Assists	1
20+ Point Games	8
30+ Point Games	0

				TOT	AL		3-	PTS					REE	BOUND	IS									
Opponent	Date	GS	Min	FG	FGA	Pct	3FG	i FGA	Pct	FT	FTA	Pct	Off	Def	Tot	Avg	PF	FO	Α	то	Blk	Stl	Pts	Av
V. Illinois	11/9/21	*	39	7	18	.389	1	6	.167	10	12	.833	0	6	6	6.0	1	0	0	2	0	1	25	25
am Houston	11/12/21	*	36	9	13	.692	4	7	.571	7	9	.778	1	4	5	5.5	2	0	1	1	1	0	29	27
Creighton	11/16/21	*	29	3	10	.300	0	3	.000	0	0	.000	0	5	5	5.3	3	0	0	1	0	0	6	20
daho State	11/19/21	*	27	3	6	.500	0	1	.000	0	0	.000	1	6	7	5.8	1	0	3	1	1	1	6	16
outhern	11/21/21	*	31	4	9	.444	0	4	.000	10	10	1.000	1	10	11	6.8	4	0	4	4	1	2	18	16
ennessee State	11/23/21	*	31	5	10	.500	1	5	.200	7	8	.875	1	5	6	6.7	1	0	4	3	0	1	18	17
outh Dakota	11/27/21	*	33	6	12	.500	2	5	.400	8	10	.800	2	6	8	6.9	1	0	4	4	1	1	22	17
it NC State	12/1/21	*	58	9	23	.391	1	5	.200	5	7	.714	2	7	9	7.1	3	0	0	0	1	0	24	18
it Indiana	12/4/21	*	33	3	14	.214	1	5	.200	1	1	1.000	0	5	5	6.9	3	0	1	3	0	1	8	17
Aichigan	12/7/21	*	27	2	9	.222	0	4	.000	4	5	.800	2	4	6	6.8	0	0	1	0	0	0	8	16
s. No. 18 Auburn	12/11/21	*	29	4	12	.333	0	4	.000	6	7	.857	0	2	2	6.4	4	0	1	2	1	0	14	16
Cansas State	12/19/21	*	33	4	14	.286	2	8	.250	4	7	.571	0	3	3	6.1	3	0	2	0	1	0	14	16
Cennesaw State	12/22/21	*	26	4	7	.571	3	5	.600	0	1	.000	0	4	4	5.9	5	1	0	3	0	2	11	15
Io. 13 Ohio State	1/2/22	*	38	6	19	.316	2	6	.333	4	4	1.000	2	3	5	5.9	1	0	2	1	0	1	18	15
it No. 10 Michigan St.	1/5/22	*	32	5	16	.313	1	7	.143	2	2	1.000	1	3	4	5.7	1	0	4	5	0	2	13	15
it Rutgers	1/8/22	*	32	5	9	.556	1	2	.500	6	6	1.000	0	2	2	5.5	3	0	1	4	0	1	17	15
llinois	1/11/22		35	6	15	.400	1	2	.500	6	7	.857	2	4	6	5.5	3	0	0	1	1	0	19	15
it No. 7 Purdue	1/14/22	*	34	4	9	.444	1	2	.500	0	1	.000	1	4	5	5.5	3	0	1	1	0	1	9	15
ndiana	1/17/22	*	36	6	13	.462	1	4	.250	7	8	.875	1	4	5	5.5	3	0	2	4	0	0	20	15
lo. 11 Wisconsin	1/27/22	*	33	7	14	.500	3	7	.429	6	6	1.000	0	4	4	5.4	2	0	0	2	0	0	23	16
Rutgers	1/29/22	*	38	6	17	.353	3	7	.429	14	18	.778	1	6	7	5.5	2	0	2	2	1	1	29	16
it Michigan	2/1/22	*	38	10	20	.500	1	5	.200	3	3	1.000	1	5	6	5.5	1	0	1	1	0	3	24	17

SEASON/NEB/CAREER HIGHS

Points	
Season:	29, Two times (last, 1/29/22)
NEB Career:	Same
Rebounds	
Season:	11, Southern (11/21/21)
NEB Career:	Same
Field Goals	
Season:	10, at Michigan (2/1/22)
NEB Career:	Same
3-Point Field Goals	
Season:	4, Sam Houston (11/12/21)
NEB Career:	Same
Free Throws	
Season:	14, Rutgers (1/29/21)
NEB Career:	Same
Free Throw Attempts	
Season:	18, Rutgers (1/29/21)
NEB Career:	Same
Assists	
Season:	4, Four times (last, 1/5/22)
NEB Career:	Same
Steals	
Season:	3, at Michigan (2/1/22)
NEB Career:	Same
Blocks	
Season:	1, Nine times (last, 1/29/22)
NEB Career:	Same
Minutes Played	
Season:	58, at NC State (12/1/21)
NEB Career:	Same

- **NOTING BRYCE MCGOWENS**
- Big Ten Freshman of the Week (Nov. 15, Nov. 29, Dec. 20, Jan. 21)
- Freshman School Record for Points in a Conference Games (29 vs. Rutgers)
- Five-star recruit who was a consensus top-25 player in the class of 2021 and joined his older brother, Trey, in the Husker program
- Leads all Big Ten freshmen in scoring and is second in rebounding
- Led NU with 24 points while adding six rebounds and a season-high three steals at Michigan
- Tied his season high with 29 points, including 14-of-18 from the foul line, against Rutgers, as his 29 points matched NU's school record for a freshman in a conference game
 - Led NU with 23 points, including a trio of 3-pointers, in the loss to No. 11 Wisconsin
 - Picked up his fifth 20-point game of the season in the loss to Indiana, finishing with 20 points, five rebounds and two assists
 - Scored a team-high 19 points and added six rebounds in the loss to No. 25 Illinois
 - Led NU with 18 points and added five rebounds and a pair of assists in the OT loss to No. 13 Ohio State
 - Went over 20 points for the fourth time this year with 24 points and nine rebounds at NC State
 - Picked up his third 20-point game of the year with 22 points and a team-high 11 boards vs. South Dakota
 - Finished with 18 points, six rebounds and four assists in the win over Tennessee State
 - Posted his first career double-double with 18 points, 11 rebounds and four assists in the win over Southern
- Led NU with 29 points against Sam Houston, hitting 9-of-13 shot, including four 3-pointers, while adding five boards
- His 29-point effort was one off Nebraska's freshman mark (Tyronn Lue), and he is one of only two Husker players to ever have multiple 25-point games as a freshman (Dave Hoppen)

• Set Nebraska school record for most points by a freshman in his debut with 25 points vs. Western Illinois

Selected to the Iverson Classic and was a Jordan Brand Classic selection as a senior

• Totaled 2,341 points in high school, including 285 3-pointers while shooting 41 percent from beyond the arc, while also carrying a weighted 4.15 GPA

• Named Gatorade and Max Preps Player of the Year in South Carolina in 2020-21, as he averaged 21.6 points, 4.7 rebounds and 3.1 assists per contest for Legacy Early College and Coach BJ Jackson.

• Spent his first three seasons at Wren High School, totaling 1,882 points and was a three-time all-state performer and two-time Region 1-AAAA Player of the Year

• His junior season was highlighted by a school-record 67-point performance in the second round of the state tournament, as he hit 22-of-28 shots from the field, including eight 3-pointers.

• His father (Bobby) played football at Clemson before transferring to South Carolina State to play both football and basketball,

finishing as the school's all-time receiving leader and helped the school make two NCAA Tournament appearances

• His mother (Pam) played basketball at Western Carolina and is a high school basketball coach

1 30 31 1.6 25 0 33 19 0 11 121 6.1

#10 - KOBE WEBSTER | SR. | G | 6-0 | 176 | INDIANAPOLIS, IND.



CAREE	ER S	TAT	S																						
					Tota	I								Reb	ounds										
Year	GP	GS	Min	Avg	FG	FGA	Pct	3FG	3FGA	Pct	FT	FTA	Pct	Off	Def	Tot	Avg	PF	FO	Ast	TO	Blk	Stl	Pts	Avg
2017-18*	28	28	935	33.4	165	383	.431	59	161	.366	57	73	.781	10	106	116	4.1	44	0	97	63	3	20	446	15.9
2018-19*	31	31	1054	34.0	195	455	.429	76	184	.413	60	85	.706	14	123	137	4.4	60	0	97	50	1	34	526	17.0
2019-20*	26	26	876	33.7	173	415	.417	49	147	.333	50	64	.781	12	71	83	3.2	37	0	93	54	3	23	445	17.1
2020-21	27	5	627	23.2	78	204	.382	46	121	.380	17	26	.654	4	43	47	1.7	25	0	34	25	1	16	219	8.1
2021-22	20	1	414	20.7	41	116	.353	18	59	.305	21	32	.656	1	30	31	1.6	25	0	33	19	0	11	121	6.1
TOTAL	47	6	1041	22.1	119	320	.372	64	180	.356	38	58	.655	5	73	78	1.7	50	0	67	44	1	27	340	7.2
All*	132	91	3906	29.6	652	1573	.414	248	672	.369	205	280	.732	41	373	414	3.1	191	0	354	211	8	104	1757	13.3

Statistics from Western Illinois

MISC. STATS			2021-22 GA	ME-BY	-GAN	١E.	τοτ	ALS																		
Category	2021-22	Career*					TAL			PTS						BOUNE	DS									
Double-Figure Scoring	2	85	Opponent		GS Min	FG	FGA	Pct	3FG	i FGA	Pct	FT	FTA	Pct	Off	Def	Tot	Avg	PF	FO	A	TO	Blk	Stl	Pts	Avg
Double-Figure Rebounding	0	1	W. Illinois Sam Houston	11/9/21 11/12/21	DNP DNP																					
Double-Figure Assists	0	0	Creighton	11/16/21	23	8	11	.727	4	7	.571	0	0	.000	0	1	1	1.0	2	0	2	0	0	2	20	20.0
Double-Doubles	0 0	1	Idaho State	11/19/21	29	3	6	.500	0	0	.000	1	1	1.000	0	3	3	2.0	3	0	5	0	0	1	7	13.5
Led NU in Scoring	1	4	Southern Tennessee State	11/21/21 11/23/21	19 12	1	4	.250 1.000	1	3	.333 .000	3 0	4	.750 .000	1	2	2	2.0 2.3	0	0	1	0	0	2	6	11.0 8.8
0	1	4	South Dakota	11/23/21	29	3	10	.300	1	3	.333	2	3	.667	0	0	0	1.8	1	0	3	0	0	0	9	8.8
Led NU in Rebounding	1	1	at NC State	12/1/21	22	3	7	.429	1	4	.250	0	0	.000	0	0	0	1.5	2	0	0	1	0	0	7	8.5
Led NU in Assists	2	2	at Indiana	12/4/21	18	3	9	.333	1	3	.333	0	0	.000	0	1	1	1.4	0	0	2	0	0	2	7	8.3
20+ Point Games	1	27	Michigan	12/7/21	12	0	5	.000	0	4	.000	0	0	.000	0	0	0	1.3	0	0	0	0	0	0	0	7.3
30+ Point Games	0	1	vs. No. 18 Auburn Kansas State	12/11/21 12/19/21	15 17	1	3	.333 .000	1	3	.333 .000	2	2	1.000 .000	0	1	1	1.2 1.1	2	0	1	3	0	0	5	7.0 6.3
40+ Point Games	0	1	Kennesaw State	12/22/21	23	1	7	.143	1	3	.333	3	5	.600	Ő	2	2	1.2	2	ŏ	1	Ő	Ő	Ô	6	6.3
*-Includes Western Illinois			No. 13 Ohio State	1/2/22	31	2	6	.333	2	3	.667	2	3	.667	0	3	3	1.3	1	0	2	1	0	0	8	6.4
			at No. 10 Michigan St.	1/5/22	20	5	8	.625	2	4	.500	1	3	.333	0	4	4	1.5	2	0	2	1	0	0	13	6.9
			at Rutgers	1/8/22	18	2	4	.500	1	2	.500	0	1	.000	0	0	0	1.4	0	0	2	2	0	1	5	6.8
			No. 25 Illinois	1/11/22	14	1	2	.500	0	1	.000	0	0	.000	0	0	0	1.3	0	0	1	1	0	0	2	6.5
			at No. 7 Purdue	1/14/22	27	2	7	.286	1	3	.333	0	0	.000	0	2	2	1.4	1	0	5	2	0	1	5	6.4
			Indiana	1/17/22	11	0	2	.000	0	2	.000	0	0	.000	0	0	0	1.3	2	0	1	1	0	0	0	6.0
			No. 11 Wisconsin	1/27/22	25	3	5	.600	1	3	.333	2	2	1.000	0	3	3	1.4	2	0	1	2	0	1	9	6.2
			Rutgers	1/29/22	* 26	0	10	.000	0	4	.000	3	5	.600	0	4	4	1.5	3	0	1	2	0	0	3	6.0
			at Michigan	2/1/22	22	2	6	.333	1	5	.200	2	3	.667	0	2	2	1.6	1	0	2	2	0	0	7	6.1

SEASON/NEB/CAREER HIGHS

D	2	in	te
	υ		ιs

Season: NEB Career: College Career: Rehounds Season: NFB Career

College Career:

Field Goals Season:

NEB Career: College Career:

3-Point Field Goals

Season: NEB Career:

College Career:

Free Throws Season:

NEB Career

College Career:

Season:

NEB Career College Career: Assists Season

Stople Season NFB Career College Career: Blocks

Season:

NEB Career:

College Career:

Season⁻ NFB Career College Career: Minutes Played

Free Throw Attempts

NEB Career: College Career:

31. Ohio State (1/2/22) 34. Three times (3/10/21) 43, at Omaha (1/23/20)

NOTING KOBE WEBSTER

21 32 .656

- Super senior who has made 132 appearances at the Division I level and has nearly a 2-to-1 assist-to-turnover ratio in 2021-22
- Returning third-team Academic All-American who is pursuing a master's degree in higher education administration at Nebraska
- Finished with seven points and two assists in 22 minutes at Michigan

1 414 41 116 .353

Made his first start of the year against Rutgers, finishing with three points and four rebounds

18 59 .305

- Finished with nine points and three rebounds in 24 minutes against No. 11 Wisconsin
- Matched his NU career high with five assists and added five points at No. 7 Purdue
- Came off the bench with 13 points on 5-of-8 shooting and a season-high four rebounds at No. 10 Michigan State
- Had eight points, three rebounds and two assists in 31 minutes in the loss to No. 13 Ohio State
- Totaled seven points, two assists and two steals in the loss at Indiana
- · Had nine points and three assists in a season-high 29 minutes against South Dakota
- Had seven points and matched his NU best with five assists in 29 minutes against Idaho State
- Made his 2021-22 debut against Creighton, finishing with 20 points on 8-of-11 shooting in 23 minutes off the bench
- Missed the first two games because of an injury, the first game he has missed in his collegiate career
- Played in all 27 games in 2020-21, including five starts, and averaged 8.1 points and 1.3 assists per game in 2020-21
- Led the Huskers in 3-point percentage (.380) and was second on the team with 46 3-pointers
- Totaled double figures 12 times, including a season-high 23 points and five assists at Northwestern, which included 7-of-12 from 3-point range, and 20 points against ACC Tournament champion Georgia Tech, when he hit 7-of-9 shots from the field, including six 3-pointers
 - Three-year starter at Western Illinois, starting 85 games and earning All-Summit League honors in 2019 and 2020

 Started 26 games at WIU in 2019-20, averaging 17.1 points, 3.6 assists and 3.2 rebounds per game en route to second-team allconference honors

- Ranked among league leaders in scoring (sixth), assists (fifth) and assist-to-turnover ratio (1.72-to-1, fourth)
- Had six 20-point games, including a school-record 40-point performance against Omaha, in 2019-20

 Garnered second-team all-Summit League honors in 2018-19 after averaging 17.0 points, 4.0 rebounds and 3.1 assists per game, while finishing fifth in scoring, assist-to-turnover ratio and 3-pointers per game

Graduated from WIU with a degree in management in 2020, and was a first-team CoSIDA Academic All-District pick in 2019

 Attended Park Tudor School in Indianapolis, helping the school to a pair of state titles in 2014 and 2015 with Jaren Jackson Jr. (Michigan State) and Trevon Bluiett (Xavier)

• Started three seasons at Park Tutor, averaging 16 points, four rebounds and four assists per game as a senior to earn third-team all-state by the AP

4, Two times (last, 1/29/22) 5, Rutgers (3/1/21)

8. Two times (last. 11/16/21)

7, at Northwestern (3/7/21) Same

8. Denver (1/11/20)

5, Two times (last 1/22/21) 5, Three times (last 1/22/21))

1, Eight times (last, 12/11/20)

20, vs. Creighton (11/16/21) 23, at Northwestern (3/7/21) 40, Omaha (2/22/20)

10. Two times (11/6/18)

3, Two times (last, 1/29/22) 3, Three times (last, 1/29/22)

5, Rutgers (1/29/22)

2, Two times (last, 11/21/21)

4, St. Mary's (11/11/17)

1, at Creighton (12/11/10)

None

8, vs. Creighton (11/16/21) 15. Omaha (2/22/20)

Totals

4, vs. Creighton (11/16/21)

10, vs. Denver (1/11/20)

8, Two times (last, 11/28/17)

3. Nevada (11/26/20)

#11 - LAT MAYEN | JR. | F | 6-9 | 217 | ADELAIDE, AUSTRALIA



CAREE	R S	TAT	S																						
					Tota	al								Reb	ounds										
Year	GP	GS	Min	Avg	FG	FGA	Pct	3FG	3FGA	Pct	FT	FTA	Pct	Off	Def	Tot	Avg	PF	FO	Ast	TO	Blk	Stl	Pts	Avg
2018-19*	17	0	134	7.9	11	26	.423	7	20	.350	7	9	.778	5	16	21	1.2	14	0	4	11	4	4	36	2.1
2020-21	27	27	690	25.6	82	207	.396	48	138	.348	21	27	.778	22	101	123	4.6	69	2	17	41	15	13	233	8.6
2021-22	21	21	474	22.6	39	110	.355	20	68	.294	17	25	.680	14	70	84	4.0	52	1	17	22	6	9	115	5.5
TOTAL	48	48	1164	24.3	121	317	.382	68	206	.330	38	52	.731	36	171	207	4.3	121	3	34	63	21	22	348	7.3
All*	65	48	1298	20.0	132	343	.385	75	226	.332	45	61	.738	41	187	228	3.5	135	3	38	74	25	26	384	5.9
*-Statistics	from	TCU																							

MISC. STATS

Category	2021-22
Double-Figure Scoring	1
Double-Figure Rebounding	0
Double-Figure Assists	1
Double-Doubles	0
Led NU in Scoring	0
Led NU in Rebounding	5
Led NU in Assists	0
20+ Point Games	0
30+ Point Games	0
*-Includes TCU	

				T01	TAL		3-	PTS					REE	BOUND	S									
Opponent	Date	GS	Min	FG	FGA	Pct	3FG	FGA	Pct	FT	FTA	Pct	Off	Def	Tot	Avg	PF	FO	Α	то	Blk	Stl	Pts	Av
W. Illinois	11/9/21		DNP																					
Sam Houston	11/12/21	*	18	0	4	.000	0	4	.000	0	0	.000	0	0	0	0.0	0	0	0	1	0	0	0	0.0
Creighton	11/16/21	*	20	2	6	.333	2	4	.500	3	5	.600	0	5	5	2.5	4	0	0	1	0	0	9	4.5
Idaho State	11/19/21	*	18	3	7	.429	2	5	.400	0	0	.000	0	2	2	2.3	0	0	2	0	0	1	8	5.7
Southern	11/21/21	*	18	1	4	.250	0	3	.000	0	0	.000	0	1	1	2.0	1	0	0	1	0	0	2	4.8
Tennessee State	11/23/21	*	36	1	4	.250	1	4	.250	2	2	1.000	1	4	5	2.6	2	0	2	1	1	1	5	4.8
South Dakota	11/27/21	*	14	1	2	.500	0	0	.000	0	0	.000	0	4	4	2.8	4	0	1	2	1	0	2	4.3
at NC State	12/1/21	*	17	3	7	.429	2	6	.333	0	0	.000	1	3	4	3.0	4	0	1	2	0	1	8	4.9
at Indiana	12/4/21	*	14	1	4	.250	0	2	.000	0	0	.000	0	2	2	2.9	2	0	1	0	0	0	2	4.5
Michigan	12/7/21	*	20	1	5	.200	1	5	.200	1	2	.500	1	2	3	2.9	2	0	0	1	1	0	4	4.4
vs. No. 18 Auburn	12/11/21	*	26	2	5	.400	0	1	.000	2	2	1.000	2	5	7	3.3	1	0	1	1	0	0	6	4.6
Kansas State	12/19/21	*	18	1	4	.250	0	3	.000	1	1	1.000	1	2	3	3.3	2	0	0	2	1	1	3	4.5
Kennesaw State	12/22/21	*	20	2	6	.333	2	5	.400	0	0	.000	0	2	2	3.2	3	0	2	0	0	1	6	4.6
No. 13 Ohio State	1/2/22	*	31	3	8	.375	0	4	.000	2	4	.500	3	4	7	3.5	5	1	1	1	0	0	8	4.8
at No. 10 Michigan St.	1/5/22	*	26	1	3	.333	1	3	.333	0	0	.000	1	3	4	3.5	1	0	1	1	0	1	3	4.7
at Rutgers	1/8/22	*	22	2	4	.500	0	2	.000	0	0	.000	0	4	4	3.5	3	0	0	3	0	0	4	4.7
No. 25 Illinois	1/11/22	*	34	2	5	.400	2	2	1.000	0	0	.000	0	6	6	3.7	4	0	0	0	0	0	6	4.8
at No. 7 Purdue	1/14/22	*	31	3	9	.333	1	3	.333	0	0	.000	2	6	8	3.9	3	0	1	3	1	1	7	4.9
Indiana	1/17/22	*	25	3	7	.429	2	4	.500	1	3	.333	1	2	3	3.9	3	0	0	1	0	0	9	5.1
No. 11 Wisconsin	1/27/22	*	28	3	8	.375	2	4	.500	3	4	.750	0	5	5	3.9	2	0	1	1	1	2	11	5.4
Rutgers	1/29/22	*	31	2	5	.400	1	2	.500	0	0	.000	1	7	8	4.2	3	0	3	0	0	0	5	5.4
at Michigan	2/1/22	*	8	2	3	.667	1	2	.500	2	2	1.000	0	1	1	4.0	3	0	0	0	0	0	7	5.5
Totals		21	474	39	110	355	20	68	.294	17	25	.680	14	70	84	4.0	52	1	17	22	6	9	115	5

SEASON/NEB/CAREER HIGHS

9, Two times (1/17/22)

8, Two times (last, 1/29/22)

3. Five times (last. 1/17/22)

2, Six times (last, 1/17/22)

3, Two times (last, 1/2/22)

3, four times (last, 1/2/22) 3, five times (last, 1/2/22)

5, vs. Creighton (11/16/21)

3, Rutgers (1/29/22)

2 Wisconsin (1/27/22)

2, Three times (last, 1/27/22)

2, Four times (last, 1/27/22)

1, Six times (last, 1/27/22) 3, Wisconsin (12/22/20)

36, Tennessee State (11/23/21) 37, Illinois (2/12/21)

4, South Dakota (12/1/20)

25, Rutgers (3/1/21)

13. at Iowa (3/4/21)

9, Rutgers (3/1/21)

5, Rutgers (3/1/21) Same

Same

Same

Same

Same

Same

Same

Same

Same

OEAOONINE
Points
Season:
NEB Career:
College Career:
Rebounds
Season:
NEB Career:
College Career:
Field Goals
Season:
NEB Career:
College Career:
3-Point Field Goals
Season:
NEB Career:
College Career:
Free Throws
Season:
NEB Career:
College Career:
Free Throw Attempts
Season:
NEB Career:
College Career:
Assists
Season:
NEB Career:
College Career:
Steals
Season:
NEB Career:
College Career:
Blocks
Season:
NEB Career:
College Career:
Minutes Played
Season:
NEB Career:

College Career:

NOTING LAT MAYEN

- Returning frontcourt starter who is finding his groove after being sidelined by an ankle injury
- Played just eight minutes because of foul trouble and finished with seven points on 2-of-3 shooting
- Led NU in both in rebounds (eight) and assists (three), setting or tying season highs in both categories
 - Finished with a season-high 11 points and five rebounds against No. 11 Wisconsin
 - Tied his season high with nine points, including 2-of-4 from 3-point range, in the loss to Indiana
 - Led NU with eight rebounds and added seven points in the loss at No. 7 Purdue
 - Had six points, including 2-of-2 from 3-point range, and six rebounds in the loss to No. 25 Illinois
 - Finished with eight points and matched his season high with seven rebounds in the loss to No. 13 Ohio State
 - Had six points, two rebounds and a pair of assists in the win over Kennesaw State
 - . Finished with six points and a season-high seven rebounds in 26 minutes against No. 18 Auburn
 - Had eight points and four rebounds in 16 minutes at NC State
 - Totaled eight points and two boards in 18 minutes in the win over Idaho State
 - Had nine points and five boards in 20 minutes against Creighton
 - Was one of two Huskers to start all 27 games in 2020-21, as he averaged 8.6 points and 4.5 rebounds per game
 - Ranked fourth on the team in scoring and third in rebounding while shooting 35 percent from 3-point range
 - Averaged 13.3 points and 6.3 rebounds per game in his final four games, shooting 40 percent from 3-point range
 - Posted his first career double-double with 14 points and a career-high 13 rebounds at No. 5 lowa
 - Scorched the nets for a career-high 25 points on 9-of-11 shooting, including five 3-pointers, against Rutgers
- Rated the No. 18 JUCO player nationally in 2019-20 at Chipola (Fla.) College, as he averaged 11.8 points, 8.4 rebounds and 2.7 assists per game
 - Shot 38 percent from 3-point range while posting eight double-doubles on the year
 - Played in 17 games at TCU in 2018-19 before a knee injury ended his redshirt freshman season
- Was one of the top recruits in Australia in the 2017 class, as he was a four-star recruit and the No. 2 ranked player in Australia by AUSA Hoops

• Was a member of the Australian National Program, playing in the 2016 Albert Schweitzer Tournament in Germany on the U18 team and was in the U19 National Team program.

Averaged 12.0 points, 5.3 rebounds and 0.8 assists for Basketball Australia Centre of Excellence during the 2016-17 season,

#13 - DERRICK WALKER | JR. | F | 6-9 | 239 | KANSAS CITY, MO.



CAREE	:K 5		5																						
					Tota	al								Reb	ounds										
Year	GP	GS	Min	Avg	FG	FGA	Pct	3FG	3FGA	Pct	FT	FTA	Pct	Off	Def	Tot	Avg	PF	FO	Ast	TO	Blk	Stl	Pts	Avg
2017-18*	34	0	299	8.8	28	47	.596	0	0	.000	10	25	.400	29	46	75	2.2	43	0	9	21	7	3	66	1.9
2018-19*	30	0	160	5.3	10	19	.526	0	0	.000	5	19	.263	8	24	32	1.1	28	0	7	6	3	6	25	0.8
2020-21	16	16	332	20.8	42	70	.600	0	1	.000	10	22	.455	23	52	75	4.7	48	1	25	26	13	13	94	5.9
2021-22	22	22	576	26.2	91	132	.689	0	1	.000	27	38	.711	40	84	124	5.6	64	3	29	43	21	20	209	9.5
TOTAL	38	38	908	23.9	133	202	.658	0	2	.000	37	60	.617	63	136	199	5.2	112	4	54	69	34	33	303	8.0
All*	102	38	1367	13.4	171	268	.638	0	2	.000	52	104	.500	100	206	306	3.0	183	4	70	96	44	42	394	3.9
* ~	· ·	-																							

Statistics from Tennessee

ADEE

MISC. STATS			2021-22 GA	ME-B)	′- G	AM	IE 1	ΓΟΤ	ALS																		
Category	2021-22	Career*					тот	AL		3-	PTS							S									
Double-Figure Scoring	12	16	Opponent	Date	GS	Min	FG	FGA	Pct		FGA	Pct	FT	FTA	Pct	Off	Def	Tot	Avg	PF	FO	Α	TO	Blk	Stl	Pts	Avg
0 0	2		W. Illinois	11/9/21	*	29	1	3	.333	0	1	.000	2	2	1.000	2	6	8	8.0	2	0	0	1	1	0	4	4.0
Double-Figure Rebounding	3	3	Sam Houston	11/12/21	*	20	2	2	1.000	0	0	.000	3	4	.750	3	5	8	8.0	4	0	0	2	2	1	7	5.5
Double-Figure Assists	0	0	Creighton	11/16/21	*	19	0	2	.000	0	0	.000	0	0	.000	3	2	5	7.0	2	0	3	1	2	0	0	3.7
Double-Doubles	3	3	Idaho State	11/19/21		21	5	5	1.000	0	0	.000	4	5	.800	0	3	3	6.0	2	0	0	2	0	0	14	6.3
	5	5	Southern	11/21/21	*	22	7	8	.875	0	0	.000	1	2	.500	0	4	4	5.6	3	0	3	2	2	0	15	8.0
Led NU in Scoring	2	2	Tennessee State	11/23/21		29	7	7	1.000	0	0	.000	2	6	.333	0	6	6	5.7	3	0	0	1	1	0	16	9.3
Led NU in Rebounding	9	9	South Dakota	11/27/21	÷	19	6	/	.857	0	0	.000	1	1	1.000	1	4	5	5.6	1	0	0	1	1	1	13	9.9
Led NU in Assists	2	4	at NC State	12/1/21	÷	50	5	8	.625	0	0	.000	2	2	1.000	4	9	13	6.5	4	0	4	3	2	2	12	10.1
	2		at Indiana	12/4/21	*	24	4	5	.800 .000	0	0	.000	0	1	.000 .500	5	1	4	6.2	4	0	0	1	1	2	8	9.9
20+ Point Games	0	0	Michigan	12/7/21		19	0	0		0	0	.000	1	2		1	3	4	6.0	2	•	0	0	1	0	1	9.0
30+ Point Games	0	0	vs. No. 18 Auburn Kansas State	12/11/21 12/19/21	*	30 33	4	4	1.000 .600	0	0	.000 .000	2	2	1.000	5	5	10 9	6.4	3	0	4	0	2	2	10	9.1
*-Includes Tennessee			Kansas State	12/19/21	*	55 24	3	5	.800	0	0	.000	3	3	1.000	3	2	9	6.6 6.4	1	0	1	2	2	1	0	8.8 9.0
-includes refinessee			No. 13 Ohio State	1/2/22	*	24 35	4	5 10	.600	0	0	.000	3	3	.750	2	2	4 10	6.6	1	0	1	2	3	1	11	9.0 9.4
			at No. 10 Michigan St.	1/2/22	*	35	8	10	.889	0	0	.000	3 0	4	.750	5	1	10	6.3	5	0	1	3	1	4	15	9.4 9.9
			at Rutgers	1/8/22	*	23	6	9 11	.545	0	0	.000	0	1	.000	2	1	6	6.3	2	0	1	4	1	1	10	10.0
			No. 25 Illinois	1/0/22	*	23	7	11	.636	0	0	.000	0	0	.000	2	4	7	6.3	2	0	2	2	0	1	14	10.0
			at No. 7 Purdue	1/11/22	*	19	à	8	.375	0	0	.000	2	2	1.000	2	2	4	6.2	5	1	2	2	0	0	8	10.2
			Indiana	1/17/22	*	19	2	3	.667	ő	ñ	.000	0	0	.000	1	3	4	6.1	4	0	0	1	0	1	4	9.8
			No. 11 Wisconsin	1/27/22	*	30	2	6	.333	0	ő	.000	0	0	.000	Ô	5	5	6.0	5	1	ă	2	0	1	4	9.5
			Rutgers	1/29/22	*	30	4	7	.571	0	Ő	.000	1	1	1.000	2	1	3	5.9	3	0	1	4	1	Ô	9	9.5
			at Michigan	2/1/22	*	22	5	6	.833	Ő	Ő	.000	ō	ō	.000	õ	1	1	5.6	5	1	0	2	Ō	ō	10	9.5
			Totals		22	576	91	132	.689	0	1	.000	27	38	.711	40	84	124	5.6	64	3	29	43	21	20	209	9.5

SEASON/NEB/CAREER HIGHS

SEASUN/INEC	
Points	
Season:	16, Two times (last, 1/5/22)
NEB Career:	Same
College Career:	Same
Rebounds	
Season:	13, at NC State (12/1/21)
NEB Career:	Same
College Career:	Same
Field Goals	
Season:	8, at Michigan State (1/5/22)
NEB Career:	Same
College Career:	Same
3-Point Field Goals	
Season:	None
NEB Career:	None
College Career:	None
Free Throws	
Season:	4, Idaho State (11/19/21)
NEB Career:	Same
College Career:	Same
Free Throw Attempts	
Season:	6, Tennessee State (11/23/21)
NEB Career:	Same
College Career:	Same
Assists	
Season:	4, Three times (last, 1/27/22)
NEB Career:	6, vs. Penn State (3/10/21)
College Career:	Same
Steals	
Season:	4, Ohio State (1/2/22)
NEB Career:	Same
College Career:	Same
Blocks	
Season:	3, Kennesaw State (12/22/21)
NEB Career:	3, Two Times (last, 12/22/21)
College Career:	Same
Minutes Played	EQ. at NC State (12/4/24)
Season:	50, at NC State (12/1/21)
NEB Career:	Same

Same

College Career:

NOTING DERRICK WALKER

• School Record Holder for Most Consecutive Field Goals (15, Nov. 21-27, 2021)

- Graduated from Nebraska in May of 2021 and was the first member of his family to earn a college degree
- Is putting together his best season, posting career highs in both scoring and rebounding while shooting 69 percent from the field
- Finished with 10 points on 5-of-6 shooting at Michigan, his first double-figure effort since Jan. 11
- Reached double figures for the fifth straight game with 14 points, seven rebounds and two assists against No. 25 Illinois
- Had 12 points and six rebounds in 23 minutes at Rutgers as he battled foul trouble in the first half
- Matched his career high with 16 points on 8-of-9 shooting and added two steals at No. 10 Michigan State
- Posted his third double-double of the season with 15 points, 10 rebounds and a career-high four steals in the OT loss to No. 13 OSU • Grabbed nine rebounds and had six points in 33 minutes vs. Kansas State

• Recorded his second double-double of the season against No. 18 Auburn with 10 points, 10 rebounds as well as season bests in assists (four), steals (two) and blocked shots (two) in 30 minutes

• Posted his first career double-double with 12 points and a career-high 13 rebounds along with four assists, two blocks and two steals in 50 minutes at NC State

- Reached double figures for the fourth straight game with 13 points and five boards against South Dakota
- Hit all seven shots from the field in posting a career high 16 points and six boards against Tennessee State
- Set a career high with 15 points on 7-of-8 shooting, four rebounds, three assists and two blocks in the win over Southern
- Matched his career high with 14 points on 5-of-5 shooting and three boards vs. Idaho State
- Totaled eight points, seven rebounds and two blocks in 20 minutes against Sam Houston
- Had four points and eight rebounds in the loss to Western Illinois in the season opener
- Started all 16 games after he was eligible in January of 2021, averaging 5.9 ppg on 60 percent shooting and 4.8 caroms per game • Closed the 2020-21 season with one of his best performances of the season - an eight-point, eight-rebound, six-assist performance against Penn State in the Big Ten Tournament

• Missed NU's first 11 games after an NCAA suspension dating back from his time at Tennessee

- Played in 30 games at Tennessee in 2018-19 as the Volunteers reached the NCAA Sweet 16
- Helped the Volunteers to an SEC title in 2017-18, playing in 34 games and averaging 1.9 points and 2.2 rebounds per outing

• A four-star prospect by ESPN who played at Sunrise (Kan.) Christian Academy, averaging 14 points and seven rebounds per game in 2016-17

• Played on MOKAN Elite AAU program with NBA stars Trae Young and Michael Porter Jr.

 Spent freshman-junior years at Raytown High School, the alma mater of former Husker great and current Los Angeles Clippers Coach Tyronn Lue

#14 - TREVOR LAKES | SR. | F | 6-8 | 220 | LEBANON, IND



CAREE	ER S	TAT	S																						
					Tota	al								Rebo	ounds										
Year	GP	GS	Min	Avg	FG	FGA	Pct	3FG	3FGA	Pct	FT	FTA	Pct	Off	Def	Tot	Avg	PF	FO	Ast	TO	Blk	Stl	Pts	Avg
2017-18*	28	3	378	13.5	53	118	.449	47	104	.452	4	7	.571	9	43	52	1.9	43	0	12	14	6	12	157	5.6
2018-19*	25	25	751	30.0	119	278	.428	87	219	.397	27	32	.844	17	121	138	5.5	55	0	21	19	17	8	352	14.1
2019-20*	30	28	966	32.2	157	344	.456	101	254	.398	55	69	.797	25	162	187	6.2	60	0	29	27	18	20	470	15.7
2020-21	14	1	137	9.8	15	40	.375	12	36	.333	3	4	.750	2	14	16	1.1	4	0	5	2	1	1	45	3.2
2021-22	8	0	71	8.9	4	14	.286	3	13	.231	1	2	.500	1	6	7	0.9	7	0	2	1	1	2	12	1.5
TOTAL	22	1	208	9.5	19	54	.352	15	49	.306	4	6	.667	3	20	23	1.0	11	0	7	3	2	3	57	2.6
All*	105	57	2304	21.9	348	804	.433	250	626	.399	90	114	.789	54	346	400	3.8	169	0	69	63	43	43	1036	9.9
* * * * * *	c .		12																						

Statistics from Indianapolis

MISC. STATS			2021-22 GA	ME-BY-	GAN	IE 1	ΓΟΤ	ALS																		
Category	2021-22	Career*				TOT				PTS						BOUND										
Double-Figure Scoring	0	52	Opponent		S Min		FGA	Pct		FGA	Pct	FT		Pct		Def	Tot	Avg	PF	FO	<u>A</u>	<u>T0</u>	Blk	Stl		
Double-Figure Rebounding	0	2	W. Illinois Sam Houston	11/9/21 11/12/21	4 DNP	0	0	.000	0	0	.000	0	0	.000	0	0	0	0.0	1	0	0	0	0	0	0	0.0
Double-Figure Assists	0	0	Creighton	11/16/21	DNP																					
Double-Doubles	0	2	Idaho State Southern	11/19/21 11/21/21	5	0	2	.000. .000.	0	2	.000 .000	0 1	0	.000 .500	0 0	1	1	0.5 0.3	1	0	0	0	0	0 0	0	0.0 0.3
Led NU in Scoring	0	0	Tennessee State	11/23/21	DNP	0	1	.000	U	1	.000	1	2	.300	U	U	U	0.5	0	U	0	0	0	U	1	0.5
Led NU in Rebounding	0	0	South Dakota	11/27/21)	DNP DNP																					
Led NU in Assists	0	0	at NC State at Indiana	12/1/21 12/4/21	DNP																					
20+ Point Games	0	15	Michigan	12/7/21	DNP																					
30+ Point Games	0	0	vs. No. 18 Auburn Kansas State	12/11/21 12/19/21	10 DNP	1	3	.333	1	3	.333	0	0	.000	0	1	1	0.5	1	0	0	0	0	0	3	1.0
*-Includes Indianapolis			Kennesaw State	12/22/21	15	3	5	.600	2	4	.500	0	0	.000	0	1	1	0.6	1	0	1	0	0	1	8	2.4
			No. 13 Ohio State	1/2/22	6	0	1	.000	0	1	.000	0	0	.000	0	0	0	0.5	1	0	0	0	0	0	0	2.0
			at No. 10 Michigan St.	1/5/22	11	0	0	.000	0	0	.000	0	0	.000	0	2	2	0.7	0	0	0	0	0	1	0	1.7
			at Rutgers	1/8/22	17	0	2	.000	0	2	.000	0	0	.000	1	1	2	0.9	2	0	1	1	1	0	0	1.5
			No. 25 Illinois	1/11/22	DNP																					
			at No. 7 Purdue	1/14/22	DNP																					
			Indiana	1/17/22	DNP																					
			No. 11 Wisconsin	1/27/22	DNP																					
			Rutgers	1/29/22	DNP																					
			at Michigan	2/1/22	DNP																					
			Total		71	4	14	.286	3	13	.231	1	2	.500	1	6	7	0.9	7	0	2	1	1	2	12	1.5

SEASON/NEB/CAREER HIGHS

Points	
Seaso	

NEB Career: College Career: Rebounds Season:

Field Goals

NEB Career:

3-Point Field Goals

Season: NEB Career:

College Career:

NEB Career College Career: Assists

NEB Career: Steals Season NFB Career Blocks

NFB Career

College Career:

Free Throws Season: NEB Career: College Career: Free Throw Attempts Season:

College Career: Season⁻ College Career:

NFB Career College Career: Season: College Career:

Season: College Career:

Minutes Played Season: NEB Career:

27, Elmhurst (11/14/18) 2, at Two times (last, 1/8/22) 6. Doane (12/17/20) 16, Quincy (1/3/19)

12, Doane (12/17/20)

8, Kennesaw State (12/22/21)

3, Kennesaw State (12/22/21) 4. Doane (12/17/20) 9, Three times (last, 2/20/20)

2, Kennesaw State (12/22/21) 4, Doane (12/17/20) 7, Five times (last, 2/20/20)

1, Southern (11/21/21) 3, at Iowa (3/4/21) 8, Two times (last, 1/9/20)

2, Southern (11/21/21) 3, at Iowa (3/4/21) 9, Southern Indiana (1/9/20)

1, Two times (last, 1/8/22) 2, Doane (12/17/20) 4, at William Jewell (2/17/18)

1, Two times (last, 1/5/22) 1, Three times (last, 1/5/22 4, Truman State (2/15/20)

1, at Rutgers (1/8/22) 1, Two times (1/9/22) 4, vs. Truman State (3/7/20)

17, at Rutgers (1/8/22) 26. Doane (12/17/20) 44, at Illinois-Springfield (2/1/20)

NOTING TREVOR LAKES

• Is in his second season at Nebraska after transferring from Division II University of Indianapolis, but is out with a shoulder injury

• Played 17 minutes at Rutgers on Jan. 8 with an assist and a blocked shot

• Was held scoreless in 11 minutes against No. 10 Michigan State

• Came off the bench and scored a season-high eight points, including a pair of 3-pointers, in 15 minutes vs. Kennesaw State

• Saw his first action since Nov. 21 against No. 18 Auburn, finishing with three points and a rebound in 10 minutes of work

Had played just 12 minutes in NU's first 10 contests

• Was originally slated to redshirt in 2020-21, but was ruled eligible on Dec. 17, 2020, and played in 14 games, averaging 3.2 points and 1.1 rebounds per game

• Saw more time after the departure of Teddy Allen, averaging 4.8 ppg in his final four games, including six points at No. 5 lowa and five points at Northwestern and against Penn State at the Big Ten Tournament

• Established season highs in points (12), rebounds (six), assists (two) and minutes (26) against Doane, when he hit 4-of-5 shots from 3-point range

• Averaged 15.7 points and 6.2 rebounds per game last season while leading his conference in 3-pointers per game (3.4/gm) for the second straight year, helping Indianapolis to a 24-6 record and a No. 1 seed in the 2020 NCAA Division II Regional Tournament

• Collected All-GLVC honors as a sophomore in 2018-19, as he led the team in scoring at 14.1 ppg, while pulling down 5.5 rebounds per contest. Lakes paced the conference with 3.5 3-pointers per game and shot 39.7 percent from 3-point range, while ranking among conference leaders in scoring (11th) and rebounding (12th)

 Played at Lebanon High School, averaging 22.5 points, 6.7 rebounds and 1.5 blocks per game as a senior en route to earning IBCA Honorable Mention All-State honors

#23 - KEON EDWARDS | FR. | G | 6-7 | 204 | HOUSTON, TEXAS



CADEED STAT

CAREE	K 3	I/AII	2																						
					Tota	al								Rebo	ounds										
Year	GP	GS	Min	Avg	FG	FGA	Pct	3FG	3FGA	Pct	FT	FTA	Pct	Off	Def	Tot	Avg	PF	FO	Ast	TO	Blk	Stl	Pts	Avg
2020-21*	5	0	39	7.8	3	9	.333	1	3	.333	2	2	1.000	2	2	4	0.8	5	0	0	1	0	0	9	1.8
2021-22	15	5	94	6.3	3	17	.176	0	13	.000	1	2	.500	3	7	10	0.7	11	0	2	3	0	2	7	0.5
TOTAL	15	5	94	6.3	3	17	.176	0	13	.000	1	2	.500	3	7	10	0.7	11	0	2	3	0	2	7	0.5
All*	20	5	133	6.7	6	26	.231	1	16	.063	3	4	.750	5	9	14	0.7	16	0	2	4	0	2	16	0.8
*-Statistics	s from	n DePa	ul																						

MISC. STATS

Category	2021-22	Career
Double-Figure Scoring	0	0
Double-Figure Rebounding	0	0
Double-Figure Assists	0	0
Double-Doubles	0	0
Led NU in Scoring	0	0
Led NU in Rebounding	0	0
Led NU in Assists	0	0
20+ Point Games	0	0
30+ Point Games	0	0

2021-22 GAME-BY-GAME TOTALS

				тот	AL		3-	PTS					REE	OUND	S									
Opponent	Date	GS	Min	FG	FGA	Pct	3FG	FGA	Pct	FT	FTA	Pct	Off	Def	Tot	Avg	PF	FO	Α	TO	Blk	Stl	Pts	Avg
W. Illinois	11/9/21	0	6	0	0	.000	0	0	.000	0	0	.000	1	0	1	1.0	2	0	0	0	0	0	0	0.0
Sam Houston	11/12/21		2	0	1	.000	0	1	.000	0	0	.000	0	0	0	0.5	2	0	0	0	0	0	0	0.0
Creighton	11/16/21		5	0	1	.000	0	1	.000	0	0	.000	1	1	2	1.0	0	0	1	0	0	1	0	0.0
Idaho State	11/19/21	*	15	1	1	1.000	0	0	.000	0	0	.000	0	0	0	0.8	1	0	0	0	0	0	2	0.5
Southern	11/21/21	*	11	0	2	.000	0	2	.000	0	0	.000	0	1	1	0.8	1	0	0	2	0	0	0	0.4
Tennessee State	11/23/21	*	9	1	4	.250	0	3	.000	0	0	.000	0	2	2	1.0	1	0	0	0	0	1	2	0.7
South Dakota	11/27/21	*	12	0	3	.000	0	3	.000	0	0	.000	0	1	1	1.0	0	0	0	0	0	0	0	0.6
at NC State	12/1/21	*	4	0	1	.000	0	1	.000	0	0	.000	1	0	1	1.0	0	0	0	0	0	0	0	0.5
at Indiana	12/4/21		1	0	0	.000	0	0	.000	0	0	.000	0	0	0	0.9	0	0	0	0	0	0	0	0,4
Michigan	12/7/21		11	1	3	.333	0	1	.000	0	0	.000	0	0	0	0.8	2	0	0	1	0	0	2	0.6
vs. No. 18 Auburn	12/11/21		DNP																					
Kansas State	12/19/21		DNP																					
Kennesaw State	12/22/21		3	0	0	.000	0	0	.000	1	2	.500	0	1	1	0.8	0	0	1	0	0	0	1	0.6
No. 13 Ohio State	1/2/22		DNP																					
at No. 10 Michigan State	1/5/22		DNP																					
at Rutgers	1/8/22		4	0	0	.000	0	0	.000	0	0	.000	0	0	0	0.8	0	0	0	0	0	0	0	0.6
No. 25 Illinois	1/11/22		DNP																					
at No. 7 Purdue	1/14/22		7	0	1	.000	0	1	.000	0	0	.000	0	1	1	0.8	2	0	0	0	0	0	0	0.5
Indiana	1/17/22		DNP																					
No. 11 Wisconsin	1/27/22		DNP																					
Rutgers	1/29/22		2	0	0	.000	0	0	.000	0	0	.000	0	0	0	0.7	0	0	0	0	0	0	0	0.5
at Michigan	2/1/22		2	0	0	.000	0	0	.000	0	0	.000	0	0	0	0.7	0	0	0	0	0	0	0	0.5
Totals		5	94	3	17	.176	0	13	.000	1	2	.500	3	7	10	0.7	11	0	2	3	0	2	7	0.5

SEASON/NEB/CAREER HIGHS

College Career:

Points		 Second-year player whether the second second
Season:	2, Three times (last, 12/7/21)	getting on to campus in Jur
College Career:	3, at Creighton (2/24/21)	0 0 1
Rebounds		 Played two minutes at
Season:	2, Tennessee State (11/23/21)	 Grabbed a rebound in
College Career:	2, Two times (last, 11/23/21)	 Has played just seven
Field Goals		Had two points in 10 r
Season:	1, Three times (last, 11/23/21)	
College Career:	1, Five times (last, 11/23/21)	 Started five games rep
3-Point Field Goals		 Tallied two points and
Season:	None	 Made his first career s
College Career:	1, at Creighton (2/24/21)	Has two rebounds and
Free Throws		
Season:	1, Kannesaw State (12/22/21)	 Grabbed an offensive
College Career:	2, vs. UConn (3/11/21)	 Reclassified in December
Free Throw Attempts		for the Blue Demons
Season:	2, Kannesaw State (12/22/21)	Played in 14 minutes a
College Career:	2, vs. UConn (3/11/21)	
Assists		Creighton
Season:	1, Two times (last, 12/22/21)	 Was No. 41 by ESPN.ce
College Career:	Same	 Played at Hillcrest (Ari
Steals		shooting 43 percent from b
Season:	1, Two times (last, 11/23/21)	0 1
College Career:	Same	 Participated in a pair of
Blocks		
Season:	None	
College Career:	Same	
Minutes Played		
Season:	15, Idaho State (11/19/21)	

Same

29 | NEBRASKA BASKETBALL VS. NORTHWESTERN

NOTING KEON EDWARDS

ho provides the Huskers with size, shooting and athleticism from the wing and has added 20 pounds since ne

- at Michigan and two minutes against Rutgers
- seven minutes off the bench at No. 7 Purdue
- minutes since Dec. 7, with three against Kennesaw State and four against Rutgers
- minutes of work against Michigan
- placing Trey McGowens during non-conference play
- d two boards in nine minutes in the win over Tennessee State
- start against Idaho State, finishing with two points in 15 minutes of work
- d an assist in five minutes against Creighton
- rebound in his minutes of work off the bench against Western Illinois

ber of 2021 and played at DePaul the second semester, totaled nine points and four rebounds in 39 minutes

against UConn in the Big East Tournament and set season bests with three points and two rebounds at

- com in the 2021 class before reclassifying, as he was the No. 8 small forward in the class
- iz.) Prep in 2019-20, averaging 14.3 points, 5.5 rebounds, 2.6 assists, 2.4 steals and 1.9 blocks per game while beyond the arc

of USA Basketball Men's Junior National Team minicamps in July and October of 2019

#30 - KEISEI TOMINAGA | SO. | G | 6-2 | 178 | MORIYAMA NAGOYA AICHI, JAPAN



CARE	ERS	TAT	S																						
					Tota	al								Reb	ounds										
Year	GP	GS	Min	Avg	FG	FGA	Pct	3FG	3FGA	Pct	FT	FTA	Pct	Off	Def	Tot	Avg	PF	FO	Ast	TO	Blk	Stl	Pts	Avg
2021-22	22	11	428	19.5	55	136	.404	34	93	.366	11	14	.786	5	28	33	1.5	20	0	15	10	1	22	155	7.0
TOTAL	22	11	428	19.5	55	136	.404	34	93	.366	11	14	.786	5	28	33	1.5	20	0	15	10	1	22	155	7.0



Category	2021-22	Career
Double-Figure Scoring	7	7
Double-Figure Rebounding	0	0
Double-Figure Assists	0	0
Double-Doubles	0	0
Led NU in Scoring	3	3
Led NU in Rebounding	0	0
Led NU in Assists	0	0
20+ Point Games	1	1
30+ Point Games	0	0

				TOT	TAL		3-	PTS					REE		S									
Opponent	Date	GS	Min	FG	FGA	Pct	-	FGA	Pct	FT	FTA	Pct		Def	Tot	Avg	PF	FO	Α	то	Blk	Stl	Pts	Avg
W. Illinois	11/9/21		18	1	5	.200	1	5	.200	0	0	.000	0	1	1	1.0	0	0	0	0	0	3	3	3.0
Sam Houston	11/12/21		10	0	2	.000	0	2	.000	0	0	.000	1	1	2	1.5	0	0	0	0	0	0	0	1.5
Creighton	11/16/21		10	0	2	.000	0	1	.000	0	0	.000	0	0	0	1.0	0	0	0	0	0	1	0	1.0
Idaho State	11/19/21		17	4	7	.571	1	4	.250	2	3	.667	0	1	1	1.0	1	0	0	0	0	0	11	3.5
Southern	11/21/21		11	3	6	.500	2	5	.400	3	4	.750	0	2	2	1.2	1	0	0	0	0	0	11	5.0
Tennessee State	11/23/21		8	1	4	.250	0	2	.000	0	0	.000	0	0	0	1.0	0	0	0	0	0	0	2	4.5
South Dakota	11/27/21		22	8	11	.727	5	6	.833	2	2	1.000	0	0	0	0.9	2	0	2	0	0	2	23	7.1
at NC State	12/1/21		44	5	14	.357	5	11	.455	1	1	1.000	1	1	2	1.0	1	0	0	2	0	2	16	8.3
at Indiana	12/4/21	*	22	2	7	.286	1	5	.200	0	0	.000	0	3	3	1.2	1	0	0	0	0	1	5	7.9
Michigan	12/7/21	*	34	4	14	.286	3	11	.273	0	0	.000	0	3	3	1.4	0	0	1	0	0	0	11	8.2
vs. No. 18 Auburn	12/11/21	*	24	1	5	.200	1	4	.250	0	0	.000	0	2	2	1.5	0	0	1	0	0	3	3	7.7
Kansas State	12/19/21	*	33	3	13	.231	2	10	.200	0	0	.000	0	4	4	1.7	1	0	0	1	0	3	8	7.8
Kennesaw State	12/22/21	*	27	7	12	.583	4	7	.571	0	0	.000	0	1	1	1.6	2	0	2	2	0	1	18	8.5
No. 13 Ohio State	1/2/22	*	17	2	5	.400	1	4	.250	2	2	1.000	0	0	0	1.5	1	0	1	0	0	0	7	8.4
at No. 10 Michigan St.	1/5/22	*	21	1	4	.250	1	4	.250	0	0	.000	0	2	2	1.5	2	0	1	1	0	1	3	8.1
at Rutgers	1/8/22	*	22	2	5	.400	2	5	.400	0	0	.000	0	1	1	1.5	2	0	2	0	0	0	6	7.9
No. 25 Illinois	1/11/22	*	26	3	6	.500	2	3	.667	0	0	.000	0	2	2	1.5	1	0	1	0	0	1	8	7.9
at No. 7 Purdue	1/14/22	*	16	4	5	.800	2	3	.667	1	2	.500	1	2	3	1.6	1	0	1	0	0	2	11	8.1
Indiana	1/17/22	*	16	1	2	.500	0	0	.000	0	0	.000	0	0	0	1.5	1	0	1	1	0	1	2	7.8
No. 11 Wisconsin	1/27/22		9	0	1	.000	0	0	.000	0	0	.000	0	1	1	1.5	1	0	1	1	0	0	0	7.4
Rutgers	1/29/22		5	0	3	.000	0	0	.000	0	0	.000	2	0	2	1.5	0	0	0	1	0	1	0	7.0
at Michigan	2/1/22		16	3	3	1.000	1	1	1.000	0	0	.000	0	1	1	1.5	2	0	1	1	1	0	7	7.0
Totals		11	428	55	136	.404	34	93	.366	11	14	.786	5	28	33	1.5	20	0	15	10	1	22	155	7.0

SEASON/NEB/CAREER HIGHS

Points	
Season:	23, South Dakota (11/27/21)
Rebounds	
Season:	4, Kansas State (12/19/21)
Field Goals	
Season:	8, South Dakota (11/27/21)
3-Point Field Goals	
Season: Free Throws	5, Two Times (last, 12/1/21)
Season:	3, Southern (11/21/21)
Free Throw Attempts	5, 500them (11/21/21)
Season:	4, Southern (11/21/21)
Assists	i) oodiiiciii (11/11/11/
Season:	2, Three times (last, 1/8/22)
Steals	, , , , , , ,
Season:	3, Three times (last, 12/19/21)
Blocks	
Season:	1, at Michigan (2/1/21)
Minutes Played	
Season:	43, at NC State (12/1/21)

NOTING KEISEI TOMINAGA

- Junior college transfer who has become a fan favorite with his shooting ability and love of basketball
- Had seven points on 3-of-3 shooting, a block and an assist in 16 minutes off the bench at Michigan
- Led NU with 11 points all in the second half on 4-of-5 shooting along with three boards and two steals at No. 7 Purdue
- Had eight points, two rebounds, an assist and a steal in 26 minutes against No. 25 Illinois
- Finished with seven points and an assist in 17 minutes against No. 13 Ohio State
- Led NU with 18 points on 7-of-12 shooting, including four 3-pointers, in the win over Kennesaw State
- Totaled eight points and a career-high four rebounds in the loss to Kansas State
- Reached double figures for the fifth time in a seven-game stretch with 11 points and three boards vs. Michigan
- Had 16 points, including five 3-pointers and two steals in a career-high 44 minutes at NC State

• Keyed NU's win over South Dakota with a career-high 23 points on 8-of-11 shooting, including 5-of-6 from 3-point range, while also adding two assists and two steals in 22 minutes

• Reached double figures for the second straight game with 11 points and two boards in 11 minutes against Southern • Had a then-season-high 11 points in 17 minutes off the bench against Idaho State

• Came off the bench in the opener vs. Western Illinois and had three points and a team-high three steals in 18 minutes of work

• Represented Japan in 3x3 Basketball in the 2020 Tokyo Olympics, finishing third in scoring (6.9 ppg), fourth in 1-point shooting (74 percent) and seventh in 3-point shooting (36 percent) in helping Japan to the medal round

 Spent two seasons at Ranger (Texas) College, helping the program to a 22-4 record and a NJCAA National Tournament semifinals appearance in 2021, and 50 wins in two seasons at the school

• Connected on 198 3-pointers in the last two years, hitting at a 48 percent clip in that span

 Earned second-team NJCAA All-America honors, averaging 16.3 points per game on 51 percent shooting, ranking ninth in 3-pointer per game (3.4/gm) and 19th in 3-point percentage (48.7)

• Led Ranger to the semifinals of the 2021 NJCAA Tournament, averaging 20.3 points, 3.5 rebounds and 2.5 assists per game and earning a spot on the all-tournament team

• Had a 39-point effort, including a school-record 11 3-pointers in 2020-21

• Earned first-team all-conference recognition in 2019-20, averaging 16.8 ppg on 55 percent shooting, including 48 percent from 3-point range, as Ranger went 28-3 before the pandemic ended the season

 His father, Hiroyuki, was a center on the Japan national team and played in the 1998 FIBA World Championship and played professionally in Japan for a decade

#32 - WILHELM BREIDENBACH | FR. | F | 6-10 | 227 | RANCHO SANTA MARGARITA, CALIF.



CARE	EK S	IAI	5																						
					Tota	al								Reb	ounds										
Year	GP	GS	Min	Avg	FG	FGA	Pct	3FG	3FGA	Pct	FT	FTA	Pct	Off	Def	Tot	Avg	PF	FO	Ast	TO	Blk	Stl	Pts	Avg
2021-22	10	0	157	15.7	14	39	.359	3	20	.150	6	12	.500	7	20	27	2.7	33	2	6	7	6	10	37	3.7
TOTAL	10	0	157	15.7	14	39	.359	3	20	.150	6	12	.500	7	20	27	2.7	33	2	6	7	6	10	37	3.7

MISC.	STATS
-------	-------

MISC. STATS			2021-22 GAI	ME-B)	/- G	ΆM	E 1	ΓΟΤ	ALS																		
Category	2021-22	Career					тот				TS						OUND										
Double-Figure Scoring	0	0	Opponent	Date	GS	Min	FG	FGA	Pct		FGA	Pct	FT	FTA	Pct		Def	Tot	Avg	PF	FO	<u>A</u>	<u>T0</u>	Blk	Stl	Pts	Avg
Double-Figure Rebounding	0	0	W. Illinois Sam Houston	11/9/21 11/12/21		11 17	0	3	.000 .333	0	2	.000. .000	0	0	.000 1.000	0	0	0	0.0 1.5	4	1	0	1	1	1	0	0.0 1.5
Double-Figure Assists	0	0	Creighton	11/16/21		18	1	5	.200	1	3	.333	0 0	0	.000	0	2	2	1.7	3	0	2	Ô	2	0 0	3	2.0
Double-Doubles	0	0	Idaho State	11/19/21		16	3	6	.500	2	5	.400	1	2	.500	1	2	3	2.0	3	0	2	0	0	0	9	3.8
			Southern	11/21/21		19	2	4	.500	0	2	.000	0	2	.000	0	4	4	2.4	3	0	1	1	0	0	4	3.8
Led NU in Scoring	0	0	Tennessee State	11/23/21		10	0	2	.000	0	1	.000	0	0 5	.000 .600	0	0	0	2.0 2.4	3	0	0	0	0	0	0	3.2
Led NU in Rebounding	0	0	South Dakota at NC State	11/27/21 12/1/21		21 14	3	6	.000 .500	0	3	.000. .000.	3 0	5	.600	1	4	5	2.4	5	1	1	2	1	5	5	3.1 3.5
Led NU in Assists	0	0	at Indiana	12/4/21		17	2	3	.667	0	1	.000	1	1	1.000	Ō	4	4	2.4	4	Ū.	0	Ó	1	Ō	5	3.7
20+ Point Games	0	0	Michigan	12/7/21		14	2	7	.286	0	2	.000	0	0	.000	3	1	4	2.7	1	0	0	1	0	2	4	3.7
30+ Point Games	0	0	vs. No. 18 Auburn Kansas State Kennesaw State No. 13 Ohio State at No. 10 Michigan State at Rutgers	1/8/22		DNP DNP DNP DNP DNP DNP																					
			No. 25 Illinois at No. 7 Purdue Indiana No. 11 Wisconsin Rutgers at Michigan	1/11/22 1/14/22 1/17/22 1/27/22 1/29/22 2/1/22		DNP DNP DNP DNP DNP DNP																					
			Totals		0	157	14	39	.359	3	20	.150	6	12	.500	7	20	27	2.7	33	2	6	7	6	10	37	3.7

SEASON/NEB/CAREER HIGHS

Points	
Season:	9, Idaho State (11/19/21)
Rebounds	
Season:	5, South Dakota (11/27/21)
Field Goals	
Season:	3, Two times (last, 12/1/21)
3-Point Field Goals	
Season:	2, Idaho State (11/19/21)
Free Throws	
Season:	3, South Dakota (11/27/21)
Free Throw Attempts	
Season:	5, South Dakota (11/27/21)
Assists	
Season:	2, Idaho State (11/19/21)
Steals	
Season:	5, South Dakota (11/27/21)
Blocks	
Season:	2, Creighton (11/16/21)
Minutes Played	
Season:	21, South Dakota (11/27/21)

NOTING WILHELM BREIDENBACH

- Top 100 recruit who brings a combination of size and skill along with a high basketball IQ
- Underwent season-ending surgery on Dec. 22, as he suffered a leg injury in the second half of the Michigan game on Dec. 7
- Had four points and four rebounds against Michigan before leaving the game early in the second half

- Gave NU 17 good minutes off the bench with five points, four boards and a blocked shot against Indiana
- Had six points, two rebounds and a blocked shot in 14 minutes before fouling out at NC State
- Made a major impact vs. South Dakota without taking a shot, setting season bests in steals (five), rebounds (five) and minutes (21)
- Played just nine minutes because of foul trouble vs. Tennessee State

- Finished with four points and four rebounds in 19 minutes against Southern
- Had nine points, three boards and two assists vs. Idaho State, scoring six of his points in an 11-0 first half run
- Finished with three points, two boards, two assists and two blocked shots in 18 minutes against Creighton
- Totaled three points, three boards, a block and steal in 17 minutes against Sam Houston
- A four-star prospect, he ranked No. 75 in the 2021 ESPN100 and was ranked No. 97 nationally in the 247Sports Composite, which combines all of the major recruiting services
- Was a four-year starter at Mater Dei High School and legendary Coach Gary McKnight, scoring nearly 1,300 points and more than 750 rebounds

• Starred in a frontcourt with three Division I signees, averaging 15.5 points, 7.0 rebounds and 2.8 assists per game in 21 contests before suffering a season-ending knee injury after Mater Dei was 24-0

• Averaged 11.9 points and 8.0 rebounds per game during his junior season, as Mater Dei went 25-8 and reached the CIF Open **Division Regional semifinals**

- Played his AAU ball with Team Why Not on the EYBL circuit, helping the team to a runner-up finish in the 2019 Peach Jam
- Selected NU over Marguette, Michigan, Cal and Utah

#33 - OLEG KOJENETS | FR. | F | 7-0 | 223 | KAUNAS, LITHUANIA



CAREE	ER ST/	ATS	3																						
					Tota	al								Reb	ounds										
Year	GP G	iS	Min	Avg	FG	FGA	Pct	3FG	3FGA	Pct	FT	FTA	Pct	Off	Def	Tot	Avg	PF	FO	Ast	TO	Blk	Stl	Pts	Avg
2021-22	DNP																								

C CTATO

MISC. STATS			2021-22 GAN	NE-B)	/-G/	AM	E TOT	ALS															
Category	2021-22	Career					TOTAL		3-PTS					REBOUND									
Double-Figure Scoring	0	0	Opponent	Date	GS		FG FGA	Pct	3FG FGA	Pct	FT	FTA	Pct	Off Def	Tot	Avg	PF	FO	Α	TO	Blk Stl	Pts	Avg
Double-Figure Rebounding	0	0	W. Illinois Sam Houston	11/9/21 11/12/21		DNP DNP																	
Double-Figure Assists	0	0	Creighton	11/16/21		DNP																	
			Idaho State	11/19/21		DNP																	
Double-Doubles	0	0	Southern	11/21/21		DNP																	
Led NU in Scoring	0	0	Tennessee State	11/23/21		DNP																	
Led NU in Rebounding	0	0	South Dakota	11/23/21		DNP																	
Led NU in Assists	0	0	at NC State	12/1/21		DNP																	
			at Indiana Michigan	12/4/21 12/7/21		DNP DNP																	
20+ Point Games	0	0	vs. No. 18 Auburn	12/11/21		DNP																	
30+ Point Games	0	0	Kansas State	12/11/21		DNP																	
			Kennesaw State	12/22/21		DNP																	
			No. 13 Ohio State	1/2/22		DNP																	
						DNP																	
			at Rutgers	1/8/22		DNP																	
			No. 25 Illinois	1/11/22		DNP																	
			at No. 7 Purdue	1/14/22		DNP																	
			Indiana	1/17/22		DNP																	
			No. 11 Wisconsin	1/27/22		DNP																	
			Rutgers	1/29/22		DNP																	
			at Michigan	2/1/22		DNP																	

SEASON/NEB/CAREER HIGHS

Points	
Season:	None
Rebounds	
Season:	None
Field Goals	
Season:	None
3-Point Field Goals	
Season:	None
Free Throws	
Season:	None
Free Throw Attempts	
Season:	None
Assists	
Season:	None
Steals	
Season:	None
Blocks	
Season:	None
Minutes Played	
Season:	None

NOTING OLEG KOJENETS

- Seven-foot center who provides frontcourt depth and an evolving skill set who is expected to redshirt
- Was a three-star recruit by both 247Sports and Rivals and was ranked in the top-100 nationally by 247Sports prior to his senior season. He was rated No. 208 nationally and the No. 26 center nationally, in the 2020-21 247Sports Composite
- Was limited to just nine games at Western Reserve Academy in Ohio because of COVID-19, but teamed with Wisconsin freshman Markus Ilver
- Played for Zalgiris Kaunas' U-18 team at the 2020 adidas Next Generation Tournament, averaging 6.8 points on 50 percent shooting and 4.0 rebounds per game
- Represented Lithuania at the 2019 FIBA U16 European Championships, averaging 9.1 points, 6.3 rebounds and 1.7 blocked shots per game while shooting 49 percent from the field
- Both parents played at UNC Wilmington, as his father (Aleh) was a 6-foot-11 center who played in 114 games and an NCAA Tournament appearance in 2000 before playing professionally overseas
- His mother (Jurgita), was a 6-foot-6 center who holds the school record with 10 blocked shots in a game and ranks in the top-five at UNCW for blocks in season (71, 1998-99) and career (122, 1997-2000).

#35 - EDUARDO ANDRE | FR. | F | 6-11 | 236 | LONDON, ENGLAND



CARE	ER S	U/A L	3																						
					Tota	al								Reb	ounds										
Year	GP	GS	Min	Avg	FG	FGA	Pct	3FG	3FGA	Pct	FT	FTA	Pct	Off	Def	Tot	Avg	PF	FO	Ast	то	Blk	Stl	Pts	Avg
2020-21	20	0	176	8.8	22	34	.647	0	0	.000	9	20	.450	12	31	43	2.2	41	1	9	9	5	5	53	2.7
2021-22	20	0	231	11.6	24	42	.571	0	1	.000	17	34	.500	22	47	69	3.5	45	2	6	27	8	13	65	3.3
TOTAL	40	0	407	10.2	46	76	.605	0	1	.000	26	54	.481	34	78	112	2.8	86	3	15	36	13	18	118	3.0



Category	2021-22	Career
Double-Figure Scoring	1	1
Double-Figure Rebounding	0	0
Double-Figure Assists	0	0
Double-Doubles	0	0
Led NU in Scoring	0	0
Led NU in Rebounding	1	1
Led NU in Assists	0	0
20+ Point Games	0	0
30+ Point Games	0	0

				TOT	AL		3-	PTS					REE		S									
Opponent	Date	GS	Min	FG	FGA	Pct	3FG	FGA	Pct	FT	FTA	Pct	Off	Def	Tot	Avg	PF	FO	Α	TO	Blk	Stl	Pts	Av
W. Illinois	11/9/21		DNP																					
Sam Houston	11/12/21		15	3	4	.750	0	0	.000	5	6	.833	2	5	7	7.0	0	0	0	0	1	1	11	11.(
Creighton	11/16/21		13	1	5	.200	0	0	.000	2	2	1.000	0	3	3	5.0	1	0	0	1	0	1	4	7.5
Idaho State	11/19/21		5	0	2	.000	0	1	.000	0	0	.000	2	0	2	4.0	2	0	0	2	0	0	0	5.0
Southern	11/21/21		13	4	5	.800	0	0	.000	0	0	.000	1	1	2	3.5	2	0	1	0	0	0	8	5.8
Tennessee State	11/23/21		5	0	0	.000	0	0	.000	1	2	.500	1	0	1	3.0	1	0	0	1	0	0	1	4.8
South Dakota	11/27/21		12	1	2	.500	0	0	.000	1	4	.250	2	3	5	3.3	2	0	0	0	0	0	3	4.5
at NC State	12/1/21		DNP																					
at Indiana	12/4/21		14	1	2	.500	0	0	.000	0	0	.000	1	2	3	3.3	1	0	1	2	0	2	2	4.:
Michigan	12/7/21		12	0	0	.000	0	0	.000	4	6	.667	4	2	6	3.6	5	1	0	2	1	1	4	4.
vs. No. 18 Auburn	12/11/21		12	0	2	.000	0	0	.000	0	0	.000	0	1	1	3.3	1	0	0	4	0	0	0	3.3
Kansas State	12/19/21		7	0	0	.000	0	0	.000	0	1	.000	1	2	3	3.3	4	0	1	1	0	0	0	3.3
Kennesaw State	12/22/21		13	1	2	.500	0	0	.000	1	2	.500	1	4	5	3.5	4	0	0	2	0	1	3	3.3
No. 13 Ohio State	1/2/22		10	2	2	1.000	0	0	.000	0	0	.000	0	3	3	3.4	2	0	1	1	0	2	4	3.3
at No. 10 Michigan St.	1/5/22		8	1	1	1.000	0	0	.000	2	4	.500	1	2	3	3.4	5	1	0	0	0	2	4	3.4
at Rutgers	1/8/22		14	3	4	.750	0	0	.000	0	1	.000	0	3	3	3.4	1	0	0	2	1	1	6	3.6
Illinois	1/11/22		12	1	2	.500	0	0	.000	0	1	.000	0	4	4	3.4	2	0	0	1	1	1	2	3.5
at No. 7 Purdue	1/14/22		13	2	3	.667	0	0	.000	1	5	.200	0	2	2	3.3	4	0	1	4	0	0	5	3.6
Indiana	1/17/22		21	2	2	1.000	0	0	.000	0	0	.000	2	3	5	3.4	1	0	1	1	0	0	4	3.6
No. 11 Wisconsin	1/27/22		7	0	0	.000	0	0	.000	0	0	.000	1	3	4	3.4	2	0	0	2	1	0	0	3.4
Rutgers	1/29/22		10	0	0	.000	0	0	.000	0	0	.000	1	2	3	3.4	1	0	0	1	2	0	0	3.2
at Michigan	2/1/22		14	2	4	.500	0	0	.000	0	0	.000	2	2	4	3.5	4	0	0	0	1	1	4	3.3
Totals		0	231	24	42	.571	0	1	.000	17	34	.500	22	47	69	3.5	45	2	6	27	8	13	65	3.3

SEASON/NEB/CAREER HIGHS

Points	
Season:	11, Sam Houston (11/12/21)
NEB Career:	Same
Rebounds	
Season:	7, Sam Houston (11/12/21)
NEB Career:	Same
Field Goals	
Season:	4, Southern (11/21/21)
NEB Career:	4, Two times (last, 11/21/21)
3-Point Field Goals	
Season:	None
NEB Career:	Same
Free Throws	
Season:	5, Sam Houston (11/12/21)
NEB Career:	Same
Free Throw Attempts	
Season:	6, Two times (last, 12/7/21)
NEB Career:	Same
Assists	
Season:	1, Six times (last, 1/17/22)
NEB Career:	2, Two times (last, 3/4/21)
Steals	
Season:	2, Two times (last 1/2/22)
NEB Career:	2, Three times (last, 1/2/22)
Blocks	
Season:	2, Rutgers (1/29/22)
NEB Career:	2, Two times (last, 1/29/22)
Minutes Played	
Season:	21, Indiana (1/17/22)
NEB Career:	Same

NOTING EDUARDO ANDRE

- Second-year freshman who possesses size (6-foot-11) and wingspan (7-foot-5) while adding nearly 15 pounds from last season
- Played 14 minutes at Michigan, finishing with four points, four boards and a blocked shot
- · Blocked two shots and had three boards in 10 minutes of work against Rutgers
- Grabbed four rebounds in seven minutes of work against No. 11 Wisconsin
- Played a career-high 21 minutes against Indiana, finishing with four points and five rebounds
- Finished with five points and two rebounds in 13 minutes at No. 7 Purdue
- Totaled two points and four rebounds in 12 minutes against No. 25 Illinois
- Finished with six points on 3-of-4 shooting and three rebounds in 14 minutes at Rutgers
- Had four points, three rebounds and two steals in eight minutes at No. 10 Michigan State before fouling out
- Gave the Huskers 10 good minutes off the bench against No. 13 Ohio State with four points, three boards and two steals
- Finished with five rebounds and three points in 13 minutes against Kennesaw State
- Totaled four points and six rebounds including four offensive boards against Michigan
- Had three rebounds, two steals and a basket in 14 minutes at Indiana
- Gave the Huskers good minutes against South Dakota, grabbing five rebounds and adding two points in 12 minutes
- Hit 4-of-5 shots and grabbed two rebounds in 13 minutes against Southern
- Grabbed two offensive rebounds in five minutes off the bench against Idaho
- Had four points and three boards in 13 minutes against Creighton

• Put together one of his best games in the win over Sam Houston, setting career highs in points (11) and rebounds (seven) in 15 minutes, providing a spark off the bench

Appeared in 20 games as a true freshman, averaging 2.7 points on nearly 65 percent shooting and 2.2 rebounds per game

• Played more extensively in the final stretch of the year, averaging 4.7 ppg on 80 percent shooting and 2.8 rpg over his final six contests

 Played one of his best games of the 2020-21 season against Minnesota with seven points and six boards in 15 minutes • Made his debut against Doane on Dec. 17, 2020, finishing with nine points on 4-of-4 shooting, four rebounds and two blocked shots after missing NU's first six games due to Big Ten protocols

• Three-star recruit who averaged 10.3 points, 9.8 rebounds and 3.9 blocked shots per game at AZ Compass Prep as a high school senior in 2019-20

• Moved to America prior to his sophomore season and spent two years at Woodrow Wilson High School in Dallas, averaging 12.3 points, 11.5 rebounds and 4.3 blocks per game and was named district defensive player of the year

Was a late bloomer to the sport, as he didn't start playing basketball competitively until he was 14 years old and grew up playing soccer

Chose NU over offers from Illinois, Maryland and Texas A&M among others





CAREE	ER S	TAT	S																						
Total Year GP GS Min Avg FG FGA Pct 3FG 3FGA Pct FT FTA Pct Off Def Tot Avg PF FO Ast TO Blk Stl Pts																									
Year	GP	GS	Min	Avg	FG	FGA	Pct	3FG	3FGA	Pct	FT	FTA	Pct	Off	Def	Tot	Avg	PF	FO	Ast	то	Blk	Stl	Pts	Avg
2021-22	8	0	9	1.1	0	2	.000	0	0	.000	0	0	.000	0	1	1	0.1	0	0	0	0	0	0	0	0.0
TOTAL	8	0	9	1.1	0	2	.000	0	0	.000	0	0	.000	0	1	1	0.1	0	0	0	0	0	0	0	0.0

NOTING JACKSON CRONIN

One of two walk-ons added this season, as Cronin earned first-team all-county honors after averaging 21.3 points, 8.0 rebounds and 6.1 assists per game at Great Neck North High School in 2020-21
 Was a four-year performer and two-time All-Nassau County selection, averaging more than 20 points per game as a junior and senior

- Played in the Maccabi Pan American games in 2019 for the U16 USA Team, earning a gold medal.
- Father (Steve) played collegiately at Tufts

#12 - SAM HOIBERG | FR. | G | 6-0 | 184 | LINCOLN, NEB.



				Total									Rebo	unds										
Year	GP GS	Min	Avg	FG	FGA	Pct	3FG	3FGA	Pct	FT	FTA	Pct	Off	Def	Tot	Avg	PF	FO	Ast	TO	Blk	Stl	Pts	Av
2021-22	DNP																							
TOTAL	DNP																							

NOTING SAM HOIBERG

• Walk-on who is in his first season at Nebraska after averaging 14.9 points, 4.2 rebounds and 3.8 assists at Lincoln Pius X High School in 2020-21

- Garnered honorable-mention all-state honors as a senior helping the school to an 18-4 mark and berth in the Class A (largest class) state tournament
- Was a two-year starter at Pius X, averaging 14.5 ppg, 4.5 rpg and 3.5 apg in his first season at the school after moving to Lincoln
- Is an accomplished golfer who helped Pius X to state runner-up honors in 2021

• Is the son of NU Head Coach Fred Hoiberg, who played collegiately at Iowa State and in the NBA for a decade, while his oldest brother Jack, spent four seasons at Michigan State before transferring to UT-Arlington for the 2021-22 campaign

#15 - CHRIS MCGRAW | SO. | G | 6-0 | 176 | COLUMBUS, OHIO




CAREE	ER S	TAT	S																						
					Tota	al								Reb	ounds										
Year	GP	GS	Min	Avg	FG	FGA	Pct	3FG	3FGA	Pct	FT	FTA	Pct	Off	Def	Tot	Avg	PF	FO	Ast	TO	Blk	Stl	Pts	Avg
2018-19*	4	0	6	1.5	0	1	.000	0	0	.000	0	0	.000	0	0	0	0.0	0	0	0	2	0	0	0	0.0
2021-22	6	0	8	1.3	0	0	.000	0	0	.000	0	0	.000	0	0	0	0.0	0	0	1	0	0	0	0	0.0
TOTAL	6	0	8	1.3	0	0	.000	0	0	.000	0	0	.000	0	0	0	0.0	0	0	1	0	0	0	0	0.0
All*	10	0	14	1.4	0	1	.000	0	0	.000	0	0	.000	0	0	0	0.0	0	0	1	2	0	0	0	0.0
* Statistics	from	Ohio l	Jniversit	v																					

NOTING CHRIS MCGRAW

• Walk-on who is in his second season at Nebraska after transferring from Division III Otterbein University, where he did not play last season because of injury

- Began his collegiate career at Ohio University in 2018-19, playing in four games and recording two assists in six minutes of action
- Was a teammate of Trey McGowens at Hargrave Military Academy in 2017-18, as the team went 33-4 and was ranked fourth nationally

#21 - JACE PIATKOWSKI | R-FR. | G | 6-3 | 177 | OMAHA, NEB.



CAREE	ER S	TAT	S																						
					Tota	ıl								Rebo	ounds										
Year	GP	GS	Min	Avg	FG	FGA	Pct	3FG	3FGA	Pct	FT	FTA	Pct	Off	Def	Tot	Avg	PF	FO	Ast	то	Blk	Stl	Pts	Avg
2020-21	10	0	18	1.8	1	1	1.000	1	1	1.000	1	2	.500	1	1	2	0.2	0	0	0	1	0	0	4	0.4
2021-22	DNP)																							
TOTAL	10	0	18	1.8	1	1	1.000	1	1	1.000	1	2	.500	1	1	2	0.2	0	0	0	1	0	0	4	0.4

NOTING JACE PIATKOWSKI

• Third-year walk-on who played in 10 games in 2020-21, including seven times in Big Ten play

- Made his debut and hit a 3-pointer in a season-high four minutes against McNeese State
- Played at Elkhorn South, averaging 18.6 points and 3.3 rebounds per game as a senior, to earn honorable-mention all-state honors from the Omaha World-Herald
- His father (Eric) played at Nebraska from 1991-94 and spent 14 years in the NBA
- The elder Piatkowski ranks second in school history with 1,934 points and was a two-time All-Big Eight pick and 1994 Big Eight Tournament MVP

2021-22 BOXSCORES

NC44

Idaho St. - 60

WESTERN ILLINOIS 75, NEBRASKA 74

ĸ	AA,						Wes	l Baskett stern II 21 Pinnaci ebraska v	l. at l e Bank	Neb Aren	rask a, Linc	a				0"	iciale.	Stava Mr	kinkins	Game Atter	Time: 7:01 Duration: 2 ndance: 15,
Vest	ern III 75		Re	cord: 1	-0											0	iciuis.	Clore no		,	Jyu, 00011 0
				FG	3P	FT	Re	bounds	Fo	uls	ΤР	AS	то	ST	Blo	cks	+/-			ng By F	
NO.	. Name		Min	M-A	M-A	M-A	OR	DR TO	PF	FD	•••	~			BS	BA		1 st F		13-38	34.2%
2	Tamell Pearso	on F	25:02	3-9	0-2	0-0	2	2 4	1	1	6	2	2	1	0	1	12		PT%	3-15	20.0%
25	Will Carius	F	32:43	4-15	2-8	1-3	3	3 6	5	2	11	1	3	0	0	0	-1		т%	4-8	50%
	Luka Barisic	F	19:37	5-11	2-6	0-0	2	7 9	2	1	12	1	2	1	0	0	1	2 nd F		17-39	43.6%
15	Colton Sanda	ge G	17:54	3-9	1-6	0-0	1	2 3	5	0	7	3	1	0	0	0	5		PT%	6-18	33.3%
5	Trenton Mass	ner	32:49	8-16	4-8	1-3	0	8 8	5	4	21	1	4	0	0	0	-8		Т%	2-6	33.3%
11	Jadrian Flores	6	15:36	1-2	0-1	0-1	2	4 6	4	2	2	2	1	2	0	1	-5	GM F		30-77	39.0%
24	George Dixon		21:52	3-4	0-0	2-3	7	2 9	1	3	8	0	3	0	0	1	-9		PT% T%	9-33 6-14	27.3% 42.9%
22	KJ Lee		08:41	0-2	0-1	1-2	0	2 2	0	1	1	1	0	0	0	0	4				
3	Cameron Burr	rell	20:58	3-8	0-0	1-2	5	3 8	1	4	7	0	1	2	1	0	10		uead	Ball Reb	ounds: 2,
13	Braden Lamar	r	04:48	0-1	0-1	0-0	0	0 0	1	0	0	0	0	1	0	0	-4				
Tear	m						1	1 2			0		1								
	-1-			30-77	9-33	6-14	00			40	75	11	18	7	1	3					
I ota	115			30-77	9-33	0-14	23	34 57	25	18	15					3	1				
Tota	115			30-77	9-33	0-14	23	34 57	25	18	15		echr	· ·	<u> </u>		· ·				
	als aska - 74		Re	acord: 0		0-14	23	34 57	25	18	15			· ·	<u> </u>		· ·				
			Re			0-14		bound		18 Duls	_	Т	echr	nical	<u> </u>	ls: N	ONE		hooti	ng By F	Period
lebra			Re Min	ecord: 0	-1	-	Re		s F	ouls	тр			· ·	Fou	ls: N	ONE +/-	S 1 st F	G%	11-33	33.3%
lebra	aska - 74	er F		ecord: 0	-1 3P	FT M-A 2-2	Re	bound	s F	ouls	_	Т	echr	nical	Fou	ls: N	ONE	S 1 st F 3	G% PT%	11-33 2-11	33.3% 18.2%
lebra	aska - 74 . Name	er F G	Min	FG M-A	-1 3P M-A	FT M-A	Re	bound DR TC	s Fr	ouls FD	ТР	T	echr TO	nical ST	Fou Blo BS	IS: N cks BA	ONE +/-	S 1 st F 3 F	G% PT% T%	11-33 2-11 8-9	33.3% 18.2% 88.9%
NO.	aska - 74 . Name Derrick Walke	G	Min 28:13	FG M-A 1-3	-1 3P M-A 0-1	FT M-A 2-2	Re OR 2	bound DR TC 6 8	s Fr T Pf 2 3	FD 2	TP	T AS 0	echr TO 1	nical ST 0	Fou Blo BS	IS:N cks BA 0	+/-	S 1 st F 3 F 2 nd F	G% PT% T% G%	11-33 2-11 8-9 12-26	33.3% 18.2% 88.9% 46.2%
NO. 13 0	aska - 74 . Name Derrick Walke C.J. Wilcher	G Jr. G Ins G	Min 28:13 32:12 34:28	FG M-A 1-3 2-4	-1 3P M-A 0-1 2-4	FT M-A 2-2 1-2	Re OR 2 0	bound <u>DR TC</u> 6 8 3 3 11 13 2 3	s Fr T Pf 2 3 3 2 3	FD 2 1 5	TP 4 7	T AS 0 1 5 0	TO 1 3 2	nical ST 0	Fou Blo BS 1 0	Is: N Cks BA 0 0	+/- -5 -6 3	S 1 st F 3 F 2 nd F 3	G% PT% T% G% PT%	11-33 2-11 8-9 12-26 3-9	33.3% 18.2% 88.9% 46.2% 33.3%
NO. 13 0	aska - 74 Name Derrick Walke C.J. Wilcher Alonzo Verge	G Jr. G ms G	Min 28:13 32:12 34:28	FG M-A 1-3 2-4 9-20	-1 3P M-A 0-1 2-4 1-2	FT M-A 2-2 1-2 7-9	Re OR 2 0 2	bound DR TC 6 8 3 3 11 13	s Fr T Pf 2 3 3 2 3	FD 2 1 5	TP 4 7 26	T AS 0 1 5	TO 1 3 3	st 0 0	Fou Blo BS 1 0 1	cks BA 0 1	+/- -5 -6 6	S 1 st F 3 F 2 nd F 3 F	G% PT% T% G% PT% T%	11-33 2-11 8-9 12-26 3-9 15-22	33.3% 18.2% 88.9% 46.2% 33.3% 68.2%
NO. 13 0 1 2 5	aska - 74 Name Derrick Walke C.J. Wilcher Alonzo Verge Trey McGowe	G Jr. G Ins G Vens G	Min 28:13 32:12 34:28 25:43	FG M-A 1-3 2-4 9-20 3-6	-1 3P M-A 0-1 2-4 1-2 0-0	FT M-A 2-2 1-2 7-9 3-6	Re OR 2 0 2	bound <u>DR TC</u> 6 8 3 3 11 13 2 3	s Fr T Pf 2 3 3 2 3	2 1 5 7	TP 4 7 26 9	T AS 0 1 5 0	TO 1 3 2	nical ST 0 0 0 3	Fou Blo BS 1 0 1 0	bcks BA 0 1 0	+/- -5 -6 3	S 1 st F 3 2 nd F 3 F GM F	G% PT% T% G% PT% T% G%	11-33 2-11 8-9 12-26 3-9 15-22 23-59	33.3% 18.2% 88.9% 46.2% 33.3% 68.2% 39.0%
NO. 13 1 1 2 5 30	aska - 74 . Name Derrick Walke C.J. Wilcher Alonzo Verge Trey McGowe Bryce McGow	G Jr. G Ins G Vens G aga	Min 28:13 32:12 34:28 25:43 39:21	ecord: 0 FG M-A 1-3 2-4 9-20 3-6 7-18	-1 3P M-A 0-1 2-4 1-2 0-0 1-6	FT M-A 2-2 1-2 7-9 3-6 10-12	Re OR 2 0 2 1 0	bound <u>DR TC</u> 6 8 3 3 11 13 2 3 6 6	s Fr T Pr 2 3 3 2 3 3 1 0 4	2 1 5 7	TP 4 7 26 9 25	T AS 0 1 5 0 0 0 0 0	TO 1 3 2 2	nical ST 0 0 0 3 1	Fou Blo BS 1 0 1 0 0	Cks BA 0 1 0 0	ONE -5 -6 3 -6 -1 4	S 1 st F 3 F 2 nd F 3 F GM F 3	G% T% G% PT% T% G% PT%	11-33 2-11 8-9 12-26 3-9 15-22 23-59 5-20	33.3% 18.2% 88.9% 46.2% 33.3% 68.2% 39.0% 25.0%
NO. 13 0 1 2 5 30 32	aska - 74 Derrick Walke C.J. Wilcher Alonzo Verge Trey McGowe Bryce McGow Keisei Tomina	G Jr. G Ins G Vens G aga Jenbach	Min 28:13 32:12 34:28 25:43 39:21 17:53	ecord: 0 FG M-A 1-3 2-4 9-20 3-6 7-18 1-5	-1 3P M-A 0-1 2-4 1-2 0-0 1-6 1-5	FT M-A 2-2 1-2 7-9 3-6 10-12 0-0	Re OR 2 0 2 1 0 0	bound <u>DR TO</u> 6 8 3 3 11 13 2 3 6 6 1 1	s Fr T Pf 3 3 3 1 0	FD 2 1 5 7 4	TP 4 7 26 9 25 3	T AS 0 1 5 0 0 0 0	TO 1 3 2 2 0	ST 0 0 3 1 3	Fou Blo BS 1 0 1 0 0 0	0 0 1 0 0 0	ONE -5 -6 3 -6 -1 4 3	S 1 st F 3 F 2 nd F 3 GM F 3 F	G% PT% G% PT% T% G% PT% T%	11-33 2-11 8-9 12-26 3-9 15-22 23-59 5-20 23-31	33.3% 18.2% 88.9% 46.2% 33.3% 68.2% 39.0% 25.0% 74.2%
NO. 13 0 1 2 5 30 32 23	Aska - 74 Derrick Walke C.J. Wilcher Alonzo Verge Trey McGowe Bryce McGow Keisei Tomina Wilhelm Breid	G Jr. G Ins G Vens G aga Jenbach	Min 28:13 32:12 34:28 25:43 39:21 17:53 11:38	FG M-A 1-3 2-4 9-20 3-6 7-18 1-5 0-3	-1 3P M-A 0-1 2-4 1-2 0-0 1-6 1-5 0-2	FT M-A 2-2 1-2 7-9 3-6 10-12 0-0 0-0	Re OR 2 1 0 0 0 0 0	bound <u>DR TO</u> 6 8 3 3 11 13 2 3 6 6 1 1 0 0	s Fr T Pf 2 3 3 2 3 3 1 0 4 2	FD 2 1 5 5 7 4 1	TP 4 7 26 9 25 3 0	T AS 0 1 5 0 0 0 0 0	TO 1 3 2 2 0 1	nical ST 0 0 0 3 1 3 1 3	Fou Blo BS 1 0 1 0 0 1	BA 0 0 1 0 0 0 0 0 0	ONE -5 -6 3 -6 -1 4	S 1 st F 3 F 2 nd F 3 GM F 3 F	G% PT% G% PT% T% G% PT% T%	11-33 2-11 8-9 12-26 3-9 15-22 23-59 5-20 23-31	33.3% 18.2% 88.9% 46.2% 33.3% 68.2% 39.0% 25.0% 74.2%
NO. 13 0 1 2 5 30 32 23	Name Derrick Walke C.J. Wilcher Alonzo Verge Trey McGowe Bryce McGow Keisei Tomina Wilhelm Breid Keon Edward Trevor Lakes	G Jr. G Ins G Vens G aga Jenbach	Min 28:13 32:12 34:28 25:43 39:21 17:53 11:38 06:12	ecord: 0 FG M-A 1-3 2-4 9-20 3-6 7-18 1-5 0-3 0-0	3P M-A 0-1 2-4 1-2 0-0 1-6 1-5 0-2 0-0	FT M-A 2-2 1-2 7-9 3-6 10-12 0-0 0-0 0-0 0-0	Re OR 2 1 0 0 0 1	bound <u>DR TC</u> 6 8 3 3 11 13 2 3 6 6 1 1 0 0 0 1	s Fr 7 PH 2 3 3 2 3 2 3 1 0 4 2 1	Puls FD 2 1 5 5 7 4 1 0	TP 4 7 26 9 25 3 0 0	T AS 0 1 5 0 0 0 0 0 0	TO 1 3 2 2 0 1 0	ST 0 0 3 1 3 1 0	Fou Blo BS 1 0 1 0 0 1 0 0	BA 0 0 1 0 0 0 0 0 0 0	ONE -5 -6 3 -6 -1 4 3	S 1 st F 3 F 2 nd F 3 GM F 3 F	G% PT% G% PT% T% G% PT% T%	11-33 2-11 8-9 12-26 3-9 15-22 23-59 5-20 23-31	33.3% 18.2% 88.9% 46.2% 33.3% 68.2% 39.0% 25.0% 74.2%
NO. 13 0 1 2 5 30 32 23 14	Name Derrick Walke C.J. Wilcher Alonzo Verge Trey McGowe Bryce McGow Keisei Tomina Wilhelm Breid Keon Edward: Trevor Lakes m	G Jr. G Ins G Vens G aga Jenbach	Min 28:13 32:12 34:28 25:43 39:21 17:53 11:38 06:12	ecord: 0 FG M-A 1-3 2-4 9-20 3-6 7-18 1-5 0-3 0-0 0-0	3P M-A 0-1 2-4 1-2 0-0 1-6 1-5 0-2 0-0 0-0 0-0	FT M-A 2-2 1-2 7-9 3-6 10-12 0-0 0-0 0-0 0-0	Re OR 2 1 0 0 0 1 0 1 0	bound <u>DR TO</u> 6 8 3 3 11 13 2 3 6 6 1 1 0 0 0 1 0 0	s Fr PP 2 3 3 2 3 3 1 0 0 4 2 1	Puls FD 2 1 5 5 7 4 1 0	TP 4 7 26 9 25 3 0 0 0	T AS 0 1 5 0 0 0 0 0 0	TO 1 3 2 2 0 1 0 0 0	ST 0 0 3 1 3 1 0	Fou Blo BS 1 0 1 0 0 1 0 0	BA 0 0 1 0 0 0 0 0 0 0	ONE -5 -6 3 -6 -1 4 3	S 1 st F 3 F 2 nd F 3 GM F 3 F	G% PT% G% PT% T% G% PT% T%	11-33 2-11 8-9 12-26 3-9 15-22 23-59 5-20 23-31	Period 33.3% 18.2% 88.9% 46.2% 33.3% 68.2% 39.0% 25.0% 74.2% rounds: 3,1%
NO. 13 0 1 2 5 30 32 23 14 Tear	Name Derrick Walke C.J. Wilcher Alonzo Verge Trey McGowe Bryce McGow Keisei Tomina Wilhelm Breid Keon Edward: Trevor Lakes m	G Jr. G Ins G Vens G aga Jenbach	Min 28:13 32:12 34:28 25:43 39:21 17:53 11:38 06:12	ecord: 0 FG M-A 1-3 2-4 9-20 3-6 7-18 1-5 0-3 0-0 0-0	3P M-A 0-1 2-4 1-2 0-0 1-6 1-5 0-2 0-0 0-0 0-0	FT M-A 2-2 1-2 7-9 3-6 10-12 0-0 0-0 0-0 0-0 0-0 0-0	Re or 2 0 2 1 0 0 0 1 0 1 0	bound DR TO 6 8 3 3 11 13 2 3 6 6 1 1 0 0 0 1 0 0 1 2	s Fr PP 2 3 3 2 3 3 1 0 0 4 2 1	PUIS FD 2 1 5 5 7 4 1 0 0	TP 4 7 26 9 25 3 0 0 0 0 0	AS 0 1 5 0 0 0 0 0 0 0 0 0	TO 1 3 2 2 0 1 0 0 0 0 0	ST 0 0 0 3 1 3 1 0 0 0 8	Blo Blo BS 1 0 1 0 0 0 0 1 0 0 3	Is: N CKS BA 0 0 1 0 0 0 0 0 0 0 1 1 1	+/- -5 -6 6 3 -6 -1 4 3 -3 -1	S 1 st F 3 F 2 nd F 3 F GM F 3 F	G% PT% G% PT% T% G% PT% T%	11-33 2-11 8-9 12-26 3-9 15-22 23-59 5-20 23-31	33.3% 18.2% 88.9% 46.2% 33.3% 68.2% 39.0% 25.0% 74.2%
NO. 13 0 1 2 5 30 32 23 14 Tear	Name Derrick Walke C.J. Wilcher Alonzo Verge Trey McGowe Bryce McGow Keisei Tomina Wilhelm Breid Keon Edward: Trevor Lakes m	G Jr. G Ins G Vens G aga Jenbach	Min 28:13 32:12 34:28 25:43 39:21 17:53 11:38 06:12 04:20	ecord: 0 FG M-A 1-3 2-4 9-20 3-6 7-18 1-5 0-3 0-0 0-0	-1 3P M-A 0-1 2-4 1-2 0-0 1-6 1-5 0-2 0-0 0-0 0-0 5-20	FT M-A 2-2 1-2 7-9 3-6 10-12 0-0 0-0 0-0 0-0 0-0 23-31	Re OR 2 0 2 1 0 0 0 0 1 0 0 1 7	DR TO 6 8 3 3 11 13 2 3 6 6 1 1 0 0 0 1 0 0 1 2 30 3	s Fr 7 PF 2 3 3 2 3 3 2 3 3 1 0 0 4 4 2 1 7 18	Puls FD 2 1 5 5 7 4 1 0 0 8 25	TP 4 7 26 9 25 3 0 0 0 0 0 74	AS 0 1 5 0 0 0 0 0 0 0 0 0 0 0 7	TO 1 3 2 2 0 1 0 0 0 12 echr	ST 0 0 0 3 1 3 1 0 0 0 8 8	Fou Blo BS 1 0 1 0 0 0 1 0 0 0 1 0 0 5 Fou	IS: N BA 0 0 1 0 0 0 0 0 0 0 0 0 0 0 0 0 0 0 0	+/- -5 -6 -6 -1 4 3 -3 -1 ONE	S 1 st F 3 F 2 nd F 3 F GM F 3 F	G% PT% G% PT% T% G% PT% T%	11-33 2-11 8-9 12-26 3-9 15-22 23-59 5-20 23-31	33.3% 18.2% 88.9% 46.2% 33.3% 68.2% 39.0% 25.0% 74.2%
NO. 13 0 1 2 5 30 32 23 14 Tear Tota	Aska - 74 Derrick Walke C.J. Wilcher Alonzo Verge Trey McGowe Bryce McGowe Bryce McGow Keisei Tomina Wilhelm Breidt Keon Edwardt Trevor Lakes m als	G Jr. G Ins G vens G ga Jenbach s WIU	Min 28:13 32:12 34:28 25:43 39:21 17:53 11:38 06:12 04:20	FG MA 1-3 2-4 9-20 3-6 7-18 1-5 0-3 0-0 0-0 23-59 EB	1 3P M-A 0-1 2-4 1-2 0-0 1-6 1-5 0-2 0-0 0-0 5-20 Po	FT M-A 2-2 1-2 7-9 3-6 10-12 0-0 0-0 0-0 0-0 0-0 23-31	Re or 2 1 0 2 1 0 0 0 1 0 1 7	bound pr to 6 8 3 3 11 13 2 3 6 6 1 1 0 0 0 1 0 0 1 2 30 3 W	s Fr pr 2 3 3 2 3 3 2 3 3 1 1 0 4 2 1 1 7 18	Duls FD 2 1 5 5 7 4 1 0 0 0 8 25	TP 4 7 26 9 25 3 0 0 0 0 0 74	AS 0 1 5 0 0 0 0 0 0 0 0 0 0 0 7	TO 1 3 3 2 2 0 1 0 0 0 1 2 0 1 1 0 0 0 12	ST 0 0 0 3 1 3 1 0 0 0 8 8	Fou Blo BS 1 0 1 0 0 0 1 0 0 0 1 0 0 5 Fou	IS: N BA 0 0 1 0 0 0 0 0 0 0 0 0 0 0 0 0 0 0 0	+/- -5 -6 -6 -1 4 3 -3 -1 ONE	S 1 st F 3 F 2 nd F 3 F GM F 3 F	G% PT% G% PT% T% G% PT% T%	11-33 2-11 8-9 12-26 3-9 15-22 23-59 5-20 23-31	33.3% 18.2% 88.9% 46.2% 33.3% 68.2% 39.0% 25.0% 74.2%
NO. 13 0 1 2 30 32 23 14 Tear Tota Bigg	aska - 74 . Name Derrick Walke C.J. Wilcher Alonzo Verge Trey McGove Trey McGove Bryce McGow Keisei Tomina Wilhelm Breid Keon Edwardt Trevor Lakes m als gest lead	G Jr. G vens G ga lenbach s <u>WIU</u> 7 (1 st 13:57)	Min 28:13 32:12 34:28 25:43 39:21 17:53 11:38 06:12 04:20 NI 7 (1 ^s	Cord: 0 FG M-A 1-3 2-4 9-20 3-6 7-18 1-5 0-3 0-0 0-0 23-59 EB t ⁶ :54)	-1 3P M-A 0-1 2-4 1-2 0-0 1-6 1-5 0-2 0-0 0-0 5-20	FT M-A 2-2 1-2 7-9 3-6 10-12 0-0 0-0 0-0 0-0 0-0 23-31 ints fm rnove	Re or 2 1 0 2 1 0 0 0 1 0 1 7	bound pr to 6 8 3 3 11 13 2 3 6 6 1 1 0 0 0 1 0 0 1 2 30 3 10 10 10 10 10 10 10 10 10 10	s Fr pr 2 3 3 2 3 3 2 3 3 2 3 3 2 3 3 1 0 0 4 2 1 1 7 18 7 7 18	Duls FD 2 1 5 5 7 4 1 0 0 0 3 25 EB 21	TP 4 7 26 9 25 3 0 0 0 0 0 74	AS 0 1 5 0 0 0 0 0 0 0 0 0 0 0 7	TO 1 3 2 2 0 1 0 0 0 12 echr	ST 0 0 0 3 1 3 1 0 0 8 8 iical	Fou Blo BS 1 0 1 0 0 0 0 1 0 0 0 1 0 0 0 5 0 0 0 5 0 0 0 0	IS: N BA 0 0 1 0 0 0 0 0 0 0 0 0 0 0 0 0 0 0 0	+/- -5 -6 6 3 -6 -1 4 3 -3 -3 ONE	S 1 st F 3 F 2 nd F 3 F GM F 3 F	G% PT% G% PT% T% G% PT% T%	11-33 2-11 8-9 12-26 3-9 15-22 23-59 5-20 23-31	33.3% 18.2% 88.9% 46.2% 33.3% 68.2% 39.0% 25.0% 74.2%
NO. 13 0 1 2 30 32 23 14 Tear Tota Bigg Bes	aska - 74 Name Derrick Walke C.J. Wilcher Alonzo Verge Trey McCowe Bryce McCowe Bryce McCowe Bryce McCowe Keisei Tomina Wilhelm Breid Keon Edward Trevor Lakes m als Jest lead t Scoring Run	G Jr. G ins G aga lenbach s WIU 7 (1 st 13:57) 9 (2 nd 10:41)	Min 28:13 32:12 34:28 25:43 39:21 17:53 11:38 06:12 04:20 NI 7 (1 ^s 12 (1 ^s	Cord: 0 FG M-A 1-3 2-4 9-20 3-6 7-18 1-5 0-3 0-0 0-0 23-59 EB t ⁶ :54)	-1 3P M-A 0-1 2-4 1-2 0-0 1-6 1-5 0-2 0-0 0-0 5-20 Po Tu Pa	FT M-A 2-2 1-2 7-9 3-6 10-12 0-0 0-0 0-0 0-0 23-31 ints fm rnove	Re OR 2 0 2 1 0 0 1 0 1 7 7 0 0 1 7 0 0 0 1 7 0 0 0 0 0 0 0 0 0 0 0 0 0	bound DR TO 6 8 3 3 11 13 2 3 6 6 1 1 0 0 0 1 0 0 1 2 30 3 W 10 42 42 42 42 42 42 42 42 42 42	s F PP 2 3 3 3 2 3 3 2 3 3 2 3 3 1 0 0 4 4 2 1 7 18 7 7 18	EB 2 1 5 7 4 1 0 0 2 2 5 7 4 1 0 0 2 2 5 7 4 1 0 0 0 2 2 5 7 4 1 0 0 0 0 0 0 0 0 0 0 0 0 0	TP 4 7 26 9 25 3 0 0 0 0 0 74	AS 0 1 5 0 0 0 0 0 0 0 0 0 0 0 0 7 T	TO 1 3 2 2 0 1 0 0 12 echr by P 1st	ST 0 0 0 0 3 1 3 1 0 0 8 mical Perio	Fou Blo BS 1 0 1 0 0 1 0 0 1 0 0 1 0 0 1 0 0 5 0 Fou Blo BS 1 0 0 1 0 0 5 7 7 8 8 8 7 7 9 7 8 9 8 7 9 7 9 8 8 7 9 7 9	Is: N BA 0 0 1 0 0 0 0 0 0 0 0 0 0 0 0 0 0 0 0	+/- -5 -6 6 3 -6 -1 4 3 -3 -3 ONE	S 1 st F 3 F 2 nd F 3 F GM F 3 F	G% PT% G% PT% T% G% PT% T%	11-33 2-11 8-9 12-26 3-9 15-22 23-59 5-20 23-31	33.3% 18.2% 88.9% 46.2% 33.3% 68.2% 39.0% 25.0% 74.2%
NO. 13 0 1 2 5 30 32 23 14 Tear Tota Bigg Best Lead	aska - 74 Name Derrick Walke C.J. Wilcher Alonzo Vorge Tray McGaw Bryce McGaw Keisel Tomina Wilneim Breid Keon Edwardt Trevor Lakes m Jas gest lead 4 Changes	G Jr. G ins G evens G aga Jenbach s 7 (1 st 13:57) 9 (2 nd 10:41) 1	Min 28:13 32:12 34:28 25:43 39:21 17:53 11:38 06:12 04:20 NI 7 (1 ^s 12 (1 ^s 12 (1 ^s 2	Cord: 0 FG M-A 1-3 2-4 9-20 3-6 7-18 1-5 0-3 0-0 0-0 23-59 EB t ⁶ :54)	1 3P M-A 0-1 2-4 1-2 0-0 1-6 1-5 0-2 0-0 0-0 5-20 5-20	FT M-A 2-2 1-2 7-9 3-6 10-12 0-0 0-0 0-0 0-0 23-31 ints fm rnove int cond (Re OR 2 0 2 1 0 0 1 0 1 0 1 7 7 Char	bound pr to 6 8 3 3 3 11 13 2 3 6 6 1 1 0 0 0 1 0 0 1 2 30 3 30 11 2 3 6 6 8 3 3 3 11 13 2 3 6 1 1 1 0 0 0 0 1 2 3 0 3 3 1 1 1 2 3 6 6 8 8 3 1 1 1 3 2 3 6 1 1 1 2 3 3 3 3 3 3 3 3 3 3 3 3 3 3 3	s Fr PP 2 3 3 2 3 3 1 0 4 4 2 1 7 18 7 7 18	EB 2 1 5 5 7 4 1 0 0 2 5 7 4 1 0 0 8 25 8 1 1 1 5 5 7 4 1 0 0 8 2 5 5 7 4 1 1 5 5 7 7 4 1 5 5 7 7 4 1 5 5 7 7 4 1 5 5 7 7 4 1 5 5 7 7 4 1 5 5 7 7 4 1 5 5 7 7 4 1 5 5 7 7 4 1 5 5 7 7 4 1 5 5 7 7 4 1 5 5 7 7 4 1 5 5 7 7 8 5 7 7 8 8 8 7 8 8 8 8 8 8 8 8 8 8 8 8 8	TP 4 7 26 9 25 3 0 0 0 0 74	AS 0 1 5 0 0 0 0 0 0 0 0 0 0 0 7	TO 1 3 2 2 0 1 0 0 0 12 echr by P	ST 0 0 0 3 1 3 1 0 0 8 8 iical	Fou Blo BS 1 0 1 0 0 1 0 0 1 0 0 1 0 0 1 0 0 5 0 Fou Blo BS 1 0 0 1 0 0 5 7 7 8 8 8 7 7 9 7 8 9 8 7 9 7 9 8 8 7 9 7 9	IS: N BA 0 0 1 0 0 0 0 0 0 0 0 0 0 0 0 0 0 0 0	+/- -5 -6 6 3 -6 -1 4 3 -3 -3 ONE	S 1 st F 3 F 2 nd F 3 F GM F 3 F	G% PT% G% PT% T% G% PT% T%	11-33 2-11 8-9 12-26 3-9 15-22 23-59 5-20 23-31	33.3% 18.2% 88.9% 46.2% 33.3% 68.2% 39.0% 25.0% 74.2%
NO. 13 0 1 2 5 30 32 23 14 Tear Tota Bigg Best Leac Time	aska - 74 Name Derrick Walke C.J. Wilcher Alonzo Verge Trey McCowe Bryce McCowe Bryce McCowe Bryce McCowe Keisei Tomina Wilhelm Breid Keon Edward Trevor Lakes m als Jest lead t Scoring Run	G Jr. G ins G evens G aga Jenbach s 7 (1 st 13:57) 9 (2 nd 10:41) 1	Min 28:13 32:12 34:28 25:43 39:21 17:53 11:38 06:12 04:20 NI 7 (1 ^s 12 (1 ^s	Cord: 0 FG M-A 1-3 2-4 9-20 3-6 7-18 1-5 0-3 0-0 0-0 23-59 EB t ⁶ :54)	1 3P M-A 0-1 2-4 1-2 0-0 1-6 1-5 0-2 0-0 0-0 5-20 5-20	FT M-A 2-2 1-2 7-9 3-6 10-12 0-0 0-0 0-0 0-0 23-31 ints fm rnove	Re OR 2 0 2 1 0 0 1 0 1 0 1 7 7 Char	bound DR TO 6 8 3 3 11 13 2 3 6 6 1 1 0 0 0 1 0 0 1 2 30 3 W 10 42 42 42 42 42 42 42 42 42 42	S Fr PP 2 3 3 2 3 3 1 0 4 4 2 1 1 7 18 7 7 18	EB 2 1 5 7 4 1 0 0 2 2 5 7 4 1 0 0 2 2 5 7 4 1 0 0 0 2 2 5 7 4 1 0 0 0 0 0 0 0 0 0 0 0 0 0	TP 4 7 26 9 25 3 0 0 0 0 0 74 Pe	AS 0 1 5 0 0 0 0 0 0 0 0 0 0 0 0 7 T	TO 1 3 2 2 0 1 0 0 12 echr by P 1st	ST 0 0 0 0 3 1 3 1 0 0 8 mical Perio	Fou Blo BS 1 0 1 0 0 1 0 0 1 0 0 1 0 0 1 0 0 5 0 Fou 8 5 7 7 8 7 8 7 8 7 8 7 8 7 8 7 8 7 8 7	Is: N BA 0 0 1 0 0 0 0 0 0 0 0 0 0 0 0 0 0 0 0	+/- -5 -6 6 3 -6 -1 4 3 -3 -3 ONE	S 1 st F 3 F 2 nd F 3 F GM F 3 F	G% PT% G% PT% T% G% PT% T%	11-33 2-11 8-9 12-26 3-9 15-22 23-59 5-20 23-31	33.3% 18.2% 88.9% 46.2% 33.3% 68.2% 39.0% 25.0% 74.2%

ĸ	44					s	am /12/21	i Bask Hou 1 Pinna Nebras	istoi icle Ba	n at nk Ar	Ne ena,	bras Lincol	ka				0	fficials	ı: Tim!	Stewart, E	G	Same D Attend	Time: 7:31 Juration: 2 Jance: 15,4 ger, Kirk Sr
Sam	Houston - 65		R	ecord: 1	4																		
20	Name		Min	FG M-A	3P M-A	FT M-A		bour DR		Fou		ΤР	AS	то	ST	Blo	BA	+/-		Shoot t FG%		By Pe 1-32	riod 34.4%
12	Tristan Ikoe	F		M-A 2-4	M-A 0-0	M-A 0-0	Ок 3	3	6	5	но 1	4	1	1	1	вs 1	6A	-9	1°	3PT%		1-32 -17	34.4% 41.2%
	Savion Flagg	G		12-22	5-10	2-6	3	-	0	2	5	31	2	6			2	-12		FT%		3-4	75%
1	Demarkus Lar			2-14	2-9	2-0 1-2	0	0	4	2	0	7	2	2	1	0	2	-12	20	d FG%	12	3-32	40.6%
3 11	Javion Mav	npiey G G		3-5	0-1	2-2	2	4	4	4	1	8	2	2	0	0	2	-15	2	3PT%		-13	15.4%
	Donte Powers					0-0		3	5	4	2	3					-	-15		FT%		-12	41.7%
24		G		1-7 3-6	1-4 0-2	0-0	2	3	5	4	2	3	1	2	0	0	1	-9	G	M FG%	24	4-64	37.5%
13	Jaden Ray	-	27:46	0-0	0-2	2-4	0	7	8	4	2	2	0	4	0	0	0	-9		3PT%	9	-30	30.0%
40	Kian Scroggin	5							-		-		-		-	-	-	-		FT%	8	-16	50.0%
2	Jarren Cook		16:20	1-4	1-4	1-2	1	0	1	1	1	4	0	0	0	0	0	1	_	Dear	1 Bal	l Reho	unds: 2.0
10	Damon Nichol		05:51	0-2	0-0	0-0	1	0	1	2	0	0	0	0	1	0	0	7					
54	Kuba Karwow	ski	05:16	0-0	0-0	0-0	0	0	0	1	0	0	0	1	0	0	0	-1					
Tear	n						3	2	5			0		1									
Tota	als			24-64	9-30	8-16	16	29	45	30	15	65	10	18	4	1	6	-9					
	aska - 74			ecord: 1 FG	3P	FT	Re	bou	nds	Fo	uls					Blo	ocks		IГ	Shoot	ting	By Pe	riod
NO			Min	M-A	M-A	M-A	OP	np.	TOT	PE	FD	TP	AS	то	ST	BS	BA	+/-	48	t FG%	9	L28	32 1%
-	Name Lat Mayon	6	Min 18:12	M-A	M-A	M-A		DR	тот	PF	FD 0					BS	BA		1 ^s	t FG% 3PT%	-	+28 -13	32.1% 15.4%
11	Lat Mayen	F	18:12	0-4	0-4	0-0	0	0	0	0	0	0	0	1	0	0	0	8	1 ^s		2		
11 13	Lat Mayen Derrick Walke	r F	18:12 19:39	0-4 2-2	0-4 0-0	0-0 3-4	03	0	0	04	0	0 7	0	1 2	0	0	0	8 11	Ľ	3PT%	27	-13	15.4%
11 13 1	Lat Mayen Derrick Walke Alonzo Verge	r F Jr. G	18:12 19:39 30:26	0-4 2-2 4-16	0-4 0-0 0-4	0-0 3-4 5-8	0 3 0	0 5 1	0 8 1	0 4 1	0 4 6	0 7 13	0 0 7	1 2 3	0 1 4	0 2 0	0 0 0	8 11 17	Ľ	3PT% FT%	2 7 13	-13 -13	15.4% 53.8%
11 13 1 2	Lat Mayen Derrick Walke Alonzo Verge Trey McGower	r F Jr. G ns G	18:12 19:39 30:26 32:50	0-4 2-2 4-16 2-5	0-4 0-0 0-4 0-0	0-0 3-4 5-8 4-6	0 3 0 0	0 5 1 9	0 8 1 9	0 4 1 2	0 4 6 6	0 7 13 8	0 0 7 2	1 2 3 2	0 1 4 0	0 2 0 1	0 0 0 0 0	8 11 17 -1	Ľ	3PT% FT% d FG%	10	-13 -13 3-26	15.4% 53.8% 50.0%
11 13 1 2 5	Lat Mayen Derrick Walke Alonzo Verge Trey McGower Bryce McGower	r F Jr. G ns G	18:12 19:39 30:26 32:50 35:42	0-4 2-2 4-16 2-5 9-13	0-4 0-0 0-4 0-0 4-7	0-0 3-4 5-8 4-6 7-9	0 3 0 0	0 5 1 9 4	0 8 1 9 5	0 4 1 2 2	0 4 6 6 7	0 7 13 8 29	0 0 7 2 1	1 2 3 2 1	0 1 4 0 0	0 2 0 1	0 0 0 0	8 11 17 -1 15	2 ⁿ	3PT% FT% d FG% 3PT%	2 7 10 19	-13 -13 3-26 2-9	15.4% 53.8% 50.0% 22.2%
11 13 1 2 5 0	Lat Mayen Derrick Walke Alonzo Verge Trey McGower Bryce McGower C.J. Wilcher	r F Jr. G ns G ens G	18:12 19:39 30:26 32:50 35:42 18:48	0-4 2-2 4-16 2-5 9-13 1-4	0-4 0-0 0-4 0-0 4-7 0-3	0-0 3-4 5-8 4-6 7-9 1-2	0 3 0 1 1	0 5 1 9 4 3	0 8 1 9 5 4	0 4 1 2 2 0	0 4 6 6 7 1	0 7 13 8 29 3	0 0 7 2 1 0	1 2 3 2 1	0 1 4 0 0 1	0 2 0 1 1 0	0 0 0 0 0 0 0 0 0 0 0 0 0	8 11 17 -1 15 -3	2 ⁿ	3PT% FT% d FG% 3PT% FT% M FG% 3PT%	2 7 10 19 20 4	13 1-13 3-26 2-9 9-23 2-54 1-22	15.4% 53.8% 50.0% 22.2% 82.6% 40.7% 18.2%
11 13 1 2 5 0 30	Lat Mayen Derrick Walke Alonzo Verge Trey McGower Bryce McGower C.J. Wilcher Keisei Tomina	r F Jr. G ns G ens G ıga	18:12 19:39 30:26 32:50 35:42 18:48 10:08	0-4 2-2 4-16 2-5 9-13 1-4 0-2	0-4 0-0 0-4 0-0 4-7 0-3 0-2	0-0 3-4 5-8 4-6 7-9 1-2 0-0	0 3 0 1 1 1	0 5 1 9 4 3 1	0 8 1 9 5 4 2	0 4 1 2 2 0 0	0 4 6 6 7 1 0	0 7 13 8 29 3 0	0 0 7 2 1 0 0	1 2 3 2 1 1 0	0 1 4 0 0 1 0	0 2 0 1 1 0 0	0 0 0 0 0 0 0 0	8 11 17 -1 15 -3 -9	2 ⁿ	3PT% FT% d FG% 3PT% FT% W FG%	2 7 10 19 20 4	2-13 2-13 3-26 2-9 9-23 2-54	15.4% 53.8% 50.0% 22.2% 82.6% 40.7%
11 13 1 2 5 0 30 32	Lat Mayen Derrick Walke Alonzo Verge J Trey McGower Bryce McGow C.J. Wilcher Keisei Tomina Wilhelm Breid	r F Jr. G ens G ens G uga enbach	18:12 19:39 30:26 32:50 35:42 18:48 10:08 16:59	0-4 2-2 4-16 2-5 9-13 1-4 0-2 1-3	0-4 0-0 0-4 0-0 4-7 0-3 0-2 0-1	0-0 3-4 5-8 4-6 7-9 1-2 0-0 1-1	0 3 0 1 1 1 1	0 5 1 9 4 3 1 2	0 8 1 9 5 4 2 3	0 4 1 2 2 0 0 5	0 4 6 7 1 0 2	0 7 13 8 29 3 0 3	0 0 7 2 1 0 0 0	1 2 3 2 1 1 0 1	0 1 4 0 0 1 0 1 0	0 2 0 1 1 0 0 0 1	0 0 0 0 0 0 0 0 0	8 11 17 -1 15 -3 -9 3	2 ⁿ	3PT% FT% d FG% 3PT% FT% M FG% 3PT% FT%	2 7 1: 1: 1: 2: 4 2: 2:	-13 -13 3-26 2-9 9-23 2-54 -22 6-36	15.4% 53.8% 50.0% 22.2% 82.6% 40.7% 18.2% 72.2%
11 13 1 2 5 0 30 30 32 23	Lat Mayen Derrick Walke Alonzo Verge J Trey McGower Bryce McGow C.J. Wilcher Keisei Tomina Wilhelm Breid Keon Edwards	r F Jr. G ns G ens G uga enbach s	18:12 19:39 30:26 32:50 35:42 18:48 10:08 16:59 02:16	0-4 2-2 4-16 2-5 9-13 1-4 0-2 1-3 0-1	0-4 0-0 0-4 0-0 4-7 0-3 0-2 0-1 0-1	0-0 3-4 5-8 4-6 7-9 1-2 0-0 1-1 0-0	0 3 0 1 1 1 1 1 0	0 5 1 9 4 3 1 2 0	0 8 1 9 5 4 2 3 0	0 4 1 2 2 0 0 5 2	0 4 6 7 1 0 2 0	0 7 13 8 29 3 0 3 0 3 0	0 0 7 2 1 0 0 0 0	1 2 3 2 1 1 0 1 0	0 1 4 0 1 0 1 0 1 0	0 2 0 1 1 0 0 0 1 0 0 1 0	0 0 0 0 0 0 0 0 0 0 0	8 11 17 -1 15 -3 -9 3 -2	2 ⁿ	3PT% FT% d FG% 3PT% FT% M FG% 3PT% FT%	2 7 1: 1: 1: 2: 4 2: 2:	-13 -13 3-26 2-9 9-23 2-54 -22 6-36	15.4% 53.8% 50.0% 22.2% 82.6% 40.7% 18.2% 72.2%
11 13 1 2 5 0 30 30 32 23 35	Lat Mayen Derrick Walke Alonzo Verge Trey McGower Bryce McGower C.J. Wilcher Keisei Tomina Wilhelm Breid Keon Edwards Eduardo Andre	r F Jr. G ns G ens G uga enbach s	18:12 19:39 30:26 32:50 35:42 18:48 10:08 16:59	0-4 2-2 4-16 2-5 9-13 1-4 0-2 1-3	0-4 0-0 0-4 0-0 4-7 0-3 0-2 0-1	0-0 3-4 5-8 4-6 7-9 1-2 0-0 1-1	0 3 0 1 1 1 1 0 2	0 5 1 9 4 3 1 2 0 5	0 8 1 9 5 4 2 3 0 7	0 4 1 2 2 0 0 5	0 4 6 7 1 0 2	0 7 13 8 29 3 0 3 0 3 0 11	0 0 7 2 1 0 0 0	1 2 3 2 1 1 0 1 0 0	0 1 4 0 0 1 0 1 0	0 2 0 1 1 0 0 0 1	0 0 0 0 0 0 0 0 0	8 11 17 -1 15 -3 -9 3	2 ⁿ	3PT% FT% d FG% 3PT% FT% M FG% 3PT% FT%	2 7 1: 1: 1: 2: 4 2: 2:	-13 -13 3-26 2-9 9-23 2-54 -22 6-36	15.4% 53.8% 50.0% 22.2% 82.6% 40.7% 18.2% 72.2%
11 13 1 2 5 0 30 32 23 35 Tear	Lat Mayen Derrick Walke Alonzo Verge J Trey McGower Bryce McGow C.J. Wilcher Keisei Tomina Wilhelm Breid Keon Edwards Eduardo Andre n	r F Jr. G ns G ens G uga enbach s	18:12 19:39 30:26 32:50 35:42 18:48 10:08 16:59 02:16	0-4 2-2 4-16 2-5 9-13 1-4 0-2 1-3 0-1 3-4	0-4 0-0 0-4 0-0 4-7 0-3 0-2 0-1 0-1 0-0	0-0 3-4 5-8 4-6 7-9 1-2 0-0 1-1 0-0 5-6	0 3 0 1 1 1 1 0 2	0 5 1 9 4 3 1 2 0 5 0	0 8 1 9 5 4 2 3 0 7 1	0 4 1 2 2 0 0 5 2 0	0 4 6 7 1 0 2 0 4	0 7 13 8 29 3 0 3 0 3 0 11 0	0 0 7 2 1 0 0 0 0 0	1 2 3 2 1 1 0 1 0 0 0	0 1 4 0 1 0 1 0 1 0 1	0 2 0 1 1 0 0 1 0 1 0 1	0 0 0 0 0 0 0 0 0 0 0 1	8 11 17 -1 15 -3 -9 3 -2 6	2 ⁿ	3PT% FT% d FG% 3PT% FT% M FG% 3PT% FT%	2 7 1: 1: 1: 2: 4 2: 2:	-13 -13 3-26 2-9 9-23 2-54 -22 6-36	15.4% 53.8% 50.0% 22.2% 82.6% 40.7% 18.2% 72.2%
11 13 1 2 5 0 30 32 23 35 Tear	Lat Mayen Derrick Walke Alonzo Verge J Trey McGower Bryce McGow C.J. Wilcher Keisei Tomina Wilhelm Breid Keon Edwards Eduardo Andre n	r F Jr. G ns G ens G uga enbach s	18:12 19:39 30:26 32:50 35:42 18:48 10:08 16:59 02:16	0-4 2-2 4-16 2-5 9-13 1-4 0-2 1-3 0-1	0-4 0-0 0-4 0-0 4-7 0-3 0-2 0-1 0-1	0-0 3-4 5-8 4-6 7-9 1-2 0-0 1-1 0-0	0 3 0 1 1 1 1 0 2	0 5 1 9 4 3 1 2 0 5 0	0 8 1 9 5 4 2 3 0 7 1 40	0 4 1 2 2 0 0 5 2 0 16	0 4 6 7 1 0 2 0 4 30	0 7 13 8 29 3 0 3 0 3 0 11 0 74	0 0 7 2 1 0 0 0 0 0 0 0	1 2 3 2 1 1 0 1 0 0 0 0	0 1 4 0 1 0 1 0 1 0 1 8	0 2 0 1 1 0 0 1 0 1 0 1 6	0 0 0 0 0 0 0 0 0 0 1	8 11 17 -1 15 -3 -9 3 -2 6 9	2 ⁿ Gl	3PT% FT% d FG% 3PT% FT% M FG% 3PT% FT%	2 7 1: 1: 1: 2: 4 2: 2:	-13 -13 3-26 2-9 9-23 2-54 -22 6-36	15.4% 53.8% 50.0% 22.2% 82.6% 40.7% 18.2% 72.2%
11 13 1 2 5 0 30 32 23 35 Tear	Lat Mayen Derrick Walke Alonzo Verge J Trey McGower Bryce McGow C.J. Wilcher Keisei Tomina Wilhelm Breid Keon Edwards Eduardo Andre n	r F Jr. G ns G ens G iga enbach s a	18:12 19:39 30:26 32:50 35:42 18:48 10:08 16:59 02:16 15:00	0-4 2-2 4-16 2-5 9-13 1-4 0-2 1-3 0-1 3-4 22-54	0-4 0-0 0-4 0-0 4-7 0-3 0-2 0-1 0-1 0-0	0-0 3-4 5-8 4-6 7-9 1-2 0-0 1-1 0-0 5-6	0 3 0 1 1 1 1 0 2	0 5 1 9 4 3 1 2 0 5 0	0 8 1 9 5 4 2 3 0 7 1 40	0 4 1 2 2 0 0 5 2 0 16	0 4 6 7 1 0 2 0 4 30	0 7 13 8 29 3 0 3 0 3 0 11 0 74	0 0 7 2 1 0 0 0 0 0 0 0	1 2 3 2 1 1 0 1 0 0 0 0	0 1 4 0 1 0 1 0 1 0 1 8	0 2 0 1 1 0 0 1 0 1 0 1	0 0 0 0 0 0 0 0 0 0 1	8 11 17 -1 15 -3 -9 3 -2 6 9	2 ⁿ Gl	3PT% FT% d FG% 3PT% FT% M FG% 3PT% FT%	2 7 1: 1: 1: 2: 4 2: 2:	-13 -13 3-26 2-9 9-23 2-54 -22 6-36	15.4% 53.8% 50.0% 22.2% 82.6% 40.7% 18.2% 72.2%
11 13 1 2 5 0 30 32 23 35 Tear Tota	Lat Mayen Derrick Walke Alonzo Verge a. Trey McGowe Bryce McGow C.J. Wilcher Keisei Tomina Wilhelm Breid Keon Edwards Eduardo Andre m	r F Jr. G ns G ens G iga enbach s e SHSU	18:12 19:39 30:26 32:50 35:42 18:48 10:08 16:59 02:16 15:00	0-4 2-2 4-16 2-5 9-13 1-4 0-2 1-3 0-1 3-4 22-54	0-4 0-0 0-4 0-0 4-7 0-3 0-2 0-1 0-1 0-0 4-22	0-0 3-4 5-8 4-6 7-9 1-2 0-0 1-1 0-0 5-6 26-36	0 3 0 1 1 1 1 1 2 1 10 m	0 5 1 9 4 3 1 2 0 5 0 30	0 8 1 9 5 4 2 3 0 7 1 40	0 4 1 2 2 0 0 5 2 0 0 5 2 0 16	0 4 6 7 1 0 2 0 4 30	0 7 13 8 29 3 0 3 0 3 0 11 0 74 cal F	0 0 7 2 1 0 0 0 0 0 0 0 0	1 2 3 2 1 1 0 0 0 0 11 3: Mc	0 1 4 0 1 0 1 0 1 0 1 8 Gow	0 2 0 1 1 0 0 1 0 1 0 1 6	0 0 0 0 0 0 0 0 0 0 0 0 0 1 1 2 nd	8 11 17 -1 15 -3 -9 3 -2 6 9 19:27	2 ⁿ Gl	3PT% FT% d FG% 3PT% FT% M FG% 3PT% FT%	2 7 1: 1: 1: 2: 4 2: 2:	-13 -13 3-26 2-9 9-23 2-54 -22 6-36	15.4% 53.8% 50.0% 22.2% 82.6% 40.7% 18.2% 72.2%
11 13 1 2 5 0 30 32 23 35 Tear Tota Bigg	Lat Mayen Derrick Walke Alonzo Verge Trey McGower Bryce McGow C.J. Wilcher Kesie i Tomina Wilhelm Breid Keon Edwards Eduardo Andre n als	r F Jr. G ns G ens G enbach s e SHSU 10 (1 st 7:22)	18:12 19:39 30:26 32:50 35:42 18:48 10:08 16:59 02:16 15:00 NE	0-4 2-2 4-16 2-5 9-13 1-4 0-2 1-3 0-1 3-4 22-54 B	0-4 0-0 0-4 0-0 4-7 0-3 0-2 0-1 0-1 0-1 0-0 4-22 Poir Tur	0-0 3-4 5-8 4-6 7-9 1-2 0-0 1-1 0-0 5-6 26-36	0 3 0 1 1 1 1 1 2 1 10 m	0 5 1 9 4 3 1 2 0 5 0 30 S	0 8 1 9 5 4 2 3 0 7 1 40 HSU 8	0 4 1 2 2 0 0 5 2 0 5 2 0 16 Tec	0 4 6 7 1 0 2 0 4 30 8 8 8	0 7 13 8 29 3 0 3 0 3 0 11 0 74 cal F	0 0 7 2 1 0 0 0 0 0 0 0 0	1 2 3 2 1 1 0 0 0 0 11 3: Mc	0 1 4 0 1 0 1 0 1 0 1 8 Gow	0 2 0 1 1 1 0 0 1 0 1 0 1 0 1	0 0 0 0 0 0 0 0 0 0 0 0 0 1 1 2 nd	8 11 17 -1 15 -3 -9 3 -2 6 9 19:27 9	2 ⁿ Gl	3PT% FT% d FG% 3PT% FT% M FG% 3PT% FT%	2 7 1: 1: 1: 2: 4 2: 2:	-13 -13 3-26 2-9 9-23 2-54 -22 6-36	15.4% 53.8% 50.0% 22.2% 82.6% 40.7% 18.2% 72.2%
11 13 1 2 5 0 30 32 23 35 Tear Tota Bigg Bes	Lat Mayen Derrick Walke Aonzo Verge. Trey McGower Bryce McGower C.J. Wilcher Keisei Tomina Wilhelm Breid Keon Edwards Eduardo Andre m als gest lead t Scoring Run	r F Jr. G ns G ens G enbach s e SHSU 10 (1 st 7:22) 9 (1 st 8:28)	18:12 19:39 30:26 32:50 35:42 18:48 10:08 16:59 02:16 15:00 NE 11 (2 ⁿ 9 (2 nd	0-4 2-2 4-16 2-5 9-13 1-4 0-2 1-3 0-1 3-4 22-54 B	0-4 0-0 0-4 0-0 4-7 0-3 0-2 0-1 0-1 0-1 0-0 4-22 4-22	0-0 3-4 5-8 4-6 7-9 1-2 0-0 1-1 0-0 5-6 26-36	0 3 0 1 1 1 1 1 2 1 10 m	0 5 1 9 4 3 1 2 0 5 0 30 S	0 8 1 9 5 4 2 3 0 7 1 40 HSU 8 24	0 4 1 2 2 0 0 5 2 0 5 2 0 16 Tec NE	0 4 6 7 1 0 2 0 4 30 4 8 8 8 6	0 7 13 8 29 3 0 3 0 11 0 74 Cal F	0 0 7 2 1 0 0 0 0 0 0 0 0	1 2 3 2 1 1 0 0 0 11 1 3: Mc by F	0 1 4 0 1 0 1 0 1 0 1 0 1 8 Gow	0 2 0 1 1 1 0 0 1 0 1 0 1 0 1 0 1 0 0 1 0 0 5 0 0 0 0	0 0 0 0 0 0 0 0 0 0 0 0 0 0 1 1 2 nd	8 11 17 -1 15 -3 -9 3 -2 6 9 19:27 9	2 ⁿ Gl	3PT% FT% d FG% 3PT% FT% M FG% 3PT% FT%	2 7 1: 1: 1: 2: 4 2: 2:	-13 -13 3-26 2-9 9-23 2-54 -22 6-36	15.4% 53.8% 50.0% 22.2% 82.6% 40.7% 18.2% 72.2%
11 13 1 2 5 0 30 32 23 35 Tear Tota Bigg Bess	Lat Mayen Derrick Walke Alonzo Verge - Trey McGower Bryce McGower Bryce McGower Vilhelm Breid Keon Edwards Eduardo Andro m als Sest lead 4 Scoring Run 4 Changes	r F Jr. G ns G ens G ga enbach s s 9 10 (1 st 7:22) 9 (1 st 8:28)	18:12 19:39 30:26 32:50 35:42 18:48 10:08 16:59 02:16 15:00 NE 11 (2 ⁿ 9 (2 nd	0-4 2-2 4-16 2-5 9-13 1-4 0-2 1-3 0-1 3-4 22-54 B	0-4 0-0 0-4 0-0 4-7 0-3 0-2 0-1 0-1 0-1 0-1 0-1 0-0 4-22 Poin Turn Pair Sec	0-0 3-4 5-8 4-6 7-9 1-2 0-0 1-1 0-0 5-6 26-36 26-36	0 3 0 1 1 1 1 1 1 0 2 1 1 10 m	0 5 1 9 4 3 1 2 0 5 0 30 S	0 8 1 9 5 4 2 3 0 7 1 40 HSU 8 24 14	0 4 1 2 2 0 0 5 2 0 0 5 2 0 0 5 7 2 0 0 5 7 2 0 0 5 7 2 0 0 5 7 2 0 0 5 7 2 0 0 5 7 2 0 0 5 7 2 0 0 16 7 16 16 1 16 16 1 1 16 16 1 1 1 1 1	0 4 6 7 1 0 2 0 4 30 4 8 8 8 6 4	0 7 13 8 29 3 0 3 0 11 0 74 Cal F	0 0 7 2 1 0 0 0 0 0 0 0 0 0 0 0 0 0 0 0	1 2 3 2 1 1 0 0 0 11 1 3: Mc by F	0 1 4 0 1 0 1 0 1 0 1 0 1 8 Gow	0 2 0 1 1 0 0 1 0 1 0 1 0 1 0 1 0 0 1 0 0 1 0 0 1 0 0 0 1 1 0 0 0 0 0 1 1 0	0 0 0 0 0 0 0 0 0 0 0 0 0 0 1 1 2 nd	8 11 17 -1 15 -3 -9 3 -2 6 9 19:27 9	2 ⁿ Gl	3PT% FT% d FG% 3PT% FT% M FG% 3PT% FT%	2 7 1: 1: 1: 2: 4 2: 2:	-13 -13 3-26 2-9 9-23 2-54 -22 6-36	15.4% 53.8% 50.0% 22.2% 82.6% 40.7% 18.2% 72.2%
11 13 1 2 5 0 30 32 23 35 Tear Tota Bigg Bes Lead	Lat Mayen Derrick Walke Aonzo Verge. Trey McGower Bryce McGower C.J. Wilcher Keisei Tomina Wilhelm Breid Keon Edwards Eduardo Andre m als gest lead t Scoring Run	r F Jr. G ns G ens G enbach s e SHSU 10 (1 st 7:22) 9 (1 st 8:28)	18:12 19:39 30:26 32:50 35:42 18:48 10:08 16:59 02:16 15:00 NE 11 (2 ⁿ 9 (2 nd	0-4 2-2 4-16 2-5 9-13 1-4 0-2 1-3 0-1 3-4 22-54 B d 0:35) 11:00)	0-4 0-0 0-4 0-0 4-7 0-3 0-2 0-1 0-1 0-1 0-1 0-1 0-0 4-22 Poin Turn Pair Sec	0-0 3-4 5-8 4-6 7-9 1-2 0-0 1-1 0-0 5-6 26-36 26-36 ts from novers t ond C t Breat	0 3 0 1 1 1 1 1 1 0 2 1 1 10 m	0 5 1 9 4 3 1 2 0 5 0 30 30	0 8 1 9 5 4 2 3 0 7 1 40 HSU 8 24	0 4 1 2 2 0 0 5 2 0 5 2 0 16 Tec NE	0 4 6 7 1 0 2 0 4 30 8 8 8 6 4	0 7 13 8 29 3 0 3 0 11 0 74 74 Cal F	0 0 7 2 1 0 0 0 0 0 0 0 0 0 0 0 0 0 0 0	1 2 3 2 1 1 0 0 0 11 1 3: Mc by F	0 1 4 0 1 0 1 0 1 0 1 0 1 0 1 0 1 0 1 0	0 2 0 1 1 0 0 1 0 1 0 1 0 1 0 1 0 0 1 0 0 1 0 0 1 0 0 0 1 1 0 0 0 0 0 1 1 0	0 0 0 0 0 0 0 0 0 0 0 0 0 0 1 1 2 nd	8 11 17 -1 15 -3 -9 3 -2 6 9 19:27 9	2 ⁿ Gl	3PT% FT% d FG% 3PT% FT% M FG% 3PT% FT%	2 7 1: 1: 1: 2: 4 2: 2:	-13 -13 3-26 2-9 9-23 2-54 -22 6-36	15.4% 53.8% 50.0% 22.2% 82.6% 40.7% 18.2%

NEBRASKA 74, SAM HOUSTON 65

ĸ	0.0						Cre	ighto 1 Pnnac	n af ste Ba	Box Sco t Nebr ank Aren Creighto	rask a, Linc	a						Game Tim Game Dur Attendar	ation: 1
	0							Nebrasi	ka vs	Creignic	n					0	fficial	is: Pat Driscoll, Tim Clougherty, E	iarl Wat
Creig	hton - 77		R	ecord: 3	-0 3P	FT	D	boun	da	Fouls		-	1		DL	ocks	1	Shooting By Perio	
NO	Name		Min	M-A	M-A	M-A		DR 1		PF FC		AS	то	ST	BS	BA	+/-		51.7%
	Arthur Kaluma	F	12.07	2-3	0-0	0-1	0		0	3 1		0	2	0	1	0	2		36.4%
~ .	Rvan Hawkins		36:22	2-3 5-10	3-7	2-2		0	10	3 1	15		0	1	2	1	7		54.5%
	Ryan Kalkbren		26:50	5-9	0-0	2-2			9	1 3			1	0	3	2	12	and FG% 13-31	41.9%
2				6-11	4-5	6-9		-	9 5	3 8			5	2	0	0	6		50.0%
2				5-14	2-8	1-2			9 9	0 1			5 4	2	0	0	8		55.6%
5	KevShawn Fea		10:56	1-3	2-0	0-1			9 3	1 2			4	0	0	1	-3		46.7%
4	Shereef Mitche		10:50	2-6	0-0	0-0	-	2	3 2	2 1	4		4	0	0	1	-5	3PT% 10-23	43.5%
	Trev Alexander		16:38	2-6	1-2	0-0	0	8	2	2 1	4		4	1	1	0	2	FT% 11-20	55.0%
zs Tear		r	20:40	Z-4	1-2	0-1	2	2	0		0		0	1	1	U	2	Dead Ball Rebour	ds: 1,
Tota				28-60	10-23	11-2	-	_	4 50	14 18	-		16	-	7	5	8		
I Ota	llS			28-60	10-23	11-2	0 13	3/ 3	50	14 18	3 77			5		-	-		
			_									Т	echr	ical	Fou	IS: N	IONE	E	
lebra	aska - 69		ю	ECORD EG	-2 3P	FT	Pak	ound		Fouls		_	_	_	Blo	oko	-	Shooting By Peri	~
NO	Name		Min	M-A	M-A	M-A		DR TO		PF FD	TP	AS	то	ST	BS	BA	+/-		33.3%
11	Lat Maven	F	20.40	2.6	2-4	3-5		5 5		4 2	9	0	1	0	0	1	-1		53.3%
	Derrick Walke		18:41	0-2	0-0	0-0	•	2 5		4 2 2 0	0	3	1	0	2	1	-3	FT% 4-5	80%
1	Alonzo Verge		22:19	5-15	0-0	0-0		2 J 4 5		2 3	10	4	1	1	0	1	-13	2nd FG% 14-34	41.2%
	Trev McGower			0-2	0-0	2-2		4 J 1 3		0 1	2	2	1	1	1	1	-13		18.2%
2	Bryce McGowe			3-10	0-3	0-0		5 5		3 0	6	2	1	0	0	0	-5	FT% 3-4	75%
	Wilhelm Breide		17:11	1-5	1-3	0-0		2 2		3 1	3	2	0	0	2	0	-7	GM FG% 26-70	37.1%
20		endach	31:56	6-11	3-6	0-0		2 2 3 4		1 2	15	2	1	2	2	1	-3	3PT% 10-26	38.5%
	O L Mileber			0-11	<u>з-b</u>						15	1	1	2	0	1	-3	FT% 7-9	77.8%
0	C.J. Wilcher			0.2	0.1		0							1.1	U				
0 30	Keisei Tomina		10:20		0-1	0-0		0 0		0 1			4	4	0		10	Dead Ball Rebour	ds: 0,
0 30 35	Keisei Tomina Eduardo Andre	9	10:20 12:36	1-5	0-0	2-2	0	3 3		1 1	4	0	1	1	0	1	-13	Dead Ball Rebour	ds: 0,
0 30 35 10	Keisei Tomina Eduardo Andre Kobe Webster	9	10:20 12:36 22:48	1-5 8-11	0-0 4-7	2-2 0-0	0	3 3 1 1		1 1 2 3	4 20	0	0	2	0	1	9	Dead Ball Rebour	ds: 0,
0 30 35 10 23	Keisei Tomina Eduardo Andre Kobe Webster Keon Edwards	9	10:20 12:36	1-5	0-0	2-2	0 0 1	3 3 1 1 1 2		1 1	4 20 0	0	0		-	1		Dead Ball Rebour	ds: 0,
0 30 35 10 23 Tear	Keisei Tomina Eduardo Andre Kobe Webster Keon Edwards n	9	10:20 12:36 22:48	1-5 8-11 0-1	0-0 4-7 0-1	2-2 0-0 0-0	0 0 1	3 3 1 1 <u>1 2</u> 0 1		1 1 2 3 0 0	4 20 0	0 2 1	0 0 0	2	0	1 0 0	9 7	Dead Ball Rebour	ds: 0,
0 30 35 10 23	Keisei Tomina Eduardo Andre Kobe Webster Keon Edwards n	9	10:20 12:36 22:48	1-5 8-11	0-0 4-7	2-2 0-0 0-0	0 0 1	3 3 1 1 1 2		1 1 2 3	4 20 0	0 2 1 15	0 0 0 7	2 1 9	0 0 5	1 0 0 7	9 7 -8		ds: 0, 1
0 30 35 10 23 Tear	Keisei Tomina Eduardo Andre Kobe Webster Keon Edwards n	3	10:20 12:36 22:48 05:03	1-5 8-11 0-1 26-70	0-0 4-7 0-1	2-2 0-0 0-0 7-9	0 0 1 1 9 1	3 3 1 1 <u>1 2</u> 0 1 27 36	6 1	1 1 2 3 0 0 18 14	4 20 0	0 2 1 15	0 0 0 7	2 1 9	0 0 5	1 0 0	9 7 -8		ds: 0, (
0 30 35 10 23 Tear	Keisei Tomina Eduardo Andre Kobe Webster Keon Edwards n IIS	CRE	10:20 12:36 22:48 05:03	1-5 8-11 0-1 26-70	0-0 4-7 0-1 10-26	2-2 0-0 0-0 7-9	0 0 1 1 9 2	3 3 1 1 1 2 0 1 27 36	6 1 E I	1 1 2 3 0 0 18 14	4 20 0 69	0 2 1 15	0 0 0 7 echr	2 1 9 iical	0 0 5 Fou	1 0 0 7	9 7 -8		ds: 0, 1
0 30 35 10 23 Tear Tota	Keisei Tomina Eduardo Andre Kobe Webster Keon Edwards n Ils	CRE 19 (1 st 10:27)	10:20 12:36 22:48 05:03	1-5 8-11 0-1 26-70 EB 18:45)	0-0 4-7 0-1 10-26	2-2 0-0 0-0 7-9	0 0 1 1 9 2	3 3 1 1 1 2 0 1 27 36 CR	6 1 E	1 1 2 3 0 0 18 14 NEB 24	4 20 0 69	0 2 1 15 To	0 0 0 7 echr	2 1 9 iical	0 0 5 Fou	1 0 0 7	9 7 -8		ds: 0, I
0 30 35 10 23 Tear Tota Bigg	Keisei Tomina Eduardo Andre Kobe Webster Keon Edwards n Ils est lead Scoring Run	CRE 19 (1 st 10:27) 13 (1 st 15:10)	10:20 12:36 22:48 05:03 N) 4 (1 st) 9 (1 ^s	1-5 8-11 0-1 26-70 EB 18:45)	0-0 4-7 0-1 10-26 Poin Turr Pain	2-2 0-0 0-0 7-9 ts fro	0 0 1 1 9 2 0 m	3 3 1 1 1 2 0 1 27 36 7 7 34	6 1 E 1	1 1 2 3 0 0 18 14 NEB 24 30	4 20 0 69 Pe	0 2 1 15 To	0 0 7 echr	2 1 9 iical	0 0 5 Fou d Sc d	1 0 7 1 s: N	9 7 -8		ds: 0, I
0 30 35 10 23 Tear Tota Bigg Best	Keisei Tomina Eduardo Andre Kobe Webster Keon Edwards n Ils	CRE 19 (1 st 10:27) 13 (1 st 15:10)	10:20 12:36 22:48 05:03	1-5 8-11 0-1 26-70 EB 18:45)	0-0 4-7 0-1 10-26 Poin Turr Pain	2-2 0-0 0-0 7-9 ts fro	0 0 1 1 9 2 5 m	3 3 1 1 1 2 0 1 27 36 7 7 34	6 1 E 1	1 1 2 3 0 0 18 14 NEB 24	4 20 0 69 Pe	0 2 1 15 To riod I	0 0 7 echr by Po	2 1 9 iical erior 2n	0 0 5 Fou d Sc d	1 0 7 ils: N oring	9 7 -8		ds: 0, I

14							Cr	eigh 3/21 Ri	sketbal nton a nnacle l oraska v	at N Bank <i>i</i>	ebra Arena	aska , Lince	1							Game	Time: 6:01 P Duration: 1:5 dance: 15,93
			_														Of	ficials	Pat Driscoll, Tin	n Clougher	ty, Earl Watso
hton - 77			Re	FG	-0 3P	FT		Poho	ounds	E	ouls	1	1	1		Blo	oko		Cheeti	ng By P	ariad
Name			Min	M-A	M-A	M-A			R TOT		FD	ΤР	AS	то	ST	BS	BA	+/-	1 st FG%	15-29	51.7%
Arthur Kaluma			2:07	2-3	0-0	0-1	0			3	1	4	0	2	0	1	0	2	3PT%	4-11	36.4%
Ryan Hawkins			6:22	2-3 5-10	3-7	2-2	6			3	1	4	5	0	1	2	1	2	FT%	6-11	54.5%
Ryan Kalkbreni			6:50	5-10	0-0	2-2	4			1	3	12	5	1	0	2	2	12	2 nd FG%	13-31	41.9%
Rvan Nembhar			3:24	6-11	4-5	6-9				3	8	22	5	5	2	0	0	6	3PT%	6-12	50.0%
Alex O'Connell			6:55	5-14	4-5 2-8	1-2	0			0	0	13	2	5 4	2	0	0	8	FT%	5-9	55.6%
KeyShawn Fea			0:56	1-3	0-0	0-1		03		1	2	2	1	4	0	0	1	-3	GM FG%	28-60	46.7%
Shereef Mitche			6:38	2-6	0-0	0-0		02		2	2	4	0	4	0	0	1	-5	3PT%	10-23	43.5%
Trev Alexander			6:48	2-0	1-2	0-0	0			1	1	5	2	0	1	1	0	2	FT%	11-20	55.0%
1 Tey Mexander		12	UT.	2-4	1-2	0-1	12			1		0	2	0			0	2	Dead	Ball Reb	ounds: 1, 0
ls			1	28-60	10-23	11-2	_	3 37		14	18	-	16	16	5	7	5	8			
				00			11	- 01		1.55	10					÷					
																Foul	s: N	ONE			
ska - 69			Re	cord: 1	-2								Т	echn	ical	Foul	s: N	ONE			
				FG	3P	FT		ebou		Fou		тр			ST	Bloc	ks			ng By P	
		_	Min	FG M-A	3P M-A	M-A	OR	DR	TOT	PF	FD		AS	то	ST	Bloc	ks BA	+/-	1 st FG%	12-36	33.3%
Name		F 2	Min 20:40	FG M-A 2-6	3P M-A 2-4	м-а 3-5	OR 0	DR 5	тот 5	PF 4	FD 2	9	AS		ST 0	Bloc BS 0	ks	+/- -1	1 st FG% 3PT%	12-36 8-15	33.3% 53.3%
Name Lat Mayen Derrick Walker		F 2 F 1	Min 20:40	FG M-A 2-6 0-2	3P M-A 2-4 0-0	м-а 3-5 0-0	0R 0 3	DR 5 2	тот 5 5	PF 4 2	FD 2 0	9 0	AS 0 3	то	ST 0	Bloc BS 0 2	BA 1	+/- -1 -3	1 st FG% 3PT% FT%	12-36 8-15 4-5	33.3% 53.3% 80%
Name Lat Mayen Derrick Walker Alonzo Verge J	Jr.	F 2 F 1 G 2	Min 20:40 18:41 22:19	FG M-A 2-6 0-2 5-15	3P M-A 2-4 0-0 0-1	M-A 3-5 0-0 0-0	0R 0 3 1	DR 5 2 4	TOT 5 5 5	PF 4 2 2	FD 2 0 3	9 0 10	AS 0 3 4	TO 1 1	ST 0 1	Bloc BS 0 2 0	ks BA 1 1	+/- -1 -3 -13	1 st FG% 3PT% FT% 2 nd FG%	12-36 8-15 4-5 14-34	33.3% 53.3% 80% 41.2%
Lat Mayen Derrick Walker Alonzo Verge J Trey McGowen	Jr. ns	F 2 F 1 G 2 G 0	Min 20:40 18:41 22:19 09:42	FG M-A 2-6 0-2 5-15 0-2	3P M-A 2-4 0-0 0-1 0-0	M-A 3-5 0-0 0-0 2-2	0R 0 3 1 2	DR 5 2 4	TOT 5 5 5 3	PF 4 2 2 0	FD 2 0 3 1	9 0 10 2	AS 0 3 4 2	TO 1 1 1 1	ST 0 1 1	Bloc BS 0 2 0 1	BA 1 1 1 1	+/- -1 -3 -13 -9	1 st FG% 3PT% FT% 2 nd FG% 3PT%	12-36 8-15 4-5 14-34 2-11	33.3% 53.3% 80% 41.2% 18.2%
Name Lat Mayen Derrick Walker Alonzo Verge J Trey McGower Bryce McGower	Jr. ns ens	F 2 F 1 G 2 G 0 G 2	Min 20:40 18:41 22:19 09:42 28:44	FG M-A 2-6 0-2 5-15 0-2 3-10	3P M-A 2-4 0-0 0-1 0-0 0-3	M-A 3-5 0-0 0-0 2-2 0-0	0R 0 3 1 2 0	DR 5 2 4 1 5	TOT 5 5 5 3 5	PF 4 2 2 0 3	FD 2 0 3 1 0	9 0 10 2 6	AS 0 3 4 2 0	TO 1 1 1 1 1	ST 0 1 1 0	Bloc BS 0 2 0 1 0	ks BA 1 1 1 1 0	+/- -1 -3 -13 -9 -7	1 st FG% 3PT% FT% 2 nd FG% 3PT% FT%	12-36 8-15 4-5 14-34 2-11 3-4	33.3% 53.3% 80% 41.2% 18.2% 75%
Name Lat Mayen Derrick Walker Alonzo Verge J Trey McGower Bryce McGower Wilhelm Breide	Jr. ns ens	F 2 F 1 G 2 G 0 G 2 1	Min 20:40 18:41 22:19 09:42 28:44 17:11	FG M-A 2-6 0-2 5-15 0-2 3-10 1-5	3P M-A 2-4 0-0 0-1 0-0 0-3 1-3	M-A 3-5 0-0 2-2 0-0 0-0 0-0	0R 0 3 1 2 0 0	DR 5 2 4 1 5 2	TOT 5 5 5 3 5 2	PF 4 2 0 3 3	FD 2 0 3 1 0 1	9 0 10 2 6 3	AS 0 3 4 2 0 2	TO 1 1 1 1 1 1 0	ST 0 1 1 0 0	Bloc BS 0 2 0 1 0 2 2 0 2	BA 1 1 1 1 0 0	+/- -1 -3 -13 -9 -7 -7	1 st FG% 3PT% FT% 2 nd FG% 3PT% FT% GM FG%	12-36 8-15 4-5 14-34 2-11 3-4 26-70	33.3% 53.3% 80% 41.2% 18.2% 75% 37.1%
Name Lat Mayen Derrick Walker Alonzo Verge J Trey McGower Bryce McGower Wilhelm Breide C.J. Wilcher	Jr. ns ens enbach	F 2 F 1 G 2 G 0 G 2 1 3	Min 20:40 18:41 22:19 09:42 28:44 17:11 81:56	FG M-A 2-6 0-2 5-15 0-2 3-10 1-5 6-11	3P M-A 2-4 0-0 0-1 0-0 0-3 1-3 3-6	M-A 3-5 0-0 0-0 2-2 0-0 0-0 0-0 0-0	0R 0 3 1 2 0 0 1	DR 5 2 4 1 5 2 3	TOT 5 5 5 3 5 2 4	PF 4 2 2 0 3 3 1	FD 2 0 3 1 0 1 2	9 0 10 2 6 3 15	AS 0 3 4 2 0 2 1	TO 1 1 1 1 1 1 0 1	ST 0 1 1 0 0 2	Bloc BS 0 2 0 1 0 2 0 2 0	BA 1 1 1 1 0 0 1	+/- -1 -3 -13 -9 -7 -7 -7 -3	1 st FG% 3PT% FT% 2 nd FG% 3PT% FT% GM FG% 3PT%	12-36 8-15 4-5 14-34 2-11 3-4 26-70 10-26	33.3% 53.3% 80% 41.2% 18.2% 75% 37.1% 38.5%
Name Lat Mayen Derrick Walker Alonzo Verge J Trey McGower Bryce McGowe Wilhelm Breide C.J. Wilcher Keisei Tomina	Jr. ns ens enbach ga	F 2 F 1 G 2 G 0 G 2 1 3 1	Min 20:40 18:41 22:19 09:42 28:44 17:11 31:56 10:20	FG M-A 2-6 0-2 5-15 0-2 3-10 1-5 6-11 0-2	3P M-A 2-4 0-0 0-1 0-0 0-3 1-3 3-6 0-1	M-A 3-5 0-0 2-2 0-0 0-0 0-0 0-0 0-0	0R 0 3 1 2 0 0 0 1 0	DR 5 2 4 1 5 2 3 0	TOT 5 5 5 5 3 5 2 4 0	PF 4 2 2 0 3 3 1 0	FD 2 0 3 1 0 1 2 1 2	9 0 10 2 6 3 15 0	AS 0 3 4 2 0 2 1 0	TO 1 1 1 1 1 1 1 1 1 0 1 0	ST 0 1 1 0 0 2 1	Bloc BS 0 2 0 1 0 2 0 2 0 0 0	BA 1 1 1 1 0 0 1 1	+/- -1 -3 -13 -9 -7 -7 -7 -3 0	1 st FG% 3PT% FT% 2 nd FG% 3PT% FT% GM FG% 3PT% FT%	12-36 8-15 4-5 14-34 2-11 3-4 26-70 10-26 7-9	33.3% 53.3% 80% 41.2% 18.2% 75% 37.1% 38.5% 77.8%
Name Lat Mayen Derrick Walker Alonzo Verge J Trey McGower Bryce McGowe Wilhelm Breide C.J. Wilcher Keisei Tominaq Eduardo Andre	Jr. ns ens enbach ga ∌	F 2 F 1 G 2 G 2 G 2 1 3 1 1	Min 20:40 18:41 22:19 09:42 28:44 17:11 81:56 10:20 12:36	FG M-A 2-6 0-2 5-15 0-2 3-10 1-5 6-11 0-2 1-5	3P M-A 2-4 0-0 0-1 0-0 0-3 1-3 3-6 0-1 0-0	M-A 3-5 0-0 2-2 0-0 0-0 0-0 0-0 0-0 2-2	0R 0 3 1 2 0 0 0 1 0 0 0	DR 5 2 4 1 5 2 3 0 3	TOT 5 5 5 3 5 2 4 0 3	PF 4 2 0 3 3 1 0 1	FD 2 0 3 1 0 1 2 1 2 1	9 0 10 2 6 3 15 0 4	AS 0 3 4 2 0 2 1 0 0 0	TO 1 1 1 1 1 0 1 0 1 0	ST 0 1 1 0 2 1 1	Bloc BS 0 2 0 1 0 2 0 0 0 0 0 0	bks BA 1 1 1 1 0 0 1 1 1 1 1 1 1 1 1 1 1 1 1	+/- -1 -3 -13 -9 -7 -7 -7 -3 0 -13	1 st FG% 3PT% FT% 2 nd FG% 3PT% FT% GM FG% 3PT% FT%	12-36 8-15 4-5 14-34 2-11 3-4 26-70 10-26 7-9	33.3% 53.3% 80% 41.2% 18.2% 75% 37.1% 38.5%
Name Lat Mayen Derrick Walker Alonzo Verge J Trey McGower Bryce McGower Wilhelm Breide C.J. Wilcher Keisei Tominag Eduardo Andre Kobe Webster	Jr. ns ens enbach ga e	F 2 F 1 G 2 G 2 G 2 1 3 1 1 2	Min 20:40 18:41 22:19 09:42 28:44 17:11 31:56 10:20 12:36 22:48	FG M-A 2-6 0-2 5-15 0-2 3-10 1-5 6-11 0-2 1-5 8-11	3P M-A 2-4 0-0 0-1 0-0 0-3 1-3 3-6 0-1 0-0 4-7	M-A 3-5 0-0 2-2 0-0 0-0 0-0 0-0 2-2 0-0	0R 0 3 1 2 0 0 0 1 0 0 0 0 0 0 0 0 0	DR 5 2 4 1 5 2 3 0 3 1	TOT 5 5 5 3 5 2 4 0 3 1	PF 4 2 0 3 3 1 0 1 2	FD 2 0 3 1 0 1 2 1 1 3	9 0 10 2 6 3 15 0 4 20	AS 0 3 4 2 0 2 1 0 0 2 1 0 0 2	TO 1 1 1 1 1 1 0 1 0 1 0 1 0 1 0 1 0 1 0	ST 0 0 1 1 0 0 2 1 1 1 2	Bloc BS 0 2 0 1 0 2 0 0 0 0 0 0 0 0 0 0 0 0 0	BA 1 1 1 1 1 0 0 1 1 1 1 0	+/- -1 -3 -13 -9 -7 -7 -3 0 -13 9	1 st FG% 3PT% FT% 2 nd FG% 3PT% FT% GM FG% 3PT% FT%	12-36 8-15 4-5 14-34 2-11 3-4 26-70 10-26 7-9	33.3% 53.3% 80% 41.2% 18.2% 75% 37.1% 38.5% 77.8%
Name Lat Mayen Derrick Walker Alonzo Verge J Trey McGower Bryce McGowe Wilhelm Breide C.J. Wilcher Keisei Tomina; Eduardo Andre Eduardo Andre Kobe Webster Kobe Webster	Jr. ns ens enbach ga e	F 2 F 1 G 2 G 2 G 2 1 3 1 1 2	Min 20:40 18:41 22:19 09:42 28:44 17:11 81:56 10:20 12:36	FG M-A 2-6 0-2 5-15 0-2 3-10 1-5 6-11 0-2 1-5	3P M-A 2-4 0-0 0-1 0-0 0-3 1-3 3-6 0-1 0-0	M-A 3-5 0-0 2-2 0-0 0-0 0-0 0-0 0-0 2-2	0R 0 3 1 2 0 0 0 1 0 0 0 1 0 0 1	DR 5 2 4 1 5 2 3 0 3 1 1	TOT 5 5 5 5 3 5 2 4 0 3 1 2	PF 4 2 0 3 3 1 0 1	FD 2 0 3 1 0 1 2 1 2 1	9 0 10 2 6 3 15 0 4 20 0	AS 0 3 4 2 0 2 1 0 0 0	TO 1 1 1 1 1 1 0 1 0 1 0 0 0 0	ST 0 1 1 0 2 1 1	Bloc BS 0 2 0 1 0 2 0 0 0 0 0 0	bks BA 1 1 1 1 0 0 1 1 1 1 1 1 1 1 1 1 1 1 1	+/- -1 -3 -13 -9 -7 -7 -7 -3 0 -13	1 st FG% 3PT% FT% 2 nd FG% 3PT% FT% GM FG% 3PT% FT%	12-36 8-15 4-5 14-34 2-11 3-4 26-70 10-26 7-9	33.3% 53.3% 80% 41.2% 18.2% 75% 37.1% 38.5% 77.8%
Name Lat Mayen Derrick Walker Alonzo Verge J Trey McGowen Bryce McGowe Wilhelm Breide C.J. Wilcher Keisei Tomina Eduardo Andre Kobe Webster Keon Edwards	Jr. ns ens enbach ga e	F 2 F 1 G 2 G 2 G 2 1 3 1 1 2	Min 20:40 18:41 22:19 09:42 28:44 17:11 31:56 10:20 12:36 22:48	FG M-A 2-6 0-2 5-15 0-2 3-10 1-5 6-11 0-2 1-5 8-11 0-1	3P M-A 2-4 0-0 0-1 0-0 0-3 1-3 3-6 0-1 0-0 4-7 0-1	M-A 3-5 0-0 2-2 0-0 0-0 0-0 0-0 2-2 0-0 0-0	0R 0 3 1 2 0 0 1 0 0 1 0 0 1 1 1	DR 5 2 4 1 5 2 3 0 3 1 1 1 0	TOT 5 5 5 5 3 5 2 4 0 3 1 2 1	PF 4 2 2 0 3 3 3 1 0 1 2 0	FD 2 0 3 1 0 1 1 1 3 0 0	9 0 10 2 6 3 15 0 4 20 0 0	AS 0 3 4 2 0 2 1 0 0 2 1 1 1	TO 1 1 1 1 1 1 0 1 0 1 0 0 0 0	ST 0 0 1 1 0 0 2 1 1 2 1 2 1	Bloc BS 0 2 0 1 0 2 0 0 0 0 0 0 0 0 0 0 0 0 0	b B 1 1 1 1 1 0 0 1 1 1 0 0 0 1 1 1 0 0 0 1 1 1 1 1 1 1 1 1 1 1 1 1	+/- -1 -3 -9 -7 -7 -7 -3 0 -13 9 7	1 st FG% 3PT% FT% 2 nd FG% 3PT% FT% GM FG% 3PT% FT%	12-36 8-15 4-5 14-34 2-11 3-4 26-70 10-26 7-9	33.3% 53.3% 80% 41.2% 18.2% 75% 37.1% 38.5% 77.8%
Name Lat Mayen Derrick Walker Alonzo Verge J Trey McGower Bryce McGower	Jr. ns ens enbach ga e	F 2 F 1 G 2 G 2 G 2 1 3 1 1 2	Min 20:40 18:41 22:19 09:42 28:44 17:11 31:56 10:20 12:36 22:48	FG M-A 2-6 0-2 5-15 0-2 3-10 1-5 6-11 0-2 1-5 8-11	3P M-A 2-4 0-0 0-1 0-0 0-3 1-3 3-6 0-1 0-0 4-7	M-A 3-5 0-0 2-2 0-0 0-0 0-0 0-0 2-2 0-0 0-0	0R 0 3 1 2 0 0 0 1 0 0 0 1 0 0 1	DR 5 2 4 1 5 2 3 0 3 1 1	TOT 5 5 5 5 3 5 2 4 0 3 1 2	PF 4 2 0 3 3 1 0 1 2	FD 2 0 3 1 0 1 1 1 3 0 0	9 0 10 2 6 3 15 0 4 20 0 0	AS 0 3 4 2 0 2 1 0 0 2 1 1 15	TO 1 1 1 1 1 1 0 1 0 0 0 0 7	ST 0 0 1 1 1 0 0 2 1 1 2 1 9	Bloc BS 0 2 0 1 0 2 0 0 0 0 0 0 0 0 5	ks BA 1 1 1 1 1 1 0 1 1 1 0 0 1 1 0 0 7 7	+/- -1 -3 -13 -9 -7 -7 -3 0 -13 9 7 -8	1 st FG% 3PT% FT% 2 nd FG% 3PT% FT% GM FG% 3PT% FT%	12-36 8-15 4-5 14-34 2-11 3-4 26-70 10-26 7-9	33.3% 53.3% 80% 41.2% 18.2% 75% 37.1% 38.5% 77.8%
Name Lat Mayen Derrick Walker Alonzo Verge J Trey McGowen Bryce McGowe Wilhelm Breide C.J. Wilcher Keisei Tomina Eduardo Andre Kobe Webster Keon Edwards	Jr. ns ens enbach ga a	F 2 F 1 G 2 G 2 G 2 1 3 1 1 2	Min 20:40 18:41 22:19 99:42 28:44 17:11 31:56 10:20 12:36 22:48 95:03	FG M-A 2-6 0-2 5-15 0-2 3-10 1-5 6-11 0-2 1-5 8-11 0-1 26-70	3P M-A 2-4 0-0 0-1 0-0 0-3 1-3 3-6 0-1 0-0 4-7 0-1	M-A 3-5 0-0 2-2 0-0 0-0 0-0 0-0 2-2 0-0 0-0	0R 0 3 1 2 0 0 1 0 0 1 0 0 1 1 1	DR 5 2 4 1 5 2 3 0 3 1 1 0	TOT 5 5 5 5 3 5 2 4 0 3 1 2 1	PF 4 2 2 0 3 3 3 1 0 1 2 0	FD 2 0 3 1 0 1 1 1 3 0 0	9 0 10 2 6 3 15 0 4 20 0 0	AS 0 3 4 2 0 2 1 0 0 2 1 1 15	TO 1 1 1 1 1 1 0 1 0 1 0 0 0 0	ST 0 0 1 1 1 0 0 2 1 1 2 1 9	Bloc BS 0 2 0 1 0 2 0 0 0 0 0 0 0 0 5	BA 1 1 1 1 1 1 1 0 1 1 1 0 0 1 1 0 0 7 7	+/- -1 -3 -13 -9 -7 -7 -3 0 -13 9 7 -8	1 st FG% 3PT% FT% 2 nd FG% 3PT% FT% GM FG% 3PT% FT%	12-36 8-15 4-5 14-34 2-11 3-4 26-70 10-26 7-9	33.3% 53.3% 80% 41.2% 18.2% 75% 37.1% 38.5% 77.8%
Name Lat Mayen Derrick Walker Alonzo Verge J Trey McGower Bryce McGower Bryce McGower Bryce McGower Wilhelm Breide C.J. Wilcher Keisei Tominaş Eduardo Andre Keisei Tominaş Eduardo Andre Kobe Webster Keon Edwards h	Jr. ns ens enbach ga a	F 2 F 1 G 2 G 0 G 2 1 3 1 1 2 0	Min 20:40 18:41 22:19 99:42 28:44 17:11 31:56 0:20 12:36 22:48 15:03	FG M-A 2-6 0-2 5-15 0-2 3-10 1-5 6-11 0-2 1-5 8-11 0-1 26-70 B	3P M-A 2-4 0-0 0-1 0-0 0-3 1-3 3-6 0-1 0-0 4-7 0-1	M-A 3-5 0-0 2-2 0-0 0-0 0-0 0-0 2-2 0-0 0-0	0R 0 3 1 2 0 0 1 0 0 1 0 0 1 1 9	DR 5 2 4 1 5 2 3 0 3 1 1 0 2 7	TOT 5 5 5 5 3 5 2 4 0 3 1 2 1	PF 4 2 2 0 3 3 3 1 0 1 2 0	FD 2 0 3 1 0 1 2 1 1 3 0 1 1 4	9 0 10 2 6 3 15 0 4 20 0 0 69	AS 0 3 4 2 0 2 1 0 0 2 1 1 15 Telefont	TO 1 1 1 1 1 1 0 1 0 0 0 0 7	ST 0 0 1 1 0 0 2 1 1 2 1 1 2 1 9 9	Bloc BS 0 2 0 1 0 2 0 0 0 0 0 0 0 5 Foul	2ks BA 1 1 1 1 0 0 1 1 1 0 0 7 5: N	+/- -1 -3 -13 -9 -7 -7 -7 -3 0 -13 9 7 -8 ONE	1 st FG% 3PT% FT% 2 nd FG% 3PT% FT% GM FG% 3PT% FT%	12-36 8-15 4-5 14-34 2-11 3-4 26-70 10-26 7-9	33.3% 53.3% 80% 41.2% 18.2% 75% 37.1% 38.5% 77.8%
Name Lat Mayen Derrick Walker Alonzo Verge J Trey McSower Bryce McSowe Wilhelm Breide C.J. Wilcher Keisel Tominag Eduardo Andre Kobe Webster Keon Edwards S s s	Jr. ns ens enbach ga e s CRE 19 (1 st 10:2	F 2 F 1 G 2 G 0 G 2 1 3 1 1 2 0	Min 20:40 18:41 22:19 19:42 28:44 17:11 31:56 10:20 12:36 22:48 35:03 NE NE	FG M-A 2-6 0-2 5-15 0-2 3-10 1-5 6-11 0-2 1-5 8-11 0-1 26-70 26-70 B 18:45)	3P M-A 2-4 0-0 0-1 0-0 0-3 1-3 3-6 0-1 0-0 4-7 0-1 10-26 Poin Turr	M-A 3-5 0-0 2-2 0-0 0-0 0-0 0-0 0-0 0-0	0R 0 3 1 2 0 0 1 0 0 1 0 0 1 1 9 9	DR 5 2 4 1 5 2 3 0 3 1 1 0 2 7	TOT 5 5 5 5 3 5 2 4 0 3 1 2 4 0 3 1 2 1 36 7	PF 4 2 2 0 3 3 1 0 1 2 0 18 NE 24	FD 2 0 3 1 0 1 2 1 1 3 0 1 1 4 B	9 0 10 2 6 3 15 0 4 20 0 0 69	AS 0 3 4 2 0 2 1 0 0 2 1 1 15 Telefont	TO 1 1 1 1 1 1 0 1 0 1 0 1 0 0 7 echn	ST 0 0 1 1 0 0 2 1 1 2 1 1 2 1 9 9	Bloc BS 0 2 0 1 0 2 0 0 0 0 0 0 0 0 5 Foul	2ks BA 1 1 1 1 0 0 1 1 1 0 0 7 5: N	+/- -1 -3 -13 -9 -7 -7 -7 -3 0 -13 9 7 -8 ONE	1 st FG% 3PT% FT% 2 nd FG% 3PT% FT% GM FG% 3PT% FT%	12-36 8-15 4-5 14-34 2-11 3-4 26-70 10-26 7-9	33.3% 53.3% 80% 41.2% 18.2% 75% 37.1% 38.5% 77.8%
Name Lat Mayen Derrick Walker Anorzo Verge J Trey McGowe Wilhelm Breide C.J. Witcher Kobe Webster Koon Edwards h Is set lead Scoring Run	Jr. ns ens enbach ga a	F 2 F 1 G 2 G 0 G 2 1 1 1 2 0 0 7) 4 0 9	Min 20:40 18:41 22:19 99:42 28:44 17:11 31:56 0:20 12:36 22:48 15:03	FG M-A 2-6 0-2 5-15 0-2 3-10 1-5 6-11 0-2 1-5 8-11 0-1 26-70 26-70 B 18:45)	3P M-A 2-4 0-0 0-1 0-0 0-3 1-3 3-6 0-1 0-0 4-7 0-1 10-26 Poin Turr Pain	M-A 3-5 0-0 2-2 0-0 0-0 0-0 0-0 0-0 0-0	0R 0 3 1 2 0 0 1 0 0 1 0 0 1 0 0 1 1 9 9 0 0 1 5	DR 5 2 4 1 5 2 3 0 3 1 1 0 27	TOT 5 5 5 5 5 5 5 5 5 5 5 5 5 5 5 5 5 5	PF 4 2 2 0 3 3 1 0 1 2 0 18 NE 2 4 30	FD 2 0 3 1 0 1 2 1 1 3 0 1 1 4 B	9 0 10 2 6 3 15 0 4 20 0 0 69 Per	AS 0 3 4 2 0 2 1 0 0 2 1 15 To iod I	TO 1 1 1 1 1 1 0 1 0 1 0 0 7 7 8 8 9 9 9 9 9 9 9 9 9 9 9 9 9	ST 0 0 1 1 0 2 1 1 2 1 9 ical eriocc	Bloc BS 0 2 0 1 0 2 0 0 0 0 0 0 0 0 5 Foul 1 1	ks BA 1 1 1 1 1 1 1 1 1 1 1 1 1 1 1 1 0 1 1 1 0 0 7 s: N orring OT	+/- -1 -3 -13 -9 -7 -7 -7 -3 0 -13 9 7 -8 ONE	1 st FG% 3PT% FT% 2 nd FG% 3PT% FT% GM FG% 3PT% FT%	12-36 8-15 4-5 14-34 2-11 3-4 26-70 10-26 7-9	33.3% 53.3% 80% 41.2% 18.2% 75% 37.1% 38.5% 77.8%
Name Lat Mayen Derrick Walker Anozo Verge J Trey McGower Bryce McGower Whilem Breide C.J. Wilcher Keisei Tomina; Eduardo Andre Nobe Webster Kobe Webster Kobe Webster Scooring Run Changes	Jr. ns ens enbach ga e s CRE 19 (1 st 10:2	F 2 F 1 G 2 G 0 G 2 I 1 2 0 0 7) 4 0) (1	Min 20:40 18:41 22:19 19:42 28:44 17:11 31:56 10:20 12:36 22:48 35:03 NE NE	FG M-A 2-6 0-2 5-15 0-2 3-10 1-5 6-11 0-2 1-5 8-11 0-1 26-70 26-70 B 18:45)	3P M-A 2-4 0-0 0-1 0-0 0-3 1-3 3-6 0-1 0-0 4-7 0-1 10-26 Point Turr Pain Seco	M-A 3-5 0-0 2-2 0-0 0-0 0-0 0-0 0-0 2-2 0-0 0-0	0R 0 3 1 2 0 0 1 0 0 1 0 0 1 0 0 1 1 9 9 5 5	DR 5 2 4 1 5 2 3 0 3 1 1 0 27	TOT 5 5 5 5 5 5 5 5 5 5 5 5 5 5 5 5 5 5	PF 4 2 2 0 3 1 0 1 2 0 1 8 1 8 1 8 1 9 1 1 1 1 1 1 1 1 1 1 1 1	FD 2 0 3 1 0 1 2 1 1 3 0 1 1 4 B	9 0 10 2 6 3 15 0 4 20 0 0 69	AS 0 3 4 2 0 2 1 0 0 2 1 15 To iod I	TO 1 1 1 1 1 1 0 1 0 1 0 0 0 7 echn	ST 0 0 1 1 0 0 2 1 1 2 1 9 9 iical	Bloc BS 0 2 0 1 0 2 0 0 0 0 0 0 0 0 5 Foul 1 1	Sks BA 1 1 1 1 1 1 0 1 1 1 0 1 1 1 0 5: 7 5:	+/- -1 -3 -13 -9 -7 -7 -7 -3 0 -13 9 7 -8 ONE	1 st FG% 3PT% FT% 2 nd FG% 3PT% FT% GM FG% 3PT% FT%	12-36 8-15 4-5 14-34 2-11 3-4 26-70 10-26 7-9	33.3% 53.3% 80% 41.2% 18.2% 75% 37.1% 38.5% 77.8%
Name Lat Mayen Derrick Walker Anonzo Verge J Trey McGowe Wilhelm Breide C.J. Witcher Kobe Webster Koon Edwards n is est lead Scoring Run	Jr. ns ens enbach ga e s CRE 19 (1 st 10:2	F 2 F 1 G 2 G 0 G 2 1 1 1 2 0 0 7) 4 0 9	Min 20:40 18:41 22:19 19:42 28:44 17:11 31:56 10:20 12:36 22:48 35:03 NE NE	FG M-A 2-6 0-2 5-15 0-2 3-10 1-5 6-11 0-2 1-5 8-11 0-1 26-70 8 8-11 0-1 26-70 8 8-11 0-1 26-70 8 8-11 0-1 26-70	3P M-A 2-4 0-0 0-1 0-0 0-3 1-3 3-6 0-1 0-0 4-7 0-1 10-26 Point Turr Pain Seco	M-A 3-5 0-0 0-0 2-2 0-0 0-0 0-0 0-0 0-0 0-0 0-0	0R 0 3 1 2 0 0 1 0 0 1 0 0 1 0 0 1 1 9 9 5 5	DR 5 2 4 1 5 2 3 0 3 1 1 0 27	TOT 5 5 5 5 5 5 5 5 5 5 5 5 5 5 5 5 5 5	PF 4 2 2 0 3 3 1 0 1 2 0 18 NE 2 4 30	FD 2 0 3 1 0 1 2 1 1 3 0 1 1 4 5 5 5 5 5 5 5 5 5 5 5 5 5 5 5 5 5	9 0 10 2 6 3 15 0 4 20 0 0 69 Per	AS 0 3 4 2 0 2 1 0 0 2 1 15 Terminal RE	TO 1 1 1 1 1 1 0 1 0 1 0 0 7 7 8 8 9 9 9 9 9 9 9 9 9 9 9 9 9	ST 0 0 1 1 0 2 1 1 2 1 9 ical eriocc	Bloc BS 0 2 0 1 0 2 0 0 0 0 0 0 0 0 0 0 0 0 0	ks BA 1 1 1 1 1 1 1 1 1 1 1 1 1 1 1 1 0 1 1 1 0 0 7 s: N orring OT	+/- -1 -3 -13 -9 -7 -7 -7 -3 0 -13 9 7 -8 ONE	1 st FG% 3PT% FT% 2 nd FG% 3PT% FT% GM FG% 3PT% FT%	12-36 8-15 4-5 14-34 2-11 3-4 26-70 10-26 7-9	33.3% 53.3% 80% 41.2% 18.2% 75% 37.1% 38.5% 77.8%

NEBRASKA 78, IDAHO STATE 60 Game Time: 6:01 PM Game Duration: 1:46 Attendance: 15,274 Official Basketball Box Score - Final Idaho St. at Nebraska 11/19/21 Pinnacle Bank Arena, Lincoln Nebraska vs. Idaho State Officials: Lewis Garrison, Brian McNutt, Steve Honack Record: 1-3 FG 3P FT Rebounds Fouls TP AS TO ST Blocks +/ Shooting By Period 1 1 1 2.5 2.5 0.0 0.2 2.3 0.6 1 0 1 0 2.6 30% 3P% 7.9 1.1 0 2.6 3P% 7.9 1 1 0 2.1 0.0% 3P% 7.9 1 1 0 2.1 0.0% 3P% 3P% 7.9 1 1 0 2.1 0.0% 3P% 7.9 1 1 0 2.1 0.0% 3P% 7.9 1 1 0 2.1 0.0% 3P% 7.9 1 1 0 NO. Name 13 Daxton Car

10	Daxion Oan		20.11	2-3	2-0	0-0	•	~	~	9	0	•		•		0	0	-20	JF1/6	7-10	30.076
25	Brayden Parker	С	27:48	3-5	0-2	1-2	0	3	3	3	2	7	3	1	1	1	0	-2	FT%	2-2	100%
2	Tarik Cool	G	30:54	4-6	2-3	0-1	0	3	3	3	2	10	1	5	1	0	0	-20	2nd FG%	9-25	36.0%
5	Austin Smellie	G	31:04	3-10	2-6	4-4	1	3	4	1	6	12	3	2	2	0	1	-22	3PT%	5-18	27.8%
20	Robert Ford III	G	32:12	4-9	3-8	2-3	0	3	3	0	4	13	0	3	0	0	0	-18	FT%	6-12	50%
0	AJ Burgin		02:34	1-2	1-2	1-2	1	0	1	0	1	4	0	1	0	0	0	-3	GM FG%	20-51	39.2%
32	Zach Visentin		10:53	0-2	0-0	0-0	1	0	1	0	1	0	0	0	0	0	0	-20	3PT%	12-37	32.4%
22	Jared Rodriguez		10:30	1-2	1-2	0-0	1	2	3	2	1	3	0	1	0	0	0	4	FT%	8-14	57.1%
4	Emmit Taylor III		10:47	1-7	1-7	0-0	0	1	1	2	0	з	1	0	0	0	0	-3	Dead	Ball Reb	ounds: 2,
1	Liam Sorensen		05:14	0-1	0-1	0-0	0	1	1	0	0	0	1	1	0	0	0	3			
3	Malik Porter		04:37	1-1	0-0	0-2	2	0	2	0	1	2	1	1	0	1	0	1			
14	Kyle Karstetter		01:19	0-1	0-1	0-0	0	0	0	0	0	0	0	0	0	0	0	4			
24	Pablo Tamba		01:19	0-0	0-0	0-0	0	1	1	0	0	0	0	0	0	0	0	4			
34	Gedeon Buzangu		01:19	0-0	0-0	0-0	0	0	0	0	0	0	0	0	0	0	0	4			
44	Louis Stormark		01:19	0-0	0-0	0-0	1	0	1	0	0	0	0	0	0	0	0	4			
Tear	1						3	2	5			0		0							
Tota	s			20-51	12-37	8-14	10	21	31	14	18	60	11	15	5	2	1	-18			
													Te	echn	ical	Foul	s::N	ONE			
Nebra	ska - 78		Re	cord: 2-	2																
				FG	3P	FT	Re	bou	nds	Fo	uls	ΤР	AS	то	ст	Blo	cks	+/-	Shooti	ing By P	eriod
NO.	Name		Min	M-A	M-A	M-A	OR	DR	тот	PF	FD	IP	AS	10	51	BS	BA	+/-	1 st FG%	17-30	56.7%
11	Lat Mayen	F	18:12	3-7	2-5	0-0	0	2	2	0	0	8	2	0	1	0	0	6	3PT%	6-13	46.2%
13	Derrick Walker	F	20:35	5-5	0-0	4-5	0	3	3	2	5	14	0	2	0	0	0	13	FT%	1-2	50%
23	Keon Edwards	F	15:16	1-1	0-0	0-0	0	0	0	1	0	2	0	0	0	0	0	-5	2 nd FG%	14-27	51.9%
1	Alonzo Verge Jr.	G	20:53	5-10	1-2	0-0	0	4	4	3	1	11	4	1	2	0	0	3	3PT%	2-10	20.0%
5	Bryce McGowen:	s G	26:40	3-6	0-1	0-0	1	6	7	1	2	6	3	1	1	1	0	16	FT%	7-9	77.8%
0	C.J. Wilcher		23:25	4-5	2-3	0-0	2	2	4	1	0	10	2	2	3	0	0	24	GM FG%	31-57	54.4%
10	Kobe Webster		28:29	3-6	0-0	1-1	0	3	3	3	2	7	5	0	1	0	0	24	3PT%	8-23	34.8%
30	Keisei Tominaga		16:59	4-7	1-4	2-3	0	1	1	1	2	11	0	0	0	0	0	14	FT%	8-11	72.7%
32	Wilhelm Breidenb	ach	16:27	3-6	2-5	1-2	1	2	3	3	2	9	2	0	0	0	0	19	Dead	Ball Reb	ounds: 2,
14	Trevor Lakes		05:13	0-2	0-2	0-0	0	1	1	1	0	0	0	0	0	0	1	-8			
35	Eduardo Andre		05:13	0-2	0-1	0-0	2	0	2	2	0	0	0	2	0	0	1	-8			
4	Jackson Cronin		01:19	0-0	0-0	0-0	0	0	0	0	0	0	0	0	0	0	0	-4			
15	Chris McGraw		01:19	0-0	0-0	0-0	0	0	0	0	0	0	0	0	0	0	0	-4			
Tear	1						0	1	1			0		0							
Tota				31-57	8-23	8-11	6	25	31	4.0	14	78	18	8	8	1	2	18			
	15			31-57	8-23	0-11	ю	20	31	10	14	10	10	0	0		2	10			
	15			31-57	8-23	0-11	0	20	31	10	14	76				•	2 s::N				
		ISU	NEE		8-23	8-11			31		14	70				•					

	150	NEB	Points from	ISU	NEB	Period	by Pr	ariod S	coring
Biggest lead	3 (1 st 14:36)	26 (2 nd 5:14)	Turnovers	6	25		1st	2nd	TOT
Best Scoring Run				14	42				
Lead Changes		6	Second Chance	8	7	ISU	31	29	60
Times Tied		3	Fast Breaks	1	4	NEB	41	37	78
Time with Lead	02:07	36:49	Bench	12	37	NED	41	31	/8

2021-22 BOXSCORES

NEBRASKA 82, SOUTHERN 59

Official Basketzell Box Sore - Final Southern U. at Nebraska 11/22/ Privola Basketzell Box Sore - Final Southern U. at Nebraska 11/22/ Privola Basketzell Box Sore - Final Southern U. at Nebraska Nebraska Southern Southern U 59 Record: 14 Officials: Larry Southern U 59 Record: 14 Officials: Larry Log June Large Southern Southern Officials: Larry															rry Si	cirotto, Kelly	Game I Atten	Time: 3:01 PM Duration: 1:53 Jance: 15,255 ing Whetstone				
South	nem U 59		Re	ecord: 1	-4														_			
				FG	3P	FT	Re	bou	nds	Fo	uls	тр	AC	то	ст	Blo	cks	1		Shooti	ng By Pe	eriod
NO.	Name		Min	M-A	M-A	M-A	OR	DR	TOT	PF	FD		~5	10	31	BS	BA	+/-	1 ^s	t FG%	10-30	33.3%
0	Terrell William	ıs Jr. F	33:57	3-10	0-2	2-2	0	4	4	4	2	8	2	2	2	0	0	-28		3PT%	1-7	14.3%
12	Damien Sears	s F	16:20	0-2	0-0	0-0	1	2	3	3	0	0	0	2	0	0	0	-9		FT%	1-1	100%
3	P.J. Byrd	G	34:08	1-6	0-2	0-0	1	4	5	2	1	2	6	2	0	0	0	-16	2 ⁿ	d FG%	12-35	34.3%
5	Jayden Saddle	er G	30:10	4-12	0-0	0-0	1	4	5	3	4	8	3	3	0	0	1	-20		3PT%	5-14	35.7%
35	Tyrone Lyons	G	20:04	4-9	1-2	0-0	0	2	2	2	1	9	0	0	1	1	0	-16		FT%	8-9	88.9%
22	Brion Whitley		23:45	5-14	4-11	3-3	1	2	3	3	3	17	1	2	1	0	1	-5	GI	MFG%	22-65	33.8%
2	J'Quan Ewing		23:40	4-7	0-1	2-2	2	3	5	1	3	10	0	4	1	0	1	-14		3PT%	6-21	28.6%
4	Isaiah Rollins		06:33	0-3	0-2	0-0	0	1	1	3	0	0	0	0	0	0	0	-6	L	FT%	9-10	90.0%
30	Brendon Broo	ks	08:16	1-1	1-1	1-1	0	0	0	1	3	4	0	0	0	0	0	-5		Dead	Ball Rebo	unds: 1, 0
20	Gavin Harris		03:07	0-1	0-0	1-2	0	0	0	1	1	1	0	1	0	0	0	4				
Tear	n						2	0	2			0		0								
Tota	ls			22-65	6-21	9-10	8	22	30	23	18	59	12	16	5	1	3	-23				
													Т	echi	nical	Fou	IS: N	ONE				
Nebra	iska - 82		Re	ecord: 3	-2																	
				FG	3P	FT	Re	bou	unds	Fo	ouls	тр	AS	-	ST	Blo	cks			Shooti	ng By Pe	eriod
NO.	Name		Min	M-A	M-A	M-A	OR	DR	TOT	PF	FD		AS	то	51	BS	BA	+/-	1 ^s	t FG%	13-28	46.4%
11	Lat Mayen	F	17:07	1-4	0-3	0-0	0	1	1	1	0	2	0	1	0	0	0	9		3PT%	1-14	7.1%
13	Derrick Walke	r F	22:46	7-8	0-0	1-2	0	4	4	3	3	15	3	2	0	2	0	21		FT%	12-13	92.3%
23	Keon Edwards	s F	10:24	0-2	0-2	0-0	0	1	1	1	0	0	0	2	0	0	0	-4	2 ⁿ	d FG%	14-23	60.9%
1	Alonzo Verge	Jr. G	24:53	4-5	0-0	6-6	0	6	6	1	3	14	4	4	0	0	0	23		3PT%	3-9	33.3%
5	Bryce McGow	ens G	30:35	4-9	0-4	10-10	1	10	11	4	8	18	4	4	2	1	1	24		FT%	12-17	70.6%
0	C.J. Wilcher		25:21	1-3	1-3	0-0	0	2	2	2	0	3	4	1	0	0	0	22	G	W FG%	27-51 4-23	52.9%
10	Kobe Webste	r	19:03	1-4	1-3	3-4	1	1	2	0	2	6	1	0	2	0	0	9		3PT% FT%	4-23 24-30	17.4% 80.0%
30	Keisei Tomina	aga	11:01	3-6	2-5	3-4	0	2	2	1	2	11	0	0	0	0	0	8	L			aunds: 5.0
32	Wilhelm Breid		19:11	2-4	0-2	0-2	0	4	4	3	1	4	1	1	0	0	0	5		Deau	Sali Rebu	unus. 5, 0
35	Eduardo Andre	e	12:59	4-5	0-0	0-0	1	1	2	2	3	8	1	0	0	0	0	7				
14	Trevor Lakes		03:13	0-1	0-1	1-2	0	0	0	0	1	1	0	0	0	0	0	-1				
4	Jackson Cron		02:25	0-0	0-0	0-0	0	1	1	0	0	0	0	0	0	0	0	-5				
15	Chris McGraw	/	01:02	0-0	0-0	0-0	0	0	0	0	0	0	0	0	0	0	0	-3				
Tear	n						0	2	2			0		0								
Tota	lls			27-51	4-23	24-30	3	35	38	18	23	82	18	15	4	3	1	23				
													т	echr	nical	Fou	ls: N	ONE				
		SOU	NE	EB	Dei	ints fro		- 1	sou	NE		_						-				
Biac	est lead	0 (1 st 20:00)	28 (2 ⁿ	d 2.34)		nover			6			Per	riod	by P	_	_		3				
	Scoring Run				Pai		8	_	20	23				1st	2n	d '	гот	_				
	•	1 (2 11.00)		13:35)		cond C	N		20	4		s	DU	22	3	7	59					
	l Changes es Tied		0			st Brea		iue.	5	4	_	H	_		+		_	-				
	e with Lead	00:00	39	-30		nch	11/2	-	32	3		N	EB	39	43	3	82	1				
1 mile	- man Load	00.00	. 39.		26				52	1.0	-	L		I	1			-				

						1			nacle E a vs. Ti			, Linci State	n								Attend	
								o uon				ouno					Officia	ls: Chr	s Beav	er, Edwir	n Young, N	Alchael Kit
enn	essee St 73		Re	cord: 1			_			-		_		_					_			
	Name		Min	FG M-A	3P M-A	FT M-A			INds TOT	For		ΤР	AS	то	ST	Blo BS	RA	+/-		Shootii FG%	ng By Pe 13-32	eriod 40.6
4	Christian Brow	n F		1-3	1-3	0-0	0	1	1	1	0	3	0	1	1	0	0	-16		3PT%	10-19	52.6
11	Kassim Nichole			6-13	1-3	0-0	5	5	10	3	2	13	1	2	0	0	0	-2		FT%	5-7	71.4
24	Jalen Dupree	SON F		1-5	0-2	0-0	5 1	5	6	3	2	2	1	2	1	0	0	-14	ond	FG%	13-32	40.6
1	Marcus Fitzger			3-7	2-5	1-6	0	2	2	1	3	2	1	4	1	0	0	-25	-	3PT%	3-14	21.4
21	Kenny Cooper		34:55	3-7	2-5	1-0	0	2	2	3	3	9	8	4	0	1	0	-25		FT%	3-8	37.5
	Carlos Marshal	-	22:34	2-11	2-2	4-4	0	0	0	5	2	9	0	1	0		2	4	GM	FG%	26-64	40.6
2	Emmanuel Dov		22:34	2-11	1-6	4-4	4	7	11	2	2	9	1	1	0	0	2	4		3PT%	13-33	39.4
23 20	Dedric Boyd	wuona	20:41	2-5	6-11	1-2	4	2	2	2	2	23	1	0	0	0	0	4		FT%	8-15	53.39
				0-15	0-0	0-0	0	2	2	2	2	23	1	1	0	0	0	12		Dead B	Ball Rebo	ounds: 4
15 44	Hercy Miller David Acosta		03:57	0-0	0-0	0-0	0	0	0	1	0	0	1	1	0	0	0					
			03:38	0-0	0-0	0-0		-		1	0		1	-	0	0	U	5				
Tean	-						2	0	2			0		1	-							
Γota	ls			26-64	13-33	8-15	12	25	37	21	13	73	15	13	3	2	2	-6				
													Т	echr	nical	Fou	IS: N	ONE				
lebra	ska - 79		Re	cord: 4			-			-		_										
	N			FG	3P	FT			inds	For		ΤР	AS	то	ST	Blo		+/-			ng By Pe	
-	Name		Min	M-A	M-A	M-A	OR	DR	тот	PF	FD					BS	BA		1 st	FG%	15-29	51.7
11	Lat Mayen	F	35:49	M-A 1-4	M-A 1-4	M-A 2-2	OR 1	DR 4	тот 5	PF 2	FD 2	5	2	1	1	BS	ВА 0	12	1 st	FG% 3PT%	15-29 3-14	51.79 21.49
11 13	Lat Mayen Derrick Walker	r F	35:49 29:30	M-A 1-4 7-7	M-A 1-4 0-0	M-A 2-2 2-6	0R 1 0	DR 4 6	тот 5 6	PF 2 3	FD 2 3	5 16	2	1	1	BS 1	ВА 0 0	12 18	1 st	FG% 3PT% FT%	15-29 3-14 5-8	51.7 21.4 62.5
11 13 23	Lat Mayen Derrick Walker Keon Edwards	F F	35:49 29:30 09:18	M-A 1-4 7-7 1-4	M-A 1-4 0-0 0-3	M-A 2-2 2-6 0-0	0R 1 0 0	DR 4 6 2	TOT 5 6 2	PF 2 3 1	FD 2 3 1	5 16 2	2 0 0	1 1 0	1 0 1	BS 1 1 0	BA 0 0	12 18 14	1 st 2 nd	FG% 3PT% FT% FG%	15-29 3-14 5-8 13-24	51.7 21.4 62.5 54.2
11 13 23 1	Lat Mayen Derrick Walker Keon Edwards Alonzo Verge J	r F F	35:49 29:30 09:18 32:47	M-A 1-4 7-7 1-4 7-11	M-A 1-4 0-0 0-3 1-3	M-A 2-2 2-6 0-0 3-7	0R 1 0 0	DR 4 6 2 4	TOT 5 6 2 5	PF 2 3 1 0	FD 2 3 1 6	5 16 2 18	2 0 0 10	1 1 0 2	1 0 1 3	BS 1 1 0 0	BA 0 0 1	12 18 14 2	1 st 2 nd	FG% 3PT% FT% FG% 3PT%	15-29 3-14 5-8 13-24 3-11	51.7 21.4 62.5 54.2 27.3
11 13 23 1 5	Lat Mayen Derrick Walker Keon Edwards Alonzo Verge J Bryce McGowe	r F F	35:49 29:30 09:18 32:47 31:28	M-A 1-4 7-7 1-4 7-11 5-10	M-A 1-4 0-0 0-3 1-3 1-5	M-A 2-2 2-6 0-0 3-7 7-8	0R 1 0 1 1	DR 4 6 2 4 5	TOT 5 6 2 5 6	PF 2 3 1 0 1	FD 2 3 1 6 6	5 16 2 18 18	2 0 0 10 4	1 1 0 2 3	1 0 1 3 1	BS 1 1 0 0 0	BA 0 0 1 1	12 18 14 2 7	1 st 2 nd	FG% 3PT% FT% FG% 3PT% FT%	15-29 3-14 5-8 13-24 3-11 12-19	51.7 21.4 62.5 54.2 27.3 63.2
11 13 23 1 5 0	Lat Mayen Derrick Walker Keon Edwards Alonzo Verge J Bryce McGowe C.J. Wilcher	r F F Ir. G ens G	35:49 29:30 09:18 32:47 31:28 26:46	M-A 1-4 7-7 1-4 7-11 5-10 5-10	M-A 1-4 0-0 0-3 1-3 1-5 3-7	M-A 2-2 2-6 0-0 3-7 7-8 2-2	0R 1 0 1 1 1 0	DR 4 6 2 4 5 4	TOT 5 6 2 5 6 4	PF 2 3 1 0 1 1	FD 2 3 1 6 6 2	5 16 2 18 18 15	2 0 10 4 1	1 1 0 2 3 1	1 0 1 3 1 0	BS 1 1 0 0 0 0	BA 0 0 1 1 0	12 18 14 2 7 -12	1 st 2 nd GM	FG% 3PT% FT% FG% 3PT%	15-29 3-14 5-8 13-24 3-11	51.79 21.49 62.59 54.29 27.39 63.29 52.89
11 13 23 1 5 0 32	Lat Mayen Derrick Walker Keon Edwards Alonzo Verge J Bryce McGowe C.J. Wilcher Wilhelm Breide	r F F Ir. G ans G anbach	35:49 29:30 09:18 32:47 31:28 26:46 09:23	M-A 1-4 7-7 1-4 7-11 5-10 5-10 0-2	M-A 1-4 0-0 0-3 1-3 1-5 3-7 0-1	M-A 2-2 2-6 0-0 3-7 7-8 2-2 0-0	0R 1 0 1 1 1 0 0 0	DR 4 6 2 4 5 4 0	TOT 5 6 2 5 6 4 0	PF 2 3 1 0 1 1 3	FD 2 3 1 6 6 2 0	5 16 2 18 18 15 0	2 0 10 4 1 0	1 1 2 3 1 0	1 0 1 3 1 0 0	BS 1 1 0 0 0 0 0 0	BA 0 0 1 1 0 0	12 18 14 2 7 -12 -14	1 st 2 nd GM	FG% 3PT% FT% FG% 3PT% FT% FG%	15-29 3-14 5-8 13-24 3-11 12-19 28-53	51.79 21.49 62.59 54.29 27.39 63.29 52.89 24.09
11 13 23 1 5 0 32 35	Lat Mayen Derrick Walker Keon Edwards Alonzo Verge J Bryce McGowe C.J. Wilcher Wilhelm Breide Eduardo Andre	r F F Ir. G ens G enbach	35:49 29:30 09:18 32:47 31:28 26:46 09:23 05:09	M-A 1-4 7-7 1-4 7-11 5-10 5-10 0-2 0-0	M-A 1-4 0-0 0-3 1-3 1-5 3-7 0-1 0-0	M-A 2-2 2-6 0-0 3-7 7-8 2-2 0-0 1-2	OR 1 0 1 1 0 0 1 0 1 1 0 1 1 0 1 1 0 1 1 0 1 1 0 1 1 1 0 1 1 1 0 1 1 1 0 1 1 1 1 1 1 1 1 1 1 1 1 1	DR 4 6 2 4 5 4 0 0	TOT 5 6 2 5 6 4 0 1	PF 2 3 1 0 1 3 1 3 1	FD 2 3 1 6 6 2 0 1	5 16 2 18 18 15 0 1	2 0 10 4 1 0 0	1 1 2 3 1 0 1	1 0 1 3 1 0 0 0	BS 1 1 0 0 0 0 0 0 0 0 0	BA 0 0 1 1 0 0 0 0	12 18 14 2 7 -12 -12 -14 -5	1 st 2 nd GM	FG% 3PT% FT% 3PT% FT% FG% 3PT% FT%	15-29 3-14 5-8 13-24 3-11 12-19 28-53 6-25 17-27	51.7 21.4 62.5 54.2 27.3 63.2 52.8 24.0 63.0
11 13 23 1 5 0 32 35 30	Lat Mayen Derrick Walker Keon Edwards Alonzo Verge J Bryce McGowe C.J. Wilcher Wilhelm Breide Eduardo Andre Keisei Tominaç	r F F Ir. G ens G enbach	35:49 29:30 09:18 32:47 31:28 26:46 09:23 05:09 08:00	M-A 1-4 7-7 1-4 7-11 5-10 5-10 0-2 0-0 1-4	M-A 1-4 0-0 0-3 1-3 1-5 3-7 0-1 0-0 0-2	M-A 2-2 2-6 0-0 3-7 7-8 2-2 0-0 1-2 0-0	OR 1 0 1 1 0 0 1 0 1 0 1 0 1 0	DR 4 6 2 4 5 4 0 0 0 0	TOT 5 6 2 5 6 4 0 1 0	PF 2 3 1 0 1 1 3 1 0 0	FD 2 3 1 6 2 0 1 0	5 16 2 18 18 15 0 1 2	2 0 10 4 1 0 0 0	1 1 2 3 1 0 1 0	1 0 1 3 1 0 0 0 0	BS 1 0 0 0 0 0 0 0 0 0	BA 0 0 1 1 0 0 0 0 0	12 18 14 2 7 -12 -14 -5 0	1 st 2 nd GM	FG% 3PT% FT% 3PT% FT% FG% 3PT% FT%	15-29 3-14 5-8 13-24 3-11 12-19 28-53 6-25	51.7 21.4 62.5 54.2 27.3 63.2 52.8 24.0 63.0
11 13 23 1 5 0 32 35 30 10	Lat Mayen Derrick Walker Keon Edwards Alonzo Verge J Bryce McGowe C.J. Wilcher Wilhelm Breide Eduardo Andre Keisei Tominag Kobe Webster	r F F Ir. G ens G enbach	35:49 29:30 09:18 32:47 31:28 26:46 09:23 05:09	M-A 1-4 7-7 1-4 7-11 5-10 5-10 0-2 0-0	M-A 1-4 0-0 0-3 1-3 1-5 3-7 0-1 0-0	M-A 2-2 2-6 0-0 3-7 7-8 2-2 0-0 1-2	OR 1 0 1 1 0 1 0 0 1 0 0	DR 4 2 4 5 4 0 0 0 3	TOT 5 6 2 5 6 4 0 1 0 3	PF 2 3 1 0 1 3 1 3 1	FD 2 3 1 6 6 2 0 1	5 16 2 18 18 15 0 1 2 2	2 0 10 4 1 0 0	1 1 2 3 1 0 1 0 1 0	1 0 1 3 1 0 0 0	BS 1 1 0 0 0 0 0 0 0 0 0	BA 0 0 1 1 0 0 0 0	12 18 14 2 7 -12 -12 -14 -5	1 st 2 nd GM	FG% 3PT% FT% 3PT% FT% FG% 3PT% FT%	15-29 3-14 5-8 13-24 3-11 12-19 28-53 6-25 17-27	51.7 21.4 62.5 54.2 27.3 63.2 52.8 24.0 63.0
11 13 23 1 5 0 32 35 30 10 Tear	Lat Mayen Derrick Walker Keon Edwards Alonzo Verge J Bryce McGowe C.J. Wilcher Wilhelm Breide Eduardo Andre Keisei Tominag Kobe Webster	r F F Ir. G ens G enbach	35:49 29:30 09:18 32:47 31:28 26:46 09:23 05:09 08:00	M-A 1-4 7-7 1-4 7-11 5-10 5-10 0-2 0-0 1-4 1-1	M-A 1-4 0-0 0-3 1-3 1-5 3-7 0-1 0-0 0-2 0-0	M-A 2-2 2-6 0-0 3-7 7-8 2-2 0-0 1-2 0-0 0-0 0-0	OR 1 0 1 1 0 0 1 0 0 1 0 0 2	DR 4 6 2 4 5 4 0 0 0 0 3 1	TOT 5 6 2 5 6 4 0 1 0 3 3	PF 2 3 1 0 1 1 3 1 0 1 1 0 1	FD 2 3 1 6 6 2 0 1 0 0 0 0	5 16 2 18 18 15 0 1 2 2 0	2 0 10 4 1 0 0 0 1	1 1 0 2 3 1 0 1 0 1 0 1 0	1 0 1 3 1 0 0 0 0 0	BS 1 0 0 0 0 0 0 0 0 0 0 0	BA 0 0 1 1 0 0 0 0 0 0 0	12 18 14 2 7 -12 -14 -5 0 8	1 st 2 nd GM	FG% 3PT% FT% 3PT% FT% FG% 3PT% FT%	15-29 3-14 5-8 13-24 3-11 12-19 28-53 6-25 17-27	51.7 21.4 62.5 54.2 27.3 63.2 52.8 24.0 63.0
11 13 23 1 5 0 32 35 30 10 Tear	Lat Mayen Derrick Walker Keon Edwards Alonzo Verge J Bryce McGowe C.J. Wilcher Wilhelm Breide Eduardo Andre Keisei Tominag Kobe Webster	r F F Ir. G ens G enbach	35:49 29:30 09:18 32:47 31:28 26:46 09:23 05:09 08:00	M-A 1-4 7-7 1-4 7-11 5-10 5-10 0-2 0-0 1-4	M-A 1-4 0-0 0-3 1-3 1-5 3-7 0-1 0-0 0-2 0-0	M-A 2-2 2-6 0-0 3-7 7-8 2-2 0-0 1-2 0-0	OR 1 0 1 1 0 1 0 0 1 0 0	DR 4 2 4 5 4 0 0 0 3	TOT 5 6 2 5 6 4 0 1 0 3	PF 2 3 1 0 1 1 3 1 0 0	FD 2 3 1 6 6 2 0 1 0 0 0 0	5 16 2 18 18 15 0 1 2 2	2 0 10 4 1 0 0 0 1 1 18	1 1 2 3 1 0 1 0 1 0 1 0 1 0	1 0 1 3 1 0 0 0 0 0 0 0	BS 1 1 0 0 0 0 0 0 0 0 0 0 0 0 2	BA 0 0 1 1 1 0 0 0 0 0 0 0	12 18 14 2 7 -12 -14 -5 0 8	1 st 2 nd GM	FG% 3PT% FT% 3PT% FT% FG% 3PT% FT%	15-29 3-14 5-8 13-24 3-11 12-19 28-53 6-25 17-27	51.79 21.49 62.59 54.29 27.39 63.29 52.89 24.09 63.09
11 13 23 1 5 0 32 35 30	Lat Mayen Derrick Walker Keon Edwards Alonzo Verge J Bryce McGowe C.J. Wilcher Wilhelm Breide Eduardo Andre Keisei Tominag Kobe Webster	r F Ir. G ans G anbach a ga	35:49 29:30 09:18 32:47 31:28 26:46 09:23 05:09 08:00 11:50	M-A 1-4 7-7 1-4 7-11 5-10 5-10 0-2 0-0 1-4 1-1 28-53	M-A 1-4 0-0 0-3 1-3 1-5 3-7 0-1 0-0 0-2 0-0	M-A 2-2 2-6 0-0 3-7 7-8 2-2 0-0 1-2 0-0 0-0 0-0	OR 1 0 1 1 0 0 1 0 0 1 0 0 2	DR 4 6 2 4 5 4 0 0 0 0 3 1	TOT 5 6 2 5 6 4 0 1 0 3 3	PF 2 3 1 0 1 1 3 1 0 1 1 0 1	FD 2 3 1 6 6 2 0 1 0 0 0 0	5 16 2 18 18 15 0 1 2 2 0	2 0 10 4 1 0 0 0 1 1 18	1 1 2 3 1 0 1 0 1 0 1 0 1 0	1 0 1 3 1 0 0 0 0 0 0 0	BS 1 1 0 0 0 0 0 0 0 0 0 0 0 0 2	BA 0 0 1 1 1 0 0 0 0 0 0 0	12 18 14 2 7 -12 -14 -5 0 8	1 st 2 nd GM	FG% 3PT% FT% 3PT% FT% FG% 3PT% FT%	15-29 3-14 5-8 13-24 3-11 12-19 28-53 6-25 17-27	51.79 21.49 62.59 54.29 27.39 63.29 52.89 24.09 63.09
11 13 23 1 5 0 32 35 30 10 Tear	Lat Mayen Derrick Walker Keon Edwards Alonzo Verge J Bryce McGowe C.J. Wilcher Wilhelm Breide Eduardo Andre Keisei Tominaş Kobe Webster n Is	r F F Ir. G ens G enbach ga	35:49 29:30 09:18 32:47 31:28 26:46 09:23 05:09 08:00 11:50	M-A 1-4 7-7 1-4 7-11 5-10 0-2 0-0 1-4 1-1 28-53 B	M-A 1-4 0-0 0-3 1-3 1-5 3-7 0-1 0-0 0-2 0-0 6-25	M-A 2-2 2-6 0-0 3-7 7-8 2-2 0-0 1-2 0-0 0-0 0-0	0R 1 0 1 1 0 0 1 0 0 2 6	DR 4 6 2 4 5 4 0 0 0 0 3 1 29	TOT 5 6 2 5 6 4 0 1 0 3 3	PF 2 3 1 0 1 1 3 1 0 1 1 0 1	FD 2 3 1 6 6 2 0 1 1 0 0 2 1 2 1	5 16 2 18 18 15 0 1 2 2 0 79	2 0 10 4 1 0 0 0 1 1 18	1 1 0 2 3 1 0 1 0 1 0 1 0 10 echr	1 0 1 3 1 0 0 0 0 0 0 0 0 0 0 0	BS 1 1 0 0 0 0 0 0 0 0 0 0 0 0 0 0 0 0 0	BA 0 0 1 1 1 0 0 0 0 0 0 0 0 0 0 0 1 1 1 1 0 0 0 0 0 0 0 0 1 1 1 1 0 0 0 0 0 1 1 1 1 0 0 0 0 0 0 0 1	12 18 14 2 7 -12 -14 -5 0 8 6 0NE	1 st 2 nd GM	FG% 3PT% FT% 3PT% FT% FG% 3PT% FT%	15-29 3-14 5-8 13-24 3-11 12-19 28-53 6-25 17-27	51.7 21.4 62.5 54.2 27.3 63.2 52.8 24.0 63.0
11 13 23 1 5 0 32 35 30 10 Tear	Lat Mayen Derrick Walker Keon Edwards Alonzo Verge J Bryce McGowe C.J. Wilcher Wilhelm Breide Eduardo Andre Keisei Tominaş Kobe Webster n Is	r F Ir. G ans G anbach a ga	35:49 29:30 09:18 32:47 31:28 26:46 09:23 05:09 08:00 11:50	M-A 1-4 7-7 1-4 7-11 5-10 0-2 0-0 1-4 1-1 28-53 B	M-A 1-4 0-0 0-3 1-3 1-5 3-7 0-1 0-0 0-2 0-0 6-25 Poin	M-A 2-2 2-6 0-0 3-7 7-8 2-2 0-0 1-2 0-0 0-0 0-0 17-27	0R 1 0 1 1 0 0 1 1 0 0 1 0 0 2 6 m	DR 4 6 2 4 5 4 0 0 0 0 3 1 29	TOT 5 6 2 5 6 4 0 1 0 3 3 35	PF 2 3 1 0 1 1 3 1 0 1 1 3 1 0 1 1 3 1 3	FD 2 3 1 6 6 2 0 1 1 0 0 2 1 2 1	5 16 2 18 18 15 0 1 2 2 0 79	2 0 10 4 1 0 0 0 1 1 18	1 1 0 2 3 1 0 1 0 1 0 1 0 1 0 10 10 echr	1 0 1 3 1 0 0 0 0 0 0 0 0 0 0 0 0 0	BS 1 1 0 0 0 0 0 0 0 0 0 0 0 0 0	BA 0 0 1 1 1 0 0 0 0 0 0 0 0 0 0 0 0 0 0	12 18 14 2 7 -12 -14 -5 0 8 6 0NE	1 st 2 nd GM	FG% 3PT% FT% 3PT% FT% FG% 3PT% FT%	15-29 3-14 5-8 13-24 3-11 12-19 28-53 6-25 17-27	51.7 21.4 62.5 54.2 27.3 63.2 52.8 24.0 63.0
11 13 23 1 5 0 32 35 30 10 Tear Tota Bigg	Lat Mayen Derrick Walker Keon Edwards Alonzo Verge J Bryce McGowe C.J. Wilcher Wilhelm Breide Eduardo Andre Keisei Tominaş Kobe Webster n Is	F F F F Ir. G enbach ga TSU 4 (1 st 2:18)	35:49 29:30 09:18 32:47 31:28 26:46 09:23 05:09 08:00 11:50	M-A 1-4 7-7 1-4 7-11 5-10 0-2 0-0 1-4 1-1 28-53 B 16:11)	M-A 1-4 0-0 0-3 1-3 1-5 3-7 0-1 0-0 0-2 0-0 6-25 Poin	M-A 2-2 2-6 0-0 3-7 7-8 2-2 0-0 1-2 0-0 1-2 0-0 0-0 17-27	0R 1 0 1 1 0 0 1 1 0 0 1 0 0 2 6 m	DR 4 6 2 4 5 4 0 0 0 0 3 1 29	TOT 5 6 2 5 6 4 0 1 0 3 3 3 5 5 7 5 0 7 5 7 7 5 7 7 7 7 7 7 7 7 7 7	PF 2 3 1 0 1 1 3 1 0 1 1 1 1 1 1 1 1 1 1 1 1 1	FD 2 3 1 6 6 2 0 1 1 0 0 2 1 2 1	5 16 2 18 18 15 0 1 2 2 0 79	2 0 10 4 1 0 0 0 1 1 18 T	1 1 2 3 1 0 1 0 1 0 10 10 10 10 90 Pe	1 0 1 3 1 0 0 0 0 0 0 0 0 0 0 0 0 0 0 0	BS 1 1 0 0 0 0 0 0 0 0 0 0 0 0 0	BA 0 0 1 1 1 0 0 0 0 0 0 0 0 0 0 0 0 0 0	12 18 14 2 7 -12 -14 -5 0 8 6 0NE	1 st 2 nd GM	FG% 3PT% FT% 3PT% FT% FG% 3PT% FT%	15-29 3-14 5-8 13-24 3-11 12-19 28-53 6-25 17-27	51.7 21.4 62.5 54.2 27.3 63.2 52.8 24.0 63.0
11 13 23 1 5 0 32 35 30 10 Tear Tota Bigg Best	Lat Mayen Derrick Walker Keon Edwards Alonzo Verge J Bryce McCowe C.J. Wilcher Wilhelm Breide Eduardo Andre Keisei Tominag Kobe Webster 1 Is est lead Scoring Run (Changes	F F F F F F F F G ans G anbach b g g a TSU 4 (1 st 2:18) 9 (1 st 13:21)	35:49 29:30 09:18 32:47 31:28 26:46 09:23 05:09 08:00 11:50 NE	M-A 1-4 7-7 1-4 7-11 5-10 0-2 0-0 1-4 1-1 28-53 B 16:11)	M-A 1-4 0-0 0-3 1-3 1-5 3-7 0-1 0-0 0-2 0-0 6-25 Poin Tur Pain	M-A 2-2 2-6 0-0 3-7 7-8 2-2 0-0 1-2 0-0 1-2 0-0 0-0 17-27	0R 1 0 1 0 1 1 0 0 1 0 0 1 0 0 2 6 m s	DR 4 6 2 4 5 4 0 0 0 3 1 29	TOT 5 6 2 5 6 4 0 1 0 3 3 3 5 7 5 12	PF 2 3 1 0 1 1 3 1 0 1 1 3 1 1 0 1 1 3 1 1 1 1	FD 2 3 1 6 6 2 0 1 1 0 0 2 1 2 1	5 16 2 18 18 15 0 1 2 2 0 79	2 0 10 4 1 0 0 0 1 1 18 T	1 1 0 2 3 1 0 1 0 1 0 1 0 1 0 10 10 echr	1 0 1 3 1 0 0 0 0 0 0 0 0 0 0 0 0 0	BS 1 1 0 0 0 0 0 0 0 0 0 0 0 0 0	BA 0 0 1 1 1 0 0 0 0 0 0 0 0 0 0 0 0 0 0	12 18 14 2 7 -12 -14 -5 0 8 6 0NE	1 st 2 nd GM	FG% 3PT% FT% 3PT% FT% FG% 3PT% FT%	15-29 3-14 5-8 13-24 3-11 12-19 28-53 6-25 17-27	51.7 21.4 62.5 54.2 27.3 63.2 52.8 24.0 63.0
11 13 23 1 5 0 32 35 30 10 Tear Tota Bigg Best	Lat Mayen Derrick Walker Keon Edwards Alonzo Verge J Bryce McGowe C.J. Wilcher Wilhelm Breide Eduardo Andre Keisel Tominag Kobe Webster n Is est lead Scoring Run	F F F F F F F F G ans G anbach b g g a TSU 4 (1 st 2:18) 9 (1 st 13:21)	35:49 29:30 09:18 32:47 31:28 26:46 09:23 05:09 08:00 11:50 NE 10 (1 st 9 (1 st 0	M-A 1-4 7-7 1-4 7-11 5-10 0-2 0-0 1-4 1-1 28-53 B 16:11)	MA 1-4 0-0 0-3 1-5 1-5 3-7 0-1 0-0 0-2 0-0 6-25 6-25 Foin Tur Pain Sec	M-A 2-2 2-6 0-0 3-7 7-8 2-2 0-0 1-2 0-0 1-2 0-0 0-0 17-27 17-27	0R 1 0 1 0 1 0 1 0 1 0 0 2 6 m s han	DR 4 6 2 4 5 4 0 0 0 3 1 29	TOT 5 6 2 5 6 4 0 1 0 3 3 5 35 TSU 12 18	PF 2 3 1 0 1 1 3 1 0 1 1 3 1 1 1 3 1 1 3 NEE 21 34	FD 2 3 1 6 6 2 0 1 1 0 0 2 1 2 1	5 16 2 18 18 15 0 1 2 2 0 79	2 0 10 4 1 0 0 1 1 10 1 0 0 1 1 18 T	1 1 2 3 1 0 1 0 1 0 10 10 10 10 90 Pe	1 0 1 3 1 0 0 0 0 0 0 0 0 0 0 0 0 0 0 0	BS 1 0 1 0 0 0 0 0 0 0 0 0 0	BA 0 0 1 1 1 0 0 0 0 0 0 0 0 0 0 0 0 0 0	12 18 14 2 7 -12 -14 -5 0 8 6 0NE	1 st 2 nd GM	FG% 3PT% FT% 3PT% FT% FG% 3PT% FT%	15-29 3-14 5-8 13-24 3-11 12-19 28-53 6-25 17-27	51.7% 21.4% 62.5% 54.2% 27.3% 63.2% 52.8% 24.0% 63.0%

NEBRASKA 79, TENNESSEE STATE 73 Official Basketball BoxScore - Final Tennessee St. at Nebraska

Game Time: 8:03 PM Game Duration: 2:06

			NEE	BRA	Sk	(A 8	33	, S	50	U'	Tŀ	10)A	K	01	ΓA	70)				
NC	1 .4,					s	out	h Da 21 Pr	ketbal akot a macle B ska vs.	a at Bank /	Nel	bras a, Lino	ka						fficia	e Pronio F	Game Atten	Time: 1:01 PM Duration: 1:53 dance: 15,685 Bk, John Royd
South	Dakota - 70		R	ecord: 4	-2																-ppicy, ca	Li, contribje
				FG	3P	FT	Re	bou	unds	Fo	uls	тр	AS	то	ST	Blo	cks	+/-		Shootii	ng By P	eriod
NO.	Name		Min	M-A	M-A	M-A	OR	DR	TOT	PF	FD	IP	R	10	51	BS	BA	- /-	15	st FG%	12-27	44.4%
12	Hunter Goodrie	ck F	29:58	2-2	0-0	2-7	2	5	7	3	5	6	3	3	1	0	0	-4		3PT%	6-13	46.2%
34	Tasos Kamate	eros F	25:13	3-6	2-4	0-0	1	4	5	0	2	8	3	1	1	0	1	-20		FT%	5-7	71.4%
3	Xavier Fuller	G	31:54	2-11	1-2	3-6	2	5	7	4	6	8	0	5	1	0	1	-15	2	nd FG%	13-32	40.6%
5	Kruz Perrott-H	lunt G	37:06	7-17	4-9	1-1	0	6	6	4	1	19	3	3	1	1	1	-11		3PT%	6-12	50.0%
11	Mason Archan	nbault G	23:51	4-10	4-9	0-0	0	2	2	5	1	12	3	1	3	0	0	4		FT%	3-9	33.3%
0	Boogie Anders	son	20:01	0-5	0-0	0-0	0	1	1	0	0	0	1	1	0	0	1	-15	G	M FG%	25-59	42.4%
25	Damani Hayes	6	13:24	2-2	0-0	0-0	4	1	5	1	0	4	1	0	1	0	0	-11		3PT%	12-25	48.0%
20	Max Burchill		06:23	1-2	1-1	0-0	1	0	1	1	0	3	1	0	0	0	0	-4	L	FT%	8-16	50.0%
24	Kanon Koster		00:45	0-0	0-0	0-0	0	1	1	0	0	0	0	0	0	0	0	2		Dead	Ball Reb	ounds: 3, 0
32	Nikola Zizic		11:25	4-4	0-0	2-2	1	2	3	3	1	10	1	2	0	0	0	9				
Tean	n						2	0	2			0		2								
Tota	ls			25-59	12-2	5 8-16	13	27	40	21	16	70	16	18	8	1	4	-13				
. otd				20 00	12 23	0 10	10	2.	10	2.	10	10					ils: N					
Nobra	iska - 83		D.	ecord: 5										com	nca	100	10.1					
Nebra	13Ka - 03			FG	3P	FT	Po	hou	unds	Fo	ule		1			Bl	ocks		Г	Shootir	na By P	eriod
NO																						
	Name		Min	M-A	M-A	M-A	OR		тот		FD	TP	AS	то	ST	BS	BA	+/-	18	st FG%	14-29	48.3%
11		F	Min 14:24	M-A	M-A	M-A 0-0	OR 0		тот 4				AS		ST				1 ^s	st FG% 3PT%		
11	Name Lat Mayen Derrick Walke			1-2				DR		PF	FD	2		2 1	0	BS 1	BA	6	1 ⁸		14-29	48.3%
11 13	Lat Mayen	r F	14:24 19:21		0-0	0-0	0	DR 4	4	PF 4 1	FD 1		1	2		BS	BA	6 5	Ĺ	3PT%	14-29 4-10	48.3% 40.0%
11 13	Lat Mayen Derrick Walke Keon Edwards	r F s F	14:24 19:21 11:54	1-2 6-7 0-3	0-0 0-0	0-0 1-1	0 1	DR 4 4	4 5	PF 4	FD 1	2 13	1	2 1 0	0 1 0	BS 1 1	ВА 0	653	Ĺ	3PT% FT%	14-29 4-10 11-13	48.3% 40.0% 84.6%
11 13 23 1	Lat Mayen Derrick Walke Keon Edwards Alonzo Verge	r F s F Jr. G	14:24 19:21 11:54 16:17	1-2 6-7 0-3 1-7	0-0 0-0 0-3 0-3	0-0 1-1 0-0 1-1	0 1 0 0	DR 4 4 1 2	4 5 1 2	PF 4 1 0	FD 1 1 0 2	2 13 0 3	1 0 0 5	2 1 0 2	0 1 0 1	BS 1 1 0 0	BA 0 0	65 ວິ 3	Ĺ	3PT% FT% nd FG%	14-29 4-10 11-13 14-32	48.3% 40.0% 84.6% 43.8%
11 13 23 1 5	Lat Mayen Derrick Walke Keon Edwards Alonzo Verge - Bryce McGow	r F s F Jr. G	14:24 19:21 11:54 16:17 33:30	1-2 6-7 0-3 1-7 6-12	0-0 0-0 0-3 0-3 2-5	0-0 1-1 0-0 1-1 8-10	0 1 0 0 2	DR 4 4 1 2 6	4 5 1 2 8	PF 4 1 0 2	FD 1 1 0 2 6	2 13 0 3 22	1 0 5 4	2 1 0 2 4	0 1 0 1	BS 1 1 0 0 1	BA 0 0 0 0	6 5 -3 3 10	2	3PT% FT% d FG% 3PT% FT% M FG%	14-29 4-10 11-13 14-32 5-13	48.3% 40.0% 84.6% 43.8% 38.5%
11 13 23 1 5 0	Lat Mayen Derrick Walke Keon Edwards Alonzo Verge . Bryce McGow C.J. Wilcher	r F s F Jr. G ens G	14:24 19:21 11:54 16:17 33:30 19:59	1-2 6-7 0-3 1-7 6-12 2-6	0-0 0-0 0-3 0-3 2-5 1-3	0-0 1-1 0-0 1-1 8-10 0-0	0 1 0 2 3	DR 4 4 1 2 6 1	4 5 1 2 8 4	PF 4 1 0 2 1 1	FD 1 1 0 2 6 0	2 13 0 3 22 5	1 0 5 4 2	2 1 0 2 4 0	0 1 0 1 1 0	BS 1 1 0 0 1 1	BA 0 0 0 0 1	6 5 -3 3 10 7	2	3PT% FT% Md FG% 3PT% FT%	14-29 4-10 11-13 14-32 5-13 7-13 28-61 9-23	48.3% 40.0% 84.6% 43.8% 38.5% 53.8%
11 13 23 1 5 0 10	Lat Mayen Derrick Walke Keon Edwards Alonzo Verge . Bryce McGow C.J. Wilcher Kobe Webster	r F s F Jr. G ens G	14:24 19:21 11:54 16:17 33:30 19:59 28:38	1-2 6-7 0-3 1-7 6-12 2-6 3-10	0-0 0-0 0-3 0-3 2-5 1-3 1-3	0-0 1-1 0-0 1-1 8-10 0-0 2-3	0 1 0 2 3 0	DR 4 4 1 2 6 1 0	4 5 1 2 8 4 0	PF 4 1 0 2 1 1 1	FD 1 1 0 2 6 0 2	2 13 0 3 22 5 9	1 0 5 4 2 3	2 1 0 2 4 0 0	0 1 0 1 1 0 0 0	BS 1 1 0 0 1 1 1 0	BA 0 0 0 1 0 0 0	6 5 -3 3 10 7 13	2	3PT% FT% 3PT% FT% M FG% 3PT% FT%	14-29 4-10 11-13 14-32 5-13 7-13 28-61 9-23 18-26	48.3% 40.0% 84.6% 43.8% 38.5% 53.8% 45.9% 39.1% 69.2%
11 13 23 1 5 0 10 32	Lat Mayen Derrick Walke Keon Edwards Alonzo Verge . Bryce McGow C.J. Wilcher Kobe Webster Wilhelm Breid	r F s F Jr. G ens G r enbach	14:24 19:21 11:54 16:17 33:30 19:59 28:38 20:53	1-2 6-7 0-3 1-7 6-12 2-6 3-10 0-0	0-0 0-0 0-3 0-3 2-5 1-3 1-3 0-0	0-0 1-1 0-0 1-1 8-10 0-0 2-3 3-5	0 1 0 2 3 0 1	DR 4 4 1 2 6 1 0 4	4 5 1 2 8 4 0 5	PF 4 1 0 2 1 1 1 2	FD 1 1 0 2 6 0 2 6	2 13 0 3 22 5 9 3	1 0 5 4 2 3 1	2 1 0 2 4 0 0 1	0 1 0 1 1 0 0 5	BS 1 1 0 0 1 1 1 0 0	BA 0 0 0 1 0 0 0 0 0	6 5 -3 10 7 13 8	2	3PT% FT% 3PT% FT% M FG% 3PT% FT%	14-29 4-10 11-13 14-32 5-13 7-13 28-61 9-23 18-26	48.3% 40.0% 84.6% 43.8% 38.5% 53.8% 45.9% 39.1%
11 13 23 1 5 0 10 32 35	Lat Mayen Derrick Walke Keon Edwards Alonzo Verge . Bryce McGow C.J. Wilcher Kobe Webster Wilhelm Breid Eduardo Andro	r F s F Jr. G ens G r enbach e	14:24 19:21 11:54 16:17 33:30 19:59 28:38 20:53 11:48	1-2 6-7 0-3 1-7 6-12 2-6 3-10 0-0 1-2	0-0 0-3 0-3 2-5 1-3 1-3 0-0 0-0	0-0 1-1 0-0 1-1 8-10 0-0 2-3 3-5 1-4	0 1 0 2 3 0 1 2	DR 4 4 1 2 6 1 0 4 3	4 5 1 2 8 4 0 5 5	PF 4 1 2 1 1 2 2 2	FD 1 1 0 2 6 0 2 6 2	2 13 0 3 22 5 9 3 3	1 0 5 4 2 3 1 0	2 1 0 2 4 0 0 1 0	0 1 0 1 1 0 0 5 0	BS 1 1 0 1 1 1 0 0 0 0	BA 0 0 0 1 0 0 0 0 0 0	6 5 -3 3 10 7 13 8 -1	2	3PT% FT% 3PT% FT% M FG% 3PT% FT%	14-29 4-10 11-13 14-32 5-13 7-13 28-61 9-23 18-26	48.3% 40.0% 84.6% 43.8% 38.5% 53.8% 45.9% 39.1% 69.2%
11 13 23 1 5 0 10 32 35 30	Lat Mayen Derrick Walke Keon Edwards Alonzo Verge . Bryce McGow C.J. Wilcher Kobe Webster Wilhelm Breid Eduardo Andre Keisei Tomina	r F s F Jr. G ens G r enbach e ga	14:24 19:21 11:54 16:17 33:30 19:59 28:38 20:53 11:48 22:14	1-2 6-7 0-3 1-7 6-12 2-6 3-10 0-0 1-2 8-11	0-0 0-3 0-3 2-5 1-3 1-3 0-0 0-0 5-6	0-0 1-1 0-0 1-1 8-10 0-0 2-3 3-5 1-4 2-2	0 1 0 2 3 0 1 2 0	DR 4 4 1 2 6 1 0 4 3 0	4 5 1 2 8 4 0 5 5 0	PF 4 1 2 1 1 1 2 2 2 2 2	FD 1 1 0 2 6 0 2 6 2 1	2 13 0 3 22 5 9 3 3 23	1 0 5 4 2 3 1 0 2	2 1 0 2 4 0 0 1 0 0	0 1 0 1 1 0 0 5 0 2	BS 1 1 0 1 1 1 0 0 0 0 0 0	BA 0 0 0 1 0 0 0 0 0 0 0 0	6 5 -3 3 10 7 13 8 -1 17	2	3PT% FT% 3PT% FT% M FG% 3PT% FT%	14-29 4-10 11-13 14-32 5-13 7-13 28-61 9-23 18-26	48.3% 40.0% 84.6% 43.8% 38.5% 53.8% 45.9% 39.1% 69.2%
11 13 23 1 5 0 10 32 35 30 4	Lat Mayen Derrick Walke Keon Edwards Alonzo Verge , Bryce McGow C.J. Wilcher Kobe Webstei Wilhelm Breid Eduardo Andro Keisei Tomina Jackson Croni	r F s F Jr. G ens G r enbach e ga in	14:24 19:21 11:54 16:17 33:30 19:59 28:38 20:53 11:48 22:14 00:31	1-2 6-7 0-3 1-7 6-12 2-6 3-10 0-0 1-2 8-11 0-1	0-0 0-3 0-3 2-5 1-3 1-3 1-3 0-0 0-0 5-6 0-0	0-0 1-1 0-0 1-1 8-10 0-0 2-3 3-5 1-4 2-2 0-0	0 1 0 2 3 0 1 2 0 1 2 0	DR 4 4 1 2 6 1 0 4 3 0 0 0	4 5 1 2 8 4 0 5 5 0 0	PF 4 1 0 2 1 1 1 1 2 2 2 2 0	FD 1 1 0 2 6 0 2 6 2 1 0	2 13 0 3 22 5 9 3 3 23 0	1 0 5 4 2 3 1 0 2 0	2 1 0 2 4 0 0 1 0 0 1 0 0 0	0 1 0 1 1 0 5 0 2 0	BS 1 1 0 1 1 0 0 0 0 0 0 0 0	BA 0 0 0 1 0 0 0 0 0 0 0 0 0 0	6 5 -3 10 7 13 8 -1 17 0	2	3PT% FT% 3PT% FT% M FG% 3PT% FT%	14-29 4-10 11-13 14-32 5-13 7-13 28-61 9-23 18-26	48.3% 40.0% 84.6% 43.8% 38.5% 53.8% 45.9% 39.1% 69.2%
11 13 23 1 5 0 10 32 35 30 4 15	Lat Mayen Derrick Walke Keon Edwards Alonzo Verge - Bryce McGow C.J. Wilcher Kobe Webster Wilhelm Breid Eduardo Andrr Keisei Tomina Jackson Croni Chris McGraw	r F s F Jr. G ens G r enbach e ga in	14:24 19:21 11:54 16:17 33:30 19:59 28:38 20:53 11:48 22:14	1-2 6-7 0-3 1-7 6-12 2-6 3-10 0-0 1-2 8-11	0-0 0-3 0-3 2-5 1-3 1-3 0-0 0-0 5-6	0-0 1-1 0-0 1-1 8-10 0-0 2-3 3-5 1-4 2-2	0 1 0 2 3 0 1 2 0 0 0 0 0 0	DR 4 4 1 2 6 1 0 4 3 0	4 5 1 2 8 4 0 5 5 0 0 0 0	PF 4 1 2 1 1 1 2 2 2 2 2	FD 1 1 0 2 6 0 2 6 2 1	2 13 0 3 22 5 9 3 3 23 0 0	1 0 5 4 2 3 1 0 2	2 1 0 2 4 0 0 1 0 0 0 0 0 0 0	0 1 0 1 1 0 0 5 0 2	BS 1 1 0 1 1 1 0 0 0 0 0 0	BA 0 0 0 1 0 0 0 0 0 0 0 0	6 5 -3 3 10 7 13 8 -1 17	2	3PT% FT% 3PT% FT% M FG% 3PT% FT%	14-29 4-10 11-13 14-32 5-13 7-13 28-61 9-23 18-26	48.3% 40.0% 84.6% 43.8% 38.5% 53.8% 45.9% 39.1% 69.2%
11 13 23 1 5 0 10 32 35 30 4 15 Tean	Lat Mayen Derrick Walke Keon Edwards Alonzo Verge - Bryce McGow C.J. Wilcher Kobe Webster Wilhelm Breid Eduardo Andrr Keisei Tomina Jackson Croni Chris McGraw n	r F s F Jr. G ens G r enbach e ga in	14:24 19:21 11:54 16:17 33:30 19:59 28:38 20:53 11:48 22:14 00:31	1-2 6-7 0-3 1-7 6-12 2-6 3-10 0-0 1-2 8-11 0-1 0-0	0-0 0-3 0-3 2-5 1-3 1-3 0-0 0-0 5-6 0-0 0-0	0-0 1-1 0-0 1-1 8-10 0-0 2-3 3-5 1-4 2-2 0-0 0-0	0 1 0 2 3 0 1 2 0 0 0 0 0 0 0	DR 4 4 1 2 6 1 0 4 3 0 0 0 0 0 1	4 5 1 2 8 4 0 5 5 0 0 0 0 1	PF 4 1 2 1 1 1 2 2 2 0 0	FD 1 1 2 6 0 2 6 2 6 2 1 0 0	2 13 0 3 22 5 9 3 3 23 0 0 0 0	1 0 5 4 2 3 1 0 2 0 0	2 1 0 2 4 0 0 1 0 0 0 0 0 0 0	0 1 0 1 1 0 5 0 2 0 0 0	BS 1 1 0 1 1 0 0 0 0 0 0 0 0 0 0	BA 0 0 0 0 1 0 0 0 0 0 0 0 0 0 0 0	6 5 -3 3 10 7 13 8 -1 17 0 0	2	3PT% FT% 3PT% FT% M FG% 3PT% FT%	14-29 4-10 11-13 14-32 5-13 7-13 28-61 9-23 18-26	48.3% 40.0% 84.6% 43.8% 38.5% 53.8% 45.9% 39.1% 69.2%
11 13 23 1 5 0 10 32 35 30 4 15	Lat Mayen Derrick Walke Keon Edwards Alonzo Verge - Bryce McGow C.J. Wilcher Kobe Webster Wilhelm Breid Eduardo Andrr Keisei Tomina Jackson Croni Chris McGraw n	r F s F Jr. G ens G r enbach e ga in	14:24 19:21 11:54 16:17 33:30 19:59 28:38 20:53 11:48 22:14 00:31	1-2 6-7 0-3 1-7 6-12 2-6 3-10 0-0 1-2 8-11 0-1	0-0 0-3 0-3 2-5 1-3 1-3 1-3 0-0 0-0 5-6 0-0	0-0 1-1 0-0 1-1 8-10 0-0 2-3 3-5 1-4 2-2 0-0	0 1 0 2 3 0 1 2 0 0 0 0 0 0	DR 4 4 1 2 6 1 0 4 3 0 0 0 0 0 0	4 5 1 2 8 4 0 5 5 0 0 0 0	PF 4 1 0 2 1 1 1 1 2 2 2 2 0	FD 1 1 2 6 0 2 6 2 6 2 1 0 0	2 13 0 3 22 5 9 3 3 23 0 0	1 0 5 4 2 3 1 0 2 0 0 1 8	2 1 0 2 4 0 0 1 0 0 0 0 0 0 0 0 10	0 1 0 1 1 0 1 1 0 5 0 2 0 0 0 10	BS 1 1 0 0 1 1 1 0 0 0 0 0 0 0 0 0 4	BA 0 0 0 1 0 0 0 0 0 0 0 0 0 0 0 1	6 5 -3 3 10 7 13 8 -1 17 0 0	2	3PT% FT% 3PT% FT% M FG% 3PT% FT%	14-29 4-10 11-13 14-32 5-13 7-13 28-61 9-23 18-26	48.3% 40.0% 84.6% 43.8% 38.5% 53.8% 45.9% 39.1% 69.2%
11 13 23 1 5 0 10 32 35 30 4 15 Tean	Lat Mayen Derrick Walke Keon Edwards Alonzo Verge - Bryce McGow C.J. Wilcher Kobe Webster Wilhelm Breid Eduardo Andrr Keisei Tomina Jackson Croni Chris McGraw n	r F s F Jr. G ens G r enbach e ga in r	14:24 19:21 11:54 16:17 33:30 19:59 28:38 20:53 11:48 22:14 00:31 00:31	1-2 6-7 0-3 1-7 6-12 2-6 3-10 0-0 1-2 8-11 0-1 0-0 28-61	0-0 0-3 0-3 2-5 1-3 1-3 0-0 0-0 5-6 0-0 0-0	0-0 1-1 0-0 1-1 8-10 0-0 2-3 3-5 1-4 2-2 0-0 0-0	0 1 0 2 3 0 1 2 0 0 0 0 0 0 0	DR 4 4 1 2 6 1 0 4 3 0 0 0 0 0 1	4 5 1 2 8 4 0 5 5 0 0 0 0 1	PF 4 1 2 1 1 1 2 2 2 0 0	FD 1 1 2 6 0 2 6 2 6 2 1 0 0	2 13 0 3 22 5 9 3 3 23 0 0 0 0	1 0 5 4 2 3 1 0 2 0 0 1 8	2 1 0 2 4 0 0 1 0 0 0 0 0 0 0 0 10	0 1 0 1 1 0 1 1 0 5 0 2 0 0 0 10	BS 1 1 0 0 1 1 1 0 0 0 0 0 0 0 0 0 4	BA 0 0 0 0 1 0 0 0 0 0 0 0 0 0 0 0	6 5 -3 3 10 7 13 8 -1 17 0 0	2	3PT% FT% 3PT% FT% M FG% 3PT% FT%	14-29 4-10 11-13 14-32 5-13 7-13 28-61 9-23 18-26	48.3% 40.0% 84.6% 43.8% 38.5% 53.8% 45.9% 39.1% 69.2%
11 13 23 1 5 0 10 32 35 30 4 15 Tean Tota	Lat Mayen Derrick Walke Keon Edwards Alonzo Verge. Bryce McGow C.J. Wilcher Kobe Webste Wilhelm Breid Eduardo Andrr Keisei Tomina Jackson Croni Chris McGraw n	r F s F Jr. G ens G r enbach e ga in r USD	14:24 19:21 11:54 16:17 33:30 19:59 28:38 20:53 11:48 20:53 11:48 22:14 00:31 00:31	1-2 6-7 0-3 1-7 6-12 2-6 3-10 0-0 1-2 8-11 0-1 0-0 28-61 28-61	0-0 0-0 0-3 0-3 2-5 1-3 1-3 1-3 0-0 0-0 5-6 0-0 0-0 9-23	0-0 1-1 0-0 1-1 8-10 0-0 2-3 3-5 1-4 2-2 0-0 0-0	0 1 0 2 3 0 1 2 3 0 1 2 0 0 0 0 0 9	DR 4 4 1 2 6 1 0 4 3 0 0 0 0 0 1	4 5 1 2 8 4 0 5 5 0 0 0 0 1	PF 4 1 2 1 1 1 2 2 2 0 0	FD 1 1 1 0 2 6 0 2 6 2 1 0 0 2 1 2 1	2 13 0 3 22 5 9 3 3 23 0 0 0 0 83	1 0 5 4 2 3 1 0 2 0 0 0 18	2 1 0 2 4 0 1 0 0 0 0 0 0 0 0 0 0 0 0 0 0 0 0 0	0 1 0 1 1 0 5 0 2 0 0 0 10 10	BS 1 1 0 1 1 0 0 0 0 0 0 0 0 0 0 0 0 0 0	BA 0 0 0 1 0 0 0 0 0 0 0 0 0 0 0 1	6 5 -3 3 10 7 13 8 -1 17 0 0 13 0 0	2	3PT% FT% 3PT% FT% M FG% 3PT% FT%	14-29 4-10 11-13 14-32 5-13 7-13 28-61 9-23 18-26	48.3% 40.0% 84.6% 43.8% 38.5% 53.8% 45.9% 39.1% 69.2%
11 13 23 1 5 0 10 32 35 30 4 15 Tean Tota	Lat Mayen Derrick Walke Keon Edwards Alonzo Verge . Bryce McGow C.J. Wilcher Kobe Webster Wilhelm Breid Eduardo Andr Keisei Tomina Jackson Croni Chris McGraw n Is est lead	r F s F Jr. G ens G r enbach e ga in r	14:24 19:21 11:54 16:17 33:30 19:59 28:38 20:53 11:48 20:53 11:48 22:14 00:31 00:31	1-2 6-7 0-3 1-7 6-12 2-6 3-10 0-0 1-2 8-11 0-1 0-0 28-61	0-0 0-0 0-3 2-5 1-3 1-3 2-5 1-3 1-3 0-0 0-0 5-6 0-0 0-0 9-23	0-0 1-1 0-0 1-1 8-10 0-0 2-3 3-5 1-4 2-2 0-0 0-0 18-26	0 1 0 2 3 0 1 2 0 0 0 0 0 0 0 9	DR 4 4 1 2 6 1 0 4 3 0 0 0 0 0 1	4 5 1 2 8 4 0 5 5 0 0 0 0 0 1 35	PF 4 1 0 2 1 1 1 2 2 0 0 16	FD 1 1 0 2 6 0 2 6 2 1 0 0 2 1 21 B	2 13 0 3 22 5 9 3 3 23 0 0 0 0 83	1 0 5 4 2 3 1 0 2 0 0 0 18	2 1 0 2 4 0 1 0 0 0 0 0 0 0 0 0 0 0 0 0 0 0 0 0	0 1 0 1 1 0 5 0 2 0 0 2 0 0 10 nical	BS 1 1 0 1 1 0 0 0 0 0 0 0 0 0 0 0 0 0 0	BA 0 0 0 0 0 0 0 0 0 0 0 0 0 0 0 0 0 0 1 1 1 1 1 1 1 1	6 5 -3 3 10 7 13 8 -1 17 0 0 13 0NE	2	3PT% FT% 3PT% FT% M FG% 3PT% FT%	14-29 4-10 11-13 14-32 5-13 7-13 28-61 9-23 18-26	48.3% 40.0% 84.6% 43.8% 38.5% 53.8% 45.9% 39.1% 69.2%
11 13 23 1 5 0 10 32 35 30 4 15 Tean Tota	Lat Mayen Derrick Walke Keon Edwards Alonzo Verge. Bryce McGow C.J. Wilcher Kobe Webste Wilhelm Breid Eduardo Andrr Keisei Tomina Jackson Croni Chris McGraw n	r F s F Jr. G ens G r enbach e ga in r USD	14:24 19:21 11:54 16:17 33:30 19:59 28:38 20:53 11:48 22:14 00:31 00:31 N 23:(2)	1-2 6-7 0-3 1-7 6-12 2-6 3-10 0-0 1-2 8-11 0-1 0-0 28-61 28-61 EB	0-0 0-0 0-3 2-5 1-3 1-3 2-5 1-3 1-3 0-0 0-0 5-6 0-0 0-0 9-23 9-23	0-0 1-1 0-0 1-1 8-10 0-0 2-3 3-5 1-4 2-2 0-0 0-0 18-26 ints from the second seco	0 1 0 2 3 0 1 2 0 0 0 0 0 9 S	DR 4 4 1 2 6 1 0 4 3 0 0 0 1 26	4 5 1 2 8 4 0 5 5 0 0 0 0 0 1 35	PF 4 1 2 1 1 2 2 0 0 16 NE	FD 1 1 1 0 2 6 0 2 6 2 1 0 0 2 1 1 1 1 2 6 2 1 0 2 6 2 1 0 2 6 2 1 0 2 6 2 1 0 2 1 0 2 1 0 2 1 0 2 1 0 2 1 0 2 1 0 2 1 0 2 1 0 2 1 0 1 0 2 1 0 2 1 0 1 0 2 1 0 2 1 0 2 1 0 2 1 0 2 1 0 2 1 0 2 1 0 2 1 0 1 0 2 1 0 2 1 0 1 0 2 1 0 1 0 2 1 0 1 1 1 1 1 1 0 1 0 1 1 1 1 1 1 1 1 1 1 1 1 1	2 13 0 3 222 5 9 3 23 0 0 0 0 83 Pee	1 0 5 4 2 3 1 0 2 0 0 0 18 T	2 1 0 2 4 0 1 0 0 1 0 0 0 0 0 10 0 0 0 10 i echi 1 st	0 1 0 1 1 0 5 0 2 0 0 0 10 10 10 10 10 2 0 0 10 10 10 10 10 10 10 10 10 10 10 10	BS 1 1 0 0 1 1 0 0 0 0 0 0 0 0 0 0 0 0 0	BA 0	6 5 -3 3 10 7 13 8 -1 17 0 0 13 0NE	2	3PT% FT% 3PT% FT% M FG% 3PT% FT%	14-29 4-10 11-13 14-32 5-13 7-13 28-61 9-23 18-26	48.3% 40.0% 84.6% 43.8% 38.5% 53.8% 45.9% 39.1% 69.2%
11 13 23 1 5 0 10 32 35 30 4 15 Tean Tota Bigg Best	Lat Mayen Derrick Walke Keon Edwards Alonzo Verge . Bryce McGow C.J. Wilcher Kobe Webster Wilhelm Breid Eduardo Andr Keisei Tomina Jackson Croni Chris McGraw n Is est lead	r F s F Jr. G ens G r enbach a gga in r USD 6 (1 st 9:09) 13 (1 st 12:08	14:24 19:21 11:54 16:17 33:30 19:59 28:38 20:53 11:48 22:14 00:31 00:31 N 23:(2)	1-2 6-7 0-3 1-7 6-12 2-6 3-10 0-0 1-2 8-11 0-1 0-0 28-61 28-61 EB	0-0 0-0 0-3 2-5 1-3 1-3 2-5 1-3 1-3 0-0 0-0 5-6 0-0 0-0 9-23 9-23	0-0 1-1 0-0 1-1 8-10 0-0 2-3 3-5 1-4 2-2 0-0 0-0 18-26 ints from the second seco	0 1 0 2 3 0 1 2 0 0 0 0 0 9 S	DR 4 4 1 2 6 1 0 4 3 0 0 0 1 26	4 5 1 2 8 4 0 5 5 0 0 0 0 0 1 35 7	PF 4 1 2 1 1 1 2 2 0 0 16 NE	FD 1 1 1 0 2 6 2 6 2 1 0 0 2 1 0 0 2 1 1 1 2 6 0 2 1 1 0 2 6 2 1 0 2 1 0 2 6 0 2 1 0 0 2 1 0 0 2 1 0 0 0 0 0 0 0 0 0 0 0 0 0	2 13 0 3 222 5 9 3 23 0 0 0 0 83 Pee	1 0 5 4 2 3 1 0 2 0 0 0 18	2 1 0 2 4 0 0 1 0 0 0 0 0 0 0 0 0 0 0 0 0 0 0 0	0 1 0 1 1 0 5 0 2 0 0 0 10 10 10 10 10 2 0 0 10 10 10 10 10 10 10 10 10 10 10 10	BS 1 1 0 1 1 0 0 0 0 0 0 0 0 0 0 0 0 0 0	BA 0 0 0 0 1 0 0 0 0 0 0 0 0 0 0 0 0 0 0	6 5 -3 3 10 7 13 8 -1 17 0 0 13 0NE	2	3PT% FT% 3PT% FT% M FG% 3PT% FT%	14-29 4-10 11-13 14-32 5-13 7-13 28-61 9-23 18-26	48.3% 40.0% 84.6% 43.8% 38.5% 53.8% 45.9% 39.1% 69.2%
11 13 23 1 5 0 10 32 35 30 4 15 Tean Tota Bigg Best Leac	Lat Mayen Derrick Walke Keon Edwards Aloraz Verge, Bryce McGow C.J. Wilcher Kobe Webste Wilhelm Breid Eduardo Andre Keisel Tornia Jackson Croni Chris McGraw n Is est lead Scoring Run	r F F s F F Jr, G G ens G r enbach 9 gga in r f USD 6 (1 st 9:09) 13 (1 st 12:08	14:24 19:21 11:54 16:17 33:30 19:59 28:38 20:53 11:48 22:14 00:31 00:31 N 23:(2) 15:(2)	1-2 6-7 0-3 1-7 6-12 2-6 3-10 0-0 1-2 8-11 0-1 0-0 28-61 28-61 EB	0-0 0-0 0-3 2-5 1-3 1-3 0-0 0-0 5-6 0-0 0-0 9-23 9-23 9-23 9-23 5-6 0-0 0-0 0-0 9-23 5-6 0-0 0-0 0-0 0-0 5-6 0-0 0-0 0-0 0-0 0-3 2-5 5 5 5 6 7 7 7 7 7 7 7 7 7 7 7 7 7 7 7	0-0 1-1 0-0 1-1 8-10 0-0 2-3 3-5 1-4 2-2 0-0 0-0 18-26 ints from the second seco	0 1 0 2 3 0 1 2 0 0 0 0 0 0 0 9 9	DR 4 4 1 2 6 1 0 4 3 0 0 0 1 26	4 5 1 2 8 4 0 5 5 0 0 0 0 0 1 35 USD 7 26	PF 4 1 2 2 2 0 0 16 NE 24 34 34 34 34 34 34 34 34 34 3	FD 1 1 1 0 2 6 0 2 6 2 1 0 0 2 1 3 1 0 0 2 1 3 1 0 0 0 1 1 0 0 1 0 0 1 0 0 1 0 0 1 0 0 1 0 0 1 0	2 13 0 3 22 5 9 3 3 23 0 0 0 83 Pe	1 0 5 4 2 3 1 0 2 0 0 0 18 T	2 1 0 2 4 0 1 0 0 1 0 0 0 0 10 0 0 10 echi	0 1 1 0 1 1 0 5 0 2 0 0 0 10 10 10 0 10	BS 1 1 0 0 1 1 0 0 0 0 0 0 0 0 0 0 0 0 0	BA 0	6 5 -3 3 10 7 13 8 -1 17 0 0 13 0NE	2	3PT% FT% 3PT% FT% M FG% 3PT% FT%	14-29 4-10 11-13 14-32 5-13 7-13 28-61 9-23 18-26	48.3% 40.0% 84.6% 43.8% 38.5% 53.8% 45.9% 39.1% 69.2%

NO	CAA,					c	N	ebra 2/01/2	ketba ska 1 PNC 22 Me	at I	NC S na, Ra	State									Game Ti Game Du Attenda	
Makar	aska - 100			cord: 5	•										c	Officia	als:⊺e	d Vale	entine	e, Bill Covingto	n Jr., Ton	y Hender
Nebra	ISK8 - 100		ne	FG	3P	FT	Be	bou	nds	Fo	uls					Blo	ocks		٦Г	Shootir	na By Pe	eriod
NO.	Name		Min	M-A	M-A	M-A	OR	DR	тот	PF	FD	TP	AS	то	ST	BS	BA	+/-	H	1 st FG%	16-28	57.1
11	Lat Mayen	F	16:10	3-7	2-6	0-0	1	3	4	4	0	8	1	2	1	0	1	-1	11	3PT%	3-11	27.3
13	Derrick Walke	er F	49.44	5-8	0-0	2-2	4	9	13	4	1	12	4	3	2	2	1	-2	ш	FT%	4-4	100
23	Keon Edwards	s F	04:46	0-1	0-1	0-0	1	ō	1	0	0	0	0	õ	0	0	0	-7	II.	2nd FG%	13-35	37.1
1	Alonzo Verge	Jr. G	53:53	11-22	0-0	3-4	1	8	9	5	3	25	11	5	3	0	4	5	١ľ	3PT%	4-14	28.6
5	Bryce McGov		57:55	9-23	1-5	5-7	2	7	9	3	8	24	0	õ	0	1	4	-4	Ш	FT%	1-1	100
0	C.J. Wilcher		37:38	1-8	0-7	0-0	0	4	4	5	1	2	2	Ō	2	0	0	5	11.	OT FG%	11-33	33.3
30	Keisei Tomina	na	43:27	5-14	5-11	1-1	1	1	2	1	2	16	0	2	2	0	1	-2	ТĽ	3PT%	2-12	16.7
	Wilhelm Breid		14:33	3-6	0-3	0-1	1	1	2	5	2	6	ō	2	1	1	0	-1	ш	FT%	6-10	60
	Kobe Webster		21:54	3-7	1-4	0-0	0	0	0	2	1	7	0	1	0	0	0	-13	1	GM FG%	40-96	41.7
Tear	n						3	2	5	-		0	-	1	÷	-			Ηľ	3PT%	9-37	24.3
Tota				40-96	9-37	11-15	14		49	29	10	100	18	. 16	11	4	11	-4	-11	ET%	11-15	73.3
	Mana			FG	3P	FT	Re	bou	nas	Fo												
NU.	Name						00	-				TP	AS	то	ST		ocks	+/-	н		ng By Pe	
4		ma E	Min	M-A	M-A	M-A			тот	PF	FD			-	-	BS	BA			1 st FG%	13-31	41.9
4	Jericole Heller		49:56	5-18	2-8	3-5	2	5	7	PF 5	FD 4	15	4	4	0	BS 0	ва 0	-10		1 st FG% 3PT%	13-31 4-11	41.9 36.4
21	Jericole Heller Ebenezer Dov	vuona F	49:56 46:02	5-18 2-2	2-8 0-0	3-5 0-0	2 5	5 3	7	PF 5 3	FD 4 0	15 4	4	4	0	вs 0 8	ва 0 0	-10 10	7	1 st FG% 3PT% FT%	13-31 4-11 8-9	41.9 36.4 88.9
21 1	Jericole Heller Ebenezer Dow Dereon Seabr	wuona F ron G	49:56 46:02 56:34	5-18 2-2 11-21	2-8 0-0 0-2	3-5 0-0 17-20	2 5 7	5 3 12	7 8 19	PF 5 3 4	FD 4 0 11	15 4 39	4 0 4	4 0 7	0 2 2	BS 0 8 0	ва 0 0 2	-10 10 -6	7	1 st FG% 3PT% FT% 2 nd FG%	13-31 4-11 8-9 11-31	41.9 36.4 88.9 35.5
21 1 3	Jericole Heller Ebenezer Dow Dereon Seabr Cam Hayes	wuona F ron G G	49:56 46:02 56:34 25:01	5-18 2-2 11-21 5-14	2-8 0-0 0-2 0-6	3-5 0-0 17-20 3-3	2 5 7 1	5 3 12 3	7 8 19 4	PF 5 3 4 1	FD 4 0 11 3	15 4 39 13	4 0 4 2	4 0 7 2	0 2 2 1	BS 0 8 0 0	BA 0 2 0	-10 10 -6 -2	7	1 st FG% 3PT% FT% 2 nd FG% 3PT%	13-31 4-11 8-9 11-31 1-13	41.9 36.4 88.9 35.5 7.7
21 1 3 14	Jericole Heller Ebenezer Dov Dereon Seabr Cam Hayes Casey Morsel	wuona F ron G II G	49:56 46:02 56:34 25:01 31:43	5-18 2-2 11-21 5-14 5-11	2-8 0-0 0-2 0-6 2-5	3-5 0-0 17-20 3-3 2-3	2 5 7 1	5 3 12 3 3	7 8 19 4 4	PF 5 3 4 1 2	FD 4 0 11 3 2	15 4 39 13 14	4 0 4 2 0	4 0 7 2 1	0 2 2 1 2	BS 0 8 0 0 1	BA 0 2 0 1	-10 10 -6 -2 8	,	1 st FG% 3PT% FT% 2 nd FG% 3PT% FT%	13-31 4-11 8-9 11-31 1-13 9-15	41.9 36.4 88.9 35.5 7.7 60
21 1 3 14 11	Jericole Heller Ebenezer Dow Dereon Seabr Cam Hayes Casey Morsel Jaylon Gibsor	wuona F ron G II G I	49:56 46:02 56:34 25:01 31:43 04:47	5-18 2-2 11-21 5-14 5-11 0-2	2-8 0-0 0-2 0-6 2-5 0-0	3-5 0-0 17-20 3-3 2-3 0-0	2 5 7 1 1 0	5 3 12 3 3 0	7 8 19 4 4 0	PF 5 3 4 1 2 0	FD 4 0 11 3 2 0	15 4 39 13 14 0	4 0 4 2 0 0	4 0 7 2 1 1	0 2 2 1 2 0	BS 0 8 0 0 1 0	BA 0 2 0 1 1	-10 10 -6 -2 8 -9	,	1 st FG% 3PT% FT% 2 nd FG% 3PT% FT% :OT FG%	13-31 4-11 8-9 11-31 1-13 9-15 9-28	41.9 36.4 88.9 35.5 7.7 60 32.1
21 1 3 14 11 0	Jericole Heller Ebenezer Dow Dereon Seabr Cam Hayes Casey Morsel Jaylon Gibsor Terquavion Sr	wuona F ron G II G I	49:56 46:02 56:34 25:01 31:43 04:47 45:08	5-18 2-2 11-21 5-14 5-11 0-2 3-14	2-8 0-0 0-2 0-6 2-5 0-0 2-10	3-5 0-0 17-20 3-3 2-3 0-0 1-4	2 5 7 1 1 0 3	5 3 12 3 3 0 8	7 8 19 4 4 0 11	PF 5 3 4 1 2 0 2	FD 4 0 11 3 2 0 3	15 4 39 13 14 0 9	4 0 4 2 0 0 1	4 0 7 2 1 1 3	0 2 2 1 2 0 0	BS 0 8 0 1 0 0 0	BA 0 2 0 1 1 0	-10 10 -6 -2 8 -9 10	,	1 st FG% 3PT% FT% 2 nd FG% 3PT% FT% :OT FG% 3PT%	13-31 4-11 8-9 11-31 1-13 9-15 9-28 1-11	41.9 36.4 88.9 35.5 7.7 60 32.1 9.1
21 1 3 14 11 0 10	Jericole Heller Ebenezer Dov Dereon Seabr Cam Hayes Casey Morsel Jaylon Gibsor Terquavion Sr Breon Pass	wuona F ron G II G I	49:56 46:02 56:34 25:01 31:43 04:47 45:08 23:38	5-18 2-2 11-21 5-14 5-11 0-2 3-14 1-7	2-8 0-0 0-2 0-6 2-5 0-0 2-10 0-4	3-5 0-0 17-20 3-3 2-3 0-0 1-4 1-2	2 5 7 1 1 0 3 0	5 3 12 3 3 0 8 7	7 8 19 4 4 0 11 7	PF 5 3 4 1 2 0 2 1	FD 4 0 11 3 2 0 3 1	15 4 39 13 14 0 9 3	4 0 4 2 0 0 1 1 1	4 0 7 2 1 1 3 0	0 2 2 1 2 0 0 1	BS 0 8 0 1 0 0 1 0 0 1	BA 0 2 0 1 1 0 0 0	-10 10 -6 -2 8 -9 10 8		1 st FG% 3PT% FT% 2 nd FG% 3PT% FT% COT FG% 3PT% FT%	13-31 4-11 8-9 11-31 1-13 9-15 9-28 1-11 15-19	41.9 36.4 88.9 35.5 7.7 60 32.1 9.1 78.9
21 1 3 14 11 0 10 24	Jericole Heller Ebenezer Dov Dereon Seabr Cam Hayes Casey Morsel Jaylon Gibsor Terquavion Sr Breon Pass Ernest Ross	wuona F ron G II G n mith	49:56 46:02 56:34 25:01 31:43 04:47 45:08 23:38 09:11	5-18 2-2 11-21 5-14 5-11 0-2 3-14 1-7 0-0	2-8 0-0 0-2 0-6 2-5 0-0 2-10 0-4 0-0	3-5 0-0 17-20 3-3 2-3 0-0 1-4 1-2 2-2	2 5 7 1 1 0 3 0 2	5 3 12 3 3 0 8 7 1	7 8 19 4 4 0 11 7 3	PF 5 3 4 1 2 0 2 1 1	FD 4 0 11 3 2 0 3 1 2	15 4 39 13 14 0 9 3 2	4 0 4 2 0 0 1 1 1 0	4 0 7 2 1 1 3 0 1	0 2 2 1 2 0 0 1 0	BS 0 0 1 0 0 1 0 1 1	BA 0 2 0 1 1 0 0 0 0	-10 10 -6 -2 8 -9 10 8 3		1 st FG% 3PT% FT% 2 nd FG% 3PT% FT% 3PT% FT% GM FG%	13-31 4-11 8-9 11-31 1-13 9-15 9-28 1-11 15-19 33-90	41.9 36.4 88.9 35.5 7.7 60 32.1 9.1 78.9 36.7
21 1 3 14 11 0 10 24 5	Jericole Heller Ebenezer Dov Dereon Seabr Cam Hayes Casey Morsel Jaylon Gibsor Terquavion Sr Breon Pass Ernest Ross Thomas Allen	wuona F ron G II G n mith	49:56 46:02 56:34 25:01 31:43 04:47 45:08 23:38	5-18 2-2 11-21 5-14 5-11 0-2 3-14 1-7	2-8 0-0 0-2 0-6 2-5 0-0 2-10 0-4	3-5 0-0 17-20 3-3 2-3 0-0 1-4 1-2	2 5 7 1 1 0 3 0 2 2	5 3 12 3 3 0 8 7 1 1	7 8 19 4 4 0 11 7 3 3	PF 5 3 4 1 2 0 2 1	FD 4 0 11 3 2 0 3 1	15 4 39 13 14 0 9 3 2 5	4 0 4 2 0 0 1 1 1	4 0 7 2 1 1 3 0 1 0	0 2 2 1 2 0 0 1	BS 0 8 0 1 0 0 1 0 0 1	BA 0 2 0 1 1 0 0 0	-10 10 -6 -2 8 -9 10 8		1 st FG% 3PT% FT% 2 nd FG% 3PT% FT% 3PT% FT% GM FG% 3PT%	13-31 4-11 8-9 11-31 1-13 9-15 9-28 1-11 15-19 33-90 6-35	41.9 36.4 88.9 35.5 7.7 60 32.1 9.1 78.9 36.7 17.1
21 1 3 14 11 0 10 24 5 Tear	Jericole Helle Ebenezer Dow Dereon Seabr Casey Morsel Jaylon Gibsor Terquavion Sr Breon Pass Ernest Ross Thomas Allen m	wuona F ron G II G n mith	49:56 46:02 56:34 25:01 31:43 04:47 45:08 23:38 09:11	5-18 2-2 11-21 5-14 5-11 0-2 3-14 1-7 0-0 1-1	2-8 0-0 0-2 0-6 2-5 0-0 2-10 0-4 0-0 0-0	3-5 0-0 17-20 3-3 2-3 0-0 1-4 1-2 2-2 3-4	2 5 7 1 1 0 3 0 2 2 2	5 3 12 3 3 0 8 7 1 1 2	7 8 19 4 4 0 11 7 3 3 3 4	PF 5 3 4 1 2 0 2 1 1 1 0	FD 4 0 111 3 2 0 3 1 2 2 2	15 4 39 13 14 0 9 3 2 5 0	4 0 4 2 0 0 1 1 1 0 0	4 0 7 2 1 1 3 0 1 0 1 0	0 2 2 1 2 0 0 1 0 1 0	BS 0 0 1 0 0 1 1 1 0	BA 0 0 2 0 1 1 1 0 0 0 0 0	-10 10 -6 -2 8 -9 10 8 3 8		1 st FG% 3PT% FT% 2 nd FG% 3PT% FT% 3PT% FT% 3PT% FT%	13-31 4-11 8-9 11-31 1-13 9-15 9-28 1-11 15-19 33-90 6-35 32-43	41.9 36.4 88.9 35.5 7.7 60 32.1 9.1 78.9 36.7 17.1 74.4
21 1 3 14 11 0 10 24 5	Jericole Helle Ebenezer Dow Dereon Seabr Casey Morsel Jaylon Gibsor Terquavion Sr Breon Pass Ernest Ross Thomas Allen m	wuona F ron G II G n mith	49:56 46:02 56:34 25:01 31:43 04:47 45:08 23:38 09:11	5-18 2-2 11-21 5-14 5-11 0-2 3-14 1-7 0-0	2-8 0-0 0-2 0-6 2-5 0-0 2-10 0-4 0-0	3-5 0-0 17-20 3-3 2-3 0-0 1-4 1-2 2-2	2 5 7 1 1 0 3 0 2 2	5 3 12 3 3 0 8 7 1 1 2	7 8 19 4 4 0 11 7 3 3	PF 5 3 4 1 2 0 2 1 1 1 0	FD 4 0 111 3 2 0 3 1 2 2 2 2 8	15 4 39 13 14 0 9 3 2 5 0 104	4 0 4 2 0 0 1 1 1 0 0 1 1 2	4 0 7 2 1 1 3 0 1 0 1 0 1 20	0 2 2 1 2 1 2 0 0 1 0 1 0 1 9	BS 0 8 0 1 0 0 1 1 0 1 1 1 0	BA 0 0 2 0 1 1 1 0 0 0 0 0	-10 10 -6 -2 8 -9 10 8 3 8 3 8		1 st FG% 3PT% FT% 2 nd FG% 3PT% FT% 3PT% FT% 3PT% FT%	13-31 4-11 8-9 11-31 1-13 9-15 9-28 1-11 15-19 33-90 6-35	41.9 36.4 88.9 35.5 7.7 60 32.1 9.1 78.9 36.7 17.1 74.4
21 1 3 14 11 0 10 24 5 Tear	Jericole Helle Ebenezer Dow Dereon Seabr Casey Morsel Jaylon Gibsor Terquavion Sr Breon Pass Ernest Ross Thomas Allen m	wuona F ron G II G n mith	49:56 46:02 56:34 25:01 31:43 04:47 45:08 23:38 09:11 08:00	5-18 2-2 11-21 5-14 5-11 0-2 3-14 1-7 0-0 1-1 33-90	2-8 0-0 0-2 0-6 2-5 0-0 2-10 0-4 0-0 0-0	3-5 0-0 17-20 3-3 2-3 0-0 1-4 1-2 2-2 3-4	2 5 7 1 1 0 3 0 2 2 2	5 3 12 3 3 0 8 7 1 1 2	7 8 19 4 4 0 11 7 3 3 3 4	PF 5 3 4 1 2 0 2 1 1 1 0	FD 4 0 111 3 2 0 3 1 2 2 2 2 8	15 4 39 13 14 0 9 3 2 5 0 104	4 0 4 2 0 0 1 1 1 0 0 1 1 2	4 0 7 2 1 1 3 0 1 0 1 0 1 20	0 2 2 1 2 1 2 0 0 1 0 1 0 1 9	BS 0 8 0 1 0 0 1 1 0 1 1 1 0	BA 0 0 2 0 1 1 1 0 0 0 0 0	-10 10 -6 -2 8 -9 10 8 3 8 3 8		1 st FG% 3PT% FT% 2 nd FG% 3PT% FT% 3PT% FT% 3PT% FT%	13-31 4-11 8-9 11-31 1-13 9-15 9-28 1-11 15-19 33-90 6-35 32-43	41.9 36.4 88.9 35.5 7.7 60 32.1 9.1 78.9 36.7 17.1 74.4
21 1 3 14 11 0 10 24 5 Tear Tota	Jericole Heller Ebenezer Dov Dereon Seabr Cam Hayes Casey Morsel Jaylon Gibsor Terquavion Sr Breon Pass Ernest Ross Thomas Allen m	wuona F on G II G n mith	49:56 46:02 56:34 25:01 31:43 04:47 45:08 23:38 09:11 08:00	5-18 2-2 11-21 5-14 5-11 0-2 3-14 1-7 0-0 1-1 33-90	2-8 0-0 0-2 0-6 2-5 0-0 2-10 0-4 0-0 0-0 6-35	3-5 0-0 17-20 3-3 2-3 0-0 1-4 1-2 2-2 3-4 32-43 s from	2 5 7 1 1 0 3 0 2 2 2	5 3 12 3 0 8 7 1 1 2 45	7 8 19 4 4 0 11 7 3 3 4 70	PF 5 3 4 1 2 0 2 1 1 0 2 1 1 0 1 9 19	FD 4 0 111 3 2 0 3 1 2 2 2 2 8	15 4 39 13 14 0 9 3 2 5 0 104	4 0 4 2 0 0 1 1 1 0 0 1 1 1 2 0 0	4 0 7 2 1 1 3 0 1 0 1 0 1 20	0 2 2 1 2 0 0 1 0 1 0 1 9 9	BS 0 8 0 1 0 0 1 1 0 1 1 0 1 1 1 0	BA 0 0 2 0 1 1 1 0 0 0 0 0	-10 10 -6 -2 8 -9 10 8 3 8 3 8 4 4 d ₆ :0		1 st FG% 3PT% FT% 2 nd FG% 3PT% FT% 3PT% FT% 3PT% FT%	13-31 4-11 8-9 11-31 1-13 9-15 9-28 1-11 15-19 33-90 6-35 32-43	41.9 36.4 88.9 35.5 7.7 60 32.1 9.1 78.9 36.7 17.1 74.4
21 1 3 14 11 0 10 24 5 Tear Tota Bigg	Jericole Heller Ebenezer Dov Dereon Seabr Cam Hayes Casey Morsel Jaylon Gibsor Terquavion Sr Breon Pass Ernest Ross Thomas Allen m als	wuona F ron G II G n mith	49:56 46:02 56:34 25:01 31:43 04:47 45:08 23:38 09:11 08:00 ST 9 (1 st 1	5-18 2-2 11-21 5-14 5-11 0-2 3-14 1-7 0-0 1-1 33-90	2-8 0-0 0-2 0-6 2-5 0-0 2-10 0-4 0-0 0-0 6-35 Point Turne	3-5 0-0 17-20 3-3 2-3 0-0 1-4 1-2 2-2 3-4 32-43 s from	2 5 7 1 1 0 3 0 2 2 2	5 3 12 3 3 0 8 7 1 1 2 45 NL	7 8 19 4 4 0 11 7 3 3 4 70	PF 5 3 4 1 2 0 2 1 1 0 2 1 1 1 0 1 9 5 7 2 0 2 1 1 9 5 5 7 7 7 7 7 7 7 7 7 7 7 7 7 7 7 7 7	FD 4 0 111 3 2 0 3 1 2 2 2 2 8	15 4 39 13 14 0 9 3 2 5 0 104	4 0 4 2 0 0 1 1 1 0 0 1 1 1 2 0 0 1 1 2 12	4 0 7 2 1 1 3 0 1 0 1 2 0 1 2 0 1 2 0 1 2 0 1 5 0 1 2 0 1 5 0 1 1 0 0 1 5 0 0 1 1 0 0 0 1 0 0 0 1 0 0 0 0	0 2 2 1 2 0 0 1 0 1 0 1 9 9 uls:1	BS 0 8 0 1 0 0 1 1 0 1 1 0 1 1 1 0	BA 0 0 2 0 1 1 0 0 0 0 0 0 0 0 4 4 es 2 ⁿ	-10 10 -6 -2 8 -9 10 8 3 8 3 8 4 4 d ₆ :09	99	1 st FG% 3PT% FT% 2 nd FG% 3PT% FT% 3PT% FT% GM FG% 3PT% FT% Dead I	13-31 4-11 8-9 11-31 1-13 9-15 9-28 1-11 15-19 33-90 6-35 32-43	41.9 36.4 88.9 35.5 7.7 60 32.1 9.1 78.9 36.7 17.1 74.4
21 1 3 14 11 0 10 24 5 Tear Tota Bigg Best	Jericole Heller Ebenezer Dow Dereon Seabr Cam Hayes Casey Morsel Jaylon Gibsor Terquavion Sr Breon Pass Ernest Ross Thomas Allen m Is gest lead	wuona F ron G II G n mith	49:56 46:02 56:34 25:01 31:43 04:47 45:08 23:38 09:11 08:00 ST 9 (1 st 1	5-18 2-2 11-21 5-14 5-11 0-2 3-14 1-7 0-0 1-1 33-90	2-8 0-0 0-2 2-5 0-0 2-10 0-4 0-0 0-0 6-35 Point Turne Paint	3-5 0-0 17-20 3-3 2-3 0-0 1-4 1-2 2-2 3-4 32-43 s from	2 5 7 1 1 0 3 0 2 2 2 2 2 5	5 3 12 3 3 0 8 7 1 1 2 45 NL 13 52	7 8 19 4 4 0 11 7 3 3 4 70 S 2 4 4	PF 5 3 4 1 2 0 2 1 1 1 0 2 1 1 1 0 1 9 5 5 3 4 1 2 0 2 1 1 1 0 2 1 1 0 2 1 1 0 2 1 1 0 2 1 1 0 0 2 1 1 0 1 0	FD 4 0 111 3 2 0 3 1 2 2 28	15 4 39 13 14 0 9 3 2 5 0 104 Tech 1s	4 0 4 2 0 1 1 1 0 0 1 1 1 0 0 1 1 2 nica	4 0 7 2 1 1 3 0 1 1 0 1 20 1 20 0 I For	0 2 2 1 2 0 0 1 0 1 0 1 0 1 9 9 uls:1	BS 0 8 0 1 0 1 0 1 1 1 0 1 1 1 0 1 1 1 0 1 1 1 2 0	BA 0 2 0 1 1 0 0 0 0 0 0 0 0 0 0 0 0 0	-10 10 -6 -2 8 -9 10 8 3 8 3 8 4 4 d ₆ :09	9	1 st FG% 3PT% FT% 2 nd FG% 3PT% FT% SOT FG% 3PT% FT% Dead 1	13-31 4-11 8-9 11-31 1-13 9-15 9-28 1-11 15-19 33-90 6-35 32-43	41.9 36.4 88.9 35.5 7.7 60 32.1 9.1 78.9 36.7 17.1 74.4
21 1 3 14 11 0 10 24 5 Tear Tota Bigg Best Leac	Jericole Heller Ebenezer Dov Dereon Seabr Cam Hayes Casey Morsel Jaylon Gibsor Terquavion SY Breon Pass Ernest Ross Thomas Allen m Is gest lead t Scoring Run d Changes	NU NU 14 (2 nd 9:51) 7(2 nd 12:39) 13	49:56 46:02 56:34 25:01 31:43 04:47 45:08 23:38 09:11 08:00 SI 9 (1 st 1) 14(2 nd	5-18 2-2 11-21 5-14 5-11 0-2 3-14 1-7 0-0 1-1 33-90	2-8 0-0 0-2 2-5 0-0 2-10 0-4 0-0 0-0 6-35 Point Turn Paint Seco	3-5 0-0 17-20 3-3 2-3 0-0 1-4 1-2 2-2 3-4 32-43 32-43 s from	2 5 7 1 1 0 3 0 2 2 2 2 2 2 5	5 3 12 3 3 0 8 7 1 1 2 45 NL 13 52 7	7 8 19 4 4 0 11 7 3 3 4 70 8 9 8 9 9 9 9 9 9 9 9 9 9 9 9 4 9 4 9 4	PF 5 3 4 1 2 0 2 1 1 0 2 1 1 0 2 1 1 9 1 9 5 7 2 0 1 9 5 7 2 1 9 7 9 7 9 7 9 7 9 7 9 7 9 7 9 7 9 7 9	FD 4 0 111 3 2 0 3 1 2 2 2 2 8	15 4 39 13 14 0 9 3 2 5 0 104 Tech 1s	4 0 4 2 0 1 1 1 0 0 1 1 1 0 0 1 1 2 nica	4 0 7 2 1 1 3 0 1 0 1 2 0 1 2 0 1 2 0 1 2 0 1 5 0 1 2 0 1 5 0 1 1 0 0 1 5 0 0 1 1 0 0 0 1 0 0 0 1 0 0 0 0	0 2 2 1 2 0 0 1 0 1 0 1 9 9 uls:1	BS 0 8 0 1 0 1 0 1 1 1 0 1 1 1 0 1 1 1 0 1 1 1 2 0	BA 0 0 2 0 1 1 1 0 0 0 0 0 0 0 4 es 2 ⁿ	-10 10 -6 -2 8 -9 10 8 3 8 3 8 4 4 d ₆ :09	99	1 st FG% 3PT% FT% 2 nd FG% 3PT% FT% SOT FG% 3PT% FT% Dead 1	13-31 4-11 8-9 11-31 1-13 9-15 9-28 1-11 15-19 33-90 6-35 32-43	41.9 36.4 88.9 35.5 7.7 60 32.1 9.1 78.9 36.7 17.1 74.4
21 1 3 14 11 0 10 24 5 Tear Tota Bigg Best Leac	Jericole Heller Ebenezer Dow Dereon Seabr Cam Hayes Casey Morsel Jaylon Gibsor Terquavion Sr Breon Pass Ernest Ross Thomas Allen m Is gest lead	NU NU 14 (2 nd 9:51) 7(2 nd 12:39)	49:56 46:02 56:34 25:01 31:43 04:47 45:08 23:38 09:11 08:00 SI 9 (1 st 1) 14(2 nd	5-18 2-2 11-21 5-14 5-11 0-2 3-14 1-7 0-0 1-1 33-90	2-8 0-0 0-2 2-5 0-0 2-10 0-4 0-0 0-0 6-35 Point Turn Paint Seco	3-5 0-0 17-20 3-3 2-3 0-0 1-4 1-2 2-2 3-4 32-43 s from	2 5 7 1 1 0 3 0 2 2 2 2 2 2 5	5 3 12 3 3 0 8 7 1 1 2 45 NL 13 52	7 8 19 4 4 0 11 7 3 3 4 70 8 9 8 9 9 9 9 9 9 9 9 9 9 9 9 4 9 4 9 4	PF 5 3 4 1 2 0 2 1 1 1 0 2 1 1 1 0 1 9 5 5 3 4 1 2 0 2 1 1 1 0 2 1 1 0 2 1 1 0 2 1 1 0 2 1 1 0 0 2 1 1 1 0 0 2 1 1 1 0 0 1 0 1	FD 4 0 111 3 2 0 3 1 2 2 28	15 4 39 13 14 0 9 3 2 5 0 104 Tech 1si 1si	4 0 4 2 0 1 1 1 0 0 1 1 1 0 0 1 1 2 10 12 12 12 12 12 12 12 12 12 12 12 12 12	4 0 7 2 1 1 3 0 1 1 0 1 20 1 20 0 I For	0 2 2 1 2 0 0 1 0 1 0 1 0 1 9 9 uls:1	BS 0 8 0 1 0 1 1 0 1 1 1 0 1 1 1 4 2 2	BA 0 0 2 0 1 1 0 0 0 1 1 0 0 0 0 0 0 0 1 1 0 0 0 0 1 1 0 0 0 0 1 1 0 0 0 1 1 0 0 0 0 1 1 0 0 0 0 0 0 0 0 0 0 0 0 0	-10 10 -6 -2 8 -9 10 8 3 8 3 8 4 4 d ₆ :09	9	1 st FG% 3PT% FT% 2 nd FG% 3PT% FT% COT FG% 3PT% FT% GM FG% 3PT% FT% Dead 1	13-31 4-11 8-9 11-31 1-13 9-15 9-28 1-11 15-19 33-90 6-35 32-43	41.9 36.4 88.9 35.5 7.7 60 32.1 9.1 78.9 36.7 17.1 74.4

2021-22 BOXSCORES

INDIANA 68, NEBRASKA 55

NC	an.						N 1 Simo	I Basket ebras n Skjodt A 2021-22	ka a ssemi	t Ind	liana II, Bloc	1	n, Ind.						Game Du Attenda	ne: 12:00 PM aration: 1:49 ance: 17,22
Nehra	ska - 55		Ree	cord: 5-	4 (0-1)											Offi	cials: F	aul Szelc, Chris	: Beaver, B	Irandon Gru
NCDI A	5Kd - 33		nev	FG	3P	FT	Reb	ounds	Fo	uls					Blo	cks		Shooti	ng By Pe	eriod
NO.	Name		Min	M-A	M-A	M-A	OR	R TOT	PF	FD	TP	AS	то	ST	BS	BA	+/-	1 st FG%	9-30	30.0%
11	Lat Mayen	F	13:56	1-4	0-2	0-0	0	22	2	0	2	1	0	0	0	1	1	3PT%	1-10	10.0%
13	Derrick Walke	er F	23:40	4-5	0-0	0-1	3	1 4	4	2	8	0	1	2	0	0	-7	FT%	3-3	100%
1	Alonzo Verge	Jr. G	33:09	6-13	1-2	2-2	0	55	3	4	15	3	6	0	0	0	-5	2nd FG%	14-31	45.2%
5	Bryce McGov	vens G	33:04	3-14	1-5	1-1	0	5 5	3	3	8	1	3	1	0	4	-16	3PT%	4-12	33.3%
30	Keisei Tomina	aga G	21:47	2-7	1-5	0-0	0	3 3	1	0	5	0	0	1	0	0	-4	FT%	1-2	50%
0	C.J. Wilcher		23:48	1-4	1-4	0-0	0	3 3	0	0	3	1	2	1	0	0	-13	GM FG%	23-61	37.7%
10	Kobe Webster	r	18:04	3-9	1-3	0-0	0	1 1	0	1	7	2	0	2	0	0	-11	3PT%	5-22	22.7%
35	Eduardo Andr	е	14:27	1-2	0-0	0-0	1	2 3	1	1	2	1	2	2	0	0	-7	FT%	4-5	80.0%
32	Wilhelm Breid	enbach	16:51	2-3	0-1	1-1	0	4 4	4	1	5	0	0	0	1	0	-5	Dead	Ball Rebo	ounds: 0, 0
23	Keon Edwards	s	01:14	0-0	0-0	0-0	0	0 0	0	0	0	0	0	0	0	0	2			
Tean	n						1	1 2			0		0							
Tota	s			23-61	5-22	4-5	5 3	27 32	18	12	55	9	14	9	1	5	-13			
	na - 68																			
				FG	3P	FT	Re	bound	IS F	ouls	S		70		Blo	ocks	.1	Shooti	ng By Pe	eriod
NO.	Name		Min			FT M-A		bound DR TO				AS	то	ST	Blo	BA	+/-	Shooti 1 st FG%	ng By Pe 11-30	eriod 36.7%
	Name Miller Kopp	F	Min	FG M-A 0-5	3P				DT P	FFE	5 TP	AS 3	то 4	ST 0			+/- 0			
12			Min 23:53	FG M-A	3P M-A	M-A	OR	DR TO	DT P	F FE	0		-		BS	ВА		1 st FG%	11-30	36.7%
12	Miller Kopp	on-Davis F	Min 23:53	FG M-A 0-5	3P M-A 0-2	M-A 0-0	OR 1	DR T0	от р 3	F FE	0 14 11	3	4	0	BS 0	ва 1	0 6 12	1 st FG% 3PT%	11-30 4-12	36.7% 33.3%
12 23	Miller Kopp Trayce Jacks	on-Davis F ion F	Min 23:53 35:22	FG M-A 0-5 5-11	3P M-A 0-2 0-0	M-A 0-0 4-5	0R	DR T0	от р 3 7	F FE	0 14 11	3	4 4	0	вs 0 4	ва 1 0	0 6	1 st FG% 3PT% FT%	11-30 4-12 0-0	36.7% 33.3% 0%
12 23 25 0	Miller Kopp Trayce Jacks Race Thomps Xavier Johnso Parker Stewar	on-Davis F son F on G	Min 23:53 35:22 30:06 15:32 24:45	FG M-A 0-5 5-11 5-9 1-5 3-7	3P M-A 0-2 0-0 0-2 0-1 3-6	M-A 0-0 4-5 1-2 6-6 0-0	0R 1 2 1 0	DR TO 2 3 7 5 9 1 5 6 3 3	DT P 3 7 7 1 7 3 2 3 2	F FE 1 1 1 4 1 4 3 4 2 0	0 14 14 11 8 9	3 0 2 0 0	4 4 0 1	0 3 1 1 0	BS 0 4 1 0 0	BA 1 0 0 0 0	0 6 12 7 2	1 st FG% 3PT% FT% 2 nd FG%	11-30 4-12 0-0 12-27	36.7% 33.3% 0% 44.4%
12 23 25 0 45 1	Miller Kopp Trayce Jacks Race Thomps Xavier Johnso Parker Stewar Rob Phinisee	on-Davis F son F on G	Min 23:53 35:22 30:06 15:32 24:45 24:28	FG M-A 0-5 5-11 5-9 1-5 3-7 2-7	3P M-A 0-2 0-0 0-2 0-1 3-6 1-3	M-A 0-0 4-5 1-2 6-6 0-0 0-0	0R 1 0 2 1 0 2	DR TO 2 3 7 7 9 1 5 6 3 3 2 4	DT P 3	F FE 1 1 1 4 1 4 3 4 2 0 2 1	0 14 14 11 8 9 5	3 0 2 0 0 3	4 4 0 1 0 2	0 3 1 1 0 1	BS 0 4 1 0 0 0 0	BA 1 0 0 0 0 0 0	0 6 12 7 2 6	1 st FG% 3PT% FT% 2 nd FG% 3PT%	11-30 4-12 0-0 12-27 4-10	36.7% 33.3% 0% 44.4% 40.0%
12 23 25 0 45 1 3	Miller Kopp Trayce Jacks Race Thomps Xavier Johnso Parker Stewar Rob Phinisee Anthony Leal	on-Davis F son F on G	Min 23:53 35:22 30:06 15:32 24:45 24:28 12:23	FG M-A 0-5 5-11 5-9 1-5 3-7 2-7 1-1	3P M-A 0-2 0-0 0-2 0-1 3-6	M-A 0-0 4-5 1-2 6-6 0-0	0R 1 2 1 0	DR TO 2 3 7 5 9 1 5 6 3 3 2 4 1 1	DT P 3	F FE 1 1 1 4 1 4 2 0 2 1 2 1 0	0 14 14 11 8 9 5 3	3 0 2 0 0	4 4 0 1	0 3 1 1 0	BS 0 4 1 0 0	BA 1 0 0 0 0	0 6 12 7 2	1 st FG% 3PT% FT% 2 nd FG% 3PT% FT%	11-30 4-12 0-0 12-27 4-10 14-17	36.7% 33.3% 0% 44.4% 40.0% 82.4%
12 23 25 0 45 1 3 53	Miller Kopp Trayce Jacks Race Thomps Xavier Johnso Parker Stewar Rob Phinisee Anthony Leal Tamar Bates	on-Davis F son F on G nt G	Min 23:53 35:22 30:06 15:32 24:45 24:28 12:23 24:39	FG M-A 0-5 5-11 5-9 1-5 3-7 2-7 1-1 4-9	3P M-A 0-2 0-0 0-2 0-1 3-6 1-3 1-1 3-7	M-A 0-0 4-5 1-2 6-6 0-0 0-0 0-0 0-0 2-2	OR 1 0 2 1 0 2 0 0 0 0	DR TC 2 3 7 5 9 1 5 6 3 3 2 4 1 1 0 0	DT P 3 7 7 1 7 5 3 8 2 4 2 1 1 0 0	F FE 1 1 1 4 1 4 2 0 2 1 0 0 2	0 14 14 11 8 9 5 3 2 13	3 0 2 0 0 3 2 0	4 4 0 1 0 2 1 1	0 3 1 1 0 1 1 0	BS 0 4 1 0 0 0 0 0 0 0 0	BA 1 0 0 0 0 0 0 0 0 0 0	0 6 12 7 2 6 9 16	1 st FG% 3PT% FT% 2 nd FG% 3PT% FT% GM FG%	11-30 4-12 0-0 12-27 4-10 14-17 23-57	36.7% 33.3% 0% 44.4% 40.0% 82.4% 40.4%
12 23 25 0 45 1 3 53 22	Miller Kopp Trayce Jacks Race Thomps Xavier Johnso Parker Stewar Rob Phinisee Anthony Leal Tamar Bates Jordan Geron	on-Davis F son F on G nt G	Min 23:53 35:22 30:06 15:32 24:28 12:23 24:39 05:32	FG M-A 0-5 5-11 5-9 1-5 3-7 2-7 1-1 4-9 1-2	3P M-A 0-2 0-0 0-2 0-1 3-6 1-3 1-1 3-7 0-0	M-A 0-0 4-5 1-2 6-6 0-0 0-0 0-0 0-0 2-2 1-2	0R 1 0 2 1 0 2 0 0 0 1	DR TC 2 C 7 T 9 1 5 6 3 C 2 4 1 1 0 0 1 2	DT P 3 7 7 1 7 3 2 4 2 1 1 0 0 2 7	F FE 1 1 1 4 1 4 2 0 2 1 0 2 1 1 1 1 1 1 1 1 1 1 1 1 1 1 1	0 4 14 4 11 4 8 9 5 5 3 2 13 3	3 0 2 0 3 2 0 3 2 0 0	4 4 0 1 0 2 1 1 1	0 3 1 1 0 1 1 0 0 0	BS 0 4 1 0 0 0 0 0 0 0 0	BA 1 0 0 0 0 0 0 0 0 0 0 0	0 6 12 7 2 6 9 16 4	1 st FG% 3PT% FT% 2 nd FG% 3PT% FT% GM FG% 3PT% FT%	11-30 4-12 0-0 12-27 4-10 14-17 23-57 8-22 14-17	36.7% 33.3% 0% 44.4% 40.0% 82.4% 40.4% 36.4%
12 23 25 0 45 1 3 53 22 2 2	Miller Kopp Trayce Jacks Race Thomps Xavier Johnso Parker Stewan Rob Phinisee Anthony Leal Tamar Bates Jordan Geron Michael Durr	on-Davis F son F on G nt G	Min 23:53 35:22 30:06 15:32 24:45 24:28 12:23 24:39	FG M-A 0-5 5-11 5-9 1-5 3-7 2-7 1-1 4-9	3P M-A 0-2 0-0 0-2 0-1 3-6 1-3 1-1 3-7	M-A 0-0 4-5 1-2 6-6 0-0 0-0 0-0 0-0 2-2	0R 1 0 2 1 0 2 0 0 0 1 1 1	DR TC 2 3 7 5 9 1 5 6 3 3 2 4 1 1 0 0 1 2 1 2	DT P 3 7 1 7 5 3 4 2 4 2 1 1 0 0 2 0	F FE 1 1 1 4 1 4 2 0 2 1 0 2 1 1 1 1 1 1 1 1 1 1 1 1 1 1 1	TP 0 14 14 11 8 9 5 5 3 2 13 3 2 2	3 0 2 0 0 3 2 0	4 4 0 1 0 2 1 1 1 1 0	0 3 1 1 0 1 1 0	BS 0 4 1 0 0 0 0 0 0 0 0	BA 1 0 0 0 0 0 0 0 0 0 0	0 6 12 7 2 6 9 16	1 st FG% 3PT% FT% 2 nd FG% 3PT% FT% GM FG% 3PT% FT%	11-30 4-12 0-0 12-27 4-10 14-17 23-57 8-22 14-17	36.7% 33.3% 0% 44.4% 40.0% 82.4% 40.4% 36.4% 82.4%
12 23 25 0 45 1 3 53 22 2 Tean	Miller Kopp Trayce Jacks Race Thomps Xavier Johnso Parker Stewan Rob Phinisee Anthony Leal Tamar Bates Jordan Geron Michael Durr	on-Davis F son F on G nt G	Min 23:53 35:22 30:06 15:32 24:28 12:23 24:39 05:32	FG M-A 0-5 5-11 5-9 1-5 3-7 2-7 1-1 4-9 1-2 1-1	3P M-A 0-2 0-0 0-2 0-1 3-6 1-3 1-1 3-7 0-0 0-0 0-0	M-A 0-0 4-5 1-2 6-6 0-0 0-0 0-0 2-2 1-2 0-0	OR 1 0 2 1 0 2 0 0 1 1 0 0 1 1 0 0 1 0 0 1 0 0 0 0 0 1 0 0 0 0 0 0 0 0 0 0 0 0 0	DR TO 2 3 7 5 9 1 5 6 3 3 2 4 1 1 0 0 1 2 1 2 2 2	DT P 3	F FC 1 1 1 4 1 4 2 0 2 1 0 0 2 1 1 0 1 1 1 1 1 1 1 1 1 1 1 1 1	TP 0 14 14 11 8 9 5 5 3 2 13 3 2 0	3 0 2 0 3 2 0 0 0 0 0 0	4 4 0 1 0 2 1 1 1 1 0 1	0 3 1 1 0 1 1 0 0 0 0	BS 0 4 1 0 0 0 0 0 0 0 0 0 0 0	BA 1 0 0 0 0 0 0 0 0 0 0 0	0 6 12 7 2 6 9 16 4 3	1 st FG% 3PT% FT% 2 nd FG% 3PT% FT% GM FG% 3PT% FT%	11-30 4-12 0-0 12-27 4-10 14-17 23-57 8-22 14-17	36.7% 33.3% 0% 44.4% 40.0% 82.4% 40.4% 36.4% 82.4%
12 23 25 0 45 1 3 53 22 2	Miller Kopp Trayce Jacks Race Thomps Xavier Johnso Parker Stewan Rob Phinisee Anthony Leal Tamar Bates Jordan Geron Michael Durr	on-Davis F son F on G nt G	Min 23:53 35:22 30:06 15:32 24:28 12:23 24:39 05:32	FG M-A 0-5 5-11 5-9 1-5 3-7 2-7 1-1 4-9 1-2	3P M-A 0-2 0-0 0-2 0-1 3-6 1-3 1-1 3-7 0-0	M-A 0-0 4-5 1-2 6-6 0-0 0-0 0-0 0-0 2-2 1-2	OR 1 0 2 1 0 2 0 0 1 1 0 0 1 1 0 0 1 0 0 1 0 0 0 0 0 1 0 0 0 0 0 0 0 0 0 0 0 0 0	DR TC 2 3 7 5 9 1 5 6 3 3 2 4 1 1 0 0 1 2 1 2	DT P 3	F FE 1 1 1 4 1 4 2 0 2 1 0 2 1 1 1 1 1 1 1 1 1 1 1 1 1 1 1	TP 0 14 14 11 8 9 5 5 3 2 13 3 2 0	3 0 2 0 3 2 0 0 0 0 0 0	4 4 0 1 0 2 1 1 1 1 0	0 3 1 1 0 1 1 0 0 0	BS 0 4 1 0 0 0 0 0 0 0 0	BA 1 0 0 0 0 0 0 0 0 0 0 0	0 6 12 7 2 6 9 16 4	1 st FG% 3PT% FT% 2 nd FG% 3PT% FT% GM FG% 3PT% FT%	11-30 4-12 0-0 12-27 4-10 14-17 23-57 8-22 14-17	36.7% 33.3% 0% 44.4% 40.0% 82.4% 40.4% 36.4% 82.4%
12 23 25 0 45 1 3 53 22 2 Tean	Miller Kopp Trayce Jacks Race Thomps Xavier Johnso Parker Stewan Rob Phinisee Anthony Leal Tamar Bates Jordan Geron Michael Durr	on-Davis F son F on G rt G	Min 23:53 35:22 30:06 15:32 24:28 12:23 24:39 05:32	FG M-A 0-5 5-11 5-9 1-5 3-7 2-7 1-1 4-9 1-2 1-1	3P M-A 0-2 0-0 0-2 0-1 3-6 1-3 1-1 3-7 0-0 0-0 0-0	M-A 0-0 4-5 1-2 6-6 0-0 0-0 0-0 2-2 1-2 0-0	OR 1 0 2 1 0 2 0 0 1 1 0 0 1 1 0 0 1 0 0 1 0 0 0 0 0 1 0 0 0 0 0 0 0 0 0 0 0 0 0	DR TO 2 3 7 5 9 1 5 6 3 3 2 4 1 1 0 0 1 2 1 2 2 2	DT P 3	F FC 1 1 1 4 1 4 2 0 2 1 0 0 2 1 1 0 1 1 1 1 1 1 1 1 1 1 1 1 1	TP 0 14 14 11 8 9 5 5 3 2 13 3 2 0	3 0 2 0 0 3 2 0 0 0 0 0 0 0 10	4 4 0 1 0 2 1 1 1 1 0 1 1 5	0 3 1 1 0 1 1 0 0 0 0 7	BS 0 4 1 0 0 0 0 0 0 0 0 0 0 5	BA 1 0 0 0 0 0 0 0 0 0 0 0 0 1	0 6 12 7 2 6 9 16 4 3	1 st FG% 3PT% FT% 2 nd FG% 3PT% FT% GM FG% 3PT% FT%	11-30 4-12 0-0 12-27 4-10 14-17 23-57 8-22 14-17	36.7% 33.3% 0% 44.4% 40.0% 82.4% 40.4% 36.4% 82.4%
12 23 25 0 45 1 3 53 22 2 Tean	Miller Kopp Trayce Jacks Race Thomps Xavier Johnso Parker Stewan Rob Phinisee Anthony Leal Tamar Bates Jordan Geron Michael Durr	on-Davis F son F on G rt G	Min 23:53 35:22 30:06 15:32 24:28 12:23 24:39 05:32	FG MA 0-5 5-11 5-9 1-5 3-7 2-7 1-1 4-9 1-2 1-1 23-57	3P M-A 0-2 0-0 0-2 0-1 3-6 1-3 1-1 3-7 0-0 0-0 0-0 8-22	M-A 0-0 4-5 1-2 6-6 0-0 0-0 0-0 2-2 1-2 0-0 14-1	OR OR 0 2 1 0 2 0 0 1 1 0 2 0 0 1 1 0 2 7 8	DR TO 2 3 7 5 9 1 5 6 3 3 2 4 1 1 0 0 1 2 2 2 33 4	DT P 3 · · · 1 · · 5 · · 6 · · 2 · · 2 · · 1 1 · · 5 · · 6 · · 7 · ·	F FC 1 1 4 4 4 4 2 0 2 1 0 2 1 0 2 1 1 0 1 1 2 18 3 4 4 4 2 0 2 1 1 0 1 1 1 1 1 4 1 4 1 4 2 0 2 1 1 0 1 0 1 0 1 0 1 0 1 0 1 0 1	D TP 0 14 11 14 11 1 1 8 9 5 13 3 2 13 3 2 0 0 8 68	3 0 2 0 3 2 0 3 2 0 0 0 0 0 0 0 0 0 0 0	4 4 0 1 0 2 1 1 1 1 0 1 15	0 3 1 1 0 1 1 0 0 0 7	BS 0 4 1 0 0 0 0 0 0 0 0 0 5 Fou	BA 1 0 0 0 0 0 0 0 0 0 0 1 Is::N	0 6 12 7 2 6 9 16 4 3	1 st FG% 3PT% FT% 2 nd FG% 3PT% FT% GM FG% 3PT% FT%	11-30 4-12 0-0 12-27 4-10 14-17 23-57 8-22 14-17	36.7% 33.3% 0% 44.4% 40.0% 82.4% 40.4% 36.4% 82.4%
12 23 25 0 45 1 3 53 22 2 Tean Tota	Miller Kopp Trayce Jacks Race Thomps Xavier Johnsc Parker Stewal Rob Phinisee Anthony Leal Tamar Bates Jordan Geron Michael Durr n Is	on-Davis F son F on G rt G imo	Min 23:53 35:22 30:06 15:32 24:45 24:28 12:23 24:39 05:32 03:20	FG MA 0-5 5-11 5-9 1-5 3-7 2-7 1-1 4-9 1-2 1-1 23-57	3P M-A 0-2 0-0 0-2 0-1 3-6 1-3 1-1 3-7 0-0 0-0 0-0	M-A 0-0 4-5 1-2 6-6 0-0 0-0 0-0 0-0 2-2 1-2 0-0 14-1	OR OR 2 1 0 2 1 0 2 0 0 1 1 1 0 7 8	DR TO 2 3 7 5 9 1 5 6 3 3 2 4 1 1 0 0 1 2 1 2 2 2	DT P 3 7 7 1 7 5 3 2 4 2 4 2 1 1 1 1 2 0 2 0 2 0 1 1 1 1 1 1 1 1 1 1 1 1 1 1 1	F FC 1 1 4 4 4 4 2 0 2 1 0 2 1 0 2 1 1 0 1 1 2 18 3 4 4 4 2 0 2 1 1 0 1 1 1 1 1 4 1 4 1 4 2 0 2 1 1 0 1 0 1 0 1 0 1 0 1 0 1 0 1	D TP 0 14 11 14 11 1 1 8 9 5 13 3 2 13 3 2 0 0 8 68	3 0 2 0 0 3 2 0 0 0 0 0 0 0 0 0 0 0 0 0	4 4 0 1 0 2 1 1 1 1 1 1 5 echr	0 3 1 1 0 1 1 1 0 0 0 0 7 iical	BS 0 4 1 0 0 0 0 0 0 0 0 0 5 Fou	BA 1 0 0 0 0 0 0 0 0 0 0 1 Is::N	0 6 12 7 2 6 9 16 4 3	1 st FG% 3PT% FT% 2 nd FG% 3PT% FT% GM FG% 3PT% FT%	11-30 4-12 0-0 12-27 4-10 14-17 23-57 8-22 14-17	36.7% 33.3% 0% 44.4% 40.0% 82.4% 40.4% 36.4% 82.4%
12 23 25 0 45 1 3 53 22 2 Tean Tota Bigg	Miller Kopp Trayce Jacks Race Thomps Xavier Johnsc Parker Stewal Rob Phinisee Anthony Leal Tamar Bates Jordan Geron Michael Durr n Is	on-Davis F son F on G rt G imo	Min 23:53 35:22 30:06 15:32 24:45 24:28 12:23 24:39 05:32 03:20	FG M-A 0-5 5-11 5-9 1-5 3-7 2-7 1-1 4-9 1-2 1-1 23-57 9:13)	3P M-A 0-2 0-0 0-2 0-1 3-6 1-3 1-1 3-7 0-0 0-0 8-22 Point	M-A 0-0 4-5 1-2 6-6 0-0 0-0 0-0 0-0 0-0 2-2 1-2 0-0 14-1: 14-1:	OR OR 2 1 0 2 1 0 2 0 0 1 1 1 0 7 8	DR TO 2 3 7 5 9 1 5 6 3 3 2 4 1 1 0 0 1 2 2 2 33 4 NEB	DT P 3 · · · 1 · · 5 · · 6 · · 2 · · 2 · · 1 1 · · 5 · · 6 · · 7 · ·	F FE 1 1 1 4 1 4 2 0 2 1 1 0 0 2 1 1 0 1 2 18 0 1 1 1 1 4 1 4 2 0 2 1 1 0 1 1 1 4 1 4 2 0 2 1 1 1 1 1 1 4 1 4 2 0 2 1 1 1 1 1 1 1 1 4 1 4 2 0 2 1 1 1 1 1 1 1 1 4 1 4 1 1 1 1 1	D TF 0 14 114 8 19 5 13 2 13 3 2 13 3 2 0 0 8 68 8 68	3 0 2 0 0 3 2 0 0 0 0 0 0 0 0 0 0 0 0 0	4 4 0 1 0 2 1 1 1 1 1 1 5 echr 8 t	0 3 1 1 0 1 1 1 0 0 0 0 7 iical	BS 0 4 1 0 0 0 0 0 0 0 0 0 0 5 Fou	BA 1 0 0 0 0 0 0 0 0 0 0 0 0 1 Is::N	0 6 12 7 2 6 9 16 4 3	1 st FG% 3PT% FT% 2 nd FG% 3PT% FT% GM FG% 3PT% FT%	11-30 4-12 0-0 12-27 4-10 14-17 23-57 8-22 14-17	36.7% 33.3% 0% 44.4% 40.0% 82.4% 40.4% 36.4% 82.4%
12 23 25 0 45 1 3 53 22 2 Tean Tota Bigg	Miller Kopp Trayce Jacks Race Thomps Xavier Johnsc Parker Stewal Rob Phinisee Anthony Leal Tamar Bates Jordan Geron Michael Durr h Is est lead	on-Davis F son F on G rt G imo NEB 10 (1 st 13:26)	Min 23:53 35:22 30:06 15:32 24:45 12:23 24:39 05:32 03:20 INI 15 (2 nd 8(2 nd	FG M-A 0-5 5-11 5-9 1-5 3-7 2-7 1-1 4-9 1-2 1-1 23-57 9:13)	3P M-A 0-2 0-0 0-2 0-1 3-6 1-3 1-1 3-7 0-0 0-0 8-22 8-22	M-A 0-0 4-5 1-2 6-6 0-0 0-0 0-0 0-0 0-0 2-2 1-2 0-0 14-1	OR OR 0 0 1 0 2 1 0 2 0 0 1 1 0 2 0 0 1 1 0 2 0 0 1 1 0 2 0 0 1 1 0 2 0 0 0 1 0 2 0 0 0 0 0 0 0 0 0 0 0 0 0	DR TO 2 3 7 5 9 1 5 6 3 3 2 4 1 5 0 0 1 2 3 3 4 NEB 11 28	DT P 3 7 1 1 7 1 3 2 3 2 4 2 2 (2 1 1 1 1 1 1 1 1 1 1 1 1 1 1 1 1	F FE 1 1 1 4 1 4 2 0 2 1 1 0 0 2 1 1 0 1 2 18 0 1 1 1 1 4 1 4 2 0 2 1 1 0 1 1 1 4 1 4 2 0 2 1 1 1 1 1 1 4 1 4 2 0 2 1 1 1 1 1 1 1 1 4 1 4 2 0 2 1 1 1 1 1 1 1 1 4 1 4 1 1 1 1 1	D TP 0 14 11 14 11 1 1 8 9 5 13 3 2 13 3 2 0 0 8 68	3 0 2 0 0 3 2 0 0 0 0 0 0 0 0 0 0 0 0 0	4 4 0 1 0 2 1 1 1 1 1 1 5 echr 8 t	0 3 1 1 0 1 1 1 0 0 0 0 7 iical	BS 0 4 1 0 0 0 0 0 0 0 0 0 5 Fou	BA 1 0 0 0 0 0 0 0 0 0 0 0 0 1 Is::N	0 6 12 7 2 6 9 16 4 3	1 st FG% 3PT% FT% 2 nd FG% 3PT% FT% GM FG% 3PT% FT%	11-30 4-12 0-0 12-27 4-10 14-17 23-57 8-22 14-17	36.7% 33.3% 0% 44.4% 40.0% 82.4% 40.4% 36.4% 82.4%
12 23 25 0 45 1 3 53 22 2 Tean Tota Bigg Best Lead	Miller Kopp Trayce Jacks Race Thomps Xavier Johnsc Parker Stewan Rob Phinisee Anthony Leal Tamar Bates Jordan Geron Michael Durr N Is est lead Scoring Run	on-Davis F son F on G rt G imo NEB 10 (1 st 13:26) 9(1 st 15:45)	Min 23:53 35:22 30:06 15:32 24:45 12:23 24:39 05:32 03:20 INI 15 (2 nd s	FG M-A 0-5 5-11 5-9 1-5 3-7 2-7 1-1 4-9 1-2 1-1 23-57 9:13)	3P M-A 0-2 0-0 0-2 0-1 3-6 1-3 1-1 3-7 0-0 0-0 8-22 8-22 Point Turn Paint	M-A 0-0 4-5 1-2 6-6 0-0 0-0 0-0 0-0 2-2 1-2 0-0 14-1 14-1 14-1	0R 0R 1 0 2 1 0 2 0 0 1 1 0 2 0 0 1 1 0 2 0 0 1 1 0 2 0 0 0 1 1 0 2 0 0 0 0 1 0 2 0 0 0 0 0 0 0 0 0 0 0 0 0	DR TO 2 3 7 5 9 1 5 6 3 3 2 4 1 5 0 0 1 2 3 3 4 NEB 11 28	DT P 3 - 7 - 11 - 3 2 4 2 1 - 2 - 2 - 2 - 11 - 2 - 2 - 2 - 11 1 11 1 11 1 11 1 12 -	F FC 1 1 1 4 1 4 2 1 2 1 1 0 2 1 1 0 2 1 1 0 2 1	D TF 0 14 114 8 19 5 13 2 13 3 2 13 3 2 0 0 8 68 8 68	3 0 2 0 0 3 2 0 0 0 0 0 0 0 0 0 0 0 0 0	4 4 0 1 0 2 1 1 1 1 1 1 5 echr Peri	0 3 1 1 0 1 1 1 0 0 0 0 7 iical	BS 0 4 1 0 0 0 0 0 0 0 0 0 0 5 Fou	BA 1 0 0 0 0 0 0 0 0 0 0 0 0 0	0 6 12 7 2 6 9 16 4 3	1 st FG% 3PT% FT% 2 nd FG% 3PT% FT% GM FG% 3PT% FT%	11-30 4-12 0-0 12-27 4-10 14-17 23-57 8-22 14-17	36.7% 33.3% 0% 44.4% 40.0% 82.4% 40.4% 36.4% 82.4%

						0		Bas				aska										arce. 15,
AF	7.8.0					1	2/07/2					a, Lince	oln								Attenda	
	0							Neb	aska	rs. M	chiga	n										
Aichi	gan - 102		Re	cord: 6	-3 (1-0)												Offi	cials:	Rob Ril	ey, Keith F	Gmble, Ro	b Kuenei
				FG	3P	FT	Rel	bou	nds	Fo	JIS					Blo	ocks			Shootin	ng By Pe	eriod
NO.	Name		Min	M-A	M-A	M-A	OR	DR	тот	PF	FD	TP	AS	то	ST	BS	BA	+/-	1 st	FG%	18-36	50.0
23	Brandon John	s.Jr. F	21:00	6-9	2-3	6-7	1	4	5	3	5	20	0	2	1	0	1	12	1	3PT%	9-22	40.9
1	Hunter Dickin	son C		7-14	1-3	0-0	6	6	12	2	3	15	3	2	0	1	2	17		FT%	6-6	100
12	DeVante' Jone	es G	25:02	1-5	1-3	0-0	2	3	5	2	3	3	8	0	3	1	0	25	ond	FG%	21-40	52.5
22	Caleb Housta	n G	27:00	6-9	4-7	0-0	0	6	6	2	0	16	3	3	2	0	0	22	-	3PT%	6-10	60.0
55	Eli Brooks	G	27:29	3-10	2-8	2-2	1	2	3	1	2	10	2	0	0	0	0	25		FT%	3-6	50
5	Terrance Willia	ams II	21:52	9-12	3-3	1-1	2	3	5	0	1	22	3	1	0	0	0	34	GM	FG%	39-76	51.3
10	Frankie Collin:	s	14:58	1-4	0-1	0-2	0	2	2	3	1	2	3	0	0	0	0	10		3PT%	15-32	46.9
3	Zeb Jackson		15:07	2-4	1-3	0-0	0	5	5	2	0	5	1	2	0	0	0	18		FT%	9-12	75.0
2	Kobe Bufkin		10:24	2-5	1-1	0-0	1	5	6	1	0	5	1	2	1	0	0	5	-	Dead I	Ball Rebo	ounds: 1
44	Jaron Faulds		06:36	2-4	0-0	0-0	1	0	1	2	0	4	0	0	0	0	0	7				
13	lan Burns		01:28	0-0	0-0	0-0	0	0	0	0	0	0	1	0	0	0	0	2				
Tear	n						1	3	4			0		0								
Tota	ils			39-76	15-32	9-12	15	39	54	18	15	102	25	12	7	2	3	35				
	-					1 1	-		-	-		-	Te	chni	ical	Foul	s: N	ONIE				
					-													UNE				
lebra	aska - 67		Re	cord: 5		FT	D-1			5-			_		_	Die	-	ONE	_	Chasti	D D-	and and
				FG	3P	FT		bou		Fo		ТР	AS	то	ST	Blo		+/-	. et		ng By Pe	
NO.	Name		Min	FG M-A	3P M-A	M-A	OR	DR	тот	PF	FD			-	-	BS	ва	+/-	1 st	FG%	13-37	35.1
NO. 11	Name Lat Mayen	F	Min 20:17	FG M-A 1-5	3P M-A 1-5	M-A 1-2	OR 1	DR 2	тот 3	PF 2	FD 2	4	0	1	0	BS 1	ва 0	+/- -14	1 st	FG% 3PT%	13-37 3-18	35.1 16.7
NO. 11 13	Name Lat Mayen Derrick Walke	er F	Min 20:17 18:14	FG M-A 1-5 0-0	3P M-A 1-5 0-0	M-A 1-2 1-2	OR 1	DR 2 3	тот 3 4	PF 2 2	FD 2 1	4	0	1 0	0	BS 1 1	ва 0 0	+/- -14 -13		FG% 3PT% FT%	13-37 3-18 3-3	35.1 16.7 100
NO. 11 13 1	Name Lat Mayen Derrick Walke Alonzo Verge	er F Jr. G	Min 20:17 18:14 29:50	FG M-A 1-5 0-0 12-21	3P M-A 1-5 0-0 1-3	M-A 1-2 1-2 6-6	OR 1 1 2	DR 2 3 6	тот 3 4 8	PF 2 2 2	FD 2 1 6	4 1 31	0 0 3	1 0 4	0 0 0	BS 1 1 0	ва 0 0	+/- -14 -13 -22		FG% 3PT% FT% FG%	13-37 3-18 3-3 10-35	35.1 16.7 100 28.6
NO. 11 13 1 5	Name Lat Mayen Derrick Walke Alonzo Verge Bryce McGow	er F Jr. G vens G	Min 20:17 18:14 29:50 27:05	FG M-A 1-5 0-0 12-21 2-9	3P M-A 1-5 0-0 1-3 0-4	M-A 1-2 1-2 6-6 4-5	OR 1 2 2	DR 2 3 6 4	тот 3 4 8 6	PF 2 2 2 0	FD 2 1 6 4	4 1 31 8	0 0 3 1	1 0 4 0	0 0 0 0	BS 1 1 0 0	BA 0 1	+/- -14 -13 -22 -23		FG% 3PT% FT% FG% 3PT%	13-37 3-18 3-3 10-35 2-17	35.1 16.7 100 28.6 11.8
NO. 11 13 1 5 30	Name Lat Mayen Derrick Walke Alonzo Verge Bryce McGow Keisei Tomina	er F Jr. G vens G	Min 20:17 18:14 29:50 27:05 33:24	FG M-A 1-5 0-0 12-21 2-9 4-14	3P M-A 1-5 0-0 1-3 0-4 3-11	M-A 1-2 1-2 6-6 4-5 0-0	OR 1 1 2 2 0	DR 2 3 6 4 3	TOT 3 4 8 6 3	PF 2 2 2 0 0	FD 2 1 6 4 0	4 1 31 8 11	0 0 3 1 1	1 0 4 0	0 0 0 0 0	BS 1 1 0 0 0	BA 0 0 1 1 0	+/- -14 -13 -22 -23 -25	2 nd	FG% 3PT% FT% FG% 3PT% FT%	13-37 3-18 3-3 10-35 2-17 13-18	35.1 16.7 100 28.6 11.8 72.2
NO. 11 13 1 5 30 0	Name Lat Mayen Derrick Walke Alonzo Verge Bryce McGow Keisei Tomina C.J. Wilcher	er F Jr. G vens G aga G	Min 20:17 18:14 29:50 27:05 33:24 18:09	FG M-A 1-5 0-0 12-21 2-9 4-14 1-8	3P M-A 1-5 0-0 1-3 0-4 3-11 0-5	M-A 1-2 1-2 6-6 4-5 0-0 0-0	OR 1 2 2 0 0	DR 2 3 6 4 3 2	TOT 3 4 8 6 3 2	PF 2 2 2 0 0 1	FD 2 1 6 4 0 0 0	4 1 31 8 11 2	0 0 3 1 1 0	1 0 4 0 0 0	0 0 0 0 0 0 1	BS 1 1 0 0 0 0	BA 0 0 1 1 0 0	+/- -14 -13 -22 -23 -25 -20	2 nd	FG% 3PT% FT% FG% 3PT% FT% FG%	13-37 3-18 3-3 10-35 2-17 13-18 23-72	35.1 16.7 100 28.6 11.8 72.2 31.9
NO. 11 13 1 5 30 0 35	Name Lat Mayen Derrick Walke Alonzo Verge Bryce McGow Keisei Tomina C.J. Wilcher Eduardo Andr	er F Jr. G vens G aga G	Min 20:17 18:14 29:50 27:05 33:24 18:09 11:56	FG M-A 1-5 0-0 12-21 2-9 4-14 1-8 0-0	3P M-A 1-5 0-0 1-3 0-4 3-11 0-5 0-0	M-A 1-2 1-2 6-6 4-5 0-0 0-0 4-6	OR 1 2 2 0 0 4	DR 2 3 6 4 3 2 2	TOT 3 4 8 6 3 2 6	PF 2 2 2 0 0 1 5	FD 2 1 6 4 0 0 3	4 1 31 8 11 2 4	0 0 3 1 1 0 0	1 0 4 0 0 0 0 2	0 0 0 0 0 1 1	BS 1 1 0 0 0 0 0 1	BA 0 0 1 1 0 0 0 0	+/- -14 -13 -22 -23 -25 -20 -13	2 nd	FG% 3PT% FT% 3PT% FT% FG% 3PT%	13-37 3-18 3-3 10-35 2-17 13-18 23-72 5-35	35.1 16.7 100 28.6 11.8 72.2 31.9 14.3
NO. 11 13 1 5 30 0 35 32	Name Lat Mayen Derrick Walke Alonzo Verge Bryce McGow Keisei Tomina C.J. Wilcher Eduardo Andr Wilhelm Breid	er F Jr. G vens G aga G e enbach	Min 20:17 18:14 29:50 27:05 33:24 18:09 11:56 14:18	FG M-A 1-5 0-0 12-21 2-9 4-14 1-8 0-0 2-7	3P M-A 1-5 0-0 1-3 0-4 3-11 0-5 0-0 0-2	M-A 1-2 1-2 6-6 4-5 0-0 0-0 4-6 0-0	OR 1 2 2 0 0 4 3	DR 2 3 6 4 3 2 2 2 1	TOT 3 4 8 6 3 2 6 4	PF 2 2 2 0 0 1 5 1	FD 2 1 6 4 0 0 3 2	4 1 31 8 11 2 4 4	0 0 3 1 1 0 0 0	1 0 4 0 0 0 2 1	0 0 0 0 1 1 2	BS 1 1 0 0 0 0 1 0	BA 0 0 1 1 0 0 0 0 0	+/- -14 -13 -22 -23 -25 -20 -13 -14	2 nd	FG% 3PT% FT% FG% 3PT% FG% 3PT% FT%	13-37 3-18 3-3 10-35 2-17 13-18 23-72 5-35 16-21	35.1 16.7 100 28.6 11.8 72.2 31.9 14.3 76.2
NO. 11 13 1 5 30 0 35 32 10	Name Lat Mayen Derrick Walke Alonzo Verge Bryce McGow Keisei Tomina C.J. Wilcher Eduardo Andr Wilhelm Breid Kobe Webstei	er F Jr. G vens G aga G e enbach r	Min 20:17 18:14 29:50 27:05 33:24 18:09 11:56 14:18 11:47	FG M-A 1-5 0-0 12-21 2-9 4-14 1-8 0-0 2-7 0-5	3P M-A 1-5 0-0 1-3 0-4 3-11 0-5 0-0 0-2 0-2 0-4	M-A 1-2 1-2 6-6 4-5 0-0 0-0 4-6 0-0 0-0 0-0	OR 1 2 2 0 0 4 3 0	DR 2 3 6 4 3 2 2 1 0	TOT 3 4 8 6 3 2 6 4 0	PF 2 2 2 0 0 1 5 1 0	FD 2 1 6 4 0 3 2 0	4 1 31 8 11 2 4 4 4 0	0 0 3 1 1 0 0 0 0 0	1 0 4 0 0 0 2 1 0	0 0 0 0 1 1 2 0	BS 1 1 0 0 0 0 1 0 0 0 0	BA 0 1 1 0 0 0 0 0 0	+/- -14 -13 -22 -23 -25 -20 -13 -14 -20	2 nd	FG% 3PT% FT% FG% 3PT% FG% 3PT% FT%	13-37 3-18 3-3 10-35 2-17 13-18 23-72 5-35	35.1 16.7 100 28.6 11.8 72.2 31.9 14.3 76.2
NO. 11 13 1 5 30 0 35 32 10 23	Name Lat Mayen Derrick Walke Alonzo Verge Bryce McGow Keisei Tomina C.J. Wilcher Eduardo Andr Wilhelm Breid Kobe Webster Keon Edwards	er F Jr. G vens G aga G e enbach r s	Min 20:17 18:14 29:50 27:05 33:24 18:09 11:56 14:18 11:47 10:14	FG M-A 1-5 0-0 12-21 2-9 4-14 1-8 0-0 2-7 0-5 1-3	3P M-A 1-5 0-0 1-3 0-4 3-11 0-5 0-0 0-2 0-4 0-1	M-A 1-2 1-2 6-6 4-5 0-0 0-0 4-6 0-0 0-0 0-0 0-0 0-0	OR 1 2 2 0 0 4 3 0 0 0 0	DR 2 3 6 4 3 2 2 1 0 0	TOT 3 4 8 6 3 2 6 4 0 0	PF 2 2 2 0 0 1 5 1 0 2	FD 2 1 6 4 0 0 3 2 0 0 0	4 1 31 8 11 2 4 4 0 2	0 0 3 1 1 0 0 0 0 0 0	1 0 4 0 0 2 1 0 1	0 0 0 0 1 1 2 0 0	BS 1 1 0 0 0 0 1 0 0 0 0 0 0	BA 0 0 1 1 0 0 0 0 0 0 0 0	+/- -14 -13 -22 -23 -25 -20 -13 -14 -20 -7	2 nd	FG% 3PT% FT% FG% 3PT% FG% 3PT% FT%	13-37 3-18 3-3 10-35 2-17 13-18 23-72 5-35 16-21	35.1 16.7 100 28.6 11.8 72.2 31.9 14.3 76.2
NO. 11 13 1 5 30 0 35 32 10 23 15	Name Lat Mayen Derrick Walke Alonzo Verge Bryce McGow Keisei Tomina C.J. Wilcher Eduardo Andr Wilhelm Breid Kobe Webstei Keon Edwards Chris McGraw	er F Jr. G vens G aga G e enbach r s v	Min 20:17 18:14 29:50 27:05 33:24 18:09 11:56 14:18 11:47 10:14 03:18	FG M-A 1-5 0-0 12-21 2-9 4-14 1-8 0-0 2-7 0-5 1-3 0-0	3P M-A 1-5 0-0 1-3 0-4 3-11 0-5 0-0 0-2 0-4 0-1 0-0	M-A 1-2 1-2 6-6 4-5 0-0 0-0 4-6 0-0 0-0 0-0 0-0 0-0 0-0 0-0	OR 1 2 0 0 4 3 0 0 0 0 0 0 0	DR 2 3 6 4 3 2 2 1 0 0 0 0	TOT 3 4 8 6 3 2 6 4 0 0 0	PF 2 2 2 2 2 0 0 0 1 5 1 0 2 0 0	FD 2 1 6 4 0 0 3 2 0 0 0 0 0	4 1 31 8 11 2 4 4 0 2 0	0 0 3 1 1 0 0 0 0 0 0 0 1	1 0 4 0 0 0 2 1 0 1 0	0 0 0 0 0 1 1 2 0 0 0 0	BS 1 1 0 0 0 0 1 0 0 0 0 0 0 0	BA 0 0 1 1 0 0 0 0 0 0 0 0 0 0 0	+/- -14 -13 -22 -23 -25 -20 -13 -14 -20 -7 -7 -2	2 nd	FG% 3PT% FT% FG% 3PT% FG% 3PT% FT%	13-37 3-18 3-3 10-35 2-17 13-18 23-72 5-35 16-21	35.1 16.7 100 28.6 11.8 72.2 31.9 14.3 76.2
NO. 11 13 1 5 30 0 35 32 10 23 15 4	Name Lat Mayen Derrick Walke Alonzo Verge Bryce McGow Keisei Tomina C.J. Wilcher Eduardo Andr Wilhelm Breid Kobe Webstei Keon Edwards Chris McGraw Jackson Cron	er F Jr. G vens G aga G e enbach r s v	Min 20:17 18:14 29:50 27:05 33:24 18:09 11:56 14:18 11:47 10:14	FG M-A 1-5 0-0 12-21 2-9 4-14 1-8 0-0 2-7 0-5 1-3	3P M-A 1-5 0-0 1-3 0-4 3-11 0-5 0-0 0-2 0-4 0-1	M-A 1-2 1-2 6-6 4-5 0-0 0-0 4-6 0-0 0-0 0-0 0-0 0-0	0R 1 1 2 2 0 0 4 3 0 0 0 4 3 0 0 0 0 0 0 0 0 0 0 0	DR 2 3 6 4 3 2 2 1 0 0 0 0 0 0	TOT 3 4 8 6 3 2 6 4 0 0 0 0 0	PF 2 2 2 0 0 1 5 1 0 2	FD 2 1 6 4 0 0 3 2 0 0 0	4 1 31 8 11 2 4 4 0 2 0 0 0	0 0 3 1 1 0 0 0 0 0 0	1 0 4 0 0 0 2 1 0 1 0 1 0 0	0 0 0 0 1 1 2 0 0	BS 1 1 0 0 0 0 1 0 0 0 0 0 0	BA 0 0 1 1 0 0 0 0 0 0 0 0	+/- -14 -13 -22 -23 -25 -20 -13 -14 -20 -7	2 nd	FG% 3PT% FT% FG% 3PT% FG% 3PT% FT%	13-37 3-18 3-3 10-35 2-17 13-18 23-72 5-35 16-21	35.1 16.7 100 28.6 11.8 72.2 31.9 14.3 76.2
NO. 11 13 1 5 30 0 35 32 10 23 15 4 Tear	Name Lat Mayen Derrick Walke Alonzo Verge Bryce McGow Keisei Tomina C.J. Wilcher Eduardo Andr Wilhelm Breid Kobe Webster Keon Edwards Chris McGrav Jackson Crom	er F Jr. G vens G aga G e enbach r s v	Min 20:17 18:14 29:50 27:05 33:24 18:09 11:56 14:18 11:47 10:14 03:18	FG M-A 1-5 0-0 12-21 2-9 4-14 1-8 0-0 2-7 0-5 1-3 0-0 0-0 0-0 0-0	3P M-A 1-5 0-0 1-3 0-4 3-11 0-5 0-0 0-2 0-4 0-1 0-0 0-0 0-0 0-0	M-A 1-2 1-2 6-6 4-5 0-0 0-0 4-6 0-0 0-0 0-0 0-0 0-0 0-0 0-0 0	0R 1 1 2 2 0 0 4 3 0 0 4 3 0 0 0 0 0 0 1	DR 2 3 6 4 3 2 2 1 0 0 0 0 0 1	TOT 3 4 8 6 3 2 6 4 0 0 0 0 0 2	PF 2 2 2 2 0 0 1 5 1 0 2 0 0 0 0 0 0 0 0 0 0 0 0 0 0 0 0 0	FD 2 1 6 4 0 0 3 2 0 0 0 0 0 0 0	4 31 8 11 2 4 4 0 2 0 0 0 0	0 0 3 1 1 0 0 0 0 0 0 0 1 0	1 0 4 0 0 0 2 1 0 2 1 0 1 0 0 0 0	0 0 0 0 0 0 1 1 1 2 0 0 0 0 0 0 0	BS 1 1 0 0 0 0 1 0 0 0 0 0 0 0 0 0 0	BA 0 0 1 1 1 0 0 0 0 0 0 0 0 0 0 0 0 0	+/- -14 -13 -22 -23 -25 -20 -13 -14 -20 -7 -2 -2 -2	2 nd	FG% 3PT% FT% FG% 3PT% FG% 3PT% FT%	13-37 3-18 3-3 10-35 2-17 13-18 23-72 5-35 16-21	35.1 16.7 100 28.6 11.8 72.2 31.9 14.3 76.2
NO. 11 13 1 5 30 0 35 32 10 23 15 4	Name Lat Mayen Derrick Walke Alonzo Verge Bryce McGow Keisei Tomina C.J. Wilcher Eduardo Andr Wilhelm Breid Kobe Webster Keon Edwards Chris McGrav Jackson Crom	er F Jr. G vens G aga G e enbach r s v	Min 20:17 18:14 29:50 27:05 33:24 18:09 11:56 14:18 11:47 10:14 03:18	FG M-A 1-5 0-0 12-21 2-9 4-14 1-8 0-0 2-7 0-5 1-3 0-0	3P M-A 1-5 0-0 1-3 0-4 3-11 0-5 0-0 0-2 0-4 0-1 0-0 0-0 0-0 0-0	M-A 1-2 1-2 6-6 4-5 0-0 0-0 4-6 0-0 0-0 0-0 0-0 0-0 0-0 0-0	0R 1 1 2 2 0 0 4 3 0 0 4 3 0 0 0 0 0 0 1	DR 2 3 6 4 3 2 2 1 0 0 0 0 0 0	TOT 3 4 8 6 3 2 6 4 0 0 0 0 0	PF 2 2 2 2 2 0 0 0 1 5 1 0 2 0 0	FD 2 1 6 4 0 0 3 2 0 0 0 0 0	4 1 31 8 11 2 4 4 0 2 0 0 0	0 0 3 1 1 0 0 0 0 0 0 0 1 0 0 0 0 0 0 0	1 0 4 0 0 2 1 0 2 1 0 1 0 0 0 0 9	0 0 0 0 1 1 2 0 0 0 0 0 0 0	BS 1 1 0 0 0 0 0 0 0 0 0 0 0 0 0 0 0 3	BA 0 0 1 1 1 0 0 0 0 0 0 0 0 0 0 0 0 2	+/- -14 -13 -22 -23 -25 -20 -13 -14 -20 -7 -2 -2 -2 -2 -35	2 nd	FG% 3PT% FT% FG% 3PT% FG% 3PT% FT%	13-37 3-18 3-3 10-35 2-17 13-18 23-72 5-35 16-21	35.1 16.7 100 28.6 11.8 72.2 31.9 14.3 76.2
NO. 11 13 1 5 30 0 35 32 10 23 15 4 Tear	Name Lat Mayen Derrick Walke Alonzo Verge Bryce McGow Keisei Tomina C.J. Wilcher Eduardo Andr Wilhelm Breid Kobe Webster Keon Edwards Chris McGrav Jackson Crom	er F Jr. G vens G igga G e enbach r s v v	Min 20:17 18:14 29:50 27:05 33:24 18:09 11:56 14:18 11:47 10:14 03:18	FG M-A 1-5 0-0 12-21 2-9 4-14 1-8 0-0 2-7 0-5 1-3 0-0 0-0 0-0 0-0	3P M-A 1-5 0-0 1-3 0-4 3-11 0-5 0-0 0-2 0-4 0-1 0-0 0-0 0-0 0-0	M-A 1-2 1-2 6-6 4-5 0-0 0-0 4-6 0-0 0-0 0-0 0-0 0-0 0-0 0-0 0	0R 1 1 2 2 0 0 4 3 0 0 4 3 0 0 0 0 0 0 1	DR 2 3 6 4 3 2 2 1 0 0 0 0 0 1	TOT 3 4 8 6 3 2 6 4 0 0 0 0 0 2	PF 2 2 2 2 0 0 1 5 1 0 2 0 0 0 0 0 0 0 0 0 0 0 0 0 0 0 0 0	FD 2 1 6 4 0 0 3 2 0 0 0 0 0 0 0	4 31 8 11 2 4 4 0 2 0 0 0 0	0 0 3 1 1 0 0 0 0 0 0 0 1 0 0 0 0 0 0 0	1 0 4 0 0 2 1 0 2 1 0 1 0 0 0 0 9	0 0 0 0 1 1 2 0 0 0 0 0 0 0	BS 1 1 0 0 0 0 0 0 0 0 0 0 0 0 0 0 0 3	BA 0 0 1 1 1 0 0 0 0 0 0 0 0 0 0 0 0 0	+/- -14 -13 -22 -23 -25 -20 -13 -14 -20 -7 -2 -2 -2 -2 -35	2 nd	FG% 3PT% FT% FG% 3PT% FG% 3PT% FT%	13-37 3-18 3-3 10-35 2-17 13-18 23-72 5-35 16-21	35.1 16.7 100 28.6 11.8 72.2 31.9 14.3 76.2
NO. 11 13 1 5 30 0 35 32 10 23 15 4 Tear Tota	Name Lat Mayen Derrick Walke Alonzo Verge Bryce McGow Keisei Tomina C-J, Wilcher Eduardo Andr Wilhelm Breidi Kobe Webstei Kobe Webstei Kobe Gavard Chris McGrav Jackson Cron n	er F Jr. G Vens G Iga G e enbach r s v v iin MICH	Min 20:17 18:14 29:50 27:05 33:24 18:09 11:56 14:18 11:47 10:14 03:18 01:28 NEI	FG M-A 1-5 0-0 12-21 2-9 4-14 1-8 0-0 2-7 0-5 1-3 0-0 0-0 23-72 3	3P M-A 1-5 0-0 1-3 0-4 3-11 0-5 0-0 0-2 0-4 0-1 0-0 0-0 5-35	M-A 1-2 1-2 6-6 4-5 0-0 0-0 4-6 0-0 0-0 0-0 0-0 0-0 0-0 0-0 16-21	OR 1 1 2 2 0 0 4 3 0 0 0 0 0 0 0 1 14	DR 2 3 6 4 3 2 2 1 0 0 0 0 0 1 24	TOT 3 4 8 6 3 2 6 4 0 0 0 0 0 2 38	PF 2 2 2 0 0 1 5 1 0 2 0 0 1 5 1 5 1 0 2 0 1 5 1 5 1 0 2 0 0 1 5 1 5 1 0 2 0 0 1 5 1 5 1 0 2 0 0 1 5 1 5 1 0 2 0 0 1 5 1 5 1 0 2 0 0 1 5 1 5 1 0 2 0 0 1 5 1 5 1 0 2 0 0 1 5 1 5 1 0 2 0 0 1 5 1 5 1 0 2 0 0 1 5 1 5 1 0 2 0 0 1 5 1 5 1 0 2 0 0 1 5 1 5 1 0 2 0 0 1 5 1 5 1 0 2 0 0 1 5 1 5 1 0 2 0 0 0 1 5 1 5 1 0 2 0 0 1 5 1 5 1 0 2 0 0 1 5 1 5 1 0 2 0 1 5 1 5 1 0 2 1 5 1 5 1 0 2 1 5 1 5 1 1 0 2 1 5 1 1 5 1 1 1 1 1 1 1 1 1 1 1 1 1 1	FD 2 1 6 4 0 0 3 2 0 0 0 0 0 18	4 1 31 8 11 2 4 4 4 0 2 0 0 0 0 0 67	0 0 3 1 1 0 0 0 0 0 0 0 0 0 1 0 0 0 1 0 0 0 7 1 0 0 0 0	1 0 4 0 0 2 1 0 2 1 0 1 0 0 0 9 9 chni	0 0 0 0 0 1 1 2 0 0 0 0 0 0 0 0 4 ical	BS 1 1 0 0 0 0 0 0 0 0 0 0 0 0 0	BA 0 0 1 1 0 0 0 0 0 0 0 0 0 0 0 0 0 0 0	+/- -14 -13 -22 -23 -25 -20 -13 -14 -20 -7 -2 -2 -2 -2 -35	2 nd	FG% 3PT% FT% FG% 3PT% FG% 3PT% FT%	13-37 3-18 3-3 10-35 2-17 13-18 23-72 5-35 16-21	35.1 16.7 100 28.6 11.8 72.2 31.9 14.3 76.2
NO. 11 13 1 5 30 0 35 32 10 23 15 4 Tear Tota	Name Lat Mayen Derrick Walke Alonzo Verge Bryce McGow Keisei Tomina C-J, Wilcher Eduardo Andr Wilhelm Breidi Kobe Webstei Kobe Webstei Kobe Gavard Chris McGrav Jackson Cron n	er F Jr. G vens G igga G e enbach r s v v	Min 20:17 18:14 29:50 27:05 33:24 18:09 11:56 14:18 11:47 10:14 03:18 01:28 NEI	FG M-A 1-5 0-0 12-21 2-9 4-14 1-8 0-0 2-7 0-5 1-3 0-0 0-0 23-72 3	3P M-A 1-5 0-0 1-3 0-4 3-11 0-5 0-0 0-2 0-4 0-1 0-0 0-0 0-0 0-0	M-A 1-2 1-2 6-6 4-5 0-0 0-0 4-6 0-0 0-0 0-0 0-0 0-0 0-0 16-21 ifrom	OR 1 1 2 2 0 0 4 3 0 0 0 0 0 0 0 1 14	DR 2 3 6 4 3 2 2 1 0 0 0 0 0 1	TOT 3 4 8 6 3 2 6 4 0 0 0 0 2 38 H N	PF 2 2 2 2 0 0 1 5 1 0 2 0 0 15 15 EB	FD 2 1 6 4 0 0 3 2 0 0 0 0 0 18	4 31 8 11 2 4 4 0 2 0 0 0 0	0 0 3 1 1 0 0 0 0 0 0 0 0 0 1 0 0 0 0 1 0 0 0 0 0 7 1 0 0 0 0	1 0 4 0 0 2 1 0 2 1 0 1 0 0 0 9 9 cchni	0 0 0 0 0 1 1 2 0 0 0 0 0 0 0 0 4 4	BS 1 1 0 0 0 0 1 0 0 0 0 0 0 0 0 0 0 0 0 0	BA 0 0 1 1 0 0 0 0 0 0 0 0 0 0 0 0 0 0 0	+/- -14 -13 -22 -23 -25 -20 -13 -14 -20 -7 -2 -2 -2 -2 -35	2 nd	FG% 3PT% FT% FG% 3PT% FG% 3PT% FT%	13-37 3-18 3-3 10-35 2-17 13-18 23-72 5-35 16-21	35.1 16.7 100 28.6 11.8 72.2 31.9 14.3 76.2
NO. 11 13 1 5 30 0 35 32 10 23 15 4 Tear Tota Bigg	Name Lat Mayen Derrick Walke Alonzo Verge Bryce McGow Keisei Tomina C-J, Wilcher Eduardo Andr Wilhelm Breidi Kobe Webstei Kobe Webstei Kobe Gavard Chris McGrav Jackson Cron n	er F Jr. G vens G iga G e enbach r s v iin <u>MICH</u> 35 (2 nd 1:41)	Min 20:17 18:14 29:50 27:05 33:24 18:09 11:56 14:18 11:47 10:14 03:18 01:28 NEI 0 (1 st 20	FG M-A 1-5 0-0 12-21 2-9 4-14 1-8 0-0 2-7 0-5 1-3 0-0 0-0 23-72 23-72 3 :::00)	3P M-A 1-5 0-0 1-3 0-4 3-11 0-5 0-0 0-2 0-4 0-1 0-0 0-2 5-35 Points Turno	M-A 1-2 1-2 6-6 4-5 0-0 0-0 4-6 0-0 0-0 0-0 0-0 0-0 0-0 16-21 ifrom	OR 1 1 2 2 0 0 4 3 0 0 0 0 0 0 0 1 14	DR 2 3 6 4 3 2 2 1 0 0 0 0 1 24 MIC	TOT 3 4 8 6 3 2 6 4 0 0 0 0 2 38 H N	PF 2 2 2 2 0 0 1 5 1 0 2 0 0 15 15 15 8 8	FD 2 1 6 4 0 0 3 2 0 0 0 0 0 0 0 18	4 1 31 8 11 2 4 4 0 2 0 0 0 0 67	0 0 3 1 1 0 0 0 0 0 0 0 0 0 0 0 0 0 0 0	1 0 4 0 0 2 1 0 1 0 0 0 9 9 chni t 2 2 1 0 0 0 2 1 0 0 0 0 2 1 0 0 0 2 1 0 0 0 0 2 1 0 0 0 0 0 2 1 0 0 0 0 0 0 0 0 0 0 0 0 0	0 0 0 0 1 1 2 0 0 0 0 0 0 0 0 0 0 0 0 0	BS 1 1 0 0 0 0 0 0 0 0 0 0 0 0 0	BA 0 0 1 1 0 0 0 0 0 0 0 0 0 0 0 0 0 0 0	+/- -14 -13 -22 -23 -25 -20 -13 -14 -20 -7 -2 -2 -2 -2 -35	2 nd	FG% 3PT% FT% FG% 3PT% FG% 3PT% FT%	13-37 3-18 3-3 10-35 2-17 13-18 23-72 5-35 16-21	35.1 16.7 100 28.6 11.8 72.2 31.9 14.3 76.2
NO. 11 13 1 5 30 0 35 32 10 23 15 4 Tear Tota Bigg	Name Lat Mayen Derrick Walke Alorzo Verge Bryce McGow Kolsei Tomina C.J. Wilcher Eduardo Andr Wilhelm Breid Kobe Webster Keon Edwardt Chris McGraw Jackson Cron n Is set lead	er F Jr. G vens G iga G e enbach r s v iin <u>MICH</u> 35 (2 nd 1:41)	Min 20:17 18:14 29:50 27:05 33:24 18:09 11:56 14:18 11:47 10:14 03:18 01:28 NEI	FG M-A 1-5 0-0 12-21 2-9 4-14 1-8 0-0 2-7 0-5 1-3 0-0 0-0 23-72 23-72 3 :::00)	3P M-A 1-5 0-0 1-3 0-4 3-11 0-5 0-0 0-2 0-4 0-1 0-0 0-2 0-4 0-1 0-5 5-35 Points Turno Paint	M-A 1-2 1-2 6-6 4-5 0-0 0-0 4-6 0-0 0-0 0-0 0-0 0-0 0-0 16-21 ifrom	OR 1 1 2 2 0 0 4 3 0 0 0 0 0 0 1 14 14	DR 2 3 6 4 3 2 2 1 0 0 0 0 0 1 24 MIC	TOT 3 4 8 6 3 2 6 4 0 0 0 2 38 H N 5 5 5 5 5 5 5 5 5 5 5 5 5	PF 2 2 2 2 0 0 1 5 1 0 2 0 0 15 15 EB	FD 2 1 6 4 0 0 3 2 0 0 0 0 0 0 0 18	4 1 31 8 11 2 4 4 4 0 2 0 0 0 0 0 67	0 0 3 1 1 0 0 0 0 0 0 0 0 0 1 0 0 0 0 1 0 0 0 0 0 7 1 1 0 0 0 0	1 0 4 0 0 2 1 0 1 0 0 0 9 9 chni t 2 2 1 0 0 0 2 1 0 0 0 0 2 1 0 0 0 2 1 0 0 0 0 2 1 0 0 0 0 0 2 1 0 0 0 0 0 0 0 0 0 0 0 0 0	0 0 0 0 0 1 1 2 0 0 0 0 0 0 0 0 4 4	BS 1 1 0 0 0 0 1 0 0 0 0 0 0 0 0 0 0 0 0 0	BA 0 0 1 1 0 0 0 0 0 0 0 0 0 0 0 0 0 0 0	+/- -14 -13 -22 -23 -25 -20 -13 -14 -20 -7 -2 -2 -2 -2 -35	2 nd	FG% 3PT% FT% FG% 3PT% FG% 3PT% FT%	13-37 3-18 3-3 10-35 2-17 13-18 23-72 5-35 16-21	35.1 16.7 100 28.6 11.8 72.2 31.9 14.3 76.2
NO. 11 13 1 5 30 0 35 32 10 23 15 4 Tear Tota Bigg Best Leac	Name Lat Mayen Derrick Walke Alorzo Verge Bryce McGow Keisei Tomina C.J. Wilcher Eduardo And' Wilhelm Breid Kobe Webster Keon Edwardt Chris McGrav Jackson Cron n Is sest lead	or F Jr. G vens G ega G enbach r r s v in MICH 35 (2 rd 1.41) 8(1 st 7.21) s	Min 20:17 18:14 29:50 27:05 33:24 18:09 11:56 14:18 11:47 10:14 03:18 01:28 NEI 0 (1 st 20	FG M-A 1-5 0-0 12-21 2-9 4-14 1-8 0-0 2-7 0-5 1-3 0-0 0-0 23-72 23-72 3 :::00)	3P M-A 1-5 0-0 1-3 0-4 3-11 0-5 0-0 0-2 0-4 0-1 0-0 0-2 0-4 0-1 0-5 5-35 Points Turno Paint	M-A 1-2 1-2 6-6 4-5 0-0 0-0 0-0 0-0 0-0 0-0 0-0 0	OR 1 1 2 2 0 0 4 3 0 0 0 0 0 0 1 14 14	DR 2 3 6 4 3 2 2 1 0 0 0 0 0 1 24 MIC 11 42	TOT 3 4 8 6 3 2 6 4 0 0 0 0 2 38 H N 3 3 1 1 1 1 1 1 1 1 1 1 1 1 1	PF 2 2 2 0 0 1 5 1 0 2 0 0 1 5 5 5 6 8 8 8 3 4	FD 2 1 6 4 0 0 3 2 0 0 0 0 0 0 0 18	4 1 31 8 11 2 4 4 0 2 0 0 0 0 67	0 0 3 1 1 0 0 0 0 0 0 0 0 0 0 0 0 0 0 0	1 0 4 0 0 2 1 0 1 0 0 0 9 9 cchni Perioc	0 0 0 0 1 1 2 0 0 0 0 0 0 0 0 0 0 0 0 0	BS 1 1 0 0 0 0 0 0 0 0 0 0 0 0 0	BA 0 0 1 1 0 0 0 0 0 0 0 0 0 0 0 0 0 0 0	+/- -14 -13 -22 -23 -25 -20 -13 -14 -20 -7 -2 -2 -2 -2 -35	2 nd	FG% 3PT% FT% FG% 3PT% FG% 3PT% FT%	13-37 3-18 3-3 10-35 2-17 13-18 23-72 5-35 16-21	35.1 16.7 100 28.6 11.8 72.2 31.9 14.3 76.2

MICHIGAN 102, NEBRASKA 67

			NC). 18	AL	JBL	JR	Ν	99), I	NE	В	R/	۱S	K	A (58				
NC	ZAA,					o	N 12/1	l Bask ebra 1/21 S 2021-2	ska late Fa	at A	ub rena,	urn Atlan					Of	icials:	Doug Shows, I	Game Du	ne: 11:30 AM uration: 1:58 Byron Jarrett
Nebra	iska - 68		Re	cord: 5																	-
				FG	3P	FT		boui		Fo		ΤР	AS	то	sт	Blo		+/-		ting By P	
	Name	F	Min 25:12	M-A 2-5	M-A 0-1	M-A 2-2	0R 2	DR 5	тот 7		FD 1		1		0	BS 0	BA	-24	1 st FG%	9-28	32.1%
11	Lat Mayen Derrick Walke			2-5	0-1	2-2	2	5	10	1	1	6 10	1 4	1	2	2	0	-24	3PT% FT%	2-10 8-9	20.0% 88.9%
13	Alonzo Verge			4-4	0-0	2-2	0	5	5	2	3	10	4	7	2	2	1	-12	2 nd FG%	14-26	53.8%
5	Bryce McGov			4-12	0-4	6-7	0	2	2	4	4	14	4	2	0	1	1	-19	2"" FG% 3PT%	14-26 5-12	53.8% 41.7%
30	Keisei Tomina			1-5	1-4	0-0	0	2	2	0	1	3	1	0	3	0	0	-9	3P1% FT%	7-8	41.7% 87.5%
0	C.J. Wilcher	iya c	24:55	6-9	4-6	1-2	1	0	1	2	2	17	0	2	0	0	0	-22	GM FG%	23-54	42.6%
10	Kobe Webster	r	15:30	1-3	1-3	2-2	0	1	1	0	2	5	1	3	0	0	0	-16	3PT%	7-22	31.8%
14	Trevor Lakes		09:05	1-3	1-3	0-0	0	1	1	1	0	3	0	0	0	0	0	-5	FT%	15-17	88.2%
35	Eduardo Andr	е	11:48	0-2	0-0	0-0	õ	1	1	1	0	0	Ő	4	0	0	1	-23	Dee	d Ball Reb	
4	Jackson Cron	nin	01:31	0-0	0-0	0-0	0	0	0	0	0	0	0	0	0	0	0	-3	Deu	Dunnico	501105.0, 1
15	Chris McGrav	N	01:31	0-0	0-0	0-0	0	0	0	0	0	0	0	0	0	0	0	-3			
Tear	n						1	2	3			0		1							
Tota	ls			23-54	7-22	15-17	9	24	33	14	15	68	12	20	6	5	3	-31			
													Te	chni	ical	Foul	s::N	ONE			
Aubu	rn - 99		Re	cord: 8.	4																
Aubu	rn - 99		Re	cord: 8-	1 3P	FT	Br	bou	nds	Fo	uls	-				Blo	cks	-	Shoo	ina By P	eriod
	rn - 99 Name		Re			FT M-A			nds тот	Fo	uls FD	ТР	AS	то	ST	Blo	CKS BA	+/-	Shoo 1 st FG%	ting By Po 17-43	eriod 39.5%
		F	Min	FG	3P							TP 21	AS	TO	ST			+/-			
NO.	Name		Min 22:38	FG M-A	3P M-A	M-A	OR	DR	тот	PF	FD			-	-	BS	BA	+/- 4 20	1 st FG%	17-43	39.5%
NO. 10	Name Jabari Smith		Min 22:38 21:11	FG M-A 7-13	3P M-A 3-6	M-A 4-4	OR 0	DR 5	тот 5	PF 1	FD 2	21	4	1	2	BS 0	ва 0		1 st FG% 3PT%	17-43 7-17	39.5% 41.2%
NO. 10 13	Name Jabari Smith Walker Kessle	er F	Min 22:38 21:11 22:51	FG M-A 7-13 2-5	3P M-A 3-6 0-1	M-A 4-4 1-2	0R 0 2	DR 5 5	тот 5 7	рF 1 3	FD 2 3	21 5	4	1	2	вs 0 1	ва 0 1	20	1 st FG% 3PT% FT%	17-43 7-17 4-6	39.5% 41.2% 66.7%
NO. 10 13 0	Name Jabari Smith Walker Kessle K.D. Johnson	er F G G	Min 22:38 21:11 22:51 27:28	FG M-A 7-13 2-5 6-16	3P M-A 3-6 0-1 0-5	M-A 4-4 1-2 0-1	0R 0 2 1	DR 5 5 2	тот 5 7 3	PF 1 3 4 2 1	FD 2 3 1	21 5 12 6 14	4 2 1 5 2	1 1 2 1 0	2 5 0 5 0	BS 0 1 0	BA 0 1 2	20 9	1 st FG% 3PT% FT% 2 nd FG%	17-43 7-17 4-6 22-33	39.5% 41.2% 66.7% 66.7%
NO. 10 13 0 12	Name Jabari Smith Walker Kessle K.D. Johnson Zep Jasper	er F G G ridge G	Min 22:38 21:11 22:51 27:28 21:49 26:04	FG M-A 7-13 2-5 6-16 2-5 6-8 7-12	3P M-A 3-6 0-1 0-5 2-4	M-A 4-4 1-2 0-1 0-0 0-0 1-2	0R 0 2 1 0 0 2	DR 5 2 0 0 4	TOT 5 7 3 0 0 0 6	PF 1 3 4 2 1 3	FD 2 3 1 1 1 3	21 5 12 6 14 19	4 2 1 5 2 6	1 1 2 1	2 5 0 5 0 2	BS 0 1 0 0 0 0	BA 0 1 2 0 0 0 2	20 9 27 4 22	1 st FG% 3PT% FT% 2 nd FG% 3PT%	17-43 7-17 4-6 22-33 7-14	39.5% 41.2% 66.7% 66.7% 50.0%
NO. 10 13 0 12 35 1 44	Name Jabari Smith Walker Kessk K.D. Johnson Zep Jasper Devan Cambr Wendell Gree Dylan Cardwe	er F G ridge G n Jr. NI	Min 22:38 21:11 22:51 27:28 21:49 26:04 11:36	FG M-A 7-13 2-5 6-16 2-5 6-8 7-12 1-2	3P M-A 3-6 0-1 0-5 2-4 2-3 4-6 0-0	M-A 4-4 1-2 0-1 0-0 0-0 1-2 0-0	0R 0 2 1 0 0 2 2 2	DR 5 5 2 0 0 0 4 1	TOT 5 7 3 0 0 6 3	PF 1 3 4 2 1 3 0	FD 2 3 1 1 1 3 1 1	21 5 12 6 14 19 2	4 2 1 5 2 6 0	1 1 2 1 0 2 1	2 5 0 5 0	BS 0 1 0 0 0 0 2	BA 0 1 2 0 0 2 0	20 9 27 4 22 13	1 st FG% 3PT% FT% 2 nd FG% 3PT% FT%	17-43 7-17 4-6 22-33 7-14 3-5	39.5% 41.2% 66.7% 66.7% 50.0% 60%
NO. 10 13 0 12 35 1	Name Jabari Smith Walker Kessle K.D. Johnson Zep Jasper Devan Cambe Wendell Gree Dylan Cardwe Jaylin William	er F G ridge G n Jr. NI	Min 22:38 21:11 22:51 27:28 21:49 26:04	FG M-A 7-13 2-5 6-16 2-5 6-8 7-12	3P M-A 3-6 0-1 0-5 2-4 2-3 4-6	M-A 4-4 1-2 0-1 0-0 0-0 1-2	0R 0 2 1 0 0 2	DR 5 2 0 0 4 1 2	TOT 5 7 3 0 0 6 3 4	PF 1 3 4 2 1 3	FD 2 3 1 1 1 3 1 2	21 5 12 6 14 19 2 10	4 2 1 5 2 6	1 1 2 1 0 2	2 5 0 5 0 2	BS 0 1 0 0 0 0	BA 0 1 2 0 0 2 0 0 0 0	20 9 27 4 22 13 19	1 st FG% 3PT% FT% 2 nd FG% 3PT% FT% GM FG%	17-43 7-17 4-6 22-33 7-14 3-5 39-76	39.5% 41.2% 66.7% 66.7% 50.0% 60% 51.3%
NO. 10 13 0 12 35 1 44 2 24	Name Jabari Smith Walker Kessle K.D. Johnson Zep Jasper Devan Cambi Wendell Gree Dylan Cardwe Jaylin William: Lior Berman	er F G ridge G n Jr. ell s	Min 22:38 21:11 22:51 27:28 21:49 26:04 11:36 18:16 18:46	FG M-A 7-13 2-5 6-16 2-5 6-8 7-12 1-2 4-7 3-6	3P M-A 3-6 0-1 0-5 2-4 2-3 4-6 0-0 1-2 2-3	M-A 4-4 1-2 0-1 0-0 0-0 1-2 0-0 1-2 0-0 1-2 0-0	0R 0 2 1 0 2 2 2 2 0	DR 5 2 0 0 4 1 2 0	TOT 5 7 3 0 0 6 3 4 0	PF 1 3 4 2 1 3 0 0 1	FD 2 3 1 1 1 3 1 2 0	21 5 12 6 14 19 2 10 8	4 2 1 5 2 6 0 3 1	1 1 2 1 0 2 1 0 0 0	2 5 0 5 0 2 0 1	BS 0 1 0 0 0 2 0 0 0	BA 0 1 2 0 0 2 0 0 0 0 0 0	20 9 27 4 22 13 19 25	1 st FG% 3PT% FT% 2 nd FG% 3PT% FT% GM FG% 3PT% FT%	17-43 7-17 4-6 22-33 7-14 3-5 39-76 14-31 7-11	39.5% 41.2% 66.7% 66.7% 50.0% 60% 51.3% 45.2%
NO. 10 13 0 12 35 1 44 2 24 23	Name Jabari Smith Walker Kessk K.D. Johnson Zep Jasper Devan Cambr Wendell Gree Dylan Cardwe Jaylin William: Lior Berman Babatunde Ak	er F G ridge G n Jr. ell s s	Min 22:38 21:11 22:51 27:28 21:49 26:04 11:36 18:16 18:46 04:48	FG M-A 7-13 2-5 6-16 2-5 6-8 7-12 1-2 4-7 3-6 1-2	3P M-A 3-6 0-1 0-5 2-4 2-3 4-6 0-0 1-2 2-3 0-1	M-A 4-4 1-2 0-1 0-0 0-0 1-2 0-0 1-2 0-0 0-0 0-0	0R 0 2 1 0 0 2 2 2 0 0 0	DR 5 2 0 0 4 1 2 0 2	TOT 5 7 3 0 0 0 6 3 4 0 2	PF 1 3 4 2 1 3 0 0 1 0	FD 2 3 1 1 1 3 1 2 0 0 0	21 5 12 6 14 19 2 10 8 2	4 2 1 5 2 6 0 3 1 1	1 1 2 1 0 2 1 0 0 0 0	2 5 0 5 0 2 0 1 1 0	BS 0 1 0 0 0 2 0 0 0 0 0 0	BA 0 1 2 0 0 2 0 0 0 0 0 0 0 0	20 9 27 4 22 13 19 25 3	1 st FG% 3PT% FT% 2 nd FG% 3PT% FT% GM FG% 3PT% FT%	17-43 7-17 4-6 22-33 7-14 3-5 39-76 14-31 7-11	39.5% 41.2% 66.7% 66.7% 50.0% 60% 51.3% 45.2% 63.6%
NO. 10 13 0 12 35 1 44 2 24 23 14	Name Jabari Smith Walker Kessk K.D. Johnson Zep Jasper Devan Cambr Wendell Gree Dylan Cardwe Jaylin William: Lior Berman Babatunde Ak Preston Cook	er F G ridge G n Jr. ell s s	Min 22:38 21:11 22:51 27:28 21:49 26:04 11:36 18:16 18:46 04:48 01:31	FG M-A 7-13 2-5 6-16 2-5 6-8 7-12 1-2 4-7 3-6 1-2 0-0	3P M-A 3-6 0-1 0-5 2-4 2-3 4-6 0-0 1-2 2-3 0-1 0-0	M-A 4-4 1-2 0-1 0-0 0-0 1-2 0-0 1-2 0-0 1-2 0-0 0-0 0-0 0-0	0R 0 2 1 0 0 2 2 2 2 0 0 0 0 0	DR 5 2 0 0 4 1 2 0 2 0 2 0	TOT 5 7 3 0 0 0 6 3 4 0 2 0	PF 1 3 4 2 1 3 0 0 1 0 0 0 0	FD 2 3 1 1 1 1 3 1 2 0 0 0 0	21 5 12 6 14 19 2 10 8 2 0	4 2 1 5 2 6 0 3 1 1 1	1 1 2 1 0 2 1 0 0 0 0 0 0	2 5 0 5 0 2 0 1 1 1 0 0	BS 0 1 0 0 0 2 0 0 0 0 0 0 0 0	BA 0 1 2 0 0 2 0 0 0 0 0 0 0 0 0 0 0 0	20 9 27 4 22 13 19 25 3 3	1 st FG% 3PT% FT% 2 nd FG% 3PT% FT% GM FG% 3PT% FT%	17-43 7-17 4-6 22-33 7-14 3-5 39-76 14-31 7-11	39.5% 41.2% 66.7% 66.7% 50.0% 60% 51.3% 45.2% 63.6%
NO. 10 13 0 12 35 1 44 2 24 23 14 20	Name Jabari Smith Walker Kessle K.D. Johnson Zep Jasper Devan Cambu Wendell Gree Dylan Cardwe Jaylin William: Lior Berman Babatunde Ak Preston Cook Carter Sobera	er F G G ridge G n Jr. all s s s s s	Min 22:38 21:11 22:51 27:28 21:49 26:04 11:36 18:16 18:46 04:48 01:31 01:31	FG M-A 7-13 2-5 6-16 2-5 6-8 7-12 1-2 4-7 3-6 1-2 0-0 0-0	3P M-A 3-6 0-1 0-5 2-4 2-3 4-6 0-0 1-2 2-3 0-1 0-0 0-0 0-0	M-A 4-4 1-2 0-1 0-0 1-2 0-0 1-2 0-0 1-2 0-0 1-2 0-0 0-0 0-0 0-0 0-0 0-0 0-0 0-0	0R 0 2 1 0 0 2 2 2 0 0 0 0 0 0 0	DR 5 2 0 0 4 1 2 0 2 0 2 0 1	TOT 5 7 3 0 0 6 3 4 0 2 0 1	PF 1 3 4 2 1 3 0 0 0 1 0 0 0 0 0 0 0	FD 2 3 1 1 1 1 3 1 2 0 0 0 0 0 0	21 5 12 6 14 19 2 10 8 2 0 0 0	4 2 1 5 2 6 0 3 1 1 1 1 0	1 1 2 1 0 2 1 0 0 0 0 0 0 0	2 5 0 5 0 2 0 1 1 1 0 0 0	BS 0 1 0 0 0 0 2 0 0 0 0 0 0 0 0 0 0 0 0	BA 0 1 2 0 0 2 0 0 0 0 0 0 0 0 0 0 0 0 0 0	20 9 27 4 22 13 19 25 3 3 3 3	1 st FG% 3PT% FT% 2 nd FG% 3PT% FT% GM FG% 3PT% FT%	17-43 7-17 4-6 22-33 7-14 3-5 39-76 14-31 7-11	39.5% 41.2% 66.7% 66.7% 50.0% 60% 51.3% 45.2% 63.6%
NO. 10 13 0 12 35 1 44 2 24 23 14 20 33	Name Jabari Smith Walker Kessle K.D. Johnson Zep Jasper Devan Cambu Wendell Gree Dylan Cardwe Jaylin William Lior Berman Babatunde Ak Preston Cook Carter Sobera Chase Maasd	er F G G ridge G n Jr. all s s s s s	Min 22:38 21:11 22:51 27:28 21:49 26:04 11:36 18:16 18:46 04:48 01:31	FG M-A 7-13 2-5 6-16 2-5 6-8 7-12 1-2 4-7 3-6 1-2 0-0	3P M-A 3-6 0-1 0-5 2-4 2-3 4-6 0-0 1-2 2-3 0-1 0-0	M-A 4-4 1-2 0-1 0-0 0-0 1-2 0-0 1-2 0-0 1-2 0-0 0-0 0-0 0-0	0R 0 2 1 0 0 2 2 2 2 0 0 0 0 0 0 0 0 0	DR 5 5 2 0 0 4 1 2 0 2 0 1 0 1 0	TOT 5 7 3 0 0 0 6 3 4 0 2 0 1 0	PF 1 3 4 2 1 3 0 0 1 0 0 0 0	FD 2 3 1 1 1 1 3 1 2 0 0 0 0	21 5 12 6 14 19 2 10 8 2 0 0 0 0	4 2 1 5 2 6 0 3 1 1 1	1 1 2 1 0 2 1 0 0 0 0 0 0 0 0 0 0 0	2 5 0 5 0 2 0 1 1 1 0 0	BS 0 1 0 0 0 2 0 0 0 0 0 0 0 0	BA 0 1 2 0 0 2 0 0 0 0 0 0 0 0 0 0 0 0	20 9 27 4 22 13 19 25 3 3	1 st FG% 3PT% FT% 2 nd FG% 3PT% FT% GM FG% 3PT% FT%	17-43 7-17 4-6 22-33 7-14 3-5 39-76 14-31 7-11	39.5% 41.2% 66.7% 66.7% 50.0% 60% 51.3% 45.2% 63.6%
NO. 10 13 0 12 35 1 44 2 24 23 14 20 33 Tear	Name Jabari Smith Walker Kessla K.D. Johnson Zep Jasper Devan Cambo Wendell Gree Dylan Cardwe Jaylin William Lior Berman Babatunde Ak Preston Cook Carter Sobera Chase Maason	er F G G ridge G n Jr. all s s s s s	Min 22:38 21:11 22:51 27:28 21:49 26:04 11:36 18:16 18:46 04:48 01:31 01:31	FG M-A 7-13 2-5 6-16 2-5 6-8 7-12 1-2 4-7 3-6 1-2 0-0 0-0 0-0	3P M-A 3-6 0-1 0-5 2-4 2-3 4-6 0-0 1-2 2-3 0-1 0-0 0-0 0-0 0-0	M-A 4-4 1-2 0-1 0-0 1-2 0-0 1-2 0-0 1-2 0-0 1-2 0-0 0-0 0-0 0-0 0-0 0-0 0-0	0R 0 2 1 0 0 2 2 2 0 0 0 0 0 0 0 0 3	DR 5 5 2 0 0 4 1 2 0 2 0 2 0 1 0 2 2 0	TOT 5 7 3 0 0 0 6 3 4 0 2 0 1 0 1 0 5	PF 1 3 4 2 1 3 0 0 1 0 0 0 0 0 0 0 0 0 0 0 0 0 0 0	FD 2 3 1 1 1 1 3 1 2 0 0 0 0 0 0 0 0 0	21 5 12 6 14 19 2 10 8 2 0 0 0 0 0 0 0	4 2 1 5 2 6 0 3 1 1 1 1 0 0	1 1 2 1 0 2 1 0 0 0 0 0 0 0 0 0 0 0 0 0	2 5 0 5 0 2 0 1 1 1 0 0 0 0 0	BS 0 1 0 0 0 0 0 0 0 0 0 0 0 0 0 0 0 0 0	BA 0 1 2 0 0 2 0 0 0 0 0 0 0 0 0 0 0 0 0 0	20 9 27 4 22 13 19 25 3 3 3 3 3 3	1 st FG% 3PT% FT% 2 nd FG% 3PT% FT% GM FG% 3PT% FT%	17-43 7-17 4-6 22-33 7-14 3-5 39-76 14-31 7-11	39.5% 41.2% 66.7% 66.7% 50.0% 60% 51.3% 45.2% 63.6%
NO. 10 13 0 12 35 1 44 2 24 23 14 20 33	Name Jabari Smith Walker Kessla K.D. Johnson Zep Jasper Devan Cambo Wendell Gree Dylan Cardwe Jaylin William Lior Berman Babatunde Ak Preston Cook Carter Sobera Chase Maason	er F G G ridge G n Jr. all s s s s s	Min 22:38 21:11 22:51 27:28 21:49 26:04 11:36 18:16 18:46 04:48 01:31 01:31	FG M-A 7-13 2-5 6-16 2-5 6-8 7-12 1-2 4-7 3-6 1-2 0-0 0-0	3P M-A 3-6 0-1 0-5 2-4 2-3 4-6 0-0 1-2 2-3 0-1 0-0 0-0 0-0	M-A 4-4 1-2 0-1 0-0 1-2 0-0 1-2 0-0 1-2 0-0 1-2 0-0 0-0 0-0 0-0 0-0 0-0 0-0 0-0	0R 0 2 1 0 0 2 2 2 0 0 0 0 0 0 0 0 3	DR 5 5 2 0 0 4 1 2 0 2 0 1 0 1 0	TOT 5 7 3 0 0 0 6 3 4 0 2 0 1 0	PF 1 3 4 2 1 3 0 0 1 0 0 0 0 0 0 0 0 0 0 0 0 0 0 0	FD 2 3 1 1 1 1 3 1 2 0 0 0 0 0 0	21 5 12 6 14 19 2 10 8 2 0 0 0 0	4 2 1 5 2 6 0 3 1 1 1 1 0 0 26	1 1 2 1 0 2 1 0 0 0 0 0 0 0 0 0 0 8	2 5 0 5 0 2 0 1 1 1 0 0 0 0 0 1 1 1 6	BS 0 1 0 0 0 0 0 0 0 0 0 0 0 0 0 0 3	BA 0 1 2 0 0 2 0 0 0 0 0 0 0 0 0 0 0 0 5	20 9 27 4 22 13 19 25 3 3 3 3 3 3 3	1 st FG% 3PT% FT% 2 nd FG% 3PT% FT% GM FG% 3PT% FT%	17-43 7-17 4-6 22-33 7-14 3-5 39-76 14-31 7-11	39.5% 41.2% 66.7% 66.7% 50.0% 60% 51.3% 45.2% 63.6%
NO. 10 13 0 12 35 1 44 2 24 23 14 20 33 Tear	Name Jabari Smith Walker Kessla K.D. Johnson Zep Jasper Devan Cambo Wendell Gree Dylan Cardwe Jaylin William Lior Berman Babatunde Ak Preston Cook Carter Sobera Chase Maason	er F G ridge G n Jr. M S s s s s s s s s s s s s s s s s s s	Min 22:38 21:11 22:51 27:28 21:49 26:04 11:36 18:16 18:46 04:48 01:31 01:31 01:31	FG M-A 7-13 2-5 6-16 2-5 6-8 7-12 1-2 4-7 3-6 1-2 0-0 0-0 0-0 0-0 39-76	3P M-A 3-6 0-1 0-5 2-4 2-3 4-6 0-0 1-2 2-3 0-1 0-0 0-0 0-0 0-0	M-A 4-4 1-2 0-1 0-0 1-2 0-0 1-2 0-0 1-2 0-0 1-2 0-0 0-0 0-0 0-0 0-0 0-0 0-0	0R 0 2 1 0 0 2 2 2 0 0 0 0 0 0 0 0 3	DR 5 5 2 0 0 4 1 2 0 2 0 2 0 1 0 2 2 0	TOT 5 7 3 0 0 0 6 3 4 0 2 0 1 0 1 0 5	PF 1 3 4 2 1 3 0 0 1 0 0 0 0 0 0 0 0 0 0 0 0 0 0 0	FD 2 3 1 1 1 1 3 1 2 0 0 0 0 0 0 0 0 0	21 5 12 6 14 19 2 10 8 2 0 0 0 0 0 0 0	4 2 1 5 2 6 0 3 1 1 1 1 0 0 26	1 1 2 1 0 2 1 0 0 0 0 0 0 0 0 0 0 8	2 5 0 5 0 2 0 1 1 1 0 0 0 0 0 1 1 1 6	BS 0 1 0 0 0 0 0 0 0 0 0 0 0 0 0 0 3	BA 0 1 2 0 0 2 0 0 0 0 0 0 0 0 0 0 0 0 5	20 9 27 4 22 13 19 25 3 3 3 3 3 3	1 st FG% 3PT% FT% 2 nd FG% 3PT% FT% GM FG% 3PT% FT%	17-43 7-17 4-6 22-33 7-14 3-5 39-76 14-31 7-11	39.5% 41.2% 66.7% 66.7% 50.0% 60% 51.3% 45.2% 63.6%
NO. 10 13 0 12 35 1 44 23 14 24 23 14 20 33 Tear Tota	Name Jabari Smith Walker Kessk K.D. Johnson Zap Jasper Devan Cambr Wendell Gree Dylan Cardwy Jaylin William Lor Berman Babatunde Ak Preston Cook Caster Sobera Chase Maasc n Is	er F G ridge G n Jr. all s s tingbola torp NEB	Min 22:38 21:11 22:51 27:28 21:49 26:04 11:36 18:16 18:16 18:46 04:48 01:31 01:31 01:31 01:31	FG M-A 7-13 2-5 6-16 2-5 6-8 7-12 1-2 4-7 3-6 1-2 0-0 0-0 0-0 0-0 39-76	3P M-A 3-6 0-1 0-5 2-4 2-3 4-6 0-0 1-2 2-3 0-1 0-0 0-0 0-0 0-0	M-A 4-4 1-2 0-1 0-0 1-2 0-0 1-2 0-0 1-2 0-0 1-2 0-0 0-0 0-0 0-0 0-0 0-0 0-0 0-0 0-0 0-0 0-0 0-0	0R 0 2 1 0 0 2 2 2 0 0 0 0 0 0 0 0 3	DR 5 5 2 0 0 4 1 2 0 2 0 2 0 1 0 2 2 0	TOT 5 7 3 0 0 6 3 4 0 2 0 1 0 5 5 36	PF 1 3 4 2 1 3 0 0 1 0 0 0 1 15	FD 2 3 1 1 1 3 1 2 0 0 0 0 0 0 0 14	21 5 12 6 14 19 2 10 8 2 0 0 0 0 0 99	4 2 1 5 2 6 0 3 1 1 1 0 0 2 6 7 6 7 7 6 7 7 7 7 7 7 7 7 7 7 7 7 7	1 1 2 1 0 2 1 0 0 0 0 0 0 0 0 0 0 0 0 0	2 5 0 5 0 2 0 1 1 0 0 0 0 0 0 0 0 1 6 ical	BS 0 1 0 0 0 0 0 0 0 0 0 0 0 0 0 0 5 Foul	BA 0 1 2 0 0 2 0 0 0 0 0 0 0 0 0 0 0 0 0 0	20 9 27 4 22 13 19 25 3 3 3 3 3 3 3	1 st FG% 3PT% FT% 2 nd FG% 3PT% FT% GM FG% 3PT% FT%	17-43 7-17 4-6 22-33 7-14 3-5 39-76 14-31 7-11	39.5% 41.2% 66.7% 66.7% 50.0% 60% 51.3% 45.2% 63.6%
NO. 10 13 0 12 35 1 44 23 14 24 23 14 20 33 Tear Tota	Name Jabari Smith Walker Kessla K.D. Johnson Zep Jasper Devan Cambo Wendell Gree Dylan Cardwe Jaylin William Lior Berman Babatunde Ak Preston Cook Carter Sobera Chase Maason	er F G ridge G n Jr. all s s tingbola torp NEB	Min 22:38 21:11 22:51 27:28 21:49 26:04 11:36 18:16 18:46 04:48 01:31 01:31 01:31	FG M-A 7-13 2-5 6-16 2-5 6-8 7-12 1-2 4-7 3-6 1-2 0-0 0-0 0-0 0-0 39-76 3	3P M-A 3-6 0-1 0-5 2-4 2-3 4-6 0-0 1-2 2-3 0-1 0-0 0-0 0-0 0-0 14-31	M-A 4-4 1-2 0-1 0-0 1-2 0-0 1-2 0-0 1-2 0-0 1-2 0-0 0-0 0-0 0-0 0-0 0-0 0-0 0-0 0-0 0-0 0-0 0-0 0-0 0-0 7-11	0R 0 2 1 0 0 2 2 2 0 0 0 0 0 0 0 0 3	DR 5 5 2 0 0 4 1 2 0 2 0 1 0 2 2 0 1 0 2 2 4	TOT 5 7 3 0 0 6 3 4 0 2 0 1 0 5 5 36	PF 1 3 4 2 1 3 0 0 1 0 0 0 1 15 JB	FD 2 3 1 1 1 3 1 2 0 0 0 0 0 0 0 14	21 5 12 6 14 19 2 10 8 2 0 0 0 0 0 99	4 2 1 5 2 6 0 3 1 1 1 1 1 0 0 26 by F	1 1 2 1 0 2 1 0 0 0 0 0 0 0 0 0 0 0 0 0	2 5 0 5 0 2 0 1 1 0 0 0 0 0 0 0 0 1 6 ical	BS 0 1 0 0 0 0 0 0 0 0 0 0 0 0 0 0 0 0 0	BA 0 1 2 0 0 2 0 0 0 0 0 0 0 0 0 0 0 0 0 0	20 9 27 4 22 13 19 25 3 3 3 3 3 3 3	1 st FG% 3PT% FT% 2 nd FG% 3PT% FT% GM FG% 3PT% FT%	17-43 7-17 4-6 22-33 7-14 3-5 39-76 14-31 7-11	39.5% 41.2% 66.7% 66.7% 50.0% 60% 51.3% 45.2% 63.6%
NO. 10 13 0 12 35 1 44 23 14 24 23 14 20 33 Tear Tota Bigg	Name Jabari Smith Walker Kessk K.D. Johnson Zap Jasper Devan Cambr Wendell Gree Dylan Cardwy Jaylin William Lor Berman Babatunde Ak Preston Cook Caster Sobera Chase Maasc n Is	er F G G n.Ur. 311 s s s s s s tingbola 4 torp NEB 1 (1 st 17:10)	Min 22:38 21:11 22:51 27:28 21:49 26:04 11:36 18:16 18:16 18:46 04:48 01:31 01:31 01:31 01:31	FG M-A 7-13 2-5 6-16 2-5 6-8 7-12 1-2 4-7 3-6 1-2 4-7 3-6 1-2 0-0 0-0 0-0 0-0 39-76 8 6:51)	3P M-A 3-6 0-1 0-5 2-4 2-3 4-6 0-0 1-2 2-3 0-1 0-0 0-0 0-0 0-0 14-31 14-31	M-A 4-4 1-2 0-1 0-0 1-2 0-0 1-2 0-0 1-2 0-0 1-2 0-0 0-0 0-0 0-0 0-0 0-0 0-0 0-0 0-0 0-0 0-0 0-0 0-0 0-0 7-11	0R 0 2 1 0 0 2 2 2 0 0 0 0 0 0 0 0 3	DR 5 5 2 0 0 4 1 2 0 2 0 1 0 2 2 4 NEE	TOT 5 7 3 0 0 6 3 4 0 2 0 1 0 5 36 8 AL	PF 1 3 4 2 1 3 0 0 1 0 0 0 0 0 1 5 JB 0	FD 2 3 1 1 1 3 1 2 0 0 0 0 0 0 0 0 0 14	21 5 12 6 14 19 2 10 8 2 0 0 0 0 0 99	4 2 1 5 2 6 0 3 1 1 1 1 0 0 0 26 by F 1st	1 1 1 2 1 0 2 1 0 0 0 0 0 0 0 8 erio 2 n	2 5 0 5 0 2 0 1 1 0 0 0 0 0 0 0 0 0 0 0 0 0 0 0	BS 0 1 0 0 0 0 0 0 0 0 0 0 0 0 0 0 0 0 0	BA 0 1 2 0 0 2 0 0 0 0 0 0 0 0 0 0 0 0 0 0	20 9 27 4 22 13 19 25 3 3 3 3 3 3 3	1 st FG% 3PT% FT% 2 nd FG% 3PT% FT% GM FG% 3PT% FT%	17-43 7-17 4-6 22-33 7-14 3-5 39-76 14-31 7-11	39.5% 41.2% 66.7% 66.7% 50.0% 60% 51.3% 45.2% 63.6%
NO. 10 13 0 12 35 1 44 23 14 20 33 Tear Tota Bigg Best	Name Jabari Smith Walker Kessik K.D. Johnson Zep Jasper Devan Cambr Wendell Gree Dylan Cardwe Jaylin William Lior Berman Babatunde Ak Preston Cook Carter Sobera Chase Maasch n Is est lead	er F G G n.Ur. 31 s s s s s tingbola 4 torp	Min 22:38 21:11 27:28 22:51 27:28 26:04 11:36 18:16 18:46 04:48 01:31 01:31 01:31 01:31 01:31 01:31 01:31 01:31	FG M-A 7-13 2-5 6-16 2-5 6-8 7-12 1-2 1-2 4-7 3-6 7-12 1-2 1-2 0-0 0-0 0-0 0-0 0-0 39-76 8 6:51)	3P M-A 3-6 0-1 0-5 2-4 2-3 0-0 0-0 0-0 0-0 0-0 14-31 Points Turnov	M-A 4-4 1-2 0-1 0-0 1-2 0-0 1-2 0-0 1 4 1 4 1 1 1 1 1 1 1 1 <td>OR 0 2 1 0 0 2 2 2 0 0 0 0 0 0 0 0 0 12 12 12 12 12 12 12 12 12 12</td> <td>DR 5 5 2 0 0 4 1 2 0 2 0 1 0 2 2 4 NEE 10</td> <td>TOT 5 7 3 0 0 6 3 4 0 2 0 1 0 5 36 8 AL 3</td> <td>PF 1 3 4 2 1 3 0 0 1 0 0 0 1 15 JB 0 8</td> <td>FD 2 3 1 1 1 3 1 2 0 0 0 0 0 0 0 0 0 14</td> <td>21 5 12 6 14 19 2 10 8 2 0 0 0 0 0 99</td> <td>4 2 1 5 2 6 0 3 1 1 1 1 1 0 0 26 by F</td> <td>1 1 2 1 0 2 1 0 0 0 0 0 0 0 0 0 0 0 0 0</td> <td>2 5 0 5 0 2 0 1 1 0 0 0 0 0 0 0 0 0 0 0 0 0 0 0</td> <td>BS 0 1 0 0 0 0 0 0 0 0 0 0 0 0 0 0 0 0 0</td> <td>BA 0 1 2 0 0 2 0 0 0 0 0 0 0 0 0 0 0 0 0 0</td> <td>20 9 27 4 22 13 19 25 3 3 3 3 3 3 3</td> <td>1st FG% 3PT% FT% 2nd FG% 3PT% FT% GM FG% 3PT% FT%</td> <td>17-43 7-17 4-6 22-33 7-14 3-5 39-76 14-31 7-11</td> <td>39.5% 41.2% 66.7% 66.7% 50.0% 60% 51.3% 45.2% 63.6%</td>	OR 0 2 1 0 0 2 2 2 0 0 0 0 0 0 0 0 0 12 12 12 12 12 12 12 12 12 12	DR 5 5 2 0 0 4 1 2 0 2 0 1 0 2 2 4 NEE 10	TOT 5 7 3 0 0 6 3 4 0 2 0 1 0 5 36 8 AL 3	PF 1 3 4 2 1 3 0 0 1 0 0 0 1 15 JB 0 8	FD 2 3 1 1 1 3 1 2 0 0 0 0 0 0 0 0 0 14	21 5 12 6 14 19 2 10 8 2 0 0 0 0 0 99	4 2 1 5 2 6 0 3 1 1 1 1 1 0 0 26 by F	1 1 2 1 0 2 1 0 0 0 0 0 0 0 0 0 0 0 0 0	2 5 0 5 0 2 0 1 1 0 0 0 0 0 0 0 0 0 0 0 0 0 0 0	BS 0 1 0 0 0 0 0 0 0 0 0 0 0 0 0 0 0 0 0	BA 0 1 2 0 0 2 0 0 0 0 0 0 0 0 0 0 0 0 0 0	20 9 27 4 22 13 19 25 3 3 3 3 3 3 3	1 st FG% 3PT% FT% 2 nd FG% 3PT% FT% GM FG% 3PT% FT%	17-43 7-17 4-6 22-33 7-14 3-5 39-76 14-31 7-11	39.5% 41.2% 66.7% 66.7% 50.0% 60% 51.3% 45.2% 63.6%
NO. 10 13 0 12 35 1 44 23 14 20 33 Tear Tota Bigg Best Lead	Name Jabari Smith Walker Kessl K.D. Johnson Zap Jasper Devan Cambr Wendell Gree Dylan Cardwe Jaylin William: Lior Berman Babatunde Ak Preston Cock Carter Sobera Chase Maasc n Is Scoring Run	er F G G ridge G n Jr. M S s s s tingbola 1 (1 st 17:10) 7(2 nd 14:37)	Min 22:38 21:11 22:51 27:28 21:49 26:04 11:36 04:48 01:31 01:31 01:31 01:31 01:31 01:31 01:31 01:31	FG MA 7-13 2-5 6-16 2-5 6-8 7-12 1-2 1-2 4-7 3-6 1-2 0-0 0-0 39-76 8 (5:51) 3:34)	3P M-A 3-6 0-1 0-5 2-4 2-3 0-1 0-0 0-0 0-0 0-0 14-31 Points Turnov Paint	M-A 4-4 1-2 0-1 0-0 1-2 0-0 1-2 0-0 1-2 0-0 1-2 0-0 1-2 0-1 0-2 0-3 0-4 0-5 0-6 0-7 1-7	OR 0 2 1 0 0 2 2 2 0 0 0 0 0 0 0 0 0 12 12 12 12 12 12 12 12 12 12	DR 5 5 2 0 0 4 1 2 0 2 0 1 0 2 2 4 1 0 2 2 4 1 0 2 2 4 1 0 2 2 4 1 2 2 0 0 1 2 0 2 0 0 1 2 0 2 0 0 1 2 0 0 0 1 2 0 0 0 1 2 0 0 0 0	Tot 5 7 3 0 0 6 3 4 0 2 0 1 0 5 36 8 AL 3 4 4	PF 1 3 4 2 1 3 0 0 1 0 0 0 0 0 15 JB 7	FD 2 3 1 1 1 3 1 2 0 0 0 0 0 0 0 0 0 0 0 14	21 5 12 6 14 19 2 10 8 2 0 0 0 0 0 99	4 2 1 5 2 6 0 3 1 1 1 1 0 0 0 26 by F 1st	1 1 1 2 1 0 2 1 0 0 0 0 0 0 0 8 erio 2 n	2 5 0 5 0 2 0 1 1 0 0 0 0 0 0 0 0 0 0 0 0 0 0 0	BS 0 1 0 0 0 0 0 0 0 0 0 0 0 0 0 0 0 0 0	BA 0 1 2 0 0 2 0 0 0 0 0 0 0 0 0 0 0 0 0 0	20 9 27 4 22 13 19 25 3 3 3 3 3 3 3	1 st FG% 3PT% FT% 2 nd FG% 3PT% FT% GM FG% 3PT% FT%	17-43 7-17 4-6 22-33 7-14 3-5 39-76 14-31 7-11	39.5% 41.2% 66.7% 66.7% 50.0% 60% 51.3% 45.2% 63.6%

ĸ	na,					-	Kar 2/19/	ISAS 21 Ph	ketbal St. nacle B ika vs.	at N Bank /	lebr Arena	ask Linci	a				a	ficials	: Keith Kimble, Ro	Game Game I Atten	Durati dance
Kans	as St 67		Re	ecord: 7																	
				FG	3P	FT	Re	bou	nds	Fo		ΤР	AS	то	ет	Blo	cks	+/-		ng By Pe	eriod
NO.	Name		Min	M-A	M-A	M-A	OR	DR	TOT	PF	FD		~	10	31	BS	BA	+/-	1st FG%	13-33	39
20	Kaosi Ezeagu	F	21:49	3-4	0-0	3-4	4	5	9	1	З	9	0	0	1	0	1	1	3PT%	2-14	14
25	Ismael Massoud	F	20:24	2-4	1-3	5-5	0	4	4	4	2	10	0	2	0	0	0	5	FT%	5-5	1
1	Markquis Nowell	G	25:16	2-11	0-5	0-0	0	4	4	1	1	4	3	5	3	0	2	-5	2nd FG%	10-26	38
13	Mark Smith	G	20:01	2-3	2-2	0-0	2	5	7	4	0	6	0	6	0	0	0	-4	3PT%	4-12	33
24	Nijel Pack	G	33:42	5-13	2-9	3-4	1	7	8	1	4	15	5	2	2	0	0	13	FT%	10-13	76
3	Selton Miguel		29:13	2-10	1-4	2-2	1	3	4	1	2	7	1	2	0	1	0	15	GM FG%	23-59	39
21	Davion Bradford		14:28	4-7	0-0	1-2	2	3	5	2	1	9	0	1	1	1	0	8	3PT%	6-26	23
22	Luke Kasubke		12:41	1-2	0-1	0-0	0	0	0	1	1	2	1	1	2	1	0	7	FT%	15-18	83
00	Mike McGuirl		20:07	2-5	0-2	1-1	0	1	1	5	1	5	2	0	0	0	0	8	Dead	Ball Rebo	ounds
33	Logan Landers		02:19	0-0	0-0	0-0	0	0	0	0	0	0	0	0	0	0	0	-3			
Tear	n						0	2	2			0		0							
Tota	als			23-59	6-26	15-18	10	34	44	20	15	67	12	19	9	3	3	9			
Vebra	aska - 58		Re	cord: 5								nica	l Fo	uls: I	Mass			15:03			
				FG M-A	3P M-A	FT M-A		bou DR	nds	Fo	uls	ΤР	AS	то	ST	Blo	CKS RA	+/-	Shootii 1 st FG%	19-25	eriod
			Min																1°° FG% 3PT%	9-20 5-17	
NO.			17:43	1-4	0-3	1-1	1	2	3	2	2	3	0	2	1	1	0	2	3P1% FT%	5-1/ 4-7	29 57
11	Lat Mayen	F			0.0				9	2	2	6	1	6	1	1	0	-1	2nd FG%	10-33	30
11 13	Derrick Walker	F	32:20	3-5	0-0	0-0	3	-	-	-									20016%		
11 13 1	Derrick Walker Alonzo Verge Jr.	F	32:20 35:15	3-5 7-14	0-1	7-9	1	4	5	0	6	21	5	6	4	0	1		2079/		
11 13 1 5	Derrick Walker Alonzo Verge Jr. Bryce McGowens	F G G	32:20 35:15 33:12	3-5 7-14 4-14	0-1 2-8	7-9 4-7	1 0	4 3	5 3	3	5	14	2	0	0	1	2	-4	3PT%	0-11	0
11 13 1 5 30	Derrick Walker Alonzo Verge Jr. Bryce McGowens Keisei Tominaga	F	32:20 35:15 33:12 33:30	3-5 7-14 4-14 3-13	0-1 2-8 2-10	7-9 4-7 0-0	1 0 0	4 3 4	5 3 4	3 1	5 0	14 8	2 0	0	0	1 0	2 0	-4 -6	FT%	0-11 11-15	73
11 13 1 5 30 0	Derrick Walker Alonzo Verge Jr. Bryce McGowens Keisei Tominaga C.J. Wilcher	F G G	32:20 35:15 33:12 33:30 23:59	3-5 7-14 4-14 3-13 1-5	0-1 2-8 2-10 1-4	7-9 4-7 0-0 3-4	1 0 0 1	4 3 4 2	5 3 4 3	3 1 1	5 0 2	14 8 6	2 0 0	0 1 1	0 3 2	1 0 0	2 0 0	-4 -6 -11	FT% GM FG%	0-11 11-15 19-58	73
11 13 1 5 30 0 10	Derrick Walker Alonzo Verge Jr. Bryce McGowens Keisei Tominaga C.J. Wilcher Kobe Webster	F G G	32:20 35:15 33:12 33:30 23:59 16:52	3-5 7-14 4-14 3-13 1-5 0-3	0-1 2-8 2-10 1-4 0-2	7-9 4-7 0-0 3-4 0-0	1 0 1 0	4 3 4 2 0	5 3 4 3 0	3 1 1 2	5 0 2 0	14 8 6 0	2 0 0	0 1 1 0	0 3 2 1	1 0 0	2 0 0 0	-4 -6 -11 -13	FT%	0-11 11-15	73 32 17
11 13 1 5 30 0 10 35	Derrick Walker Alonzo Verge Jr. Bryce McGowens Keisei Tominaga C.J. Wilcher Kobe Webster Eduardo Andre	F G G	32:20 35:15 33:12 33:30 23:59	3-5 7-14 4-14 3-13 1-5	0-1 2-8 2-10 1-4	7-9 4-7 0-0 3-4	1 0 1 0	4 3 4 2 0 2	5 3 4 3 0 3	3 1 1	5 0 2	14 8 6 0	2 0 0	0 1 1 0	0 3 2	1 0 0	2 0 0	-4 -6 -11	FT% GM FG% 3PT% FT%	0-11 11-15 19-58 5-28	73 32 17 68
11 13 1 5 30 0 10	Derrick Walker Alonzo Verge Jr. Bryce McGowens Keisei Tominaga C.J. Wilcher Kobe Webster Eduardo Andre	F G G	32:20 35:15 33:12 33:30 23:59 16:52	3-5 7-14 4-14 3-13 1-5 0-3	0-1 2-8 2-10 1-4 0-2	7-9 4-7 0-0 3-4 0-0	1 0 1 0	4 3 4 2 0	5 3 4 3 0	3 1 1 2 4	5 0 2 0	14 8 6 0	2 0 0	0 1 1 0	0 3 2 1	1 0 0	2 0 0 0	-4 -6 -11 -13	FT% GM FG% 3PT% FT%	0-11 11-15 19-58 5-28 15-22	73 32 17 68

	KAN	NEB							
			Points from	KAN	NEB	Period	by Pr	eriod S	coring
Biggest lead	10 (2 nd 0:26)	10 (1 st 8:48)	Turnovers	22	11		1st	2nd	TOT
Best Scoring Run	16 (1 st 0:40)	9 (2 nd 17:30)	Paint	34	28				
Lead Changes	1	0	Second Chance	15	6	KAN	33	34	67
Times Tied		4	Fast Breaks	15	10	NEB	27	31	50
Time with Lead	21:00	16:31	Bench	23	6	NEB	27	31	58

2021-22 BOXSCORES

NEBRASKA 88, KENNESAW STATE 74

NC	ZAA.					ĸ	enr 2/22/	esa 21 Pin	etball w St nacle E ka vs.	. at Bank	Net	, Linc	ka				Officia	ls: Rob	Kueneman, Ke	Game Du Attenda	ne: 6:35 PM ration: 2:14 nce: 14,519
Kenn	esaw St 74		Re	cord: 4-	8																
				FG	3P	FT	Re	bour	nds	Fou	JİS					Blo	cks		Shooti	ng By Pe	riod
NO.	Name		Min	M-A	M-A	M-A	OR	DR	тот	PF	FD	TP	AS	то	ST	BS	BA	+/-	1 st FG%	13-33	39.4%
0	Demond Robin	son F	23:20	1-4	0-0	0-0	2	0	2	0	1	2	1	0	2	0	0	-21	3PT%	4-12	33.3%
1	Terrell Burden	G	35:11	10-14	0-1	7-7	1	7	8	2	9	27	6	4	1	0	0	-10	FT%	4-5	80%
3	Chris Youngblo	od G	35:31	4-13	2-9	1-2	4	8	12	1	2	11	0	2	1	0	1	-14	2 nd FG%	13-30	43.3%
5	Brandon Stroud	i G	22:58	1-5	0-2	1-3	1	5	6	4	3	3	1	3	0	0	2	-11	3PT%	3-14	21.4%
22	Spencer Rodge	ers G	30:03	3-11	2-7	0-0	0	4	4	2	2	8	0	6	1	0	1	-18	FT%	11-14	78.6%
2	Nate Springs		05:32	0-2	0-1	0-0	1	1	2	2	0	0	0	0	0	0	0	-1	GM FG%	26-63	41.3%
12	Jamir Moultrie		22:57	4-9	2-5	2-3	0	0	0	4	2	12	0	2	1	0	0	11	3PT%	7-26	26.9%
13	Kasen Jenning	s	12:32	2-3	1-1	0-0	0	0	0	5	0	5	0	3	1	0	0	0	FT%	15-19	78.9%
21	Armani Harris		04:36	0-0	0-0	0-0	1	2	3	0	0	0	0	1	0	0	0	-8	Dead	Ball Rebo	unds: 2, 0
4	Cole LaRue		02:24	0-0	0-0	0-0	0	0	0	0	0	0	0	0	0	0	0	0			
10	Alex Peterson		01:25	0-1	0-0	0-0	0	0	0	0	0	0	0	0	0	0	1	-4			
15	Mayson Quartle	ebaum	03:31	1-1	0-0	4-4	1	0	1	1	2	6	0	0	0	0	0	6			
Tear	n						0	4	4			0		0							
Tota	lls			26-63	7-26	15-19	11	31	42	21	21	74	8	21	7	0	5	-14			
Nebra	aska - 88		Re	cord: 6-	7 3P	FT	B	eboi	inds	Fc	uls					Blo	ocks		Shooti	na Bv Pe	riod
	aska - 88 Name		Re Min			FT M-A	1	ebou DR	Inds	FC	uls FD	ТР	AS	то	ST	Blo	ocks BA	+/-	Shooti 1 st FG%	ng By Pe 16-31	riod 51.6%
		F	Min	FG	3P		1					ТР 6	AS 2	то 0	ST			+/-			
NO. 11	Name	F	Min	FG M-A	3P M-A	M-A	OF	DR	тот	PF	FD		-	-	-	BS	BA		1 st FG%	16-31	51.6%
NO. 11	Name Lat Mayen	F	Min 19:23 24:18	FG M-A 2-6	3P M-A 2-5	M-A	OF 0	DR 2	тот 2	PF 3	FD 0	6	2	0	1	BS 0	ва 0	-1	1 st FG% 3PT%	16-31 9-17	51.6% 52.9%
NO. 11 13	Name Lat Mayen Derrick Walker	r. G	Min 19:23 24:18 31:22	FG M-A 2-6 4-5	3P M-A 2-5 0-0	M-A 0-0 3-3	0F 0 2	2 2 2	тот 2 4	PF 3	FD 0 5	6 11	2	0	1	вs 0 3	ва 0 0	-1 18	1 st FG% 3PT% FT%	16-31 9-17 4-6	51.6% 52.9% 66.7%
NO. 11 13 1	Name Lat Mayen Derrick Walker Alonzo Verge J	r. G ans G	Min 19:23 24:18 31:22 26:01	FG M-A 2-6 4-5 5-9	3P M-A 2-5 0-0 2-3	M-A 0-0 3-3 4-6	0F 0 2 0	2 2 7	тот 2 4 7	PF 3 1 2	FD 0 5 6	6 11 16	2 1 12	0 2 7	1 1 2	вs 0 3 1	ва 0 0	-1 18 23	1 st FG% 3PT% FT% 2 nd FG%	16-31 9-17 4-6 14-26	51.6% 52.9% 66.7% 53.8%
NO. 11 13 1 5	Name Lat Mayen Derrick Walker Alonzo Verge J Bryce McGowe Keisei Tominag	r. G ans G	Min 19:23 24:18 31:22 26:01	FG M-A 2-6 4-5 5-9 4-7	3P M-A 2-5 0-0 2-3 3-5	M-A 0-0 3-3 4-6 0-1	0F 0 2 0 0	2 2 7 4	тот 2 4 7 4	PF 3 1 2 5	FD 0 5 6 1	6 11 16 11	2 1 12 0	0 2 7 3	1 1 2 2	BS 0 3 1 0	BA 0 0 0	-1 18 23 19	1 st FG% 3PT% FT% 2 nd FG% 3PT%	16-31 9-17 4-6 14-26 6-12	51.6% 52.9% 66.7% 53.8% 50.0%
NO. 11 13 1 5 30	Name Lat Mayen Derrick Walker Alonzo Verge J Bryce McGowe Keisei Tominag	r. G ans G	Min 19:23 24:18 31:22 26:01 26:20	FG M-A 2-6 4-5 5-9 4-7 7-12	3P M-A 2-5 0-0 2-3 3-5 4-7	M-A 0-0 3-3 4-6 0-1 0-0	0F 0 2 0 0 0	2 2 7 4	тот 2 4 7 4 1	PF 3 1 2 5 2	FD 0 5 6 1	6 11 16 11 18	2 1 12 0 2	0 2 7 3 2	1 1 2 2 1	BS 0 3 1 0 0	BA 0 0 0 0 0 0	-1 18 23 19 -3	1 st FG% 3PT% FT% 2 nd FG% 3PT% FT%	16-31 9-17 4-6 14-26 6-12 9-15	51.6% 52.9% 66.7% 53.8% 50.0% 60%
NO. 11 13 1 5 30 10	Name Lat Mayen Derrick Walker Alonzo Verge J Bryce McGowe Keisei Tominag Kobe Webster	r. G ans G	Min 19:23 24:18 31:22 26:01 26:20 22:46	FG M-A 2-6 4-5 5-9 4-7 7-12 1-7	3P M-A 2-5 0-0 2-3 3-5 4-7 1-3	M-A 0-0 3-3 4-6 0-1 0-0 3-5	0F 0 2 0 0 0 0 0	2 2 7 4 1 2 0	TOT 2 4 7 4 1 2	PF 3 1 2 5 2 2	FD 0 5 6 1 1 4	6 11 16 11 18 6	2 1 12 0 2 1	0 2 7 3 2 0	1 1 2 2 1 0	BS 0 3 1 0 0 0	BA 0 0 0 0 0 0 0	-1 18 23 19 -3 5	1 st FG% 3PT% FT% 2 nd FG% 3PT% FT% GM FG%	16-31 9-17 4-6 14-26 6-12 9-15 30-57	51.6% 52.9% 66.7% 53.8% 50.0% 60% 52.6%
NO. 11 13 1 5 30 10 0	Name Lat Mayen Derrick Walker Alonzo Verge J Bryce McGowe Keisei Tominag Kobe Webster C.J. Wilcher	r. G ans G	Min 19:23 24:18 31:22 26:01 26:20 22:46 16:25	FG M-A 2-6 4-5 5-9 4-7 7-12 1-7 3-4	3P M-A 2-5 0-0 2-3 3-5 4-7 1-3 1-2	M-A 0-0 3-3 4-6 0-1 0-0 3-5 1-2	0F 0 2 0 0 0 0 0 0 0 0	2 2 7 4 1 2 0	TOT 2 4 7 4 1 2 0	PF 3 1 2 5 2 2 1	FD 0 5 6 1 1 4 1	6 11 16 11 18 6 8	2 1 12 0 2 1 0	0 2 7 3 2 0 1	1 1 2 2 1 0 1	BS 0 3 1 0 0 0 1	BA 0 0 0 0 0 0 0 0	-1 18 23 19 -3 5 17	1 st FG% 3PT% FT% 2 nd FG% 3PT% FT% 3PT% FT%	16-31 9-17 4-6 14-26 6-12 9-15 30-57 15-29 13-21	51.6% 52.9% 66.7% 53.8% 50.0% 60% 52.6% 51.7%
NO. 11 13 1 5 30 10 0 35	Name Lat Mayen Derrick Walker Alonzo Verge J Bryce McGowe Keisei Tominag Kobe Webster C.J. Wilcher Eduardo Andre	r. G ans G	Min 19:23 24:18 31:22 26:01 26:20 22:46 16:25 13:01	FG M-A 2-6 4-5 5-9 4-7 7-12 1-7 3-4 1-2	3P M-A 2-5 0-0 2-3 3-5 4-7 1-3 1-2 0-0	M-A 0-0 3-3 4-6 0-1 0-0 3-5 1-2 1-2	0F 0 2 0 0 0 0 0 0 0 1	2 2 7 4 1 2 0 4	TOT 2 4 7 4 1 2 0 5	PF 3 1 2 5 2 2 1 4	FD 0 5 6 1 1 4 1 2	6 11 16 11 18 6 8 3	2 1 12 0 2 1 0 0	0 2 7 3 2 0 1 2	1 1 2 2 1 0 1 1	BS 0 3 1 0 0 0 1 0	BA 0 0 0 0 0 0 0 0 0 0	-1 18 23 19 -3 5 17 0	1 st FG% 3PT% FT% 2 nd FG% 3PT% FT% 3PT% FT%	16-31 9-17 4-6 14-26 6-12 9-15 30-57 15-29 13-21	51.6% 52.9% 66.7% 53.8% 50.0% 60% 52.6% 51.7% 61.9%
NO. 11 13 1 5 30 10 0 35 14	Name Lat Mayen Derrick Walker Alonzo Verge J Bryce McGowe Keisei Tominag Kobe Webster C.J. Wilcher Eduardo Andre Trevor Lakes	F. G ans G a G	Min 19:23 24:18 31:22 26:01 26:20 22:46 16:25 13:01 15:28	FG M-A 2-6 4-5 5-9 4-7 7-12 1-7 3-4 1-2 3-5	3P M-A 2-5 0-0 2-3 3-5 4-7 1-3 1-2 0-0 2-4	M-A 0-0 3-3 4-6 0-1 0-0 3-5 1-2 1-2 1-2 0-0	0F 02 0 0 0 0 0 0 0 0 0 0 0 0 0 0 0 0 0	2 2 7 4 1 2 0 4 1	TOT 2 4 7 4 1 2 0 5 1	PF 3 1 2 5 2 2 1 4 1	FD 0 5 6 1 1 4 1 2 0	6 11 16 11 18 6 8 3 8	2 1 12 0 2 1 0 0 1	0 2 7 3 2 0 1 2 0	1 1 2 1 0 1 1 1	BS 0 3 1 0 0 0 1 0 0 1 0 0	BA 0 0 0 0 0 0 0 0 0 0 0 0	-1 18 23 19 -3 5 17 0 -1	1 st FG% 3PT% FT% 2 nd FG% 3PT% FT% 3PT% FT%	16-31 9-17 4-6 14-26 6-12 9-15 30-57 15-29 13-21	51.6% 52.9% 66.7% 53.8% 50.0% 60% 52.6% 51.7% 61.9%
NO. 11 13 1 5 30 10 0 35 14 23	Name Lat Mayen Derrick Walker Alonzo Verge J Bryce McGowe Keisei Tominag Kobe Webster C.J. Wilcher Eduardo Andre Trevor Lakes Keon Edwards	F. G ans G a G	Min 19:23 24:18 31:22 26:01 26:20 22:46 16:25 13:01 15:28 03:10	FG M-A 2-6 4-5 5-9 4-7 7-12 1-7 3-4 1-2 3-5 0-0	3P M-A 2-5 0-0 2-3 3-5 4-7 1-3 1-2 0-0 2-4 0-0	M-A 0-0 3-3 4-6 0-1 0-0 3-5 1-2 1-2 0-0 1-2	0 0 0 0 0 0 0 0 0 0 0 0 0 0 0 0 0 0 0	2 2 7 4 1 2 0 4 1 2 0 4 1 1	TOT 2 4 7 4 1 2 0 5 1 1	PF 3 1 2 5 2 2 1 4 1 0	FD 0 5 6 1 1 4 1 2 0 1	6 11 16 11 18 6 8 3 8 3 8 1	2 1 12 0 2 1 0 0 1 1 1	0 2 7 3 2 0 1 2 0 1 2 0 0	1 1 2 1 0 1 1 1 1 0	BS 0 3 1 0 0 0 1 0 0 0 0 0	BA 0 0 0 0 0 0 0 0 0 0 0 0 0 0 0	-1 18 23 19 -3 5 17 0 -1 -5	1 st FG% 3PT% FT% 2 nd FG% 3PT% FT% 3PT% FT%	16-31 9-17 4-6 14-26 6-12 9-15 30-57 15-29 13-21	51.6% 52.9% 66.7% 53.8% 50.0% 60% 52.6% 51.7% 61.9%
NO. 11 13 1 5 30 10 0 35 14 23 4	Name Lat Mayen Derrick Walker Alonzo Verge J Bryce McGowe Keisei Tominag Kobe Webster C.J. Wilcher Eduardo Andre Trevor Lakes Keon Edwards Jackson Cronir Chris McGraw	F. G ans G a G	Min 19:23 24:18 31:22 26:01 26:20 22:46 16:25 13:01 15:28 03:10 00:53	FG M-A 2-6 4-5 5-9 4-7 7-12 1-7 3-4 1-2 3-5 0-0 0-0	3P M-A 2-5 0-0 2-3 3-5 4-7 1-3 1-2 0-0 2-4 0-0 2-4 0-0 0-0	M-A 0-0 3-3 4-6 0-1 0-0 3-5 1-2 1-2 0-0 1-2 0-0	0F 0F 0 0 0 0 0 0 0 0 0 0 0 0 0 0 0 0 0	2 2 7 4 1 2 0 4 1 1 1 0 4 1 0	TOT 2 4 7 4 1 2 0 5 1 1 1 0	PF 3 1 2 5 2 2 1 4 1 0 0	FD 0 5 6 1 1 4 1 2 0 1 0 1 0	6 11 16 11 18 6 8 3 8 1 0	2 1 12 0 2 1 0 0 1 1 1 0	0 2 7 3 2 0 1 2 0 1 2 0 0 0 0 0	1 1 2 1 0 1 1 1 1 0 0	BS 0 3 1 0 0 0 1 0 0 0 0 0 0 0	BA 0 0 0 0 0 0 0 0 0 0 0 0 0 0 0 0 0	-1 18 23 19 -3 5 17 0 -1 -5 -1	1 st FG% 3PT% FT% 2 nd FG% 3PT% FT% 3PT% FT%	16-31 9-17 4-6 14-26 6-12 9-15 30-57 15-29 13-21	51.6% 52.9% 66.7% 53.8% 50.0% 60% 52.6% 51.7% 61.9%
NO. 11 13 1 5 30 10 0 35 14 23 4 15	Name Lat Mayen Derrick Walker Alonzo Verge J Bryce McGowe Kelsei Tominag Kobe Webster C.J. Wilcher Eduardo Andre Trevor Lakes Keon Edwards Jackson Cronir Chris McGraw	F. G ans G a G	Min 19:23 24:18 31:22 26:01 26:20 22:46 16:25 13:01 15:28 03:10 00:53	FG M-A 2-6 4-5 5-9 4-7 7-12 1-7 3-4 1-2 3-5 0-0 0-0	3P M-A 2-5 0-0 2-3 3-5 4-7 1-3 1-2 0-0 2-4 0-0 2-4 0-0 0-0	M-A 0-0 3-3 4-6 0-1 0-0 3-5 1-2 1-2 0-0 1-2 0-0	OF 0 2 0 0 0 0 0 0 0 0 0 0 0 0 0 0 0 0 0	2 DR 2 2 7 4 1 2 0 4 1 1 0 4 1 1 0 0 4 4	TOT 2 4 7 4 1 2 0 5 1 1 0 0 0	PF 3 1 2 5 2 2 1 4 1 0 0	FD 0 5 6 1 1 4 1 2 0 1 0 1 0	6 11 16 11 18 6 8 3 8 1 0 0	2 1 12 0 2 1 0 0 1 1 1 0	0 2 7 3 2 0 1 2 0 1 2 0 0 0 0 0 0	1 1 2 1 0 1 1 1 1 0 0	BS 0 3 1 0 0 0 1 0 0 0 0 0 0 0	BA 0 0 0 0 0 0 0 0 0 0 0 0 0 0 0 0 0	-1 18 23 19 -3 5 17 0 -1 -5 -1	1 st FG% 3PT% FT% 2 nd FG% 3PT% FT% 3PT% FT%	16-31 9-17 4-6 14-26 6-12 9-15 30-57 15-29 13-21	51.6% 52.9% 66.7% 53.8% 50.0% 60% 52.6% 51.7% 61.9%
NO. 11 13 1 5 30 10 0 35 14 23 4 15 Tear	Name Lat Mayen Derrick Walker Alonzo Verge J Bryce McGowe Kelsei Tominag Kobe Webster C.J. Wilcher Eduardo Andre Trevor Lakes Keon Edwards Jackson Cronir Chris McGraw	F. G ans G a G	Min 19:23 24:18 31:22 26:01 26:20 22:46 16:25 13:01 15:28 03:10 00:53	FG M-A 2-6 4-5 5-9 4-7 7-12 1-7 3-4 1-2 3-5 0-0 0-0 0-0 0-0	3P M-A 2-5 0-0 2-3 3-5 4-7 1-3 1-2 0-0 2-4 0-0 2-4 0-0 0-0 0-0 0-0	M-A 0-0 3-3 4-6 0-1 0-0 3-5 1-2 1-2 0-0 1-2 0-0 0-0 0-0	OF 0 2 0 0 0 0 0 0 0 0 0 0 0 0 0 0 0 0 0	2 DR 2 2 7 4 1 2 0 4 1 1 0 4 1 1 0 0 4 4	TOT 2 4 7 4 1 2 0 5 1 1 0 0 4 4 4 4 4 4 4 4 5 1 4 4 4 4 4 4 5 5 1 4 4 4 4 5 5 5 1 6 6 6 7 6 7 7 7 7 7 7 7 7 7 7 7 7 7	PF 3 1 2 5 2 2 1 4 1 0 0 0	FD 0 5 6 1 1 1 4 1 2 0 1 0 0 0	6 11 16 11 18 6 8 3 8 1 0 0 0 0	2 1 12 0 2 1 0 0 1 1 1 0 0 1 1 1 0 0 20	0 2 7 3 2 0 1 2 0 1 2 0 0 0 0 0 0 0 1 7	1 1 2 2 1 0 1 1 1 1 0 0 0 0 10	BS 0 3 1 0 0 0 0 0 0 0 0 0 0 0 5	BA 0 0 0 0 0 0 0 0 0 0 0 0 0 0 0 0 0 0 0	-1 18 23 19 -3 5 17 0 -1 -5 -1 -1 -1 14	1 st FG% 3PT% FT% 2 nd FG% 3PT% FT% 3PT% FT%	16-31 9-17 4-6 14-26 6-12 9-15 30-57 15-29 13-21	51.6% 52.9% 66.7% 53.8% 50.0% 60% 52.6% 51.7% 61.9%
NO. 11 13 1 5 30 10 0 35 14 23 4 15 Tear	Name Lat Mayen Derrick Walker Alonzo Verge J Bryce McGowe Kelsei Tominag Kobe Webster C.J. Wilcher Eduardo Andre Trevor Lakes Keon Edwards Jackson Cronir Chris McGraw	r. G nns G la G	Min 19:23 24:18 31:22 26:01 26:20 22:46 16:25 13:01 15:28 03:10 00:53 00:53	FG M-A 2-6 4-5 5-9 4-7 7-12 1-7 3-4 1-2 3-5 0-0 0-0 0-0 30-57	3P M-A 2-5 0-0 2-3 3-5 4-7 1-3 1-2 0-0 2-4 0-0 2-4 0-0 0-0 0-0 0-0	M-A 0-0 3-3 4-6 0-1 0-0 3-5 1-2 1-2 0-0 1-2 0-0 0-0 0-0	OF 0 2 0 0 0 0 0 0 0 0 0 0 0 0 0 0 0 0 0	2 DR 2 2 7 4 1 2 0 4 1 1 0 4 1 1 0 0 4 4	TOT 2 4 7 4 1 2 0 5 1 1 0 0 4 4 4 4 4 4 4 4 5 1 4 4 4 4 4 4 5 5 1 4 4 4 4 5 5 5 1 6 6 6 7 6 7 7 7 7 7 7 7 7 7 7 7 7 7	PF 3 1 2 5 2 2 1 4 1 0 0 0	FD 0 5 6 1 1 1 4 1 2 0 1 0 0 0	6 11 16 11 18 6 8 3 8 1 0 0 0 0	2 1 12 0 2 1 0 0 1 1 1 0 0 1 1 1 0 0 20	0 2 7 3 2 0 1 2 0 1 2 0 0 0 0 0 0 0 1 7	1 1 2 2 1 0 1 1 1 1 0 0 0 0 10	BS 0 3 1 0 0 0 0 0 0 0 0 0 0 0 5	BA 0 0 0 0 0 0 0 0 0 0 0 0 0 0 0 0 0 0 0	-1 18 23 19 -3 5 17 0 -1 -5 -1 -1 -1 14	1 st FG% 3PT% FT% 2 nd FG% 3PT% FT% 3PT% FT%	16-31 9-17 4-6 14-26 6-12 9-15 30-57 15-29 13-21	51.6% 52.9% 66.7% 53.8% 50.0% 60% 52.6% 51.7% 61.9%
NO. 11 13 1 5 30 10 0 35 14 23 4 15 Tear Tota	Name Lat Mayen Derrick Walker Alonzo Verge J Bryce McGowe Keisei Tominag Kobe Webster CJ. Wilcher Eduardo Andre Trevor Lakes Keon Edwards Jackson Cronir Chris McGraw m	F. G ons G a G	Min 19:23 24:18 31:22 26:01 26:20 22:46 16:25 13:01 15:28 03:10 00:53 00:53	FG M-A 2-6 4-5 5-9 4-7 7-12 1-7 3-4 1-2 3-5 0-0 0-0 0-0 0-0 30-57	3P M-A 2-5 0-0 2-3 3-5 4-7 1-3 1-2 0-0 2-4 0-0 2-4 0-0 0-0 0-0 0-0 15-29 Points	M-A 0-0 3-3 4-6 0-1 0-0 3-5 1-2 1-2 0-0 1-2 0-0 1-2 0-0 1-2 0-0 1-2 13-21	OF 0 2 0 0 0 0 0 0 0 0 0 0 0 0 0 0 0 0 0	DR 2 2 7 4 1 2 0 4 1 2 0 4 1 1 0 0 4 2 8 KSL	TOT 2 4 7 4 1 2 0 5 1 1 0 0 4 31 NE	PF 3 1 2 5 2 2 1 4 1 0 0 0 21 B	FD 0 5 6 1 1 4 1 2 0 1 0 0 21	6 11 16 11 18 6 8 3 8 1 0 0 0 88	2 1 12 0 2 1 0 0 1 1 1 0 0 1 1 1 0 0 20	0 2 7 3 2 0 1 2 0 1 2 0 0 0 0 0 0 0 0 17 r	1 1 2 2 1 0 1 1 1 1 0 0 0 0 0 10 ical	BS 0 3 1 0 0 0 1 0 0 0 0 0 0 0 5 Foul	BA 0 0 0 0 0 0 0 0 0 0 0 0 0 0 0 0 0 0 0	-1 18 23 19 -3 5 17 0 -1 -5 -1 -1 -1 14	1 st FG% 3PT% FT% 2 nd FG% 3PT% FT% 3PT% FT%	16-31 9-17 4-6 14-26 6-12 9-15 30-57 15-29 13-21	51.6% 52.9% 66.7% 53.8% 50.0% 60% 52.6% 51.7% 61.9%
NO. 11 13 1 5 30 10 0 35 14 23 4 15 Teal Tota Bigg	Name Lat Mayen Derrick Walker Alonzo Verge J Bryce McGowe Kelsei Tominag Kobe Webster C.J. Wilcher Eduardo Andre Trevor Lakes Jackson Cronir Chris McGraw m gest lead	F. G ans G a G a G b tst s (1 st 14:10)	Min 19:23 24:18 31:22 26:20 22:46 16:25 13:01 15:28 03:10 00:53 00:53 00:53 NEE 25 (2 nd 8	FG M-A 2-6 4-5 5-9 4-7 7-12 1-7 3-4 1-2 3-5 0-0 0-0 0-0 0-0 30-57 3:10)	3P M-A 2-5 0-0 2-3 3-5 4-7 1-3 1-2 0-0 2-4 0-0 0-0 0-0 15-29 Points Turnor	M-A 0-0 3-3 4-6 0-1 0-0 3-5 1-2 1-2 0-0 1-2 0-0 1-2 0-0 1-2 0-0 1-2 13-21	OF 0 2 0 0 0 0 0 0 0 0 0 0 0 0 0 0 0 0 0	DR 2 2 7 4 1 2 0 4 1 0 4 1 0 4 28 KSL 20	TOT 2 4 7 4 1 2 0 5 1 1 0 0 4 31 NE 15 15 15 15 15 15 15 15 15 15	PF 3 1 2 5 2 2 1 4 1 0 0 0 2 1 B 0 0	FD 0 5 6 1 1 4 1 2 0 1 0 0 21	6 11 16 11 18 6 8 3 8 1 0 0 0 88	2 1 12 0 2 1 0 0 1 1 0 0 1 1 0 0 20 Te	0 2 7 3 2 0 1 2 0 1 2 0 0 0 0 0 0 0 0 17 r	1 1 2 2 1 0 1 1 1 1 0 0 0 0 0 0 10 ical	BS 0 3 1 0 0 0 1 0 0 0 0 0 0 0 5 Foul	BA 0 0 0 0 0 0 0 0 0 0 0 0 0 0 0 0 0 0 0	-1 18 23 19 -3 5 17 0 -1 -5 -1 -1 -1 14	1 st FG% 3PT% FT% 2 nd FG% 3PT% FT% 3PT% FT%	16-31 9-17 4-6 14-26 6-12 9-15 30-57 15-29 13-21	51.6% 52.9% 66.7% 53.8% 50.0% 60% 52.6% 51.7% 61.9%
NO. 11 13 1 5 300 0 315 14 23 4 15 Tear Tota Bigg Bess	Name Lat Mayen Derrick Walker Alorzo Verge J Bryce McGowe Kolsei Tominag Kobe Webster C.J. Wicher Eduardo Andre Trevor Lakes Koon Eduards Andre Is gest lead gest lead gest lead g	F. G ans G a G a G b tst s (1 st 14:10)	Min 19:23 24:18 31:22 26:01 26:20 22:46 16:25 13:01 15:28 03:10 00:53 00:53	FG M-A 2-6 4-5 5-9 4-7 7-12 1-7 3-4 1-2 3-5 0-0 0-0 0-0 30-57 3-10 1-2 3-5 3-10 1-2 3-5 1-5 1-2 3-5 1-	3P M-A 2-5 0-0 2-3 3-5 4-7 1-3 1-2 0-0 2-4 0-0 0-0 0-0 15-29 Points Turnov Paint	M-A 0-0 3-3 4-6 0-1 0-0 3-5 1-2 1-2 0-0 0-0 1-2 0-0 0-0 1-2 0-0 0-0 1-2 8-5 1-2 1-2 1-2 0-0 1-2 0-0 0-0 1-2 1-2 1-2 1-2 1-2 1-2 1-2 1-2 1-2 1-2	0F 0 0 0 0 0 0 0 0 0 0 0 0 0 0 0 0 0 0	DR 2 2 7 4 1 2 7 4 1 0 4 1 0 4 28 KSL 20 34	TOT 2 4 7 4 1 2 4 1 2 4 1 2 4 1 2 4 1 2 5 1 0 0 4 31 NE 2 2	PF 3 3 1 2 5 2 2 2 1 1 4 1 0 0 0 2 1 B 0 3	FD 0 5 6 1 1 4 1 2 0 1 0 0 21 Per	6 11 16 11 18 6 8 3 8 1 0 0 0 0 88 8 8 1 0 0 0 88	2 1 12 0 2 1 0 0 1 1 0 0 1 1 0 0 1 1 0 0 0 1 1 0 0 0 7 6 8 9 7 9 7	0 2 7 3 2 0 1 2 0 1 2 0 0 0 0 0 0 0 0 0 1 7 7 8 0 0 0 0 0 0 0 0 7 7 7 8 2 0 0 1 2 2 0 0 1 2 7 7 8 2 0 0 1 1 9 0 0 0 1 9 0 0 0 0 1 1 9 0 0 0 1 1 9 0 0 0 0	1 1 2 2 1 0 1 1 1 1 1 0 0 0 0 0 0 10 10 ical d Sco	BS 0 3 1 0 0 0 1 0 0 0 0 0 5 Foul TOT	BA 0 0 0 0 0 0 0 0 0 0 0 0 0 0 0 0 0 0 0	-1 18 23 19 -3 5 17 0 -1 -5 -1 -1 -1 14	1 st FG% 3PT% FT% 2 nd FG% 3PT% FT% 3PT% FT%	16-31 9-17 4-6 14-26 6-12 9-15 30-57 15-29 13-21	51.6% 52.9% 66.7% 53.8% 50.0% 60% 52.6% 51.7% 61.9%
NO. 11 13 1 5 300 0 314 23 4 15 Tean Tota Bigg Bess Lease	Name Lat Mayen Derrick Walker Alorzo Vergo J Bryce McGowe Koelse Tominage Kobe Webster C.J. Wicher Eduardo Andre Koen Edwards Jackson Cronin Chris McGraw n Is Secting Alor Alor Alor Alor Alor Section Alor Alor Section Alor Alor Section Alor Alor Section Alor Sectio	F. G ons G a G a G s (1 st 14:10) 2 (1 st 14:10)	Min 19:23 24:18 31:22 26:20 22:46 16:25 13:01 15:28 03:10 00:53 00:53 00:53 NEE 25 (2 nd 8	FG M-A 2-6 4-5 5-9 7-712 1-7 3-4 1-2 3-5 0-0 0-0 0-0 0-0 30-57 33:10) 5280 1	3P M-A 2-5 0-0 2-3 3-5 4-7 1-3 1-2 0-0 2-4 0-0 0-0 0-0 15-29 Points Turnor Paint Secon	M-A 0-0 3-3 4-6 0-1 0-0 3-5 1-2 1-2 0-0 1-2 0-0 0-0 1-2 0-0 0-0 13-21 13-21 from vers	0F 0 0 0 0 0 0 0 0 0 0 0 0 0 0 0 0 0 0	DR 2 2 7 4 1 2 4 1 2 4 1 2 4 1 0 4 1 0 4 28 KSL 20 34 10	TOT 2 4 7 4 1 2 4 7 4 1 2 4 1 2 4 1 2 5 1 0 5 1 0 4 31	PF 3 3 1 2 5 2 2 1 4 1 0 0 0 2 1 B B B B B B B B B B B B B B B B B B	FD 0 5 6 1 1 4 1 2 0 1 0 0 21	6 11 16 11 18 6 8 3 8 1 0 0 0 0 88 8 8 1 0 0 0 88	2 1 12 0 2 1 0 0 1 1 0 0 1 1 1 0 0 1 1 1 0 0 0 7 6 by P	0 2 7 3 2 0 1 2 0 1 2 0 0 0 0 0 0 0 0 17 chn	1 1 2 2 1 0 1 1 1 1 1 0 0 0 0 0 0 10 10 ical d Sco	BS 0 3 1 0 0 0 1 0 0 0 0 0 0 0 0 5 Foul	BA 0 0 0 0 0 0 0 0 0 0 0 0 0 0 0 0 0 0 0	-1 18 23 19 -3 5 17 0 -1 -5 -1 -1 -1 14	1 st FG% 3PT% FT% 2 nd FG% 3PT% FT% 3PT% FT%	16-31 9-17 4-6 14-26 6-12 9-15 30-57 15-29 13-21	51.6% 52.9% 66.7% 53.8% 50.0% 60% 52.6% 51.7% 61.9%
NO. 11 13 1 5 300 0 314 23 4 15 Tean Tota Bigg Bess Lease	Name Lat Mayen Derrick Walker Alorzo Verge J Bryce McGowe Kolsei Tominag Kobe Webster C.J. Wicher Eduardo Andre Trevor Lakes Koon Eduards Andre Is gest lead gest lead gest lead g	F F r. G ons G ons G G G N G (15 st 14:10) G N T(15 st 14:10) G T(15 st 14:10)	Min 19:23 24:18 31:22 26:20 22:46 16:25 13:01 15:28 03:10 00:53 00:53 00:53 NEE 25 (2 nd 8	FG M-A 2:6 4:5 5:9 4.7 7-12 1.7 3.4 1.2 3.5 0.0 0.0 0.0 0.0 0.0 0.0 0.0 0.0 0.0 0	3P M-A 2-5 0-0 2-3 3-5 4-7 1-3 1-2 0-0 2-4 0-0 0-0 0-0 15-29 Points Turnov Paint	M-A 0-0 3-3 4-6 0-1 0-0 3-5 1-2 1-2 0-0 1-2 0-0 0-0 1-2 0-0 0-0 13-21 13-21 from vers	0F 0 0 0 0 0 0 0 0 0 0 0 0 0 0 0 0 0 0	DR 2 2 7 4 1 2 7 4 1 0 4 1 0 4 28 KSL 20 34	TOT 2 4 7 4 1 2 4 1 2 4 1 2 4 1 2 4 1 2 5 1 0 0 4 31 NE 2 2	PF 3 3 1 2 5 2 2 1 4 1 0 0 0 2 1 B 0 3 3 6 6 6 6 6 6 6 6 6 6 6 6 6 6 6 6 6	FD 0 5 6 1 1 4 1 2 0 1 0 0 21 Per	6 11 16 11 18 6 8 3 8 1 0 0 0 8 8 8 1 0 0 0 8 8 8 1 0 0 0 8 8 8 3 8 1 0 0 0 0 8 8 8 8 8 8 8 8 8 8 8 8 8 8	2 1 12 0 2 1 0 0 1 1 0 0 1 1 0 0 1 1 0 0 0 1 1 0 0 0 7 6 8 9 7 9 7	0 2 7 3 2 0 1 2 0 1 2 0 0 0 0 0 0 0 0 0 1 7 7 8 0 0 0 0 0 0 0 0 7 7 7 8 2 0 0 1 2 2 0 0 1 2 7 7 8 2 0 0 1 1 9 0 0 0 1 9 0 0 0 0 1 1 9 0 0 0 1 1 9 0 0 0 0	1 1 2 2 1 0 1 1 1 1 1 0 0 0 0 0 0 0 0 0	BS 0 3 1 0 0 0 1 0 0 0 0 0 5 Foul TOT	BA 0 0 0 0 0 0 0 0 0 0 0 0 0 0 0 0 0 0 0	-1 18 23 19 -3 5 17 0 -1 -5 -1 -1 -1 14	1 st FG% 3PT% FT% 2 nd FG% 3PT% FT% 3PT% FT%	16-31 9-17 4-6 14-26 6-12 9-15 30-57 15-29 13-21	51.6% 52.9% 66.7% 53.8% 50.0% 60% 52.6% 51.7% 61.9%

NC44						C		22 Pi	nnacle E raska ve	Bank	Arena		oln				Offic	ials: L	arry Sc	irotto, Lew		ance: 14,47
0hio St 87			Re	cord: 9-	2 (3-0)																	
NO. Name			Min	FG M-A	3P M-A	FT M-A			unds		FD	ΤР	AS	то	ST	Blo	RA	+/-		Shootir FG%	ng By Po 13-32	eriod 40.6%
10 Justin A	Ahrens	F	23:42	1-5	1-5	2-2	0	2	2	2	1	5	1	1	1	0	0	4		3PT%	7-19	36.8%
23 Zed Key		Ē	34:24	3-5	0-0	1-2	6	8		2	4	7	2	1	0	1	0	8		FT%	1-2	50%
32 E.L.Lid		E	40:33	2-14	1-5	5-6	3			4	6	10	7	3	0	4	0	7	ond	FG%	13-26	50.0%
22 Malaki I	Branham	G	42:07	13-19	6-10	3-4	0		6	2	2	35	1	2	0	0	0	11	2	3PT%	6-12	50.0%
55 Jamari	Wheeler	G	31:26	6-8	4-5	0-0	3			2	1	16	1	5	1	0	õ	14		FT%	6-8	75%
0 Meechi	ie Johnson Jr.		20:43	2-5	2-4	0-0	0	1	1	3	0	6	2	2	2	0	0	0	ют	FG%	4-5	80.0%
3 Eugene	Brown III		06:38	1-1	0-0	0-0	1	0	1	1	1	2	1	1	0	1	0	2		3PT%	3-3	100.0%
50 Joey Br	runk		04:34	0-0	0-0	0-0	0	1	1	2	0	0	0	1	0	0	0	-5		FT%	4-4	100%
2 Cedric I	Russell		12:26	1-4	1-4	0-0	0	0	0	1	1	3	1	0	0	0	0	-3	GM	FG%	30-63	47.6%
1 Jimmy	Sotos		08:27	1-2	1-1	0-0	0	1	1	0	0	3	2	0	0	0	0	2		3PT%	16-34	47.1%
Feam							0	1	1			0		0						FT%	11-14	78.6%
Fotals													_									
			Re	30-63				3 29			16	87	18 Te	16 chni	4 ical			8 ONE			Ball Rebi	
lebraska - 79				cord: 6- FG	8 (0-3) 3P	FT	Re	bou	inds	Fou	uls		Te	chni	÷	Foul	s::N		1 St	Shootir	ng By Pe	eriod
lebraska - 79 NO. Name	ven	F	Min	Cord: 6- FG M-A	8 (0-3) 3P M-A	FT M-A	Re	bou DR	Inds TOT	Fou	uls FD	ТР	Te AS	сhn	ical ST	Blo BS	S::N cks BA	ONE +/-	1 st	Shootir FG%	ng By Po 12-27	eriod 44.4%
lebraska - 79 NO. Name 11 Lat May		F	Min 31:05	FG M-A 3-8	8 (0-3) 3P	FT M-A 2-4	Re OR 3	bou DR 4	Inds TOT 7	Fou PF	uls FD 3	ТР 8	Te	TO 1	st 0	Foul Blo BS 0	s::N cks BA 1	+/-	1 st	Shootir FG% 3PT%	ng By Po 12-27 3-12	eriod 44.4% 25.0%
ebraska - 79 NO. Name 11 Lat May 13 Derrick	Walker	F	Min 31:05 34:21	Cord: 6- FG M-A	8 (0-3) 3P M-A 0-4	FT M-A	Re OR 3	bou DR	inds тот 7 10	Fot PF 5 3	uls FD 3 3	TP 8 15	Te AS	TO 1 3	ST 0 4	Blo BS 0 0	S::N cks BA	+/- -6 -15		Shootir FG% 3PT% FT%	ng By Po 12-27 3-12 5-6	eriod 44.4% 25.0% 83.3%
NO. Name 11 Lat May 13 Derrick 1 Alonzo	Walker Verge Jr.		Min 31:05 34:21 22:26	FG M-A 3-8 6-10	8 (0-3) 3P M-A 0-4 0-0	FT M-A 2-4 3-4	Re OR 3	bou DR 4 7	Inds TOT 7	Fou PF	uls FD 3 3 5	ТР 8	Te AS 1 1	TO 1	st 0	Foul Blo BS 0	cks BA 1	+/-		Shootir FG% 3PT% FT% FG%	ng By Pi 12-27 3-12 5-6 13-31	eriod 44.4% 25.0% 83.3% 41.9%
NO. Name 11 Lat May 13 Derrick 1 Alonzo 5 Bryce M	Walker	F	Min 31:05 34:21 22:26 38:21	FG M-A 3-8 6-10 1-6	8 (0-3) 3P M-A 0-4 0-0 0-1	FT M-A 2-4 3-4 4-6	Re 0R 3 3 0	bou DR 4 7 2	Inds TOT 7 10 2	Fot PF 5 3 0	uls FD 3 3	TP 8 15 6	Te AS 1 4	TO 1 3 1	ST 0 4 2	Blo BS 0 0 0	cks BA 1 1	+/- -6 -15 -10		Shootir FG% 3PT% FT%	ng By Po 12-27 3-12 5-6	eriod 44.4% 25.0% 83.3% 41.9% 40.0%
NO. Name 11 Lat May 13 Derrick 1 Alonzo 5 Bryce M	Walker Verge Jr. McGowens Tominaga	F G G	Min 31:05 34:21 22:26 38:21	Cord: 6- FG M-A 3-8 6-10 1-6 6-19	8 (0-3) 3P M-A 0-4 0-0 0-1 2-6	FT M-A 2-4 3-4 4-6 4-4	Re 0R 3 0 2	bol DR 4 7 2 3	inds ToT 7 10 2 5	For PF 5 3 0 1	uls FD 3 5 5	TP 8 15 6 18	Te AS 1 1 4 2	TO 1 3 1 1	ST 0 4 2 1	Blo BS 0 0 0 0	cks BA 1 1 1 3	+/- -6 -15 -10 -7	2 nd	Shootir FG% 3PT% FT% FG% 3PT%	ng By Po 12-27 3-12 5-6 13-31 4-10	eriod 44.4% 25.0% 83.3% 41.9% 40.0% 66.7%
NO. Name 11 Lat May 13 Derrick 1 Alonzo 5 Bryce M 30 Keisei T	Walker Verge Jr. McGowens Tominaga ilcher	F G G	Min 31:05 34:21 22:26 38:21 16:41	Cord: 6- FG M-A 3-8 6-10 1-6 6-19 2-5	8 (0-3) 3P M-A 0-4 0-0 0-1 2-6 1-4	FT M-A 2-4 3-4 4-6 4-4 2-2	Re 0R 3 3 0 2 0	bou DR 4 7 2 3 0	inds TOT 7 10 2 5 0	Fol PF 5 3 0 1	uls FD 3 3 5 5 1	TP 8 15 6 18 7	Te AS 1 1 4 2	TO 1 3 1 1 0	ST 0 4 2 1 0	Blo BS 0 0 0 0 0	cks BA 1 1 3 0	+/- -6 -15 -10 -7 -2	2 nd	Shootir FG% 3PT% FT% FG% 3PT% FT%	ng By P 12-27 3-12 5-6 13-31 4-10 10-15	eriod 44.4% 25.0% 83.3% 41.9% 40.0% 66.7% 28.6%
No. Name 11 Lat May 13 Derrick 1 Alonzo 5 Bryce M 30 Keisei T 0 C.J. Wi 10 Kobe W	Walker Verge Jr. McGowens Tominaga ilcher	F G G	Min 31:05 34:21 22:26 38:21 16:41 34:11	Cord: 6- FG M-A 3-8 6-10 1-6 6-19 2-5 5-8	8 (0-3) 3P M-A 0-4 0-0 0-1 2-6 1-4 3-4	FT M-A 2-4 3-4 4-6 4-4 2-2 0-0	Re OR 3 3 0 2 0 1	bol 0 4 7 2 3 0 0	Inds TOT 7 10 2 5 0 1	For PF 5 3 0 1 1 2	uls FD 3 5 5 1 1	TP 8 15 6 18 7 13	Te AS 1 1 4 2 1 1	TO 1 3 1 1 0 0	ST 0 4 2 1 0 0	Blo BS 0 0 0 0 0 0 0 0 0 0 0 0 0	cks BA 1 1 1 3 0 0	+/- -6 -15 -10 -7 -2 -5	2 nd	Shootir FG% 3PT% FT% FG% 3PT% FT% FG%	ng By Pr 12-27 3-12 5-6 13-31 4-10 10-15 2-7	,
No. Name 11 Lat May 13 Derrick 1 Alonzo 5 Bryce M 30 Keisei T 0 C.J. Wi 10 Kobe W	Walker Verge Jr. McGowens Tominaga ilcher Vebster Io Andre	F G G	Min 31:05 34:21 22:26 38:21 16:41 34:11 30:56	Cord: 6- FG M-A 3-8 6-10 1-6 6-19 2-5 5-8 2-6	8 (0-3) 3P M-A 0-4 0-0 0-1 2-6 1-4 3-4 2-3	FT M-A 2-4 3-4 4-6 4-4 2-2 0-0 2-3	Re OR 3 3 0 2 0 1 0	bou DR 4 7 2 3 0 0 3	inds <u>TOT</u> 7 10 2 5 0 1 3	For PF 5 3 0 1 1 2 1	uls FD 3 5 5 1 1 1	TP 8 15 6 18 7 13 8	Te AS 1 1 4 2 1 1 2	TO 1 3 1 1 0 0	ST 0 4 2 1 0 0 0	Blo BS 0 0 0 0 0 0 0 0 0 0 0 0 0	cks BA 1 1 3 0 0 0	+/- -6 -15 -10 -7 -2 -5 -4	2 nd :OT	Shootir FG% 3PT% FT% FG% 3PT% FG% 3PT%	ng By P 12-27 3-12 5-6 13-31 4-10 10-15 2-7 1-1	eriod 44.4% 25.0% 83.3% 41.9% 40.0% 66.7% 28.6% 100.0% 100%
NO. Name 11 Lat May 13 Derrick 1 Alonzo 5 Bryce M 30 Keisei T 0 C.J. Wi 10 Kobe W 35 Eduarde 14 Trevor	Walker Verge Jr. McGowens Tominaga ilcher Vebster Io Andre	F G G	Min 31:05 34:21 22:26 38:21 16:41 34:11 30:56 10:36	Cord: 6- FG M-A 3-8 6-10 1-6 6-19 2-5 5-8 2-6 2-2	8 (0-3) 3P M-A 0-4 0-0 0-1 2-6 1-4 3-4 2-3 0-0	FT M-A 2-4 3-4 4-6 4-4 2-2 0-0 2-3 0-0	Re OR 3 3 0 2 0 1 0 0 0	bou 4 7 2 3 0 0 3 3 3	inds ToT 7 10 2 5 0 1 3 3	For PF 5 3 0 1 1 2 1 2	uls FD 3 5 5 1 1 1 0	TP 8 15 6 18 7 13 8 4	Te AS 1 1 4 2 1 1 2 1 2	TO 1 3 1 1 0 0 1 1	ST 0 4 2 1 0 0 0 0 2	Blo BS 0 0 0 0 0 0 0 0 0 0 0 0 0	cks BA 1 1 1 3 0 0 0 0	+/- -6 -15 -10 -7 -2 -5 -4 7	2 nd :OT	Shootir FG% 3PT% FG% 3PT% FG% 3PT% FG% 3PT%	ng By P 12-27 3-12 5-6 13-31 4-10 10-15 2-7 1-1 2-2 27-65 8-23	eriod 44.4% 25.0% 83.3% 41.9% 40.0% 66.7% 28.6% 100.0% 100% 41.5% 34.8%
NO. Name 11 Lat May 13 Derrick 1 Alonzo 5 Bryce M 30 Keisei T 0 C.J. Wi 10 Kobe W 35 Eduard 14 Trevor T Team	Walker Verge Jr. McGowens Tominaga ilcher Vebster Io Andre	F G G	Min 31:05 34:21 22:26 38:21 16:41 34:11 30:56 10:36	Cord: 6- FG M-A 3-8 6-10 1-6 6-19 2-5 5-8 2-6 2-2	8 (0-3) 3P M-A 0-4 0-0 0-1 2-6 1-4 3-4 2-3 0-0 0-1	FT M-A 2-4 3-4 4-6 4-4 2-2 0-0 2-3 0-0	Re 0R 3 0 2 0 1 0 0 0 0	bou 4 7 2 3 0 0 3 3 3	inds ToT 7 10 2 5 0 1 3 3 0	Fot PF 5 3 0 1 1 2 1 2 1 2 1	uls FD 3 5 5 1 1 1 0	TP 8 15 6 18 7 13 8 4 0	Te AS 1 1 4 2 1 1 2 1 2	TO 1 3 1 1 0 0 1 1 1 0	ST 0 4 2 1 0 0 0 0 2	Blo BS 0 0 0 0 0 0 0 0 0 0 0 0 0	cks BA 1 1 1 3 0 0 0 0 0	+/- -6 -15 -10 -7 -2 -5 -4 7	2 nd :OT	Shootir FG% 3PT% FG% 3PT% FT% FG% 3PT% FT% FG%	ng By Po 12-27 3-12 5-6 13-31 4-10 10-15 2-7 1-1 2-2 27-65	eriod 44.4% 25.0% 83.3% 41.9% 40.0% 66.7% 28.6% 100.0%
NO. Name 11 Lat May 13 Derrick 1 Alonzo 5 Bryce M 30 Keisei T 0 C.J. Wi 10 Kobe W 35 Eduard 14 Trevor T Team	Walker Verge Jr. McGowens Tominaga ilcher Vebster Io Andre	F G G	Min 31:05 34:21 22:26 38:21 16:41 34:11 30:56 10:36	cord: 6- FG M-A 3-8 6-10 1-6 6-19 2-5 5-8 2-6 2-2 0-1	8 (0-3) 3P M-A 0-4 0-0 0-1 2-6 1-4 3-4 2-3 0-0 0-1	FT M-A 2-4 3-4 4-6 4-4 2-2 0-0 2-3 0-0 0-0 0-0	Re OR 3 3 0 2 0 1 0 0 0 2 2 0 1 0 0 2 0 1 0 0 2 0 1 0 0 2 0 1 0 0 2 0 0 1 0 0 0 1 0 0 0 0 0 0 0 0 0 0 0 0 0	bou DR 4 7 2 3 0 0 3 3 0 1	TOT 7 10 2 5 0 1 3 3 0 3	Fot PF 5 3 0 1 1 2 1 2 1 2 1	uls FD 3 3 5 5 1 1 1 0 0	TP 8 15 6 18 7 13 8 4 0 0	Te AS 1 1 1 2 1 1 2 1 0 13	TO 1 3 1 1 0 0 1 1 0 0 8	ST 0 4 2 1 0 0 0 2 0 9	Blo BS 0 0 0 0 0 0 0 0 0 0 0 0 0	cks BA 1 1 1 1 3 0 0 0 0 0 0 0 0 0	+/- -6 -15 -10 -7 -2 -5 -4 7 2	2 nd :OT	Shootir FG% 3PT% FG% 3PT% FG% 3PT% FG% 3PT% FG% 3PT% FT%	ng By P 12-27 3-12 5-6 13-31 4-10 10-15 2-7 1-1 2-2 27-65 8-23 17-23	eriod 44.4% 25.0% 83.3% 41.9% 40.0% 66.7% 100.0% 100.0% 100.0% 100% 34.8% 73.9%
NO. Name 11 Lat May 13 Derrick 1 Alonzo 5 Bryce M 30 Keisei T 0 C.J. Wi 10 Kobe W 35 Eduard 14 Trevor T Team	Walker Verge Jr. McGowens Tominaga ilcher Vebster Io Andre	F G G	Min 31:05 34:21 22:26 38:21 16:41 34:11 30:56 10:36	FG M-A 3-8 6-10 1-6 6-19 2-5 5-8 2-6 2-2 0-1 27-65	8 (0-3) 3P M-A 0-4 0-0 0-1 2-6 1-4 3-4 2-3 0-0 0-1 8-23	FT M-A 2-4 3-4 4-6 4-4 2-2 0-0 2-3 0-0 0-0 17-23	Re OR 3 3 0 2 0 1 0 0 0 2 11 11	bou DR 4 7 2 3 0 0 3 0 1 23	TOT 7 10 2 5 0 1 3 3 0 3 3 34	Fou PF 5 3 0 1 1 2 1 2 1 1 2 1 1 2 1 1 2 1 1 2 1 1 2 1 1 2 1 1 2 1 1 2 1 1 2 1 1 1 2 1 1 1 1 1 1 1 1 1 1 1 1 1	JIS FD 3 3 5 5 5 1 1 1 1 0 0 0	TP 8 15 6 18 7 13 8 4 0 0 79	Te AS 1 1 4 2 1 1 2 1 0 13 Te	TO 1 3 1 1 0 0 1 1 0 0 8 bchn	ST 0 4 2 1 0 0 0 2 0 0 9 9 ical	Bio BS 0 0 0 0 0 0 0 0 0 0 0 0 0 0 0 0 0 0	cks BA 1 1 1 1 3 0 0 0 0 0 0 0 0 0 0 0 0 0 0 0	+/- -6 -15 -10 -7 -2 -5 -4 7 2	2 nd :OT	Shootir FG% 3PT% FG% 3PT% FG% 3PT% FG% 3PT% FG% 3PT% FT%	ng By P 12-27 3-12 5-6 13-31 4-10 10-15 2-7 1-1 2-2 27-65 8-23 17-23	eriod 44.4% 25.0% 83.3% 41.9% 40.0% 66.7% 100.0% 100.0% 100.0% 100% 34.8% 73.9%
Iebraska - 79 NO. Name 11 13 13 14 15 16 17 18 19 11 11 12 13 14 15 17 10 10 10 10 10 10 10 10 10 10 10 10 10 10 110 110 110 110 110 110 110 110 110 110 110 111 111 111 111 111 111 111 1110 <	Walker Verge Jr. McGowens Tominaga iicher Vebster Io Andre Lakes OSU	FGGG	Min 31:05 34:21 22:26 38:21 16:41 34:11 30:56 10:36 06:23	Cord: 6- FG M-A 3-8 6-10 1-6 6-19 2-5 5-8 2-6 2-2 0-1 27-65 B	8 (0-3) 3P M-A 0-4 0-0 0-1 2-6 1-4 3-4 2-3 0-0 0-1 8-23 Point	FT M-A 2-4 3-4 4-6 4-4 2-2 0-0 2-3 0-0 0-0 0-0	Re OR 3 3 0 2 0 1 0 0 0 2 11 11	bou DR 4 7 2 3 0 0 3 0 1 23 0	Inds TOT 7 10 2 5 0 1 3 0 3 3 34 SU N	Fot PF 5 3 0 1 1 2 1 2 1 2 1	JIS FD 3 3 5 5 5 1 1 1 1 0 0 0	TP 8 15 6 18 7 13 8 4 0 0 79 Prior	Te AS 1 1 2 1 1 2 1 0 13 Te	TO 1 3 1 1 0 0 1 1 0 0 8 echni Peri	ST 0 4 2 1 0 0 0 2 0 0 9 9 ical	Foul Blo BS 0 0 0 0 0 0 0 0 0	s::N BA 1 1 1 1 3 0 0 0 0 0 0 0 0 0 0 0 0 0 0 0	+/- -6 -15 -10 -7 -2 -5 -4 7 2	2 nd :OT	Shootir FG% 3PT% FG% 3PT% FG% 3PT% FG% 3PT% FG% 3PT% FT%	ng By P 12-27 3-12 5-6 13-31 4-10 10-15 2-7 1-1 2-2 27-65 8-23 17-23	eriod 44.4% 25.0% 83.3% 41.9% 40.0% 66.7% 100.0% 100.0% 100% 41.5% 34.8% 73.9%
lebraska - 79 NO. Name 11 Lat May 13 Derrick 1 Alonzo 5 Bryce h 30 Keisei T 0 C.J. Wi 10 Kobe W 35 Eduard 14 Trevor I Team Totals Biggest lead	Walker Verge Jr. McGowens Tominaga licher Vebster Lakes OSU d 8 (1 st 11:	F G G G 36)	Min 31:05 34:21 22:26 38:21 16:41 34:11 30:56 10:36 06:23	Cord: 6- FG M-A 3-8 6-10 1-6 6-19 2-5 5-8 2-6 2-2 0-1 27-65 B 27-65	8 (0-3) 3P M-A 0-4 0-0 0-1 2-6 1-4 3-4 2-3 0-0 0-1 8-23 Point	FT M-A 2-4 3-4 4-6 4-4 2-2 0-0 2-3 0-0 0-0 0-0 17-23 ts from overs	Re OR 3 3 0 2 0 1 0 0 0 2 11 11	bol DR 4 7 2 3 0 0 3 3 0 1 23 0 0 1 23	Inds TOT 7 10 2 5 0 1 3 0 3 34	For PF 5 3 0 1 2 1 2 1 1 2 1 1 5 5 3 0 1 1 2 1 2 1 5 5 5 3 0 1 1 2 1 5 5 5 5 5 5 5 5 5 5 5 5 5	uls FD 3 3 5 5 1 1 1 0 0 0	TP 8 15 6 18 7 13 8 4 0 0 79 erioc	Te AS 1 1 4 2 1 1 2 1 2 1 0 0 13 Te 1 1st 2	TO 1 3 1 1 0 0 1 1 0 0 1 1 0 0 1 1 0 0 1 1 0 0 1 1 0 0 1 1 0 0 1 1 1 0 0 0 1 1 1 0 0 1 1 1 0 0 1 1 1 0 0 0 1 1 1 0 0 0 1 1 1 0 0 0 1 1 1 0 0 0 1 1 1 0 0 0 1 1 1 0 0 0 1 1 1 0 0 0 1 1 1 0 0 0 1 1 1 0 0 0 1 1 1 0 0 0 1 1 1 0 0 0 1 1 1 1 0 0 0 1 1 1 1 1 1 1 1 1 1 1 1 1	57 0 4 2 1 0 0 2 0 2 0 9 ical 9 ical 57 0 4 2 1 0 0 2 0 5 0 2 0 5 0 2 0 5 5 5 5 5 5 5 5 5 5 5 5 5	Blo Blo B 0 0 0 0 0 0 0 0 0 0 0 0 0 0	s::N BA 1 1 1 1 1 1 1 1 1 1 1 1 1	+/- -6 -15 -10 -7 -2 -5 -4 7 2	2 nd :OT	Shootir FG% 3PT% FG% 3PT% FG% 3PT% FG% 3PT% FG% 3PT% FT%	ng By P 12-27 3-12 5-6 13-31 4-10 10-15 2-7 1-1 2-2 27-65 8-23 17-23	eriod 44.4% 25.0% 83.3% 41.9% 40.0% 66.7% 100.0% 100.0% 100% 41.5% 34.8% 73.9%
Iebraska - 79 NO. Name 11 Lat May 13 Derrick 13 Derrick 14 Alonzo 5 Bryce N 30 Keisei 0 C.J. Wi 10 Kobe W 35 Eduardo 14 Trevor I Team Totals Biggest lead Best Scoring Lead Chang	Walker Verge Jr. McGowens Tominaga licher Vebster Io Andre Lakes S (1 ⁴⁵ 11: 9 Run 11(1 ^{st OT} 3	F G G G G 36) 3:36 8:36	Min 31:05 34:21 22:26 38:21 16:41 34:11 30:56 10:36 06:23	Cord: 6- FG M-A 3-8 6-10 1-6 6-19 2-5 5-8 2-6 2-2 0-1 27-65 B 27-65	8 (0-3) 3P M-A 0-4 0-0 0-1 2-6 1-4 3-4 2-3 0-0 0-1 8-23 8-23 Point Turno Paint	FT M-A 2-4 3-4 4-6 4-4 2-2 0-0 2-3 0-0 0-0 0-0 17-23 ts from overs	Re or 3 3 0 2 0 1 0 0 0 2 11 11	bou 4 7 2 3 0 0 3 0 1 23 0 1 23 0 1 23 0 1 23 0 1 23 0 1 23 0 1 23 0 1 23 0 1 23 0 1 23 1 2 2 1 2 2 2 1 2 2 1 2 2 2 1 2 2 1 2 2 1 2 2 2 1 2 2 2 1 2 2 2 1 2 2 1 2 2 2 1 2 2 2 1 2 2 2 1 2 2 1 2 2 1 2 2 2 1 2 2 2 2 2 2 2 2 2 2 2 2 2	Inds ToT 7 10 2 5 0 3 0 3 0 3 0 3 0 3 0 3 0 3 0 3 0 3 0 3 0 3 0 3 0 3 0 3 0 3 0 3 34	Fou PF 5 3 0 1 2 1 2 1 2 1 1 2 1 1 6 EB 14 38 12	uls FD 3 3 5 5 1 1 1 0 0 0	TP 8 15 6 18 7 13 8 4 0 0 79 erioc	Te AS 1 1 2 1 1 2 1 0 13 Te	TO 1 3 1 1 0 0 1 1 0 0 8 echni Peri	ical ST 0 4 2 1 0 0 2 0 0 2 0 9 9 ical	Foul Blo BS 0 0 0 0 0 0 0 0 0	s::N BA 1 1 1 1 1 1 1 1 1 1 1 1 1	+/- -6 -15 -10 -7 -2 -5 -4 7 2 -8	2 nd :OT	Shootir FG% 3PT% FG% 3PT% FG% 3PT% FG% 3PT% FG% 3PT% FT%	ng By P 12-27 3-12 5-6 13-31 4-10 10-15 2-7 1-1 2-2 27-65 8-23 17-23	eriod 44.4% 25.0% 83.3% 41.9% 40.0% 66.7% 100.0% 100.0% 100.0% 100% 34.8% 73.9%
NO. Name 11 Lat May 13 Derrick 14 Alonzo 5 Bryce M 30 Keisel 10 Kobe W 35 Eduard 14 Trevor Team Totals Biggest lead Best Scoring	Walker Verge Jr. McGowens Tominaga licher Vebster Io Andre Lakes S (1 ⁴⁵ 11: 9 Run 11(1 ^{st OT} 3	F G G G 36) 3:36	Min 31:05 34:21 22:26 38:21 16:41 34:11 30:56 10:36 06:23	Cord: 6- FG M-A 3-8 6-10 1-6 6-19 2-5 5-8 2-6 2-2 0-1 27-65 B 27-65	8 (0-3) 3P M-A 0-4 0-0 0-1 2-6 1-4 3-4 2-3 0-0 0-1 8-23 8-23 Point Turno Paint Seco	FT M-A 2-4 3-4 4-6 4-4 2-2 0-0 2-3 0-0 0-0 0-0 17-23 ts from overs	Re OR 3 3 0 2 0 1 0 0 2 11 11 11 11 11 11 11 11 11	bou 4 7 2 3 0 0 3 0 1 23 0 1 23 0 1 23 0 1 23 0 1 23 0 1 23 0 1 23 0 1 23 0 1 23 0 1 23 1 2 2 1 2 2 2 1 2 2 1 2 2 2 1 2 2 1 2 2 1 2 2 2 1 2 2 2 1 2 2 2 1 2 2 1 2 2 2 1 2 2 2 1 2 2 2 1 2 2 1 2 2 1 2 2 2 1 2 2 2 2 2 2 2 2 2 2 2 2 2	Inds ToT 7 10 2 5 0 1 3 0 3 34 5 6 2 5 88 2 5	For PF 5 3 0 1 1 2 1 2 1 1 1 1 1 1 1 1 1 1 1 1 1	uls FD 3 3 5 5 1 1 1 0 0 0 19	TP 8 15 6 18 7 13 8 4 0 0 79 79	Te AS 1 1 4 2 1 1 2 1 2 1 0 0 13 Te 1 1st 2	TO 1 3 1 1 0 0 1 1 0 0 1 1 0 0 1 1 0 0 1 1 0 0 1 1 0 0 1 1 0 0 1 1 1 0 0 0 1 1 1 0 0 1 1 1 0 0 1 1 1 0 0 0 1 1 1 0 0 0 1 1 1 0 0 0 1 1 1 0 0 0 1 1 1 0 0 0 1 1 1 0 0 0 1 1 1 0 0 0 1 1 1 0 0 0 1 1 1 0 0 0 1 1 1 0 0 0 1 1 1 0 0 0 1 1 1 0 0 1 1 1 1 0 0 0 1 1 1 1 1 1 1 1 1 1 1 1 1	57 0 4 2 1 0 0 2 0 2 0 9 ical 9 ical 57 0 4 2 1 0 0 2 0 5 0 2 0 5 0 2 0 5 5 5 5 5 5 5 5 5 5 5 5 5	Bio BS 0 0 0 0 0 0 0 0 0 0 0 0 0 0 0 0 0 0 0 0 0 0 0 0	s::N BA 1 1 1 1 1 1 1 1 1 1 1 1 1	+/- -6 -15 -10 -7 -2 -5 -4 7 2 -8	2 nd :OT	Shootir FG% 3PT% FG% 3PT% FG% 3PT% FG% 3PT% FG% 3PT% FT%	ng By P 12-27 3-12 5-6 13-31 4-10 10-15 2-7 1-1 2-2 27-65 8-23 17-23	eriod 44.4% 25.0% 83.3% 41.9% 40.0% 66.7% 28.6% 100.0% 100% 41.5% 34.8%

NO. 13 OHIO STATE 87, NEBRASKA 79 (OT)

Nebraska - 67 Record :: NO. Name Min MO. Name FG Jil Lat Mayen F 26:04 1:3 Japarick Walker F 31:55 8:9 J Abroz Verge Jr. G 29:18 2:11 S0 Kelsel Tominaga G 20:19 1:4 O C.J. Witcher 19:12:14 4:9 10 Kobe Webster 19:55 5:8 14 Trevor Lakes 11:12 0:0 03 Kelsel Tominaga G 20:19 1:4 0 C.J. Witcher 19:55 5:8 14 Trevor Lakes 10:02 0:0 35 Eduardo Andre 07:32 1:10 4 Jackson Cronin 00:12 0:00 Team 27:6	3P M-A 1-3 0-0 0-1 5 1-7 1-4 2-4 2-4 0-0 0-0 0-0 0-0 0-0 0-0 0-0 0		Nebra 05/22 Br 20 08 1 3 0 1 3 0 1 3 0 1 3 0 1 3 0 1 3 0 2 0 1 3 0 2 1 3 0 2 0 1 3 0 2 1 2 1 2 1 2	1 4 2 1 4 2	t Mie	rter, E asketb FD 0 2 1 0 1	an S ast La all	AS T 1 2 4 1	TO ST 1 1 4 2 3 2 5 2 1 1	DL	ocks	+/- -6 -8 -12 -4	1 st 2 nd		Game Du Attenda	48.4% 27.3% 100% 41.4%
NO. Name Min FG 11 Lat Mayen F 26:04 13 13 Derrick Walker F 31:55 8-9 14 Jacros Verge Jr. G 29:18 2:16 15 Bryce McGowens G 20:19 14 0 C.J. Wilcher 21:14 4-9 10 Kobe Webster 19:55 5-8 14 Trevor Lakes 11:02 0-0 05 Eduardo Andre 07:53 1-1 4 Jackson Cronin 00:12 0-0	3P M-A 1-3 0-0 0-1 5 1-7 1-4 2-4 2-4 0-0 0-0 0-0 0-0 0-0 0-0 0-0 0	M-A 0-0 0-0 1-1 2-2 0-0 0-1 1-3 0-0 2-4	OR DI 1 3 0 1 1 3 1 3 0 2 0 1 0 2 0 1 0 2 1 3 0 2 1 3 1 3 0 2 1 2	R TOT 4 4 4 4 4 4 4 2 1 1 4 4 2 1 1 4 2 2	PF 1 1 2 1 2 1 2 1 2 1 2 1 2 1 2 1 2 1 2	FD 2 2 1 0 1	3 16 5 13 3	1 2 5 4	1 1 4 2 3 2 5 2	Ble BS 0 1 0 0	0 0 1 2 1	+/- -6 -8 -12	1 st 2 nd	Shootii FG% 3PT% FT% FG%	ng By Pe 15-31 3-11 1-1 12-29	riod 48.4% 27.3% 100% 41.4%
NO. Name Min #-A 11 Lat Mayen F 26.04 1.3 13 Derick Walker F 31.55 8.9 14 Jonzo Verge Jr. G 21.81 2.10 5 Bryce McGowens G 20.18 2.01 30 Keisel Tominaga G 2.11:4 4.9 10 Kobe Webster 19:55 5.8 1.102 0.0 35 Eduardo Andre 07:53 1.1 4. Jackson Cronin 0.01:2 0.0	M-A 1-3 0-0 0-1 5 1-7 1-4 2-4 0-0 0-0 0-1	M-A 0-0 0-0 1-1 2-2 0-0 0-1 1-3 0-0 2-4	OR DI 1 3 0 1 1 3 1 3 0 2 0 1 0 2 0 1 0 2 1 3 0 2 1 3 1 3 0 2 1 2	R TOT 4 4 4 4 4 4 4 2 1 1 4 4 2 1 1 4 2 2	PF 1 1 2 1 2 1 2 1 2 1 2 1 2 1 2 1 2 1 2	FD 2 2 1 0 1	3 16 5 13 3	1 2 5 4	1 1 4 2 3 2 5 2	BS 0 1 0 0	BA 0 1 2 1	-6 -8 -12	1 st 2 nd	FG% 3PT% FT% FG%	15-31 3-11 1-1 12-29	48.4% 27.3% 100% 41.4%
11 Lat Mayen F 26.04 1.3 13 Derrick Walker F 31.55 8-9 14 Jonzo Verge Jr. C 29.18 2.11 15 Bryce McGowens G 22.08 5.16 30 Kelsei Torminaga G 20.19 1.4 0 C.J. Witcher 21:14 4.9 10 Kobe Webster 19.55 5-8 14 Trevor Lakes 11:02 0.0 05 Eduardo Andre 07:33 1-1 4 Jackson Cronin 00:12 0.0	1-3 0-0 0-1 1-7 1-4 2-4 0-0 0-0 0-0 0-1	0-0 0-0 1-1 2-2 0-0 0-1 1-3 0-0 2-4	1 3 0 1 1 3 1 3 0 2 0 1 0 4 0 2 1 2	4 1 4 4 2 1 4 2	1 2 1 2 1 2	FD 2 2 1 0 1	3 16 5 13 3	1 2 5 4	1 1 4 2 3 2 5 2	BS 0 1 0 0	0 1 2 1	-6 -8 -12	2 nd	3PT% FT% FG%	3-11 1-1 12-29	27.3% 100% 41.4%
13 Derrick Walker F 31.55 8-9 1 Alonzo Verge Jr. G 29:18 2-10 5 Bryce McGowens G 29:18 2-10 30 Keisei Tominaga G 20:19 1-4 0 C.J. Wilcher 21:14 4-9 10 Kobe Webster 19:55 5-8 14 Trevor Lakes 11:02 0-0 35 Eduardo Andre 07:53 1-1 4 Jackson Cronin 00:12 0-0	0-0 0 0-1 6 1-7 1-4 2-4 2-4 0-0 0-0 0-0 0-0	0-0 1-1 2-2 0-0 0-1 1-3 0-0 2-4	0 1 1 3 1 3 0 2 0 1 0 4 0 2 1 2	1 4 2 1 4 2	1 2 1 2 1 2	2 2 1 0 1	16 5 13 3	2 5 4	4 2 3 2 5 2	1 0 0	1 2 1	-8 -12	2 nd	FT% FG%	1-1 12-29	100% 41.4%
1 Alonzo Verge Jr. G 29:18 2-10 5 Bryce McGowens G 32:08 5:14 00 Kelsei Tominaga G 20:19 1:4 0 G.J. Wilcher 2:11:4 49 10 Kobe Webster 11:55 5:8 14 Trevor Lakes 11:02 0:0 35 Eduardo Andre 07:53 1:1 4 Jackson Cronin 00:12 0:0	0 0-1 5 1-7 1-4 2-4 2-4 0-0 0-0 0-0 0-0	1-1 2-2 0-0 0-1 1-3 0-0 2-4	1 3 1 3 0 2 0 1 0 4 0 2 1 2	4 4 2 1 4 2	2 1 2 1 2	2 1 0 1	5 13 3	5 4	32 52	0 0	2 1	-12	2 nd	FG%	12-29	41.4%
5 Bryce McGowens G 32:08 5:16 30 Keisei Tominaga G 21:19 1:4 0 C.J. Wilcher 21:14 4:99 10 Kobe Webster 19:55 5-8 14 Trevor Lakes 11:02 0:0 35 Eduardo Andre 07:53 1:1 4 Jackson Cronin 00:12 0:0 Tearm Tearm 1:12 1:12	5 1-7 1-4 2-4 2-4 0-0 0-0 0-0	2-2 0-0 0-1 1-3 0-0 2-4	1 3 0 2 0 1 0 4 0 2 1 2	4 2 1 4 2	1 2 1 2	1 0 1	13 3	4	5 2	0	1					
30 Keisei Tominaga G 20:19 1-4 0 C.J. Wilcher 21:14 4-9 10 Kobe Webster 11:55 5-8 14 Trevor Lakes 11:02 0-0 35 Eduardo Andre 07:53 1-1 4 Jackson Cronin 00:12 0-0 Team	1-4 2-4 2-4 0-0 0-0 0-0	0-0 0-1 1-3 0-0 2-4	0 2 0 1 0 4 0 2 1 2	2 1 4 2	2 1 2	0	3	1				-4		3PT%	4 12	
0 C.J. Wilcher 21:14 4-9 10 Kobe Webster 19:55 5-8 14 Trevor Lakes 11:02 0-0 35 Eduardo Andre 07:53 1-1 4 Jackson Cronin 00:12 0-0 Team 0-12 0-0	2-4 2-4 0-0 0-0 0-0	0-1 1-3 0-0 2-4	0 1 0 4 0 2 1 2	1 4 2	1 2	1			4 4		0				4-12	33.3%
10 Kobe Webster 19:55 5-8 14 Trevor Lakes 11:02 0-0 35 Eduardo Andre 07:53 1-1 4 Jackson Cronin 00:12 0-0 Team	2-4 0-0 0-0 0-0	1-3 0-0 2-4	0 4 0 2 1 2	4	2							-13		FT%	5-10	50%
14 Trevor Lakes 11:02 0-0 35 Eduardo Andre 07:53 1-1 4 Jackson Cronin 00:12 0-0 Team	0-0 0-0 0-0	0-0 2-4	0 2	2		2	10		0 1	0	0	-8	GM	FG%	27-60	45.0%
35 Eduardo Andre 07:53 1-1 4 Jackson Cronin 00:12 0-0 Team 00:12 0-0 0	0-0	2-4	1 2		0		13	2	1 0	0	1	1		3PT%	7-23	30.4%
4 Jackson Cronin 00:12 0-0 Team	0-0						0		0 1	0	0	-6		FT%	6-11	54.5%
Team		0-0		3	5	3	4	0	0 2	0	0	-2	-	Dead	Ball Rebo	unds: 2, 0
			0 0	0	0	0	0	0	0 0	0	0	-2				
Totals 27-6			2 0	2			0	1	0							
	0 7-23	6-11	6 2	1 27	15	12	67	15 1	15 12	1	5	-12				
Michigan St 79 Record:	13-2 (4-0 3P) FT	Beb	ounds	E	uls				в	ocks			Shooti	ng By Pe	riod
NO. Name Min M-A	M-A	M-A	OR	DR TOT			TP	AS	TO S	BS		+/-		FG%	17-31	54.8%
10 Joey Hauser F 21:13 1-3	0-1	1-1	2	68	3	1	3	5	3 1	0	0	8		3PT%	3-8	37.5%
30 Marcus Bingham Jr. F 19:04 2-4	0-1	0-0	0	4 4	0	0	4	1	0 1	0	0	-1		FT%	1-2	50%
44 Gabe Brown F 32:35 6-15	5 2-5	0-0	0	4 4	1	2	14	1	1 4	2	0	16	2nd	FG%	12-25	48.0%
2 Tyson Walker G 22:40 3-6	2-3	2-2	0	0 0	2	2	10	5	2 2	0	0	6		3PT%	5-9	55.6%
5 Max Christie G 30:34 7-9	3-4	4-4	2	2 4	1	2	21	1	3 1	0	0	0		FT%	12-17	70.6%
11 A.J. Hoggard 20:10 3-5	0-0	0-1	1	1 2	1	2	6	3	7 1	2	0	11	GM	FG%	29-56	51.8%
25 Malik Hall 22:18 5-6	1-1	1-5	2	46	1	3	12	2	1 1	1	0	8		3PT%	8-17	47.1%
34 Julius Marble 12:48 1-2	0-0	1-2	2	2 4	2	1	3	0	2 0	0	0	8		FT%	13-19	68.4%
3 Jaden Akins 11:56 1-4	0-2	2-2	0	3 3	0	1	4	0	0 2	0	0	5		Dead	Ball Rebo	unds: 1, 1
22 Mady Sissoko 04:37 0-2	0-0	0-0	0	2 2	1	0	0	0	0 0	0	1	1				
1 Pierre Brooks 02:05 0-0	0-0	2-2	0	0 0	0	1	2	0	0 0	0	0	-2				
Team			2	1 3			0		0							
Totals 29-5	6 8-17	13-19	11 2	29 40	12	15	79	18	19 13	3 5	1	12				
								Teo	chnica	l Foi	uls::N	IONE				
NEB MSU	Points			IEB M	SU	_					_					
Biggest lead 5 (1 st 15:05) 16 (2 nd 1:55)	Turno				16	Per	iod		eriod S							
Best Scoring Run 6(1 st 2:59) 8(1 st 12:21)	Paint	vers			28	L		1st	2nd	TC	н					
Lead Changes 10	Secon	d Cha			28 16	N	ΕВ	34	33	67	7					
Times Tied 4	Fast E				14	⊢	-									
Time with Lead 07:00 31:24	Bench				27	MS	SU	38	41	79	Э					
Time with Lead 07:00 31:24	Dencr	·		21 2	<i>L</i> /	L		L	I	I						

			-			-	_	-	-	-	-	_	-	-	_	_	_		-			
		R	۶U	TG	ERS	9	93,	Ν		BR	? A	Sł	(4	6 ۱	5							
NCAA						Ne 18/22	I Baski ebras Jersey 2021-2	ka Mike	at F	Rutg ena, F	jers Pisca	3					_			Game Du Attend	me: 2:00 P uration: 1:5 dance: 8,00	58
Nebraska - 65		Reco	ord: 6	6-10 (0-5)											0	fficials	s: Court	ney Gree	in, Ke	ly Pfeifer, E	srandon Cru	ız
			FG	3P	FT	Ret	ound	is	Fou	ıls .					Blo	cks		S	hoot	ing By P	eriod	1
NO. Name		Min	M-A	M-A	M-A	R	DR T	т	PF	FD	TP	AS	то	ST	BS	BA	+/-	1 st F	G%	13-26	50.0%	
11 Lat Mayen	F	22:32	2-4	0-2	0-0	0	4	4	3	1	4	0	3	0	0	0	-3	3	РТ%	2-10	20.0%	
13 Derrick Walke	er F	22:05	6-11	0-0	0-1	2	4	6	3		12	1	0	1	1	0	-4	F	Т%	3-5	60%	
1 Alonzo Verge	Jr. G	20:09	2-7	0-1	0-1	0	1	1	3	2	4	4	2	1	0	1	-17	2nd F	G%	13-27	48.1%	
5 Bryce McGov			5-9	1-2		0		2	3		17	1	4	1	0	0	-17	3	РТ%	4-8	50.0%	
30 Keisei Tomina	aga G	22:01	2-5	2-5		-			2	0	6	2	0	0	0	0	-13	F	Т%	4-7	57.1%	
0 C.J. Wilcher		26:30	4-6	2-4		-	-		1	3	11	1	0	0	0	0	-21	GM F	G%	26-53	49.1%	
10 Kobe Webster	r	18:15	2-4	1-2					0	1	5	2	2	1	0	0	-16		PT%	6-18	33.3%	
14 Trevor Lakes		16:42	0-2	0-2		1		2	2	0	0	1	1	0	1	0	-26	F	Т%	7-12	58.3%	
35 Eduardo Andr		14:46	3-4	0-0		0		3	1	1	6	0	2	1	1	0	-21		Dead	I Ball Reb	ounds: 0, 0	J
23 Keon Edward	-	03:45	0-0	0-0		0	-	0	0	0	0	0	0	0	0	0	-1					
4 Jackson Cror	iin	01:33	0-1	0-0		0		0	0	0	0	0	0	0	0	0	-1					
Team						1		2			0		0									
Totals		2	26-53	3 6-18	7-12	4	17 2	1	18	17	65	12	14	5	3	1	-28					
												Te	echr	nical	Fou	ls::N	IONE					
Rutgers - 93				9-5 (3-1)	1	1 -			1-		-	_	-	-	1		-	<u> </u>				1
NO. Name			FG M-A	3P M-A	FT M-A		ebou	nas TOT		DUIS	TP	AS	тс	ST	BI	DCKS BA	+/-	1 st F		ing By P		
11 Clifford Omori	uvi C		M-A	M-A	0-0	0	2	2	3	1	10	0 0	2	0	1	<u>ВА</u>	5		G% РТ%	16-31 2-8	51.6% 25.0%	
0 Geo Baker	Jyi C G		2-7	1-4	0-0	1	2	2	2	3	5	6	2	2	0	0	5		P1% T%	2-8	25.0%	
4 Paul Mulcahv	G		2=/ 5-11	0-2	0-0	5	2	7	3		10		4	1	0	1	13	2 nd F		19-29	65.5%	
22 Caleb McCon			3-4	1-1	0-0	0	2	2	4		7	4	3	2	0	0	4	-	сі,6 РТ%	8-10	80.0%	
24 Ron Harper Jr			3-13	3-6	10-10	1	3	4	0	5	29		0	1	0	0	24		T%	3-3	100%	
21 Dean Reiber			4-6	2-2	0-0	0	4	4	2	0	10		0	0	0	0	20	GM F		35-60	58.3%	
5 Aundre Hvatt		20:27	4-6	2-2	3-4	0	6	6	1	3	13		0	0	0	0	33		сіла РТ%	10-18	55.6%	
2 Jalen Miller		16:43	2-3	0-0	0-0	1	2	3	1	1	4	0	0	2	0	0	19	-	т%	13-14	92.9%	
35 Ralph Agee			0-0	0-0	0-0	0	0	0	0	0	0	ō	0	1	0	0	-1	<u> </u>	Deer	Ball Reb		
1 Oskar Palmou	uist	03:45	0-0	0-0	0-0	0	1	1	0	0	0	0	1	0	0	0	1		Douc	Dun noo	501103.0,0	<i>.</i>
45 Jaden Jones		03:45	2-3	1-1	0-0	0	0	0	0	0	5	0	0	0	0	1	1					
25 Aiden Terry		02:15	0-0	0-0	0-0	0	3	3	1	0	0	1	1	0	0	0	3					
55 Luke Nathan		02:15	0-0	0-0	0-0	0	0	0	0	0	0	0	0	0	0	0	3					
Team						1	1	2			0		0									
Totals		3	5-60	10-18	13-14	9	28	37	17	' 18	93	23	13	9	1	3	28					
												Te	echr	nical	Fou	ls::N	IONE					
	NEB	RU						_	_	_												
Biggest lead		30 (2 nd 0:5	55)	Points			NEB	RU		Per	riod	by F										
	- () -		~	Turno	/ers		13	25		L		1st	2	nd	TO	Г						
Best Scoring Run	. (11(1 st 8:2	U)	Paint			34	44		N	ΕВ	31	1 3	34	65							
Lead Changes	3		_		d Chan	ice	9	7		L		1	1									
Times Tied Time with Lead	4 05:36	31:27		Fast B	reaks	_	10	16		B	U	44	4	19	93							
				Bench			22	- 32	,	1	-	1.11	1	-								

2021-22 BOXSCORES

NCAA

Wisconsin - 73

NO. 25 ILLINOIS 81, NEBRASKA 71

							-							- (-	<u> </u>							
vc/	44					-	11	linoi 22 Pn	ketball is at nacle E braska	Nel Bank	oras	ska									Game I	Time: 7:37 F Duration: 2:0 dance: 14,06
					o o /r	~												Off	icial	s: Rob Riley,	, Don Daily	, Brooks Wel
iiinoi	is - 81		R	ecord: 1 FG	2-3 (5- 3P	-0) FT	De	bou	ndo	Fo	uls		-	1		Blo	oko		E.	Shootir	ng By Pe	nind
NO.	Name		Min	M-A	M-A	M-A		DR			FD	ΤР	AS	то	ST	BS	BA	+/-	1'	st FG%	14-30	46.7%
3	Jacob Grandis	son F	35:23	5-9	2-6	0-0	0	3	3	1	0	12	4	3	0	1	0	9		3PT%	3-10	30.0%
21	Kofi Cockburn	0	30.13	8-18	0-0	0-5	5	8	13	4	6	16	1	2	1	1	0	-7		FT%	0-3	0%
1	Trent Frazier	G	38:14	9-18	3-6	8-10	1	1	2	3	6	29	5	1	4	0	1	8	2	nd FG%	17-36	47.2%
11	Alfonso Plumr	mer G	30:04	4-12	1-5	0-0	0	0	0	0	1	9	1	1	0	0	1	-2		3PT%	4-9	44.4%
20	Da'Monte Will	iams G	33:11	1-2	1-2	0-0	1	3	4	2	0	3	1	1	1	0	0	3		FT%	12-16	75%
33	Coleman Haw	/kins	12:06	2-4	0-0	0-0	4	4	8	2	0	4	0	0	0	1	0	14	G	M FG%	31-66	47.0%
4	Omar Payne		09:47	2-3	0-0	4-4	2	3	5	3	2	8	0	1	0	4	0	17		3PT%	7-19	36.8%
0	Brandin Podzi	iemski	04:33	0-0	0-0	0-0	0	1	1	0	0	0	0	0	0	0	0	6	L	FT%	12-19	63.2%
10	Luke Goode		06:29	0-0	0-0	0-0	1	1	2	0	0	0	1	0	0	1	0	2		Dead B	Ball Rebo	ounds: 2, 0
Tean	n						1	3	4			0		0								
Tota	ıls			31-66	7-19	12-19	15	27	42	15	15	81	13	9	6	8	2	10				
	-					-	-				-		Т	echr	nical	Foul	s: N	ONE				
lebra	nska - 71		R	ecord: 6	-11 (0-	-6)																
				FG	3P	FT	Re	bou	nds	Fo	uls	ΤР	AS	то	ет	Blo	cks	+/-		Shootir	ng By Pe	eriod
NO.	Name		Min	M-A	M-A	M-A	OR	DR	TOT	PF	FD		~5	10	31	BS	BA		15	st FG%	12-28	42.9%
11	Lat Mayen	F	33:39	2-5	2-2	0-0	0	6	6	4	0	6	0	0	0	0	2	-8		3PT%	5-9	55.6%
13	Derrick Walke	er F	27:52	7-11	0-0	0-0	3	4	7	2	1	14	2	2	1	0	1	-11		FT%	5-5	100%
1	Alonzo Verge	Jr. G	29:36	5-13	0-1	4-4	0	4	4	3	2	14	9	5	0	0	2	-1	2	nd FG%	15-31	48.4%
5	Bryce McGow	ens G	34:40	6-15	1-2	6-7	2	4	6	3	8	19	0	1	0	1	3	-5		3PT%	1-3	33.3%
30	Keisei Tomina	aga G	25:47	3-6	2-3	0-0	0	2	2	1	0	8	1	0	1	0	0	14		FT%	6-9	66.7%
35	Eduardo Andr	e	12:08	1-2	0-0	0-1	0	4	4	2	2	2	0	1	1	1	0	1	G	MFG%	27-59	45.8%
0	C.J. Wilcher		22:00	2-5	1-3	1-2	1	1	2	0	1	6	0	1	1	0	0	-25		3PT% FT%	6-12 11-14	50.0% 78.6%
10	Kobe Webste	r	14:18	1-2	0-1	0-0	0	0	0	0	1	2	1	1	0	0	0	-15	L			78.6% ounds: 2.0
Tean	n						0	0	0			0		0						Dead	sali kebo	iunas: 2, u
Tota	lls			27-59	6-12	11-14	6	25	31	15	15	71	13	11	4	2	8	-10				
													Т	echr	nical	Foul	ls: N	ONE				
		ILL	N	EB		oints fr			ILL	NI	EB											
Bigg	est lead	10 (2 nd 1:05)	12 (1	st 15:59		urnove		-	14	-	2	Pe	erioc	1 by F		od So nd	TO					
Best	Scoring Run	11 (1 st 5:43)	13 (2 1	nd 19:43		aint			44		6	+						4				
Lead	Changes		5			econd	Cha	nce	13		0		LL	31	1	50	81					
Time	s Tied		3		Fa	ast Bre	aks		8		9	L.										
Time	e with Lead	20:16	16	5:40	В	ench			12	1	0		IEB	34	13	37	71					

 Time with Lead
 20:16
 16:40
 Bench
 12
 10
 Number of the second
NC	-						N	al Basi lebra 22 Mac 2021-	aska key /	a at Arena,	Pun	due t Lafa				or	ficials	Chris	Beaver	r Lewis G	Game Tir Game Du Attenda	ration: nce: 14
Nebra	aska - 65		Re	cord: 6-	-12 (0-7)										0.	nenuia	. onna	Joures	, como o	unoun, re	ny ogi
				FG	3P	FT		bour	nds	Fo		ΤР	AS	то	ST	Blo		+/-			ng By Pe	riod
NO.	Name		Min	M-A	M-A	M-A			тот	PF	FD		20	-	51	BS	BA		1 st	FG%	12-28	42.9
11	Lat Mayen	F		3-9	1-3	0-0	2	6	8	3	0	7	1	3	1	1	0	-21		3PT%	6-10	60.0
13	Derrick Walke			3-8	0-0	2-2	2	2	4	5	3	8	2	3	0	0	3	-8		FT%	3-4	75
1	Alonzo Verge			4-8	1-2	1-3	1	2	3	1	3	10	2	з	1	0	0	-26	2 nd	FG%	14-29	48.
5	Bryce McGov			4-9	1-2	0-1	1	4	5	3	4	9	1	1	1	0	2	-21		3PT%	2-9	22.2
30	Keisei Tomina			4-5	2-3	1-2	1	2	3	1	1	11	1	0	2	0	0	-15		FT%	2-9	22.3
35	Eduardo Andr	e	12:50	2-3	0-0	1-5	0	2	2	4	3	5	1	4	0	0	0	-20	GM	I FG%	26-57	45.6
0	C.J. Wilcher		28:39	4-7	2-5	0-0	0	1	1	1	0	10	1	1	0	0	0	-20		3PT%	8-19	42.1
10	Kobe Webster		27:54	2-7	1-3	0-0	0	2	2	1	2	5	5	2	1	0	0	-10		FT%	5-13	38.5
23	Keon Edward		06:38	0-1	0-1	0-0	0	1	1	2	0	0	0	0	0	0	0	7		Dead	Ball Rebo	unds:
4	Jackson Cror	nin	01:24	0-0	0-0	0-0	0	0	0	0	0	0	0	0	0	0	0	-1				
Tear	m						1	1	2			0		0								
Tota	ls			26-57	8-19	5-13	8	23	31	21	16	65	14	17	6	1	5	-27				
													T	echr	nical	Fou	ls::N	ONE				
Purdu	ue - 92		Re	cord: 14	1-2 (3-2	0																
				FG	3P	FT	B	ebou	nds	Fo	uls					Ble	ocks			Shooti	ng By Pe	riod
NO.	Name		Min	M-A	M-A	M-A	OR	DR	тот	PF	FD	тр	AS	то	ST	BS	BA	+/-	1 st	FG%	17-34	50.0
0	Mason Gillis	F	24:11	3-8	2-4	0-0	1	6	7	2	1	8	1	0	2	0	0	28	1	3PT%	5-14	35.7
15	Zach Edev	С	19:58	9-12	0-0	4-9	4	5	9	2	7	22	0	0	0	2	0	21		FT%	9-10	90
11	Isaiah Thomp	son G	21:07	0-6	0-6	0-0	0	2	2	1	1	0	2	2	1	0	0	13	2nd	FG%	15-31	48.4
23	Jaden Ivey	G	22:56	5-10	2-5	5-6	2	2	4	2	4	17	5	1	1	0	0	31	r -	3PT%	4-15	26.7
55	Sasha Stefan	ovic G	26:49	1-7	1-7	6-6	2	1	3	2	4	9	3	2	0	1	0	22		FT%	10-17	58.8
	Eric Hunter Jr		17:29						3	1	1	8	2	0	0	0	0	13	GM	FG%	32-65	49 2
2		r	17:29	3-5	1-1	1-1	1	2														
2 50	Trevion William		17:29	3-5 5-8	1-1 0-0	1-1 0-0	1	2	5	1	0	10	3	1	1	0	1	5		3PT%	9-29	
-										1	0	10 10	3	1	1	0	1	5		3PT% FT%	9-29 19-27	
50	Trevion William		18:38	5-8	0-0	0-0	2	3	5									· ·		FT%	19-27	70.4
50 3	Trevion Willian Caleb Furst	ms	18:38 15:49	5-8 3-3	0-0 1-1	0-0 3-5	2 2	3 0	5 2	2	3	10	0	1	0	0	0	-1		FT%		70.4
50 3 25	Trevion William Caleb Furst Ethan Morton	ms man	18:38 15:49 13:36	5-8 3-3 0-1	0-0 1-1 0-1	0-0 3-5 0-0	2 2 0	3 0 0	5 2 0	2	3 0	10 0	0 2	1 0	0	0	0	-1 -9		FT%	19-27	70.4
50 3 25 5	Trevion William Caleb Furst Ethan Morton Brandon New	ms man	18:38 15:49 13:36 13:51	5-8 3-3 0-1 2-4	0-0 1-1 0-1 2-4	0-0 3-5 0-0 0-0	2 2 0 0	3 0 0 4	5 2 0 4	2 0 2	3 0 0	10 0 6	0 2 0	1 0 1	002	0 2 0	0 0 0	-1 -9 8		FT%	19-27	70.4
50 3 25 5 14	Trevion William Caleb Furst Ethan Morton Brandon New Jared Wulbru	ms man	18:38 15:49 13:36 13:51 01:24	5-8 3-3 0-1 2-4 0-0	0-0 1-1 0-1 2-4 0-0	0-0 3-5 0-0 0-0 0-0	2 2 0 0 0	3 0 0 4 0	5 2 0 4 0	2 0 2 1	3 0 0	10 0 6 0	0 2 0 0	1 0 1 0	0 0 2 0	0 2 0 0	0 0 0 0 0	-1 -9 8 1		FT%	19-27	70.4
50 3 25 5 14 21	Trevion William Caleb Furst Ethan Morton Brandon New Jared Wulbrun Matt Frost	ms man n	18:38 15:49 13:36 13:51 01:24 01:24	5-8 3-3 0-1 2-4 0-0 0-0	0-0 1-1 0-1 2-4 0-0 0-0	0-0 3-5 0-0 0-0 0-0 0-0	2 2 0 0 0 0	3 0 4 0	5 2 0 4 0	2 0 2 1 0	3 0 0 0	10 0 6 0 0	0 2 0 0 0	1 0 1 0	0 0 2 0	0 2 0 0 0	0 0 0 0	-1 -9 8 1		FT%	19-27	70.4
50 3 25 5 14 21 22	Trevion William Caleb Furst Ethan Morton Brandon New Jared Wulbrun Matt Frost Chase Martin Carson Barret	ms man n	18:38 15:49 13:36 13:51 01:24 01:24 01:24	5-8 3-3 0-1 2-4 0-0 0-0 0-0	0-0 1-1 2-4 0-0 0-0 0-0	0-0 3-5 0-0 0-0 0-0 0-0 0-0	2 2 0 0 0 0 0 0	3 0 4 0 0	5 2 0 4 0 0 1	2 0 2 1 0 0	3 0 0 0 0 0	10 0 6 0 0 0	0 2 0 0 0 0	1 0 1 0 1 0	0 0 2 0 0 0 0 0	0 2 0 0 0 0	000000000000000000000000000000000000000	-1 -9 8 1 1		FT%	19-27	70.4
50 3 25 5 14 21 22 34	Trevion Williau Caleb Furst Ethan Morton Brandon New Jared Wulbrun Matt Frost Chase Martin Carson Barret m	ms man n	18:38 15:49 13:36 13:51 01:24 01:24 01:24	5-8 3-3 0-1 2-4 0-0 0-0 0-0	0-0 1-1 2-4 0-0 0-0 0-0	0-0 3-5 0-0 0-0 0-0 0-0 0-0	2 0 0 0 0 0 0 0 0	3 0 4 0 1 1 0	5 2 0 4 0 0 1 1	2 0 2 1 0 0 0	3 0 0 0 0 0	10 0 6 0 0 0 2	0 2 0 0 0 0	1 0 1 0 1 0 1	0 0 2 0 0 0 0 0	0 2 0 0 0 0	000000000000000000000000000000000000000	-1 -9 8 1 1		FT%	19-27	70.4
50 3 25 5 14 21 22 34 Tear	Trevion Williau Caleb Furst Ethan Morton Brandon New Jared Wulbrun Matt Frost Chase Martin Carson Barret m	ms man n	18:38 15:49 13:36 13:51 01:24 01:24 01:24	5-8 3-3 0-1 2-4 0-0 0-0 0-0 1-1	0-0 1-1 2-4 0-0 0-0 0-0 0-0 0-0	0-0 3-5 0-0 0-0 0-0 0-0 0-0 0-0	2 0 0 0 0 0 0 0 0 0 0	3 0 4 0 1 1 0	5 2 0 4 0 0 1 1 1 0	2 0 2 1 0 0 0	3 0 0 0 0 0 0	10 0 6 0 0 0 2 0	0 2 0 0 0 0 1 1 9	1 0 1 0 1 0 1 0 1 0 10	0 0 2 0 0 0 0 0 0 7	0 2 0 0 0 0 0 0 0 5	0 0 0 0 0 0 0	-1 -9 8 1 1 1	L	FT%	19-27	70.4
50 3 25 5 14 21 22 34 Tear	Trevion Williau Caleb Furst Ethan Morton Brandon New Jared Wulbrun Matt Frost Chase Martin Carson Barret m	ms man n tt	18:38 15:49 13:36 13:51 01:24 01:24 01:24 01:24	5-8 3-3 0-1 2-4 0-0 0-0 0-0 1-1 32-65	0-0 1-1 2-4 0-0 0-0 0-0 0-0 0-0	0-0 3-5 0-0 0-0 0-0 0-0 0-0 0-0	2 0 0 0 0 0 0 0 0 0 0	3 0 4 0 1 1 0	5 2 0 4 0 1 1 0 41	2 0 2 1 0 0 0 16	3 0 0 0 0 0 0	10 0 6 0 0 0 2 0	0 2 0 0 0 0 1 1 19	1 0 1 0 1 0 1 0 1 0 10	0 0 2 0 0 0 0 0 0 7	0 2 0 0 0 0 0 0 0 5	0 0 0 0 0 0 0	-1 -9 8 1 1 1 1 27		FT%	19-27	70.4
50 3 25 5 14 21 22 34 Tear Tota	Trevion Williar Caleb Furst Ethan Morton Brandon New Jared Wulbrun Matt Frost Chase Martin Carson Barret m	ms man n tt	18:38 15:49 13:36 13:51 01:24 01:24 01:24 01:24	5-8 3-3 0-1 2-4 0-0 0-0 0-0 1-1 32-65	0-0 1-1 0-1 2-4 0-0 0-0 0-0 0-0 9-29	0-0 3-5 0-0 0-0 0-0 0-0 0-0 0-0 19-27	2 0 0 0 0 0 0 0 0 0 0	3 0 4 0 1 1 0 27	5 2 0 4 0 1 1 0 41 8 PI	2 0 2 1 0 0 0 0 16	3 0 0 0 0 0 0 21	10 0 6 0 0 2 0 92	0 2 0 0 0 0 1 1 19	1 0 1 0 1 0 1 0 10 echr	0 0 2 0 0 0 0 0 0 7 7	0 2 0 0 0 0 0 0 5 Fou	0 0 0 0 0 0 0 1 1 1 5::N	-1 -9 8 1 1 1 1 27		FT%	19-27	70.4
50 3 25 5 14 21 22 34 Tear Tota	Trevion Williau Caleb Furst Ethan Morton Brandon New Jared Wulbrun Matt Frost Chase Martin Carson Barrel m n dis	man n tt 0 (1 st 20:00) 3	18:38 15:49 13:36 13:51 01:24 01:24 01:24 01:24 01:24 01:24	5-8 3-3 0-1 2-4 0-0 0-0 1-1 32-65	0-0 1-1 0-1 2-4 0-0 0-0 0-0 0-0 0-0 9-29 Points	0-0 3-5 0-0 0-0 0-0 0-0 0-0 0-0 19-27	2 0 0 0 0 0 0 0 0 0 0	3 0 4 0 1 1 1 0 27 NEE	5 2 0 4 0 1 1 0 41 41 8 PI	2 0 2 1 0 0 0 0 0 16	3 0 0 0 0 0 0 21	10 0 6 0 0 2 0 92	0 2 0 0 0 0 1 1 19	1 0 1 0 1 0 1 0 10 echr	0 0 2 0 0 0 0 0 0 7 7	0 2 0 0 0 0 0 0 5 Fou	0 0 0 0 0 0 1 Is: :N	-1 -9 8 1 1 1 1 27		FT%	19-27	70.4
50 3 25 5 14 21 22 34 Tear Tota Bigg Best	Trevion Williar Caleb Furst Ethan Morton Brandon New Jared Wulbrun Matt Frost Chase Martin Carson Barrel m als gest lead t Scoring Run	man n tt 0 (1 st 20:00) 3 6(1 st 3:19) 1	18:38 15:49 13:36 13:51 01:24 01:24 01:24 01:24	5-8 3-3 0-1 2-4 0-0 0-0 1-1 32-65 32-65	0-0 1-1 0-1 2-4 0-0 0-0 0-0 0-0 0-0 9-29 Points Turno Paint	0-0 3-5 0-0 0-0 0-0 0-0 0-0 19-27 s from	2 2 0 0 0 0 0 0 0 14	3 0 4 0 1 1 1 0 27 NEE 7 24	5 2 0 4 0 0 1 1 0 41 41 8 PI 2 4	2 0 2 1 0 0 0 0 16	3 0 0 0 0 0 0 0 21	10 0 6 0 0 2 0 92	0 2 0 0 0 1 1 19 T	1 0 1 0 1 0 1 0 10 echr	0 0 2 0 0 0 0 0 7 7 nical	0 2 0 0 0 0 0 5 Fou TO	0 0 0 0 0 0 0 0 1 s::N	-1 -9 8 1 1 1 1 27		FT%	19-27	70.4
50 3 25 5 14 21 22 34 Tear Tota Bigg Best Leac	Trevion Williar Caleb Furst Ethan Morton Brandon New Jared Wulbrur Matt Frost Chase Martin Carson Barrel m Is gest lead I Scoring Run d Changes	man n tt 0 (1 st 20:00) 3 6(1 st 3:19) 1 0	18:38 15:49 13:36 13:51 01:24 01:24 01:24 01:24 01:24 01:24	5-8 3-3 0-1 2-4 0-0 0-0 1-1 32-65 32-65 32-65 32-65 32-65	0-0 1-1 0-1 2-4 0-0 0-0 0-0 0-0 9-29 Points Turno Paint Secon	0-0 3-5 0-0 0-0 0-0 0-0 0-0 19-27 s from vvers	2 2 0 0 0 0 0 0 0 14	3 0 4 0 1 1 0 4 27 NEE 7 24 4	5 2 0 4 0 1 1 0 41 41 B PI 2 4 4 4 2	2 0 2 1 0 0 0 0 0 16 JR 28 66	3 0 0 0 0 0 0 0 21	10 0 6 0 0 2 0 92	0 2 0 0 1 1 19 T	1 0 1 0 1 0 1 0 10 echr	0 0 2 0 0 0 0 0 7 7 nical	0 2 0 0 0 0 0 0 5 Fou	0 0 0 0 0 0 0 0 1 s::N	-1 -9 8 1 1 1 1 27		FT%	19-27	70.4
50 3 25 5 14 21 22 34 Tear Tota Bigg Best Leac Time	Trevion Williar Caleb Furst Ethan Morton Brandon New Jared Wulbrun Matt Frost Chase Martin Carson Barrel m als gest lead t Scoring Run	man n tt 0 (1 st 20:00) 3 6(1 st 3:19) 1	18:38 15:49 13:36 13:51 01:24 01:24 01:24 01:24 01:24 01:24	5-8 3-3 0-1 2-4 0-0 0-0 1-1 32-65 32-65 32-65 32-65	0-0 1-1 0-1 2-4 0-0 0-0 0-0 0-0 9-29 Points Turno Paint Secon	0-0 3-5 0-0 0-0 0-0 0-0 0-0 19-27 s from vers	2 2 0 0 0 0 0 0 0 14	3 0 4 0 1 1 1 0 27 NEE 7 24	5 2 0 4 0 1 1 0 41 41 8 PI 2 4 4 4 2	2 0 2 1 0 0 0 0 16	3 0 0 0 0 0 0 0 0 21	10 0 6 0 0 2 0 92	0 2 0 0 0 1 1 19 T	1 0 1 0 1 0 1 0 1 0 1 0 10 echr Peric	0 0 2 0 0 0 0 0 7 7 nical	0 2 0 0 0 0 0 5 Fou TO	0 0 0 0 0 0 0 0 1 s::N	-1 -9 8 1 1 1 1 27		FT%	19-27	31.0 70.4 uunds: 3

NO. 7 PURDUE 93, NEBRASKA 65

<text><text><text><text><text> And Base de la /text></text></text></text></text>				IN	DI/	٨NA	7	8,	NE	= :	BR/	45	K/	7	1						
Indiana - 78 Record: 13-4 (4-3) FOUS TP AS TO STO Blocks I/I Shooting By Period 12 Miller Kopp F 21:10 2.7 1.5 2.2 0 2 2 1 7 0 0 1 0 0 1 0 0 1 0 0 1 0 0 1 0 0 1 0 0 1 0 0 1 0 0 1 0 0 1 1 0 0 1 1 0 0 1 1 0 0 1 1 0	NC						Inc	diana 22 Pinna	a at acle B	Ne	brask Arena, L	ka	I			Off	icials:	Bob	Biley Fric C	Game Du Attenda	ration: 2:15 ince: 15,290
NO. Name Min MA Ma No. Row Tor Fire PI AS TO STO ST Blocks H 12. Miller Kopp F 21.01 2.7 1.5 2.2 0 2 2 1 7 0 0 1 0 0 1 0 0 1 0 0 1 0 0 1 0 0 1 0 0 1 0 0 1 0 0 1 0 0 1 1 0 0 1 1 0 0 1 1 0 0 1 1 0 0 1 0 <th>India</th> <th>1a - 78</th> <th>Be</th> <th>cord: 13</th> <th>-4 (4-3</th> <th>)</th> <th></th> <th>,</th> <th></th>	India	1a - 78	Be	cord: 13	-4 (4-3)														,	
NO. Name Min Max Ma							Rel	boun	ds	Fo	uls _				Blo	ocks		Г	Shootin	ng By Pe	eriod
22 Tray co Jackson-Davis F 20.39 10.16 0 3.8 3 9 7.2 4 4.2 20 1 1 0 0 1 1 0 0 1 1 0 0 1 1 0 0 1 1 0 0 1 1 0 0 1 1 0 0 1 1 0 0 1 1 0 0 1 1 0 0 1 1 0 0 1 1 0 0 1 1 0 0 1 1 0	NO.	Name	Min	M-A	M-A	M-A	OR	DR 1	тот	PF	FD	PA	SIC) SI	BS	BA	+/-	1	st FG%	16-26	61.5%
25 Rate Thompson F 24:22 3:6 0 0 7 2 5 7 3 4 12 0 0 1 1 1 0 0 3 4 12 0 0 1 1 1 1 1 1 1 1 1 1 1 1 0 <td>12</td> <td>Miller Kopp F</td> <td>21:10</td> <td>2-7</td> <td>1-5</td> <td>2-2</td> <td>0</td> <td>2</td> <td>2</td> <td>2</td> <td>1</td> <td>7 (</td> <td>) 0</td> <td>1</td> <td>0</td> <td>0</td> <td>1</td> <td></td> <th>3PT%</th> <td>1-7</td> <td>14.3%</td>	12	Miller Kopp F	21:10	2-7	1-5	2-2	0	2	2	2	1	7 () 0	1	0	0	1		3PT%	1-7	14.3%
0 Xavier Johnson G 24.45 2.5 1.2 4.4 0 0 0 4 4 0 0 0 4 4 0 0 0 4 4 0 </td <td>23</td> <td>Trayce Jackson-Davis F</td> <td>30:39</td> <td>10-16</td> <td>0-0</td> <td>3-8</td> <td>3</td> <td>9</td> <td>12</td> <td>4</td> <td>4 2</td> <td>23 0</td> <td>) 1</td> <td>1</td> <td>0</td> <td>0</td> <td>13</td> <td></td> <th>FT%</th> <td>12-16</td> <td>75%</td>	23	Trayce Jackson-Davis F	30:39	10-16	0-0	3-8	3	9	12	4	4 2	23 0) 1	1	0	0	13		FT%	12-16	75%
45 Parker Stewart G 2652 24 2.0 0.0 0 0 0 1 1 0 0 0 7.3 0<	25	Race Thompson F	24:32	3-6	0-0	6-7	2	5	7	3	4 1			1	1	0	9	2	nd FG%	11-24	45.8%
122 Jordan Geronimo 21:18 4:4 0:0 2:2 3 5 8 3 10 1 0 0 1 0 1 1 1 1 1 1 1 1 1 1 1 1 <th< td=""><td>0</td><td>Xavier Johnson G</td><td>24:45</td><td>2-5</td><td>1-2</td><td>4-4</td><td>0</td><td>0</td><td>0</td><td>4</td><td>4 !</td><td>9 5</td><td>5 5</td><td>0</td><td>0</td><td>0</td><td></td><td></td><th>3PT%</th><td>3-6</td><td>50.0%</td></th<>	0	Xavier Johnson G	24:45	2-5	1-2	4-4	0	0	0	4	4 !	9 5	5 5	0	0	0			3PT%	3-6	50.0%
1 Rob Princee 1628 0.3 0.3 0.0 0 0 0 0 1 0 0 1 0 0 1 0 0 1 0 0 1 0 0 1 0 0 1 0 0 1 0 0 1 0 0 1 0 0 1 0 0 1 0 0 1 0 0 1 1 0 0 1 1 0 0 1 1 0				2-4	2-3														FT%	8-12	66.7%
2 Michael Durr 0145 0-1 0-0 1 0 1 0	22													1			-3	G	iM FG%	27-50	54.0%
12 Trey Galloway 20.36 3-3 0-0 3-5 0 0 1 3 9 2 4 1 0 0 3 7 </td <td></td> <td></td> <td></td> <td>~ ~</td> <td></td> <td></td> <td></td> <td></td> <td>~</td> <td></td> <td></td> <td></td> <td></td> <td></td> <td></td> <td></td> <td></td> <td></td> <th></th> <td></td> <td></td>				~ ~					~												
Signar Bates 11:55 1-1 0-0 0	-					~ ~				2				0	0	-			FT%	20-28	71.4%
Team Image Image <thi< td=""><td></td><td></td><td></td><td></td><td></td><td>3-5</td><td></td><td>-</td><td>~</td><td></td><td></td><td></td><td></td><td>1</td><td></td><td>-</td><td></td><td></td><th>Dead</th><td>Ball Rebo</td><td>ounds: 5, 0</td></thi<>						3-5		-	~					1		-			Dead	Ball Rebo	ounds: 5, 0
Totals 27:50 4:13 20:29 9 21 30 22 19 78 10 14 7 2 0 7 Technical Fouls.Jackson-Davis 2 rd 855 Nebraska - 71 Record: 6-13 (6-8) No. Name M M M M No. nor Tor FF TP AS TO ST Blocks 44 11 Lat Mayon F 24:23 3.7 2.4 1.3 1.2 3 2.9 0 1 0 0 1 0 0 0 1.0 0 0 1 1.0 0 0 1 1.0 0 0 1 1.0 0 0 1 1.0 0 0 1 1.0 0 0 1 1.0 0 0 1 1.0 0 1 1.0 0 1 1.0 0 1 1.0 0 1 1.0 0 1 <	53	Tamar Bates	11:55	1-1	0-0	0-0	-			0				1	0	0	3				
Image: Second Change of the	Tear	n					0	0	0		1	0	0								
Normaka - 71 Record: 8-13 (0-8) FT Rebounds Fouls TP AS TO ST Blocks H NO. Name Min MA MA OR Pit Fouls TP AS TO ST Blocks H H HA No Pit Pit AS TO ST Blocks H H HA No Pit AS TO ST Blocks H H H No	Tota	ls		27-50	4-13	20-28	9	21	30	22	19 7	78 1	0 14	1 7	2	0	7				
$ \begin{array}{ c c c c c c c c c c c c c c c c c c c$									Τe	ech	nical	Fouls	:Jac	kson	-Dav	is 2 nd	¹ 8:55				
NO. Name Min u.s. u.s. u.s. on on on pr PAS TO ST pr as a.t. pr A on on on pr	Nohra																				
NO. Name Min Max Ma		ISKa - 71	Re	cord: 6-	13 (0-8)															
13 Derrick Waker F 1903 2.3 0.0 0.0 1 3 4 4 0 1 1 1 0 0 9.7% 1012 8.33% 1 Alonzo Verge Jr. G 30/40 7.15 1.2 4.4 1 1 2 4 0 1 1 0 0 9.7% 1012 8.33% 2# 4.4 19 4.4 19 4.4 1 1 0 0 9.7% 1012 8.33% 2# 4.0 1 1 0 0 1 1.4 7.8 1.4 5.3 6.20 1 1 1 0 0 1 1.4 7.8 1.4 5.3 6.20 1 1 1 0 0 1 1 0 0 2 2 5.7 1.1 1.2 1.2 2 1.1 1 1<0		ISKA - 71	Re				Ret	boun	ds	Fo	uls _		вто	et	Blo	ocks	. (Γ	Shootii	ng By Pe	eriod
1 Alorzo Verge Jr. G 3040 7.15 1.2 1.4 1 1 2 4 1 1 2 4 0 1 1.12 2 4 0 1 1.12 2 5 Bryce McGowens G 352 64:3 1.4 7.8 1 4 1 1 2 4 0 1 1.12 3 66:0 2 2 4 0 0 1 0 0 1 1 1 0 0 1 1 1 0 0 1 1 1 0 0 1 1 1 0 0 1 1 1 0 0 1 1 1 0 0 1 1 1 0 0 1 1 1 1 0 0 0 1 <				FG	3P	FT					· · · · ·	PA	в то	ST			+/-	1'			
5 Byoe McGovens G 3523 613 1.4 7.8 1 4 5 3 6 20 2 4 0 0 1 11 2 0 0 0 0 0 0 1 1 1 1 0 0 1 1 1 1 0 0 1 1 1 0 0 1 1 1 0 0 1 1 1 0 0 1 1 1 0 0 1 1 1 0 0 1 1 1 1 0 0 0 1 1 1 0 0 1 1 1 0 0 1 1 1 0 0 1 1 0 0 1 1 0 0 1 1 1 0 0 1 1 0 0 1 1 0 0 1 1 0 0 1 1 0 0 1 1 0 0 </td <td>NO.</td> <td>Name Lat Mayen F</td> <td>Min 24:23</td> <td>FG M-A 3-7</td> <td>3P M-A 2-4</td> <td>FT M-A 1-3</td> <td>OR 1</td> <td>DR T</td> <td>от 3</td> <td>PF 3</td> <td>FD 7</td> <td>9 0</td> <td>1</td> <td>0</td> <td>BS 0</td> <td>ВА 0</td> <td>-12</td> <td>1'</td> <th>st FG%</th> <td>12-25</td> <td>48.0%</td>	NO.	Name Lat Mayen F	Min 24:23	FG M-A 3-7	3P M-A 2-4	FT M-A 1-3	OR 1	DR T	от 3	PF 3	FD 7	9 0	1	0	BS 0	ВА 0	-12	1'	st FG%	12-25	48.0%
30 Kösei Tominaga G1625 1-2 0-0 0-0 0<	NO.	Name Lat Mayen F Derrick Walker F	Min 24:23 19:03	FG M-A 3-7 2-3	3P M-A 2-4 0-0	FT M-A 1-3 0-0	OR 1 1	DR T 2 3	от 3 4	PF 3 4	FD 7	ЭО 40	1	0	вs 0 0	ВА 0	-12 -9	1	st FG% 3PT%	12-25 5-10	48.0% 50.0%
Image: Non-section of the section of the sectin of the section of the section of the section of the sec	NO. 11 13	Name Lat Mayen F Derrick Walker F Alonzo Verge Jr. G	Min 24:23 19:03 30:40	FG M-A 3-7 2-3	3P M-A 2-4 0-0	FT M-A 1-3 0-0 4-4	OR 1 1	DR T 2 3	от 3 4 2	PF 3 4 4	FD 7 2 9 0 4 4 1	9 0 4 0 9 4	1	0 1 4	вs 0 0	ва 0 0	-12 -9 -12		st FG% 3PT% FT%	12-25 5-10 10-12	48.0% 50.0% 83.3%
0 C.J. Witcher 20.56 2.5 1.3 1.2 1 2 3 0 4 6 1 0	NO. 11 13 1	Name Lat Mayen F Derrick Walker F Alonzo Verge Jr. G	Min 24:23 19:03 30:40 35:23	FG M-A 3-7 2-3 7-15	3P M-A 2-4 0-0 1-2 1-4	FT M-A 1-3 0-0 4-4	OR 1 1 1	DR T 2 3 1 4	от 3 4 2 5	PF 3 4 4	FD T 2 9 0 4 4 1 6 2	9 0 4 0 9 4	1	0 1 4	BS 0 0	BA 0 0	-12 -9 -12 -11		st FG% 3PT% FT% nd FG%	12-25 5-10 10-12 12-26	48.0% 50.0% 83.3% 46.2%
35 Eduardo Andre 10 20:56 2.2 0.0 0.0 2 3 5 1 0 4 1 1 0 0 0 0 1 1 0<	NO. 11 13 1 5 30	Name Lat Mayen F Derrick Walker F Alonzo Verge Jr. G Bryce McGowens G Keisei Tominaga G	Min 24:23 19:03 30:40 35:23 16:25	FG M-A 3-7 2-3 7-15 6-13 1-2	3P M-A 2-4 0-0 1-2 1-4 0-0	FT M-A 1-3 0-0 4-4 7-8	OR 1 1 1 1 0	DR T 2 3 1 4 0	от 3 4 2 5 0	PF 3 4 4 3 1	FD T 2 9 0 4 4 1 6 2 0 2	9 0 4 0 9 4 2 1	1 1 3 4 1	0 1 4 0 1	BS 0 0 0 0 0 0	BA 0 0 1	-12 -9 -12 -11		st FG% 3PT% FT% nd FG% 3PT%	12-25 5-10 10-12 12-26 1-7	48.0% 50.0% 83.3% 46.2% 14.3%
I0 Kobe Webster 10:59 0-2 0-2 0-0 0 0 0 1 1 0 0 0 1 0 0 0 1 1 0 0 0 1 1 0 0 0 1 1 0 <td>NO. 11 13 1 5 30 2</td> <td>Name Lat Mayen F Derrick Walker F Alonzo Verge Jr. G Bryce McGowens G Keisei Tominaga G Trey McGowens</td> <td>Min 24:23 19:03 30:40 35:23 16:25 21:15</td> <td>FG M-A 3-7 2-3 7-15 6-13 1-2 1-2</td> <td>3P M-A 2-4 0-0 1-2 1-4 0-0 1-2</td> <td>FT M-A 1-3 0-0 4-4 7-8 0-0 4-4</td> <td>OR 1 1 1 1 0 0</td> <td>DR T 2 3 1 4 0 2</td> <td>от 3 4 2 5 0 2</td> <td>PF 3 4 4 3 1 2</td> <td>FD T 2 9 0 4 4 1 6 2 5 7</td> <td>9 0 4 0 9 4 0 2 2 1 7 1</td> <td>1 1 3 4 1</td> <td>0 1 4 0 1 2</td> <td>BS 0 0 0 0 0 0</td> <td>BA 0 0 1 1 0 0</td> <td>-12 -9 -12 -11 -2 4</td> <td>2</td> <th>FG% 3PT% FT% dFG% 3PT% FT%</th> <td>12-25 5-10 10-12 12-26 1-7 7-9</td> <td>48.0% 50.0% 83.3% 46.2% 14.3% 77.8%</td>	NO. 11 13 1 5 30 2	Name Lat Mayen F Derrick Walker F Alonzo Verge Jr. G Bryce McGowens G Keisei Tominaga G Trey McGowens	Min 24:23 19:03 30:40 35:23 16:25 21:15	FG M-A 3-7 2-3 7-15 6-13 1-2 1-2	3P M-A 2-4 0-0 1-2 1-4 0-0 1-2	FT M-A 1-3 0-0 4-4 7-8 0-0 4-4	OR 1 1 1 1 0 0	DR T 2 3 1 4 0 2	от 3 4 2 5 0 2	PF 3 4 4 3 1 2	FD T 2 9 0 4 4 1 6 2 5 7	9 0 4 0 9 4 0 2 2 1 7 1	1 1 3 4 1	0 1 4 0 1 2	BS 0 0 0 0 0 0	BA 0 0 1 1 0 0	-12 -9 -12 -11 -2 4	2	FG% 3PT% FT% dFG% 3PT% FT%	12-25 5-10 10-12 12-26 1-7 7-9	48.0% 50.0% 83.3% 46.2% 14.3% 77.8%
Team 0 0 0 0 0 0 0 Totals 24-51 6-17 17.2 20 21 71 11 13 8 0 2 -7 Technical Fouls:McGowens 1 ⁴⁶ 639 Biggest lead 10 NEB Points from IND NEB Period by Period Scoring Period Scoring Period Scoring MD 45 33 78 Times Tied 0 Fist Breaks 13 7 ND 45 33 78	NO. 11 13 1 5 30 2 0	Name Lat Mayen F Derrick Walker F Alonzo Verge Jr. G Bryce McGowens G Keisei Tominaga G Trey McGowens C.J. Wilcher	Min 24:23 19:03 30:40 35:23 16:25 21:15 20:56	FG M-A 3-7 2-3 7-15 6-13 1-2 1-2 2-5	3P M-A 2-4 0-0 1-2 1-4 0-0 1-2 1-3	FT M-A 1-3 0-0 4-4 7-8 0-0 4-4 1-2	OR 1 1 1 1 0 0 1	DR T 2 3 1 4 0 2 2	от 3 4 2 5 0 2 3	PF 3 4 4 3 1 2 0	FD 7 2 9 0 4 4 1 6 2 0 2 5 7 4 6	9 0 4 0 9 4 20 2 21 1 7 1 6 1	1 1 3 4 1 1 0	0 1 4 0 1 2 0	BS 0 0 0 0 0 0 0 0	BA 0 0 1 1 0 0 0 0	-12 -9 -12 -11 -2 4 4	2	** FG% 3PT% FT% 3PT% 3PT% FT% M FG% 3PT%	12-25 5-10 10-12 12-26 1-7 7-9 24-51 6-17	48.0% 50.0% 83.3% 46.2% 14.3% 77.8% 47.1% 35.3%
ND NEB Points from IND NEB Points from IND NEB Biggest lead 10 (1 ^{stl} 651) 0 (1 ^{stl} 20:00) Turnovers 20 41 71 11 13 8 0 2 -7 Best Scoring Run (6(1 ^{stl} 14:14) 6(1 ^{stl} 1:15) Bent 36 34 10 155 37 78 Immes Tied 0 Fast Breaks 13 7 7 7 24 20 21 71 11 13 8 0 2 -7	NO. 11 13 1 5 30 2 0 35	Name Lat Mayen F Derrick Walker F Alonzo Verge Jr. G Bryce McGowens G Kelsei Tominaga G Trey McGowens G C.J. Wilcher Eduardo Andre	Min 24:23 19:03 30:40 35:23 16:25 21:15 20:56 20:56	FG M-A 3-7 2-3 7-15 6-13 1-2 1-2 2-5 2-2	3P M-A 2-4 0-0 1-2 1-4 0-0 1-2 1-3 0-0	FT M-A 1-3 0-0 4-4 7-8 0-0 4-4 1-2 0-0	OR 1 1 1 1 1 0 0 1 2	DR T 2 3 1 4 0 2 2 3	от 3 4 2 5 0 2 3 5 5	PF 3 4 3 1 2 0 1	FD 7 2 9 0 4 4 1 6 2 0 4 5 7 4 6 0 4	9 0 9 4 0 2 2 1 7 1 6 1 4 1	1 1 3 4 1 1 0 1	0 1 4 0 1 2 0 0 0	BS 0 0 0 0 0 0 0 0 0 0	BA 0 0 1 1 0 0 0 0 0	-12 -9 -12 -11 -2 4 4 2	2	** FG% 3PT% FT% 3PT% 3PT% FT% M FG% 3PT%	12-25 5-10 10-12 12-26 1-7 7-9 24-51 6-17	48.0% 50.0% 83.3% 46.2% 14.3% 77.8% 47.1% 35.3%
IND NEB Biggest lead 10 (1 st 6.51) 0 (1 st 20:00) Turnovers 20 14 Best Scoring Run 6(1 st 1.14) 6(1 st 1.15) Paint 36 34 Lead Changes 0 Fines Tied 0 Fist Breaks 13 7 NED 20 20	NO. 11 13 1 5 30 2 0 35 10	Name Lat Mayen F Derrick Walker F Alonzo Verge Jr. G Bryce McGowens G Keisei Tominaga G Trey McGowens C.J. Wilcher Eduardo Andre Kobe Webster	Min 24:23 19:03 30:40 35:23 16:25 21:15 20:56 20:56	FG M-A 3-7 2-3 7-15 6-13 1-2 1-2 2-5 2-2	3P M-A 2-4 0-0 1-2 1-4 0-0 1-2 1-3 0-0	FT M-A 1-3 0-0 4-4 7-8 0-0 4-4 1-2 0-0	OR 1 1 1 1 0 0 1 2 0	DR T 2 3 1 4 0 2 2 3 0	от 3 4 2 5 0 2 3 5 0 0	PF 3 4 3 1 2 0 1	FD 7 2 9 0 4 4 1 6 2 0 2 5 7 4 6 0 4 0 4 0 0	9 0 9 4 9 4 20 2 12 1 7 1 6 1 4 0 10 1	1 1 3 4 1 1 0 1	0 1 4 0 1 2 0 0 0	BS 0 0 0 0 0 0 0 0 0 0	BA 0 0 1 1 0 0 0 0 0	-12 -9 -12 -11 -2 4 4 2	2	** FG% 3PT% FT% *********************************	12-25 5-10 10-12 12-26 1-7 7-9 24-51 6-17 17-21	48.0% 50.0% 83.3% 46.2% 14.3% 77.8% 47.1% 35.3% 81.0%
IND NEB Biggest lead 10 (1 st 6.51) 0 (1 st 20.00) Turnovers 20 Best Scoring Run 6(1 st 1.414) 6(1 st 1.15) Paint 36 Second Changes 0 Fines Tied 0	NO. 11 13 1 5 30 2 0 35 10	Name Lat Mayen F Derrick Walker F Alonzo Verge Jr. G Bryce McGowens G Keisei Tominaga G Trey McGowens C.J. Wilcher Eduardo Andre Kobe Webster	Min 24:23 19:03 30:40 35:23 16:25 21:15 20:56 20:56	FG M-A 3-7 2-3 7-15 6-13 1-2 1-2 2-5 2-2 0-2	3P M-A 2-4 0-0 1-2 1-4 0-0 1-2 1-3 0-0 0-2	FT M-A 1-3 0-0 4-4 7-8 0-0 4-4 1-2 0-0 0-0 0-0	OR 1 1 1 1 0 0 1 2 0 0	DR T 2 3 1 4 0 2 2 3 0 0	от 3 4 2 5 0 2 3 5 0 0 0	PF 3 4 4 3 1 2 0 1 2	FD 7 2 9 0 4 4 1 6 2 0 4 5 7 4 6 0 4 0 4 0 4 0 4 0 4 0 4 0 4 0 4	9 0 4 0 9 4 0 2 2 1 7 1 6 1 4 1 0 1	1 1 3 4 1 1 0 1 1 0	0 1 4 0 1 2 0 0 0 0 0	BS 0 0 0 0 0 0 0 0 0 0	BA 0 0 1 1 0 0 0 0 0 0 0	-12 -9 -12 -11 -2 4 4 2 1	2	** FG% 3PT% FT% *********************************	12-25 5-10 10-12 12-26 1-7 7-9 24-51 6-17 17-21	48.0% 50.0% 83.3% 46.2% 14.3% 77.8% 47.1% 35.3% 81.0%
Biggest lead 10 (1 st 6:51) 0 (1 st 20:00) Points from IND NEB Period Sy Period Scoring Best Scoring Run 6(1 st 1:15) 0 (1 st 20:00) Turnoverse 20 14 1st 2nd TOT Lead Changes 0 Fast Breaks 13 7 ND 45 3 78	NO. 11 13 1 5 30 2 0 35 10 Tear	Name Lat Mayen F Derrick Walker F Alonzo Verge Jr. G Bryce McGowens G Keisei Tominaga G Trey McGowens C C.J. Wilcher Eduardo Andre Kobe Webster n	Min 24:23 19:03 30:40 35:23 16:25 21:15 20:56 20:56	FG M-A 3-7 2-3 7-15 6-13 1-2 1-2 2-5 2-2 0-2	3P M-A 2-4 0-0 1-2 1-4 0-0 1-2 1-3 0-0 0-2	FT M-A 1-3 0-0 4-4 7-8 0-0 4-4 1-2 0-0 0-0 0-0	OR 1 1 1 1 0 0 1 2 0 0	DR T 2 3 1 4 0 2 2 3 0 0	от 3 4 2 5 0 2 3 5 0 0 0	PF 3 4 4 3 1 2 0 1 2	FD 7 2 9 0 4 4 1 6 2 0 4 5 7 4 6 0 4 0 4 0 4 0 4 0 4 0 4 0 4 0 4	9 0 4 0 9 4 0 2 2 1 7 1 6 1 4 1 0 1	1 1 3 4 1 1 0 1 1 0	0 1 4 0 1 2 0 0 0 0 0	BS 0 0 0 0 0 0 0 0 0 0	BA 0 0 1 1 0 0 0 0 0 0 0	-12 -9 -12 -11 -2 4 4 2 1	2	** FG% 3PT% FT% *********************************	12-25 5-10 10-12 12-26 1-7 7-9 24-51 6-17 17-21	48.0% 50.0% 83.3% 46.2% 14.3% 77.8% 47.1% 35.3% 81.0%
Biggest lead 10 (1 st 6:51) 0 (1 st 20:00) Points from IND NEB Period Sy Period Scoring Best Scoring Run 6(1 st 1:15) 0 (1 st 20:00) Turnoverse 20 14 1st 2nd TOT Lead Changes 0 Fast Breaks 13 7 ND 45 3 78	NO. 11 13 1 5 30 2 0 35 10 Tear	Name Lat Mayen F Derrick Walker F Alonzo Verge Jr. G Bryce McGowens G Keisei Tominaga G Trey McGowens C C.J. Wilcher Eduardo Andre Kobe Webster n	Min 24:23 19:03 30:40 35:23 16:25 21:15 20:56 20:56	FG M-A 3-7 2-3 7-15 6-13 1-2 1-2 2-5 2-2 0-2	3P M-A 2-4 0-0 1-2 1-4 0-0 1-2 1-3 0-0 0-2	FT M-A 1-3 0-0 4-4 7-8 0-0 4-4 1-2 0-0 0-0 0-0	OR 1 1 1 1 0 0 1 2 0 0	DR T 2 3 1 4 0 2 2 3 0 0	от 3 4 2 5 0 2 3 5 0 0 0	PF 3 4 4 3 1 2 0 1 2 20	FD 2 9 9 4 1 1 6 2 1 7 1 6 2 1 7 1 6 2 1 7 1 6 1 1 1 1 1 1 1 1 1 1 1 1 1 1 1 1	9 0 9 4 0 9 4 0 9 4 0 2 1 1 7 1 1 0 1 1 0 1 1	1 1 3 4 1 1 0 1 1 0 1 1 3	0 1 4 0 1 2 0 0 0 0 0 0 8	BS 0 0 0 0 0 0 0 0 0 0 0 0	BA 0 0 1 1 0 0 0 0 0 0 0 0	-12 -9 -12 -11 -2 4 4 2 1 -7	2 G	** FG% 3PT% FT% *********************************	12-25 5-10 10-12 12-26 1-7 7-9 24-51 6-17 17-21	48.0% 50.0% 83.3% 46.2% 14.3% 77.8% 47.1% 35.3% 81.0%
Best Scoring Run (c) ⁴¹ 14:14) (c) ⁴¹ 14:15) (c) ⁴¹ 14:15 (c) ⁴¹	NO. 11 13 1 5 30 2 0 35 10 Tear	Name Lat Mayon F Derrick Walker F Derrick Walker F Ancro Verge Jr. G Bryce McGowens G G Keisel Tominaga G Trey McGowens C.J. Wicher Eduardo Andre Kobe Webster n Is	Min 24:23 19:03 30:40 35:23 16:25 21:15 20:56 20:56 10:59	FG M-A 3-7 2-3 7-15 6-13 1-2 1-2 2-5 2-2 0-2 24-51	3P M-A 2-4 0-0 1-2 1-4 0-0 1-2 1-3 0-0 0-2 6-17	FT M-A 1-3 0-0 4-4 7-8 0-0 4-4 1-2 0-0 0-0 17-21	OR 1 1 1 1 0 0 1 2 0 0 7	DR T 2 3 1 4 0 2 2 3 0 0 17 4 0 17 4	or 3 4 2 5 0 2 3 5 0 0 0 0 0	PF 3 4 4 3 1 2 0 1 2 20 T	FD 2 9 9 4 1 1 6 2 1 7 1 6 2 1 7 1 6 2 1 7 1 6 1 1 1 1 1 1 1 1 1 1 1 1 1 1 1 1	9 0 9 4 0 9 4 0 9 4 0 2 1 1 7 1 1 0 1 1 0 1 1	1 1 3 4 1 1 0 1 1 0 1 1 3	0 1 4 0 1 2 0 0 0 0 0 0 8	BS 0 0 0 0 0 0 0 0 0 0 0 0	BA 0 0 1 1 0 0 0 0 0 0 0 0	-12 -9 -12 -11 -2 4 4 2 1 -7	2 G	** FG% 3PT% FT% *********************************	12-25 5-10 10-12 12-26 1-7 7-9 24-51 6-17 17-21	48.0% 50.0% 83.3% 46.2% 14.3% 77.8% 47.1% 35.3% 81.0%
Lead Changes 0 Second Chance 9 6 IND 45 33 78 Times Tied 0 Fast Breaks 13 7 NEB 20 22 71	NO. 11 13 1 5 30 2 0 35 10 Tear Tota	Name Lat Mayen F Derrick Waker F Derrick Waker G Store S Bryce McGowens G Koisel Tominaga G Trey McGowens CJ, Wicher Eduardo Andre Kobe Webster n I IND IND IND IND IND IND IND IND IND I	Min 24:23 19:03 30:40 35:23 16:25 21:15 20:56 20:56 10:59 NEE	FG M-A 3-7 2-3 7-15 6-13 1-2 1-2 2-5 2-2 0-2 24-51	3P M-A 2-4 0-0 1-2 1-4 0-0 1-2 1-3 0-0 0-2 6-17 Points	FT M-A 1-3 0-0 4-4 7-8 0-0 4-4 1-2 0-0 0-0 17-21 from	OR 1 1 1 1 1 0 0 1 2 0 0 7 1 1 1 1 1 1 1 1 1 1 1 1 1	DR T 2 3 1 4 0 2 2 3 0 0 0 17 2 8 0 0 0 17 2 8 0 0 0	ot 3 4 2 5 0 2 3 5 0 0 2 4 8 0 0 0 2 4 8 NEE	PF 3 4 4 3 1 2 0 1 2 20 T	FD 7 2 9 0 4 4 1 6 2 0 2 5 7 4 6 0 4 0 4 0 4 0 0 (0 21 7 FD 7 F	9 0 9 0 9 4 0 9 4 0 9 4 0 2 1 1 1 1 1 1 1 1 1 1 1 1 1 1 1 1	1 1 3 4 1 1 1 0 1 1 1 1 0 1 1 1 3 Fouls	0 1 4 0 1 2 0 0 0 0 0 0 0 8 8 8 8 8 8	BS 0 0 0 0 0 0 0 0 0 0 0 0 0 0 0 0 0 0 0	BA 0 0 1 1 0 0 0 0 0 0 0 0 0 0 0 0 0 0 0	-12 -9 -12 -11 -2 4 4 2 1 -7	2 G	** FG% 3PT% FT% *********************************	12-25 5-10 10-12 12-26 1-7 7-9 24-51 6-17 17-21	48.0% 50.0% 83.3% 46.2% 14.3% 77.8% 47.1% 35.3% 81.0%
Lead Changes 0 Second Chance 9 6 Me 10 10 Times Tied 0 Fast Breaks 13 7 NER 39 32 71	NO. 11 13 1 5 30 2 0 35 10 Tear Tota	Name Lat Mayen F Derrick Waker Annoo Verge Jr. G Bryce McGowens G Koisel Toninago G Trey McGowens C.J. Wicher Eduardo Andre Kobe Webster n Is Is It In 101 est lead 10(1 st 6.51)	Min 24:23 19:03 30:40 35:23 16:25 21:15 20:56 20:56 10:59 NEE 0.(1 st 20	FG M-A 3-7 2-3 7-15 6-13 1-2 1-2 2-5 2-2 0-2 24-51 F (0)	3P M-A 2-4 0-0 1-2 1-4 0-0 1-2 1-3 0-0 0-2 6-17 Points Turnov	FT M-A 1-3 0-0 4-4 7-8 0-0 4-4 1-2 0-0 0-0 17-21 from	OR 1 1 1 1 1 0 0 1 2 0 0 7 1 1 1 1 1 1 1 1 1 1 1 1 1	DR T 2 3 1 4 0 2 2 3 0 0 0 17 2 2 3 0 0 0 17 2 2 2 3 0 0 0 0 17 2 2 2 3 3 0 0 0 0 0 17 5 17 5 17 5 17 5 17 5 17 5	ot 3 4 2 5 5 0 2 3 5 5 0 0 0 0 2 4 1 4	PF 3 4 4 3 1 2 0 1 2 20 T	FD 7 2 9 0 4 4 1 6 2 0 2 5 7 4 6 0 4 0 4 0 4 0 0 (0 21 7 FD 7 F	9 0 9 0 9 4 0 9 4 0 9 4 0 2 1 1 1 1 1 1 1 1 1 1 1 1 1 1 1 1	1 1 3 4 1 1 1 0 1 1 1 1 0 1 1 1 3 Fouls	0 1 4 0 1 2 0 0 0 0 0 0 0 8 8 8 8 8 8	BS 0 0 0 0 0 0 0 0 0 0 0 0 0 0 0 0 0 0 0	BA 0 0 1 1 0 0 0 0 0 0 0 0 0 0 0 0 0 0 0	-12 -9 -12 -11 -2 4 4 2 1 -7	2 G	** FG% 3PT% FT% *********************************	12-25 5-10 10-12 12-26 1-7 7-9 24-51 6-17 17-21	48.0% 50.0% 83.3% 46.2% 14.3% 77.8% 47.1% 35.3% 81.0%
NEB 30 32 71	NO. 11 13 1 5 30 2 0 35 10 Tear Tota Bigg Best	Name Lat Mayen F Derrick Waker F Derrick Waker F Annzo Verge Jr. G Bryce McGowens G Kesel Tominaga G Trey McGowens G C.J. Wicher Eduardo Andre Kobe Webster n Is Scoring Run J(1 ^{ef} 6.51)(Scoring Run J(1 ^{ef} 16.14).	Min 24:23 19:03 30:40 35:23 16:25 21:15 20:56 20:56 10:59 NEE 0.(1 st 20	FG M-A 3-7 2-3 7-15 6-13 1-2 1-2 2-5 2-2 0-2 24-51 24-51 5 5 5 7 7 15 7 7 15 2-2 0-2 7 7 15 1-2 2-3 7-15 6-13 1-2 1-2 2-3 7-15 6-13 1-2 1-2 2-3 7-15 6-13 1-2 1-2 2-3 7-15 6-13 1-2 1-2 2-3 7-15 6-13 1-2 1-2 2-3 7-15 6-13 1-2 1-2 2-3 7-15 6-13 1-2 2-3 7-15 6-13 1-2 2-3 7-15 6-13 1-2 2-3 7-15 6-13 1-2 2-3 7-15 6-13 1-2 2-3 7-15 6-13 1-2 2-3 7-15 6-13 1-2 2-3 7-15 7-15 7-2 7-15 7-2 7-2 7-2 7-2 7-2 7-2 7-2 7-2 7-2 7-2	3P M-A 2-4 0-0 1-2 1-4 0-0 1-2 1-3 0-0 0-2 6-17 0-0 0-2 6-17 Points Paint	FT M-A 1-3 0-0 4-4 7-8 0-0 4-4 1-2 0-0 0-0 0-0 17-21 from /ers	OR 1 1 1 1 1 0 0 1 2 0 0 7 1 1 2 0 0 1 1 2 0 0 1 1 2 0 0 1 1 2 0 0 1 1 1 1 1 1 1 1 1 1 1 1 1	DR T 2 3 1 4 0 2 2 3 0 0 0 17 2 0 0 0 17 2 0 0 0 17 2 3 3 0 0 0 17 7 2 3 3 0 0 0 0 17 7 3 1 2 3 3 1 1 4 0 0 1 1 1 1 1 1 1 1 1 1 1 1 1 1 1	ot 3 4 2 5 0 2 3 5 0 0 2 3 5 0 0 0 2 4 8 5 0 0 0 0 0 0 0 0 0 0 0 0 0	PF 3 4 4 3 1 2 0 1 2 20 T	FD 7 2 9 0 4 4 1 6 2 0 2 5 7 4 6 0 4 0 4 0 4 0 4 0 0 21 7 Fechnic	9 0 9 4 09 4 9 4 9 4 9 4 10 2 17 1 13 1 11 1 11 1 11 1 11 1 11 1 11 1 11 1 11 1	1 1 1 1 3 4 1 1 0 1 1 13 Fouls Period tt 2	0 1 4 0 1 2 0 0 0 0 0 0 0 0 0 0 0 0 0 0 0 0 0	BS 0 0 0 0 0 0 0 0 0 0 0 0 0 0 0 0 0 0 0	BA 0 0 1 1 0 0 0 0 0 0 0 0 0 0 0 0 0 0 0	-12 -9 -12 -11 -2 4 4 2 1 -7	2 G	** FG% 3PT% FT% *********************************	12-25 5-10 10-12 12-26 1-7 7-9 24-51 6-17 17-21	48.0% 50.0% 83.3% 46.2% 14.3% 77.8% 47.1% 35.3% 81.0%
Time with Lead 39:16 00:00 Bench 21 17	NO. 11 13 1 5 30 2 0 35 10 Tear Tota Bigg Best Lead	Name Lat Mayen F Derrick Waker F Derrick Waker F Sonzo Verge Jr. G Bryce McGowens G Kosle Tominaga G Trey McGowens C.J. Wicher Eduardo Andre Kobe Webster n I S Coring Run (1(¹⁴¹ 4:14) Changes 0	Min 24:23 19:03 30:40 35:23 16:25 21:15 20:56 20:56 10:59 NEE 0.(1 st 20	FG M-A 3-7 2-3 7-15 6-13 1-2 1-2 2-5 2-5 2-2 0-2 24-51 24-51 5 5 5 7 7 15 7 7 15 7 15 7 15 7 15 7	3P M-A 2-4 0-0 1-2 1-4 0-0 1-2 1-3 0-0 0-2 6-17 Points Furnor Paint Secon	FT M-A 1-3 0-0 4-4 7-8 0-0 4-4 1-2 0-0 0-0 17-21 from vers d Chan	OR 1 1 1 1 1 0 0 1 2 0 0 7 1 1 2 0 0 1 1 2 0 0 1 1 2 0 0 1 1 2 0 0 1 1 1 1 1 1 1 1 1 1 1 1 1	DR T 2 3 1 4 0 2 2 3 0 0 0 17 2 0 0 0 17 2 0 0 0 0 17 2 3 0 0 0 0 1 7 2 9	ot 3 4 2 5 0 2 3 5 0 0 0 2 2 4 1 4 14 34 6	PF 3 4 4 3 1 2 0 1 2 20 T	FD 7 2 9 0 4 4 1 6 2 0 2 5 7 4 6 0 4 0 4 0 4 0 4 0 0 21 7 Fechnic	9 0 9 4 09 4 9 4 9 4 9 4 10 2 17 1 13 1 11 1 11 1 11 1 11 1 11 1 11 1 11 1 11 1	1 1 1 1 3 4 1 1 0 1 1 13 Fouls Period tt 2	0 1 4 0 1 2 0 0 0 0 0 0 0 0 0 0 0 0 0 0 0 0 0	BS 0 0 0 0 0 0 0 0 0 0 0 0 0 0 0 0 0 0 0	BA 0 0 1 1 0 0 0 0 0 0 0 0 0 0 0 0 0 0 0	-12 -9 -12 -11 -2 4 4 2 1 -7	2 G	** FG% 3PT% FT% *********************************	12-25 5-10 10-12 12-26 1-7 7-9 24-51 6-17 17-21	48.0% 50.0% 83.3% 46.2% 14.3% 77.8% 47.1% 35.3% 81.0%
	NO. 111 13 1 5 30 2 0 35 10 Tear Tota Bigg Best Lead Time	Name Lat Mayon F Darrick Waker F Darrick Waker F Annzo Varge Jr. G Bryce McGowens G G CJ. Wicher Eduardo Andre Kobe Webster n Is Socring Run (c(1 st 6.51)) Scoring Run (c(1 st 14.14)) Changes 0	Min 24:23 19:03 30:40 35:23 16:25 21:15 20:56 20:56 10:59 NEE 0 (1 st 20 6(1 st 1:	FG M-A 3-7 2-3 7-15 6-13 1-2 2-5 2-2 0-2 24-51 24-51 5 5 5 5 5 5 5 5 5 5 5 5 5 5 5 5 5 5	3P M-A 2-4 0-0 1-2 1-4 0-0 1-2 1-3 0-0 0-2 6-17 Points Points Second Fast B	FT M-A 1-3 0-0 4-4 7-8 0-0 4-4 1-2 0-0 0-0 17-21 from vers d Chan	OR 1 1 1 1 1 0 0 1 2 0 0 7 7 I I I I I I I I I I I I I	DR T 2 3 1 4 0 2 2 3 0 0 0 17 2 0 0 0 17 2 0 0 0 17 2 3 0 0 0 17 2 3 0 0 0 1 17 3 3 0 0 0 1 17 3 3 1 1 4 4 0 0 9 117 3 1 1 1 4 4 1 2 1 3 1 1 1 4 1 1 1 1 1 1 1 1 1 1 1 1 1 1	ot 3 4 2 5 0 2 3 5 0 0 0 2 4 14 34 6 7	PF 3 4 4 3 1 2 0 1 2 20 T	FD T 2 9 0 4 4 1 6 2 0 4 1 6 2 9 4 1 6 2 5 7 4 6 0 4 0 5 0 4	99 0 99 0 99 4 00 2 11 1 11 1 11 1 11 1 11 1 11 1 11 1 11 1 11 1 11 1 12 1 13 4	1 1 1 1 1 1 0 1 1 0 1 1 0 1 13 Fouls	0 1 4 0 1 2 0 0 0 0 0 0 0 0 0 0 0 0 0 0 0 0 0	BS 0 0 0	BA 0 0 1 1 0 0 0 0 0 0 0 0 0 0 0 0 0 0 0	-12 -9 -12 -11 -2 4 4 2 1 -7	2 G	** FG% 3PT% FT% *********************************	12-25 5-10 10-12 12-26 1-7 7-9 24-51 6-17 17-21	48.0% 50.0% 83.3% 46.2% 14.3% 77.8% 47.1% 35.3% 81.0%

			Ň	licial Basketball Nisconsin a /27/22 Pinnacle B Nebraska vs.	t Nebra ank Arena	aska Linco	1					Game Time: 4:01 PM Game Duration: 2:01 Attendance: 15,385
Ro	cord: 16	6-3 (7-2)								Offi	cials: D	on Daily, Steve Honacki, Brian McNutt
ne	FG	3P	FT	Rebounds	Fouls	тр	46	то	sт	Blocks	1/2	Shooting By Period

NO. 11 WISCONSIN 73, NEBRASKA 65

			FG	3P		Re	bou	nas	FO	uis	тр	40	TO	ст	DIC	CKS	+/-		51100011	IG Dy PE	nou
NO.	Name	Min	M-A	M-A	M-A	OR	DR	тот	PF	FD		AS	10	31	BS	BA	+/-	15	t FG%	13-38	34.2%
5	Tyler Wahl F	22:17	1-5	0-0	2-2	1	9	10	3	1	4	1	3	0	0	1	11		3PT%	9-14	64.3%
22	Steven Crowl F	23:25	4-10	2-5	2-2	2	0	2	4	1	12	1	1	0	0	0	-2		FT%	4-7	57.1%
1	Johnny Davis G	30:48	5-12	0-1	3-5	1	8	9	2	7	13	2	1	1	0	1	9	2r	d FG%	12-30	40.0%
23	Chucky Hepburn G	25:24	5-9	3-5	0-0	1	2	3	3	1	13	2	1	3	0	0	5		3PT%	1-8	12.5%
34	Brad Davison G	34:31	6-14	5-8	4-5	0	7	7	3	4	21	4	2	3	0	0	11		FT%	9-11	81.8%
20	Ben Carlson	21:56	3-7	0-1	0-0	4	1	5	0	0	6	0	0	0	0	0	4	G	M FG%	25-68	36.8%
11	Lorne Bowman II	13:11	1-4	0-1	2-4	0	1	1	1	2	4	0	1	0	0	0	1		3PT%	10-22	45.5%
33	Chris Vogt	15:11	0-4	0-0	0-0	2	3	5	2	0	0	1	1	0	1	0	13		FT%	13-18	72.2%
0	Jahcobi Neath	02:21	0-1	0-0	0-0	0	0	0	0	0	0	0	0	0	0	0	1	_	Dead	Ball Rebo	unds: 3, 0
2	Jordan Davis	80:00	0-2	0-1	0-0	1	1	2	0	0	0	1	0	0	1	0	-4				
10	Isaac Lindsey	00:54	0-0	0-0	0-0	0	0	0	0	0	0	0	0	0	0	0	-5				
14	Carter Gilmore	00:54	0-0	0-0	0-0	0	0	0	0	0	0	0	0	0	0	0	-4				
Tear	n					1	2	3			0		0								
Tota	ls		25-68	10-22	13-18	13	34	47	18	16	73	12	10	7	2	2	8				
												Te	chni	cal	Foul	s::N	ONE				

bras	ska - 65		Re	cord: 6-	14 (0-9	0															
				FG	3P	FT	Re	bou	inds	Fo	uls	TD	AS	то	ст	Blo	ocks	+/-	Shooti	ng By P	eriod
ю.	Name		Min	M-A	M-A	M-A	OR	DR	тот	PF	FD	IP	AS	10	51	BS	BA	+/-	1 st FG%	11-28	39.3
11	Lat Mayen	F	28:26	3-8	2-4	3-4	0	5	5	2	3	11	1	1	2	1	0	0	3PT%	3-10	30.0
13	Derrick Walker	F	30:25	2-6	0-0	0-0	0	5	5	5	2	4	4	2	1	0	0	-4	FT%	6-7	85.7
1	Alonzo Verge Jr.	G	19:42	5-12	0-1	1-1	0	5	5	0	3	11	1	2	0	0	1	-14	2 nd FG%	11-27	40.7
2	Trey McGowens	G	28:07	1-3	0-1	2-4	0	3	3	2	4	4	2	0	0	0	0	-3	3PT%	4-10	40.0
5	Bryce McGowens	G	33:39	7-14	3-7	6-6	0	4	4	2	5	23	0	2	0	0	0	1	FT%	8-10	80
0	C.J. Wilcher		19:10	1-6	1-4	0-0	0	2	2	0	0	3	0	1	1	0	0	-10	GM FG%	22-55	40.0
10	Kobe Webster		24:46	3-5	1-3	2-2	0	3	3	2	1	9	1	2	1	0	0	-1	3PT%	7-20	35.0
35	Eduardo Andre		07:06	0-0	0-0	0-0	1	3	4	2	0	0	0	2	0	1	0	-6	FT%	14-17	82.4
30	Keisei Tominaga		08:39	0-1	0-0	0-0	0	1	1	1	0	0	1	1	0	0	1	-3	Dead	Ball Reb	ounds: 0
eam	1						1	1	2			0		0							
otal	s			22-55	7-20	14-17	2	32	34	16	18	65	10	13	5	2	2	-8			
										•		•	T	echr	ical	Fou	ls::N	ONE			
													Т	echr	ical	Fou	ls::N	ONE			

	WIS	NEB							
			Points from	WIS	NEB	Period	by P	eriod S	corina
Biggest lead	18 (2 nd 12:14)	5 (1 st 13:20)	Turnovers	14	14		1st	2nd	TOT
Best Scoring Run	8(2 nd 17:34)	11(2 nd 6:23)	Paint	30	26				
Lead Changes	8		Second Chance	7	3	WIS	39	34	73
Times Tied	3		Fast Breaks	14	9	NEB	31	34	65
Time with Lead	32:33	05:34	Bench	10	12	NED	31	34	65
Come Nates/Elen warning	NED God holf 14/06								

2021-22 BOXSCORES

RUTGERS 63, NEBRASKA 61

NC	ZAA						R	utge 22 Pi	sketbal ers a nnacle braska	t Ne Bank	Aren	aska a, Lini	i			Of	ficials	: Rob F	Guenemar	h, Branc	Game Du Attenda	me: 5:37 PM uration: 2:17 ance: 15,671 Brooks Wells
Rutge	ers - 63		Re	cord: 12	-8 (6-4	9																
				FG	3P	FT	Re	bou	Inds	Fo	uls	ΤР	20	то	сτ	Blo	cks	+/-	S	hooti	ng By P	eriod
NO.	Name		Min	M-A	M-A	M-A	OR	DR	тот	PF	FD		AS	10	31	BS	BA	+/-	1 st F	G%	12-28	42.9%
11	Clifford Omoruyi	С	33:13	3-6	0-0	2-5	1	8	9	0	4	8	0	2	0	4	0	9	3	РТ%	1-7	14.3%
0	Geo Baker	G	38:03	6-18	0-5	2-2	1	5	6	2	3	14	4	3	4	0	2	3	F	Т%	3-4	75%
4	Paul Mulcahy	G	32:55	5-12	0-4	0-0	1	4	5	3	3	10	2	1	4	1	1	-1	2 nd F	G%	11-32	34.4%
22	Caleb McConnell	G	15:49	2-6	0-1	0-0	1	2	3	2	1	4	1	0	1	1	2	-3	3	РТ%	2-12	16.7%
24	Ron Harper Jr.	G	28:27	1-9	1-5	4-4	0	2	2	4	2	7	1	3	0	0	1	-10	F	т%	11-13	84.6%
5	Aundre Hyatt		09:29	1-2	0-1	0-0	0	2	2	0	1	2	0	2	0	0	0	1	GM F	G%	23-60	38.3%
1	Oskar Palmquist		05:22	1-1	1-1	0-0	0	0	0	2	0	3	0	0	0	0	0	-6	3	PT%	3-19	15.8%
21	Dean Reiber		04:49	0-1	0-1	0-0	0	0	0	1	0	0	1	0	0	3	0	-5	F	Т%	14-17	82.4%
45	Jaden Jones		01:43	0-0	0-0	0-0	0	1	1	0	0	0	0	0	0	0	0	-1		Dead	Ball Reb	ounds: 1, 1
3	Mawot Mag		20:19	4-4	1-1	4-4	2	5	7	4	2	13	1	0	0	1	0	16				
35	Ralph Agee		01:54	0-0	0-0	0-0	0	1	1	0	0	0	0	0	0	0	0	-2				
2	Jalen Miller		07:57	0-1	0-0	2-2	0	0	0	3	2	2	0	0	1	0	0	9				
Tear	n						2	1	3			0		0								
Tota	ls			23-60	3-19	14-17	8	31	39	21	18	63	10	11	10	10	6	2				
												Teo	hnic	al Fe	ouls	:Mille	er 2 ⁿ	^d 6:07				
Nebra	aska - 61		Re	cord: 6-	15 (0-1	0)																
				FG	3P	FT	Re	ebou	unds	Fo	ouls	тр		то	~ 7	Blo	ocks		S	hooti	ng By P	eriod
NO.	Name		Min	M-A	M-A	M-A	OR	DR	тот	PF	FD	L b	AS	10	51	BS	ва	+/-	1 st F	G%	9-31	29.0%
11	Lat Mayen	F	31:08	2-5	1-2	0-0	1	7	8	3	2	5	3	0	0	0	1	1	3	РТ%	4-11	36.4%
13	Derrick Walker	F	29:29	4-7	0-0	1-1	2	1	3	3	2	9	1	4	0	1	2	1	F	Т%	9-11	81.8%
2	Trey McGowens	G	34:25	4-10	1-4	2-3	0	7	7	5	3	11	1	3	1	2	1	6	2 nd F	G%	8-27	29.6%
5	Bruce McCowone	0	27.20	6 17	27	14 10	4	c	7	2	0	20	2	2	4	4	2	0		-		00.00/

													-			Foul					
Tota	als			17-58	6-20	21-29	13	31	44	18	20	61	9	15	4	6	10	-2			
Tea	m						4	0	4			0		0							
23	Keon Edwards		02:21	0-0	0-0	0-0	0	0	0	0	0	0	0	0	0	0	0	-2	Dead	Ball Rebo	unds: 4,
30	Keisei Tominaga	(04:59	0-3	0-0	0-0	2	0	2	0	0	0	0	1	1	0	2	-6	FT%	21-29	72.4%
35	Eduardo Andre		10:35	0-0	0-0	0-0	1	2	3	1	0	0	0	1	0	2	0	-3	3PT%	6-20	30.0%
0	C.J. Wilcher	2	23:18	1-6	1-3	1-2	2	4	6	1	2	4	1	2	1	0	1	-6	GM FG%	17-58	29.3%
10	Kobe Webster	G	26:06	0-10	0-4	3-5	0	4	4	3	2	з	1	2	0	0	1	-1	FT%	12-18	66.7%
5	Bryce McGowens	G	37:39	6-17	3-7	14-18	1	6	7	2	9	29	2	2	1	1	2	0	3PT%	2-9	22.2%
2	Trey McGowens	G	34:25	4-10	1-4	2-3	0	7	7	5	з	11	1	3	1	2	1	6	2nd FG%	8-27	29.6%

	RUT	NEB							
Biggest lead	e cond e con	11 (1 st 4:04)	Points from		NEB	Period	by Pe	eriod S	coring
	/	,	Turnovers	10	13		1st	2nd	TOT
Best Scoring Run	8(1 st 0:09)	7(1 st 4:04)	Paint	28	22	-		05	
Lead Changes		1	Second Chance	14	14	RUT	28	35	63
Times Tied		1	Fast Breaks	11	9	NEB	31	30	61
Time with Lead	01:32	37:39	Bench	20	4	NED	31	30	01

 Time with Lead
 01:32
 3

 Game Notes: Flop warning NEB 18:00 2nd half +

NC	aa,					c	Ne 02/0	bra:	ketbal ska a Crisler (22 Mer	at M Center	ichi	igar h Arbo	1			Offici	als: D	J Cars	tense	en, Steve M	Game D Atten	ime: 9:00 PN uration: 2:01 dance: 9,301 Brian Dorsey
lebra	iska - 79		Re	cord: 6-															_			
	Name		Min	FG M-A	3P	FT		bou DR		Fou PF		ΤР	AS	то	sт	Blo	RA	+/-		Shooti st FG%	ing By P 17-31	eriod 54.8%
	Lat Mayen	F		2-3	M-A 1-2	M-A 2-2	0	1	1	3	1	7	0	0	0	0	ва 0	-9	1.	3PT%	4-7	54.0%
	Derrick Walke			5-6	0-0	0-0	0	1	1	5	1	10	0	2	0	0	0	-3		SPT% FT%	4-7 6-8	57.1%
1	Alonzo Verge			3-9	1-2	1-2	0	1	1	3	3	8	3	1	0	0	0	-4	~	nd FG%	13-28	46.4%
	Trey McGowe			1-4	0-0	2-3	0	2	2	2	2	4	2	3	0	0	1	-7	2	3PT%	3-11	40.4%
	Bryce McGow			10-20	1-5	3-3	1	5	6	1	3	24	1	1	3	0	1	-5		SP1%	6-7	27.3%
	C.J. Wilcher	0.10	32:00	2-4	2-3	2-2	0	4	4	1	1	8	0	1	2	0	0	4		M FG%	30-59	50.8%
	Eduardo Andre	0	14:00	2-4	0-0	0-0	2	2	4	4	1	4	0	0	1	1	0	-1	G	3PT%	7-18	38.9%
	Kobe Webster		21:22	2-6	1-5	2-3	0	2	2	1	5	7	2	2	0	0	0	0		FT%	12-15	80.0%
	Keisei Tomina		15:04	3-3	1-1	0-0	0	1	1	2	0	7	1	1	0	1	0	0				ounds: 0. 2
	Keon Edwards		02:15	0-0	0-0	0-0	0	0	0	0	0	0	0	0	0	0	0	-5		Deau	Dan Heu	001105.0,2
Tean	n	-					1	1	2		-	0	-	0				÷				
				30-59	7-18	12-15	4	20	24	22	17	79	9	11	6	2	2	-6				
	gan - 85		Re	cord: 11	-8 (5-4)		20	24			hnic	al Fo	ouls:	Torr	inag	a 2 nd	¹ 5:48				
Aichi	gan - 85			FG	3P	FT	Re	bou	nds	Fou	lis	hnic TP	al Fo		Torr ST	Blo	cks	¹ 5:48	Γ		ing By P	
lichi NO.	gan - 85 Name		Min	FG M-A	3P M-A	FT M-A	Re	bou	nds TOT	Fou	FD	ТР	AS	то	ST	Blo BS	CKS BA	+/-	1 ⁴	st FG%	12-25	48.0%
lichi NO. 14	gan - 85 Name Moussa Diaba		Min 21:42	FG M-A 3-3	3P M-A 0-0	FT M-A 0-2	Re OR	bour DR 3	nds TOT 5	Fol PF	FD 3	TP	AS 3	TO 2	ST 0	Blo BS 0	cks BA	+/- -10	1*	st FG% 3PT%	12-25 1-6	48.0% 16.7%
NO.	gan - 85 Name Moussa Diaba Hunter Dickins	son C	Min 21:42 23:12	FG M-A 3-3 10-15	3P M-A 0-0 0-1	FT M-A 0-2 6-6	Re OR 2 3	bour DR 3 5	nds TOT 5 8	Fou PF 4 2	FD 3 4	TP 6 26	AS 3 2	TO 2	ST 0 0	Blo BS 0 2	cks BA 0 1	+/- -10 18	Ĺ	st FG% 3PT% FT%	12-25 1-6 12-17	48.0% 16.7% 70.6%
NO. 14 12	gan - 85 Name Moussa Diaba Hunter Dickins DeVante' Jone	son C es G	Min 21:42 23:12 31:49	FG M-A 3-3 10-15 7-16	3P M-A 0-0 0-1 0-4	FT M-A 0-2 6-6 4-5	Re 0R 2 3 1	bour DR 3 5 5	nds TOT 5 8 6	Fol PF 4 2 4	FD 3 4 3	TP 6 26 18	AS 3 2 2	TO 2 1 2	ST 0 2	Blo BS 0 2 0	cks BA 0 1	+/- -10 18 15	Ĺ	st FG% 3PT% FT% nd FG%	12-25 1-6 12-17 16-35	48.0% 16.7% 70.6% 45.7%
NO. 14 12 22	gan - 85 Name Moussa Diaba Hunter Dickins DeVante' Jone Caleb Housta	son C es G n G	Min 21:42 23:12 31:49 34:58	FG M-A 3-3 10-15 7-16 1-7	3P M-A 0-0 0-1 0-4 0-3	FT M-A 0-2 6-6 4-5 4-4	Re OR 2 3 1 2	bour DR 3 5 5 3	nds ToT 5 8 6 5	Fol PF 4 2 4 1	FD 3 4 3	6 26 18 6	AS 3 2 2 2	TO 2 1 2 2	ST 0 2 1	Blo BS 0 2 0 0	cks BA 0 1 0 0	+/- -10 18 15 9	Ĺ	st FG% 3PT% FT% nd FG% 3PT%	12-25 1-6 12-17 16-35 1-9	48.0% 16.7% 70.6% 45.7% 11.1%
NO. 14 12 22 55	gan - 85 Name Moussa Diaba Hunter Dickins DeVante' Jone Caleb Houstan Eli Brooks	son C es G n G G	Min 21:42 23:12 31:49 34:58 35:23	FG M-A 3-3 10-15 7-16 1-7 6-11	3P M-A 0-0 0-1 0-4 0-3 1-2	FT M-A 0-2 6-6 4-5 4-4 7-8	Re OR 2 3 1 2 1	bour DR 3 5 5 3 4	nds ToT 5 8 6 5 5	Fol PF 4 2 4 1 0	FD 3 4 3 3 3	TP 6 26 18 6 20	AS 3 2 2 2 3	TO 2 1 2 2 1	ST 0 2 1	Blo BS 0 2 0 0 0	cks BA 0 1 0 0 1	+/- -10 18 15 9 16	2"	st FG% 3PT% FT% nd FG% 3PT% FT%	12-25 1-6 12-17 16-35 1-9 15-16	48.0% 16.7% 70.6% 45.7% 11.1% 93.8%
NO. 14 12 22 55 23	gan - 85 Name Moussa Diaba Hunter Dickins DeVante' Jone Caleb Houstan Eli Brooks Brandon John	son C es G n G s Jr.	Min 21:42 23:12 31:49 34:58 35:23 19:12	FG M-A 3-3 10-15 7-16 1-7 6-11 1-1	3P M-A 0-0 0-1 0-4 0-3 1-2 1-1	FT M-A 0-2 6-6 4-5 4-4 7-8 0-0	Re OR 2 3 1 2 1 1	bour DR 3 5 5 3 4 5	nds TOT 5 8 6 5 5 6	Fol PF 4 2 4 1 0 1	FD 3 4 3 3 3 0	TP 6 26 18 6 20 3	AS 3 2 2 2 2 3 2 2 3 2	TO 2 1 2 2 1 1	ST 0 2 1 1 0	Blo BS 0 2 0 0 0 0 0	cks BA 0 1 0 0 1 0 1 0	+/- -10 18 15 9 16 4	2"	st FG% 3PT% FT% FG% 3PT% FT% M FG%	12-25 1-6 12-17 16-35 1-9 15-16 28-60	48.0% 16.7% 70.6% 45.7% 11.1% 93.8% 46.7%
NO. 14 12 22 55 23 5	gan - 85 Name Moussa Diaba Hunter Dickins DeVante' Jone Caleb Housta Eli Brooks Brandon John Terrance Willia	son C es G n G s Jr. ams II	Min 21:42 23:12 31:49 34:58 35:23 19:12 14:40	FG M-A 3-3 10-15 7-16 1-7 6-11 1-1 0-2	3P M-A 0-0 0-1 0-4 0-3 1-2 1-1 0-1	FT M-A 0-2 6-6 4-5 4-4 7-8 0-0 1-2	Re OR 2 3 1 2 1 1 0	bour DR 3 5 5 3 4	nds ToT 5 8 6 5 5	Fol PF 4 2 4 1 0 1	FD 3 4 3 3 3 0 2	TP 6 26 18 6 20 3 1	AS 3 2 2 2 3 2 0	TO 2 1 2 2 1 1 1	ST 0 2 1	Blo BS 0 2 0 0 0 0 0 0 0	cks BA 0 1 0 0 1 0 1 0 0	+/- -10 18 15 9 16 4 3	2"	** FG% 3PT% FT% and FG% 3PT% FT% M FG% 3PT%	12-25 1-6 12-17 16-35 1-9 15-16 28-60 2-15	48.0% 16.7% 70.6% 45.7% 11.1% 93.8% 46.7% 13.3%
NO. 14 12 22 55 23 5 10	gan - 85 Name Moussa Diaba Hunter Dickins DeVante' Jone Caleb Houstan Eli Brooks Brandon John	son C es G n G s Jr. ams II	Min 21:42 23:12 31:49 34:58 35:23 19:12 14:40 06:07	FG M-A 3-3 10-15 7-16 1-7 6-11 1-1	3P M-A 0-0 0-1 0-4 0-3 1-2 1-1 0-1 0-1	FT M-A 0-2 6-6 4-5 4-4 7-8 0-0 1-2 3-4	Re OR 2 3 1 2 1 1 0 0	DR 3 5 5 3 4 5 2 0	nds ToT 5 8 6 5 5 6 2 0	Fou PF 4 2 4 1 0 1 1 2	FD 3 4 3 3 3 0 2 2	TP 6 26 18 6 20 3 1 3	AS 3 2 2 2 3 2 0 0	TO 2 1 2 2 1 1 1 1 1	ST 0 2 1 1 0 0 1	Blo BS 0 2 0 0 0 0 0 0 0 0 0 0	cks BA 0 1 0 0 1 0 1 0	+/- -10 18 15 9 16 4 3 -9	2"	** FG% 3PT% FT% 3PT% FT% 6M FG% 3PT% FT%	12-25 1-6 12-17 16-35 1-9 15-16 28-60 2-15 27-33	48.0% 16.7% 70.6% 45.7% 11.1% 93.8% 46.7% 13.3% 81.8%
NO. 14 12 22 55 23 5 10	gan - 85 Name Moussa Diabe Hunter Dickins DeVante' Jone Caleb Houstar Eli Brooks Brandon John Terrance Willis Frankie Collins Kobe Bufkin	son C es G n G s Jr. ams II	Min 21:42 23:12 31:49 34:58 35:23 19:12 14:40	FG M-A 3-3 10-15 7-16 1-7 6-11 1-1 0-2 0-2	3P M-A 0-0 0-1 0-4 0-3 1-2 1-1 0-1	FT M-A 0-2 6-6 4-5 4-4 7-8 0-0 1-2	Re OR 2 3 1 2 1 1 0	bour DR 3 5 5 3 4 5 2	nds TOT 5 8 6 5 5 6 2	Fol PF 4 2 4 1 0 1	FD 3 4 3 3 3 0 2	TP 6 26 18 6 20 3 1	AS 3 2 2 2 3 2 0	TO 2 1 2 2 1 1 1	ST 0 2 1 1 0 0	Blo BS 0 2 0 0 0 0 0 0 0	cks BA 0 1 0 0 1 0 0 0 0 0	+/- -10 18 15 9 16 4 3	2"	** FG% 3PT% FT% 3PT% FT% 6M FG% 3PT% FT%	12-25 1-6 12-17 16-35 1-9 15-16 28-60 2-15 27-33	48.0% 16.7% 70.6% 45.7% 11.1% 93.8% 46.7% 13.3%
NO. 14 12 22 55 23 5 10 2	gan - 85 Name Moussa Diaba Hunter Dickins DeVante' Jone Caleb Housta Eli Brooks Brandon John Terrance Willia Frankie Collins Kobe Bufkin m	son C es G n G s Jr. ams II	Min 21:42 23:12 31:49 34:58 35:23 19:12 14:40 06:07	FG M-A 3-3 10-15 7-16 1-7 6-11 1-1 0-2 0-2 0-3	3P M-A 0-0 0-1 0-4 0-3 1-2 1-1 0-1 0-1 0-2	FT M-A 0-2 6-6 4-5 4-4 7-8 0-0 1-2 3-4	Re OR 2 3 1 2 1 1 0 0 1	bour DR 3 5 5 3 4 5 2 0 0 0 0	nds TOT 5 8 6 5 5 6 2 0 1	FoL PF 4 2 4 1 0 1 1 2 2	FD 3 4 3 3 3 0 2 2	TP 6 26 18 6 20 3 1 3 2	AS 3 2 2 2 3 2 0 0	TO 2 1 2 2 1 1 1 1 1 0	ST 0 2 1 1 0 0 1	Blo BS 0 2 0 0 0 0 0 0 0 0 0 0	cks BA 0 1 0 0 1 0 0 0 0 0	+/- -10 18 15 9 16 4 3 -9	2"	** FG% 3PT% FT% 3PT% FT% 6M FG% 3PT% FT%	12-25 1-6 12-17 16-35 1-9 15-16 28-60 2-15 27-33	48.0% 16.7% 70.6% 45.7% 11.1% 93.8% 46.7% 13.3% 81.8%
NO. 14 12 22 55 23 5 10 2 Tean	gan - 85 Name Moussa Diaba Hunter Dickins DeVante' Jone Caleb Housta Eli Brooks Brandon John Terrance Willia Frankie Collins Kobe Bufkin m	son C es G n G s Jr. ams II	Min 21:42 23:12 31:49 34:58 35:23 19:12 14:40 06:07	FG M-A 3-3 10-15 7-16 1-7 6-11 1-1 0-2 0-2 0-3	3P M-A 0-0 0-1 0-4 0-3 1-2 1-1 0-1 0-1 0-2	FT M-A 0-2 6-6 4-5 4-4 7-8 0-0 1-2 3-4 2-2	Re 0R 2 3 1 2 1 1 0 0 1 1 1	bour DR 3 5 5 3 4 5 2 0 0 0 0	nds TOT 5 8 6 5 5 6 2 0 1 1	FoL PF 4 2 4 1 0 1 1 2 2	Tecl IIS FD 3 4 3 3 3 0 2 2 1	TP 6 26 18 6 20 3 1 3 2 0	AS 3 2 2 2 2 3 2 0 0 0 0 14	TO 2 1 2 2 1 1 1 1 1 0 0 11	ST 0 2 1 1 0 0 1 0 1 0 5	Blo BS 0 2 0 0 0 0 0 0 0 0 0 0 0 2	Cks BA 0 1 0 0 1 0 0 0 0 0	+/- -10 18 15 9 16 4 3 -9 -16 6	2"	** FG% 3PT% FT% 3PT% FT% 6M FG% 3PT% FT%	12-25 1-6 12-17 16-35 1-9 15-16 28-60 2-15 27-33	48.0% 16.7% 70.6% 45.7% 11.1% 93.8% 46.7% 13.3% 81.8%
NO. 14 12 22 55 23 5 10 2 Tean	gan - 85 Name Moussa Diaba Hunter Dickins DeVante' Jone Caleb Housta Eli Brooks Brandon John Terrance Willia Frankie Collins Kobe Bufkin m	son C es G n G s Jr. ams II	Min 21:42 23:12 31:49 34:58 35:23 19:12 14:40 06:07	FG M-A 3-3 10-15 7-16 1-7 6-11 1-1 0-2 0-2 0-3 28-60	3P M-A 0-0 0-1 0-4 0-3 1-2 1-1 0-1 0-1 0-2 2-15	FT M-A 0-2 6-6 4-5 4-4 7-8 0-0 1-2 3-4 2-2 27-33	Re OR 2 3 1 2 1 1 0 0 1 1 12 12	bou DR 3 5 5 3 4 5 2 0 0 0 0 27	nds TOT 5 8 6 5 5 6 2 0 1 1 39	FoL PF 4 2 4 1 0 1 1 2 2 17	FD 3 4 3 3 3 0 2 2 1 21	TP 6 26 18 6 20 3 1 3 2 0 85	AS 3 2 2 2 2 3 2 0 0 0 0 14	TO 2 1 2 1 1 1 1 0 0 11 echn	ST 0 2 1 1 0 0 1 0 5 ical	Blo BS 0 2 0 0 0 0 0 0 0 0 0 0 2 Fou	cks BA 0 1 0 0 1 0 0 0 0 0 2	+/- -10 18 15 9 16 4 3 -9 -16 6	2"	** FG% 3PT% FT% 3PT% FT% 6M FG% 3PT% FT%	12-25 1-6 12-17 16-35 1-9 15-16 28-60 2-15 27-33	48.0% 16.7% 70.6% 45.7% 11.1% 93.8% 46.7% 13.3% 81.8%
NO. 14 14 12 22 55 23 5 10 2 Tean Tota	gan - 85 Name Moussa Diaba Hunter Dickins DeVante' Jone Caleb Housta Eli Brooks Brandon John Terrance Willia Frankie Collins Kobe Bufkin m	son C es G n G s Jr. ams II s Neb	Min 21:42 23:12 31:49 34:58 35:23 19:12 14:40 06:07 12:57 Mic	FG M-A 3-3 10-15 7-16 1-7 6-11 1-1 0-2 0-2 0-3 28-60	3Р м-А 0-0 0-1 0-4 0-3 1-2 1-1 0-1 0-1 0-2 2-15 Роіпі	FT M-A 0-2 6-6 4-5 4-4 7-8 0-0 1-2 3-4 2-2 27-33 ts from	Re OR 2 3 1 2 1 1 0 0 1 1 12 12	bour DR 3 5 5 3 4 5 2 0 0 0 0 27	nds TOT 5 8 6 5 6 2 0 1 1 39 b M	FoL PF 4 2 4 1 0 1 1 2 2 17 17	FD 3 4 3 3 3 0 2 2 1 21	TP 6 26 18 6 20 3 1 3 2 0 85	AS 3 2 2 2 3 2 0 0 0 14 Te	TO 2 1 2 1 1 1 1 0 0 11 echn	ST 0 2 1 1 0 0 1 0 5 ical	Blo BS 0 2 0 0 0 0 0 0 0 0 0 0 2 Fou	cks BA 0 1 0 0 1 0 0 0 0 0 2 Is::N	+/- -10 18 15 9 16 4 3 -9 -16 6	2"	** FG% 3PT% FT% 3PT% FT% 6M FG% 3PT% FT%	12-25 1-6 12-17 16-35 1-9 15-16 28-60 2-15 27-33	48.0% 16.7% 70.6% 45.7% 11.1% 93.8% 46.7% 13.3% 81.8%
NO. 14 1 12 22 55 23 5 10 2 Tean Tota Bigg	gan - 85 Name Moussa Diabe Hunter Dickins DeVante' Jone Caleb Housta Eli Brooks Brandon John Terrance Willis Kobe Bufkin n Is	son C es G n G s Jr. ams II s <u>Neb</u> 10 (1 st 4:57)	Min 21:42 23:12 31:49 34:58 35:23 19:12 14:40 06:07 12:57 Mic	FG M-A 3-3 10-15 7-16 1-7 6-11 1-1 0-2 0-2 0-3 28-60 28-60 th 13:57)	3Р м-А 0-0 0-1 0-4 0-3 1-2 1-1 0-1 0-1 0-2 2-15 Роіпі	FT M-A 0-2 6-6 4-5 4-4 7-8 0-0 1-2 3-4 2-2 27-33 ts from overs	Re OR 2 3 1 2 1 1 0 0 1 1 12 12	bou DR 3 5 5 3 4 5 2 0 0 0 0 27	nds TOT 5 8 6 5 6 2 0 1 1 39 2 0 1 7 7	FoL PF 4 2 4 1 0 1 1 2 2 17	FD 3 4 3 3 0 2 2 1 21	TP 6 26 18 6 20 3 1 3 2 0 85	AS 3 2 2 2 3 2 0 0 0 0 14 15 15	TO 2 1 2 2 1 1 1 1 0 0 11 Peri st 2	ST 0 2 1 1 0 0 1 0 5 5 ical sod \$	Blo BS 0 2 0 0 0 0 0 0 0 0 0 0 0 0 0 0 0 0 0	cks BA 0 1 0 1 0 0 0 0 0 0 0 0 0 0 0 0 0 0 0 0 0 0 0 0 0 0 0 0 0 0	+/- -10 18 15 9 16 4 3 -9 -16 6	2"	** FG% 3PT% FT% 3PT% FT% 6M FG% 3PT% FT%	12-25 1-6 12-17 16-35 1-9 15-16 28-60 2-15 27-33	48.0% 16.7% 70.6% 45.7% 11.1% 93.8% 46.7% 13.3% 81.8%
NO. 14 1 12 22 55 23 5 10 2 Tean Tota Bigg	gan - 85 Name Moussa Diaba Hunter Dickin: DeVantel Jone DeVantel Jone Brandon John Francho John Francho John Frankie Collin: Kobe Butkin n Is Is Is	son C es G n G s Jr. ams II s <u>Neb</u> 10 (1 st 4:57)	Min 21:42 23:12 31:49 34:58 35:23 19:12 14:40 06:07 12:57 Mic 10 (2 nd 12(2 nd	FG M-A 3-3 10-15 7-16 1-7 6-11 1-1 0-2 0-2 0-3 28-60 28-60 th 13:57)	3P M-A 0-0 0-1 0-4 0-3 1-2 1-1 0-1 0-1 0-1 0-2 2-15 2-15	FT M-A 0-2 6-6 4-5 4-4 7-8 0-0 1-2 3-4 2-2 27-33 ts from overs	Re OR 2 3 1 2 1 1 0 0 1 1 12 1	bound DR 3 5 5 5 3 4 5 2 0 0 0 0 27	nds TOT 5 8 6 5 5 6 2 0 1 1 39 8 8 M 7 6 5 6 2 0 1 1 39	FoL PF 4 2 4 1 0 1 1 2 2 17 17 19	FD 3 4 3 3 0 2 2 1 21	TP 6 26 18 6 20 3 1 3 2 0 85	AS 3 2 2 2 3 2 0 0 0 14 Te	TO 2 1 2 2 1 1 1 1 0 0 11 Peri st 2	ST 0 2 1 1 0 0 1 0 5 ical	Blo BS 0 2 0 0 0 0 0 0 0 0 0 0 2 Fou	cks BA 0 1 0 1 0 0 0 0 0 0 0 0 0 0 0 0 0 0 0 0 0 0 0 0 0 0 0 0 0 0	+/- -10 18 15 9 16 4 3 -9 -16 6	2"	** FG% 3PT% FT% 3PT% FT% 6M FG% 3PT% FT%	12-25 1-6 12-17 16-35 1-9 15-16 28-60 2-15 27-33	48.0% 16.7% 70.6% 45.7% 11.1% 93.8% 46.7% 13.3% 81.8%
NO. 14 1 12 22 55 23 5 10 2 Tean Tota Bigg Best Lead	gan - 85 Name Moussa Diaba Hunter Dicking DeVante' Jonc Caleb Housta Brandon John Frankie Colling Frankie Colling Kobe Butkin Is Is est lead Scoring Run	son C es G n G s Jr. ams II s Neb 10 (1 st 4:57) 9(2 nd 8:51)	Min 21:42 23:12 31:49 34:58 35:23 19:12 14:40 06:07 12:57 Mic 10 (2 nd 12(2 nd	FG M-A 3-3 10-15 7-16 1-7 6-11 1-1 0-2 0-2 0-3 28-60 28-60 th 13:57)	3P M-A 0-0 0-1 0-4 0-3 1-2 1-1 0-1 0-1 0-2 2-15 Point Turn Paint Seco	FT M-A 0-2 6-6 4-5 4-4 7-8 0-0 1-2 3-4 2-2 27-33 ts from overs	Re OR 2 3 1 2 1 1 0 0 1 1 12 1 12 1 12 1 12 1 1 1 1 1 1 1 1 1 1 1 1 1	bound DR 3 5 5 5 3 4 5 2 0 0 0 0 27	nds TOT 5 8 6 5 5 6 2 0 1 1 39 8 6 1 1 39	FoL PF 4 2 4 1 0 1 1 2 2 17 17 19 36	FD 3 4 3 3 3 0 2 2 1 21	TP 6 26 18 6 20 3 1 3 2 0 85	AS 3 2 2 2 3 2 0 0 0 14 15 4 4	TO 2 1 2 1 1 1 1 0 0 111 echn st 2 4	ST 0 2 1 1 0 0 1 0 5 5 ical sod \$	Blo BS 0 2 0 0 0 0 0 0 0 0 0 0 0 0 0 0 0 0 0	cks BA 0 1 0 1 0 0 1 0 0 0 0 0 0 0 0 0 0 0 0 0 0 0 0 0 0 0 0 0 0 0 0 0 0 0 0 0 0 0	+/- -10 18 15 9 16 4 3 -9 -16 6	2"	** FG% 3PT% FT% 3PT% FT% 6M FG% 3PT% FT%	12-25 1-6 12-17 16-35 1-9 15-16 28-60 2-15 27-33	48.0% 16.7% 70.6% 45.7% 11.1% 93.8% 46.7% 13.3% 81.8%

MICHIGAN 85, NEBRASKA 79