

BRASKA BASKETBAL **21-22 GAME NOTES**

HUSKERHOOPS





OPPONENT: AT RUTGERS DATF: SATURDAY IAN 8 **TIPOFF:** 1:06 P.M. (CT) CITY: PISCATAWAY, N.J.

ARENA: JERSEY MIKE'S ARENA (8,000)

GAME AT A GLANCE



2021-22 Record:	8-5, 2-1 B10
Head Coach:	Steve Pikie
Record at Rutgers:	88-82 (6th year
Career Record:	285-256 (18th year

2021-22 Record: ...

Head Coach:



	HUSKEIS RAUIO NELWOIK
þ	Play-by-Play: Kent Pavelka Analyst: Jake Muhleiser
	Analyst: Jake Muhleiser



DIG MELMOLK	
Play-by-Play:	Wayne Randazzo
Analyst:	Rapheal Davis
Alco available on	Foy Sports ann

Record at Nebraska: 20-54 (3rd year)

Career Record: 135-110 (8th year)	
Series History:Nebraska leads, 9-6	
Last Matchup NEB 72. RU 51 (3/1/21)	

..... Fred Hoiberg

	2021-22 SCHEDULE						
Date	RK	Opponent	TV/Online	Time			
Nov. 9	-/-	Western Illinois	B1G+	L, 74-75			
Nov. 12	-/-	Sam Houston	B1G+	W, 74-65			
Nov. 16	-/-	Creighton (Gavitt Games)	FS1	L, 69-77			
Nov. 19	-/-	Idaho State	B1G+	W, 78-60			
Nov. 21	-/-	Southern	ESPNU	W, 82-59			
Nov. 23	-/-	Tennessee State	B1G Network	W, 79-73			
Nov. 27	-/-	South Dakota	B1G+	W, 83-70			
Dec. 1	-/-	at NC State (B1G/ACC Challenge)	ESPNU	L, 100-104 (4OT)			
Dec. 4	-/RV	at Indiana *	B1G Network	L, 55-68			
Dec. 7	-/RV	Michigan *	ESPN2	L, 67-102			
Dec. 11	-/18	vs. Auburn (Holiday Hoopsgiving)	ESPN2	L, 68-99			
Dec. 19	-/-	Kansas State	B1G Network	L, 58-67			
Dec. 22	-/-	Kennesaw State	ESPNU	W, 88-74			
Jan. 2	-/13	Ohio State *	B1G Network	L, 79-87 (OT)			
Jan. 5	-/10	at Michigan State *	B1G Network	L, 67-79			
Jan. 8		at Rutgers *	B1G Network	1 p.m.			
Jan. 11		Illinois *	B1G Network	7:30 p.m.			
Jan. 14		at Purdue *	FS1	5:30 p.m.			
Jan. 17		Indiana *	B1G Network	5 p.m.			
Jan. 22		at Ohio State *	B1G Network	1:15/3:30 p.m.			
Jan. 25		Wisconsin *	B1G Network	8 p.m.			
Jan. 29		Rutgers *	B1G Network	5:30 p.m.			
Feb. 1		at Michigan *	B1G Network	8 p.m.			
Feb. 5		Northwestern *	B1G Network	Noon			
Feb. 9		Minnesota *	B1G Network	8 p.m.			
Feb. 13		at Iowa *	FS1	2 p.m.			
Feb. 18		Maryland *	B1G Network	8 p.m.			
Feb. 22		at Northwestern *	B1G Network	7 p.m.			
Feb. 25		lowa *	FS1	8 p.m.			
Feb. 28		at Penn State *	B1G Network	6 p.m.			
March 6		at Wisconsin *	B1G Network	1 p.m.			
March 9-13		at Big Ten Tournament		TBA			

*-Big Ten Conference Game; Home games are in red and bold; All times listed as central.

ON THE AIR

Radio: Saturday's game will be carried on the Huskers Radio Network, including KLIN (1400 AM) in Lincoln, KXSP (590 AM) in Omaha and KRVN (880 AM) in Lexington and will also be available on Huskers.com and the Huskers app.

TV/Online: Saturday's game will be televised on the Big Ten Network with Wayne Randazzo and Rapheal Davis on the call. It is also available on the web, mobile devices and connected TVs via the Fox Sports App.

HUSKERS HEAD TO RUTGERS

Nebraska wraps up a two-game road trip Saturday afternoon, as the Huskers travel to Rutgers for a matchup with the Scarlet Knights. Tipoff from Jersey Mike's Arena in Piscataway, N.J. is slated for shortly after 1 p.m. (central) and the matchup will be carried on the Big Ten Network and the Huskers Radio Network. Live video is also available on the Fox Sports app, while the Husker app will feature the Huskers Radio Network call.

The Huskers (6-9, 0-4 Big Ten) comes off a 79-67 loss at No. 10 Michigan State on Wednesday. Behind a solid start and strong play from Derrick Walker Jr., the Huskers were within striking distance for most of the contest, trailing 60-54 with just under seven minutes remaining, but Michigan State used a 12-2 spurt to pull away. Walker led four Huskers by matching his career high with 16 points on 8-of-9 shooting, while Bryce McGowens and Kobe Webster added 13 markers apiece. Max Christie's 21 points on 7-of-9 shooting led four Spartans in double figures.

Walker has been the biggest beneficiary of the Huskers tweaking their offense in late December, as the junior forward is averaging 14.0 points on 75 percent shooting. 5.0 rebounds and 2.3 steals per game over the last three contests. Walker is posting career bests in scoring (9.9 ppg), rebounding (6.3 rpg), blocks (1.3 bpg) and steals (1.0 spg) while shooting 78 percent from the field. Walker joins Iowa's Keegan Murray as the only Big Ten players averaging at least one block and steal per game through Wednesday's action.

Rutgers (8-5, 2-1 Big Ten) has won three straight games since returning from its pause on Dec. 30, culminating with a 75-67 victory over Michigan on Tuesday evening. Geo Baker led all scorers against the Wolverines with 27 points on 10-of-15 shooting while Ron Harper Jr. added 20 points, including 5-of-6 from 3-point range. The Scarlet Knights shot 48 percent, including 11-of-23 from 3-point range, while limiting Michigan to 3-of-15 from the 3-point line.

The matchup with Rutgers continues a challenging stretch for the Huskers, as NU's first five games in January are all against teams which made the 2021 NCAA Tournament. Following Saturday's game, the Huskers will host Illinois on Tuesday before traveling to No. 3 Purdue on Friday.

Nebraska players have combined for eight double-doubles in the first 15 games of the season following Derrick Walker's effort on Jan. 2. NU's highest team total since joining the Big Ten is nine set in 2013-14 and 2019-20.

5.6	sign and construction cannot be a single sign and single sign and single sign and si										
	2021-22 ROSTER AT A GLANCE										
No	Name	Pos.	Ht.	Wt.	Yr.	Hometown	GP/GS	MPG	PPG	RPG	APG
0	C.J. Wilcher	G	6-5	221	Fr.	Plainfield, N.J.	15/1	25.1	7.9	2.7	1.0
1	Alonzo Verge Jr.	G	6-3	164	Sr.	Chicago, III.	15/15	29.5	14.9	5.4	5.7
2	Trey McGowens	G	6-4	196	Jr.	Pendleton, S.C.	3/3	23.0	6.3	5.0	1.3
3	Quaran McPherson	G	6-3	199	Fr.	Queens, N.Y.	DNP				
4	Jackson Cronin	G	6-1	187	Fr.	Great Neck, N.Y.	7/0	1.0	0.0	0.1	0.0
5	Bryce McGowens	G	6-7	179	Fr.	Pendleton, S.C	15/15	33.5	15.6	5.7	1.8
10	Kobe Webster	G	6-0	176	Sr.	Indianapolis, Ind.	13/0	20.8	6.9	1.5	1.5
11	Lat Mayen	F	6-9	217	Jr.	Adelaide, Australia	14/14	21.1	4.7	3.5	0.9
12	Sam Hoiberg	G	6-0	183	Fr.	Lincoln, Neb.	DNP				
13	Derrick Walker Jr.	F	6-9	239	Jr.	Kansas City, Mo.	15/15	27.1	9.9	6.3	1.3
14	Trevor Lakes	F	6-8	220	Sr.	Lebanon, Ind.	7/0	7.7	1.7	0.7	0.1
15	Chris McGraw	G	6-0	176	So.	Columbus, Ohio	6/0	1.3	0.0	0.0	0.2
21	Jace Piatkowski	G	6-3	177	RFr.	Omaha, Neb.	DNP				
23	Keon Edwards	G	6-7	204	Fr.	Houston, Texas	11/5	7.2	0.6	0.8	0.2
24	Denim Dawson	G/F	6-6	185	Fr.	San Bernardino, Calif.	DNP				
30	Keisei Tominaga	G	6-2	178	So.	Moriyama Nagoya Aichi, Japan	15/7	21.2	8.1	1.5	0.5
32	Wilhelm Breidenbach	F	6-10	227	Fr.	Rancho Santa Margarita, Calif	10/0	15.7	3.7	2.7	0.6
33	Oleg Kojenets	F	7-0	223	Fr.	Kaunas, Lithuania	DNP				
35	Eduardo Andre	F	6-11	236	Fr.	London, England	13/0	10.7	3.4	3.4	0.3

	2021-22 NEBRASKA BASKETBALL ROSTER									
No.	VL	Name	Pos.	Ht.	Wt.	Yr.	Hometown	Previous School	Twitter	Instagram
0		C.J. Wilcher	G	6-5	221	Fr.	Plainfield, N.J.	Xavier	@CJWilcher	cj_wilcher
1		Alonzo Verge Jr.	G	6-3	164	Sr.	Chicago, III.	Arizona State	@zo_verge1	
2	*	Trey McGowens	G	6-4	196	Jr.	Pendleton, S.C.	Pittsburgh	@Trey5mac_	trey.mac
3		Quaran McPherson	G	6-3	199	Fr.	Queens, N.Y.	Link Year [Mo.] School	@cbg_quaran	
4		Jackson Cronin	G	6-1	187	Fr.	Great Neck, N.Y.	North	@jackson_cronin	jacksoncronin_
5		Bryce McGowens	G	6-7	179	Fr.	Pendleton, S.C	Legacy Early College	@BryceMcgowens5	bryce.mcgowens
10	*	Kobe Webster	G	6-0	176	Sr.	Indianapolis, Ind.	Western Illinois	@k10webster	k10webster
11	*	Lat Mayen	F	6-9	217	Jr.	Adelaide, Australia	Chipola (Fla.) College	@lattmayen	
12		Sam Hoiberg	G	6-0	183	Fr.	Lincoln, Neb.	Pius X	@samhoiberg	samhoiberg
13	*	Derrick Walker Jr.	F	6-9	239	Jr.	Kansas City, Mo.	Tennessee	@derrick	derric_k
14	*	Trevor Lakes	F	6-8	220	Sr.	Lebanon, Ind.	Indianapolis	@T_lakes14	tlakes14
15		Chris McGraw	G	6-0	176	So.	Columbus, Ohio	Otterbein	@chrismcgraw14	chrismcgraw14
21	**	Jace Piatkowski	G	6-3	177	RFr.	Omaha, Neb.	Elkhorn South	@jacepiatkowski6	jacepiatkowski
23		Keon Edwards	G	6-7	204	Fr.	Houston, Texas	DePaul	@KeonEdwards	kce35
24		Denim Dawson	G/F	6-6	185	Fr.	San Bernardino, Calif.	Southern California Academy	@D2dawsonn	ddeenim
30		Keisei Tominaga	G	6-2	178	So.	Moriyama Nagoya Aichi, Japan	Ranger (Texas) College	@KeiseiTominaga	keisei.kbz30
32		Wilhelm Breidenbach	F	6-10	227	Fr.	Rancho Santa Margarita, Calif.	Mater Dei	@wilhelmd13	wil.helm
33		Oleg Kojenets	F	7-0	223	Fr.	Kaunas, Lithuania	Western Reserve (Ohio) Academy		
35	*	Eduardo Andre	F	6-11	236	Fr.	London, England	AZ Compass Prep	@EastLDNAndre	andreswrld_

2021-22 NEBRASKA BASKETBALL COACHING STAFF

Head Coach

Fred Hoiberg, third season (Iowa State, 1995)

Assistant Coaches

Matt Abdelmassih, second season (St. John's, 2007) Armon Gates, third season (Kent State, 2006) Nate Loenser, first season (Iowa State, 2002)

Special Assistant to the Head Coach

Doc Sadler, first season as special assistant, ninth season overall (Arkansas, 1982)

Support Staff

Director of Men's Basketball Strength & Conditioning: Video Coordinator:

Director of Basketball Operations: Assistant Director of Basketball Operations: Director of Player Development:

Director of Player Develop Recruiting Coordinator: Graduate Manager: Graduate Manager: Athletic Trainer: Team Nutritionist: Sports Psychologist: NAPL Director: Equipment Manager: Kurt Joseph Matt Holt Luca Virgilio Sheryl Burbach Bertram "Buzzy

Bertram "Buzzy" Caruthers Athan Katsantonis Hallice Cooke Keenan Holdman R.J. Pietig Jake Blattner

Brett Woods Chris Bach Pat Norris

PRONUNCIATION GUIDE

PRONUNCIALION GUIDE	
Name	Pronunciation
Matt Abdelmassih	Abdel-massey
Wilheim Breidenbach	bride-en-bock
Athen Katsatonis	kat-san-to-nis
Oleg Kojenets	
Nate Loenser	Len-zer
Lat Mayen	
Quaran McPherson	kr-aan
Jace Piatkowski	Pie-it-COW-ski
Keisei Tominaga	Kay-say Toe-may-nawga
C.J. Wilcher	WILL-chur

HUSKERS RADIO NETWORK



KENT PAVELKA

- Is in his 35th season of calling Husker men's basketball
- Called NU basketball for two stretches from 1974-1996 before returning to play-by-play duties full time in 2006-07
- Called his 1,000th Husker basketball game in 2018-19
- Six-time Nebraska Sportscaster of the Year who was inducted into the Nebraska Broadcasters Hall of Fame in 2019



JAKE MUHLEISEN

- Is in his fourth season as full-time color analyst after serving in a part-time basis for five seasons
- Was a four-year starter at guard for Nebraska from 2002-05
- Three-year team captain and started 98 games in his career
- Served as a graduate assistant at Creighton from 2005-07

City	Station	Frequency
Ainsworth	KBRB-AM	1400
Alliance	KCOW-AM	1400
Beatrice	KWBE-AM	1450
Broken Bow	KBBN-FM	95.3
Chadron	KCSR-AM	610
Columbus	KJSK-AM	900
Cozad	KAMI-AM	1580
Fairbury	KGMT-AM	1310
Falls City	KTNC-AM	1230
Fremont	KFMT-FM	105.5
Grand Island	KRGI-AM	1430
Hastings	KHAS-AM	1230
Hastings	KLIQ-FM	94.5
Holdrege	KUVR-AM	1380
Imperial	KADL-FM	102.9
Kearney	KGFW-AM	1340
Lexington	KRVN-AM	880
Lincoln	KLIN-AM	1400
Lincoln	KLIN-FM	99.3
McCook	KSWN-FM	93.9

McCook	KZNAC ENA	102.1
City	Station	Frequency
Nebraska City	KNCY-AM	1600
Norfolk	KNEN-FM	94.7
North Platte	KODY-AM	1240
Omaha	KXSP-AM	590
Omaha	KXSP-AM	590
Scottsbluff	KNEB-AM	960
Scottsbluff	KNEB-FM	94.1
Sidney	KSID-AM	1340
Sioux City, Iowa.	KSEZ-FM	97.9
Superior	KRFS-AM	1600
Superior	KRFS-FM	103.9
Valentine	KVSH-AM	940
West Point	KTIC-AM	840

Also available nationwide on Huskers.com and the Huskers App. Inside Pinnacle Bank Arena, fans can listen on 87.7 FM.

PROBABLE STARTERS VS. RUTGERS (BASED OFF LAST GAME)

#1 ALONZO VERGE JR. | G | SR. | 6-4 | 164 | CHICAGO, ILL.

2021-22 Averages: PPG: 14.9 | **RPG**: 5.4 | **APG**: 5.7 | **SPG**: 1.7

Worth Noting: Grad transfer is second in the B1G in assists and fourth in steals...Team-high four double-doubles...Held to five points, five assists and four boards at No. 10 MSU...Had 16 points and a career-high 12 assists vs. Kennsaw State....Led NU with 31 points and eight caroms vs. Michigan...Nearly posted a triple-double at NC State with 25 points, 11 assists and nine boards....Averaged 14.0 ppg, 3.8 apg and 3.9 rpg per game at ASU in 2020-21...Was among the Pac-12 leaders in scoring (15th), assists (seventh) and assist-to-turnover ratio (sixth) in 2020-21...Pac-12 Sixth Man of the Year in 2019-20, averaging 14.6 points per game, including a 43-point performance vs. Saint Mary's.

Career Bests (includes ASU): Pts: 43 | Reb: 13 | Ast: 12 | Stl: 4 (4x) | Bl: 2



#5 BRYCE MCGOWENS | G | FR. | 6-7 | 179 | PENDLETON, S.C.

2021-22 Averages: PPG: 15.6 | RPG: 5.7 | APG: 1.8

Worth Noting: Five-star recruit who leads Big Ten freshmen in scoring and is second in rebounding...
Three-time B1G Freshman of the Week...Had 13 points, four rebounds and four assists vs. No. 10 MSU...
Had 18 points and five rebounds vs. No. 13 OSU...Had 24 points and nine rebounds at NC State, his fourth
20-point game of 2021-22...Collected first double-double with 18 points, 11 caroms vs. Southern...Scored
a career-high 29 points vs. Sam Houston...Totaled 2,341 points in high school...Played in the 2021 Allen
Iverson Classic and was chosen for the Jordan Brand Classic...Averaged 21.6 points, 4.7 rebounds and 3.1
assists for Legacy Early College in 2020-21...South Carolina Player of the Year by Gatorade and Max Preps.

Career Bests: Pts: 29 | Reb: 11 | Ast: 4 (4x) | Stl: 2 (3x)



#30 KEISEI TOMINAGA | G | SO. | 6-2 | 178 | MORIYAMA NAGOYA AICHI, JAPAN

2021-22 Averages: PPG: 8.1 | **RPG**: 1.5

Worth Noting: Junior college transfer who has six double-figure games in 2021-22...Held to three points on 1-of-4 shooting at No. 10 MSU...Led NU with 18 points against Kennesaw State....Had 16 points, including five 3-pointers, in the 4OT loss at NC State...Scored a career-high 23 points on 8-of-11 shooting in 22 minutes against South Dakota...Played in the Tokyo Olympics in 3x3 Basketball, helping Japan to the medal round as he was third in scoring despite being the youngest player in the field...Spent two seasons at Ranger (Texas) College, totaling 198 3-pointers in that span...Averaged 16.3 ppg at Ranger College, helping the school to the NJCAA semifinals in 2021.

Career Bests: Pts: 23 | Reb: 4 | Ast: 2 | Stl: 3 (2x)



#11 LAT MAYEN | F | JR. | 6-9 | 217 | ADELAIDE, AUSTRALIA

2021-22 Averages: PPG: 4.7 | RPG: 3.5

Worth Noting: Second-year starter...Had three points and four boards at No. 10 MSU....Tallied eight points and tied a season high with seven rebounds vs. No. 13 OSU...Had six points and seven boards vs. No. 18 Auburn...Had a season-high nine points along with five boards in 21 minutes vs. Creighton...Started all 27 games in 2020-21, averaging 8.6 points and 4.5 rebounds per game...Posted first career double-double at No. 5 lowa with 14 points and 13 boards...Had a career-high 25 points on 9-of-11 shooting (including 5-of-7 from 3) against Rutgers...Rated the No. 18 JUCO player in 2020 class by JUCORecruiting.com...Averaged 11.8 points and 8.4 boards per game at Chipola...Began career at TCU, where he played in 17 games in 2018-19.

Career Bests (includes TCU): Pts: 25 | Reb: 13 | Ast: 4 | Stl: 2



#13 DERRICK WALKER | F | JR. | 6-9 | 239 | KANSAS CITY, MO.

2021-22 Averages: PPG: 9.9 | RPG: 6.3 | BPG: 1.3 | APG: 1.3 | SPG: 1.1

Worth Noting: Second-year starter who is shooting 78% from the field and posting career numbers across the board...Matched his career high with 16 points on 8-of-9 shooting at No. 10 MSU...Posted 15 points, 10 rebounds and four steals vs. No. 13 Ohio State...Also had double-doubles vs. No. 18 Auburn (10 pts., 10 reb.) and at NC State (12 pts., 13 reb.)...Started NU's final 16 games of 2020-21, averaging 5.9 ppg...Played in 30 games at Tennessee in 2018-19 as the Volunteers reached the NCAA Sweet 16... Helped Volunteers to an SEC title in 2017-18...Four-star prospect by ESPN who played at Sunrise (Kan.) Christian Academy...Played on MOKAN Elite AAU program with Trae Young and Michael Porter Jr.

Career Bests (includes Tennessee): Pts: 16 (2x) | Reb: 13 | Ast: 6 | Bl: 3 | St: 4

NATIONAL POLLS

ASSOCIATED PRESS (JAN. 3)

No	Team (1st)	Record	Points	Prev.
1	Baylor (61)	13-0	1,525	1
2	Duke	11-1	1,447	2
3	Purdue	12-1	1,376	3
4	Gonzaga	11-2	1,314	4
5	UCLA	8-1	1,287	5
6	Kansas	11-1	1,237	6
7	USC	12-0	1,015	7
8	Arizona	11-1	1,013	9
9	Auburn	12-1	976	11
10	Michigan State	12-2	934	10
11	Iowa State	12-1	896	8
12	Houston	12-2	849	12
13	Ohio State	9-2	819	13
14	Texas	11-2	640	17
15	Alabama	10-3	589	19
16	Providence	13-1	560	21
16	Kentucky	11-2	560	18
18	Tennessee	9-3	519	14
19	Villanova	9-4	437	22
20	Colorado State	10-0	386	20
21	LSU	12-1	371	16
22	Xavier	11-2	270	23
23	Wisconsin	10-2	221	24
24	Seton Hall	9-3	174	15
25	Texas Tech	10-2	142	2

Others receiving votes: Illinois 74, Oklahoma 71, Loyola Chicago 40, Connecticut 39, Georgia 22, West Virginia 6, Iowa 5, Minnesota 3, Davidson 3, San Francisco 3, Creighton 2

USA TODAY COACHES (JAN. 3)

No	Team (1st)	Record	Points	Prev.
1	Baylor (32)	13-0	800	1
2	Duke	11-1	760	2
3	Purdue	12-1	713	3
4	Gonzaga	11-2	693	4
5	UCLA	8-1	657	5
6	Kansas	11-1	654	6
7	Arizona	11-1	559	7
8	USC	12-0	517	9
9	Auburn	12-1	512	11
10	Michigan State	12-2	507	10
11	Iowa State	12-1	450	8
12	Ohio State	9-2	412	12
13	Kentucky	11-2	344	17
14	Houston	12-2	328	14
15	Villanova	9-4	286	22
16	Texas	11-2	285	18
17	Providence	13-1	284	21
18	Tennessee	9-3	253	15
19	Colorado State	10-0	229	20
20	Alabama	10-3	223	19
21	Louisiana State	12-1	208	16
22	Seton Hall	9-3	160	13
23	Wisconsin	10-2	156	23
24	Xavier	11-2	136	24
25	Texas Tech	10-2	110	25

Others receiving votes: Illinois 37; Connecticut 30; Oklahoma 29; Loyola-Chicago 16; Arkansas 15; Minnesota 14; San Francisco 6; Brigham Young 5; Saint Mary's 4; Florida 4; West Virginia 2; Florida State 1; Davidson 1.

BIG TEN STANDINGS (AS OF JAN. 6)

Team	B1G	Pct.	Overall	Pct.
Michigan State	4-0	1.000	13-2	0.867
Illinois	3-0	1.000	11-3	0.786
Ohio State	3-1	0.750	9-3	0.750
Wisconsin	3-1	0.750	12-2	0.857
Rutgers	2-1	0.667	8-5	0.615
Indiana	2-2	0.500	11-3	0.786
Penn State	2-2	0.500	7-5	0.583
Purdue	1-2	0.333	12-2	0.857
Minnesota	1-2	0.333	10-2	0.833
Northwestern	1-2	0.333	8-4	0.667
Michigan	1-2	0.333	7-6	0.538
Iowa	1-3	0.250	11-4	0.733
Maryland	0-3	0.000	8-7	0.533
Nebraska	0-4	0.000	6-9	0.400

Upcoming	g Schedule/Results	
Date	Matchup or Result	Time
Dec. 29	Michigan State 81, High Point 68 Purdue 104, Nicholls St. 90	
	Wisconsin 89, Illinois St. 85	
	Iowa 92, Western III. 71	
Dec. 30	Maryland 81, Brown 67	
	Michigan 71, UCF 85 Rutgers 80, Maine 64	
	,	
Jan. 1	Rutgers 79, Central Conn. St. 48	
Jan. 2	* Indiana 58, Penn State 61	
	* Michigan State 73, Northwester* Ohio State 87, Nebraska 79	n 67
	Officiale 67, Nebraska 79	
Jan. 3	* Maryland 75, Iowa 80	
	* Purdue 69, Wisconsin 74	
Jan. 4	* Minnesota 53, Illinois 76	
	* Michigan 67, Rutgers 75	
Jan. 5	* Michigan State 79, Nebraska 67	
	* Northwestern 70, Penn State 74	
Jan. 6	Illinois 67, Ohio State 51	
	Illinois 76, Maryland 64	
	Wisconsin 87, Iowa 78	
Jan. 8	Purdue at Penn State	11 a.m.
	Nebraska at Rutgers	1 p.m.
	Michigan State at Michigan	1:30 p.m.
Jan. 9	Minnesota at Indiana	11 a.m.
	Northwestern at Ohio State	4:30 p.m.
	Wisconsin at Maryland	6:30 p.m.
Jan. 11	Rutgers at Penn State	5:30 p.m.
	Illinois at Nebraska	7:30 p.m.
	Purdue at Michigan	8 p.m.

		BI IHE	NUMBERS		
Nebraska Cornhuskers	1.0000		Rutgers Scarlet Knights		
2021-22 Team Statistics (Reco			2021-22 Team Statistics (Reco		en)
Category	Nebraska	OPP	Category	RU	(
SCORING	1121	1159	Scoring	892	8
Points per game	74.7	77.3	Points per game	68.6	(
Scoring margin	-2.5	-	Scoring margin	+3.1	
FIELD GOALS-ATT	397-928	417-980	Field goals-att	332-777	:
Field goal pct	.428	.426	Field goal pct	.427	
3 POINT FG-ATT	107-381	151-425	3 point fg-att	77-239	(
3-point FG pct	.281	.355	3-point FG pct	.322	
3-pt FG made per game	7.1	10.1	3-pt FG made per game	5.9	7
FREE THROWS-ATT	220-305	174-258	Free throws-att	151-227	1
Free throw pct	.721	.674	Free throw pct	.665	
F-Throws made per game	14.7	11.6	F-Throws made per game	11.6	
REBOUNDS	532	659	Rebounds	492	4
Rebounds per game	35.5	43.9	Rebounds per game	37.8	3
Rebounding margin	-8.5	-	Rebounding margin	+2.2	-
ASSISTS	205	219	Assists	212	1
Assists per game	13.7	14.6	Assists per game	16.3	1
TURNOVERS	189	244	Turnovers	146	1
Turnovers per game	12.6	16.3	Turnovers per game	11.2	1
Turnover margin	+3.7	-	Turnover margin	-3.0	-
Assist/turnover ratio	1.1	0.9	Assist/turnover ratio	1.5	1
STEALS	126	109	Steals	95	8
Steals per game	8.4	7.3	Steals per game	7.3	(
BLOCKS	46	49	Blocks	45	3
Blocks per game	3.1	3.3	Blocks per game	3.5	3

DV THE NILIMADED

Scoring	892	85
Points per game	68.6	65.5
Scoring margin	+3.1	-
Field goals-att	332-777	301-743
Field goal pct	.427	.405
3 point fg-att	77-239	98-295
3-point FG pct	.322	.332
3-pt FG made per game	5.9	7.
Free throws-att	151-227	151-213
Free throw pct	.665	.709
F-Throws made per game	11.6	11.6
Rebounds	492	463
Rebounds per game	37.8	35.6
Rebounding margin	+2.2	-
Assists	212	158
Assists per game	16.3	12.2
Turnovers	146	160
Turnovers per game	11.2	12.3
Turnover margin	-3.0	-
Assist/turnover ratio	1.5	1.0
Steals	95	80
Steals per game	7.3	6.2
Blocks	45	39
Blocks per game	3.5	3.0

ABOUT RUTGERS

Rutgers comes into Saturday's game as winners of four of its last five games, including a 75-67 win over Michigan on Tuesday night. The Scarlet Knights are coached by Steve Pikiell, who is in his sixth season at the school. Last year, Rutgers went 16-12 and earned the program's first NCAA bid since 1991 before falling in the final minute to a Houston squad which reached the Final Four. Rutgers returned three starters and 12 letterwinners from last year's NCAA Tournament team.

The Scarlet Knights got off to a slow start and were 4-4 following a loss at Illinois on Dec. 3. Rutgers stunned No. 1 Purdue, 70-68, behind a 30-point effort from Ron Harper Jr., including a game-winning 3-pointer from halfcourt. Since then, Rutgers is 4-1, including three straight wins following an 18-day pause in December.

The Scarlet Knights are led by Ron Harper Jr., who averages a team-best 15.3 points per game to pace three Scarlet Knights in double figures. Harper, who also averages 7.3 rebounds per game, leads Rutgers with 39 3-points and hit 5-of-6 from 3-point range in Tuesday's win over Michigan. Senior Geo Baker recently returned from injury and is averaging 12.7 points and 4.2 assists per game while shooting almost 40 percent from 3-point range. Clifford Ororuyi is the third player averaging double figures with 11.8 points and a team-high 7.6 rebounds per game.

Series History: Saturday's matchup will be the 16th alltime meeting with the Scarlet Knights. Nebraska leads the all-time series 9-6 and has won eight of the 12 meetings since Rutgers joined the Big Ten. Saturday's game will be the first of two meetings this month as the teams will play in Lincoln on Jan. 29. Prior to the Scarlet Knights joining

the Big Ten, the two teams split a home-and-home series in 2006 and 2007. The only other meeting was a 19-point Rutgers win at the 1999 Hoop and Quill Classic in St. Charles, Mo.

Last Meeting: Behind a career-high 25 points from Lat Mayen, Nebraska put together its most complete effort of the season in a 72-51 win over Rutgers on March 1, 2021. Mayen scorched the nets, hitting 9-of-11 from the field, including 5-of-7 from 3-point range, as Nebraska led wire to wire. He had 20 of his points in the first half, as the Huskers raced out to a 43-25 cushion.

Mayen was one of three Huskers in double figures, as Derrick Walker posted a then-career-high 14 points and six rebounds, while Trey McGowens added 12 points and five assists.

SERIES AT A GLANCE

- All-time: Nebraska leads, 9-6
- In Lincoln: Nebraska leads, 5-1
- At Pinnacle Bank Arena: Nebraska leads, 4-1
- In Piscataway: Rutgers leads, 4-2 Jersey Mike's Arena: Rutgers leads, 4-2
- St. Charles, Mo.: Rutgers leads, 1-0
- In Big Ten Conference games: Nebraska leads, 6-4
- In Big Ten Tournament games: Nebraska leads, 2-0

Husker-Scarlet Knight Superlatives

- Most consecutive wins (year ended): Nebraska 5 (2007-2016): Rutgers 2 (1999-2006: 2020)
- Most points scored: Nebraska, 90, at Piscataway, N.J., Jan. 9, 2016; Rutgers, 79, at Lincoln, Neb., Jan. 3, 2020
- Highest combined score: 161, Nebraska 89, Rutgers 72; at Indianapolis, Ind., March 9, 2016
- Biggest winning margin: Nebraska, 34, Piscataway, N.J., Jan. 10, 2016; Rutgers, 19, at St. Charles, Mo., Nov. 28, 1999

SERIES HISTORY

SERIES HISTORT							
Date	Site	Rankings	Result	Neb.	RU		
11-28-99	N	-/-	L	62	81		
12-2-06	Α	-/-	L	73	75		
12-9-07	Н	-/-	W	63	51		
1-8-15	Н	-/-	W	65	49		
1-9-16	Α	-/-	W	90	56		
2-6-16	Н	-/-	W	87	64		
3-9-16	N	-/-	W	89	72		
1-21-17	Α	-/-	L	64	65		
1-24-18	Α	-/-	W	60	54		
2-10-18	Н	-/-	W	67	55		
1-21-19	Α	-/-	L	69	76		
3-13-19	N	-/-	W	68	61		
1-3-20	Н	-/-	L	62	79		
1-25-20	Α	-/24	L	72	75		
3-1-21	Н	-/-	W	72	51		
1							

CAREER TOTALS VS. RUTGERS

Player	GP-GS	Min-Avg	FG-FGA	Pct	3FG-FGA	Pct	FT-FTA	Pct	Off	Def	Tot	Avg	PF	Α	TO	Blk	Stl	Pts	Avg
Mayen	1-1	28-28.0	9-11	.818	5-7	.714	2-2	1.000	1	4	5	5.0	1	0	2	0	1	25	25.0
Walker	1-1	24-24.0	7-11	.636	0-0	.000	0-1	.000	0	6	6	6.0	1	1	0	0	0	14	14.0
McGowens,	T. 1-1	26-26.0	4-5	.800	2-2	1.000	2-2	1.000	0	3	3	3.0	1	5	1	0	0	12	12.0
Webster	1-1	26-26.0	1-9	.111	0-5	.000	1-3	.333	1	4	5	5.0	0	2	1	0	2	3	3.0
Lakes	1-0	10-10.0	1-4	.250	1-4	.250	0-0	.000	0	0	0	0.0	0	0	1	0	0	3	3.0
Andre	1-0	14-14.0	1-1	1.000	0-0	.000	0-0	.000	2	1	3	3.0	4	1	2	1	0	2	2.0
Piatkowski	1-0	2-2.0	0-0	.000	0-0	.000	0-0	.000	0	0	0	0.0	0	0	0	0	0	0	0.0

The Huskers shot 52 percent from the field, including 55 percent in the opening stanza, and had 19 assists, including 14 in the first half. Nebraska limited Rutgers to just 39 percent shooting, including 3-of-23 from 3-point range, and out-rebounded the Scarlet Knights, 38-28.

Rutgers	Starters

2021-22 Stats

No.	Name	Pos.	Yr.	Ht.	Wt.	G/GS	PPG	RPG	Other
0	Geo Baker	G	Sr.	6-4	185	9/8	12.7	2.0	4.2 apg
4	Paul Mulcahy	G	Jr.	6-6	213	13/13	6.6	2.8	4.6 apg
22	Caleb McConnell	G	Sr.	6-7	200	13/12	7.3	5.2	2.2 spg
24	Ron Harper Jr.	G/F	Sr.	6-6	245	13/13	15/3	7.3	1.6 spg
11	Clifford Omoruvi	C	So	6-11	240	13/13	11.8	7.6	589 FG Pct

LAST TIME OUT

Four Huskers scored in double figures at Michigan State, and Nebraska tied its season high with 12 steals, but NU struggled with its shot in the second half in a 79-67 road loss to the 10th-ranked Spartans Wednesday evening.

Nebraska trailed by just four at halftime and it was still a two-possession game with seven minutes remaining before Michigan State pulled away with a 12-2 run. The Huskers hung in until the end despite shooting just 41 percent from the field in the second half. NU shot 45.0 percent in the game, but Michigan State knocked down 51.8 percent of its shots.

Derrick Walker tied his career high with 16 points and

outscoring Nebraska 16-7 in second-chance points.

was 8-of-9 from the field. Bryce McGowens finished with 13 points, while Kobe Webster (13) and C.J. Wilcher (10) combined for 23 points off the bench. Alonzo Verge Jr.

added five points, five assists, four rebounds and two steals. Nebraska's defense forced Michigan State into 19 turnovers. Eight different Huskers had at least one steal to contribute to Nebraska's season-high-tying 12 takeaways. The Huskers outscored the Spartans in the paint (34-28), points off turnovers (20-16) and fast-break points (19-14) and bench points were even at 27 apiece, but Michigan State's strong shooting was the difference. When they did miss, the Spartans pulled down 11 offensive rebounds,

Max Christie led the Spartans with a career-high 21 points, going 7-of-9 from the field including 3-of-4 from beyond the arc. Three other Spartans joined Christie in double figures.

WORTH NOTING

• While Lincoln is nearly 1,300 miles from Piscataway, Saturday's game at Rutgers will be a homecoming for a trio of Huskers from the tri-state area. C.J. Wilcher (Plainfield, N.J.), Quaran McPherson (Queens, N.Y.) and Jackson Cronin (Great Neck N.Y.) all hail from hometowns which are less than two hours away from the Rutgers campus. In fact, Wilcher's hometown is just 9.3 miles from Jersey Mike's Arena.

Among NU's basketball staff, assistant coach Matt Abdelmassih (Brooklyn, N.Y.), strength coach Kurt Joseph

(Morganville, N.J.) recruiting coordinator Athan Katsantonis (Upper Saddle River, N.J.) and graduate manager Hallice Cooke (Union City, N.J.) all have ties to the area. Cooke won two NJSIAA Tournament of Championships at the RAC (now Jersey Mike's Arena) when playing at St. Anthony's High School. Of the group, only Abdelmassih was at Nebraska during the Huskers' previous trip to Rutgers in January of 2020.

• Nebraska players have combined for eight double-doubles (Verge-4; Walker-3; B. McGowens-1) in 15 games this season after just having three in 2020-21. The last time NU had 10 double-doubles as a team in a season was 2007-08 (17). In all, NU has six players who have had at least one double-double in their respective careers (Trevor Lakes-2; Kobe Webster-1; Lat Mayen-1).



Alonzo Verge's three games with 10+ assists ties for fourth nationally, and matches the most by any power conference player in 2021-22 (also Kentucky's Sahvir Wheeler) as of Jan. 5. Verge never had 10+ assists in his two seasons at Arizona State.

- POSTGAME NOTES VS. MICHIGAN ST. •-Derrick Walker tied a career high with 16 points, as he also had 16 against Tennessee State on Nov. 23.
- •-Walker's eight field goals were a career high, topping his previous best of seven against both Southern and Tennessee State.
- •-Nebraska tied its season high with 12 steals, reaching double figures in steals for the fifth time this season.
- •-Bryce McGowens reached double figures in scoring for the fifth straight game and 11th time this season, finishing with 13 points.
- •-Kobe Webster (13) and C.J. Wilcher (10) both scored in double figures, as Nebraska now has gotten 12 doublefigure efforts from its bench this season.
- •-Nebraska fell to 0-3 against ranked teams this season.

HUSKER HOMECOMINGS

Person (Hometown)...... Distance from Rutgers

C.J. Wilcher (Plainfield, N.J.)......9.3

Quaran McPherson (Queens, N.Y.) 52.0

Jackson Cronin (Great Neck N.Y.)65.6

Matt Abdelmassih (Brooklyn, N.Y.) 35.5

Athan Katsantonis (Upper Saddle River, N.J.) 58.2

Hallice Cooke (Union City, N.J.)......37.0

TOP-10 PINNACLE BANK ARENA CROWDS

No.	Attend.	Opponent	Date
1.	15,998	Wisconsin	March 9, 2014
2.	15,991	Penn State	Feb. 25, 2018
3.	15,987	Tennessee-Martin	Nov. 28, 2014
4.	15,978	Northwestern	March 1, 2014
5.	15,952	lowa	Jan. 27, 2018
6.	15,950	Creighton	Dec. 8, 2018
7.	15,949	Arkansas State	Dec. 14, 2013
8.	15,946	South Dakota State	Nov. 15, 2019
9	15,945	Minnesota	Jan. 26, 2014
10.	15,939	Creighton	Nov. 16, 2021

RECORD AT PINNACLE BANK ARENA

Season	Wins	Losses	Pct.
2013-14	15	1	.938
2014-15	10	6	.625
2015-16	10	8	.556
2016-17	8	8	.500
2017-18	16	1	.941
2018-19	13	5	.722
2019-20	5	11	.313
2020-21	6	9	.400
2021-22	6	5	.545
Totals	89	54	.622

2021-22 MISC. STATS

TEAM LEADERS

40-Point Games:

Double-Figure Scoring Games: verge-12; B. McGowens-11;					
Walker-9; Tominaga-6; Wilcher-6; Webster-2; Andre-1					
10+ Rebounding Games: Walker-3; Verge-1; B. McGowens-1					

Double-Doubles: Verge-4; Walker-3; B. McGowens-1 Triple-Doubles:....

10+ Assist Games: Verge-3

20-Point Games:.. B. McGowens-4; Verge-4; Webster-1; Tominaga-1 30-Point Games:Verge-1

Games Leading NU in Scoring:*Verge-6; B. McGowens-4; Webster-1; Walker-2; Tominaga-2; Wilcher-1

Games Leading NU in Rebounding:* B. McGowens-7; Walker-6 Verge-6; T. McGowens-1; Mayen-2; Webster-1

Games Leading NU in Assists:*.....Verge-14; Webster-1; Wilcher-1; B. McGowens-1; Walker-1

Games Leading NU in Blocks*Walker-12; Mayen-4 B. McGowens-3; Breidenbach-2; Verge-2; Wilcher-1; Andre-1

Games Leading NU in Steals Verge-6; Wilcher-2; Webster-3; T. McGowens-1; Tominaga-2; B. McGowens-3; Breidenbach-2; Walker-3; Andre-2

HUSKER DOUBLE-DOUBLES IN 2021-22

Player	Opponent	Double-Double
McGowens	Southern	18 pts./11 reb.
Verge	at NC State	25 pts/11 asst.*
Verge	Tennessee St.	18 pts./10 asst.
Verge	Western Illinois	26 pts./13 reb.
Verge	Kennesaw State	16 pts./12 asst.
Walker	at NC State	12 pts./13 reb.
Walker	vs. No. 18 Auburn	10 pts./10 reb.
Walker	vs. No. 13 Ohio State	15 pts./10 reb.
*-Verge was or	ne rehound shy of a triple double	

2021-22 MBB QUICK FACTS

UNIVERSITY INFO

L
b.
59
31
rs
m
١I
ce
na
13
n
Jr.
ts
24
m
D
m

BASKETBALL HISTORY

First year of basketball	1896-97
Regular-season conference titles (last)	7 (1950)
Postseason conference titles (last)	1 (1994)
All-time postseason appearances	26
All-time postseason record	24-25
NCAA Appearances (last)	7 (2014)
NIT Appearances (last)	19 (2019)

BASKETBALL STAFF

DASKE I DALL STAFF	
Head Coach	Fred Hoiberg
Alma Mater (Year)	lowa State (1995)
Record at Nebraska	20-54 (3rd season)
Overall Coaching Record	135-110 (8th season)
Assistant Coaches N	latt Abdelmassih (3rd season)
	Armon Gates (4th season)
	Nate Loenser (1st season)
Special Assistant to the Head Co	ach Doc Sadler (3rd season)
Director of Men's Basketball	
Strength & Conditioning	Kurt Joseph
Director of Operations	Luca Virgilio
Asst. Director of Operations	Sheryl Burbach
Video Coordinator	Matt Holt
Director of Player Developmen	t Bertram "Buzzy" Caruthers
Recruiting Coordinator	Athan Katsantonis
NAPL Director	Chris Bach
Sports Psychologist	Brett Woods
Graduate ManagersHall	ice Cooke & Keenan Holdman
Assistant Athletic Trainer	R.J. Pietig
Equipment Manager	Pat Norris

2021-22 TEAM INFORMATION

Head Coach	Fred Hoiberg
2020-21 Record	7-20 (6-9 H, 1-10 A, 0-1 N)
Big Ten Record (Finish)	3-16 (14th)
Big Ten Championship	0-1; lost to Penn State, 66-72
Postseason	None
Starters Returning/Lost	3/2
Lettermen Returning/Lost	7/7
Scholarship Newcomers	8

COMMUNICATIONS INFORMATION

Associate A.D./Communications	Keith Mann
Office Phone	(402) 472-2263
Sr. Assoc. Director/MBB Contact	Shamus McKnight
Office/Cell Phone(402)	472-7772/ (402) 540-0268
E-Mail	smcknight@huskers.com
Press Row Phone	(402) 904-5925
Communications Mailing Address	P.O. Box 880123,
800 Stadium Dri	ve, Lincoln, NE 68588-0123

MEDIA WEBSITE

Media can access Nebraska's media site for headshots, press conference video and more.

Huskers.com/media

70/70

Derrick Walker is one of just nine players nationally shooting better than 70 percent from the field and from the free throw line as of Jan. 5. Among Big Ten players, he joins Purdue's Zach Edey in that club.

Big Ten Players Shooting 70% on both FG and FT

Player	FG Pct.	FT Pct.
Derrick Walker (NEB)	.775	.706
Zach Edey (PUR)	.708	.706

- Nebraska's 15 3-pointers against Kennesaw State on Dec. 22, were not only a season high, but marked just the sixth time since 1990 that Nebraska hit at least 15 3-pointers in a game. It was NU's highest total since Nov. 6, 2018.
- Nebraska is starting to find its shot from 3-point range, as the Huskers are 30-of-75 (.400) in the last three games. In the previous five games, NU shot just 21 percent from beyond the arc

MOST 3-POINTERS BY NU SINCE 1990		
No.	Opponent	Year
18	Kansas	Feb. 24, 2002
16	North Carolina A&T	Dec. 19, 2005
15	Kennesaw State	Dec. 22, 2021
15	at Texas	Jan. 19, 2002
15	Mississippi Valley State	Nov. 6, 2018
15	vs. Miami	Dec. 30, 2006

- Alonzo Verge Jr.'s 16-point, 12-assist performance against Kennesaw State on Dec. 22 marked the eighth points-assist double-double by a Husker in Fred Hoiberg's two-plus seasons at Nebraska (Cam Mack-4; Dalano Banton-1; Alonzo Verge Jr.-3). Over the previous 30 years (1989-90 to 2018-19), it occurred just five times. Verge is only the second Husker to have multiple points-assists double-doubles in the same season since 1990.
- Nebraska guard Bryce McGowens ranks third nationally among all true freshmen in scoring at 15.6 points per game as of Jan. 5. McGowens is one of only three true freshmen nationally averaging at least 15 points per game as of Jan. 5.

McGowens, who leads all Big Ten freshmen in scoring and is second in rebounding, is on pace to threaten NU's freshman single-season scoring mark (15.5, Joe McCray, 2004-05).

- Nebraska has produced a total of ten 20-point efforts in the first 15 games of the season (Bryce McGowens-4; Alonzo Verge Jr.-4; Kobe Webster-1; Keisei Tominaga-1). Last season, NU had just 12 20-point efforts in 27 contests. McGowens' four 20-point games this season already ranks fourth all-time among Husker freshmen and is the most by any NU freshman since Joe McCray had a school-record 10 in 2004-05.
- For most of the year, the Huskers have done a good job of limiting turnovers, but NU has averaged 18.0 turnovers the last three contests before committing just eight turnovers in the overtime loss to Ohio State on Jan. 2. Following the MSU game, Nebraska now ranks 46th nationally in turnover rate after ranking 205th in that category last year. Fred Hoiberg's teams have traditionally been among the nation's best in that category. Prior to last season, his last three teams ranked in the top 30 nationally in that category.
- Alonzo Verge Jr. has become more of a playmaker during his time at NU. He is second in the Big Ten with 5.7 assists per game after averaging 2.9 assists per game during his two-year career at Arizona State. Verge has three games with 10+ assists as of Jan. 5, while the rest of the conference has combined for four. Verge's 5.8 assists per game ranks 22nd nationally as of Jan. 5.
- Bryce McGowens joined rare company on Nov. 12 against Sam Houston with his 29-point effort. It tied for the second-highest performance by a freshman in school history and was the most since Shavon Shields also had 29 at Penn State in 2013.
- Nebraska has been opportunistic on the defensive end, forcing a Big Ten high 16.3 turnovers per game as of Jan. 5. NU leads the Big Ten in steals (8.4 spg) and ranks fourth in turnover margin (+3.7 per game). NU has 10-or-more steals five times, including three of the past four contests.

Alonzo Verge Jr. is fourth in the conference in steals with 1.7 per game, as he is one of three starters averaging at least a steal per game. NU looks to regain the services of Trey McGowens later this month, as the junior was fifth in the Big Ten in steals per game in 2020-21, but has been out since Nov. 16 with a broken bone in his foot.

• Nebraska added a player over the break as Denim Dawson enrolled for the start of the spring semester.

NCAA TRUE FRESHMAN

30	SCORING LLADERS (ASOF JAN. 5)				
No.	Name, School	PPG			
1.	Paolo Banchero, Duke	17.1			
2.	Jabari Smith, Auburn	15.7			
3.	Bryce McGowens, Nebraska	15.6			

20-PT. GAMES BY NU FRESHMEN

Name	20+ Games	Year
Joe McCray	10	2004-05
Jerry Fort	6	1972-73
Dave Hoppen	5	1982-83
Bryce McGowen	s 4	2021-22
Five Players	2	
	Joe McCray Jerry Fort Dave Hoppen Bryce McGowen	Joe McCray 10 Jerry Fort 6 Dave Hoppen 5 Bryce McGowens 4

TURNOVER RATE UNDER HOIBERG

	•. •	
Year	TO%	NCAA Rank
2021-22 (NEB)	16.5	46th
2020-21 (NEB)	19.6	205th
2019-20 (NEB)	16.0	28th
2014-15 (ISU)	15.8	18th
2013-14 (ISU)	14.5	8th

TOP-25 NATIONALLY IN ASSISTS/GM UNDER HOIBERG

Year	Player	APG	NCAA Rk.
2010-11	Diante Garrett (ISU)	6.1	11
2013-14	Deandre Kane (ISU)	5.9	18
2019-20	Cam Mack (NEB)	6.4	14
2021-22	Alonzo Verge Jr. (NEB)	5.7	22

NU FRESHMAN SINGLE-GAME SCORING

No.	Player	Pts.	Opponent (Date)
1.	Tyronn Lue	30	vs. Oregon (11/25/95)
2.	Bryce McGowens	29	Sam Houston (11/12/21)
	Shavon Shields	29	at Penn State (1/19/13)
	Ryan Anderson	29	at Hawaii (12/22/06)



Senior forward Derrick Walker is putting together one of the top shooting seasons in Nebraska basketball history. The 6-foot-9 forward is shooting 76.1 percent from the floor entering Wednesday's game at No. 10 Michigan State.

Walker is one of only two players nationally who are shooting 75 percent from the field and have totaled at least 100 points this season.

HIGHEST FIELD GOAL PCT. IN SCHOOL HISTORY

No.	Player (Year)	Pct.
-	Derrick Walker (2021-22)	.775
1.	Larry Cox (1975-76)	.672
2.	Dave Hoppen (1984-85)	.646
3.	Kimani Ffriend (2000-01)	.623
4.	Dave Hoppen (1985-86)	.616
5.	Andre Smith (1979-80)	.611
6.	Steffon Bradford (2000-01)	.603
Min 5	FGA/GM	

Dawson, a 6-foot-6 wing who attended Southern California Academy as a postgrad. He played at Orange Lutheran in 2020-21, averaging 16 points and five rebounds per game as the school reached the California Division 2AA CIF-SS quarterfinals last spring. Dawson, who started practicing on Dec. 29, is expected to redshirt this season.

• Nebraska's 2021-22 roster features a trio of college graduates in Derrick Walker, Alonzo Verge Jr. and Kobe Webster. Walker became the first member of his family to get a degree when he graduated in May of 2021, while Webster (2020, Western Illinois) and Verge (2021, Arizona State) came to Nebraska as graduate transfers.

"GOOD THINGS HAPPEN WHEN WE PLAY THROUGH DERRICK"

Fred Hoiberg understands the importance of having Derrick Walker on the floor for the Big Red, and Walker's play has been a focal point for the Huskers. Walker, who is in his third year at NU, has provided the Huskers a much-needed inside threat since becoming eligible last January.

The 6-foot-9 center is enjoying his best year in 2021-22, averaging 9.9 points, 6.3 rebounds, 1.3 blocks and 1.1 steals per game while shooting over 78 percent from the field. He is seventh in the Big Ten in blocks per game and 20th in rebounds per game.

- Walker has played his best against NU's ranked opponents, averaging 13.7 points on 78 percent shooting, 7.0 rebounds, 2.3 assists and 2.6 steals per game in three contests.
- He turned in a strong performance at No. 10 Michigan State with 16 points on 8-of-9 shooting to match his career high in points.
- Walker has been in double figures nine times in NU's last 12 games, and tied or set a career best in scoring in three straight games, including 16 points on 7-of-7 shooting against Tennessee State on Nov. 23.
 - He matched a school record with 15 consecutive made field goals from Nov. 21 to Nov. 27.
- Walker has three double doubles since Dec. 1 including 12 points and 13 rebounds in a career-high 50 minutes in the four OT loss at NC State. In the loss at No. 18 Auburn, he had 10 points, 10 rebounds, four assists, two blocks and two steals. Walker's most recent double double came against No. 13 Ohio State when he had 15 points, 10 rebounds and four steals against the Buckeyes.

SUPER MCGOWENS BROTHERS

The high-flying duo of Trey and Bryce McGowens will be sidelined for a bit, as Trey recovers from a broken foot suffered against Creighton on Nov. 16, but is expected back in the coming weeks. The 2021-22 season marked the first time the brothers were on the same court together since they were kids and provided a number of early highlights.

- Bryce is 12th in the Big Ten in scoring at 15.6 ppg while grabbing 5.7 rebounds per game as of Jan. 5. He ranks among the B1G leaders in scoring, free throw percentage and minutes played.
- A three-time Big Ten Freshman of the Week (Nov. 15, Nov. 29, Dec. 20), he leads all conference rookies in scoring and is second in rebounding.

BRYCE AT A GLANCE

Category	No.	B1G Rk,
Scoring	15.6	12th
FT. Pct.	.819	6th
Minutes	33.5	9th

WALKER MAKING BIG JUMPS

Category

Scoring/Gm

Rebounds/Gm

Double-Doubles

Double-Figure Games

Blocks/Gm

Games

FG Pct.

FT Pct.

Pre 2021-22*

80

2.3

.588

.379

2.3

0.3

4

0

*-Includes Tennessee (2017-19) and Nebraska (2020-21)

2021-22

15

9.9

.775

.706

6.3

1.3

9

NU FRESHMAN POINTS/GAME

No.	Player (Year)	RPG
-	Bryce McGowens (2022)	15.6
1.	Joe McCray (2005)	15.5
2.	Jerry Fort (1973)	14.5
3.	Dave Hoppen (1983)	13.9

HUSKERS SIGN FOUR RECRUITS

Nebraska Men's Basketball Coach Fred Hoiberg announced the signings of Denim Dawson, Blaise Keita, Jamarques Lawrence and Ramel Lloyd Jr. to National Letters-of-Intent during the fall signing period. The four-member group is rated among the top-35 classes nationally by Rivals and 247Sports and follows up a top-20 class the Huskers signed in 2021.

Player	Pos.	Ht.	Wt.	Hometown
Denim Dawson	G/F	6-6	180	San Bernardino, Calif.
Blaise Keita	F	6-11	240	Bamako, Republic of Mali
Jamarques Lawrence	G	6-4	180	Plainfield, N.J.
Ramel Lloyd Jr.	G	6-6	190	Woodland Hills, Calif.

Denim Dawson

- Attended Southern California Academy, but enrolled at Nebraska in December of 2021.
- Three-star recruit by both Rivals and 247Sports, and he is rated just outside the top-250 recruits nationally by 247Sports.
- Averaged 16 points and five rebounds per game for Orange Lutheran High School, which reached the Division 2AA CIF-SS quarterfinals last spring.

Blaise Keita (prounounced KAY-tuh)

- He is a four-star selection by Rivals and is ranked by 247Sports as the No. 3 junior college player in the 2022 recruiting class.
- Led Coffeyville CC to a 26-3 record and the school's first national title since 1962 last spring, averaging 10.5 points, 7.8 rebounds and 1.6 blocks per game.
- Was the Jayhawk Conference Freshman of the Year and a second-team all-region pick.
- Poured in a career-high 27 points on 13-of-16 shooting, and added nine rebounds and four blocks in Coffeyville's 108-99 victory over Cowley County CC in the NJCAA title game.

Jamarques Lawrence

- Plays at Roselle Catholic, which is 15th in the Max Preps preseason Top 25.
- A three-star recruit by Rivals and 247Sports, which ranked him No. 232 nationally in the class of 2022.
- Averaged 13.6 points, 2.8 rebounds, 2.7 assists and 1.5 steals per game as a junior.

Ramel Lloyd Jr.

- Plays at Sierra Canyon High School, which is No. 1 in the Max Preps Preseason Top 25.
- Is a four-star recruit by ESPN and the No. 8 prospect in California, while being ranked in the top 150 by 247Sports.
- Averaged 16.9 points, 7.7 rebounds, and 5.1 assists per game as Sierra Canyon went 15-2 and lost in the Southern Section Open Division Finals in 2021.
- Selected Nebraska over Arkansas, Oregon, Arizona State and Georgetown.

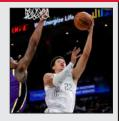
2

Fred Hoiberg joined NBA Hall of Fame Coach Jack Ramsay as the only two coaches to coach a 4OT game at both the Division I and the NBA levels. Only 17 games in NBA history have gone at least four OTs.

Coach	NCAA 40T	NBA 4OT
Hoiberg	12/1/2021 - NC State 104, Nebraska 100	12/18/2015 - Detroit 147, Chicago 144
Ramsey	3/25/1961 - St. Joe's 127, Utah 120	3/16/1984 - Chicago 156, Portland 155

HUSKERS IN THE PROS





Player (Years at NU)	Current Team League
Dalano Banton (2020-21)	Toronto Raptors NBA
Isaiah Roby (2017-19)	OKC Thunder NBA
Overseas	
Player (Years at NU)	Current Team League
Kris Douse (2007)	BC MessLuxembourg
Sek Henry (2007-10)	DigonFrance
Ryan Anderson (2007-10)	Niagara Canada
Christian Standhardinger (2010-11)	BerangayPhillipines
Caleb Walker (2011-12)	NancyFrance
Jorge Brian Diaz (2010-12)	QuebradillasPuerto Rico
Ray Gallegos (2010-14)	DoradosMexico
Terran Petteway (2014-15)	Peristeri Greece
Shavon Shields (2013-16)	Olimpia MilanoItaly
Andrew White III (2015-16)	BuyukcekmeceTurkey
Tai Webster (2014-17)	ZalgrisLithuania
Jack McVeigh (2016-18)	Adelaide Australia
Duby Okeke (2018)	LeonesDominican Republic
Anton Gill (2017-18)	
Evan Taylor (2017-18)	NurembergGermany
Glynn Watson Jr. (2016-19)	LavrioGreece
James Palmer Jr. (2018-19)	Stai Poland
Isaac Copeland Jr. (2018-19)	Yokohama Ex Japan
Dachon Burke Jr. (2019-20)	Prishtina Kosovo
Matej Kavas (2020)	LleidaSpain
Haanif Cheatham (2020)	Apollon Cyprus
Thorir Thorbjarnarson (2018-21)	Zwolle Nertherlands
Shamiel Stevenson (2021)	Metalac Siberia

HOIBERG'S HUSKER TIES

While Fred Hoiberg grew up in Ames and played his high school (Ames High School) and college basketball (Iowa State) there, he was born in Lincoln and has numerous ties to the city and to the University of Nebraska.

- Fred's father (Eric) and mother (Karen) both earned their undergraduate degrees from Nebraska in 1966. In fact, Eric earned his undergraduate degree, Master's degree, and Ph.D. in sociology from the university.
- His maternal grandfather was former Husker basketball coach Jerry Bush. Known as the "Big Bear of the Coliseum," Bush guided NU from 1955 to 1963, and directed two of the greatest upsets ever – a 43-41 victory over top-ranked Kansas and Wilt Chamberlain, and a 55-48 victory over No. 4 Kansas State and Olympian Bob Boozer during the 1957-58 campaign.
- His paternal grandfather (Otto) received his Master's Degree and Ph.D from Nebraska. He joined the faculty of the University of Nebraska in 1948, where he taught sociology and served as director of the community development program in the University of Nebraska Extension Division.
- Fred's son (Sam) is in his first season on the Husker basketball team after walking on. Fred and Sam are one of 20 father-son duos in Division I this season.

- He is the only Husker freshmen in either the Big 12 (1996-97 to 2010-11) or Big Ten (2011-12 to present) eras to be a three-time honoree as a freshman.
- McGowens has reached double figures in scoring 11 times, including four 20-point efforts. His most recent 20-point game was a 24-point, nine-rebound effort in the 4OT loss at NC State on Dec. 1. McGowens has been in double figures in each of the last five games dating back to Dec. 11.
- He collected his first career double-double on Nov. 21 against Southern with 18 points and 11 rebounds. McGowens also had four assists and two steals in 31 minutes.
- He is just the second Husker freshman to ever put up multiple 25-point games, as he had 25 in the opener against Western Illinois and 29 in the win over Sam Houston. He joins Dave Hoppen, who accomplished the feat during the 1982-83 season (27 vs. K-State; 25 vs. Iowa State).
- As a high schooler, he totaled 2,341 points, including 285 3-pointers and was selected for the 2021 Iverson Classic. He was also selected to the Jordan Brand Classic, but the event was not held.
- Last season, he was the Gatorade South Carolina Player of the Year, averaging 21.6 points, 4.7 rebounds and 3.1 assists per contest for Legacy Early College and Coach BJ Jackson.
- Trey has been a proven performer throughout his career, as he has started 94 of 96 games at the college level for Pittsburgh and Nebraska and scored over 1,000 career points.
- Trey started the first three games and was averaging 6.3 points, 5.0 rebounds and 1.3 steals per game before suffering his injury midway through the first half against Creighton on Nov. 16. McGowens also drew the opponent's top perimeter defender and shared point guard duties. He helped limit Sam Houston's Demarkus Lampley, a returning first-team all-conference performer, to 2-of-14 shooting on Nov. 12.
- Last season, Trey averaged 10.7 points, 3.9 rebounds and 2.1 assist per game, while starting all 27 games. He reached double figures 17 times in 2020-21, including a season-high 20 points against No. 17 Michigan State.
 - The McGowens brothers are one of 15 brother combos on the same college roster this season.

ZO TAKES THE POINT

Alonzo Verge took over the point guard duties from 2021 NBA Draft pick Dalano Banton, and Verge has provided an immediate impact, averaging 14.9 points, 5.4 rebounds, 5.7 **LOOKING AT ALONZO** assists and 1.6 steals per game. The 6-foot-4 guard from Chicago Category B1G Rk, No.

14.9

5.7

1.7

.761

17th

2nd

4th

11th

6th

ranks in the top five of the Big Ten in both assists (second) and steals Scoring (fourth) as of Jan. 5.

- He has a 1.56-to-1 assist-to-turnover ratio after posting a 1.29to-1 ratio in his two seasons at Arizona State.
 - His 5.73 assists per game would rank fifth in school history.
- \bullet Verge is sixth in the Big Ten with four double-doubles (vs. W. Illinois, vs. Tennessee State, at NC State and Kennesaw State).
- He collected his fourth double-double of the year with 16 points and a career-high 12 assists in the win over Kennesaw State.
- He had his fourth 20-point effort of the season with 21 points, five assists, five rebounds and four steals in the loss to Kansas State on Dec. 19.

Steals

Double-Doubles

- Verge posted his second career 30-point game against Michigan on Dec. 7, as he had 31 points and eight boards. It was his first 30-point game since the 2019-20 season when he was at Arizona State.
- Verge nearly had a triple-double in the Huskers' epic game at NC State on Dec. 1 with 25 points, a career-high 11 assists and nine rebounds before fouling out in the fourth OT.
 - He led NU with 18 points and 10 assists in the Huskers' win over Tennessee State on Nov. 23.
- He posted his first collegiate double-double in the opener with 26 points the most points ever in a Husker debut - a career-high 13 rebounds and five assists.
- Verge was a combo guard during his two seasons at Arizona State, where he teamed with current Kansas guard Remy Martin in one of the highest scoring backcourts in the Pac-12.
- He averaged 14.0 points, 3.8 assists and 3.9 rebounds per game in 2020-21, ranking among the Pac-12 leaders in scoring (15th), assists (seventh), assist-to-turnover ratio (1.55-to-1, sixth), steals (1.2, 13th) and free throw percentage (.809, 13th).
- In his first season at ASU, he was the 2020 Pac-12 Sixth Man of the Year and an honorable-mention allconference pick after averaging 14.6 points per game, 3.5 rebounds, 2.3 assists and 1.4 steals per game.
- A two-time NJCAA All-American at Moberly Area (III.) CC, he ranked in the top three nationally in both scoring and assists in 2018-19. He tallied 1,086 points (30.9 ppg in 35 games), but also dished out 8.2 assists per game en route to first-team accolades.

KEISEI FOR 3

The addition of Keisei Tominaga has helped the Huskers' 3-point shooting. The 6-foot-2 guard is fourth on the team in scoring at 8.1 points per game while connecting on a team-high 27 3-pointers entering the Rutgers game. He has also committed just six turnovers in 316 minutes this season.

Tominaga started slowly as he had just three points in his first three games, but is averaging 9.8 points per game on 40 percent shooting in NU's last 12 games dating back to Nov. 19. He has six double-figure games in that stretch, including a career-high 23 points against South Dakota on Nov. 27 and 18 points in the win over Kennesaw State on Dec. 22.

Last summer, Tominaga represented Japan in 3x3 basketball in the Tokyo Olympics, helping Japan reach the medal round. He finished third among all players in scoring (6.9 ppg), fourth in 1-point shooting (74 percent) and



FILLING UP THE VAULT IN 2021-22

With no fans allowed in 2020-21, Nebraska missed out on the fan support which has ranked among the nation's best since opening Pinnacle Bank Arena in August of 2013. From 2013-14 to 2020-21, Nebraska annually ranked in the top 15 nationally in average attendance, averaging sellout crowds in the 15,000-seat arena.

Two years ago, the Huskers established a single-season record with an average of 15,605 fans per game despite posting a 7-25 record. That set NU's single-season record, breaking the mark of 15,569 per game set during the 2014-15 season. Nebraska was one of nine schools in the country to average 15,000+ fans per contest from 2013-14 to 2019-20, joining Kentucky, Syracuse, Louisville, North Carolina, Wisconsin, Indiana, Kansas and Creighton.

seventh in 2-point shooting (36 percent). He was one of only two active NCAA players to play in the Olympics, joining Virginia's Francisco Caffaro, who played for Argentina in men's basketball.

FOUR OT THRILLER AT NC STATE

Nebraska's four-overtime game at NC State on Dec. 1, was one for the record books. The four OT game matched Nebraska's school record set in 1979 and was the longest Big Ten game in at least a decade. It tied for the second-longest Division I game in the past 10 seasons, trailing only a five OT game between Louisville and Notre Dame on Feb. 9. 2013.

- It was the longest game in Big Ten/ACC Challenge history, but was one of three OT games in the 2021 challenge. The Big Ten won the challenge, 8-6, with three of the six losses coming in overtime.
 - It marked only the eighth time in school history where both teams scored over 100 points.
- The 100 points NU scored marked the 44th 100-point game in school history, but only the fifth time that NU scored 100 points and lost.
- Nebraska had a pair of double-doubles from Alonzo Verge (25 points/11 assists) and Derrick Walker (12 points, 13 rebounds). Verge (assists) and Walker (rebounds) both set personal bests on their way to double-doubles.

HUSKER INJURY UPDATE

Fred Hoiberg announced Dec. 22 that freshman forward Wilhelm Breidenbach underwent season-ending leg surgery for an injury suffered in Nebraska's game against Michigan on Dec. 7. Breidenbach, a 6-foot-10, 227-pound forward from Rancho Santa Margarita, Calif., had played in each of Nebraska's first 10 games, averaging 3.7 points, 2.7 rebounds and 1.0 steals per game.

Breidenbach joins starting guard Trey McGowens, who underwent surgery on Nov. 17 to repair a broken fifth metatarsal in his right foot. He is expected back in mid-January. McGowens had started all 30 games since transferring to Nebraska prior to the 2020-21 campaign. He ranked second on the team in both scoring (10.7 ppg) and assists (2.3 apg) in 2020-21.

NU GRADUATION SUCCESS RATE HITS ALL-TIME HIGH OF 95 PERCENT

Nebraska student-athletes have posted a 95 percent NCAA Graduation Success Rate (GSR), continuing the Huskers' long tradition of being a national leader in the classroom. The NCAA released its GSR scores on Dec. 2, with Nebraska improving its GSR for the 11th straight year.

- The 95 percent GSR rate for all student-athletes ranks third among 14 Big Ten schools. On the national scale, Nebraska's GSR is tied for 10th out of 130 FBS institutions. The 95 percent GSR rate marks the 11th straight year Nebraska has increased its GSR.
- The Husker men's basketball program achieved a 100 percent GSR for the second straight season and was one of 13 Husker programs to post a 100 GSR in the latest rankings. NU was one of five Big Ten teams with a perfect GSR this year.

HUSKER RECRUITING CLASS SEEING STARS

The Huskers brought one of the nation's top recruiting classes to campus this fall. The class is ranked as high as 13th by ESPN as well as 18th by 247Sports and 21st by Rivals and is the third-highest ranked class in the Big Ten.

Nebraska's five signees are headlined by five-star Bryce McGowens and four-star recruit Wilhelm Breidenbach, both of whom were top-100 recruits. McGowens was a consensus top-25 recruit who played in the Iverson Classic and was selected to the Jordan Brand team. NU rounded out the class with junior college All-American Keisei Tominaga and freshmen Oleg Kojenets and Quaran McPherson.

While McGowens has been one of the Big Ten's top newcomers, Tominaga and Breidenbach have made

WORLDWIDE HUSKERS

NU's roster has had an international flavor in recent seasons and that trend will continue in 2021-21. Four Huskers hail from overseas, including Eduardo Andre (London, England), Oleg Kojenets (Kaunas, Lithuania), Lat Mayen (Adelaide, Australia) and Keisei Tominaga (Moriyama Nagoya Aichi, Japan). In three seasons under Hoiberg, NU has had players on its roster from a host of countries, including Australia, Canada, England, France, Iceland and Slovenia.

INTERNATIONAL FLAVOR

Player	Hometown
Eduardo Andre	London, England
Oleg Kojenets	Kaunas, Lithuania
Lat Mayen	Adelaide, Australia
Keisei Tominaga	Moriyama Nagoya Aichi, Japan

RED CARPET EXPERIENCE EXPANDS TO MEN'S BASKETBALL

Nebraska Athletics announced that the Red Carpet Experience will expand for men's basketball for select games during the 2021-22 season. The program provides an opportunity for underserved youth across the state of Nebraska to receive complimentary tickets and experience Husker game days. For men's basketball, the upcoming Red Carpet Experience games are scheduled for Jan. 29 (Rutgers) and Feb. 5 (Northwestern).

Fans can participate in one of two ways

- Log in to their ticket accounts on huskers.com/myaccount and select Return for selected Red Carpet events.
- Make a monetary donation to the Red Carpet Experience through the Husker Athletic Fund

Complimentary tickets through the Red Carpet Experience are limited to students in 8th grade or younger, along with one or two accompanying parents/guardians. The students must be present to get tickets.

For more information on the Red Carpet Experience, contact Dr. Lawrence Chatters at redcarpet@huskers.com.

BANTON AND ROBY ON NBA ROSTERS

Nebraska had a pair of former players on openingnight NBA rosters with Isaiah Roby and Dalano Banton. The pair gives Nebraska multiple NBA players for the first time since the 2008-09 season (Tyronn Lue and Mikki Moore). In addition, Tyronn Lue is beginning his second season as the head coach of the Los Angeles Clippers.

Roby, a second-round pick in 2019, is in his second full season with the Oklahoma City Thunder after averaging 8.7 points and 5.6 rebounds per game last season. Roby played three seasons at Nebraska and helped the Huskers to a pair of postseason appearances.

Banton was a second-round pick of Toronto in 2021, becoming the Huskers' second NBA Draft pick in the last three years. Banton spent two years at NU and averaged 9.6 points per game in 2020-21 while leading the Huskers in both rebounding (5.9) and assists (3.9) per game. He became the first Husker since 1974 to lead NU in both rebounds and assists in the same season.

FINDING 20-20 VISION

Nebraska has already had three games this season with multiple 20-point scorers, most recently against NC State on Dec. 1. Prior to this season, NU had only three games over the last two seasons with multiple 20-point scorers.

MULTIPLE 20-POINT SCORING GAMES UNDER HOIBERG

Opponent	Date	Players
So. Florida	11/27/19	Cheatham 26; Burke 21
Indiana	12/13/19	Burke 25, Chetham 21
Michigan St.	1/2/21	Allen 23, T. McGowens 20
Western III.	11/9/21	Verge 26, B. McGowens 25
S. Dakota	11/27/21	Tominaga 23; B. McGowens 22
NC State	12/1/21	Verge 25, McGowens 24

SCORING PRODUCTION OFF THE BENCH

Nebraska has gotten good production from its bench in 2021-22, averaging 24.3 points per game from its reserves. NU has gotten a total of 12 double-digit scoring nights from its bench including a pair of 20-point efforts.

20-POINT BENCH PERFORMANCES UNDER HOIBERG

Player	Pts.	Opponent (Year)
Keisei Tominaga	23	South Dakota (2021-22)
KobeWebster	20	Creighton (2021-22)
Kobe Webster	23	at Northwestern (2020-21)
Kobe Webster	20	Georgia Tech (2020-21)
Kevin Cross	23	Indiana (2019-20 B1G)
Dachon Burke	21	Michigan State(2019-20)

WORKING OVERTIME

- NU is 0-2 in overtime games this season and is now 63-53 all-time in overtime games.
- Of the 116 ovetime games in program history, 22 games have been at least two overtimes, including a trio of 3 OT games and a pair of quadruple overtime contests.
- Nebraska's game against NC State marked the longest Big Ten game in the last decade. In fact, only three other Big Ten games had reached triple overtime dating back to the start of the 2011-12 season.

LONGEST NCAA GAMES SINCE 2011-12

Ols	Date
5	2/9/2013
4	12/1/21
4	12/11/2021
	5

LONGEST BIG GAMES SINCE 2011-12

Matchup	OTs	Date
Nebraska at NC State	4	12/1/21
Penn State at Indiana	3	2/1/17
Illinois at Rutgers	3	2/3/16
Minnesota at Purdue	3	2/5/14

FROSH OPENER STARTERS (SINCE 1995)

Freshman	Pos	Year
Bryce McGowens	G	2021-22
C.J. Wilcher**		
Yvan Ouedraogo	F	2019-20
Tai Webster	G	2013-14
Benny Parker	G	2012-13
Jorge Brian Diaz*		
Brandon Ubel		
Cookie Miller		
Sek Henry		
Ryan Anderson	G	2006-07
Marcus Walker	G	2005-06
Jake Muhleisen	G	2001-02
Brian Conklin*		
Cookie Belcher	G	1996-97
Tyronn Lue	G	1995-96
*-redshirt freshman; **-second-yea		

significant contributions. Tominaga has played in all 15 games, averaging 8.1 points per game while leading NU with 27 3-pointers. Breidenbach was Nebraska's top frontcourt reserve before suffering a season-ending injury against Michigan on Dec. 7. He played in NU's first 10 games and averaged 3.7 points, 2.7 rebounds and 1.0 steals per game.

UP-TEMPO BASKETBALL

One trait of any Fred Hoiberg-coached team is to play at a fast pace. The Huskers have led the Big Ten in pace in each of the last two seasons, ranking 16th nationally by KenPom in 2019-20 and 35th in 2020-21. NU has been the only Big Ten team to rank in the top-50 nationally in each of the past two seasons.

In seven full seasons as a college head coach (five at Iowa State and two at NU), Hoiberg's teams have ranked in the top-50 in tempo five times, including three times in the top-20. Prior to Hoiberg's arrival, the last time a Husker team was in the top-100 nationally in tempo according to KenPom was in 1999-2000 under Danny Nee.

Year	Hoiberg-Coached Team	Big Ten Leader
2010-11	Iowa State (34th)	Iowa (100th)
2011-12	Iowa State (128th)	Iowa (70th)
2012-13	Iowa State (30th)	Iowa (95th)
2013-14	Iowa State (12th)	Iowa (29th)
2014-15	Iowa State (10th)	Minnesota (47th)
2019-20	Nebraska (16th)	Nebraska
2020-21	Nebraska (35th)	Nebraska
2021-22	Nebraska (18th)	Nebraska

ALL IN THE FAMILY

Several members of the 2021-22 Huskers have family members who have played basketball at the college or professional levels. The list is led by former NBA players Eric Piatkowski, who spent 14 years in the NBA after scoring nearly 2,000 career points at Nebraska, and Fred Hoiberg, who played in the NBA for a decade after a standout career at Iowa State. Keisei Tominaga's father didn't play college basketball, but was a center on the Japanese national team at the 1998 FIBA World Championship and played professionally in Japan for a decade.

Player	Relative	College (Sport)
Jackson Cronin	Steve (Father)	Tufts (MBB)
Keon Edwards	Kyre (Brother)	Texas A&M-Kingsville
Sam Hoiberg	Fred (Father)	Iowa State/NBA (MBB)
	Jack (Brother)	Michigan State/UT-Arlington (MBB)
Oleg Kojenets	Aleh (Father)	UNC Wilmington
	Jurga Paliaukaite (Mother)	UNC Wilmington
Trey & Bryce McGowens	Bobby McGowens (Father)	Clemson (FB)/South Carolina State (MBB/FB)
	Pam Owens (Mother)	Western Carolina (WBB)
Jace Piatkowski	Eric Piatkowski (Father)	Nebraska (MBB)
Keisei Tominaga	Hiroyuki (Father)	Played Internationally for Japan
Alonzo Verge Jr.	Alonzo (Father)	Eastern New Mexico (MBB)
C.J. Wilcher	Sergio (Father)	Morgan State (MBB)

NBA COACHES GO BACK TO SCHOOL

Nebraska Coach Fred Hoiberg is one of nine active NCAA coaches to have coached in the NBA, as he spent three-plus seasons with the Chicago Bulls. Hoiberg's 270 regular-season NBA games rank third among the 10 former NBA coaches in the collegiate ranks.

Coach, School	NBA Head Coach, Years
John Calipari, Kentucky	New Jersey, 1996-99
Leonard Hamilton, Miami	Washington, 2000-01
Fred Hoiberg, Nebraska	Chicago, 2015-18
Lindsey Hunter, Mississippi Valley State	Phoenix, 2013
Eric Musselman, Arkansas	Golden State, 2002-04; Sacramento, 2006-07
Rick Pitino, Iona	New York, 1987-89; Boston, 1997-2001
Reggie Theus, Bethune-Cookman	Sacramento, 2007-09
Darrell Walker, Arkansas Little Rock	Toronto, 1996-98; Washington, 1999-2000
Mike Woodson, Indiana	Atlanta 2004-2010; New York, 2011-14

IT IS ACADEMIC FOR WEBSTER

Kobe Webster became the latest Husker men's basketball player to earn CoSIDA Academic All-America honors, as he was a third-team selection in May of 2021. Webster, who graduated from Western Illinois in 2020, has a 3.75 GPA while working on his master's degree in educational administration.

Webster was the first Husker men's basketball player to be honored since Shavon Shields in 2015 and 2016. NU Head Coach Fred Hoiberg was a two-time Academic All-American at Iowa State (1994 and 1995) and was inducted into the CoSIDA Academic All-America® Hall of Fame in 2016. Entering the 2021-22 school year, Nebraska leads all NCAA Division I schools with 347 CoSIDA Academic All-Americans.

NEBRASKA HEAD COACH FRED HOIBERG

NEBRASKA (2019-PRESENT)

 Hired as Nebraska's 28th men's basketball coach on March 30, 2019, a position his grandfather (Jerry Bush) held for nine seasons from 1954 to 1963.

• Brought in the highest-ranked recruiting class in school history, as his 2021 class was ranked 13th nationally by ESPN.com

CHICAGO BULLS (2015-18)

- Coached the Chicago Bulls for three-plus seasons, posting a 115-155 record.
- Became just the fifth coach in franchise history to post a winning record in his debut season.
- Took the Bulls to the 2017 NBA Playoffs where they won the first two games against the top-seeded Boston Celtics, as the Bulls were the first No. 8 seed to take a 2-0 lead against a No. 1 seed since 1993.
- Was the fifth coach in NBA history to have each of his first two career playoff victories come on the road.

IOWA STATE (2010-15)

• Served as head coach at his alma mater for five seasons, posting a 115-56 record, which is the top winning percentage in school history (.673).

• Led the Cyclones to four straight NCAA Tournament appearances - a program record - while his 115 wins were the most in a five-year stretch in school history.

• Guided Iowa State to back-to-back Big 12 Tournament titles in 2014 and 2015.

• Produced four All-Americans, 12 All-Big 12 honorees and 10 players who played in the NBA.

 Named Big 12 Coach of the Year in 2012, as the Cyclones went from three conference wins to 12 in one season.

• Won 28 games and reached the NCAA Sweet 16 in 2014.

• Led the Big 12 in scoring offense in two of his last four seasons and topped the conference in 3-pointers four times in five years.

MINNESOTA TIMBERWOLVES (2005-10)

 Served as Vice President of Basketball Operations in 2009-10, overseeing the day-today operations of basketball programs including college and pro scouting, salary cap management and NBA Draft preparations.

 Was the Assistant General Manager for three seasons, helping the Timberwolves orchestrate a draft-day trade for five-time all-star Kevin Love in 2008.

AS AN NBA PLAYER (1995-2005)

- Spent 10 years in the NBA with the Indiana Pacers (four seasons), Chicago Bulls (four seasons) and Minnesota Timberwolves (two seasons) after being selected in the second round of the 1995 NBA Draft.
- Was a member of three NBA Playoff Teams, including a Timberwolves team that reached the 2004 Western Conference Finals.
- Shot 40 percent from 3-point range during his career and led the NBA in 3-point shooting in his final season (48.3, 2004-05).
- Ended his NBA career abruptly at the age of 33 after undergoing open-heart surgery to repair an aneurysm in his aortic root.

AS A PLAYER AT IOWA STATE (1991-95)

- Started all four seasons at Iowa State, averaging 15.8 points, 6.9 rebounds, 2.8 assists and 1.6 steals per game in his collegiate career.
- His No. 32 was retired by Iowa State in 1997 and Hoiberg is a member of the Iowa State Hall of Fame.
- Garnered third-team All-America honors as a senior in 1994-95, averaging 19.9 points per game to help the Cyclones win a then-schoolrecord 23 games and was named Big Eight Co-Male Athlete of the Year in 1995.
- Two-time Academic All-American who was inducted into the CoSIDA Academic Hall of Fame in 2016.

who played in the NBA. three conference wins to 12 in opped the conference in eing the day-touting, mberwolves dicago er es RECORD

FRED HOIBERG'S COLLEGIATE COACHING RECORD

Year	School	Overall Record	Pct.	Conf. Record	Pct	Conf. Finish	Postseason
2010-11	Iowa State	16-16	.500	3-13	.188	12th	None
2011-12	Iowa State	23-11	.676	12-6	.677	T-3rd	NCAA Third Round
2012-13	Iowa State	23-12	.657	11-7	.611	T-4th	NCAA Third Round
2013-14	Iowa State	28-8	.778	11-7	.611	T-3rd	NCAA Sweet 16
2014-15	Iowa State	25-9	.735	12-6	.677	T-2nd	NCAA Second Round
2019-20	Nebraska	7-25	.219	2-18	.100	14th	None
2020-21	Nebraska	7-20	.259	3-16	.158	14th	None
2021-22	Nebraska	6-9	.429	0-4	.000	-	<u> </u>
Totals		135-110	.551	54-77	.412		

NEBRASKA BASKETBALL RADIO/TV ROSTER



0 | C.J. WILCHERFr. | G | 6-5 | 221
Plainfield, N.J.



1 | ALONZO VERGE JR. Sr. | G | 6-3 | 164 Chicago, III.



2 | TREY MCGOWENS Jr. | G | 6-4 | 196 Pendleton, S.C.



3 | QUARAN MCPHERSONFr. | G | 6-3 | 199
Queens, N.Y.



4 | JACKSON CRONINFr. | G | 6-1 | 187
Great Neck, N.Y.



5 | BRYCE MCGOWENSFr. | G | 6-7 | 179
Pendleton, S.C.



10 | KOBE WEBSTER Sr. | G | 6-0 | 176 Indianapolis, Ind.



II | LAT MAYENJr. | F | 6-9 | 217

Adelaide, Australia



12 | SAM HOIBERG Fr. | G | 6-0 | 183 Lincoln, Neb.



13 | DERRICK WALKER JR. *Jr.* | F | 6-9 | 239 *Kansas City, Mo.*



14 | TREVOR LAKES Sr. | F | 6-8 | 220 Lebanon, Ind.



15 | CHRIS MCGRAW So. | G | 6-0 | 176 Columbus, Ohio



21 | JACE PIATKOWSKI RFr. | G | 6-3 | 177 Omaha, Neb.



23 | KEON EDWARDS Fr. | G | 6-7 | 204 Houston, Texas



24 | DENIM DAWSON Fr. | G/F | 6-6 | 185 San Bernardino, Calif.



30 | KEISEI TOMINAGASo. | G | 6-2 | 178
Moriyama Nagoya
Aichi, Japan



32 | WILHELM BREIDENBACH Fr. | F | 6-10 | 227 Rancho Santa Margarita, Calif



33 | OLEG KOJENETS Fr. | F | 7-0 | 223 Kaunas, Lithuania



35 | EDUARDO ANDRE Fr. | F | 6-11 | 236 London, England



FRED HOIBERG
Head Coach



MATT ABDELMASSIH Assistant Coach



ARMON GATES
Assistant Coach



NATE LOENSER
Assistant Coach



DOC SADLER Special Assistant to the Head Coach



LUCA VIRGILIODirector of Basketball
Operations



KURT JOSEPH
Director of Men's
Basketball Strength &
Conditioning



MATT HOLT Video Coordinator



BUZZY CARUTHERS Director of Player Development



R.J. PIETIGAthletic Trainer



PAT NORRISEquipment Manager



BURBACH
Assistant Director of
Basketball Operations



KATSANTONIS

Recruiting

Coordinator



HALLICE COOKE *Graduate Manager*



KEENAN HOLDMAN Graduate Manager

4. Southern (12/21/21

3, Idaho State (11/19/21

43 vs. St. Mary's (12/18/19

4 Fourtime

33, Louisville (1/9/19

9. Two Times (12/9/20

9, Georgia Tech (2/8/20

29. Sam Houston (11/12/21

11, Southern (11/21/21

4, Four time

2. Three time

40, Omaha (2/22/20

25. Rutgers (3/1/21

13. at Iowa (3/4/21

4, South Dakota (12/1/20

16. Two Times (last, 1/5/2)

4. vs. Ohio State (1/2/21

27, Elmhurst (11/14/18

3, at Creighton (2/24/21

2. Twice (last, 12/22/21

1, Twice (last, 11/23/21

2, Twice (last, 12/22/21

9. Idaho State (11/19/21

5. South Dakota (11/27/21

5. South Dakota (11/27/21

7, Sam Houston (11/12/21

2. Four times (last. 1/5/22

2. Twice (last, 2/8/21)

2. Twice (last.11/19/21

3. Three Time

23. South Dakota (11/27/2)

2. Three Time

16. Quincy (1/3/19

10. Twice (last. 11/6/18

St. 4, St. Mary's (Minn.), 11/11/1

Reb. 13. Western Illinois (11/9/21

Asst

Reb.

Asst

Reh

Asst

Asst

Reb.

Reh

Asst



BROADCAST NOTES

2021-22 RECORD 6-9 / 0-4 Big Ten

NEXT GAMES Jan. 8, 2022

at Rutgers (1 p.m./BTN)

lan. 11, 2022 Illinois (7:30 p.m./BTN)

LAST GAME

Jan. 5. 2022 Lost at No. 10 Michigan St. 67-79, Jan. 5, 2022

HEAD COACH

Fred Hoiberg (Iowa St., 1995) Nebraska: 20-54 / 3rd Career: 135-110 / 8th

ASSISTANTS

Matt Abdelmassih Armon Gates Nate Loenser Doc Sadler, Special Assistant

2021-22 SCHEDULE NOV

9	Western Illinois L, 74-75
12	Sam Houston
16	Creighton L, 69-77
19	Idaho StateW, 78-60
21	Southern W, 82-59
23	Tennessee State W, 79-73
27	South DakotaW, 83-70

DEC

1	at NC State L, 100-104 (4OT)
4	at Indiana * L, 55-68
7	Michigan * L, 67-102
11	vs. No. 18 Auburn L, 68-99
19	Kansas State L, 58-67
22	Kennesaw State W, 88-74
IAN	

2	Ohio State *L, 77-89 (OT)
5	at Michigan State * L, 67-79
8	at Rutgers * 1 p.m.
11	Illinois * 7:30 p.m.
14	at Purdue * 5:30 p.m.
17	Indiana * 5 p.m.
22	at Ohio State *TBA
26	Wisconsin * 8 p.m.
29	Rutgers * 5:30 p.m.

FEB		
1	at Michigan *	8 p.m
5	Northwestern *	Noor
9	Minnesota *	8 p.m
13	at lowa *	2 p.m
18	Maryland *	8 p.m
22	at Northwestern *	7 p.m
25	lowa *	8 p.m
28	at Penn State *	6 p.m

MARCH

0	dl Wi	20011211	l	ı p.
9-1	13 at Big	Ten To	urnamer	tT

C.J. WILCHER (WILL-CHUR)

,. ¥	AIFCLIFK	(AAILL-C
	0	_
	(1200)	Si
	100	<u>B</u>
)		С

	GP/GS	PPG	RPG	APG	SPG	FG%	3PT%	FT%
Season	15/1	7.9	2.7	1.0	0.9	.439	.369	.600
B1G	4/0	7.0	1.8	0.5	0.8	.379	.353	.000
Career	29/2	5.7	1.7	0.7	0.6	.438	.374	.647

ALON

NZO VERGE	JR.					G / 6	5-3 / 16	4 / Sr. / C	Chicago, III.
		GP/GS	PPG	RPG	APG	SPG	FG%	3PT%	FT%
	Season	15/15	14.9	5.4	5.7	1.7	.437	.259	.761
	B1G	4/4	14.3	4.8	3.8	1.0	.420	.286	.867
	Career	66/45	14.4	4.1	3.6	1.4	.422	.304	.769

TREY MCGOWENS



reer	66/45	14.4	4.1	3.6	1.4	.422	.304	.769
G	4/4	14.3	4.8	3.8	1.0	.420	.286	.867
ason	15/15	14.9	5.4	5.7	1.7	.437	.259	.761

G / G-A / 196 / Ir / Pendleton, S.C.

G / 6-5 / 221 / Fr. / Plainfield, N.J

0 / 0-4 / 130 / 31. / Felialeton,								
GP/GS	PPG	RPG	APG	SPG	FG%	3PT%	FT%	
3/3	6.3	5.0	1.3	1.3	.385	.000	.643	
0/0	0.0	0.0	0.0	0.0	.000	.000	.000	
96/65	11.2	3.5	2.5	1.8	.390	.330	.720	
	3/3 0/0	3/3 6.3 0/0 0.0	3/3 6.3 5.0 0/0 0.0 0.0	GP/GS PPG RPG APG 3/3 6.3 5.0 1.3 0/0 0.0 0.0 0.0	GP/GS PPG RPG APG SPG 3/3 6.3 5.0 1.3 1.3 0/0 0.0 0.0 0.0 0.0	GP/GS PPG RPG APG SPG FG% 3/3 6.3 5.0 1.3 1.3 .385 0/0 0.0 0.0 0.0 0.0 0.0 0.0	GP/GS PPG RPG APG SPG FG% 3PT% 3/3 6.3 5.0 1.3 1.3 .385 .000 0/0 0.0 0.0 0.0 0.0 .000 .000	GP/GS PPG RPG APG SPG FG% 3PT% FT% 3/3 6.3 5.0 1.3 1.3 385 .000 .643 0/0 0.0 0.0 0.0 0.0 .000 .000 .000

QUARAN MCPHERSON (KR-AAN)

KOOI	(KK-AAI)	U			0/0	.2 / 122	/ FI. / U	ueens, iv
	GP/GS	PPG	RPG	APG	SPG	FG%	3PT%	FT%
Season	0/0	0.0	0.0	0.0	0.0	.000	.000	.000
1G	0/0	0.0	0.0	0.0	0.0	.000	.000	.000
Career	0/0	0.0	0.0	0.0	0.0	.000	.000	.000

KIC	- INCOOV
5	

ENS			G / 6-7 / 179 / Fr. / Pendleton, S						
	GP/GS	PPG	RPG	APG	SPG	FG%	3PT%	FT%	
Season	15/15	15.6	5.7	1.8	0.8	.385	.240	.819	
R1G	4/4	11.8	5.0	2.0	1.0	276	182	917	

15/15 15.6 5.7 1.8 0.8 .385 .24 .819

KOBE WEBSTER

				G/	6-0 / 1	.76 / Sr.	/ Indian	apolis,	ln
	GP/GS	PPG	RPG	APG	SPG	FG%	3PT%	FT%	
Season	13/0	6.9	1.5	1.5	0.6	.388	.359	.667	
B1G	4/0	7.0	2.0	1.5	0.5	.357	.357	.500	
Career	125/90	13.8	3.2	2.7	0.8	.418	.374	.736	

LAT MAYEN (LATTIR

Career

HYMES W/ MATT] MAY-EN)			F / 6-9 / 217 / Jr. / Adelaide, Australi						
	GP/GS	PPG	RPG	APG	SPG	FG%	3PT%	FT%	
Season	14/14	4.7	3.5	0.9	0.4	.319	.224	.688	
B1G	4/4	4.3	4.0	0.8	0.3	.300	.143	.500	
Career	58/41	5.8	3.3	0.6	0.4	.381	.319	.750	

DERRICK WALKER JR.

LKI	A CR WALF
7	
5	
ארו	OD LAVE

	GP/GS	PPG	RPG	APG	SPG	FG%	3PT%	FT%
Season	15/15	9.9	6.3	1.3	1.1	.775	.000	.706
B1G	4/4	10.0	4.8	0.8	2.0	.750	.000	.571
Career	95/31	3.5	2.9	0.6	0.4	.657	.000	.490

F / 6-9 / 239 / Jr. / Kansas City, Mo.

KEV	ORLAKE	=
4		
	LEDIAMA	

				F / 6-8 / 220 / Sr. / Lebanon, Ir						
	GP/GS	PPG	RPG	APG	SPG	FG%	3PT%	FT%		
Season	7/0	1.7	0.7	0.1	0.3	.333	.273	.500		
B1G	2/0	0.0	1.0	0.0	0.5	.000	.000	.000		
Career	104/57	10	3.8	0.7	0.4	.439	.401	.789		

ON EDWARDS



		G / 6-7 / 204 / Fr. / Houston, le							
	GP/GS	PPG	RPG	APG	SPG	FG%	3PT%	FT%	
Season	11/5	0.6	0.8	0.2	0.2	.188	.000	.500	
B1G	2/0	1.0	0.0	0.0	0.0	.333	.000	.000	
Career	16/5	1.0	0.8	0.1	0.1	.240	.067	.750	

KEISEI TOMINAGA (KAY-SAY TOE-MAY-NAWGA) G / 6-2 / 178 / So. / Moriyama Nagoya Aichi, Japan

	GP/GS	PPG	RPG	APG	SPG	FG%	3PT%	FT%
Season	15/7	8.1	1.5	0.5	1.1	.378	.333	.833
B1G	4/4	6.5	2.0	0.8	0.5	.300	.250	1.000
Career	15/7	8.1	1.5	0.5	1.1	.378	.333	.833

 GP/GS
 PPG
 RPG
 APG
 SPG
 FG%
 3PT%
 FT%

 10/0
 3.7
 2.7
 0.6
 1.0
 .359
 .150
 .500

1.0 .400 .000 1.000

0.0 .000 .000 .000

0.0 .000 .000 .000

F / 6-11 / 236 / Fr. / London, England

.000 .000 .000

.000 .000

30 WILHELM BREIDENBACH (BRIDE-EN-BOCK) F / 6-10 / 227 / Fr. / Rancho Santa Margarita, Calif.

OLEG KOJENETS

0/0

Career	10/0	3.7	0.6	2.7	1.0	.359	.150	.500	
(OH-LEG	CO-YAH-	NET)		F/	7-0 / 2	20 / Fr.	/ Kaunas	, Lithuar	nia
	GP/GS	PPG	RPG	APG	SPG	FG%	3PT%	FT%	
Season	0/0	0.0	0.0	0.0	0.0	.000	.000	.000	

		GP/GS	PPG	RPG	APG
(T T)	Season	0/0	0.0	0.0	0.0
1 2	B1G	0/0	0.0	0.0	0.0
10	Career	0/0	0.0	0.0	0.0

2/0 4.5 4.0 0.0

EDUARDO ANDRE

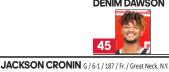


32

33

	GP/GS	PPG	RPG	APG	SPG	FG%	3PT%	FT%
Season	13/0	3.4	3.4	0.3	0.8	.519	.000	.593
B1G	4/0	3.5	3.8	0.5	1.8	.800	.000	.600
Career	33/0	2.9	2.6	0.4	0.5	.590	.000	.532

DENIM DAWSON



GP/GS PPG RPG APG SPG FG% 3PT% FT%

7/0 0.0 0.1 0.0 0.0 .000 .000 .000

 2/0
 0.0
 0.0
 0.0
 0.0
 .000
 .000
 .000
 .000

 7/0
 0.0
 0.1
 0.0
 0.0
 .000
 .000
 .000
 .000

			G/F / 6-6 / 185 / Fr. / San Bernardino, Cali					
	GP/GS	PPG	RPG	APG	SPG	FG%	3PT%	FT%
Season	0/0	0.0	0.0	0.0	0.0	.000	.000	.000
B1G	0/0	0.0	0.0	0.0	0.0	.000	.000	.000

0.0 0.0 0.0 0.0

Walk-on who intends to redshirt this season

SAM HO	IBER	G		G/6	5-0/	183 /	Fr. /	Lincoln,	Neb.
-]	GP/GS	PPG	RPG	APG	SPG	FG%	3PT%	FT%
Parent .	Season	0/0	0.0	0.0	0.0	0.0	.000	.000	.000
(65)	B1G	0/0	0.0	0.0	0.0	0.0	.000	.000	.000
10	Career	0/0	0.0	0.0	0.0	0.0	.000	.000	.000
12									

◀ All-state guard at Pius X HS (14.5 ppg, 4.5 rpg, 3.5 apg in 2020-21)

2x All-County pick at Great Neck (N.Y.) HS (21.3 ppg in 2020-21)

Last Game: Had 10 points (4-9 FG, 2-4 3PT) in 21 minutes

- ◆ Played in all 15 games and has reached double figures six times, including three with 15+ points
- ◆ Had a career-high 17 points on 6-of-9 shooting (4-of-7 from 3) vs. No. 18 Auburn
- ◆ Played 125 games at Xavier in 2020-21, averaging 3.3 points and 1.1 rebounds per game
- ◆ Four-star recruit who was No. 81 in the class of 2020 at Roselle (N.J.) Catholic High School

- Last Game: Had five points, five assists, four rebounds and two steals in 29 minutes Grad transfer who ranks in the top-10 in the Big Ten in assists (2nd) and steals (4th)
- Spent two seasons at Arizona State, where he was the Pac-12 Sixth Man of the Year in 2019-20
- ◀ Scored a career-high 43 points against St. Mary's in 2019
- ◆ Two-time NJCAA All-American at Moberly CC, totaling 1,603 points and 486 assists in two years

Last Game: DNP-Injury

- Has been out since Nov. 16 with a broken bone in his right foot and is expected back in mid-January
- Started all 27 games in 2020-21, ranking second on the team with 10.7 ppg and 2.3 apg
- ◀ Started two seasons at Pittsburgh and averaged 11.5 ppg, 3.9 rpg, 3.6 apg and 1.9 spg in 2019-20 Father (Bobby) played football/MBB at SC State, while mother played WBB at Western Carolina

Last Game: DNP

- True freshman guard who is likely to redshirt this season
- Energetic and talkative presence on sidelines who is always encouraging teammates
- ◆ Played at Link Year (Mo.) School, averaging 19 ppg and 4 apg, while helping team to 26-4 record
- Was teammates at Christ the King High School in 2018-19 with Kofi Cockburn and Tyson Walker

Last Game: 13 points (5-15 FG), four rebounds and four assists in 32 minutes

- Leads all Big Ten freshmen in scoring, is second in rebounding and posted four 20+ point games
- ◆ Three-time Big Ten Freshman of the Week (Nov. 15, Nov. 29, Dec. 20)
- ◆ Top-25 recruit who was selected for Jordan Brand Classic and played in Iverson Classic selection

◀ South Carolina Player of the Year at Legacy Early College (21.6 ppg, 4.7 rpg, 3.1 apg) in 2020-21

- Last Game: 13 points (5-8 FG, 2-4 3PT), four rebounds and two assists in 20 minutes Had a season-high 20 points on 8-of-11 shooting, including four 3-pointers, vs. Creighton
- ◆ Played in all 27 games in 2020-21 averaging 8.1 ppg and 1.3 apg, including 12.8 ppg in last six games.
- ◆ Three-year starter at Western Illinois who earned All-Summit League honors in 2018-19 and 2019-20 ◀ Third-team CoSIDA Academic All-American who is working on master's in educational administration

Last Game: Three points and four rebounds in 26 minutes

- Has started NU's last 14 games after being slowed by several injuries over the summer and fall
- ◀ Started all 27 games in 2020-21, averaging 8.6 ppg, 4.5 rpg, including 25-point effort against Rutgers
- No. 18 JUCO player at Chipola (Fla.) College, averaging 11.8 ppg, 8.7 rpg and 2.7 apg in 2019-20
- Started college career at TCU, but played just 17 games before a knee injury ended his 2018-19 year
- Last Game: 16 points (8-9 FG), two assists and two steals in 32 minutes Averaging career highs in scoring, rebounds, steals and blocks and has three double-doubles
- Started last 16 games in 2020-21, averaging 5.9 ppg on 60 percent shooting and 4.8 rpg ◆ Spent two years at Tennessee, helping the Vols to an SEC title (2017-19) and NCAA Sweet 16 (2018-19)

◆ Working on his master's degree after being the first member of his family to graduate college

Last Game: Scoreless in 11 minutes

- Fifth-year senior scored a season-high eight points on 3-of-5 shooting vs. Kennesaw St.
- ◆ Planned to redshirt in 2020-21, but played in 14 games (3.2 ppg, 1.1 rpg) after being granted a free year
- Spent three seasons at Division II University of Indianapolis, and was a two-time all-conference pick
- ◆ Averaged 15.7 ppg, 6.2 rpg while leading his conference in 3-pointers per game (3.4/gm) in 2019-20

- Transfer who has started five games after Trey McGowens' injury but has seen limited time recently Played at DePaul in 2020-21 after reclassifying in December of 2020, and played in five games
- Was the No. 41 player nationally by ESPN.com in the 2021 class before reclassifying,
- Averaged 14.3 ppg, 5.5 rpg, 2.6 apg, 2.4 spg and 1.9 bpg at Hillcrest Prep in 2019-20

Last Game: Three points (1-4 FG, 1-4 3PT), one assist and a steal in 20 minutes

- ◆ Has six double-figure efforts, including a season-high 23 points vs. South Dakota (8/11 FG)
- ◀ Represented Japan in the Tokyo Olympics, ranking 3rd in scoring (6.9 ppg) to help Japan to medal round ◆ Spent two years at Ranger College, earning All-America honors in 2020-21 (16.3 ppg, 3.4 3/gm)
- ◀ Hit 198 3-pointers in two years and shot 48 percent from 3-point range in that span.

- ◀ Had season-ending surgery on Dec. 22 after suffering a right leg injury against Michigan on Dec. 7
- ◆ Played in NU's first 10 games, averaging 3.7 points, 2.7 rebounds and 1.0 steals per game in 2021-22
- ◀ Top-100 recruit who was a four-year starter at Mater Dei High School for Coach Gary McKnight ◆ Averaged 15.5 ppg, 7.0 rpg, 2.8 rpg as a senior in helping Mater Dei to a 21-0 record before an injury


Last Game: DNP

- True freshman forward who is likely to redshirt this season
- Was a three-star recruit who played just nine games at Western Reserve (Ohio) Academy in 2020-21
- ◀ Was invited to play for Lithuania at the FIBA U-19 Championships, but could not play due to injury
- ◀ Is just the fifth 7-footer to attend Nebraska in the last 60 years

Last Game: Four points (1-1 FG), three rebounds and two steals in eight minutes

- Posted career bests in both points (11) and rebounds (seven) against Sam Houston on Nov. 12 ◆ Played in 20 games in 2020-21, averaging 2.7 ppg on 65 percent shooting and 2.2 rpg
- Averaged 10.3 ppg, 9.8 rpg, and 3.9 bpg at AZ Compass Prep in 2019-20 Did not begin playing competitively until he was a teenager, as he played soccer growing up
- ◀ Enrolled at Nebraska for the spring semester and will likely redshirt as he adjusts to college hoops ◀ Three-star recruit by both Rivals and 247Sports, and was rated just outside the top-250 recruits nationally by 247Sports in the class of 2022
- 16 ppg and 5 rpg at Orange Lutheran HS, which reached the Division 2AA CIF-SS quarterfinals in 2021

CHRIS MCGRAW G / 6-0 / 176 / So. / Columbus, Ohio GP/GS PPG RPG APG SPG FG% 3PT% FT%



◀ Walk-on who has played in six games in 2021-22 ◀ Began career as a walk-on at Ohio, playing four games in 2018-19

JACE PIATKOWSKI G / 6-3 / 177 / RFr. / Omaha, Neb

Reh

Asst

Reb

Asst



Played in 10 contests as a redshirt freshman last season

[◀] Walk-on who has played in seven games in 2021-22

THE LAST TIME...

Nebraska Team	
Ranked in the ton 5 (AP Poll)	Never Happened
	March 1, 1966
. ,	Jan. 2, 1995
	Dec. 31, 2018 (No. 24)
	Dec. 31, 2018 (No. 24)
Ranked in the top 25 (USA loddy Coaches Poll)	Dec. 31, 2018 (No. 23)
DI 1400 III 4 1 1 1	1
	lost at No. 1 Indiana (47-76), 2/13/2013
	at No. 1 Missouri (67-51), 2/6/1982
•	lost at No. 2 Michigan (47-62), 1/9/13
Defeated AP Poll No. 2 ranked team	vs. No. 2 Oklahoma State (85-69), 2/5/1992
Played Team Ranked 1-5 by AP	lost at No. 5 Iowa (64-102), 3/4/2021
Defeated Team Ranked 1-5 by AP	vs. No. 3 Texas (70-67), 2/19/2011
Played Team Ranked 6-10 by AP	lost to No. 10 Michigan State (67-79), 1/5/2022
	vs. No. 9 Wisconsin (77-68), 3/9/2014
•	vs. No. 21 Maryland (68-61), 3/14/2019
•	vs. No. 25 Indiana (66-51), 1/14/2019
beleated rained reality / it of rioda	
Coard 100 or mars points	
· · · · · · · · · · · · · · · · · · ·	
·	
•	
•	48; vs. Wisconsin, 2/10/2021
	750, vs. Nebraska-Omaha (42-56), 1/25/1988 \$
Shot 70% from the field	723; vs. UNC Wilmington (34-47), 12/5/1997
Shot 60% from the field	
	Never Happened
Made 40 or more free throws	43, vs. Texas (43-59), 1/3/1996 -\$
Made 30 or more free throws	37; vs. UTSA (37-50), 12/20/2017
Made 25 or more free throws	26; vs. Sam Houston (26-36), 12/12/2021
	60, vs. Kansas State (36-60), 1/11/1954 -\$
•	50, vs. UTSA (37-50), 12/20/2017
	50, vs. UTSA (37-50), 12/20/2017
Shot 90% from the foul line (min 10 att.)	913; vs. Oklahoma State (21-23), 12/16/2018
Made 20 or more 3-pointers	Never Happened
	15; vs. Kennesaw State (15-29), 12/22/2021
·	
·	0; vs. Neilliesaw State (13-23), 12/22/2021
	0; Southeastern Louisiana, 11/22/2015
	41; vs. Nevada (9-41), 11/26/2020 \$
	35; vs. Michigan (5-35), 12/7/2021
	23; at Michigan State (7-23), 1/5/2022
Shot 75% from 3-point range (min. 10 att)	.750, vs. UT-Pan American (9-12), 12/2/2009 - \$
Shot 60% from 3-point range (min. 10 att)	
Shot 50% from 3-point range (min. 10 att)	517; vs. Kennesaw State (15-29), 12/22/2021
Shot 50% from 3-point range (min. 20 att)	517; vs. Kennesaw State (15-29), 12/22/2021
Had 60 or more rebounds	60; vs. Oral Roberts, 12/22/1999
	51; vs. NC State, 12/1/2021
Had 30 or more assists	
	25; vs. Doane, 12/17/2020
Had 15 or more assists	20; vs. Kennesaw State, 12/22/2021
	16, vs. McNeese State, 11/28/2020
Had 10 or more steals	10; vs. Kennesaw State, 12/22/2021
	15, vs. Coppin State, Dec. 6, 1996 - \$
	14; at Northwestern, 1/2/2018
Had 30 or more turnovers	31, at Creighton, 12/11/2005
	5; vs. Purdue, 2/23/2019
	-,, -, -, -, 2020

Nebraska Player	
Had 20 or more points:	21; Alonzo Verge Jr. vs. Kansas State, 12/19/2021
Had 25 or more points:	31; Alonzo Verge Jr. vs. Michigan, 12/7/2021
Had 30 or more points:	31; Alonzo Verge Jr. vs. Michigan, 12/7/2021
Had 40 or more points:	41; Teddy Allen vs. Penn State, 2/23/2021
	20; Lat Mayen vs. Rutgers (1st), 3/1/2021
Had No Player in Double Figures:	vs. Ohio State, 1/21/2012
Had Five Players with 10 or more points	vs. Minnesota, 2/27/2021
Dalano Banton (14), Derrick Walker (12), Trey	McGowens (11), Kobe Webster (10), Thorir Thorbjarnarson (10)
	vs. McNeese State, 11/25/2020
Teddy Allen (14); T	Trey McGowens (14); Shamiel Stevenson (14) Dalano Banton;
	Kobe Webster (13); Lat Mayen (13)
Two Huskers with 20 or more points, sam	ne game: at NC State, 12/1/2021
	Alonzo Verge Jr. (25), Bryce McGowens (24)
Two Huskers with 25 or more points, sam	ne game:vs. Western Illinois, 11/9/21
	Alonzo Verge Jr. (26), Bryce McGowens (25)
Three Huskers with 20 or more points, sa	me game:lowa, 3/10/2019
Jam	es Palmer Jr. (30), Glynn Watson Jr. (23), Isaiah Roby (23)
Two Huskers with 30 or more points, sam	ne game:vs. Oregon, 11/25/1995
Tyronn	Lue (30) & Jaron Boone (30) - only time in school history
Had 10 or more rebounds:	
Had 15 or more rebounds:	
Had 20 or more rebounds:	
	same game:vs. Doane, 12/17/2020
	(Yvan Ouedraogo-13; Dalano Banton-11)
Three Huskers with 10 or more rebounds,	, same game:vs. Texas Tech, 1/19/2000
(S	Steffon Bradford 16; Kimani Ffriend 12; Louis Truscott 11)
Had 5 or more 3-pointers:	
Had 6 or more 3-pointers:	7; Kobe Webster at Northwestern (7-12), 3/7/2021
Had 7 or more 3-pointers:	7; Kobe Webster at Northwestern (7-12), 3/7/2021
Had 8 or more 3-pointers:	8; Cary Cochran, vs. Baylor (8-13), 2/27/2002 -\$
	12; Alonzo Verge Jr. vs. Kennesaw State, 12/22/2021
Had 18 or more assists:	18; Brian Carr, at Evansville, 1/3/1985 - \$
	5 1 1 5 1 1 1 1 1 1 1 1 1 1 1 1 1 1 1 1
	7; John Turek vs. Colorado, 3/2/2005
	9; Mikki Moore vs. Coppin State, 12/6/1996 - \$
Had 10 or more blocked shots:	Never Happened
Hade a survey start.	E Müllerler Berklerchercher Greich Bellete 44/27/2024
	5; Wilhelm Breidenbach vs. South Dakota, 11/27/2021
	6; Glynn Watson Jr. vs. Long Beach State, 11/26/2017
	8, Cookie Belcher vs. Oklahoma St., 2/7/2001 - \$
Had 10 or more steals:	Never Happened
Had Trials Double (Deinte /Debaumde /Asse	
	ists):
	10; Dalano Banton vs. Doane, 12/17/2020, 13/11/10
	and Names Verse In 125 at 144 and 1 at NC State 42/4/24
	and Alonzo Verge Jr. (25 pt./11 asst.) at NC State, 12/1/21
Had Double Double (Points/Assists):	Alonzo Verge Jr. at NC State (25/11), 12/1/2021
	Derrick Walker vs. Ohio State (15/10), 1/2/2022
• • •	Never Happened
Had Double-Double (Points/Blocks):	Never Happened

\$ - School Record - #- Tied School record As of 1/6/2022

2021-22 GAME BY GAME															
Team	FG-FGA	Pct.	3FG-3FGA	Pct.	FT-FTA	Pct.	O-D	Reb.	PF	Α	то	В	S	Pts.	W/L
Western Illinois	30-77	.390	9-33	.273	6-14	.429	23-34	57	25	11	18	1	7	75	L
at Nebraska	23-59	.390	5-20	.250	23-31	.742	7-30	37	18	6	12	3	8	74	
Sam Houston	24-64	.375	9-30	.300	8-16	.500	16-29	45	30	10	18	1	4	65	W
at Nebraska	22-54	.407	4-22	.182	26-36	.722	10-30	40	16	10	11	6	8	74	
Creighton	28-60	,467	10-23	.435	11-20	.550	13-37	50	14	16	16	7	5	77	
at Nebraska	26-70	.371	10-26	.385	7-9	.778	9-27	36	18	15	7	5	9	69	L
Idaho State	20-51	.392	12-37	.324	8-14	.571	10-21	31	14	11	15	2	5	60	W
at Nebraska	31-57	.544	8-23	.348	8-11	.727	6-25	31	18	18	8	1	8	78	
Southern	22-65	.338	6-21	.286	9-10	.900	8-22	30	23	12	16	1	5	59	W
at Nebraska	27-51	.529	4-23	.174	24-30	.800	3-35	38	18	18	15	3	4	82	
Tennessee State at Nebraska	26-64 28-53	.406 .528	13-33 6-25	.394 .240	8-15 17-27	.533 .630	12-25 6-29	37 35	21 13	15 18	13 10	2 2	3 6	73 79	W
South Dakota	25-59	.424	12-25	.480	8-16	.500	13-27	40	21	16	18	1	8	70	W
at Nebraska	28-61	.459	9-23	.391	18-26	.692	9-26	35	16	18	10	4	10	83	
at NC State	33-90	.367	6-35	.171	32-43	.744	25-45	70	19	12	20	11	9	104	L (40T)
Nebraska	40-96	.417	9-37	.243	11-15	.733	14-35	49	29	18	16	4	11	100	
at Indiana	23-57	.404	8-22	.364	14-17	.824	8-33	41	12	10	15	5	7	68	L
Nebraska	23-61	.377	5-22	.227	4-5	.800	5-27	32	18	9	14	1	9	55	
Michigan at Nebraska	39-76 32-72	.513 .319	15-32 5-35	.469 .143	9-12 16-21	.750 .762	15-39 14-24	54 38	18 15	25 6	12 9	2	7 4	102 67	L
vs. No. 18 Auburn	39-76	.513	14-31	.452	7-11	.636	12-24	36	15	26	8	3	16	99	L
Nebraska	23-54	.426	7-22	.318	15-17	.882	9-24	33	14	12	20	5	6	68	
Kansas State at Nebraska	23-59 19-58	.390 .328	6-26 5-28	.231 .179	15-18 15-22	.833 .682	10-34 9-27	44 36	20 15	12 9	19 17	3	9 12	67 58	L
Kennesaw State	26-63	.413	7-26	.269	15-19	.789	11-31	42	21	8	21	0	7	74	W
at Nebraska	30-57	.526	15-29	.517	13-21	.619	3-28	31	21	20	17	5	10	88	
No. 13 Ohio State	30-63	.476	16-34	.471	11-14	.786	13-29	42	19	17	16	5	4	87	L (OT)
at Nebraska	27-65	.415	8-23	.348	17-23	.739	11-23	34	16	13	8	0	9	79	
at No. 10 Michigan State at Nebraska	29-56 27-60	.518 .450	8-17 7-23	.471 .304	13-19 6-11	.684 .545	11-29 6-21	40 27	12 15	18 15	19 15	5 1	13 12	79 67	L

2021-22 SUPERLATIVES

2021-22 NE	BRASKA TEAM (SAME HIGHS
POINTS	100	at NC State (12/01/21)
	88	KENNESAW ST. (12/22/21)
	83	SOUTH DAKOTA (11/27/21)
FIELD GOALS MADE	40	at NC State (12/01/21)
	31	IDAHO ST. (11/19/21)
FIELD GOAL ATTEMPTS	96	at NC State (12/01/21)
	72	MICHIGAN (12/07/21)
FIELD GOAL PERCENTAGE	.544 (31-57)	IDAHO ST. (11/19/21)
	.529 (27-51)	SOUTHERN U. (11/21/21)
3 PT FIELD GOALS MADE	15	KENNESAW ST. (12/22/21)
	10	CREIGHTON (11/16/21)
3 PT FG ATTEMPTS	37	at NC State (12/01/21)
	35	MICHIGAN (12/07/21)
3 PT FG PERCENTAGE	.517 (15-29)	KENNESAW ST. (12/22/21)
	.391 (9-23)	SOUTH DAKOTA (11/27/21)
FREE THROWS MADE	26	SAM HOUSTON (11/12/21)
	24	SOUTHERN U. (11/21/21)
FREE THROW ATTEMPTS	36	SAM HOUSTON (11/12/21)
	31	WESTERN ILL. (11/09/21)
FREE THROW PERCENTAGE	.882 (15-17)	vs Auburn (12/11/21)
	.800 (24-30)	SOUTHERN U. (11/21/21)
	.800 (4-5)	at Indiana (12/04/21)
REBOUNDS	49	at NC State (12/01/21)
	40	SAM HOUSTON (11/12/21)
ASSISTS	20	KENNESAW ST. (12/22/21)
	18	five times
STEALS	12	at Michigan St. (1/5/2022)
	12	KANSAS ST. (12/19/21)
BLOCKED SHOTS	6	SAM HOUSTON (11/12/21)
	5	KENNESAW ST. (12/22/21)
	5	vs Auburn (12/11/21)
	5	CREIGHTON (11/16/21)
TURNOVERS	20	vs Auburn (12/11/21)
	17	KENNESAW ST. (12/22/21)
	17	KANSAS ST. (12/19/21)
FOULS	29	at NC State (12/01/21)
	21	KENNESAW ST. (12/22/21)

2021-22 OP	PONENT TEAM	GAME HIGHS
POINTS	104	at NC State (12/01/21)
	102	MICHIGAN (12/07/21)
	99	vs Auburn (12/11/21)
FIELD GOALS MADE	39	vs Auburn (12/11/21)
	39	MICHIGAN (12/07/21)
FIELD GOAL ATTEMPTS	90	at NC State (12/01/21)
	77	WESTERN ILL. (11/09/21)
FIELD GOAL PERCENTAGE	.518 (29-56)	at Michigan St. (1/5/2022)
	.513 (39-76)	vs Auburn (12/11/21)
	.513 (39-76)	MICHIGAN (12/07/21)
3 PT FIELD GOALS MADE	16	OHIO ST. (1/2/2022)
	15	MICHIGAN (12/07/21)
3 PT FG ATTEMPTS	37	IDAHO ST. (11/19/21)
	35	at NC State (12/01/21)
3 PT FG PERCENTAGE	.480 (12-25)	SOUTH DAKOTA (11/27/21)
	.471 (16-34)	OHIO ST. (1/2/2022)
	.471 (8-17)	at Michigan St. (1/5/2022)
FREE THROWS MADE	32	at NC State (12/01/21)
	15	KENNESAW ST. (12/22/21)
	15	KANSAS ST. (12/19/21)
FREE THROW ATTEMPTS	43	at NC State (12/01/21)
	20	CREIGHTON (11/16/21)
FREE THROW PERCENTAGE	.900 (9-10)	SOUTHERN U. (11/21/21)
	.833 (15-18)	KANSAS ST. (12/19/21)
REBOUNDS	70	at NC State (12/01/21)
	57	WESTERN ILL. (11/09/21)
ASSISTS	26	vs Auburn (12/11/21)
	25	MICHIGAN (12/07/21)
STEALS	16	vs Auburn (12/11/21)
DI O CIVED SUICES	13	at Michigan St. (1/5/2022)
BLOCKED SHOTS	11	at NC State (12/01/21)
TURNOVERS	7	CREIGHTON (11/16/21)
TURNOVERS	21	KENNESAW ST. (12/22/21)
FOLIC	20	at NC State (12/01/21)
FOULS	30	SAM HOUSTON (11/12/21)
	25	WESTERN ILL. (11/09/21)

2021-22 N	EBRASKA TEAM (GAME LOWS
POINTS	55	at Indiana (12/04/21)
	58	KANSAS ST. (12/19/21)
FIELD GOALS MADE	19	KANSAS ST. (12/19/21)
	22	SAM HOUSTON (11/12/21)
FIELD GOAL ATTEMPTS	51	SOUTHERN U. (11/21/21)
	53	TENNESSEE ST. (11/23/21)
FIELD GOAL PERCENTAGE	.319 (23-72)	MICHIGAN (12/07/21)
	.328 (19-58)	KANSAS ST. (12/19/21)
3 PT FIELD GOALS MADE	4	SAM HOUSTON (11/12/21)
	4	SOUTHERN U. (11/21/21)
3 PT FG ATTEMPTS	20	WESTERN ILL. (11/09/21)
	22	Three times
3 PT FG PERCENTAGE	.143 (5-35)	MICHIGAN (12/07/21)
	.174 (4-23)	SOUTHERN U. (11/21/21)
FREE THROWS MADE	4	at Indiana (12/04/21)
	6	at Michigan St. (1/5/2022)
FREE THROW ATTEMPTS	5	at Indiana (12/04/21)
	9	CREIGHTON (11/16/21)
FREE THROW PERCENTAGE	.545 (6-11)	at Michigan St. (1/5/2022)
	.619 (13-21)	KENNESAW ST. (12/22/21)
REBOUNDS	27	at Michigan St. (1/5/2022)
	31	IDAHO ST. (11/19/21)
	31	KENNESAW ST. (12/22/21)
ASSISTS	6	WESTERN ILL. (11/09/21)
	6	MICHIGAN (12/07/21)
STEALS	4	SOUTHERN U. (11/21/21)
	4	MICHIGAN (12/07/21)
BLOCKED SHOTS	0	OHIO ST. (1/2/2022)
TURNOVERS	7	CREIGHTON (11/16/21)
	8	IDAHO ST. (11/19/21)
	8	OHIO ST. (1/2/2022)
FOULS	13	TENNESSEE ST. (11/23/21)
	14	vs Auburn (12/11/21)

2021-22 OF	PPONENT TEAM	GAME LOWS
POINTS	59	SOUTHERN U. (11/21/21)
	60	IDAHO ST. (11/19/21)
	65	SAM HOUSTON (11/12/21)
FIELD GOALS MADE	20	IDAHO ST. (11/19/21)
	22	SOUTHERN U. (11/21/21)
FIELD GOAL ATTEMPTS	51	IDAHO ST. (11/19/21)
	56	at Michigan St. (1/5/2022)
FIELD GOAL PERCENTAGE	.338 (22-65)	SOUTHERN U. (11/21/21)
	.367 (33-90)	at NC State (12/01/21)
3 PT FIELD GOALS MADE	6	SOUTHERN U. (11/21/21)
	6	at NC State (12/01/21)
	6	KANSAS ST. (12/19/21)
3 PT FG ATTEMPTS	17	at Michigan St. (1/5/2022)
	21	SOUTHERN U. (11/21/21)
3 PT FG PERCENTAGE	.171 (6-35)	at NC State (12/01/21)
	.231 (6-26)	KANSAS ST. (12/19/21)
FREE THROWS MADE	6	WESTERN ILL. (11/09/21)
	7	vs Auburn (12/11/21)
FREE THROW ATTEMPTS	10	SOUTHERN U. (11/21/21)
	11	vs Auburn (12/11/21)
FREE THROW PERCENTAGE	.429 (6-14)	WESTERN ILL. (11/09/21)
	.500 (8-16)	SAM HOUSTON (11/12/21)
	.500 (8-16)	SOUTH DAKOTA (11/27/21)
REBOUNDS	30	SOUTHERN U. (11/21/21)
	31	IDAHO ST. (11/19/21)
ASSISTS	8	KENNESAW ST. (12/22/21)
	10	SAM HOUSTON (11/12/21)
	10	at Indiana (12/04/21)
STEALS	3	TENNESSEE ST. (11/23/21)
	4	SAM HOUSTON (11/12/21)
	4	OHIO ST. (1/2/2022)
BLOCKED SHOTS	0	KENNESAW ST. (12/22/21)
TURNOVERS	8	vs Auburn (12/11/21)
	12	MICHIGAN (12/07/21)
FOULS	12	at Indiana (12/04/21)
	12	at Michigan St. (1/5/2022)

2021-22 SUPERLATIVES

									WO	N/LOS	S MAF	GIN										
	1	2	3	4	5	6	7	8	9	10	1:	12	1	3 1	14	15	16	17	18	19	20	+20
Husker Wins	0	0	0	0	0	1	0	0	1	0	0	0	1	. 1	1	0	0	0	1	0	0	1
Husker Losses	1	0	0	1	0	0	0	2	1	0	0	1	1	. (0	0	0	0	0	0	0	2

2	2021-22 INDV	IDUAL GAME HIGHS	20	021-22 OPF	PONENT GAME HIGHS
oints	31	Alonzo Verge Jr. vs Michigan (12/07/21)	Points	39	Dereon Seabron at NC State (12/01/21)
	29	Bryce McGowens vs Sam Houston (11/12/21)		35	Malaki Branham vs Ohio St. (1/2/2022)
	26	Alonzo Verge Jr. vs Western III. (11/09/21)		31	Savion Flagg vs Sam Houston (11/12/21)
	25	Alonzo Verge Jr. at NC State (12/01/21)		27	Terrell Burden vs Kennesaw St. (12/22/21)
	25	Bryce McGowens vs Western III. (11/09/21)		23	Dedric Boyd vs Tennessee St. (11/23/21)
eld Goals Made	12	Alonzo Verge Jr. vs Michigan (12/07/21)	Field Goals Made	13	Malaki Branham vs Ohio St. (1/2/2022)
	11	Alonzo Verge Jr. at NC State (12/01/21)	Tield Goals Made	12	
eld Goal Att.	23	Bryce McGowens at NC State (12/01/21)	Field Goal Att.	22	Savion Flagg vs Sam Houston (11/12/21)
	22	Alonzo Verge Jr. at NC State (12/01/21)	rield Goal Att.		Savion Flagg vs Sam Houston (11/12/21)
Pct (min 5 made)	1.000 (7-7)	Walker, Derrick vs Tennessee St. (11/23/21)		21	Dereon Seabron at NC State (12/01/21)
	1.000 (5-5)	Walker, Derrick vs Idaho St. (11/19/21)	FG Pct (min 5 made)	.833 (5-6)	Malik Hall at Michigan St. (1/5/2022)
Point FG Made	5 ` ´	Tominaga, Keisei at NC State (12/01/21)		.778 (7-9)	Max Christie at Michigan St. (1/5/2022)
	5	Tominaga, Keisei vs South Dakota (11/27/21)	3-Point FG Made	6	Malaki Branham vs Ohio St. (1/2/2022)
Point FG Att.	11	Tominaga, Keisei vs Michigan (12/07/21)		6	Dedric Boyd vs Tennessee St. (11/23/21)
	11	Tominaga, Keisei at NC State (12/01/21)	3-Point FG Att.	11	Dedric Boyd vs Tennessee St. (11/23/21)
Pt FG Pct (min 2 made)	.833 (5-6)	Tominaga, Keisei vs South Dakota (11/27/21)		11	Brion Whitley vs Southern U. (11/21/21)
,	.750 (3-4)	C.J. Wilcher vs Ohio St. (1/2/2022)	3-Pt FG Pct (min 2 made)	1.000 (3-3)	Terrance Williams II vs Michigan (12/07/21)
ee Throws Made	10	Bryce McGowens vs Southern U. (11/21/21)		1.000 (2-2)	Mark Smith vs Kansas St. (12/19/21)
	10	Bryce McGowens vs Western III. (11/09/21)		1.000 (2-2)	Kenny Cooper vs Tennessee St. (11/23/21)
ee Throw Att.	12	Bryce McGowens vs Western III. (11/09/21)	Free Throws Made	17	Dereon Seabron at NC State (12/01/21)
	10	Bryce McGowens vs South Dakota (11/27/21)		7	Terrell Burden vs Kennesaw St. (12/22/21)
	10	Bryce McGowens vs Southern U. (11/21/21)	Free Throw Att.	20	Dereon Seabron at NC State (12/01/21)
Pct (min 3 made)	1.000 (10-10)	Bryce McGowens vs Southern U. (11/21/21)		9	Ryan Nembhard vs Creighton (11/16/21)
,	1.000 (6-6)	Alonzo Verge Jr. vs Michigan (12/07/21)	FT Pct (min 3 made)	1.000 (7-7)	Terrell Burden vs Kennesaw St. (12/22/21)
	1.000 (6-6)	Alonzo Verge Jr. vs Southern U. (11/21/21)	Tree (mm 5 made)	1.000 (6-6)	Xavier Johnson at Indiana (12/04/21)
	1.000 (4-4)	Bryce McGowens vs Ohio St. (1/2/2022)		1.000 (5-5)	Ismael Massoud vs Kansas St. (12/19/21)
	1.000 (3-3)	Derrick Walker vs Kennesaw St. (12/22/21)		, ,	Max Christie at Michigan St. (1/5/2022)
ebounds	13	Walker, Derrick at NC State (12/01/21)		1.000 (4-4)	• • • • •
	13	Alonzo Verge Jr. vs Western III. (11/09/21)		1.000 (4-4)	Mayson Quartlebaum vs Kennesaw St. (12/22/2
ssists	12	Alonzo Verge Jr. vs Kennesaw St. (12/22/21)		1.000 (4-4)	Jabari Smith vs Auburn (12/11/21)
	11	Alonzo Verge Jr. at NC State (12/01/21)		1.000 (4-4)	Carlos Marshall, Jr. vs Tennessee St. (11/23/21)
eals	5	Breidenbach, Wilhelm vs South Dakota (11/27/21)		1.000 (4-4)	Austin Smellie vs Idaho St. (11/19/21)
	4	Walker, Derrick vs Ohio St. (1/2/2022)		1.000 (3-3)	Cam Hayes at NC State (12/01/21)
	4	Alonzo Verge Jr. vs Kansas St. (12/19/21)		1.000 (3-3)	Brion Whitley vs Southern U. (11/21/21)
	4	Alonzo Verge Jr. vs Sam Houston (11/12/21)	Rebounds	19	Dereon Seabron at NC State (12/01/21)
ocked Shots	3	Derrick Walker vs Kennesaw St. (12/22/21)		14	Zed Key vs Ohio St. (1/2/2022)
	2	Alonzo Verge Jr. vs Auburn (12/11/21)	Assists	8	DeVante' Jones vs Michigan (12/07/21)
	2	Walker, Derrick vs Auburn (12/11/21)		8	Kenny Cooper vs Tennessee St. (11/23/21)
	2	Walker, Derrick at NC State (12/01/21)	Steals	5	Zep Jasper vs Auburn (12/11/21)
	2	Walker, Derrick vs Southern U. (11/21/21)		5	Walker Kessler vs Auburn (12/11/21)
	2	Walker, Derrick vs Creighton (11/16/21)	Blocked Shots	8	Ebenezer Dowuona at NC State (12/01/21)
	2	Breidenbach, Wilhelm vs Creighton (11/16/21)		4	Trayce Jackson-Davis at Indiana (12/04/21)
	2	Walker, Derrick vs Sam Houston (11/12/21)	Turnovers	7	A.J. Hoggard at Michigan St. (1/5/2022)
rnovers	7	Alonzo Verge Jr. vs Kennesaw St. (12/22/21)	Talliovers	7	Dereon Seabron at NC State (12/01/21)
	7	Alonzo Verge Jr. vs Auburn (12/11/21)	Fouls	5	Kasen Jennings vs Kennesaw St. (12/22/21)
inutes	58	Bryce McGowens at NC State (12/01/21)	rouis	5	
	54	Alonzo Verge Jr. at NC State (12/01/21)		•	Mike McGuirl vs Kansas St. (12/19/21)
	50	Walker, Derrick at NC State (12/01/21)		5	Jericole Hellems at NC State (12/01/21)
	44	Tominaga, Keisei at NC State (12/01/21)		5	Mason Archambault vs South Dakota (11/27/21
	39	Bryce McGowens vs Western III. (11/09/21)		5	Carlos Marshall, Jr. vs Tennessee St. (11/23/21)
		,		5	Tristan Ikpe vs Sam Houston (11/12/21)
				5	Kian Scroggins vs Sam Houston (11/12/21)
			_		
	2021-22 F	HUSKER LINEUPS	ı	5	Colton Sandage vs Western III. (11/09/21)

	2021-22 HUSKER LINEUPS						
No.	Starting Lineup	Record					
1.	B. McGowens, T. McGowens, Verge Jr., Walker, Wilcher	0-1					
2.	Mayen, B. McGowens, T. McGowens, Verge Jr., Walker	1-1					
3.	Edwards, Mayen, B.McGowens, Verge Jr., Walker	4-1					
3.	Mayen, B. McGowens, Tominaga, Verge Jr., Walker	1-6					

	2021-22 GAME RECAPS							
					(Nebraska Individual Le	eaders)
Date	Opponent	Result	Record (B1G)	Attend.	Points	Rebounds	Assists	Steals
11/9	Western Illinois	L, 74-75	0-1 (0-0)	15,312	Verge (26)	Verge (13)	Verge (5)	T. McGowens, Tominaga (3)
11/12	Sam Houston	W, 74-65	1-1 (0-0)	15,474	McGowens (29)	T. McGowens (9)	Verge (7)	Verge (4)
11/16	Creighton	L, 69-77	1-2 (0-0)	15,939	Webster (20)	4 players (5)	Verge (4)	Wilcher, Webster (2)
11/19	Idaho State	W, 78-60	2-2 (0-0)	15,274	Walker (14)	B. McGowens (7)	Webster (5)	Wilcher (2)
11/21	Southern	W, 82-59	3-2 (0-0)	15,252	B. McGowens (18)	B. McGowens (11)	Three players (4)	Webster, B. McGowens (2)
11/23	Tennessee State	W, 79-73	4-2 (0-0)	15,236	B. McGowens, Verge (18)	B. McGowens, Walker (6)	Verge (10)	Verge (3)
11/27	South Dakota	W, 83-70	5-2 (0-0)	15,685	Tominaga (23)	B. McGowens (8)	Verge (5)	Breidenbach (5)
12/1	at NC State	L 100-104 (4OT)	5-3 (0-0)	11,562	Verge (25)	Walker (13)	Verge (11)	Verge (3)
12/4	at Indiana	L, 55-68	5-4 (0-1)	17,222	Verge (15)	Verge, B. McGowens (5)	Verge (3)	Walker, Webster, Andre (2)
12/7	Michigan	L, 67-102	5-5 (0-2)	15,426	Verge (31)	Verge (8)	Verge (3)	Briedenbach (2)
12/11	vs. No. 18 Auburn	L, 68-99	5-6 (0-2)		Wilcher (17)	Walker (10)	Walker, Verge (4)	Tominaga (3)
12/19	Kansas State	L, 58-67	5-7 (0-2)	15,043	Verge (21)	Walker (9)	Verge (5)	Verge (4)
12/22	Kennesaw State	W, 88-74	6-7 (0-2)	14,519	Tominaga (18)	Verge (7)	Verge (12)	Verge, B. McGowens (2)
1/2	No. 13 Ohio State	L, 79-88 (OT)	6-8 (0-3)	14,478	McGowens (18)	Walker (10)	Verge (4)	Walker (4)
1/5	at No. 10 Michigan St.	L, 67-79	6-9 (0-4)	14,797	Walker (16)	Four players (4)	Verge (5)	Four players (2)

	THE LAST TIME	
	Nebraska	A Nebraska Opponent
Scored 100 or more points		102; Michigan, 12/7/21
Scored 90 or more points		99; vs. Auburn, 12/11/21
Scored 41 to 50 points		50; Northwestern, 2/16/19
Scored 40 or fewer points		38; Southwest Minnesota State, 12/28/18
Shot 70% from the field	723; vs. UNC Wilmington 12/5/97 (34-47)	.723; Kansas, 2/2/85 (34-47)
Shot 60% from the field		.630; Michigan, 3/5/17 (34-54)
Shot 90% from the free throw line (Min 10 attempts)	909; vs. Southwest Minnesota State, 12/28/18 (10-11)	.900; Southern, 11/19/21 (9-10)
Made 10, 3-Point Field Goals		16, Ohio State, 1/2/22 (16-34)
Had 60 rebounds		70; at NC State, 12/1/21
Had 50 rebounds	51; at NC State, 12/1/21	54; Michigan, 12/7/21
Had 30 assists		32; at Minnesota, 3/8/20
Had 15 steals		16; at Creighton, 12/11/2020
Had 10 blocked shots	14; at Northwestern, 1/2/18	11; at NC State, 12/1/21
Had 10 or fewer turnovers	8; Ohio State, 1/2/22	8; at Iowa, 3/4/2021
Had 20 or more turnovers	20; vs. Auburn, 12/11/21	21; Kennesaw State, 12/22/21
Had three players with 20 points	vs. Iowa, 3/10/19	Michigan, 1/14/17
		(Wagner 23, Irvin 21, Walton 20)
Had three players with 10 rebounds	vs. Texas Tech, 1/19/00	at Kansas, 1/9/02
	(Bradford 16, Ffriend 12, Truscott 11)	(Collison 13, Gooden 12, Simien 10)
Had five players reach double-figure points	vs. Minnesota, 2/27/21	Auburn, 12/11/21
	(Banton-14; Walker-12; McGowens-11; Webster-10; Thorbjarnarson-10)	(Smith-21; Green-19; Cambridge-14; Johnson-12; Williams-10)
Had a player score 40 points	41; Teddy Allen vs. Penn State 2/23/21	41; Marcus Carr, Minnesota, 2/27/21
Had a player score 30 points	41; Teddy Allen vs. Penn State 2/23/21	36. Malaki Branham, Ohio State, 1/2/22
Had a player grab 15 rebounds	19; Yvan Ouedraogo vs. Northwestern, 3/1/20	19; Dereon Seabron, NC State, 12/1/21
Had a player dish out 10 assists	12; Alonzo Verge Jr. vs. Kennesaw State, 12/22/21	11; Marcus Carr, at Minnesota, 3/8/20
Had a player collect five steals	5; Wilhelm Breidenbach vs. South Dakota, 11/27/21	5; Walker Kessler and Zep Jasper, vs. Auburn, 12/11/21
Had a player block five shots	5; Isaiah Roby vs. Maryland, 2/6/18	8; Evebezer Dowuowa,NC State, 12/1/2021
Had a player with a triple double		

SPECALITY STATS

						MIS	C. REVIEW							
Nebraska Record When:	All (W)	All(L)	H(W)	H(L)	A (W)	A (L)	Rebounds are Even	1	0	1	0	0	0	
Ahead at Halftime	4	3	4	2	0	1	Committing More TOs than Opp	0	2	0	1	0	1	
Behind at Halftime	2	6	2	3	0	3	Committing Fewer TOs than Opp	6	7	6	4	0	3	
Tied at Halftime	0	0	0	0	0	0	Turnovers are Even	0	0	0	0	0	0	
Bench Outscores Opponent's	5	3	5	2	0	1	Leading with 5:00 left	6	2	6	1	0	1	
Opponent Bench Outscores NU	1	5	1	3	0	2	Trailing with 5:00 left	0	7	0	4	0	3	
Bench scoring is even	0	1	0	0	0	1	Tied with 5:00 left	0	0	0	0	0	0	
Shooting 50% or Better	4	0	4	0	0	0	In Overtime	0	1	0	0	0	1	
Shooting Under 50%	2	9	2	5	0	4	Scoring 80 or more points	3	1	3	0	0	1	
Opp. Shoots 50% or Better	0	3	0	1	0	2	Scoring 61 to 79 points	3	6	3	4	0	2	
Opp. Shoots Under 50%	6	6	6	4	0	2	Scoring 60 or fewer points	0	2	0	1	0	1	
Outshooting Opponent (pct.)	6	1	6	0	0	1	Allowing 80 or more points	0	4	0	2	0	2	
Outshot by Opponent (pct.)	0	7	0	4	0	3	Allowing 61 to 79 points	4	5	4	3	0	2	
Shooting is even	0	1	0	1	0	0	Allowing 60 or fewer points	2	0	2	0	0	0	
Outrebounding Opponent	1	0	1	0	0	0								
Outrebounded by Opponent	4	9	4	5	0	4								

	MISC. 7	TOTALS
Biggest margin of victory		Largest halftime lead so Largest lead at any time Largest deficit at any ti Largest runs without of Largest opponent run w

Largest halftime lead surrendered in loss	
Largest lead at any time	28, Southern (11/21)
	35, Michigan (12/7)
Largest runs without opponent scoring	15, South Dakota (11/27); Kennesaw State (12/22)
Largest opponent run without NU scoring	

				SPECIALI	TY STATS			
Opponent	NU-Opp Paint	NU-Opp off TO	NU-Opp 2nd Ch.	NU-Opp Bench	Largest Lead	Largest Deficit	Tip	1st Sub(s)
Western Illinois	30-42	21-13	8-22	3-18	7 (6:54, 1st)	7 (13:54 1st)	W	Tominaga, Breidenbach
Sam Houston	36-24	18-8	14-14	17-12	11 (0:35, 2nd)	10 (1st, 7:22)	W	Wilcher, Tominaga
Creighton	30-34	24-7	9-12	42-11	4 (18:45, 1st)	19 (1st, 10:27)	L	Breidenbach
daho State	42-14	25-6	7-8	37-12	26 (5:14, 2nd)	3 (1st, 14:36)	W	Wilcher
Southern	46-20	23-6	4-3	33-32	28 (2:34, 2nd)	-	L	Wilcher
Tennessee State	34-18	21-12	9-11	20-37	10 (16:11, 1st)	4 (1st, 2:18)	L	Wilcher, Breidenbach
South Dakota	36-26	24-7	5-20	43-17	23 (4:50, 2nd)	6 (1st, 9:19)	L	Wilcher, Webster
at NC State	52-46	13-20	7-22	31-19	14 (9:51, 2nd)	9 (1st, 10:05)	L	Wilcher
at Indiana	28-28	11-21	6-6	17-26	10 (13:26, 1st)	15 (2nd, 9:13)	L	Wilcher, Webster, Andre
Michigan	34-42	8-11	10-18	12-38	-	(35, 2nd, 1:41)	L	Wilcher, Andre
s. No. 18 Auburn	26-48	10-30	10-17	25-41	1 (17:10, 1st)	32 (2nd, 6:51)	L	Wilcher
Kansas State	28-34	11-22	6-15	6-23	10 (1st, 8:48)	10 (2nd, 0:26)	L	Wilcher, Webster, Andre
Kennesaw State	28-34	19-20	3-10	26-23	25 (2nd, 8:10)	8 (1st, 14:10)	W	Webster
No. 13 Ohio State	38-28	14-6	12-12	25-14	5, (2nd, 2:10)	8 (1st, 11:36)	W	Wilcher, Webster
at No. 10 Michigan State	34-28	20-16	7-16	27-27	5 (1st. 15:05)	16 (2nd. 1:55)	L	Wilcher

#0 - C.J. WILCHER | FR. | G | 6-5 | 221 | PLAINFIELD, N.J.



CAREE	R S	TAT	S																						
					Tota	al								Reb	ounds										
Year	GP	GS	Min	Avg	FG	FGA	Pct	3FG	3FGA	Pct	FT	FTA	Pct	Off	Def	Tot	Avg	PF	FO	Ast	TO	Blk	Stl	Pts	Avg
2020-21*	14	1	131	9.4	17	39	.436	10	26	.385	2	2	1.000	4	6	10	0.7	8	0	4	6	0	4	46	3.3
2021-22	15	1	377	25.1	43	98	.439	24	65	.369	9	15	.600	10	30	40	2.7	22	1	15	15	2	14	119	7.9
TOTAL	15	1	377	25.1	43	98	.439	24	65	.369	9	15	.600	10	30	40	2.7	22	1	15	15	2	14	119	7.9
All*	29	2	508	17.5	60	137	.438	34	91	.374	11	17	.647	14	36	50	1.7	30	1	19	21	2	18	165	5.7
*-Statistics	s fron	n Xavie	er																						

MISC. STATS		
Category	2021-22	Career
Double-Figure Scoring	6	7
Double-Figure Rebounding	0	0
Double-Figure Assists	0	0
Double-Doubles	0	0
Led NU in Scoring	1	1
Led NU in Rebounding	0	0
Led NU in Assists	1	1
20+ Point Games	0	0
30+ Point Games	0	0
40+ Point Games	0	0

2021-22 GA	ME-BY	/- G	AN	IE T	ГОТ	ALS																		
				T01	ΓAL		3-	PTS					REE	OUNE	OS									
Opponent	Date	GS	Min	FG	FGA	Pct	3FG	FGA	Pct	FT	FTA	Pct	Off	Def	Tot	Avg	PF	FO	Α	TO	Blk	Stl	Pts	Avg
W. Illinois	11/9/21	*	32	2	4	.500	2	4	.500	1	2	.500	0	3	3	3.0	3	0	1	3	0	0	7	7.0
Sam Houston	11/12/21		18	1	4	.250	0	3	.000	1	2	.500	1	3	4	3.5	0	0	0	1	0	1	3	5.0
Creighton	11/16/21		31	6	11	.545	3	6	.500	0	0	.000	1	3	4	3.7	1	0	1	1	0	2	15	8.3
Idaho State	11/19/21		24	4	5	.800	2	3	.667	0	0	.000	2	2	4	3.8	1	0	2	2	0	3	10	8.8
Southern	11/21/21		26	1	3	.333	1	3	.333	0	0	.000	0	2	2	3.4	2	0	4	1	0	0	3	7.6
Tennessee State	11/23/21		27	5	10	.500	3	7	.429	2	2	1.000	0	4	4	3.5	1	0	1	1	0	0	15	8.8
South Dakota	11/27/21		20	2	6	.333	1	3	.333	0	0	.000	3	1	4	3.6	1	0	2	0	1	0	5	8.3
at NC State	12/1/21		37	1	8	.125	0	7	.000	0	0	.000	0	4	4	3.6	5	1	2	0	0	2	2	7.5
at Indiana	12/4/21		24	1	4	.250	1	4	.250	0	0	.000	0	3	3	3.6	0	0	1	2	0	1	3	7.0
Michigan	12/7/21		18	1	8	.125	0	5	.000	0	0	.000	0	2	2	3.4	1	0	0	0	0	1	2	6.5
vs. No. 18 Auburn	12/11/21		25	6	9	.667	4	6	.667	1	2	.500	1	0	1	3.2	2	0	0	2	0	0	17	7.5
Kansas State	12/19/21		24	1	5	.200	1	4	.250	3	4	.750	1	2	3	3.2	1	0	0	1	0	2	6	7.3
Kennesaw State	12/22/21		16	3	4	.750	1	2	.500	1	2	.500	0	0	0	2.9	1	0	0	1	1	1	8	7.4
No. 13 Ohio State	1/2/22		34	5	8	.625	3	4	.750	0	0	.000	1	0	1	2.8	2	0	1	0	0	0	13	7.8
at No. 10 Michigan St.	1/5/2022		21	4	9	.444	2	4	.500	0	1	.000	0	1	1	2.7	1	0	0	0	0	1	10	7.9
Totals		1	277	/12	90	120	24	65	260	٥	15	600	10	20	40	27	22	1	15	15	2	1/	110	7.0

SEASON/NEB/CAREER HIGHS

Points 17. vs. Auburn (12/11/21) Season: College Career: 4, Six times (last, 12/1/21) Season College Career: 6, at Georgetown (3/2/21) Season: 6, Two times (last, 12/11/21) College Career: Same 3-Point Field Goals 4, vs. Auburn (12/11/21) Season: College Career: Free Throws Season: 2, Tennessee State (11/23/21) College Career: 2, Three times (last, 11/23/21) **Free Throw Attempts** Season: 2, Four times (last, 12/7/21) College Career: 2, Six times (last, 12/7/21) Assists Season 4. Southern (11/21/21) same College Career: Steals Season: 3, Idaho State (11/19/21) College Career: Same Blocks 1. Two times (last, 12/22/21) Season: College Career: Minutes Played 38, at NC State (12/1/21) Season: College Career:

NOTING C.J. WILCHER

- Former top-100 recruit who has become one of NU's top scorers off the bench
- Gave the Huskers a spark with 10 points in 21 minutes at No. 10 Michigan State
- Came off the bench with 13 points on 5-of-8 shooting in NU's overtime loss to No. 13 Ohio State
- Had eight points on 3-of-4 shooting along with a block and a steal against Kennesaw State
- Broke out of a slump with a career-high 17 points at Auburn, including 4-of-6 from 3-point range, against the Tigers
- Went just 1-of-8 at NC State with his basket giving NU a four-point lead in triple OT, but had two assists and four boards before fouling out
- Matched his then-career high with 15 points and grabbed four rebounds in the win against Tennessee State
- Dished out a career-high four assists and had three points in 26 minutes against Southern
- Totaled 10 points on 4-of-5 shooting, four rebounds, two assists and a career-high three steals vs. Idaho State
- Put together a strong performance off the bench against Creighton with career highs in points (15), field goals (six), 3-pointers (three) and minutes (32)
 - Had three points, four rebound and a steal in 19 minutes off the bench against Sam Houston
 - Made his Husker debut against Western Illinois, totaling seven points and three boards in 32 minutes of work
 - Spent the 2020-21 season at Xavier, playing in 15 games and averaging 3.3 points and 1.1 rebounds per game.
 - Had season bests in points (10) and minutes (32) in his first career start at Marquette
 - Had seven points in 20 minutes off the bench against Butler in the Big East Tournament
 - Was a four-star recruit who ranked No. 81 by ESPN in the class of 2021
- Spent his senior season playing for Dave Boff at Roselle Catholic, averaging 18.8 points, 4.5 rebounds and 2.8 assists per game to earn first-team all-state honors
- Totaled 50 3-pointers as a senior, highlighted by hitting six 3-pointers in a 59-58 win over Gill St. Bernard's in the sectional championship
- Starred for St. Benedict's Prep in Newark during his sophomore and junior campaigns, averaging 18 points, 5.0 rebounds and 4.5 assists in 2018-19 en route to a state runner-up finish.
 - Played AAU ball for both Team Rio and City Rocks on the EYBL Circuit, averaging 19.7 points per game with City Rocks in 2019

#1 - ALONZO VERGE JR. | SR. | G | 6-4 | 164 | CHICAGO, ILL



CAREE	ER S	TAT	S																						
					Tota	ıl								Reb	ounds										
Year	GP	GS	Min	Avg	FG	FGA	Pct	3FG	3FGA	Pct	FT	FTA	Pct	Off	Def	Tot	Avg	PF	FO	Ast	TO	Blk	Stl	Pts	Avg
2019-20*	28	9	479	17.1	158	361	.438	22	76	.289	70	95	.737	18	79	97	3.5	45	1	63	60	3	39	408	14.6
2020-21*	23	21	685	29.8	111	284	.391	27	81	.333	72	89	.809	14	76	90	3.9	59	1	87	56	4	28	321	14.0
2021-22	15	15	443	29.5	83	190	.437	7	27	.259	51	67	.761	9	72	81	5.4	27	1	86	55	4	25	224	14.9
TOTAL	15	15	443	29.5	83	190	.437	7	27	.259	51	67	.761	9	72	81	5.4	27	1	86	55	4	25	224	14.9
All*	66	45	1607	24.3	352	835	.422	56	184	.304	193	251	.769	41	227	268	4.1	131	3	236	171	11	92	953	14.4
*-Statistic	s fron	n Arizo	na State	е																					

2021-22	Career
12	45
1	1
3	3
4	4
6	6
6	6
14	14
4	16
1	2
0	1
	12 1 3 4 6 6 14 4

2021-22 GA	ME-BY	/-G	AN	IE T	ГОТ	ALS																		
				T01	ΓAL		3-	PTS					RE	BOUNE	os									
Opponent	Date	GS	Min	FG	FGA	Pct	3F6	FGA	Pct	FT	FTA	Pct	Of	f Def	Tot	Avg	PF	FO	Α	TO	Blk	Stl	Pts	Avg
W. Illinois	11/9/21	*	35	9	20	.450	1	2	.500	7	9	.778	2	11	13	13.0	2	0	5	3	1	0	26	26.0
Sam Houston	11/12/21	*	31	4	16	.250	0	4	.000	5	8	.625	0	1	1	1.0	1	0	7	3	0	4	13	13.0
Creighton	11/16/21	*	22	5	15	.333	0	1	.000	0	0	.000	1	4	5	6.3	2	0	4	1	0	1	10	16.3
Idaho State	11/19/21	*	21	5	10	.500	1	2	.500	0	0	.000	0	4	4	5.8	3	0	4	1	0	2	11	15.0
Southern	11/21/21	*	24	4	5	.800	0	0	.000	6	6	1.000	0	6	6	5.8	1	0	4	4	0	0	14	14.8
Tennessee State	11/23/21	*	33	7	11	.636	1	3	.333	3	7	.429	1	4	5	5.7	0	0	10	2	0	3	18	15.3
South Dakota	11/27/21	*	16	1	7	.143	0	3	.000	1	1	1.000	0	2	2	5.1	2	0	5	2	0	1	3	13.6
at NC State	12/1/21	*	54	11	22	.500	0	0	.000	3	4	.750	1	8	9	5.6	5	1	11	5	0	3	25	15.0
at Indiana	12/4/21	*	33	6	13	.462	1	2	.500	2	2	1.000	0	5	5	5.6	3	0	3	6	0	0	15	15.0
Michigan	12/7/21	*	29	12	21	.571	1	3	.333	6	6	1.000	2	6	8	5.8	2	0	3	4	0	0	31	16.6
vs. No. 18 Auburn	12/11/21	*	27	4	11	.364	0	1	.000	2	2	1.000	0	5	5	5.7	2	0	4	7	2	1	10	16.0
Kansas State	12/19/21	*	35	7	14	.500	0	1	.000	7	9	.778	1	4	5	5.7	0	0	5	6	0	4	21	16.4
Kennesaw State	12/22/21	*	31	5	9	.556	2	3	.667	4	6	.667	0	7	7	5.8	2	0	12	7	1	2	16	16.4
No. 13 Ohio State	1/2/22	*	23	1	6	.167	0	1	.000	4	6	.667	0	2	2	5.5	0	0	4	1	0	2	6	15.6
at No. 10 Michigan St.	1/5/2022	*	29	2	10	.200	0	1	.000	1	1	1.000	1	3	4	5.4	2	0	5	3	0	2	5	14.9
Totals		15	443	83	190	.437	7	27	.259	51	67	.761	9	72	81	5.4	27	1	86	55	4	25	224	14.9

SEASON/NEB/CAREER HIGHS

Points Season 31, Michigan (12/7/21) College Career: 43, vs. Saint Mary's (12/18/19) 13, Western Illinois (11/9/21) College Career: Season: 12, Michigan (12/7/21) College Career: 18, vs. Saint Mary's (12/18/19) 3-Point Field Goals Season: 2. Kennesaw State (12/22/21) College Career: 7, San Diego State (12/10/20) Free Throws Season: 7. Western Illinois (11/9/21) College Career: 10, at Cal (2/16/20) **Free Throw Attempts** Season: 9 Western Illinois (11/9/21) College Career 11. Two times (11/26/20) Assists 12. Kennesaw State (12/22/21) Season: College Career: Same Steals 4. Two times (last. 12/19/21) Season: College Career: 4. Four times (last. 12/19/21) Blocks Season: 2, vs. Auburn (12/11/21) College Career: Minutes Played 54, at NC State (12/1/21) Season

Same

College Career:

NOTING ALONZO VERGE JR.

- Transferred to Nebraska in July of 2021, after testing the waters for the NBA Draft
- Totaled five points, five assists and four rebounds in the loss to No. 10 Michigan State
- Had his fourth double-double of the season with 16 points, a career-high 12 assists and seven boards vs. Kennesaw State, as his 12 assists were the most by a Big Ten player this season
 - Finished with a game-high 21 points, along with five boards, five assists and four steals vs. Kansas State
 - Totaled 10 points, five rebounds and four assists in the loss to No. 18 Auburn
 - Posted his second career 30-point game in the loss to Michigan with 31 points, eight rebounds and three assists
 - Led NU with 15 points, five rebounds and three assists in the loss at Indiana
 - Posted his third double-double of the season with 25 points, a career-high 11 assists and nine rebounds at NC State
 - Recorded his second double-double against Tennessee State, finishing with 18 points and a career-high 10 assists
 - Had 14 points on just five shots along with six boards and four assists in 24 minutes against Southern
 - Finished with 11 points, four assists and four rebounds in 21 minutes against Idaho State
 - Tallied 13 points, seven assists and tied his career high with four steals vs. Sam Houston
 - · Posted his first career double-double in the Huskers' opener with 26 points, a career-high 13 rebounds and five assists
- Spent the last two seasons at Arizona State, where he averaged in double figures in each of the past two seasons and was the Pac-12 Sixth Man of the Year in 2019-20
- Averaged 14.0 points, 3.8 assists and 3.9 rebounds per game in 2020-21, ranking among the Pac-12 leaders in scoring (15th), assists (seventh), assist-to-turnover ratio (1.55-to-1, sixth), steals (1.2, 13th) and free throw percentage (.809, 13th).
- Had five games of at least 20 points, including a season-high 28-point, eight-rebound effort against Oregon in the Pac-12 Tournament, as he averaged 27.0 ppg, 7.0 rpg, and 3.0 apg in two conference tournament games
- Was 2020 Pac-12 Sixth Man of the Year and an honorable-mention all-conference pick, as he averaged 14.6 points per game, 3.5 rebounds, 2.3 assists and 1.4 steals per game
- Led all bench scorers in Division 1 with 16.9 ppg in 19 games he came off the bench, highlighted by a 43-point effort against Saint Mary's
- Was a two-time NJCAA All-American at Moberly Area CC, where he set school marks with 1,603 points and 486 assists in two seasons
- Earned first-team NJCAA All-American as a sophomore, averaging a national best 30.9 points per game along with 8.2 assists and 4.2 rebounds per outing
- First-team all-state by Chicago Tribune and Chicago Sun Times as a senior at Thornton High School, where he averaged 26 points, eight rebounds and seven assists per game

#2 - TREY MCGOWENS | JR. | G | 6-4 | 196 | PENDLETON, S.C



CAREE	ER S	TAT	S																						
					Tota	ıl								Reb	ounds										
Year	GP	GS	Min	Avg	FG	FGA	Pct	3FG	3FGA	Pct	FT	FTA	Pct	Off	Def	Tot	Avg	PF	FO	Ast	TO	Blk	Stl	Pts	Avg
2018-19*	33	32	918	27.8	113	271	.417	32	98	.327	126	165	.764	20	85	105	3.2	93	3	55	80	3	64	384	11.6
2019-20*	33	32	1110	33.6	124	338	.367	41	132	.311	91	126	.722	13	93	106	3.2	78	1	118	94	2	63	380	11.5
2020-21	27	27	765	28.3	95	243	.391	29	79	.367	69	105	.657	13	92	105	3.9	70	1	63	62	4	38	288	10.7
2021-22	3	3	69	23.0	5	13	.385	0	0	.000	9	14	.643	3	12	15	5.0	5	0	4	5	2	4	19	6.3
TOTAL	30	30	834	27.8	100	256	.391	29	79	.367	78	119	.655	16	104	120	4.0	75	1	67	67	6	42	307	10.2
All*	96	94	2862	29.8	337	865	.390	102	309	.330	295	410	.720	49	282	331	3.4	246	5	240	241	11	169	1071	11.2
*-Statistic	s fron	n Pitts	burgh																						

MISC. STATS	****	
Category	2021-22	Career
Double-Figure Scoring	0	54
Double-Figure Rebounding	0	0
Double-Figure Assists	0	0
Double-Doubles	0	0
Led NU in Scoring	0	4
Led NU in Rebounding	0	3
Led NU in Assists	0	3
20+ Point Games	0	8
30+ Point Games	0	3
40+ Point Games	0	0

2021-22 GAI	ME-B\	/ - G	AN	Εï	ΓΟΤ	ALS																		
				TO	ΓAL		3	-PTS					RE	BOUN	DS									
Opponent	Date	GS	Min	FG	FGA	Pct	3F0	FGA	Pct	FT	FTA	Pct	Of	f Def	Tot	Avg	PF	FO	Α	TO	Blk	Stl	Pts	Avg
W. Illinois	11/9/21	*	26	3	6	.500	0	0	.000	3	6	.500	1	2	3	3.0	3	0	0	2	0	3	9	9.0
Sam Houston	11/12/21	*	33	2	5	.400	0	0	.000	4	6	.667	0	9	9	6.0	2	0	2	2	1	0	8	8.5
Creighton	11/16/21	*	10	0	2	.000	0	0	.000	2	2	1.000	2	1	3	5.0	0	0	2	1	1	1	2	6.3
Idaho State	11/19/21		DNP																					
Southern	11/21/21		DNP																					
Tennessee State	11/23/21		DNP																					
South Dakota	11/23/21		DNP																					
at NC State	12/1/21		DNP																					
at Indiana	12/4/21		DNP																					
Michigan	12/7/21		DNP																					
vs. No. 18 Auburn	12/11/21		DNP																					
Kansas State	12/19/21		DNP																					
Kennesaw State	12/22/21		DNP																					
No. 13 Ohio State	1/2/22		DNP																					
at No. 10 Michigan State	1/5/22		DNP																					
Totals		3	69	5	13	.385	0	0	.000	9	14	.643	3	12	15	5.0	5	0	4	5	2	4	19	6.3

SEASON/NEB/CAREER HIGHS

Points

 Season:
 9, Western Illinois (11/9/21)

 NEB Career:
 20, Michigan State (1/2/21)

 College Career:
 33, Louisville (1/9/19)

Rebounds

Season: 9, Sam Houston (11/12/21)
NEB Career: 9, Two times (last, 11/12/20)
College Career: Same
Field Goals

Season: 3, Western Illinois (11/9/21)
NEB Career: 7 vs. North Dakota State (11/28/20)
College Career: 12, Louisville (1/9/19)
3-Point Field Goals

 Season:
 None

 NEB Career:
 3, at Creighton (12/11/20)

 College Career:
 4, Three times (last, 1/8/20)

 Free Throws

 Season:
 4, Sam Houston (11/12/21)

 NEB Career:
 6, two times (last, 1/2/21)

 College Career:
 18, Florida State (1/14/19)

 Free Throw Attempts

 Season:
 6, Two times (last, 11/12/21)

 NEB Career:
 9, at Wisconsin (12/20/20)

 College Career:
 19, Florida State (1/14/19)

 Assists
 3 Two times (last, 11/16/21)

 Season:
 2, Two times (last, 11/16/21)

 NEB Career:
 6, Indiana (1/10/21)

 College Career:
 9, Georgia Tech (2/8/20)

 Steals
 3. Western Illinois (11/9/21)

NREB Career: 3, Seven times (last, 11/9/21)
College Career: 7, at West Virginia (12/8/18)
Blocks
Season: None

Note Name (3/4/21)

REB Career: 1, Four times (3/4/21)

College Career: 2, Binghamton (12/20/19)

Minutes Played

 Season:
 33, Sam Houston (11/12/21)

 NEB Career:
 37, Indiana (1/10/21)

 College Career:
 39, Two times (last, 2/29/20)

NOTING TREY MCGOWENS

- Broke a bone in his right foot against Creighton on Nov. 16, and hopes to return to action by mid-January
- Three-year starter at the college level who has scored over 1,000 career points and ranked in the top five in the conference in steals the last three years
- Joined his younger brother, Bryce, in the Husker lineup in 2021-22 before suffering a broken bone in his right foot during the first half of the loss against Creighton
 - Tied his career high with nine boards and also tallied eight points, two assists and a blocked shot against Sam Houston
 - · Matched his Husker best with three steals, along with nine points and three rebounds in the loss to Western Illinois
- Ranked second on the team in scoring (10.7 ppg) and assists (2.3), while finishing fifth in the Big Ten with 1.4 steals per game in his first season at Nebraska in 2020-21
 - Reached double figures 17 times in 2020-21, including a season-high 20 points against No. 17 Michigan State
 - Was a two-year starter at Pittsburgh, starting 64 of 66 games at the school
- Averaged 11.5 points, 3.6 assists, 3.3 rebounds and 1.9 steals per game, as he ranked among ACC leaders in steals (fourth), assists (10th), assist-to-turnover ratio (15th, 1.26-to-1) and minutes played (13th, 33.8 per game)
 - Posted 20 double-figure scoring games, including three games of at least 20 points
- Started 32 games as a freshman, averaging 11.6 points, 3.2 rebounds, 1.9 steals and 1.7 assists per game, finishing third in the ACC in steals per game
- Reached double figures 17 times and tied or set three single-game Pitt freshman records, including points (33), steals (7) and free throws (18)
 - Scored a career-high 33 points against Louisville, going 12-of-19 from the field against the Cardinals
 - Attended Hargrave (Va.) Military Academy as a senior, averaging 18.4 ppg, 6.3 apg, 5.4 rpg and 3.2 spg
- Led Wren (S.C.) High School to a 25-3 record and the AAAA State Championship game in 2017 after averaging 18.3 ppg, 6.8 apg, 4.3 rpg and 3.6 spg
- His father (Bobby) played football at Clemson before transferring to South Carolina State to play both football and basketball, finishing as the school's all-time receiving leader and helped the school make two NCAA Tournament appearances
 - His mother (Pam) played basketball at Western Carolina and is a high school basketball coach

#3 - QUARAN MCPHERSON | FR. | G | 6-3 | 199 | QUEENS, N.Y.



CAREER STATS

O-IIVE		•																						
				Tota	al								Reb	ounds										
Year	GP GS	Min	Avg	FG	FGA	Pct	3FG	3FGA	Pct	FT	FTA	Pct	Off	Def	Tot	Avg	PF	FO	Ast	TO	Blk	Stl	Pts	Avg
2020-21	DND																							

MISC. STATS		
Category	2021-22	Care
Double-Figure Scoring	0	0
Double-Figure Rebounding	0	0
Double-Figure Assists	0	0
Double-Doubles	0	0
Led NU in Scoring	0	0
Led NU in Rebounding	0	0
Led NU in Assists	0	0
20+ Point Games	0	0
30+ Point Games	0	0

2021 22 6 4 1	AE D	, ,	ALV	le le	-ОТ	A I O																	
2021-22 GAI	ME-RA	- G	7AIV	IE I	OI.	ALS																	
				TOT	AL		3-PTS					REB	DUND	S									
Opponent	Date	GS	Min	FG	FGA	Pct	3FG FGA	Pct	FT	FTA	Pct	Off	Def	Tot	Avg	PF	FO	Α	TO	Blk	Stl	Pts	Avg
W. Illinois	11/9/21		DNP												_								
Sam Houston	11/12/21		DNP																				
Creighton	11/16/21		DNP																				
Idaho State	11/19/21		DNP																				
Southern	11/21/21		DNP																				
Tennessee State	11/23/21		DNP																				
South Dakota	11/23/21		DNP																				
at NC State	12/1/21		DNP																				
at Indiana	12/4/21		DNP																				
Michigan	12/7/21		DNP																				
vs. No. 18 Auburn	12/11/21		DNP																				
Kansas State	12/19/21		DNP																				
Kennesaw State	12/22/21		DNP																				
No. 13 Ohio State	1/2/22		DNP																				
at No. 10 Michigan State	1/5/22		DNP																				

SEASON/NEB/CAREER HIGHS

SEASON/NED/CARLER FIIC	119
Points	
Season:	None
NEB Career:	Same
Rebounds	
Season:	None
NEB Career:	Same
Field Goals	
Season:	None
NEB Career:	Same
3-Point Field Goals	
Season:	None
NEB Career:	Same
Free Throws	
Season:	None
NEB Career:	Same
Free Throw Attempts	
Season:	None
NEB Career:	Same
Assists	
Season:	None
NEB Career:	Same
Steals	
Season:	None
NEB Career:	Same
Blocks	
Season:	None
NEB Career:	Same
Minutes Played	
Season:	None
NEB Career:	Same

NOTING QUARAN MCPHERSON

- Has not played in Nebraska's first 15 games and will likely redshirt
- True freshman guard who spent 2020-21 at Link Year (Mo.) School, helping the program to a 26-4 record and a runner-up finish at the 2021 Post-Grad Nationals
- Averaged 19 points and four assists per game at Link Year in 2020-21 and was also invited to the 2020 Pangos All-America festival, which featured 40 of the top players in the country in November of 2020.
- Spent his senior season playing for Woodstock (Conn.) Academy, averaging 14.6 points, 7.0 rebounds, 3.0 assists and 1.2 steals per game on a roster which sent 10 players to Division I programs
- Began his high school career at national power Christ the King High School, helping the school to a 19-10 record and a CHSAA Championship in 2019 despite missing the second half of the season to knee surgery, as he was on a 2018-19 roster which also featured Kofi Cockburn (Illinois) and Tyson Walker (Michigan State)
 - Had offers from Arizona State, Georgia, St. John's and other high-major programs before choosing Nebraska

#5 - BRYCE MCGOWENS | FR. | G | 6-7 | 179 | PENDLETON, S.C



CAREE	ER S	TAT	S																						
					Tota	ıl								Rebo	ounds										
Year	GP	GS	Min	Avg	FG	FGA	Pct	3FG	3FGA	Pct	FT	FTA	Pct	Off	Def	Tot	Avg	PF	FO	Ast	TO	Blk	Stl	Pts	Avg
2021-22	15	15	502	33.5	74	192	.385	18	75	.240	68	83	.819	13	73	86	5.7	33	1	27	30	7	12	234	15.6
TOTAL	15	15	502	33.5	74	192	.385	18	75	.240	68	83	.819	13	73	86	5.7	33	1	27	30	7	12	234	15.6

MISC. STATS		
Category	2021-22	Career
Double-Figure Scoring	11	11
Double-Figure Rebounding	1	1
Double-Figure Assists	0	0
Double-Doubles	1	1
Led NU in Scoring	4	4
Led NU in Rebounding	7	7
Led NU in Assists	1	1
20+ Point Games	4	4
30+ Point Games	0	0

2021-22 GAI	ME-BY	/-G	AN	IE T	ГОТ	ALS																		
				T01	ΓAL		3-	PTS					REE	BOUNE	os									
Opponent	Date	GS	Min	FG	FGA	Pct	3FG	FGA	Pct	FT	FTA	Pct	Off	Def	Tot	Avg	PF	FO	Α	TO	Blk	Stl	Pts	Avg
W. Illinois	11/9/21	*	39	7	18	.389	1	6	.167	10	12	.833	0	6	6	6.0	1	0	0	2	0	1	25	25.0
Sam Houston	11/12/21	*	36	9	13	.692	4	7	.571	7	9	.778	1	4	5	5.5	2	0	1	1	1	0	29	27.0
Creighton	11/16/21	*	29	3	10	.300	0	3	.000	0	0	.000	0	5	5	5.3	3	0	0	1	0	0	6	20.0
Idaho State	11/19/21	*	27	3	6	.500	0	1	.000	0	0	.000	1	6	7	5.8	1	0	3	1	1	1	6	16.5
Southern	11/21/21	*	31	4	9	.444	0	4	.000	10	10	1.000	1	10	11	6.8	4	0	4	4	1	2	18	16.8
Tennessee State	11/23/21	*	31	5	10	.500	1	5	.200	7	8	.875	1	5	6	6.7	1	0	4	3	0	1	18	17.0
South Dakota	11/27/21	*	33	6	12	.500	2	5	.400	8	10	.800	2	6	8	6.9	1	0	4	4	1	1	22	17.7
at NC State	12/1/21	*	58	9	23	.391	1	5	.200	5	7	.714	2	7	9	7.1	3	0	0	0	1	0	24	18.5
at Indiana	12/4/21	*	33	3	14	.214	1	5	.200	1	1	1.000	0	5	5	6.9	3	0	1	3	0	1	8	17.3
Michigan	12/7/21	*	27	2	9	.222	0	4	.000	4	5	.800	2	4	6	6.8	0	0	1	0	0	0	8	16.4
vs. No. 18 Auburn	12/11/21	*	29	4	12	.333	0	4	.000	6	7	.857	0	2	2	6.4	4	0	1	2	1	0	14	16.2
Kansas State	12/19/21	*	33	4	14	.286	2	8	.250	4	7	.571	0	3	3	6.1	3	0	2	0	1	0	14	16.0
Kennesaw State	12/22/21	*	26	4	7	.571	3	5	.600	0	1	.000	0	4	4	5.9	5	1	0	3	0	2	11	15.6
No. 13 Ohio State	1/2/22	*	38	6	19	.316	2	6	.333	4	4	1.000	2	3	5	5.9	1	0	2	1	0	1	18	15.8
at No. 10 Michigan St.	1/5/22	*	32	5	16	.313	1	7	.143	2	2	1.000	1	3	4	5.7	1	0	4	5	0	2	13	15.6
Totals		15	502	74	192	.385	18	75	.240	68	83	.819	13	73	86	5.7	33	1	27	30	7	12	234	15.6

SEASON/NEB/CAREER HIGHS

Points Season: 29, Sam Houston (11/12/21) **NEB Career:** Same Rehounds Season: 11, Southern (11/21/21) NEB Career: Same Field Goals Season: 9, Two times (last, 12/1/21) NEB Career: Same 3-Point Field Goals 4. Sam Houston (11/12/21) Season: NEB Career: Same Free Throws 10, Two times (last, 11/21/21) Season: **NEB Career:** Same Free Throw Attempts 12, Western Illinois (11/9/21) Season: NEB Career: Same **Assists** Season 4, Four times (last, 1/5/22) **NEB Career:** Same Season 2, Two to,es (1/5/22) **NEB Career** Blocks 1, Seven times (last, 12/19/21) Season NEB Career: Minutes Played 58, at NC State (12/1/21) Season: **NEB Career**

NOTING BRYCE MCGOWENS

- Big Ten Freshman of the Week (Nov. 15, Nov. 29, Dec. 20)
- Five-star recruit who was a consensus top-25 player in the class of 2021 and joined his older brother, Trey, in the Husker program
- Leads all Big Ten freshmen in scoring and is second in rebounding
- Finished with 13 points, four rebounds and career highs in both assists (four) and steals (two) at No. 10 Michigan State
- Led NU with 18 points and added five rebounds and a pair of assists in the OT loss to No. 13 Ohio State
- Totaled 14 points and a pair of assists in NU's loss to Kansas State
- Had 14 points in the loss to No. 18 Auburn
- Went over 20 points for the fourth time this year with 24 points and nine rebounds at NC State
- Picked up his third 20-point game of the year with 22 points and a team-high 11 boards vs. South Dakota
- Finished with 18 points, six rebounds and four assists in the win over Tennessee State
- Posted his first career double-double with 18 points, 11 rebounds and four assists in the win over Southern
- Led NU with 29 points against Sam Houston, hitting 9-of-13 shot, including four 3-pointers, while adding five boards
- His 29-point effort was one off Nebraska's freshman mark (Tyronn Lue), and he is one of only two Husker players to ever have multiple 25-point games as a freshman (Dave Hoppen)
- Set Nebraska school record for most points by a freshman in his debut with 25 points, including 10-of-12 from the line, in the loss to Western Illinois
 - Selected to the Iverson Classic and was a Jordan Brand Classic selection as a senior
- Totaled 2,341 points in high school, including 285 3-pointers while shooting 41 percent from beyond the arc, while also carrying a weighted 4.15 GPA
- Named Gatorade and Max Preps Player of the Year in South Carolina in 2020-21, as he averaged 21.6 points, 4.7 rebounds and 3.1 assists per contest for Legacy Early College and Coach BJ Jackson.
- Was the leading scorer at the St. James NIBC Invitational, posting 20.9 points per contest in seven appearances in a field featuring many of the country's top teams and helped the school to a 14-7 record playing a national schedule as a senior
- Spent his first three seasons at Wren High School, totaling 1,882 points and was a three-time all-state performer and two-time Region 1-AAAA Player of the Year
- His junior season was highlighted by a school-record 67-point performance in the second round of the state tournament, as he hit 22-of-28 shots from the field, including eight 3-pointers.
- His father (Bobby) played football at Clemson before transferring to South Carolina State to play both football and basketball, finishing as the school's all-time receiving leader and helped the school make two NCAA Tournament appearances
 - His mother (Pam) played basketball at Western Carolina and is a high school basketball coach

#10 - KOBE WEBSTER | SR. | G | 6-0 | 176 | INDIANAPOLIS, IND.



CAREE	RS	TAT:	S																						
					Tota	I								Reb	ounds										
Year	GP	GS	Min	Avg	FG	FGA	Pct	3FG	3FGA	Pct	FT	FTA	Pct	Off	Def	Tot	Avg	PF	FO	Ast	TO	Blk	Stl	Pts	Avg
2017-18*	28	28	935	33.4	165	383	.431	59	161	.366	57	73	.781	10	106	116	4.1	44	0	97	63	3	20	446	15.9
2018-19*	31	31	1054	34.0	195	455	.429	76	184	.413	60	85	.706	14	123	137	4.4	60	0	97	50	1	34	526	17.0
2019-20*	26	26	876	33.7	173	415	.417	49	147	.333	50	64	.781	12	71	83	3.2	37	0	93	54	3	23	445	17.1
2020-21	27	5	627	23.2	78	204	.382	46	121	.380	17	26	.654	4	43	47	1.7	25	0	34	25	1	16	219	8.1
2021-22	13	0	270	20.8	31	80	.388	14	39	.359	14	21	.667	1	19	20	1.5	16	0	20	7	0	8	90	6.9
TOTAL	40	5	897	22.4	109	284	.384	60	160	.375	31	47	.660	5	62	67	1.7	41	0	54	32	1	24	309	7.7
All*	125	90	3762	30.1	642	1537	.418	244	652	.374	198	269	.736	41	362	403	3.2	182	0	341	199	8	101	1726	13.8
* Statistics	from	Wester	n Illinois																						

Category	2021-22	Career*
Double-Figure Scoring	2	85
Double-Figure Rebounding	0	1
Double-Figure Assists	0	0
Double-Doubles	0	1
Led NU in Scoring	1	4
Led NU in Rebounding	1	1
Led NU in Assists	1	1
20+ Point Games	1	27
30+ Point Games	0	1
40+ Point Games	0	1
*-Includes Western Illinois		

2021-22 GA	ME-BY	/- G	AN	IE 1	ΓΟΤ	ALS																		
				T01	ΓAL		3-	PTS					RE	BOUNE	S									
Opponent	Date	GS	Min	FG	FGA	Pct	3FG	FGA	Pct	FT	FTA	Pct	Off	Def	Tot	Avg	PF	FO	Α	TO	Blk	Stl	Pts	Avg
W. Illinois	11/9/21		DNP																					
Sam Houston	11/12/21		DNP																					
Creighton	11/16/21		23	8	11	.727	4	7	.571	0	0	.000	0	1	1	1.0	2	0	2	0	0	2	20	20.0
Idaho State	11/19/21		29	3	6	.500	0	0	.000	1	1	1.000	0	3	3	2.0	3	0	5	0	0	1	7	13.5
Southern	11/21/21		19	1	4	.250	1	3	.333	3	4	.750	1	1	2	2.0	0	0	1	0	0	2	6	11.0
Tennessee State	11/23/21		12	1	1	1.000	0	0	.000	0	0	.000	0	3	3	2.3	1	0	1	1	0	0	2	8.8
South Dakota	11/27/21		29	3	10	.300	1	3	.333	2	3	.667	0	0	0	1.8	1	0	3	0	0	0	9	8.8
at NC State	12/1/21		22	3	7	.429	1	4	.250	0	0	.000	0	0	0	1.5	2	0	0	1	0	0	7	8.5
at Indiana	12/4/21		18	3	9	.333	1	3	.333	0	0	.000	0	1	1	1.4	0	0	2	0	0	2	7	8.3
Michigan	12/7/21		12	0	5	.000	0	4	.000	0	0	.000	0	0	0	1.3	0	0	0	0	0	0	0	7.3
vs. No. 18 Auburn	12/11/21		15	1	3	.333	1	3	.333	2	2	1.000	0	1	1	1.2	0	0	1	3	0	0	5	7.0
Kansas State	12/19/21		17	0	3	.000	0	2	.000	0	0	.000	0	0	0	1.1	2	0	0	0	0	1	0	6.3
Kennesaw State	12/22/21		23	1	7	.143	1	3	.333	3	5	.600	0	2	2	1.2	2	0	1	0	0	0	6	6.3
No. 13 Ohio State	1/2/22		31	2	6	.333	2	3	.667	2	3	.667	0	3	3	1.3	1	0	2	1	0	0	8	6.4
at No. 10 Michigan St.	1/5/22		20	5	8	.625	2	4	.500	1	3	.333	0	4	4	1.5	2	0	2	1	0	0	13	6.9
Totals		0	270	31	80	.388	14	39	.359	14	21	.667	1	19	20	1.5	16	0	20	7	0	8	90	6.9

SEASON/NEB/CAREER HIGHS

Points

NEB Career

Assists

Season

Steals Season

Blocks

Season:

Season:

NEB Career:

College Career:

NFB Career

College Career:

Minutes Played

NEB Career:

NFB Career

College Career:

College Career:

College Career:

Season: 20, vs. Creighton (11/16/21) NEB Career: 23, at Northwestern (3/7/21) College Career: 40, Omaha (2/22/20) Rehounds Season: 4, at Michigan State (1/5/22) NFB Career 5, Rutgers (3/1/21) College Career: 10. Two times (11/6/18) Field Goals 8. vs. Creighton (11/16/21) Season: 8, Two times (last, 11/16/21) NEB Career: 15. Omaha (2/22/20) College Career: 3-Point Field Goals 4. vs. Creighton (11/16/21) Season: 7, at Northwestern (3/7/21) **NEB Career:** College Career: Free Throws 3, South Dakota (11/27/21) Season: NEB Career: 3, Nevada (11/26/20) College Career: 8, Denver (1/11/20) **Free Throw Attempts** 3, Three times (last, 1/5/22)

4. Nevada (11/26/20)

10, vs. Denver (1/11/20)

5, Idaho State (11/19/21)

5, Two times (11/19/21)

3. Nevada (11/26/20)

None

4, St. Mary's (11/11/17)

1, at Creighton (12/11/10)

31. Ohio State (1/2/22)

34, Three times (3/10/21) 43, at Omaha (1/23/20)

1, Eight times (last, 12/11/20)

8, Two times (last, 11/28/17)

2, Two times (last, 11/21/21)

NOTING KOBE WEBSTER

- Super senior who has made 125 appearances at the Division I level and ranks 28th among active Division I players with 1,726 points
- Returning third-team Academic All-American who is pursuing a master's degree in higher education administration at Nebraska
- Has a nearly 3-to-1 assist-to-turnover ratio in 13 appearances
- Came off the bench with 13 points on 5-of-8 shooting and a season-high four rebounds at No. 10 Michigan State
- Had eight points, three rebounds and two assists in 31 minutes in the loss to No. 13 Ohio State
- Totaled seven points, two assists and two steals in the loss at Indiana
- Had seven points in 22 minutes off the bench at NC State
- Had nine points and three assists in a season-high 29 minutes against South Dakota
- Finished with six points and an assist in 19 minutes against Southern
- Had seven points and matched his NU best with five assists in 29 minutes against Idaho State
- Made his 2021-22 debut against Creighton, finishing with 20 points on 8-of-11 shooting in 23 minutes off the bench
- Missed the first two games because of an injury, the first game he has missed in his collegiate career
- Played in all 27 games in 2020-21, including five starts, and averaged 8.1 points and 1.3 assists per game in 2020-21
- Led the Huskers in 3-point percentage (.380) and was second on the team with 46 3-pointers
- Totaled double figures 12 times, including a season-high 23 points and five assists at Northwestern, which included 7-of-12 from 3-point range, and 20 points against ACC Tournament champion Georgia Tech, when he hit 7-of-9 shots from the field, including six 3-pointers
- Played his best basketball down the stretch, averaging 12.8 ppg on 41 percent shooting, including 43 percent from 3-point range over his final six contests.
 - Three-year starter at Western Illinois, starting 85 games and earning All-Summit League honors in 2019 and 2020
- Started 26 games at WIU in 2019-20, averaging 17.1 points, 3.6 assists and 3.2 rebounds per game en route to second-team allconference honors
 - Ranked among league leaders in scoring (sixth), assists (fifth) and assist-to-turnover ratio (1.72-to-1, fourth)
 - Had six 20-point games, including a school-record 40-point performance against Omaha, in 2019-20
- Garnered second-team all-Summit League honors in 2018-19 after averaging 17.0 points, 4.0 rebounds and 3.1 assists per game, while finishing fifth in scoring, assist-to-turnover ratio and 3-pointers per game
- Attended Park Tudor School in Indianapolis, helping the school to a pair of state titles in 2014 and 2015 with Jaren Jackson Jr. (Michigan State) and Trevon Bluiett (Xavier)
- Started three seasons at Park Tutor, averaging 16 points, four rebounds and four assists per game as a senior to earn third-team all-state by the AP
 - Graduated with a degree in management in 2020, and was a first-team CoSIDA Academic All-District pick in 2019

#11 - LAT MAYEN | JR. | F | 6-9 | 217 | ADELAIDE, AUSTRALIA



1	CAREE	RS	TAT	S																						
ı						Tota	al								Reb	ounds										
ı	Year	GP	GS	Min	Avg	FG	FGA	Pct	3FG	3FGA	Pct	FT	FTA	Pct	Off	Def	Tot	Avg	PF	FO	Ast	TO	Blk	Stl	Pts	Avg
ı	2018-19*	17	0	134	7.9	11	26	.423	7	20	.350	7	9	.778	5	16	21	1.2	14	0	4	11	4	4	36	2.1
ı	2020-21	27	27	690	25.6	82	207	.396	48	138	.348	21	27	.778	22	101	123	4.6	69	2	17	41	15	13	233	8.6
ı	2021-22	14	14	296	21.1	22	69	.319	11	49	.224	11	16	.688	10	39	49	3.5	31	1	12	14	4	6	66	4.7
ı	TOTAL	41	41	986	24.0	104	276	.377	59	187	.316	32	43	.744	32	140	172	4.2	100	3	29	55	19	19	299	7.3
ı	All*	58	41	1120	19.3	115	302	.381	66	207	.319	39	52	.750	37	156	193	3.3	114	3	33	66	23	23	335	5.8
ì	*-Statistics	from	TCU																							

Category	2021-22	Career
Double-Figure Scoring	0	11
Double-Figure Rebounding	0	2
Double-Figure Assists	0	0
Double-Doubles	0	1
Led NU in Scoring	0	4
Led NU in Rebounding	2	5
Led NU in Assists	0	1
20+ Point Games	0	1
30+ Point Games	0	0
*-Includes TCU		

2021-22 GA				TOI			3.	PTS					RFF	OUND	ıs									
Opponent	Date	GS	Min	FG	FGA	Pct		FGA	Pct	FT	FTA	Pct		Def	Tot	Avg	PF	FO	Α	TO	Blk	Stl	Pts	Avg
W. Illinois	11/9/21		DNP																					
Sam Houston	11/12/21	*	18	0	4	.000	0	4	.000	0	0	.000	0	0	0	0.0	0	0	0	1	0	0	0	0.0
Creighton	11/16/21	*	20	2	6	.333	2	4	.500	3	5	.600	0	5	5	2.5	4	0	0	1	0	0	9	4.5
Idaho State	11/19/21	*	18	3	7	.429	2	5	.400	0	0	.000	0	2	2	2.3	0	0	2	0	0	1	8	5.7
Southern	11/21/21	*	18	1	4	.250	0	3	.000	0	0	.000	0	1	1	2.0	1	0	0	1	0	0	2	4.8
Tennessee State	11/23/21	*	36	1	4	.250	1	4	.250	2	2	1.000	1	4	5	2.6	2	0	2	1	1	1	5	4.8
South Dakota	11/27/21	*	14	1	2	.500	0	0	.000	0	0	.000	0	4	4	2.8	4	0	1	2	1	0	2	4.3
at NC State	12/1/21	*	17	3	7	.429	2	6	.333	0	0	.000	1	3	4	3.0	4	0	1	2	0	1	8	4.9
at Indiana	12/4/21	*	14	1	4	.250	0	2	.000	0	0	.000	0	2	2	2.9	2	0	1	0	0	0	2	4.5
Michigan	12/7/21	*	20	1	5	.200	1	5	.200	1	2	.500	1	2	3	2.9	2	0	0	1	1	0	4	4.4
vs. No. 18 Auburn	12/11/21	*	26	2	5	.400	0	1	.000	2	2	1.000	2	5	7	3.3	1	0	1	1	0	0	6	4.6
Kansas State	12/19/21	*	18	1	4	.250	0	3	.000	1	1	1.000	1	2	3	3.3	2	0	0	2	1	1	3	4.5
Kennesaw State	12/22/21	*	20	2	6	.333	2	5	.400	0	0	.000	0	2	2	3.2	3	0	2	0	0	1	6	4.6
No. 13 Ohio State	1/2/22	*	31	3	8	.375	0	4	.000	2	4	.500	3	4	7	3.5	5	1	1	1	0	0	8	4.8
at No. 10 Michigan St.	1/5/22	*	26	1	3	.333	1	3	.333	0	0	.000	1	3	4	3.5	1	0	1	1	0	1	3	4.7
Totals		14	296	22	69	.319	11	49	.224	11	16	.688	10	39	49	3.5	31	1	12	14	4	6	66	4.7

SEASON/NEB/CAREER HIGHS

SEASON/NE	3/CAREER HIGHS
Points	
Season:	9, vs. Creighton (11/16/21)
NEB Career:	25, Rutgers (3/1/21)
College Career:	Same
Rebounds	
Season:	7, Two times (last, 1/2/22)
NEB Career:	13, at Iowa (3/4/21)
College Career:	Same
Field Goals	
Season:	3, Two times (last, 1/2/22)
NEB Career:	9, Rutgers (3/1/21)
College Career:	Same
3-Point Field Goals	
Season:	2, Four times (last, 12/22/21)
NEB Career:	5, Rutgers (3/1/21)
College Career:	Same
Free Throws	
Season:	3, Two times (last, 1/2/22)
NEB Career:	3, four times (last, 1/2/22)
College Career:	3, five times (last, 1/2/22)
Free Throw Attempts	
Season:	5, vs. Creighton (11/16/21)
NEB Career:	Same
College Career:	Same
Assists	
Season:	2, Three times (last, 12/22/21)
NEB Career:	4, South Dakota (12/1/20)
College Career:	Same

1, Six times (last, 1/5/22)

2, Two times (last, 2/17/21) 2, Three times (last, 2/17/21)

1. Four times (last, 12/19/21)

36. Tennessee State (11/23/21)

3, Wisconsin (12/22/20)

37, Illinois (2/12/21)

Same

Same

Steals Season:

NEB Career:

NFB Career

Season:

NEB Career: College Career:

College Career:

Minutes Played

College Career: Blocks Season:

NOTING LAT MAYEN

- Returning frontcourt starter who is finding his groove after being sidelined by an ankle injury
- Had three points and four rebounds in 26 minutes at No. 10 Michigan State
- Finished eight points and matched his season high with seven rebounds in the loss to No. 13 Ohio State
- Had six points, two rebounds and a pair of assists in the win over Kennesaw State
- Finished with six points and a season-high seven rebounds in 26 minutes against No. 18 Auburn
- Had eight points and four rebounds in 16 minutes at NC State
- Totaled eight points and two boards in 18 minutes in the win over Idaho State
- Had nine points and five boards in 20 minutes against Creighton
- Was one of two Huskers to start all 27 games in 2020-21, as he averaged 8.6 points and 4.5 rebounds per game
- Ranked fourth on the team in scoring, third in rebounding and led NU with 48 3-pointers while shooting 35 percent from beyond
- Averaged 13.3 points and 6.3 rebounds per game in his final four games, shooting 40 percent from 3-point range
- Posted his first career double-double with 14 points and a career-high 13 rebounds at No. 5 lowa
- Scorched the nets for a career-high 25 points on 9-of-11 shooting, including five 3-pointers, against Rutgers
- Rated the No. 18 JUCO player nationally in 2019-20 at Chipola (Fla.) College, as he averaged 11.8 points, 8.4 rebounds and 2.7 assists per game
 - Shot 38 percent from 3-point range while posting eight double-doubles on the year
 - Played in 17 games at TCU in 2018-19 before a knee injury ended his redshirt freshman season
- Was one of the top recruits in Australia in the 2017 class, as he was a four-star recruit and the No. 2 ranked player in Australia by AUSA Hoops
- Was a member of the Australian National Program, playing in the 2016 Albert Schweitzer Tournament in Germany on the U18 team and was in the U19 National Team program.
- Averaged 12.0 points, 5.3 rebounds and 0.8 assists for Basketball Australia Centre of Excellence during the 2016-17 season, shooting 39.5 percent from 3-point range

#13 - DERRICK WALKER | JR. | F | 6-9 | 239 | KANSAS CITY, MO.



CARE	er s	TAT	S																						
					Tota	al								Reb	ounds										
Year	GP	GS	Min	Avg	FG	FGA	Pct	3FG	3FGA	Pct	FT	FTA	Pct	Off	Def	Tot	Avg	PF	FO	Ast	TO	Blk	Stl	Pts	Avg
2017-18*	34	0	299	8.8	28	47	.596	0	0	.000	10	25	.400	29	46	75	2.2	43	0	9	21	7	3	66	1.9
2018-19*	30	0	160	5.3	10	19	.526	0	0	.000	5	19	.263	8	24	32	1.1	28	0	7	6	3	6	25	0.8
2020-21	16	16	332	20.8	42	70	.600	0	1	.000	10	22	.455	23	52	75	4.7	48	1	25	26	13	13	94	5.9
2021-22	15	15	406	27.1	62	80	.775	0	1	.000	24	34	.706	30	64	94	6.3	37	0	19	29	19	16	148	9.9
TOTAL	31	31	738	23.8	104	150	.693	0	2	.000	34	56	.607	53	116	169	5.5	85	1	44	55	32	29	242	7.8
All*	95	31	1197	12.6	142	216	.657	0	2	.000	49	100	.490	90	186	276	2.9	156	1	60	82	42	38	333	3.5
* Statistics	from	Tonno	002																						

MISC. STATS		
Category	2021-22	Career
Double-Figure Scoring	9	13
Double-Figure Rebounding	3	3
Double-Figure Assists	0	0
Double-Doubles	3	3
Led NU in Scoring	2	2
Led NU in Rebounding	6	6
Led NU in Assists	1	3
20+ Point Games	0	0
30+ Point Games	0	0
*-Includes Tennessee		

2021-22 GA	ME-B	/- G	AN	ΕŢ	TOT.	ALS																		
				TOT	ΓAL		3-	PTS					REE	BOUND	S									
Opponent	Date	GS	Min	FG	FGA	Pct	3FG	FGA	Pct	FT	FTA	Pct	Off	Def	Tot	Avg	PF	FO	Α	TO	Blk	Stl	Pts	Avg
W. Illinois	11/9/21	*	29	1	3	.333	0	1	.000	2	2	1.000	2	6	8	8.0	2	0	0	1	1	0	4	4.0
Sam Houston	11/12/21	*	20	2	2	1.000	0	0	.000	3	4	.750	3	5	8	8.0	4	0	0	2	2	1	7	5.5
Creighton	11/16/21	*	19	0	2	.000	0	0	.000	0	0	.000	3	2	5	7.0	2	0	3	1	2	0	0	3.7
Idaho State	11/19/21	*	21	5	5	1.000	0	0	.000	4	5	.800	0	3	3	6.0	2	0	0	2	0	0	14	6.3
Southern	11/21/21	*	22	7	8	.875	0	0	.000	1	2	.500	0	4	4	5.6	3	0	3	2	2	0	15	8.0
Tennessee State	11/23/21	*	29	7	7	1.000	0	0	.000	2	6	.333	0	6	6	5.7	3	0	0	1	1	0	16	9.3
South Dakota	11/27/21	*	19	6	7	.857	0	0	.000	1	1	1.000	1	4	5	5.6	1	0	0	1	1	1	13	9.9
at NC State	12/1/21	*	50	5	8	.625	0	0	.000	2	2	1.000	4	9	13	6.5	4	0	4	3	2	2	12	10.1
at Indiana	12/4/21	*	24	4	5	.800	0	0	.000	0	1	.000	3	1	4	6.2	4	0	0	1	0	2	8	9.9
Michigan	12/7/21	*	19	0	0	.000	0	0	.000	1	2	.500	1	3	4	6.0	2	0	0	0	1	0	1	9.0
vs. No. 18 Auburn	12/11/21	*	30	4	4	1.000	0	0	.000	2	2	1.000	5	5	10	6.4	3	0	4	0	2	2	10	9.1
Kansas State	12/19/21	*	33	3	5	.600	0	0	.000	0	0	.000	3	6	9	6.6	2	0	1	6	1	1	6	8.8
Kennesaw State	12/22/21	*	24	4	5	.800	0	0	.000	3	3	1.000	2	2	4	6.4	1	0	1	2	3	1	11	9.0
No. 13 Ohio State	1/2/22	*	35	6	10	.600	0	0	.000	3	4	.750	3	7	10	6.6	3	0	1	3	0	4	15	9.4
at No. 10 Michigan St.	1/5/22	*	32	8	9	.889	0	0	.000	0	0	.000	0	1	1	6.3	1	0	2	4	1	2	16	9.9
Totals		15	406	62	80	.775	0	1	.000	24	34	.706	30	64	94	6.3	37	0	19	29	19	16	148	9.9

SEASON/NEB/CAREER HIGHS

Points Season: 16, Two times (last, 1/5/22) NEB Career: College Career: Same Rehounds Season: 13, at NC State (12/1/21) NFB Career College Career: Same Field Goals 8, at Michigan State (1/5/22) Season: NEB Career: Same College Career: Same 3-Point Field Goals Season: None **NEB Career:** None College Career: None Free Throws 4, Idaho State (11/19/21) Season: NEB Career College Career: Same Free Throw Attempts 6, Tennessee State (11/23/21) NEB Career College Career: Assists 4, Two times (last, 12/11/21) Season NEB Career: 6, vs. Penn State (3/10/21) College Career: Steals Season 4, Ohio State (1/2/22) NFB Career College Career: Same Blocks 3 Kennesaw State (12/22/21) Season: NFB Career 3, Two Times (last, 12/22/21) College Career: Same Minutes Played 50. at NC State (12/1/21) Season: NEB Career: Same College Career: Same

NOTING DERRICK WALKER

- School Record Holder for Most Consecutive Field Goals (15, Nov. 21-27, 2021)
- Graduated from Nebraska in May of 2021 and was the first member of his family to earn a college degree
- Is putting together his best season, posting career highs in both scoring and rebounding while shooting 78 percent from the field
- Matched his career high with 16 points on 8-of-9 shooting and added two steals at No. 10 Michigan State
- Posted his third double-double of the season with 15 points, 10 rebounds and a career-high four steals in the OT loss to No. 13 OSU
- Had 11 points, four rebounds and matched his career high with three blocked shots vs. Kennesaw State
- Grabbed nine rebounds and had six points in 33 minutes vs. Kansas State
- Recorded his second double-double of the season against No. 18 Auburn with 10 points, 10 rebounds as well as season bests in assists (four), steals (two) and blocked shots (two) in 30 minutes
 - Had eight points and four rebounds while adding a pair of steals in 24 minutes at Indiana
- Posted his first career double-double with 12 points and a career-high 13 rebounds along with four assists, two blocks and two steals in 50 minutes at NC State
 - Reached double figures for the fourth straight game with 13 points and five boards against South Dakota
 - Hit all seven shots from the field in posting a career high 16 points and six boards against Tennessee State
 - Set a career high with 15 points on 7-of-8 shooting, four rebounds, three assists and two blocks in the win over Southern
 - Matched his career high with 14 points on 5-of-5 shooting and three boards vs. Idaho State
 - Totaled eight points, seven rebounds and two blocks in 20 minutes against Sam Houston
 - Had four points and eight rebounds in the loss to Western Illinois in the season opener
 - Started all 16 games after he was eligible in January of 2021, averaging 5.9 ppg on 60 percent shooting and 4.8 caroms per game
- Closed the 2020-21 season with one of his best performances of the season an eight-point, eight-rebound, six-assist performance against Penn State in the Big Ten Tournament
 - Missed NU's first 11 games after an NCAA suspension dating back from his time at Tennessee
 - Played in 30 games at Tennessee in 2018-19 as the Volunteers reached the NCAA Sweet 16
 - Helped the Volunteers to an SEC title in 2017-18, playing in 34 games and averaging 1.9 points and 2.2 rebounds per outing
- A four-star prospect by ESPN who played at Sunrise (Kan.) Christian Academy, averaging 14 points and seven rebounds per game in 2016-17
 - \bullet Played on MOKAN Elite AAU program with NBA stars Trae Young and Michael Porter Jr.
- Spent freshman-junior years at Raytown High School, the alma mater of former Husker great and current Los Angeles Clippers Coach Tyronn Lue

#14 - TREVOR LAKES | SR. | F | 6-8 | 220 | LEBANON, IND



CAREE	ER S	TAT	S																						
					Tota	al								Reb	ounds										
Year	GP	GS	Min	Avg	FG	FGA	Pct	3FG	3FGA	Pct	FT	FTA	Pct	Off	Def	Tot	Avg	PF	FO	Ast	TO	Blk	Stl	Pts	Avg
2017-18*	28	3	378	13.5	53	118	.449	47	104	.452	4	7	.571	9	43	52	1.9	43	0	12	14	6	12	157	5.6
2018-19*	25	25	751	30.0	119	278	.428	87	219	.397	27	32	.844	17	121	138	5.5	55	0	21	19	17	8	352	14.1
2019-20*	30	28	966	32.2	157	344	.456	101	254	.398	55	69	.797	25	162	187	6.2	60	0	29	27	18	20	470	15.7
2020-21	14	1	137	9.8	15	40	.375	12	36	.333	3	4	.750	2	14	16	1.1	4	0	5	2	1	1	45	3.2
2021-22	7	0	54	7.7	4	12	.333	3	11	.273	1	2	.500	0	5	5	0.7	5	0	1	0	0	2	12	1.7
TOTAL	21	1	191	9.1	19	52	.365	15	47	.319	4	6	.667	2	19	21	1.0	9	0	6	2	1	3	57	2.7
All*	104	57	2286	22.0	348	792	.439	250	624	.401	90	114	.789	53	345	398	3.8	167	0	68	62	42	43	1036	10.0
* Statistics	from	Indian	apolis																						

Category	2021-22	Career*
Double-Figure Scoring	0	52
Double-Figure Rebounding	0	2
Double-Figure Assists	0	0
Double-Doubles	0	2
Led NU in Scoring	0	0
Led NU in Rebounding	0	0
Led NU in Assists	0	0
20+ Point Games	0	15
30+ Point Games	0	0
*-Includes Indianapolis		

2021-22 GA	ME-BY	/-G	AN	ΙΕΊ	ГОТ	ALS																		
				TO	ΓAL		3-	PTS					RE	BOUNE	os									
Opponent	Date	GS	Min	FG	FGA	Pct	3F6	FGA	Pct	FT	FTA	Pct	Off	Def	Tot	Avg	PF	FO	Α	TO	Blk	Stl	Pts	Avg
W. Illinois	11/9/21		4	0	0	.000	0	0	.000	0	0	.000	0	0	0	0.0	1	0	0	0	0	0	0	0.0
Sam Houston	11/12/21		DNP																					
Creighton	11/16/21		DNP																					
Idaho State	11/19/21		5	0	2	.000	0	2	.000	0	0	.000	0	1	1	0.5	1	0	0	0	0	0	0	0.0
Southern	11/21/21		3	0	1	.000	0	1	.000	1	2	.500	0	0	0	0.3	0	0	0	0	0	0	1	0.3
Tennessee State	11/23/21		DNP																					
South Dakota	11/27/21)		DNP																					
at NC State	12/1/21		DNP																					
at Indiana	12/4/21		DNP																					
Michigan	12/7/21		DNP																					
vs. No. 18 Auburn	12/11/21		10	1	3	.333	1	3	.333	0	0	.000	0	1	1	0.5	1	0	0	0	0	0	3	1.0
Kansas State	12/19/21		DNP																					
Kennesaw State	12/22/21		15	3	5	.600	2	4	.500	0	0	.000	0	1	1	0.6	1	0	1	0	0	1	8	2.4
No. 13 Ohio State	1/2/22		6	0	1	.000	0	1	.000	0	0	.000	0	0	0	0.5	1	0	0	0	0	0	0	2.0
at No. 10 Michigan St.	1/5/22		11	0	0	.000	0	0	.000	0	0	.000	0	2	2	0.7	0	0	0	0	0	1	0	1.7
Totals		0	54	4	12	.333	3	11	.273	1	2	.500	0	5	5	0.7	5	0	1	0	0	2	12	1.7

SEASON/NEB/CAREER HIGHS

Points Season: 8, Kennesaw State (12/22/21) **NEB Career:** 12, Doane (12/17/20) College Career: 27, Elmhurst (11/14/18) Rehounds Season: 2, at Michigan State (1/5/22) NFB Career 6. Doane (12/17/20) College Career: 16, Quincy (1/3/19) Field Goals 3, Kennesaw State (12/22/21) Season: 4. Doane (12/17/20) NEB Career: College Career: 9, Three times (last, 2/20/20) 3-Point Field Goals 2, Kennesaw State (12/22/21) Season: 4, Doane (12/17/20) **NEB Career:** 7, Five times (last, 2/20/20) College Career: Free Throws 1, Southern (11/21/21) Season: NEB Career: 3, at Iowa (3/4/21) College Career: 8, Two times (last, 1/9/20) Free Throw Attempts 2, Southern (11/21/21) 3, at Iowa (3/4/21) NEB Career 9, Southern Indiana (1/9/20) College Career: Assists Season: 1, Kennesaw State (12/22/21) NEB Career: 2, Doane (12/17/20) 4, at William Jewell (2/17/18) College Career: Steals Season 1, Two times (last, 1/5/22) NFB Career 1, Three times (last, 1/5/22 College Career: 4, Truman State (2/15/20) Blocks Season: None NFB Career 1 at Wisconsin (12/21/20) College Career: 4, vs. Truman State (3/7/20)

15. Kennesaw State (12/22/21)

26. Doane (12/17/20) 44, at Illinois-Springfield (2/1/20)

Minutes Played

College Career:

Season: NEB Career:

NOTING TREVOR LAKES

- Is in his second season at Nebraska after transferring from Division II University of Indianapolis
- Was held scoreless in 11 minutes against No. 10 Michigan State
- Came off the bench and scored a season-high eight points, including a pair of 3-pointers, in 15 minutes vs. Kennesaw State
- Saw his first action since Nov. 21 against No. 18 Auburn, finishing with three points and a rebound in 10 minutes of work
- Had played just 12 minutes in NU's first 10 contests
- Was originally slated to redshirt in 2020-21, but was ruled eligible on Dec. 17, 2020, and played in 14 games, averaging 3.2 points and 1.1 rebounds per game
- Saw more time after the departure of Teddy Allen, averaging 4.8 ppg in his final four games, including six points at No. 5 lowa and five points at Northwestern and against Penn State at the Big Ten Tournament
- Established season highs in points (12), rebounds (six), assists (two) and minutes (26) against Doane, when he hit 4-of-5 shots from
- Averaged 15.7 points and 6.2 rebounds per game last season while leading his conference in 3-pointers per game (3.4/gm) for the second straight year, helping Indianapolis to a 24-6 record and a No. 1 seed in the 2020 NCAA Division II Regional Tournament
- Collected All-GLVC honors as a sophomore in 2018-19, as he led the team in scoring at 14.1 ppg, while pulling down 5.5 rebounds per contest. Lakes paced the conference with 3.5 3-pointers per game and shot 39.7 percent from 3-point range, while ranking among conference leaders in scoring (11th) and rebounding (12th)
- Played at Lebanon High School, averaging 22.5 points, 6.7 rebounds and 1.5 blocks per game as a senior en route to earning IBCA Honorable Mention All-State honors

#23 - KEON EDWARDS | FR. | G | 6-7 | 204 | HOUSTON, TEXAS



CARE	ER S	TAT	S																						
					Tota	al								Reb	ounds										
Year	GP	GS	Min	Avg	FG	FGA	Pct	3FG	3FGA	Pct	FT	FTA	Pct	Off	Def	Tot	Avg	PF	FO	Ast	TO	Blk	Stl	Pts	Avg
2020-21*	5	0	39	7.8	3	9	.333	1	3	.333	2	2	1.000	2	2	4	0.8	5	0	0	1	0	0	9	1.8
2021-22	11	5	79	7.2	3	16	.188	0	12	.000	1	2	.500	3	6	9	0.8	9	0	2	3	0	2	7	0.6
TOTAL	11	5	79	7.2	3	16	.188	0	12	.000	1	2	.500	3	6	9	0.8	9	0	2	3	0	2	7	0.6
All*	16	5	118	7.4	6	25	.240	1	15	.067	3	4	.750	5	8	13	0.8	14	0	2	4	0	2	16	1.0
*-Statistic	s fron	n DePa	aul																						

Category	2021-22	Caree
Double-Figure Scoring	0	0
Double-Figure Rebounding	0	0
Double-Figure Assists	0	0
Double-Doubles	0	0
Led NU in Scoring	0	0
Led NU in Rebounding	0	0
Led NU in Assists	0	0
20+ Point Games	0	0
30+ Point Games	0	0

2021-22 GAI			74111																					
				TOT				PTS						BOUNE										
Opponent	Date	GS	Min	FG	FGA	Pct	3FG	FGA	Pct	FT	FTA	Pct	Off	Def	Tot	Avg	PF	FO	Α	TO	Blk	Stl	Pts	Avg
W. Illinois	11/9/21	0	6	0	0	.000	0	0	.000	0	0	.000	1	0	1	1.0	2	0	0	0	0	0	0	0.0
Sam Houston	11/12/21		2	0	1	.000	0	1	.000	0	0	.000	0	0	0	0.5	2	0	0	0	0	0	0	0.0
Creighton	11/16/21		5	0	1	.000	0	1	.000	0	0	.000	1	1	2	1.0	0	0	1	0	0	1	0	0.0
Idaho State	11/19/21	*	15	1	1	1.000	0	0	.000	0	0	.000	0	0	0	0.8	1	0	0	0	0	0	2	0.5
Southern	11/21/21	*	11	0	2	.000	0	2	.000	0	0	.000	0	1	1	0.8	1	0	0	2	0	0	0	0.4
Tennessee State	11/23/21	*	9	1	4	.250	0	3	.000	0	0	.000	0	2	2	1.0	1	0	0	0	0	1	2	0.7
South Dakota	11/27/21	*	12	0	3	.000	0	3	.000	0	0	.000	0	1	1	1.0	0	0	0	0	0	0	0	0.6
at NC State	12/1/21	*	4	0	1	.000	0	1	.000	0	0	.000	1	0	1	1.0	0	0	0	0	0	0	0	0.5
at Indiana	12/4/21		1	0	0	.000	0	0	.000	0	0	.000	0	0	0	0.9	0	0	0	0	0	0	0	0.4
Michigan	12/7/21		11	1	3	.333	0	1	.000	0	0	.000	0	0	0	0.8	2	0	0	1	0	0	2	0.6
vs. No. 18 Auburn	12/11/21		DNP																					
Kansas State	12/19/21		DNP																					
Kennesaw State	12/22/21		3	0	0	.000	0	0	.000	1	2	.500	0	1	1	0.8	0	0	1	0	0	0	1	0.6
No. 13 Ohio State	1/2/22		DNP																					
at No. 10 Michigan State	1/5/22		DNP																					
Totals		5	79	3	16	.188	n	12	.000	1	2	.500	3	6	9	0.8	9	0	2	3	0	2	7	0.6

SEASON/NEB/CAREER HIGHS

Points Season 2, Three times (last, 12/7/21) College Career: 3, at Creighton (2/24/21) Rehounds Season: 2. Tennessee State (11/23/21) College Career: 2, Two times (last, 11/23/21) **Field Goals** 1, Three times (last, 11/23/21) Season: College Career: 1, Five times (last, 11/23/21) 3-Point Field Goals Season: 1, at Creighton (2/24/21) College Career: Free Throws 1. Kannesaw State (12/22/21) Season: College Career: 2, vs. UConn (3/11/21) **Free Throw Attempts** 2, Kannesaw State (12/22/21) Season: College Career: 2, vs. UConn (3/11/21) Assists Season: 1, Two times (last, 12/22/21) College Career: Same 1, Two times (last, 11/23/21) Season: College Career: **Blocks** Season College Career: Minutes Played Season: 15, Idaho State (11/19/21)

College Career:

NOTING KEON EDWARDS

- Second-year player who provides the Huskers with size, shooting and athleticism from the wing and has added 20 pounds since getting on to campus in June
- Has played just three minutes since Dec. 7, all coming against Kennesaw State
- Started five games replacing Trey McGowens, but came off the bench against Indiana and Michigan
- Had two points in 10 minutes of work against Michigan
- Tallied two points and two boards in nine minutes in the win over Tennessee State
- Made his first career start against Idaho State, finishing with two points in 15 minutes of work
- Has two rebounds and an assist in five minutes against Creighton
- Grabbed an offensive rebound in his minutes of work off the bench against Western Illinois
- Reclassified in December of 2021 and played at DePaul the second semester, totaled nine points and four rebounds in 39 minutes for the Blue Demons
- Played in 14 minutes against UConn in the Big East Tournament and set season bests with three points and two rebounds at Creighton
 - Was No. 41 by ESPN.com in the 2021 class before reclassifying, as he was the No. 8 small forward in the class
- Played at Hillcrest (Ariz.) Prep in 2019-20, averaging 14.3 points, 5.5 rebounds, 2.6 assists, 2.4 steals and 1.9 blocks per game while shooting 43 percent from beyond the arc
 - Participated in a pair of USA Basketball Men's Junior National Team minicamps in July and October of 2019

#30 - KEISEI TOMINAGA | SO. | G | 6-2 | 178 | MORIYAMA NAGOYA AICHI, JAPAN



CARE	er s	TAT	S																						
					Tota	al								Reb	ounds										
Year	GP	GS	Min	Avg	FG	FGA	Pct	3FG	3FGA	Pct	FT	FTA	Pct	Off	Def	Tot	Avg	PF	FO	Ast	TO	Blk	Stl	Pts	Avg
2021-22	15	7	318	21.2	42	111	.378	27	81	.333	10	12	.833	2	21	23	1.5	12	0	8	6	0	17	121	8.1
TOTAL	15	7	318	21.2	42	111	.378	27	81	.333	10	12	.833	2	21	23	1.5	12	0	8	6	0	17	121	8.1

Category	2021-22	Caree
Double-Figure Scoring	6	6
Double-Figure Rebounding	0	0
Double-Figure Assists	0	0
Double-Doubles	0	0
Led NU in Scoring	2	2
Led NU in Rebounding	0	0
Led NU in Assists	0	0
20+ Point Games	1	1
30+ Point Games	0	0

2021-22 GA	ME-BY	/-G	AN	IE T	ГОТ	ALS																		
				T01	ΓAL		3-	PTS					RE	BOUNE	os									
Opponent	Date	GS	Min	FG	FGA	Pct	3FG	FGA	Pct	FT	FTA	Pct	Off	Def	Tot	Avg	PF	FO	Α	TO	Blk	Stl	Pts	Av
W. Illinois	11/9/21		18	1	5	.200	1	5	.200	0	0	.000	0	1	1	1.0	0	0	0	0	0	3	3	3.0
Sam Houston	11/12/21		10	0	2	.000	0	2	.000	0	0	.000	1	1	2	1.5	0	0	0	0	0	0	0	1.5
Creighton	11/16/21		10	0	2	.000	0	1	.000	0	0	.000	0	0	0	1.0	0	0	0	0	0	1	0	1.0
Idaho State	11/19/21		17	4	7	.571	1	4	.250	2	3	.667	0	1	1	1.0	1	0	0	0	0	0	11	3.5
Southern	11/21/21		11	3	6	.500	2	5	.400	3	4	.750	0	2	2	1.2	1	0	0	0	0	0	11	5.0
Tennessee State	11/23/21		8	1	4	.250	0	2	.000	0	0	.000	0	0	0	1.0	0	0	0	0	0	0	2	4.5
South Dakota	11/27/21		22	8	11	.727	5	6	.833	2	2	1.000	0	0	0	0.9	2	0	2	0	0	2	23	7.1
at NC State	12/1/21		44	5	14	.357	5	11	.455	1	1	1.000	1	1	2	1.0	1	0	0	2	0	2	16	8.3
at Indiana	12/4/21	*	22	2	7	.286	1	5	.200	0	0	.000	0	3	3	1.2	1	0	0	0	0	1	5	7.9
Michigan	12/7/21	*	34	4	14	.286	3	11	.273	0	0	.000	0	3	3	1.4	0	0	1	0	0	0	11	8.2
vs. No. 18 Auburn	12/11/21	*	24	1	5	.200	1	4	.250	0	0	.000	0	2	2	1.5	0	0	1	0	0	3	3	7.7
Kansas State	12/19/21	*	33	3	13	.231	2	10	.200	0	0	.000	0	4	4	1.7	1	0	0	1	0	3	8	7.8
Kennesaw State	12/22/21	*	27	7	12	.583	4	7	.571	0	0	.000	0	1	1	1.6	2	0	2	2	0	1	18	8.5
No. 13 Ohio State	1/2/22	*	17	2	5	.400	1	4	.250	2	2	1.000	0	0	0	1.5	1	0	1	0	0	0	7	8.4
at No. 10 Michigan St.	1/5/22	*	21	1	4	.250	1	4	.250	0	0	.000	0	2	2	1.5	2	0	1	1	0	1	3	8.1
Totals		7	210	12	111	279	27	91	222	10	12	633	2	21	22	1.5	12	0	0	6	0	17	121	9.1

SEASON/NEB/CAREER HIGHS

Points Season: 23, South Dakota (11/27/21) Rebounds Season: 4, Kansas State (12/19/21) Field Goals Season 8, South Dakota (11/27/21) 3-Point Field Goals Season: 5. Two Times (last. 12/1/21) Free Throws 3. Southern (11/21/21) Season: Free Throw Attempts 4. Southern (11/21/21) Season: Assists 2. Two times (last, 12/22/21) Season: Steals 3, Three times (last, 12/19/21) Season: Blocks Season Minutes Played Season: 43, at NC State (12/1/21)

NOTING KEISEI TOMINAGA

- Junior college transfer who has become a fan favorite with his shooting ability and love of basketball
- Held to three points on 1-of-4 shooting in the loss at No. 10 Michigan State
- Finished with seven points and an assist in 17 minutes against No. 13 Ohio State
- Led NU with 18 points on 7-of-12 shooting, including four 3-pointers, in the win over Kennesaw State
- Totaled eight points and a career-high four rebounds in the loss to Kansas State
- Reached double figures for the fifth time in a seven-game stretch with 11 points and three boards vs. Michigan
- Had 16 points, including five 3-pointers and two steals in a career-high 44 minutes at NC State
- Keyed NU's win over South Dakota with a career-high 23 points on 8-of-11 shooting, including 5-of-6 from 3-point range, while also adding two assists and two steals in 22 minutes
 - Reached double figures for the second straight game with 11 points and two boards in 11 minutes against Southern
 - Had a then-season-high 11 points in 17 minutes off the bench against Idaho State
 - Came off the bench in the opener vs. Western Illinois and had three points and a team-high three steals in 18 minutes of work
- Represented Japan in 3x3 Basketball in the 2020 Tokyo Olympics, finishing third in scoring (6.9 ppg), fourth in 1-point shooting (74 percent) and seventh in 3-point shooting (36 percent) in helping Japan to the medal round
- Spent two seasons at Ranger (Texas) College, helping the program to a 22-4 record and a NJCAA National Tournament semifinals appearance in 2021, and 50 wins in two seasons at the school
 - Connected on 198 3-pointers in the last two years, hitting at a 48 percent clip in that span
- Earned second-team NJCAA All-America honors, averaging 16.3 points per game on 51 percent shooting, ranking ninth in 3-pointer per game (3.4/gm) and 19th in 3-point percentage (48.7)
- Led Ranger to the semifinals of the 2021 NJCAA Tournament, averaging 20.3 points, 3.5 rebounds and 2.5 assists per game and earning a spot on the all-tournament team
 - Had a 39-point effort, including a school-record 11 3-pointers in 2020-21
- Earned first-team all-conference recognition in 2019-20, averaging 16.8 ppg on 55 percent shooting, including 48 percent from 3-point range, as Ranger went 28-3 before the pandemic ended the season
- His father, Hiroyuki, was a center on the Japan national team and played in the 1998 FIBA World Championship and played professionally in Japan for a decade

#32 - WILHELM BREIDENBACH | FR. | F | 6-10 | 227 | RANCHO SANTA MARGARITA, CALIF.



CARE	ER S	TAT	S																						
					Tota	al								Reb	ounds										
Year	GP	GS	Min	Avg	FG	FGA	Pct	3FG	3FGA	Pct	FT	FTA	Pct	Off	Def	Tot	Avg	PF	FO	Ast	TO	Blk	Stl	Pts	Avg
2021-22	10	0	157	15.7	14	39	.359	3	20	.150	6	12	.500	7	20	27	2.7	33	2	6	7	6	10	37	3.7
TOTAL	10	0	157	15.7	14	39	.359	3	20	.150	6	12	.500	7	20	27	2.7	33	2	6	7	6	10	37	3.7

MISC. STATS		
Category	2021-22	Career
Double-Figure Scoring	0	0
Double-Figure Rebounding	0	0
Double-Figure Assists	0	0
Double-Doubles	0	0
Led NU in Scoring	0	0
Led NU in Rebounding	0	0
Led NU in Assists	0	0
20+ Point Games	0	0
30+ Point Games	0	0

2021-22 GAI	ME-BY	/- G	AM	E	OT	ALS																		
				TOT	AL		3-	PTS					RE	BOUND	S									
Opponent	Date	GS	Min	FG	FGA	Pct	3FG	FGA	Pct	FT	FTA	Pct	Off	Def	Tot	Avg	PF	FO	Α	TO	Blk	Stl	Pts	Avg
W. Illinois	11/9/21		11	0	3	.000	0	2	.000	0	0	.000	0	0	0	0.0	4	0	0	1	1	1	0	0.0
Sam Houston	11/12/21		17	1	3	.333	0	1	.000	1	1	1.000	1	2	3	1.5	5	1	0	1	1	1	3	1.5
Creighton	11/16/21		18	1	5	.200	1	3	.333	0	0	.000	0	2	2	1.7	3	0	2	0	2	0	3	2.0
Idaho State	11/19/21		16	3	6	.500	2	5	.400	1	2	.500	1	2	3	2.0	3	0	2	0	0	0	9	3.8
Southern	11/21/21		19	2	4	.500	0	2	.000	0	2	.000	0	4	4	2.4	3	0	1	1	0	0	4	3.8
Tennessee State	11/23/21		10	0	2	.000	0	1	.000	0	0	.000	0	0	0	2.0	3	0	0	0	0	0	0	3.2
South Dakota	11/27/21		21	0	0	.000	0	0	.000	3	5	.600	1	4	5	2.4	2	0	1	1	0	5	3	3.1
at NC State	12/1/21		14	3	6	.500	0	3	.000	0	1	.000	1	1	2	2.4	5	1	0	2	1	1	6	3.5
at Indiana	12/4/21		17	2	3	.667	0	1	.000	1	1	1.000	0	4	4	2.6	4	0	0	0	1	0	5	3.7
Michigan	12/7/21		14	2	7	.286	0	2	.000	0	0	.000	3	1	4	2.7	1	0	0	1	0	2	4	3.7
vs. No. 18 Auburn	12/11/21		DNP																					
Kansas State	12/19/21		DNP																					
Kennesaw State	12/22/21		DNP																					
No. 13 Ohio State	1/2/22		DNP																					
at No. 10 Michigan State	1/5/22		DNP																					
Totals		0	157	14	39	.359	3	20	.150	6	12	.500	7	20	27	2.7	33	2	6	7	6	10	37	3.7

SEASON/NEB/CAREER HIGHS

Points	
Season:	9, Idaho State (11/19/21)
Rebounds	
Season:	5, South Dakota (11/27/21)
Field Goals	
Season:	3, Two times (last, 12/1/21)
3-Point Field Goals	
Season:	2, Idaho State (11/19/21)
Free Throws	
Season:	3, South Dakota (11/27/21)
Free Throw Attempts	
Season:	5, South Dakota (11/27/21)
Assists	
Season:	2, Idaho State (11/19/21)
Steals	
Season:	5, South Dakota (11/27/21)
Blocks	
Season:	2, Creighton (11/16/21)
Minutes Played	
Season:	21, South Dakota (11/27/21)

NOTING WILHELM BREIDENBACH

- Top 100 recruit who brings a combination of size and skill along with a high basketball IQ
- Underwent season-ending surgery on Dec. 22, as he suffered a leg injury in the second half of the Michigan game on Dec. 7
- Had four points and four rebounds against Michigan before leaving the game early in the second half
- Gave NU 17 good minutes off the bench with five points, four boards and a blocked shot against Indiana
- Had six points, two rebounds and a blocked shot in 14 minutes before fouling out at NC State
- Made a major impact vs. South Dakota without taking a shot, setting season bests in steals (five), rebounds (five) and minutes (21)
- Played just nine minutes because of foul trouble vs. Tennessee State
- Finished with four points and four rebounds in 19 minutes against Southern
- Had nine points, three boards and two assists vs. Idaho State, scoring six of his points in an 11-0 first half run
- Finished with three points, two boards, two assists and two blocked shots in 18 minutes against Creighton
- Totaled three points, three boards, a block and steal in 17 minutes against Sam Houston
- A four-star prospect, he ranked No. 75 in the 2021 ESPN100 and was ranked No. 97 nationally in the 247Sports Composite, which combines all of the major recruiting services
- Was a four-year starter at Mater Dei High School and legendary Coach Gary McKnight, scoring nearly 1,300 points and more than 750 rebounds
- Starred in a frontcourt with three Division I signees, averaging 15.5 points, 7.0 rebounds and 2.8 assists per game in 21 contests before suffering a season-ending knee injury after Mater Dei was 24-0
- Averaged 11.9 points and 8.0 rebounds per game during his junior season, as Mater Dei went 25-8 and reached the CIF Open Division Regional semifinals
 - Played his AAU ball with Team Why Not on the EYBL circuit, helping the team to a runner-up finish in the 2019 Peach Jam
 - Selected NU over Marguette, Michigan, Cal and Utah

#33 - OLEG KOJENETS | FR. | F | 7-0 | 223 | KAUNAS, LITHUANIA



CAREER STATS Total Rebounds Year GP GS Min Avg FG FGA Pct 3FG 3FGA Pct FT FTA Pct Off Def Tot Avg PF FO Ast TO Blk Stl Pts Avg 2021-22 DNP

Category	2021-22	Caree
Double-Figure Scoring	0	0
Double-Figure Rebounding	0	0
Double-Figure Assists	0	0
Double-Doubles	0	0
Led NU in Scoring	0	0
Led NU in Rebounding	0	0
Led NU in Assists	0	0
20+ Point Games	0	0
30+ Point Games	0	0

2021-22 GAI	ME-BY	<mark>/-G</mark>	AM	E1	OT	ALS																
				TOT	AL		3-PTS					REBOUND	ıs									
Opponent	Date	GS	Min	FG	FGA	Pct	3FG FGA	Pct	FT	FTA	Pct	Off Def	Tot	Avg	PF	FO	Α	TO	Blk	Stl	Pts	Avg
W. Illinois	11/9/21		DNP																			_
Sam Houston	11/12/21		DNP																			
Creighton	11/16/21		DNP																			
Idaho State	11/19/21		DNP																			
Southern	11/21/21		DNP																			
Tennessee State	11/23/21		DNP																			
South Dakota	11/23/21		DNP																			
at NC State	12/1/21		DNP																			
at Indiana	12/4/21		DNP																			
Michigan	12/7/21		DNP																			
vs. No. 18 Auburn	12/11/21		DNP																			
Kansas State	12/19/21		DNP																			
Kennesaw State	12/22/21		DNP																			
No. 13 Ohio State	1/2/22		DNP																			
at No. 10 Michigan State	1/5/22		DNP																			

SEASON/NEB/CAREER HIGHS

Points	
Season:	None
Rebounds	
Season:	None
Field Goals	
Season:	None
3-Point Field Goals	
Season:	None
Free Throws	
Season:	None
Free Throw Attempts	
Season:	None
Assists	
Season:	None
Steals	
Season:	None
Blocks	
Season:	None
Minutes Played	
Season:	None

NOTING OLEG KOJENETS

- Seven-foot center who provides frontcourt depth and an evolving skill set who is expected to redshirt
- Was a three-star recruit by both 247Sports and Rivals and was ranked in the top-100 nationally by 247Sports prior to his senior season. He was rated No. 208 nationally and the No. 26 center nationally, in the 2020-21 247Sports Composite
- Was limited to just nine games at Western Reserve Academy in Ohio because of COVID-19, but teamed with Wisconsin freshman Markus Ilver
- Played for Zalgiris Kaunas' U-18 team at the 2020 adidas Next Generation Tournament, averaging 6.8 points on 50 percent shooting and 4.0 rebounds per game
- Represented Lithuania at the 2019 FIBA U16 European Championships, averaging 9.1 points, 6.3 rebounds and 1.7 blocked shots per game while shooting 49 percent from the field
- Both parents played at UNC Wilmington, as his father (Aleh) was a 6-foot-11 center who played in 114 games and an NCAA Tournament appearance in 2000 before playing professionally overseas
- His mother (Jurgita), was a 6-foot-6 center who holds the school record with 10 blocked shots in a game and ranks in the top-five at UNCW for blocks in season (71, 1998-99) and career (122, 1997-2000).

#35 - EDUARDO ANDRE | FR. | F | 6-11 | 236 | LONDON, ENGLAND



CAREE	RS	TAT	S																						
					Tota	al								Reb	ounds										
Year	GP	GS	Min	Avg	FG	FGA	Pct	3FG	3FGA	Pct	FT	FTA	Pct	Off	Def	Tot	Avg	PF	FO	Ast	TO	Blk	Stl	Pts	Avg
2020-21	20	0	176	8.8	22	34	.647	0	0	.000	9	20	.450	12	31	43	2.2	41	1	9	9	5	5	53	2.7
2021-22	13	0	139	10.7	14	27	.519	0	1	.000	16	27	.593	16	28	44	3.4	30	2	4	16	2	10	44	3.4
TOTAL	33	0	315	9.5	36	61	.590	0	1	.000	25	47	.532	28	59	87	2.6	71	3	13	25	7	15	97	2.9

Category 2021-2: Double-Figure Scoring 1 Double-Figure Rebounding 0 Double-Figure Assists 0	
Double-Figure Rebounding 0	2 Career
	1
Double-Figure Assists 0	0
20021C 1 1801 C 1 1551515	0
Double-Doubles 0	0
Led NU in Scoring 0	0
Led NU in Rebounding 0	0
Led NU in Assists 0	0
20+ Point Games 0	0
30+ Point Games 0	0

2021-22 GA	ME-B	/- G	AN	IE 1	ΓΟΤ	ALS																		
				T01	ΓAL		3-	PTS					REE	BOUNE	OS									
Opponent	Date	GS	Min	FG	FGA	Pct	3FG	FGA	Pct	FT	FTA	Pct	Off	Def	Tot	Avg	PF	FO	Α	TO	Blk	Stl	Pts	Avg
W. Illinois	11/9/21		DNP																					
Sam Houston	11/12/21		15	3	4	.750	0	0	.000	5	6	.833	2	5	7	7.0	0	0	0	0	1	1	11	11.0
Creighton	11/16/21		13	1	5	.200	0	0	.000	2	2	1.000	0	3	3	5.0	1	0	0	1	0	1	4	7.5
Idaho State	11/19/21		5	0	2	.000	0	1	.000	0	0	.000	2	0	2	4.0	2	0	0	2	0	0	0	5.0
Southern	11/21/21		13	4	5	.800	0	0	.000	0	0	.000	1	1	2	3.5	2	0	1	0	0	0	8	5.8
Tennessee State	11/23/21		5	0	0	.000	0	0	.000	1	2	.500	1	0	1	3.0	1	0	0	1	0	0	1	4.8
South Dakota	11/27/21		12	1	2	.500	0	0	.000	1	4	.250	2	3	5	3.3	2	0	0	0	0	0	3	4.5
at NC State	12/1/21		DNP																					
at Indiana	12/4/21		14	1	2	.500	0	0	.000	0	0	.000	1	2	3	3.3	1	0	1	2	0	2	2	4.1
Michigan	12/7/21		12	0	0	.000	0	0	.000	4	6	.667	4	2	6	3.6	5	1	0	2	1	1	4	4.1
vs. No. 18 Auburn	12/11/21		12	0	2	.000	0	0	.000	0	0	.000	0	1	1	3.3	1	0	0	4	0	0	0	3.7
Kansas State	12/19/21		7	0	0	.000	0	0	.000	0	1	.000	1	2	3	3.3	4	0	1	1	0	0	0	3.3
Kennesaw State	12/22/21		13	1	2	.500	0	0	.000	1	2	.500	1	4	5	3.5	4	0	0	2	0	1	3	3.3
No. 13 Ohio State	1/2/22		10	2	2	1.000	0	0	.000	0	0	.000	0	3	3	3.4	2	0	1	1	0	2	4	3.3
at No. 10 Michigan St.	1/5/22		8	1	1	1.000	0	0	.000	2	4	.500	1	2	3	3.4	5	1	0	0	0	2	4	3.4
Totals		0	120	1.4	27	E10	0	1	000	16	27	E02	16	20	44	2.4	20	2	4	16	2	10	44	2.4

SEASON/NEB/CAREER HIGHS

Points 11. Sam Houston (11/12/21) Season: NFB Career Same Rebounds 7. Sam Houston (11/12/21) Season: NEB Career: Same Field Goals 4, Southern (11/21/21) Season: 4. Two times (last. 11/21/21) NEB Career: 3-Point Field Goals Season: None NEB Career: Same Free Throws Season: 5, Sam Houston (11/12/21) NEB Career: **Free Throw Attempts** 6, Two times (last, 12/7/21) NEB Career Assists Season 1, Three times (last, 12/18/21) NEB Career: 2, Two times (last, 3/4/21) Steals Season 2. Two times (last 1/2/22) NEB Career: 2, Three times (last, 1/2/22) **Blocks** Season 1. Two times (last. 12/7/21) NEB Career: 2, Doane (12/17/20) **Minutes Played** 15 Sam Houston (11/12/21) Season:

15, Four times (last, 11/12/21)

NFB Career

NOTING EDUARDO ANDRE

- Second-year freshman who possesses size (6-foot-11) and wingspan (7-foot-5) while adding nearly 15 pounds from last season
- Had four points, three rebounds and two steals in eight minutes at No. 10 Michigan State before fouling out
- Gave the Huskers 10 good minutes off the bench against No. 13 Ohio State with four points, three boards and two steals
- Finished with five rebounds and three points in 13 minutes against Kennesaw State
- Totaled four points and six rebounds including four offensive boards against Michigan
- Had three rebounds, two steals and a basket in 14 minutes at Indiana
- · Gave the Huskers good minutes against South Dakota, grabbing five rebounds and adding two points in 12 minutes
- Hit 4-of-5 shots and grabbed two rebounds in 13 minutes against Southern
- Grabbed two offensive rebounds in five minutes off the bench against Idaho
- Had four points and three boards in 13 minutes against Creighton
- Put together one of his best games in the win over Sam Houston, setting career highs in points (11) and rebounds (seven) in 15 minutes, providing a spark off the bench
 - Appeared in 20 games as a true freshman, averaging 2.7 points on nearly 65 percent shooting and 2.2 rebounds per game
- Played more extensively in the final stretch of the year, averaging 4.7 ppg on 80 percent shooting and 2.8 rpg over his final six contests
 - Played one of his best games of the 2020-21 season against Minnesota with seven points and six boards in 15 minutes
- Made his debut against Doane on Dec. 17, 2020, finishing with nine points on 4-of-4 shooting, four rebounds and two blocked shots after missing NU's first six games due to Big Ten protocols
- Three-star recruit who averaged 10.3 points, 9.8 rebounds and 3.9 blocked shots per game at AZ Compass Prep as a high school senior in 2019-20
- Moved to America prior to his sophomore season and spent two years at Woodrow Wilson High School in Dallas, averaging 12.3 points, 11.5 rebounds and 4.3 blocks per game and was named district defensive player of the year
 - Was a late bloomer to the sport, as he didn't start playing basketball competitively until he was 14 years old and grew up playing soccer
 - Chose NU over offers from Illinois, Maryland and Texas A&M among others

#4 - JACKSON CRONIN | FR. | G | 6-1 | 187 | GREAT NECK, N.Y.



1	CAREE	RS	TAT	S																						
l						Tota	al								Reb	ounds										
ı	Year	GP	GS	Min	Avg	FG	FGA	Pct	3FG	3FGA	Pct	FT	FTA	Pct	Off	Def	Tot	Avg	PF	FO	Ast	TO	Blk	Stl	Pts	Avg
ı	2021-22	7	0	7	1.0	0	1	.000	0	0	.000	0	0	.000	0	1	1	0.1	0	0	0	0	0	0	0	0.0
l	TOTAL	7	0	7	1.0	0	1	.000	0	0	.000	0	0	.000	0	1	1	0.1	0	0	0	0	0	0	0	0.0

NOTING JACKSON CRONIN

- One of two walk-ons added this season, as Cronin earned first-team all-county honors after averaging 21.3 points, 8.0 rebounds and 6.1 assists per game at Great Neck North High School in 2020-21
- Was a four-year performer and two-time All-Nassau County selection, averaging more than 20 points per game as a junior and senior
- Played in the Maccabi Pan American games in 2019 for the U16 USA Team, earning a gold medal.
- Father (Steve) played collegiately at Tufts

#12 - SAM HOIBERG | FR. | G | 6-0 | 184 | LINCOLN, NEB.



CARE	ER STAT	rs																						
				Tot	al								Reb	ounds										
Year	GP GS	Min	Avg	FG	FGA	Pct	3FG	3FGA	Pct	FT	FTA	Pct	Off	Def	Tot	Avg	PF	FO	Ast	TO	Blk	Stl	Pts	Avg
2021-22	DNP																							
TOTAL	DNP																							

NOTING SAM HOIBERG

- Walk-on who is in his first season at Nebraska after averaging 14.9 points, 4.2 rebounds and 3.8 assists at Lincoln Pius X High School in 2020-21
- Garnered honorable-mention all-state honors as a senior helping the school to an 18-4 mark and berth in the Class A (largest class) state tournament
- Was a two-year starter at Pius X, averaging 14.5 ppg, 4.5 rpg and 3.5 apg in his first season at the school after moving to Lincoln
- Is an accomplished golfer who helped Pius X to state runner-up honors in 2021
- Is the son of NU Head Coach Fred Hoiberg, who played collegiately at Iowa State and in the NBA for a decade, while his oldest brother Jack, spent four seasons at Michigan State before transferring to UT-Arlington for the 2021-22 campaign

#15 - CHRIS MCGRAW | SO. | G | 6-0 | 176 | COLUMBUS, OHIO



C/	AREE	RS	TAT	S																						
1						Tota	al								Reb	ounds										
Yea	ır	GP	GS	Min	Avg	FG	FGA	Pct	3FG	3FGA	Pct	FT	FTA	Pct	Off	Def	Tot	Avg	PF	FO	Ast	TO	Blk	Stl	Pts	Avg
201	8-19*	4	0	6	1.5	0	1	.000	0	0	.000	0	0	.000	0	0	0	0.0	0	0	0	2	0	0	0	0.0
202	21-22	6	0	8	1.3	0	0	.000	0	0	.000	0	0	.000	0	0	0	0.0	0	0	1	0	0	0	0	0.0
TO	ΓAL	6	0	8	1.3	0	0	.000	0	0	.000	0	0	.000	0	0	0	0.0	0	0	1	0	0	0	0	0.0
All ³	k	10	0	14	1.4	0	1	.000	0	0	.000	0	0	.000	0	0	0	0.0	0	0	1	2	0	0	0	0.0
* St	atistics	from	Ohio L	Jniversit	V																					

NOTING CHRIS MCGRAW

- Walk-on who is in his second season at Nebraska after transferring from Division III Otterbein University, where he did not play last season because of injury
- Began his collegiate career at Ohio University in 2018-19, playing in four games and recording two assists in six minutes of action
- Was a teammate of Trey McGowens at Hargrave Military Academy in 2017-18, as the team went 33-4 and was ranked fourth nationally

#21 - JACE PIATKOWSKI | R-FR. | G | 6-3 | 177 | OMAHA, NEB.



CAREE	RS	TAT	S																						
					Tota	ıl								Reb	ounds										
Year	GP	GS	Min	Avg	FG	FGA	Pct	3FG	3FGA	Pct	FT	FTA	Pct	Off	Def	Tot	Avg	PF	FO	Ast	TO	Blk	Stl	Pts	Avg
2020-21	10	0	18	1.8	1	1	1.000	1	1	1.000	1	2	.500	1	1	2	0.2	0	0	0	1	0	0	4	0.4
2021-22	DNF)																							
TOTAL	10	0	18	1.8	1	1	1.000	1	1	1.000	1	2	.500	1	1	2	0.2	0	0	0	1	0	0	4	0.4

NOTING JACE PIATKOWSKI

- Third-year walk-on who played in 10 games in 2020-21, including seven times in Big Ten play
- Made his debut and hit a 3-pointer in a season-high four minutes against McNeese State
- Played at Elkhorn South, averaging 18.6 points and 3.3 rebounds per game as a senior, to earn honorable-mention all-state honors from the Omaha World-Herald
- His father (Eric) played at Nebraska from 1991-94 and spent 14 years in the NBA
- The elder Piatkowski ranks second in school history with 1,934 points and was a two-time All-Big Eight pick and 1994 Big Eight Tournament MVP

WESTERN ILLINOIS 75, NEBRASKA 74



Official Basketball Box Score - Final Western III. at Nebraska 1/09/21 Pinnacle Bank Arena, Lincoln Nebraska vs. Western Illinois Game Time: 7:01 PM Game Duration: 2:08 Attendance: 15,312

Officials: Steve McJunkins, John Floyd, Scott Siville

	111 III 73		colu. I														
			FG	3P	FT	Re	bou	ınds	Fo	uls	TP	۸C	то	ет	Blo	cks	+/-
NO.	Name	Min	M-A	M-A	M-A	OR	DR	TOT	PF	FD	11	~	10	31	BS	BA	+/-
2	Tamell Pearson F	25:02	3-9	0-2	0-0	2	2	4	1	1	6	2	2	1	0	1	12
25	Will Carius F	32:43	4-15	2-8	1-3	3	3	6	5	2	11	1	3	0	0	0	-1
44	Luka Barisic F	19:37	5-11	2-6	0-0	2	7	9	2	1	12	1	2	1	0	0	1
15	Colton Sandage G	17:54	3-9	1-6	0-0	1	2	3	5	0	7	3	1	0	0	0	5
5	Trenton Massner	32:49	8-16	4-8	1-3	0	8	8	5	4	21	1	4	0	0	0	-8
11	Jadrian Flores	15:36	1-2	0-1	0-1	2	4	6	4	2	2	2	1	2	0	1	-5
24	George Dixon	21:52	3-4	0-0	2-3	7	2	9	1	3	8	0	3	0	0	1	-9
22	KJ Lee	08:41	0-2	0-1	1-2	0	2	2	0	1	1	1	0	0	0	0	4
3	Cameron Burrell	20:58	3-8	0-0	1-2	5	3	8	1	4	7	0	1	2	1	0	10
13	Braden Lamar	04:48	0-1	0-1	0-0	0	0	0	1	0	0	0	0	1	0	0	-4
Tean	n					1	1	2			0		1				
Tota	ls		30-77	9-33	6-14	23	34	57	25	18	75	11	18	7	1	3	1

	Shoo	ting By P	eriod
1	1st FG%	13-38	34.2%
1	3PT%	3-15	20.0%
ı	FT%	4-8	50%
1	2 nd FG%	17-39	43.6%
ı	3PT%	6-18	33.3%
1	FT%	2-6	33.3%
ı	GM FG%		39.0%
1	3PT%		27.3%
1	FT%	6-14	42.9%
,	Dear	d Ball Reb	ounds: 2, 0

Shooting By Per
tt FG% 11-33
3PT% 2-11
FT% 8-9
td FG% 12-26
3PT% 3-9
FT% 15-22
M FG% 23-59
3PT% 5-20
FT% 23-31

vebra	aska - 74		, R	ecord: 0	_		_			_	_		_		_	_		
				FG	3P	FT				Fo		TP	ΔS	то	ST		cks	+
NO.	Name		Min	M-A	M-A	M-A	OR	DR	TOT	PF	FD		?	?	٠.	BS	BA	-
13	Derrick Walke	er F	28:13	1-3	0-1	2-2	2	6	8	2	2	4	0	1	0	1	0	-3
0	C.J. Wilcher	(32:12	2-4	2-4	1-2	0	3	3	3	1	7	1	3	0	0	0	
1	Alonzo Verge	Jr. C	34:28	9-20	1-2	7-9	2	11	13	2	5	26	5	3	0	1	1	-
2	Trey McGowe	ns C	25:43	3-6	0-0	3-6	1	2	3	3	5	9	0	2	3	0	0	1
5	Bryce McGow	ens C	39:21	7-18	1-6	10-12	0	6	6	1	7	25	0	2	1	0	0	-
30	Keisei Tomina	aga	17:53	1-5	1-5	0-0	0	1	1	0	4	3	0	0	3	0	0	-
32	Wilhelm Breid	lenbach	11:38	0-3	0-2	0-0	0	0	0	4	1	0	0	1	1	1	0	
23	Keon Edward	S	06:12	0-0	0-0	0-0	1	0	1	2	0	0	0	0	0	0	0	1
14	Trevor Lakes		04:20	0-0	0-0	0-0	0	0	0	1	0	0	0	0	0	0	0	
Tear	n						1	1	2			0		0				
Tota	ıls			23-59	5-20	23-31	7	30	37	18	25	74	6	12	8	3	1	
													Т	echr	nical	Fou	ls: N	IC
		WU	N	EB	De	ints fro			WU	NE	В	-						
Bigg	est lead	7 (1 st 13:57)	7 (1 5	t 6:54)		irnove		_	16	21	_	Pe	rioa	by P			TOT	9
Best	Scoring Run	9 (2 nd 10:41	12 (1 5	t 11:37		int			42	30		\vdash		ist	211	Ia	101	4
	l Changes		12			cond (Char	nce	22	8	٦	W	ΛU	33	4:	2	75	ı
	s Tied		9		Fa	st Brea	aks		2	13	3		_		Ι.	_ †		1
Time	with Lead	19:02	16	:37	Be	ench			18	3	_	N	EΒ	32	43	2	74	П

				Techn	ical Fo	uls: NO	1(
Points from	WU	NEB	Perio	d by P	eriod S	Scoring	ì
Turnovers	16	21		1st	2nd	TOT	1
Paint	42	30					1
Second Chance	22	8	WU	33	42	75	ı
Fast Breaks	2	13	NEB	-00	42	74	1
Bench	18	3	NEB	32	42	/4	ı

NEBRASKA 74, SAM HOUSTON 65



Official Basketball Box Score - Final Sam Houston at Nebraska 11/12/21 Pinnacle Bank Arena, Lincoln, NE Nebraska vs. Sam Houston Game Time: 7:31 PM Game Duration: 2:10 Attendance: 15,474

Officials: Tim Stewart, Bryan Anslinger, Kirk Smith

Jaili	Houston - 65		T/L	cora: 1	-1													
				FG	3P	FT	Re	bou	nds	Fo	uls	ΤD	46	то	ет	Blo	cks	+/-
NO.	Name		Min	M-A	M-A	M-A	OR	DR	TOT	PF	FD	11	~	10	31	BS	BA	+/-
12	Tristan Ikpe	H	26:33	2-4	0-0	0-0	3	3	6	5	1	4	1	1	1	1	0	-9
1	Savion Flagg	G	35:37	12-22	5-10	2-6	3	8	11	2	5	31	2	6	1	0	2	-12
3	Demarkus Lampley	G	35:58	2-14	2-9	1-2	0	4	4	2	0	7	2	2	0	0	2	-13
11	Javion May	G	16:47	3-5	0-1	2-2	2	1	3	4	1	8	1	0	0	0	0	-15
24	Donte Powers	G	16:41	1-7	1-4	0-0	2	3	5	4	2	3	1	2	0	0	1	6
13	Jaden Ray		27:46	3-6	0-2	0-0	0	1	1	4	2	6	3	4	1	0	1	-9
40	Kian Scroggins		13:11	0-0	0-0	2-4	1	7	8	5	3	2	0	1	0	0	0	0
2	Jarren Cook		16:20	1-4	1-4	1-2	1	0	1	1	1	4	0	0	0	0	0	1
10	Damon Nicholas Jr.		05:51	0-2	0-0	0-0	1	0	1	2	0	0	0	0	1	0	0	7
54	Kuba Karwowski		05:16	0-0	0-0	0-0	0	0	0	1	0	0	0	1	0	0	0	-1
Tear	n						3	2	5			0		1				_
Tota	ls			24-64	9-30	8-16	16	29	45	30	15	65	10	18	4	1	6	-9
					•						-			I Ear	.1 7		0.00	10.0

st FG%	ng By Pe 11-32	34.4%
3PT%	7-17	41.2%
FT%	3-4	75%
nd FG%	13-32	40.6%
3PT%	2-13	15.4%
FT%	5-12	41.7%
SM FG%	24-64	37.5%
3PT%	9-30	30.0%
FT%	8-16	50.0%

											- 1	ecni	nicai	Fou	IS: I	eam	2	9:01			
Nebra	ıska - 74		Re	cord: 1	-1																
				FG	3P	FT	Re	bou	ınds	Fo	uls		•	то	~=	Blo	cks	+/-	Shooti	ng By Pe	riod
NO.	Name		Min	M-A	M-A	M-A	OR	DR	TOT	PF	FD	IP	AS	10	51	BS	BA	+/-	1st FG%	9-28	32.1%
11	Lat Mayen	F	18:12	0-4	0-4	0-0	0	0	0	0	0	0	0	1	0	0	0	8	3PT%	2-13	15.4%
13	Derrick Walker	F	19:39	2-2	0-0	3-4	3	5	8	4	4	7	0	2	1	2	0	11	FT%	7-13	53.8%
1	Alonzo Verge Jr.	G	30:26	4-16	0-4	5-8	0	1	1	1	6	13	7	3	4	0	0	17	2 nd FG%	13-26	50.0%
2	Trey McGowens	G	32:50	2-5	0-0	4-6	0	9	9	2	6	8	2	2	0	1	0	-1	3PT%	2-9	22.2%
5	Bryce McGowens	G	35:42	9-13	4-7	7-9	1	4	5	2	7	29	1	1	0	1	0	15	FT%	19-23	82.6%
0	C.J. Wilcher		18:48	1-4	0-3	1-2	1	3	4	0	1	3	0	1	1	0	0	-3	GM FG%	22-54	40.7%
30	Keisei Tominaga		10:08	0-2	0-2	0-0	1	1	2	0	0	0	0	0	0	0	0	-9	3PT%	4-22	18.2%
32	Wilhelm Breidenbach		16:59	1-3	0-1	1-1	1	2	3	5	2	3	0	1	1	1	0	3	FT%	26-36	72.2%
23	Keon Edwards		02:16	0-1	0-1	0-0	0	0	0	2	0	0	0	0	0	0	0	-2	Dead	3all Rebo	unds: 3, 0
35	Eduardo Andre		15:00	3-4	0-0	5-6	2	5	7	0	4	11	0	0	1	1	1	6			
Tear	n						1	0	1			0		0							
Tota	ls			22-54	4-22	26-36	10	30	40	16	30	74	10	11	8	6	1	9			
										T	L	! -	1-		·		nd a	0.07			

SHSU NEB

10 (1 st 7:22) 11 (2 nd 0:35) Best Scoring Run 9 (1 st 8:28) 9 (2 nd 11:00)

		22-54	4-22	26-36	10	30	40	16	30	74	10	11	8	6	1	9
								Tecl	nni	cal F	ouls	: McC	Sow	ens	2 nd 1	9:27
SHSU	NE	_	Poi	nts froi	n	S	HSU	NE	В	Pe	riod	bv P	erio	d S	corino	1
10 (1 st 7:22)			Tur	novers		Т	8	18				1st	2	nd	TOT	٦
9 (1 st 8:28)	9 (2 nd	11:00)	Pair	nt		Т	24	36	П	-		1	Τ.			1
	4			ond Cl		е	14	14		Si	HSU	32	1 3	33	65	
	4		Fas	t Break	s	Т	2	6	٦		IEB	27		17	74	1
21:05	16:4	40	Ber	nch		Т	12	17	П	"	IEB	27	1 4	+/	14	1
SamHouston#4	0 2nd half	11:58 +												•		_

	IGHTO	141-1-1	D. V. D. L.	a. w 4.
-/-		1/1/2/24	-//	AVE VI



Official Basketball Box Score - Fina **Creighton at Nebraska** 11/16/21 Phnacle Bank Arena, Lincoln Nebraska vs Creighton

reig	phton - 77	R	ecord: 3	3-0																
			FG	3P	FT	Re	bou	nds	Fo	uls		••		^	Blo	cks		Shootii	ng By Pe	eriod
NO.	Name	Min	M-A	M-A	M-A	OR	DR	TOT	PF	FD	IP	AS	10	51	BS	BA	+/-	1st FG%	15-29	51.7%
24	Arthur Kaluma F	12:07	2-3	0-0	0-1	0	0	0	3	1	4	0	2	0	1	0	2	3PT%	4-11	36.4%
44	Ryan Hawkins F	36:22	5-10	3-7	2-2	6	4	10	3	1	15	5	0	1	2	1	7	FT%	6-11	54.5%
11	Ryan Kalkbrenner C	26:50	5-9	0-0	2-4	4	5	9	1	3	12	1	1	0	3	2	12	2 nd FG%	13-31	41.9%
2	Ryan Nembhard G	33:24	6-11	4-5	6-9	1	4	5	3	8	22	5	5	2	0	0	6	3PT%	6-12	50.0%
5	Alex O'Connell G	36:55	5-14	2-8	1-2	0	9	9	0	1	13	2	4	1	0	0	8	FT%	5-9	55.6%
1	KeyShawn Feazell	10:56	1-3	0-0	0-1	0	3	3	1	2	2	1	0	0	0	1	-3	GM FG%	28-60	46.7%
4	Shereef Mitchell	16:38	2-6	0-1	0-0	0	2	2	2	1	4	0	4	0	0	1	6	3PT%	10-23	43.5%
23	Trey Alexander	26:48	2-4	1-2	0-1	0	8	8	1	1	5	2	0	1	1	0	2	FT%	11-20	55.0%
Tear	m					2	2	4			0		0					Dead	Jali Rebo	ounds: 1, 0
Tota	als		28-60	10-23	11-20	13	37	50	14	18	77	16	16	5	7	5	8			

√ebra	ıska - 69	Re	cord: 1-																	
			FG	3P	FT	Re	bou	nds	Fo	uls	тр	ΔS	то	ςτ	Blo	cks	+/-	Shooti	ng By Pe	
NO.	Name	Min	M-A	M-A	M-A	OR	DR	TOT	PF	FD		~		٥.	BS	BA	.,-	1st FG%	12-36	33.3%
11	Lat Mayen F	20:40	2-6	2-4	3-5	0	5	5	4	2	9	0	1	0	0	1	-1	3PT%	8-15	53.3%
13	Derrick Walker F	18:41	0-2	0-0	0-0	3	2	5	2	0	0	3	1	0	2	1	-3	FT%	4-5	80%
1	Alonzo Verge Jr. G	22:19	5-15	0-1	0-0	1	4	5	2	3	10	4	1	1	0	1	-13	2 nd FG%	14-34	41.2%
2	Trey McGowens G	09:42	0-2	0-0	2-2	2	1	3	0	1	2	2	1	1	1	1	-9	3PT%	2-11	18.2%
5	Bryce McGowens G	28:44	3-10	0-3	0-0	0	5	5	3	0	6	0	1	0	0	0	-7	FT%	3-4	75%
32	Wilhelm Breidenbach	17:11	1-5	1-3	0-0	0	2	2	3	1	3	2	0	0	2	0	-7	GM FG%	26-70	37.1%
0	C.J. Wilcher	31:56	6-11	3-6	0-0	1	3	4	1	2	15	1	1	2	0	1	-3	3PT%	10-26	38.5%
30	Keisei Tominaga	10:20	0-2	0-1	0-0	0	0	0	0	1	0	0	0	1	0	1	0	FT%	7-9	77.8%
35	Eduardo Andre	12:36	1-5	0-0	2-2	0	3	3	1	1	4	0	1	1	0	1	-13	Dead	Ball Rebo	unds: 0,
10	Kobe Webster	22:48	8-11	4-7	0-0	0	1	1	2	3	20	2	0	2	0	0	9			
23	Keon Edwards	05:03	0-1	0-1	0-0	1	1	2	0	0	0	1	0	1	0	0	7			
Tean	n					1	0	1			0		0							
Tota	ls		26-70	10-26	7-9	9	27	36	18	14	69	15	7	9	5	7	-8			
					•							Т	ech	nical	Fou	ıls: N	ONE			

· otalo		20 10	10 20	,	,	-, 0	Ö	10 11	0	٥	•	0	
										Т	echr	ical Fo	ouls: N
	CRE	NEB	Poin	ts fro	nm	CF	RF	NEB	Do	riod	by D	riad C	Scoring
Biggest lead	19 (1 st 10:27)	A (A STADIATI				O.	~_		Pe	riou	Dy P	eriou s	coring
			Turr	nove	'S	1 7	7	24			1st	2nd	TOT
Best Scoring Run	13 (1 st 15:10)	9 (1 st 4:42)	Pain	ıt		3	4	30					
Lead Changes	1		Seco	ond C	Chan	ce 1	2	9	C	RE	40	37	77
Times Tied	1		Fast	Brea	iks	1	0	8	٠.		-00	-00	
Time with Lead	37:09	01:27	Ben	ch		1	1	42	N	EB	36	33	69

NEBRASKA 78, IDAHO STATE 60



Biggest lead

Lead Changes Times Tied Time with Lead

Official Basketball Box Score - Final Idaho St. at Nebraska

Officials: Lewis Garrison, Brian McNutt, Steve Honacki

daho	St 60		Re	cord: 1-	3													
				FG	3P	FT	Re	bοι	ınds	Fo	uls	тп	AS	то	от	Blo	cks	+/
NO.	Name		Min	M-A	M-A	M-A	OR	DR	TOT	PF	FD	11-	AS	10	31	BS	ВА	+/-
13	Daxton Carr	F	28:11	2-5	2-5	0-0	0	2	2	3	0	6	1	0	1	0	0	-2
25	Brayden Parker	С	27:48	3-5	0-2	1-2	0	3	3	3	2	7	3	1	1	1	0	-2
2	Tarik Cool	G	30:54	4-6	2-3	0-1	0	3	3	3	2	10	1	5	1	0	0	-20
5	Austin Smellie	G	31:04	3-10	2-6	4-4	1	3	4	1	6	12	3	2	2	0	1	-22
20	Robert Ford III	G	32:12	4-9	3-8	2-3	0	3	3	0	4	13	0	3	0	0	0	-18
0	AJ Burgin		02:34	1-2	1-2	1-2	1	0	1	0	1	4	0	1	0	0	0	-3
32	Zach Visentin		10:53	0-2	0-0	0-0	1	0	1	0	1	0	0	0	0	0	0	-20
22	Jared Rodriguez		10:30	1-2	1-2	0-0	1	2	3	2	1	3	0	1	0	0	0	4
4	Emmit Taylor III		10:47	1-7	1-7	0-0	0	1	1	2	0	3	1	0	0	0	0	-3
1	Liam Sorensen		05:14	0-1	0-1	0-0	0	1	1	0	0	0	1	1	0	0	0	3
3	Malik Porter		04:37	1-1	0-0	0-2	2	0	2	0	1	2	1	1	0	1	0	1
14	Kyle Karstetter		01:19	0-1	0-1	0-0	0	0	0	0	0	0	0	0	0	0	0	4
24	Pablo Tamba		01:19	0-0	0-0	0-0	0	1	1	0	0	0	0	0	0	0	0	4
34	Gedeon Buzangu		01:19	0-0	0-0	0-0	0	0	0	0	0	0	0	0	0	0	0	4
44	Louis Stormark		01:19	0-0	0-0	0-0	1	0	1	0	0	0	0	0	0	0	0	4
Tear	n						3	2	5			0		0				
Tota	ls			20-51	12-37	8-14	10	21	31	14	18	60	11	15	5	2	1	-18
													T	echr	ical	Foul	e··N	ON

	Shooti	ng By Pe	riod
1 st	FG%	11-26	42.3%
	3PT% FT%	7-19 2-2	36.8% 100%
2 nd	FG%	9-25	36.0%
	зрт%	5-18	27.8%
	FT%	6-12	50%
GM	FG%	20-51	39.2%
	3PT%	12-37	32.4%
	FT%	8-14	57.1%
	Dead	Ball Rebo	unds: 2, 0

lebra	ska - 78		Red	ord: 2-2														_
				FG	3P	FT	Re	bou	nds	Fo	uls	TΡ	AS	то	ет	Blo	cks	+/
NO.	Name		Min	M-A	M-A	M-A	OR	DR	TOT	PF	FD	11-	AS	10	31	BS	BA	+/
11	Lat Mayen	F	18:12	3-7	2-5	0-0	0	2	2	0	0	8	2	0	1	0	0	6
13	Derrick Walker	F	20:35	5-5	0-0	4-5	0	3	3	2	5	14	0	2	0	0	0	13
23	Keon Edwards	F	15:16	1-1	0-0	0-0	0	0	0	1	0	2	0	0	0	0	0	-5
1	Alonzo Verge Jr.	G	20:53	5-10	1-2	0-0	0	4	4	3	1	11	4	1	2	0	0	3
5	Bryce McGowens	G	26:40	3-6	0-1	0-0	1	6	7	1	2	6	3	1	1	1	0	1
0	C.J. Wilcher		23:25	4-5	2-3	0-0	2	2	4	1	0	10	2	2	3	0	0	2
10	Kobe Webster		28:29	3-6	0-0	1-1	0	3	3	3	2	7	5	0	1	0	0	2
30	Keisei Tominaga		16:59	4-7	1-4	2-3	0	1	1	1	2	11	0	0	0	0	0	1.
32	Wilhelm Breidenbach		16:27	3-6	2-5	1-2	1	2	3	3	2	9	2	0	0	0	0	1
14	Trevor Lakes		05:13	0-2	0-2	0-0	0	1	1	1	0	0	0	0	0	0	1	-8
35	Eduardo Andre		05:13	0-2	0-1	0-0	2	0	2	2	0	0	0	2	0	0	1	-8
4	Jackson Cronin		01:19	0-0	0-0	0-0	0	0	0	0	0	0	0	0	0	0	0	-4
15	Chris McGraw		01:19	0-0	0-0	0-0	0	0	0	0	0	0	0	0	0	0	0	-4
Tean	n				•	•	0	1	1			0		0				
Tota	le			31-57	8-23	8-11	6	25	31	18	14	78	18	8	8	1	2	1

	Shooti	ng By Pe	eriod
1 st	FG%	17-30	56.7%
	3РТ%	6-13	46.2%
	FT%	1-2	50%
2 nd	FG%	14-27	51.9%
	3PT%	2-10	20.0%
	FT%	7-9	77.8%
GM	FG%	31-57	54.4%
	3PT%	8-23	34.8%
	FT%	8-11	72.7%
	Dead	Ball Rebo	unds: 2, 0

							ie	cnnica	ii rouis:
•	ISU	NEB	Points from	ICII	NEB	<u> </u>			
Biggest lead	3 (1 st 14:36)	26 (2 nd 5:14)	Turnovers	6	25	Peri	1st	2nd	TOT
Best Scoring Run	6(1st 14:36)	11(1 st 11:00)		14	42				
Lead Changes		6	Second Chance	8	7	ISI	J 31	29	60
Times Tied		3	Fast Breaks	1	4	NE	B 41	37	78
Time with Lead	02:07	36:49	Bench	12	37	IVE	5 41	31	70

NEBRASKA 82, SOUTHERN 59



Official Basketball Box Score - Final Southern U. at Nebraska

Game Time: 3:01 PM Game Duration: 1:53 Attendance: 15,255

Officials: Larry Scirotto, Kelly Pfeifer, King Whetstone

			FG	3P	FT	Re	bοι	ınds	Fo	uls	ΤP	46	то	ет	Blo	cks	+/-	Н
NO.	Name	Min	M-A	M-A	M-A	OR	DR	TOT	PF	FD	11	~	10	31	BS	BA	+/-	l
0	Terrell Williams Jr. F	33:57	3-10	0-2	2-2	0	4	4	4	2	8	2	2	2	0	0	-28	l
12	Damien Sears F	16:20	0-2	0-0	0-0	1	2	3	3	0	0	0	2	0	0	0	-9	
3	P.J. Byrd G	34:08	1-6	0-2	0-0	1	4	5	2	1	2	6	2	0	0	0	-16	l
5	Jayden Saddler G	30:10	4-12	0-0	0-0	1	4	5	3	4	8	3	3	0	0	1	-20	ı
35	Tyrone Lyons G	20:04	4-9	1-2	0-0	0	2	2	2	1	9	0	0	1	1	0	-16	ı
22	Brion Whitley	23:45	5-14	4-11	3-3	1	2	3	3	3	17	1	2	1	0	1	-5	ı
2	J'Quan Ewing	23:40	4-7	0-1	2-2	2	3	5	1	3	10	0	4	1	0	1	-14	l
4	Isaiah Rollins	06:33	0-3	0-2	0-0	0	1	1	3	0	0	0	0	0	0	0	-6	ı
30	Brendon Brooks	08:16	1-1	1-1	1-1	0	0	0	1	3	4	0	0	0	0	0	-5	ı
20	Gavin Harris	03:07	0-1	0-0	1-2	0	0	0	1	1	1	0	1	0	0	0	4	l
Tear	n					2	0	2			0		0					l
Tota	ıls		22-65	6-21	9-10	8	22	30	23	18	59	12	16	5	1	3	-23	l

Record: 1-4

4et ECe/		
15. LQ%	10-30	33.3%
3PT%	1-7	14.3%
FT%	1-1	100%
2 nd FG%	12-35	34.3%
3PT%	5-14	35.7%
FT%	8-9	88.9%
GM FG%	22-65	33.8%
3PT%	6-21	28.6%
FT%	9-10	90.0%

	0				
12	16	5	1	3	-23
1	ech	nical	Fou	ıls: N	IONE

37 59

Nebra	ıska - 82		Re	cord: 3	-2													
				FG	3P	FT	Re	bou	nds	Fo	uls	тр	40	то	ет	Blo	cks	+/-
NO.	Name		Min	M-A	M-A	M-A	OR	DR	TOT	PF	FD	-	2	2	5	BS	BA	+/-
11	Lat Mayen	F	17:07	1-4	0-3	0-0	0	1	1	1	0	2	0	1	0	0	0	9
13	Derrick Walker	F	22:46	7-8	0-0	1-2	0	4	4	3	3	15	3	2	0	2	0	21
23	Keon Edwards	F	10:24	0-2	0-2	0-0	0	1	1	1	0	0	0	2	0	0	0	-4
1	Alonzo Verge Jr.	G	24:53	4-5	0-0	6-6	0	6	6	1	3	14	4	4	0	0	0	23
5	Bryce McGowens	G	30:35	4-9	0-4	10-10	1	10	11	4	8	18	4	4	2	1	1	24
0	C.J. Wilcher		25:21	1-3	1-3	0-0	0	2	2	2	0	3	4	1	0	0	0	22
10	Kobe Webster		19:03	1-4	1-3	3-4	1	1	2	0	2	6	1	0	2	0	0	9
30	Keisei Tominaga		11:01	3-6	2-5	3-4	0	2	2	1	2	11	0	0	0	0	0	8
32	Wilhelm Breidenbach		19:11	2-4	0-2	0-2	0	4	4	3	1	4	1	1	0	0	0	5
35	Eduardo Andre		12:59	4-5	0-0	0-0	1	1	2	2	3	8	1	0	0	0	0	7
14	Trevor Lakes		03:13	0-1	0-1	1-2	0	0	0	0	1	1	0	0	0	0	0	-1
4	Jackson Cronin		02:25	0-0	0-0	0-0	0	1	1	0	0	0	0	0	0	0	0	-5
15	Chris McGraw		01:02	0-0	0-0	0-0	0	0	0	0	0	0	0	0	0	0	0	-3
Tean	n						0	2	2			0		0				
Tota	İs			27-51	4-23	24-30	3	35	38	18	23	82	18	15	4	3	1	23

3PT% 1-14 7.1% FT% 12-13 92.3% 2nd FG% 14-23 60.9% 3PT% 3-9 33.3% FT% 12-17 70.6% GM FG% 27-51 52.9% 3PT% 4-23 17.4%	3PT% 1-14 7.1% FT% 12-13 92.3% 2nd FG% 14-23 60.9% 3PT% 3-9 33.3% FT% 12-17 70.6% GM FG% 27-51 52.9% 3PT% 4-23 17.4%	Shooti	ng By Pe	eriod
FT% 12-13 92.3% 2nd FG% 14-23 60.9% 3PT% 3-9 33.3% FT% 12-17 70.6% GM FG% 27-51 52.9% 3PT% 4-23 17.4%	FT% 12-13 92.3% 2nd FG% 14-23 60.9% 3PT% 3-9 33.3% FT% 12-17 70.6% GM FG% 27-51 52.9% 3PT% 4-23 17.4% FT% 24-30 80.0%	1st FG%	13-28	46.4%
2nd FG% 14-23 60.9% 3PT% 3-9 33.3% FT% 12-17 70.6% GM FG% 27-51 52.9% 3PT% 4-23 17.4%	2nd FG% 14-23 60.9% 3PT% 3-9 33.3% FT% 12-17 70.6% GM FG% 27-51 52.9% 3PT% 4-23 17.4% FT% 24-30 80.0%	3PT%	1-14	7.1%
3PT% 3-9 33.3% FT% 12-17 70.6% GM FG% 27-51 52.9% 3PT% 4-23 17.4%	3PT% 3-9 33.3% FT% 12-17 70.6% GM FG% 27-51 52.9% 3PT% 4-23 17.4% FT% 24-30 80.0%	FT%	12-13	92.3%
FT% 12-17 70.6% GM FG% 27-51 52.9% 3PT% 4-23 17.4%	FT% 12-17 70.6% GM FG% 27-51 52.9% 3PT% 4-23 17.4% FT% 24-30 80.0%	2nd FG%	14-23	60.9%
GM FG% 27-51 52.9% 3PT% 4-23 17.4%	GM FG% 27-51 52.9% 3PT% 4-23 17.4% FT% 24-30 80.0%	3PT%	3-9	33.3%
3PT% 4-23 17.4%	3PT% 4-23 17.4% FT% 24-30 80.0%	FT%	12-17	70.6%
	FT% 24-30 80.0%	GM FG%	27-51	52.9%
ET% 24.30 90.0%		3PT%	4-23	17.4%
	Dead Ball Rebounds: 5, 0	FT%	24-30	80.0%

	SOU	NEB
Biggest lead	0 (1 st 20:00)	28 (2 nd 2:34)
Best Scoring Run	7 (2 nd 17:08)	9 (2 nd 13:35)
Lead Changes	()
Times Tied		1
Time with Lead	00:00	39:30

	SOU	NEB	ſ	Period	by Pe	eriod S	c
Turnovers	6	23	Ī		1st	2nd	
Paint	20	46	Ì				Т
Second Chance	3	4		SOU	22	37	
Fast Breaks	5	13	ı	NEB	39	43	
Bench	32	33		MER	39	43	

NEBRASKA 79, TENNESSEE STATE 73

Official Basketball Box Score - Final **Tennessee St. at Nebraska** 11/23/21 Phnacle Bank Arena, Lincoh Nebraska vs. Tennessee State

Tenn	essee St 73		, R	ecord: 1	-4													
				FG	3P	FT	Re	ροι	ınds	Fo	uls	TD	۸C	то	ет	Blo	cks	+/-
NO.	Name		Min	M-A	M-A	M-A	OR	DR	TOT	PF	FD	11-	~	10	31	BS	BA	
4	Christian Brown	F	17:22	1-3	1-3	0-0	0	1	1	1	0	3	0	1	1	0	0	-16
11	Kassim Nicholson	F	34:24	6-13	1-4	0-0	5	5	10	3	2	13	1	2	0	0	0	-2
24	Jalen Dupree	F	15:37	1-5	0-2	0-0	1	5	6	3	1	2	1	1	1	0	0	-14
1	Marcus Fitzgerald Jr.	G	26:16	3-7	2-5	1-6	0	2	2	1	3	9	1	4	1	0	0	-25
21	Kenny Cooper	G	34:55	3-5	2-2	1-2	0	3	3	3	1	9	8	1	0	1	0	1
2	Carlos Marshall, Jr.		22:34	2-11	1-6	4-4	0	0	0	5	2	9	1	1	0	0	2	4
23	Emmanuel Dowuona		20:41	2-5	0-0	1-2	4	7	11	2	2	5	0	1	0	1	0	4
20	Dedric Boyd		20:36	8-15	6-11	1-1	0	2	2	2	2	23	1	0	0	0	0	12
15	Hercy Miller		03:57	0-0	0-0	0-0	0	0	0	0	0	0	1	1	0	0	0	1
44	David Acosta		03:38	0-0	0-0	0-0	0	0	0	1	0	0	1	0	0	0	0	5
Tean	n						2	0	2			0		1				
Tota	ıls			26-64	13-33	8-15	12	25	37	21	13	73	15	13	3	2	2	-6
							_						Т	ech	nical	Fou	ls: N	ONE

13-32 10-19 5-7	40.6% 52.6% 71.4%
5-7	71 494
	11.470
13-32	40.6%
3-14	21.4%
3-8	37.5%
26-64	40.6%
13-33	39.4%
8-15	53.3%
	3-14 3-8 26-64 13-33

Nebra	ıska - 79		R	ecord: 4	-2														
NO.	Name		Min	FG M-A	3P M-A	FT M-A			inds TOT		uls FD	ΤP	AS	то	ST	Blo	cks BA	+/-	1 st F
11	Lat Mayen	F	35:49	1-4	1-4	2-2	1	4	5	2	2	5	2	1	1	1	0	12	3F
13	Derrick Walker	F	29:30	7-7	0-0	2-6	0	6	6	3	3	16	0	1	0	1	0	18	F
23	Keon Edwards	F	09:18	1-4	0-3	0-0	0	2	2	1	1	2	0	0	1	0	0	14	2 nd F(
1	Alonzo Verge Jr.	G	32:47	7-11	1-3	3-7	1	4	5	0	6	18	10	2	3	0	1	2	3F
5	Bryce McGowens	G	31:28	5-10	1-5	7-8	1	5	6	1	6	18	4	3	1	0	1	7	F
0	C.J. Wilcher		26:46	5-10	3-7	2-2	0	4	4	1	2	15	1	1	0	0	0	-12	GM F
32	Wilhelm Breidenbach		09:23	0-2	0-1	0-0	0	0	0	3	0	0	0	0	0	0	0	-14	3F
35	Eduardo Andre		05:09	0-0	0-0	1-2	1	0	1	1	1	1	0	1	0	0	0	-5	F
30	Keisei Tominaga		08:00	1-4	0-2	0-0	0	0	0	0	0	2	0	0	0	0	0	0	
10	Kobe Webster		11:50	1-1	0-0	0-0	0	3	3	1	0	2	1	1	0	0	0	8	
Tear	n						2	1	3			0		0					
Tota	ls			28-53	6-25	17-27	6	29	35	13	21	79	18	10	6	2	2	6	
							•			•			Т	echi	nical	Fou	ıls: N	IONE	

1st FG%	ng By Pe 15-29	51.7%
3PT%	3-14	21.4%
FT%	5-8	62.5%
2nd FG%	13-24	54.2%
3PT%	3-11	27.3%
FT%	12-19	63.2%
GM FG%	28-53	52.8%
3PT%	6-25	24.0%
FT%	17-27	63.0%

	TSU	NEB	١.
Biggest lead		10 (1 st 16:11)	
Best Scoring Run	9 (1 st 13:21)	9 (1 st 16:11)	
Lead Changes		10	
Times Tied		7	
Time with Lead	07:24	28:50	

							Juio. 11
oints from	TSU	NEB	Per	iod	by Pe	eriod S	Scoring
urnovers	12	21			1st	2nd	TOT
aint	18	34	TS		41	-00	70
econd Chance	11	9	13	bU	41	32	73
ast Breaks	5	9	NE		38	41	79
Bench	37	20	N	-6	38	41	79

NEBRASKA 83, SOUTH DAKOTA 70



Sout	Dakota - 70		Re	cord: 4																	
				FG	3P	FT	Re	bοι	ınds	Fo	uls	TP	۸0	то	ет	Blo	cks	+/-		ng By Po	
NO.	Name		Min	M-A	M-A	M-A	OR	DR	TOT	PF	FD	11-	~	10	31	BS	BA	+/-	1st FG%	12-27	44.4%
12	Hunter Goodrick	F	29:58	2-2	0-0	2-7	2	5	7	3	5	6	3	3	1	0	0	-4	3PT%	6-13	46.2%
34	Tasos Kamateros	F	25:13	3-6	2-4	0-0	1	4	5	0	2	8	3	1	1	0	1	-20	FT%	5-7	71.4%
3	Xavier Fuller	G	31:54	2-11	1-2	3-6	2	5	7	4	6	8	0	5	1	0	1	-15	2 nd FG%	13-32	40.6%
5	Kruz Perrott-Hunt	G	37:06	7-17	4-9	1-1	0	6	6	4	1	19	3	3	1	1	1	-11	3PT%	6-12	50.0%
11	Mason Archambault	G	23:51	4-10	4-9	0-0	0	2	2	5	1	12	3	1	3	0	0	4	FT%	3-9	33.3%
0	Boogie Anderson		20:01	0-5	0-0	0-0	0	1	1	0	0	0	1	1	0	0	1	-15	GM FG%	25-59	42.4%
25	Damani Hayes		13:24	2-2	0-0	0-0	4	1	5	1	0	4	1	0	1	0	0	-11	3PT%	12-25 8-16	48.0% 50.0%
20	Max Burchill		06:23	1-2	1-1	0-0	1	0	1	1	0	3	1	0	0	0	0	-4	FT%		
24	Kanon Koster		00:45	0-0	0-0	0-0	0	1	1	0	0	0	0	0	0	0	0	2	Dead	Ball Rebo	ounds: 3,
32	Nikola Zizic		11:25	4-4	0-0	2-2	1	2	3	3	1	10	1	2	0	0	0	9			
Tea	n						2	0	2			0		2							
Tota	ls			25-59	12-25	8-16	13	27	40	21	16	70	16	18	8	1	4	-13			
							•			•			Т	echr	nical	Fou	ls: N	ONE			
Nebr	ıska - 83		Re	cord: 5	-2																
				FG	3P	FT	Re	bou	ınds	Fo	uls	тв	ΛS	то	٩т	Blo	cks	+/-		ng By Po	
NO.	Name		Min	M-A	M-A	M-A	OR	DR	TOT	PF	FD		~		٥.	BS	BA	.,-	1st FG%	14-29	48.3%
11	Lat Mayen	F	14:24	1-2	0-0	0-0	0	4	4	4	1	2	1	2	0	1	0	6	3PT%	4-10	40.0%
13	Derrick Walker	F	19:21	6-7	0-0	1-1	1	4	5	1	1	13	0	1	1	1	0	5	FT%	11-13	84.6%
23	Keon Edwards	F	11:54	0-3	0-3	0-0	0	1	1	0	0	0	0	0	0	0	0	-3	2 nd FG%	14-32	43.8%
1	Alonzo Verge Jr.	G	16:17	1-7	0-3	1-1	0	2	2	2	2	3	5	2	1	0	0	3	3PT%	5-13	38.5%
5	Bryce McGowens	G	33:30	6-12	2-5	8-10	2	6	8	1	6	22	4	4	1	1	1	10	FT%	7-13	53.8%
0	C.J. Wilcher		19:59	2-6	1-3	0-0	3	1	4	1	0	5	2	0	0	1	0	7	GM FG%	28-61	45.9%
10	Kobe Webster		28:38	3-10	1-3	2-3	0	0	0	1	2	9	3	0	0	0	0	13	3PT%	9-23	39.1%
00				0-0	0-0	3-5	1	4	5	2	6	3	1	1	5	0	0	8	FT%	18-26	69.2%
32																					
35	Eduardo Andre		11:48	1-2	0-0	1-4	2	3	5	2	2	3	0	0	0	0	0	-1	Dead	Ball Rebo	ounds: 5,

													Т	echr	nical	Fou	ls: N	ONE
Nebra	ıska - 83		Re	cord: 5	-2													
				FG	3P	FT	Re	bou	ınds	Fo	uls	TD	40	то	ет	Blo	cks	+/-
NO.	Name		Min	M-A	M-A	M-A	OR	DR	TOT	PF	FD	11	~	10	31	BS	BA	+/-
11	Lat Mayen	H	14:24	1-2	0-0	0-0	0	4	4	4	1	2	1	2	0	1	0	6
13	Derrick Walker	F	19:21	6-7	0-0	1-1	1	4	5	1	1	13	0	1	1	1	0	5
23	Keon Edwards	F	11:54	0-3	0-3	0-0	0	1	1	0	0	0	0	0	0	0	0	-3
1	Alonzo Verge Jr.	G	16:17	1-7	0-3	1-1	0	2	2	2	2	3	5	2	1	0	0	3
5	Bryce McGowens	G	33:30	6-12	2-5	8-10	2	6	8	1	6	22	4	4	1	1	1	10
0	C.J. Wilcher		19:59	2-6	1-3	0-0	3	1	4	1	0	5	2	0	0	1	0	7
10	Kobe Webster		28:38	3-10	1-3	2-3	0	0	0	1	2	9	3	0	0	0	0	13
32	Wilhelm Breidenbach		20:53	0-0	0-0	3-5	1	4	5	2	6	3	1	1	5	0	0	8
35	Eduardo Andre		11:48	1-2	0-0	1-4	2	3	5	2	2	3	0	0	0	0	0	-1
30	Keisei Tominaga		22:14	8-11	5-6	2-2	0	0	0	2	1	23	2	0	2	0	0	17
4	Jackson Cronin		00:31	0-1	0-0	0-0	0	0	0	0	0	0	0	0	0	0	0	0
15	Chris McGraw		00:31	0-0	0-0	0-0	0	0	0	0	0	0	0	0	0	0	0	0
Tean	n						0	1	1	1 -	_	0		0	1 -			_
Tota	İs			28-61	9-23	18-26	9	26	35	16	21	83	18	10	10	4	1	13

	USD	NEB
Biggest lead	6 (1 st 9:09)	23 (2 nd 4:50)
Best Scoring Run	13 (1 st 12:08)	15 (2 nd 6:25)
Lead Changes		2
Times Tied		1
Time with Lead	05:59	31:31

Points from	USD	NEB	Period	by Po	eriod S	Scoring
Turnovers	7	24		1st	2nd	TOT
Paint	26	36	HOD	35	0.5	70
Second Chance	20	5	USD	35	35	70
Fast Breaks	4	6	NEB	43	40	83
Bench	17	43	NED	43	40	03

Technical Fouls: NONE

NC STATE 104, NEBRASKA 100 (40T)



Official Basketball Box Score - Final **Nebraska at NC State** 12/01/21 PNC Arena, Raleigh 2021-22 Men's Basketball

Officials: Ted Valentine, Bill Covington Jr., Tony Henderson

Nebra	ska - 100	Re	cord: 5	3															
			FG	3P	FT	Re	bou	nds	Fo	uls	TP	۸.	то	ст	Blo	cks	+/-	Shootin	ng By Per
NO.	Name	Min	M-A	M-A	M-A	OR	DR	TOT	PF	FD	II-	АЗ	10	31	BS	BA	+/-	1st FG%	16-28
11	Lat Mayen F	16:10	3-7	2-6	0-0	1	3	4	4	0	8	1	2	1	0	1	-1	3PT%	3-11
13	Derrick Walker	49:44	5-8	0-0	2-2	4	9	13	4	1	12	4	3	2	2	1	-2	FT%	4-4
23	Keon Edwards	04:46	0-1	0-1	0-0	1	0	1	0	0	0	0	0	0	0	0	-7	2 nd FG%	13-35
1	Alonzo Verge Jr.	53:53	11-22	0-0	3-4	1	8	9	5	3	25	11	5	3	0	4	5	3PT%	4-14
5	Bryce McGowens C	57:55	9-23	1-5	5-7	2	7	9	3	8	24	0	0	0	1	4	-4	FT%	1-1
0	C.J. Wilcher	37:38	1-8	0-7	0-0	0	4	4	5	1	2	2	0	2	0	0	5	:OT FG%	11-33
30	Keisei Tominaga	43:27	5-14	5-11	1-1	1	1	2	1	2	16	0	2	2	0	1	-2	3PT%	2-12
32	Wilhelm Breidenbach	14:33	3-6	0-3	0-1	1	1	2	5	2	6	0	2	1	1	0	-1	FT%	6-10
10	Kobe Webster	21:54	3-7	1-4	0-0	0	0	0	2	1	7	0	1	0	0	0	-13	GM FG%	40-96
Tear	n					3	2	5			0		1					3PT%	9-37
Tota	ls		40-96	9-37	11-15	14	35	49	29	18	100	18	16	11	4	11	-4	FT%	11-15
									•		Tech	nica	l Foi	ıle:N	lave	n 2n	de no	Dead I	Ball Rebou

												Tech	nica	Fou	ıls:N	Лаує	n 2 ⁿ	d6:09	Dea	Ball Reb	ounds: 1, 0
NC S	tate - 104		Re	cord: 6-	1																
				FG	3P	FT	Re	bou	nds	Fo	uls	TP	•	то	ОТ.	Blo	cks		Shoo	ing By P	eriod
NO.	Name		Min	M-A	M-A	M-A	OR	DR	тот	PF	FD	IP	AS	10	31	BS	BA	+/-	1st FG%	13-31	41.9%
4	Jericole Hellems	F	49:56	5-18	2-8	3-5	2	5	7	5	4	15	4	4	0	0	0	-10	3PT%	4-11	36.4%
21	Ebenezer Dowuona	F	46:02	2-2	0-0	0-0	5	3	8	3	0	4	0	0	2	8	0	10	FT%	8-9	88.9%
1	Dereon Seabron	G	56:34	11-21	0-2	17-20	7	12	19	4	11	39	4	7	2	0	2	-6	2 nd FG%	11-31	35.5%
3	Cam Hayes	G	25:01	5-14	0-6	3-3	1	3	4	1	3	13	2	2	1	0	0	-2	3PT%	1-13	7.7%
14	Casey Morsell	G	31:43	5-11	2-5	2-3	1	3	4	2	2	14	0	1	2	1	1	8	FT%	9-15	60%
11	Jaylon Gibson		04:47	0-2	0-0	0-0	0	0	0	0	0	0	0	1	0	0	1	-9	:OT FG%	9-28	32.1%
0	Terquavion Smith		45:08	3-14	2-10	1-4	3	8	11	2	3	9	1	3	0	0	0	10	3PT%	1-11	9.1%
10	Breon Pass		23:38	1-7	0-4	1-2	0	7	7	1	1	3	1	0	1	1	0	8	FT%	15-19	78.9%
24	Ernest Ross		09:11	0-0	0-0	2-2	2	1	3	1	2	2	0	1	0	1	0	3	GM FG%	33-90	36.7%
5	Thomas Allen		08:00	1-1	0-0	3-4	2	1	3	0	2	5	0	0	1	0	0	8	3PT%	6-35	17.1%
Tear	n						2	2	4			0		1					FT%	32-43	74.4%
Tota	ls			33-90	6-35	32-43	25	45	70	19	28	104	12	20	9	11	4	4	Dea	Ball Reb	ounds: 8, 0

TOT
100
104
104
2

INDIANA 68, NEBRASKA 55



Official Basketball Box Score - Final **Nebraska at Indiana**

Game Time: 12:00 PM Game Duration: 1:49 Attendance: 17,222

Nebra	ska - 55		Rec	ord: 5-4	(0-1)													
				FG	3P	FT	Re	bou	nds	Fo	uls	ΤP	40	то	ст	Blo	cks	+/-
NO.	Name		Min	M-A	M-A	M-A	OR	DR	TOT	PF	FD	11-	AS	10	31	BS	BA	+/-
11	Lat Mayen	F	13:56	1-4	0-2	0-0	0	2	2	2	0	2	1	0	0	0	1	1
13	Derrick Walker	F	23:40	4-5	0-0	0-1	3	1	4	4	2	8	0	1	2	0	0	-7
1	Alonzo Verge Jr.	G	33:09	6-13	1-2	2-2	0	5	5	3	4	15	3	6	0	0	0	-5
5	Bryce McGowens	G	33:04	3-14	1-5	1-1	0	5	5	3	3	8	1	3	1	0	4	-16
30	Keisei Tominaga	G	21:47	2-7	1-5	0-0	0	3	3	1	0	5	0	0	1	0	0	-4
0	C.J. Wilcher		23:48	1-4	1-4	0-0	0	3	3	0	0	3	1	2	1	0	0	-13
10	Kobe Webster		18:04	3-9	1-3	0-0	0	1	1	0	1	7	2	0	2	0	0	-11
35	Eduardo Andre		14:27	1-2	0-0	0-0	1	2	3	1	1	2	1	2	2	0	0	-7
32	Wilhelm Breidenbach		16:51	2-3	0-1	1-1	0	4	4	4	1	5	0	0	0	1	0	-5
23	Keon Edwards		01:14	0-0	0-0	0-0	0	0	0	0	0	0	0	0	0	0	0	2
Tean	n						1	1	2			0		0				
Tota	ls			23-61	5-22	4-5	5	27	32	18	12	55	9	14	9	1	5	-13

Shooti	ng By Pe	eriod
1 st FG%	9-30	30.0%
3PT%	1-10	10.0%
FT%	3-3	100%
2 nd FG%	14-31	45.2%
3PT%	4-12	33.3%
FT%	1-2	50%
GM FG%	23-61	37.7%
3PT%	5-22	22.7%
FT%	4-5	80.0%
Dead	Ball Rebo	ounds: 0, 0

NO	Momo		Min				٠,	nn n	р то	rlo	e er	, I IP	N2	1.0	101	De	D.A	+/-	401
				FG	3P	FT	Т	Rebo	ounds	s F	ouls	3 70	AS	то	ет	BI	ocks	+/-	
India	na - 68		Re	cord: 7-1	1 (1-0)														
													T	echr	nical	Fou	ıls::N	ONE	
Tota	ls			23-61	5-22	4-5	5	27	32	18	12	55	9	14	9	1	5	-13	ì
Tear	n						1	1	2			0		0					i
23	Keon Edwards		01:14	0-0	0-0	0-0	0	0	0	0	0	0	0	0	0	0	0	2	ı
32	Wilhelm Breidenbach		16:51	2-3	0-1	1-1	0	4	4	4	1	5	0	0	0	1	0	-5	
35	Eduardo Andre		14:27	1-2	0-0	0-0	1	2	3	1	1	2	1	2	2	0	0	-7	ıl
10	Kobe Webster		18:04	3-9	1-3	0-0	0	- 1	1	0	1	7	2	0	2	0	0	-11	1 :
0	C.J. Wilcher		23:48	1-4	1-4	0-0	0	3	3	0	0	3	1	2	1	0	0	-13	GM
30	Keisei Tominaga	G	21:47	2-7	1-5	0-0	0	3	3	1	0	5	0	0	1	0	0	-4	
5	Bryce McGowens	G	33:04	3-14	1-5	1-1	0	5	5	3	3	8	1	3	1	0	4	-16	
1	Alonzo Verge Jr.	G	33:09	6-13	1-2	2-2	0	5	5	3	4	15	3	6	0	0	0	-5	2nd
13	Derrick Walker	F	23:40	4-5	0-0	0-1	3	- 1	4	4	2	8	0	1	2	0	0	-7	11 1

India	na - 68			Re	cord: 7-	1 (1-0)													
					FG	3P	FT	Re	ebοι	ınds	Fo	uls	ΤP	AS	то	ст	Blo	cks	+/-
NO.	Name			Min	M-A	M-A	M-A	OR	DR	TOT	PF	FD	IP	AS	10	51	BS	BA	+/-
12	Miller Kopp		F	23:53	0-5	0-2	0-0	1	2	3	1	1	0	3	4	0	0	1	0
23	Trayce Jacks	on-Davis	F	35:22	5-11	0-0	4-5	0	7	7	1	4	14	0	4	3	4	0	6
25	Race Thomps	on	F	30:06	5-9	0-2	1-2	2	9	11	1	4	11	2	0	1	1	0	12
0	Xavier Johnson	on	G	15:32	1-5	0-1	6-6	1	5	6	3	4	8	0	1	1	0	0	7
45	Parker Stewa	rt	G	24:45	3-7	3-6	0-0	0	3	3	2	0	9	0	0	0	0	0	2
1	Rob Phinisee			24:28	2-7	1-3	0-0	2	2	4	2	1	5	3	2	1	0	0	6
3	Anthony Leal			12:23	1-1	1-1	0-0	0	1	1	1	0	3	2	1	1	0	0	9
53	Tamar Bates			24:39	4-9	3-7	2-2	0	0	0	0	2	13	0	1	0	0	0	16
22	Jordan Geron	imo		05:32	1-2	0-0	1-2	1	1	2	1	1	3	0	1	0	0	0	4
2	Michael Durr			03:20	1-1	0-0	0-0	1	1	2	0	1	2	0	0	0	0	0	3
Tear	n							0	2	2			0		1				
Tota	ils				23-57	8-22	14-17	8	33	41	12	18	68	10	15	7	5	1	13
														Τe	chn	ical	Foul	s::N	ONE
		NEB	T	IN	D	Doin	ts from		NE	ъ	IND	1 =						_	
Bigg	jest lead	10 (1 st 13:26	6)	15 (2 nd	9:13)		overs		1		21	P	erio	d by					
Best	Scoring Run	9(1 st 15:45	ì	8(2 nd	9:13)	Pain		2	-	28	╁┝		1s	1 2	nd	TO	_		
	Changes	21. 10.10	2			Second Chan				-	6	1	NEB	22	2	33	55	i	
Time	es Tied		2			Fast Breaks			9	9	12	11	IND	26	,	42	68	,	
Time	with Lead	12:30		24:	34	Beno	:h		1	7	26] L	IIVD	20	,	42	00	'	

	1		00.770
0	3PT%	4-12	33.3%
6	FT%	0-0	0%
12	2 nd FG%	12-27	44.4%
7	3PT%	4-10	40.0%
2	FT%	14-17	82.4%
	GM FG%	23-57	40.4%
9	3PT%	8-22	36.4%
16	FT%	14-17	82.4%
4	Dead	Ball Rebo	ounds: 2, 1
3			
13			

+/-	Shooti	ng By Pe	eriod
+/-	1st FG%	11-30	36.7%
0	3PT%	4-12	33.3%
6	FT%	0-0	0%
12	2 nd FG%	12-27	44.4%
7	3PT%	4-10	40.0%
2	FT%	14-17	82.4%
6	GM FG%	23-57	40.4%
9	3PT%	8-22	36.4%
16	FT%	14-17	82.4%
4	Dead	Ball Rebo	unds: 2, 1
3			

MICHIGAN 102, NEBRASKA 67



Official Basketball Box Score - Final **Michigan at Nebraska** 12/07/21 Pinnacle Bank Arena, Lincoln Nebraska vs. Michigan

Game Time: 6:01 PM Game Duration: 1:56 Attendance: 15,426

			FG	3P	FT	Re	bou	nds	Fo	uls	TP	AS	то	ст	Blo	cks	+/-
NO.	Name	Min	M-A	M-A	M-A	OR	DR	TOT	PF	FD	11-	AS	10	31	BS	ВА	+/-
23	Brandon Johns Jr. F	21:00	6-9	2-3	6-7	1	4	5	3	5	20	0	2	1	0	1	12
1	Hunter Dickinson C	29:04	7-14	1-3	0-0	6	6	12	2	3	15	3	2	0	1	2	17
12	DeVante' Jones G	25:02	1-5	1-3	0-0	2	3	5	2	3	3	8	0	3	1	0	25
22	Caleb Houstan G	27:00	6-9	4-7	0-0	0	6	6	2	0	16	3	3	2	0	0	22
55	Eli Brooks G	27:29	3-10	2-8	2-2	1	2	3	1	2	10	2	0	0	0	0	25
5	Terrance Williams II	21:52	9-12	3-3	1-1	2	3	5	0	1	22	3	1	0	0	0	34
10	Frankie Collins	14:58	1-4	0-1	0-2	0	2	2	3	1	2	3	0	0	0	0	10
3	Zeb Jackson	15:07	2-4	1-3	0-0	0	5	5	2	0	5	1	2	0	0	0	18
2	Kobe Bufkin	10:24	2-5	1-1	0-0	1	5	6	1	0	5	1	2	1	0	0	5
44	Jaron Faulds	06:36	2-4	0-0	0-0	1	0	1	2	0	4	0	0	0	0	0	7
13	Ian Burns	01:28	0-0	0-0	0-0	0	0	0	0	0	0	1	0	0	0	0	2
Tear	n					1	3	4			0		0				
Tota	ls		39-76	15-32	9-12	15	39	54	18	15	102	25	12	7	2	3	35
												Τa	chni	l leni	Foul	•••NI	JNE

Г	Shooti	ng By Pe	riod
15	FG%	18-36	50.0%
Ш	3PT%	9-22	40.9%
Ш	FT%	6-6	100%
2 ⁿ	d FG%	21-40	52.5%
Ш	3PT%	6-10	60.0%
	FT%	3-6	50%
GI	M FG%	39-76	51.3%
П	3PT%	15-32	46.9%
IL	FT%	9-12	75.0%
	Dead	Ball Rebo	unds: 1, 0

lebra	ska - 67	Re	cord: 5-	5 (0-2)													
			FG	3P	FT	Re	bou	ınds	Fo	uls	ΤP	AS	то	ст	Blo	cks	+/-
NO.	Name	Min	M-A	M-A	M-A	OR	DR	TOT	PF	FD	11-	АЗ	10	31	BS	BA	+/-
11	Lat Mayen F	20:17	1-5	1-5	1-2	1	2	3	2	2	4	0	1	0	1	0	-14
13	Derrick Walker F	18:14	0-0	0-0	1-2	1	3	4	2	1	1	0	0	0	1	0	-13
1	Alonzo Verge Jr.	29:50	12-21	1-3	6-6	2	6	8	2	6	31	3	4	0	0	1	-22
5	Bryce McGowens C	27:05	2-9	0-4	4-5	2	4	6	0	4	8	1	0	0	0	1	-23
30	Keisei Tominaga C	33:24	4-14	3-11	0-0	0	3	3	0	0	11	1	0	0	0	0	-25
0	C.J. Wilcher	18:09	1-8	0-5	0-0	0	2	2	1	0	2	0	0	1	0	0	-20
35	Eduardo Andre	11:56	0-0	0-0	4-6	4	2	6	5	3	4	0	2	1	1	0	-13
32	Wilhelm Breidenbach	14:18	2-7	0-2	0-0	3	1	4	1	2	4	0	1	2	0	0	-14
10	Kobe Webster	11:47	0-5	0-4	0-0	0	0	0	0	0	0	0	0	0	0	0	-20
23	Keon Edwards	10:14	1-3	0-1	0-0	0	0	0	2	0	2	0	1	0	0	0	-7
15	Chris McGraw	03:18	0-0	0-0	0-0	0	0	0	0	0	0	1	0	0	0	0	-2
4	Jackson Cronin	01:28	0-0	0-0	0-0	0	0	0	0	0	0	0	0	0	0	0	-2
Tear	n		•			1	1	2			0		0				

,	Shootii	ng By Pe	riod
1 st I	FG%	13-37	35.1%
5	BPT%	3-18	16.7%
- 1	T%	3-3	100%
2 nd I	FG%	10-35	28.6%
5	BPT%	2-17	11.8%
- 1	T%	13-18	72.2%
GM I	G%	23-72	31.9%
3	BPT%	5-35	14.3%
- 1	-T%	16-21	76.2%

23-72 5-35 16-21 14 24 38 15 18 67 6 9 4 3 2 -35

	MICH	NEB	Points from	місн	NED				
Biggest lead	35 (2 nd 1:41)	0 (481.00.00)		MICH	-	Period I	ру Ре	riod S	coring
	(/	0 (1 - 20:00)	Turnovers	11	8		1st	2nd	TOT
Best Scoring Run	8(1 st 7:21)	5(1st 13:56)	Paint	42	34				
Lead Changes	()	Second Chance	18	10	MICH	51	51	102
Times Tied	1		Fast Breaks	8	3	NEB	32	35	67
Time with Lead	38:36	00:00	Bench	38	12	NEB	32	35	67

KANSAS STATE 67, NEBRASKA 58

| Reserve | Reserve | Reserve | Reserve | Reserve | Reserve | Reserve | Reserve | Reserve | Reserve | Reserve | Reserve | Reserve | Reserve | Reserve | Reserve | Reserve | Reserve | Reserve | Reserve | Reserve | Reserve | Reserve | Reserve | Reserve | Reserve | Reserve | Reserve | Reserve | Reserve | Reserve | Reserve | Reserve | Reserve | Reserve | Reserve | Reserve | Reserve | Reserve | Reserve | Reserve | Reserve | Reserve | Reserve | Reserve | Reserve | Reserve | Reserve | Reserve | Reserve | Reserve | Reserve | Reserve | Reserve | Reserve | Reserve | Reserve | Reserve | Reserve | Reserve | Reserve | Reserve | Reserve | Reserve | Reserve | Reserve | Reserve | Reserve | Reserve | Reserve | Reserve | Reserve | Reserve | Reserve | Reserve | Reserve | Reserve | Reserve | Reserve | Reserve | Reserve | Reserve | Reserve | Reserve | Reserve | Reserve | Reserve | Reserve | Reserve | Reserve | Reserve | Reserve | Reserve | Reserve | Reserve | Reserve | Reserve | Reserve | Reserve | Reserve | Reserve | Reserve | Reserve | Reserve | Reserve | Reserve | Reserve | Reserve | Reserve | Reserve | Reserve | Reserve | Reserve | Reserve | Reserve | Reserve | Reserve | Reserve | Reserve | Reserve | Reserve | Reserve | Reserve | Reserve | Reserve | Reserve | Reserve | Reserve | Reserve | Reserve | Reserve | Reserve | Reserve | Reserve | Reserve | Reserve | Reserve | Reserve | Reserve | Reserve | Reserve | Reserve | Reserve | Reserve | Reserve | Reserve | Reserve | Reserve | Reserve | Reserve | Reserve | Reserve | Reserve | Reserve | Reserve | Reserve | Reserve | Reserve | Reserve | Reserve | Reserve | Reserve | Reserve | Reserve | Reserve | Reserve | Reserve | Reserve | Reserve | Reserve | Reserve | Reserve | Reserve | Reserve | Reserve | Reserve | Reserve | Reserve | Reserve | Reserve | Reserve | Reserve | Reserve | Reserve | Reserve | Reserve | Reserve | Reserve | Reserve | Reserve | Reserve | Reserve | Reserve | Reserve | Reserve | Reserve | Reserve | Reserve | Reserve | Reserve | Reserve | Reserve | Reserve | Reserve | Rese

NO. 18 AUBURN 99, NEBRASKA 68



licial Basketball Box Score - Fit Nebraska at Auburn

NCAA

Kansas St. - 67

NO. Name

20 Kaosi Ezeagu

25 Ismael Massoud

1 Markquis Nowell

13 Mark Smith

24 Nijel Pack

3 Selton Miguel

21 Davion Bradford

22 Luke Kasubke

00 Mike McGuirl

33 Logan Landers

Team

Officials:	Doug	Shows,	Bart	Lenox,	Byron	Jarrett

			FG	3P	FT	Re	bou	nds	Fo	uls	ΤP	40	то	от	Blo	cks	+/-	ш
NO.	Name	Min	M-A	M-A	M-A	OR	DR	TOT	PF	FD	11	AS	10	31	BS	BA	+/-	1
11	Lat Mayen F	25:12	2-5	0-1	2-2	2	5	7	1	1	6	1	1	0	0	0	-24	П
13	Derrick Walker F	30:06	4-4	0-0	2-2	5	5	10	3	2	10	4	0	2	2	0	-12	П
1	Alonzo Verge Jr. G	26:38	4-11	0-1	2-2	0	5	5	2	3	10	4	7	1	2	1	-19	1
5	Bryce McGowens G	29:41	4-12	0-4	6-7	0	2	2	4	4	14	1	2	0	1	1	-19	П
30	Keisei Tominaga G	24:03	1-5	1-4	0-0	0	2	2	0	1	3	1	0	3	0	0	-9	П
0	C.J. Wilcher	24:55	6-9	4-6	1-2	1	0	1	2	2	17	0	2	0	0	0	-22	П
10	Kobe Webster	15:30	1-3	1-3	2-2	0	1	1	0	2	5	1	3	0	0	0	-16	П
14	Trevor Lakes	09:05	1-3	1-3	0-0	0	1	1	1	0	3	0	0	0	0	0	-5	ı
35	Eduardo Andre	11:48	0-2	0-0	0-0	0	1	1	1	0	0	0	4	0	0	1	-23	
4	Jackson Cronin	01:31	0-0	0-0	0-0	0	0	0	0	0	0	0	0	0	0	0	-3	
15	Chris McGraw	01:31	0-0	0-0	0-0	0	0	0	0	0	0	0	0	0	0	0	-3	
Tear	n	•	•			1	2	3			0		1					
Tota	ls		23-54	7-22	15-17	9	24	33	14	15	68	12	20	6	5	3	-31	

	Shooti	na Bv Pe	riod
+/-	1st FG%	9-28	32.1%
-24	3PT%	2-10	20.0%
-12	FT%	8-9	88.9%
-19	2 nd FG%	14-26	53.8%
-19	3PT%	5-12	41.7%
-9	FT%	7-8	87.5%
-22	GM FG%	23-54	42.6%
-16	3PT%	7-22	31.8%
-5	FT%	15-17	88.2%
-23	Dead	Ball Rebo	unds: 0, 1
-3			
-3			

!	20	6	5	3	-31	l
			=			

													Te	chni	ical	Foul	s::N	ON
Aubu	rn - 99		Re	cord: 8-														
				FG	3P	FT	Re	bοι	ınds	Fo	uls	ТР	ΔS	то	ST	Blo	cks	+/
NO.	Name		Min	M-A	M-A	M-A	OR	DR	TOT	PF	FD		73		٥.	BS	BA	Τ,
10	Jabari Smith	F	22:38	7-13	3-6	4-4	0	5	5	1	2	21	4	1	2	0	0	4
13	Walker Kessler	F	21:11	2-5	0-1	1-2	2	5	7	3	3	5	2	1	5	1	1	20
0	K.D. Johnson	G	22:51	6-16	0-5	0-1	1	2	3	4	1	12	1	2	0	0	2	9
12	Zep Jasper	G	27:28	2-5	2-4	0-0	0	0	0	2	1	6	5	1	5	0	0	2
35	Devan Cambridge	G	21:49	6-8	2-3	0-0	0	0	0	1	1	14	2	0	0	0	0	4
1	Wendell Green Jr.		26:04	7-12	4-6	1-2	2	4	6	3	3	19	6	2	2	0	2	22
44	Dylan Cardwell		11:36	1-2	0-0	0-0	2	1	3	0	1	2	0	1	0	2	0	13
2	Jaylin Williams		18:16	4-7	1-2	1-2	2	2	4	0	2	10	3	0	1	0	0	1
24	Lior Berman		18:46	3-6	2-3	0-0	0	0	0	1	0	8	1	0	1	0	0	2
23	Babatunde Akingbola		04:48	1-2	0-1	0-0	0	2	2	0	0	2	1	0	0	0	0	3
14	Preston Cook		01:31	0-0	0-0	0-0	0	0	0	0	0	0	1	0	0	0	0	3
20	Carter Sobera		01:31	0-0	0-0	0-0	0	1	1	0	0	0	0	0	0	0	0	3
33	Chase Maasdorp		01:31	0-0	0-0	0-0	0	0	0	0	0	0	0	0	0	0	0	3
Tean	n						3	2	5			0		0				
Tota	ls			39-76	14-31	7-11	12	24	36	15	14	99	26	8	16	3	5	3
											-			chni	-	Foul	s::N	_

	Shooti	ng By Pe	eriod
1	1st FG%	17-43	39.5%
1	3PT%	7-17	41.2%
)	FT%	4-6	66.7%
	2 nd FG%	22-33	66.7%
1	3PT%	7-14	50.0%
	FT%	3-5	60%
	GM FG%	39-76	51.3%
1	3PT%	14-31	45.2%
)	FT%	7-11	63.6%
5	Dead	Ball Rebo	unds: 4, 0

Nebraska - 58		Re	cord: 5
			FG
NO. Name		Min	M-A
11 Lat Mayen	F	17:43	1-4

NO.	Name	Min	FG M-A	3P M-A	FT M-A			Inds TOT		uls FD	ΤP	AS	то	ST	Blo BS	CKS BA	+/-
11	Lat Mayen F	17:43	1-4	0-3	1-1	1	2	3	2	2	3	0	2	1	1	0	2
13	Derrick Walker F	32:20	3-5	0-0	0-0	3	6	9	2	2	6	1	6	1	1	0	-1
1	Alonzo Verge Jr. G	35:15	7-14	0-1	7-9	1	4	5	0	6	21	5	6	4	0	1	-5
5	Bryce McGowens G	33:12	4-14	2-8	4-7	0	3	3	3	5	14	2	0	0	1	2	-4
30	Keisei Tominaga G	33:30	3-13	2-10	0-0	0	4	4	1	0	8	0	1	3	0	0	-6
0	C.J. Wilcher	23:59	1-5	1-4	3-4	1	2	3	1	2	6	0	1	2	0	0	-11
10	Kobe Webster	16:52	0-3	0-2	0-0	0	0	0	2	0	0	0	0	1	0	0	-13
35	Eduardo Andre	07:09	0-0	0-0	0-1	1	2	3	4	2	0	1	1	0	0	0	-7
Tear	n					2	4	6			0		0				
Tota	ls		19-58	5-28	15-22	9	27	36	15	19	58	9	17	12	3	3	-9
												Т	ech	nical	Fou	ls: N	IONE

cks	.,		Shootii	ng By Pe	eriod
BA	+ /-	1 st	FG%	9-25	36.0%
0	2		3PT%	5-17	29.4%
0	-1		FT%	4-7	57.1%
1	-5	2 ^{nc}	FG%	10-33	30.3%
2	-4		3PT%	0-11	0.0%
0	-6		FT%	11-15	73.3%
0	-11	GN	IFG%	19-58	32.8%
0	-13		3PT%	5-28	17.9%
0	-7	L	FT%	15-22	68.2%
			Dead	Ball Rebo	unds: 3, 0

Shooting By Period
of FG% 13-33 39.4%
3PT% 2-14 14.3%
FT% 5-5 100%
of FG% 10-26 38.5%
3PT% 4-12 33.3%
FT% 10-13 76.9%
5PT% 6-23.1%
FT% 15-18 83.3%
Dead Ball Rebounds: 2.0
Dead Ball Rebounds: 2.0

	KAN	NEB	Points fr
Biggest lead	10 (2 nd 0:26)	10 (1 st 8:48)	Turnove
Best Scoring Run	16 (1 st 0:40)	9 (2 nd 17:30)	Paint
Lead Changes	1	0	Second
Times Tied		4	Fast Bre
Time with Lead	21:00	16:31	Bench

KAN	NEB	Period	by Pe	eriod S	coring
22	11		1st	2nd	TOT
34	28	1/441			07
15	6	KAN	33	34	67
15	10	NED	07		58
23	6	NEB	2/	31	58
	22 34 15 15	22 11 34 28 15 6 15 10	22 11 34 28 15 6 15 10 KAN	22 11 1st	22 11 34 28 15 6 15 10 NER 27 31

	NEB	AUB	
liggest lead	1 (1 st 17:10)	32 (2 nd 6:51)	
est Scoring Run	7(2 nd 14:37)	14(2 nd 8:34)	
ead Changes		2	

Times Tied 0

Time with Lead 00:47 38:50

Points from	NEB	AUB	Period	by Pe	eriod S	coring
Turnovers	10	30		1st	2nd	TOT
Paint	26	48				
Second Chance	10	17	NEB	28	40	68
Fast Breaks	4	27	ALID	45	54	99
Bench	25	41	AUB	45	54	99

NEBRASKA 88, KENNESAW STATE 74



Official Basketball Box Score - Final **Kennesaw St. at Nebraska** 12/22/21 Pinnacle Barik Arena, Lincoln Nebraska vs. Kennesaw St. Game Time: 6:35 PM Game Duration: 2:14 Attendance: 14,519

Officials: Bob Kueneman Kelly Pleifer Edwin Young

Cenne	esaw St 74		Re	cord: 4-	В													
				FG	3P	FT	Re	bou	nds	Fo	uls	TP	40	то	ст	Blo	cks	+
NO.	Name		Min	M-A	M-A	M-A	OR	DR	TOT	PF	FD	11-	AS	10	31	BS	ВА	+
0	Demond Robinson	F	23:20	1-4	0-0	0-0	2	0	2	0	1	2	1	0	2	0	0	-2
1	Terrell Burden	G	35:11	10-14	0-1	7-7	1	7	8	2	9	27	6	4	1	0	0	-1
3	Chris Youngblood	G	35:31	4-13	2-9	1-2	4	8	12	1	2	11	0	2	1	0	1	-1
5	Brandon Stroud	G	22:58	1-5	0-2	1-3	1	5	6	4	3	3	1	3	0	0	2	-1
22	Spencer Rodgers	G	30:03	3-11	2-7	0-0	0	4	4	2	2	8	0	6	1	0	1	-1
2	Nate Springs		05:32	0-2	0-1	0-0	1	1	2	2	0	0	0	0	0	0	0	
12	Jamir Moultrie		22:57	4-9	2-5	2-3	0	0	0	4	2	12	0	2	1	0	0	1
13	Kasen Jennings		12:32	2-3	1-1	0-0	0	0	0	5	0	5	0	3	1	0	0	1
21	Armani Harris		04:36	0-0	0-0	0-0	1	2	3	0	0	0	0	1	0	0	0	
4	Cole LaRue		02:24	0-0	0-0	0-0	0	0	0	0	0	0	0	0	0	0	0	l
10	Alex Peterson		01:25	0-1	0-0	0-0	0	0	0	0	0	0	0	0	0	0	1	-
15	Mayson Quartlebaum		03:31	1-1	0-0	4-4	1	0	1	1	2	6	0	0	0	0	0	1
ean	am							4	4			0		0				
ota	ls	26-63	7-26	15-19	11	31	42	21	21	74	8	21	7	0	5	٠.		

Snootii	ng By Pe	riod
1 st FG%	13-33	39.4%
3PT%	4-12	33.3%
FT%	4-5	80%
2 nd FG%	13-30	43.3%
3PT%	3-14	21.4%
FT%	11-14	78.6%
GM FG%	26-63	41.3%
3PT%	7-26	26.9%
FT%	15-19	78.9%

													Te	chni	ical	Foul	s::N	ONE
Nebra	ıska - 88		Re	cord: 6-	7													
				FG	3P	FT	Re	bou	ınds	Fo	uls	тв	AS	то	ςт	Blo	cks	+/-
NO.	Name		Min	M-A	M-A	M-A	OR	DR	TOT	PF	FD		73		٥.	BS	BA	T/-
11	Lat Mayen	T	19:23	2-6	2-5	0-0	0	2	2	3	0	6	2	0	1	0	0	-1
13	Derrick Walker	F	24:18	4-5	0-0	3-3	2	2	4	1	5	11	1	2	1	3	0	18
1	Alonzo Verge Jr.	G	31:22	5-9	2-3	4-6	0	7	7	2	6	16	12	7	2	1	0	23
5	Bryce McGowens	G	26:01	4-7	3-5	0-1	0	4	4	5	1	11	0	3	2	0	0	19
30	Keisei Tominaga	G	26:20	7-12	4-7	0-0	0	1	1	2	1	18	2	2	1	0	0	-3
10	Kobe Webster		22:46	1-7	1-3	3-5	0	2	2	2	4	6	1	0	0	0	0	5
0	C.J. Wilcher		16:25	3-4	1-2	1-2	0	0	0	1	1	8	0	1	1	1	0	17
35	Eduardo Andre		13:01	1-2	0-0	1-2	1	4	5	4	2	3	0	2	1	0	0	0
14	Trevor Lakes		15:28	3-5	2-4	0-0	0	1	1	1	0	8	1	0	1	0	0	-1
23	Keon Edwards		03:10	0-0	0-0	1-2	0	1	1	0	1	1	1	0	0	0	0	-5
4	Jackson Cronin		00:53	0-0	0-0	0-0	0	0	0	0	0	0	0	0	0	0	0	-1
15	Chris McGraw		00:53	0-0	0-0	0-0	0	0	0	0	0	0	0	0	0	0	0	-1
Tear	n						0	4	4			0		0				
Tota	ls			30-57	15-29	13-21	3	28	31	21	21	88	20	17	10	5	0	14
				•	•	•							Ŧ.	ohn				~

_			
	Shooti	ng By Pe	eriod
1	1 st FG%	16-31	51.6%
П	3PT%	9-17	52.9%
3	FT%	4-6	66.7%
3	2 nd FG%	14-26	53.8%
9	3PT%	6-12	50.0%
1	FT%	9-15	60%
	GM FG%	30-57	52.6%
1	3PT%	15-29	51.7%
ı	FT%	13-21	61.9%
ı	Dead	Ball Rebo	unds: 1, 0
ı			
ı			

	KSU	NEB
Biggest lead	8 (1 st 14:10)	25 (2 nd 8:10)
Best Scoring Run	7(1st 14:10)	15(1st 9:28)
Lead Changes		1
Times Tied		0
Time with Lead	08:26	30:19

Points from	KSU	NEB		Period	by Pe	eriod S	coring
Turnovers	20	19			1st	2nd	TOT
Paint	34	28		KSU			
Second Chance	10	3			34	40	74
Fast Breaks	12	19		NED	45	43	88
Bench	23	26		NEB	45	43	88

Game Notes:Flop warning Kennesaw St 18:22 2nd half ♦

NO. 13 OHIO STATE 87, NEBRASKA 79 (OT)



Official Basketball Box Score - Final
Ohio St. at Nebraska
01/02/22 Pinnacle Bank Arena, Lincoln

iame Time: 7:01 PM iame Duration: 2:13

Mielele Larry Cairotte Lauris Carrison Don Dail

Ohio	St 87		Re	cord: 9-	2 (3-0)																	
				FG	3P	FT	Re	bou	ınds	Fo	uls	Ŧ	AS	τ0		Blo	cks	+/-		Shootin	ng By P	eriod
NO.	Name		Min	M-A	M-A	M-A	OR	DR	TOT	PF	FD	IP	AS	10	51	BS	BA	+/-	1 st	FG%	13-32	40.6%
10	Justin Ahrens	F	23:42	1-5	1-5	2-2	0	2	2	2	1	5	1	1	1	0	0	4		3PT%	7-19	36.8%
23	Zed Key	F	34:24	3-5	0-0	1-2	6	8	14	2	4	7	2	1	0	1	0	8		FT%	1-2	50%
32	E.J. Liddell	F	40:33	2-14	1-5	5-6	3	5	8	4	6	10	7	3	0	4	0	7	2 nd	FG%	13-26	50.0%
22	Malaki Branham	G	42:07	13-19	6-10	3-4	0	6	6	2	2	35	1	2	0	0	0	11		3PT%	6-12	50.0%
55	Jamari Wheeler	G	31:26	6-8	4-5	0-0	3	4	7	2	1	16	1	5	1	0	0	14		FT%	6-8	75%
0	Meechie Johnson Jr.		20:43	2-5	2-4	0-0	0	1	-1	3	0	6	2	2	2	0	0	0	:OT	FG%	4-5	80.0%
3	Eugene Brown III		06:38	1-1	0-0	0-0	1	0	1	1	1	2	1	1	0	1	0	2		зрт%	3-3	100.0%
50	Joey Brunk		04:34	0-0	0-0	0-0	0	1	1	2	0	0	0	1	0	0	0	-5		FT%	4-4	100%
2	Cedric Russell		12:26	1-4	1-4	0-0	0	0	0	1	1	3	1	0	0	0	0	-3	GM	FG%	30-63	47.6%
1	Jimmy Sotos		08:27	1-2	1-1	0-0	0	1	1	0	0	3	2	0	0	0	0	2		3PT%	16-34	47.1%
Tea	n						0	1	1			0		0		•				FT%	11-14	78.6%
Tota	ıls			30-63	16-34	11-14	13	29	42	19	16	87	18	16	4	6	0	8		Dead	Ball Reb	ounds: 0, 0
													Te	chni	ical	Foul	s::N	ONE				

	ska - 79			cord: 6-	, ,	_	_		-	_					_						
				FG	3P	FT	Re	bou	nds	Fo	uls	TΡ	Aς	то	ςт	Blo	cks	+/-	Shooti	ng By P	eriod
NO.	Name		Min	M-A	M-A	M-A	OR	DR	TOT	PF	FD		70	.0	٥.	BS	BA	T/-	1st FG%	12-27	44.4%
11	Lat Mayen	Ŧ	31:05	3-8	0-4	2-4	3	4	7	5	3	8	1	1	0	0	1	-6	3PT%	3-12	25.0%
13	Derrick Walker	F	34:21	6-10	0-0	3-4	3	7	10	3	3	15	1	3	4	0	1	-15	FT%	5-6	83.3%
1	Alonzo Verge Jr.	G	22:26	1-6	0-1	4-6	0	2	2	0	5	6	4	1	2	0	1	-10	2 nd FG%	13-31	41.9%
5	Bryce McGowens	G	38:21	6-19	2-6	4-4	2	3	5	1	5	18	2	1	1	0	3	-7	3PT%	4-10	40.0%
30	Keisei Tominaga	G	16:41	2-5	1-4	2-2	0	0	0	1	1	7	1	0	0	0	0	-2	FT%	10-15	66.7%
0	C.J. Wilcher		34:11	5-8	3-4	0-0	1	0	1	2	1	13	1	0	0	0	0	-5	:OT FG%	2-7	28.6%
10	Kobe Webster		30:56	2-6	2-3	2-3	0	3	3	1	1	8	2	1	0	0	0	-4	3PT%	1-1	100.0%
35	Eduardo Andre		10:36	2-2	0-0	0-0	0	3	3	2	0	4	1	1	2	0	0	7	FT%	2-2	100%
14	Trevor Lakes		06:23	0-1	0-1	0-0	0	0	0	1	0	0	0	0	0	0	0	2	GM FG%	27-65	41.5%
Tear	eam							1	3			0		0					3PT%	8-23	34.8%
Γota	ls			27-65	8-23	17-23	11	23	34	16	19	79	13	8	9	0	6	-8	FT%	17-23	73.9%
Γota	ls			27-65	8-23	17-23	11	23	34	16	19	79		-	-		_	-8 ONE			ad Ball Reb

							Т	echn	ical F	ouls:
	OSU	NEB	Points from	osu	NEB	Perio	d by	Dori	ad Ca	orina
Biggest lead		5 (2 nd 2:10)	Turnovers	6	14				OT1	
Best Scoring Run	11(1st OT 3:36)	10(1 st 9:05)	Paint	28	38			_		
Lead Changes	8		Second Chance	12	12	osu	34	38	15	87
Times Tied	11		Fast Breaks	5	5	NEB	32	40	7	79
Time with Lead	30:06	08:08	Bench	14	25	IVED	32	40	_ ′	19

NO. 10 MICHIGAN STATE 79, NEBRASKA 67



Official Basketball Box Score - Final **Nebraska at Michigan St.** 01/05/22 Brestin Events Center, East Lansing 2021-22 Men's Basketball

Game Duration: 1:52 Attendance: 14,797

Officials: Lamont Simpson, Donnie Eppley, Terry Oglesby

			FG	3P	FT	Re	bou	ınds	Fo	uls	TD	40	то	СТ	Blo	cks	. /	ı
Name		Min	M-A	M-A	M-A	OR	DR	TOT	PF	FD	11	АЗ	10	31	BS	ВА	+/-	ı
Lat Mayen	Т	26:04	1-3	1-3	0-0	1	3	4	1	0	3	1	1	1	0	0	-6	ı
Derrick Walker	F	31:55	8-9	0-0	0-0	0	1	1	1	2	16	2	4	2	1	1	-8	ı
Alonzo Verge Jr.	G	29:18	2-10	0-1	1-1	1	3	4	2	2	5	5	3	2	0	2	-12	ı
Bryce McGowens	G	32:08	5-16	1-7	2-2	1	3	4	1	1	13	4	5	2	0	1	-4	ı
Keisei Tominaga	G	20:19	1-4	1-4	0-0	0	2	2	2	0	3	1	1	1	0	0	-13	ı
C.J. Wilcher		21:14	4-9	2-4	0-1	0	1	1	1	1	10	0	0	1	0	0	-8	ı
Kobe Webster		19:55	5-8	2-4	1-3	0	4	4	2	2	13	2	1	0	0	1	1	ı
Trevor Lakes		11:02	0-0	0-0	0-0	0	2	2	0	1	0	0	0	1	0	0	-6	ı
Eduardo Andre		07:53	1-1	0-0	2-4	1	2	3	5	3	4	0	0	2	0	0	-2	ı
Jackson Cronin		00:12	0-0	0-0	0-0	0	0	0	0	0	0	0	0	0	0	0	-2	ı
n						2	0	2			0		0					ı
ls			27-60	7-23	6-11	6	21	27	15	12	67	15	15	12	1	5	-12	١
	Lat Mayen Derrick Walker Alonzo Verge Jr. Bryce McGowens Kelsei Tominaga C.J. Wilcher Kobe Webster Trevor Lakes Eduardo Andre Jackson Cronin	Lat Mayen F Derrick Walker F Alonzo Verge Jr. G Bryce McGowens Keisei Tominaga G C.J. Wilcher Kobe Webster Trevor Lakes Eduardo Andre Jackson Cronin	Lat Mayen F 26:04 Derrick Walker F 31:55 Alonzo Verge Jr. G 29:18 Bryce McGowens G 32:08 Kelsei Tominaga G 20:19 C.J. Wilcher 21:14 Kobe Webster 19:55 Trevor Lakes 11:02 Eduardo Andre 07:53 Jackson Cronin 00:12	Name Min Max Latt Mayen F 26:04 3:95 8-9 Derrick Walker F 3:155 8-9 Alonzo Verge Jr. G 29:18 2-10 8-9 S-16 Byce McGowens G 20:09 5-16 Keisei Tominaga G 20:19 1-4 4-9 Kobe Webster 19:55 5-8 7-8 </td <td>Name Min Ms Mach Latt Mayen F 2604 3 1-3 Derrick Walker F 31:55 8-9 0-0 Alorzo Verge Jr. G 29:18 2:10 0-1 Bryce McGowens G 20:09 5:16 1-7 Koise Torninaga G 20:19 1-4 1-4 CJ. J Wilcher 21:14 4-9 2-4 Kobe Webster 11:25 0-8 2-4 Trevor Lakes 11:20 0-0 0-0 Eduardo Andre 07:53 1:1 0-0 Jackson Gronin 00:12 0-0 0-0</td> <td>Name Min ths MA MA Lat Mayen F 26:04 3 1.3 3.0 0.0 Alors 0.0 0.0 0.0 0.0 0.0 0.0 1.0 1.0 1.2 2.0 0.0 0.0 1.7 2.2 Kise Tominaga 6 2.01 9.0 4 0.0 0.0 0.0 1.0 <</td> <td> Name</td> <td>Name Min MsA MsA Ms WsA OR DR Lat Mayen F 250-4 1-3 1-3 1-0 0</td> <td>Name Min MA MA MA MA MA MA MR MR R 0R DR TOT Lat Mayen F 2504 1.3 1.0 1.0 1.0 3 4 Derrick Walker F 3155 8.9 0.0 0.0 0 1 1 1 3 4 Bryce McGowens G 2508 5:16 1.7 2 1 3 4 Kolsei Forninaga G 20:19 1.4 1.4 0.0 0 2 2 2 3 4 4 1.4 0.0 0 2 2 2 1.3 4 4 1.4 0 0 0 2 2 2 1.4 4 9 2.4 1 2 3 4 4 1.4 0 0 0 0 0 0 0 0 0 0 0 0 0 0<td> Name</td><td> Name</td><td> Name</td><td>Name Min uA duA duA duA 0x 0x</td><td> Name</td><td> Name</td><td> Name</td><td> Name</td><td> Name</td></td>	Name Min Ms Mach Latt Mayen F 2604 3 1-3 Derrick Walker F 31:55 8-9 0-0 Alorzo Verge Jr. G 29:18 2:10 0-1 Bryce McGowens G 20:09 5:16 1-7 Koise Torninaga G 20:19 1-4 1-4 CJ. J Wilcher 21:14 4-9 2-4 Kobe Webster 11:25 0-8 2-4 Trevor Lakes 11:20 0-0 0-0 Eduardo Andre 07:53 1:1 0-0 Jackson Gronin 00:12 0-0 0-0	Name Min ths MA MA Lat Mayen F 26:04 3 1.3 3.0 0.0 Alors 0.0 0.0 0.0 0.0 0.0 0.0 1.0 1.0 1.2 2.0 0.0 0.0 1.7 2.2 Kise Tominaga 6 2.01 9.0 4 0.0 0.0 0.0 1.0 <	Name	Name Min MsA MsA Ms WsA OR DR Lat Mayen F 250-4 1-3 1-3 1-0 0	Name Min MA MA MA MA MA MA MR MR R 0R DR TOT Lat Mayen F 2504 1.3 1.0 1.0 1.0 3 4 Derrick Walker F 3155 8.9 0.0 0.0 0 1 1 1 3 4 Bryce McGowens G 2508 5:16 1.7 2 1 3 4 Kolsei Forninaga G 20:19 1.4 1.4 0.0 0 2 2 2 3 4 4 1.4 0.0 0 2 2 2 1.3 4 4 1.4 0 0 0 2 2 2 1.4 4 9 2.4 1 2 3 4 4 1.4 0 0 0 0 0 0 0 0 0 0 0 0 0 0 <td> Name</td> <td> Name</td> <td> Name</td> <td>Name Min uA duA duA duA 0x 0x</td> <td> Name</td> <td> Name</td> <td> Name</td> <td> Name</td> <td> Name</td>	Name	Name	Name	Name Min uA duA duA duA 0x 0x	Name	Name	Name	Name	Name

Record: 6-9 (0-4)

	Shooti	ng By Pe	riod
1 st	FG%	15-31	48.4%
	3PT%	3-11	27.3%
	FT%	1-1	100%
2 nd	FG%	12-29	41.4%
	3PT%	4-12	33.3%
	FT%	5-10	50%
GM	FG%	27-60	45.0%
	3PT%	7-23	30.4%
	FT%	6-11	54.5%

Technical Fouls::NO

				FG	3P	FT	Re	bou	nds	Fo	uls			то	~-	Blo	cks	+/
NO.	Name		Min	M-A	M-A	M-A	OR	DR	тот	PF	FD	TP	AS	10	SI	BS	ВА	+/
10	Joey Hauser	F	21:13	1-3	0-1	1-1	2	6	8	3	1	3	5	3	1	0	0	8
30	Marcus Bingham Jr.	F	19:04	2-4	0-1	0-0	0	4	4	0	0	4	1	0	1	0	0	-1
44	Gabe Brown	F	32:35	6-15	2-5	0-0	0	4	4	1	2	14	1	1	4	2	0	16
2	Tyson Walker	G	22:40	3-6	2-3	2-2	0	0	0	2	2	10	5	2	2	0	0	6
5	Max Christie	G	30:34	7-9	3-4	4-4	2	2	4	1	2	21	1	3	1	0	0	0
11	A.J. Hoggard		20:10	3-5	0-0	0-1	1	1	2	1	2	6	3	7	1	2	0	11
25	Malik Hall		22:18	5-6	1-1	1-5	2	4	6	1	3	12	2	1	1	1	0	8
34	Julius Marble		12:48	1-2	0-0	1-2	2	2	4	2	1	3	0	2	0	0	0	8
3	Jaden Akins		11:56	1-4	0-2	2-2	0	3	3	0	1	4	0	0	2	0	0	5
22	Mady Sissoko		04:37	0-2	0-0	0-0	0	2	2	1	0	0	0	0	0	0	1	1
1	Pierre Brooks		02:05	0-0	0-0	2-2	0	0	0	0	1	2	0	0	0	0	0	-2
Tear	n		2	1	3			0		0								
Tota	ls			29-56	8-17	13-19	11	29	40	12	15	79	18	19	13	5	1	12

Shooti	ng By Pe	riod
1 st FG%	17-31	54.8%
3PT%	3-8	37.5%
FT%	1-2	50%
2 nd FG%	12-25	48.0%
3PT%	5-9	55.6%
FT%	12-17	70.6%
GM FG%	29-56	51.8%
3PT%	8-17	47.1%
FT%	13-19	68.4%

	NEB	MSU	ı					
Biggest lead	5 (1 st 15:05)	16 (2 nd 1:55)						
Best Scoring Run	6(1 st 2:59)	8(1 st 12:21)						
Lead Changes	1	10						
Times Tied	4							
Time with Lead	07:00	31:24						

				101	Jiiiica	i i ouis									
Points from	NEB	MSU	Period by Period Scoring												
Turnovers	20	16		1st	2nd	TOT									
Paint	34	28			-00	0.7									
Second Chance	7	16	NEB	34	33	67									
Fast Breaks	19	14	MSU	38	41	79									
Bench	27	27	mou	38	41	79									



2021-22 Nebraska Men's Basketball Combined Team Statistics All games

Page 1/1 as of Jan 06, 2022

Game Records

Record	Overall	Home	Away	Neutral
ALL GAMES	6-9	6-5	0-3	0-1
CONFERENCE	0-4	0-2	0-2	0-0
NON-CONFERENCE	6-5	6-3	0-1	0-1

Score by Periods				
Team	1st	2nd	ОТ	тот
Nebraska	515	569	37	1121
Opponents	533	577	49	1159

Team Box Score

					Tota	ı	3-Poi	nt	F-Thre	ow		Rebo	unds	;								
No.	Player	GP-GS	MIN	AVG	FG-FGA	FG%	3FG-3FGA	3FG%	FT-FTA	FT%	OFF	DEF	тот	AVG	PF	DQ	Α	то	BLK	STL	PTS	AVG
5	MCGOWENS, Bryce	15-15	503:27	33.6	74-192	.385	18-75	.240	68-83	.819	13	73	86	5.7	33	1	27	30	7	12	234	15.6
1	VERGE JR., Alonzo	15-15	443:55	29.6	83-190	.437	7-27	.259	51-67	.761	9	72	81	5.4	27	1	86	55	4	25	224	14.9
13	WALKER, Derrick	15-15	403:22	26.9	62-80	.775	0-1	.000	24-34	.706	30	64	94	6.3	37	0	19	29	19	16	148	9.9
30	TOMINAGA, Keisei	15-7	316:07	21.1	42-111	.378	27-81	.333	10-12	.833	2	21	23	1.5	12	0	8	6	0	17	121	8.1
0	WILCHER, C.J.	15-1	378:46	25.3	43-98	.439	24-65	.369	9-15	.600	10	30	40	2.7	22	1	15	15	2	14	119	7.9
10	WEBSTER, Kobe	13-0	268:32	20.7	31-80	.388	14-39	.359	14-21	.667	1	19	20	1.5	16	0	20	7	0	8	90	6.9
2	MCGOWENS, Trey	3-3	68:15	22.8	5-13	.385	0-0	.000	9-14	.643	3	12	15	5.0	5	0	4	5	2	4	19	6.3
11	MAYEN, Lat	14-14	294:14	21.0	22-69	.319	11-49	.224	11-16	.688	10	39	49	3.5	31	1	12	14	4	6	66	4.7
32	BREIDENBACH, Wilhelm	10-0	157:26	15.7	14-39	.359	3-20	.150	6-12	.500	7	20	27	2.7	33	2	6	7	6	10	37	3.7
35	ANDRE, Eduardo	13-0	139:35	10.7	14-27	.519	0-1	.000	16-27	.593	16	28	44	3.4	30	2	4	16	2	10	44	3.4
14	LAKES, Trevor	7-0	54:43	7.8	4-12	.333	3-11	.273	1-2	.500	0	5	5	0.7	5	0	1	0	0	2	12	1.7
23	EDWARDS, Keon	11-5	79:47	7.3	3-16	.188	0-12	.000	1-2	.500	3	6	9	0.8	9	0	2	3	0	2	7	0.6
4	CRONIN, Jackson	7-0	08:18	1.2	0-1	.000	0-0	.000	0-0	.000	0	1	1	0.1	0	0	0	0	0	0	0	0.0
15	MCGRAW, Chris	6-0	08:33	1.4	0-0	.000	0-0	.000	0-0	.000	0	0	0	0.0	0	0	1	0	0	0	0	0.0
Tea	ım										17	21	38					2				
Tot	al	15	3125		397-928	.428	107-381	.281	220-305	.721	121	411	532	35.5	260	8	205	189	46	126	1121	74.7
Op	ponents	15	3125		417-980	.426	151-425	.355	174-258	.674	200	459	659	43.9	284	10	220	244	50	109	1159	77.3

Team Statistics

<u> </u>	NEBR	OPF
Scoring	1121	1159
Points per game	74.7	77.3
Scoring margin	-2.5	-
Field goals-att	397-928	417-980
Field goal pct	.428	.426
3 point fg-att	107-381	151-425
3-point FG pct	.281	.355
3-pt FG made per game	7.1	10.1
Free throws-att	220-305	174-258
Free throw pct	.721	.674
F-Throws made per game	14.7	11.6
Rebounds	532	659
Rebounds per game	35.5	43.9
Rebounding margin	-8.5	-
Assists	205	220
Assists per game	13.7	14.7
Turnovers	189	244
Turnovers per game	12.6	16.3
Turnover margin	+3.7	-
Assist/turnover ratio	1.1	0.9
Steals	126	109
Steals per game	8.4	7.3
Blocks	46	50
Blocks per game	3.1	3.3
Winning streak	0	-
Home win streak	0	-
Attendance	167641	43581
Home games-Avg/Game	11-15240	3-14527
Neutral site-Avg/Game	-	1-8557

Team Results

i cuili itcauita				
Date	Opponent		Score	Att.
11/09/2021	Western III.	L	74-75	15312
11/12/2021	Sam Houston	w	74-65	15474
11/16/2021	Creighton	L	69-77	15939
11/19/2021	Idaho St.	w	78-60	15274
11/21/2021	Southern U.	w	82-59	15255
11/23/2021	Tennessee St.	w	79-73	15236
11/27/2021	South Dakota	l w	83-70	15685
12/01/2021	at NC State	Lot4	100-104	11562
12/04/2021	at Indiana	L	55-68	17222
12/07/2021	Michigan	L	67-102	15426
12/11/2021	vs Auburn	L	68-99	8557
12/19/2021	Kansas St.	L	58-67	15043
12/22/2021	Kennesaw St.	w	88-74	14519
01/02/2022	Ohio St.	Lot	79-87	14478
01/05/2022	at Michigan St.	L	67-79	14797





2021-22 Nebraska Men's Basketball Combined Team Statistics In Conference games

Page 1/1 as of Jan 06, 2022

Game Records

Record	Overall	Home	Away	Neutral
ALL GAMES	0-4	0-2	0-2	0-0
CONFERENCE	0-4	0-2	0-2	0-0
NON-CONFERENCE	0-0	0-0	0-0	0-0

core	by	Periods

l	Team	1st	2nd	ОТ	тот
l	Nebraska	120	141	7	268
	Opponents	149	172	15	336

Team Box Score

NI.	Player				Tota	ı	3-Poir	nt	F-Th	row		Rebo	ounds	5								
NO.	Player	GP-GS	MIN	AVG	FG-FGA	FG%	3FG-3FGA	3FG%	FT-FTA	FT%	OFF	DEF	тот	AVG	PF	DQ	Α	то	BLK	STL	PTS	AVG
1	VERGE JR., Alonzo	4-4	114:43	28.7	21-50	.420	2-7	.286	13-15	.867	3	16	19	4.8	7	0	15	14	0	4	57	14.3
5	MCGOWENS, Bryce	4-4	130:38	32.7	16-58	.276	4-22	.182	11-12	.917	5	15	20	5.0	5	0	8	9	0	4	47	11.8
13	WALKER, Derrick	4-4	108:10	27.0	18-24	.750	0-0	.000	4-7	.571	7	12	19	4.8	10	0	3	8	2	8	40	10.0
0	WILCHER, C.J.	4-0	97:22	24.3	11-29	.379	6-17	.353	0-1	.000	1	6	7	1.8	4	0	2	2	0	3	28	7.0
10	WEBSTER, Kobe	4-0	80:42	20.2	10-28	.357	5-14	.357	3-6	.500	0	8	8	2.0	3	0	6	2	0	2	28	7.0
30	TOMINAGA, Keisei	4-4	92:12	23.0	9-30	.300	6-24	.250	2-2	1.000	0	8	8	2.0	4	0	3	1	0	2	26	6.5
32	BREIDENBACH, Wilhelm	2-0	31:09	15.6	4-10	.400	0-3	.000	1-1	1.000	3	5	8	4.0	5	0	0	1	1	2	9	4.5
11	MAYEN, Lat	4-4	91:22	22.8	6-20	.300	2-14	.143	3-6	.500	5	11	16	4.0	10	1	3	3	1	1	17	4.3
35	ANDRE, Eduardo	4-0	44:52	11.2	4-5	.800	0-0	.000	6-10	.600	6	9	15	3.8	13	2	2	5	1	7	14	3.5
23	EDWARDS, Keon	2-0	11:28	5.7	1-3	.333	0-1	.000	0-0	.000	0	0	0	0.0	2	0	0	1	0	0	2	1.0
4	CRONIN, Jackson	2-0	01:40	0.8	0-0	.000	0-0	.000	0-0	.000	0	0	0	0.0	0	0	0	0	0	0	0	0.0
14	LAKES, Trevor	2-0	17:25	8.7	0-1	.000	0-1	.000	0-0	.000	0	2	2	1.0	1	0	0	0	0	1	0	0.0
15	MCGRAW, Chris	1-0	03:18	3.3	0-0	.000	0-0	.000	0-0	.000	0	0	0	0.0	0	0	1	0	0	0	0	0.0
Tea	ım										6	3	9									
Tot	al	4	825		100-258	.388	25-103	.243	43-60	.717	36	95	131	32.8	64	3	43	46	5	34	268	67.0
Op	ponents	4	825		121-252	.480	47-105	.448	47-62	.758	47	130	177	44.3	61	0	71	62	18	31	336	84.0

Team Statistics

	NEBR	OPP
Scoring	268	336
Points per game	67.0	84.0
Scoring margin	-17.0	-
Field goals-att	100-258	121-252
Field goal pct	.388	.480
3 point fg-att	25-103	47-105
3-point FG pct	.243	.448
3-pt FG made per game	6.3	11.8
Free throws-att	43-60	47-62
Free throw pct	.717	.758
F-Throws made per game	10.8	11.8
Rebounds	131	177
Rebounds per game	32.8	44.3
Rebounding margin	-11.5	-
Assists	43	71
Assists per game	10.8	17.8
Turnovers	46	62
Turnovers per game	11.5	15.5
Turnover margin	+4.0	-
Assist/turnover ratio	0.9	1.1
Steals	34	31
Steals per game	8.5	7.8
Blocks	5	18
Blocks per game	1.3	4.5
Winning streak	0	
Home win streak	0	-
Attendance	29904	32019
Home games-Avg/Game	2-14952	2-16010
Neutral site-Avg/Game	-	0-0

Team Results

Date Opponent		Score	Att.	
12/04/2021	at Indiana	L	55-68	17222
12/07/2021	Michigan	L	67-102	15426
01/02/2022	Ohio St.	Lot	79-87	14478
01/05/2022	at Michigan St.	L	67-79	14797

