

Braska Basketbai **21-22 GAME NOTES**

O HUSKERHOOPS

HUSKERHOOPS

OPPONENT: AT MICHIGAN DATE: TUESDAY FEB 1 TIPOFF: 8:07 P.M. (CT) LOCATION: ANN ARBOR MICHIGAN

ARENA: CRISLER CENTER (12,707)

GAME AT A GLANCE



2021-22 Record:	10-8, 4-4 B1G
Head Coach:	Juwan Howard
Record at Michigan:	52-25 (3th year)
Career Record:	Same

HUSKERHOOPS



	Huskers Radio Network
þ	Play-by-Play: Kent Pavelka Analyst: Jake Muhleisen
1	Analyst: Jake Muhleisen



2021-22 Record:	6-15, 0-10 B1G
Head Coach:	Fred Hoiberg
Record at Nebraska:	20-60 (3rd year)
Career Record:	. 135-115 (8th year)

Series History:..... Michigan leads, 20-3 Last Matchup.....UM 102, Neb 67 (12/7/21)

	B1G Network	
BIG	Play-by-Play:	Kevin Kugle
NETWORK.	Analyst:	Stephanie White
	Also available on Fo	

	2021-22 SCHEDULE					
Date	RK	Opponent	TV/Online	Time		
Nov. 9	-/-	Western Illinois	B1G+	L, 74-75		
Nov. 12	-/-	Sam Houston	B1G+	W, 74-65		
Nov. 16	-/-	Creighton (Gavitt Games)	FS1	L, 69-77		
Nov. 19	-/-	Idaho State	B1G+	W, 78-60		
Nov. 21	-/-	Southern	ESPNU	W, 82-59		
Nov. 23	-/-	Tennessee State	B1G Network	W, 79-73		
Nov. 27	-/-	South Dakota	B1G+	W, 83-70		
Dec. 1	-/-	at NC State (B1G/ACC Challenge)	ESPNU	L, 100-104 (4OT)		
Dec. 4	-/RV	at Indiana *	B1G Network	L, 55-68		
Dec. 7	-/RV	Michigan *	ESPN2	L, 67-102		
Dec. 11	-/18	vs. Auburn (Holiday Hoopsgiving)	ESPN2	L, 68-99		
Dec. 19	-/-	Kansas State	B1G Network	L, 58-67		
Dec. 22	-/-	Kennesaw State	ESPNU	W, 88-74		
Jan. 2	-/13	Ohio State *	B1G Network	L, 79-87 (OT)		
Jan. 5	-/10	at Michigan State *	B1G Network	L, 67-79		
Jan. 8	-/-	at Rutgers *	B1G Network	L, 65-93		
Jan. 11	-/25	Illinois *	B1G Network	L, 71-81		
Jan. 14	-/7	at Purdue *	FS1	L, 65-93		
Jan. 17	-/-	Indiana *	B1G Network	L, 71-78		
Jan. 22	-/19	at Ohio State *	B1G Network	ppd.		
Jan. 27	-/11	Wisconsin *	B1G Network	L, 65-73		
Jan. 29		Rutgers *	B1G Network	L, 61-63		
Feb. 1		at Michigan *	B1G Network	8 p.m.		
Feb. 5		Northwestern *	B1G Network	Noon		
Feb. 9		Minnesota *	B1G Network	8 p.m.		
Feb. 13		at Iowa *	FS1	2 p.m.		
Feb. 18		Maryland *	B1G Network	8 p.m.		
Feb. 22		at Northwestern *	B1G Network	7 p.m.		
Feb. 25		lowa *	FS1	8 p.m.		
Feb. 28		at Penn State *	B1G Network	6 p.m.		
March 6		at Wisconsin *	B1G Network	1 p.m.		
March 9-13		at Big Ten Tournament		TBA		
*-Big Ten Co	nference	Game; Home games are in red an	d bold; All times lis	ted as central.		

ON THE AIR

Radio: Tuesday's game will be carried on the Huskers Radio Network with Kent Pavelka and Jake Muhleisen, including KLIN (1400 AM) in Lincoln, KXSP (590 AM) in Omaha and KRVN (880 AM) in Lexington and will also be available on Huskers.com and the Huskers app.

TV/Online: Tuesday's game will be televised on BTN with Kevin Kugler and Stephanie White on the call. It is also available on the web, mobile devices and connected TVs via the Fox Sports App.

HUSKERS HEAD TO MICHIGAN ON TUESDAY

The Nebraska men's basketball team hits the road on Tuesday looking for its first road win of the season, as the Huskers travel to Ann Arbor for a matchup with the Michigan Wolverines. Tipoff is set for shortly after 8 p.m. (central) and the game will be carried on the Big Ten Network and the Huskers Radio Network.

The Huskers (6-15, 0-10 Big Ten) were in position for their first Big Ten win before a late Rutgers comeback allowed the Scarlet Knights to escape with a 63-61 victory Saturday night. NU, which led by as much as 11 in the first half, was up 58-54 with 3:28 remaining, but Rutgers closed the game on a 9-3 run. NU had three shots to regain the lead as well as a chance to send the game into overtime, Kobe Webster was fouled with 0.9 left, but he split the first two and NU committed a lane violation on the intentional miss to allow Rutgers to escape with the triumph.

The loss overshadowed another strong scoring performance by Bryce McGowens, as the freshmen matched his career high with 29 points, including 14-of-18 from the foul line. His 29-point effort on Saturday matched the highest freshman total ever by a Husker in a conference game and marked his third straight 20-point effort. Over the last six games, which includes three ranked opponents, the freshman is averaging 19.5 points per game while shooting 44 percent from the field and 42 percent from 3-point range.

The return of junior Trey McGowens has helped stabilize the Husker defense. NU has held its last two opponents (No. 11 Wisconsin and Rutgers) to under 40 percent shooting, and McGowens has played a major role. He held Wisconsin's Johnny Davis to a season-low 13 points on Thursday before helping to limit Ron Harper Jr. to just 1-of-9 shooting on Saturday.

Michigan (10-8, 4-4 Big Ten) saw its three-game win streak snapped in an 83-67 loss to No. 10 Michigan State on Saturday. Hunter Dickinson had 25 points and six rebounds to pace the Wolverines while freshmen Moussa Diabate and Caleb Houston added 11 points apiece. The Wolverines were held to 37 percent shooting while Michigan State shot 55 percent, including 9-of-18 from 3-point range, to pull away in the second half.

Lat Mayen is starting to get healthy and has increased his production in recent games. He is averaging 7.8 points and 6.0 rebounds per game over his last five games and is 8-of-15 from 3-point range in that stretch. Mayen had averaged 4.7 ppg and 3.5 rpg in his first 15 games.

J	Widyer had dveraged 4.7 ppg and 3.3 rpg in his tis games.						103.				
	2021-22 ROSTER AT A GLANCE										
No	Name	Pos.	Ht.	Wt.	Yr.	Hometown	GP/GS	MPG	PPG	RPG	APG
0	C.J. Wilcher	G	6-5	221	Fr.	Plainfield, N.J.	21/1	24.5	7.6	2.6	0.9
1	Alonzo Verge Jr.	G	6-3	164	Sr.	Chicago, III.	20/20	28.4	14.1	4.8	5.3
2	Trey McGowens	G	6-4	196	Jr.	Pendleton, S.C.	6/5	25.7	6.8	4.5	1.3
3	Quaran McPherson	G	6-3	199	Fr.	Queens, N.Y.	DNP				
4	Jackson Cronin	G	6-1	187	Fr.	Great Neck, N.Y.	9/0	1.1	0.0	0.1	0.0
5	Bryce McGowens	G	6-7	179	Fr.	Pendleton, S.C	21/21	33.8	16.7	5.5	1.6
10	Kobe Webster	G	6-0	176	Sr.	Indianapolis, Ind.	19/1	20.6	6.0	1.5	1.6
11	Lat Mayen	F	6-9	217	Jr.	Adelaide, Australia	20/20	23.3	5.4	4.2	0.9
12	Sam Hoiberg	G	6-0	183	Fr.	Lincoln, Neb.	DNP				
13	Derrick Walker Jr.	F	6-9	239	Jr.	Kansas City, Mo.	21/21	26.4	9.5	5.9	1.4
14	Trevor Lakes	F	6-8	220	Sr.	Lebanon, Ind.	8/0	8.9	1.5	0.9	0.3
15	Chris McGraw	G	6-0	176	So.	Columbus, Ohio	6/0	1.3	0.0	0.0	0.2
21	Jace Piatkowski	G	6-3	177	RFr.	Omaha, Neb.	DNP				
23	Keon Edwards	G	6-7	204	Fr.	Houston, Texas	14/5	6.6	0.5	0.7	0.1
24	Denim Dawson	G/F	6-6	185	Fr.	San Bernardino, Calif.	DNP				
30	Keisei Tominaga	G	6-2	178	So.	Moriyama Nagoya Aichi, Japan	21/11	19.6	7.0	1.5	0.7
32	Wilhelm Breidenbach	F	6-10	227	Fr.	Rancho Santa Margarita, Calif	10/0	15.7	3.7	2.7	0.6
33	Oleg Kojenets	F	7-0	223	Fr.	Kaunas, Lithuania	DNP				
35	Eduardo Andre	F	6-11	236	Fr.	London, England	19/0	11.4	3.2	3.4	0.3

	2021-22 NEBRASKA BASKETBALL ROSTER									
No.	VL	Name	Pos.	Ht.	Wt.	Yr.	Hometown	Previous School	Twitter	Instagram
0		C.J. Wilcher	G	6-5	221	Fr.	Plainfield, N.J.	Xavier	@CJWilcher	cj_wilcher
1		Alonzo Verge Jr.	G	6-3	164	Sr.	Chicago, Ill.	Arizona State	@zo_verge1	
2	*	Trey McGowens	G	6-4	196	Jr.	Pendleton, S.C.	Pittsburgh	@Trey5mac_	trey.mac
3		Quaran McPherson	G	6-3	199	Fr.	Queens, N.Y.	Link Year [Mo.] School	@cbg_quaran	
4		Jackson Cronin	G	6-1	187	Fr.	Great Neck, N.Y.	North	@jackson_cronin	jacksoncronin_
5		Bryce McGowens	G	6-7	179	Fr.	Pendleton, S.C	Legacy Early College	@BryceMcgowens5	bryce.mcgowens
10	*	Kobe Webster	G	6-0	176	Sr.	Indianapolis, Ind.	Western Illinois	@k10webster	k10webster
11	*	Lat Mayen	F	6-9	217	Jr.	Adelaide, Australia	Chipola (Fla.) College	@lattmayen	
12		Sam Hoiberg	G	6-0	183	Fr.	Lincoln, Neb.	Pius X	@samhoiberg	samhoiberg
13	*	Derrick Walker Jr.	F	6-9	239	Jr.	Kansas City, Mo.	Tennessee	@derrick	derric_k
14	*	Trevor Lakes	F	6-8	220	Sr.	Lebanon, Ind.	Indianapolis	@T_lakes14	tlakes14
15		Chris McGraw	G	6-0	176	So.	Columbus, Ohio	Otterbein	@chrismcgraw14	chrismcgraw14
21	**	Jace Piatkowski	G	6-3	177	RFr.	Omaha, Neb.	Elkhorn South	@jacepiatkowski6	jacepiatkowski
23		Keon Edwards	G	6-7	204	Fr.	Houston, Texas	DePaul	@KeonEdwards	kce35
24		Denim Dawson	G/F	6-6	185	Fr.	San Bernardino, Calif.	Southern California Academy	@D2dawsonn	ddeenim
30		Keisei Tominaga	G	6-2	178	So.	Moriyama Nagoya Aichi, Japan	Ranger (Texas) College	@KeiseiTominaga	keisei.kbz30
32		Wilhelm Breidenbach	F	6-10	227	Fr.	Rancho Santa Margarita, Calif.	Mater Dei	@wilhelmd13	wil.helm
33		Oleg Kojenets	F	7-0	223	Fr.	Kaunas, Lithuania	Western Reserve (Ohio) Academy		
35	*	Eduardo Andre	F	6-11	236	Fr.	London, England	AZ Compass Prep	@EastLDNAndre	andreswrld_

2021-22 NEBRASKA BASKETBALL COACHING STAFF

Head Coach

Fred Hoiberg, third season (Iowa State, 1995)

Assistant Coaches

Matt Abdelmassih, second season (St. John's, 2007) Armon Gates, third season (Kent State, 2006) Nate Loenser, first season (Iowa State, 2002)

Special Assistant to the Head Coach

Doc Sadler, first season as special assistant, ninth season overall (Arkansas, 1982)

Support Staff

Director of Men's Basketball Strength & Conditioning: Video Coordinator:

Director of Basketball Operations: Assistant Director of Basketball Operations: Director of Player Development:

Director of Player Develop Recruiting Coordinator: Graduate Manager: Graduate Manager: Athletic Trainer: Team Nutritionist: Sports Psychologist: NAPL Director: Equipment Manager: Kurt Joseph Matt Holt Luca Virgilio Sheryl Burbach Bertram "Buzzy" Caruthers

Athan Katsantonis Hallice Cooke Keenan Holdman R.J. Pietig Jake Blattner Brett Woods Chris Bach

Pat Norris

PRONUNCIATION GUIDE

I KONONOLATION COLDE	
Name	Pronunciation
Matt Abdelmassih	Abdel-massey
Wilheim Breidenbach	bride-en-bock
Athen Katsatonis	kat-san-to-nis
Oleg Kojenets	Oh-leg Co-yah-net
Nate Loenser	Len-zer
Lat Mayen	Latt [rhymes w/ Matt] MAY-en
Quaran McPherson	kr-aan
Jace Piatkowski	Pie-it-COW-ski
Keisei Tominaga	Kay-say Toe-may-nawga
C.J. Wilcher	WILL-chur

HUSKERS RADIO NETWORK



KENT PAVELKA

- Is in his 35th season of calling Husker men's basketball
- Called NU basketball for two stretches from 1974-1996 before returning to play-by-play duties full time in 2006-07
- Called his 1,000th Husker basketball game in 2018-19
- Six-time Nebraska Sportscaster of the Year who was inducted into the Nebraska Broadcasters Hall of Fame in 2019



JAKE MUHLEISEN

- Is in his fourth season as full-time color analyst after serving in a part-time basis for five seasons
- Was a four-year starter at guard for Nebraska from 2002-05
- Three-year team captain and started 98 games in his career
- Served as a graduate assistant at Creighton from 2005-07

City	Station	Frequency
Ainsworth	KBRB-AM	1400
Alliance	KCOW-AM	1400
Beatrice	KWBE-AM	1450
Broken Bow	KBBN-FM	95.3
Chadron	KCSR-AM	610
Columbus	KJSK-AM	900
Cozad	KAMI-AM	1580
Fairbury	KGMT-AM	1310
Falls City	KTNC-AM	1230
Fremont	KFMT-FM	105.5
Grand Island	KRGI-AM	1430
Hastings	KHAS-AM	1230
Hastings	KLIQ-FM	94.5
Holdrege	KUVR-AM	1380
Imperial	KADL-FM	102.9
Kearney	KGFW-AM	1340
Lexington	KRVN-AM	880
Lincoln	KLIN-AM	1400
Lincoln	KLIN-FM	99.3
McCook	KSWN-FM	93.9

McCook	. KZMC-FM	102.1
City	. Station	Frequency
Nebraska City	.KNCY-AM	1600
Norfolk	.KNEN-FM	94.7
North Platte	.KODY-AM	1240
Omaha	. KXSP-AM	590
Omaha	.KXSP-AM	590
Scottsbluff	.KNEB-AM	960
Scottsbluff	.KNEB-FM	94.1
Sidney	.KSID-AM	1340
Sioux City, Iowa	.KSEZ-FM	97.9
Superior	.KRFS-AM	1600
Superior	.KRFS-FM	103.9
Valentine	. KVSH-AM	940
West Point	.KTIC-AM	840

Also available nationwide on Huskers.com and the Huskers App. Inside Pinnacle Bank Arena, fans can listen on 87.7 FM.

PROBABLE STARTERS VS. MICHIGAN

ALONZO VERGE JR. | G | SR. | 6-4 | 164 | CHICAGO, ILL.

2021-22 Averages: PPG: 14.1 | RPG: 4.8 | APG: 5.3 | SPG: 1.6

Worth Noting: Grad transfer leads B1G in assists and is sixth in steals...Team-high four double-doubles...Did not play against Rutgers...Had 19 points and four steals vs. Indiana...Totaled 14 points and nine assists against No. 25 Illinois..Dished out a season-high 12 assists vs. Kennesaw State....Led NU with 31 points and eight caroms vs. Michigan...Nearly posted a triple-double at NC State with 25 points, 11 assists and nine boards....Averaged 14.0 ppg, 3.8 apg and 3.9 rpg per game at ASU in 2020-21... Was among the Pac-12 leaders in scoring (15th), assists (seventh) and assist-to-turnover ratio (sixth) in 2020-21...Pac-12 Sixth Man of the Year in 2019-20, averaging 14.6 points per game, including a 43-point performance vs. Saint Mary's.

Career Bests (includes ASU): Pts: 43 | Reb: 13 | Ast: 12 | Stl: 4 (4x) | Bl: 2



#5 BRYCE MCGOWENS | G | FR. | 6-7 | 179 | PENDLETON, S.C.

2021-22 Averages: PPG: 16.7 | **RPG**: 5.5 | **APG**: 1.6

Worth Noting: Five-star recruit who leads Big Ten freshmen in scoring...Three-time B1G Freshman of the Week...Matched his season high with 29 points and added seven boards vs. Rutgers, his seventh 20-point game...Had 23 points vs. No. 11 Wisconsin and 20 vs. Indiana in his previous two games... Had 18 points and five rebounds vs. No. 13 OSU...Had 24 points and nine rebounds at NC State... Posted double-double (18 pts./11 reb.) vs. Southern...Totaled 2,341 points in high school...Played in the 2021 Allen Iverson Classic...Averaged 21.6 points, 4.7 rebounds and 3.1 assists for Legacy Early College in 2020-21...South Carolina Player of the Year by Gatorade and Max Preps.

Career Bests: Pts: 29 (2x) | Reb: 11 | Ast: 4 (4x) | Stl: 2 (3x)



TREY MCGOWENS | G | JR. | 6-4 | 196 | PENDLETON, S.C.

2021-22 Averages: PPG: 6.8 | RPG: 4.5 | APG: 1.3 | SPG: 1.2

Worth Noting: Will make his 100th career appearance on Tuesday vs. Michigan...Comes off a season-high 11 point effort with seven boards vs. Rutgers...Returned to action against Indiana on Jan. 17 after missing 15 games with a broken bone in his right foot...Matched career high with nine boards and had eight points vs. Sam Houston...Ranked second on the team in scoring (10.7 ppg) and assists (2.3 apg) in 2020-21 while ranking fifth in the Big Ten in steals (1.4 spg)...Had a season-high 20 points vs. No. 17 Michigan State...Started 32 games at Pitt in 2019-20 and ranked in the top 10 in the ACC in steals (4th) and assists (10th)...Posted 20 double-figure scoring games in 2019-20...Two-time ACC Freshman of the Week...Posted a pair of 30-point games in 2018-19.

Career Bests (includes Pittsburgh): Pts: 33 | Reb: 9 (2x) | Ast: 9 | Stl: 7



#11 LAT MAYEN | F | JR. | 6-9 | 217 | ADELAIDE, AUSTRALIA

2021-22 Averages: PPG: 5.4 | **RPG:** 4.2

Worth Noting: Second-year starter is averaging a team-high 5.6 rpg over last eight contests...Had five points and team highs in rebounds (eight) and assists (three) vs. Rutgers...Had 11 points and five boards vs. No. 11 Wisconsin...Tallied nine points against Indiana...Grabbed eight boards and had seven points at No. 7 Purdue.. Started all 27 games in 2020-21, averaging 8.6 points and 4.5 rebounds per game...Posted first career doubledouble at No. 5 lowa with 14 points and 13 boards...Had a career-high 25 points on 9-of-11 shooting (including 5-of-7 from 3) vs. Rutgers...Rated the No. 18 JUCO player in 2020 class by JUCORecruiting.com...Averaged 11.8 points and 8.4 boards per game at Chipola...Began career at TCU, where he played in 17 games in 2018-19.

Career Bests (includes TCU): Pts: 25 | Reb: 13 | Ast: 4 | Stl: 2 (4x)



#13 DERRICK WALKER | F | JR. | 6-9 | 239 | KANSAS CITY, MO.

2021-22 Averages: PPG: 9.5 | **RPG**: 5.9 | **BPG**: 1.0 | **APG**: 1.4 | **SPG**: 1.0

Worth Noting: Second-year starter who is shooting 68% from the field...Had four points, five boards and four assists vs. No. 11 Wisconsin...Finished with 14 points and seven boards vs. No. 25 Illinois... Matched career high with 16 points on 8-of-9 shooting at No. 10 MSU...Posted 15 points, 10 rebounds and four steals vs. No. 13 Ohio State...Also had double-doubles vs. No. 18 Auburn (10 pts., 10 reb.) and at NC State (12 pts., 13 reb.)...Started NU's final 16 games of 2020-21, averaging 5.9 ppg...Was a reserve on Tennessee's 2018-19 NCAA Sweet 16 team...Helped Volunteers to an SEC title in 2017-18...Played at Sunrise Christian..MOKAN Elite AAU teamamtes with Trae Young and Michael Porter Jr.

Career Bests (includes Tennessee): Pts: 16 (2x) | Reb: 13 | Ast: 6 | Bl: 3 | St: 4

THE UNIVERSITY OF NEBRASKA-LINCOLN CURRENTLY REQUIRES A FACE **COVERING IN ALL INDOOR SPACES.**

NATIONAL POLLS

ASSOCIATED PRESS (JAN. 24)

No	Team (1st)	Record	Points	Prev.
1	Auburn (45)	18-1	1,504	2
2	Gonzaga (15)	15-2	1,475	1
3	Arizona (1)	16-1	1,381	3
4	Baylor	17-2	1,335	5
5	Kansas	16-2	1,281	7
6	Purdue	16-3	1,119	4
T7	UCLA	13-2	1,116	9
T7	Houston	17-2	1,116	10
9	Duke	15-3	1,017	6
10	Michigan State	15-3	979	14
11	Wisconsin	15-3	894	8
12	Kentucky	15-4	822	12
13	Texas Tech	15-4	766	18
14	Villanova	14-5	713	11
15	USC	16-2	711	16
16	Ohio State	12-4	584	19
17	Providence	16-2	542	21
18	Tennessee	13-5	419	24
19	LSU	15-4	399	13
20	UConn	13-4	284	25
21	Xavier	14-4	269	20
22	Marquette	14-6	177	NR
23	Iowa State	14-5	167	15
24	Illinois	13-5	155	17
25	Davidson	16-2	132	NR

Others receiving votes: BYU 120, Alabama 77, Texas 61, Colorado State 57, Florida State 50, Loyola Chicago 21, Oregon 19, Wake Forest 12, Murray State 10, Indiana 10, Iowa 8, TCU 6, Miami (FL) 4, Saint Mary's 3, Boise State 3, Florida 3, Wyoming 2, Seton Hall 1, Iona 1

USA TODAY COACHES (JAN. 24)

No	Team (1st)	Record	Points	Prev.
1	Gonzaga (18)	15-2	784	1
2	Auburn (13)	18-1	777	2
3	Arizona (1)	16-1	724	3
4	Baylor	17-2	690	6
5	Kansas	16-2	667	7
6	Purdue	16-3	589	4
7	Duke	15-3	567	5
8	UCLA	13-2	551	9
9	Houston	17-2	538	10
10	Michigan St	15-3	501	13
11	Wisconsin	15-3	466	8
12	Villanova	14-5	423	11
13	Kentucky	15-4	400	12
14	Texas Tech	15-4	396	19
15	Southern California	16-2	333	15
16	Ohio St.	12-4	311	18
17	Providence	16-2	293	21
18	Louisiana State	15-4	171	16
19	Connecticut	13-4	165	25
20	Tennessee	13-5	154	25
21	Illinois	13-5	139	17
22	Colorado St.	15-1	126	23
23	Xavier	14-4	107	20
24	Iowa State	14-5	99	14
25	Texas	14-5	73	22

Others receiving votes: Alabama 53; Marquette 44; Brigham Young 36; Seton Hall 32; Davidson 30; Miami-Florida 22; Loyola-Chicago 21; Oregon 18; Florida State 18; Indiana 17; Boise St. 14; Texas A&M 12; Texas Christian 10; Wake Forest 9; Iowa 8; Murray St. 5; San Francisco 3; Saint Mary's 2; Wyoming 1; UAB 1.

BIG TEN STANDINGS (AS OF JAN. 31)

Team	B1G	Pct.	Overall	Pct.
Wisconsin	8-2	0.800	17-3	0.850
Illinois	8-2	0.800	15-5	0.750
Michigan State	7-2	0.778	16-4	0.800
Purdue	7-3	0.700	18-3	0.857
Ohio State	6-3	0.667	13-5	0.722
Indiana	7-4	0.636	16-5	0.762
Rutgers	6-4	0.600	12-8	0.600
Michigan	4-4	0.500	10-8	0.556
lowa	4-5	0.444	14-6	0.700
Penn State	3-6	0.333	8-9	0.471
Maryland	3-7	0.300	11-10	0.524
Minnesota	2-7	0.222	11-7	0.611
Northwestern	2-8	0.200	9-10	0.474
Nebraska	0-10	0.000	6-15	0.286

Upcoming Schedule/Results

Date	Matchup or Result	Time
Jan. 26	* Northwestern 70, Michigan 72	
	* Indiana 74, Penn State 57	
Jan. 27	*Wisconsin 73, Nebraska 65	
	*Ohio St. 75, Minnesota 64	
	*Purdue 83, Iowa 73	
Jan. 29	* Indiana 68, Maryland 55	
	* Michigan State 83, Michigan 67	
	* Northwestern 56, Illinois 59	
	* Rutgers 63, Nebraska 61	
Jan. 30	* Purdue 81, Ohio State 78	
	* Minnesota 60, Wisconsin 66	
Jan. 31	Iowa at Penn State	6 p.m.
Feb. 1	Rutgers at Northwestern	6 p.m.
reu. 1	Michigan State at Maryland	6 p.m.
	Nebraska at Michigan	8 p.m.
	_	
Feb. 2	Purdue at Minnesota	6 p.m.
	Wisconsin at Illinois	8 p.m.
Feb. 3	Iowa at Ohio State	7 p.m.
Feb. 5	Illinois at Indiana	11 a.m.
100.5	Northwestern at Nebraska	Noon
	Michigan at Purdue	1:30 p.m.
	Michigan State at Rutgers	3 p.m.
	Penn State at Wisconsin	5 p.m.
Feb. 6	Maryland at Ohio State	Noon
	Minnesota at Iowa	3:30 p.m.

		RA IHEI	NUMBERS				
Nebraska Cornhuskers			Michigan Wolverines				
2021-22 Team Statistics (Reco			2021-22 Team Statistics (Record: 10-8, 4-4 Big Ten)				
Category	Nebraska	OPP	Category	Mich.	01		
SCORING	1519	1639	Scoring	1301	12		
Points per game	72.3	78.0	Points per game	72.3	67		
Scoring margin	-5.7	-	Scoring margin	+4.7			
FIELD GOALS-ATT	539-1261	590-1349	Field goals-att	486-1026	45		
Field goal pct	.427	.437	Field goal pct	.474	.4		
3 POINT FG-ATT	146-487	194-545	3 point fg-att	118-334	12		
3-point FG pct	.300	.356	3-point FG pct	.353	.3		
3-pt FG made per game	7.0	9.2	3-pt FG made per game	6.6	6.		
FREE THROWS-ATT	295-411	265-381	Free throws-att	211-306	19		
Free throw pct	.718	.696	Free throw pct	.690	.7		
F-Throws made per game	14.0	12.6	F-Throws made per game	11.7	10		
REBOUNDS	717	895	Rebounds	662	54		
Rebounds per game	34.1	42.6	Rebounds per game	36.8	30		
Rebounding margin	-8.5		Rebounding margin	+ 6.3	-		
ASSISTS	274	306	Assists	249	19		
Assists per game	13.0	14.6	Assists per game	13.8	10		
TURNOVERS	272	311	Turnovers	223	18		
Turnovers per game	13.0	14.8	Turnovers per game	12.4	10		
Turnover margin	+1.9	-	Turnover margin	-2.1	-		
Assist/turnover ratio	1.0	1.0	Assist/turnover ratio	1.1	1.		
STEALS	158	155	Steals	83	94		
Steals per game	7.5	7.4	Steals per game	4.6	5.		
BLOCKS	60	77	Blocks	51	53		
Blocks per game	2.9	3.7	Blocks per game	2.8	2.		

ABOUT MICHIGAN

Michigan enters February with a 10-8 record following an 83-67 loss to No. 10 Michigan State on Saturday. Michigan had won three straight games before the MSU game, including an 80-62 win at Indiana. The Wolverines are 6-2 at home, including 2-1 in Big Ten action.

Michigan is led by third-year head coach Juwan Howard, who took over the Michigan program in May of 2019. Howard, who starred at Michigan during the Fab 5 era, spent 19 seasons in the NBA playing for eight franchises and won two NBA titles with the Miami Heat in 2012-13. He worked in the Miami Heat organization for six seasons, the final five as an assistant coach before returning to his alma mater in 2019. Last year, Michigan went 23-5 and reached the Elite Eight before falling to

Sophomore Hunter Dickinson anchors the Wolverine attack, as he averages 17.0 points on 59 percent shooting and 8.2 rebounds per game. Dickinson was the Big Ten Freshman of the Year and second-team All-American last season. Fifth-year senior Eli Brooks is chipping in 11.3 points and 2.9 assists per game, while shooting 38 percent from three-point range. Michigan boasts a pair of five-star freshmen in Caleb Houstan (10.7 ppg, 4.4 rpg) and Moussa Diabate (9.2 ppg, 6.4 rpg). Coastal Carolina transfer DeVante Jones (8.6 ppg, 4.3 rpg, 3.9 apg) rounds out the lineup.

Series History: Michigan leads the all-time series, 20-3, in a series that goes back to 1949, although the Wolverines' win over the Huskers in the 1992 Rainbow Classic was later vacated. Michigan has won 14 of the 15 meetings since Nebraska joined the Big Ten with the Huskers' only win coming in a 72-52 win in Lincoln during the 2017-18 campaign. One of Nebraska's three wins in the series was a 74-73 win over No. 1 Michigan at the NU

SERIES AT A GLANCE

- All-time: Michigan leads, 20-3
- In Lincoln: Michigan leads, 7-3

At Pinnacle Bank Arena: Michigan leads, 6-1

1216

67.6

.425

.310

.714

10.7

549

30.5

194

10.8

185

10.3

1.0

5.2

53

2.9

94

6.8

451-1061

122-394

192-269

• In Ann Arbor: Michigan leads, 10-0

At Crisler Center: Michigan leads, 7-0

- In Honolulu, Hawaii: Michigan leads, 1-0
- In Kansas City: Michigan leads, 1-0
- In Big Ten Conference games: Michigan leads, 13-1
- In Big Ten Tournament games: Michigan leads, 1-0 Note: Michigan vacated win against NU in 1992

Husker-Wolverine Superlatives

- Most consecutive wins (year ended): Nebraska 1 (1956, 1964, 2018); Michigan 10 (1980-2017)
- Most points scored: Nebraska, 85, at Ann Arbor, Mich., Jan. 14, 2017; Michigan, 102, at Lincoln, Neb., Dec. 7, 2021.
- Highest combined score: 176, Michigan, 91, Nebraska, 85, at Ann Arbor, Mich., Jan. 14, 2017
- Biggest winning margin: Nebraska, 20, at Lincoln, Neb., Jan. 18, 2018; Michigan, 36, at Lincoln, Neb., March 5, 2017

RECENT MEETINGS (SINCE NU JOINED BIG TEN)

					,
Date	Site	Rankings	Result	Neb.	Mich.
2-8-12	Н	-/22	L	46	62
1-9-13	Н	-/2	L	47	62
1-9-14	Н	-/-	L	70	71
2-5-14	Α	-/10	L	50	79
1-27-15	Α	-/-	L	44	58
1-23-16	Н	-/-	L	68	81
1-14-17	Α	-/-	L	85	91
3-5-17	Н	-/-	L	57	93
1-18-18	Н	-/23	W	72	52
3-2-18	N	-/15	L	58	77
2-28-19	Α	-/9	L	53	82
1-28-20	Н	-/-	L	68	79
3-5-20	Α	-/19	L	58	82
12-25-20	Н	-/19	L	69	80
12-7-21	Н	-/-	L	67	102

Coliseum on Dec. 12, 1964. In that game, Fred Hare's buzzer beater knocked off the Cazzie Russell-led Wolverines. That win is one of three wins over No. 1 ranked teams in Nebraska's history.

Last meeting: Alonzo Verge Jr. had a season-high 31 points, but Michigan took control early and posted a 102-67 victory over Nebraska on Dec. 7, 2021.

The Huskers shot just 31.9 percent on the night, including 35.1 percent in the first half, as Michigan used a 21-5 run in building a 51-32 halftime lead.

CAREER TOTALS VS. MICHIGAN

Player	GP-GS	Min-Avg	FG-FGA	Pct	3FG-FGA	Pct	FT-FTA	Pct	Off	Det	Tot	Avg	PF_	A_	TO	BIK	Sti	Pts	Avg
Verge	1-1	29-29.0	12-21	.571	1-3	.333	6-6	1.000	2	6	8	8.0	2	3	4	0	0	31	31.0
T. McGowens	1-1	29-29.0	4-11	.364	2-2	1.000	5-6	.833	0	4	4	4.0	3	1	0	0	3	15	15.0
Tominaga	1-1	34-34.0	4-14	.286	3-11	.273	0-0	.000	0	3	3	3.0	0	1	0	0	0	11	11.0
B. McGowen:	1-1	27-27.0	2-9	.222	0-4	.000	4-5	.800	2	4	6	6.0	0	1	0	0	0	8	8.0
Lakes	1-0	12-12.0	1-3	.333	1-3	.333	0-0	.000	0	1	1	1.0	0	0	0	0	0	3	3.0
Mayen	2-2	41-20.5	2-9	.222	1-7	.143	1-2	.500	1	5	6	3.0	0	0	3	3	1	6	3.0
Breidenbach	1-0	14-14.0	2-7	.286	0-2	.000	0-0	.000	3	1	4	4.0	1	0	1	0	2	4	4.0
Andre	2-0	16-8.0	0-1	.000	0-0	.000	5-8	.625	4	3	7	3.5	5	0	3	1	1	5	2.5
Edwards	1-0	11-11.0	1-3	.333	0-1	.000	0-0	.000	0	0	0	0.0	2	0	1	0	0	2	2.0
Wilcher	1-0	18-18.0	1-8	.125	0-5	.000	0-0	.000	0	2	2	2.0	1	0	0	0	1	2	2.0
Walker	1-1	19-19.0	0-0	.000	0-0	.000	1-2	.500	1	3	4	4.0	2	0	0	1	0	1	1.0
Cronin	1-0	1-1.0	0-0	.000	0-0	.000	0-0	.000	0	0	0	0.0	0	0	0	0	0	0	0.0
McGraw	1-0	3-3.0	0-0	.000	0-0	.000	0-0	.000	0	0	0	0.0	0	1	0	0	0	0	0.0
Webster	2-0	25-12.5	0-8	.000	0-5	.000	0-0	.000	0	0	0	0.0	1	1	1	0	0	0	0.0

Terrance Williams II and Brandon Johns Jr. had 22 and 20 points, respectively, as Michigan put five players in double figures and 51 percent from the floor, including 15-of-32 from long range.

Mich	igan Starters	202					2021-22 Stats				
No.	Name	Pos.	Yr.	Ht.	Wt.	G/GS	PPG	RPG	Other		
55	Eli Brooks	G	Sr.	6-1	185	18/18	11.3	3.3	2.9 apg		
12	DeVante' Jones	G	Sr.	6-1	200	18/18	8.6	4.3	3.9 apg		
22	Caleb Houstan	G/F	Fr.	6-8	205	18/18	10.7	4.4	1.3 apg		
14	Moussa Diabate	F	Fr.	6-11	210	17/11	9.2	6.4	.550 FG Pct.		
1	Hunter Dickinson	С	So.	7-1	260	17/17	17.0	8.2	.589 FG Pct.		

WORTH NOTING

- Nebraska looks for its first ever win in Ann Arbor on Tuesday. The Huskers are winless in 10 previous attempts at Michigan and Tuesday's game is the first meeting between the two teams in Ann Arbor since March 5, 2020.
- Trey McGowens' return to the lineup has helped the Husker defensive efforts. NU has held its last two opponents to 37.5 percent shooting. In the four full games he has played (McGowens was injured in the first half against Creighton on Nov. 16), the Huskers are holding opponents to 38 percent shooting.
- Nebraska finished the month of January playing five ranked teams, which tied a single-season school record. NU also played five ranked teams four other times (Feb. 2010, Jan. 2002, Feb. 1995 and Feb. 1992). The Huskers would have played a sixth ranked team in January, but the Jan. 22 game at No. 19 Ohio State on Jan. 22 was postponed because of NU's pause.
- Bryce McGowens has scored 20-or-more points in each of NU's last three games. It is the first time any Husker has posted three straight 20-point games since James Palmer Jr. had four straight 20+ games between late in the 2018-19 season (March 5-13). The last time a Husker freshmen had three straight 20-point games was Dave Hoppen during the 1982-82 season. McGowens' seven 20-point games leads all Big Ten freshmen and is tied for fifth among all conference players.
- Since changing its offense in late December, the Huskers have improved their offensive numbers. NU is shooting 44 percent from the field and nearly 38 percent from 3-point range over the last nine contests.
- Nebraska has a total of 13 20-point efforts this season (Bryce McGowens-7; Alonzo Verge Jr.-4; Kobe Webster-1; Keisei Tominaga-1) which exceeds NU's season total last year (12).

Bryce McGowens' seven 20-point games this season is tied for the second most by a Husker freshman, trailing only Joe McCray, who had a school-record 10 in 2004-05.

• Bryce McGowens ranks second nationally among all true freshmen in scoring at 16.7 points per game as of Jan. 30 after his 29-point effort vs. Rutgers. McGowens is one of only four true freshmen nationally averaging at least 15 points per game.

McGowens, who leads all Big Ten freshmen in scoring and is second in rebounding, is on pace to break NU's freshman single-season scoring mark (15.5, Joe McCray, 2004-05). Only six freshmen in school history with the most recent being Ryan Anderson in 2006-07.

• Derrick Walker is shooting 68 percent from the floor and is now one of just 11 players nationally shooting 65 percent from the field and 70 percent from the line while averaging at least five points per game. The last Huskers to shoot at least 60

IMPROVED SHOOTING							
ct. 3/GM	3pt Pct.	FG Pct	Games				
6.4	.252	.420	First 12 Games				
7.7	.376	.439	Last 8 Games				
ct.	3pt Pct. .252	FG Pct .420	Games First 12 Games Last 8 Games				

20-	20-PT. GAMES BY NU FRESHMEN							
No.	Name	20+ Games	Year					
1.	Joe McCray	10	2004-05					
2.	Bryce McGowens	7	2021-22					
3.	Jerry Fort	6	1972-73					
4.	Dave Hoppen	5	1982-83					

NCAATRUE FRESHMAN **SCORING LEADERS (AS OF JAN. 30)**

No.	Name, School	PPG
1.	Paolo Banchero, Duke	17.6
2.	Bryce McGowens, Nebraska	16.7
3.	Jabari Smith, Auburn	15.6
4.	Terquavion Smith, NC State	15.3

Alonzo Verge's 106 assists as of Jan. 30 leads all Big Ten players and matches the total by Dalano Banton in 2020-21. Verge leads the Big Ten with 5.3 assists per game, including a trio of games with at least 10 assists.

TOP-10 PINNACLE BANK ARENA CROWDS

No.	Attend.	Opponent	Date
1.	15,998	Wisconsin	March 9, 2014
2.	15,991	Penn State	Feb. 25, 2018
3.	15,987	Tennessee-Martin	Nov. 28, 2014
4.	15,978	Northwestern	March 1, 2014
5.	15,952	lowa	Jan. 27, 2018
6.	15,950	Creighton	Dec. 8, 2018
7.	15,949	Arkansas State	Dec. 14, 2013
8.	15,946	South Dakota State	Nov. 15, 2019
9	15,945	Minnesota	Jan. 26, 2014
10.	15,939	Creighton	Nov. 16, 2021

RECORD AT PINNACLE BANK ARENA

Season	Wins	Losses	Pct.
2013-14	15	1	.938
2014-15	10	6	.625
2015-16	10	8	.556
2016-17	8	8	.500
2017-18	16	1	.941
2018-19	13	5	.722
2019-20	5	11	.313
2020-21	6	9	.400
2021-22	6	9	.400
Total	89	58	.605

2021-22 MISC. STATS

TEAM LEADERS

Double-Figure Scoring Games: Verge-16; B. McGowens-16; Walker-11; Wilcher-8; Tominaga-7; Webster-2; Andre-1; Mayen-1;

10+ Rebounding Games:...... Walker-3; Verge-1; B. McGowens-1 10+ Assist Games: Verge-3 Double-Doubles: Verge-4; Walker-3; B. McGowens-1 Triple-Doubles:....

20-Point Games: .. B. McGowens-7; Verge-4; Webster-1; Tominaga-1

40-Point Games:

Games Leading NU in Scoring:*Verge-6; B. McGowens-9; Webster-1; Walker-2; Tominaga-3; Wilcher-1

Games Leading NU in Rebounding:* B. McGowens-8; Walker-9 Verge-7; T. McGowens-1; Mayen-5; Webster-1

Games Leading NU in Assists:*..... Verge-17; Webster-2; Wilcher-1; B. McGowens-1; Walker-2; Mayen-1

Games Leading NU in Blocks*Walker-13; Mayen-6 B. McGowens-4; Breidenbach-2; Verge-2; Wilcher-1; Andre-5; Lakes-1; T. McGowens-1

Games Leading NU in Steals Verge-8; Wilcher-4; Webster-4; T. McGowens-2; Tominaga-5; B. McGowens-5; Breidenbach-2; Walker-5: Andre-4: Maven-1

HUSKER DOUBLE-DOUBLES IN 2021-22

Player	Opponent	Double-Double
McGowens	Southern	18 pts./11 reb.
Verge	at NC State	25 pts/11 asst.*
Verge	Tennessee St.	18 pts./10 asst.
Verge	Western Illinois	26 pts./13 reb.
Verge	Kennesaw State	16 pts./12 asst.
Walker	at NC State	12 pts./13 reb.
Walker	vs. No. 18 Auburn	10 pts./10 reb.
Walker	vs. No. 13 Ohio State	15 pts./10 reb.
*-Verge was one		

2021-22 MBB QUICK FACTS

UNIVERSITY INFO

• • • • • • • • • • • • • • • • • • • •	
Location	Lincoln, Neb.
Founded	1869
Enrollment	24,431
Nickname	Cornhuskers, Huskers
Colors	Scarlet & Cream
Affiliation	NCAA Division I
Conference	Big Ten Conference
Home Arena	Pinnacle Bank Arena
Capacity/Year Opened	15,000/2013
Chancellor	Ronnie Green
Faculty Rep	Scott M. Fuess Jr.
Vice Chancellor, Director of Athle	ticsTrev Alberts
Athletic Dept. Phone	(402) 472-4224
Assistant A.D./Ticketing	Holly Adam
Ticket Office Phone(402)	72-3111 or 1-800-8BIGRED
Website	Huskers.com

BASKETBALL HISTORY

First year of basketball	1896-97
Regular-season conference titles (last)	7 (1950)
Postseason conference titles (last)	1 (1994)
All-time postseason appearances	26
All-time postseason record	24-25
NCAA Appearances (last)	7 (2014)
NIT Appearances (last)	19 (2019)

BASKETBALL STAFF
Head Coach Fred Hoiberg
Alma Mater (Year)lowa State (1995)
Record at Nebraska 20-60 (3rd season)
Overall Coaching Record 135-116 (8th season)
Assistant Coaches Matt Abdelmassih (3rd season)
Armon Gates (4th season)
Nate Loenser (1st season)
Special Assistant to the Head Coach Doc Sadler (3rd season)
Director of Men's Basketball
Strength & ConditioningKurt Joseph
Director of OperationsLuca Virgilio
Asst. Director of OperationsSheryl Burbach
Video Coordinator Matt Holt
Director of Player Development Bertram "Buzzy" Caruthers
Recruiting Coordinator Athan Katsantonis
NAPL DirectorChris Bach
Sports Psychologist Brett Woods
Graduate ManagersHallice Cooke & Keenan Holdman
Assistant Athletic TrainerR.J. Pietig
Equipment Manager Pat Norris

2021-22 TEAM INFORMATION

Head Coach	Fred Hoiberg
2020-21 Record	7-20 (6-9 H, 1-10 A, 0-1 N)
Big Ten Record (Finish)	3-16 (14th)
Big Ten Championship	0-1; lost to Penn State, 66-72
Postseason	None
Starters Returning/Lost	3/2
Lettermen Returning/Lost	7/7
Scholarship Newcomers	8

COMMUNICATIONS INFORMATION

Associate A.D./Communications .	Keith Mann
Office Phone	(402) 472-2263
Sr. Assoc. Director/MBB Contact.	Shamus McKnight
Office/Cell Phone(402)	472-7772/ (402) 540-0268
E-Mail	smcknight@huskers.com
Press Row Phone	(402) 904-5925
Communications Mailing Address	P.O. Box 880123,
800 Stadium Dri	ve, Lincoln, NE 68588-0123

MEDIA WEBSITE

Media can access Nebraska's media site for headshots, press conference video and more.

Huskers.com/media

22.4

Four of Bryce McGowens' 20-point games this season have come with his brother Trey in the lineup. In the five games they have played together, Bryce is averaging 22.4 ppg on 44 percent shooting.

percent and average double figures were Kimani Ffriend and Steffon Bradford in 2000-01.

• Alonzo Verge Jr. reached the 1,000-point plateau following a 19-point effort against Indiana on Jan. 17. Verge became the fourth current Husker to go over 1,000 career points, joining Kobe Webster, Trey McGowens and Trevor Lakes.

Verge has averaged 14.1 points per game during his collegiate career, which also included two seasons at Arizona State. He also scored over 1,600 points in his two years at Moberly (III.) Junior College.

NU CAREER 1,000-POINT SCORERS		
Player	Career Points	
Kobe Webster	1,750	
Trey McGowens	1,093	
Trevor Lakes	1,036	
Alonzo Verge Jr	1,011	

- Nebraska players have combined for eight double-doubles (Verge-4; Walker-3; B. McGowens-1) this season after just having three in 2020-21. The last time NU had 10 double-doubles as a team in a season was 2007-08 (17). In all, NU has six players who have had at least one double-double in their respective careers (Trevor Lakes-2; Kobe Webster-1; Lat Mayen-1).
- Nebraska's 15 3-pointers against Kennesaw State on Dec. 22, were not only a season high, but marked just the sixth time since 1990 that Nebraska hit at least 15 3-pointers in a game. It was NU's highest total since Nov. 6, 2018.
- •-Over the last three games, the Huskers are 52-of-67 (.776) from the foul line. NU is shooting 71.8 percent as a team this year after shooting just 63.9 percent in 2020-21.
- Alonzo Verge Jr.'s 16-point, 12-assist performance against Kennesaw State on Dec. 22 marked the eighth points-assist double-double by a Husker in Fred Hoiberg's two-plus seasons at Nebraska (Cam Mack-4; Dalano Banton-1; Alonzo Verge Jr.-3). Over the previous 30 years (1989-90 to 2018-19), it occurred just five times. Verge is only the second Husker to have multiple points-assists double-doubles in the same season since 1990.
- Alonzo Verge Jr. has become more of a playmaker during his time at NU. He leads the Big Ten with 5.3 assists per game after averaging 2.9 assists per game during his two-year career at Arizona State.

Verge has three games with 10+ assists this season and currently ranks 20th nationally in assists per game as of Jan. 30.

MOST 3-POINTERS BY NU SINCE 1990		
No.	Opponent	Year
18	Kansas	Feb. 24, 2002
16	North Carolina A&T	Dec. 19, 2005
15	Kennesaw State	Dec. 22, 2021
15	at Texas	Jan. 19, 2002
15	Mississippi Valley State	Nov. 6, 2018
15	vs. Miami	Dec. 30, 2006

TRACKING VERGE		
Tenure (Schools)	APG	Asstto-TO Ratio
Tenure (Schools) 2019-21 (ASU)	2.94	1.3-to-1
2021-22 (Neb.)	5.30	1.5-to-1

TOP-25 NATIONALLY IN ASSISTS/GM UNDER HOIBERG Player APG NCAA Rk. <u>Year</u> 2010-11 Diante Garrett (ISU) 6.1 11 2013-14 Deandre Kane (ISU) 5.9 18 2019-20 Cam Mack (NEB) 6.4 14 2021-22 Alonzo Verge Jr. (NEB) 5.3 20

- Nebraska added a player over the break as Denim Dawson enrolled for the start of the spring semester. Dawson is a 6-foot-6 wing who attended Southern California Academy as a postgrad. He played at Orange Lutheran in 2020-21, averaging 16 points and five rebounds per game as the school reached the California Division 2AA CIF-SS quarterfinals last spring. Dawson, who started practicing on Dec. 29, is expected to redshirt this season.
- Nebraska's 2021-22 roster features a trio of college graduates in Derrick Walker, Alonzo Verge Jr. and Kobe Webster. Walker became the first member of his family to get a degree when he graduated in May of 2021, while Webster (2020, Western Illinois) and Verge (2021, Arizona State) came to Nebraska as graduate transfers.

LAST TIME OUT

Bryce McGowens tied a season-high with 29 points, but the Huskers could not hold on and fell to Rutgers, 63-61 on lan 29

The freshman, whose 29 points matched the most ever by a Husker freshmen in a conference game, kept NU ahead for most of the evening before Trey McGowens' 3-pointer with 3:28 left gave the Huskers a 58-54 lead. Rutgers would have one last run, outscoring the Huskers' 9-3 down the stretch to pull out the victory.

Paul Mulcahy's putback basket with 1:32 left gave the Scarlet Knights their first lead of the game. NU had three chances to regain the lead in the final 1:30 and trailed 63-60 after Ron Harper Jr. hit two free throws with less than 10 seconds remaining. NU had a final chance to send it to overtime as Kobe Webster was fouled on a 3-point attempt with 0.9 seconds left. Webster split the first two to make it a 2-point Rutgers lead, but was called for a lane

POSTGAME NOTES VS. RUTGERS

- •-Bryce McGowens tied his career high with 29 points, matching Shavon Shields (1/19/13 at Penn State) for the most points ever scored by a Husker freshman in a conference game. McGowens' 29 points were one shy of the Nebraska freshman scoring record of 30 points, set by Tyronn Lue (11/25/1995 vs. Oregon).
- •-McGowens is the first Nebraska freshman to have three straight 20-point performances since Dave Hoppen in 1983.
- •-Nebraska held Rutgers to 3-of-19 shooting from the 3-point line. The Scarlet Knights entered the game with the top team 3-point shooting percentage in Big Ten Conference play this season.



Junior forward Derrick Walker is putting together one of the top shooting seasons in Nebraska basketball history. The 6-foot-9 forward is shooting 68.3 percent from the floor entering Tuesday's game at Michigan. He is bidding to be just the seventh player in school history to shoot at least 60 percent from the field for a season.

HIGHEST FIELD GOAL PCT. IN SCHOOL HISTORY

No.	Player (Year)	Pct
-	Derrick Walker (2021-22)	.683
1.	Larry Cox (1975-76)	.672
2.	Dave Hoppen (1984-85)	.646
3.	Kimani Ffriend (2000-01)	.623
4.	Dave Hoppen (1985-86)	.616
5.	Andre Smith (1979-80)	.611
6.	Steffon Bradford (2000-01)	.603
Min 5	FGA/GM	

violation as he intentionally tried to miss the third free throw, and Rutgers led on.

In addition to Bryce McGowens' 29-point effort, Trey McGowens added a season-high 11 points and seven rebounds as the Huskers had 44-39 advantage on the boards and held Rutgers to 38 percent shooting.

Nebraska shot just 29 percent from the floor, but kept control for most of the night by going 21-of-29 from the line, including 14-of-18 by Bryce McGowens, who posted his seventh 20-point effort of the year.

Geo Baker led Rutgers with 14 points to pace three Rutgers players in double figures. Mawot Mag added 13 off the bench and Mulcahy added 10 points and four steals. NU held Ron Harper Jr., who was leading Rutgers in scoring, to just seven points on 1-of-9 shooting.

"GOOD THINGS HAPPEN WHEN WE PLAY THROUGH DERRICK"

Fred Hoiberg understands the importance of having Derrick Walker on the floor for the Big Red, and Walker's play has been a focal point for the Huskers.

The 6-foot-9 center is enjoying his best year in 2021-22, averaging 9.5 points, 6.0 rebounds, 1.4 assists, 1.0 blocks and 1.0 steals per game while shooting nearly 70 percent from the field.

- Walker has played his best against NU's ranked opponents, averaging 11.6 points on 63 percent shooting, 6.2 rebounds, 2.5 assists and 1.7 steals per game in six contests against ranked foes.
- In the Huskers' loss to No. 25 Illinois on Jan. 11, he finished with 14 points and seven rebounds, while helping to limit Kofi Cockburn to 8-of-18 shooting.
- He turned in a strong performance at No. 10 Michigan State on Jan. 5 with 16 points on 8-of-9 shooting to match his career high in points.

WALKER MAKING BIG JUMPS			
Category	Pre 2021-22*	2021-22	
Games	80	21	
Scoring/Gm	2.3	9.5	
FG Pct.	.588	.683	
FT Pct.	.379	.703	
Rebounds/Gm	2.3	5.0	
Blocks/Gm	0.3	1.0	
Double-Figure Games	4	11	
Double-Doubles	0	3	
*-Includes Tennessee (20	017-19) and Nebras	ka (2020-21)	

- Walker has been in double figures 11 times in NU's last 14 games, and he tied or set a career best in scoring in three straight games, including 16 points on 7-of-7 shooting against Tennessee State on Nov. 23.
- He matched a school record with 15 consecutive made field goals from Nov. 21 to Nov. 27.
- Walker has three double-doubles since Dec. 1 including 12 points and 13 rebounds in a career-high 50 minutes in the four OT loss at NC State. In the loss at No. 18 Auburn, he had 10 points, 10 rebounds, four assists, two blocks and two steals. Walker's most recent double-double came against No. 13 Ohio State on Jan. 2 when he had 15 points, 10 rebounds and four steals against the Buckeyes.

MCGOWENS BROTHERS REUNITED ON COURT

After a two-month hiatus, the McGowens brothers were reunited on the court on Jan. 17, and back in the starting lineup for the last two games. Before the first three games of the season, the pair had not played together in a

- competitive environment since they were kids.

 Bryce is ninth in the Big Ten in scoring at 16.7 ppg while grabbing 5.5 rebounds per game as of Jan. 30. He ranks among the B1G leaders in scoring, free throw percentage and minutes
- A three-time Big Ten Freshman of the Week (Nov. 15, Nov. 29, Dec. 20), he leads all conference rookies in scoring and is second in rebounding.
- He is the only Husker freshmen in either the Big 12 (1996-97 to 2010-11) or Big Ten (2011-12 to present) eras to be a three-time honoree as a freshman.
- McGowens has reached double figures in scoring 16 times, including seven 20-point efforts. He has been in double figures in each of the last three games, capped by a 29-point effort

BRYCE AT A GLANCE		
Category	No.	B1G Rk.
Scoring	16.7	9th
T. Pct.	.829	3rd
Minutes	33.8	8th

NU FRESHMAN POINTS/GAME		
No.	Player (Year)	PPG
-	Bryce McGowens (2022)	16.7
1.	Joe McCray (2005)	15.5
2.	Jerry Fort (1973)	14.5
3.	Dave Hoppen (1983)	13.9
4.	Jake Muhleisen (2002)	11.7
5.	Eric Piatkowski (1991)	10.9
6.	Ryan Anderson (2007)	10.1

HUSKERS SIGN FOUR RECRUITS

Nebraska Men's Basketball Coach Fred Hoiberg announced the signings of Denim Dawson, Blaise Keita, Jamarques Lawrence and Ramel Lloyd Jr. to National Letters-of-Intent during the fall signing period. The four-member group is rated among the top-35 classes nationally by Rivals and 247Sports and follows up a top-20 class the Huskers signed in 2021.

Player	Pos.	Ht.	Wt.	Hometown
Denim Dawson	G/F	6-6	180	San Bernardino, Calif.
Blaise Keita	F	6-11	240	Bamako, Republic of Mali
Jamarques Lawrence	G	6-4	180	Plainfield, N.J.
Ramel Lloyd Jr.	G	6-6	190	Woodland Hills, Calif.

Denim Dawson

- Attended Southern California Academy, but enrolled at Nebraska in December of 2021.
- Three-star recruit by both Rivals and 247Sports, and he is rated just outside the top-250 recruits nationally by 247Sports.
- Averaged 16 points and five rebounds per game for Orange Lutheran High School, which reached the Division 2AA CIF-SS quarterfinals last spring.

Blaise Keita (prounounced KAY-tuh)

- He is a four-star selection by Rivals and is ranked by 247Sports as the No. 3 junior college player in the 2022 recruiting class.
- Led Coffeyville CC to a 26-3 record and the school's first national title since 1962 last spring, averaging 10.5 points, 7.8 rebounds and 1.6 blocks per game.
- Was the Jayhawk Conference Freshman of the Year and a second-team all-region pick.
- Poured in a career-high 27 points on 13-of-16 shooting, and added nine rebounds and four blocks in Coffeyville's 108-99 victory over Cowley County CC in the NJCAA title game.

Jamarques Lawrence

- Plays at Roselle Catholic, which is 15th in the Max Preps preseason Top 25.
- A three-star recruit by Rivals and 247Sports, which ranked him No. 232 nationally in the class of 2022.
- Averaged 13.6 points, 2.8 rebounds, 2.7 assists and 1.5 steals per game as a junior.

Ramel Lloyd Jr.

- Plays at Sierra Canyon High School, which is No. 1 in the Max Preps Preseason Top 25.
- Is a four-star recruit by ESPN and the No. 8 prospect in California, while being ranked in the top 150 by
- Averaged 16.9 points, 7.7 rebounds, and 5.1 assists per game as Sierra Canyon went 15-2 and lost in the Southern Section Open Division Finals in 2021.
- Selected Nebraska over Arkansas, Oregon, Arizona State and Georgetown.

HUSKERS IN THE PROS





NBA

Player (Years at NU)	Current Team League
Dalano Banton (2020-21)	Toronto RaptorsNBA
Isaiah Roby (2017-19)	OKC Thunder NBA
Overseas	
Player (Years at NU)	Current Team League
Kris Douse (2007)	BC MessLuxembourg
Sek Henry (2007-10)	DigonFrance
Ryan Anderson (2007-10)	Niagara Canada
Christian Standhardinger (2010-11)	BerangayPhillipines
Caleb Walker (2011-12)	NancyFrance
Jorge Brian Diaz (2010-12)	QuebradillasPuerto Rico
Ray Gallegos (2010-14)	DoradosMexico
Terran Petteway (2014-15)	Peristeri Greece
Shavon Shields (2013-16)	Olimpia MilanoItaly
Andrew White III (2015-16)	BuyukcekmeceTurkey
Tai Webster (2014-17)	ZalgrisLithuania
Jack McVeigh (2016-18)	Adelaide Australia
Duby Okeke (2018)	LeonesDominican Republic
Anton Gill (2017-18)	CorsariosColombia
Evan Taylor (2017-18)	NurembergGermany
Glynn Watson Jr. (2016-19)	LavrioGreece
James Palmer Jr. (2018-19)	StaiPoland
Isaac Copeland Jr. (2018-19)	Yokohama Ex Japan
Dachon Burke Jr. (2019-20)	PrishtinaKosovo
Matej Kavas (2020)	LleidaSpain
Haanif Cheatham (2020)	ApollonCyprus
Thorir Thorbjarnarson (2018-21)	Zwolle Nertherlands
Shamiel Stevenson (2021)	Metalac Siberia

HOIBERG'S HUSKER TIES

While Fred Hoiberg grew up in Ames and played his high school (Ames High School) and college basketball (Iowa State) there, he was born in Lincoln and has numerous ties to the city and to the University of Nebraska.

- Fred's father (Eric) and mother (Karen) both earned their undergraduate degrees from Nebraska in 1966. In fact, Eric earned his undergraduate degree, Master's degree, and Ph.D. in sociology from the university.
- His maternal grandfather was former Husker basketball coach Jerry Bush. Known as the "Big Bear of the Coliseum," Bush guided NU from 1955 to 1963, and directed two of the greatest upsets ever a 43-41 victory over top-ranked Kansas and Wilt Chamberlain, and a 55-48 victory over No. 4 Kansas State and Olympian Bob Boozer during the 1957-58 campaign.
- His paternal grandfather (Otto) received his Master's Degree and Ph.D from Nebraska. He joined the faculty of the University of Nebraska in 1948, where he taught sociology and served as director of the community development program in the University of Nebraska Extension Division.
- Fred's son (Sam) is in his first season on the Husker basketball team after walking on. Fred and Sam are one of 20 father-son duos in Division I this season.

against Rutgers on Jan. 29.

- McGowens leads the Big Ten and ranks eighth nationally in free throws made (107) as of Jan. 30.
- Bryce enters Tuesday's game with Michigan with 351 points, which is fifth on NU's all-time freshmen list. He is closing in on both Eric Piatkowski (372, fourth) and Jerry Fort (376, third).
- He collected his first career double-double on Nov. 21 against Southern with 18 points and 11 rebounds. McGowens also had four assists and two steals in 31 minutes.
- He is just the second Husker freshman to ever put up multiple 25-point games, as he had 25 in the opener against Western Illinois and 29 against both Sam Houston and Rutgers.

He joins Dave Hoppen, who accomplished the feat during the 1982-83 season (27 vs. K-State; 25 vs. Iowa State).

- As a high schooler, he totaled 2,341 points, including 285 3-pointers and was selected for the 2021 Iverson Classic. He was also selected to the Jordan Brand Classic, but the event was not held.
- Last season, he was the Gatorade South Carolina Player of the Year, averaging 21.6 points, 4.7 rebounds and 3.1 assists per contest for Legacy Early College and Coach BJ Jackson.

Trey has been a proven performer throughout his career, as he has started 96 of 99 games at the college level for Pittsburgh and Nebraska and scored over 1,000 career points. He has started 32 of the 33 games he has played at Nebraska. He is averaging 6.8 points, 4.5 rebounds and 1.1 steals per game in six contests

- After being on a minute restriction in his first two games, McGowens had 11 points and seven rebounds against Rutgers on Saturday.
- Considered NU's best defender, McGowens usually is assigned to the opponent's top perimeter scorer. Against No. 11 Wisconsin, he limited Johnny Davis to a season-low 13 points, including none in the first half and followed up holding Ron Harper Jr. to 1-of-9 shooting on Saturday.
- He helped limit Sam Houston's Demarkus Lampley, a returning first-team all-conference performer, to 2-of-14 shooting on Nov. 12, while McGowens grabbed a season-high nine rebounds.
- Last season, Trey averaged 10.7 points, 3.9 rebounds and 2.1 assists per game, while starting all 27 games. He reached double figures 17 times, including a season-high 20 points against No. 17 Michigan State.
- Trey has ranked among the conference leaders in steals in each of his first three seasons in college. He is one of only two active power conference players who ranked in the top five in steals in each of the past three seasons (Jamari Wheeler, PSU/

TRACKING TREY'S STEALS/GM		
Year	SPG	Conf. Rank
2018-19	1.9	3rd (ACC)
2019-20	1.9	4th (ACC)
2020-21	1.4	5th (B1G)

NU FRESHMAN SINGLE-GAME SCORING

Bryce McGowens 29 Rutgers (1/29/22)

Shavon Shields 29 at Penn State (1/19/13)

No. Player

Tyronn Lue

Bryce McGowens 29

Ryan Anderson

Pts. Opponent (Date)

29 at Hawaii (12/22/06)

30 vs. Oregon (11/25/95)

Sam Houston (11/12/21)

- In his final season at Pittsburgh (2019-20), he averaged 11.5 ppg, while ranking in the top 15 of the ACC in steals (fourth), assists (3.6, 10th), assist-to-turnover ratio (15th) and minutes played.
 - The McGowens brothers are one of 15 brother combos on the same college roster this season.

ZO TAKES THE POINT

Alonzo Verge took over the point guard duties from 2021 NBA Draft pick Dalano Banton, and Verge has provided an immediate impact, averaging 14.1 points, 4.8 rebounds, 5.3 assists and 1.5 steals per game. The 6-foot-4 guard from Chicago ranks among conference leaders in both assists (first) and steals (sixth) as of Jan. 30.

- He has a 1.51-to-1 assist-to-turnover ratio after posting a 1.29-to-1 ratio in his two seasons at Arizona State.
- His 5.30 assists per game would rank fifth in school history, while only four players in school history have averaged at least 5.00 assists in a season.
- Verge is ninth in the Big Ten with four double-doubles (vs.
 W. Illinois, vs. Tennessee State, at NC State and Kennesaw State).
- He nearly collected his fifth double-double of the season with 14 points and nine assists vs. No. 25 Illinois on Jan. 11.
- He posted his fourth double-double of the year with 16 points and a career-high 12 assists in the win over Kennesaw State on Dec. 22.

LOOKING AT ALONZO			
Category	No.	B1G Rk,	
Scoring	14.1	18th	
Assists	5.3	1st	
Steals	1.6	6th	
FT. Pct.	.763	9th	
Double-Doubles	4	9th	
FG Pct.	.433	15th	

SINGLE-SEASON ASSISTS/GM		
No.	Player (Year)	APG
1.	Brian Carr (1985)	7.90
2.	Brian Carr (1986)	6.70
3.	Cam Mack (2020)	6.39
4.	Charles Richardson Jr. (2007)	5.77
-	Alonzo Verge Jr. (2022)	5.30
5.	Brian Carr (1987)	5.03

- He had his fourth 20-point effort of the season with 21 points, five assists, five rebounds and four steals in the loss to Kansas State on Dec. 19.
- Verge posted his second career 30-point game against Michigan on Dec. 7, as he had 31 points and eight boards. It was his first 30-point game since the 2019-20 season when he was at Arizona State.
- Verge nearly had a triple-double in the Huskers' epic game at NC State on Dec. 1 with 25 points, a career-high 11 assists and nine rebounds before fouling out in the fourth OT.
 - He led NU with 18 points and 10 assists in the Huskers' win over Tennessee State on Nov. 23.
- He posted his first collegiate double-double in the opener with 26 points the most points ever in a Husker debut a career-high 13 rebounds and five assists.
 - Verge was a combo guard during his two seasons at Arizona State, where he teamed with current Kansas



FILLING UP THE VAULT IN 2021-22

With no fans allowed in 2020-21, Nebraska missed out on the fan support which has ranked among the nation's best since opening Pinnacle Bank Arena in August of 2013. From 2013-14 to 2020-21, Nebraska annually ranked in the top 15 nationally in average attendance, averaging sellout crowds in the 15,000-seat arena.

Two years ago, the Huskers established a single-season record with an average of 15,605 fans per game despite posting a 7-25 record. That set NU's single-season record, breaking the mark of 15,569 per game set during the 2014-15 season. Nebraska was one of nine schools in the country to average 15,000+ fans per contest from 2013-14 to 2019-20, joining Kentucky, Syracuse, Louisville, North Carolina, Wisconsin, Indiana, Kansas and Creighton.

guard Remy Martin in one of the highest scoring backcourts in the Pac-12.

- He averaged 14.0 points, 3.8 assists and 3.9 rebounds per game in 2020-21, ranking among the Pac-12 leaders in scoring (15th), assists (seventh), assist-to-turnover ratio (1.55-to-1, sixth), steals (1.2, 13th) and free throw percentage (.809, 13th).
- In his first season at ASU, he was the 2020 Pac-12 Sixth Man of the Year and an honorable-mention allconference pick after averaging 14.6 points per game, 3.5 rebounds, 2.3 assists and 1.4 steals per game.
- A two-time NJCAA All-American at Moberly Area (III.) CC, he ranked in the top three nationally in both scoring and assists in 2018-19. He tallied 1,086 points (30.9 ppg in 35 games), but also dished out 8.2 assists per game en route to first-team accolades.

KEISEI FOR 3

The addition of Keisei Tominaga has helped the Huskers' 3-point shooting. The 6-foot-2 guard is fifth on the team in scoring at 7.0 points per game while connecting on a team-high 33 3-pointers entering the Michigan game. He has also committed just nine turnovers in 409 minutes this season.

Tominaga started slowly as he had just three points in his first three games, but is averaging 8.1 points per game on 41 percent shooting, including 38 percent from 3-point range in NU's last 18 games dating back to Nov. 19. He has seven double-figure games in that stretch, including a career-high 23 points against South Dakota on Nov. 27 and 18 points in the win over Kennesaw State on Dec. 22.

Last summer, Tominaga represented Japan in 3x3 basketball in the Tokyo Olympics, helping Japan reach the medal round. He finished third among all players in scoring (6.9 ppg), fourth in 1-point shooting (74 percent) and seventh in 2-point shooting (36 percent). He was one of only two active NCAA players to play in the Olympics, joining Virginia's Francisco Caffaro, who played for Argentina in men's basketball.

HUSKER INJURY UPDATE

The Huskers have a pair of scholarship players currently out with injuries. Trevor Lakes is out indefinitely because of a lingering shoulder injury. Lakes, who underwent surgery on his right shoulder last March, managed the injury throughout the year, but has not played since Jan. 8.

Wilhelm Breidenbach underwent season-ending leg surgery on Dec. 22 for an injury suffered in Nebraska's game against Michigan. Breidenbach, a 6-foot-10, 227-pound forward from Rancho Santa Margarita, Calif., had played in each of Nebraska's first 10 games, averaging 3.7 points, 2.7 rebounds and 1.0 steals per game.

FOUR OT THRILLER AT NC STATE

Nebraska's four-overtime game at NC State on Dec. 1, was one for the record books. The four OT game matched Nebraska's school record set in 1979 and was the longest Big Ten game in at least a decade. It tied for the secondlongest Division I game in the past 10 seasons, trailing only a five OT game between Louisville and Notre Dame on Feb. 9. 2013.

- It was the longest game in Big Ten/ACC Challenge history, but was one of three OT games in the 2021 challenge. The Big Ten won the challenge, 8-6, with three of the six losses coming in overtime.
 - It marked only the eighth time in school history where both teams scored over 100 points.
- The 100 points NU scored marked the 44th 100-point game in school history, but only the fifth time that NU scored 100 points and lost.
- NU had a pair of double-doubles from Alonzo Verge (25 points/11 assists) and Derrick Walker (12 points, 13 rebounds). Verge (assists) and Walker (rebounds) both set personal bests on their way to double-doubles.

WORLDWIDE HUSKERS

NU's roster has had an international flavor in recent seasons and that trend will continue in 2021-21. Four Huskers hail from overseas, including Eduardo Andre (London, England), Oleg Kojenets (Kaunas, Lithuania), Lat Mayen (Adelaide, Australia) and Keisei Tominaga (Moriyama Nagoya Aichi, Japan). In three seasons under Hoiberg, NU has had players on its roster from a host of countries, including Australia, Canada, England, France, Iceland and Slovenia.

INTERNATIONAL FLAVOR

Player	Hometown
Eduardo Andre	London, England
Oleg Kojenets	Kaunas, Lithuania
Lat Mayen	Adelaide, Australia
Keisei Tominaga	Moriyama Nagoya Aichi, Japan

RED CARPET EXPERIENCE EXPANDS TO MEN'S BASKETBALL

Nebraska Athletics announced that the Red Carpet Experience will expand for men's basketball for select games during the 2021-22 season. The program provides an opportunity for underserved youth across the state of Nebraska to receive complimentary tickets and experience Husker game days. For men's basketball, the last Red Carpet Experience game of 2021-22 is scheduled for Feb. 5 (Northwestern).

Fans can participate in one of two ways

- Log in to their ticket accounts on huskers.com/myaccount and select Return for selected Red Carpet events.
- Make a monetary donation to the Red Carpet Experience through the Husker Athletic Fund

Complimentary tickets through the Red Carpet Experience are limited to students in 8th grade or younger, along with one or two accompanying parents/ guardians. The students must be present to get tickets.

For more information on the Red Carpet Experience, contact Dr. Lawrence Chatters at redcarpet@huskers.com.

BANTON AND ROBY ON NBA ROSTERS

Nebraska had a pair of former players on openingnight NBA rosters with Isaiah Roby and Dalano Banton. The pair gives Nebraska multiple NBA players for the first time since the 2008-09 season (Tyronn Lue and Mikki Moore). In addition, Tyronn Lue is beginning his second season as the head coach of the Los Angeles Clippers.

Roby, a second-round pick in 2019, is in his second full season with the Oklahoma City Thunder after averaging 8.7 points and 5.6 rebounds per game last season. Roby played three seasons at Nebraska and helped the Huskers to a pair of postseason appearances.

Banton was a second-round pick of Toronto in 2021, becoming the Huskers' second NBA Draft pick in the last three years. Banton spent two years at NU and averaged 9.6 points per game in 2020-21 while leading the Huskers in both rebounding (5.9) and assists (3.9) per game. He became the first Husker since 1974 to lead NU in both rebounds and assists in the same season.

FINDING 20-20 VISION

Nebraska has already had three games this season with multiple 20-point scorers, most recently against NC State on Dec. 1. Prior to this season, NU had only three games over the last two seasons with multiple 20-point scorers.

MULTIPLE 20-POINT SCORING GAMES UNDER HOIBERG

Opponent	Date	<u>Players</u>
So. Florida	11/27/19	Cheatham 26; Burke 21
Indiana	12/13/19	Burke 25, Chetham 21
Michigan St.	1/2/21	Allen 23, T. McGowens 20
Western III.	11/9/21	Verge 26, B. McGowens 25
S. Dakota	11/27/21	Tominaga 23; B. McGowens 22
NC State	12/1/21	Verge 25, McGowens 24

SCORING PRODUCTION OFF THE BENCH

Nebraska has gotten good production from its bench in 2021-22, averaging 21.4 points per game from its reserves entering the game at Michigan. NU has gotten a total of 14 double-digit scoring nights from its bench including a pair of 20-point efforts.

20-POINT BENCH PERFORMANCES UNDER HOIBERG

Player	Pts.	Opponent (Year)
Keisei Tominaga	23	South Dakota (2021-22)
Kobe Webster	20	Creighton (2021-22)
Kobe Webster	23	at Northwestern (2020-21)
Kobe Webster	20	Georgia Tech (2020-21)
Kevin Cross	23	Indiana (2019-20 B1G)
Dachon Burke	21	Michigan State(2019-20)

WORKING OVERTIME

- NU is 0-2 in overtime games this season and is now 63-53 all-time in overtime games.
- Of the 116 overtime games in program history, 22 games have been at least two overtimes, including a trio of 3 OT games and a pair of quadruple overtime contests.
- Nebraska's game against NC State marked the longest Big Ten game in the last decade. In fact, only three other Big Ten games had reached triple overtime dating back to the start of the 2011-12 season.

LONGEST NCAA GAMES SINCE 2011-12

Matchup	OTs	Date
Louisville at Notre Dame	5	2/9/2013
Nebraska at NC State	4	12/1/21
FIU at Eastern Michigan	4	12/11/2021

LONGEST BIG GAMES SINCE 2011-12

OTs	<u>Date</u>
4	12/1/21
3	2/1/17
3	2/3/16
3	2/5/14
	3 3

FROSH OPENER STARTERS (SINCE 1995)

Freshman	.Pos	Year
Bryce McGowens		
C.J. Wilcher**		
Yvan Ouedraogo	.F	2019-20
Tai Webster	.G	2013-14
Benny Parker	.G	2012-13
Jorge Brian Diaz*	.C	2009-10
Brandon Ubel	.F	2009-10
Cookie Miller		
Sek Henry	.G	2006-07
Ryan Anderson	.G	2006-07
Marcus Walker	.G	2005-06
Jake Muhleisen	.G	2001-02
Brian Conklin*	.F	2000-01
Cookie Belcher	.G	1996-97
Tyronn Lue	.G	1995-96
*-redshirt freshman; **-second-yea	ar freshman becaus	se of COVID-19

NU GRADUATION SUCCESS RATE HITS ALL-TIME HIGH OF 95 PERCENT

Nebraska student-athletes have posted a 95 percent NCAA Graduation Success Rate (GSR), continuing the Huskers' long tradition of being a national leader in the classroom. The NCAA released its GSR scores on Dec. 2, with Nebraska improving its GSR for the 11th straight year.

- The 95 percent GSR rate for all student-athletes ranks third among 14 Big Ten schools. On the national scale, Nebraska's GSR is tied for 10th out of 130 FBS institutions. The 95 percent GSR rate marks the 11th straight year Nebraska has increased its GSR.
- The Husker men's basketball program achieved a 100 percent GSR for the second straight season and was one of 13 Husker programs to post a 100 GSR in the latest rankings. NU was one of five Big Ten teams with a perfect GSR this year.

HUSKER RECRUITING CLASS SEEING STARS

The Huskers brought one of the nation's top recruiting classes to campus this fall. The class is ranked as high as 13th by ESPN as well as 18th by 247Sports and 21st by Rivals and is the third-highest ranked class in the Big Ten.

Nebraska's five signees are headlined by five-star Bryce McGowens and four-star recruit Wilhelm Breidenbach, both of whom were top-100 recruits. McGowens was a consensus top-25 recruit who played in the Iverson Classic and was selected to the Jordan Brand team. NU rounded out the class with junior college All-American Keisei Tominaga and freshmen Oleg Kojenets and Quaran McPherson.

UP-TEMPO BASKETBALL

One trait of any Fred Hoiberg-coached team is to play at a fast pace. The Huskers have led the Big Ten in pace in each of the last two seasons, ranking 16th nationally by KenPom in 2019-20 and 35th in 2020-21. NU has been the only Big Ten team to rank in the top-50 nationally in each of the past two seasons.

In seven full seasons as a college head coach (five at lowa State and two at NU), Hoiberg's teams have ranked in the top-50 in tempo five times, including three times in the top-20. Prior to Hoiberg's arrival, the last time a Husker team was in the top-100 nationally in tempo according to KenPom was in 1999-2000 under Danny Nee.

Year	Hoiberg-Coached Team	Big Ten Leader
2010-11	Iowa State (34th)	Iowa (100th)
2011-12	Iowa State (128th)	Iowa (70th)
2012-13	Iowa State (30th)	Iowa (95th)
2013-14	Iowa State (12th)	Iowa (29th)
2014-15	Iowa State (10th)	Minnesota (47th)
2019-20	Nebraska (16th)	Nebraska
2020-21	Nebraska (35th)	Nebraska
2021-22	Nebraska (14th)	Nebraska

ALL IN THE FAMILY

Several members of the 2021-22 Huskers have family members who have played basketball at the college or professional levels. The list is led by former NBA players Eric Piatkowski, who spent 14 years in the NBA after scoring nearly 2,000 career points at Nebraska, and Fred Hoiberg, who played in the NBA for a decade after a standout career at lowa State. Keisei Tominaga's father didn't play college basketball, but was a center on the Japanese national team at the 1998 FIBA World Championship and played professionally in Japan for a decade.

Player	Relative	College (Sport)
Jackson Cronin	Steve (Father)	Tufts (MBB)
Keon Edwards	Kyre (Brother)	Texas A&M-Kingsville
Sam Hoiberg	Fred (Father)	Iowa State/NBA (MBB)
	Jack (Brother)	Michigan State/UT-Arlington (MBB)
Oleg Kojenets	Aleh (Father)	UNC Wilmington
	Jurga Paliaukaite (Mother)	UNC Wilmington
Trey & Bryce McGowens	Bobby McGowens (Father)	Clemson (FB)/South Carolina State (MBB/FB)
	Pam Owens (Mother)	Western Carolina (WBB)
Jace Piatkowski	Eric Piatkowski (Father)	Nebraska (MBB)
Keisei Tominaga	Hiroyuki (Father)	Played Internationally for Japan
Alonzo Verge Jr.	Alonzo (Father)	Eastern New Mexico (MBB)
C.J. Wilcher	Sergio (Father)	Morgan State (MBB)

NBA COACHES GO BACK TO SCHOOL

Nebraska Coach Fred Hoiberg is one of nine active NCAA coaches to have coached in the NBA, as he spent three-plus seasons with the Chicago Bulls. Hoiberg's 270 regular-season NBA games rank third among the 10 former NBA coaches in the collegiate ranks.

Coach, School	NBA Head Coach, Years
John Calipari, Kentucky	New Jersey, 1996-99
Leonard Hamilton, Miami	Washington, 2000-01
Fred Hoiberg, Nebraska	Chicago, 2015-18
Lindsey Hunter, Mississippi Valley State	Phoenix, 2013
Eric Musselman, Arkansas	Golden State, 2002-04; Sacramento, 2006-07
Rick Pitino, Iona	New York, 1987-89; Boston, 1997-2001
Reggie Theus, Bethune-Cookman	Sacramento, 2007-09
Darrell Walker, Arkansas Little Rock	Toronto, 1996-98; Washington, 1999-2000
Mike Woodson, Indiana	Atlanta 2004-2010; New York, 2011-14

NEBRASKA HEAD COACH FRED HOIBERG

NEBRASKA (2019-PRESENT)

 Hired as Nebraska's 28th men's basketball coach on March 30, 2019, a position his grandfather (Jerry Bush) held for nine seasons from 1954 to 1963.

• Brought in the highest-ranked recruiting class in school history, as his 2021 class was ranked 13th nationally by ESPN.com

CHICAGO BULLS (2015-18)

- Coached the Chicago Bulls for three-plus seasons, posting a 115-155 record.
- Became just the fifth coach in franchise history to post a winning record in his debut season.
- Took the Bulls to the 2017 NBA Playoffs where they won the first two games against the top-seeded Boston Celtics, as the Bulls were the first No. 8 seed to take a 2-0 lead against a No. 1 seed since 1993.
- Was the fifth coach in NBA history to have each of his first two career playoff victories come on the road.

IOWA STATE (2010-15)

Served as head coach at his alma mater for five seasons, posting a 115-56 record, which is the top winning
percentage in school history (.673).

• Led the Cyclones to four straight NCAA Tournament appearances - a program record - while his 115 wins were the most in a five-year stretch in school history.

• Guided Iowa State to back-to-back Big 12 Tournament titles in 2014 and 2015.

• Produced four All-Americans, 12 All-Big 12 honorees and 10 players who played in the NBA.

 Named Big 12 Coach of the Year in 2012, as the Cyclones went from three conference wins to 12 in one season.

• Won 28 games and reached the NCAA Sweet 16 in 2014.

• Led the Big 12 in scoring offense in two of his last four seasons and topped the conference in 3-pointers four times in five years.

MINNESOTA TIMBERWOLVES (2005-10)

 Served as Vice President of Basketball Operations in 2009-10, overseeing the day-today operations of basketball programs including college and pro scouting, salary cap management and NBA Draft preparations.


• Was the Assistant General Manager for three seasons, helping the Timberwolves orchestrate a draft-day trade for five-time all-star Kevin Love in 2008.

AS AN NBA PLAYER (1995-2005)

- Spent 10 years in the NBA with the Indiana Pacers (four seasons), Chicago Bulls (four seasons) and Minnesota Timberwolves (two seasons) after being selected in the second round of the 1995 NBA Draft.
- Was a member of three NBA Playoff Teams, including a Timberwolves team that reached the 2004 Western Conference Finals.
- Shot 40 percent from 3-point range during his career and led the NBA in 3-point shooting in his final season (48.3, 2004-05).
- Ended his NBA career abruptly at the age of 33 after undergoing open-heart surgery to repair an aneurysm in his aortic root.

AS A PLAYER AT IOWA STATE (1991-95)

- Started all four seasons at lowa State, averaging 15.8 points, 6.9 rebounds, 2.8 assists and 1.6 steals per game in his collegiate career.
- His No. 32 was retired by Iowa State in 1997 and Hoiberg is a member of the Iowa State Hall of Fame.
- Garnered third-team All-America honors as a senior in 1994-95, averaging 19.9 points per game to help the Cyclones win a then-schoolrecord 23 games and was named Big Eight Co-Male Athlete of the Year in 1995.
- Two-time Academic All-American who was inducted into the CoSIDA Academic Hall of Fame in 2016.



FRED HOIBERG'S COLLEGIATE COACHING RECORD

Year	School	Overall Record	Pct.	Conf. Record	Pct	Conf. Finish	Postseason
2010-11	Iowa State	16-16	.500	3-13	.188	12th	None
2011-12	Iowa State	23-11	.676	12-6	.677	T-3rd	NCAA Third Round
2012-13	Iowa State	23-12	.657	11-7	.611	T-4th	NCAA Third Round
2013-14	Iowa State	28-8	.778	11-7	.611	T-3rd	NCAA Sweet 16
2014-15	Iowa State	25-9	.735	12-6	.677	T-2nd	NCAA Second Round
2019-20	Nebraska	7-25	.219	2-18	.100	14th	None
2020-21	Nebraska	7-20	.259	3-16	.158	14th	None
2021-22	Nebraska	6-15	.300	0-10	.000	-	<u> </u>
Totals		135-116	.538	54-83	.394		

NEBRASKA BASKETBALL RADIO/TV ROSTER



0 | C.J. WILCHERFr. | G | 6-5 | 221
Plainfield, N.J.



1 | ALONZO VERGE JR. Sr. | G | 6-3 | 164 Chicago, III.



2 | TREY MCGOWENS Jr. | G | 6-4 | 196 Pendleton, S.C.



3 | QUARAN MCPHERSON Fr. | G | 6-3 | 199 Queens, N.Y.



4 | JACKSON CRONINFr. | G | 6-1 | 187

Great Neck, N.Y.



5 | BRYCE MCGOWENSFr. | G | 6-7 | 179
Pendleton, S.C.



10 | KOBE WEBSTER Sr. | G | 6-0 | 176 Indianapolis, Ind.



II | LAT MAYENJr. | F | 6-9 | 217

Adelaide, Australia



12 | SAM HOIBERG Fr. | G | 6-0 | 183 Lincoln, Neb.



13 | DERRICK WALKER JR. *Jr.* | F | 6-9 | 239 *Kansas City, Mo.*



14 | TREVOR LAKESSr. | F | 6-8 | 220

Lebanon, Ind.



15 | CHRIS MCGRAW So. | G | 6-0 | 176 Columbus, Ohio



21 | JACE PIATKOWSKI RFr. | G | 6-3 | 177 Omaha, Neb.



23 | KEON EDWARDS Fr. | G | 6-7 | 204 Houston, Texas



24 | DENIM DAWSON Fr. | G/F | 6-6 | 185 San Bernardino, Calif.



30 | KEISEI TOMINAGASo. | G | 6-2 | 178
Moriyama Nagoya
Aichi, Japan



32 | WILHELM BREIDENBACH Fr. | F | 6-10 | 227 Rancho Santa Margarita, Calif



33 | OLEG KOJENETSFr. | F | 7-0 | 223
Kaunas, Lithuania



35 | EDUARDO ANDREFr. | F | 6-11 | 236

London, England



FRED HOIBERG
Head Coach



MATT ABDELMASSIH Assistant Coach



ARMON GATESAssistant Coach



NATE LOENSERAssistant Coach



DOC SADLER Special Assistant to the Head Coach



LUCA VIRGILIODirector of Basketball
Operations



KURT JOSEPH
Director of Men's
Basketball Strength &
Conditioning



MATT HOLT Video Coordinator



BUZZY CARUTHERS Director of Player Development



R.J. PIETIGAthletic Trainer



PAT NORRIS Equipment Manager



BURBACH
Assistant Director of
Basketball Operations



KATSANTONIS

Recruiting

Coordinator



HALLICE COOKE Graduate Manager



KEENAN HOLDMAN Graduate Manager

4 Southern (12/21/21

43 vs. St. Mary's (12/18/19

4 Five time

33, Louisville (1/9/19

9. Two Times (12/9/20

9, Georgia Tech (2/8/20)

Pts. 29. Two times (last, 1/29/22

11, Southern (11/21/21

4, Four time

2. Three times

40, Omaha (2/22/20

25. Rutgers (3/1/21

13. at Iowa (3/4/21

2. Four Time

4, South Dakota (12/1/20

16. Two Times (last. 1/5/2)

4. vs. Ohio State (1/2/21

27, Elmhurst (11/14/18

William Jewell (2/17/18

3, at Creighton (2/24/21

2. Twice (last, 12/22/21

1, Twice (last, 11/23/21

Pts. 23, South Dakota (11/27/21

4, Kansas State (12/19/21

9. Idaho State (11/19/21

5, South Dakota (11/27/21

5. South Dakota (11/27/21

7, Sam Houston (11/12/21

2. Twice (last, 2/8/21

2, Twice (last,11/19/21

2. Three Times

3. Three Time

2. Three Time

N/A

16. Quincy (1/3/19

10. Twice (last, 11/6/18

St. 4, St. Mary's (Minn.), 11/11/17

Reb. 13. Western Illinois (11/9/21

Reb.

Asst

Reh

Asst

Reb

Pts.

Asst

Reb

Asst

Reb.



BROADCAST NOTES

2021-22 RECORD 6-15 / 0-10 Big Ten

NEXT GAMES

Feb. 1 at Michigan (8 p.m./BTN)

vs. Northwestern (Noon/BTN)

LAST GAME Jan. 29

lost to Rutgers, 63-61

HEAD COACH Fred Hoiberg (Iowa St., 1995)

Nebraska: 20-60 / 3rd Career: 135-116 / 8th

ASSISTANTS

Matt Abdelmassih Armon Gates Nate Loenser Doc Sadler, Special Assistant

2021-22 SCHEDULE

9	Western Illinois L, 74-75
12	Sam Houston
16	Creighton L, 69-77
19	Idaho StateW, 78-60
21	Southern W, 82-59
23	Tennessee State W, 79-73
27	South DakotaW, 83-70

DEC 1 at NC State ... L, 100-104 (40T) at Indiana * L, 55-68 7 Michigan *..... L. 67-102 11 vs. No. 18 Auburn L, 68-99 19 Kansas State L, 58-67 22 Kennesaw State...... W. 88-74

2 No. 13 Ohio St. * .L, 77-89 (OT) at No. 10 Mich. St. *... L, 67-79 8 at Rutgers * L, 65-93 11 No. 25 Illinois * L, 71-81 14 at No. 7 Purdue * L, 56-93 17 Indiana * L, 71-78 22 at No. 19 Ohio State * PPD 26 No. 11 Wisconsin * L, 65-73

..... L. 61-63

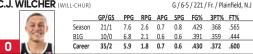
29 Rutgers *

FEB		
1	at Michigan *	8 p.r
5	Northwestern *	Noc
9	Minnesota *	8 p.r
13	at lowa *	2 p.r
18	Maryland *	8 p.r
22	at Northwestern *	7 p.r
25	lowa *	8 p.r
28	at Penn State *	6 n r

M	ARCH
28	at Penn State * 6 p.m
25	lowa * 8 p.m
22	at Northwestern *7 p.m

at Wisconsin * 9-13 at Big Ten Tournament..... TBA

C.J. WILCHER (WILL-CHUR)



ALONZO VERGE	JR.					G / 6	5-3 / 16	4 / Sr. / C	Chicago, III.
		GP/GS	PPG	RPG	APG	SPG	FG%	3PT%	FT%
	Season	20/20	14.1	4.8	5.3	1.6	.433	.265	.763
	B1G	9/9	12.8	3.8	3.9	1.1	.419	.286	.821
	Career	71/50	14.2	4.0	3.6	1.4	.421	.304	.769

TREY MCGOWENS G / 6-4 / 196 / Jr. / Pendleton, S.C.

,0011	-110				,	0/0-4	1 100 / 1	ii. / relic	neton,	J
		GP/GS	PPG	RPG	APG	SPG	FG%	3PT%	FT%	
58	Season	6/5	6.8	4.5	1.3	1.2	.393	.286	.680	
5	B1G	3/2	7.3	4.0	1.3	1.0	.400	.286	.727	
A	Career	99/96	11.0	3.5	2.5	1.7	.390	.329	.720	
										-

QUARAN MCPHERSON (KR-AAN) G / 6-3 / 199 / Fr. / Queens. N.Y.

	- (-,	-,-	-,,,,,					
	GP/GS	PPG	RPG	APG	SPG	FG%	3PT%	FT%	
Season	0/0	0.0	0.0	0.0	0.0	.000	.000	.000	
B1G	0/0	0.0	0.0	0.0	0.0	.000	.000	.000	
Career	0/0	0.0	0.0	0.0	0.0	.000	.000	.000	

BRYCE MCGOWENS

ENS	;				G / 6-7 / 179 / Fr. / Pendleton, S.					
		GP/GS	PPG	RPG	APG	SPG	FG%	3PT%	FT%	
Seas	on	21/21	16.7	5.5	1.6	0.7	.401	.283	.829	
B1G		10/10	16.4	4.9	1.4	0.7	.370	.304	.862	
Care	er	21/21	16.7	5.5	1.6	0.7	.401	.283	.829	

KOBE WEBSTER

10

24

32

33

35

ER	G / 6-0 / 176 / Sr. / Indianapolis, In										
		GP/GS	PPG	RPG	APG	SPG	FG%	3PT%	FT%		
	Season	19/1	6.0	1.5	1.6	0.6	.355	.315	.655		
	B1G	10/1	5.2	1.7	1.7	0.5	.310	.276	.571		
	Career	131/91	13.4	3.1	2.7	0.8	.415	.370	.733		

LAT MAYEN (LATT [RHYMES W/ MATT] MAY-EN) F / 6-9 / 217 / Jr. / Adelaide, Australia GP/GS PPG RPG APG SPG FG% 3PT% FT%



GP/GS PPG RPG APG SPG FG% 3PT% FT% Season 21/21 9.5 5.9 1.4 1.0 .683 .000 .711 B1G 10/10 9.1 4.8 1.3 1.2 .600 .000 .636 13 101/37 3.8 3.0 0.7 0.4 .634 .000 .500 Career

TREVOR LAKES F / 6-8 / 220 / Sr. / Lebanon, Ind.

		GP/GS	PPG	RPG	APG	SPG	FG%	3PT%	FT%
2.5	Season	7/0	1.7	0.7	0.1	0.3	.333	.273	.500
100	B1G	3/0	0.0	1.3	0.3	0.3	.000	.000	.000
14	Career	105/57	9.9	3.8	0.7	0.4		.399	
KEON EDWARDS	,				(3 / 6-7	/ 204 / F	r. / Hous	ston,

EDWARDS					(3/6-/	/ 204 / F	r. / Hou	ston, lex	(8
ACT IN		GP/GS	PPG	RPG	APG	SPG	FG%	3PT%	FT%	
	Season	14/5	0.5	0.7	0.1	0.1	.176	.000	.500	
	B1G	5/0	0.4	0.2	0.0	0.0	.250	.000	.000	
	Career	19/5	0.8	0.7	0.1	0.1	.231	.063	.750	

23 **DENIM DAWSON** G/F / 6-6 / 185 / Fr. / San Bernardino, Calif.

			-,	,	,,	,		,	
	GP/GS	PPG	RPG	APG	SPG	FG%	3PT%	FT%	
Season	0/0	0.0	0.0	0.0	0.0	.000	.000	.000	
B1G	0/0	0.0	0.0	0.0	0.0	.000	.000	.000	
Career	0/0	0.0	0.0	0.0	0.0	.000	.000	.000	
									_

KEISEI TOMINAGA (KAY-SAY TOE-MAY-NAWGA) G /6-2 / 178 / So. / Moriyama Nagoya Aichi, Japan Last Game: Scoreless (0-2 FG) and two rebounds in five minutes

GP/GS PPG RPG APG SPG FG% 3PT% FT% Season 21/11 7.0 1.5 0.7 1.1 .391 .359 .786

0.9 0.7 1.7 B1G 10/8 5.3 .365 .343

21/11 7.0 1.5 0.7 1.1 .391 .359 .786 **30** 🖪 WILHELM BREIDENBACH (BRIDE-EN-BOCK) F/6-10/227/Fr./Rancho Santa Margarita, Calif.

GP/GS PPG RPG APG SPG FG% 3PT% FT% Season 3.7 2.7 0.6 1.0 .359

B1G 2/0 4.5 4.0 0.0 1.0 .400 .000 1.000 3.7 0.6 2.7 1.0 .359 .150 .500

OLEG KOJENETS (OH-LEG CO-YAH-NET) F / 7-0 / 220 / Fr. / Kaunas, Lithuania

	GP/GS	PPG	RPG	APG	SPG	FG%	3PT%	FT%
Season	0/0	0.0	0.0	0.0	0.0	.000	.000	.000
B1G	0/0	0.0	0.0	0.0	0.0	.000	.000	.000
Career	0/0	0.0	0.0	0.0	0.0	.000	.000	.000
	B1G	Season 0/0 B1G 0/0	Season 0/0 0.0 B1G 0/0 0.0	Season 0/0 0.0 0.0 B1G 0/0 0.0 0.0	Season 0/0 0.0 0.0 0.0 B1G 0/0 0.0 0.0 0.0	Season 0/0 0.0 0.0 0.0 0.0 B1G 0/0 0.0 0.0 0.0 0.0	Season 0/0 0.0 0.0 0.0 0.0 0.0 0.0 0.0 B1G 0/0 0.0 <th>B1G 0/0 0.0 0.0 0.0 0.0 .00 .000 .000</th>	B1G 0/0 0.0 0.0 0.0 0.0 .00 .000 .000

EDUARDO ANDRE

ARDO ANDR	RE.				F/	6-11/2	236 / Fr.	/ Londo	n, England
		GP/GS	PPG	RPG	APG	SPG	FG%	3PT%	FT%
**************************************	Season	19/0	3.2	3.4	0.3	0.6	.579	.000	.500
	B1G	10/0	3.1	3.6	0.4	0.9	.750	.000	.412
	Career	39/0	2.9	2.8	0.4	0.4	.611	.000	.481

Last Game: 4 points (1-6 FG, 1-3 3PT) and six rebounds in 23 minutes

- Played in all 21 games and has reached double figures eight times, including three with 15+ points
- ◆ Had a career-high 17 points on 6-of-9 shooting (4-of-7 from 3) vs. No. 18 Auburn
- ◆ Played 125 games at Xavier in 2020-21, averaging 3.3 points and 1.1 rebounds per game
- ◆ Four-star recruit who was No. 81 in the class of 2020 at Roselle (N.J.) Catholic High School

Last Game: DNP

- ◀ Grad transfer who went over 1.000 career points vs. Indiana and ranks in top-10 in assists and steals
- Spent two seasons at Arizona State, where he was the Pac-12 Sixth Man of the Year in 2019-20
- ◀ Scored a career-high 43 points against St. Mary's in 2019
- ◆ Two-time NJCAA All-American at Moberly CC, totaling 1,603 points and 486 assists in two years

Last Game: Season-high 11 points (4-10 FG, 1-4 3PT), seven rebounds and two blocks in 34 minutes

- Missed 15 games with a broken bone in his right foot before returning on Jan. 17 vs. Indiana
- ◆ Started all 27 games in 2020-21, ranking second on the team with 10.7 ppg and 2.3 apg ◀ Started two seasons at Pittsburgh and averaged 11.5 ppg, 3.9 rpg, 3.6 apg and 1.9 spg in 2019-20
- Father (Bobby) played football/MBB at SC State, while mother played WBB at Western Carolina

Last Game: DNP

- True freshman guard who is likely to redshirt this season
- ◀ Energetic and talkative presence on sidelines who is always encouraging teammates
- ◆ Played at Link Year (Mo.) School, averaging 19 ppg and 4 apg, while helping team to 26-4 record
- Was teammates at Christ the King High School in 2018-19 with Kofi Cockburn and Tyson Walker

Last Game: 29 points (6-17 FG, 3-7 3PT; 14-18 FT) and seven rebounds in 38 minutes

- Leads all Big Ten freshmen in scoring, is second in rebounding and posted seven 20+ point games ◀ Three-time Big Ten Freshman of the Week (Nov. 15, Nov. 29, Dec. 20)
- ◆ Top-25 recruit who was selected for Jordan Brand Classic and played in Iverson Classic selection
- ◆ South Carolina Player of the Year at Legacy Early College (21.6 ppg, 4.7 rpg, 3.1 apg) in 2020-21

Last Game: Three points (0-10 FG; 3-5 FT) and four rebounds in 26 minutes

- Had a season-high 20 points on 8-of-11 shooting, including four 3-pointers, vs. Creighton
- ◆ Played in all 27 games in 2020-21 averaging 8.1 ppg and 1.3 apg, including 12.8 ppg in last six games.
- ◆ Three-year starter at Western Illinois who earned All-Summit League honors in 2018-19 and 2019-20
- ◀ Third-team CoSIDA Academic All-American who is working on master's in educational administration

Last Game: Five points (2-5 FG; 1-4 3PT), eight rebounds and three assists in 31 minutes

- Has started NU's last 20 games after being slowed by several injuries over the summer and fall
- ◀ Started all 27 games in 2020-21, averaging 8.6 ppg, 4.5 rpg, including 25-point effort against Rutgers No. 18 JUCO player at Chipola (Fla.) College, averaging 11.8 ppg, 8.7 rpg and 2.7 apg in 2019-20
- Started college career at TCU, but played just 17 games before a knee injury ended his 2018-19 year
- Last Game: 9 points (4-8 FG) and three rebounds in 30 minutes Averaging career highs in scoring, rebounds, steals and blocks and has three double-doubles
- Started last 16 games in 2020-21, averaging 5.9 ppg on 60 percent shooting and 4.8 rpg
- Spent two years at Tennessee, helping the Vols to an SEC title (2017-19) and NCAA Sweet 16 (2018-19) ◀ Working on his master's degree after being the first member of his family to graduate college.

Last Game: DNP-Injury

- Fifth-year senior scored who is out indefinately with a shoulder injury
- ◆ Planned to redshirt in 2020-21, but played in 14 games (3.2 ppg, 1.1 rpg) after being granted a free year
- Spent three seasons at Division II University of Indianapolis, and was a two-time all-conference pick
- Averaged 15.7 ppg, 6.2 rpg while leading his conference in 3-pointers per game (3.4/gm) in 2019-20

- Transfer who has started five games after Trey McGowens' injury but has seen limited time recently ◆ Played at DePaul in 2020-21 after reclassifying in December of 2020, and played in five games.
- Was the No. 41 player nationally by ESPN.com in the 2021 class before reclassifying,
- ◆ Averaged 14.3 ppg, 5.5 rpg, 2.6 apg, 2.4 spg and 1.9 bpg at Hillcrest Prep in 2019-20

- Enrolled at Nebraska for the spring semester and will likely redshirt as he adjusts to college hoops
- ◀ Three-star recruit by both Rivals and 247Sports, and was rated just outside the top-250 recruits nationally by 247Sports in the class of 2022
- 16 ppg and 5 rpg at Orange Lutheran HS, which reached the Division 2AA CIF-SS quarterfinals in 2021

- ◆ Has seven double-figure efforts, including a season-high 23 points vs. South Dakota (8/11 FG) ◆ Represented Japan in the Tokyo Olympics, ranking 3rd in scoring (6.9 ppg) to help Japan to medal round
- ◆ Spent two years at Ranger College, earning All-America honors in 2020-21 (16.3 ppg. 3.4 3/gm).
- ◆ Hit 198 3-pointers in two years and shot 48 percent from 3-point range in that span

Last Game: DNP-Injury

- ◀ Had season-ending surgery on Dec. 22 after suffering a right leg injury against Michigan on Dec. 7
- ◆ Played in NU's first 10 games, averaging 3.7 points, 2.7 rebounds and 1.0 steals per game in 2021-22
- ◆ Top-100 recruit who was a four-year starter at Mater Dei High School for Coach Gary McKnight
- Averaged 15.5 ppg, 7.0 rpg, 2.8 rpg as a senior in helping Mater Dei to a 21-0 record before an injury

- True freshman forward who is likely to redshirt this season ■ Was a three-star recruit who played just nine games at Western Reserve (Ohio) Academy in 2020-21
- Was invited to play for Lithuania at the FIBA U-19 Championships, but could not play due to injury
- ◀ Is just the fifth 7-footer to attend Nebraska in the last 60 years

Last Game: Three rebounds and two blocked shots in 10 minutes

- Posted career bests in both points (11) and rebounds (seven) against Sam Houston on Nov. 12
- Played in 20 games in 2020-21, averaging 2.7 ppg on 65 percent shooting and 2.2 rpg ◆ Averaged 10.3 ppg, 9.8 rpg, and 3.9 bpg at AZ Compass Prep in 2019-20.
- ◆ Did not begin playing competitively until he was a teenager, as he played soccer growing up

CHRIS MCGRAW G / 6-0 / 176 / So. / Columbus, Ohio GP/GS PPG RPG APG SPG FG% 3PT% FT% Season



■ Walk-on who has p	layed in si	ix games i	n 2021-22	


B1G

Began career as a walk-on at Ohio, playing four games in 2018-19

JACE PIATKOWSKI G / 6-3 / 177 / RFr. / Omaha, Neb.


Asst

SH Pts.

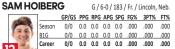


- ◀ Has not played in 2021-22 because of injury
- Played in 10 contests as a redshirt freshman last season

JACKSON CRONIN G / 6-1 / 187 / Fr. / Great Neck, N.Y GP/GS PPG RPG APG SPG FG% 3PT% FT%



■ Walk-on who has played in seven games in 2021-22 2x All-County pick at Great Neck (N.Y.) HS (21.3 ppg in 2020-21)



■ Walk-on who intends to redshirt this season ◀ All-state guard at Pius X HS (14.5 ppg, 4.5 rpg, 3.5 apg in 2020-21)

THE LAST TIME...

Nebraska Team	
Ranked in the top 5 (AP Poll)	Never Happened
Ranked in the top 10 (AP Poll)	
Ranked in the top 20 (AP Poll)	Jan. 2, 1995
Ranked in the top 25 (AP Poll)	
Ranked in the top 25 (USA Today Coaches Poll)	Dec. 31, 2018 (No. 23)
Played AP Poll No. 1 ranked team	lost at No. 1 Indiana (47-76), 2/13/2013
Defeated AP Poll No. 1 ranked team	at No. 1 Missouri (67-51), 2/6/1982
Played AP Poll No. 2 ranked team	lost at No. 2 Michigan (47-62), 1/9/13
Defeated AP Poll No. 2 ranked team	vs. No. 2 Oklahoma State (85-69), 2/5/1992
Played Team Ranked 1-5 by AP	lost at No. 5 Iowa (64-102), 3/4/2021
Defeated Team Ranked 1-5 by AP	vs. No. 3 Texas (70-67), 2/19/2011
Played Team Ranked 6-10 by AP	
Defeated Team Ranked 6-10 by AP	
Defeated Team Ranked 11-25 by AP	
Defeated Team Ranked 1-10 by AP on Road	
Defeated Ranked Team by AP on Road	vs. No. 25 Indiana (66-51), 1/14/2019
Scored 100 or more points	
Scored 90 or more points	
Scored 80 or more points	
Scored less than 50 points	
Scored less than 40 points	
Shot 75% from the field	
Shot 70% from the field	
Shot 60% from the field	
Made 50 or more free throws	
Made 40 or more free throws	
Made 30 or more free throws	
Made 25 or more free throws	
Attempted 60 or more free throws	
Attempted 50 or more free throws	
Attempted 40 or more free throws	· · · · · · · · · · · · · · · · · · ·
Attempted 30 or more free throws	
Shot 100% from the foul line (min 10 att.) Shot 95% from the foul line (min 10 att.)	
Shot 90% from the foul line (min 10 att.)	
Made 20 or more 3-pointers	Never Hannened
Made 15 or more 3-pointers	
Made 10 or more 3-pointers	
Made 0 3-pointers	
Held Opponent to 0 3-pointers	
Attempted 40 or more 3-pointers	41; vs. Nevada (9-41), 11/26/2020 \$
Attempted 30 or more 3-pointers	35; vs. Michigan (5-35), 12/7/2021
Attempted 20 or more 3-pointers	20; Rutgers (6-20), 1/29/2022
Shot 75% from 3-point range (min. 10 att)7	
Shot 60% from 3-point range (min. 10 att)	
Shot 50% from 3-point range (min. 10 att)	
Shot 50% from 3-point range (min. 20 att)	
Had 60 or more rebounds	60; vs. Oral Roberts, 12/22/1999
Had 50 or more rebounds	
Had 30 or more assists	35. vs. Northeastern Illinois 12/21/1994
Had 25 or more assists	
Had 20 or more assists	
Had 15 or more assists	
Had 20 or more steals	
Had 15 or more steals	
Had 10 or more steals	
Had 15 or more blocked shots	
Had 10 or more blocked shots	
Had 30 or more turnovers	31 at Creighton 12/11/2005
Had 20 or more turnovers	
Had 5 or less turnovers	
	, , , , , , , , , , , , , , , , , , , ,

Nebraska Player	
Had 20 or more points:	29; Bryce McGowens vs. Rutgers, 1/29/2022
Had 25 or more points:	29; Bryce McGowens vs. Rutgers, 1/29/2022
Had 30 or more points:	31; Alonzo Verge Jr. vs. Michigan, 12/7/2021
Had 40 or more points:	41; Teddy Allen vs. Penn State, 2/23/2021
Had 20 or more points in a half:	20; Lat Mayen vs. Rutgers (1st), 3/1/2021
Had No Player in Double Figures:	vs. Ohio State, 1/21/2012
	vs. Minnesota, 2/27/2021
Dalano Banton (14), Derrick Walker (12), Trey McGov	wens (11), Kobe Webster (10), Thorir Thorbjarnarson (10)
Had Six Players with 10 or more points	vs. McNeese State, 11/25/2020
Teddy Allen (14); Trey Mo	cGowens (14); Shamiel Stevenson (14) Dalano Banton;
	Kobe Webster (13); Lat Mayen (13)
	e: at NC State, 12/1/2021
	Alonzo Verge Jr. (25), Bryce McGowens (24)
	e:vs. Western Illinois, 11/9/21
	Alonzo Verge Jr. (26), Bryce McGowens (25)
	me:lowa, 3/10/2019
	mer Jr. (30), Glynn Watson Jr. (23), Isaiah Roby (23)
1 '	e: vs. Oregon, 11/25/1995
Tyronn Lue (3	0) & Jaron Boone (30) - only time in school history
Haddon and the sale	40 Device Well are a Object of 4/2/2022
	10; Derrick Walker vs. Ohio State, 1/2/2022
	19; Yvan Ouedraogo vs. Northwestern, 3/1/2020
	21, Kimani Ffriend vs. Oral Roberts, 12/22/1999
	26, Bill Johnson vs. Iowa State, 1/4/1954 - \$ game:vs. Doane, 12/17/2020
	(Yvan Ouedraogo-13; Dalano Banton-11)
	game:vs. Texas Tech, 1/19/2000
	Bradford 16; Kimani Ffriend 12; Louis Truscott 11)
(3te11011	biadioid 10, Kiiilaili Filielid 12, Louis iluscott 11)
Had 5 or more 3-pointers:	5; Keisei Tominaga at NC State (5-11), 12/1/2021
	7; Kobe Webster at Northwestern (7-12), 3/7/2021
	7; Kobe Webster at Northwestern (7-12), 3/7/2021
	8; Cary Cochran, vs. Baylor (8-13), 2/27/2002 -\$
·	
	5; Kobe Webster at Purdue, 1/14/2022
Had 10 or more assists:	; Alonzo Verge Jr. vs. Kennesaw State, 12/22/2021
Had 15 or more assists:	15; Charles Richardson vs. Rutgers, 12/2/2006
Had 18 or more assists:	18; Brian Carr, at Evansville, 1/3/1985 - \$
Had 5 as seem blooded above.	Fulariah Dahuur Narthuratara 2/16/2010
	6; Isaiah Roby vs. Eastern Illinois, 11/11/2017
	7; John Turek vs. Colorado, 3/2/2005
	.9; Mikki Moore vs. Coppin State, 12/6/1996 - \$
Had 10 or more blocked snots:	Never Happened
Had 5 or more steals: 5: W	Vilhelm Breidenbach vs. South Dakota, 11/27/2021
	Glynn Watson Jr. vs. Long Beach State, 11/26/2017
	7; Brandon Richardson at Ohio State, 1/3/2012
	R, Cookie Belcher vs. Oklahoma St., 2/7/2001 - \$
Tida 10 of more steals	Tever ruppened
Had Triple-Double (Points/Rebounds/Assists):	
	0; Dalano Banton vs. Doane, 12/17/2020, 13/11/10
	onzo Verge Jr. (25 pt./11 asst.) at NC State, 12/1/21
	Alonzo Verge Jr. at NC State (25/11), 12/1/2021
, , ,	Derrick Walker vs. Ohio State (15/10), 1/2/2022
, , ,	Never Happened
Had Double-Double (Points/Blocks):	Never Happened

\$ - School Record - #- Tied School record As of 1/30/2022

2021-22 GAME BY GAME															
Team	FG-FGA	Pct.	3FG-3FGA	Pct.	FT-FTA	Pct.	O-D	Reb.	PF	А	то	В	s	Pts.	W/L
Western Illinois at Nebraska	30-77 23-59	.390 .390	9-33 5-20	.273 .250	6-14 23-31	.429 .742	23-34 7-30	57 37	25 18	11 6	18 12	1 3	7 8	75 74	L
Sam Houston at Nebraska	24-64 22-54	.375 .407	9-30 4-22	.300 .182	8-16 26-36	.500 .722	16-29 10-30	45 40	30 16	10 10	18 11	1 6	4 8	65 74	W
Creighton at Nebraska	28-60 26-70	,467 .371	10-23 10-26	.435 .385	11-20 7-9	.550 .778	13-37 9-27	50 36	14 18	16 15	16 7	7 5	5 9	77 69	L
Idaho State at Nebraska	20-51 31-57	.392 .544	12-37 8-23	.324 .348	8-14 8-11	.571 .727	10-21 6-25	31 31	14 18	11 18	15 8	2	5 8	60 78	W
Southern at Nebraska	22-65 27-51	.338 .529	6-21 4-23	.286 .174	9-10 24-30	.900 .800	8-22 3-35	30 38	23 18	12 18	16 15	1	5 4	59 82	W
Tennessee State at Nebraska	26-64 28-53	.406 .528	13-33 6-25	.394 .240	8-15 17-27	.533 .630	12-25 6-29	37 35	21 13	15 18	13 10	2	3	73 79	W
South Dakota	25-59 28-61	.424 .459	12-25 9-23	.480	8-16 18-26	.500 .692	13-27 9-26	40 35	21 16	16 18	18 10	1 4	8 10	70 83	w
at Nebraska at NC State	33-90	.367	6-35	.171	32-43	.744	25-45	70	19	12	20	11	9	104	
Nebraska at Indiana	40-96 23-57	.417 .404	9-37 8-22	.364	11-15 14-17	.733 .824	14-35 8-33	49 41	29 12	18 10	16 15	4 5	11 7	100 68	L (40T)
Nebraska Michigan	23-61 39-76	.377 .513	5-22 15-32	.227 .469	4-5 9-12	.800 .750	5-27 15-39	32 54	18 18	9 25	14 12	1 2	9 7	55 102	L
at Nebraska vs. No. 18 Auburn	32-72 39-76	.319 .513	5-35 14-31	.143 .452	16-21 7-11	.762 .636	14-24 12-24	38 36	15 15	6 26	9	3	4 16	67 99	L
Nebraska	23-54	.426	7-22	.318	15-17	.882	9-24	33	14	12	20	5	6	68	L
Kansas State at Nebraska	23-59 19-58	.390 .328	6-26 5-28	.231 .179	15-18 15-22	.833 .682	10-34 9-27	44 36	20 15	12 9	19 17	3	9 12	67 58	L
Kennesaw State at Nebraska	26-63 30-57	.413 .526	7-26 15-29	.269 .517	15-19 13-21	.789 .619	11-31 3-28	42 31	21 21	8 20	21 17	0 5	7 10	74 88	W
No. 13 Ohio State at Nebraska	30-63 27-65	.476 .415	16-34 8-23	.471 .348	11-14 17-23	.786 .739	13-29 11-23	42 34	19 16	17 13	16 8	5 0	4 9	87 79	L (OT)
at No. 10 Michigan State Nebraska	29-56 27-60	.518 .450	8-17 7-23	.471 .304	13-19 6-11	.684 .545	11-29 6-21	40 27	12 15	18 15	19 15	5 1	13 12	79 67	L
at Rutgers Nebraska	35-60 26-53	.583 .491	10-18 6-18	.556 .333	13-14 7-12	.929 .583	9-28 4-17	37 21	17 18	23 12	13 14	1	9 5	93 65	L
No. 25 Illinois Nebraska	31-66 27-59	.470 .458	7-19 6-12	.368 .500	12-19 11-14	.632 .786	15-27 6-25	42 31	15 15	13 13	9 11	8	6 4	81 71	L
at No. 7 Purdue Nebraska	32-65 26-57	.491 .456	9-29 8-19	.310 .421	19-27 5-13	.704 .385	14-27 8-23	41 31	16 21	19 14	10 17	5 1	7 6	92 65	L
Indiana at Nebraska	27-50 24-51	.540 .471	4-13 6-17	.308 .353	20-28 17-21	.714 .810	9-21 7-17	30 24	22 10	10 11	14 13	2	7 8	78 71	L
No. 11 Wisconsin at Nebraska	25-68 22-55	.362 .400	10-22 7-20	.455 .350	13-18 14-17	.722 .824	13-34 2-32	47 34	18 16	12 10	10 13	2 2	7	73 65	L
Rutgers at Nebraska	23-60 17-58	.383	3-19 6-20	.158	14-17 21-29	.824 .724	8-31 13-31	39 44	21 18	10	11 15	10 6	10 4	63 61	L

2021-22 SUPERLATIVES

2021-22 NE	BRASKA TEAM (SAME HIGHS
POINTS	100	at NC State (12/01/21)
	88	KENNESAW ST. (12/22/21)
	83	SOUTH DAKOTA (11/27/21)
FIELD GOALS MADE	40	at NC State (12/01/21)
	31	IDAHO ST. (11/19/21)
FIELD GOAL ATTEMPTS	96	at NC State (12/01/21)
	72	MICHIGAN (12/07/21)
FIELD GOAL PERCENTAGE	.544 (31-57)	IDAHO ST. (11/19/21)
	.529 (27-51)	SOUTHERN U. (11/21/21)
3 PT FIELD GOALS MADE	15	KENNESAW ST. (12/22/21)
	10	CREIGHTON (11/16/21)
3 PT FG ATTEMPTS	37	at NC State (12/01/21)
	35	MICHIGAN (12/07/21)
3 PT FG PERCENTAGE	.517 (15-29)	KENNESAW ST. (12/22/21)
	.500 (6-12)	ILLINOIS (01/11/22)
FREE THROWS MADE	26	SAM HOUSTON (11/12/21)
	24	SOUTHERN U. (11/21/21)
FREE THROW ATTEMPTS	36	SAM HOUSTON (11/12/21)
	31	WESTERN ILL. (11/09/21)
FREE THROW PERCENTAGE	.882 (15-17)	vs Auburn (12/11/21)
	.824 (14-17)	WISCONSIN (01/27/22)
REBOUNDS	49	at NC State (12/01/21)
	44	RUTGERS (01/29/22)
ASSISTS	20	KENNESAW ST. (12/22/21)
	18	Five Times
STEALS	12	at Michigan St. (1/5/2022)
	12	KANSAS ST. (12/19/21)
BLOCKED SHOTS	6	RUTGERS (01/29/22)
	6	SAM HOUSTON (11/12/21)
TURNOVERS	20	vs Auburn (12/11/21)
	17	at Purdue (01/14/22)
	17	KENNESAW ST. (12/22/21)
	17	KANSAS ST. (12/19/21)
FOULS	29	at NC State (12/01/21)
	21	at Purdue (01/14/22)
	21	KENNESAW ST. (12/22/21)

2021-22 OF	PPONENT TEAM	GAME HIGHS
POINTS	104	at NC State (12/01/21)
	102	MICHIGAN (12/07/21)
	99	vs Auburn (12/11/21)
FIELD GOALS MADE	39	vs Auburn (12/11/21)
	39	MICHIGAN (12/07/21)
FIELD GOAL ATTEMPTS	90	at NC State (12/01/21)
	77	WESTERN ILL. (11/09/21)
FIELD GOAL PERCENTAGE	.583 (35-60)	at Rutgers (01/08/22)
	.540 (27-50)	INDIANA (01/17/22)
3 PT FIELD GOALS MADE	16	OHIO ST. (1/2/2022)
	15	MICHIGAN (12/07/21)
3 PT FG ATTEMPTS	37	IDAHO ST. (11/19/21)
	35	at NC State (12/01/21)
3 PT FG PERCENTAGE	.556 (10-18)	at Rutgers (01/08/22)
	.480 (12-25)	SOUTH DAKOTA (11/27/21)
FREE THROWS MADE	32	at NC State (12/01/21)
	20	INDIANA (01/17/22)
FREE THROW ATTEMPTS	43	at NC State (12/01/21)
	28	INDIANA (01/17/22)
FREE THROW PERCENTAGE	.929 (13-14)	at Rutgers (01/08/22)
	.900 (9-10)	SOUTHERN U. (11/21/21)
REBOUNDS	70	at NC State (12/01/21)
	57	WESTERN ILL. (11/09/21)
ASSISTS	26	vs Auburn (12/11/21)
	25	MICHIGAN (12/07/21)
STEALS	16	vs Auburn (12/11/21)
	13	at Michigan St. (1/5/2022)
BLOCKED SHOTS	11	at NC State (12/01/21)
	10	RUTGERS (01/29/22)
TURNOVERS	21	KENNESAW ST. (12/22/21)
	20	at NC State (12/01/21)
FOULS	30	SAM HOUSTON (11/12/21)
	25	WESTERN ILL. (11/09/21)

2021-22 NE	EBRASKA TEAM (GAME LOWS
POINTS	55	at Indiana (12/04/21)
	58	KANSAS ST. (12/19/21)
	61	RUTGERS (01/29/22)
FIELD GOALS MADE	17	RUTGERS (01/29/22)
	19	KANSAS ST. (12/19/21)
FIELD GOAL ATTEMPTS	51	SOUTHERN U. (11/21/21)
	51	INDIANA (01/17/22)
FIELD GOAL PERCENTAGE	.293 (17-58)	RUTGERS (01/29/22)
	.319 (23-72)	MICHIGAN (12/07/21)
3 PT FIELD GOALS MADE	4	SAM HOUSTON (11/12/21)
	4	SOUTHERN U. (11/21/21)
3 PT FG ATTEMPTS	12	ILLINOIS (01/11/22)
	17	INDIANA (01/17/22)
3 PT FG PERCENTAGE	.143 (5-35)	MICHIGAN (12/07/21)
	.174 (4-23)	SOUTHERN U. (11/21/21)
FREE THROWS MADE	4	at Indiana (12/04/21)
	5	at Purdue (01/14/22)
FREE THROW ATTEMPTS	5	at Indiana (12/04/21)
	9	CREIGHTON (11/16/21)
FREE THROW PERCENTAGE	.385 (5-13)	at Purdue (01/14/22)
	.545 (6-11)	at Michigan St. (1/5/2022)
REBOUNDS	21	at Rutgers (01/08/22)
	24	INDIANA (01/17/22)
ASSISTS	6	WESTERN ILL. (11/09/21)
	6	MICHIGAN (12/07/21)
STEALS	4	SOUTHERN U. (11/21/21)
	4	MICHIGAN (12/07/21)
	4	ILLINOIS (01/11/22)
	4	RUTGERS (01/29/22)
BLOCKED SHOTS	0	OHIO ST. (1/2/2022)
	0	INDIANA (01/17/22)
TURNOVERS	7	CREIGHTON (11/16/21)
FOULS	13	TENNESSEE ST. (11/23/21)
	14	vs Auburn (12/11/21)

2021-22 OI	PPONENT TEAM	GAME LOWS
POINTS	59	SOUTHERN U. (11/21/21)
	60	IDAHO ST. (11/19/21)
	63	RUTGERS (01/29/22)
FIELD GOALS MADE	20	IDAHO ST. (11/19/21)
	22	SOUTHERN U. (11/21/21)
FIELD GOAL ATTEMPTS	50	INDIANA (01/17/22)
	51	IDAHO ST. (11/19/21)
FIELD GOAL PERCENTAGE	.338 (22-65)	SOUTHERN U. (11/21/21)
	.367 (33-90)	at NC State (12/01/21)
3 PT FIELD GOALS MADE	3	RUTGERS (01/29/22)
	4	INDIANA (01/17/22)
3 PT FG ATTEMPTS	13	INDIANA (01/17/22)
	17	at Michigan St. (1/5/2022)
3 PT FG PERCENTAGE	.158 (3-19)	RUTGERS (01/29/22)
	.171 (6-35)	at NC State (12/01/21)
FREE THROWS MADE	6	WESTERN ILL. (11/09/21)
	7	vs Auburn (12/11/21)
FREE THROW ATTEMPTS	10	SOUTHERN U. (11/21/21)
	11	vs Auburn (12/11/21)
FREE THROW PERCENTAGE	.429 (6-14)	WESTERN ILL. (11/09/21)
	.500 (8-16)	SAM HOUSTON (11/12/21)
	.500 (8-16)	SOUTH DAKOTA (11/27/21)
REBOUNDS	30	SOUTHERN U. (11/21/21)
	30	INDIANA (01/17/22)
ASSISTS	8	KENNESAW ST. (12/22/21)
	10	Four times
STEALS	3	TENNESSEE ST. (11/23/21)
	4	SAM HOUSTON (11/12/21)
	4	OHIO ST. (1/2/2022)
BLOCKED SHOTS	0	KENNESAW ST. (12/22/21)
	1	Five Times
TURNOVERS	8	vs Auburn (12/11/21)
	9	ILLINOIS (01/11/22)
FOULS	12	at Indiana (12/04/21)
	12	at Michigan St. (1/5/2022)

2021-22 SUPERLATIVES

									WO	N/LOS	SMA	RG	IN									
1 2 3 4 5 6 7 8 9 10 11 12 13 14 15 16 17 18 19 20 +20															+20							
Husker Wins	0	0	0	0	0	1	0	0	1	0	()	0	1	1	0	0	0	1	0	0	1
Husker Losses	1	1	0	1	0	0	1	3	1	1	()	1	1	0	0	0	0	0	0	0	4

		VIDUAL GAME HIGHS	20	J2I-22 OPP	ONENT GAME HIGHS
oints	31	Alonzo Verge Jr. vs Michigan (12/07/21)			
	29	Bryce McGowens vs Rutgers (01/29/22)	Points	39	Dereon Seabron at NC State (12/01/21)
	29	Bryce McGowens vs Sam Houston (11/12/21)		35	Malaki Branham vs Ohio St. (1/2/2022)
	26	Alonzo Verge Jr. vs Western III. (11/09/21)		31	Savion Flagg vs Sam Houston (11/12/21)
ld Goals Made	12	Alonzo Verge Jr. vs Michigan (12/07/21)		29	Trent Frazier vs Illinois (01/11/22)
	11	Alonzo Verge Jr. at NC State (12/01/21)		29	Ron Harper Jr. at Rutgers (01/08/22)
eld Goal Att.	23	Bryce McGowens at NC State (12/01/21)	Field Goals Made	13	Malaki Branham vs Ohio St. (1/2/2022)
	22	Alonzo Verge Jr. at NC State (12/01/21)		12	Savion Flagg vs Sam Houston (11/12/21)
i Pct (min 5 made)	1.000 (7-7)	Walker, Derrick vs Tennessee St. (11/23/21)	Field Goal Att.	22	Savion Flagg vs Sam Houston (11/12/21)
	1.000 (5-5)	Walker, Derrick vs Idaho St. (11/19/21)		21	Dereon Seabron at NC State (12/01/21)
Point FG Made	5	Tominaga, Keisei at NC State (12/01/21)	FG Pct (min 5 made)	.833 (5-6)	Malik Hall at Michigan St. (1/5/2022)
	5	Tominaga, Keisei vs South Dakota (11/27/21)	r o r et (mm 5 made)	.778 (7-9)	Max Christie at Michigan St. (1/5/2022)
Point FG Att.	11	Tominaga, Keisei vs Michigan (12/07/21)	3-Point FG Made	, ,	Malaki Branham vs Ohio St. (1/2/2022)
	11	Tominaga, Keisei at NC State (12/01/21)	3-Point FG Made	6	* * * * * * * * * * * * * * * * * * * *
Pt FG Pct (min 2 made)	1.000 (2-2)	Mayen, Lat vs Illinois (01/11/22)	2.5 50 4	6	Dedric Boyd vs Tennessee St. (11/23/21)
	.833 (5-6)	Tominaga, Keisei vs South Dakota (11/27/21)	3-Point FG Att.	11	Dedric Boyd vs Tennessee St. (11/23/21)
ee Throws Made	14	Bryce McGowens vs Rutgers (01/29/22)		11	Brion Whitley vs Southern U. (11/21/21)
	10	Bryce McGowens vs Southern U. (11/21/21)	3-Pt FG Pct (min 2 made)	1.000 (3-3)	Terrance Williams II vs Michigan (12/07/21)
	10	Bryce McGowens vs Western III. (11/09/21)		1.000 (2-2)	Aundre Hyatt at Rutgers (01/08/22)
ee Throw Att.	18	Bryce McGowens vs Rutgers (01/29/22)		1.000 (2-2)	Dean Reiber at Rutgers (01/08/22)
	12	Bryce McGowens vs Western III. (11/09/21)		1.000 (2-2)	Mark Smith vs Kansas St. (12/19/21)
Pct (min 3 made)	1.000 (10-10)	Bryce McGowens vs Southern U. (11/21/21)		1.000 (2-2)	Kenny Cooper vs Tennessee St. (11/23/21)
	1.000 (6-6)	Bryce McGowens vs Wisconsin (01/27/22)	Free Throws Made	17	Dereon Seabron at NC State (12/01/21)
	1.000 (6-6)	Bryce McGowens at Rutgers (01/08/22)		10	Ron Harper Jr. at Rutgers (01/08/22)
	1.000 (6-6)	Alonzo Verge Jr. vs Michigan (12/07/21)	Free Throw Att.	20	Dereon Seabron at NC State (12/01/21)
	1.000 (6-6)	Alonzo Verge Jr. vs Southern U. (11/21/21)		10	Trent Frazier vs Illinois (01/11/22)
bounds	13	Walker, Derrick at NC State (12/01/21)		10	Ron Harper Jr. at Rutgers (01/08/22)
	13	Alonzo Verge Jr. vs Western III. (11/09/21)	FT Pct (min 3 made)		Ron Harper Jr. at Rutgers (01/08/22)
sists	12	Alonzo Verge Jr. vs Kennesaw St. (12/22/21)	(1.000 (7-7)	Terrell Burden vs Kennesaw St. (12/22/21)
	11	Alonzo Verge Jr. at NC State (12/01/21)		1.000 (6-6)	Sasha Stefanovic at Purdue (01/14/22)
eals	5	Breidenbach, Wilhelm vs South Dakota (11/27/21)		1.000 (6-6)	Xavier Johnson at Indiana (12/04/21)
	4	Alonzo Verge Jr. vs Indiana (01/17/22)		1.000 (5-5)	Ismael Massoud vs Kansas St. (12/19/21)
	4	Walker, Derrick vs Ohio St. (1/2/2022)	Dohounds		
	4	Alonzo Verge Jr. vs Kansas St. (12/19/21)	Rebounds	19	Dereon Seabron at NC State (12/01/21)
	4	Alonzo Verge Jr. vs Sam Houston (11/12/21)		14	Zed Key vs Ohio St. (1/2/2022)
ocked Shots	3	Derrick Walker vs Kennesaw St. (12/22/21)	Assists	8	Paul Mulcahy at Rutgers (01/08/22)
	2	Trey McGowens vs Rutgers (01/29/22)		8	DeVante' Jones vs Michigan (12/07/21)
	2	Andre, Eduardo vs Rutgers (01/29/22)		8	Kenny Cooper vs Tennessee St. (11/23/21)
	2	Walker, Derrick vs Auburn (12/11/21)	Steals	5	Zep Jasper vs Auburn (12/11/21)
	2	Alonzo Verge Jr. vs Auburn (12/11/21)		5	Walker Kessler vs Auburn (12/11/21)
	2	Walker, Derrick at NC State (12/01/21)	Blocked Shots	8	Ebenezer Dowuona at NC State (12/01/21)
	2	Walker, Derrick vs Southern U. (11/21/21)		4	Clifford Omoruyi vs Rutgers (01/29/22)
	2	Breidenbach, Wilhelm vs Creighton (11/16/21)		4	Omar Payne vs Illinois (01/11/22)
	2	Walker, Derrick vs Creighton (11/16/21)		4	Trayce Jackson-Davis at Indiana (12/04/21)
	2	Walker, Derrick vs Sam Houston (11/12/21)	Turnovers	7	A.J. Hoggard at Michigan St. (1/5/2022)
rnovers	7	Alonzo Verge Jr. vs Kennesaw St. (12/22/21)		7	Dereon Seabron at NC State (12/01/21)
	7	Alonzo Verge Jr. vs Auburn (12/11/21)	Fouls	5	Kasen Jennings vs Kennesaw St. (12/22/21)
nutes	58	Bryce McGowens at NC State (12/01/21)	***	5	Mike McGuirl vs Kansas St. (12/19/21)
	54	Alonzo Verge Jr. at NC State (12/01/21)		5	Jericole Hellems at NC State (12/01/21)
	50	Walker, Derrick at NC State (12/01/21)		5	Mason Archambault vs South Dakota (11/27/2
				5	Carlos Marshall, Jr. vs Tennessee St. (11/23/21
	2021-22 F	HUSKER LINEUPS		5	Kian Scroggins vs Sam Houston (11/12/21)
. Starting Lineup		Record	- I	5	Tristan Ikpe vs Sam Houston (11/12/21)
		Ir., Walker, Wilcher0-		5	Colton Sandage vs Western III. (11/09/21)
		, Verge Jr., Walker1-:		5	Trenton Massner vs Western III. (11/09/21)
		te Jr., Walker4-		5	Will Carius vs Western III. (11/09/21)
Mayon B McGov	, ,	•			

Mayen, B. McGowens, Tominaga, Verge Jr., Walker......1-10

4.

					2021-22 GAME R	RECAPS		
					(Nebraska Individual Le	eaders)
Date	Opponent	Result	Record (B1G)	Attend.	Points	Rebounds	Assists	Steals
11/9	Western Illinois	L, 74-75	0-1 (0-0)	15,312	Verge (26)	Verge (13)	Verge (5)	T. McGowens, Tominaga (3)
11/12	Sam Houston	W, 74-65	1-1 (0-0)	15,474	McGowens (29)	T. McGowens (9)	Verge (7)	Verge (4)
11/16	Creighton	L, 69-77	1-2 (0-0)	15,939	Webster (20)	4 players (5)	Verge (4)	Wilcher, Webster (2)
11/19	Idaho State	W, 78-60	2-2 (0-0)	15,274	Walker (14)	B. McGowens (7)	Webster (5)	Wilcher (2)
11/21	Southern	W, 82-59	3-2 (0-0)	15,252	B. McGowens (18)	B. McGowens (11)	Three players (4)	Webster, B. McGowens (2)
11/23	Tennessee State	W, 79-73	4-2 (0-0)	15,236	B. McGowens, Verge (18)	B. McGowens, Walker (6)	Verge (10)	Verge (3)
11/27	South Dakota	W, 83-70	5-2 (0-0)	15,685	Tominaga (23)	B. McGowens (8)	Verge (5)	Breidenbach (5)
12/1	at NC State	L 100-104 (4OT)	5-3 (0-0)	11,562	Verge (25)	Walker (13)	Verge (11)	Verge (3)
.2/4	at Indiana	L, 55-68	5-4 (0-1)	17,222	Verge (15)	Verge, B. McGowens (5)	Verge (3)	Walker, Webster, Andre (2)
12/7	Michigan	L, 67-102	5-5 (0-2)	15,426	Verge (31)	Verge (8)	Verge (3)	Briedenbach (2)
12/11	vs. No. 18 Auburn	L, 68-99	5-6 (0-2)		Wilcher (17)	Walker (10)	Walker, Verge (4)	Tominaga (3)
2/19	Kansas State	L, 58-67	5-7 (0-2)	15,043	Verge (21)	Walker (9)	Verge (5)	Verge (4)
12/22	Kennesaw State	W, 88-74	6-7 (0-2)	14,519	Tominaga (18)	Verge (7)	Verge (12)	Verge, B. McGowens (2)
/2	No. 13 Ohio State	L, 79-88 (OT)	6-8 (0-3)	14,478	McGowens (18)	Walker (10)	Verge (4)	Walker (4)
L/5	at No. 10 Michigan St.	L, 67-79	6-9 (0-4)	14,797	Walker (16)	Four players (4)	Verge (5)	Four players (2)
./8	at Rutgers	L, 65-93	6-10 (0-5)	8,000	B. McGowens (17)	Walker (6)	Verge (4)	Five players (1)
/11	No. 25 Illinois	L, 71-81	6-11 (0-6)	14,069	B. McGowens (19)	Walker (7)	Verge (9)	Four players (1)
/14	at No. 7 Purdue	L, 65-92	6-12 (0-7)	14.804	Tominaga (11)	Mayen (8)	Webster (5)	Tominaga (2)
./17	Indiana	L, 71-77	6-13 (0-8)	15,290	B. McGowens (20)	B. McGowens, Andre (5)	Verge (4)	Verge (4)
L/27	No. 11 Wisconsin	L, 65-73	6-14 (0-9)	15,385	B. McGowens (23)	Mayen, Walker, Verge (5)	Walker (4)	Mayen (2)
1/29	Rutgers	L, 61-63	6-15 (0-10)	15,671	B. McGowens (29)	Mayen (8)	Mayen (3)	Four players (1)

	THE LAST TIME	
	Nebraska	A Nebraska Opponent
Scored 100 or more points	100; at NC State, 12/1/21	102; Michigan, 12/7/21
Scored 90 or more points	100; at NC State, 12/1/21	92; at Purdue, 1/14/22
Scored 41 to 50 points		50; Northwestern, 2/16/19
Scored 40 or fewer points		38; Southwest Minnesota State, 12/28/18
Shot 70% from the field	723; vs. UNC Wilmington 12/5/97 (34-47)	.723; Kansas, 2/2/85 (34-47)
Shot 60% from the field		.630; Michigan, 3/5/17 (34-54)
Shot 90% from the free throw line (Min 10 attempts)	909; vs. Southwest Minnesota State, 12/28/18 (10-11)	.929; at Rutgers, 1/8/22 (13-14)
Made 10, 3-Point Field Goals	15; Kennesaw State, 12/22/2021 (15-29)	10, Wisconsin, 1/27/22 (10-22)
Had 60 rebounds	60; vs. Oral Roberts, 12/22/99	70; at NC State, 12/1/21
Had 50 rebounds	51; at NC State, 12/1/21	54; Michigan, 12/7/21
Had 30 assists		32; at Minnesota, 3/8/20
Had 15 steals	16, vs. McNeese State, 11/25/20	16; at Creighton, 12/11/2020
Had 10 blocked shots	14; at Northwestern, 1/2/18	11; at NC State, 12/1/21
Had 10 or fewer turnovers	8; Ohio State, 1/2/22	10; Wisconsin, 1/27/2022
Had 20 or more turnovers	20; vs. Auburn, 12/11/21	21; Kennesaw State, 12/22/21
Had three players with 20 points	vs. Iowa, 3/10/19	Michigan, 1/14/17
	(Palmer Jr. 27; Watson Jr. 23; Roby 23)	(Wagner 23, Irvin 21, Walton 20)
Had three players with 10 rebounds	vs. Texas Tech, 1/19/00	at Kansas, 1/9/02
	(Bradford 16, Ffriend 12, Truscott 11)	(Collison 13, Gooden 12, Simien 10)
Had five players reach double-figure points	vs. Minnesota, 2/27/21	Auburn, 12/11/21
	(Banton-14; Walker-12; McGowens-11; Webster-10; Thorbjarnarson-10)	(Smith-21; Green-19; Cambridge-14; Johnson-12; Williams-10)
Had a player score 40 points	41; Teddy Allen vs. Penn State 2/23/21	41; Marcus Carr, Minnesota, 2/27/21
Had a player score 30 points	41; Teddy Allen vs. Penn State 2/23/21	36. Malaki Branham, Ohio State, 1/2/22
Had a player grab 15 rebounds	19; Yvan Ouedraogo vs. Northwestern, 3/1/20	19; Dereon Seabron, NC State, 12/1/21
Had a player dish out 10 assists	12; Alonzo Verge Jr. vs. Kennesaw State, 12/22/21	11; Marcus Carr, at Minnesota, 3/8/20
Had a player collect five steals	5; Wilhelm Breidenbach vs. South Dakota, 11/27/21	5; Walker Kessler and Zep Jasper, vs. Auburn, 12/11/21
Had a player block five shots	5; Isaiah Roby vs. Maryland, 2/6/18	8; Evebezer Dowuowa, NC State, 12/1/2021
Had a player with a triple double		

SPECALITY STATS

	MISC. REVIEW														
Nebraska Record When:	All (W)	All(L)	H(W)	H(L)	A (W)	A (L)	Rebounds are Even	1	0	1	0	0	0		
Ahead at Halftime	4	4	4	3	0	1	Committing More TOs than Opp	0	6	0	3	0	3		
Behind at Halftime	2	10	2	5	0	5	Committing Fewer TOs than Opp	6	8	6	5	0	3		
Tied at Halftime	0	0	0	0	0	0	Turnovers are Even	0	0	0	0	0	0		
Bench Outscores Opponent's	5	4	5	3	0	1	Leading with 5:00 left	6	2	6	1	0	1		
Opponent Bench Outscores NU	1	9	1	5	0	4	Trailing with 5:00 left	0	12	0	7	0	5		
Bench scoring is even	0	1	0	0	0	1	Tied with 5:00 left	0	0	0	0	0	0		
Shooting 50% or Better	4	0	4	0	0	0	In Overtime	0	2	0	1	0	1		
Shooting Under 50%	2	14	2	8	0	6	Scoring 80 or more points	3	1	3	0	0	1		
Opp. Shoots 50% or Better	0	5	0	2	0	3	Scoring 61 to 79 points	3	11	3	7	0	4		
Opp. Shoots Under 50%	6	9	6	6	0	3	Scoring 60 or fewer points	0	2	0	1	0	1		
Outshooting Opponent (pct.)	6	2	6	1	0	1	Allowing 80 or more points	0	7	0	3	0	4		
Outshot by Opponent (pct.)	0	11	0	6	0	5	Allowing 61 to 79 points	4	7	4	5	0	2		
Shooting is even	0	1	0	1	0	0	Allowing 60 or fewer points	2	0	2	0	0	0		
Outrebounding Opponent	1	0	1	0	0	0									
Outrebounded by Opponent	4	14	4	8	0	6									

	MISC.	TOTALS
Biggest margin of victory	35, Michigan (12/7) 10, Sam Houston (11/12) 5, Sam Houston (11/12)	Largest halftime lead surrenc Largest lead at any time Largest deficit at any time Largest runs without oppone Largest opponent run without I

Largest halftime lead surrendered in loss	
Largest lead at any time	28, Southern (11/21)
Largest deficit at any time	35, Michigan (12/7)
Largest runs without opponent scoring	15, South Dakota (11/27); Kennesaw State (12/22)
Largest opponent run without NU scoring14,	at NC State (12/1); vs. Auburn (12/11); at Purdue (1/14)

				SPECIALI'	TY STATS			
Opponent	NU-Opp Paint	NU-Opp off TO	NU-Opp 2nd Ch.	NU-Opp Bench	Largest Lead	Largest Deficit	Tip	1st Sub(s)
Western Illinois	30-42	21-13	8-22	3-18	7 (6:54, 1st)	7 (13:54 1st)	W	Tominaga, Breidenbach
Sam Houston	36-24	18-8	14-14	17-12	11 (0:35, 2nd)	10 (1st, 7:22)	W	Wilcher, Tominaga
Creighton	30-34	24-7	9-12	42-11	4 (18:45, 1st)	19 (1st, 10:27)	L	Breidenbach
Idaho State	42-14	25-6	7-8	37-12	26 (5:14, 2nd)	3 (1st, 14:36)	W	Wilcher
Southern	46-20	23-6	4-3	33-32	28 (2:34, 2nd)	-	L	Wilcher
Tennessee State	34-18	21-12	9-11	20-37	10 (16:11, 1st)	4 (1st, 2:18)	L	Wilcher, Breidenbach
South Dakota	36-26	24-7	5-20	43-17	23 (4:50, 2nd)	6 (1st, 9:19)	L	Wilcher, Webster
at NC State	52-46	13-20	7-22	31-19	14 (9:51, 2nd)	9 (1st, 10:05)	L	Wilcher
at Indiana	28-28	11-21	6-6	17-26	10 (13:26, 1st)	15 (2nd, 9:13)	L	Wilcher, Webster, Andre
Michigan	34-42	8-11	10-18	12-38	-	(35, 2nd, 1:41)	L	Wilcher, Andre
vs. No. 18 Auburn	26-48	10-30	10-17	25-41	1 (17:10, 1st)	32 (2nd, 6:51)	L	Wilcher
Kansas State	28-34	11-22	6-15	6-23	10 (1st, 8:48)	10 (2nd, 0:26)	L	Wilcher, Webster, Andre
Kennesaw State	28-34	19-20	3-10	26-23	25 (2nd, 8:10)	8 (1st, 14:10)	W	Webster
No. 13 Ohio State	38-28	14-6	12-12	25-14	5, (2nd, 2:10)	8 (1st, 11:36)	W	Wilcher, Webster
at No. 10 Michigan State	34-28	20-16	7-16	27-27	5 (1st, 15:05)	16 (2nd, 1:55)	L	Wilcher
at Rutgers	34-44	13-25	9-7	22-32	5 (1st, 15:51)	30 (2nd, 0:55)	L	Wilcher, Webster
No. 25 Illinois	36-44	12-14	10-13	10-12	12 (1st, 15:59)	10 (2nd, 1:05)	L	Andre
at No. 7Purdue	24-46	7-28	4-21	20-36	-	30 (2nd, 9:06)	L	Andre
Indiana	34-36	14-20	6-9	17-21	-	10 (1st, 6:51)	L	T. McGowens
No. 11 Wisconsin	26-30	14-14	3-7	12-10	5 (1st, 13:20)	18 (2nd, 12:14)	L	Webster, Andre
Rutgers	22-28	13-10	14-14	4-20	11 (1st, 11:04)	3 (2nd, 0:10)	L	Wilcher, Andre

#0 - C.J. WILCHER | FR. | G | 6-5 | 221 | PLAINFIELD, N.J.



CAREE	er s	TAT	S																						
	Total Re																								
Year	GP	GS	Min	Avg	FG	FGA	Pct	3FG	3FGA	Pct	FT	FTA	Pct	Off	Def	Tot	Avg	PF	FO	Ast	TO	Blk	Stl	Pts	Avg
2020-21*	14	1	131	9.4	17	39	.436	10	26	.385	2	2	1.000	4	6	10	0.7	8	0	4	6	0	4	46	3.3
2021-22	20	1	492	24.6	56	127	.441	31	84	.369	12	21	.571	12	36	48	2.4	24	1	18	18	2	16	155	7.8
TOTAL	20	1	492	24.6	56	127	.441	31	84	.369	12	21	.571	12	36	48	2.4	24	1	18	18	2	16	155	7.8
All*	34	2	623	18.3	73	166	.440	41	110	.373	14	23	.609	16	42	58	1.7	32	1	22	24	2	20	201	5.9
*-Statistic	s fron	n Xavie	or.																						

Category	2021-22	Career
Double-Figure Scoring	8	9
Double-Figure Rebounding	0	0
Double-Figure Assists	0	0
Double-Doubles	0	0
Led NU in Scoring	1	1
Led NU in Rebounding	0	0
Led NU in Assists	1	1
20+ Point Games	0	0
30+ Point Games	0	0
40+ Point Games	0	0

2021-22 GA	ME-B	/- G	AN	IE T	TOT.	ALS																		
				TO1	ΓAL		3-	PTS					REI	BOUNE	os									
Opponent	Date	GS	Min	FG	FGA	Pct	3FG	FGA	Pct	FT	FTA	Pct	Off	Def	Tot	Avg	PF	FO	Α	TO	Blk	Stl	Pts	Avg
W. Illinois	11/9/21	*	32	2	4	.500	2	4	.500	1	2	.500	0	3	3	3.0	3	0	1	3	0	0	7	7.0
Sam Houston	11/12/21		18	1	4	.250	0	3	.000	1	2	.500	1	3	4	3.5	0	0	0	1	0	1	3	5.0
Creighton	11/16/21		31	6	11	.545	3	6	.500	0	0	.000	1	3	4	3.7	1	0	1	1	0	2	15	8.3
Idaho State	11/19/21		24	4	5	.800	2	3	.667	0	0	.000	2	2	4	3.8	1	0	2	2	0	3	10	8.8
Southern	11/21/21		26	1	3	.333	1	3	.333	0	0	.000	0	2	2	3.4	2	0	4	1	0	0	3	7.6
Tennessee State	11/23/21		27	5	10	.500	3	7	.429	2	2	1.000	0	4	4	3.5	1	0	1	1	0	0	15	8.8
South Dakota	11/27/21		20	2	6	.333	1	3	.333	0	0	.000	3	1	4	3.6	1	0	2	0	1	0	5	8.3
at NC State	12/1/21		37	1	8	.125	0	7	.000	0	0	.000	0	4	4	3.6	5	1	2	0	0	2	2	7.5
at Indiana	12/4/21		24	1	4	.250	1	4	.250	0	0	.000	0	3	3	3.6	0	0	1	2	0	1	3	7.0
Michigan	12/7/21		18	1	8	.125	0	5	.000	0	0	.000	0	2	2	3.4	1	0	0	0	0	1	2	6.5
vs. No. 18 Auburn	12/11/21		25	6	9	.667	4	6	.667	1	2	.500	1	0	1	3.2	2	0	0	2	0	0	17	7.5
Kansas State	12/19/21		24	1	5	.200	1	4	.250	3	4	.750	1	2	3	3.2	1	0	0	1	0	2	6	7.3
Kennesaw State	12/22/21		16	3	4	.750	1	2	.500	1	2	.500	0	0	0	2.9	1	0	0	1	1	1	8	7.4
No. 13 Ohio State	1/2/22		34	5	8	.625	3	4	.750	0	0	.000	1	0	1	2.8	2	0	1	0	0	0	13	7.8
at No. 10 Michigan St.	1/5/22		21	4	9	.444	2	4	.500	0	1	.000	0	1	1	2.7	1	0	0	0	0	1	10	7.9
at Rutgers	1/8/22		26	4	6	.667	2	4	.500	1	2	.500	0	0	0	2.5	1	0	1	0	0	0	11	8.1
No. 25 Illinois	1/11/22		22	2	5	.400	1	3	.333	1	2	.500	1	1	2	2.5	0	0	0	1	0	1	6	8.0
at No. 7 Purdue	1/14/22		28	4	7	.571	2	5	.400	0	0	.000	0	1	1	2.4	1	0	1	1	0	0	10	8.1
Indiana	1/17/22		20	2	5	.400	1	3	.333	1	2	.500	1	2	3	2.4	0	0	1	0	0	0	6	8.0
No. 11 Wisconsin	1/27/22		19	1	6	.167	1	4	.250	0	0	.000	0	2	2	2.4	0	0	0	1	0	1	3	7.8
Rutgers	1/29/22		23	1	6	.167	1	3	.333	1	2	.500	2	4	6	2.6	1	0	1	2	0	1	4	7.6
Totals		1	515	57	133	429	32	87	368	13	23	565	14	40	54	2.6	25	1	19	20	2	17	159	7.6

SEASON/NEB/CAREER HIGHS

Points 17. vs. Auburn (12/11/21) Season: College Career: 6, Rutgers (1/29/22) Season College Career: 6, Two times (last, 1/29/22) Season: 6, Two times (last, 12/11/21) College Career: 3-Point Field Goals 4, vs. Auburn (12/11/21) Season: College Career: Same Free Throws Season: 2, Tennessee State (11/23/21) College Career: 2, Three times (last, 11/23/21) Free Throw Attempts Season: 2, Four times (last, 12/7/21) College Career: 2, Six times (last, 12/7/21) Assists Season 4. Southern (11/21/21) College Career: same Steals Season: 3, Idaho State (11/19/21) College Career: Same **Blocks** 1. Two times (last, 12/22/21) Season: College Career: **Minutes Played** 38, at NC State (12/1/21) Season: College Career:

NOTING C.J. WILCHER

- Former top-100 recruit who has become one of NU's top scorers off the bench with eight double-figure efforts
- Finished with four points and a career-high six rebounds vs. Rutgers
- Had six points in 20 minutes in the loss to Indiana
- Reached double figures with 10 points, including a pair of 3-pointers, in the loss to No. 7 Purdue
- Had 11 points and an assist in 26 minutes at Rutgers
- Gave the Huskers a spark with 10 points in 21 minutes at No. 10 Michigan State
- Came off the bench with 13 points on 5-of-8 shooting in NU's overtime loss to No. 13 Ohio State
- Had eight points on 3-of-4 shooting along with a block and a steal against Kennesaw State
- Broke out of a slump with a career-high 17 points at Auburn, including 4-of-6 from 3-point range, against the Tigers
- Went just 1-of-8 at NC State with his basket giving NU a four-point lead in triple OT, but had two assists and four boards before fouling out
 - Matched his then-career high with 15 points and grabbed four rebounds in the win against Tennessee State
 - Totaled 10 points on 4-of-5 shooting, four rebounds, two assists and a career-high three steals vs. Idaho State
- Put together a strong performance off the bench against Creighton with career highs in points (15), field goals (six), 3-pointers (three) and minutes (32)
 - Made his Husker debut against Western Illinois, totaling seven points and three boards in 32 minutes of work
 - Spent the 2020-21 season at Xavier, playing in 15 games and averaging 3.3 points and 1.1 rebounds per game.
 - Had season bests in points (10) and minutes (32) in his first career start at Marquette
 - Had seven points in 20 minutes off the bench against Butler in the Big East Tournament
 - Was a four-star recruit who ranked No. 81 by ESPN in the class of 2021
- Spent his senior season playing for Dave Boff at Roselle Catholic, averaging 18.8 points, 4.5 rebounds and 2.8 assists per game to earn first-team all-state honors
- Totaled 50 3-pointers as a senior, highlighted by hitting six 3-pointers in a 59-58 win over Gill St. Bernard's in the sectional
- Starred for St. Benedict's Prep in Newark during his sophomore and junior campaigns, averaging 18 points, 5.0 rebounds and 4.5 assists in 2018-19 en route to a state runner-up finish.
 - Played AAU ball for both Team Rio and City Rocks on the EYBL Circuit, averaging 19.7 points per game with City Rocks in 2019

#1 - ALONZO VERGE JR. | SR. | G | 6-4 | 164 | CHICAGO, ILL



1	CAREE	RS	TAT	S																						
ı	Total Re														Reb	ounds										
ı	Year	GP	GS	Min	Avg	FG	FGA	Pct	3FG	3FGA	Pct	FT	FTA	Pct	Off	Def	Tot	Avg	PF	FO	Ast	TO	Blk	Stl	Pts	Avg
ı	2019-20*	28	9	479	17.1	158	361	.438	22	76	.289	70	95	.737	18	79	97	3.5	45	1	63	60	3	39	408	14.6
ı	2020-21*	23	21	685	29.8	111	284	.391	27	81	.333	72	89	.809	14	76	90	3.9	59	1	87	56	4	28	321	14.0
ı	2021-22	20	20	567	28.4	106	245	.433	9	34	.265	61	80	.763	11	85	96	4.8	38	1	106	70	4	31	282	14.1
ı	TOTAL	20	20	567	28.4	106	245	.433	9	34	.265	61	80	.763	11	85	96	4.8	38	1	106	70	4	31	282	14.1
J	All*	71	50	1731	24.4	375	890	.421	58	191	.304	203	264	.769	43	240	283	4.0	142	3	256	186	11	98	1011	14.2
ı	*-Statistics	from	n Arizo	na State	e																					

MISC. STATS		
Category	2021-22	Career
Double-Figure Scoring	16	49
Double-Figure Rebounding	1	1
Double-Figure Assists	3	3
Double-Doubles	4	4
Led NU in Scoring	6	6
Led NU in Rebounding	7	7
Led NU in Assists	17	17
20+ Point Games	4	16
30+ Point Games	1	2
40+ Point Games	0	1
*-Includes Arizona State		

				TOT	AL		3-	PTS					REE	BOUND	S									
Opponent	Date	GS	Min	FG	FGA	Pct	3FG	FGA	Pct	FT	FTA	Pct	Off	Def	Tot	Avg	PF	FO	Α	TO	Blk	Stl	Pts	Avg
W. Illinois	11/9/21	*	35	9	20	.450	1	2	.500	7	9	.778	2	11	13	13.0	2	0	5	3	1	0	26	26.0
Sam Houston	11/12/21	*	31	4	16	.250	0	4	.000	5	8	.625	0	1	1	1.0	1	0	7	3	0	4	13	13.0
Creighton	11/16/21	*	22	5	15	.333	0	1	.000	0	0	.000	1	4	5	6.3	2	0	4	1	0	1	10	16.3
Idaho State	11/19/21	*	21	5	10	.500	1	2	.500	0	0	.000	0	4	4	5.8	3	0	4	1	0	2	11	15.0
Southern	11/21/21	*	24	4	5	.800	0	0	.000	6	6	1.000	0	6	6	5.8	1	0	4	4	0	0	14	14.8
Tennessee State	11/23/21	*	33	7	11	.636	1	3	.333	3	7	.429	1	4	5	5.7	0	0	10	2	0	3	18	15.3
South Dakota	11/27/21	*	16	1	7	.143	0	3	.000	1	1	1.000	0	2	2	5.1	2	0	5	2	0	1	3	13.6
at NC State	12/1/21	*	54	11	22	.500	0	0	.000	3	4	.750	1	8	9	5.6	5	1	11	5	0	3	25	15.0
at Indiana	12/4/21	*	33	6	13	.462	1	2	.500	2	2	1.000	0	5	5	5.6	3	0	3	6	0	0	15	15.0
Michigan	12/7/21	*	29	12	21	.571	1	3	.333	6	6	1.000	2	6	8	5.8	2	0	3	4	0	0	31	16.6
vs. No. 18 Auburn	12/11/21	*	27	4	11	.364	0	1	.000	2	2	1.000	0	5	5	5.7	2	0	4	7	2	1	10	16.0
Kansas State	12/19/21	*	35	7	14	.500	0	1	.000	7	9	.778	1	4	5	5.7	0	0	5	6	0	4	21	16.4
Kennesaw State	12/22/21	*	31	5	9	.556	2	3	.667	4	6	.667	0	7	7	5.8	2	0	12	7	1	2	16	16.4
No. 13 Ohio State	1/2/22	*	23	1	6	.167	0	1	.000	4	6	.667	0	2	2	5.5	0	0	4	1	0	2	6	15.6
at No. 10 Michigan St.	1/5/22	*	29	2	10	.200	0	1	.000	1	1	1.000	1	3	4	5.4	2	0	5	3	0	2	5	14.9
at Rutgers	1/8/22	*	20	2	7	.286	0	1	.000	0	1	.000	0	1	1	5.1	3	0	4	2	0	1	4	14.3
No. 25 Illinois	1/11/22	*	30	5	13	.385	0	1	.000	4	4	1.000	0	4	4	5.1	3	0	9	5	0	0	14	14.2
at No. 7 Purdue	1/14/22	*	24	4	8	.500	1	2	.500	1	3	.333	1	2	3	4.9	1	0	2	3	0	1	10	14.0
Indiana	1/17/22	*	31	7	15	.467	1	2	.500	4	4	1.000	1	1	2	4.8	4	0	4	3	0	4	19	14.3
No. 11 Wisconsin	1/27/22	*	20	5	12	.417	0	1	.000	1	1	1.000	0	5	5	4.8	0	0	1	2	0	0	11	14.1
Rutgers	1/29/22		DNP																					

SEASON/NEB/CAREER HIGHS

Points Season 31, Michigan (12/7/21) College Career: 43, vs. Saint Mary's (12/18/19) Rebounds 13, Western Illinois (11/9/21) College Career: 12, Michigan (12/7/21) Season: College Career: 18, vs. Saint Mary's (12/18/19) 3-Point Field Goals Season: 2. Kennesaw State (12/22/21) College Career: 7, San Diego State (12/10/20) Free Throws Season: 7. Western Illinois (11/9/21) College Career: 10, at Cal (2/16/20) **Free Throw Attempts** Season: 9 Western Illinois (11/9/21) College Career 11. Two times (11/26/20) Assists 12. Kennesaw State (12/22/21) Season: College Career: Same Steals 4. Three times (last, 1/17/22) Season: College Career: 4. Five times (last, 1/17/22) Blocks Season: 2, vs. Auburn (12/11/21) College Career: Minutes Played 54, at NC State (12/1/21) Season

College Career:

NOTING ALONZO VERGE JR.

- Transferred to Nebraska in July of 2021, after testing the waters for the NBA Draft
- Finished with 11 points and five rebounds against No. 11 Wisconsin
- Tallied 19 points and four assists in the loss to Indiana, going over 1,000 career points for his collegiate career
- Nearly posted a double-double against Illinois with 14 points and nine assists along with four boards
- Had his fourth double-double of the season with 16 points, a career-high 12 assists and seven boards vs. Kennesaw State, as his 12 assists were the most by a Big Ten player this season
 - Finished with a game-high 21 points, along with five boards, five assists and four steals vs. Kansas State
 - Totaled 10 points, five rebounds and four assists in the loss to No. 18 Auburn
 - Posted his second career 30-point game in the loss to Michigan with 31 points, eight rebounds and three assists
 - Led NU with 15 points, five rebounds and three assists in the loss at Indiana
 - Posted his third double-double of the season with 25 points, a career-high 11 assists and nine rebounds at NC State
 - Recorded his second double-double against Tennessee State, finishing with 18 points and a career-high 10 assists
 - Had 14 points on just five shots along with six boards and four assists in 24 minutes against Southern
 - Finished with 11 points, four assists and four rebounds in 21 minutes against Idaho State
 - Tallied 13 points, seven assists and tied his career high with four steals vs. Sam Houston
- Posted his first career double-double in the Huskers' opener with 26 points, a career-high 13 rebounds and five assists
- Spent the last two seasons at Arizona State, where he averaged in double figures in each of the past two seasons and was the Pac-12 Sixth Man of the Year in 2019-20
- Averaged 14.0 points, 3.8 assists and 3.9 rebounds per game in 2020-21, ranking among the Pac-12 leaders in scoring (15th), assists (seventh), assist-to-turnover ratio (1.55-to-1, sixth), steals (1.2, 13th) and free throw percentage (.809, 13th).
- · Had five games of at least 20 points, including a season-high 28-point, eight-rebound effort against Oregon in the Pac-12 Tournament, as he averaged 27.0 ppg, 7.0 rpg, and 3.0 apg in two conference tournament games
- Was 2020 Pac-12 Sixth Man of the Year and an honorable-mention all-conference pick, as he averaged 14.6 points per game, 3.5 rebounds, 2.3 assists and 1.4 steals per game
- Led all bench scorers in Division 1 with 16.9 ppg in 19 games he came off the bench, highlighted by a 43-point effort against Saint Marv's
- Was a two-time NJCAA All-American at Moberly Area CC, where he set school marks with 1,603 points and 486 assists in two
- Earned first-team NJCAA All-American as a sophomore, averaging a national best 30.9 points per game along with 8.2 assists and 4.2 rebounds per outing
- First-team all-state by Chicago Tribune and Chicago Sun Times as a senior at Thornton High School, where he averaged 26 points, eight rebounds and seven assists per game

#2 - TREY MCGOWENS | JR. | G | 6-4 | 196 | PENDLETON, S.C



CAREE	ER S	TAT	S																						
					Tota	al								Reb	ounds										
Year	GP	GS	Min	Avg	FG	FGA	Pct	3FG	3FGA	Pct	FT	FTA	Pct	Off	Def	Tot	Avg	PF	FO	Ast	TO	Blk	Stl	Pts	Avg
2018-19*	33	32	918	27.8	113	271	.417	32	98	.327	126	165	.764	20	85	105	3.2	93	3	55	80	3	64	384	11.6
2019-20*	33	32	1110	33.6	124	338	.367	41	132	.311	91	126	.722	13	93	106	3.2	78	1	118	94	2	63	380	11.5
2020-21	27	27	765	28.3	95	243	.391	29	79	.367	69	105	.657	13	92	105	3.9	70	1	63	62	4	38	288	10.7
2021-22	6	5	154	25.7	11	28	.393	2	7	.286	17	25	.680	3	24	27	4.5	14	1	8	9	4	7	41	6.8
TOTAL	33	32	919	27.8	106	271	.391	31	86	.360	86	130	.662	16	116	132	4.0	84	2	71	71	8	45	329	10.0
All*	99	96	2947	29.8	343	880	.390	104	316	.329	303	421	.720	49	294	343	3.5	255	6	244	245	13	172	1093	11.0
*-Statistics	s fron	n Pitts	burgh																						

Category	2021-22	Career
Double-Figure Scoring	1	55
Double-Figure Rebounding	0	0
Double-Figure Assists	0	0
Double-Doubles	0	0
Led NU in Scoring	0	4
Led NU in Rebounding	0	3
Led NU in Assists	0	3
20+ Point Games	0	8
30+ Point Games	0	3
40+ Point Games	0	0

2021-22 GAN	ME-BY	/- @	AN	IE 1	ΓΟΤ	ALS																		
				TO	ΓAL		3-	-PTS					RE	BOUN	DS									
Opponent	Date	GS	Min	FG	FGA	Pct	3F6	FGA	Pct	FT	FTA	Pct	Of	f Def	Tot	Avg	PF	FO	Α	TO	Blk	Stl	Pts	Avg
W. Illinois	11/9/21	*	26	3	6	.500	0	0	.000	3	6	.500	1	2	3	3.0	3	0	0	2	0	3	9	9.0
Sam Houston	11/12/21	*	33	2	5	.400	0	0	.000	4	6	.667	0	9	9	6.0	2	0	2	2	1	0	8	8.5
Creighton	11/16/21	*	10	0	2	.000	0	0	.000	2	2	1.000	2	1	3	5.0	0	0	2	1	1	1	2	6.3
Idaho State	11/19/21		DNP																					
Southern	11/21/21		DNP																					
Tennessee State	11/23/21		DNP																					
South Dakota	11/23/21		DNP																					
at NC State	12/1/21		DNP																					
at Indiana	12/4/21		DNP																					
Michigan	12/7/21		DNP																					
vs. No. 18 Auburn	12/11/21		DNP																					
Kansas State	12/19/21		DNP																					
Kennesaw State	12/22/21		DNP																					
No. 13 Ohio State	1/2/22		DNP																					
at No. 10 Michigan State	1/5/22		DNP																					
at Rutgers	1/8/22		DNP																					
No. 25 Illinois	1/11/22		DNP																					
at No. 7 Purdue	1/14/22		DNP																					
Indiana	1/17/22		21	1	2	.500	1	2	.500	4	4	1.000	0	2	2	4.3	2	0	1	1	0	2	7	6.5
No. 11 Wisconsin	1/27/22	*	29	1	3	.333	0	1	.000	2	4	.500	0	3	3	4.0	2	0	2	0	0	0	4	6.0
Rutgers	1/29/22	*	35	4	10	.400	1	4	.250	2	3	.667	0	7	7	4.5	5	1	1	3	2	1	11	6.8
Totals		5	154	11	28	.393	2	7	.286	17	25	.680	3	24	27	4.5	14	1	8	9	4	7	41	6.8

SEASON/NEB/CAREER HIGHS

Points Season:

11, Rutgers (1/29/21) NEB Career: 20, Michigan State (1/2/21) College Career: 33, Louisville (1/9/19)

Rehounds Season: 9, Sam Houston (11/12/21) NFB Career 9. Two times (last, 11/12/20) College Career

Field Goals 4. Rutgers (1/29/21) Season: 7 vs. North Dakota State (11/28/20) NEB Career: College Career: 12. Louisville (1/9/19) 3-Point Field Goals

1 Two times (last, 1/29/22) Season: 3, at Creighton (12/11/20) **NEB Career:** College Career: 4, Three times (last, 1/8/20) Free Throws

4, Two times (last, 1/17/22) Season: NEB Career 6, Two times (last, 1/2/21) College Career: 18, Florida State (1/14/19) **Free Throw Attempts** 6, Two times (last, 11/12/21)

9, at Wisconsin (12/20/20) NEB Career 19, Florida State (1/14/19) College Career: Assists 2, Three times (last, 1/27/22) Season NEB Career: 6, Indiana (1/10/21)

College Career:

Steals Season 3. Western Illinois (11/9/21) NFB Career 3. Seven times (last, 11/9/21) College Career: 7, at West Virginia (12/8/18) Blocks

9, Georgia Tech (2/8/20)

2, Rutgers (1/29/21) Season: NFB Career 2, Two times (last, 1/29/22) College Career: Minutes Played

34, Rutgers (1/29/21) Season: 37. Indiana (1/10/21) NEB Career: 39, Two times (last, 2/29/20) College Career:

NOTING TREY MCGOWENS

- Made his return to action after breaking a bone in his right foot against Creighton on Nov. 16, as he missed 15 games
- Scored a season-high 11 points against Rutgers and helped limit Ron Harper Jr. to just 1-of-9 shooting
- Tallied four points, three rebounds and two assists in 28 minutes vs. No. 11 Wisconsin, as he limited Johnny Davis to 13 points
- Had seven points and a pair of steals in 21 minutes against Indiana in his first game since Nov. 16
- Three-year starter at the college level who has scored over 1,000 career points and ranked in the top five in the conference in steals the last three years
 - Tied his career high with nine boards and also tallied eight points, two assists and a blocked shot against Sam Houston
 - Matched his Husker best with three steals, along with nine points and three rebounds in the loss to Western Illinois
- Ranked second on the team in scoring (10.7 ppg) and assists (2.3), while finishing fifth in the Big Ten with 1.4 steals per game in his first season at Nebraska in 2020-21
 - Reached double figures 17 times in 2020-21, including a season-high 20 points against No. 17 Michigan State
 - Was a two-year starter at Pittsburgh, starting 64 of 66 games at the school
- Averaged 11.5 points, 3.6 assists, 3.3 rebounds and 1.9 steals per game, as he ranked among ACC leaders in steals (fourth), assists (10th), assist-to-turnover ratio (15th, 1.26-to-1) and minutes played (13th, 33.8 per game)
 - Posted 20 double-figure scoring games, including three games of at least 20 points
- Started 32 games as a freshman, averaging 11.6 points, 3.2 rebounds, 1.9 steals and 1.7 assists per game, finishing third in the ACC in steals per game
- Reached double figures 17 times and tied or set three single-game Pitt freshman records, including points (33), steals (7) and free throws (18)
 - Scored a career-high 33 points against Louisville, going 12-of-19 from the field against the Cardinals
 - Attended Hargrave (Va.) Military Academy as a senior, averaging 18.4 ppg, 6.3 apg, 5.4 rpg and 3.2 spg
- Led Wren (S.C.) High School to a 25-3 record and the AAAA State Championship game in 2017 after averaging 18.3 ppg, 6.8 apg, 4.3 rpg and 3.6 spg
- His father (Bobby) played football at Clemson before transferring to South Carolina State to play both football and basketball, finishing as the school's all-time receiving leader and helped the school make two NCAA Tournament appearances
 - His mother (Pam) played basketball at Western Carolina and is a high school basketball coach

#3 - QUARAN MCPHERSON | FR. | G | 6-3 | 199 | QUEENS, N.Y.



CAREER STATS Total Rebounds Year GP GS Min Avg FG FGA Pct 3FG 3FGA Pct FT FTA Pct Off Def Tot Avg PF FO Ast TO Blk Stl Pts Avg 2020-21 DNP

6-1	2024 22	C
Category	2021-22	Caree
Double-Figure Scoring	0	0
Double-Figure Rebounding	0	0
Double-Figure Assists	0	0
Double-Doubles	0	0
Led NU in Scoring	0	0
Led NU in Rebounding	0	0
Led NU in Assists	0	0
20+ Point Games	0	0
30+ Point Games	0	0

2021-22 GAN	ΛΕ-Β\	/-G	AM	E1	ГОТ	ALS																
				T01	TAL		3-PTS					REBOUND										
Opponent	Date	GS	Min	FG	FGA	Pct	3FG FGA	Pct	FT	FTA	Pct	Off Def	Tot	Avg	PF	FO	Α	TO	Blk	Stl	Pts	Avg
W. Illinois	11/9/21		DNP																			
Sam Houston	11/12/21		DNP																			
Creighton	11/16/21		DNP																			
Idaho State	11/19/21		DNP																			
Southern	11/21/21		DNP																			
Tennessee State	11/23/21		DNP																			
South Dakota	11/23/21		DNP																			
at NC State	12/1/21		DNP																			
at Indiana	12/4/21		DNP																			
Michigan	12/7/21		DNP																			
vs. No. 18 Auburn	12/11/21		DNP																			
Kansas State	12/19/21		DNP																			
Kennesaw State	12/22/21		DNP																			
No. 13 Ohio State	1/2/22		DNP																			
at No. 10 Michigan State	1/5/22		DNP																			
at Rutgers	1/8/22		DNP																			
No. 25 Illinois	1/11/22		DNP																			
at No. 7 Purdue	1/14/22		DNP																			
Indiana	1/17/22		DNP																			
No. 11 Wisconsin	1/27/22		DNP																			
Rutgers	1/29/22		DNP																			

SEASON/NEB/CAREER HIGHS

SEASON/NED/CARLER FIIC	119
Points	
Season:	None
NEB Career:	Same
Rebounds	
Season:	None
NEB Career:	Same
Field Goals	
Season:	None
NEB Career:	Same
3-Point Field Goals	
Season:	None
NEB Career:	Same
Free Throws	
Season:	None
NEB Career:	Same
Free Throw Attempts	
Season:	None
NEB Career:	Same
Assists	
Season:	None
NEB Career:	Same
Steals	
Season:	None
NEB Career:	Same
Blocks	
Season:	None
NEB Career:	Same
Minutes Played	
Season:	None
NEB Career:	Same

NOTING QUARAN MCPHERSON

- Has not played in 2021-22 and will likely redshirt this season
- Spent 2020-21 at Link Year (Mo.) School, helping the program to a 26-4 record and a runner-up finish at the 2021 Post-Grad Nationals
- Averaged 19 points and four assists per game at Link Year in 2020-21 and was also invited to the 2020 Pangos All-America festival, which featured 40 of the top players in the country in November of 2020.
- Spent his senior season playing for Woodstock (Conn.) Academy, averaging 14.6 points, 7.0 rebounds, 3.0 assists and 1.2 steals per game on a roster which sent 10 players to Division I programs
- Began his high school career at national power Christ the King High School, helping the school to a 19-10 record and a CHSAA Championship in 2019 despite missing the second half of the season to knee surgery, as he was on a 2018-19 roster which also featured Kofi Cockburn (Illinois) and Tyson Walker (Michigan State)
 - Had offers from Arizona State, Georgia, St. John's and other high-major programs before choosing Nebraska

#5 - BRYCE MCGOWENS | FR. | G | 6-7 | 179 | PENDLETON, S.C



CARE	ER S	TAT	S																						
					Tota	ıl								Reb	ounds										
Year	GP	GS	Min	Avg	FG	FGA	Pct	3FG	3FGA	Pct	FT	FTA	Pct	Off	Def	Tot	Avg	PF	FO	Ast	TO	Blk	Stl	Pts	Avg
2021-22	21	21	710	33.8	108	269	.401	28	99	.283	107	129	.829	18	97	115	5.5	49	1	33	44	9	15	351	16.7
TOTAL	21	21	710	33.8	108	269	.401	28	99	.283	107	129	.829	18	97	115	5.5	49	1	33	44	9	15	351	16.7

Category	2021-22	Caree
Double-Figure Scoring	16	16
Double-Figure Rebounding	1	1
Double-Figure Assists	0	0
Double-Doubles	1	1
Led NU in Scoring	9	9
Led NU in Rebounding	8	8
Led NU in Assists	1	1
20+ Point Games	7	7
30+ Point Games	0	0

2021-22 GA	ME-B\	/-G	AN	IE T	ОТ	ALS																		
				TOT	AL		3-	PTS					RE	BOUN	OS									
Opponent	Date	GS	Min	FG	FGA	Pct	3FG	FGA	Pct	FT	FTA	Pct	Off	Def	Tot	Avg	PF	FO	Α	TO	Blk	Stl	Pts	Avg
W. Illinois	11/9/21	*	39	7	18	.389	1	6	.167	10	12	.833	0	6	6	6.0	1	0	0	2	0	1	25	25.0
Sam Houston	11/12/21	*	36	9	13	.692	4	7	.571	7	9	.778	1	4	5	5.5	2	0	1	1	1	0	29	27.0
Creighton	11/16/21	*	29	3	10	.300	0	3	.000	0	0	.000	0	5	5	5.3	3	0	0	1	0	0	6	20.0
Idaho State	11/19/21	*	27	3	6	.500	0	1	.000	0	0	.000	1	6	7	5.8	1	0	3	1	1	1	6	16.5
Southern	11/21/21	*	31	4	9	.444	0	4	.000	10	10	1.000	1	10	11	6.8	4	0	4	4	1	2	18	16.8
Tennessee State	11/23/21	*	31	5	10	.500	1	5	.200	7	8	.875	1	5	6	6.7	1	0	4	3	0	1	18	17.0
South Dakota	11/27/21	*	33	6	12	.500	2	5	.400	8	10	.800	2	6	8	6.9	1	0	4	4	1	1	22	17.7
at NC State	12/1/21	*	58	9	23	.391	1	5	.200	5	7	.714	2	7	9	7.1	3	0	0	0	1	0	24	18.5
at Indiana	12/4/21	*	33	3	14	.214	1	5	.200	1	1	1.000	0	5	5	6.9	3	0	1	3	0	1	8	17.3
Michigan	12/7/21	*	27	2	9	.222	0	4	.000	4	5	.800	2	4	6	6.8	0	0	1	0	0	0	8	16.4
vs. No. 18 Auburn	12/11/21	*	29	4	12	.333	0	4	.000	6	7	.857	0	2	2	6.4	4	0	1	2	1	0	14	16.2
Kansas State	12/19/21	*	33	4	14	.286	2	8	.250	4	7	.571	0	3	3	6.1	3	0	2	0	1	0	14	16.0
Kennesaw State	12/22/21	*	26	4	7	.571	3	5	.600	0	1	.000	0	4	4	5.9	5	1	0	3	0	2	11	15.6
No. 13 Ohio State	1/2/22	*	38	6	19	.316	2	6	.333	4	4	1.000	2	3	5	5.9	1	0	2	1	0	1	18	15.8
at No. 10 Michigan St.	1/5/22	*	32	5	16	.313	1	7	.143	2	2	1.000	1	3	4	5.7	1	0	4	5	0	2	13	15.6
at Rutgers	1/8/22	*	32	5	9	.556	1	2	.500	6	6	1.000	0	2	2	5.5	3	0	1	4	0	1	17	15.7
Illinois	1/11/22		35	6	15	.400	1	2	.500	6	7	.857	2	4	6	5.5	3	0	0	1	1	0	19	15.9
at No. 7 Purdue	1/14/22	*	34	4	9	.444	1	2	.500	0	1	.000	1	4	5	5.5	3	0	1	1	0	1	9	15.5
Indiana	1/17/22	*	36	6	13	.462	1	4	.250	7	8	.875	1	4	5	5.5	3	0	2	4	0	0	20	15.7
No. 11 Wisconsin	1/27/22	*	33	7	14	.500	3	7	.429	6	6	1.000	0	4	4	5.4	2	0	0	2	0	0	23	16.1
Rutgers	1/29/22	*	38	6	17	.353	3	7	.429	14	18	.778	1	6	7	5.5	2	0	2	2	1	1	29	16.7
Totals		21	710	108	269	.401	28	99	.283	107	129	.829	18	97	115	5.5	49	1	33	44	9	15	351	16.7

SEASON/NEB/CAREER HIGHS

Points Season: 29, Two times (last, 1/29/22) **NEB Career:** Same Rehounds Season: 11, Southern (11/21/21) NEB Career: Same Field Goals Season: 9, Two times (last, 12/1/21) NEB Career: Same 3-Point Field Goals 4. Sam Houston (11/12/21) Season: NEB Career: Same Free Throws 14, Rutgers (1/29/21) Season: **NEB Career:** Same Free Throw Attempts 18, Rutgers (1/29/21) Season: NEB Career: Same **Assists** Season 4, Four times (last, 1/5/22) **NEB Career:** Same Season 2, Three times (1/5/22) **NEB Career** Blocks 1, Nine times (last, 1/29/22) Season NEB Career Minutes Played 58, at NC State (12/1/21) Season: **NEB Career**

NOTING BRYCE MCGOWENS

- Big Ten Freshman of the Week (Nov. 15, Nov. 29, Dec. 20)
- Freshman School Record for Points in a Conference Games (29 vs. Rutgers)
- Five-star recruit who was a consensus top-25 player in the class of 2021 and joined his older brother, Trey, in the Husker program
- Leads all Big Ten freshmen in scoring and is second in rebounding
- Tied his season high with 29 points, including 14-of-18 from the foul line, against Rutgers, as his 29 points matched NU's school record for a freshman in a conference game
 - Led NU with 23 points, including a trio of 3-pointers, in the loss to No. 11 Wisconsin
 - Picked up his fifth 20-point game of the season in the loss to Indiana, finishing with 20 points, five rebounds and two assists
 - Scored a team-high 19 points and added six rebounds in the loss to No. 25 Illinois
 - Led NU with 18 points and added five rebounds and a pair of assists in the OT loss to No. 13 Ohio State
 - Went over 20 points for the fourth time this year with 24 points and nine rebounds at NC State
 - Picked up his third 20-point game of the year with 22 points and a team-high 11 boards vs. South Dakota
 - Finished with 18 points, six rebounds and four assists in the win over Tennessee State
 - Posted his first career double-double with 18 points, 11 rebounds and four assists in the win over Southern
 - Led NU with 29 points against Sam Houston, hitting 9-of-13 shot, including four 3-pointers, while adding five boards
- His 29-point effort was one off Nebraska's freshman mark (Tyronn Lue), and he is one of only two Husker players to ever have multiple 25-point games as a freshman (Dave Hoppen)
 - Set Nebraska school record for most points by a freshman in his debut with 25 points vs. Western Illinois
 - Selected to the Iverson Classic and was a Jordan Brand Classic selection as a senior
- Totaled 2,341 points in high school, including 285 3-pointers while shooting 41 percent from beyond the arc, while also carrying a weighted 4.15 GPA
- Named Gatorade and Max Preps Player of the Year in South Carolina in 2020-21, as he averaged 21.6 points, 4.7 rebounds and 3.1 assists per contest for Legacy Early College and Coach BJ Jackson.
- Was the leading scorer at the St. James NIBC Invitational, posting 20.9 points per contest in seven appearances in a field featuring many of the country's top teams and helped the school to a 14-7 record playing a national schedule as a senior
- Spent his first three seasons at Wren High School, totaling 1,882 points and was a three-time all-state performer and two-time Region 1-AAAA Player of the Year
- His junior season was highlighted by a school-record 67-point performance in the second round of the state tournament, as he hit 22-of-28 shots from the field, including eight 3-pointers.
- His father (Bobby) played football at Clemson before transferring to South Carolina State to play both football and basketball, finishing as the school's all-time receiving leader and helped the school make two NCAA Tournament appearances
 - His mother (Pam) played basketball at Western Carolina and is a high school basketball coach

#10 - KOBE WEBSTER | SR. | G | 6-0 | 176 | INDIANAPOLIS, IND.



CAREE	RS	TAT:	S																						
					Tota	ıl								Reb	ounds										
Year	GP	GS	Min	Avg	FG	FGA	Pct	3FG	3FGA	Pct	FT	FTA	Pct	Off	Def	Tot	Avg	PF	FO	Ast	TO	Blk	Stl	Pts	Avg
2017-18*	28	28	935	33.4	165	383	.431	59	161	.366	57	73	.781	10	106	116	4.1	44	0	97	63	3	20	446	15.9
2018-19*	31	31	1054	34.0	195	455	.429	76	184	.413	60	85	.706	14	123	137	4.4	60	0	97	50	1	34	526	17.0
2019-20*	26	26	876	33.7	173	415	.417	49	147	.333	50	64	.781	12	71	83	3.2	37	0	93	54	3	23	445	17.1
2020-21	27	5	627	23.2	78	204	.382	46	121	.380	17	26	.654	4	43	47	1.7	25	0	34	25	1	16	219	8.1
2021-22	19	1	392	20.6	39	110	.355	17	54	.315	19	29	.655	1	28	29	1.5	24	0	31	17	0	11	114	6.0
TOTAL	46	6	1019	22.2	117	314	.373	63	175	.360	36	55	.655	5	71	76	1.7	49	0	65	42	1	27	333	7.2
All*	131	91	3884	29.6	650	1567	.415	247	667	.370	203	277	.733	41	371	412	3.1	190	0	352	209	8	104	1750	13.4
* Statistics	from	Wester	n Illinois																						

Category	2021-22	Career'
Double-Figure Scoring	2	85
Double-Figure Rebounding	0	1
Double-Figure Assists	0	0
Double-Doubles	0	1
Led NU in Scoring	1	4
Led NU in Rebounding	1	1
Led NU in Assists	2	2
20+ Point Games	1	27
30+ Point Games	0	1
40+ Point Games	0	1
*-Includes Western Illinois		

2021-22 GA	ME-BY	/- G	AM	ΕŢ	OT	ALS																		
				TOT				PTS						BOUNI										
Opponent	Date	GS	Min	FG	FGA	Pct	3FG	FGA	Pct	FT	FTA	Pct	Of	f Def	Tot	Avg	PF	FO	Α	TO	Blk	Stl	Pts	Avg
W. Illinois	11/9/21		DNP																					
Sam Houston	11/12/21		DNP																					
Creighton	11/16/21		23	8	11	.727	4	7	.571	0	0	.000	0	1	1	1.0	2	0	2	0	0	2	20	20.0
Idaho State	11/19/21		29	3	6	.500	0	0	.000	1	1	1.000	0	3	3	2.0	3	0	5	0	0	1	7	13.5
Southern	11/21/21		19	1	4	.250	1	3	.333	3	4	.750	1	1	2	2.0	0	0	1	0	0	2	6	11.0
Tennessee State	11/23/21		12	1	1	1.000	0	0	.000	0	0	.000	0	3	3	2.3	1	0	1	1	0	0	2	8.8
South Dakota	11/27/21		29	3	10	.300	1	3	.333	2	3	.667	0	0	0	1.8	1	0	3	0	0	0	9	8.8
at NC State	12/1/21		22	3	7	.429	1	4	.250	0	0	.000	0	0	0	1.5	2	0	0	1	0	0	7	8.5
at Indiana	12/4/21		18	3	9	.333	1	3	.333	0	0	.000	0	1	1	1.4	0	0	2	0	0	2	7	8.3
Michigan	12/7/21		12	0	5	.000	0	4	.000	0	0	.000	0	0	0	1.3	0	0	0	0	0	0	0	7.3
vs. No. 18 Auburn	12/11/21		15	1	3	.333	1	3	.333	2	2	1.000	0	1	1	1.2	0	0	1	3	0	0	5	7.0
Kansas State	12/19/21		17	0	3	.000	0	2	.000	0	0	.000	0	0	0	1.1	2	0	0	0	0	1	0	6.3
Kennesaw State	12/22/21		23	1	7	.143	1	3	.333	3	5	.600	0	2	2	1.2	2	0	1	0	0	0	6	6.3
No. 13 Ohio State	1/2/22		31	2	6	.333	2	3	.667	2	3	.667	0	3	3	1.3	1	0	2	1	0	0	8	6.4
at No. 10 Michigan St.	1/5/22		20	5	8	.625	2	4	.500	1	3	.333	0	4	4	1.5	2	0	2	1	0	0	13	6.9
at Rutgers	1/8/22		18	2	4	.500	1	2	.500	0	1	.000	0	0	0	1.4	0	0	2	2	0	1	5	6.8
No. 25 Illinois	1/11/22		14	1	2	.500	0	1	.000	0	0	.000	0	0	0	1.3	0	0	1	1	0	0	2	6.5
at No. 7 Purdue	1/14/22		27	2	7	.286	1	3	.333	0	0	.000	0	2	2	1.4	1	0	5	2	0	1	5	6.4
Indiana	1/17/22		11	0	2	.000	0	2	.000	0	0	.000	0	0	0	1.3	2	0	1	1	0	0	0	6.0
No. 11 Wisconsin	1/27/22		25	3	5	.600	1	3	.333	2	2	1.000	0	3	3	1.4	2	0	1	2	0	1	9	6.2
Rutgers	1/29/22	*	26	0	10	.000	0	4	.000	3	5	.600	0	4	4	1.5	3	0	1	2	0	0	3	6.0
Totals		1	392	39	110	.355	17	54	.315	19	29	.655	1	28	29	1.5	24	0	31	17	0	11	114	6.0

SEASON/NEB/CAREER HIGHS

Points Season: 20, vs. Creighton (11/16/21) NEB Career: 23, at Northwestern (3/7/21) College Career: 40, Omaha (2/22/20) Rehounds Season: 4, Two times (last, 1/29/22) NFB Career 5, Rutgers (3/1/21) College Career: 10. Two times (11/6/18) Field Goals 8, vs. Creighton (11/16/21) Season: 8. Two times (last, 11/16/21) NEB Career: 15. Omaha (2/22/20) College Career: 3-Point Field Goals 4. vs. Creighton (11/16/21) Season: 7, at Northwestern (3/7/21) **NEB Career:** College Career: Free Throws 3, Two times (last, 1/29/22) Season: NEB Career 3, Three times (last, 1/29/22) College Career: 8, Denver (1/11/20) Free Throw Attempts Season: 5, Rutgers (1/29/22) NEB Career 10, vs. Denver (1/11/20) College Career: Assists 5, Two times (last 1/22/21) Season NEB Career: 5, Three times (last 1/22/21)) College Career: 8, Two times (last, 11/28/17) Stools Season 2, Two times (last, 11/21/21) NFB Career 3. Nevada (11/26/20) College Career: 4, St. Mary's (11/11/17)

None

1, at Creighton (12/11/10)

31. Ohio State (1/2/22)

34, Three times (3/10/21) 43, at Omaha (1/23/20)

1, Eight times (last, 12/11/20)

Blocks

Season:

Season:

NEB Career:

College Career:

NFB Career

College Career:

Minutes Played

NOTING KOBE WEBSTER

- Super senior who has made 131 appearances at the Division I level and has nearly a 2-to-1 assist-to-turnover ratio in 2021-22
- Returning third-team Academic All-American who is pursuing a master's degree in higher education administration at Nebraska
- Made his first start of the year against Rutgers, finishing with three points and four rebounds
- Finished with nine points and three rebounds in 24 minutes against No. 11 Wisconsin
- Matched his NU career high with five assists and added five points at No. 7 Purdue
- Came off the bench with 13 points on 5-of-8 shooting and a season-high four rebounds at No. 10 Michigan State
- Had eight points, three rebounds and two assists in 31 minutes in the loss to No. 13 Ohio State
- Totaled seven points, two assists and two steals in the loss at Indiana
- Had seven points in 22 minutes off the bench at NC State
- Had nine points and three assists in a season-high 29 minutes against South Dakota
- Had seven points and matched his NU best with five assists in 29 minutes against Idaho State
- Made his 2021-22 debut against Creighton, finishing with 20 points on 8-of-11 shooting in 23 minutes off the bench
- Missed the first two games because of an injury, the first game he has missed in his collegiate career
- Played in all 27 games in 2020-21, including five starts, and averaged 8.1 points and 1.3 assists per game in 2020-21
- Led the Huskers in 3-point percentage (.380) and was second on the team with 46 3-pointers
- Totaled double figures 12 times, including a season-high 23 points and five assists at Northwestern, which included 7-of-12 from 3-point range, and 20 points against ACC Tournament champion Georgia Tech, when he hit 7-of-9 shots from the field, including six 3-pointers
- Played his best basketball down the stretch, averaging 12.8 ppg on 41 percent shooting, including 43 percent from 3-point range over his final six contests.
 - Three-year starter at Western Illinois, starting 85 games and earning All-Summit League honors in 2019 and 2020
- Started 26 games at WIU in 2019-20, averaging 17.1 points, 3.6 assists and 3.2 rebounds per game en route to second-team all-conference honors
 - Ranked among league leaders in scoring (sixth), assists (fifth) and assist-to-turnover ratio (1.72-to-1, fourth)
 - Had six 20-point games, including a school-record 40-point performance against Omaha, in 2019-20
- Garnered second-team all-Summit League honors in 2018-19 after averaging 17.0 points, 4.0 rebounds and 3.1 assists per game, while finishing fifth in scoring, assist-to-turnover ratio and 3-pointers per game
- Attended Park Tudor School in Indianapolis, helping the school to a pair of state titles in 2014 and 2015 with Jaren Jackson Jr. (Michigan State) and Trevon Bluiett (Xavier)
- Started three seasons at Park Tutor, averaging 16 points, four rebounds and four assists per game as a senior to earn third-team all-state by the AP
 - Graduated with a degree in management in 2020, and was a first-team CoSIDA Academic All-District pick in 2019

#11 - LAT MAYEN | JR. | F | 6-9 | 217 | ADELAIDE, AUSTRALIA



CARE	ER S	TAT	S																						
					Tota	al								Reb	ounds										
Year	GP	GS	Min	Avg	FG	FGA	Pct	3FG	3FGA	Pct	FT	FTA	Pct	Off	Def	Tot	Avg	PF	FO	Ast	TO	Blk	Stl	Pts	Avg
2018-19*	17	0	134	7.9	11	26	.423	7	20	.350	7	9	.778	5	16	21	1.2	14	0	4	11	4	4	36	2.1
2020-21	27	27	690	25.6	82	207	.396	48	138	.348	21	27	.778	22	101	123	4.6	69	2	17	41	15	13	233	8.6
2021-22	20	20	466	23.3	37	107	.346	19	66	.288	15	23	.652	14	69	83	4.2	49	1	17	22	6	9	108	5.4
TOTAL	47	47	1156	24.6	119	314	.379	67	204	.328	36	50	.720	36	170	206	4.4	118	3	34	63	21	22	341	7.3
All*	64	47	1290	20.2	130	340	.382	74	224	.330	43	59	.729	41	186	227	3.5	132	3	38	74	25	26	377	5.9
*_Statistics	from	TCII																							

Category	2021-22	Career'
Double-Figure Scoring	1	12
Double-Figure Rebounding	0	2
Double-Figure Assists	1	1
Double-Doubles	0	1
Led NU in Scoring	0	4
Led NU in Rebounding	5	8
Led NU in Assists	0	1
20+ Point Games	0	1
30+ Point Games	0	0
*-Includes TCU		

2021-22 GA	ME-B	/- G	AN	1E 1	ГОТ	ALS																		
				TO				PTS						BOUNI										
Opponent	Date	GS	Min	FG	FGA	Pct	3FG	FGA	Pct	FT	FTA	Pct	Off	Def	Tot	Avg	PF	FO	Α	TO	Blk	Stl	Pts	Avg
W. Illinois	11/9/21		DNP																					
Sam Houston	11/12/21	*	18	0	4	.000	0	4	.000	0	0	.000	0	0	0	0.0	0	0	0	1	0	0	0	0.0
Creighton	11/16/21	*	20	2	6	.333	2	4	.500	3	5	.600	0	5	5	2.5	4	0	0	1	0	0	9	4.5
Idaho State	11/19/21	*	18	3	7	.429	2	5	.400	0	0	.000	0	2	2	2.3	0	0	2	0	0	1	8	5.7
Southern	11/21/21	*	18	1	4	.250	0	3	.000	0	0	.000	0	1	1	2.0	1	0	0	1	0	0	2	4.8
Tennessee State	11/23/21	*	36	1	4	.250	1	4	.250	2	2	1.000	1	4	5	2.6	2	0	2	1	1	1	5	4.8
South Dakota	11/27/21	*	14	1	2	.500	0	0	.000	0	0	.000	0	4	4	2.8	4	0	1	2	1	0	2	4.3
at NC State	12/1/21	*	17	3	7	.429	2	6	.333	0	0	.000	1	3	4	3.0	4	0	1	2	0	1	8	4.9
at Indiana	12/4/21	*	14	1	4	.250	0	2	.000	0	0	.000	0	2	2	2.9	2	0	1	0	0	0	2	4.5
Michigan	12/7/21	*	20	1	5	.200	1	5	.200	1	2	.500	1	2	3	2.9	2	0	0	1	1	0	4	4.4
vs. No. 18 Auburn	12/11/21	*	26	2	5	.400	0	1	.000	2	2	1.000	2	5	7	3.3	1	0	1	1	0	0	6	4.6
Kansas State	12/19/21	*	18	1	4	.250	0	3	.000	1	1	1.000	1	2	3	3.3	2	0	0	2	1	1	3	4.5
Kennesaw State	12/22/21	*	20	2	6	.333	2	5	.400	0	0	.000	0	2	2	3.2	3	0	2	0	0	1	6	4.6
No. 13 Ohio State	1/2/22	*	31	3	8	.375	0	4	.000	2	4	.500	3	4	7	3.5	5	1	1	1	0	0	8	4.8
at No. 10 Michigan St.	1/5/22	*	26	1	3	.333	1	3	.333	0	0	.000	1	3	4	3.5	1	0	1	1	0	1	3	4.7
at Rutgers	1/8/22	*	22	2	4	.500	0	2	.000	0	0	.000	0	4	4	3.5	3	0	0	3	0	0	4	4.7
No. 25 Illinois	1/11/22	*	34	2	5	.400	2	2	1.000	0	0	.000	0	6	6	3.7	4	0	0	0	0	0	6	4.8
at No. 7 Purdue	1/14/22	*	31	3	9	.333	1	3	.333	0	0	.000	2	6	8	3.9	3	0	1	3	1	1	7	4.9
Indiana	1/17/22	*	25	3	7	.429	2	4	.500	1	3	.333	1	2	3	3.9	3	0	0	1	0	0	9	5.1
No. 11 Wisconsin	1/27/22	*	28	3	8	.375	2	4	.500	3	4	.750	0	5	5	3.9	2	0	1	1	1	2	11	5.4
Rutgers	1/29/22	*	31	2	5	.400	1	2	.500	0	0	.000	1	7	8	4.2	3	0	3	0	0	0	5	5.4
Totals		20	466	37	107	.346	19	66	.288	15	23	.652	14	69	83	4.2	49	1	17	22	6	9	108	5.4

SEASON/NEB	S/CAREER HIGHS
Points	
Season:	9, Two times (1/17/22)
NEB Career:	25, Rutgers (3/1/21)
College Career:	Same
Rebounds	
Season:	8, Two times (last, 1/29/22)
NEB Career:	13, at Iowa (3/4/21)
College Career:	Same
Field Goals	
Season:	3, Five times (last, 1/17/22)
NEB Career:	9, Rutgers (3/1/21)
College Career:	Same
3-Point Field Goals	
Season:	2, Six times (last, 1/17/22)
NEB Career:	5, Rutgers (3/1/21)
College Career:	Same
Free Throws	
Season:	3, Two times (last, 1/2/22)
NEB Career:	3, four times (last, 1/2/22)
College Career:	3, five times (last, 1/2/22)
Free Throw Attempts	
Season:	5, vs. Creighton (11/16/21)
NEB Career:	Same
College Career:	Same
Assists	
Season:	3, Rutgers (1/29/22)
NEB Career:	4, South Dakota (12/1/20)
College Career:	Same
Steals	
Season:	2 Wisconsin (1/27/22)
NEB Career:	2, Three times (last, 1/27/22)
College Career:	2, Four times (last, 1/27/22)
Blocks	
Season:	1, Six times (last, 1/27/22)
NEB Career:	3, Wisconsin (12/22/20)
College Career:	Same
Address Anna Diagonal	

36. Tennessee State (11/23/21)

37. Illinois (2/12/21)

Same

Minutes Played

College Career:

Season: NFB Career

NOTING LAT MAYEN

- Returning frontcourt starter who is finding his groove after being sidelined by an ankle injury
- Led NU in both in rebounds (eight) and assists (three), setting or tying season highs in both categories
- Finished with a season-high 11 points and five rebounds against No. 11 Wisconsin
- Tied his season high with nine points, including 2-of-4 from 3-point range, in the loss to Indiana
- Led NU with eight rebounds and added seven points in the loss at No. 7 Purdue
- Had six points, including 2-of-2 from 3-point range, and six rebounds in the loss to No. 25 Illinois
- Finished with eight points and matched his season high with seven rebounds in the loss to No. 13 Ohio State
- Had six points, two rebounds and a pair of assists in the win over Kennesaw State
- Finished with six points and a season-high seven rebounds in 26 minutes against No. 18 Auburn
- Had eight points and four rebounds in 16 minutes at NC State
- Totaled eight points and two boards in 18 minutes in the win over Idaho State
- Had nine points and five boards in 20 minutes against Creighton
- Was one of two Huskers to start all 27 games in 2020-21, as he averaged 8.6 points and 4.5 rebounds per game
- Ranked fourth on the team in scoring and third in rebounding while shooting 35 percent from 3-point range
- Averaged 13.3 points and 6.3 rebounds per game in his final four games, shooting 40 percent from 3-point range
- Posted his first career double-double with 14 points and a career-high 13 rebounds at No. 5 lowa
- Scorched the nets for a career-high 25 points on 9-of-11 shooting, including five 3-pointers, against Rutgers
- Rated the No. 18 JUCO player nationally in 2019-20 at Chipola (Fla.) College, as he averaged 11.8 points, 8.4 rebounds and 2.7 assists per game
- Shot 38 percent from 3-point range while posting eight double-doubles on the year
- Played in 17 games at TCU in 2018-19 before a knee injury ended his redshirt freshman season
- Was one of the top recruits in Australia in the 2017 class, as he was a four-star recruit and the No. 2 ranked player in Australia by
- Was a member of the Australian National Program, playing in the 2016 Albert Schweitzer Tournament in Germany on the U18 team and was in the U19 National Team program.
- Averaged 12.0 points, 5.3 rebounds and 0.8 assists for Basketball Australia Centre of Excellence during the 2016-17 season, shooting 39.5 percent from 3-point range

#13 - DERRICK WALKER | JR. | F | 6-9 | 239 | KANSAS CITY, MO.



CARE	er s	TAT	S																						
					Tota	al								Reb	ounds										
Year	GP	GS	Min	Avg	FG	FGA	Pct	3FG	3FGA	Pct	FT	FTA	Pct	Off	Def	Tot	Avg	PF	FO	Ast	TO	Blk	Stl	Pts	Avg
2017-18*	34	0	299	8.8	28	47	.596	0	0	.000	10	25	.400	29	46	75	2.2	43	0	9	21	7	3	66	1.9
2018-19*	30	0	160	5.3	10	19	.526	0	0	.000	5	19	.263	8	24	32	1.1	28	0	7	6	3	6	25	0.8
2020-21	16	16	332	20.8	42	70	.600	0	1	.000	10	22	.455	23	52	75	4.7	48	1	25	26	13	13	94	5.9
2021-22	21	21	554	26.4	86	126	.683	0	1	.000	27	38	.711	40	83	123	5.9	59	2	29	41	21	20	199	9.5
TOTAL	37	37	886	23.9	128	196	.653	0	2	.000	37	60	.617	63	135	198	5.4	107	3	54	67	34	33	293	7.9
All*	101	37	1345	13.3	166	262	.634	0	2	.000	52	104	.500	100	205	305	3.0	178	3	70	94	44	42	384	3.8
* Statistics	from	Tennes	ssee																						

Category	2021-22	Career
Double-Figure Scoring	11	15
Double-Figure Rebounding	3	3
Double-Figure Assists	0	0
Double-Doubles	3	3
Led NU in Scoring	2	2
Led NU in Rebounding	9	9
Led NU in Assists	2	4
20+ Point Games	0	0
30+ Point Games	0	0
*-Includes Tennessee		

2021-22 GA	ME-B	/- G	AN	1E 1	ГОТ	ALS																		
				TO	ΓAL		3-	PTS						BOUNI	OS									
Opponent	Date	GS	Min	FG	FGA	Pct	3FG	FGA	Pct	FT	FTA	Pct	Off	Def	Tot	Avg	PF	FO	Α	TO	Blk	Stl	Pts	Avg
W. Illinois	11/9/21	*	29	1	3	.333	0	1	.000	2	2	1.000	2	6	8	8.0	2	0	0	1	1	0	4	4.0
Sam Houston	11/12/21	*	20	2	2	1.000	0	0	.000	3	4	.750	3	5	8	8.0	4	0	0	2	2	1	7	5.5
Creighton	11/16/21	*	19	0	2	.000	0	0	.000	0	0	.000	3	2	5	7.0	2	0	3	1	2	0	0	3.7
Idaho State	11/19/21	*	21	5	5	1.000	0	0	.000	4	5	.800	0	3	3	6.0	2	0	0	2	0	0	14	6.3
Southern	11/21/21	*	22	7	8	.875	0	0	.000	1	2	.500	0	4	4	5.6	3	0	3	2	2	0	15	8.0
Tennessee State	11/23/21	*	29	7	7	1.000	0	0	.000	2	6	.333	0	6	6	5.7	3	0	0	1	1	0	16	9.3
South Dakota	11/27/21	*	19	6	7	.857	0	0	.000	1	1	1.000	1	4	5	5.6	1	0	0	1	1	1	13	9.9
at NC State	12/1/21	*	50	5	8	.625	0	0	.000	2	2	1.000	4	9	13	6.5	4	0	4	3	2	2	12	10.1
at Indiana	12/4/21	*	24	4	5	.800	0	0	.000	0	1	.000	3	1	4	6.2	4	0	0	1	0	2	8	9.9
Michigan	12/7/21	*	19	0	0	.000	0	0	.000	1	2	.500	1	3	4	6.0	2	0	0	0	1	0	1	9.0
vs. No. 18 Auburn	12/11/21	*	30	4	4	1.000	0	0	.000	2	2	1.000	5	5	10	6.4	3	0	4	0	2	2	10	9.1
Kansas State	12/19/21	*	33	3	5	.600	0	0	.000	0	0	.000	3	6	9	6.6	2	0	1	6	1	1	6	8.8
Kennesaw State	12/22/21	*	24	4	5	.800	0	0	.000	3	3	1.000	2	2	4	6.4	1	0	1	2	3	1	11	9.0
No. 13 Ohio State	1/2/22	*	35	6	10	.600	0	0	.000	3	4	.750	3	7	10	6.6	3	0	1	3	0	4	15	9.4
at No. 10 Michigan St.	1/5/22	*	32	8	9	.889	0	0	.000	0	0	.000	0	1	1	6.3	1	0	2	4	1	2	16	9.9
at Rutgers	1/8/22	*	23	6	11	.545	0	0	.000	0	1	.000	2	4	6	6.3	3	0	1	0	1	1	12	10.0
No. 25 Illinois	1/11/22	*	28	7	11	.636	0	0	.000	0	0	.000	3	4	7	6.3	2	0	2	2	0	1	14	10.2
at No. 7 Purdue	1/14/22	*	19	3	8	.375	0	0	.000	2	2	1.000	2	2	4	6.2	5	1	2	3	0	0	8	10.1
Indiana	1/17/22	*	19	2	3	.667	0	0	.000	0	0	.000	1	3	4	6.1	4	0	0	1	0	1	4	9.8
No. 11 Wisconsin	1/27/22	*	30	2	6	.333	0	0	.000	0	0	.000	0	5	5	6.0	5	1	4	2	0	1	4	9.5
Rutgers	1/29/22	*	30	4	7	.571	0	0	.000	1	1	1.000	2	1	3	5.9	3	0	1	4	1	0	9	9.5
Totals		21	554	86	126	.683	0	1	.000	27	38	.711	40	83	123	5.9	59	2	29	41	21	20	199	9.5

SEASON/NER/CADEED HIGHS

Points Season: 16, Two times (last, 1/5/22) NEB Career: Same College Career: Same Rebounds 13, at NC State (12/1/21) Season: 13, at NC State (12/1/21) NEB Career: Same Field Goals Season: Season: 8, at Michigan State (1/5/22) NEB Career: Same College Career: Same Point Field Goals Season: None NEB Career: None Free Throws Season: A, Idaho State (11/19/21) Season: 4, Idaho State (11/19/21) NEB Career: Same College Career: Same Free Throw Attempts Season: 6, Tennessee State (11/23/21) NEB Career: Same College Career: Same MEB Career: 6, vs. Penn State (3/10/21) College Career: Same Season: 4, Ohio State (1/2/22) NEB Career: Same Season: 4, Ohio State (1/2/22) <t< th=""><th>SEASON/NE</th><th>B/CAREER HIGHS</th></t<>	SEASON/NE	B/CAREER HIGHS
NEB Career: Same College Career: Same Rebounds 13, at NC State (12/1/21) Season: 13, at NC State (12/1/21) NEB Career: Same College Career: Same Field Goals Season: Season: None NEB Career: Same College Career: None NEB Career: None College Career: None Free Throws 4, Idaho State (11/19/21) Season: 4, Idaho State (11/19/21) NEB Career: Same College Career: Same Free Throw Attempts 6, Tennessee State (11/23/21) Season: 4, Three times (last, 1/27/22) NEB Career: 6, vs. Penn State (3/10/21) College Career: Same Steals 4, Ohio State (1/2/22) NEB Career: Same College Career: Same Season: 4, Ohio State (1/2/22) NEB Career: Same Season: 3, Kennesaw State (12/22/21)	Points	
College Career: Same Rebounds Season: 13, at NC State (12/1/21) NEB Career: Same Field Goals Season: 8, at Michigan State (1/5/22) NEB Career: Same College Career: Same College Career: Same College Career: Same College Career: None College Career: None College Career: None Free Throws Season: 4, Idaho State (11/19/21) NEB Career: Same College Career: Same Free Throw Attempts Season: 6, Tennessee State (11/123/21) NEB Career: Same College Career: Same A, Three times (last, 1/27/22) NEB Career: Same College Career: Same College Career: Same College Career: Same A, Three times (last, 1/27/22) NEB Career: Same College Career: Same Season: 4, Ohio State (1/2/22) NEB Career: Same College Career: Same Season: 3, Kennesaw State (12/22/21) NEB Career: Same Same Same Same Same Same Same Same	Season:	16, Two times (last, 1/5/22)
Rebounds Season: 13, at NC State (12/1/21) NEB Career: Same College Career: Same Field Goals 8, at Michigan State (1/5/22) Season: 8, at Michigan State (1/5/22) NEB Career: Same College Career: Same 3-Point Field Goals Season: Season: None College Career: None Free Throws Season: 4, Idaho State (11/19/21) NEB Career: Same College Career: Same Free Throw Attempts 6, Tennessee State (11/23/21) Season: 4, Three times (last, 1/27/22) NEB Career: Same Season: 4, Three times (last, 1/27/22) NEB Career: Same Steals Season: 4, Ohio State (1/2/22) NEB Career: Same Season: 4, Ohio State (1/2/22) NEB Career: Same Season: 3, Kennesaw State (12/22/21) NEB Career: 3, Two Times (last, 12/22/21)	NEB Career:	Same
Season: 13, at NC State (12/1/21) NEB Career: Same College Career: Same Field Goals Season: Season: 8, at Michigan State (1/5/22) NEB Career: Same College Career: Same 3-Point Field Goals Season: Season: None KEB Career: None College Career: None Free Throws Season: 4, Idaho State (11/19/21) NEB Career: Same College Career: Same Free Throw Attempts Season: 6, Tennessee State (11/23/21) NEB Career: Same College Career: Same Assists Season: 4, Three times (last, 1/27/22) NEB Career: 6, vs. Penn State (3/10/21) College Career: Same Steals Season: 4, Ohio State (1/2/22) NEB Career: Same Season: 3, Kennesaw State (12/22/21) NEB Career: 3, Two Times (last, 12/22/21)	College Career:	Same
NEB Career: Same College Career: Same Field Goals 8, at Michigan State (1/5/22) Season: 8, at Michigan State (1/5/22) NEB Career: Same 3-Point Field Goals Season: None NEB Career: None College Career: None Free Throws Season: 4, Idaho State (11/19/21) NEB Career: Same College Career: Same Free Throw Attempts Season: 6, Tennessee State (11/23/21) NEB Career: Same Assists Season: 4, Three times (last, 1/27/22) NEB Career: 6, vs. Penn State (3/10/21) College Career: Same Steals Season: 4, Ohio State (1/2/22) NEB Career: Same Season: 4, Ohio State (1/2/22) NEB Career: Same Season: 3, Kennesaw State (12/22/21) NEB Career: 3, Two Times (last, 12/22/21)	Rebounds	
College Career: Same Field Goals Season: 8, at Michigan State (1/5/22) NEB Career: Same College Career: Same 3-Point Field Goals Season: None NEB Career: None College Career: None College Career: Same Season: 4, Idaho State (11/19/21) NEB Career: Same College Career: Same Free Throws Season: 4, Idaho State (11/19/21) NEB Career: Same College Career: Same Free Throw Attempts Season: 6, Tennessee State (11/23/21) NEB Career: Same College Career: Same College Career: Same Season: 4, Three times (last, 1/27/22) NEB Career: G, vs. Penn State (3/10/21) College Career: Same Season: 4, Ohio State (1/2/22) NEB Career: Same Season: 3, Kennesaw State (12/22/21) NEB Career: Same	Season:	13, at NC State (12/1/21)
Field Goals Season: 8, at Michigan State (1/5/22) NEB Career: Same College Career: Same 3-Point Field Goals None Season: None NEB Career: None College Career: Same Free Throws 4, Idaho State (11/19/21) NEB Career: Same College Career: Same Free Throw Attempts 6, Tennessee State (11/23/21) Season: 6, Tennessee State (11/23/21) NEB Career: Same College Career: Same Season: 4, Three times (last, 1/27/22) NEB Career: Same Steals 4, Ohio State (1/2/22) NEB Career: Same Season: 4, Ohio State (1/2/22) NEB Career: Same Slocks Season: 3, Kennesaw State (12/22/21) NEB Career: 3, Two Times (last, 12/22/21)	NEB Career:	Same
Season: 8, at Michigan State (1/5/22) NEB Career: Same College Career: Same 3-Point Field Goals None Season: None NEB Career: None College Career: None Free Throws Season: 4, Idaho State (11/19/21) NEB Career: Same College Career: Same Free Throw Attempts Season: 6, Tennessee State (11/23/21) NEB Career: Same College Career: Same Assists Season: 4, Three times (last, 1/27/22) NEB Career: Same Steals Season: 4, Ohio State (1/2/22) NEB Career: Same Blocks Season: 3, Kennesaw State (12/22/21) NEB Career: 3, Two Times (last, 12/22/21)	College Career:	Same
NEB Career: Same College Career: Same 3-Point Field Goals None Season: None NCBC Career: None Free Throws Season: 4, Idaho State (11/19/21) NEB Career: Same College Career: Same Free Throw Attempts Season: 6, Tennessee State (11/23/21) NEB Career: Same College Career: Same Assists Season: 4, Three times (last, 1/27/22) NEB Career: 6, vs. Penn State (3/10/21) College Career: Same Steals 4, Ohio State (1/2/22) NEB Career: Same College Career: Same Season: 4, Ohio State (1/2/22) NEB Career: Same Blocks Season: 3, Kennesaw State (12/22/21) NEB Career: 3, Two Times (last, 12/22/21)	Field Goals	
College Career: Same 3-Point Field Goals Season: None NEB Career: None College Career: None Free Throws Season: 4, Idaho State (11/19/21) NEB Career: Same College Career: Same Free Throw Attempts Season: 6, Tennessee State (11/23/21) NEB Career: Same College Career: Same College Career: Same College Career: Same Season: 4, Three times (last, 1/27/22) NEB Career: G, vs. Penn State (3/10/21) College Career: Same Steals Season: 4, Ohio State (1/2/22) NEB Career: Same College Career: Same Steals Season: 4, Ohio State (1/2/22) NEB Career: Same Season: 3, Kennesaw State (12/22/21) NEB Career: Same	Season:	8, at Michigan State (1/5/22)
3-Point Field Goals Season: None NEB Career: None College Career: None College Career: Same Season: 4, Three times (last, 1/27/22) NEB Career: Same Steals Season: 4, Ohio State (1/2/22) NEB Career: Same College Career: Same Season: 4, Ohio State (1/2/22) NEB Career: Same Season: 3, Kennesaw State (12/22/21) NEB Career: Same	NEB Career:	Same
Season: None NEB Career: None College Career: None Free Throws Season: Season: 4, Idaho State (11/19/21) NEB Career: Same College Career: Same Free Throw Attempts Season: Season: 6, Tennessee State (11/23/21) NEB Career: Same College Career: Same Season: 4, Three times (last, 1/27/22) NEB Career: 6, vs. Penn State (3/10/21) College Career: Same Steals Season: 4, Ohio State (1/2/22) NEB Career: Same College Career: Same Blocks Season: 3, Kennesaw State (12/22/21) NEB Career: 3, Two Times (last, 12/22/21)	College Career:	Same
NEB Career: None College Career: None Free Throws 4, Idaho State (11/19/21) Season: 4, Idaho State (11/19/21) NEB Career: Same Free Throw Attempts Season: 6, Tennessee State (11/23/21) NEB Career: Same College Career: Same Assists Season: 4, Three times (last, 1/27/22) NEB Career: 6, vs. Penn State (3/10/21) College Career: Same Steals Season: 4, Ohio State (1/2/22) NEB Career: Same Blocks Season: 3, Kennesaw State (12/22/21) NEB Career: 3, Two Times (last, 12/22/21)	3-Point Field Goals	
College Career: None Free Throws 4, Idaho State (11/19/21) Season: 4, Idaho State (11/19/21) NEB Career: Same College Career: Same Free Throw Attempts 6, Tennessee State (11/23/21) NEB Career: Same College Career: Same Assists 4, Three times (last, 1/27/22) NEB Career: 6, vs. Penn State (3/10/21) College Career: Same Steals 4, Ohio State (1/2/22) NEB Career: Same College Career: Same Blocks Season: 3, Kennesaw State (12/22/21) NEB Career: 3, Two Times (last, 12/22/21)	Season:	None
Free Throws Season: 4, Idaho State (11/19/21) NEB Career: Same College Career: Same Free Throw Attempts 6, Tennessee State (11/23/21) NEB Career: Same College Career: Same Assists Season: 4, Three times (last, 1/27/22) NEB Career: 6, vs. Penn State (3/10/21) College Career: Same Steals 4, Ohio State (1/2/22) NEB Career: Same College Career: Same Blocks Season: 3, Kennesaw State (12/22/21) NEB Career: 3, Two Times (last, 12/22/21)	NEB Career:	None
Season: 4, Idaho State (11/19/21) NEB Career: Same College Career: Same Free Throw Attempts Season: Season: 6, Tennessee State (11/23/21) NEB Career: Same College Career: Same Assists Season: 4, Three times (last, 1/27/22) NEB Career: 6, vs. Penn State (3/10/21) College Career: Same Steals Season: 4, Ohio State (1/2/22) NEB Career: Same Blocks Season: 3, Kennesaw State (12/22/21) NEB Career: 3, Two Times (last, 12/22/21)	College Career:	None
NEB Career: Same College Career: Same Free Throw Attempts 6, Tennessee State (11/23/21) Season: 6, Tennessee State (11/23/21) KEB Career: Same College Career: 6, vs. Penn State (3/10/21) College Career: Same Steals 4, Ohio State (1/2/22) NEB Career: Same College Career: Same Blocks Season: 3, Kennesaw State (12/22/21) NEB Career: 3, Two Times (last, 12/22/21)	Free Throws	
NEB Career: Same College Career: Same Free Throw Attempts 6, Tennessee State (11/23/21) Season: 6, Tennessee State (11/23/21) KEB Career: Same College Career: 6, vs. Penn State (3/10/21) College Career: Same Steals 4, Ohio State (1/2/22) NEB Career: Same College Career: Same Blocks Season: 3, Kennesaw State (12/22/21) NEB Career: 3, Two Times (last, 12/22/21)	Season:	4, Idaho State (11/19/21)
Free Throw Attempts Season: 6, Tennessee State (11/23/21) NEB Career: Same College Career: Same Assists 4, Three times (last, 1/27/22) NEB Career: 6, vs. Penn State (3/10/21) College Career: Same Steals 4, Ohio State (1/2/22) NEB Career: Same College Career: Same Blocks Season: 3, Kennesaw State (12/22/21) NEB Career: 3, Two Times (last, 12/22/21)	NEB Career:	
Season: 6, Tennessee State (11/23/21) NEB Career: Same College Career: Same Assists Season: Season: 4, Three times (last, 1/27/22) NEB Career: 6, vs. Penn State (3/10/21) College Career: Same Steals Season: NEB Career: Same College Career: Same Blocks Season: Season: 3, Kennesaw State (12/22/21) NEB Career: 3, Two Times (last, 12/22/21)	College Career:	Same
Season: 6, Tennessee State (11/23/21) NEB Career: Same College Career: Same Assists Season: Season: 4, Three times (last, 1/27/22) NEB Career: 6, vs. Penn State (3/10/21) College Career: Same Steals Season: NEB Career: Same College Career: Same Blocks Season: Season: 3, Kennesaw State (12/22/21) NEB Career: 3, Two Times (last, 12/22/21)	•	
College Career: Same Assists 4, Three times (last, 1/27/22) NEB Career: 6, vs. Penn State (3/10/21) College Career: Same Season: 4, Ohio State (1/2/22) NEB Career: Same Blocks Season: Season: 3, Kennesaw State (12/22/21) NEB Career: 3, Two Times (last, 12/22/21)	•	6, Tennessee State (11/23/21)
Assists Season: 4, Three times (last, 1/27/22) NEB Career: 6, vs. Penn State (3/10/21) College Career: Same Steals 4, Ohio State (1/2/22) NEB Career: Same College Career: Same Blocks Season: 3, Kennesaw State (12/22/21) NEB Career: 3, Two Times (last, 12/22/21)	NEB Career:	Same
Season: 4, Three times (last, 1/27/22) NEB Career: 6, vs. Penn State (3/10/21) College Career: Same Steals 4, Ohio State (1/2/22) NEB Career: Same College Career: Same Blocks Season: 3, Kennesaw State (12/22/21) NEB Career: 3, Two Times (last, 12/22/21)	College Career:	Same
NEB Career: 6, vs. Penn State (3/10/21) College Career: Same Season: 4, Ohio State (1/2/22) NEB Career: Same College Career: Same Blocks Season: Season: 3, Kennesaw State (12/22/21) NEB Career: 3, Two Times (last, 12/22/21)	Assists	
College Career: Same Steals 4, Ohio State (1/2/22) NEB Career: Same College Career: Same Blocks Season: Season: 3, Kennesaw State (12/22/21) NEB Career: 3, Two Times (last, 12/22/21)	Season:	4, Three times (last, 1/27/22)
Steals 4, Ohio State (1/2/22) NEB Career: Same College Career: Same Blocks Season: 3, Kennesaw State (12/22/21) NEB Career: 3, Two Times (last, 12/22/21)	NEB Career:	6, vs. Penn State (3/10/21)
Steals 4, Ohio State (1/2/22) NEB Career: Same College Career: Same Blocks Season: 3, Kennesaw State (12/22/21) NEB Career: 3, Two Times (last, 12/22/21)	College Career:	Same
NEB Career: Same College Career: Same Blocks Season: 3, Kennesaw State (12/22/21) NEB Career: 3, Two Times (last, 12/22/21)		
NEB Career: Same College Career: Same Blocks Season: 3, Kennesaw State (12/22/21) NEB Career: 3, Two Times (last, 12/22/21)	Season:	4, Ohio State (1/2/22)
Blocks Season: 3, Kennesaw State (12/22/21) NEB Career: 3, Two Times (last, 12/22/21)	NEB Career:	Same
Blocks Season: 3, Kennesaw State (12/22/21) NEB Career: 3, Two Times (last, 12/22/21)	College Career:	Same
NEB Career: 3, Two Times (last, 12/22/21)		
, , , , , ,	Season:	3, Kennesaw State (12/22/21)
, , , , , ,	NEB Career:	
	College Career:	
Minutes Played		
Season: 50, at NC State (12/1/21)		50, at NC State (12/1/21)
NEB Career: Same	NEB Career:	
College Career: Same	College Career:	

NOTING DERRICK WALKER

- School Record Holder for Most Consecutive Field Goals (15, Nov. 21-27, 2021)
- Graduated from Nebraska in May of 2021 and was the first member of his family to earn a college degree
- Is putting together his best season, posting career highs in both scoring and rebounding while shooting 68 percent from the field
- Had nine points and three rebounds in 30 minutes against Rutgers
- Reached double figures for the fifth straight game with 14 points, seven rebounds and two assists against No. 25 Illinois
- Had 12 points and six rebounds in 23 minutes at Rutgers as he battled foul trouble in the first half
- Matched his career high with 16 points on 8-of-9 shooting and added two steals at No. 10 Michigan State
- Posted his third double-double of the season with 15 points, 10 rebounds and a career-high four steals in the OT loss to No. 13 OSU
- Grabbed nine rebounds and had six points in 33 minutes vs. Kansas State
- Recorded his second double-double of the season against No. 18 Auburn with 10 points, 10 rebounds as well as season bests in assists (four), steals (two) and blocked shots (two) in 30 minutes
- Posted his first career double-double with 12 points and a career-high 13 rebounds along with four assists, two blocks and two steals in 50 minutes at NC State
 - Reached double figures for the fourth straight game with 13 points and five boards against South Dakota
 - Hit all seven shots from the field in posting a career high 16 points and six boards against Tennessee State
 - Set a career high with 15 points on 7-of-8 shooting, four rebounds, three assists and two blocks in the win over Southern
 - Matched his career high with 14 points on 5-of-5 shooting and three boards vs. Idaho State
 - Totaled eight points, seven rebounds and two blocks in 20 minutes against Sam Houston
 - Had four points and eight rebounds in the loss to Western Illinois in the season opener

 - Started all 16 games after he was eligible in January of 2021, averaging 5.9 ppg on 60 percent shooting and 4.8 caroms per game
- Closed the 2020-21 season with one of his best performances of the season an eight-point, eight-rebound, six-assist performance against Penn State in the Big Ten Tournament
 - Missed NU's first 11 games after an NCAA suspension dating back from his time at Tennessee
 - Played in 30 games at Tennessee in 2018-19 as the Volunteers reached the NCAA Sweet 16
 - Helped the Volunteers to an SEC title in 2017-18, playing in 34 games and averaging 1.9 points and 2.2 rebounds per outing
- A four-star prospect by ESPN who played at Sunrise (Kan.) Christian Academy, averaging 14 points and seven rebounds per game in
 - Played on MOKAN Elite AAU program with NBA stars Trae Young and Michael Porter Jr.
- Spent freshman-junior years at Raytown High School, the alma mater of former Husker great and current Los Angeles Clippers Coach Tyronn Lue

#14 - TREVOR LAKES | SR. | F | 6-8 | 220 | LEBANON, IND.



CAREE	ER S	TAT	S																						
					Tota	ıl								Reb	ounds										
Year	GP	GS	Min	Avg	FG	FGA	Pct	3FG	3FGA	Pct	FT	FTA	Pct	Off	Def	Tot	Avg	PF	FO	Ast	TO	Blk	Stl	Pts	Avg
2017-18*	28	3	378	13.5	53	118	.449	47	104	.452	4	7	.571	9	43	52	1.9	43	0	12	14	6	12	157	5.6
2018-19*	25	25	751	30.0	119	278	.428	87	219	.397	27	32	.844	17	121	138	5.5	55	0	21	19	17	8	352	14.1
2019-20*	30	28	966	32.2	157	344	.456	101	254	.398	55	69	.797	25	162	187	6.2	60	0	29	27	18	20	470	15.7
2020-21	14	1	137	9.8	15	40	.375	12	36	.333	3	4	.750	2	14	16	1.1	4	0	5	2	1	1	45	3.2
2021-22	8	0	71	8.9	4	14	.286	3	13	.231	1	2	.500	1	6	7	0.9	7	0	2	1	1	2	12	1.5
TOTAL	22	1	208	9.5	19	54	.352	15	49	.306	4	6	.667	3	20	23	1.0	11	0	7	3	2	3	57	2.6
All*	105	57	2304	21.9	348	804	.433	250	626	.399	90	114	.789	54	346	400	3.8	169	0	69	63	43	43	1036	9.9
* Statistics	from	Indiana	anolic																						

Catacami	2024 22	Caucaut
Category	2021-22	Career ³
Double-Figure Scoring	0	52
Double-Figure Rebounding	0	2
Double-Figure Assists	0	0
Double-Doubles	0	2
Led NU in Scoring	0	0
Led NU in Rebounding	0	0
Led NU in Assists	0	0
20+ Point Games	0	15
30+ Point Games	0	0
*-Includes Indianapolis		

				TOT	AL		3-	PTS						BOUNE	S									
Opponent	Date	GS	Min	FG	FGA	Pct	3F6	FGA	Pct	FT	FTA	Pct	Off	Def	Tot	Avg	PF	FO	Α	TO	Blk	Stl	Pts	Avg
W. Illinois	11/9/21		4	0	0	.000	0	0	.000	0	0	.000	0	0	0	0.0	1	0	0	0	0	0	0	0.0
Sam Houston	11/12/21		DNP																					
Creighton	11/16/21		DNP																					
Idaho State	11/19/21		5	0	2	.000	0	2	.000	0	0	.000	0	1	1	0.5	1	0	0	0	0	0	0	0.0
Southern	11/21/21		3	0	1	.000	0	1	.000	1	2	.500	0	0	0	0.3	0	0	0	0	0	0	1	0.3
Tennessee State	11/23/21		DNP																					
South Dakota	11/27/21)		DNP																					
at NC State	12/1/21		DNP																					
at Indiana	12/4/21		DNP																					
Michigan	12/7/21		DNP																					
vs. No. 18 Auburn	12/11/21		10	1	3	.333	1	3	.333	0	0	.000	0	1	1	0.5	1	0	0	0	0	0	3	1.0
Kansas State	12/19/21		DNP																					
Kennesaw State	12/22/21		15	3	5	.600	2	4	.500	0	0	.000	0	1	1	0.6	1	0	1	0	0	1	8	2.4
No. 13 Ohio State	1/2/22		6	0	1	.000	0	1	.000	0	0	.000	0	0	0	0.5	1	0	0	0	0	0	0	2.0
at No. 10 Michigan St.	1/5/22		11	0	0	.000	0	0	.000	0	0	.000	0	2	2	0.7	0	0	0	0	0	1	0	1.7
at Rutgers	1/8/22		17	0	2	.000	0	2	.000	0	0	.000	1	1	2	0.9	2	0	1	1	1	0	0	1.5
No. 25 Illinois	1/11/22		DNP																					
at No. 7 Purdue	1/14/22		DNP																					
Indiana	1/17/22		DNP																					
No. 11 Wisconsin	1/27/22		DNP																					
Rutgers	1/29/22		DNP																					
Total			71	4	14	.286	3	13	.231	1	2	.500	1	6	7	0.9	7	0	2	1	1	2	12	1.5

SEASON/NEE	B/CAREER HIGHS
Points	
Season:	8, Kennesaw State (12/22/21)
NEB Career:	12, Doane (12/17/20)
College Career:	27, Elmhurst (11/14/18)
Rebounds	
Season:	2, at Two times (last, 1/8/22)
NEB Career:	6, Doane (12/17/20)
College Career:	16, Quincy (1/3/19)
Field Goals	
Season:	3, Kennesaw State (12/22/21)
NEB Career:	4, Doane (12/17/20)
College Career:	9, Three times (last, 2/20/20)
3-Point Field Goals	
Season:	2, Kennesaw State (12/22/21)
NEB Career:	4, Doane (12/17/20)
College Career:	7, Five times (last, 2/20/20)
Free Throws	
Season:	1, Southern (11/21/21)
NEB Career:	3, at Iowa (3/4/21)
College Career:	8, Two times (last, 1/9/20)
Free Throw Attempts	
Season:	2, Southern (11/21/21)
NEB Career:	3, at Iowa (3/4/21)
College Career:	9, Southern Indiana (1/9/20)
Assists	
Season:	1, Two times (last, 1/8/22)
NEB Career:	2, Doane (12/17/20)
College Career:	4, at William Jewell (2/17/18)
Steals	
Season:	1, Two times (last, 1/5/22)
NEB Career:	1, Three times (last, 1/5/22
College Career:	4, Truman State (2/15/20)
Blocks	
Season:	1, at Rutgers (1/8/22)

1, Two times (1/9/22) 4, vs. Truman State (3/7/20)

17, at Rutgers (1/8/22)

26. Doane (12/17/20)

44, at Illinois-Springfield (2/1/20)

Season: NFR Career

Season:

NEB Career:

College Career:

College Career: Minutes Played

NOTING TREVOR LAKES

- Is in his second season at Nebraska after transferring from Division II University of Indianapolis, but is out with a shoulder injury
- Played 17 minutes at Rutgers on Jan. 8 with an assist and a blocked shot
- Was held scoreless in 11 minutes against No. 10 Michigan State
- Came off the bench and scored a season-high eight points, including a pair of 3-pointers, in 15 minutes vs. Kennesaw State
- Saw his first action since Nov. 21 against No. 18 Auburn, finishing with three points and a rebound in 10 minutes of work
- Had played just 12 minutes in NU's first 10 contests
- Was originally slated to redshirt in 2020-21, but was ruled eligible on Dec. 17, 2020, and played in 14 games, averaging 3.2 points and 1.1 rebounds per game
- Saw more time after the departure of Teddy Allen, averaging 4.8 ppg in his final four games, including six points at No. 5 Iowa and five points at Northwestern and against Penn State at the Big Ten Tournament
- Established season highs in points (12), rebounds (six), assists (two) and minutes (26) against Doane, when he hit 4-of-5 shots from 3-point range
- Averaged 15.7 points and 6.2 rebounds per game last season while leading his conference in 3-pointers per game (3.4/gm) for the second straight year, helping Indianapolis to a 24-6 record and a No. 1 seed in the 2020 NCAA Division II Regional Tournament
- Collected All-GLVC honors as a sophomore in 2018-19, as he led the team in scoring at 14.1 ppg, while pulling down 5.5 rebounds per contest. Lakes paced the conference with 3.5 3-pointers per game and shot 39.7 percent from 3-point range, while ranking among conference leaders in scoring (11th) and rebounding (12th)
- Played at Lebanon High School, averaging 22.5 points, 6.7 rebounds and 1.5 blocks per game as a senior en route to earning IBCA Honorable Mention All-State honors

#23 - KEON EDWARDS | FR. | G | 6-7 | 204 | HOUSTON, TEXAS



CARE	ER S	TAT	S																						
					Tota	al								Reb	ounds										
Year	GP	GS	Min	Avg	FG	FGA	Pct	3FG	3FGA	Pct	FT	FTA	Pct	Off	Def	Tot	Avg	PF	FO	Ast	TO	Blk	Stl	Pts	Avg
2020-21*	5	0	39	7.8	3	9	.333	1	3	.333	2	2	1.000	2	2	4	0.8	5	0	0	1	0	0	9	1.8
2021-22	14	5	92	6.6	3	17	.176	0	13	.000	1	2	.500	3	7	10	0.7	11	0	2	3	0	2	7	0.5
TOTAL	14	5	92	6.6	3	17	.176	0	13	.000	1	2	.500	3	7	10	0.7	11	0	2	3	0	2	7	0.5
All*	19	5	131	6.9	6	26	.231	1	16	.063	3	4	.750	5	9	14	0.7	16	0	2	4	0	2	16	0.8
*-Statistic	s fron	n DePa	aul																						

Category	2021-22	Career
Double-Figure Scoring	0	0
Double-Figure Rebounding	0	0
Double-Figure Assists	0	0
Double-Doubles	0	0
Led NU in Scoring	0	0
Led NU in Rebounding	0	0
Led NU in Assists	0	0
20+ Point Games	0	0
30+ Point Games	0	0

2021-22 GAI	ME-B\	/-0	AN	1E 1	ГОТ	ALS																		
				TO	ΓAL		3-	PTS						BOUN	DS									
Opponent	Date	GS	Min	FG	FGA	Pct	3FG	FGA	Pct	FT	FTA	Pct	Off	Def	Tot	Avg	PF	FO	Α	TO	Blk	Stl	Pts	Avg
W. Illinois	11/9/21	0	6	0	0	.000	0	0	.000	0	0	.000	1	0	1	1.0	2	0	0	0	0	0	0	0.0
Sam Houston	11/12/21		2	0	1	.000	0	1	.000	0	0	.000	0	0	0	0.5	2	0	0	0	0	0	0	0.0
Creighton	11/16/21		5	0	1	.000	0	1	.000	0	0	.000	1	1	2	1.0	0	0	1	0	0	1	0	0.0
Idaho State	11/19/21	*	15	1	1	1.000	0	0	.000	0	0	.000	0	0	0	0.8	1	0	0	0	0	0	2	0.5
Southern	11/21/21	*	11	0	2	.000	0	2	.000	0	0	.000	0	1	1	0.8	1	0	0	2	0	0	0	0.4
Tennessee State	11/23/21	*	9	1	4	.250	0	3	.000	0	0	.000	0	2	2	1.0	1	0	0	0	0	1	2	0.7
South Dakota	11/27/21	*	12	0	3	.000	0	3	.000	0	0	.000	0	1	1	1.0	0	0	0	0	0	0	0	0.6
at NC State	12/1/21	*	4	0	1	.000	0	1	.000	0	0	.000	1	0	1	1.0	0	0	0	0	0	0	0	0.5
at Indiana	12/4/21		1	0	0	.000	0	0	.000	0	0	.000	0	0	0	0.9	0	0	0	0	0	0	0	0.4
Michigan	12/7/21		11	1	3	.333	0	1	.000	0	0	.000	0	0	0	0.8	2	0	0	1	0	0	2	0.6
vs. No. 18 Auburn	12/11/21		DNP																					
Kansas State	12/19/21		DNP																					
Kennesaw State	12/22/21		3	0	0	.000	0	0	.000	1	2	.500	0	1	1	0.8	0	0	1	0	0	0	1	0.6
No. 13 Ohio State	1/2/22		DNP																					
at No. 10 Michigan State	1/5/22		DNP																					
at Rutgers	1/8/22		4	0	0	.000	0	0	.000	0	0	.000	0	0	0	0.8	0	0	0	0	0	0	0	0.6
No. 25 Illinois	1/11/22		DNP																					
at No. 7 Purdue	1/14/22		7	0	1	.000	0	1	.000	0	0	.000	0	1	1	0.8	2	0	0	0	0	0	0	0.5
Indiana	1/17/22		DNP																					
No. 11 Wisconsin	1/27/22		DNP																					
Rutgers	1/29/22		2	0	0	.000	0	0	.000	0	0	.000	0	0	0	0.7	0	0	0	0	0	0	0	0.5
Totals		5	92	3	17	.176	0	13	.000	1	2	.500	3	7	10	0.7	11	0	2	3	0	2	7	0.5

SEASON/NEB/CAREER HIGHS

Points Season: 2, Three times (last, 12/7/21) College Career: 3, at Creighton (2/24/21) Rehounds Season: 2. Tennessee State (11/23/21) College Career: 2, Two times (last, 11/23/21) **Field Goals** Season: 1. Three times (last. 11/23/21) College Career: 1, Five times (last, 11/23/21) 3-Point Field Goals Season: College Career: 1, at Creighton (2/24/21) Free Throws 1. Kannesaw State (12/22/21) Season: College Career: 2, vs. UConn (3/11/21) **Free Throw Attempts** 2, Kannesaw State (12/22/21) Season: College Career: 2, vs. UConn (3/11/21) **Assists** Season: 1, Two times (last, 12/22/21) College Career: 1, Two times (last, 11/23/21) Season College Career: **Blocks** Season College Career: Minutes Played Season: 15, Idaho State (11/19/21)

College Career:

NOTING KEON EDWARDS

- Second-year player who provides the Huskers with size, shooting and athleticism from the wing and has added 20 pounds since getting on to campus in June
 - Played two minutes in the loss to Rutgers
 - Grabbed a rebound in seven minutes off the bench at No. 7 Purdue
 - Has played just seven minutes since Dec. 7, with three against Kennesaw State and four against Rutgers
 - Had two points in 10 minutes of work against Michigan
 - Started five games replacing Trey McGowens during non-conference play
 - Tallied two points and two boards in nine minutes in the win over Tennessee State
 - Made his first career start against Idaho State, finishing with two points in 15 minutes of work
 - Has two rebounds and an assist in five minutes against Creighton
 - Grabbed an offensive rebound in his minutes of work off the bench against Western Illinois
- Reclassified in December of 2021 and played at DePaul the second semester, totaled nine points and four rebounds in 39 minutes for the Blue Demons
- Played in 14 minutes against UConn in the Big East Tournament and set season bests with three points and two rebounds at Creighton
 - Was No. 41 by ESPN.com in the 2021 class before reclassifying, as he was the No. 8 small forward in the class
- Played at Hillcrest (Ariz.) Prep in 2019-20, averaging 14.3 points, 5.5 rebounds, 2.6 assists, 2.4 steals and 1.9 blocks per game while shooting 43 percent from beyond the arc
 - Participated in a pair of USA Basketball Men's Junior National Team minicamps in July and October of 2019

#30 - KEISEI TOMINAGA | SO. | G | 6-2 | 178 | MORIYAMA NAGOYA AICHI, JAPAN



CARE	ER S	TAT	S																						
					Tota	al								Reb	ounds										
Year	GP	GS	Min	Avg	FG	FGA	Pct	3FG	3FGA	Pct	FT	FTA	Pct	Off	Def	Tot	Avg	PF	FO	Ast	TO	Blk	Stl	Pts	Avg
2021-22	21	11	412	19.6	52	133	.391	33	92	.359	11	14	.786	5	27	32	1.5	18	0	14	9	0	22	148	7.0
TOTAL	21	11	412	19.6	52	133	.391	33	92	.359	11	14	.786	5	27	32	1.5	18	0	14	9	0	22	148	7.0

2 Caree
7
0
0
0
3
0
0
1
0

2021-22 GA	ME-B	/-G	AN	1E 1	TOT.	ALS																		
				T01	ΓAL		3-	PTS					RE	BOUNE	os									
Opponent	Date	GS	Min	FG	FGA	Pct	3FG	FGA	Pct	FT	FTA	Pct	Of	Def	Tot	Avg	PF	FO	Α	TO	Blk	Stl	Pts	Avg
W. Illinois	11/9/21		18	1	5	.200	1	5	.200	0	0	.000	0	1	1	1.0	0	0	0	0	0	3	3	3.0
Sam Houston	11/12/21		10	0	2	.000	0	2	.000	0	0	.000	1	1	2	1.5	0	0	0	0	0	0	0	1.5
Creighton	11/16/21		10	0	2	.000	0	1	.000	0	0	.000	0	0	0	1.0	0	0	0	0	0	1	0	1.0
Idaho State	11/19/21		17	4	7	.571	1	4	.250	2	3	.667	0	1	1	1.0	1	0	0	0	0	0	11	3.5
Southern	11/21/21		11	3	6	.500	2	5	.400	3	4	.750	0	2	2	1.2	1	0	0	0	0	0	11	5.0
Tennessee State	11/23/21		8	1	4	.250	0	2	.000	0	0	.000	0	0	0	1.0	0	0	0	0	0	0	2	4.5
South Dakota	11/27/21		22	8	11	.727	5	6	.833	2	2	1.000	0	0	0	0.9	2	0	2	0	0	2	23	7.1
at NC State	12/1/21		44	5	14	.357	5	11	.455	1	1	1.000	1	1	2	1.0	1	0	0	2	0	2	16	8.3
at Indiana	12/4/21	*	22	2	7	.286	1	5	.200	0	0	.000	0	3	3	1.2	1	0	0	0	0	1	5	7.9
Michigan	12/7/21	*	34	4	14	.286	3	11	.273	0	0	.000	0	3	3	1.4	0	0	1	0	0	0	11	8.2
vs. No. 18 Auburn	12/11/21	*	24	1	5	.200	1	4	.250	0	0	.000	0	2	2	1.5	0	0	1	0	0	3	3	7.7
Kansas State	12/19/21	*	33	3	13	.231	2	10	.200	0	0	.000	0	4	4	1.7	1	0	0	1	0	3	8	7.8
Kennesaw State	12/22/21	*	27	7	12	.583	4	7	.571	0	0	.000	0	1	1	1.6	2	0	2	2	0	1	18	8.5
No. 13 Ohio State	1/2/22	*	17	2	5	.400	1	4	.250	2	2	1.000	0	0	0	1.5	1	0	1	0	0	0	7	8.4
at No. 10 Michigan St.	1/5/22	*	21	1	4	.250	1	4	.250	0	0	.000	0	2	2	1.5	2	0	1	1	0	1	3	8.1
at Rutgers	1/8/22	*	22	2	5	.400	2	5	.400	0	0	.000	0	1	1	1.5	2	0	2	0	0	0	6	7.9
No. 25 Illinois	1/11/22	*	26	3	6	.500	2	3	.667	0	0	.000	0	2	2	1.5	1	0	1	0	0	1	8	7.9
at No. 7 Purdue	1/14/22	*	16	4	5	.800	2	3	.667	1	2	.500	1	2	3	1.6	1	0	1	0	0	2	11	8.1
Indiana	1/17/22	*	16	1	2	.500	0	0	.000	0	0	.000	0	0	0	1.5	1	0	1	1	0	1	2	7.8
No. 11 Wisconsin	1/27/22		9	0	1	.000	0	0	.000	0	0	.000	0	1	1	1.5	1	0	1	1	0	0	0	7.4
Rutgers	1/29/22		5	0	3	.000	0	0	.000	0	0	.000	2	0	2	1.5	0	0	0	1	0	1	0	7.0
Totals		11	412	52	133	.391	33	92	.359	11	14	.786	5	27	32	1.5	18	0	14	9	0	22	148	7.0

SEASON/NEB/CAREER HIGHS

Points Season: 23, South Dakota (11/27/21) Rebounds Season: 4, Kansas State (12/19/21) Field Goals Season 8, South Dakota (11/27/21) 3-Point Field Goals Season: 5. Two Times (last, 12/1/21) Free Throws 3. Southern (11/21/21) Season: Free Throw Attempts 4. Southern (11/21/21) Season: Assists 2. Three times (last. 1/8/22) Season: Steals 3, Three times (last, 12/19/21) Season: Blocks Season None Minutes Played Season: 43, at NC State (12/1/21)

NOTING KEISEI TOMINAGA

- Junior college transfer who has become a fan favorite with his shooting ability and love of basketball
- Missed all three shots, but grabbed two boards and had a steal in five minutes against Rutgers
- Led NU with 11 points all in the second half on 4-of-5 shooting along with three boards and two steals at No. 7 Purdue
- Had eight points, two rebounds, an assist and a steal in 26 minutes against No. 25 Illinois
- Finished with seven points and an assist in 17 minutes against No. 13 Ohio State
- Led NU with 18 points on 7-of-12 shooting, including four 3-pointers, in the win over Kennesaw State
- Totaled eight points and a career-high four rebounds in the loss to Kansas State
- Reached double figures for the fifth time in a seven-game stretch with 11 points and three boards vs. Michigan
- Had 16 points, including five 3-pointers and two steals in a career-high 44 minutes at NC State
- Keyed NU's win over South Dakota with a career-high 23 points on 8-of-11 shooting, including 5-of-6 from 3-point range, while also adding two assists and two steals in 22 minutes
 - Reached double figures for the second straight game with 11 points and two boards in 11 minutes against Southern
 - Had a then-season-high 11 points in 17 minutes off the bench against Idaho State
 - Came off the bench in the opener vs. Western Illinois and had three points and a team-high three steals in 18 minutes of work
- Represented Japan in 3x3 Basketball in the 2020 Tokyo Olympics, finishing third in scoring (6.9 ppg), fourth in 1-point shooting (74 percent) and seventh in 3-point shooting (36 percent) in helping Japan to the medal round
- Spent two seasons at Ranger (Texas) College, helping the program to a 22-4 record and a NJCAA National Tournament semifinals appearance in 2021, and 50 wins in two seasons at the school
 - Connected on 198 3-pointers in the last two years, hitting at a 48 percent clip in that span
- Earned second-team NJCAA All-America honors, averaging 16.3 points per game on 51 percent shooting, ranking ninth in 3-pointer per game (3.4/gm) and 19th in 3-point percentage (48.7)
- Led Ranger to the semifinals of the 2021 NJCAA Tournament, averaging 20.3 points, 3.5 rebounds and 2.5 assists per game and earning a spot on the all-tournament team
 - Had a 39-point effort, including a school-record 11 3-pointers in 2020-21
- Earned first-team all-conference recognition in 2019-20, averaging 16.8 ppg on 55 percent shooting, including 48 percent from 3-point range, as Ranger went 28-3 before the pandemic ended the season
- His father, Hiroyuki, was a center on the Japan national team and played in the 1998 FIBA World Championship and played professionally in Japan for a decade

#32 - WILHELM BREIDENBACH | FR. | F | 6-10 | 227 | RANCHO SANTA MARGARITA, CALIF.



CARE	ER S	TAT	S																						
					Tota	al								Reb	ounds										
Year	GP	GS	Min	Avg	FG	FGA	Pct	3FG	3FGA	Pct	FT	FTA	Pct	Off	Def	Tot	Avg	PF	FO	Ast	TO	Blk	Stl	Pts	Avg
2021-22	10	0	157	15.7	14	39	.359	3	20	.150	6	12	.500	7	20	27	2.7	33	2	6	7	6	10	37	3.7
TOTAL	10	0	157	15.7	14	39	.359	3	20	.150	6	12	.500	7	20	27	2.7	33	2	6	7	6	10	37	3.7

MISC. STATS		
Category	2021-22	Career
Double-Figure Scoring	0	0
Double-Figure Rebounding	0	0
Double-Figure Assists	0	0
Double-Doubles	0	0
Led NU in Scoring	0	0
Led NU in Rebounding	0	0
Led NU in Assists	0	0
20+ Point Games	0	0
30+ Point Games	0	0

2021-22 GA	ME-B\	/ - G	AN	1E 1	ГОТ	ALS																		
				TO				PTS						BOUN										
Opponent	Date	GS	Min	FG		Pct		FGA	Pct	FT	FTA	Pct	Of	f Def	Tot	Avg	PF	FO	Α	TO	Blk	Stl	Pts	Avg
W. Illinois	11/9/21		11	0	3	.000	0	2	.000	0	0	.000	0	0	0	0.0	4	0	0	1	1	1	0	0.0
Sam Houston	11/12/21		17	1	3	.333	0	1	.000	1	1	1.000	1	2	3	1.5	5	1	0	1	1	1	3	1.5
Creighton	11/16/21		18	1	5	.200	1	3	.333	0	0	.000	0	2	2	1.7	3	0	2	0	2	0	3	2.0
Idaho State	11/19/21		16	3	6	.500	2	5	.400	1	2	.500	1	2	3	2.0	3	0	2	0	0	0	9	3.8
Southern	11/21/21		19	2	4	.500	0	2	.000	0	2	.000	0	4	4	2.4	3	0	1	1	0	0	4	3.8
Tennessee State	11/23/21		10	0	2	.000	0	1	.000	0	0	.000	0	0	0	2.0	3	0	0	0	0	0	0	3.2
South Dakota	11/27/21		21	0	0	.000	0	0	.000	3	5	.600	1	4	5	2.4	2	0	1	1	0	5	3	3.1
at NC State	12/1/21		14	3	6	.500	0	3	.000	0	1	.000	1	1	2	2.4	5	1	0	2	1	1	6	3.5
at Indiana	12/4/21		17	2	3	.667	0	1	.000	1	1	1.000	0	4	4	2.6	4	0	0	0	1	0	5	3.7
Michigan	12/7/21		14	2	7	.286	0	2	.000	0	0	.000	3	1	4	2.7	1	0	0	1	0	2	4	3.7
vs. No. 18 Auburn	12/11/21		DNP																					
Kansas State	12/19/21		DNP																					
Kennesaw State	12/22/21		DNP																					
No. 13 Ohio State	1/2/22		DNP																					
at No. 10 Michigan State	1/5/22		DNP																					
at Rutgers	1/8/22		DNP																					
No. 25 Illinois	1/11/22		DNP																					
at No. 7 Purdue	1/14/22		DNP																					
Indiana	1/17/22		DNP																					
No. 11 Wisconsin	1/27/22		DNP																					
Rutgers	1/29/22		DNP																					
Totals		0	157	14	39	.359	3	20	.150	6	12	.500	7	20	27	2.7	33	2	6	7	6	10	37	3.7

SEASON/NEB/CAREER HIGHS

Points	
Season:	9, Idaho State (11/19/21)
Rebounds	
Season:	5, South Dakota (11/27/21)
Field Goals	
Season:	3, Two times (last, 12/1/21)
3-Point Field Goals	
Season:	2, Idaho State (11/19/21)
Free Throws	
Season:	3, South Dakota (11/27/21)
Free Throw Attempts	
Season:	5, South Dakota (11/27/21)
Assists	
Season:	2, Idaho State (11/19/21)
Steals	
Season:	5, South Dakota (11/27/21)
Blocks	2 Continhe or Idd Id C (24)
Season:	2, Creighton (11/16/21)
Minutes Played	24 C
Season:	21, South Dakota (11/27/21)

NOTING WILHELM BREIDENBACH

- Top 100 recruit who brings a combination of size and skill along with a high basketball IQ
- Underwent season-ending surgery on Dec. 22, as he suffered a leg injury in the second half of the Michigan game on Dec. 7
- Had four points and four rebounds against Michigan before leaving the game early in the second half
- Gave NU 17 good minutes off the bench with five points, four boards and a blocked shot against Indiana
- Had six points, two rebounds and a blocked shot in 14 minutes before fouling out at NC State
- Made a major impact vs. South Dakota without taking a shot, setting season bests in steals (five), rebounds (five) and minutes (21)
- Played just nine minutes because of foul trouble vs. Tennessee State
- Finished with four points and four rebounds in 19 minutes against Southern
- Had nine points, three boards and two assists vs. Idaho State, scoring six of his points in an 11-0 first half run
- Finished with three points, two boards, two assists and two blocked shots in 18 minutes against Creighton
- Totaled three points, three boards, a block and steal in 17 minutes against Sam Houston
- A four-star prospect, he ranked No. 75 in the 2021 ESPN100 and was ranked No. 97 nationally in the 247Sports Composite, which combines all of the major recruiting services
- Was a four-year starter at Mater Dei High School and legendary Coach Gary McKnight, scoring nearly 1,300 points and more than 750 rebounds
- Starred in a frontcourt with three Division I signees, averaging 15.5 points, 7.0 rebounds and 2.8 assists per game in 21 contests before suffering a season-ending knee injury after Mater Dei was 24-0
- Averaged 11.9 points and 8.0 rebounds per game during his junior season, as Mater Dei went 25-8 and reached the CIF Open Division Regional semifinals
 - Played his AAU ball with Team Why Not on the EYBL circuit, helping the team to a runner-up finish in the 2019 Peach Jam
 - Selected NU over Marquette, Michigan, Cal and Utah

#33 - OLEG KOJENETS | FR. | F | 7-0 | 223 | KAUNAS, LITHUANIA



CAREER STATS Total Rebounds Year GP GS Min Avg FG FGA Pct 3FG 3FGA Pct FT FTA Pct Off Def Tot Avg PF FO Ast TO Blk Stl Pts Avg 2021-22 DNP

MISC. STATS		
Category	2021-22	Caree
Double-Figure Scoring	0	0
Double-Figure Rebounding	0	0
Double-Figure Assists	0	0
Double-Doubles	0	0
Led NU in Scoring	0	0
Led NU in Rebounding	0	0
Led NU in Assists	0	0
20+ Point Games	0	0
30+ Point Games	0	0

				TOT	AL		3-PTS					REBOUNE	S									
Opponent	Date	GS	Min	FG	FGA	Pct	3FG FGA	Pct	FT	FTA	Pct	Off Def	Tot	Avg	PF	FO	Α	TO	Blk	Stl	Pts	Avg
W. Illinois	11/9/21		DNP																			
Sam Houston	11/12/21		DNP																			
Creighton	11/16/21		DNP																			
Idaho State	11/19/21		DNP																			
Southern	11/21/21		DNP																			
Tennessee State	11/23/21		DNP																			
South Dakota	11/23/21		DNP																			
at NC State	12/1/21		DNP																			
at Indiana	12/4/21		DNP																			
Michigan	12/7/21		DNP																			
vs. No. 18 Auburn	12/11/21		DNP																			
Kansas State	12/19/21		DNP																			
Kennesaw State	12/22/21		DNP																			
No. 13 Ohio State	1/2/22		DNP																			
at No. 10 Michigan State	1/5/22		DNP																			
at Rutgers	1/8/22		DNP																			
No. 25 Illinois	1/11/22		DNP																			
at No. 7 Purdue	1/14/22		DNP																			
Indiana	1/17/22		DNP																			
No. 11 Wisconsin	1/27/22		DNP																			
Rutgers	1/29/22		DNP																			

SEASON/NEB/CAREER HIGHS

Points	
Season:	None
Rebounds	
Season:	None
Field Goals	
Season:	None
3-Point Field Goals	
Season:	None
Free Throws	
Season:	None
Free Throw Attempts	
Season:	None
Assists	
Season:	None
Steals	
Season:	None
Blocks	
Season:	None
Minutes Played	
Season:	None

NOTING OLEG KOJENETS

- Seven-foot center who provides frontcourt depth and an evolving skill set who is expected to redshirt
- Was a three-star recruit by both 247Sports and Rivals and was ranked in the top-100 nationally by 247Sports prior to his senior season. He was rated No. 208 nationally and the No. 26 center nationally, in the 2020-21 247Sports Composite
- Was limited to just nine games at Western Reserve Academy in Ohio because of COVID-19, but teamed with Wisconsin freshman Markus Ilver
- Played for Zalgiris Kaunas' U-18 team at the 2020 adidas Next Generation Tournament, averaging 6.8 points on 50 percent shooting and 4.0 rebounds per game
- Represented Lithuania at the 2019 FIBA U16 European Championships, averaging 9.1 points, 6.3 rebounds and 1.7 blocked shots per game while shooting 49 percent from the field
- Both parents played at UNC Wilmington, as his father (Aleh) was a 6-foot-11 center who played in 114 games and an NCAA Tournament appearance in 2000 before playing professionally overseas
- His mother (Jurgita), was a 6-foot-6 center who holds the school record with 10 blocked shots in a game and ranks in the top-five at UNCW for blocks in season (71, 1998-99) and career (122, 1997-2000).

#35 - EDUARDO ANDRE | FR. | F | 6-11 | 236 | LONDON, ENGLAND



CARE	ER S	TAT	S																						
					Tota	al								Reb	ounds										
Year	GP	GS	Min	Avg	FG	FGA	Pct	3FG	3FGA	Pct	FT	FTA	Pct	Off	Def	Tot	Avg	PF	FO	Ast	TO	Blk	Stl	Pts	Avg
2020-21	20	0	176	8.8	22	34	.647	0	0	.000	9	20	.450	12	31	43	2.2	41	1	9	9	5	5	53	2.7
2021-22	19	0	217	11.4	22	38	.579	0	1	.000	17	34	.500	20	45	65	3.4	41	2	6	27	7	12	61	3.2
TOTAL	39	0	393	10.1	44	72	.611	0	1	.000	26	54	.481	32	76	108	2.8	82	3	15	36	12	17	114	2.9

MISC. STATS Category	2021-22	Caree
Double-Figure Scoring	1	1
Double-Figure Rebounding	0	0
Double-Figure Assists	0	0
Double-Doubles	0	0
Led NU in Scoring	0	0
Led NU in Rebounding	1	1
Led NU in Assists	0	0
20+ Point Games	0	0
30+ Point Games	0	0

				тот	Λ1		2	PTS					DEE	BOUNE	nc									
Opponent	Date	GS	Min	FG	FGA	Pct		FGA	Pct	FT	FTA	Pct		Def	Tot	Avg	PF	FO	Α	то	Blk	Stl	Pts	Avg
W. Illinois	11/9/21		DNP																					
Sam Houston	11/12/21		15	3	4	.750	0	0	.000	5	6	.833	2	5	7	7.0	0	0	0	0	1	1	11	11.0
Creighton	11/16/21		13	1	5	.200	0	0	.000	2	2	1.000	0	3	3	5.0	1	0	0	1	0	1	4	7.5
Idaho State	11/19/21		5	0	2	.000	0	1	.000	0	0	.000	2	0	2	4.0	2	0	0	2	0	0	0	5.0
Southern	11/21/21		13	4	5	.800	0	0	.000	0	0	.000	1	1	2	3.5	2	0	1	0	0	0	8	5.8
Tennessee State	11/23/21		5	0	0	.000	0	0	.000	1	2	.500	1	0	1	3.0	1	0	0	1	0	0	1	4.8
South Dakota	11/27/21		12	1	2	.500	0	0	.000	1	4	.250	2	3	5	3.3	2	0	0	0	0	0	3	4.5
at NC State	12/1/21		DNP																					
at Indiana	12/4/21		14	1	2	.500	0	0	.000	0	0	.000	1	2	3	3.3	1	0	1	2	0	2	2	4.1
Michigan	12/7/21		12	0	0	.000	0	0	.000	4	6	.667	4	2	6	3.6	5	1	0	2	1	1	4	4.1
vs. No. 18 Auburn	12/11/21		12	0	2	.000	0	0	.000	0	0	.000	0	1	1	3.3	1	0	0	4	0	0	0	3.7
Kansas State	12/19/21		7	0	0	.000	0	0	.000	0	1	.000	1	2	3	3.3	4	0	1	1	0	0	0	3.3
Kennesaw State	12/22/21		13	1	2	.500	0	0	.000	1	2	.500	1	4	5	3.5	4	0	0	2	0	1	3	3.3
No. 13 Ohio State	1/2/22		10	2	2	1.000	0	0	.000	0	0	.000	0	3	3	3.4	2	0	1	1	0	2	4	3.3
at No. 10 Michigan St.	1/5/22		8	1	1	1.000	0	0	.000	2	4	.500	1	2	3	3.4	5	1	0	0	0	2	4	3.4
at Rutgers	1/8/22		14	3	4	.750	0	0	.000	0	1	.000	0	3	3	3.4	1	0	0	2	1	1	6	3.6
Illinois	1/11/22		12	1	2	.500	0	0	.000	0	1	.000	0	4	4	3.4	2	0	0	1	1	1	2	3.5
at No. 7 Purdue	1/14/22		13	2	3	.667	0	0	.000	1	5	.200	0	2	2	3.3	4	0	1	4	0	0	5	3.6
Indiana	1/17/22		21	2	2	1.000	0	0	.000	0	0	.000	2	3	5	3.4	1	0	1	1	0	0	4	3.6
No. 11 Wisconsin	1/27/22		7	0	0	.000	0	0	.000	0	0	.000	1	3	4	3.4	2	0	0	2	1	0	0	3.4
Rutgers	1/29/22		10	0	0	.000	0	0	.000	0	0	.000	1	2	3	3.4	1	0	0	1	2	0	0	3.2
Totals		0	217	22	38	.579	0	1	.000	17	34	.500	20	45	65	3.4	41	2	6	27	7	12	61	3.2

SEASON/NEB/CAREER HIGHS

Points 11. Sam Houston (11/12/21) Season: NFB Career Same Rebounds 7. Sam Houston (11/12/21) Season: NEB Career: Same Field Goals 4, Southern (11/21/21) Season: NEB Career: 4. Two times (last. 11/21/21) 3-Point Field Goals Season: None NEB Career: Same Free Throws Season: 5, Sam Houston (11/12/21) NEB Career: **Free Throw Attempts** 6, Two times (last, 12/7/21) NEB Career Assists 1, Six times (last, 1/17/22) Season NEB Career: 2, Two times (last, 3/4/21) Steals Season 2. Two times (last 1/2/22) NEB Career: 2, Three times (last, 1/2/22) **Blocks** Season 2. Rutgers (1/29/22) NEB Career: 2, Two times (last, 1/29/22) **Minutes Played** 21 Indiana (1/17/22) Season:

NFB Career

NOTING EDUARDO ANDRE

- Second-year freshman who possesses size (6-foot-11) and wingspan (7-foot-5) while adding nearly 15 pounds from last season
- Blocked two shots and had three boards in 10 minutes of work against Rutgers
- Grabbed four rebounds in seven minutes of work against No. 11 Wisconsin
- Played a career-high 21 minutes against Indiana, finishing with four points and five rebounds
- Finished with five points and two rebounds in 13 minutes at No. 7 Purdue
- Totaled two points and four rebounds in 12 minutes against No. 25 Illinois
- Finished with six points on 3-of-4 shooting and three rebounds in 14 minutes at Rutgers
- Had four points, three rebounds and two steals in eight minutes at No. 10 Michigan State before fouling out
- Gave the Huskers 10 good minutes off the bench against No. 13 Ohio State with four points, three boards and two steals
- Finished with five rebounds and three points in 13 minutes against Kennesaw State
- Totaled four points and six rebounds including four offensive boards against Michigan
- Had three rebounds, two steals and a basket in 14 minutes at Indiana
- Gave the Huskers good minutes against South Dakota, grabbing five rebounds and adding two points in 12 minutes
- Hit 4-of-5 shots and grabbed two rebounds in 13 minutes against Southern
- Grabbed two offensive rebounds in five minutes off the bench against Idaho
- Had four points and three boards in 13 minutes against Creighton
- Put together one of his best games in the win over Sam Houston, setting career highs in points (11) and rebounds (seven) in 15 minutes, providing a spark off the bench
 - Appeared in 20 games as a true freshman, averaging 2.7 points on nearly 65 percent shooting and 2.2 rebounds per game
- Played more extensively in the final stretch of the year, averaging 4.7 ppg on 80 percent shooting and 2.8 rpg over his final six contests
 - Played one of his best games of the 2020-21 season against Minnesota with seven points and six boards in 15 minutes
- Made his debut against Doane on Dec. 17, 2020, finishing with nine points on 4-of-4 shooting, four rebounds and two blocked shots after missing NU's first six games due to Big Ten protocols
- Three-star recruit who averaged 10.3 points, 9.8 rebounds and 3.9 blocked shots per game at AZ Compass Prep as a high school senior in 2019-20
- Moved to America prior to his sophomore season and spent two years at Woodrow Wilson High School in Dallas, averaging 12.3 points, 11.5 rebounds and 4.3 blocks per game and was named district defensive player of the year
 - Was a late bloomer to the sport, as he didn't start playing basketball competitively until he was 14 years old and grew up playing soccer
 - Chose NU over offers from Illinois, Maryland and Texas A&M among others

#4 - JACKSON CRONIN | FR. | G | 6-1 | 187 | GREAT NECK, N.Y.



CAREE	RS	TAT	S																						
					Tota	ıl								Rebo	ounds										
Year	GP	GS	Min	Avg	FG	FGA	Pct	3FG	3FGA	Pct	FT	FTA	Pct	Off	Def	Tot	Avg	PF	FO	Ast	TO	Blk	Stl	Pts	Avg
2021-22	8	0	9	1.1	0	2	.000	0	0	.000	0	0	.000	0	1	1	0.1	0	0	0	0	0	0	0	0.0
TOTAL	8	0	9	1.1	0	2	.000	0	0	.000	0	0	.000	0	1	1	0.1	0	0	0	0	0	0	0	0.0

NOTING JACKSON CRONIN

- One of two walk-ons added this season, as Cronin earned first-team all-county honors after averaging 21.3 points, 8.0 rebounds and 6.1 assists per game at Great Neck North High School in 2020-21
- Was a four-year performer and two-time All-Nassau County selection, averaging more than 20 points per game as a junior and senior
- Played in the Maccabi Pan American games in 2019 for the U16 USA Team, earning a gold medal.
- Father (Steve) played collegiately at Tufts

#12 - SAM HOIBERG | FR. | G | 6-0 | 184 | LINCOLN, NEB.



CAREE	RS	TAT	S																						
					Tota	al								Reb	ounds										
Year	GP	GS	Min	Avg	FG	FGA	Pct	3FG	3FGA	Pct	FT	FTA	Pct	Off	Def	Tot	Avg	PF	FO	Ast	TO	Blk	Stl	Pts	Avg
2021-22	DNP																								
TOTAL	DNP	,																							

NOTING SAM HOIBERG

- Walk-on who is in his first season at Nebraska after averaging 14.9 points, 4.2 rebounds and 3.8 assists at Lincoln Pius X High School in 2020-21
- Garnered honorable-mention all-state honors as a senior helping the school to an 18-4 mark and berth in the Class A (largest class) state tournament
- Was a two-year starter at Pius X, averaging 14.5 ppg, 4.5 rpg and 3.5 apg in his first season at the school after moving to Lincoln
- Is an accomplished golfer who helped Pius X to state runner-up honors in 2021
- Is the son of NU Head Coach Fred Hoiberg, who played collegiately at Iowa State and in the NBA for a decade, while his oldest brother Jack, spent four seasons at Michigan State before transferring to UT-Arlington for the 2021-22 campaign

#15 - CHRIS MCGRAW | SO. | G | 6-0 | 176 | COLUMBUS, OHIO



CARE	ER S	TAT	S																						
					Tota	al								Reb	ounds										
Year	GP	GS	Min	Avg	FG	FGA	Pct	3FG	3FGA	Pct	FT	FTA	Pct	Off	Def	Tot	Avg	PF	FO	Ast	TO	Blk	Stl	Pts	Avg
2018-19*	4	0	6	1.5	0	1	.000	0	0	.000	0	0	.000	0	0	0	0.0	0	0	0	2	0	0	0	0.0
2021-22	6	0	8	1.3	0	0	.000	0	0	.000	0	0	.000	0	0	0	0.0	0	0	1	0	0	0	0	0.0
TOTAL	6	0	8	1.3	0	0	.000	0	0	.000	0	0	.000	0	0	0	0.0	0	0	1	0	0	0	0	0.0
All*	10	0	14	1.4	0	1	.000	0	0	.000	0	0	.000	0	0	0	0.0	0	0	1	2	0	0	0	0.0
* Statistics	from	Ohio I	Iniversit	v																					

NOTING CHRIS MCGRAW

- Walk-on who is in his second season at Nebraska after transferring from Division III Otterbein University, where he did not play last season because of injury
- Began his collegiate career at Ohio University in 2018-19, playing in four games and recording two assists in six minutes of action
- Was a teammate of Trey McGowens at Hargrave Military Academy in 2017-18, as the team went 33-4 and was ranked fourth nationally

#21 - JACE PIATKOWSKI | R-FR. | G | 6-3 | 177 | OMAHA, NEB.



CAREE	RS	TAT	S																						
					Tota	ıl								Reb	ounds										
Year	GP	GS	Min	Avg	FG	FGA	Pct	3FG	3FGA	Pct	FT	FTA	Pct	Off	Def	Tot	Avg	PF	FO	Ast	TO	Blk	Stl	Pts	Avg
2020-21	10	0	18	1.8	1	1	1.000	1	1	1.000	1	2	.500	1	1	2	0.2	0	0	0	1	0	0	4	0.4
2021-22	DNF)																							
TOTAL	10	0	18	1.8	1	1	1.000	1	1	1.000	1	2	.500	1	1	2	0.2	0	0	0	1	0	0	4	0.4

NOTING JACE PIATKOWSKI

- Third-year walk-on who played in 10 games in 2020-21, including seven times in Big Ten play
- Made his debut and hit a 3-pointer in a season-high four minutes against McNeese State
- Played at Elkhorn South, averaging 18.6 points and 3.3 rebounds per game as a senior, to earn honorable-mention all-state honors from the Omaha World-Herald
- His father (Eric) played at Nebraska from 1991-94 and spent 14 years in the NBA
- The elder Piatkowski ranks second in school history with 1,934 points and was a two-time All-Big Eight pick and 1994 Big Eight Tournament MVP

WESTERN ILLINOIS 75, NEBRASKA 74



Official Basketball Box Score - Final Western III. at Nebraska

Game Time: 7:01 PM Game Duration: 2:08 Attendance: 15,312

Officials: Steve McJunkins, John Floyd, Scott Siville

Veste	rn III 75	R	cord: 1	-0													
			FG	3P	FT	Re	bou	ınds	Fo	uls	ΤD	۸C	то	ет	Blo	cks	+/
NO.	Name	Min	M-A	M-A	M-A	OR	DR	TOT	PF	FD	11	~	10	31	BS	BA	+/-
2	Tamell Pearson	25:02	3-9	0-2	0-0	2	2	4	1	1	6	2	2	1	0	1	12
25	Will Carius	32:43	4-15	2-8	1-3	3	3	6	5	2	11	1	3	0	0	0	-1
44	Luka Barisic	19:37	5-11	2-6	0-0	2	7	9	2	1	12	1	2	1	0	0	1
15	Colton Sandage (17:54	3-9	1-6	0-0	1	2	3	5	0	7	3	1	0	0	0	5
5	Trenton Massner	32:49	8-16	4-8	1-3	0	8	8	5	4	21	1	4	0	0	0	-8
11	Jadrian Flores	15:36	1-2	0-1	0-1	2	4	6	4	2	2	2	1	2	0	1	-5
24	George Dixon	21:52	3-4	0-0	2-3	7	2	9	1	3	8	0	3	0	0	1	-9
22	KJ Lee	08:41	0-2	0-1	1-2	0	2	2	0	1	1	1	0	0	0	0	4
3	Cameron Burrell	20:58	3-8	0-0	1-2	5	3	8	1	4	7	0	1	2	1	0	10
13	Braden Lamar	04:48	0-1	0-1	0-0	0	0	0	1	0	0	0	0	1	0	0	-4
Tean	n					1	1	2			0		1				
Tota	ls		30-77	9-33	6-14	23	34	57	25	18	75	11	18	7	1	3	1
			•									_			F		~

П	Shooti	ng By Pe	eriod
15	t FG%	13-38	34.2%
	3PT%	3-15	20.0%
L	FT%	4-8	50%
21	nd FG%	17-39	43.6%
	3PT%	6-18	33.3%
	FT%	2-6	33.3%
G	M FG%	30-77	39.0%
	3PT%	9-33	27.3%
	FT%	6-14	42.9%
	Dead	Ball Rebo	ounds: 2, 0

Shooting By Pei it FG% 11-33 3PT% 2-11 FT% 8-9 nd FG% 12-26 3PT% 3-9 FT% 15-22 iM FG% 23-59 3PT% 5-20 FT% 23-31

													т	echr	iical	Fou	ls: N	ONE
Nebra	ıska - 74		Re	ecord: 0	-1													
				FG	3P	FT	Re	bou	ınds	Fo	uls	TP	40	то	ет	Blo	cks	+/-
NO.	Name		Min	M-A	M-A	M-A	OR	DR	TOT	PF	FD	11	~3	10	31	BS	BA	+/-
13	Derrick Walker	T	28:13	1-3	0-1	2-2	2	6	8	2	2	4	0	1	0	1	0	-5
0	C.J. Wilcher	G	32:12	2-4	2-4	1-2	0	3	3	3	1	7	1	3	0	0	0	-6
1	Alonzo Verge Jr.	G	34:28	9-20	1-2	7-9	2	11	13	2	5	26	5	3	0	1	1	6
2	Trey McGowens	G	25:43	3-6	0-0	3-6	1	2	3	3	5	9	0	2	3	0	0	3
5	Bryce McGowens	G	39:21	7-18	1-6	10-12	0	6	6	1	7	25	0	2	1	0	0	-6
30	Keisei Tominaga		17:53	1-5	1-5	0-0	0	1	1	0	4	3	0	0	3	0	0	-1
32	Wilhelm Breidenbach		11:38	0-3	0-2	0-0	0	0	0	4	1	0	0	1	1	1	0	4
23	Keon Edwards		06:12	0-0	0-0	0-0	1	0	1	2	0	0	0	0	0	0	0	3
14	Trevor Lakes		04:20	0-0	0-0	0-0	0	0	0	1	0	0	0	0	0	0	0	-3
Tear	n						1	1	2			0		0				
Tota	ls			23-59	5-20	23-31	7	30	37	18	25	74	6	12	8	3	1	-1
													Т	echr	ical	Fou	ls: N	ONE

WU NEB 7 (1 st 13:57) 7 (1 st 6:54)

				Т	echni	ical Fo	uls: NO
Points from	WU	NEB	Ī	Period	by Pe	eriod S	coring
Turnovers	16	21	Ī		1st	2nd	TOT
Paint	42	30	Ī		-00		76
Second Chance	22	8		WU	33	42	75
Fast Breaks	2	13	Ī	NEB	32	42	74
Bench	18	3		NED	32	42	74

NEBRASKA 74, SAM HOUSTON 65



Official Basketball Box Score - Final Sam Houston at Nebraska 11/12/21 Pinnacle Bank Arena, Lincoln, NE Nebraska vs. Sam Houston Game Time: 7:31 PM Game Duration: 2:10 Attendance: 15,474

Shooting By Period

| Shooting By Period | 11-32 | 34.4% | 3P1% | 7-17 | 41.2% | FT% | 3-4 | 75% | 274 | FS% | 3P1% | 2-13 | 15.4% | FT% | 2-14 | 17.5% | 2-14 | 17.5% | 3P1% | 2-14 | 3.7.5% | 3P1% | 3-16 | 5.00% | FT% | 8-16 | 5.00% | Deat Fill Rebrunds | 3.00% | 3.00% | 3.00% | 3.00% | 3.00% | 3.00% | 3.00% | 3.00% | 3.00% | 3.00% | 3.00% | 3.00% | 3.00% | 3.00% | 3.00% | 3.00% | 3.00% | 3.00% | 3.00% | 3.00% | 3.00% | 3.00% | 3.00% | 3.00% | 3.00% | 3.00% | 3.00% | 3.00% | 3.00% | 3.00% | 3.00% | 3.00% | 3.00% | 3.00% | 3.00% | 3.00% | 3.00% | 3.00% | 3.00% | 3.00% | 3.00% | 3.00% | 3.00% | 3.00% | 3.00% | 3.00% | 3.00% | 3.00% | 3.00% | 3.00% | 3.00% | 3.00% | 3.00% | 3.00% | 3.00% | 3.00% | 3.00% | 3.00% | 3.00% | 3.00% | 3.00% | 3.00% | 3.00% | 3.00% | 3.00% | 3.00% | 3.00% | 3.00% | 3.00% | 3.00% | 3.00% | 3.00% | 3.00% | 3.00% | 3.00% | 3.00% | 3.00% | 3.00% | 3.00% | 3.00% | 3.00% | 3.00% | 3.00% | 3.00% | 3.00% | 3.00% | 3.00% | 3.00% | 3.00% | 3.00% | 3.00% | 3.00% | 3.00% | 3.00% | 3.00% | 3.00% | 3.00% | 3.00% | 3.00% | 3.00% | 3.00% | 3.00% | 3.00% | 3.00% | 3.00% | 3.00% | 3.00% | 3.00% | 3.00% | 3.00% | 3.00% | 3.00% | 3.00% | 3.00% | 3.00% | 3.00% | 3.00% | 3.00% | 3.00% | 3.00% | 3.00% | 3.00% | 3.00% | 3.00% | 3.00% | 3.00% | 3.00% | 3.00% | 3.00% | 3.00% | 3.00% | 3.00% | 3.00% | 3.00% | 3.00% | 3.00% | 3.00% | 3.00% | 3.00% | 3.00% | 3.00% | 3.00% | 3.00% | 3.00% | 3.00% | 3.00% | 3.00% | 3.00% | 3.00% | 3.00% | 3.00% | 3.00% | 3.00% | 3.00% | 3.00% | 3.00% | 3.00% | 3.00% | 3.00% | 3.00% | 3.00% | 3.00% | 3.00% | 3.00% | 3.00% | 3.00% | 3.00% | 3.00% | 3.00% | 3.00% | 3.00% | 3.00% | 3.00% | 3.00% | 3.00% | 3.00% | 3.00% | 3.00% | 3.00% | 3.00% | 3.00% | 3.00% | 3.00% | 3.00% | 3.00% | 3.00% | 3.00% | 3.00% | 3.00% | 3.00% | 3.00% | 3.00% | 3.00% | 3.00% | 3.00% | 3.00% | 3.00% | 3.00% | 3.00% | 3.00% | 3.00% | 3.00% | 3.00% | 3.00% | 3.00% | 3.00% | 3.00% | 3.00% | 3.00% | 3.00% | 3.00% | 3.00% | 3.00% | 3.00% | 3.00% | 3.00% | 3.00% | 3.00% | 3.00% | 3.00% | 3.00% | 3.00% | 3.00% | 3.00% | 3.00% | 3.00% | 3.

Sam	Houston - 65		Re	cord: 1	-1													
				FG	3P	FT	Re	bou	nds	Fo	uls	тв	40	то	ет	Blo	cks	+/
NO.	Name		Min	M-A	M-A	M-A	OR	DR	TOT	PF	FD	11	~	10	31	BS	BA	+/-
12	Tristan Ikpe	Ŧ	26:33	2-4	0-0	0-0	3	3	6	5	1	4	1	1	1	1	0	-9
1	Savion Flagg	G	35:37	12-22	5-10	2-6	3	8	11	2	5	31	2	6	1	0	2	-12
3	Demarkus Lampley	G	35:58	2-14	2-9	1-2	0	4	4	2	0	7	2	2	0	0	2	-13
11	Javion May	G	16:47	3-5	0-1	2-2	2	1	3	4	1	8	1	0	0	0	0	-15
24	Donte Powers	G	16:41	1-7	1-4	0-0	2	3	5	4	2	3	1	2	0	0	1	6
13	Jaden Ray		27:46	3-6	0-2	0-0	0	1	1	4	2	6	3	4	1	0	1	-9
40	Kian Scroggins		13:11	0-0	0-0	2-4	1	7	8	5	3	2	0	1	0	0	0	0
2	Jarren Cook		16:20	1-4	1-4	1-2	1	0	1	1	1	4	0	0	0	0	0	1
10	Damon Nicholas Jr.		05:51	0-2	0-0	0-0	1	0	1	2	0	0	0	0	1	0	0	7
54	Kuba Karwowski		05:16	0-0	0-0	0-0	0	0	0	1	0	0	0	1	0	0	0	-1
Tear	n			•			3	2	5			0		1				
Tota	ls			24-64	9-30	8-16	16	29	45	30	15	65	10	18	4	1	6	-9
											-	Tach	nica	l Foi	ıle: 1	Taan	2 00	d a-n

									•		Т	echr	nical	Fou	ls: T	eam	2 nd	9:01			
Nebra	aska - 74		Re	cord: 1	-1						-						_				
				FG	3P	FT	Re	bou	nds	Fo	uls		••			Blo	cks		Shooti	ng By Pe	eriod
NO.	Name		Min	M-A	M-A	M-A	OR	DR	TOT	PF	FD	IP	AS	то	51	BS	BA	+/-	1st FG%	9-28	32.1%
11	Lat Mayen	F	18:12	0-4	0-4	0-0	0	0	0	0	0	0	0	1	0	0	0	8	3PT%	2-13	15.4%
13	Derrick Walker	F	19:39	2-2	0-0	3-4	3	5	8	4	4	7	0	2	1	2	0	11	FT%	7-13	53.8%
1	Alonzo Verge Jr.	G	30:26	4-16	0-4	5-8	0	1	1	1	6	13	7	3	4	0	0	17	2 nd FG%	13-26	50.0%
2	Trey McGowens	G	32:50	2-5	0-0	4-6	0	9	9	2	6	8	2	2	0	1	0	-1	3PT%	2-9	22.2%
5	Bryce McGowens	G	35:42	9-13	4-7	7-9	1	4	5	2	7	29	1	1	0	1	0	15	FT%	19-23	82.6%
0	C.J. Wilcher		18:48	1-4	0-3	1-2	1	3	4	0	1	3	0	1	1	0	0	-3	GM FG%	22-54	40.7%
30	Keisei Tominaga		10:08	0-2	0-2	0-0	1	1	2	0	0	0	0	0	0	0	0	-9	3PT%	4-22	18.2%
32	Wilhelm Breidenbach		16:59	1-3	0-1	1-1	1	2	3	5	2	3	0	1	1	1	0	3	FT%	26-36	72.2%
23	Keon Edwards		02:16	0-1	0-1	0-0	0	0	0	2	0	0	0	0	0	0	0	-2	Dead	Ball Rebo	unds: 3, 0
35	Eduardo Andre		15:00	3-4	0-0	5-6	2	5	7	0	4	11	0	0	1	1	1	6			
Tear	n						1	0	1			0		0							
Tota	als			22-54	4-22	26-36	10	30	40	16	30	74	10	11	8	6	1	9			
										Tac	hni	al E	oule	· M/c/	2000	one 1	nd -	0.27			

A	+/-	1	st FG%	9-28	32.1%
0	8	Ш	3PT%	2-13	15.4%
0	11	Ш	FT%	7-13	53.8%
0	17	2	nd FG%	13-26	50.0%
0	-1	Ш	3PT%	2-9	22.2%
0	15	Ш	FT%	19-23	82.6%
0	-3	C	M FG%	22-54	40.7%
0	-9	Ш	3PT%	4-22	18.2%
0	3	L	FT%	26-36	72.2%
0	-2		Dead	Ball Rebo	unds: 3, 0
1	6				
_	_	ĺ			

					Techni	cal Fouls:	McG	owens	2 nd 19
	SHSU	NEB	Points from	SHSU	NEB	Period I	w Po	riod S	coring
Biggest lead	10 (1 st 7:22)	11 (2 nd 0:35)	Turnovers	8	18	i criou i	1st	2nd	TOT
Best Scoring Run	9 (1 st 8:28)	9 (2 nd 11:00)	Paint	24	36				
Lead Changes		4	Second Chance	14	14	SHSU	32	33	65
Times Tied		4	Fast Breaks	2	6	NEB	27	47	74
Time with Lead	21:05	16:40	Bench	12	17	NEB	27	47	/4
Game Notes: Floo warnin	n SamHnuston #4	In 2nd half 11:58 A							

CREIGHTON 77, NEBRASKA 69



Official Basketball Box Score - Final **Creighton at Nebraska** 11/16/21 Phnacle Bank Arena, Lincoln Nebraska vs Creighton

	ī. <u> </u>		_														-				,,
Creiç	hton - 77		R	ecord: 3			_			_		_	_		_			_			
				FG	3P	FT	Re	bou	ınds	Fo	uls	TD	40	то	СТ	Blo	cks	.,	Shooti	ng By Po	∍riod
NO.	Name		Min	M-A	M-A	M-A	OR	DR	TOT	PF	FD	IP	AS	10	31	BS	BA	+/-	1st FG%	15-29	51.7%
24	Arthur Kaluma	F	12:07	2-3	0-0	0-1	0	0	0	3	1	4	0	2	0	1	0	2	3PT%	4-11	36.4%
44	Ryan Hawkins	F	36:22	5-10	3-7	2-2	6	4	10	3	1	15	5	0	1	2	1	7	FT%	6-11	54.5%
11	Ryan Kalkbrenner	С	26:50	5-9	0-0	2-4	4	5	9	1	3	12	1	1	0	3	2	12	2 nd FG%	13-31	41.9%
2	Ryan Nembhard	G	33:24	6-11	4-5	6-9	1	4	5	3	8	22	5	5	2	0	0	6	3PT%	6-12	50.0%
5	Alex O'Connell	G	36:55	5-14	2-8	1-2	0	9	9	0	1	13	2	4	1	0	0	8	FT%	5-9	55.6%
1	KeyShawn Feazell		10:56	1-3	0-0	0-1	0	3	3	1	2	2	1	0	0	0	1	-3	GM FG%	28-60	46.7%
4	Shereef Mitchell		16:38	2-6	0-1	0-0	0	2	2	2	1	4	0	4	0	0	1	6	3PT%	10-23	43.5%
23	Trey Alexander		26:48	2-4	1-2	0-1	0	8	8	1	1	5	2	0	1	1	0	2	FT%	11-20	55.0%
Tea	n						2	2	4			0		0					Dead	Ball Rebo	ounds: 1, 0
Tota	nls			28-60	10-23	11-20	13	37	50	14	18	77	16	16	5	7	5	8			

	ıska - 69		ru:	cord: 1- FG	3P	FT	Re	hou	nds	Fo	uls					Blo	cks		Shooti	ng By Pe	riod
NO.	Name		Min	M-A	M-A	M-A				PF		TP	AS	то	ST	BS	BA	+/-	1st FG%	12-36	33.39
11	Lat Mayen	F	20:40	2-6	2-4	3-5	0	5	5	4	2	9	0	1	0	0	1	-1	3PT%	8-15	53.39
13	Derrick Walker	F	18:41	0-2	0-0	0-0	3	2	5	2	0	0	3	1	0	2	1	-3	FT%	4-5	809
1	Alonzo Verge Jr.	G	22:19	5-15	0-1	0-0	1	4	5	2	3	10	4	1	1	0	1	-13	2 nd FG%	14-34	41.2
2	Trey McGowens	G	09:42	0-2	0-0	2-2	2	1	3	0	1	2	2	1	1	1	1	-9	3PT%	2-11	18.2
5	Bryce McGowens	G	28:44	3-10	0-3	0-0	0	5	5	3	0	6	0	1	0	0	0	-7	FT%	3-4	75
32	Wilhelm Breidenbach		17:11	1-5	1-3	0-0	0	2	2	3	1	3	2	0	0	2	0	-7	GM FG%	26-70	37.1
0	C.J. Wilcher		31:56	6-11	3-6	0-0	1	3	4	1	2	15	1	1	2	0	1	-3	3PT%	10-26	38.5
30	Keisei Tominaga		10:20	0-2	0-1	0-0	0	0	0	0	1	0	0	0	1	0	1	0	FT%	7-9	77.8
35	Eduardo Andre		12:36	1-5	0-0	2-2	0	3	3	1	1	4	0	1	1	0	1	-13	Dead	Ball Rebo	unds: 0
10	Kobe Webster		22:48	8-11	4-7	0-0	0	1	1	2	3	20	2	0	2	0	0	9			
23	Keon Edwards		05:03	0-1	0-1	0-0	1	1	2	0	0	0	1	0	1	0	0	7			
Tear	n						1	0	1			0		0							
Tota	ls			26-70	10-26	7-9	9	27	36	18	14	69	15	7	9	5	7	-8			

iotais		20-70	10-20	1-9	ก	21	30	10	+ 09	13	-	9 0	' '	L
										Т	echr	nical F	ouls: N	IC
I	CRE	NEB	Poin	ts fro	om		CRE	NEB	Pe	riod	by P	eriod \$	Scorin	a
Biggest lead	19 (1 st 10:27)			ove	s		7	24	1 🗎		1st	_	TOT	2
Best Scoring Run	13 (1 st 15:10)	9 (1 st 4:42)	Pain	t			34	30		RE		37	77	
Lead Changes	1	1	Seco			nce	12	9	-	KE	40	31	"	
Times Tied	1	1	Fast		ıks		10	8	N	EB	36	33	69	Ī
Time with Lead	37:09	01:27	Ben	ch			11	42	14	LD	3	33	09	

NEBRASKA 78, IDAHO STATE 60



Official Basketball Box Score - Final Idaho St. at Nebraska

Officials: Lewis Garrison, Brian McNutt, Steve Honacki

daho	St 60		Re	cord: 1-	3													
				FG	3P	FT	Re	bοι	ınds	Fo	uls	ΤP	AS	τ0	ОТ.	Blo	cks	+/
NO.	Name		Min	M-A	M-A	M-A	OR	DR	TOT	PF	FD	IP	AS	10	51	BS	BA	+/
13	Daxton Carr	F	28:11	2-5	2-5	0-0	0	2	2	3	0	6	1	0	1	0	0	-2
25	Brayden Parker	С	27:48	3-5	0-2	1-2	0	3	3	3	2	7	3	1	1	1	0	-2
2	Tarik Cool	G	30:54	4-6	2-3	0-1	0	3	3	3	2	10	1	5	1	0	0	-2
5	Austin Smellie	G	31:04	3-10	2-6	4-4	1	3	4	1	6	12	3	2	2	0	1	-2
20	Robert Ford III	G	32:12	4-9	3-8	2-3	0	3	3	0	4	13	0	3	0	0	0	-1
0	AJ Burgin		02:34	1-2	1-2	1-2	1	0	1	0	1	4	0	1	0	0	0	-<
32	Zach Visentin		10:53	0-2	0-0	0-0	1	0	1	0	1	0	0	0	0	0	0	-2
22	Jared Rodriguez		10:30	1-2	1-2	0-0	1	2	3	2	1	3	0	1	0	0	0	4
4	Emmit Taylor III		10:47	1-7	1-7	0-0	0	1	1	2	0	3	1	0	0	0	0	-<
1	Liam Sorensen		05:14	0-1	0-1	0-0	0	1	1	0	0	0	1	1	0	0	0	3
3	Malik Porter		04:37	1-1	0-0	0-2	2	0	2	0	1	2	1	1	0	1	0	1
14	Kyle Karstetter		01:19	0-1	0-1	0-0	0	0	0	0	0	0	0	0	0	0	0	4
24	Pablo Tamba		01:19	0-0	0-0	0-0	0	1	1	0	0	0	0	0	0	0	0	4
34	Gedeon Buzangu		01:19	0-0	0-0	0-0	0	0	0	0	0	0	0	0	0	0	0	4
44	Louis Stormark		01:19	0-0	0-0	0-0	1	0	1	0	0	0	0	0	0	0	0	4
Tear	n			•	•		3	2	5			0		0				
Tota	ls			20-51	12-37	8-14	10	21	31	14	18	60	11	15	5	2	1	-1
													Te	echr	ical	Fou	ls::N	OI

Shooti	ng By Pe	riod
1st FG%	11-26	42.3%
3PT%	7-19	36.8%
FT%	2-2	100%
2 nd FG%	9-25	36.0%
3PT%	5-18	27.8%
FT%	6-12	50%
GM FG%	20-51	39.2%
3PT%	12-37	32.4%
FT%	8-14	57.1%
Dead	Ball Rebo	unds: 2, 0

lebra	ska - 78		Red	ord: 2-2	2													
				FG	3P	FT	Re	bou	nds	Fo	uls	тп	AS	то	от	Blo	cks	+/-
NO.	Name		Min	M-A	M-A	M-A	OR	DR	TOT	PF	FD	11-	AS	10	31	BS	BA	+/-
11	Lat Mayen	F	18:12	3-7	2-5	0-0	0	2	2	0	0	8	2	0	1	0	0	6
13	Derrick Walker	F	20:35	5-5	0-0	4-5	0	3	3	2	5	14	0	2	0	0	0	13
23	Keon Edwards	F	15:16	1-1	0-0	0-0	0	0	0	1	0	2	0	0	0	0	0	-5
1	Alonzo Verge Jr.	G	20:53	5-10	1-2	0-0	0	4	4	3	1	11	4	1	2	0	0	3
5	Bryce McGowens	G	26:40	3-6	0-1	0-0	1	6	7	1	2	6	3	1	1	1	0	16
0	C.J. Wilcher		23:25	4-5	2-3	0-0	2	2	4	1	0	10	2	2	3	0	0	24
10	Kobe Webster		28:29	3-6	0-0	1-1	0	3	3	3	2	7	5	0	1	0	0	24
30	Keisei Tominaga		16:59	4-7	1-4	2-3	0	1	1	1	2	11	0	0	0	0	0	14
32	Wilhelm Breidenbach		16:27	3-6	2-5	1-2	1	2	3	3	2	9	2	0	0	0	0	19
14	Trevor Lakes		05:13	0-2	0-2	0-0	0	1	-1	1	0	0	0	0	0	0	1	-8
35	Eduardo Andre		05:13	0-2	0-1	0-0	2	0	2	2	0	0	0	2	0	0	1	-8
4	Jackson Cronin		01:19	0-0	0-0	0-0	0	0	0	0	0	0	0	0	0	0	0	-4
15	Chris McGraw		01:19	0-0	0-0	0-0	0	0	0	0	0	0	0	0	0	0	0	-4
Tean	n		•		•	•	0	1	1			0		0				
Tota	ls			31-57	8-23	8-11	6	25	31	18	14	78	18	8	8	1	2	18

Shootii	ng By Pe	riod
1 st FG%	17-30	56.7%
3PT%	6-13	46.2%
FT%	1-2	50%
2 nd FG%	14-27	51.9%
3PT%	2-10	20.0%
FT%	7-9	77.8%
GM FG%	31-57	54.4%
3PT%	8-23	34.8%
FT%	8-11	72.7%
Dead	Ball Rebo	unds: 2, 0

							ıe	cnnica	i Fouis:
•	ISU	NEB	Points from	ISH	NEB	Di	D	:	
Biggest lead	3 (1 st 14:36)	26 (2 nd 5:14)		6	25	Period	1st	2nd	TOT
Best Scoring Run	6(1st 14:36)	11(1 st 11:00)	Paint	14	42		-		
Lead Changes		6	Second Chance	8	7	ISU	31	29	60
Times Tied		3	Fast Breaks	1	4	NEB	41	37	78
Time with Lead	02:07	36:49	Bench	12	37	IAED	41	31	70

NEBRASKA 82, SOUTHERN 59



Official Basketball Box Score - Final Southern U. at Nebraska

Game Time: 3:01 PM Game Duration: 1:53 Attendance: 15,255

Officials: Larry Scirotto, Kelly Pfeifer, King Whetstone

	letti 0 33		ecoru. I															
			FG	3P	FT	Re	bou	nds	Fo	uls	тв	40	то	ет	Blo	cks	+/-	ì
NO.	Name	Min	M-A	M-A	M-A	OR	DR	TOT	PF	FD	11	~	10	31	BS	BA	+/-	ì
0	Terrell Williams Jr.	33:57	3-10	0-2	2-2	0	4	4	4	2	8	2	2	2	0	0	-28	ì
12	Damien Sears I	16:20	0-2	0-0	0-0	1	2	3	3	0	0	0	2	0	0	0	-9	ı
3	P.J. Byrd (34:08	1-6	0-2	0-0	1	4	5	2	1	2	6	2	0	0	0	-16	ı
5	Jayden Saddler (30:10	4-12	0-0	0-0	1	4	5	3	4	8	3	3	0	0	1	-20	ı
35	Tyrone Lyons (3 20:04	4-9	1-2	0-0	0	2	2	2	1	9	0	0	1	1	0	-16	ı
22	Brion Whitley	23:45	5-14	4-11	3-3	1	2	3	3	3	17	1	2	1	0	1	-5	ı
2	J'Quan Ewing	23:40	4-7	0-1	2-2	2	3	5	1	3	10	0	4	1	0	1	-14	ı
4	Isaiah Rollins	06:33	0-3	0-2	0-0	0	1	1	3	0	0	0	0	0	0	0	-6	ı
30	Brendon Brooks	08:16	1-1	1-1	1-1	0	0	0	1	3	4	0	0	0	0	0	-5	ı
20	Gavin Harris	03:07	0-1	0-0	1-2	0	0	0	1	1	1	0	1	0	0	0	4	ı
Tear	n					2	0	2			0		0					ı
Tota	als		22-65	6-21	9-10	8	22	30	23	18	59	12	16	5	1	3	-23	ì

Shooti	ng By Pe	eriod
1st FG%	10-30	33.3%
3PT%	1-7	14.3%
FT%	1-1	100%
2 nd FG%	12-35	34.3%
3PT%	5-14	35.7%
FT%	8-9	88.9%
GM FG%	22-65	33.8%
3PT%	6-21	28.6%
FT%	9-10	90.0%

L	2 nd FG%	12-35	34.3%
L	3PT%	5-14	35.7%
1	FT%	8-9	88.9%
1	GM FG%	22-65	33.8%
1	3PT%	6-21	28.6%
ı	FT%	9-10	90.0%
1	Dead	Ball Reb	ounds: 1, 0

													Т	echr	nical	Fou	ls: N	ONE			
Nebra	aska - 82		Re	cord: 3	-2																
				FG	3P	FT	Re	bou	nds	Fo	uls	TD	46	то	СТ	Blo	cks	+/-	Shooti	ng By Po	eriod
NO.	Name		Min	M-A	M-A	M-A	OR	DR	TOT	PF	FD	IP	AS	10	31	BS	BA	+/-	1st FG%	13-28	46.4%
11	Lat Mayen	F	17:07	1-4	0-3	0-0	0	1	1	1	0	2	0	1	0	0	0	9	3PT%	1-14	7.1%
13	Derrick Walker	F	22:46	7-8	0-0	1-2	0	4	4	3	3	15	3	2	0	2	0	21	FT%	12-13	92.3%
23	Keon Edwards	F	10:24	0-2	0-2	0-0	0	1	1	1	0	0	0	2	0	0	0	-4	2nd FG%	14-23	60.9%
1	Alonzo Verge Jr.	G	24:53	4-5	0-0	6-6	0	6	6	1	3	14	4	4	0	0	0	23	3PT%	3-9	33.3%
5	Bryce McGowens	G	30:35	4-9	0-4	10-10	1	10	11	4	8	18	4	4	2	1	1	24	FT%	12-17	70.6%
0	C.J. Wilcher		25:21	1-3	1-3	0-0	0	2	2	2	0	3	4	1	0	0	0	22	GM FG%	27-51	52.9%
10	Kobe Webster		19:03	1-4	1-3	3-4	1	1	2	0	2	6	1	0	2	0	0	9	3PT%	4-23	17.4%
30	Keisei Tominaga		11:01	3-6	2-5	3-4	0	2	2	1	2	11	0	0	0	0	0	8	FT%	24-30	80.0%
32	Wilhelm Breidenbach		19:11	2-4	0-2	0-2	0	4	4	3	1	4	1	1	0	0	0	5	Dead	Ball Rebo	ounds: 5, 0
35	Eduardo Andre		12:59	4-5	0-0	0-0	1	1	2	2	3	8	1	0	0	0	0	7			
14	Trevor Lakes		03:13	0-1	0-1	1-2	0	0	0	0	1	1	0	0	0	0	0	-1			
4	Jackson Cronin		02:25	0-0	0-0	0-0	0	1	1	0	0	0	0	0	0	0	0	-5			
15	Chris McGraw		01:02	0-0	0-0	0-0	0	0	0	0	0	0	0	0	0	0	0	-3			
Tear	n						0	2	2			0		0							
Tota	als			27-51	4-23	24-30	3	35	38	18	23	82	18	15	4	3	1	23			
										_			-			-		01/5			

SOU NEB

0 (1 st 20:00) 28 (2 nd 2:34) Best Scoring Run 7 (2 nd 17:08) 9 (2 nd 13:35)

 Lead Changes
 0

 Times Tied
 1

 Time with Lead
 00:00
 39:30

I	0-2	0-2	0	4	4	3	1	4	1	1	0	0	0	5	Dead Ball Reb
۱	0-0	0-0	1	1	2	2	3	8	1	0	0	0	0	7	
I	0-1	1-2	0	0	0	0	1	1	0	0	0	0	0	-1	
l	0-0	0-0	0	1	1	0	0	0	0	0	0	0	0	-5	
I	0-0	0-0	0	0	0	0	0	0	0	0	0	0	0	-3	
			0	2	2			0		0					
I	4-23	24-30	3	35	38	18	23	82	18	15	4	3	1	23	
									Т	echr	ical	Fo	uls: N	ONE	
ı	Doi	nts fro	m	_	SOU	NE	ы							,	
ı	FU	IIIS II U	••••		300	Ľ	ь	Per	ıoa	by P	erio	a 5	coring	3	
l		nover	S		6	23				1st	2n	d	TOT	1	
l	Pai	nt			20	46		~		-00	0-			1	
l	Se	cond C	har	ice	3	4		SC	טע	22	37	1	59		
l	Fas	st Brea	ks		5	13		NE	j	39	43		82	1	
l	Be	nch			32	33		INE	:Б	39	40	٠	02		

NEBRASKA 79, TENNESSEE STATE 73

Official Basketball Box Score - Final **Tennessee St. at Nebraska** 11/23/21 Phnacle Bank Arena, Lincoh Nebraska vs. Tennessee State

Tenn	essee St 73		Re	cord: 1	-4																
				FG	3P	FT	Re	bou	nds	Fo	uls	ΤD	40	то	ст	Blo	cks	+/-	Shooti	ng By Pe	riod
NO.	Name		Min	M-A	M-A	M-A	OR	DR	TOT	PF	FD	IP	AS	10	31	BS	BA	- /-	1st FG%	13-32	40.6%
4	Christian Brown	F	17:22	1-3	1-3	0-0	0	1	1	1	0	3	0	1	1	0	0	-16	3PT%	10-19	52.6%
11	Kassim Nicholson	F	34:24	6-13	1-4	0-0	5	5	10	3	2	13	1	2	0	0	0	-2	FT%	5-7	71.4%
24	Jalen Dupree	F	15:37	1-5	0-2	0-0	1	5	6	3	1	2	1	1	1	0	0	-14	2 nd FG%	13-32	40.6%
1	Marcus Fitzgerald Jr.	G	26:16	3-7	2-5	1-6	0	2	2	1	3	9	1	4	1	0	0	-25	3PT%	3-14	21.4%
21	Kenny Cooper	G	34:55	3-5	2-2	1-2	0	3	3	3	1	9	8	1	0	1	0	1	FT%	3-8	37.5%
2	Carlos Marshall, Jr.		22:34	2-11	1-6	4-4	0	0	0	5	2	9	1	1	0	0	2	4	GM FG%	26-64	40.6%
23	Emmanuel Dowuona		20:41	2-5	0-0	1-2	4	7	11	2	2	5	0	1	0	1	0	4	3PT%	13-33	39.4%
20	Dedric Boyd		20:36	8-15	6-11	1-1	0	2	2	2	2	23	1	0	0	0	0	12	FT%	8-15	53.3%
15	Hercy Miller		03:57	0-0	0-0	0-0	0	0	0	0	0	0	1	1	0	0	0	1	Dead	Ball Rebo	unds: 4,
44	David Acosta		03:38	0-0	0-0	0-0	0	0	0	1	0	0	1	0	0	0	0	5			
Tear	n	_					2	0	2			0		1							
Tota	ıls			26-64	13-33	8-15	12	25	37	21	13	73	15	13	3	2	2	-6			
						•	_			_			т	ach	nical	For	le· N	ONE			

													Т	echi	nical	Fou	ıls: N	IONE		
Nebra	ıska - 79		Re	ecord: 4	-2															
				FG	3P	FT	Re	bοι	ınds	Fo	uls	ΤP	•	то	~=	Blo	cks	+/-	Shooti	ng By Pe
NO.	Name		Min	M-A	M-A	M-A	OR	DR	TOT	PF	FD	IP	AS	10	51	BS	BA	+/-	1st FG%	15-29
11	Lat Mayen	F	35:49	1-4	1-4	2-2	1	4	5	2	2	5	2	1	1	1	0	12	3PT%	3-14
13	Derrick Walker	F	29:30	7-7	0-0	2-6	0	6	6	3	3	16	0	1	0	1	0	18	FT%	5-8
23	Keon Edwards	F	09:18	1-4	0-3	0-0	0	2	2	1	1	2	0	0	1	0	0	14	2nd FG%	13-24
1	Alonzo Verge Jr.	G	32:47	7-11	1-3	3-7	1	4	5	0	6	18	10	2	3	0	1	2	3PT%	3-11
5	Bryce McGowens	G	31:28	5-10	1-5	7-8	1	5	6	1	6	18	4	3	1	0	1	7	FT%	12-19
0	C.J. Wilcher		26:46	5-10	3-7	2-2	0	4	4	1	2	15	1	1	0	0	0	-12	GM FG%	28-53
32	Wilhelm Breidenbach		09:23	0-2	0-1	0-0	0	0	0	3	0	0	0	0	0	0	0	-14	3PT%	6-25
35	Eduardo Andre		05:09	0-0	0-0	1-2	1	0	1	1	1	1	0	1	0	0	0	-5	FT%	17-27
30	Keisei Tominaga		08:00	1-4	0-2	0-0	0	0	0	0	0	2	0	0	0	0	0	0	Dead	Ball Rebo
10	Kobe Webster		11:50	1-1	0-0	0-0	0	3	3	1	0	2	1	1	0	0	0	8		
Tear	n						2	1	3			0		0						
Tota	ls			28-53	6-25	17-27	6	29	35	13	21	79	18	10	6	2	2	6		
				•	•								Т	echi	nical	For	le: N	ONE		

	TSU	NEB	D	TO!!	NED	_			
Biggest lead	1 (1 St 2-18)	10 (1 st 16:11)	Points from		NEB	Period	,		
	,	,	i ui iiovei a	12	21		1st	2nd	TOT
Best Scoring Run	9 (1 st 13:21)	9 (1 st 16:11)		18	34	TSU	41	32	73
ead Changes		10	Second Chance	11	9	130	41	32	13
imes Tied		7	Fast Breaks	5	9	NEB	38	41	79
ime with Lead	07:24	28:50	Bench	37	20	INEB	38	41	19

NEBRASKA 83, SOUTH DAKOTA 70



Biggest lead

Sout	h Dakota - 70		Re	cord: 4															_			
				FG	3P	FT	Re	bου	ınds	Fo	uls	TP	AS	то	ст	Blo	cks	+/-		Shootii	ng By Pe	eriod
NO.	. Name		Min	M-A	M-A	M-A	OR	DR	TOT	PF	FD	IP	AS	10	31	BS	BA	+ /-	1	st FG%	12-27	44.49
12	Hunter Goodrick	F	29:58	2-2	0-0	2-7	2	5	7	3	5	6	3	3	1	0	0	-4		3PT%	6-13	46.29
34	Tasos Kamateros	F	25:13	3-6	2-4	0-0	1	4	5	0	2	8	3	1	1	0	1	-20	L	FT%	5-7	71.4
3	Xavier Fuller	G	31:54	2-11	1-2	3-6	2	5	7	4	6	8	0	5	1	0	1	-15	2	nd FG%	13-32	40.6
5	Kruz Perrott-Hunt	G	37:06	7-17	4-9	1-1	0	6	6	4	1	19	3	3	1	1	1	-11		3PT%	6-12	50.0
11	Mason Archambault	G	23:51	4-10	4-9	0-0	0	2	2	5	1	12	3	1	3	0	0	4		FT%	3-9	33.3
0	Boogie Anderson		20:01	0-5	0-0	0-0	0	1	1	0	0	0	1	1	0	0	1	-15	G	M FG%	25-59	42.4
25	Damani Hayes		13:24	2-2	0-0	0-0	4	1	5	1	0	4	1	0	1	0	0	-11		3PT%	12-25	48.0
20	Max Burchill		06:23	1-2	1-1	0-0	1	0	1	1	0	3	1	0	0	0	0	-4	L	FT%	8-16	50.0
24	Kanon Koster		00:45	0-0	0-0	0-0	0	1	1	0	0	0	0	0	0	0	0	2		Dead I	Ball Rebo	unds:
32	Nikola Zizic		11:25	4-4	0-0	2-2	1	2	3	3	1	10	1	2	0	0	0	9				
Tea	m						2	0	2			0		2								
Tota	als			25-59	40.05	0.40																
				20-09	12-25	8-16	13	27	40	21	16	70	16	18	8	1	4	-13				
				25-59	12-25	8-16	13	27	40	21	16	70		18 echr	_	Fou	-					
lebr	aska - 83		Re	20-09 cord: 5		8-16	13	27	40	21	16	70			_	Fou	-					
lebr	aska - 83		Re			8-16 FT			40 inds	Fo:			Т	echr	nical		-	ONE	Г	Shootii	ng By Pe	eriod
	aska - 83 . Name		Re	cord: 5	-2		Re	bou			uls	70 TP	Т		nical		ls: N		1	Shootii	ng By Pe	eriod 48.3
		F		cord: 5	-2 3P	FT	Re	bou	ınds	Fo	uls		Т	echr	nical	Blo	ls: N	ONE	1			48.3 40.0
NO.	. Name	F	Min	FG M-A	-2 3P M-A	FT M-A	Re	bou	inds TOT	Fo	uls FD	TP	AS	TO	st	Blo	ls: N	ONE +/-	1	st FG%	14-29	48.3
NO .	. Name Lat Mayen		Min 14:24	FG M-A	-2 3P M-A 0-0	FT M-A 0-0	Re or	bou DR	inds TOT 4	For PF	uls FD	TP	AS 1	TO 2	ST 0	BIG BS	ls: N	+/- 6	ľ	st FG% 3PT%	14-29 4-10	48.3 40.0
NO. 11 13	. Name Lat Mayen Derrick Walker		Min 14:24 19:21 11:54	FG M-A 1-2 6-7	-2 3P M-A 0-0 0-0	FT M-A 0-0 1-1	Re OR 0	DR 4	inds TOT 4	For PF 4	uls FD 1	TP 2 13	AS 1 0	TO 2 1	ST 0 1	BIG BS 1	ls: N	+/- 6 5	ľ	ST FG% 3PT% FT% and FG% 3PT%	14-29 4-10 11-13 14-32 5-13	48.3 40.0 84.6 43.8 38.5
NO. 11 13	. Name Lat Mayen Derrick Walker Keon Edwards	F	Min 14:24 19:21 11:54 16:17	FG M-A 1-2 6-7 0-3	-2 3P M-A 0-0 0-0 0-3	FT M-A 0-0 1-1 0-0	Re OR 0 1	DR 4 4	TOT 4 5 1	For PF 4 1 0	uls FD 1 1	TP 2 13 0	1 0 0	TO 2 1 0	ST 0 1	Blo BS 1 1	Is: N	+/- 6 5 -3	ľ	ST FG% 3PT% FT% and FG%	14-29 4-10 11-13 14-32 5-13 7-13	48.3 40.0 84.6 43.8 38.5 53.8
11 13 23 1	Lat Mayen Derrick Walker Keon Edwards Alonzo Verge Jr.	F F G	Min 14:24 19:21 11:54 16:17	FG M-A 1-2 6-7 0-3 1-7	-2 3P M-A 0-0 0-0 0-3 0-3	FT M-A 0-0 1-1 0-0 1-1	Re OR 0 1 0	DR 4 4 1	101 4 5 1 2	For PF 4 1 0 2	1 1 0 2	TP 2 13 0 3	AS 1 0 0 5	TO 2 1 0 2	ST 0 1 0 1	Blo BS 1 1	Is: N	+/- 6 5 -3 3	2	st FG% 3PT% FT% and FG% 3PT% FT%	14-29 4-10 11-13 14-32 5-13 7-13 28-61	48.3 40.0 84.6 43.8 38.5 53.8 45.9
11 13 23 1	. Name Lat Mayen Derrick Walker Keon Edwards Alonzo Verge Jr. Bryce McGowens	F F G	Min 14:24 19:21 11:54 16:17 33:30	FG M-A 1-2 6-7 0-3 1-7 6-12	-2 3P M-A 0-0 0-0 0-3 0-3 2-5	FT M-A 0-0 1-1 0-0 1-1 8-10	Re OR 0 1 0 0 2	DR 4 4 1 2 6	100 to 10	For PF 4 1 0 2 1	1 1 0 2 6	TP 2 13 0 3 22	1 0 0 5 4	TO 2 1 0 2 4	ST 0 1 0 1	BIC BS 1 1 0 0	Is: Nocks BA 0 0 1	+/- 6 5 -3 3	2	3PT% FT% nd FG% 3PT% FT% MM FG% 3PT%	14-29 4-10 11-13 14-32 5-13 7-13 28-61 9-23	48.3 40.0 84.6 43.8 38.5 53.8 45.9 39.1
11 13 23 1 5	. Name Lat Mayen Derrick Walker Keon Edwards Alonzo Verge Jr. Bryce McGowens C.J. Wilcher	F F G	Min 14:24 19:21 11:54 16:17 33:30 19:59	FG M-A 1-2 6-7 0-3 1-7 6-12 2-6	-2 3P M-A 0-0 0-0 0-3 0-3 2-5 1-3	FT M-A 0-0 1-1 0-0 1-1 8-10 0-0	Re OR 0 1 0 0 2 3	DR 4 4 1 2 6 1	10T 4 5 1 2 8 4	For PF 4 1 0 2 1	1 1 0 2 6 0	TP 2 13 0 3 22 5	1 0 0 5 4 2	TO 2 1 0 2 4	ST 0 1 0 1 1 0 0	BIC BS 1 1 0 0 1	0 0 0 0 0	+/- 6 5 -3 3 10 7	2	3PT% FT% and FG% 3PT% FT% M FG% 3PT% FT%	14-29 4-10 11-13 14-32 5-13 7-13 28-61	48.: 40.: 84.: 43.: 38.: 53.: 45.: 39.: 69.:

ebra	ıska - 83		Re	cord: 5														_
				FG	3P	FT	Re	bou	nds	Fo	uls	TP	۸0	то	ет	Blo	cks	+
NO.	Name		Min	M-A	M-A	M-A	OR	DR	TOT	PF	FD	11-	~	10	31	BS	BA	ľ
11	Lat Mayen	F	14:24	1-2	0-0	0-0	0	4	4	4	1	2	1	2	0	1	0	(
13	Derrick Walker	F	19:21	6-7	0-0	1-1	1	4	5	1	1	13	0	1	1	1	0	4
23	Keon Edwards	F	11:54	0-3	0-3	0-0	0	1	1	0	0	0	0	0	0	0	0	
1	Alonzo Verge Jr.	G	16:17	1-7	0-3	1-1	0	2	2	2	2	3	5	2	1	0	0	
5	Bryce McGowens	G	33:30	6-12	2-5	8-10	2	6	8	1	6	22	4	4	1	1	1	1
0	C.J. Wilcher		19:59	2-6	1-3	0-0	3	1	4	1	0	5	2	0	0	1	0	
10	Kobe Webster		28:38	3-10	1-3	2-3	0	0	0	1	2	9	3	0	0	0	0	1
32	Wilhelm Breidenbach		20:53	0-0	0-0	3-5	1	4	5	2	6	3	1	1	5	0	0	;
35	Eduardo Andre		11:48	1-2	0-0	1-4	2	3	5	2	2	3	0	0	0	0	0	-
30	Keisei Tominaga		22:14	8-11	5-6	2-2	0	0	0	2	1	23	2	0	2	0	0	1
4	Jackson Cronin		00:31	0-1	0-0	0-0	0	0	0	0	0	0	0	0	0	0	0	(
15	Chris McGraw		00:31	0-0	0-0	0-0	0	0	0	0	0	0	0	0	0	0	0	(
Tear	n						0	1	1			0		0				
Γota	ls			28-61	9-23	18-26	9	26	35	16	21	83	18	10	10	4	1	1

	USD	NEB	
Biggest lead	6 (1 st 9:09)	23 (2 nd 4:50)	Points from Turnovers
Best Scoring Run	13 (1 st 12:08)	15 (2 nd 6:25)	Paint
Lead Changes	, ,		Second Char
Times Tied		1	Fast Breaks
Time with Lead	05:59	31:31	Bench

			Т	echni	ical Fo	uls: NO
oints from	USD	NEB	Period	by Pe	eriod S	coring
urnovers	7	24		1st	2nd	TOT
Paint	26	36	USD	35	35	70
Second Chance	20	5	USD	33	35	70
ast Breaks	4	6	NEB	43	40	83
Bench	17	43	NED	43	40	63

NC STATE 104, NEBRASKA 100 (40T)



Official Basketball Box Score - Final **Nebraska at NC State** 12/01/21 PNC Arena, Raleigh 2021-22 Men's Basketball

Officials: Ted Valentine, Bill Covington Jr., Tony Henderson

lebra	ska - 100		Re	cord: 5-	_														_			
				FG	3P	FT	Re	bou	nds	Fo	uls	TP	۸.	то	ст	Blo	cks	+/-		Shootii	ng By Pe	riod
NO.	Name		Min	M-A	M-A	M-A	OR	DR	TOT	PF	FD	11-	AS	10	31	BS	BA	+/-	1	st FG%	16-28	57.19
11	Lat Mayen	F	16:10	3-7	2-6	0-0	1	3	4	4	0	8	1	2	1	0	1	-1		3PT%	3-11	27.39
13	Derrick Walker	F	49:44	5-8	0-0	2-2	4	9	13	4	1	12	4	3	2	2	-1	-2		FT%	4-4	1009
23	Keon Edwards	F	04:46	0-1	0-1	0-0	1	0	1	0	0	0	0	0	0	0	0	-7	2	nd FG%	13-35	37.19
1	Alonzo Verge Jr.	G	53:53	11-22	0-0	3-4	1	8	9	5	3	25	11	5	3	0	4	5		3PT%	4-14	28.69
5	Bryce McGowens	G	57:55	9-23	1-5	5-7	2	7	9	3	8	24	0	0	0	1	4	-4		FT%	1-1	1009
0	C.J. Wilcher		37:38	1-8	0-7	0-0	0	4	4	5	1	2	2	0	2	0	0	5	:0	OT FG%	11-33	33.3%
30	Keisei Tominaga		43:27	5-14	5-11	1-1	1	1	2	1	2	16	0	2	2	0	1	-2		3PT%	2-12	16.79
32	Wilhelm Breidenbach		14:33	3-6	0-3	0-1	1	1	2	5	2	6	0	2	1	1	0	-1		FT%	6-10	609
10	Kobe Webster		21:54	3-7	1-4	0-0	0	0	0	2	1	7	0	1	0	0	0	-13	G	M FG%	40-96	41.7%
Tear	n						3	2	5			0		1						3PT%	9-37	24.3%
Tota	ls			40-96	9-37	11-15	14	35	49	29	18	100	18	16	11	4	11	-4		FT%	11-15	73.3%
												Tech	nical	Fo	ıls:N	Лау	en 2 ⁿ	d6:09		Dead	Ball Rebo	unds: 1,

											Tech	nica	Fou	ıls:N	Лауе	n 2 ⁿ	^d 6:09	Dead	Dall Neut	ounus: 1, t
NC State - 104		Re	cord: 6-	1																
			FG	3P	FT	Re	bou	nds	Fo	uls	TP	•	то		Blo	cks		Shooti	ng By Pe	eriod
NO. Name		Min	M-A	M-A	M-A	OR	DR	TOT	PF	FD	IP	AS	10	31	BS	BA	+/-	1st FG%	13-31	41.9%
4 Jericole Hellems	F	49:56	5-18	2-8	3-5	2	5	7	5	4	15	4	4	0	0	0	-10	3PT%	4-11	36.4%
21 Ebenezer Dowuona	F	46:02	2-2	0-0	0-0	5	3	8	3	0	4	0	0	2	8	0	10	FT%	8-9	88.9%
1 Dereon Seabron	G	56:34	11-21	0-2	17-20	7	12	19	4	11	39	4	7	2	0	2	-6	2 nd FG%	11-31	35.5%
3 Cam Hayes	G	25:01	5-14	0-6	3-3	1	3	4	1	3	13	2	2	1	0	0	-2	3PT%	1-13	7.7%
14 Casey Morsell	G	31:43	5-11	2-5	2-3	1	3	4	2	2	14	0	1	2	1	1	8	FT%	9-15	60%
11 Jaylon Gibson		04:47	0-2	0-0	0-0	0	0	0	0	0	0	0	1	0	0	1	-9	:OT FG%	9-28	32.1%
0 Terquavion Smith		45:08	3-14	2-10	1-4	3	8	11	2	3	9	1	3	0	0	0	10	3PT%	1-11	9.1%
10 Breon Pass		23:38	1-7	0-4	1-2	0	7	7	1	1	3	1	0	1	1	0	8	FT%	15-19	78.9%
24 Ernest Ross		09:11	0-0	0-0	2-2	2	1	3	1	2	2	0	1	0	1	0	3	GM FG%	33-90	36.7%
5 Thomas Allen		08:00	1-1	0-0	3-4	2	1	3	0	2	5	0	0	1	0	0	8	3PT%	6-35	17.1%
Team						2	2	4			0		1					FT%	32-43	74.4%
Totals			33-90	6-35	32-43	25	45	70	19	28	104	12	20	9	11	4	4	Dead	Ball Rebo	ounds: 8, 0
											Tech	nica	I Eo	ıleıl	Javo	e on	de-na			

						Т	ech	nical	Fou	ls:Ha	yes 2	21146:0	9
	NU	ST	Points from	NU	ST		ъ.		l b F				-
Biggest lead	14 (2 nd 9:51)	9 (1 st 10:05)	Turnovers	13	20					erio			TOT
Best Scoring Run	7(2 nd 12:39)	14(2 nd 6:12)	Paint	52	46			_				^	
Lead Changes	1	3	Second Chance	7	22	NU	39	31	4	12	6	8	100
Times Tied	1	4	Fast Breaks	22	21	ST	20	32	4	12	6	12	104
Time with Lead	30:06	20:26	Bench	31	19	31	5	32	4	12	ь	12	104

INDIANA 68, NEBRASKA 55



NO. Name

12 Miller Kopp
23 Trayce Jackson-Davis
25 Race Thompson
0 Xavier Johnson
45 Parker Stewart
1 Rob Phinisse
3 Anthony Leal
53 Tamar Bates
22 Jordan Geronimo
2 Michael Durr
Team

Time with Lead 12:30 24:34

Totals

Official Basketball Box Score - Final **Nebraska at Indiana**

Game Time: 12:00 PM Game Duration: 1:49 Attendance: 17,222

lebra	ska - 55		Rec	ord: 5-4	(0-1)													
				FG	3P	FT	Re	bou	nds	Fo	uls	ΤP	40	то	ст	Blo	cks	+/
NO.	Name		Min	M-A	M-A	M-A	OR	DR	TOT	PF	FD	11	АЗ	10	31	BS	BA	+/-
11	Lat Mayen	F	13:56	1-4	0-2	0-0	0	2	2	2	0	2	1	0	0	0	1	1
13	Derrick Walker	F	23:40	4-5	0-0	0-1	3	1	4	4	2	8	0	1	2	0	0	-7
1	Alonzo Verge Jr.	G	33:09	6-13	1-2	2-2	0	5	5	3	4	15	3	6	0	0	0	-5
5	Bryce McGowens	G	33:04	3-14	1-5	1-1	0	5	5	3	3	8	1	3	1	0	4	-16
30	Keisei Tominaga	G	21:47	2-7	1-5	0-0	0	3	3	1	0	5	0	0	1	0	0	-4
0	C.J. Wilcher		23:48	1-4	1-4	0-0	0	3	3	0	0	3	1	2	1	0	0	-13
10	Kobe Webster		18:04	3-9	1-3	0-0	0	1	1	0	1	7	2	0	2	0	0	-1
35	Eduardo Andre		14:27	1-2	0-0	0-0	1	2	3	1	1	2	1	2	2	0	0	-7
32	Wilhelm Breidenbach		16:51	2-3	0-1	1-1	0	4	4	4	1	5	0	0	0	1	0	-5
23	Keon Edwards		01:14	0-0	0-0	0-0	0	0	0	0	0	0	0	0	0	0	0	2
Tean	1					•	1	1	2			0		0				
Total	s			23-61	5-22	4-5	5	27	32	18	12	55	9	14	9	1	5	-13
													Т	echi	nical	Fou	ls::N	10

Shooti	ng By Pe	eriod
1 st FG%	9-30	30.0%
3PT%	1-10	10.0%
FT%	3-3	100%
2 nd FG%	14-31	45.2%
3PT%	4-12	33.3%
FT%	1-2	50%
GM FG%	23-61	37.7%
3PT%	5-22	22.7%
FT%	4-5	80.0%

1	Shooti	ng By P	eriod
Ш	1 st FG%	9-30	30.0%
1	3PT%	1-10	10.0%
ı	FT%	3-3	100%
ı	2 nd FG%	14-31	45.2%
l	3PT%	4-12	33.3%
ı	FT%	1-2	50%
ı	GM FG%	23-61	37.7%
ı	3PT%	5-22	22.7%
ı	FT%	4-5	80.0%
ı	Dead	Ball Reb	ounds: 0, 0
l			
1			

						2		- 1	U		U							
	23-61	5-22	4-5	5 2	27	32	18 '	12	55	9	14	9	1	5	-13			
										Te	echn	ical	Foul	s::N	ONE			
Re	cord: 7-	1 (1-0)																
	FG	3P	FT	Re	eboι	ınds	Fo	uls	TP	40	то	ST	Blo	cks	+/-	Shooti	ng By Pe	eriod
lin	M-A	M-A	M-A	OR	DR	TOT	PF	FD	IP	AS	10	31	BS	BA	+/-	1st FG%	11-30	36.7%
:53	0-5	0-2	0-0	1	2	3	1	1	0	3	4	0	0	1	0	3PT%	4-12	33.3%
:22	5-11	0-0	4-5	0	7	7	1	4	14	0	4	3	4	0	6	FT%	0-0	0%
:06	5-9	0-2	1-2	2	9	11	1	4	11	2	0	1	1	0	12	2 nd FG%	12-27	44.4%
:32	1-5	0-1	6-6	1	5	6	3	4	8	0	1	1	0	0	7	3PT%	4-10	40.0%
:45	3-7	3-6	0-0	0	3	3	2	0	9	0	0	0	0	0	2	FT%	14-17	82.4%
:28	2-7	1-3	0-0	2	2	4	2	1	5	3	2	1	0	0	6	GM FG%	23-57	40.4%
:23	1-1	1-1	0-0	0	1	1	1	0	3	2	1	1	0	0	9	3PT%	8-22	36.4%
:39	4-9	3-7	2-2	0	0	0	0	2	13	0	1	0	0	0	16	FT%	14-17	82.4%
:32	1-2	0-0	1-2	1	1	2	1	1	3	0	1	0	0	0	4	Dead	Ball Rebo	unds: 2, 1
:20	1-1	0-0	0-0	1	1	2	0	1	2	0	0	0	0	0	3			
				0	2	2			0		1							
	23-57	8-22	14-17	8	33	41	12	18	68	10	15	7	5	1	13			
										Te	echn	ical	Foul	s::N	ONE			
IN	D																	
		Doin	te fron	n	INE	BI	NID	1 (5						- 7				

MICHIGAN 102, NEBRASKA 67



Official Basketball Box Score - Final **Michigan at Nebraska** 12/07/21 Pinnacle Bank Arena, Lincoln Nebraska vs. Michigan

Game Time: 6:01 PM Game Duration: 1:56 Attendance: 15,426

				FG	3P	FT	Re	bou	ınds	Fo	uls	TP	AS	то	ет	Blo	cks	+/-
NO.	Name	M	in	M-A	M-A	M-A	OR	DR	TOT	PF	FD				٥.	BS	BA	T/-
23	Brandon Johns Jr.	F 21:	:00	6-9	2-3	6-7	1	4	5	3	5	20	0	2	1	0	1	12
1	Hunter Dickinson	29:	:04	7-14	1-3	0-0	6	6	12	2	3	15	3	2	0	1	2	17
12	DeVante' Jones	3 25:	:02	1-5	1-3	0-0	2	3	5	2	3	3	8	0	3	1	0	25
22	Caleb Houstan	3 27:	:00	6-9	4-7	0-0	0	6	6	2	0	16	3	3	2	0	0	22
55	Eli Brooks	3 27:	29	3-10	2-8	2-2	1	2	3	1	2	10	2	0	0	0	0	25
5	Terrance Williams II	21:	:52	9-12	3-3	1-1	2	3	5	0	1	22	3	1	0	0	0	34
10	Frankie Collins	14:	:58	1-4	0-1	0-2	0	2	2	3	1	2	3	0	0	0	0	10
3	Zeb Jackson	15:	:07	2-4	1-3	0-0	0	5	5	2	0	5	1	2	0	0	0	18
2	Kobe Bufkin	10:	24	2-5	1-1	0-0	1	5	6	1	0	5	1	2	1	0	0	5
44	Jaron Faulds	06:	36	2-4	0-0	0-0	1	0	1	2	0	4	0	0	0	0	0	7
13	Ian Burns	01:	28	0-0	0-0	0-0	0	0	0	0	0	0	1	0	0	0	0	2
Tear	n						1	3	4			0		0				
Tota	is			39-76	15-32	9-12	15	39	54	18	15	102	25	12	7	2	3	35
													Te	chn	ical	Foul	eN(ONE

1	Shooti	ng By Pe	riod
1	1 st FG%	18-36	50.0%
	3PT%	9-22	40.9%
1	FT%	6-6	100%
1	2 nd FG%	21-40	52.5%
1	3PT%	6-10	60.0%
1	FT%	3-6	50%
	GM FG%	39-76	51.3%
1	3PT%	15-32	46.9%
1	FT%	9-12	75.0%
1	Dead	Ball Rebo	unds: 1, 0
П			

			FG	3P	FT	Re	bou	ınds	Fo	uls	тп	AS	то	ст	Blo	cks	+/-
NO.	Name	Min	M-A	M-A	M-A	OR	DR	TOT	PF	FD	11	AS	10	31	BS	BA	+/-
11	Lat Mayen F	20:17	1-5	1-5	1-2	1	2	3	2	2	4	0	1	0	1	0	-14
13	Derrick Walker F	18:14	0-0	0-0	1-2	1	3	4	2	1	1	0	0	0	1	0	-13
1	Alonzo Verge Jr. G	29:50	12-21	1-3	6-6	2	6	8	2	6	31	3	4	0	0	1	-22
5	Bryce McGowens G	27:05	2-9	0-4	4-5	2	4	6	0	4	8	1	0	0	0	1	-23
30	Keisei Tominaga G	33:24	4-14	3-11	0-0	0	3	3	0	0	11	1	0	0	0	0	-25
0	C.J. Wilcher	18:09	1-8	0-5	0-0	0	2	2	1	0	2	0	0	1	0	0	-20
35	Eduardo Andre	11:56	0-0	0-0	4-6	4	2	6	5	3	4	0	2	1	1	0	-13
32	Wilhelm Breidenbach	14:18	2-7	0-2	0-0	3	1	4	1	2	4	0	1	2	0	0	-14
10	Kobe Webster	11:47	0-5	0-4	0-0	0	0	0	0	0	0	0	0	0	0	0	-20
23	Keon Edwards	10:14	1-3	0-1	0-0	0	0	0	2	0	2	0	1	0	0	0	-7
15	Chris McGraw	03:18	0-0	0-0	0-0	0	0	0	0	0	0	1	0	0	0	0	-2
4	Jackson Cronin	01:28	0-0	0-0	0-0	0	0	0	0	0	0	0	0	0	0	0	-2
Team						1	1	2			0		0				
Tota	ls		23-72	5-35	16-21	14	24	38	15	18	67	6	9	4	3	2	-35

Record: 5-5 (0-2)

1 st FG%	13-37	35.1%
3PT%	3-18	16.7%
FT%	3-3	100%
2nd FG%	10-35	28.6%
3PT%	2-17	11.8%
FT%	13-18	72.2%
GM FG%	23-72	31.9%
3PT%	5-35	14.3%
FT%	16-21	76.2%

ec	nnic	al Foul	eNO	NE

	MICH	NEB	Points from	місн	NED				
Biggest lead	35 (2 nd 1:41)	0 (481.00.00)		MICH	-	Period I	ру Ре	riod S	coring
	(/	0 (1 - 20:00)	Turnovers	11	8		1st	2nd	TOT
Best Scoring Run	8(1 st 7:21)	5(1st 13:56)	Paint	42	34				
Lead Changes	()	Second Chance	18	10	MICH	51	51	102
Times Tied	1		Fast Breaks	8	3	NEB	32	35	67
Time with Lead	38:36	00:00	Bench	38	12	NEB	32	35	67

NO. 18 AUBURN 99, NEBRASKA 68

17 26



icial Basketball Box Score - Final Nebraska at Auburn

Period by Period Scoring
1st 2nd TOT NEB 22 33 IND 26 42

Officials: Doug Shows	Bart Lenox	Byron Jarrett

			FG	3P	FT	Re	bou	ınds	Fo	uls	тв	AS	то	ст	Blo	cks	+/-	
NO.	Name	Min	M-A	M-A	M-A	OR	DR	TOT	PF	FD	11	AS	10	31	BS	ВА	+/-	15
11	Lat Mayen F	25:12	2-5	0-1	2-2	2	5	7	1	1	6	1	1	0	0	0	-24	ı II
13	Derrick Walker F	30:06	4-4	0-0	2-2	5	5	10	3	2	10	4	0	2	2	0	-12	Ш
1	Alonzo Verge Jr. G	26:38	4-11	0-1	2-2	0	5	5	2	3	10	4	7	1	2	1	-19	2
5	Bryce McGowens G	29:41	4-12	0-4	6-7	0	2	2	4	4	14	1	2	0	1	1	-19	П
30	Keisei Tominaga G	24:03	1-5	1-4	0-0	0	2	2	0	1	3	1	0	3	0	0	-9	Ш
0	C.J. Wilcher	24:55	6-9	4-6	1-2	1	0	1	2	2	17	0	2	0	0	0	-22	G
10	Kobe Webster	15:30	1-3	1-3	2-2	0	1	1	0	2	5	1	3	0	0	0	-16	ı II
14	Trevor Lakes	09:05	1-3	1-3	0-0	0	1	1	1	0	3	0	0	0	0	0	-5	Ш
35	Eduardo Andre	11:48	0-2	0-0	0-0	0	1	1	1	0	0	0	4	0	0	1	-23	
4	Jackson Cronin	01:31	0-0	0-0	0-0	0	0	0	0	0	0	0	0	0	0	0	-3	
15	Chris McGraw	01:31	0-0	0-0	0-0	0	0	0	0	0	0	0	0	0	0	0	-3	
Tear	n	•		•	•	1	2	3			0		1					
Tota	ls		23-54	7-22	15-17	9	24	33	14	15	68	12	20	6	5	3	-31	
															=			

Shootii	ng By Pe	eriod
1st FG%	9-28	32.1%
3PT%	2-10	20.0%
FT%	8-9	88.9%
2 nd FG%	14-26	53.8%
3PT%	5-12	41.7%
FT%	7-8	87.5%
GM FG%	23-54	42.6%
3PT%	7-22	31.8%
FT%	15-17	88.2%
Dead	Ball Rebo	ounds: 0, 1
	1st FG% 3PT% FT% 2nd FG% 3PT% FT% GM FG% 3PT% FT%	3PT% 2:10 FT% 8:9 2 nd FG% 14:26 3PT% 5:12 FT% 7:8 GM FG% 23:54 3PT% 7:22

2	20	6	5	3	-31
	-		_		

	m - 99		- 110	cord: 8-	3P	FT	Re	hou	nds	Fouls						Blo	cks	т
NO.	Name		Min	M-A	M-A	M-A			тот	-	FD	TP	AS	то	ST	BS	BA	+/
10	Jabari Smith	F	22:38	7-13	3-6	4-4	0	5	5	1	2	21	4	1	2	0	0	4
13	Walker Kessler	F	21:11	2-5	0-1	1-2	2	5	7	3	3	5	2	1	5	1	1	20
0	K.D. Johnson	G	22:51	6-16	0-5	0-1	1	2	3	4	1	12	1	2	0	0	2	9
12	Zep Jasper	G	27:28	2-5	2-4	0-0	0	0	0	2	1	6	5	1	5	0	0	2
35	Devan Cambridge	G	21:49	6-8	2-3	0-0	0	0	0	1	1	14	2	0	0	0	0	4
1	Wendell Green Jr.		26:04	7-12	4-6	1-2	2	4	6	3	3	19	6	2	2	0	2	2
44	Dylan Cardwell		11:36	1-2	0-0	0-0	2	1	3	0	1	2	0	1	0	2	0	13
2	Jaylin Williams		18:16	4-7	1-2	1-2	2	2	4	0	2	10	3	0	1	0	0	1
24	Lior Berman		18:46	3-6	2-3	0-0	0	0	0	1	0	8	1	0	1	0	0	2
23	Babatunde Akingbola		04:48	1-2	0-1	0-0	0	2	2	0	0	2	1	0	0	0	0	3
14	Preston Cook		01:31	0-0	0-0	0-0	0	0	0	0	0	0	1	0	0	0	0	3
20	Carter Sobera		01:31	0-0	0-0	0-0	0	1	1	0	0	0	0	0	0	0	0	3
33	Chase Maasdorp		01:31	0-0	0-0	0-0	0	0	0	0	0	0	0	0	0	0	0	3
Tean	1						3	2	5			0		0				
Tota	ls			39-76	14-31	7-11	12	24	36	15	14	99	26	8	16	3	5	3

-/-		Shooti	ng By Pe	eriod
	1 st	FG%	17-43	39.5%
4	П	3PT%	7-17	41.2%
20		FT%	4-6	66.7%
9	2 nd	FG%	22-33	66.7%
27		3PT%	7-14	50.0%
4		FT%	3-5	60%
22	GM	FG%	39-76	51.3%
13		3PT%	14-31	45.2%
19		FT%	7-11	63.6%
25		Dead	Ball Rebo	unds: 4, 0
3				

KANSAS STATE 67, NEBRASKA 58

NCAA

Official Basketball Box Score - Fina **Kansas St. at Nebraska** 12/19/21 Phnacle Bank Arena, Lincoln Nebraska vs. Kansas State

																	Of	ficials	Keith Kimble, Ro	ger Ayers	, Brooks Well
Kans	as St 67		Re	cord: 7	-3																
				FG	3P	FT	Re	boι	nds	Fo	uls	Ť	•	то	~=	Blo	cks	.,	Shooti	ng By Pe	riod
NO.	Name		Min	M-A	M-A	M-A	OR	DR	TOT	PF	FD	IP	AS	10	51	BS	BA	+/-	1st FG%	13-33	39.4%
20	Kaosi Ezeagu	F	21:49	3-4	0-0	3-4	4	5	9	1	3	9	0	0	1	0	1	1	3PT%	2-14	14.3%
25	Ismael Massoud	F	20:24	2-4	1-3	5-5	0	4	4	4	2	10	0	2	0	0	0	5	FT%	5-5	100%
1	Markquis Nowell	G	25:16	2-11	0-5	0-0	0	4	4	1	1	4	3	5	3	0	2	-5	2 nd FG%	10-26	38.5%
13	Mark Smith	G	20:01	2-3	2-2	0-0	2	5	7	4	0	6	0	6	0	0	0	-4	3PT%	4-12	33.3%
24	Nijel Pack	G	33:42	5-13	2-9	3-4	1	7	8	1	4	15	5	2	2	0	0	13	FT%	10-13	76.9%
3	Selton Miguel		29:13	2-10	1-4	2-2	1	3	4	1	2	7	1	2	0	1	0	15	GM FG%	23-59	39.0%
21	Davion Bradford		14:28	4-7	0-0	1-2	2	3	5	2	1	9	0	1	1	1	0	8	3PT%	6-26	23.1%
22	Luke Kasubke		12:41	1-2	0-1	0-0	0	0	0	1	1	2	1	1	2	1	0	7	FT%	15-18	83.3%
00	Mike McGuirl		20:07	2-5	0-2	1-1	0	1	1	5	1	5	2	0	0	0	0	8	Dead	3all Rebo	ounds: 2, 0
33	Logan Landers		02:19		0-0	0-0	0	0	0	0	0	0	0	0	0	0	0	-3			
Tea	n						0	2	2			0		0				_			
Tota	als			23-59	6-26	15-18	10	34	44	20	15	67	12	19	9	3	3	9			
										т	ach	nica	ΙEα	ule: N	hee	oud	1 st	15·03			

										eci	IIIICa	II FU	uis.	MRI2	souu		10.00		
ebra	aska - 58	R	cord: 5	-7															
NO.	Name	Min	FG M-A	3P M-A	FT M-A		bou DR	nds TOT		uls FD	TP	AS	то	ST		CKS BA	+/-	15	st
11	Lat Mayen F	17:43	1-4	0-3	1-1	1	2	3	2	2	3	0	2	1	1	0	2		
13	Derrick Walker F	32:20	3-5	0-0	0-0	3	6	9	2	2	6	1	6	1	1	0	-1	Ш	
1	Alonzo Verge Jr. G	35:15	7-14	0-1	7-9	1	4	5	0	6	21	5	6	4	0	1	-5	21	nd
5	Bryce McGowens G	33:12	4-14	2-8	4-7	0	3	3	3	5	14	2	0	0	1	2	-4		
30	Keisei Tominaga G	33:30	3-13	2-10	0-0	0	4	4	1	0	8	0	1	3	0	0	-6		
0	C.J. Wilcher	23:59	1-5	1-4	3-4	1	2	3	1	2	6	0	1	2	0	0	-11	G	M
10	Kobe Webster	16:52	0-3	0-2	0-0	0	0	0	2	0	0	0	0	1	0	0	-13		
35	Eduardo Andre	07:09	0-0	0-0	0-1	1	2	3	4	2	0	1	1	0	0	0	-7	L	_
ear	n			. —		2	4	6	1 -	_	0		0						
[nt:	als		19,58	5,28	15,22	q	27	36	15	19	58	q	17	12	3	3	٩.		

Shooti	ng By Pe	eriod
1st FG%	9-25	36.0%
3PT%	5-17	29.4%
FT%	4-7	57.1%
2nd FG%	10-33	30.3%
3PT%	0-11	0.0%
FT%	11-15	73.3%
GM FG%	19-58	32.8%
3PT%	5-28	17.9%
FT%	15-22	68.2%
Dead	Ball Rebo	unds: 3, 0

	KAN	NEB
Biggest lead	10 (2 nd 0:26)	10 (1 st 8:48)
Best Scoring Run	16 (1 st 0:40)	9 (2 nd 17:30)
Lead Changes	1	0
Times Tied		4
Time with Lead	21:00	16:31

20	13-22	9 4	21	30	13	13	3	J	17	12 3		-9
								T	echr	ical Fo	ouls: NO	NE
Poi	nts fron	n	K	(AN	NEI	В	Per	iod	by Pe	eriod S	coring	
Tur	novers			22	11				1st	2nd	TOT	
Pai	nt			34	28		KA		-00		07	
Sec	cond Ch	nanc	e	15	6		KA	w	33	34	67	
Fas	t Break	s		15	10		NE	j	27	31	58	
Bei	nch			23	6	╛	NE	ь	2/	37	28	

	NEB	AUB	
Biggest lead	1 (1 st 17:10)	32 (2 nd 6:51)	
Best Scoring Run	7(2 nd 14:37)	14(2 nd 8:34)	
Lead Changes		2	ĺ
Times Tied		0	ĺ
Time with Lead	00:47	38:50	ĺ

Points from	NEB	AUB	Period by Period Scoring								
Turnovers	10	30			1st	2nd	TOT				
Paint	26	48									
Second Chance	10	17		NEB	28	40	68				
Fast Breaks	4	27		AUB	45	54	99				
Bench	25	41		AUB	45	54	99				

NEBRASKA 88, KENNESAW STATE 74



Official Basketball Box Score - Final Kennesaw St. at Nebraska 12/22/21 Pinnacle Bank Arena, Lincoln Nebraska vs. Kennesaw St.

Game Time: 6:35 PM Game Duration: 2:14 Attendance: 14,519

Kenne	esaw St 74		Re	cord: 4-	В													
				FG	3P	FT	Re	bou	ınds	Fo	uls	ΤP	AS	то	ет	Blo	cks	+/-
NO.	Name		Min	M-A	M-A	M-A	OR	DR	TOT	PF	FD		73		٥.	BS	BA	T/-
0	Demond Robinson	F	23:20	1-4	0-0	0-0	2	0	2	0	1	2	1	0	2	0	0	-21
1	Terrell Burden	G	35:11	10-14	0-1	7-7	1	7	8	2	9	27	6	4	1	0	0	-10
3	Chris Youngblood	G	35:31	4-13	2-9	1-2	4	8	12	1	2	11	0	2	1	0	1	-14
5	Brandon Stroud	G	22:58	1-5	0-2	1-3	1	5	6	4	3	3	1	3	0	0	2	-11
22	Spencer Rodgers	G	30:03	3-11	2-7	0-0	0	4	4	2	2	8	0	6	1	0	1	-18
2	Nate Springs		05:32	0-2	0-1	0-0	1	1	2	2	0	0	0	0	0	0	0	-1
12	Jamir Moultrie		22:57	4-9	2-5	2-3	0	0	0	4	2	12	0	2	1	0	0	11
13	Kasen Jennings		12:32	2-3	1-1	0-0	0	0	0	5	0	5	0	3	1	0	0	0
21	Armani Harris		04:36	0-0	0-0	0-0	1	2	3	0	0	0	0	1	0	0	0	-8
4	Cole LaRue		02:24	0-0	0-0	0-0	0	0	0	0	0	0	0	0	0	0	0	0
10	Alex Peterson		01:25	0-1	0-0	0-0	0	0	0	0	0	0	0	0	0	0	1	-4
15	Mayson Quartlebaum		03:31	1-1	0-0	4-4	1	0	1	1	2	6	0	0	0	0	0	6
Tean	1						0	4	4			0		0				
Tota	ls			26-63	7-26	15-19	11	31	42	21	21	74	8	21	7	0	5	-14

Shootii	ng By Pe	riod
1 st FG%	13-33	39.4%
3PT%	4-12	33.3%
FT%	4-5	80%
2 nd FG%	13-30	43.3%
3PT%	3-14	21.4%
FT%	11-14	78.6%
GM FG%	26-63	41.3%
3PT%	7-26	26.9%
FT%	15-19	78.9%

Tota	ls		26-63	7-26	15-19	11	31	42	21	21	74	8	21	7	0	5	-14						
												Te	chni	ical	Foul	s::NC	ONE						
Nebra	ıska - 88	Re	cord: 6-	7																			
			FG	3P	FT	Re	bou	ınds	Fo	ouls _		Fouls		Fouls		Fouls	ΤP	40	то	ст	Blo	cks	+/-
NO.	Name	Min	M-A	M-A	M-A	OR	DR	TOT	PF	FD	11-	AS	10	31	BS	BA	+/-						
11	Lat Mayen	F 19:23	2-6	2-5	0-0	0	2	2	3	0	6	2	0	1	0	0	-1						
13	Derrick Walker	F 24:18	4-5	0-0	3-3	2	2	4	1	5	11	1	2	1	3	0	18						
1	Alonzo Verge Jr.	31:22	5-9	2-3	4-6	0	7	7	2	6	16	12	7	2	1	0	23						
5	Bryce McGowens	3 26:01	4-7	3-5	0-1	0	4	4	5	1	11	0	3	2	0	0	19						
30	Keisei Tominaga	3 26:20	7-12	4-7	0-0	0	1	1	2	1	18	2	2	1	0	0	-3						
10	Kobe Webster	22:46	1-7	1-3	3-5	0	2	2	2	4	6	1	0	0	0	0	5						
0	C.J. Wilcher	16:25	3-4	1-2	1-2	0	0	0	1	1	8	0	1	1	1	0	17						
35	Eduardo Andre	13:01	1-2	0-0	1-2	1	4	5	4	2	3	0	2	1	0	0	0						
14	Trevor Lakes	15:28	3-5	2-4	0-0	0	1	1	1	0	8	1	0	1	0	0	-1						
23	Keon Edwards	03:10	0-0	0-0	1-2	0	1	1	0	1	1	1	0	0	0	0	-5						
4	Jackson Cronin	00:53	0-0	0-0	0-0	0	0	0	0	0	0	0	0	0	0	0	-1						
15	Chris McGraw	00:53	0-0	0-0	0-0	0	0	0	0	0	0	0	0	0	0	0	-1						
Tear	n					0	4	4			0		0										
Tota	ls		30-57	15-29	13-21	3	28	31	21	21	88	20	17	10	5	0	14						

s	.,		Shooti	ng By Pe	riod
A	+/-	1 st	FG%	16-31	51.6%
)	-1		зрт%	9-17	52.9%
)	18		FT%	4-6	66.7%
)	23	2 nd	FG%	14-26	53.8%
)	19		зрт%	6-12	50.0%
)	-3		FT%	9-15	60%
)	5	GM	FG%	30-57	52.6%
)	17		зрт%	15-29	51.7%
)	0		FT%	13-21	61.9%
)	-1		Dead	Ball Rebo	unds: 1, 0
)	-5				
)	-1				
)	-1				

	KSU	NEB
Biggest lead	8 (1 st 14:10)	25 (2 nd 8:10)
Best Scoring Run	7(1st 14:10)	15(1st 9:28)
Lead Changes		1
Times Tied		0
Time with Lead	08:26	30:19

Points from	KSU	NEB	NEB Period by Period Sco								
Turnovers	20	19			1st	2nd	TOT				
Paint	34	28					7.				
Second Chance	10	3		KSU	34	40	74				
Fast Breaks	12	19		NEB	45	43	88				
Bench	23	26		NED	45	43	88				

NO. 13 OHIO STATE 87, NEBRASKA 79 (OT)



Official Basketball Box Score - Final Ohio St. at Nebraska

Ohio	St 87	Re	cord: 9-	2 (3-0)																
			FG	3P	FT	Re	bou	nds	Fo	uls	TD	2	то	ОТ.	Blo	cks	+/-	Shooti	ng By P	eriod
NO.	Name	Min	M-A	M-A	M-A	OR	DR	тот	PF	FD	IP	AS	10	31	BS	BA	+/-	1 st FG%	13-32	40.6%
10	Justin Ahrens	F 23:42	1-5	1-5	2-2	0	2	2	2	1	5	1	1	1	0	0	4	3PT%	7-19	36.8%
23	Zed Key	F 34:24	3-5	0-0	1-2	6	8	14	2	4	7	2	1	0	1	0	8	FT%	1-2	50%
32	E.J. Liddell	F 40:33	2-14	1-5	5-6	3	5	8	4	6	10	7	3	0	4	0	7	2 nd FG%	13-26	50.0%
22	Malaki Branham	3 42:07	13-19	6-10	3-4	0	6	6	2	2	35	1	2	0	0	0	11	3PT%	6-12	50.0%
55	Jamari Wheeler	31:26	6-8	4-5	0-0	3	4	7	2	1	16	1	5	1	0	0	14	FT%	6-8	75%
0	Meechie Johnson Jr.	20:43	2-5	2-4	0-0	0	1	1	3	0	6	2	2	2	0	0	0	:OT FG%	4-5	80.0%
3	Eugene Brown III	06:38	1-1	0-0	0-0	1	0	1	1	1	2	1	1	0	1	0	2	3PT%	3-3	100.0%
50	Joey Brunk	04:34	0-0	0-0	0-0	0	1	1	2	0	0	0	1	0	0	0	-5	FT%	4-4	100%
2	Cedric Russell	12:26	1-4	1-4	0-0	0	0	0	1	1	3	1	0	0	0	0	-3	GM FG%	30-63	47.6%
1	Jimmy Sotos	08:27	1-2	1-1	0-0	0	1	1	0	0	3	2	0	0	0	0	2	3PT%	16-34	47.1%
Tea	m				•	0	1	1			0		0					FT%	11-14	78.6%
Tota	als		30-63	16-34	11-14	13	29	42	19	16	87	18	16	4	6	0	8	Dead	Ball Reb	ounds: 0, 0
												-				b1/	2015			

														Cilii	icai	· ou	i3v	OIVE			
lebra	ska - 79		Re	cord: 6-	B (0-3)																
				FG	3P	FT	Re	bοι	ınds	Fo	uls	ΤP	**	то	СТ	Blo	cks		Shooti	ng By Pe	eriod
NO.	Name		Min	M-A	M-A	M-A	OR	DR	TOT	PF	FD	IP	AS	10	31	BS	BA	+/-	1 st FG%	12-27	44.4%
11	Lat Mayen	F	31:05	3-8	0-4	2-4	3	4	7	5	3	8	1	1	0	0	1	-6	3PT%	3-12	25.0%
13	Derrick Walker	F	34:21	6-10	0-0	3-4	3	7	10	3	3	15	1	3	4	0	1	-15	FT%	5-6	83.3%
1	Alonzo Verge Jr.	G	22:26	1-6	0-1	4-6	0	2	2	0	5	6	4	1	2	0	1	-10	2 nd FG%	13-31	41.9%
5	Bryce McGowens	G	38:21	6-19	2-6	4-4	2	3	5	1	5	18	2	1	1	0	3	-7	3PT%	4-10	40.0%
30	Keisei Tominaga	G	16:41	2-5	1-4	2-2	0	0	0	1	1	7	1	0	0	0	0	-2	FT%	10-15	66.7%
0	C.J. Wilcher		34:11	5-8	3-4	0-0	1	0	1	2	1	13	1	0	0	0	0	-5	:OT FG%	2-7	28.6%
10	Kobe Webster		30:56	2-6	2-3	2-3	0	3	3	1	1	8	2	1	0	0	0	-4	3PT%	1-1	100.0%
35	Eduardo Andre		10:36	2-2	0-0	0-0	0	3	3	2	0	4	1	1	2	0	0	7	FT%	2-2	100%
14	Trevor Lakes		06:23	0-1	0-1	0-0	0	0	0	1	0	0	0	0	0	0	0	2	GM FG%	27-65	41.5%
Tear	n			-			2	1	3			0		0					3PT%	8-23	34.8%
Tota	ls			27-65	8-23	17-23	11	23	34	16	19	79	13	8	9	0	6	-8	FT%	17-23	73.9%
													Te	echn	ical	Fou	ls::N	ONE	Dead	Ball Rebo	ounds: 4, 0

							•	CUIII	icai i	ouis
	OSU	NEB	Points from	OSII	NEB	.		_		
Biggest lead	8 (1 st 11:36)	5 (2 nd 2:10)	Turnovers	6	14	Perio			oa Sc OT1	
Best Scoring Run	11(1 ^{st OT} 3:36)	10(1 st 9:05)	Paint	28	38	_	-	_		
Lead Changes	8		Second Chance	12	12	osu	34	38	15	87
Times Tied	11		Fast Breaks	5	5	NEB	32	40	7	79
Time with Lead	30:06	08:08	Bench	14	25	INEB	32	40	,	79

NO. 10 MICHIGAN STATE 79, NEBRASKA 67



Official Basketball Box Score - Final **Nebraska at Michigan St.**

Officials: Lamont Simpson, Donnie Eppley, Terry Oglesby

				FG	3P	FT	Re	hou	ınds	Fo	ule					Ric	cks		1 '
NO.	Name		Min	M-A	M-A	M-A			тот		FD	TP	AS	то	ST	BS	ВА	+/-	۱
11	Lat Mayen	F	26:04	1-3	1-3	0-0	1	3	4	1	0	3	1	1	1	0	0	-6	1
13	Derrick Walker	F	31:55	8-9	0-0	0-0	0	1	1	1	2	16	2	4	2	1	1	-8	l
1	Alonzo Verge Jr.	G	29:18	2-10	0-1	1-1	1	3	4	2	2	5	5	3	2	0	2	-12	l
5	Bryce McGowens	G	32:08	5-16	1-7	2-2	1	3	4	1	1	13	4	5	2	0	1	-4	l
30	Keisei Tominaga	G	20:19	1-4	1-4	0-0	0	2	2	2	0	3	1	1	1	0	0	-13	l
0	C.J. Wilcher		21:14	4-9	2-4	0-1	0	1	1	1	1	10	0	0	1	0	0	-8	L
10	Kobe Webster		19:55	5-8	2-4	1-3	0	4	4	2	2	13	2	1	0	0	1	1	l
14	Trevor Lakes		11:02	0-0	0-0	0-0	0	2	2	0	1	0	0	0	1	0	0	-6	l
35	Eduardo Andre		07:53	1-1	0-0	2-4	1	2	3	5	3	4	0	0	2	0	0	-2	l
4	Jackson Cronin		00:12	0-0	0-0	0-0	0	0	0	0	0	0	0	0	0	0	0	-2	l
Tear	n						2	0	2			0		0					1
Γota	ls			27-60	7-23	6-11	6	21	27	15	12	67	15	15	12	1	5	-12	1

Record: 6-9 (0-4)

-/-	Shooti	ng By Pe	eriod
-/-	1 st FG%	15-31	48.4%
6	3PT%	3-11	27.3%
8	FT%	1-1	100%
12	2 nd FG%	12-29	41.4%
4	3PT%	4-12	33.3%
13	FT%	5-10	50%
8	GM FG%	27-60	45.0%
1	3PT%	7-23	30.4%
6	FT%	6-11	54.5%
2	Dead	Ball Rebo	unds: 2, 0
2			

15 12 1	5 -12
Technical Fo	ouls::NONE

Michi	gan St 79		Re	cord: 13	-2 (4-0)												
				FG	3P	FT	Re	bou	nds	Fo	uls	ΤP	۸.	то	от	Blo	cks	+/-
NO.	Name		Min	M-A	M-A	M-A	OR	DR	TOT	PF	FD	11-	AS	10	31	BS	BA	+/-
10	Joey Hauser	F	21:13	1-3	0-1	1-1	2	6	8	3	1	3	5	3	1	0	0	8
30	Marcus Bingham Jr.	F	19:04	2-4	0-1	0-0	0	4	4	0	0	4	1	0	1	0	0	-1
44	Gabe Brown	F	32:35	6-15	2-5	0-0	0	4	4	1	2	14	1	1	4	2	0	16
2	Tyson Walker	G	22:40	3-6	2-3	2-2	0	0	0	2	2	10	5	2	2	0	0	6
5	Max Christie	G	30:34	7-9	3-4	4-4	2	2	4	1	2	21	1	3	1	0	0	0
11	A.J. Hoggard		20:10	3-5	0-0	0-1	1	1	2	1	2	6	3	7	1	2	0	11
25	Malik Hall		22:18	5-6	1-1	1-5	2	4	6	1	3	12	2	1	1	1	0	8
34	Julius Marble		12:48	1-2	0-0	1-2	2	2	4	2	1	3	0	2	0	0	0	8
3	Jaden Akins		11:56	1-4	0-2	2-2	0	3	3	0	1	4	0	0	2	0	0	5
22	Mady Sissoko		04:37	0-2	0-0	0-0	0	2	2	1	0	0	0	0	0	0	1	1
1	Pierre Brooks		02:05	0-0	0-0	2-2	0	0	0	0	1	2	0	0	0	0	0	-2
Tean	n			•	•		2	1	3			0		0				
Tota	ls			29-56	8-17	13-19	11	29	40	12	15	79	18	19	13	5	1	12
													Τe	chn	ical	Foul	s::N	ONE

	NEB	MSU							
Biggest lead			Points from	NEB	MSU	Period	by Pe	eriod S	coring
		16 (2 nd 1:55)	Turnovers	20	16		1st	2nd	TOT
Best Scoring Run	6(1st 2:59)	8(1 st 12:21)	Paint	34	28				
Lead Changes	1	10	Second Chance	7	16	NEB	34	33	67
Times Tied		4	Fast Breaks	19	14		38		70
Time with Lead	07:00	31:24	Bench	27	27	MSU	38	41	79

RUTGERS 93, NEBRASKA 65



Official Basketball Box Score - Final **Nebraska at Rutgers** 01/08/22 Jersey Mike's Arena, Piscataway 2021-22 Men's Basketball

Officials: Courtney Green, Kelly Pfeiler, Brandon Cruz

Henry	15KB - UJ	ne	colu. o	10 (0-5)													
			FG	3P	FT	Re	bou	nds	Fo	uls	ΤP	AS	то	ет	Blo	cks	+/-
NO.	Name	Min	M-A	M-A	M-A	OR	DR	TOT	PF	FD	11-	AS	10	31	BS	BA	+/-
11	Lat Mayen F	22:32	2-4	0-2	0-0	0	4	4	3	1	4	0	3	0	0	0	-3
13	Derrick Walker F	22:05	6-11	0-0	0-1	2	4	6	3	3	12	1	0	1	1	0	-4
1	Alonzo Verge Jr. G	20:09	2-7	0-1	0-1	0	1	1	3	2	4	4	2	1	0	1	-17
5	Bryce McGowens G	31:42	5-9	1-2	6-6	0	2	2	3	6	17	1	4	1	0	0	-17
30	Keisei Tominaga G	22:01	2-5	2-5	0-0	0	1	1	2	0	6	2	0	0	0	0	-13
0	C.J. Wilcher	26:30	4-6	2-4	1-2	0	0	0	1	3	11	1	0	0	0	0	-21
10	Kobe Webster	18:15	2-4	1-2	0-1	0	0	0	0	1	5	2	2	1	0	0	-16
14	Trevor Lakes	16:42	0-2	0-2	0-0	1	1	2	2	0	0	1	1	0	1	0	-26
35	Eduardo Andre	14:46	3-4	0-0	0-1	0	3	3	1	1	6	0	2	1	1	0	-21
23	Keon Edwards	03:45	0-0	0-0	0-0	0	0	0	0	0	0	0	0	0	0	0	-1
4	Jackson Cronin	01:33	0-1	0-0	0-0	0	0	0	0	0	0	0	0	0	0	0	-1
Tear	n					1	1	2			0		0				
Tota	ls		26-53	6-18	7-12	4	17	21	18	17	65	12	14	5	3	1	-28

/-	Shootii	ng By Pe	riod
	1st FG%	13-26	50.0%
3	3PT%	2-10	20.0%
4	FT%	3-5	60%
17	2 nd FG%	13-27	48.1%
17	3PT%	4-8	50.0%
13	FT%	4-7	57.1%
21	GM FG%	26-53	49.1%
16	3PT%	6-18	33.3%
26	FT%	7-12	58.3%
21	Dead	Ball Rebo	unds: 0, 0
1			
1			

Rutge	ers - 93		Re	cord: 9-	5 (3-1)													
				FG	3P	FT	Re	bou	ınds	Fo	uls	ΤP	•	то	СТ	Blo	cks	. ,
NO.	Name		Min	M-A	M-A	M-A	OR	DR	TOT	PF	FD	IP	AS	10	31	BS	BA	+/-
11	Clifford Omoruyi	O	17:00	5-7	0-0	0-0	0	2	2	3	1	10	0	2	0	1	1	5
0	Geo Baker	G	26:46	2-7	1-4	0-0	1	2	3	2	3	5	6	2	2	0	0	15
4	Paul Mulcahy	G	31:23	5-11	0-2	0-0	5	2	7	3	3	10	8	4	1	0	1	13
22	Caleb McConnell	G	22:52	3-4	1-1	0-0	0	2	2	4	2	7	4	3	2	0	0	4
24	Ron Harper Jr.	G	33:20	8-13	3-6	10-10	1	3	4	0	5	29	2	0	1	0	0	24
21	Dean Reiber		16:49	4-6	2-2	0-0	0	4	4	2	0	10	0	0	0	0	0	20
5	Aundre Hyatt		20:27	4-6	2-2	3-4	0	6	6	1	3	13	2	0	0	0	0	33
2	Jalen Miller		16:43	2-3	0-0	0-0	1	2	3	1	1	4	0	0	2	0	0	19
35	Ralph Agee		02:40	0-0	0-0	0-0	0	0	0	0	0	0	0	0	1	0	0	-1
1	Oskar Palmquist		03:45	0-0	0-0	0-0	0	1	1	0	0	0	0	1	0	0	0	1
45	Jaden Jones		03:45	2-3	1-1	0-0	0	0	0	0	0	5	0	0	0	0	1	1
25	Aiden Terry		02:15	0-0	0-0	0-0	0	3	3	1	0	0	1	1	0	0	0	3
55	Luke Nathan		02:15	0-0	0-0	0-0	0	0	0	0	0	0	0	0	0	0	0	3
Tear	n						1	1	2			0		0				
Tota	ıls			35-60	10-18	13-14	9	28	37	17	18	93	23	13	9	1	3	28
													Te	chni	ical	Foul	s::N	ONE

Shooti	ng By Pe	eriod
1st FG%	16-31	51.6%
3PT%	2-8	25.0%
FT%	10-11	90.9%
2 nd FG%	19-29	65.5%
3PT%	8-10	80.0%
FT%	3-3	100%
GM FG%	35-60	58.3%
3PT%	10-18	55.6%
FT%	13-14	92.9%
Dead	Ball Rebo	unds: 0, 0

	NEB	RU							
Dinneralized	et	nd		NEB		Period	by P	eriod S	coring
Biggest lead	5 (15:51)	30 (2 nd 0:55)	Turnovers	13	25		1st	2nd	TOT
Best Scoring Run	7(1 st 15:51)	11(1 st 8:20)	Paint	34	44				
Lead Changes		3	Second Chance	9	7	NEB	31	34	65
Times Tied		4	Fast Breaks	10	16	RU			
Time with Lead	05:36	31:27	Bench	22	32	HU	44	49	93

NO. 25 ILLINOIS 81, NEBRASKA 71



Official Basketball Box Score - Final Illinois at Nebraska

Game Time: 7:37 PM Game Duration: 2:00 Attendance: 14,069

Officials: Rob Riley, Don Daily, Brooks Wells

Illino	is-81	FG 3P FT Rebounds Fouls Block																
				FG	3P	FT	Re	bou	nds	Fo	uls	тр	46	то	ет	Blo	cks	+/-
NO.	Name		Min	M-A	M-A	M-A	OR	DR	TOT	PF	FD	11	~	10	31	BS	BA	+/-
3	Jacob Grandison	F	35:23	5-9	2-6	0-0	0	3	3	1	0	12	4	3	0	1	0	9
21	Kofi Cockburn	С	30:13	8-18	0-0	0-5	5	8	13	4	6	16	1	2	1	1	0	-7
1	Trent Frazier	G	38:14	9-18	3-6	8-10	1	1	2	3	6	29	5	1	4	0	1	8
11	Alfonso Plummer	G	30:04	4-12	1-5	0-0	0	0	0	0	1	9	1	1	0	0	1	-2
20	Da'Monte Williams	G	33:11	1-2	1-2	0-0	1	3	4	2	0	3	1	1	1	0	0	3
33	Coleman Hawkins		12:06	2-4	0-0	0-0	4	4	8	2	0	4	0	0	0	1	0	14
4	Omar Payne		09:47	2-3	0-0	4-4	2	3	5	3	2	8	0	1	0	4	0	17
0	Brandin Podziemski		04:33	0-0	0-0	0-0	0	1	1	0	0	0	0	0	0	0	0	6
10	Luke Goode		06:29	0-0	0-0	0-0	1	1	2	0	0	0	1	0	0	1	0	2
Tear	n						1	3	4			0		0				
Tota	ıls			31-66	7-19	12-19	15	27	42	15	15	81	13	9	6	8	2	10

Shooti	ng By Pe	eriod
1st FG%	14-30	46.7%
3PT%	3-10	30.0%
FT%	0-3	0%
2 nd FG%	17-36	47.2%
3PT%	4-9	44.4%
FT%	12-16	75%
GM FG%	31-66	47.0%
3PT%	7-19	36.8%
FT%	12-19	63.2%
Dead	Ball Rebo	unds: 2, 0

rear	n							3	4			U		U				
Tota	ils			31-66	7-19	12-19	15	27	42	15	15	81	13	9	6	8	2	10
													Т	echi	nical	Fou	ıls: N	ONE
Nebra	nska - 71		Re	ecord: 6		6)												
				FG	3P	FT	Re	bou	ınds	Fo	uls	тр	۸0	то	ет	Blo	cks	+/-
NO.	Name		Min	M-A	M-A	M-A	OR	DR	TOT	PF	FD	11-	~	10	31	BS	BA	+/-
11	Lat Mayen	F	33:39	2-5	2-2	0-0	0	6	6	4	0	6	0	0	0	0	2	-8
13	Derrick Walker	F	27:52	7-11	0-0	0-0	3	4	7	2	1	14	2	2	1	0	1	-11
1	Alonzo Verge Jr.	G	29:36	5-13	0-1	4-4	0	4	4	3	2	14	9	5	0	0	2	-1
5	Bryce McGowens	G	34:40	6-15	1-2	6-7	2	4	6	3	8	19	0	1	0	1	3	-5
30	Keisei Tominaga	G	25:47	3-6	2-3	0-0	0	2	2	1	0	8	1	0	1	0	0	14
35	Eduardo Andre		12:08	1-2	0-0	0-1	0	4	4	2	2	2	0	1	1	1	0	1
0	C.J. Wilcher		22:00	2-5	1-3	1-2	1	1	2	0	1	6	0	1	1	0	0	-25
10	Kobe Webster		14:18	1-2	0-1	0-0	0	0	0	0	1	2	1	1	0	0	0	-15
Tear	n						0	0	0			0		0				
Tota	ıls			27-59	6-12	11-14	6	25	31	15	15	71	13	11	4	2	8	-10

Shoot	ing By Pe	eriod
st FG%	12-28	42.9%
3PT%	5-9	55.6%
FT%	5-5	100%
nd FG%	15-31	48.4%
3PT%	1-3	33.3%
FT%	6-9	66.7%
M FG%	27-59	45.8%
3PT%	6-12	50.0%
FT%	11-14	78.6%
Dead	Ball Rebo	unds: 2, 0

10 Kobe Webste	r	14:18	1-2	0-1	(
Team					
Totals			27-59	6-12	1
	ILL	N	EB	Б.	oin
Biggest lead	10 (2 nd 1:05)	12 (1 ^s	t 15:59		uri
Best Scoring Run	11 (1 st 5:43)	13 (2 ⁿ	d 19:43) Pa	air
Lead Changes		5		Se	ec
Times Tied		3		Fa	ast
Time with Lead	20:16	16	:40	В	en

Points from	ILL	NEB	Per
Turnovers	14	12	
Paint	44	36	
Second Chance	13	10	IL
Fast Breaks	8	9	NIF
Bench	12	10	INE

ints from	ļ	NED	Period	eriod S	Scoring			
irnovers	14	12		1st	2nd	TOT		
int	44	36						
cond Chance	13	10	ILL	31	50	81		
st Breaks	8	9	NED	0.4	27	74		
ench	12	10	NED	34	31	/ 1		
cond Chance st Breaks	13	10	ILL NEB	31	50 37	81		

Technical Fouls: NONE

NO. 7 PURDUE 93, NEBRASKA 65



Official Basketball Box Score - Final **Nebraska at Purdue** 01/14/22 Mackey Arena, West Lafayette 2021-22 Men's Basketball

Game Time: 6:30 PM Game Duration: 2:10 Attendance: 14,804

Nebra	ska - 65		Re	cord: 6-	12 (0-7))												
			FG 3P FT					bοι	ınds	Fo	uls	TP	40	то	от.	Blo	cks	+/-
NO.	Name		Min	M-A	M-A	M-A	OR	DR	TOT	PF	FD	IP	AS	10	31	BS	ВА	+/-
11	Lat Mayen	F	30:37	3-9	1-3	0-0	2	6	8	3	0	7	1	3	1	1	0	-21
13	Derrick Walker	F	19:39	3-8	0-0	2-2	2	2	4	5	3	8	2	3	0	0	3	-8
1	Alonzo Verge Jr.	G	23:14	4-8	1-2	1-3	1	2	3	1	3	10	2	3	1	0	0	-26
5	Bryce McGowens	G	33:19	4-9	1-2	0-1	1	4	5	3	4	9	1	1	1	0	2	-21
30	Keisei Tominaga	G	15:46	4-5	2-3	1-2	1	2	3	1	1	11	1	0	2	0	0	-15
35	Eduardo Andre		12:50	2-3	0-0	1-5	0	2	2	4	3	5	1	4	0	0	0	-20
0	C.J. Wilcher		28:39	4-7	2-5	0-0	0	1	1	1	0	10	1	1	0	0	0	-20
10	Kobe Webster		27:54	2-7	1-3	0-0	0	2	2	1	2	5	5	2	1	0	0	-10
23	Keon Edwards		06:38	0-1	0-1	0-0	0	1	1	2	0	0	0	0	0	0	0	7
4	Jackson Cronin		01:24	0-0	0-0	0-0	0	0	0	0	0	0	0	0	0	0	0	-1
Tear	n						1	1	2			0		0				
Tota	ls			26-57	8-19	5-13	8	23	31	21	16	65	14	17	6	1	5	-27
													T	echr	nical	Fou	ls::N	ONE

	Shootii	ng By Pe	riod
1	1 st FG%	12-28	42.9%
1	3PT%	6-10	60.0%
	FT%	3-4	75%
3	2 nd FG%	14-29	48.3%
1	3PT%	2-9	22.2%
5	FT%	2-9	22.2%
)	GM FG%	26-57	45.6%
)	3PT%	8-19	42.1%
)	FT%	5-13	38.5%
	Dead	Ball Rebo	unds: 4,
-			

Purd	ue - 92	Record: 14-2 (3-2)																	
				FG	3P	FT	Re	bou	ınds	Fo	uls				~-	Blo	cks		Н
NO.	Name		Min	M-A	M-A	M-A	OR	DR	TOT	PF	FD	TP	AS	то	SI	BS	BA	+/-	
0	Mason Gillis	F	24:11	3-8	2-4	0-0	1	6	7	2	1	8	1	0	2	0	0	28	
15	Zach Edey	C	19:58	9-12	0-0	4-9	4	5	9	2	7	22	0	0	0	2	0	21	
11	Isaiah Thompson	G	21:07	0-6	0-6	0-0	0	2	2	1	1	0	2	2	1	0	0	13	
23	Jaden Ivey	G	22:56	5-10	2-5	5-6	2	2	4	2	4	17	5	1	1	0	0	31	
55	Sasha Stefanovic	G	26:49	1-7	1-7	6-6	2	1	3	2	4	9	3	2	0	1	0	22	
2	Eric Hunter Jr.		17:29	3-5	1-1	1-1	1	2	3	1	1	8	2	0	0	0	0	13	
50	Trevion Williams		18:38	5-8	0-0	0-0	2	3	5	1	0	10	3	1	1	0	1	5	ı
3	Caleb Furst		15:49	3-3	1-1	3-5	2	0	2	2	3	10	0	1	0	0	0	-1	
25	Ethan Morton		13:36	0-1	0-1	0-0	0	0	0	0	0	0	2	0	0	2	0	-9	ľ
5	Brandon Newman		13:51	2-4	2-4	0-0	0	4	4	2	0	6	0	1	2	0	0	8	l
14	Jared Wulbrun		01:24	0-0	0-0	0-0	0	0	0	1	0	0	0	0	0	0	0	1	l
21	Matt Frost		01:24	0-0	0-0	0-0	0	0	0	0	0	0	0	1	0	0	0	1	
22	Chase Martin		01:24	0-0	0-0	0-0	0	1	1	0	0	0	0	0	0	0	0	1	l
34	Carson Barrett		01:24	1-1	0-0	0-0	0	1	1	0	0	2	1	1	0	0	0	1	l
Tear	m						0	0	0			0		0					l
Tota	ils			32-65	9-29	19-27	14	27	41	16	21	92	19	10	7	5	1	27	l
													Te	chn	ical	Foul	eN	ONE	•

-01 500/		
1º4 FG%	17-34	50.0%
3PT%	5-14	35.7%
FT%	9-10	90%
2 nd FG%	15-31	48.4%
3PT%	4-15	26.7%
FT%	10-17	58.8%
GM FG%	32-65	49.2%
3PT%	9-29	31.0%
FT%	19-27	70.4%

								Jiiiica	i i ouis
	NEB	PUR	Points from	NER	PUR	Period	b D.	i. d C	
Biggest lead	0 (1st 20:00)	30 (2 nd 9:06)	Turnovers	7	28	Period	1st	2nd	TOT
Best Scoring Run	6(1st 3:19)	14(1st 14:29)	Paint	24	46				
Lead Changes		0	Second Chance	4	21	NEB	33	32	65
Times Tied		0	Fast Breaks	13	9	PUR	48	44	92
Time with Lead	00:00	39:35	Bench	20	36	PUR	48	44	92

INDIANA 78, NEBRASKA 71



Official Basketball Box Score - Final Indiana at Nebraska 01/17/22 Pinnacle Bank Arena, Lincoln Nebraska vs. Indiana

NC44

Officials: Rob Riley, Eric Curry, Steve McJunkins

India	na - 78		Re	cord: 13	-4 (4-3)													
				FG	3P	FT	Re	bοι	ınds	Fo	uls	ΤP	40	то	ст	Blo	cks	+/-	Н
NO.	Name		Min	M-A	M-A	M-A	OR	DR	TOT	PF	FD	115	AS	10	31	BS	BA	+/-	H
12	Miller Kopp	F	21:10	2-7	1-5	2-2	0	2	2	2	1	7	0	0	1	0	0	1	Н
23	Trayce Jackson-Davis	F	30:39	10-16	0-0	3-8	3	9	12	4	4	23	0	1	1	0	0	13	Н
25	Race Thompson	F	24:32	3-6	0-0	6-7	2	5	7	3	4	12	0	0	1	1	0	9	H
0	Xavier Johnson	G	24:45	2-5	1-2	4-4	0	0	0	4	4	9	5	5	0	0	0	8	Н
45	Parker Stewart	G	26:52	2-4	2-3	0-0	0	0	0	3	0	6	1	1	0	0	0	7	Н
22	Jordan Geronimo		21:18	4-4	0-0	2-2	3	5	8	3	3	10	1	1	1	1	0	-3	Н
1	Rob Phinisee		16:28	0-3	0-3	0-0	0	0	0	0	0	0	0	0	1	0	0	-4	Н
2	Michael Durr		01:45	0-1	0-0	0-0	1	0	-1	2	0	0	0	1	0	0	0	-3	Н
32	Trey Galloway		20:36	3-3	0-0	3-5	0	0	0	1	3	9	2	4	1	0	0	4	-
53	Tamar Bates		11:55	1-1	0-0	0-0	0	0	0	0	0	2	1	1	1	0	0	3	
Tear	n						0	0	0			0		0					
Tota	ls			27-50	4-13	20-28	9	21	30	22	19	78	10	14	7	2	0	7	

+/-			Shooti	ng By Pe	eriod
+/-		1 st	FG%	16-26	61.5%
1			зрт%	1-7	14.3%
13			FT%	12-16	75%
9		2 nd	FG%	11-24	45.8%
8			3PT%	3-6	50.0%
8 7 -3			FT%	8-12	66.7%
-3		GM	FG%	27-50	54.0%
-4		l	зрт%	4-13	30.8%
-4 -3 4			FT%	20-28	71.4%
4	1		Dead	Ball Rebo	unds: 5, 0
3					

lebra	ska - 71		Re	cord: 6-	13 (0-8	1)												
				FG	3P	FT	Re	bou	nds	Fo	uls	TP	AS	то	ст	Blo	cks	+/-
NO.	Name		Min	M-A	M-A	M-A	OR	DR	TOT	PF	FD	11-	АЗ	10	31	BS	BA	+/-
11	Lat Mayen	F	24:23	3-7	2-4	1-3	1	2	3	3	2	9	0	1	0	0	0	-12
13	Derrick Walker	F	19:03	2-3	0-0	0-0	1	3	4	4	0	4	0	1	1	0	0	-9
1	Alonzo Verge Jr.	G	30:40	7-15	1-2	4-4	1	1	2	4	4	19	4	3	4	0	1	-12
5	Bryce McGowens	G	35:23	6-13	1-4	7-8	1	4	5	3	6	20	2	4	0	0	1	-11
30	Keisei Tominaga	G	16:25	1-2	0-0	0-0	0	0	0	1	0	2	1	1	1	0	0	-2
2	Trey McGowens		21:15	1-2	1-2	4-4	0	2	2	2	5	7	1	1	2	0	0	4
0	C.J. Wilcher		20:56	2-5	1-3	1-2	1	2	3	0	4	6	1	0	0	0	0	4
35	Eduardo Andre		20:56	2-2	0-0	0-0	2	3	5	1	0	4	1	1	0	0	0	2
10	Kobe Webster		10:59	0-2	0-2	0-0	0	0	0	2	0	0	1	1	0	0	0	1
Tean	n						0	0	0			0		0				
Tota	ls			24-51	6-17	17-21	7	17	24	20	21	71	11	13	8	0	2	-7

/-	Shooti	ng By Pe	eriod
-	1st FG%	12-25	48.0%
2	3PT%	5-10	50.0%
Э	FT%	10-12	83.3%
2	2 nd FG%	12-26	46.2%
1	3PT%	1-7	14.3%
2	FT%	7-9	77.8%
	GM FG%	24-51	47.1%
. [3PT%	6-17	35.3%
1	FT%	17-21	81.0%
	Dead	Ball Rebo	unds: 3. (

NO. 11 WISCONSIN 73, NEBRASKA 6	5
Official Baskethall Box Score - Final	

Official Basketball Box Score - Final Wisconsin at Nebraska 01/27/22 Pinnacle Bank Arena, Lincoln Nebraska vs. Wisconsin

Officials: Don Daily, Steve Honacki, Brian McNutt

Wisc	onsin - 73	Re	cord: 1	6-3 (7-2)													
			FG	3P	FT	Re	bou	ınds	Fo	uls	TP	AS	то	ст	Blo	cks	+/-
NO.	Name	Min	M-A	M-A	M-A	OR	DR	TOT	PF	FD	11-	AS	10	31	BS	BA	+/-
5	Tyler Wahl F	22:17	1-5	0-0	2-2	1	9	10	3	1	4	1	3	0	0	1	11
22	Steven Crowl F	23:25	4-10	2-5	2-2	2	0	2	4	1	12	1	1	0	0	0	-2
1	Johnny Davis G	30:48	5-12	0-1	3-5	1	8	9	2	7	13	2	1	1	0	1	9
23	Chucky Hepburn G	25:24	5-9	3-5	0-0	1	2	3	3	1	13	2	1	3	0	0	5
34	Brad Davison G	34:31	6-14	5-8	4-5	0	7	7	3	4	21	4	2	3	0	0	11
20	Ben Carlson	21:56	3-7	0-1	0-0	4	1	5	0	0	6	0	0	0	0	0	4
11	Lorne Bowman II	13:11	1-4	0-1	2-4	0	1	1	1	2	4	0	1	0	0	0	1
33	Chris Vogt	15:11	0-4	0-0	0-0	2	3	5	2	0	0	1	1	0	1	0	13
0	Jahcobi Neath	02:21	0-1	0-0	0-0	0	0	0	0	0	0	0	0	0	0	0	1
2	Jordan Davis	09:08	0-2	0-1	0-0	1	1	2	0	0	0	1	0	0	1	0	-4
10	Isaac Lindsey	00:54	0-0	0-0	0-0	0	0	0	0	0	0	0	0	0	0	0	-5
14	Carter Gilmore	00:54	0-0	0-0	0-0	0	0	0	0	0	0	0	0	0	0	0	-4
Tear	n					1	2	3			0		0				
Tota	ils		25-68	10-22	13-18	13	34	47	18	16	73	12	10	7	2	2	8
												-					

	Shooti	ng By Pe	riod
15	FG%	13-38	34.2%
	3PT%	9-14	64.3%
Ш	FT%	4-7	57.1%
2 ⁿ	d FG%	12-30	40.0%
	3PT%	1-8	12.5%
Ш	FT%	9-11	81.8%
GI	M FG%	25-68	36.8%
11	3PT%	10-22	45.5%
Ш	FT%	13-18	72.2%
-	Dead	Ball Rebo	unds: 3, 0

													Te	echn	ical	Fou	ls::N	ONE			
bra	aska - 65		Rec	cord: 6-	14 (0-9)															
				FG	3P	FT	Re	bou	nds	Fo	uls	TD	AS	то	ст	Blo	cks	+/-		Shooti	ng
10.	Name		Min	M-A	M-A	M-A	OR	DR	TOT	PF	FD	11	AS	10	31	BS	BA	+/-	15	t FG%	
11	Lat Mayen	т	28:26	3-8	2-4	3-4	0	5	5	2	3	11	1	1	2	1	0	0		3PT%	
13	Derrick Walker	F	30:25	2-6	0-0	0-0	0	5	5	5	2	4	4	2	1	0	0	-4		FT%	
1	Alonzo Verge Jr.	G	19:42	5-12	0-1	1-1	0	5	5	0	3	11	1	2	0	0	1	-14	2 ⁿ	d FG%	
2	Trey McGowens	G	28:07	1-3	0-1	2-4	0	3	3	2	4	4	2	0	0	0	0	-3		3PT%	
5	Bryce McGowens	G	33:39	7-14	3-7	6-6	0	4	4	2	5	23	0	2	0	0	0	1		FT%	
0	C.J. Wilcher		19:10	1-6	1-4	0-0	0	2	2	0	0	3	0	1	1	0	0	-10	GI	M FG%	
10	Kobe Webster		24:46	3-5	1-3	2-2	0	3	3	2	1	9	1	2	1	0	0	-1		3PT%	
35	Eduardo Andre		07:06	0-0	0-0	0-0	1	3	4	2	0	0	0	2	0	1	0	-6		FT%	
30	Keisei Tominaga		08:39	0-1	0-0	0-0	0	1	1	1	0	0	1	1	0	0	1	-3	_	Dead	В
eai	n						1	1	2			0		0							

Shooti	ng By Pe	riod
1 st FG%	11-28	39.3%
3PT%	3-10	30.0%
FT%	6-7	85.7%
2 nd FG%	11-27	40.7%
3PT%	4-10	40.0%
FT%	8-10	80%
GM FG%	22-55	40.0%
3PT%	7-20	35.0%
FT%	14-17	82.4%

							Tec	hnical	Fouls::N
	WIS	NEB	Points from	wis	NEB				
Biggest lead	18 (2 nd 12:14)	5 (1 st 13:20)	Turnovers	14	14	Period	1st	2nd	TOT
Best Scoring Run	8(2 nd 17:34)	11(2 nd 6:23)	Paint	30	26				
Lead Changes	8		Second Chance	7	3	WIS	39	34	73
Times Tied	3		Fast Breaks	14	9	NEB	31	34	65
Time with Lead	32:33	05:34	Bench	10	12	IVEB	31	34	63

		NEB 0 (1 st 20:00)	Points from	IND	NER				
	6:51)	n (48t an-nn)	FUILS II UIII						
	5:51)				HED	Period	by Pe	eriod S	coring
		,	Turnovers	20	14		1st	2nd	TOT
Best Scoring Run 6(1st 14	1:14)	6(1 st 1:15)	Paint	36	34			-00	70
Lead Changes	()	Second Chance	9	6	IND	45	33	78
Times Tied	()	Fast Breaks	13	7	NEB		32	
Time with Lead 39:1	6	00:00	Bench	21	17	NEB	39	32	71

RUTGERS 63, NEBRASKA 61



Official Basketball Box Score - Final **Rutgers at Nebraska** 01/29/22 Pinnacle Bank Arena, Lincoln Nebraska vs. Rutgers

Game Time: 5:37 PM Game Duration: 2:17 Attendance: 15,671

Hutge	ers - 63		He	cora: 12	2-8 (6-4)												
				FG	3P	FT	Re	bou	ınds	Fo	uls	ΤP	ΛC	то	ет	Blo	cks	+/-
NO.	Name		Min	M-A	M-A	M-A	OR	DR	TOT	PF	FD	11-	AS	10	31	BS	BA	+/-
11	Clifford Omoruyi	С	33:13	3-6	0-0	2-5	1	8	9	0	4	8	0	2	0	4	0	9
0	Geo Baker	G	38:03	6-18	0-5	2-2	1	5	6	2	3	14	4	3	4	0	2	3
4	Paul Mulcahy	G	32:55	5-12	0-4	0-0	1	4	5	3	3	10	2	1	4	1	1	-1
22	Caleb McConnell	G	15:49	2-6	0-1	0-0	1	2	3	2	1	4	1	0	1	1	2	-3
24	Ron Harper Jr.	G	28:27	1-9	1-5	4-4	0	2	2	4	2	7	1	3	0	0	1	-10
5	Aundre Hyatt		09:29	1-2	0-1	0-0	0	2	2	0	1	2	0	2	0	0	0	1
1	Oskar Palmquist		05:22	1-1	1-1	0-0	0	0	0	2	0	3	0	0	0	0	0	-6
21	Dean Reiber		04:49	0-1	0-1	0-0	0	0	0	1	0	0	1	0	0	3	0	-5
45	Jaden Jones		01:43	0-0	0-0	0-0	0	1	1	0	0	0	0	0	0	0	0	-1
3	Mawot Mag		20:19	4-4	1-1	4-4	2	5	7	4	2	13	1	0	0	1	0	16
35	Ralph Agee		01:54	0-0	0-0	0-0	0	1	1	0	0	0	0	0	0	0	0	-2
2	Jalen Miller		07:57	0-1	0-0	2-2	0	0	0	3	2	2	0	0	1	0	0	9
Tear	n						2	1	3			0		0				
Tota	ils			23-60	3-19	14-17	8	31	39	21	18	63	10	11	10	10	6	2

Shooti	ng By Pe	riod
1 st FG%	12-28	42.9%
3PT%	1-7	14.3%
FT%	3-4	75%
2 nd FG%	11-32	34.4%
3PT%	2-12	16.7%
FT%	11-13	84.6%
GM FG%	23-60	38.3%
3PT%	3-19	15.8%
FT%	14-17	82.4%

Technical Fouls:Miller 2nd6:07

NO.	Name
11	Lat Mayen
13	Derrick Walker
2	Trey McGowens
5	Bryce McGowens
10	Kobe Webster
0	C.J. Wilcher
35	Eduardo Andre
30	Keisei Tominaga
23	Keon Edwards
Tear	n
Tota	ls

	Record: 6-15 (0-10)															
		FG	3P	FT	Re	bou	nds	Fo	uls	TP	AS	то sт		Blo	cks	+/-
	Min	M-A	M-A	M-A	OR	DR	TOT	PF	FD	11-	AS	10	31	BS	BA	+/-
F	31:08	2-5	1-2	0-0	1	7	8	3	2	5	3	0	0	0	1	1
F	29:29	4-7	0-0	1-1	2	1	3	3	2	9	1	4	0	1	2	1
G	34:25	4-10	1-4	2-3	0	7	7	5	3	11	1	3	1	2	1	6
G	37:39	6-17	3-7	14-18	1	6	7	2	9	29	2	2	1	1	2	0
G	26:06	0-10	0-4	3-5	0	4	4	3	2	3	1	2	0	0	1	-1
	23:18	1-6	1-3	1-2	2	4	6	1	2	4	1	2	1	0	1	-6
	10:35	0-0	0-0	0-0	1	2	3	1	0	0	0	1	0	2	0	-3
	04:59	0-3	0-0	0-0	2	0	2	0	0	0	0	1	1	0	2	-6
	02:21	0-0	0-0	0-0	0	0	0	0	0	0	0	0	0	0	0	-2
	•		•		4	0	4			0		0				
		17-58	6-20	21-29	13	31	44	18	20	61	9	15	4	6	10	-2
	Technical Fouls::NONE															

	Shooti	ng By Pe	eriod
1 st	FG%	9-31	29.0%
	3PT%	4-11	36.4%
	FT%	9-11	81.8%
2 nd	FG%	8-27	29.6%
	3PT%	2-9	22.2%
	FT%	12-18	66.7%
GM	FG%	17-58	29.3%
	зрт%	6-20	30.0%
	FT%	21-29	72.4%

	RUT	NEB
Biggest lead	3 (2 nd 0:10)	11 (1 st 4:04)
Best Scoring Run	8(1 st 0:09)	7(1 st 4:04)
Lead Changes		1
Times Tied		1
Time with Lead	01:32	37:30

Points from	RUT	NEB	Period by Period Scorin								
Turnovers	10	13			1st	2nd	TOT				
Paint	28	22		RUT	28	35					
Second Chance	14	14		RUI	28	35	63				
Fast Breaks	11	9		NEB	31	30	61				
Bench	20	4		NED	5	3	01				



2021-22 Nebraska Men's Basketball Combined Team Statistics All games

Page 1/1 as of Jan 30, 2022

Game Records

Record	Overall	Home	Away	Neutral
ALL GAMES	6-15	6-9	0-5	0-1
CONFERENCE	0-10	0-6	0-4	0-0
NON-CONFERENCE	6-5	6-3	0-1	0-1

Score by Periods

	Team	1st	2nd	ОТ	тот
l	Nebraska	714	768	37	1519
	Opponents	768	822	49	1639

Team Box Score

···	m Box Score																					
Nο	Player				Total		3-Poir	nt	F-Thro	ow		Rebo	ounds	<u> </u>								
140.	riayei	GP-GS	MIN	AVG	FG-FGA	FG%	3FG-3FGA	3FG%	FT-FTA	FT%	OFF	DEF	TOT	AVG	PF	DQ	Α	TO	BLK	STL	PTS	AVG
5	MCGOWENS, Bryce	21-21	709:49	33.8	108-269	.401	28-99	.283	107-129	.829	18	97	115	5.5	49	1	33	44	9	15	351	16.7
1	VERGE JR., Alonzo	20-20	567:16	28.4	106-245	.433	9-34	.265	61-80	.763	11	85	96	4.8	38	1	106	70	4	31	282	14.1
13	WALKER, Derrick	21-21	551:55	26.3	86-126	.683	0-1	.000	27-38	.711	40	83	123	5.9	59	2	29	41	21	20	199	9.5
0	WILCHER, C.J.	21-1	519:19	24.7	57-133	.429	32-87	.368	13-23	.565	14	40	54	2.6	25	1	19	20	2	17	159	7.6
30	TOMINAGA, Keisei	21-11	409:44	19.5	52-133	.391	33-92	.359	11-14	.786	5	27	32	1.5	18	0	14	9	0	22	148	7.0
2	MCGOWENS, Trey	6-5	152:02	25.3	11-28	.393	2-7	.286	17-25	.680	3	24	27	4.5	14	1	8	9	4	7	41	6.8
10	WEBSTER, Kobe	19-1	390:49	20.6	39-110	.355	17-54	.315	19-29	.655	1	28	29	1.5	24	0	31	17	0	11	114	6.0
11	MAYEN, Lat	20-20	464:59	23.2	37-107	.346	19-66	.288	15-23	.652	14	69	83	4.2	49	1	17	22	6	9	108	5.4
32	BREIDENBACH, Wilhelm	10-0	157:26	15.7	14-39	.359	3-20	.150	6-12	.500	7	20	27	2.7	33	2	6	7	6	10	37	3.7
35	ANDRE, Eduardo	19-0	217:55	11.5	22-38	.579	0-1	.000	17-34	.500	20	45	65	3.4	41	2	6	27	7	12	61	3.2
14	LAKES, Trevor	8-0	71:25	8.9	4-14	.286	3-13	.231	1-2	.500	1	6	7	0.9	7	0	2	1	1	2	12	1.5
23	EDWARDS, Keon	14-5	92:31	6.6	3-17	.176	0-13	.000	1-2	.500	3	7	10	0.7	11	0	2	3	0	2	7	0.5
4	CRONIN, Jackson	9-0	11:15	1.3	0-2	.000	0-0	.000	0-0	.000	0	1	1	0.1	0	0	0	0	0	0	0	0.0
15	MCGRAW, Chris	6-0	08:33	1.4	0-0	.000	0-0	.000	0-0	.000	0	0	0	0.0	0	0	1	0	0	0	0	0.0
Tea	ım										24	24	48					2				
Tot	al	21	4325		539-1261	.427	146-487	.300	295-411	.718	161	556	717	34.1	368	11	274	272	60	158	1519	72.3
Оp	ponents	21	4325		590-1349	.437	194-545	.356	265-381	.696	268	627	895	42.6	393	10	307	311	78	155	1639	78.0

Team Statistics

	NEBR	OPI
Scoring	1519	1639
Points per game	72.3	78.0
Scoring margin	-5.7	-
Field goals-att	539-1261	590-1349
Field goal pct	.427	.437
3 point fg-att	146-487	194-545
3-point FG pct	.300	.356
3-pt FG made per game	7.0	9.2
Free throws-att	295-411	265-381
Free throw pct	.718	.696
F-Throws made per game	14.0	12.6
Rebounds	717	895
Rebounds per game	34.1	42.6
Rebounding margin	-8.5	-
Assists	274	307
Assists per game	13.0	14.6
Turnovers	272	311
Turnovers per game	13.0	14.8
Turnover margin	+1.9	-
Assist/turnover ratio	1.0	1.0
Steals	158	155
Steals per game	7.5	7.4
Blocks	60	78
Blocks per game	2.9	3.7
Winning streak	0	-
Home win streak	0	-
Attendance	228056	66385
Home games-Avg/Game	15-15204	5-13277
Neutral site-Avg/Game	_	1-8557

Team Results

Date	Opponent		Score	Att.
11/09/2021	Western III.	L	74-75	15312
11/12/2021	Sam Houston	W	74-65	15474
11/16/2021	Creighton	L	69-77	15939
11/19/2021	Idaho St.	W	78-60	15274
11/21/2021	Southern U.	w	82-59	15255
11/23/2021	Tennessee St.	W	79-73	15236
11/27/2021	South Dakota	W	83-70	15685
12/01/2021	at NC State	Lot4	100-104	11562
12/04/2021	at Indiana	L	55-68	17222
12/07/2021	Michigan	L	67-102	15426
12/11/2021	vs Auburn	L	68-99	8557
12/19/2021	Kansas St.	L	58-67	15043
12/22/2021	Kennesaw St.	w	88-74	14519
01/02/2022	Ohio St.	Lot	79-87	14478
01/05/2022	at Michigan St.	L	67-79	14797
01/08/2022	at Rutgers	L	65-93	8000
01/11/2022	Illinois	L	71-81	14069
01/14/2022	at Purdue	L	65-92	14804
01/17/2022	Indiana	L	71-78	15290
01/27/2022	Wisconsin	L	65-73	15385
01/29/2022	Rutgers	L	61-63	15671





2021-22 Nebraska Men's Basketball Combined Team Statistics In Conference games

Page 1/1 as of Jan 30, 2022

Game Records

Record	Overall	Home	Away	Neutra
ALL GAMES	0-10	0-6	0-4	0-0
CONFERENCE	0-10	0-6	0-4	0-0
NON-CONFERENCE	0-0	0-0	0-0	0-0

	Score by Periods						
1	Team	1st	2nd	ОТ	тот		
l	Nebraska	319	340	7	666		
١	Opponents	384	417	15	816		

Team Box Score

NI -	. Player		Total		3-Poir	3-Point F-Throw			Rebounds													
NO.	Player	GP-GS	MIN	AVG	FG-FGA	FG%	3FG-3FGA	3FG%	FT-FTA	FT%	OFF	DEF	тот	AVG	PF	DQ	Α	то	BLK	STL	PTS	AVG
5	MCGOWENS, Bryce	10-10	337:00	33.7	50-135	.370	14-46	.304	50-58	.862	10	39	49	4.9	21	0	14	23	2	7	164	16.4
1	VERGE JR., Alonzo	9-9	238:05	26.5	44-105	.419	4-14	.286	23-28	.821	5	29	34	3.8	18	0	35	29	0	10	115	12.8
13	WALKER, Derrick	10-10	256:43	25.7	42-70	.600	0-0	.000	7-11	.636	17	31	48	4.8	32	2	13	20	4	12	91	9.1
2	MCGOWENS, Trey	3-2	83:47	27.9	6-15	.400	2-7	.286	8-11	.727	0	12	12	4.0	9	1	4	4	2	3	22	7.3
0	WILCHER, C.J.	10-0	237:55	23.8	25-64	.391	14-39	.359	4-9	.444	5	16	21	2.1	7	0	6	7	0	6	68	6.8
11	MAYEN, Lat	10-10	262:07	26.2	21-58	.362	10-31	.323	7-13	.538	9	41	50	5.0	28	1	8	11	3	4	59	5.9
30	TOMINAGA, Keisei	10-8	185:49	18.6	19-52	.365	12-35	.343	3-4	.750	3	14	17	1.7	10	0	9	4	0	7	53	5.3
10	WEBSTER, Kobe	10-1	202:59	20.3	18-58	.310	8-29	.276	8-14	.571	0	17	17	1.7	11	0	17	12	0	5	52	5.2
32	BREIDENBACH, Wilhelm	2-0	31:09	15.6	4-10	.400	0-3	.000	1-1	1.000	3	5	8	4.0	5	0	0	1	1	2	9	4.5
35	ANDRE, Eduardo	10-0	123:12	12.3	12-16	.750	0-0	.000	7-17	.412	10	26	36	3.6	24	2	4	16	6	9	31	3.1
23	EDWARDS, Keon	5-0	24:12	4.8	1-4	.250	0-2	.000	0-0	.000	0	1	1	0.2	4	0	0	1	0	0	2	0.4
4	CRONIN, Jackson	4-0	04:37	1.2	0-1	.000	0-0	.000	0-0	.000	0	0	0	0.0	0	0	0	0	0	0	0	0.0
15	MCGRAW, Chris	1-0	03:18	3.3	0-0	.000	0-0	.000	0-0	.000	0	0	0	0.0	0	0	1	0	0	0	0	0.0
14	LAKES, Trevor	3-0	34:07	11.4	0-3	.000	0-3	.000	0-0	.000	1	3	4	1.3	3	0	1	1	1	1	0	0.0
Tea	am										13	6	19									
Tot	tal	10	2025		242-591	.409	64-209	.306	118-166	.711	76	240	316	31.6	172	6	112	129	19	66	666	66.6
Op	ponents	10	2025		294-621	.473	90-225	.400	138-185	.746	115	298	413	41.3	170	0	158	129	46	77	816	81.6

Team Statistics

	NEBR	OPF
Scoring	666	816
Points per game	66.6	81.6
Scoring margin	-15.0	-
Field goals-att	242-591	294-621
Field goal pct	.409	.473
3 point fg-att	64-209	90-225
3-point FG pct	.306	.400
3-pt FG made per game	6.4	9.0
Free throws-att	118-166	138-185
Free throw pct	.711	.746
F-Throws made per game	11.8	13.8
Rebounds	316	413
Rebounds per game	31.6	41.3
Rebounding margin	-9.7	-
Assists	112	158
Assists per game	11.2	15.8
Turnovers	129	129
Turnovers per game	12.9	12.9
Turnover margin	0.0	-
Assist/turnover ratio	0.9	1.2
Steals	66	77
Steals per game	6.6	7.7
Blocks	19	46
Blocks per game	1.9	4.6
Winning streak	0	-
Home win streak	0	-
Attendance	90319	54823
Home games-Avg/Game	6-15053	4-13706
Neutral site-Avg/Game	- 1	0-0

Team Results

realli Results										
	Date	Opponent		Score	Att.					
	12/04/2021	at Indiana	L	55-68	17222					
	12/07/2021	Michigan	L	67-102	15426					
	01/02/2022	Ohio St.	Lot	79-87	14478					
	01/05/2022	at Michigan St.	L	67-79	14797					
	01/08/2022	at Rutgers	L	65-93	8000					
	01/11/2022	Illinois	L	71-81	14069					
	01/14/2022	at Purdue	L	65-92	14804					
	01/17/2022	Indiana	L	71-78	15290					
	01/27/2022	Wisconsin	L	65-73	15385					
	01/29/2022	Rutgers	L	61-63	15671					

